# GAME IG | SATURDAY, JAN. II | 2:30 P.M. CT | MIZZOU ARENA | COLUMBIA, MO.

VS.

RV VANDERBILT COMMODORES 13-2 (1-1 SEC)

Head Coach: Mark Byington (UNCW, 1988) Record at Vanderbilt: 13-2 | 1st season Career Record: 233-139 | 12th season

# TV | SEC NETWORK

Play-by-Play: Mike Morgan Analyst: Mark Wise

# DOTENTIAL CTADTING FIVE

PUIE	ENTIAL STARTING FIVE								*8
No.	Name	Yr.	Ht.	Wt.	Hometown	PPG	RPG	APG	FG
4	Grant Huffman	Gr.	6-4	190	Aurora, Ohio	5.5	2.7	2.7	52
5	Tyler Nickel	Jr.	6-7	200	Harrisonburg, Va.	10.7	2.4	0.9	42
11	AJ Hoggard	Gr.	6-4	210	Coatesville, Pa.	11.1	2.5	4.2	42
30	Chris Mañon	Gr.	6-5	215	New Milford, N.J.	4.7	3.5	1.2	57
99	Devin McGlockton	Jr.	6-7	220	Cumming, Ga.	11.2	8.2	1.0	65

#### VET LEADS IN SEC

- AJ Hoggard is no stranger to big time basketball after spending four seasons at Michigan State.
- The grad transfer has taken center stage in the opening week of SEC action, averaging 17.5 ppg for the Dores.
- He's also been pivotal in the clutch, scoring 26 of his 35 points in SEC play in the second half.

### **HUFFMAN HITS HIGH**

• Grad transfer Grant Huffman scored a season-high 12 points against Mississippi State.

• Huffman was 4-of-5 from the floor, including a pair of three-pointers, while adding a steal and assist. Following a scoring change postgame, Huffman now sits at 999 career points heading into Saturday.

#### STREAK SNAPPED

• Jason Edwards had his 41-game double-digit scoring streak snapped in the loss against Mississippi State. · Edwards was held scoreless while battling a lower body injury sustained in the SEC opener at LSU. • Even with the scoreless outing, Edwards is still averaging 17.1 ppg this season.

#### STARTING SEC IN STYLE

• Vanderbilt earned an 80-72 win at LSU in head coach Mark Byington's SEC debut.

• The Commodores were the only SEC team to win on the road in the opening day of conference action. Vandy's win was its first in Baton Rouge since December 2016.

• The Dores out-rebounded the Tigers 37-27, including 17-5 on the offensive glass, and capitalized with an 18-4 edge in second chance points.

#### BALANCED O

• For the third time this season, five Dores scored in double figures in the win at LSU.

• AJ Hoggard led the way with 17, Jaylen Carey and MJ Collins finished with 14 each, Jason Edwards added 12 and Tyler Nickel 11.

• Vanderbilt also had five in double figures against The Citadel and Jackson State.

# **MISSOURI TIGERS** 12-3 (1-1 SEC)

Head Coach: Dennis Gates Record at Mizzou: 45-37 | 3rd season Career Record: 95-77 | 6th season

# RADIO | 102.5 THE GAME | VU COMMODORES APP

#### Play-by-Play: Kevin Ingram Analyst: Tim Thompson

i i					*BASED	ON PREVIOUS GAME
Wt.	Hometown	PPG	RPG	APG	FG%	3PT%
190	Aurora, Ohio	5.5	2.7	2.7	52.5	31.3
200	Harrisonburg, Va.	10.7	2.4	0.9	42.6	36.8
210	Coatesville, Pa.	11.1	2.5	4.2	42.6	31.8
215	New Milford, N.J.	4.7	3.5	1.2	57.8	15.4
220	Cumming, Ga.	11.2	8.2	1.0	65.7	38.5

# **BYINGTON'S BEGINNING**

• At 12-1, Mark Byington's Commodores produced the best 13-game start under a first-year coach in program history.

• This season is just the fourth time the Dores

navigated nonconference play with 1 or fewer losses in the shot clock era (1985).

#### VALUING THE BASKETBALL

• Vanderbilt ranks 10th in the nation in turnover rate, committing a TO on just 13.7 percent of its possessions this season.

• On the flip side, the Dores defense creates turnovers on 22.6 percent of opposing possessions which ranks 13th nationally.

• Vandy ranks 19th nationally, committing just 9.7 turnovers per game.

• The Commodores rank eighth nationally in turnover margin (+6.2) and sixth in steals per game (10.5).

- The black and gold sits 28th in the country with a
- 1.58 assist/turnover ratio.

#### **HOGGARD TAKEOVER**

• AJ Hoggard delivered in the clutch at LSU, scoring 12 of his team-high 17 points in the final 6:26 of the game. • With LSU leading 56-55 with 6:34 to play, Hoggard scored nine of Vandy's next 11 points to push the Dores in front by seven.

• Hoggard's 12-point finishing stretch included a pair of threes and an and-1 jumper.

### **CAREY COMES THROUGH**

 Sophomore Jaylen Carey put together his best performance in a Vanderbilt uniform at LSU to open SEC play.

• Carey went for 14 points while grabbing eight boards to help the Dores to victory in Baton Rouge.

• The 14 points marked a season best and matched Carey's career high against DI opposition.

• He also notched a pair of assists, two steals and a block.

# MFN'S RASKFTRAL

# 2024-25 SCHEDULE

2024-20 0	DOUEDOFE		
Nov. 4	UMES	SECN+	W, 102-63
Nov. 10	Southeast Missouri	SECN+	W, 85-76
Nov. 13	Cal	SECN+	W, 85-69
Nov. 16	Jackson State	SECN+	W, 94-81
Nov. 21	Nevada ^	ESPNU	W,73-71
Nov. 22	Seton Hall ^	ESPN2	W, 76-60
Nov. 24	Drake ^	ESPN	L, 70-81
Nov. 29	Tennessee Tech	SECN+	W, 87-56
Dec. 4	at Virginia Tech +	ACCN	W, 80-64
Dec. 8	vs. TCU (Dickies Arena)	ESPNU	W, 83-74
Dec. 18	The Citadel	SECN	W, 105-53
Dec. 21	Austin Peay	SECN+	W, 85-55
Dec. 30	New Orleans	SECN+	W, 100-56
Jan. 4	at LSU*	ESPN2	W, 80-72
Jan. 7	14 Mississippi State*	ESPNU	L, 64-76
Jan. 11	at Missouri*	SECN	2:30 PM
Jan. 15	South Carolina*	SECN	5 PM
Jan. 18	Tennessee*	SECN	2:30 PM
Jan. 21	at Alabama*	SECN	6 PM
Jan. 25	Kentucky*	ESPN/2	1:30 PM
Feb. 1	at Oklahoma*	SECN	2:30 PM
Feb. 4	at Florida*	SECN	6 PM
Feb. 8	Texas*	SECN	Noon
Feb. 11	Auburn*	SECN	6 PM
Feb. 15	at Tennessee*	SECN	Noon
Feb. 19	at Kentucky*	SECN	6 PM
Feb. 22	Ole Miss*	SECN	2:30 PM
Feb. 26	at Texas A&M*	SECN	6 PM
March 1	Missouri*	SECN	5 PM
March 4	Arkansas*	SECN	9 PM
March 8	at Georgia*	ESPNU	11 AM

^ Charleston Classic | Charleston, S.C.

+ SEC/ACC Challenge

# THE MATCHUP

All-time vs. Mizzou	8-9
In Columbia	0-7
Series Streak	Vandy, W 1
First Meeting	L, 72-78 (OT)   Dec. 8, 1958
Most Recent Meeting	W, 68-61   Feb. 3, 2024
Vandy's Last Win	W, 68-61   Feb. 3, 2024

 Vanderbilt meets Mizzou for the first of two meetings this season and the 18th time overall.

• Home teams have dominated the series, with Vandy looking for its first win in Columbia.

• Each of the past six meetings have been decided by 10 points or less.

• Vanderbilt is in the midst of a \$300 million fundraising campaign for athletics called Vandy United. • A new, state-of-the-art men's and women's basketball operations center and practice facility is slated to open in December which includes offices, practice courts, weight room and locker rooms. · Vanderbilt also built new game day locker rooms for men's and women's basketball, which were completed in January of 2022.

• The playing surface at Memorial Gymnasium was completely replaced - completed in October of 2022. • A new center-hung videoboard was installed in Memorial prior to the 2023-24 season and eight new videoboards were added to Memorial prior to the start of the 2021-22 season.

8-1

2-0

3-1

0-0

0-1

13-0

0-2

0-0

13-0

1-2

8-1

5-1

0-0

7-0

5-1

1-1

7-0

2-1

5-1

6-0

5-1

12-1

NUMBERS ON THE DORES

LOCATION

Home Road

Neutral

SPECIALTY

AP ranked opp.

AT THE HALF

VANDY SCORING 75+ points

Fewer than 75

REBOUNDING Vandy more

Opponent more

VANDY SHOOTING

Overtime

Leading

Trailing

Tied

Tied

50+ %

50+ %

40-49%

Under 40%

35+ % from 3

TURNOVERS

Vandy fewer than opp.

MOST INDIVIDUAL POINTS

40-49%

Under 40%

35+ % from 3

**OPPONENT SHOOTING** 

ANDERBILT		TOP
	1111	

# **VANDERBILT ROSTER**

	10.	NAME	POS.	CL.	HT.	WT.	HOMETOWN	PREVIOUS SCHOOL
0		Karris Bilal	PG	Fr.	6-3	185	Atlanta, Ga.	Riverwood International Charter
) 1		Jason Edwards	PG	Jr.	6-0	170	Atlanta, Ga.	North Texas
2		MJ Collins Jr.	PG	Jr.	6-4	195	Clover, S.C.	Virginia Tech
3		Tyler Tanner	PG	Fr.	6-0	165	Brentwood, Tenn.	Brentwood Academy
4		Grant Huffman	PG	Gr.	6-4	190	Aurora, Ohio	Davidson College
5		Tyler Nickel	PG	Jr.	6-7	220	Harrisonburg, Va.	Virginia Tech
7		Graham Calton	PG	Sr.	6-5	210	Charlotte, N.C.	Charlotte Latin School
10	0	Jordan Williams	PG	R-So.	6-2	205	Houston, Texas	Texas A&M
11	1	AJ Hoggard	PG	Gr.	6-4	210	Coatesville, Pa.	Michigan State
12	2	Alex Hemenway	PG	Gr.	6-4	190	Newburgh, Ind.	Clemson
15	5	Coleson Messer	PG	R-Fr.	6-5	210	Dallas, Texas	Highland Park HS
21	1	Hollman Smith	PG	Gr.	6-0	185	Falls Church, Va.	James Madison
22	2	Jaylen Carey	PG	So.	6-8	245	Davie, Fla.	James Madison
24	4	JaQualon "JQ" Roberts	PG	So.	6-8	220	Bloomington, Ind.	Bloomington North
25	5	Miles Keeffe	PG	Jr.	6-5	200	Novato, Calif.	Southern California Academy
30	0	Chris Mañon	PG	Gr.	6-5	210	New Milford, N.J.	Cornell
33	3	Kijani Wright	PG	Jr.	6-9	235	Los Angeles, Calif.	USC
99	9	Devin McGlockton	PG	Jr.	6-7	230	Cumming, Ga.	Boston College

#### **Coaching Staff**

Head Coach - Mark Byington, 1st season (UNCW, 1988) Assistant Coach - Rick Ray, 1st season (Grand View, 1994) Assistant Coach - Jon Cremins, 1st season (Valdosta State, 2007) Assistant Coach - Xavier Joyner, 1st season (Husson, 1995) Assistant Coach - Matt Bucklin, 1st season (Georgia, 2012) Assistant Coach - Kenneth Mangrum, 1st season (North Texas, 2002)

#### Support Staff

Director of Operations - Andy Farrell, 1st season Video Coordinator - Brady Mast, 1st season Strength and Conditioning - Jon Sanderson, 1st season Athletic Trainer - Lance Schuemann, 1st season

# PRONUNCIATIONS

0	Karris Bilal	KARE-iss buh-LAWL
7	Graham Calton	CALL-tin
11	AJ Hoggard	HOE-guard
21	Hollman Smith	HOLE-man
24	JaQualon Roberts	juh-KWAY-lin
30	Chris Mañon	mon-YŌWN
33	Kijani Wright	key-JAWN-ee

The Commodores acquired the secondranked transfer portal class according to Evan Miyakawa.



Vanderbilt's roster ranks ninth nationally in minutes played last season as the Dores welcomed some of the most experienced transfers in the country.



Combined starts among Vanderbilt's 2024-25 roster heading into the season.

# 4, Devin McGlockton vs. SEMO (Nov. 10) 22 vs. Miss St. (Jan. 7), 14:40 of 2nd 6 vs. Drake 10, 2x last vs. Nevada (Nov. 21) 28 vs. The Citadel (Dec. 18) 11 vs. Mississippi St. (Jan. 7)

30, Jason Edwards vs. TCU (Dec. 8)

**BIGGEST MARGIN OF VICTORY** 12 vs. Mississippi St. (Jan. 7) **BIGGEST MARGIN OF DEFEAT** 





#### DORES CAN SCORE

• Vanderbilt ranks 20th nationally in scoring offense, averaging 84.6 ppg.

The Dores have reached 80 points 11 times this season. In 2023-24, Vandy hit 80 on just two occasions.
The current scoring pace would rank fifth all-time at Vanderbilt behind just the 1971-72 team at 86.8 ppg.

#### **DEFENSIVE DORES**

Vanderbilt has forced double-digit turnovers in 14-of-15 games this season and 15+ turnovers 11 times.
Vandy has recorded double-digit steals in nine games this season and has at least seven swipes in every game.

• The Dores rank eighth nationally in turnover margin, at +6.2 per game.

• Vanderbilt is sixth nationally in steals per game, averaging 10.5 on the year.

#### **TERRIFIC TANNER**

True freshman Tyler Tanner continued his turnoverfree streak through the opening week of SEC play, running his total up to 311 minutes of clean basketball
He's the only player in the country to play more than 150 minutes this season without committing a turnover.

• Since 1996-97, Tanner's 270 minutes are the most by any player to not commit a turnover in nonconference action. Only three other players have played more than 200 minutes without a TO in nonconference games.

#### ZERO TURNOVERS IN NONCON (200+MIN)

Player	School	Year	Mins
Tyler Tanner	Vanderbilt	24-25	270
Kerwin Walton	Texas Tech	23-24	231
Obij Aget	New Mexico	16-17	208
Puff Johnson	Penn State	23-24	204

• Tanner also leads all freshmen in the country with 35 steals on the season and ranks 22nd among all players.

• Tanner scored a season-high 16 points, all in the

second half, against New Orleans while also grabbing a season-best seven rebounds.

• He's also had multiple steals in 11-of-15 games with three or more takeaways in six contests.

#### DOUBLE-DOUBLE GLOCK

• Devin McGlockton picked up his third double-double of the season with 14 points and 10 boards in the win over New Orleans.

• He's one of nine players in the SEC with three or more double-doubles on the year.

• The three double-doubles match his career total from two seasons at Boston College.

• McGlockton sits second in the SEC in offensive rebounding, averaging 3.5 per game.

#### **HISTORIC MARGIN**

Vanderbilt's 105-53 victory over The Citadel marked the third-largest margin of victory in program history.
The 52-point win is the largest this century and the largest since a 113-56 win over TCU in 1963.

• Vanderbilt's largest win all-time was a 95-24 victory over Union (Tenn.) in the 1911-12 season.

• It marked the first time the Dores have won by 50+ since a 102-52 win over Detroit in 2015.

#### EDWARDS' ELECTRIC RUN

• Junior Jason Edwards scored in double figures in 41-straight games dating back to last season at North Texas before having the run snapped against Mississippi State. The streak was the longest active streak in D-I basketball.

• He is averaging 17.1 ppg to lead the Dores this season and ranks 10th in the SEC in scoring.

• Edwards has reached double figures in 14-of-15 games this season and surpassed 15 points 12 times.

• The guard recorded his first 30-point game in the black and gold in the win vs. TCU. It was the sixth 30-point game of his career at the D-I level. He is tied for 11th among active players in career 30-point games.

#### **HELPFUL HOGGARD**

• For the second time this season, AJ Hoggard dished out eight assists in the win over New Orleans.

He's racked up five or more assists five times this season.

• Hoggard had his best night in a Vanderbilt uniform with 13 points and eight assists in the win over The Citadel.

• Hoggard's 59 assists lead the Dores while his 4.3 assists per game ranks sixth in the SEC.

#### MORE ON TANNER

• Tyler Tanner leads all freshmen nationally with 35 steals through 15 games. He ranks 22nd among all players in the country.

• The Brentwood native has snagged multiple steals in 11-of-15 games this season and posted a career-best five steals against TCU.

• Tanner has added 31 assists to his remarkable stat line and is the only player in the country with 20+ assists and no turnovers this season.

• Tanner is the first Vanderbilt freshman to notch three steals in his debut since legendary defender Atiba Prater did so in 1996-97.

#### **BIG WIN IN TEXAS**

• Prior to the break, Vandy capped a week on the road with an 83-74 win vs. TCU in the USLBM Coast-to-Coast Challenge in Fort Worth.

• Jason Edwards powered the Dores with a 30-point outburst. He went 8-of-16 from the field and 13-of-14 at the free throw line.

• Devin McGlockton added 10 points and a critical block in the closing minutes.

• Freshman Tyler Tanner set a career-best with five steals, giving him 26 on the season.

#### HARD-WORKING HUFFMAN

• He won't be the first one you notice on the stat sheet, but graduate guard Grant Huffman has proven to be vital to Vanderbilt's success.

• The veteran averages just 5.5 ppg but he sits second on the team with 40 assists and 25 steals.

• At Virginia Tech, Huffman matched his career high with four steals, leading directly to nine Commodore points.

• Huffman has already produced three games with four steals on the season. That matches his career total over four seasons at Davidson.

#### **100 AGAIN AND AGAIN**

• The Dores eclipsed 100 points for the third time this season in the win over New Orleans.

• Vandy also scored 100 against Maryland Eastern Shore and The Citadel.

• It's the first time Vandy scored 100 three times in the same season since 1993.

#### THE LOCKS

• Yes, that's a Vanderbilt grad assistant wearing a chain with locks on it on the Dores' bench.

 Each lock represents a stretch of three-consecutive defensive possessions without a point allowed by the Dores.

#### VANDERBILT COMMODORES // THE FIRST IN COLLEGE BASKETBALL

#### **BIG GAMES**

#### **DOUBLE-FIGURE SCORING GAMES**

Name	24-25	Career
Jason Edwards	14	45
Devin McGlockton	9	37
Tyler Nickel	9	27
AJ Hoggard	7	62
Jaylen Carey	4	13
MJ Collins	3	17
Tyler Tanner	2	2
Chris Mañon	1	50
Grant Huffman	1	44

#### **20+ POINT GAMES**

Name	24-25	Career
Jason Edwards	3	17
Devin McGlockton	1	3
Tyler Nickel	1	2
AJ Hoggard	-	7
MJ Collins	-	1

#### 30+ POINT GAMES

Name	24-25	Career
Jason Edwards	1	6
Devin McGlockton	-	1

#### **10+ REBOUND GAMES**

Name	24-25	Career
Devin McGlockton	5	10
Jaylen Carey	1	2
AJ Hoggard	-	1

#### 10+ ASSIST GAMES

Name	24-25	Career
AJ Hoggard	-	7

#### DOUBLE-DOUBLES

Name	24-25	Career
Devin McGlockton	3	6
Jaylen Carey	1	2
AJ Hoggard	-	6

#### **PROGRAM HISTORY**

Overall (122 seasons) 1,6	
SEC Record (91 seasons)	.720-712 (.503)
Record at Memorial Gymnasium	.859-278 (.755)
First game1900 • Nashville V	YMCA • L, 19-22
NCAA Tournament appearances1	5 • 10-16 (.385)
Elite 8	1•1965
Sweet 16 6 • 1965, 1974, 1988, 19	93, 2004, 2007
NIT appearances1	4 • 24-13 (.649)
NIT title	
SEC regular season titles	965, 1974, 1993
SEC Tournament titles	2•1951,2012
Highest AP ranking2nd	• Dec. 28, 1965

#### MEN'S BASKETBALL COMMUNICATIONS

# Associate Director • Primary Contact

Jacob Bell jacob.d.bell@vanderbilt.edu • 361-549-3900

Credentials sportssystems.com/vanderbilt

Media Hub VUCommodores.com/MBBpressbox

SEC STANDINGS \* as of Jan. 10 SEC SEC% OVR OVR% HOME ROAD NEUTRAL STREAK TEAM 2-0 1.000 14-1 0.933 7-0 W7 Auburn 1-1 6-0 2-0 1.000 14-1 0.933 7-0 3-0 4-1 W8 Mississippi State Alabama 2-0 1.000 13-2 0.867 7-0 3-1 3-1 W7 Ole Miss 2-0 1.000 13-2 0.867 8-0 2-1 W2 3-1 Texas A&M 2-0 1.000 13-2 0.867 8-0 1-1 4-1 W9 0.500 14-1 Florida 1 - 10.933 8-0 1-1 5-0 W/1 Tennessee 1 - 10.500 14-1 0.933 9-0 2-1 3-0 L1 0.500 10-0 Georgia 1-1 13-2 0.867 1-1 2-1 W1 Vanderbilt 1-1 0.500 13-2 0.867 8-1 2-0 3-1 L1 12-3 0.500 8-0 Kentucky 1-1 0.800 0-2 4-1 L1 1-1 0.500 12-3 0.800 12-0 0-2 0-1 W1 Missouri Oklahoma 0-2 0.000 13-2 0.867 7-1 0-1 6-0 L2 0.000 11-4 L2 Arkansas 0-2 0.733 8-1 1 - 12-2 LSU 0-2 0.000 11-4 0.733 9-1 1-1 1-2 L2 Texas 0-2 0.000 11-4 0.733 8-2 1-1 2-1 L2 South Carolina 0.000 L2 0-2 10-5 0.667 8-2 1-2 1 - 1

#### MAÑON HITS 1K

• Graduate guard Chris Mañon scored his 1,000th career point in the win at LSU.

• The veteran played his first three seasons at Cornell where he scored 929 points for the Big Red.

• Mañon has made a valuable impact on the defensive end for the Dores this season, already grabbing 22 steals and 13 blocks. The 13 rejections are three shy of his career high for a season.

#### FIRST ROAD W

• In its first true road test of the season, Vanderbilt rolled to an 80-64 win at Virginia Tech in the SEC/ACC Challenge Wednesday night.

• Former Hokie MJ Collins Jr. dropped 15 in his return to Blacksburg while Jason Edwards scored 17 of his 19 in the second half to lead the Dores.

 Vandy won just one game away from Memorial Gymnasium (at Arkansas) in the entirety of the 2023-24 season.

#### **MJ HAMMERS HOKIES**

• MJ Collins Jr. spent the previous two seasons at Virginia Tech prior to transferring to Vanderbilt. On Wednesday night, Collins exploded for 15 points to drive the Dores to a win at his former home. • Collins went on an 11-0 run all by his lonesome to flip a 1-point deficit into a 26-16 lead. The Dores never

trailed again. · Wednesday marked the second time this season

Collins Jr. went on an 11-0 run by himself, having accomplished the feat against Nevada in Charleston.

#### 2-1 IN CHARLESTON

 Vanderbilt went 2-1 for a runner-up finish at the Charleston Classic.

• The Commodores knocked off Nevada and Seton Hall to reach the finals.

• The 2-1 week marked just the second time since 2015-16 the Dores left an MTE with a winning record, joining the 2021-22 Diamond Head Invitational.

#### STEALING THE NIGHT

• In the Commodores' first high-major test of the season, Vanderbilt ran wild over California thanks to 18 steals.

• The 18 steals were the most by a Commodore squad since 1998 and are just two shy of the school record. • Eight players recorded a steal while six grabbed more

than one takeaway. Grant Huffman and AJ Hoggard led the Dores with four steals apiece.

• Freshman Tyler Tanner continued his torrid defensive start with three steals.

#### **GLOCK DOESN'T MISS**

• Junior Devin McGlockton set the Vanderbilt school record with a perfect 10-for-10 shooting performance from the field against UMES.

• The transfer finished with 24 points and 13 rebounds to cap his sterling debut in a Vandy uniform.

#### HOGGARD ATOP THE COUNTRY

• Graduate transfer guard AJ Hoggard enters the season in elite company, ranking third in the country among active players with 609 career assists. • Hoggard is also 1-of-3 active players with 1,000 career points and 600 career assists.

• The veteran ranks fourth among active players with a 2.43 assist-to-turnover ratio in his career.

#### **BASKETBALL BLOOD**

• Freshman Tyler Tanner has the basketball pedigree as both his father, D'Wayne, and mother, Jenifer, played collegiately at Rice.

• D'Wayne holds the Rice record for career (291) and single-season (95) steals. He also owns the Southwestern Conference record for career steals. • Tyler comes to Vandy as a two-time Tennessee Gatorade Player of the Year (2023, 24) and the 2024 TSSAA Division II-AA Mr. Basketball.

• Tanner averaged 26.2 points, 4.4 rebounds, 3.5 steals and 3.3 assists as a senior at Brentwood Academy.

#### CAREY-ING THE NAME

• You may know a few famous Carey's in the athletics world. Yes, Vanderbilt sophomore Jaylen Carey is the son of Vernon Carey and the younger brother of Vernon Carey, Jr.

• Vernon, Sr., was an All-American offensive tackle at Miami, helping the Hurricanes to the 2001 BCS National Championship. He went on to play eight seasons for the Miami Dolphins. • Older brother Vernon, Jr., starred at Duke where he

was named the National Freshman of the Year in 18-19.

#### PG U

• Yes, all 18 Commodores are listed as point guards. Coach Byington's system features a "positionless" concept: Everyone is interchangeable in the offense, everyone can bring the ball up the floor, everyone can initiate the offense, everyone can shoot.

"To me there's only two positions; you're either player or you're not a player. If you ask somebody 'What is a point guard?' they'll say 'It's a playmaker, it's a decision maker, it's somebody that brings the ball down the court.' Well, we have a lot of guys that do that."

# **SEC STAT RANKINGS**

TEAM		
STAT	RANK	VALUE
Assist-Turnover Ratio	6th	1.6
Assists per Game	9th	15.3
Bench Points	2nd	36.5
Blocks per Game	11th	4.6
Effective FG%	10th	54.6
Fast Break Points	3rd	15.6
Field Goal %	9th	47.9
Field Goal % Defense	14th	42.2
Fouls per Game	5th	16.2
Free Throw Attempts per Game	6th	22.0
Free Throw %	6th	73.9
Free Throws Made per Game	8th	16.3
Rebound Margin	11th	3.5
Defensive Rebounds per Game	13th	25.2
Offensive Rebounds per Game	7th	11.9
Total Rebounds per Game	10th	37.1
Scoring Defense	10th	67.1
Scoring Margin	5th	+17.5
Scoring Offense	6th	84.6
Three Point Attempts per Game	5th	26.1
Three Point %	14th	32.4
Three Point % Defense	15th	33.6
Three Pointers per Game	9th	8.5
Turnover Margin	2nd	+6.2
Turnovers Forced per Game	1st	15.9
Steals per Game	1st	10.5
Turnovers per game	6th	9.7

#### SEC INDIVIDUAL LEADERS

STAT	PLAYER	RANK	VALUE
Assists	AJ Hoggard	9th	59
Ast/Gm	AJ Hoggard	7th	4.2
Blocks	Devin McGlockton	5th	23
Blk/Gm	Devin McGlockton	7th	1.5
Dbl-Dbl	Devin McGlockton	4th	3
FT Att.	Jason Edwards	5th	83
FT%	Jason Edwards	5th	86.7
Points	Jason Edwards	9th	256
PPG	Jason Edwards	10th	17.1
Reb.	Devin McGlockton	6th	123
O Reb/Gm	Devin McGlockton	2nd	3.5
Reb/Gm	Devin McGlockton	6th	8.2
Steals	Tyler Tanner	2nd	35
Stl/Gm	Tyler Tanner	3rd	2.3

# **DORE DETAILS**

anton				
10 m	JASON EDWARDS	• 40-straight games in double figures	TOP GAMES	
ADDA	6-1 • 175 • Jr.	• All-AAC first team selection in 23-24	SEASON	CAREER
	GP-GS MIN/G FG% 3FG% FT% R/G A/G STL BLK PTS/G	<ul> <li>23-24 NABC first team All-District</li> <li>Scored 650 points, 5th in UNT history</li> </ul>	PTS 30 vs. TCU (12/8/24)	37 vs. Tulane (1/6/24)
	<b>24-25</b> 15-7 22.4 .448 .366 .867 2.4 1.5 16 0 17.1	• Six games of 30+ points	<b>REB</b> 5, 2x last vs. UNO (12/30/24)	5, 5x last vs. UNO (12/30/24)
VANDERBILT	CAREER         49-29         29.5         .430         .354         .827         2.4         1.4         44         4         18.5	CSC Academic All-District in 23-24	AST 6 vs. UMES (11/4/24)	5 vs. UMES (11/4/24)
	2 MJ COLLINS JR.	• Has two, 11-0 runs on his own this season	TOP GAMES	
29	6-4 • 190 • Jr.	(Nevada, VT)	SEASON	CAREER
	GP-GS MIN/G FG% 3FG% FT% R/G A/G STL BLK PTS/G	• Averaged 12.3 ppg in March 2024 on 45%	PTS 15, 2x last at VT (12/4/24)	20 vs. Louisville (12/3/23)
	<b>24-25</b> 15-1 20.7 .429 .319 .708 1.8 0.7 10 0 7.7	FG and 42% from 3-pt range • Earned All-ACC Academic honors in 23-24	<b>REB</b> 4 vs. SEMO (11/10/24)	8, Notre Dame (3/9/24)
VANDERBILT	CAREER         81-45         25.9         .361         .284         .798         2.4         1.8         52         4         6.1		AST 2 vs. UMES (11/4/24)	7 vs. Clemson (1/10/24)
VANDERDILI		• Two-time Tennessee Gatorade Player of	TOP GAMES	
	<b>3 TYLER TANNER</b> 6-0 • 170 • Fr.	the Year	SEASON	CAREER
<b>NEA</b>	GP-GS MIN/G FG% 3FG% FT% R/G A/G STL BLK PTS/G	• 2024 TSSAA Division II-AA Mr. Basketball	PTS 16 vs. UNO (12/30/24)	
	<b>24-25</b> 15-0 20.7 .531 .289 .813 2.7 2.1 35 2 7.3	<ul> <li>Avg. 26.2 ppg, 4.4 reb, 3.5 stl, 3.3 ast as Sr.</li> <li>No. 1 recruit in Tenn., top-150 nationally</li> </ul>	<b>REB</b> 7 vs. UNO (12/30/24)	
	CAREER 15-0 20.7 .531 .289 .813 2.7 2.1 35 2 7.3	Mom & Dad played basketball at Rice	AST 5 vs. Austin Peay (12/21/24)	
		Markels and some subjects with a start subject NTT		
00	<b>4 GRANT HUFFMAN</b> 6-4 • 190 • Gr.	<ul> <li>Matched career-high with 4 steals at VT</li> <li>Played four seasons at Davidson</li> </ul>	TOP GAMES	CAREER
e	GP-GS MIN/G FG% 3FG% FT% R/G A/G STL BLK PTS/G	• Averaged career-best 12.8 points, 5.3	SEASON PTS 12 vs. Miss St. (1/7/25)	24, 2x, at Fordham (1/17/24)
	<b>24-25</b> 15-15 22.7 .525 .313 .722 2.7 2.7 2.5 5 5.5	assists and 5.1 rebounds in '23-24	PTS         12 VS. MISS St. (1/1/25)           REB         5 vs. Cal (11/13/24)	8, 2x last at St. Joe's (3/9/24)
	Z4-25         15-15         22.1         .525         .515         .122         2.1         2.5         5         5.5           CAREER         132-84         25.4         .470         .295         .664         3.1         3.0         152         19         7.6	<ul> <li>Led A-10 and ranked top-40 nationally in assists per game last season</li> </ul>	AST 6 vs. Cal (11/13/24)	11 at Charlotte (11/29/23)
VANDERBILT				
	5 TYLER NICKEL	• Made career-high six threes against Seton	TOP GAMES	
= 10	6-7 • 220 • Jr.	Hall (Nov. 22) • Played 23-24 season at Virginia Tech and	SEASON	CAREER
	GP-GS MIN/G FG% 3FG% FT% R/G A/G STL BLK PTS/G	22-23 season at North Carolina	<b>PTS</b> 24 vs. Seton Hall (11/22/24)	24 vs. Clemson (1/10/24)
V.	<b>24-25</b> 15-15 22.8 .418 .368 .852 2.4 0.9 9 8 10.7	• Shot 39.9% from three-point range in	<b>REB</b> 8 vs. SEMO (11/10/24)	8 vs. SEMO (11/10/24)
VANDERBILT	CAREER         73-22         17.7         .425         .370         .833         1.7         0.9         28         19         6.9	23-24	<b>AST</b> 2, 4x last vs. UNO (12/30/24)	6 vs. Virginia (2/19/24)
	II AJ HOGGARD	• Played four seasons at Michigan State	TOP GAMES	
1251	6-4 • 220 • Gr. • HOE-guard	<ul> <li>Ranks third among active players with 609 career assists</li> </ul>	SEASON	CAREER
	GP-GS MIN/G FG% 3FG% FT% R/G A/G STL BLK PTS/G	Shot career-best .347 from three in 23-24	PTS 18 vs. Nevada (11/21/24)	25 vs. Kansas State (3/23/23)
	<b>24-25</b> 14-13 25.0 .426 .318 .633 2.5 4.2 21 4 11.1	Led nation in assist rate in 2021-22	<b>REB</b> 5 vs. Cal (11/13/24)	10 vs. Maryland (2/7/23)
VANDERBILT	CAREER         145-96         23.9         .412         .305         .734         2.8         4.6         135         48         8.8		<b>AST</b> 8, 2x last vs. UNO (12/30/24)	14 at Nebraska (2/28/23)
	12 ALEX HEMENWAY	Played five seasons at Clemson	TOP GAMES	
22	6-4 • 190 • Gr.	<ul> <li>Battled injuries in final two seasons with Tigers</li> </ul>	SEASON	CAREER
C.	GP-GS MIN/G FG% 3FG% FT% R/G A/G STL BLK PTS/G	• One of the best 3-point shooters in the	PTS	18 vs. USC Upstate (11/15/22)
	24-25	country, hitting at .429 for his career	REB	6 vs. Cal (11/26/22)
VANDERBILT	CAREER         95-25         16.6         .446         .429         .761         1.3         0.6         0.3         0.1         5.3		AST	3, 3x last vs. Winthrop (11/6/23)
100		<ul> <li>Played freshman season for coach</li> </ul>	TOP GAMES	
	22 JAYLEN CAREY			CAREER
629	<b>22 JAYLEN CAREY</b> 6-8 • 265 • So.	Byington at JMU	SEASON	C/IIIEEII
-		Byington at JMU • Son of Miami All-American & Pro-Bowler Vernon Carey, brother of Duke standout	<b>SEASON</b> <b>PTS</b> 14 at LSU (1/4/25)	16 vs. Keystone (12/3/23)
	6-8 • 265 • So.           GP-GS         MIN/G         FG%         3FG%         FT%         R/G         A/G         STL         BLK         PTS/G           24-25         15-1         19.8         .438         .167         .571         5.9         0.9         8         10         7.4	• Son of Miami All-American & Pro-Bowler Vernon Carey, brother of Duke standout Vernon Carey Jr.		16 vs. Keystone (12/3/23) 10, 2x last vs. UMES (11/4/24)
VANDERBILT	6-8 • 265 • So. GP-GS MIN/G FG% 3FG% FT% R/G A/G STL BLK PTS/G	• Son of Miami All-American & Pro-Bowler Vernon Carey, brother of Duke standout	<b>PTS</b> 14 at LSU (1/4/25)	16 vs. Keystone (12/3/23)
VANDERBILT	6-8 • 265 • So.           GP-GS         MIN/G         FG%         3FG%         FT%         R/G         A/G         STL         BLK         PTS/G           24-25         15-1         19.8         .438         .167         .571         5.9         0.9         8         10         7.4	<ul> <li>Son of Miami All-American &amp; Pro-Bowler Vernon Carey, brother of Duke standout Vernon Carey Jr.</li> <li>Scored 13 points in SBC Championship</li> <li>Played in 26 games as a freshman</li> </ul>	PTS         14 at LSU (1/4/25)           REB         10 vs. UMES (11/4/24)	16 vs. Keystone (12/3/23) 10, 2x last vs. UMES (11/4/24)
VANDERBILT	6-8 · 265 · So.         GP-GS         MIN/G         FG%         3FG%         FT%         R/G         A/G         STL         BLK         PTS/G           24-25         15-1         19.8         .438         .167         .571         5.9         0.9         8         10         7.4           CAREER         51-1         16.3         .581         .237         .536         4.7         0.8         32         21         7.1	<ul> <li>Son of Miami All-American &amp; Pro-Bowler Vernon Carey, brother of Duke standout Vernon Carey Jr.</li> <li>Scored 13 points in SBC Championship</li> <li>Played in 26 games as a freshman</li> <li>Scored season-best 10 points in SEC</li> </ul>	PTS         14 at LSU (1/4/25)           REB         10 vs. UMES (11/4/24)           AST         4 vs. Austin Peay (12/21/24)	16 vs. Keystone (12/3/23) 10, 2x last vs. UMES (11/4/24) 4 vs. Austin Peay (12/21/24) CAREER
VANDERBELT	6-8 + 265 + So. GP-GS MIN/G FG% 3FG% FT% R/G A/G STL BLK PTS/G 24-25 15-1 19.8 4.38 .167 .571 5.9 0.9 8 10 7.4 CAREER 51-1 16.3 .581 .237 .536 4.7 0.8 32 21 7.1 24 JAQUALON "JQ" ROBERTS 6-8 + 230 + So. + juh-KWAY-lin GP-GS MIN/G FG% 3FG% FT% R/G A/G STL BLK PTS/G	<ul> <li>Son of Miami All-American &amp; Pro-Bowler Vernon Carey, brother of Duke standout Vernon Carey Jr.</li> <li>Scored 13 points in SBC Championship</li> <li>Played in 26 games as a freshman</li> </ul>	PTS         14 at LSU (1/4/25)           REB         10 vs. UMES (11/4/24)           AST         4 vs. Austin Peay (12/21/24)           TOP GAMES           SEASON           PTS         9 vs. UMES (11/4/24)	16 vs. Keystone (12/3/23) 10, 2x last vs. UMES (11/4/24) 4 vs. Austin Peay (12/21/24) CAREER 10 vs. Arkansas (3/13/24)
	6-8 • 265 • So.         GP-GS MIN/G FG% 3FG% FT% R/G A/G STL BLK PTS/G         24-25       15-1       19.8       .438       .167       .571       5.9       0.9       8       10       7.4         CAREER 51-1       16.3       .581       .237       .536       4.7       0.8       32       21       7.1         24 JAQUALON "JQ" ROBERTS         GP-GS MIN/G FG% 3FG% FT% R/G A/G STL BLK PTS/G         GP-GS MIN/G FG% 3FG% FT% R/G A/G STL BLK PTS/G         GP-GS MIN/G FG% 3FG% FT% R/G A/G STL BLK PTS/G         24-25       10-0       4.8       .625       .000       .800       0.9       0.1       3       3       1.8	<ul> <li>Son of Miami All-American &amp; Pro-Bowler Vernon Carey, brother of Duke standout Vernon Carey Jr.</li> <li>Scored 13 points in SBC Championship</li> <li>Played in 26 games as a freshman</li> <li>Scored season-best 10 points in SEC Tournament vs. Arkansas</li> </ul>	PTS         14 at LSU (1/4/25)           REB         10 vs. UMES (11/4/24)           AST         4 vs. Austin Peay (12/21/24)           TOP GAMES           SEASON           PTS         9 vs. UMES (11/4/24)           REB         3 vs. UMES (11/4/24)	16 vs. Keystone (12/3/23) 10, 2x last vs. UMES (11/4/24) 4 vs. Austin Peay (12/21/24) <b>CAREER</b> 10 vs. Arkansas (3/13/24) 7 vs. Florida (3/9/24)
	6-8 + 265 + So. GP-GS MIN/G FG% 3FG% FT% R/G A/G STL BLK PTS/G 24-25 15-1 19.8 4.38 .167 .571 5.9 0.9 8 10 7.4 CAREER 51-1 16.3 .581 .237 .536 4.7 0.8 32 21 7.1 24 JAQUALON "JQ" ROBERTS 6-8 + 230 + So. + juh-KWAY-lin GP-GS MIN/G FG% 3FG% FT% R/G A/G STL BLK PTS/G	<ul> <li>Son of Miami All-American &amp; Pro-Bowler Vernon Carey, brother of Duke standout Vernon Carey Jr.</li> <li>Scored 13 points in SBC Championship</li> <li>Played in 26 games as a freshman</li> <li>Scored season-best 10 points in SEC Tournament vs. Arkansas</li> <li>Averaged 9.0 ppg and 3.7 reb over final</li> </ul>	PTS         14 at LSU (1/4/25)           REB         10 vs. UMES (11/4/24)           AST         4 vs. Austin Peay (12/21/24)           TOP GAMES           SEASON           PTS         9 vs. UMES (11/4/24)	16 vs. Keystone (12/3/23) 10, 2x last vs. UMES (11/4/24) 4 vs. Austin Peay (12/21/24) CAREER 10 vs. Arkansas (3/13/24)
	6-8 • 265 • So.         GP-GS MIN/G FG% 3FG% FT% R/G A/G STL BLK PTS/G         24-25       15-1       19.8       .438       .167       .571       5.9       0.9       8       10       7.4         CAREER 51-1       16.3       .581       .237       .536       4.7       0.8       32       21       7.1         24 JAQUALON "JQ" ROBERTS         GP-GS MIN/G FG% 3FG% FT% R/G A/G STL BLK PTS/G         GP-GS MIN/G FG% 3FG% FT% R/G A/G STL BLK PTS/G         GP-GS MIN/G FG% 3FG% FT% R/G A/G STL BLK PTS/G         24-25       10-0       4.8       .625       .000       .800       0.9       0.1       3       3       1.8	<ul> <li>Son of Miami All-American &amp; Pro-Bowler Vernon Carey, brother of Duke standout Vernon Carey Jr.</li> <li>Scored 13 points in SBC Championship</li> <li>Played in 26 games as a freshman</li> <li>Scored season-best 10 points in SEC Tournament vs. Arkansas</li> <li>Averaged 9.0 ppg and 3.7 reb over final three games</li> <li>Played three seasons at Cornell</li> </ul>	PTS         14 at LSU (1/4/25)           REB         10 vs. UMES (11/4/24)           AST         4 vs. Austin Peay (12/21/24)           TOP GAMES           SEASON           PTS         9 vs. UMES (11/4/24)           REB         3 vs. UMES (11/4/24)	16 vs. Keystone (12/3/23) 10, 2x last vs. UMES (11/4/24) 4 vs. Austin Peay (12/21/24) <b>CAREER</b> 10 vs. Arkansas (3/13/24) 7 vs. Florida (3/9/24)
	6-8 · 265 · So.       GP-GS       MIN/G       FG%       3FG%       FT%       R/G       A/G       STL       BLK       PTS/G         24-25       15-1       19.8       .438       .167       .571       5.9       0.9       8       10       7.4         CAREER       51-1       16.3       .581       .237       .536       4.7       0.8       32       21       7.1         24 JAQUALON "JQ" ROBERTS         6-8 · 230 · So. · juh-KWAY-lin         GP-GS       MIN/G       FG%       3FG%       FT%       R/G       A/G       STL       BLK       PTS/G         24-25       10-0       4.8       .625       .000       .800       0.9       0.1       3       3       1.8         CAREER       36-4       11.0       .362       .250       .707       1.9       0.3       12       11       2.2	<ul> <li>Son of Miami All-American &amp; Pro-Bowler Vernon Carey, brother of Duke standout Vernon Carey Jr.</li> <li>Scored 13 points in SBC Championship</li> <li>Played in 26 games as a freshman</li> <li>Scored season-best 10 points in SEC Tournament vs. Arkansas</li> <li>Averaged 9.0 ppg and 3.7 reb over final three games</li> <li>Played three seasons at Cornell</li> <li>Unanimous 2023-24 All-Ivy first team</li> </ul>	PTS         14 at LSU (1/4/25)           REB         10 vs. UMES (11/4/24)           AST         4 vs. Austin Peay (12/21/24)           TOP GAMES         SEASON           PTS         9 vs. UMES (11/4/24)           REB         3 vs. UMES (11/4/24)           REB         3 vs. UMES (11/4/24)           AST         1 vs. Jackson St. (11/16/24)	16 vs. Keystone (12/3/23) 10, 2x last vs. UMES (11/4/24) 4 vs. Austin Peay (12/21/24) <b>CAREER</b> 10 vs. Arkansas (3/13/24) 7 vs. Florida (3/9/24)
	6-8 · 265 · So.         GP-GS MIN/G FG% 3FG% FT% R/G A/G STL BLK PTS/G         24-25       15-1       19.8       .438       .167       .571       5.9       0.9       8       10       7.4         CAREER       51-1       16.3       .581       .237       .536       4.7       0.8       32       21       7.1         24 JAQUALON "JQ" ROBERTS         6-8 · 230 · So. · juh-KWAY-lin         GP-GS MIN/G FG% 3FG% FT% R/G A/G STL BLK PTS/G         24-25       10-0       4.8       .625       .000       .800       0.9       0.1       3       3       1.8         CAREER       36-4       11.0       .362       .250       .707       1.9       0.3       12       11       2.2         30 CHRIS MAÑON	<ul> <li>Son of Miami All-American &amp; Pro-Bowler Vernon Carey, brother of Duke standout Vernon Carey Jr.</li> <li>Scored 13 points in SBC Championship</li> <li>Played in 26 games as a freshman</li> <li>Scored season-best 10 points in SEC Tournament vs. Arkansas</li> <li>Averaged 9.0 ppg and 3.7 reb over final three games</li> <li>Played three seasons at Cornell</li> </ul>	PTS         14 at LSU (1/4/25)           REB         10 vs. UMES (11/4/24)           AST         4 vs. Austin Peay (12/21/24)           TOP GAMES           SEASON           PTS         9 vs. UMES (11/4/24)           REB         3 vs. UMES (11/4/24)           REB         3 vs. UMES (11/4/24)           AST         1 vs. Jackson St. (11/16/24)           TOP GAMES	16 vs. Keystone (12/3/23) 10, 2x last vs. UMES (11/4/24) 4 vs. Austin Peay (12/21/24) CAREER 10 vs. Arkansas (3/13/24) 7 vs. Florida (3/9/24) 2, 2x last vs. LSU (3/2/24) CAREER 25 vs. Dartmouth (2/17/24)
VANDERBILT	6-8 · 265 · So.       GP-GS       MIN/G       FG%       3FG%       FT%       R/G       A/G       STL       BLK       PTS/G         24-25       15-1       19.8       4.38       .167       .571       5.9       0.9       8       10       7.4         CAREER       51-1       16.3       .581       .237       .536       4.7       0.8       32       21       7.1         24 JAQUALON "JQ" ROBERTS         6-8 · 230 · So. · juh-KWAY-lin       GP-GS       MIN/G       FG%       3FG%       FT%       R/G       A/G       STL       BLK       PTS/G         24-25       10-0       4.8       .625       .000       .800       0.9       0.1       3       3       1.8         CAREER       36-4       11.0       .362       .250       .707       1.9       0.3       12       11       2.2         30       CHRIS MAÑON       GP-GS       MIN/G       FG%       3FG%       FT%       R/G       A/G       STL       BLK       PTS/G         24-25       51-1       16.3       .581       .237       .536       4.7       0.8       32       21       7.1	<ul> <li>Son of Miami All-American &amp; Pro-Bowler Vernon Carey, brother of Duke standout Vernon Carey Jr.</li> <li>Scored 13 points in SBC Championship</li> <li>Played in 26 games as a freshman</li> <li>Scored season-best 10 points in SEC Tournament vs. Arkansas</li> <li>Averaged 9.0 ppg and 3.7 reb over final three games</li> <li>Played three seasons at Cornell</li> <li>Unanimous 2023-24 All-Ivy first team selection</li> <li>First-team NABC All-District</li> <li>Led Ivy with 2.17 steals per game</li> </ul>	PTS         14 at LSU (1/4/25)           REB         10 vs. UMES (11/4/24)           AST         4 vs. Austin Peay (12/21/24)           TOP GAMES           SEASON           PTS         9 vs. UMES (11/4/24)           REB         3 vs. UMES (11/4/24)           REB         3 vs. UMES (11/4/24)           AST         1 vs. Jackson St. (11/16/24)           TOP GAMES         SEASON           PTS         1 vs. Tenn. Tech (11/29/24)           REB         8 vs. Austin Peay (12/21/24)	16 vs. Keystone (12/3/23) 10, 2x last vs. UMES (11/4/24) 4 vs. Austin Peay (12/21/24) CAREER 10 vs. Arkansas (3/13/24) 7 vs. Florida (3/9/24) 2, 2x last vs. LSU (3/2/24) CAREER 25 vs. Dartmouth (2/17/24) 11, 2x last vs. Princeton (1/27/24)
VANDERBILT	6-8 · 265 · So.       GP-GS       MIN/G       FG%       3FG%       FT%       R/G       A/G       STL       BLK       PTS/G         24-25       15-1       19.8       4.38       .167       .571       5.9       0.9       8       10       7.4         CAREER       51-1       16.3       .581       .237       .536       4.7       0.8       32       21       7.1         24 JAQUALON "JQ" ROBERTS         6-8 · 230 · So. · juh-KWAY-lin       GP-GS       MIN/G       FG%       3FG%       FT%       R/G       A/G       STL       BLK       PTS/G         24-25       10-0       4.8       .625       .000       .800       0.9       0.1       3       3       1.8         CAREER       36-4       11.0       .362       .250       .707       1.9       0.3       12       11       2.2         30       CHRIS       MAÑON           R/G       A/G       STL       BLK       PTS/G         6-5 · 2.15 · Gr. · mon-YÔWN <t< td=""><td><ul> <li>Son of Miami All-American &amp; Pro-Bowler Vernon Carey, brother of Duke standout Vernon Carey Jr.</li> <li>Scored 13 points in SBC Championship</li> <li>Played in 26 games as a freshman</li> <li>Scored season-best 10 points in SEC Tournament vs. Arkansas</li> <li>Averaged 9.0 ppg and 3.7 reb over final three games</li> <li>Played three seasons at Cornell</li> <li>Unanimous 2023-24 All-Ivy first team selection</li> <li>First-team NABC All-District</li> </ul></td><td>PTS         14 at LSU (1/4/25)           REB         10 vs. UMES (11/4/24)           AST         4 vs. Austin Peay (12/21/24)           TOP GAMES           SEASON           PTS         9 vs. UMES (11/4/24)           REB         3 vs. UMES (11/4/24)           REB         3 vs. UMES (11/4/24)           AST         1 vs. Jackson St. (11/16/24)           TOP GAMES         SEASON           PTS         1 vs. Tenn. Tech (11/29/24)</td><td>16 vs. Keystone (12/3/23) 10, 2x last vs. UMES (11/4/24) 4 vs. Austin Peay (12/21/24) CAREER 10 vs. Arkansas (3/13/24) 7 vs. Florida (3/9/24) 2, 2x last vs. LSU (3/2/24) CAREER 25 vs. Dartmouth (2/17/24)</td></t<>	<ul> <li>Son of Miami All-American &amp; Pro-Bowler Vernon Carey, brother of Duke standout Vernon Carey Jr.</li> <li>Scored 13 points in SBC Championship</li> <li>Played in 26 games as a freshman</li> <li>Scored season-best 10 points in SEC Tournament vs. Arkansas</li> <li>Averaged 9.0 ppg and 3.7 reb over final three games</li> <li>Played three seasons at Cornell</li> <li>Unanimous 2023-24 All-Ivy first team selection</li> <li>First-team NABC All-District</li> </ul>	PTS         14 at LSU (1/4/25)           REB         10 vs. UMES (11/4/24)           AST         4 vs. Austin Peay (12/21/24)           TOP GAMES           SEASON           PTS         9 vs. UMES (11/4/24)           REB         3 vs. UMES (11/4/24)           REB         3 vs. UMES (11/4/24)           AST         1 vs. Jackson St. (11/16/24)           TOP GAMES         SEASON           PTS         1 vs. Tenn. Tech (11/29/24)	16 vs. Keystone (12/3/23) 10, 2x last vs. UMES (11/4/24) 4 vs. Austin Peay (12/21/24) CAREER 10 vs. Arkansas (3/13/24) 7 vs. Florida (3/9/24) 2, 2x last vs. LSU (3/2/24) CAREER 25 vs. Dartmouth (2/17/24)
VANDERBILT	6-8 · 265 · So.       GP-GS       MIN/G       FG%       3FG%       FT%       R/G       A/G       STL       BLK       PTS/G         24-25       15-1       19.8       .438       .167       .571       5.9       0.9       8       10       7.4         CAREER       51-1       16.3       .581       .237       .536       4.7       0.8       32       21       7.1         24 JAQUALON "JQ" ROBERTS         6-8 · 230 · So. · juh-KWAY-lin       GP-GS       MIN/G       FG%       3FG%       FT%       R/G       A/G       STL       BLK       PTS/G         24-25       10-0       4.8       .625       .000       .800       0.9       0.1       3       3       1.8         CAREER       36-4       11.0       .362       .250       .707       1.9       0.3       12       11       2.2         30 CHRIS MAÑON         6-5 - 2.15 · Gr. · mon-YOWN       GP-GS       MIN/G       FG%       3FG%       FT%       R/G       A/G       STL       BLK       PTS/G         24-25       51-1       16.3       .581       .237       .536       4.7       0.8       32       21	<ul> <li>Son of Miami All-American &amp; Pro-Bowler Vernon Carey, brother of Duke standout Vernon Carey Jr.</li> <li>Scored 13 points in SBC Championship</li> <li>Played in 26 games as a freshman</li> <li>Scored season-best 10 points in SEC Tournament vs. Arkansas</li> <li>Averaged 9.0 ppg and 3.7 reb over final three games</li> <li>Played three seasons at Cornell</li> <li>Unanimous 2023-24 All-Ivy first team selection</li> <li>First-team NABC All-District</li> <li>Led Ivy with 2.17 steals per game</li> <li>21 double-digit scoring games in 23-24</li> <li>Played first two seasons at USC</li> </ul>	PTS         14 at LSU (1/4/25)           REB         10 vs. UMES (11/4/24)           AST         4 vs. Austin Peay (12/21/24)           TOP GAMES           SEASON           PTS         9 vs. UMES (11/4/24)           REB         3 vs. UMES (11/4/24)           REB         3 vs. UMES (11/4/24)           AST         1 vs. Jackson St. (11/16/24)           TOP GAMES         SEASON           PTS         1 vs. Tenn. Tech (11/29/24)           REB         8 vs. Austin Peay (12/21/24)	16 vs. Keystone (12/3/23) 10, 2x last vs. UMES (11/4/24) 4 vs. Austin Peay (12/21/24) CAREER 10 vs. Arkansas (3/13/24) 7 vs. Florida (3/9/24) 2, 2x last vs. LSU (3/2/24) CAREER 25 vs. Dartmouth (2/17/24) 11, 2x last vs. Princeton (1/27/24)
VANDERBILT	6-8 · 265 · So.       GP-GS       MIN/G       FG%       3FG%       FT%       R/G       A/G       STL       BLK       PTS/G         24-25       15-1       19.8       4.38       .167       .571       5.9       0.9       8       10       7.4         CAREER       51-1       16.3       .581       .237       .536       4.7       0.8       32       21       7.1         24 JAQUALON "JQ" ROBERTS         6-8 · 230 · So. · juh-KWAY-lin       GP-GS       MIN/G       FG%       3FG%       FT%       R/G       A/G       STL       BLK       PTS/G         24-25       10-0       4.8       .625       .000       .800       0.9       0.1       3       3       1.8         CAREER       36-4       11.0       .362       .250       .707       1.9       0.3       12       11       2.2         30       CHRIS MAÑON       GP-GS       MIN/G       FG%       3FG%       FT%       R/G       A/G       STL       BLK       PTS/G         24-25       51-1       16.3       .581       .237       .536       4.7       0.8       32       21       7.1	<ul> <li>Son of Miami All-American &amp; Pro-Bowler Vernon Carey, brother of Duke standout Vernon Carey Jr.</li> <li>Scored 13 points in SBC Championship</li> <li>Played in 26 games as a freshman</li> <li>Scored season-best 10 points in SEC Tournament vs. Arkansas</li> <li>Averaged 9.0 ppg and 3.7 reb over final three games</li> <li>Played three seasons at Cornell</li> <li>Unanimous 2023-24 All-Ivy first team selection</li> <li>First-team NABC All-District</li> <li>Led Ivy with 2.17 steals per game</li> <li>21 double-digit scoring games in 23-24</li> <li>Played first two seasons at USC</li> <li>Former McDonald's All-American and a</li> </ul>	PTS         14 at LSU (1/4/25)           REB         10 vs. UMES (11/4/24)           AST         4 vs. Austin Peay (12/21/24)           TOP GAMES           SEASON           PTS         9 vs. UMES (11/4/24)           REB         3 vs. UMES (11/4/24)           AST         1 vs. Jackson St. (11/16/24)           TOP GAMES         SEASON           PTS         9 vs. UMES (11/4/24)           AST         1 vs. Jackson St. (11/16/24)           TOP GAMES         SEASON           PTS         11 vs. Tenn. Tech (11/29/24)           REB         8 vs. Austin Peay (12/21/24)           AST         3, 2x last vs. UNO (12/30/24)	16 vs. Keystone (12/3/23) 10, 2x last vs. UMES (11/4/24) 4 vs. Austin Peay (12/21/24) CAREER 10 vs. Arkansas (3/13/24) 7 vs. Florida (3/9/24) 2, 2x last vs. LSU (3/2/24) CAREER 25 vs. Dartmouth (2/17/24) 11, 2x last vs. Princeton (1/27/24)
VANDERBILT	6-8 · 265 · So.       GP-GS       MIN/G       FG%       3FG%       FT%       R/G       A/G       STL       BLK       PTS/G         24-25       15-1       19.8       .438       .167       .571       5.9       0.9       8       10       7.4         CAREER       51-1       16.3       .581       .237       .536       4.7       0.8       32       21       7.1         24 JAQUALON "JQ" ROBERTS         6-8 · 230 · So. · juh-KWAY-lin       GP-GS       MIN/G       FG%       3FG%       FT%       R/G       A/G       STL       BLK       PTS/G         24-25       10-0       4.8       .625       .000       .800       0.9       0.1       3       3       1.8         CAREER       36-4       11.0       .362       .250       .707       1.9       0.3       12       11       2.2         30 CHRIS MAÑON         6-5 · 2.15 · Gr. · mon-YÖWN         GP-GS       MIN/G       FG%       3FG%       FT%       R/G       A/G       STL       BLK       PTS/G         24-25       51-1       16.3       .581       .237       .536       4.7       0.8	<ul> <li>Son of Miami All-American &amp; Pro-Bowler Vernon Carey, brother of Duke standout Vernon Carey Jr.</li> <li>Scored 13 points in SBC Championship</li> <li>Played in 26 games as a freshman</li> <li>Scored season-best 10 points in SEC Tournament vs. Arkansas</li> <li>Averaged 9.0 ppg and 3.7 reb over final three games</li> <li>Played three seasons at Cornell</li> <li>Unanimous 2023-24 All-Ivy first team selection</li> <li>First-team NABC All-District</li> <li>Led Ivy with 2.17 steals per game</li> <li>21 double-digit scoring games in 23-24</li> <li>Played first two seasons at USC</li> <li>Former McDonald's All-American and a top-60 recruit</li> </ul>	PTS         14 at LSU (1/4/25)           REB         10 vs. UMES (11/4/24)           AST         4 vs. Austin Peay (12/21/24)           TOP GAMES           SEASON           PTS         9 vs. UMES (11/4/24)           REB         3 vs. UMES (11/4/24)           RED         3 vs. UMES (11/4/24)           RED         3 vs. UMES (11/4/24)           RES         5EASON           PTS         1 vs. Jackson St. (11/16/24)           TOP GAMES         5EASON           PTS         11 vs. Tenn. Tech (11/29/24)           REB         8 vs. Austin Peay (12/21/24)           AST         3, 2x last vs. UNO (12/30/24)           TOP GAMES         5EASON	16 vs. Keystone (12/3/23) 10, 2x last vs. UMES (11/4/24) 4 vs. Austin Peay (12/21/24) CAREER 10 vs. Arkansas (3/13/24) 7 vs. Florida (3/9/24) 2, 2x last vs. LSU (3/2/24) CAREER 25 vs. Dartmouth (2/17/24) 11, 2x last vs. Princeton (1/27/24) 7 vs. Columbia (1/9/24)
VANDERBILT	6-8 · 265 · So.       GP-GS       MIN/G       FG%       3FG%       FT%       R/G       A/G       STL       BLK       PTS/G         24-25       15-1       19.8       .438       .167       .571       5.9       0.9       8       10       7.4         CAREER       51-1       16.3       .581       .237       .536       4.7       0.8       32       21       7.1         24 JAQUALON "JQ" ROBERTS         6-8 · 230 · So. · juh-KWAY-lin       GP-GS       MIN/G       FG%       3FG%       FT%       R/G       A/G       STL       BLK       PTS/G         24-25       10-0       4.8       .625       .000       .800       0.9       0.1       3       3       1.8         CAREER       36-4       11.0       .362       .250       .707       1.9       0.3       12       11       2.2         30       CHRIS MAÑON       GP-GS       MIN/G       FG%       3FG%       FT%       R/G       A/G       STL       BLK       PTS/G         24-25       51-1       16.3       .581       .237       .536       4.7       0.8       32       21       7.1         CAREER	<ul> <li>Son of Miami All-American &amp; Pro-Bowler Vernon Carey, brother of Duke standout Vernon Carey Jr.</li> <li>Scored 13 points in SBC Championship</li> <li>Played in 26 games as a freshman</li> <li>Scored season-best 10 points in SEC Tournament vs. Arkansas</li> <li>Averaged 9.0 ppg and 3.7 reb over final three games</li> <li>Played three seasons at Cornell</li> <li>Unanimous 2023-24 All-Ivy first team selection</li> <li>First-team NABC All-District</li> <li>Led Ivy with 2.17 steals per game</li> <li>21 double-digit scoring games in 23-24</li> <li>Played first two seasons at USC</li> <li>Former McDonald's All-American and a</li> </ul>	PTS         14 at LSU (1/4/25)           REB         10 vs. UMES (11/4/24)           AST         4 vs. Austin Peay (12/21/24)           TOP GAMES           SEASON           PTS         9 vs. UMES (11/4/24)           REB         3 vs. UMES (11/4/24)           REB         3 vs. UMES (11/4/24)           AST         1 vs. Jackson St. (11/16/24)           TOP GAMES         SEASON           PTS         11 vs. Tenn. Tech (11/29/24)           REB         8 vs. Austin Peay (12/21/24)           AST         3, 2x last vs. UNO (12/30/24)           TOP GAMES         SEASON	16 vs. Keystone (12/3/23) 10, 2x last vs. UMES (11/4/24) 4 vs. Austin Peay (12/21/24) CAREER 10 vs. Arkansas (3/13/24) 7 vs. Florida (3/9/24) 2, 2x last vs. LSU (3/2/24) CAREER 25 vs. Dartmouth (2/17/24) 11, 2x last vs. Princeton (1/27/24) 11, 2x last vs. Princeton (1/27/24) 7 vs. Columbia (1/9/24) CAREER 12, 2x vs. Oregon St. (2/3/24) 7 vs. Arizona St. (3/4/24)
VANDERBILT	6-8 · 265 · So.       GP-GS       MIN/G       FG%       3FG%       FT%       R/G       A/G       STL       BLK       PTS/G         24-25       15-1       19.8       438       .167       .571       5.9       0.9       8       10       7.4         CAREER       51-1       16.3       .581       .237       .536       4.7       0.8       32       21       7.1         24 JAQUALON "JQ" ROBERTS         6-8 · 230 · So. · juh-KWAY-lin       GP-GS       MIN/G       FG%       3FG%       FT%       R/G       A/G       STL       BLK       PTS/G         24-25       10-0       4.8       .625       .000       .800       0.9       0.1       3       3       1.8         CAREER       36-4       11.0       .362       .250       .707       1.9       0.3       12       11       2.2         30 CHRIS MAÑON         6-5 · 215 · Gr. · mon-YÖWN       GP-GS       MIN/G       FG%       3FG%       FT%       R/G       A/G       STL       BLK       PTS/G         24-25       51-1       16.3       .581       .237       .536       4.7       0.8       32       21	<ul> <li>Son of Miami All-American &amp; Pro-Bowler Vernon Carey, brother of Duke standout Vernon Carey Jr.</li> <li>Scored 13 points in SBC Championship</li> <li>Played in 26 games as a freshman</li> <li>Scored season-best 10 points in SEC Tournament vs. Arkansas</li> <li>Averaged 9.0 ppg and 3.7 reb over final three games</li> <li>Played three seasons at Cornell</li> <li>Unanimous 2023-24 All-Ivy first team selection</li> <li>First-team NABC All-District</li> <li>Led Ivy with 2.17 steals per game</li> <li>21 double-digit scoring games in 23-24</li> <li>Played first two seasons at USC</li> <li>Former McDonald's All-American and a top-60 recruit</li> <li>Won gold with Team USA at 2019 FIBA</li> </ul>	PTS       14 at LSU (1/4/25)         REB       10 vs. UMES (11/4/24)         AST       4 vs. Austin Peay (12/21/24)         TOP GAMES         SEASON         PTS       9 vs. UMES (11/4/24)         REB       3 vs. UMES (11/4/24)         REB       3 vs. UMES (11/4/24)         AST       1 vs. Jackson St. (11/16/24)         TOP GAMES         SEASON         PTS       11 vs. Tenn. Tech (11/29/24)         REB       8 vs. Austin Peay (12/21/24)         AST       3, 2x last vs. UNO (12/30/24)         TOP GAMES       SEASON         PTS       Jast       3, 2x last vs. UNO (12/30/24)         TOP GAMES       SEASON         PTS       Jast       3, 2x last vs. UNO (12/30/24)	16 vs. Keystone (12/3/23) 10, 2x last vs. UMES (11/4/24) 4 vs. Austin Peay (12/21/24) CAREER 10 vs. Arkansas (3/13/24) 7 vs. Florida (3/9/24) 2, 2x last vs. LSU (3/2/24) CAREER 25 vs. Dartmouth (2/17/24) 11, 2x last vs. Princeton (1/27/24) 7 vs. Columbia (1/9/24) CAREER 12, 2x vs. Oregon St. (2/3/24)
VANDERBILT	6-8 · 265 · So.       GP-GS       MIN/G       FG%       3FG%       FT%       R/G       A/G       STL       BLK       PTS/G         24-25       15-1       19.8       .438       .167       .571       5.9       0.9       8       10       7.4         CAREER       51-1       16.3       .581       .237       .536       4.7       0.8       32       21       7.1         24 JAQUALON "JQ" ROBERTS         6-8 · 230 · So. · <i>juh-KWAY-lin</i> GP-GS       MIN/G       FG%       3FG%       FT%       R/G       A/G       STL       BLK       PTS/G         24-25       10-0       4.8       .625       .000       .800       0.9       0.1       3       3       1.8         CAREER       36-4       11.0       .362       .250       .707       1.9       0.3       12       11       2.2         30 CHRIS MAÑON         6-5 · 2.15 · Gr. · mon-YOWN       GP-6S       MIN/G       FG%       3FG%       FT%       R/G       A/G       STL       BLK       PTS/G         24-25       51-1       16.3       .581       .237       .536       4.7       0.8       32       2.1 <td><ul> <li>Son of Miami All-American &amp; Pro-Bowler Vernon Carey, brother of Duke standout Vernon Carey Jr.</li> <li>Scored 13 points in SBC Championship</li> <li>Played in 26 games as a freshman</li> <li>Scored season-best 10 points in SEC Tournament vs. Arkansas</li> <li>Averaged 9.0 ppg and 3.7 reb over final three games</li> <li>Played three seasons at Cornell</li> <li>Unanimous 2023-24 All-Ivy first team selection</li> <li>First-team NABC All-District</li> <li>Led Ivy with 2.17 steals per game</li> <li>21 double-digit scoring games in 23-24</li> <li>Played first two seasons at USC</li> <li>Former McDonald's All-American and a top-60 recruit</li> <li>Won gold with Team USA at 2019 FIBA</li> </ul></td> <td>PTS         14 at LSU (1/4/25)           REB         10 vs. UMES (11/4/24)           AST         4 vs. Austin Peay (12/21/24)           TOP GAMES           SEASON           PTS         9 vs. UMES (11/4/24)           REB         3 vs. UMES (11/4/24)           REB         3 vs. UMES (11/4/24)           AST         1 vs. Jackson St. (11/16/24)           TOP GAMES         SEASON           PTS         11 vs. Tenn. Tech (11/29/24)           REB         8 vs. Austin Peay (12/21/24)           AST         3, 2x last vs. UNO (12/30/24)           TOP GAMES         SEASON           PTS         18 vs. Ens.           SEASON         PTS           REB         8 vs. Austin Peay (12/21/24)</td> <td>16 vs. Keystone (12/3/23) 10, 2x last vs. UMES (11/4/24) 4 vs. Austin Peay (12/21/24) CAREER 10 vs. Arkansas (3/13/24) 7 vs. Florida (3/9/24) 2, 2x last vs. LSU (3/2/24) CAREER 25 vs. Dartmouth (2/17/24) 11, 2x last vs. Princeton (1/27/24) 11, 2x last vs. Princeton (1/27/24) 7 vs. Columbia (1/9/24) CAREER 12, 2x vs. Oregon St. (2/3/24) 7 vs. Arizona St. (3/4/24)</td>	<ul> <li>Son of Miami All-American &amp; Pro-Bowler Vernon Carey, brother of Duke standout Vernon Carey Jr.</li> <li>Scored 13 points in SBC Championship</li> <li>Played in 26 games as a freshman</li> <li>Scored season-best 10 points in SEC Tournament vs. Arkansas</li> <li>Averaged 9.0 ppg and 3.7 reb over final three games</li> <li>Played three seasons at Cornell</li> <li>Unanimous 2023-24 All-Ivy first team selection</li> <li>First-team NABC All-District</li> <li>Led Ivy with 2.17 steals per game</li> <li>21 double-digit scoring games in 23-24</li> <li>Played first two seasons at USC</li> <li>Former McDonald's All-American and a top-60 recruit</li> <li>Won gold with Team USA at 2019 FIBA</li> </ul>	PTS         14 at LSU (1/4/25)           REB         10 vs. UMES (11/4/24)           AST         4 vs. Austin Peay (12/21/24)           TOP GAMES           SEASON           PTS         9 vs. UMES (11/4/24)           REB         3 vs. UMES (11/4/24)           REB         3 vs. UMES (11/4/24)           AST         1 vs. Jackson St. (11/16/24)           TOP GAMES         SEASON           PTS         11 vs. Tenn. Tech (11/29/24)           REB         8 vs. Austin Peay (12/21/24)           AST         3, 2x last vs. UNO (12/30/24)           TOP GAMES         SEASON           PTS         18 vs. Ens.           SEASON         PTS           REB         8 vs. Austin Peay (12/21/24)	16 vs. Keystone (12/3/23) 10, 2x last vs. UMES (11/4/24) 4 vs. Austin Peay (12/21/24) CAREER 10 vs. Arkansas (3/13/24) 7 vs. Florida (3/9/24) 2, 2x last vs. LSU (3/2/24) CAREER 25 vs. Dartmouth (2/17/24) 11, 2x last vs. Princeton (1/27/24) 11, 2x last vs. Princeton (1/27/24) 7 vs. Columbia (1/9/24) CAREER 12, 2x vs. Oregon St. (2/3/24) 7 vs. Arizona St. (3/4/24)
VANDERBILT	6-8 · 265 · So. GP-GS MIN/G FG% 3FG% FT% R/G A/G STL BLK PTS/G 24-25 15-1 19.8 · 438 .167 · 571 5.9 0.9 8 10 7.4 CAREER 51-1 16.3 .581 .237 .536 4.7 0.8 32 21 7.1 24 JAQUALON "JQ" ROBERTS 6-8 · 230 · So. · juh-KWAY-lin GP-GS MIN/G FG% 3FG% FT% R/G A/G STL BLK PTS/G 24-25 10-0 4.8 · 625 .000 .800 0.9 0.1 3 3 1.8 CAREER 36-4 11.0 .362 .250 .707 1.9 0.3 12 11 2.2 30 CHRIS MAÑON 6-5 · 215 · Gr. · mon-YÖWN GP-GS MIN/G FG% 3FG% FT% R/G A/G STL BLK PTS/G 24-25 51-1 16.3 .581 .237 .536 4.7 0.8 32 21 7.1 CAREER 98-66 19.4 .538 .307 .717 3.7 2.2 195 54 10.2 33 KIJANI WRIGHT 6-9 · 2.35 · Jr. · key-JAWN-ee GP-GS MIN/G FG% 3FG% FT% R/G A/G STL BLK PTS/G 24-25 51-1 16.3 .581 .237 .536 4.7 0.8 32 21 7.1 CAREER 98-66 19.4 .538 .307 .717 3.7 2.2 195 54 10.2	<ul> <li>Son of Miami All-American &amp; Pro-Bowler Vernon Carey, brother of Duke standout Vernon Carey Jr.</li> <li>Scored 13 points in SBC Championship</li> <li>Played in 26 games as a freshman</li> <li>Scored season-best 10 points in SEC Tournament vs. Arkansas</li> <li>Averaged 9.0 ppg and 3.7 reb over final three games</li> <li>Played three seasons at Cornell</li> <li>Unanimous 2023-24 All-Ivy first team selection</li> <li>First-team NABC All-District</li> <li>Led Ivy with 2.17 steals per game</li> <li>21 double-digit scoring games in 23-24</li> <li>Played first two seasons at USC</li> <li>Former McDonald's All-American and a top-60 recruit</li> <li>Won gold with Team USA at 2019 FIBA Americas Championship (U16)</li> <li>Played first two seasons at Boston College</li> <li>Ranked fourth in ACC with 2.64 offensive</li> </ul>	PTS       14 at LSU (1/4/25)         REB       10 vs. UMES (11/4/24)         AST       4 vs. Austin Peay (12/21/24)         TOP GAMES         SEASON         PTS       9 vs. UMES (11/4/24)         REB       3 vs. UMES (11/4/24)         AST       1 vs. Jackson St. (11/16/24)         TOP GAMES         SEASON         PTS       11 vs. Tenn. Tech (11/29/24)         REB       8 vs. Austin Peay (12/21/24)         AST       3, 2x last vs. UNO (12/30/24)         TOP GAMES       SEASON         PTS       11 vs. Tenn. Tech (11/29/24)         REB       8 vs. Austin Peay (12/21/24)         AST       3, 2x last vs. UNO (12/30/24)         TOP GAMES       SEASON         PTS       ITER         REB       AST         AST       AST	16 vs. Keystone (12/3/23) 10, 2x last vs. UMES (11/4/24) 4 vs. Austin Peay (12/21/24) CAREER 10 vs. Arkansas (3/13/24) 7 vs. Florida (3/9/24) 2, 2x last vs. LSU (3/2/24) CAREER 25 vs. Dartmouth (2/17/24) 11, 2x last vs. Princeton (1/27/24) 11, 2x last vs. Princeton (1/27/24) 7 vs. Columbia (1/9/24) CAREER 12, 2x vs. Oregon St. (2/3/24) 7 vs. Arizona St. (3/4/24)
VANDERBILT	6-8 · 265 · So.       GP-GS       MIN/G       FG%       3FG%       FT%       R/G       A/G       STL       BLK       PTS/G         24-25       15-1       19.8       .438       .167       .571       5.9       0.9       8       10       7.4         CAREER       51-1       16.3       .581       .237       .536       4.7       0.8       32       21       7.1         24 JAQUALON "JQ" ROBERTS         6-8 · 230 · So. · juh-KWAY-lin       GP-GS       MIN/G       FG%       3FG%       FT%       R/G       A/G       STL       BLK       PTS/G         24-25       10-0       4.8       .625       .000       .800       0.9       0.1       3       3       1.8         CAREER       36-4       11.0       .362       .250       .707       1.9       0.3       12       11       2.2         30 CHRIS MAÑON         6-5 • 215 • Gr. • mon-YOWN         GP-65       MIN/G       FG%       3FG%       FT%       R/G       A/G       STL       BLK       PTS/G         24-25       51-1       16.3       .581       .237       .536       4.7       0.8       32	<ul> <li>Son of Miami All-American &amp; Pro-Bowler Vernon Carey, brother of Duke standout Vernon Carey Jr.</li> <li>Scored 13 points in SBC Championship</li> <li>Played in 26 games as a freshman</li> <li>Scored season-best 10 points in SEC Tournament vs. Arkansas</li> <li>Averaged 9.0 ppg and 3.7 reb over final three games</li> <li>Played three seasons at Cornell</li> <li>Unanimous 2023-24 All-Ivy first team selection</li> <li>First-team NABC All-District</li> <li>Led Ivy with 2.17 steals per game</li> <li>21 double-digit scoring games in 23-24</li> <li>Played first two seasons at USC</li> <li>Former McDonald's All-American and a top-60 recruit</li> <li>Won gold with Team USA at 2019 FIBA Americas Championship (U16)</li> <li>Played first two seasons at Boston College</li> <li>Ranked fourth in ACC with 2.64 offensive rebounds per game in 23-24</li> </ul>	PTS       14 at LSU (1/4/25)         REB       10 vs. UMES (11/4/24)         AST       4 vs. Austin Peay (12/21/24)         TOP GAMES         SEASON         PTS       9 vs. UMES (11/4/24)         REB       3 vs. UMES (11/4/24)         AST       1 vs. Jackson St. (11/16/24)         TOP GAMES         SEASON         PTS       11 vs. Jackson St. (11/16/24)         REB       8 vs. Austin Peay (12/21/24)         AST       3, 2x last vs. UNO (12/30/24)         TOP GAMES       SEASON         PTS       11 vs. Tenn. Tech (11/29/24)         REB       8 vs. Austin Peay (12/21/24)         AST       3, 2x last vs. UNO (12/30/24)         TOP GAMES       SEASON         PTS       Intervention         REB       AST         AST       TOP GAMES	16 vs. Keystone (12/3/23) 10, 2x last vs. UMES (11/4/24) 4 vs. Austin Peay (12/21/24) CAREER 10 vs. Arkansas (3/13/24) 7 vs. Florida (3/9/24) 2, 2x last vs. LSU (3/2/24) CAREER 25 vs. Dartmouth (2/17/24) 11, 2x last vs. Princeton (1/27/24) 11, 2x last vs. Princeton (1/27/24) 7 vs. Columbia (1/9/24) CAREER 12, 2x vs. Oregon St. (2/3/24) 7 vs. Arizona St. (3/4/24) 3 vs. Bakersfield (11/9/23)
VANDERBILT	6-8 · 265 · So.       GP-GS       MIN/G       FG%       3FG%       FT%       R/G       A/G       STL       BLK       PTS/G         24-25       15-1       19.8       .438       .167       .571       5.9       0.9       8       10       7.4         CAREER       51-1       16.3       .581       .237       .536       4.7       0.8       32       21       7.1         24 JAQUALON "JQ" ROBERTS         6-8 · 230 · So. · juh-KWAY-lin       GP-GS       MIN/G       FG%       3FG%       FT%       R/G       A/G       STL       BLK       PTS/G         24-25       10-0       4.8       .625       .000       .800       0.9       0.1       3       3       1.8         CAREER       36-4       11.0       .362       .250       .707       1.9       0.3       12       11       2.2         30 CHRIS MAÑON         6-5 • 215 • Gr. • mon-YÓWN         GP-65       MIN/G       FG%       3FG%       FT%       R/G       A/G       STL       BLK       PTS/G         24-25       51-1       16.3       .581       .237       .536       4.7       0.8       32	<ul> <li>Son of Miami All-American &amp; Pro-Bowler Vernon Carey, brother of Duke standout Vernon Carey Jr.</li> <li>Scored 13 points in SBC Championship</li> <li>Played in 26 games as a freshman</li> <li>Scored season-best 10 points in SEC Tournament vs. Arkansas</li> <li>Averaged 9.0 ppg and 3.7 reb over final three games</li> <li>Played three seasons at Cornell</li> <li>Unanimous 2023-24 All-Ivy first team selection</li> <li>First-team NABC All-District</li> <li>Led Ivy with 2.17 steals per game</li> <li>21 double-digit scoring games in 23-24</li> <li>Played first two seasons at USC</li> <li>Former McDonald's All-American and a top-60 recruit</li> <li>Won gold with Team USA at 2019 FIBA Americas Championship (U16)</li> <li>Played first two seasons at Boston College</li> <li>Ranked fourth in ACC with 2.64 offensive</li> </ul>	PTS       14 at LSU (1/4/25)         REB       10 vs. UMES (11/4/24)         AST       4 vs. Austin Peay (12/21/24)         TOP GAMES         SEASON         PTS       9 vs. UMES (11/4/24)         REB       3 vs. UMES (11/4/24)         AST       1 vs. Jackson St. (11/16/24)         TOP GAMES         SEASON         PTS       1 vs. Jackson St. (11/16/24)         REB       8 vs. Austin Peay (12/21/24)         AST       3, 2x last vs. UNO (12/30/24)         TOP GAMES       SEASON         PTS       11 vs. Tenn. Tech (11/29/24)         REB       8 vs. Austin Peay (12/21/24)         AST       3, 2x last vs. UNO (12/30/24)         TOP GAMES       SEASON         PTS       REB         AST       TOP GAMES         SEASON       PTS         REB       AST         TOP GAMES       SEASON	16 vs. Keystone (12/3/23) 10, 2x last vs. UMES (11/4/24) 4 vs. Austin Peay (12/21/24) CAREER 10 vs. Arkansas (3/13/24) 7 vs. Florida (3/9/24) 2, 2x last vs. LSU (3/2/24) CAREER 25 vs. Dartmouth (2/17/24) 11, 2x last vs. Princeton (1/27/24) 7 vs. Columbia (1/9/24) CAREER 12, 2x vs. Oregon St. (2/3/24) 7 vs. Arizona St. (3/4/24) 3 vs. Bakersfield (11/9/23) CAREER 30 at Georgia Tech (1/6/24) 19 vs. SEMO (11/10/24)
VANDERBILT	6-8 · 265 · So.       GP-GS       MIN/G       FG%       3FG%       FT%       R/G       A/G       STL       BLK       PTS/G         24-25       15-1       19.8       .438       .167       .571       5.9       0.9       8       10       7.4         CAREER       51-1       16.3       .581       .237       .536       4.7       0.8       32       21       7.1         24 JAQUALON "JQ" ROBERTS         6-8 · 230 · So. · juh-KWAY-lin       GP-GS       MIN/G       FG%       3FG%       FT%       R/G       A/G       STL       BLK       PTS/G         24-25       10-0       4.8       .625       .000       .800       0.9       0.1       3       3       1.8         CAREER       36-4       11.0       .362       .250       .707       1.9       0.3       12       11       2.2         30 CHRIS MAÑON         6-5 • 215 • Gr. • mon-YÖWN         GP-GS       MIN/G       FG%       3FG%       FT%       R/G       A/G       STL       BLK       PTS/G         24-25       51-1       16.3       .581       .237       .536       4.7       0.8       32	<ul> <li>Son of Miami All-American &amp; Pro-Bowler Vernon Carey, brother of Duke standout Vernon Carey Jr.</li> <li>Scored 13 points in SBC Championship</li> <li>Played in 26 games as a freshman</li> <li>Scored season-best 10 points in SEC Tournament vs. Arkansas</li> <li>Averaged 9.0 ppg and 3.7 reb over final three games</li> <li>Played three seasons at Cornell</li> <li>Unanimous 2023-24 All-Ivy first team selection</li> <li>First-team NABC All-District</li> <li>Led lvy with 2.17 steals per game</li> <li>21 double-digit scoring games in 23-24</li> <li>Played first two seasons at USC</li> <li>Former McDonald's All-American and a top-60 recruit</li> <li>Won gold with Team USA at 2019 FIBA Americas Championship (U16)</li> <li>Played first two seasons at Boston College</li> <li>Ranked fourth in ACC with 2.64 offensive rebounds per game in 23-24</li> <li>First Dore to ever shoot 1.000 on 10+ FGA</li> </ul>	PTS       14 at LSU (1/4/25)         REB       10 vs. UMES (11/4/24)         AST       4 vs. Austin Peay (12/21/24)         TOP GAMES         SEASON         PTS       9 vs. UMES (11/4/24)         REB       3 vs. UMES (11/4/24)         AST       1 vs. Jackson St. (11/16/24)         TOP GAMES         SEASON         PTS       11 vs. Jackson St. (11/16/24)         REB       8 vs. Austin Peay (12/21/24)         AST       3, 2x last vs. UNO (12/30/24)         TOP GAMES       SEASON         PTS       1         REB       AST         REB       AST         AST       TOP GAMES         SEASON       PTS         REB       AST         SEASON       PTS         REB       AST         TOP GAMES       SEASON         PTS       24 vs. UMES (11/4/24)	16 vs. Keystone (12/3/23) 10, 2x last vs. UMES (11/4/24) 4 vs. Austin Peay (12/21/24) CAREER 10 vs. Arkansas (3/13/24) 7 vs. Florida (3/9/24) 2, 2x last vs. LSU (3/2/24) CAREER 25 vs. Dartmouth (2/17/24) 11, 2x last vs. Princeton (1/27/24) 11, 2x last vs. Princeton (1/27/24) 7 vs. Columbia (1/9/24) CAREER 12, 2x vs. Oregon St. (2/3/24) 7 vs. Arizona St. (3/4/24) 3 vs. Bakersfield (11/9/23) CAREER 30 at Georgia Tech (1/6/24)

			VANDERBILT COMMODORES // THE FIRST IN COLLEGE BASKETB
9	<b>CARRRIS BILAL</b> 6-2 • 190 • Fr. • CARE-iss buh-LAWL         GP-GS       MIN/G         FG%       3FG%         FT%       R/G         A/G       STL         BLK       PTS/G         24-25       CAREER	<ul> <li>Ranked No. 20 PG by On3, No. 29 by 247</li> <li>Avg. 26.0 ppg, 5.4 reb in 2023-24</li> <li>Two-time Georgia All-State selection</li> <li>Two-time 6A best scorer in Ga.</li> </ul>	TOP GAMES           SEASON         CAREER           PTS         25 vs. Yale (3/14/23)           REB         10 vs. Ole Miss (2/4/23)
VANDERBILT	CAREER           GRAHAM CALTON           6-4 • 225 • Sr. • CALL-tin           GP-GS MIN/G FG% 3F6% FT% R/G A/G STL BLK PTS/G           24-25         8-0         1.9         .333         .000         .0.1         0.0         0         0.33           CAREER         25-0         3.5         .167         .133         .222         0.3         0.1         4         0         0.4	• Majoring in Neuroscience • Spent the summer interning as a research assistant for Dr. Carrie Jones at Vanderbilt	AST         4 vs. MVSU (12/13/20)           TOP GAMES         SEASON           SEASON         CAREER           PTS         2 vs. UMES (11/4/24)           REB         2 vs. Dartmouth (12/30/24)           AST         1, 2x last vs. SELA (12/30/22)
VANDERBILT	IO JORDAN WILLIAMS           6-2 • 215 • R-So.           GP-GS         MIN/G         FG%         3F6%         FT%         R/G         A/G         SIL         BLK         PTS/G           24-25         9-0         3.8         .500         .200         .500         0.7         0.0         0         0         1.3           CAREER         36-10         8.8         .339         .243         .625         1.2         0.4         8         3         1.4	<ul> <li>Began career at Texas A&amp;M in 22-23</li> <li>Scored seven points at Florida (2/24/24)</li> <li>Produced two blocks at Memphis (12/23/24)</li> </ul>	TOP GAMES           SEASON         CAREER           PTS         3 vs. Tenn. Tech (11/29/24)         7 at Florida (2/24/24)           REB         1, 5x last vs. TTU (11/29/24)         4, 2x last vs. Mizzou (2/3/24)           AST         3 vs. NC State (11/23/23)
VANDERBILT	GOLESON MESSER           G-4 • 210 • R-Fr.           GP-GS MIN/G FG% 3FG% FT% R/G A/G STL BLK PTS/G           24-25         8-0         2.2         .000         .000         0.4         0.4         1         0         0.0           CAREER         8-0         2.2         .000         .000         0.4         0.4         1         0         0.0	• Redshirted in his first season in Nashville	TOP GAMES           SEASON         CAREER           PTS         REB           AST         1, 2x last vs. Cit. (12/18/24)
	21 HOLLMAN SMITH           5-10 • 185 • Gr. • WHOLE-man           GP-GS         MIN/G         FG%         3FG%         FI%         R/G         A/G         STL         BLK         PTS/G           24-25         6-0         1.6         .000         .000         0.00         0         0         0.00           CAREER         38-0         2.9         .324         .261         1.000         0.6         0.1         3         0         0.9	<ul> <li>Played four seasons for coach Byington at James Madison</li> <li>Earned undergrad degree in poitical science</li> </ul>	TOP GAMES           SEASON         CAREER           PTS         6 vs. Valley Forge (11/7/22)           REB         2 vs. UMES (11/4/24)         4 vs. Gallaudet (12/10/22)           AST         1, 3x last at Buffalo (11/12/22)
VANDERBILIT	25 MILES KEEFFE           6-5 • 200 • Jr. • KEEF           GP-GS MIN/G FG% 3FG% FT% R/G A/G STL BLK PTS/G           24-25         8-0         2.0         .500         1.000         .833         0.5         0.3         0         0         1.0           CAREER         16-1         3.1         .222         .200         .875         0.4         0.1         0         0         0.8	• Spent summer interning with Alta Park Capital in New York City	TOP GAMES           SEASON         CAREER           PTS         7 vs. Citadel (12/18/24)         7 vs. Citadel (12/18/24)           REB         2 vs. Citadel (12/18/24)         2 vs. Citadel (12/18/24)           AST         1, 2x last vs. UNO (12/30/24)         1, 2x last vs. UNO (12/30/24)

THR		

			POINT		
GAME	VANDY	OPP	DIFFERENTIAL	GAME	VANDY
UMES	8-34	7-21	+3	UMES	22-33
SEMO	3-25	12-25	-27	SEMO	32-41
Cal	7-25	5-14	+6	Cal	8-15
Jackson St.	16-38	7-19	+27	Jackson St.	12-17
Nevada	6-15	6-15		Nevada	11-18
Seton Hall	10-27	7-21	+9	Seton Hall	10-12
Drake	4-21	5-15	-3	Drake	18-24
Tenn. Tech	11-31	8-23	+9	Tenn. Tech	10-12
Virginia Tech	9-27	8-29	+3	Virginia Tech	13-18
TCU	6-22	10-17	-12	TCU	27-33
The Citadel	12-23	7-26	+15	The Citadel	17-21
Austin Peay	8-18	2-19	+18	Austin Peay	19-27
New Orleans	14-34	4-17	+30	New Orleans	14-15
LSU	8-26	5-18	+9	LSU	16-24
Miss St.	5-26	6-16	-3	Miss St.	15-20

CHARITY STRIPE
----------------

		POINT		
/ANDY	OPP	DIFFERENTIAL	STAT	PLAYER
22-33	10-19	+12	Stl/Gm	Team
32-41	8-13	+24	TO Margin	Team
8-15	16-21	-8	Bench Pts	Team
12-17	24-30	-12	Pt Margin	Team
11-18	7-10	+4	TO/Gm	Team
10-12	7-11	+3	PPG	Team
18-24	18-20		FB Pts	Team
10-12	8-10	+2	TO Forced	Team
13-18	10-13	+3	Ast/TO	Team
27-33	14-26	+13		
17-21	8-17	+9		
19-27	15-22	+4	Stl/Gm	Tyler Tanne
14-15	14-23		Steals	Tyler Tanne
16-24	19-23	-3	O Reb/Gm	Devin McGl

-1

# NATIONAL LEADERS

STAT	PLAYER	RANK	VALUE
Stl/Gm	Team	6th	10.5
TO Margin	Team	8th	6.2
Bench Pts	Team	9th	36.5
Pt Margin	Team	14th	+17.5
TO/Gm	Team	19th	9.7
PPG	Team	20th	84.6
FB Pts	Team	22nd	15.6
TO Forced	Team	23rd	15.9
Ast/TO	Team	28th	1.6
Stl/Gm	Tyler Tanner	22nd	2.3
Steals	Tyler Tanner	22nd	35
O Reb/Gm	Devin McGlockton	18th	3.5

16-19

**FINAL SCORE** W, 85-76

W, 85-69

W,94-81

W,73-71

W, 76-60

W, 87-56

W, 80-64

W, 83-74

BENCH PROD	IUCTION			SPECIALTY ST	ATS				IMPACT RUNS	5	
			VANDY LEADING			OFF	SECOND		(S	tart Sco	ore)
GAME	VU-OPP	DIFF	BENCH SCORER	GAME	PAINT	TO	CHANCE	FB	GAME	RUN	TIME
UMES	39-15	+24	Carey, 13	UMES	52	25	26	17	SEMO	14-4	18:51-16:10 (2)
SEMO	33-16	+17	Hoggard, 11	SEMO	42	12	22	2		(42-41)	
Cal	28-24	+4	Tanner, 14	Cal	50	32	5	30	Cal	12-0	9:50-7:45 (1)
Jackson St.	33-16	+17	Carey, 11	Jackson St.	32	25	10	20		(20-18)	
Nevada	24-28	-4	Collins, 15	Nevada	38	17	10	10	Jackson St.	11-0	12:28-9:58 (1)
Seton Hall	16-23	-7	Carey, 6	Seton Hall	32	19	9	10		(18-17)	
Drake	25-11	+14	Mañon & Collins, 9	Drake	40	22	14	8	Nevada	20-4	13:12-7:54 (1)
Tenn. Tech	44-20	+24	Edwards, 23	Tenn. Tech	36	21	14	23		(6-16)	
Virginia Tech	49-20	+29	Edwards, 19	Virginia Tech	36	28	7	12	Seton Hall	11-0	8:48-5:42 (1)
TCU	52-26	+26	Edwards, 30	TCU	38	22	15	27		(15-15)	
The Citadel	54-26	+28	Edwards, 19	The Citadel	52	35	18	15	Tenn. Tech	11-0	16:54-14:23 (2)
Austin Peay	43-10	+33	Edwards, 16	Austin Peay	42	25	6	21		(45-36)	
New Orleans	49-27	+22	Edwards, 17	New Orleans	44	34	23	24	Virginia Tech	11-0	11:28-9:05 (1)
LSU	40-8	+32	Carey & Collins, 14	LSU	36	18	18	11		(15-16)	
Miss St,	18-11	+7	Tanner, 9	Miss St.	30	11	13	4	TCU	9-0	9:02-5:28 (2)
										(59-58)	

# **DORES AT TIPOFF**

DATE	OPPONENT	STARTING FIVE	DATE	OPPONENT	STARTING FIVE
Nov. 4	UMES	Edwards-Collins JrHuffman-Nickel-McGlockton			
Nov. 10	SEMO	Edwards-Huffman-Nickel-Carey-McGlockton			
Nov. 13	Cal	Edwards-Huffman-Nickel-Hoggard-McGlockton			
Nov. 16	Jackson State	Edwards-Huffman-Nickel-Hoggard-McGlockton			
Nov. 21	vs. Nevada	Edwards-Huffman-Nickel-Hoggard-McGlockton			
Nov. 22	vs. Seton Hall	Edwards-Huffman-Nickel-Hoggard-McGlockton			
Nov. 24	vs. Drake	Edwards-Huffman-Nickel-Hoggard-McGlockton			
Nov. 29	Tennessee Tech	Mañon-Huffman-Nickel-Hoggard-McGlockton			
Dec. 4	at Virginia Tech	Mañon-Huffman-Nickel-Hoggard-McGlockton			
Dec. 8	vs. TCU	Mañon-Huffman-Nickel-Hoggard-McGlockton			
Dec. 18	The Citadel	Mañon-Huffman-Nickel-Hoggard-McGlockton			
Dec. 21	Austin Peay	Mañon-Huffman-Nickel-Hoggard-McGlockton			
Dec. 30	New Orleans	Mañon-Huffman-Nickel-Hoggard-McGlockton			
Jan. 4	at LSU	Mañon-Huffman-Nickel-Hoggard-McGlockton			
Jan. 7	Mississippi State	Mañon-Huffman-Nickel-Hoggard-McGlockton			



# MARK BYINGTON

- First Season at Vanderbilt
- 29th Head Coach in program history
- Native of Salem, Va.

## **EDUCATION**

**UNC Wilmington (1998)** - Bachelor's Degree in Physical Education **Virginia (2003)** - Master's Degree in Sport Psychology

		<b>COACHING CAREER</b>		
YEAR	ТЕАМ	POSITION	RECORD	NOTE
2002-04	Charleston	Assistant Coach		
2004-05	Virginia	Assistant Coach		
2005-12	Charleston	Assistant Coach		
2012	Charleston	Interim Head Coach	7-4	
2012-13	Virginia Tech	Assistant Coach		
2013-14	Georgia Southern	Head Coach	15-19	
2014-15	Georgia Southern	Head Coach	22-9	
2015-16	Georgia Southern	Head Coach	14-17	
2016-17	Georgia Southern	Head Coach	18-15	
2017-18	Georgia Southern	Head Coach	21-12	
2018-19	Georgia Southern	Head Coach	21-12	
2019-20	Georgia Southern	Head Coach	20-13	
2020-21	James Madison	Head Coach	13-7	
2021-22	James Madison	Head Coach	15-14	
2022-23	James Madison	Head Coach	22-11	
2023-24	James Madison	Head Coach	32-4	NCAA R32
2024-25	Vanderbilt	Head Coach	13-1	
CAREER	11 seasons as HC		233-138	(.626)

#### **PLAYING CAREER**

#### 1994-98 UNC Wilmington

• 1997-98 All-CAA Defensive Team

- 1997-98 Second Team All-CAA
- 38% career three-point shooter

	VANDERBILT	RECORD
OVERALL: 13-1	YEAR	RECORD
SEC: 1-0	2024-25	13-1
SEC TOURNAMENT: 0-0		
NIT: 0-0		

RECORD SEC

13-1 1-0

# SEC TOUR POST

## JOURNEY TO NASHVILLE

#### 2023-24

- Led JMU to a school-record 32-4 mark and its first NCAA Tournament victory
- Opened season with a victory at No. 4 Michigan State
- Had JMU ranked in the AP Poll for eight weeks
- Defeated Wisconsin in opening round of NCAA Tournament

## 2022-23

- Led JMU to a 22-11 season and the highest NET ranking in program history
- Named Virginia State Coach of the Year

#### 2021-22

• Guided Dukes to a 22-win season including victories over Virginia and Florida Atlantic

### 2020-21

• Voted CAA Coach of the Year in his first season at JMU after helping Dukes to a regular season championship

## 2013-20

- Built Georgia Southern into perennial contender in the Sun Belt, highlighted by four, 20-win seasons
- Named the NABC District 24 Coach of the Year in 2014-15
- Mentored Tookie Brown to Georgia Southern's first Sun Belt Player of the Year and the first player in league history to be first team allconference four times

#### PACE OF PLAY

## Byington Led Teams' National Rank in PPG

YEAR	TEAM	RANK	PPG
2023-24	James Madison	11th	83.2
2022-23	James Madison	14th	80.5
2021-22	James Madison	68th	75.1
2020-21	James Madison	37th	78.1
2019-20	Georgia Southern	60th	75.6
2018-19	Georgia Southern	15th	82.6
2017-18	Georgia Southern	109th	75.9
2016-17	Georgia Southern	118th	75.5
2015-16	Georgia Southern	109th	75.9
2014-15	Georgia Southern	154th	68.1
2013-14	Georgia Southern	187th	70.7
	2023-24 2022-23 2021-22 2020-21 2019-20 2018-19 2017-18 2016-17 2015-16 2014-15	2023-24James Madison2022-23James Madison2021-22James Madison2020-21James Madison2019-20Georgia Southern2018-19Georgia Southern2017-18Georgia Southern2016-17Georgia Southern2015-16Georgia Southern2014-15Georgia Southern	2023-24James Madison11th2022-23James Madison14th2021-22James Madison68th2020-21James Madison37th2019-20Georgia Southern60th2018-19Georgia Southern15th2017-18Georgia Southern109th2016-17Georgia Southern118th2015-16Georgia Southern109th2014-15Georgia Southern154th

• Byington's teams have scored 75+ ppg in 10 of his 11 seasons as a HC • In the past six seasons, each of Byington's squad has ranked among the top-70 nationally in scoring, including four top-40 marks and three top-15 performances

- In each of his final two seasons at JMU, the Dukes ranked top-15 in scoring markgin as well (9th - 2023-24 | 1tth - 2022-23)

# LAST TIME A COMMODORE...

Scored 25-29 points – Jason Edwards (26) vs. Drake, 11/24/2024 Scored 30-34 points – Jason Edwards (30) vs. TCU, 12/8/2024 Scored 35-39 points – Scotty Pippen Jr. (36) at Cincinnati, 3/4/2021 Scored 40+ points – Shan Foster (42) vs. Mississippi State, 3/5/2008

Two players scored at least 20 points

Ezra Manjon (29) and Ven-Allen Lubin (21) vs. Arkansas, 3/13/2024 **Three players scored at least 20 points** Derrick Byars (28), Shan Foster (21) and Ross Neltner (20) vs. Toledo, 12/2/2006 **Two players scored at least 30 points** Saben Lee (33) and Maxwell Evans (31) vs. LSU, 2/5/2020

Scored at least 20 points in three straight games - Tyrin Lawrence: 21 at Arkansas, 2/27/24; 21 vs. LSU, 3/2/24, 23 at Kentucky, 3/6/24

Scored 20 points in four straight games – Liam Robbins: 32 at Florida, 2/11/23; 24 at South Carolina, 2/14/23; 24 vs. Auburn, 2/18/23, 23 at LSU, 2/22/23

Scored 20 points in five straight games

Scotty Pippen Jr.: 23 at Tennessee, 2/12/22; 29 at Auburn, 2/16/22; 24 vs. Texas A&M, 2/19/22, 26 vs. Alabama, 2/22/22; 32 at Mississippi State, 2/26/2022

**Scored 20 points in six straight games** – Scotty Pippen Jr.: 23 at Tennessee, 2/12/22; 29 at Auburn, 2/16/22; 24 vs. Texas A&M, 2/19/22, 26 vs. Alabama, 2/22/22; 32 at Mississippi State, 2/26/2022; 29 vs. Florida, 3/1/2022

**Scored 20 points in seven straight games** – Scotty Pippen Jr.: 23 at Tennessee, 2/12/22; 29 at Auburn, 2/16/22; 24 vs. Texas A&M, 2/19/22, 26 vs. Alabama, 2/22/22; 32 at Missis-sippi State, 2/26/2022; 29 vs. Florida, 3/1/2022; 22 at Ole Miss, 3/5/2022

**Five players scored in double figures –** at LSU, 1/4/25: AJ Hoggard (17), Jaylen Carey (14), MJ Collins (14), Jason Edwards (12), Tyler Nickel (11)

Six players scored in double figures – vs. Florida, 2/25/23: Liam Robbins (18), Ezra Manjon (15), Tyrin Lawrence (13), Colin Smith (11), Myles Stute (11), Trey Thomas (11) Seven players scored in double figures – vs. Detroit, 12/2/2015: Damian Jones (10), Wade Baldwin IV (20), Riley LaChance (10), Nolan Cressler (14), Joe Toye (10), Matthew Fisher-Davis (12) and Josh Henderson (11)

**Eight players scored in double figures** – vs. Savannah State, 11/27/2018: Aaron Nesmith (20), Simisola Shittu (17), Maxwell Evans (16), Yanni Wetzell (15), Joe Toye (13), Saben Lee (11), Matt Ryan (11) and Matthew Moyer (10)

**Four players with 15 or more points** – at Kentucky, 1/5/2021: Scotty Pippen Jr. (18), Dylan Disu (18), Jordan Wright (18) and Myles Stute (16)

Double-Double - Devin McGlockton (14 pts, 10 reb) vs. New Orleans, 12/30/24

20 points and 10 rebounds

Devin McGlockton (24 pts, 13 reb) vs. UMES, 11/4/2024 **30 points and 10 rebounds** Jeff Roberson (30 points, 10 rebounds) at Auburn, 2/3/2018

Back-to-back 20-point, 10-rebound games – Matt Freije: vs. South Carolina (26 points, 11 rebounds) 1/28/2004 and vs. Kentucky (20 points, 11 rebounds) 1/31/2004

Double-Double in points and rebounds Devin McGlockton (14 pts, 10 reb) vs. New Orleans, 12/30/24 Double-Double in points and assists Scotty Pippen Jr.: 18 points, 12 assists vs. Mississippi State, 1/9/2021 Double-Double in points and blocks Luke Kornet: 11 points, 10 blocks vs. Auburn, 1/12/2016 Double-Double in points and steals – Never

Double-Double in two Consecutive games – Devin McGlockton: vs. UMES (24 pts, 13 reb), 11/4/24; vs. SEMO (14 pts, 19 reb) 11/10/24

**Double-Double in three consecutive games** – Jeff Roberson: vs. Austin Peay (13 points, 10 rebounds), 11/10/2017; at Belmont (13 points, 12 rebounds), 11/13/2017; vs. UNC Asheville (17 points, 12 rebounds), 11/17/2017

**Two players record a double-double** – Devin McGlockton (24 pts, 13 reb) and Jaylen Carey (13 pts, 10 reb) vs. UMES, 11/4/2024

Triple-Double – Luke Kornet (11 points, 11 rebounds, 10 blocks) vs. Auburn, 1/12/2016 Made 10 field goals in a game –Devin McGlockton (10) vs. UMES, 11/4/2024 Made 16 field goals in a game – Shan Foster vs. Mississippi State, 3/5/2008

Attempted 20 field goals in a game - Scotty Pippen Jr. (21) at Xavier, 3/22/2022

Made 6 3-pointers in a game – Tyler Nickel vs. Seton Hall, 11/22/2024 Made 7 3-pointers in a game – Myles Stute at Texas A&M, 1/28/2023 Made 8 3-pointers in a game – Scotty Pippen Jr. at SMU, 12/4/2021 Made 9 3-pointers in a game – Shan Foster vs. Mississippi State, 3/5/2008

Attempted 10 3-pointers in a game – Tyler Nickel vs. New Orleans, 12/30/2024 Attempted 14 3-pointers in a game – Myles Stute at Texas A&M, 1/28/2023 Attempted 15 3-pointers in a game – John Jenkins (16) vs. Oregon, 11/11/2011

Made 10-14 free throws in a game – Ezra Manjon (12) vs. UNCG, 11/14/2023 Made 15-19 free throws in a game – Liam Robbins (17) vs. Auburn, 2/18/2023 Attempted 20+ free throws in a game – Liam Robbins (20) vs. Auburn, 2/18/2023

10-14 rebounds in a game – Devin McGlockton (10) at LSU, 1/4/2025
15 rebounds in a game – Dylan Disu (15) at Alabama, 2/20/2021
16 rebounds in a game – Dylan Disu (16) vs. Kentucky, 2/17/2021
19 rebounds in a game – Devin McGlockton (19) vs. SEMO, 11/10/2024

At least 10 rebounds in three consecutive games – Dylan Disu: 10 vs. Auburn, 2/9/2021; 10 at Mississippi State, 2/13/2021; 16 vs. Kentucky, 2/17/2021 At least 10 rebounds in four consecutive games – Dylan Disu: 10 vs. Auburn, 2/9/2021; 10 at Mississippi State, 2/13/2021; 16 vs. Kentucky, 2/17/2021, 15 at Alabama, 2/20/2021

8 assists - AJ Hoggard (8) vs. New Orleans, 12/30/2024
9 assists - Ezra Manjon (9) vs. Kentucky, 2/6/2023
10 assists - Scotty Pippen Jr. (12) vs. Mississippi State, 1/9/2021
11 assists - Scotty Pippen Jr. (12) vs. Mississippi State, 1/9/2021
12 assists - Scotty Pippen Jr. (12) vs. Mississippi State, 1/9/2021
13 assists - Mario Moore (13) vs. Arkansas, 2/19/2005
14 assists - Billy McCaffrey (14) vs. Kentucky, 1/13/1993

5 or more assists in five consecutive games - Ezra Manjon
7 vs. Ole Miss, 2/4/2023; 5 vs. Tennessee, 2/8/2023; 8 at Florida, 2/11/2023;
6 at South Carolina, 2/14/2023; 5 vs. Auburn, 2/18/2023
8 or more assists in two consecutive games
Scotty Pippen: 8 at Kentucky, 1/5/2021; 12 vs. Mississippi State, 1/9/2021

4 blocked shots - Devin McGlockton vs. SEMO, 11/10/2024
5 blocked shots - Liam Robbins vs. Florida, 2/25/2023
6 blocked shots - Liam Robbins vs. South Carolia, 1/3/2023
8 blocked shots - Liam Robbins vs. Fresno State, 11/24/2022
9 blocked shots - Liam Robbins at LSU, 2/22/2023
10 blocked shots - Luke Kornet vs. Auburn, 1/12/2016

5 steals - Chris Mañon vs. The Citadel, 12/18/2024 6 steals - Scotty Pippen Jr vs. Alabama, 2/22/2022 8 steals - James Strong vs. Morehead State, 11/24/1998

Played every minute – Saben Lee vs Texas A&M, 3/13/19 Played more than 40 minutes – Scotty Pippen Jr. (43), vs. Dayton, 3/20/2022

**All 5 starters played 40 minutes** – Steve Tchiengang (40), Brad Tinsley (40), Lance Goulbourne (41), Jeffery Taylor (41) and John Jenkins (41), at Louisville, 12/2/2011

Technical foul – Jaylen Carey vs. Seton Hall, 11/22/2024 Ejection – Ezra Manjon vs. Arkansas, 1/14/2023 Three fouled out – Saben Lee, Clevon Brown, Djery Baptiste vs. Tennessee, 1/9/2018

# LAST TIME VANDERBILT...

Team started game with opponent technical foul - Furman bench, 12/22/2008

Scored 100 or more points - 100 vs. New Orleans, 12/30/2024 (W, 100-56) Scored 100 or more points in an SEC game - 102 at Ole Miss, 2/16/2012 (W, 102-76) Scored 110 or more points - 120 vs. Savannah State, 11/27/2018 (W, 120-85) Scored 110 or more points in an SEC game - 111 vs. Alabama, 2/21/1972 (W, 111-91) Scored 120 or more points - 120 vs. Savannah State, 11/27/2018 (W, 120-85) Scored 120 or more points in an SEC game - 130 vs. Ole Miss, 12/22/1970 (W, 130-112) Scored 130 or more points - 130 vs. Ole Miss, 12/22/1970 (W, 130-112)

Scored between 41-50 points – 48 at Florida, 1/22/2022 (L, 42-61) Scored 40 points or fewer – 37 vs. VCU, 11/17/21 (L, 37-48)  $\,$ 

Scored 20 or fewer points in half - 20 (first) at Florida, 2/24/2024 (L, 64-77)

**Scored 90 or more points in three consecutive games** – 95 vs. Bradley, 11/24/2007 (W, 95-86); 91 vs. South Alabama, 11/29/2007 (W, 91-88); 92 vs. Georgia Tech, 12/1/2007 (W, 92-79)

Scored 100 points in two consecutive games – 111 vs. North Alabama, 12/20/1980 (W, 111-79) and 111 vs. Memphis, 12/23/1980 (W, 111-96) Scored 100 points in three consecutive games – Never

Scored 100 points in consecutive SEC games – 104 vs. LSU 2/19/1972, (W, 104-83) and 111 vs. Alabama 2/21/1972, (W, 111-91)

Won by 60 or more – 71 vs. Union (Tenn.) (W, 95-24), 1911-12 Won game by 50 or more – 52 vs. The Citadel (W, 105-53) 12/18/2024

Lost by 25 or more - 35 at Tennessee (L, 53-88), 2/17/2024

Game decided by one point – vs. Florida (W, 79-78), 3/9/2024 Two consecutive games decided by one point – at South Carolina (L, 70-71) 1/7/1998 and vs. Tennessee, (W, 80-79) 1/10/1998) Three consecutive games decided by one point – Never

Shot 60 percent or better - .604 vs. Austin Peay, 12/21/2024 (W, 85-55) Shot less than 30 percent from the field - .268 at Auburn, 1/31/2024 (L, 54-81)

Shot 60 percent or better from 3 - .643 vs. Purdue, 12/13/14 (W, 81-71)

Shot 90 percent or better from free throw line (min. 10 att.) .933, vs. New Orleans (14-15), 12/30/2024 Shot less than 50 percent from free throw line .300, at South Carolina (3-10), 2/10/2024

Attempted five or fewer free throws – 3 at Texas A&M, 1/31/2017 Attempted 30-39 free throws – 32 (23-32) at Arkansas, 2/27/2024 Attempted 40+ free throws – 45 (31-45) vs. Alabama, 3/10/2022

Made 30 free throws - 31 vs. Alabama, 3/10/2022

Made 15 3s – 16 vs. Jackson State, 11/16/2024 Made 0 3s – 0-for-25 vs. Tennessee, 1/18/2020

Had 20 turnovers – 21 vs. Tennessee, 1/18/2022 Had 1 or fewer turnovers – 1 vs. UMES, 11/4/2024

Had 10 blocks - 11 vs. Jackson State, 11/16/2024

Had 10-14 steals – 12 vs. TCU, 12/8/2024 Had 15+ steals – 15 vs. New Orleans, 12/30/2024

 Won in overtime - vs. South Carolina, 1/3/2023 (W, 84-79)

 Lost in overtime - vs. Temple, 12/7/2021 (L, 72-68)

 Played two overtimes - vs. Yale, 1/3/2015 (W, 79-74)

 Played three overtimes - at Ole Miss, 2/17/1982 (L, 51-48)

 Played four overtimes - at Ole Miss, 2/17/1982 (L, 51-48)

 Played consecutive overtime games vs. Xavier, 11/28/2011 & at Louisville, 12/2/2011

#### OPPONENT

Scored 90 or more points at Memorial Gym – 109, Kentucky 2/6/2024 (L, 77-109) Scored 100 or more points – 109, Kentucky 2/6/2024 (L, 77-109) Scored 110 or more points – 120, Kentucky 2/7/1996 (L, 81-120) Scored 120 or more points – 120, Kentucky 2/7/1996 (L, 81-120)

Scored between 40-49 points – 43, Morehead State, 11/18/22 (W, 76-43) Scored fewer than 40 points – 36, Mississippi Valley State, 11/29/21 (W, 75-36)

Shot 60 percent or better – .608, Mississippi State, 1/9/2021 (L, 81-84) Shot less than 30 percent – .286, Alabama A&M,12/2/2023 (W, 78-59)

Shot 60 percent or better from 3 – .667 (6-9), Kentucky, 2/11/2020 Shot less than 15 percent from 3 – .105 (2-19), Austin Peay, 12/18/2024

Held to one 3 - Southeastern Louisiana, 12/30/2022 (W, 12/30/2022) Held without a 3 - Nebraska, 11/18/2010 (W, 59-49)

Shot 90 percent or better from free throw line – .929, Florida, 3/9/2024 (W, 79-78) Shot less than 50 percent from free throw line – .471, The Citadel, 12/18/2024 (W, 105-52)

Attempted zero free throws – TCU, 1/27/2018 Attempted five or fewer free throws – vs. Kentucky (2), 1/24/2023 Attempted 35 free throws – at Memphis (35), 12/23/2023 Attempted 40 free throws – Mississippi State (42), 2/12/2007 Attempted 45 or more free throws – South Carolina (49), 1/28/2009

Made 0 free throws – TCU, 1/27/2018 Made 30 free throws – South Carolina (32), 1/28/2009

Made 15 3s – 15, Kentucky, 2/6/2024 Attempted 30 or more 3s – vs Alabama (34), 3/10/2022

Had 20 or more turnovers – New Orleans (22), 12/30/2024

#### LAST TIME OUT

C						C 01/04/2	5 Ma	<b>/an</b>	ketball derbi Assen 25 Mer	ilt a	t LS Cente	SU r, Bate		ıge		0	fficials	s: Joe	Lindsay, Olandis	Game D Atter	Time: 3:30 Juration: 3 Idance: 8, rrick Shan
/ande	erbilt - 80		Re	cord: 13		<u></u>	-												-		
				FG	3P	FT			inds	-	uls	ΤР	AS	то	ST	-	cks	+/-		ng By Pe	
	Name		Min	M-A	M-A	M-A			TOT		FD			_		BS	BA		1 <sup>st</sup> FG%	15-34	44.1%
5	Tyler Nickel		23:02	4-8	3-6	0-0	1	1	2	2	1	11	1	0	1	1	0	-2	3PT%	2-14	14.3%
99	Devin McGlockton Grant Huffman		21:05	3-6	1-3	0-0	5	5	10	4	1	7	2	1	0	1	0	2	FT%	2-6	33.3%
4			24:10	2-3	0-1	0-0	1	0	1	4	0	4	1	2	3	0	0	12	2 <sup>nd</sup> FG%	13-30	43.3%
	A.J. Hoggard Chris Manon	G	31:01 14:35	6-14 0-2	2-5 0-1	3-5	1	0	1	3 4	3	17	4	1	1	0	1	15 -1	3PT%	6-12	50.0%
		G		÷ -	- ·					· ·		· ·	· ·		~	-	0		FT%	14-18	77.8%
1	Jason Edwards		17:34	2-9	1-3	7-7	0	2	2	0	6	12	0	0	0	0	0	-1	GM FG%	28-64	43.8%
	MJ Collins		25:36	5-6	1-2	3-5	1	3	4	0	3	14	0	0	2	0	0	11	3PT%	8-26	30.8%
	Jaylen Carey		28:11	6-12	0-2	2-5	3	5	8	1	4	14	2	3	2	1	2	13	FT%	16-24	66.7%
3	Tyler Tanner		14:48	0-4	0-3	0-0	0	1	1	3	0	0	0	0	1	0	0	-9	Dead	Ball Rebo	unds: 4,
Tean							3	0	3			0		1							
Tean Tota				28-64	8-26	16-24	3 17		3 37	21	19	÷	11	9	10	3	3	8			
Tota	ls		Be		1		-	÷		21	19	÷		9		3 Foul					
	ls	_	Re	28-64	1		17	÷	37			80	Te	9 echn	ical	Foul	s::N	ONE	Shooti	na By Pe	eriod
Tota .SU -	ls		Re	cord: 11	1-3 (0-1	)	17 Re	20	37	21 Fo	uls	÷		9	ical		s::N		Shooti 1 <sup>st</sup> FG%	<b>ng By Pe</b> 9-19	
Tota .SU - NO.	- 72	F		cord: 11 FG	1-3 (0-1 3P	) FT	17 Re	20	37 Inds	Fo	uls	80	Te	9 echn	ical	Foul	s::No	ONE			47.4%
<b>SU</b> - <b>NO</b> . 10	72 Name Daimion Collins	F	Min	FG M-A	1-3 (0-1 3P M-A	) FT M-A	17 Re OR	20 ebou	37 Inds TOT	Fo	uls FD	80 TP	Te	9 echn TO	ical ST	Foul Blo BS	S::N cks BA	ONE +/-	1 <sup>st</sup> FG%	9-19	47.4% 25.0%
<b>SU</b> - <b>NO</b> . 10	72 Name		Min 19:01 28:41	Cord: 11 FG M-A 2-4	1-3 (0-1 3P M-A 0-0	) FT M-A 0-2	17 Re OR 2	20 ebou DR 2	37 Inds TOT 4	Fo PF 3	uls FD 3	80 TP 4	Te AS 0	9 echn TO	ical ST 0	Blo BS 1	S::No	+/-	1 <sup>st</sup> FG% 3PT%	9-19 1-4 8-10	47.4% 25.0% 80%
<b>SU</b> - <b>NO</b> . 10	72 Name Daimion Collins Corey Chest	F	Min 19:01 28:41	Cord: 11 FG M-A 2-4 4-6	1-3 (0-1 3P M-A 0-0 0-0	) FT M-A 0-2 4-5	17 Re 0R 2 1	20 20 DR 2 4	37 Inds TOT 4 5	For PF 3 3	uls FD 3 4	80 TP 4 12	<b>AS</b> 0 2	9 echn TO 1 0	st 0 2	Foul Blo BS 1 1	S::No cks BA 0 1	+/- -11 -7	1 <sup>st</sup> FG% 3PT% FT%	9-19 1-4	47.4% 25.0% 80% 51.7%
NO. 10 11	72 Name Daimion Collins Corey Chest Jordan Sears	F	Min 19:01 28:41 30:26 36:36	Cord: 11 FG M-A 2-4 4-6 4-11	<b>3P</b> M-A 0-0 0-0 1-5	) <b>FT</b> M-A 0-2 4-5 8-8	17 17 0 1 0	20 20 20 0R 2 4 2	37 Inds TOT 4 5 2	For PF 3 3 5	uls FD 3 4 4	80 <b>TP</b> 4 12 17	Te AS 0 2 2	9 echn TO 1 0 3	<b>ST</b> 0 2 1	Foul Blo BS 1 1 0	s::No cks BA 0 1 0	+/- -11 -7 -7	1 <sup>st</sup> FG% 3PT% FT% 2 <sup>nd</sup> FG%	9-19 1-4 8-10 15-29	47.4% 25.0% 80% 51.7% 28.6%
<b>NO.</b> 10 11 1 4	Name Daimion Collins Corey Chest Jordan Sears Dji Bailey	F G G	Min 19:01 28:41 30:26 36:36	<b>FG</b> M-A 2-4 4-6 4-11 4-5	<b>3P</b> <b>M-A</b> 0-0 0-0 1-5 0-0	) FT M-A 0-2 4-5 8-8 1-2	17 Re OR 2 1 0 0	20 20 DR 2 4 2 5	37 Inds TOT 4 5 2 5	For PF 3 5 2	uls FD 3 4 4 3	80 <b>TP</b> 4 12 17 9	<b>AS</b> 0 2 2 0	9 echn 1 0 3 2	ical ST 0 2 1 0	<b>Blo</b> BS 1 1 0 0	s::No BA 0 1 0 0	+/- -11 -7 -7 -5	1 <sup>st</sup> FG% 3PT% FT% 2 <sup>nd</sup> FG% 3PT%	9-19 1-4 8-10 15-29 4-14	47.4% 25.0% 80% 51.7% 28.6% 84.6%
NO. 10 11 1 4 5	Is 72 Name Daimion Collins Corey Chest Jordan Sears Dji Bailey Cam Carter	F G G	Min 19:01 28:41 30:26 36:36 37:10	Cord: 11 FG M-A 2-4 4-6 4-11 4-5 8-17	<b>3P</b> <b>M-A</b> 0-0 0-0 1-5 0-0 4-11	FT M-A 0-2 4-5 8-8 1-2 2-2	17 <b>Re</b> <b>OR</b> 2 1 0 0 0	20 bou DR 2 4 2 5 3	37 Inds TOT 4 5 2 5 3	For PF 3 3 5 2 1	uls FD 3 4 4 3 2	80 <b>TP</b> 4 17 9 22	<b>AS</b> 0 2 2 0 1	9 echn 1 0 3 2 4	ical ST 0 2 1 0 3	<b>Blo</b> BS 1 1 0 0 0	s::No cks BA 0 1 0 0 1 1	+/- -11 -7 -5 -6	1 <sup>st</sup> FG% 3PT% FT% 2 <sup>nd</sup> FG% 3PT% FT%	9-19 1-4 8-10 15-29 4-14 11-13	47.4% 25.0% 80% 51.7% 28.6% 84.6% 50.0%
NO. 10 11 1 4 5 0	IS Name Daimion Collins Corey Chest Jordan Sears Dji Bailey Cam Carter Vyctorius Miller	F G G	Min 19:01 28:41 30:26 36:36 37:10 12:33	Cord: 11 FG M-A 2-4 4-6 4-11 4-5 8-17 0-1	1-3 (0-1 3P M-A 0-0 0-0 1-5 0-0 4-11 0-1	FT M-A 0-2 4-5 8-8 1-2 2-2 0-0	17 Re 0R 2 1 0 0 0 0	20 DR 2 4 2 5 3 4	37 Inds TOT 4 5 2 5 3 4	For PF 3 3 5 2 1 1	uls FD 3 4 4 3 2 1	80 <b>TP</b> 4 12 17 9 22 0	<b>AS</b> 0 2 2 0 1 0	9 echn 1 0 3 2 4 3	ical ST 0 2 1 0 3 0	<b>Blo</b> BS 1 1 0 0 0 0	s::No bA 0 1 0 0 1 0 1 0	+/- -11 -7 -7 -5 -6 -6	1 <sup>st</sup> FG% 3PT% FT% 2 <sup>nd</sup> FG% 3PT% FT% GM FG%	9-19 1-4 8-10 15-29 4-14 11-13 24-48	47.4% 25.0% 80% 51.7% 28.6% 84.6% 50.0% 27.8%
NO. 10 11 1 4 5 0 6	Is T2 Name Daimion Collins Corey Chest Jordan Sears Dji Bailey Cam Carter Vyctorius Miller Robert Miller III	F G G	Min 19:01 28:41 30:26 36:36 37:10 12:33 19:07	<b>FG</b> <b>M-A</b> 2-4 4-6 4-11 4-5 8-17 0-1 1-1	1-3 (0-1 3P M-A 0-0 1-5 0-0 4-11 0-1 0-0	FT M-A 0-2 4-5 8-8 1-2 2-2 0-0 0-0 0-0	17 Re OR 2 1 0 0 0 0 1	20 20 20 2 4 2 4 2 5 3 4 0	37 <b>Inds</b> <b>TOT</b> 4 5 2 5 3 4 1	For PF 3 3 5 2 1 1 4	uls FD 3 4 4 3 2 1 0	80 <b>TP</b> 4 12 17 9 22 0 2	<b>AS</b> 0 2 2 0 1 0 0	9 echn 1 0 3 2 4 3 1	ical ST 0 2 1 0 3 0 0	Foul Blo BS 1 1 0 0 0 0 1 1	s::No ba 0 1 0 1 0 1 0 0 1 0 0 0	+/- -11 -7 -7 -5 -6 -6 5	1 <sup>st</sup> FG% 3PT% FT% 2 <sup>nd</sup> FG% 3PT% FT% GM FG% 3PT% FT%	9-19 1-4 8-10 15-29 4-14 11-13 24-48 5-18	47.4% 25.0% 80% 51.7% 28.6% 84.6% 50.0% 27.8% 82.6%
<b>NO.</b> 10 11 1 4 5 0 6 3	Is 72 Name Daimion Collins Corey Chest Jordan Sears Dji Baliey Can Carter Vyctorius Milier Robert Miller III Curtis Givens III Derek Fountain	F G G	Min 19:01 28:41 30:26 36:36 37:10 12:33 19:07 14:49	<b>FG</b> <b>M-A</b> 2-4 4-6 4-11 4-5 8-17 0-1 1-1 1-3	1-3 (0-1 3P M-A 0-0 0-0 1-5 0-0 4-11 0-1 0-0 0-1	FT M-A 0-2 4-5 8-8 1-2 2-2 0-0 0-0 0-0 4-4	17 Re OR 2 1 0 0 0 0 1 0	20 20 DR 2 4 2 5 3 4 0 2	37 inds TOT 4 5 2 5 3 4 1 2	For PF 3 3 5 2 1 1 4 0	uls FD 3 4 4 3 2 1 0 4	80 <b>TP</b> 4 12 17 9 22 0 2 6	<b>AS</b> 0 2 2 0 1 0 0 0	9 echn 1 0 3 2 4 3 1 0	<b>ST</b> 0 2 1 0 3 0 0 0 0	<b>Blo</b> BS 1 1 0 0 0 1 0 1 0 1 0 1 0 1 0 0 1 1 0 0 0 1 0 0 0 0 0 1 0 0 0 0 0 0 0 0 0 0 0 0 0	s::No BA 0 1 1 0 1 1 1 1 1 1 1 1 1 1 1 1 1	+/- -11 -7 -5 -6 -6 5 -1	1 <sup>st</sup> FG% 3PT% FT% 2 <sup>nd</sup> FG% 3PT% FT% GM FG% 3PT% FT%	9-19 1-4 8-10 15-29 4-14 11-13 24-48 5-18 19-23	47.4% 25.0% 80% 51.7% 28.6% 84.6% 50.0% 27.8% 82.6%
<b>NO.</b> 10 11 1 4 5 0 6 3 20	72 Name Daimion Collins Corey Chest Jordan Sears Dji Bailey Cam Carter Vyctorius Miller Robert Miller III Curtis Givens III Derek Fountain n	F G G	Min 19:01 28:41 30:26 36:36 37:10 12:33 19:07 14:49	<b>FG</b> <b>M-A</b> 2-4 4-6 4-11 4-5 8-17 0-1 1-1 1-3	1-3 (0-1 3P M-A 0-0 0-0 1-5 0-0 4-11 0-0 4-11 0-1 0-1 0-1 0-1 0-0	FT M-A 0-2 4-5 8-8 1-2 2-2 0-0 0-0 0-0 4-4 0-0	17 Re 0R 2 1 0 0 0 0 1 0 0 0 0 0 1 0 0	20 20 DR 2 4 2 5 3 4 0 2 0	37 <b>Inds</b> <b>Tot</b> 4 5 2 5 3 4 1 2 0	For PF 3 3 5 2 1 1 4 0	uls FD 3 4 4 3 2 1 0 4 0 4 0	80 <b>TP</b> 4 12 17 9 22 0 2 6 0	<b>AS</b> 0 2 2 0 1 0 0 0	9 echn 1 0 3 2 4 3 1 0 0	<b>ST</b> 0 2 1 0 3 0 0 0 0	<b>Blo</b> BS 1 1 0 0 0 1 0 1 0 1 0 1 0 1 0 0 1 1 0 0 0 1 0 0 0 0 0 1 0 0 0 0 0 0 0 0 0 0 0 0 0	s::No BA 0 1 1 0 1 1 1 1 1 1 1 1 1 1 1 1 1	+/- -11 -7 -5 -6 -6 5 -1	1 <sup>st</sup> FG% 3PT% FT% 2 <sup>nd</sup> FG% 3PT% FT% GM FG% 3PT% FT%	9-19 1-4 8-10 15-29 4-14 11-13 24-48 5-18 19-23	47.4% 25.0% 80% 51.7% 28.6% 84.6% 50.0% 27.8% 82.6%

	VAN	LSU							
				VAN	LSU	Period	hy Pr	eriod S	Scoring
Biggest lead	13 (1 <sup>st</sup> 3:16)	4 (1 <sup>st</sup> 17:57)	Turnovers	18	9		1st	2nd	TOT
Best Scoring Run	9(1 <sup>st</sup> 3:16)	7(2 <sup>nd</sup> 6:34)	Paint	36	36				
Lead Changes	:	3	Second Chance	18	4	VAN	34	46	80
Times Tied	1	5	Fast Breaks	11	8	LSU	27	45	72
Time with Lead	33:29	02:50	Bench	40	8	150	21	45	12



Junior 6'1" // 175 Atlanta, Ga. North Texas

#### TOP GAMES OF 2024-25

30 pts, 13-14 FT vs. TCU (12/8/24)

1

23 pts, 4-8 3pt vs. Tenn. Tech (11/29/24)

26 pts vs. Drake (11/24/24)

19 pts, 6 ast vs. UMES (11/4/24)

				Field G	oals	3-Poir	nt	F-Thro	ws		Rebo	unds				Scoring				
SEASON	TEAM	GP-GS	MIN/AVG	FG-FGA	FG%	3FG-3FGA	3FG%	FT-FTA	FT%	OFF	DEF	тот	AVG	PF-FO	Α	то	BLK	STL	PTS	AVG
2023-24	UNT	34-22	1108/32.6	214-504	.425	84-240	.350	138-171	.807	5	76	81	2.4	49-0	47	77	4	28	650	19.1
2024-25	VU	15-7	336/22.4	77-172	.448	30-82	.366	72-83	.867	3	33	36	2.4	18-0	23	25	0	16	256	17.1
TOTAL F	OR VU	15-7	336/22.4	77-172	.448	30-82	.366	72-83	.867	3	33	36	2.4	18-0	23	25	0	16	256	17.1
тот	۹L	49-29	1444/29.5	291-676	.430	114-322	.354	210-254	.827	8	109	117	2.4	67-0	70	102	4	44	906	18.5

## Single Game Highs

Statistic	Value	
Points	37	vs Tulane 01/06/24
Rebounds	5	5 times
Assists	6	vs UMES 11/04/24
Steals	3	at Boise St. 12/05/23, at Seton Hall 03/23/24, vs Nevada 11/21/24
Blocks	1	4 times
FG Made	11	vs UAB 01/31/24, at UAB 02/18/24, vs Fla. Atlantic 03/06/24
FG Attempts	24	vs UAB 01/31/24
3FG Made	8	vs Tulane 01/06/24
3FG Attempts	11	vs East Carolina 03/03/24
FT Made	13	vs TCU 12/08/24
FT Attempts	14	vs TCU 12/08/24

				Tota	ıl	3-Point	ers	Free th	nrows	F	Rebo	unds	5							
Opponent	Date	GS	MIN	FG-FGA	РСТ	3FG-3FGA	РСТ	FT-FTA	PCT	OFF	DEF	тот	AVG	PF	Α	то	BLK	STL	PTS	AVG
UMES	11/04/2024	*	27:55	6-16	.375	3-10	.300	4-5	.800	1	1	2	2.0	2	6	0	0	1	19	19.0
Southeast Mo. St.	11/10/2024	*	27:28	4-10	.400	1-4	.250	8-9	.889	0	3	3	2.5	2	1	1	0	0	17	18.0
California	11/13/2024	*	18:57	7-13	.538	2-4	.500	0-0	.000	0	1	1	2.0	3	1	2	0	1	16	17.3
Jackson St.	11/16/2024	*	27:40	6-13	.462	2-9	.222	2-2	1.000	0	1	1	1.8	0	4	1	0	1	16	17.0
vs Nevada	11/21/2024	*	29:04	5-10	.500	2-3	.667	4-5	.800	1	2	3	2.0	2	2	3	0	3	16	16.8
vs Seton Hall	11/22/2024	*	14:52	4-7	.571	2-5	.400	0-0	.000	0	0	0	1.7	3	2	2	0	1	10	15.7
vs Drake	11/24/2024	*	26:33	7-13	.538	2-5	.400	10-11	.909	0	1	1	1.6	2	0	5	0	1	26	17.1
Tennessee Tech	11/29/2024		23:37	8-15	.533	4-8	.500	3-4	.750	0	5	5	2.0	0	1	2	0	1	23	17.9
at Virginia Tech	12/04/2024		21:18	5-10	.500	3-7	.429	6-8	.750	0	2	2	2.0	0	0	1	0	1	19	18.0
vs TCU	12/08/2024		27:59	8-16	.500	1-4	.250	13-14	.929	1	3	4	2.2	1	1	2	0	2	30	19.2
The Citadel	12/18/2024		21:55	5-10	.500	3-4	.750	6-6	1.000	0	4	4	2.4	0	3	0	0	1	19	19.2
Austin Peay	12/21/2024		20:45	5-8	.625	1-3	.333	5-8	.625	0	2	2	2.3	2	0	2	0	1	16	18.9
New Orleans	12/30/2024		19:12	5-14	.357	3-8	.375	4-4	1.000	0	5	5	2.5	0	2	1	0	2	17	18.8
at LSU	01/04/2025		17:33	2-9	.222	1-3	.333	7-7	1.000	0	2	2	2.5	0	0	0	0	0	12	18.3
Mississippi St.	01/07/2025		10:55	0-8	.000	0-5	.000	0-0	.000	0	1	1	2.4	1	0	3	0	0	0	17.1
Totals		7	335:44	77-172	.448	30-82	.366	72-83	.867	3	33	36	2.4	18	23	25	0	16	256	17.1

Games Played	Minutes/ game	Points/ game	FG Pct	3FG Pct	FT Pct	Rebounds/ game	Assists/ game	Turnovers/ game	Assist/Turnover ratio	Steals/ game	Blocks/ game
15	22.4	17.1	44.8	36.6	86.7	2.4	1.5	1.7	0.9	1.1	0.0



#### MJ COLLINS JR. 2 Junior 6'4" // 190 Clover, S.C. Virginia Tech

#### TOP GAMES OF 2024-25

15 pts, 3-5 3pt vs. Nevada (11/21/24)

\_

15 pts, 3 reb at Virginia Tech (12/4/24)

14 pts, 4 reb, 2 stl at LSU (1/4/25)

				Field G	oals	3-Poir	nt	F-Thr	ows		Rebo	unds							Sco	ring
SEASON	TEAM	GP-GS	MIN/AVG	FG-FGA	FG%	3FG-3FGA	3FG%	FT-FTA	FT%	OFF	DEF	тот	AVG	PF-FO	Α	то	BLK	STL	PTS	AVG
2022-23	VT	34-16	840/24.7	49-141	.348	18-68	.265	24-30	.800	16	64	80	2.4	46-0	49	18	0	12	140	4.1
2023-24	VT	32-28	945/29.5	85-248	.343	30-107	.280	38-45	.844	15	74	89	2.8	39-0	87	39	4	30	238	7.4
2024-25	VU	15-1	310/20.7	42-98	.429	15-47	.319	17-24	.708	10	17	27	1.8	14-0	10	15	0	10	116	7.7
TOTAL F	OR VU	15-1	310/20.7	42-98	.429	15-47	.319	17-24	.708	10	17	27	1.8	14-0	10	15	0	10	116	7.7
тоти	4L	81-45	2096/25.9	176-487	.361	63-222	.284	79-99	.798	41	155	196	2.4	99-0	146	72	4	52	494	6.1

#### Single Game Highs

Statistic	Value	
Points	20	vs Louisville 12/03/23
Rebounds	8	vs North Carolina 12/04/22, vs Notre Dame 03/09/24
Assists	7	vs Clemson 01/10/24
Steals	4	vs Iowa St. 11/24/23
Blocks	2	at Pittsburgh 02/24/24
FG Made	7	vs Duke 01/29/24, at North Carolina 02/17/24
FG Attempts	15	at North Carolina 02/17/24
3FG Made	4	vs Richmond 03/19/24
3FG Attempts	9	at Virginia Tech 12/04/24
FT Made	7	vs Louisville 12/03/23
FT Attempts	7	vs Louisville 12/03/23

				Tota	al	3-Point	ers	Free t	hrows		Rebo	unds	5							
Opponent	Date	GS	MIN	FG-FGA	РСТ	3FG-3FGA	PCT	FT-FTA	РСТ	OFF	DEF	тот	AVG	PF	Α	то	BLK	STL	PTS	AVG
UMES	11/04/2024	*	19:18	2-7	.286	1-4	.250	0-0	.000	1	2	3	3.0	2	2	1	0	1	5	5.0
Southeast Mo. St.	11/10/2024		17:41	4-7	.571	0-3	.000	0-1	.000	2	2	4	3.5	1	0	3	0	0	8	6.5
California	11/13/2024		16:07	2-4	.500	0-1	.000	3-3	1.000	1	1	2	3.0	2	1	2	0	2	7	6.7
Jackson St.	11/16/2024		11:30	2-3	.667	0-1	.000	0-0	.000	0	0	0	2.3	2	2	1	0	1	4	6.0
vs Nevada	11/21/2024		30:59	6-13	.462	3-5	.600	0-1	.000	1	0	1	2.0	0	0	2	0	0	15	7.8
vs Seton Hall	11/22/2024		23:46	1-3	.333	0-2	.000	0-0	.000	0	1	1	1.8	0	1	1	0	1	2	6.8
vs Drake	11/24/2024		22:08	3-6	.500	1-3	.333	2-2	1.000	0	0	0	1.6	1	0	2	0	0	9	7.1
Tennessee Tech	11/29/2024		20:01	2-9	.222	1-3	.333	1-1	1.000	1	1	2	1.6	0	0	0	0	0	6	7.0
at Virginia Tech	12/04/2024		23:28	5-12	.417	3-9	.333	2-2	1.000	0	3	3	1.8	0	1	0	0	0	15	7.9
vs TCU	12/08/2024		24:25	2-6	.333	1-3	.333	2-2	1.000	2	1	3	1.9	1	1	0	0	0	7	7.8
The Citadel	12/18/2024		15:18	2-3	.667	1-1	1.000	1-2	.500	0	1	1	1.8	1	0	0	0	2	6	7.6
Austin Peay	12/21/2024		24:01	3-5	.600	2-2	1.000	1-2	.500	0	2	2	1.8	1	2	1	0	1	9	7.8
New Orleans	12/30/2024		20:03	3-9	.333	1-5	.200	0-0	.000	0	0	0	1.7	2	0	1	0	0	7	7.7
at LSU	01/04/2025		25:36	5-6	.833	1-2	.500	3-5	.600	1	3	4	1.9	0	0	0	0	2	14	8.1
Mississippi St.	01/07/2025		15:54	0-5	.000	0-3	.000	2-3	.667	1	0	1	1.8	1	0	1	0	0	2	7.7
Totals		1	310:13	42-98	.429	15-47	.319	17-24	.708	10	17	27	1.8	14	10	15	0	10	116	7.7

 .,											
Games Played	Minutes/ game	Points/ game	FG Pct	3FG Pct	FT Pct	Rebounds/ game	Assists/ game	Turnovers/ game	Assist/Turnover ratio	Steals/ game	Blocks/ game
15	20.7	7.7	42.9	31.9	70.8	1.8	0.7	1.0	0.7	0.7	0.0



TYLER TANNER

Freshman 6'0" // 170 Brentwood, Tenn. Brentwood Academy

#### TOP GAMES OF 2024-25

9 pts, 5 stl vs. TCU (12/8/24)

3

9 pts, 3 stl vs. UMES (11/4/24)

14 pts, 3 reb, 3 stl vs. Cal (11/13/24)

				Field G	ioals	3-Poir	nt	F-Thr	ows	F	Rebo	unds							Scor	ring
SEASON	TEAM	GP-GS	MIN/AVG	FG-FGA	FG%	3FG-3FGA	3FG%	FT-FTA	FT%	OFF	DEF	тот	AVG	PF-FO	Α	то	BLK	STL	PTS	AVG
2024-25	VU	15-0	311/20.7	43-81	.531	11-38	.289	13-16	.813	10	30	40	2.7	25-0	31	0	2	35	110	7.3
тот	AL	15-0	311/20.7	43-81	.531	11-38	.289	13-16	.813	10	30	40	2.7	25-0	31	0	2	35	110	7.3

#### Single Game Highs

Statistic	Value	
Points	16	vs New Orleans 12/30/24
Rebounds	7	vs New Orleans 12/30/24
Assists	5	vs Austin Peay 12/21/24
Steals	5	vs TCU 12/08/24
Blocks	1	vs Jackson St. 11/16/24, vs New Orleans 12/30/24
FG Made	6	vs California 11/13/24, vs New Orleans 12/30/24
FG Attempts	9	vs New Orleans 12/30/24
3FG Made	3	vs Jackson St. 11/16/24
3FG Attempts	6	vs Jackson St. 11/16/24
FT Made	3	at Virginia Tech 12/04/24, vs TCU 12/08/24
FT Attempts	4	at Virginia Tech 12/04/24

	-			Tota	al	3-Pointe	ers	Free th	nrows	I	Rebo	unds	5							
Opponent	Date	GS	MIN	FG-FGA	РСТ	3FG-3FGA	РСТ	FT-FTA	РСТ	OFF	DEF	тот	AVG	PF	Α	то	BLK	STL	PTS	AVG
UMES	11/04/2024		18:49	4-8	.500	1-5	.200	0-0	.000	0	0	0	0.0	1	3	0	0	3	9	9.0
Southeast Mo. St.	11/10/2024		21:37	2-6	.333	0-3	.000	2-3	.667	1	1	2	1.0	3	0	0	0	4	6	7.5
California	11/13/2024		24:05	6-8	.750	2-3	.667	0-0	.000	2	1	3	1.7	0	2	0	0	3	14	9.7
Jackson St.	11/16/2024		21:10	3-6	.500	3-6	.500	0-0	.000	0	2	2	1.8	3	2	0	1	2	9	9.5
vs Nevada	11/21/2024		14:44	0-0	.000	0-0	.000	0-0	.000	0	1	1	1.6	3	1	0	0	2	0	7.6
vs Seton Hall	11/22/2024		20:46	2-3	.667	0-1	.000	0-0	.000	0	1	1	1.5	1	1	0	0	1	4	7.0
vs Drake	11/24/2024		26:36	3-5	.600	1-3	.333	0-0	.000	0	2	2	1.6	0	2	0	0	3	7	7.0
Tennessee Tech	11/29/2024		19:41	2-5	.400	1-2	.500	0-0	.000	0	4	4	1.9	1	3	0	0	2	5	6.8
at Virginia Tech	12/04/2024		18:36	3-4	.750	0-1	.000	3-4	.750	0	3	3	2.0	3	3	0	0	1	9	7.0
vs TCU	12/08/2024		27:20	3-6	.500	0-2	.000	3-3	1.000	0	4	4	2.2	3	3	0	0	5	9	7.2
The Citadel	12/18/2024		20:06	3-6	.500	1-3	.333	0-0	.000	0	1	1	2.1	1	3	0	0	2	7	7.2
Austin Peay	12/21/2024		19:21	2-4	.500	0-1	.000	2-2	1.000	1	3	4	2.3	0	5	0	0	1	6	7.1
New Orleans	12/30/2024		17:31	6-9	.667	2-3	.667	2-2	1.000	5	2	7	2.6	2	1	0	1	3	16	7.8
at LSU	01/04/2025		14:48	0-4	.000	0-3	.000	0-0	.000	0	1	1	2.5	3	0	0	0	1	0	7.2
Mississippi St.	01/07/2025		25:51	4-7	.571	0-2	.000	1-2	.500	1	4	5	2.7	1	2	0	0	2	9	7.3
Totals		0	310:59	43-81	.531	11-38	.289	13-16	.813	10	30	40	2.7	25	31	0	2	35	110	7.3

Games	Minutes/	Points/	FG Pct	3FG	FT Pct	Rebounds/	Assists/	Turnovers/	Assist/Turnover	Steals/	Blocks/
Played	game	game	FG PCt	Pct	FIFC	game	game	game	ratio	game	game
15	20.7	7.3	53.1	28.9	81.3	2.7	2.1	0.0	31.0	2.3	0.1





4

Graduate 6'4" // 170 Aurora, Ohio Davidson College

#### TOP GAMES OF 2024-25

8 pts, 5 ast, 4 reb vs. TCU (12/8/24)

8 pts, 3 ast, 3 reb vs. Tenn. Tech (11/29/24)

6 pts, 6 ast, 5 reb vs. Cal (11/13/24)

				Field G	oals	3-Poir	nt	F-Thro	ws		Rebo	unds							Sco	ring
SEASON	TEAM	GP-GS	MIN/AVG	FG-FGA	FG%	3FG-3FGA	3FG%	FT-FTA	FT%	OFF	DEF	тот	AVG	PF-FO	Α	то	BLK	STL	PTS	AVG
2020-21	DC	22-0	312/14.2	31-61	.508	7-17	.412	5-12	.417	6	20	26	1.2	30-1	23	21	0	14	74	3.4
2021-22	DC	31-5	621/20.0	50-107	.467	13-35	.371	18-33	.545	7	63	70	2.3	45-0	48	30	1	26	131	4.2
2022-23	DC	32-32	994/31.0	119-253	.470	16-65	.246	47-72	.653	10	104	114	3.6	70-1	114	50	2	41	301	9.4
2023-24	DC	32-32	1088/34.0	156-344	.453	18-67	.269	81-112	.723	24	140	164	5.1	77-2	169	66	11	46	411	12.8
2024-25	VU	15-15	341/22.7	32-61	.525	5-16	.313	13-18	.722	7	34	41	2.7	34-1	40	16	5	25	82	5.5
TOTAL F	OR VU	15-15	341/22.7	32-61	.525	5-16	.313	13-18	.722	7	34	41	2.7	34-1	40	16	5	25	82	5.5
тоти	AL.	132-84	3356/25.4	388-826	.470	59-200	.295	164-247	.664	54	361	415	3.1	256-5	394	183	19	152	999	7.6

### Single Game Highs

Statistic	Value	
Points	24	at George Washington 01/13/24, at Fordham 01/17/24
Rebounds	8	at Loyola Chicago 02/04/24, at Saint Joseph's 03/09/24
Assists	11	at Charlotte 11/29/23
Steals	4	6 times
Blocks	3	vs La Salle 02/13/24
FG Made	10	at George Washington 01/13/24, at Saint Louis 01/24/24, at Loyola Chicago 02/04/24
FG Attempts	19	at Loyola Chicago 02/04/24
3FG Made	3	vs Fordham 03/11/22, at Saint Louis 02/15/23, at Duquesne 02/26/23
3FG Attempts	6	vs Guilford 11/07/22, vs VMI 11/13/22
FT Made	6	vs Richmond 01/11/23
FT Attempts	8	vs Massachusetts 03/02/24

				Tot	al	3-Point	ers	Free th	nrows		Rebo	und	s							
Opponent	Date	GS	MIN	FG-FGA	РСТ	3FG-3FGA	PCT	FT-FTA	PCT	OFF	DEF	тот	AVG	PF	Α	то	BLK	STL	PTS	AVG
UMES	11/04/2024	*	24:04	0-1	.000	0-0	.000	1-2	.500	0	3	3	3.0	3	2	0	1	1	1	1.0
Southeast Mo. St.	11/10/2024	*	18:39	1-2	.500	0-1	.000	2-2	1.000	0	1	1	2.0	1	3	0	0	0	4	2.5
California	11/13/2024	*	24:35	3-5	.600	0-0	.000	0-0	.000	0	5	5	3.0	0	6	1	0	4	6	3.7
Jackson St.	11/16/2024	*	19:31	2-4	.500	1-2	.500	2-2	1.000	1	2	3	3.0	3	3	0	1	0	7	4.5
vs Nevada	11/21/2024	*	18:55	1-2	.500	0-1	.000	0-0	.000	0	1	1	2.6	0	1	2	0	4	2	4.0
vs Seton Hall	11/22/2024	*	24:54	2-2	1.000	0-0	.000	2-2	1.000	2	3	5	3.0	2	2	4	0	2	6	4.3
vs Drake	11/24/2024	*	27:09	3-4	.750	0-1	.000	0-0	.000	1	3	4	3.1	3	3	2	1	1	6	4.6
Tennessee Tech	11/29/2024	*	23:00	4-7	.571	0-2	.000	0-0	.000	0	3	3	3.1	2	3	0	0	1	8	5.0
at Virginia Tech	12/04/2024	*	26:10	4-7	.571	1-1	1.000	0-0	.000	1	2	3	3.1	0	1	2	0	4	9	5.4
vs TCU	12/08/2024	*	26:29	2-6	.333	0-2	.000	4-6	.667	1	3	4	3.2	4	5	1	0	0	8	5.7
The Citadel	12/18/2024	*	18:04	1-3	.333	0-0	.000	0-0	.000	0	0	0	2.9	4	2	0	0	1	2	5.4
Austin Peay	12/21/2024	*	16:21	1-3	.333	0-1	.000	0-0	.000	0	1	1	2.8	2	2	1	1	0	2	5.1
New Orleans	12/30/2024	*	20:56	2-7	.286	1-2	.500	0-0	.000	0	3	3	2.8	1	5	0	1	3	5	5.1
at LSU	01/04/2025	*	24:10	2-3	.667	0-1	.000	0-0	.000	1	0	1	2.6	4	1	2	0	3	4	5.0
Mississippi St.	01/07/2025	*	28:12	4-5	.800	2-2	1.000	2-4	.500	0	4	4	2.7	5	1	1	0	1	12	5.5
Totals		15	341:09	32-61	.525	5-16	.313	13-18	.722	7	34	41	2.7	34	40	16	5	25	82	5.5

Games Played	Minutes/ game	Points/ game	FG Pct	3FG Pct	FT Pct	Rebounds/ game	Assists/ game	Turnovers/ game	Assist/Turnover ratio	Steals/ game	Blocks/ game
15	22.7	5.5	52.5	31.3	72.2	2.7	2.7	1.1	2.5	1.7	0.3





5

|Junior 6'7" // 220 Harrisonburg, Va. Virginia Tech

## TOP GAMES OF 2024-25

15 pts, 4 reb, 2 ast, 4-8 3-pt vs. Jackson St. (11/16/24)

24 pts, 4 reb, 6 3pt vs. Seton Hall (11/22/24)

				Field G	oals	3-Poir	nt	F-Thr	ows		Rebo	ounds	;						Sco	ring
SEASON	TEAM	GP-GS	MIN/AVG	FG-FGA	FG%	3FG-3FGA	3FG%	FT-FTA	FT%	OFF	DEF	тот	AVG	PF-FO	Α	то	BLK	STL	PTS	AVG
2022-23	UNC	25-0	150/6.0	15-40	.375	6-27	.222	16-19	.842	9	7	16	0.6	10-0	7	3	3	3	52	2.1
2023-24	VT	33-7	802/24.3	96-219	.438	59-148	.399	41-50	.820	15	58	73	2.2	47-0	44	24	8	16	292	8.8
2024-25	VU	15-15	343/22.8	51-122	.418	35-95	.368	23-27	.852	11	25	36	2.4	14-0	14	6	8	9	160	10.7
TOTAL FO	OR VU	15-15	343/22.8	51-122	.418	35-95	.368	23-27	.852	11	25	36	2.4	14-0	14	6	8	9	160	10.7
TOTA	۱L	73-22	1295/17.7	162-381	.425	100-270	.370	80-96	.833	35	90	125	1.7	71-0	65	33	19	28	504	6.9

#### Single Game Highs

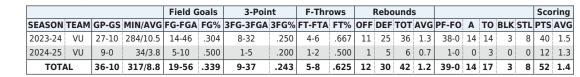
Statistic	Value	
Points	24	vs Clemson 01/10/24, vs Seton Hall 11/22/24
Rebounds	8	vs Southeast Mo. St. 11/10/24
Assists	6	vs Virginia 02/19/24
Steals	2	5 times
Blocks	3	at North Carolina 02/17/24
FG Made	8	vs Seton Hall 11/22/24, vs Clemson 01/10/24
FG Attempts	16	vs Seton Hall 11/22/24
3FG Made	6	vs Seton Hall 11/22/24
3FG Attempts	13	vs Seton Hall 11/22/24
FT Made	6	at Wake Forest 12/30/23
FT Attempts	7	vs Wofford 11/19/23, at Wake Forest 12/30/23

				Tota	al	3-Point	ers	Free t	hrows		Rebo	und	5							
Opponent	Date	GS	MIN	FG-FGA		3FG-3FGA	РСТ	FT-FTA		OFF	DEF	тот	AVG	PF	Α	то	BLK	STL	PTS	AVG
UMES	11/04/2024	*	22:07	4-8	.500	3-7	.429	3-4	.750	0	1	1	1.0	0	1	0	1	1	14	14.0
Southeast Mo. St.	11/10/2024	*	25:11	3-10	.300	2-7	.286	3-3	1.000	2	6	8	4.5	2	0	0	0	0	11	12.5
California	11/13/2024	*	23:30	3-6	.500	1-4	.250	1-2	.500	1	1	2	3.7	0	1	0	1	1	8	11.0
Jackson St.	11/16/2024	*	23:15	5-10	.500	4-8	.500	1-2	.500	1	3	4	3.8	0	2	0	1	0	15	12.0
vs Nevada	11/21/2024	*	20:28	1-6	.167	0-4	.000	2-2	1.000	1	1	2	3.4	1	0	1	0	0	4	10.4
vs Seton Hall	11/22/2024	*	25:31	8-16	.500	6-13	.462	2-2	1.000	0	4	4	3.5	0	0	0	1	1	24	12.7
vs Drake	11/24/2024	*	22:02	0-3	.000	0-3	.000	0-0	.000	1	0	1	3.1	0	1	2	1	1	0	10.9
Tennessee Tech	11/29/2024	*	20:44	2-4	.500	2-4	.500	0-0	.000	1	0	1	2.9	2	2	2	0	0	6	10.3
at Virginia Tech	12/04/2024	*	25:33	2-7	.286	0-4	.000	2-3	.667	0	0	0	2.6	0	2	0	1	0	6	9.8
vs TCU	12/08/2024	*	19:10	3-6	.500	3-6	.500	0-0	.000	0	2	2	2.5	3	0	0	0	2	9	9.7
The Citadel	12/18/2024	*	22:00	4-8	.500	3-6	.500	0-0	.000	2	0	2	2.5	1	0	0	0	0	11	9.8
Austin Peay	12/21/2024	*	18:03	3-8	.375	1-5	.200	5-5	1.000	0	0	0	2.3	1	1	1	0	1	12	10.0
New Orleans	12/30/2024	*	25:44	7-14	.500	5-10	.500	0-0	.000	1	3	4	2.4	1	2	0	0	1	19	10.7
at LSU	01/04/2025	*	23:01	4-8	.500	3-6	.500	0-0	.000	1	1	2	2.4	2	1	0	1	1	11	10.7
Mississippi St.	01/07/2025	*	26:22	2-8	.250	2-8	.250	4-4	1.000	0	3	3	2.4	1	1	0	1	0	10	10.7
Totals		15	342:40	51-122	.418	35-95	.368	23-27	.852	11	25	36	2.4	14	14	6	8	9	160	10.7

Games Played	Minutes/ game	Points/ game	FG Pct	3FG Pct	FT Pct	Rebounds/ game	Assists/ game	Turnovers/ game	Assist/Turnover ratio	Steals/ game	Blocks/ game
15	22.8	10.7	41.8	36.8	85.2	2.4	0.9	0.4	2.3	0.6	0.5



Sophomore 6'2" // 205 Houston, Texas Texas A&M



### Single Game Highs

Statistic	Value	
Points	7	at Florida 02/24/24
Rebounds	4	vs Western Caro. 12/19/23, vs Missouri 02/03/24
Assists	3	vs NC State 11/23/23
Steals	2	vs Western Caro. 12/19/23, at Auburn 01/31/24, vs Texas A&M 02/13/24
Blocks	2	at Memphis 12/23/23
FG Made	2	4 times
FG Attempts	5	vs Alabama 01/06/24
3FG Made	2	vs Alabama 01/06/24
3FG Attempts	4	vs Alabama 01/06/24
FT Made	2	vs NC State 11/23/23, at Florida 02/24/24
FT Attempts	2	4 times

				Tot	al	3-Point	ers	Free th	rows		Rebo	unds	5							
Opponent	Date	GS	MIN	FG-FGA	РСТ	3FG-3FGA	РСТ	FT-FTA	РСТ	OFF	DEF	тот	AVG	PF	A	то	BLK	STL	PTS	AVG
UMES	11/04/2024		03:54	0-2	.000	0-2	.000	0-0	.000	0	1	1	1.0	0	0	0	0	0	0	0.0
Southeast Mo. St.	11/10/2024		03:43	1-1	1.000	0-0	.000	0-0	.000	0	1	1	1.0	0	0	0	0	0	2	1.0
California	11/13/2024		02:46	0-0	.000	0-0	.000	0-0	.000	0	0	0	0.7	0	0	0	0	0	0	0.7
Jackson St.	11/16/2024		05:41	0-1	.000	0-1	.000	0-0	.000	0	1	1	0.8	1	0	1	0	0	0	0.5
vs Seton Hall	11/22/2024		02:20	0-1	.000	0-0	.000	0-0	.000	1	0	1	0.8	0	0	0	0	0	0	0.4
Tennessee Tech	11/29/2024		02:53	1-2	.500	1-2	.500	0-0	.000	0	1	1	0.8	0	0	0	0	0	3	0.8
The Citadel	12/18/2024		05:27	1-1	1.000	0-0	.000	0-0	.000	0	0	0	0.7	0	0	1	0	0	2	1.0
Austin Peay	12/21/2024		03:09	1-1	1.000	0-0	.000	1-2	.500	0	0	0	0.6	0	0	1	0	0	3	1.3
New Orleans	12/30/2024		03:53	1-1	1.000	0-0	.000	0-0	.000	0	1	1	0.7	0	0	0	0	0	2	1.3
Totals		0	33:46	5-10	.500	1-5	.200	1-2	.500	1	5	6	0.7	1	0	3	0	0	12	1.3

Games Played	Minutes/ game	Points/ game	FG Pct	3FG Pct	FT Pct	Rebounds/ game	Assists/ game	Turnovers/ game	Assist/Turnover ratio	Steals/ game	Blocks/ game
9	3.8	1.3	50.0	20.0	50.0	0.7	0.0	0.3	0.0	0.0	0.0





Graduate

6'4" // 220
 Coatesville, Pa.
 Michigan State
 TOP GAMES OF 2024-25

11

17 pts, 4 ast, 1 stl at LSU (1/4/25)

13 pts, 8 ast, 3 stl vs. The Citadel (12/18/24)

15 pts, 4 ast, 4 reb

				Field Go	als	3-Poir	nt	F-Thro	ws		Rebo	unds							Sco	ring
SEASON	TEAM	GP-GS	MIN/AVG	FG-FGA	FG%	3FG-3FGA	3FG%	FT-FTA	FT%	OFF	DEF	тот	AVG	PF-FO	Α	то	BLK	STL	PTS	AVG
2020-21	MSU	26-8	345/13.3	23-75	.307	3-18	.167	15-25	.600	4	45	49	1.9	31-0	51	28	5	9	64	2.5
2021-22	MSU	36-8	727/20.2	97-221	.439	7-32	.219	51-81	.630	14	68	82	2.3	60-0	174	71	17	25	252	7.0
2022-23	MSU	34-33	1041/30.6	143-343	.417	24-73	.329	127-158	.804	6	119	125	3.7	80-0	201	88	11	30	437	12.9
2023-24	MSU	35-34	1003/28.6	132-324	.407	25-72	.347	85-108	.787	21	87	108	3.1	75-0	183	64	11	50	374	10.7
2024-25	VU	14-13	350/25.0	55-129	.426	14-44	.318	31-49	.633	6	29	35	2.5	30-0	59	31	4	21	155	11.1
TOTAL F	OR VU	14-13	350/25.0	55-129	.426	14-44	.318	31-49	.633	6	29	35	2.5	30-0	59	31	4	21	155	11.1
тоти	۱L	145-96	3465/23.9	450-1092	.412	73-239	.305	309-421	.734	51	348	399	2.8	276-0	668	282	48	135	1282	8.8

# Single Game Highs

Statistic	Value	
Points	25	vs Kansas St. 03/23/23
Rebounds	10	vs Maryland 02/07/23
Assists	14	at Nebraska 02/28/23
Steals	4	vs Iowa 01/26/23, vs California 11/13/24, at Indiana 03/10/24
Blocks	2	6 times
FG Made	8	4 times
FG Attempts	19	at Illinois 01/11/24
3FG Made	3	4 times
3FG Attempts	6	vs Villanova 11/18/22, vs Southeast Mo. St. 11/10/24
FT Made	12	at Iowa 02/25/23, vs Illinois 02/10/24
FT Attempts	14	at lowa 02/25/23

vs. Tenn. Tech (11/29/24)

18 pts, 7 ast vs. Nevada (11/21/24)

13 pts, 4 reb, 3 ast, 3-5 3-pt vs. Jackson St. (11/16/24)


		1																		
3FG Made			3	4 times	5															
3FG Attempt	S		6	vs Villa	nova	11/18/22	, vs S	outhea	ast Mo	. St.	11/2	10/2	24							
FT Made			12	at lowa	02/2	5/23, vs l	llinois	02/10	/24											
FT Attempts			14	at Iowa	02/2	5/23														
			,	Tota	al	3-Point	ers	Free t	hrows	F	Rebo	unds	5							
Opponent	Date	GS	MIN	FG-FGA		3FG-3FGA		FT-FTA						PF	A	то	BLK	STL	PTS	AVG
Southeast Mo. St.	11/10/2024		23:54	2-11	.182	0-6	.000	7-10	.700	0	2	2	2.0	4	4	2	1	2	11	11.0
California	11/13/2024	*	25:03	4-9	.444	1-3	.333	0-0	.000	0	5	5	3.5	4	5	0	0	4	9	10.0
Jackson St.	11/16/2024	*	27:27	4-8	.500	3-5	.600	2-3	.667	0	4	4	3.7	1	3	2	1	1	13	11.0
vs Nevada	11/21/2024	*	26:41	7-12	.583	0-1	.000	4-7	.571	1	1	2	3.3	1	7	3	1	1	18	12.8
vs Seton Hall	11/22/2024	*	27:07	2-8	.250	1-3	.333	2-3	.667	0	3	3	3.2	2	6	1	0	1	7	11.6
vs Drake	11/24/2024	*	23:18	4-12	.333	0-3	.000	1-4	.250	2	1	3	3.2	4	1	2	0	1	9	11.2
Tennessee Tech	11/29/2024	*	22:26	6-9	.667	1-2	.500	2-2	1.000	1	3	4	3.3	2	4	2	0	1	15	11.7
at Virginia Tech	12/04/2024	*	28:00	2-7	.286	1-4	.250	0-0	.000	0	1	1	3.0	0	3	2	0	0	5	10.9
vs TCU	12/08/2024	*	16:27	1-4	.250	0-1	.000	2-4	.500	0	1	1	2.8	2	1	4	0	1	4	10.1
The Citadel	12/18/2024	*	22:08	4-8	.500	2-2	1.000	3-4	.750	1	2	3	2.8	2	8	1	0	3	13	10.4
Austin Peay	12/21/2024	*	23:43	3-3	1.000	3-3	1.000	0-1	.000	0	4	4	2.9	2	2	4	0	0	9	10.3
New Orleans	12/30/2024	*	23:14	3-9	.333	0-3	.000	1-1	1.000	0	1	1	2.8	1	8	2	0	3	7	10.0
at LSU	01/04/2025	*	31:01	6-14	.429	2-5	.400	3-5	.600	1	0	1	2.6	3	4	1	0	1	17	10.5
Mississippi St.	01/07/2025	*	29:28	7-15	.467	0-3	.000	4-5	.800	0	1	1	2.5	2	3	5	1	2	18	11.1

#### **Player Averages**

Totals

Games Played	Minutes/ game	Points/ game	FG Pct	3FG Pct	FT Pct	Rebounds/ game	Assists/ game	Turnovers/ game	Assist/Turnover ratio	Steals/ game	Blocks/ game
14	25.0	11.1	42.6	31.8	63.3	2.5	4.2	2.2	1.9	1.5	0.3

13 349:58 55-129 .426 14-44 .318 31-49 .633 6 29 35 2.5 30 59 31 4 21 155 11.1



TOP GAMES OF 2024-25

				Field G	oals	3-Poir	nt	F-Thr	ows		Rebo	unds							Sco	ring
SEASON	TEAM	GP-GS	MIN/AVG	FG-FGA	FG%	3FG-3FGA	3FG%	FT-FTA	FT%	OFF	DEF	тот	AVG	PF-FO	Α	то	BLK	STL	PTS	AVG
2019-20	CU	15-0	183/12.2	25-50	.500	20-42	.476	2-2	1.000	3	10	13	0.9	12-0	6	6	0	0	72	4.8
2020-21	CU	24-11	376/15.7	36-86	.419	24-62	.387	16-18	.889	0	31	31	1.3	33-0	14	19	2	9	112	4.7
2021-22	CU	31-2	454/14.6	50-121	.413	39-96	.406	22-31	.710	6	35	41	1.3	40-0	10	10	0	7	161	5.2
2022-23	CU	20-12	480/24.0	46-92	.500	33-70	.471	12-16	.750	3	32	35	1.8	32-0	21	13	2	9	137	6.9
2023-24	CU	5-0	78/15.6	8-21	.381	8-19	.421	2-4	.500	0	3	3	0.6	5-0	7	4	1	2	26	5.2
TOTAL F	OR VU	0-0	0/0.0	0-0	.000	0-0	.000	0-0	.000	0	0	0	0.0	0-0	0	0	0	0	0	0.0
тоти	AL.	95-25	1571/16.5	165-370	.446	124-289	.429	54-71	.761	12	111	123	1.3	122-0	58	52	5	27	508	5.3



# Single Game Highs

Statistic	Value	
Points	18	vs USC Upstate 11/15/22
Rebounds	6	vs California 11/26/22
Assists	3	vs Penn St. 11/29/22, vs Winthrop 11/06/23, vs Rutgers 03/19/21
Steals	2	vs Drake 12/11/21, at Boston College 01/31/23, at Georgia Tech 01/20/21
Blocks	1	5 times
FG Made	7	vs USC Upstate 11/15/22
FG Attempts	10	at Florida St. 02/15/22
3FG Made	5	at Wake Forest 02/24/21
3FG Attempts	9	vs Bellarmine 11/18/22
FT Made	6	vs Morehead St. 12/21/20
FT Attempts	6	vs Morehead St. 12/21/20





#### TOP GAMES OF 2024-25

14 pts, 8 reb, 2 ast, 2 stl, 1 blk at LSU (1/4/25)

13 pts, 10 reb vs. UMES (11/4/24)

11 pts, 9 reb vs. Jackson St. (11/16/24)

12 pts, 7 reb vs. The Citadel (12/18/24)

				Field G	oals	3-Poi	nt	F-Thre	ows		Rebo	unds							Sco	ring
SEASON	TEAM	GP-GS	MIN/AVG	FG-FGA	FG%	3FG-3FGA	3FG%	FT-FTA	FT%	OFF	DEF	тот	AVG	PF-FO	Α	то	BLK	STL	PTS	AVG
2023-24	JMU	36-0	535/14.9	105-157	.669	6-20	.300	36-70	.514	54	99	153	4.3	60-0	27	22	11	24	252	7.0
2024-25	VU	15-1	298/19.8	42-96	.438	3-18	.167	24-42	.571	23	66	89	5.9	34-0	14	20	10	8	111	7.4
TOTAL F	OR VU	15-1	298/19.8	42-96	.438	3-18	.167	24-42	.571	23	66	89	5.9	34-0	14	20	10	8	111	7.4
тот	AL	51-1	833/16.3	147-253	.581	9-38	.237	60-112	.536	77	165	242	4.7	94-0	41	42	21	32	363	7.1

# Single Game Highs

Statistic	Value	
Points	16	vs Keystone 12/03/23
Rebounds	10	at Hampton 12/16/23, vs UMES 11/04/24
Assists	4	vs Austin Peay 12/21/24
Steals	2	5 times
Blocks	2	4 times
FG Made	8	vs Keystone 12/03/23
FG Attempts	12	at LSU 01/04/25
3FG Made	2	vs Georgia St. 02/15/24
3FG Attempts	3	vs California 11/13/24, vs Tennessee Tech 11/29/24
FT Made	6	vs Coastal Carolina 02/01/24
FT Attempts	9	vs UMES 11/04/24

				Tot	al	3-Point	ers	Free t	hrows		Rebo	und	s							
Opponent	Date	GS	MIN	FG-FGA	РСТ	3FG-3FGA	РСТ	FT-FTA	РСТ	OFF	DEF	тот	AVG	PF	Α	то	BLK	STL	PTS	AVG
UMES	11/04/2024		21:21	5-8	.625	0-1	.000	3-9	.333	3	7	10	10.0	1	1	0	0	1	13	13.0
Southeast Mo. St.	11/10/2024	*	20:41	2-6	.333	0-1	.000	2-2	1.000	2	3	5	7.5	2	0	2	0	0	6	9.5
California	11/13/2024		18:50	0-6	.000	0-3	.000	3-6	.500	0	4	4	6.3	3	1	2	0	1	3	7.3
Jackson St.	11/16/2024		24:16	3-7	.429	0-1	.000	5-8	.625	3	6	9	7.0	1	3	2	2	0	11	8.3
vs Nevada	11/21/2024		17:25	4-9	.444	1-1	1.000	0-1	.000	3	5	8	7.2	4	0	1	1	0	9	8.4
vs Seton Hall	11/22/2024		20:03	3-5	.600	0-1	.000	0-0	.000	0	8	8	7.3	2	0	2	0	0	6	8.0
vs Drake	11/24/2024		20:43	0-3	.000	0-1	.000	0-2	.000	0	2	2	6.6	2	0	1	0	1	0	6.9
Tennessee Tech	11/29/2024		13:33	2-6	.333	1-3	.333	0-0	.000	1	3	4	6.3	3	0	1	2	0	5	6.6
at Virginia Tech	12/04/2024		15:43	3-3	1.000	0-0	.000	0-0	.000	0	1	1	5.7	3	1	1	0	1	6	6.6
vs TCU	12/08/2024		17:39	2-7	.286	0-1	.000	2-2	1.000	2	1	3	5.4	3	0	1	0	1	6	6.5
The Citadel	12/18/2024		16:39	5-8	.625	0-2	.000	2-2	1.000	2	5	7	5.5	4	0	0	1	0	12	7.0
Austin Peay	12/21/2024		22:00	4-6	.667	0-0	.000	1-1	1.000	0	7	7	5.7	1	4	2	1	0	9	7.2
New Orleans	12/30/2024		15:21	0-1	.000	0-0	.000	4-4	1.000	2	5	7	5.8	2	0	1	1	0	4	6.9
at LSU	01/04/2025		28:11	6-12	.500	0-2	.000	2-5	.400	3	5	8	5.9	1	2	3	1	2	14	7.4
Mississippi St.	01/07/2025		25:11	3-9	.333	1-1	1.000	0-0	.000	2	4	6	5.9	2	2	1	1	1	7	7.4
Totals		1	297:37	42-96	.438	3-18	.167	24-42	.571	23	66	89	5.9	34	14	20	10	8	111	7.4

Games Played	Minutes/ game	Points/ game	FG Pct	3FG Pct	FT Pct	Rebounds/ game	Assists/ game	Turnovers/ game	Assist/Turnover ratio	Steals/ game	Blocks/ game
15	19.8	7.4	43.8	16.7	57.1	5.9	0.9	1.3	0.7	0.5	0.7



## JAQUALON "JQ" ROBERTS

24 Sophomore 6'8" // 230 Bloomington, Ind. Bloomington HS North juh-KWAY-lin

#### TOP GAMES OF 2024-25

				Field G	ioals	3-Poir	nt	F-Thr	ows	I	Rebo	und	5						Sco	ring
SEASON	TEAM	GP-GS	MIN/AVG	FG-FGA	FG%	3FG-3FGA	3FG%	FT-FTA	FT%	OFF	DEF	тот	AVG	PF-FO	Α	то	BLK	STL	PTS	AVG
2023-24	VU	26-4	349/13.4	16-50	.320	7-27	.259	21-31	.677	28	31	59	2.3	28-0	9	14	8	9	60	2.3
2024-25	VU	10-0	48/4.8	5-8	.625	0-1	.000	8-10	.800	4	5	9	0.9	6-0	1	1	3	2	18	1.8
тот	AL	36-4	397/11.0	21-58	.362	7-28	.250	29-41	.707	32	36	68	1.9	34-0	10	15	11	11	78	2.2

# Single Game Highs

Statistic	Value	
Points	10	vs Arkansas 03/13/24
Rebounds	7	vs Florida 03/09/24
Assists	2	at Ole Miss 01/13/24, vs LSU 03/02/24
Steals	2	at Arkansas 02/27/24
Blocks	2	vs UNC Greensboro 11/14/23, vs Jackson St. 11/16/24
FG Made	2	6 times
FG Attempts	4	4 times
3FG Made	2	at Ole Miss 01/13/24, vs Kentucky 02/06/24, vs Arkansas 03/13/24
3FG Attempts	3	vs USC Upstate 11/10/23, at Ole Miss 01/13/24, vs Arkansas 03/13/24
FT Made	5	vs Florida 03/09/24, vs UMES 11/04/24
FT Attempts	6	vs Florida 03/09/24, vs UMES 11/04/24

				Tot	al	3-Pointe	ers	Free t	hrows		Rebo	unds	5							
Opponent	Date	GS	MIN	FG-FGA	РСТ	3FG-3FGA	РСТ	FT-FTA	РСТ	OFF	DEF	тот	AVG	PF	A	то	BLK	STL	PTS	AVG
UMES	11/04/2024		08:30	2-3	.667	0-1	.000	5-6	.833	2	1	3	3.0	0	0	0	0	1	9	9.0
California	11/13/2024		04:47	1-1	1.000	0-0	.000	0-0	.000	0	2	2	2.5	0	0	0	0	0	2	5.5
Jackson St.	11/16/2024		05:41	0-0	.000	0-0	.000	0-0	.000	0	0	0	1.7	1	1	0	2	0	0	3.7
vs Seton Hall	11/22/2024		02:20	0-0	.000	0-0	.000	2-2	1.000	0	0	0	1.3	2	0	0	0	0	2	3.3
Tennessee Tech	11/29/2024		04:42	1-1	1.000	0-0	.000	0-0	.000	1	0	1	1.2	0	0	0	0	0	2	3.0
at Virginia Tech	12/04/2024		04:03	0-0	.000	0-0	.000	0-0	.000	0	1	1	1.2	0	0	0	1	0	0	2.5
vs TCU	12/08/2024		01:05	0-0	.000	0-0	.000	0-0	.000	0	0	0	1.0	1	0	0	0	0	0	2.1
The Citadel	12/18/2024		06:37	0-1	.000	0-0	.000	1-2	.500	1	0	1	1.0	2	0	1	0	1	1	2.0
Austin Peay	12/21/2024		03:54	0-0	.000	0-0	.000	0-0	.000	0	0	0	0.9	0	0	0	0	0	0	1.8
New Orleans	12/30/2024		06:43	1-2	.500	0-0	.000	0-0	.000	0	1	1	0.9	0	0	0	0	0	2	1.8
Totals		0	48:22	5-8	.625	0-1	.000	8-10	.800	4	5	9	0.9	6	1	1	3	2	18	1.8

Games Played	Minutes/ game	Points/ game	FG Pct	3FG Pct	FT Pct	Rebounds/ game	Assists/ game	Turnovers/ game	Assist/Turnover ratio	Steals/ game	Blocks/ game
10	4.8	1.8	62.5	0.0	80.0	0.9	0.1	0.1	1.0	0.2	0.3





### TOP GAMES OF 2024-25

11 pts, 4 reb, 2 blk vs. Tenn. Tech (11/29/24)

6 pts, 5 reb, 5 stl vs. The Citadel (12/18/24)

				Field G	oals	3-Poi	nt	F-Thro	ws		Rebo	unds							Sco	ring
SEASON	TEAM	GP-GS	MIN/AVG	FG-FGA	FG%	3FG-3FGA	3FG%	FT-FTA	FT%	OFF	DEF	тот	AVG	PF-FO	Α	то	BLK	STL	PTS	AVG
2021-22	CU	26-22	466/17.9	99-207	.478	14-45	.311	46-71	.648	26	71	97	3.7	67-2	46	58	9	47	258	9.9
2022-23	CU	28-8	561/20.0	114-204	.559	11-37	.297	70-93	.753	31	69	100	3.6	70-1	64	64	15	63	309	11.0
2023-24	CU	29-28	643/22.2	141-250	.564	23-68	.338	57-80	.713	32	85	117	4.0	96-7	86	60	16	63	362	12.5
2024-25	VU	15-8	229/15.3	26-45	.578	2-13	.154	17-21	.810	21	32	53	3.5	29-0	18	10	14	22	71	4.7
TOTAL FO	OR VU	15-8	229/15.3	26-45	.578	2-13	.154	17-21	.810	21	32	53	3.5	29-0	18	10	14	22	71	4.7
TOTA	AL	98-66	1900/19.4	380-706	.538	50-163	.307	190-265	.717	110	257	367	3.7	262-10	214	192	54	195	1000	10.2

#### Single Game Highs

Statistic	Value	
Points	25	vs Dartmouth 02/17/24
Rebounds	11	vs Brown 01/28/23, vs Princeton 01/27/24
Assists	7	vs Columbia 01/09/24
Steals	7	vs Binghamton 12/29/22
Blocks	3	4 times
FG Made	10	vs Princeton 02/04/22, vs Brown 01/28/23
FG Attempts	17	vs Brown 01/28/23, at Princeton 02/03/23
3FG Made	3	at Lafayette 11/12/21, vs Princeton 01/07/23, vs Dartmouth 02/17/24
3FG Attempts	7	vs Penn 01/15/24, vs Dartmouth 02/17/24
FT Made	8	at Columbia 01/16/23
FT Attempts	12	at Binghamton 11/09/21

				Tot	al	3-Point	ers	Free t	hrows		Rebo	und	5							
Opponent	Date	GS	MIN	FG-FGA	РСТ	3FG-3FGA	PCT	FT-FTA	РСТ	OFF	DEF	тот	AVG	PF	Α	то	BLK	STL	PTS	AVG
UMES	11/04/2024		16:56	2-6	.333	0-2	.000	2-2	1.000	1	3	4	4.0	2	2	0	0	1	6	6.0
Southeast Mo. St.	11/10/2024		14:51	2-3	.667	0-0	.000	2-2	1.000	2	4	6	5.0	2	0	0	1	1	6	6.0
California	11/13/2024		14:32	1-3	.333	0-2	.000	0-3	.000	1	1	2	4.0	1	2	0	0	2	2	4.7
Jackson St.	11/16/2024		12:29	4-6	.667	1-2	.500	0-0	.000	2	1	3	3.8	2	1	2	0	1	9	5.8
vs Nevada	11/21/2024		12:03	0-0	.000	0-0	.000	0-0	.000	0	3	3	3.6	3	1	0	0	0	0	4.6
vs Seton Hall	11/22/2024		13:20	1-1	1.000	0-0	.000	0-0	.000	0	2	2	3.3	1	3	1	1	1	2	4.2
vs Drake	11/24/2024		13:57	2-4	.500	0-1	.000	5-5	1.000	0	1	1	3.0	1	0	0	0	1	9	4.9
Tennessee Tech	11/29/2024	*	17:59	4-7	.571	0-2	.000	3-3	1.000	2	2	4	3.1	0	0	1	2	1	11	5.6
at Virginia Tech	12/04/2024	*	14:52	2-2	1.000	1-1	1.000	0-0	.000	1	2	3	3.1	4	1	1	3	2	5	5.6
vs TCU	12/08/2024	*	11:23	0-0	.000	0-0	.000	0-0	.000	1	1	2	3.0	0	1	2	0	1	0	5.0
The Citadel	12/18/2024	*	18:37	3-5	.600	0-1	.000	0-0	.000	4	1	5	3.2	0	1	0	1	5	6	5.1
Austin Peay	12/21/2024	*	22:22	3-3	1.000	0-0	.000	2-2	1.000	2	6	8	3.6	3	1	1	3	3	8	5.3
New Orleans	12/30/2024	*	17:28	2-3	.667	0-1	.000	2-2	1.000	1	0	1	3.4	3	3	1	2	3	6	5.4
at LSU	01/04/2025	*	14:35	0-2	.000	0-1	.000	1-2	.500	2	3	5	3.5	4	1	1	0	0	1	5.1
Mississippi St.	01/07/2025	*	13:58	0-0	.000	0-0	.000	0-0	.000	2	2	4	3.5	3	1	0	1	0	0	4.7
Totals		8	229:23	26-45	.578	2-13	.154	17-21	.810	21	32	53	3.5	29	18	10	14	22	71	4.7

Games	Minutes/	Points/	FG Pct	3FG	FT Pct	Rebounds/	Assists/	Turnovers/	Assist/Turnover	Steals/	Blocks/
Played	game	game	FG PCL	Pct	FIPCL	game	game	game	ratio	game	game
15	15.3	4.7	57.8	15.4	81.0	3.5	1.2	0.7	1.8	1.5	0.9



				Field G	oals	3-Poir	nt	F-Thr	ows		Rebo	ounds	;						Sco	ring
SEASON	TEAM	GP-GS	MIN/AVG	FG-FGA	FG%	3FG-3FGA	3FG%	FT-FTA	FT%	OFF	DEF	тот	AVG	PF-FO	Α	то	BLK	STL	PTS	AVG
2022-23	USC	29-0	285/9.8	22-47	.468	0-0	.000	12-19	.632	27	26	53	1.8	48-1	10	11	14	2	56	1.9
2023-24	USC	28-0	337/12.0	45-77	.584	0-0	.000	20-28	.714	36	38	74	2.6	34-0	11	18	7	3	110	3.9
TOTAL F	OR VU	0-0	0/0.0	0-0	.000	0-0	.000	0-0	.000	0	0	0	0.0	0-0	0	0	0	0	0	0.0
тот	AL	57-0	622/10.9	67-124	.540	0-0	.000	32-47	.681	63	64	127	2.2	82-1	21	29	21	5	166	2.9

# Single Game Highs



TOP GAMES OF 2024-25

Single Game Highs		
Statistic	Value	
Points	12	vs Eastern Wash. 11/29/23, vs Oregon St. 02/03/24
Rebounds	7	vs Arizona St. 03/04/23
Assists	3	vs CSU Bakersfield 11/09/23
Steals	1	5 times
Blocks	2	5 times
FG Made	5	vs Eastern Wash. 11/29/23, vs Oregon St. 02/03/24
FG Attempts	9	vs Eastern Wash. 11/29/23
FT Made	4	vs Arizona 03/02/23
FT Attempts	5	vs Oregon St. 02/03/24



				Field G	oals	3-Poi	nt	F-Thro	ws		Rebo	unds							Sco	ring
SEASON	TEAM	GP-GS	MIN/AVG	FG-FGA	FG%	3FG-3FGA	3FG%	FT-FTA	FT%	OFF	DEF	тот	AVG	PF-FO	Α	то	BLK	STL	PTS	AVG
2022-23	BC	33-10	577/17.5	74-134	.552	7-14	.500	46-59	.780	49	80	129	3.9	86-2	30	30	24	17	201	6.1
2023-24	BC	36-36	1077/29.9	149-259	.575	22-60	.367	48-66	.727	95	131	226	6.3	112-5	45	36	29	20	368	10.2
2024-25	VU	15-15	342/22.8	69-105	.657	10-26	.385	20-32	.625	52	71	123	8.2	33-1	15	12	23	8	168	11.2
TOTAL F	OR VU	15-15	342/22.8	69-105	.657	10-26	.385	20-32	.625	52	71	123	8.2	33-1	15	12	23	8	168	11.2
TOTA	AL.	84-61	1996/23.8	292-498	.586	39-100	.390	114-157	.726	196	282	478	5.7	231-8	90	78	76	45	737	8.8

#### DEVIN MCGLOCKTON

**99** Junior 6'7" // 230 Cumming, Ga. Boston College

#### TOP GAMES OF 2024-25

24 pts, 13 reb, 10-10 FG vs. UMES (11/4/24)

14 pts, 19 reb vs. SEMO (11/10/24)

14 pts, 10 reb, 6-6 FG vs. New Orleans (12/30/24)

19 pts, 8 reb vs. The Citadel (12/18/24)

						1													
TOTAL FOR VU	15-15	342/22.8	69-105	.657	10-26	.385	20-32	.625	52	71	123	8.2	33-1	15	12	23	8	168	11.
TOTAL	84-61	1996/23.8	292-498	.586	39-100	.390	114-157	.726	196	282	478	5.7	231-8	90	78	76	45	737	8
Single Game	High	s																	
Stat	istic		Value																
Points			3	0 at	Georgia	Tech	01/06/2	4											
Rebounds			1	9 vs	Southea	ist Mo	. St. 11/	10/24	1										
Assists				5 at	UNLV 03	3/24/2	4												
Steals				4 vs	Stonehil	12/1	3/22												
Blocks				4 vs	Southea	ist Mo	. St. 11/	10/24	1										
FG Made			1	2 at	Georgia	Tech	01/06/2	4											
FG Attempts			1	6 vs	Virginia	Tech	12/21/2	2											
3FG Made				3 at	Georgia	Tech	01/06/2	4, at	UNL	V 03	/24/2	24							
3FG Attempts	5			5 at	Louisvill	e 03/0	)9/24												
FT Made			1	0 at	Florida S	St. 02/	18/23												
FT Attempts			1	0 at	Florida S	St. 02/	18/23												

				Tot	al	3-Point	ers	Free th	irows		Rebo	ound	5							
Opponent	Date	GS	MIN	FG-FGA	PCT	3FG-3FGA	PCT	FT-FTA	PCT	OFF	DEF	тот	AVG	PF	Α	то	BLK	STL	PTS	AVG
UMES	11/04/2024	*	22:30	10-10	1.000	0-0	.000	4-5	.800	6	7	13	13.0	2	0	0	2	0	24	24.0
Southeast Mo. St.	11/10/2024	*	26:15	4-9	.444	0-0	.000	6-9	.667	11	8	19	16.0	1	2	1	4	0	14	19.0
California	11/13/2024	*	23:04	8-12	.667	1-4	.250	1-1	1.000	2	3	5	12.3	4	0	1	3	0	18	18.7
Jackson St.	11/16/2024	*	18:30	4-4	1.000	2-2	1.000	0-0	.000	0	4	4	10.3	5	2	0	3	1	10	16.5
vs Nevada	11/21/2024	*	29:41	4-7	.571	0-0	.000	1-2	.500	3	5	8	9.8	2	1	0	1	0	9	15.0
vs Seton Hall	11/22/2024	*	19:52	5-7	.714	1-2	.500	2-3	.667	2	2	4	8.8	1	0	0	0	1	13	14.7
vs Drake	11/24/2024	*	17:33	2-4	.500	0-1	.000	0-0	.000	2	0	2	7.9	3	1	1	1	1	4	13.1
Tennessee Tech	11/29/2024	*	25:24	1-4	.250	0-2	.000	1-2	.500	5	9	14	8.6	1	2	0	0	2	3	11.9
at Virginia Tech	12/04/2024	*	22:17	3-3	1.000	0-0	.000	0-1	.000	1	3	4	8.1	1	2	1	1	1	6	11.2
vs TCU	12/08/2024	*	28:03	4-8	.500	1-3	.333	1-2	.500	1	6	7	8.0	2	0	1	2	0	10	11.1
The Citadel	12/18/2024	*	23:18	9-13	.692	1-2	.500	0-1	.000	5	3	8	8.0	1	1	0	0	0	19	11.8
Austin Peay	12/21/2024	*	18:51	4-7	.571	1-3	.333	2-4	.500	3	6	9	8.1	2	1	3	2	1	11	11.8
New Orleans	12/30/2024	*	21:50	6-6	1.000	2-2	1.000	0-0	.000	3	7	10	8.2	3	0	2	0	0	14	11.9
at LSU	01/04/2025	*	21:04	3-6	.500	1-3	.333	0-0	.000	5	5	10	8.4	4	2	1	1	0	7	11.6
Mississippi St.	01/07/2025	*	24:09	2-5	.400	0-2	.000	2-2	1.000	3	3	6	8.2	1	1	1	3	1	6	11.2
Totals		15	342:22	69-105	.657	10-26	.385	20-32	.625	52	71	123	8.2	33	15	12	23	8	168	11.2

Games Played	Minutes/ game	Points/ game	FG Pct	3FG Pct	FT Pct	Rebounds/ game	Assists/ game	Turnovers/ game	Assist/Turnover ratio	Steals/ game	Blocks/ game
15	22.8	11.2	65.7	38.5	62.5	8.2	1.0	0.8	1.3	0.5	1.5





Graduate 5'10" // 180 Falls Church, Va. James Madison WHOLE-man

				Field G	ioals	3-Poir	nt	F-Th	rows	I	Rebo	und	s						Sco	oring
SEASON	TEAM	GP-GS	MIN/AVG	FG-FGA	FG%	3FG-3FGA	3FG%	FT-FTA	FT%	OFF	DEF	тот	AVG	PF-FO	Α	то	BLK	STL	PTS	AVG
2020-21	JMU	5-0	8/1.5	1-4	.250	1-4	.250	0-0	.000	0	2	2	0.4	0-0	0	1	0	0	3	0.6
2021-22	JMU	6-0	13/2.2	2-3	.667	0-1	.000	0-0	.000	1	2	3	0.5	0-0	1	0	0	0	4	0.7
2022-23	JMU	9-0	48/5.4	7-19	.368	4-9	.444	2-2	1.000	3	5	8	0.9	1-0	2	1	0	2	20	2.2
2023-24	JMU	12-0	30/2.5	2-9	.222	1-7	.143	2-2	1.000	0	7	7	0.6	3-0	0	0	0	1	7	0.6
2024-25	VU	6-0	9/1.6	0-2	.000	0-2	.000	0-0	.000	0	3	3	0.5	2-0	0	0	0	0	0	0.0
TOTAL F	OR VU	6-0	9/1.6	0-2	.000	0-2	.000	0-0	.000	0	3	3	0.5	2-0	0	0	0	0	0	0.0
тоти	AL	38-0	108/2.9	12-37	.324	6-23	.261	4-4	1.000	4	19	23	0.6	6-0	3	2	0	3	34	0.9

# Single Game Highs

Statistic	Value	
Points	6	vs Valley Forge 11/07/22
Rebounds	4	vs Gallaudet 12/10/22
Assists	1	vs East. Mennonite 12/02/21, vs Valley Forge 11/07/22, at Buffalo 11/12/22
Steals	1	vs Gallaudet 12/10/22, vs LIU 12/18/22, vs South Alabama 01/11/24
FG Made	2	vs Gallaudet 12/10/22, vs LIU 12/18/22, vs Valley Forge 11/07/22
FG Attempts	10	vs Valley Forge 11/07/22
3FG Made	2	vs Valley Forge 11/07/22
3FG Attempts	5	vs Valley Forge 11/07/22
FT Made	2	vs Coastal Ga. 11/25/22, vs Keystone 12/03/23
FT Attempts	2	vs Coastal Ga. 11/25/22, vs Keystone 12/03/23



GRAHAM CALTON Senior 6'5" // 210

7

Charlotte, N.C. Charlotte Latin School CALL-tin

				Field G	ioals	3-Poir	nt	F-Thr	ows		Rebo	und	s						Sco	ring
SEASON	TEAM	GP-GS	MIN/AVG	FG-FGA	FG%	3FG-3FGA	3FG%	FT-FTA	FT%	OFF	DEF	тот	AVG	PF-FO	Α	то	BLK	STL	PTS	AVG
2021-22	VU	4-0	12/3.0	1-3	.333	1-3	.333	0-0	.000	0	1	1	0.3	1-0	0	0	0	1	3	0.8
2022-23	VU	6-0	30/5.0	0-4	.000	0-3	.000	0-0	.000	1	0	1	0.2	4-0	2	0	0	1	0	0.0
2023-24	VU	7-0	31/4.4	1-8	.125	1-7	.143	2-9	.222	5	0	5	0.7	7-0	0	1	0	2	5	0.7
2024-25	VU	8-0	15/1.9	1-3	.333	0-2	.000	0-0	.000	0	1	1	0.1	1-0	0	0	0	0	2	0.3
ΤΟΤΑ	AL .	25-0	88/3.5	3-18	.167	2-15	.133	2-9	.222	6	2	8	0.3	13-0	2	1	0	4	10	0.4

# **Single Game Highs**

Statistic	Value	
Points	4	at Tennessee 02/17/24
Rebounds	2	vs Dartmouth 12/30/23
Assists	1	vs Morehead St. 11/18/22, vs Southeastern La. 12/30/22
Steals	1	4 times
FG Made	1	vs Georgia 03/09/22, at Tennessee 02/17/24, vs UMES 11/04/24
FG Attempts	2	4 times
3FG Made	1	at Tennessee 02/17/24, vs Georgia 03/09/22
3FG Attempts	2	vs Southeastern La. 12/30/22, at Mississippi St. 01/20/24
FT Made	1	at Mississippi St. 01/20/24, at Tennessee 02/17/24
FT Attempts	5	at Tennessee 02/17/24



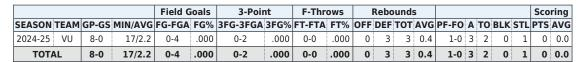
MILES KEEFFE 25 Junior 6'5" // 200 Novato, Calif. So. California Academy KEEF

				Field G	ioals	3-Poi	nt	F-Thr	ows		Rebo	unds							Sco	ring
SEASON	TEAM	GP-GS	MIN/AVG	FG-FGA	FG%	3FG-3FGA	3FG%	FT-FTA	FT%	OFF	DEF	TOT A	١VG	PF-FO	Α	то	BLK	STL	PTS	AVG
2022-23	VU	6-1	26/4.3	1-4	.250	0-3	.000	2-2	1.000	1	2	3	0.5	1-0	0	0	0	0	4	0.7
2023-24	VU	2-0	7/3.4	0-3	.000	0-1	.000	0-0	.000	0	0	0	0.0	0-0	0	0	0	0	0	0.0
2024-25	VU	8-0	16/2.0	1-2	.500	1-1	1.000	5-6	.833	1	3	4	0.5	1-0	2	1	0	0	8	1.0
тоти	AL	16-1	49/3.1	2-9	.222	1-5	.200	7-8	.875	2	5	7 (	0.4	2-0	2	1	0	0	12	0.8

# **Single Game Highs**

Statistic	Value	
Points	7	vs The Citadel 12/18/24
Rebounds	2	vs The Citadel 12/18/24
Assists	1	vs UMES 11/04/24, vs New Orleans 12/30/24
FG Made	1	vs Southeastern La. 12/30/22, vs The Citadel 12/18/24
FG Attempts	2	vs Southeastern La. 12/30/22, at Tennessee 02/17/24
3FG Made	1	vs The Citadel 12/18/24
3FG Attempts	1	5 times
FT Made	4	vs The Citadel 12/18/24
FT Attempts	4	vs The Citadel 12/18/24





# Single Game Highs

Statistic	Value	
Rebounds	1	vs The Citadel 12/18/24, vs New Orleans 12/30/24, vs Seton Hall 11/22/24
Assists	1	vs UMES 11/04/24, vs Tennessee Tech 11/29/24, vs The Citadel 12/18/24
Steals	1	vs UMES 11/04/24
FG Attempts	1	4 times
3FG Attempts	1	vs Tennessee Tech 11/29/24, vs The Citadel 12/18/24



Highland Park HS



Freshman 6'2" // 190 Atlanta, Ga. Riverwood Intl. Charter KARE-iss buh-LAWL



# VANDY GAME-BY-GAME

				Tota	I	3-Point	ers	Free thr	ows		Rebo	unds	;							
Opponent	Date	Score		FG-FGA	PCT	3FG-3FGA	PCT	FT-FTA	PCT	OFF	DEF	тот	AVG	PF	Α	то	BLK	STL	PTS	AVG
UMES	11/04/2024	102-63	W	36-72	.500	8-34	.235	22-33	.667	17	31	48	48.0	15	19	1	4	11	102	102.0
Southeast Mo. St.	11/10/2024	85-76	W	25-65	.385	3-25	.120	32-41	.780	20	33	53	50.5	18	10	9	6	7	85	93.5
California	11/13/2024	85-69	W	35-68	.515	7-25	.280	8-15	.533	8	26	34	45.0	17	19	8	4	18	85	90.7
Jackson St.	11/16/2024	94-81	W	33-63	.524	16-38	.421	12-17	.706	7	25	32	41.8	19	23	9	11	7	94	91.5
vs Nevada	11/21/2024	73-71	W	28-59	.475	6-15	.400	11-18	.611	11	19	30	39.4	16	13	13	3	10	73	87.8
vs Seton Hall	11/22/2024	76-60	W	28-54	.519	10-27	.370	10-12	.833	6	26	32	38.2	14	15	11	2	9	76	85.8
vs Drake	11/24/2024	70-81	L	24-54	.444	4-21	.190	18-24	.750	9	11	20	35.6	16	8	15	3	10	70	83.6
Tennessee Tech	11/29/2024	87-56	W	33-71	.465	11-31	.355	10-12	.833	15	33	48	37.1	11	16	9	4	8	87	84.0
at Virginia Tech	12/04/2024	80-64	W	29-55	.527	9-27	.333	13-18	.722	5	22	27	36.0	11	14	8	6	10	80	83.6
vs TCU	12/08/2024	83-74	W	25-59	.424	6-22	.273	27-33	.818	13	24	37	36.1	20	12	12	2	12	83	83.5
The Citadel	12/18/2024	105-53	W	38-68	.559	12-23	.522	17-21	.810	15	23	38	36.3	16	19	3	2	15	105	85.5
Austin Peay	12/21/2024	85-55	W	29-48	.604	8-18	.444	19-27	.704	6	34	40	36.6	14	18	17	7	8	85	85.4
New Orleans	12/30/2024	100-56	W	36-76	.474	14-34	.412	14-15	.933	14	29	43	37.1	18	22	9	5	15	100	86.5
at LSU	01/04/2025	80-72	W	28-64	.438	8-26	.308	16-24	.667	17	20	37	37.1	21	11	9	3	10	80	86.1
Mississippi St.	01/07/2025	64-76	L	22-62	.355	5-26	.192	15-20	.750	16	22	38	37.1	17	11	13	7	7	64	84.6
Total		1269		449-938	.479	127-392	.324	244-330	.739	179	378	557	37.1	243	230	146	69	157	1269	84.6
Opponents		1007		357-845	.422	99-295	.336	194-277	.700	149	356	505	33.7	262	168	239	53	88	1007	67.1

## Vanderbilt Averages

Games Played	Points/ game	FG Pct	3FG Pct	FT Pct	Rebounds/ game	Assists/ game	Turnovers/ game	Assist/Turnover ratio	Steals/ game	Blocks/ game
15	84.6	47.9	32.4	73.9	37.1	15.3	9.7	1.6	10.5	4.6

# OPPONENT GAME-BY-GAME

				Tota	I	3-Pointe	ers	Free the	ows		Rebo	ounds								
Opponent	Date	Score		FG-FGA	РСТ	3FG-3FGA	РСТ	FT-FTA	PCT	OFF	DEF	тот	AVG	PF	Α	то	BLK	STL	PTS	AVG
UMES	11/04/2024	102-63	W	23-52	.442	7-21	.333	10-19	.526	4	26	30	30.0	19	7	15	0	1	63	63.0
Southeast Mo. St.	11/10/2024	85-76	W	28-63	.444	12-25	.480	8-13	.615	4	28	32	31.0	31	18	8	3	3	76	69.5
California	11/13/2024	85-69	W	24-55	.436	5-14	.357	16-21	.762	8	30	38	33.3	12	6	20	3	3	69	69.3
Jackson St.	11/16/2024	94-81	W	25-63	.397	7-19	.368	24-30	.800	18	25	43	35.8	17	8	14	0	4	81	72.3
vs Nevada	11/21/2024	73-71	W	29-54	.537	6-15	.400	7-10	.700	8	25	33	35.2	15	13	16	8	9	71	72.0
vs Seton Hall	11/22/2024	76-60	W	23-63	.365	7-21	.333	7-11	.636	16	21	37	35.5	14	11	16	3	8	60	70.0
vs Drake	11/24/2024	70-81	L	29-54	.537	5-15	.333	18-20	.900	13	24	37	35.7	15	17	20	5	11	81	71.6
Tennessee Tech	11/29/2024	87-56	W	20-64	.313	8-23	.348	8-10	.800	12	23	35	35.6	12	11	15	5	5	56	69.6
at Virginia Tech	12/04/2024	80-64	W	23-60	.383	8-29	.276	10-13	.769	14	23	37	35.8	16	11	15	1	7	64	69.0
vs TCU	12/08/2024	83-74	W	25-51	.490	10-17	.588	14-26	.538	7	22	29	35.1	24	19	18	6	7	74	69.5
The Citadel	12/18/2024	105-53	W	19-46	.413	7-26	.269	8-17	.471	9	18	27	34.4	16	9	20	5	1	53	68.0
Austin Peay	12/21/2024	85-55	W	19-60	.317	2-19	.105	15-22	.682	11	18	29	33.9	23	9	14	1	9	55	66.9
New Orleans	12/30/2024	100-56	W	19-55	.345	4-17	.235	14-23	.609	10	25	35	34.0	13	12	22	4	7	56	66.1
at LSU	01/04/2025	80-72	W	24-48	.500	5-18	.278	19-23	.826	5	22	27	33.5	19	5	15	3	6	72	66.5
Mississippi St.	01/07/2025	64-76	L	27-57	.474	6-16	.375	16-19	.842	10	26	36	33.7	16	12	11	6	7	76	67.1
Total		1007		357-845	.422	99-295	.336	194-277	.700	149	356	505	33.7	262	168	239	53	88	1007	67.1
Vanderbilt		1269		449-938	.479	127-392	.324	244-330	.739	179	378	557	37.1	243	230	146	69	157	1269	84.6

## **Opponents Averages**

Games Played	Points/ game	FG Pct	3FG Pct	FT Pct	Rebounds/ game	Assists/ game	Turnovers/ game	Assist/Turnover ratio	Steals/ game	Blocks/ game
15	67.1	42.2	33.6	70.0	33.7	11.2	15.9	0.7	5.9	3.5

# OVERALL STATS



# 2024-25 Vanderbilt Men's Basketball Combined Team Statistics All games

# Page 1/1 as of Jan 09, 2025

Game Records					Score by Periods				
Record	Overall	Home	Away	Neutral	Team	1st	2nd	ОТ	тот
ALL GAMES	13-2	8-1	2-0	3-1	Vanderbilt	620		0	-
CONFERENCE	1-1	0-1	1-0	0-0				0	1269
NON-CONFERENCE	12-1	8-0	1-0	3-1	Opponents	472	535	0	1007

Теа	m Box Score																					
No	Player				Tota	d 👘	3-Poi	nt	F-Thro	ow		Rebo	ounds									
140.	ridyei	GP-GS	MIN	AVG	FG-FGA	FG%	3FG-3FGA	3FG%	FT-FTA	FT%	OFF	DEF	тот	AVG	PF	DQ	Α	то	BLK	STL	PTS	AVG
1	EDWARDS, Jason	15-7	335:44	22.4	77-172	.448	30-82	.366	72-83	.867	3	33	36	2.4	18	0	23	25	0	16	256	17.1
99	MCGLOCKTON, Devin	15-15	342:22	22.8	69-105	.657	10-26	.385	20-32	.625	52	71	123	8.2	33	1	15	12	23	8	168	11.2
11	HOGGARD, A.J.	14-13	349:58	25.0	55-129	.426	14-44	.318	31-49	.633	6	29	35	2.5	30	0	59	31	4	21	155	11.1
5	NICKEL, Tyler	15-15	342:40	22.8	51-122	.418	35-95	.368	23-27	.852	11	25	36	2.4	14	0	14	6	8	9	160	10.7
2	COLLINS, MJ	15-1	310:13	20.7	42-98	.429	15-47	.319	17-24	.708	10	17	27	1.8	14	0	10	15	0	10	116	7.7
22	CAREY, Jaylen	15-1	297:37	19.8	42-96	.438	3-18	.167	24-42	.571	23	66	89	5.9	34	0	14	20	10	8	111	7.4
3	TANNER, Tyler	15-0	310:59	20.7	43-81	.531	11-38	.289	13-16	.813	10	30	40	2.7	25	0	31	0	2	35	110	7.3
4	HUFFMAN, Grant	15-15	341:09	22.7	32-61	.525	5-16	.313	13-18	.722	7	34	41	2.7	34	1	40	16	5	25	82	5.5
30	MANON, Chris	15-8	229:23	15.3	26-45	.578	2-13	.154	17-21	.810	21	32	53	3.5	29	0	18	10	14	22	71	4.7
24	ROBERTS, JaQualon "JQ"	10-0	48:22	4.8	5-8	.625	0-1	.000	8-10	.800	4	5	9	0.9	6	0	1	1	3	2	18	1.8
10	WILLIAMS, Jordan	9-0	33:46	3.8	5-10	.500	1-5	.200	1-2	.500	1	5	6	0.7	1	0	0	3	0	0	12	1.3
25	KEEFFE, Miles	8-0	16:14	2.0	1-2	.500	1-1	1.000	5-6	.833	1	3	4	0.5	1	0	2	1	0	0	8	1.0
7	CALTON, Graham	8-0	14:59	1.9	1-3	.333	0-2	.000	0-0	.000	0	1	1	0.1	1	0	0	0	0	0	2	0.3
21	SMITH, Hollman	6-0	09:22	1.6	0-2	.000	0-2	.000	0-0	.000	0	3	3	0.5	2	0	0	0	0	0	0	0.0
15	MESSER, Coleson	8-0	17:12	2.2	0-4	.000	0-2	.000	0-0	.000	0	3	3	0.4	1	0	3	2	0	1	0	0.0
Теа	am		-								30	21	51					4				
Tot	tal	15	3000		449-938	.479	127-392	.324	244-330	.739	179	378	557	37.1	243	2	230	146	69	157	1269	84.6
Op	ponents	15	3000		357-845	.422	99-295	.336	194-277	.700	149	356	505	33.7	262	6	168	239	53	88	1007	67.1

# **Team Statistics**

			ream Results
	VU	OPP	Date
Scoring	1269	1007	11/04/2024
Points per game	84.6	67.1	11/10/2024
Scoring margin	+17.5	-	11/13/2024
Field goals-att	449-938	357-845	11/16/2024
Field goal pct	.479	.422	11/21/2024
3 point fg-att	127-392	99-295	11/22/2024
3-point FG pct	.324	.336	11/24/2024
3-pt FG made per game	8.5	6.6	11/29/2024
Free throws-att	244-330	194-277	12/04/2024
Free throw pct	.739	.700	12/08/2024
F-Throws made per game	16.3	12.9	12/18/2024
Rebounds	557	505	12/21/2024
Rebounds per game	37.1	33.7	12/30/2024
Rebounding margin	+3.5	-	01/04/2025
Assists	230	168	01/07/2025
Assists per game	15.3	11.2	
Turnovers	146	239	
Turnovers per game	9.7	15.9	
Turnover margin	+6.2	-	
Assist/turnover ratio	1.6	0.7	
Steals	157	88	
Steals per game	10.5	5.9	
Blocks	69	53	
Blocks per game	4.6	3.5	
Winning streak	0	-	
Home win streak	0	-	
Attendance	57510	13452	
Home games-Avg/Game	9-6390	2-6726	
Neutral site-Avg/Game	-	4-4969	

Team Results				
Date	Opponent		Score	Att.
11/04/2024	UMES	W	102-63	5011
11/10/2024	Southeast Mo. St.	W	85-76	5700
11/13/2024	California	W	85-69	5945
11/16/2024	Jackson St.	W	94-81	5249
11/21/2024	vs Nevada	W	73-71	2291
11/22/2024	vs Seton Hall	W	76-60	2823
11/24/2024	vs Drake	L	70-81	2119
11/29/2024	Tennessee Tech	W	87-56	6068
12/04/2024	at Virginia Tech	W	80-64	4973
12/08/2024	vs TCU	W	83-74	12642
12/18/2024	The Citadel	W	105-53	6317
12/21/2024	Austin Peay	W	85-55	7230
12/30/2024	New Orleans	W	100-56	7302
01/04/2025	at LSU	W	80-72	8479
01/07/2025	Mississippi St.	L	64-76	8688

## SEC STATS



# 2024-25 Vanderbilt Men's Basketball Combined Team Statistics In Conference games

# Page 1/1 as of Jan 09, 2025

Game Records					Score by Periods				
Record	Overall	Home	Away	Neutral	Team	1st	2nd	ОТ	тот
ALL GAMES	1-1	0-1	1-0	0-0	Vanderbilt	62	02	0	144
CONFERENCE	1-1	0-1	1-0	0-0	vanderbilt	62	82	0	144
NON-CONFERENCE	0-0	0-0	0-0	0-0	Opponents	66	82	0	148

#### Team Box Score

No	Diavor				Tota	al	3-Poi	nt	F-Th	row		Rebo	ound	s								
NO.	Player	GP-GS	MIN	AVG	FG-FGA	FG%	3FG-3FGA	3FG%	FT-FTA	FT%	OFF	DEF	тот	AVG	PF	DQ	Α	то	BLK	STL	PTS	AVG
11	HOGGARD, A.J.	2-2	60:29	30.2	13-29	.448	2-8	.250	7-10	.700	1	1	2	1.0	5	0	7	6	1	3	35	17.5
5	NICKEL, Tyler	2-2	49:24	24.7	6-16	.375	5-14	.357	4-4	1.000	1	4	5	2.5	3	0	2	0	2	1	21	10.5
22	CAREY, Jaylen	2-0	53:22	26.7	9-21	.429	1-3	.333	2-5	.400	5	9	14	7.0	3	0	4	4	2	3	21	10.5
4	HUFFMAN, Grant	2-2	52:22	26.2	6-8	.750	2-3	.667	2-4	.500	1	4	5	2.5	9	1	2	3	0	4	16	8.0
2	COLLINS, MJ	2-0	41:30	20.8	5-11	.455	1-5	.200	5-8	.625	2	3	5	2.5	1	0	0	1	0	2	16	8.0
99	MCGLOCKTON, Devin	2-2	45:14	22.6	5-11	.455	1-5	.200	2-2	1.000	8	8	16	8.0	5	0	3	2	4	1	13	6.5
1	EDWARDS, Jason	2-0	28:29	14.2	2-17	.118	1-8	.125	7-7	1.000	0	3	3	1.5	1	0	0	3	0	0	12	6.0
3	TANNER, Tyler	2-0	40:38	20.3	4-11	.364	0-5	.000	1-2	.500	1	5	6	3.0	4	0	2	0	0	3	9	4.5
30	MANON, Chris	2-2	28:33	14.3	0-2	.000	0-1	.000	1-2	.500	4	5	9	4.5	7	0	2	1	1	0	1	0.5
Теа	m										10		10					2				
Tot	al	2	400		50-126	.397	13-52	.250	31-44	.705	33	42	75	37.5	38	1	22	22	10	17	144	72.0
Орј	oonents	2	400		51-105	.486	11-34	.324	35-42	.833	15	48	63	31.5	35	1	17	26	9	13	148	74.0

## **Team Statistics**

	VU	OPP
Scoring	144	148
Points per game	72.0	74.0
Scoring margin	-2.0	-
Field goals-att	50-126	51-105
Field goal pct	.397	.486
3 point fg-att	13-52	11-34
3-point FG pct	.250	.324
3-pt FG made per game	6.5	5.5
Free throws-att	31-44	35-42
Free throw pct	.705	.833
F-Throws made per game	15.5	17.5
Rebounds	75	63
Rebounds per game	37.5	31.5
Rebounding margin	+6.0	-
Assists	22	17
Assists per game	11.0	8.5
Turnovers	22	26
Turnovers per game	11.0	13.0
Turnover margin	+2.0	-
Assist/turnover ratio	1.0	0.7
Steals	17	13
Steals per game	8.5	6.5
Blocks	10	9
Blocks per game	5.0	4.5
Winning streak	0	-
Home win streak	0	-
Attendance	8688	8479
Home games-Avg/Game	1-8688	1-8479
Neutral site-Avg/Game	-	0-0

### **Team Results**

Date	Opponent		Score	Att.
01/04/2025	at LSU	W	80-72	8479
01/07/2025	Mississippi St.	L	64-76	8688

VANDERBILT COMMODORES // THE FIRST IN COLLEGE BASKETBALL



2024-25 VANDERBILT BASKETBALL // @VANDYMBB // #ANCHORDOWN

29