

2024-25 SCHEDULE

Overall: 10-1 | SEC: 0-0 Home: 7-0 | Away: 2-0 | Neutral: 1-1 NET Ranking: 9 | Streak: W-3

NOVEMBER (7-1)

4	Lipscomb	Win	102-50
8	Austin Peay	Win	93-37
14	at South Florida	Win	62-49
17	Butler	Win	81-52
20	Hampton	Win	94-45
22	Samford	Win	104-59
26	vs. Arizona^	Win	71-60
27	vs. Michigan State^	Loss	70-78

DECEMBER (3-0)

1	Appalachian State	Win	94-40
4	at Miami [#]	Win	88-70
14	Evansville	Win	106-40
19	at Dayton	6 p.m.	ESPN+
21	West Georgia	11 a.m.	SEC Network+
<u>29</u>	Alabama A&M	11 a.m.	SEC Network

JANUARY (0-0)

2	Georgia*	6:30 p.m.	SEC Network+
5	Kentucky*	2 p.m.	SEC Network+
9	at Ole Miss*	6:30 p.m.	SEC Network+
11	at LSU*	6 p.m.	SEC Network
19	Tennessee*	2 p.m.	SEC Network+
23	Arkansas*	6:30 p.m.	SEC Network+
26	at Alabama*	1 p.m.	SEC Network
30	at Florida*	6 p.m.	SEC Network+

FEBRUARY (0-0)

2	Ole Miss*	2 p.m.	SEC Network+
6	at Texas*	8 p.m.	SEC Network
13	Mississippi State*	8 p.m.	SEC Network
16	at Auburn*	3 p.m.	SEC Network
20	at Oklahoma*	6 p.m.	SEC Network+
23	South Carolina*	2 p.m.	SEC Network+
<u>27</u>	Texas A&M*	6:30 p.m.	SEC Network+
<u>M</u> /	ARCH (0-0)		
2	at Missouri*	2 p.m.	SEC Network+
6-9	SEC Tournament	TBD	TBD

All times Central • Home games in bold • Neutral games in italics

*SEC game • ^Acrisure Classic (Palm Springs, Calif.) • #SEC/ACC Challenge • %SEC Tournament Rankinas: AP/Coaches • All aames times and dates are subject to change

GAME 12



VANDERBILT (RV/RV) (10-1, 0-0 SEC) VS. DAYTON (6-4, 0-0 A-10)

- **THURSDAY, DEC. 19** 6 p.m. CT
 - DAYTON, OHIO UD Arena (13,409)



ESPN+ Alex Mikos • Beth Flach

94.9 THE FAN

Vanderbilt Athletics App • Jake Lyman

STARTING FIVE

>> Vanderbilt heads to the birthplace of aviation fresh off a 106-40 victory over Evansville at Memorial Gymnasium this past Sunday. Sophomore Khamil Pierre registered 42 points to set Vandy's single-game scoring record. The 6-2 forward posted her eighth double-double of the season by adding 18 rebounds against the Purple Aces. Graduate student Leilani Kapinus also posted a double-double with 11 rebounds and 10 points off the bench. Freshman Mikayla Blakes tallied 22 points to extend her double-digit scoring streak to 11 games, while senior Iyana Moore collected 10 points.

>> The Commodores are 44-14 against nonconference opponents under head coach Shea Ralph. Vandy is 8-5 in true road games against non-SEC foes under Ralph. Vanderbilt has won six-straight road games coming into Thursday's contest, dating back to last season. Vanderbilt collected six SEC road victories in 2023-24, which set a school record for the most conference road wins in a season.

>> Vanderbilt heads into its final road game of the 2024 calendar year this Thursday at Dayton. The Dores are 8-2 in true road games in 2024, which includes a school-record six SEC road wins from the 2023-24 campaign.

>> The Dores and Flyers will meet for the 10th time on the hardwood. It is a series that dates back to 1987, with Vanderbilt holding a 6-3 lead. The Commodores knocked off Dayton last season, 70-53, on Dec. 20, 2023, at Memorial Gymnasium.

>> Vandy is making its fifth trip to UD Arena. The Commodores are 2-2 against the Flyers in Dayton. The Flyers have won two-straight games against Vanderbilt at UD Arena, claiming an 81-56 victory in the last meeting on Nov. 18, 2015. Vandy's last road win over Dayton came on Jan. 19, 1999, claiming a 59-50 decision.



TEAM COMPARISON

10-1	Overall Record	6-4
87.7	Points Per Game	64.9
52.7	Opp. Per Game	62.4
46.8	Field Goal Pct.	39.8
36.8	Opp. Field Goal Pct.	39.1
31.5	3-Point Pct.	27.8
26.2	Opp. 3-Point Pct.	27.4
75.9	Free Throw Pct.	69.9
44.4	Rebounds Per Game	67.0
+12.1	Rebounding Margin	39.5
16.9	Assists Per Game	+3.6
13.9	Turnovers Per Game	12.2
14.3	Steals Per Game	18.6
2.8	Blocks Per Game	3.4

SERIES HISTORY

Games:	9					
Vanderbilt Series Record: 6-3						
Games in Nashv	ille: 4-1					
Games in Daytor	n, Ohio: 2-2					
Neutral Site Gam	nes: 0-0					
First Meeting:	Dec. 19, 1987, in Nashville Vanderbilt, 82-67					
Last Meeting:	Dec. 20, 2023, in Nashville Vanderbilt, 70-53					
Last Vandy Win:	Dec. 20, 2023, in Nashville 70-53					
Last Vandy Loss:	Nov. 18, 2015, in Dayton 56-81					
Last Home Win:	Dec. 20, 2023, 70-53					
Last Road Win:	Jan. 19, 1999, 59-50					
Last Neutral Win	: Never					
Last Home Loss	Dec. 21, 2014, 67-71					
Last Road Loss:	Nov. 18, 2015, 56-81					
Last Neutral Los	Last Neutral Loss: Never					
Current Vanderb	ilt Streak: W-1					

LAST FIVE GAMES

Date	Location	Vandy Result	Score
12/20/23	Nashville	Win	70-53
11/18/15	Dayton	Loss	56-81
12/21/14	Nashville	Loss	67-71
11/24/13	Nashville	Win	82-52
11/18/12	Dayton	Loss	66-71



MIKAYLA BLAKES G•5-8• Fr Somerset, N.J. Rutgers Prep HS Points • 20.4 FG% • 46.3 3PFG% • 34.2 Boards • 2.6 Assists • 3.7 Steals • 2.6

JANE

NWABA

G • 5-10 • Gr. Carlson, Calif. Pepperdine

Points • 5.5

FG% • 50.0

3PEG% • 313

Boards • 2.5

Assists • 1.1

Steals • 0.9

PROJ



G • 5-10 • Gr. Prosper, Texas Prosper, Texa Duke • Baylor Points • 4.6 FG% • 44.2 FT% • 83.3 Boards • 5.5 Assists • 2.9 Steals • 12

KHAMIL PIERRE F • 6-2 • So. Phoenix, Ariz. Phoenix, . Perry HS Points • 22.9 FG% • 60.4 FT% • 64.6 Boards • 11.8 Assists • 1.3 Steals • 4.0



ΙΥΔΝΔ MOORE G • 5-8 • Sr. Blackman HS Points • 11.2 FG% • 36.5 3PFG% • 33.3 Boards • 2.8 Assists • 2.6 Steals • 0.7

VANDERBILT WBB QUICK FACTS

HOME ARENA: MEMORIAL GYMNASIUM (14,316) 2023-24 RECORD: 23-10 2023-24 SEC RECORD: 9-7 POSTSEASON: 1-1 (NCAA FIRST ROUND) LETTERWINNERS RETURNING/LOST: 9/4 STARTERS RETURNING/LOST: 5/1 NEWCOMERS: 4

THE UNIVERSITY

LOCATION: NASHVILLE, TENN. AFFILIATION: NCAA DIVISION I CONFERENCE: SOUTHEASTERN (SEC) MASCOT: COMMODORES COLORS: BLACK & GOLD CHANCELLOR: DANIEL DIERMEIER DIRECTOR OF ATHLETICS: CANDICE STOREY LEE FACULTY ATHLETICS REP: TRACE WILGUS

PROGRAM HISTORY

ALL-TIME RECORD: 890-544 (.619) ALL-TIME SEC RECORD: 265-273 (.493) ALL-TIME SEC TOURNAMENT RECORD: 49-38 (.563) SEC TOURNAMENT TITLES: 6 ('93, '95, '02, '04, '07, '09) NCAA TOURNAMENT APPEARANCES: 28 NCAA TOURNAMENT RECORD: 40-28 (.588) LAST NCAA TOURNAMENT APPEARANCE: 2024 LAST POSTSEASON APPEARANCE: 2024 (NCAA)

SOCIAL MEDIA

FACEBOOK: /VANDYWBB INSTAGRAM: @VANDYWBB X/TWITTER: @VANDYWBB WEBSITE: VUCOMMODORES.COM

ATHLETIC COMMUNICATIONS

V

VANDERBILT WOMEN'S BASKETBALL SID: CHRIS CASKEY, 2ND SEASON EMAIL: CHRIS.CASKEY@VANDERBILT.EDU PHONE NUMBER: 606-207-7481 ASSOCIATE ATHLETIC DIRECTOR: BRIAN FREMUND

DORE NOTES

GAME COVERAGE

Saturday's contest against Evansville streams live on ESPN+ via the Watch ESPN app, with Alex Mikos and Beth Flach calling the action. Fans can listen to Jake Lyman locally on 94.9 The Fan and the Vanderbilt Commodores app outside of Nashville.

LOOKING TO GO 11-1

The Commodores stand at 10-1 through their first 11 games for the second-straight season. It is the first time the Dores have opened back-to-back seasons at 10-1 or better since the 2003-04 and 2004-05 campaigns. Vanderbilt comes into Thursday seeking a second-straight 11-1 start, as Vandy began the 2023-24 season at 16-1.

KHAMIL EARNS HER SECOND SEC PLAYER OF THE WEEK HONOR

Sophomore Khamil Pierre was named SEC Player of the Week for the second time this season on Dec. 17. The 6-2 forward averaged an SEC-best 42.0 points, 18.0 points, and 8.0 steals this week, as Pierre set the Vanderbilt women's basketball single-game scoring record with a 42-point performance against Evansville in a 106-40 win on Dec. 16. It is Pierre's second SEC Player of the Week selection of her career, as she previously earned the distinction on Nov. 26 of this season. She is the first player since Ciaja Harbison in 2022-23 to be named SEC Player of the Week multiple times in a season. Pierre also becomes the fifth Commodore to earn multiple SEC Player of the Week honors. Overall, it is Pierre's seventh SEC weekly honor, as she was named SEC Freshman of the Week a program-record five times during the 2023-24 campaign.

PIERRE HAULING IN THE AWARDS

he U.S. Basketball Writers Association (USBWA) named Vanderbilt women's basketball sophomore Khamil Pierre as one of five USBWA Ann Meyers Drysdale National Players of the Week.

It is the first USBWA Ann Meyers Drysdale National Players of the Week selection for Pierre. Additionally, she was also selected as this week's runner-up for the Associate Press National Player of the Week and was named the Tennessee Sports Writers Association (TSWA) Women's Basketball Player of the Week.

PIERRE'S 42-POINT PERFORMANCE

Khamil Pierre put on one of the most memorable performances in Vanderbilt women's basketball history in the 106-40 win over Evansville on Dec. 14. She posted 42 points, 18 rebounds, and eight steals in the win over the Purple Aces. Her 42-point performance set a new program record for most points scored in a single game, passing the previous mark of 41 points shared by Chantelle Anderson (Feb. 8, 2001) and Ciaja Harbison (Jan. 29, 2023).

The 6-2 forward started her day with a bang against the Purple Aces, scoring 20 points in the first quarter. Pierre's performance in the opening frame on Saturday marked the most points scored by a Commodore in the first quarter in program history. Additionally, Pierre ties Marnelle Garraud's program record for most points scored in any quarter, which was set on Jan. 16, 2023, in the fourth quarter at Arkansas.

Her 19 made field goals tie the program record for more field goals made in a game in Vanderbilt history, tying Anderson's 19 made field goals in her 40-point performance vs. Portland State. The 19 made field goals are also the sixth-most in SEC history.

The 42 points scored are the most in an NCAA Division I game this season. It is also tied for the most points scored by an SEC player since the 2020-21 season.

KHAMIL'S ELITE STAT LINE

The 42 points, 18 rebounds, and eight steals for Khamil Pierre against Evansville establish new career highs in each category. Her combined 60 points and rebounds are the most collected by a Vanderbilt women's basketball player in a game in program history. Her 42-point performance last Saturday also extended her career-long double-digit scoring streak to 13 games dating back to last season. She also collected her eighth double-double of the season, which is tied for the sixth-most in a season since 1999-00.

Pierre is the fifth NCAA Division I women's basketball player since 1999-00 to have a game stat line of 40-plus points, 15-plus rebounds, and 5-plus steals, and she is the first player to accomplish the feat since the 2013-14 season. Pierre is the fifth Commodore since 1999-00 to have a game with 30-plus points and 10-plus rebounds.

DYNAMIC DUO

Sophomore Khamil Pierre and freshman Mikayla Blakes are the only pair of teammates in all of NCAA Division I to average over 20.0 points per game. Pierre enters the weekend ranked 15th nationally at 22.9 points per contest, while Blakes' 20.4 points per contest is 19th in the nation and the highest scoring average by a freshman in NCAA Division I this season. Combined, Pierre and Blakes are averaging a combined 43.3 points per game this season.

 \mathbb{V}

ROSTER BREAKDOWN

CLASS

GRADUATE (3): Leilani Kapinus, Jane Nwaba, Jordyn Oliver SENIOR (2): Iyana Moore, Sacha Washington JUNIOR (2): Jada Brown, Justine Pissott SOPHOMORE (4): Madison Greene, Aga Makurat, Aiyana Mitchell, Khamil Pierre

FRESHMAN (2): Mikayla Blakes, Trinity Wilson

POSITION

FORWARD (6): Aiyana Mitchell, Jane Nwaba, Khamil Pierre, Justine Pissott, Sacha Washington, **Trinity Wilson**

GUARD (8): Mikayla Blakes, Jada Brown, Madison Greene, Leilani Kapinus, Aga Makurat, Iyana Moore, Jordyn Oliver, Justine Pissott

HOME STATE/COUNTRY

NEW JERSEY (2): Mikayla Blakes, Justine Pissott WISCONSIN (2): Leilani Kapinus, Iyana Moore CALIFORNIA (1): Jane Nwaba GEORGIA (1): Sacha Washington ARIZONA (1): Khamil Pierre ARKANSAS (1): Jada Brown COLORADO (1): Aiyana Mitchell MINNESOTA (1): Trinity Wilson OHIO (1): Madison Greene POLAND (1): Aga Makurat TEXAS (1): Jordyn Oliver

COACHES & STAFF

HEAD COACH: SHEA RALPH · 4TH SEASON ASSOCIATE HEAD COACH: TOM GARRICK · 4TH SEASON ASSISTANT COACH: ASHLEY EARLEY . 4TH SEASON ASSISTANT COACH: KEVIN DEMILLE . 4TH SEASON ACH/AST. DIR. OF OPS: ERIC MUNDINGER · 3RD SEASON CHIEF OF STAFF/EXECUTIVE DIR. OF OPS: CHRIS BRANN · 4TH SEASON INTERNALOPS/ON-CAMPUSRECRUITING COORD: KOKO NELSON • 4TH SEASON DIR OF STUDENT-ATHLETE SUCCESS & COMMUNITY RELATIONS: KYLA IRWIN-4TH SEASON DIR. OF STRENGTH & CONDITIONING: JENA READY . 1ST SEASON SENIOR ASSO. ATHLETIC TRAINER: ALLISON SHEPHERD · 4TH SEASON DIR. OF CREATIVE CONTENT: LEAH DUSTERHOFT · 4TH SEASON SPECIAL PROJECTS & ATHLETIC CULTURE: YVONNE HAWKINS · 1ST SEASON DIR. OF PLAYER ENGAGEMENT & INFLUENCE: AUDREY MONTGOMERY · 1ST SEASON VIDEO COORDINATOR: JT OREM . 1ST SEASON

SPORTS INFORMATION DIRECTOR: CHRIS CASKEY . 2ND SEASON





FRONT ROW (L-R) MADISON GREENE, LEILANI KAPINUS, JORDYN OLIVER, IYANA MOORE, JADA BROWN, MIKAYLA BLAKES BACK ROW (L-R) SACHA WÁSHINGTON, KHAMIĹ PIERRE, AGA MAKURAT, AIYANA MIŤCHELL, JUSTIŃE PISSOTT, TRÍNITY WILSON, JANE NWAB

2 **024-25 ROSTER**

No.	Name	POS	ΗТ	YR	EXP	Hometown (Previous School)
1	Mikayla Blakes	G	5-8	Fr.	HS	Somerset, N.J. (Rutgers Prep)
2	Jada Brown	G	5-8	Jr.	2V	Bentonville, Ark. (Bentonville HS)
4	Madison Greene	G	5-6	So.	1V	Columbus, Ohio (Pickerington Central HS)
5	Leilani Kapinus	G	5-10	Gr.	TR	Madison, Wis. (Penn State)
10	Jane Nwaba	F	5-10	Gr.	TR	Carson, Calif. (Pepperdine)
11	Jordyn Oliver	G	5-10	Gr.	1V	Prosper, Texas (Duke)
12	Khamil Pierre	F	6-2	So.	1V	Phoenix, Ariz. (Perry HS)
13	Justine Pissott	G/F	6-4	Jr.	1V	Toms River, N.J. (Tennessee)
14	Aiyana Mitchell	F	6-4	So.	1V	Colorado Springs, Colo. (Fountain-Fort Carson HS
23	Iyana Moore	G	5-8	Sr.	2V	Milwaukee, Wis. (Blackman HS)
24	Aga Makurat	G	6-2	So.	1V	Sierakowice, Poland (Sopocka Akademia Tenisowa
30	Trinity Wilson	F	6-3	Fr.	HS	Lakeville, Minn. (Lakeville North HS)
35	Sacha Washington	F	6-2	Sr.	3V	Lawrenceville, Ga. (Collins Hill HS)

COACHING STAFF

HEAD COACH: Shea Ralph - 4th Season - UConn '01 ASSOCIATE HEAD COACH: Tom Garrick - 4th Season - Rhode Island '88 ASSISTANT COACH: Ashley Earley - 4th Season - Vanderbilt '05 ASSISTANT COACH: Kevin DeMille - 4th Season - UConn '13 ASSISTANT COACH/AST. DIRECTOR OF OPERATIONS: Eric Mundinger - 3rd Season - Memphis '20

PRONUNCIATION

JADA BROWN: (Jay-Duh) LEILANI KAPINUS: (LAY-lawn-EE, Cap-n-IS) AGA MAKURAT: (Ah-gah, Mock-ew-Rah) AIYANA MITCHELL: (Eye-on-Uh) IYANA MOORE: (Eye-on-Uh) JANE NWABA: (Wah-Buh) KHAMIL PIERRE: (KAH-Meel, Pea-Air) JUSTINE PISSOTT: (Jus-TEEN, Pih-SOT) SACHA WASHINGTON: (Sah-SHUH)

SEC STANDINGS (AS OF DEC. 17, 2024)

Team	Record	SEC	Streak
5/3 LSU	13-0	0-0	W-13
18/16 Tennessee	8-0	0-0	W-8
6/6 Texas	11–1	0-0	W-4
Mississippi State (RV/RV	') 11–1	0-0	W-3
2/2 South Carolina	10-1	0-0	W-5
10/11 Oklahoma	10-1	0-0	W-4
RV/24 Alabama	10-1	0-0	W-1
Vanderbilt (RV/RV)	10-1	0-0	W-3
16/15 Kentucky	9-1	0-0	W-2
Missouri	10-3	0-0	W-5
25/RV Ole Miss	7-3	0-0	W-2
Auburn	7-3	0-0	W-2
Florida	7-4	0-0	W-4
Georgia	6-5	0-0	W-1
Texas A&M	6-5	0-0	W-1
Arkansas	6-6	0-0	L-1

POLLS	
	Press Top 25
as of D	Dec. 16
1) UCLA (30)	14) West Virginia
2) South Carolina* (1)	15) Michigan State*
3) Notre Dame	16) Kentucky*
4) UConn	17) Georgia Tech
5) LSU*	18) Tennessee*
6) Texas*	19) North Carolina
7) Southern Cal	20) Michigan
8) Maryland	21) NC State
9) Duke	22) Iowa
10) Oklahoma*	22) Nebraska
11) Ohio State	24) California
12) TCU	25) Ole Miss*
13) Kansas State	*Vanderbilt Opponent

Received Votes: Alabama*, Iowa State, Illinois, Utah, Vanderbilt, South Dakota State, Richmond, Creighton, Oklahoma State, Harvard, Mississippi State*

USA Today/WBCA Coaches Top 25 as of Dec. 17

1) UCLA (31)	14) West Virginia						
2) South Carolina*	15) Kentucky*						
3) LSU*	16) Tennessee*						
4) Notre Dame	17) Michigan State*						
5) UConn	18) North Carolina						
6) Texas*	19) NC State*						
7) Southern Cal	20) Georgia Tech						
8) Maryland	21) Baylor						
9) Ohio State	22) Iowa						
10) Duke	23) Iowa State						
11) Oklahoma*	24) Alabama*						
12) Kansas State	25) Michigan						
13) TCU	*Vanderbilt Opponent						
Received Votes: Ole Miss, O	Received Votes: Ole Miss, California, Nebraska,						

Illinois, Mississippi State*, Wisconsin, Florida State, Utah, **Vanderbilt**, South Dakota State, George Mason

V

TV/RADIO ROSTER



Mikayla Blakes G // 5-8 // Fr.

Somerset, N.J. Rutgers Prep HS



Jada Brown G // 5-8 // Jr. Bentonville, Ark. Bentonville HS



A Madison Greene G // 5-6 // So. Columbus, Ohio Pickerington Central HS



5 Leilani Kapinus G // 5-10 // Gr. Madison, Wis. Penn State



F // 5-10 // Gr. Carlson, Calif. Pepperdine Palisades Charter HS



Jordyn Oliver G // 5-10 // Gr. Prosper, Texas Duke // Baylor Prosper HS



12 Pierre

Phoenix, Ariz. Perry HS



Justine Pissott G/F // 6-4 // Jr.

Toms River, N.J. Tennessee Red Bank Catholic HS



THE Alyana Mitchell F // 6-4 // So. Colorado Springs, Colo.

Fountain-Fort Carson HS



23 Iyana Moore

G // 5-8 // Sr. Milwaukee, Wis. Blackman HS



24 AGA Makurat G // 6-2 // So. Sierakowice, Poland Sopocka Akademia Tenisowa



30 Trinity Wilson F // 6-3 // Fr. Lakeville, Minn. Lakeville North HS



5 Sacha Washington F // 6-2 // Sr. Lawrenceville, Ga. Lawrenceville HS

COACHING STAFF



Shea Ralph Head Coach 4th Season

V



Tom Garrick Associate Head Coach 4th Season



Ashley Earley Assistant Coach 4th Season



Kevin DeMille Assistant Coach 4th Season



Eric Mundinger Assistant Coach 3rd Season

V

CAREER

CAREER

PTS 29, Butler (11/17/24)

REB 5, Lipscomb (11/4/24)

AST 8, Hampton (11/20/24)

PTS 12, vs. NC State (11/24/22)

REB 4 (4x), Last: Radford (12/31/22)

TOP GAMES

TOP GAMES

24-25 SEASON

PTS 29, Butler (11/17/24)

REB 5, Lipscomb (11/4/24)

AST 8, Hampton (11/20/24)

PTS 4, Lipscomb (11/4/24)

REB 2 (3x), Last: App St. (12/1/24)

24-25 SEASON

GAME 12 • at DAYTON

PLAYER QUICK NOTES



1 · MIKAYLA BLAKES G • 5-8 • Fr. • Somerset, N.J. (Rutgers Prep HS) Undeclared

	GP-GS	MIN/G	FG%	3FG%	FT%	R/G	A/G	STL	BLK	PTS/G
24-25	11-11	28.5	46.3	34.2	86.5	2.6	3.7	2.6	0.2	20.4
CAREER	11-11	28.5	46.3	34.2	86.5	2.6	3.7	2.6	0.2	20.4



Humar	n & Org	anizatio	onal D	evelop	pment	• (J	ay-D	Duh)			 Two-time SEC Winter Academic Honor Ro
	GP-GS	MIN/G	FG%	3FG%	FT%	R/G	A/G	STL	BLK	PTS/G	• Made 22 career starts, all in '22-23
24-25	8-0	5.7	50.0	50.0	1.000	1.0	0.4	0.5	0.0	1.1	 Scored career-high 12 points
CAREER	57-22	14.2	28.4	28.5	81.8	0.9	0.6	0.4	0.0	2.7	vs. No. 13/11 NC State (11/24/22)
4			NG	DE	ENE	,					• Scored a season-high 16 pts vs. Samford
4 • 1 G·5-6	MAD 3 • So.		_				ator	n Ce	ntra	IHS)	0 1
G•5-6		• Colur	nbus	, Ohio			gtor	n Ce	ntra	IHS)	 Scored a season-high 16 pts vs. Samford Leads the team in points off the bench at 10 Made her first career start at South Fla. (11/1)
G•5-6	6 • So.	• Colur	nbus	, Ohio		ering				II HS) PTS/G	• Leads the team in points off the bench at 10
G•5-6	3 • So. ine, Hea	• Colur alth & S	nbus lociet	s, Ohio y	(Pick	ering				-	Leads the team in points off the bench at 10 Made her first career start at South Fla. (11/1)



DERBILT

G • 5-	-10 · G	r • Ma								
				,						
Huma	in Deve	lopmer	nt Stu	dies •	(LAY-I	awn-	EE, C	Cap-	N-IS)
	GP-GS	MIN/G	FG%	3FG%	FT%	R/G	A/G	STL	BLK	PTS/G
	01-03	101111/0								
24-25	10-0	20.4	46.0	30.8	72.2	4.6	2.3	2.4	0.7	6.3



10 · JANE NWABA
G • 5-10 • Gr. • Carlson, Calif. (Pepperdine)
Medicine, Health & Society • (Wah-BUH)



11 · JORDYN OLIVER												
	G • 5-10 • Gr. • Carlson, Calif. (Baylor • Duke)											
Leaue	Leadership & Organizational Performance GP-GS MIN/G FG% 3FG% FT% R/G A/G STL BLK PI											
24-25	11-11	26.9	44.2		83.3					<u></u>		
CARFER	124-44	17.9	49.8	23.1	50.8	35	24	0.8	03			





	G/F·	6-4 • n & Org	Jr. • To	oms	River	, r
		GP-GS	MIN/G	FG%	3FG%	
Ð	24-25	7-0	9.0	29.2	25.0	1
ILT	CAREER	67-28	14.2	34.6	33.5	8





DERBILT

24.25	0.0	F 7	F0.0 F			1.0		0.5	0.0 1.1	· · · · · · · · · · · · · · · · · · ·	REB	2 (3X), Last: App St. (12/1/24)	RED	4 (4X), Last: Radiord (12/31/22)
24-25 CAREER	8-0 57-22	5.7 14.2						0.5 0.4		Scored career-high 12 points vs. No. 13/11 NC State (11/24/22)	AST	1 (3x), Last: App St. (12/1/24)	AST	5, Tarleton State (11/15/22)
4.1	MAD	ISO	N GE	EER	JE					 Scored a season-high 16 pts vs. Samford 	то	P GAMES		
-							ton	Cen	itral HS)	 Leads the team in points off the bench at 10.1 ppg 		5 SEASON	CARE	ER
Medic	ine, Hea	alth & S	ociety			_				• Made her first career start at South Fla. (11/14)	PTS	16, Samford (11/22/24)	PTS	17, La. Tech (12/3/23)
	GP-GS	MIN/G	FG% 3	FG% FT	٢%	R/G	A/G	STL I	BLK PTS/G	and scored 15 points with a career-best 5 3-pt FG	REB	5, Lipscomb (11/4/24)	REB	5, Lipscomb (11/4/24)
24-25 CAREER	11-4 22-4	24.6 22.2				2.7 2.1		1.7 1.5		 Scored 14 pts and set career-highs in FGM (6), Reb (5), Ast (4), Stl (6), and minutes played (28) vs. Lipscomb in the season opener 	AST	6, Samford (11/22/24)	AST	6, Samford (11/22/24)
				-	_					Recorded two double-doubles on the year		PGAMES		
	10 · Gr								I-IS)	Made her Vanderbilt debut on Nov. 8 vs. Austin Peay		5 SEASON		REER
								-	BLK PTS/G	Two-Time All-Big Ten HM & Defensive Team ('23, '24)	PTS	11, Samford (11/22/24)		25, vs. Saint Francis (12/17/23)
24-25	10-0	20.4						2.4		Her 228 steals at Penn State ranks 11th in school history	REB	11, Evansville (12/14/24)	RE	, , ,
CAREER	105-94	26.7				6.2				• 8 pts away from scoring 1,100 pts collegiate pts	AST	6, Samford (11/22/24)	AS	6 (2x), Last: Samford (11/22/24)
10 .	JAN	IE N	WAE	łΔ						 Scored a season-high 12 pts vs. App State (Dec. 1) 	то	P GAMES		
	10 • Gr				Per	ppe	rdir	ne)		• All-WCC Honorable Mention ('24)		5 SEASON	CARE	ER
Medic	ine, Hea	alth & S	Society	• (Wah-	-BUH	-1)				• Collected 11 career double-doubles, with nine	PTS	12, Appalachian St. (12/1/24)	PTS	22, San Francisco (2/1/24)
	GP-GS	MIN/G	FG% 3	FG% FT	٢%	R/G	A/G	STL I	BLK PTS/G	coming during '23-24	REB		REB	12 (3x), Last: at LMU (1/27/24)
24-25 CAREER	11-9 116-73	15.9 23.5				2.5 5.1		0.9 1.0		• Averaged 10.0 pts, 6.9 reb, 2.6 ast, & 1.1 stl over her final two seasons at Pepperdine	AST	3, Lipscomb (11/4/24)	AST	8, at San Francisco (1/11/24)
	JOR									• Dished out 3-plus assists in 7 of her last 9 games	то	PGAMES		
	10 • Gr						۰Dı	uke)	Appeared in 124 collegiate games with 44 starts	24-2	5 SEASON	CARE	
20000			FG% 31				NG	стіі	BLK PTS/G	Shot 70% from the field or better in 10 games in 23-24	PTS	10, vs. Michigan State (11/27/24)	PTS	15 (2x), Last: WKU (11/15/23)
24-25	11-11	26.9						1.2		 Played 2 seasons at Baylor then 1 year at Duke 	REB	9, at Miami (12/4/24)	REB	11 (2x), Last: vs. UNI (11/25/23)
CAREER	124-44	17.9						0.8		• ESPN 5-Star Recruit & McDonald's All-American in '19	AST	6, Butler (11/17/24)	AST	10, Northwestern St. (12/18/20)
12.	КНА	MIL	. PIE	RRE						• 2-x SEC Player of the Week - Nov. 26, Dec. 17	то	P GAMES		
	2 • So.					rу H	S)			Scored a school-record 42 pts vs. Evansville (Dec. 14)	24-2	5 SEASON	CARE	ER
Undeo	lared •	(KAH-N	4eel, Pea	ı-Air)						• Ranks second in NCAA in double-doubles (8)	PTS	28, at Miami (12/4/24)	PTS	28 (2x), Last: at Miami (12/4/24)
	GP-GS	MIN/G	FG% 3	FG% FT	٢%	R/G	A/G	STL I	BLK PTS/G	• Only NCAA D-I player to average at over 22.0 ppg	REB	15, Arizona (11/26/24)	REB	15 (2x), Last: Arizona (11/26/24)
24-25	10-10	27.8				11.8				and 11.0 rpg this season	AST	4, Michigan State (11/27/24)	AST	4, Michigan State (11/27/24)
CAREER	43-21	21.2	49.0 1	18.2 66	6.0	6.8 7	30.8	1.7	0.4 12.2	 Leads he team in scoring at 22.9 ppg 		, , , , , , , , , , , , , , , , , , , ,		.,
13 •	JUS	TIN	E PIS	550	тт	•				 Collected a season-best 7 reb. vs. App State 	то	P GAMES		
	6-4.								e)	• Made season debut vs. Butler (Nov. 17)	24-2	5 SEASON	CARE	ER
Huma	n & Orga	anizatio	onal Dev	elopme	ent •	· (Pih	-S01	T)		 Appeared in 33 games and made 28 starts in 	PTS	6, Samford (11/22/24)	PTS	17, Dayton (12/20/23)
	GP-GS	MIN/G		FG% FT	۳%	R/G	A/G	STL I	BLK PTS/G	her first season at Vanderbilt in '23-24	REB		REB	7, Appalachian St. (12/1/24)
24-25	7-0	9.0				2.4				 Second on the team with 52 made 3-pointers 		1 (2x), Last: App St. (12/1/24)		4 (2x), Last: at UT Martin (11/9/23)
CAREER	67-28	14.2	34.6 3	33.5 80	0.0	1.7	0.6	0.2	0.3 4.4	Played one seasons at Tennessee		()) ···· [[···()]]		. (,,)
14 •	AIY/		MIT	СНЕ	LL	-				• Averaging 5.6 ppg and 3.4 rpg in 11 games in '24-25	то	P GAMES		
				gs, Cok	0.(F	ount	tain-	-Car	son HS)	• Made her first career start vs. App State (Dec. 1)	24-2	5 SEASON	CARE	ER
Undec	lared • (Pulled down a career-high 6 reb. vs. Mich. State	PTS	10 (2x), Last: App St. (12/1/24)	PTS	10 (2x), Last: App St. (12/1/24)
									BLK PTS/G	& App State	REB	6 (2x), Last: App St. (12/1/24)	REB	6 (2x), Last: App St. (12/1/24)
24-25 CAREER	11-1 26-1	11.9 7.3				3.4 1.8				 Scored career-high 10 pts twice this season 	AST	1 (2x), Last: Hampton (11/20/24)	AST	1 (2x), Last: Hampton (11/20/24)
23		NA	MOO	RE						• Third on the team in scoring at 11.2 ppg	то	P GAMES		
	8 • Sr.				(Bla	ackr	mar	n HS	5)	• Her 1,025 pts rank 38th in school history		5 SEASON	CARE	ER
	n & Orga									Scored her 1,000th career pt vs. App State	PTS	17, Michigan State (11/27/24)	PTS	37, at Kentucky (1/11/24)
	CD CC	MIN/G	FG% 31	FG% FT	۳%	R/G	A/G	STL I	BLK PTS/G		REB			
-	99-93	Mini (- 4 -			All CEC Cases and Teams (22.4)		b (ZX), Last Samon (11/7/74)		
24-25 CAREER	10-9 78-59	27.9				2.8			0.2 11.2	 All-SEC Second Team ('24) Ranekd 6th in SEC games at 17.6 ppg in '23-24 		6 (2x), Last: Samford (11/22/24) 7, at Miami (12/4/24)	REB	9, at Missouri (2/29/24) 8, at Kentucky (1/11/24)

• 3x SEC Freshman of the Week

• First Dore to score double-digit points in all 11 games

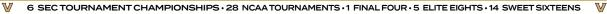
to begin her Vandy career since at least 1999-00

• Her 29 pts vs. Butler ties her for the 5th-most

• Had 23 pts, 5 reb, 5 ast, 2 stl in her first college game Scored 4 pts in 13 min. vs. Lipscomb in the

points scored by a Vandy freshman

Nov. 19, Nov. 26, Dec. 10



CAREER

CAREER

V

TOP GAMES

TOP GAMES

24-25 SEASON

PTS 10, Appalachian St. (12/1/24)

AST 3, Appalachian St. (12/1/24)

REB 5, Hampton (11/20/24)

24-25 SEASON

GAME 12 • at DAYTON

PTS 18 (2x), Last: at South Carolina (1/28/24)

REB 7, at South Carolina (1/28/24)

AST 3 (3x), Last: App State (12/1/24)

PLAYER QUICK NOTES



24 · AGA MAKURAT G+6-2+So.+Sierakowice, Poland (Sopocka Akademia Tenisowa)

Humai	Human & Organizational Development • (AH-Gah MOCK-ew-RAH)													
	GP-GS	MIN/G	FG%	3FG%	FT%	R/G	A/G	STL	BLK	PTS/G				
24-25	00	13.1												
CAREER	41-3	14.0	32.5	30.0	80.0	1.7	0.6	0.3	0.5	3.9				



 • TR -3 • Fr. clared						ille	No	rth	HS)
GP-GS	MIN/G	FG%	3FG%	FT%	R/G	A/G	STL	BLK	PTS/



		F • 6−3 • Fr. • Lakeville, Minn. (Lakeville North H Jndeclared								nHS)	Ranked the fifth-best player in Minnesota	24-25 SEASON			CAR	CAREER		
	Undec						- 1-				according to PrepGirlsHoops.com		4, Aus	stin Peay (11/8	8/24)	PTS	4, Austin Peay (11/8/24	,)
		GP-GS	MIN/G		3FG%	FT%				K PTS/G	Selected to Minnesota All-Star Basketball Game	REB	5 (2x)	, Last: APSU (I	L1/8/24)	REB	5 (2x), Last: APSU (11/8	3/24)
	24-25	6-0	5.6	31.3		33.3			0.0 0.2		 Collected over 1,000 pts and 1,000 reb during 	AST	1 (3x)	, Last: App Sta	te (12/1/24)	AST	1 (3x), Last: App State (12/1/24
1	CAREER	6-0	5.6	31.3		33.3	2.0	0.5	0.0 0.2	2 1.8	her prep career	1.01	- (0/)	, 2000, pp 00	(12) 2) 2 1)		(. <i>n</i>	
	35	SA	СНА	w	ASH	ING	īΤΟ	N			Redshirting during the '24-25	то	P GA	MES				
	F•6-	2 • Sr.	• Law	renc	eville	, Ga.	(Col	lins	Hill F	IS)	Cheryl Miller Award Preseason Watchlist	24-2	5 SEAS	ON		CAREE	D	
	Huma	n & Org	anizat	ional [Develo	pmen	t•(S	ah-Sł	IUH)		 Appeared in 99 games and made 72 starts in 							
		GP-GS	MIN/G	FG%	3FG%	FT%	R/G	A/G	TL BL	K PTS/G	three seasons at Vanderbilt	PTS				PTS	33, vs. La. Tech (12/03/22)
	24-25										• Led the team with 8 double-doubles in '23-24	REB				REB	17, Fairfield (11/12/23)	
	CAREER	99-72	24.9	.487	.000	.639	7.3	1.1	1.0 1.	1 10.2	• Led Vandy with 7.9 rpg in '23-24	AST				AST	7, Fairfield (11/12/23	
												RAI			GCARE	ERAT	VANDERBILT	
		SHE										SEA	SON	OVERALL	SEC S	SEC FIN	IISH POSTSEASO	<u>N</u>
	Fourt	:h Sea	son •	UCo	nn 'O	1						202	1 22	16 10	4 12	T 12+	th WNIT Swoot	16

Scored a season-high 10 pts vs. App State

Shot 32.2% from behind the arc in '23-24

• Vanderbilt was 3-0 in games she started

at Vanderbilt

Appeared in 41 games and made three starts

Led the Commodores in scoring twice in '23-24

• Pulled down 5 reb and scored 2 pts in her debut vs. Lipscomb (11/4/24)

HC SHEARALPH	SEASON	OVERALL	SEC	SEC FINISH	POSTSEASON
Fourth Season • UConn '01 7-Time NCAA National Champion • 2000 NCAA Tournament MOP	2021-22	16-19	4-12	T-12th	WNIT Sweet 16
61-49 overall record through three seasons at Vanderbilt	2022-23	12-19	3-13	12th	
ő	2023-24	23-10	9-7	6th	NCAA 1st Rd
Guided Vanderbilt to its first NCAA Tournament bid since the 2014 NCAA Tournament in 2023-24 and posted the Dependent NCAA Tournament videor 2013	2024-25	10-1	0-0		
the Dores' first NCAA Tournament victory since 2013	TOTAL	61-49	16-32		1 NCAA, 1 WNIT
 Posted the largest win improvement from one season to next in school history during the 2023-24 season, as Vandy's 23 victories marked an 11-win improvement from 2022-23 					,
Guided Vandy to a school record six SEC road wins in '23-'24					
Five players have earned All-SEC honors under Ralph					

DORE NOTES

RECEIVING VOTES

The Dores earned 14 votes in this week's Associate Press Top 25 Poll and 11 votes in the USA Today/WBCA Coaches Poll. It marks the third-straight week that Vanderbilt has been featured in both major women's college basketball polls.

NET RANKING

Vanderbilt enters the weekend holding a NET ranking of nine. The NET is an evaluation tool used by the NCAA Tournament Selection Committee to determine seeding and at-large bids. The Commodores came in at No. 7 in the first NET ranking of the 2024-25 season, the highest NET ranking in program history.

BRINGING THE DEFENSE

Vandy has been one of the best defensive teams in the nation through the first month-plus of the season. The Commodores rank inside the top 30 in all of NCAA Division I in turnover margin (5th; 11.1), turnovers forced per game (9th; 25.0), and points allowed (14th; 52.7). Vanderbilt has forced teams into 20 or more turnovers in every game this season. Vandy's season-high 36 turnovers forced vs. Evansville on Dec. 14 is tied for the seventh-most in a game in program history.

PIERRE'S STREAK

Sophomore Khamil Pierre enters Thursday's game on a 13-game double-digit scoring streak dating back to last season. It is her career's longest double-digit scoring streak, as the 6-2 forward is averaging 20.5 points per game during the stretch.

BLAKES LEADING THE FRESHMEN

V

First-year guard Mikayla Blakes is making a case to be an early frontrunner for national freshman of the year. The 5-8 guard leads all NCAA Division I freshmen in scoring at 20.4 points per game and was the first freshman in NCAA Division I to score over 200 points this season.

Blakes is the only player to rank inside the top 10 among freshmen nationally in scoring, assists, and steals. Additionally, she leads all NCAA Division I freshmen in points scored (224), steals (29) and steals per game (2.64). The guard also ranks inside the top 10 among all freshmen in the country in made 3-point field goals (4th; 27), field goal percentage (7th; 46.3 percent), and assists (7th; 41).

The Somerset, New Jersey, native has won SEC Freshman of the Week three times. She is the only Power 4 player to win their conference's weekly freshman award three times this season.

MOORE CLIMBING UP VANDY'S ALL-TIME SCORING LIST

Senior Iyana Moore has scored 1,025 points at Vanderbilt, which puts her at No. 38 on the school's all-time scoring list. She is three points behind Patsy Smith (1,028 points) for 37th on the list and 12 points behind Jordyn Cambridge (1,028 points) for 36th.

DORE NOTES

KHAMIL'S PUTTING UP ELITE NUMBERS

Sophomore Khamil Pierre is the only NCAA Division I players to average over 22.0 points and 11.0 rebounds this season. The 6-2 forward is putting up a team-best 22.9 points per game and 11.8 rebounds per contest. Her eight double-doubles this season are the second-most in the nation.

Pierre currently leads the SEC in field goals made, steals (40), and steals per game (4.0). She ranks in the top three in the conference in double-doubles (2nd; 8), points per game (2nd; 22.9), rebounds (2nd; 118), rebounds per game (2nd; 11.8), field goal percentage (3rd; 60.4), and points scored (3rd; 229).

BLAKES WINS THIRD SEC FRESHMAN OF THE WEEK

The SEC announced on Dec. 10 that Vanderbilt women's basketball guard Mikayla Blakes has been named the SEC Freshman of the Week for the third time this season. The guard scored 26 points at Miami on Dec. 4 to help the Dores register an 88-70 win in their only game last week. Her 26 points against the Hurricanes were the most points scored by an SEC freshman that week. Additionally, her 26-point outing against the Canes marked the third-most points scored by a Vanderbilt freshman in a true road contest in program history and ranks as the 12th-most scored in a contest by a Commodore frosh.

SETTING QUARTER RECORDS

V

Vanderbilt outscored Appalachian State 33-2 in the first quarter en route to a 94-40 win on Dec. 1. The two points scored against the Commodores were the fewest points the program has allowed in any quarter in school history. The plus-31-point advantage at the end of the quarter marked the largest scoring margin in a single quarter in program history. The NCAA moved women's basketball from two halves to four quarters prior to the start of the 2015-16 season.

2024-25 GAME-BY-GAME STARTERS

Team	G	G	G	F	F	Result
Lipscomb	Blakes	Moore	Nwaba	Oliver	Pierre	W, 102-50
Austin Peay	Blakes	Moore	Nwaba	Oliver	Pierre	W, 93-37
at South Florida	Blakes	Greene	Nwaba	Oliver	Pierre	W, 62-49
Butler	Blakes	Greene	Nwaba	Oliver	Pierre	W, 81-52
Hampton	Blakes	Moore	Nwaba	Oliver	Pierre	W, 94-46
Samford	Blakes	Moore	Nwaba	Oliver	Pierre	W, 104-59
vs. Arizona	Blakes	Greene	Moore	Oliver	Pierre	W, 71-60
vs. Michigan State	Blakes	Greene	Moore	Oliver	Pierre	L, 78-70
Appalachian State	Blakes	Moore	Nwaba	Oliver	Mitchell	W, 94-40
at Miami	Blakes	Moore	Nwaba	Oliver	Pierre	W, 88-70
Evansville	Blakes	Moore	Nwaba	Oliver	Pierre	W, 106-40
LINEUP RECORDS						C 0

Blakes/Moore/Nwaba/Oliver/Pierre	6-0
Blakes/Greene/Nwaba/Oliver/Pierre	2-0
Blakes/Moore/Nwaba/Oliver/Pierre	1-0
Blakes/Moore/Nwaba/Oliver/Mitchell	1-0
Blakes/Greene/Moore/Oliver/Pierre	1-1

VANDERBILT WOMEN'S BASKETBALL GAME NOTES

GAME 12 • at DAYTON

STAT SUPERLATIVES

MOST GAMES PLAYED 124, JORDYN OLIVER*

MOST GAMES PLAYED AT VANDY 99, SACHA WASHINGTON

MOST GAMES STARTED 94, LEILANI KAPINUS*

MOST GAMES STARTED AT VANDY 76, SACHA WASHINGTON

MOST CONSECUTIVE GAMES PLAYED 30, JORDYN OLIVER

MOST CONSECUTIVE GAMES STARTED

11, MIKAYLA BLAKES/JORDYN OLIVER

GAMES W/ DOUBLE-DIGIT POINTS

	2024-25	CAREER	
MIKAYLA BLAKES	11	11	
KHAMIL PIERRE	10	24	
IYANA MOORE	7	51	
MADISON GREENE	5	8	
LEILANI KAPINUS*	2	61	
AIYANA MITCHELL	2	2	
JANE NWABA*	1	37	
JORDYN OLIVER*	1	11	
AGA MAKURAT	1	4	
SACHA WASHINGTON		50	
JUSTINE PISSOTT*		8	
JADA BROWN		2	

GAMES W/ DOUBLE-DIGIT REBOUNDS

	2024-25 CAREER
KHAMIL PIERRE	8 12
LEILANI KAPINUS*	2 16
SACHA WASHINGTON	27
JANE NWABA*	14
JORDYN OLIVER*	3

DOUBLE-DOUBLES

	2024-25 CAREER								
KHAMIL PIERRE	8 12								
LEILANI KAPINUS*	2 14								
SACHA WASHINGTON	22								
JANE NWABA*	11								
JORDYN OLIVER*	3								

20-PLUS POINT GAMES

	2024-25	CAREER	
MIKAYLA BLAKES	7	7	
KHAMIL PIERRE	6	7	
IYANA MOORE		13	
SACHA WASHINGTON		6	
LEILANI KAPINUS*		6	
JANE NWABA*		1	

30-PLUS POINT GAMES

	2024-25 CAREER							
IYANA MOORE		2						
SACHA WASHINGTON		1						
KHAMIL PIERRE	1	1						

40-PLUS POINT GAMES

	<u>2024-25</u>	CAREER
KHAMIL PIERRE	1	1

CURRENT DOUBLE-DIGIT SCORING STREAK 13, KHAMIL PIERRE

CONSECUTIVE GAMES W/ MADE 3-POINTER 11, MIKAYLA BLAKES

CONSECUTIVE GAMES W/ AN ASSIST 11, MIKAYLA BLAKES

CONSECUTIVE GAMES W/A BLOCK 2, IYANA MOORE CONSECUTIVE GAMES W/A STEAL

7, KHAMIL PIERRE * STARTED COLLEGIATE CAREER AT ANOTHER SCHOOL

DORE NOTES

MIXING AND MATCHING

Vanderbilt used its fourth different starting lineup in the Dec. 1 win over Appalachian State, as graduate student Jane Nwaba returned to the starting five and sophomore Aiyana Mitchell made her first career start. Mitchell makes the seventh different Commodore to record a start through the season's first 10 games.

MITCH'S IMPROVEMENT

Sophomore Aiyana Mitchell made her first collegiate start on Dec. 1 against Appalachian State. The 6-4 forward matched her career highs in points (10) and rebound (6) in a career-best 20 minutes of action against the Mountaineers. Mitchell is averaging a career-best 5.6 points and 3.4 rebounds through 11 games this season.

KHAMIL AMONG THE NATION'S BEST

Sophomore Khamil Pierre ranks inside the top five nationally in five different categories entering the weekend. She is second in NCAA Division I in double-doubles (8), third in rebounds per game (11.8), third in steals per game (4.0), fifth in scoring (22.9), and fifth in steals (40).

PIERRE NAMED SEC PLAYER OF THE WEEK

Sophomore Khamil Pierre was named SEC Player of the Week for the first time in her career on Nov. 26. She averaged 18.0 points, 12.0 rebounds, and 3.5 steals in a pair of home wins over Hampton (Nov. 20) and Samford (Nov. 22). The two double-doubles pushed her season total to an NCAA-best five. Her 17 made field goals were the second-most during the week, as she shot 56.7 percent from the field. Pierre's 12.0 rebounds per game average was second-highest in the SEC last week. She scored double-digit points in both contests this week to extend her career-best double-digit scoring average to nine games dating back to last season. The sophomore is one of four NCAA Division I players who have posted a doubledouble in all but one game their team has played this season, while she is one of seven players in the nation averaging at least 19.0 points and 11.0 rebounds.

BLAKES PICKS UP HER SECOND SEC FRESHMAN OF THE WEEK AWARD

Mikayla Blakes was named SEC Freshman of the Week for the second-straight week on Nov. 26. Blakes averaged 18.0 points and led all SEC freshmen at 6.5 assists per game last week. The guard contributed 33.0 points per game between points and assists in a pair of Vandy wins. Her career-high eight assists against Hampton on Nov. 20 were the most by an SEC player this week and the second-most by an SEC freshman this season. The guard was extremely efficient from the field, shooting 53.8 percent (14-of-26). She leads all SEC freshmen in scoring at 20.0 points per game. Blakes is the first Vanderbilt freshman since 2009-10 to score 14 or more points and have two or more steals in each of their first six games.

DOUBLE-DOUBLE DUO

Sophomore Khamil Pierre and graduate student Leilani Kapinus became the first set of Commodore teammates to record a double-double in the same game this season the win over Samford on Nov. 22. Pierre registered 21 points and 12 rebounds to post her fifth double-double of the season, while Kapinus collected 11 points and 10 rebounds to record her first at Vanderbilt. It is the first time since March 7, 2024, that two Vanderbilt players posted a double-double in the same game, as Pierre and Sacha Washington accomplished the feat against Florida in the second round of the 2024 SEC Tournament.

BLAKES' CONTRIBUTIONS

Freshman Mikayla Blakes scored 22 points and dished out a career-high eight assists vs. Hampton on Nov. 20. She scored or had an assist on a total of 41 points against Lady Pirates, contributing to 44 percent of Vanderbilt's 94 points scored. Her career-best eight assists against Hampton on are the most by the secondmost by an SEC freshman this season.

SHARING THE BALL

V

Vanderbilt dished out a season-high 23 assists in the Nov. 22 win over Samford. The Commodores have collected 20 or more assists in back-to-back games coming into the Acrisure Classic, as they also posted 22 assists in the victory over Hampton on Nov. 20. Graduate student Jordyn Oliver has handed out three or more assists in seven of her last eight games, with a high mark of six against Butler on Nov. 17.

BREAKING THE CENTURY MARK

Vanderbilt scored 100-plus points for the third time this season in the 106-40 win over Evansville on Dec. 14. The 106 points against the Purple Aces are the most scored in a game under head coach Shea Ralph. Vandy previously registered a 102-50 win over Lipscomb in the season opener on Nov. 4 and on Nov. 22 in a 104-59 win over Samford.The last time the Commodores scored over 100 points in multiple games in a season came during the 2010-11 campaign.

WINNING BIG

Vanderbilt holds the sixth-best margin of victory in the nation coming into Saturday. The Commodores have been beating teams by an average of 35.0 points per game this season. Vandy has posted six wins of 50-plus points through the first 11 games of the 2024-25 season.

DOUBLE-DOUBLE MACHINE

Khamil Pierre is second in NCAA Division I with eight double-doubles entering the weekend. She is one of three players nationally to collect eight or more double-doubles during the 2024-25 season.

HISTORIC START

Freshman Mikayla Blakes has scored 10-plus points in each of her first 11 games to begin her Vanderbilt career. She is the first Dore since at least 1999-00 to open their Vandy career with 10-straight games with 10-plus points.

BLAKES EARNS HER FIRST SEC FRESHMAN OF THE WEEK HONOR

Mikayla Blakes earned the first SEC weekly honor of her career, as she was named the SEC Freshman of the Week on Tuesday. The Somerset, New Jersey, native led all SEC freshmen in scoring during the week, putting up 22.5 points per game in a pair of Commodore wins. She is the first Commodore to be named SEC Freshman of the Week since Khamil Pierre, who captured the award a school-record five times during the 2023-24 campaign. Blakes becomes the fifth player to win the conference's weekly freshman honor under head coach Shea Ralph, joining Pierre, Ryanne Allen, Iyana Moore, and Sacha Washington.

BLAKES' BIG NIGHT VS. BUTLER

Freshman Mikayla Blakes dropped a career-high 29 points in the 81-52 home win against Butler on Nov. 17. Her 29-point performance vs. the Bulldogs is tied for the fifth-most points scored in a game by a Vanderbilt freshman. She matches with Kady Schrann (vs. LSU, Jan. 29, 2012), Barbara Brackman (vs. Duke, March 13, 1982), and Harriet Brumfield (at Delta State, Feb. 20, 1982, and vs. Northwestern, Nov. 27, 1981).

PIERRE'S SEASON-OPENING DOUBLE-DOUBLE STREAK

Khamil Pierre opened the 2024-25 season posting a double-double in threestraight games. She became the first Commodore since Koi Love in 2020-21 to open a season collecting three-straight double-doubles.

GREENE MAKING THE MOST OF HER FIRST START

Sophomore Madison Greene shined in her first career start at Vanderbilt in the 62-49 win at South Florida on Nov. 14. The guard was inserted into the lineup with senior Iyana Moore battling back spasms and turned in a season-high 15 points. Greene hit a career-best five 3-point field goals against the Bulldogs. She is the first Commodore to hit five 3-pointers in a game since Justine Pissott against Dayton on Dec. 20, 2023.

SEASON-OPENING DOUBLE-DOUBLE FOR KHAMIL

Khamil Pierre got her sophomore campaign started in a big way, as the 6-2 forward scored 25 points and pulled down 14 rebounds in the season-opening win over Lipscomb. It was the first time that a Commodore posted a doubledouble in a season opener since Koi Love's 24-point, 10-rebound performance at Little Rock in the first game of the 2020-21 season. It is Pierre's fifth career doubledouble, while she extended her double-digit scoring streak to four games dating back to last season.

A REMARKABLE DEBUT

Freshman Mikayla Blakes put on a spectacular showing in her Vanderbilt debut this past Monday, as she recorded 23 points, five assists, and five rebounds to go along with a pair of steals. She is the first Commodore to score 23 or more points in their debut game since Rebekah Dahlman's 23-point outing in her debut on Nov. 11, 2013, against Appalachian State.

GAME 12 • at DAYTON

DORE NOTES

GREENE'S RETURN

Madison Greene had a standout return to the court after missing the final 22 games last season. Greene recorded 14 points in 28 minutes off the bench in the season opener vs. Lipscomb on Nov. 4. She also established new career highs in steals (6), assists (4), and field goals made (6) in her return against the Bisons.

100-POINT BREAKOUT IN THE SEASON OPENER

Vanderbilt scored 100-plus points in a game for the first time since putting up 106 points in a 106-55 win at Tennessee State on Nov. 25, 2019. It was the first time under head coach Shea Ralph that the Commodores have tallied 100 or more points in a game. It was also the first time that Vandy scored 100-plus points at Memorial Gym since they knocked off Quinnipiac, 111-53, on Nov. 26, 2010. It is also the 47th time that Vanderbilt women's basketball has scored 100 or more points in a game in program history.

RETURNING FIRE POWER

Vanderbilt returns 78.4 percent of its scoring from last season as the Commodores bring back nine players from the 2023-24 roster. The group of returnees includes five players who started 10 or more games for the Dores a year ago, four of which started for Vandy during last year's NCAA Tournament run.

EXPERIENCED ROSTER

Vanderbilt is one of the most experienced teams in the SEC this season, as they have four players who have played in 90-plus games during their college career. That list includes Jordyn Oliver (114), Jane Nwaba (106), Sacha Washington (99), and Leilani KAPINUS (95). The Commodores are one of four SEC teams that have four or more players who have played in 90 more collegiate games.

WATCH OUT FOR WASHINGTON

Senior Sacha Washington was among 20 players named to the 2025 Cheryl Miller Award preseason watchlist, which goes to the nation's top small forward. Washington is the first Commodore to be considered for the Miller Award. The Lawrenceville, Georgia, native had a career year in 2023-24, as she averaged a personal-best 12.1 points and 7.9 rebounds per game. She shot 52.6 percent from the floor, had a team-best 44 blocks, and started in all 33 contests. The 6-2 forward scored double-digits in 18 games, which included a career-high 33 points against Louisiana Tech. She pulled down 10 or more rebounds in 10 contests and had nine double-doubles last season.

MOORE PRODUCTION

Senior Iyana Moore comes into Friday riding an nine-game double-digit scoring streak. The guard averaged a team-high 14.2 points per game a year ago. Her 17.6 points per game in SEC games ranked sixth in the conference last year. Her career-high 37-point performance at Kentucky was the most points scored by a player in an SEC contest last season.

ONE OF THE SEC'S BEST

Senior Sacha Washington, 2024-25 season, is one of two SEC players who have collected over 1,000 points, 700 rebounds, and 100 blocks in their career, joined by Ole Miss' Madison Scott. Washington became the 41st Commodore to score 1,000 career points during Vanderbilt's NCAA Tournament run last season. She comes into the year having amassed 1,008 points, 720 rebounds, 108 blocks, and 105 assists in 99 career games.

A TANGIBLE IMPROVEMENT

V

Vanderbilt's 23 wins this season marks an 11-win improvement from last year's win total of 12. It was tied for the largest improvement in win total from year-toyear in program history, matching the 1983-84 team.

SEC PROJECTIONS

Vanderbilt will be out to prove the preseason prognosticators wrong this year once again. The Commodores were selected to finish 10th in the SEC Preseason Media Poll and 12th in the SEC Coaches Poll. Vandy has finished better than projected in the preseason polls each year under head coach Shea Ralph. Last season, the Dores were picked to finish 13th in the preseason coaches poll and 14th in the preseason media poll, then went 9-7 in SEC games last season to finish in sixth place.

STATISTICAL RANKINGS

		NKING	
Statistic	NCAA D-1	SEC	Value
Assist/Turnover Ratio (353 ranked)	30	5	1.22
Assists Per Game (352 ranked)	42	5	16.9
Bench Points Per Game (353 ranked)	92	9	23.5
Blocks Per Game (353 ranked)	215	15	2.8
Field Goal Percentage (353 ranked)	37	7	46.8
Field Goal Percentage Defense (353 ranked)	59	8	36.8
Fouls Per Game (353 ranked)	86	5	15.4
Free Throw Attempts Per Game (353 ranked)	92	7	18.45
Free Throw Percentage (353 ranked)	46	3	75.9
Free Throws Made Per Game (353 ranked)	52	5	14.00
Rebound Margin (353 ranked)	12	5	12.1
Rebounds (Defensive) Per Game (353 ranked) 142	12	25.9
Rebounds (Offensive) Per Game (353 ranked	ý 4	2	18.5
Rebounds Per Game (349 ranked)	18	5	44.36
Scoring Defense (353 ranked)	14	3	52.7
Scoring Margin (349 ranked)	6	2	35.0
Scoring Offense (353 ranked)	9	5	87.7
Steals Per Game (353 ranked)	7	2	14.3
Three Point Attempts Per Game (353 ranked)	108	6	21.6
Three Point Percentage (353 ranked)	158	12	31.5
Three Point Percentage Defense (353 ranked) 55	5	26.2
Three Pointers Per Game (353 ranked)	121	7	6.8
Turnover Margin (353 ranked)	5	3	11.09
Turnovers Forced Per Game (353 ranked)	9	2	25.00
Turnovers Per Game (353 ranked)	47	5	13.9
Winning Percentage (349 ranked)	13	3	90.9
U /			

	RANKINGS							
Individual	NCAA D-1	SEC	Value					
Mikayla Blakes								
Assists/Turnover Ratio	140	12	1.58					
Assists	124	13	41					
Assists Per Game	167	15	3.7					
Field Goal Attempts	26	3	164					
Field Goal Percentage	151	16	46.3					
Field Goals Made	33	5	76					
Free Throw Attempts	76	5	52					
Free Throw Percentage	56	4	86.5					
Free Throw Made	43	4	45					
Points Scored	15	4	224					
Points Per Game	16	4	20.4					
Steals	26	3	29					
Steals Per Game	42	4	2.64					
Three Point Attempts	20	3	79					
Three Point Percentage	165	10	34.2					
Three Pointers Made	41	4	27					
Three Pointers Per Game	60	6	2.45					
Khamil Pierre								
Double Doubles	2	2	8					
Field Goal Attempts	26	3	164					
Field Goal Percentage	16	3	60.4					

rield obal reicentage	10	J	00.4
Field Goals	5	1	99
Free Throw Attempts	106	10	48
Points Scored	13	3	229
Points Per Game	5	2	22.9
Rebounds	9	2	118
Defensive Rebounds Per Game	19	3	7.1
Offensive Rebounds Per Game	9	2	4.7
Rebounds Per Game	3	2	11.8
Steals	5	1	40
Steals Per Game	3	1	4.00
Leilani Kapinus			
Steals	81	7	24
Steals Per Game	78	6	2.40
Iyana Moore			
Three Pointers Per Game	240	14	1.80

SEC PLAYER OF THE WEEK

Week	Player	ļ	Week	Player
11-12	Raegen Beers, Okla.		-	
11-19	Talavsia Cooper. Tenn.			
11-26	Khamil Pierre, Vandy			
12-03	Aneesha Morrow, LSU			
	Payton Verhulst, Okla.			
12-10	Izzy Higginbottom, Ark.			
	Mikavlah Williams, Tenn.			
12-17	Khamil Pierre, Vandy			
		L		
SEC	FRESHMAN	J	OF	THE WEEK
Week	Player	F	Week	Player
11-12	Clara Silva, UK	ļ	12-17	Sira Thienou, Ole Miss
11-19	Mikayla Blakes, Vandy			
11-26	Mikayla Blakes, Vandy			
	Sira Thienou, Ole Miss			
12-03	Joyce Edwards, SC			
	Justice Carlton, Texas			
12-10	Mikavla Blakes, Vandy			
	Svriah Daniels Auburn			

LEADERS & MISCELLANEOUS STATS

Leading Scorer - Season Khamil Pierre - 22.9 ppg

Leader in FG% - Season Khamil Pierre - 60.4% (99-164)

Leader in FT% - Season Mikayla Blakes - 86.7% (45-52)

Leader in 3-P FG% - Season Mikayla Blakes - 34.2% (27-79)

Leader in 3-P FGM - Season Mikayla Blakes - 27 3PFGM

Leading Rebounder - Season Khamil Pierre - 11.8 rpg

Leader in Assists - Season Mikayla Blakes - 3.7 apg

Leader in Steals - Season Khamil Pierre - 4.0 spg

Leader in Blocks - Season Leilani Kapinus - 0.7 bpg

2O-Pt Scoring Games Mikayla Blakes - 7 Khamil Pierre - 6

30-Pt Scoring Games

40-Pt Scoring Games Khamil Pierre - 1 Ind. High Points - Game 42 pts - Khamil Pierre vs. Evansville (12/14/24) Ind. High Rebounds - Game 18 reb - Khamil Pierre vs. Evansville (12/14/24)

Ind. High FTM - Game 7 FTM - Mikayla Blakes - 2x vs. Butler (11/17/24) vs. Evansville (12/14/24)

Ind. High 3-Pt FGM - Game 5 3PM - Madison Greene at South Florida (11/14/24)

5 3PM - Mikayla Blakes vs. Arizona (11/26/24) at Miami (12/04/24) **Ind. High Assists - Game** 8 - Mikayla Blakes vs. Hampton (11/20/24)

Ind. High Blocks - Game 3 - Jane Nwaba vs. Hampton (11/20/24) Ind. High Steals - Game 8 - Khamil Pierre vs. Evansville (12/14/24) Largest Margin of Victory 66 pts - 106-40 vs. Evansville (12/14/24) Largest Halftime Lead 38 pts - 58-20 vs. Evansville (12/14/24) Largest Halftime Deficit 2 pts - 29-27 vs. Michigan State (11/27/24) Largest Vandy Lead 68 pts - 106-38 vs. Evansville (12/14/24) Largest Vandy Deficit 11 pts - 73-62 vs. Michigan State (11/27/24) Longest Scoring Run 26-0 vs. Hampton (11/20/24) Longest Opp. Scoring Run 11-0 - vs. Michigan State (11/27/24) Largest 1st Half Deficit in a Win 4 pts - 4-0 vs. Austin Peay (11/8/24) Largest 2nd Half Deficit in a Win

VANDERBILT WOMEN'S BASKETBALL GAME NOTES

GAME 12 • at DAYTON

SCORING HIGH-LOW QUARTERS

Most 1st Quarter Points Scored 34, vs. Evansville - 12.14.24

Most 1st Quarter Points Scored (SEC Games)

<u>Fewest 1st Quarter Points Scored</u> 15, vs. Arizona - 11.26.24

Fewest 1st Quarter Points Scored (SEC Games)

Most 2nd Quarter Points Scored 28 (2x), Last: vs. Hampton - 11.20.24

Most 2nd Quarter Points Scored (SEC Games)

Fewest 2nd Quarter Points Scored 8, vs. Michigan State - 11.27.24

Fewest 2nd Quarter Points Scored (SEC Games)

Most 3rd Quarter Points Scored 28 (2x), vs. Evansville - 12.14.24

Most 3rd Quarter Points Scored (SEC Games)

Fewest 3rd Quarter Points Scored 14, vs. Appalachian State - 12.1.24

Fewest 3rd Quarter Points Scored (SEC Games)

<u>Most 4th Quarter Points Scored</u> 38, vs. Samford - 11.22.24

Most 4th Quarter Points Scored (SEC Games)

Fewest 4th Quarter Points Scored 8, at South Florida - 11.14.24 Fewest 4th Quarter Points Scored (SEC Games) <u>Most 1st Quarter Points Allowed</u> 23, vs. Samford - 11.22.24 <u>Most 1st Quarter Points Allowed (SEC Games)</u>

> Fewest 1st Quarter Points Allowed 2, vs. Appalachian State - 12.1.24

Fewest 1st Quarter Points Allowed (SEC Games)

Most 2nd Quarter Points Allowed 18, at Miami - 12.4.24

Most 2nd Quarter Points Allowed (SEC Games)

Fewest 2nd Quarter Points Allowed 7, vs. Hampton - 11.20.24

Fewest 2nd Quarter Points Allowed (SEC Games)

Most 3rd Quarter Points Allowed 24, at Miami - 12.4.24

Most 3rd Quarter Points Allowed (SEC Games)

Fewest 3rd Quarter Points Allowed 4 (2x), vs. Hampton - 11.20.24

Fewest 3rd Quarter Points Allowed (SEC Games)

Most 4th Quarter Points Allowed 33, vs. Michigan State - 11.27.24

Most 4th Quarter Points Allowed (SEC Games)

Fewest 4th Quarter Points Allowed 7, vs. Austin Peay - 11.8.24

Fewest 4th Quarter Points Allowed (SEC Games)

V

2024-25 OVERALL STATS

Game Records	Score by Periods										
Record	Overall	Home	Away	Neutral	Team	1st	2nd	3rd	4th	ОТ	тот
ALL GAMES	10-1	7-0	2-0	1-1	Vanderbilt	-	226	250	222	0	965
CONFERENCE	0-0	0-0	0-0	0-0		257			252	0	
NON-CONFERENCE	10-1	7-0	2-0	1-1	Opponents	148	119	151	162	0	580

Team Box Score

No	Diawar				Tota	I	3-Poir	nt	F-Thr	ow		Rebo	ounds	;								
NO.	Player	GP-GS	MIN	AVG	FG-FGA	FG%	3FG-3FGA	3FG%	FT-FTA	FT%	OFF	DEF	тот	AVG	PF	DQ	Α	то	BLK	STL	PTS	AVG
12	PIERRE, Khamil	10-10	277:37	27.8	99-164	.604	0-2	.000	31-48	.646	47	71	118	11.8	27	1	13	19	1	40	229	22.9
1	BLAKES, Mikayla	11-11	313:28	28.5	76-164	.463	27-79	.342	45-52	.865	13	16	29	2.6	24	0	41	26	2	29	224	20.4
23	MOORE, Iyana	10-9	278:58	27.9	38-104	.365	18-54	.333	18-24	.750	6	22	28	2.8	23	0	26	26	2	7	112	11.2
4	GREENE, Madison	11-4	270:31	24.6	34-75	.453	9-26	.346	16-17	.941	7	23	30	2.7	23	0	22	26	1	19	93	8.5
5	KAPINUS, Leilani	10-0	203:36	20.4	23-50	.460	4-13	.308	13-18	.722	23	23	46	4.6	18	0	23	10	7	24	63	6.3
14	MITCHELL, Aiyana	11-1	131:22	11.9	25-43	.581	0-0	.000	12-20	.600	21	16	37	3.4	17	0	2	8	5	7	62	5.6
10	NWABA, Jane	11-9	174:37	15.9	24-48	.500	5-16	.313	8-10	.800	12	15	27	2.5	11	0	12	8	7	10	61	5.5
11	OLIVER, Jordyn	11-11	302:47	27.5	23-52	.442	0-0	.000	5-6	.833	28	33	61	5.5	11	0	32	16	1	13	51	4.6
24	MAKURAT, Aga	8-0	105:07	13.1	11-40	.275	7-30	.233	1-1	1.000	4	18	22	2.8	3	0	7	6	4	2	30	3.8
13	PISSOTT, Justine	7-0	62:59	9.0	7-24	.292	4-16	.250	2-2	1.000	6	11	17	2.4	4	0	2	1	0	2	20	2.9
30	WILSON, Trinity	6-0	33:26	5.6	5-16	.313	0-0	.000	1-3	.333	5	7	12	2.0	2	0	3	1	1	0	11	1.8
2	BROWN, Jada	8-0	45:31	5.7	3-6	.500	1-2	.500	2-2	1.000	4	4	8	1.0	6	0	3	2	0	4	9	1.1
Теа	am										27	26	53					4				
Tot	tal	11	2200		368-786	.468	75-238	.315	154-203	.759	203	285	488	44.4	169	1	186	153	31	157	965	87.7
Ор	ponents	11	2200		223-606	.368	56-214	.262	78-125	.624	117	238	355	32.3	198	2	119	275	30	82	580	52.7

Team Statistics

 \mathbb{V}

	VU	OPP
Scoring	965	580
Points per game	87.7	52.7
Scoring margin	+35.0	-
Field goals-att	368-786	223-606
Field goal pct	.468	.368
3 point fg-att	75-238	56-214
3-point FG pct	.315	.262
3-pt FG made per game	6.8	5.1
Free throws-att	154-203	78-125
Free throw pct	.759	.624
F-Throws made per game	14.0	7.1
Rebounds	488	355
Rebounds per game	44.4	32.3
Rebounding margin	+12.1	-
Assists	186	119
Assists per game	16.9	10.8
Turnovers	153	275
Turnovers per game	13.9	25.0
Turnover margin	+11.1	-
Assist/turnover ratio	1.2	0.4
Steals	157	82
Steals per game	14.3	7.5
Blocks	31	30
Blocks per game	2.8	2.7
Winning streak	3	-
Home win streak	7	-
Attendance	20337	4713
Home games-Avg/Game	7-2905	2-2357
Neutral site-Avg/Game	-	2-533

Team Results

Date	Opponent		Score	Att.						
11/04/2024	Lipscomb	W	102-50	5282						
11/08/2024	Austin Peay	W	93-37	2343						
11/14/2024	at South Fla.	W	62-49	2606						
11/17/2024	Butler	W	81-52	2615						
11/20/2024	Hampton	W	94-45	2353						
11/22/2024	Samford	W	104-59	2524						
11/26/2024	vs Arizona	W	71-60	450						
11/27/2024	vs Michigan St.	L	70-78	615						
12/01/2024	App State	W	94-40	2621						
12/04/2024	at Miami (FL)	W	88-70	2107						
12/14/2024	Evansville	W	106-40	2599						

 \mathbb{V}

2023-24 SEC STATS

Game Records					Score by Periods						
Record	Overall	Home	Away	Neutral	Team	1st	2nd	3rd	4th	ОТ	тот
ALL GAMES	9-7	3-5	6-2	0-0		-			275		-
CONFERENCE	9-7	3-5	6-2	0-0	Vanderbilt	225	249	296	275	0	1045
NON-CONFERENCE	0-0	0-0	0-0	0-0	Opponents	240	230	302	284	0	1056

Team Box Score

No	Diaver				Tota	I	3-Poir	nt	F-Thre	w		Rebo	ounds									
110.	Player	GP-GS	MIN	AVG	FG-FGA	FG%	3FG-3FGA	3FG%	FT-FTA	FT%	OFF	DEF	тот	AVG	PF	DQ	Α	то	BLK	STL	PTS	AVG
23	MOORE, Iyana	16-16	603:39	37.7	89-214	.416	35-96	.365	69-75	.920	11	50	61	3.8	41	0	47	47	2	22	282	17.6
12	PIERRE, Khamil	16-7	355:20	22.2	60-147	.408	2-9	.222	45-61	.738	30	69	99	6.2	45	1	13	29	5	18	167	10.4
35	WASHINGTON, Sacha	16-16	462:13	28.9	63-138	.457	0-0	.000	34-50	.680	51	62	113	7.1	46	3	15	42	18	17	160	10.0
3	CAMBRIDGE, Jordyn	16-16	559:44	35.0	55-191	.288	17-83	.205	30-43	.698	17	58	75	4.7	48	3	71	48	4	43	157	9.8
13	PISSOTT, Justine	16-14	354:25	22.2	39-101	.386	29-71	.408	0-0	.000	5	35	40	2.5	24	1	8	23	9	7	107	6.7
11	OLIVER, Jordyn	16-10	420:05	26.3	31-56	.554	0-1	.000	6-9	.667	25	46	71	4.4	28	0	43	23	3	18	68	4.3
24	MAKURAT, Aga	16-0	206:52	12.9	17-54	.315	12-42	.286	3-4	.750	7	17	24	1.5	9	0	7	16	5	5	49	3.1
5	ALLEN, Ryanne	15-0	83:25	5.6	9-21	.429	8-19	.421	3-5	.600	1	7	8	0.5	9	0	0	4	1	2	29	1.9
14	MITCHELL, Aiyana	6-0	31:16	5.2	4-5	.800	0-0	.000	1-2	.500	2	2	4	0.7	6	0	0	1	3	0	9	1.5
2	BROWN, Jada	9-0	60:29	6.7	2-9	.222	2-7	.286	4-6	.667	1	1	2	0.2	7	0	2	2	0	1	10	1.1
21	LACHANCE, Bella	13-1	62:31	4.8	2-4	.500	0-1	.000	3-4	.750	0	6	6	0.5	6	0	4	1	0	2	7	0.5
Теа	m										35	36	71					8				
Tot	al	16	3200		371-940	.395	105-329	.319	198-259	.764	185	389	574	35.9	269	8	210	244	50	135	1045	65.3
Ор	ponents	16	3200		392-929	.422	85-287	.296	187-257	.728	178	395	573	35.8	261	6	192	248	51	120	1056	66.0

Team Statistics

 \mathbb{V}

	VU	OPP
Scoring	1045	1056
Points per game	65.3	66.0
Scoring margin	-0.7	-
Field goals-att	371-940	392-929
Field goal pct	.395	.422
3 point fg-att	105-329	85-287
3-point FG pct	.319	.296
3-pt FG made per game	6.6	5.3
Free throws-att	198-259	187-257
Free throw pct	.764	.728
F-Throws made per game	12.4	11.7
Rebounds	574	573
Rebounds per game	35.9	35.8
Rebounding margin	+0.1	-
Assists	210	192
Assists per game	13.1	12.0
Turnovers	244	248
Turnovers per game	15.3	15.5
Turnover margin	+0.3	-
Assist/turnover ratio	0.9	0.8
Steals	135	120
Steals per game	8.4	7.5
Blocks	50	51
Blocks per game	3.1	3.2
Winning streak	3	-
Home win streak	1	-
Attendance	29660	48852
Home games-Avg/Game	8-3708	8-6107
Neutral site-Avg/Game	-	0-0

Team Results				
Date	Opponent		Score	Att.
01/04/2024	at Mississippi St.	W	71-66	4261
01/07/2024	Florida	W	63-57	4737
01/11/2024	at Kentucky	W	95-73	3339
01/14/2024	Missouri	L	63-65	2560
01/18/2024	Auburn	W	53-50	1848
01/21/2024	at Tennessee	L	64-73	9088
01/28/2024	at South Carolina	L	74-91	18000
02/01/2024	Ole Miss	L	61-67	2106
02/05/2024	Alabama	L	66-74	2057
02/08/2024	LSU	L	62-85	6354
02/11/2024	at Georgia	W	61-55	3187
02/15/2024	at Texas A&M	W	49-45	3067
02/18/2024	Tennessee	L	61-86	6259
02/25/2024	at Arkansas	W	62-53	3839
02/29/2024	at Missouri	W	68-61	4071
03/03/2024	Georgia	W	72-55	3739

 \mathbb{V}

MEMORIAL GYMNASIUM



Memorial Gymnasium, the Southeastern Conference's most historic venue for college basketball, serves as the home court for the Vanderbilt Commodores. Dedicated in 1952 as a memorial to all Vanderbilt men and women who served in World War II, the arena was built as a combination gymnasium and concert hall by the late master architect Edwin Keeble.

Decades later, the unique style of Memorial Gym—with its benches on the baselines, a playing court that sits above portions of the crowd and deafening acoustics—continues to make the Commodores' home a dreaded stop for opponents. "Memorial Magic," with its capacity crowds, overflowing student section and lively pep band, have assisted in numerous Commodore victories. In the stands, fans across Middle Tennessee have helped Memorial Gymnasium rank among the NCAA's Top 30 attendance leaders on numerous occassions.

Connected to the facility sits a practice gym that includes three cross-court playing floors, coaches offices, a donor room, private suites and a Hall of Champions.

In all, Memorial Gym has been expanded three times. Constructed with a seating capacity of 6,583, the University saw its first need to increase seating in 1965 with the addition of two north-side balconies. Two years later, a pair of balancing balconies were erected on the south side of the gym and dubbed "The Balconies That Clyde Lee Built."

Capacity has fluctuated throughout the history of the building. It reached its highest number of 15,646 in 1969 when 4,000 seats were added in the east and west ends. When chairback seats in the end zones and suites on the north side were installed in the late 1990s capacity lowered to 14,168. Shortly thereafter, university officials removed portions of media press row on the south side in an effort to expand the student section by nearly 150 seats. Official capacity is now 14,326.

V

YEAR-BY-YEAR HOME RECORD							
Year W-L							
2024-25							
2023-2412-5							
2022-239-7							
2021-2212-5							
2020-21*							
2019-20							
2018-195-9							
2017-184-11							
2016-1710-5							
2015-1610-6							
2014-15 9-6							
2013-1412-5							
2012-1312-2							
2011-1218-2							
2010-1112-3							
2009-1012-4							
2008-0915-1							
2007-0813-3							
2006-0715-1							
2005-0613-3							
2004-0511-3							
2003-0411-3							
2002-0311-2							
2001-0218-1							
2000-0116-2							
1999-0011-3							
1998-99 9-5							
1997-9812-2							
1996-9713-1							
1995-9613-2							
1994-9516-1							
1993-9414-2							
1992-9315-1							
1991-9213-2							
1990-9111-3							
1989-9015-2							
1988-8910-1							
1987-8812-2							
1986-8715-2							
1985-8611-3							
1984-85 6-4							
1983-84 9-3							
1982-83 5-6							
1981-8210-4 1980-81 6-5							
1980-81 6-5 1979-80 6-5							
1979-80 6-5 1978-79 7-5							
<u>1977-7810-2</u>							
Total 529-163 (.764)							

Vanderbilt has ranked among the top attendance draws in women's basketball over the years. Here is a year-by-year look at VU's home attendance figures, including where the team has ranked nationally since the 1999-00 season:

Year	Games	Total	Average	National Rank
2024-25	7	20,337	2,905	
2023-24	17	47,479	2,793	
2022-23	16	38,640	2,415	
2021-22	18	31,211	1,734	51st
2020-21*	5	209	42	-
2019-20	16	37,391	2,369	54th
2018-19	14	33,129	2,366	64th
2017-18	15	42,705	2,847	45th
2016-17	15	42,685	2,846	40th
2015-16	16	46,496	2,906	37th
2014-15	15	53,280	3,552	30th
2013-14	17	66,338	3,902	25th
2012-13	14	56,309	4,022	24th
2011-12	20	82,261	4,113	23rd
2010-11	15	68,828	4,589	20th
2009-10	16	69,521	4,345	21st
2008-09	16	76,150	4,759	18th
2007-08	17	91,279	5,369	17th
2006-07	16	72,215	4,513	23rd
2005-06	16	65,693	4,106	23rd
2004-05	14	51,682	3,692	31st
2003-04	14	44,352	3,168	33rd
2002-03	13	57,709	4,439	21st
2001-02	19	90,800	4,779	16th
2000-01	18	50,650	2,814	36th
1999-00	14	44,982	3,213	30th
1998-99	14	65,046	4,646	
1997-98	14	91,056	6,504	
1996-97	14	67,967	4,854	
1995-96	15	88,151	5,877	
1994-95	17	69,788	4,105	
1993-94	14	73,686	5,253	
1992-93	14	67,871	4,848	
1991-92	15	36,266	2,418	
1990-91	14	20,205	1,443	
1989-90	17	25,887	1,522	
1988-89	11	14,265	1,297	
1987-88	13	7,324	563	
1986-87	17	12,248	721	
1985-86	14	5,750	411	
1984-85	10	4,450	445	
1983-84	12	8,664	722	
1982-83	11	6,950	632	
1981-82	14	6,310	451	
1980-81	10	2,525	253	
*Vanderbilt d	iscontinued its 2020	-21 season due to the	e COVID-19 pandemi	c

Memorial Gym Women's Baskethall Crowds Over 10 000

Memoria	l Gynn wonnen s basi	Cerball Crowus Over IC	,000
Rank	Attendance	Opponent	Date
1.	15,317	Tennessee	1/30/1993
2.	15,311	Tennessee	2/7/1999
3.	15,187	Tennessee	2/25/1996
4.	14,848	Tennessee	2/16/1998
5.	14,316	Tennessee	2/17/2008
6.	14,168	Tennessee	2/16/2002
7.	13,227	Tennessee	12/31/1994
8.	13,127	Tennessee	1/19/2006
9.	12,645	Tennessee	1/31/1994
10.	12,417	Tennessee	1/19/1997
11.	12,131	Ohio State	1/6/1993
12.	12,034	Tennessee	2/9/2012
13.	12,009	Tennessee	1/25/2007
14.	11,401	Tennessee	2/2/2003
15.	11,386	Tennessee	2/14/2011
16.	10,561	Tennessee	2/15/2004
17.	10,154	Tennessee	1/24/2013
18.	10,149	Tennessee	2/24/2000

V

RECORDS AT A GLANCE

Points

	_	
Game	1.	42 • Khamil Pierre vs. Evansville, 12.14.24
	2.	41 • Ciaja Harbison vs. Texas A&M, 1.29.23 Chantelle Anderson at Mississippi State, 2.8.01
	7.	37 • Iyana Moore at Kentucky, 1.11.24
	10.	35 • Five Times, Last: Chantelle Anderson at Tenn., 2.27.03
	2024-25	42 • Khamil Pierre vs. Evansville, 12.14.24
Season	1.	855 • Wendy Scholtens, 1989-90
	10.	612 • Sheri Sam, 1995-96
	2024-25	229 • Khamil Pierre
Career	1.	2,604 • Chantelle Anderson, 2000-03
	10.	1,618 • Jasmine Lister, 2011-14
	Active	1,025 • Iyana Moore, 2022-present

Field Goals Made

Game	1.	19 • Khamil Pierre vs. Evansville, 12.14.24 Chantelle Anderson at Portland State, 12.23.00
	10.	15 • 8 Times, Last: Sacha Washington vs. La. Tech, 12.3.23
	2024-25	19 • Khamil Pierre vs. Evansville, 12.14.24
Season	1.	309 • Wendy Scholtens, 1989-90
	10.	241 • Aljeanette Bramlett, 1981-82
	2024-25	99 • Khamil Pierre
Career	1.	1,020 • Chantelle Anderson, 2000-03
	10.	625 • Sheri Sam, 1992-96
	Active	403 • Sacha Washinaton, 2022-present

Field Goals Attempted

	Field	GO	als Attempted	Game
•	Game	1.	31 • Eva Lemeh at Georgia, 2.16.81	Game
		5.	28 • Khamil Pierre vs. Evansville, 12.14.24 Gayle Kinzer at Belmont, 1.19.81	
		8.	25 • Three times: Last: Tiffany Clarke vs. Texas A&M, 2.24.13	Season
		2024-25	28 • Khamil Pierre vs. Evansville, 12.14.24	
	Season	1.	571 • Barbara Brackman, 1981-82	
		10.	463 • Donna Atkinson, 1983-84	Career
		2024-25	164 • Mikayla Blakes/Khamil Pierre	
(Career	1.	1,655 • Wendy Scholtens, 1988-91	
		10.	1,301 • Carla Thomas, 2004-2007	Fre
		Active	899 • Iyana Moore, 2022-present	Game
				ountic

Field Goal Percentage

Game	1.	1.000 • 4 Times, Last: Hannah Tuomi, 10-10 vs. UF, 2.24.10
(Min. 10 FGM)	9.	.917 • 3 Times, Last: Ashley Earley, 11-12 at Tenn., 2.13.05
	2024-25	.706 (12-17) • Khamil Pierre vs. Lipscomb, 11.4.24
Season	1.	.723 (292-404) • Chantelle Anderson, 2000-01
(Min. 150 FGM)	10.	.602 (103-171) • Nicole Jules, 2005-06
	2024-25	.604 (99-164) • Khamil Pierre
Career	1.	.651 (1,020-1,568) • Chantelle Anderson, 2000-03
(Min. 400 FGM)	10.	.543 (706-1,301) • Carla Thomas, 2004-07
	Active	.487 (403-824) • Sacha Washington, 2022-present

3-Pointers Made

Game	1.	9 • Iyana Moore, vs. Alabama State, 12.28.21	
	5.	7 • 11 Times, Last: Marnelle Garraud at Arkansas, 1.16.23	
	2024-2	5 • Three Times: Last: Mikayla Blakes at Miami, 12.04.24	Season
Season	1.	95 • Caroline Williams, 2005-06	Scuson
	10.	80 • Christina Wirth, 2008-09	
	2024-2	5 27 • Mikayla Blakes	Career
Career	1.	276 • Christina Foggie, 2011-14	curcer
	10.	171 • Rhonda Blades, 1992-95	
	Active	154 • Iyana Moore, 2022-present	

3-Pointers Attempted

W

3-Poi	nte	ers Attempted	Game
Game	1.	17 • Christina Foggie vs. Virginia, 11.23.12	
		17 • Christina Foggie vs. Maryland, 3.28.09	
	10.	13 • 12 Times, Last: Marnelle Garraud, vs. Georgia, 2.5.23	Season
	2024-25	9 • Mikayla Blakes vs. Butler, 11.17.24 9 • Iyana Moore vs. Appalachian State, 12.1.24	
Season	1.	225 • Merideth Marsh, 2009-10	Career
	10.	241 • Aljeanette Bramlett, 1981-82	Career
	2024-25	79 • Mikayla Blakes	
Career	1.	735 • Christina Foggie, 2011-14	
	10.	456 • Michelle Palmisano, 1995-97	
	Active	432 • Iyana Moore, 2022-present	

Point Percentage 3

3-POI	nt I	Percentage
Game	1.	1.000 • Seven Times, Last: Erin Whalen (5-5) at Ala. 1.21.18
(Min. 5 3PM)	2024-25	.625 (5-8) • Madison Greene at South Florida, 11.14.24 .625 (5-8) • Mikayla Blakes vs. Arizona, 11.26.24
Season	1.	.505 (48-95) • Caroline Williams, 2004-05
(Min. 40 3PA)	10.	.446 (37-83) • Christa Reed, 2016-17
	2024-25	.342 (27-79) • Mikayla Blakes
Career	1.	.465 (238-512) • Caroline Williams, 2004-07
(Min. 100 3PM)	10.	.394 (145-368) • Donna Harris, 1990-94
	Active	.356 (154-432) • Iyana Moore, 2022-present
Free 1	۲hr	ows Made
Game	1.	18 • Ashley McElhiney vs. LSU, 2.15.01
		18 • Wendy Scholtens at Tenn. Tech, 1.11.89
	6.	14 • 5 Times, Last: Chantelle Anderson vs. North Carolina, 3.23.02
	2024-25	7 • Mikayla Blakes vs. Butler, 11.17.24 Mikayla Blakes vs. Evansville, 12.14.14
Season	1.	236 • Wendy Scholtens, 1989-90
	10.	133 • Tiffany Clarke, 2012-13
		133 • Harriet Brumfield, 1981-82
	2024-25	45 • Mikayla Blakes
Career	1.	681 • Wendy Scholtens, 1988-91
	10.	298 • Ashley McElhiney, 2000-03
	Active	202 • Sacha Washington, 2022-present
Free 1	۲hr	ows Attempted
Game	1.	19 • Ashley McElhiney vs. LSU, 2.15.01
	6	16. C Times Last Sasha Washington vs. Fairfield 11 12 22

	1.	19 • Ashley McElniney VS. LSU, 2.15.01
	6.	16 • 6 Times, Last: Sacha Washington vs. Fairfield, 11.12.23
	2024-25	9 • Khamil Pierre vs. Arizona, 11.26.24
n	1.	264 • Wendy Scholtens, 1989-90
	10.	190 • Christina Foggie, 2013-14
	2024-25	52 • Mikayla Blakes
r	1.	785 • Wendy Scholtens, 1988-91
	10.	413 • Dee Davis, 2004-07
	Active	316 • Sacha Washington, 2022-present

Free Throw Percentage

Game	1.	1.000 • 19 Times, Last: Iyana Moore (10-10) vs Ga., 3.3.24
(Min. 10 FTM)	2024-25	1.000 (7-7) • Mikayla Blakes vs. Evansville, 12.14.24
Season	1.	.938 (61-65) • Christa Reed, 2017-18
	10.	.870 (47-54) • Bella LaChance, 2022-23
	2024-25	.865 (45-52) • Mikayla Blakes
(Min. 160 FTM)	1.	.868 (681-785) • Wendy Scholtens, 1988-91
	5.	.811 (197-243) • Iyana Moore, 2022-present
	10.	.789 (195-247) • Julie Powell, 1991-94
	Active	.811 (197-243) • Iyana Moore, 2022-present
		_

Rebounds Game

Game	1.	22 • Wendy Scholtens vs. Lipscomb, 1.9.90
		22 • Wendy Scholtens vs. Wright State, 12.9.89
		22 • Barbara Brackman vs. Union, 1.4.83
	10.	19 • 6 Times, Last: Jennifer Holmes vs. Florida, 2.25.99
	2024-25	18 • Khamil Pierre vs. Evansville, 12.14.24
Season	1.	389 • Wendy Scholtens, 1989-90
	10.	283 • Barbara Brackman, 1981-82
	2024-25	118 • Khamil Pierre
Career	1.	1,272 • Wendy Scholtens, 1988-91
	10.	822 • Chantelle Anderson, 2000-03
	Active	720 • Sacha Washington, 2022-present

Assists

	1.	17 • Ashley McElhiney at Louisville, 1.2.03
	7.	13 • 5 Times, Last: Jasmine Lister vs. Tenn., 2.9.12
	2024-25	8 • Mikayla Blakes vs. Hampton, 11.20.24
	1.	262 • Cathy Bender, 1981-82
	10.	168 • Jasmine Lister, 2012-13
	2024-25	41 • Mikayla Blakes
	1.	730 • Dee Davis, 2004-07
	10.	438 • Jordyn Cambridge, 2018-24
	Active	206 • Iyana Moore, 2022-present

Steals

SLEdi	9	
Game	1.	11 • Eva Lemeh vs. Murray State, 12.14.80
	6.	8 • 8 Times, Last: Khamil Pierre vs. Evansville, 12.14.24
	2024-25	8 • Khamil Pierre vs. Evansville, 12.14.24
Season	1.	129 • Jordyn Cambridge, 2021-22
	10.	87 • Karen Booker, 1989-90
		87 • Jade Huntington, 1989-90
	2024-25	40 • Khamil Pierre
Career	1.	351 • Jordyn Cambridge, 2018-24
	10.	221 • Jennifer Risper, 2006-09
	Active	107 • Iyana Moore, 2022-present

Blocked Shots

Game	1.	10 • Angela Gorsica vs. Wingate, 12.28.95
		10 • Heidi Gillingham vs. Middle Tennessee, 1.30.92
	4.	8 • 15 Times, Last: Angela Gorsica vs. DePaul, 2.19.97
	2024-25	3 • Jane Nwaba vs. Hampton, 11.20.24
Season	1.	309 • Wendy Scholtens, 1989-90
	10.	241 • Aljeanette Bramlett, 1981-82
	2024-25	7 • Leilani Kapinus/Jane Nwaba
Career	1.	413 • Heidi Gillingham, 1991-94
	10.	112 • Harriet Brumfield, 1982-85
	Active	108 • Sacha Washington, 2022-present

Points Per Game

Season	1.	25.2 (855) • Wendy Scholtens, 1989-90
	10.	19.7 (671) • Harriet Brumfield, 1981-82
	2024-25	5 22.9 (229) • Khamil Pierre
Career	1.	21.3 (122) • Wendy Scholtens, 1988-91
(Min. 100 GP)	10.	12.8 (119) • Karen Booker, 1984-87
	Active	13.1 (78) • Iyana Moore, 2022-present

Games Played

Career	1.	137 • Jessica Mooney, 2007-10
		137 • Chantelle Anderson, 2000-03
	10.	132 • Six times, Last: Tiffany Clarke, 2010-13
	Active	99 • Sacha Washington, 2022-present
Minutes Played		

50 • Karen McGinn vs. Auburn, 12.13.78 Game 1 50 • Ann Morrow vs. Auburn, 12.13.78 46 • Chavonne Hammond vs. Kansas, 3.18.00 9. 46 • Ashley Smith vs. George Washington, 12.22.98 2024-25 40 • Mikayla Blakes vs. Michigan State, 11.27.24 Season 1,298 • Ashley McElhiney, 2001-02 1. 10. 1,179 • Zuzi Klimesova, 2000-01 2024-25 313 • Mikayla Blakes 4,626 • Jasmine Lister, 2011-14 Career 1. 10. 3,779 • Christina Werth, 2006-09 Active 2,505 • Iyana Moore, 2022-present

 \mathbb{V}

THE LAST TIME WHEN...

SCORING

Less than 40 pts	31 • East Tennessee St. • Johnson City, Tenn. • 12.01.22
40-49 pts	49 • Texas A&M • College Station, Texas • 02.15.24
Less than 50 pts & Won	49 • Texas A&M • College Station, Texas • 02.15.24
90-99 pts	94 • Hampton • Nashville, Tenn. • 11.20.24
100+ pts (regulation)	106 • Evansville • Nashville, Tenn. • 12.14.24
100+ pts	106 • Evansville • Nashville, Tenn. • 12.14.24

OPPONENT SCORING

Less than 40 pts	37 • Austin Peay • Nashville, Tenn. • 11.08.24
40-49 pts	40 • Evansville • Nashville, Tenn. • 12.14.24
Less than 50 pts & Won	44 • East Tennessee St. • Johnson City, Tenn. • 12.01.22
90-99 pts	91 • South Carolina • Columbia, S.C. • 01.28.24
100+ pts (regulation)	106 • South Carolina • Nashville, Tenn. • 01.14.21
100+ pts	106 • South Carolina • Nashville, Tenn. • 01.14.21

FIELD GOAL PERCENTAGE

20.0%-29.9%	27.9% (19-68) • Florida • Gainesville, Fla. • 1.22.23
30.0%-39.9%	38.9% (21-54) • Arizona • Palm Springs, Calif. • 11.26.24
30.0%-39.9% & Won	38.9% (21-54) • Arizona • Palm Springs, Calif. • 11.26.24
50.0%-59.9%	50.0% (34-68) • Miami • Coral Gables, Fla. • 12.04.24
60.0% or higher	69.2% (36-52) • Air Force • Nashville, Tenn. • 11.30.15

OPPONENT FIELD GOAL PERCENTAGE

20.0%-29.9%	27.8% (15-54) • Evansville • Nashville, Tenn. • 12.14.24
20.0%-29.9% & won	27.4% (17-62) • East Tenn. St. • Johnson City, Tenn. • 12.1.22
30.0%-39.9%	37.9% (22-58) • Samford • Nashville, Tenn. • 11.22.24
30.0%-39.9% & won	39.0% (23-59) • NC State • Raleigh, N.C. • 11.29.23
50.0%-59.9%	52.8% (28-53) • Miami • Coral Gables, Fla. • 12.04.24
60.0% or higher	66.7% (28-42) • Georgia • Nashville, Tenn. • 2.5.23

FREE THROW PERCENTAGE

Less than 50.0%	37.5% (3-8) • South Florida • Tampa, Fla. • 11.14.24
90.0%-99.9%	92.3% (12-13) • South Carolina • Columbia, S.C. • 1.28.24
1.000%	15-15 • Appalachian State • Nashville, Tenn. • 12.1.24
1.000% w/ 10 or more mak	es 15-15 • Appalachian State • Nashville, Tenn. • 12.1.24

OPPONENT FREE THROW PERCENTAGE

Less than 50.0%	28.6% (4-14) • Austin Peay • Nashville, Tenn. • 11.08.24
90.0%-99.9%	91.3% (21-23) • Kansas • Lawrence, Kan. • 12.2.24
1.000%	3-3 • South Florida • Tampa, Fla. • 11.14.24
1.000% w/ 10 or more make	s 12-12 • Texas A&M • College Station, Texas • 2.10.22

BASKETS MADE

40+ field goals made	44 • Evansville • Nashville, Tenn. • 12.14.24
10-14 3-point field goals made	13 • Appalachian State • Nashville, Tenn. • 12.1.24
15+ 3-point field goals made	17 • Alabama State • Nashville, Tenn. • 12.28.21
Did not make a 3-pointer	0-9 • Butler • Indianapolis • 12.7.23
Made 20+ free throws	23 (23-31) • Arizona • Palm Springs, Calif. • 11.26.24
Made less than five free throws	s 3 (3-8) • South Florida • Tampa, Fla. • 11.14.24
Made 5-10 free throws	10 (10-12) • Hampton • Nashville, Tenn. • 11.20.24

OPPONENT BASKETS MADE

40+ field goals made	42 • South Carolina • Nashville, Tenn. • 1.14.21
10-14 3-point field goals made	11 • Samford • Nashville, Tenn. • 11.22.24
15+ 3-point field goals made	16 • Alabama • Tuscaloosa, Ala. • 2.16.23
Did not make a 3-pointer	0-8 • Ole Miss • Nashville, Tenn. • 2.20.22
Made 20+ free throws	20 (20-24) • Ole Miss • Nashville, Tenn. • 2.1.24
Made less than five free throws	4 (4-8) • Samford • Nashville, Tenn. • 11.22.24
Made 5-10 free throws	6 (6-9) • Evansville • Nashville, Tenn. • 12.14.24

REBOUNDS

10-20 rebounds	20 • Georgia • Nashville, Tenn. • 2.5.23
21-29 rebounds	29 • Ole Miss • Nashville, Tenn. • 02.1.24
40-44 rebounds	40 • Arizona • Palm Springs, Calif. • 11.26.24
45-49 rebounds	48 • Appalachian State • Nashville, Tenn. • 12.1.24
50+ rebounds	55 • Evansville • Nashville, Tenn. • 12.14.24
20+ rebound margin	+27 • Austin Peay • Nashville, Tenn. • 11.08.24
30+ rebound margin	+30 • Samford • Nashville, Tenn. • 11.22.24

OPPONENT REBOUNDS

V

20-24 rebounds	24 • Miami • Coral Gables, Fla. • 12.04.24
25–29 rebounds	26 • Samford • Nashville, Tenn. • 11.22.24
40-44 rebounds	43 • South Florida • Tampa, Fla. • 11.14.24
45-49 rebounds	48 • Michigan State • Palm Springs, Calif. • 11.27.24
50+ rebounds	50 • NC State • Raleigh, N.C. • 11.29.23
20+ rebound margin	+22 • LSU • Nashville, Tenn. • 2.8.24

STEALS	
0-5 steals	3 • South Carolina • Columbia, S.C. • 1.28.24
10-15 steals	14 • Appalachian State • Nashville, Tenn. • 12.1.24
16-19 steals	19 • Arizona • Palm Springs, Calif. • 11.26.24
20+ steals	24 • Evansville • Nashville, Tenn. • 12.14.24

OPPONENT STEALS

0-5 steals	3 • Appalachian State • Nashville, Tenn. • 12.1.24
10-15 steals	14 • Michigan State • Palm Springs, Calif. • 11.27.24
15-19 steals	17 • Florida • Nashville, Tenn. • 1.7.24
20+ steals	22 • UCLA • Boston, Mass. • 11.26.95

ASSISTS

0-9 assists	6 • South Florida • Tampa, Fla. • 11.14.24
15-19 assists	17 • Michigan State • Palm Springs, Calif. • 11.27.24
20-25 assists	20 • Miami • Coral Gables, Fla. • 12.04.24
25-30 assists	29 • Kentucky • Lexington, Ky. • 1.11.24

OPPONENT ASSISTS

0-9 assists	8 • Evansville • Nashville, Tenn. • 12.14.24
15-19 assists	15 • Michigan State • Palm Springs, Calif. • 11.27.24
20-25 assists	20 • South Carolina • Columbia, S.C. • 1.28.24

TURNOVERS

5–10 turnovers	9 • Evansville • Nashville, Tenn. • 12.14.24
20-24 turnovers	21 • Michigan State • Palm Springs, Calif. • 11.27.24
25-29 turnovers	25 • Florida • Nashville, Tenn. • 1.7.24
30-40 turnovers	37 • UCLA • Boston, Mass. • 11.26.95

OPPONENT TURNOVERS

5-10 turnovers	6 • South Carolina • Columbia, S.C. • 1.28.24
20-24 turnovers	21 • Miami • Coral Gables, Fla. • 12.04.24
25-29 turnovers	26 • Arizona • Palm Springs, Calif. • 11.26.24
30–40 turnovers	36 • Evansville • Nashville, Tenn. • 12.14.24

BLOCKED SHOTS

O Blocks	O • South Florida • Tampa, Fla. • 11.14.24
5-9 blocked shots	6 • Hampton • Nashville, Tenn. • 11.20.24

OPPONENT BLOCKED SHOTS

O Blocks	O • Butler • Nashville, Tenn. • 11.17.24
5-9 blocked shots	7 • Michigan State • Palm Springs, Calif. • 11.27.24
10+ blocked shots	14 • South Carolina • Nashville, Tenn. • 1.19.23

MARGIN OF VICTORY

1 point	vs. Lipscomb (72-71) • Nashville, Tenn. • 12.18.22
2 points	vs. UT Martin (70-68) • Martin, Tenn. • 11.9.23
10–19 points	18 • at Miami (88-70) • Coral Gables, Fla. • 12.04.24
20-30 points	29 • Butler (81-52) • Nashville, Tenn. • 11.17.24
Back-to-back 20+ points	49 • Hampton (94-45) • Nashville, Tenn. • 11.20.24
	45 • Samford (104-59) • Nashville, Tenn. • 11.22.24
30-39 points	32 • FDU (73-41) • Nashville, Tenn. • 12.29.23
Back-to-back 30+ points	49 • Hampton (94-45) • Nashville, Tenn. • 11.20.24
	45 • Samford (104-59) • Nashville, Tenn. • 11.22.24
40-49 points	45 • Samford (104-59) • Nashville, Tenn. • 11.22.24
Back-to-back 40+ points	49 • Hampton (94-45) • Nashville, Tenn. • 11.20.24
	45 • Samford (104-59) • Nashville, Tenn. • 11.22.24
50-59 points 54	Appalachian State (94-40) Nashville, Tenn. 12.01.24
Back-to-back 50+ points	52 • Lipscomb (102-50) • Memorial Gym • 11.04.24
	56 • Austin Peay (93-37) • Nashville, Tenn. • 11.08.24
60-69 points	66 • Evansville (106-40) • Nashville, Tenn. • 12.14.24
70+ points	70 • Hampton (116-46) • Nashville, Tenn. • 11.29.98
Single-overtime win	vs. Lipscomb (72-71) • Nashville, Tenn. • 12.18.22
Double-overtime win	at Florida (106-98) • Gainesville, Fla. • 2.6.11
Triple-overtime win	NEVER OCCURRED

OPPONENT MARGIN OF VICTORY

1 point	vs. Florida (53-52) • Greenville, S.C. • 3.3.22
2 points	vs. Missouri (65-63) • Nashville, Tenn. • 1.14.24
20-30 points	25 • Tennessee • Nashville, Tenn. • 2.18.24
Back-to-back 20+ points	25 • LSU (88-63) • Baton Rouge, La. • 1.1.23
	21 • Ole Miss (74-53) • Oxford, Miss. • 1.5.23
30–39 points	37 • Alabama (98-61) • Tuscaloosa, Ala. • 1.26.20
40-49 points	48 • South Carolina (96-48) • Nashville, Tenn. • 1.19.23
50-59 points	55 • South Carolina (85-30) • Columbia, S.C. • 01.24.22
60-69 points	63 • South Carolina (106-43) • Nashville, Tenn. • 01.14.21
70+ points	NEVER OCCURRED
Single-overtime win	Alabama (77-71) • Nashville, Tenn. • 2.6.22
Double-overtime win	Auburn (96-93) • Auburn, Ala. • 1.20.90
Triple-overtime win	NEVER OCCURRED



.AST TIME...

A DORE SCORED 20 OR MORE PTS Khamil Pierre • 42 Pts vs. Evansville • 12.14.24 Mikayla Blakes • 22 Pts vs. Evansville • 12.14.24

TWO DORES SCORED 20 OR MORE PTS Khamil Pierre • 42 Pts vs. Evansville • 12.14.24 Mikayla Blakes • 22 Pts vs. Evansville • 12.14.24

AN OPPONENT SCORED 20 OR MORE PTS Grace VanSlooten, Michigan St. • 25 Pts • 11.27.24 Julia Ayrault, Michigan St. • 24 Pts • 11.27.24

TWO OPPONENTS SCORED 20 OR MORE PTS Grace VanSlooten, Michigan St. • 25 Pts • 11.27.24 Julia Ayrault, Michigan St. • 24 Pts • 11.27.24

A DORE SCORED 30 OR MORE PTS Khamil Pierre • 42 Pts vs. Evansville • 12.14.24 AN OPP. SCORED 30 OR MORE PTS

Aliyah Matharu, Florida • 35 Pts • 3.7.24

A DORE SCORED 40 OR MORE PTS Khamil Pierre • 42 Pts vs. Evansville • 12.14.24

A DORE COLLECTED 15 OR MORE REBS Khamil Pierre • 18 Reb vs. Evansville • 12.14.24

AN OPP. COLLECTED 15 OR MORE REBS Angel Reese, LSU • 16 Reb • 2.8.24

A DORE COLLECTED 10 OR MORE AST Jordyn Cambridge • 12 Ast at Kentucky • 1.11.24 AN OPP. COLLECTED 10 OR MORE AST

Alexis Morris, LSU • 12 Ast • 1.1.23

A DORE HAD FIVE OR MORE STL Khamil Pierre • 8 Stl vs. Evansville • 12.14.24

AN OPP. COLLECTED FIVE OR MORE STL Grace VanSlooten, Michigan State • 5 Stl • 11.27.24

A DORE HAD FIVE OR MORE BLK Sacha Washington • 6 Blk vs. Dayton • 12.20.23

AN OPP. COLLECTED FIVE OR MORE BLK L'or Mputu, South Florida · 6 Blk · 11.14.24

A DORE MADE 10-PLUS FG Khamil Pierre • 19 FGM vs. Evansville • 12.14.24

A DORE MADE 10-PLUS FG IN BACK-TO-BACK GAMES Khamil Pierre • 10 FGM vs. Samford • 11.22.24 10 FGM vs. Arizona • 11.26.24

AN OPP. MADE 10 OR MORE FG Grace VanSlooten, Michigan State • 11 FGM • 11.27.24

A DORE ATTEMPTED 20 OR MORE FG Khamil Pierre • 28 FGA vs. Evansville • 12.14.24

AN OPP. ATTEMPTED 20 OR MORE FG Aliyah Matharu, Florida • 25 FGA • 3.7.24

A DORE MADE 10 OR MORE FREE THROWS Iyana Moore • 11 FTM vs. Georgia • 3.3.24

AN OPP. MADE 10 OR MORE FREE THROWS Diamond Battles, Georgia • 10 FTM • 2.5.23

A DORE MADE 5 OR MORE 3-PT FG Mikayla Blakes • 5 3PT FGM at Miami • 12.04.24

AN OPP. MADE 5 OR MORE 3-PT FG Sadie Stetson, Samford • 5 3PT FGM • 11.22.24

VANDY HAD 5 OR PLAYERS IN DBL FIGURES Five Players • vs. App State • 12.01.24

AN OPP. HAD 5 OR PLAYERS IN DBL FIGURES LSU • Five Players • 2.8.24

VANDY PLAYER HAD A DOUBLE-DOUBLE Khamil Pierre • 42 pts, 18 reb vs. Evansville • 12.14.24

A DORE HAD CONSECUTIVE DOUBLE-DOUBLES Khamil Pierre • 42 pts, 18 reb vs. Evansville • 12.14.24 28 pts, 13 reb at Miami • 12.04.24

AN OPP. HAD A DOUBLE-DOUBLE Javyn Nicholson, Georgia • 15 pts, 11 reb • 2.11.24

VANDY HAD 2 PLAYERS POST A DOUBLE-DOUBLE vs. Evansville · 12.14.24 Khamil Pierre • 42 pts, 18 reb Leilani Kapinus • 11 reb, 10 pts

AN OPP. HAD 2 PLAYERS POST A DOUBLE-DOUBLE Michigan State • 11.27.24 Grace VanSlooten • 25 pts, 10 reb Julia Ayrault • 24 pts, 12 reb

VANDY HAD 3 PLAYERS POST A DBL-DBL vs. Western Kentucky • 11.15.23 Sacha Washington • 18 pts, 10 reb Jordyn Oliver • 15 pts, 10 reb Jordyn Cambridge • 11 pts, 13 reb

VANDY PLAYER HAD A TRIPLE-DOUBLE Jordyn Cambridge • vs. Texas A&M • 3.2.23 15 reb, 13 pts, 10 ast

V

ALL VANDY PLAYERS THAT PLAYED SCORED 9 players vs. Arizona • 11.26.24

RECORD WHEN...

1-0

VANDERBILT WOMEN'S BASKETBALL GAME NOTES GAME 12 • at DAYTON

2024-25 OVERALL	10-1
AT HOME	7-0
ON THE ROAD	2-0
NEUTRAL GAMES	1-1
IN OVERTIME	0-0
IN DOUBLE OVERTIME	0-0
AFTER A WIN	8-1
AFTER A LOSS	1-0
LEADING AT HALFTIME	10-0
TRAILING AT HALFTIME	0-1
	0-0
LEADING AFTER 1ST QUARTER	9-1
TRAILING AFTER 1ST QUARTER	1-0
TIED SCORE AFTER 1ST QUARTER	0-0
OUTSCORING OPP. IN 2ND HALF	9-0
OUTSCORED BY OPP. IN 2ND HALF	1-1
SCORING SAME PTS IN 2ND HALF	0-0
LEADING WITH 5 MIN. REMAINING	10-1
TRAILING WITH 5 MIN. REMAINING	0-0
TIED WITH 5 MIN. REMAINING	0-0
SCORING FEWER THAN 50 POINTS	0-0
SCORING 50-59 POINTS	0-0
SCORING 60-69 POINTS	1-0
SCORING 70-79 POINTS	1-1
SCORING 80-89 POINTS	2-0
SCORING 90-99 POINTS	3-0
SCORING 100+ POINTS	3-0
ALLOWING 39-OR-FEWER POINTS	1-0
ALLOWING 40-49 POINTS	4-0
ALLOWING 50-59 POINTS	3-0
ALLOWING 60-69 POINTS	1-0
ALLOWING 70-79 POINTS	1-1
ALLOWING 80-89 POINTS	0-0
ALLOWING 90-OR-MORE POINTS	0-0
GAME DECIDED BY 1-POINT	0-0
GAME DECIDED BY 2-3 POINTS	0-0
GAME DECIDED BY 4-5 POINTS	0-0
GAME DECIDED BY 6-9 POINTS	O-1
GAME DECIDED BY 10-19 POINTS	3-0
GAME DECIDED BY 20-29 POINTS	1-0
GAME DECIDED BY 30-39 POINTS	0-0
GAME DECIDED BY 40-49 POINTS	2-0
GAME DECIDED BY 50-59 POINTS	3-0
GAME DECIDED BY 60+ POINTS	<u>1-0</u>
HIGHER FIELD GOAL PERCENTAGE	8-0
LOWER FIELD GOAL PERCENTAGE	2-1
SAME FIELD GOAL PERCENTAGE	0-0
SAME FIELD GOAL PERCENTAGE SHOOTING LESS THAN 30%	
	0-0
SHOOTING 30-39%	2-0
SHOOTING 40-49%	3-1
SHOOTING 50+%	5-0
OPP. SHOOTING LESS 30%	4-0
OPP. SHOOTING 30-39%	4-0
OPP. SHOOTING 40-49%	1-1
OPP. SHOOTING 50+%	0-1
MORE MADE 3-PT THAN OPP.	6-0
FEWER MADE 3-PT THAN OPP.	3-1
SAME 3-PT MAKES AS OPP.	1-0
MAKING FEWER THAN FIVE 3-PT FG	1-1
MAKING BETWEEN 5-9 3-PT FG	8-0
MAKING 10+ 3-PT FG	1-0
ALLOWING FEWER THAN 5 3-PT FG	7-1
ALLOWING BETWEEN 5-9 3-PT FG	2-0

<u> </u>	MAKING MORE FREE THROWS	9-0
7-0	MAKING FEWER FREE THROWS	O-1
2-0	MAKING SAME FREE THROWS	1-0
1-1	MAKING FEWER THEN 10 FREE THROWS	1-O
0-0	MAKING 10-19 FREE THROWS	7-1
0-0	MAKINGS 20+ FREE THROWS	2-0
8-1	OPP. MAKES 0-10 FREE THROWS	8-0
1-0	OPP. MAKES 10-19 FREE THROWS	2-1
0-0	OPP. MAKES 20+ FREE THROWS	0-0
0-1	OUTREBOUNDING OPP.	9-0
0-0	OUTREBOUNDED BY OPP.	1-1
9-1	SAME TOTAL OF REBOUNDS	0-0
1-0	FEWER THAN 10 ASSISTS	1-0
0-0	10-19 ASSISTS	5-1
9-0	20+ ASSISTS	4-0
1-1	NO BLOCKS	0-0
0-0	1-4 BLOCKS	7-1
0-1	5+ BLOCKS	3-0
0-0	COMMITTING FEWER TURNOVERS	10-1
0-0	COMMITTING MORE TURNOVERS	0-0
0-0	COMMITTING SAME TURNOVERS	0-0
0-0	FORCING FEWER THAN 10 TURNOVERS	0-0
1-0	FORCING 10-19 TURNOVERS	0-0
1-1	FORCING 20-29 TURNOVERS	8-1
2-0	FORCING 30+ TURNOVERS	2-0
3-0	IN DAY GAMES	6-1
3-0	IN NIGHT GAMES	4-0
1-0	ON SUNDAY	2-0
4-0	ON MONDAY	1-O
3-0	ON TUESDAY	1-0
1-0	ON WEDNESDAY	2-1
1-1	ON THURSDAY	1-O
0-0	ON FRIDAY	2-0
<u>)-0</u>	ON SATURDAY	1-0
0-0	IN NOVEMBER	7-1
0-0	IN DECEMBER	3-0
0-0	IN JANUARY	0-0
0-1	IN FEBRUARY	0-0
3-0	IN MARCH	0-0
1-0	VS. SEC	0-0
0-0	VS. SEC AT MEMORIAL GYM	0-0
2-0	VS. SEC ON THE ROAD	0-0
3-0	VS. RANKED OPPONENTS	0-0
<u>1-0</u>	WINNING THE OPENING TIP	8-1
3-0	LOSING THE OPENING TIP	2-0
2-1	WEARING WHITE	4-1
<u>)-0</u>	WEARING VANDY SCRIPT WHITE	1-0
0-0	WEARING GOLD	1-0
2-0	WEARING BLACK	2-0
3-1	WEARING V BLACK	1-0
5-0	WEARING GRAY	1-O
4-0	WEARING PLAY4KAY JERSEY	0-0
4-0		

ALLOWING 10+ 3-PT FG

V



VANDERBILT WOMEN'S BASKETBALL GAME NOTES

V

GAME 12 • at DAYTON

2024-25 GAME LEADERS

OPPONENT	DATE	SCORE	W/L	POINTS	REBOUNDS	ASSISTS	STEALS	BLOCKS
Lipscomb	11-04-24	102-50	W	Pierre (25)	Pierre (14)	Blakes (5)	Greene (6)	Mitchell (1)
Austin Peay	11-08-24	93-37	W	Blakes/Moore (16)	Pierre (10)	Greene/Moore (3)	Blakes (3)	Kapinus/Makurat/Nwaba (2)
at South Florida	11-14-24	62-49	W	Pierre (17)	Pierre (10)	Oliver (3)	Blakes/Oliver (2)	
Butler	11-17-24	81-52	W	Blakes (29)	Pierre (8)	Oliver (6)	Pierre (4)	Kapinus/Nwaba (1)
Hampton	11-20-24	94-45	W	Blakes (22)	Pierre (12)	Blakes (8)	Blakes/Pierre (3)	Nwaba (3)
Samford	11-22-24	104-59	W	Pierre (21)	Pierre (12)	Greene/Kapinus (6)	Kapinus/Pierre (4)	Blakes/Kapinus/Mitchell (1)
vs. Arizona	11-26-24	71-60	W	Pierre (25)	Pierre (15)	Blakes/Moore (4)	Pierre (7)	Kapinus (2)
vs. Michigan State	11-27-24	70-78	L	Pierre (19)	Mitchell/Oliver/Pierre (6)	Oliver/Pierre (4)	Pierre (4)	Kapinus/Mitchell/Oliver (1)
Appalachian State	12-01-24	94-40	W	Blakes (20)	Kapinus/Pissott (7)	Blakes (6)	Blakes (7)	Nwaba (1)
at Miami (Fla.)	12-04-24	88-70	W	Pierre (28)	Pierre (13)	Moore (7)	Pierre (4)	Moore (1)
Evansville	12-14-24	106-40	W	Pierre (42)	Pierre (18)	Blakes/Moore (3)	Pierre (8)	Mitchell (2)
at Dayton	12-19-24							
West Georgia	12-21-24							
Alabama A&M	12-29-24							
Georgia	01-02-25							
Kentucky	01-05-25							
at Ole Miss	01-09-25							
at LSU	01-13-25							
Tennessee	01-19-25							
Arkansas	01-23-25							
at Alabama	01-26-25							
at Florida	01-30-25							
Ole Miss	02-02-25							
at Texas	02-06-25							
Mississippi State	02-13-25							
at Auburn	02-16-25							
at Oklahoma	02-20-25							
South Carolina	02-23-25							
Texas A&M	02-27-25							

POINTS		REBOUNDS		ASSISTS		STEALS		BLOCKS	
Khamil Pierre	7 (6-1)	Khamil Pierre	10 (9-1)	Mikayla Blakes	5 (5-0)	Khamil Pierre	7 (6-1)	Lelilani Kapinus	5 (4-1)
Mikayla Blakes	4 (4-0)	Leilani Kapinus	1 (1-0)	Iyana Moore	4 (4-0)	Mikayla Blakes	4 (4-0)	Jane Nwaba	4 (4-0)
Iyana Moore	1 (1-0)	Justine Pissott	1 (1-0)	Jordyn Oliver	3 (2-1)	Madison Greene	1 (1-0)	Aiyana Mitchell	4 (3-1)
		Aiyana Mitchell	1 (0-1)	Madison Greene	2 (2-0)	Leilani Kapinus	1 (1-0)	Mikayla Blakes	1 (1-0)
		Jordyn Oliver	1 (0-1)	Leilani Kapinus	1 (1-0)	Jordyn Oliver	1 (1-0)	Aga Makurat	1 (1-0)
		-		Khamil Pierre	1 (0-1)			Iyana Moore	1 (1-0)
								Jordyn Oliver	1 (0-1)

2024-25 GAME HIGHS & LOWS

HIGHS

 \mathbb{V}

Points	106	vs. Evansville (12/14/24)
FG Made	44	vs. Evansville (12/14/24)
FG Attempts	93	vs. Evansville (12/14/24)
3-Pt FG Made	13	vs. Appalachian St. (12/1/24)
3-PT FG Attempts	38	vs. Appalachian St. (12/1/24)
FT Made	23	vs. Austin Peay (11/8/24)
		vs. Arizona (11/26/24)
FT Attempts	31	vs. Arizona (11/26/24)
Rebounds	56	vs. Samford (11/22/24)
Assists	23	vs. Samford (11/22/24)
		vs. Appalachian St. (12/1/24)
Steals	24	vs. Evansville (12/14/24)
Blocks	8	vs. Austin Peay (11/8/24)
Turnovers	23	vs. Arizona (11/26/24)
Fouls	22	vs. Michigan State (11/27/24)

LOWS

Points	62	at South Florida (11/14/24)
FG Made	21	vs. Arizona (11/26/24)
FG Attempts	54	vs. Arizona (11/26/24)
3-Pt FG Made	2	vs. Evansville (12/14/24)
3-PT FG Attempts	14	vs. Arizona (11/26/24)
		vs. Michigan State (11/27/24)
FT Made	3	at South Florida (11/14/24)
FT Attempts	8	at South Florida (11/14/24)
Rebounds	33	vs. Butler (11/17/24)
Assists	6	at South Florida (11/14/24)
Steals	7	at Miami (12/4/24)
Blocks	0	at South Florida (11/14/24)
Turnovers	6	vs. Appalachian St. (12/1/24)
Fouls	11	at South Florida (11/14/24)
		vs. Hampton (11/20/24)

VANDERBILT STATS

BENCH PRODUCTION

Game	VU-OPP	Diff.	Top Bench Scorer
Lipscomb	31-25	+6	Madison Greene, 14
Austin Peay	35-12	+23	Madison Greene, 13
at South Fla.	6-32	-26	Makurat/Mitchell/Moore, 2
Butler	17-18	-1	Aiyana Mitchell, 6
Hampton	33-18	+15	Madison Greene, 11
Samford	43-18	+25	Madison Greene, 16
vs. Arizona	15-6	+9	Leilani Kapinus, 7
vs. Michigan	St. 7-9	-2	Aiyana Mitchell, 6
Appalachian	St. 31-24	+7	Aga Makurat, 7
at Miami	17-11	+6	Leilani Kapinus, 8
Evansville	24-9	+15	Leilani Kapinus, 10
Total	259-182	+77	Madison Greene, 71
AVG.	23.5-17.3	+6.2	Madison Greene, 10.1 ppg

SPECIALT	Y STAT	5	2nd	
Game	Paint	Off TO	Chance	Fastbreak
Lipscomb	70-22	22-8	23-8	27-3
Austin Peay	42-20	33-10	20-4	24-1
at South Fla.	28-24	19-12	12-7	3-4
Butler	30-20	41-13	10-7	14-7
Hampton	46-28	36-12	19-4	13-6
Samford	60-22	24-3	28-9	26-9
vs. Arizona	20-40	29-19	17-13	9-8
vs. Michigan St	. 42-48	23-20	14-16	26-9
Appalachian S	t. 38-22	33-7	21-7	21-2
at Miami	46-40	27-14	16-2	8-3
Evansville	76-20	54-3	40-9	25-4
<u>Total</u> AVG.	<u>498-306</u> 45.3-27.8	341-121 31.0-11.0	<u>220-86</u> 20.0-7.8	<u>196-56</u> 17.8-5.1

▼ 6 SEC TOURNAMENT CHAMPIONSHIPS • 28 NCAA TOURNAMENTS • 1 FINAL FOUR • 5 ELITE EIGHTS • 14 SWEET SIXTEENS

 \bigvee



2024-25 GAME COMPARISON

Opponent	1st	2nd	3rd	4th	Final	Mar	Total FG	FG Pct	3-Pointers	3FG Pct	Free Throws	FT Pct	Rebs	Mar	Ast	TOver	Block	Steal	Fouls
Lipscomb	31-15	22-10	28-14	21-11	102-50	+52	43-81/17- 61	.531 /.279	5-17/6- 35	.294/.171	11-14/ 10-17	.786/.588	54/32	+22	17/6	12/23	1/2	15/ 2	15/17
Austin Peay	24-16	28 -10	26-4	15-7	93- 37	+56	32-71/ 15 -52	.451/.288	6-17/ 3 -14	.353/.214	23 -30/4-14	.767/ .286	55/28	+27	15/6	12/25	8/2	10/6	15/27
at South Florida	19-17	15 -9	20-11	8-12	62 -49	+13	26-68/21-57	.382 /.368	7-28/4-18	.250/.222	3-8/3-3	.375/1.000	37/43	-6	6/13	12/23	0/8	8/5	11/14
Butler	17-8	20-12	22-16	22-16	81-52	+19	29- 57 /18- 47	.509/.383	8-18/8-18	.444/.444	15-19/8-11	.789/.727	33/25	+8	18/12	21/30	2/ 0	17/ 12	16/16
Hampton	23- 21	28-7	25-4	18-13	94-45	+49	38-70/18-49	.543/.367	8-25/ 3-12	.320/.250	10-12/6-8	.833/.750	40/24	+16	22/9	<i>11</i> /24	6/1	11/7	<i>11</i> /15
Samford	19- 21	24-8	23-16	38-14	104-59	+45	42-83/22-56	.506/.393	8-19/ 11 -29	.421/.379	12-20/4-8	.600/.500	56 /26	+30	23 /16	11/22	3/2	17/8	17/19
vs. Arizona	15-7	16-11	19- 19	21- 23	71-60	+11	21-54/25- 58	.389/ .431	6- 14 /4-16	.429/.250	23-31 /6-11	.742/.545	40/33	+7	12/12	23 /26	2/2	19/11	19 /22
vs. Michigan Stat	e 19-16	8-13	22-16	21-33	70-78	-8	26-64/28-65	.496/.431	3-14/4-12	.214/.333	15-20/18-25	.750/.720	34/48	-14	17/15	21/24	3/7	15/14	22/21
Appalachian Stat	te 33- 2	18- 13	14 -16	29-9	94-40	+54	33-77/16-54	.429/.296	13-38/3- 16	.342/.188	15-15/5-8	1.000/.625	48/36	+12	23/8	6/21	1/3	14/3	10/15
at Miami	23-13	23-18	23-24	19-15	88-70	+18	34-68/28-53	.500/.528	9-24/6-17	.375/.353	11-15/8-11	.733/.727	36/24	+12	20/14	15/21	1/1	7/8	16/16
Evansville	34 -12	24-8	28 -11	20-9	106 -40	+66	44-93/15-54	.473/.278	2 -24/4-27	.083/.148	16-19/6-9	.842/.667	55/36	+19	13/8	9/36	4/2	24/2	15/18
at Dayton																			
West Georgia																			
Alabama A&M																			
Georgia																			
Kentucky																			
at Ole Miss																			
at LSU																			
Tennessee																			
Arkansas																			
at Alabama																			
at Florida																			
Ole Miss																			
at Texas																			
Mississippi State																			
at Auburn																			
at Oklahoma																			
South Carolina																			
Texas A&M																			
at Missouri																			
SEASON TOTAL	257-151	226-119	250-151	232-162	965-580	+385	368-786/223-606	.468/.368	75-238/56-214	.315/.262	154-203/78-125	.759/.624	488/355	+133	186/119	153/275	31/30	157/82	169/198
SEASON AVG	23.4-13.7	20.2-10.8	22.7-13.7	21.1-14.7	87.7-52.7	+35.0	33.5-69.3/20.3-55.1		6.8-21.6/5.1-19.5		14.0-18.5/7.1-11.4		44.4/32.3	+12.1	16.9/10.8	13.9/25.0	2.8/2.7	14.3/7.5	15.4/18.0
																SEA	SON HI	GH SEAS	ON LOW

 \mathbb{V}

V

2024-25 GAME-BY-GAME STATS

				Tota	1	3-Point	are	Free th	rows		Reho	ounds								
Opponent	Date	Score		FG-FGA		3FG-3FGA		FT-FTA	PCT	OFF	DEF	TOT	AVG	PF	Α	то	BLK	STL	PTS	AVG
opponent					-		-								A		DLK			-
Lipscomb	11/04/2024	102-50	W	43-81	.531	5-17	.294	11-14	.786	22	32	54	54.0	17	17	12	1	15	102	102.0
Austin Peay	11/08/2024	93-37	W	32-71	.451	6-17	.353	23-30	.767	21	34	55	54.5	15	15	12	8	10	93	97.5
at South Fla.	11/14/2024	62-49	W	26-68	.382	7-28	.250	3-8	.375	12	25	37	48.7	11	6	12	0	8	62	85.7
Butler	11/17/2024	81-52	W	29-57	.509	8-18	.444	15-19	.789	13	20	33	44.8	16	18	21	2	17	81	84.5
Hampton	11/20/2024	94-45	W	38-70	.543	8-25	.320	10-12	.833	15	25	40	43.8	11	22	11	6	11	94	86.4
Samford	11/22/2024	104-59	W	42-83	.506	8-19	.421	12-20	.600	27	29	56	45.8	17	23	11	3	17	104	89.3
vs Arizona	11/26/2024	71-60	W	21-54	.389	6-14	.429	23-31	.742	15	25	40	45.0	19	12	23	2	19	71	86.7
vs Michigan St.	11/27/2024	70-78	L	26-64	.406	3-14	.214	15-20	.750	14	20	34	43.6	22	17	21	3	15	70	84.6
App State	12/01/2024	94-40	W	33-77	.429	13-38	.342	15-15	1.000	18	30	48	44.1	10	23	6	1	14	94	85.7
at Miami (FL)	12/04/2024	88-70	W	34-68	.500	9-24	.375	11-15	.733	17	19	36	43.3	16	20	15	1	7	88	85.9
Evansville	12/14/2024	106-40	W	44-93	.473	2-24	.083	16-19	.842	29	26	55	44.4	15	13	9	4	24	106	87.7
Total		965		368-786	.468	75-238	.315	154-203	.759	203	285	488	44.4	169	186	153	31	157	965	87.7
Opponents		580		223-606	.368	56-214	.262	78-125	.624	117	238	355	32.3	198	119	275	30	82	580	52.7

Vanderbilt Averages

 \mathbb{V}

Games Played	Points/ game	FG Pct	3FG Pct	FT Pct	Rebounds/ game	Assists/ game	Turnovers/ game	Assist/Turnover ratio	Steals/ game	Blocks/ game
11	87.7	46.8	31.5	75.9	44.4	16.9	13.9	1.2	14.3	2.8



THE SHEA RALPH FILE

Head Coach Vanderbilt (2021-Current)

- 71-49 overall record in four seasons at Vanderbilt

- Guided Vanderbilt to its first NCAA Tournament bid since the 2014 NCAA Tournament in 2023-24 and posted the Dores' first NCAA Tournament victory since 2013
- Posted the largest win improvement from one season to next in school history during the 2023-24 season, as Vandy's 23 victories marked an 11-win improvement from 2022-23
- Led Vanderbilt to its first postseason bid since the 2013-14 campaign with an appearance in the 2022 WNIT in her debut season in 2021-22

- Guided Vandy to a school record six SEC road wins in '23-'24

- Five players have earned All-SEC honors under Ralph

Assistant Coach

UConn (2008-2021) - 462-22 in 13 seasons as an assistant coach at UConn - Won Six NCAA National Championships - 12 Final Four Appearances - 16 Conference Titles - Coached 21 WNBA Draft Picks, 9 top-5 picks, three No. 1 picks

Assistant Coach

Pittsburgh (2003-2008) - 86-66 in five seasons as an assistant coach at Pittsburgh - 2008 Sweet 16 Appearance - Two NCAA Tournament Appearances (2007 & 08) - 2006 WNIT Final Four

Player

UConn (1996-2001) - Drafted by Utah Starzz in 2001 WNBA Draft - Scored 1,678 career points, Ranks 8th in UConn history

- Won 2000 NCAA National Championship
- 2000 NCAA Women's Final Four MVP
- 2000 Big East Player of the Year
- 2000 All-American
- 2000 Sports Illustrated Women's College Player of the Year
- Honda Award Winner

SHEA RALPH HEAD COACH FOURTH SEASON UCONN - 'O1



Shea Ralph was named the sixth head coach in Vanderbilt women's basketball history on April 13, 2021. The 2024-25 campaign marks her fourth season leading the Commodores.

Ralph orchestrated one of the biggest turnarounds in program history during the 2023-24 season, as the Commodores went from being projected last in the SEC preseason polls to earning the program's first bid into the NCAA Tournament in 10 seasons.

Vanderbilt went 23-10 in Year 3 under Ralph's direction, as the Commodores made their first appearance in the NCAA Tournament since the 2013-14 campaign. The 23 wins marked an 11-win improvement from a season ago, which is the second-largest win improvement from one season to the next in program history.

The Commodores went out and proved the preseason prognosticators wrong in 2023-24, as Vandy finished sixth in the SEC after being picked 13th in the Preseason SEC Coaches Poll and 14th in the Preseason SEC Media Poll. The Dores went 9-7 in SEC play and won a program-record six road SEC games. The nine SEC wins were the most for Vanderbilt since the 2012-13 campaign. The Commodores earned the No. 6 seed in the 2024 SEC Women's Basketball Tournament, which was the program's highest seed at the SEC Tournament since 2011.

Vanderbilt's at-large bid into the 2024 NCAA



Tournament marked the second time in her three seasons that Ralph has led the Commodores to the postseason.

A total of three Commodores earned All-SEC honors in Year 3 under Ralph. Iyana Moore made her first appearance on the All-SEC second team, while Jordyn Cambridge was named to the All-SEC defensive team for a school-record third time. Khamil Pierre was named to the All-SEC freshman team, making her the third Commodore to earn a spot on the team under Ralph, joining Moore and Sacha Washington. Pierre also was named SEC Freshman of the Week a program record five times during the season.

Vanderbilt's hard-nosed and gritty approach helped the Commodores become one of the elite defensive teams in the SEC, as Vandy ranked third in steals per game at 10.2 steals. The Dores' 315 steals during the 2023-24 campaign are the third-most in a season in program history.

Vanderbilt was hit hard with a plethora of preseason injuries to begin the 2022-23 campaign. Coach Ralph was able to rally the Commodores and record a second-straight double-digit win season, marking the first time in six years that Vandy has posted back-to-back double-digit win campaigns.

During the 2022-23 campaign, Ralph guided Vanderbilt to a winning record inside Memorial Gymnasium for the 38th time in the last 40 seasons. The Commodores won nine games at Memorial Gym, which included victories over Texas A&M, Arkansas, and Kentucky.

Ralph was key in the development of Ciaja Harbison, who transferred into the program for her graduate season and become one of the most prolific scorers in the SEC. Harbison earned second team All-SEC honors after averaging 19.6 points per game and shot 40.6% from the field. The only player in the SEC to score 40 points in a game this season, Harbison had three outings with 30-plus points among the 23 times she has scored in double figures while recording the

V

highest scoring average of her collegiate career. Harbison has led the Commodores in scoring 16 times, assists on 20 occasions and steals in 15 games. Harbison tied a school record with 41 points and added five steals in a January win over Texas A&M

In her inaugural season, Ralph led Vanderbilt to its first postseason appearance since 2014. The Commodores reached the third round of the Women's National Invitation Tournament, their longest postseason run since 2013. Vanderbilt also recorded its first SEC Tournament victory in six years when it defeated Texas A&M 85-69 on March 2, 2022.



In all, Ralph accrued the third-most wins of any women's basketball coach in a debut season. That included a 63-59 victory against No. 15 Florida in Memorial Gymnasium on Feb. 24, 2022, the program's first win against a ranked opponent since 2020.

Ralph wasted no time helping individual student-athletes realize their full potential. Jordyn Cambridge, Iyana Moore and Sacha Washington earned All-SEC accolades during the 2021-22 campaign. Cambridge recorded the program's first postseason triple-double during the SEC Tournament, while she and Moore contributed to a program-record 17 3-pointers against Alabama State on Dec. 28, 2021.

A seven-time national champion as a student-athlete or coach, Ralph arrived at Vanderbilt after spending the previous 13 seasons as an assistant coach alongside Geno Auriemma at the University of Connecticut. While serving as a coach at her alma mater, Ralph helped guide the Huskies to 12 Final Four appearances and six national championships, including a record four consecutive titles from 2013-16.

Ralph was an instrumental figure in recruiting and player development with the Huskies. She mentored standouts like Paige Bueckers, who in 2020-21 became the first freshman to sweep the major national player-of-the-year awards:

RALPH'S CAREER RECORD

RALP	H S CAREE				
SEASON	TEAM	OVERALL	CONF.	CONF. FINISH	POSTSEASON
1996-97	UConn (Player)	33-1	18-0	1st	Elite Eight
1997-98	UConn (Player)	34-3	17-1	1st	Elite Eight
1998-99	UConn (Player)	29-5	17-1	T-1st	Sweet 16
1999-00	UConn (Player)	36-1	18-0	T-1st	NCAA Champions
2000-01	UConn (Player)	32-3	17-1	1st	Final Four
2003-04	Pittsburgh (AC)	6-20	2-14	13th	
2004-05	Pittsburgh (AC)	13-15	5-11	10th	
2005-06	Pittsburgh (AC)	22-11	9-7	T-6th	WNIT Final Four
2006-07	Pittsburgh (AC)	24-9	10-6	T-5th	NCAA 2nd Rd
2007-08	Pittsburgh (AC)	24-11	10-6	T-5th	Sweet 16
2008-09	UConn (AC)	39-0	16-0	1st	NCAA Champions
2009-10	UConn (AC)	39-0	16-0	1st	NCAA Champions
2010-11	UConn (AC)	36-2	16-0	1st	Final Four
2011-12	UConn (AC)	33-5	13-3	T-2nd	Final Four
2012-13	UConn (AC)	35-4	14-2	2nd	NCAA Champions
2013-14	UConn (AC)	40-0	18-0	1st	NCAA Champions
2014-15	UConn (AC)	38-1	18-0	1st	NCAA Champions
2015-16	UConn (AC)	38-0	18-0	1st	NCAA Champions
2016-17	UConn (AC)	36-1	16-0	1st	Final Four
2017-18	UConn (AC)	36-1	16-0	1st	Final Four
2018-19	UConn (AC)	35-3	16-0	1st	Final Four
2019-20	UConn (AC)	29-3	16-0	1st	Tournament Canceled
2020-21	UConn (AC)	28-2	18-0	1st	Final Four
2021-22	Vanderbilt (HC)	16-19	4-12	T-12th	WNIT Sweet 16
2022-23	Vanderbilt (HC)	12-19	3-13	12th	
2023-24	Vanderbilt (HC)	23-10	9-7	6th	NCAA 1st Rd
2024-25	Vanderbilt (HC)	10-1	0-0		
	AT \ / A				

AT VANDERBILT: 61-49 (.555) - Three Seasons TOTAL: 775-149 (.839) - 27 Seasons

7-NCAA National Titles ('00, '09, '10, '13, '14, '15, '16)

14 - NCAA Final Fours ('00, '01, '09, '10, '11, '12, '13, '14, '15, '16, '17, '18, '19) 16 - NCAA Elite Eights ('97, '98, '00, '01, '09, '10, '11, '12, '13, '14, '15, '16, '17, '18, '19) 18 - NCAA Sweet 16 Appearances | 16 - Conference Regular Season Championships

the Naismith Trophy, Associated Press Player of the Year, USBWA National Player of the Year, Lieberman Award and Wooden Award.

In all, Ralph worked with 21 WNBA draft picks at UConn, including nine top-five picks and three No. 1 overall selections: Tina Charles, Maya Moore and Breanna Stewart.

Prior to returning to UConn as an assistant, Ralph spent five seasons at the University of Pittsburgh from 2003-08. She was instrumental in a period of unprecedented success, helping the Panthers improve from single-digit victories to at least 22 victories in each of her final three seasons. Pitt also reached the Sweet 16 for the first time in program history in 2008.

As one of the most celebrated student-athletes in women's basketball history, Ralph ranks eighth in UConn's storied record book with 1,678 points. She also ranks among the program's all-time top 10 in career assists (456), steals (252) and field goal percentage (57.9). Ralph graduated from Connecticut in 2001 with a degree in exercise physiology.

In leading UConn to a national championship in 2000, Ralph was named an All-American and Big East Player of the Year. She was selected at the most valuable player in the 2000 NCAA Women's Final Four. She also won the Honda Award, presented to the premier female student-athlete in 12 collegiate sports, and the "Sports Illustrated for Women" Player of the Year.

Ralph was selected by the Utah Starzz in the 2001 WNBA Draft, but was unable to pursue a professional career due to a knee injury.

Ralph and her husband, Tom Garrick, have one daughter, Maysen. Currently a member of the Vanderbilt coaching staff, Garrick served as head coach of the UMass-Lowell women's basketball program from 2018-21 and previously served as a Vanderbilt assistant from 2009-15.

 \mathbb{X}

GAME 12 • at DAYTON

@mikaylablakes

d @mikaylablakes

@mikaylablakes



V

1 MIKAYLA BLAKES

G // 5-8 // Fr. // Somerset, N.J. (Rutgers Prep HS)

SEASON HIGHS

Points // 29, Butler (11/17/24) FG Made // 10, at Miami (12/04/24) FG Attempts // 22, at Miami (12/04/24) 3-Pt Made // 5 (2x), Last: at Miami (12/04/24) 3-Pt Attempt // 9, Butler (11/17/24) FT Made // 7 (2x), Last: Evansville (12/14/24) FT Attempt // 8, Butler (11/17/24) Rebounds // 5, Lipscomb (11/4/24) Assists // 8, Hampton (11/20/24) Steals // 7, vs. Appalachian State (12/1/24) Blocks // 1 (2x), Last: Samford (11/22/24) Minutes // 37, at Miami (12/04/24)

CAREER HIGHS

Points // 29, Butler (11/17/24) FG Made // 10, at Miami (12/04/24) FG Attempts // 22, at Miami (12/04/24) 3-Pt Made // 5 (2x), Last: at Miami (12/04/24) 3-Pt Attempt // 9, Butler (11/17/24) FT Made // 7 (2x), Last: Evansville (12/14/24) FT Attempt // 8, Butler (11/17/24) Rebounds // 5, Lipscomb (11/4/24) Assists // 8, Hampton (11/20/24) Steals // 7, vs. Appalachian State (12/1/24) Blocks // 1 (2x), Last: Samford (11/22/24) Minutes // 37, at Miami (12/04/24)

Three-Time SEC Freshman of the Week - Nov. 19, Nov. 26, Dec. 10
Leads all NCAA Division I freshmen in scoring (20.4 ppg), points scored (224) & steals (29)

First NCAA Division I freshman to score over 200 pts this season
First Dore freshman to score double-digit points in her first 11 games at Vandy since at least 2009-10

• Her 29 pts vs. Butler ties her for the 5th-most points scored by a Vandy freshman

SUPERLATIVES	24-25	CAREER	SUPERLATIVES	24-25	CAREER
10+ POINTS	11	11	3+ STEALS	5	5
15+ POINTS	9	9	2+ BLOCKS		
20+ POINTS	7	7	DOUBLE-DOUBLES		
30+ POINTS			LED VANDY IN PTS	4	4
MADE 3+ 3-PT FG	4	4	LED VANDY IN REB		
	4	-	LED VANDY IN AST	5	5
10+ REBS			LED VANDY IN STL	З	З
3+ ASSISTS	8	8	LED VANDY IN BLK	1	1

GAME-BY-GAME

						G/		E-B	Y-G	AN	1 E									
DATE	OPPONENT	GS	MIN	FGM/A	FG%	3FG/A	3P%	FTM/A	FG%	OFF	DEF	тот	AVG	PF	AST	т/о	BLK	STL	PTS	AVG
11.4.24	LIPSCOMB	*	25:31	9-18	.500	2-7	.286	3-3	1.000	2	З	5	5.0	2	5	0	0	2	23	23.0
11.8.24	AUSTIN PEAY	*	15:31	5-8	.625	2-4	.500	4-5	.800	2	1	3	4.0	1	1	2	1	3	16	19.5
<u>11.14.24</u>	AT SOUTH FLORIDA	4 *	31:24	6-14	.429	2-8	.250	2-4	.500	0	2	2	3.3	1	1	5	0	2	16	18.3
<u>11.17.24</u>	BUTLER	*	35:34	9-18	.500	4-9	.444	7-8	.875	1	1	2	3.0	3	2	3	0	3	29	21.0
<u>11.20.24</u>	HAMPTON	*	29:14	9-14	.643	1-5	.200	3-5	.600	1	2	3	3.0	2	8	3	0	3	22	21.2
<u>11.22.24</u>	SAMFORD	*	23:12	5-12	.417	2-5	.400	2-2	1.000	1	2	З	3.0	2	5	З	1	2	14	20.0
<u>11.26.24</u>	VS. ARIZONA	*	34:31	6-14	.429	5-8	.625	6-6	1.000	0	2	2	2.9	4	4	1	0	4	23	20.4
<u>11.27.24</u>	VS. MICHIGAN ST.	*	26:36	3-10	.300	1-4	.250	6-6	1.000	1	0	1	2.6	3	З	З	0	2	13	19.5
<u>12.1.24</u>	APPALACHIAN ST.	*	28:35	7-15	.467	2-8	.250	4-4	1.000	2	1	З	2.7	2	6	2	0	7	20	19.6
12.4.24	AT MIAMI	*	37:14	10-22	.455	5-14	.357	1-2	.500	0	1	1	2.5	2	3	3	0	0	26	20.2
<u>12.14.24</u>	EVANSVILLE	*	26:07	7-19	.368	1-7	.143	7-7	1.000	З	1	4	2.6	2	З	1	0	1	22	20.4
<u>12.19.24</u>	AT DAYTON																			
<u>12.21.24</u>	WEST GEORGIA																			
<u>12.29.24</u>	ALABAMA A&M																			
<u>1.2.25</u>	GEORGIA																			
<u>1.5.25</u>	KENTUCKY																			
<u>1.9.25</u>	AT OLE MISS																			
1.13.25	AT LSU																			
<u>1.19.25</u>	TENNESSEE																			
<u>1.23.25</u>	ARKANSAS																			
<u>1.26.25</u>	AT ALABAMA																			
<u>1.30.25</u>	AT FLORIDA																			
2.2.25	OLE MISS																			
2.6.25	AT TEXAS																			
2.13.25	MISSISSIPPI ST.																			
<u>2.16.25</u>	AT AUBURN																			
2.20.25	AT OKLAHOMA																			
2.23.25	SOUTH CAROLINA																			
2.27.25	TEXAS A&M																			
3.2.25	AT MISSOURI																			
TOTAL		11	313:28	76-164	.463	27-79	.342	45-52	.865	13	16	29	2.6	24	41	26	2	29	224	20.4

CAREER STATS

YEAR	GP	GS	MIN	AVG	FG	FGA	РСТ	3FG	3FGA	3PCT	FT	FTA	PCT	OFF	DEF	TOT	AVG	PF	FO	AST	то	BLK	STL	PTS	AVG
2024-25	11	11	313	28.5	76	164	.463	27	79	.342	45	52	.865	13	16	29	2.6	24	0	41	26	2	29	224	20.4
CAREER	11	11	313	28.5	76	164	.463	27	79	.342	45	52	.865	13	16	29	2.6	24	0	41	26	2	29	224	20.4

 \mathbb{V}

@_jadabrown
 @brownjadaa
 @jadabrown__



2 JADA BROWN

G // 5-8 // Jr. // Bentonville, Ark. (Bentonville HS)

SEASON HIGHS

Points // 4, Lipscomb (11/4/24) FG Made // 1 (3x), Last: Evansville (12/14/24) FG Attempts // 2, Lipscomb (11/4/24) 3-Pt Made // 1, Appalachian State (12/1/24) 3-Pt Attempt // 1 (2x), Last: App State (12/1/24) FT Made // 2, Lipscomb (11/4/24) FT Attempt // 2, Lipscomb (11/4/24) Rebounds // 2 (3x), Last: App State (12/1/24) Assists // 1 (3x), Last: App State (12/1/24) Steals // 2, Austin Peay (11/8/24) Blocks // --

Minutes // 13, Lipscomb (11/4/24)

Points // 12, vs. NC State (11/24/22) FG Made // 4, vs. NC State (11/24/22) FG Attempts // 12, Samford (11/10/22) 3-Pt Made // 4, vs. NC State (11/24/22) 3-Pt Attempt // 8, at LSU (01/01/23) FT Made // 2 (3x), Last: Lipscomb (11/4/24) FT Attempt // 2 (5x), Last: Lipscomb (11/4/24) Rebounds // 4 (4x), Last Radford (12/31/23) Assists // 5, Tarleton State (11/15/22) Steals // 2 (4x), Last: Austin Peay (11/8/24) Blocks // 1 (2x), Last: Florida (01/22/23) Minutes // 42, Lipscomb (12/18/22)

Scored 4 pts in 13 min. vs. Lipscomb in the 2024-25 season opener
Played in 57 career games with 22 starts at Vanderbilt

 Scored career-best 12 pts vs. NC State after 4-of-4 from 3-pt range on 11.24.22

• SEC Winter Academic Honor Roll ('24)

Majoring in Human & Organizational Development

	-				
SUPERLATIVES	24-25	CAREER	SUPERLATIVES	24-25	CAREER
10+ POINTS		2	3+ STEALS		
15+ POINTS			2+ BLOCKS		
20+ POINTS			DOUBLE-DOUBLES		
30+ POINTS			LED VANDY IN PTS		
MADE 3+ 3-PT FG		3	LED VANDY IN REB		
		3	LED VANDY IN AST		1
10+ REBS			LED VANDY IN STL		
3+ ASSISTS		1	LED VANDY IN BLK		

CAREER HIGHS

GAME-BY-GAME

						G	AM	E-B	Y-G											
DATE	OPPONENT	GS	MIN	FGM/A	A FG%	3FG/A	3P%	FTM/A	FG%	OFF	DEF	тот	AVG	PF	AST	T/O	BLK	STL	PTS	AVG
<u>11.4.24</u>	LIPSCOMB		12:44	1-2	.500	0-0	.000	2-2	1.000	1	0	1	1.0	З	0	0	0	0	4	4.0
11.8.24	AUSTIN PEAY		08:06	O-1	.000	0-1	.000	0-0	.000	1	1	2	1.5	2	1	0	0	2	0	2.0
<u>11.14.24</u>	AT SOUTH FLORIDA	4	01:49	0-0	.000	0-0	.000	0-0	.000	0	0	0	1.0	0	0	0	0	0	0	1.3
<u>11.17.24</u>	BUTLER		03:55	O-1	.000	0-0	.000	0-0	.000	1	0	1	1.0	0	1	0	0	0	0	1.0
<u>11.20.24</u>	HAMPTON		03:57	0-0	.000	0-0	.000	0-0	.000	1	1	2	1.2	0	0	1	0	0	0	0.8
<u>11.22.24</u>	SAMFORD		02:55	0-0	.000	0-0	.000	0-0	.000	0	0	0	1.0	1	0	0	0	0	0	0.7
<u>11.26.24</u>	VS. ARIZONA						DN	P - COA	CHES D	ECISI	ON									
<u>11.27.24</u>	VS. MICHIGAN ST.						DN	P - COA	CHES D	ECISI	ON									
12.1.24	APPALACHIAN ST.		05:46	1-1	1.000	1-1	1.000	0-0	.000	0	2	2	1.1	0	1	0	0	1	3	1.0
<u>12.4.24</u>	AT MIAMI						DN	P - COA	CHES D	ECISI	ON									
<u>12.14.24</u>	EVANSVILLE		06:19	1-1	1.000	0-0	.000	0-0	.000	0	0	0	1.0	0	0	1	0	1	2	1.1
<u>12.19.24</u>	AT DAYTON																			
<u>12.21.24</u>	WEST GEORGIA																			
<u>12.29.24</u>	ALABAMA A&M																			
1.2.25	GEORGIA																			
1.5.25	KENTUCKY																			
1.9.25	AT OLE MISS																			
1.13.25	AT LSU																			
1.19.25	TENNESSEE																			
1.23.25	ARKANSAS																			
	AT ALABAMA																			
1.30.25	AT FLORIDA																			
2.2.25	OLE MISS																			
2.6.25	AT TEXAS																			
<u>2.13.25</u>	MISSISSIPPI STATE																			
2.16.25	AT AUBURN																			
<u>2.20.25</u>	AT OKLAHOMA																			
2.23.25	SOUTH CAROLINA																			
2.27.25	TEXAS A&M																			
3.2.25	AT MISSOURI																			
TOTAL		0	45:31	3-6	.500	1-2	.500	2-2	1.000	4	4	8	1.0	6	3	2	0	4	9	1.1

CAREER STATS

YEAR	GP	GS	MIN	AVG	FG	FGA	РСТ	3FG	3FGA	3PCT	FT	FTA	РСТ	OFF	DEF	тот	AVG	PF	FO	AST	то	BLK	STL	PTS	AVG
2022-23	30	22	637	21.3	44	150	.293	32	105	.305	12	14	.857	13	19	32	1.1	35	0	24	44	1	14	132	4.4
2023-24	18	0	123	6.8	3	19	.158	2	15	.133	4	6	.667	2	9	11	0.6	12	0	7	6	0	2	12	0.7
2024-25	8	0	46	5.7	3	6	.500	1	2	.500	2	2	1.000	4	4	8	1.0	6	0	3	2	0	4	9	1.1
CAREER	57	22	811	14.2	50	176	.284	35	123	.285	18	22	.818	19	32	51	0.9	53	0	34	52	1	20	153	2.7

 ∇

@mad1son_04
 @Mad1son_04



G // 5-6 // So. // Columbus, Ohio (Pickerington Central HS)

MADISON GREENE

SEASON HIGHS

Points // 16, Samford (11/22/24) FG Made // 7, Samford (11/22/24) FG Attempts // 10 (2x), Last: Austin Peay (11/8/24) 3-Pt Made // 5, at South Florida (11/14/24) 3-Pt Attempt // 8, at South Florida (11/14/24) FT Made // 6, Austin Peay (11/8/24) FT Attempt // 6, Austin Peay (11/8/24) Rebounds // 5, Lipscomb (11/4/24) Assists // 6, Samford (11/22/24) Steals // 6, Lipscomb (11/4/24) Blocks // 1, Austin Peay (11/8/24) Minutes // 37, at South Florida (11/14/24)

CAREER HIGHS

Points // 17, Louisiana Tech (12/03/23) FG Made // 7, Samford (11/22/24) FG Attempts // 13, Louisiana Tech (12/03/23) 3-Pt Made // 5, at South Florida (11/14/24) 3-Pt Attempt // 8, at South Florida (11/14/24) FT Made // 6, Austin Peay (11/8/24) FT Attempt // 6, Austin Peay (11/8/24) Rebounds // 5, Lipscomb (11/4/24) Assists // 6, Samford (11/22/24) Steals // 6, Lipscomb (11/4/24) Blocks // 1, Austin Peay (11/8/24) Minutes // 37, at South Florida (11/14/24)

 ∇

Leads the team in points off the bench at 10.1 ppg

Scored a season-high 16 pts vs. Samford on Nov. 22

 \bullet Made her first career start at South Fla. (11/14) and scored 15 points with a career-best 5 3-pt FG made

• Registered 12 or more points in five contests this season

• Scored a career-high 17 points vs. Louisiana Tech on 12.03.23

Majoring in Medicine, Health & Society

 () = (-) = (-)			,	-,,	
 SUPERLATIVES	24-25	CAREER	SUPERLATIVES	24-25	CAREER
10+ POINTS	5	8	3+ STEALS	З	4
15+ POINTS	2	З	2+ BLOCKS		
20+ POINTS			DOUBLE-DOUBLES		
30+ POINTS			LED VANDY IN PTS		
MADE 3+ 3-PT FG	1	2	LED VANDY IN REB		
10+ REBS			LED VANDY IN AST	1	2
3+ ASSISTS	3	4	LED VANDY IN STL LED VANDY IN BLK	1	2
0.,00010	0				

GAME-BY-GAME

								E-D	I-G											
DATE	OPPONENT	GS	MIN	FGM/A	FG%	3FG/A	3P%	FTM/A	FG%	OFF	DEF	TOT	AVG	PF	AST	т/о	BLK	STL	PTS	AVG
<u>11.4.24</u>	LIPSCOMB		28:25	6-10	.600	0-1	.000	2-2	1.000	0	5	5	5.0	2	4	4	0	6	14	14.0
<u>11.8.24</u>	AUSTIN PEAY		30:15	3-10	.300	1-1	1.000	6-6	1.000	1	3	4	4.5	2	3	2	1	2	13	13.5
<u>11.14.24</u>	AT SOUTH FLORIDA	4 *	37:10	5-9	.556	5-8	.625	0-0	.000	2	2	4	4.3	1	1	3	0	1	15	14.0
<u>11.17.24</u>	BUTLER	*	20:20	0-2	.000	0-2	.000	0-0	.000	0	2	2	3.8	3	1	5	0	3	0	10.5
<u>11.20.24</u>	HAMPTON		22:50	4-6	.667	1-2	.500	2-2	1.000	0	2	2	3.4	3	1	1	0	1	11	10.6
<u>11.22.24</u>	SAMFORD		27:01	7-9	.778	0-0	.000	2-2	1.000	1	3	4	3.5	3	6	2	0	1	16	11.5
<u>11.26.24</u>	VS. ARIZONA	*	18:04	1-4	.250	0-2	.000	1-2	.500	2	1	З	3.4	2	0	4	0	0	3	10.3
<u>11.27.24</u>	VS. MICHIGAN ST.	*	28:38	2-8	.250	0-2	.000	0-0	.000	0	1	1	3.1	3	1	2	0	2	4	9.5
<u>12.1.24</u>	APPALACHIAN ST.		16:07	2-8	.250	1-5	.200	1-1	1.000	0	2	2	3.0	2	1	2	0	0	6	9.1
<u>12.4.24</u>	AT MIAMI		19:50	3-4	.750	1-1	1.000	0-0	.000	0	0	0	2.7	1	3	1	0	0	7	8.9
<u>12.14.24</u>	EVANSVILLE		21:51	1-5	.200	0-2	.000	2-2	1.000	1	2	З	2.7	1	1	0	0	3	4	8.5
<u>12.19.24</u>	AT DAYTON																			
<u>12.21.24</u>	WEST GEORGIA																			
<u>12.29.24</u>	ALABAMA A&M																			
1.2.25	GEORGIA																			
1.5.25	KENTUCKY																			
1.9.25	AT OLE MISS																			
<u>1.13.25</u>	AT LSU																			
<u>1.19.25</u>	TENNESSEE																			
1.23.25	ARKANSAS																			
<u>1.26.25</u>	AT ALABAMA																			
<u>1.30.25</u>	AT FLORIDA																			
2.2.25	OLE MISS																			
2.6.25	AT TEXAS																			
2.13.25	MISSISSIPPI STATE																			
2.16.25	AT AUBURN																			
2.20.25	AT OKLAHOMA																			
2.23.25	SOUTH CAROLINA																			
2.27.25	TEXAS A&M																			
3.2.25	AT MISSOURI																			
TOTAL		4	270:31	34-75	.453	9-26	.346	16-17	.941	7	23	30	2.7	23	22	26	1	19	93	8.5

CAREER STATS

YEAR	GP	GS	MIN	AVG	FG	FGA	РСТ	3FG	3FGA	3PCT	FT	FTA	РСТ	OFF	DEF	тот	AVG	PF	FO	AST	то	BLK	STL	PTS	AVG
2023-24	11	0	217	19.7	31	73	.425	10	28	.357	4	6	.667	5	11	16	1.5	22	0	13	14	0	15	76	6.9
2024-25	11	4	271	24.6	34	75	.453	9	26	.346	16	17	.941	7	23	30	2.7	23	0	22	26	1	19	93	8.5
CAREER	22	4	488	22.2	65	148	.439	19	54	.352	20	23	.870	12	34	46	2.1	45	0	35	40	1	34	169	7.7

@leilani_kapinus
 @leilani_kapinus
 @leilani_kapinus



G // 5-10 // Gr. // Madison, Wis. (Penn State)

LEILANI KAPINUS

SEASON HIGHS

Points // 11, Samford (11/22/24) FG Made // 5, Evansville (12/14/24) FG Attempts // 9 (2x), Last: Evansville (12/14/24) 3-Pt Made // 2, Appalachian State (12/1/24) 3-Pt Attempt // 4, Samford (11/22/24) FT Made // 5, vs. Arizona (11/26/24) FT Attempt // 6, vs. Arizona (11/26/24) Rebounds // 11, Evansville (12/14/24) Assists // 6, Samford (11/22/24) Steals // 4, Samford (11/22/24) Blocks // 2 (2x), vs. Arizona (11/26/24) Minutes // 26, Samford (11/22/24)

CAREER HIGHS

Points // 25, vs. Saint Francis (Pa.) (12/17/23) FG Made // 10, Navy (11/10/23) FG Attempts // 18, at Rutgers (02/13/22) 3-Pt Made // 3 (2x), Last: vs. Iowa (03/08/24) 3-Pt Attempt // 6, vs. Iowa (03/08/24) FT Made // 9, vs. Rutgers (03/02/22) FT Attempt // 12, at Iowa (01/14/23) Rebounds // 15, George Mason (03/21/24) Assists // 6 (2x), Last: Samford (11/22/24) Steals // 9, Fairfield (11/11/22) Blocks // 5, vs. Mississippi State (03/28/24) Minutes // 41, at Rutgers (01/26/23)

8 pts away from 1,110 career collegiate points

Collected two double-doubles this season

11 pts, 10 reb vs. Samford (Nov. 22) & 10 pts, 11 reb vs. Evansville (Dec. 14)

 ${\boldsymbol \cdot}$ Comes to Vanderbilt after a being a three-year starter at Penn State

 Scored 1,029 points, pulled down 610 rebounds, and dished out 210 assists in three seasons with the Nittany Lions

Ranks ninth in Penn State history in steals per game (2.4) and blocks per game (1.1)

SUPERLATIVES	24-25	CAREER	SUPERLATIVES	24-25	CAREER
10+ POINTS	2	61	3+ STEALS	5	42
15+ POINTS		24	2+ BLOCKS	2	29
20+ POINTS		6	DOUBLE-DOUBLES	2	14
30+ POINTS			LED VANDY IN PTS		
MADE 3+ 3-PT FG		2	LED VANDY IN REB	1	1
	0	-	LED VANDY IN AST	1	1
10+ REBS	2	16	LED VANDY IN STL	1	1
3+ ASSISTS	З	44	LED VANDY IN BLK	4	4
			1		

GAME-BY-GAME

DATE	OPPONENT	GS	MIN	FGM/A	FG%	3FG/A	3P%	FTM/A	FG%	OFF	DEF	TOT	AVG	PF	AST	T/O	BLK	STL	PTS	AVG
11.4.24	LIPSCOMB							DN	IP - INJU	JRY										
11.8.24	AUSTIN PEAY		21:15	3-8	.375	0-1	.000	1-1	1.000	2	4	6	6.0	1	1	2	2	1	7	7.0
<u>11.14.24</u>	AT SOUTH FLORIDA	۹	10:59	0-2	.000	0-1	.000	0-0	.000	0	0	0	3.0	2	0	1	0	0	0	3.5
<u>11.17.24</u>	BUTLER		19:58	2-3	.667	0-0	.000	0-0	.000	0	0	0	2.0	1	2	2	1	3	4	3.7
<u>11.20.24</u>	HAMPTON		17:23	3-4	.750	1-1	1.000	2-2	1.000	2	0	2	2.0	2	5	1	0	2	9	5.0
<u>11.22.24</u>	SAMFORD		25:43	4-9	.444	1-4	.250	2-4	.500	7	З	10	3.6	2	6	1	1	4	11	6.2
<u>11.26.24</u>	VS. ARIZONA		25:22	1-3	.333	0-1	.000	5-6	.833	1	2	З	3.5	2	1	0	2	3	7	6.3
11.27.24	VS. MICHIGAN ST.		19:53	O-1	.000	0-0	.000	1-2	.500	0	З	З	3.4	1	1	1	1	2	1	5.6
12.1.24	APPALACHIAN ST.		17:12	2-4	.500	2-3	.667	0-0	.000	2	5	7	3.9	2	3	0	0	3	6	5.6
12.4.24	AT MIAMI		23:32	3-7	.429	0-1	.000	2-3	.667	З	1	4	3.9	4	2	0	0	1	8	5.9
12.14.24	EVANSVILLE		22:19	5-9	.556	0-1	.000	0-0	.000	6	5	11	4.6	1	2	2	0	5	10	6.3
<u>12.19.24</u>	AT DAYTON																			
12.21.24	WEST GEORGIA																			
<u>12.29.24</u>	ALABAMA A&M																			
1.2.25	GEORGIA																			
1.5.25	KENTUCKY																			
<u>1.9.25</u>	AT OLE MISS																			
1.13.25	AT LSU																			
1.19.25	TENNESSEE																			
1.23.25	ARKANSAS																			
1.26.25	AT ALABAMA																			
1.30.25	AT FLORIDA																			
2.2.25	OLE MISS																			
2.6.25	AT TEXAS																			
2.13.25	MISSISSIPPI STATE																			
2.16.25	AT AUBURN																			
2.20.25	AT OKLAHOMA																			
2.23.25	SOUTH CAROLINA																			
2.27.25	TEXAS A&M																			
3.2.25	AT MISSOURI																			
TOTAL		0	203:36	6 23-50	.460	4-13	.308	13-18	.722	23	23	46	4.6	18	23	10	7	24	63	6.3

CAREER STATS

YEAR	GP	GS	MIN	AVG	FG	FGA	РСТ	3FG	3FGA	3PCT	FT	FTA	РСТ	OFF	DEF	тот	AVG	PF	FO	AST	то	BLK	STL	PTS	AVG
2020-21*											MISSE	D SEA	ASON D	UE TO	INJU	RY									
2021-22*	29	29	746	25.7	104	242	.430	13	56	.232	57	85	.671	45	120	165	5.7	85	2	46	74	33	59	278	9.6
2022-22*	31	31	930	30.0	126	288	.438	10	54	.185	86	129	.667	53	155	208	6.7	98	7	90	111	31	97	348	11.2
2023-24*	35	34	921	26.3	156	269	.580	25	61	.410	66	103	.641	43	194	237	6.8	105	6	74	89	45	72	403	11.5
2024-25	10	0	204	20.4	23	50	.460	4	13	.308	13	18	.722	23	23	46	4.6	18	0	23	10	7	24	63	6.3
VANDY	10	0	204	20.4	23	50	.460	4	13	.308	13	18	.722	23	23	46	4.6	18	0	23	10	7	24	63	6.3
CAREER	105	94	2801	26.7	409	849	.482	52	184	.283	222	335	.663	164	492	656	6.2	306	15	233	284	116	252	1092	10.4

* at Penn State





O JANE NWABA

G // 5-10 // Gr. // Carson, Calif. (Pepperdine)

SEASON HIGHS

Points // 12, Appalachian State (12/1/24) FG Made // 4 (2x), Last: Appalachian State (12/1/24) FG Attempts // 10, Austin Peay (11/8/24) 3-Pt Made // 3, Butler (11/17/24) 3-Pt Attempt // 3 (3x), Evansville (12/14/24) FT Made // 2 (3x), Last: Appalachian State (12/1/24) FT Attempt // 3, Samford (11/22/24) **Rebounds** // 6, Lipscomb (11/4/24) Assists // 3, Lipscomb (11/4/24) Steals // 2 (2x), Last: Appalachian State (12/1/24) Blocks // 3, Hampton (11/20/24) Minutes // 26, Butler (11/17/24)

CAREER HIGHS

Points // 22, San Francisco (02/01/24) **FG Made** // 8, San Francisco (02/01/24) FG Attempts // 18, Pacific (02/22/24) **3-Pt Made** // 3 (2x), Last: Butler (11/17/24) **3-Pt Attempt** // 7, at Saint Mary's (01/07/23) FT Made // 8, Gonzaga (12/29/22) FT Attempt // 12, Cal State LA (12/29/23) **Rebounds** // 12 (3x), Last: at LMU (01/27/24) Assists // 8, at San Francisco (02/01/24) Steals // 4, Cal State LA (12/29/23) Blocks // 3, Hampton (11/20/24) Minutes // 40 (2x), Last: Gonzaga (02/24/24)

 Scored a season-high 12 pts vs. Appalachian State (Dec. 1) 	SUPERLATIV
• Her seven blocks leads Vanderbilt, tied with Leilani Kapinus	10+ POINTS
Played four seasons at Pepperdine	15+ POINTS
All-WCC Honorable Mention (24)	20+ POINTS
· · · · · · · · · · · ·	30+ POINTS
 Collected 11 career double-doubles, with nine coming during '23-24 	MADE 3+ 3-

• Averaged 10.0 pts, 6.9 reb, 2.6 ast her the last 2 seasons at Pepperdine

• Appeared in 116 games with 73 starts in her collegiate career

24-25 CAREER VES 24-25 CAREER SUPERLATIVES S 1 37 3+ STEALS 8 2+ BLOCKS 2 10 S - -9 DOUBLE-DOUBLES 11 - -S - -1 LED VANDY IN PTS - -- ſS - -LED VANDY IN REB - -MADE 3+ 3-PT FG 1 2 LED VANDY IN AST - -- -10+ REBS _ _ 14 LED VANDY IN STL - -- -3+ ASSISTS 1 31 LED VANDY IN BLK З З

GAME-BV-GAME

						G	AM	E-B	Y-G											
DATE	OPPONENT	GS	MIN	FGM/A	FG%	3FG/A	3P%	FTM/A	FG%	OFF	DEF	тот	AVG	PF	AST	T/O	BLK	STL	PTS	AVG
11.4.24	LIPSCOMB	*	22:39	3-4	.750	0-0	.000	0-0	.000	1	5	6	6.0	2	З	1	0	1	6	6.0
11.8.24	AUSTIN PEAY	*	20:30	4-10	.400	0-2	.000	1-1	1.000	З	0	3	4.5	1	2	0	2	2	9	7.5
<u>11.14.24</u>	AT SOUTH FLORID	4 *	22:54	2-7	.286	0-2	.000	0-0	.000	0	3	З	4.0	1	1	1	0	1	4	6.3
<u>11.17.24</u>	BUTLER	*	25:51	3-4	.750	3-3	1.000	0-0	.000	2	2	4	4.0	2	1	2	1	1	9	7.0
<u>11.20.24</u>	HAMPTON	*	15:51	3-5	.600	0-2	.000	2-2	1.000	0	1	1	3.4	0	1	2	З	1	8	7.2
<u>11.22.24</u>	SAMFORD	*	13:59	3-5	.600	0-0	.000	2-3	.667	2	1	3	3.3	1	0	0	0	1	8	7.3
<u>11.26.24</u>	VS. ARIZONA		03:30	0-0	.000	0-0	.000	1-2	.500	0	0	0	2.9	1	0	1	0	0	1	6.4
<u>11.27.24</u>	VS. MICHIGAN ST.		02:41	0-0	.000	0-0	.000	0-0	.000	0	0	0	2.5	0	0	1	0	0	0	5.6
<u>12.4.24</u>	APPALACHIAN ST.	*	22:12	4-5	.800	2-2	1.000	2-2	1.000	2	З	5	2.8	1	1	0	1	2	12	6.3
<u>12.1.24</u>	AT MIAMI	*	09:01	1-3	.333	0-2	.000	0-0	.000	1	0	1	2.6	2	1	0	0	0	2	5.9
<u>12.14.24</u>	EVANSVILLE	*	15:30	1-5	.200	0-3	.000	0-0	.000	1	0	1	2.5	0	2	0	0	1	2	5.5
<u>12.19.24</u>	AT DAYTON																			
<u>12.21.24</u>	WEST GEORGIA																			
12.29.24	ALABAMA A&M																			
1.2.25	GEORGIA																			
<u>1.5.25</u>	KENTUCKY																			
1.9.25	AT OLE MISS																			
1.13.25	AT LSU																			
1.19.25	TENNESSEE																			
1.23.25	ARKANSAS																			
1.26.25	AT ALABAMA																			
1.30.25	AT FLORIDA																			
2.2.25	OLE MISS																			
2.6.25	AT TEXAS																			
2.13.25	MISSISSIPPI STATE																			
2.16.25	AT AUBURN																			
<u>2.20.25</u>	AT OKLAHOMA																			
<u>2.23.25</u>	SOUTH CAROLINA																			
2.27.25	TEXAS A&M																			
3.2.25	AT MISSOURI																			
TOTAL		9	174:37	24-48	.500	5-16	.313	8-10	.800	12	15	27	2.5	11	12	8	7	10	61	5.5

CAREER STATS

YEAR	GP	GS	MIN	AVG	FG	FGA	РСТ	3FG	3FGA	3PCT	FT	FTA	РСТ	OFF	DEF	тот	AVG	PF	FO	AST	то	BLK	STL	PTS	AVG
2020-21*	23	1	335	14.6	35	76	.461	0	3	.000	10	25	.400	35	42	77	3.3	27	0	12	24	5	19	80	3.5
2021-22*	23	4	364	15.8	45	100	.450	5	24	.208	17	23	.739	26	51	77	3.3	51	4	21	27	10	16	112	4.9
2022-22*	29	29	920	31.7	95	244	.389	18	69	.261	61	94	.649	79	98	177	6.1	76	2	70	65	10	28	269	9.3
2023-24*	30	30	930	31.0	131	314	.417	12	54	.222	47	84	.560	79	149	228	7.6	74	1	84	122	19	39	321	10.7
2024-25	11	9	175	15.9	24	48	.500	5	16	.313	8	10	.800	12	15	27	2.5	11	0	12	8	7	10	61	5.5
VANDY	11	9	175	15.9	24	48	.500	5	16	.313	8	10	.800	12	15	27	2.5	11	0	12	8	7	10	61	5.5
CAREER	116	73	2724	23.5	330	782	.422	40	166	.241	143	236	.606	231	355	586	5.1	239	7	199	246	51	112	843	7.3

* at Pepperdine

V

V

VANDERBILT WOMEN'S BASKETBALL GAME NOTES

0

5

GAME 12 • at DAYTON

@jane11nwaba

@jane11nwaba

🕅 @janenwaba



11 JORDYN OLIVER

G // 5-10 // Gr. // Prosper, Texas (Baylor • Duke)

SEASON HIGHS

Points // 10, vs. Michigan St. (11/27/24) FG Made // 5, vs. Michigan St. (11/27/24) FG Attempts // 10, Samford (11/22/24) 3-Pt Made // --3-Pt Attempt // --FT Made // 2 (2x), Last: App State (12/1/24) FT Attempt // 2 (3x), Last: App State (12/1/24) Rebounds // 9, at Miami (12/04/24) Assists // 6, Butler (11/17/24) Steals // 3 (2x), Last: Evansville (12/14/24) Blocks // 1, vs. Michigan St. (11/27/24) Minutes // 37 (3x), Last: at Miami (12/04/24)

CAREER HIGHS

Points // 15 (2x), Last: Western Kentucky (11/15/23) FG Made // 7, Western Kentucky (11/15/23) FG Attempts // 11, vs. Jackson State (03/21/21) 3-Pt Made // 1 (3x), Last: Northern Iowa (11/25/23) 3-Pt Attempt // 2 (2x), Last: at Kansas (01/15/20) FT Made // 4, Grambling State (11/08/19) FT Attempt // 6, Grambling State (11/08/19) Rebounds // 11 (2x), Last: Northern Iowa (11/25/23) Assists // 10, Northwestern State (12/18/20) Steals // 4 (2x), Last: at Mississippi State (01/04/24) Blocks // 3, TCU (01/26/21) Minutes // 37 (3x), Last: at Miami (12/04/24)

• Dished out three or more assists in seven of her last nine games

 \cdot Shot 50% from the field or better in five games

Started a career-high 23 games in her first season at Vandy ('23-24)

Appeared in 124 collegiate games with 44 starts

Spent two seasons at Baylor ('19-21) then two years at Duke ('22-23)

ESPN 5-Star Recruit & McDonald's All-American ('19)

• SEC First-Year Academic Honor Roll ('24)

SUPERLATIVES 24-25 CAREER SUPERLATIVES 24-25 CAREER 10+ POINTS 11 3+ STEALS 2 8 1 2+ BLOCKS З 15+ POINTS _ _ - -2 DOUBLE-DOUBLES - -З 20+ POINTS - -- -LED VANDY IN PTS - -1 30+ POINTS - -LED VANDY IN REB 1 5 MADE 3+ 3-PT FG _ _ - -LED VANDY IN AST 13 З 10+ REBS _ _ З LED VANDY IN STL 6 1 3+ ASSISTS 8 50 LED VANDY IN BLK 1 6

GAME-BY-GAME

								E-D	1-6											
DATE	OPPONENT	GS	MIN	FGM/A	FG%	3FG/A	3P%	FTM/A	FG%	OFF	DEF	TOT	AVG	PF	AST	т/о	BLK	STL	PTS	AVG
11.4.24	LIPSCOMB	*	19:02	1-2	.500	0-0	.000	0-0	.000	З	1	4	4.0	1	2	2	0	0	2	2.0
<u>11.8.24</u>	AUSTIN PEAY	*	23:00	1-4	.250	0-0	.000	2-2	1.000	2	5	7	5.5	1	2	1	0	0	4	3.0
<u>11.14.24</u>	AT SOUTH FLORIDA	4 *	29:24	2-7	.286	0-0	.000	0-0	.000	4	З	7	6.0	1	З	1	0	2	4	3.3
<u>11.17.24</u>	BUTLER	*	32:48	1-3	.333	0-0	.000	0-0	.000	1	2	З	5.3	2	6	1	0	2	2	3.0
<u>11.20.24</u>	HAMPTON	*	18:18	2-4	.500	0-0	.000	0-0	.000	2	1	З	4.8	0	З	1	0	0	4	3.2
<u>11.22.24</u>	SAMFORD	*	24:30	3-10	.300	0-0	.000	1-2	.500	З	4	7	5.2	1	З	0	0	1	7	3.8
<u>11.26.24</u>	VS. ARIZONA	*	36:55	1-4	.250	0-0	.000	0-0	.000	4	4	8	5.6	1	0	З	0	2	2	3.6
<u>11.27.24</u>	VS. MICHIGAN ST.	*	37:19	5-7	.714	0-0	.000	0-0	.000	2	4	6	5.6	2	4	З	1	З	10	4.4
<u>12.1.24</u>	APPALACHIAN ST.	*	19:48	3-4	.750	0-0	.000	2-2	1.000	2	1	З	5.3	0	4	0	0	0	8	4.8
<u>12.4.24</u>	AT MIAMI	*	37:06	1-3	.333	0-0	.000	0-0	.000	З	6	9	5.7	0	4	2	0	0	2	4.5
<u>12.14.24</u>	EVANSVILLE	*	24:38	3-4	.750	0-0	.000	0-0	.000	2	2	4	5.5	2	1	2	0	З	6	4.6
<u>12.19.24</u>	AT DAYTON																			
12.21.24	WEST GEORGIA																			
<u>12.29.24</u>	ALABAMA A&M																			
1.2.25	GEORGIA																			
<u>1.5.25</u>	KENTUCKY																			
<u>1.9.25</u>	AT OLE MISS																			
1.13.25	AT LSU																			
1.19.25	TENNESSEE																			
1.23.25	ARKANSAS																			
1.26.25	AT ALABAMA																			
<u>1.30.25</u>	AT FLORIDA																			
2.2.25	OLE MISS																			
2.6.25	AT TEXAS																			
2.13.25	MISSISSIPPI STATE																			
2.16.25	AT AUBURN																			
2.20.25	AT OKLAHOMA																			
2.23.25	SOUTH CAROLINA																			
2.27.25	TEXAS A&M																			
3.2.25	AT MISSOURI																			
TOTAL		11	302:47	23-52	.442	0-0	.000	5-6	.833	28	33	61	5.5	11	32	16	1	13	51	4.6

CAREER STATS

YEAR	GP	GS	MIN	AVG	FG	FGA	РСТ	3FG	3FGA	3PCT	FT	FTA	РСТ	OFF	DEF	тот	AVG	PF	FO	AST	то	BLK	STL	PTS	AVG
2019-20*	23	0	220	9.6	25	62	.403	2	9	.222	13	31	.419	5	33	38	1.7	19	0	54	26	9	9	65	2.8
2020-21*	25	3	279	11.2	42	80	.525	0	0	.000	16	27	.593	25	37	62	2.5	19	0	50	19	8	19	100	4.0
2021-22^										1	MISSE	D SEA	SON D	UE TO	INJU	RY									
2022-23^	33	7	571	17.3	56	121	.463	0	2	.000	12	32	.375	27	89	116	3.5	28	0	63	38	9	31	124	3.8
2023-24	32	23	852	26.6	76	131	.580	1	2	.500	16	26	.615	58	100	158	4.9	42	0	92	47	9	33	169	5.3
2024-25	11	11	303	27.5	23	52	.442	0	0	.000	5	6	.833	28	33	61	5.5	11	0	32	16	1	13	51	4.6
VANDY	43	34	1155	26.9	99	183	.541	1	2	.500	21	32	.656	86	133	219	5.1	53	0	124	63	10	46	220	5.1
CAREER	124	44	2225	17.9	222	446	.498	3	13	.231	62	122	.508	143	292	435	3.5	119	0	291	146	36	105	509	4.1

*at Baylor ^at Duke

6 SEC TOURNAMENT CHAMPIONSHIPS • 28 NCAA TOURNAMENTS • 1 FINAL FOUR • 5 ELITE EIGHTS • 14 SWEET SIXTEENS



VANDERBILT WOMEN'S BASKETBALL GAME NOTES

ര

GAME 12 • at DAYTON

@jordynoliver11

∂ @jordynoliver11
X @jordynoliver11



V



F // 6-2 // So. // Phoenix, Ariz. (Perry HS)

SEASON HIGHS

Points // 42, Evansville (12/14/24) FG Made // 19, Evansville (12/14/24) FG Attempts // 28, Evansville (12/14/24) 3-Pt Made // --3-Pt Attempt // 1 (2x), Last: Butler (11/17/24) FT Made // 6 (2x), Last: at Miami (12/04/24) FT Attempt // 9, vs. Arizona (11/26/24) Rebounds // 18, Evansville (12/14/24) Assists // 4, vs. Michigan State (11/27/24) Steals // 8, Evansville (12/14/24) Blocks // 1, Evansville (12/14/24) Minutes // 36 (2x), Last: at Miami (12/04/24)

CAREER HIGHS

Points // 42, Evansville (12/14/24) FG Made // 19, Evansville (12/14/24) FG Attempts // 28, Evansville (12/14/24) 3-Pt Made // 1 (2x), Last: at Texas A&M (02/15/24) 3-Pt Attempt // 1 (11x), Last: Butler (11/17/24) FT Made // 9, LSU (02/08/24) FT Attempt // 10, LSU (02/08/24) Rebounds // 18, Evansville (12/14/24) Assists // 4, vs. Michigan State (11/27/24) Steals // 8, Evansville (12/14/24) Blocks // 2 (4x), Last: vs. Florida (03/07/24) Minutes // 36 (2x), Last: at Miami (12/04/24)

 ∇

• USBWA National Players of the Week Team - Dec. 17	SUPERLATIVES	24-25	CAREER	SUPERLATIVES	24-25	CAREER
• Two-time SEC Player of the Week - Nov. 26, Dec. 17	10+ POINTS	10	24	3+ STEALS	8	11
Ranks second in NCAA Division I in double-doubles with eight	15+ POINTS	9	14	2+ BLOCKS		4
5	20+ POINTS	7	8	DOUBLE-DOUBLES	8	12
 Comes into Thursday on a 13-game double-digit scoring streak 	30+ POINTS	1	1	LED VANDY IN PTS	7	11
 Only NCAA Division I player averaging over 22.0 ppg & 11.0 rpg in '24-25 	40+ POINTS	1	1	LED VANDY IN REB	10	18
 Leads the team in scoring (22.9 ppg) and rebounds (11.8 rpg) 	10+ REBS	8	12	LED VANDY IN AST	1	1
	3+ ASSISTS	3	-	LED VANDY IN STL	/	10
 Scored a school-record 42 pts vs. Evansville on Dec. 14 	JT AJJISTS	3	5	LED VANDY IN BLK		/

GAME-BY-GAME

							HAMI	E-D	1-0											
DATE	OPPONENT	GS	MIN	FGM/A	FG%	3FG/A	3P%	FTM/A	FG%	OFF	DEF	тот	AVG	PF	AST	т/о	BLK	STL	PTS	AVG
11.4.24	LIPSCOMB	*	23:39	12-17	.706	0-0	.000	1-1	1.000	6	8	14	14.0	4	1	2	0	5	25	25.0
11.8.24	AUSTIN PEAY	*	18:11	5-9	.556	0-0	.000	3-5	.600	З	7	10	12.0	0	0	2	0	0	13	19.0
<u>11.14.24</u>	AT SOUTH FLORIDA	*	27:40	8-16	.500	0-1	.000	1-2	.500	2	8	10	11.3	2	0	1	0	1	17	18.3
11.17.24	BUTLER	*	23:18	9-15	.600	0-1	.000	6-8	.750	2	6	8	10.5	2	З	1	0	4	24	19.8
<u>11.20.24</u>	HAMPTON	*	27:20	7-14	.500	0-0	.000	1-1	1.000	6	6	12	10.8	2	0	1	0	З	15	18.8
<u>11.22.24</u>	SAMFORD	*	23:46	10-16	.625	0-0	.000	1-3	.333	4	8	12	11.O	2	1	2	0	4	21	19.2
<u>11.26.24</u>	VS. ARIZONA	*	36:12	10-18	.556	0-0	.000	5-9	.556	З	12	15	11.6	3	З	5	0	7	25	20.0
<u>11.27.24</u>	VS. MICHIGAN ST.	*	29:15	8-14	.571	0-0	.000	3-5	.600	4	2	6	10.9	5	4	1	0	4	19	19.9
12.1.24	APPALACHIAN ST.							DN	P - INJU	JRY										
12.4.24	AT MIAMI	*	35:45	11-17	.647	0-0	.000	6-8	.750	8	5	13	11.1	3	0	З	0	4	28	20.8
<u>12.14.24</u>	EVANSVILLE	*	32:32	19-28	.679	0-0	.000	4-6	.667	9	9	18	11.8	4	1	1	1	8	42	22.9
<u>12.19.24</u>	AT DAYTON																			
<u>12.21.24</u>	WEST GEORGIA																			
<u>12.29.24</u>	ALABAMA A&M																			
1.2.25	GEORGIA																			
1.5.25	KENTUCKY																			
1.9.25	AT OLE MISS																			
1.13.25	AT LSU																			
1.19.25	TENNESSEE																			
1.23.25	ARKANSAS																			
1.26.25	AT ALABAMA																			
1.30.25	AT FLORIDA																			
2.2.25	OLE MISS																			
2.6.25	AT TEXAS																			
2.13.25	MISSISSIPPI STATE																			
2.16.25	AT AUBURN																			
2.20.25	AT OKLAHOMA																			
2.23.25	SOUTH CAROLINA																			
2.27.25	TEXAS A&M																			
3.2.25	AT MISSOURI																			
TOTAL		10	277:37	99-164	.604	0-2	.000	31-48	.646	47	71	118	11.8	27	13	19	1	40	229	22.9

CAREER STATS

YEAR	GP	GS	MIN	AVG	FG	FGA	РСТ	3FG	3FGA	3PCT	FT	FTA	PCT	OFF	DEF	TOT	AVG	PF	FO	AST	то	BLK	STL	PTS	AVG
2023-24	33	11	634	19.2	112	267	.419	2	9	.222	68	102	.667	63	112	175	5.3	86	2	22	55	15	33	294	8.9
2024-25	10	10	278	27.8	99	164	.604	0	2	.000	31	48	.646	47	71	118	11.8	27	1	13	19	1	40	229	22.9
CAREER	43	21	912	21.2	211	431	.490	2	11	.182	99	150	.660	110	183	293	6.8	113	3	35	74	16	73	523	12.2

vanderbilt 13

13 JUSTINE PISSOTT

@justinepissott
 @j.usssssyyy
 @justinepissott

G/F // 6-4 // Jr. // Toms River, N.J. (Tennessee)

SEASON HIGHS

Points // 6, Samford (11/22/24) FG Made // 2, Samford (11/22/24) FG Attempts // 5, Hampton (11/20/24) 3-Pt Made // 2, Samford (11/22/24) 3-Pt Attempt // 3, Hampton (11/20/24) FT Made // 2, Butler (11/17/24) FT Attempt // 2, Butler (11/17/24) Rebounds // 7, Appalachian State (12/1/24) Assists // 1, vs. Michigan State (11/27/24) Steals // 1 (2x), Last: vs. Michigan State (11/27/24) Blocks // --Minutes // 14, Butler (11/17/24)

CAREER HIGHS

Points // 17, Dayton (12/20/23) FG Made // 6, Dayton (12/20/23) FG Attempts // 13, Radford (12/31/23) 3-Pt Made // 5, Dayton (12/20/23) 3-Pt Attempt // 8, Georgia (03/03/24) FT Made // 3, vs. Alabama State (11/20/23) FT Attempt // 3, vs. Alabama State (11/20/23) Rebounds // 7, Appalachian State (12/1/24) Assists // 4 (2x), Last: at UT Martin (11/09/23) Steals // 2 (2x), Last: at Missouri (02/29/24) Blocks // 3, at UT Martin (11/09/23) Minutes // 33 (2x), Last: Georgia (03/03/24)

 ∇

• Pulled down a career-high 7 reb. vs. App State (Dec. 1)

Made her 2024-25 debut vs. Butler on Nov. 17 and scored 4 pts

• Appeared in 33 games and made 28 starts in her first season at Vanderbilt in '23-24

Registered double-digit points in eight games

• Averaged 1.6 3-pt FGM per game in '23-24

Played one seasons at Tennessee

SUPERLATIVES 24-25 CAREER SUPERLATIVES 24-25 CAREER 10+ POINTS - -8 3+ STEALS - -- -2+ BLOCKS - -2 15+ POINTS _ _ 2 DOUBLE-DOUBLES - -- -20+ POINTS - -- -LED VANDY IN PTS - -- -30+ POINTS - -LED VANDY IN REB 1 1 MADE 3+ 3-PT FG _ _ 10 LED VANDY IN AST - -- -10+ REBS _ _ - -LED VANDY IN STL - -- -3+ ASSISTS - -З LED VANDY IN BLK _ _ 9

GAME-BY-GAME

	_																			
DATE	OPPONENT	GS	MIN	FGM/A	A FG%	3FG/A	3P%					тот	AVG	PF	AST	т/о	BLK	STL	PTS	AVG
11.4.24	LIPSCOMB						DNF	- COA	CHES D	ECISI	ON									
11.8.24	AUSTIN PEAY						DNF	- COA	CHES D	ECISI	ON									
<u>11.14.24</u>	AT SOUTH FLORIDA	4					DNF	- COA	CHES D	ECISI	ON									
11.17.24	BUTLER		14:22	1-4	.250	0-2	.000	2-2	1.000	2	4	6	6.0	2	0	1	0	0	4	4.0
<u>11.20.24</u>	HAMPTON		09:51	1-5	.200	1-3	.333	0-0	.000	1	1	2	4.0	2	0	0	0	1	3	3.5
11.22.24	SAMFORD		05:59	2-2	1.000	2-2	1.000	0-0	.000	0	0	0	2.7	0	0	0	0	0	6	4.3
<u>11.26.24</u>	VS. ARIZONA		04:06	1-2	.500	O-1	.000	0-0	.000	0	0	0	2.0	0	0	0	0	0	2	3.8
11.27.24	VS. MICHIGAN ST.		04:53	0-1	.000	0-1	.000	0-0	.000	0	1	1	1.8	0	1	0	0	1	0	3.0
12.1.24	APPALACHIAN ST.		16:19	1-7	.143	1-6	.167	0-0	.000	2	5	7	2.7	0	1	0	0	0	3	3.0
12.4.24	AT MIAMI						DNF	- COA	CHES D	ECISI	ON									
12.14.24	EVANSVILLE		07:29	1-3	.333	0-1	.000	0-0	.000	1	0	1	2.4	0	0	0	0	0	2	2.9
12.19.24	AT DAYTON																			
12.21.24	WEST GEORGIA																			
12.29.24	ALABAMA A&M																			
1.2.25	GEORGIA																			
1.5.25	KENTUCKY																			
1.9.25	AT OLE MISS																			
1.13.25	AT LSU																			
1.19.25	TENNESSEE																			
1.23.25	ARKANSAS																			
1.26.25	AT ALABAMA																			
1.30.25	AT FLORIDA																			
2.2.25	OLE MISS																			
2.6.25	AT TEXAS																			
2.13.25	MISSISSIPPI STATE																			
2.16.25	AT AUBURN																			
2.20.25	AT OKLAHOMA																			
2.23.25	SOUTH CAROLINA																			
2.27.25	TEXAS A&M																			
3.2.25	AT MISSOURI																			
TOTAL		ο	62:59	7-24	.292	4-16	.250	2-2	1.000	6	11	17	2.4	4	2	1	0	2	20	2.9
		-	-	-			-		-										-	

CAREER STATS

YEAR	GP	GS	MIN	AVG	FG	FGA	РСТ	3FG	3FGA	3PCT	FT	FTA	РСТ	OFF	DEF	TOT	AVG	PF	FO	AST	то	BLK	STL	PTS	AVG
2022-23'	* 27	0	189	7.0	20	60	.333	12	46	.261	2	2	1.000	6	20	26	1.0	20	0	10	12	4	1	54	2.0
2023-24	33	28	698	21.2	80	225	.356	52	141	.369	12	16	.750	14	57	71	2.2	54	1	25	40	17	10	224	6.8
2024-25	7	0	63	9.0	7	24	.292	4	16	.250	2	2	1.000	6	11	17	2.4	4	0	2	1	0	2	20	2.9
VANDY	40	28	761	19.0	87	249	.349	56	157	.357	14	18	.778	20	68	88	2.2	58	1	27	41	17	12	244	6.1
CAREER	67	28	950	14.2	107	309	.346	68	203	.335	16	20	.800	26	88	114	1.7	78	1	37	53	21	13	298	4.4

*at Tennessee



14 AIYANA MITCHELL

@AiyanaMitchell7

d @aiyanamitchell2

🕅 @aivanaim22

F // 6-4 // So. // Colorado Springs, Colo. (Fountain-Fort Carson HS)

SEASON HIGHS

Points // 10 (2x), Last: Appalachian St. (12/1/24) FG Made // 4 (2x), Last: Appalachian St. (12/1/24) FG Attempts // 10, Appalachian St. (12/1/24) 3-Pt Made // --3-Pt Attempt // --FT Made // 5, vs. Arizona (11/26/24) FT Attempt // 6, vs. Arizona (11/26/24) Rebounds // 6 (2x), Last: Appalachian St. (12/1/24) Assists // 1 (2x), Last: Hampton (11/20/24) Steals // 3, Samford (11/22/24) Blocks // 2, Evansville (12/14/24) Minutes // 20, Appalachian St. (12/1/24)

CAREER HIGHS

Points // 10 (2x), Last: Appalachian St. (12/1/24) FG Made // 4 (2x), Last: Appalachian St. (12/1/24) FG Attempts // 10, Appalachian St. (12/1/24) 3-Pt Made // --3-Pt Attempt // --FT Made // 5, vs. Arizona (11/26/24) FT Attempt // 6, vs. Arizona (11/26/24) Rebounds // 6 (2x), Last: Appalachian St. (12/1/24) Assists // 1 (2x), Last: Hampton (11/20/24) Steals // 3, Samford (11/22/24) Blocks // 2, Evansville (12/14/24) Minutes // 20, Appalachian St. (12/1/24)

 ∇

Scored a career-high 10 points vs. Samford (Nov. 22) & App State (Dec. 1)
Made her first career start vs. App State on Dec. 1 and matched her career-high in points scored with 10
Recorded a career-best 6 reb vs. Mich. State (Nov. 27) & App State (Dec. 1)

• Averaging a career-high 5.6 ppg and 3.4 rpg in nine games in '24-25

Registered 8 pts vs. Lipscomb in the '24-25 season opener

• Appeared in 15 games as a true freshman

SUPERLATIVES 24-25 CAREER SUPERLATIVES 24-25 CAREER 10+ POINTS 2 2 3+ STEALS 2+ BLOCKS 1 15+ POINTS 1 - -- -DOUBLE-DOUBLES 20+ POINTS - -- -LED VANDY IN PTS - -30+ POINTS - -LED VANDY IN REB 1 1 MADE 3+ 3-PT FG _ _ - -I ED VANDY IN AST - -10+ REBS _ _ - -LED VANDY IN STL - -3+ ASSISTS - -- -LED VANDY IN BLK 4 7

GAME-BY-GAME

								E-D	I-G											
DATE	OPPONENT	GS	MIN	FGM/A	FG%	3FG/A	3P%	FTM/A	FG%	OFF	DEF	тот	AVG	PF	AST	T/O	BLK	STL	PTS	AVG
<u>11.4.24</u>	LIPSCOMB		11:58	3-4	.750	0-0	.000	2-5	.400	1	1	2	2.0	0	0	0	1	0	8	8.0
<u>11.8.24</u>	AUSTIN PEAY		16:19	2-4	.500	0-0	.000	1-2	.500	2	2	4	3.0	2	0	0	0	0	5	6.5
<u>11.14.24</u>	AT SOUTH FLORIDA	4	12:20	1-3	.333	0-0	.000	0-0	.000	З	2	5	3.7	1	0	0	0	1	2	5.0
<u>11.17.24</u>	BUTLER		14:11	3-5	.600	0-0	.000	0-1	.000	4	1	5	4.0	0	1	З	0	0	6	5.3
<u>11.20.24</u>	HAMPTON		12:33	2-2	1.000	0-0	.000	0-0	.000	0	1	1	3.4	0	1	0	0	0	4	5.0
<u>11.22.24</u>	SAMFORD		14:45	4-8	.500	0-0	.000	2-4	.500	2	0	2	3.2	2	0	1	1	З	10	5.8
<u>11.26.24</u>	VS. ARIZONA		04:01	0-0	.000	0-0	.000	5-6	.833	2	0	2	3.0	З	0	1	0	0	5	5.7
11.27.24	VS. MICHIGAN ST.		10:45	3-3	1.000	0-0	.000	0-0	.000	2	4	6	3.4	4	0	2	1	1	6	5.8
12.1.24	APPALACHIAN ST.	*	20:01	4-10	.400	0-0	.000	2-2	1.000	4	2	6	3.7	2	0	0	0	0	10	6.2
12.4.24	AT MIAMI		02:11	1-1	1.000	0-0	.000	0-0	.000	0	0	0	3.3	2	0	1	0	0	2	5.8
12.14.24	EVANSVILLE		12:17	2-3	.667	0-0	.000	0-0	.000	1	3	4	3.4	1	0	0	2	2	4	5.6
12.19.24	AT DAYTON																			
12.21.24	WEST GEORGIA																			
12.29.24	ALABAMA A&M																			
1.2.25	GEORGIA																			
1.5.25	KENTUCKY																			
1.9.25	AT OLE MISS																			
1.13.25	AT LSU																			
1.19.25	TENNESSEE																			
1.23.25	ARKANSAS																			
1.26.25	AT ALABAMA																			
1.30.25	AT FLORIDA																			
2.2.25	OLE MISS																			
2.6.25	AT TEXAS																			
2.13.25	MISSISSIPPI STATE																			
2.16.25	AT AUBURN																			
2.20.25	AT OKLAHOMA																			
2.23.25	SOUTH CAROLINA																			
2.27.25	TEXAS A&M																			
3.2.25	AT MISSOURI																			
TOTAL		1	131:22	25-43	.581	0-0	.000	12-20	.600	21	16	37	3.4	17	2	8	5	7	62	5.6

CAREER STATS

YEAR	GP	GS	MIN	AVG	FG	FGA	РСТ	3FG	3FGA	3PCT	FT	FTA	РСТ	OFF	DEF	TOT	AVG	PF	FO	AST	то	BLK	STL	PTS	AVG
2023-24	15	0	58	3.9	6	11	.545	0	0	.000	2	4	.500	4	7	11	0.7	10	0	0	3	4	0	14	0.9
2024-25	11	1	131	11.9	25	43	.581	0	0	.000	12	20	.600	21	16	37	3.4	17	0	2	8	5	7	62	5.6
CAREER	26	1	190	7.3	31	54	.574	0	0	.000	14	24	.583	25	23	48	1.8	27	0	2	11	9	7	76	2.9

@iyanamoore_





G // 5-8 // Sr. // Milwaukee, Wis. (Blackman HS)

SEASON HIGHS

Points // 17, vs. Michigan State (11/27/24) FG Made // 6, Lipscomb (11/4/24) FG Attempts // 20, vs. Michigan State (11/27/24) **3-Pt Made** // 3 (2x), Last: App State (12/1/24) 3-Pt Attempt // 9, App State (12/1/24) FT Made // 5 (2x), Last: vs. Michigan State (11/27/24) FT Attempt // 7, vs. Michigan State (11/27/24) **Rebounds** // 6 (2x), Last: Samford (11/22/24) Assists // 7, at Miami (12/04/24) Steals // 3, vs. Arizona (11/26/24) Blocks // 1 (2x), Last: Evansville (12/14/24) Minutes // 40, vs. Michigan State (11/27/24)

CAREER HIGHS

Points // 37, at Kentucky (01/11/14) **FG Made** // 14, at Kentucky (01/11/14) FG Attempts // 21, Alabama State (12/28/21) 3-Pt Made // 9, Alabama State (12/28/21) **3-Pt Attempt** // 12, Alabama State (12/28/21) FT Made // 9, vs. Iowa State (11/24/23) **FT Attempt** // 10, vs. Iowa State (11/24/23) Rebounds // 9, at Missouri (02/29/24) Assists // 8, at Kentucky (02/17/22) Steals // 4 (4x), Last: Fairfield (11/12/23) Blocks // 1 (10x), Last: Evansville (12/14/24) Minutes // 43, Alabama (02/06/22)

 ∇

• Third on the team in scoring at 11.2 ppg	
• Her 1,025 pts ranks 38th in Vanderbilt history	
 Became the 42nd Commodore to score 1,000 pts on Dec. 1 	

vs. App State

Scored a season-high 17 pts vs. Michigan State (Nov. 27)

• All-SEC Second Team ('24)

• Her 17.6 ppg in SEC games ranked 6th in the SEC in '23-24

SUPERLATIVES	24-2	5 CAREER	SUPERLATIVES	24-25	CAREER
10+ POINTS	8	51	3+ STEALS	1	13
15+ POINTS	З	30	2+ BLOCKS		
20+ POINTS		13	DOUBLE-DOUBLES		
30+ POINTS		2	LED VANDY IN PTS	1	30
MADE 3+ 3-PT FG	4	24	LED VANDY IN REB		
	4	24	LED VANDY IN AST	2	14
10+ REBS			LED VANDY IN STL		9
3+ ASSISTS	5	36	LED VANDY IN BLK	1	5

GAME-BV-GAME

							AIMI	E-B	T-G											
DATE	OPPONENT	GS	MIN	FGM/A	FG%	3FG/A	3P%	FTM/A	FG%	OFF	DEF	TOT	AVG	PF	AST	т/о	BLK	STL	PTS	AVG
11.4.24	LIPSCOMB	*	27:18	6-12	.500	2-4	.500	1-1	1.000	З	З	6	6.0	1	1	1	0	1	15	15.0
11.8.24	AUSTIN PEAY	*	24:23	5-8	.625	1-3	.333	5-6	.833	1	2	З	4.5	З	3	2	0	0	16	15.5
<u>11.14.24</u>	AT SOUTH FLORID	4	12:04	1-3	.333	0-2	.000	0-2	.000	0	0	0	3.0	2	0	0	0	0	2	11.0
<u>11.17.24</u>	BUTLER							DN	P - INJU	JRY										
<u>11.20.24</u>	HAMPTON	*	22:16	5-10	.500	2-7	.286	0-0	.000	0	З	3	3.0	0	1	1	0	0	12	11.3
11.22.24	SAMFORD	*	34:08	4-10	.400	3-7	.429	0-0	.000	1	5	6	3.6	З	2	1	0	1	11	11.2
<u>11.26.24</u>	VS. ARIZONA	*	37:20	1-9	.111	1-2	.500	0-0	.000	0	0	0	3.0	З	4	7	0	3	3	9.8
11.27.24	VS. MICHIGAN ST.	*	40:00	5-20	.250	2-7	.286	5-7	.714	0	4	4	3.1	4	3	8	0	0	17	10.9
12.1.24	APPALACHIAN ST.	*	25:43	4-11	.364	3-9	.333	2-2	1.000	0	2	2	3.0	1	2	1	0	0	13	11.1
12.4.24	AT MIAMI	*	35:21	4-11	.364	3-6	.500	2-2	1.000	1	2	З	3.0	2	7	5	1	2	13	11.3
12.14.24	EVANSVILLE	*	20:25	3-10	.300	1-7	.143	3-4	.750	0	1	1	2.8	4	3	0	1	0	10	11.2
12.19.24	AT DAYTON																			
12.21.24	WEST GEORGIA																			
<u>12.29.24</u>	ALABAMA A&M																			
1.2.25	GEORGIA																			
1.5.25	KENTUCKY																			
1.9.25	AT OLE MISS																			
1.13.25	AT LSU																			
1.19.25	TENNESSEE																			
1.23.25	ARKANSAS																			
1.26.25	AT ALABAMA																			
1.30.25	AT FLORIDA																			
2.2.25	OLE MISS																			
2.6.25	AT TEXAS																			
2.13.25	MISSISSIPPI STATE																			
2.16.25	AT AUBURN																			
2.20.25	AT OKLAHOMA																			
2.23.25	SOUTH CAROLINA																			
2.27.25	TEXAS A&M																			
3.2.25	AT MISSOURI																			
TOTAL		9	278:58	38-104	.365	18-54	.333	18-24	.750	6	22	28	2.8	23	26	26	2	7	112	11.2

CAREER STATS

YEAR GP GS MIN AVG FG FGA PCT 3FG 3FGA 3PCT FT FTA PCT OFF DEF TO AVG PF FO AST TO BLK STL PTS AVG 2021-22 35 17 1136 32.5 148 396 .374 79 207 .382 69 86 .802 32 71 103 2.9 67 1 89 99 6 55 444 12.7 2022-23 MIS SEASON DUE TO INJURY 469 14.2 2022-23 33 10.8 33.0 151 399 .378 57 171 .333 110 133 .827 32 83 115 .5 81 0 91 83 3 45 469 14.2 .303																									
2022-23 MISSED SEASON DUE TO INJURY 2023-24 33 33 1089 33.0 151 399 .378 57 171 .333 110 133 .827 32 83 115 3.5 81 0 91 83 3 45 469 14.2 2024-25 10 9 279 27.9 38 104 .365 18 54 .333 18-24 .750 6 22 28 2.8 2.3 2.6 2.7 112 11.2	YEAR	GP GS	MIN	AVG	FG	FGA	РСТ	3FG	3FGA	3PCT	FT	FTA	РСТ	OFF	DEF	тот	AVG	PF	FO	AST	то	BLK	STL	PTS	AVG
2023-24 33 33 1089 33.0 151 399 .378 57 171 .333 110 133 .827 32 83 115 3.5 81 0 91 83 3 45 469 14.2 2024-25 10 9 279 27.9 38 104 .365 18 54 .333 18-24 .750 6 22 28 2.8 23-0 26 26 2 7 112 11.2	2021-22	35 17	1136	32.5	148	396	.374	79	207	.382	69	86	.802	32	71	103	2.9	67	1	89	99	6	55	444	12.7
2024-25 10 9 279 27.9 38 104 .365 18 54 .333 18-24 .750 6 22 28 2.8 23-0 26 26 2 7 112 11.2	2022-23									MI	SSED) SEA	SON D	UE TO	D INJI	JRY									
	2023-24	33 33	1089	33.0	151	399	.378	57	171	.333	110	133	.827	32	83	115	3.5	81	0	91	83	3	45	469	14.2
TOTAL 78 59 2505 32.1 337 899 .375 154 432 .356 197 243 .811 70 176 246 3.2 171 1 206 208 11 107 1025 13.1	2024-25	10 9	279	27.9	38	104	.365	18									54.33	3 18-	24.7	75062	2 28	2.8 23-	-0 26 2	62711	2 11.2
	TOTAL	78 59	2505	32.1	337	899	.375	154	432	.356	197	243	.811	70	176	246	3.2	171	1	206	208	11	107	1025	13.1

🖸 @a.makurat24



24 AGA MAKURAT

G // 6-3 // So. // Sierakowice, Poland (Sopocka Akademia Tenisowa)

SEASON HIGHS

Points // 10, App State (12/1/24) FG Made // 4, App State (12/1/24) FG Attempts // 8 (2x), Last: App State (12/1/24) 3-Pt Made // 2 (2x), Last: Hampton (11/20/24) 3-Pt Attempt // 6, at South Florida (11/14/24) FT Made // 1, App State (12/1/24) FT Attempt // 1, App State (12/1/24) Rebounds // 5, Hampton (11/20/24) Assists // 3, App State (12/1/24) Steals // 1, Butler (11/17/24) Blocks // 2 (2x), Last: Hampton (11/20/24) Minutes // 20, App State (12/1/24)

CAREER HIGHS

Points // 18 (2x), Last: at South Carolina (01/28/24) FG Made // 6, at South Carolina (01/28/24) FG Attempts // 9 (3x), Last: at South Carolina (01/28/24) 3-Pt Made // 5, Western Kentucky (11/15/23) 3-Pt Attempt // 7 (2x), Last: at South Carolina (01/28/24) FT Made // 3, Western Kentucky (11/15/23) FT Attempt // 4, Western Kentucky (11/15/23) Rebounds // 7. at South Carolina (01/28/24) Assists // 3 (3x), Last: App State (12/1/24) Steals // 2, Kennesaw State (11/06/23) Blocks // 3, Florida (01/07/24) Minutes // 24, at South Carolina (01/28/24)

\bullet Scored a season-high 10 pts vs. App State (Dec.	1)
---	----

- Appeared in 41 games and made three starts at Vanderbilt
- Made 29 3-pointers in '23-24

V

- Shot 32.2% from behind the arc in '23-24
- Vanderbilt was 3-0 in games she started

Led the Commodores in scoring twice in '23-24

SUPERLATIVES	24-25	CAREER	SUPERLATIVES	24-25	CAREER
10+ POINTS	1	4	3+ STEALS		
15+ POINTS		2	2+ BLOCKS	2	5
20+ POINTS			DOUBLE-DOUBLES		
30+ POINTS			LED VANDY IN PTS		2
MADE 3+ 3-PT FG		3	LED VANDY IN REB		1
10+ REBS		5	LED VANDY IN AST		
			LED VANDY IN STL		
3+ ASSISTS	1	3	LED VANDY IN BLK		7

GAME-BY-GAME

						G		E-B	Y-G		1 E									
DATE	OPPONENT	GS	MIN	FGM/A	FG%	3FG/A	3P%	FTM/A	FG%	OFF	DEF	тот	AVG	PF	AST	T/O	BLK	STL	PTS	AVG
11.4.24	LIPSCOMB		18:13	1-8	.125	1-5	.200	0-0	.000	1	З	4	4.0	1	0	1	0	0	3	3.0
11.8.24	AUSTIN PEAY		17:21	2-5	.400	2-5	.400	0-0	.000	0	4	4	4.0	1	2	1	2	0	6	4.5
11.14.24	AT SOUTH FLORIDA	4	14:16	1-7	.143	0-6	.000	0-0	.000	1	1	2	3.3	0	0	0	0	0	2	3.7
<u>11.17.24</u>	BUTLER		07:12	1-2	.500	1-1	1.000	0-0	.000	0	0	0	2.5	1	1	1	0	1	3	3.5
<u>11.20.24</u>	HAMPTON		16:30	2-5	.400	2-5	.400	0-0	.000	1	4	5	3.0	0	1	0	2	0	6	4.0
11.22.24	SAMFORD		04:02	0-2	.000	O-1	.000	0-0	.000	0	1	1	2.7	0	0	1	0	0	0	3.3
<u>11.26.24</u>	VS. ARIZONA						DNI	P - COA	CHES D	ECISI	ON									
<u>11.27.24</u>	VS. MICHIGAN ST.						DNI	P - COA	CHES D	DECISI	ON									
<u>12.1.24</u>	APPALACHIAN ST.		19:47	4-8	.500	1-4	.250	1-1	1.000	1	З	4	2.9	0	З	1	0	1	10	4.3
12.4.24	AT MIAMI						DN		CHES D	ECISI	ON									
12.14.24	EVANSVILLE		07:45	0-3	.000	0-3	.000	0-0	.000	0	2	2	2.8	0	0	1	0	0	0	3.8
<u>12.19.24</u>	AT DAYTON																			
<u>12.21.24</u>	WEST GEORGIA																			
12.29.24	ALABAMA A&M																			
1.2.25	GEORGIA																			
1.5.25	KENTUCKY																			
1.9.25	AT OLE MISS																			
<u>1.13.25</u>	AT LSU																			
<u>1.19.25</u>	TENNESSEE																			
1.23.25	ARKANSAS																			
1.26.25	AT ALABAMA																			
<u>1.30.25</u>	AT FLORIDA																			
2.2.25	OLE MISS																			
2.6.25	AT TEXAS																			
2.13.25	MISSISSIPPI STATE																			
2.16.25	AT AUBURN																			
2.20.25	AT OKLAHOMA																			
2.23.25	SOUTH CAROLINA																			
2.27.25	TEXAS A&M																			
3.2.25	AT MISSOURI																			
TOTAL		0	105:07	11-40	.275	7-30	.233	1-1	1.000	4	18	22	2.8	з	7	6	4	2	30	3.8

CAREER STATS

YEAR	GΡ	GS	MIN	AVG	FG	FGA	PCT	3FG	3FGA	3PCT	FT	FTA	PCT	OFF	DEF	TOT	AVG	PF	FO	AST	то	BLK	STL	PTS	AVG
2023-24	33	3	469	14.2	44	129	.341	29	90	.322	11	14	.786	12	37	49	1.5	29	0	19	32	13	10	128	3.9
2024-25	8	0	105	13.1	11	40	.275	7	30	.233	1	1	1.000	4	18	22	2.8	3	0	7	6	4	2	30	3.8
CAREER	41	3	574	14.0	55	169	.325	36	120	.300	12	15	.800	16	55	71	1.7	32	0	26	38	17	12	158	3.9

 ∇



V

30 TRINITY @ @trinity.wilsonn @ @trinitywilson_bts @ @TrinityWilson30

F // 6-3 // Fr. // Lakeville, Minn. (Lakeville North HS)

CAREER HIGHS

Points // 4, Austin Peay (11/8/24) **FG Made** // 2, Austin Peav (11/8/24) **FG Attempts** // 4 (3x), Last: App State (12/1/24) 3-Pt Made // --3-Pt Attempt // --FT Made // 1, App State (12/1/24) FT Attempt // 2, Austin Peay (11/8/24) **Rebounds** // 5 (2x), Last: Austin Peay (11/8/24) Assists // 1 (3x), Last: App State (12/1/24) Steals // --Blocks // 1, Hampton (11/20/24) Minutes // 11, Lipscomb (11/4/24)

SEASON HIGHS

Points // 4, Austin Peay (11/8/24) FG Made // 2, Austin Peay (11/8/24) **FG Attempts** // 4 (2x), Last: App State (12/1/24) 3-Pt Made // --3-Pt Attempt // --FT Made // 1, App State (12/1/24) FT Attempt // 2, Austin Peay (11/8/24) **Rebounds** // 5 (2x), Last: Austin Peay (11/8/24) Assists // 1 (3x), Last: App State (12/1/24) Steals // --Blocks // 1, Hampton (11/20/24) Minutes // 11, Lipscomb (11/4/24)

 ∇

\cdot Pulled down 5 reb and scored 2 pts in her debut vs. Lipscomb (11/4/24)	
 Ranked the fifth-best player in Minnesota according to PrepGirlsHoops.com 	
 Selected to Minnesota All-Star Basketball Game 	
 Collected over 1,000 pts and 1,000 reb during her prep career 	
• All-state honorable mention ('23)	

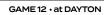
S	UPERLATIVES	24-25 (CAREER	SUPERLATIVES	24-25	CAREER
10)+ POINTS			3+ STEALS		
15	5+ POINTS			2+ BLOCKS		
2	0+ POINTS			DOUBLE-DOUBLES		
3	0+ POINTS			LED VANDY IN PTS		
-	IADE 3+ 3-PT FG			LED VANDY IN REB		
)+ REBS			LED VANDY IN AST		
				LED VANDY IN STL		
3	+ ASSISTS			LED VANDY IN BLK		

CAME-DV-CAME

						G	AMI	E-B	Y-G	Ar	1 E									
DATE	OPPONENT	GS	MIN	FGM/A	FG%	3FG/A	3P%	FTM/A	FG%	OFF	DEF	тот	AVG	PF	AST	T/O	BLK	STL	PTS	AVG
11.4.24	LIPSCOMB		10:31	1-4	250	0-0	.000	0-0	.000	2	З	5	5.0	1	1	1	0	0	2	2.0
11.8.24	AUSTIN PEAY		05:09	2-4	.500	0-0	.000	0-2	.000	2	З	5	5.0	1	0	0	0	0	4	3.0
11.14.24	AT SOUTH FLORIDA	4					DNI		CHES D	ECISI	ON									
11.17.24	BUTLER		02:31	0-0	.000	0-0	.000	0-0	.000	0	0	0	3.3	0	0	0	0	0	0	2.0
<u>11.20.24</u>	HAMPTON		03:57	O-1	.000	0-0	.000	0-0	.000	0	0	0	2.5	0	1	0	1	0	0	1.5
11.22.24	SAMFORD						DN		CHES D	ECISI	ON									
<u>11.26.24</u>	VS. ARIZONA						DNI		CHES D	ECISI	ON									
<u>11.27.24</u>	VS. MICHIGAN ST.						DNI	P - COAC	CHES D	ECISI	ON									
12.1.24	APPALACHIAN ST.		08:30	1-4	.250	0-0	.000	1-1	1.000	0	0	0	2.0	0	1	0	0	0	3	1.8
<u>12.4.24</u>	AT MIAMI						DN	- COA	CHES D	DECISI	ON									
<u>12.14.24</u>	EVANSVILLE		02:48	1-3	.333	0-0	.000	0-0	.000	1	1	2	2.0	0	0	0	0	0	2	1.8
<u>12.19.24</u>	AT DAYTON																			
<u>12.21.24</u>	WEST GEORGIA																			
<u>12.29.24</u>	ALABAMA A&M																			
1.2.25	GEORGIA																			
1.5.25	KENTUCKY																			
1.9.25	AT OLE MISS																			
1.13.25	AT LSU																			
1.19.25	TENNESSEE																			
1.23.25	ARKANSAS																			
1.26.25	AT ALABAMA																			
1.30.25	AT FLORIDA																			
2.2.25	OLE MISS																			
2.6.25	AT TEXAS																			
2.13.25	MISSISSIPPI STATE																			
2.16.25	AT AUBURN																			
2.20.25	AT OKLAHOMA																			
	SOUTH CAROLINA																			
2.27.25	TEXAS A&M																			
3.2.25	AT MISSOURI																			
TOTAL		0	33:26	5-16	.313	0-0	.000	1-3	.333	5	7	12	2.0	2	з	1	1	0	11	1.8

CAREER STATS

YEAR	GP	GS	MIN	AVG	FG	FGA	PCT	3FG	3FGA	3PCT	FT	FTA	РСТ	OFF	DEF	TOT	AVG	PF	FO	AST	то	BLK	STL	PTS	AVG
2024-25	6	0	33	5.6	5	16	.313	0	0	.000	1	3	.333	5	7	12	2.0	2	0	3	1	1	0	11	1.8
CAREER	6	0	33	5.6	5	16	.313	0	0	.000	1	3	.333	5	7	12	2.0	2	0	3	1	1	0	11	1.8





35588648 (@sacha_washington @sacha_washington @sacha_washington @sachaw33

F // 6-2 // Sr. // Lawrenceville, Ga. (Collins Hill HS)

SEASON HIGHS

Points // --FG Made // --FG Attempts // --3-Pt Made // --3-Pt Attempt // --FT Made // --FT Attempt // --Rebounds // --Assists // --Steals // --Blocks // --Minutes // -- CAREER HIGHS
Points // 33, Louisiana Tech (12/03/23)
FG Made // 15, Louisiana Tech (12/03/23)
FG Attempts // 20, Louisiana Tech (12/03/23)
3-Pt Made // -3-Pt Attempt // 1, Lipscomb (12/18/22)
FT Made // 10, Fairfield (11/12/23)
FT Attempt // 16, Fairfield (11/12/23)
Rebounds // 17, Fairfield (11/12/23)
Assists // 7, Fairfield (11/12/23)
Steals // 8, Louisiana Tech (12/03/23)
Blocks // 6, Dayton (12/20/23)
Minutes // 40, vs. Florida (03/07/24)

 ∇

 Utilizing Medical Redshirt in '24-25
 Preseason Cheryl Miller Award Watch List ('25)
• Appeared in 99 games and made 72 starts in three seasons at
Vanderbilt

• Averaged a career-best 12.1 ppg as a junior

• Led the team with 8 double-doubles in '23-24

• Led Vandy with 7.9 rpg in '23-24

V

• All-SEC freshman team ('22)

24-25 CAREER SUPERLATIVES 24-25 CAREER SUPERLATIVES 10+ POINTS - -48 3+ STEALS 9 - -2+ BLOCKS - -28 15+ POINTS _ _ 20 DOUBLE-DOUBLES - -22 20+ POINTS - -6 LED VANDY IN PTS - -13 30+ POINTS - -1 LED VANDY IN REB - -53 MADE 3+ 3-PT FG _ _ - -LED VANDY IN AST - -5 10+ REBS _ _ 24 LED VANDY IN STL - -5 3+ ASSISTS - -8 LED VANDY IN BLK _ _ 54

GAME-BY-GAME

DATE	OPPONENT	GS	MIN	FGM/A	FG%	3FG/A	3P%	FTM/A F	G% OFF	DEF	тот	AVG	PF	AST	т/о	BLK	STL	PTS	AVG
<u>11.4.24</u>	LIPSCOMB						DNF	- REDSH	IRTING										
11.8.24	AUSTIN PEAY						DNF	- REDSH	IRTING										
11.14.24	AT SOUTH FLORIDA	4					DNF	- REDSH	IRTING										
11.17.24	BUTLER						DNF	- REDSH	IRTING										
11.20.24	HAMPTON						DNF	- REDSH	IRTING										
11.22.24	SAMFORD						DNF	- REDSH	IRTING										
11.26.24	VS. ARIZONA						DNF	- REDSH	IRTING										
11.27.24	VS. MICHIGAN ST.						DNF	- REDSH	IRTING										
12.1.24	APPALACHIAN ST.						DNF	- REDSH	IRTING										
12.4.24	AT MIAMI						DNF	- REDSH	IRTING										
12.14.24	EVANSVILLE						DNF	- REDSH	IRTING										
12.19.24	AT DAYTON						DNF	- REDSH	IRTING										
12.21.24	WEST GEORGIA						DNF	- REDSH	IRTING										
12.29.24	ALABAMA A&M						DNF	- REDSH	IRTING										
1.2.25	GEORGIA						DNF	- REDSH	IRTING										
1.5.25	KENTUCKY						DNF	- REDSH	IRTING										
1.9.25	AT OLE MISS						DNF	- REDSH	IRTING										
1.13.25	AT LSU						DNF	- REDSH	IRTING										
1.19.25	TENNESSEE						DNF	- REDSH	IRTING										
1.23.25	ARKANSAS						DNF	- REDSH	IRTING										
1.26.25	AT ALABAMA						DNF	- REDSH	IRTING										
1.30.25	AT FLORIDA						DNF	- REDSH	IRTING										
2.2.25	OLE MISS						DNF	- REDSH	IRTING										
2.6.25	AT TEXAS						DNF	- REDSH	IRTING										
2.13.25	MISSISSIPPI STATE						DNF	- REDSH	IRTING										
2.16.25	AT AUBURN						DNF	- REDSH	IRTING										
2.20.25	AT OKLAHOMA						DNF	- REDSH	IRTING										
2.23.25	SOUTH CAROLINA						DNF	- REDSH	IRTING										
2.27.25	TEXAS A&M						DNF	- REDSH	IRTING										
3.2.25	AT MISSOURI						DNF	- REDSH	IRTING										
TOTAL		0	00.00	0-0	.000	0-0	.000	0-0 .0	00 0	0	0	0.0	0	0	0	0	0	0	0.0

CAREER STATS

YEAR	GP	GS	MIN	AVG	FG	FGA	РСТ	3FG	3FGA	3PCT	FT	FTA	РСТ	OFF	DEF	тот	AVG	PF	FO	AST	то	BLK	STL	PTS	AVG
2021-22	35	8	708	20.2	104	224	.464	0	0	.000	58	85	.682	113	117	230	6.6	87	2	26	57	19	26	266	7.6
2022-23	31	31	798	25.7	136	294	.463	0	1	.000	72	114	.632	91	137	228	7.4	87	5	35	67	45	25	344	11.1
2023-24	33	33	959	29.1	163	310	.526	0	0	.000	72	117	.615	118	144	26 2	7.9	91	4	44	90	44	52	398	12.1
2024-25																									
CAREER	99	72	2465	24.9	403	828	.487	0	1	.000	202	316	.639	322	398	720	7.3	265	11	105	214	108	103	1008	10.2

GAME 1 Vanderbilt vs. Lipscomb

	1	2	3	4	TOTAL
ւ	15	10	14	11	50
\mathbb{V}	31	22	28	21	102

DATE Nov. 4, 2024 SITE Memorial Gymnasium (Nashville, Tenn.)

TIPOFF 11:00 a.m. **END** 12:48 p.m. **ELAPSED** 1:48 **ATTENDANCE** 5,282

DORES DOMINATE BISONS

NASHVILLE, Tenn. – The Vanderbilt women's basketball team began the 2024-25 campaign in a big way, as the Commodores blitzed Lipscomb, 102-50, in Monday's season opener.

Vanderbilt scored 100-plus points for the first time under head coach Shea Ralph in the season-opening victory over the Bisons. The last time the Dores registered 100 or more points came on Nov. 25, 2019, when Vandy posted a 106-55 win at Tennessee State.

The Commodores move to 1-0 on the year, while Lipscomb falls to 0-1. With the win, Vanderbilt improves to 4-0 in season openers under Ralph. She becomes the first Vandy women's basketball coach to win four-straight season openers to begin their career.

Sophomore Khamil Pierre registered her fifth career double-double in the season opener. The 6-2 forward scored a team-high 25 points and pulled down a team-best 14 rebounds in 24 minutes of action. The Phoenix, Arizona, native went 12-of-17 from the field and added five steals to her stat line. Pierre is the first Dore to record a double-double in the season opener since Koi Love's 19-point, 12-rebound effort against East Tennessee State in the first game of the 2020-21 campaign.

Pierre was one of four Vanderbilt players to register double-digit points against Lipscomb. Freshman Mikayla Blakes tallied 23 points in her Vanderbilt debut. Heanwhile, senior Iyana Moore added 15 points to extend her double-digit scoring streak to eight games, and sophomore Madison Greene collected 14 points off the bench in her first game with the Commodores since her season-ending knee injury against Lipscomb last year.

The Commodores used its size advantage against Lipscomb throughout the game, as Vandy scored 70 points in the paint, which allowed the Dores to shoot 53.1 percent from the field. Defensively, Vanderbilt held LU to 27.9 percent from the field and forced its Music City counterpart into 23 turnovers.

BOX SCORE

				FG	3P	FT	Re	bou	inds	Fo	uls	то		то	от	Blo	ICKS	46	н	Shooti	ng By P	eriod
NO.	Name		Min	M-A	M-A	M-A	OR	DR	тот	PF	FD	IP	AS	10	51	BS	BA	+/-	1	at FG%	6-16	37.5
1	Claira McGowan	G	20:55	3-8	0-2	2-4	3	1	4	2	5	8	1	2	2	0	0	-24		3PT%	3-10	30.0
3	Molly Heard	G	13:07	4-10	1-4	0-0	3	1	4	2	0	9	0	1	1	0	1	-21		FT%	0.0	0
14	Ainhoa Cea	G	20:48	1-3	0-1	1-2	2	1	3	1	2	3	1	6	0	0	0	-31	2	nd FG%	3-14	21.4
21	Bella Vinson	G	21:38	1-7	1-5	0-0	2	1	3	1	0	3	2	2	0	0	0	-37		3PT%	2.10	20.
23	Jalyn Holcomb	G	22:13	0-7	0-7	2-2	0	2	2	2	2	2	1	2	1	0	0	-40		FT%	2-4	5
32	Taylor Bowen		18:40	0-4	0-4	0-0	1	3	4	1	1	0	0	0	0	0	0	-21	6	rd FG%	6-19	31.
0	Olivia Vandergriff		19:38	0-2	0-2	0-0	1	2	3	2	0	0	1	1	0	0	0	-16	Г	3PT%	0-10	0.
2	Elena Bertrand		25:49	6-11	2-3	2-5	0	2	2	1	5	16	0	4	2	0	0	-29		FT%	2-4	. 9
22	Addison Melton		21:52	2-9	2-7	2-2	1	1	2	2	1	8	0	1	0	1	0	-27	L,	th EGS	2,12	16
31	Isabella Pitta		15:20	0-0	0-0	1-2	1	1	2	1	1	1	0	1	0	1	0	-14	Г	3PT%	1.5	20
Fean	n						1	2	3			0		3						FT%	6-9	66.
												50	6	23	6	2						
	ls			17-61	6-35	10-17	15	17	32	15	17	50			D	2	1	-52	- Ic	GM FG%	17-61	27.5
Tota	ls			17-61	6-35	10-17	15	17	32	15	17	50				-	1 Is::N		¢	3M FG% 3PT% FT%	17-61 6-35 10-17	17.
l ota	erbilt - 102		Re	17-61		10-17	15	17	32	15	17	50				-	ls::N		c	3PT% FT%	6-35	17.
l ota	-		Re			10-17 FT			32 Inds		17 uls		Т	schri	ical	Fou	Is::N	ONE		3PT% FT%	6-35 10-17 Ball Reb	17. 58. ounds:
Tota	-		Re	cord: 1-	0		Re	bou	inds		uls	TP	Т		ical	Fou				3PT% FT% Dead	6-35 10-17 Ball Reb	17. 58. ounds: eriod
Tota	erbilt - 102	F	Min 22:39	cord: 1-	0 3P	FT	Re	bou	inds	Fo	uls	TP 6	Т	schri	ical	Fou	ocks	ONE		3PT% FT% Dead	6-35 10-17 Ball Reb	17. 58. ounds: eriod 53.
ande	erbilt - 102 Name	F	Min	FG M-A	0 3P M-A	FT N-A	Re	bou	Inds TOT	Fo	uls FD	TP	AS	TO	ical ST	Fou	DCKS BA	•/•		3PT% FT% Dead Shooti # FG%	6-35 10-17 Ball Reb ng By P 14-26	17. 58. ounds: eriod 53. 28.
/ande NO. 10	erbilt - 102 Name Jane Nwaba		Min 22:39	FG M-A 3-4	0 3P M-A 0-0	FT M-A 0-0	Re on	bou pr	inds TOT 6	Fo PF	uls FD 0	TP 6	AS	TO	ical ST	Fou Ble Bs	BA 0	0NE +/- 28		3PT% FT% Dead Shooti st FG% 3PT%	6-35 10-17 Ball Reb ng By P 14-26 2-7	17. 58. ounds: eriod 53.1 28. 5
/ande NO. 10	erbilt - 102 Name Jane Nwaba Khamil Pierre	F	Min 22:39 23:39	Cord: 1- FG M-A 3-4 12-17	0 3P M-A 0-0 0-0	FT M-A 0-0 1-1	Re on 1	bou pri 5	inds tot 6 14	Fo p# 2 4	uls FD 0 2	TP 6 25	Ti AS 3 1	TO 1 2	st 5	Fou Ble BS 0 0	ocks BA 0 0	+/- 28 36		3PT% FT% Dead Shooti # FG% 3PT% FT%	6-35 10-17 Ball Reb ng By P 14-26 2-7 1-2	17. 58. ounds: eriod 53. 28. 5 47.
/ande NO. 10 12 1	arbilt - 102 Name Jane Nwaba Khamil Pierre Mikayla Blakes	F G G	Min 22:39 23:39 25:31	cord: 1- FG M-A 3-4 12-17 9-18	0 3P M-A 0-0 0-0 2-7	FT M-A 0-0 1-1 3-3	Re on 1 6 2	bou pri 5 8 3	nds ToT 6 14 5	Fo PF 2 4 2	uls FD 0 2 5	TP 6 25 23	T AS 3 1 5	TO 1 2 0	st 5 2	Ble Bs 0 0	ocks BA 0 0 0	+/- 28 36 40		3PT% FT% Dead Shooti #FG% 3PT% FT% end FG%	6-35 10-17 Ball Reb 14-26 2-7 1-2 9-19	17. 58. ounds: eriod 53. 28. 5 47. 25.
/ande NO. 10 12 1 11	erbilt - 102 Name Jane Nvaba Khamil Pierre Mikayla Blakes Jordyn Oliver Iyana Moore Madison Greene	F G G	Min 22:39 23:39 25:31 19:02 27:18 28:25	cord: 1- FG M-A 3-4 12-17 9-18 1-2 6-12 6-10	0 3P M-A 0-0 2-7 0-0 2-4 0-1	FT M-A 0-0 1-1 3-3 0-0 1-1 2-2	Re on 1 6 2 3	bou pr 5 8 3	nds ToT 6 14 5 4 6 5	Fo PF 2 4 2 1 1 2	uls FD 0 2 5 0 2 2 2	TP 6 25 23 2 15 14	AS 3 1 5 2 1 4	TO 1 2 1 4	ical 5 2 0 1 6	Fou 85 0 0 0	0 0 0 0 0 0 0	+/- 28 36 40 22 34 36	1	3PT% FT% Dead Shootii # FG% 3PT% FT% and FG% 3PT%	6-35 10-17 Ball Reb 14-26 2-7 1-2 9-19 1-4	17. 58. ounds: eriod 53. 28. 5 47. 25. 10
Ande NO. 10 12 1 11 23	arbilt - 102 Name Jane Nwaba Khamil Pierre Mikayla Blakes Jordyn Oliver Iyana Moore	F G G	Min 22:39 23:39 25:31 19:02 27:18	cord: 1- FG M-A 12-17 9-18 1-2 6-12	0 3P M-A 0-0 0-0 2-7 0-0 2-4	FT 0-0 1-1 3-3 0-0 1-1	Re on 1 6 2 3 3	bou 5 8 3 1 3	nds ToT 6 14 5 4 6	Fo PF 2 4 2 1 1	uls FD 2 5 0 2	6 25 23 2 15 14 8	AS 3 1 5 2 1	TO 1 2 0 2	ical 5 2 0	Bit 85 0 0 0 0 0 0	0 0 0 0 0	+/- 28 36 40 22 34	1	3PT% FT% Dead Shooti # FG% 3PT% FT% 3PT% FT% FT%	6-35 10-17 Ball Reb 14-26 2-7 1-2 9-19 1-4 3-3	17. 58. ounds: eriod 53. 28. 53. 28. 54. 25. 10 84.
Vande NO. 10 12 1 11 23 4 14 30	arbilt - 102 Name Jane Nwaba Khamil Pierre Mikayia Biakes Jordyn Oliver Iyana Moore Madison Greene Ajyana Michel Trinity Wilson	F G G	Min 22:39 23:39 25:31 19:02 27:18 28:25 11:58 10:31	cord: 1- FG 3-4 12-17 9-18 1-2 6-12 6-10 3-4 1-4	0 3P M-A 0-0 0-0 2-7 0-0 2-4 0-1 0-0 0-0 0-0	FT N-A 0-0 1-1 3-3 0-0 1-1 2-2 2-5 0-0	Re on 1 6 2 3 3	bou 5 8 3 1 3 5 1 3 5 1 3	nds ToT 6 14 5 4 6 5	Fo PF 2 4 2 1 1 2	UIS FD 2 5 0 2 2 3 0	TP 6 25 23 2 15 14 8 2	AS 3 1 5 2 1 4	TO 1 2 1 4	st 5 2 0 1 6 0 0	Bit 85 0 0 0 0 0 0 1 0 0 1 0 0 0 0 0 0 0 0 0	0 0 0 0 0 0 0 0 0 0 1	+/- 28 36 40 22 34 36 14 17	1	3PT% FT% Dead Shooti #1 FG% 3PT% FT% #1 FG% 3PT% FT% #1 FG%	6-35 10-17 Ball Reb 14-26 2-7 1-2 9-19 1-4 3-3 11-13	17. 58. ounds: eriod 53. 28. 5 47. 25. 10 84. 66.
Vande NO. 10 12 1 11 23 4 14 30 24	arbilt - 102 Name Jane Nwaba Khamil Pierre Mikayla Blakes Jordyn Oliver Iyana Moore Madison Greene Ayana Michel	F G G	Min 22:39 23:39 25:31 19:02 27:18 28:25 11:58	FG M-A 3-4 12-17 9-18 1-2 6-12 6-10 3-4	0 3P M-A 0-0 0-0 2-7 0-0 2-4 0-1 0-0	FT M-A 0-0 1-1 3-3 0-0 1-1 2-2 2-5	Re on 1 6 2 3 3 0 1	bou 5 8 3 1 3 5 1	nds ToT 6 14 5 4 6 5 2	Fo pr 2 4 2 1 1 2 0	UIS FD 2 5 0 2 2 3	6 25 23 2 15 14 8	AS 3 1 5 2 1 4	TO 1 2 1 4	st 1 5 2 0 1 6 0	Bin 85 0 0 0 0 0 1	0 0 0 0 0 0 0	+/- 28 36 40 22 34 36 14	1	3PT% FT% Dead Shooti # FG% 3PT% FT% FT% FT% FT% FT% 3PT% SPT%	6-35 10-17 Ball Reb 14-26 2-7 1-2 9-19 1-4 3-3 11-13 2-3	

BISONS	VANDY	Deinte from	DICOMO	VANDY	-					
		Foints from	BISONS	VARDT	Period	ьу	Peri	od S	cori	.ng
0 (1~10:00)	52 (4** 0:30)	Turnovers	8	22		1et	204	3rd	415	TOT
C/4517-CO	10/151 0.000	Out at	00	70			2110	010	-	10
5(1~7:53)	10(1-2:32)				0.000	40	10			50
	0	Second Chance	8	23	BISUNS	10	10	14		50
	1	Fast Breaks	3	27	VANDY	~	00	00	~	
00:00	39:41	Bench	25	31	VANDT	31	22	28	21	102
	0 (1 st 10:00) 5(1 st 7:53)	0 (1 st 10:00) 52 (4 th 0:30) 5(1 st 7:53) 10(1 st 2:32) 0 1	0 (1 st 10:00) 52 (4 ^{fh} 0:30) Turnovers 5(1 st 7:53) 10(1 st 2:32) Paint 0 5 Second Chance 1 Fast Breaks	0 (1 st 10:00) 52 (4 th 0:30) Points from BISONS 5(1 st 7:53) 10(1 st 2:32) Paint 22 0 5 Second Chance 8 1 Fast Breaks 3	0 (1 st 10.00) 52 (4 ^B 0.30) Points from BISONS VARUY 5(1 st 7.53) 10(1 st 2.32) Paint 22 70 0 Second Chance 8 23 1 Fast Breaks 3 27	O (1 ⁴² 10.00) 52 (4 ⁸ 0.00) Period Period 5(1 ⁴² 7.53) 10(1 ⁴² 2.32) Paint 22 70 0 Second Chance 8 23 BISONS 1 Fast Breaks 3 27 VANNY	0 (1 ^{±1} 10:00 52 (4 th 0.30) Turnovers 8 22 Tist 5(1 ^{±1} 7:53) 10(1 ^{±1} 2:32) Paint 22 70 0 Second Chance 8 23 BISONS (SANOV) BISONS (SANOV) 1 Fast Breaks 3 27 YANNY 31	0 (1 ⁴² 10:00) 52 (4 ⁵⁰ 0.30) Turnovers 88XXNSVANOV Period by Period 5(1 ⁴² 7:53) 10(1 ⁴² 2:32) Paint 22 70 0 Second Chance 8 22 70 1 Fast Breaks 3 27 VANDY 31 22	0 (1 ^{±1} 10:00) 52 (4 th 0.3) Points from BISONS/VARUP Period by Period S 5(1 ^{±1} 7:53) 10(1 ^{±1} 2:32) Paint 22 70 1st 2rod 3rd 3rd 3rd 3rd 3rd 3rd 3rd 3rd 3rd 3r	0 11 ¹⁶ 1000 S2 (4 th 0.20) Points from BISONS VARUY Period by Period Scori 5(1 ¹⁶ 7.53) 10(1 ¹⁶ 2.32) Paint 22 70 8 8 23 Paint 15 (1 ¹⁶ 1.01) 1 Fast Breaks 3 27 VARUY 11 (2 2.96)

INDIVIDUAL LEADERS

Point

Rebo

Assist

Steal

Block



ts	Khamil Pierre - 25 pts Mikayla Blakes - 23 pts	Elena Bertrand - 16 pts Molly Heard - 9 pts
ounds	Khamil Pierre - 14 reb I. Moore/J. Nwaba - 6 reb	Three tied with 4 reb Three tied with 3 reb
ts	Mikayla Blakes - 5 ast Madison Greene - 4 ast	Bella Vinson - 2 ast Four tied with 1 ast
s	Madison Greene - 6 stl Khamil Pierre - 5 stl	Elena Bertrand - 2 stl Claira McGowan - 2 stl
ks	Aiyana Mitchell - 1 blk	A. Melton/I. Pitta - 1 blk

V

GAME 2 Vanderbilt vs. Austin Peay

	1	2	3	4	TOTAL
\$	16	10	4	7	37
\mathbb{V}	24	28	26	15	93

DATE Nov. 8, 2024 SITE Memorial Gymnasium (Nashville, Tenn.)

TIPOFF 6:30 p.m. **END** 8:31 p.m. **ELAPSED** 2:01 **ATTENDANCE** 2,343

DORES RUN AWAY FROM GOVERNORS

NASHVILLE, Tenn. - The Vanderbilt women's basketball rolled to a second-straight victory to open the 2024-25 season, as the Commodores collected a 93-37 win over Austin Peay Friday night at Memorial Gym.

Sophomore Khamil Pierre posted her second-consecutive double-double to begin her 2024-25 campaign, as she scored 13 points and pulled down 10 rebounds against the Governors. Pierre becomes the first Dore since Koi Love in 2020-21 to start a season with two-straight double-doubles. It was also Pierre's sixth career double-double at Vandy.

The win moves Vanderbilt to 2-0 on the year, while Austin Peay falls to 0-2. It marks the second-straight season that the Dores have won the first two games of a season. The Commodores also improve to 26-5 against nonconference foes at Memorial Gym under head coach Shea Ralph. Vandy moved to 18-1 all-time against APSU, as the Dores have won 18-straight games against the Govs.

Pierre led a quartet of double-digit scorers for the Commodores in Friday's victory. She was joined by senior Iyana Moore and freshman Mikayla Blakes, who each scored a game-high 16 points. Moore's 16-point effort extended her double-digit scoring streak to nine games dating back to last season. Sophomore Madison Greene registered a team-best 13 points off the bench in a career-high 30 minutes of action. Greene and Moore each dished out a game-best three assists, while Blakes paced the Vandy with three steals.

Vanderbilt used a 24-0 run that started at the 1:46 mark of the second quarter and ended with 6:27 left to play in the third to put the Govs away for good. The Commodores scored the final 11 points of the second quarter, then registered the first 13 points of the third stanza.

Vanderbilt's extended run turned a 15-point lead into a 39-point advantage for the Dores.

The Vandy defense locked up Austin Peay over the final two frames, as the Commodores allowed 11 points over the final 20 minutes of play. Vanderbilt held APSU to four points in the third quarter. That marks the lowest point total allowed by the Commodores in a stanza since last season's contest at Butler, where Vandy held the Bulldogs to four second-quarter points.

The Dores shot 45.1 percent from the floor Friday while holding the Governors to a 28.8 field goal percentage. Vanderbilt scored 42 points in the paint and forced Austin Peay into 25 turnovers that turned into 33 points.

BOX SCORE

lusti	n Peay - 37		Re	cord: 0-	2																
				FG	3P	FT	Re	bou	inds	Fo	uls	тп	40	то	от	Blo	icks	+/-	Shootin	ng By Pe	eriod
NO.	Name		Min	M-A	M-A	M-A	OR	DR	тот	PF	FD		АЗ	10	31	BS	BA	+1*	1 st FG%	7-16	43.8%
20	Sa'Mya Wyatt	F	23:16	4-7	0-0	0-2	1	0	1	3	1	8	0	3	2	0	1	-32	3PT%	1-2	50.0%
34	Jenny Ntambwe	F	16:31	0-3	0-0	1-2	2	1	3	2	1	1	0	0	0	0	2	-28	FT%	1-2	50%
2	Nariyah Simmons	G	18:17	2-4	1-1	0-0	0	0	0	2	1	5	1	1	0	0	0	-30	2 nd FG%	4-10	40.0%
5	Abby Cater	G	23:18	4-7	0-1	0-0	1	2	3	3	1	8	0	1	2	0	0	-30	3PT%	2-4	50.0%
10	La'Nya Foster	G	21:47	1-6	1-2	0-0	0	4	4	3	2	3	1	7	1	2	0	-25	FT%	0.2	0%
3	Anala Nelson		18:48	0-3	0-1	0-2	0	1	1	2	1	0	0	3	0	0	0	-43	3rd FG%	1-14	7.1%
4	Anovia Sheals		27:53	3-13	0-4	1-4	0	5	5	3	3	7	2	6	0	0	3	-33	3PT%	0-6	0.0%
0	Nisea Burrell		18:30	0-3	0-0	2-4	1	2	3	4	4	2	2	1	1	0	2	-19	FT%	2.6	33.3%
22	Jeanine Brandsma		12:47	0-1	0-0	0-0	1	1	2	4	0	0	0	0	0	0	0	-22	4th FG%	3-12	25.0%
15	Briana Rivera		16:08	1-4	1-4	0-0	0	0	0	1	0	3	0	0	0	0	0	-16	3PT%	0.2	0.0%
21	Rose Azmoudeh		02:45	0-1	0-1	0-0	0	0	0	0	1	0	0	0	0	0	0	-2	FT%	1.4	25%
Tear	n						2	4	6			0		3					GM FG%	15-52	28.8%
Tota	ls			15-52	3-14	4-14	8	20	28	27	15	37	6	25	6	2	8	-56	3PT%	3-14	21.4%
														aaba	lool	Eer	الأسعاد	IONE	FT%	4.14	28.6%

			FG	3P	FT	Re	bou	inds	Fc	uls	70	AS	-		Blo	ocks			Shooti	ng By Pe	erio
NO.	Name	Min	M-A	M-A	M-A	OR	DR	тот	PF	FD	IP	AS	10	51	BS	BA	+/-	13	FG%	7-15	4
10	Jane Nwaba F	20:30	4-10	0-2	1-1	3	0	3	1	2	9	2	0	2	2	1	40		3PT%	1-4	2
12	Khamil Pierre F	18:11	5-9	0-0	3-5	3	7	10	0	4	13	0	2	0	0	0	41		FT%	9-12	
1	Mikayla Blakes G	15:31	5-8	2-4	4-5	2	1	3	1	6	16	1	2	3	1	0	28	2"	d FG%	11-17	- 6
11	Jordyn Oliver G	22:60	1-4	0-0	2-2	2	5	7	1	2	4	2	1	0	0	0	38		3PT%	2-4	
23	Iyana Moore G	24:23	5-8	1-3	5-6	1	2	3	3	3	16	3	2	0	0	0	40		FT%	4-4	
4	Madison Greene	30:15	3-10	1-1	6-6	1	3	4	2	5	13	3	2	2	1	1	37	30	f FG%	8-20	- 4
14	Aiyana Mitchell	16:19	2-4	0-0	1-2	2	2	4	2	2	5	0	0	0	0	0	13		3PT%	2.5	4
24	Aga Makurat	17:21	2-5	2-5	0-0	0	4	4	1	0	6	2	1	0	2	0	17		FT%	8-10	
5	Leilani Kapinus	21:15	3-8	0-1	1-1	2	4	6	1	1	7	1	2	1	2	0	21	10	FG%	6-19	3
2	Jada Brown	08:06	0-1	0-1	0-0	1	1	2	2	1	0	1	0	2	0	0	2	L L	3PT%	1.4	
30	Trinity Wilson	05:09	2-4	0-0	0-2	2	3	5	1	1	4	0	0	0	0	0	3		FT%	2-4	
Tear	n					2	2	4			0		0					G	M FG%	32-71	
Tot	de .		32-71	6-17	23-30	21	34	55	15	27	93	15	12	10	8	2	56	-	201%	6.17	

	APSU	VANDY									
			Points from	APSU	VANDY	Perior	l by	Peri	od S	icori	ína
Biggest lead	4 (1 ³⁴ 9:00)	56 (4 th 1:33)	Turnovers	10	33		18	2nd	3rd	4th	TOT
Best Scoring Run	4(1 st 9:00)	24(3 rd 6:27)	Paint	20	42	-	-				
Lead Changes		1	Second Chance	4	20	APSU	16	10	4	7	37
Times Tied		0	Fast Breaks	1	24	VANDY	24	20	20	16	02
Time with Lead	01:08	38:21	Bench	12	35	VARDT	24	20	20	10	55

INDIVIDUAL LEADERS

Points

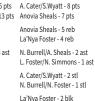
Rebounds

Assists

Steals

Blocks





GAME 12 • at DAYTON

GAME 3 Vanderbilt at South Florida

	1	2	3	4	TOTAL	
\mathbb{V}	19	15	20	8	62	
ť	17	9	11	12	49	

DATE Nov. 14, 2024 SITE Yuengling Center (Tampa, Fla.)

TIPOFF 6:00 p.m. END 7:44 p.m. ELAPSED 1:44 **ATTENDANCE** 2,606

DORES DORES REIN IN BULLS

TAMPA, Fla. – The Vanderbilt women's basketball team continued to play stellar defense in the early stages of the 2024-25 season, as the Commodores locked up South Florida on Thursday night to pick up a 62-49 win on the road.

The Dores forced the Bulls into 23 turnovers that turned into 19 points for Vanderbilt. Vandy limited USF to 36.8 percent from the floor, as the Dores did not allow a 3-point field goal over the final two quarters of play. Vanderbilt held South Florida to 12 or fewer points in the second and fourth quarters, marking the seventh time Vandy has accomplished the feat in 12 quarters this season.

The win moves the Commodores to 3-0 on the year, while South Florida falls to an even 2-2. Vandy has now won its first three games of the year in back-to-back seasons.

Sophomore Khamil Pierre registered her third-straight double-double to lead a trio of double-digit scorers for Vanderbilt. The 6-2 forward tallied a game-high 17 points and 10 rebounds in the win. She becomes the first Dore since Koi Love in 2020-21 to begin a season with three consecutive double-doubles. Pierre joins Fresso State's Mia Jacobs as the only two NCAA Division I players to post three double-doubles this season.

Freshman Mikayla Blakes scored double-digit points for the third game in a row to start her Vanderbilt career, as the Somerset, New Jersey, native tallied 16 points. Sophomora Madison Greene, who made her first career start at Vanderbilt on Thursday, drilled a career-best five 3-point field goals en route to a 15-point performance in a career-high 37 minutes of action.

As a team, Vanderbilt shot 38.2 percent from the floor against South Florida. Despite being outrebounded 43-37, the Commodores were still able to outscore the Bulls in the paint, 28-24, and held a 12-7 edge in second-chance points.

BOX SCORE

				FG	3P	FT	Re	bou	inds	Fo	uls	тр	AS	то	07	Blo	cks	+/-		Shooti	ng By P	eriod
NO.	Name		Min	M-A	M-A	M-A	OR	DR	тот	PF	FD	IP	AS	10	51	BS	BA	+/-	1st	FG%	9-18	50.0%
10	Jane Nwaba	F	22:54	2-7	0.2	0-0	0	3	3	1	1	4	1	1	1	0	2	19		3PT%	1.7	14.3%
12	Khamil Pierre	F	27:40	8-16	0-1	1-2	2	8	10	2	3	17	0	1	1	0	3	19		FT%	0.0	0%
1	Mikayla Blakes	G	31:24	6-14	2-8	2-4	0	2	2	1	6	16	1	5	2	0	0	21	2 nd	FG%	6-16	37.5%
4	Madison Green	e G	37:10	5-9	5-8	0-0	2	2	4	1	2	15	1	3	1	0	0	13		3PT%	2.9	22.2%
11	Jordyn Oliver	G		2-7	0-0	0-0	4	3	7	1	0	4	3	1	2	0	1	18		FT%	1-3	33.3%
5	Leilani Kapinus		10:59	0-2	0-1	0-0	0	0	0	2	0	0	0	1	0	0	1	-10	ard	FG%	8-18	44.4%
14	Aiyana Mitchell		12:20	1-3	0-0	0-0	3	2	5	1	1	2	0	0	1	0	1	-6		3PT%	3-7	42.9%
24	Aga Makurat		14:16	1-7	0-6	0-0	1	1	2	0	0	2	0	0	0	0	0	-6		FT%	1-2	50%
2	Jada Brown		01:49	0-0	0-0	0-0	0	0	0	0	0	0	0	0	0	0	0	-6	đth	FG%	3-16	18.89
	Iyana Moore		12:04	1-3	0-2	0.2		0	0	2	1	2	0	0	0	0	0	3		3PT%	1-5	20.09
Теал	n						0	4	4			0		0						FT%	1-3	33.3%
Tota	ls			26-68	7.28	3-8	12	25	37	11	14	62	6	12	8	0	8	13	GM	FG%	26-68	38.2%
													Т	echr	nical	Fou	ls::N	IONE		3PT%	7-28	25.0%
																				FT%	3-8	37.5%
																					Roll Reby	
																				Dead		ounds: 3,
South	1 Fla 49		Rei	ord: 2-2			_												_			
				FG	3P	FT		bou		Fo		TP	AS	то	ST	Blo		+/-		Shooti	ng By P	eriod
NO.	Name		Min	FG M-A	3P M-A	M-A	OR	DR	тот	PF	FD					85	BA		1 st	Shootii FG%	ng By P 7-18	eriod 38.9%
NO. 21	Name L'or Mputu	F	Min 26:52	FG M-A 2-6	3P M-A 0-0	M-A	0R	DR 4	тот	р# 4	FD	4	0	6	0	85 6	BA 0	-17	1 ^{at}	Shootii FG% 3PT%	ng By P 7-18 3-6	ariod 38.9% 50.0%
NO. 21 55	Name L'or Mputu Carla Brito	F	Min 26:52 28:35	FG M-A 2-6 2-5	3P M-A 0-0 0-2	M-A 0-0	0R 2 2	DR 4 7	тот 6 9	р# 4 1	FD 3 2	4 4	0	6 4	0	85 6 0	8A 0 0	-17 -14	1 st	Shootii FG% 3PT% FT%	ng By P 7-18 3-6 0-0	ariod 38.9% 50.0% 0%
NO. 21 55 3	Name L'or Mputu Carla Brito Sammie Puisis	F	Min 26:52 28:35 27:33	FG M-A 2-6 2-5 3-10	3P M-A 0-0 0-2 1-5	M-A 0-0 0-0 0-0	2 2 1	DR 4 7 4	тот 6 9 5	4 1 0	70 3 2 2	4 4 7	0 1 0	6 4 2	0 0 1	6 0 0	0 0 0	-17 -14 -19	1 st 2 nd	Shootii FG% 3PT% FT% FG%	ng By P 7-18 3-6 0-0 4-15	ariod 38.9% 50.0% 0% 26.7%
NO. 21 55 3 4	Name L'or Mputu Carla Brito Sammie Puisis Mama Dembele	F G 9 G	Min 26:52 28:35 27:33 34:09	FG M-A 2-6 2-5 3-10 0-6	3P M-A 0-0 0-2 1-5 0-1	M-A 0-0 0-0 0-0 0-0	2 2 1	DR 4 7 4 2	тот 6 9 5 3	PF 4 1 0 3	7D 3 2 2 0	4 4 7 0	0 1 0 5	6 4 2 2	0 0 1	85 6 0 0	8A 0 0 0	-17 -14 -19 -9	1 st 2 nd	Shooti FG% 3PT% FT% FG% 3PT%	ng By P 7-18 3-6 0-0 4-15 1-7	ariod 38.99 50.09 09 26.79 14.39
NO. 21 55 3 4 23	Name L'or Mputu Carla Brito Sammie Puisis Mama Dembele Romi Levy	F	Min 26:52 28:35 27:33 34:09 05:59	FG M-A 2-6 2-5 3-10 0-6 1-3	3P M-A 0-0 0-2 1-5 0-1 0-1	M-A 0-0 0-0 0-0 0-0 0-0	0R 2 1 1 0	DR 4 7 4 2 2	тот 6 9 5 3 2	PF 4 1 0 3 0	FD 3 2 2 0 0	4 4 7 0 2	0 1 0 5 0	6 4 2 2 1	0 0 1 1 0	85 6 0 0 0 0	8A 0 0 0 0	-17 -14 -19 -9 -4	1 st 2 nd	Shootii FG% 3PT% FT% FG% 3PT% FT%	ng By P 7-18 3-6 0-0 4-15 1-7 0-0	eriod 38.9% 50.0% 0% 26.7% 14.3% 0%
NO. 21 55 3 4 23 5	Name L'or Mputu Carla Brito Sammie Puisis Mama Dembele Romi Levy Vittoria Blasigh	F G 9 G	Min 26:52 28:35 27:33 34:09 05:59 31:16	FG H-A 2-6 2-5 3-10 0-6 1-3 6-11	3P M-A 0-0 0-2 1-5 0-1 0-1 3-6	M-A 0-0 0-0 0-0 0-0 0-0 0-0	0R 2 2 1 1 0 1	DR 4 7 4 2 2 4	тот 6 9 5 3 2 5	PF 4 1 0 3 0 2	PD 3 2 2 0 0 1	4 4 7 0 2 15	0 1 0 5 0 2	6 4 2 2 1 2	0 0 1 1 0 0	85 6 0 0 0 0 0	BA 0 0 0 0 0	·17 ·14 ·19 ·9 ·4 ·4	1 st 2 nd	Shooti FG% 3PT% FT% FG% 3PT%	ng By P 7-18 3-6 0-0 4-15 1-7	ariod 38.99 50.09 28.79 14.39 14.39 09 35.79
NO. 21 55 3 4 23 5 14	Name L'or Mputu Carla Brito Sammie Puisis Mama Dembe Romi Levy Vittoria Blasigh Ines Piper	F G G G	Min 26:52 28:35 27:33 34:09 05:59 31:16 18:39	FG N-A 2-6 2-5 3-10 0-6 1-3 6-11 4-9	3P M-A 0-0 0-2 1-5 0-1 0-1 3-6 0-0	M-A 0-0 0-0 0-0 0-0 0-0 0-0 1-1	2 2 1 1 0 1 3	DR 4 7 4 2 2 4 2	тот 6 9 5 3 2 5 5 5 5	4 1 0 3 0 2 3	PD 3 2 2 0 0 1 1	4 4 7 0 2 15 9	0 1 0 5 0 2 2	6 4 2 1 2 4	0 0 1 1 0 0	85 6 0 0 0 0 0 0	BA 0 0 0 0 0 0 0	-17 -14 -19 -9 -4 -4 0	1 st 2 nd 3 rd	Shootii FG% 3PT% FT% FG% 3PT% FG% 3PT%	ng By P 7-18 3-6 0-0 4-15 1-7 0-0 5-14 0-3	eriod 38.99 50.09 09 28.79 14.39 09 35.79 0.09
NO. 21 55 3 4 23 5 14 24	Name L'or Mputu Carla Brito Sammie Puisis Mama Dembelk Romi Levy Vittoria Blasigh Ines Piper Raina Tomasicl	F G G G	Min 26:52 28:35 27:33 34:09 05:59 31:16 18:39 12:27	FG M-A 2-6 2-5 3-10 0-6 1-3 6-11 4-9 1-4	3P M-A 0-0 0-2 1-5 0-1 0-1 3-6 0-0 0-2	M-A 0-0 0-0 0-0 0-0 0-0 0-0 1-1 2-2	0R 2 1 1 0 1 3 0	DR 4 7 4 2 2 4 2 4 2 0	TOT 6 9 5 3 2 5 5 5 0	PF 4 1 0 3 0 2 3 0	PD 3 2 2 0 0 1 1 2	4 4 7 0 2 15 9 4	0 1 0 5 0 2 2 2	6 4 2 1 2 4 0	0 0 1 1 0 0 1 0	85 6 0 0 0 0 0 0 0 0	8A 0 0 0 0 0 0 0 0	-17 -14 -19 -9 -4 -4 0 6	1 st 2 nd 3 rd	Shootii FG% 3PT% FT% FG% 3PT% FG%	ng By P 7-18 3-6 0-0 4-15 1-7 0-0 5-14	ariod 38.99 50.09 28.79 14.39 14.39 09 35.79
NO. 21 55 3 4 23 5 14 24 10	Name L'or Mputu Carla Brito Sammie Puisis Mama Dembele Romi Levy Vittoria Blasigh Ines Piper Raina Tomasici Janette Aarnio	F G G G G	Min 26:52 28:35 27:33 34:09 05:59 31:16 18:39 12:27 05:51	FG M-A 2-6 2-5 3-10 0-6 1-3 6-11 4-9 1-4 0-0	3P M-A 0-0 0-2 1-5 0-1 0-1 3-6 0-0 0-2 0-0 0-2	M-A 0-0 0-0 0-0 0-0 0-0 1-1 2-2 0-0	0R 2 2 1 1 0 1 3 0 0	DR 4 7 4 2 2 4 2 4 2 0 1	TOT 6 9 5 3 2 5 5 5 0 1	PF 4 1 0 3 0 2 3 0 0	PD 3 2 2 0 0 1 1 2 0 0 0 1 1 2 0 0 0 0 0 0 0	4 4 7 0 2 15 9 4 0	0 1 0 5 0 2 2 2 1	6 4 2 1 2 4 0 1	0 0 1 1 0 0 1 0 1 0 2	85 6 0 0 0 0 0 0 0 0 0	8A 0 0 0 0 0 0 0 0 0 0	-17 -14 -19 -9 -4 -4 -0 -6 -4	1 st 2 nd 3 rd	Shootii FG% 3PT% FT% FG% 3PT% FG% 3PT%	ng By P 7-18 3-6 0-0 4-15 1-7 0-0 5-14 0-3	eriod 38.99 50.09 09 28.79 14.39 09 35.79 0.09
NO. 21 55 3 4 23 5 14 24	Name L'or Mputu Carla Brito Sammie Puisis Mama Dembele Romi Levy Vittoria Blasigh Ines Piper Raina Tomasici Janette Aamio Amy Thompsor	F G G G G	Min 26:52 28:35 27:33 34:09 05:59 31:16 18:39 12:27 05:51 02:45	FG 8-A 2-6 2-5 3-10 0-6 1-3 6-11 4-9 1-4 0-0 0-1	3P M-A 0-0 0-2 1-5 0-1 0-1 3-6 0-0 0-2 0-0 0-2 0-0 0-1	M-A 0-0 0-0 0-0 0-0 0-0 1-1 2-2 0-0 0-0 0-0	0R 2 2 1 1 0 1 3 0 0 0 0	DR 4 7 4 2 2 4 2 4 2 0	TOT 6 9 5 3 2 5 5 5 0	PF 4 1 0 3 0 2 3 0 0 1	PD 3 2 2 0 0 1 1 2 0 0 0 0 0	4 4 7 0 2 15 9 4 0 0	0 1 0 5 0 2 2 2 1 0	6 4 2 1 2 4 0 1 1	0 0 1 1 0 0 1 0 2 0	85 6 0 0 0 0 0 0 0 0 0 0	8A 0 0 0 0 0 0 0 0 0 0	-17 -14 -19 -9 -4 -4 -0 -6 -4 -5	1 ^{at} 2 nd 3 rd 4 th	Shootii FG% 3PT% FG% 3PT% FG% 3PT% FG% 3PT% FG%	ng By P 7-18 3-6 0-0 4-15 1-7 0-0 5-14 0-3 1-1	eriod 38.99 50.09 09 26.79 14.39 09 35.79 0.09 100%
NO. 21 55 3 4 23 5 14 24 10 12 8	Name L'or Mputu Carla Brito Sammie Puisis Mama Dembele Romi Levy Vittoria Blasigh Ines Piper Raina Tomasici Janette Aamio Amy Thompsoo Fatou Diakite	F G G G G	Min 26:52 28:35 27:33 34:09 05:59 31:16 18:39 12:27 05:51	FG M-A 2-6 2-5 3-10 0-6 1-3 6-11 4-9 1-4 0-0	3P M-A 0-0 0-2 1-5 0-1 0-1 3-6 0-0 0-2 0-0 0-2	M-A 0-0 0-0 0-0 0-0 0-0 1-1 2-2 0-0	0R 2 2 1 1 1 0 1 3 0 0 0 0 0	DR 4 7 4 2 2 4 2 4 2 0 1 0 1 0	TOT 6 9 5 3 2 5 5 5 0 1 0 1 0	PF 4 1 0 3 0 2 3 0 0	PD 3 2 2 0 0 1 1 2 0 0 0 1 1 2 0 0 0 0 0 0 0	4 4 7 0 2 15 9 4 0 0 4	0 1 0 5 0 2 2 2 1	6 4 2 1 2 4 0 1 1 0	0 0 1 1 0 0 1 0 1 0 2	85 6 0 0 0 0 0 0 0 0 0	8A 0 0 0 0 0 0 0 0 0 0	-17 -14 -19 -9 -4 -4 -0 -6 -4	1 ^{at} 2 nd 3 rd 4 th	Shootii FG% 3PT% FG% 3PT% FG% 3PT% FG% 3PT% FG%	ng By P 7-18 3-6 0-0 4-15 1-7 0-0 5-14 0-3 1-1 5-10	eriod 38.99 50.09 09 26.79 14.39 09 35.79 0.09 100% 50.09
NO. 21 55 3 4 23 5 14 24 10 12 8 Tean	Name Lor Mputu Carla Brito Sammie Puisis Mama Dembelk Mama Dembelk Mama Dembelk Mama Dembelk Mama Dembelk Vittoria Blasigh Ines Piper Raina Tomasici Janette Aamio Amy Thompsor Fatou Diakite n	F G G G G	Min 26:52 28:35 27:33 34:09 05:59 31:16 18:39 12:27 05:51 02:45	FG M-A 2-6 2-5 3-10 0-6 1-3 6-11 4-9 1-4 0-0 0-1 2-2	3P M-A 0-0 0-2 1-5 0-1 0-1 3-6 0-0 0-2 0-0 0-2 0-0 0-1 0-0	M-A 0-0 0-0 0-0 0-0 0-0 1-1 2-2 0-0 0-0 0-0 0-0	08 2 2 1 1 0 1 3 0 0 0 0 0 1	DR 4 7 4 2 4 2 4 2 4 2 0 1 0 1 5	TOT 6 9 5 3 2 5 5 5 0 1 0 1 0 1 6	PF 4 1 0 3 0 2 3 0 0 1 0	PD 3 2 2 2 0 0 1 1 1 2 0 0 0 0 0 0 0 0 0 0 0	4 4 7 0 2 15 9 4 0 4 0 4 0	0 1 0 5 0 2 2 1 0 0	6 4 2 1 2 4 0 1 1 0 0	0 0 1 1 0 0 1 0 2 0 0 0	85 6 0 0 0 0 0 0 0 0 0 0 2	BA 0 0 0 0 0 0 0 0 0 0 0 0 0 0 0 0	-17 -14 -19 -9 -4 -4 -0 -6 -4 -5 -5	1 ^{at} 2 nd 3 rd 4 th	Shootii FG% 3PT% FT% FG% 3PT% FG% 3PT% FG% 3PT%	ng By P 7-18 3-6 0-0 4-15 1-7 0-0 5-14 0-3 1-1 5-10 0-2	eriod 38.99 50.09 09 26.79 14.39 09 35.79 0.09 100% 50.09 0.09
NO. 21 55 3 4 23 5 14 24 10	Name Lor Mputu Carla Brito Sammie Puisis Mama Dembelk Mama Dembelk Mama Dembelk Mama Dembelk Mama Dembelk Vittoria Blasigh Ines Piper Raina Tomasici Janette Aamio Amy Thompsor Fatou Diakite n	F G G G G	Min 26:52 28:35 27:33 34:09 05:59 31:16 18:39 12:27 05:51 02:45	FG M-A 2-6 2-5 3-10 0-6 1-3 6-11 4-9 1-4 0-0 0-1 2-2	3P M-A 0-0 0-2 1-5 0-1 0-1 3-6 0-0 0-2 0-0 0-2 0-0 0-1	M-A 0-0 0-0 0-0 0-0 0-0 1-1 2-2 0-0 0-0 0-0 0-0	08 2 2 1 1 0 1 3 0 0 0 0 0 1	DR 4 7 4 2 2 4 2 4 2 0 1 0 1 0	TOT 6 9 5 3 2 5 5 5 0 1 0 1 0	PF 4 1 0 3 0 2 3 0 0 1 0	PD 3 2 2 0 0 1 1 2 0 0 0 0 0	4 4 7 0 2 15 9 4 0 0 4	0 1 0 5 0 2 2 2 1 0	6 4 2 1 2 4 0 1 1 0	0 0 1 1 0 0 1 0 2 0	85 6 0 0 0 0 0 0 0 0 0 0	8A 0 0 0 0 0 0 0 0 0 0	-17 -14 -19 -9 -4 -4 -0 -6 -4 -5	1 st 2 nd 3 rd 4 th GM	Shootii FG% 3PT% FT% FG% 3PT% FG% 3PT% FT% FG% 3PT% FT%	ng By P 7-18 3-6 0-0 4-15 1-7 0-0 5-14 0-3 1-1 5-10 0-2 2-2	eriod 38.99 50.09 09 26.79 14.39 09 35.79 0.09 100% 50.09 0.09 100%
NO. 21 55 3 4 23 5 14 24 10 12 8 Tean	Name Lor Mputu Carla Brito Sammie Puisis Mama Dembelk Mama Dembelk Mama Dembelk Mama Dembelk Mama Dembelk Vittoria Blasigh Ines Piper Raina Tomasici Janette Aamio Amy Thompsor Fatou Diakite n	F G G G G	Min 26:52 28:35 27:33 34:09 05:59 31:16 18:39 12:27 05:51 02:45	FG M-A 2-6 2-5 3-10 0-6 1-3 6-11 4-9 1-4 0-0 0-1 2-2	3P M-A 0-0 0-2 1-5 0-1 0-1 3-6 0-0 0-2 0-0 0-2 0-0 0-1 0-0	M-A 0-0 0-0 0-0 0-0 0-0 1-1 2-2 0-0 0-0 0-0 0-0	08 2 2 1 1 0 1 3 0 0 0 0 0 1	DR 4 7 4 2 4 2 4 2 4 2 0 1 0 1 5	TOT 6 9 5 3 2 5 5 5 0 1 0 1 0 1 6	PF 4 1 0 3 0 2 3 0 0 1 0	PD 3 2 2 2 0 0 1 1 1 2 0 0 0 0 0 0 0 0 0 0 0	4 4 7 0 2 15 9 4 0 4 0 4 0	0 1 5 0 2 2 2 1 0 0	6 4 2 1 2 4 0 1 1 1 0 0 23	0 0 1 1 0 0 1 0 2 0 0 0 5	85 6 0 0 0 0 0 0 0 0 0 0 0 2 8	BA 0 0 0 0 0 0 0 0 0 0 0 0 0 0 0 0 0 0 0	-17 -14 -19 -9 -4 -4 -0 -6 -4 -5 -5	1 st 2 nd 3 rd 4 th GM	Shootii FG% 3PT% FG% 3PT% FG% 3PT% FG% 3PT% FG% FG%	ng By P 7-18 3-6 0-0 4-15 1-7 0-0 5-14 0-3 1-1 5-10 0-2 2-2 21-57	eriod 38.9% 50.0% 0% 26.7% 14.3% 0% 35.7% 0.0% 100% 50.0% 100% 36.8%
NO. 21 55 3 4 23 5 14 24 10 12 8 Tean	Name Lor Mputu Carla Brito Sammie Puisis Mama Dembelk Mama Dembelk Mama Dembelk Mama Dembelk Mama Dembelk Vittoria Blasigh Ines Piper Raina Tomasici Janette Aamio Amy Thompsor Fatou Diakite n	F G G G G	Min 26:52 28:35 27:33 34:09 05:59 31:16 18:39 12:27 05:51 02:45	FG M-A 2-6 2-5 3-10 0-6 1-3 6-11 4-9 1-4 0-0 0-1 2-2	3P M-A 0-0 0-2 1-5 0-1 0-1 3-6 0-0 0-2 0-0 0-2 0-0 0-1 0-0	M-A 0-0 0-0 0-0 0-0 0-0 1-1 2-2 0-0 0-0 0-0 0-0	08 2 2 1 1 0 1 3 0 0 0 0 0 1	DR 4 7 4 2 4 2 4 2 4 2 0 1 0 1 5	TOT 6 9 5 3 2 5 5 5 0 1 0 1 0 1 6	PF 4 1 0 3 0 2 3 0 0 1 0	PD 3 2 2 2 0 0 1 1 1 2 0 0 0 0 0 0 0 0 0 0 0	4 4 7 0 2 15 9 4 0 4 0 4 0	0 1 5 0 2 2 2 1 0 0	6 4 2 1 2 4 0 1 1 1 0 0 23	0 0 1 1 0 0 1 0 2 0 0 0 5	85 6 0 0 0 0 0 0 0 0 0 0 0 2 8	BA 0 0 0 0 0 0 0 0 0 0 0 0 0 0 0 0 0 0 0	-17 -14 -19 -9 -4 -4 0 6 -4 -5 5 -13	1 st 2 nd 3 rd 4 th GM	Shootii FG% 3PT% FT% FG% 3PT% FG% 3PT% FG% 3PT% FG% 3PT% FT%	ng By P 7-18 3-6 0-0 4-15 1-7 0-0 5-14 0-3 1-1 5-10 0-2 2-2 21-57 4-18 3-3	ariod 38.99 50.09 09 26.79 14.39 0.99 35.79 0.09 100% 50.09 100% 36.8% 22.2% 100.0%
NO. 21 55 3 4 23 5 14 24 10 12 8 Tean	Name Lor Mputu Carla Brito Sammie Puisis Mama Dembelk Mama Dembelk Mama Dembelk Mama Dembelk Mama Dembelk Vittoria Blasigh Ines Piper Raina Tomasici Janette Aamio Amy Thompsor Fatou Diakite n	F G G G G	Min 26:52 28:35 27:33 34:09 05:59 31:16 18:39 12:27 05:51 02:45	FG 8-A 2-6 2-5 3-10 0-6 1-3 6-11 4-9 1-4 0-0 0-1 2-2 21-57	3P M-A 0-0 0-2 1-5 0-1 0-1 3-6 0-0 0-2 0-0 0-2 0-0 0-1 0-0	8-A 0-0 0-0 0-0 0-0 0-0 0-0 1-1 2-2 0-0 0-0 0-0 0-0 0-0 0-0 0-0 0-0 0-0	08 2 2 1 1 0 1 3 0 0 0 0 0 0 1 1 11	DR 4 7 4 2 2 4 2 4 2 0 1 0 1 5 32	TOT 6 9 5 3 2 5 5 5 0 1 0 1 0 1 6	PF 4 1 0 2 3 0 0 1 0 14 14	PD 3 2 2 0 0 1 1 2 0 0 0 1 1 1 2 0 0 0 1 1 1 1 1 1 1 1 1 1 1 1 1	4 4 7 0 2 15 9 4 0 4 0 4 9 4 9 4 9 4 9 4 9 4 9 4 9 4	0 1 5 0 2 2 2 1 0 0	6 4 2 1 2 4 0 1 1 1 0 0 23 °echr	0 0 1 1 0 0 1 0 0 0 5 nical	85 6 0 0 0 0 0 0 0 0 0 0 0 0 0 0 0 0 0 0	BA 0 0 0 0 0 0 0 0 0 0 0 0 0 0 0 0 0 0 0	-17 -14 -19 -9 -4 -4 0 6 -4 -5 5 -13	1 st 2 nd 3 rd 4 th GM	Shootii FG% 3PT% FT% FG% 3PT% FG% 3PT% FG% 3PT% FG% 3PT% FT%	ng By P 7-18 3-6 0-0 4-15 1-7 0-0 5-14 0-3 1-1 5-10 0-2 2-2 21-57 4-18 3-3	eriod 38.9% 50.0% 0% 26.7% 14.3% 0.% 35.7% 0.0% 100% 50.0% 0.0% 100% 36.8% 22.2%

			Points from	VAN								
ggest lead		0 (1 st 10:00)		VAN	USF	Per	od t	vy Pe	riod	Scc	pring	
			Turnovers	19	12		15	2nd	3rd	4th	TOT	
est Scoring Run	10(3 rd 9:45)	10(4 th 0:00)	Paint	28	24						62	
ad Changes	_	0	Second Chance	12	7	VAN	19	15	20	8	62	
mes Tied		1	Fast Breaks	3	4	USI		~			49	
me with Lead	38:11	00:00	Bench	6	32	05	17	э		12	49	

INDIVIDUAL LEADERS

od Big 46.7% Be 25.0% Lex 75% Tir 64.7% Tir 50.0% 100%

Points

Rebounds

Assists

Steals

Blocks

$\mathbf{\nabla}$	212
Khamil Pierre - 17 pts	Vittoria Blasigh - 15 pts
Mikayla Blakes - 16 pts	Ines Piper - 9 pts
Khamil Pierre - 10 reb	Carla Brito - 9 reb
Jordyn Oliver - 7 reb	L'or Mputu - 6 reb

Jordyn Oliver - 3 ast

Three tied with 1 ast

Janette Aarnio - 2 stl

Three tied with 1 stl

V

No Blocks

Ines Piper - 9 pts Carla Brito - 9 reb L'or Mputu - 6 reb Mama Dembele - 5 ast Three tied with 2 ast A. Cater/S.Wyatt - 2 stl N. Burrell/N. Foster - 1 stl L'or Mputu - 6 blk Fatou Diakite - 2 blk

M. Blakes/I. Moore - 16 K. Pierre/M. Greene - 1
Khamil Pierre - 10 reb Jordyn Oliver - 7 reb
I. Moore/M. Greene - 3 Three tied with 2 ast
Mikayla Blakes - 3 stl Three tied with 2 stl
Three tied with 2 blk

M. Blakes/M. Greene - 1 blk

GAME 4 Vanderbilt vs. Butler

	1	2	3	4	TOTAL
8	8	12	16	16	52
\mathbb{V}	17	20	22	22	81

DATE Nov. 17, 2024 SITE Memorial Gymnasium (Nashville, Tenn.)

TIPOFF 2:00 p.m. END 3:45 p.m. ELAPSED 1:45 ATTENDANCE 2,615

DORES CAGE BULLDOGS

NASHVILLE, Tenn. - The duo of freshman Mikayla Blakes and sophomore Khamil Pierre sparked the Vanderbilt women's basketball team to an 81-52 win over Butler on Sunday to kick off a three-game homestand at Memorial Gymnasium.

The Commodore underclassmen outscored Butler by a point, as they combined to register 53 points against the Bulldogs. Blakes registered a career-high 29 points in Sunday's win, while Pierre chipped in 24 points. They are the first set of Vandy women's basketball players to score 20 points in a game since Jan. 7, 2024, when Jordyn Cambridge (24 points) and Iyana Moore (20 points) accomplished the feat against Florida at Memorial Gym.

The win improves Vanderbilt to 4-0 on the year, as the Dores handed the Bulldogs, who are now 3-1, their first loss of the 2024-25 campaign.

Blakes' 29-point performance against Butler is tied for the fifth-most points scored by a Vanderbilt freshman in a game. She matches with Kady Schrann (vs. LSU, Jan. 29, 2012), Barbara Brackman (vs. Duke, March 13, 1982), and Harriet Brumfield (at Delta State, Feb. 20, 1982, and vs. Northwestern, Nov. 27, 1981). Blakes also extends her double-digit scoring streak to four games to open her Vanderbilt career.

Pierre had a 24-point performance to extend her double-digit scoring streak to seven games dating back to last season. The 6-2 forward pulled down a game-high eight rebounds, bringing her three-game double-double streak to an end. It is the third time in Pierre's collegiate career that she has scored 20 or more points in a game. She also collected a gamebest four steals against the Bulldogs.

The Commodores shot 50.9 percent from the field on Sunday while limiting Butler to a 38.3 percent success rate from the floor. The Dores hit a season-high eight 3-pointers in the win and held a 33-25 edge on the glass. Vandy forced Butler into 30 turnovers, which turned into 41 points for the Commodores.

BOX SCORE

Butler - 52			Re	cord: 3											_						
				FG	3P	FT		bou		For		ΤР	AS	то	ST	Blo		+/-		ng By P	
NO. Nam			Min	M-A	M-A	M-A		DR		PF						8	BA		1 st FG%	2-8	25.0
	en Carter	F	17:34	2-4	0-0	1-2	2	1	3	3	2	5	0	1	0	0	0	-19	3PT%	1-2	50.0
	n Norman	G		0-4	0-2	0-0	0	0	0	0	0	0	0	3	0	0	0	-18	FT%	3-4	75
	Makalusky	G	20:28	0-1	0-0	2-2	1	1	2	3	2	2	0	3	2	0	0	-28	2 nd FG%	5-13	38.5
	McGuff	G	25:42	2.7	0-3	1-2	2	2	4	1	3	5	1	5	2	0	0	-27	3PT%	2-6	33.3
	ine Strande	G	32:23	8-13	6-7	0-0	0	3	3	0		22	1	3	2	0	1	-16	FT%	0-0	0
	armody		15:36	2-6	0-1	1-1	0	0	0	3	3	5	1	6	4	0	0	-19	3rd FG%	5-13	38.5
3 Ari W			19:34	3-4	1-1	1-2	0	0	0	1	1	8	4	3	0	0	0	-6	3PT%	2-5	40.0
	ey Jaynes		13:17	0-1	0-0	0-0	1	1	2	2	0	0	1	3	0	0	0	-15	FT%	4-5	80
	yn Land		14:12	0-4	0-2	2-2	1	0	1	0	1	2	2	1	1	0	0	5	4th FG%	6-13	46.2
10 Lily Z			17:34	1-3	1-2	0-0	0	0	0	2	1	3	2	0	1	0	1	-7	3PT%	3-5	60.0
31 Lily S	Noddard		09:09	0-0	0-0	0-0	0	3	3	1	1	0	0	0	0	0	0	5	FT%	1-2	50
Team					·		2	5	7			0		2					GM FG%	18-47	38.3
Totals				18-47	8-18	8-11	9	16	25	16	16	52	12	30	12	0	2	-29	3PT%	8-18	44.
						· · · · ·							Т	echr	nical	Fou	le: N	ONF	FT%	8-11	72.
NO. Nam			Min	FG	3P M-A	FT			unds TOT	PF	FD		AS	TC	ST	BS	RA	4/-	1at EG%	ng By P 6.12	50
	e Nwaha	F	25:51	M-A 3-4	M-A 3-3	M-A 0-0	2	2	4	2	1	9	1	2	1	1	BA 0	11	1# FG% 3PT%	1.3	33
12 Khan		F	23:18	9-15	0-1	6-8	2	6	4	2	4	24		1	4	0	0	11	3P1% FT%	1-3	33.
				9-15	4-9	7-8	1				4	29				0		22			
	la Blakes		35:34 20:20	9-18	4-9	0-0	1	1	2	3	6	0	2	3	3	0	0	22	2nd FG%	8-17	47.
	n Oliver	G	20:20	1-3	0-2	0-0	1	2	2	2	1	2	6	1	2	0	0	19	3PT%	2.5	40.1
	n Oliver ne Pissott	G	32:48	1-4	0-0	2-2	2	4	6	2	2	4	0	1	0	0	0	15	FT%	2-3	66.7
	a Mitchel		14:11	3-5	0-2	0-1	4	1	5	0	1	6	1	3	0	0	0	19	3 rd FG%	7-11	63.6
	ia Mitchell ii Kapinus		19:58	2-3	0-0	0-0	4	0	0	1	0	4	2	2	3	1	0	21	3PT%	2-4	50.0
	li Kapinus Aakurat		07:12	1-2	1-1	0-0	0	0	0	1	0	3	1	1	1	0	0	10	FT%	6-8	7
	Brown		03:55	0-1	0-0	0-0	1	0	1	0	0	0	1	0	0	0	0	-5	4 th FG%	8-17	47.
	/ Wilson		02:30	0-0	0-0	0-0	0	0	0	0	0	0	0	0	0	0	0	-0	3PT%	3-6	50.0
Jo mini	WISOII		02.31	0.0	0.0	0-0	0	2	2	0	0	0	0	2	0	0	0	1.1	FT%	3-4	7
				29-57	0.40	45.40				10		81	10	21	17	2	~	100	GM FG%	29-57	50.5
Totals				29-57	8-18	10-19	113	20	33	16	16	81				-	0	29	3PT%	8-18	44.
													Te	echr	nical	Fou	Is::N	ONE	FT%	15-19	78.5
		and the																	Dead	Ball Reb	ounds:
Biggest le	BUTL ad 0 (1 st 1)		VAND		Points	from		BUT	TLER	VA	ND	V r	Pe	riod	by F		d Sc	oring		Ball Reb	ounds:

Biggest lead											
Biggest leau	0 (1** 10:00)	35 (4*** 3:55)	Turnovers	13	41		1st	2nd	3rd	4th	TOT
Best Scoring Run	7(3rd 3:40)	12(3rd 8:25)	Paint	20	30				-		
Lead Changes		0	Second Chance	7	10	BUTLER	8	12	16	16	52
Times Tied		1	Fast Breaks	7	14	VANDY	17	20	22	22	01
Time with Lead	00:00	37-08	Banch	19	17	VARDT		20	22	22	01

INDIVIDUAL LEADERS

	-
	~~~~
	15-2 0
	Varia
	1000
	w cos

Points	Mikayla Blakes - 29 pts Khamil Pierre - 24 pts	Elena Bertrand - 16 pts Molly Heard - 9 pts
Rebounds	Khamil Pierre - 8 reb Justine Pissott - 6 reb	Three tied with 4 reb Three tied with 3 reb
Assists	Jordyn Oliver - 6 ast Khamil Pierre - 3 ast	Bella Vinson - 2 ast Four tied with 1 ast
Steals	Khamil Pierre - 4 stl Three tied with 3 stl	Elena Bertrand - 2 stl Claira McGowan - 2 stl
Blocks	L. Kapinus/J. Nwaba - 1 blk	No Blocks

#### **GAME 5** Vanderbilt vs. Hampton

	1	2	3	4	TOTAL
<b>M</b>	21	7	4	13	45
$\mathbb{V}$	23	28	25	18	94

DATE Nov. 20, 2024 SITE Memorial Gymnasium (Nashville, Tenn.)

TIPOFF 6:30 p.m. END 8:11 p.m. ELAPSED 1:41 ATTENDANCE 2,353

#### **DORES SINK LADY PIRATES**

NASHVILLE, Tenn. - The Vanderbilt women's basketball team rolled to a 94-45 victory over Hampton Wednesday night at Memorial Gymnasium, as the Commodores remain perfect at 5-0 to open the 2024-25 season

With the win, Vanderbilt improves to 5-0 for the third year in a row. It marks the first time in program history that the Dores have opened three consecutive seasons at 5-0. The loss drops Hampton to 1-3 overall this season.

The Commodores got off to a slow start but used a 51-7 run between the second and third quarters that broke a 23-23 tie and gave Vandy a 44-30 advantage. The Dores held the Lady Pirates scoreless for 7:05 of game time and rolled off 26-straight points during the stretch to post its longest-scoring run of the season. It is also the second time that Vanderbilt has scored 20-plus points in a row this season, as the Commodores put up 24-straight points against Austin Peay on Nov. 8.

Freshman Mikayla Blakes turned in another spectacular performance. She scored a gamehigh 22 points and dished out a career-best eight assists to go along with three steals. Blakes, who was named the SEC Freshman of the Week for the first time in her career earlier this week, is the only Commodore since at least 2009-10 to register at least 15-plus points and two or more steals in each of their first five games at Vanderbilt.

Sophomore Khamil Pierre collected her fourth double-double of the season with a 15-point, 12-rebound effort against the Lady Pirates. The 6-2 forward was one of four double-digit scorers for the Commodores in Wednesday's victory. Senior Iyana Moore returned from a one-game absence and scored 12 points, going 5-of-10 from the floor. Sophomore Madison Greene chipped in 11 points off the bench after starting in the last two games in Moore's place. Greene has now scored double-digit points in all three games she has come off the bench this season.

Vanderbilt shot 54.3 percent from the field. It is the third time that the Commodores have shot over 50 percent from the floor in 2024-25. The Dores held Hampton to 36.7 percer from the floor and allowed a season-low three 3-point field goals. Vandy forced HU into 24 turnovers, which the Commodores turned into 36 points.

#### BOX SCOPE

P

S

	iton - 45		Rei	FG	3P	FT	Rebounds	Fouls	-	AS	70		Blo	:ks		Shooti	ng By Pe	ariod
	Name		Min	M-A	M-A	M-A	OR DR TOT	PF FD	IP		то	ST	BS	BA	+/-	1# FG%	9-15	60.0%
	Aisha Dabo Arina Nikishin	a C		5-7 1-3	2-3 0-0	0-0	1 3 4 0 0 0	4 1 1 0	12	0	2	0	0	0	-10	3PT% FT%	2-3 1-2	66.7% 50%
0	CeCe Thoma	s G	23:15	2-5	1-1	0-0	0 0 0	1 0	5	3	4	0	0	0	-22	2nd FG%	3-9	33.3%
1	Le'Asia Foren Amyah Reave			2-6	0-0	0-0	1 4 5	2 2 3 5	4	0	4	0	0	0	-39 -35	3PT% FT%	1-4	25.0% 0%
	Tyra Kennedy		20:24	0-5	0-2	0-0	0 0 0	3 5	0	4	0	2	0	2	-30	end FG%	1-11	9.1%
3	Jenae Dubin		24:46	5-8	0-0	2-2	1 5 6	0 1	12	1	2	2	0	1	-32	3PT%	0-4	0.0%
	Diamond Wig	gins	08:26	1-3	0-0	0-0	0 0 0	2 0	2	0	0	0	0	2	-17	FT%	2.2	100%
	Tiani Abrams Malaka Cobb		09:48 07:08	0-4	0-4	0-0	0 0 0	0 0	0	0	1	0	1	0	-16 -11	4 th FG%	5-14	35.7%
	Casey Miller		11:27	1-2	0-0	2-2	0 1 1	2 1	4	0	0	1	0	0	-19	3PT% FT%	0-1 3-4	0.0%
Tear	n						2 2 4		0		6					GM FG%	18-49	36.7%
Tota	ls			18-49	3-12	6-8	6 18 24	15 11	45	9	24	7	1	6	-49	3PT%	3-12 6-8	25.0%
											echr	nical	Foul	s::N	ONE	FT% Dead		75.0% unds: 2.0
Vand	erbilt - 94		Re	FG	3P	FT	Rebound	s Foul						icks	_			
NO.	Name		Min	M-A	M-A	M-A	OR DR TO			AS	то	ST	BIC	BA	+/-	1 st FG%	ng By Pa 10-20	50.0%
	Jane Nwaba	F	15:51	3-5	0-2	2-2	0 1 1	0		1	2	1	3	0	17	3PT%	1-6	16.7%
	Khamil Pierre		27:20		0-0	1-1	6 6 1	2 2 4	4 15	5 0	1	3	0		41	FT%	2-2	100%
1	Mikayla Blake Jordyn Oliver			9-14 2-4	1-5 0-0	3-5	1 2 3		4 22 1 4		3	3	0	0	47 32	2 nd FG% 3PT%	12-17 4-7	70.6%
	Ivana Moore	G	22:16		2.7	0-0	0 3 3			2 1	1	0	0	0	37	ET%	0.0	0%
4	Madison Gree	ane	22:50	4-6	1-2	2-2	0 2 2	3 :	2 11	1	1	1	0	1	29	3 rd FG%	9-15	60.0%
5	Leilani Kapinu Aiyana Mitche	s JI	17:23 12:33	3-4 2-2	1-1	2-2	2 0 2	2		5	1	2	0	0	14 20	3PT%	2-7	28.6%
	Aga Makurat	51	16:30		2-5	0-0	1 4 5				0	0	2	0	20	FT%	5-6 7.18	83.3%
13	Justine Pissol	tt	09:51	1-5	1-3	0-0	1 1 2	2 1	0 3	0	0	1	0	0	12	4 ^{on} FG% 3PT%	7-18	38.9%
	Jada Brown		03:57		0-0	0-0	1 1 2	0 1		0	1	0	0	0	-7	FT%	34	75%
30 Tear	Trinity Wilson		03:57	0-1	0-0	0-0	0 0 0	0 1	0 0		0	0	1	0	-7	GM FG%	38-70	54.3%
Tota				38-70	8.25	10-12		) 11 1	5 96		11	11	6	1	49	3PT% FT%	8-25 10-12	32.0% 83.3%
										1	echr							unds: 1,0
		HAMP	Vandy	De	ints fr		HAMP	and a							-			
Bigg	est lead	2 (1 st 8:25) 56			rnove		12	36	Per	iod b	iy Pe t 2ni	riod	Sco	ring				
Best	Scoring Run	6(4 th 1:02) 26	3(3 rd 5:2	3) Pa			28	46										
	I Changes	9			cond			19	HAN	IP 21	1 7	4	13	45				
Time	es Tied	02:16	33:17	Fa	st Bre nch	aks	6	13	Vano	iy 23	3 28	25	18	94				
										_	-	-	-					
N	DIVIE	JUAL	. I. E		DE		S	•				e U		PI		ſ		
Poir	its						a Blakes l Pierre		•							blin - 12 s - 5 pts		
leb	ounds						l Pierre akurat -		eb							1 - 6 reb nan - 5 i	reb	
ssi	sts						a Blakes i Kapinu						-			es - 4 as s - 3 ast	t	
itea	ls						kes/K. P i Kapinu			tl					· · ·	Dublin - ith 1 stl	2 stl	
Bloo	:ks						lwaba - akurat -					Tia	ni A	Abr	ams	s - 1 blk		

GAME 12 • at DAYTON

#### **GAME 6** Vanderbilt vs. Samford

	1	2	3	4	TOTAL
MA	21	8	16	14	59
$\mathbb{V}$	19	24	23	38	104

DATE Nov. 22, 2024 SITE Memorial Gymnasium (Nashville, Tenn.)

TIPOFF 6:30 p.m. END 8:27 p.m. ELAPSED 1:56 ATTENDANCE 2.524

#### REMAINING PERFECT

NASHVILLE, Tenn. - The Vanderbilt women's basketball registered 100-plus points for the second time this season, as the Commodores posted a 104-59 win over Samford Friday at Memorial Gymnasium to close out a three-game homestand.

Vandy got a pair of double-doubles from sophomore Khamil Pierre and graduate student Leilani Kapinus in the win over the Bulldogs. The duo were among six Commodores to score double figures on Friday. They are the first set of Commodore teammates to post a doubledouble in the same game since March 7, 2024, when Pierre (16 points, 15 rebounds) and Sacha Washington (10 points, 11 rebounds) accomplished the feat against Florida in the first round of the 2024 SEC Tournament.

With the win. Vanderbilt improves to 6-0 for the second-straight season, while Samford falls to 2-5. It is the first time since the 2003-04 and 2004-05 campaigns that the Commodores have started back-to-back seasons with six-straight victories

Pierre registered a game-high 21 points and pulled down a team-best 12 rebounds. She now has five double-doubles this season, which is tied for the most in all of NCAA Division I. The 6-2 forward went 10-of-16 from the floor and added four steals to her stat line against the Bulldogs.

Kapinus posted her first double-double at Vanderbilt with an 11-point, 10-rebound effort off the bench. It is Kapinus' 13th career double-double, while she is the first Dore to record a double-double off the bench since Pierre's 17-point, 10-rebound performance vs. Auburn on Jan. 18, 2024

The duo were two of six Commodores to score double-digit points in Friday's victory. Sophomore Madison Greene tallied a season-high 16 points off the bench and went 7-of-9 from the field. Greene registered a career-high six assists against the Bulldogs. Freshman Mikayla Blakes collected 14 points to extend her double-digit streak to six games to open her Vandy career and dished out five assists.

Senior Iyana Moore matched Kapinus with 11 points. Sophomore Aiyana Mitchell scored double figures for the first time in her Vandy career with a 10-point outing against Samford.

The Commodore offense was humming once again against Samford, as the Dores scored 104 points for the second time this season. The first came in the 102-50 season-opening victory over Lipscomb on Nov. 4. It is the first time since 2010-11 that Vanderbilt has scored 100-plus points in multiple games in a single campaign.

Vandy shot 50.6 percent from the field, as the Dores have now posted a shooting percentage of 50 percent or higher in each of their last three games. Vandy forced Samford into 22 turnovers, which turned into 24 points. The Commodores used their size advantage over the Bulldogs throughout the night, as Vanderbilt outscored its opponent 60-22 in points in the paint. Vandy also tallied a season-high 43 points off the bench in the win.

#### **BOX SCORE**

Steals

Blocks

Samt	ord - 59		Re	cord: 2-															_			
				FG	3P	FT		boun		For		TP	AS	то	ST	Blo	cks	+/-			ng By Pi	
	Name Emily Bowman	с	Min 18:23	M-A 4-5	M-A 0-0	M-A 0-0	<b>OR</b>		ют 8	5	FD 2	8	0	3	0	85 2	BA 0	-15		FG% 3PT%	8-20	40.09
	Kennedy Langh		18:23	4-5 3-15	2-5	2-4	3		8	0	2	8	4	3	1	2	2	-15		3PT% FT%	5-10	50.09
4	Sadie Stetson	am G G	29:23	3-15 5-11	2·5 5-10	0-0	1		2	2	2	10	4	2	2	0	2	-32		FG%	3.8	37.5
	Annie Ramil	G	19:50	2-5	0-1	0-0	0		0	2	2	4	2	3	1	0	0	-24	2	3PT%	3-8	25.0
	Sierra Godbolt	G	24:44	1-1	0-0	2-2	0		2	2	2	4	4	7	2	0	0	-29		SP1%	1-4	25.0
	Kylee Lewandov		18:04	2.5	2-4	0-0	0		3	3	0	6	0	2	1	0	0	-22		FG%	5.13	38.5
1	Claire Johnson		19:48	1-4	1-4	0-0	2		2	Ő	0	3	2	1	0	0	0	-19	3	3PT%	3.8	37.5
11	Alonya Waldon		12:42	1-2	0-1	0-0	0	1	1	2	2	2	1	1	0	0	0	-19		FT%	34	37.5
20	Alyssa Tarpley		07:40	0-0	0-0	0-2	0	2	2	1	1	0	0	0	0	0	0	-6	ath	FG%	6-15	40.0
	Aubrey Blanken	ship	18:00	3-8	1-4	0-0	0		1	2	4	7	1	1	1	0	1	-19	·	3PT%	2.7	28.6
23	Kamryn Knight		02:06	0-0	0-0	0-0	0	0	0	0	0	0	0	1	0	0	0	-13		FT%	0.0	0
2	Jada Knight		02:55	0-0	0-0	0-0	0		1	0	1	0	1	0	0	0	0	-4	GM	FG%	22-56	39.3
Tear							1		3			0		0						3PT%	11-29	37.9
Tota	lls			22-56	11-29	4.8	7	19 3	26	19	17	59	16	22	8	2	3	-45		FT%	48	50.0
													Te	echr	nical	Fou	ls::N	IONE	-	Dead	Ball Reb	ounds: 2
and	erbilt - 104		Re	cord: 6-						_		_	_					_	_			
	Name		Min	FG M-A	3P M-A	FT M-A		bour		Fo	UIS FD	ΤР	AS	то	ST	Bi	BA	+/-		Shootii FG%	8-18	ariod 44.4
	Jane Nwaba	F	Min 13:59	3-5	0-0	2-3	2	1	3	1	2	8	0	0	1	0	0	22	1**	APT%	8-18	25.0
	Khamil Pierre	F	23:46	3-5	0-0	1-3	4		3 12	2	2	21	1	2	4	0	0	11	1	SP1%	2.5	25.0
	Mikayla Blakes	G	23:46	5-12	2-5	2-2	4	2	3	2	4	14	5	3	2	1	0	15		FG%	9-24	37.5
	Jordyn Oliver	G	24:30	3-10	0-0	1-2	3	4	7	1	1	7	3	0	1	0	1	19	2	3PT%	9-24	37.5
	Ivana Moore	G	34:08	4-10	3-7	0-0	1	5	6	3	0	11	2	1	1	0	0	42		FT%	58	62.5
4	Madison Greene		27:01	7-9	0-0	2-2	1	3	4	3	2	16		2	1	0	0	38	ord	FG%	10-20	50.0
5	Leilani Kapinus		25:43	4-9	1-4	2-4	7		10	2	6	11	6	1	4	1	1	28	° .	3PT%	1-4	25.0
24	Aga Makurat	_	04:02	0-2	0-1	0-0	0	1	1	0	0	0	0	1	0	0	0	-1	1	FT%	2.3	66.7
	Aiyana Mitchell		14:45	4-8	0-0	2-4	2	0	2	2	2	10	0	1	3	1	0	30	ath	FG%	15-21	71.4
	Justine Pissott		05:59	2-2	2-2	0-0	0	0	0	0	0	6	0	0	0	0	0	17		3PT%	5.5	100.0
2	Jada Brown		02:55	0-0	0-0	0-0	0	0	0	1	0	0	0	0	0	0	0	4		FT%	3-4	75
Tear							6	2	8			0		0					GM	FG%	42-83	50.6
Tota	lls			42-83	8-19	12-20	27	29	56	17	19	104			17		2	45		3PT%	8-19	42.1
													T	echr	nical	Fou	ls::N	IONE	L_	FT%	12-20 Ball Rebs	60.09
		SAM	VANDY								a									read	Dan Hébi	aundik: 3
Bian	est lead 2		(4 th 0:1	Po	oints fr		s		VAN		٩L	Per	iod b									
					Inove	rs	-	3	2		۱L		1:	st 2r	ıd 3	d 41	h TC	)T				
			(2 nd 5:0		aint	<u></u>		22	6		11	SAN	1 2	1 8	1	6 1	1 5	9				
	d Changes es Tied	6			econd ast Bre		ce	9	2		١L		Ľ	1	1.	1'	1	_				
	es Tied e with Lead		24.10		ench	aks	_	9 18	2		- v	AND	DY 1	9 2	4 2	3 3	3 10	14				
Time	e with Lead	03:15	34:15	в	ench			18	4	3	۱L			1		1	_					
N	DIVID	UAL	1.6	E A	DF	Ð	S															
-			-				-															
							r	Т	7								1	3				
						1		1	1							_	1	2				
						1	V									K.		2				
						\		1								1	1	1				
							-								4	2 62	2	<u>10</u> .				
					Kh-	ami	I Di	orr		21	nt	~			c -	dia	C+/	tro	. 1	L5 pt	~	
oir	nte																					
<b>v</b> 11	163				Ma	disc	on (	Gree	en	e -	16	p†	s		Ke	nne	dv	Lan	gh:	am -	10 pt	s
								0.0		~	-0	PL	-				. u y	Lun	9		pt	-
					Kh-	ami	I Di	orr	~	12	ro	h			Em	ilv	D ₀	um	<b>n</b> n	8 re	h	
٥h	ounds				r/116	ailli	۱۳I	ente		12	16	U			LII	шу	D0	will	ai i -	016	υ	
en	ounus				Lei	lani	Ka	nin	115	- 1	0	reh			Kν	٥٥	I ev	Nan	dov	vski.	3 rel	h
					LEI	u	1\0	PIII	us		.01	en			тy	ee	Lei	welli	uUV	1764	516	0
					14-	die -		·		~	c -	t			v		ak	~ ~ /	c /	'ad-	alt 4	act
cci	sts				Ма	disc	on (	Gre	en	e -	6 a	st			K.	Lar	ıgh	am/	S. (	Godb	olt- 4	ast

Leilani Kapinus - 6 ast

Aiyana Mitchell - 3 stl

Three tied with 3 blk

 $\mathbb{V}$ 

C. Johnson/A. Ramil - 2 ast L. Kapinus/K. Pierre - 4 stl A. Reaves/J. Dublin - 2 stl Three tied with 1 stl Emily Bowman -2 blk

M

#### **GAME 7** Vanderbilt vs. Arizona

	1	2	3	4	TOTAL
$\mathbb{V}$	15	16	19	21	71
<u>A</u>	7	11	19	23	60

DATE Nov. 26, 2024 SITE Acrisure Arena (Palm Springs, Calif.)

#### **TIPOFF** 3:30 p.m. **END** 5:32 p.m. **ELAPSED** 2:03 **ATTENDANCE** 450

#### **DORES HOLD ON AGAINST WILDCATS**

PALM SPRINGS, Calif. – Sophomore Khamil Pierre and Mikayla Blakes each had a 20-plus point performance in the first game of the 2024 Acrisure Classic to lift the Vanderbilt women's basketball team past Arizona, 71-60, Tuesday afternoon.

Vandy's underclass duo registered a combined 48 points as Pierre scored 25 points and Blakes tallied 23 points in the win over the Wildcats. It is the third time this season that the duo registered 20-plus points in the same game. Earlier in the day the pair swept the SEC weekly awards, as Pierre was named SEC Player of the Week and Blakes earned her secondstraight SEC Freshman of the Week honor.

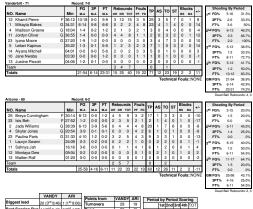
With the win, the Commodores improve to 7-0 on the year, while Arizona falls to 6-2 overall. Vanderbilt has now opened back-to-back seasons by winning their first seven games. The last time that happened was during the 1991-92 and 1992-93 campaigns.

Pierre registered her sixth double-double-double of the year to move back into a tie for the most in NCAA Division 1 this season with LSU's Aneesha Morrow. The Phoenix, Arizona, native scored a game-high 25 points and matched her career-best performance on the glass with 15 rebounds against her home-state team. It is the third-straight double-double for the 6-2 forward and extends her double-digit scoring streak to a career-high 10 games. Pierre flirted with a triple-double against the Wildcats, as she added a career-best seven steals to her stat line.

Blakes scored 23 points and dished out four steals in the victory. She extended her doubledigit scoring streak to seven games to begin her Vandy career. She is the first Commodore since at least the 2009-10 season to open their Vanderbilt career by scoring 14-plus points and collecting multiple steals in their first seven games.

The Commodores were held to a season-low 71 points as Vandy shot 38.9 percent from the field. Arizona held a 43.1 percent shooting percentage, though the Dores forced them into 26 turnovers that turned into 29 points for Vanderbilt. Coach Ralph's team has forced at least 20 turnovers in every game during the 2024-25 campaign.

#### **BOX SCORE**



			Turnovers	29	19						TOT
Best Scoring Run 1	14(3 rd 8:46)	6(3rd 4:37)	Paint	20	40						
Lead Changes	2		Second Chance	17	13	VANDY	15	16	19	21	71
Times Tied	0		Fast Breaks	9	8	ABI	7	4.4	10	22	60
Time with Lead	38:43	00:50	Bench	15	6	Ani	1		19	23	00

#### INDIVIDUAL LEADERS

	$\bigvee$	A.
oints	Khamil Pierre - 25 pts Mikayla Blakes - 23 pts	Jada Williams - 20 pts Breya Cunningham - 17 pts
lebounds	Khamil Pierre - 15 reb Jordyn Oliver - 8 reb	Breya Cunningham - 9 reb I. Beh/P. Paris - 5 reb
ssists	M. Blakes/I. Moore - 4 ast Khamil Pierre - 3 ast	Paulina Paris - 3 ast M. Dew/L. Swann - 2 ast
teals	Khamil Pierre - 7 stl Mikayla Blakes - 4 stl	Jada Williams - 6 stl Breya Cunningham - 3 stl
llocks	Leilani Kapinus - 2 blk	I. Beh/M. Dew - 1 blk

V

GAME 8 Vanderbilt vs. Michigan St.

	1	2	3	4	TOTAL
	16	13	16	33	78
$\mathbb{V}$	19	8	22	21	70

DATE Nov. 27, 2024 SITE Acrisure Arena (Palm Springs, Calif.)

**TIPOFF** 3:30 p.m. END 5:37 p.m. ELAPSED 2:08 **ATTENDANCE** 615

#### DORES DROP FIRST CONTEST OF 2024-25

PALM SPRINGS, Calif. – The Vanderbilt women's basketball team dropped its first contest of the 2024-25 season, as the Commodores fell to Michigan State, 78-70, in the championship game of the 2024 Acrisure Classic.

In a close contest featuring 14 lead changes, Michigan State used a late rally to down the Commodores. Vanderbilt held a 57-56 lead midway through the fourth quarter before the Spartans went on a 17-5 run over the next three minutes of play to take a 73-62 lead that the Dores could not overcome.

The loss moves Vanderbilt to 7-1 on the year, while Michigan State remains a perfect 8-0 overall.

Vandy had a quartet of players register double-digit points on Wednesday. Sophomore Khamil Pierre tallied a team-high 19 points to extend her career-long double-digit scoring streak to 12 games. She went 8-of-14 from the floor, collected a team-best four steals, and dished out a season-best four assists. Pierre was one of three Dores to pull down a team-best six rebounds as her three-game double-double streak came to an end on Wednesday.

Senior lyana Moore had a season-high 17-point performance in the loss. Freshman Mikayla Blakes extended her double-digit scoring streak to eight games to begin her career with a 13-point effort. Blakes added a pair of steals against the Spartans to remain the only Commodore since at least 2009-10 to start her Vandy career by scoring double-digit points and having multiple steals in each of their first eight games. Graduate student Jordyn Oliver tallied a season-best 10 points and matched Pierre with a team-high four assists.

Vanderbilt shot 40.6 percent from the field, while Michigan State posted a 43.1 percent shooting percentage. The Commodores forced 24 MSU turnovers, which turned into 23 points off turnovers. MSU outrebounded Vanderbilt 48-34 and had 20 offensive boards, which turned into 16 second-chance points for the Spartans.

#### **BOX SCORE**

				3P				Fouls		-			Blocks				
NO. Name		lin	FG M-A	3P M-A	FT M-A		DR TO		ΤP	AS	то	ST	BIOCKS BS BA	+/-	1 st FG%	6.19	eriod 31.6%
11 Jocelyn Tate		:42	1.4	0-1	4-6	4	1 5	4 3	6	1	4	1	0 1	1	3PT%	2-4	50.0%
14 Grace VanSlooten			11-19	0-0	3-5	4	6 10	2 5	25	0	2	5	4 0	-4	FT%	2.2	100%
1 Jaddan Simmons	G 33	:18	1-5	0-0	3-4	5	4 9	4 2	5	1	1	1	0 0	1	2nd FG%	4-14	28.6%
4 Theryn Hallock	G 26	:32	3-10	1-2	2-2	1	0 1	2 3	9	6	5	2	0 0	8	3PT%	0.4	0.0%
40 Julia Ayrault	G 32	:14	8-13	3-5	5-6	2	10 12	4 5	24	2	4	2	2 0	13	FT%	5-7	71.4%
22 Nyla Hampton		:27	2-5	0-1	1-2		1 1	3 3	5	2	4	2	0 0	-1	3rd FG%	7-14	50.0%
5 Emma Shumate		:23	0-0	0-0	0-0	0	0 0	1 0	0	0	2	0	0 0	1	3PT%	0-0	0.0%
2 Abbey Kimball		:07	0-3	0-1	0-0	1	0 1	0 0	0	0	0	0	0 2	4	FT%	2-2	100%
15 Ines Sotelo		:05	2-4	0-1	0-0	1	4 5	1 1	4	2	2	1	1 0	12	4th FG%	11-18	61.1%
35 Kennedy Blair		:55	0-1	0-0	0-0	0	0 0	0 0	0	0	0	0	0 0	0	3PT%	2.4	50.0%
33 Juliann Woodard	04	:34	0-1	0-1	0-0	1	1 2	0 0	0	1	0	0	0 0	5	FT%	9-14	64.3%
Team						1	1 2		0		0				GM FG%	28-65	43.1%
Totals			28-65	4-12	18-25	20	28 48	21 22	78	15	24	14	7 3	8	3PT%	4-12	33.3%
										Te	chn	ical I	Fouls::N	ONE	FT%	18-25	72.0%
/anderbilt - 70			ord: 7-1												Dead	Ball Reb	ounds: 4, 1
vanderbiit - 70		nec	FG	3P	FT	Rel	ound	Fouls	1	1			Blocks		Shoot	ing By P	eriod
NO. Name		lin	M-A	M-A	M-A	OR	DR TO	PF FD	TP	AS	то	ST	BS BA	+/-	1 st FG%	7-13	53.8%
12 Khamil Pierre		k:15	8-14	0-0	3-5	4	2 6	55	19	4	1	4	0 2	1	3PT%	2-3	66.7%
1 Mikayla Blakes	G 26	:37	3-10	1-4	6-6	1	0 1	3 7	13	3	3	2	0 1	-7	FT%	3-4	75%
4 Madison Greene	G 28	:38	2-8	0-2	0-0	0	1 1	3 0	4	1	2	2	0 2	-4	2 nd FG%	4-13	30.8%
11 Jordyn Oliver		:19	5-7	0-0	0-0	2	4 6	2 0	10		3	3	1 0	-4	3PT%	0.4	0.0%
23 Iyana Moore	G 40	1:00	5-20	2.7	5-7	0	4 4	4 5	17	3	8	0	0 2	-8	FT%	0.0	0%
5 Leilani Kapinus		:53	0-1	0-0	1-2	0	3 3	1 3	1	1	1	2	1 0	-3	3rd FG%	9-20	45.0%
10 Jane Nwaba	02	:41	0-0	0-0	0-0	0	0 0	0 0	0	0	1	0	0 0	-4	3** PG%	1-3	33.3%
14 Aiyana Mitchell		:45	3-3	0-0	0-0	2	4 6	4 1	6	0	2	1	1 0	-9	SP1%	1-3	33.3%
13 Justine Pissott		:53	0-1	0-1	0-0	0	1 1	0 0	0	1	0	1	0 0	-2	eth FG%	3-4 6-18	33.3%
Team	104					5	1 6	1-0	0	Ľ	0	Ľ		÷ -	4m FG% 3PT%	6-18 0-4	0.0%
Totals		- 1	26-64	2.14	15.22	14		22 21	70	17	21	15	3 7	-8	3PT% FT%	9.12	0.0%
101013			LU 04	U 14	15-20	.4	20 34	100.61	1/0	/-					GM EG%	9-12 26-64	40.6%
										Te	chn	ical I	Fouls::N	UNE	GM FG% 3PT%	26-64	40.6%
															ET%	15-20	75.0%
															Deat	Ball Reh	ounds: 0,0
MSU		VΔN	<b>—</b>														
Biggest lead 11 (4 th 1)		154		oints				Pe					oring				
				umo	/ers			3	1:	st 2n	d 3n	d 4th	TOT				
		st 4:1		aint				2 4 MS	U 1	6 13	16	3 33	78				
Lead Changes	14				d Char	ice		4 105	.0	0 12	5 16	33	78				
Times Tied	6																
					reaks			5	ы -		~	0.01	70				
Time with Lead 15:00		2:58		ast B lench			6 1 9	5 7 VA	<b>N</b> 1	9 8	22	2 21	70				
Time with Lead 15:00		2:58						5 7	<b>N</b> 1	9 8	22	2 21	70				
Time with Lead 15:00		2:58						5 7	.N 1	9 8	22	2 21	70				
Time with Lead 15:00		2:58						5 7 VA	.N 1	9 8	22	2 21	70				
Time with Lead 15:00	2		8	lench				5 7	N 1	9 8	22	2 21	70				
Time with Lead 15:00	2		8	lench		S		5 7 VA	<b>N</b> 1	9 8	22	2 21	70				
Time with Lead 15:00	2		8	lench		S		5 7	.N 1	9 8	22	2 21	70				
Time with Lead 15:00	2		8	lench		S		5 7 VA	<b>N</b> 1	9 8	22	2 21	70				
Time with Lead 15:00	2		8	lench		s		5 7	N 1	9 8	22	2 21	70				
Time with Lead 15:00	2		8	lench		s		5 7	N 1	9 8	22	2 21	70				
Time with Lead 15:00	2		8	lench		5		5 7 VA	N 1	9 8	22	2 21	70				
Time with Lead 15:00	2		8	lench		s		5 7	N 1	9 8	22	2 21	70				
Time with Lead 15:00	2		8	D			9	- VA		9 8		9	<b>A</b>				
NDIVIDUA	2		8	D			9	- VA		9 8		9	<b>A</b>	nSI	ooten -	25 pt	s
NDIVIDUA	2		8	Kł			9 7	- 19 pt	ts	9 8		Gra	ace Va		ooten -		S
NDIVIDUA	2		8	Kł			9 7	- VA	ts	9 8		Gra	ace Va		ooten - t - 24 pt		s
Time with Lead 15:00	2		8	Kł			9 7	- 19 pt	ts	9 8		Gra	ace Va				S
NDIVIDUA	2		8	Kł Iy;	ER Nami ana l	L Pi	9 erre ore -	- 19 pt	ts	9 8		Gra	ace Va lia Ayr	aul	t - 24 pt	s	s
NDIVIDUA Points	2		8	Kł Iy;	ER Nami ana l	L Pi	9 erre ore -	- 19 pt	ts	9 8		Gra	ace Va lia Ayr	aul		s	S
NDIVIDUA Points	2		8	Kł Iy; Tł	ana l		erre pre -	- 19 pt 17 pts h 6 rel	ts	9 8		Gra Jul	ace Va lia Ayr	aul aul	t - 24 pt t - 12 re	s ' b	
NDIVIDUA Points	2		8	Kł Iy; Tł	ana l		erre pre -	- 19 pt	ts	9 8		Gra Jul	ace Va lia Ayr	aul aul	t - 24 pt	s ' b	
NDIVIDUA	2		8	Kł Kł Iy; Tł	ER hami ana l nree ² ana l	L Pi Moo	9 erre ore d wit	- 19 pt 17 pts h 6 rel 1 reb	ts			Gra Jul Jul Gra	ace Va lia Ayr lia Ayr ace Va	aul aul nSl	t - 24 pt t - 12 re ooten -	s b 10 rel	
Time with Lead 1550 NDIVIDUA	2		8	Kł Kł Iy; Tł	ER hami ana l nree ² ana l	L Pi Moo	9 erre ore d wit	- 19 pt 17 pts h 6 rel 1 reb	ts			Gra Jul Jul Gra	ace Va lia Ayr lia Ayr ace Va	aul aul nSl	t - 24 pt t - 12 re ooten -	s b 10 rel	
Time with Lead 1550 NDIVIDUA	2		8	Kł Iy; Tł Iy; J.	ER nami ana I nree i ana I Olive	L Pi Moc Tier Moc	9 erre pre d wit	- 19 pt 19 pt 17 pts h 6 rel 1 reb rre - 4	b	t		Gra Jul Jul Gra The	ace Va lia Ayr lia Ayr ace Va eryn H	aul aul nSl Iall	t - 24 pt t - 12 re ooten - ock - 6 a	s b 10 rel ast	
Time with Lead 1500	2		8	Kł Iy; Tł Iy; J.	ER nami ana I nree i ana I Olive	L Pi Moc Tier Moc	9 erre pre d wit	- 19 pt 19 pt 17 pts h 6 rel 1 reb rre - 4	b	t		Gra Jul Jul Gra The	ace Va lia Ayr lia Ayr ace Va eryn H	aul aul nSl Iall	t - 24 pt t - 12 re ooten -	s b 10 rel ast	
NDIVIDUA Points	2		8	Kł Iy; Tł Iy; J.	ER nami ana I nree i ana I Olive	L Pi Moc Tier Moc	9 erre pre d wit	- 19 pt 17 pts h 6 rel 1 reb	b	t		Gra Jul Jul Gra The	ace Va lia Ayr lia Ayr ace Va eryn H	aul aul nSl Iall	t - 24 pt t - 12 re ooten - ock - 6 a	s b 10 rel ast	
Time with Lead 1550 NDIVIDUA	2		8	Kł ly; Tł ly; J. M	ER namii ana I nree ana I Olive . Blal	L Pi Moc Tier Moc er/H kes,	9 erre ore - d wit ore - (, Pie	19 pt 17 pts 14 reb 17 re - 4 1 rec - 4	b	t		Gra Jul Gra The The	ace Va lia Ayr lia Ayr ace Va eryn H ree Ti	aul aul nSl Iall ed v	t - 24 pt t - 12 re ooten - ock - 6 a vith 2 a	s b 10 rel ast st	
Interventie Land 1500 INDIVIDUA Points Rebounds	2		8	Kł ly; Tł ly; J. M	ER namii ana I nree ana I Olive . Blal	L Pi Moc Tier Moc er/H kes,	9 erre ore - d wit ore - (, Pie	- 19 pt 19 pt 17 pts h 6 rel 1 reb rre - 4	b	t		Gra Jul Gra The The	ace Va lia Ayr lia Ayr ace Va eryn H ree Ti	aul aul nSl Iall ed v	t - 24 pt t - 12 re ooten - ock - 6 a	s b 10 rel ast st	
Interventie Land 1500 INDIVIDUA Points Rebounds	2		8	Kł kł ly: Tł ly: J. Kł	ER nami ana l nree ² ana l Olive . Blal	L Pie Moo Tier Moo er/H kes, L Pie	9 erre ore d wit ore (. Pie (J. Ol erre	19 pt 17 pts 16 reb 1 rre - 4 1 ver 4 stl	b	t		Gra Jul Gra The The Gra	ace Va lia Ayr lia Ayr ace Va eryn H ree Ti ace Va	aul nSl Iall ed N	t - 24 pt t - 12 re ooten - ock - 6 a vith 2 a ooten -	s b 10 rel ast st 5 stl	
Time with Lead 1550 NDIVIDUA	2		8	Kł kł ly: Tł ly: J. Kł	ER nami ana l nree ² ana l Olive . Blal	L Pie Moo Tier Moo er/H kes, L Pie	9 erre ore d wit ore (. Pie (J. Ol erre	19 pt 17 pts 14 reb 17 re - 4 1 rec - 4	b	t		Gra Jul Gra The The Gra	ace Va lia Ayr lia Ayr ace Va eryn H ree Ti ace Va	aul nSl Iall ed N	t - 24 pt t - 12 re ooten - ock - 6 a vith 2 a	s b 10 rel ast st 5 stl	
Interventie Land 1500 INDIVIDUA Points Rebounds	2		8	Kł kł ly: Tł ly: J. Kł	ER nami ana l nree ² ana l Olive . Blal	L Pie Moo Tier Moo er/H kes, L Pie	9 erre ore d wit ore (. Pie (J. Ol erre	19 pt 17 pts 16 reb 17 rre - 4 1 ver 4 stl	b	t		Gra Jul Gra The The Gra	ace Va lia Ayr lia Ayr ace Va eryn H ree Ti ace Va	aul nSl Iall ed N	t - 24 pt t - 12 re ooten - ock - 6 a vith 2 a ooten -	s b 10 rel ast st 5 stl	
Inne win Lead 1500 NDIVIDUA Points Rebounds Assists Reals	2		8	Kł kł ly: J. Kł Jo	anami ana I nree T ana I Olive . Blal nami ordyr	L Pie Moo Tier/H kes, I Pie	9 erre ore d wit ore (. Pie (. Pie (. Die erre iver	19 pt 17 pts h 6 rei 4 reb rrre - 4 3 stl	b as	t		Gra Jul Gra The The Gra The	ace Va lia Ayr lia Ayr ace Va eryn H ree Ti ace Va ree Ti	aul aul nSl Iall ed v nSl ed v	t - 24 pt t - 12 re ooten - ock - 6 a vith 2 a: ooten - vith 2 st	s b 10 rel ast st 5 stl :l	
Inne win Lead 1500 NDIVIDUA Points Rebounds Assists Reals	2		8	Kł kł ly: J. Kł Jo	anami ana I nree T ana I Olive . Blal nami ordyr	L Pie Moo Tier/H kes, I Pie	9 erre ore d wit ore (. Pie (. Pie (. Die erre iver	19 pt 17 pts 16 reb 17 rre - 4 1 ver 4 stl	b as	t		Gra Jul Gra The The Gra The	ace Va lia Ayr lia Ayr ace Va eryn H ree Ti ace Va ree Ti	aul aul nSl Iall ed v nSl ed v	t - 24 pt t - 12 re ooten - ock - 6 a vith 2 a ooten -	s b 10 rel ast st 5 stl :l	
Interventie Land 1500 INDIVIDUA Points Rebounds	2		8	Kł kł ly: J. Kł Jo	anami ana I nree T ana I Olive . Blal nami ordyr	L Pie Moo Tier/H kes, I Pie	9 erre ore d wit ore (. Pie (. Pie (. Die erre iver	19 pt 17 pts h 6 rei 4 reb rrre - 4 3 stl	b as	t		Gra Jul Gra Thi Gra Thi Gra	ace Va lia Ayr lia Ayr ace Va eryn H ree Ti ace Va ace Va ace Va	aul aul nSl Iall ed v nSl ed v	t - 24 pt t - 12 re ooten - ock - 6 a vith 2 a ooten - vith 2 st ooten -	s b 10 rel ast st 5 stl :l	
Inne win Lead 1500 NDIVIDUA Points Rebounds Assists Reals	2		8	Kł kł ly: J. Kł Jo	anami ana I nree T ana I Olive . Blal nami ordyr	L Pie Moo Tier/H kes, I Pie	9 erre ore d wit ore (. Pie (. Pie (. Die erre iver	19 pt 17 pts h 6 rei 4 reb rrre - 4 3 stl	b as	t		Gra Jul Gra Thi Gra Thi Gra	ace Va lia Ayr lia Ayr ace Va eryn H ree Ti ace Va ace Va ace Va	aul aul nSl Iall ed v nSl ed v	t - 24 pt t - 12 re ooten - ock - 6 a vith 2 a: ooten - vith 2 st	s b 10 rel ast st 5 stl :l	
Innewin Lead 1500 NDIVIDUA ooints rebounds ssists teals	2		8	Kł kł ly: J. Kł Jo	anami ana I nree T ana I Olive . Blal nami ordyr	L Pie Moo Tier/H kes, I Pie	9 erre ore d wit ore (. Pie (. Pie (. Die erre iver	19 pt 17 pts h 6 rei 4 reb rrre - 4 3 stl	b as	t		Gra Jul Gra Thi Gra Thi Gra	ace Va lia Ayr lia Ayr ace Va eryn H ree Ti ace Va ace Va ace Va	aul aul nSl Iall ed v nSl ed v	t - 24 pt t - 12 re ooten - ock - 6 a vith 2 a ooten - vith 2 st ooten -	s b 10 rel ast st 5 stl :l	
Innewin Lead 1500 NDIVIDUA ooints rebounds ssists teals	2		8	Kł kł ly: J. Kł Jo	anami ana I nree T ana I Olive . Blal nami ordyr	L Pie Moo Tier/H kes, I Pie	9 erre ore d wit ore (. Pie (. Pie (. Die erre iver	19 pt 17 pts h 6 rei 4 reb rrre - 4 3 stl	b as	t		Gra Jul Gra Thi Gra Thi Gra	ace Va lia Ayr lia Ayr ace Va eryn H ree Ti ace Va ace Va ace Va	aul aul nSl Iall ed v nSl ed v	t - 24 pt t - 12 re ooten - ock - 6 a vith 2 a ooten - vith 2 st ooten -	s b 10 rel ast st 5 stl :l	
nine with Lead 1500 NDIVIDUA oints ebounds ssists teals	2		8	Kł kł ly: J. Kł Jo	anami ana I nree T ana I Olive . Blal nami ordyr	L Pie Moo Tier/H kes, I Pie	9 erre ore d wit ore (. Pie (. Pie (. Die erre iver	19 pt 17 pts h 6 rei 4 reb rrre - 4 3 stl	b as	t		Gra Jul Gra Thi Gra Thi Gra	ace Va lia Ayr lia Ayr ace Va eryn H ree Ti ace Va ace Va ace Va	aul aul nSl Iall ed v nSl ed v	t - 24 pt t - 12 re ooten - ock - 6 a vith 2 a ooten - vith 2 st ooten -	s b 10 rel ast st 5 stl :l	
Innewin Lead 1500 NDIVIDUA ooints rebounds ssists teals	2		8	Kł kł ly: J. Kł Jo	anami ana I nree T ana I Olive . Blal nami ordyr	L Pie Moo Tier/H kes, I Pie	9 erre ore d wit ore (. Pie (. Pie (. Die erre iver	19 pt 17 pts h 6 rei 4 reb rrre - 4 3 stl	b as	t		Gra Jul Gra Thi Gra Thi Gra	ace Va lia Ayr lia Ayr ace Va eryn H ree Ti ace Va ace Va ace Va	aul aul nSl Iall ed v nSl ed v	t - 24 pt t - 12 re ooten - ock - 6 a vith 2 a ooten - vith 2 st ooten -	s b 10 rel ast st 5 stl :l	
Innewin Lead 1500 NDIVIDUA ooints rebounds ssists teals	2		8	Kł kł ly: J. Kł Jo	anami ana I nree T ana I Olive . Blal nami ordyr	L Pie Moo Tier/H kes, I Pie	9 erre ore d wit ore (. Pie (. Pie (. Die erre iver	19 pt 17 pts h 6 rei 4 reb rrre - 4 3 stl	b as	t		Gra Jul Gra Thi Gra Thi Gra	ace Va lia Ayr lia Ayr ace Va eryn H ree Ti ace Va ace Va ace Va	aul aul nSl Iall ed v nSl ed v	t - 24 pt t - 12 re ooten - ock - 6 a vith 2 a ooten - vith 2 st ooten -	s b 10 rel ast st 5 stl :l	

GAME 12 • at DAYTON

#### GAME 9 Vanderbilt vs. App State

	1	2	3	4	TOTAL
盈	2	13	16	9	40
$\mathbb{V}$	33	18	14	29	94

DATE Dec. 1, 2024 SITE Memorial Gymnasium (Nashville, Tenn.)

**TIPOFF** 2 p.m. **END** 3:44 p.m. **ELAPSED** 1:44 **ATTENDANCE** 2.621

#### MOUNTAIN BLASTER

NASHVILLE, Tenn. – The Vanderbilt women's basketball team rolled to a 94-40 victory over Appalachian State Sunday afternoon at Memorial Gymnasium.

The Commodores outscored the Mountaineers 33-2 in the first quarter and never looked back. Vanderbilt posted its fourth 50-plus point win of the season to improve to 8-1, while App State fell to 3-4.

The two points allowed by the Dores in the opening stanza were the fewest that Vanderbilt has allowed in any quarter in school history. The previous record was three points, which happened twice, once against Fordham on Dec. 30, 2015, and then again vs. Rutgers on Nov. 26, 2021, with both taking place in the second quarter. The NCAA switched from two halves to four quarters before the 2015-16 season.

Vanderbilt scored over 90 points in a game for the fifth time this season. A total of five players registered double-digit points against App State, as every Commodore that played on Sunday scored.

Freshman Mikayla Blakes led the charge with a 20-point performance. It is the fifth game this season that the guard has registered 20-plus points in a game. Blakes added a career-high seven steals and dished out six assists against the Mountaineers. She remains the only Commodore to score 10-plus points and collect multiple steals in each of their first nine games at Vandy.

Senior lyana Moore posted double-digit points for the fourth time over her last five games with 13 points. Her 13-point performance put her over 1,000 points career scored at Vanderbilt. She has amassed 1,002 career points in 76 games, as Moore is the 42nd Commodore to join the school's 1,000-point club.

Graduate student Jane Nwaba tallied 12 points, which marks the highest point total at Vanderbilt for the transfer. Sophomore Aiyana Mitchell made her first career start at Vanderbilt and matched career-best in points (10) and rebounds (6) in 20 minutes of action. Fellow sophomore Aga Makurat rounded out the group with a season-best 10 points.

Vanderbilt shot 42.9 percent from the field while holding Appalachian State to a 29.6 percent field goal percentage. The Commodores outrebounded the Mountaineers, 48-36, which led to a 21-7 edge in second-chance points. The Dores collected 21 turnovers on Sunday, which turned into 33 points. Vanderbilt has forced opponents into 20 or more turnovers in every game this season.

#### **BOX SCORE**

	state - 40			FG	3P	FT	De	hou	nds	Ec	ule					Blo	cks		Shooti	ng By P	eriod
NO.	Name		Min	M-A		M-A			TOT		FD	TP	AS	то	ST	BS	BA	+/-	1 st FG%	1-15	6.75
20	Elena Pericic	F	15:14	1-5	0-1	1.2	0	2	2	0	1	3	0	0	0	0	0	-24	3PT%	0.4	0.0
2	Mara Neira	G	09:35	0-4	0-3	0-0	0	0	0	1	1	0	0	2	1	0	0	-31	FT%	0.0	0
10	Emily Carver	G	14:32	0-5	0-2	0-0	1	0	1	4	0	0	0	1	0	0	0	-32	2nd FG%	4-13	30.8
12	Zada Porter	G	14:50	1-4	0-1	0-0	1	2	3	0	0	2	2	3	0	0	0	-20	3PT%	0.4	0.0
24	Asjah Inniss	G	22:36	4-7	3-5	0-0	0	3	3	1	1	11	0	7	1	0	0	-25	FT%	5-8	62.5
34	Emily Hege		13:35	1-4	0-1	0-0	0	2	2	2	0	2	1	1	0	0	1	-11	ard FG%	7.12	58.3
15	Rylan Moffitt		21:29	1-3	0-0	1-2	2	5	7	2	3	3	0	2	0	3	0	-40	3PT%	2.2	100.0
21	Eleyana Tafisi		18:33	1-3		0-0		0	0	3	1	2	1	1	0	0	0	-29	FT%	0-0	0
4	J'Mani Ingram		20:17	2-5		2-2		5	6	2	1	6	1	0	0	0	0	-16	th FG%	4-14	28.6
8	Seneya Martinez		18:58	2-6		1-2		2	2	0	1	5	2	0	0	0	0	-15	3PT%	1.6	16.7
16	Hekla Nökkvadóttir		13:45	2-3		0-0		1	1	0	0	4	1	1	0	0	0	-18	FT%	0-0	0
23	Samantha LaFon		04:16	1-1		0-0		0	2	0	1	2	0	1	0	0	0	-8	GM FG%	16-54	29.6
25	Georgia Gray		12:20	0-4	0-0	0-0	1	2	3	0	0	0	0	0	1	0	0	-1	3PT%	3-16	18.8
Fear	n					·	2	2	4			0		2					FT%	5-8	62.5
Γota	ls			16-54	3-16	5-8	10	26	36	15	10	40	8	21	3	3	1	-54	Dead	Ball Reb	ounds: 1
													Т	ach	nical	Eou	le-N	ONE			

	arbilt - 94			cord: 8																		
				FG	3P	FT	Re	bou	inds	Fc	uls	70	AS	70		Blo	cks			Shooti	ng By P	eriod
NO.	Name		Min	M-A	M-A	M-A	OR	DR	тот	Pf	FD	IP	AS	10	51	BS	BA	+/-	180	FG%	11-21	52.4%
10	Jane Nwaba	F	22:12	4-5	2-2	2-2	2	3	5	1	1	12	1	0	2	1	0	38		3PT%	5-12	41.7%
14	Aiyana Mitchell	F	20:01	4-10	0-0	2-2	4	2	6	2	1	10	0	0	0	0	2	28		FT%	6-6	100%
1	Mikayla Blakes	G	28:35	7-15	2-8	4-4	2	1	3	2	5	20	6	2	7	0	0	41	200	FG%	7-20	35.0%
	Jordyn Oliver		19:48	3-4	0-0	2-2	2	1	3	0	1	8	4	0	0	0	0	48		3PT%	3-8	37.5%
23	Iyana Moore	G	25:43	4-11	3-9	2-2	0	2	2	1	1	13	2	1	0	0	0	43		FT%	1-1	100%
	Madison Greene		16:07	2-8	1-5	1-1	0	2	2	2	2	6	1	2	0	0	1	17	3rd	FG%	5-19	26.3%
5	Leilani Kapinus		17:12	2-4	2-3	0-0	2	5	7	2	1	6	3	0	3	0	0	27		3PT%	2.9	22.2%
	Aga Makurat		19:47	4-8	1-4	1-1	1	3	4	0	1	10	3	1	1	0	0	21		FT%	2.2	100%
	Justine Pissott		16:19	1-7	1-6	0-0	2	5	7	0	1	3	1	0	0	0	0	8	ath	FG%	10-17	58.8%
	Trinity Wilson		08:30	1-4	0-0	1-1	0	0	0	0	1	3	1	0	0	0	0	-3		3PT%	3.9	33.3%
2	Jada Brown		05:46	1-1	1-1	0-0	0	2	2	0	0	3	1	0	1	0	0	2		ET%	6-6	100%
Tear	n						3	4	7			0		0					GN	FG%	33-77	42.9%
Tota	ls			33-77	13-38	15-15	18	30	48	10	15	94	23	6	14	1	3	54		3PT%	13-38	34.2%
													т.		leel	Eaul	s::N	ONE		FT%	15-15	100.0%

	APP ST	VANDY									
Biggest lead			Points from	APP ST	VANDY	Period	i bv	Peri	od S	cori	ina
00		54 (4 th 0:44)	Turnovers	7	33		1st	2nd	3rd	4th	TOT
Best Scoring Run	9(3 rd 2:55)	19(1 st 5:24)	Paint	22	38	APP ST		-	16		40
Lead Changes	(	)	Second Chance	7	21	APP ST	2	13	16	9	40
Times Tied	(	)	Fast Breaks	2	21	VANDY	~	18		~~	94
Time with Lead	00:00	39:37	Bench	24	31	VANUT	33	18	14	29	94

#### 

Points

Rebo

Assist Steals Block:

	$\bigvee$	
5	Mikayla Blakes - 20 pts Iyana Moore - 13 pts	Asjah Inniss - 11 pts J'Mani Ingram - 6 pts
unds	L. Kapinus/J. Pissott - 7 reb Aiyana Mitchell - 6 reb	Rylan Moffitt - 7 reb J'Mani Ingram - 6 reb
ts	Mikayla Blakes - 6 ast Jordyn Oliver - 4 ast	S. Martinez/Z. Porter - 2 ast Four Tied with 1 ast
s	Mikayla Blakes - 7 stl Leilani Kapinus - 3 stl	Three Tied with 1 stl
5	Jane Nwaba - 1 blk	Rylan Moffitt - 3 blk

V

C,

#### **GAME 10** Vanderbilt at Miami

	1	2	3	4	TOTAL
$\mathbb{V}$	23	23	23	19	88
U	13	18	24	15	70

DATE Dec. 4, 2024 SITE Watsco Center (Coral Gables, Fla.)

#### **TIPOFF** 4:00 p.m. **END** 5:55 p.m. **ELAPSED** 1:55 **ATTENDANCE** 2,107

#### DORES BREAK UP HURRICANES

CORAL GABLES, Fla. – Freshman Mikayla Blakes recorded her second-straight 20-plus point performance, while sophomore Khamil Pierre recorded her seventh double-double of the season Wednesday night in an 88–70 win at Miami as part of the SEC/ACC Challenge.

The duo of Blakes and Pierre combined to score 54 points against the Hurricanes. Pierre matched her career-best with a 28-point performance, while Blakes registered 26 points. It is the fourth time this season that the duo has scored over 20 points apiece in a game.

With the win, Vanderbilt improves to 9-1 on the year. The Commodores hand the Hurricanes their first loss of the 2024-25 campaign, as Miami now stands at 7-1 overall.

Pierre equaled her career-best performance of 28 points, which she first registered at Georgia on Feb. 11, 2024, as a freshman. The 6-2 forward also pulled down a game-best 13 rebounds to post her seventh double-double of the season, which is the second-most in all of NCAA Division 1. It was her sixth game of the year with 20 or more points, while she added a teambest four steals to her stat line.

Blakes registered 26 points in the victory. It is Blakes' sixth game with 20 or more points this season, as her 26-point performance marks the 12th-most points scored in a game by a Vanderbilt freshman.

Senior lyana Moore, who scored her 1,000th career point at Vandy in her last contest, registered 13 points in the win. It is Moore's 50th career game, scoring double-digit points at Vanderbilt. She also handed out a season-high seven assists. Graduate student Jordyn Oliver pulled down a season-best nine rebounds as the Commodores outrebounds Miami 36-24.

The Commodores hit nine 3-point field goals on Wednesday, led by Blakes' five makes behind the arc, which ties her career-best performance. Vanderbilt shot an even 50 percent from the field, while Miami posted a 52.8 percent success rate from the field. The Dores forced Miami into 21 turnovers, which turned into 27 Vandy points.

#### **BOX SCORE**

	arbilt - 88		Re	cord: 9								_	_			_		_	-			
NO.	Name		Min	FG M-A	3P M-A	FT M-A		DR	INDS TOT		FD	TP	AS	то	ST	Blo	BA	+/-			10-18	eriod 55.0
10	Jane Nwaba		F 09:01	1-3	0.2	0-0	1	0	1	2	Ô	2	1	0	0	0	0	4	Ľ	3PT%	3.6	50
12	Khamil Pierre		F 35:45	11-17	0-0	6-8	8	5	13	3	5	28	0	3	4	0	0	19		ET%	0.0	
1	Mikavla Blake	s (	37:14	10-22	5-14	1.2	0	1	1	2	5	26	3	3	0	0	0	11	20	d FG%	10-16	62
	Jordyn Oliver			1-3	0-0	0-0	3	6	9	0	0	2	4	2	0	0	0	19	r	3PT%	2.5	40
	Ivana Moore	0	35:21	4-11	3-6	2.2	1	2	3	2	3	13	7	5	2	1	0	19		ET%	1.2	5
5	Leilani Kapinu	5	23:32	3-7	0-1	2-3	3	1	4	4	3	8	2	0	1	0	1	12	2	d EGN	7.19	36
4	Madison Gree	202	19:50	3-4	1-1	0-0	0	0	0	1	0	7	3	1	0	0	0	9	Ľ	3PT%	3.7	42
14	Aiyana Mitche	all	02:11	1-1	0-0	0-0	0	0	0	2	0	2	0	1	0	0	0	-3		FT%	6-7	85
Tean	n						1	4	5			0		0						h FG%	7.15	46
Tota	ls			34-68	9-24	11-15	5 17	19	36	16	16	88	20	15	7	1	1	18		3PT%	1.6	16
	-						_	-			-		т	achr	leak	Foul	e3.	ONE		FT%	4-6	66
																		0.112	a	M FG%	34-68	50
																			Г	3PT%	9-24	37.
																				ET%	11-15	73
																			-	Dead	Ball Rebs	ounds
Mami	i (FL) - 70		Re	cord: 7	4																-	
				FG	3P	FT		bour		Fo		TP	۵S	то	ST	Blo		+/-	Г		ng By Pi	poirs
NO.	Name		Min	M-A	M-A	M-A	OR	DR	тот	PF	FD		ло	10	31	BS	BA	+1*	13	f FG%	5-12	41
	Natalija Marsh		F 15:00	2-5	0-1	1-1	1	3	4	2	1	5	0	0	0	0	0	-16		3PT%	1-4	25
44	Cameron Will		F 27:28	7-10	0-0	0-0	1	4	5	3	0	14	1	2	0	0	0	-6		FT%	2-2	10
4	Jasmyne Rob			8-14	1-4	2-2	1	2	3	3	4	19	3	5	4	0	1	-2	2*	d FG%	8-14	57
	Haley Cavind			5-12	0-5	3-4	0	4	4	0	8	13	5	3	0	0	0	-16		3PT%	24	50
	Hanna Cavine			3-4	2.2	0-0	0	0	0	1	0	8	2	2	0	0	0	-19		FT%	0-0	
1	Lemyah Hylto		05:18	1-2	1-1	0-0	0	0	0	1	0	3	0	3	2	0	0	-3	3'	d FG%	8-14	57
	Daniela Abies		05:09	0-0	0-0	0-2	1	1	2	0	1	0	0	0	0	1	0	-3		3PT%	2.4	50
16				0-1	0-0	0-0	1	1	2	5	0	0	1	2	1	0	0	-5		FT%	6-9	66
16 5	Ahnay Adams		17:33																			
16 5 8	Ahnay Adams Darrione Roge	ers	16:05	1-3	1-3	2-2	0	1	1	0	2	5	1	2	0	0	0	-10	d1	h FG%	7-13	53
16 5 8	Ahnay Adams	ers				2-2 0-0		1 0	0		2	3	1	0	0	0	0	-10 -10	4 ^t	FG% 3PT%	7-13 1-5	
16 5 8	Ahnay Adams Darrione Roge Leah Harmon	ers	16:05	1-3	1-3		0	1		0									4 ^t			20
16 5 8 42	Ahnay Adams Darrione Roge Leah Harmon	ers	16:05	1-3 1-2	1-3		0 0 1	1 0 2	0	0		3		0					ľ	3PT%	1-5	20
16 5 8 42 Tean	Ahnay Adams Darrione Roge Leah Harmon	ers	16:05	1-3 1-2	1-3 1-1	0-0	0 0 1	1 0 2	0	0	0	3	1	0 2 21	1	0	0	-10	ľ	3PT% FT%	1-5 0-0	20 52
16 5 8 42 Tean	Ahnay Adams Darrione Roge Leah Harmon	ers	16:05	1-3 1-2	1-3 1-1	0-0	0 0 1	1 0 2	0	0	0	3	1	0 2 21	1	0	0	-10	ľ	3PT% FT% MFG%	1-5 0-0 28-53	20 52 35
16 5 8 42 Tean	Ahnay Adams Darrione Roge Leah Harmon	ers	16:05 18:42	1-3 1-2 28-53	1-3 1-1	0-0	0 0 1	1 0 2	0	0	0	3	1	0 2 21	1	0	0	-10	ľ	3PT% FT% MFG% 3PT% FT%	1-5 0-0 28-53 6-17	20 52 35 72
16 5 42 Tean Tota	Ahnay Adams Darrione Rogi Leah Harmon n	VAN	16:05 18:42 MIA	1-3 1-2 28-53	1-3 1-1 6-17	0-0 8-11	0 0 1	1 2 18 VAN	0 3 24	0 1 16	0	3 0 70	1	0 2 21 echr	1 8 nical	0 1 Foul	0 1 s: N	-10	ľ	3PT% FT% MFG% 3PT% FT%	1-5 0-0 28-53 6-17 8-11	20 52 35 72
16 5 42 Tean Tota	Ahnay Adams Darrione Rog Leah Harmon n Is	VAN 20 (4 th 1:30)	16:05 18:42 MIA 0 (1 st 10	1-3 1-2 28-53	1-3 1-1 6-17 Points	0-0 8-11	0 0 1	1 2 18 VAN 27	0 3 24	0 1 16	0	3 0 70	1 14 To by F	0 2 21 echr	1 8 nical	0 1 Foul	0 1 s: N	-10	ľ	3PT% FT% MFG% 3PT% FT%	1-5 0-0 28-53 6-17 8-11	20 52 35 72
16 5 42 Tean Tota Bigg	Ahnay Adams Darrione Rogu Leah Harmon n Is est lead Scoring Run	VAN 20 (4 th 1:30) 9(2 nd 1:46)	16:05 18:42 0 (1 st 10 6(3 rd 9	1-3 1-2 28-53 ().00)	1-3 1-1 6-17 Points Turno Paint	8-11 from	0 1 6	1 2 18 VAN 27 46	0 3 24 4 14	0 1 16	0 16	3 0 70	1 14 To by F	0 2 21 echr	1 8 nical d Sc d 4t	0 Foul	0 1 5: N	-10	ľ	3PT% FT% MFG% 3PT% FT%	1-5 0-0 28-53 6-17 8-11	20. 52. 35. 72.
16 5 8 42 Tean Tota Bigg Best	Ahnay Adams Darrione Rogi Leah Harmon n Is est lead Scoring Run I Changes	VAN 20 (4 th 1:30) 9(2 nd 1:46)	MLA 0 (1 st 10 6(3 rd 9	1-3 1-2 28-53 ().00) (07)	1-3 1-1 6-17 Points Turnor Paint Secon	0-0 8-11 from vers	0 1 6	1 2 18 VAN 27 46 16	0 3 24 1 4 4 24	0 1 16	0	3 0 70	1 14 To by F	0 2 21 echr	1 8 nical d Sc d 4t	0 Foul	0 1 5: N	-10	ľ	3PT% FT% MFG% 3PT% FT%	1-5 0-0 28-53 6-17 8-11	20 52 35 72
16 5 8 42 Tean Tota Bigg Best	Ahnay Adams Darrione Rogu Leah Harmon n Is est lead Scoring Run	VAN 20 (4 th 1:30) 9(2 nd 1:46)	MLA 0 (1 st 10 6(3 rd 9	1-3 1-2 28-53	1-3 1-1 6-17 Points Turno Paint	0-0 8-11 from vers	0 1 6	1 2 18 VAN 27 46	0 3 24 4 14	0 1 16	0 16	3 0 70 1:	1 14 To by F st 2n 3 2	0 2 21 echr d 3r 3 2:	d So d 4ti 3 19	0 Foul	0 1 5: N	-10	ľ	3PT% FT% MFG% 3PT% FT%	1-5 0-0 28-53 6-17 8-11	53 20 52 35 72 0unds

 $\backslash \vee /$ 

Points	Khamil Pierre - 28 pts Mikayla Blakes - 26 pts
Rebounds	Khamil Pierre - 13 reb Jordyn Oliver - 9 reb
Assists	Iyana Moore - 7 ast Jordyn Oliver - 4 ast
Steals	Khamil Pierre - 4 stl Iyana Moore - 2 stl
Blocks	Iyana Moore - 1 blk

V

Cameron Williams - 5 reb N. Marshall/Hal. Cavinder - 4 reb Haley Cavinder - 5 ast Jasmyne Roberts - 4 ast Jasmyne Roberts - 4 stl Lemyah Hylton - 2 stl Daniela Abies - 1 blk

Jasmyne Roberts - 19 pts Cameron Williams - 14 pts

#### GAME 11 Vanderbilt vs. Evansville

	1	2	3	4	TOTAL
Ųz	12	8	11	9	40
$\mathbb{V}$	34	24	28	20	106

DATE Dec. 14, 2024 SITE Memorial Gymnasium (Nashville, Tenn.)

**TIPOFF** 2:00 p.m. **END** 3:55 p.m. **ELAPSED** 1:55 **ATTENDANCE** 2.599

#### PIERRE'S RECORD-SETTING EFFORT LIFTS DORES PAST EVANSVILLE

NASHVILLE, Tenn. – Sophomore Khamil Pierre set the Vanderbilt women's basketball singlegame scoring record on Saturday, registering 42 points in a 106-40 win over Evansville, as the Commodores improve to 10-1 on the year.

Pierre put on one of the most memorable performances in Vanderbilt women's basketball history, as she posted 42 points, 18 rebounds, and eight steals in the win over the Purple Aces. Her 42-point performance set a new program record for most points scored in a single game, passing the previous mark of 41 points shared by Chantelle Anderson (Feb. 8, 2001) and Ciaja Harbison (Jan. 29, 2023).

Vanderbilt improves to 10-1 overall on the year, as the 66-point win over Evansville is tied for the sixth-largest margin of victory in program history. The Dores have now won 18-straight home games against nonconference foes.

The 42 points and 18 rebounds against the Purple Aces establishes career highs for Pierre in each category. Pierre's combined 60 points and rebounds are the most collected by a Vanderbilt women's basketball player in a game in program history. Her 42-point performance on Saturday also extends the 6-2 forward's career-long double-digit scoring streak to 13 games dating back to last season. Pierre also registers her eighth double-double of the season, which is tied for the sixth-most in a season since 1999-00.

The Phoenix, Arizona, native got her day started with a bang, as she scored 20 points in the first quarter. Pierre's performance in the opening frame on Saturday marked the most points scored by a Commodore in the first quarter in program history. Additionally, Pierre ties Marnelle Garaud's program record for most points scored in any quarter, which was set on Jan. 16, 2023, in the fourth quarter at Arkansas.

For Pierre, her eight steals against Evansville established a new career-high mark, while it is tied for the sixth-most steals in a game in program history.

The Commodores broke the century mark for the third time this season, as the 106 points are the most scored in a game this season. It is also the most points Vanderbilt has scored in a game since Nov. 25, 2019, in a 106-55 win at Tennessee State. The 106 points are the most points registered by the Dores at Memorial Gym since Nov. 26, 2010, when Vandy posted a 111-53 victory over Quinnipiac.

Reigning SEC Freshman of the Week, Mikayla Blakes scored 20 or more points for the seventh time this season with a 22-point performance against Evansville. The three-time SEC Freshman of the Week extended her double-digit scoring streak to 11 games to begin her Vanderbilt career. Graduate student Leilani Kapinus also posted a double-double in the win, as she pulled down a season-high 11 rebounds to go along with 10 points off the bench. It is Kapinus' second double-double-double-double-digit scoring streak to for grames. Moore's 10 points moved into 38th place on Vanderbilt's all-time scoring list with 1,025 points.

#### **BOX SCORE**

Ivans	wille - 40	Re	ord: 34	5																
			FG	3P	FT		ounds	Fo	uls	тр	۵S	то	ST		ocks	46			ng By P	
	Name	Min	M-A	M-A	M-A		DR TOT						-	85	BA			FG%	5-12	41.7%
4	Tamesha Dozier F Maggie Hartwig F	24:33 27:40	1-6	0-3	1-3		3 6 8 10	2	3	3 8	0	2	1	0	1	-38 -41		3PT%	2-6	33.39
5	Julia Palomo G		3-5	0-3	0-0		0 2	1	2	6	4	5	0	0	0	-41		FG%	2.14	14.39
10	Camryn Runner G		3-8	2-5	3-4		4 5	3	4	11	1	8	0	1	0	-58		3PT%	0.8	0.09
11	Kaiden Kreinhagen G	22:03	1-8	1-6	0-0		1 2	1	1	3	0	2	0	0	2	-26		ET%	4.4	1009
1	Avery Kelley	19:38	0-5	0-5	0-0	0	1 1	3	0	0	0	5	1	1	0	-39	and	FG%	4-11	36.49
	Claudia Clement	09:10	0-1	0-0	0-0		2 2	4	0	0	3	0	0	0	0	-19		3PT%	1-6	16.79
	Elle Snyder	05:22	0-1	0-0	0-0		0 1	0	0	0	0	1	0	0	0	-17		FT%	24	509
	Logan Luebbers Palmer	16:50	3-6	1-4	2-2		1 2	0	2	9	0	4	0	0	0	-25	ath	FG%	4-17	23.5%
21	Anica Skrivan	10:29	0-1	0-0	0-0		0 0	2	0	0	0	1	0	0	0	-16	÷.,	3PT%	1.7	14.39
0	Mira Hanna	02:48	0-0	0-0	0-0		1 1	0	0	0	0	0	0	0	0	-4		FT%	0-1	09
Tean							1 4			0		4					GM	FG%	15-54	27.89
Tota	ls		15-54	4-27	6-9	14 :	22 36	18	15	40	8	36	2	2	4	-66		3PT%	4-27	14.89
											1	Tech	nical	Fou	ils::N	IONE		FT%	6-9	66.79
	whilt - 105		ord: 10															Dead	Ball Reb	ounds: 2,
ano	arbeit - 106	He	FG	-1 3P	FT	D.	bounds	L E -	ouls	1	-	-	T	D	ocks			Choot	ng By P	mind
NO	Name	Min	M-A	M-A	M-A		DR TOT	PF			P AS	S TC	) S1	BS		+/-		FG%	14.24	58.39
	Jane Nwaba F		1.5	0-3	0.0	1	0 1	0		2	2	0	1	0	0	17		3PT%	0.5	0.09
	Khamil Pierre F		19-28	0-0	4-6	9	9 18	4		42				1	0	61		ET%	6.7	85.7%
	Mikayla Blakes G	26:07	7-19	1-7	7-7	3	1 4	2		22			1	0	1	44		FG%	10-20	50.03
	Jordyn Oliver G		3-4	0-0	0-0	2	2 4	2		6				0	0	43		FG% 3PT%	10-20	12.59
	Ivana Moore G		3-10	1.7	3-4	0	1 1	4		10			0	1	1	27		SP1%	1-8 3-4	12.59
	Madison Greene	21:51	1-5	0-2	2.2	1		1	1	4			3	0	0	47		F1% FG%	3-4	41.79
	Leilani Kapinus	22:19	5-9	0.1	0-0	6	5 11	1	2	10			5	0	0	41			10-24	
	Aivana Mitchell	12:17	2-3	0-0	0-0	1		1		4				2	0	18		3PT% FT%		12.59
	Aga Makurat	07:45	0.3	0-3	0-0	0	2 2	0		0			0	0	0	6			7-8	87.59
	Justine Pissott	07:29	1-3	0-1	0-0	1		0		2				0	0	11		FG%	10-25	40.09
	Jada Brown	06:19	1-1	0-0	0-0	0	0 0	0	0	2	0		1	0	0	11		3PT%	0-3	0.09
	Trinity Wilson	02:48	1-3	0-0	0-0	1	1 2	0		2			0	0	0	4		FT%	0-0	09
Tean		02.40	1-3	0.0	0.0	4	0 4	0	0	0		1	0	0	0	4		FG%	44-93	47.39
fota			44-93					15	5 18				24	4	2	66		3PT% FT%	2-24	8.39
Best		1 (4 th 1:4 2(4 th 3:4	<ul> <li>(8) Tu</li> <li>7) Pa</li> <li>Se</li> </ul>	ints fi int cond st Bre	ers Char		3 5 20 7 9 4 4 2	4 6 0	A	ces		2nd 8 24	3rd 11							
ime	with Lead 02:02	37:32	Be	nch			9 2	4	Va	andy	34	24	28	20	106					
IN	IDIVIDUAI		EA		7	7		7					Ĩ		) ~	2	1			
Poi	nts						Pierre Blake												1 pts er- 9	pts
Rel	oounds				Pierre (apini										rtwi zier -		0 reb b			
Ass	ists					es/I. M us/J.										no - eme		t 3 ast		
Ste	als					Pierre (apini										ozie y - 1		stl		
Blo	cks				-		/litche /L. Ka					lk			-		y - 1 Inne			

V

GAME 12 • at DAYTON