

#### **2024-25 SCHEDULE**

Overall: 9-1 | SEC: 0-0 Home: 6-0 | Away: 2-0 | Neutral: 1-1 NET Ranking: 11 | Streak: W-2

#### NOVEMBER (7-1)

4	Lipscomb	Win	102-50
8	Austin Peay	Win	93-37
14	at South Florida	Win	62-49
17	Butler	Win	81-52
20	Hampton	Win	94-45
22	Samford	Win	104-59
26	vs. Arizona^	Win	71-60
27	vs. Michigan State^	Loss	70-78

#### DECEMBER (2-0)

4at Miami#Win88-714Evansville2 p.m.SEC Netword19at Dayton6 p.m.ESPN21West Georgia11 a.m.SEC Netword				
14Evansville2 p.m.SEC Networl19at Dayton6 p.m.ESPN21West Georgia11 a.m.SEC Networl	1	Appalachian State	Win	94-40
19 at Dayton6 p.m.ESPN21 West Georgia11 a.m.SEC Network	4	at Miami <sup>#</sup>	Win	88-70
21 West Georgia 11 a.m. SEC Network	14	Evansville	2 p.m.	SEC Network+
	19	at Dayton	6 p.m.	ESPN+
29 Alabama A&M 11 a.m. SEC Netwo	21	West Georgia	11 a.m.	SEC Network+
	<u>29</u>	Alabama A&M	11 a.m.	SEC Network

#### JANUARY (0-0)

2	Georgia*	6:30 p.m.	SEC Network+
5	Kentucky*	2 p.m.	SEC Network+
9	at Ole Miss*	6:30 p.m.	SEC Network+
11	at LSU*	6 p.m.	SEC Network
19	Tennessee*	2 p.m.	SEC Network+
23	Arkansas*	6:30 p.m.	SEC Network+
26	at Alabama*	1 p.m.	SEC Network
30	at Florida*	6 p.m.	SEC Network+

#### FEBRUARY (0-0)

_			
2	Ole Miss*	2 p.m.	SEC Network+
6	at Texas*	8 p.m.	SEC Network
13	Mississippi State*	8 p.m.	SEC Network
16	at Auburn*	3 p.m.	SEC Network
20	at Oklahoma*	6 p.m.	SEC Network+
23	South Carolina*	2 p.m.	SEC Network+
<u>27</u>	Texas A&M*	6:30 p.m.	SEC Network+
<u>M</u> /	ARCH (0-0)		
2	at Missouri*	2 p.m.	SEC Network+
<u>6-9</u>	SEC Tournament	TBD	TBD

All times Central • Home games in bold • Neutral games in italics

\*SEC game • ^Acrisure Classic (Palm Springs, Calif.) • #SEC/ACC Challenge • %SEC Tournament Rankings: AP/Coaches • All games times and dates are subject to change

# **GAME 11**



VANDERBILT (RV/RV) (9-1, 0-0 SEC) VS. EVANSVILLE (3-5, 0-0 MVC)

SATURDAY, DEC. 14 2 p.m. CT

NASHVILLE, TENN. Memorial Gymnasium (14,316)

**SEC NETWORK+** Andrew Allegretta • Drew Maddux



**94.9 THE FAN** 

Vanderbilt Athletics App • Jake Lyman

#### **STARTING FIVE**

>> The Dores jump back into nonconference play after a 10-day break from games during finals week at Vanderbilt. The last time Vandy took the court, the Commodores scored an 88-70 victory at Miami to improve to 9-1. Sophomore Khamil Pierre equaled her career-high of 28 points and freshman Mikayla Blakes tallied 26 points.

>> Vanderbilt is 30-3 at Memorial Gym vs. non-SEC teams under head coach Shea Ralph. The Commodores have won 17-straight home games against nonconference teams, a streak that dates back to the 2022-23 campaign. Overall, Vandy is 42-13 against nonconference schools in the Ralph era.

>> Saturday's contest between the Commodores and Purple Aces will be just the seventh meeting between the two schools, separated by 154 miles. The last meeting took place over 30 years ago, on Jan. 7, 1994, with Vanderbilt claiming the 121-64 victory. The Dores are a perfect 6-0 in a series that dates back to the 1986-87 season.

>> Sophomore Khamil Pierre and freshman Mikayla Blakes are the only pair of teammates in all of NCAA Division I to each average over 20.0 points per game. Pierre enters the weekend ranked 15th nationally at 20.8 points per contest, while Blakes' 20.2 points per game is 19th in the nation and the highest scoring average by a freshman in NCAA Division I this season.

>> The Commodores stand at 9-1 through their first 10 games for the second-straight season. It is the first time the Dores have opened back-to-back seasons at 9-1 or better since the 2003-04 and 2004-05 campaigns. Vanderbilt comes into Saturday seeking a second-straight 10-1 start, as Vandy began the 2023-24 season at 16-1.



#### **TEAM COMPARISON**

0 1	Overall Record	3-5
9-1	Overall Record	3-5
85.9	Points Per Game	68.8
54.0	Opp. Per Game	72.3
46.8	Field Goal Pct.	33.5
37.7	Opp. Field Goal Pct.	40.7
34.1	3-Point Pct.	33.5
27.8	Opp. 3-Point Pct.	28.6
75.0	Free Throw Pct.	78.7
43.3	<b>Rebounds Per Game</b>	37.9
+11.4	<b>Rebounding Margin</b>	+1.9
17.3	Assists Per Game	11.5
14.4	Turnovers Per Game	21.5
13.3	Steals Per Game	7.1
2.7	Blocks Per Game	3.6

# SERIES HISTORY

Games:	6
Vanderbilt Series Record:	6-0
Games in Nashville:	4-0
Games in Evansville, Ind.:	2-0
Neutral Site Games:	0-0
First Meeting: Dec. 1, 1986, in E Vand	Evansville, Ind. derbilt, 77-67
<b>Last Meeting:</b> Jan. 7, 1994, in N Vand	lashville, Tenn. Ierbilt, 121–64
Last Vandy Win: Jan. 7, 1994, in N Vanc	Nashville, Tenn. derbilt, 121-64
Last Home Win: Jan. 7	, 1994, 121-64
Last Road Win: Feb.	1, 1989, 74-52
Last Neutral Win:	Never
Last Home Loss:	Never
Last Road Loss:	Never
Last Neutral Loss:	Never
Current Vanderbilt Streak:	W-6

#### LAST FIVE GAMES

Date	Location	Vandy Result	Score
01/07/94	Nashville	Win	121-64
12/12/90	Nashville	Win	80-64
11/30/89	Nashville	Win	111-66
02/01/89	Evansville, Ind	d. Win	74-52
02/09/88	Nashville	Win	93-62



MIKAYLA BLAKES G•5-8• Fr Somerset, N.J. Rutgers Prep HS Points • 20.2 FG% • 47.6 3PFG% • 36.1 Boards • 2.5 Assists • 3.8 Steals • 2.8



10

JANE

NWABA

G • 5-10 • Gr. Carlson, Calif. Pepperdine

Points • 5.9

FG% • 53.5

3PEG% • 38 5

Boards • 2.6

Assists • 1.0

Steals • 0.9

#### PROJE D START



G • 5-10 • Gr. Prosper, Texas Prosper, Texa Duke • Baylor Points • 4.5 FG% • 41.7 FT% • 83.3 Boards • 5.7 Assists • 3.1 Steals • 10

KHAMIL PIERRE F • 6-2 • So. Phoenix, Ariz. Phoenix, . Perry HS Points • 20.8 FG% • 58.8 FT% • 64.3 Boards • 11.1 Assists • 1.3 Steals • 3.6



ΙΥΔΝΔ MOORE G • 5-8 • Sr. Milwaukee, Wis Blackman HS Points • 11.3 FG% • 37.2 3PFG% • 36.2 Boards • 3.0 Assists • 2.6 Steals • 0.8

# VANDERBILT WBB QUICK FACTS

HOME ARENA: MEMORIAL GYMNASIUM (14,316) 2023-24 RECORD: 23-10 2023-24 SEC RECORD: 9-7 POSTSEASON: 1-1 (NCAA FIRST ROUND) LETTERWINNERS RETURNING/LOST: 9/4 STARTERS RETURNING/LOST: 5/1 NEWCOMERS: 4

#### THE UNIVERSITY

LOCATION: NASHVILLE, TENN. AFFILIATION: NCAA DIVISION I CONFERENCE: SOUTHEASTERN (SEC) MASCOT: COMMODORES COLORS: BLACK & GOLD CHANCELLOR: DANIEL DIERMEIER DIRECTOR OF ATHLETICS: CANDICE STOREY LEE FACULTY ATHLETICS REP: TRACE WILGUS

#### **PROGRAM HISTORY**

ALL-TIME RECORD: 890-544 (.619) ALL-TIME SEC RECORD: 265-273 (.493) ALL-TIME SEC TOURNAMENT RECORD: 49-38 (.563) SEC TOURNAMENT TITLES: 6 ('93, '95, '02, '04, '07, '09) NCAA TOURNAMENT APPEARANCES: 28 NCAA TOURNAMENT RECORD: 40-28 (.588) LAST NCAA TOURNAMENT APPEARANCE: 2024 LAST POSTSEASON APPEARANCE: 2024 (NCAA)

#### **SOCIAL MEDIA**

FACEBOOK: /VANDYWBB INSTAGRAM: @VANDYWBB X/TWITTER: @VANDYWBB WEBSITE: VUCOMMODORES.COM

#### ATHLETIC COMMUNICATIONS

V

VANDERBILT WOMEN'S BASKETBALL SID: CHRIS CASKEY, 2ND SEASON EMAIL: CHRIS.CASKEY@VANDERBILT.EDU PHONE NUMBER: 606-207-7481 ASSOCIATE ATHLETIC DIRECTOR: BRIAN FREMUND

# DORE NOTES

#### **GAME COVERAGE**

Saturday's contest against Evansville streams live on SEC Network+ via the Watch ESPN app, with Andrew Allegretta and Drew Maddux calling the action. Fans can listen to Jake Lyman locally on 94.9 The Fan and the Vanderbilt Commodores app outside of Nashville.

#### **NET RANKING**

Vanderbilt enters the weekend holding a NET ranking of 11. The Commodores came in at No. 7 in the first NET ranking of the 2024-25 season, the highest NET ranking in program history. Vandy has spent the majority of the past week ranked inside the top 10 of the NET ranking, holding on to No. 8 over the last several days. The NET is an evaluation tool used by the NCAA Tournament Selection Committee to determine seeding and at-large bids.

#### **BLAKES WINS THIRD SEC FRESHMAN OF THE WEEK**

The SEC announced on Dec. 10 that Vanderbilt women's basketball guard Mikayla Blakes has been named the SEC Freshman of the Week for the third time this season. The guard scored 26 points at Miami on Dec. 4 to help the Dores register an 88-70 win in their only game last week. Her 26 points against the Hurricanes were the most points scored by an SEC freshman that week. Additionally, her 26-point outing against the Canes marked the third-most points scored by a Vanderbilt freshman in a true road contest in program history and ranks as the 12th-most scored in a contest by a Commodore frosh.

#### **RECEIVING VOTES**

The Dores earned 15 votes in this week's Associate Press Top 25 Poll and 10 votes in the USA Today/ WBCA Coaches Poll. It marks the second-straight week that Vanderbilt has been featured in both major women's college basketball polls.

#### **BRINGING THE DEFENSE**

Vandy has been one of the best defensive teams in the nation through the first month-plus of the season. The Commodores rank inside the top 30 in all of NCAA Division I in turnover margin (8th; 9.5), turnovers forced per game (20th; 23.9), and points allowed (27th; 54.0). Vanderbilt has forced teams into 20 or more turnovers in every game this season.

#### **PIERRE'S STREAK**

Sophomore Khamil Pierre enters Saturday's game on a 12-game double-digit scoring streak dating back to last season. It is her career's longest double-digit scoring streak, as the 6-2 forward is averaging 18.8 points per game during the stretch.

#### **BLAKES LEADING THE FRESHMEN**

First-year guard Mikayla Blakes is making a case to be an early frontrunner for national freshman of the year. The 5-8 guard leads all NCAA Division I freshmen in scoring at 20.2 points per game and enters the weekend as the only freshman to score over 200 points this season.

Blakes is the only player to rank inside the top 10 nationally among freshmen in scoring, assists, and steals. Additionally, she leads all NCAA Division I freshmen in points scored (202) and steals (28). The guard also ranks inside the top 10 among all freshmen in the country in steals per game (2nd; 2.8), made 3-point field goals (3rd; 26), field goal percentage (6th; 47.6 percent), assists (8th; 38) and assists per game (10th; 3.8).

The Somerset, New Jersey, native has won SEC Freshman of the Week three times. She is the only Power 4 player to win their conference's weekly freshman award three times this season.

#### **MOORE CLIMBING UP VANDY'S ALL-TIME SCORING LIST**

Senior Iyana Moore will be honored before Saturday's game for scoring her 1,000th career point in the Dec. 1 home win over Appalachian State. Moore currently has scored 1,015 points at Vanderbilt, which puts her at No. 39 on the school's all-time scoring list. She is two points behind Rhonda Blades (1,017 points) for 38th on the list and 13 points behind Patsy Smith (1,028 points) for 37th.

#### KHAMIL'S PUTTING UP ELITE NUMBERS

Sophomore Khamil Pierre is one of two NCAA Division I players, and the only Power 4 player, to average over 20 points and 11 rebounds this season. The 6-2 forward is putting up a team-best 20.8 points per game and 11.1 rebounds per contest. Her seven double-doubles this season are the third-most in the nation.

Pierre currently leads the SEC in steals (32) and steals per game (3.6). She ranks in the top five in the conference in rebounds per game (2nd; 11.1), offensive rebounds per game (2nd; 4.2), field goal percentage (3rd; 58.8 percent), field goals made (3rd; 80), points per game (3rd; 20.8), and defensive rebounds per game (4th; 6.9).

 $\mathbb{V}$ 

# ROSTER BREAKDOWN

# CLASS

GRADUATE (3): Leilani Kapinus, Jane Nwaba, Jordyn Oliver SENIOR (2): Iyana Moore, Sacha Washington JUNIOR (2): Jada Brown, Justine Pissott SOPHOMORE (4): Madison Greene, Aga Makurat, Aiyana Mitchell, Khamil Pierre

FRESHMAN (2): Mikayla Blakes, Trinity Wilson

# POSITION

FORWARD (6): Aiyana Mitchell, Jane Nwaba, Khamil Pierre, Justine Pissott, Sacha Washington, **Trinity Wilson** 

GUARD (8): Mikayla Blakes, Jada Brown, Madison Greene, Leilani Kapinus, Aga Makurat, Iyana Moore, Jordyn Oliver, Justine Pissott

# HOME STATE/COUNTRY


NEW JERSEY (2): Mikayla Blakes, Justine Pissott WISCONSIN (2): Leilani Kapinus, Iyana Moore CALIFORNIA (1): Jane Nwaba GEORGIA (1): Sacha Washington ARIZONA (1): Khamil Pierre ARKANSAS (1): Jada Brown COLORADO (1): Aiyana Mitchell MINNESOTA (1): Trinity Wilson OHIO (1): Madison Greene POLAND (1): Aga Makurat TEXAS (1): Jordyn Oliver

# COACHES & STAFF

HEAD COACH: SHEA RALPH · 4TH SEASON ASSOCIATE HEAD COACH: TOM GARRICK · 4TH SEASON ASSISTANT COACH: ASHLEY EARLEY . 4TH SEASON ASSISTANT COACH: KEVIN DEMILLE . 4TH SEASON ACH/AST. DIR. OF OPS: ERIC MUNDINGER · 3RD SEASON CHIEF OF STAFF/EXECUTIVE DIR. OF OPS: CHRIS BRANN · 4TH SEASON TERNALOPS/ON-CAMPUSRECRUITING COORD: KOKO NELSON · 4TH SEASON DIR OF STUDENT-ATHLETE SUCCESS & COMMUNITY RELATIONS: KYLA IRWIN-4TH SEASON DIR. OF STRENGTH & CONDITIONING: JENA READY . 1ST SEASON SENIOR ASSO. ATHLETIC TRAINER: ALLISON SHEPHERD · 4TH SEASON DIR. OF CREATIVE CONTENT: LEAH DUSTERHOFT · 4TH SEASON SPECIAL PROJECTS & ATHLETIC CULTURE: YVONNE HAWKINS · 1ST SEASON DIR. OF PLAYER ENGAGEMENT & INFLUENCE: AUDREY MONTGOMERY · 1ST SEASON VIDEO COORDINATOR: JT OREM . 1ST SEASON

SPORTS INFORMATION DIRECTOR: CHRIS CASKEY . 2ND SEASON





FRONT ROW (L-R) MADISON GREENE, LEILANI KAPINUS, JORDYN OLIVER, IYANA MOORE, JADA BROWN, MIKAYLA BLAKES BACK ROW (L-R) SACHA WÁSHINGTON, KHAMIĹ PIERRE, AGA MAKURAT, AIYANA MIŤCHELL, JUSTIŃE PISSOTT, TRÍNITY WILSON, JANE NWAB

#### 2 **024-25 ROSTER**

No.	Name	POS	HT	YR	EXP	Hometown (Previous School)
1	Mikayla Blakes	G	5-8	Fr.	HS	Somerset, N.J. (Rutgers Prep)
2	Jada Brown	G	5-8	Jr.	2V	Bentonville, Ark. (Bentonville HS)
4	Madison Greene	G	5-6	So.	1V	Columbus, Ohio (Pickerington Central HS)
5	Leilani Kapinus	G	5-10	Gr.	TR	Madison, Wis. (Penn State)
10	Jane Nwaba	F	5-10	Gr.	TR	Carson, Calif. (Pepperdine)
11	Jordyn Oliver	G	5-10	Gr.	1V	Prosper, Texas (Duke)
12	Khamil Pierre	F	6-2	So.	1V	Phoenix, Ariz. (Perry HS)
13	Justine Pissott	G/F	6-4	Jr.	1V	Toms River, N.J. (Tennessee)
14	Aiyana Mitchell	F	6-4	So.	1V	Colorado Springs, Colo. (Fountain-Fort Carson HS
23	Iyana Moore	G	5-8	Sr.	2V	Milwaukee, Wis. (Blackman HS)
24	Aga Makurat	G	6-2	So.	1V	Sierakowice, Poland (Sopocka Akademia Tenisowa
30	Trinity Wilson	F	6-3	Fr.	HS	Lakeville, Minn. (Lakeville North HS)
35	Sacha Washington	F	6-2	Sr.	3V	Lawrenceville, Ga. (Collins Hill HS)

# COACHING STAFF

HEAD COACH: Shea Ralph - 4th Season - UConn '01 ASSOCIATE HEAD COACH: Tom Garrick - 4th Season - Rhode Island '88 ASSISTANT COACH: Ashley Earley - 4th Season - Vanderbilt '05 ASSISTANT COACH: Kevin DeMille - 4th Season - UConn '13 ASSISTANT COACH/AST. DIRECTOR OF OPERATIONS: Eric Mundinger - 3rd Season - Memphis '20

# PRONUNCIATION

JADA BROWN: (Jay-Duh) LEILANI KAPINUS: (LAY-lawn-EE, Cap-n-IS) AGA MAKURAT: (Ah-gah, Mock-ew-Rah) AIYANA MITCHELL: (Eye-on-Uh) IYANA MOORE: (Eye-on-Uh) JANE NWABA: (Wah-Buh) KHAMIL PIERRE: (KAH-Meel, Pea-Air) JUSTINE PISSOTT: (Jus-TEEN, Pih-SOT) SACHA WASHINGTON: (Sah-SHUH)

# SEC STANDINGS (AS OF DEC. 11, 2024)

Team	Record	SEC	Streak
4/4 LSU	11-O	0-0	W-11
19/18 Tennessee	7-0	0-0	W-7
3/3 South Carolina	9-1	0-0	W-4
6/6 Texas	9-1	0-0	W-2
RV/22 Alabama	9-1	0-0	L-1
Vanderbilt (RV/RV)	9-1	0-0	W-2
Mississippi State (RV/RV	′) 9-1	0-0	W-1
10/11 Oklahoma	8-1	0-0	W-2
16/16 Kentucky	8-1	0-0	W-1
Missouri	9-3	0-0	W-4
Auburn	7-3	0-0	W-2
22/23 Ole Miss	6-3	0-0	W-1
Florida	6-4	0-0	W-3
Arkansas	6-5	0-0	W-2
Georgia	5-5	0-0	L-2
Texas A&M	5-5	0-0	L-1

POLLS	
	Press Top 25 Dec. 9
1) UCLA (24)	14) North Carolina
2) UConn (8)	15) West Virginia
3) South Carolina*	16) Kentucky*
4) LSU*	17) Michigan State*
5) Southern Cal	18) Iowa State
6) Texas*	19) Tennessee*
7) Maryland	20) Michigan
8) Notre Dame	21) Iowa
9) Duke	22) Ole Miss*
10) Oklahoma*	22) NC State
11) Ohio State	24) Nebraska
12) TCU	25) Georgia Tech
13) Kansas State	*Vanderbilt Opponent
Received Votes: Alabama*, I Vanderbilt, Utah, Louisville, f Creighton, Oklahoma State, Texas Tech, Baylor	Richmond, South Dakota St

USA Today/WBCA Coaches Top 25 as of Dec. 10

	· ·
1) UCLA (23)	14) North Carolina
2) UConn (8)	15) TCU
3) South Carolina*	16) Kentucky*
4) LSU*	17) Iowa State
5) Southern Cal	18) Tennessee*
6) Texas*	19) Michigan State*
7) Maryland	20) NC State
8) Ohio State	21) Baylor
9) Notre Dame	22) Alabama*
10) Duke	23) Ole Miss*
11) Oklahoma*	24) Iowa
12) Kansas State	25) Illinois
13) West Virginia	*Vanderbilt Opponent
Received Votes: Georgia Teo	

\_ouisville, Mississippi State\*, Utah, Florida State, California, **Vanderbilt**, South Dakota State, Stanford

# **TV/RADIO ROSTER**



Mikayla Blakes G // 5-8 // Fr.

Somerset, N.J. Rutgers Prep HS



**Jada Brown** G // 5-8 // Jr. Bentonville, Ark. Bentonville HS



A Madison Greene G // 5-6 // So. Columbus, Ohio Pickerington Central HS



5 Leilani Kapinus G // 5-10 // Gr. Madison, Wis. Penn State



F // 5-10 // Gr. Carlson, Calif. Pepperdine Palisades Charter HS



Jordyn Oliver G // 5-10 // Gr. Prosper, Texas Duke // Baylor Prosper HS



F // 6-2 // So.

Phoenix, Ariz. Perry HS



Justine Pissott G/F // 6-4 // Jr.

Toms River, N.J. Tennessee Red Bank Catholic HS



14 Aiyana Mitchell F // 6-4 // So.

Colorado Springs, Colo. Fountain-Fort Carson HS





G // 5-8 // Sr. Milwaukee, Wis. Blackman HS



24 AGA Makurat G // 6-2 // So. Sierakowice, Poland Sopocka Akademia Tenisowa



**30** Trinity Wilson F // 6-3 // Fr. Lakeville, Minn. Lakeville North HS




**35** Sacha Washington F // 6-2 // Sr. Lawrenceville, Ga. Lawrenceville HS

# **COACHING STAFF**



Shea Ralph Head Coach 4th Season

V



Garrick Associate Head Coach 4th Season



Ashley Earley Assistant Coach 4th Season



Kevin DeMille Assistant Coach 4th Season



Eric Mundinger Assistant Coach 3rd Season

CAREER

PTS 29, Butler (11/17/24)

REB 5, Lipscomb (11/4/24)

AST 8, Hampton (11/20/24)

TOP GAMES

**TOP GAMES** 

PTS 29, Butler (11/17/24)

REB 5, Lipscomb (11/4/24)

AST 8, Hampton (11/20/24)

24-25 SEASON

GAME 11 . vs. EVANSVILLE

# **PLAYER QUICK NOTES**



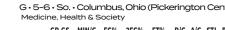
# G • 5-8 • Fr. • Somerset, N.J. (Rutgers Prep HS) Undeclared

**1 · MIKAYLA BLAKES** 

	GP-GS	MIN/G	FG%	3FG%	FT%	R/G	A/G	STL	BLK	PTS/G
24-25	10-10	28.7	47.6	36.1	84.4	2.5	3.8	2.8	0.2	20.2
CAREER	10-10	28.7	47.6	36.1	84.4	2.5	3.8	2.8	0.2	20.2



2 • JADA BROWN G • 5-8 • Jr. • Bentonville, Ark. (Bentonville Human & Organizational Development • (Jay-Duh)										
GP-GS	MIN/G	FG%	3FG%	FT%	R/G	A/G	STL	BLK	PTS/G	
7-0	5.6	40.0	50.0	1.000	1.1	0.4	0.4	0.0	1.0	
56-22	14.4	28.0	28.5	81.8	0.9	0.6	0.3	0.0	2.7	
	& Orga GP-GS 7-0	© Organization GP-GS MIN/G 7-0 5.6	& Organizational D <b>GP-GS MIN/G FG%</b> 7-0 5.6 40.0	© Organizational Develop GP-GS MIN/G FG% 3FG% 7-0 5.6 40.0 50.0	Corganizational Development           GP-GS         MIN/G         FG%         3FG%         FT%           7-0         5.6         40.0         50.0         1.000	Stational Development         (J.           GP-GS         MIN/G         FG%         3FG%         FT%         R/G           7-0         5.6         40.0         50.0         1.000         1.1	Sorganizational Development         (Jay-E           GP-GS         MIN/G         FG%         3FG%         FT%         R/G         A/G           7-0         5.6         40.0         50.0         1.000         1.1         0.4	Sorganizational Development         (Jay-Duh)           GP-GS         MIN/G         FG%         SFG%         FT%         R/G         A/G         STL           7-0         5.6         40.0         50.0         1.000         1.1         0.4         0.4	S Organizational Development         (Jay-Duh)           GP-GS         MIN/G         FG%         3FG%         FT%         R/G         A/G         STL         BLK           7-0         5.6         40.0         50.0         1.000         1.1         0.4         0.4         0.0	



	GP-GS	MIN/G	FG%	3FG%	FT%	R/G	A/G	STL	BLK	PTS/G
24-25	10-4	24.9	47.1	37.5	93.3	2.7	2.1	1.6	0.1	8.9
CAREER	21-4	22.2	44.8	36.5	85.7	2.0	1.6	1.5	0.1	7.9



DERBILT

5 •	LEIL	ANI	KA	PIN	US					
G•5-	10 · G	r. • Ma	diso	n, Wis	5. (Pe	nn	Sta	te)		
Huma	n Deve	opmer	nt Stu	dies •	(LAY-I	awn-	EE, C	Cap-	N-IS	)
	GP-GS	MIN/G	FG%	3FG%	FT%	R/G	A/G	STL	BLK	PTS/G
24-25	<b>GP-GS</b> 9-0	MIN/G 20.1	<b>FG%</b> 43.9		<b>FT%</b> 72.2					PTS/G 5.9



10 •	JAN	IE N	WA	BA						
G·5-				,	-	•••	erdi	ne)		
Medic	ine, Hei GP-GS			3FG%			A/G	STL	BLK	PTS

24-25	10-8	15.9	53.5	38.5	80.0	2.6	1.0	0.9	0.7	5.9
CAREER	115-72	23.6	42.3	24.5	60.6	5.1	1.7	1.0	0.4	7.3



11 •	JOR	DYN	10	.IVE	R						
	G • 5-10 • Gr. • Carlson, Calif. (Baylor • Duke) Leadership & Organizational Performance										
	•	MIN/G					A/G	STL	BLK	PTS	
24-25	9-9	26.8	42.2	0.0	83.3	5.3	3.0	1.1	0.1	4	
CAREER	123-43	17.9	49.5	23.1	50.8	3.5	2.4	0.8	0.3	4	





G/F·	6-4 • n & Org	Jr. • To	oms	River,	, N
	GP-GS	MIN/G	FG%	3FG%	F
24-25	6-0	9.3	28.6	26.7	1.
CAREER	66-28	14.3	34.6	33.7	8





DERBILT

2 · JADA BROWN	<ul> <li>Scored 4 pts in 13 min. vs. Lipscomb in the 2024 25 season opener</li> </ul>	TOP GAMES	
G • 5-8 • Jr. • Bentonville, Ark. (Bentonville HS) Human & Organizational Development • (Jay-Duh)	2024-25 season opener • Two-time SEC Winter Academic Honor Roll	24-25 SEASON	CAREER
GP-GS MIN/G FG% 3FG% FT% R/G A/G STL BLK PTS/G	Made 22 career starts, all in '22-23	<b>PTS</b> 4, Lipscomb (11/4/24)	<b>PTS</b> 12, vs. NC State (11/24/22)
<b>24-25</b> 7-0 5.6 40.0 50.0 1.000 1.1 0.4 0.4 0.0 1.0	Scored career-high 12 points	<b>REB</b> 2 (3x), Last: App St. (12/1/24)	<b>REB</b> 4 (4x), Last: Radford (12/31/22)
CAREER         56-22         14.4         28.0         28.5         81.8         0.9         0.6         0.3         0.0         2.7	vs. No. 13/11 NC State (11/24/22)	<b>AST</b> 1 (3x), Last: App St. (12/1/24)	<b>AST</b> 5, Tarleton State (11/15/22)
4 · MADISON GREENE	Scored a season-high 16 pts vs. Samford	TOP GAMES	
G • 5-6 • So. • Columbus, Ohio (Pickerington Central HS) Medicine, Health & Society	• Leads the team in points off the bench at 11.2 ppg	24-25 SEASON	CAREER
GP-GS MIN/G FG% 3FG% FT% R/G A/G STL BLK PTS/G	<ul> <li>Made her first career start at South Fla. (11/14) and scored 15 points with a career-best 5 3-pt FG</li> </ul>	PTS 16, Samford (11/22/24)	<b>PTS</b> 17, La. Tech (12/3/23)
<b>24-25</b> 10-4 24.9 47.1 37.5 93.3 2.7 2.1 1.6 0.1 8.9	<ul> <li>Scored 14 pts and set career-highs in FGM</li> </ul>	<b>REB</b> 5, Lipscomb (11/4/24)	<b>REB</b> 5, Lipscomb (11/4/24)
CAREER         21-4         22.2         44.8         36.5         85.7         2.0         1.6         1.5         0.1         7.9	(6), Reb (5), Ast (4), Stl (6), and minutes played (28) vs. Lipscomb in the season opener	<b>AST</b> 6, Samford (11/22/24)	<b>AST</b> 6, Samford (11/22/24)
5 • LEILANI KAPINUS	• Had a season-best 11 pts & 10 reb vs. Samford	TOP GAMES	
G • 5-10 • Gr. • Madison, Wis. (Penn State) Human Development Studies • (LAY-lawn-EE, Cap-N-IS)	Made her Vanderbilt debut on Nov. 8 vs. Austin Peay	24-25 SEASON	CAREER
GP-GS MIN/G FG% 3FG% FT% R/G A/G STL BLK PTS/G	Two-Time All-Big Ten HM & Defensive Team ('23, '24)	<b>PTS</b> 11, Samford (11/22/24)	PTS 25, vs. Saint Francis (12/17/23
<b>24-25</b> 9-0 20.1 43.9 33.3 72.2 3.9 2.3 2.1 0.8 5.9	Her 228 steals at Penn State ranks 11th in school history	<b>REB</b> 10, Samford (11/22/24)	<b>REB</b> 15, vs. George Mason (3/21/24
CAREER         104-94         26.7         48.1         28.4         66.3         6.2         2.2         2.4         1.1         10.4	• Collected 1,029 pts, 610 reb, and 210 ast at PSU	<b>AST</b> 6, Samford (11/22/24)	<b>AST</b> 6 (2x), Last: Samford (11/22/2
10 · JANE NWABA	• Scored a season-high 12 pts vs. App State (Dec. 1)	TOP GAMES	
G • 5-10 • Gr. • Carlson, Calif. (Pepperdine) Medicine, Health & Society • (Wah-BUH)	All-WCC Honorable Mention ('24)	24-25 SEASON	CAREER
GP-GS MIN/G FG% 3FG% FT% R/G A/G STL BLK PTS/G	Collected 11 career double-doubles, with nine     coming during (22.24)	<b>PTS</b> 12, Appalachian St. (12/1/24)	<b>PTS</b> 22, San Francisco (2/1/24)
<b>24-25</b> 10-8 15.9 53.5 38.5 80.0 2.6 1.0 0.9 0.7 5.9	coming during '23-24	<b>REB</b> 6, Lipscomb (11/4/24)	<b>REB</b> 12 (3x), Last: at LMU (1/27/24)
CAREER         115-72         23.6         42.3         24.5         60.6         5.1         1.7         1.0         0.4         7.3	Averaged 10.0 pts, 6.9 reb, 2.6 ast, & 1.1 stl     over her final two seasons at Pepperdine	<b>AST</b> 3, Lipscomb (11/4/24)	<b>AST</b> 8, at San Francisco (1/11/24)
11 · JORDYN OLIVER	• Dished out 3-plus assists in 7 of her last 8 games	TOP GAMES	
G • 5–10 • Gr. • Carlson, Calif. (Baylor • Duke) Leadership & Organizational Performance	Appeared in 123 collegiate games with 43 starts	24-25 SEASON	CAREER
GP-GS MIN/G FG% 3FG% FT% R/G A/G STL BLK PTS/G	Shot 70% from the field or better in 10 games in 23-24	<b>PTS</b> 10, vs. Michigan State (11/27/24)	<b>PTS</b> 15 (2x), Last: WKU (11/15/23)
<b>24-25</b> 9-9 26.8 42.2 0.0 83.3 5.3 3.0 1.1 0.1 4.8	Played 2 seasons at Baylor then 1 year at Duke	<b>REB</b> 9, at Miami (12/4/24)	<b>REB</b> 11 (2x), Last: vs. UNI (11/25/23)
CAREER         123-43         17.9         49.5         23.1         50.8         3.5         2.4         0.8         0.3         4.1	ESPN 5-Star Recruit & McDonald's All-American in '19	<b>AST</b> 6, Butler (11/17/24)	<b>AST</b> 10, Northwestern St. (12/18/20)
12 • KHAMIL PIERRE	• SEC Player of the Week - Nov. 26	TOP GAMES	
F • 6-2 • So. • Phoenix, Ariz. (Perry HS) Undeclared • (KAH-Meel, Pea-Air)	Ranks third in NCAA in double-doubles (7)	24-25 SEASON	CAREER
GP-GS MIN/G FG% 3FG% FT% R/G A/G STL BLK PTS/G	<ul> <li>One of two NCAA D-I players to average at least 20.0 ppg and 11.0 rpg this season</li> </ul>	<b>PTS</b> 28, at Miami (12/4/24)	<b>PTS</b> 28 (2x), Last: at Miami (12/4/24)
<b>24-25</b> 9-9 27.2 58.8 0.0 64.3 11.1 1.3 3.5 0.0 20.8	<ul> <li>Leads he team in scoring at 20.8 ppg</li> </ul>	<b>REB</b> 15, Arizona (11/26/24)	<b>REB</b> 15 (2x), Last: Arizona (11/26/24)
CAREER         42-20         20.9         47.6         18.2         66.0         6.5         0.8         1.5         0.4         11.5	SEC Freshman of the Week Program Record Five Times	<b>AST</b> 4, Michigan State (11/27/24)	<b>AST</b> 4, Michigan State (11/27/24)
13 · JUSTINE PISSOTT	Collected a season-best 7 reb. vs. App State	TOP GAMES	
G/F • 6-4 • Jr. • Toms River, N.J. (Tennessee) Human & Organizational Development • (Pih-SOT)	Made season debut vs. Butler (Nov. 17)	24-25 SEASON	CAREER
GP-GS MIN/G FG% 3FG% FT% R/G A/G STL BLK PTS/G	<ul> <li>Appeared in 33 games and made 28 starts in her first season at Vanderbilt in '23-24</li> </ul>	<b>PTS</b> 6, Samford (11/22/24)	<b>PTS</b> 17, Dayton (12/20/23)
<b>24-25</b> 6-0 9.3 28.6 26.7 1.000 2.7 0.3 0.3 0.0 3.0	• Second on the team with 52 made 3-pointers	<b>REB</b> 7, Appalachian St. (12/1/24)	<b>REB</b> 7, Appalachian St. (12/1/24)
CAREER         66-28         14.3         34.6         33.7         80.0         1.7         0.6         0.2         0.3         4.5	Played one seasons at Tennessee	<b>AST</b> 1 (2x), Last: App St. (12/1/24)	<b>AST</b> 4 (2x), Last: at UT Martin (11/9/23)
	• Averaging 5.8 ppg and 3.3 rpg in 10 games in '24-25	TOP GAMES	CADEED
F•6-4•So.•Colorado Springs, Colo. (Fountain-Carson HS) Undeclared • (EYE-ON-UH)	Made her first career start vs. App State (Dec. 1)	24-25 SEASON	
GP-GS MIN/G FG% 3FG% FT% R/G A/G STL BLK PTS/G	Pulled down a career-high 6 reb. vs. Mich. State     & App State	PTS 10 (2x), Last: App St. (12/1/24)	PTS 10 (2x), Last: App St. (12/1/24)
<b>24-25</b> 10-1 11.9 57.5 0.0 60.0 3.3 0.2 0.5 0.3 5.8	• Appeared in 15 games as a true freshman	<b>REB</b> 6 (2x), Last: App St. (12/1/24)	<b>REB</b> 6 (2x), Last: App St. (12/1/24)
CAREER         25-1         7.1         56.9         0.0         58.3         1.8         0.1         0.2         0.3         2.9		<b>AST</b> 1 (2x), Last: Hampton (11/20/24)	<b>AST</b> 1 (2x), Last: Hampton (11/20/24)
23 • IYANA MOORE	• Third on the team in scoring at 11.3 ppg	TOP GAMES	
G • 5-8 • Sr. • Milwaukee, Wis. (Blackman HS)	• Her 1,015 pts rank 39th in school history	24-25 SEASON	CAREER
Human & Organizational Development • (EYE-ON-UH)	• Scored her 1,000th career pt vs. App State	<b>PTS</b> 17, Michigan State (11/27/24)	<b>PTS</b> 37, at Kentucky (1/11/24)
GP-GS MIN/G FG% 3FG% FT% R/G A/G STL BLK PTS/G	All-SEC Second Team ('24)	<b>REB</b> 6 (2x), Last: Samford (11/22/24)	<b>REB</b> 9, at Missouri (2/29/24)
24-25         9-8         28.7         37.2         36.2         75.0         3.0         2.6         1.0         0.8         11.3           CAREER         77-58         32.3         37.6         36.0         81.2         3.2         2.6         1.4         0.1         13.2	• Ranekd 6th in SEC games at 17.6 ppg in '23-24	<b>AST</b> 7, at Miami (12/4/24)	AST 8, at Kentucky (1/11/24)
, 11 30 32.3 31.0 30.0 01.2 3.2 2.0 1.7 0.1 13.2			

• 3x SEC Freshman of the Week

• First Dore to score double-digit points in all 10 games

to begin her Vandy career since at least 2009-10

• Her 29 pts vs. Butler ties her for the 5th-most points scored by a Vandy freshman

• Had 23 pts, 5 reb, 5 ast, 2 stl in her first college game • Scored 4 pts in 13 min. vs. Lipscomb in the

Nov. 19, Nov. 26, Dec. 10



CAREER

CAREER

TOP GAMES

TOP GAMES

24-25 SEASON

2022-23

2023-24

2024-25

TOTAL

12-19

23-10

9-1

60-49

3-13

9-7

0-0

16-32

12th

6th

NCAA 1st Rd

1 NCAA, 1 WNIT

PTS 10, Appalachian St. (12/1/24)

AST 3, Appalachian St. (12/1/24)

**REB** 5, Hampton (11/20/24)

24-25 SEASON

GAME 11 • vs. EVANSVILLE

PTS 18 (2x), Last: at South Carolina (1/28/24)

REB 7, at South Carolina (1/28/24)

AST 3 (3x), Last: App State (12/1/24)

# **PLAYER QUICK NOTES**



#### 24 • AGA MAKURAT G•6-2•So.•Sierakowice, Poland (Sopocka Akademia Tenisowa)

Huma	n & Org	anizatio	onal D	evelop	ment	• (Al	l-Ga	h MC	CK-e	w-RAH)
	GP-GS	MIN/G	FG%	3FG%	FT%	R/G	A/G	STL	BLK	PTS/G
24-25	7-0	13.9	29.7	34.1	72.2	3.0	2.0	0.3	0.6	4.3
CAREER	40-3	14.2	33.1	30.8	80.0	1.7	0.7	0.3	0.4	4.0



<b>30 · TRINITY WILSON</b>										
F•6	-З • Fr.	• Lake	eville	, Minr	n. (La	kev	ille	No	rth I	HS)
Undeo	clared									
	GP-GS	MIN/G	FG%	3FG%	FT%	R/G	A/G	STL	BLK	PTS/



onaccic	area										according to PrepGirlsHoops.com	PTS	4, Au	stin Peay (11/8/	24)	PTS	5 4, Au	stin Peay (11/8/24)
	GP-GS	MIN/G	FG%	3FG%	FT%	R/G	A/G	STL I	BLK P	PTS/G	Selected to Minnesota All-Star Basketball Game	REB	5 (2x	). Last: APSU (1)	1/8/24)	REE	<b>3</b> 5 (2x	), Last: APSU (11/8/24)
24-25	5-0	6.1	30.8		33.3	2.0	0.6	0.0	0.2	1.8	Collected over 1,000 pts and 1,000 reb during	AST 1 (3x), Last: App State (12/1			1.1.1		,	), Last: App State (12/1/2
CAREER	5-0	6.1	30.8		33.3	2.0	0.6	0.0	0.2	1.8	her prep career	AST	1 (3X	), Last: App Stat	e (12/1/24	ASI	1 (5X	), Last. App State (12/1/2
35 •	SAG	СНА	w	<b>ASH</b>	ING	тO	N				• Redshirting during the '24-25	то	P GA	MES				
	6-2 · Sr. · Lawrenceville, Ga. (Collins Hill HS)							-	)	Cheryl Miller Award Preseason Watchlist	24-2	5 SEAS	ON		CARE	FR		
Human	luman & Organizational Development • (Sah-SHUH)					HUH	)		<ul> <li>Appeared in 99 games and made 72 starts in</li> </ul>	PTS						a Tash (12/02/22)		
	GP-GS	MIN/G	FG%	3FG%	FT%	R/G	A/G	STL I	BLK P	TS/G	three seasons at Vanderbilt					PTS	33, VS. I	_a. Tech (12/03/22)
24-25											• Led the team with 8 double-doubles in '23-24	REB				REB	17, Fair	field (11/12/23)
CAREER	99-72	24.9	.487	.000	.639	7.3	1.1	1.0	1.1	10.2	• Led Vandy with 7.9 rpg in '23-24	AST				AST	7, Fairfi	eld (11/12/23
Fourth	n Sea		UCo					our	name	ent M	IOP	<u>SEA</u>		COACHING OVERALL 16-19		SEC FII	NISH	IDERBILT POSTSEASON WNIT Sweet 16

Scored a season-high 10 pts vs. App State

Shot 32.2% from behind the arc in '23-24

• Vanderbilt was 3-0 in games she started

at Vanderbilt

Appeared in 40 games and made three starts

Led the Commodores in scoring twice in '23-24

• Pulled down 5 reb and scored 2 pts in her debut vs. Lipscomb (11/4/24)

Ranked the fifth-best player in Minnesota

• 60-49 overall record through three seasons at Vanderbilt

- Guided Vanderbilt to its first NCAA Tournament bid since the 2014 NCAA Tournament in 2023-24 and posted
  the Dores' first NCAA Tournament victory since 2013
- Posted the largest win improvement from one season to next in school history during the 2023-24 season, as Vandy's 23 victories marked an 11-win improvement from 2022-23
- Guided Vandy to a school record six SEC road wins in '23-'24
- Five players have earned All-SEC honors under Ralph

# DORE NOTES

#### DYNAMIC DUO

Sophomore Khamil Pierre (14th, 20.8 ppg) and freshman Mikayla Blakes (20th,20.2 ppg) are one of the highest-scoring pair of teammates in NCAA Division I this season. The duo is one of two sets of teammates to rank inside the top 20 nationally in points per game. Combined, Pierre and Blakes are averaging a combined 41.0 points per game this season.

#### A BALANCED SCORING SHEET

Vanderbilt had five or more players score double-digits in a game for the second time this season in the 94-70 win over Appalachian State on Dec. 1. Freshman Mikayla Blakes scored a game-high 20 points. Senior Iyana Moore chipped in 13 points, while graduate student Jane Nwaba tallied a season-best 12 points. Sophomores Aga Makurat and Aiyana Mitchell rounded out the group, with each player registering 10 points. The first time came against Samford, where six Dores registered doublefigure points.

#### SETTING QUARTER RECORDS

Vanderbilt outscored Appalachian State 33-2 in the first quarter en route to a 94-40 win on Dec. 1. The two points scored against the Commodores were the fewest points the program has allowed in any quarter in school history. The plus-31-point advantage at the end of the quarter marked the largest scoring margin in a single quarter in program history. The NCAA moved women's basketball from two halves to four quarters prior to the start of the 2015-16 season.

#### MIXING AND MATCHING

Vanderbilt used its fourth different starting lineup in the Dec. 1 win over Appalachian State, as graduate student Jane Nwaba returned to the starting five and sophomore Aiyana Mitchell made her first career start. Mitchell makes the seventh different Commodore to record a start through the season's first 10 games.

#### **MITCH'S IMPROVEMENT**

Sophomore Aiyana Mitchell made her first collegiate start on Dec. 1 against Appalachian State. The 6-4 forward matched her career highs in points (10) and rebound (6) in a career-best 20 minutes of action against the Mountaineers. Mitchell is averaging a career-best 5.8 points and 3.3 rebounds through 10 games this season.

#### KHAMIL AMONG THE NATION'S BEST

Sophomore Khamil Pierre ranks inside the top 10 nationally in four different categories entering the weekend. She is third in NCAA Division I in double-doubles (7), fifth in rebounds per game (11.1), seventh in steals per game (3.6), and ninth in steals (32).

#### PIERRE NAMED SEC PLAYER OF THE WEEK

Sophomore Khamil Pierre was named SEC Player of the Week for the first time in her career on Nov. 26. She averaged 18.0 points, 12.0 rebounds, and 3.5 steals in a pair of home wins over Hampton (Nov. 20) and Samford (Nov. 22). The two double-doubles pushed her season total to an NCAA-best five. Her 17 made field goals were the second-most during the week, as she shot 56.7 percent from the field. Pierre's 12.0 rebounds per game average was second-highest in the SEC last week. She scored double-digit points in both contests this week to extend her career-best double-digit scoring average to nine games dating back to last season. The sophomore is one of four NCAA Division I players who have posted a double-double in all but one game their team has played this season, while she is one of seven players in the nation averaging at least 19.0 points and 11.0 rebounds.



6 SEC TOURNAMENT CHAMPIONSHIPS • 28 NCAA TOURNAMENTS • 1 FINAL FOUR • 5 ELITE EIGHTS • 14 SWEET SIXTEENS



# **DORE NOTES**

#### **BLAKES PICKS UP HER SECOND SEC FRESHMAN OF THE WEEK AWARD**

Mikayla Blakes was named SEC Freshman of the Week for the second-straight week on Nov. 26. Blakes averaged 18.0 points and led all SEC freshmen at 6.5 assists per game last week. The guard contributed 33.0 points per game between points and assists in a pair of Vandy wins. Her career-high eight assists against Hampton on Nov. 20 were the most by an SEC player this week and the second-most by an SEC freshman this season. The guard was extremely efficient from the field, shooting 53.8 percent (14-of-26). She leads all SEC freshmen in scoring at 20.0 points per game. Blakes is the first Vanderbilt freshman since 2009-10 to score 14 or more points and have two or more steals in each of their first six games.

#### **DOUBLE-DOUBLE DUO**

Sophomore Khamil Pierre and graduate student Leilani Kapinus became the first set of Commodore teammates to record a double-double in the same game this season the win over Samford on Nov. 22. Pierre registered 21 points and 12 rebounds to post her fifth double-double of the season, while Kapinus collected 11 points and 10 rebounds to record her first at Vanderbilt. It is the first time since March 7, 2024, that two Vanderbilt players posted a double-double in the same game, as Pierre and Sacha Washington accomplished the feat against Florida in the second round of the 2024 SEC Tournament.

#### **BLAKES' CONTRIBUTIONS**

Freshman Mikayla Blakes scored 22 points and dished out a career-high eight assists vs. Hampton on Nov. 20. She scored or had an assist on a total of 41 points against Lady Pirates, contributing to 44 percent of Vanderbilt's 94 points scored. Her career-best eight assists against Hampton on are the most by the second-most by an SEC freshman this season.

#### 2024-25 GAME-BY-GAME STARTERS

Team	G	G	G	F	F	Result
Lipscomb	Blakes	Moore	Nwaba	Oliver	Pierre	W, 102-50
Austin Peay	Blakes	Moore	Nwaba	Oliver	Pierre	W, 93-37
at South Florida	Blakes	Greene	Nwaba	Oliver	Pierre	W, 62-49
Butler	Blakes	Greene	Nwaba	Oliver	Pierre	W, 81-52
Hampton	Blakes	Moore	Nwaba	Oliver	Pierre	W, 94-46
Samford	Blakes	Moore	Nwaba	Oliver	Pierre	W, 104-59
vs. Arizona	Blakes	Greene	Moore	Oliver	Pierre	W, 71-60
vs. Michigan State	Blakes	Greene	Moore	Oliver	Pierre	L, 78-70
Appalachian State	Blakes	Moore	Nwaba	Oliver	Mitchell	W, 94-40
at Miami	Blakes	Moore	Nwaba	Oliver	Pierre	W, 88-70
LINEUP RECORDS						

4-0
2-0
1-0
1-0
1-1

#### GAME 11 • vs. EVANSVILLE

# **STAT SUPERLATIVES**

MOST GAMES PLAYED 123, JORDYN OLIVER\*

MOST GAMES PLAYED AT VANDY 99, SACHA WASHINGTON

MOST GAMES STARTED 94, LEILANI KAPINUS\*

MOST GAMES STARTED AT VANDY 76, SACHA WASHINGTON

#### MOST CONSECUTIVE GAMES PLAYED 29, JORDYN OLIVER

# 

10, MIKAYLA BLAKES/JORDYN OLIVER

#### GAMES W/ DOUBLE-DIGIT POINTS

	2024-25	CAREER	
MIKAYLA BLAKES	10	10	
KHAMIL PIERRE	9	23	
IYANA MOORE	6	50	
MADISON GREENE	5	8	
AIYANA MITCHELL	2	2	
LEILANI KAPINUS*	1	60	
JANE NWABA*	1	37	
JORDYN OLIVER*	1	11	
AGA MAKURAT	1	4	
SACHA WASHINGTON		50	
JUSTINE PISSOTT*		8	
JADA BROWN		2	

#### GAMES W/ DOUBLE-DIGIT REBOUNDS

	2024-25	CAREER	
KHAMIL PIERRE	7	11	
LEILANI KAPINUS*	1	15	
SACHA WASHINGTON		27	
JANE NWABA*		14	
JORDYN OLIVER*		3	

#### DOUBLE-DOUBLES

	2024-25 CAREER							
KHAMIL PIERRE	7	11						
LEILANI KAPINUS*	1	13						
SACHA WASHINGTON		22						
JANE NWABA*		11						
JORDYN OLIVER*		3						

#### 20-POINT GAMES

	<u>2024-25</u>		
MIKAYLA BLAKES	6	6	
KHAMIL PIERRE	5	6	
IYANA MOORE		13	
SACHA WASHINGTON		6	
LEILANI KAPINUS*		6	
JANE NWABA*		1	

#### <u>30-POINT GAMES</u>

	2024-25 CAREE	R
IYANA MOORE	2	
SACHA WASHINGTON	1	

CURRENT DOUBLE-DIGIT SCORING STREAK 12, KHAMIL PIERRE

CONSECUTIVE GAMES W/ MADE 3-POINTER 10, MIKAYLA BLAKES

V

CONSECUTIVE GAMES W/ AN ASSIST 10, MIKAYLA BLAKES

CONSECUTIVE GAMES W/ A BLOCK N/A

CONSECUTIVE GAMES W/ A STEAL 6, KHAMIL PIERRE

\* STARTED COLLEGIATE CAREER AT ANOTHER SCHOOL

# **DORE NOTES**

#### SHARING THE BALL

Vanderbilt dished out a season-high 23 assists in Friday's win over Samford. The Commodores have collected 20 or more assists in back-to-back games coming into the Acrisure Classic, as they also posted 22 assists in the victory over Hampton on Nov. 20. Graduate student Jordyn Oliver has handed out three or more assists in seven of her last eight games, with a high mark of six against Butler on Nov. 17.

#### **BREAKING THE CENTURY MARK**

Vanderbilt scored 100-plus points for the second time this season in the 104-59 win over Samford on Nov. 22. The 104 points against the Bulldogs are the most scored in a game under head coach Shea Ralph. Vandy previously registered a 102-50 win over Lipscomb in the season opener on Nov. 4. The last time the Commodores scored over 100 points in multiple games in a season came during the 2010-11 campaign.

#### WINNING BIG

Vanderbilt holds the eight-best margin of victory in the nation coming into Saturday. The Commodores have been beating teams by an average of 31.9 points per game this season. Vandy has posted five wins of 40-plus points through the first 10 games of the 2024-25 season.

#### DOUBLE-DOUBLE MACHINE

Khamil Pierre is second in NCAA Division I with seven double-doubles entering the weekend. She is one of three players nationally to collect seven or more double-doubles during the 2024-25 season.

#### HISTORIC START

Freshman Mikayla Blakes has scored 10-plus points in each of her first 10 games to begin her Vanderbilt career. She is the first Dore since at least 2009-10 to open their Vandy career with 10-straight games with 10-plus points.

#### **BLAKES EARNS HER FIRST SEC FRESHMAN OF THE WEEK HONOR**

Mikayla Blakes earned the first SEC weekly honor of her career, as she was named the SEC Freshman of the Week on Tuesday. The Somerset, New Jersey, native led all SEC freshmen in scoring during the week, putting up 22.5 points per game in a pair of Commodore wins. She is the first Commodore to be named SEC Freshman of the Week since Khamil Pierre, who captured the award a school-record five times during the 2023-24 campaign. Blakes becomes the fifth player to win the conference's weekly freshman honor under head coach Shea Ralph, joining Pierre, Ryanne Allen, Iyana Moore, and Sacha Washington.

# **BLAKES' BIG NIGHT VS. BUTLER**

Freshman Mikayla Blakes dropped a career-high 29 points in the 81-52 home win against Butler on Nov. 17. Her 29-point performance vs. the Bulldogs is tied for the fifth-most points scored in a game by a Vanderbilt freshman. She matches with Kady Schrann (vs. LSU, Jan. 29, 2012), Barbara Brackman (vs. Duke, March 13, 1982), and Harriet Brumfield (at Delta State, Feb. 20, 1982, and vs. Northwestern, Nov. 27, 1981).

# PIERRE'S SEASON-OPENING DOUBLE-DOUBLE STREAK

Khamil Pierre opened the 2024-25 season posting a double-double in threestraight games. She became the first Commodore since Koi Love in 2020-21 to open a season collecting three-straight double-doubles.

# GREENE MAKING THE MOST OF HER FIRST START

V

Sophomore Madison Greene shined in her first career start at Vanderbilt in the 62-49 win at South Florida on Nov. 14. The guard was inserted into the lineup with senior Iyana Moore battling back spasms and turned in a season-high 15 points. Greene hit a career-best five 3-point field goals against the Bulldogs. She is the first Commodore to hit five 3-pointers in a game since Justine Pissott against Dayton on Dec. 20, 2023.

# SEASON-OPENING DOUBLE-DOUBLE FOR KHAMIL

Khamil Pierre got her sophomore campaign started in a big way, as the 6-2 forward scored 25 points and pulled down 14 rebounds in the season-opening win over Lipscomb. It was the first time that a Commodore posted a double-double in a season opener since Koi Love's 24-point, 10-rebound performance at Little Rock in the first game of the 2020-21 season. It is Pierre's fifth career double-double, while she extended her double-digit scoring streak to four games dating back to last season.

#### A REMARKABLE DEBUT

Freshman Mikayla Blakes put on a spectacular showing in her Vanderbilt debut this past Monday, as she recorded 23 points, five assists, and five rebounds to go along with a pair of steals. She is the first Commodore to score 23 or more points in their debut game since Rebekah Dahlman's 23-point outing in her debut on Nov. 11, 2013, against Appalachian State.

#### **GREENE'S RETURN**

Madison Greene had a standout return to the court after missing the final 22 games last season. Greene recorded 14 points in 28 minutes off the bench in the season opener vs. Lipscomb on Nov. 4. She also established new career highs in steals (6), assists (4), and field goals made (6) in her return against the Bisons.

#### **100-POINT BREAKOUT IN THE SEASON OPENER**

Vanderbilt scored 100-plus points in a game for the first time since putting up 106 points in a 106-55 win at Tennessee State on Nov. 25, 2019. It was the first time under head coach Shea Ralph that the Commodores have tallied 100 or more points in a game. It was also the first time that Vandy scored 100-plus points at Memorial Gym since they knocked off Quinnipiac, 111-53, on Nov. 26, 2010. It is also the 47th time that Vanderbilt women's basketball has scored 100 or more points in a game in program history.

#### **RETURNING FIRE POWER**

Vanderbilt returns 78.4 percent of its scoring from last season as the Commodores bring back nine players from the 2023-24 roster. The group of returnees includes five players who started 10 or more games for the Dores a year ago, four of which started for Vandy during last year's NCAA Tournament run.

# EXPERIENCED ROSTER

Vanderbilt is one of the most experienced teams in the SEC this season, as they have four players who have played in 90-plus games during their college career. That list includes Jordyn Oliver (114), Jane Nwaba (106), Sacha Washington (99), and Leilani KAPINUS (95). The Commodores are one of four SEC teams that have four or more players who have played in 90 more collegiate games.

# WATCH OUT FOR WASHINGTON

Senior Sacha Washington was among 20 players named to the 2025 Cheryl Miller Award preseason watchlist, which goes to the nation's top small forward. Washington is the first Commodore to be considered for the Miller Award. The Lawrenceville, Georgia, native had a career year in 2023-24, as she averaged a personal-best 12.1 points and 7.9 rebounds per game. She shot 52.6 percent from the floor, had a team-best 44 blocks, and started in all 33 contests. The 6-2 forward scored double-digits in 18 games, which included a career-high 33 points against Louisiana Tech. She pulled down 10 or more rebounds in 10 contests and had nine double-doubles last season.

# MOORE PRODUCTION

Senior Iyana Moore comes into Friday riding an nine-game double-digit scoring streak. The guard averaged a team-high 14.2 points per game a year ago. Her 17.6 points per game in SEC games ranked sixth in the conference last year. Her career-high 37-point performance at Kentucky was the most points scored by a player in an SEC contest last season.

#### ONE OF THE SEC'S BEST

Senior Sacha Washington, 2024-25 season, is one of two SEC players who have collected over 1,000 points, 700 rebounds, and 100 blocks in their career, joined by Ole Miss' Madison Scott. Washington became the 41st Commodore to score 1,000 career points during Vanderbilt's NCAA Tournament run last season. She comes into the year having amassed 1,008 points, 720 rebounds, 108 blocks, and 105 assists in 99 career games.

# **DORE NOTES**

V

Vanderbilt's 23 wins this season marks an 11-win improvement from last year's win total of 12. It was tied for the largest improvement in win total from year-toyear in program history, matching the 1983-84 team.

#### SEC PROJECTIONS

Vanderbilt will be out to prove the preseason prognosticators wrong this year once again. The Commodores were selected to finish 10th in the SEC Preseason Media Poll and 12th in the SEC Coaches Poll. Vandy has finished better than projected in the preseason polls each year under head coach Shea Ralph. Last season, the Dores were picked to finish 13th in the preseason coaches poll and 14th in the preseason media poll, then went 9-7 in SEC games last season to finish in sixth place.

 $\mathbb{V}$ 

GAME 11 • vs. EVANSVILLE

# **STATISTICAL RANKINGS**

Statistic	RA NCAA D-1	NKING	
Assist/Turnover Ratio (353 ranked)	33	6	1.20
Assists Per Game (353 ranked)	33	5	17.3
Bench Points Per Game (353 ranked)	92	9	23.5
Blocks Per Game (353 ranked)	224	15	2.7
Field Goal Percentage (353 ranked)	38	6	46.8
Field Goal Percentage Defense (353 ranked)	99	11	37.7
Fouls Per Game (353 ranked)	80	5	15.4
Free Throw Attempts Per Game (353 ranked)	99	8	18.40
Free Throw Percentage (353 ranked)	54	4	75.0
Free Throws Made Per Game (353 ranked)	59	6	13.80
Rebound Margin (353 ranked)	17	6	11.4
Rebounds (Defensive) Per Game (353 ranked		12	25.9
Rebounds (Offensive) Per Game (352 ranked		4	17.4
<u>Rebounds Per Game (349 ranked)</u>	28	7	43.30
Scoring Defense (353 ranked)	27	4	54.0
Scoring Margin (349 ranked)	8	3	31.9
Scoring Offense (353 ranked)	13	5	85.9
<u>Steals Per Game (353 ranked)</u>	15	3	13.3
Three Point Attempts Per Game (353 ranked)	119	6	21.4
Three Point Percentage (353 ranked)	80	7	34.1
Three Point Percentage Defense (353 ranked	) 98	6	27.8
Three Pointers Per Game (353 ranked)	. 89	6	7.3
Turnover Margin (353 ranked)	8	4	9.50
Turnovers Forced Per Game (353 ranked)	20	4	23.90
Turnovers Per Game (353 ranked)	60	6	14.4
Winning Percentage (348 ranked)	16	3	90.0
	R4	NKIN	65
to all dates I			····

RA	ANKIN	GS	
AA D-1	SEC	Value	
63	15	1.52	
14	13	38	
53	14	3.8	
3	5	145	
38	15	47.6	
5	6	69	
04	9	45	
1	4	84.4	
51	5	38	
.9	3	202	
0	4	20.2	
0	2	28	
5	3	2.80	
3	3	72	
40	8	36.1	
6	4	26	
51	3	2.60	
3	2	7	
57	7	136	
0	3	58.8	
.1	3	80	
43	11	42	
6	5	187	
.4	3	20.8	
.6	2	100	
7	5	6.9	
4	2	4.2	
5	2	11.1	
8	1	32	
7	1	3.56	
		-	

Lenam Rapinas				
Steals Per Game	162	10	2.11	
Jordyn Oliver				
Assists/Turnover Ratio	67	9	2.21	
Iyana Moore				
Three Pointers Per Game	207	10	1.89	

# **SEC PLAYER OF THE WEEK**

Week	Player		Week	Player
11-12	Raegen Beers, Okla.			
11-19	Talaysia Cooper, Tenn.			
11-26	Khamil Pierre, Vandy			
12-03	Aneesha Morrow, LSU			
	Pavton Verhulst, Okla.			
12-10	Izzy Higginbottom, Ark.			
	Mikavlah Williams, Tenn.			
SEC	FRESHMAI	V	OF	THE WEEK
Week	Player		Week	Player
11-12	Clara Silva, UK			
11-19	Mikayla Blakes, Vandy			
11-26	Mikayla Blakes, Vandy			
	Sira Thienou, Ole Miss			
12-03	Jovce Edwards, SC			
	Justice Carlton, Texas			
12-10	Mikavla Blakes, Vandy			
	Svriah Daniels, Auburn			

V

# LEADERS & MISCELLANEOUS STATS

**Leading Scorer - Season** Khamil Pierre - 20.8 ppg

Leader in FG% - Season Khamil Pierre - 58.8% (80-136)

**Leader in FT% - Season** Mikayla Blakes - 84.4% (38-45)

Leader in 3-P FG% - Season Mikayla Blakes - 36.1% (26-72)

Leader in 3-P FGM - Season Mikayla Blakes - 26 3PFGM

Leading Rebounder - Season Khamil Pierre - 11.1 rpg

Leader in Assists - Season Mikayla Blakes - 3.8 apg

Leader in Steals - Season Khamil Pierre - 3.6 spg

Leader in Blocks - Season Leilani Kapinus - 0.8 bpg

**20-Pt Scoring Games** Mikayla Blakes - 6 Khamil Pierre - 5

**30-Pt Scoring Games** 

Ind. High Points - Game 29 pts - Mikayla Blakes vs. Butler (11/17/24) Ind. High Rebounds - Game

15 reb - Khamil Pierre vs. Arizona (11/26/24)

Ind. High FTM - Game 7 FTM - Mikayla Blakes vs. Butler (11/17/24)

Ind. High 3-Pt FGM - Game 5 3PM - Madison Greene at South Florida (11/14/24)

5 3PM - Mikayla Blakes vs. Arizona (11/26/24) at Miami (12/04/24)

Ind. High Assists - Game 8 - Mikayla Blakes vs. Hampton (11/20/24)

Ind. High Blocks - Game

3 - Jane Nwaba vs. Hampton (11/20/24)

Ind. High Steals - Game

7 - Khamil Pierre vs. Arizona (11/26/24)

7 - Mikayla Blakes vs. Appalachian State (11/26/24) Largest Margin of Victory 56 pts - 93-37 vs. Austin Peay (11/8/24) Largest Halftime Lead 36 pts - 51-15 vs. Appalachian State (12/1/24) Largest Halftime Deficit 2 pts - 29-27 vs. Michigan State (11/27/24) Largest Vandy Lead 56 pts - 93-37 vs. Austin Peay (11/8/24) 56 pts - 92-36

vs. Hampton (11/20/24) Largest Vandy Deficit 11 pts - 73-62 vs. Michigan State (11/27/24) Longest Scoring Run

26-0 vs. Hampton (11/20/24)

Longest Opp. Scoring Run 11-0 - vs. Michigan State (11/27/24)

Largest 1st Half Deficit in a Win 4 pts - 4-0

vs. Austin Peay (11/8/24)

Largest 2nd Half Deficit in a Win

-

# **SCORING HIGH-LOW QUARTERS**

Most 1st Quarter Points Scored 33, vs. Appalachian State - 12.1.24 Most 1st Quarter Points Scored (SEC Games)

Fewest 1st Quarter Points Scored 15, vs. Arizona - 11.26.24

Fewest 1st Quarter Points Scored (SEC Games)

Most 2nd Quarter Points Scored 28 (2x), Last: vs. Hampton - 11.20.24

Most 2nd Quarter Points Scored (SEC Games)

Fewest 2nd Quarter Points Scored 8, vs. Michigan State - 11.27.24

Fewest 2nd Quarter Points Scored (SEC Games)

Most 3rd Quarter Points Scored 28, vs. Lipscomb - 11.4.24

Most 3rd Quarter Points Scored (SEC Games)

Fewest 3rd Quarter Points Scored 14, vs. Appalachian State - 12.1.24

Fewest 3rd Quarter Points Scored (SEC Games)

Most 4th Quarter Points Scored 38, vs. Samford - 11.22.24

<u>Most 4th Quarter Points Scored (SEC Games)</u>

Fewest 4th Quarter Points Scored 8, at South Florida - 11.14.24

Fewest 4th Quarter Points Scored (SEC Games)

Most 1st Quarter Points Allowed 23, vs. Samford - 11.22.24

Most 1st Quarter Points Allowed (SEC Games)

Fewest 1st Quarter Points Allowed 2, vs. Appalachian State - 12.1.24

Fewest 1st Quarter Points Allowed (SEC Games)

Most 2nd Quarter Points Allowed 18, at Miami - 12.4.24

Most 2nd Quarter Points Allowed (SEC Games)

Fewest 2nd Quarter Points Allowed 7, vs. Hampton - 11.20.24

Fewest 2nd Quarter Points Allowed (SEC Games)

Most 3rd Quarter Points Allowed 24, at Miami - 12.4.24

Most 3rd Quarter Points Allowed (SEC Games)

Fewest 3rd Quarter Points Allowed 4 (2x), vs. Hampton - 11.20.24

Fewest 3rd Quarter Points Allowed (SEC Games)

Most 4th Quarter Points Allowed 33, vs. Michigan State - 11.27.24

Most 4th Quarter Points Allowed (SEC Games)

Fewest 4th Quarter Points Allowed 7, vs. Austin Peay - 11.8.24

Fewest 4th Quarter Points Allowed (SEC Games)

V

6 SEC TOURNAMENT CHAMPIONSHIPS • 28 NCAA TOURNAMENTS • 1 FINAL FOUR • 5 ELITE EIGHTS • 14 SWEET SIXTEENS

VANDERBILT WOMEN'S BASKETBALL GAME NOTES GAME 11 • vs. EVANSVILLE

# 2024-25 OVERALL STATS

Game Records	Score by Periods										
Record	Overall	Home	Away	Neutral	Team	1st	2nd	3rd	4th	ОТ	тот
ALL GAMES	9-1	6-0	2-0	1-1	Vanderbilt	223	202	222	212	0	859
CONFERENCE	0-0	0-0	0-0	0-0		-	-		212	0	
NON-CONFERENCE	9-1	6-0	2-0	1-1	Opponents	136	111	140	153	0	540

 $\mathbb{V}$ 

#### Team Box Score

No. Player					Tota	I	3-Poir	nt	F-Thr	ow		Rebo	ounds									
NO.	Player	GP-GS	MIN	AVG	FG-FGA	FG%	3FG-3FGA	3FG%	FT-FTA	FT%	OFF	DEF	тот	AVG	PF	DQ	Α	то	BLK	STL	PTS	AVG
12	PIERRE, Khamil	9-9	245:05	27.2	80-136	.588	0-2	.000	27-42	.643	38	62	100	11.1	23	1	12	18	0	32	187	20.8
1	BLAKES, Mikayla	10-10	287:21	28.7	69-145	.476	26-72	.361	38-45	.844	10	15	25	2.5	22	0	38	25	2	28	202	20.2
23	MOORE, Iyana	9-8	258:33	28.7	35-94	.372	17-47	.362	15-20	.750	6	21	27	3.0	19	0	23	26	1	7	102	11.3
4	GREENE, Madison	10-4	248:40	24.9	33-70	.471	9-24	.375	14-15	.933	6	21	27	2.7	22	0	21	26	1	16	89	8.9
10	NWABA, Jane	10-8	159:07	15.9	23-43	.535	5-13	.385	8-10	.800	11	15	26	2.6	11	0	10	8	7	9	59	5.9
5	KAPINUS, Leilani	9-0	181:17	20.1	18-41	.439	4-12	.333	13-18	.722	17	18	35	3.9	17	0	21	8	7	19	53	5.9
14	MITCHELL, Aiyana	10-1	119:05	11.9	23-40	.575	0-0	.000	12-20	.600	20	13	33	3.3	16	0	2	8	3	5	58	5.8
11	OLIVER, Jordyn	10-10	278:09	27.8	20-48	.417	0-0	.000	5-6	.833	26	31	57	5.7	9	0	31	14	1	10	45	4.5
24	MAKURAT, Aga	7-0	97:22	13.9	11-37	.297	7-27	.259	1-1	1.000	4	16	20	2.9	3	0	7	5	4	2	30	4.3
13	PISSOTT, Justine	6-0	55:30	9.3	6-21	.286	4-15	.267	2-2	1.000	5	11	16	2.7	4	0	2	1	0	2	18	3.0
30	WILSON, Trinity	5-0	30:38	6.1	4-13	.308	0-0	.000	1-3	.333	4	6	10	2.0	2	0	3	1	1	0	9	1.8
2	BROWN, Jada	7-0	39:12	5.6	2-5	.400	1-2	.500	2-2	1.000	4	4	8	1.1	6	0	3	1	0	3	7	1.0
Теа	im										23	26	49					3				
Tot	tal	10	2000		324-693	.468	73-214	.341	138-184	.750	174	259	433	43.3	154	1	173	144	27	133	859	85.9
Ор	ponents	10	2000		208-552	.377	52-187	.278	72-116	.621	103	216	319	31.9	180	2	111	239	28	80	540	54.0

# **Team Statistics**

 $\mathbb{V}$ 

	VU	OPP
Scoring	859	540
Points per game	85.9	54.0
Scoring margin	+31.9	-
Field goals-att	324-693	208-552
Field goal pct	.468	.377
3 point fg-att	73-214	52-187
3-point FG pct	.341	.278
3-pt FG made per game	7.3	5.2
Free throws-att	138-184	72-116
Free throw pct	.750	.621
F-Throws made per game	13.8	7.2
Rebounds	433	319
Rebounds per game	43.3	31.9
Rebounding margin	+11.4	-
Assists	173	111
Assists per game	17.3	11.1
Turnovers	144	239
Turnovers per game	14.4	23.9
Turnover margin	+9.5	-
Assist/turnover ratio	1.2	0.5
Steals	133	80
Steals per game	13.3	8.0
Blocks	27	28
Blocks per game	2.7	2.8
Winning streak	2	-
Home win streak	6	-
Attendance	17738	4713
Home games-Avg/Game	6-2956	2-2357
Neutral site-Avg/Game	-	2-533

#### **Team Results**

eann Results				
Date	Opponent		Score	Att.
11/04/2024	Lipscomb	W	102-50	5282
11/08/2024	Austin Peay	W	93-37	2343
11/14/2024	at South Fla.	W	62-49	2606
11/17/2024	Butler	W	81-52	2615
11/20/2024	Hampton	W	94-45	2353
11/22/2024	Samford	W	104-59	2524
11/26/2024	vs Arizona	W	71-60	450
11/27/2024	vs Michigan St.	L	70-78	615
12/01/2024	App State	W	94-40	2621
12/04/2024	at Miami (FL)	W	88-70	2107

 $\mathbb{V}$ 

# 2023-24 SEC STATS

Game Records					Score by Periods						
Record	Overall	Home	Away	Neutral	Team	1st	2nd	3rd	4th	ОТ	тот
ALL GAMES	9-7	3-5	6-2	0-0		225					
CONFERENCE	9-7	3-5	6-2	0-0	Vanderbilt	225	249	296	275	0	1045
NON-CONFERENCE	0-0	0-0	0-0	0-0	Opponents	240	230	302	284	0	1056

 $\mathbb{V}$ 

#### Team Box Score

No	Diawar				Tota	I	3-Poir	nt	F-Thre	ow		Rebo	ounds	;								
NO.	Player	GP-GS	MIN	AVG	FG-FGA	FG%	3FG-3FGA	3FG%	FT-FTA	FT%	OFF	DEF	тот	AVG	PF	DQ	Α	то	BLK	STL	PTS	AVG
23	MOORE, Iyana	16-16	603:39	37.7	89-214	.416	35-96	.365	69-75	.920	11	50	61	3.8	41	0	47	47	2	22	282	17.6
12	PIERRE, Khamil	16-7	355:20	22.2	60-147	.408	2-9	.222	45-61	.738	30	69	99	6.2	45	1	13	29	5	18	167	10.4
35	WASHINGTON, Sacha	16-16	462:13	28.9	63-138	.457	0-0	.000	34-50	.680	51	62	113	7.1	46	3	15	42	18	17	160	10.0
3	CAMBRIDGE, Jordyn	16-16	559:44	35.0	55-191	.288	17-83	.205	30-43	.698	17	58	75	4.7	48	3	71	48	4	43	157	9.8
13	PISSOTT, Justine	16-14	354:25	22.2	39-101	.386	29-71	.408	0-0	.000	5	35	40	2.5	24	1	8	23	9	7	107	6.7
11	OLIVER, Jordyn	16-10	420:05	26.3	31-56	.554	0-1	.000	6-9	.667	25	46	71	4.4	28	0	43	23	3	18	68	4.3
24	MAKURAT, Aga	16-0	206:52	12.9	17-54	.315	12-42	.286	3-4	.750	7	17	24	1.5	9	0	7	16	5	5	49	3.1
5	ALLEN, Ryanne	15-0	83:25	5.6	9-21	.429	8-19	.421	3-5	.600	1	7	8	0.5	9	0	0	4	1	2	29	1.9
14	MITCHELL, Aiyana	6-0	31:16	5.2	4-5	.800	0-0	.000	1-2	.500	2	2	4	0.7	6	0	0	1	3	0	9	1.5
2	BROWN, Jada	9-0	60:29	6.7	2-9	.222	2-7	.286	4-6	.667	1	1	2	0.2	7	0	2	2	0	1	10	1.1
21	LACHANCE, Bella	13-1	62:31	4.8	2-4	.500	0-1	.000	3-4	.750	0	6	6	0.5	6	0	4	1	0	2	7	0.5
Теа	im										35	36	71					8				
Tot	al	16	3200		371-940	.395	105-329	.319	198-259	.764	185	389	574	35.9	269	8	210	244	50	135	1045	65.3
Ор	ponents	16	3200		392-929	.422	85-287	.296	187-257	.728	178	395	573	35.8	261	6	192	248	51	120	1056	66.0

#### **Team Statistics**

 $\mathbb{V}$ 

	VU	OPP
Scoring	1045	1056
Points per game	65.3	66.0
Scoring margin	-0.7	-
Field goals-att	371-940	392-929
Field goal pct	.395	.422
3 point fg-att	105-329	85-287
3-point FG pct	.319	.296
3-pt FG made per game	6.6	5.3
Free throws-att	198-259	187-257
Free throw pct	.764	.728
F-Throws made per game	12.4	11.7
Rebounds	574	573
Rebounds per game	35.9	35.8
Rebounding margin	+0.1	-
Assists	210	192
Assists per game	13.1	12.0
Turnovers	244	248
Turnovers per game	15.3	15.5
Turnover margin	+0.3	-
Assist/turnover ratio	0.9	0.8
Steals	135	120
Steals per game	8.4	7.5
Blocks	50	51
Blocks per game	3.1	3.2
Winning streak	3	-
Home win streak	1	-
Attendance	29660	48852
Home games-Avg/Game	8-3708	8-6107
Neutral site-Avg/Game	-	0-0

Team Results				
Date	Opponent		Score	Att.
01/04/2024	at Mississippi St.	W	71-66	4261
01/07/2024	Florida	W	63-57	4737
01/11/2024	at Kentucky	W	95-73	3339
01/14/2024	Missouri	L	63-65	2560
01/18/2024	Auburn	W	53-50	1848
01/21/2024	at Tennessee	L	64-73	9088
01/28/2024	at South Carolina	L	74-91	18000
02/01/2024	Ole Miss	L	61-67	2106
02/05/2024	Alabama	L	66-74	2057
02/08/2024	LSU	L	62-85	6354
02/11/2024	at Georgia	W	61-55	3187
02/15/2024	at Texas A&M	W	49-45	3067
02/18/2024	Tennessee	L	61-86	6259
02/25/2024	at Arkansas	W	62-53	3839
02/29/2024	at Missouri	W	68-61	4071
03/03/2024	Georgia	W	72-55	3739

 $\mathbb{V}$ 

# **MEMORIAL GYMNASIUM**



Memorial Gymnasium, the Southeastern Conference's most historic venue for college basketball, serves as the home court for the Vanderbilt Commodores. Dedicated in 1952 as a memorial to all Vanderbilt men and women who served in World War II, the arena was built as a combination gymnasium and concert hall by the late master architect Edwin Keeble.

Decades later, the unique style of Memorial Gym—with its benches on the baselines, a playing court that sits above portions of the crowd and deafening acoustics—continues to make the Commodores' home a dreaded stop for opponents. "Memorial Magic," with its capacity crowds, overflowing student section and lively pep band, have assisted in numerous Commodore victories. In the stands, fans across Middle Tennessee have helped Memorial Gymnasium rank among the NCAA's Top 30 attendance leaders on numerous occassions.

Connected to the facility sits a practice gym that includes three cross-court playing floors, coaches offices, a donor room, private suites and a Hall of Champions.

In all, Memorial Gym has been expanded three times. Constructed with a seating capacity of 6,583, the University saw its first need to increase seating in 1965 with the addition of two north-side balconies. Two years later, a pair of balancing balconies were erected on the south side of the gym and dubbed "The Balconies That Clyde Lee Built."

Capacity has fluctuated throughout the history of the building. It reached its highest number of 15,646 in 1969 when 4,000 seats were added in the east and west ends. When chairback seats in the end zones and suites on the north side were installed in the late 1990s capacity lowered to 14,168. Shortly thereafter, university officials removed portions of media press row on the south side in an effort to expand the student section by nearly 150 seats. Official capacity is now 14,326.

V

YEAR-BY-YEAR HOME RECORD							
<u>Year</u>	W-L						
2024-25	6-0						
2023-24							
2022-23							
2021-22							
2020-21							
2019-20							
2018-19	5-9						
2017-18							
2016-17							
2015-16							
2014-15							
2013-14							
2012-13							
2011-12							
2010-11							
2009-10							
2008-09							
2007-08							
2006-07							
2005-06							
2004-05							
2003-04							
2002-03							
2001-02							
2000-01							
1999-00							
1998-99	9-5						
1997-98							
1996-97	13-1						
1995-96	13-2						
1994-95							
1993-94	14-2						
1992-93							
1991-92							
1990-91							
1989-90							
1988-89							
1987-88	12-2						
1986-87	15-2						
1985-86	11-3						
1984-85	6-4						
1983-84	9-3						
1982-83	5-6						
1981-82	10-4						
1980-81	6-5						
1979-80							
1978-79	7-5						
	10-2						
Total !	528-163 (.764)						

Vanderbilt has ranked among the top attendance draws in women's basketball over the years. Here is a year-by-year look at VU's home attendance figures, including where the team has ranked nationally since the 1999-00 season:

Year	Games	Total	Average	National Rank
2024-25	6	17,738	2,956	
2023-24	17	47,479	2,793	
2022-23	16	38,640	2,415	
2021-22	18	31,211	1,734	51st
2020-21*	5	209	42	_
2019-20	16	37,391	2,369	54th
2018-19	14	33,129	2,366	64th
2017-18	15	42,705	2,847	45th
2016-17	15	42,685	2,846	40th
2015-16	16	46,496	2,906	37th
2014-15	15	53,280	3,552	30th
2013-14	17	66,338	3,902	25th
2012-13	14	56,309	4,022	24th
2011-12	20	82,261	4,113	23rd
2010-11	15	68,828	4,589	20th
2009-10	16	69,521	4,345	21st
2008-09	16	76,150	4,759	18th
2007-08	17	91,279	5,369	17th
2006-07	16	72,215	4,513	23rd
2005-06	16	65,693	4,106	23rd
2004-05	14	51,682	3,692	31st
2003-04	14	44,352	3,168	33rd
2002-03	13	57,709	4,439	21st
2001-02	19	90,800	4,779	16th
2000-01	18	50,650	2,814	36th
1999-00	14	44,982	3,213	30th
1998-99	14	65,046	4,646	
1997-98	14	91,056	6,504	
1996-97	14	67,967	4,854	
1995-96	15	88,151	5,877	
1994-95	17	69,788	4,105	
1993-94	14	73,686	5,253	
1992-93	14	67,871	4,848	
1991-92	15	36,266	2,418	
1990-91	14	20,205	1,443	
1989-90	17	25,887	1,522	
1988-89	11	14,265	1,297	
1987-88	13	7,324	563	
1986-87	17	12,248	721	
1985-86	14	5,750	411	
1984-85	10	4,450	445	
1983-84	12	8,664	722	
1982-83	11	6,950	632	
1981-82	14	6,310	451	
1980-81	10	2,525	253	
*Vanderbilt di	iscontinued its 2020	-21 season due to the	e COVID-19 pandemi	с

Memorial Gym Women's Basketball Crowds Over 10.000

Memorial Gym Women's Baskelball Crowds Over 10,000									
Rank	Attendance	Opponent	Date						
1.	15,317	Tennessee	1/30/1993						
2.	15,311	Tennessee	2/7/1999						
3.	15,187	Tennessee	2/25/1996						
4.	14,848	Tennessee	2/16/1998						
5.	14,316	Tennessee	2/17/2008						
6.	14,168	Tennessee	2/16/2002						
7.	13,227	Tennessee	12/31/1994						
8.	13,127	Tennessee	1/19/2006						
9.	12,645	Tennessee	1/31/1994						
10.	12,417	Tennessee	1/19/1997						
11.	12,131	Ohio State	1/6/1993						
12.	12,034	Tennessee	2/9/2012						
13.	12,009	Tennessee	1/25/2007						
14.	11,401	Tennessee	2/2/2003						
15.	11,386	Tennessee	2/14/2011						
16.	10,561	Tennessee	2/15/2004						
17.	10,154	Tennessee	1/24/2013						
18.	10,149	Tennessee	2/24/2000						

# **RECORDS AT A GLANCE**

#### Points

	-	
Game	1.	41 • Ciaja Harbison vs. Texas A&M, 1.29.23
		41 • Chantelle Anderson at Mississippi State, 2.8.01
	6.	37 • Iyana Moore at Kentucky, 1.11.24
	9.	35 • Five Times, Last: Chantelle Anderson at Tenn., 2.27.03
	2024-25	29 • Mikayla Blakes vs. Butler, 11.17.24
Season	1.	855 • Wendy Scholtens, 1989-90
	10.	612 • Sheri Sam, 1995-96
	2024-25	202 • Mikayla Blakes
Career	1.	2,604 • Chantelle Anderson, 2000-03
	10.	1,618 • Jasmine Lister, 2011-14
	Active	1,015 • Iyana Moore, 2022-present

#### **Field Goals Made**

Game	1.	19 • Chantelle Anderson at Portland State, 12.23.00
	9.	15 • 8 Times, Last: Sacha Washington vs. La. Tech, 12.3.23
	2024-25	12 • Khamil Pierre vs. Lipscomb, 11.4.24
Season	1.	309 • Wendy Scholtens, 1989-90
	10.	241 • Aljeanette Bramlett, 1981-82
	2024-25	80 • Khamil Pierre
Career	1.	1,020 • Chantelle Anderson, 2000-03
	10.	625 • Sheri Sam, 1992-96
	Active	403 • Sacha Washington, 2022-present

#### **Field Goals Attempted**

Game	1.	31 • Eva Lemeh at Georgia, 2.16.81	Game
	10.	24 • Christina Foggie vs. Georgia, 1.26.12	
	2024-25	5 22 • Mikayla Blakes at Miami, 12.04.24	
Season	1.	571 • Barbara Brackman, 1981-82	Season
	10.	463 • Donna Atkinson, 1983-84	
	2024-25	5 145 • Mikayla Blakes	
Career	1.	1,655 • Wendy Scholtens, 1988-91	Career
	10.	1,301 • Carla Thomas, 2004-2007	
	Active	889 • Iyana Moore, 2022-present	

#### **Field Goal Percentage**

Game	1.	1.000 • 4 Times, Last: Hannah Tuomi, 10-10 vs. UF, 2.24.10	
(Min. 10 FGM)	9.	.917 • 3 Times, Last: Ashley Earley, 11-12 at Tenn., 2.13.05	
	2024-25	.706 (12-17) • Khamil Pierre vs. Lipscomb, 11.4.24	
Season	1.	.723 (292-404) • Chantelle Anderson, 2000-01	
(Min. 150 FGM)	10.	.602 (103-171) • Nicole Jules, 2005-06	
	2024-25	.588 (80-136) • Khamil Pierre	
Career	1.	.651 (1,020-1,568) • Chantelle Anderson, 2000-03	
(Min. 400 FGM)	10.	.543 (706-1,301) • Carla Thomas, 2004-07	
	Active	.487 (403-824) • Sacha Washington, 2022-present	
2-Doi	nto		

#### **3-Pointers Made**

Game	1.	9 • Iyana Moore, vs. Alabama State, 12.28.21
	5.	7 • 11 Times, Last: Marnelle Garraud at Arkansas, 1.16.23
	2024-25	5 • Madison Greene at South Florida, 11.14.24
		5 • Mikayla Blakes vs. Arizona, 11.26.24
		5 • Mikayla Blakes at Miami, 12.04.24
Season	1.	95 • Caroline Williams, 2005-06
	10.	80 • Christina Wirth, 2008-09
	2024-25	21 • Mikayla Blakes
Career	1.	276 • Christina Foggie, 2011-14
	10.	171 • Rhonda Blades, 1992-95
	Active	150 • Iyana Moore, 2022-present

#### **3-Pointers Attempted**

V

Game	1.	17 • Christina Foggie vs. Virginia, 11.23.12	
		17 • Christina Foggie vs. Maryland, 3.28.09	A
	10.	13 • 12 Times, Last: Marnelle Garraud, vs. Georgia, 2.5.23	Gam
	2024-25	9 • Mikayla Blakes vs. Butler, 11.17.24 9 • Iyana Moore vs. Appalachian State, 12.1.24	oum
Season	1.	225 • Merideth Marsh, 2009-10	C
	10.	241 • Aljeanette Bramlett, 1981-82	Seas
	2024-25	58 • Mikayla Blakes	
Career	1.	735 • Christina Foggie, 2011-14	
	10.	456 • Michelle Palmisano, 1995-97	Care
	Active	419 • Iyana Moore, 2022-present	

#### **3-Point Percentage**

<b>3-Po</b>	ntl	Percentage
Game	1.	1.000 • Seven Times, Last: Erin Whalen (5-5) at Ala. 1.21.18
(Min. 5 3PM)	2024-25	.625 (5-8) • Madison Greene at South Florida, 11.14.24 .625 (5-8) • Mikayla Blakes vs. Arizona, 11.26.24
Season	1.	.505 (48-95) • Caroline Williams, 2004-05
(Min. 40 3PA)	10.	.446 (37-83) • Christa Reed, 2016-17
	2024-25	.361 (26-72) • Mikayla Blakes
Career	1.	.465 (238-512) • Caroline Williams, 2004-07
(Min. 100 3PM)	10.	.394 (145-368) • Donna Harris, 1990-94
	Active	.360 (153-425) • Iyana Moore, 2022-present
Free 7	۲hro	ows Made
Game	1.	18 • Ashley McElhiney vs. LSU, 2.15.01
		18 • Wendy Scholtens at Tenn. Tech, 1.11.89
	6.	14 • 5 Times, Last: Chantelle Anderson vs. North Carolina, 3.23.02
	2024-25	7 • Mikayla Blakes vs. Butler, 11.17.24
Season	1.	236 • Wendy Scholtens, 1989-90
	10.	133 • Tiffany Clarke, 2012-13
		133 • Harriet Brumfield, 1981-82
	2024-25	38 • Mikayla Blakes
Career	1.	681 • Wendy Scholtens, 1988-91
	10.	298 • Ashley McElhiney, 2000-03
	Active	202 • Sacha Washington, 2022-present
	_	

#### **Free Throws Attempted**

е	1.	19 • Ashley McElhiney vs. LSU, 2.15.01
	6.	16 • 6 Times, Last: Sacha Washington vs. Fairfield, 11.12.23
	2024-25	9 • Khamil Pierre vs. Arizona, 11.26.24
on	1.	264 • Wendy Scholtens, 1989-90
	10.	190 • Christina Foggie, 2013-14
	2024-25	45 • Mikayla Blakes
er	1.	785 • Wendy Scholtens, 1988-91
	10.	413 • Dee Davis, 2004-07
	Active	316 • Sacha Washington, 2022-present

#### **Free Throw Percentage**

Game	1.	1.000 • 19 Times, Last: Iyana Moore (10-10) vs Ga., 3.3.24
(Min. 10 FTM)	2024-25	1.000 (6-6) • Madison Greene vs. Austin Peay, 11.8.24 1.000 (6-6) • Mikayla Blakes vs. Arizona, 11.26.24 1.000 (6-6) • Mikayla Blakes vs. Michigan State, 11.27.24
Season	1.	.938 (61-65) • Christa Reed, 2017-18
	10.	.870 (47-54) • Bella LaChance, 2022-23
	2024-25	.844 (38-45) • Mikayla Blakes
	1.	.868 (681-785) • Wendy Scholtens, 1988-91
(Min. 169 FTM)	5.	.817 (179-219) • Iyana Moore, 2022-present
	10.	.789 (195-247) • Julie Powell, 1991-94
	Active	.812 (194-239) • Iyana Moore, 2022-present
_		

#### Rebounds

Game	1.	22 • Wendy Scholtens vs. Lipscomb, 1.9.90
		22 • Wendy Scholtens vs. Wright State, 12.9.89
		22 • Barbara Brackman vs. Union, 1.4.83
	10.	19 • 6 Times, Last: Jennifer Holmes vs. Florida, 2.25.99
	2024-25	15 • Khamil Pierre vs. Arizona, 11.26.24
Season	1.	389 • Wendy Scholtens, 1989-90
	10.	283 • Barbara Brackman, 1981-82
	2024-25	100 • Khamil Pierre
Career	1.	1,272 • Wendy Scholtens, 1988-91
	10.	822 • Chantelle Anderson, 2000-03
	Active	720 • Sacha Washington, 2022-present
Accie	-	
Assis	LS	
Game	1.	17 • Ashley McElhiney at Louisville, 1.2.03
	7.	13 • 5 Times, Last: Jasmine Lister vs. Tenn., 2.9.12
	2024.25	0. Mile J. Distance Hereiter 11 20.24

# 2024-25 8 • Mikayla Blakes vs. Hampton, 11.20.24 Season 1. 262 • Cathy Bender, 1981-82 10. 168 • Jasmine Lister, 2012-13 2024-25 38 • Mikayla Blakes Career 1. 730 • Dee Davis, 2004-07 10. 438 • Jordyn Cambridge, 2018-24 Active 203 • Iyana Moore, 2022-present

#### Steals

Steal	5	
Game	1.	11 • Eva Lemeh vs. Murray State, 12.14.80
	6.	8 • 7 Times, Last: Jordyn Cambridge vs. Radford, 12.31.23
	2024-25	7 • Khamil Pierre vs. Arizona, 11.26.24
		7 • Mikayla Blakes vs. Appalachian State, 12.1.24
Season	1.	129 • Jordyn Cambridge, 2021-22
	10.	87 • Karen Booker, 1989-90
		87 • Jade Huntington, 1989-90
	2024-25	32 • Khamil Pierre
Career	1.	351 • Jordyn Cambridge, 2018-24
	10.	221 • Jennifer Risper, 2006-09
	Active	107 • Iyana Moore, 2022-present

#### **Blocked Shots**

Game	1.	10 • Angela Gorsica vs. Wingate, 12.28.95 10 • Heidi Gillingham vs. Middle Tennessee, 1.30.92
	4.	8 • 15 Times, Last: Angela Gorsica vs. DePaul, 2.19.97
	2024-25	3 • Jane Nwaba vs. Hampton, 11.20.24
Season	1.	309 • Wendy Scholtens, 1989-90
	10.	241 • Aljeanette Bramlett, 1981-82
	2024-25	7 • Leilani Kapinus/Jane Nwaba
Career	1.	413 • Heidi Gillingham, 1991-94
	10.	112 • Harriet Brumfield, 1982-85
	Active	108 • Sacha Washington, 2022-present

#### **Points Per Game**

Season	1.	25.2 (855) • Wendy Scholtens, 1989-90
	10.	19.7 (671) • Harriet Brumfield, 1981-82
	2024-25	20.8 (187) • Khamil Pierre
Career	1.	21.3 (122) • Wendy Scholtens, 1988-91
(Min. 100 GP)	10.	12.8 (119) • Karen Booker, 1984-87
	Active	13.2 (77) • Iyana Moore, 2022-present

#### **Games Played**

Career	1.	137 • Jessica Mooney, 2007-10
		137 • Chantelle Anderson, 2000-03
	10.	132 • Six times, Last: Tiffany Clarke, 2010-13
	Active	99 • Sacha Washington, 2022-present
MINU	es	Played
Game	1.	50 • Karen McGinn vs. Auburn, 12.13.78
		50 • Ann Morrow vs. Auburn, 12.13.78
	9.	46 • Chavonne Hammond vs. Kansas, 3.18.00
		46 • Ashley Smith vs. George Washington, 12.22.98
	2024-25	40 • Mikayla Blakes vs. Michigan State, 11.27.24
Season	1.	1,298 • Ashley McElhiney, 2001-02
	10.	1,179 • Zuzi Klimesova, 2000-01
	2024-25	287 • Mikayla Blakes
Career	1.	4,626 • Jasmine Lister, 2011-14

2024-20	201 • Mikuyiu Diukes
1.	4,626 • Jasmine Lister, 2011-14
10.	3,779 • Christina Werth, 2006-09
Active	2,484 • Iyana Moore, 2022-present

 $\mathbb{V}$ 

# **THE LAST TIME WHEN...**

#### SCORING

Less than 40 pts	31 • East Tennessee St. • Johnson City, Tenn. • 12.01.22
40-49 pts	49 • Texas A&M • College Station, Texas • 02.15.24
Less than 50 pts & Won	49 • Texas A&M • College Station, Texas • 02.15.24
90-99 pts	94 • Hampton • Nashville, Tenn. • 11.20.24
100+ pts (regulation)	104 • Samford • Nashville, Tenn. • 11.22.24
100+ pts	104 • Samford • Nashville, Tenn. • 11.22.24

#### **OPPONENT SCORING**

Less than 40 pts	37 • Austin Peay • Nashville, Tenn. • 11.08.24
40-49 pts	40 • Appalachian State • Nashville, Tenn. • 12.1.24
Less than 50 pts & Won	44 • East Tennessee St. • Johnson City, Tenn. • 12.01.22
90-99 pts	91 • South Carolina • Columbia, S.C. • 01.28.24
100+ pts (regulation)	106 • South Carolina • Nashville, Tenn. • 01.14.21
100+ pts	106 • South Carolina • Nashville, Tenn. • 01.14.21

#### FIELD GOAL PERCENTAGE

20.0%-29.9%	27.9% (19-68) • Florida • Gainesville, Fla. • 1.22.23
30.0%-39.9%	38.9% (21-54) • Arizona • Palm Springs, Calif. • 11.26.24
30.0%-39.9% & Won	38.9% (21-54) • Arizona • Palm Springs, Calif. • 11.26.24
50.0%-59.9%	50.0% (34-68) • Miami • Coral Gables, Fla. • 12.04.24
60.0% or higher	69.2% (36-52) • Air Force • Nashville, Tenn. • 11.30.15

#### **OPPONENT FIELD GOAL PERCENTAGE**

20.0%-29.9%	29.6% (16-54) • Appalachian State • Nashville, Tenn. • 12.1.24
20.0%-29.9% & won	27.4% (17-62) • East Tenn. St. • Johnson City, Tenn. • 12.1.22
30.0%-39.9%	37.9% (22-58) • Samford • Nashville, Tenn. • 11.22.24
30.0%-39.9% & won	39.0% (23-59) • NC State • Raleigh, N.C. • 11.29.23
50.0%-59.9%	52.8% (28-53) • Miami • Coral Gables, Fla. • 12.04.24
60.0% or higher	66.7% (28-42) • Georgia • Nashville, Tenn. • 2.5.23

#### FREE THROW PERCENTAGE

Less than 50.0%	37.5% (3-8) • South Florida • Tampa, Fla. • 11.14.24
90.0%-99.9%	92.3% (12-13) • South Carolina • Columbia, S.C. • 1.28.24
1.000%	15-15 • Appalachian State • Nashville, Tenn. • 12.1.24
1.000% w/ 10 or more ma	ikes 15-15 • Appalachian State • Nashville, Tenn. • 12.1.24

#### OPPONENT FREE THROW PERCENTAGE

Less than 50.0%	28.6% (4-14) • Austin Peay • Nashville, Tenn. • 11.08.24
90.0%-99.9%	91.3% (21-23) • Kansas • Lawrence, Kan. • 12.2.24
1.000%	3-3 • South Florida • Tampa, Fla. • 11.14.24
1.000% w/ 10 or more makes	12-12 • Texas A&M • College Station, Texas • 2.10.22

#### BASKETS MADE

40+ field goals made	42 • Samford • Nashville, Tenn. • 11.22.24
10-14 3-point field goals made	13 • Appalachian State • Nashville, Tenn. • 12.1.24
15+ 3-point field goals made	17 • Alabama State • Nashville, Tenn. • 12.28.21
Did not make a 3-pointer	0-9 • Butler • Indianapolis • 12.7.23
Made 20+ free throws	23 (23-31) • Arizona • Palm Springs, Calif. • 11.26.24
Made less than five free throws	s 3 (3-8) • South Florida • Tampa, Fla. • 11.14.24
Made 5-10 free throws	10 (10-12) • Hampton • Nashville, Tenn. • 11.20.24

#### **OPPONENT BASKETS MADE**

40+ field goals made	42 • South Carolina • Nashville, Tenn. • 1.14.21
10-14 3-point field goals made	11 • Samford • Nashville, Tenn. • 11.22.24
15+ 3-point field goals made	16 • Alabama • Tuscaloosa, Ala. • 2.16.23
Did not make a 3-pointer	0-8 • Ole Miss • Nashville, Tenn. • 2.20.22
Made 20+ free throws	20 (20-24) • Ole Miss • Nashville, Tenn. • 2.1.24
Made less than five free throws	4 (4-8) • Samford • Nashville, Tenn. • 11.22.24
Made 5-10 free throws	8 (8-11) • Miami • Coral Gables, Fla. • 12.04.24

#### REBOUNDS

10-20 rebounds	20 • Georgia • Nashville, Tenn. • 2.5.23
21-29 rebounds	29 • Ole Miss • Nashville, Tenn. • 02.1.24
40-44 rebounds	40 • Arizona • Palm Springs, Calif. • 11.26.24
45-49 rebounds	48 • Appalachian State • Nashville, Tenn. • 12.1.24
50+ rebounds	56 • Samford • Nashville, Tenn. • 11.22.24
20+ rebound margin	+27 • Austin Peay • Nashville, Tenn. • 11.08.24
30+ rebound margin	+30 • Samford • Nashville, Tenn. • 11.22.24

#### **OPPONENT REBOUNDS**

V

20-24 rebounds	24 • Miami • Coral Gables, Fla. • 12.04.24
25-29 rebounds	26 • Samford • Nashville, Tenn. • 11.22.24
40-44 rebounds	43 • South Florida • Tampa, Fla. • 11.14.24
45-49 rebounds	48 • Michigan State • Palm Springs, Calif. • 11.27.24
50+ rebounds	50 • NC State • Raleigh, N.C. • 11.29.23
20+ rebound margin	+22 • LSU • Nashville, Tenn. • 2.8.24

STEALS	
0-5 steals	3 • South Carolina • Columbia, S.C. • 1.28.24
10-15 steals	14 • Appalachian State • Nashville, Tenn. • 12.1.24
16-19 steals	19 • Arizona • Palm Springs, Calif. • 11.26.24
20+ steals	25 • UCLA • Boston, Mass. • 11.26.95

#### **OPPONENT STEALS**

0-5 steals	3 • Appalachian State • Nashville, Tenn. • 12.1.24
10-15 steals	14 • Michigan State • Palm Springs, Calif. • 11.27.24
15-19 steals	17 • Florida • Nashville, Tenn. • 1.7.24
20+ steals	22 • UCLA • Boston, Mass. • 11.26.95

#### ASSISTS

0-9 assists	6 • South Florida • Tampa, Fla. • 11.14.24
15-19 assists	17 • Michigan State • Palm Springs, Calif. • 11.27.24
20-25 assists	20 • Miami • Coral Gables, Fla. • 12.04.24
25-30 assists	29 • Kentucky • Lexington, Ky. • 1.11.24

#### **OPPONENT ASSISTS**

0-9 assists	8 • Appalachian State • Nashville, Tenn. • 12.1.24
15-19 assists	15 • Michigan State • Palm Springs, Calif. • 11.27.24
20-25 assists	20 • South Carolina • Columbia, S.C. • 1.28.24

#### TURNOVERS

5–10 turnovers	6 • Appalachian State • Nashville, Tenn. • 12.1.24
20-24 turnovers	21 • Michigan State • Palm Springs, Calif. • 11.27.24
25-29 turnovers	25 • Florida • Nashville, Tenn. • 1.7.24
30-40 turnovers	37 • UCLA • Boston, Mass. • 11.26.95

#### **OPPONENT TURNOVERS**

5-10 turnovers	6 • South Carolina • Columbia, S.C. • 1.28.24
20-24 turnovers	21 • Miami • Coral Gables, Fla. • 12.04.24
25–29 turnovers	26 • Arizona • Palm Springs, Calif. • 11.26.24
30-40 turnovers	30 • Butler • Nashville, Tenn. • 11.17.24

#### **BLOCKED SHOTS**

O Blocks	0 • South Florida • Tampa, Fla. • 11.14.24
5-9 blocked shots	6 • Hampton • Nashville, Tenn. • 11.20.24

#### **OPPONENT BLOCKED SHOTS**

O Blocks	O • Butler • Nashville, Tenn. • 11.17.24
5-9 blocked shots	7 • Michigan State • Palm Springs, Calif. • 11.27.24
10+ blocked shots	14 • South Carolina • Nashville, Tenn. • 1.19.23

#### MARGIN OF VICTORY

1 point	vs. Lipscomb (72-71) • Nashville, Tenn. • 12.18.22
2 points	vs. UT Martin (70-68) • Martin, Tenn. • 11.9.23
10–19 points	18 • at Miami (88-70) • Coral Gables, Fla. • 12.04.24
20-30 points	29 • Butler (81-52) • Nashville, Tenn. • 11.17.24
Back-to-back 20+ points	49 • Hampton (94-45) • Nashville, Tenn. • 11.20.24
	45 • Samford (104-59) • Nashville, Tenn. • 11.22.24
30–39 points	32 • FDU (73-41) • Nashville, Tenn. • 12.29.23
Back-to-back 30+ points	49 • Hampton (94-45) • Nashville, Tenn. • 11.20.24
	45 • Samford (104-59) • Nashville, Tenn. • 11.22.24
40-49 points	45 • Samford (104-59) • Nashville, Tenn. • 11.22.24
Back-to-back 40+ points	49 • Hampton (94-45) • Nashville, Tenn. • 11.20.24
	45 • Samford (104-59) • Nashville, Tenn. • 11.22.24
<b>50+ points</b> 54	• Appalachian State (94-40) • Nashville, Tenn. • 12.01.24
Back-to-back 50+ points	52 • Lipscomb (102-50) • Memorial Gym • 11.04.24
	56 • Austin Peay (93-37) • Nashville, Tenn. • 11.08.24
Single-overtime win	vs. Lipscomb (72-71) • Nashville, Tenn. • 12.18.22
Double-overtime win	at Florida (106-98) • Gainesville, Fla. • 2.6.11
Triple-overtime win	NEVER OCCURRED

#### **OPPONENT MARGIN OF VICTORY**

1 point	vs. Florida (53-52) • Greenville, S.C. • 3.3.22
2 points	vs. Missouri (65-63) • Nashville, Tenn. • 1.14.24
20-30 points	25 • Tennessee • Nashville, Tenn. • 2.18.24
Back-to-back 20+ points	25 • LSU (88-63) • Baton Rouge, La. • 1.1.23
	21 • Ole Miss (74-53) • Oxford, Miss. • 1.5.23
30–39 points	37 • Alabama (98-61) • Tuscaloosa, Ala. • 1.26.20
40-49 points	48 • South Carolina (96-48) • Nashville, Tenn. • 1.19.23
50+ points	55 • South Carolina () • Columbia, S.C. • 01.24.22
Single-overtime win	Alabama (77-71) • Nashville, Tenn. • 2.6.22
Double-overtime win	Auburn (96-93) • Auburn, Ala. • 1.20.90
Triple-overtime win	NEVER OCCURRED

 $\mathbb{V}$ 

# LAST TIME...

A DORE SCORED 20 OR MORE PTS Khamil Pierre • 28 Pts at Miami • 12.04.24 Mikayla Blakes • 26 Pts at Miami • 12.04.24

TWO DORES SCORED 20 OR MORE PTS Khamil Pierre • 28 Pts at Miami • 12.04.24 Mikayla Blakes • 26 Pts at Miami • 12.04.24

AN OPPONENT SCORED 20 OR MORE PTS Grace VanSlooten, Michigan St. • 25 Pts • 11.27.24 Julia Ayrault, Michigan St. • 24 Pts • 11.27.24

TWO OPPONENTS SCORED 20 OR MORE PTS Grace VanSlooten, Michigan St. • 25 Pts • 11.27.24 Julia Ayrault, Michigan St. • 24 Pts • 11.27.24

A DORE SCORED 30 OR MORE PTS Iyana Moore • 37 Pts at Kentucky • 1.11.24

AN OPP. SCORED 30 OR MORE PTS Alivah Matharu, Florida • 35 Pts • 3.7.24

A DORE COLLECTED 15 OR MORE REBS Khamil Pierre • 15 Reb vs. Arizona • 11.26.24

AN OPP. COLLECTED 15 OR MORE REBS Angel Reese, LSU • 16 Reb • 2.8.24

A DORE COLLECTED 10 OR MORE AST Jordyn Cambridge • 12 Ast at Kentucky • 1.11.24

AN OPP. COLLECTED 10 OR MORE AST Alexis Morris, LSU • 12 Ast • 1.1.23

A DORE HAD FIVE OR MORE STL Mikayla Blakes • 7 Stl vs. App State • 12.01.24

AN OPP. COLLECTED FIVE OR MORE STL Grace VanSlooten, Michigan State • 5 Stl • 11.27.24

A DORE HAD FIVE OR MORE BLK Sacha Washington • 6 Blk vs. Dayton • 12.20.23

AN OPP. COLLECTED FIVE OR MORE BLK L'or Mputu, South Florida • 6 Blk • 11 .14.24

A DORE MADE 10-PLUS FG Khamil Pierre • 11 FGM at Miami • 12.04.24 Mikayla Blakes • 10 FGM at Miami • 12.04.24

A DORE MADE 10-PLUS FG IN BACK-TO-BACK GAMES Khamil Pierre • 10 FGM vs. Samford • 11.22.24 10 FGM vs. Arizona • 11.26.24

AN OPP. MADE 10 OR MORE FG Grace VanSlooten, Michigan State • 11 FGM • 11.27.24

A DORE ATTEMPTED 20 OR MORE FG Mikayla Blakes • 22 FGA at Miami • 12.04.24

AN OPP. ATTEMPTED 20 OR MORE FG Aliyah Matharu, Florida • 25 FGA • 3.7.24

A DORE MADE 10 OR MORE FREE THROWS Iyana Moore • 11 FTM vs. Georgia • 3.3.24

AN OPP. MADE 10 OR MORE FREE THROWS Diamond Battles, Georgia • 10 FTM • 2.5.23

A DORE MADE 5 OR MORE 3-PT FG Mikayla Blakes • 5 3PT FGM at Miami • 12.04.24

AN OPP. MADE 5 OR MORE 3-PT FG Sadie Stetson, Samford • 5 3PT FGM • 11.22.24

VANDY HAD 5 OR PLAYERS IN DBL FIGURES Five Players • vs. App State • 12.01.24

AN OPP. HAD 5 OR PLAYERS IN DBL FIGURES LSU • Five Players • 2.8.24

VANDY PLAYER HAD A DOUBLE-DOUBLE Khamil Pierre • 28 pt, 13 reb at Miami • 12.04.24

A DORE HAD CONSECUTIVE DOUBLE-DOUBLES Khamil Pierre · 3-Straight Games 25 pts, 15 reb vs. Arizona • 11.26.24 21 pts, 12 reb vs. Samford • 11.22.24 15 pts, 12 reb vs. Hampton • 11.20.24

AN OPP. HAD A DOUBLE-DOUBLE Javyn Nicholson, Georgia • 15 pts, 11 reb • 2.11.24

VANDY HAD 2 PLAYERS POST A DOUBLE-DOUBLE vs. Samford • 11.22.24 Khamil Pierre • 21 pts, 12 reb Leilani Kapinus • 11 pts, 10 reb

AN OPP. HAD 2 PLAYERS POST A DOUBLE-DOUBLE Michigan State • 11.27.24

Grace VanSlooten • 25 pts, 10 reb Julia Ayrault • 24 pts, 12 reb

VANDY HAD 3 PLAYERS POST A DBL-DBL vs. Western Kentucky • 11.15.23 Sacha Washington • 18 pts, 10 reb Jordyn Oliver • 15 pts, 10 reb Jordyn Cambridge • 11 pts, 13 reb

W

VANDY PLAYER HAD A TRIPLE-DOUBLE Jordyn Cambridge • vs. Texas A&M • 3.2.23 15 reb, 13 pts, 10 ast

ALL VANDY PLAYERS THAT PLAYED SCORED 9 players vs. Arizona • 11.26.24

**RECORD WHEN...** 

GAME 11 . vs. EVANSVILLE

2024-25 OVERALL	9-1
AT HOME	6-0
ON THE ROAD	2-0
NEUTRAL GAMES	1-1
IN OVERTIME	0-0
IN DOUBLE OVERTIME	0-0
AFTER A WIN	7-1
AFTER A LOSS	1-0
LEADING AT HALFTIME	9-0
TRAILING AT HALFTIME	O-1
	0-0
LEADING AFTER 1ST QUARTER	8-1
TRAILING AFTER 1ST QUARTER	1-0
TIED SCORE AFTER 1ST QUARTER	0-0
OUTSCORING OPP. IN 2ND HALF	8-0
OUTSCORED BY OPP. IN 2ND HALF	1-1
SCORING SAME PTS IN 2ND HALF	0-0
LEADING WITH 5 MIN. REMAINING TRAILING WITH 5 MIN. REMAINING	9-1 0-0
TIED WITH 5 MIN. REMAINING SCORING FEWER THAN 50 POINTS	<u> </u>
SCORING 50-59 POINTS	0-0
SCORING 60-69 POINTS	1-0
SCORING 70-79 POINTS	1-1
SCORING 80-89 POINTS	2-0
SCORING 90-99 POINTS	3-0
SCORING 100+ POINTS	2-0
ALLOWING 39-OR-FEWER POINTS	1-0
ALLOWING 40-49 POINTS	3-0
ALLOWING 50-59 POINTS	3-0
ALLOWING 60-69 POINTS	1-0
ALLOWING 70-79 POINTS	1-1
ALLOWING 80-89 POINTS	0-0
ALLOWING 90-OR-MORE POINTS	0-0
GAME DECIDED BY 1-POINT	0-0
GAME DECIDED BY 2-3 POINTS	0-0
GAME DECIDED BY 4-5 POINTS	0-0
GAME DECIDED BY 6-9 POINTS	O-1
GAME DECIDED BY 10-19 POINTS	3-0
GAME DECIDED BY 20-29 POINTS	1-O
GAME DECIDED BY 30-39 POINTS	0-0
GAME DECIDED BY 40-49 POINTS	2-0
GAME DECIDED BY 50+ POINTS	3-0
HIGHER FIELD GOAL PERCENTAGE	7-0
LOWER FIELD GOAL PERCENTAGE	2-1
SAME FIELD GOAL PERCENTAGE	0-0
SHOOTING LESS THAN 30%	0-0
SHOOTING 30-39%	2-0
SHOOTING 40-49%	2-1
SHOOTING 50+%	5-0
OPP. SHOOTING LESS 30%	3-0
OPP. SHOOTING 30-39%	4-0
OPP. SHOOTING 40-49%	1-1
OPP. SHOOTING 50+%	0-1
MORE MADE 3-PT THAN OPP.	6-0
FEWER MADE 3-PT THAN OPP.	2-1
SAME 3-PT MAKES AS OPP.	1-0
MAKING FEWER THAN FIVE 3-PT FG	O-1
MAKING BETWEEN 5-9 3-PT FG	8-0
MAKING 10+ 3-PT FG	1-0
ALLOWING FEWER THAN 5 3-PT FG	6-1
ALLOWING BETWEEN 5-9 3-PT FG	2-0
ALLOWING 10+ 3-PT FG	1-0

<u>9-1</u>	MAKING MORE FREE THROWS	8-0
6-0	MAKING FEWER FREE THROWS	O-1
2-0	MAKING SAME FREE THROWS	<u>1-0</u>
1-1	MAKING FEWER THEN 10 FREE THROWS	1-0
0-0	MAKING 10-19 FREE THROWS	6-1
0-0	MAKINGS 20+ FREE THROWS	2-0
7-1	OPP. MAKES 0-10 FREE THROWS	7-0
1-0	OPP. MAKES 10-19 FREE THROWS	2-1
9-0	OPP. MAKES 20+ FREE THROWS	0-0
O-1	OUTREBOUNDING OPP.	8-0
0-0	OUTREBOUNDED BY OPP.	1-1
8-1	SAME TOTAL OF REBOUNDS	0-0
1-0	FEWER THAN 10 ASSISTS	1-0
0-0	10-19 ASSISTS	4-1
8-0	20+ASSISTS	4-0
1-1	NO BLOCKS	0-0
0-0	1-4 BLOCKS	6-1
9-1	5+ BLOCKS	3-0
0-0	COMMITTING FEWER TURNOVERS	9-1
0-0	COMMITTING MORE TURNOVERS	0-0
0-0	COMMITTING SAME TURNOVERS	0-0
0-0	FORCING FEWER THAN 10 TURNOVERS	0-0
1-0	FORCING 10-19 TURNOVERS	0-0
1-1	FORCING 20+ TURNOVERS	9-1
2-0	IN DAY GAMES	5-1
3-0	IN NIGHT GAMES	4-0
2-0	ON SUNDAY	2-0
1-0	ON MONDAY	1-0
3-0	ON TUESDAY	1-0
3-0	ON WEDNESDAY	2-1
1-0	ON THURSDAY	1-0
1-1	ON FRIDAY	2-0
0-0	ON SATURDAY	0-0
0-0	IN NOVEMBER	<u> </u>
0-0	IN DECEMBER	2-0
0-0	IN JANUARY	0-0
0-0	IN FEBRUARY	0-0
O-1	IN MARCH	0-0
3-0	VS. SEC	0-0
1-0	VS. SEC AT MEMORIAL GYM	0-0
0-0	VS. SEC ON THE ROAD	0-0
2-0	VS. RANKED OPPONENTS	0-0
3-0	WINNING THE OPENING TIP	<u> </u>
7-0	LOSING THE OPENING TIP	
2-1		2-0
0-0	WEARING WHITE WEARING VANDY SCRIPT WHITE	3-1 1-0
0-0		-
2-0	WEARING GOLD	1-0
2-1	WEARING BLACK	2-0
<u>5-0</u>	WEARING V BLACK	1-0
<u>3-0</u> 3-0	WEARING GRAY	1-0
3-0 4-0	WEARING PLAY4KAY JERSEY	0-0
4-0 1_1		



#### VANDERBILT WOMEN'S BASKETBALL GAME NOTES

V

GAME 11 • vs. EVANSVILLE

# **2024-25 GAME LEADERS**

OPPONENT	DATE	SCORE	W/L	POINTS	REBOUNDS	ASSISTS	STEALS	BLOCKS
Lipscomb	11-04-24	102-50	W	Pierre (25)	Pierre (14)	Blakes (5)	Greene (6)	Mitchell (1)
Austin Peay	11-08-24	93-37	W	Blakes/Moore (16)	Pierre (10)	Greene/Moore (3)	Blakes (3)	Kapinus/Makurat/Nwaba (2)
at South Florida	11-14-24	62-49	W	Pierre (17)	Pierre (10)	Oliver (3)	Blakes/Oliver (2)	
Butler	11-17-24	81-52	W	Blakes (29)	Pierre (8)	Oliver (6)	Pierre (4)	Kapinus/Nwaba (1)
Hampton	11-20-24	94-45	W	Blakes (22)	Pierre (12)	Blakes (8)	Blakes/Pierre (3)	Nwaba (3)
Samford	11-22-24	104-59	W	Pierre (21)	Pierre (12)	Greene/Kapinus (6)	Kapinus/Pierre (4)	Blakes/Kapinus/Mitchell (1)
vs. Arizona	11-26-24	71-60	W	Pierre (25)	Pierre (15)	Blakes/Moore (4)	Pierre (7)	Kapinus (2)
vs. Michigan State	11-27-24	70-78	L	Pierre (19)	Mitchell/Oliver/Pierre (6)	Oliver/Pierre (4)	Pierre (4)	Kapinus/Mitchell/Oliver (1)
Appalachian State	12-01-24	94-40	W	Blakes (20)	Kapinus/Pissott (7)	Blakes (6)	Blakes (7)	Nwaba (1)
at Miami (Fla.)	12-04-24	88-70	W	Pierre (28)	Pierre (13)	Moore (7)	Pierre (4)	Moore (1)
Evansville	12-14-24							
at Dayton	12-19-24							
West Georgia	12-21-24							
Alabama A&M	12-29-24							
Georgia	01-02-25							
Kentucky	01-05-25							
at Ole Miss	01-09-25							
at LSU	01-13-25							
Tennessee	01-19-25							
Arkansas	01-23-25							
at Alabama	01-26-25							
at Florida	01-30-25							
Ole Miss	02-02-25							
at Texas	02-06-25							
Mississippi State	02-13-25							
at Auburn	02-16-25							
at Oklahoma	02-20-25							
South Carolina	02-23-25							
Texas A&M	02-27-25							
at Missouri	03-02-25							

POINTS		REBOUNDS		ASSISTS		STEALS		BLOCKS	
Khamil Pierre	6 (5-1)	Khamil Pierre	9 (8-1)	Mikayla Blakes	4 (4-0)	Khamil Pierre	6 (5-1)	Lelilani Kapinus	5 (4-1)
Mikayla Blakes	4 (4-0)	Leilani Kapinus	1 (1-0)	Iyana Moore	3 (3-0)	Mikayla Blakes	4 (4-0)	Jane Nwaba	4 (4-0)
Iyana Moore	1 (1-0)	Justine Pissott	1 (1-0)	Jordyn Oliver	3 (2-1)	Madison Greene	1 (1-0)	Aiyana Mitchell	3 (2-1)
-		Aiyana Mitchell	1 (0-1)	Madison Greene	2 (2-0)	Leilani Kapinus	1 (1-0)	Mikayla Blakes	1 (1-0)
		Jordyn Oliver	1 (0-1)	Leilani Kapinus	1 (1-0)	Jordyn Oliver	1 (1-0)	Aga Makurat	1 (1-0)
				Khamil Pierre	1 (0-1)			Iyana Moore	1 (1-0)
								Jordyn Oliver	1 (0-1)

# 2024-25 GAME HIGHS & LOWS

HIGHS
-------

 $\mathbb{V}$ 

Points	104	vs. Samford (11/22/24)
FG Made	43	vs. Lipscomb (11/4/24)
FG Attempts	83	vs. Samford (11/22/24)
3-Pt FG Made	13	vs. Appalachian St. (12/1/24)
3-PT FG Attempts	38	vs. Appalachian St. (12/1/24)
FT Made	23	vs. Austin Peay (11/8/24)
		vs. Arizona (11/26/24)
FT Attempts	31	vs. Arizona (11/26/24)
Rebounds	56	vs. Samford (11/22/24)
Assists	23	vs. Samford (11/22/24)
		vs. Appalachian St. (12/1/24)
Steals	19	vs. Arizona (11/26/24)
Blocks	8	vs. Austin Peay (11/8/24)
Turnovers	23	vs. Arizona (11/26/24)
Fouls	22	vs. Michigan State (11/27/24)

#### LOWS

Points	62	at South Florida (11/14/24)
FG Made	21	vs. Arizona (11/26/24)
FG Attempts	54	vs. Arizona (11/26/24)
3-Pt FG Made	3	vs. Michigan State (11/27/24)
3-PT FG Attempts	14	vs. Arizona (11/26/24)
		vs. Michigan State (11/27/24)
FT Made	3	at South Florida (11/14/24)
FT Attempts	8	at South Florida (11/14/24)
Rebounds	33	vs. Butler (11/17/24)
Assists	6	at South Florida (11/14/24)
Steals	7	at Miami (12/4/24)
Blocks	0	at South Florida (11/14/24)
Turnovers	6	vs. Appalachian St. (12/1/24)
Fouls	11	at South Florida (11/14/24)
		vs. Hampton (11/20/24)

# **VANDERBILT STATS**

# **BENCH PRODUCTION**

Game	VU-OPP	Diff.	Top Bench Scorer
Lipscomb	31-25	+6	Madison Greene, 14
Austin Peay	35-12	+23	Madison Greene, 13
at South Fla.	6-32	-26	Makurat/Mitchell/Moore, 2
Butler	17-18	-1	Aiyana Mitchell, 6
Hampton	33-18	+15	Madison Greene, 11
Samford	43-18	+25	Madison Greene, 16
vs. Arizona	15-6	+9	Leilani Kapinus, 7
vs. Michigan	St. 7-9	-2	Aiyana Mitchell, 6
Appalachian	St. 31-24	+7	Aga Makurat, 7
<u>at Miami</u>	17-11	+6	Leilani Kapinus, 8
Total	235-173	+62	Madison Greene, 67
AVG.	23.5-17.3	+6.2	Madison Greene, 11.2 ppg

SPECIALI	Y STAT	5	2nd	
Game	Paint	Off TO	Chance	<b>Fastbreak</b>
Lipscomb	70-22	22-8	23-8	27-3
Austin Peay	42-20	33-10	20-4	24-1
at South Fla.	28-24	19-12	12-7	3-4
Butler	30-20	41-13	10-7	14-7
Hampton	46-28	36-12	19-4	13-6
Samford	60-22	24-3	28-9	26-9
vs. Arizona	20-40	29-19	17-13	9-8
vs. Michigan S	it. 42-48	23-20	14-16	26-9
Appalachian S	St. 38-22	33-7	21-7	21-2
at Miami	46-40	27-14	16-2	8-3
Total	422-286	287-118	180-77	171-52
AVG.	42.2-28.6	28.7-11.8	18.0-7.7	17.1-5.2

 $\bigvee$ 



#### **2024-25 GAME COMPARISON**

Opponent	1st	2nd	3rd	4th	Final	Mar	Total FG	FG Pct	3-Pointers	3FG Pct	Free Throws	FT Pct	Rebs	Mar	Ast	TOver	Block	Steal	Fouls
Lipscomb	31-15	22-10	<b>28</b> -14	21-11	<b>102</b> -50	+52	<b>43</b> -81/17- <b>61</b>	.531/.279	<b>5</b> -17/6- <b>35</b>	.294/.171	11-14/ <b>10-17</b>	.786/.588	54/32	+22	17/6	12/23	1/2	15/ <b>2</b>	15/17
Austin Peay	24-16	<b>28</b> -10	26-4	15-7	93- <b>37</b>	+56	32-71/ <b>15</b> -52	.451/.288	6-17/ <b>3</b> -14	.353/.214	<b>23</b> -30/4-14	.767/ <b>.286</b>	55/28	+27	15/6	12/25	8/2	10/6	15/ <b>27</b>
at South Florida	19-17	<b>15</b> -9	20-11	8-12	<b>62</b> -49	+13	26-68/21-57	.382/.368	7-28/4-18	.250/.222	3-8/3-3	.375/1.000	37/43	-6	6/13	12/23	0/8	8/5	11/14
Butler	17-8	20-12	22-16	22-16	81-52	+19	29- <b>57</b> /18- <b>47</b>	.509/.383	8-18/8-18	.444/.444	15-19/8-11	.789/.727	33/25	+8	18/12	21/30	2/0	17/12	16/16
Hampton	23- <b>21</b>	28-7	25-4	18-13	94-45	+49	38-70/18-49	.543/.367	8-25/ <b>3-12</b>	.320/.250	10-12/6-8	.833/.750	40/24	+16	22/9	11/24	6/1	11/7	<i>11</i> /15
Samford	19- <b>21</b>	24-8	23-16	38-14	104-59	+45	42- <b>83</b> /22-56	.506/.393	8-19/ <b>11</b> -29	.421/.379	12-20/4-8	.600/.500	<b>56</b> /26	+30	<b>23</b> /16	11/22	3/2	17/8	17/19
vs. Arizona	15-7	16-11	19- <b>19</b>	21- <b>23</b>	71-60	+11	<b>21-54/25-</b> 58	.389/ <b>.431</b>	6- <b>14</b> /4-16	.429/.250	<b>23-31</b> /6-11	.742/.545	40/33	+7	12/12	<b>23</b> /26	2/2	<b>19</b> /11	<b>19</b> /22
vs. Michigan Stat	e 19-16	8-13	22-16	21-33	70-78	-8	26-64/28-65	.496/.431	3-14/4-12	.214/.333	15-20/18-25	.750/.720	34/48	-14	17/15	21/24	3/7	15/14	22/21
Appalachian Sta	te 33-2	18- <b>13</b>	<b>14</b> -16	29-9	94-40	+54	33-77/16-54	.429/.296	<b>13-38/3-</b> 16	.342/.188	15-15/5-8	1.000/.625	48/36	+12	23/8	6/21	1/3	14/3	10/15
at Miami	23-13	23-18	23-24	19-15	88-70	+18	34-68/28-53	.500/.528	9-24/6-17	.375/.353	11-15/8-11	.733/.727	36/24	+12	20/14	15/21	1/1	7/8	16/16
Evansville																			
at Dayton																			
West Georgia																			
Alabama A&M																			
Georgia																			
Kentucky																			
at Ole Miss																			
at LSU																			
Tennessee																			
Arkansas																			
at Alabama																			
at Florida																			
Ole Miss																			
at Texas						_													
Mississippi State																			
at Auburn																			
at Oklahoma																			
South Carolina																			
Texas A&M																			
at Missouri																			
SEASON TOTAL	223-139	202-111	222-140	212-153	859-540	+319	324-693/208-552	.468/.377	73-214/52-187	.341/.278	138-184/72-116	.750/.621	433/319	+114	173/111	144/239	27/28	133/80	154/180
SEASON AVG	22.3-13.9		22.2-14.0		85.9-54.0	+31.9	32.4-69.3/20.8-55.2		7.3-21.4/5.2-18.7	-	13.8-18.4/7.2-11.6					14.4/23.9			-
							,		.,				.,				,	CH   SEAS	

 $\mathbb{V}$ 

#### SEASON HIGH | SEASON LOW

V

## **2024-25 GAME-BY-GAME STATS**

				Tota	I	3-Pointe	ers	Free th	rows		Rebo	ounds								
Opponent	Date	Score		FG-FGA	РСТ	3FG-3FGA	РСТ	FT-FTA	РСТ	OFF	DEF	тот	AVG	PF	Α	то	BLK	STL	PTS	AVG
Lipscomb	11/04/2024	102-50	W	43-81	.531	5-17	.294	11-14	.786	22	32	54	54.0	17	17	12	1	15	102	102.0
Austin Peay	11/08/2024	93-37	W	32-71	.451	6-17	.353	23-30	.767	21	34	55	54.5	15	15	12	8	10	93	97.5
at South Fla.	11/14/2024	62-49	W	26-68	.382	7-28	.250	3-8	.375	12	25	37	48.7	11	6	12	0	8	62	85.7
Butler	11/17/2024	81-52	W	29-57	.509	8-18	.444	15-19	.789	13	20	33	44.8	16	18	21	2	17	81	84.5
Hampton	11/20/2024	94-45	W	38-70	.543	8-25	.320	10-12	.833	15	25	40	43.8	11	22	11	6	11	94	86.4
Samford	11/22/2024	104-59	W	42-83	.506	8-19	.421	12-20	.600	27	29	56	45.8	17	23	11	3	17	104	89.3
vs Arizona	11/26/2024	71-60	W	21-54	.389	6-14	.429	23-31	.742	15	25	40	45.0	19	12	23	2	19	71	86.7
vs Michigan St.	11/27/2024	70-78	L	26-64	.406	3-14	.214	15-20	.750	14	20	34	43.6	22	17	21	3	15	70	84.6
App State	12/01/2024	94-40	W	33-77	.429	13-38	.342	15-15	1.000	18	30	48	44.1	10	23	6	1	14	94	85.7
at Miami (FL)	12/04/2024	88-70	W	34-68	.500	9-24	.375	11-15	.733	17	19	36	43.3	16	20	15	1	7	88	85.9
Total		859		324-693	.468	73-214	.341	138-184	.750	174	259	433	43.3	154	173	144	27	133	859	85.9
Opponents		540		208-552	.377	52-187	.278	72-116	.621	103	216	319	31.9	180	111	239	28	80	540	54.0

#### **Vanderbilt Averages**

 $\mathbb{V}$ 

Games Played	Points/ game	FG Pct	3FG Pct	FT Pct	Rebounds/ game	Assists/ game	Turnovers/ game	Assist/Turnover ratio	Steals/ game	Blocks/ game
10	85.9	46.8	34.1	75.0	43.3	17.3	14.4	1.2	13.3	2.7



#### THE SHEA RALPH FILE

#### Head Coach Vanderbilt (2021-Current)

- 60-49 overall record in four seasons at Vanderbilt

- Guided Vanderbilt to its first NCAA Tournament bid since the 2014 NCAA Tournament in 2023-24 and posted the Dores' first NCAA Tournament victory since 2013
- Posted the largest win improvement from one season to next in school history during the 2023-24 season, as Vandy's 23 victories marked an 11-win improvement from 2022-23
- Led Vanderbilt to its first postseason bid since the 2013-14 campaign with an appearance in the 2022 WNIT in her debut season in 2021-22

- Guided Vandy to a school record six SEC road wins in '23-'24

- Five players have earned All-SEC honors under Ralph

#### Assistant Coach

UConn (2008-2021) - 462-22 in 13 seasons as an assistant coach at UConn - Won Six NCAA National Championships - 12 Final Four Appearances - 16 Conference Titles - Coached 21 WNBA Draft Picks, 9 top-5 picks, three No. 1 picks

#### Assistant Coach

Pittsburgh (2003-2008) - 86-66 in five seasons as an assistant coach at Pittsburgh - 2008 Sweet 16 Appearance - Two NCAA Tournament Appearances (2007 & 08) - 2006 WNIT Final Four

#### Player

UConn (1996-2001) - Drafted by Utah Starzz in 2001 WNBA Draft - Scored 1,678 career points, Ranks 8th in UConn history - Won 2000 NCAA National Championship - 2000 NCAA Women's Final Four MVP - 2000 Big East Player of the Year - 2000 All-American

- 2000 Sports Illustrated Women's College Player of the Year
- Honda Award Winner

# SHEA RALPH HEAD COACH FOURTH SEASON UConn - '01

Shea Ralph was named the sixth head coach in Vanderbilt women's basketball history on April 13, 2021. The 2024-25 campaign marks her fourth season leading the Commodores.

Ralph orchestrated one of the biggest turnarounds in program history during the 2023-24 season, as the Commodores went from being projected last in the SEC preseason polls to earning the program's first bid into the NCAA Tournament in 10 seasons.

Vanderbilt went 23-10 in Year 3 under Ralph's direction, as the Commodores made their first appearance in the NCAA Tournament since the 2013-14 campaign. The 23 wins marked an 11-win improvement from a season ago, which is the second-largest win improvement from one season to the next in program history.

The Commodores went out and proved the preseason prognosticators wrong in 2023-24, as Vandy finished sixth in the SEC after being picked 13th in the Preseason SEC Coaches Poll and 14th in the Preseason SEC Media Poll. The Dores went 9-7 in SEC play and won a program-record six road SEC games. The nine SEC wins were the most for Vanderbilt since the 2012-13 campaign. The Commodores earned the No. 6 seed in the 2024 SEC Women's Basketball Tournament, which was the program's highest seed at the SEC Tournament since 2011.

Vanderbilt's at-large bid into the 2024 NCAA



Tournament marked the second time in her three seasons that Ralph has led the Commodores to the postseason.

A total of three Commodores earned All-SEC honors in Year 3 under Ralph. Iyana Moore made her first appearance on the All-SEC second team, while Jordyn Cambridge was named to the All-SEC defensive team for a school-record third time. Khamil Pierre was named to the All-SEC freshman team, making her the third Commodore to earn a spot on the team under Ralph, joining Moore and Sacha Washington. Pierre also was named SEC Freshman of the Week a program record five times during the season.

Vanderbilt's hard-nosed and gritty approach helped the Commodores become one of the elite defensive teams in the SEC, as Vandy ranked third in steals per game at 10.2 steals. The Dores' 315 steals during the 2023-24 campaign are the third-most in a season in program history.

Vanderbilt was hit hard with a plethora of preseason injuries to begin the 2022-23 campaign. Coach Ralph was able to rally the Commodores and record a second-straight double-digit win season, marking the first time in six years that Vandy has posted back-to-back double-digit win campaigns.

During the 2022-23 campaign, Ralph guided Vanderbilt to a winning record inside Memorial Gymnasium for the 38th time in the last 40 seasons. The Commodores won nine games at Memorial Gym, which included victories over Texas A&M, Arkansas, and Kentucky.

Ralph was key in the development of Ciaja Harbison, who transferred into the program for her graduate season and become one of the most prolific scorers in the SEC. Harbison earned second team All-SEC honors after averaging 19.6 points per game and shot 40.6% from the field. The only player in the SEC to score 40 points in a game this season, Harbison had three outings with 30-plus points among the 23 times she has scored in double figures while recording the

highest scoring average of her collegiate career. Harbison has led the Commodores in scoring 16 times, assists on 20 occasions and steals in 15 games. Harbison tied a school record with 41 points and added five steals in a January win over Texas A&M

In her inaugural season, Ralph led Vanderbilt to its first postseason appearance since 2014. The Commodores reached the third round of the Women's National Invitation Tournament, their longest postseason run since 2013. Vanderbilt also recorded its first SEC Tournament victory in six years when it defeated Texas A&M 85-69 on March 2, 2022.



In all, Ralph accrued the third-most wins of any women's basketball coach in a debut season. That included a 63-59 victory against No. 15 Florida in Memorial Gymnasium on Feb. 24, 2022, the program's first win against a ranked opponent since 2020.

Ralph wasted no time helping individual student-athletes realize their full potential. Jordyn Cambridge, Iyana Moore and Sacha Washington earned All-SEC accolades during the 2021-22 campaign. Cambridge recorded the program's first postseason triple-double during the SEC Tournament, while she and Moore contributed to a program-record 17 3-pointers against Alabama State on Dec. 28, 2021.

A seven-time national champion as a student-athlete or coach, Ralph arrived at Vanderbilt after spending the previous 13 seasons as an assistant coach alongside Geno Auriemma at the University of Connecticut. While serving as a coach at her alma mater, Ralph helped guide the Huskies to 12 Final Four appearances and six national championships, including a record four consecutive titles from 2013-16.

Ralph was an instrumental figure in recruiting and player development with the Huskies. She mentored standouts like Paige Bueckers, who in 2020-21 became the first freshman to sweep the major national player-of-the-year awards:

# RALPH'S CAREER RECORD

RALF	I S CAREEI				
SEASON	TEAM	OVERALL	CONF.	CONF. FINISH	POSTSEASON
1996-97	UConn (Player)	33-1	18-0	1st	Elite Eight
1997-98	UConn (Player)	34-3	17-1	1st	Elite Eight
1998-99	UConn (Player)	29-5	17-1	T-1st	Sweet 16
1999-00	UConn (Player)	36-1	18-0	T-1st	NCAA Champions
2000-01	UConn (Player)	32-3	17-1	1st	Final Four
2003-04	Pittsburgh (AC)	6-20	2-14	13th	
2004-05	Pittsburgh (AC)	13-15	5-11	10th	
2005-06	Pittsburgh (AC)	22-11	9-7	T-6th	WNIT Final Four
2006-07	Pittsburgh (AC)	24-9	10-6	T-5th	NCAA 2nd Rd
2007-08	Pittsburgh (AC)	24-11	10-6	T-5th	Sweet 16
2008-09	UConn (AC)	39-0	16-0	1st	NCAA Champions
2009-10	UConn (AC)	39-0	16-0	1st	NCAA Champions
2010-11	UConn (AC)	36-2	16-0	1st	Final Four
2011-12	UConn (AC)	33-5	13-3	T-2nd	Final Four
2012-13	UConn (AC)	35-4	14-2	2nd	NCAA Champions
2013-14	UConn (AC)	40-0	18-0	1st	NCAA Champions
2014-15	UConn (AC)	38-1	18-0	1st	NCAA Champions
2015-16	UConn (AC)	38-0	18-0	1st	NCAA Champions
2016-17	UConn (AC)	36-1	16-0	1st	Final Four
2017-18	UConn (AC)	36-1	16-0	1st	Final Four
2018-19	UConn (AC)	35-3	16-0	1st	Final Four
2019-20	UConn (AC)	29-3	16-0	1st	Tournament Canceled
2020-21	UConn (AC)	28-2	18-0	1st	Final Four
2021-22	Vanderbilt (HC)	16-19	4-12	T-12th	WNIT Sweet 16
2022-23	Vanderbilt (HC)	12-19	3-13	12th	
2023-24	Vanderbilt (HC)	23-10	9-7	6th	NCAA 1st Rd
2024-25	Vanderbilt (HC)	9-1	0-0		
	AT \ / A				

#### AT VANDERBILT: 60-49 (.550) - Three Seasons TOTAL: 775-149 (.839) - 27 Seasons

7- NCAA National Titles ('00, '09, '10, '13, '14, '15, '16)

14 - NCAA Final Fours ('00, '01, '09, '10, '11, '12, '13, '14, '15, '16, '17, '18, '19) 16 - NCAA Elite Eights ('97, '98, '00, '01, '09, '10, '11, '12, '13, '14, '15, '16, '17, '18, '19) 18 - NCAA Sweet 16 Appearances | 16 - Conference Regular Season Championships

the Naismith Trophy, Associated Press Player of the Year, USBWA National Player of the Year, Lieberman Award and Wooden Award.

In all, Ralph worked with 21 WNBA draft picks at UConn, including nine top-five picks and three No. 1 overall selections: Tina Charles, Maya Moore and Breanna Stewart.

Prior to returning to UConn as an assistant, Ralph spent five seasons at the University of Pittsburgh from 2003-08. She was instrumental in a period of unprecedented success, helping the Panthers improve from single-digit victories to at least 22 victories in each of her final three seasons. Pitt also reached the Sweet 16 for the first time in program history in 2008.

As one of the most celebrated student-athletes in women's basketball history, Ralph ranks eighth in UConn's storied record book with 1,678 points. She also ranks among the program's all-time top 10 in career assists (456), steals (252) and field goal percentage (57.9). Ralph graduated from Connecticut in 2001 with a degree in exercise physiology.

In leading UConn to a national championship in 2000, Ralph was named an All-American and Big East Player of the Year. She was selected at the most valuable player in the 2000 NCAA Women's Final Four. She also won the Honda Award, presented to the premier female student-athlete in 12 collegiate sports, and the "Sports Illustrated for Women" Player of the Year.

Ralph was selected by the Utah Starzz in the 2001 WNBA Draft, but was unable to pursue a professional career due to a knee injury.

Ralph and her husband, Tom Garrick, have one daughter, Maysen. Currently a member of the Vanderbilt coaching staff, Garrick served as head coach of the UMass-Lowell women's basketball program from 2018-21 and previously served as a Vanderbilt assistant from 2009-15.

 $\mathbb{X}$ 

GAME 11 . vs. EVANSVILLE

@mikaylablakes

d @mikaylablakes

@mikaylablakes



1 MIKAYLA BLAKES

#### G // 5-8 // Fr. // Somerset, N.J. (Rutgers Prep HS)

#### SEASON HIGHS

Points // 29, Butler (11/17/24) FG Made // 10, at Miami (12/04/24) FG Attempts // 22, at Miami (12/04/24) 3-Pt Made // 5 (2x), Last: at Miami (12/04/24) 3-Pt Attempt // 9, Butler (11/17/24) FT Made // 7, Butler (11/17/24) FT Attempt // 8, Butler (11/17/24) Rebounds // 5, Lipscomb (11/4/24) Assists // 8, Hampton (11/20/24) Steals // 7, vs. Appalachian State (12/1/24) Blocks // 1 (2x), Last: Samford (11/22/24) Minutes // 37, at Miami (12/04/24)

# CAREER HIGHS

Points // 29, Butler (11/17/24) FG Made // 10, at Miami (12/04/24) FG Attempts // 22, at Miami (12/04/24) 3-Pt Made // 5 (2x), Last: at Miami (12/04/24) 3-Pt Attempt // 9, Butler (11/17/24) FT Made // 7, Butler (11/17/24) FT Attempt // 8, Butler (11/17/24) Rebounds // 5, Lipscomb (11/4/24) Assists // 8, Hampton (11/20/24) Steals // 7, vs. Appalachian State (12/1/24) Blocks // 1 (2x), Last: Samford (11/22/24) Minutes // 37, at Miami (12/04/24)

 $\nabla$ 

Three-Time SEC Freshman of the Week - Nov. 19, Nov. 26, Dec. 10
First Dore freshman to score double-digit points in her first 10 games at Vandy since at least 2009-10

• Her 29 pts vs. Butler ties her for the 5th-most points scored by a Vandy freshman

Scored 20-plus points a team-high six games

 ${\boldsymbol \cdot}$  Ranked No. 8 nationally in the Class of 2024 by HoopGurlz/espnW

 ${\boldsymbol \cdot}$  Highest-ranked prospect to sign with Vanderbilt under Coach Ralph

SUPERLATIVES	24-25	CAREER	SUPERLATIVES	24-25	CAREER
10+ POINTS	10	10	3+ STEALS	5	5
15+ POINTS	8	8	2+ BLOCKS		
20+ POINTS	6	6	DOUBLE-DOUBLES		
30+ POINTS			LED VANDY IN PTS	4	4
MADE 3+ 3-PT FG	4	4	LED VANDY IN REB		
10+ REBS			LED VANDY IN AST	4	4
3+ ASSISTS	7	7	LED VANDY IN STL	З	З
3+ A551515	/	/	LED VANDY IN BLK	1	1

# GAME-BY-GAME

						G		F-R	Y-G											
DATE	OPPONENT	GS	MIN	FGM/A	FG%	3FG/A	3P%	FTM/A	FG%	OFF	DEF	тот	AVG	PF	AST	T/O	BLK	STL	PTS	AVG
11.4.24	LIPSCOMB	*	25:31	9-18	.500	2-7	.286	3-3	1.000	2	З	5	5.0	2	5	0	0	2	23	23.0
11.8.24	AUSTIN PEAY	*	15:31	5-8	.625	2-4	.500	4-5	.800	2	1	З	4.0	1	1	2	1	З	16	19.5
11.14.24	AT SOUTH FLORID	A *	31:24	6-14	.429	2-8	.250	2-4	.500	0	2	2	3.3	1	1	5	0	2	16	18.3
<u>11.17.24</u>	BUTLER	*	35:34	9-18	.500	4-9	.444	7-8	.875	1	1	2	3.0	З	2	З	0	З	29	21.0
<u>11.20.24</u>	HAMPTON	*	29:14	9-14	.643	1-5	.200	3-5	.600	1	2	3	3.0	2	8	З	0	З	22	21.2
<u>11.22.24</u>	SAMFORD	*	23:12	5-12	.417	2-5	.400	2-2	1.000	1	2	З	3.0	2	5	3	1	2	14	20.0
<u>11.26.24</u>	VS. ARIZONA	*	34:31	6-14	.429	5-8	.625	6-6	1.000	0	2	2	2.9	4	4	1	0	4	23	20.4
<u>11.27.24</u>	VS. MICHIGAN ST.	*	26:36	3-10	.300	1-4	.250	6-6	1.000	1	0	1	2.6	3	3	3	0	2	13	19.5
12.1.24	APPALACHIAN ST.	*	28:35	7-15	.467	2-8	.250	4-4	1.000	2	1	З	2.7	2	6	2	0	7	20	19.6
12.4.24	AT MIAMI	*	37:14	10-22	.455	5-14	.357	1-2	.500	0	1	1	2.5	2	3	3	0	0	26	20.2
<u>12.14.24</u>	EVANSVILLE																			
<u>12.19.24</u>	AT DAYTON																			
12.21.24	WEST GEORGIA																			
<u>12.29.24</u>	ALABAMA A&M																			
1.2.25	GEORGIA																			
<u>1.5.25</u>	KENTUCKY																			
<u>1.9.25</u>	AT OLE MISS																			
1.13.25	AT LSU																			
<u>1.19.25</u>	TENNESSEE																			
1.23.25	ARKANSAS																			
<u>1.26.25</u>	AT ALABAMA																			
1.30.25	AT FLORIDA																			
2.2.25	OLE MISS																			
2.6.25	AT TEXAS																			
2.13.25	MISSISSIPPI ST.																			
2.16.25	AT AUBURN																			
2.20.25	AT OKLAHOMA																			
2.23.25	SOUTH CAROLINA																			
2.27.25	TEXAS A&M																			
3.2.25	AT MISSOURI																			
TOTAL		10	287:21	69-145	.476	26-72	.361	38-45	.844	10	15	25	2.5	22	38	25	2	28	202	20.2

# **CAREER STATS**

YEAR	GP	GS	MIN	AVG	FG	FGA	РСТ	3FG	3FGA	3PCT	FT	FTA	РСТ	OFF	DEF	TOT	AVG	PF	FO	AST	то	BLK	STL	PTS	AVG
2024-25	10	10	287	28.7	69	145	.476	26	72	.361	38	45	.844	10	15	25	2.5	22	0	38	25	2	28	202	20.2
CAREER	10	10	287	28.7	69	145	.476	26	72	.361	38	45	.844	10	15	25	2.5	22	0	38	25	2	28	202	20.2

ጌ

🖸 @\_jadabrown

@brownjadaa
@jadabrown\_\_



2 JADA BROWN

#### G // 5-8 // Jr. // Bentonville, Ark. (Bentonville HS)

**SEASON HIGHS** 

Points // 4, Lipscomb (11/4/24) FG Made // 1 (2x), Last: App State (12/1/24) FG Attempts // 2, Lipscomb (11/4/24) 3-Pt Made // 1, Appalachian State (12/1/24) 3-Pt Attempt // 1 (2x), Last: App State (12/1/24) FT Made // 2, Lipscomb (11/4/24) FT Attempt // 2, Lipscomb (11/4/24) Rebounds // 2 (3x), Last: App State (12/1/24) Assists // 1 (3x), Last: App State (12/1/24) Steals // 2, Austin Peay (11/8/24) Blocks // --

Minutes // 13, Lipscomb (11/4/24)

Points // 12, vs. NC State (11/24/22) FG Made // 4, vs. NC State (11/24/22) FG Attempts // 12, Samford (11/10/22) 3-Pt Made // 4, vs. NC State (11/24/22) 3-Pt Attempt // 8, at LSU (01/01/23) FT Made // 2 (3x), Last: Lipscomb (11/4/24) FT Attempt // 2 (5x), Last: Lipscomb (11/4/24) Rebounds // 4 (4x), Last Radford (12/31/23) Assists // 5, Tarleton State (11/15/22) Steals // 2 (4x), Last: Austin Peay (11/8/24) Blocks // 1 (2x), Last: Florida (01/22/23) Minutes // 42, Lipscomb (12/18/22)

**CAREER HIGHS** 

Scored 4 pts in 13 min. vs. Lipscomb in the 2024-25 season opener
Played in 56 career games with 22 starts at Vanderbilt

 Scored career-best 12 pts vs. NC State after 4-of-4 from 3-pt range on 11.24.22

• SEC Winter Academic Honor Roll ('24)

Majoring in Human & Organizational Development

I	SUPERLATIVES	24-25	CAREER	SUPERLATIVES	24-25	CAREER
	10+ POINTS		2	3+ STEALS		
	15+ POINTS			2+ BLOCKS		
	20+ POINTS			DOUBLE-DOUBLES		
	30+ POINTS			LED VANDY IN PTS		
			2	LED VANDY IN REB		
	MADE 3+ 3-PT FG		3	LED VANDY IN AST		1
	10+ REBS			LED VANDY IN STL		
	3+ ASSISTS		1	LED VANDY IN BLK		

#### GAME-BY-GAME

						G	AM	E-B	Y-G											
DATE	OPPONENT	GS	MIN	FGM/A	A FG%	3FG/A	3P%	FTM/A	FG%	OFF	DEF	тот	AVG	PF	AST	T/O	BLK	STL	PTS	AVG
11.4.24	LIPSCOMB		12:44	1-2	.500	0-0	.000	2-2	1.000	1	0	1	1.0	З	0	0	0	0	4	4.0
11.8.24	AUSTIN PEAY		08:06	O-1	.000	0-1	.000	0-0	.000	1	1	2	1.5	2	1	0	0	2	0	2.0
11.14.24	AT SOUTH FLORIDA	4	01:49	0-0	.000	0-0	.000	0-0	.000	0	0	0	1.0	0	0	0	0	0	0	1.3
<u>11.17.24</u>	BUTLER		03:55	0-1	.000	0-0	.000	0-0	.000	1	0	1	1.0	0	1	0	0	0	0	1.0
<u>11.20.24</u>	HAMPTON		03:57	0-0	.000	0-0	.000	0-0	.000	1	1	2	1.2	0	0	1	0	0	0	0.8
<u>11.22.24</u>	SAMFORD		02:55	0-0	.000	0-0	.000	0-0	.000	0	0	0	1.0	1	0	0	0	0	0	0.7
11.26.24	VS. ARIZONA						DN	P - COA	CHES D	ECISI	ON									
<u>11.27.24</u>	VS. MICHIGAN ST.						DN	P - COA	CHES D	ECISI	ON									
12.1.24	APPALACHIAN ST.		05:46	1-1	1.000	1-1	1.000	0-0	.000	0	2	2	1.1	0	1	0	0	1	3	1.0
12.4.24	AT MIAMI						DN		CHES D	ECISI	ON									
<u>12.14.24</u>	EVANSVILLE																			
<u>12.19.24</u>	AT DAYTON																			
<u>12.21.24</u>	WEST GEORGIA																			
<u>12.29.24</u>	ALABAMA A&M																			
1.2.25	GEORGIA																			
1.5.25	KENTUCKY																			
1.9.25	AT OLE MISS																			
1.13.25	AT LSU																			
1.19.25	TENNESSEE																			
1.23.25	ARKANSAS																			
1.26.25	AT ALABAMA																			
1.30.25	AT FLORIDA																			
2.2.25	OLE MISS																			
2.6.25	AT TEXAS																			
2.13.25	MISSISSIPPI STATE																			
<u>2.16.25</u>	AT AUBURN																			
2.20.25	AT OKLAHOMA																			
2.23.25	SOUTH CAROLINA																			
2.27.25	TEXAS A&M																			
3.2.25	AT MISSOURI																			
TOTAL		0	39:12	2-5	.400	1-2	.500	2-2	1.000	4	4	8	1.1	6	з	1	0	з	7	1.0

# **CAREER STATS**

YEAR	GP	GS	MIN	AVG	FG	FGA	РСТ	3FG	3FGA	3PCT	FT	FTA	РСТ	OFF	DEF	тот	AVG	PF	FO	AST	то	BLK	STL	PTS	AVG
2022-23	30	22	637	21.3	44	150	.293	32	105	.305	12	14	.857	13	19	32	1.1	35	0	24	44	1	14	132	4.4
2023-24	18	0	123	6.8	3	19	.158	2	15	.133	4	6	.667	2	9	11	0.6	12	0	7	6	0	2	12	0.7
2024-25	7	0	39	5.6	2	5	.400	1	2	.500	2	2	1.000	4	4	8	1.1	6	0	3	1	0	3	7	1.0
CAREER	56	22	804	14.4	49	175	.280	35	123	.285	18	22	.818	19	32	51	0.9	53	0	34	51	1	19	151	2.7

 $\mathbb{V}$ 

@mad1son\_04
 @Mad1son\_04



# 4 MADISON GREENE

# G // 5-6 // So. // Columbus, Ohio (Pickerington Central HS)

#### **SEASON HIGHS**

Points // 16, Samford (11/22/24) FG Made // 7, Samford (11/22/24) FG Attempts // 10 (2x), Last: Austin Peay (11/8/24) 3-Pt Made // 5, at South Florida (11/14/24) 3-Pt Attempt // 8, at South Florida (11/14/24) FT Made // 6, Austin Peay (11/8/24) FT Attempt // 6, Austin Peay (11/8/24) Rebounds // 5, Lipscomb (11/4/24) Assists // 6, Samford (11/22/24) Steals // 6, Lipscomb (11/4/24) Blocks // 1, Austin Peay (11/8/24) Minutes // 37, at South Florida (11/14/24)

#### **CAREER HIGHS**

Points // 17, Louisiana Tech (12/03/23) FG Made // 7, Samford (11/22/24) FG Attempts // 13, Louisiana Tech (12/03/23) 3-Pt Made // 5, at South Florida (11/14/24) 3-Pt Attempt // 8, at South Florida (11/14/24) FT Made // 6, Austin Peay (11/8/24) FT Attempt // 6, Austin Peay (11/8/24) Rebounds // 5, Lipscomb (11/4/24) Assists // 6, Samford (11/22/24) Steals // 6, Lipscomb (11/4/24) Blocks // 1, Austin Peay (11/8/24) Minutes // 37, at South Florida (11/14/24)

 $\nabla$ 

Leads the team in points off the bench at 11.2 ppg

Scored a season-high 16 pts vs. Samford on Nov. 22

 $\bullet$  Made her first career start at South Fla. (11/14) and scored 15 points with a career-best 5 3-pt FG made

• Registered 12 or more points in five contests this season

• Scored a career-high 17 points vs. Louisiana Tech on 12.03.23

Majoring in Medicine, Health & Society

			,	, ,	
 SUPERLATIVES	24-25	CAREER	SUPERLATIVES	24-25	CAREER
10+ POINTS	5	8	3+ STEALS	2	З
15+ POINTS	2	З	2+ BLOCKS		
20+ POINTS			DOUBLE-DOUBLES		
30+ POINTS			LED VANDY IN PTS		
MADE 3+ 3-PT FG	1	2	LED VANDY IN REB		2
10+ REBS			LED VANDY IN STL	1	2
3+ ASSISTS	З	4	LED VANDY IN BLK		

#### **GAME-BY-GAME**

						G	AM	E-B	Y-G	AP										
DATE	OPPONENT	GS	MIN	FGM/A	FG%	3FG/A	3P%	FTM/A	FG%	OFF	DEF	тот	AVG	PF	AST	T/O	BLK	STL	PTS	AVG
11.4.24	LIPSCOMB		28:25	6-10	.600	0-1	.000	2-2	1.000	0	5	5	5.0	2	4	4	0	6	14	14.0
<u>11.8.24</u>	AUSTIN PEAY		30:15	3-10	.300	1-1	1.000	6-6	1.000	1	3	4	4.5	2	3	2	1	2	13	13.5
<u>11.14.24</u>	AT SOUTH FLORIDA	*	37:10	5-9	.556	5-8	.625	0-0	.000	2	2	4	4.3	1	1	3	0	1	15	14.0
<u>11.17.24</u>	BUTLER	*	20:20	0-2	.000	0-2	.000	0-0	.000	0	2	2	3.8	3	1	5	0	3	0	10.5
<u>11.20.24</u>	HAMPTON		22:50	4-6	.667	1-2	.500	2-2	1.000	0	2	2	3.4	З	1	1	0	1	11	10.6
<u>11.22.24</u>	SAMFORD		27:01	7-9	.778	0-0	.000	2-2	1.000	1	3	4	3.5	З	6	2	0	1	16	11.5
<u>11.26.24</u>	VS. ARIZONA	*	18:04	1-4	.250	0-2	.000	1-2	.500	2	1	3	3.4	2	0	4	0	0	3	10.3
<u>11.27.24</u>	VS. MICHIGAN ST.	*	28:38	2-8	.250	0-2	.000	0-0	.000	0	1	1	3.1	З	1	2	0	2	4	9.5
<u>12.1.24</u>	APPALACHIAN ST.		16:07	2-8	.250	1-5	.200	1-1	1.000	0	2	2	3.0	2	1	2	0	0	6	9.1
<u>12.4.24</u>	AT MIAMI		19:50	3-4	.750	1-1	1.000	0-0	.000	0	0	0	2.7	1	3	1	0	0	7	8.9
<u>12.14.24</u>	EVANSVILLE																			
<u>12.19.24</u>	AT DAYTON																			
<u>12.21.24</u>	WEST GEORGIA																			
<u>12.29.24</u>	ALABAMA A&M																			
1.2.25	GEORGIA																			
1.5.25	KENTUCKY																			
1.9.25	AT OLE MISS																			
<u>1.13.25</u>	AT LSU																			
<u>1.19.25</u>	TENNESSEE																			
1.23.25	ARKANSAS																			
1.26.25	AT ALABAMA																			
<u>1.30.25</u>	AT FLORIDA																			
2.2.25	OLE MISS																			
2.6.25	AT TEXAS																			
2.13.25	MISSISSIPPI STATE																			
<u>2.16.25</u>	AT AUBURN																			
2.20.25	AT OKLAHOMA																			
<u>2.23.25</u>	SOUTH CAROLINA																			
2.27.25	TEXAS A&M																			
<u>3.2.25</u>	AT MISSOURI																			
TOTAL		4	248:40	33-70	.471	9-24	.375	14-15	.933	6	21	27	2.7	22	21	26	1	16	89	8.9

# **CAREER STATS**

YEAR	GP	GS	MIN	AVG	FG	FGA	РСТ	3FG	3FGA	3PCT	FT	FTA	РСТ	OFF	DEF	тот	AVG	PF	FO	AST	то	BLK	STL	PTS	AVG
2023-24	11	0	217	19.7	31	73	.425	10	28	.357	4	6	.667	5	11	16	1.5	22	0	13	14	0	15	76	6.9
2024-25	10	4	249	24.9	33	70	.471	9	24	.375	14	15	.933	6	21	27	2.7	22	0	21	26	1	16	89	8.9
CAREER	21	4	466	22.2	64	143	.448	19	52	.365	18	21	.857	11	32	43	2.0	44	0	34	40	1	31	165	7.9

👩 @leilani\_kapinus d @leilani\_kapinus @leilani\_kapinus



# LEILANI KAPINUS

## G // 5-10 // Gr. // Madison, Wis. (Penn State)

#### SEASON HIGHS

Points // 11, Samford (11/22/24) FG Made // 4, Samford (11/22/24) **FG Attempts** // 9, Samford (11/22/24) 3-Pt Made // 2, Appalachian State (12/1/24) **3-Pt Attempt** // 4, Samford (11/22/24) FT Made // 5, vs. Arizona (11/26/24) **FT Attempt** // 6, vs. Arizona (11/26/24) **Rebounds** // 10, Samford (11/22/24) Assists // 6, Samford (11/22/24) Steals // 4, Samford (11/22/24) Blocks // 2 (2x), vs. Arizona (11/26/24) Minutes // 26, Samford (11/22/24)

# **CAREER HIGHS**

**Points** // 25, vs. Saint Francis (Pa.) (12/17/23) FG Made // 10, Navy (11/10/23) FG Attempts // 18, at Rutgers (02/13/22) **3-Pt Made** // 3 (2x), Last: vs. Iowa (03/08/24) 3-Pt Attempt // 6, vs. lowa (03/08/24) FT Made // 9, vs. Rutgers (03/02/22) FT Attempt // 12, at Iowa (01/14/23) **Rebounds** // 15, George Mason (03/21/24) Assists // 6 (2x), Last: Samford (11/22/24) Steals // 9, Fairfield (11/11/22) Blocks // 5, vs. Mississippi State (03/28/24) Minutes // 41, at Rutgers (01/26/23)

• Posted a double-double vs. Samford with a season-best 11 pts and 10 rebs Made her Vanderbilt debut on Nov. 8 vs. Austin Peay and scored 7 pts · Comes to Vanderbilt after a being a three-year starter at Penn State Scored 1.029 points, pulled down 610 rebounds, and dished out 210

assists in three seasons with the Nittany Lions • Ranks ninth in Penn State history in steals per game (2.4) and

blocks per game (1.1)

1	SUPERLATIVES	24-25	CAREER	SUPERLATIVES	24-25	CAREER
	10+ POINTS	1	60	3+ STEALS	4	41
	15+ POINTS		24	2+ BLOCKS	2	29
	20+ POINTS		6	DOUBLE-DOUBLES		12
	30+ POINTS			LED VANDY IN PTS		
	MADE 3+ 3-PT FG		2	LED VANDY IN REB	1	1
			_	LED VANDY IN AST	1	1
	10+ REBS	-T	15	LED VANDY IN STL	1	1
	3+ ASSISTS	3	44	LED VANDY IN BLK	4	4

#### GAME-BV-GAME

						G	AM	E-R	T-G											
DATE	OPPONENT	GS	MIN	FGM/A	FG%	3FG/A	3P%	FTM/A	FG%	OFF	DEF	TOT	AVG	PF	AST	T/O	BLK	STL	PTS	AVG
11.4.24	LIPSCOMB							DN	P - INJU	JRY										
11.8.24	AUSTIN PEAY		21:15	3-8	.375	0-1	.000	1-1	1.000	2	4	6	6.0	1	1	2	2	1	7	7.0
11.14.24	AT SOUTH FLORIDA	4	10:59	0-2	.000	0-1	.000	0-0	.000	0	0	0	3.0	2	0	1	0	0	0	3.5
11.17.24	BUTLER		19:58	2-3	.667	0-0	.000	0-0	.000	0	0	0	2.0	1	2	2	1	3	4	3.7
11.20.24	HAMPTON		17:23	3-4	.750	1-1	1.000	2-2	1.000	2	0	2	2.0	2	5	1	0	2	9	5.0
11.22.24	SAMFORD		25:43	4-9	.444	1-4	.250	2-4	.500	7	3	10	3.6	2	6	1	1	4	11	6.2
11.26.24	VS. ARIZONA		25:22	1-3	.333	0-1	.000	5-6	.833	1	2	3	3.5	2	1	0	2	3	7	6.3
11.27.24	VS. MICHIGAN ST.		19:53	O-1	.000	0-0	.000	1-2	.500	0	З	З	3.4	1	1	1	1	2	1	5.6
12.1.24	APPALACHIAN ST.		17:12	2-4	.500	2-3	.667	0-0	.000	2	5	7	3.9	2	З	0	0	З	6	5.6
12.4.24	AT MIAMI		23:32	3-7	.429	O-1	.000	2-3	.667	З	1	4	3.9	4	2	0	0	1	8	5.9
12.14.24	EVANSVILLE																			
12.19.24	AT DAYTON																			
12.21.24	WEST GEORGIA																			
12.29.24	ALABAMA A&M																			
1.2.25	GEORGIA																			
1.5.25	KENTUCKY																			
1.9.25	AT OLE MISS																			
1.13.25	AT LSU																			
1.19.25	TENNESSEE																			
1.23.25	ARKANSAS																			
1.26.25	AT ALABAMA																			
1.30.25	AT FLORIDA																			
2.2.25	OLE MISS																			
2.6.25	AT TEXAS																			
2.13.25	MISSISSIPPI STATE																			
2.16.25	AT AUBURN																			
2.20.25	AT OKLAHOMA																			
2.23.25	SOUTH CAROLINA																			
2.27.25	TEXAS A&M																			
3.2.25	AT MISSOURI																			
TOTAL		0	181:17	18-41	.439	4-12	.333	13-18	.722	17	18	35	3.9	17	21	8	7	19	53	5.9

# **CAREER STATS**

YEAR	GP	GS	MIN	AVG	FG	FGA	РСТ	3FG	3FGA	3PCT	FT	FTA	РСТ	OFF	DEF	тот	AVG	PF	FO	AST	то	BLK	STL	PTS	AVG
2020-21*	,										MISSE	D SEA	ASON D	UE TO	INJU	RY									
2021-22*	29	29	746	25.7	104	242	.430	13	56	.232	57	85	.671	45	120	165	5.7	85	2	46	74	33	59	278	9.6
2022-22*	31	31	930	30.0	126	288	.438	10	54	.185	86	129	.667	53	155	208	6.7	98	7	90	111	31	97	348	11.2
2023-24*	535	34	921	26.3	156	269	.580	25	61	.410	66	103	.641	43	194	237	6.8	105	6	74	89	45	72	403	11.5
2024-25	9	0	181	20.1	18	41	.439	4	12	.333	13	18	.722	17	18	35	3.9	17	0	21	8	7	19	53	5.9
VANDY	9	0	181	20.1	18	41	.439	4	12	.333	13	18	.722	17	18	35	3.9	17	0	21	8	7	19	53	5.9
CAREER	104	94	2779	26.7	404	840	.481	52	183	.284	222	335	.663	158	487	645	6.2	305	15	231	282	116	247	1082	10.4

\* at Penn State





10 JANE NWABA

#### G // 5-10 // Gr. // Carson, Calif. (Pepperdine)

#### SEASON HIGHS

Points // 12, Appalachian State (12/1/24) FG Made // 4 (2x), Last: Appalachian State (12/1/24) FG Attempts // 10, Austin Peay (11/8/24) 3-Pt Made // 3, Butler (11/17/24) 3-Pt Attempt // 3, Butler (11/17/24) FT Made // 2 (3x), Last: Appalachian State (12/1/24) FT Attempt // 3, Samford (11/22/24) Rebounds // 6, Lipscomb (11/4/24) Assists // 3, Lipscomb (11/4/24) Steals // 2 (2x), Last: Appalachian State (12/1/24) Blocks // 3, Hampton (11/20/24) Minutes // 26, Butler (11/17/24)

#### CAREER HIGHS

Points // 22, San Francisco (02/01/24) FG Made // 8, San Francisco (02/01/24) FG Attempts // 18, Pacific (02/22/24) 3-Pt Made // 3 (2x), Last: Butler (11/17/24) 3-Pt Attempt // 7, at Saint Mary's (01/07/23) FT Made // 8, Gonzaga (12/29/22) FT Attempt // 12, Cal State LA (12/29/23) Rebounds // 12 (3x), Last: at LMU (01/27/24) Assists // 8, at San Francisco (02/01/24) Steals // 4, Cal State LA (12/29/23) Blocks // 3, Hampton (11/20/24) Minutes // 40 (2x), Last: Gonzaga (02/24/24)

V

VANDERBILT WOMEN'S BASKETBALL GAME NOTES

രി

5

GAME 11 . vs. EVANSVILLE

@jane11nwaba

@jane11nwaba

🕅 @janenwaba

Scored a season-high 12 pts vs. Appalachian State (Dec. 1)

- Her seven blocks leads Vanderbilt, tied with Leilani Kapinus
- Played four seasons at Pepperdine
- All-WCC Honorable Mention ('24)
- Collected 11 career double-doubles, with nine coming during '23-24
- $\bullet$  Averaged 10.0 pts, 6.9 reb, 2.6 ast, & 1.1 stl over the last two seasons
- Appeared in 115 games with 72 starts in her collegiate career

#### SUPERLATIVES 24-25 CAREER SUPERLATIVES 24-25 CAREER 10+ POINTS 37 3+ STEALS 8 1 2+ BLOCKS 2 10 15+ POINTS - -9 DOUBLE-DOUBLES 11 - -20+ POINTS - -1 LED VANDY IN PTS - -- -30+ POINTS - -LED VANDY IN REB - -MADE 3+ 3-PT FG 1 2 LED VANDY IN AST - -- -10+ REBS \_ \_ 14 LED VANDY IN STL - -- -3+ ASSISTS 1 31 LED VANDY IN BLK З З

#### GAME-BY-GAME

						G		E-D	I-G											
DATE	OPPONENT	GS	MIN	FGM/A	FG%	3FG/A	3P%	FTM/A	FG%	OFF	DEF	TOT	AVG	PF	AST	T/O	BLK	STL	PTS	AVG
<u>11.4.24</u>	LIPSCOMB	*	22:39	3-4	.750	0-0	.000	0-0	.000	1	5	6	6.0	2	З	1	0	1	6	6.0
<u>11.8.24</u>	AUSTIN PEAY	*	20:30	4-10	.400	0-2	.000	1-1	1.000	З	0	З	4.5	1	2	0	2	2	9	7.5
11.14.24	AT SOUTH FLORIDA	4 *	22:54	2-7	.286	0-2	.000	0-0	.000	0	3	З	4.0	1	1	1	0	1	4	6.3
11.17.24	BUTLER	*	25:51	3-4	.750	3-3	1.000	0-0	.000	2	2	4	4.0	2	1	2	1	1	9	7.0
<u>11.20.24</u>	HAMPTON	*	15:51	3-5	.600	0-2	.000	2-2	1.000	0	1	1	3.4	0	1	2	3	1	8	7.2
<u>11.22.24</u>	SAMFORD	*	13:59	3-5	.600	0-0	.000	2-3	.667	2	1	З	3.3	1	0	0	0	1	8	7.3
<u>11.26.24</u>	VS. ARIZONA		03:30	0-0	.000	0-0	.000	1-2	.500	0	0	0	2.9	1	0	1	0	0	1	6.4
<u>11.27.24</u>	VS. MICHIGAN ST.		02:41	0-0	.000	0-0	.000	0-0	.000	0	0	0	2.5	0	0	1	0	0	0	5.6
12.4.24	APPALACHIAN ST.	*	22:12	4-5	.800	2-2	1.000	2-2	1.000	2	З	5	2.8	1	1	0	1	2	12	6.3
12.1.24	AT MIAMI	*	09:01	1-3	.333	0-2	.000	0-0	.000	1	0	1	2.6	2	1	0	0	0	2	5.9
<u>12.14.24</u>	EVANSVILLE																			
12.19.24	AT DAYTON																			
12.21.24	WEST GEORGIA																			
<u>12.29.24</u>	ALABAMA A&M																			
1.2.25	GEORGIA																			
1.5.25	KENTUCKY																			
1.9.25	AT OLE MISS																			
1.13.25	AT LSU																			
1.19.25	TENNESSEE																			
1.23.25	ARKANSAS																			
1.26.25	AT ALABAMA																			
1.30.25	AT FLORIDA																			
2.2.25	OLE MISS																			
2.6.25	AT TEXAS																			
2.13.25	MISSISSIPPI STATE																			
2.16.25	AT AUBURN																			
2.20.25	AT OKLAHOMA																			
2.23.25	SOUTH CAROLINA																			
2.27.25	TEXAS A&M																			
3.2.25	AT MISSOURI																			
TOTAL		8	159:07	23-43	.535	5-13	.385	8-10	.800	11	15	26	2.6	11	10	8	7	9	59	5.9

#### **CAREER STATS**

YEAR	GP	GS	MIN	AVG	FG	FGA	РСТ	3FG	3FGA	3PCT	FT	FTA	РСТ	OFF	DEF	тот	AVG	PF	FO	AST	то	BLK	STL	PTS	AVG
2020-21*	23	1	335	14.6	35	76	.461	0	3	.000	10	25	.400	35	42	77	3.3	27	0	12	24	5	19	80	3.5
2021-22*	23	4	364	15.8	45	100	.450	5	24	.208	17	23	.739	26	51	77	3.3	51	4	21	27	10	16	112	4.9
2022-22*	29	29	920	31.7	95	244	.389	18	69	.261	61	94	.649	79	98	177	6.1	76	2	70	65	10	28	269	9.3
2023-24*	30	30	930	31.0	131	314	.417	12	54	.222	47	84	.560	79	149	228	7.6	74	1	84	122	19	39	321	10.7
2024-25	10	8	159	15.9	23	43	.535	5	13	.385	8	10	.800	11	15	26	2.	11	0	10	8	7	9	59	5.9
VANDY	10	8	159	15.9	23	43	.535	5	13	.385	8	10	.800	11	15	26	2.	11	0	10	8	7	9	59	5.9
CAREER	115	72	2709	23.6	329	777	.423	40	163	.245	143	236	.606	230	355	585	5.1	239	7	197	246	51	111	841	7.3

\* at Pepperdine



# 11 JORDYN OLIVER

#### G // 5-10 // Gr. // Prosper, Texas (Baylor • Duke)

**SEASON HIGHS** 

Points // 10, vs. Michigan St. (11/27/24) FG Made // 5, vs. Michigan St. (11/27/24) FG Attempts // 10, Samford (11/22/24) 3-Pt Made // --3-Pt Attempt // --FT Made // 2 (2x), Last: App State (12/1/24) FT Attempt // 2 (3x), Last: App State (12/1/24) Rebounds // 9, at Miami (12/04/24) Assists // 6, Butler (11/17/24) Steals // 3, vs. Michigan St. (11/27/24) Blocks // 1, vs. Michigan St. (11/27/24) Minutes // 37 (3x), Last: at Miami (12/04/24)

# CAREER HIGHS

Points // 15 (2x), Last: Western Kentucky (11/15/23) FG Made // 7, Western Kentucky (11/15/23) FG Attempts // 11, vs. Jackson State (03/21/21) 3-Pt Made // 1 (3x), Last: Northern Iowa (11/25/23) 3-Pt Attempt // 2 (2x), Last: at Kansas (01/15/20) FT Made // 4, Grambling State (11/08/19) FT Attempt // 6, Grambling State (11/08/19) Rebounds // 11 (2x), Last: Northern Iowa (11/25/23) Assists // 10, Northwestern State (12/18/20) Steals // 4 (2x), Last: at Mississippi State (01/04/24) Blocks // 3, TCU (01/26/21) Minutes // 37 (3x), Last: at Miami (12/04/24)

Dished out three or more assists in seven of her last eight games
Started a career-high 23 games in her first season at Vanderbilt
Appeared in 123 collegiate games with 43 starts
Shot 70% from the field or better in 10 games in '23-24

• Played two years at Baylor ('19-21) then one season at Duke ('22-23)

• ESPN 5-Star Recruit & McDonald's All-American ('19)

• SEC First-Year Academic Honor Roll ('24)

#### SUPERLATIVES 24-25 CAREER SUPERLATIVES 24-25 CAREER 10+ POINTS 11 3+ STEALS 1 7 1 2+ BLOCKS З 15+ POINTS - -2 DOUBLE-DOUBLES - -З 20+ POINTS - -- -LED VANDY IN PTS - -1 30+ POINTS - -LED VANDY IN REB 1 5 MADE 3+ 3-PT FG \_ \_ - -LED VANDY IN AST 13 З 10+ REBS \_ \_ З LED VANDY IN STL 6 1 3+ ASSISTS 8 50 LED VANDY IN BLK 1 6

#### GAME-BY-GAME

DATE	OPPONENT	GS	MIN	FGM/A	FG%	3FG/A	3P%	FTM/A	FG%	OFF	DEF	тот	AVG	PF	AST	T/O	BLK	STL	PTS	AVG
<u>11.4.24</u>	LIPSCOMB	*	19:02	1-2	.500	0-0	.000	0-0	.000	З	1	4	4.0	1	2	2	0	0	2	2.0
<u>11.8.24</u>	AUSTIN PEAY	*	23:00	1-4	.250	0-0	.000	2-2	1.000	2	5	7	5.5	1	2	1	0	0	4	3.0
<u>11.14.24</u>	AT SOUTH FLORIDA	4 *	29:24	2-7	.286	0-0	.000	0-0	.000	4	З	7	6.0	1	З	1	0	2	4	3.3
<u>11.17.24</u>	BUTLER	*	32:48	1-3	.333	0-0	.000	0-0	.000	1	2	З	5.3	2	6	1	0	2	2	3.0
<u>11.20.24</u>	HAMPTON	*	18:18	2-4	.500	0-0	.000	0-0	.000	2	1	З	4.8	0	З	1	0	0	4	3.2
11.22.24	SAMFORD	*	24:30	3-10	.300	0-0	.000	1-2	.500	З	4	7	5.2	1	3	0	0	1	7	3.8
<u>11.26.24</u>	VS. ARIZONA	*	36:55	1-4	.250	0-0	.000	0-0	.000	4	4	8	5.6	1	0	3	0	2	2	3.6
11.27.24	VS. MICHIGAN ST.	*	37:19	5-7	.714	0-0	.000	0-0	.000	2	4	6	5.6	2	4	3	1	3	10	4.4
12.1.24	APPALACHIAN ST.	*	19:48	3-4	.750	0-0	.000	2-2	1.000	2	1	З	5.3	0	4	0	0	0	8	4.8
12.4.24	AT MIAMI	*	37:06	1-3	.333	0-0	.000	0-0	.000	З	6	9	5.7	0	4	2	0	0	2	4.5
<u>12.14.24</u>	EVANSVILLE																			
<u>12.19.24</u>	AT DAYTON																			
<u>12.21.24</u>	WEST GEORGIA																			
<u>12.29.24</u>	ALABAMA A&M																			
1.2.25	GEORGIA																			
1.5.25	KENTUCKY																			
1.9.25	AT OLE MISS																			
<u>1.13.25</u>	AT LSU																			
1.19.25	TENNESSEE																			
1.23.25	ARKANSAS																			
1.26.25	AT ALABAMA																			
1.30.25	AT FLORIDA																			
2.2.25	OLE MISS																			
2.6.25	AT TEXAS																			
2.13.25	MISSISSIPPI STATE																			
2.16.25	AT AUBURN																			
2.20.25	AT OKLAHOMA																			
2.23.25	SOUTH CAROLINA																			
2.27.25	TEXAS A&M																			
3.2.25	AT MISSOURI																			
TOTAL		10	278:09	20-48	.417	0-0	.000	5-6	.833	26	31	57	5.7	9	31	14	1	10	45	4.5

#### **CAREER STATS**

YEAR	GP	GS	MIN	AVG	FG	FGA	РСТ	3FG	3FGA	3PCT	FT	FTA	РСТ	OFF	DEF	тот	AVG	PF	FO	AST	TO	BLK	STL	PTS	AVG
2019-20*	23	0	220	9.6	25	62	.403	2	9	.222	13	31	.419	5	33	38	1.7	19	0	54	26	9	9	65	2.8
2020-21*	25	3	279	11.2	42	80	.525	0	0	.000	16	27	.593	25	37	62	2.5	19	0	50	19	8	19	100	4.0
2021-22^										1	MISSE	D SEA	SON D	UE TO	INJU	RY									
2022-23^	33	7	571	17.3	56	121	.463	0	2	.000	12	32	.375	27	89	116	3.5	28	0	63	38	9	31	124	3.8
2023-24	32	23	852	26.6	76	131	.580	1	2	.500	16	26	.615	58	100	158	4.9	42	0	92	47	9	33	169	5.3
2024-25	10	10	278	27.8	20	48	.417	0	0	.000	5	6	.833	26	31	57	5.7	9	0	31	14	1	10	45	4.5
VANDY	42	33	1130	26.9	96	179	.536	1	2	.500	21	32	.656	84	131	215	5.1	51	0	123	61	10	43	214	5.1
CAREER	123	43	2201	17.9	219	442	.495	3	13	.231	62	122	.508	141	290	431	3.5	117	0	290	144	36	102	503	4.1

\*at Baylor ^at Duke

6 SEC TOURNAMENT CHAMPIONSHIPS • 28 NCAA TOURNAMENTS • 1 FINAL FOUR • 5 ELITE EIGHTS • 14 SWEET SIXTEENS



VANDERBILT WOMEN'S BASKETBALL GAME NOTES

ര

GAME 11 • vs. EVANSVILLE

@jordynoliver11

∂ @jordynoliver11
X @jordynoliver11

24-25 CAREER

10

4

11

10

17

1

9

7

7

\_ \_

7

6

9

1

6

- -



12 KHAMIL PIERRE

SUPERLATIVES

10+ POINTS

15+ POINTS

20+ POINTS

30+ POINTS

10+ REBS

3+ ASSISTS

MADE 3+ 3-PT FG

@khamil.Pierre@KhamilPierre

#### F // 6-2 // So. // Phoenix, Ariz. (Perry HS)

#### **SEASON HIGHS**

Points // 28, at Miami (12/04/24) FG Made // 12, Lipscomb (11/4/24) FG Attempts // 18, vs. Arizona (11/26/24) 3-Pt Made // --3-Pt Attempt // 1 (2x), Last: Butler (11/17/24) FT Made // 6 (2x), Last: at Miami (12/04/24) FT Attempt // 9, vs. Arizona (11/26/24) Rebounds // 15, vs. Arizona (11/26/24) Assists // 4, vs. Michigan State (11/27/24) Steals // 7, vs. Arizona (11/26/24) Blocks // --Minutes // 36 (2x), Last: at Miami (12/04/24)

#### **CAREER HIGHS**

24-25 CAREER

23

13

7

- -

- -

11

5

9

8

6

- -

7

З

Points // 28 (2x), Last: at Miami (12/04/24) FG Made // 12 (2x), Last: Lipscomb (11/4/24) FG Attempts // 18, vs. Arizona (11/26/24) 3-Pt Made // 1 (2x), Last: at Texas A&M (02/15/24) 3-Pt Attempt // 1 (11x), Last: Butler (11/17/24) FT Made // 9, LSU (02/08/24) FT Attempt // 10, LSU (02/08/24) Rebounds // 15 (2x), Last: vs. Arizona (11/26/24) Assists // 4, vs. Michigan State (11/27/24) Steals // 7, vs. Arizona (11/26/24) Blocks // 2 (4x), Last: vs. Florida (03/07/24) Minutes // 36 (2x), Last: at Miami (12/04/24)

SUPERLATIVES

DOUBLE-DOUBLES

LED VANDY IN PTS

LED VANDY IN REB

LED VANDY IN AST

LED VANDY IN STL

LED VANDY IN BLK

 $\nabla$ 

3+ STEALS

2+ BLOCKS

• SEC Player of the Week - Nov. 26

Ranks third in NCAA Division I in double-doubles with seven

• Comes into Saturday on a 12-game double-digit scoring streak

 $\bullet$  One of two NCAA Division I players to average over 20.0 ppg & 11.0 rpg

Leads the team in rebounds (11.1 rpg) and scoring (20.8 ppg)

• SEC Freshman of the Week Program Record Five Times in '23-24

• All-SEC Freshman Team ('24)

#### GAME-BY-GAME

								E-D	I-G											
DATE	OPPONENT	GS	MIN	FGM/A	FG%	3FG/A	3P%	FTM/A	FG%	OFF	DEF	тот	AVG	PF	AST	T/O	BLK	STL	PTS	AVG
<u>11.4.24</u>	LIPSCOMB	*	23:39	12-17	.706	0-0	.000	1-1	1.000	6	8	14	14.0	4	1	2	0	5	25	25.0
<u>11.8.24</u>	AUSTIN PEAY	*	18:11	5-9	.556	0-0	.000	3-5	.600	З	7	10	12.0	0	0	2	0	0	13	19.0
<u>11.14.24</u>	AT SOUTH FLORIDA	*	27:40	8-16	.500	O-1	.000	1-2	.500	2	8	10	11.3	2	0	1	0	1	17	18.3
<u>11.17.24</u>	BUTLER	*	23:18	9-15	.600	0-1	.000	6-8	.750	2	6	8	10.5	2	3	1	0	4	24	19.8
<u>11.20.24</u>	HAMPTON	*	27:20	7-14	.500	0-0	.000	1-1	1.000	6	6	12	10.8	2	0	1	0	3	15	18.8
<u>11.22.24</u>	SAMFORD	*	23:46	10-16	.625	0-0	.000	1-3	.333	4	8	12	11.O	2	1	2	0	4	21	19.2
<u>11.26.24</u>	VS. ARIZONA	*	36:12	10-18	.556	0-0	.000	5-9	.556	3	12	15	11.6	З	3	5	0	7	25	20.0
<u>11.27.24</u>	VS. MICHIGAN ST.	*	29:15	8-14	.571	0-0	.000	3-5	.600	4	2	6	10.9	5	4	1	0	4	19	19.9
12.1.24	APPALACHIAN ST.							DN	P - INJU	JRY										
12.4.24	AT MIAMI	*	35:45	11-17	.647	0-0	.000	6-8	.750	8	5	13	11.1	З	0	З	0	4	28	20.8
12.14.24	EVANSVILLE																			
<u>12.19.24</u>	AT DAYTON																			
12.21.24	WEST GEORGIA																			
<u>12.29.24</u>	ALABAMA A&M																			
1.2.25	GEORGIA																			
1.5.25	KENTUCKY																			
1.9.25	AT OLE MISS																			
1.13.25	AT LSU																			
1.19.25	TENNESSEE																			
1.23.25	ARKANSAS																			
1.26.25	AT ALABAMA																			
1.30.25	AT FLORIDA																			
2.2.25	OLE MISS																			
2.6.25	AT TEXAS																			
2.13.25	MISSISSIPPI STATE																			
2.16.25	AT AUBURN																			
2.20.25	AT OKLAHOMA																			
2.23.25	SOUTH CAROLINA																			
2.27.25	TEXAS A&M																			
3.2.25	AT MISSOURI																			
TOTAL		9	245:05	80-136	.588	0-2	.000	27-42	.643	38	62	100	11.1	23	12	18	0	32	187	20.8

#### **CAREER STATS**

YEAR	GP	GS	MIN	AVG	FG	FGA	РСТ	3FG	3FGA	3PCT	FT	FTA	PCT	OFF	DEF	тот	AVG	PF	FO	AST	то	BLK	STL	PTS	AVG
2023-24	33	11	634	19.2	112	267	.419	2	9	.222	68	102	.667	63	112	175	5.3	86	2	22	55	15	33	294	8.9
2024-25	9	9	245	27.2	80	136	.588	0	2	.000	27	42	.643	38	62	100	11.1	23	1	12	18	0	32	187	20.8
CAREER	42	20	879	20.9	192	403	.476	2	11	.182	95	144	.660	101	174	275	6.5	109	3	34	73	15	65	481	11.5



# 13 JUSTINE PISSOTT

@justinepissott
 @j.ussssyyy
 @justinepissott

#### G/F // 6-4 // Jr. // Toms River, N.J. (Tennessee)

**SEASON HIGHS** 

Points // 6, Samford (11/22/24) FG Made // 2, Samford (11/22/24) FG Attempts // 5, Hampton (11/20/24) 3-Pt Made // 2, Samford (11/22/24) 3-Pt Attempt // 3, Hampton (11/20/24) FT Made // 2, Butler (11/17/24) FT Attempt // 2, Butler (11/17/24) Rebounds // 7, Appalachian State (12/1/24) Assists // 1, vs. Michigan State (11/27/24) Steals // 1 (2x), Last: vs. Michigan State (11/27/24) Blocks // --Minutes // 14, Butler (11/17/24)

# **CAREER HIGHS**

Points // 17, Dayton (12/20/23) FG Made // 6, Dayton (12/20/23) FG Attempts // 13, Radford (12/31/23) 3-Pt Made // 5, Dayton (12/20/23) 3-Pt Attempt // 8, Georgia (03/03/24) FT Made // 3, vs. Alabama State (11/20/23) FT Attempt // 3, vs. Alabama State (11/20/23) Rebounds // 7, Appalachian State (12/1/24) Assists // 4 (2x), Last: at UT Martin (11/09/23) Steals // 2 (2x), Last: at Missouri (02/29/24) Blocks // 3, at UT Martin (11/09/23) Minutes // 33 (2x), Last: Georgia (03/03/24)

 $\nabla$ 

• Pulled down a career-high 7 reb. vs. App State (Dec. 1)

Made her 2024-25 debut vs. Butler on Nov. 17 and scored 4 pts

• Appeared in 33 games and made 28 starts in her first season at Vanderbilt in '23-24

Registered double-digit points in eight games

• Averaged 1.6 3-pt FGM per game in '23-24

Played one seasons at Tennessee

#### SUPERLATIVES 24-25 CAREER SUPERLATIVES 24-25 CAREER 10+ POINTS - -8 3+ STEALS - -- -2+ BLOCKS - -2 15+ POINTS \_ \_ 2 DOUBLE-DOUBLES - -- -20+ POINTS - -- -LED VANDY IN PTS - -- -30+ POINTS - -LED VANDY IN REB 1 1 MADE 3+ 3-PT FG \_ \_ 10 LED VANDY IN AST - -- -10+ REBS \_ \_ - -LED VANDY IN STL - -- -3+ ASSISTS - -З LED VANDY IN BLK \_ \_ 9

#### **GAME-BY-GAME**

DATE	OPPONENT	GS	MIN	FGM//	A FG%	3FG/A	3P%	FTM/A	A FG%	OFF	DEF	тот	AVG	PF	AST	T/O	BLK	STL	PTS	AVG
11.4.24	LIPSCOMB						DNF	P - COA	CHES D	ECISI	ON									
<u>11.8.24</u>	AUSTIN PEAY						DNF	- COA	CHES D	ECISI	ON									
<u>11.14.24</u>	AT SOUTH FLORID	4					DNF	- COA	CHES D	ECISI	ON									
<u>11.17.24</u>	BUTLER		14:22	1-4	.250	0-2	.000	2-2	1.000	2	4	6	6.0	2	0	1	0	0	4	4.0
<u>11.20.24</u>	HAMPTON		09:51	1-5	.200	1-3	.333	0-0	.000	1	1	2	4.0	2	0	0	0	1	3	3.5
<u>11.22.24</u>	SAMFORD		05:59	2-2	1.000	2-2	1.000	0-0	.000	0	0	0	2.7	0	0	0	0	0	6	4.3
<u>11.26.24</u>	VS. ARIZONA		04:06	1-2	.500	O-1	.000	0-0	.000	0	0	0	2.0	0	0	0	0	0	2	3.8
<u>11.27.24</u>	VS. MICHIGAN ST.		04:53	0-1	.000	0-1	.000	0-0	.000	0	1	1	1.8	0	1	0	0	1	0	3.0
12.1.24	APPALACHIAN ST.		16:19	1-7	.143	1-6	.167	0-0	.000	2	5	7	2.7	0	1	0	0	0	3	3.0
12.4.24	AT MIAMI						DNF	- COA	CHES D	ECISI	ON									
<u>12.14.24</u>	EVANSVILLE																			
<u>12.19.24</u>	AT DAYTON																			
<u>12.21.24</u>	WEST GEORGIA																			
<u>12.29.24</u>	ALABAMA A&M																			
1.2.25	GEORGIA																			
1.5.25	KENTUCKY																			
1.9.25	AT OLE MISS																			
1.13.25	AT LSU																			
1.19.25	TENNESSEE																			
1.23.25	ARKANSAS																			
1.26.25	AT ALABAMA																			
1.30.25	AT FLORIDA																			
2.2.25	OLE MISS																			
2.6.25	AT TEXAS																			
2.13.25	MISSISSIPPI STATE																			
2.16.25	AT AUBURN																			
2.20.25	AT OKLAHOMA																			
2.23.25	SOUTH CAROLINA																			
2.27.25	TEXAS A&M																			
3.2.25	AT MISSOURI																			
TOTAL		0	55:30	6-21	.286	4-15	.267	2-2	1.000	5	11	16	2.7	4	2	1	0	2	18	3.0

#### **CAREER STATS**

YEAR	GP	GS	MIN	AVG	FG	FGA	РСТ	3FG	3FGA	3PCT	FT	FTA	РСТ	OFF	DEF	TOT	AVG	PF	FO	AST	то	BLK	STL	PTS	AVG
2022-23'	* 27	0	189	7.0	20	60	.333	12	46	.261	2	2	1.000	6	20	26	1.0	20	0	10	12	4	1	54	2.0
2023-24	33	28	698	21.2	80	225	.356	52	141	.369	12	16	.750	14	57	71	2.2	54	1	25	40	17	10	224	6.8
2024-25	6	0	56	9.3	6	21	.286	4	15	.267	2	2	1.000	5	11	16	2.7	4	0	2	1	0	2	18	3.0
VANDY	39	28	754	19.3	86	246	.350	56	156	.359	14	18	.778	19	68	87	2.2	58	1	27	41	17	12	242	6.2
CAREER	66	28	943	14.3	106	306	.346	68	202	.337	16	20	.800	25	88	113	1.7	78	1	37	53	21	13	296	4.5

\*at Tennessee



14 AIYANA MITCHELL

@AiyanaMitchell7

d @aiyanamitchell2

🕅 @aivanaim22

# F // 6-4 // So. // Colorado Springs, Colo. (Fountain-Fort Carson HS)

#### **SEASON HIGHS**

Points // 10 (2x), Last: Appalachian St. (12/1/24) FG Made // 4 (2x), Last: Appalachian St. (12/1/24) FG Attempts // 10, Appalachian St. (12/1/24) 3-Pt Made // --3-Pt Attempt // --FT Made // 5, vs. Arizona (11/26/24) FT Attempt // 6, vs. Arizona (11/26/24) Rebounds // 6 (2x), Last: Appalachian St. (12/1/24) Assists // 1 (2x), Last: Hampton (11/20/24) Steals // 3, Samford (11/22/24) Blocks // 1 (3x), Last: Michigan State (11/27/24) Minutes // 20, Appalachian St. (12/1/24)

#### CAREER HIGHS

Points // 10 (2x), Last: Appalachian St. (12/1/24) FG Made // 4 (2x), Last: Appalachian St. (12/1/24) FG Attempts // 10, Appalachian St. (12/1/24) 3-Pt Made // --3-Pt Attempt // --FT Made // 5, vs. Arizona (11/26/24) FT Attempt // 6, vs. Arizona (11/26/24) Rebounds // 6 (2x), Last: Appalachian St. (12/1/24) Assists // 1 (2x), Last: Hampton (11/20/24) Steals // 3, Samford (11/22/24) Blocks // 1 (3x), Last: Michigan State (11/27/24) Minutes // 20, Appalachian St. (12/1/24)

 $\nabla$ 

Scored a career-high 10 points vs. Samford (Nov. 22) & App State (Dec. 1)
Made her first career start vs. App State on Dec. 1 and matched her career-high in points scored with 10
Recorded a career-best 6 reb vs. Mich. State (Nov. 27) & App State (Dec. 1)

Averaging a career-high 5.8 ppg and 3.3 rpg in nine games in '24-25

Registered 8 pts vs. Lipscomb in the '24-25 season opener

• Appeared in 15 games as a true freshman

1	SUPERLATIVES	24-2	5 CAREER	SUPERLATIVES	24-25	CAREER
	10+ POINTS	2	2	3+ STEALS		
	15+ POINTS			2+ BLOCKS		
	20+ POINTS			DOUBLE-DOUBLES		
	30+ POINTS			LED VANDY IN PTS		
	MADE 3+ 3-PT FG			LED VANDY IN REB	1	1
				LED VANDY IN AST		
	10+ REBS			LED VANDY IN STL		
	3+ ASSISTS			LED VANDY IN BLK	З	6

#### **GAME-BY-GAME**

								E-D	I-G											
DATE	OPPONENT	GS	MIN	FGM/A	FG%	3FG/A	3P%	FTM/A	FG%	OFF	DEF	тот	AVG	PF	AST	т/о	BLK	STL	PTS	AVG
<u>11.4.24</u>	LIPSCOMB		11:58	3-4	.750	0-0	.000	2-5	.400	1	1	2	2.0	0	0	0	1	0	8	8.0
<u>11.8.24</u>	AUSTIN PEAY		16:19	2-4	.500	0-0	.000	1-2	.500	2	2	4	3.0	2	0	0	0	0	5	6.5
<u>11.14.24</u>	AT SOUTH FLORIDA	4	12:20	1-3	.333	0-0	.000	0-0	.000	З	2	5	3.7	1	0	0	0	1	2	5.0
<u>11.17.24</u>	BUTLER		14:11	3-5	.600	0-0	.000	0-1	.000	4	1	5	4.0	0	1	З	0	0	6	5.3
<u>11.20.24</u>	HAMPTON		12:33	2-2	1.000	0-0	.000	0-0	.000	0	1	1	3.4	0	1	0	0	0	4	5.0
<u>11.22.24</u>	SAMFORD		14:45	4-8	.500	0-0	.000	2-4	.500	2	0	2	3.2	2	0	1	1	З	10	5.8
<u>11.26.24</u>	VS. ARIZONA		04:01	0-0	.000	0-0	.000	5-6	.833	2	0	2	3.0	З	0	1	0	0	5	5.7
<u>11.27.24</u>	VS. MICHIGAN ST.		10:45	3-3	1.000	0-0	.000	0-0	.000	2	4	6	3.4	4	0	2	1	1	6	5.8
12.1.24	APPALACHIAN ST.	*	20:01	4-10	.400	0-0	.000	2-2	1.000	4	2	6	3.7	2	0	0	0	0	10	6.2
12.4.24	AT MIAMI		02:11	1-1	1.000	0-0	.000	0-0	.000	0	0	0	3.3	2	0	1	0	0	2	5.8
<u>12.14.24</u>	EVANSVILLE																			
<u>12.19.24</u>	AT DAYTON																			
12.21.24	WEST GEORGIA																			
12.29.24	ALABAMA A&M																			
1.2.25	GEORGIA																			
1.5.25	KENTUCKY																			
1.9.25	AT OLE MISS																			
1.13.25	AT LSU																			
1.19.25	TENNESSEE																			
1.23.25	ARKANSAS																			
1.26.25	AT ALABAMA																			
1.30.25	AT FLORIDA																			
2.2.25	OLE MISS																			
2.6.25	AT TEXAS																			
2.13.25	MISSISSIPPI STATE																			
2.16.25	AT AUBURN																			
2.20.25	AT OKLAHOMA																			
2.23.25	SOUTH CAROLINA																			
2.27.25	TEXAS A&M																			
3.2.25	AT MISSOURI																			
TOTAL		1	119:05	23-40	.575	0-0	.000	12-20	.600	20	13	33	3.3	16	2	8	3	5	58	5.8
			-																	

#### **CAREER STATS**

YEAR	GP	GS	MIN	AVG	FG	FGA	РСТ	3FG	3FGA	3PCT	FT	FTA	РСТ	OFF	DEF	TOT	AVG	PF	FO	AST	то	BLK	STL	PTS	AVG
2023-24	15	0	58	3.9	6	11	.545	0	0	.000	2	4	.500	4	7	11	0.7	10	0	0	3	4	0	14	0.9
2024-25	10	1	119	11.9	23	40	.575	0	0	.000	12	20	.600	20	13	33	3.3	16	0	2	8	3	5	58	5.8
CAREER	25	1	177	7.1	29	51	.569	0	0	.000	14	24	.583	24	20	44	1.8	26	0	2	11	7	5	72	2.9



@iyanamoore\_

24-25 CAREER 13

- -

30 - -

14 9

5

1

1

2

1





# G // 5-8 // Sr. // Milwaukee, Wis. (Blackman HS)

**SEASON HIGHS** 

**Points** // 17, vs. Michigan State (11/27/24) **FG Made** // 6, Lipscomb (11/4/24) FG Attempts // 20, vs. Michigan State (11/27/24) **3-Pt Made** // 3 (2x), Last: App State (12/1/24) 3-Pt Attempt // 9, App State (12/1/24) FT Made // 5 (2x), Last: vs. Michigan State (11/27/24) FT Attempt // 7, vs. Michigan State (11/27/24) **Rebounds** // 6 (2x), Last: Samford (11/22/24) Assists // 7, at Miami (12/04/24) Steals // 3, vs. Arizona (11/26/24) Blocks // 1, at Miami (12/04/24) Minutes // 40, vs. Michigan State (11/27/24)

#### **Points** // 37, at Kentucky (01/11/14) **FG Made** // 14, at Kentucky (01/11/14) FG Attempts // 21, Alabama State (12/28/21) **3-Pt Made //** 9, Alabama State (12/28/21) **3-Pt Attempt** // 12, Alabama State (12/28/21) FT Made // 9, vs. Iowa State (11/24/23) **FT Attempt** // 10, vs. Iowa State (11/24/23) Rebounds // 9, at Missouri (02/29/24) Assists // 8, at Kentucky (02/17/22) Steals // 4 (4x), Last: Fairfield (11/12/23) Blocks // 1 (9x), Last: at Miami (12/04/24) Minutes // 43, Alabama (02/06/22)

**CAREER HIGHS** 

• Third on the team in scoring at 11.3 ppg	SUPERLATIVES	24-25	CAREER	SUPERLATIVES
• Her 1,015 pts ranks 39th in Vanderbilt history	10+ POINTS	7	50	3+ STEALS
Became the 42nd Commodore to score 1,000 pts on Dec. 1	15+ POINTS	З	30	2+ BLOCKS
vs. App State	20+ POINTS		13	DOUBLE-DOUBLES
	30+ POINTS		2	LED VANDY IN PTS
<ul> <li>Scored a season-high 17 pts vs. Michigan State (Nov. 27)</li> </ul>	MADE 3+ 3-PT FG	4	24	LED VANDY IN REB
• All-SEC Second Team ('24)	10+ REBS			LED VANDY IN AST
• Her 17.6 ppg in SEC games ranked 6th in the SEC in '23-24	3+ ASSISTS	4	35	LED VANDY IN STL
	3T A331313	4	55	LED VANDY IN BLK

#### **GAME-BV-GAME**

								E-D	T-G											
DATE	OPPONENT	GS	MIN	FGM/A	FG%	3FG/A	3P%	FTM/A	FG%	OFF	DEF	TOT	AVG	PF	AST	T/O	BLK	STL	PTS	AVG
<u>11.4.24</u>	LIPSCOMB	*	27:18	6-12	.500	2-4	.500	1-1	1.000	З	З	6	6.0	1	1	1	0	1	15	15.0
<u>11.8.24</u>	AUSTIN PEAY	*	24:23	5-8	.625	1-3	.333	5-6	.833	1	2	3	4.5	З	З	2	0	0	16	15.5
<u>11.14.24</u>	AT SOUTH FLORIDA	A	12:04	1-3	.333	0-2	.000	0-2	.000	0	0	0	3.0	2	0	0	0	0	2	11.O
<u>11.17.24</u>	BUTLER							DN	P - INJU	JRY										
<u>11.20.24</u>	HAMPTON	*	22:16	5-10	.500	2-7	.286	0-0	.000	0	З	3	3.0	0	1	1	0	0	12	11.3
<u>11.22.24</u>	SAMFORD	*	34:08	4-10	.400	3-7	.429	0-0	.000	1	5	6	3.6	3	2	1	0	1	11	11.2
<u>11.26.24</u>	VS. ARIZONA	*	37:20	1-9	.111	1-2	.500	0-0	.000	0	0	0	3.0	3	4	7	0	З	3	9.8
<u>11.27.24</u>	VS. MICHIGAN ST.	*	40:00	5-20	.250	2-7	.286	5-7	.714	0	4	4	3.1	4	З	8	0	0	17	10.9
<u>12.1.24</u>	APPALACHIAN ST.	*	25:43	4-11	.364	3-9	.333	2-2	1.000	0	2	2	3.0	1	2	1	0	0	13	11.1
<u>12.4.24</u>	AT MIAMI	*	35:21	4-11	.364	3-6	.500	2-2	1.000	1	2	3	3.0	2	7	5	1	2	13	11.3
<u>12.14.24</u>	EVANSVILLE																			
12.19.24	AT DAYTON																			
12.21.24	WEST GEORGIA																			
<u>12.29.24</u>	ALABAMA A&M																			
1.2.25	GEORGIA																			
1.5.25	KENTUCKY																			
1.9.25	AT OLE MISS																			
1.13.25	AT LSU																			
<u>1.19.25</u>	TENNESSEE																			
1.23.25	ARKANSAS																			
1.26.25	AT ALABAMA																			
<u>1.30.25</u>	AT FLORIDA																			
2.2.25	OLE MISS																			
2.6.25	AT TEXAS																			
2.13.25	MISSISSIPPI STATE	-																		
2.16.25	AT AUBURN																			
2.20.25	AT OKLAHOMA																			
2.23.25	SOUTH CAROLINA																			
2.27.25	TEXAS A&M																			
3.2.25	AT MISSOURI																			
TOTAL		8	258:33	35-94	.372	17-47	.362	15-20	.750	6	21	27	3.0	19	23	26	1	7	102	11.3

#### **CAREER STATS**

GP GS	MIN	AVG	FG	FGA	РСТ	3FG	3FGA	3PCT	FT	FTA	РСТ	OFF	DEF	TOT	AVG	PF	FO	AST	то	BLK	STL	PTS	AVG
35 17	1136	32.5	148	396	.374	79	207	.382	69	86	.802	32	71	103	2.9	67	1	89	99	6	55	444	12.7
								MI	SSED	SEAS	SON D	UE TO	) INJU	JRY									
33 33	1089	33.0	151	399	.378	57	171	.333	110	133	.827	32	83	115	3.5	81	0	91	83	3	45	469	14.2
98	259	28.7	35	94	.372	17	47	.362	15	20	.750	6	21	27	3.0	19	0	23	26	1	7	102	11.3
77 58	2484	32.3	334	889	.376	153	425	.360	194	239	.812	70	175	245	3.2	167	1	203	208	10	107	1015	13.2
	35 17 33 33 9 8	35         17         1136           33         33         1089           9         8         259	35         17         1136         32.5           33         33         1089         33.0           9         8         259         28.7	3517113632.51483333108933.01519825928.735	35       17       1136       32.5       148       396         33       33       1089       33.0       151       399         9       8       259       28.7       35       94	35       17       1136       32.5       148       396       .374         33       33       1089       33.0       151       399       .378         9       8       259       28.7       35       94       .372	35       17       1136       32.5       148       396       .374       79         33       33       1089       33.0       151       399       .378       57         9       8       259       28.7       35       94       .372       17	35       17       1136       32.5       148       396       .374       79       207         33       33       1089       33.0       151       399       .378       57       171         9       8       259       28.7       35       94       .372       17       47	35         17         1136         32.5         148         396         .374         79         207         .382           MI           33         33         1089         33.0         151         399         .378         57         171         .333           9         8         259         28.7         35         94         .372         17         47         .362	35         17         1136         32.5         148         396         .374         79         207         .382         69           MISSED           33         33         1089         33.0         151         399         .378         57         171         .333         110           9         8         259         28.7         35         94         .372         17         47         .362         15	35         17         1136         32.5         148         396         .374         79         207         .382         69         86           MISSED SEA           33         33         1089         33.0         151         399         .378         57         171         .333         110         133           9         8         259         28.7         35         94         .372         17         47         .362         15         20	35         17         1136         32.5         148         396         .374         79         207         .382         69         86         .802           MISSED SEASON D           33         33         1089         33.0         151         399         .378         57         171         .333         110         133         .827           9         8         259         28.7         35         94         .372         17         47         .362         15         20         .750	35         17         1136         32.5         148         396         .374         79         207         .382         69         86         .802         32           MISSED SEASON DUE TO           33         33         1089         33.0         151         399         .378         57         171         .333         110         133         .827         32           9         8         259         28.7         35         94         .372         17         47         .362         15         20         .750         6	35         17         1136         32.5         148         396         .374         79         207         .382         69         86         .802         32         71           MISSED SEASON DUE TO INJU           33         33         1089         33.0         151         399         .378         57         171         .333         110         133         .827         32         83           9         8         259         28.7         35         94         .372         17         47         .362         15         20         .750         6         21	35       17       1136       32.5       148       396       .374       79       207       .382       69       86       .802       32       71       103         MISSED SEASON DUE TO INJURY         33       33       1089       33.0       151       399       .378       57       171       .333       110       133       .827       32       83       115       9       8       259       28.7       35       94       .372       17       47       .362       15       20       .750       6       21       27	35       17       1136       32.5       148       396       .374       79       207       .382       69       86       .802       32       71       103       2.9         MISSED SEASON DUE TO INJURY         33       33       1089       33.0       151       399       .378       57       171       .333       110       133       .827       32       83       115       3.5         9       8       259       28.7       35       94       .372       17       47       .362       15       20       .750       6       21       27       3.0	35       17       1136       32.5       148       396       .374       79       207       .382       69       86       .802       32       71       103       2.9       67         MISSED SEASON DUE TO INJURY         33       33       1089       33.0       151       399       .378       57       171       .333       110       133       .827       32       83       115       3.5       81         9       8       259       28.7       35       94       .372       17       47       .362       15       20       .750       6       21       27       3.0       19	35       17       1136       32.5       148       396       .374       79       207       .382       69       86       .802       32       71       103       2.9       67       1         MISSED SEASON DUE TO INJURY         33       33       1089       33.0       151       399       .378       57       171       .333       110       133       .827       32       83       115       3.5       81       0         9       8       259       28.7       35       94       .372       17       47       .362       15       20       .750       6       21       27       3.0       19       0	35       17       1136       32.5       148       396       .374       79       207       .382       69       86       .802       32       71       103       2.9       67       1       89         MISSED SEASON DUE TO INJURY         33       33       1089       33.0       151       399       .378       57       171       .333       110       133       .827       32       83       115       3.5       81       0       91         9       8       259       28.7       35       94       .372       17       47       .362       15       20       .750       6       21       27       3.0       19       0       23	35       17       1136       32.5       148       396       .374       79       207       .382       69       86       .802       32       71       103       2.9       67       1       89       99         MISSED SEASON DUE TO INJURY         33       33       1089       33.0       151       399       .378       57       171       .333       110       133       .827       32       83       115       3.5       81       0       91       83         9       8       259       28.7       35       94       .372       17       47       .362       15       20       .750       6       21       27       3.0       19       0       23       26	35       17       1136       32.5       148       396       .374       79       207       .382       69       86       .802       32       71       103       2.9       67       1       89       99       6         MISSED SEASON DUE TO INJURY         33       33       1089       33.0       151       399       .378       57       171       .333       110       133       .827       32       83       115       3.5       81       0       91       83       3         9       8       259       28.7       35       94       .372       17       47       .362       15       20       .750       6       21       27       3.0       19       0       23       26       1	35       17       1136       32.5       148       396       .374       79       207       .382       69       86       .802       32       71       103       2.9       67       1       89       99       6       55         MISSED SEASON DUE TO INJURY         33       33       1089       33.0       151       399       .378       57       171       .333       110       133       .827       32       83       115       3.5       81       0       91       83       3       45         9       8       259       28.7       35       94       .372       17       47       .362       15       20       .750       6       21       27       3.0       19       0       23       26       1       7	35       17       1136       32.5       148       396       .374       79       207       .382       69       86       .802       32       71       103       2.9       67       1       89       99       6       55       444         MISSED SEASON DUE TO INJURY         33       33       1089       33.0       151       399       .378       57       171       .333       110       133       .827       32       83       115       3.5       81       0       91       83       3       45       469         9       8       259       28.7       35       94       .372       17       47       .362       15       20       .750       6       21       27       3.0       19       0       23       26       1       7       102

 $\nabla$ 

🖸 @a.makurat24





## G // 6-3 // So. // Sierakowice, Poland (Sopocka Akademia Tenisowa)

#### **SEASON HIGHS**

Points // 10, App State (12/1/24) FG Made // 4, App State (12/1/24) FG Attempts // 8 (2x), Last: App State (12/1/24) 3-Pt Made // 2 (2x), Last: Hampton (11/20/24) 3-Pt Attempt // 6, at South Florida (11/14/24) FT Made // 1, App State (12/1/24) FT Attempt // 1, App State (12/1/24) Rebounds // 5, Hampton (11/20/24) Assists // 3, App State (12/1/24) Steals // 1, Butler (11/17/24) Blocks // 2 (2x), Last: Hampton (11/20/24) Minutes // 20, App State (12/1/24)

#### **CAREER HIGHS**

Points // 18 (2x), Last: at South Carolina (01/28/24) FG Made // 6, at South Carolina (01/28/24) FG Attempts // 9 (3x), Last: at South Carolina (01/28/24) 3-Pt Made // 5, Western Kentucky (11/15/23) 3-Pt Attempt // 7 (2x), Last: at South Carolina (01/28/24) FT Made // 3, Western Kentucky (11/15/23) FT Attempt // 4, Western Kentucky (11/15/23) Rebounds // 7. at South Carolina (01/28/24) Assists // 3 (3x), Last: App State (12/1/24) Steals // 2, Kennesaw State (11/06/23) Blocks // 3, Florida (01/07/24) Minutes // 24, at South Carolina (01/28/24)

 $\nabla$ 

- Appeared in 40 games and made three starts at Vanderbilt
- Made 29 3-pointers in '23-24

V

- Shot 32.2% from behind the arc in '23-24
- Vanderbilt was 3-0 in games she started

Led the Commodores in scoring twice in '23-24

-/	- ·/			,	_0,,	
_/	SUPERLATIVES 10+ POINTS 15+ POINTS 20+ POINTS 30+ POINTS MADE 3+ 3-PT FG		CAREER 4 2  3	SUPERLATIVES 3+ STEALS 2+ BLOCKS DOUBLE-DOUBLES LED VANDY IN PTS LED VANDY IN REB LED VANDY IN AST	<b>24-25</b>  2	<b>CAREER</b>  5  2 1
	10+ REBS 3+ ASSISTS	 1	3	LED VANDY IN STL LED VANDY IN BLK		 7

#### **GAME-BY-GAME**

						G	AM	E-B	Y-G	Ar	1 E									
DATE	OPPONENT	GS	MIN	FGM/A	FG%	3FG/A	3P%	FTM/A	FG%	OFF	DEF	тот	AVG	PF	AST	т/о	BLK	STL	PTS	AVG
11.4.24	LIPSCOMB		18:13	1-8	.125	1-5	.200	0-0	.000	1	З	4	4.0	1	0	1	0	0	З	3.0
11.8.24	AUSTIN PEAY		17:21	2-5	.400	2-5	.400	0-0	.000	0	4	4	4.0	1	2	1	2	0	6	4.5
<u>11.14.24</u>	AT SOUTH FLORIDA	۱.	14:16	1-7	.143	0-6	.000	0-0	.000	1	1	2	3.3	0	0	0	0	0	2	3.7
<u>11.17.24</u>	BUTLER		07:12	1-2	.500	1-1	1.000	0-0	.000	0	0	0	2.5	1	1	1	0	1	3	3.5
<u>11.20.24</u>	HAMPTON		16:30	2-5	.400	2-5	.400	0-0	.000	1	4	5	3.0	0	1	0	2	0	6	4.0
<u>11.22.24</u>	SAMFORD		04:02	0-2	.000	0-1	.000	0-0	.000	0	1	1	2.7	0	0	1	0	0	0	3.3
<u>11.26.24</u>	VS. ARIZONA						DN	P - COA	CHES D	ECISI	ON									
<u>11.27.24</u>	VS. MICHIGAN ST.						DN	P - COA	CHES D	ECISI	ON									
12.1.24	APPALACHIAN ST.		19:47	4-8	.500	1-4	.250	1-1	1.000	1	3	4	2.9	0	3	1	0	1	10	4.3
12.4.24	AT MIAMI						DN	P - COA	CHES D	ECISI	ON									
12.14.24	EVANSVILLE																			
<u>12.19.24</u>	AT DAYTON																			
<u>12.21.24</u>	WEST GEORGIA																			
<u>12.29.24</u>	ALABAMA A&M																			
1.2.25	GEORGIA																			
1.5.25	KENTUCKY																			
<u>1.9.25</u>	AT OLE MISS																			
1.13.25	AT LSU																			
<u>1.19.25</u>	TENNESSEE																			
1.23.25	ARKANSAS																			
1.26.25	AT ALABAMA																			
1.30.25	AT FLORIDA																			
2.2.25	OLE MISS																			
2.6.25	AT TEXAS																			
2.13.25	MISSISSIPPI STATE																			
2.16.25	AT AUBURN																			
2.20.25	AT OKLAHOMA																			
2.23.25	SOUTH CAROLINA																			
2.27.25	TEXAS A&M																			
3.2.25	AT MISSOURI																			
TOTAL		0	97:22	11-37	.297	7-27	.259	1-1	1.000	4	16	20	2.9	3	7	5	4	2	30	4.3

# **CAREER STATS**

YEAR	GP	GS	MIN	AVG	FG	FGA	PCT	3FG	3FGA	3PCT	FT	FTA	PCT	OFF	DEF	TOT	AVG	PF	FO	AST	то	BLK	STL	PTS	AVG
2023-24	33	3	469	14.2	44	129	.341	29	90	.322	11	14	.786	12	37	49	1.5	29	0	19	32	13	10	128	3.9
2024-25	7	0	97	13.9	11	37	.297	7	27	.259	1	1	1.000	4	16	20	2.9	3	0	7	5	4	2	30	4.3
CAREER	40	3	567	14.2	55	166	.331	36	117	.308	12	15	.800	16	53	69	1.7	32	0	26	37	17	12	158	4.0



# 30 TRINITY @ @trinity.wilsonn @ @trinity.wilson\_bts @ @trinity.Wilson30

# F // 6-3 // Fr. // Lakeville, Minn. (Lakeville North HS)

#### **CAREER HIGHS**

**Points** // 4, Austin Peay (11/8/24) **FG Made** // 2, Austin Peav (11/8/24) **FG Attempts** // 4 (3x), Last: App State (12/1/24) 3-Pt Made // --3-Pt Attempt // --FT Made // 1, App State (12/1/24) FT Attempt // 2, Austin Peay (11/8/24) **Rebounds** // 5 (2x), Last: Austin Peay (11/8/24) Assists // 1 (3x), Last: App State (12/1/24) Steals // --Blocks // 1, Hampton (11/20/24) Minutes // 11, Lipscomb (11/4/24)

**SEASON HIGHS** 

**Points** // 4, Austin Peay (11/8/24) FG Made // 2, Austin Peay (11/8/24) **FG Attempts** // 4 (2x), Last: App State (12/1/24) 3-Pt Made // --3-Pt Attempt // --FT Made // 1, App State (12/1/24) FT Attempt // 2, Austin Peay (11/8/24) **Rebounds** // 5 (2x), Last: Austin Peay (11/8/24) Assists // 1 (3x), Last: App State (12/1/24) Steals // --Blocks // 1, Hampton (11/20/24) Minutes // 11, Lipscomb (11/4/24)

<ul> <li>Pulled down 5 reb and scored 2 pts in her debut vs. Lipscomb (11/4/24)</li> </ul>	L
<ul> <li>Ranked the fifth-best player in Minnesota according to PrepGirlsHoops.com</li> </ul>	
<ul> <li>Selected to Minnesota All-Star Basketball Game</li> </ul>	
<ul> <li>Collected over 1,000 pts and 1,000 reb during her prep career</li> </ul>	
· All-state honorable mention (23)	

• /	All-state	honorable	mention	('23)
-----	-----------	-----------	---------	-------

V

1	SUPERLATIVES	24-25 0	CAREER	SUPERLATIVES	24-25	CAREER
	10+ POINTS			3+ STEALS		
	15+ POINTS			2+ BLOCKS		
	20+ POINTS			DOUBLE-DOUBLES		
	30+ POINTS			LED VANDY IN PTS		
	MADE 3+ 3-PT FG			LED VANDY IN REB		
	10+ REBS			LED VANDY IN AST		
				LED VANDY IN STL		
	3+ ASSISTS			LED VANDY IN BLK		

#### CAME-DV-CAME

						G	AM	E-B	Y-G	AN										
DATE	OPPONENT	GS	MIN	FGM/A	FG%	3FG/A	3P%	FTM/A	FG%	OFF	DEF	тот	AVG	PF	AST	T/O	BLK	STL	PTS	AVG
11.4.24	LIPSCOMB		10:31	1-4	250	0-0	.000	0-0	.000	2	З	5	5.0	1	1	1	0	0	2	2.0
11.8.24	AUSTIN PEAY		05:09	2-4	.500	0-0	.000	0-2	.000	2	З	5	5.0	1	0	0	0	0	4	3.0
11.14.24	AT SOUTH FLORIDA	4					DN	P - COAC	CHES D	ECISI	ON									
11.17.24	BUTLER		02:31	0-0	.000	0-0	.000	0-0	.000	0	0	0	3.3	0	0	0	0	0	0	2.0
<u>11.20.24</u>	HAMPTON		03:57	O-1	.000	0-0	.000	0-0	.000	0	0	0	2.5	0	1	0	1	0	0	1.5
11.22.24	SAMFORD						DN	P - COAC	CHES D	ECISI	ON									
<u>11.26.24</u>	VS. ARIZONA						DN	P - COAC	CHES D	ECISI	ON									
11.27.24	VS. MICHIGAN ST.						DN	P - COAC	CHES D	ECISI	ON									
12.1.24	APPALACHIAN ST.		08:30	1-4	.250	0-0	.000	1-1	1.000	0	0	0	2.0	0	1	0	0	0	3	1.8
12.4.24	AT MIAMI						DN	P - COAC	CHES D	ECISI	ON									
12.14.24	EVANSVILLE																			
12.19.24	AT DAYTON																			
12.21.24	WEST GEORGIA																			
<u>12.29.24</u>	ALABAMA A&M																			
1.2.25	GEORGIA																			
1.5.25	KENTUCKY																			
<u>1.9.25</u>	AT OLE MISS																			
1.13.25	AT LSU																			
1.19.25	TENNESSEE																			
1.23.25	ARKANSAS																			
1.26.25	AT ALABAMA																			
<u>1.30.25</u>	AT FLORIDA																			
2.2.25	OLE MISS																			
2.6.25	AT TEXAS																			
2.13.25	MISSISSIPPI STATE																			
2.16.25	AT AUBURN																			
2.20.25	AT OKLAHOMA																			
2.23.25	SOUTH CAROLINA																			
2.27.25	TEXAS A&M																			
3.2.25	AT MISSOURI																			
TOTAL		0	30:38	4-13	.308	0-0	.000	1-3	.333	4	6	10	2.0	2	З	1	1	0	9	1.8

#### **CAREER STATS**

YEAR	GP	GS	MIN	AVG	FG	FGA	PCT	3FG	3FGA	3PCT	FT	FTA	РСТ	OFF	DEF	тот	AVG	PF	FO	AST	то	BLK	STL	PTS	AVG
2024-25	5	0	31	6.1	4	13	.308	0	0	.000	1	3	.333	4	6	10	2.0	2	0	3	1	1	0	9	1.8
CAREER	5	0	31	6.1	4	13	.308	0	0	.000	1	3	.333	4	6	10	2.0	2	0	3	1	1	0	9	1.8

 $\nabla$ 

24-25 CAREER

- -

- -

- -

- -

- -

- -

- -

\_ \_

9

28

22

13

53

5

5

54



#### 3558ACHA @sacha\_washington @sacha\_washington @sacha\_washington @sacha\_washington @sacha\_washington

# F // 6-2 // Sr. // Lawrenceville, Ga. (Collins Hill HS)

SUPERLATIVES

10+ POINTS

15+ POINTS

20+ POINTS

30+ POINTS

10+ REBS

3+ ASSISTS

MADE 3+ 3-PT FG

24-25 CAREER

48

20

6

1

- -

24

8

- -

\_ \_

- -

\_ \_

- -

- -

SEASON HIGHS

Points // --FG Made // --FG Attempts // --3-Pt Made // --3-Pt Attempt // --FT Made // --FT Attempt // --Rebounds // --Assists // --Steals // --Blocks // --Minutes // -- CAREER HIGHS
Points // 33, Louisiana Tech (12/03/23)
FG Made // 15, Louisiana Tech (12/03/23)
FG Attempts // 20, Louisiana Tech (12/03/23)
3-Pt Made // -3-Pt Attempt // 1, Lipscomb (12/18/22)
FT Made // 10, Fairfield (11/12/23)
FT Attempt // 16, Fairfield (11/12/23)
Rebounds // 17, Fairfield (11/12/23)
Assists // 7, Fairfield (11/12/23)
Steals // 8, Louisiana Tech (12/03/23)
Blocks // 6, Dayton (12/20/23)
Minutes // 40, vs. Florida (03/07/24)

SUPERLATIVES

DOUBLE-DOUBLES

LED VANDY IN PTS

LED VANDY IN REB

LED VANDY IN AST

LED VANDY IN STL

LED VANDY IN BLK

 $\nabla$ 

3+ STEALS

2+ BLOCKS

• Utilizing Medical Redshirt in '24–25
<ul> <li>Preseason Cheryl Miller Award Watch List ('25)</li> </ul>
• Appeared in 99 games and made 72 starts in three seasons at
Vanderbilt

• Averaged a career-best 12.1 ppg as a junior

• Led the team with 8 double-doubles in '23-24

• Led Vandy with 7.9 rpg in '23-24

V

• All-SEC freshman team ('22)

# GAME-BY-GAME

DATE	OPPONENT	GS	MIN	FGM/A	FG%	3FG/A	3P%	FTM/A FG%	DFF D	EF T	OT AV	G PF	AST	т/о	BLK	STL	PTS	AVG
11.4.24	LIPSCOMB						DNF	- REDSHIRTIN	÷									
11.8.24	AUSTIN PEAY						DNF	- REDSHIRTIN	÷									
11.14.24	AT SOUTH FLORIDA	4					DNF	- REDSHIRTIN	÷									
11.17.24	BUTLER						DNF	- REDSHIRTIN	÷									
<u>11.20.24</u>	HAMPTON						DNF	- REDSHIRTIN	÷									
11.22.24	SAMFORD						DNF	- REDSHIRTIN	÷									
<u>11.26.24</u>	VS. ARIZONA						DNF	- REDSHIRTIN	÷									
11.27.24	VS. MICHIGAN ST.						DNF	- REDSHIRTIN	÷									
12.1.24	APPALACHIAN ST.						DNF	- REDSHIRTIN	÷									
12.4.24	AT MIAMI						DNF	- REDSHIRTIN	÷									
12.14.24	EVANSVILLE						DNF	- REDSHIRTIN	÷									
12.19.24	AT DAYTON						DNF	- REDSHIRTIN	÷									
12.21.24	WEST GEORGIA						DNF	- REDSHIRTIN	÷									
12.29.24	ALABAMA A&M						DNF	- REDSHIRTIN	÷									
1.2.25	GEORGIA						DNF	- REDSHIRTIN	÷									
1.5.25	KENTUCKY						DNF	- REDSHIRTIN	÷									
1.9.25	AT OLE MISS						DNF	- REDSHIRTIN	6									
1.13.25	AT LSU						DNF	- REDSHIRTIN	6									
1.19.25	TENNESSEE						DNF	- REDSHIRTIN	6									
1.23.25	ARKANSAS						DNF	- REDSHIRTIN	6									
1.26.25	AT ALABAMA						DNF	- REDSHIRTIN	6									
1.30.25	AT FLORIDA						DNF	- REDSHIRTIN	6									
2.2.25	OLE MISS						DNF	- REDSHIRTIN	6									
2.6.25	AT TEXAS						DNF	- REDSHIRTIN	6									
2.13.25	MISSISSIPPI STATE						DNF	- REDSHIRTIN	6									
2.16.25	AT AUBURN						DNF	- REDSHIRTIN	6									
2.20.25	AT OKLAHOMA						DNF	- REDSHIRTIN	6									
2.23.25	SOUTH CAROLINA						DNF	- REDSHIRTIN	6									
2.27.25	TEXAS A&M						DNF	- REDSHIRTIN	6									
3.2.25	AT MISSOURI						DNF	- REDSHIRTIN	÷									
TOTAL		0	00.00	0-0	.000	0-0	.000	0-0 .000	0	0	0 0.0	0	0	0	0	0	0	0.0

# **CAREER STATS**

YEAR	GP	GS	MIN	AVG	FG	FGA	PCT	3FG	3FGA	3PCT	FT	FTA	РСТ	OFF	DEF	TOT	AVG	PF	FO	AST	то	BLK	STL	PTS	AVG
2021-22	35	8	708	20.2	104	224	.464	0	0	.000	58	85	.682	113	117	230	6.6	87	2	26	57	19	26	266	7.6
2022-23	31	31	798	25.7	136	294	.463	0	1	.000	72	114	.632	91	137	228	7.4	87	5	35	67	45	25	344	11.1
2023-24	33	33	959	29.1	163	310	.526	0	0	.000	72	117	.615	118	144	26 2	7.9	91	4	44	90	44	52	398	12.1
2024-25																									
CAREER	99	72	2465	24.9	403	828	.487	0	1	.000	202	316	.639	322	398	720	7.3	265	11	105	214	108	103	1008	10.2

#### **GAME 1** Vanderbilt vs. Lipscomb

	1	2	3	4	TOTAL
ւ	15	10	14	11	50
$\mathbb{V}$	31	22	28	21	102

DATE Nov. 4, 2024 SITE Memorial Gymnasium (Nashville, Tenn.)

#### TIPOFF 11:00 a.m. END 12:48 p.m. ELAPSED 1:48 ATTENDANCE 5,282

#### **DORES DOMINATE BISONS**

NASHVILLE, Tenn. - The Vanderbilt women's basketball team began the 2024-25 campaign in a big way, as the Commodores blitzed Lipscomb, 102-50, in Monday's season open

Vanderbilt scored 100-plus points for the first time under head coach Shea Ralph in the season-opening victory over the Bisons. The last time the Dores registered 100 or more points came on Nov. 25, 2019, when Vandy posted a 106-55 win at Tennessee State.

The Commodores move to 1-0 on the year, while Lipscomb falls to 0-1. With the win, Vanderbilt improves to 4-0 in season openers under Ralph. She becomes the first Vandy women's basketball coach to win four-straight season openers to begin their career.

Sophomore Khamil Pierre registered her fifth career double-double in the season opener. The 6-2 forward scored a team-high 25 points and pulled down a team-best 14 rebounds in 24 minutes of action. The Phoenix, Arizona, native went 12-of-17 from the field and added five steals to her stat line. Pierre is the first Dore to record a double-double in the season opener since Koi Love's 19-point, 12-rebound effort against East Tennessee State in the first game of the 2020-21 campaign.

Pierre was one of four Vanderbilt players to register double-digit points against Lipscomb. Freshman Mikayla Blakes tallied 23 points in her Vanderbilt debut. Meanwhile, senior lyana Moore added 15 points to extend her double-digit scoring streak to eight games, and sophomore Madison Greene collected 14 points off the bench in her first game with the Commodores since her season-ending knee injury against Lipscomb last year.

The Commodores used its size advantage against Lipscomb throughout the game, as Vandy scored 70 points in the paint, which allowed the Dores to shoot 53.1 percent from the field. Defensively, Vanderbilt held LU to 27.9 percent from the field and forced its Music City counterpart into 23 turnovers.

#### BOX SCORE

				FG	3P	FT	Re	DOL	nds	Fo	uls	TP	40	то	от	Blo	ICKS	46		Shooti	ng By P	eriod
NO.	Name		Min	M-A	M-A	M-A	OR	DR	тот	PF	FD	IP	AS	10	51	BS	BA	+/-		1 <sup>st</sup> FG%	6-16	37.59
1	Claira McGowan	G	20:55	3-8	0-2	2-4	3	1	4	2	5	8	1	2	2	0	0	-24		3PT%	3-10	30.0
3	Molly Heard	G	13:07	4-10	1-4	0-0	3	1	4	2	0	9	0	1	1	0	1	-21		FT%	0-0	0
14	Ainhoa Cea	G	20:48	1-3	0-1	1-2	2	1	3	1	2	3	1	6	0	0	0	-31	l k	and FG%	3-14	21.4
21	Bella Vinson	G	21:38	1-7	1-5	0-0	2	1	3	1	0	3	2	2	0	0	0	-37		3PT%	2-10	20.0
23	Jalyn Holcomb	G	22:13	0-7	0-7	2-2	0	2	2	2	2	2	1	2	1	0	0	-40		FT%	2.4	50
32	Taylor Bowen		18:40	0-4	0-4	0-0	1	3	4	1	1	0	0	0	0	0	0	-21		and FG%	6-19	31.6
0	Olivia Vandergriff		19:38	0-2	0-2	0-0	1	2	3	2	0	0	1	1	0	0	0	-16	I ľ	3PT%	0-10	0.0
2	Elena Bertrand		25:49	6-11	2-3	2-5	0	2	2	1	5	16	0	4	2	0	0	-29		FT%	2-4	50
22	Addison Melton		21:52	2-9	2-7	2-2	1	1	2	2	1	8	0	1	0	1	0	-27		ath FG%	2-12	16.7
31	Isabella Pitta		15:20	0-0	0-0	1-2	1	1	2	1	1	1	0	1	0	1	0	-14	Iſ	3PT%	1.5	20.0
Tear	n						1	2	3			0		3						FT%	6-9	66.7
													6	23	6							
	lis			17-61	6-35	10-17	15	17	32	15	17	50	٥	23	D	2	1	-52		GM FG%	17-61	27.9
Tota	lis			17-61	6-35	10-17	15	17	32	15	17	50						-52 ONE		GM FG% 3PT% FT%	17-61 6-35 10-17	17.
Tota						10-17	15	17	32	15	17	50								3PT% FT%	6-35	17.1
Tota	als erbilt - 102			cord: 1-	0							_	Т	schri	ical	Fou	ls::N	ONE		3PT% FT% Dead	6-35 10-17 Ball Reb	
Tota (and	erbilt - 102					10-17 FT	Re	bou	32 nds		uls	TP	Т		ical	Fou				3PT% FT% Dead	6-35 10-17	17.1 58.8 bunds: 4
Tota (and		F	Re	cord: 1-	0 3P	FT	Re	bou	nds	Fo	uls	_	Т	schri	ical	Fou	ls::N	ONE		3PT% FT% Dead	6-35 10-17 Ball Reb	17.1 58.8 bunds: 4
Tota /and	erbilt - 102 Name	F	Re	FG M-A	0 3P M-A	FT N-A	Re	bou	nds TOT	Fo	uls FD	тр	AS	TO	sT	Ble BS 0	Is::N ocks BA	•/•		3PT% FT% Dead Shooti 1 <sup>st</sup> FG%	6-35 10-17 Ball Reb ng By P 14-26	17.1 58.8 bunds: eriod 53.8 28.6
Yand NO.	erbilt - 102 Name Jane Nwaba Khamil Pierre	F	Re Min 22:39 23:39	FG M-A 3-4 12-17	0 3P M-A 0-0 0-0	FT M-A 0-0 1-1	Re on 1 6	bou DR 5 8	nds TOT 6 14	Fo PF 2 4	uls FD 0 2	6 25	T AS	TO 1 2	ST 5	Ble BS 0	IS:N	+/- 28 36		3PT% FT% Dead Shooti 1 <sup>at</sup> FG% 3PT% FT%	6-35 10-17 Ball Reb ng By P 14-26 2-7 1-2	17.1 58.8 bunds:- eriod 53.8 28.6 50
/and/ NO. 10 12 1	erbilt - 102 Name Jane Nwaba Khamil Pierre Mikayla Blakes	F	Re Min 22:39 23:39 25:31	FG M-A 3-4 12-17 9-18	0 3P M-A 0-0 0-0 2-7	FT N-A 0-0 1-1 3-3	Re on 1 6 2	DR 5	nds ToT 6 14 5	Fo PF	uls FD 0 2 5	<b>TP</b> 6 25 23	AS 3 1 5	TO 1 2 0	<b>ST</b> 1 5 2	Ble BS 0 0	Is:N books BA 0 0 0	+/- 28 36 40		3PT% FT% Dead Shooti 1 <sup>st</sup> FG% 3PT% FT% 2 <sup>nd</sup> FG%	6-35 10-17 Ball Reb 14-26 2-7 1-2 9-19	17.1 58.8 bunds: eriod 53.8 28.6 50 47.4
/and/ NO. 10 12 1 11	erbilt - 102 Name Jane Nwaba Khamil Pierre Mikayla Blakes Jordyn Oliver	F	Re Min 22:39 23:39 25:31 19:02	FG M-A 3-4 12-17	0 3P M-A 0-0 0-0	FT M-A 0-0 1-1	Re on 1 6	bou DR 5 8	nds TOT 6 14	Fo PF 2 4 2	uls FD 0 2	6 25	T AS	TO 1 2	ST 5	Ble BS 0	IS:N	+/- 28 36		3PT% FT% Dead Shooti 1 <sup>44</sup> FG% 3PT% FT% 2 <sup>nd</sup> FG% 3PT%	6-35 10-17 Ball Reb 14-26 2-7 1-2 9-19 1-4	17.1 58.8 bunds: 53.8 28.6 50 47.4 25.0
/and/ NO. 10 12 1	erbilt - 102 Name Jane Nwaba Khamil Pierre Mikayla Blakes	F G G	Re 22:39 23:39 25:31 19:02 27:18	cord: 1- FG M-A 3-4 12-17 9-18 1-2	0 3P M-A 0-0 0-0 2-7 0-0	FT M-A 0-0 1-1 3-3 0-0	Re on 1 6 2 3	bou pR 5 8 3	nds ToT 6 14 5 4	Fo pr 2 4 2 1	uls FD 0 2 5 0	6 25 23 2	AS 3 1 5	TO 1 2 0	st 1 5 2 0	Bla 85 0 0 0 0	Is::N BA 0 0 0 0	+/- 28 36 40 22 34		3PT% FT% Dead Shooti 1 <sup>41</sup> FG% 3PT% FT% 2 <sup>nd</sup> FG% 3PT% FT%	6-35 10-17 Ball Reb 14-26 2-7 1-2 9-19 1-4 3-3	17.1 58.8 bunds: 53.8 28.6 50 47.4 25.0 100
Vande NO. 10 12 1 11 23	erbilt - 102 Name Jane Nwaba Khamil Pierre Mikayla Blakes Jordyn Oliver Iyana Moore Madison Greene	F G G	Re Min 22:39 23:39 25:31 19:02	cord: 1- FG M-A 3-4 12-17 9-18 1-2 6-12	0 3P M-A 0-0 0-0 2-7 0-0 2-4	FT M-A 0-0 1-1 3-3 0-0 1-1	Re on 1 6 2 3 3	bou 5 8 3 1 3	nds TOT 6 14 5 4 6	Fo PF 2 4 2 1	UIS FD 0 2 5 0 2	6 25 23 2 15	AS 3 1 5 2 1	TO 1 2 0 2	<b>ST</b> 1 5 2 0	Fou 88 0 0 0	0 0 0 0 0 0	+/- 28 36 40 22		3PT% FT% Dead Shootii 1 <sup>41</sup> FG% 3PT% FT% 2 <sup>nd</sup> FG% 3 <sup>141</sup> FG% 3 <sup>141</sup> FG%	6-35 10-17 Ball Reb 14-26 2-7 1-2 9-19 1-4 3-3 11-13	17.1 58.8 bunds: 53.8 28.6 50 47.4 25.0 100 84.6
7and NO. 10 12 1 11 23 4	erbilt - 102 Name Jane Nwaba Khamil Pierre Mikayla Blakes Jordyn Oliver Iyana Moore Madison Greene Ayana Michel	F G G	Re 22:39 23:39 25:31 19:02 27:18 28:25	cord: 1- FG M-A 3-4 12-17 9-18 1-2 6-12 6-10	0 3P M-A 0-0 2-7 0-0 2-4 0-1	FT M-A 0-0 1-1 3-3 0-0 1-1 2-2	Re on 1 6 2 3 3 0	bou 5 8 3 1 3 5	nds TOT 6 14 5 4 6 5	Fo PF 2 4 2 1 1 2	US FD 0 2 5 0 2 2	TP 6 25 23 2 15 14	AS 3 1 5 2 1 4	TO 1 2 1 4	st 1 5 2 0 1 6 0	Ble 85 0 0 0 0 0	0 0 0 0 0 0 0	+/- 28 36 40 22 34 36		3P7% F7% Dead Shooti 1 <sup>44</sup> FG% 3P7% F7% 2 <sup>nd</sup> FG% 3P7% F7% 3 <sup>nd</sup> FG% 3P7%	6-35 10-17 Ball Reb 14-26 2-7 1-2 9-19 1-4 3-3 11-13 2-3	17.1 58.8 bunds: 53.8 28.6 50 47.4 25.0 100 84.6 66.7
7and NO. 10 12 11 23 4 14	erbilt - 102 Name Jane Nwaba Khamil Pierre Mikayla Blakes Jordyn Oliver Iyana Moore Madison Greene	F G G	Re 22:39 23:39 25:31 19:02 27:18 28:25 11:58	cord: 1- FG M-A 3-4 12-17 9-18 1-2 6-12 6-10 3-4	0 3P M-A 0-0 0-0 2-7 0-0 2-4 0-1 0-0	FT M-A 0-0 1-1 3-3 0-0 1-1 2-2 2-5	Re on 1 6 2 3 3 0 1	bou 5 8 3 1 3 5 1	nds ToT 6 14 5 4 6 5 2	Fo pr 2 4 2 1 1 2 0	UIS FD 0 2 5 0 2 2 3	FP 6 25 23 2 15 14 8	AS 3 1 5 2 1 4	TO 1 2 1 4	ST 1 5 2 0 1 6	Bit es 0 0 0 0 0 1	0 0 0 0 0 0 0 0 0 0 0 0	+/- 28 36 40 22 34 36 14		3P7% FT% Daad Shooti 1 <sup>41</sup> FG% 3P7% FT% 2 <sup>44</sup> FG% 3P7% FT% 3 <sup>44</sup> FG% 3P7% FT%	6-35 10-17 Ball Reb 14-26 2-7 1-2 9-19 1-4 3-3 11-13 2-3 4-5	17.1 58.8 bunds: 4 53.8 28.6 50 47.4 25.0 100 84.6 66.7 80
7and NO. 10 12 1 11 23 4 14 30	erbilt - 102 Name Jane Nwaba Khamil Pierre Mikayla Biakes Jordyn Oliver Iyana Moore Madison Greene Alyana Michel Trinity Wison	F G G	Re 22:39 23:39 25:31 19:02 27:18 28:25 11:58 10:31	Cord: 1- FG 3-4 12-17 9-18 1-2 6-12 6-10 3-4 1-4	0 3P M-A 0-0 0-0 2-7 0-0 2-4 0-1 0-0 0-0 0-0	FT 0-0 1-1 3-3 0-0 1-1 2-2 2-5 0-0	Re 0R 2 3 3 0 1 2	bou 5 8 3 1 3 5 1 3 5 1 3	nds ToT 6 14 5 4 6 5 2 5	Fo PF 2 4 2 1 1 2 0 1	uls FD 0 2 5 0 2 2 3 0	TP 6 25 23 2 15 14 8 2	AS 3 1 5 2 1 4 0 1	TO 1 2 1 4	ST 5 2 0 1 6 0 0	Bit 85 0 0 0 0 0 1 0	0 0 0 0 0 0 0 0 0 0 0 0 0 0 0 0 0 0 0	+/- 28 36 40 22 34 36 14 17		3P7% F7% Dead Shooti 1 <sup>44</sup> FG% 3P7% F7% 2 <sup>nd</sup> FG% 3P7% F7% 3 <sup>nd</sup> FG% 3P7%	6-35 10-17 Ball Reb 14-26 2-7 1-2 9-19 1-4 3-3 11-13 2-3	17.1 58.8 bunds: 53.8 28.6 50 47.4 25.0 100 84.6 66.7

BISONS	VANDY	Dainto from	DICOMO	VANDY					_	
0.45140.000	co (the own		BISONS							
			8	22		1st	2nd	3rd	4th	TO
5/18 7.53)	10/18 2-32\	Daint	22	70	-					
5(1 7.55)	10(1 2.02)				BISONS	15	10	14	11	50
	0		8	23				1 ° ° .		
	1	Fast Breaks	3	27	VANDY	~	00	00	~	102
00:00	39:41	Bench	25	31	VANDT	31	22	28	21	104
	0 (1 <sup>st</sup> 10:00) 5(1 <sup>st</sup> 7:53)	0 (1 <sup>st</sup> 10:00) 52 (4 <sup>th</sup> 0:30) 5(1 <sup>st</sup> 7:53) 10(1 <sup>st</sup> 2:32) 0 1	0 (1 <sup>42</sup> 10:00) 52 (4 <sup>16</sup> 0:30) 5(1 <sup>42</sup> 7:53) 10(1 <sup>42</sup> 2:32) Paint 0 Second Chance 1 Fast Breaks	0 (1 <sup>st</sup> 10.00)         52 (4 <sup>th</sup> 0.30)         Points from         BISONS           5(1 <sup>st</sup> 7:53)         10(1 <sup>st</sup> 2:32)         Paint         22           0         5         Second Chance         8           1         Fast Breaks         3	0 (1 <sup>st</sup> 10.00)         52 (4 <sup>B</sup> 0.30)         Points from         BISONS VARUY           5(1 <sup>st</sup> 7.53)         10(1 <sup>st</sup> 2.32)         Paint         22         70           0         Second Chance         8         23           1         Fast Breaks         3         27	0 (1 <sup>st</sup> 10.00)         52 (4 <sup>th</sup> 0.30)         Period         Period           5(1 <sup>st</sup> 7.53)         10(1 <sup>st</sup> 2.32)         Paint         22         70           0         Second Chance         8         23           1         Fast Breaks         3         27	O (1 <sup>42</sup> 10.00)         S2 (4 <sup>10</sup> 0.20)         Term overs         8         22         Term overs         8         23         10         Term overs         8         23         Term overs         8         22         Term overs         8         22         Term overs         8         23         10         Term overs         8         22         Term overs         8         22         Term overs         8         24         10 <t< td=""><td>0 (1<sup>21</sup> 10:00 \$2 (4<sup>8</sup> 0.30)         Points from         BISONS VANO         Period by Period           5(1<sup>21</sup> 7:53)         10(1<sup>21</sup> 2:32)         Paint         22         70           0         Second Chance         8         23           1         Fast Breaks         3         27</td><td>0 (1<sup>st</sup> 10.00 \$2 (4<sup>lb</sup> 0.30)         Points from         BISONS/VARUY         Period SP Period S2           5(1<sup>st</sup> 7.53)         10(1<sup>st</sup> 2.32)         Paint         22         70           0         Second Chance         8         23         10         14           1         Fast Breaks         3         27         VANRY         19         20</td><td>0 (1<sup>41</sup>10:00) 52 (4<sup>81</sup> 0.30) 5(1<sup>42</sup>7:53) 10(1<sup>42</sup> 2:2) 0 Second Chance 8 22 1 Fast Breaks 3 27 VANUY 1 20 26 11 12 20 27 1 Fast Breaks 3 27 VANUY 1 20 26 21</td></t<>	0 (1 <sup>21</sup> 10:00 \$2 (4 <sup>8</sup> 0.30)         Points from         BISONS VANO         Period by Period           5(1 <sup>21</sup> 7:53)         10(1 <sup>21</sup> 2:32)         Paint         22         70           0         Second Chance         8         23           1         Fast Breaks         3         27	0 (1 <sup>st</sup> 10.00 \$2 (4 <sup>lb</sup> 0.30)         Points from         BISONS/VARUY         Period SP Period S2           5(1 <sup>st</sup> 7.53)         10(1 <sup>st</sup> 2.32)         Paint         22         70           0         Second Chance         8         23         10         14           1         Fast Breaks         3         27         VANRY         19         20	0 (1 <sup>41</sup> 10:00) 52 (4 <sup>81</sup> 0.30) 5(1 <sup>42</sup> 7:53) 10(1 <sup>42</sup> 2:2) 0 Second Chance 8 22 1 Fast Breaks 3 27 VANUY 1 20 26 11 12 20 27 1 Fast Breaks 3 27 VANUY 1 20 26 21

#### INDIVIDUAL LEADERS

Point

Rebo

Assist

Steal

Block



ts	Khamil Pierre - 25 pts Mikayla Blakes - 23 pts	Elena Bertrand - 16 pts Molly Heard - 9 pts
ounds	Khamil Pierre - 14 reb I. Moore/J. Nwaba - 6 reb	Three tied with 4 reb Three tied with 3 reb
ts	Mikayla Blakes - 5 ast Madison Greene - 4 ast	Bella Vinson - 2 ast Four tied with 1 ast
s	Madison Greene - 6 stl Khamil Pierre - 5 stl	Elena Bertrand - 2 stl Claira McGowan - 2 stl
ks	Aiyana Mitchell - 1 blk	A. Melton/I. Pitta - 1 blk

V

#### **GAME 2** Vanderbilt vs. Austin Peay

	1	2	3	4	TOTAL	
\$	16	10	4	7	37	
$\mathbb{V}$	24	28	26	15	93	

DATE Nov. 8, 2024 SITE Memorial Gymnasium (Nashville, Tenn.)

TIPOFF 6:30 p.m. END 8:31 p.m. ELAPSED 2:01 ATTENDANCE 2,343

#### **DORES RUN AWAY FROM GOVERNORS**

NASHVILLE, Tenn. - The Vanderbilt women's basketball rolled to a second-straight victory to open the 2024-25 season, as the Commodores collected a 93-37 win over Austin Peay Friday night at Memorial Gvm.

Sophomore Khamil Pierre posted her second-consecutive double-double to begin her 2024-25 campaign, as she scored 13 points and pulled down 10 rebounds against the Governors. Pierre becomes the first Dore since Koi Love in 2020-21 to start a season with two-straight double-doubles. It was also Pierre's sixth career double-double at Vandy.

The win moves Vanderbilt to 2-0 on the year, while Austin Peay falls to 0-2. It marks the second-straight season that the Dores have won the first two games of a season. The Commodores also improve to 26-5 against nonconference foes at Memorial Gym under head coach Shea Ralph. Vandy moved to 18-1 all-time against APSU, as the Dores have won 18-straight games against the Govs.

Pierre led a quartet of double-digit scorers for the Commodores in Friday's victory. She was joined by senior lyana Moore and freshman Mikayla Blakes, who each scored a game-high 16 points. Moore's 16-point effort extended her double-digit scoring streak to nine games dating back to last season. Sophomore Madison Greene registered a team-best 13 points off the bench in a career-high 30 minutes of action. Greene and Moore each dished out a game-best three assists, while Blakes paced the Vandy with three steals.

Vanderbilt used a 24-0 run that started at the 1:46 mark of the second quarter and ended with 6:27 left to play in the third to put the Govs away for good. The Commodores scored the final 11 points of the second quarter, then registered the first 13 points of the third stanza.

Vanderbilt's extended run turned a 15-point lead into a 39-point advantage for the Dores.

The Vandy defense locked up Austin Peay over the final two frames, as the Commodores allowed 11 points over the final 20 minutes of play. Vanderbilt held APSU to four points in the third quarter. That marks the lowest point total allowed by the Commodores in a stanza since last season's contest at Butler, where Vandy held the Bulldogs to four second-quarter points.

The Dores shot 45.1 percent from the floor Friday while holding the Governors to a 28.8 field goal percentage. Vanderbilt scored 42 points in the paint and forced Austin Peay into 25 turnovers that turned into 33 points.

#### BOX SCORE

lusti	n Peay - 37		Re	cord: 0-	2																
				FG	3P	FT	Re	bou	inds	Fo	uls	тп	40	то	от	Blo	icks	+/-	Shootin	ng By Pe	eriod
NO.	Name		Min	M-A	M-A	M-A	OR	DR	тот	PF	FD		АЗ	10	31	BS	BA	+1*	1 <sup>st</sup> FG%	7-16	43.8%
20	Sa'Mya Wyatt	F	23:16	4-7	0-0	0-2	1	0	1	3	1	8	0	3	2	0	1	-32	3PT%	1-2	50.0%
34	Jenny Ntambwe	F	16:31	0-3	0-0	1-2	2	1	3	2	1	1	0	0	0	0	2	-28	FT%	1-2	50%
2	Nariyah Simmons	G	18:17	2-4	1-1	0-0	0	0	0	2	1	5	1	1	0	0	0	-30	2 <sup>nd</sup> FG%	4-10	40.0%
5	Abby Cater	G	23:18	4-7	0-1	0-0	1	2	3	3	1	8	0	1	2	0	0	-30	3PT%	2-4	50.0%
10	La'Nya Foster	G	21:47	1-6	1-2	0-0	0	4	4	3	2	3	1	7	1	2	0	-25	FT%	0.2	0%
3	Anala Nelson		18:48	0-3	0-1	0-2	0	1	1	2	1	0	0	3	0	0	0	-43	3rd FG%	1-14	7.1%
4	Anovia Sheals		27:53	3-13	0-4	1-4	0	5	5	3	3	7	2	6	0	0	3	-33	3PT%	0-6	0.0%
0	Nisea Burrell		18:30	0-3	0-0	2-4	1	2	3	4	4	2	2	1	1	0	2	-19	FT%	2-6	33.3%
22	Jeanine Brandsma		12:47	0-1	0-0	0-0	1	1	2	4	0	0	0	0	0	0	0	-22	4th FG%	3-12	25.0%
15	Briana Rivera		16:08	1-4	1-4	0-0	0	0	0	1	0	3	0	0	0	0	0	-16	3PT%	0.2	0.0%
21	Rose Azmoudeh		02:45	0-1	0-1	0-0	0	0	0	0	1	0	0	0	0	0	0	-2	FT%	1.4	25%
Tear	n						2	4	6			0		3					GM FG%	15-52	28.8%
Tota	ls			15-52	3-14	4-14	8	20	28	27	15	37	6	25	6	2	8	-56	3PT%	3-14	21.4%
														aaba	lool	Eer	الأسعاد	IONE	FT%	4.14	28.6%

			FG	3P	FT	Re	bou	inds	Fc	uls	то	40	то	от	Blo	cks	+/-		Shooti	ng By Pe	.rb
NO.	Name	Min	M-A	M-A	M-A	OR	DR	тот	PF	FD		мо	10	31	BS	BA	***	13	FG%	7-15	
10	Jane Nwaba F	20:30	4-10	0-2	1-1	3	0	3	1	2	9	2	0	2	2	1	40		3PT%	1-4	
12	Khamil Pierre F	18:11	5-9	0-0	3-5	3	7	10	0	4	13	0	2	0	0	0	41		FT%	9-12	
1	Mikayla Blakes G	15:31	5-8	2-4	4-5	2	1	3	1	6	16	1	2	3	1	0	28	2"	d FG%	11-17	
11	Jordyn Oliver G	22:60	1-4	0-0	2-2	2	5	7	1	2	4	2	1	0	0	0	38		3PT%	2.4	
23	Iyana Moore G	24:23	5-8	1-3	5-6	1	2	3	3	3	16	3	2	0	0	0	40		FT%	4-4	
4	Madison Greene	30:15	3-10	1-1	6-6	1	3	4	2	5	13	3	2	2	1	1	37	30	f FG%	8-20	
14	Aiyana Mitchell	16:19	2-4	0-0	1-2	2	2	4	2	2	5	0	0	0	0	0	13		3PT%	2.5	
24	Aga Makurat	17:21	2-5	2-5	0-0	0	4	4	1	0	6	2	1	0	2	0	17		FT%	8-10	
5	Leilani Kapinus	21:15	3-8	0-1	1-1	2	4	6	1	1	7	1	2	1	2	0	21	1.0	FG%	6-19	
2	Jada Brown	08:06	0-1	0-1	0-0	1	1	2	2	1	0	1	0	2	0	0	2	L L	3PT%	1.4	
30	Trinity Wilson	05:09	2-4	0-0	0-2	2	3	5	1	1	4	0	0	0	0	0	3		FT%	2.4	
Tear	n					2	2	4			0		0					GI	M FG%	32.71	
¥	da.		20.71	0 17	00.00	01	24	66	10	07	02	10	10	10	0	0	50				

	APSU	VANDY	Points from	ADOLI	VANDY			-		_	
Biggest lead	4 (48) 0.000	56 (4 <sup>th</sup> 1:33)				Period					
5				10	33		1st	2nd	3rd	4th	TOT
Best Scoring Run	4(1 <sup>st</sup> 9:00)	24(3 <sup>rd</sup> 6:27)	Paint	20	42					-	
Lead Changes		1	Second Chance	4	20	APSU	16	10	4	1	37
Times Tied		0	Fast Breaks	1	24	VANDY	~	~	~	40	~~
Time with Lead	01:08	38:21	Bench	12	35	VANDI	24	20	20	10	53

#### INDIVIDUAL LEADERS

Points

Rebounds

Assists

Steals

Blocks



Khamil Pierre - 10 reh Jordyn Oliver - 7 reb I. Moore/M. Greene - 3 ast Three tied with 2 ast Mikayla Blakes - 3 stl Three tied with 2 stl

M. Blakes/I. Moore - 16 pts A. Cater/S.Wyatt - 8 pts K. Pierre/M. Greene - 13 pts Anovia Sheals - 7 pts Anovia Sheals - 5 reh La'Nya Foster - 4 reb N. Burrell/A. Sheals - 2 ast L. Foster/N. Simmons - 1 ast A Cater/S Wyatt - 2 stl N. Burrell/N. Foster - 1 stl Three tied with 2 blk La'Nva Foster - 2 blk

VANDERBILT WOMEN'S BASKETBALL GAME NOTES

GAME 11 · vs. EVANSVILLE

# 1 2 3 4 TOTAL

$\mathbb{V}$	19	15	20	8	62
5	17	9	11	12	49

DATE Nov. 14, 2024 SITE Yuengling Center (Tampa, Fla.)

TIPOFF 6:00 p.m. END 7:44 p.m. ELAPSED 1:44 ATTENDANCE 2,606

#### **DORES DORES REIN IN BULLS**

TAMPA, Fla. - The Vanderbilt women's basketball team continued to play stellar defense in the early stages of the 2024-25 season, as the Commodores locked up South Florida on Thursday night to pick up a 62-49 win on the road.

The Dores forced the Bulls into 23 turnovers that turned into 19 points for Vanderbilt. Vandy limited USF to 36.8 percent from the floor, as the Dores did not allow a 3-point field goal over the final two quarters of play. Vanderbilt held South Florida to 12 or fewer points in the second and fourth quarters, marking the seventh time Vandy has accomplished the feat in 12 quarters this season

The win moves the Commodores to 3-0 on the year, while South Florida falls to an even 2-2. Vandy has now won its first three games of the year in back-to-back seasons

Sophomore Khamil Pierre registered her third-straight double-double to lead a trio of double-digit scorers for Vanderbilt. The 6-2 forward tallied a game-high 17 points and 10 rebounds in the win. She becomes the first Dore since Koi Love in 2020-21 to begin a season with three consecutive double-doubles. Pierre joins Fresno State's Mia Jacobs as the only two NCAA Division I players to post three double-doubles this season.

Freshman Mikayla Blakes scored double-digit points for the third game in a row to start her Vanderbilt career, as the Somerset, New Jersey, native tallied 16 points. Sophomore Madison Greene, who made her first career start at Vanderbilt on Thursday, drilled a career-best five 3-point field goals en route to a 15-point performance in a career-high 37 minutes of action.

As a team, Vanderbilt shot 38.2 percent from the floor against South Florida. Despite being outrebounded 43-37, the Commodores were still able to outscore the Bulls in the paint. 28-24, and held a 12-7 edge in second-chance points.

# BOX SCORE

				FG	3P	FT		bour		Fo		тр	AS	то	ет	Blo		+/-		ng By P	
NO.	Name		Min	M-A	M-A	M-A		DR 1		P#	FD		~~		<b>.</b>	BS	BA		1 <sup>st</sup> FG%	9-18	50.0%
10	Jane Nwaba	F	22:54	2.7	0.2	0-0	0	3	3	1	1	4	1	1	1	0	2	19	3PT%	1.7	14.3%
12		F		8-16	0-1	1-2	2	8	10	2	3	17	0	1	1	0	3	19	FT%	0-0	0%
1	Mikayla Blakes	G		6-14	2-8	2-4	0	2	2	1	6	16	1	5	2	0	0	21	2 <sup>nd</sup> FG%	6-16	37.5%
4	Madison Greene			5-9	5-8	0-0	2	2	4	1	2	15	1	3	1	0	0	13	3PT%	2.9	22.2%
11	Jordyn Oliver	G		2-7	0-0	0-0	4	3	7	1	0	4	3	1	2	0	1	18	FT%	1-3	33.3%
5	Leilani Kapinus		10:59	0-2	0-1	0-0	0	0	0	2	0	0	0	1	0	0	1	-10	3rd FG%	8-18	44.4%
14	Aiyana Mitchell		12:20	1-3	0-0	0-0	3	2	5	1	1	2	0	0	1	0	1	-6	3PT%	3-7	42.9%
24	Aga Makurat		14:16	1-7	0-6	0-0	1	1	2	0	0	2	0	0	0	0	0	-6	FT%	1.2	50%
2	Jada Brown		01:49	0-0	0-0	0-0	0	0	0	0	0	0	0	0	0	0	0	-6	ath FG%	3-16	18.8%
23	lyana Moore		12:04	1-3	0-2	0.2		0	0	2	1	2	0	0	0	0	0	3	3PT%	1-5	20.0%
Tear	n						0	4	4			0		0					FT%	1-3	33.3%
Tota	lis			26-68	7.28	3-8	12	25	37	11	14	62	6	12	8	0	8	13	GM FG%	26-68	38.2%
												_	Т	echr	nical	Fou	ls: N	IONE	3PT%	7-28	25.0%
																			FT%	3-8	37.5%
																			Dead	Ball Reb	ounds: 3, 4
Sout	n Fla 49		Rec	cord: 2-2															_		
				FG	3P	FT	Re	bour	nds	Fo	uls	TP	AS	то	eт	Blo	cks	+/-	Shooti	ing By P	prind
	Name																				
			Min	M-A	M-A	M-A		DR 1		P#	FD	IP	AS	10	31	85	BA		1 <sup>st</sup> FG%	7-18	38.9%
21	L'or Mputu	F	26:52	2-6	0-0	0-0	2	4	6	р# 4	3	4	0	6	0	6	0	-17	3PT%	3-6	38.9% 50.0%
21 55	L'or Mputu Carla Brito	F	26:52 28:35	2-6 2-5	0-0	0-0 0-0	2 2	4 7	6 9	4 1	3	4 4	0	6 4		6 0	0	-17 -14			38.9%
	L'or Mputu	F	26:52 28:35 27:33	2-6	0-0 0-2 1-5	0-0	2	4	6 9 5	4	3 2 2	4	0 1 0	6 4 2	0	6	0	-17 -14 -19	3PT%	3-6	38.9% 50.0%
55	L'or Mputu Carla Brito Sammie Puisis Mama Dembele	F	26:52 28:35 27:33 34:09	2-6 2-5 3-10 0-6	0-0 0-2 1-5 0-1	0-0 0-0 0-0 0-0	2 2 1	4 7 4 2	6 9 5 3	4 1 0 3	3 2 2 0	4 4 7 0	0 1 0 5	6 4 2 2	0	6 0 0	0 0 0	-17 -14 -19 -9	3PT% FT%	3-6 0-0	38.9% 50.0% 0%
55 3	L'or Mputu Carla Brito Sammie Puisis	F	26:52 28:35 27:33 34:09	2-6 2-5 3-10	0-0 0-2 1-5	0-0 0-0 0-0	2 2 1	4 7 4	6 9 5 3 2	4 1 0	3 2 2	4 4 7	0 1 0 5 0	6 4 2	0 0 1	6 0 0	0	-17 -14 -19	3PT% FT% 2 <sup>nd</sup> FG%	3-6 0-0 4-15	38.9% 50.0% 0% 26.7%
55 3 4	L'or Mputu Carla Brito Sammie Puisis Mama Dembele Romi Levy Vittoria Blasigh	F	26:52 28:35 27:33 34:09 05:59 31:16	2-6 2-5 3-10 0-6 1-3 6-11	0-0 0-2 1-5 0-1 0-1 3-6	0-0 0-0 0-0 0-0 0-0 0-0	2 1 1 0 1	4 7 4 2 2 4	6 9 5 3 2 5	4 1 0 3 0 2	3 2 2 0 0	4 4 7 0 2 15	0 1 0 5 0 2	6 4 2 2 1 2	0 0 1	6 0 0 0 0	0 0 0 0 0 0 0 0 0	-17 -14 -19 -9 -4 -4	3PT% FT% 2 <sup>nd</sup> FG% 3PT%	3-6 0-0 4-15 1-7	38.9% 50.0% 0% 28.7% 14.3%
55 3 4	L'or Mputu Carla Brito Sammie Puisis Mama Dembele Romi Levy Vittoria Blasigh Ines Piper	F G G	26:52 28:35 27:33 34:09 05:59 31:16 18:39	2-6 2-5 3-10 0-6 1-3 6-11 4-9	0-0 0-2 1-5 0-1 0-1 3-6 0-0	0-0 0-0 0-0 0-0 0-0 0-0 1-1	2 1 1 0 1 3	4 7 4 2 2 4 2	6 9 5 3 2 5 5	4 1 3 0 2 3	3 2 2 0 0 1	4 4 7 2 15 9	0 1 0 5 0 2 2	6 4 2 1 2 4	0 0 1 1 0 0	6 0 0 0 0 0	0 0 0 0 0 0	-17 -14 -19 -9 -4 -4 0	3PT% FT% 2 <sup>nd</sup> FG% 3PT% FT%	3-6 0-0 4-15 1-7 0-0	38.9% 50.0% 0% 26.7% 14.3% 0%
55 3 4 23 5	L'or Mputu Carla Brito Sammie Puisis Mama Dembele Romi Levy Vittoria Blasigh	F G G	26:52 28:35 27:33 34:09 05:59 31:16	2-6 2-5 3-10 0-6 1-3 6-11	0-0 0-2 1-5 0-1 0-1 3-6	0-0 0-0 0-0 0-0 0-0 0-0	2 1 1 0 1	4 7 4 2 2 4	6 9 5 3 2 5	4 1 0 3 0 2	3 2 2 0 0	4 4 7 0 2 15	0 1 0 5 0 2	6 4 2 2 1 2	0 0 1 1 0 0	6 0 0 0 0	0 0 0 0 0 0 0 0 0	-17 -14 -19 -9 -4 -4	3PT% FT% 2 <sup>nd</sup> FG% 3PT% FT% 3 <sup>rd</sup> FG%	3.6 0.0 4.15 1.7 0.0 5.14	38.9% 50.0% 26.7% 14.3% 0% 35.7%
55 3 4 23 5 14	L'or Mputu Carla Brito Sammie Puisis Mama Dembele Romi Levy Vittoria Blasigh Ines Piper Raina Tomasicki Janette Aarnio	F G G	26:52 28:35 27:33 34:09 05:59 31:16 18:39 12:27 05:51	2-6 2-5 3-10 0-6 1-3 6-11 4-9 1-4 0-0	0-0 0-2 1-5 0-1 0-1 3-6 0-0 0-2 0-2 0-0	0-0 0-0 0-0 0-0 0-0 1-1 2-2 0-0	2 1 1 0 1 3 0 0	4 7 4 2 4 2 4 2 0 1	6 9 5 3 2 5 5 0 1	4 1 3 0 2 3 0 0	3 2 2 0 0 1 1 2 0	4 4 7 0 2 15 9 4 0	0 1 0 5 0 2 2 2 1	6 4 2 1 2 4	0 0 1 1 0 0 1 0 1 0 2	6 0 0 0 0 0 0 0	0 0 0 0 0 0 0 0 0 0 0 0 0 0 0 0 0 0 0 0	-17 -14 -19 -9 -4 -4 0 6 -4	3PT% FT% 2 <sup>nd</sup> FG% 3PT% FT% 3 <sup>rd</sup> FG% 3PT%	36 0-0 4-15 1-7 0-0 5-14 0-3	38.9% 50.0% 26.7% 14.3% 0% 35.7% 0.0%
55 3 4 23 5 14 24	L'or Mputu Carla Brito Sammie Puisis Mama Dembele Romi Levy Vittoria Blasigh Ines Piper Raina Tomasicka	F G G	26:52 28:35 27:33 34:09 05:59 31:16 18:39 12:27	2-6 2-5 3-10 0-6 1-3 6-11 4-9 1-4	0-0 0-2 1-5 0-1 0-1 3-6 0-0 0-2	0-0 0-0 0-0 0-0 0-0 1-1 2-2	2 1 1 0 1 3 0	4 7 4 2 2 4 2 0	6 9 5 3 2 5 5 0	4 1 3 0 2 3 0	3 2 2 0 0 1 1 2	4 4 7 0 2 15 9 4	0 1 0 5 0 2 2 2	6 4 2 1 2 4 0	0 0 1 1 0 0 1 0	6 0 0 0 0 0 0	000000000000000000000000000000000000000	-17 -14 -19 -9 -4 -4 0 6	3PT% FT% 2 <sup>nd</sup> FG% 3PT% FT% 3 <sup>nd</sup> FG% 3PT% FT%	3.6 0.0 4.15 1.7 0.0 5.14 0.3 1.1	38.9% 50.0% 0% 26.7% 14.3% 0% 35.7% 0.0% 100% 50.0%
55 3 4 23 5 14 24 10	L'or Mputu Carla Brito Sammie Puisis Mama Dembele Romi Levy Vittoria Blasigh Ines Piper Raina Tomasicki Janette Aarnio	F G G	26:52 28:35 27:33 34:09 05:59 31:16 18:39 12:27 05:51	2-6 2-5 3-10 0-6 1-3 6-11 4-9 1-4 0-0	0-0 0-2 1-5 0-1 0-1 3-6 0-0 0-2 0-2 0-0	0-0 0-0 0-0 0-0 0-0 1-1 2-2 0-0	2 1 1 0 1 3 0 0	4 7 4 2 4 2 4 2 0 1	6 9 5 3 2 5 5 0 1	4 1 3 0 2 3 0 0	3 2 2 0 0 1 1 2 0	4 4 7 0 2 15 9 4 0	0 1 0 5 0 2 2 2 1	6 4 2 1 2 4 0 1	0 0 1 1 0 0 1 0 1 0 2	6 0 0 0 0 0 0 0	0 0 0 0 0 0 0 0 0 0 0 0 0 0 0 0 0 0 0 0	-17 -14 -19 -9 -4 -4 0 6 -4	3PT% FT% 2 <sup>nd</sup> FG% 3PT% FT% 3 <sup>nd</sup> FG% 3PT% FT% 4 <sup>th</sup> FG%	3.6 0.0 4.15 1.7 0.0 5.14 0.3 1.1 5.10	38.9% 50.0% 26.7% 14.3% 0% 35.7% 0.0%
55 3 4 23 5 14 24 10 12 8	L'or Mputu Carla Brito Sammie Puisis Mama Dembele Romi Levy Vittoria Blasigh Ines Piper Raina Tomasick Janette Aamio Amy Thompson Fatou Diakte	F G G	26:52 28:35 27:33 34:09 05:59 31:16 18:39 12:27 05:51 02:45	2-6 2-5 3-10 0-6 1-3 6-11 4-9 1-4 0-0 0-1	0.0 0.2 1.5 0.1 0.1 3.6 0.0 0.2 0.0 0.1	0-0 0-0 0-0 0-0 1-1 2-2 0-0 0-0	2 1 1 0 1 3 0 0 0	4 7 4 2 4 2 4 2 0 1	6 9 5 3 2 5 5 0 1	4 1 3 0 2 3 0 1	3 2 2 0 0 1 1 2 0 0 0	4 4 7 0 2 15 9 4 0 0	0 1 0 5 0 2 2 2 1 0	6 4 2 1 2 4 0 1 1	0 0 1 1 0 0 1 0 2 0	6 0 0 0 0 0 0 0 0	000000000000000000000000000000000000000	-17 -14 -19 -9 -4 -4 0 6 -4 -5	3PT% FT% 2 <sup>nd</sup> FG% 3PT% FT% 3rd FG% 3PT% FT% 4th FG% 3PT%	36 00 4-15 1-7 0-0 5-14 0-3 1-1 5-10 0-2	38.9% 50.0% 28.7% 14.3% 0% 35.7% 0.0% 100% 50.0% 100%
55 3 4 23 5 14 24 10 12	L'or Mputu Carla Brito Sammie Puisis Mama Dembele Romi Levy Vittoria Blasigh Ines Piper Raina Tomasick: Janette Aamio Amy Thompson Fatou Diakite	F G G	26:52 28:35 27:33 34:09 05:59 31:16 18:39 12:27 05:51 02:45	2-6 2-5 3-10 0-6 1-3 6-11 4-9 1-4 0-0 0-1 2-2	0.0 0.2 1.5 0.1 0.1 3.6 0.0 0.2 0.0 0.1	0-0 0-0 0-0 0-0 1-1 2-2 0-0 0-0 0-0	2 1 1 0 1 3 0 0 0 0 0 1	4 7 4 2 4 2 4 2 0 1 0 1 5	6 9 5 3 2 5 5 0 1 0 1	4 1 3 0 2 3 0 0 1 0	3 2 2 0 0 1 1 2 0 0 0	4 4 7 0 2 15 9 4 0 0 4	0 1 0 5 0 2 2 2 1 0	6 4 2 1 2 4 0 1 1 0	0 0 1 1 0 0 1 0 2 0	6 0 0 0 0 0 0 0 0	000000000000000000000000000000000000000	-17 -14 -19 -9 -4 -4 0 6 -4 -5	3PT% FT% 2 <sup>nd</sup> FG% 3PT% FT% 3 <sup>nd</sup> FG% 3PT% FT% 4 <sup>th</sup> FG% 3PT% FT%	36 00 4.15 1.7 0.0 5.14 0.3 1.1 5.10 0.2 2.2	38.9% 50.0% 26.7% 14.3% 0% 35.7% 0.0% 100% 50.0% 0.0% 100% 36.8%
55 3 4 23 5 14 24 10 12 8 Tear	L'or Mputu Carla Brito Sammie Puisis Mama Dembele Romi Levy Vittoria Blasigh Ines Piper Raina Tomasick: Janette Aamio Amy Thompson Fatou Diakite	F G G	26:52 28:35 27:33 34:09 05:59 31:16 18:39 12:27 05:51 02:45	2-6 2-5 3-10 0-6 1-3 6-11 4-9 1-4 0-0 0-1 2-2	0-0 0-2 1-5 0-1 3-6 0-0 0-2 0-0 0-2 0-0 0-1 0-0	0-0 0-0 0-0 0-0 1-1 2-2 0-0 0-0 0-0	2 1 1 0 1 3 0 0 0 0 0 1	4 7 4 2 4 2 4 2 0 1 0 1 5	6 9 5 3 2 5 5 0 1 0 1 6	4 1 3 0 2 3 0 0 1 0	3 2 0 0 1 1 2 0 0 0 0 0	4 4 7 0 2 15 9 4 0 0 4 0	0 1 5 0 2 2 2 1 0 0 13	6 4 2 1 2 4 0 1 1 1 0 0 23	0 0 1 1 0 0 1 0 2 0 0 0 5	6 0 0 0 0 0 0 2 8		-17 -14 -19 -9 -4 -4 0 6 -4 -5 5 -13	3PT% FT% 2 <sup>nd</sup> FG% 3PT% FT% 3rd FG% 3PT% FT% 4 <sup>th</sup> FG% SPT% FT% GM FG%	36 00 4.15 1.7 0.0 5.14 0.3 1.1 5.10 0.2 2.2 21-57	38.9% 50.0% 26.7% 14.3% 0% 35.7% 0.0% 100% 50.0% 100% 36.8% 22.2%
55 3 4 23 5 14 24 10 12 8 Tear	L'or Mputu Carla Brito Sammie Puisis Mama Dembele Romi Levy Vittoria Blasigh Ines Piper Raina Tomasick: Janette Aamio Amy Thompson Fatou Diakite	F G G	26:52 28:35 27:33 34:09 05:59 31:16 18:39 12:27 05:51 02:45	2-6 2-5 3-10 0-6 1-3 6-11 4-9 1-4 0-0 0-1 2-2	0-0 0-2 1-5 0-1 3-6 0-0 0-2 0-0 0-2 0-0 0-1 0-0	0-0 0-0 0-0 0-0 1-1 2-2 0-0 0-0 0-0	2 1 1 0 1 3 0 0 0 0 0 1	4 7 4 2 4 2 4 2 0 1 0 1 5	6 9 5 3 2 5 5 0 1 0 1 6	4 1 3 0 2 3 0 0 1 0	3 2 0 0 1 1 2 0 0 0 0 0	4 4 7 0 2 15 9 4 0 0 4 0	0 1 5 0 2 2 2 1 0 0 13	6 4 2 1 2 4 0 1 1 1 0 0 23	0 0 1 1 0 0 1 0 2 0 0 0 5	6 0 0 0 0 0 0 2 8		-17 -14 -19 -9 -4 -4 0 6 -4 -5 5	3PT% FT% 2 <sup>nd</sup> FG% 3PT% FT% 3 <sup>nd</sup> FG% 3PT% FT% 4 <sup>th</sup> FG% 3PT% FT% GM FG% 3PT% FT%	36 00 4-15 1-7 0-0 5-14 0-3 1-1 5-10 0-2 2-2 2-2 21-57 4-18 3-3	38.9% 50.0% 0% 14.3% 0% 35.7% 0.0% 100% 50.0% 100% 36.8% 22.2%
55 3 4 23 5 14 24 10 12 8	L'or Mputu Carla Brito Sammie Puisis Mama Dembele Romi Levy Vittoria Blasigh Ines Piper Raina Tomasick: Janette Aamio Amy Thompson Fatou Diakite	F G G	26:52 28:35 27:33 34:09 05:59 31:16 18:39 12:27 05:51 02:45	2-6 2-5 3-10 0-6 1-3 6-11 4-9 1-4 0-0 0-1 2-2 21-57	0-0 0-2 1-5 0-1 3-6 0-0 0-2 0-0 0-2 0-0 0-1 0-0	0-0 0-0 0-0 0-0 0-0 1-1 2-2 0-0 0-0 0-0 0-0 0-0	2 1 1 0 1 3 0 0 0 0 1 11	4 7 4 2 2 4 2 4 2 0 1 0 1 5 32	6 9 5 3 2 5 5 0 1 0 1 6	4 1 0 2 3 0 2 3 0 1 0 1 4	3 2 2 0 0 1 1 2 0 0 0 0 0	4 4 7 0 2 15 9 4 0 4 9 4 0 4 9	0 1 5 0 2 2 2 1 0 0 13	6 4 2 1 2 4 0 1 1 1 0 0 23 °echr	0 0 1 1 0 0 1 0 0 0 5 nical	6 0 0 0 0 0 0 2 <b>Fou</b>	0 0 0 0 0 0 0 0 0 0 0 0 0 0 0 0	-17 -14 -19 -9 -4 -4 0 6 -4 -5 5 -13	3PT% FT% 2 <sup>nd</sup> FG% 3PT% FT% 3 <sup>nd</sup> FG% 3PT% FT% 4 <sup>th</sup> FG% 3PT% FT% GM FG% 3PT% FT%	36 00 4-15 1-7 0-0 5-14 0-3 1-1 5-10 0-2 2-2 2-2 21-57 4-18 3-3	38.9% 50.0% 0% 14.3% 0% 35.7% 0.0% 100% 50.0% 100% 36.8% 22.2%

			Points from	VAN								
ggest lead			Points from	VAN	USF	Perio	od b	y Pe	riod	Scc	pring	
			Turnovers	19	12		1st	2nd	3rd	4th	TOT	
est Scoring Run	10(3 <sup>rd</sup> 9:45)	10(4 <sup>th</sup> 0:00)	Paint	28	24			-				
ad Changes	(	0	Second Chance	12	7	VAN	19	15	20	8	62	
mes Tied		1	Fast Breaks	3	4	USF	47	~			49	
me with Lead	38:11	00:00	Bench	6	32	USP	17	э		12	49	

#### INDIVIDUAL LEADERS

Big Be Les Tir Tir

Points

Rebounds

Assists

Steals

Blocks

$\mathbb{V}$	(
Khamil Pierre - 17 pts	Vi
Mikayla Blakes - 16 pts	In

2	2
71	<i></i>
	(

Khamil Pierre - 17 pts Mikayla Blakes - 16 pts	Vittoria Blasigh - 15 pts Ines Piper - 9 pts
Khamil Pierre - 10 reb Jordyn Oliver - 7 reb	Carla Brito - 9 reb L'or Mputu - 6 reb
Jordyn Oliver - 3 ast Three tied with 1 ast	Mama Dembele - 5 ast Three tied with 2 ast
Janette Aarnio - 2 stl Three tied with 1 stl	A. Cater/S.Wyatt - 2 stl N. Burrell/N. Foster - 1 stl
No Blocks	L'or Mputu - 6 blk Fatou Diakite - 2 blk

V

M. Blakes/M. Greene - 1 blk

#### **GAME 4** Vanderbilt vs. Butler

	1	2	3	4	TOTAL
8	8	12	16	16	52
$\mathbb{V}$	17	20	22	22	81

DATE Nov. 17, 2024 SITE Memorial Gymnasium (Nashville, Tenn.)

#### **TIPOFF** 2:00 p.m. END 3:45 p.m. ELAPSED 1:45 **ATTENDANCE** 2,615

#### DORES CAGE BULLDOGS

NASHVILLE, Tenn. – The duo of freshman Mikayla Blakes and sophomore Khamil Pierre sparked the Vanderbilt women's basketball team to an 81-52 win over Butler on Sunday to kick off a three-game homestand at Memorial Gymnasium.

The Commodore underclassmen outscored Butler by a point, as they combined to register 53 points against the Bulldogs. Blakes registered a career-high 29 points in Sunday's win, while Pierre chipped in 24 points. They are the first set of Vandy women's basketball players to score 20 points in a game since Jan. 7, 2024, when Jordyn Cambridge (24 points) and Iyana Moore (20 points) accomplished the feat against Florida at Memorial Gym.

The win improves Vanderbilt to 4-0 on the year, as the Dores handed the Bulldogs, who are now 3-1, their first loss of the 2024-25 campaign.

Blakes' 29-point performance against Butler is tied for the fifth-most points scored by a Vanderbilt freshman in a game. She matches with Kady Schrann (vs. LSU, Jan. 29, 2012), Barbara Brackman (vs. Duke, March 13, 1982), and Harriet Brumfield (at Delta State, Feb. 20, 1982, and vs. Northwestem, Nov. 27, 1981). Blakes also extends her double-digit scoring streak to four games to open her Vanderbilt career.

Pierre had a 24-point performance to extend her double-digit scoring streak to seven games dating back to last season. The 6-2 forward pulled down a game-high eight rebounds, bringing her three-game double-double streak to an end. It is the third time in Pierre's collegiate career that she has scored 20 or more points in a game. She also collected a gamebest four steals against the Bulldogs.

The Commodores shot 50.9 percent from the field on Sunday while limiting Butler to a 38.3 percent success rate from the floor. The Dores hit a season-high eight 3-pointers in the win and held a 33-25 edge on the glass. Vandy forced Butler into 30 turnovers, which turned into 41 points for the Commodores.

#### **BOX SCORE**

			Re	FG	3P	FT	0.1	bou	and all	For	1.1						icks			na By P	
	Name		Min	FG M-A	3P M-A			DB			JIS FD	TP	AS	то	ST	Blo	RA BA	+/-	1 <sup>st</sup> FG%	2-8	eriod 25.0
24	Cristen Carter	F	17:34	2-4	0-0	1-2	2	1	3	3	2	5	0	1	0	0	0	-19	1** FG% 3PT%	2-8	25.0
24	Karsyn Norman		14:31	0-4	0-0	0-0	0	0	0	0	0	0	0	3	0	0	0	-18	3PT%	3.4	50.0
2	Riley Makalusky		20:28	0-4	0-2	2-2	1	1	2	3	2	2	0	3	2	0	0	-28	and EG%		
11	Kilvn McGuff	G		2-7	0-0	1-2	2	2	4	3	2	2	1	5	2	0	0	-28	2 <sup>nd</sup> FG% 3PT%	5-13	38.5
21	Caroline Strande	G	20:42	8-13	6-7	0-0	2	2	4	0		22	1	3	2	0	1	-27	3PT% FT%	2.6	33.3
12	Lily Carmody	G	15:36	2-6	0-1	1-1	0	0	0	3	3	5	1	6	4	0	0	-19			38.5
3	Ari Wiggins		19:34	3-4	1-1	1.2	0	0	0	1	1	8	4	3	0	0	0	-6	3 <sup>rd</sup> FG%	5-13	
32	Sydney Javnes		13.34	0-1	0-0	0-0	1	1	2	2	0	0	1	3	0	0	0	-15	3PT%	2-5	40.0
14	Jocelyn Land		14-12	0-4	0-0	2-2	1	0	2	2	1	2	2	3	0	0	0	-15	FT%	4-5	80
	Lily Zeinstra		17:34	1-3	1-2	0-0	0	0	0	2	1	2	2	0	1	0	1	-7	4th FG%	6-13	46.2
	Lify Zeinstra Lify Stoddard		09:09	0-0	0-0	0-0	0	3	3	2	1	3	2	0	0	0	0	-/	3PT%	3-5	60.0
31			09:09	0-0	0-0	0-0	2	5	3	1		0	U	2	U	U	U	D	FT%	1-2	50
Tear													_				_		GM FG%	18-47	38.3
Tota	ls			18-47	8-18	8-11	9	16	25	16	16	52	12	30	12	0	2	·29	3PT%	8-18	44.4
													- Te	echr	ical	Fou	ls::N	ONE	FT%	8-11	72.
	Name		Min	FG	3P	FT			ands TOT	PE	FD	TP	AS	то	ST	BS	BA	4/-	tat EG%	ng By P 6.12	50
10	Jane Nwaba	F	25:51	3-4	M-A 3-3	M-A 0-0	2	2	4	2	1	9	1	2	1	1	BA 0	11	1# FG% 3PT%	1.3	33.2
	Sane wwaba Khamil Pierre	F	23:18	9-15	0-1	6-8	2	6	4	2	4	9 24	3	1	4	0	0	11	3P1%	4.4	33.3
12			23:18	9-15	4-9	7-8	1		2	2	4	29	2	3	4	0	0	22			
4	Mikayla Blakes Madison Greene		20:20	0-2	4-9	0-0	0	1											2nd FG%	8-17	
4	Jordyn Oliver														0	0				-	
								2	2	3	1	0	1	5	3	0	0	23	3PT%	2.5	47.1
10		G	32:48	1-3	0-0	0-0	1	2	3	2	1	2	6	1	2	0	0	23 19	FT%	2-3	40.0
13	Justine Pissott	G	14:22	1-4	0-0	0-0 2-2	1 2	2 4	3 6	2	1	24	6 0	1	2 0	0	0	23 19 15	FT% 3 <sup>rd</sup> FG%	2-3 7-11	40.0 66.7 63.6
14	Aiyana Mitchell	G	14:22 14:11	1-4 3-5	0-0 0-2 0-0	0-0 2-2 0-1	1 2 4	2 4 1	3 6 5	2 2 0	1 2 1	2 4 6	6 0 1	1 1 3	2 0 0	000000000000000000000000000000000000000	0 0	23 19 15 19	FT% 3 <sup>rd</sup> FG% 3PT%	2-3 7-11 2-4	40.0 66.7 63.6 50.0
14 5	Aiyana Mitchell Leilani Kapinus	G	14:22 14:11 19:58	1-4 3-5 2-3	0-0 0-2 0-0 0-0	0-0 2-2 0-1 0-0	1 2 4 0	2 4 1 0	3 6 5 0	2 2 0 1	1 2 1 0	2464	6 0 1 2	1 1 3 2	2 0	0 0 0	0 0 0 0	23 19 15 19 21	FT% 3 <sup>rd</sup> FG% 3PT% FT%	2-3 7-11 2-4 6-8	40.0 66.7 63.6 50.0 75
14 5 24	Aiyana Mitchell Leilani Kapinus Aga Makurat	G	14:22 14:11 19:58 07:12	1-4 3-5 2-3 1-2	0-0 0-2 0-0 0-0 1-1	0-0 2-2 0-1 0-0 0-0	1 2 4 0	2 4 1 0 0	3 6 5 0	2 2 0 1	1 2 1 0 0	24643	6 0 1 2 1	1 1 3 2 1	2 0 0 3 1	0 0 1 0	0 0 0 0 0 0 0	23 19 15 19 21 10	FT% 3 <sup>rd</sup> FG% 3PT% FT% 4 <sup>th</sup> FG%	2.3 7.11 2.4 6.8 8.17	40.0 66.7 63.6 50.0 79 47.1
14 5 24 2	Aiyana Mitchell Leilani Kapinus Aga Makurat Jada Brown	G	14:22 14:11 19:58 07:12 03:55	1-4 3-5 2-3 1-2 0-1	0-0 0-2 0-0 0-0 1-1 0-0	0-0 2-2 0-1 0-0 0-0 0-0	1 2 4 0 0	2 4 1 0 0	3 6 5 0 0	2 2 0 1 1 0	1 2 1 0 0 0	2 4 6 4 3 0	6 0 1 2 1 1	1 1 3 2 1 0	2 0 3 1	000000000000000000000000000000000000000	0 0 0 0 0 0 0 0 0 0	23 19 15 19 21 10 -5	FT% 3 <sup>rd</sup> FG% 3PT% FT% 4 <sup>th</sup> FG% 3PT%	2.3 7.11 2.4 6.8 8.17 3.6	40.0 66.1 63.6 50.0 75 47.1 50.0
14 5 24 2 30	Aiyana Mitchell Leilani Kapinus Aga Makurat Jada Brown Trinity Wilson	G	14:22 14:11 19:58 07:12	1-4 3-5 2-3 1-2	0-0 0-2 0-0 0-0 1-1	0-0 2-2 0-1 0-0 0-0	1 2 4 0 1 0	2 4 1 0 0 0 0	3 6 5 0 0 1	2 2 0 1	1 2 1 0 0	2 4 6 4 3 0 0	6 0 1 2 1	1 1 3 2 1 0 0	2 0 0 3 1	0 0 1 0	0 0 0 0 0 0 0	23 19 15 19 21 10	FT% 3 <sup>rd</sup> FG% 3PT% FT% 4 <sup>th</sup> FG% 3PT% FT%	2.3 7.11 2.4 6.8 8.17 3.6 3.4	40.0 66.1 63.6 50.0 75 47.1 50.0 75
14 5 24 2 30	Aiyana Mitchell Leilani Kapinus Aga Makurat Jada Brown Trinity Wilson n	G	14:22 14:11 19:58 07:12 03:55	1-4 3-5 2-3 1-2 0-1 0-0	0-0 0-2 0-0 1-1 0-0 0-0 0-0	0-0 2-2 0-1 0-0 0-0 0-0 0-0	1 2 4 0 1 0	2 4 1 0 0 0 0 2	3 6 5 0 0 1 0 2	2 2 0 1 1 0 0	1 2 1 0 0 0 0	2 4 6 4 3 0 0	6 0 1 2 1 1 0	1 1 3 2 1 0 0 2	2 0 3 1 0 0	000000000000000000000000000000000000000	0 0 0 0 0 0 0 0 0 0 0	23 19 15 19 21 10 -5 -1	FT% 3 <sup>rd</sup> FG% 3PT% FT% 4 <sup>th</sup> FG% 3PT% FT% GM FG%	2-3 7-11 2-4 6-8 8-17 3-6 3-4 29-57	40.0 66.7 63.6 50.0 75 47.1 50.0 75 50.9
14 5 24 2	Aiyana Mitchell Leilani Kapinus Aga Makurat Jada Brown Trinity Wilson n	G	14:22 14:11 19:58 07:12 03:55	1-4 3-5 2-3 1-2 0-1	0-0 0-2 0-0 1-1 0-0 0-0 0-0	0-0 2-2 0-1 0-0 0-0 0-0 0-0	1 2 4 0 1 0	2 4 1 0 0 0 0 2	3 6 5 0 0 1 0 2	2 2 0 1 1 0 0	1 2 1 0 0 0	2 4 6 4 3 0 0	6 0 1 2 1 1 0 18	1 1 2 1 0 0 2 21	2 0 3 1 0 0	0 0 1 0 0 0	0 0 0 0 0 0 0 0 0 0 0 0 0 0 0 0 0 0 0 0	23 19 15 19 21 10 -5 -1 29	FT% 3 <sup>rd</sup> FG% 3PT% FT% 4 <sup>th</sup> FG% 3PT% FT% GM FG% 3PT%	2.3 7.11 2.4 6.8 8.17 3.6 3.4 29.57 8.18	40.0 66.1 63.6 50.0 75 47.1 50.0 75 50.5 44.4
14 5 24 2 30	Aiyana Mitchell Leilani Kapinus Aga Makurat Jada Brown Trinity Wilson n	G	14:22 14:11 19:58 07:12 03:55	1-4 3-5 2-3 1-2 0-1 0-0	0-0 0-2 0-0 1-1 0-0 0-0 0-0	0-0 2-2 0-1 0-0 0-0 0-0 0-0	1 2 4 0 1 0	2 4 1 0 0 0 0 2	3 6 5 0 0 1 0 2	2 2 0 1 1 0 0	1 2 1 0 0 0 0	2 4 6 4 3 0 0	6 0 1 2 1 1 0 18	1 1 2 1 0 0 2 21	2 0 3 1 0 0	0 0 1 0 0 0	0 0 0 0 0 0 0 0 0 0 0	23 19 15 19 21 10 -5 -1 29	FT% 3 <sup>rd</sup> FG% 97% FT% 4 <sup>th</sup> FG% 3PT% FT% GM FG% 3PT% FT%	2.3 7.11 2.4 6.8 8.17 3.6 3.4 29.57 8.18 15.19	40. 66. 50. 7 47. 50. 7 50. 7 50. 44. 78.
14 5 24 2 30	Aiyana Mitchell Leilani Kapinus Aga Makurat Jada Brown Trinity Wilson n Is		14:22 14:11 19:58 07:12 03:55 02:31	1-4 3-5 2-3 1-2 0-1 0-0 29-57	0-0 0-2 0-0 1-1 0-0 0-0 0-0	0-0 2-2 0-1 0-0 0-0 0-0 0-0	1 2 4 0 1 0	2 4 1 0 0 0 0 2	3 6 5 0 0 1 0 2	2 2 0 1 1 0 0	1 2 1 0 0 0 0	2 4 6 4 3 0 0	6 0 1 2 1 1 0 18	1 1 2 1 0 0 2 21	2 0 3 1 0 0	0 0 1 0 0 0	0 0 0 0 0 0 0 0 0 0 0 0 0 0 0 0 0 0 0 0	23 19 15 19 21 10 -5 -1 29	FT% 3 <sup>rd</sup> FG% 97% FT% 4 <sup>th</sup> FG% 3PT% FT% GM FG% 3PT% FT%	2.3 7.11 2.4 6.8 8.17 3.6 3.4 29.57 8.18	40. 66. 50. 7 47. 50. 7 50. 7 50. 7 50. 7 50. 7 8 44. 78.
14 5 24 2 30 Tear	Aiyana Mitchell Leilani Kapinus Aga Makurat Jada Brown Trinity Wilson n	ER	14:22 14:11 19:58 07:12 03:55 02:31	1-4 3-5 2-3 1-2 0-1 0-0 29-57	0-0 0-2 0-0 1-1 0-0 0-0 0-0	0-0 2-2 0-1 0-0 0-0 0-0 0-0 15-19	1 2 4 0 0 1 0 13	2 4 1 0 0 0 2 20	3 6 5 0 0 1 0 2	2 2 0 1 1 0 0 0	1 2 1 0 0 0 0 0	2 4 6 4 3 0 0 81	6 0 1 2 1 1 0 18	1 1 3 2 1 0 0 2 21 schr	2 0 3 1 0 0 1 7	0 0 1 0 0 0 0	0 0 0 0 0 0 0 0 0 0 0 0 0 0 0 0 0 0 0 0	23 19 15 19 21 10 -5 -1 29 ONE	FT% 3 <sup>rd</sup> FG% 3PT% FT% 4 <sup>th</sup> FG% 3PT% FT% GM FG% 3PT% FT% Dead	2.3 7.11 2.4 6.8 8.17 3.6 3.4 29.57 8.18 15.19	40.0 66.1 63.6 50.0 75 47.1 50.0 75 50.9 44.4 78.9

Biggest lead											
00			Turnovers	13	41		1st	2nd	3rd	4th	TOT
Best Scoring Run	7(3rd 3:40)	12(3rd 8:25)	Paint	20	30						
Lead Changes		0	Second Chance	7	10	BUTLER	8	12	16	16	52
Times Tied		1	Fast Breaks	7	14	VANDY	17	20	22	22	01
Time with Lead	00:00	37:08	Bench	18	17	VARDT		20	22	22	01

#### INDIVIDUAL LEADERS

1025

Points	Mikayla Blakes - 29 pts Khamil Pierre - 24 pts	Elena Bertrand - 16 pts Molly Heard - 9 pts
Rebounds	Khamil Pierre - 8 reb Justine Pissott - 6 reb	Three tied with 4 reb Three tied with 3 reb
Assists	Jordyn Oliver - 6 ast Khamil Pierre - 3 ast	Bella Vinson - 2 ast Four tied with 1 ast
Steals	Khamil Pierre - 4 stl Three tied with 3 stl	Elena Bertrand - 2 stl Claira McGowan - 2 stl
Blocks	L. Kapinus/J. Nwaba - 1 blk	No Blocks

#### **GAME 5** Vanderbilt vs. Hampton

	1	2	3	4	TOTAL
<b>M</b>	21	7	4	13	45
$\mathbb{V}$	23	28	25	18	94

DATE Nov. 20, 2024 SITE Memorial Gymnasium (Nashville, Tenn.)

**TIPOFF** 6:30 p.m. END 8:11 p.m. ELAPSED 1:41 **ATTENDANCE** 2,353

#### **DORES SINK LADY PIRATES**

NASHVILLE, Tenn. - The Vanderbilt women's basketball team rolled to a 94-45 victory over Hampton Wednesday night at Memorial Gymnasium, as the Commodores remain perfect at 5-0 to open the 2024-25 season.

With the win, Vanderbilt improves to 5-0 for the third year in a row. It marks the first time in program history that the Dores have opened three consecutive seasons at 5-0. The loss drops Hampton to 1-3 overall this season.

The Commodores got off to a slow start but used a 51-7 run between the second and third quarters that broke a 23-23 tie and gave Vandy a 44-30 advantage. The Dores held the Lady Pirates scoreless for 7:05 of game time and rolled off 26-straight points during the stretch to post its longest-scoring run of the season. It is also the second time that Vanderbilt has scored 20-plus points in a row this season, as the Commodores put up 24-straight points against Austin Peay on Nov. 8.

Freshman Mikayla Blakes turned in another spectacular performance. She scored a gamehigh 22 points and dished out a career-best eight assists to go along with three steals. Blakes, who was named the SEC Freshman of the Week for the first time in her career earlier this week, is the only Commodore since at least 2009-10 to register at least 15-plus points and two or more steals in each of their first five games at Vanderbilt.

Sophomore Khamil Pierre collected her fourth double-double of the season with a 15-point, 12-rebound effort against the Lady Pirates. The 6-2 forward was one of four double-digit scorers for the Commodores in Wednesday's victory. Senior Iyana Moore returned from a one-game absence and scored 12 points, going 5-of-10 from the floor. Sophomore Madison Greene chipped in 11 points off the bench after starting in the last two games in Moore's place. Greene has now scored double-digit points in all three games she has come off the bench this season.

Vanderbilt shot 54.3 percent from the field. It is the third time that the Commodores have shot over 50 percent from the floor in 2024-25. The Dores held Hampton to 36.7 percent from the floor and allowed a season-low three 3-point field goals. Vandy forced HU into 24 turnovers, which the Commodores turned into 36 points.

#### **BOX SCORE**

I

P

S

Name         Name <t< th=""><th>BU</th><th>JASU</th><th>ORE</th><th>•</th><th></th><th></th><th></th><th></th><th></th><th></th><th></th><th></th><th></th><th></th><th></th><th></th><th></th><th></th><th></th><th></th><th></th></t<>	BU	JASU	ORE	•																	
No. Name	Hamp	oton - 45		Re		3P	FT	Rebou	Inds	Fou	ıls					Blo	cks		Shooti	ng By Pe	ariod
Normal Conce         Normal Conce<								OR DR	тот							BS	BA		1# FG%	9-15	60.0%
0 cccc tromms         0 ccccccc tromms         0 cccc tromms         0 ccc																					
2 A style       A style       4 style       3 d       1 style       4 style       1 style	0	CeCe Thoma	s G	3 23:15	2-5	1-1	0-0	0 0	0	1	0	5	3	4	0	0	0	-22	2nd FG%	3-9	33.3%
Norma         Norma <th< td=""><td></td><td></td><td></td><td></td><td></td><td></td><td></td><td></td><td></td><td></td><td></td><td></td><td></td><td></td><td></td><td></td><td></td><td></td><td></td><td></td><td></td></th<>																					
a) dram Dohn         a) dram Dohn<														3	1						
Tarian         Oracle         O <tho< th="">         O         <tho< td=""><td>3</td><td>Jenae Dublin</td><td></td><td>24:46</td><td>5-8</td><td></td><td>2-2</td><td>1 5</td><td></td><td>0</td><td>1</td><td>12</td><td>1</td><td>2</td><td>2</td><td></td><td>1</td><td>-32</td><td></td><td></td><td></td></tho<></tho<>	3	Jenae Dublin		24:46	5-8		2-2	1 5		0	1	12	1	2	2		1	-32			
Image: Construction         Texas         Texas <td></td> <td></td> <td>gins</td> <td></td>			gins																		
21         Careford         11         21         12         <																					
Tende         18-00         13-12         16-00         15 <th16< th=""> <th16< th="">         16</th16<></th16<>																					
Verdestil:         Norma         Strong         Stro																				18-49	36.7%
Normality         Normality <t< td=""><td>Tota</td><td>ils</td><td></td><td></td><td>18-49</td><td>3-12</td><td>6-8</td><td>6 18</td><td>24</td><td>15</td><td>11</td><td>45</td><td></td><td></td><td></td><td></td><td></td><td></td><td></td><td></td><td></td></t<>	Tota	ils			18-49	3-12	6-8	6 18	24	15	11	45									
Variation 1         Name         Name         So         Name													1	echr	lical	Fou	IS::N	ONE			
No. Barrow         Ito         So.         No. Barrow         Ito         So.	Vand	erbilt - 94		Re			ET	Deb	a	E.	mie	-	-	1		DI	aka				
It Many Burnet       F 22 22       F 16       0 5       1 2       2 4       1 2       0 1       1 3       0 0       0 1       0 0<	NO.	Name		Min								TP	AS	то	ST			+/-			
1       Max Number       0       0       1       0       0       1       0 <td0< td=""><td></td><td></td><td></td><td></td><td></td><td></td><td></td><td></td><td></td><td></td><td></td><td></td><td></td><td></td><td></td><td></td><td></td><td></td><td></td><td></td><td></td></td0<>																					
11 Joseph Oblem       0 11 11 11 11 11 11 11 11 11 11 11 11 11			F	27:20						2								41			
22       yran More       C       222       1       1       1       0       0       0       1       1       0 <t< td=""><td></td><td>Jordyn Oliver</td><td>s 6</td><td></td><td></td><td></td><td></td><td></td><td></td><td></td><td></td><td></td><td></td><td></td><td></td><td></td><td></td><td></td><td></td><td></td><td></td></t<>		Jordyn Oliver	s 6																		
4         Match Origination Gramme         1220         46         112         12 <th< td=""><td>23</td><td>lyana Moore</td><td>G</td><td>22:16</td><td>5-10</td><td>2.7</td><td>0-0</td><td>0 :</td><td>3 3</td><td>0</td><td>1</td><td>12</td><td>1</td><td>1</td><td>0</td><td>0</td><td>0</td><td>37</td><td></td><td></td><td></td></th<>	23	lyana Moore	G	22:16	5-10	2.7	0-0	0 :	3 3	0	1	12	1	1	0	0	0	37			
14       Aya Makimati       122       22       0       0       0       1       1       0       0       1       1       0       0       0       1       1       0       0       0       1       1       0	4	Madison Gree	ane	22:50													1				
at Again Advance       1020       25       25       0       1       4       5       0       1       0       1       0	5	Leilani Kapinu	s									9						14			
13 Justing Product       1000 1000 1000 1000 1000 1000 1000 100	24	Ana Makurat	31									4									
2 Jaka Broom       1002 0 0 0 0 0 0 0 0 0 0 1 1 0 0 0 0 0 0	13	Justine Pissol	tt	09:51	1-5	1-3	0-0		1 2	2	0	3	0		1	0	0	12			
Tame         1         3         4         0 <th0< th="">         0         0         0</th0<>	2	Jada Brown		03:57			0-0	1	12	0	0	0	0	1		0	0	-7			
Nome         Nome <th< td=""><td></td><td></td><td></td><td>03:57</td><td>0-1</td><td>0-0</td><td>0-0</td><td></td><td></td><td>0</td><td>0</td><td></td><td>1</td><td></td><td>0</td><td>1</td><td>0</td><td>-7</td><td></td><td>38-70</td><td>54.3%</td></th<>				03:57	0-1	0-0	0-0			0	0		1		0	1	0	-7		38-70	54.3%
Technical Politi-NOT           Milkayla Blakes - 22 pts Khamil Pierre - 12 reb Aga Makurat - 5 reb           Milkayla Blakes - 8 ast Leilani Kapinus - 5 ast           CeCe				_	20.70	0.05	10.4			1.1.1	10		00		1.4	0	1	40			
Image: Note of the standing of the stan	1013	115			38-70	8-25	10-1	2 10 2	5 4L	u u	10	94					I Is::N				
Universe       10			HAMP	Vandy					unlu		1										
Bard Boring Run (act house and the second charace of a	Bigg	gest lead	2 (1 <sup>st</sup> 8:25) 56		PO						4	Peri	iod b	y Pe	riod	Sco	ring	-			
Land Change       0 <th< th=""><th>Best</th><th>t Scoring Run</th><th></th><th></th><th></th><th></th><th>15</th><th></th><th></th><th></th><th>۱ŀ</th><th></th><th>- 1.0</th><th>-</th><th>-</th><th></th><th></th><th>4</th><th></th><th></th><th></th></th<>	Best	t Scoring Run					15				۱ŀ		- 1.0	-	-			4			
Time with Law       02:10       03:17       Nemen       18       30       Vendy [22]       28       18       14         Points       Mikayla Blakes - 22 pts Khamil Pierre - 15 pts       A.Dabo/J. Dublin - 12 pts CeCe Thomas - 5 pts       A.Dabo/J. Dublin - 12 pts CeCe Thomas - 5 pts       A.Dabo/J. Dublin - 12 pts CeCe Thomas - 5 pts         Rebounds       Mikayla Blakes - 8 ast Leilani Kapinus - 5 ast       Amyah Reaves - 4 ast CeCe Thomas - 3 ast       Anyah Reaves - 4 ast CeCe Thomas - 3 ast         Steals       M. Blakes/K. Pierre - 3 stt Leilani Kapinus - 2 stt       A.Reaves/J. Dublin - 2 stl Three tied with 1 stl         Steals       Jane Nwaba - 3 blk       Tiani Abrams - 1 blk						cond	Char				F	IAM	P 21	1 7	4	13	45				
Points       Mikayla Blakes - 22 pts Khamil Pierre - 15 pts       A.Dabo/J. Dublin - 12 pts CeCe Thomas - 5 pts         Rebounds       Khamil Pierre - 12 reb Aga Makurat - 5 reb       Jenae Dublin - 6 reb Le'Asia Foreman - 5 reb         Assists       Mikayla Blakes - 8 ast Leilani Kapinus - 5 ast       Anyah Reaves - 4 ast CeCe Thomas - 3 ast         Asteals       M. Blakes/K. Pierre - 3 st Jane Nwaba - 3 blk       A. Reaves/J. Dublin - 12 pts Jenae Dublin - 6 reb Le'Asia Foreman - 5 reb							saks					and	v 23	28	25	18	94				
Points       Mikayla Blakes - 22 pts Khamil Pierre - 15 pts       A Dabo/J. Dublin - 12 pts CeCe Thomas - 5 pts         Rebounds       Khamil Pierre - 12 reb Aga Makurat - 5 reb       Jenae Dublin - 6 reb Le'Asia Foreman - 5 reb         Assists       Mikayla Blakes - 8 ast Leilani Kapinus - 5 ast Leilani Kapinus - 5 ast Leilani Kapinus - 2 stl       Anaeves - 4 ast CeCe Thomas - 3 ast         Asteals       M. Blakes/K. Pierre - 3 stl Leilani Kapinus - 2 stl       A. Reaves/J. Dublin - 2 stl Three tied with 1 stl         Nances       Jane Nwaba - 3 blk       Tiani Abrams - 1 blk	Time	e with Lead	02:16	33:17	ве	ncn		1	8	33	۱L		<u> </u>	_							
Younts         Khamil Pierre - 15 pts         CeCe Thomas - 5 pts           Rebounds         Khamil Pierre - 12 reb Aga Makurat - 5 reb         Jenae Dublin - 6 reb Le'Asia Foreman - 5 reb           Assists         Mikaya Blakes - 8 ast Leilani Kapinus - 5 ast         Amyah Reaves - 4 ast CeCe Thomas - 3 ast           Mikaya Blakes - 8 ast Leilani Kapinus - 2 sti Leilani Kapinus - 2 sti         A. Reaves/J. Dublin - 2 sti Three tied with 1 sti           Storks         Jane Nwaba - 3 blk         Tiani Abrams - 1 blk	N	DIVI	DUAL	. L.E	EAI	DE			7	•				,	e U		PT		7		
Rebounds     Aga Makurat - 5 reb     Le'Asia Foreman - 5 reb       Assists     Mikayla Blakes - 8 ast     Amyah Reaves - 4 ast       Leilani Kapinus - 5 ast     CeCe Thomas - 3 ast       Steals     M. Blakes/K. Pierre - 3 stl     A. Reaves/J. Dublin - 2 stl       Leilani Kapinus - 2 stl     Three tied with 1 stl       Jane Nwaba - 3 blk     Tiani Abrams - 1 blk	Poir	ıts																		pts	
Leilani Kapinus - 5 ast     CeCe Thomas - 3 ast       iteals     M. Blakes/K. Pierre - 3 stl     A. Reaves/J. Dublin - 2 stl       Leilani Kapinus - 2 stl     Three tied with 1 stl       Jane Nwaba - 3 blk     Tiani Abrams - 1 blk	₹eb	ounds										b								eb	
Leilani Kapinus - 2 stl Three tied with 1 stl Jane Nwaba - 3 blk Tiani Abrams - 1 blk	\ssi	sts														-				:	
Blocks	Stea	als											tl					· · ·		2 stl	
	Bloo	:ks													Tia	ni /	Abr	am	s - 1 blk		

GAME 11 . vs. EVANSVILLE

#### **GAME 6** Vanderbilt vs. Samford

	1	2	3	4	TOTAL
MA	21	8	16	14	59
$\mathbb{V}$	19	24	23	38	104

DATE Nov. 22, 2024 SITE Memorial Gymnasium (Nashville, Tenn.)

TIPOFF 6:30 p.m. END 8:27 p.m. ELAPSED 1:56 ATTENDANCE 2.524

#### **REMAINING PERFECT**

NASHVILLE, Tenn. – The Vanderbilt women's basketball registered 100-plus points for the second time this season, as the Commodores posted a 104-59 win over Samford Friday at Memorial Gymnasium to close out a three-game homestand.

Vandy got a pair of double-doubles from sophomore Khamil Pierre and graduate student Leilani Kapinus in the win over the Bulldogs. The duo were among six Commodores to score double figures on Friday. They are the first set of Commodore teammates to post a doubledouble in the same game since March 7, 2024, when Pierre (16 points, 15 rebounds) and Sacha Washington (10 points, 11 rebounds) accomplished the feat against Florida in the first round of the 2024 SEC Tournament.

With the win, Vanderbilt improves to 6-0 for the second-straight season, while Samford falls to 2-5. It is the first time since the 2003-04 and 2004-05 campaigns that the Commodores have started back-to-back seasons with six-straight victories.

Pierce registered a game-high 21 points and pulled down a team-best 12 rebounds. She now has five double-doubles this season, which is tied for the most in all of NCAA Division I. The 6-2 forward went 10-of-16 from the floor and added four steals to her stat line against the Bulldogs.

Kapinus posted her first double-double at Vanderbilt with an 11-point, 10-rebound effort off the bench. It is Kapinus' 13th career double-double, while she is the first Dore to record a double-double off the bench since Pierre's 17-point, 10-rebound performance vs. Auburn on Jan. 18, 2024.

The duo were two of six Commodores to score double-digit points in Friday's victory. Sophomore Madison Greene tallied a season-high 16 points off the bench and went 7-of-9 from the field. Greene registered a career-high six assists against the Bulldogs. Freshman Mikayla Blakes collected 14 points to extend her double-digit streak to six games to open her Vandy career and dished out five assists.

Senior Iyana Moore matched Kapinus with 11 points. Sophomore Aiyana Mitchell scored double figures for the first time in her Vandy career with a 10-point outing against Samford.

The Commodore offense was humming once again against Samford, as the Dores scored 104 points for the second time this season. The first came in the 102-50 season-opening victory over Lipscomb on Nov. 4. It is the first time since 2010-11 that Vanderbilt has scored 100-plus points in multiple games in a single campaign.

Vandy shot 50.6 percent from the field, as the Dores have now posted a shooting percentage of 50 percent or higher in each of their last three games. Vandy forced Samford into 22 turnovers, which turned into 24 points. The Commodores used their size advantage over the Bulldogs throughout the night, as Vanderbilt outscored its opponent 60-22 in points in the paint. Vandy also tallied a season-high 43 points off the bench in the win.

#### **BOX SCORE**

Steals

Blocks

Samford - 59		Re	cord: 2-	5																	
NO. Name		Min	FG M-A	3P	FT		bou	nds TOT	Fo	FD	TP	AS	то	ST	Blo	BA	+/-		Shootir FG%	ng By Pi 8-20	40.09
44 Emily Bowman	С	Min 18:23	4-5	0-0	0-0	3	5	8	5	2	8	0	3	0	2	0	-15	1.	3PT%	5.10	40.05
4 Kennedy Langha		29.23	3-15	2.5	2-4	0	2	2	0	2	10	4	2	1	0	2	-32	1	ET%	0.0	50.05
5 Sadie Stetson	G	26:26	5-11	5-10	0-0	1	0	1	2	1	15	1	1	2	0	0	-23	0.0	d FG%	3-8	37.59
14 Annie Ramil	G	19:50	2-5	0-1	0-0	0	0	0	2	2	4	2	3	1	0	0	-24	2"	3PT%	3-8	25.0
22 Sierra Godbolt	G	24:44	1-1	0-0	2-2	0	2	2	2	2	4	4	7	2	0	0	-29		SP1%	1-4	25.0
21 Kylee Lewandow		18:04	2.5	2-4	0-0	0	3	3	3	0	6	0	2	1	0	0	-22		FG%		38.5
1 Claire Johnson	anu	19:48	1-4	1-4	0-0	2	0	2	õ	0	3	2	1	0	0	0	-19	3"		5-13	
11 Alonya Waldon		12:42	1-2	0-1	0-0	0	1	1	2	2	2	1	1	0	0	0	-19		3PT%	3-8	37.59
20 Alyssa Tarpley		07:40	0-0	0-0	0-2	0	2	2	1	1	0	0	0	0	0	0	-6		FT%	3-4	759
10 Aubrey Blankens	dalar.	18:00	3-8	1-4	0-0	0	1	1	2	4	7	1	1	1	0	1	-19	41	FG%	6-15	40.05
23 Kamryn Knight	n nje	02:06	0-0	0-0	0-0	0	0	0	0	0	0	0	1	0	0	0	-13		3PT%	2.7	28.69
2 Jada Knight		02:55	0-0	0-0	0-0	0	1	1	0	1	0	1	0	0	0	0	-4		FT%	0-0	05
		02:00	0-0	0-0	0-0	1	2	3	U	1	0		0	U	U	U	-4	GI	IFG%	22-56	39.39
Team																			3PT%	11-29	37.99
Totals			22-56	11-29	4-8	7	19	26	19	17	59	16	22	8	2	3	-45		FT%	48	50.09
anderbilt - 104			cord: 64									Т	echr	nical	Fou	ls::N	IONE		Dead	Ball Rebo	unds: 2
anderbitt - 104		ne	FG	3P	FT	R	ebou	inds	Fo	uls					Blo	cks		Г	Shootin	ng By Pi	riod
NO. Name		Min	M-A	M-A	M-A	ол	t DR	тот	PF	FD	TP	AS	то	ST	BS	BA	+/-	18	FG%	8-18	44.4
10 Jane Nwaba	F	13:59	3-5	0-0	2-3	2	1	3	1	2	8	0	0	1	0	0	22	1	3PT%	1-4	25.0
12 Khamil Pierre	F	23:46	10-16	0-0	1-3	4	8	12	2	2	21	1	2	4	0	0	11	1	FT%	2.5	40
1 Mikayla Blakes	G	23:12	5-12	2-5	2-2	1	2	3	2	4	14	5	3	2	1	0	15	2"	d FG%	9-24	37.5
11 Jordyn Oliver	G		3-10	0-0	1-2	3	4	7	1	1	7	3	0	1	0	1	19	ŕ	3PT%	1.6	16.7
23 Iyana Moore	G	34:08	4-10	3-7	0-0	1	5	6	3	0	11	2	1	1	0	0	42		FT%	5.8	62.5
4 Madison Greene		27:01	7-9	0-0	2.2	1	3	4	3	2	16	6	2	1	0	0	38	-	FG%	10-20	50.0
5 Leilani Kapinus		25:43	4-9	1-4	2.4	7	3	10	2	6	11	6	1	4	1	1	28	3.	3PT%	1.4	25.0
24 Aga Makurat		04:02	0-2	0-1	0-0	0	1	1	0	0	0	0	1	0	0	0	-1	1	SP1%	2-3	25.0
14 Aiyana Mitchell		14:45	4-8	0-0	2-4	2	0	2	2	2	10	0	1	3	1	0	30				
13 Justine Pissott		05:59	2.2	2.2	0-0	0	0	0	0	0	6	0	0	0	0	0	17	4"	FG%	15-21	71.49
2 Jada Brown		02:55	0-0	0-0	0-0	0	0	0	1	0	0	0	0	0	0	0	4		3PT%	5-5	100.09
Z Jaba brown Team		Ja40			50	6	2	8	۲÷	~	0	1	0	1	, v				FT%	3-4	759
Totals			42-83	0.10	10.00			56	17	19	104	1 23		17	3	2	45	GI	IFG%	42-83	50.69
rotais			+2-63	0-19	12-20	12/	23	26	11/	19	104							1	3PT% FT%	8-19 12-20	42.19
												т	echr	nical	Fou	IS::N	IONE	L		12-20 Ball Rebs	
	SAM	VAND	( D/	oints fr	0.00	14	SAM	VAI	JD V	1-	0	iod b			0	-					
Biggest lead 2 (	1 <sup>st</sup> 1:36) 45	(4 <sup>th</sup> 0:		irnove		-	3	2		11-	Per										
Best Scoring Run 5(	151 1:36) 14	(2 <sup>nd</sup> 5:		aint		+	22	6		┨┣		13	st 2r	10 31	d 4t	niiu	//				
Lead Changes	1 1.30/ 14	(2 · 0.)		scond	Chon		9	2		11	SAN	1 2	1 8	3 1	6 14	5	9				
Times Tied	4			ist Bre		ue	9		6	┥┝		_	_	_	_	_	_				
		04.45			aks	_		2		v	ANE	<b>Y</b> 1	9 2	4 2	3 36	8 10	14				
Time with Lead	03:15	34:15	В	ench			18	4	3	JL											
NDIVID	UAL	. L.B	EA	DE				7						2		X					
oints				Ма	ami diso ami	on	Gre	een	e -	16	pt	S		Ke	nne	dy	Lar	ıgh	15 pt iam -	10 pt	s
ebounds					amı lani			-			-								- 8 re wski -		D
ssists					diso Iani											~	- 1		Godb Ramil		

Leilani Kapinus - 6 ast L. Kapinus/K. Pierre - 4 stl

Aiyana Mitchell - 3 stl

Three tied with 3 blk

 $\mathbb{V}$ 

Emily Bowman - 3 reb Kylee Lewandowski - 3 reb K. Langham/S. Godbolt- 4 as C. Johnson/A. Ramil - 2 ast A. Reaves/J. Dublin - 2 stl Three tied with 1 stl Emily Bowman -2 blk

#### GAME 7 Vanderbilt vs. Arizona

	1	2	3	4	TOTAL
$\mathbb{V}$	15	16	19	21	71
<u>A</u>	7	11	19	23	60

DATE Nov. 26, 2024 SITE Acrisure Arena (Palm Springs, Calif.)

#### TIPOFF 3:30 p.m. END 5:32 p.m. ELAPSED 2:03 ATTENDANCE 450

#### DORES HOLD ON AGAINST WILDCATS

PALM SPRINGS, Calif. - Sophomore Khamil Pierre and Mikayla Blakes each had a 20-plus point performance in the first game of the 2024 Acrisure Classic to lift the Vanderbilt women's basketball team past Arizona, 71-60, Tuesday afternoon.

Vandy's underclass duo registered a combined 48 points as Pierre scored 25 points and Blakes tallied 23 points in the win over the Wildcats. It is the third time this season that the duo registered 20-plus points in the same game. Earlier in the day the pair swept the SEC weekly awards, as Pierre was named SEC Player of the Week and Blakes earned her secondstraight SEC Freshman of the Week honor.

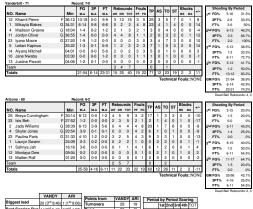
With the win, the Commodores improve to 7-0 on the year, while Arizona falls to 6-2 overall. Vanderbilt has now opened back-to-back seasons by winning their first seven games. The last time that happened was during the 1991-92 and 1992-93 campaigns.

Pierre registered her sixth double-double-double of the year to move back into a tie for the most in NCAA Division I this season with LSU's Aneesha Morrow. The Phoenix, Arizona, native scored a game-high 25 points and matched her career-best performance on the glass with 15 rebounds against her home-state team. It is the third-straight double-double for the 6-2 forward and extends her double-digit scoring streak to a career-high 10 games. Pierre flirted with a triple-double against the Wildcats, as she added a career-best seven steals to her stat line.

Blakes scored 23 points and dished out four steals in the victory. She extended her doubledigit scoring streak to seven games to begin her Vandy career. She is the first Commodore since at least the 2009-10 season to open their Vanderbilt career by scoring 14-plus points and collecting multiple steals in their first seven games.

The Commodores were held to a season-low 71 points as Vandy shot 38.9 percent from the field. Arizona held a 43.1 percent shooting percentage, though the Dores forced them into 26 turnovers that turned into 29 points for Vanderbilt. Coach Ralph's team has forced at least 20 turnovers in every game during the 2024-25 campaign.

#### BOX SCORE



			Turnovers	29	19						TOT
Best Scoring Run 1	14(3 <sup>rd</sup> 8:46)	6(3rd 4:37)	Paint	20	40						
Lead Changes	2		Second Chance	17	13	VANDY	15	16	19	21	71
Times Tied	0		Fast Breaks	9	8	ABI	7	4.4	10	22	60
Time with Lead	38:43	00:50	Bench	15	6	Ani	1		19	23	00

#### INDIVIDUAL LEADERS

	$\bigvee$	A.
oints	Khamil Pierre - 25 pts Mikayla Blakes - 23 pts	Jada Williams - 20 pts Breya Cunningham - 17 pts
lebounds	Khamil Pierre - 15 reb Jordyn Oliver - 8 reb	Breya Cunningham - 9 reb I. Beh/P. Paris - 5 reb
ssists	M. Blakes/I. Moore - 4 ast Khamil Pierre - 3 ast	Paulina Paris - 3 ast M. Dew/L. Swann - 2 ast
teals	Khamil Pierre - 7 stl Mikayla Blakes - 4 stl	Jada Williams - 6 stl Breya Cunningham - 3 stl
llocks	Leilani Kapinus - 2 blk	I. Beh/M. Dew - 1 blk

V

GAME 8 Vanderbilt vs. Michigan St.

	1	2	3	4	TOTAL
	16	13	16	33	78
$\mathbb{V}$	19	8	22	21	70

DATE Nov. 27, 2024 SITE Acrisure Arena (Palm Springs, Calif.)

TIPOFF 3:30 p.m. END 5:37 p.m. ELAPSED 2:08 ATTENDANCE 615

#### DORES DROP FIRST CONTEST OF 2024-25

PALM SPRINGS, Calif. - The Vanderbilt women's basketball team dropped its first contest of the 2024-25 season, as the Commodores fell to Michigan State, 78-70, in the championship game of the 2024 Acrisure Classic.

In a close contest featuring 14 lead changes, Michigan State used a late rally to down the Commodores. Vanderbilt held a 57-56 lead midway through the fourth quarter before the Spartans went on a 17-5 run over the next three minutes of play to take a 73-62 lead that the Dores could not overcome

The loss moves Vanderbilt to 7-1 on the year, while Michigan State remains a perfect 8-0 overall

Vandy had a quartet of players register double-digit points on Wednesday. Sophomore Khamil Pierre tallied a team-high 19 points to extend her career-long double-digit scoring streak to 12 games. She went 8-of-14 from the floor, collected a team-best four steals, and dished out a season-best four assists. Pierre was one of three Dores to pull down a team-best six rebounds as her three-game double-double streak came to an end on Wednesday.

Senior Iyana Moore had a season-high 17-point performance in the loss. Freshman Mikayla Blakes extended her double-digit scoring streak to eight games to begin her career with a 13-point effort. Blakes added a pair of steals against the Spartans to remain the only Commodore since at least 2009-10 to start her Vandy career by scoring double-digit points and having multiple steals in each of their first eight games. Graduate student Jordyn Oliver tallied a season-best 10 points and matched Pierre with a team-high four assists.

Vanderbilt shot 40.6 percent from the field, while Michigan State posted a 43.1 percent shooting percentage. The Commodores forced 24 MSU turnovers, which turned into 23 points off turnovers. MSU outrebounded Vanderbilt 48-34 and had 20 offensive boards, which turned into 16 second-chance points for the Spartans.

#### BOX SCORE

Name         Decent / 2         Name         D	Michigan St 78		Re	cord: 84			_				_		_	_	_							
Discrete	NO Neme		Min								ΤР	AS	то	ST			+/-					
16         Gradow Understeen         1         Sindaw Understeen         1         Sinda		F									6	1	4	1			1	1				
1 a Jack Simmon do1 a Jack Simmon do <th< td=""><td>14 Grace VanSk</td><td></td><td></td><td></td><td></td><td></td><td></td><td></td><td></td><td></td><td></td><td></td><td></td><td></td><td></td><td></td><td></td><td>1</td><td></td><td></td><td></td></th<>	14 Grace VanSk																	1				
4 Theory Middoc       0       0       1       0       1       0       1       2       0       1       2       1       0       1       2       0       1       2       0       1       2       0	1 Jaddan Simm	ions G	33:18				5	4					1					204	FG%	4-14	28.6%	
22         National barrier         22         26         6         1 <th1< th=""> <th1< th="">         1</th1<></th1<>																						
S S Advance Manual Manual S S Manual Ma	40 Julia Ayrault									4 5	24	2	4	2	2							
2Allow, fixed to be solution001010001000100001000010000100 <th< td=""><td>22 Nyla Hampto</td><td>n</td><td></td><td></td><td></td><td></td><td></td><td></td><td></td><td></td><td></td><td></td><td></td><td></td><td></td><td></td><td></td><td>3rd</td><td></td><td></td><td></td></th<>	22 Nyla Hampto	n																3rd				
15 los Soldo10 l	5 Emma Shum	ate	07:23	0-0	0-0																	
$\frac{1}{3} \underbrace{Adam(Waddit)}{(1 + 1)} \underbrace{1}{(2 +$	2 Abbey Kimba																					
33. Julie Nomin00 <t< td=""><td></td><td></td><td></td><td></td><td></td><td></td><td></td><td></td><td></td><td></td><td></td><td></td><td></td><td></td><td></td><td></td><td></td><td>4<sup>th</sup></td><td></td><td></td><td></td></t<>																		4 <sup>th</sup>				
$ \frac{1}{1000} \frac{1}{1000} \frac{1}{1000} \frac{1}{1000} \frac{1}{1000} \frac{1}{1000} \frac{1}{1000} \frac{1}{1000} \frac{1}{10000} \frac{1}{100000} \frac{1}{10000000000000000000000000000000000$	35 Kennedy Bias	r hand																				
Teach         128 46   412   102			04.04	0.1	01	00				0 0		÷		Ŭ	•	· .	5					
Image: Provide Product				28.65	4.12	18.25				01 00		15		14	7	2	8	GM				
Identify the product of the product o	Totala			20.00	4 12	10 25	20	20	40	L1 LL	10									18-25		
No.         Nome         Inc.																		-	Dead		oounds: 4, 1	
No. Name         Utility         No. Name         No. Name         Utility         No. Name	Vanderbilt - 70		Re			FT	Re	bou	ade	Foule			-	-	Bloc	ke			Shooti	na By R	Period	
1Market discrete0230146011 <td>NO. Name</td> <td></td> <td>Min</td> <td></td> <td></td> <td></td> <td>OR</td> <td>DR</td> <td>TOT</td> <td></td> <td>TP</td> <td>AS</td> <td>то</td> <td>ST</td> <td></td> <td></td> <td>+/-</td> <td></td> <td></td> <td></td> <td></td>	NO. Name		Min				OR	DR	TOT		TP	AS	то	ST			+/-					
$ \begin{array}{c c c c c c c c c c c c c c c c c c c $		F	29:15								19	4	1	4			1	Ľ		2.3		
4       Material Cheme       Classified       28       0       0       1 </td <td></td> <td>s G</td> <td></td> <td></td> <td>1-4</td> <td></td> <td>1</td> <td></td> <td></td> <td></td>		s G			1-4													1				
11Jographic 2 yram More 5120002411<	4 Madison Gree	ene G	28:38								4	1				2	-4	2 <sup>nd</sup>	FG%	4-13	30.8%	
as yran More to Learning Learning to Learning to Learning <td>11 Jordyn Oliver</td> <td></td> <td>37:19</td> <td>5-7</td> <td></td> <td>0-0</td> <td>2</td> <td>4</td> <td></td> <td>2 0</td> <td></td> <td></td> <td>3</td> <td></td> <td></td> <td></td> <td></td> <td>Г</td> <td>3PT%</td> <td>0.4</td> <td>0.0%</td>	11 Jordyn Oliver		37:19	5-7		0-0	2	4		2 0			3					Г	3PT%	0.4	0.0%	
10Jack Housing 14 Aynam Machine 14 Aynam Machine 14 Aynam Machine 	23 Iyana Moore	G	40:00			5-7	0	4		4 5				0				1				
14Ayres100000000000011000 </td <td></td> <td>IS</td> <td></td> <td>3rd</td> <td>FG%</td> <td>9-20</td> <td>45.0%</td>		IS																3rd	FG%	9-20	45.0%	
14       Agrin Macheni       106.81       83       00       10       1 <td></td> <td>Г</td> <td>3PT%</td> <td>1-3</td> <td>33.3%</td>																		Г	3PT%	1-3	33.3%	
Transmitting to a star of the problemTransmitting to a star of the problemTransmi														1	1			1				
Total         Total <th< td=""><td></td><td>tt</td><td>04:53</td><td>0-1</td><td>0-1</td><td>0-0</td><td></td><td></td><td></td><td>0 0</td><td></td><td>1</td><td></td><td>1</td><td>0</td><td>0</td><td>-2</td><td>4th</td><td></td><td></td><td></td></th<>		tt	04:53	0-1	0-1	0-0				0 0		1		1	0	0	-2	4th				
Image: local production       Image: local production </td <td></td> <td></td> <td></td> <td></td> <td>_</td> <td></td> <td></td> <td></td> <td></td> <td></td> <td></td> <td></td> <td></td> <td></td> <td>_</td> <td></td> <td></td> <td>1</td> <td></td> <td></td> <td></td>					_										_			1				
Image: Index     11(1)**********************************	Totals		-	26-64	3-14	15-20	14	20	34	22 21	70											
Independent team       Index (or VAN)       Vertice transmission       United team												Te	schn	ical	Fouls	::NC	NE	GM				
Market is transmission with UNAN Biggest lack       Private trans																		1				
Interaction of the second constraints       Interactin of the second constraints <th co<="" th=""><th></th><th></th><th></th><th></th><th></th><th></th><th></th><th></th><th></th><th></th><th></th><th></th><th></th><th></th><th></th><th></th><th></th><th>L</th><th></th><th></th><th></th></th>	<th></th> <th>L</th> <th></th> <th></th> <th></th>																		L			
Biggest law (1) (10 <sup>4</sup> ) (sc) (10 <sup>4</sup>		Mell	VA					_	_	_									Dead	Ball Ret	oounds: 0, 0	
Burg Bound and and the series of the seri	Riggest lead			P												]						
Beard Source of						vers										1						
Lade Catagonization       Late       Late <thl< td=""><td></td><td></td><td></td><td></td><td>aint</td><td></td><td></td><td></td><td></td><td></td><td></td><td></td><td></td><td></td><td></td><td></td><td></td><td></td><td></td><td></td><td></td></thl<>					aint																	
Time with Late       15 00       25 26       Bench       0       7       MM [18]       8       22 [21]       10         NDIVIDUAL LEADERS       Khamil Pierre - 19 pts Iyana Moore - 17 pts       Kan (18)       Grace VanSlooten - 25 pts Julia Ayrault - 24 pts       Grace VanSlooten - 25 pts Julia Ayrault - 24 pts         tebounds       Three Tied with 6 reb Iyana Moore - 4 reb       Julia Ayrault - 12 reb Grace VanSlooten - 10 reb       Julia Ayrault - 12 reb Grace VanSlooten - 10 reb         stsists       J. Oliver/K. Pierre - 4 ast M. Blakes/J. Oliver - 3 ast       Three Tied with 2 ast       Three Tied with 2 ast         treats       Khamil Pierre - 4 st Jordyn Oliver - 3 stt       Grace VanSlooten - 5 st1 Three Tied with 2 stl							_				11 14			2 22		1						
with with Liss       1 300       230       when       9       7       when       7       %       <							ice	16	14	MS	U 16			33								
Points       Khamil Pierre - 19 pts Iyana Moore - 17 pts       Grace VanSlooten - 25 pts Julia Ayrault - 24 pts         Aebounds       Three Tied with 6 reb Iyana Moore - 4 reb       Julia Ayrault - 24 pts         Assists       J. Oliver/K. Pierre - 4 ast M. Blakes/J. Oliver - 3 ast       There Tied with 2 stl         Ateals       Khamil Pierre - 4 stl Jordyn Oliver - 3 stl       Grace VanSlooten - 5 stl         Three Tied with 1 blk       Grace VanSlooten - 4 blk	Times Tied	6		F	ast B	reaks	ice	16 6	14 15	MS		5 13	3 16	_	78							
woints       Khamil Pierre - 19 pts lyana Moore - 17 pts       Grace VanSlooten - 25 pts Julia Ayrault - 24 pts         rebounds       Three Tied with 6 reb lyana Moore - 4 reb       Julia Ayrault - 12 reb Grace VanSlooten - 10 reb         ssists       J. Oliver/K, Pierre - 4 ast M. Blakes/J. Oliver - 3 ast       Three Tied with 2 ast         teals       Khamil Pierre - 4 stl Jordyn Oliver - 3 stl       Grace VanSlooten - 5 stl Three Tied with 2 stl	Times Tied	6		F	ast B	reaks	ice	16 6	14 15	MS		5 13	3 16	_	78							
Iyana Moore - 17 pts     Julia Ayrault - 24 pts       Three Tied with 6 reb Iyana Moore - 4 reb     Julia Ayrault - 12 reb Grace VanSlooten - 10 reb       Lebounds     J. Oliver/K. Pierre - 4 ats M. Blacks/J. Oliver - 3 ats     Three Tied with 2 ast       Ateals     Khamil Pierre - 4 stl Jordyn Oliver - 3 stl     Grace VanSlooten - 5 stl Three Tied with 2 stl       Iters     Three Tied with 1 blk     Grace VanSlooten - 5 stl	Times Tied	6		F	ast B	reaks	ice	16 6	14 15	MS		5 13	3 16	_	78							
Iyana Moore - 17 pts     Julia Ayrault - 24 pts       Three Tied with 6 reb Iyana Moore - 4 reb     Julia Ayrault - 12 reb Grace VanSlooten - 10 reb       Assists     J. Oliver/K. Pierre - 4 ast M. Blakes/J. Oliver - 3 ast     Three Tied with 2 ast       Atematic     Kamil Pierre - 4 stl Jordyn Oliver - 3 stl     Grace VanSlooten - 5 stl Three Tied with 2 stl       Atematic     Three Tied with 1 blk     Grace VanSlooten - 5 stl	Times Tied Time with Lead	6 15:00	22:58	F	ast Bi lench	reaks		16 6	14 15	MS		5 13	3 16	_	78							
Iyana Moore - 17 pts     Julia Ayrault - 24 pts       Three Tied with 6 reb Iyana Moore - 4 reb     Julia Ayrault - 12 reb Grace VanSlooten - 10 reb       Assists     J. Oliver/K. Pierre - 4 ast M. Blakes/J. Oliver - 3 ast     Three Tied with 2 ast       Steals     Addresses     Grace VanSlooten - 5 stl Jordyn Oliver - 3 stl       Itores     Three Tied with 1 blk     Grace VanSlooten - 5 stl	Times Tied Time with Lead	6 15:00	22:58	F	ast Bi lench	reaks		16 6	14 15	MS		5 13	3 16	_	78							
Iyana Moore - 17 pts     Julia Ayrault - 24 pts       Three Tied with 6 reb Iyana Moore - 4 reb     Julia Ayrault - 12 reb Grace VanSlooten - 10 reb       Lebounds     J. Oliver/K. Pierre - 4 act M. Blakes/J. Oliver - 3 act     Three Tied with 2 act       Ateals     Khamil Pierre - 4 stl Jordyn Oliver - 3 stl     Grace VanSlooten - 5 stl Three Tied with 2 stl       Iters     Three Tied with 1 blk     Grace VanSlooten - 6 stl	Times Tied Time with Lead	6 15:00	22:58	F	ast Bi lench	reaks		16 6	14 15	MS		5 13	3 16	_	78							
Iyana Moore - 17 pts     Julia Ayrault - 24 pts       Three Tied with 6 reb Iyana Moore - 4 reb     Julia Ayrault - 12 reb Grace VanSlooten - 10 reb       Lebounds     J. Oliver/K. Pierre - 4 act M. Blakes/J. Oliver - 3 act     Three Tied with 2 act       Ateals     Khamil Pierre - 4 stl Jordyn Oliver - 3 stl     Grace VanSlooten - 5 stl Three Tied with 2 stl       Iters     Three Tied with 1 blk     Grace VanSlooten - 6 stl	Times Tied Time with Lead	6 15:00	22:58	F	ast Bi lench	reaks		16 6	14 15	MS		5 13	3 16	_	78							
Iyana Moore - 17 pts     Julia Ayrault - 24 pts       Three Tied with 6 reb Iyana Moore - 4 reb     Julia Ayrault - 12 reb Grace VanSlooten - 10 reb       Assists     J. Oliver/K. Pierre - 4 ast M. Blakes/J. Oliver - 3 ast     Three Tied with 2 ast       Steals     Addresses     Grace VanSlooten - 5 stl Jordyn Oliver - 3 stl       Itores     Three Tied with 1 blk     Grace VanSlooten - 5 stl	Times Tied Time with Lead	6 15:00	22:58	F	ast Bi lench	reaks		16 6	14 15	MS		5 13	3 16	_	78							
Iyana Moore - 17 pts     Julia Ayrault - 24 pts       Rebounds     Three Tied with 6 reb     Julia Ayrault - 12 reb       Iyana Moore - 4 reb     Grace VanSlooten - 10 reb       Issists     J. Oliver/K. Pierre - 4 ast     Therey Tield with 2 ast       Kebounds     Khamiil Pierre - 4 stl     Grace VanSlooten - 5 stl       Jordyn Oliver - 3 stl     Three Tied with 2 stl	Times Tied Time with Lead	6 15:00	22:58	F	DI	ER	s	16 6 9	14 15 7	VA	N 15	5 13	3 16	2 21	78 70					25		
Rebounds     Three Tied with 6 reb Iyana Moore - 4 reb     Julia Ayrault - 12 reb Grace VanSlooten - 10 reb       issists     J. Oliver/K. Pierre - 4 ast M. Blakes/J. Oliver - 3 ast     Threyn Hallock - 6 ast Three Tied with 2 ast       iteals     Khamil Pierre - 4 stl Jordyn Oliver - 3 stl     Grace VanSlooten - 5 stl Three Tied with 2 stl       iteals     Three Tied with 1 blk     Grace VanSlooten - 4 blk	Times Tied Time with Lead	6 15:00	22:58	F	DI	ER	s	16 6 9	14 15 7	VA	N 15	5 13	3 16	2 21	78 70		nsle	pot	en -	25 pt	:s	
Itebounds     Iyana Moore - 4 reb     Grace VanSlooten - 10 reb       Issists     J. Oliver/K. Pierre - 4 ast     Theryn Hallock - 6 ast       M. Blakes/J. Oliver - 3 ast     Three Tied with 2 ast       Iteals     Khamil Pierre - 4 stl     Grace VanSlooten - 5 stl       Jordyn Oliver - 3 stl     Three Tied with 2 stl       Iterks     Three Tied with 1 blk     Grace VanSlooten - 5 stl	Times Tied Time with Lead	6 15:00	22:58	F	Kł	ER Nami	S LPi		14 15 7	19 pt	N 19	5 13	3 16	2 21	78 70 70	Var					s	
Itebounds     Iyana Moore - 4 reb     Grace VanSlooten - 10 reb       Issists     J. Oliver/K. Pierre - 4 ast     Theryn Hallock - 6 ast       M. Blakes/J. Oliver - 3 ast     Three Tied with 2 ast       iteals     Khamil Pierre - 4 stl     Grace VanSlooten - 5 stl       Jordyn Oliver - 3 stl     Three Tied with 2 stl       Iterks     Three Tied with 1 blk     Grace VanSlooten - 5 stl	Times Tied Time with Lead	6 15:00	22:58	F	Kł	ER Nami	S LPi		14 15 7	19 pt	N 19	5 13	3 16	2 21	78 70 70	Var					S	
Iyana Moore - 4 reb Grace VanSlooten - 10 reb Issists J. Oliver/K. Pierre - 4 ast Theryn Hallock - 6 ast M. Blakes/J. Oliver - 3 ast Three Tied with 2 ast Khamil Pierre - 4 stl Grace VanSlooten - 5 stl Jordyn Oliver - 3 stl Three Tied with 2 stl Incrks Three Tied with 1 blk Grace VanSlooten - 4 blk	Times Tied Time with Lead	6 15:00	22:58	F	Kł Iya	nami ana l	S LPi Mor	ierr	14 15 7	19 pt	N 19	5 13	3 16	2 21 Gra	ace Vilia A	Var	ault	: - 2	4 pt	s '	S	
J. Oliver/K. Pierre - 4 ast         Theryn Hallock - 6 ast           M. Blakes/J. Oliver - 3 ast         Three Tied with 2 ast           Keals         Khamil Pierre - 4 stl         Grace VanSlooten - 5 stl           Jordyn Oliver - 3 stl         Three Tied with 2 stl           Increase         Three Tied with 1 blk         Grace VanSlooten - 4 blk	Times Tied Time with Lead	6 15:00	22:58	F	Kł Iya	nami ana l	S LPi Mor	ierr	14 15 7	19 pt	N 19	5 13	3 16	2 21 Gra	ace Vilia A	Var	ault	: - 2	4 pt	s '	S	
sssists     M. Blakes/J. Oliver - 3 ast     Three Tied with 2 ast       iteals     Khamil Pierre - 4 stl     Grace VanSlooten - 5 stl       Jordyn Oliver - 3 stl     Three Tied with 2 stl       Iterks     Three Tied with 1 blk     Grace VanSlooten - 4 blk	Times Tied Time with Lead	6 15:00	22:58	F	Kł Iya Tł	ER nami ana l	S L Pi Mor	lierr ore d w	14 15 7	19 pt 7 pts 6 rel	N 19	5 13	3 16	2 21 Gra Ju	ace V lia A	Var yra	ault ault	: - 2 : - 1	4 pt 2 rel	s ' b		
sssts     M. Blakes/J. Oliver - 3 ast     Three Tied with 2 ast       iteals     Khamil Pierre - 4 stl     Grace VanSlooten - 5 stl       Jordyn Oliver - 3 stl     Three Tied with 2 stl       Iterks     Three Tied with 1 blk     Grace VanSlooten - 4 blk	Times Tied Time with Lead	6 15:00	22:58	F	Kł Iya Tł	ER nami ana l	S L Pi Mor	lierr ore d w	14 15 7	19 pt 7 pts 6 rel	N 19	5 13	3 16	2 21 Gra Ju	ace V lia A	Var yra	ault ault	: - 2 : - 1	4 pt 2 rel	s ' b		
stssts     M. Blakes/J. Oliver - 3 ast     Three Tied with 2 ast       steals     Khamil Pierre - 4 stl     Grace VanSlooten - 5 stl       Jordyn Oliver - 3 stl     Three Tied with 2 stl       Storks     Three Tied with 1 blk     Grace VanSlooten - 4 blk	Times Tied Time with Lead	6 15:00	22:58	F	Kł kł kł kł kł kł kł kł kł kł kł kł kł kł	reaks ER hami ana l nree <sup>1</sup> ana l	S L Pi Mon Tie Mon	ierr pre d w	14 15 7 - 1 - 1 - 4	19 pt 7 pts 6 rel reb	s 5	5 13	3 16	<sup>2</sup> <sup>21</sup> Gra Jul Gra	ace V lia A lia A	Var yra yra	ault ault nSle	: - 2 : - 1 pot	4 pt 2 rel en -	s b 10 re		
Khamil Pierre - 4 stl         Grace VanSlooten - 5 stl           Jordyn Oliver - 3 stl         Three Tied with 2 stl           Incres         Three Tied with 1 blk         Grace VanSlooten - 4 blk	Times Tied Time with Lead	6 15:00	22:58	F	Kł kł kł kł kł kł kł kł kł kł kł kł kł kł	reaks ER hami ana l nree <sup>1</sup> ana l	S L Pi Mon Tie Mon	ierr pre d w	14 15 7 - 1 - 1 - 4	19 pt 7 pts 6 rel reb	s 5	5 13	3 16	<sup>2</sup> <sup>21</sup> Gra Jul Gra	ace V lia A lia A	Var yra yra	ault ault nSle	: - 2 : - 1 pot	4 pt 2 rel en -	s b 10 re		
iteals         Jordyn Oliver - 3 stl         Three Tied with 2 stl           Incres         Three Tied with 1 blk         Grace VanSlooten - 4 blk	Times Tied Time with Lead	6 15:00	22:58	F	Kł kłanch Kł lya Tł lya J.	nami ana l olive	S L Pi Mor Tie Mor	ierr ore d w	14 15 7 7 7 7	19 pt 7 pts 6 rel reb re - 4	s asi	s 11 9 8	3 16	2 21 Gra Jul Gra Th	ace V lia A lia A eryr	Var yra Var	ault ault nSlo allo	: - 2 : - 1 oot ock	4 pt: 2 rel en - - 6 a	s b 10 re ist		
iteals         Jordyn Oliver - 3 stl         Three Tied with 2 stl           Incres         Three Tied with 1 blk         Grace VanSlooten - 4 blk	Times Tied Time with Lead	6 15:00	22:58	F	Kł kłanch Kł lya Tł lya J.	nami ana l olive	S L Pi Mor Tie Mor	ierr ore d w	14 15 7 7 7 7	19 pt 7 pts 6 rel reb re - 4	s asi	s 11 9 8	3 16	2 21 Gra Jul Gra Th	ace V lia A lia A eryr	Var yra Var	ault ault nSlo allo	: - 2 : - 1 oot ock	4 pt: 2 rel en - - 6 a	s b 10 re ist		
Steals         Jordyn Oliver - 3 stl         Three Tied with 2 stl           Storke         Three Tied with 1 blk         Grace VanSlooten - 4 blk	Times Tied Time with Lead	6 15:00	22:58	F	Kł kł kł kł kł kł kł kł kł kł kł kł kł kł	ereaks ER nami ana I nree Olive . Blal	L Pi Mon Tie Mon er/I kes	d wore K. P.	14 15 7 - 1 - 1 - 4 Pier Oliv	19 pt 7 pts 6 rel reb re - 4 ver - 3	s asi	s 11 9 8	3 16	2 21 Gra Jul Gra Th Th	ace V lia A ace V eryr ree	Var yra Var Tie	ault ault allo allo	: - 2 : - 1 oot ock vith	2 rel 2 rel en - - 6 a 12 as	s b 10 re ist st		
Three Tied with 1 blk Grace VanSlooten - 4 blk	Imme Tied Time with Lead NDIVII Points Rebounds	6 15:00	22:58	F	Kł kł kł kł kł kł kł kł kł kł kł kł kł kł	ereaks ER nami ana I nree Olive . Blal	L Pi Mon Tie Mon er/I kes	d wore K. P.	14 15 7 - 1 - 1 - 4 Pier Oliv	19 pt 7 pts 6 rel reb re - 4 ver - 3	s asi	s 11 9 8	3 16	2 21 Gra Jul Gra Th Th	ace V lia A ace V eryr ree	Var yra Var Tie	ault ault allo allo	: - 2 : - 1 oot ock vith	2 rel 2 rel en - - 6 a 12 as	s b 10 re ist st		
llocks	Imme Tied Time with Lead NDIVII Points Rebounds	6 15:00	22:58	F	Kł Iya J. Kł	eaks	L Pi Mor Tie Mor L Pi kes L Pi	lerr ore d w ore K. F /J.	14 15 7 - 1 - 1 vith - 4 Pier Oliv	19 pt 7 pts 6 rel re - 4 ver - 3 4 stl	s asi	s 11 9 8	3 16	2 21 Gra Jul Gra Th Th Gra	ace V lia A lia A ace V eryr ree C	Var yra Var Tie Var	ault ault allo ed v	t - 2 t - 1 pot pock vith	4 pt 2 rel en - - 6 a 1 2 as en -	s b 10 re ist st 5 stl		
llocks	Points Rebounds Assists	6 15:00	22:58	F	Kł Iya J. Kł	eaks	L Pi Mor Tie Mor L Pi kes L Pi	lerr ore d w ore K. F /J.	14 15 7 - 1 - 1 vith - 4 Pier Oliv	19 pt 7 pts 6 rel re - 4 ver - 3 4 stl	s asi	s 11 9 8	3 16	2 21 Gra Jul Gra Th Th Gra	ace V lia A lia A ace V eryr ree C	Var yra Var Tie Var	ault ault allo ed v	t - 2 t - 1 pot pock vith	4 pt 2 rel en - - 6 a 1 2 as en -	s b 10 re ist st 5 stl		
llocks	Points Rebounds Assists	6 15:00	22:58	F	Kł Iya J. Kł	eaks	L Pi Mor Tie Mor L Pi kes L Pi	lerr ore d w ore K. F /J.	14 15 7 - 1 - 1 vith - 4 Pier Oliv	19 pt 7 pts 6 rel re - 4 ver - 3 4 stl	s asi	s 11 9 8	3 16	2 21 Gra Jul Gra Th Th Gra	ace V lia A lia A ace V eryr ree C	Var yra Var Tie Var	ault ault allo ed v aSlo	t - 2 t - 1 pot pock vith	4 pt 2 rel en - - 6 a 1 2 as en -	s b 10 re ist st 5 stl		
Julia Ayrault - 2 blk	Time with Lead Time with Lead NDIVII Points Rebounds Assists Siteals	6 15:00	22:58	F	Kł Ivya J. Kł J. Kł Jo	namii ana I ana I Olive Blal nami ordyr	L Pi Moi Er/I kes L Pi kes	d w bre K. P. J.	14 15 7 - 1 /ith - 4 Pier Oliv e -	19 pt 7 pts 6 rel reb re - 4 ver - 3 3 stl	s asi 3 as	s 11 9 8	3 16	<sup>2</sup> <sup>21</sup> Gra Jul Gra Th Th Gra Th	ace lia A ace lia A ace lia A ace lia A ace lia A	Var yra Var Tie Var Tie	ault ault allo ed v nSlo ed v	: - 2 : - 1 pot pot vith pot vith	4 pt 2 rel en - 1 2 as en - 1 2 st	s b 10 re ist st 5 stl l	b	
	Time with Lead Time with Lead NDIVII Points Rebounds Assists Siteals	6 15:00	22:58	F	Kł Ivya J. Kł J. Kł Jo	namii ana I ana I Olive Blal nami ordyr	L Pi Moi Er/I kes L Pi kes	d w bre K. P. J.	14 15 7 - 1 /ith - 4 Pier Oliv e -	19 pt 7 pts 6 rel reb re - 4 ver - 3 3 stl	s asi 3 as	s 11 9 8	3 16	Gra Jul Gra Th Gra Th Gra	ace V lia A lia A ace V eryr ree c ace V	Var yra Var Tie Var Tie Var	ault ault allo ed v nSlo ed v	: - 2 : - 1 pot vith pot vith	4 pt 2 rel en - - 6 a 1 2 as en - 1 2 st en -	s b 10 re ist st 5 stl l	b	
	Time with Lead Time with Lead NDIVII Points Rebounds Assists Siteals	6 15:00	22:58	F	Kł Ivya J. Kł J. Kł Jo	namii ana I ana I Olive Blal nami ordyr	L Pi Moi Er/I kes L Pi kes	d w bre K. P. J.	14 15 7 - 1 /ith - 4 Pier Oliv e -	19 pt 7 pts 6 rel reb re - 4 ver - 3 3 stl	s asi 3 as	s 11 9 8	3 16	Gra Jul Gra Th Gra Th Gra	ace V lia A lia A ace V eryr ree c ace V	Var yra Var Tie Var Tie Var	ault ault allo ed v nSlo ed v	: - 2 : - 1 pot vith pot vith	4 pt 2 rel en - - 6 a 1 2 as en - 1 2 st en -	s b 10 re ist st 5 stl l	b	
	Time with Lead Time with Lead NDIVII Points Rebounds Assists Siteals	6 15:00	22:58	F	Kł Ivya J. Kł J. Kł Jo	namii ana I ana I Olive Blal nami ordyr	L Pi Moi Er/I kes L Pi kes	d w bre K. P. J.	14 15 7 - 1 /ith - 4 Pier Oliv e -	19 pt 7 pts 6 rel reb re - 4 ver - 3 3 stl	s asi 3 as	s 11 9 8	3 16	Gra Jul Gra Th Gra Th Gra	ace V lia A lia A ace V eryr ree c ace V	Var yra Var Tie Var Tie Var	ault ault allo ed v nSlo ed v	: - 2 : - 1 pot vith pot vith	4 pt 2 rel en - - 6 a 1 2 as en - 1 2 st en -	s b 10 re ist st 5 stl l	b	
	Time with Lead Time with Lead NDIVII Points Rebounds Assists Siteals	6 15:00	22:58	F	Kł Ivya J. Kł J. Kł Jo	namii ana I ana I Olive Blal nami ordyr	L Pi Moi Er/I kes L Pi kes	d w bre K. P. J.	14 15 7 - 1 /ith - 4 Pier Oliv e -	19 pt 7 pts 6 rel reb re - 4 ver - 3 3 stl	s asi 3 as	s 11 9 8	3 16	Gra Jul Gra Th Gra Th Gra	ace V lia A lia A ace V eryr ree c ace V	Var yra Var Tie Var Tie Var	ault ault allo ed v nSlo ed v	: - 2 : - 1 pot vith pot vith	4 pt 2 rel en - - 6 a 1 2 as en - 1 2 st en -	s b 10 re ist st 5 stl l	b	
	Time with Lead Time with Lead NDIVII Points Rebounds Assists Siteals	6 15:00	22:58	F	Kł Ivya J. Kł J. Kł Jo	namii ana I ana I Olive Blal nami ordyr	L Pi Moi Er/I kes L Pi kes	d w bre K. P. J.	14 15 7 - 1 /ith - 4 Pier Oliv e -	19 pt 7 pts 6 rel reb re - 4 ver - 3 3 stl	s asi 3 as	s 11 9 8	3 16	Gra Jul Gra Th Gra Th Gra	ace V lia A lia A ace V eryr ree c ace V	Var yra Var Tie Var Tie Var	ault ault allo ed v nSlo ed v	: - 2 : - 1 pot vith pot vith	4 pt 2 rel en - - 6 a 1 2 as en - 1 2 st en -	s b 10 re ist st 5 stl l	b	
	Time viti Lead NDIVII Points Rebounds Lessists Leals	6 15:00	22:58	F	Kł Ivya J. Kł J. Kł Jo	namii ana I ana I Olive Blal nami ordyr	L Pi Moi Er/I kes L Pi kes	d w bre K. P. J.	14 15 7 - 1 /ith - 4 Pier Oliv e -	19 pt 7 pts 6 rel reb re - 4 ver - 3 3 stl	s asi 3 as	s 11 9 8	3 16	Gra Jul Gra Th Gra Th Gra	ace V lia A lia A ace V eryr ree c ace V	Var yra Var Tie Var Tie Var	ault ault allo ed v nSlo ed v	: - 2 : - 1 pot vith pot vith	4 pt 2 rel en - - 6 a 1 2 as en - 1 2 st en -	s b 10 re ist st 5 stl l	b	
	Time viti Lead NDIVII Points Rebounds Lessists Leals	6 15:00	22:58	F	Kł Ivya J. Kł J. Kł Jo	namii ana I ana I Olive Blal nami ordyr	L Pi Moi Er/I kes L Pi kes	d w bre K. P. J.	14 15 7 - 1 /ith - 4 Pier Oliv e -	19 pt 7 pts 6 rel reb re - 4 ver - 3 3 stl	s asi 3 as	s 11 9 8	3 16	Gra Jul Gra Th Gra Th Gra	ace V lia A lia A ace V eryr ree c ace V	Var yra Var Tie Var Tie Var	ault ault allo ed v nSlo ed v	: - 2 : - 1 pot vith pot vith	4 pt 2 rel en - - 6 a 1 2 as en - 1 2 st en -	s b 10 re ist st 5 stl l	b	
	Time viti Lead NDIVII Points Rebounds Lessists Leals	6 15:00	22:58	F	Kł Ivya J. Kł J. Kł Jo	namii ana I ana I Olive Blal nami ordyr	L Pi Moi Er/I kes L Pi kes	d w bre K. P. J.	14 15 7 - 1 /ith - 4 Pier Oliv e -	19 pt 7 pts 6 rel reb re - 4 ver - 3 3 stl	s asi 3 as	s 11 9 8	3 16	Gra Jul Gra Th Gra Th Gra	ace V lia A lia A ace V eryr ree c ace V	Var yra Var Tie Var Tie Var	ault ault allo ed v nSlo ed v	: - 2 : - 1 pot vith pot vith	4 pt 2 rel en - - 6 a 1 2 as en - 1 2 st en -	s b 10 re ist st 5 stl l	b	
	Time viti Lead NDIVII Points Rebounds Lessists Leals	6 15:00	22:58	F	Kł Ivya J. Kł J. Kł Jo	namii ana I ana I Olive Blal nami ordyr	L Pi Moi Er/I kes L Pi kes	d w bre K. P. J.	14 15 7 - 1 /ith - 4 Pier Oliv e -	19 pt 7 pts 6 rel reb re - 4 ver - 3 3 stl	s asi 3 as	s 11 9 8	3 16	Gra Jul Gra Th Gra Th Gra	ace V lia A lia A ace V eryr ree c ace V	Var yra Var Tie Var Tie Var	ault ault allo ed v nSlo ed v	: - 2 : - 1 pot vith pot vith	4 pt 2 rel en - - 6 a 1 2 as en - 1 2 st en -	s b 10 re ist st 5 stl l	b	

GAME 11 · vs. EVANSVILLE

#### GAME 9 Vanderbilt vs. App State

	1	2	3	4	TOTAL
盈	2	13	16	9	40
$\mathbb{V}$	33	18	14	29	94

DATE Dec. 1, 2024 SITE Memorial Gymnasium (Nashville, Tenn.)

TIPOFF 2 p.m. END 3:44 p.m. ELAPSED 1:44 ATTENDANCE 2,621

#### MOUNTAIN BLASTER

NASHVILLE, Tenn. - The Vanderbilt women's basketball team rolled to a 94-40 victory over Appalachian State Sunday afternoon at Memorial Gymnasium.

The Commodores outscored the Mountaineers 33-2 in the first quarter and never looked back. Vanderbilt posted its fourth 50-plus point win of the season to improve to 8-1, while App State fell to 3-4.

The two points allowed by the Dores in the opening stanza were the fewest that Vanderbilt has allowed in any quarter in school history. The previous record was three points, which happened twice, once against Fordham on Dec. 30, 2015, and then again vs. Rutgers on Nov. 26, 2021, with both taking place in the second quarter. The NCAA switched from two halves to four quarters before the 2015-16 season.

Vanderbilt scored over 90 points in a game for the fifth time this season. A total of five players registered double-digit points against App State, as every Commodore that played on Sunday scored.

Freshman Mikavla Blakes led the charge with a 20-point performance. It is the fifth game this season that the guard has registered 20-plus points in a game. Blakes added a career-high seven steals and dished out six assists against the Mountaineers. She remains the only Commodore to score 10-plus points and collect multiple steals in each of their first nine games at Vandy

Senior Iyana Moore posted double-digit points for the fourth time over her last five games with 13 points. Her 13-point performance put her over 1,000 points career scored at Vanderbilt. She has amassed 1,002 career points in 76 games, as Moore is the 42nd Commodore to join the school's 1,000-point club.

Graduate student Jane Nwaba tallied 12 points, which marks the highest point total at Vanderbilt for the transfer. Sophomore Aiyana Mitchell made her first career start at Vanderbilt and matched career-best in points (10) and rebounds (6) in 20 minutes of action. Fellow sophomore Aga Makurat rounded out the group with a season-best 10 points.

Vanderbilt shot 42.9 percent from the field while holding Appalachian State to a 29.6 percent field goal percentage. The Commodores outrebounded the Mountaineers, 48-36, which led to a 21-7 edge in second-chance points. The Dores collected 21 turnovers on Sunday, which turned into 33 points. Vanderbilt has forced opponents into 20 or more turnovers in every game this season.

#### **BOX SCORE**

				FG	3P	FT	Re	bou	nds	Fo	uis	_				Blo	cks		Shooti	ng By P	Period	
NO.	Name		Min	M-A	M-A	M-A	OR	DR	тот	PF	FD	TP	AS	10	sr	BS	BA	+/-	1 <sup>st</sup> FG%	1-15	6.7	
20	Elena Pericic	F	15:14	1-5	0-1	1-2	0	2	2	0	1	3	0	0	0	0	0	-24	3PT%	0.4	0.0	
2	Mara Neira	G	09:35	0-4	0-3	0-0	0	0	0	1	1	0	0	2	1	0	0	-31	FT%	0.0	0	
10	Emily Carver	G	14:32	0-5	0-2	0-0	1	0	1	4	0	0	0	1	0	0	0	-32	2nd FG%	4-13	30.8	
12	Zada Porter	G	14:50	1-4	0-1	0-0	1	2	3	0	0	2	2	3	0	0	0	-20	3PT%	0.4	0.0	
24	Asjah Inniss	G	22:36	4-7	3-5	0-0	0	3	3	1	1	11	0	7	1	0	0	-25	FT%	5-8	62.5	
34	Emily Hege		13:35	1-4	0-1	0-0	0	2	2	2	0	2	1	1	0	0	1	-11	ard FG%	7.12	58.3	
	Rylan Moffitt		21:29	1-3	0-0	1-2	2	5	7	2	3	3	0	2	0	3	0	-40	3PT%	2.2	100.	
21	Eleyana Tafisi		18:33	1-3	0-1	0-0	0	0	0	3	1	2	1	1	0	0	0	-29	ET%	0-0		
4	J'Mani Ingram		20:17	2-5		2-2		5	6	2	1	6	1	0	0	0	0	-16	th FG%	4-14	28.	
8	Seneya Martinez		18:58	2-6	0-1	1-2	0	2	2	0	1	5	2	0	0	0	0	-15	3PT%	1.6	16.	
16	Hekla Nökkvadóttir		13:45	2-3		0-0		1	1	0	0	4	1	1	0	0	0	-18	FT%	0.0	10.	
23	Samantha LaFon		04:16	1-1	0-0	0-0	2	0	2	0	1	2	0	1	0	0	0	-8	GM FG%	16-54	29.	
25	Georgia Gray		12:20	0-4	0-0	0-0	1	2	3	0	0	0	0	0	1	0	0	-1	3PT%	3-16	18.	
Tear	n						2	2	4			0		2					FT%	5-8	62	
Tota	ls			16-54	3-16	5-8	10	26	36	15	10	40	8	21	3	3	1	-54	Dead	Ball Reb	ounds:	
														a she	اهماه	Eau	laub.	IONE				

	arbilt - 94			cord: 8																		
				FG	3P	FT	Re	bou	inds	Fc	uls	70	AS	70		Blo	cks			Shooti	ng By P	eriod
NO.	Name		Min	M-A	M-A	M-A	OR	DR	тот	Pf	FD	IP	AS	10	51	BS	BA	+/-	180	FG%	11-21	52.4%
10	Jane Nwaba	F	22:12	4-5	2-2	2-2	2	3	5	1	1	12	1	0	2	1	0	38		3PT%	5-12	41.7%
14	Aiyana Mitchell	F	20:01	4-10	0-0	2-2	4	2	6	2	1	10	0	0	0	0	2	28		FT%	6-6	100%
1	Mikayla Blakes	G	28:35	7-15	2-8	4-4	2	1	3	2	5	20	6	2	7	0	0	41	200	FG%	7-20	35.0%
	Jordyn Oliver		19:48	3-4	0-0	2-2	2	1	3	0	1	8	4	0	0	0	0	48		3PT%	3-8	37.5%
23	Iyana Moore	G	25:43	4-11	3-9	2-2	0	2	2	1	1	13	2	1	0	0	0	43		FT%	1-1	100%
	Madison Greene		16:07	2-8	1-5	1-1	0	2	2	2	2	6	1	2	0	0	1	17	3rd	FG%	5-19	26.3%
5	Leilani Kapinus		17:12	2-4	2-3	0-0	2	5	7	2	1	6	3	0	3	0	0	27		3PT%	2.9	22.2%
	Aga Makurat		19:47	4-8	1-4	1-1	1	3	4	0	1	10	3	1	1	0	0	21		FT%	2.2	100%
	Justine Pissott		16:19	1-7	1-6	0-0	2	5	7	0	1	3	1	0	0	0	0	8	ath	FG%	10-17	58.8%
	Trinity Wilson		08:30	1-4	0-0	1-1	0	0	0	0	1	3	1	0	0	0	0	-3		3PT%	3.9	33.3%
2	Jada Brown		05:46	1-1	1-1	0-0	0	2	2	0	0	3	1	0	1	0	0	2		ET%	6-6	100%
Tear	n						3	4	7			0		0					GN	FG%	33-77	42.9%
Tota	ls			33-77	13-38	15-15	18	30	48	10	15	94	23	6	14	1	3	54		3PT%	13-38	34.2%
													т.		leel	Eaul	s::N	ONE	· I -	FT%	15-15	100.0%

	APP ST	VANDY									
Biggest lead				APP ST	VANDY	Period	l by	Peri	od S	icori	ing
biggest leau	0 (1~ 10:00)	54 (4 <sup>th</sup> 0:44)	Turnovers	7	33		1st	2nd	3rd	4th	TOT
Best Scoring Run	9(3 <sup>rd</sup> 2:55)	19(1 <sup>st</sup> 5:24)	Paint	22	38			-	16		40
Lead Changes	(	)	Second Chance	7	21	APP ST	2	13	16	9	40
Times Tied	(	)	Fast Breaks	2	21	VANDY	~	10		~~	94
Time with Lead	00:00	39:37	Bench	24	31	VANUT	33	18	14	29	94

#### INDIVIDUAL LEADERS

Point

Rebo

Assist Steals Block

	$\mathbb{V}$	A
5	Mikayla Blakes - 20 pts Iyana Moore - 13 pts	Asjah Inniss - 11 pts J'Mani Ingram - 6 pts
unds	L. Kapinus/J. Pissott - 7 reb Aiyana Mitchell - 6 reb	Rylan Moffitt - 7 reb J'Mani Ingram - 6 reb
ts	Mikayla Blakes - 6 ast Jordyn Oliver - 4 ast	S. Martinez/Z. Porter - 2 ast Four Tied with 1 ast
s	Mikayla Blakes - 7 stl Leilani Kapinus - 3 stl	Three Tied with 1 stl
(S	Jane Nwaba - 1 blk	Rylan Moffitt - 3 blk

V

#### **GAME 10** Vanderbilt at Miami

	1	2	3	4	TOTAL
$\mathbb{V}$	23	23	23	19	88
U	13	18	24	15	70

DATE Dec. 4, 2024 SITE Watsco Center (Coral Gables, Fla.)

TIPOFF 4:00 p.m. END 5:55 p.m. ELAPSED 1:55 ATTENDANCE 2,107

#### DORES BREAK UP HURRICANES

CORAL GABLES, Fla. - Freshman Mikayla Blakes recorded her second-straight 20-plus point performance, while sophomore Khamil Pierre recorded her seventh double-double of the season Wednesday night in an 88–70 win at Miami as part of the SEC/ACC Challenge.

The duo of Blakes and Pierre combined to score 54 points against the Hurricanes. Pierre matched her career-best with a 28-point performance, while Blakes registered 26 points. It is the fourth time this season that the duo has scored over 20 points apiece in a game.

With the win, Vanderbilt improves to 9-1 on the year. The Commodores hand the Hurricanes their first loss of the 2024-25 campaign, as Miami now stands at 7-1 overall.

Pierre equaled her career-best performance of 28 points, which she first registered at Georgia on Feb. 11, 2024, as a freshman. The 6-2 forward also pulled down a game-best 13 rebounds to post her seventh double-double of the season, which is the second-most in all of NCAA Division I. It was her sixth game of the year with 20 or more points, while she added a teambest four steals to her stat line.

Blakes registered 26 points in the victory. It is Blakes' sixth game with 20 or more points this season, as her 26-point performance marks the 12th-most points scored in a game by a Vanderbilt freshman.

Senior Iyana Moore, who scored her 1,000th career point at Vandy in her last contest, registered 13 points in the win. It is Moore's 50th career game, scoring double-digit points at Vanderbilt. She also handed out a season-high seven assists. Graduate student Jordyn Oliver pulled down a season-best nine rebounds as the Commodores outrebounds Miami 36-24.

The Commodores hit nine 3-point field goals on Wednesday, led by Blakes' five makes behind the arc, which ties her career-best performance. Vanderbilt shot an even 50 percent from the field, while Miami posted a 52.8 percent success rate from the field. The Dores forced Miami into 21 turnovers, which turned into 27 Vandy points.

# BOX SCORE

and	erbilt - 88		Re	cord: 9			_					_	_	_							
				FG	3P	FT			nds		uls	тр	ΔS	то	ST		ocks	4/-		ing By P	
	Name		Min	M-A	M-A	M-A			TOT	PF	FD					BS	BA		1 <sup>st</sup> FG%	10-18	55.0
10	Jane Nwaba	F		1-3	0-2	0-0	1	0	1	2	0	2	1	0	0	0	0	4	3PT%	3-6	50.0
12	Khamil Pierre	F		11-17	0-0	6-8	8	5	13	3	5	28	0	3	4	0	0	19	FT%	0-0	
1	Mikayla Blake			10-22	5-14	1-2	0	1	1	2	5	26	3	3	0	0	0	11	2nd FG%	10-16	62.5
11	Jordyn Oliver		37:06	1-3	0-0	0-0	3	6	9	0	0	2	4	2	0	0	0	19	3PT%	2.5	40.
23	lyana Moore		35:21	4-11	3-6	2-2	1	2	3	2	3	13	7	5	2	1	0	19	FT%	1-2	5
5	Leilani Kapinu		23:32	3-7	0-1	2-3	3	1	4	4	3	8	2	0	1	0	1	12	3rd FG%	7-19	36
4	Madison Gree		19:50	3-4	1-1	0-0	0	0	0	1	0	7	3	1	0	0	0	9	3PT%	3-7	42
	Aiyana Mitche	4	02:11	1-1	0-0	0-0	0	0	0	2	0	2	0	1	0	0	0	-3	FT%	6-7	85
Tear							1	4	5			0		0					4th FG%	7-15	46.
Tota	ıls			34-68	9-24	11-15	17	19	36	16	16	88	20	15	7	1	1	18	3PT%	1-6	16.
													Te	chr	nical	Fou	ls::N	ONE	FT%	4-6	66.
																			GM FG%	34-68	50.
																			3PT%	9-24	37.
																			ET%	11-15	73.
NO.	Name		Min	M-A	M-A	M-A	OR I	DR '	тот	P#	FD	TP	AS	то	31	85	BA	+/-	AN FOM	5.12	41
21	Natalija Marsh	uall F	15:00	2-5	0-1	1-1	1	3	4	2	1	5	0	0	0	0	0	-16	3PT%	1.4	25
44	Cameron Willi			7-10	0-0	0-0	1	4	5	3	0	14	1	2	0	0	0	-6	FT%	2.2	10
4	Jasmyne Rob	erts G	30:40	8-14	1-4	2-2	1	2	3	3		19	3	5	4	0	1	-2	2nd FG%	8-14	57.
14	Haley Cavinde	ar G	36:21	5-12	0-5	3-4	0	4	4	0	8	13	5	3	0	0	0	-16	3PT%	24	50.
15	Hanna Cavind	ier G	27:43	3-4	2.2	0-0	0	0	0	1	0	8	2	2	0	0	0	-19	FT%	0.0	
1	Lemyah Hylto	n	05:18	1-2	1-1	0-0	0	0	0	1	0	3	0	3	2	0	0	-3	ard EG%	8-14	57.
16	Daniela Abies		05:09	0-0	0-0	0-2	1	1	2	0	1	0	0	0	0	1	0	-3	3PT%	2.4	50.
5	Ahnay Adams		17:33	0-1	0-0	0-0	1	1	2	5	0	0	1	2	1	0	0	-5	FT%	6-9	66.
8	Darrione Roge	rs	16:05	1-3	1-3	2-2	0	1	1	0	2	5	1	2	0	0	0	-10	4th FG%	7.13	53.
42	Leah Harmon		18:42	1-2	1-1	0-0		0	0	1	0	3	1	0	1	0	0	-10	3PT%	1.5	20
Tear	n						1	2	ε		Т	0	T	2				Τ	ET%	0-0	
<b>Fot</b> :	ıls			28-53	6-17	8-11	6	18	24	16	16	70	14	21	8	1	1	-18	GM FG%	28-53	
										-			T.								52
																	Is::N	ONE	3PT%	6-17	
														scnn	lical	Fou	ls::N	ONE	3PT% FT%	6-17 8-11	35
													10	schn	lical	Fou	ls::N	ONE	FT%		52. 35. 72. bunds:
	1	VAN	MIA							-								ONE	FT%	8-11	35. 72
line	est lead	VAN 20 (4 <sup>th</sup> 1:30)			Points			27	MI		Per		by P	erio	d So	orin	ia l	ONE	FT%	8-11	35.

Best Scoring Run         9(2 <sup>rd</sup> 1:46)         6(3 <sup>rd</sup> 9:07)         Paint         46         40           Lead Changes         0         Second Chance 16         2         VAN         23         23         23         19         88           Times Tied         1         Fast Breaks         8         3         11         ML         13         18         24         15         70												
Lead Changes         0         Second Changes         2           Times Tied         1         Fast Breaks         8         3	Best Scoring Run	9(2nd 1:46)	6(3rd 9:07)	Paint	46	40						
			0	Second Chance	16	2	VAN	23	23	23	19	88
Time with Lead 38:33 00:00 Bench 17 11 With 13 10 24 10 70	Times Tied		1	Fast Breaks	8	3	MUA	10	10	24	16	70
	Time with Lead	38:33	00:00	Bench	17	11	MIN	13	10	24	10	10

V

#### INDIVIDUAL LEADERS

Points

Rebounds

Assists

Steals

Blocks

$\mathbb{V}$
Khamil Pierre - 28
Mikayla Blakes - 2

- 28 pts	Jasmyne Roberts - 19 pts
s - 26 pts	Cameron Williams - 14 pts

Khamil Pierre - 13 reb Jordyn Oliver - 9 reb Ivana Moore - 7 ast Jordyn Oliver - 4 ast Khamil Pierre - 4 stl Iyana Moore - 2 stl Daniela Abies - 1 blk Ivana Moore - 1 blk

Cameron Williams - 14 pts Cameron Williams - 5 reb N. Marshall /Hal. Cavinder - 4 reb Halev Cavinder - 5 ast Jasmyne Roberts - 4 ast Jasmyne Roberts - 4 stl Lemyah Hylton - 2 stl

VANDERBILT WOMEN'S BASKETBALL GAME NOTES

 $\mathbb{V}$ 

GAME 11 . vs. EVANSVILLE