

# **2024-25 SCHEDULE**

Overall: 8-1 | SEC: 0-0 Home: 6-0 | Away: 1-0 | Neutral: 1-1 NET Ranking: 7 | Streak: W-1

# NOVEMBER (7-1)

4	Lipscomb	Win	102-50
8	Austin Peay	Win	93-37
14	at South Florida	Win	62-49
17	Butler	Win	81-52
20	Hampton	Win	94-45
22	Samford	Win	104-59
26	vs. Arizona^	Win	71-60
27	vs. Michigan State^	Loss	70-78

# **DECEMBER** (1-0)

1	Appalachian State	Win	94-40
4	at Miami <sup>#</sup>	4 p.m.	ACC Network
14	Evansville	2 p.m.	SEC Network+
19	at Dayton	6 p.m.	ESPN+
21	West Georgia	11 a.m.	SEC Network+
<u>29</u>	Alabama A&M	11 a.m.	SEC Network

# JANUARY (0-0)

2	Georgia*	6:30 p.m.	SEC Network+
5	Kentucky*	2 p.m.	SEC Network+
9	at Ole Miss*	6:30 p.m.	SEC Network+
11	at LSU*	6 p.m.	SEC Network
19	Tennessee*	2 p.m.	SEC Network+
23	Arkansas*	6:30 p.m.	SEC Network+
26	at Alabama*	1 p.m.	SEC Network
30	at Florida*	<u>6 p.m.</u>	SEC Network+

# FEBRUARY (0-0)

2	Ole Miss*	2 p.m.	SEC Network+
6	at Texas*	8 p.m.	SEC Network
13	Mississippi State*	8 p.m.	SEC Network
16	at Auburn*	3 p.m.	SEC Network
20	at Oklahoma*	6 p.m.	SEC Network+
23	South Carolina*	2 p.m.	SEC Network+
<u>27</u>	Texas A&M*	6:30 p.m.	SEC Network+
<u>M/</u>	ARCH (0-0)		
2	at Missouri*	2 p.m.	SEC Network+
6-9	SEC Tournament	TBD	TBD

All times Central • Home games in bold • Neutral games in italics

\*SEC game • ^Acrisure Classic (Palm Springs, Calif.) • #SEC/ACC Challenge • %SEC Tournament Rankinas: AP/Coaches • All aames times and dates are subject to change

# **GAME 10**



VANDERBILT (RV/--) (8-1, 0-0 SEC) at MIAMI (7-0, 0-0 ACC)

WEDNESDAY, DEC. 4 4 p.m. CT

CORAL GABLES, FLA. Watsco Center (8,000)

**ACC NETWORK** Dave O'Brien • Aja Ellison



**94.9 THE FAN** 

Vanderbilt Athletics App • Jake Lyman

# **STARTING FIVE**

>> Vandy got back into the win column this past Sunday as the Dores picked up a 94-40 victory over Appalachian State at Memorial Gymnasium. Vanderbilt scored the first 19 points of the game, as the Commodores outscored the Mountaineers 33-2 in the opening quarter and never looked back. Five Commodores scored double-digit points, led by Mikayla Blakes' game-high 20-point performance.

>> The Commodores checked in at No. 7 in the first NET ranking of the 2024-25 season. It is the highest NET ranking in program history. The Commodores are one of four SEC teams placed inside the top 10 in the first NET ranking of the season. The NET is an evaluation tool used by the NCAA Tournament Selection Committee to determine seeding and at-large bids.

>> Senior Iyana Moore broke into Vanderbilt's 1,000-point club with her final basket in Sunday's win over Appalachian State. The guard had 13 points against the Mountaineers to give her a career total of 1,002 career points. Moore is the 42nd Commodore to score 1,000 career points and the first since Sacha Washington at the end of last season.

>> Vanderbilt and Miami meet for the fourth time on the hardwood. The Hurricanes hold a 2-1 advantage, winning back-to-back games against the Dores coming into Wednesday. The last game between the two occurred on Dec. 20, 2018, in Winter Park, Florida, where Miami claimed the 90-65 win. The first matchup took place on March 26, 1992, in the Sweet 16 round of the 1992 NCAA Tournament, where Vandy scored the 77-67 victory to advance to the Elite Eight.

>> This will be the second edition of the SEC/ACC Challenge. It is slated for Wednesday, Dec. 4, and Thursday, Dec. 5. The event will feature games across ESPN, ESPN2, ESPNU, ACC Network, and SEC Network. Last season, Vanderbilt dropped a 70-62 decision at No. 5/10-ranked NC State, as the two leagues ended in a 7-7 tie.

# **TEAM COMPARISON**

8-1	<b>Overall Record</b>	7-0
85.7	Points Per Game	78.1
52.2	Opp. Per Game	64.4
46.4	Field Goal Pct.	46.7
36.1	Opp. Field Goal Pct.	38.3
33.7	3-Point Pct.	27.9
27.1	Opp. 3-Point Pct.	31.5
75.1	Free Throw Pct.	81.4
44.1	<b>Rebounds Per Game</b>	39.6
+11.3	<b>Rebounding Margin</b>	+7.0
17.0	Assists Per Game	15.4
14.3	Turnovers Per Game	15.9
14.0	Steals Per Game	9.0
2.9	Blocks Per Game	1.9

# **SERIES HISTORY**

Games:	З
Vanderbilt Series Record:	1-2
Games in Nashville:	0-0
Games in Coral Gables, Fla.:	O-1
Neutral Site Games:	1–1
First Meeting: March 26, 1992, in Charlottes Vanderbilt, 7	
Last Meeting: Dec. 20, 2018, in Winter Pa Miami,	
Last Vandy Win: March 26, 1992, in Charlotte Vanderbilt,	
Last Home Win:	Never
Last Road Win:	Never
Last Neutral Win: March 26, 1992, in Charlotte Vanderbilt,	
Last Home Loss:	Never
Last Road Loss: Dec. 29, 2003,	57-79
Last Neutral Loss: Dec. 20, 2018, in Winter P Miami,	
Current Vanderbilt Streak:	L-2

# **ALL-TIME SERIES**

Date	Location	Vandy Result	Score
03/26/92	Charlottesville, Va	a. Win	77-67
12/29/03	Coral Gables, Fla	a. Loss	57-79
12/20/18	Winter Park, Fla	. Loss	65-90



# MADISON GREENE G • 5-8 • So. Columbus, Ohio Points • 9.1 FG% • 45.5 3PFG% • 34.8

# Boards • 2.0 Assists • 2.4 Steals • 1.8



**PROJECTED STARTERS** 

Prosper, Texa Duke • Baylor Points • 4.1 FG% • 42.2 FT% • 83.3 Boards • 5.3 Assists • 3.0 Steals • 11

KHAMIL PIERRE F • 6-2 • So. Phoenix, Ariz. Phoenix, . Perry HS Points • 19.9 FG% • 58.1 FT% • 61.8 Boards • 10.9 Assists • 1.5 Steals • 3.5



ΙΥΔΝΔ MOORE G • 5-8 • Sr. Milwaukee Wis Blackman HS Points • 11.1 FG% • 37.3 3PFG% • 34.1 Boards • 3.0 Assists • 2.0 Steals • 0.7

# VANDERBILT WBB QUICK FACTS

HOME ARENA: MEMORIAL GYMNASIUM (14,316) 2023-24 RECORD: 23-10 2023-24 SEC RECORD: 9-7 POSTSEASON: 1-1 (NCAA FIRST ROUND) LETTERWINNERS RETURNING/LOST: 9/4 STARTERS RETURNING/LOST: 5/1 NEWCOMERS: 4

# THE UNIVERSITY

LOCATION: NASHVILLE, TENN. AFFILIATION: NCAA DIVISION I CONFERENCE: SOUTHEASTERN (SEC) MASCOT: COMMODORES COLORS: BLACK & GOLD CHANCELLOR: DANIEL DIERMEIER DIRECTOR OF ATHLETICS: CANDICE STOREY LEE FACULTY ATHLETICS REP: TRACE WILGUS

# **PROGRAM HISTORY**

ALL-TIME RECORD: 890-544 (.619) ALL-TIME SEC RECORD: 265-273 (.493) ALL-TIME SEC TOURNAMENT RECORD: 49-38 (.563) SEC TOURNAMENT TITLES: 6 ('93, '95, '02, '04, '07, '09) NCAA TOURNAMENT APPEARANCES: 28 NCAA TOURNAMENT RECORD: 40-28 (.588) LAST NCAA TOURNAMENT APPEARANCE: 2024 LAST POSTSEASON APPEARANCE: 2024 (NCAA)

# SOCIAL MEDIA

FACEBOOK: /VANDYWBB INSTAGRAM: @VANDYWBB X/TWITTER: @VANDYWBB WEBSITE: VUCOMMODORES.COM

# ATHLETIC COMMUNICATIONS

V

VANDERBILT WOMEN'S BASKETBALL SID: CHRIS CASKEY, 2ND SEASON EMAIL: CHRIS.CASKEY@VANDERBILT.EDU PHONE NUMBER: 606-207-7481 ASSOCIATE ATHLETIC DIRECTOR: BRIAN FREMUND

# DORE NOTES

## **GAME COVERAGE**

Wednesday's contest at Miami airs live on ACC Network and is available via the Watch ESPN app, with Dave O'Brien and Aja Ellison calling the action. Fans can listen to Jake Lyman locally on 94.9 The Fan and the Vanderbilt Commodores app outside of Nashville.

# **DYNAMIC DUO**

Sophomore Khamil Pierre (24th, 19.9 ppg) and freshman Mikayla Blakes (28th, 19.6 ppg) are one of the highest-scoring pair of teammates in NCAA Division I this season. The duo is one of two sets of teammates to rank inside the top 30 nationally in points per game, with TCU's Sedona Prince (22nd, 20.1 ppg) and Hailey Van Lith (24th, 19.9 ppg) being the other. Combined, Pierre and Blakes are averaging a combined 39.5 points per game this season.

# A BALANCED SCORING SHEET

Vanderbilt had five or more players score double-digits in a game for the second time this season in the 94-70 win over Appalachian State on Dec. 1. Freshman Mikayla Blakes scored a game-high 20 points. Senior Iyana Moore chipped in 13 points, while graduate student Jane Nwaba tallied a season-best 12 points. Sophomores Aga Makurat and Aiyana Mitchell rounded out the group, with each player registering 10 points. The first time came against Samford, where six Dores registered double-figure points.

# **SETTING QUARTER RECORDS**

Vanderbilt outscored Appalachian State 33-2 in the first quarter en route to a 94-40 win on Dec. 1. The two points scored against the Commodores were the fewest points the program has allowed in any quarter in school history. The plus-31-point advantage at the end of the quarter marked the largest scoring margin in a single quarter in program history. The NCAA moved women's basketball from two halves to four quarters prior to the start of the 2015-16 season.

## **MIXING AND MATCHING**

Vanderbilt used its fourth different starting lineup in the Dec. 1 win over Appalachian State, as graduate student Jane Nwaba returned to the starting five and sophomore Aiyana Mitchell made her first career start. Mitchell makes the seventh different Commodore to record a start through the season's first nine games.

## **MITCH'S IMPROVEMENT**

Sophomore Aiyana Mitchell made her first collegiate start on Dec. 1 against Appalachian State. The 6-4 forward matched her career highs in points (10) and rebound (6) in a career-best 20 minutes of action against the Mountaineers. Mitchell is averaging a career-best 6.2 points and 3.7 rebounds through nine games this season.

# **ELITE DEFENSE**

The Dores have been locking up teams with high efficiency this season. Vanderbilt ranks 14th in the nation in points allowed at 52.2 points per game. The Commodores have held foes to 60 or fewer points in all but one game this season. Vandy's 24.2 turnovers forced per game is 23rd-best in all of NCAA Division I, while their plus-9.89 turnover margin ranks 10th nationally. Vanderbilt is also holding teams to the 50th-lowest field goal percentage in the nation at 36.1 percent.

#### **PIERRE'S STREAK**

Sophomore Khamil Pierre enters Wednesday's game on an 11-game double-digit scoring streak dating back to last season. It is the longest double-digit scoring streak of her career, as the 6-2 forward averages 17.9 points per game during the stretch.

# **STILL PICKING UP VOTES IN THE AP POLL**

The Dores earned eight votes in this week's Associate Press Top 25 Poll. It marks their fourth-straight appearance in the AP poll this season.

# KHAMIL AMONG THE NATION'S BEST

Sophomore Khamil Pierre ranks inside the top 10 nationally in three different categories entering the weekend. She is second in NCAA Division I in double-doubles (6), third in steals (28) and 10th in rebounds (87).

# PIERRE NAMED SEC PLAYER OF THE WEEK

Sophomore Khamil Pierre was named SEC Player of the Week for the first time in her career on Nov. 26. She averaged 18.0 points, 12.0 rebounds, and 3.5 steals in a pair of home wins over Hampton (Nov. 20) and Samford (Nov. 22). The two double-doubles pushed her season total to an NCAA-best five. Her 17 made field goals were the second-most during the week, as she shot 56.7 percent from the field. Pierre's 12.0 rebounds per game average was second-highest in the SEC last week. She scored double-digit points in both contests this week to extend her career-best double-digit scoring average to nine games dating back to last season. The sophomore is one of four NCAA Division I players who have posted a double-double in all but one game their team has played this season, while she is one of seven players in the nation averaging at least 19.0 points and 11.0 rebounds.

 $\nabla$ 

# ROSTER BREAKDOWN

# CLASS

GRADUATE (3): Leilani Kapinus, Jane Nwaba, Jordyn Oliver SENIOR (2): Iyana Moore, Sacha Washington JUNIOR (2): Jada Brown, Justine Pissott SOPHOMORE (4): Madison Greene, Aga Makurat, Aiyana Mitchell, Khamil Pierre

FRESHMAN (2): Mikayla Blakes, Trinity Wilson

# POSITION

FORWARD (6): Aiyana Mitchell, Jane Nwaba, Khamil Pierre, Justine Pissott, Sacha Washington, **Trinity Wilson** 

GUARD (8): Mikayla Blakes, Jada Brown, Madison Greene, Leilani Kapinus, Aga Makurat, Iyana Moore, Jordyn Oliver, Justine Pissott

# HOME STATE/COUNTRY


NEW JERSEY (2): Mikayla Blakes, Justine Pissott WISCONSIN (2): Leilani Kapinus, Iyana Moore CALIFORNIA (1): Jane Nwaba GEORGIA (1): Sacha Washington ARIZONA (1): Khamil Pierre ARKANSAS (1): Jada Brown COLORADO (1): Aiyana Mitchell MINNESOTA (1): Trinity Wilson OHIO (1): Madison Greene POLAND (1): Aga Makurat TEXAS (1): Jordyn Oliver

# COACHES & STAFF

HEAD COACH: SHEA RALPH · 4TH SEASON ASSOCIATE HEAD COACH: TOM GARRICK · 4TH SEASON ASSISTANT COACH: ASHLEY EARLEY . 4TH SEASON ASSISTANT COACH: KEVIN DEMILLE . 4TH SEASON ACH/AST. DIR. OF OPS: ERIC MUNDINGER · 3RD SEASON CHIEF OF STAFF/EXECUTIVE DIR. OF OPS: CHRIS BRANN · 4TH SEASON ERNALOPS/ON-CAMPUSRECRUITING COORD: KOKO NELSON · 4TH SEASON DIR OF STUDENT-ATHLETE SUCCESS & COMMUNITY RELATIONS: KYLA IRWIN-4TH SEASON DIR. OF STRENGTH & CONDITIONING: JENA READY . 1ST SEASON SENIOR ASSO. ATHLETIC TRAINER: ALLISON SHEPHERD · 4TH SEASON DIR. OF CREATIVE CONTENT: LEAH DUSTERHOFT · 4TH SEASON SPECIAL PROJECTS & ATHLETIC CULTURE: YVONNE HAWKINS · 1ST SEASON DIR. OF PLAYER ENGAGEMENT & INFLUENCE: AUDREY MONTGOMERY · 1ST SEASON VIDEO COORDINATOR: JT OREM · 1ST SEASON

SPORTS INFORMATION DIRECTOR: CHRIS CASKEY . 2ND SEASON





FRONT ROW (L-R) MADISON GREENE, LEILANI KAPINUS, JORDYN OLIVER, IYANA MOORE, JADA BROWN, MIKAYLA BLAKES BACK ROW (L-R) SACHA WÁSHINGTON, KHAMIĹ PIERRE, AGA MAKURAT, AIYANA MIŤCHELL, JUSTIŃE PISSOTT, TRÍNITY WILSON, JANE NWAE

#### 2 **024-25 ROSTER**

No.	Name	POS	HT	YR	EXP	Hometown (Previous School)
1	Mikayla Blakes	G	5-8	Fr.	HS	Somerset, N.J. (Rutgers Prep)
2	Jada Brown	G	5-8	Jr.	2V	Bentonville, Ark. (Bentonville HS)
4	Madison Greene	G	5-6	So.	1V	Columbus, Ohio (Pickerington Central HS)
5	Leilani Kapinus	G	5-10	Gr.	TR	Madison, Wis. (Penn State)
10	Jane Nwaba	F	5-10	Gr.	TR	Carson, Calif. (Pepperdine)
11	Jordyn Oliver	G	5-10	Gr.	1V	Prosper, Texas (Duke)
12	Khamil Pierre	F	6-2	So.	1V	Phoenix, Ariz. (Perry HS)
13	Justine Pissott	G/F	6-4	Jr.	1V	Toms River, N.J. (Tennessee)
14	Aiyana Mitchell	F	6-4	So.	1V	Colorado Springs, Colo. (Fountain-Fort Carson HS
23	Iyana Moore	G	5-8	Sr.	2V	Milwaukee, Wis. (Blackman HS)
24	Aga Makurat	G	6-2	So.	1V	Sierakowice, Poland (Sopocka Akademia Tenisowa)
30	Trinity Wilson	F	6-3	Fr.	HS	Lakeville, Minn. (Lakeville North HS)
35	Sacha Washington	F	6-2	Sr.	3V	Lawrenceville, Ga. (Collins Hill HS)

# COACHING STAFF

HEAD COACH: Shea Ralph - 4th Season - UConn '01 ASSOCIATE HEAD COACH: Tom Garrick - 4th Season - Rhode Island '88 ASSISTANT COACH: Ashley Earley - 4th Season - Vanderbilt '05 ASSISTANT COACH: Kevin DeMille - 4th Season - UConn '13 ASSISTANT COACH/AST. DIRECTOR OF OPERATIONS: Eric Mundinger - 3rd Season - Memphis '20

# PRONUNCIATION

JADA BROWN: (Jay-Duh) LEILANI KAPINUS: (LAY-lawn-EE, Cap-n-IS) AGA MAKURAT: (Ah-gah, Mock-ew-Rah) AIYANA MITCHELL: (Eye-on-Uh) IYANA MOORE: (Eye-on-Uh) JANE NWABA: (Wah-Buh) KHAMIL PIERRE: (KAH-Meel, Pea-Air) JUSTINE PISSOTT: (Jus-TEEN, Pih-SOT) SACHA WASHINGTON: (Sah-SHUH)

# SEC STANDINGS (AS OF DEC. 2, 2024)

Team I	Record	SEC	Streak
5/7 LSU	9-0	0-0	W-9
19/20 Alabama	9-0	0-0	W-9
Mississippi State (RV/RV)	8-0	0-0	W-8
4/4 Texas	7-0	0-0	W-7
14/16 Kentucky	7-0	0-0	W-7
Tennessee (RV/RV)	5-0	0-0	W-5
Vanderbilt (RV/)	8-1	0-0	W-1
3/5 South Carolina	7-1	0-0	W-2
11/8 Oklahoma	6-1	0-0	L-1
18/18 Ole Miss	5-2	0-0	W-1
Missouri	7-3	0-0	W-2
Auburn	5-3	0-0	L-1
Georgia	5-4	0-0	L-1
Florida	4-4	0-0	W-1
Texas A&M	4-4	0-0	W-1
Arkansas	4-5	0-0	L-2

POLLS	
	Press Top 25 Dec. 2
1) UCLA (25) 2) UConn (7) 3) South Carolina* 4) Texas* 5) LSU* 6) Southern Cal 7) Maryland 8) Duke 9) TCU 10) Notre Dame	<ul> <li>14) Kentucky*</li> <li>15) West Virginia</li> <li>16) North Carolina</li> <li>17) Iowa</li> <li>18) Ole Miss*</li> <li>19) Alabama*</li> <li>20) Iowa State</li> <li>21) Illinois</li> <li>22) Louisville</li> <li>23) Michigan</li> </ul>
<ul> <li>11) Oklahoma*</li> <li>12) Ohio State</li> <li>13) Kansas State</li> <li>13) Kansas State</li> <li>13) Kansas State</li> <li>13) Kansas State</li> <li>14) Kansas State</li> <li>15) Kansas State</li> <li>14) Kansas State</li> <li>15) Kansas State</li> <li>16) Kansas State</li> <li>17) Kansas State</li> <li>16) Kansas Sta</li></ul>	24) Michigan State* 25) Nebraska *Vanderbilt Opponent Georgia Tech, Stanford, State, Richmond, iit, Baylor, Utah, Harvard,

#### USA Today/WBCA Coaches Top 25 as of Nov. 26

1) UConn (13)	14) North Carolina
2) UCLA (14)	15) Iowa State
3) Notre Dame (2)	16) Kentucky*
4) Texas* (1)	17) NC State
5) South Carolina	18) Ole Miss*
6) Southern Cal	19) Illinois
7) LSU*	20) Alabama*
8) Oklahoma*	21) TCU
9) Ohio State	22) Baylor
10) West Virginia	23) Louisville
11) Maryland	24) Iowa
12) Kansas State	25) Nebraska
13) Duke	*Vanderbilt Opponent
Received Votes: Oregon, Ter Michigan St.*, Penn St., Geo Indiana, Richmond, Mississi	rgia Tech, Middle Tennessee.

# **TV/RADIO ROSTER**



Mikayla Blakes G // 5-8 // Fr.

Somerset, N.J. Rutgers Prep HS



**Jada Brown** G // 5-8 // Jr. Bentonville, Ark. Bentonville HS



A Madison Greene G // 5-6 // So. Columbus, Ohio Pickerington Central HS



5 Leilani Kapinus G // 5-10 // Gr. Madison, Wis. Penn State



F // 5-10 // Gr. Carlson, Calif. Pepperdine Palisades Charter HS



Jordyn Oliver G // 5-10 // Gr. Prosper, Texas Duke // Baylor Prosper HS



F // 6-2 // So.

Phoenix, Ariz. Perry HS



Justine Pissott G/F // 6-4 // Jr.

Toms River, N.J. Tennessee Red Bank Catholic HS



14 Aiyana Mitchell F // 6-4 // So. Colorado Springs, Colo.

Colorado Springs, Colo. Fountain-Fort Carson HS



23 Iyana Moore

G // 5-8 // Sr. Milwaukee, Wis. Blackman HS



24 AGA Makurat G // 6-2 // So. Sierakowice, Poland Sopocka Akademia Tenisowa



**30** Trinity Wilson F // 6-3 // Fr. Lakeville, Minn. Lakeville North HS



5 Sacha Washington F // 6-2 // Sr. Lawrenceville, Ga. Lawrenceville HS

# **COACHING STAFF**



Shea Ralph Head Coach 4th Season

V



Garrick Associate Head Coach 4th Season



Ashley Earley Assistant Coach 4th Season



Kevin DeMille Assistant Coach 4th Season



Eric Mundinger Assistant Coach 3rd Season

#### G • 5-8 • Fr. • Somerset, N.J. (Rutgers Prep HS) Undeclared

**1 · MIKAYLA BLAKES** 

2 · JADA BROWN

	GP-GS	MIN/G	FG%	3FG%	FT%	R/G	A/G	STL	BLK	PTS/G
	9-9									
CAREER	9-9	27.8	48.0	36.2	86.0	2.7	3.9	3.1	0.2	19.6



24-25	GP-GS 7-0	MIN/G 5.6	FG% 40.0	3FG% 50.0	FT%	1.1	0.4	0.4	0.0	PTS/G 1.0
AREER	56-22	14.4	28.0	28.5	81.8	0.9	0.6	0.3	0.0	2.7
4.1	MAD	ISO	NG	DF	INF					
	6 • So.		_				ator	1 Ce	ntra	(HS)
	ine, Hea			·						- /
	GP-GS	MIN/G	FG%	3FG%	FT%	R/G	A/G	STL	BLK	PTS/G
24-25	9-4	25.4	45.5	34.8	93.3	3.0	2.0	1.8	0.1	9.1
	20-4	22.3	43.9	35.3	85.7	2.2	1.6	1.6	0.1	7.9
AREER										

	GP-GS	MIN/G	FG%	3FG%	FT%	R/G	A/G	STL	BLK	PTS/G
24-25	8-0	19.7	44.1	36.4	73.3	3.9	2.4	2.3	0.9	5.6
CAREER	103-94	26.7	48.1	28.6	66.3	6.2	2.2	2.4	1.1	10.4



VANDER

10 · JANE NWABA	
G • 5-10 • Gr. • Carlson, Calif. (Pepperdine)	
Medicine, Health & Society • (Wah-BUH)	

	GP-GS	MIN/G	FG%	3FG%	FT%	R/G	A/G	STL	BLK	PTS/G
24-25	9-7	16.7	55.0	45.5	80.0	2.8	1.0	1.0	0.8	6.3
CAREER	114-71	23.7	42.4	24.8	60.6	5.1	1.7	1.0	0.4	7.4



11 •	JOR	DYF		IVE.	R					
G•5-	-10 · G	r. • Ca	rlsor	n, Cali	f. (Ba	yloi	r٠D	uke	∋)	
Leade	rship &	Organi	izatio	hal Per	forma	ince				
	GP-GS	MIN/G	FG%	3FG%	FT%	R/G	A/G	STL	BLK	PTS/G
24-25	9-9	26.8	42.2	0.0	83.3	5.3	3.0	1.1	0.1	4.8
CAREER	122-42	177	49.7	23.1	50.8	2 5	2.2	0 0	0.2	4.1

GP-GS MIN/G FG% 3FG% FT% R/G A/G STL BLK PTS/G

GP-GS MIN/G FG% 3FG% FT% R/G A/G STL BLK PTS/G

14.3 34.6 33.7 80.0 1.7 0.6 0.2 0.3

GP-GS MIN/G FG% 3FG% FT% R/G A/G STL BLK PTS/G

CAREER 41-19 20.3 46.5 18.2 65.6 6.4 0.8 1.4 0.4 10.9

F•6-4•So.•Colorado Springs, Colo. (Fountain-Carson HS)

G/F • 6-4 • Jr. • Toms River, N.J. (Tennessee)

Human & Organizational Development • (Pih-SOT)

0.0 61.8 10.9 1.5 3.5 0.0 19.9

1.000 2.7 0.3 0.3 0.0

3.0

4.5

**12 · KHAMIL PIERRE** 

26.2 58.0

**13 · JUSTINE PISSOTT** 

**14 · AIYANA MITCHELL** 

Undeclared • (KAH-Meel, Pea-Air)

8-8

6-0 9.3 28.6 26.7

Undeclared • (EYE-ON-UH)

24-25

24-25

V

CAREER 66-28

F • 6-2 • So. • Phoenix, Ariz. (Perry HS)







24-25	9-1	13.0	56.4	0.0	60.0	3.7	0.2	0.6	0.3	6.2
CAREER	24-1	7.3	56.0	0.0	58.3	1.8	0.1	0.2	0.3	2.9
					_				_	
	•8 • Sr. n & Org			· ·	-				-	
	GP-GS	MIN/G	FG%	3FG%	FT%	R/G	A/G	STL	BLK	PTS/G

	GP-GS	MIN/G	FG%	3FG%	F1%	R/G	A/G	SIL	RFI	P15/G	
24-25	8-7	27.9	37.3	34.1	72.2	3.0	2.0	0.6	0.0	11.1	
CAREER	76-57	32.2	37.6	35.8	81.0	3.2	2.6	1.4	0.1	13.2	

TC/C	• Her 29 pts vs. Butler ties her for the 5th-most	PTS	29, Butler (11/
PTS/G 19.6	points scored by a Vandy freshman	REB	5, Lipscomb (1
19.6	• Had 23 pts, 5 reb, 5 ast, 2 stl in her first collegiate game vs. Lipscomb	AST	8, Hampton (1
	• Scored 4 pts in 13 min. vs. Lipscomb in the 2024-25 season opener		<b>GAMES</b> SEASON
	Two-time SEC Winter Academic Honor Roll	PTS	4, Lipscomb (1
PTS/G	• Made 22 career starts, all in '22-23	REB	2 (3x), Last: Ap
1.0 2.7	Scored career-high 12 points     vs. No. 13/11 NC State (11/24/22)	AST	1 (3x), Last: Ap
HCJ	<ul> <li>Scored a season-high 16 pts vs. Samford</li> <li>Leads the team in points off the bench at 12.0 ppg</li> </ul>		

VANDERBILT WOMEN'S BASKETBALL GAME NOTES

GAME 10 • at Miami

• 2x SEC Freshman of the Week - Nov. 19, Nov. 26	то	PGAMES		
• First Dore to score double-digit points in all 9 games		5 SEASON	CARE	ER
to begin her Vandy career since at least 2009-10 • Her 29 pts vs. Butler ties her for the 5th-most	PTS	29, Butler (11/17/24)	PTS	29, Butler (11/17/24)
points scored by a Vandy freshman	REB	5, Lipscomb (11/4/24)	REB	5, Lipscomb (11/4/24)
• Had 23 pts, 5 reb, 5 ast, 2 stl in her first collegiate game vs. Lipscomb	AST	8, Hampton (11/20/24)	AST	8, Hampton (11/20/24)
Scored 4 pts in 13 min. vs. Lipscomb in the	то	PGAMES		
2024-25 season opener • Two-time SEC Winter Academic Honor Roll		5 SEASON	CARE	
Made 22 career starts, all in '22-23		4, Lipscomb (11/4/24)	PTS	12, vs. NC State (11/24/22)
Scored career-high 12 points	REB AST	2 (3x), Last: App. St. (12/1/24) 1 (3x), Last: App. St. (12/1/24)	REB AST	4 (4x), Last: Radford (12/31/22) 5, Tarleton State (11/15/22)
vs. No. 13/11 NC State (11/24/22)	ASI	1 (5x), Last. App. 5t. (12/1/24)	ASI	5, Tarreton State (11/15/22)
Scored a season-high 16 pts vs. Samford	то	PGAMES		
• Leads the team in points off the bench at 12.0 ppg		5 SEASON	CARE	
<ul> <li>Made her first career start at South Fla. (11/14) and scored 15 points with a career-best 5 3-pt FG</li> </ul>	PTS		PTS	17, La. Tech (12/3/23)
• Scored 14 pts and set career-highs in FGM	REB	5, Lipscomb (11/4/24)	REB	5, Lipscomb (11/4/24)
(6), Reb (5), Ast (4), Stl (6), and minutes played (28) vs. Lipscomb in the season opener	AST	6, Samford (11/22/24)	AST	6, Samford (11/22/24)
<ul> <li>Had a season-best 11 pts &amp; 10 reb vs. Samford</li> <li>Made her Vanderbilt debut on Nov. 8 vs. Austin Peay</li> </ul>	_		<b>C</b> A	REER
<ul> <li>Made ner vanderbilt debut on Nov. 8 vs. Austin Peay</li> <li>Two-Time All-Big Ten HM &amp; Defensive Team ('23, '24)</li> </ul>		5 SEASON	PT	
<b>.</b>	PTS REB	11, Samford (11/22/24) 10, Samford (11/22/24)	RE	, , , , ,
<ul> <li>Her 228 steals at Penn State ranks 11th in school history</li> <li>Collected 1,029 pts, 610 reb, and 210 ast at PSU</li> </ul>	AST	6, Samford (11/22/24)	AS	
• Scored a season-high 12 pts vs. App. State (Dec. 1)	_	P GAMES	CAD-	<b>FD</b>
All-WCC Honorable Mention ('24)		5 SEASON	CARE PTS	
Collected 11 career double-doubles, with nine coming during '23-24	PTS	12, Appalachian St. (12/1/24)	REB	22, San Francisco (2/1/24)
• Averaged 10.0 pts, 6.9 reb, 2.6 ast, & 1.1 stl	REB AST	6, Lipscomb (11/4/24) 3, Lipscomb (11/4/24)		12 (3x), Last: at LMU (1/27/24)
over her final two seasons at Pepperdine	ADI	3, LIPSCOTTD (11/4/24)	AST	8, at San Francisco (1/11/24)
• Dished out 3-plus assists in 6 of her last 7 games	то	PGAMES		
• Appeared in 122 collegiate games with 42 starts	24-2	5 SEASON	CARE	
• Shot 70% from the field or better in 10 games in 23-24	PTS	10, vs. Michigan State (11/27/24)	PTS	15 (2x), Last: WKU (11/15/23)
Played 2 seasons at Baylor then 1 year at Duke     SERVE Star Descript & McDonald's All American in '10	REB	8, vs. Arizona (11/26/24)	REB	11 (2x), Last: vs. UNI (11/25/23)
ESPN 5-Star Recruit & McDonald's All-American in '19	AST	6, Butler (11/17/24)	AST	10, Northwestern St. (12/18/20)
• SEC Player of the Week - Nov. 26	то	GAMES		
• Ranks first in NCAA in double-doubles (6)	24-2	5 SEASON	CARE	ER
One of 8 NCAA D-I players to average at least	PTS	25 (2x), vs. Arizona (11/26/24)	PTS	28, at Georgia (2/11/24)
19.0 ppg and 10.5 rpg this season	REB	15, Arizona (11/26/24)	REB	15 (2x), Last: Arizona (11/26/24)
<ul> <li>Leads he team in scoring at 19.9 ppg</li> <li>SEC Freshman of the Week Program Record Five Times</li> </ul>	AST	4, Michigan State (11/27/24)	AST	4, Michigan State (11/27/24)
• Collected a season-best 7 reb. vs. App. State		GAMES	<b>~</b>	
<ul> <li>Made season debut vs. Butler (Nov. 17)</li> <li>Appeared in 33 games and made 28 starts in</li> </ul>		5 SEASON	CARE	
Appeared in 33 games and made 28 starts in her first season at Vanderbilt in '23-24	PTS	6, Samford (11/22/24)	PTS	17, Dayton (12/20/23)
• Second on the team with 52 made 3-pointers	REB AST	7, Appalachian St. (12/1/24)	REB	7, Appalachian St. (12/1/24)
Played one seasons at Tennessee	ASI	1 (2x), Last: App. St. (12/1/24)	AST	4 (2x), Last: at UT Martin (11/9/23)
• Averaging 6.2 ppg and 3.7 rpg in 9 games in '24-25	τοι	P GAMES		
Made her first career start vs. App. State (Dec. 1)	24-2	5 SEASON	CARE	ER
• Averaging 6.2 ppg and 3.7 rpg in 9 games in '24-25	PTS	10 (2x), Last: App St. (12/1/24)	PTS	10 (2x), Last: App St. (12/1/24)
Pulled down a career-high 6 reb. vs. Mich. State     & App. State	REB	6 (2x), Last: App. St. (12/1/24)	REB	6 (2x), Last: App. St. (12/1/24)
• Appeared in 15 games as a true freshman	AST	1 (2x), Last: Hampton (11/20/24)	AST	1 (2x), Last: Hampton (11/20/24)
Third on the team in scoring at 11.1 ppg	то	PGAMES		
• 42nd Commodore to score over 1,000 pts		5 SEASON	CARE	ER
• Scored her 1,000th career pt vs. App. State	PTS	17, Michigan State (11/27/24)	PTS	37, at Kentucky (1/11/24)
• All-SEC Second Team ('24)	REB	6 (2x), Last: Samford (11/22/24)	REB	9, at Missouri (2/29/24)
Ranekd 6th in SEC games at 17.6 ppg in '23-24	AST	4, vs. Arizona (11/26/24)	AST	8, at Kentucky (1/11/24)
	l I			



CAREER

CAREER

V

TOP GAMES

TOP GAMES

24-25 SEASON

PTS 10, Appalachian St. (12/1/24)

AST 3, Appalachian St. (12/1/24)

**REB** 5, Hampton (11/20/24)

24-25 SEASON

GAME 10 • at Miami

PTS 18 (2x), Last: at South Carolina (1/28/24)

REB 7, at South Carolina (1/28/24)

AST 3 (3x), Last: App. State (12/1/24)

# **PLAYER QUICK NOTES**



#### 24 • AGA MAKURAT G•6-2•So.•Sierakowice, Poland (Sopocka Akademia Tenisowa)

Huma	Human & Organizational Development • (AH-Gah MOCK-ew-RAH)													
	GP-GS	MIN/G	FG%	3FG%	FT%	R/G	A/G	STL	BLK	PTS/G				
24-25	7-0	13.9	29.7	34.1	72.2	3.0	2.0	0.3	0.6	4.3				
CAREER	40-3	14.2	33.1	30.8	80.0	1.7	0.7	0.3	0.4	4.0				



<b>30 · TRINITY WILSON</b>												
F·6- Undec		• Lake	eville	, Minr	п. (La	kev	ille	Noi	rth I	HS)		
	GP-GS	MIN/G	FG%	3FG%	FT%	R/G	A/G	STL	BLK	PTS		



	Undec	Jareu									according to PrepGirlsHoops.com	PTS	4, Austi	in Peay (11/8	3/24)	PT	<b>'S</b> 4, A	ustin Peay (11/8/24)
		GP-GS	MIN/G	FG%	3FG%	FT%	R/G	A/G S	TL BLK	PTS/G	Selected to Minnesota All-Star Basketball Game	REB	5 (2x) I	Last: APSU (	1/8/24)	RF	<b>B</b> 5 (2	x), Last: APSU (11/8/24)
	24-25	5-0	6.1	30.8		33.3	2.0	0.6 (	).0 0.2	1.8			,	,				
	CAREER	5-0	6.1	30.8		33.3	2.0	0.6 (	0.0 0.2	1.8	<ul> <li>Collected over 1,000 pts and 1,000 reb during her prep career</li> </ul>	AST	1 (3x), l	.ast: App. St	ate (12/1/	(24) <b>AS</b>	<b>i</b> 1(3	x), Last: App. State (12/1/24)
	35	• SA	СНА	w	ASH	ING	TO	N			• Redshirting during the '24-25	TOF	P GAM	IES				
	F•6-	2 • Sr.	• Law	renc	eville	, Ga.	(Col	lins I	Hill H	5)	<ul> <li>Cheryl Miller Award Preseason Watchlist</li> </ul>	24-25	5 SEASOI	N		CARE	ED	
	Huma	n & Org	anizati	onal [	Develo	pment	t•(S	ah-S⊦	IUH)		<ul> <li>Appeared in 99 games and made 72 starts in</li> </ul>							
		GP-GS	MIN/G	FG%	3FG%	FT%	R/G	A/G S	TL BLK	PTS/G	three seasons at Vanderbilt	PTS				PTS	33, vs	. La. Tech (12/03/22)
	24-25										• Led the team with 8 double-doubles in '23-24	REB				REB	17, Fa	irfield (11/12/23)
	CAREER	99-72	24.9	.487	.000	.639	7.3	1.1 1	.0 1.1	10.2	• Led Vandy with 7.9 rpg in '23-24	AST				AST	7, Fair	field (11/12/23
-												RAL	PHC	OACHIN	GCAR			NDERBILT
	НС	SHE			рн							SEAS		VERALL	SEC	SEC F		POSTSEASON
		th Sea				1												
												2021	1-//	16-19	4-12	T-12	2111	WNIT Sweet 16

Scored a season-high 10 pts vs. App. State

Shot 32.2% from behind the arc in '23-24

• Vanderbilt was 3-0 in games she started

at Vanderbilt

Appeared in 40 games and made three starts

Led the Commodores in scoring twice in '23-24

• Pulled down 5 reb and scored 2 pts in her debut vs. Lipscomb (11/4/24)

Ranked the fifth-best player in Minnesota

HC SHEARALPH	SEASON	OVERALL	SEC	SEC FINISH	POSTSEASON
Fourth Season • UConn '01 7-Time NCAA National Champion • 2000 NCAA Tournament MOP	2021-22	16-19	4-12	T-12th	WNIT Sweet 16
59-49 overall record through three seasons at Vanderbilt	2022-23	12-19	3-13	12th	
Guided Vanderbilt to its first NCAA Tournament bid since the 2014 NCAA Tournament in 2023-24 and posted	2023-24	23-10	9-7	6th	NCAA 1st Rd
<ul> <li>Guided Vanderbilt to its inst NCAA Tournament bid since the 2014 NCAA Tournament in 2023-24 and posted the Dores' first NCAA Tournament victory since 2013</li> </ul>	2024-25	8-1	0-0		
	TOTAL	59-49	16-32		1 NCAA, 1 WNIT
• Posted the largest win improvement from one season to next in school history during the 2023-24 season, as Vandy's 23 victories marked an 11-win improvement from 2022-23					
Guided Vandy to a school record six SEC road wins in '23-'24					
• Five players have earned All-SEC honors under Ralph					

# DORE NOTES

# **BLAKES PICKS UP HER SECOND SEC FRESHMAN OF THE WEEK AWARD**

Mikayla Blakes was named SEC Freshman of the Week for the second-straight week on Nov. 26. Blakes averaged 18.0 points and led all SEC freshmen at 6.5 assists per game last week. The guard contributed 33.0 points per game between points and assists in a pair of Vandy wins. Her career-high eight assists against Hampton on Nov. 20 were the most by an SEC player this week and the second-most by an SEC freshman this season. The guard was extremely efficient from the field, shooting 53.8 percent (14-of-26). She leads all SEC freshmen in scoring at 20.0 points per game. Blakes is the first Vanderbilt freshman since 2009-10 to score 14 or more points and have two or more steals in each of their first six games.

# **DOUBLE-DOUBLE DUO**

Sophomore Khamil Pierre and graduate student Leilani Kapinus became the first set of Commodore teammates to record a double-double in the same game this season the win over Samford on Nov. 22. Pierre registered 21 points and 12 rebounds to post her fifth double-double of the season, while Kapinus collected 11 points and 10 rebounds to record her first at Vanderbilt. It is the first time since March 7, 2024, that two Vanderbilt players posted a double-double in the same game, as Pierre and Sacha Washington accomplished the feat against Florida in the second round of the 2024 SEC Tournament.

# **BLAKES' CONTRIBUTIONS**

Freshman Mikayla Blakes scored 22 points and dished out a career-high eight assists vs. Hampton on Nov. 20. She scored or had an assist on a total of 41 points against Lady Pirates, contributing to 44 percent of Vanderbilt's 94 points scored. Her career-best eight assists against Hampton on are the most by the second-most by an SEC freshman this season.

# SHARING THE BALL

Vanderbilt dished out a season-high 23 assists in Friday's win over Samford. The Commodores have collected 20 or more assists in back-to-back games coming into the Acrisure Classic, as they also posted 22 assists in the victory over Hampton on Nov. 20. Graduate student Jordyn Oliver has handed out three or more assists in six of her last seven games, with a high mark of six against Butler on Nov. 17.

# **BREAKING THE CENTURY MARK**

V

Vanderbilt scored 100-plus points for the second time this season in the 104-59 win over Samford on Nov. 22. The 104 points against the Bulldogs are the most scored in a game under head coach Shea Ralph. Vandy previously registered a 102-50 win over Lipscomb in the season opener on Nov. 4. The last time the Commodores scored over 100 points in multiple games in a season came during the 2010-11 campaign.

# WINNING BIG

Vanderbilt holds the ninth-best margin of victory in the nation coming into Wednesday. The Commodores have been beating teams by an average of 33.4 points per game this season. Vandy has posted five wins of 40-plus points through the first nine games of the 2024-25 season.

# **DORE NOTES**

## **MAKING THEIR SHOTS**

Vanderbilt's high-scoring duo of sophomore Khamil Pierre and freshman Mikayla Blakes both rank inside the top 25 in NCAA Division I in field goals made. They are just one of three sets of teammates to sit inside the top 15 nationally, as Pierre ranked third with 69 shots made, while Blakes is tied for 2nd with 59 made field goals.

# **DOUBLE-DOUBLE MACHINE**

Khamil Pierre is second in NCAA Division I with six double-doubles entering the weekend. She is one of two players nationally to collect six or more double-doubles during the 2024-25 season.

# **HISTORIC START**

Freshman Mikayla Blakes has scored 10-plus points and collected at least two steals in each of her first nine games to begin her Vanderbilt career. She is the first Dore since at least 2009-10 to open their Vandy career with nine-straight games with 10-plus points and two-plus steals.

# **BLAKES EARNS HER FIRST SEC FRESHMAN OF THE WEEK HONOR**

Mikayla Blakes earned the first SEC weekly honor of her career, as she was named the SEC Freshman of the Week on Tuesday. The Somerset, New Jersey, native led all SEC freshmen in scoring during the week, putting up 22.5 points per game in a pair of Commodore wins. She is the first Commodore to be named SEC Freshman of the Week since Khamil Pierre, who captured the award a school-record five times during the 2023-24 campaign. Blakes becomes the fifth player to win the conference's weekly freshman honor under head coach Shea Ralph, joining Pierre, Ryanne Allen, Iyana Moore, and Sacha Washington.

# **BLAKES' BIG NIGHT VS. BUTLER**

Freshman Mikayla Blakes dropped a career-high 29 points in the 81-52 home win against Butler on Nov. 17. Her 29-point performance vs. the Bulldogs is tied for the fifth-most points scored in a game by a Vanderbilt freshman. She matches with Kady Schrann (vs. LSU, Jan. 29, 2012), Barbara Brackman (vs. Duke, March 13, 1982), and Harriet Brumfield (at Delta State, Feb. 20, 1982, and vs. Northwestern, Nov. 27, 1981).

# 2024-25 GAME-BY-GAME STARTERS

Team	G	G	G	F	F	Result
Lipscomb	Blakes	Moore	Nwaba	Oliver	Pierre	W, 102-50
Austin Peay	Blakes	Moore	Nwaba	Oliver	Pierre	W, 93-37
at South Florida	Blakes	Greene	Nwaba	Oliver	Pierre	W, 62-49
Butler	Blakes	Greene	Nwaba	Oliver	Pierre	W, 81-52
Hampton	Blakes	Moore	Nwaba	Oliver	Pierre	W, 94-46
Samford	Blakes	Moore	Nwaba	Oliver	Pierre	W, 104-59
vs. Arizona	Blakes	Greene	Moore	Oliver	Pierre	W, 71-60
vs. Michigan State	Blakes	Greene	Moore	Oliver	Pierre	L, 78-70
Appalachian State	Blakes	Moore	Nwaba	Oliver	Mitchell	W, 94-40
LINEUP RECORDS						

LINEOF RECORDS	
Blakes/Moore/Nwaba/Oliver/Pierre	4-0
Blakes/Greene/Nwaba/Oliver/Pierre	2-0
Blakes/Moore/Nwaba/Oliver/Mitchell	1-0
Blakes/Greene/Moore/Oliver/Pierre	1-1

# **STAT SUPERLATIVES**

MOST GAMES PLAYED 122, JORDYN OLIVER\*

MOST GAMES PLAYED AT VANDY 99, SACHA WASHINGTON

MOST GAMES STARTED 94, LEILANI KAPINUS\*

MOST GAMES STARTED AT VANDY 76, SACHA WASHINGTON

#### MOST CONSECUTIVE GAMES PLAYED 28, JORDYN OLIVER

9, MIKAYLA BLAKES/JORDYN OLIVER

# GAMES W/ DOUBLE-DIGIT POINTS

	2024-25 CAREER					
MIKAYLA BLAKES	9	9				
KHAMIL PIERRE	8	22				
IYANA MOORE	5	48				
MADISON GREENE	5	8				
AIYANA MITCHELL	2	2				
LEILANI KAPINUS*	1	60				
JANE NWABA*	1	37				
JORDYN OLIVER*	1	11				
AGA MAKURAT	1	4				
SACHA WASHINGTON		50				
JUSTINE PISSOTT*		8				
JADA BROWN		2				

# GAMES W/ DOUBLE-DIGIT REBOUNDS

	2024-25 CAREER					
KHAMIL PIERRE	6	10				
LEILANI KAPINUS*	1	15				
SACHA WASHINGTON		27				
JANE NWABA*		14				
JORDYN OLIVER*		3				

# DOUBLE-DOUBLES

	2024-25 CAREER					
KHAMIL PIERRE	6	10				
LEILANI KAPINUS*	1	13				
SACHA WASHINGTON		22				
JANE NWABA*		11				
JORDYN OLIVER*		3				

# 20-POINT GAMES

	2024-25 CAREER						
MIKAYLA BLAKES	5	5					
KHAMIL PIERRE	4	5					
IYANA MOORE		13					
SACHA WASHINGTON		6					
LEILANI KAPINUS*		6					
JANE NWABA*		1					

# 30-POINT GAMES

	<u>2024-25 CA</u>	AREER
IYANA MOORE		2
SACHA WASHINGTON		1

#### CURRENT DOUBLE-DIGIT SCORING STREAK 11, KHAMIL PIERRE

CONSECUTIVE GAMES W/ MADE 3-POINTER 9, MIKAYLA BLAKES

V

CONSECUTIVE GAMES W/ AN ASSIST 9, MIKAYLA BLAKES

CONSECUTIVE GAMES W/ A BLOCK N/A, LEILANI KAPINUS CONSECUTIVE GAMES W/ A STEAL 9, MIKAYLA BLAKES

\* STARTED COLLEGIATE CAREER AT ANOTHER SCHOOL

# **DORE NOTES**

# PUTTING UP BIG NUMBERS

Khamil Pierre has been one of the nation's most elite scorers and rebounders in the early stages of the 2024-25 campaign. The Phoenix, Arizona, native is one of seven NCAA Division I players who are currently averaging over 19.0 points and 10.5 rebounds per game.

# PIERRE'S SEASON-OPENING DOUBLE-DOUBLE STREAK

Khamil Pierre opened the 2024-25 season posting a double-double in threestraight games. She became the first Commodore since Koi Love in 2020-21 to open a season collecting three-straight double-doubles.

# **GREENE MAKING THE MOST OF HER FIRST START**

Sophomore Madison Greene shined in her first career start at Vanderbilt in the 62-49 win at South Florida on Nov. 14. The guard was inserted into the lineup with senior Iyana Moore battling back spasms and turned in a season-high 15 points. Greene hit a career-best five 3-point field goals against the Bulldogs. She is the first Commodore to hit five 3-pointers in a game since Justine Pissott against Dayton on Dec. 20, 2023.

# SEASON-OPENING DOUBLE-DOUBLE FOR KHAMIL

Khamil Pierre got her sophomore campaign started in a big way, as the 6-2 forward scored 25 points and pulled down 14 rebounds in the season-opening win over Lipscomb. It was the first time that a Commodore posted a double-double in a season opener since Koi Love's 24-point, 10-rebound performance at Little Rock in the first game of the 2020-21 season. It is Pierre's fifth career double-double, while she extended her double-digit scoring streak to four games dating back to last season.

# A REMARKABLE DEBUT

Freshman Mikayla Blakes put on a spectacular showing in her Vanderbilt debut this past Monday, as she recorded 23 points, five assists, and five rebounds to go along with a pair of steals. She is the first Commodore to score 23 or more points in their debut game since Rebekah Dahlman's 23-point outing in her debut on Nov. 11, 2013, against Appalachian State.

# **GREENE'S RETURN**

Madison Greene had a standout return to the court after missing the final 22 games last season. Greene recorded 14 points in 28 minutes off the bench in the season opener vs. Lipscomb on Nov. 4. She also established new career highs in steals (6), assists (4), and field goals made (6) in her return against the Bisons.

# **100-POINT BREAKOUT IN THE SEASON OPENER**

Vanderbilt scored 100-plus points in a game for the first time since putting up 106 points in a 106-55 win at Tennessee State on Nov. 25, 2019. It was the first time under head coach Shea Ralph that the Commodores have tallied 100 or more points in a game. It was also the first time that Vandy scored 100-plus points at Memorial Gym since they knocked off Quinnipiac, 111-53, on Nov. 26, 2010. It is also the 47th time that Vanderbilt women's basketball has scored 100 or more points in a game in program history.

# **RETURNING FIRE POWER**

Vanderbilt returns 78.4 percent of its scoring from last season as the Commodores bring back nine players from the 2023-24 roster. The group of returnees includes five players who started 10 or more games for the Dores a year ago, four of which started for Vandy during last year's NCAA Tournament run.

# EXPERIENCED ROSTER

V

Vanderbilt is one of the most experienced teams in the SEC this season, as they have four players who have played in 90-plus games during their college career. That list includes Jordyn Oliver (114), Jane Nwaba (106), Sacha Washington (99), and Leilani KAPINUS (95). The Commodores are one of four SEC teams that have four or more players who have played in 90 more collegiate games.

# WATCH OUT FOR WASHINGTON

Senior Sacha Washington was among 20 players named to the 2025 Cheryl Miller Award preseason watchlist, which goes to the nation's top small forward. Washington is the first Commodore to be considered for the Miller Award. The Lawrenceville, Georgia, native had a career year in 2023-24, as she averaged a personal-best 12.1 points and 7.9 rebounds per game. She shot 52.6 percent from the floor, had a team-best 44 blocks, and started in all 33 contests. The 6-2 forward scored double-digits in 18 games, which included a career-high 33 points against Louisiana Tech. She pulled down 10 or more rebounds in 10 contests and had nine double-doubles last season.

# MOORE PRODUCTION

Senior Iyana Moore comes into Friday riding an nine-game double-digit scoring streak. The guard averaged a team-high 14.2 points per game a year ago. Her 17.6 points per game in SEC games ranked sixth in the conference last year. Her career-high 37-point performance at Kentucky was the most points scored by a player in an SEC contest last season.

# ONE OF THE SEC'S BEST

Senior Sacha Washington, 2024-25 season, is one of two SEC players who have collected over 1,000 points, 700 rebounds, and 100 blocks in their career, joined by Ole Miss' Madison Scott. Washington became the 41st Commodore to score 1,000 career points during Vanderbilt's NCAA Tournament run last season. She comes into the year having amassed 1,008 points, 720 rebounds, 108 blocks, and 105 assists in 99 career games.

# A TANGIBLE IMPROVEMENT

Vanderbilt's 23 wins this season marks an 11-win improvement from last year's win total of 12. It was tied for the largest improvement in win total from year-toyear in program history, matching the 1983-84 team.

# SEC PROJECTIONS

Vanderbilt will be out to prove the preseason prognosticators wrong this year once again. The Commodores were selected to finish 10th in the SEC Preseason Media Poll and 12th in the SEC Coaches Poll. Vandy has finished better than projected in the preseason polls each year under head coach Shea Ralph. Last season, the Dores were picked to finish 13th in the preseason coaches poll and 14th in the preseason media poll, then went 9-7 in SEC games last season to finish in sixth place.

# **STATISTICAL RANKINGS**

		NKING	
Statistic	NCAA D-1	SEC	Value
Assist/Turnover Ratio (353 ranked)	33	7	1.19
Assists Per Game (353 ranked)	42	6	17.0
Bench Points Per Game (353 ranked)	88	9	24.2
Blocks Per Game (353 ranked)	192	14	2.9
Field Goal Percentage (353 ranked)	41	7	46.4
Field Goal Percentage Defense (353 ranked)	50	8	36.1
Fouls Per Game (353 ranked)	64	5	15.3
Free Throw Attempts Per Game (353 ranked)	95	7	18.78
Free Throw Percentage (353 ranked)	56	3	75.1
Free Throws Made Per Game (352 ranked)	61	6	14.11
Rebound Margin (353 ranked)	20	7	11.3
Rebounds (Defensive) Per Game (353 ranked	) 121	12	26.7
Rebounds (Offensive) Per Game (353 ranked		6	17.4
Rebounds Per Game (349 ranked)	23	7	44.11
Scoring Defense (353 ranked)	14	3	52.2
Scoring Margin (349 ranked)	9	5	33.4
Scoring Offense (353 ranked)	14	6	85.7
Steals Per Game (353 ranked)	13	2	14.0
Three Point Attempts Per Game (353 ranked)	127	6	21.1
Three Point Percentage (353 ranked)	95	6	33.7
Three Point Percentage Defense (353 ranked	) 88	6	27.1
Three Pointers Per Game (353 ranked)	101	5	7.1
Turnover Margin (353 ranked)	10	4	9.89
Turnovers Forced Per Game (353 ranked)	23	4	24.22
Turnovers Per Game (353 ranked)	57	6	14.3
Winning Percentage (341 ranked)	24	7	88.9

Individual	RANKINGS NCAA D-1 SEC Value				
	NCARD-1_SEC_Value				
Mikayla Blakes Assists/Turnover Ratio	150	15	1.50		
	<u>156</u> 75	<u>15</u> 9	1.59		
Assists Assists Per Game	140	12	<u>35</u> 3.9		
Field Goal Attempts	34	4	123		
Field Goal Percentage	152	18	48.0		
Field Goals Made	22	6	59		
Free Throw Attempts	60	5	43		
Free Throw Percentage	77	4	86.0		
Free Throw Made	31	2	37		
Points Scored	9	3	176		
Points Per Game	28	5	19.6		
Steals	3	1	28		
Steals Per Game	21	3	3.11		
Three Point Attempts	27	4	58		
Three Point Percentage	143	8	36.2		
Three Pointers Made	40	4	21		
Three Pointers Per Game	98	6	2.33		
Khamil Pierre					
Double Doubles	2	2	6		
Field Goal Attempts	50	8	119		
Field Goal Percentage	28	5	58.0		
Field Goals	7	2	69		
Points Scored	26	5	159		
Points Per Game	24	3	19.9		
Rebounds	10	2	87		
Defensive Rebounds Per Game	25	5	7.1		
Rebounds Per Game	13	3	10.9		
Steals	3	1	28		
Steals Per Game	9	1	3.50		
Leilani Kapinus	· · · · ·				
Steals	97	8	18		
Steals Per Game	136	9	2.25		
Jordyn Oliver					
Assists/Turnover Ratio	73	10	2.25		

# **SEC PLAYER OF THE WEEK**

Week	Player	Week Player
11-12	Raegen Beers, OU	
11-19	Talaysia Cooper Tenn.	
11-26	Khamil Pierre, VU	
SEC	FRESHMA	<b>NOFTHE WEEK</b>
Week	Player	Week Player
11-12	Clara Silva, UK	
11-19	Mikayla Blakes, VU	
11-26	Mikavla Blakes, VU	

V

# **LEADERS & MISCELLANEOUS STATS**

**Leading Scorer - Season** Khamil Pierre - 19.9 ppg

Leader in FG% - Season Khamil Pierre - 58.0% (69-119)

Leader in FT% - Season Madison Greene - 93.3% (14-15)

Leader in 3-P FG% - Season Mikayla Blakes - 36.2% (21-58)

Leader in 3-P FGM - Season Mikayla Blakes - 21 3PFGM

Leading Rebounder - Season Khamil Pierre - 10.9 rpg

**Leader in Assists - Season** Mikayla Blakes - 3.9 apg

Leader in Steals - Season Khamil Pierre - 3.5 spg

Leader in Blocks - Season Leilani Kapinus - 0.9 bpg

**20-Pt Scoring Games** Mikayla Blakes - 5 Khamil Pierre - 4

30-Pt Scoring Games

Ind. High Points - Game 29 pts - Mikayla Blakes vs. Butler (11/17/24) Ind. High Rebounds - Game 15 reb - Khamil Pierre

vs. Arizona (11/26/24) Ind. High FTM - Game

7 FTM - Mikayla Blakes vs. Butler (11/17/24) Ind. High 3-Pt FGM - Game

5 3PM - Madison Greene at South Florida (11/14/24)

5 3PM - Mikayla Blakes vs. Arizona (11/26/24)

Ind. High Assists - Game 8 - Mikayla Blakes vs. Hampton (11/20/24) Ind. High Blocks - Game 3 - Jane Nwaba vs. Hampton (11/20/24)

Ind. High Steals - Game 7 - Khamil Pierre vs. Arizona (11/26/24)

7 - Mikayla Blakes vs. Appalachian State (11/26/24) Largest Margin of Victory 56 pts - 93-37 vs. Austin Peay (11/8/24) Largest Halftime Lead 36 pts - 51-15 vs. Appalachian State (12/1/24) Largest Halftime Deficit 2 pts - 29-27 vs. Michigan State (11/27/24) Largest Vandy Lead 56 pts - 93-37 vs. Austin Peay (11/8/24)

56 pts - 92-36 vs. Hampton (11/20/24) Largest Vandy Deficit 11 pts - 73-62 vs. Michigan State (11/27/24) Longest Scoring Run

26-0 vs. Hampton (11/20/24)

Longest Opp. Scoring Run 11-0 - vs. Michigan State (11/27/24)

Largest 1st Half Deficit in a Win 4 pts - 4-0

vs. Austin Peay (11/8/24) Largest 2nd Half Deficit in a Win

# **SCORING HIGH-LOW QUARTERS**

<u>Most 1st Quarter Points Scored</u> 33, vs. Appalachian State - 12.1.24 <u>Most 1st Quarter Points Scored (SEC Games)</u>

Fewest 1st Quarter Points Scored 15, vs. Arizona - 11.26.24

Fewest 1st Quarter Points Scored (SEC Games)

Most 2nd Quarter Points Scored 28 (2x), Last: vs. Hampton - 11.20.24

Most 2nd Quarter Points Scored (SEC Games)

Fewest 2nd Quarter Points Scored 8, vs. Michigan State - 11.27.24

Fewest 2nd Quarter Points Scored (SEC Games)

Most 3rd Quarter Points Scored 28, vs. Lipscomb - 11.4.24

Most 3rd Quarter Points Scored (SEC Games)

Fewest 3rd Quarter Points Scored 14, vs. Appalachian State - 12.1.24

Fewest 3rd Quarter Points Scored (SEC Games)

Most 4th Quarter Points Scored 38, vs. Samford - 11.22.24

<u>Most 4th Quarter Points Scored (SEC Games)</u>

Fewest 4th Quarter Points Scored 8, at South Florida - 11.14.24

Fewest 4th Quarter Points Scored (SEC Games)

Most 1st Quarter Points Allowed 23, vs. Samford - 11.22.24

Most 1st Quarter Points Allowed (SEC Games)

Fewest 1st Quarter Points Allowed 2, vs. Appalachian State - 12.1.24

Fewest 1st Quarter Points Allowed (SEC Games)

<u>Most 2nd Quarter Points Allowed</u> 13 (2x), Last: vs. Appalachian State - 12.1.24

Most 2nd Quarter Points Allowed (SEC Games)

Fewest 2nd Quarter Points Allowed 7, vs. Hampton - 11.20.24

Fewest 2nd Quarter Points Allowed (SEC Games)

Most 3rd Quarter Points Allowed 19, vs. Arizona - 11.26.24

Most 3rd Quarter Points Allowed (SEC Games)

Fewest 3rd Quarter Points Allowed 4 (2x), vs. Hampton - 11.20.24

Fewest 3rd Quarter Points Allowed (SEC Games)

Most 4th Quarter Points Allowed 33, vs. Michigan State - 11.27.24

Most 4th Quarter Points Allowed (SEC Games)

Fewest 4th Quarter Points Allowed 7, vs. Austin Peay - 11.8.24

Fewest 4th Quarter Points Allowed (SEC Games)

V

6 SEC TOURNAMENT CHAMPIONSHIPS · 28 NCAA TOURNAMENTS · 1 FINAL FOUR · 5 ELITE EIGHTS · 14 SWEET SIXTEENS

VANDERBILT WOMEN'S BASKETBALL GAME NOTES

GAME 10 • at Miami

# 2024-25 OVERALL STATS

Game Records					Score by Periods						
Record	Overall	Home	Away	Neutral	Team	1st	2nd	3rd	4th	ОТ	тот
ALL GAMES	8-1	6-0	1-0	1-1	Vanderbilt	200		199		0	771
CONFERENCE	0-0	0-0	0-0	0-0			179		193	0	//1
NON-CONFERENCE	8-1	6-0	1-0	1-1	Opponents	123	93	116	138	0	470

# Team Box Score

Ne	Diaver				Tota	I	3-Poir	nt	F-Thr	ow		Rebo	ounds									
NO.	Player	GP-GS	MIN	AVG	FG-FGA	FG%	3FG-3FGA	3FG%	FT-FTA	FT%	OFF	DEF	тот	AVG	PF	DQ	Α	то	BLK	STL	PTS	AVG
12	PIERRE, Khamil	8-8	209:20	26.2	69-119	.580	0-2	.000	21-34	.618	30	57	87	10.9	20	1	12	15	0	28	159	19.9
1	BLAKES, Mikayla	9-9	250:08	27.8	59-123	.480	21-58	.362	37-43	.860	10	14	24	2.7	20	0	35	22	2	28	176	19.6
23	MOORE, Iyana	8-7	223:12	27.9	31-83	.373	14-41	.341	13-18	.722	5	19	24	3.0	17	0	16	21	0	5	89	11.1
4	GREENE, Madison	9-4	228:50	25.4	30-66	.455	8-23	.348	14-15	.933	6	21	27	3.0	21	0	18	25	1	16	82	9.1
10	NWABA, Jane	9-7	150:06	16.7	22-40	.550	5-11	.455	8-10	.800	10	15	25	2.8	9	0	9	8	7	9	57	6.3
14	MITCHELL, Aiyana	9-1	116:54	13.0	22-39	.564	0-0	.000	12-20	.600	20	13	33	3.7	14	0	2	7	3	5	56	6.2
5	KAPINUS, Leilani	8-0	157:45	19.7	15-34	.441	4-11	.364	11-15	.733	14	17	31	3.9	13	0	19	8	7	18	45	5.6
11	OLIVER, Jordyn	9-9	241:03	26.8	19-45	.422	0-0	.000	5-6	.833	23	25	48	5.3	9	0	27	12	1	10	43	4.8
24	MAKURAT, Aga	7-0	97:22	13.9	11-37	.297	7-27	.259	1-1	1.000	4	16	20	2.9	3	0	7	5	4	2	30	4.3
13	PISSOTT, Justine	6-0	55:30	9.3	6-21	.286	4-15	.267	2-2	1.000	5	11	16	2.7	4	0	2	1	0	2	18	3.0
30	WILSON, Trinity	5-0	30:38	6.1	4-13	.308	0-0	.000	1-3	.333	4	6	10	2.0	2	0	3	1	1	0	9	1.8
2	BROWN, Jada	7-0	39:12	5.6	2-5	.400	1-2	.500	2-2	1.000	4	4	8	1.1	6	0	3	1	0	3	7	1.0
Tea	im										22	22	44					3				
Tot	al	9	1800		290-625	.464	64-190	.337	127-169	.751	157	240	397	44.1	138	1	153	129	26	126	771	85.7
Op	ponents	9	1800		180-499	.361	46-170	.271	64-105	.610	97	198	295	32.8	164	1	97	218	27	72	470	52.2

# **Team Statistics**

 $\mathbb{V}$ 

	VU	OPP
Scoring	771	470
Points per game	85.7	52.2
Scoring margin	+33.4	-
Field goals-att	290-625	180-499
Field goal pct	.464	.361
3 point fg-att	64-190	46-170
3-point FG pct	.337	.271
3-pt FG made per game	7.1	5.1
Free throws-att	127-169	64-105
Free throw pct	.751	.610
F-Throws made per game	14.1	7.1
Rebounds	397	295
Rebounds per game	44.1	32.8
Rebounding margin	+11.3	-
Assists	153	97
Assists per game	17.0	10.8
Turnovers	129	218
Turnovers per game	14.3	24.2
Turnover margin	+9.9	-
Assist/turnover ratio	1.2	0.4
Steals	126	72
Steals per game	14.0	8.0
Blocks	26	27
Blocks per game	2.9	3.0
Winning streak	1	-
Home win streak	6	-
Attendance	17738	2606
Home games-Avg/Game	6-2956	1-2606
Neutral site-Avg/Game	-	2-533

# **Team Results**

eann Kesuits				
Date	Opponent		Score	Att.
11/04/2024	Lipscomb	W	102-50	5282
11/08/2024	Austin Peay	W	93-37	2343
11/14/2024	at South Fla.	W	62-49	2606
11/17/2024	Butler	W	81-52	2615
11/20/2024	Hampton	W	94-45	2353
11/22/2024	Samford	W	104-59	2524
11/26/2024	vs Arizona	W	71-60	450
11/27/2024	vs Michigan St.	L	70-78	615
12/01/2024	App State	W	94-40	2621

 $\mathbb{V}$ 

# 2023-24 SEC STATS

Game Records					Score by Periods						
Record	Overall	Home	Away	Neutral	Team	1st	2nd	3rd	4th	ОТ	тот
ALL GAMES	9-7	3-5	6-2	0-0		225					
CONFERENCE	9-7	3-5	6-2	0-0	Vanderbilt	225	249	296	275	0	1045
NON-CONFERENCE	0-0	0-0	0-0	0-0	Opponents	240	230	302	284	0	1056

# Team Box Score

No	Diawar				Tota	I	3-Poir	nt	F-Thre	ow		Rebo	ounds	;								
NO.	Player	GP-GS	MIN	AVG	FG-FGA	FG%	3FG-3FGA	3FG%	FT-FTA	FT%	OFF	DEF	тот	AVG	PF	DQ	Α	то	BLK	STL	PTS	AVG
23	MOORE, Iyana	16-16	603:39	37.7	89-214	.416	35-96	.365	69-75	.920	11	50	61	3.8	41	0	47	47	2	22	282	17.6
12	PIERRE, Khamil	16-7	355:20	22.2	60-147	.408	2-9	.222	45-61	.738	30	69	99	6.2	45	1	13	29	5	18	167	10.4
35	WASHINGTON, Sacha	16-16	462:13	28.9	63-138	.457	0-0	.000	34-50	.680	51	62	113	7.1	46	3	15	42	18	17	160	10.0
3	CAMBRIDGE, Jordyn	16-16	559:44	35.0	55-191	.288	17-83	.205	30-43	.698	17	58	75	4.7	48	3	71	48	4	43	157	9.8
13	PISSOTT, Justine	16-14	354:25	22.2	39-101	.386	29-71	.408	0-0	.000	5	35	40	2.5	24	1	8	23	9	7	107	6.7
11	OLIVER, Jordyn	16-10	420:05	26.3	31-56	.554	0-1	.000	6-9	.667	25	46	71	4.4	28	0	43	23	3	18	68	4.3
24	MAKURAT, Aga	16-0	206:52	12.9	17-54	.315	12-42	.286	3-4	.750	7	17	24	1.5	9	0	7	16	5	5	49	3.1
5	ALLEN, Ryanne	15-0	83:25	5.6	9-21	.429	8-19	.421	3-5	.600	1	7	8	0.5	9	0	0	4	1	2	29	1.9
14	MITCHELL, Aiyana	6-0	31:16	5.2	4-5	.800	0-0	.000	1-2	.500	2	2	4	0.7	6	0	0	1	3	0	9	1.5
2	BROWN, Jada	9-0	60:29	6.7	2-9	.222	2-7	.286	4-6	.667	1	1	2	0.2	7	0	2	2	0	1	10	1.1
21	LACHANCE, Bella	13-1	62:31	4.8	2-4	.500	0-1	.000	3-4	.750	0	6	6	0.5	6	0	4	1	0	2	7	0.5
Теа	im										35	36	71					8				
Tot	al	16	3200		371-940	.395	105-329	.319	198-259	.764	185	389	574	35.9	269	8	210	244	50	135	1045	65.3
Ор	ponents	16	3200		392-929	.422	85-287	.296	187-257	.728	178	395	573	35.8	261	6	192	248	51	120	1056	66.0

# **Team Statistics**

 $\mathbb{V}$ 

	VU	OPP
Scoring	1045	1056
Points per game	65.3	66.0
Scoring margin	-0.7	-
Field goals-att	371-940	392-929
Field goal pct	.395	.422
3 point fg-att	105-329	85-287
3-point FG pct	.319	.296
3-pt FG made per game	6.6	5.3
Free throws-att	198-259	187-257
Free throw pct	.764	.728
F-Throws made per game	12.4	11.7
Rebounds	574	573
Rebounds per game	35.9	35.8
Rebounding margin	+0.1	-
Assists	210	192
Assists per game	13.1	12.0
Turnovers	244	248
Turnovers per game	15.3	15.5
Turnover margin	+0.3	-
Assist/turnover ratio	0.9	0.8
Steals	135	120
Steals per game	8.4	7.5
Blocks	50	51
Blocks per game	3.1	3.2
Winning streak	3	-
Home win streak	1	-
Attendance	29660	48852
Home games-Avg/Game	8-3708	8-6107
Neutral site-Avg/Game	-	0-0

Team Results									
Date	Opponent		Score	Att.					
01/04/2024	at Mississippi St.	W	71-66	4261					
01/07/2024	Florida	W	63-57	4737					
01/11/2024	at Kentucky	W	95-73	3339					
01/14/2024	Missouri	L	63-65	2560					
01/18/2024	Auburn	W	53-50	1848					
01/21/2024	at Tennessee	L	64-73	9088					
01/28/2024	at South Carolina	L	74-91	18000					
02/01/2024	Ole Miss	L	61-67	2106					
02/05/2024	Alabama	L	66-74	2057					
02/08/2024	LSU	L	62-85	6354					
02/11/2024	at Georgia	W	61-55	3187					
02/15/2024	at Texas A&M	W	49-45	3067					
02/18/2024	Tennessee	L	61-86	6259					
02/25/2024	at Arkansas	W	62-53	3839					
02/29/2024	at Missouri	W	68-61	4071					
03/03/2024	Georgia	W	72-55	3739					

# **MEMORIAL GYMNASIUM**



Memorial Gymnasium, the Southeastern Conference's most historic venue for college basketball, serves as the home court for the Vanderbilt Commodores. Dedicated in 1952 as a memorial to all Vanderbilt men and women who served in World War II, the arena was built as a combination gymnasium and concert hall by the late master architect Edwin Keeble.

Decades later, the unique style of Memorial Gym—with its benches on the baselines, a playing court that sits above portions of the crowd and deafening acoustics—continues to make the Commodores' home a dreaded stop for opponents. "Memorial Magic," with its capacity crowds, overflowing student section and lively pep band, have assisted in numerous Commodore victories. In the stands, fans across Middle Tennessee have helped Memorial Gymnasium rank among the NCAA's Top 30 attendance leaders on numerous occassions.

Connected to the facility sits a practice gym that includes three cross-court playing floors, coaches offices, a donor room, private suites and a Hall of Champions.

In all, Memorial Gym has been expanded three times. Constructed with a seating capacity of 6,583, the University saw its first need to increase seating in 1965 with the addition of two north-side balconies. Two years later, a pair of balancing balconies were erected on the south side of the gym and dubbed "The Balconies That Clyde Lee Built."

Capacity has fluctuated throughout the history of the building. It reached its highest number of 15,646 in 1969 when 4,000 seats were added in the east and west ends. When chairback seats in the end zones and suites on the north side were installed in the late 1990s capacity lowered to 14,168. Shortly thereafter, university officials removed portions of media press row on the south side in an effort to expand the student section by nearly 150 seats. Official capacity is now 14,326.

V

YEAR-BY-YEAR HOME RECORD	
Year W-L	
2024-256-0	
2023-24	
2022-239-7	
2021-22	
2020-21*	
2019-20 10-6	
2018-195-9	
2017-184-11	
2016-1710-5	
2015-1610-6	
2014-15 9-6	
2013-1412-5	
2012-1312-2	
2011-1218-2	
2010-1112-3	
2009-1012-4	
2008-0915-1	
2007-0813-3	
2006-0715-1	
2005-0613-3	
2004-0511-3	
2003-0411-3	
2002-0311-2	
2001-0218-1	
2000-0116-2	
1999-0011-3	
1998-99 9-5	
1997-9812-2	
1996-9713-1	
1995-9613-2	
1994-9516-1	
1993-9414-2	
1992-9315-1	
1991-9213-2	
1990-9111-3	
1989-9015-2	
1988-8910-1	
1987-8812-2	
1986-8715-2 1985-8611-3	
1983-86 6-4	
1983-84 9-3	
1982-83 5-6	
1981-8210-4	
1980-81 6-5	
1979-80 6-5	
1978-79 7-5	
<u>1977-7810-2</u>	
Total 528-163 (.764)	
, ,	

Vanderbilt has ranked among the top attendance draws in women's basketball over the years. Here is a year-by-year look at VU's home attendance figures, including where the team has ranked nationally since the 1999-00 season:

Year	Games	Total	Average	National Rank
2024-25	6	17,738	2,956	
2023-24	17	47,479	2,793	
2022-23	16	38,640	2,415	
2021-22	18	31,211	1,734	51st
2020-21*	5	209	42	_
2019-20	16	37,391	2,369	54th
2018-19	14	33,129	2,366	64th
2017-18	15	42,705	2,847	45th
2016-17	15	42,685	2,846	40th
2015-16	16	46,496	2,906	37th
2014-15	15	53,280	3,552	30th
2013-14	17	66,338	3,902	25th
2012-13	14	56,309	4,022	24th
2011-12	20	82,261	4,113	23rd
2010-11	15	68,828	4,589	20th
2009-10	16	69,521	4,345	21st
2008-09	16	76,150	4,759	18th
2007-08	17	91,279	5,369	17th
2006-07	16	72,215	4,513	23rd
2005-06	16	65,693	4,106	23rd
2004-05	14	51,682	3,692	31st
2003-04	14	44,352	3,168	33rd
2002-03	13	57,709	4,439	21st
2001-02	19	90,800	4,779	16th
2000-01	18	50,650	2,814	36th
1999-00	14	44,982	3,213	30th
1998-99	14	65,046	4,646	
1997-98	14	91,056	6,504	
1996-97	14	67,967	4,854	
1995-96	15	88,151	5,877	
1994-95	17	69,788	4,105	
1993-94	14	73,686	5,253	
1992-93	14	67,871	4,848	
1991-92	15	36,266	2,418	
1990-91	14	20,205	1,443	
1989-90	17	25,887	1,522	
1988-89	11	14,265	1,297	
1987-88	13	7,324	563	
1986-87	17	12,248	721	
1985-86	14	5,750	411	
1984-85	10	4,450	445	
1983-84	12	8,664	722	
1982-83	11	6,950	632	
1981-82	14	6,310	451	
1980-81	10	2,525	253	
*Vanderbilt d	iscontinued its 2020	-21 season due to the	e COVID-19 pandemi	с

Vanderbilt discontinued its 2020-21 season due to the COVID-19 pandemi

#### Memorial Gym Women's Basketball Crowds Over 10,000

Rank	Attendance	Opponent	Date
1.	15,317	Tennessee	1/30/1993
2.	15,311	Tennessee	2/7/1999
3.	15,187	Tennessee	2/25/1996
4.	14,848	Tennessee	2/16/1998
5.	14,316	Tennessee	2/17/2008
6.	14,168	Tennessee	2/16/2002
7.	13,227	Tennessee	12/31/1994
8.	13,127	Tennessee	1/19/2006
9.	12,645	Tennessee	1/31/1994
10.	12,417	Tennessee	1/19/1997
11.	12,131	Ohio State	1/6/1993
12.	12,034	Tennessee	2/9/2012
13.	12,009	Tennessee	1/25/2007
14.	11,401	Tennessee	2/2/2003
15.	11,386	Tennessee	2/14/2011
16.	10,561	Tennessee	2/15/2004
17.	10,154	Tennessee	1/24/2013
18.	10,149	Tennessee	2/24/2000

# **RECORDS AT A GLANCE**

# Points

	-	
Game	1.	41 • Ciaja Harbison vs. Texas A&M, 1.29.23
		41 • Chantelle Anderson at Mississippi State, 2.8.01
	6.	37 • Iyana Moore at Kentucky, 1.11.24
	9.	35 • Five Times, Last: Chantelle Anderson at Tenn., 2.27.03
	2024-25	29 • Mikayla Blakes vs. Butler, 11.17.24
Season	1.	855 • Wendy Scholtens, 1989-90
	10.	612 • Sheri Sam, 1995-96
	2024-25	176 • Mikayla Blakes
Career	1.	2,604 • Chantelle Anderson, 2000-03
	10.	1,618 • Jasmine Lister, 2011-14
	Active	1,008 • Sacha Washington, 2022-present

# **Field Goals Made**

Game	1.	19 • Chantelle Anderson at Portland State, 12.23.00
	9.	15 • 8 Times, Last: Sacha Washington vs. La. Tech, 12.3.23
	2024-25	12 • Khamil Pierre vs. Lipscomb, 11.4.24
Season	1.	309 • Wendy Scholtens, 1989-90
	10.	241 • Aljeanette Bramlett, 1981-82
	2024-25	69 • Khamil Pierre
Career	1.	1,020 • Chantelle Anderson, 2000-03
	10.	625 • Sheri Sam, 1992-96
	Active	403 • Sacha Washington, 2022-present
•	_	

# **Field Goals Attempted**

	Game	1.	31 • Eva Lemeh at Georgia, 2.16.81	Game
		10.	24 • Christina Foggie vs. Georgia, 1.26.12	
		2024-25	20 • Iyana Moore vs. Michigan State, 11.27.24	
	Season	1.	571 • Barbara Brackman, 1981-82	Season
		10.	463 • Donna Atkinson, 1983-84	
		2024-25	123 • Mikayla Blakes	
	Career	1.	1,655 • Wendy Scholtens, 1988-91	Career
		10.	1,301 • Carla Thomas, 2004-2007	
		Active	878 • Iyana Moore, 2022-present	

# **Field Goal Percentage**

Game	1.	1.000 • 4 Times, Last: Hannah Tuomi, 10-10 vs. UF, 2.24.10
(Min. 10 FGM)	9.	.917 • 3 Times, Last: Ashley Earley, 11-12 at Tenn., 2.13.05
	2024-25	.706 (12-17) • Khamil Pierre vs. Lipscomb, 11.4.24
Season	1.	.723 (292-404) • Chantelle Anderson, 2000-01
(Min. 150 FGM)	10.	.602 (103-171) • Nicole Jules, 2005-06
	2024-25	.580 (69-119) • Khamil Pierre
Career	1.	.651 (1,020-1,568) • Chantelle Anderson, 2000-03
(Min. 400 FGM)	10.	.543 (706-1,301) • Carla Thomas, 2004-07
	Active	.487 (403-824) • Sacha Washington, 2022-present

# **3-Pointers Made**

Game	1.	9 • Iyana Moore, vs. Alabama State, 12.28.21
	5.	7 • 11 Times, Last: Marnelle Garraud at Arkansas, 1.16.23
	2024-25	5 • Madison Greene at South Florida, 11.14.24 5 • Mikayla Blakes vs. Arizona, 11.26.24
Season	1.	95 • Caroline Williams, 2005-06
	10.	80 • Christina Wirth, 2008-09
	2024-25	21 • Mikayla Blakes
Career	1.	276 • Christina Foggie, 2011-14
	10.	171 • Rhonda Blades, 1992-95
	Active	150 • Iyana Moore, 2022-present

# **3-Pointers Attempted**

V

G	Game	1.	17 • Christina Foggie vs. Virginia, 11.23.12	
			17 • Christina Foggie vs. Maryland, 3.28.09	_
		10.	13 • 12 Times, Last: Marnelle Garraud, vs. Georgia, 2.5.23	As
		2024-25	9 • Mikayla Blakes vs. Butler, 11.17.24	Game
			9 • Iyana Moore vs. Appalachian State, 12.1.24	
	Season	1.	225 • Merideth Marsh, 2009-10	
		10.	241 • Aljeanette Bramlett, 1981-82	Seaso
		2024-25	58 • Mikayla Blakes	
	Career	1.	735 • Christina Foggie, 2011-14	
		10.	456 • Michelle Palmisano, 1995-97	Career
		Active	419 • Iyana Moore, 2022-present	

# **3-Point Percentage**

3-90	ητι	Percentage
Game	1.	1.000 • Seven Times, Last: Erin Whalen (5-5) at Ala. 1.21.18
(Min. 5 3PM)	2024-25	.625 (5-8) • Madison Greene at South Florida, 11.14.24 .625 (5-8) • Mikayla Blakes vs. Arizona, 11.26.24
Season	1.	.505 (48-95) • Caroline Williams, 2004-05
(Min. 40 3PA)	10.	.446 (37-83) • Christa Reed, 2016-17
	2024-25	.362 (21-58) • Mikayla Blakes
Career	1.	.465 (238-512) • Caroline Williams, 2004-07
(Min. 100 3PM)	10.	.394 (145-368) • Donna Harris, 1990-94
	Active	.358 (150-419) • Iyana Moore, 2022-present
Free 1	۲hr	ows Made
Game	1.	18 • Ashley McElhiney vs. LSU, 2.15.01
		18 • Wendy Scholtens at Tenn. Tech, 1.11.89
	6.	14 • 5 Times, Last: Chantelle Anderson vs. North Carolina, 3.23.02
	2024-25	7 • Mikayla Blakes vs. Butler, 11.17.24
Season	1.	236 • Wendy Scholtens, 1989-90
	10.	133 • Tiffany Clarke, 2012-13
		133 • Harriet Brumfield, 1981-82
	2024-25	37 • Mikayla Blakes
Career	1.	681 • Wendy Scholtens, 1988-91
	10.	298 • Ashley McElhiney, 2000-03
	Active	202 • Sacha Washington, 2022-present

# **Free Throws Attempted**

е	1.	19 • Ashley McElhiney vs. LSU, 2.15.01
	6.	16 • 6 Times, Last: Sacha Washington vs. Fairfield, 11.12.23
	2024-25	9 • Khamil Pierre vs. Arizona, 11.26.24
on	1.	264 • Wendy Scholtens, 1989-90
	10.	190 • Christina Foggie, 2013-14
	2024-25	43 • Mikayla Blakes
er	1.	785 • Wendy Scholtens, 1988-91
	10.	413 • Dee Davis, 2004-07
	Active	316 • Sacha Washington, 2022-present
		Deveentere

# **Free Throw Percentage**

Game	1.	1.000 • 19 Times, Last: Iyana Moore (10-10) vs Ga., 3.3.24
4	2024-25	1.000 (6-6) • Madison Greene vs. Austin Peay, 11.8.24 1.000 (6-6) • Mikayla Blakes vs. Arizona, 11.26.24
(Min. 10 FTM)		
		1.000 (6-6) • Mikayla Blakes vs. Michigan State, 11.27.24
Season	1.	.938 (61-65) • Christa Reed, 2017-18
	10.	.870 (47-54) • Bella LaChance, 2022-23
	2024-25	.860 (37-43) • Mikayla Blakes
	1.	.868 (681-785) • Wendy Scholtens, 1988-91
(Min. 169 FTM)	5.	.817 (179-219) • Iyana Moore, 2022-present
	10.	.789 (195-247) • Julie Powell, 1991-94
	Active	.810 (192-237) • Iyana Moore, 2022-present
		_

# Rebounds

Gam	Game	1.	22 • Wendy Scholtens vs. Lipscomb, 1.9.90
			22 • Wendy Scholtens vs. Wright State, 12.9.89
			22 • Barbara Brackman vs. Union, 1.4.83
		10.	19 • 6 Times, Last: Jennifer Holmes vs. Florida, 2.25.99
		2024-25	15 • Khamil Pierre vs. Arizona, 11.26.24
	Season	1.	389 • Wendy Scholtens, 1989-90
		10.	283 • Barbara Brackman, 1981-82
		2024-25	87 • Khamil Pierre
	Career	1.	1,272 • Wendy Scholtens, 1988-91
		10.	822 • Chantelle Anderson, 2000-03
		Active	720 • Sacha Washington, 2022-present
	Accie	-	
	Assis	LS	
	Game	1.	17 • Ashley McElhiney at Louisville, 1.2.03
		7.	13 • 5 Times, Last: Jasmine Lister vs. Tenn., 2.9.12
		2024-25	8 • Mikavla Blakes vs. Hampton, 11, 20, 24

	1.	13 · 5 mines, Edst. 5d5mine Eister vs. remi., 2.5.12
	2024-25	8 • Mikayla Blakes vs. Hampton, 11.20.24
on	1.	262 • Cathy Bender, 1981-82
	10.	168 • Jasmine Lister, 2012-13
	2024-25	35 • Mikayla Blakes
er	1.	730 • Dee Davis, 2004-07
	10.	438 • Jordyn Cambridge, 2018-24
	Active	196 • Iyana Moore, 2022-present

# Steals

	Stedi	9	
	Game	1.	11 • Eva Lemeh vs. Murray State, 12.14.80
		6.	8 • 7 Times, Last: Jordyn Cambridge vs. Radford, 12.31.23
		2024-25	7 • Khamil Pierre vs. Arizona, 11.26.24
			7 • Mikayla Blakes vs. Appalachian State, 12.1.24
	Season	1.	129 • Jordyn Cambridge, 2021-22
		10.	87 • Karen Booker, 1989-90
			87 • Jade Huntington, 1989-90
		2024-25	28 • Mikayla Blakes/Khamil Pierre
	Career	1.	351 • Jordyn Cambridge, 2018-24
		10.	221 • Jennifer Risper, 2006-09
		Active	105 • Iyana Moore, 2022-present

# **Blocked Shots**

Game	1.	10 • Angela Gorsica vs. Wingate, 12.28.95 10 • Heidi Gillingham vs. Middle Tennessee, 1.30.92
	4.	8 • 15 Times, Last: Angela Gorsica vs. DePaul, 2.19.97
	2024-25	3 • Jane Nwaba vs. Hampton, 11.20.24
Season	1.	309 • Wendy Scholtens, 1989-90
	10.	241 • Aljeanette Bramlett, 1981-82
	2024-25	7 • Leilani Kapinus/Jane Nwaba
Career	1.	413 • Heidi Gillingham, 1991-94
	10.	112 • Harriet Brumfield, 1982-85
	Active	108 • Sacha Washington, 2022-present

# **Points Per Game**

Season	1.	25.2 (855) • Wendy Scholtens, 1989-90
	10.	19.7 (671) • Harriet Brumfield, 1981-82
	2024-25	5 19.9 (159) • Khamil Pierre
Career	1.	21.3 (122) • Wendy Scholtens, 1988-91
(Min. 100 GP)	10.	12.8 (119) • Karen Booker, 1984-87
	Active	13.2 (76) • Iyana Moore, 2022-present

# **Games Played**

Career

Career	1.	137 • Jessica Mooney, 2007-10
		137 • Chantelle Anderson, 2000-03
	10.	132 • Six times, Last: Tiffany Clarke, 2010-13
	Active	99 • Sacha Washington, 2022-present
		<b>—</b> •••••••
Minut	es	Played
Game	1.	50 • Karen McGinn vs. Auburn, 12.13.78
		50 • Ann Morrow vs. Auburn, 12.13.78
	9.	46 • Chavonne Hammond vs. Kansas, 3.18.00
		46 • Ashley Smith vs. George Washington, 12.22.98
	2024-25	40 • Mikayla Blakes vs. Michigan State, 11.27.24
Season	1.	1,298 • Ashley McElhiney, 2001-02
:	10.	1,179 • Zuzi Klimesova, 2000-01
	2024-25	250 • Mikayla Blakes

1.	4,626 • Jasmine Lister, 2011-14
10.	3,779 • Christina Werth, 2006-09

Active 2,465 • Sacha Washington, 2022-present

 $\mathbb{V}$ 

# **THE LAST TIME WHEN...**

# SCORING

Less than 40 pts	31 • East Tennessee St. • Johnson City, Tenn. • 12.01.22
40-49 pts	49 • Texas A&M • College Station, Texas • 02.15.24
Less than 50 pts & Won	49 • Texas A&M • College Station, Texas • 02.15.24
90-99 pts	94 • Hampton • Nashville, Tenn. • 11.20.24
100+ pts (regulation)	104 • Samford • Nashville, Tenn. • 11.22.24
100+ pts	104 • Samford • Nashville, Tenn. • 11.22.24

#### **OPPONENT SCORING**

Less than 40 pts	37 • Austin Peay • Nashville, Tenn. • 11.08.24
40-49 pts	40 • Appalachian State • Nashville, Tenn. • 12.1.24
Less than 50 pts & Won	44 • East Tennessee St. • Johnson City, Tenn. • 12.01.22
90-99 pts	91 • South Carolina • Columbia, S.C. • 01.28.24
100+ pts (regulation)	106 • South Carolina • Nashville, Tenn. • 01.14.21
100+ pts	106 • South Carolina • Nashville, Tenn. • 01.14.21

#### FIELD GOAL PERCENTAGE

20.0%-29.9%	27.9% (19-68) • Florida • Gainesville, Fla. • 1.22.23
30.0%-39.9%	38.9% (21-54) • Arizona • Palm Springs, Calif. • 11.26.24
30.0%-39.9% & Won	38.9% (21-54) • Arizona • Palm Springs, Calif. • 11.26.24
50.0%-59.9%	50.6% (42-83) • Samford • Nashville, Tenn. • 11.22.24
60.0% or higher	69.2% (36-52) • Air Force • Nashville, Tenn. • 11.30.15

#### **OPPONENT FIELD GOAL PERCENTAGE**

20.0%-29.9%	29.6% (16-54) • Appalachian State • Nashville, Tenn. • 12.1.24
20.0%-29.9% & won	27.4% (17-62) • East Tenn. St. • Johnson City, Tenn. • 12.1.22
30.0%-39.9%	37.9% (22-58) • Samford • Nashville, Tenn. • 11.22.24
30.0%-39.9% & won	39.0% (23-59) • NC State • Raleigh, N.C. • 11.29.23
50.0%-59.9%	52.5% (31-59) • Tennessee • Nashville, Tenn. • 2.18.24
60.0% or higher	66.7% (28-42) • Georgia • Nashville, Tenn. • 2.5.23

#### FREE THROW PERCENTAGE

Less than 50.0%	37.5% (3-8) • South Florida • Tampa, Fla. • 11.14.24
90.0%-99.9%	92.3% (12-13) • South Carolina • Columbia, S.C. • 1.28.24
1.000%	15-15 • Appalachian State • Nashville, Tenn. • 12.1.24
1.000% w/ 10 or more ma	ikes 15-15 • Appalachian State • Nashville, Tenn. • 12.1.24

#### OPPONENT FREE THROW PERCENTAGE

Less than 50.0%	28.6% (4-14) • Austin Peay • Nashville, Tenn. • 11.08.24
90.0%-99.9%	91.3% (21-23) • Kansas • Lawrence, Kan. • 12.2.24
1.000%	3-3 • South Florida • Tampa, Fla. • 11.14.24
1.000% w/ 10 or more makes	12-12 • Texas A&M • College Station, Texas • 2.10.22

#### BASKETS MADE

40+ field goals made	42 • Samford • Nashville, Tenn. • 11.22.24
10-14 3-point field goals made	13 • Appalachian State • Nashville, Tenn. • 12.1.24
15+ 3-point field goals made	17 • Alabama State • Nashville, Tenn. • 12.28.21
Did not make a 3-pointer	0-9 • Butler • Indianapolis • 12.7.23
Made 20+ free throws	23 (23-31) • Arizona • Palm Springs, Calif. • 11.26.24
Made less than five free throws	s 3 (3-8) • South Florida • Tampa, Fla. • 11.14.24
Made 5-10 free throws	10 (10-12) • Hampton • Nashville, Tenn. • 11.20.24

#### **OPPONENT BASKETS MADE**

40+ field goals made	42 • South Carolina • Nashville, Tenn. • 1.14.21
10-14 3-point field goals made	11 • Samford • Nashville, Tenn. • 11.22.24
15+ 3-point field goals made	16 • Alabama • Tuscaloosa, Ala. • 2.16.23
Did not make a 3-pointer	0-8 • Ole Miss • Nashville, Tenn. • 2.20.22
Made 20+ free throws	20 (20-24) • Ole Miss • Nashville, Tenn. • 2.1.24
Made less than five free throws	4 (4-8) • Samford • Nashville, Tenn. • 11.22.24
Made 5-10 free throws 5 (5-8	3) • Appalachian State • Nashville, Tenn. • 12.1.24

#### REBOUNDS

10-20 rebounds	20 • Georgia • Nashville, Tenn. • 2.5.23
21-29 rebounds	29 • Ole Miss • Nashville, Tenn. • 02.1.24
40-44 rebounds	40 • Arizona • Palm Springs, Calif. • 11.26.24
45-49 rebounds	48 • Appalachian State • Nashville, Tenn. • 12.1.24
50+ rebounds	56 • Samford • Nashville, Tenn. • 11.22.24
20+ rebound margin	+27 • Austin Peay • Nashville, Tenn. • 11.08.24
30+ rebound margin	+30 • Samford • Nashville, Tenn. • 11.22.24

#### **OPPONENT REBOUNDS**

V

21-29 rebounds	26 • Samford • Nashville, Tenn. • 11.22.24
40-44 rebounds	43 • South Florida • Tampa, Fla. • 11.14.24
45-49 rebounds	48 • Michigan State • Palm Springs, Calif. • 11.27.24
50+ rebounds	50 • NC State • Raleigh, N.C. • 11.29.23
20+ rebound margin	+22 • LSU • Nashville, Tenn. • 2.8.24

STEALS	
0-5 steals	3 • South Carolina • Columbia, S.C. • 1.28.24
10-15 steals	14 • Appalachian State • Nashville, Tenn. • 12.1.24
16-19 steals	19 • Arizona • Palm Springs, Calif. • 11.26.24
20+ steals	25 • UCLA • Boston, Mass. • 11.26.95

# **OPPONENT STEALS**

0-5 steals	3 • Appalachian State • Nashville, Tenn. • 12.1.24
10-15 steals	14 • Michigan State • Palm Springs, Calif. • 11.27.24
15-19 steals	17 • Florida • Nashville, Tenn. • 1.7.24
20+ steals	22 • UCLA • Boston, Mass. • 11.26.95

# ASSISTS

0-9 assists	6 • South Florida • Tampa, Fla. • 11.14.24	
15-19 assists	17 • Michigan State • Palm Springs, Calif. • 11.27.24	
20-25 assists	23 • Appalachian State • Nashville, Tenn. • 12.1.24	
25-30 assists	29 • Kentucky • Lexington, Ky. • 1.11.24	

#### **OPPONENT ASSISTS**

0-9 assists	8 • Appalachian State • Nashville, Tenn. • 12.1.24
15-19 assists	15 • Michigan State • Palm Springs, Calif. • 11.27.24
20-25 assists	20 • South Carolina • Columbia, S.C. • 1.28.24

#### TURNOVERS

5–10 turnovers	6 • Appalachian State • Nashville, Tenn. • 12.1.24
20-24 turnovers	21 • Michigan State • Palm Springs, Calif. • 11.27.24
25-29 turnovers	25 • Florida • Nashville, Tenn. • 1.7.24
30-40 turnovers	37 • UCLA • Boston, Mass. • 11.26.95

#### **OPPONENT TURNOVERS**

5-10 turnovers	6 • South Carolina • Columbia, S.C. • 1.28.24
20-24 turnovers	21 • Appalachian State • Nashville, Tenn. • 12.1.24
25-29 turnovers	26 • Arizona • Palm Springs, Calif. • 11.26.24
30-40 turnovers	30 • Butler • Nashville, Tenn. • 11.17.24

#### **BLOCKED SHOTS**

O Blocks	0 • South Florida • Tampa, Fla. • 11.14.24
5-9 blocked shots	6 • Hampton • Nashville, Tenn. • 11.20.24

#### **OPPONENT BLOCKED SHOTS**

O Blocks	O • Butler • Nashville, Tenn. • 11.17.24
5-9 blocked shots	7 • Michigan State • Palm Springs, Calif. • 11.27.24
10+ blocked shots	14 • South Carolina • Nashville, Tenn. • 1.19.23

#### MARGIN OF VICTORY

1 point	vs. Lipscomb (72-71) • Nashville, Tenn. • 12.18.22	
2 points	vs. UT Martin (70-68) • Martin, Tenn. • 11.9.23	
10-19 points	11 • Arizona (71-60) • Palm Springs, Calif. • 11.26.24	
20-30 points	29 • Butler (81-52) • Nashville, Tenn. • 11.17.24	
Back-to-back 20+ points	49 • Hampton (94-45) • Nashville, Tenn. • 11.20.24	
	45 • Samford (104-59) • Nashville, Tenn. • 11.22.24	
30–39 points	32 • FDU (73-41) • Nashville, Tenn. • 12.29.23	
Back-to-back 30+ points	49 • Hampton (94-45) • Nashville, Tenn. • 11.20.24	
	45 • Samford (104-59) • Nashville, Tenn. • 11.22.24	
40-49 points	45 • Samford (104-59) • Nashville, Tenn. • 11.22.24	
Back-to-back 40+ points	49 • Hampton (94-45) • Nashville, Tenn. • 11.20.24	
	45 • Samford (104-59) • Nashville, Tenn. • 11.22.24	
<b>50+ points</b> 54	Appalachian State (94-40) • Nashville, Tenn. • 12.01.24	
Back-to-back 50+ points	52 • Lipscomb (102-50) • Memorial Gym • 11.04.24	
	56 • Austin Peay (93-37) • Nashville, Tenn. • 11.08.24	
Single-overtime win	vs. Lipscomb (72-71) • Nashville, Tenn. • 12.18.22	
Double-overtime win	at Florida (106-98) • Gainesville, Fla. • 2.6.11	
Triple-overtime win	NEVER OCCURRED	

#### **OPPONENT MARGIN OF VICTORY**

1 point	vs. Florida (53-52) • Greenville, S.C. • 3.3.22
2 points	vs. Missouri (65-63) • Nashville, Tenn. • 1.14.24
20-30 points	25 • Tennessee • Nashville, Tenn. • 2.18.24
Back-to-back 20+ points	25 • LSU (88-63) • Baton Rouge, La. • 1.1.23
	21 • Ole Miss (74-53) • Oxford, Miss. • 1.5.23
30–39 points	37 • Alabama (98-61) • Tuscaloosa, Ala. • 1.26.20
40-49 points	48 • South Carolina (96-48) • Nashville, Tenn. • 1.19.23
50+ points	55 • South Carolina () • Columbia, S.C. • 01.24.22
Single-overtime win	Alabama (77-71) • Nashville, Tenn. • 2.6.22
Double-overtime win	Auburn (96-93) • Auburn, Ala. • 1.20.90
Triple-overtime win	NEVER OCCURRED



# LAST TIME...

A DORE SCORED 20 OR MORE PTS Mikayla Blakes • 20 Pts vs. App. State • 12.01.24

TWO DORES SCORED 20 OR MORE PTS Khamil Pierre • 25 Pts vs. Arizona • 11.26.24 Mikayla Blakes · 23 Pts vs. Arizona · 11.26.24

AN OPPONENT SCORED 20 OR MORE PTS Grace VanSlooten, Michigan St. • 25 Pts • 11.27.24 Julia Ayrault, Michigan St. • 24 Pts • 11.27.24

TWO OPPONENTS SCORED 20 OR MORE PTS Grace VanSlooten, Michigan St. • 25 Pts • 11.27.24 Julia Ayrault, Michigan St. • 24 Pts • 11.27.24

A DORE SCORED 30 OR MORE PTS Iyana Moore • 37 Pts at Kentucky • 1.11.24

AN OPP. SCORED 30 OR MORE PTS Aliyah Matharu, Florida • 35 Pts • 3.7.24

DORE COLLECTED 15 OR MORE REBS Khamil Pierre • 15 Reb vs. Arizona • 11.26.24

AN OPP. COLLECTED 15 OR MORE REBS Angel Reese, LSU • 16 Reb • 2.8.24

A DORE COLLECTED 10 OR MORE AST Jordyn Cambridge • 12 Ast at Kentucky • 1.11.24

AN OPP. COLLECTED 10 OR MORE AST Alexis Morris, LSU • 12 Ast • 1.1.23

A DORE HAD FIVE OR MORE STL Mikayla Blakes • 7 Stl vs. App. State • 12.01.24

AN OPP. COLLECTED FIVE OR MORE STL Grace VanSlooten, Michigan State • 5 Stl • 11.27.24

A DORE HAD FIVE OR MORE BLK Sacha Washington • 6 Blk vs. Dayton • 12.20.23

AN OPP. COLLECTED FIVE OR MORE BLK L'or Mputu, South Florida • 6 Blk • 11 .14.24

<u>A DORE MADE 10-PLUS FG</u> Khamil Pierre • 10 FGM vs. Arizona • 11.25.24

A DORE MADE 10-PLUS FG IN BACK-TO-BACK GAMES Khamil Pierre • 10 FGM vs. Samford • 11.22.24 10 FGM vs. Arizona • 11.26.24

AN OPP. MADE 10 OR MORE FG Grace VanSlooten, Michigan State • 11 FGM • 11.27.24

A DORE ATTEMPTED 20 OR MORE FG Iyana Moore • 20 FGA vs. Michigan State • 11.27.24

AN OPP. ATTEMPTED 20 OR MORE FG Aliyah Matharu, Florida • 25 FGA • 3.7.24

A DORE MADE 10 OR MORE FREE THROWS Iyana Moore • 11 FTM vs. Georgia • 3.3.24

AN OPP. MADE 10 OR MORE FREE THROWS Diamond Battles, Georgia • 10 FTM • 2.5.23

<u>A DORE MADE 5 OR MORE 3-PT FG</u> Mikayla Blakes • 5 3PT FGM vs. Arizona • 11.26.24

AN OPP. MADE 5 OR MORE 3-PT FG Sadie Stetson, Samford • 5 3PT FGM • 11.22.24

VANDY HAD 5 OR PLAYERS IN DBL FIGURES Five Players • vs. App. State • 12.01.24

AN OPP. HAD 5 OR PLAYERS IN DBL FIGURES LSU • Five Players • 2.8.24

VANDY PLAYER HAD A DOUBLE-DOUBLE Khamil Pierre • 21 pt, 12 reb vs. Samford • 11.22.24

A DORE HAD CONSECUTIVE DOUBLE-DOUBLES Khamil Pierre • 3-Straight Games 25 pts, 15 reb vs. Arizona • 11.26.24 21 pts. 12 reb vs. Samford • 11.22.24 15 pts, 12 reb vs. Hampton • 11.20.24

AN OPP. HAD A DOUBLE-DOUBLE Javyn Nicholson, Georgia • 15 pts, 11 reb • 2.11.24

VANDY HAD 2 PLAYERS POST A DOUBLE-DOUBLE vs. Samford • 11.22.24 Khamil Pierre • 21 pts, 12 reb Leilani Kapinus • 11 pts, 10 reb

AN OPP. HAD 2 PLAYERS POST A DOUBLE-DOUBLE Michigan State • 11.27.24 Grace VanSlooten • 25 pts, 10 reb Julia Ayrault • 24 pts, 12 reb

VANDY HAD 3 PLAYERS POST A DBL-DBL vs. Western Kentucky • 11.15.23 Sacha Washington • 18 pts, 10 reb Jordyn Oliver • 15 pts, 10 reb Jordyn Cambridge • 11 pts, 13 reb

VANDY PLAYER HAD A TRIPLE-DOUBLE Jordyn Cambridge • vs. Texas A&M • 3.2.23 15 reb, 13 pts, 10 ast

V

ALL VANDY PLAYERS THAT PLAYED SCORED 9 players vs. Arizona • 11.26.24

SCORING 100+ POINTS

ALLOWING 40-49 POINTS

ALLOWING 50-59 POINTS

ALLOWING 60-69 POINTS

ALLOWING 70-79 POINTS

ALLOWING 80-89 POINTS

GAME DECIDED BY 1-POINT

GAME DECIDED BY 2-3 POINTS

GAME DECIDED BY 4-5 POINTS

GAME DECIDED BY 6-9 POINTS

GAME DECIDED BY 10-19 POINTS

GAME DECIDED BY 20-29 POINTS

GAME DECIDED BY 30-39 POINTS

GAME DECIDED BY 40-49 POINTS

HIGHER FIELD GOAL PERCENTAGE

LOWER FIELD GOAL PERCENTAGE

SAME FIELD GOAL PERCENTAGE

SHOOTING LESS THAN 30%

OPP. SHOOTING LESS 30%

OPP. SHOOTING 30-39%

OPP. SHOOTING 40-49%

MORE MADE 3-PT THAN OPP.

SAME 3-PT MAKES AS OPP.

FEWER MADE 3-PT THAN OPP.

MAKING BETWEEN 5-9 3-PT FG

MAKING FEWER THAN FIVE 3-PT FG

ALLOWING FEWER THAN 5 3-PT FG

ALLOWING BETWEEN 5-9 3-PT EG

OPP. SHOOTING 50+%

MAKING 10+ 3-PT FG

ALLOWING 10+ 3-PT FG

SHOOTING 30-39%

SHOOTING 40-49%

SHOOTING 50+%

GAME DECIDED BY 50+ POINTS

ALLOWING 39-OR-FEWER POINTS

ALLOWING 90-OR-MORE POINTS

3-0

4-0

0-0

5-0

2-1

1-0

O-1

7-0

1-0

6-1

1-0

1-0

1-1

RECORD WHEN	
2024-25 OVERALL	8-
AT HOME	6-
ON THE ROAD	1-
NEUTRAL GAMES	1
IN OVERTIME	0-
IN DOUBLE OVERTIME	0-
AFTER A WIN	6
AFTER A LOSS	1-
LEADING AT HALFTIME	7-
TRAILING AT HALFTIME	0
TIED AT HALFTIME	0-
LEADING AFTER 1ST QUARTER	7
TRAILING AFTER 1ST QUARTER	1-
TIED SCORE AFTER 1ST QUARTER	0-
OUTSCORING OPP. IN 2ND HALF	7-
OUTSCORED BY OPP. IN 2ND HALF	1
SCORING SAME PTS IN 2ND HALF	0-
LEADING WITH 5 MIN. REMAINING	8
TRAILING WITH 5 MIN. REMAINING	0-
TIED WITH 5 MIN. REMAINING	0-
SCORING FEWER THAN 50 POINTS	0-
SCORING 50-59 POINTS	0-
SCORING 60-69 POINTS	1-
SCORING 70-79 POINTS	1
SCORING 80-89 POINTS	1-
SCORING 90-99 POINTS	3-

VANDERBILT WOMEN'S BASKETBALL GAME NOTES GAME 10 • at Miami

8-1	MAKING MORE FREE THROWS	7-0
6-0	MAKING FEWER FREE THROWS	0-1
1-0	MAKING SAME FREE THROWS	1-0
1-1	MAKING FEWER THEN 10 FREE THROWS	1-0
0-0	MAKING 10-19 FREE THROWS	5-1
0-0	MAKINGS 20+ FREE THROWS	2-0
6-1	OPP. MAKES 0-10 FREE THROWS	6-0
1-0	OPP. MAKES 10-19 FREE THROWS	2-1
7-0	OPP. MAKES 20+ FREE THROWS	0-0
O-1	OUTREBOUNDING OPP.	7-0
0-0	OUTREBOUNDED BY OPP.	1-1
7-1	SAME TOTAL OF REBOUNDS	0-0
1-O	FEWER THAN 10 ASSISTS	1-0
0-0	10-19 ASSISTS	4-1
7-0	20+ ASSISTS	3-0
1-1	NO BLOCKS	0-0
0-0	1-4 BLOCKS	5-1
8-1	5+ BLOCKS	3-0
0-0	COMMITTING FEWER TURNOVERS	<u> </u>
0-0	COMMITTING MORE TURNOVERS	0-0
0-0	COMMITTING SAME TURNOVERS	0-0
0-0	FORCING FEWER THAN 10 TURNOVERS	0-0
1-O	FORCING 10-19 TURNOVERS	0-0
1-1	FORCING 20+ TURNOVERS	8-1
1-0	IN DAY GAMES	<u> </u>
3-0	IN NIGHT GAMES	4-0
2-0	ON SUNDAY	2-0
1-O	ON MONDAY	1-0
3-0	ON TUESDAY	1-0
3-0	ON WEDNESDAY	1-1
1-O	ON THURSDAY	1-0
O-1	ON FRIDAY	2-0
0-0	ON SATURDAY	0-0
0-0	IN NOVEMBER	<u>0_0</u> 7-1
0-0	IN DECEMBER	1-0
0-0	IN JANUARY	0-0
0-0	IN FEBRUARY	0-0
O-1	IN MARCH	0-0
2-0	VS. SEC	0-0
1-O	VS. SEC AT MEMORIAL GYM	0-0
0-0	VS. SEC ON THE ROAD	0-0
2-0	VS. RANKED OPPONENTS	0-0
3-0	WINNING THE OPENING TIP	<u> </u>
7-0	LOSING THE OPENING TIP	2-0
1-1	WEARING WHITE	3-1
0-0	WEARING VANDY SCRIPT WHITE	1-0
0-0	WEARING GOLD	1-0
2-0	WEARING BLACK	2-0
2-1	WEARING BEACK	2 0 1-0
4-0	WEARING PLAY4KAY JERSEY	0-0
2-0	WEATING I LATTICAT JERGET	5.0



# VANDERBILT WOMEN'S BASKETBALL GAME NOTES

GAME 10 • at Miami

# 2024-25 GAME LEADERS

OPPONENT	DATE	SCORE	W/L	POINTS	REBOUNDS	ASSISTS	STEALS	BLOCKS
Lipscomb	11-04-24	102-50	W	Pierre (25)	Pierre (14)	Blakes (5)	Greene (6)	Mitchell (1)
Austin Peay	11-08-24	93-37	W	Blakes/Moore (16)	Pierre (10)	Greene/Moore (3)	Blakes (3)	Kapinus/Makurat/Nwaba (2)
at South Florida	11-14-24	62-49	W	Pierre (17)	Pierre (10)	Oliver (3)	Blakes/Oliver (2)	
Butler	11-17-24	81-52	W	Blakes (29)	Pierre (8)	Oliver (6)	Pierre (4)	Kapinus/Nwaba (1)
Hampton	11-20-24	94-45	W	Blakes (22)	Pierre (12)	Blakes (8)	Blakes/Pierre (3)	Nwaba (3)
Samford	11-22-24	104-59	W	Pierre (21)	Pierre (12)	Greene/Kapinus (6)	Kapinus/Pierre (4)	Blakes/Kapinus/Mitchell (1)
vs. Arizona	11-26-24	71-60	W	Pierre (25)	Pierre (15)	Blakes/Moore (4)	Pierre (7)	Kapinus (2)
vs. Michigan State	11-27-24	70-78	L	Pierre (19)	Mitchell/Oliver/Pierre (6)	Oliver/Pierre (4)	Pierre (4)	Kapinus/Mitchell/Oliver (1)
Appalachian State	12-01-24	94-40	W	Blakes (20)	Kapinus/Pissott (7)	Blakes (6)	Blakes (7)	Nwaba (1)
at Miami (Fla.)	12-04-24							
Evansville	12-14-24							
at Dayton	12-19-24							
West Georgia	12-21-24							
Alabama A&M	12-29-24							
Georgia	01-02-25							
Kentucky	01-05-25							
at Ole Miss	01-09-25							
at LSU	01-13-25							
Tennessee	01-19-25							
Arkansas	01-23-25							
at Alabama	01-26-25							
at Florida	01-30-25							
Ole Miss	02-02-25							
at Texas	02-06-25							
Mississippi State	02-13-25							
at Auburn	02-16-25							
at Oklahoma	02-20-25							
South Carolina	02-23-25							
Texas A&M	02-27-25							
at Missouri	03-02-25							

POINTS		REBOUNDS		ASSISTS		STEALS		BLOCKS	
Khamil Pierre	5 (4-1)	Khamil Pierre	8 (7-1)	Mikayla Blakes	4 (4-0)	Khamil Pierre	5 (4-1)	Lelilani Kapinus	5 (4-1)
Mikayla Blakes	4 (4-0)	Leilani Kapinus	1 (1-0)	Jordyn Oliver	3 (2-1)	Mikayla Blakes	4 (4-0)	Jane Nwaba	4 (4-0)
Iyana Moore	1 (1-0)	Justine Pissott	1 (1-0)	Madison Greene	2 (2-0)	Madison Greene	1 (1-0)	Aiyana Mitchell	3 (2-1)
		Aiyana Mitchell	1 (0-1)	Iyana Moore	2 (2-0)	Leilani Kapinus	1 (1-0)	Mikayla Blakes	1 (1-0)
		Jordyn Oliver	1 (0-1)	Leilani Kapinus	1 (1-0)	Jordyn Oliver	1 (1-0)	Aga Makurat	1 (1-0)
		•		Khamil Pierre	1 (0-1)	•	. ,	Jordyn Oliver	1 (0-1)

# 2024-25 GAME HIGHS & LOWS

HIGHS	5
-------	---

 $\mathbb{V}$ 

104	vs. Samford (11/22/24)
43	vs. Lipscomb (11/4/24)
83	vs. Samford (11/22/24)
13	vs. Appalachian St. (12/1/24)
38	vs. Appalachian St. (12/1/24)
23	vs. Austin Peay (11/8/24)
	vs. Arizona (11/26/24)
31	vs. Arizona (11/26/24)
56	vs. Samford (11/22/24)
23	vs. Samford (11/22/24)
	vs. Appalachian St. (12/1/24)
19	vs. Arizona (11/26/24)
8	vs. Austin Peay (11/8/24)
23	vs. Arizona (11/26/24)
22	vs. Michigan State (11/27/24)
	43 83 13 38 23 31 56 23 19 8 23

# LOWS

Points	62	at South Florida (11/14/24)
FG Made	21	vs. Arizona (11/26/24)
FG Attempts	54	vs. Arizona (11/26/24)
3-Pt FG Made	3	vs. Michigan State (11/27/24)
3-PT FG Attempts	14	vs. Arizona (11/26/24)
		vs. Michigan State (11/27/24)
FT Made	3	at South Florida (11/14/24)
FT Attempts	8	at South Florida (11/14/24)
Rebounds	33	vs. Butler (11/17/24)
Assists	6	at South Florida (11/14/24)
Steals	8	at South Florida (11/14/24)
Blocks	0	at South Florida (11/14/24)
Turnovers	6	vs. Appalachian St. (12/1/24)
Fouls	11	at South Florida (11/14/24)
		vs. Hampton (11/20/24)

 $\mathbb{V}$ 

GAME 10 • at Miami

# **VANDERBILT STATS**

# **BENCH PRODUCTION**

Game	VU-OPP	Diff.	Top Bench Scorer
Lipscomb	31-25	+6	Madison Greene, 14
Austin Peay	35-12	+23	Madison Greene, 13
at South Fla.	6-32	-26	Makurat/Mitchell/Moore, 2
Butler	17-18	-1	Aiyana Mitchell, 6
Hampton	33-18	+15	Madison Greene, 11
Samford	43-18	+25	Madison Greene, 16
vs. Arizona	15-6	+9	Leilani Kapinus, 7
vs. Michigan	St. 7-9	-2	Aiyana Mitchell, 6
<u>Appalachian</u>	St. 31-24	+7	Aga Makurat, 7
Total	218-162	+56	Madison Greene, 60
AVG.	24.2-18.0	+6.2	Madison Greene, 12.0 ppg

SPECIALT	Y STAT	S	2nd	
Game	Paint	Off TO	Chance	Fastbreak
Lipscomb	70-22	22-8	23-8	27-3
Austin Peay	42-20	33-10	20-4	24-1
at South Fla.	28-24	19-12	12-7	3-4
Butler	30-20	41-13	10-7	14-7
Hampton	46-28	36-12	19-4	13-6
Samford	60-22	24-3	28-9	26-9
vs. Arizona	20-40	29-19	17-13	9-8
vs. Michigan St	. 42-48	23-20	14-16	26-9
Appalachian St	. 38-22	33-7	21-7	21-2
Total	376-246	260-104	164-75	163-49
AVG.	41.8-27.3	28.9-11.6	18.2-8.3	18.1-5.4

 $\mathbb{V}$ 

# 2024-25 GAME COMPARISON

																			_
Opponent	1st	2nd	3rd	4th	Final	Mar	Total FG	FG Pct	3-Pointers	3FG Pct	Free Throws	FT Pct	Rebs	Mar	Ast	TOver	Block	Steal	Fouls
Lipscomb	31-15	22-10	<b>28</b> -14	21-11	<b>102</b> -50	+52	<b>43</b> -81/17- <b>61</b>	.531/.279	<b>5</b> -17/6- <b>35</b>	.294/.171	11-14/ <b>10-17</b>	.786/.588	54/32	+22	17/6	12/23	1/2	15/ <b>2</b>	15/17
Austin Peay	24-16	<b>28</b> -10	26-4	15-7	93- <b>37</b>	+56	32-71/ <b>15</b> -52	.451/.288	6-17/ <b>3</b> -14	.353/.214	<b>23</b> -30/4-14	.767/ <b>.286</b>	55/28	+27	15/6	12/25	8/2	10/6	15/27
at South Florida	19-17	<b>15</b> -9	20-11	8-12	<b>62</b> -49	+13	26-68/21-57	<b>.382</b> /.368	7-28/4-18	.250/.222	3-8/3-3	.375/1.000	37/43	-6	6/13	12/23	0/8	8/5	11/14
Butler	17-8	20-12	22-16	22-16	81-52	+19	29- <b>57</b> /18- <b>47</b>	.509/.383	8-18/8-18	.444/.444	15-19/8-11	.789/.727	33/25	+8	18/12	21/ <b>30</b>	2/0	17/12	16/16
Hampton	23- <b>21</b>	28-7	25-4	18-13	94-45	+49	38-70/18-49	.543/.367	8-25/ <b>3-12</b>	.320/.250	10-12/6-8	.833/.750	40/24	+16	22/9	<b>11</b> /24	6/1	11/7	<i>11</i> /15
Samford	19- <b>21</b>	24-8	23-16	38-14	104-59	+45	42- <b>83</b> /22-56	.506/.393	8-19/ <b>11</b> -29	.421/.379	12-20/4-8	.600/.500	<b>56</b> /26	+30	<b>23</b> /16	11/22	3/2	17/8	17/19
vs. Arizona	15-7	16-11	19- <b>19</b>	21- <b>23</b>	71-60	+11	<b>21-54/25-</b> 58	.389/ <b>.431</b>	6- <b>14</b> /4-16	.429/.250	<b>23-31</b> /6-11	.742/.545	40/33	+7	12/12	<b>23</b> /26	2/2	<b>19</b> /11	<b>19</b> /22
vs. Michigan Stat	te 19-16	8-13	22-16	21-33	70-78	-8	26-64/28-65	.496/.431	3-14/4-12	<b>.214</b> /.333	15-20/18-25	.750/.720	34/48	-14	17/15	21/24	3/7	15/14	22/21
Appalachian Stat	te 33-2	18- <b>13</b>	<b>14</b> -16	29-9	94-40	+54	33-77/16-54	.429/.296	<b>13-38/3-</b> 16	.342/.188	15-15/5-8	1.000/.625	48/36	+12	23/8	6/21	1/3	14/3	10/15
at Miami																			
Evansville																			
at Dayton																			
West Georgia																			
Alabama A&M																			
Georgia																			
Kentucky																			
at Ole Miss																			
at LSU																			
Tennessee																			
Arkansas																			
at Alabama																			
at Florida																			
Ole Miss																			
at Texas																			
Mississippi State																			
at Auburn																			
at Oklahoma																			
South Carolina																			
Texas A&M																			
at Missouri																			
SEASON TOTAL	200-123	179-93	199-116	193-138	677-430	+301	290-625/180-499	.464/.361	64-190/46-170	.337/.271	127-169/64-105	.751/.610	397/295	+102	153/97	129/218	26/27	126/72	138/164
SEASON AVG	22.2-13.6	19.9-10.3	22.1-12.9	21.4-15.3	84.6-53.8	+33.4	32.2-69.4/20.0-55.4		7.1-21.1/5.1-18.9		14.1-18.8/7.1-11.7		44.1/32.8	+11.3	17.0/10.8	14.3/24.2	2.9/3.0	14.0/8.0	15.3/18.2
																SEA	SON HI	GH   SEAS	ONIOW

SEASON HIGH | SEASON LOW

# **2024-25 GAME-BY-GAME STATS**

				Tota	I	3-Point	ers	Free th	rows		Rebo	ounds	;							
Opponent	Date	Score		FG-FGA	РСТ	3FG-3FGA	РСТ	FT-FTA	РСТ	OFF	DEF	тот	AVG	PF	Α	то	BLK	STL	PTS	AVG
Lipscomb	11/04/2024	102-50	W	43-81	.531	5-17	.294	11-14	.786	22	32	54	54.0	17	17	12	1	15	102	102.0
Austin Peay	11/08/2024	93-37	W	32-71	.451	6-17	.353	23-30	.767	21	34	55	54.5	15	15	12	8	10	93	97.5
at South Fla.	11/14/2024	62-49	W	26-68	.382	7-28	.250	3-8	.375	12	25	37	48.7	11	6	12	0	8	62	85.7
Butler	11/17/2024	81-52	W	29-57	.509	8-18	.444	15-19	.789	13	20	33	44.8	16	18	21	2	17	81	84.5
Hampton	11/20/2024	94-45	W	38-70	.543	8-25	.320	10-12	.833	15	25	40	43.8	11	22	11	6	11	94	86.4
Samford	11/22/2024	104-59	W	42-83	.506	8-19	.421	12-20	.600	27	29	56	45.8	17	23	11	3	17	104	89.3
vs Arizona	11/26/2024	71-60	W	21-54	.389	6-14	.429	23-31	.742	15	25	40	45.0	19	12	23	2	19	71	86.7
vs Michigan St.	11/27/2024	70-78	L	26-64	.406	3-14	.214	15-20	.750	14	20	34	43.6	22	17	21	3	15	70	84.6
App State	12/01/2024	94-40	W	33-77	.429	13-38	.342	15-15	1.000	18	30	48	44.1	10	23	6	1	14	94	85.7
Total		771		290-625	.464	64-190	.337	127-169	.751	157	240	397	44.1	138	153	129	26	126	771	85.7
Opponents		470		180-499	.361	46-170	.271	64-105	.610	97	198	295	32.8	164	97	218	27	72	470	52.2

# **Vanderbilt Averages**

Games Played	Points/ game	FG Pct	3FG Pct	FT Pct	Rebounds/ game	Assists/ game	Turnovers/ game	Assist/Turnover ratio	Steals/ game	Blocks/ game
9	85.7	46.4	33.7	75.1	44.1	17.0	14.3	1.2	14.0	2.9

V



# THE SHEA RALPH FILE

## Head Coach Vanderbilt (2021-Current)

- 59-49 overall record in four seasons at Vanderbilt

- Guided Vanderbilt to its first NCAA Tournament bid since the 2014 NCAA Tournament in 2023-24 and posted the Dores' first NCAA Tournament victory since 2013
- Posted the largest win improvement from one season to next in school history during the 2023-24 season, as Vandy's 23 victories marked an 11-win improvement from 2022-23
- Led Vanderbilt to its first postseason bid since the 2013-14 campaign with an appearance in the 2022 WNIT in her debut season in 2021-22

- Guided Vandy to a school record six SEC road wins in '23-'24

- Five players have earned All-SEC honors under Ralph

# Assistant Coach

UConn (2008-2021) - 462-22 in 13 seasons as an assistant coach at UConn - Won Six NCAA National Championships - 12 Final Four Appearances - 16 Conference Titles - Coached 21 WNBA Draft Picks, 9 top-5 picks, three No. 1 picks

# Assistant Coach

Pittsburgh (2003-2008) - 86-66 in five seasons as an assistant coach at Pittsburgh - 2008 Sweet 16 Appearance - Two NCAA Tournament Appearances (2007 & 08) - 2006 WNIT Final Four

# Player

UConn (1996-2001) - Drafted by Utah Starzz in 2001 WNBA Draft - Scored 1,678 career points, Ranks 8th in UConn history - Won 2000 NCAA National Championship - 2000 NCAA Women's Final Four MVP - 2000 Big East Player of the Year - 2000 All-American - 2000 Sports Illustrated Women's College Player of the Year

- Honda Award Winner

# SHEA RALPH HEAD COACH FOURTH SEASON UConn - '01

Shea Ralph was named the sixth head coach in Vanderbilt women's basketball history on April 13, 2021. The 2024-25 campaign marks her fourth season leading the Commodores.

Ralph orchestrated one of the biggest turnarounds in program history during the 2023-24 season, as the Commodores went from being projected last in the SEC preseason polls to earning the program's first bid into the NCAA Tournament in 10 seasons.

Vanderbilt went 23-10 in Year 3 under Ralph's direction, as the Commodores made their first appearance in the NCAA Tournament since the 2013-14 campaign. The 23 wins marked an 11-win improvement from a season ago, which is the second-largest win improvement from one season to the next in program history.

The Commodores went out and proved the preseason prognosticators wrong in 2023-24, as Vandy finished sixth in the SEC after being picked 13th in the Preseason SEC Coaches Poll and 14th in the Preseason SEC Media Poll. The Dores went 9-7 in SEC play and won a program-record six road SEC games. The nine SEC wins were the most for Vanderbilt since the 2012-13 campaign. The Commodores earned the No. 6 seed in the 2024 SEC Women's Basketball Tournament, which was the program's highest seed at the SEC Tournament since 2011.

Vanderbilt's at-large bid into the 2024 NCAA



Tournament marked the second time in her three seasons that Ralph has led the Commodores to the postseason.

A total of three Commodores earned All-SEC honors in Year 3 under Ralph. Iyana Moore made her first appearance on the All-SEC second team, while Jordyn Cambridge was named to the All-SEC defensive team for a school-record third time. Khamil Pierre was named to the All-SEC freshman team, making her the third Commodore to earn a spot on the team under Ralph, joining Moore and Sacha Washington. Pierre also was named SEC Freshman of the Week a program record five times during the season.

Vanderbilt's hard-nosed and gritty approach helped the Commodores become one of the elite defensive teams in the SEC, as Vandy ranked third in steals per game at 10.2 steals. The Dores' 315 steals during the 2023-24 campaign are the third-most in a season in program history.

Vanderbilt was hit hard with a plethora of preseason injuries to begin the 2022-23 campaign. Coach Ralph was able to rally the Commodores and record a second-straight double-digit win season, marking the first time in six years that Vandy has posted back-to-back double-digit win campaigns.

During the 2022-23 campaign, Ralph guided Vanderbilt to a winning record inside Memorial Gymnasium for the 38th time in the last 40 seasons. The Commodores won nine games at Memorial Gym, which included victories over Texas A&M, Arkansas, and Kentucky.

Ralph was key in the development of Ciaja Harbison, who transferred into the program for her graduate season and become one of the most prolific scorers in the SEC. Harbison earned second team All-SEC honors after averaging 19.6 points per game and shot 40.6% from the field. The only player in the SEC to score 40 points in a game this season, Harbison had three outings with 30-plus points among the 23 times she has scored in double figures while recording the

highest scoring average of her collegiate career. Harbison has led the Commodores in scoring 16 times, assists on 20 occasions and steals in 15 games. Harbison tied a school record with 41 points and added five steals in a January win over Texas A&M

In her inaugural season, Ralph led Vanderbilt to its first postseason appearance since 2014. The Commodores reached the third round of the Women's National Invitation Tournament, their longest postseason run since 2013. Vanderbilt also recorded its first SEC Tournament victory in six years when it defeated Texas A&M 85-69 on March 2, 2022.



In all, Ralph accrued the third-most wins of any women's basketball coach in a debut season. That included a 63-59 victory against No. 15 Florida in Memorial Gymnasium on Feb. 24, 2022, the program's first win against a ranked opponent since 2020.

Ralph wasted no time helping individual student-athletes realize their full potential. Jordyn Cambridge, Iyana Moore and Sacha Washington earned All-SEC accolades during the 2021-22 campaign. Cambridge recorded the program's first postseason triple-double during the SEC Tournament, while she and Moore contributed to a program-record 17 3-pointers against Alabama State on Dec. 28, 2021.

A seven-time national champion as a student-athlete or coach, Ralph arrived at Vanderbilt after spending the previous 13 seasons as an assistant coach alongside Geno Auriemma at the University of Connecticut. While serving as a coach at her alma mater, Ralph helped guide the Huskies to 12 Final Four appearances and six national championships, including a record four consecutive titles from 2013-16.

Ralph was an instrumental figure in recruiting and player development with the Huskies. She mentored standouts like Paige Bueckers, who in 2020-21 became the first freshman to sweep the major national player-of-the-year awards:

# RALPH'S CAREER RECORD

RALP	<b>N S CAREE</b>				
SEASON	TEAM	OVERALL	CONF.	CONF. FINISH	POSTSEASON
1996-97	UConn (Player)	33-1	18-0	1st	Elite Eight
1997-98	UConn (Player)	34-3	17-1	1st	Elite Eight
1998-99	UConn (Player)	29-5	17-1	T-1st	Sweet 16
1999-00	UConn (Player)	36-1	18-0	T-1st	NCAA Champions
2000-01	UConn (Player)	32-3	17-1	1st	Final Four
2003-04	Pittsburgh (AC)	6-20	2-14	13th	
2004-05	Pittsburgh (AC)	13-15	5-11	10th	
2005-06	Pittsburgh (AC)	22-11	9-7	T-6th	WNIT Final Four
2006-07	Pittsburgh (AC)	24-9	10-6	T-5th	NCAA 2nd Rd
2007-08	Pittsburgh (AC)	24-11	10-6	T-5th	Sweet 16
2008-09	UConn (AC)	39-0	16-0	1st	NCAA Champions
2009-10	UConn (AC)	39-0	16-0	1st	NCAA Champions
2010-11	UConn (AC)	36-2	16-0	1st	Final Four
2011-12	UConn (AC)	33-5	13-3	T-2nd	Final Four
2012-13	UConn (AC)	35-4	14-2	2nd	NCAA Champions
2013-14	UConn (AC)	40-0	18-0	1st	NCAA Champions
2014-15	UConn (AC)	38-1	18-0	1st	NCAA Champions
2015-16	UConn (AC)	38-0	18-0	1st	NCAA Champions
2016-17	UConn (AC)	36-1	16-0	1st	Final Four
2017-18	UConn (AC)	36-1	16-0	1st	Final Four
2018-19	UConn (AC)	35-3	16-0	1st	Final Four
2019-20	UConn (AC)	29-3	16-0	1st	Tournament Canceled
2020-21	UConn (AC)	28-2	18-0	1st	Final Four
2021-22	Vanderbilt (HC)	16-19	4-12	T-12th	WNIT Sweet 16
2022-23	Vanderbilt (HC)	12-19	3-13	12th	
2023-24	Vanderbilt (HC)	23-10	9-7	6th	NCAA 1st Rd
2024-25	Vanderbilt (HC)	8-1	0-0		
	AT \ / A			Thursday	

# AT VANDERBILT: 59-49 (.546) - Three Seasons TOTAL: 774-149 (.839) - 27 Seasons

7- NCAA National Titles ('00, '09, '10, '13, '14, '15, '16)

14 - NCAA Final Fours ('00, '01, '09, '10, '11, '12, '13, '14, '15, '16, '17, '18, '19) 16 - NCAA Elite Eights ('97, '98, '00, '01, '09, '10, '11, '12, '13, '14, '15, '16, '17, '18, '19) 18 - NCAA Sweet 16 Appearances | 16 - Conference Regular Season Championships

the Naismith Trophy, Associated Press Player of the Year, USBWA National Player of the Year, Lieberman Award and Wooden Award.

In all, Ralph worked with 21 WNBA draft picks at UConn, including nine top-five picks and three No. 1 overall selections: Tina Charles, Maya Moore and Breanna Stewart.

Prior to returning to UConn as an assistant, Ralph spent five seasons at the University of Pittsburgh from 2003-08. She was instrumental in a period of unprecedented success, helping the Panthers improve from single-digit victories to at least 22 victories in each of her final three seasons. Pitt also reached the Sweet 16 for the first time in program history in 2008.

As one of the most celebrated student-athletes in women's basketball history, Ralph ranks eighth in UConn's storied record book with 1,678 points. She also ranks among the program's all-time top 10 in career assists (456), steals (252) and field goal percentage (57.9). Ralph graduated from Connecticut in 2001 with a degree in exercise physiology.

In leading UConn to a national championship in 2000, Ralph was named an All-American and Big East Player of the Year. She was selected at the most valuable player in the 2000 NCAA Women's Final Four. She also won the Honda Award, presented to the premier female student-athlete in 12 collegiate sports, and the "Sports Illustrated for Women" Player of the Year.

Ralph was selected by the Utah Starzz in the 2001 WNBA Draft, but was unable to pursue a professional career due to a knee injury.

Ralph and her husband, Tom Garrick, have one daughter, Maysen. Currently a member of the Vanderbilt coaching staff, Garrick served as head coach of the UMass-Lowell women's basketball program from 2018-21 and previously served as a Vanderbilt assistant from 2009-15.

 $\mathbb{X}$ 

GAME 10 • at Miami

@mikaylablakes

d @mikaylablakes

@mikaylablakes



1 MIKAYLA BLAKES

# G // 5-8 // Fr. // Somerset, N.J. (Rutgers Prep HS)

# SEASON HIGHS

Points // 29, Butler (11/17/24) FG Made // 9 (3x), Last: Hampton (11/20/24) FG Attempts // 18 (2x), Last: Butler (11/17/24) 3-Pt Made // 5, vs. Arizona (11/26/24) 3-Pt Attempt // 9, Butler (11/17/24) FT Made // 7, Butler (11/17/24) FT Attempt // 8, Butler (11/17/24) Rebounds // 5, Lipscomb (11/4/24) Assists // 8, Hampton (11/20/24) Steals // 7, vs. Appalachian State (12/1/24) Blocks // 1 (2x), Last: Samford (11/22/24) Minutes // 36, Butler (11/17/24)

# CAREER HIGHS

Points // 29, Butler (11/17/24) FG Made // 9 (3x), Last: Hampton (11/20/24) FG Attempts // 18 (2x), Last: Butler (11/17/24) 3-Pt Made // 5, vs. Arizona (11/26/24) 3-Pt Attempt // 9, Butler (11/17/24) FT Made // 7, Butler (11/17/24) FT Attempt // 8, Butler (11/17/24) Rebounds // 5, Lipscomb (11/4/24) Assists // 8, Hampton (11/20/24) Steals // 7, vs. Appalachian State (12/1/24) Blocks // 1 (2x), Last: Samford (11/22/24) Minutes // 36, Butler (11/17/24)

V

Two-Time SEC Freshman of the Week - Nov. 19, Nov. 26

• First Dore to score double-digit points and have multiple steals in all 9 games to begin her Vandy career since at least 2009-10

• Her 29 pts vs. Butler ties her for the 5th-most points scored by a Vandy freshman

Scored 20-plus points a team-high five games

Ranked No. 8 nationally in the Class of 2024 by HoopGurlz/espnW

Highest-ranked prospect to sign with Vanderbilt under Coach Ralph

4	)	IMIT	iules // 30	, buller (11/17/24)		
	, SUPERLATIVES 10+ POINTS 15+ POINTS 20+ POINTS 30+ POINTS MADE 3+ 3-PT FG 10+ REBS 3+ ASSISTS		CAREER 9 7 5  3  6	SUPERLATIVES 3+ STEALS 2+ BLOCKS DOUBLE-DOUBLES LED VANDY IN PTS LED VANDY IN REB LED VANDY IN STL LED VANDY IN BLK	5	<b>CAREER</b> 5  4  4 3 1
				1		

# GAME-BY-GAME

DATE	OPPONENT	GS	MIN	FGM/A	FG%	3FG/A	3P%	FTM/A	FG%	OFF	DEF	тот	AVG	PF	AST	T/O	BLK	STL	PTS	AVG
<u>11.4.24</u>	LIPSCOMB	*	25:31	9-18	.500	2-7	.286	3-3	1.000	2	З	5	5.0	2	5	0	0	2	23	23.0
<u>11.8.24</u>	AUSTIN PEAY	*	15:31	5-8	.625	2-4	.500	4-5	.800	2	1	З	4.0	1	1	2	1	3	16	19.5
11.14.24	AT SOUTH FLORIDA	۰ ۲	31:24	6-14	.429	2-8	.250	2-4	.500	0	2	2	3.3	1	1	5	0	2	16	18.3
<u>11.17.24</u>	BUTLER	*	35:34	9-18	.500	4-9	.444	7-8	.875	1	1	2	3.0	З	2	З	0	3	29	21.0
11.20.24	HAMPTON	*	29:14	9-14	.643	1-5	.200	3-5	.600	1	2	З	3.0	2	8	3	0	3	22	21.2
<u>11.22.24</u>	SAMFORD	*	23:12	5-12	.417	2-5	.400	2-2	1.000	1	2	З	3.0	2	5	З	1	2	14	20.0
<u>11.26.24</u>	VS. ARIZONA	*	34:31	6-14	.429	5-8	.625	6-6	1.000	0	2	2	2.9	4	4	1	0	4	23	20.4
11.27.24	VS. MICHIGAN ST.	*	26:36	3-10	.300	1-4	.250	6-6	1.000	1	0	1	2.6	3	3	3	0	2	13	19.5
12.4.24	APPALACHIAN ST.	*	28:35	7-15	.467	2-8	.250	4-4	1.000	2	1	З	2.7	2	6	2	0	7	20	19.6
12.14.24	EVANSVILLE																			
12.19.24	AT DAYTON																			
12.21.24	WEST GEORGIA																			
<u>12.29.24</u>	ALABAMA A&M																			
1.2.25	GEORGIA																			
1.5.25	KENTUCKY																			
1.9.25	AT OLE MISS																			
1.13.25	AT LSU																			
1.19.25	TENNESSEE																			
1.23.25	ARKANSAS																			
1.26.25	AT ALABAMA																			
1.30.25	AT FLORIDA																			
2.2.25	OLE MISS																			
2.6.25	AT TEXAS																			
2.13.25	MISSISSIPPI ST.																			
2.16.25	AT AUBURN																			
2.20.25	AT OKLAHOMA																			
2.23.25	SOUTH CAROLINA																			
2.27.25	TEXAS A&M																			
3.2.25	AT MISSOURI																			
TOTAL		9	250:08	59-123	.480	21-58	.362	37-43	.860	10	14	24	2.7	20	35	22	2	28	176	19.6

YEAR	GP	GS	MIN	AVG	FG	FGA	PCT	3FG	3FGA	3PCT	FT	FTA	PCT	OFF	DEF	TOT	AVG	PF	FO	AST	то	BLK	STL	PTS	AVG
2024-25	9	9	250	27.8	59	123	.480	21	58	.362	37	43	.860	10	14	24	2.7	20	0	35	22	2	28	176	19.6
CAREER	9	9	250	27.8	59	123	.480	21	58	.362	37	43	.860	10	14	24	2.7	20	0	35	22	2	28	176	19.6

@\_jadabrown
 @brownjadaa
 @jadabrown\_\_



# 2 JADA BROWN

# G // 5-8 // Jr. // Bentonville, Ark. (Bentonville HS)

SEASON HIGHS

Points // 4, Lipscomb (11/4/24) FG Made // 1 (2x), Last: App. State (12/1/24) FG Attempts // 2, Lipscomb (11/4/24) 3-Pt Made // 1, Appalachian State (12/1/24) 3-Pt Attempt // 1 (2x), Last: App. State (12/1/24) FT Made // 2, Lipscomb (11/4/24) FT Attempt // 2, Lipscomb (11/4/24) Rebounds // 2 (3x), Last: App. State (12/1/24) Assists // 1 (3x), Last: App. State (12/1/24) Steals // 2, Austin Peay (11/8/24) Blocks // --

Minutes // 13, Lipscomb (11/4/24)

Points // 12, vs. NC State (11/24/22) FG Made // 4, vs. NC State (11/24/22) FG Attempts // 12, Samford (11/10/22) 3-Pt Made // 4, vs. NC State (11/24/22) 3-Pt Attempt // 8, at LSU (01/01/23) FT Made // 2 (3x), Last: Lipscomb (11/4/24) FT Attempt // 2 (5x), Last: Lipscomb (11/4/24) Rebounds // 4 (4x), Last Radford (12/31/23) Assists // 5, Tarleton State (11/15/22) Steals // 2 (4x), Last: Austin Peay (11/8/24) Blocks // 1 (2x), Last: Florida (01/22/23) Minutes // 42, Lipscomb (12/18/22)

Scored 4 pts in 13 min. vs. Lipscomb in the 2024-25 season opener
Played in 56 career games with 22 starts at Vanderbilt

 Scored career-best 12 pts vs. NC State after 4-of-4 from 3-pt range on 11.24.22

• SEC Winter Academic Honor Roll ('24)

Majoring in Human & Organizational Development

I	SUPERLATIVES	24-25	CAREER	SUPERLATIVES	24-25	CAREER
	10+ POINTS		2	3+ STEALS		
	15+ POINTS			2+ BLOCKS		
	20+ POINTS			DOUBLE-DOUBLES		
	30+ POINTS			LED VANDY IN PTS		
			2	LED VANDY IN REB		
	MADE 3+ 3-PT FG		3	LED VANDY IN AST		1
	10+ REBS			LED VANDY IN STL		
	3+ ASSISTS		1	LED VANDY IN BLK		

**CAREER HIGHS** 

# GAME-BY-GAME

						G	AM	E-R	Y-G											
DATE	OPPONENT	GS	MIN	FGM/A	A FG%	3FG/A	3P%	FTM/A	FG%	OFF	DEF	TOT	AVG	PF	AST	т/о	BLK	STL	PTS	AVG
<u>11.4.24</u>	LIPSCOMB		12:44	1-2	.500	0-0	.000	2-2	1.000	1	0	1	1.0	3	0	0	0	0	4	4.0
<u>11.8.24</u>	AUSTIN PEAY		08:06	O-1	.000	0-1	.000	0-0	.000	1	1	2	1.5	2	1	0	0	2	0	2.0
<u>11.14.24</u>	AT SOUTH FLORIDA	۱	01:49	0-0	.000	0-0	.000	0-0	.000	0	0	0	1.0	0	0	0	0	0	0	1.3
<u>11.17.24</u>	BUTLER		03:55	0-1	.000	0-0	.000	0-0	.000	1	0	1	1.O	0	1	0	0	0	0	1.0
<u>11.20.24</u>	HAMPTON		03:57	0-0	.000	0-0	.000	0-0	.000	1	1	2	1.2	0	0	1	0	0	0	0.8
<u>11.22.24</u>	SAMFORD		02:55	0-0	.000	0-0	.000	0-0	.000	0	0	0	1.0	1	0	0	0	0	0	0.7
<u>11.26.24</u>	VS. ARIZONA						DN	P - COA	CHES D	ECISI	ON									
<u>11.27.24</u>	VS. MICHIGAN ST.						DN	P - COA	CHES D	ECISI	ON									
12.4.24	APPALACHIAN ST.		05:46	1-1	1.000	1-1	1.000	0-0	.000	0	2	2	1.1	0	1	0	0	1	3	1.0
<u>12.14.24</u>	EVANSVILLE																			
<u>12.19.24</u>	AT DAYTON																			
12.21.24	WEST GEORGIA																			
12.29.24	ALABAMA A&M																			
1.2.25	GEORGIA																			
1.5.25	KENTUCKY																			
1.9.25	AT OLE MISS																			
1.13.25	AT LSU																			
1.19.25	TENNESSEE																			
1.23.25	ARKANSAS																			
1.26.25	AT ALABAMA																			
1.30.25	AT FLORIDA																			
2.2.25	OLE MISS																			
2.6.25	AT TEXAS																			
2.13.25	MISSISSIPPI STATE																			
2.16.25	AT AUBURN																			
2.20.25	AT OKLAHOMA																			
2.23.25	SOUTH CAROLINA																			
2.27.25	TEXAS A&M																			
3.2.25	AT MISSOURI																			
TOTAL		0	39:12	2-5	.400	1-2	.500	2-2	1.000	4	4	8	1.1	6	з	1	0	з	7	1.0

# **CAREER STATS**

YEAR	GP	GS	MIN	AVG	FG	FGA	РСТ	3FG	3FGA	3PCT	FT	FTA	РСТ	OFF	DEF	тот	AVG	PF	FO	AST	то	BLK	STL	PTS	AVG
2022-23	30	22	637	21.3	44	150	.293	32	105	.305	12	14	.857	13	19	32	1.1	35	0	24	44	1	14	132	4.4
2023-24	18	0	123	6.8	3	19	.158	2	15	.133	4	6	.667	2	9	11	0.6	12	0	7	6	0	2	12	0.7
2024-25	7	0	39	5.6	2	5	.400	1	2	.500	2	2	1.000	4	4	8	1.1	6	0	3	1	0	3	7	1.0
CAREER	56	22	804	14.4	49	175	.280	35	123	.285	18	22	.818	19	32	51	0.9	53	0	34	51	1	19	151	2.7

@mad1son\_04
 @Mad1son\_04



# G // 5-6 // So. // Columbus, Ohio (Pickerington Central HS)

MADISON GREENE

# **SEASON HIGHS**

Points // 16, Samford (11/22/24) FG Made // 7, Samford (11/22/24) FG Attempts // 10 (2x), Last: Austin Peay (11/8/24) 3-Pt Made // 5, at South Florida (11/14/24) 3-Pt Attempt // 8, at South Florida (11/14/24) FT Made // 6, Austin Peay (11/8/24) FT Attempt // 6, Austin Peay (11/8/24) Rebounds // 5, Lipscomb (11/4/24) Assists // 6, Samford (11/22/24) Steals // 6, Lipscomb (11/4/24) Blocks // 1, Austin Peay (11/8/24) Minutes // 37, at South Florida (11/14/24)

# **CAREER HIGHS**

Points // 17, Louisiana Tech (12/03/23) FG Made // 7, Samford (11/22/24) FG Attempts // 13, Louisiana Tech (12/03/23) 3-Pt Made // 5, at South Florida (11/14/24) 3-Pt Attempt // 8, at South Florida (11/14/24) FT Made // 6, Austin Peay (11/8/24) FT Attempt // 6, Austin Peay (11/8/24) Rebounds // 5, Lipscomb (11/4/24) Assists // 6, Samford (11/22/24) Steals // 6, Lipscomb (11/4/24) Blocks // 1, Austin Peay (11/8/24) Minutes // 37, at South Florida (11/14/24)

 $\nabla$ 

Leads the team in points off the bench at 12.0 ppg

Scored a season-high 16 pts vs. Samford on Nov. 22

 $\bullet$  Made her first career start at South Fla. (11/14) and scored 15 points with a career-best 5 3-pt FG made

• Registered 12 or more points in four contests this season

• Scored a career-high 17 points vs. Louisiana Tech on 12.03.23

Majoring in Medicine, Health & Society

() - (-) - (-)			,		
SUPERLATIVES	24-25	CAREER	SUPERLATIVES	24-25	CAREER
10+ POINTS	5	8	3+ STEALS	2	3
15+ POINTS	2	З	2+ BLOCKS		
20+ POINTS			DOUBLE-DOUBLES		
30+ POINTS			LED VANDY IN PTS		
MADE 3+ 3-PT FG	1	2	LED VANDY IN AST	1	2
10+ REBS			LED VANDY IN STL	1	2
3+ ASSISTS	3	4	LED VANDY IN BLK		

# GAME-BY-GAME

								E-D	I-G											
DATE	OPPONENT	GS	MIN	FGM/A	FG%	3FG/A	3P%	FTM/A	FG%	OFF	DEF	тот	AVG	PF	AST	т/о	BLK	STL	PTS	AVG
11.4.24	LIPSCOMB		28:25	6-10	.600	0-1	.000	2-2	1.000	0	5	5	5.0	2	4	4	0	6	14	14.0
<u>11.8.24</u>	AUSTIN PEAY		30:15	3-10	.300	1-1	1.000	6-6	1.000	1	З	4	4.5	2	3	2	1	2	13	13.5
<u>11.14.24</u>	AT SOUTH FLORIDA	4 *	37:10	5-9	.556	5-8	.625	0-0	.000	2	2	4	4.3	1	1	3	0	1	15	14.0
<u>11.17.24</u>	BUTLER	*	20:20	0-2	.000	0-2	.000	0-0	.000	0	2	2	3.8	З	1	5	0	3	0	10.5
<u>11.20.24</u>	HAMPTON		22:50	4-6	.667	1-2	.500	2-2	1.000	0	2	2	3.4	З	1	1	0	1	11	10.6
<u>11.22.24</u>	SAMFORD		27:01	7-9	.778	0-0	.000	2-2	1.000	1	3	4	3.5	3	6	2	0	1	16	11.5
<u>11.26.24</u>	VS. ARIZONA	*	18:04	1-4	.250	0-2	.000	1-2	.500	2	1	3	3.4	2	0	4	0	0	3	10.3
<u>11.27.24</u>	VS. MICHIGAN ST.	*	28:38	2-8	.250	0-2	.000	0-0	.000	0	1	1	3.1	3	1	2	0	2	4	9.5
12.4.24	APPALACHIAN ST.		16:07	2-8	.250	1-5	.200	1-1	1.000	0	2	2	3.0	2	1	2	0	0	6	9.1
<u>12.14.24</u>	EVANSVILLE																			
<u>12.19.24</u>	AT DAYTON																			
<u>12.21.24</u>	WEST GEORGIA																			
<u>12.29.2</u> 4	ALABAMA A&M																			
1.2.25	GEORGIA																			
1.5.25	KENTUCKY																			
1.9.25	AT OLE MISS																			
<u>1.13.25</u>	AT LSU																			
<u>1.19.25</u>	TENNESSEE																			
1.23.25	ARKANSAS																			
1.26.25	AT ALABAMA																			
<u>1.30.25</u>	AT FLORIDA																			
2.2.25	OLE MISS																			
2.6.25	AT TEXAS																			
<u>2.13.25</u>	MISSISSIPPI STATE																			
2.16.25	AT AUBURN																			
<u>2.20.25</u>	AT OKLAHOMA																			
2.23.25	SOUTH CAROLINA																			
2.27.25	TEXAS A&M																			
3.2.25	AT MISSOURI																			
TOTAL		4	228:50	30-66	.455	8-23	.348	14-15	.933	6	21	27	3.0	21	18	25	1	16	82	9.1

YEAR	GΡ	GS	MIN	AVG	FG	FGA	РСТ	3FG	3FGA	3PCT	FT	FTA	РСТ	OFF	DEF	тот	AVG	PF	FO	AST	то	BLK	STL	PTS	AVG
2023-24	11	0	217	19.7	31	73	.425	10	28	.357	4	6	.667	5	11	16	1.5	22	0	13	14	0	15	76	6.9
2024-25	9	4	229	25.4	30	66	.455	8	23	.348	14	15	.933	6	21	27	3.0	21	0	18	25	1	16	82	9.1
CAREER	20	4	446	22.3	61	139	.439	18	51	.353	18	21	.857	11	32	43	2.2	43	0	31	39	1	31	158	7.9

0 0

 $\mathbb{X}$ 

GAME 10 • at Miami

@leilani\_kapinus

@leilani\_kapinus

@leilani\_kapinus



5 LEILANI 5 KAPINUS

# G // 5-10 // Gr. // Madison, Wis. (Penn State)

**SEASON HIGHS** 

Points // 11, Samford (11/22/24) FG Made // 4, Samford (11/22/24) FG Attempts // 9, Samford (11/22/24) 3-Pt Made // 2, Appalachian State (12/1/24) 3-Pt Attempt // 4, Samford (11/22/24) FT Made // 5, vs. Arizona (11/26/24) FT Attempt // 6, vs. Arizona (11/26/24) Rebounds // 10, Samford (11/22/24) Assists // 6, Samford (11/22/24) Steals // 4, Samford (11/22/24) Blocks // 2 (2x), vs. Arizona (11/26/24) Minutes // 26, Samford (11/22/24)

# **CAREER HIGHS**

Points // 25, vs. Saint Francis (Pa.) (12/17/23) FG Made // 10, Navy (11/10/23) FG Attempts // 18, at Rutgers (02/13/22) 3-Pt Made // 3 (2x), Last: vs. Iowa (03/08/24) 3-Pt Attempt // 6, vs. Iowa (03/08/24) FT Made // 9, vs. Rutgers (03/02/22) FT Attempt // 12, at Iowa (01/14/23) Rebounds // 15, George Mason (03/21/24) Assists // 6 (2x), Last: Samford (11/22/24) Steals // 9, Fairfield (11/11/22) Blocks // 5, vs. Mississippi State (03/28/24) Minutes // 41, at Rutgers (01/26/23)

Posted a double-double vs. Samford with a season-best 11 pts and 10 rebs
Made her Vanderbilt debut on Nov. 8 vs. Austin Peay and scored 7 pts
Comes to Vanderbilt after a being a three-year starter at Penn State
Scored 1,029 points, pulled down 610 rebounds, and dished out 210 assists in three seasons with the Nittany Lions

 Ranks ninth in Penn State history in steals per game (2.4) and blocks per game (1.1)

SUPERLATIVES	5 24-25	CAREER	SUPERLATIVES	24-25	CAREER
10+ POINTS	1	60	3+ STEALS	4	41
15+ POINTS		24	2+ BLOCKS	2	29
20+ POINTS		6	DOUBLE-DOUBLES		12
30+ POINTS			LED VANDY IN PTS		
MADE 3+ 3-P	TEG	2	LED VANDY IN REB	1	1
	110	-	LED VANDY IN AST	1	1
10+ REBS	1	15	LED VANDY IN STL	1	1
3+ ASSISTS	3	44	LED VANDY IN BLK	4	4

# **GAME-BY-GAME**

							AM	E-B	I-G											
DATE	OPPONENT	GS	MIN	FGM/A	FG%	3FG/A	3P%	FTM/A	FG%	OFF	DEF	TOT	AVG	PF	AST	T/O	BLK	STL	PTS	AVG
11.4.24	LIPSCOMB							DN	P - INJU	JRY										
11.8.24	AUSTIN PEAY		21:15	3-8	.375	0-1	.000	1-1	1.000	2	4	6	6.0	1	1	2	2	1	7	7.0
11.14.24	AT SOUTH FLORIDA	4	10:59	0-2	.000	0-1	.000	0-0	.000	0	0	0	3.0	2	0	1	0	0	0	3.5
11.17.24	BUTLER		19:58	2-3	.667	0-0	.000	0-0	.000	0	0	0	2.0	1	2	2	1	3	4	3.7
11.20.24	HAMPTON		17:23	3-4	.750	1-1	1.000	2-2	1.000	2	0	2	2.0	2	5	1	0	2	9	5.0
11.22.24	SAMFORD		25:43	4-9	.444	1-4	.250	2-4	.500	7	3	10	3.6	2	6	1	1	4	11	6.2
11.26.24	VS. ARIZONA		25:22	1-3	.333	O-1	.000	5-6	.833	1	2	З	3.5	2	1	0	2	З	7	6.3
11.27.24	VS. MICHIGAN ST.		19:53	O-1	.000	0-0	.000	1-2	.500	0	З	З	3.4	1	1	1	1	2	1	5.6
12.4.24	APPALACHIAN ST.		17:12	2-4	.500	2-3	.667	0-0	.000	2	5	7	3.9	2	З	0	0	З	6	5.6
12.14.24	EVANSVILLE																			
12.19.24	AT DAYTON																			
12.21.24	WEST GEORGIA																			
12.29.24	ALABAMA A&M																			
1.2.25	GEORGIA																			
1.5.25	KENTUCKY																			
1.9.25	AT OLE MISS																			
1.13.25	AT LSU																			
1.19.25	TENNESSEE																			
1.23.25	ARKANSAS																			
1.26.25	AT ALABAMA																			
1.30.25	AT FLORIDA																			
2.2.25	OLE MISS																			
2.6.25	AT TEXAS																			
2.13.25	MISSISSIPPI STATE																			
2.16.25	AT AUBURN																			
2.20.25	AT OKLAHOMA																			
2.23.25	SOUTH CAROLINA																			
2.27.25	TEXAS A&M																			
3.2.25	AT MISSOURI																			
TOTAL		ο	157:45	15-34	.441	4-11	.364	11-15	.733	14	17	31	3.9	13	19	8	7	18	45	5.6

#### **CAREER STATS** YEAR GP GS MIN AVG FG FGA PCT 3FG 3FGA 3PCT FT FTA PCT OFF DEF TOT AVG PF FO AST то BLK STL PTS AVG 2020-21\* 2021-22\* MISSED SEASON DUE TO INJURY 29 25.7 104 242 .430 232 278 9.6 746 56 85 .671 45 165 5.7 6.7 85 46 74 2022-22\* 348 31 30.0 288 54 129 208 98 31 97 930 126 .438 155 90 111 31 10 .185 86 .667 53 11.2 2023-24\* 35 921 26.3 156 269 580 61 .410 103 .641 43 194 237 6.8 105 74 89 45 403 11.5 34 25 66 6 .441 18 2024-25 8 0 158 19.7 15 34 4 11 364 14 17 13 19 45 5.6 15 .733 0 8 VANDY 0 158 19.7 15 34 .441 4 11 364 11 15 .733 14 17 31 3.9 13 0 19 8 18 45 5.6 CAREER 94 2755 332 155 486 246 1074 103 26.7 401 833 481 182 .286 220 .663 641 6.2 301 15 229 282 116 10.4

\* at Penn State





10 JANE NWABA

# G // 5-10 // Gr. // Carson, Calif. (Pepperdine)

# SEASON HIGHS

Points // 12, Appalachian State (12/1/24) FG Made // 4 (2x), Last: Appalachian State (12/1/24) FG Attempts // 10, Austin Peay (11/8/24) 3-Pt Made // 3, Butler (11/17/24) 3-Pt Attempt // 3, Butler (11/17/24) FT Made // 2 (3x), Last: Appalachian State (12/1/24) FT Attempt // 3, Samford (11/22/24) Rebounds // 6, Lipscomb (11/4/24) Assists // 3, Lipscomb (11/4/24) Steals // 2 (2x), Last: Appalachian State (12/1/24) Blocks // 3, Hampton (11/20/24) Minutes // 26, Butler (11/17/24)

# CAREER HIGHS

Points // 22, San Francisco (02/01/24) FG Made // 8, San Francisco (02/01/24) FG Attempts // 18, Pacific (02/22/24) 3-Pt Made // 3 (2x), Last: Butler (11/17/24) 3-Pt Attempt // 7, at Saint Mary's (01/07/23) FT Made // 8, Gonzaga (12/29/22) FT Attempt // 12, Cal State LA (12/29/23) Rebounds // 12 (3x), Last: at LMU (01/27/24) Assists // 8, at San Francisco (02/01/24) Steals // 4, Cal State LA (12/29/23) Blocks // 3, Hampton (11/20/24) Minutes // 40 (2x), Last: Gonzaga (02/24/24)

V

VANDERBILT WOMEN'S BASKETBALL GAME NOTES

ര

5

GAME 10 • at Miami

@jane11nwaba

@jane11nwaba

🕅 @janenwaba

Scored a season-high 12 pts vs. Appalachian State (Dec. 1)
Her seven blocks leads Vanderbilt, tied with Leilani Kapinus
Played four seasons at Pepperdine
All-WCC Honorable Mention ('24)

Collected 11 career double-doubles, with nine coming during '23-24
Averaged 10.0 pts, 6.9 reb, 2.6 ast, & 1.1 stl over the last two seasons

Averaged 10.0 pts, 0.9 reb, 2.0 ast, & 1.1 sti over the last two sea

Appeared in 114 games with 71 starts in her collegiate career

#### SUPERLATIVES 24-25 CAREER SUPERLATIVES 24-25 CAREER 10+ POINTS 37 3+ STEALS 8 1 2+ BLOCKS 2 10 15+ POINTS - -9 DOUBLE-DOUBLES 11 - -20+ POINTS - -1 LED VANDY IN PTS - -- -30+ POINTS - -LED VANDY IN REB - -MADE 3+ 3-PT FG 1 2 LED VANDY IN AST - -- -10+ REBS \_ \_ 14 LED VANDY IN STL - -- -3+ ASSISTS 1 31 LED VANDY IN BLK З З

# GAME-BY-GAME

DATE	OPPONENT	GS	MIN	FGM/A	FG%	3FG/A	3P%	FTM/A	FG%	OFF	DEF	TOT	AVG	PF	AST	T/O	BLK	STL	PTS	AVG
<u>11.4.24</u>	LIPSCOMB	*	22:39	3-4	.750	0-0	.000	0-0	.000	1	5	6	6.0	2	З	1	0	1	6	6.0
<u>11.8.24</u>	AUSTIN PEAY	*	20:30	4-10	.400	0-2	.000	1-1	1.000	З	0	З	4.5	1	2	0	2	2	9	7.5
<u>11.14.24</u>	AT SOUTH FLORIDA	4 *	22:54	2-7	.286	0-2	.000	0-0	.000	0	З	З	4.0	1	1	1	0	1	4	6.3
<u>11.17.24</u>	BUTLER	*	25:51	3-4	.750	3-3	1.000	0-0	.000	2	2	4	4.0	2	1	2	1	1	9	7.0
<u>11.20.24</u>	HAMPTON	*	15:51	3-5	.600	0-2	.000	2-2	1.000	0	1	1	3.4	0	1	2	З	1	8	7.2
<u>11.22.24</u>	SAMFORD	*	13:59	3-5	.600	0-0	.000	2-3	.667	2	1	З	3.3	1	0	0	0	1	8	7.3
<u>11.26.24</u>	VS. ARIZONA		03:30	0-0	.000	0-0	.000	1-2	.500	0	0	0	2.9	1	0	1	0	0	1	6.4
11.27.24	VS. MICHIGAN ST.		02:41	0-0	.000	0-0	.000	0-0	.000	0	0	0	2.5	0	0	1	0	0	0	5.6
12.4.24	APPALACHIAN ST.	*	22:12	4-5	.800	2-2	1.000	2-2	1.000	2	З	5	2.8	1	1	0	1	2	12	6.3
12.14.24	EVANSVILLE																			
12.19.24	AT DAYTON																			
12.21.24	WEST GEORGIA																			
12.29.24	ALABAMA A&M																			
1.2.25	GEORGIA																			
1.5.25	KENTUCKY																			
1.9.25	AT OLE MISS																			
1.13.25	AT LSU																			
1.19.25	TENNESSEE																			
1.23.25	ARKANSAS																			
1.26.25	AT ALABAMA																			
1.30.25	AT FLORIDA																			
2.2.25	OLE MISS																			
2.6.25	AT TEXAS																			
2.13.25	MISSISSIPPI STATE																			
2.16.25	AT AUBURN																			
2.20.25	AT OKLAHOMA																			
2.23.25	SOUTH CAROLINA																			
2.27.25	TEXAS A&M																			
3.2.25	AT MISSOURI																			
TOTAL		7	150:06	22-40	.550	5-11	.455	8-10	.800	10	15	25	2.8	9	9	8	7	9	57	6.3

# **CAREER STATS**

YEAR	GP	GS	MIN	AVG	FG	FGA	РСТ	3FG	3FGA	3PCT	FT	FTA	РСТ	OFF	DEF	тот	AVG	PF	FO	AST	то	BLK	STL	PTS	AVG
2020-21*	23	1	335	14.6	35	76	.461	0	3	.000	10	25	.400	35	42	77	3.3	27	0	12	24	5	19	80	3.5
2021-22*	23	4	364	15.8	45	100	.450	5	24	.208	17	23	.739	26	51	77	3.3	51	4	21	27	10	16	112	4.9
2022-22*	29	29	920	31.7	95	244	.389	18	69	.261	61	94	.649	79	98	177	6.1	76	2	70	65	10	28	269	9.3
2023-24*	30	30	930	31.0	131	314	.417	12	54	.222	47	84	.560	79	149	228	7.6	74	1	84	122	19	39	321	10.7
2024-25	9	7	150	16.7	22	40	.550	5	11	.455	8	10	.800	10	15	25	2.8	9	0	9	8	7	9	57	6.3
VANDY	9	7	150	16.7	22	40	.550	5	11	.455	8	10	.800	10	15	25	2.8	9	0	9	8	7	9	57	6.3
CAREER	114	71	2700	23.7	328	774	.424	40	161	.248	143	236	.606	229	355	584	5.1	237	7	196	246	51	111	839	7.4

\* at Pepperdine



# **11 JORDYN** OLIVER

# G // 5-10 // Gr. // Prosper, Texas (Baylor • Duke)

SEASON HIGHS

Points // 10, vs. Michigan St. (11/27/24) FG Made // 5, vs. Michigan St. (11/27/24) FG Attempts // 10, Samford (11/22/24) 3-Pt Made // --3-Pt Attempt // --**FT Made** // 2 (2x), Last: App. State (12/1/24) **FT Attempt** // 2 (3x), Last: App. State (12/1/24) Rebounds // 8, vs. Arizona (11/26/24) Assists // 6, Butler (11/17/24) Steals // 3, vs. Michigan St. (11/27/24) Blocks // 1, vs. Michigan St. (11/27/24) Minutes // 37 (2x), Last: vs. Michigan St. (11/27/24)

# **CAREER HIGHS**

Points // 15 (2x), Last: Western Kentucky (11/15/23) FG Made // 7, Western Kentucky (11/15/23) **FG Attempts** // 11, vs. Jackson State (03/21/21) **3-Pt Made //** 1 (3x), Last: Northern Iowa (11/25/23) **3-Pt Attempt** // 2 (2x), Last: at Kansas (01/15/20) FT Made // 4, Grambling State (11/08/19) FT Attempt // 6, Grambling State (11/08/19) **Rebounds** // 11 (2x), Last: Northern Iowa (11/25/23) Assists // 10, Northwestern State (12/18/20) Steals // 4 (2x), Last: at Mississippi State (01/04/24) Blocks // 3, TCU (01/26/21) Minutes // 37 (2x), Last: vs. Michigan St. (11/27/24)

SUPERLATIVES

DOUBLE-DOUBLES

LED VANDY IN PTS

3+ STEALS

2+ BLOCKS

VANDERBILT WOMEN'S BASKETBALL GAME NOTES

ര

GAME 10 • at Miami

24-25 CAREER

7

З

З

1

5

13

6

6

1

- -

- -

1

З

1

1

@jordynoliver11

J @jordynoliver11 🕅 @jordynoliver11

<ul> <li>Dished</li> </ul>	out three	or more ass	sists in s	six of he	r last se	even games

• Started a career-high 23 games in her first season at Vanderbilt

Appeared in 122 collegiate games with 42 starts

Shot 70% from the field or better in 10 games in '23-24

• Played two years at Baylor ('19-21) then one season at Duke ('22-23)

• ESPN 5-Star Recruit & McDonald's All-American ('19)

SEC First-Year Academic Honor Roll ('24)

#### 30+ POINTS LED VANDY IN REB MADE 3+ 3-PT FG \_ \_ - -LED VANDY IN AST 10+ REBS \_ \_ З LED VANDY IN STL 3+ ASSISTS 7 49 LED VANDY IN BLK

24-25 CAREER

11

2

- -

- -

1

- -

- -

SUPERLATIVES

10+ POINTS

15+ POINTS

20+ POINTS

						G		E-B	Y-G	jan	1E									
DATE	OPPONENT	GS	MIN	FGM/A	FG%	зFG/А	3P%	FTM/A	FG%	OFF	DEF	тот	AVG	PF	AST	т/о	BLK	STL	PTS	AVG
11.4.24	LIPSCOMB	*	19:02	1-2	.500	0-0	.000	0-0	.000	З	1	4	4.0	1	2	2	0	0	2	2.0
11.8.24	AUSTIN PEAY	*	23:00	1-4	.250	0-0	.000	2-2	1.000	2	5	7	5.5	1	2	1	0	0	4	3.0
11.14.24	AT SOUTH FLORIDA	4 *	29:24	2-7	.286	0-0	.000	0-0	.000	4	З	7	6.0	1	З	1	0	2	4	3.3
11.17.24	BUTLER	*	32:48	1-3	.333	0-0	.000	0-0	.000	1	2	З	5.3	2	6	1	0	2	2	3.0
11.20.24	HAMPTON	*	18:18	2-4	.500	0-0	.000	0-0	.000	2	1	3	4.8	0	З	1	0	0	4	3.2
11.22.24	SAMFORD	*	24:30	3-10	.300	0-0	.000	1-2	.500	З	4	7	5.2	1	З	0	0	1	7	3.8
11.26.24	VS. ARIZONA	*	36:55	1-4	.250	0-0	.000	0-0	.000	4	4	8	5.6	1	0	З	0	2	2	3.6
11.27.24	VS. MICHIGAN ST.	*	37:19	5-7	.714	0-0	.000	0-0	.000	2	4	6	5.6	2	4	З	1	3	10	4.4
12.4.24	APPALACHIAN ST.	*	19:48	3-4	.750	0-0	.000	2-2	1.000	2	1	З	5.3	0	4	0	0	0	8	4.8
<u>12.14.24</u>	EVANSVILLE																			
12.19.24	AT DAYTON																			
12.21.24	WEST GEORGIA																			
<u>12.29.24</u>	ALABAMA A&M																			
1.2.25	GEORGIA																			
1.5.25	KENTUCKY																			
1.9.25	AT OLE MISS																			
1.13.25	AT LSU																			
1.19.25	TENNESSEE																			
1.23.25	ARKANSAS																			
1.26.25	AT ALABAMA																			
<u>1.30.25</u>	AT FLORIDA																			
2.2.25	OLE MISS																			
2.6.25	AT TEXAS																			
2.13.25	MISSISSIPPI STATE																			
2.16.25	AT AUBURN																			
2.20.25	AT OKLAHOMA																			
2.23.25	SOUTH CAROLINA																			
2.27.25	TEXAS A&M																			
3.2.25	AT MISSOURI																			
TOTAL		9	241:03	19-45	.422	0-0	.000	5-6	.833	23	25	48	5.3	9	27	12	1	10	43	4.8

# **CAREER STATS**

											_														
YEAR	GP	GS	MIN	AVG	FG	FGA	РСТ	3FG	3FGA	3PCT	FT	FTA	РСТ	OFF	DEF	тот	AVG	PF	FO	AST	то	BLK	STL	PTS	AVG
2019-20*	23	0	220	9.6	25	62	.403	2	9	.222	13	31	.419	5	33	38	1.7	19	0	54	26	9	9	65	2.8
2020-21*	25	3	279	11.2	42	80	.525	0	0	.000	16	27	.593	25	37	62	2.5	19	0	50	19	8	19	100	4.0
2021-22^											MISSE	D SEA	SON D	UE TO	) INJU	RY									
2022-23^	33	7	571	17.3	56	121	.463	0	2	.000	12	32	.375	27	89	116	3.5	28	0	63	38	9	31	124	3.8
2023-24	32	23	852	26.6	76	131	.580	1	2	.500	16	26	.615	58	100	158	4.9	42	0	92	47	9	33	169	5.3
2024-25	9	9	241	26.8	19	45	.422	0	0	.000	5	6	.833	23	25	48	5.3	9	0	27	12	1	10	43	4.8
VANDY	41	32	1093	26.7	95	176	.540		2	.500	21	32	.656	81	125	206	5.0	51	0	119	59	10	43	212	5.2
CAREER	122	42	2164	17.7	218	439	497	3	13	.231	62	122	.508	138	284	422	3.5	117	0	286	142	36	102	501	4.1

\*at Baylor ^at Duke

24-25 CAREER

9

4

10

9

16

1

8

7

6

\_ \_

6

5

8

1

5

- -



12 KHAMIL PIERRE © @khamil.Pierre © @khamil.Pierre

SUPERLATIVES

10+ POINTS

15+ POINTS

20+ POINTS

30+ POINTS

10+ REBS

3+ ASSISTS

MADE 3+ 3-PT FG

F // 6-2 // So. // Phoenix, Ariz. (Perry HS)

# **SEASON HIGHS**

Points // 25 (2x), Last: vs. Arizona (11/26/24) FG Made // 12, Lipscomb (11/4/24) FG Attempts // 18, vs. Arizona (11/26/24) 3-Pt Made // --3-Pt Attempt // 1 (2x), Last: Butler (11/17/24) FT Made // 6, Butler (11/17/24) FT Attempt // 9, vs. Arizona (11/26/24) Rebounds // 15, vs. Arizona (11/26/24) Assists // 4, vs. Michigan State (11/27/24) Steals // 7, vs. Arizona (11/26/24) Blocks // --Minutes // 36, vs. Arizona (11/26/24)

# **CAREER HIGHS**

24-25 CAREER

22

12

6

- -

- -

10

5

8

7

5

- -

- -

6

З

Points // 28, at Georgia (02/11/24) FG Made // 12 (2x), Last: Lipscomb (11/4/24) FG Attempts // 18, vs. Arizona (11/26/24) 3-Pt Made // 1 (2x), Last: at Texas A&M (02/15/24) 3-Pt Attempt // 1 (11x), Last: Butler (11/17/24) FT Made // 9, LSU (02/08/24) FT Attempt // 10, LSU (02/08/24) Rebounds // 15 (2x), Last: vs. Arizona (11/26/24) Assists // 4, vs. Michigan State (11/27/24) Steals // 7, vs. Arizona (11/26/24) Blocks // 2 (4x), Last: vs. Florida (03/07/24) Minutes // 36, vs. Arizona (11/26/24)

SUPERLATIVES

DOUBLE-DOUBLES

LED VANDY IN PTS

LED VANDY IN REB

LED VANDY IN AST

LED VANDY IN STL

LED VANDY IN BLK

 $\nabla$ 

3+ STEALS

2+ BLOCKS

• SEC Player of the Week - Nov. 26

 ${\boldsymbol \cdot}$  Ranks second in NCAA Division I in double-doubles with six

• Comes into Wednesday on an 11-game double-digit scoring streak

 $\bullet$  One of seven NCAA Division I players to average over 19.9 ppg & 10.9 rpg

Leads the team in rebounds (10.9 rpg) and scoring (19.9 ppg)

• SEC Freshman of the Week Program Record Five Times in '23-24

• All-SEC Freshman Team ('24)

V

# GAME-BY-GAME

DATE	OPPONENT	GS	MIN	FGM/A	FG%	3FG/A	3P%	FTM/A	FG%	OFF	DEF	TOT	AVG	PF	AST	T/O	BLK	STL	PTS	AVG
11.4.24	LIPSCOMB	*	23:39	12-17	.706	0-0	.000	1-1	1.000	6	8	14	14.0	4	1	2	0	5	25	25.0
11.8.24	AUSTIN PEAY	*	18:11	5-9	.556	0-0	.000	3-5	.600	З	7	10	12.0	0	0	2	0	0	13	19.0
<u>11.14.24</u>	AT SOUTH FLORIDA	*	27:40	8-16	.500	0-1	.000	1-2	.500	2	8	10	11.3	2	0	1	0	1	17	18.3
<u>11.17.24</u>	BUTLER	*	23:18	9-15	.600	0-1	.000	6-8	.750	2	6	8	10.5	2	З	1	0	4	24	19.8
<u>11.20.24</u>	HAMPTON	*	27:20	7-14	.500	0-0	.000	1-1	1.000	6	6	12	10.8	2	0	1	0	З	15	18.8
<u>11.22.24</u>	SAMFORD	*	23:46	10-16	.625	0-0	.000	1-3	.333	4	8	12	11.O	2	1	2	0	4	21	19.2
<u>11.26.24</u>	VS. ARIZONA	*	36:12	10-18	.556	0-0	.000	5-9	.556	З	12	15	11.6	3	З	5	0	7	25	20.0
<u>11.27.24</u>	VS. MICHIGAN ST.	*	29:15	8-14	.571	0-0	.000	3-5	.600	4	2	6	10.9	5	4	1	0	4	19	19.9
12.4.24	APPALACHIAN ST.							DN	P - INJU	JRY										
<u>12.14.24</u>	EVANSVILLE																			
<u>12.19.24</u>	AT DAYTON																			
<u>12.21.24</u>	WEST GEORGIA																			
<u>12.29.24</u>	ALABAMA A&M																			
1.2.25	GEORGIA																			
1.5.25	KENTUCKY																			
1.9.25	AT OLE MISS																			
1.13.25	AT LSU																			
1.19.25	TENNESSEE																			
1.23.25	ARKANSAS																			
1.26.25	AT ALABAMA																			
1.30.25	AT FLORIDA																			
2.2.25	OLE MISS																			
2.6.25	AT TEXAS																			
2.13.25	MISSISSIPPI STATE																			
2.16.25	AT AUBURN																			
2.20.25	AT OKLAHOMA																			
2.23.25	SOUTH CAROLINA																			
2.27.25	TEXAS A&M																			
3.2.25	AT MISSOURI																			
TOTAL		8	209:20	69-119	.580	0-2	.000	21-34	.618	30	57	87	10.9	20	12	15	0	28	159	19.9

YEAR	GP	' GS	MIN	AVG	FG	FGA	PCT	3FG	3FGA	3PCT	FT	FTA	РСТ	OFF	DEF	TOT	AVG	PF	FO	AST	то	BLK	STL	PTS	AVG
2023-24	33	11	634	19.2	112	267	.419	2	9	.222	68	102	.667	63	112	175	5.3	86	2	22	55	15	33	294	8.9
2024-25	8	8	209	26.2	69	119	.580	0	2	.000	21	34	.618	30	57	87	10.9	20	1	12	15	0	28	159	19.9
CAREER	2 41	. 19	843	20.6	181	386	.469	2	11	.182	89	136	.654	93	169	262	6.4	106	3	34	70	15	61	453	11.0



# 13 JUSTINE PISSOTT

@justinepissott
 @j.ussssyyy
 @justinepissott

# G/F // 6-4 // Jr. // Toms River, N.J. (Tennessee)

# **SEASON HIGHS**

Points // 6, Samford (11/22/24) FG Made // 2, Samford (11/22/24) FG Attempts // 5, Hampton (11/20/24) 3-Pt Made // 2, Samford (11/22/24) 3-Pt Attempt // 3, Hampton (11/20/24) FT Made // 2, Butler (11/17/24) FT Attempt // 2, Butler (11/17/24) Rebounds // 7, Appalachian State (12/1/24) Assists // 1, vs. Michigan State (11/27/24) Steals // 1 (2x), Last: vs. Michigan State (11/27/24) Blocks // --Minutes // 14, Butler (11/17/24)

# CAREER HIGHS

Points // 17, Dayton (12/20/23) FG Made // 6, Dayton (12/20/23) FG Attempts // 13, Radford (12/31/23) 3-Pt Made // 5, Dayton (12/20/23) 3-Pt Attempt // 8, Georgia (03/03/24) FT Made // 3, vs. Alabama State (11/20/23) FT Attempt // 3, vs. Alabama State (11/20/23) Rebounds // 7, Appalachian State (12/1/24) Assists // 4 (2x), Last: at UT Martin (11/09/23) Steals // 2 (2x), Last: at Missouri (02/29/24) Blocks // 3, at UT Martin (11/09/23) Minutes // 33 (2x), Last: Georgia (03/03/24)

 $\nabla$ 

• Pulled down a career-high 7 reb. vs. App. State (Dec. 1)

Made her 2024-25 debut vs. Butler on Nov. 17 and scored 4 pts

• Appeared in 33 games and made 28 starts in her first season at Vanderbilt in '23-24

Registered double-digit points in eight games

• Averaged 1.6 3-pt FGM per game in '23-24

Played one seasons at Tennessee

#### SUPERLATIVES 24-25 CAREER SUPERLATIVES 24-25 CAREER 10+ POINTS - -8 3+ STEALS - -- -2+ BLOCKS - -2 15+ POINTS \_ \_ 2 DOUBLE-DOUBLES - -- -20+ POINTS - -- -LED VANDY IN PTS - -- -30+ POINTS - -LED VANDY IN REB 1 1 MADE 3+ 3-PT FG \_ \_ 10 LED VANDY IN AST - -- -10+ REBS \_ \_ - -LED VANDY IN STL - -- -3+ ASSISTS - -З LED VANDY IN BLK \_ \_ 9


# **GAME-BY-GAME**

DATE	OPPONENT	GS	MIN	FGM/A	A FG%	3FG/A	3P%	FTM/A	FG%	OFF	DEF	тот	AVG	PF	AST	т/о	BLK	STL	PTS	AVG
11.4.24	LIPSCOMB					-	DNF	- COA	CHES D	ECISI	ON					-				
11.8.24	AUSTIN PEAY						DNF	- COA	CHES D	ECISI	ON									
11.14.24	AT SOUTH FLORIDA	4					DNF	- COA	CHES D	ECISI	ON									
11.17.24	BUTLER		14:22	1-4	.250	0-2	.000	2-2	1.000	2	4	6	6.0	2	0	1	0	0	4	4.0
<u>11.20.24</u>	HAMPTON		09:51	1-5	.200	1-3	.333	0-0	.000	1	1	2	4.0	2	0	0	0	1	З	3.5
11.22.24	SAMFORD		05:59	2-2	1.000	2-2	1.000	0-0	.000	0	0	0	2.7	0	0	0	0	0	6	4.3
11.26.24	VS. ARIZONA		04:06	1-2	.500	0-1	.000	0-0	.000	0	0	0	2.0	0	0	0	0	0	2	3.8
11.27.24	VS. MICHIGAN ST.		04:53	0-1	.000	0-1	.000	0-0	.000	0	1	1	1.8	0	1	0	0	1	0	3.0
12.4.24	APPALACHIAN ST.		16:19	1-7	.143	1-6	.167	0-0	.000	2	5	7	2.7	0	1	0	0	0	З	3.0
12.14.24	EVANSVILLE																			
<u>12.19.24</u>	AT DAYTON																			
<u>12.21.24</u>	WEST GEORGIA																			
<u>12.29.24</u>	ALABAMA A&M																			
1.2.25	GEORGIA																			
1.5.25	KENTUCKY																			
<u>1.9.25</u>	AT OLE MISS																			
<u>1.13.25</u>	AT LSU																			
<u>1.19.25</u>	TENNESSEE																			
<u>1.23.25</u>	ARKANSAS																			
1.26.25	AT ALABAMA																			
1.30.25	AT FLORIDA																			
2.2.25	OLE MISS																			
2.6.25	AT TEXAS																			
2.13.25	MISSISSIPPI STATE																			
2.16.25	AT AUBURN																			
2.20.25	AT OKLAHOMA																			
2.23.25	SOUTH CAROLINA																			
2.27.25	TEXAS A&M																			
3.2.25	AT MISSOURI																			
TOTAL		0	55:30	6-21	.286	4-15	.267	2-2	1.000	5	11	16	2.7	4	2	1	0	2	18	3.0

# **CAREER STATS**

YEAR	GP	GS	MIN	AVG	FG	FGA	РСТ	3FG	3FGA	3PCT	FT	FTA	РСТ	OFF	DEF	TOT	AVG	PF	FO	AST	то	BLK	STL	PTS	AVG
2022-23*	27	0	189	7.0	20	60	.333	12	46	.261	2	2	1.000	6	20	26	1.0	20	0	10	12	4	1	54	2.0
2023-24	33	28	698	21.2	80	225	.356	52	141	.369	12	16	.750	14	57	71	2.2	54	1	25	40	17	10	224	6.8
2024-25	6	0	56	9.3	6	21	.286	4	15	.267	2	2	1.000	5	11	16	2.7	4	0	2	1	0	2	18	3.0
VANDY	39	28	754	19.3	86	246	.350	56	156	.359	14	18	.778	19	68	87	2.2	58	1	27	41	17	12	242	6.2
CAREER	66	28	943	14.3	106	306	.346	68	202	.337	16	20	.800	25	88	113	1.7	78	1	37	53	21	13	296	4.5

\*at Tennessee



14 AIYANA MITCHELL

@AiyanaMitchell7

d @aiyanamitchell2

aivanaim22

# F // 6-4 // So. // Colorado Springs, Colo. (Fountain-Fort Carson HS)

# **SEASON HIGHS**

Points // 10 (2x), Last: Appalachian St. (12/1/24) FG Made // 4 (2x), Last: Appalachian St. (12/1/24) FG Attempts // 10, Appalachian St. (12/1/24) 3-Pt Made // --3-Pt Attempt // --FT Made // 5, vs. Arizona (11/26/24) FT Attempt // 6, vs. Arizona (11/26/24) Rebounds // 6 (2x), Last: Appalachian St. (12/1/24) Assists // 1 (2x), Last: Hampton (11/20/24) Steals // 3, Samford (11/22/24) Blocks // 1 (3x), Last: Michigan State (11/27/24) Minutes // 20, Appalachian St. (12/1/24)

# CAREER HIGHS

Points // 10 (2x), Last: Appalachian St. (12/1/24) FG Made // 4 (2x), Last: Appalachian St. (12/1/24) FG Attempts // 10, Appalachian St. (12/1/24) 3-Pt Made // --3-Pt Attempt // --FT Made // 5, vs. Arizona (11/26/24) FT Attempt // 6, vs. Arizona (11/26/24) Rebounds // 6 (2x), Last: Appalachian St. (12/1/24) Assists // 1 (2x), Last: Hampton (11/20/24) Steals // 3, Samford (11/22/24) Blocks // 1 (3x), Last: Michigan State (11/27/24) Minutes // 20, Appalachian St. (12/1/24)

 $\nabla$ 

Scored a career-high 10 points vs. Samford (Nov. 22) & App. State (Dec. 1)
Made her first career start vs. App. State on Dec. 1 and matched her career-high in points scored with 10
Recorded a career-best 6 reb vs. Mich. State (Nov. 27) & App. State (Dec. 1)

• Averaging a career-high 6.2 ppg and 3.7 rpg in nine games in '24-25

Registered 8 pts vs. Lipscomb in the '24-25 season opener

• Appeared in 15 games as a true freshman

SUPERLATIVES	24-25	CAREER	SUPERLATIVES	24-25	CAREER
10+ POINTS	2	2	3+ STEALS		
15+ POINTS			2+ BLOCKS		
20+ POINTS			DOUBLE-DOUBLES		
30+ POINTS			LED VANDY IN PTS		
MADE 3+ 3-PT FG			LED VANDY IN REB	1	1
			LED VANDY IN AST		
10+ REBS			LED VANDY IN STL		
3+ ASSISTS			LED VANDY IN BLK	З	6

# **GAME-BY-GAME**

								E-D	I-G											
DATE	OPPONENT	GS	MIN	FGM/A	FG%	3FG/A	3P%	FTM/A	FG%	OFF	DEF	тот	AVG	PF	AST	T/O	BLK	STL	PTS	AVG
11.4.24	LIPSCOMB		11:58	3-4	.750	0-0	.000	2-5	.400	1	1	2	2.0	0	0	0	1	0	8	8.0
11.8.24	AUSTIN PEAY		16:19	2-4	.500	0-0	.000	1-2	.500	2	2	4	3.0	2	0	0	0	0	5	6.5
<u>11.14.24</u>	AT SOUTH FLORID	A	12:20	1-3	.333	0-0	.000	0-0	.000	З	2	5	3.7	1	0	0	0	1	2	5.0
<u>11.17.24</u>	BUTLER		14:11	3-5	.600	0-0	.000	0-1	.000	4	1	5	4.0	0	1	З	0	0	6	5.3
<u>11.20.24</u>	HAMPTON		12:33	2-2	1.000	0-0	.000	0-0	.000	0	1	1	3.4	0	1	0	0	0	4	5.0
<u>11.22.24</u>	SAMFORD		14:45	4-8	.500	0-0	.000	2-4	.500	2	0	2	3.2	2	0	1	1	З	10	5.8
<u>11.26.24</u>	VS. ARIZONA		04:01	0-0	.000	0-0	.000	5-6	.833	2	0	2	3.0	З	0	1	0	0	5	5.7
<u>11.27.24</u>	VS. MICHIGAN ST.		10:45	3-3	1.000	0-0	.000	0-0	.000	2	4	6	3.4	4	0	2	1	1	6	5.8
12.4.24	APPALACHIAN ST.	*	20:01	4-10	.400	0-0	.000	2-2	1.000	4	2	6	3.7	2	0	0	0	0	10	6.2
12.14.24	EVANSVILLE																			
<u>12.19.24</u>	AT DAYTON																			
12.21.24	WEST GEORGIA																			
<u>12.29.24</u>	ALABAMA A&M																			
1.2.25	GEORGIA																			
1.5.25	KENTUCKY																			
1.9.25	AT OLE MISS																			
1.13.25	AT LSU																			
1.19.25	TENNESSEE																			
1.23.25	ARKANSAS																			
1.26.25	AT ALABAMA																			
1.30.25	AT FLORIDA																			
2.2.25	OLE MISS																			
2.6.25	AT TEXAS																			
2.13.25	MISSISSIPPI STATE																			
2.16.25	AT AUBURN																			
2.20.25	AT OKLAHOMA																			
2.23.25	SOUTH CAROLINA																			
2.27.25	TEXAS A&M																			
3.2.25	AT MISSOURI																			
TOTAL		1	116:54	22-39	.564	0-0	.000	12-20	.600	20	13	33	3.7	14	2	7	З	5	56	6.2

YEAR	GP	GS	MIN	AVG	FG	FGA	РСТ	3FG	3FGA	3PCT	FT	FTA	РСТ	OFF	DEF	TOT	AVG	PF	FO	AST	то	BLK	STL	PTS	AVG
2023-24	15	0	58	3.9	6	11	.545	0	0	.000	2	4	.500	4	7	11	0.7	10	0	0	3	4	0	14	0.9
2024-25	9	1	117	13.0	22	39	.564	0	0	.000	12	20	.600	20	13	33	3.7	14	0	2	7	3	5	56	6.2
CAREER	24	1	175	7.3	28	50	.560	0	0	.000	14	24	.583	24	20	44	1.8	24	0	2	10	7	5	70	2.9



# G // 5-8 // Sr. // Milwaukee, Wis. (Blackman HS)

**SEASON HIGHS** 

Points // 17, vs. Michigan State (11/27/24) FG Made // 6, Lipscomb (11/4/24) FG Attempts // 20, vs. Michigan State (11/27/24) 3-Pt Made // 3 (2x), Last: App. State (12/1/24) 3-Pt Attempt // 9, App. State (12/1/24) FT Made // 5 (2x), Last: vs. Michigan State (11/27/24) FT Attempt // 7, vs. Michigan State (11/27/24) Rebounds // 6 (2x), Last: Samford (11/22/24) Assists // 4, vs. Arizona (11/26/24) Steals // 3, vs. Arizona (11/26/24) Blocks // --Minutes // 40, vs. Michigan State (11/27/24) Points // 37, at Kentucky (01/11/14) FG Made // 14, at Kentucky (01/11/14) FG Attempts // 21, Alabama State (12/28/21) 3-Pt Made // 9, Alabama State (12/28/21) 3-Pt Attempt // 12, Alabama State (12/28/21) FT Made // 9, vs. Iowa State (11/24/23) FT Attempt // 10, vs. Iowa State (11/24/23) Rebounds // 9, at Missouri (02/29/24) Assists // 8, at Kentucky (02/17/22) Steals // 4 (4x), Last: Fairfield (11/12/23) Blocks // 1 (8x), Last: at Missouri (02/29/24) Minutes // 43, Alabama (02/06/22)

 $\nabla$ 

**CAREER HIGHS** 

Third on the team in scoring at 11.1 ppg
Collected 1,002 pts in 76 career games (13.2 ppg) at Vanderbilt
Became the 42nd Commodore to score 1,000 pts on Dec. 1 vs. App. State

Scored a season-high 17 pts vs. Michigan State (Nov. 27)
All-SEC Second Team ('24)

• Her 17.6 ppg in SEC games ranked 6th in the SEC in '23-24

DERBILT

#### SUPERLATIVES 24-25 CAREER SUPERLATIVES 24-25 CAREER 10+ POINTS 6 49 3+ STEALS 1 13 2+ BLOCKS 15+ POINTS - -30 З DOUBLE-DOUBLES - -20+ POINTS - -13 LED VANDY IN PTS 1 30 30+ POINTS - -2 LED VANDY IN REB - -\_ \_ MADE 3+ 3-PT FG З 23 I ED VANDY IN AST 1 13 10+ REBS \_ \_ - -LED VANDY IN STL 9 - -3+ ASSISTS З 34 LED VANDY IN BLK \_ \_ 4

# GAME-BY-GAME

								E-D	I-G											
DATE	OPPONENT	GS	MIN	FGM/A	FG%	3FG/A	3P%	FTM/A	FG%	OFF	DEF	тот	AVG	PF	AST	T/O	BLK	STL	PTS	AVG
11.4.24	LIPSCOMB	*	27:18	6-12	.500	2-4	.500	1-1	1.000	З	З	6	6.0	1	1	1	0	1	15	15.0
11.8.24	AUSTIN PEAY	*	24:23	5-8	.625	1-3	.333	5-6	.833	1	2	З	4.5	3	3	2	0	0	16	15.5
11.14.24	AT SOUTH FLORIDA	4	12:04	1-3	.333	0-2	.000	0-2	.000	0	0	0	3.0	2	0	0	0	0	2	11.O
<u>11.17.24</u>	BUTLER							DN	P - INJU	JRY										
<u>11.20.24</u>	HAMPTON	*	22:16	5-10	.500	2-7	.286	0-0	.000	0	З	3	3.0	0	1	1	0	0	12	11.3
<u>11.22.24</u>	SAMFORD	*	34:08	4-10	.400	3-7	.429	0-0	.000	1	5	6	3.6	З	2	1	0	1	11	11.2
11.26.24	VS. ARIZONA	*	37:20	1-9	.111	1-2	.500	0-0	.000	0	0	0	3.0	3	4	7	0	3	3	9.8
11.27.24	VS. MICHIGAN ST.	*	40:00	5-20	.250	2-7	.286	5-7	.714	0	4	4	3.1	4	3	8	0	0	17	10.9
12.4.24	APPALACHIAN ST.	*	25:43	4-11	.364	3-9	.333	2-2	1.000	0	2	2	3.0	1	2	1	0	0	13	11.1
12.14.24	EVANSVILLE																			
12.19.24	AT DAYTON																			
12.21.24	WEST GEORGIA																			
<u>12.29.24</u>	ALABAMA A&M																			
1.2.25	GEORGIA																			
1.5.25	KENTUCKY																			
1.9.25	AT OLE MISS																			
1.13.25	AT LSU																			
1.19.25	TENNESSEE																			
1.23.25	ARKANSAS																			
1.26.25	AT ALABAMA																			
1.30.25	AT FLORIDA																			
2.2.25	OLE MISS																			
2.6.25	AT TEXAS																			
2.13.25	MISSISSIPPI STATE																			
2.16.25	AT AUBURN																			
2.20.25	AT OKLAHOMA																			
2.23.25	SOUTH CAROLINA																			
2.27.25	TEXAS A&M																			
3.2.25	AT MISSOURI																			
TOTAL		7	223:12	31-83	.373	14-41	.341	13-18	.722	5	19	24	3.0	17	16	21	0	5	89	11.1

GP GS	MIN	AVG	FG	FGA	РСТ	3FG	3FGA	3PCT	FT	FTA	РСТ	OFF	DEF	тот	AVG	PF	FO	AST	то	BLK	STL	PTS	AVG
35 17	1136	32.5	148	396	.374	79	207	.382	69	86	.802	32	71	103	2.9	67	1	89	99	6	55	444	12.7
								MI	SSED	SEA:	SON D	UE TO	) INJI	JRY									
33 33	1089	33.0	151	399	.378	57	171	.333	110	133	.827	32	83	115	3.5	81	0	91	83	3	45	469	14.2
8 7	223	27.9	31	83	.373	14	41	.341	13	18	.722	5	19	24	3.0	17	0	16	21	0	5	89	11.1
76 57	2449	32.2	330	878	.376	150	419	.358	192	237	.810	69	173	242	3.2	165	1	196	203	9	105	1002	13.2
	35 17 33 33 8 7	35         17         1136           33         33         1089           8         7         223	35         17         1136         32.5           33         33         1089         33.0           8         7         223         27.9	35       17       1136       32.5       148         33       33       1089       33.0       151         8       7       223       27.9       31	35       17       1136       32.5       148       396         33       33       1089       33.0       151       399         8       7       223       27.9       31       83	35       17       1136       32.5       148       396       .374         33       33       1089       33.0       151       399       .378         8       7       223       27.9       31       83       .373	35       17       1136       32.5       148       396       .374       79         33       33       1089       33.0       151       399       .378       57         8       7       223       27.9       31       83       .373       14	35       17       1136       32.5       148       396       .374       79       207         33       33       1089       33.0       151       399       .378       57       171         8       7       223       27.9       31       83       .373       14       41	35       17       1136       32.5       148       396       .374       79       207       .382         MI         33       33       1089       33.0       151       399       .378       57       171       .333         8       7       223       27.9       31       83       .373       14       41       .341	35         17         1136         32.5         148         396         .374         79         207         .382         69           MISSED           33         33         1089         33.0         151         399         .378         57         171         .333         110           8         7         223         27.9         31         83         .373         14         41         .341         13	35       17       1136       32.5       148       396       .374       79       207       .382       69       86         MISSED SEA         33       33       1089       33.0       151       399       .378       57       171       .333       110       133         8       7       223       27.9       31       83       .373       14       41       .341       13       18	35         17         1136         32.5         148         396         .374         79         207         .382         69         86         .802           MISSED SEASON D           33         33         1089         33.0         151         399         .378         57         171         .333         110         133         .827           8         7         223         27.9         31         83         .373         14         41         .341         13         18         .722	35       17       1136       32.5       148       396       .374       79       207       .382       69       86       .802       32         MISSED SEASON DUE TO         33       33       1089       33.0       151       399       .378       57       171       .333       110       133       .827       32         8       7       223       27.9       31       83       .373       14       41       .341       13       18       .722       5	35       17       1136       32.5       148       396       .374       79       207       .382       69       86       .802       32       71         MISSED SEASON DUE TO INJU         33       33       1089       33.0       151       399       .378       57       171       .333       110       133       .827       32       83         8       7       223       27.9       31       83       .373       14       41       .341       13       18       .722       5       19	35       17       1136       32.5       148       396       .374       79       207       .382       69       86       .802       32       71       103         MISSED SEASON DUE TO INJURY         33       33       1089       33.0       151       399       .378       57       171       .333       110       133       .827       32       83       115         8       7       223       27.9       31       83       .373       14       41       .341       13       18       .722       5       19       24	35       17       1136       32.5       148       396       .374       79       207       .382       69       86       .802       32       71       103       2.9         MISSED SEASON DUE TO INJURY         33       33       1089       33.0       151       399       .378       57       171       .333       110       133       .827       32       83       115       3.5         8       7       223       27.9       31       83       .373       14       41       .341       13       18       .722       5       19       24       3.0	35       17       1136       32.5       148       396       .374       79       207       .382       69       86       .802       32       71       103       2.9       67         MISSED SEASON DUE TO INJURY         33       33       1089       33.0       151       399       .378       57       171       .333       110       133       .827       32       83       115       3.5       81         8       7       223       27.9       31       83       .373       14       41       .341       13       18       .722       5       19       24       3.0       17	35       17       1136       32.5       148       396       .374       79       207       .382       69       86       .802       32       71       103       2.9       67       1         MISSED SEASON DUE TO INJURY         33       33       1089       33.0       151       399       .378       57       171       .333       110       133       .827       32       83       115       3.5       81       0         8       7       223       27.9       31       83       .373       14       41       .341       13       18       .722       5       19       24       3.0       17       0	35       17       1136       32.5       148       396       .374       79       207       .382       69       86       .802       32       71       103       2.9       67       1       89         MISSED SEASON DUE TO INJURY         33       33       1089       33.0       151       399       .378       57       171       .333       110       133       .827       32       83       115       3.5       81       0       91         8       7       223       27.9       31       83       .373       14       41       .341       13       18       .722       5       19       24       3.0       17       0       16	35       17       1136       32.5       148       396       .374       79       207       .382       69       86       .802       32       71       103       2.9       67       1       89       99         MISSED SEASON DUE TO INJURY         33       33       1089       33.0       151       399       .378       57       171       .333       110       133       .827       32       83       115       3.5       81       0       91       83         8       7       223       27.9       31       83       .373       14       41       .341       13       18       .722       5       19       24       3.0       17       0       16       21	35       17       1136       32.5       148       396       .374       79       207       .382       69       86       .802       32       71       103       2.9       67       1       89       99       6         MISSED SEASON DUE TO INJURY         33       33       1089       33.0       151       399       .378       57       171       .333       110       133       .827       32       83       115       3.5       81       0       91       83       3         8       7       223       27.9       31       83       .373       14       41       .341       13       18       .722       5       19       24       3.0       17       0       16       21       0	35       17       1136       32.5       148       396       .374       79       207       .382       69       86       .802       32       71       103       2.9       67       1       89       99       6       55         MISSED SEASON DUE TO INJURY         33       33       1089       33.0       151       399       .378       57       171       .333       110       133       .827       32       83       115       3.5       81       0       91       83       3       45         8       7       223       27.9       31       83       .373       14       41       .341       13       18       .722       5       19       24       3.0       17       0       16       21       0       5	35       17       1136       32.5       148       396       .374       79       207       .382       69       86       .802       32       71       103       2.9       67       1       89       99       6       55       444         MISSED SEASON DUE TO INJURY         33       33       1089       33.0       151       399       .378       57       171       .333       110       133       .827       32       83       115       3.5       81       0       91       83       3       45       469         8       7       223       27.9       31       83       .373       14       41       .341       13       18       .722       5       19       24       3.0       17       0       16       21       0       5       89

🖸 @a.makurat24



# 24 AGA MAKURAT

# G // 6-3 // So. // Sierakowice, Poland (Sopocka Akademia Tenisowa)

# **SEASON HIGHS**

Points // 10, App. State (12/1/24) FG Made // 4, App. State (12/1/24) FG Attempts // 8 (2x), Last: App. State (12/1/24) 3-Pt Made // 2 (2x), Last: Hampton (11/20/24) 3-Pt Attempt // 6, at South Florida (11/14/24) FT Made // 1, App. State (12/1/24) FT Attempt // 1, App. State (12/1/24) Rebounds // 5, Hampton (11/20/24) Assists // 3, App. State (12/1/24) Steals // 1, Butler (11/17/24) Blocks // 2 (2x), Last: Hampton (11/20/24) Minutes // 20, App. State (12/1/24)

# **CAREER HIGHS**

Points // 18 (2x), Last: at South Carolina (01/28/24) FG Made // 6, at South Carolina (01/28/24) FG Attempts // 9 (3x), Last: at South Carolina (01/28/24) 3-Pt Made // 5, Western Kentucky (11/15/23) 3-Pt Attempt // 7 (2x), Last: at South Carolina (01/28/24) FT Made // 3, Western Kentucky (11/15/23) FT Attempt // 4, Western Kentucky (11/15/23) Rebounds // 7. at South Carolina (01/28/24) Assists // 3 (3x), Last: App. State (12/1/24) Steals // 2, Kennesaw State (11/06/23) Blocks // 3, Florida (01/07/24) Minutes // 24, at South Carolina (01/28/24)

 $\nabla$ 

- Appeared in 40 games and made three starts at Vanderbilt
- Made 29 3-pointers in '23-24
- Shot 32.2% from behind the arc in '23-24
- Vanderbilt was 3-0 in games she started

Led the Commodores in scoring twice in '23-24

<u> </u>	,			, ()	, ,	
	SUPERLATIVES	24-25	CAREER	SUPERLATIVES	24-25	CAREER
	10+ POINTS	1	4	3+ STEALS		
	15+ POINTS		2	2+ BLOCKS	2	5
	20+ POINTS			DOUBLE-DOUBLES		
	30+ POINTS			LED VANDY IN PTS		2
	MADE 3+ 3-PT FG		3	LED VANDY IN REB		1
	10+ REBS			LED VANDY IN AST		
	3+ ASSISTS	1	3	LED VANDY IN STL LED VANDY IN BLK		
			-			/

# **GAME-BY-GAME**

						G		E-B	Y-G											
DATE	OPPONENT	GS	MIN	FGM/A	FG%	3FG/A	3P%	FTM/A	FG%	OFF	DEF	тот	AVG	PF	AST	T/O	BLK	STL	PTS	AVG
11.4.24	LIPSCOMB		18:13	1-8	.125	1-5	.200	0-0	.000	1	З	4	4.0	1	0	1	0	0	3	3.0
11.8.24	AUSTIN PEAY		17:21	2-5	.400	2-5	.400	0-0	.000	0	4	4	4.0	1	2	1	2	0	6	4.5
11.14.24	AT SOUTH FLORIDA	4	14:16	1-7	.143	0-6	.000	0-0	.000	1	1	2	3.3	0	0	0	0	0	2	3.7
11.17.24	BUTLER		07:12	1-2	.500	1-1	1.000	0-0	.000	0	0	0	2.5	1	1	1	0	1	3	3.5
11.20.24	HAMPTON		16:30	2-5	.400	2-5	.400	0-0	.000	1	4	5	3.0	0	1	0	2	0	6	4.0
11.22.24	SAMFORD		04:02	0-2	.000	0-1	.000	0-0	.000	0	1	1	2.7	0	0	1	0	0	0	3.3
11.26.24	VS. ARIZONA						DN	P - COAC	CHES D	ECISI	ON									
11.27.24	VS. MICHIGAN ST.						DN	P - COAC	CHES D	ECISI	ON									
12.4.24	APPALACHIAN ST.		19:47	4-8	.500	1-4	.250	1-1	1.000	1	З	4	2.9	0	З	1	0	1	10	4.3
12.14.24	EVANSVILLE																			
12.19.24	AT DAYTON																			
12.21.24	WEST GEORGIA																			
12.29.24	ALABAMA A&M																			
1.2.25	GEORGIA																			
1.5.25	KENTUCKY																			
1.9.25	AT OLE MISS																			
1.13.25	AT LSU																			
1.19.25	TENNESSEE																			
1.23.25	ARKANSAS																			
1.26.25	AT ALABAMA																			
1.30.25	AT FLORIDA																			
2.2.25	OLE MISS																			
2.6.25	AT TEXAS																			
2.13.25	MISSISSIPPI STATE																			
2.16.25	AT AUBURN																			
2.20.25	AT OKLAHOMA																			
2.23.25	SOUTH CAROLINA																			
2.27.25	TEXAS A&M																			
3.2.25	AT MISSOURI																			
TOTAL		ο	97:22	11-37	.297	7-27	.259	1-1	1.000	4	16	20	2.9	з	7	5	4	2	30	4.3
							-													

YEAR	GP	GS	MIN	AVG	FG	FGA	PCT	3FG	3FGA	3PCT	FT	FTA	PCT	OFF	DEF	TOT	AVG	PF	FO	AST	то	BLK	STL	PTS	AVG
2023-24	33	3	469	14.2	44	129	.341	29	90	.322	11	14	.786	12	37	49	1.5	29	0	19	32	13	10	128	3.9
2024-25	7	0	97	13.9	11	37	.297	7	27	.259	1	1	1.000	4	16	20	2.9	3	0	7	5	4	2	30	4.3
CAREER	40	3	567	14.2	55	166	.331	36	117	.308	12	15	.800	16	53	69	1.7	32	0	26	37	17	12	158	4.0



# 30 TRINITY @ @trinity.wilsonn @ @trinitywilson\_bts @ @TrinityWilson30

# F // 6-3 // Fr. // Lakeville, Minn. (Lakeville North HS)

# **CAREER HIGHS**

**Points** // 4, Austin Peay (11/8/24) **FG Made** // 2, Austin Peav (11/8/24) FG Attempts // 4 (3x), Last: App. State (12/1/24) 3-Pt Made // --3-Pt Attempt // --FT Made // 1, App. State (12/1/24) FT Attempt // 2, Austin Peay (11/8/24) **Rebounds** // 5 (2x), Last: Austin Peay (11/8/24) Assists // 1 (3x), Last: App. State (12/1/24) Steals // --Blocks // 1, Hampton (11/20/24) Minutes // 11, Lipscomb (11/4/24)

**SEASON HIGHS** 

**Points** // 4, Austin Peay (11/8/24) FG Made // 2, Austin Peay (11/8/24) **FG Attempts** // 4 (2x), Last: App. State (12/1/24) 3-Pt Made // --3-Pt Attempt // --FT Made // 1, App. State (12/1/24) FT Attempt // 2, Austin Peay (11/8/24) **Rebounds** // 5 (2x), Last: Austin Peay (11/8/24) Assists // 1 (3x), Last: App. State (12/1/24) Steals // --Blocks // 1, Hampton (11/20/24) Minutes // 11, Lipscomb (11/4/24)

 $\nabla$ 

• Pulled down 5 reb and scored 2 pts in her debut vs. Lipscomb (11/4/24)	<u>s</u>
<ul> <li>Ranked the fifth-best player in Minnesota according to PrepGirlsHoops.com</li> </ul>	10 15
<ul> <li>Selected to Minnesota All-Star Basketball Game</li> </ul>	2
<ul> <li>Collected over 1,000 pts and 1,000 reb during her prep career</li> </ul>	З
All state honorable montion (22)	Μ

All-state honorable mention ('23)

V

SUPERLA	TIVES	24-25 0	CAREER	SUPERLATIVES	24-25	CAREER
10+ POIN	TS			3+ STEALS		
15+ POIN	TS			2+ BLOCKS		
20+ POIN	ITS			DOUBLE-DOUBLES		
30+ POIN	ITS			LED VANDY IN PTS		
MADE 3+				LED VANDY IN REB		
10+ REBS				LED VANDY IN AST		
				LED VANDY IN STL		
3+ ASSIS	IS			LED VANDY IN BLK		

# GAME-BV-GAME

								E-B	T-G											
DATE	OPPONENT	GS	MIN	FGM/A	FG%	3FG/A	3P%	FTM/A	FG%	OFF	DEF	TOT	AVG	PF	AST	T/O	BLK	STL	PTS	AVG
11.4.24	LIPSCOMB		10:31	1-4	250	0-0	.000	0-0	.000	2	3	5	5.0	1	1	1	0	0	2	2.0
11.8.24	AUSTIN PEAY		05:09	2-4	.500	0-0	.000	0-2	.000	2	3	5	5.0	1	0	0	0	0	4	3.0
<u>11.14.24</u>	AT SOUTH FLORIDA	4					DN	P - COAC	CHES D	ECISI	NC									
<u>11.17.24</u>	BUTLER		02:31	0-0	.000	0-0	.000	0-0	.000	0	0	0	3.3	0	0	0	0	0	0	2.0
<u>11.20.24</u>	HAMPTON		03:57	O-1	.000	0-0	.000	0-0	.000	0	0	0	2.5	0	1	0	1	0	0	1.5
<u>11.22.24</u>	SAMFORD						DN	P - COA(	CHES D	ECISI	NC									
<u>11.26.24</u>	VS. ARIZONA						DN	P - COAC	CHES D	ECISI	NC									
<u>11.27.24</u>	VS. MICHIGAN ST.						DN	P - COAC	CHES D	ECISI	NC									
12.4.24	APPALACHIAN ST.		08:30	1-4	.250	0-0	.000	1-1	1.000	0	0	0	2.0	0	1	0	0	0	3	1.8
<u>12.14.24</u>	EVANSVILLE																			
<u>12.19.24</u>	AT DAYTON																			
<u>12.21.24</u>	WEST GEORGIA																			
<u>12.29.2</u> 4	4 ALABAMA A&M																			
1.2.25	GEORGIA																			
1.5.25	KENTUCKY																			
1.9.25	AT OLE MISS																			
1.13.25	AT LSU																			
1.19.25	TENNESSEE																			
1.23.25	ARKANSAS																			
1.26.25	AT ALABAMA																			
1.30.25																				
2.2.25	OLE MISS																			
2.6.25	AT TEXAS																			
2.13.25	MISSISSIPPI STATE																			
2.16.25	AT AUBURN																			
<u>2.20.25</u>	AT OKLAHOMA																			
<u>2.23.25</u>	SOUTH CAROLINA																			
2.27.25	TEXAS A&M																			
3.2.25	AT MISSOURI																			
TOTAL		0	30:38	4-13	.308	0-0	.000	1-3	.333	4	6	10	2.0	2	3	1	1	0	9	1.8

										_															
YEAR	GP	GS	MIN	AVG	FG	FGA	РСТ	3FG	3FGA	3PCT	FT	FTA	РСТ	OFF	DEF	TOT	AVG	PF	FO	AST	то	BLK	STL	PTS	AVG
2024-25	5	0	31	6.1	4	13	.308	0	0	.000	1	3	.333	4	6	10	2.0	2	0	3	1	1	0	9	1.8
CAREER	5	0	31	6.1	4	13	.308	0	0	.000	1	3	.333	4	6	10	2.0	2	0	3	1	1	0	9	1.8



24-25 CAREER

9

28

22

13

53

5

5

54

- -

\_ \_

- -


- -

- -

- -

- -

- -



# 35588648 @sacha\_washington @sacha\_washington @sacha\_washington @sacha\_washington @sacha\_washington

F	- //	6-2 //	/ Sr. //	/ La	wrenc	eville,	Ga.	(Collins	Hill	HS)

SUPERLATIVES

10+ POINTS

15+ POINTS

20+ POINTS

30+ POINTS

10+ REBS

3+ ASSISTS

MADE 3+ 3-PT FG

# **CAREER HIGHS**

24-25 CAREER

48

20

6

1

- -

24

8

- -

- -

- -

- -

- -

\_ \_

- -

Points //
FG Made //
FG Attempts //
3-Pt Made //
3-Pt Attempt //
FT Made //
FT Attempt //
Rebounds //
Assists //
Steals //
Blocks //
Minutes //

**SEASON HIGHS** 

CAREER HIGHS
Points // 33, Louisiana Tech (12/03/23)
FG Made // 15, Louisiana Tech (12/03/23)
FG Attempts // 20, Louisiana Tech (12/03/23)
3-Pt Made //
3-Pt Attempt // 1, Lipscomb (12/18/22)
FT Made // 10, Fairfield (11/12/23)
FT Attempt // 16, Fairfield (11/12/23)
Rebounds // 17, Fairfield (11/12/23)
Assists // 7, Fairfield (11/12/23)
Steals // 8, Louisiana Tech (12/03/23)
Blocks // 6, Dayton (12/20/23)
Minutes // 40, vs. Florida (03/07/24)

SUPERLATIVES

DOUBLE-DOUBLES

LED VANDY IN PTS

LED VANDY IN REB

LED VANDY IN AST

LED VANDY IN STL

LED VANDY IN BLK

 $\nabla$ 

3+ STEALS

2+ BLOCKS

• Utilizing Medical Redshirt in 24-25
<ul> <li>Preseason Cheryl Miller Award Watch List ('25)</li> </ul>
• Appeared in 99 games and made 72 starts in three seasons at
Vanderbilt

• Averaged a career-best 12.1 ppg as a junior

• Led the team with 8 double-doubles in '23-24

• Led Vandy with 7.9 rpg in '23-24

• All-SEC freshman team ('22)

V

# GAME-BY-GAME

DATE	OPPONENT	GS	MIN	FGM/A	A FG%	3FG/A	3P%	FTM/A	FG%	OFF	DEF	тот	AVG	PF	AST	т/о	BLK	STL	PTS	AVG
11.4.24	LIPSCOMB						DNF	- REDS	HIRTIN	G										
11.8.24	AUSTIN PEAY						DNF	- REDS	HIRTIN	G										
11.14.24	AT SOUTH FLORIDA	۹					DNF	- REDS	HIRTIN	3										
11.17.24	BUTLER						DNF	P - REDS	HIRTIN	G										
<u>11.20.24</u>	HAMPTON						DNF	- REDS	HIRTIN	3										
<u>11.22.24</u>	SAMFORD						DNF	P - REDS	HIRTIN	G										
<u>11.26.24</u>	VS. ARIZONA						DNF	P - REDS	HIRTIN	G										
<u>11.27.24</u>	VS. MICHIGAN ST.						DNF	P - REDS	HIRTIN	G										
12.4.24	APPALACHIAN ST.						DNF	P - REDS	SHIRTIN	G										
<u>12.14.24</u>	EVANSVILLE						DNF	P - REDS	SHIRTIN	G										
<u>12.19.24</u>	AT DAYTON						DNF	P - REDS	SHIRTIN	G										
12.21.24	WEST GEORGIA						DNF	P - REDS	SHIRTIN	G										
<u>12.29.2</u> 4	I ALABAMA A&M						DNF	P - REDS	SHIRTIN	G										
1.2.25	GEORGIA						DNF	P - REDS	SHIRTIN	G										
1.5.25	KENTUCKY						DNF	P - REDS	SHIRTIN	G										
1.9.25	AT OLE MISS						DNF	P - REDS	SHIRTIN	G										
1.13.25	AT LSU						DNF	P - REDS	SHIRTIN	G										
1.19.25	TENNESSEE						DNF	P - REDS	SHIRTIN	G										
1.23.25	ARKANSAS						DNF	P - REDS	SHIRTIN	G										
1.26.25	AT ALABAMA						DNF	P - REDS	SHIRTIN	G										
1.30.25	AT FLORIDA						DNF	P - REDS	SHIRTIN	G										
2.2.25	OLE MISS						DNF	P - REDS	SHIRTIN	<u> </u>										
2.6.25	AT TEXAS						DNF	P - REDS	SHIRTIN	G										
2.13.25	MISSISSIPPI STATE						DNF	P - REDS	SHIRTIN	G										
2.16.25	AT AUBURN						DNF	P - REDS	SHIRTIN	G										
2.20.25	AT OKLAHOMA						DNF	P - REDS	SHIRTIN	G										
2.23.25	SOUTH CAROLINA						DNF	P - REDS	SHIRTIN	G										
<u>2.27.25</u>	TEXAS A&M						DNF	P - REDS	HIRTIN	G										
3.2.25	AT MISSOURI						DNF	P - REDS	HIRTIN	G										
TOTAL		0	00.00	0-0	.000	0-0	.000	0-0	.000	0	0	0	0.0	0	0	0	0	0	0	0.0

YEAR	GP	GS	MIN	AVG	FG	FGA	PCT	3FG	3FGA	3PCT	FT	FTA	РСТ	OFF	DEF	TOT	AVG	PF	FO	AST	то	BLK	STL	PTS	AVG
2021-22	35	8	708	20.2	104	224	.464	0	0	.000	58	85	.682	113	117	230	6.6	87	2	26	57	19	26	266	7.6
2022-23	31	31	798	25.7	136	294	.463	0	1	.000	72	114	.632	91	137	228	7.4	87	5	35	67	45	25	344	11.1
2023-24	33	33	959	29.1	163	310	.526	0	0	.000	72	117	.615	118	144	26 2	7.9	91	4	44	90	44	52	398	12.1
2024-25																									
CAREER	99	72	2465	24.9	403	828	.487	0	1	.000	202	316	.639	322	398	720	7.3	265	11	105	214	108	103	1008	10.2

# **GAME RECAPS**

# **GAME 1** Vanderbilt vs. Lipscomb

	1	2	3	4	TOTAL
ւ	15	10	14	11	50
$\mathbb{V}$	31	22	28	21	102

DATE Nov. 4, 2024 SITE Memorial Gymnasium (Nashville, Tenn.)

#### TIPOFF 11:00 a.m. END 12:48 p.m. ELAPSED 1:48 ATTENDANCE 5,282

#### **DORES DOMINATE BISONS**

NASHVILLE, Tenn. - The Vanderbilt women's basketball team began the 2024-25 campaign in a big way, as the Commodores blitzed Lipscomb, 102-50, in Monday's season oper

Vanderbilt scored 100-plus points for the first time under head coach Shea Ralph in the season-opening victory over the Bisons. The last time the Dores registered 100 or more points came on Nov. 25, 2019, when Vandy posted a 106-55 win at Tennessee State.

The Commodores move to 1-0 on the year, while Lipscomb falls to 0-1. With the win, Vanderbilt improves to 4-0 in season openers under Ralph. She becomes the first Vandy women's basketball coach to win four-straight season openers to begin their career.

Sophomore Khamil Pierre registered her fifth career double-double in the season opener. The 6-2 forward scored a team-high 25 points and pulled down a team-best 14 rebounds in 24 minutes of action. The Phoenix, Arizona, native went 12-of-17 from the field and added five steals to her stat line. Pierre is the first Dore to record a double-double in the season opener since Koi Love's 19-point, 12-rebound effort against East Tennessee State in the first game of the 2020-21 campaign.

Pierre was one of four Vanderbilt players to register double-digit points against Lipscomb. Freshman Mikayla Blakes tallied 23 points in her Vanderbilt debut. Meanwhile, senior lyana Moore added 15 points to extend her double-digit scoring streak to eight games, and sophomore Madison Greene collected 14 points off the bench in her first game with the Commodores since her season-ending knee injury against Lipscomb last year.

The Commodores used its size advantage against Lipscomb throughout the game, as Vandy scored 70 points in the paint, which allowed the Dores to shoot 53.1 percent from the field. Defensively, Vanderbilt held LU to 27.9 percent from the field and forced its Music City counterpart into 23 turnovers.

#### BOX SCORE

				FG	3P	FT	Re	DOL	inds	Fo	uls	то		то	от	Blo	icks	46	11	Shooti	ng By P	eriod
NO.	Name		Min	M-A	M-A	M-A	OR	DR	тот	PF	FD		MD	10	01	BS	BA		1	1 <sup>st</sup> FG%	6-16	37.5
1	Claira McGowan	G	20:55	3-8	0-2	2-4	3	1	4	2	5	8	1	2	2	0	0	-24	11	3PT%	3-10	30.0
3	Molly Heard	G	13:07	4-10	1-4	0-0	3	1	4	2	0	9	0	1	1	0	1	-21	11	FT%	0-0	0
14	Ainhoa Cea	G	20:48	1-3	0-1	1-2	2	1	3	1	2	3	1	6	0	0	0	-31	11	2nd FG%	3-14	21.4
21	Bella Vinson	G	21:38	1-7	1-5	0-0	2	1	3	1	0	3	2	2	0	0	0	-37	11	3PT%	2-10	20.0
23	Jalyn Holcomb	G	22:13	0-7	0-7	2-2	0	2	2	2	2	2	1	2	1	0	0	-40	11	FT%	2-4	50
32	Taylor Bowen		18:40	0-4	0-4	0-0	1	3	4	1	1	0	0	0	0	0	0	-21	H	3 <sup>rd</sup> FG%	6-19	31.6
0	Olivia Vandergriff		19:38	0-2	0-2	0-0	1	2	3	2	0	0	1	1	0	0	0	-16	11	3PT%	0-10	0.0
2	Elena Bertrand		25:49	6-11	2-3	2-5	0	2	2	1	5	16	0	4	2	0	0	-29	11	FT%	2-4	50
22	Addison Melton		21:52	2-9	2-7	2-2	1	1	2	2	1	8	0	1	0	1	0	-27	11	ath EGS	2.12	16.7
31	Isabella Pitta		15:20	0-0	0-0	1-2	1	1	2	1	1	1	0	1	0	1	0	-14	11	3PT%	1.5	20.0
Tear	n						1	2	3			0		3					11	FT%	6-9	66.7
													6	23	6	2	1	-52				
	lls			17-61	6-35	10-17	15	17	32	15	17	50						-02	11	GM FG%	17-61	27.9
Tota	lls			17-61	6-35	10-17	15	17	32	15	17	50					ls:N			GM FG% 3PT% FT%	17-61 6-35 10-17	17.
Tota						10-17	15	17	32	15	17	50								3PT% FT%	6-35	17.1
Tota	erbilt - 102			17-61		10-17			32		17 uls	_	Т	schn	ical	Fou		ONE		3PT% FT% Dead	6-35 10-17	
Tota (and				cord: 1-	0			bou			uls	TP	Т		ical	Fou	ls::N			3PT% FT% Dead	6-35 10-17 Ball Reb	17.1 58.8 bunds: eriod
Tota (and	erbilt - 102	F	Re	cord: 1-	0 3P	FT	Re	bou	inds	Fo	uls	_	Т	schn	ical	Fou	ls::N	ONE		3PT% FT% Dead	6-35 10-17 Ball Reb	17.1 58.8 bunds: eriod 53.8
Yand	erbilt - 102 Name	F	Re	FG M-A	0 3P M-A	FT N-A	Re	bou	inds TOT	Fo	uls FD	тр	AS	TO	ical ST	Fou Blas	Is::N cks BA	ONE +/-		3PT% FT% Dead Shooti 1 <sup>st</sup> FG%	6-35 10-17 Ball Reb ng By P 14-26	17.1 58.8 bunds: eriod 53.8 28.6
Yand NO.	erbilt - 102 Name Jane Nwaba		Re Min 22:39 23:39	FG M-A 3-4	0 3P M-A 0-0	FT M-A 0-0	Re on	bou DR 5	inds TOT 6	Fo PF	uls FD 0	TP 6	AS	TO 1	ical ST	Fou Ble BS 0	Is::N cks BA 0	ONE +/- 28		3PT% FT% Dead Shooti 1 <sup>st</sup> FG% 3PT%	6-35 10-17 Ball Reb ng By P 14-26 2-7	17.1 58.8 bunds:- eriod 53.8 28.6 50
Yand NO.	erbilt - 102 Name Jane Nwaba Khamil Pierre	F	Re Min 22:39 23:39	FG M-A 3-4 12-17	0 3P M-A 0-0 0-0	FT M-A 0-0 1-1	Re on 1 6	bou DR 5 8	nds TOT 6 14	Fo PF 2 4	uls FD 0 2	6 25 23 2	T AS	TO 1 2	st 5	Ble BS 0	Is::N books BA 0 0	+/- 28 36		3PT% FT% Dead Shooti 1 <sup>st</sup> FG% 3PT% FT%	6-35 10-17 Ball Reb ng By P 14-26 2-7 1-2	17.1 58.8 bunds: eriod 53.8 28.6 50 47.4
/and/ NO. 10 12 1	erbilt - 102 Name Jane Nwaba Khamil Pierre Mikayla Blakes	F	Re Min 22:39 23:39 25:31	FG M-A 3-4 12-17 9-18	0 3P M-A 0-0 0-0 2-7	FT M-A 0-0 1-1 3-3	Re on 1 6 2	bou DR 5 8	nds tot 6 14 5	Fo PF 2 4 2	uls FD 0 2 5	<b>TP</b> 6 25 23	AS 3 1 5	TO 1 2 0	st 5 2	Ble BS 0 0	Docks BA 0 0 0	+/- 28 36 40		3PT% FT% Dead Shootii 1 <sup>st</sup> FG% 3PT% FT% 2 <sup>nd</sup> FG%	6-35 10-17 Ball Reb 14-26 2-7 1-2 9-19	17.1 58.8 bunds: 53.8 28.6 50 47.4 25.0
/and/ NO. 10 12 1 11	erbilt - 102 Name Jane Nwaba Khamil Pierre Mikayla Blakes Jordyn Oliver	F G G	Re Min 22:39 23:39 25:31 19:02	cord: 1- FG M-A 3-4 12-17 9-18 1-2	0 3P M-A 0-0 0-0 2-7 0-0	FT M-A 0-0 1-1 3-3 0-0	Re on 1 6 2 3	bou pR 5 8 3	nds ToT 6 14 5 4	Fo PF 2 4 2 1	UIS FD 0 2 5 0	6 25 23 2	AS 3 1 5	TO 1 2 0 2	ical ST 1 5 2 0	Fou 88 0 0 0	0 0 0 0 0	+/- 28 36 40 22		3PT% FT% Dead Shooti 1 <sup>#1</sup> FG% 3PT% FT% 2 <sup>nd</sup> FG% 3PT% FT%	6-35 10-17 Ball Reb 14-26 2-7 1-2 9-19 1-4	17.1 58.8 bunds: 53.8 28.6 50 47.4 25.0 100
/and NO. 10 12 1 11 23	erbilt - 102 Name Jane Nwaba Khamil Pierre Mikayla Blakes Jordyn Oliver Iyana Moore	F G G	Re 22:39 23:39 25:31 19:02 27:18	cord: 1- FG M-A 3-4 12-17 9-18 1-2 6-12	0 3P M-A 0-0 0-0 2-7 0-0 2-4	FT M-A 0-0 1-1 3-3 0-0 1-1	Re on 1 6 2 3 3	bou 5 8 3 1 3	nds ToT 6 14 5 4 6	Fo pr 2 4 2 1	UIS FD 0 2 5 0 2	6 25 23 2 15	AS 3 1 5 2 1	TO 1 2 0 2	ical 5 2 0	Ble 85 0 0 0 0	BA 0 0 0 0 0	+/- 28 36 40 22 34		3PT% FT% Dead Shooti 1 <sup>41</sup> FG% 3PT% FT% 3PT% FT%	6-35 10-17 Ball Reb 14-26 2-7 1-2 9-19 1-4 3-3	17.1 58.8 bunds: 53.8 28.6 50 47.4 25.0 100 84.6
7and NO. 10 12 1 11 23 4	erbilt - 102 Name Jane Nwaba Khamil Pierre Mikayla Blakes Jordyn Oliver Iyana Moore Madison Greene	F G G	Re 22:39 23:39 25:31 19:02 27:18 28:25	cord: 1- FG M-A 3-4 12-17 9-18 1-2 6-12 6-10	0 3P M-A 0-0 2-7 0-0 2-4 0-1	FT M-A 0-0 1-1 3-3 0-0 1-1 2-2	Re on 1 6 2 3 3 0	bou 5 8 3 1 3 5	nds ToT 6 14 5 4 6 5	Fo PF 2 4 2 1 1 2	US FD 0 2 5 0 2 2	TP 6 25 23 2 15 14	AS 3 1 5 2 1 4	TO 1 2 0 2 1 4	ical 5 2 0 1 6	Fou 88 0 0 0 0 0 0	0 0 0 0 0 0 0 0	+/+ 28 36 40 22 34 36		3PT% FT% Dead Shootii 1 <sup>#1</sup> FG% 3PT% FT% 2 <sup>nd</sup> FG% 3 <sup>rd</sup> FG%	6-35 10-17 Ball Reb 14-26 2-7 1-2 9-19 1-4 3-3 11-13	17.1 58.8 bunds: 53.8 28.6 50 47.4 25.0 100 84.6 66.7
7and NO. 10 12 11 23 4 14	erbilt - 102 Name Jane Nwaba Khamil Pierre Mikayla Blakes Jordyn Oliver Iyana Moore Madison Greene Ayana Michel	F G G	Re 22:39 23:39 25:31 19:02 27:18 28:25 11:58	cord: 1- FG M-A 3-4 12-17 9-18 1-2 6-12 6-10 3-4	0 3P M-A 0-0 0-0 2-7 0-0 2-4 0-1 0-0	FT M-A 0-0 1-1 3-3 0-0 1-1 2-2 2-5	Re on 1 6 2 3 3 0 1	bou 5 8 3 1 3 5 1	nds tot 6 14 5 4 6 5 2	Fo pr 2 4 2 1 1 2 0	UIS FD 0 2 5 0 2 2 3	FP 6 25 23 2 15 14 8	AS 3 1 5 2 1 4	TO 1 2 0 2 1 4	st 1 5 2 0 1 6 0	Bin 85 0 0 0 0 0 1	0 0 0 0 0 0 0 0 0 0 0 0 0	+/- 28 36 40 22 34 36 14		3P1% F1% Dead Shooti 1 <sup>41</sup> FG% 3P1% F1% 2 <sup>nd</sup> FG% 3P1% F1% 3 <sup>42</sup> FG% 3P1%	6-35 10-17 Ball Reb 14-26 2-7 1-2 9-19 1-4 3-3 11-13 2-3	17.1 58.8 bunds: 4
7and NO. 10 12 1 11 23 4 14 30	erbilt - 102 Name Jane Nwaba Khamil Pierre Mikayla Biakes Jordyn Oliver Iyana Moore Madison Greene Alyana Michel Trinity Wison	F G G	Re 22:39 23:39 25:31 19:02 27:18 28:25 11:58 10:31	Cord: 1- FG 3-4 12-17 9-18 1-2 6-12 6-10 3-4 1-4	0 3P M-A 0-0 0-0 2-7 0-0 2-4 0-1 0-0 0-0 0-0	FT 0-0 1-1 3-3 0-0 1-1 2-2 2-5 0-0	Re 0R 2 3 3 0 1 2	bou 5 8 3 1 3 5 1 3 5 1 3	nds ToT 6 14 5 4 6 5 2 5	Fo PF 2 4 2 1 1 2 0 1	uls FD 0 2 5 0 2 2 3 0	TP 6 25 23 2 15 14 8 2	AS 3 1 5 2 1 4 0 1	TO 1 2 0 2 1 4	<b>ST</b> 1 5 2 0 1 6 0 0	Bit 85 0 0 0 0 0 0 0 0 0 0 0 0 0 0 0 0 0 0	BA 0 0 0 0 0 0 0 0 0 0 0 1	+/- 28 36 40 22 34 36 14 17		3P7% FT% Dead Shooti 1 <sup>41</sup> FG% 3P7% FT% 2 <sup>40</sup> FG% 3P7% FT% 3 <sup>41</sup> FG% 3P7% FT%	6-35 10-17 Ball Reb 14-26 2-7 1-2 9-19 1-4 3-3 11-13 2-3 4-5	17.1 58.8 bunds: 28.6 53.8 28.6 50 47.4 25.0 100 84.6 66.7 80

	BISONS	VANDY	Points from	BISONS	VANDY	Period				_	_
Biggest lead	0 (1 <sup>st</sup> 10:00)	52 (4 <sup>th</sup> 0:30)	Turnovers	0	22			2nd			
Best Scoring Run	E(18 7.69)	10/18/0.001		22	70		1st	2nd	3rd	4th	101
Lead Changes	0(1-7.03)	10(1 2.32)	Second Chance		23	BISONS	15	10	14	11	50
Lead Changes Times Tied		0	Fast Breaks	8	23			-			
				3		VANDY	31	22	28	21	102
Time with Lead	00:00	39:41	Bench	25	31		÷.,			- ·	

#### INDIVIDUAL LEADERS



Points	Khamil Pierre - 25 pts Mikayla Blakes - 23 pts	Elena Bertrand - 16 pts Molly Heard - 9 pts
Rebounds	Khamil Pierre - 14 reb I. Moore/J. Nwaba - 6 reb	Three tied with 4 reb Three tied with 3 reb
Assists	Mikayla Blakes - 5 ast Madison Greene - 4 ast	Bella Vinson - 2 ast Four tied with 1 ast
Steals	Madison Greene - 6 stl Khamil Pierre - 5 stl	Elena Bertrand - 2 stl Claira McGowan - 2 stl
Blocks	Aiyana Mitchell - 1 blk	A. Melton/I. Pitta - 1 blk

V

#### **GAME 2** Vanderbilt vs. Austin Peay

	1	2	3	4	TOTAL	
\$	16	10	4	7	37	
$\mathbb{V}$	24	28	26	15	93	

DATE Nov. 8, 2024 SITE Memorial Gymnasium (Nashville, Tenn.)

TIPOFF 6:30 p.m. END 8:31 p.m. ELAPSED 2:01 ATTENDANCE 2,343

#### **DORES RUN AWAY FROM GOVERNORS**

NASHVILLE, Tenn. - The Vanderbilt women's basketball rolled to a second-straight victory to open the 2024-25 season, as the Commodores collected a 93-37 win over Austin Peay Friday night at Memorial Gvm.

Sophomore Khamil Pierre posted her second-consecutive double-double to begin her 2024-25 campaign, as she scored 13 points and pulled down 10 rebounds against the Governors. Pierre becomes the first Dore since Koi Love in 2020-21 to start a season with two-straight double-doubles. It was also Pierre's sixth career double-double at Vandy.

The win moves Vanderbilt to 2-0 on the year, while Austin Peay falls to 0-2. It marks the second-straight season that the Dores have won the first two games of a season. The Commodores also improve to 26-5 against nonconference foes at Memorial Gym under head coach Shea Ralph. Vandy moved to 18-1 all-time against APSU, as the Dores have won 18-straight games against the Govs.

Pierre led a quartet of double-digit scorers for the Commodores in Friday's victory. She was joined by senior lyana Moore and freshman Mikayla Blakes, who each scored a game-high 16 points. Moore's 16-point effort extended her double-digit scoring streak to nine games dating back to last season. Sophomore Madison Greene registered a team-best 13 points off the bench in a career-high 30 minutes of action. Greene and Moore each dished out a game-best three assists, while Blakes paced the Vandy with three steals.

Vanderbilt used a 24-0 run that started at the 1:46 mark of the second quarter and ended with 6:27 left to play in the third to put the Govs away for good. The Commodores scored the final 11 points of the second quarter, then registered the first 13 points of the third stanza.

Vanderbilt's extended run turned a 15-point lead into a 39-point advantage for the Dores.

The Vandy defense locked up Austin Peay over the final two frames, as the Commodores allowed 11 points over the final 20 minutes of play. Vanderbilt held APSU to four points in the third quarter. That marks the lowest point total allowed by the Commodores in a stanza since last season's contest at Butler, where Vandy held the Bulldogs to four second-quarter points.

The Dores shot 45.1 percent from the floor Friday while holding the Governors to a 28.8 field goal percentage. Vanderbilt scored 42 points in the paint and forced Austin Peay into 25 turnovers that turned into 33 points.

#### BOX SCORE

lusti	n Peay - 37		Re	cord: 0-	2																
				FG	3P	FT	Re	bou	inds	Fo	uls	тп	40	то	от	Blo	icks	+/-	Shootin	ng By Pe	eriod
NO.	Name		Min	M-A	M-A	M-A	OR	DR	тот	PF	FD		АЗ	10	31	BS	BA	+1*	1 <sup>st</sup> FG%	7-16	43.8%
20	Sa'Mya Wyatt	F	23:16	4-7	0-0	0-2	1	0	1	3	1	8	0	3	2	0	1	-32	3PT%	1-2	50.0%
34	Jenny Ntambwe	F	16:31	0-3	0-0	1-2	2	1	3	2	1	1	0	0	0	0	2	-28	FT%	1-2	50%
2	Nariyah Simmons	G	18:17	2-4	1-1	0-0	0	0	0	2	1	5	1	1	0	0	0	-30	2 <sup>nd</sup> FG%	4-10	40.0%
5	Abby Cater	G	23:18	4-7	0-1	0-0	1	2	3	3	1	8	0	1	2	0	0	-30	3PT%	2-4	50.0%
10	La'Nya Foster	G	21:47	1-6	1-2	0-0	0	4	4	3	2	3	1	7	1	2	0	-25	FT%	0.2	0%
3	Anala Nelson		18:48	0-3	0-1	0-2	0	1	1	2	1	0	0	3	0	0	0	-43	3rd FG%	1-14	7.1%
4	Anovia Sheals		27:53	3-13	0-4	1-4	0	5	5	3	3	7	2	6	0	0	3	-33	3PT%	0-6	0.0%
0	Nisea Burrell		18:30	0-3	0-0	2-4	1	2	3	4	4	2	2	1	1	0	2	-19	FT%	2.6	33.3%
22	Jeanine Brandsma		12:47	0-1	0-0	0-0	1	1	2	4	0	0	0	0	0	0	0	-22	4th FG%	3-12	25.0%
15	Briana Rivera		16:08	1-4	1-4	0-0	0	0	0	1	0	3	0	0	0	0	0	-16	3PT%	0.2	0.0%
21	Rose Azmoudeh		02:45	0-1	0-1	0-0	0	0	0	0	1	0	0	0	0	0	0	-2	FT%	1.4	25%
Tear	n						2	4	6			0		3					GM FG%	15-52	28.8%
Tota	ls			15-52	3-14	4-14	8	20	28	27	15	37	6	25	6	2	8	-56	3PT%	3-14	21.4%
														aaba	lool	Eer	الأسعاد	IONE	FT%	4.14	28.6%

			FG	3P	FT	Re	bou	inds	Fc	uls	-		-	~	Blo	cks		Sh	ootir	ng By Pe	rio
NO.	Name	Min	M-A	M-A	M-A	OR	DR	тот	PF	FD	IP	AS	10	51	BS	BA	+/-	1 <sup>st</sup> FG	%	7-15	4
10	Jane Nwaba F	20:30	4-10	0-2	1-1	3	0	3	1	2	9	2	0	2	2	1	40	3P1	۳%	1-4	2
12	Khamil Pierre F	18:11	5-9	0-0	3-5	3	7	10	0	4	13	0	2	0	0	0	41	FT	Ν.	9-12	
1	Mikayla Blakes G	15:31	5-8	2-4	4-5	2	1	3	1	6	16	1	2	3	1	0	28	2nd FG	%	11-17	
11	Jordyn Oliver G	22:60	1-4	0-0	2-2	2	5	7	1	2	4	2	1	0	0	0	38	3P	Г%	2-4	1
23	Iyana Moore G	24:23	5-8	1-3	5-6	1	2	3	3	3	16	3	2	0	0	0	40	FT	8	4-4	
4	Madison Greene	30:15	3-10	1-1	6-6	1	3	4	2	5	13	3	2	2	1	1	37	3rd FG	%	8-20	4
14		16:19	2-4	0-0	1-2	2	2	4	2	2	5	0	0	0	0	0	13	3P	F%	2.5	4
24	Aga Makurat	17:21	2-5	2-5	0-0	0	4	4	1	0	6	2	1	0	2	0	17	ET	s	8-10	
5	Leilani Kapinus	21:15	3-8	0-1	1-1	2	4	6	1	1	7	1	2	1	2	0	21	4th FG	×.	6-19	3
2	Jada Brown	08:06	0-1	0-1	0-0	1	1	2	2	1	0	1	0	2	0	0	2	3P		1.4	2
30	Trinity Wilson	05:09	2-4	0-0	0-2	2	3	5	1	1	4	0	0	0	0	0	3	ET		2-4	
Tear	n					2	2	4			0		0					GM FG	s.	32-71	7
Tota	uls		32-71	6-17	23-30	21	34	55	15	27	93	15	12	10	8	2	56	3P		6.17	

	APSU	VANDY									
			Points from	APSU	VANDY	Perior	l by	Peri	od S	icori	ína
Biggest lead	4 (1 <sup>34</sup> 9:00)	56 (4 <sup>th</sup> 1:33)	Turnovers	10	33		18	2nd	3rd	4th	TOT
Best Scoring Run	4(1 <sup>st</sup> 9:00)	24(3 <sup>rd</sup> 6:27)	Paint	20	42	-	-				
Lead Changes		1	Second Chance	4	20	APSU	16	10	4	7	37
Times Tied		0	Fast Breaks	1	24	VANDY	24	20	20	16	02
Time with Lead	01:08	38:21	Bench	12	35	VARDT	24	20	20	10	55

#### INDIVIDUAL LEADERS

Points

Rebounds

Assists

Steals


Blocks



Khamil Pierre - 10 reh Jordyn Oliver - 7 reb I. Moore/M. Greene - 3 ast Three tied with 2 ast Mikayla Blakes - 3 stl Three tied with 2 stl

Three tied with 2 blk

M. Blakes/M. Greene - 1 blk



**GAME 3** Vanderbilt at South Florida

VANDERBILT WOMEN'S BASKETBALL GAME NOTES

GAME 10 • at Miami

	1	2	3	4	TOTAL	
$\mathbb{V}$	19	15	20	8	62	
ť	17	9	11	12	49	

DATE Nov. 14, 2024 SITE Yuengling Center (Tampa, Fla.)

TIPOFF 6:00 p.m. END 7:44 p.m. ELAPSED 1:44 ATTENDANCE 2,606

#### **DORES DORES REIN IN BULLS**

TAMPA, Fla. - The Vanderbilt women's basketball team continued to play stellar defense in the early stages of the 2024-25 season, as the Commodores locked up South Florida on Thursday night to pick up a 62-49 win on the road.

The Dores forced the Bulls into 23 turnovers that turned into 19 points for Vanderbilt. Vandy limited USF to 36.8 percent from the floor, as the Dores did not allow a 3-point field goal over the final two quarters of play. Vanderbilt held South Florida to 12 or fewer points in the second and fourth quarters, marking the seventh time Vandy has accomplished the feat in 12 quarters this season

The win moves the Commodores to 3-0 on the year, while South Florida falls to an even 2-2. Vandy has now won its first three games of the year in back-to-back seasons

Sophomore Khamil Pierre registered her third-straight double-double to lead a trio of double-digit scorers for Vanderbilt. The 6-2 forward tallied a game-high 17 points and 10 rebounds in the win. She becomes the first Dore since Koi Love in 2020-21 to begin a season with three consecutive double-doubles. Pierre joins Fresno State's Mia Jacobs as the only two NCAA Division I players to post three double-doubles this season.

Freshman Mikayla Blakes scored double-digit points for the third game in a row to start her Vanderbilt career, as the Somerset, New Jersey, native tallied 16 points. Sophomore Madison Greene, who made her first career start at Vanderbilt on Thursday, drilled a career-best five 3-point field goals en route to a 15-point performance in a career-high 37 minutes of action.

As a team, Vanderbilt shot 38.2 percent from the floor against South Florida. Despite being outrebounded 43-37, the Commodores were still able to outscore the Bulls in the paint, 28-24, and held a 12-7 edge in second-chance points.

# BOX SCORE

				FG	3P	FT	Re	bou	nds	Fo	uls	TP	AS	то	ет	Blo	cks	+/-		Shooti	ng By P	eriod
NO.	Name		Min	M-A	M-A	M-A		DR		PF	FD		~5	10	01	85	BA		1st	FG%	9-18	50.0%
10	Jane Nwaba	F	22:54	2-7	0.2	0-0	0	3	3	1	1	4	1	1	1	0	2	19		3PT%	1.7	14.3%
12	Khamil Pierre	F		8-16	0-1	1-2	2	8	10	2	3	17	0	1	1	0	3	19		FT%	0-0	0%
1	Mikayla Blakes	; G	31:24	6-14	2-8	2-4	0	2	2	1	6	16	1	5	2	0	0	21	2 <sup>n0</sup>	FG%	6-16	37.5%
4	Madison Green			5-9	5-8	0-0	2	2	4	1	2	15	1	3	1	0	0	13		3PT%	2.9	22.2%
11	Jordyn Oliver	G		2-7	0-0	0-0	4	3	7	1	0	4	3	1	2	0	1	18		FT%	1-3	33.3%
5	Leilani Kapinus		10:59	0-2	0-1	0-0	0	0	0	2	0	0	0	1	0	0	1	-10	3rd	FG%	8-18	44.4%
14	Aiyana Mitchel	1	12:20	1-3	0-0	0-0	3	2	5	1	1	2	0	0	1	0	1	-6	Г	3PT%	3-7	42.9%
24	Aga Makurat		14:16	1.7	0-6	0-0	1	1	2	0	0	2	0	0	0	0	0	-6		FT%	1-2	50%
2	Jada Brown		01:49	0-0	0-0	0-0	0	0	0	0	0	0	0	0	0	0	0	-6	ath	FG%	3-16	18.8%
23	lyana Moore		12:04	1-3	0-2	0-2	0	0	0	2	1	2	0	0	0	0	0	3	Ľ	397%	1.5	20.0%
Tear							0	4	4			0		0						FT%	1-3	33.3%
Tota	ls			26-68	7-28	3-8	12	25	37	11	14	62	6	12	8	0	8	13	GN	FG%	26-68	38.2%
													T	echr	nical	Fou	Is::N	ONE		3PT%	7-28	25.0%
																				FT%	3-8	37.5%
																				Dead	Ball Reb	ounds: 3, l
South	1 Fia 49		Rei	ord: 2-2															_			
				FG	3P	FT		bou		Fo		тр	AS	то	ST	Blo		4/-		Shooti	ng By P	eriod
NO.	Name		Min	FG M-A	3P M-A	M-A	OR	DR	тот	PF	FD		AS			85	BA	+/-	110	Shooti FG%	ng By P 7-18	eriod 38.9%
NO. 21	Name L'or Mputu	F	Min 26:52	FG M-A 2-6	3P M-A 0-0	M-A	оя 2	DR 4	тот	P#	<b>FD</b>	4	0	6	0	85 6	BA 0	-17	194	Shooti FG% 3PT%	ng By P 7-18 3-6	ariod 38.9% 50.0%
NO. 21 55	Name L'or Mputu Carla Brito	F	Min 26:52 28:35	FG M-A 2-6 2-5	3P M-A 0-0 0-2	M-A 0-0	0R 2 2	DR 4 7	тот 6 9	рт 4 1	70 3 2	4 4	0	6		85 6 0	8A 0 0	-17 -14		Shooti FG% 3PT% FT%	ng By P 7-18 3-6 0-0	ariod 38.9% 50.0% 0%
NO. 21 55 3	Name L'or Mputu Carla Brito Sammie Puisis	, G	Min 26:52 28:35 27:33	FG M-A 2-6 2-5 3-10	3P M-A 0-0 0-2 1-5	M-A 0-0 0-0	0R 2 2 1	DR 4 7 4	тот 6 9 5	P# 4 1 0	FD 3 2 2	4 4 7	0 1 0	6 4 2	0	6 0 0	0 0 0	-17 -14 -19		Shooti FG% 3PT% FT% FG%	ng By P 7-18 3-6 0-0 4-15	ariod 38.9% 50.0% 0% 26.7%
NO. 21 55 3 4	Name L'or Mputu Carla Brito Sammie Puisis Mama Dembel	. G	Min 26:52 28:35 27:33 34:09	FG M-A 2-6 2-5 3-10 0-6	3P M-A 0-0 0-2 1-5 0-1	M-A 0-0 0-0 0-0 0-0	08 2 1 1	DR 4 7 4 2	тот 6 9 5 3	PF 4 1 0 3	70 3 2 2 0	4 4 7 0	0 1 0 5	6 4 2 2	0 0 1	85 6 0 0	8A 0 0 0	-17 -14 -19 -9		Shooti FG% 3PT% FT% FG% 3PT%	ng By P 7-18 3-6 0-0 4-15 1-7	ariod 38.9% 50.0% 0% 26.7% 14.3%
NO. 21 55 3 4 23	Name L'or Mputu Carla Brito Sammie Puisis Mama Dembel Romi Levy	i G le G	Min 26:52 28:35 27:33 34:09 05:59	FG M-A 2-6 2-5 3-10 0-6 1-3	3P M-A 0-0 0-2 1-5 0-1 0-1	M-A 0-0 0-0 0-0 0-0 0-0	0R 2 1 1 0	DR 4 7 4 2 2	тот 6 9 5 3 2	PF 4 1 0 3 0	PD 3 2 2 0 0	4 4 7 0 2	0 1 0 5 0	6 4 2 2 1	0 0 1 1 0	85 6 0 0 0 0	8A 0 0 0 0	-17 -14 -19 -9 -4		Shooti FG% 3PT% FT% FG%	ng By P 7-18 3-6 0-0 4-15	ariod 38.9% 50.0% 0% 26.7%
NO. 21 55 3 4 23 5	Name L'or Mputu Carla Brito Sammie Puisis Mama Dembel Romi Levy Vittoria Blasigh	i G le G	Min 26:52 28:35 27:33 34:09 05:59 31:16	FG N-A 2-6 2-5 3-10 0-6 1-3 6-11	3P M-A 0-0 0-2 1-5 0-1 0-1 3-6	M-A 0-0 0-0 0-0 0-0 0-0 0-0	08 2 1 1 0 1	08 4 7 4 2 2 4	тот 6 9 5 3 2 5	PF 4 1 0 3 0 2	70 3 2 2 0 0 1	4 4 7 0 2 15	0 1 0 5 0 2	6 4 2 2 1 2	0 0 1	85 6 0 0 0 0 0	BA 0 0 0 0 0	-17 -14 -19 -9 -4 -4		Shooti FG% 3PT% FT% FG% 3PT% FT%	ng By P 7-18 3-6 0-0 4-15 1-7	ariod 38.9% 50.0% 0% 26.7% 14.3%
NO. 21 55 3 4 23 5 14	Name L'or Mputu Carla Brito Sammie Puisis Mama Dembel Romi Levy Vittoria Blasigh Ines Piper	i G le G	Min 26:52 28:35 27:33 34:09 05:59 31:16 18:39	FG M-A 2-6 2-5 3-10 0-6 1-3 6-11 4-9	3P M-A 0-0 0-2 1-5 0-1 0-1 3-6 0-0	M-A 0-0 0-0 0-0 0-0 0-0 0-0 1-1	08 2 1 1 0 1 3	DR 4 7 4 2 2 4 2	тот 6 9 5 3 2 5 5 5	PF 4 1 0 3 0 2 3	PD 3 2 2 0 0 1 1 1	4 4 7 0 2 15 9	0 1 0 5 0 2 2	6 4 2 2 1 2 4	0 0 1 1 0 0 1	85 6 0 0 0 0 0 0	BA 0 0 0 0 0 0 0	-17 -14 -19 -9 -4 -4 0	2 <sup>n:</sup>	Shooti FG% 3PT% FT% FG% 3PT% FT%	ng By P 7-18 3-6 0-0 4-15 1-7 0-0	arlod 38.9% 50.0% 0% 26.7% 14.3% 0% 35.7% 0.0%
NO. 21 55 3 4 23 5 14 24	Name L'or Mputu Carla Brito Sammie Puisis Mama Dembel Romi Levy Vittoria Blasigh Ines Piper Raina Tomasic	i G le G	Min 26:52 28:35 27:33 34:09 05:59 31:16 18:39 12:27	FG M-A 2-6 2-5 3-10 0-6 1-3 6-11 4-9 1-4	3P N-A 0-0 1-5 0-1 0-1 3-6 0-0 0-2	M-A 0-0 0-0 0-0 0-0 0-0 0-0 1-1 2-2	0R 2 1 1 0 1 3 0	DR 4 7 4 2 2 4 2 4 2 0	тот 6 9 5 3 2 5 5 5 0	4 1 3 0 2 3 0	PD 3 2 2 0 0 1 1 2 2	4 4 7 0 2 15 9 4	0 1 0 5 0 2 2 2	6 4 2 1 2 4 0	0 0 1 1 0 0 1 0	85 6 0 0 0 0 0 0 0 0	8A 0 0 0 0 0 0 0 0	-17 -14 -19 -9 -4 -4 0 6	2 <sup>n:</sup>	Shooti FG% 3PT% FT% FG% 3PT% FT% FG%	ng By P 7-18 3-6 0-0 4-15 1-7 0-0 5-14	eriod 38.9% 50.0% 26.7% 14.3% 0% 35.7%
NO. 21 55 3 4 23 5 14 24 10	Name L'or Mputu Carla Brito Sammie Puisis Mama Dembel Romi Levy Vittoria Blasigh Ines Piper Raina Tomasic Janette Aamio	i G le G G i	Min 26:52 28:35 27:33 34:09 05:59 31:16 18:39 12:27 05:51	FG 8-A 2-6 2-5 3-10 0-6 1-3 6-11 4-9 1-4 0-0	3P M-A 0-0 1-5 0-1 0-1 3-6 0-0 0-2 0-2 0-0	M-A 0-0 0-0 0-0 0-0 0-0 1-1 2-2 0-0	0R 2 1 1 0 1 3 0 0	DR 4 7 4 2 2 4 2 4 2 0 1	тот 6 9 5 3 2 5 5 5 0 1	PF 4 1 0 3 0 2 3 0 0 0	PD 3 2 2 0 0 1 1 2 0 0	4 4 7 0 2 15 9 4 0	0 1 0 5 0 2 2 2 1	6 4 2 1 2 4 0 1	0 0 1 1 0 0 1 0 2	85 6 0 0 0 0 0 0 0 0 0	8A 0 0 0 0 0 0 0 0 0 0	-17 -14 -19 -9 -4 -4 0 6 -4	2 <sup>n:</sup> 3 <sup>rd</sup>	Shooti FG% 3PT% FT% FG% 3PT% FG% 3PT%	ng By P 7-18 3-6 0-0 4-15 1-7 0-0 5-14 0-3	arlod 38.9% 50.0% 0% 26.7% 14.3% 0% 35.7% 0.0%
NO. 21 55 3 4 23 5 14 24 10 12	Name L'or Mputu Carla Brito Sammie Puisis Mama Dembel Romi Levy Vittoria Blasigh Ines Piper Raina Tomasic Janette Aarnio Amy Thompso	i G le G G i	Min 26:52 28:35 27:33 34:09 05:59 31:16 18:39 12:27 05:51 02:45	FG 1-A 2-6 2-5 3-10 0-6 1-3 6-11 4-9 1-4 0-0 0-1	3P N-A 0-0 0-2 1-5 0-1 0-1 3-6 0-0 0-2 0-0 0-2 0-0 0-1	M-A 0-0 0-0 0-0 0-0 0-0 1-1 2-2 0-0 0-0 0-0	0R 2 1 1 0 1 3 0 0 0 0	DR 4 7 4 2 2 4 2 0 1 0	тот 6 9 5 3 2 5 5 5 0	PF 4 1 0 3 0 2 3 0 0 1 1	PD 3 2 2 0 0 1 1 2 0 0 0 0 0 0 0 0 0 0 0 0 0	4 4 7 0 2 15 9 4 0 0	0 1 0 5 0 2 2 2 1 0	6 4 2 1 2 4 0 1 1	0 0 1 1 0 1 0 1 0 2 0	85 6 0 0 0 0 0 0 0 0 0 0	8A 0 0 0 0 0 0 0 0 0 0	-17 -14 -19 -9 -4 -4 -4 -4 -5	2 <sup>n:</sup> 3 <sup>rd</sup>	Shooti FG% 3PT% FT% FG% 3PT% FG% 3PT% FT%	ng By P 7-18 3-6 0-0 4-15 1-7 0-0 5-14 0-3 1-1	eriod 38.9% 50.0% 0% 28.7% 14.3% 0% 35.7% 0.0% 100%
NO. 21 55 3 4 23 5 14 24 10 12 8	Name L'or Mputu Carla Brito Sammie Puisis Mama Dembel Romi Levy Vittoria Blasigh Ines Piper Raina Tomasic Janette Aamio Amy Thompso Fatou Diakite	i G le G G i	Min 26:52 28:35 27:33 34:09 05:59 31:16 18:39 12:27 05:51	FG 8-A 2-6 2-5 3-10 0-6 1-3 6-11 4-9 1-4 0-0	3P M-A 0-0 1-5 0-1 0-1 3-6 0-0 0-2 0-2 0-0	M-A 0-0 0-0 0-0 0-0 0-0 1-1 2-2 0-0	08 2 1 1 0 1 3 0 0 0 0 0 0 0	DR 4 7 4 2 2 4 2 0 1 0 1 0	тот 6 9 5 3 2 5 5 0 1 0 1 0 1	PF 4 1 0 3 0 2 3 0 0 0	PD 3 2 2 0 0 1 1 2 0 0	4 4 7 0 2 15 9 4 0 0 4	0 1 0 5 0 2 2 2 1	6 4 2 1 2 4 0 1 1 0	0 0 1 1 0 0 1 0 2	85 6 0 0 0 0 0 0 0 0 0	8A 0 0 0 0 0 0 0 0 0 0	-17 -14 -19 -9 -4 -4 0 6 -4	2 <sup>n:</sup> 3 <sup>rd</sup>	Shooti FG% 3PT% FT% FG% 3PT% FG% 3PT% FG% FG% FG%	ng By P 7-18 3-6 0-0 4-15 1-7 0-0 5-14 0-3 1-1 5-10	eriod 38.9% 50.0% 0% 28.7% 14.3% 0% 35.7% 0.0% 100% 50.0%
NO. 21 55 3 4 23 5 14 24 10 12 8 Tear	Name L'or Mputu Carla Brito Sammie Puisis Mama Dembel Romi Levy Vittoria Blasigh Ines Piper Raina Tomasio Janette Aarnio Amy Thompso Fatou Diakite n	i G le G G i	Min 26.52 28.35 27.33 34:09 05.59 31:16 18:39 12:27 05:51 02:45	FG N-A 2-6 2-5 3-10 0-6 1-3 6-11 4-9 1-4 0-0 0-1 2-2	3P M-A 0-0 0-2 1-5 0-1 0-1 3-6 0-0 0-2 0-0 0-2 0-0 0-1 0-0 0-1 0-0	M-A 0-0 0-0 0-0 0-0 0-0 1-1 2-2 0-0 0-0 0-0 0-0	0R 2 2 1 1 0 1 3 0 0 0 0 0 0 1	DR 4 2 4 2 4 2 4 2 0 1 0 1 5	тот 6 9 5 3 2 5 5 5 0 1 0 1 0 1 6	PF 4 1 0 3 0 2 3 0 0 1 0 1 0	PD 3 2 2 0 0 1 1 2 0 0 0 0 0 0 0 0 0 0 0 0 0	4 4 7 0 2 15 9 4 0 0 4 0	0 1 0 5 0 2 2 1 0 0	6 4 2 2 1 2 4 0 1 1 0 0	0 0 1 1 0 0 1 0 0 0 0 0 0	85 6 0 0 0 0 0 0 0 0 0 0 2	BA 0 0 0 0 0 0 0 0 0 0 0 0 0 0 0 0	-17 -14 -19 -9 -4 -4 0 6 -4 -5 5	2 <sup>n:</sup> 3 <sup>rd</sup> 4 <sup>th</sup>	Shooti FG% 3PT% FT% FG% 3PT% FG% 3PT% FG% 3PT%	ng By P 7-18 3-6 0-0 4-15 1-7 0-0 5-14 0-3 1-1 5-10 0-2	eriod 38.9% 50.0% 0% 28.7% 14.3% 0% 35.7% 0.0% 100% 50.0% 0.0%
NO. 21 55 3 4 23 5 14 24 10 12 8	Name L'or Mputu Carla Brito Sammie Puisis Mama Dembel Romi Levy Vittoria Blasigh Ines Piper Raina Tomasio Janette Aarnio Amy Thompso Fatou Diakite n	i G le G G i	Min 26.52 28.35 27.33 34:09 05.59 31:16 18:39 12:27 05:51 02:45	FG 1-A 2-6 2-5 3-10 0-6 1-3 6-11 4-9 1-4 0-0 0-1	3P M-A 0-0 0-2 1-5 0-1 0-1 3-6 0-0 0-2 0-0 0-2 0-0 0-1 0-0 0-1 0-0	M-A 0-0 0-0 0-0 0-0 0-0 1-1 2-2 0-0 0-0 0-0 0-0	0R 2 2 1 1 0 1 3 0 0 0 0 0 0 1	DR 4 7 4 2 2 4 2 0 1 0 1 0	тот 6 9 5 3 2 5 5 0 1 0 1 0 1	PF 4 1 0 3 0 2 3 0 0 1 0 1 0	PD 3 2 2 0 0 1 1 2 0 0 0 0 0 0 0 0 0 0 0 0 0	4 4 7 0 2 15 9 4 0 0 4	0 1 0 5 0 2 2 2 1 0	6 4 2 2 1 2 4 0 1 1 0 0	0 0 1 1 0 0 1 0 2 0	85 6 0 0 0 0 0 0 0 0 0 0	8A 0 0 0 0 0 0 0 0 0 0	-17 -14 -19 -9 -4 -4 -4 -4 -5	2 <sup>n:</sup> 3 <sup>rd</sup> 4 <sup>th</sup>	Shooti FG% 3PT% FT% FG% 3PT% FG% 3PT% FG% 3PT% FG% 3PT% FT%	ng By P 7-18 3-6 0-0 4-15 1-7 0-0 5-14 0-3 1-1 5-10 0-2 2-2	atiod 38.9% 50.0% 0% 28.7% 14.3% 0% 35.7% 0.0% 10% 50.0% 0.0% 10%
NO. 21 55 3 4 23 5 14 24 10 12 8 Tear	Name L'or Mputu Carla Brito Sammie Puisis Mama Dembel Romi Levy Vittoria Blasigh Ines Piper Raina Tomasio Janette Aarnio Amy Thompso Fatou Diakite n	i G le G G i	Min 26.52 28.35 27.33 34:09 05.59 31:16 18:39 12:27 05:51 02:45	FG N-A 2-6 2-5 3-10 0-6 1-3 6-11 4-9 1-4 0-0 0-1 2-2	3P M-A 0-0 0-2 1-5 0-1 0-1 3-6 0-0 0-2 0-0 0-2 0-0 0-1 0-0 0-1 0-0	M-A 0-0 0-0 0-0 0-0 0-0 1-1 2-2 0-0 0-0 0-0 0-0	0R 2 2 1 1 0 1 3 0 0 0 0 0 0 1	DR 4 2 4 2 4 2 4 2 0 1 0 1 5	тот 6 9 5 3 2 5 5 5 0 1 0 1 0 1 6	PF 4 1 0 3 0 2 3 0 0 1 0 1 0	PD 3 2 2 0 0 1 1 2 0 0 0 0 0 0 0 0 0 0 0 0 0	4 4 7 0 2 15 9 4 0 0 4 0	0 1 5 0 2 2 2 1 0 0 13	6 4 2 1 2 4 0 1 1 1 0 0 23	0 0 1 1 0 0 1 0 0 0 0 0 5	85 6 0 0 0 0 0 0 0 0 0 0 0 2 8	BA 0 0 0 0 0 0 0 0 0 0 0 0 0 0 0 0 0 0	-17 -14 -19 -9 -4 -4 0 6 -4 -5 5	2 <sup>n:</sup> 3 <sup>rd</sup> 4 <sup>th</sup>	Shooli FG% 3PT% FT% FG% 3PT% FG% 3PT% FG% 3PT% FG% FT% FG%	ng By P 7-18 3-6 0-0 4-15 1-7 0-0 5-14 0-3 1-1 5-10 0-2 2-2 21-57	38.9% 50.0% 0% 28.7% 14.3% 0% 35.7% 0.0% 100% 50.0% 0.0% 100% 36.8%
NO. 21 55 3 4 23 5 14 24 10 12 8 Tear	Name L'or Mputu Carla Brito Sammie Puisis Mama Dembel Romi Levy Vittoria Blasigh Ines Piper Raina Tomasio Janette Aarnio Amy Thompso Fatou Diakite n	i G le G ika	Min 26:52 28:35 27:33 34:09 05:59 31:16 18:39 12:27 05:51 02:45 05:53	FG N-A 2-6 2-5 3-10 0-6 1-3 6-11 4-9 1-4 0-0 0-1 2-2	3P M-A 0-0 0-2 1-5 0-1 0-1 3-6 0-0 0-2 0-0 0-2 0-0 0-1 0-0 0-1 0-0	M-A 0-0 0-0 0-0 0-0 0-0 1-1 2-2 0-0 0-0 0-0 0-0	0R 2 2 1 1 0 1 3 0 0 0 0 0 0 1	DR 4 2 4 2 4 2 4 2 0 1 0 1 5	тот 6 9 5 3 2 5 5 5 0 1 0 1 0 1 6	PF 4 1 0 3 0 2 3 0 0 1 0 1 0	PD 3 2 2 0 0 1 1 2 0 0 0 0 0 0 0 0 0 0 0 0 0	4 4 7 0 2 15 9 4 0 0 4 0	0 1 5 0 2 2 2 1 0 0 13	6 4 2 1 2 4 0 1 1 1 0 0 23	0 0 1 1 0 0 1 0 0 0 0 0 5	85 6 0 0 0 0 0 0 0 0 0 0 0 2 8	BA 0 0 0 0 0 0 0 0 0 0 0 0 0 0 0 0 0 0	-17 -14 -19 -9 -4 -4 0 6 -4 -5 5 -13	2 <sup>n:</sup> 3 <sup>rd</sup> 4 <sup>th</sup>	Shooti FG% 3PT% FT% FG% 3PT% FT% FG% 3PT% FT% FG% 3PT% FT% FT%	ng By P 7-18 3-6 0-0 4-15 1-7 0-0 5-14 0-3 1-1 5-10 0-2 2-2 21-57 4-18 3-3	eriod 38.9% 50.0% 0% 26.7% 14.3% 0.% 35.7% 0.0% 100% 50.0% 0.0% 100% 36.8% 22.2%
NO. 21 55 3 4 23 5 14 24 10 12 8 Tear	Name L'or Mputu Carla Brito Sammie Puisis Mama Dembel Romi Levy Vittoria Blasigh Ines Piper Raina Tomasio Janette Aarnio Amy Thompso Fatou Diakite n	i G le G G i	Min 26.52 28.35 27.33 34:09 05.59 31:16 18:39 12:27 05:51 02:45	FG 8-A 2-6 2-5 3-10 0-6 1-3 6-11 4-9 1-4 0-0 0-1 2-2 21-57	3P M-A 0-0 0-2 1-5 0-1 0-1 3-6 0-0 0-2 0-0 0-2 0-0 0-1 0-0 0-1 0-0	8-A 0-0 0-0 0-0 0-0 0-0 0-0 0-0 0-0 0-0 0	0R 2 2 1 1 0 1 3 0 0 0 0 0 1 11	DR 4 7 4 2 2 4 2 4 2 4 2 4 2 0 1 1 0 1 5 32	тот 6 9 5 3 2 5 5 5 0 1 0 1 0 1 6	PF 4 1 0 3 0 2 3 0 1 0 14	PD 3 2 2 0 0 1 1 2 0 0 0 1 1 2 0 0 0 1 1 1 2 0 0 0 1 1 1 2 0 0 0 1 1 1 1 1 1 1 1 1 1 1 1 1	4 4 7 0 2 15 9 4 0 4 0 4 9 4 0 4 9 4 9	0 1 5 0 2 2 2 1 0 0 13	6 4 2 1 2 4 0 1 1 1 0 0 23	0 0 1 1 0 0 1 0 0 0 0 0 0	85 6 0 0 0 0 0 0 0 0 0 0 0 0 0 0 0 0 0 0	BA 0 0 0 0 0 0 0 0 0 0 0 0 0 0 0 0 0 0 0	-17 -14 -19 -9 -4 -4 0 6 -4 -5 5 -13	2 <sup>n:</sup> 3 <sup>rd</sup> 4 <sup>th</sup>	Shooti FG% 3PT% FT% FG% 3PT% FT% FG% 3PT% FT% FG% 3PT% FT% FT%	ng By P 7-18 3-6 0-0 4-15 1-7 0-0 5-14 0-3 1-1 5-10 0-2 2-2 21-57 4-18 3-3	eriod 38.9% 50.0% 26.7% 14.3% 0.% 35.7% 0.0% 100% 50.0% 100% 36.8% 22.2% 100.0%

	VAN	USF	Points from		USF	_						
ggest lead	00 (18 0.00)	0 (1 <sup>st</sup> 10:00)				Peri	od b	y Pe	riod	Sco	oring	L
			Turnovers	19	12		1st	2nd	3rd	4th	TOT	L
est Scoring Run	10(3 <sup>rd</sup> 9:45)	10(4 <sup>th</sup> 0:00)	Paint	28	24				-			l
ad Changes	0	0	Second Chance	12	7	VAN	19	15	20	8	62	L
mes Tied	·	1	Fast Breaks	3	4	USF	47	~			49	L
me with Lead	38:11	00:00	Bench	6	32	USF	17	э		12	49	L

#### INDIVIDUAL LEADERS

Big Be Les Tir Tir 46.7 25.0 75 64.7 50.0 100

Points

Rebounds

Assists

Steals

Blocks

$\mathbf{\nabla}$	Ş
Khamil Pierre - 17 pts Mikayla Blakes - 16 pts	Vitto
Khamil Pierre - 10 reb Jordyn Oliver - 7 reb	Carl L'or



Mikayla Blakes - 16 pts	Ines Piper - 9 pts
Khamil Pierre - 10 reb	Carla Brito - 9 reb
Jordyn Oliver - 7 reb	L'or Mputu - 6 reb
Jordyn Oliver - 3 ast	Mama Dembele - 5 ast
Three tied with 1 ast	Three tied with 2 ast
Janette Aarnio - 2 stl	A. Cater/S.Wyatt - 2 stl
Three tied with 1 stl	N. Burrell/N. Foster - 1 stl
No Blocks	L'or Mputu - 6 blk Fatou Diakite - 2 blk

# **GAME RECAPS**

# **GAME 4** Vanderbilt vs. Butler

	1	2	3	4	TOTAL
8	8	12	16	16	52
$\mathbb{V}$	17	20	22	22	81

DATE Nov. 17, 2024 SITE Memorial Gymnasium (Nashville, Tenn.)

#### **TIPOFF** 2:00 p.m. END 3:45 p.m. ELAPSED 1:45 **ATTENDANCE** 2,615

#### DORES CAGE BULLDOGS

NASHVILLE, Tenn. – The duo of freshman Mikayla Blakes and sophomore Khamil Pierre sparked the Vanderbilt women's basketball team to an 81-52 win over Butler on Sunday to kick off a three-game homestand at Memorial Gymnasium.

The Commodore underclassmen outscored Butler by a point, as they combined to register 53 points against the Bulldogs. Blakes registered a career-high 29 points in Sunday's win, while Pierre chipped in 24 points. They are the first set of Vandy women's basketball players to score 20 points in a game since Jan. 7, 2024, when Jordyn Cambridge (24 points) and Iyana Moore (20 points) accomplished the feat against Florida at Memorial Gym.

The win improves Vanderbilt to 4-0 on the year, as the Dores handed the Bulldogs, who are now 3-1, their first loss of the 2024-25 campaign.

Blakes' 29-point performance against Butler is tied for the fifth-most points scored by a Vanderbilt freshman in a game. She matches with Kady Schrann (vs. LSU, Jan. 29, 2012), Barbara Brackman (vs. Duke, March 13, 1982), and Harriet Brumfield (at Delta State, Feb. 20, 1982, and vs. Northwestern, Nov. 27, 1981). Blakes also extends her double-digit scoring streak to four games to open her Vanderbilt career.

Pierre had a 24-point performance to extend her double-digit scoring streak to seven games dating back to last season. The 6-2 forward pulled down a game-high eight rebounds, bringing her three-game double-double streak to an end. It is the third time in Pierre's collegiate career that she has scored 20 or more points in a game. She also collected a gamebest four steals against the Bulldogs.

The Commodores shot 50.9 percent from the field on Sunday while limiting Butler to a 38.3 percent success rate from the floor. The Dores hit a season-high eight 3-pointers in the win and held a 33-25 edge on the glass. Vandy forced Butler into 30 turnovers, which turned into 41 points for the Commodores.

#### **BOX SCORE**

				cord: 3-						-		_	_	-	_			_				
				FG	3P	FT		bou		For		ΤР	AS	то	ST	Blo	RA	+/-		Shootir		
	Name		Min	M-A	M-A	M-A		DR		PF			-		-	85				FG%	2-8	25
	Cristen Carter	F	17:34	2-4	0-0	1-2	2	1	3	3	2	5	0	1	0	0	0	-19		3PT%	1-2	50.
	Karsyn Norman	G	14:31	0-4	0-2	0-0	0	0	0	0	0	0	0	3	0	0	0	-18		FT%	3-4	7
	Riley Makalusky	G	20:28	0-1	0-0	2-2	1	1	2	3	2	2	0	3	2	0	0	-28		FG%	5-13	38.
	Kilyn McGuff	G	25:42	2.7	0-3	1-2	2	2	4	1	3	5	1	5	2	0	0	-27		3PT%	2.6	33.
	Caroline Strande	G	32:23	8-13	6-7	0-0	0	3	3	0		22	1	3	2	0	1	-16		FT%	0-0	
	Lily Carmody		15:36	2-6	0-1	1-1	0	0	0	3	3	5	1	6	4	0	0	-19	3rd	FG%	5-13	38
	Ari Wiggins		19:34	3-4	1-1	1-2	0	0	0	1	1	8	4	3	0	0	0	-6		3PT%	2.5	40.
	Sydney Jaynes		13:17	0-1	0-0	0-0	1	1	2	2	0	0	1	3	0	0	0	-15		FT%	4-5	ε
	Jocelyn Land		14:12	0-4	0-2	2-2	1	0	1	0	1	2	2	1	1	0	0	5	4 <sup>th</sup>	FG%	6-13	46
	Lily Zeinstra		17:34	1-3	1-2	0-0	0	0	0	2	1	3	2	0	1	0	1	-7		3PT%	3-5	60
31 I	Lilly Stoddard		09:09	0-0	0-0	0-0	0	3	3	1	1	0	0	0	0	0	0	5		FT%	1-2	5
Team	1						2	5	7			0		2					GM	FG%	18-47	38
Total:	5			18-47	8-18	8-11	9	16	25	16	16	52	12	30	12	0	2	÷29		3PT%	8-18	44
													Te	schr	lical	Fou	le: N	ONF		FT%	8-11	72
				cord: 4-		-				le.	and a		1	-		DI		_		Chestie		
				FG	3P	FT			unds		uls		AS	то	ST		ocks	4/-		Shootir		
	Name		Min	FG M-A	3P M-A	M-A	01	DR	тот	PF	FD	TP				85	BA		1 <sup>st</sup>	FG%	6-12	50.
10 .	Jane Nwaba	F	25:51	FG M-A 3-4	3P M-A 3-3	M-A 0-0	2	2	тот 4	р# 2	FD 1	7F 9	1	2	1	вs 1	ва 0	11	1 <sup>st</sup>	FG% 3PT%	6-12 1-3	50 33
10 .	Jane Nwaba Khamil Pierre	F	25:51 23:18	FG M-A 3-4 9-15	3P M-A 3-3 0-1	м-а 0-0 6-8	2	2 6	тот 4 8	P# 2 2	FD 1 4	9 24	1 3	2	1 4	вs 1 0	ва 0 0	11 11	1 <sup>st</sup>	FG% 3PT% FT%	6-12 1-3 4-4	50. 33. 10
10 . 12 I 1 I	Jane Nwaba Khamil Pierre Mikayla Blakes	F	25:51 23:18 35:34	FG M-A 3-4 9-15 9-18	3P M-A 3-3 0-1 4-9	M-A 0-0 6-8 7-8	2 2 1	2 6 1	тот 4 8 2	2 2 3	FD 1 4 6	9 24 29	1 3 2	2 1 3	1 4 3	85 1 0 0	BA 0 0	11 11 22	1 <sup>at</sup> 2 <sup>nd</sup>	FG% 3PT% FT% FG%	6-12 1-3 4-4 8-17	50. 33. 10 47.
10 . 12 1 1 1 4 1	Jane Nwaba Khamil Pierre Mikayla Blakes Madison Greene	F G G	25:51 23:18 35:34 20:20	FG M-A 3-4 9-15 9-18 0-2	3P M-A 3-3 0-1 4-9 0-2	M-A 0-0 6-8 7-8 0-0	2 2 1 0	2 6 1 2	тот 4 8 2 2	2 2 3 3	FD 1 4 6 1	9 24 29 0	1 3 2 1	2 1 3 5	1 4 3 3	85 1 0 0 0	8A 0 0 0	11 11 22 23	1 <sup>st</sup> 2 <sup>nd</sup>	FG% 3PT% FT% FG% 3PT%	6-12 1-3 4-4 8-17 2-5	50. 33. 10 47. 40.
10 . 12 1 1 1 4 1	Jane Nwaba Khamil Pierre Mikayla Blakes Madison Greene Jordyn Oliver	F	25:51 23:18 35:34 20:20 32:48	FG M-A 3-4 9-15 9-18 0-2 1-3	3P M-A 3-3 0-1 4-9 0-2 0-0	M-A 0-0 6-8 7-8 0-0 0-0	2 2 1 0	2 6 1 2 2	тот 4 8 2 2 3	2 2 3 3 2	FD 1 4 6 1	9 24 29 0 2	1 3 2 1 6	2 1 3 5 1	1 4 3 3 2	85 1 0 0 0 0	BA 0 0 0 0	11 11 22 23 19	1 <sup>at</sup> 2 <sup>nd</sup>	FG% 3PT% FT% FG% 3PT% FT%	6-12 1-3 4-4 8-17 2-5 2-3	50. 33. 10 47. 40. 66.
10 . 12 1 1 1 4 1 11 . 13 .	Jane Nwaba Khamil Pierre Mikayla Blakes Madison Greene Jordyn Oliver Justine Pissott	F G G	25:51 23:18 35:34 20:20 32:48 14:22	FG MA 3-4 9-15 9-18 0-2 1-3 1-4	3P M-A 3-3 0-1 4-9 0-2 0-2 0-2	M-A 0-0 6-8 7-8 0-0 0-0 2-2	2 2 1 0 1 2	2 6 1 2 2 4	тот 4 8 2 2 3 6	2 2 3 3 2 2	FD 1 4 6 1 1 2	9 24 29 0 2 4	1 3 2 1 6 0	2 1 3 5 1 1	1 4 3 3 2 0	85 1 0 0 0 0 0	BA 0 0 0 0 0 0	11 11 22 23 19 15	1 <sup>st</sup> 2 <sup>nd</sup> 3 <sup>sd</sup>	FG% 3PT% FT% FG% 3PT% FT% FG%	6-12 1-3 4-4 8-17 2-5 2-3 7-11	50. 33. 10 47. 66. 63.
10 . 12 1 1 1 4 1 11 . 13 . 14 1	Jane Nwaba Khamil Pierre Mikayla Blakes Madison Greene Jordyn Oliver Justine Pissott Aiyana Mitchell	F G G	25:51 23:18 35:34 20:20 32:48 14:22 14:11	FG M-A 9-15 9-18 0-2 1-3 1-4 3-5	3P M-A 3-3 0-1 4-9 0-2 0-0 0-2 0-0 0-2	M-A 0-0 6-8 7-8 0-0 0-0 2-2 0-1	2 2 1 0 1 2 4	2 6 1 2 2 4 1	тот 4 8 2 2 3 6 5	2 2 3 3 2 2 0	FD 1 4 6 1 1 2 1	9 24 29 0 2 4 6	1 3 2 1 6 0 1	2 1 3 5 1 1 3	1 4 3 2 0 0	85 1 0 0 0 0 0 0 0	BA 0 0 0 0 0 0 0	11 11 22 23 19 15 19	1 <sup>st</sup> 2 <sup>nd</sup> 3 <sup>sd</sup>	FG% 3PT% FT% FG% 3PT% FT% FG% 3PT%	6-12 1-3 4-4 8-17 2-5 2-3 7-11 2-4	50. 33. 10 47. 40. 66. 63. 50.
10 . 12 1 1 1 4 1 11 . 13 . 14 1 5 1	Jane Nwaba Khamil Pierre Mikayla Blakes Madison Greene Jordyn Oliver Justine Pissott Aiyana Mitchell Leitani Kapinus	F G G	25:51 23:18 35:34 20:20 32:48 14:22 14:11 19:58	FG MA 3-4 9-15 9-18 0-2 1-3 1-4 3-5 2-3	3P M-A 3-3 0-1 4-9 0-2 0-0 0-2 0-0 0-0 0-0	M-A 0-0 6-8 7-8 0-0 0-0 2-2 0-1 0-0	2 2 1 0 1 2 4 0	2 6 1 2 2 4 1 0	TOT 4 8 2 2 3 6 5 0	2 2 3 3 2 2 0 1	FD 1 4 6 1 1 2 1 0	9 24 29 0 2 4 6 4	1 3 2 1 6 0 1 2	2 1 3 5 1 1 3 2	1 4 3 2 0 0 3	85 1 0 0 0 0 0 0 0 1	BA 0 0 0 0 0 0 0	11 11 22 23 19 15 19 21	1 <sup>st</sup> 2 <sup>nd</sup> 3 <sup>sd</sup>	FG% 3PT% FT% 5G% 3PT% FT% 5G% 3PT% FT%	6-12 1-3 4-4 8-17 2-5 2-3 7-11 2-4 6-8	50. 33. 10 47. 66. 63. 50. 7
10 . 12 1 1 1 4 1 11 . 13 . 14 . 5 1 24 .	Jane Nwaba Khamil Pierre Mikayla Blakes Madison Greene Jordyn Oliver Justine Pissott Alyana Mitchell Leitani Kapinus Aga Makurat	F G G	25:51 23:18 35:34 20:20 32:48 14:22 14:11 19:58 07:12	FG MA 9-15 9-18 0-2 1-3 1-4 3-5 2-3 1-2	3P M-A 3-3 0-1 4-9 0-2 0-0 0-2 0-0 0-0 1-1	M-A 0-0 6-8 7-8 0-0 0-0 2-2 0-1 0-0 0-0 0-0	2 2 1 0 1 2 4 0 0	2 6 1 2 2 4 1 0 0	TOT 4 8 2 3 6 5 0 0	2 2 3 3 2 2 0 1	FD 1 4 6 1 1 2 1 0 0	9 24 29 0 2 4 6 4 3	1 3 2 1 6 0 1 2 1	2 1 3 5 1 1 3 2 1	1 4 3 2 0 0 3 1	85 1 0 0 0 0 0 0 1 0	BA 0 0 0 0 0 0 0 0 0 0	11 11 22 23 19 15 19 21	1 <sup>st</sup> 2 <sup>nd</sup> 3 <sup>rd</sup> 4 <sup>th</sup>	FG% 3PT% FG% 3PT% FT% FG% 3PT% FT% FG%	6-12 1-3 4-4 8-17 2-5 2-3 7-11 2-4 6-8 8-17	50 33 40 66 63 50 3 47
10 12 1 1 1 4 1 11 1 13 1 14 1 5 1 24 1 2 1	Jane Nwaba Khamil Pierre Mikayla Blakes Madison Greene Justine Pissott Aiyana Mitchell Leitani Kapinus Aga Makurat Jada Brown	F G G	25:51 23:18 35:34 20:20 32:48 14:22 14:11 19:58 07:12 03:55	FG M-A 3-4 9-15 9-18 0-2 1-3 1-4 3-5 2-3 1-2 0-1	3P M-A 3-3 0-1 4-9 0-2 0-0 0-2 0-0 0-2 0-0 0-0 1-1 0-0	M-A 0-0 6-8 7-8 0-0 0-0 2-2 0-1 0-0 0-0 0-0 0-0	01 2 2 1 0 1 2 4 0 0 0 1	2 6 1 2 2 4 1 0 0 0	TOT 4 8 2 2 3 6 5 0 0 1	P# 2 2 3 3 2 2 0 1 1 0	FD 1 4 6 1 1 2 1 0 0 0	9 24 29 0 2 4 6 4 3 0	1 3 2 1 6 0 1 2 1 2 1 1 2 1	2 1 3 5 1 1 3 2 1 0	1 4 3 2 0 0 3 1 0	85 1 0 0 0 0 0 1 0 0	BA 0 0 0 0 0 0 0 0 0 0 0 0 0 0	11 11 22 23 19 15 19 21 10 -5	1 <sup>st</sup> 2 <sup>nd</sup> 3 <sup>rd</sup> 4 <sup>th</sup>	FG% 3PT% FT% FG% 3PT% FG% 3PT% FT% FG% 3PT%	6-12 1-3 4-4 8-17 2-5 2-3 7-11 2-4 6-8 8-17 3-6	50 33 10 47 40 66 63 50 50 50 50 50
10 12 1 1 1 4 1 11 1 13 1 14 1 5 1 24 1 20 30	Jane Nwaba Khamil Pierre Mikayla Blakes Madson Greene Jordyn Oliver Justine Pissott Ayana Michell Leilani Kapinus Aga Makurat Jada Brown Trinity Wilson	F G G	25:51 23:18 35:34 20:20 32:48 14:22 14:11 19:58 07:12	FG MA 9-15 9-18 0-2 1-3 1-4 3-5 2-3 1-2	3P M-A 3-3 0-1 4-9 0-2 0-0 0-2 0-0 0-0 1-1	M-A 0-0 6-8 7-8 0-0 0-0 2-2 0-1 0-0 0-0 0-0	01 2 2 1 0 1 2 2 1 0 1 2 4 0 0 1 0 0	2 6 1 2 2 4 1 0 0 0 0 0	TOT 4 8 2 2 3 6 5 0 0 1 0	2 2 3 3 2 2 0 1	FD 1 4 6 1 1 2 1 0 0	11 1 1 1 1 1 1 1 1 1 1 1 1 1 1 1 1 1 1	1 3 2 1 6 0 1 2 1	2 1 3 5 1 1 3 2 1 0 0	1 4 3 2 0 0 3 1	85 1 0 0 0 0 0 0 1 0	BA 0 0 0 0 0 0 0 0 0 0	11 11 22 23 19 15 19 21	1 <sup>st</sup> 2 <sup>nd</sup> 3 <sup>rd</sup> 4 <sup>th</sup>	FG% 3PT% FT% FG% 3PT% FG% 3PT% FG% 3PT% FG% 3PT% FG%	6-12 1-3 4-4 8-17 2-5 2-3 7-11 2-4 6-8 8-17 3-6 3-4	50 33 10 47 40 66 63 50 7 50
10 . 12 1 1 1 4 1 11 . 13 . 14 . 5 1 24 . 30 Team	Jane Nwaba Khamil Pierre Mikayla Blakes Madison Greene Jordyn Oliver Justine Pissott Aiyana Mitchell Leilani Kapinus Aga Makurat Jada Brown Trinity Wilson	F G G	25:51 23:18 35:34 20:20 32:48 14:22 14:11 19:58 07:12 03:55	FG M-A 3-4 9-15 9-18 0-2 1-3 1-4 3-5 2-3 1-2 0-1 0-0	3P M-A 3-3 0-1 4-9 0-2 0-0 0-2 0-0 0-2 0-0 1-1 0-0 0-0 1-1	M-A 0-0 6-8 7-8 0-0 0-0 2-2 0-1 0-0 0-0 0-0 0-0 0-0	01 2 2 1 0 1 2 4 0 0 0 1 0 0 0 0	2 6 1 2 4 1 0 0 0 0 2	TOT 4 8 2 2 3 6 5 0 0 1 0 2	P# 2 2 3 3 2 2 0 1 1 0 0	FD 1 4 6 1 1 2 1 0 0 0 0 0 0	11 1 1 1 1 1 1 1 1 1 1 1 1 1 1 1 1 1 1	1 3 2 1 6 0 1 2 1 1 0	2 1 3 5 1 1 3 2 1 0 0 2	1 4 3 2 0 0 3 1 0 0 0	85 1 0 0 0 0 0 0 1 0 0 0 0	BA 0 0 0 0 0 0 0 0 0 0 0 0 0 0 0	11 11 22 23 19 15 19 21 10 -5 -1	1 <sup>st</sup> 2 <sup>nd</sup> 3 <sup>sd</sup> 4 <sup>th</sup> GM	FG% 3PT% FT% FG% 3PT% FG% 3PT% FG% 3PT% FT% FG% 5F% FG%	6-12 1-3 4-4 8-17 2-5 2-3 7-11 2-4 6-8 8-17 3-6 3-4 29-57	50 33 10 47 66 63 50 3 47 50 3 50 3 50
10 . 12 1 1 1 4 1 11 . 13 . 14 . 5 1 24 . 30 Team	Jane Nwaba Khamil Pierre Mikayla Blakes Madison Greene Jordyn Oliver Justine Pissott Aiyana Mitchell Leilani Kapinus Aga Makurat Jada Brown Trinity Wilson	F G G	25:51 23:18 35:34 20:20 32:48 14:22 14:11 19:58 07:12 03:55	FG M-A 3-4 9-15 9-18 0-2 1-3 1-4 3-5 2-3 1-2 0-1	3P M-A 3-3 0-1 4-9 0-2 0-0 0-2 0-0 0-2 0-0 1-1 0-0 0-0 1-1	M-A 0-0 6-8 7-8 0-0 0-0 2-2 0-1 0-0 0-0 0-0 0-0 0-0	01 2 2 1 0 1 2 4 0 0 0 1 0 0 0 0	2 6 1 2 4 1 0 0 0 0 2	TOT 4 8 2 2 3 6 5 0 0 1 0 2	P# 2 2 3 3 2 2 0 1 1 0	FD 1 4 6 1 1 2 1 0 0 0 0 0 0	11 1 1 1 1 1 1 1 1 1 1 1 1 1 1 1 1 1 1	1 3 2 1 6 0 1 2 1 1 2 1 1 0 1 8	2 1 3 5 1 1 3 2 1 0 0 2 21	1 4 3 2 0 0 3 1 0 0 3 1 1 0 0	85 1 0 0 0 0 0 0 1 0 0 0 0 2	BA 0 0 0 0 0 0 0 0 0 0 0 0 0 0 0	11 12 23 19 15 19 21 10 -5 -1 29	1 <sup>st</sup> 2 <sup>nd</sup> 3 <sup>sd</sup> 4 <sup>th</sup> GM	FG% 3PT% FG% 3PT% FG% 3PT% FG% 3PT% FG% 3PT% FG% 3PT%	6-12 1-3 4-4 8-17 2-5 2-3 7-11 2-4 6-8 8-17 3-6 3-4 29-57 8-18	50 33 10 47 66 63 50 3 50 3 50 3 50 44
10 . 12 1 1 1 4 1 11 . 13 . 14 . 5 1 24 . 30 Team	Jane Nwaba Khamil Pierre Mikayla Blakes Madison Greene Jordyn Oliver Justine Pissott Aiyana Mitchell Leilani Kapinus Aga Makurat Jada Brown Trinity Wilson	F G G	25:51 23:18 35:34 20:20 32:48 14:22 14:11 19:58 07:12 03:55	FG M-A 3-4 9-15 9-18 0-2 1-3 1-4 3-5 2-3 1-2 0-1 0-0	3P M-A 3-3 0-1 4-9 0-2 0-0 0-2 0-0 0-2 0-0 1-1 0-0 0-0 1-1	M-A 0-0 6-8 7-8 0-0 0-0 2-2 0-1 0-0 0-0 0-0 0-0 0-0	01 2 2 1 0 1 2 4 0 0 0 1 0 0 0 0	2 6 1 2 4 1 0 0 0 0 2	TOT 4 8 2 2 3 6 5 0 0 1 0 2	P# 2 2 3 3 2 2 0 1 1 0 0	FD 1 4 6 1 1 2 1 0 0 0 0 0 0	11 1 1 1 1 1 1 1 1 1 1 1 1 1 1 1 1 1 1	1 3 2 1 6 0 1 2 1 1 2 1 1 0 1 8	2 1 3 5 1 1 3 2 1 0 0 2 21	1 4 3 2 0 0 3 1 0 0 3 1 1 0 0	85 1 0 0 0 0 0 0 1 0 0 0 0 2	BA 0 0 0 0 0 0 0 0 0 0 0 0 0 0 0	11 12 23 19 15 19 21 10 -5 -1 29	1 <sup>st</sup> 2 <sup>nd</sup> 3 <sup>sd</sup> 4 <sup>th</sup> GM	FG% 3PT% FG% 3PT% FG% 3PT% FG% 3PT% FG% 3PT% FG% 3PT% FG% 3PT% FG%	6-12 1-3 4-4 8-17 2-5 2-3 7-11 2-4 6-8 8-17 3-6 3-4 29-57 8-18 15-19	50 333 10 47 40 66 63 50 50 50 50 47 50 50 44 78
10 12 1 1 1 4 1 11 1 13 1 14 1 5 1 24 1 2 1	Jane Nwaba Khamil Pierre Mikayla Blakes Madison Greene Jordyn Oliver Justine Pissott Ayana Mitchell Leilani Kapinus Aga Makurat Jada Brown Trinity Wilson	F G G	25:51 23:18 35:34 20:20 32:48 14:22 14:11 19:58 07:12 03:55 02:31	FG MA 3-4 9-15 9-18 0-2 1-3 1-4 3-5 2-3 1-2 0-1 0-0 29-57	3P M-A 3-3 0-1 4-9 0-2 0-0 0-2 0-0 0-2 0-0 1-1 0-0 0-0 1-1	M-A 0-0 6-8 7-8 0-0 0-0 2-2 0-1 0-0 0-0 0-0 0-0 0-0	01 2 2 1 0 1 2 4 0 0 0 1 0 0 0 0	2 6 1 2 4 1 0 0 0 0 2	TOT 4 8 2 2 3 6 5 0 0 1 0 2	P# 2 2 3 3 2 2 0 1 1 0 0	FD 1 4 6 1 1 2 1 0 0 0 0 0 0	11 1 1 1 1 1 1 1 1 1 1 1 1 1 1 1 1 1 1	1 3 2 1 6 0 1 2 1 1 2 1 1 0 1 8	2 1 3 5 1 1 3 2 1 0 0 2 21	1 4 3 2 0 0 3 1 0 0 3 1 1 0 0	85 1 0 0 0 0 0 0 1 0 0 0 0 2	BA 0 0 0 0 0 0 0 0 0 0 0 0 0 0 0	11 12 23 19 15 19 21 10 -5 -1 29	1 <sup>st</sup> 2 <sup>nd</sup> 3 <sup>sd</sup> 4 <sup>th</sup> GM	FG% 3PT% FG% 3PT% FG% 3PT% FG% 3PT% FG% 3PT% FG% 3PT% FG% 3PT% FG%	6-12 1-3 4-4 8-17 2-5 2-3 7-11 2-4 6-8 8-17 3-6 3-4 29-57 8-18	50 33 10 47 40 66 63 50 47 50 47 50 47 50 44 44 78
10 . 12   1   4   11 . 13 . 14 . 5   24 . 30 . Team	Jane Nwaba Khami Pierre Mkayla Blakes Madson Greene Justine Pissott Justine Pi	F G G	25:51 23:18 35:34 20:20 32:48 14:22 14:11 19:58 07:12 03:55 02:31 VAND	FG MA 3-4 9-15 9-18 0-2 1-3 1-4 3-5 2-3 1-2 0-1 0-0 29-57	3P M-A 3-3 0-1 4-9 0-2 0-0 0-2 0-0 0-2 0-0 1-1 0-0 0-0 1-1	M-A 0-0 6-8 7-8 0-0 0-0 2-2 0-1 0-0 0-0 0-0 0-0 0-0 15-19	01 2 2 1 0 1 2 4 0 0 1 2 4 0 0 1 1 3	2 6 1 2 2 4 1 0 0 0 0 0 0 2 1 20	TOT 4 8 2 2 3 6 5 0 0 1 0 2	2 2 3 3 2 2 0 1 1 0 0 16	FD 1 4 6 1 1 2 1 0 0 0 0 16	TF 9 24 29 0 2 4 6 4 3 0 0 81	1 3 2 1 6 0 1 2 1 1 2 1 1 1 0 1 8	2 1 3 5 1 1 3 2 1 0 0 2 21 echr	1 4 3 2 0 0 3 1 0 0 3 1 1 0 0 0 1 7	85 1 0 0 0 0 0 1 0 0 0 0 1 0 0 0 5 7 Fou	BA 0 0 0 0 0 0 0 0 0 0 0 0 0 0 0 0 0 0 0	11 11 22 23 19 15 19 21 10 -5 -1 29 ONE	1 <sup>st</sup> 2 <sup>nd</sup> 3 <sup>rd</sup> 4 <sup>th</sup> GM	FG% 3PT% FG% 3PT% FG% 3PT% FG% 3PT% FG% 3PT% FG% 3PT% FG% 3PT% FG%	6-12 1-3 4-4 8-17 2-5 2-3 7-11 2-4 6-8 8-17 3-6 3-4 29-57 8-18 15-19	50 333 10 47 40 66 63 50 50 50 50 47 50 50 44 78
10 12 1 11 1 11 1 11 1 11 1 11 1 11 1 11	Jane Nwaba Khamil Pierre Mikayla Blakes Madison Greene Jordyn Oliver Justine Pissott Ayana Mitchell Leilani Kapinus Aga Makurat Jada Brown Trinity Wilson	F G G	25:51 23:18 35:34 20:20 32:48 14:22 14:11 19:58 07:12 03:55 02:31 VAND	FG MA 3-4 9-15 9-18 0-2 1-3 1-4 3-5 2-3 1-2 0-1 0-0 29-57	3P M-A 3-3 0-1 4-9 0-2 0-0 0-2 0-0 0-2 0-0 0-0 1-1 0-0 0-0 8-18	M-A 0-0 6-8 7-8 0-0 0-0 2-2 0-1 0-0 0-0 0-0 0-0 0-0 15-19 from	01 2 2 1 0 1 2 4 0 0 1 2 4 0 0 1 1 3	2 6 1 2 2 4 1 2 2 4 1 0 0 0 0 0 2 2 1 20 8 8 0 1	тот 4 8 2 2 3 6 5 0 0 0 1 0 2 33	PF 2 2 3 3 2 2 0 1 1 0 0 16 16 VA	FD 1 4 6 1 1 2 1 0 0 0 0 16	TF 9 24 29 0 2 4 6 4 3 0 0 81	1 3 2 1 6 0 1 2 1 1 2 1 1 1 0 1 8	2 1 3 5 1 1 3 2 1 0 0 2 21 21 schr	1 4 3 2 0 0 3 1 0 0 3 1 0 0 0 17 iical	85 1 0 0 0 0 0 1 0 0 0 1 0 0 0 0 Fou	BA 0 0 0 0 0 0 0 0 0 0 0 0 0 0 0	11 11 22 23 19 15 19 21 10 -5 -1 29 ONE	1 <sup>st</sup> 2 <sup>nd</sup> 3 <sup>rd</sup> 4 <sup>th</sup> GM	FG% 3PT% FG% 3PT% FG% 3PT% FG% 3PT% FG% 3PT% FG% 3PT% FG% 3PT% FG%	6-12 1-3 4-4 8-17 2-5 2-3 7-11 2-4 6-8 8-17 3-6 3-4 29-57 8-18 15-19	5 3 4 4 6 6 5 4 5 9 4 7

Biggest lead											
00			Turnovers	13	41		1st	2nd	3rd	4th	TOT
Best Scoring Run	7(3rd 3:40)	12(3rd 8:25)	Paint	20	30						
Lead Changes		0	Second Chance	7	10	BUTLER	8	12	16	16	52
Times Tied		1	Fast Breaks	7	14	VANDY	17	20	22	22	01
Time with Lead	00:00	37:08	Bench	18	17	VARDT		20	22	22	01

#### INDIVIDUAL LEADERS

	$\sim$
	C
	Var
	Y'025
	- I ALA

Points	Mikayla Blakes - 29 pts Khamil Pierre - 24 pts	Elena Bertrand - 16 pts Molly Heard - 9 pts
Rebounds	Khamil Pierre - 8 reb Justine Pissott - 6 reb	Three tied with 4 reb Three tied with 3 reb
Assists	Jordyn Oliver - 6 ast Khamil Pierre - 3 ast	Bella Vinson - 2 ast Four tied with 1 ast
Steals	Khamil Pierre - 4 stl Three tied with 3 stl	Elena Bertrand - 2 stl Claira McGowan - 2 stl
Blocks	L. Kapinus/J. Nwaba - 1 blk	No Blocks

V

#### **GAME 5** Vanderbilt vs. Hampton

	1	2	3	4	TOTAL
<b>M</b>	21	7	4	13	45
$\mathbb{V}$	23	28	25	18	94

DATE Nov. 20, 2024 SITE Memorial Gymnasium (Nashville, Tenn.)

**TIPOFF** 6:30 p.m. END 8:11 p.m. ELAPSED 1:41 **ATTENDANCE** 2,353

#### **DORES SINK LADY PIRATES**

NASHVILLE, Tenn. - The Vanderbilt women's basketball team rolled to a 94-45 victory over Hampton Wednesday night at Memorial Gymnasium, as the Commodores remain perfect at 5-0 to open the 2024-25 season.

With the win, Vanderbilt improves to 5-0 for the third year in a row. It marks the first time in program history that the Dores have opened three consecutive seasons at 5-0. The loss drops Hampton to 1-3 overall this season.

The Commodores got off to a slow start but used a 51-7 run between the second and third quarters that broke a 23-23 tie and gave Vandy a 44-30 advantage. The Dores held the Lady Pirates scoreless for 7:05 of game time and rolled off 26-straight points during the stretch to post its longest-scoring run of the season. It is also the second time that Vanderbilt has scored 20-plus points in a row this season, as the Commodores put up 24-straight points against Austin Peay on Nov. 8.

Freshman Mikayla Blakes turned in another spectacular performance. She scored a gamehigh 22 points and dished out a career-best eight assists to go along with three steals. Blakes, who was named the SEC Freshman of the Week for the first time in her career earlier this week, is the only Commodore since at least 2009-10 to register at least 15-plus points and two or more steals in each of their first five games at Vanderbilt.

Sophomore Khamil Pierre collected her fourth double-double of the season with a 15-point, 12-rebound effort against the Lady Pirates. The 6-2 forward was one of four double-digit scorers for the Commodores in Wednesday's victory. Senior Iyana Moore returned from a one-game absence and scored 12 points, going 5-of-10 from the floor. Sophomore Madison Greene chipped in 11 points off the bench after starting in the last two games in Moore's place. Greene has now scored double-digit points in all three games she has come off the bench this season.

Vanderbilt shot 54.3 percent from the field. It is the third time that the Commodores have shot over 50 percent from the floor in 2024-25. The Dores held Hampton to 36.7 percent from the floor and allowed a season-low three 3-point field goals. Vandy forced HU into 24 turnovers, which the Commodores turned into 36 points.

#### **BOX SCORE**

I

D

S

0 C 1 La 22 A 10 Tj 3 Ja 5 D 25 Ti	ame		cord: 1-3													
24 Ai 43 Ai 0 C 1 Li 22 Ai 10 Tj 3 Ji 5 D 25 Ti			FG	3P		Rebounds	Foul	ТР	AS	то	ST	Blocks			ng By Pe	
43 A 0 C 1 L 22 A 10 T 3 J 5 D 25 T		Min	M-A	M-A		OR DR TOT	PF F	2	-	-	-	BS BA	+/-	1# FG%	9-15	60.0%
0 C 1 La 22 A 10 Tj 3 Ja 5 D 25 Ti			5-7	2-3	0-0	1 3 4	4 1	12	0	2	0	0 0	-10	3PT%	2-3	66.7%
1 La 22 A 10 Ty 3 Ja 5 D 25 Ti	rina Nikishina C		1-3	0-0	0-0	0 0 0	1 (		0	0	0	0 0	-21	FT%	1-2	50%
22 A 10 T 3 Je 5 D 25 Ti	eCe Thomas G Asia Foreman G		2-5	1-1	0-0	0 0 0	1 (		3	4	0	0 0	-22	2nd FG%	3-9	33.3%
10 Tj 3 Je 5 D 25 Ti										4				3PT%	1-4	25.0%
3 Je 5 Di 25 Ti	myah Reaves G	33:10	1-5	0-2	2-4	1 3 4	3 5	4	4		2	0 1	-35	FT%	0.0	0%
5 D 25 Ti	yra Kennedy enae Dublin	20:24	0-5 5-8	0-1	0-0	0 0 0	0 1	12	1	0	1	0 2	-23	3rd FG%	1-11	9.1%
25 Ti	iamond Wiggins	08:26	1-3	0-0	0-0	0 0 0	2 (		0	0	0	0 2	-32	3PT%	0-4	0.0%
	iamond wiggins iani Abrams	09:48	0-4	0-0	0-0	0 0 0	2 0		0	1	0	1 0	-17	FT%	2-2	100%
	lalaka Cobb	07:08	0-4	0-4	0-0	0 0 0	0 0		0	2	1	0 0	-11	4 <sup>th</sup> FG%	5-14	35.7%
			1-2	0-0	2-2	0 1 1	2 1	4	0	2	1	0 0	-11	3PT%	0-1	0.0%
21 C Team	asey Miler	11:27	1-2	0-0	2-2	2 2 4	2	4	0	6	1	0 0	-19	FT%	34	75%
														GM FG%	18-49	36.7%
Totals			18-49	3-12	6-8	6 18 24	15 1	45	9	24	7	1 6	-49	3PT%	3-12	25.0%
									1	echr	ical	Fouls::N	ONE	FT%	6-8 Ball Bebo	75.0%
Vanderb	iit - 94	Re	ord: 5-0											Deads	Ball Hebo	unds: 2,1
-			FG	3P	FT	Rebounds	Fot	ls _				Blocks		Shootin	ng By Pe	riod
NO. N	ame	Min	M-A	M-A	M-A	OR DR TO	T PF	PD T	P AS	то	ST	BS BA	+/-	1 <sup>st</sup> FG%	10-20	50.0%
	ane Nwaha F	15:51	3-5	0-2	2.2	0 1 1	0	1 5	1	2	1	3 0	17	397%	1.6	16 7%
12 KI	hamil Pierre F	27:20	7-14	0-0	1-1	6 6 12		4 1	5 0	1	3	0 0	41	ET%	2.2	100%
	ikavla Blakes G		9-14	1-5	3-5	1 2 3	2	4 2		3	3	0 0	47	and EGM	12,17	70.6%
	ordyn Oliver G		2-4	0-0	0-0	2 1 3	0	1 4		1	0	0 0	32	3PT%	4.7	
	ana Moore G		5-10	2.7	0-0	0 3 3	0	1 1		1	0	0 0	32	3PT% FT%	4-7	57.1%
	ana Moore G adison Greene	22:16	5-10 4-6	2-7	2-2	0 3 3		2 1		1	0	0 0	3/			
	adison Greene silani Kapinus	17:23	3-4	1-1	2.2	2 0 2	2	1 9		1	2	0 0	14	3rd FG%	9-15	60.0%
		12:33	3-4	0-0	0-0		2	1 5		1	2		14	3PT%	2.7	28.6%
14 A	yana Mitchell							0 4				0 0		FT%	5-6	83.3%
	ga Makurat	16:30	2-5	2-5	0-0	1 4 5	0	1 6		0	0	2 0	10	4 <sup>th</sup> FG%	7-18	38.9%
	ustine Pissott	09:51	1-5	1-3	0-0	1 1 2		0 3		0	1	0 0	12	3PT%	1-5	20.0%
	ada Brown	03:57	0-0	0-0	0-0	1 1 2	0	0 0		1	0	0 0	-7	FT%	34	75%
	inity Wilson	03:57	0-1	0-0	0-0	0 0 0	0	0 0		0	0	1 0	-7	GM FG%	38-70	54.3%
Team						1 3 4		0		0				3PT%	8-25	32.0%
Totals			38-70	8-25	10-12	15 25 40	11	15 9	4 22	11	11	6 1	49	FT%	10-12	83.3%
									-	echr	ical	Fouls::N	ONE	Dead B	Ball Rebo	unds: 1, I
	HAMP	Vandy														
Bigges	t lead 2 (1st 8:25) 5	3 (4 <sup>th</sup> 4:1		ints fr		HAMPV		Per	riod b	y Pe	riod	Scoring				
				rnove	rs		36		15	t 2nd	3rd	4th TO	F			
	coring Run 6(4th 1:02) 2	6(3 <sup>rd</sup> 5:2	<li>3) Pa</li>	int		28	46	HAN	1P 2	1 7						
Lead C	hanges 9		Se	cond	Chan	ce 4	19	HAN	AP 21	1 1	4	13 45				
Times 1	Tied 6		Fa:	st Bre	aks	6	13									
	ith Lead 02:16	33:17		nch		18	33	Van	dy 23	3 28	25	18 94				
	DIVIDUAL	. 6.6	- 41		7	$\nabla$	•				è	AMPT		7		
	s					a Blakes	- 22	nto			2		4			
oint							15	•						ıblin - 12 s - 5 pts	pts	
						l Pierre - I Pierre -		, ots			Ce	Ce Tho	oma	s - 5 pts	pts	
	unds			Kh	ami	l Pierre - l Pierre - akurat - S	12	ots eb			Ce( Jer	Ce Tho nae Du	oma Iblir			
Point: Rebou Assist				Kh Ag Mil	ami a Mi kayl	l Pierre -	12 i 5 ret	eb ist			Ce( Jer Le'/ Am	Ce Tho nae Du Asia Fo yah R	oma Iblir orer eav	s - 5 pts 1 - 6 reb	eb	
Rebou	S			Kh Ag Mil Lei M.	ami a Ma kayl lani Blal	l Pierre - akurat - S a Blakes	12 i 5 ret - 8 a s - 5 erre	ots eb ist ast - 3			Ce( Jer Le'/ Am Ce( A. F	Ce Tho nae Du Asia Fo yah R Ce Tho Reaves	oma Iblir orer eav oma 5/J.	s - 5 pts 1 - 6 reb 1an - 5 r es - 4 ast	eb	

GAME 10 • at Miami

#### GAME 6 Vanderbilt vs. Samford

	1	2	3	4	TOTAL
MA	21	8	16	14	59
$\mathbb{V}$	19	24	23	38	104

DATE Nov. 22, 2024 SITE Memorial Gymnasium (Nashville, Tenn.)

TIPOFF 6:30 p.m. END 8:27 p.m. ELAPSED 1:56 ATTENDANCE 2.524

#### **REMAINING PERFECT**

NASHVILLE, Tenn. – The Vanderbilt women's basketball registered 100-plus points for the second time this season, as the Commodores posted a 104-59 win over Samford Friday at Memorial Gymnasium to close out a three-game homestand.

Vandy got a pair of double-doubles from sophomore Khamil Pierre and graduate student Leilani Kapinus in the win over the Bulldogs. The duo were among six Commodores to score double figures on Friday. They are the first set of Commodore teammates to post a doubledouble in the same game since March 7, 2024, when Pierre (16 points, 15 rebounds) and Sacha Washington (10 points, 11 rebounds) accomplished the feat against Florida in the first round of the 2024 SEC Tournament.

With the win, Vanderbilt improves to 6-0 for the second-straight season, while Samford falls to 2-5. It is the first time since the 2003-04 and 2004-05 campaigns that the Commodores have started back-to-back seasons with six-straight victories.

Pierce registered a game-high 21 points and pulled down a team-best 12 rebounds. She now has five double-doubles this season, which is tied for the most in all of NCAA Division I. The 6-2 forward went 10-of-16 from the floor and added four steals to her stat line against the Bulldogs.

Kapinus posted her first double-double at Vanderbilt with an 11-point, 10-rebound effort off the bench. It is Kapinus' 13th career double-double, while she is the first Dore to record a double-double off the bench since Pierre's 17-point, 10-rebound performance vs. Auburn on Jan. 18, 2024.

The duo were two of six Commodores to score double-digit points in Friday's victory. Sophomore Madison Greene tallied a season-high 16 points off the bench and went 7-of-9 from the field. Greene registered a career-high six assists against the Bulldogs. Freshman Mikayla Blakes collected 14 points to extend her double-digit streak to six games to open her Vandy career and dished out five assists.

Senior Iyana Moore matched Kapinus with 11 points. Sophomore Aiyana Mitchell scored double figures for the first time in her Vandy career with a 10-point outing against Samford.

The Commodore offense was humming once again against Samford, as the Dores scored 104 points for the second time this season. The first came in the 102-50 season-opening victory over Lipscomb on Nov. 4. It is the first time since 2010-11 that Vanderbilt has scored 100-plus points in multiple games in a single campaign.

Vandy shot 50.6 percent from the field, as the Dores have now posted a shooting percentage of 50 percent or higher in each of their last three games. Vandy forced Samford into 22 turnovers, which turned into 24 points. The Commodores used their size advantage over the Bulldogs throughout the night, as Vanderbilt outscored its opponent 60-22 in points in the paint. Vandy also tallied a season-high 43 points off the bench in the win.

#### **BOX SCORE**

Steals

Blocks

iamford - 59		Re	cord: 2-															_			
NO. Name		Min	FG M-A	3P	FT		bou	nds TOT	Fo Pf	uls FD	TP	AS	то	ST	Blo	CKS BA	<b>*/-</b>		Shootin FG%	ng By Pr	
44 Emily Bowma	n C		4-5	0-0	0-0	3	5	8	5	2	8	0	3	0	2	0	-15	1"	397%	8-20	40.09
44 Emiry Bowma 4 Kennedy Lan;			3-15	2-5	2-4	0	2	2	0	2	10	4	2	1	0	2	-15		SP1%	5-10	50.05
5 Sadie Stetson			5-11	5-10	0-0	1	0	1	2	1	15	1	1	2	0	0	-23		FG%		-
																		2 <sup>n</sup>		3-8	37.59
14 Annie Ramil	G		2-5	0-1	0-0	0	0	0	2	2	4	2	3	1	0	0	-24		3PT%	1-4	25.09
22 Sierra Godbol			1-1	0-0	2-2	0	2	2	2	2	4	4	7	2	0	0	-29		FT%	1-4	25
21 Kylee Lewand		18:04	2-5	2-4	0-0	0	3	3	3	0	6	0	2	1	0	0	-22	310	FG%	5-13	38.59
<ol> <li>Claire Johnso</li> </ol>		19:48	1-4	1-4	0-0	2	0	2	0	0	3	2	1	0	0	0	-19		3PT%	3-8	37.5
11 Alonya Waldo	n	12:42	1-2	0-1	0-0	0	1	1	2	2	2	1	1	0	0	0	-19		ET%	3.4	759
20 Alyssa Tarple	v	07:40	0-0	0-0	0-2	0	2	2	1	1	0	0	0	0	0	0	-6	410	FG%	6-15	40.0
10 Aubrey Blank	enship	18:00	3-8	1-4	0-0	0	1	1	2	4	7	1	1	1	0	1	-19	<b>r</b>	3PT%	2.7	28.6
23 Kamryn Knigh		02:06	0-0	0-0	0-0	0	0	0	0	0	0	0	1	0	0	0	-13			0.0	20.0
2 Jada Knight		02:55	0-0	0-0	0-0	0	1	1	0	1	0	1	0	0	0	0	-4		FT%		
		02.00	0.0	0.0	0.0	1	2	3	0		0		0	0	0	0	*4	GA	IFG%	22-56	39.3
Team															_		_		3PT%	11-29	37.9
Totals			22-56	11-29	4-8	7	19	26	19	17	59	16	22	8	2	3	-45		FT%	48	50.0
												T	ech	nical	Fou	ls::N	ONE		Dead	Ball Rebo	unds: 2
anderbilt - 104		Re	cord: 6- FG	0 3P	FT	D	ahai	unds	Ee	uls	-	-			DI.	ocks	_	-	Charle	ng By Pi	
NO. Name		Min	M-A	M-A	MA		L DR			FD	TP	AS	тс	) S1	BS	BA	+/-		FG%	8.18	44.49
10 Jane Nwaba	F		3-5	0-0	2-3	2	1	3	1	2	8	0	0	1	0	0	22	1'	3PT%	1.4	25.0
	F																	1	SP1%	2.5	25.0
12 Khamil Pierre			10-16	0-0	1-3	4	8	12	2	2	21	1	2	4	0	0	11				
1 Mikayla Blake			5-12	2-5	2-2	1	2	3	2	4	14	5	3	2	1	0	15	2 <sup>n</sup>	fG%	9-24	37.5
11 Jordyn Oliver	G			0-0	1-2	3	4	7	1	1	7	3	0	1	0	1	19	1	3PT%	1-6	16.7
23 Iyana Moore	G		4-10	3-7	0-0	1	5	6	3	0	11	2	1	1	0	0	42	1	FT%	5-8	62.5
4 Madison Gree	sne	27:01	7-9	0-0	2-2	1	3	4	3	2	16	6	2	1	0	0	38	310	FG%	10-20	50.0
5 Leilani Kapinu	s	25:43	4-9	1-4	2-4	7	3	10	2	6	11	6	1	4	1	1	28	L.	3PT%	14	25.0
24 Aga Makurat		04:02	0-2	0-1	0-0	0	1	1	0	0	0	0	1	0	0	0	-1		FT%	2.3	66.7
14 Aiyana Mitche	4	14:45	4-8	0-0	2-4	2	0	2	2	2	10	0	1	3	1	0	30		FG%		
13 Justine Pisso		05:59	2.2	2.2	0-0	0	0	0	0	0	6	0	0	0	0	0	17	4 <sup>tr</sup>		15-21	71.4
2 Jada Brown	ц	02:55	0-0	0-0	0-0	0	0	0	1	0	0	0	0	0	0	0	4		3PT%	5-5	100.0
		02:00	0-0	0-0	0-0				1	U		U		U	U	U	4		FT%	3-4	75
Feam						6	2	8			0		0					GA	IFG%	42-83	50.6
Totals			42-83	8-19	12-20	27	29	56	17	19	104	23	11	17	3	2	45		3PT%	8-19	42.19
												Te	echi	nical	Fou	ls::N	ONE		FT%	12-20	60.09
	SAM	VAND	-																Dead	Ball Rebr	unds: 3
				oints fr	om	:	SAN	VAI	NDY	ÌГ	Per	iod b	w Pe	erioo	Sco	orina					
Biggest lead	2 (1 <sup>st</sup> 1:36) 45	5 (4 <sup>th</sup> 0:	15) Tu	irnove	rs		3	2	4	ᅚ					d 4t		σ				
Best Scoring Run	5(1st 1:36) 14	(2 <sup>nd</sup> 5:	(9) Pa	aint			22	6	ð	1H											
Lead Changes	6			econd	Chan	~	9	2	è	11	SAN	1 2	1 8	3 1	6 1	4 59	Э				
Times Tied	4			ast Bre		~	9	2		┥┝		_	_	_	_	_	_				
		04.45			ans	_				v	AND	<b>Y</b> 1	9 2	4 2	3 3	3 10	4				
Time with Lead	03:15	34:15	Ве	ench			18	4	3	JL			·		· ·						
NDIVI	DUAL		EA	DE			J	/						4		X					
oints				Ма	ami diso ami	on	Gr	een	e -	16	pt	S		Ke	nne	edy	Lar	ıgh	15 pt: am - - 8 rel	10 pt	s
ebounds					ami lani						-								- 8 re wski -		D
ssists					diso Iani											~	- 1		Godb amil		

Leilani Kapinus - 6 ast C. Johnson/A. Ramil - 2 ast L. Kapinus/K. Pierre - 4 stl A. Reaves/J. Dublin - 2 stl Aiyana Mitchell - 3 stl Three tied with 1 stl

Three tied with 3 blk Emily Bowman -2 blk

 $\mathbb{V}$ 

# **GAME RECAPS**

#### GAME 7 Vanderbilt vs. Arizona

	1	2	3	4	TOTAL
$\mathbb{V}$	15	16	19	21	71
<u>A</u>	7	11	19	23	60

DATE Nov. 26, 2024 SITE Acrisure Arena (Palm Springs, Calif.)

#### TIPOFF 3:30 p.m. END 5:32 p.m. ELAPSED 2:03 ATTENDANCE 450

#### DORES HOLD ON AGAINST WILDCATS

PALM SPRINGS, Calif. - Sophomore Khamil Pierre and Mikayla Blakes each had a 20-plus point performance in the first game of the 2024 Acrisure Classic to lift the Vanderbilt women's basketball team past Arizona, 71-60, Tuesday afternoon.

Vandy's underclass duo registered a combined 48 points as Pierre scored 25 points and Blakes tallied 23 points in the win over the Wildcats. It is the third time this season that the duo registered 20-plus points in the same game. Earlier in the day the pair swept the SEC weekly awards, as Pierre was named SEC Player of the Week and Blakes earned her secondstraight SEC Freshman of the Week honor.

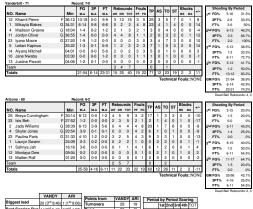
With the win, the Commodores improve to 7-0 on the year, while Arizona falls to 6-2 overall. Vanderbilt has now opened back-to-back seasons by winning their first seven games. The last time that happened was during the 1991-92 and 1992-93 campaigns.

Pierre registered her sixth double-double-double of the year to move back into a tie for the most in NCAA Division I this season with LSU's Aneesha Morrow. The Phoenix, Arizona, native scored a game-high 25 points and matched her career-best performance on the glass with 15 rebounds against her home-state team. It is the third-straight double-double for the 6-2 forward and extends her double-digit scoring streak to a career-high 10 games. Pierre flirted with a triple-double against the Wildcats, as she added a career-best seven steals to her stat line.

Blakes scored 23 points and dished out four steals in the victory. She extended her doubledigit scoring streak to seven games to begin her Vandy career. She is the first Commodore since at least the 2009-10 season to open their Vanderbilt career by scoring 14-plus points and collecting multiple steals in their first seven games.

The Commodores were held to a season-low 71 points as Vandy shot 38.9 percent from the field. Arizona held a 43.1 percent shooting percentage, though the Dores forced them into 26 turnovers that turned into 29 points for Vanderbilt. Coach Ralph's team has forced at least 20 turnovers in every game during the 2024-25 campaign.

#### BOX SCORE



			Turnovers	29	19						TOT
Best Scoring Run 1	14(3 <sup>rd</sup> 8:46)	6(3rd 4:37)	Paint	20	40						
Lead Changes	2		Second Chance	17	13	VANDY	15	16	19	21	71
Times Tied	0		Fast Breaks	9	8	ABI	7	4.4	10	22	60
Time with Lead	38:43	00:50	Bench	15	6	Ani	1		19	23	00

#### INDIVIDUAL LEADERS

	$\bigvee$	A.
oints	Khamil Pierre - 25 pts Mikayla Blakes - 23 pts	Jada Williams - 20 pts Breya Cunningham - 17 pts
lebounds	Khamil Pierre - 15 reb Jordyn Oliver - 8 reb	Breya Cunningham - 9 reb I. Beh/P. Paris - 5 reb
ssists	M. Blakes/I. Moore - 4 ast Khamil Pierre - 3 ast	Paulina Paris - 3 ast M. Dew/L. Swann - 2 ast
teals	Khamil Pierre - 7 stl Mikayla Blakes - 4 stl	Jada Williams - 6 stl Breya Cunningham - 3 stl
locks	Leilani Kapinus - 2 blk	I. Beh/M. Dew - 1 blk

V

#### GAME 8 Vanderbilt vs. Michigan St.

	1	2	3	4	TOTAL
	16	13	16	33	78
$\mathbb{V}$	19	8	22	21	70

DATE Nov. 27, 2024 SITE Acrisure Arena (Palm Springs, Calif.)

TIPOFF 3:30 p.m. END 5:37 p.m. ELAPSED 2:08 ATTENDANCE 615

#### DORES DROP FIRST CONTEST OF 2024-25

PALM SPRINGS, Calif. - The Vanderbilt women's basketball team dropped its first contest of the 2024-25 season, as the Commodores fell to Michigan State, 78-70, in the championship game of the 2024 Acrisure Classic.

In a close contest featuring 14 lead changes, Michigan State used a late rally to down the Commodores. Vanderbilt held a 57-56 lead midway through the fourth quarter before the Spartans went on a 17-5 run over the next three minutes of play to take a 73-62 lead that the Dores could not overcome

The loss moves Vanderbilt to 7-1 on the year, while Michigan State remains a perfect 8-0 overall

Vandy had a quartet of players register double-digit points on Wednesday. Sophomore Khamil Pierre tallied a team-high 19 points to extend her career-long double-digit scoring streak to 12 games. She went 8-of-14 from the floor, collected a team-best four steals, and dished out a season-best four assists. Pierre was one of three Dores to pull down a team-best six rebounds as her three-game double-double streak came to an end on Wednesday.

Senior Iyana Moore had a season-high 17-point performance in the loss. Freshman Mikayla Blakes extended her double-digit scoring streak to eight games to begin her career with a 13-point effort. Blakes added a pair of steals against the Spartans to remain the only Commodore since at least 2009-10 to start her Vandy career by scoring double-digit points and having multiple steals in each of their first eight games. Graduate student Jordyn Oliver tallied a season-best 10 points and matched Pierre with a team-high four assists.

Vanderbilt shot 40.6 percent from the field, while Michigan State posted a 43.1 percent shooting percentage. The Commodores forced 24 MSU turnovers, which turned into 23 points off turnovers. MSU outrebounded Vanderbilt 48-34 and had 20 offensive boards, which turned into 16 second-chance points for the Spartans.

## **BOX SCORE**

Varianter         Numeri         Numiri         Numi	No. Name	No. NameNo. NameNam	Michigan St 78	Re	cord: 84					_					_			
The construction of the problem of th	The construction of the problem of th	The construction of the problem of th	NO Name	Min						ΤР	AS	то	ST		+/-			
14         16<	14         16<	14         16<								6	1	4	1		1			
4 Theory, Nation: $0$ $0$ $1$ $2$ $1$ <th< td=""><td>4 Theory, Nation:<math>0</math><math>0</math><math>1</math><math>2</math><math>1</math><math>1</math><math>1</math><math>1</math><math>1</math><math>1</math><math>1</math><math>1</math><math>1</math><math>1</math><math>1</math><math>1</math><math>1</math><math>1</math><math>1</math><math>1</math><math>1</math><math>1</math><math>1</math><math>1</math><math>1</math><math>1</math><math>1</math><math>1</math><math>1</math><math>1</math><math>1</math><math>1</math><math>1</math><math>1</math><math>1</math><math>1</math><math>1</math><math>1</math><math>1</math><math>1</math><math>1</math><math>1</math><math>1</math><math>1</math><math>1</math><math>1</math><math>1</math><math>1</math><math>1</math><math>1</math><math>1</math><math>1</math><math>1</math><math>1</math><math>1</math><math>1</math><math>1</math><math>1</math><math>1</math><math>1</math><math>1</math><math>1</math><math>1</math><math>1</math><math>1</math><math>1</math><math>1</math><math>1</math><math>1</math><math>1</math><math>1</math><math>1</math><math>1</math><math>1</math><math>1</math><math>1</math><math>1</math><math>1</math><math>1</math><math>1</math><math>1</math><math>1</math><math>1</math><math>1</math><math>1</math><math>1</math><math>1</math><math>1</math><math>1</math><math>1</math><math>1</math><math>1</math><math>1</math><math>1</math><math>1</math><math>1</math><math>1</math><math>1</math><math>1</math><math>1</math><math>1</math><math>1</math><math>1</math><math>1</math><math>1</math><math>1</math><math>1</math><math>1</math><math>1</math><math>1</math><math>1</math><math>1</math><math>1</math><math>1</math><math>1</math><math>1</math><math>1</math><math>1</math><math>1</math><math>1</math><math>1</math><math>1</math><math>1</math><math>1</math><math>1</math><math>1</math><math>1</math><math>1</math><math>1</math><math>1</math><math>1</math><math>1</math><math>1</math><math>1</math><math>1</math><math>1</math><math>1</math><math>1</math><math>1</math><math>1</math><math>1</math><math>1</math><math>1</math><math>1</math><math>1</math><math>1</math><math>1</math><math>1</math><math>1</math><math>1</math><math>1</math><math>1</math><math>1</math><math>1</math><math>1</math><math>1</math><math>1</math><math>1</math><math>1</math><math>1</math><math>1</math><math>1</math><math>1</math><math>1</math><math>1</math><math>1</math><math>1</math><th< td=""><td>4 Theory, Nation:<math>0</math><math>0</math><math>1</math><math>2</math><math>1</math><math>1</math><math>1</math><math>1</math><math>1</math><math>1</math><math>1</math><math>1</math><math>1</math><math>1</math><math>1</math><math>1</math><math>1</math><math>1</math><math>1</math><math>1</math><math>1</math><math>1</math><math>1</math><math>1</math><math>1</math><math>1</math><math>1</math><math>1</math><math>1</math><math>1</math><math>1</math><math>1</math><math>1</math><math>1</math><math>1</math><math>1</math><math>1</math><math>1</math><math>1</math><math>1</math><math>1</math><math>1</math><math>1</math><math>1</math><math>1</math><math>1</math><math>1</math><math>1</math><math>1</math><math>1</math><math>1</math><math>1</math><math>1</math><math>1</math><math>1</math><math>1</math><math>1</math><math>1</math><math>1</math><math>1</math><math>1</math><math>1</math><math>1</math><math>1</math><math>1</math><math>1</math><math>1</math><math>1</math><math>1</math><math>1</math><math>1</math><math>1</math><math>1</math><math>1</math><math>1</math><math>1</math><math>1</math><math>1</math><math>1</math><math>1</math><math>1</math><math>1</math><math>1</math><math>1</math><math>1</math><math>1</math><math>1</math><math>1</math><math>1</math><math>1</math><math>1</math><math>1</math><math>1</math><math>1</math><math>1</math><math>1</math><math>1</math><math>1</math><math>1</math><math>1</math><math>1</math><math>1</math><math>1</math><math>1</math><math>1</math><math>1</math><math>1</math><math>1</math><math>1</math><math>1</math><math>1</math><math>1</math><math>1</math><math>1</math><math>1</math><math>1</math><math>1</math><math>1</math><math>1</math><math>1</math><math>1</math><math>1</math><math>1</math><math>1</math><math>1</math><math>1</math><math>1</math><math>1</math><math>1</math><math>1</math><math>1</math><math>1</math><math>1</math><math>1</math><math>1</math><math>1</math><math>1</math><math>1</math><math>1</math><math>1</math><math>1</math><math>1</math><math>1</math><math>1</math><math>1</math><math>1</math><math>1</math><math>1</math><math>1</math><math>1</math><math>1</math><math>1</math><math>1</math><math>1</math><math>1</math><math>1</math><math>1</math><math>1</math><math>1</math><math>1</math><math>1</math><math>1</math><math>1</math><math>1</math><math>1</math><math>1</math><math>1</math><th< td=""><td>14 Grace VanSlooten F</td><td>27:43</td><td>11-19</td><td>0-0</td><td></td><td></td><td>2 5</td><td></td><td>0</td><td>2</td><td>5</td><td></td><td>-4</td><td></td><td></td><td>100%</td></th<></td></th<></td></th<>	4 Theory, Nation: $0$ $0$ $1$ $2$ $1$ <th< td=""><td>4 Theory, Nation:<math>0</math><math>0</math><math>1</math><math>2</math><math>1</math><math>1</math><math>1</math><math>1</math><math>1</math><math>1</math><math>1</math><math>1</math><math>1</math><math>1</math><math>1</math><math>1</math><math>1</math><math>1</math><math>1</math><math>1</math><math>1</math><math>1</math><math>1</math><math>1</math><math>1</math><math>1</math><math>1</math><math>1</math><math>1</math><math>1</math><math>1</math><math>1</math><math>1</math><math>1</math><math>1</math><math>1</math><math>1</math><math>1</math><math>1</math><math>1</math><math>1</math><math>1</math><math>1</math><math>1</math><math>1</math><math>1</math><math>1</math><math>1</math><math>1</math><math>1</math><math>1</math><math>1</math><math>1</math><math>1</math><math>1</math><math>1</math><math>1</math><math>1</math><math>1</math><math>1</math><math>1</math><math>1</math><math>1</math><math>1</math><math>1</math><math>1</math><math>1</math><math>1</math><math>1</math><math>1</math><math>1</math><math>1</math><math>1</math><math>1</math><math>1</math><math>1</math><math>1</math><math>1</math><math>1</math><math>1</math><math>1</math><math>1</math><math>1</math><math>1</math><math>1</math><math>1</math><math>1</math><math>1</math><math>1</math><math>1</math><math>1</math><math>1</math><math>1</math><math>1</math><math>1</math><math>1</math><math>1</math><math>1</math><math>1</math><math>1</math><math>1</math><math>1</math><math>1</math><math>1</math><math>1</math><math>1</math><math>1</math><math>1</math><math>1</math><math>1</math><math>1</math><math>1</math><math>1</math><math>1</math><math>1</math><math>1</math><math>1</math><math>1</math><math>1</math><math>1</math><math>1</math><math>1</math><math>1</math><math>1</math><math>1</math><math>1</math><math>1</math><math>1</math><math>1</math><math>1</math><math>1</math><math>1</math><math>1</math><math>1</math><math>1</math><math>1</math><math>1</math><math>1</math><math>1</math><math>1</math><math>1</math><math>1</math><math>1</math><math>1</math><math>1</math><math>1</math><math>1</math><math>1</math><math>1</math><math>1</math><math>1</math><math>1</math><math>1</math><math>1</math><math>1</math><math>1</math><math>1</math><math>1</math><math>1</math><math>1</math><math>1</math><math>1</math><math>1</math><math>1</math><math>1</math><math>1</math><math>1</math><th< td=""><td>14 Grace VanSlooten F</td><td>27:43</td><td>11-19</td><td>0-0</td><td></td><td></td><td>2 5</td><td></td><td>0</td><td>2</td><td>5</td><td></td><td>-4</td><td></td><td></td><td>100%</td></th<></td></th<>	4 Theory, Nation: $0$ $0$ $1$ $2$ $1$ <th< td=""><td>14 Grace VanSlooten F</td><td>27:43</td><td>11-19</td><td>0-0</td><td></td><td></td><td>2 5</td><td></td><td>0</td><td>2</td><td>5</td><td></td><td>-4</td><td></td><td></td><td>100%</td></th<>	14 Grace VanSlooten F	27:43	11-19	0-0			2 5		0	2	5		-4			100%
40All An Angund (1997)10 <td>40All An Angund (1997)10<td>40All An Angund (1997)10<td>1 Jaddan Simmons G</td><td>33:18</td><td></td><td>0-0</td><td></td><td></td><td></td><td></td><td></td><td></td><td>1</td><td></td><td></td><td>2nd FG%</td><td>4-14</td><td>28.6%</td></td></td>	40All An Angund (1997)10 <td>40All An Angund (1997)10<td>1 Jaddan Simmons G</td><td>33:18</td><td></td><td>0-0</td><td></td><td></td><td></td><td></td><td></td><td></td><td>1</td><td></td><td></td><td>2nd FG%</td><td>4-14</td><td>28.6%</td></td>	40All An Angund (1997)10 <td>1 Jaddan Simmons G</td> <td>33:18</td> <td></td> <td>0-0</td> <td></td> <td></td> <td></td> <td></td> <td></td> <td></td> <td>1</td> <td></td> <td></td> <td>2nd FG%</td> <td>4-14</td> <td>28.6%</td>	1 Jaddan Simmons G	33:18		0-0							1			2nd FG%	4-14	28.6%
22         Note imaging imagi	22         Note imaging imagi	22         Note imaging imagi																
$\frac{6}{1000}$ Monte $\frac{6}{1000}$ $\frac{6}{1000}$ $\frac{6}{10000}$ $\frac{6}{100000000000000000000000000000000000$	$\frac{6}{1000}$ Monte $\frac{6}{1000}$ $\frac{6}{1000}$ $\frac{6}{10000}$ $\frac{6}{100000000000000000000000000000000000$	$\frac{6}{1000}$ Monte $\frac{6}{1000}$ $\frac{6}{1000}$ $\frac{6}{10000}$ $\frac{6}{100000000000000000000000000000000000$	40 Julia Ayrault G	32:14	8-13	3-5	5-6		4 5	24	2	4						
2Allow (notational to be solutional to be soluti	2Allow (notational to be solutional to be soluti	2Allow (notational to be solutional to be soluti																
15 https://distribution.com/	15 https://distribution.com/	15 https://distribution.com/																
$\frac{10}{1000}$ $\frac{10}{1000}$ $\frac{10}{1000}$ $\frac{10}{1000}$ $\frac{10}{1000}$ $\frac{10}{10000}$ $\frac{10}{1000000000000000000000000000000000$	$\frac{10}{1000}$ $\frac{10}{1000}$ $\frac{10}{1000}$ $\frac{10}{1000}$ $\frac{10}{1000}$ $\frac{10}{10000}$ $\frac{10}{1000000000000000000000000000000000$	$\frac{10}{1000}$ $\frac{10}{1000}$ $\frac{10}{1000}$ $\frac{10}{1000}$ $\frac{10}{1000}$ $\frac{10}{10000}$ $\frac{10}{1000000000000000000000000000000000$																
a) John Nuclear Table(a) A (a) (b) (c) (a) (c) (c) (c) (c) (c) (c) (c) (c) (c) (c	a) John Nuclear Table(a) A (a) (b) (c) (c) (c) (c) (c) (c) (c) (c) (c) (c	a) John Nuclear Table(a) A (a) (b) (c) (c) (c) (c) (c) (c) (c) (c) (c) (c																
$ \frac{  \mathbf{x}_{m}  }{  \mathbf{x}_{m}  } \frac{  \mathbf{x}_{m}  }{  \mathbf{x}_{m}   } \frac{  \mathbf{x}_{m}  }{  \mathbf{x}_{m}   } \frac{  \mathbf{x}_{m}  }{  \mathbf{x}_{m}   } \frac{  \mathbf{x}_{m}  }{  \mathbf{x}_{m}   } \frac{  \mathbf{x}_{m}   }{  \mathbf{x}_{m}   } \frac{  \mathbf{x}_{m}   }{  \mathbf{x}_{m}   } \frac{  \mathbf{x}_{m}   }{  \mathbf{x}_{m}   } \frac{  \mathbf{x}_{m}   }{  \mathbf{x}_{m}   } \frac{  \mathbf{x}_{m}   }{  \mathbf{x}_{m}    } \frac{  \mathbf{x}_{m}   }{  \mathbf{x}_{m}    } \frac{  \mathbf{x}_{m}   }{  \mathbf{x}_{m}    } \frac{  \mathbf{x}_{m}   }{  \mathbf{x}_{m}    } \frac{  \mathbf{x}_{m}   }{  \mathbf{x}_{m}     } \frac{  \mathbf{x}_{m}    }{  \mathbf{x}_{m}                                   $	$ \frac{  \mathbf{x}_{m}  }{  \mathbf{x}_{m}  } \frac{  \mathbf{x}_{m}  }{  \mathbf{x}_{m}   } \frac{  \mathbf{x}_{m}  }{  \mathbf{x}_{m}   } \frac{  \mathbf{x}_{m}  }{  \mathbf{x}_{m}   } \frac{  \mathbf{x}_{m}  }{  \mathbf{x}_{m}   } \frac{  \mathbf{x}_{m}   }{  \mathbf{x}_{m}   } \frac{  \mathbf{x}_{m}   }{  \mathbf{x}_{m}   } \frac{  \mathbf{x}_{m}   }{  \mathbf{x}_{m}   } \frac{  \mathbf{x}_{m}   }{  \mathbf{x}_{m}   } \frac{  \mathbf{x}_{m}   }{  \mathbf{x}_{m}    } \frac{  \mathbf{x}_{m}   }{  \mathbf{x}_{m}    } \frac{  \mathbf{x}_{m}   }{  \mathbf{x}_{m}    } \frac{  \mathbf{x}_{m}   }{  \mathbf{x}_{m}    } \frac{  \mathbf{x}_{m}   }{  \mathbf{x}_{m}     } \frac{  \mathbf{x}_{m}    }{  \mathbf{x}_{m}                                   $	$ \frac{  \mathbf{x}_{m}  }{  \mathbf{x}_{m}  } \frac{  \mathbf{x}_{m}  }{  \mathbf{x}_{m}   } \frac{  \mathbf{x}_{m}  }{  \mathbf{x}_{m}   } \frac{  \mathbf{x}_{m}  }{  \mathbf{x}_{m}   } \frac{  \mathbf{x}_{m}  }{  \mathbf{x}_{m}   } \frac{  \mathbf{x}_{m}   }{  \mathbf{x}_{m}   } \frac{  \mathbf{x}_{m}   }{  \mathbf{x}_{m}   } \frac{  \mathbf{x}_{m}   }{  \mathbf{x}_{m}   } \frac{  \mathbf{x}_{m}   }{  \mathbf{x}_{m}   } \frac{  \mathbf{x}_{m}   }{  \mathbf{x}_{m}    } \frac{  \mathbf{x}_{m}   }{  \mathbf{x}_{m}    } \frac{  \mathbf{x}_{m}   }{  \mathbf{x}_{m}    } \frac{  \mathbf{x}_{m}   }{  \mathbf{x}_{m}    } \frac{  \mathbf{x}_{m}   }{  \mathbf{x}_{m}     } \frac{  \mathbf{x}_{m}    }{  \mathbf{x}_{m}                                   $																
Totals         128 e6   412   102	Totals         128 e6   412   102	Totals         128 e6   412   102		1	• •			1 1 2		0	÷	0	-		-			
Technical Food:::00         Technical Food::00         Techni	Technical Food:::00         Technical Food::00         Techni	Technical Food:::00         Technical Food::00         Techni	Totale		28.65	4.12	18.25		21 22		15		14	7 2	9			
Biggest North         Biggest	Biggest North         Biggest	Biggest North         Biggest														FT%	18-25	72.0%
No. New         With         As         as         As	No. New         With         As         as         As	No. New         With         As         as         As	/anderbilt - 70	Be	cord: 7-											Dea	d Ball Ret	bounds: 4, 1
Nove minute	Nove minute	Nove minute								тр	46	то	sт		4/4			
Massion Convert         State Number         State Num	Massion Convert         State Number         State Num	Massion Convert         State Number         State Num																
4       Materia Cheme       0       0       0       1       <	4       Materia Cheme       0       0       0       1       <	4       Materia Cheme       0       0       0       1       <																
11 Joseph Oter to javan More Status12 Joseph Oter Status12 Joseph Oter Status12 Joseph Oter Status12 Joseph Oter Status12 Joseph Oter Status12 Joseph Oter Status12 Joseph Oter StatusBigged tabu Bigged tabu StatusJoseph Oter StatusJoseph Oter StatusJoseph Oter StatusJoseph Oter StatusJoseph Oter StatusJoseph Oter StatusJoseph Oter StatusJoseph Oter StatusJoseph Oter Status <td>11 Joseph Oter to javan More Status12 Joseph Oter Status12 Joseph Oter Status12 Joseph Oter Status12 Joseph Oter Status12 Joseph Oter Status12 Joseph Oter Status12 Joseph Oter StatusBigged tabu Bigged tabu StatusJoseph Oter StatusJoseph Oter StatusJoseph Oter StatusJoseph Oter StatusJoseph Oter StatusJoseph Oter StatusJoseph Oter StatusJoseph Oter StatusJoseph Oter Status<td>11 Joseph Oter to javan More Status12 Joseph Oter Status12 Joseph Oter Status12 Joseph Oter Status12 Joseph Oter Status12 Joseph Oter Status12 Joseph Oter Status12 Joseph Oter StatusBigged tabu Bigged tabu StatusJoseph Oter StatusJoseph Oter StatusJoseph Oter StatusJoseph Oter StatusJoseph Oter StatusJoseph Oter StatusJoseph Oter StatusJoseph Oter StatusJoseph Oter Status<td></td><td></td><td></td><td></td><td></td><td></td><td>3 7</td><td></td><td></td><td>3</td><td></td><td></td><td></td><td></td><td></td><td></td></td></td>	11 Joseph Oter to javan More Status12 Joseph Oter Status12 Joseph Oter Status12 Joseph Oter Status12 Joseph Oter Status12 Joseph Oter Status12 Joseph Oter Status12 Joseph Oter StatusBigged tabu Bigged tabu StatusJoseph Oter StatusJoseph Oter StatusJoseph Oter StatusJoseph Oter StatusJoseph Oter StatusJoseph Oter StatusJoseph Oter StatusJoseph Oter StatusJoseph Oter Status <td>11 Joseph Oter to javan More Status12 Joseph Oter Status12 Joseph Oter Status12 Joseph Oter Status12 Joseph Oter Status12 Joseph Oter Status12 Joseph Oter Status12 Joseph Oter StatusBigged tabu Bigged tabu StatusJoseph Oter StatusJoseph Oter StatusJoseph Oter StatusJoseph Oter StatusJoseph Oter StatusJoseph Oter StatusJoseph Oter StatusJoseph Oter StatusJoseph Oter Status<td></td><td></td><td></td><td></td><td></td><td></td><td>3 7</td><td></td><td></td><td>3</td><td></td><td></td><td></td><td></td><td></td><td></td></td>	11 Joseph Oter to javan More Status12 Joseph Oter Status12 Joseph Oter Status12 Joseph Oter Status12 Joseph Oter Status12 Joseph Oter Status12 Joseph Oter Status12 Joseph Oter StatusBigged tabu Bigged tabu StatusJoseph Oter StatusJoseph Oter StatusJoseph Oter StatusJoseph Oter StatusJoseph Oter StatusJoseph Oter StatusJoseph Oter StatusJoseph Oter StatusJoseph Oter Status <td></td> <td></td> <td></td> <td></td> <td></td> <td></td> <td>3 7</td> <td></td> <td></td> <td>3</td> <td></td> <td></td> <td></td> <td></td> <td></td> <td></td>							3 7			3						
23ymin More i0002757044451100 <th0< th="">000<!--</td--><td>23ymin More i0002757044451100<th0< th="">000<!--</td--><td>23ymin More i0002757044451100<th0< th="">000<!--</td--><td></td><td></td><td></td><td></td><td></td><td></td><td></td><td></td><td></td><td></td><td></td><td></td><td></td><td></td><td></td><td></td></th0<></td></th0<></td></th0<>	23ymin More i0002757044451100 <th0< th="">000<!--</td--><td>23ymin More i0002757044451100<th0< th="">000<!--</td--><td></td><td></td><td></td><td></td><td></td><td></td><td></td><td></td><td></td><td></td><td></td><td></td><td></td><td></td><td></td><td></td></th0<></td></th0<>	23ymin More i0002757044451100 <th0< th="">000<!--</td--><td></td><td></td><td></td><td></td><td></td><td></td><td></td><td></td><td></td><td></td><td></td><td></td><td></td><td></td><td></td><td></td></th0<>																
Source Negative       Total and N	Source Negative       Total and N	Source Negative       Total and N																
10Just Notation10Just Notation10100 <th0< th="">00<th0< th="">00<!--</td--><td>10Just Notation10Just Notation10100<th0< th="">00<th0< th="">00<!--</td--><td>10Just Notation10Just Notation10100<th0< th="">00<th0< th="">00<!--</td--><td></td><td></td><td></td><td></td><td></td><td></td><td></td><td></td><td></td><td></td><td></td><td></td><td></td><td></td><td></td><td></td></th0<></th0<></td></th0<></th0<></td></th0<></th0<>	10Just Notation10Just Notation10100 <th0< th="">00<th0< th="">00<!--</td--><td>10Just Notation10Just Notation10100<th0< th="">00<th0< th="">00<!--</td--><td></td><td></td><td></td><td></td><td></td><td></td><td></td><td></td><td></td><td></td><td></td><td></td><td></td><td></td><td></td><td></td></th0<></th0<></td></th0<></th0<>	10Just Notation10Just Notation10100 <th0< th="">00<th0< th="">00<!--</td--><td></td><td></td><td></td><td></td><td></td><td></td><td></td><td></td><td></td><td></td><td></td><td></td><td></td><td></td><td></td><td></td></th0<></th0<>																
14Ayran Mandent 10 40011001 10 4012221110111	14Ayran Mandent 10 40011001 10 4012221110111	14Ayran Mandent 10 40011001 10 4012221110111													-3			
13. Juine Present(a) 430(a) 1(a) 1 <th< td=""><td>13. Juine Present(a) 430(a) 1(a) 1<th< td=""><td>13. Juine Present(a) 430(a) 1(a) 1<th< td=""><td></td><td></td><td></td><td></td><td></td><td></td><td></td><td></td><td></td><td></td><td></td><td></td><td></td><td></td><td></td><td></td></th<></td></th<></td></th<>	13. Juine Present(a) 430(a) 1(a) 1 <th< td=""><td>13. Juine Present(a) 430(a) 1(a) 1<th< td=""><td></td><td></td><td></td><td></td><td></td><td></td><td></td><td></td><td></td><td></td><td></td><td></td><td></td><td></td><td></td><td></td></th<></td></th<>	13. Juine Present(a) 430(a) 1(a) 1 <th< td=""><td></td><td></td><td></td><td></td><td></td><td></td><td></td><td></td><td></td><td></td><td></td><td></td><td></td><td></td><td></td><td></td></th<>																
$\begin{array}{c c c c c c c c c c c c c c c c c c c $	$\begin{array}{c c c c c c c c c c c c c c c c c c c $	$\begin{array}{c c c c c c c c c c c c c c c c c c c $																
Noise         Noise <th< td=""><td>Noise         Noise         <th< td=""><td>Noise         Noise         <th< td=""><td></td><td>04:53</td><td>0-1</td><td>U-1</td><td>0-0</td><td></td><td>0 0</td><td></td><td>1</td><td></td><td>1</td><td>0 0</td><td>-2</td><td></td><td></td><td></td></th<></td></th<></td></th<>	Noise         Noise <th< td=""><td>Noise         Noise         <th< td=""><td></td><td>04:53</td><td>0-1</td><td>U-1</td><td>0-0</td><td></td><td>0 0</td><td></td><td>1</td><td></td><td>1</td><td>0 0</td><td>-2</td><td></td><td></td><td></td></th<></td></th<>	Noise         Noise <th< td=""><td></td><td>04:53</td><td>0-1</td><td>U-1</td><td>0-0</td><td></td><td>0 0</td><td></td><td>1</td><td></td><td>1</td><td>0 0</td><td>-2</td><td></td><td></td><td></td></th<>		04:53	0-1	U-1	0-0		0 0		1		1	0 0	-2			
Technical Post: NOT	Technical Post: NOT	Technical Post: NOT		_		0.44	45.00		00.04				15	0.7				
Improve at a disk       Improve at disk       Impr	Improve at a disk       Improve at disk       Impr	Improve at a disk       Improve at disk       Impr	lotais		20-64	3-14	15-20	14 20 34	22 21	/0								
Image: Instruction of the second Densor o	Image: Instruction of the second Densor o	Image: Instruction of the second Densor o									Te	chn	ical I	Fouls::N	UNE			40.6%
Market in the first team in the provided team in t	Market in the first team in the provided team in t	Market in the first team in the provided team in t																
Bugest int (11(4*) + sty) (0-1/4* sty)         Bugest int (4*) + sty) (0-1/4* sty)         Bugest int (4*)         Bugest int (4*) <tr< th=""><th>Bugest int (11(4*) + sty) (0-1/4* sty)         Bugest int (4*) + sty) (0-1/4* sty)         Bugest int (4*)         Bugest int (4*)      <tr< th=""><th>Bugest int (11(4*) + sty) (0-1/4* sty)         Bugest int (4*) + sty) (0-1/4* sty)         Bugest int (4*)         Bugest int (4*)      <tr< th=""><th></th><th></th><th></th><th></th><th></th><th></th><th></th><th></th><th></th><th></th><th></th><th></th><th></th><th>Dea</th><th>d Ball Rei</th><th>oounds: 0, 0</th></tr<></th></tr<></th></tr<>	Bugest int (11(4*) + sty) (0-1/4* sty)         Bugest int (4*) + sty) (0-1/4* sty)         Bugest int (4*)         Bugest int (4*) <tr< th=""><th>Bugest int (11(4*) + sty) (0-1/4* sty)         Bugest int (4*) + sty) (0-1/4* sty)         Bugest int (4*)         Bugest int (4*)      <tr< th=""><th></th><th></th><th></th><th></th><th></th><th></th><th></th><th></th><th></th><th></th><th></th><th></th><th></th><th>Dea</th><th>d Ball Rei</th><th>oounds: 0, 0</th></tr<></th></tr<>	Bugest int (11(4*) + sty) (0-1/4* sty)         Bugest int (4*) + sty) (0-1/4* sty)         Bugest int (4*)         Bugest int (4*) <tr< th=""><th></th><th></th><th></th><th></th><th></th><th></th><th></th><th></th><th></th><th></th><th></th><th></th><th></th><th>Dea</th><th>d Ball Rei</th><th>oounds: 0, 0</th></tr<>														Dea	d Ball Rei	oounds: 0, 0
Bigget low       11 (14 <sup>n</sup> + 45)(0) (17 <sup>n</sup> + 45)       Unrowers is a part of a field bigget low is a field bigg	Bigget low       11 (14 <sup>n</sup> + 45)(0) (17 <sup>n</sup> + 45)       Unrowers is a part of a field bigget low is a field bigg	Bigget low       11 (14 <sup>n</sup> + 45)(0) (17 <sup>n</sup> + 45)       Unrowers is a part of a field bigget low is a field bigg				oints	from	MSU VA	N De	riod	by D	ario	4 50	oring				
Bedl Scoring Mail dev <sup>2</sup> s27] dev <sup>2</sup> statistication       Device the d	Bedl Scoring Mail dev <sup>2</sup> s27] dev <sup>2</sup> statistication       Device the d	Bedl Scoring Mail dev <sup>2</sup> s27] dev <sup>2</sup> statistication       Device the d		10 (1 <sup>st</sup> 4						1100	ul 2m	4 24	1 445	TOT				
Lad Granges       14       Becond Changes       10	Lad Granges       14       Becond Changes       10	Lad Granges       14       Becond Changes       10	Best Scoring Run 9/4th 9:271	8/1544.	15) P				2									
Time wink Lead       East Breaks       6       15       Vaxa       0       0       12       12       10         Prime wink Lead       15.00       22.00       Bernch       0       7.7       Vaxa       0       0       10       10	Time wink Lead       East Breaks       6       15       Vaxa       0       0       12       12       10         Prime wink Lead       15.00       22.00       Bernch       0       7.7       Vaxa       0       0       10       10	Time wink Lead       East Breaks       6       15       Vaxa       0       0       12       12       10         Prime wink Lead       15.00       22.00       Bernch       0       7.7       Vaxa       0       0       10       10					d Char			U 16	6 13	8 16	33	78				
Time with Lase       15:00       22:50       Bench       0       7       VAM [10]       8       [22]       70         NDIVIDUAL LEADERS       Khamil Pierre - 19 pts Iyana Moore - 17 pts       Kanzi Pierre - 19 pts Julia Ayrault - 24 pts       Grace VanSlooten - 25 pts Julia Ayrault - 24 pts       Julia Ayrault - 24 pts         tebounds       J. Oliver/K. Pierre - 4 ats M. Blakes/J. Oliver - 3 ats       Julia Ayrault - 12 reb Grace VanSlooten - 10 reb       Threy Hallock - 6 ast Three Tied with 2 ast         tetals       Khamil Pierre - 4 stl Jordyn Oliver - 3 stl       Grace VanSlooten - 5 stl Three Tied with 2 stl	Time with Lase       15:00       22:50       Bench       0       7       VAM [10]       8       [22]       70         NDIVIDUAL LEADERS       Khamil Pierre - 19 pts Iyana Moore - 17 pts       Kanzi Pierre - 19 pts Julia Ayrault - 24 pts       Grace VanSlooten - 25 pts Julia Ayrault - 24 pts       Julia Ayrault - 24 pts         tebounds       J. Oliver/K. Pierre - 4 ats M. Blakes/J. Oliver - 3 ats       Julia Ayrault - 12 reb Grace VanSlooten - 10 reb       Threy Hallock - 6 ast Three Tied with 2 ast         tetals       Khamil Pierre - 4 stl Jordyn Oliver - 3 stl       Grace VanSlooten - 5 stl Three Tied with 2 stl	Time with Lase       15:00       22:50       Bench       0       7       VAM [10]       8       [22]       70         NDIVIDUAL LEADERS       Khamil Pierre - 19 pts Iyana Moore - 17 pts       Kanzi Pierre - 19 pts Julia Ayrault - 24 pts       Grace VanSlooten - 25 pts Julia Ayrault - 24 pts       Julia Ayrault - 24 pts         tebounds       J. Oliver/K. Pierre - 4 ats M. Blakes/J. Oliver - 3 ats       Julia Ayrault - 12 reb Grace VanSlooten - 10 reb       Threy Hallock - 6 ast Three Tied with 2 ast         tetals       Khamil Pierre - 4 stl Jordyn Oliver - 3 stl       Grace VanSlooten - 5 stl Three Tied with 2 stl							c .	-	+	-	-					
NDIVIDUAL LEADERS         Khamil Pierre - 19 pts Iyana Moore - 17 pts         Iyana Moore - 17 pts         Julia Ayrault - 24 pts         Julia Ayrault - 24 pts         Julia Ayrault - 12 reb Iyana Moore - 4 reb         J. Oliver/K. Pierre - 4 ast M. Blakes/J. Oliver - 3 ast         Keals       Khamil Pierre - 4 stl Jordyn Oliver - 3 stl         Three Tied with 1 blk       Grace VanSlooten - 10 reb	NDIVIDUAL LEADERS         Khamil Pierre - 19 pts Iyana Moore - 17 pts         Iyana Moore - 17 pts         Julia Ayrault - 24 pts         Julia Ayrault - 24 pts         Julia Ayrault - 12 reb Iyana Moore - 4 reb         J. Oliver/K. Pierre - 4 ast M. Blakes/J. Oliver - 3 ast         Keals       Khamil Pierre - 4 stl Jordyn Oliver - 3 stl         Three Tied with 1 blk       Grace VanSlooten - 10 reb	NDIVIDUAL LEADERS         Khamil Pierre - 19 pts Iyana Moore - 17 pts         Iyana Moore - 17 pts         Julia Ayrault - 24 pts         Julia Ayrault - 24 pts         Julia Ayrault - 12 reb Iyana Moore - 4 reb         J. Oliver/K. Pierre - 4 ast M. Blakes/J. Oliver - 3 ast         Keals       Khamil Pierre - 4 stl Jordyn Oliver - 3 stl         Three Tied with 1 blk       Grace VanSlooten - 10 reb	Time with Lead 15:00	22.58	3 F	lench		9 7	VA	N 1	9 8	22	21	70				
wints       Khamil Pierre - 19 pts lyana Moore - 17 pts       Grace VanSlooten - 25 pts Julia Ayrault - 24 pts         rebounds       Three Tied with 6 reb lyana Moore - 4 reb       Julia Ayrault - 24 pts         ssists       J. Oliver/K. Pierre - 4 ast M. Blakes/J. Oliver - 3 ast       Three Tied with 2 st         teals       Khamil Pierre - 4 st Jordyn Oliver - 3 st       Grace VanSlooten - 5 stl Three Tied with 2 st         teals       Three Tied with 1 blk       Grace VanSlooten - 4 blk	wints       Khamil Pierre - 19 pts lyana Moore - 17 pts       Grace VanSlooten - 25 pts Julia Ayrault - 24 pts         rebounds       Three Tied with 6 reb lyana Moore - 4 reb       Julia Ayrault - 24 pts         ssists       J. Oliver/K. Pierre - 4 ast M. Blakes/J. Oliver - 3 ast       Three Tied with 2 st         teals       Khamil Pierre - 4 st Jordyn Oliver - 3 st       Grace VanSlooten - 5 stl Three Tied with 2 st         teals       Three Tied with 1 blk       Grace VanSlooten - 4 blk	wints       Khamil Pierre - 19 pts lyana Moore - 17 pts       Grace VanSlooten - 25 pts Julia Ayrault - 24 pts         rebounds       Three Tied with 6 reb lyana Moore - 4 reb       Julia Ayrault - 24 pts         ssists       J. Oliver/K. Pierre - 4 ast M. Blakes/J. Oliver - 3 ast       Three Tied with 2 st         teals       Khamil Pierre - 4 st Jordyn Oliver - 3 st       Grace VanSlooten - 5 stl Three Tied with 2 st         teals       Three Tied with 1 blk       Grace VanSlooten - 4 blk			FA		=D	c										
Ivana Moore - 17 pts     Julia Ayrault - 24 pts       Itebounds     Three Tied with 6 reb Ivana Moore - 4 reb     Julia Ayrault - 12 reb Grace VanSlooten - 10 reb       Issists     J. Oliver/K. Pierre - 4 ast M. Blakes/J. Oliver - 3 ast     Three Tied with 2 ast       Iteals     Khamil Pierre - 4 stl Jordyn Oliver - 3 stl     Grace VanSlooten - 5 stl Three Tied with 2 stl       Iteals     Three Tied with 1 blk     Grace VanSlooten - 6 stl	Ivana Moore - 17 pts     Julia Ayrault - 24 pts       Itebounds     Three Tied with 6 reb Ivana Moore - 4 reb     Julia Ayrault - 12 reb Grace VanSlooten - 10 reb       Issists     J. Oliver/K. Pierre - 4 ast M. Blacks/J. Oliver - 3 ast Jordyn Oliver - 3 stl     Three Tied with 2 ast Three Tied with 2 stl       Iteals     Khamil Pierre - 4 stl Jordyn Oliver - 3 stl     Grace VanSlooten - 5 stl Three Tied with 2 stl       Iteals     Three Tied with 1 blk     Grace VanSlooten - 4 blk	Ivana Moore - 17 pts     Julia Ayrault - 24 pts       Itebounds     Three Tied with 6 reb Ivana Moore - 4 reb     Julia Ayrault - 12 reb Grace VanSlooten - 10 reb       Issists     J. Oliver/K. Pierre - 4 ast M. Blacks/J. Oliver - 3 ast Jordyn Oliver - 3 stl     Three Tied with 2 ast Three Tied with 2 stl       Iteals     Khamil Pierre - 4 stl Jordyn Oliver - 3 stl     Grace VanSlooten - 5 stl Three Tied with 2 stl       Iteals     Three Tied with 1 blk     Grace VanSlooten - 4 blk																
Voints     Iyana Moore - 17 pts     Julia Ayrault - 24 pts       Atebounds     Three Tied with 6 reb Iyana Moore - 4 reb     Julia Ayrault - 12 reb Grace VanSlooten - 10 reb       Assists     J. Oliver/K. Pierre - 4 ast M. Blakes/J. Oliver - 3 ast     Three Tied with 2 ast       Ateals     Khamil Pierre - 4 stl Jordyn Oliver - 3 stl     Grace VanSlooten - 5 stl Three Tied with 2 stl       Atendes     Three Tied with 1 blk     Grace VanSlooten - 6 stl	Voints     Iyana Moore - 17 pts     Julia Ayrault - 24 pts       Atebounds     Three Tied with 6 reb Iyana Moore - 4 reb     Julia Ayrault - 12 reb Grace VanSlooten - 10 reb       Assists     J. Oliver/K. Pierre - 4 ast M. Blakes/J. Oliver - 3 ast     Three Tied with 2 ast       Ateals     Khamil Pierre - 4 stl Jordyn Oliver - 3 stl     Grace VanSlooten - 5 stl Three Tied with 2 stl       Atendes     Three Tied with 1 blk     Grace VanSlooten - 6 stl	Voints     Iyana Moore - 17 pts     Julia Ayrault - 24 pts       Atebounds     Three Tied with 6 reb Iyana Moore - 4 reb     Julia Ayrault - 12 reb Grace VanSlooten - 10 reb       Assists     J. Oliver/K. Pierre - 4 ast M. Blakes/J. Oliver - 3 ast     Three Tied with 2 ast       Ateals     Khamil Pierre - 4 stl Jordyn Oliver - 3 stl     Grace VanSlooten - 5 stl Three Tied with 2 stl       Atendes     Three Tied with 1 blk     Grace VanSlooten - 6 stl					1							AUT				
Ivana Moore - 17 pts     Julia Ayrault - 24 pts       Itebounds     Three Tied with 6 reb Ivana Moore - 4 reb     Julia Ayrault - 12 reb Grace VanSlooten - 10 reb       Issists     J. Oliver/K. Pierre - 4 ast M. Blakes/J. Oliver - 3 ast     Three Tied with 2 ast       Iteals     Khamil Pierre - 4 stl Jordyn Oliver - 3 stl     Grace VanSlooten - 5 stl Three Tied with 2 stl       Iteals     Three Tied with 1 blk     Grace VanSlooten - 6 stl	Ivana Moore - 17 pts     Julia Ayrault - 24 pts       Itebounds     Three Tied with 6 reb Ivana Moore - 4 reb     Julia Ayrault - 12 reb Grace VanSlooten - 10 reb       Issists     J. Oliver/K. Pierre - 4 ast M. Blakes/J. Oliver - 3 ast     Three Tied with 2 ast       Iteals     Khamil Pierre - 4 stl Jordyn Oliver - 3 stl     Grace VanSlooten - 5 stl Three Tied with 2 stl       Iteals     Three Tied with 1 blk     Grace VanSlooten - 6 stl	Ivana Moore - 17 pts     Julia Ayrault - 24 pts       Itebounds     Three Tied with 6 reb Ivana Moore - 4 reb     Julia Ayrault - 12 reb Grace VanSlooten - 10 reb       Issists     J. Oliver/K. Pierre - 4 ast M. Blakes/J. Oliver - 3 ast     Three Tied with 2 ast       Iteals     Khamil Pierre - 4 stl Jordyn Oliver - 3 stl     Grace VanSlooten - 5 stl Three Tied with 2 stl       Iteals     Three Tied with 1 blk     Grace VanSlooten - 6 stl					1	V/										
Ivana Moore - 17 pts     Julia Ayrault - 24 pts       tebounds     Three Tied with 6 reb Iyana Moore - 4 reb     Julia Ayrault - 12 reb Grace VanSlooten - 10 reb       ssists     J. Oliver/K. Pierre - 4 ast M. Blakes/J. Oliver - 3 ast     Three Tied with 2 ast       teals     Khamil Pierre - 4 stl Jordyn Oliver - 3 stl     Grace VanSlooten - 5 stl Three Tied with 2 stl       teals     Three Tied with 1 blk     Grace VanSlooten - 4 blk	Ivana Moore - 17 pts     Julia Ayrault - 24 pts       tebounds     Three Tied with 6 reb Iyana Moore - 4 reb     Julia Ayrault - 12 reb Grace VanSlooten - 10 reb       ssists     J. Oliver/K. Pierre - 4 ast M. Blakes/J. Oliver - 3 ast     Three Tied with 2 ast       teals     Khamil Pierre - 4 stl Jordyn Oliver - 3 stl     Grace VanSlooten - 5 stl Three Tied with 2 stl       teals     Three Tied with 1 blk     Grace VanSlooten - 4 blk	Ivana Moore - 17 pts     Julia Ayrault - 24 pts       tebounds     Three Tied with 6 reb Iyana Moore - 4 reb     Julia Ayrault - 12 reb Grace VanSlooten - 10 reb       ssists     J. Oliver/K. Pierre - 4 ast M. Blakes/J. Oliver - 3 ast     Three Tied with 2 ast       teals     Khamil Pierre - 4 stl Jordyn Oliver - 3 stl     Grace VanSlooten - 5 stl Three Tied with 2 stl       teals     Three Tied with 1 blk     Grace VanSlooten - 4 blk					1	1/							1			
Ivana Moore - 17 pts     Julia Ayrault - 24 pts       tebounds     Three Tied with 6 reb Iyana Moore - 4 reb     Julia Ayrault - 12 reb Grace VanSlooten - 10 reb       ssists     J. Oliver/K. Pierre - 4 ast M. Blakes/J. Oliver - 3 ast     Three Tied with 2 ast       teals     Khamil Pierre - 4 stl Jordyn Oliver - 3 stl     Grace VanSlooten - 5 stl Three Tied with 2 stl       teals     Three Tied with 1 blk     Grace VanSlooten - 4 blk	Ivana Moore - 17 pts     Julia Ayrault - 24 pts       tebounds     Three Tied with 6 reb Iyana Moore - 4 reb     Julia Ayrault - 12 reb Grace VanSlooten - 10 reb       ssists     J. Oliver/K. Pierre - 4 ast M. Blakes/J. Oliver - 3 ast     Three Tied with 2 ast       teals     Khamil Pierre - 4 stl Jordyn Oliver - 3 stl     Grace VanSlooten - 5 stl Three Tied with 2 stl       teals     Three Tied with 1 blk     Grace VanSlooten - 4 blk	Ivana Moore - 17 pts     Julia Ayrault - 24 pts       tebounds     Three Tied with 6 reb Iyana Moore - 4 reb     Julia Ayrault - 12 reb Grace VanSlooten - 10 reb       ssists     J. Oliver/K. Pierre - 4 ast M. Blakes/J. Oliver - 3 ast     Three Tied with 2 ast       teals     Khamil Pierre - 4 stl Jordyn Oliver - 3 stl     Grace VanSlooten - 5 stl Three Tied with 2 stl       teals     Three Tied with 1 blk     Grace VanSlooten - 4 blk											,					
Ivana Moore - 17 pts     Julia Ayrault - 24 pts       tebounds     Three Tied with 6 reb Iyana Moore - 4 reb     Julia Ayrault - 12 reb Grace VanSlooten - 10 reb       ssists     J. Oliver/K. Pierre - 4 ast M. Blakes/J. Oliver - 3 ast     Three Tied with 2 ast       teals     Khamil Pierre - 4 stl Jordyn Oliver - 3 stl     Grace VanSlooten - 5 stl Three Tied with 2 stl       teals     Three Tied with 1 blk     Grace VanSlooten - 4 blk	Ivana Moore - 17 pts     Julia Ayrault - 24 pts       tebounds     Three Tied with 6 reb Iyana Moore - 4 reb     Julia Ayrault - 12 reb Grace VanSlooten - 10 reb       ssists     J. Oliver/K. Pierre - 4 ast M. Blakes/J. Oliver - 3 ast     Three Tied with 2 ast       teals     Khamil Pierre - 4 stl Jordyn Oliver - 3 stl     Grace VanSlooten - 5 stl Three Tied with 2 stl       teals     Three Tied with 1 blk     Grace VanSlooten - 4 blk	Ivana Moore - 17 pts     Julia Ayrault - 24 pts       tebounds     Three Tied with 6 reb Iyana Moore - 4 reb     Julia Ayrault - 12 reb Grace VanSlooten - 10 reb       ssists     J. Oliver/K. Pierre - 4 ast M. Blakes/J. Oliver - 3 ast     Three Tied with 2 ast       teals     Khamil Pierre - 4 stl Jordyn Oliver - 3 stl     Grace VanSlooten - 5 stl Three Tied with 2 stl       teals     Three Tied with 1 blk     Grace VanSlooten - 4 blk				1/k		Diarra	10 m				c		~c1/	oton	25 -	
Iyana Moore - 17 pts     Julia Ayrault - 24 pts       Automatic Stress     Three Tied with 6 reb     Julia Ayrault - 12 reb       Iyana Moore - 4 reb     Grace VanSlooten - 10 reb       J. Oliver/K, Pierre - 4 ast     There Tied with 2 ast       M. Blakes/J. Oliver - 3 ast     Three Tied with 2 ast       Ateals     Khamiil Pierre - 4 stl     Grace VanSlooten - 5 stl       Jordyn Oliver - 3 stl     Three Tied with 2 stl	Iyana Moore - 17 pts     Julia Ayrault - 24 pts       Automatic Stress     Three Tied with 6 reb     Julia Ayrault - 12 reb       Iyana Moore - 4 reb     Grace VanSlooten - 10 reb       J. Oliver/K, Pierre - 4 ast     There Tied with 2 ast       M. Blakes/J. Oliver - 3 ast     Three Tied with 2 ast       Ateals     Khamiil Pierre - 4 stl     Grace VanSlooten - 5 stl       Jordyn Oliver - 3 stl     Three Tied with 2 stl	Iyana Moore - 17 pts     Julia Ayrault - 24 pts       Automatic Stress     Three Tied with 6 reb     Julia Ayrault - 12 reb       Iyana Moore - 4 reb     Grace VanSlooten - 10 reb       J. Oliver/K, Pierre - 4 ast     There Tied with 2 ast       M. Blakes/J. Oliver - 3 ast     Three Tied with 2 ast       Ateals     Khamiil Pierre - 4 stl     Grace VanSlooten - 5 stl       Jordyn Oliver - 3 stl     Three Tied with 2 stl	oints			٢١	ami	r Liette -	TA bi	S.			υľč	ace va	11210	Joteti -	25 pi	.5
Rebounds     Three Tied with 6 reb Iyana Moore - 4 reb     Julia Ayrault - 12 reb Grace VanSlooten - 10 reb       Lssists     J. Oliver/K. Pierre - 4 ast M. Blakes/J. Oliver - 3 ast     Threy Hallock - 6 ast Three Tied with 2 ast       Siteals     Khamil Pierre - 4 stl Jordyn Oliver - 3 stl     Grace VanSlooten - 5 stl Three Tied with 2 stl       Siteals     Three Tied with 1 blk     Grace VanSlooten - 4 blk	Rebounds     Three Tied with 6 reb Iyana Moore - 4 reb     Julia Ayrault - 12 reb Grace VanSlooten - 10 reb       Lssists     J. Oliver/K. Pierre - 4 ast M. Blakes/J. Oliver - 3 ast     Threy Hallock - 6 ast Three Tied with 2 ast       Siteals     Khamil Pierre - 4 stl Jordyn Oliver - 3 stl     Grace VanSlooten - 5 stl Three Tied with 2 stl       Siteals     Three Tied with 1 blk     Grace VanSlooten - 4 blk	Rebounds     Three Tied with 6 reb Iyana Moore - 4 reb     Julia Ayrault - 12 reb Grace VanSlooten - 10 reb       Lssists     J. Oliver/K. Pierre - 4 ast M. Blakes/J. Oliver - 3 ast     Threy Hallock - 6 ast Three Tied with 2 ast       Siteals     Khamil Pierre - 4 stl Jordyn Oliver - 3 stl     Grace VanSlooten - 5 stl Three Tied with 2 stl       Siteals     Three Tied with 1 blk     Grace VanSlooten - 4 blk	VIIICS			he	ana I	Anore - 1	7 nts				10	lia Avr	aul+	- 24 nt	'c	
lebounds     Iyana Moore - 4 reb     Grace VanSlooten - 10 reb       ssists     J. Oliver/K. Pierre - 4 ast     Theryn Hallock - 6 ast       M. Blakes/J. Oliver - 3 ast     Three Tied with 2 ast       teals     Khamil Pierre - 4 stl     Grace VanSlooten - 5 stl       Jordyn Oliver - 3 stl     Three Tied with 2 stl	lebounds     Iyana Moore - 4 reb     Grace VanSlooten - 10 reb       ssists     J. Oliver/K. Pierre - 4 ast     Theryn Hallock - 6 ast       M. Blakes/J. Oliver - 3 ast     Three Tied with 2 ast       teals     Khamil Pierre - 4 stl     Grace VanSlooten - 5 stl       Jordyn Oliver - 3 stl     Three Tied with 2 stl	lebounds     Iyana Moore - 4 reb     Grace VanSlooten - 10 reb       ssists     J. Oliver/K. Pierre - 4 ast     Theryn Hallock - 6 ast       M. Blakes/J. Oliver - 3 ast     Three Tied with 2 ast       teals     Khamil Pierre - 4 stl     Grace VanSlooten - 5 stl       Jordyn Oliver - 3 stl     Three Tied with 2 stl				iya	anai	-10016-1	i pis				Jul	ua nyi	auil	- 24 pi	د.	
Itebounds     Iyana Moore - 4 reb     Grace VanSlooten - 10 reb       Issists     J. Oliver/K. Pierre - 4 ast     Theryn Hallock - 6 ast       M. Blakes/J. Oliver - 3 ast     Three Tied with 2 ast       Iteals     Khamil Pierre - 4 stl     Grace VanSlooten - 5 stl       Jordyn Oliver - 3 stl     Three Tied with 2 stl       Iteals     Three Tied with 1 blk     Grace VanSlooten - 5 stl	Itebounds     Iyana Moore - 4 reb     Grace VanSlooten - 10 reb       Issists     J. Oliver/K. Pierre - 4 ast     Theryn Hallock - 6 ast       M. Blakes/J. Oliver - 3 ast     Three Tied with 2 ast       Iteals     Khamil Pierre - 4 stl     Grace VanSlooten - 5 stl       Jordyn Oliver - 3 stl     Three Tied with 2 stl       Iteals     Three Tied with 1 blk     Grace VanSlooten - 5 stl	Itebounds     Iyana Moore - 4 reb     Grace VanSlooten - 10 reb       Issists     J. Oliver/K. Pierre - 4 ast     Theryn Hallock - 6 ast       M. Blakes/J. Oliver - 3 ast     Three Tied with 2 ast       Iteals     Khamil Pierre - 4 stl     Grace VanSlooten - 5 stl       Jordyn Oliver - 3 stl     Three Tied with 2 stl       Iteals     Three Tied with 1 blk     Grace VanSlooten - 5 stl				÷.			~									
Iyana Moore - 4 reb Grace VanSlooten - 10 reb Issists J. Oliver/K. Pierre - 4 ast Theryn Hallock - 6 ast M. Blakes/J. Oliver - 3 ast Three Tied with 2 ast Khamil Pierre - 4 4st Grace VanSlooten - 5 stl Jordyn Oliver - 3 stl Three Tied with 2 stl Incrks Three Tied with 1 blk Grace VanSlooten - 4 blk	Iyana Moore - 4 reb Grace VanSlooten - 10 reb Issists J. Oliver/K. Pierre - 4 ast Theryn Hallock - 6 ast M. Blakes/J. Oliver - 3 ast Three Tied with 2 ast Khamil Pierre - 4 4st Grace VanSlooten - 5 stl Jordyn Oliver - 3 stl Three Tied with 2 stl Incrks Three Tied with 1 blk Grace VanSlooten - 4 blk	Iyana Moore - 4 reb Grace VanSlooten - 10 reb Issists J. Oliver/K. Pierre - 4 ast Theryn Hallock - 6 ast M. Blakes/J. Oliver - 3 ast Three Tied with 2 ast Khamil Pierre - 4 4st Grace VanSlooten - 5 stl Jordyn Oliver - 3 stl Three Tied with 2 stl Incrks Three Tied with 1 blk Grace VanSlooten - 4 blk				۱ŀ	iree	i ied wit	16 re	D			Jul	ua Ayr	ault	- 12 re	D	
Joliver/K. Pierre - 4 ast         Theryn Hallock - 6 ast           M. Blakes/J. Oliver - 3 ast         Three Tied with 2 ast           Steals         Khamil Pierre - 4 stl         Grace VanSlooten - 5 stl           Jordyn Oliver - 3 stl         Three Tied with 2 stl           Incres         Three Tied with 1 blk         Grace VanSlooten - 4 blk	Joliver/K. Pierre - 4 ast         Theryn Hallock - 6 ast           M. Blakes/J. Oliver - 3 ast         Three Tied with 2 ast           Steals         Khamil Pierre - 4 stl         Grace VanSlooten - 5 stl           Jordyn Oliver - 3 stl         Three Tied with 2 stl           Incres         Three Tied with 1 blk         Grace VanSlooten - 4 blk	Joliver/K. Pierre - 4 ast         Theryn Hallock - 6 ast           M. Blakes/J. Oliver - 3 ast         Three Tied with 2 ast           Steals         Khamil Pierre - 4 stl         Grace VanSlooten - 5 stl           Jordyn Oliver - 3 stl         Three Tied with 2 stl           Incres         Three Tied with 1 blk         Grace VanSlooten - 4 blk	lepounds			h.		looro	Irok									h
sssists     M. Blakes/J. Oliver - 3 ast     Three Tied with 2 ast       iteals     Khamil Pierre - 4 stl     Grace VanSlooten - 5 stl       Jordyn Oliver - 3 stl     Three Tied with 2 stl       Incrks     Three Tied with 1 blk     Grace VanSlooten - 4 blk	sssists     M. Blakes/J. Oliver - 3 ast     Three Tied with 2 ast       iteals     Khamil Pierre - 4 stl     Grace VanSlooten - 5 stl       Jordyn Oliver - 3 stl     Three Tied with 2 stl       Incrks     Three Tied with 1 blk     Grace VanSlooten - 4 blk	sssists     M. Blakes/J. Oliver - 3 ast     Three Tied with 2 ast       iteals     Khamil Pierre - 4 stl     Grace VanSlooten - 5 stl       Jordyn Oliver - 3 stl     Three Tied with 2 stl       Incrks     Three Tied with 1 blk     Grace VanSlooten - 4 blk				Iya	ana I	voore - 4	rep				Gla	ace va	1210	ooten -	TO LE	D
sssists     M. Blakes/J. Oliver - 3 ast     Three Tied with 2 ast       iteals     Khamil Pierre - 4 stl     Grace VanSlooten - 5 stl       Jordyn Oliver - 3 stl     Three Tied with 2 stl       Incrks     Three Tied with 1 blk     Grace VanSlooten - 4 blk	sssists     M. Blakes/J. Oliver - 3 ast     Three Tied with 2 ast       iteals     Khamil Pierre - 4 stl     Grace VanSlooten - 5 stl       Jordyn Oliver - 3 stl     Three Tied with 2 stl       Incrks     Three Tied with 1 blk     Grace VanSlooten - 4 blk	sssists     M. Blakes/J. Oliver - 3 ast     Three Tied with 2 ast       iteals     Khamil Pierre - 4 stl     Grace VanSlooten - 5 stl       Jordyn Oliver - 3 stl     Three Tied with 2 stl       Incrks     Three Tied with 1 blk     Grace VanSlooten - 4 blk																
sssists     M. Blakes/J. Oliver - 3 ast     Three Tied with 2 ast       iteals     Khamil Pierre - 4 stl     Grace VanSlooten - 5 stl       Jordyn Oliver - 3 stl     Three Tied with 2 stl       Incrks     Three Tied with 1 blk     Grace VanSlooten - 4 blk	sssists     M. Blakes/J. Oliver - 3 ast     Three Tied with 2 ast       iteals     Khamil Pierre - 4 stl     Grace VanSlooten - 5 stl       Jordyn Oliver - 3 stl     Three Tied with 2 stl       Incrks     Three Tied with 1 blk     Grace VanSlooten - 4 blk	sssists     M. Blakes/J. Oliver - 3 ast     Three Tied with 2 ast       iteals     Khamil Pierre - 4 stl     Grace VanSlooten - 5 stl       Jordyn Oliver - 3 stl     Three Tied with 2 stl       Incrks     Three Tied with 1 blk     Grace VanSlooten - 4 blk				J.	Olive	er/K. Pie	rre - 4	as	t		Th	ervn H	fallo	ock - 6 ;	ast	
M. Blakes/J. Oliver - 3 ast Three Tied with 2 ast Khamil Pierre - 4 stl Grace VanSlooten - 5 stl Jordyn Oliver - 3 stl Three Tied with 2 stl Incks Three Tied with 1 blk Grace VanSlooten - 4 blk	M. Blakes/J. Oliver - 3 ast Three Tied with 2 ast Khamil Pierre - 4 stl Grace VanSlooten - 5 stl Jordyn Oliver - 3 stl Three Tied with 2 stl Incks Three Tied with 1 blk Grace VanSlooten - 4 blk	M. Blakes/J. Oliver - 3 ast Three Tied with 2 ast Khamil Pierre - 4 stl Grace VanSlooten - 5 stl Jordyn Oliver - 3 stl Three Tied with 2 stl Incks Three Tied with 1 blk Grace VanSlooten - 4 blk	ssists															
steals         Jordyn Oliver - 3 stl         Three Tied with 2 stl           storks         Three Tied with 1 blk         Grace VanSlooten - 4 blk	steals         Jordyn Oliver - 3 stl         Three Tied with 2 stl           storks         Three Tied with 1 blk         Grace VanSlooten - 4 blk	steals         Jordyn Oliver - 3 stl         Three Tied with 2 stl           storks         Three Tied with 1 blk         Grace VanSlooten - 4 blk				М.	. Bla	kes/J. Ol	ver -	3 a	st		ſh	ree Tie	ed w	/ith 2 a	st	
steals         Jordyn Oliver - 3 stl         Three Tied with 2 stl           storks         Three Tied with 1 blk         Grace VanSlooten - 4 blk	steals         Jordyn Oliver - 3 stl         Three Tied with 2 stl           storks         Three Tied with 1 blk         Grace VanSlooten - 4 blk	steals         Jordyn Oliver - 3 stl         Three Tied with 2 stl           storks         Three Tied with 1 blk         Grace VanSlooten - 4 blk																
steals         Jordyn Oliver - 3 stl         Three Tied with 2 stl           Uncks         Three Tied with 1 blk         Grace VanSlooten - 4 blk	steals         Jordyn Oliver - 3 stl         Three Tied with 2 stl           Uncks         Three Tied with 1 blk         Grace VanSlooten - 4 blk	steals         Jordyn Oliver - 3 stl         Three Tied with 2 stl           Uncks         Three Tied with 1 blk         Grace VanSlooten - 4 blk				Kŀ	nami	Diarra .	A ctl				Gra	co Va	nSla	noton -	5 ctl	
Jordyn Oliver - 3 stl Three Tied with 2 stl Incks Three Tied with 1 blk Grace VanSlooten - 4 blk	Jordyn Oliver - 3 stl Three Tied with 2 stl Incks Three Tied with 1 blk Grace VanSlooten - 4 blk	Jordyn Oliver - 3 stl Three Tied with 2 stl Incks Three Tied with 1 blk Grace VanSlooten - 4 blk	iteals															
Three Tied with 1 blk Grace VanSlooten - 4 blk	Three Tied with 1 blk Grace VanSlooten - 4 blk	Three Tied with 1 blk Grace VanSlooten - 4 blk				Lo.	ordvr	0liver -	3 stl				Th	ree Tie	ed w	/ith 2 <	tl	
locks	locks	locks							2.54									
lincks	lincks	lincks				J0												
Julia Avrault 2 blk	Julia Ayrault - 2 blk	Julia Ayrault - 2 blk						T a d contai					c	1/-	- CI -		4 6 11.	
	Julia Ayldult - 2 DIK	Julia Ayldull - 2 DIK	llacks					Tied wit	n 1 bl	k			Gra	ace Va	nSlo	ooten -	4 blk	
Julia Ayldult - 2 DIK			Blocks					Tied wit	n 1 bl	k								
			Blocks					Tied wit	n 1 bl	k								
			llocks					Tied wit	n 1 bl	k								
			locks					Tied wit	n 1 bl	k								
			Blocks					Tied wit	n 1 bl	k								
			llocks					Tied wit	n 1 bl	k								
			llocks					Tied wit	n 1 bl	k								
			locks					Tied wit	n 1 bl	k								

GAME 10 • at Miami

# GAME 9 Vanderbilt vs. App. State

	1	2	3	4	TOTAL
盈	2	13	16	9	40
$\mathbb{V}$	33	18	14	29	94

DATE Dec. 1, 2024 SITE Memorial Gymnasium (Nashville, Tenn.)

TIPOFF 2 p.m. END 3:44 p.m. ELAPSED 1:44 ATTENDANCE 2,621

#### MOUNTAIN BLASTER

NASHVILLE, Tenn. - The Vanderbilt women's basketball team rolled to a 94-40 victory over Appalachian State Sunday afternoon at Memorial Gymnasium.

The Commodores outscored the Mountaineers 33-2 in the first quarter and never looked back. Vanderbilt posted its fourth 50-plus point win of the season to improve to 8-1, while App State fell to 3-4.

The two points allowed by the Dores in the opening stanza were the fewest that Vanderbilt has allowed in any quarter in school history. The previous record was three points, which happened twice, once against Fordham on Dec. 30, 2015, and then again vs. Rutgers on Nov. 26, 2021, with both taking place in the second quarter. The NCAA switched from two halves to four quarters before the 2015-16 season.

Vanderbilt scored over 90 points in a game for the fifth time this season. A total of five players registered double-digit points against App State, as every Commodore that played on Sunday scored.

Freshman Mikavla Blakes led the charge with a 20-point performance. It is the fifth game this season that the guard has registered 20-plus points in a game. Blakes added a career-high seven steals and dished out six assists against the Mountaineers. She remains the only Commodore to score 10-plus points and collect multiple steals in each of their first nine games at Vandy

Senior Iyana Moore posted double-digit points for the fourth time over her last five games with 13 points. Her 13-point performance put her over 1,000 points career scored at Vanderbilt. She has amassed 1,002 career points in 76 games, as Moore is the 42nd Commodore to join the school's 1,000-point club.

Graduate student Jane Nwaba tallied 12 points, which marks the highest point total at Vanderbilt for the transfer. Sophomore Aiyana Mitchell made her first career start at Vanderbilt and matched career-best in points (10) and rebounds (6) in 20 minutes of action. Fellow sophomore Aga Makurat rounded out the group with a season-best 10 points.

Vanderbilt shot 42.9 percent from the field while holding Appalachian State to a 29.6 percent field goal percentage. The Commodores outrebounded the Mountaineers, 48-36, which led to a 21-7 edge in second-chance points. The Dores collected 21 turnovers on Sunday, which turned into 33 points. Vanderbilt has forced opponents into 20 or more turnovers in every game this season.

#### **BOX SCORE** Ann State - 40

Record: 34

				FG	3P	FT	Re	bou	nds	Fo	uls	то	40	то	eт	Blo	cks	+/-	Shooti	ng By Pi	ariod
NO.	Name		Min	M-A	M-A	M-A	OR	DR	тот	Pf	FD		<b>M</b> 0	10	31	BS	BA	+1*	1 <sup>st</sup> FG%	1-15	6.79
20	Elena Pericic	F	15:14	1-5	0-1	1-2	0	2	2	0	1	3	0	0	0	0	0	-24	3PT%	0.4	0.05
2	Mara Neira	G	09:35	0-4	0-3	0-0	0	0	0	1	1	0	0	2	1	0	0	-31	FT%	0.0	05
10	Emily Carver	G	14:32	0-5	0-2	0-0	1	0	1	4	0	0	0	1	0	0	0	-32	2nd FG%	4-13	30.85
12	Zada Porter	G	14:50	1-4	0-1	0-0	1	2	3	0	0	2	2	3	0	0	0	-20	3PT%	0.4	0.05
24	Asjah Inniss	G	22:36	4-7	3-5	0-0	0	3	3	1	1	11	0	7	1	0	0	-25	FT%	58	62.55
34	Emily Hege		13:35	1-4	0-1	0-0	0	2	2	2	0	2	1	1	0	0	1	-11	ard FG%	7.12	58.3
15	Rylan Moffitt		21:29	1-3		1-2	2	5	7	2	3	3	0	2	0	3	0	-40	3PT%	2.2	100.0
21	Eleyana Tafisi		18:33	1-3	0-1	0-0	0	0	0	3	1	2	1	1	0	0	0	-29	ET%	0-0	0
4	J'Mani Ingram		20:17	2-5		2-2	1	5	6	2	1	6	1	0	0	0	0	-16	th FG%	4-14	28.6
8	Seneya Martinez		18:58	2-6	0-1	1-2	0	2	2	0	1	5	2	0	0	0	0	-15	3PT%	1.6	16.7
16	Hekla Nökkvadóttir		13:45	2-3		0-0	0	1	1	0	0	4	1	1	0	0	0	-18	FT%	0.0	05
23	Samantha LaFon		04:16	1-1	0-0	0-0	2	0	2	0	1	2	0	1	0	0	0	-8	GM FG%	16-54	29.61
25	Georgia Gray		12:20	0-4	0-0	0-0	1	2	3	0	0	0	0	0	1	0	0	-1	3PT%	3-16	18.85
Tear	n						2	2	4			0		2					FT%	5.8	62.51
Tota	ls			16-54	3-16	5-8	10	26	36	15	10	40	8	21	3	3	1	-54	Dead	Ball Reb	ounds: 1
													1	[echr	nical	Fou	is: N	IONE			

	erbilt - 94			FG	3P	FT	D.	hoi	inds	Ec	ade			1		BL	ocks		Sho	otina By F	loriod
NO.	Name		Min	M-A	M-A						FD		AS	то	ST	85	BA	+/-	1 <sup>st</sup> FG9		52.4%
10	Jane Nwaba	F	22:12	4-5	2-2	2-2	2	3	5	1	1	12	1	0	2	1	0	38	3PT	% 5.12	41.7%
14	Aiyana Mitchell	F	20:01	4-10	0-0	2-2	4	2	6	2	1	10	0	0	0	0	2	28	FT%	6.6	100%
1	Mikayla Blakes	G	28:35	7-15	2-8	4-4	2	1	3	2	5	20	6	2	7	0	0	41	2 <sup>nd</sup> FG9	7-20	35.0%
11	Jordyn Oliver	G	19:48	3-4	0-0	2-2	2	1	3	0	1	8	4	0	0	0	0	48	3PT	% 38	37.5%
23	Iyana Moore	G	25:43	4-11	3-9	2-2	0	2	2	1	1	13	2	1	0	0	0	43	FT%	1-1	100%
4	Madison Greene		16:07	2-8	1-5	1-1	0	2	2	2	2	6	1	2	0	0	1	17	ard FG9	5-19	26.3%
5	Leilani Kapinus		17:12	2-4	2-3	0-0	2	5	7	2	1	6	3	0	3	0	0	27	3PT	% 2·9	22.2%
24	Aga Makurat		19:47		1-4	1-1	1	3	4	0	1	10	3	1	1	0	0	21	FT%	2.2	100%
13	Justine Pissott		16:19	1-7	1-6	0-0	2	5	7	0	1	3	1	0	0	0	0	8	4th FGS	10-17	58.8%
30	Trinity Wilson		08:30		0-0	1-1	0	0	0	0	1	3	1	0	0	0	0	-3	387		33.3%
2	Jada Brown		05:46	1-1	1-1	0-0	0	2	2	0	0	3	1	0	1	0	0	2	ETS	6.6	100%
Fear	n						3	4	7			0		0					GM FG3	33-77	42.9%
<b>Fot</b> a	ls			33-77	13-38	15-15	18	30	48	10	15	94	23	6	14	1	3	54	3PT	% 13-38	34.2%
													T.	ohn	leel	Eaul	in a	ONE	ETS	15-15	100.0%

	APP ST	VANDY	Points from	100.07	VANDY						
Biggest lead	0.000	54 (4 <sup>th</sup> 0:44)		APP SI		Period	i by	Peri	od S	icori	ing
55			Turnovers	7	33		1st	2nd	3rd	4th	TOT
Best Scoring Run	9(3 <sup>rd</sup> 2:55)	19(1 <sup>st</sup> 5:24)	Paint	22	38			-	16		40
Lead Changes		0	Second Chance	7	21	APP ST	2	13	16	9	40
Times Tied		0	Fast Breaks	2	21	VANDY	~	10		29	94
Time with Lead	00:00	39:37	Bench	24	31	VANUT	33	18	14	29	94

# INDIVIDUAL LEADERS

Point

Rebo

Assist Steals Block

	$\mathbf{\nabla}$	爲
5	Mikayla Blakes - 20 pts Iyana Moore - 13 pts	Asjah Inniss - 11 pts J'Mani Ingram - 6 pts
unds	L. Kapinus/J. Pissott - 7 reb Aiyana Mitchell - 6 reb	Rylan Moffitt - 7 reb J'Mani Ingram - 6 reb
ts	Mikayla Blakes - 6 ast Jordyn Oliver - 4 ast	S. Martinez/Z. Porter - 2 ast Four Tied with 1 ast
s	Mikayla Blakes - 7 stl Leilani Kapinus - 3 stl	Three Tied with 1 stl
(5	Jane Nwaba - 1 blk	Rylan Moffitt - 3 blk

V