

VS.

VANDERBILT COMMODORES 11-1 (O-O SEC)

Head Coach: Mark Byington (UNCW, 1988) Record at Vanderbilt: 11-1 | 1st season Career Record: 231-138 | 12th season



Play-by-Play: Jake Lyman Analyst: Shan Foster

POTENTIAL STARTI

No.	Name	Yr.	Ht.	Wt.	Hom
4	Grant Huffman	Gr.	6-4	190	Auro
5	Tyler Nickel	Jr.	6-7	200	Harri
11	AJ Hoggard	Gr.	6-4	210	Coat
30	Chris Mañon	Gr.	6-5	215	New
99	Devin McGlockton	Jr.	6-7	220	Cum

BYINGTON'S BEGINNING

• At 11-1, Mark Byington's Commodores are off to the best start under a first-year head coach since 1943-44 when Smokey Harper led the Dores to an 11-1 start. • A win Monday night would give Byington the best start by a first-year head coach in Vanderbilt history. • A win would also mark just the fourth time the Dores navigated nonconference play with 1 or fewer losses in the shot clock era (1985).

HISTORIC MARGIN

• Vanderbilt's 105-53 victory over The Citadel marked the third-largest margin of victory in program history. • The 52-point win is the largest this century and the largest since a 113-56 win over TCU in 1963. • Vanderbilt's largest win all-time was a 95-24 victory

over Union (Tenn.) in the 1911-12 season.

• It marked the first time the Dores have won by 50+ since a 102-52 win over Detroit in 2015.

100 AGAIN

• The Dores eclipsed 100 points for the second time this season in the win over The Citadel. • It's the first time Vandy scored 100 multiple times since 2006-07 and the first time against two D-I opponents in the same season since 1993.

BALANCED O

• Five Dores scored in double figures against The Citadel, marking the second time this season Vandy accomplished the feat.

 Jason Edwards and Devin McGlockton led the way with 19 each while AJ Hoggard (13), Jaylen Carey (12) and Tyler Nickel (11) rounded out the double-digit davs.

• Vandy also had 19 assists to just three turnovers in the win.

NEW ORLEANS PRIVATEERS 2-10 (D-2 SLC)

Head Coach: Stacy Hollowell Record at UNO: 2-10 | 1st season Career Record: 168-88 |11th season

RADIO | 94.9 THE FAN | VU COMMODORES APP

Play-by-Play: Kevin Ingram Analyst: Tim Thompson

ING FIVE								*BASED	DN PREVIOUS GAME	
	Yr.	Ht.	Wt.	Hometown	PPG	RPG	APG	FG%	3PT%	
fman	Gr.	6-4	190	Aurora, Ohio	5.1	2.8	2.8	52.2	18.2	
el	Jr.	6-7	200	Harrisonburg, Va.	10.0	2.3	0.8	41.3	35.2	
ď	Gr.	6-4	210	Coatesville, Pa.	10.3	2.9	3.7	41.3	36.4	
on	Gr.	6-5	215	New Milford, N.J.	5.3	3.6	1.0	60.0	18.2	
Glockton	Jr.	6-7	220	Cumming, Ga.	11.8	8.1	1.0	65.9	36.8	

EDWARDS' ELECTRIC RUN

• Junior Jason Edwards has scored in double figures in 39-straight games dating back to last season at North Texas. The streak is the longest active streak in D-I basketball.

• He is averaging 18.9 ppg to lead the Dores this season and ranks third in the SEC in scoring.

• Edwards has reached double figures in all 12 games this season and surpassed 15 points 11 times. • The guard recorded his first 30-point game in the black and gold in the win vs. TCU. It was the sixth 30-point game of his career at the D-I level. He is tied for 11th among active players in career 30-point games.

VALUING THE BASKETBALL

• Vanderbilt ranks 12th in the nation in turnover rate, committing a TO on just 13.5 percent of its possessions this season.

• On the flip side, the Dores defense creates turnovers on 22.5 percent of opposing possessions which ranks 16th nationally.

• Vandy ranks 16th nationally, committing just 9.6 turnovers per game.

• The Commodores rank eighth nationally in turnover margin and steals per game.

• The black and gold sits 28th in the country with a 1.61 assist/turnover ratio.

HELPFUL HOGGARD

• AJ Hoggard had his best night in a Vanderbilt uniform with 13 points and eight assists in the win over The Citadel.

• The 8 assists are a season high for Hoggard and mark the fourth time he's had five or more assists this season.

• Hoggard's 44 assists lead the Dores while his 4.0 assists per game ranks eighth in the SEC.

MFN'S RASKFTRAL

2024-25 SCHEDULE

2024-20	JUIILDULL		
Nov. 4	UMES	SECN+	W, 102-63
Nov. 10	Southeast Missouri	SECN+	W, 85-76
Nov. 13	Cal	SECN+	W, 85-69
Nov. 16	Jackson State	SECN+	W, 94-81
Nov. 21	Nevada ^	ESPNU	W,73-71
Nov. 22	Seton Hall ^	ESPN2	W, 76-60
Nov. 24	Drake ^	ESPN	L, 70-81
Nov. 29	Tennessee Tech	SECN+	W, 87-56
Dec. 4	at Virginia Tech +	ACCN	W, 80-64
Dec. 8	vs. TCU (Dickies Arena)	ESPNU	W, 83-74
Dec. 18	The Citadel	SECN	W, 105-53
Dec. 21	Austin Peay	SECN+	W, 85-55
Dec. 30	New Orleans	SECN+	7 PM
Jan. 4	at LSU*	ESPN2	3:30 PM
Jan. 7	Mississippi State*	ESPN2/	U 8 PM
Jan. 11	at Missouri*	SECN	2:30 PM
Jan. 15	South Carolina*	SECN	5 PM
Jan. 18	Tennessee*	SECN	2:30 PM
Jan. 21	at Alabama*	SECN	6 PM
Jan. 25	Kentucky*	ESPN/2	1:30 PM
Feb. 1	at Oklahoma*	SECN	2:30 PM
Feb. 4	at Florida*	SECN	6 PM
Feb. 8	Texas*	SECN	Noon
Feb. 11	Auburn*	SECN	6 PM
Feb. 15	at Tennessee*	SECN	Noon
Feb. 19	at Kentucky*	SECN	6 PM
Feb. 22	Ole Miss*	SECN	2:30 PM
Feb. 26	at Texas A&M*	SECN	6 PM
March 1	Missouri*	SECN	5 PM
March 4	Arkansas*	SECN	9 PM
March 8	at Georgia*	ESPNU	11 AM

^ Charleston Classic | Charleston, S.C.

+ SEC/ACC Challenge

THE MATCHUP

All-time vs. New Orleans	3-0
In Nashville	3-0
Series Streak	W 3
First Meeting	W, 88-65 March 21, 1990
Most Recent Meeting	W, 78-72 Dec. 20, 2005
Vandy's Last Win	W, 78-72 Dec. 20, 2005

 Vanderbilt closes nonconference play against New Orleans, entering with a 3-0 record against the Privateers.

• Monday's meeting is the first in nearly 20 years between the Dores and Privateers.

• Two of the previous three meetings have come in the NIT (1990, 94).

Vanderbilt is in the midst of a \$300 million fundraising campaign for athletics called Vandy United.
A new, state-of-the-art men's and women's basketball operations center and practice facility is slated to open in December which includes offices, practice courts, weight room and locker rooms.
Vanderbilt also built new game day locker rooms for men's and women's basketball, which were completed in January of 2022.

The playing surface at Memorial Gymnasium was completely replaced - completed in October of 2022.
A new center-hung videoboard was installed in Memorial prior to the 2023-24 season and eight new videoboards were added to Memorial prior to the start of the 2021-22 season.

VARysen	

VANDERBILT ROSTER

N NA

NO.	NAME	POS.	CL.	HT.	WT.	HOMETOWN	PREVIOUS SCHOOL
0	Karris Bilal	PG	Fr.	6-3	185	Atlanta, Ga.	Riverwood International Charter
1	Jason Edwards	PG	Jr.	6-0	170	Atlanta, Ga.	North Texas
2	MJ Collins Jr.	PG	Jr.	6-4	195	Clover, S.C.	Virginia Tech
3	Tyler Tanner	PG	Fr.	6-0	165	Brentwood, Tenn.	Brentwood Academy
4	Grant Huffman	PG	Gr.	6-4	190	Aurora, Ohio	Davidson College
5	Tyler Nickel	PG	Jr.	6-7	220	Harrisonburg, Va.	Virginia Tech
7	Graham Calton	PG	Sr.	6-5	210	Charlotte, N.C.	Charlotte Latin School
10	Jordan Williams	PG	R-So.	6-2	205	Houston, Texas	Texas A&M
11	AJ Hoggard	PG	Gr.	6-4	210	Coatesville, Pa.	Michigan State
12	Alex Hemenway	PG	Gr.	6-4	190	Newburgh, Ind.	Clemson
15	Coleson Messer	PG	R-Fr.	6-5	210	Dallas, Texas	Highland Park HS
21	Hollman Smith	PG	Gr.	6-0	185	Falls Church, Va.	James Madison
22	Jaylen Carey	PG	So.	6-8	245	Davie, Fla.	James Madison
24	JaQualon "JQ" Roberts	PG	So.	6-8	220	Bloomington, Ind.	Bloomington North
25	Miles Keeffe	PG	Jr.	6-5	200	Novato, Calif.	Southern California Academy
30	Chris Mañon	PG	Gr.	6-5	210	New Milford, N.J.	Cornell
33	Kijani Wright	PG	Jr.	6-9	235	Los Angeles, Calif.	USC
99	Devin McGlockton	PG	Jr.	6-7	230	Cumming, Ga.	Boston College

Coaching Staff

Head Coach - Mark Byington, 1st season (UNCW, 1988) Assistant Coach - Rick Ray, 1st season (Grand View, 1994) Assistant Coach - Jon Cremins, 1st season (Valdosta State, 2007) Assistant Coach - Xavier Joyner, 1st season (Husson, 1995) Assistant Coach - Matt Bucklin, 1st season (Georgia, 2012) Assistant Coach - Kenneth Mangrum, 1st season (North Texas, 2002)

Support Staff

Director of Operations – Andy Farrell, 1st season Video Coordinator – Brady Mast, 1st season Strength and Conditioning – Jon Sanderson, 1st season Athletic Trainer – Lance Schuemann, 1st season

PRONUNCIATIONS

0	Karris Bilal	KARE-iss buh-LAWL
7	Graham Calton	CALL-tin
11	AJ Hoggard	HOE-guard
21	Hollman Smith	HOLE-man
24	JaQualon Roberts	juh-KWAY-lin
30	Chris Mañon	mon-YŌWN
33	Kijani Wright	key-JAWN-ee

The Commodores acquired the secondranked transfer portal class according to Evan Miyakawa.

Players joined Vanderbilt via the transfer portal.



Vanderbilt's roster ranks ninth nationally in minutes played last season as the Dores welcomed some of the most experienced transfers in the country.



Combined starts among Vanderbilt's 2024-25 roster heading into the season.

LOCATION 7-0 Home Road 1-0 Neutral 3-1 SPECIALTY Overtime 0-0 AP ranked opp. 0-0 AT THE HALF Leading 11-0 Trailing 0-1 Tied 0-0 VANDY SCORING 75+ points 11-0 Fewer than 75 1-1 REBOUNDING Vandy more 6-0 Opponent more 5-1 0-0 Tied VANDY SHOOTING 7-0 50+ % 40-49% 3-1 Under 40% 1-0 35+ % from 3 6-0 **OPPONENT SHOOTING** 1-1 50+ % 40-49% 5-0 Under 40% 5-0 35+ % from 3 5-0 TURNOVERS Vandy fewer than opp. 10-1

NUMBERS ON THE DORES

MOST INDIVIDUAL POINTS 30, Jason Edwards vs. TCU (Dec. 8) MOST INDIVIDUAL REBOUNDS 19, Devin McGlockton vs. SEMO (Nov. 10) MOST INDIVIDUAL ASSISTS 8, AJ Hoggard vs. Citadel (Dec. 18) MOST INDIVIDUAL BLOCKS 4, Devin McGlockton vs. SEMO (Nov. 10) **BIGGEST LEAD** 53 vs. The Citadel (Dec. 18), 01:03 of 2nd **BIGGEST DEFICIT** 15 vs. Drake (Nov. 24), 00:38 of 2nd **BIGGEST LEAD IN A LOSS** 6 vs. Drake **BIGGEST DEFICIT IN A WIN** 10, 2x last vs. Nevada (Nov. 21) **BIGGEST HALFTIME LEAD** 28 vs. The Citadel (Dec. 18) **BIGGEST HALFTIME DEFICIT** 3 vs. Drake (Nov. 24) **BIGGEST HALFTIME LEAD BLOWN BIGGEST HALFTIME DEFICIT ERASED** MOST POINTS: 1st HALF 52 vs. Jackson State (Nov. 16) MOST POINTS: 2nd HALF 57 vs. UMES (Nov. 4) **FEWEST POINTS: 1st HALF** 37 vs. Nevada (Nov. 21) **FEWEST POINTS: 2nd HALF** 36, 2x last vs. Nevada (Nov. 21) MOST POINTS ALLOWED: 1st HALF 38 vs. TCU (Dec. 8) MOST POINTS ALLOWED: 2nd HALF 47 vs. Drake (Nov. 24) FEWEST POINTS ALLOWED: 1st HALF 20 vs. Austin Peay (Dec. 21) FEWEST POINTS ALLOWED: 2nd HALF 26 vs. Tenn. Tech (Nov. 29) **BIGGEST MARGIN OF VICTORY** 52 vs. The Citadel (Dec. 18) **BIGGEST MARGIN OF DEFEAT** 11 vs. Drake (Nov. 24)

TENACIOUS TANNER

• Tyler Tanner leads all freshmen nationally with 29 steals through 12 games. He ranks 20th among all players in the country.

• The Brentwood native has snagged multiple steals in 9-of-12 games this season and posted a career-best five steals against TCU.

• Perhaps even more impressive, Tanner has not committed a turnover in 253 minutes this season. He is the only player in the country who has played 150 minutes or more without a turnover.

• Tanner has added 28 assists to his remarkable stat line and is the only player in the country with 10+ assists and no turnovers this season.

• Tanner is the first Vanderbilt freshman to notch three steals in his debut since legendary defender Atiba Prater did so in 1996-97.

BIG WIN IN TEXAS

• Prior to the break, Vandy capped a week on the road with an 83-74 win vs. TCU in the USLBM Coast-to-Coast Challenge in Fort Worth.

• Jason Edwards powered the Dores with a 30-point outburst. He went 8-of-16 from the field and 13-of-14 at the free throw line.

• Devin McGlockton added 10 points and a critical block in the closing minutes.

• Freshman Tyler Tanner set a career-best with five steals, giving him 26 on the season.

HARD-WORKING HUFFMAN

• He won't be the first one you notice on the stat sheet, but graduate guard Grant Huffman has proven to be vital to Vanderbilt's success.

The veteran averages just 5.1 ppg but he sits second on the team with 33 assists and third with 19 steals.
At Virginia Tech, Huffman matched his career high with four steals, leading directly to nine Commodore points.

• Huffman has already produced three games with four steals on the season. That matches his career total over four seasons at Davidson.

DEFENSIVE DORES

Vanderbilt has forced double-digit turnovers in 11-of-12 games this season and 15+ turnovers nine times.
Vandy has recorded double-digit steals in seven games this season and has at least seven swipes in every game.

• The Dores rank eighth nationally in turnover margin, at +6.3 per game.

• Vanderbilt is eighth nationally in steals per game, averaging 10.4 on the year.

DORES CAN SCORE

• Vanderbilt ranks 24th nationally in scoring offense, averaging 85.4 ppg.

The Dores have reached 80 points nine times this season. In 2023-24, Vandy hit 80 on just two occasions.
The current scoring pace would rank fourth all-time at Vanderbilt and would be the highest mark since 1971-72.

THE LOCKS

• Yes, that's a Vanderbilt grad assistant wearing a chain with locks on it on the Dores' bench.

• Each lock represents a stretch of three-consecutive defensive possessions without a point allowed by the Dores.

MAÑON MAKES MARK

• Graduate guard Chris Mañon made his first start of the season against Tennessee Tech and produced his best game in the black and gold.

 Mañon scored 11 points on 4-of-7 shooting from the floor while grabbing four boards and rejecting two shots. Mañon followed with his second start at Virginia Tech where he matched a career high with three blocks.
He also grabbed a pair of steals while hounding the Hokies defensively.

FIRST ROAD W

• In its first true road test of the season, Vanderbilt rolled to an 80-64 win at Virginia Tech in the SEC/ACC Challenge Wednesday night.

• Former Hokie MJ Collins Jr. dropped 15 in his return to Blacksburg while Jason Edwards scored 17 of his 19 in the second half to lead the Dores.

Vandy won just one game away from Memorial

Gymnasium (at Arkansas) in the entirety of the 2023-24 season.

MJ HAMMERS HOKIES

MJ Collins Jr. spent the previous two seasons at Virginia Tech prior to transferring to Vanderbilt. On Wednesday night, Collins exploded for 15 points to drive the Dores to a win at his former home.
Collins went on an 11-0 run all by his lonesome to flip a 1-point deficit into a 26-16 lead. The Dores never trailed again.

• Wednesday marked the second time this season Collins Jr. went on an 11-0 run by himself, having accomplished the feat against Nevada in Charleston.

HEATING UP FROM DEEP

• After a slow start to the season from 3-point range, the Commodores hit 16 threes against Jackson State while shooting 42.1 percent from deep.

• The 16 triples marked the most for the Dores since 2022 and just the ninth time knocking down 16 or more since 1996-97.

• Five Dores hit multiple threes, led by Tyler Nickel who went 4-of-8 from deep. Tyler Tanner and AJ Hoggard each hit three apiece.

• The strong shooting carried over to the first two rounds of the Charleston Classic where Vandy shot 40 percent (6-of-15) against Nevada and 37 percent (10-of-27) against Seton Hall.

• Vanderbilt connected on 11-of-31 attempts against Tennessee Tech to hit 35 percent or better for the third time in four games.

2-1 IN CHARLESTON

• Vanderbilt went 2-1 for a runner-up finish at the Charleston Classic.

• The Commodores knocked off Nevada and Seton Hall to reach the finals.

• The 2-1 week marked just the second time since 2015-16 the Dores left an MTE with a winning record, joining the 2021-22 Diamond Head Invitational.

STEALING THE NIGHT

• In the Commodores' first high-major test of the season, Vanderbilt ran wild over California thanks to 18 steals.

• The 18 steals were the most by a Commodore squad since 1998 and are just two shy of the school record.

• Eight players recorded a steal while six grabbed more than one takeaway.

• Grant Huffman and AJ Hoggard led the Dores with four steals apiece.

• Freshman Tyler Tanner continued his torrid defensive start with three steals.

GLOCK DOESN'T MISS

• Junior Devin McGlockton set the Vanderbilt school record with a perfect 10-for-10 shooting performance from the field against UMES.

• The transfer finished with 24 points and 13 rebounds to cap his sterling debut in a Vandy uniform.

VANDERBILT COMMODORES // THE FIRST IN COLLEGE BASKETBALL

BIG GAMES

DOUBLE-FIGURE SCORING GAMES

Name	24-25	Career
Jason Edwards	12	43
Devin McGlockton	8	36
Tyler Nickel	6	24
AJ Hoggard	5	60
Jaylen Carey	3	12
MJ Collins	2	16
Chris Mañon	1	50
Tyler Tanner	1	1
20+ POINT GAMES		
Name	24-25	Career
Jason Edwards	3	17

Jason Edwards	3	17
Devin McGlockton	1	3
Tyler Nickel	1	2
AJ Hoggard	-	7
MJ Collins	-	1

30+ POINT GAMES

Name	24-25	Career
Jason Edwards	1	6
Devin McGlockton	-	1

10+ REBOUND GAMES

Name	24-25	Career
Devin McGlockton	3	8
Jaylen Carey	1	2
AJ Hoggard	-	1

10+ ASSIST GAMES

Name	24-25	Career
AJ Hoggard	-	7
DOUBLE-DOUBLES		
Name	24-25	Career
Name Devin McGlockton	24-25	Career 5

PROGRAM HISTORY

Overall (122 seasons) 1,672-1,250 (.572)
SEC Record (91 seasons)719-711 (.503)
Record at Memorial Gymnasium858-278 (.755)
First game1900 • Nashville YMCA • L, 19-22
NCAA Tournament appearances15 • 10-16 (.385)
Elite 81 • 1965
Sweet 16 6 • 1965, 1974, 1988, 1993, 2004, 2007
NIT appearances14 • 24-13 (.649)
NIT title
SEC regular season titles 3 • 1965, 1974, 1993
SEC Tournament titles2 • 1951, 2012
Highest AP ranking2nd • Dec. 28, 1965

MEN'S BASKETBALL COMMUNICATIONS

Associate Director • Primary Contact

Jacob Bell jacob.d.bell@vanderbilt.edu • 361-549-3900

Credentials

sportssystems.com/vanderbilt

Media Hub

VUCommodores.com/MBBpressbox

SEC STANDINGS * as of Dec. 28 SEC% SEC OVR OVR% HOME ROAD NEUTRAL STREAK TEAM 0-0 Florida 0.000 12-0 1.000 6-0 1-0 W12 5-0 Oklahoma 0-0 0.000 12-0 6-0 0-0 6-0 W12 1.000 Tennessee 0-0 0.000 12-0 1.000 7-0 2-0 3-0 W12 0-0 0.000 11-1 0.917 5-0 0-1 6-0 W4 Auburn Georgia 0-0 0.000 11-1 0.917 8-0 1-0 2-1 W6 Mississippi State 0.000 5-0 W5 0-0 11 - 10.917 2-0 4-1 Vanderbilt 0-0 0.000 11-1 0.917 7-0 1-0 3-1 W5 0.000 Ole Miss 0-0 11-2 0.846 7-0 1-1 3-1 L1 Texas A&M 0-0 0.000 11-2 0.846 7-0 0-1 4-1 W7 5-0 0.000 2-1 Alabama 0-0 10-2 0.833 3-1 W4 0-0 0.000 10-2 0.833 7-0 1-0 2-2 W5 Arkansas 0-0 0.000 10-2 0.833 6-0 0-1 4-1 Kentucky L10.000 10-2 0.833 8-0 W2 LSU 0-0 1-01-2 Missouri 0-0 0.000 10-2 0.833 10-0 0-1 0-1 L1 Texas 0-0 0.000 10-2 0.833 7-1 1-0 2-1 W3 South Carolina 0.000 9-3 0.750 7-1 0-0 1-1 1-1 W6

EDWARDS EFFECTIVE

• Jason Edwards averaged 19.1 points per game in 2023-24 at North Texas and ranks 26th among returning scorers this season.

Edwards' 19.1 ppg ranks 18th among players on highmajor rosters entering the season and fifth in the SEC.
The junior is one of just 13 returning players in DI basketball who scored 650 points last season.

HOGGARD ATOP THE COUNTRY

Graduate transfer guard AJ Hoggard enters the season in elite company, ranking third in the country among active players with 609 career assists.
Hoggard is also 1-of-3 active players with 1,000 career

points and 600 career assists. • The veteran ranks fourth among active players with a

2.43 assist-to-turnover ratio in his career.

DOUBLE DOUBLE-DOUBLES

• Along with McGlockton's 24-point, 13-rebound double-double in the season opener, sophomore Jaylen Carey picked up his second career double-double.

• The transfer from JMU notched 13 points and grabbed 10 boards in the win.

• The two double-doubles marked the first time a Commodore duo accomplished the feat in the same game since Feb. 11, 2023.

 McGlockton picked up his second double-double in as many games with a 14-point, 19-board performance against SEMO.

HOW GOOD IS HOGGARD?

• AJ Hoggard stands among the top players in the game. But how do his career numbers stack up at Vandy?

• With 609 career assists entering the season, Hoggard would own the all-time Commodore record by nearly 100 over Atiba Prater who racked up 517 from 1996-2000.

Hoggard would also own the top two single-season assists marks and three of the top five in Vanderbilt history (201 in 22-23, 183 in 23-24, 174 in 21-22). The Vanderbilt record in 180 set by Prater in 99-00.
Hoggard has over 1,000 points and 600 assists in his career. At Vanderbilt, only five players in program history have recorded 1,000 points and 400 assists - none with more than 500 assists.

BASKETBALL BLOOD

 Freshman Tyler Tanner has the basketball pedigree as both his father, D'Wayne, and mother, Jenifer, played collegiately at Rice.

• D'Wayne holds the Rice record for career (291) and single-season (95) steals. He also owns the

Southwestern Conference record for career steals. • Tyler comes to Vandy as a two-time Tennessee Gatorade Player of the Year (2023, 24) and the 2024 TSSAA Division II-AA Mr. Basketball.

• Tanner averaged 26.2 points, 4.4 rebounds, 3.5 steals and 3.3 assists as a senior at Brentwood Academy.

CAREY-ING THE NAME

• You may know a few famous Carey's in the athletics world. Yes, Vanderbilt sophomore Jaylen Carey is the son of Vernon Carey and the younger brother of Vernon Carey, Jr.

• Vernon, Sr., was an All-American offensive tackle at Miami, helping the Hurricanes to the 2001 BCS National Championship. He went on to play eight seasons for the Miami Dolphins.

• Older brother Vernon, Jr., starred at Duke where he was named the National Freshman of the Year in 18-19.

PG U

Yes, all 18 Commodores are listed as point guards.
Coach Byington's system features a "positionless" concept: Everyone is interchangeable in the offense, everyone can bring the ball up the floor, everyone can initiate the offense, everyone can shoot.

"To me there's only two positions; you're either player or you're not a player. If you ask somebody 'What is a point guard?' they'll say 'lt's a playmaker, it's a decision maker, it's somebody that brings the ball down the court.' Well, we have a lot of guys that do that."

JASON'S JOURNEY

• Vanderbilt marks Jason Edwards' fourth stop in as many years as the dynamic scorer has climbed the ranks of college basketball.

• The Atlanta natvie began his collegiate career at Miles College, an HBCU in Birmingham, Alabama, where he redshirted.

Edwards then played one season at Dodge City CC in Kansas where he scored 765 points en route to NJCAA All-America honors. He was also the Kansas Jayhawk Community College Conference Player of the Year.
Edwards spent the 2023-24 season at North Texas where he scored 650 points and averaged 19.1 ppg. He earned AAC All-Conference first team recognition and was an NABC All-District selection as well.

SEC STAT RANKINGS

TEAM		
STAT	RANK	VALUE
Assist-Turnover Ratio	6th	1.6
Assists per Game	11th	15.4
Bench Points	2nd	36.7
Blocks per Game	12th	4.5
Effective FG%	8th	56.1
Fast Break Points	3rd	16.3
Field Goal %	7th	49.3
Field Goal % Defense	15th	41.9
Fouls per Game	4th	15.6
Free Throw Attempts per Game	6th	22.2
Free Throw %	8th	73.4
Free Throws Made per Game	5th	16.6
Rebound Margin	13th	2.7
Defensive Rebounds per Game	13th	25.6
Offensive Rebounds per Game	10th	11.0
Total Rebounds per Game	12th	36.6
Scoring Defense	10th	66.9
Scoring Margin	7th	+18.5
Scoring Offense	6th	85.4
Three Point Attempts per Game	8th	25.5
Three Point %	13th	32.7
Three Point % Defense	15th	34.4
Three Pointers per Game	10th	8.3
Turnover Margin	2nd	+6.3
Turnovers Forced per Game	3rd	15.9
Steals per Game	2nd	10.4
Turnovers per game	5th	9.6

SEC INDIVIDUAL LEADERS

CT 1 T		DANK	
STAT	PLAYER	RANK	VALUE
Ast/Gm	AJ Hoggard	8th	4.0
Blocks	Devin McGlockton	6th	19
Blk/Gm	Devin McGlockton	6th	1.6
Dbl-Dbl	Devin McGlockton	7th	2
FG Att.	Jason Edwards	9th	141
FG%	Jason Edwards	7th	49.6
FG Made	Jason Edwards	8th	70
FT Att.	Jason Edwards	4th	72
FT%	Jason Edwards	9th	84.7
Points	Jason Edwards	2nd	227
PPG	Jason Edwards	3rd	18.9
Reb.	Devin McGlockton	5th	97
O Reb/Gm	Devin McGlockton	3rd	3.4
Reb/Gm	Devin McGlockton	6th	8.1
Steals	Tyler Tanner	5th	29
Stl/Gm	Tyler Tanner	5th	2.4

DORE DETAILS

		Played 2023-24 season at North Texas	TOP GAMES	
ASSA	JASON EDWARDS 6-1 • 175 • Jr.	All-AAC first team selection in 23-24	SEASON	CAREER
	GP-GS MIN/G FG% 3FG% FT% R/G A/G STL BLK PTS/G	23-24 NABC first team All-District Second GEO points. Eth in LINT history	PTS 30 vs. TCU (12/8/24)	37 vs. Tulane (1/6/24)
	24-25 12-7 24.0 .496 .394 .847 2.3 1.7 14 0 18.9	 Scored 650 points, 5th in UNT history Five games of 30+ points 	REB 5, vs. Tenn. Tech (11/29/24)	5, 4x last vs. Tenn. Tech (11/29/24)
VANDERBILT	CAREER 46-29 30.3 .440 .359 .819 2.4 1.5 42 4 19.1	CSC Academic All-District in 23-24	AST 6 vs. UMES (11/4/24)	5 vs. UMES (11/4/24)
	2 MJ COLLINS JR.	Transferred from Virginia Tech	TOP GAMES	
25	6-4 • 190 • Jr.	 Scored in double figures 11 times 	SEASON	CAREER
	GP-GS MIN/G FG% 3FG% FT% R/G A/G STL BLK PTS/G	 Averaged 12.3 ppg in March on 45% FG and 42% from 3-pt range 	PTS 15, 2x last at VT (12/4/24)	20 vs. Louisville (12/3/23)
	24-25 12-1 20.7 .436 .351 .750 1.8 0.8 8 0 7.8	Earned All-ACC Academic honors in 23-24	REB 4 vs. SEMO (11/10/24)	8, Notre Dame (3/9/24)
VANDERBILT	CAREER 78-45 26.1 .360 .288 .813 2.4 1.9 50 4 6.0		AST 2 vs. UMES (11/4/24)	7 vs. Clemson (1/10/24)
	3 TYLER TANNER	• Two-time Tennessee Gatorade Player of	TOP GAMES	
	6-0 • 170 • Fr.	the Year	SEASON	CAREER
	GP-GS MIN/G FG% 3FG% FT% R/G A/G STL BLK PTS/G	 2024 TSSAA Division II-AA Mr. Basketball Avg. 26.2 ppg, 4.4 reb, 3.5 stl, 3.3 ast as Sr. 	PTS 14 vs. Cal (11/13/24)	
	24-25 12-0 21.1 .541 .300 .833 2.3 2.3 29 1 7.1	• No. 1 recruit in Tenn., top-150 nationally	REB 4, 2x last vs. TCU (12/8/24)	
VANDERBILT	CAREER 12-0 21.1 .541 .300 .833 2.3 2.3 29 1 7.1	 Mom & Dad played basketball at Rice 	AST 3, 5x last vs. Cit. (12/18/24)	
	4 GRANT HUFFMAN	• Matched career-high with 4 steals at VT	TOP GAMES	
(25)	6-4 • 190 • Gr.	 Played four seasons at Davidson 	SEASON	CAREER
	GP-GS MIN/G FG% 3FG% FT% R/G A/G STL BLK PTS/G	 Averaged career-best 12.8 points, 5.3 assists and 5.1 rebounds in '23-24 	PTS 9 at Virginia Tech (12/4/24)	24, 2x, at Fordham (1/17/24)
	24-25 12-12 22.3 .522 .182 .786 2.8 2.8 18 4 5.1	• Led A-10 and ranked top-40 nationally in	REB 5 vs. Cal (11/13/24)	8, 2x last at St. Joe's (3/9/24)
VANDERBILT	CAREER 129-81 25.4 .469 .287 .667 3.2 3.0 145 18 7.6	assists per game last season	AST 6 vs. Cal (11/13/24)	11 at Charlotte (11/29/23)
	5 TYLER NICKEL	• Made career-high six threes against Seton	TOP GAMES	
(<u>S</u>	6-7 • 220 • Jr.	Hall (Nov. 22)	SEASON	CAREER
	GP-GS MIN/G FG% 3FG% FT% R/G A/G STL BLK PTS/G	 Played 23-24 season at Virginia Tech and 22-23 season at North Carolina 	PTS 24 vs. Seton Hall (11/22/24)	24 vs. Clemson (1/10/24)
V	24-25 12-12 22.3 .413 .352 .826 2.3 0.8 7 6 10.0	Shot 39.9% from three-point range in	REB 8 vs. SEMO (11/10/24)	8 vs. SEMO (11/10/24)
VANDERBILT	CAREER 70-19 17.4 .425 .366 .826 1.7 0.9 26 17 6.6	23-24	AST 2, 3x last at VT (12/4/24)	6 vs. Virginia (2/19/24)
	11 AJ HOGGARD	• Played four seasons at Michigan State	TOP GAMES	
A SIGN	6-4 • 220 • Gr. • HOE-guard	• Ranks third among active players with 609	SEASON	CAREER
	GP-GS MIN/G FG% 3FG% FT% R/G A/G STL BLK PTS/G	career assists • Shot career-best .347 from three in 23-24	PTS 18 vs. Nevada (11/21/24)	25 vs. Kansas State (3/23/23)
	24-25 11-10 24.2 .429 .364 .605 2.9 4.0 15 3 10.3	Led nation in assist rate in 2021-22	REB 5 vs. Cal (11/13/24)	10 vs. Maryland (2/7/23)
VANDERBILT	CAREER 142-93 23.8 .412 .311 .734 2.8 4.6 129 47 8.7		AST 8 vs. Citadel (12/18/24)	14 at Nebraska (2/28/23)
	12 ALEX HEMENWAY	• Played five seasons at Clemson	TOP GAMES	
22	6-4 • 190 • Gr.	 Battled injuries in final two seasons with Tigers 	SEASON	CAREER
C	GP-GS MIN/G FG% 3FG% FT% R/G A/G STL BLK PTS/G	• One of the best 3-point shooters in the	PTS	18 vs. USC Upstate (11/15/22)
	24-25 CAREER 95-25 16.6 .446 .429 .761 1.3 0.6 0.3 0.1 5.3	country, hitting at .429 for his career	REB	6 vs. Cal (11/26/22) 3, 3x last vs. Winthrop (11/6/23)
VANDERBILT	CAREER 95-25 16.6 .446 .429 .761 1.3 0.6 0.3 0.1 5.3		AST	5, 5X (ast vs. wintinop (11/0/25)
	22 JAYLEN CAREY	 Played freshman season for coach Byington at JMU 	TOP GAMES	
129	6-8 • 265 • So.	Son of Miami All-American & Pro-Bowler	SEASON	CAREER
	GP-GS MIN/G FG% 3FG% FT% R/G A/G STL BLK PTS/G	Vernon Carey, brother of Duke standout	PTS 13 vs. UMES (11/4/24)	16 vs. Keystone (12/3/23) 10, 2x last vs. UMES (11/4/24)
VANDERBILT	24-25 12-1 19.1 .446 .133 .545 5.7 0.8 5 7 7.2 CAREER 48-1 15.9 .597 .229 .524 4.6 0.8 29 18 7.0	Vernon Carey Jr. • Scored 13 points in SBC Championship	REB 10 vs. UMES (11/4/24) AST 3 vs. Jackson St. (11/16/24)	3, 3x last vs. Jackson St. (11/16/24)
VANDERBILT				
	24 JAQUALON "JQ" ROBERTS	 Played in 26 games as a freshman Scored season-best 10 points in SEC 	TOP GAMES	CADEED
)	6-8 • 230 • So. • juh-KWAY-lin GP-GS MIN/G FG% 3FG% FT% R/G A/G STL BLK PTS/G	Tournament vs. Arkansas	SEASON	CAREER 10 vs. Arkansas (3/13/24)
	GP-GS MIN/G FG% 3FG% FT% R/G A/G STL BLK PTS/G 24-25 9-0 4.6 .667 .000 .800 0.9 0.1 2 3 1.8	 Averaged 9.0 ppg and 3.7 reb over final three games 	PTS 9 vs. UMES (11/4/24) REB 3 vs. UMES (11/4/24)	7 vs. Florida (3/9/24)
VANDERBILT	CAREER 35-4 11.2 .357 .250 .707 1.9 0.3 11 11 2.2		AST	2, 2x last vs. LSU (3/2/24)
VANDERDILI		Played three seasons at Cornell	TOP GAMES	
66	30 CHRIS MAÑON 6-5 • 215 • Gr. • mon-YŌWN	 Played three seasons at Cornell Unanimous 2023-24 All-Ivy first team 	SEASON	CAREER
E	GP-GS MIN/G FG% 3FG% FT% R/G A/G STL BLK PTS/G	selection	PTS 11 vs. Tenn. Tech (11/29/24)	25 vs. Dartmouth (2/17/24)
	24-25 12-5 15.3 .600 .182 .824 3.6 1.1 19 11 5.3	 First-team NABC All-District Led Ivy with 2.17 steals per game 	REB 6 vs. SEMO (11/10/24)	11, 2x last vs. Princeton (1/27/24)
VANDERBILT	CAREER 95-63 19.5 .539 .311 .716 3.8 2.2 192 51 10.5	• 21 double-digit scoring games in 23-24	AST 2, 2x vs. Cal (11/13/24)	7 vs. Columbia (1/9/24)
	22 VI IANI WDIGUT	Played first two seasons at USC	TOP GAMES	
96	33 KIJANI WRIGHT 6-9 • 235 • Jr. • <i>key-JAWN-ee</i>	 Former McDonald's All-American and a 	SEASON	CAREER
	GP-GS MIN/G FG% 3FG% FT% R/G A/G STL BLK PTS/G	top-60 recruit	PTS	12, 2x vs. Oregon St. (2/3/24)
	24-25	 Won gold with Team USA at 2019 FIBA Americas Championship (U16) 	REB	7 vs. Arizona St. (3/4/24)
VANDERBILT	CAREER 57-0 10.9 .540 .000 .681 2.2 0.4 0.1 0.4 2.9		AST	3 vs. Bakersfield (11/9/23)
	99 DEVIN MCGLOCKTON	• Played first two seasons at Boston College	TOP GAMES	
DE	99 DEVIN MGDLUGKIUN 6-7 • 230 • Jr.	Ranked fourth in ACC with 2.64 offensive	SEASON	CAREER
	GP-GS MIN/G FG% 3FG% FT% R/G A/G STL BLK PTS/G	rebounds per game in 23-24	PTS 24 vs. UMES (11/4/24)	30 at Georgia Tech (1/6/24)
	24-25 12-12 22.9 .659 .368 .600 8.1 1.0 7 19 11.8	• First Dore to ever shoot 1.000 on 10+ FGA in 24-pt, 13-reb debut vs. UMES (11/4)	REB 19 vs. SEMO (11/10/24)	19 vs. SEMO (11/10/24)
VANDERBILT	CAREER 81-58 23.8 .584 .387 .723 5.6 1.1 44 72 8.8		AST 2, 2x last vs. JSU (11/16/24)	5 at UNLV (3/24/24)
5	2024-25 VANDEF	BILT BASKETBALL // @VANDYMBB // #ANCHORDOWN	I	

			VANDERBILT COMMODORES // 1	HE FIRST IN COLLEGE BASKETB
	0 KARRIS BILAL	• Ranked No. 20 PG by On3, No. 29 by 247	TOP GAMES	
66	6-2 • 190 • Fr. • CARE-iss buh-LAWL	• Avg. 26.0 ppg, 5.4 reb in 2023-24	SEASON	CAREER
	GP-GS MIN/G FG% 3FG% FT% R/G A/G STL BLK PTS/G	 Two-time Georgia All-State selection Two-time 6A best scorer in Ga. 	PTS	25 vs. Yale (3/14/23)
	24-25	• Two-time on best scorer in Ga.	REB	10 vs. Ole Miss (2/4/23)
VANDERBILT	CAREER		AST	4 vs. MVSU (12/13/20)
	7 GRAHAM CALTON	Majoring in Neuroscience	TOP GAMES	
201	6-4 • 225 • Sr. • CALL-tin	 Spent the summer interning as a research assistant for Dr. Carrie Jones at Vanderbilt 	SEASON	CAREER
E	GP-GS MIN/G FG% 3FG% FT% R/G A/G STL BLK PTS/G	assistant for Dr. Carrie Jones at vanderbitt	PTS 2 vs. UMES (11/4/24)	4 at Tennessee (2/17/24)
	24-25 7-0 1.8 .333 .000 .000 0.1 0.0 0 0.3		REB	2 vs. Dartmouth (12/30/24)
VANDERBILT	CAREER 24-0 3.6 .167 .133 .222 0.3 0.1 4 0 0.4		AST	1, 2x last vs. SELA (12/30/22)
	10 JORDAN WILLIAMS	• Began career at Texas A&M in 22-23	TOP GAMES	
25	6-2 • 215 • R-So.	Scored seven points at Florida (2/24/24)	SEASON	CAREER
	GP-GS MIN/G FG% 3FG% FT% R/G A/G STL BLK PTS/G	 Produced two blocks at Memphis (12/23/24) 	PTS 3 vs. Tenn. Tech (11/29/24)	7 at Florida (2/24/24)
	24-25 8-0 3.7 .444 .200 .500 0.6 0.0 0 1.3	(12,23,23)	REB 1, 5x last vs. TTU (11/29/24)	4, 2x last vs. Mizzou (2/3/24)
ANDERBILT	CAREER 35-10 9.0 .327 .243 .625 1.2 0.4 8 3 1.4		AST	3 vs. NC State (11/23/23)
	15 COLESON MESSER	• Redshirted in his first season in Nashville	TOP GAMES	
20)	6-4 • 210 • R-Fr.		SEASON	CAREER
	GP-GS MIN/G FG% 3FG% FT% R/G A/G STL BLK PTS/G		PTS	
	24-25 7-0 2.0 .000 .000 0.3 0.4 1 0 0.0		REB	
ANDERBILT	CAREER 7-0 2.0 .000 .000 0.3 0.4 1 0 0.0		AST 1, 2x last vs. Cit. (12/18/24)	1, 2x last vs. Cit. (12/18/24)
	21 HOLLMAN SMITH	• Played four seasons for coach Byington at	TOP GAMES	
100	5-10 • 185 • Gr. • WHOLE-man	James Madison • Earned undergrad degree in poitical	SEASON	CAREER
	GP-GS MIN/G FG% 3FG% FT% R/G A/G STL BLK PTS/G	• Earned undergrad degree in political science	PTS	6 vs. Valley Forge (11/7/22)
	24-25 5-0 1.7 .000 .000 .000 0.6 0.0 0 0.0		REB 2 vs. UMES (11/4/24)	4 vs. Gallaudet (12/10/22)
	CAREER 37-0 2.9 .324 .261 1.000 0.6 0.1 3 0 0.9		AST	1, 3x last at Buffalo (11/12/22)
	25 MILES KEEFFE	• Spent summer interning with Alta Park	TOP GAMES	
00	6-5 • 200 • Jr. • <i>KEEF</i>	Capital in New York City	SEASON	CAREER
e	GP-GS MIN/G FG% 3FG% FT% R/G A/G STL BLK PTS/G		PTS 7 vs. Citadel (12/18/24)	7 vs. Citadel (12/18/24)
	24-25 7-0 2.0 .500 1.000 1.000 0.6 0.1 0 0 1.0		REB 2 vs. Citadel (12/18/24)	2 vs. Citadel (12/18/24)
	CAREER 15-1 3.1 .222 .200 1.000 0.5 0.1 0 0 0.7		AST 1 vs. UMES (11/4/24)	1 vs. UMES (11/4/24)

		LLS

			POINT
GAME	VANDY	OPP	DIFFERENTIAL
UMES	8-34	7-21	+3
SEMO	3-25	12-25	-27
Cal	7-25	5-14	+6
Jackson St.	16-38	7-19	+27
Nevada	6-15	6-15	
Seton Hall	10-27	7-21	+9
Drake	4-21	5-15	-3
Tenn. Tech	11-31	8-23	+9
Virginia Tech	9-27	8-29	+3
TCU	6-22	10-17	-12
The Citadel	12-23	7-26	+15
Austin Peay	8-18	2-19	+18

011	A DITV	OTDI	пг
1.11	ARITY	SIR	۲ŀ
UII		UIIII	

POINT				POINT
DIFFERENTIAL	GAME	VANDY	OPP	DIFFERENTIAL
+3	UMES	22-33	10-19	+12
-27	SEMO	32-41	8-13	+24
+6	Cal	8-15	16-21	-8
+27	Jackson St.	12-17	24-30	-12
	Nevada	11-18	7-10	+4
+9	Seton Hall	10-12	7-11	+3
-3	Drake	18-24	18-20	
+9	Tenn. Tech	10-12	8-10	+2
+3	Virginia Tech	13-18	10-13	+3
-12	TCU	27-33	14-26	+13
+15	The Citadel	17-21	8-17	+9
+18	Austin Peay	19-27	15-22	+4

NATIONAL LEADERS

STAT	PLAYER	RANK	VALUE
TO Margin	Team	7th	6.3
Stl/Gm	Team	7th	10.4
Bench Pts	Team	9th	36.7
FB Pts	Team	16th	16.3
TO/Gm	Team	17th	9.6
Pt Margin	Team	18th	+18.5
PPG	Team	24th	85.4
Ast/TO	Team	29th	1.6
TO Forced	Team	28th	15.9
FG%	Team	33rd	49.3
Stl/Gm	Tyler Tanner	23rd	2.4
Steals	Tyler Tanner	24th	29
O Reb/Gm	Devin McGlockton	25th	3.4
PPG	Jason Edwards	42nd	18.9

BENCH PROD	UCTION			SPECIALTY S
GAME	VU-OPP	DIFF	VANDY LEADING BENCH SCORER	GAME
UMES	39-15	+24	Carey, 13	UMES
SEMO	33-16	+17	Hoggard, 11	SEMO
Cal	28-24	+4	Tanner, 14	Cal
Jackson St.	33-16	+17	Carey, 11	Jackson St.
Nevada	24-28	-4	Collins, 15	Nevada
Seton Hall	16-23	-7	Carey, 6	Seton Hall
Drake	25-11	+14	Mañon & Collins, 9	Drake
Tenn. Tech	44-20	+24	Edwards, 23	Tenn. Tech
Virginia Tech	49-20	+29	Edwards, 19	Virginia Tech
TCU	52-26	+26	Edwards, 30	TCU
The Citadel	54-26	+28	Edwards, 19	The Citadel
Austin Peay	43-10	+33	Edwards, 16	Austin Peay

	SPECIALTY ST	ATS			
DING	GAME	PAINT	OFF TO	SECOND CHANCE	FB
ey, 13	UMES	52	25	26	17
rd, 11	SEMO	42	12	22	2
ier, 14	Cal	50	32	5	30
ey, 11	Jackson St.	32	25	10	20
ns, 15	Nevada	38	17	10	10
arey, 6	Seton Hall	32	19	9	10
lins, 9	Drake	40	22	14	8
ds, 23	Tenn. Tech	36	21	14	23
ds, 19	Virginia Tech	36	28	7	12
ds, 30	TCU	38	22	15	27
ds, 19	The Citadel	52	35	18	15
ds, 16	Austin Peay	42	25	6	21

IMPACT RUNS

(S	tart Sco	re)	
GAME	RUN	TIME	FINAL SCORE
SEMO	14-4	18:51-16:10 (2)	W, 85-76
	(42-41)		
Cal	12-0	9:50-7:45 (1)	W, 85-69
	(20-18)		
Jackson St.	11-0	12:28-9:58 (1)	W, 94-81
	(18-17)		
Nevada	20-4	13:12-7:54 (1)	W, 73-71
	(6-16)		
Seton Hall	11-0	8:48-5:42 (1)	W, 76-60
	(15-15)		
Tenn. Tech	11-0	16:54-14:23 (2)	W, 87-56
	(45-36)		
Virginia Tech	11-0	11:28-9:05 (1)	W, 80-64
	(15-16)		
TCU	9-0	9:02-5:28 (2)	W, 83-74
	(59-58)		

DORES AT TIPOFF

DATE	OPPONENT	STARTING FIVE	DATE	OPPONENT	STARTING FIVE
Nov. 4	UMES	Edwards-Collins JrHuffman-Nickel-McGlockton			
Nov. 10	SEMO	Edwards-Huffman-Nickel-Carey-McGlockton			
Nov. 13	Cal	Edwards-Huffman-Nickel-Hoggard-McGlockton			
Nov. 16	Jackson State	Edwards-Huffman-Nickel-Hoggard-McGlockton			
Nov. 21	vs. Nevada	Edwards-Huffman-Nickel-Hoggard-McGlockton			
Nov. 22	vs. Seton Hall	Edwards-Huffman-Nickel-Hoggard-McGlockton			
Nov. 24	vs. Drake	Edwards-Huffman-Nickel-Hoggard-McGlockton			
Nov. 29	Tennessee Tech	Mañon-Huffman-Nickel-Hoggard-McGlockton			
Dec. 4	at Virginia Tech	Mañon-Huffman-Nickel-Hoggard-McGlockton			
Dec. 8	vs. TCU	Mañon-Huffman-Nickel-Hoggard-McGlockton			
Dec. 18	The Citadel	Mañon-Huffman-Nickel-Hoggard-McGlockton			
Dec. 21	Austin Peay	Mañon-Huffman-Nickel-Hoggard-McGlockton			



MARK BYINGTON

- First Season at Vanderbilt
- 29th Head Coach in program history
- Native of Salem, Va.

EDUCATION

UNC Wilmington (1998) - Bachelor's Degree in Physical Education Virginia (2003) - Master's Degree in Sport Psychology

		COACHING CAREER		
YEAR	ТЕАМ	POSITION	RECORD	NOTE
2002-04	Charleston	Assistant Coach		
2004-05	Virginia	Assistant Coach		
2005-12	Charleston	Assistant Coach		
2012	Charleston	Interim Head Coach	7-4	
2012-13	Virginia Tech	Assistant Coach		
2013-14	Georgia Southern	Head Coach	15-19	
2014-15	Georgia Southern	Head Coach	22-9	
2015-16	Georgia Southern	Head Coach	14-17	
2016-17	Georgia Southern	Head Coach	18-15	
2017-18	Georgia Southern	Head Coach	21-12	
2018-19	Georgia Southern	Head Coach	21-12	
2019-20	Georgia Southern	Head Coach	20-13	
2020-21	James Madison	Head Coach	13-7	
2021-22	James Madison	Head Coach	15-14	
2022-23	James Madison	Head Coach	22-11	
2023-24	James Madison	Head Coach	32-4	NCAA R32
2024-25	Vanderbilt	Head Coach	11-1	
CAREER	11 seasons as HC		232-138	(.626)

PLAYING CAREER

UNC Wilmington 1994-98

• 1997-98 All-CAA Defensive Team

- 1997-98 Second Team All-CAA
- 38% career three-point shooter

OVERALL: 11-1	
SEC: 0-0	
SEC TOURNAMENT: 0-0	
NIT: 0-0	

VANDERBILT RECORD

YEAR

RECORD SEC SEC TOUR POST 2024-25 11-1

JOURNEY TO NASHVILLE

2023-24

- Led JMU to a school-record 32-4 mark and its first NCAA Tournament victory
- Opened season with a victory at No. 4 Michigan State
- Had JMU ranked in the AP Poll for eight weeks
- Defeated Wisconsin in opening round of NCAA Tournament

2022-23

- Led JMU to a 22-11 season and the highest NET ranking in program history
- Named Virginia State Coach of the Year

2021-22

• Guided Dukes to a 22-win season including victories over Virginia and Florida Atlantic

2020-21

• Voted CAA Coach of the Year in his first season at JMU after helping Dukes to a regular season championship

2013-20

- Built Georgia Southern into perennial contender in the Sun Belt, highlighted by four, 20-win seasons
- Named the NABC District 24 Coach of the Year in 2014-15
- Mentored Tookie Brown to Georgia Southern's first Sun Belt Player of the Year and the first player in league history to be first team allconference four times

PACE OF PLAY

Bvington Led Teams' National Rank in PPG

YEAR	TEAM	RANK	PPG
2023-24	James Madison	11th	83.2
2022-23	James Madison	14th	80.5
2021-22	James Madison	68th	75.1
2020-21	James Madison	37th	78.1
2019-20	Georgia Southern	60th	75.6
2018-19	Georgia Southern	15th	82.6
2017-18	Georgia Southern	109th	75.9
2016-17	Georgia Southern	118th	75.5
2015-16	Georgia Southern	109th	75.9
2014-15	Georgia Southern	154th	68.1
2013-14	Georgia Southern	187th	70.7
	2023-24 2022-23 2021-22 2020-21 2019-20 2018-19 2017-18 2016-17 2015-16 2014-15	2023-24James Madison2022-23James Madison2021-22James Madison2020-21James Madison2019-20Georgia Southern2018-19Georgia Southern2017-18Georgia Southern2016-17Georgia Southern2015-16Georgia Southern2014-15Georgia Southern	2023-24James Madison11th2022-23James Madison14th2021-22James Madison68th2020-21James Madison37th2019-20Georgia Southern60th2018-19Georgia Southern15th2017-18Georgia Southern109th2016-17Georgia Southern118th2015-16Georgia Southern109th2014-15Georgia Southern154th

• Byington's teams have scored 75+ ppg in 10 of his 11 seasons as a HC • In the past six seasons, each of Byington's squad has ranked among the top-70 nationally in scoring, including four top-40 marks and three top-15 performances

• In each of his final two seasons at JMU, the Dukes ranked top-15 in scoring markgin as well (9th - 2023-24 | 1tth - 2022-23)

LAST TIME A COMMODORE...

Scored 25-29 points – Jason Edwards (26) vs. Drake, 11/24/2024 Scored 30-34 points – Jason Edwards (30) vs. TCU, 12/8/2024 Scored 35-39 points – Scotty Pippen Jr. (36) at Cincinnati, 3/4/2021 Scored 40+ points – Shan Foster (42) vs. Mississippi State, 3/5/2008

Two players scored at least 20 points

Ezra Manjon (29) and Ven-Allen Lubin (21) vs. Arkansas, 3/13/2024 **Three players scored at least 20 points** Derrick Byars (28), Shan Foster (21) and Ross Neltner (20) vs. Toledo, 12/2/2006 **Two players scored at least 30 points** Saben Lee (33) and Maxwell Evans (31) vs. LSU, 2/5/2020

Scored at least 20 points in three straight games - Tyrin Lawrence: 21 at Arkansas, 2/27/24; 21 vs. LSU, 3/2/24, 23 at Kentucky, 3/6/24

Scored 20 points in four straight games – Liam Robbins: 32 at Florida, 2/11/23; 24 at South Carolina, 2/14/23; 24 vs. Auburn, 2/18/23, 23 at LSU, 2/22/23

Scored 20 points in five straight games

Scotty Pippen Jr.: 23 at Tennessee, 2/12/22; 29 at Auburn, 2/16/22; 24 vs. Texas A&M, 2/19/22, 26 vs. Alabama, 2/22/22; 32 at Mississippi State, 2/26/2022

Scored 20 points in six straight games – Scotty Pippen Jr.: 23 at Tennessee, 2/12/22; 29 at Auburn, 2/16/22; 24 vs. Texas A&M, 2/19/22, 26 vs. Alabama, 2/22/22; 32 at Mississippi State, 2/26/2022; 29 vs. Florida, 3/1/2022

Scored 20 points in seven straight games – Scotty Pippen Jr.: 23 at Tennessee, 2/12/22; 29 at Auburn, 2/16/22; 24 vs. Texas A&M, 2/19/22, 26 vs. Alabama, 2/22/22; 32 at Missis-sippi State, 2/26/2022; 29 vs. Florida, 3/1/2022; 22 at Ole Miss, 3/5/2022

Five players scored in double figures – vs. The Citadel, 12/18/24: Jason Edwards (19), Devin McGlockton (19, AJ Hoggard (13), Jaylen Carey (12),)Tyler Nickel (11) Six players scored in double figures – vs. Florida, 2/25/23: Liam Robbins (18), Ezra Manjon (15), Tyrin Lawrence (13), Colin Smith (11), Myles Stute (11), Trey Thomas (11) Seven players scored in double figures – vs. Detroit, 12/2/2015: Damian Jones (10), Wade Baldwin IV (20), Riley LaChance (10), Nolan Cressler (14), Joe Toye (10), Matthew Fisher-Davis (12) and Josh Henderson (11)

Eight players scored in double figures – vs. Savannah State, 11/27/2018: Aaron Nesmith (20), Simisola Shittu (17), Maxwell Evans (16), Yanni Wetzell (15), Joe Toye (13), Saben Lee (11), Matt Ryan (11) and Matthew Moyer (10)

Four players with 15 or more points – at Kentucky, 1/5/2021: Scotty Pippen Jr. (18), Dylan Disu (18), Jordan Wright (18) and Myles Stute (16)

Double-Double - Devin McGlockton (14 pts, 19 reb) vs. SEMO, 11/10/24

20 points and 10 rebounds Devin McGlockton (24 pts, 13 reb) vs. UMES, 11/4/2024 30 points and 10 rebounds Jeff Roberson (30 points, 10 rebounds) at Auburn, 2/3/2018

Back-to-back 20-point, 10-rebound games – Matt Freije: vs. South Carolina (26 points, 11 rebounds) 1/28/2004 and vs. Kentucky (20 points, 11 rebounds) 1/31/2004

Double-Double in points and rebounds Devin McGlockton (14 pts, 19 reb) vs. SEMO, 11/10/24 Double-Double in points and assists Scotty Pippen Jr.: 18 points, 12 assists vs. Mississippi State, 1/9/2021 Double-Double in points and blocks Luke Kornet: 11 points, 10 blocks vs. Auburn, 1/12/2016 Double-Double in points and steals – Never

Double-Double in two Consecutive games – Devin McGlockton: vs. UMES (24 pts, 13 reb), 11/4/24; vs. SEMO (14 pts, 19 reb) 11/10/24

Double-Double in three consecutive games – Jeff Roberson: vs. Austin Peay (13 points, 10 rebounds), 11/10/2017; at Belmont (13 points, 12 rebounds), 11/13/2017; vs. UNC Asheville (17 points, 12 rebounds), 11/17/2017

Two players record a double-double – Devin McGlockton (24 pts, 13 reb) and Jaylen Carey (13 pts, 10 reb) vs. UMES, 11/4/2024

Triple-Double – Luke Kornet (11 points, 11 rebounds, 10 blocks) vs. Auburn, 1/12/2016 Made 10 field goals in a game –Devin McGlockton (10) vs. UMES, 11/4/2024 Made 16 field goals in a game – Shan Foster vs. Mississippi State, 3/5/2008

Attempted 20 field goals in a game - Scotty Pippen Jr. (21) at Xavier, 3/22/2022

Made 6 3-pointers in a game – Tyler Nickel vs. Seton Hall, 11/22/2024 Made 7 3-pointers in a game – Myles Stute at Texas A&M, 1/28/2023 Made 8 3-pointers in a game – Scotty Pippen Jr. at SMU, 12/4/2021 Made 9 3-pointers in a game – Shan Foster vs. Mississippi State, 3/5/2008

Attempted 10 3-pointers in a game – Jason Edwards (10) vs. UMES, 11/4/2024 Attempted 14 3-pointers in a game – Myles Stute at Texas A&M, 1/28/2023 Attempted 15 3-pointers in a game – John Jenkins (16) vs. Oregon, 11/11/2011

Made 10-14 free throws in a game – Ezra Manjon (12) vs. UNCG, 11/14/2023 Made 15-19 free throws in a game – Liam Robbins (17) vs. Auburn, 2/18/2023 Attempted 20+ free throws in a game – Liam Robbins (20) vs. Auburn, 2/18/2023

10-14 rebounds in a game – Devin McGlockton (13) & Jaylen Carey (10) vs. UMES, 11/4/2024
15 rebounds in a game – Dylan Disu (15) at Alabama, 2/20/2021
16 rebounds in a game – Dylan Disu (16) vs. Kentucky, 2/17/2021
19 rebounds in a game – Devin McGlockton (19) vs. SEMO, 11/10/2024

At least 10 rebounds in three consecutive games – Dylan Disu: 10 vs. Auburn, 2/9/2021; 10 at Mississippi State, 2/13/2021; 16 vs. Kentucky, 2/17/2021 At least 10 rebounds in four consecutive games – Dylan Disu: 10 vs. Auburn, 2/9/2021; 10 at Mississippi State, 2/13/2021; 16 vs. Kentucky, 2/17/2021, 15 at Alabama, 2/20/2021

8 assists - AJ Hoggard (8) vs. The Citadel, 12/18/2024
9 assists - Ezra Manjon (9) vs. Kentucky, 2/6/2023
10 assists - Scotty Pippen Jr. (12) vs. Mississippi State, 1/9/2021
11 assists - Scotty Pippen Jr. (12) vs. Mississippi State, 1/9/2021
12 assists - Scotty Pippen Jr. (12) vs. Mississippi State, 1/9/2021
13 assists - Mario Moore (13) vs. Arkansas, 2/19/2005
14 assists - Billy McCaffrey (14) vs. Kentucky, 1/13/1993

5 or more assists in five consecutive games - Ezra Manjon
7 vs. Ole Miss, 2/4/2023; 5 vs. Tennessee, 2/8/2023; 8 at Florida, 2/11/2023;
6 at South Carolina, 2/14/2023; 5 vs. Auburn, 2/18/2023
8 or more assists in two consecutive games
Scotty Pippen: 8 at Kentucky, 1/5/2021; 12 vs. Mississippi State, 1/9/2021

4 blocked shots - Devin McGlockton vs. SEMO, 11/10/2024
5 blocked shots - Liam Robbins vs. Florida, 2/25/2023
6 blocked shots - Liam Robbins vs. South Carolia, 1/3/2023
8 blocked shots - Liam Robbins vs. Fresno State, 11/24/2022
9 blocked shots - Liam Robbins at LSU, 2/22/2023
10 blocked shots - Luke Kornet vs. Auburn, 1/12/2016

5 steals - Chris Mañon vs. The Citadel, 12/18/2024 6 steals - Scotty Pippen Jr vs. Alabama, 2/22/2022 8 steals - James Strong vs. Morehead State, 11/24/1998

Played every minute – Saben Lee vs Texas A&M, 3/13/19 Played more than 40 minutes – Scotty Pippen Jr. (43), vs. Dayton, 3/20/2022

All 5 starters played 40 minutes – Steve Tchiengang (40), Brad Tinsley (40), Lance Goulbourne (41), Jeffery Taylor (41) and John Jenkins (41), at Louisville, 12/2/2011

Technical foul – Jaylen Carey vs. Seton Hall, 11/22/2024 Ejection – Ezra Manjon vs. Arkansas, 1/14/2023 Three fouled out – Saben Lee, Clevon Brown, Djery Baptiste vs. Tennessee, 1/9/2018

LAST TIME VANDERBILT...

Team started game with opponent technical foul - Furman bench, 12/22/2008

Scored 100 or more points - 105 vs. The Citadel, 12/18/2024 (W, 105-53) Scored 100 or more points in an SEC game - 102 at Ole Miss, 2/16/2012 (W, 102-76) Scored 110 or more points - 120 vs. Savannah State, 11/27/2018 (W, 120-85) Scored 110 or more points in an SEC game - 111 vs. Alabama, 2/21/1972 (W, 111-91) Scored 120 or more points - 120 vs. Savannah State, 11/27/2018 (W, 120-85) Scored 120 or more points - 120 vs. Savannah State, 11/27/2018 (W, 120-85) Scored 120 or more points in an SEC game - 130 vs. Ole Miss, 12/22/1970 (W, 130-112) Scored 130 or more points - 130 vs. Ole Miss, 12/22/1970 (W, 130-112)

Scored between 41-50 points – 48 at Florida, 1/22/2022 (L, 42-61) Scored 40 points or fewer – 37 vs. VCU, 11/17/21 (L, 37-48) $\,$

Scored 20 or fewer points in half - 20 (first) at Florida, 2/24/2024 (L, 64-77)

Scored 90 or more points in three consecutive games – 95 vs. Bradley, 11/24/2007 (W, 95-86); 91 vs. South Alabama, 11/29/2007 (W, 91-88); 92 vs. Georgia Tech, 12/1/2007 (W, 92-79)

Scored 100 points in two consecutive games – 111 vs. North Alabama, 12/20/1980 (W, 111-79) and 111 vs. Memphis, 12/23/1980 (W, 111-96) Scored 100 points in three consecutive games – Never

Scored 100 points in consecutive SEC games – 104 vs. LSU 2/19/1972, (W, 104-83) and 111 vs. Alabama 2/21/1972, (W, 111-91)

Won by 60 or more – 71 vs. Union (Tenn.) (W, 95-24), 1911-12 Won game by 50 or more – 52 vs. The Citadel (W, 105-53) 12/18/2024

Lost by 25 or more - 35 at Tennessee (L, 53-88), 2/17/2024

Game decided by one point – vs. Florida (W, 79-78), 3/9/2024 Two consecutive games decided by one point – at South Carolina (L, 70-71) 1/7/1998 and vs. Tennessee, (W, 80-79) 1/10/1998) Three consecutive games decided by one point – Never

Shot 60 percent or better - .604 vs. Austin Peay, 12/21/2024 (W, 85-55) Shot less than 30 percent from the field - .268 at Auburn, 1/31/2024 (L, 54-81)

Shot 60 percent or better from 3 - .643 vs. Purdue, 12/13/14 (W, 81-71)

Shot 90 percent or better from free throw line (min. 10 att.) .950, vs. Florida (19-20), 3/9/2024 Shot less than 50 percent from free throw line .300, at South Carolina (3-10), 2/10/2024

Attempted five or fewer free throws – 3 at Texas A&M, 1/31/2017 Attempted 30-39 free throws – 32 (23-32) at Arkansas, 2/27/2024 Attempted 40+ free throws – 45 (31-45) vs. Alabama, 3/10/2022

Made 30 free throws - 31 vs. Alabama, 3/10/2022

Made 15 3s – 16 vs. Jackson State, 11/16/2024 Made 0 3s – 0-for-25 vs. Tennessee, 1/18/2020

Had 20 turnovers – 21 vs. Tennessee, 1/18/2022 Had 1 or fewer turnovers – 1 vs. UMES, 11/4/2024

Had 10 blocks - 11 vs. Jackson State, 11/16/2024

Had 10-14 steals – 12 vs. TCU, 12/8/2024 Had 15+ steals – 15 vs. The Citadel, 12/18/2024

Won in overtime – vs. South Carolina, 1/3/2023 (W, 84-79) Lost in overtime – vs. Temple, 12/7/2021 (L, 72-68) Played two overtimes – vs. Yale, 1/3/2015 (W, 79-74) Played three overtimes – at Ole Miss, 2/17/1982 (L, 51-48) Played four overtimes – at Ole Miss, 2/17/1982 (L, 51-48) Played consecutive overtime games vs. Xavier, 11/28/2011 & at Louisville, 12/2/2011

OPPONENT

Scored 90 or more points at Memorial Gym – 109, Kentucky 2/6/2024 (L, 77-109) Scored 100 or more points – 109, Kentucky 2/6/2024 (L, 77-109) Scored 110 or more points – 120, Kentucky 2/7/1996 (L, 81-120) Scored 120 or more points – 120, Kentucky 2/7/1996 (L, 81-120)

Scored between 40-49 points – 43, Morehead State, 11/18/22 (W, 76-43) Scored fewer than 40 points – 36, Mississippi Valley State, 11/29/21 (W, 75-36)

Shot 60 percent or better – .608, Mississippi State, 1/9/2021 (L, 81-84) Shot less than 30 percent – .286, Alabama A&M,12/2/2023 (W, 78-59)

Shot 60 percent or better from 3 – .667 (6-9), Kentucky, 2/11/2020 Shot less than 15 percent from 3 – .105 (2-19), Austin Peay, 12/18/2024

Held to one 3 - Southeastern Louisiana, 12/30/2022 (W, 12/30/2022) Held without a 3 - Nebraska, 11/18/2010 (W, 59-49)

Shot 90 percent or better from free throw line – .929, Florida, 3/9/2024 (W, 79-78) Shot less than 50 percent from free throw line – .471, The Citadel, 12/18/2024 (W, 105-52)

Attempted zero free throws – TCU, 1/27/2018 Attempted five or fewer free throws – vs. Kentucky (2), 1/24/2023 Attempted 35 free throws – at Memphis (35), 12/23/2023 Attempted 40 free throws – Mississippi State (42), 2/12/2007 Attempted 45 or more free throws – South Carolina (49), 1/28/2009


Made 0 free throws – TCU, 1/27/2018 Made 30 free throws – South Carolina (32), 1/28/2009

Made 15 3s – 15, Kentucky, 2/6/2024 Attempted 30 or more 3s – vs Alabama (34), 3/10/2022

Had 20 or more turnovers - The Citadel (20), 12/18/2024

LAST TIME OUT

vc	ад				12	A /21/24 Me	moria	al Gym	eay nasiur rbit vs	n (Var	iderb	it), Na		e, Tenr		Officia	als: Vi	adimir 1	/oyard-	Tadal, Ch	Atter	ndance: s, Devyn
Austi	n Peay - 55		Re	cord: 4																		
				FG	3P	FT		bou		For		ΤР	AS	то	ST		cks	+/-			ng By P	
-	Name		Min	M-A	M-A	M-A	-		тот		FD		-		-	BS	BA		1 st	FG%	8-29	27.6
0	Tate McCubb	in F		3-8	2-4	2-2	2	4	6	4	1	10	0	2	2	0	1	-20		3PT%	1-11	9.1
1	Sai Witt	F	25:34	3-9	0-0	1-4	3	3	6	3	3	7	2	0	0	1	3	-18		FT%	3-4	75
3	Isaac Haney	G		1-3	0-2	2-3	0	2	2	0	1	4	0	3	1	0	0	-25	2 nd	FG%	11-31	35.5
4	LJ Thomas	G		6-17	0-4	8-11	0	4	4	3	7	20	3	2	1	0	2	-29		3PT%	1-8	12.5
10	Terrell Gaines	s G		1-6	0-3	2-2	1	1	2	4	1	4	0	0	2	0	0	-6		FT%	12-18	66.7
6	Daniel Loos		14:32	2-3	0-0	0-0	1	1	2	4	0	4	0	3	1	0	0	-17	GM	FG%	19-60	31.7
20	Quan Lax		14:57	1-4	0-2	0-0	0	0	0	3	1	2	2	1	1	0	0	-16		3PT%	2-19	10.5
	Anton Brooks		04:01	0-0	0-0	0-0	0	0	0	0	0	0	0	2	0	0	0	3		FT%	15-22	68.2
2	Tekao Carper		17:40	1-7	0-4	0-0	2	1	3	2	0	2	0	0	1	0	0	-17		Dead	Ball Reb	ounds: 3
14	Darius Dawso	on	03:12	1-1	0-0	0-0	0	0	0	0	0	2	1	0	0	0	0	2				
7	Akili Evans		04:51	0-1	0-0	0-0	0	0	0	0	0	0	0	0	0	0	1	-8				
5	Javar Daniel		02:13	0-1	0-0	0-0	0	1	1	0	0	0	1	0	0	0	0	1				
Tear					_		2	1	3			0		1								
Tota	als			19-60	2-19	15-22	11	18	29	23	14	55	9	14	9	1	7	-30				
													Te	chn	ical	Foul	Is::N	ONE				
/and	erbilt - 85		Re	cord: 1	1-1																	
				FG	3P	FT	Re	ebou	nds	Fo	uls	70		70		Blo	ocks			Shootin	ng By P	eriod
NO.	Name		Min	FG M-A	3P M-A	FT M-A		bou DR	nds тот	Fo PF	uls FD	ΤР	AS	то	ST	BIC BS	BA	+/-	1 st	Shootii FG%	ng By P 18-29	
NO. 5	. Name Tyler Nickel	F								-		TP	AS 1	TO	ST			+/- 14	1 st		~ .	62.1
			18:03	M-A	M-A	M-A	OR	DR	тот	PF	FD		-	-	-	BS	ва		1 st	FG%	18-29	62.1 60.0
5	Tyler Nickel	ckton F	18:03 18:51	M-A 3-8	M-A	M-A 5-5	OR 0	DR 0	тот 0	PF 1	FD 3	12	1	1	1	BS 0	ва 0	14		FG% 3PT%	18-29 6-10	62.1 60.0 55.6
5 99	Tyler Nickel Devin McGloo	ckton F	18:03 18:51 16:21	M-A 3-8 4-7	M-A 1-5 1-3	M-A 5-5 2-4	0R 0 3	DR 0 6	тот 0 9	PF 1 2	FD 3 3	12 11	1	1 3	1	вs 0 2	ва 0 0	14 9		FG% 3PT% FT%	18-29 6-10 5-9	62.1 60.0 55.6 57.9
5 99 4	Tyler Nickel Devin McGloo Grant Huffma	ckton F in G	18:03 18:51 16:21 23:43	M-A 3-8 4-7 1-3	M-A 1-5 1-3 0-1	M-A 5-5 2-4 0-0	0R 0 3 0	DR 0 6 1	тот 0 9 1	PF 1 2 2	FD 3 3 0	12 11 2	1 1 2	1 3 1	1 1 0	BS 0 2 1	BA 0 0	14 9 2		FG% 3PT% FT% FG%	18-29 6-10 5-9 11-19	62.1 60.0 55.6 57.9 25.0
5 99 4 11	Tyler Nickel Devin McGloo Grant Huffma A.J. Hoggard	ckton F In G G G	18:03 18:51 16:21 23:43	M-A 3-8 4-7 1-3 3-3	M-A 1-5 1-3 0-1 3-3	M-A 5-5 2-4 0-0 0-1	0R 0 3 0 0	DR 0 6 1 4	тот 0 9 1 4	PF 1 2 2 2	FD 3 3 0 3	12 11 2 9	1 1 2 2	1 3 1 4	1 1 0 0	BS 0 2 1 0	BA 0 0 0	14 9 2 16	2 nd	FG% 3PT% FT% FG% 3PT%	18-29 6-10 5-9 11-19 2-8	62.1 60.0 55.6 57.9 25.0 77.8
5 99 4 11 30	Tyler Nickel Devin McGloo Grant Huffma A.J. Hoggard Chris Manon	ckton F In G G G	18:03 18:51 16:21 23:43 22:22	M-A 3-8 4-7 1-3 3-3 3-3	M-A 1-5 1-3 0-1 3-3 0-0	M-A 5-5 2-4 0-0 0-1 2-2	0R 0 3 0 0 2	DR 0 6 1 4 6	тот 0 9 1 4 8	PF 1 2 2 3	FD 3 3 0 3 2	12 11 2 9 8	1 1 2 2 1	1 3 1 4 1	1 1 0 0 3	BS 0 2 1 0 3	BA 0 0 0 0 0	14 9 2 16 16	2 nd	FG% 3PT% FT% FG% 3PT% FT%	18-29 6-10 5-9 11-19 2-8 14-18	62.1 60.0 55.6 57.9 25.0 77.8 60.4
5 99 4 11 30 1 2	Tyler Nickel Devin McGloo Grant Huffma A.J. Hoggard Chris Manon Jason Edward	ckton F In G G G	18:03 18:51 16:21 23:43 22:22 20:45	M-A 3-8 4-7 1-3 3-3 3-3 5-8	M-A 1-5 1-3 0-1 3-3 0-0 1-3	M-A 5-5 2-4 0-0 0-1 2-2 5-8	0R 0 3 0 2 0 2	DR 0 6 1 4 6 2	TOT 0 9 1 4 8 2	PF 1 2 2 3 2 3	FD 3 3 0 3 2 7	12 11 2 9 8 16	1 1 2 2 1 0	1 3 1 4 1 2	1 1 0 0 3 1	BS 0 2 1 0 3 0	BA 0 0 0 0 0 0 0	14 9 2 16 16 26	2 nd	FG% 3PT% FT% FG% 3PT% FT% FG%	18-29 6-10 5-9 11-19 2-8 14-18 29-48	62.11 60.01 55.61 57.91 25.01 77.81 60.41 44.41
5 99 4 11 30 1 2	Tyler Nickel Devin McGloo Grant Huffma A.J. Hoggard Chris Manon Jason Edward MJ Collins	ckton F In G G G	18:03 18:51 16:21 23:43 22:22 20:45 24:01	M-A 3-8 4-7 1-3 3-3 3-3 5-8 3-5	M-A 1-5 1-3 0-1 3-3 0-0 1-3 2-2	M-A 5-5 2-4 0-0 0-1 2-2 5-8 1-2	0 0 3 0 2 0 0 0 0	DR 0 6 1 4 6 2 2	TOT 0 9 1 4 8 2 2	PF 1 2 2 2 3 2 1	FD 3 3 0 3 2 7 1	12 11 2 9 8 16 9	1 1 2 1 0 2	1 3 1 4 1 2 1	1 1 0 3 1 1	BS 0 2 1 0 3 0 0 0	BA 0 0 0 0 0 0 0 1	14 9 2 16 16 26 29	2 nd	FG% 3PT% FT% 5G% 3PT% FG% 3PT% FT%	18-29 6-10 5-9 11-19 2-8 14-18 29-48 8-18	62.11 60.01 55.61 57.91 25.01 77.81 60.41 44.41 70.41
5 99 4 11 30 1 2 22	Tyler Nickel Devin McGloo Grant Huffma A.J. Hoggard Chris Manon Jason Edward MJ Collins Jaylen Carey	ckton F n G G ds	18:03 18:51 16:21 23:43 22:22 20:45 24:01 22:00	M-A 3-8 4-7 1-3 3-3 3-3 3-3 5-8 3-5 4-6	M-A 1-5 1-3 0-1 3-3 0-0 1-3 2-2 0-0	M-A 5-5 2-4 0-0 0-1 2-2 5-8 1-2 1-1	0R 0 3 0 2 0 0 0 0 0 0	DR 0 6 1 4 6 2 2 7	TOT 0 9 1 4 8 2 2 7	PF 1 2 2 2 3 2 1 1 1	FD 3 3 0 3 2 7 1 1	12 11 2 9 8 16 9 9	1 1 2 1 0 2 4	1 3 1 4 1 2 1 2	1 1 0 3 1 1 0	BS 0 2 1 0 3 0 0 0 1	BA 0 0 0 0 0 0 1 0	14 9 2 16 16 26 29 24	2 nd	FG% 3PT% FT% 5G% 3PT% FG% 3PT% FT%	18-29 6-10 5-9 11-19 2-8 14-18 29-48 8-18 19-27	62.11 60.01 55.61 57.91 25.01 77.81 60.41 44.41 70.41
5 99 4 11 30 1 2 22 3	Tyler Nickel Devin McGloo Grant Huffma A.J. Hoggard Chris Manon Jason Edward MJ Collins Jaylen Carey Tyler Tanner	ckton F in G G ds "Roberts	18:03 18:51 16:21 23:43 22:22 20:45 24:01 22:00 19:21	M-A 3-8 4-7 1-3 3-3 3-3 5-8 3-5 4-6 2-4	M-A 1-5 1-3 0-1 3-3 0-0 1-3 2-2 0-0 0-1	M-A 5-5 2-4 0-0 0-1 2-2 5-8 1-2 1-1 2-2	0R 0 3 0 2 0 0 0 0 0 1	DR 0 6 1 4 6 2 2 7 3	TOT 0 9 1 4 8 2 2 7 4	PF 1 2 2 3 2 1 1 0	FD 3 3 0 3 2 7 1 1 2	12 11 2 9 8 16 9 9 9 6	1 1 2 1 0 2 4 5	1 3 1 4 1 2 1 2 0	1 1 0 3 1 1 0 1	BS 0 2 1 0 3 0 0 1 0	BA 0 0 0 0 0 0 1 0 0	14 9 2 16 16 26 29 24 24	2 nd	FG% 3PT% FT% 5G% 3PT% FG% 3PT% FT%	18-29 6-10 5-9 11-19 2-8 14-18 29-48 8-18 19-27	62.11 60.01 55.61 57.91 25.01 77.81 60.41 44.41 70.41
5 99 4 11 30 1 2 22 3 24	Tyler Nickel Devin McGloo Grant Huffma A.J. Hoggard Chris Manon Jason Edward MJ Collins Jaylen Carey Tyler Tanner JaQualon "JQ	ckton F n G G ds 2" Roberts ns	18:03 18:51 16:21 23:43 22:22 20:45 24:01 22:00 19:21 03:54	M-A 3-8 4-7 1-3 3-3 3-3 5-8 3-5 4-6 2-4 0-0	M-A 1-5 1-3 0-1 3-3 0-0 1-3 2-2 0-0 0-1 0-0	M-A 5-5 2-4 0-0 0-1 2-2 5-8 1-2 1-1 2-2 0-0	0R 0 3 0 0 2 0 0 0 0 0 1 0	DR 0 6 1 4 6 2 2 7 3 0	TOT 0 9 1 4 8 2 2 7 4 0	PF 1 2 2 2 3 2 1 1 0 0	FD 3 3 0 3 2 7 1 1 2 0	12 11 2 9 8 16 9 9 6 0	1 1 2 1 0 2 4 5 0	1 3 1 4 1 2 1 2 0 0	1 1 0 3 1 1 0 1 0	BS 0 2 1 0 3 0 0 0 1 0 0 0	BA 0 0 0 0 0 0 1 0 0 0 0 0	14 9 2 16 16 26 29 24 24 24 -2	2 nd	FG% 3PT% FT% 5G% 3PT% FG% 3PT% FT%	18-29 6-10 5-9 11-19 2-8 14-18 29-48 8-18 19-27	62.11 60.01 55.61 57.91 25.01 77.81 60.41 44.41 70.41
5 99 4 11 30 1 2 22 3 24 10 21	Tyler Nickel Devin McGloo Grant Huffma A.J. Hoggard Chris Manon Jason Edward MJ Collins Jaylen Carey Tyler Tanner JaQualon "JQ Jordan Willian	ckton F n G G ds 2" Roberts ns h	18:03 18:51 16:21 23:43 22:22 20:45 24:01 22:00 19:21 03:54 03:09	M-A 3-8 4-7 1-3 3-3 3-3 5-8 3-5 4-6 2-4 0-0 1-1	M-A 1-5 1-3 0-1 3-3 0-0 1-3 2-2 0-0 0-1 0-0 0-1 0-0 0-1 0-0	M-A 5-5 2-4 0-0 0-1 2-2 5-8 1-2 1-1 2-2 0-0 1-2	OR 0 3 0 2 0 0 0 0 0 1 0 0 0	DR 0 6 1 4 6 2 2 7 3 0 0	TOT 0 9 1 4 8 2 2 7 4 0 0	PF 1 2 2 3 2 1 1 0 0 0	FD 3 3 0 3 2 7 1 1 2 0 1	12 11 2 9 8 16 9 9 6 0 3	1 1 2 1 0 2 4 5 0 0	1 3 1 4 1 2 1 2 0 0 1	1 1 0 3 1 1 0 1 0 0	BS 0 2 1 0 3 0 0 0 1 0 0 0 0 0	BA 0 0 0 0 0 0 1 0 0 0 0 0 0 0	14 9 2 16 16 26 29 24 24 -2 -3	2 nd	FG% 3PT% FT% 5G% 3PT% FG% 3PT% FT%	18-29 6-10 5-9 11-19 2-8 14-18 29-48 8-18 19-27	62.1 60.0 55.6 57.9 25.0 77.8 60.4 44.4 70.4
5 99 4 11 30 1 22 3 24 10 21 5	Tyler Nickel Devin McGloc Grant Huffma A.J. Hoggard Chris Manon Jason Edwarc MJ Collins Jaylen Carey Tyler Tanner JaQualon "JQ Jordan Willian Hollman Smitl	ckton F n G G ds 2" Roberts ns h	18:03 18:51 16:21 23:43 22:22 20:45 24:01 22:00 19:21 03:54 03:09 02:05	M-A 3-8 4-7 1-3 3-3 3-3 3-3 5-8 3-5 4-6 2-4 0-0 1-1 0-0	M-A 1-5 1-3 0-1 3-3 0-0 1-3 2-2 0-0 0-1 0-0 0-1 0-0 0-1 0-0 0-1 0-0 0-1 0-0 0-1	M-A 5-5 2-4 0-0 0-1 2-2 5-8 1-2 1-1 2-2 0-0 1-2 0-0 1-2 0-0	OR 0 3 0 2 0 0 2 0 0 0 0 1 0 0 0 0 0 0 0 0 0 0	DR 0 6 1 4 6 2 2 7 3 0 0 0 1	TOT 0 9 1 4 8 2 2 7 4 0 0 1 1	PF 1 2 2 2 3 2 1 1 1 0 0 0 0 0	FD 3 3 0 3 2 7 1 1 2 0 1 0 1 0	12 11 2 9 8 16 9 9 9 6 0 3 0	1 1 2 1 0 2 4 5 0 0 0 0	1 3 1 4 1 2 1 2 0 0 0 1 0	1 1 0 3 1 1 1 0 1 0 0 0 0 0	BS 0 2 1 0 3 0 0 1 0 0 0 0 0 0 0	BA 0 0 0 0 0 0 0 1 0 0 0 0 0 0 0 0 0 0	14 9 2 16 16 26 29 24 24 -2 -3 0	2 nd	FG% 3PT% FT% 5G% 3PT% FG% 3PT% FT%	18-29 6-10 5-9 11-19 2-8 14-18 29-48 8-18 19-27	62.1 60.0 55.6 57.9 25.0 77.8 60.4 44.4 70.4
5 99 4 11 30 1 22 3 24 10 21 5	Tyler Nickel Devin McGloc Grant Huffma A.J. Hoggard Chris Manon Jason Edward MJ Collins Jaylen Carey Tyler Tanner JaQualon "JQ Jordan Willian Hollman Smitl Coleson Mess	ckton F n G G ds 2" Roberts ns h ser	18:03 18:51 16:21 23:43 22:22 20:45 24:01 22:00 19:21 03:54 03:09 02:05 02:13	M-A 3-8 4-7 1-3 3-3 5-8 3-5 4-6 2-4 0-0 1-1 0-0 0-0	M-A 1-5 1-3 0-1 3-3 0-0 1-3 2-2 0-0 0-1 0-0 0-1 0-0 0-0 0-0 0-0 0-0 0-0	M-A 5-5 2-4 0-0 0-1 2-2 5-8 1-2 1-1 2-2 0-0 1-2 0-0 1-2 0-0 0-0 0-0	OR 0 3 0 0 2 0 0 0 0 0 0 0 1 0 0 0 0 0 0 0 0 0	DR 0 6 1 4 6 2 2 2 7 3 0 0 0 1 0	TOT 0 9 1 4 8 2 2 7 4 0 0 1 0 1 0	PF 1 2 2 2 3 2 1 1 1 0 0 0 0 0 0 0	FD 3 3 0 3 2 7 1 1 2 0 1 0 0 0 0	12 11 2 9 8 16 9 9 9 6 0 3 0 0 0	1 1 2 2 1 0 2 4 5 0 0 0 0 0 0 0	1 3 1 4 1 2 1 2 0 0 0 1 0 0 0 1 0 0 0	1 1 0 3 1 1 1 0 1 0 0 0 0 0 0	BS 0 2 1 0 3 0 0 0 1 0 0 0 0 0 0 0 0 0 0	BA 0 0 0 0 0 0 0 0 0 0 0 0 0 0 0 0 0 0 0	14 9 2 16 16 26 29 24 24 -2 -3 0 -1	2 nd	FG% 3PT% FT% 5G% 3PT% FG% 3PT% FT%	18-29 6-10 5-9 11-19 2-8 14-18 29-48 8-18 19-27	62.11 60.01 55.61 57.91 25.01 77.81 60.41 44.41 70.41
5 99 4 11 30 1 2 22 3 24 10 21 15 25	Tyler Nickel Devin McGloc Grant Huffma A.J. Hoggard Chris Manon Jason Edward MJ Collins Jaylen Carey Tyler Tanner JaQualon "JO Jordan Willian Hollman Smitl Coleson Mess Miles Keeffe Graham Calto	ckton F n G G ds 2" Roberts ns h ser	18:03 18:51 16:21 23:43 22:22 20:45 24:01 22:00 19:21 03:54 03:09 02:05 02:13 02:08	M-A 3-8 4-7 1-3 3-3 5-8 3-5 4-6 2-4 0-0 1-1 0-0 0-0 0-0 0-0	M-A 1-5 1-3 0-1 3-3 0-0 1-3 2-2 0-0 0-1 0-0 0-1 0-0 0-0 0-0 0-0 0-0 0-0 0-0 0-0 0-0	M-A 5-5 2-4 0-0 0-1 2-2 5-8 1-2 1-1 2-2 0-0 1-2 0-0 1-2 0-0 0-0 0-0 0-0	0R 0 3 0 0 2 0 0 0 0 0 0 0 0 0 0 0 0 0 0 0	DR 0 6 1 4 6 2 2 7 3 0 0 0 1 0 0 1 0 0	TOT 0 9 1 4 8 2 2 7 4 0 0 1 0 0 1 0 0 0	PF 1 2 2 3 2 1 1 1 0 0 0 0 0 0 0 0 0 0	FD 3 3 0 3 2 7 1 1 2 0 1 0 0 0 0 0	12 11 2 9 8 16 9 9 6 0 3 0 0 0 0 0 0	1 1 2 2 1 0 2 4 5 0 0 0 0 0 0 0 0 0	1 3 1 4 1 2 1 2 0 0 0 1 2 0 0 1 0 1 0 1	1 1 0 3 1 1 1 0 0 0 0 0 0 0 0 0	BS 0 2 1 0 3 0 0 0 0 0 0 0 0 0 0 0 0 0 0 0 0	BA 0 0 0 0 0 0 0 0 0 0 0 0 0 0 0 0 0 0 0	14 9 2 16 16 29 24 24 24 -2 -3 0 -1 -2	2 nd	FG% 3PT% FT% 5G% 3PT% FG% 3PT% FT%	18-29 6-10 5-9 11-19 2-8 14-18 29-48 8-18 19-27	62.19 60.09 55.69 25.09 77.89 60.49 44.49 70.49
5 99 4 11 30 1 2 22 3 24 10 21 15 25 7 Tear	Tyler Nickel Devin McGloc Grant Huffma A.J. Hoggard Chris Manon Jason Edware MJ Collins Jaylen Carey Tyler Tanner JaQualon "JQ Jordan Willian Hollman Smitl Coleson Mess Miles Keeffe Graham Caltor n	ckton F n G G ds 2" Roberts ns h ser	18:03 18:51 16:21 23:43 22:22 20:45 24:01 22:00 19:21 03:54 03:09 02:05 02:13 02:08	M-A 3-8 4-7 1-3 3-3 5-8 3-5 4-6 2-4 0-0 1-1 0-0 0-0 0-0 0-0 0-0 0-0	M-A 1-5 1-3 0-1 3-3 0-0 1-3 2-2 0-0 0-1 0-0 0-1 0-0 0-1 0-0 0-1 0-0 0-1 0-0 0-0 0-0 0-0 0-0 0-0 0-0 0-0	M-A 5-5 2-4 0-0 0-1 2-2 5-8 1-2 1-1 2-2 0-0 1-2 0-0 1-2 0-0 0-0 0-0 0-0	0R 0 3 0 2 0 0 2 0 0 0 0 0 0 0 0 0 0 0 0 0	DR 0 6 1 4 6 2 2 2 7 3 0 0 0 1 0 0 1 1 0 0 1	TOT 0 9 1 4 8 2 7 4 0 0 1 0 1 0 1 1	PF 1 2 2 3 2 1 1 0 0 0 0 0 0 0 0 0 0 0 0 0 0 0 0 0	FD 3 3 0 3 2 7 1 2 0 1 0 0 0 0 0 0 0	12 11 2 9 8 16 9 9 6 0 3 0 0 0 0 0 0 0 0 0	1 1 2 2 1 0 2 4 5 0 0 0 0 0 0 0 0 0 0	1 3 1 4 1 2 1 2 0 0 0 1 2 0 0 1 0 0 1 0 0 1 0 0	1 1 0 3 1 1 1 0 1 0 0 0 0 0 0 0 0 0	BS 0 2 1 0 3 0 0 0 0 0 0 0 0 0 0 0 0 0 0 0 0	BA 0 0 0 0 0 0 0 0 0 0 0 0 0 0 0 0 0 0 0	14 9 2 16 16 29 24 24 -2 -3 0 -1 -2 -2	2 nd	FG% 3PT% FT% 5G% 3PT% FG% 3PT% FT%	18-29 6-10 5-9 11-19 2-8 14-18 29-48 8-18 19-27	62.11 60.01 55.61 57.91 25.01 77.81 60.41 44.41 70.41
5 99 4 11 30 1 2 22 3 24 10 21 15 25 7	Tyler Nickel Devin McGloc Grant Huffma A.J. Hoggard Chris Manon Jason Edware MJ Collins Jaylen Carey Tyler Tanner JaQualon "JQ Jordan Willian Hollman Smitl Coleson Mess Miles Keeffe Graham Caltor n	ckton F n G G ds 2" Roberts ns h ser	18:03 18:51 16:21 23:43 22:22 20:45 24:01 22:00 19:21 03:54 03:09 02:05 02:13 02:08	M-A 3-8 4-7 1-3 3-3 5-8 3-5 4-6 2-4 0-0 1-1 0-0 0-0 0-0 0-0	M-A 1-5 1-3 0-1 3-3 0-0 1-3 2-2 0-0 0-1 0-0 0-1 0-0 0-1 0-0 0-1 0-0 0-1 0-0 0-0 0-0 0-0 0-0 0-0 0-0 0-0	M-A 5-5 2-4 0-0 0-1 2-2 5-8 1-2 1-1 2-2 0-0 1-2 0-0 1-2 0-0 0-0 0-0 0-0	0R 0 3 0 2 0 0 2 0 0 0 0 1 0 0 0 0 0 0 0 0 0 0	DR 0 6 1 4 6 2 2 7 3 0 0 0 1 0 0 1 0 1	TOT 0 9 1 4 8 2 2 7 4 0 0 1 0 0 1 0 1 1	PF 1 2 2 3 2 1 1 0 0 0 0 0 0 0 0 0 0 0 0 0 0 0 0 0	FD 3 3 0 3 2 7 1 1 2 0 1 0 0 0 0 0	12 11 2 9 8 16 9 9 6 0 3 0 0 0 0 0 0 0 0	1 1 2 2 1 0 2 4 5 0 0 0 0 0 0 0 0 0 0 1 8	1 3 1 4 1 2 1 2 0 0 1 2 0 0 1 0 0 1 0 0 1 0 0 1 7 7	1 1 0 3 1 1 0 0 0 0 0 0 0 0 0 0 8	BS 0 2 1 0 3 0 0 0 0 0 0 0 0 0 0 0 0 0 7	BA 0 0 0 0 0 0 0 0 0 0 0 0 0 0 0 0 0 0 0	14 9 2 16 16 26 29 24 24 -2 -3 0 -1 -2 -2 30	2 nd	FG% 3PT% FT% 5G% 3PT% FG% 3PT% FT%	18-29 6-10 5-9 11-19 2-8 14-18 29-48 8-18 19-27	62.11 60.01 55.61 57.91 25.01 77.81 60.41 44.41 70.41
5 99 4 11 30 1 2 22 3 24 10 21 15 25 7 Tear	Tyler Nickel Devin McGloc Grant Huffma A.J. Hoggard Chris Manon Jason Edware MJ Collins Jaylen Carey Tyler Tanner JaQualon "JQ Jordan Willian Hollman Smitl Coleson Mess Miles Keeffe Graham Caltor n	ckton F in G G ds tas * Roberts ns h ser on	18:03 18:51 16:21 23:43 22:22 20:45 24:01 22:00 19:21 03:54 03:09 02:05 02:13 02:08 01:04	M-A 3-8 4-7 1-3 3-3 3-3 5-8 3-5 4-6 2-4 0-0 1-1 0-0 0-0 0-0 0-0 29-48	M-A 1-5 1-3 0-1 3-3 0-0 1-3 2-2 0-0 0-1 0-0 0-1 0-0 0-1 0-0 0-1 0-0 0-1 0-0 0-0 0-0 0-0 0-0 0-0 0-0 0-0	M-A 5-5 2-4 0-0 0-1 2-2 5-8 1-2 1-1 2-2 0-0 1-2 0-0 1-2 0-0 0-0 0-0 0-0	0R 0 3 0 2 0 0 2 0 0 0 0 0 0 0 0 0 0 0 0 0	DR 0 6 1 4 6 2 2 2 7 3 0 0 0 1 0 0 1 1 0 0 1	TOT 0 9 1 4 8 2 7 4 0 0 1 0 1 0 1 1	PF 1 2 2 3 2 1 1 0 0 0 0 0 0 0 0 0 0 0 0 0 0 0 0 0	FD 3 3 0 3 2 7 1 2 0 1 0 0 0 0 0 0 0	12 11 2 9 8 16 9 9 6 0 3 0 0 0 0 0 0 0 0 0	1 1 2 2 1 0 2 4 5 0 0 0 0 0 0 0 0 0 0 1 8	1 3 1 4 1 2 1 2 0 0 1 2 0 0 1 0 0 1 0 0 1 0 0 1 7 7	1 1 0 3 1 1 0 0 0 0 0 0 0 0 0 0 8	BS 0 2 1 0 3 0 0 0 0 0 0 0 0 0 0 0 0 0 7	BA 0 0 0 0 0 0 0 0 0 0 0 0 0 0 0 0 0 0 0	14 9 2 16 16 29 24 24 -2 -3 0 -1 -2 -2	2 nd	FG% 3PT% FT% 5G% 3PT% FG% 3PT% FT%	18-29 6-10 5-9 11-19 2-8 14-18 29-48 8-18 19-27	62.11 60.01 55.61 57.91 25.01 77.81 60.41 44.41 70.41
5 99 4 11 30 1 2 22 3 24 10 21 15 25 7 Tear	Tyler Nickel Devin McGloc Grant Huffma A.J. Hoggard Chris Manon Jason Edware MJ Collins Jaylen Carey Tyler Tanner JaQualon "JQ Jordan Willian Hollman Smitl Coleson Mess Miles Keeffe Graham Caltor n	ckton F n G G ds 2" Roberts ns h ser	18:03 18:51 16:21 23:43 22:22 20:45 24:01 22:00 19:21 03:54 03:09 02:05 02:13 02:08	M-A 3-8 4-7 1-3 3-3 3-3 5-8 3-5 4-6 2-4 0-0 1-1 0-0 0-0 0-0 0-0 29-48	M-A 1-5 1-3 0-1 3-3 0-0 1-3 2-2 0-0 0-1 0-0 0-1 0-0	M-A 5-5 2-4 0-0 0-1 2-2 5-8 1-2 1-1 2-2 0-0 1-2 0-0 1-2 0-0 0-0 0-0 0-0 19-27	0R 0 3 0 2 0 0 2 0 0 0 0 0 0 0 0 0 0 0 0 0	DR 0 6 1 4 6 2 2 7 3 0 0 0 1 0 0 1 1 3 4	TOT 0 9 1 4 8 2 7 4 0 1 0 1 40	PF 1 2 2 3 2 1 1 0 0 0 0 0 0 0 0 1 1 4	FD 3 3 2 7 1 2 0 1 0 0 0 0 23	12 11 2 9 8 16 9 9 6 0 3 0 0 0 0 0 0 0 85	1 1 2 2 1 0 2 4 5 0 0 0 0 0 0 0 0 0 0 0 0 18 Te	1 3 1 4 1 2 1 2 0 0 1 2 0 0 1 0 0 1 0 0 1 0 0 1 7 7 echn	1 1 0 3 1 1 1 0 1 0 0 0 0 0 0 0 0 0 0 0	BS 0 2 1 0 3 0 0 1 0 0 0 0 0 0 0 0 0 7 Foul	BA 0 0 0 0 0 0 0 0 0 0 0 0 0 0 0 0 0 0 0	14 9 2 16 16 26 29 24 24 -2 -3 0 -1 -2 -2 30	2 nd	FG% 3PT% FT% 5G% 3PT% FG% 3PT% FT%	18-29 6-10 5-9 11-19 2-8 14-18 29-48 8-18 19-27	62.1 60.0 55.6 57.9 25.0 77.8 60.4 44.4 70.4
5 999 4 11 30 1 2 22 3 24 10 21 15 25 7 Tear Tota	Tyler Nickel Devin McGloc Grant Huffma A.J. Hoggard Chris Manon Jason Edware MJ Collins Jaylen Carey Tyler Tanner JaQualon "JQ Jordan Willian Hollman Smitl Coleson Mess Miles Keeffe Graham Caltor n	ckton F n G G ds * Roberts ns h ser yn	18:03 18:51 16:21 23:43 22:22 20:45 24:01 22:00 19:21 03:54 03:09 02:05 02:13 02:08 01:04	M-A 3-8 4-7 1-3 3-3 5-8 3-5 4-6 2-4 0-0 1-1 0-0 0-0 0-0 29-48	M-A 1 -5 1 -3 0 -1 3 -3 0 -0 1 -3 2 -2 0 0 -1 -3 2 -2 0 0 -1 -3 2 -2 0 0 -1 -3 2 -2 0 -0 0 -0 0 -0 0 -0 0 -0 0 -0 0 -0 0 -0 0 -0 0 -0 0 -0 0 -0 0 -0 0 -0 0 -0 0 -0 0 -0 0 -0	M-A 5-5 2-4 0-0 0-1 2-2 5-8 1-2 1-1 2-2 0-0 1-2 0-0 0-0 0-0 0-0 0-0 19-27	0R 0 3 0 2 0 0 2 0 0 0 0 0 0 0 0 0 0 0 0 0	DR 0 6 1 4 6 2 2 7 3 0 0 0 1 0 0 1 1 0 0 1 1 3 4 Pea	TOT 0 9 1 4 8 2 7 4 0 0 1 0 0 1 1 40 Va	PF 1 2 2 3 2 1 1 0 0 0 0 0 0 1 1 4	FD 3 3 2 7 1 2 0 1 0 0 0 0 23	12 11 2 9 8 16 9 9 6 0 3 0 0 0 0 0 0 0 85	1 1 2 2 1 0 2 4 5 0 0 0 0 0 0 0 0 0 0 0 0 18 Te	1 3 1 4 1 2 1 2 0 0 1 2 0 0 1 0 0 1 0 0 1 0 0 1 7 7 echn	1 1 0 0 3 1 1 0 1 0 0 0 0 0 0 0 0 0 0 0 0 0	BS 0 2 1 0 3 0 1 0 0 1 0	BA 0 0 0 0 0 0 0 0 0 0 0 0 0	14 9 2 16 16 26 29 24 24 -2 -3 0 -1 -2 -2 30	2 nd	FG% 3PT% FT% 5G% 3PT% FG% 3PT% FT%	18-29 6-10 5-9 11-19 2-8 14-18 29-48 8-18 19-27	62.11 60.01 55.61 57.91 25.01 77.81 60.41 44.41 70.41
5 99 4 11 30 1 2 22 3 24 10 21 15 25 7 Tear Tota Bigg	Tyler Nickel Devin McGloc Grant Huffma A.J. Hoggard Chris Manon Jason Edward MJ Collins Jaylen Carey Tyler Tanner JaQualon "JG Jaylen Carey Tyler Tanner JaQualon "JG Jordan William Smith Coleson Mess Miles Keeffe Graham Calto n tass Miles Keeffe Graham Calto	Peay 2 11 st 13 st 1	18:03 18:51 16:21 23:43 22:22 20:45 24:01 22:00 19:21 03:54 03:09 02:05 02:13 02:08 01:04 Vand	M-A 3-8 4-7 1-3 3-3 3-3 3-3 5-8 3-5 4-6 2-4 0-0 1-1 0-0 0-0 0-0 0-0 29-48 Y 7:50)	Image: 1-5 Image: 1-5 <thimage: 1-5<="" th=""> Image: 1-5 Image: 1</thimage:>	M-A 5-5 2-4 0-0 0-1 2-2 5-8 1-2 1-1 2-2 0-0 1-2 0-0 0-0 0-0 0-0 0-0 19-27	0R 0 3 0 2 0 0 2 0 0 0 0 0 0 0 0 0 0 0 0 0	DR 0 6 1 4 6 2 2 7 3 0 0 1 0 0 1 1 3 4 Pea 11	TOT 0 9 1 4 8 2 2 7 4 0 0 1 1 40 Va 2 Va	PF 1 2 2 3 2 1 1 0 0 0 0 0 0 0 0 0 0 0 0 0	FD 3 3 2 7 1 2 0 1 0 0 0 0 23	12 11 2 9 8 16 9 9 6 0 3 0 0 0 0 0 0 0 85	1 1 2 2 1 0 2 4 5 0 0 0 0 0 0 0 0 0 0 0 0 18 Te	1 3 1 4 1 2 1 2 0 0 1 2 0 0 1 0 0 1 0 0 1 0 0 1 7 7 echn	1 1 0 3 1 1 1 0 1 0 0 0 0 0 0 0 0 0 0 0	BS 0 2 1 0 3 0 0 1 0 0 0 0 0 0 0 0 0 7 Foul	BA 0 0 0 0 0 0 0 0 0 0 0 0 0	14 9 2 16 16 26 29 24 24 -2 -3 0 -1 -2 -2 30	2 nd	FG% 3PT% FT% 5G% 3PT% FG% 3PT% FT%	18-29 6-10 5-9 11-19 2-8 14-18 29-48 8-18 19-27	62.11 60.01 55.61 57.91 25.01 77.81 60.41 44.41 70.41
5 99 4 11 30 1 2 22 3 24 10 21 15 25 7 Tear Tota Bigg	Tyler Nickel Devin McGiot Grant Huffma A.J. Hoggard Chris Manon Jason Edward MJ Collins Jaylen Carey Tyler Tanner JaQualon "Ju JaQualon "Ju JaQualon "Ju JaQualon "Ju JaQualon "Ju JaQualon "Ju JaQualon "Ju JaQualon "Ju JaQualon "Ju Hollman Smith Hollman Smith Miles Keeffe Graham Calto n Is Set lead Scoring Run	Peay 2 11 st 13 st 1	18:03 18:51 16:21 23:43 22:22 20:45 24:01 22:00 19:21 03:54 03:09 02:05 02:13 02:08 01:04	M-A 3-8 4-7 1-3 3-3 3-3 3-3 5-8 3-5 4-6 2-4 0-0 1-1 0-0 0-0 0-0 0-0 29-48 Y 7:50)	M-A 1-5 1-3 0-1 3-3 0-0 1-3 2-2 0-0 0-1 0-1 0-0 0-0 0-0 0-0 0-0 0-0 0-0 0-0 0-0 0-0 0-0 0-0 0-0 0-0 0-0 0-0 0-0 0-1 0-0 0-1 0-0 0-1 0-1 0-1 0-0 0-1 0-0 0-1 0-0 0-1 0-0 0-1 0-0 0-1 0-0 0-1 0-0 0-1 0-0 0-1 0-0 0-1 0-0 0-1 0-0 0-1 0-0 0-1 0-0 0-1 0-0 0-1 0-0 0-1 0-0 0-1	MA 5-5 2-4 0-0 0-1 2-2 5-8 1-2 5-8 1-2 0-0 1-2 0-0 0-0 0-0 0-0 0-0 19-27 s from vers	OR 0 3 0 0 2 0 0 0 0 0 0 0 0 0 0 0 0 0 0 0	DR 0 6 1 4 6 2 2 7 3 0 0 1 0 0 1 0 0 1 1 34 Pea 111 30	TOT 0 9 1 4 8 2 2 7 4 0 0 1 1 40 Va 2 40 Va	PF 1 2 2 3 2 1 1 0 0 0 0 0 0 0 0 0 0 0 0 0	FD 3 3 0 3 2 7 1 1 2 0 1 0 0 0 23	12 11 2 9 8 16 9 9 6 0 3 0 0 0 0 0 0 0 85	1 1 2 1 0 2 4 5 0 0 0 0 0 0 0 0 0 0 0 0 0 1 18 Te	1 3 1 4 1 2 1 2 0 0 1 2 0 0 1 0 0 1 0 0 1 0 0 1 7 7 echn	1 1 0 0 3 1 1 0 1 0 0 0 0 0 0 0 0 0 0 0 0 0	BS 0 2 1 0 3 0 1 0 0 1 0	BA 0 0 0 0 0 0 0 0 0 0 0 0 0 0 0 0 0 0 0	14 9 2 16 16 26 29 24 24 -2 -3 0 -1 -2 -2 30	2 nd	FG% 3PT% FT% 5G% 3PT% FG% 3PT% FT%	18-29 6-10 5-9 11-19 2-8 14-18 29-48 8-18 19-27	62.11 60.01 55.61 57.91 25.01 77.81 60.41 44.41 70.41
5 99 4 11 30 1 2 22 3 24 10 21 15 25 7 Tear Tota Bigg	Tyler Nickel Devin McGloc Grant Huffma A.J. Hoggard Chris Manon Jason Edwarc MJ Collins Jaylen Catey Jaylen Catey Jaylen Catey Jaylen Catey Jaylen Catey Jaylen Catey Hollman Smitt Coleson Mess Miles Koeffe Graham Catto m Is Scoring Run 4 Changes	Peay 2 (1st 19:43) / 8(2rd 4:52)	18:03 18:51 16:21 23:43 22:22 20:45 24:01 22:00 19:21 03:54 03:09 02:05 02:13 02:08 01:04 Vand	M-A 3-8 4-7 1-3 3-3 3-3 3-3 5-8 3-5 4-6 2-4 0-0 1-1 0-0 0-0 0-0 0-0 29-48 Y 7:50)	II-5 1-5 1-3 0-1 3-3 0-0 1-3 2-2 0-0 0-1 0-0	MA 5-5 2-4 0-0 0-1 2-2 5-8 1-2 5-8 1-2 5-00 0-0 0-0 0-0 0-0 0-0 19-27 s from wvers ad Chai	OR 0 3 0 0 2 0 0 0 0 0 0 0 0 0 0 0 0 0 0 0	DR 0 6 1 4 6 2 2 7 3 0 0 1 0 0 1 0 0 1 1 34 Pea 11 30 10	Tor 0 9 1 4 8 2 7 4 0 0 1 1 0 0 1 1 40 Va 2 40 Va	PF 1 2 2 3 2 1 1 0 0 0 0 0 0 0 0 0 0 0 0 0	FD 3 3 0 3 2 7 1 1 2 0 1 0 0 0 23	12 11 2 9 8 16 9 9 6 0 3 0 0 0 0 0 0 0 0 85 erio	1 1 2 1 0 2 4 5 0 0 0 0 0 0 0 0 0 0 0 0 0 1 18 Te	1 3 1 4 1 2 1 2 0 0 1 2 0 0 1 2 0 0 1 0 0 1 0 0 1 0 0 1 7 7 echni Start Stare	1 1 0 3 1 1 0 1 0 0 0 0 0 0 0 0 0 0 0 0 0	BS 0 2 1 0 3 0 1 0 0 1 0 1 0 1 0 0 0 0 0 0	BA 0 0 0 0 0 0 0 0 0 0 0 0 0 0 0 0 0 0 0	14 9 2 16 16 26 29 24 24 -2 -3 0 -1 -2 -2 30	2 nd	FG% 3PT% FT% 5G% 3PT% FG% 3PT% FT%	18-29 6-10 5-9 11-19 2-8 14-18 29-48 8-18 19-27	62.19 60.09 55.69 25.09 77.89 60.49 44.49 70.49
5 9994 111 300 1 222 3 244 100 215 255 7 Tear Tota Beigg Bessi Lead Time	Tyler Nickel Devin McGiot Grant Huffma A.J. Hoggard Chris Manon Jason Edward MJ Collins Jaylen Carey Tyler Tanner JaQualon "Ju JaQualon "Ju JaQualon "Ju JaQualon "Ju JaQualon "Ju JaQualon "Ju JaQualon "Ju JaQualon "Ju JaQualon "Ju Hollman Smith Hollman Smith Miles Keeffe Graham Calto n Is Set lead Scoring Run	Peay 2 11 st 13 st 1	18:03 18:51 16:21 23:43 22:22 20:45 24:01 22:00 19:21 03:54 03:09 02:05 02:13 02:08 01:04 Vand	MA 3-8 4-7 1-3 3-3 5-8 3-5 4-6 2-4 0-0 1-11 0-0 0-0 0-0 0-0 0-0 0-0 0-0	II-5 1-5 1-3 0-1 3-3 0-0 1-3 2-2 0-0 0-1 0-0	MA 5-5 2-4 0-0 0-1 2-2 5-8 1-2 5-0 1-1 2-2 5-8 1-2 0-0 1-1 2-2 0-0 1-2 0-0 0-0 0-0 0-0 0-0 0-0 19-27 s from vvers d Chais Breaks	OR 0 3 0 0 2 0 0 0 0 0 0 0 0 0 0 0 0 0 0 0	DR 0 6 1 4 6 2 2 7 3 0 0 1 0 0 1 0 0 1 1 34 Pea 111 30	Tor 0 9 1 4 8 2 7 4 0 0 1 1 0 0 1 1 40 Va 2 2 2 7 4 0 0 1 1 4 2 2 7 4 0 0 1 2 2 7 4 4 0 0 1 2 2 2 7 4 0 0 0 1 1 4 2 2 7 4 0 0 0 1 1 4 2 2 7 4 0 0 0 1 1 4 2 2 7 4 0 0 0 1 1 4 2 2 7 4 0 0 0 1 1 1 1 1 1 1 1 1 1 1 1 1	PF 1 2 2 3 2 1 1 0 0 0 0 0 0 0 0 0 0 0 0 0	FD 3 3 0 3 2 7 1 1 2 0 1 0 0 0 23	12 11 2 9 8 16 9 9 6 0 3 0 0 0 0 0 0 0 0 85 erio	1 1 2 2 1 0 2 4 5 0 0 0 0 0 0 0 0 0 0 0 0 0 0 0 0 0 0	1 3 1 4 1 2 1 2 0 0 1 2 0 0 1 2 0 0 1 0 0 1 0 0 1 0 0 1 7 7 echni Start Stare	1 1 0 3 1 1 0 1 0 0 0 0 0 0 0 0 0 0 0 0 0	BS 0 2 1 0 3 0 1 0 0 1 0 1 0 1 0 0 0 0 0 0	BA 0 0 0 0 0 0 0 0 0 0 0 0 0 0 0 0 0 0 0	14 9 2 16 16 26 29 24 24 -2 -3 0 -1 -2 -2 30	2 nd	FG% 3PT% FT% 5G% 3PT% FG% 3PT% FT%	18-29 6-10 5-9 11-19 2-8 14-18 29-48 8-18 19-27	62.19 60.09 55.69 57.99 25.09 77.89 60.49 44.49 70.49



Junior 6'1" // 175 Atlanta, Ga. North Texas

TOP GAMES OF 2024-25

30 pts, 13-14 FT vs. TCU (12/8/24)

1

23 pts, 4-8 3pt vs. Tenn. Tech (11/29/24)

26 pts vs. Drake (11/24/24)

19 pts, 6 ast vs. UMES (11/4/24)

				Field G	oals	3-Poir	nt	F-Thro	ws		Rebo	ounds							Scoring		
SEASON	TEAM	GP-GS	MIN/AVG	FG-FGA	FG%	3FG-3FGA	3FG%	FT-FTA	FT%	OFF	DEF	тот	AVG	PF-FO	Α	то	BLK	STL	PTS	AVG	
2023-24	UNT	34-22	1108/32.6	214-504	.425	84-240	.350	138-171	.807	5	76	81	2.4	49-0	47	77	4	28	650	19.1	
2024-25	VU	12-7	288/24.0	70-141	.496	26-66	.394	61-72	.847	3	25	28	2.3	17-0	20	21	0	14	227	18.9	
TOTAL F	OR VU	12-7	288/24.0	70-141	.496	26-66	.394	61-72	.847	3	25	28	2.3	17-0	20	21	0	14	227	18.9	
тот	AL	46-29	1396/30.3	284-645	.440	110-306	.359	199-243	.819	8	101	109	2.4	66-0	67	98	4	42	877	19.1	

Single Game Highs

Statistic	Value	
Points	37	vs Tulane 01/06/24
Rebounds	5	4 times
Assists	6	vs UMES 11/04/24
Steals	3	at Boise St. 12/05/23, at Seton Hall 03/23/24, vs Nevada 11/21/24
Blocks	1	4 times
FG Made	11	vs UAB 01/31/24, at UAB 02/18/24, vs Fla. Atlantic 03/06/24
FG Attempts	24	vs UAB 01/31/24
3FG Made	8	vs Tulane 01/06/24
3FG Attempts	11	vs East Carolina 03/03/24
FT Made	13	vs TCU 12/08/24
FT Attempts	14	vs TCU 12/08/24

				Tota	al	3-Pointers		Free t	nrows	F	Rebo	unds	5							
Opponent	Date	GS	MIN	FG-FGA	РСТ	3FG-3FGA	РСТ	FT-FTA	PCT	OFF	DEF	тот	AVG	PF	Α	то	BLK	STL	PTS	AVG
UMES	11/04/2024	*	27:55	6-16	.375	3-10	.300	4-5	.800	1	1	2	2.0	2	6	0	0	1	19	19.0
Southeast Mo. St.	11/10/2024	*	27:28	4-10	.400	1-4	.250	8-9	.889	0	3	3	2.5	2	1	1	0	0	17	18.0
California	11/13/2024	*	18:57	7-13	.538	2-4	.500	0-0	.000	0	1	1	2.0	3	1	2	0	1	16	17.3
Jackson St.	11/16/2024	*	27:40	6-13	.462	2-9	.222	2-2	1.000	0	1	1	1.8	0	4	1	0	1	16	17.0
vs Nevada	11/21/2024	*	29:04	5-10	.500	2-3	.667	4-5	.800	1	2	3	2.0	2	2	3	0	3	16	16.8
vs Seton Hall	11/22/2024	*	14:52	4-7	.571	2-5	.400	0-0	.000	0	0	0	1.7	3	1	2	0	1	10	15.7
vs Drake	11/24/2024	*	26:33	7-13	.538	2-5	.400	10-11	.909	0	1	1	1.6	2	0	5	0	1	26	17.1
Tennessee Tech	11/29/2024		23:37	8-15	.533	4-8	.500	3-4	.750	0	5	5	2.0	0	1	2	0	1	23	17.9
at Virginia Tech	12/04/2024		21:18	5-10	.500	3-7	.429	6-8	.750	0	2	2	2.0	0	0	1	0	1	19	18.0
vs TCU	12/08/2024		27:59	8-16	.500	1-4	.250	13-14	.929	1	3	4	2.2	1	1	2	0	2	30	19.2
The Citadel	12/18/2024		21:55	5-10	.500	3-4	.750	6-6	1.000	0	4	4	2.4	0	3	0	0	1	19	19.2
Austin Peay	12/21/2024		20:45	5-8	.625	1-3	.333	5-8	.625	0	2	2	2.3	2	0	2	0	1	16	18.9
Totals		7	288:03	70-141	.496	26-66	.394	61-72	.847	3	25	28	2.3	17	20	21	0	14	227	18.9

Games Played	Minutes/ game	Points/ game	FG Pct	3FG Pct	FT Pct	Rebounds/ game	Assists/ game	Turnovers/ game	Assist/Turnover ratio	Steals/ game	Blocks/ game
12	24.0	18.9	49.6	39.4	84.7	2.3	1.7	1.8	1.0	1.2	0.0



A Junior 6'4" // 190 Clover, S.C. Virginia Tech

TOP GAMES OF 2024-25

15 pts, 3-5 3pt vs. Nevada (11/21/24)

15 pts, 3 reb at Virginia Tech (12/4/24)

				Field G	oals	3-Poir	nt	F-Thr	ows		Rebo	unds						Sco	ring	
SEASON	TEAM	GP-GS	MIN/AVG	FG-FGA	FG%	3FG-3FGA	3FG%	FT-FTA	FT%	OFF	DEF	тот	AVG	PF-FO	Α	то	BLK	STL	PTS	AVG
2022-23	VT	34-16	840/24.7	49-141	.348	18-68	.265	24-30	.800	16	64	80	2.4	46-0	49	18	0	12	140	4.1
2023-24	VT	32-28	945/29.5	85-248	.343	30-107	.280	38-45	.844	15	74	89	2.8	39-0	87	39	4	30	238	7.4
2024-25	VU	12-1	249/20.7	34-78	.436	13-37	.351	12-16	.750	8	14	22	1.8	11-0	10	13	0	8	93	7.8
TOTAL F	OR VU	12-1	249/20.7	34-78	.436	13-37	.351	12-16	.750	8	14	22	1.8	11-0	10	13	0	8	93	7.8
TOTA	AL	78-45	2034/26.1	168-467	.360	61-212	.288	74-91	.813	39	152	191	2.4	96-0	146	70	4	50	471	6.0

Single Game Highs

Statistic	Value	
Points	20	vs Louisville 12/03/23
Rebounds	8	vs North Carolina 12/04/22, vs Notre Dame 03/09/24
Assists	7	vs Clemson 01/10/24
Steals	4	vs Iowa St. 11/24/23
Blocks	2	at Pittsburgh 02/24/24
FG Made	7	vs Duke 01/29/24, at North Carolina 02/17/24
FG Attempts	15	at North Carolina 02/17/24
3FG Made	4	vs Richmond 03/19/24
3FG Attempts	9	at Virginia Tech 12/04/24
FT Made	7	vs Louisville 12/03/23
FT Attempts	7	vs Louisville 12/03/23

				Tota	al	3-Point	ers	Free t	nrows		Rebo	und	s							
Opponent	Date	GS	MIN	FG-FGA	РСТ	3FG-3FGA	РСТ	FT-FTA	PCT	OFF	DEF	тот	AVG	PF	Α	то	BLK	STL	PTS	AVG
UMES	11/04/2024	*	19:18	2-7	.286	1-4	.250	0-0	.000	1	2	3	3.0	2	2	1	0	1	5	5.0
Southeast Mo. St.	11/10/2024		17:41	4-7	.571	0-3	.000	0-1	.000	2	2	4	3.5	1	0	3	0	0	8	6.5
California	11/13/2024		16:07	2-4	.500	0-1	.000	3-3	1.000	1	1	2	3.0	2	1	2	0	2	7	6.7
Jackson St.	11/16/2024		11:30	2-3	.667	0-1	.000	0-0	.000	0	0	0	2.3	2	2	1	0	1	4	6.0
vs Nevada	11/21/2024		30:59	6-13	.462	3-5	.600	0-1	.000	1	0	1	2.0	0	0	2	0	0	15	7.8
vs Seton Hall	11/22/2024		23:46	1-3	.333	0-2	.000	0-0	.000	0	1	1	1.8	0	1	1	0	1	2	6.8
vs Drake	11/24/2024		22:08	3-6	.500	1-3	.333	2-2	1.000	0	0	0	1.6	1	0	2	0	0	9	7.1
Tennessee Tech	11/29/2024		20:01	2-9	.222	1-3	.333	1-1	1.000	1	1	2	1.6	0	0	0	0	0	6	7.0
at Virginia Tech	12/04/2024		23:28	5-12	.417	3-9	.333	2-2	1.000	0	3	3	1.8	0	1	0	0	0	15	7.9
vs TCU	12/08/2024		24:25	2-6	.333	1-3	.333	2-2	1.000	2	1	3	1.9	1	1	0	0	0	7	7.8
The Citadel	12/18/2024		15:18	2-3	.667	1-1	1.000	1-2	.500	0	1	1	1.8	1	0	0	0	2	6	7.6
Austin Peay	12/21/2024		24:01	3-5	.600	2-2	1.000	1-2	.500	0	2	2	1.8	1	2	1	0	1	9	7.8
Totals		1	248:41	34-78	.436	13-37	.351	12-16	.750	8	14	22	1.8	11	10	13	0	8	93	7.8

	Games Played	Minutes/ game	Points/ game	FG Pct	3FG Pct	FT Pct	Rebounds/ game	Assists/ game	Turnovers/ game	Assist/Turnover ratio	Steals/ game	Blocks/ game
Γ	12	20.7	7.8	43.6	35.1	75.0	1.8	0.8	1.1	0.8	0.7	0.0



TYLER TANNER

Freshman 6'0" // 170 Brentwood, Tenn. Brentwood Academy

TOP GAMES OF 2024-25

9 pts, 5 stl vs. TCU (12/8/24)

3

9 pts, 3 stl vs. UMES (11/4/24)

14 pts, 3 reb, 3 stl vs. Cal (11/13/24)

			Field G	Goals	3-Poi	nt	F-Thr	ows	F	Rebou	inds	5						Sco	ring
SEASON TEAM	GP-GS	MIN/AVG	FG-FGA	FG%	3FG-3FGA	3FG%	FT-FTA	FT%	OFF	DEF 1	гот	AVG	PF-FO	Α	TO I	BLK	STL	PTS	AVG
2024-25 VU	12-0	253/21.1	33-61	.541	9-30	.300	10-12	.833	4	23	27	2.3	19-0	28	0	1	29	85	7.1
TOTAL	12-0	253/21.1	33-61	.541	9-30	.300	10-12	.833	4	23	27	2.3	19-0	28	0	1	29	85	7.1

Single Game Highs

Statistic	Value	
Points	14	vs California 11/13/24
Rebounds	4	vs Tennessee Tech 11/29/24, vs Austin Peay 12/21/24, vs TCU 12/08/24
Assists	5	vs Austin Peay 12/21/24
Steals	5	vs TCU 12/08/24
Blocks	1	vs Jackson St. 11/16/24
FG Made	6	vs California 11/13/24
FG Attempts	8	vs UMES 11/04/24, vs California 11/13/24
3FG Made	3	vs Jackson St. 11/16/24
3FG Attempts	6	vs Jackson St. 11/16/24
FT Made	3	at Virginia Tech 12/04/24, vs TCU 12/08/24
FT Attempts	4	at Virginia Tech 12/04/24

				Tota	al	3-Point	ers	Free t	nrows		Rebo	und	5							
Opponent	Date	GS	MIN	FG-FGA	РСТ	3FG-3FGA	РСТ	FT-FTA	PCT	OFF	DEF	тот	AVG	PF	Α	то	BLK	STL	PTS	AVG
UMES	11/04/2024		18:49	4-8	.500	1-5	.200	0-0	.000	0	0	0	0.0	1	3	0	0	3	9	9.0
Southeast Mo. St.	11/10/2024		21:37	2-6	.333	0-3	.000	2-3	.667	1	1	2	1.0	3	0	0	0	4	6	7.5
California	11/13/2024		24:05	6-8	.750	2-3	.667	0-0	.000	2	1	3	1.7	0	2	0	0	3	14	9.7
Jackson St.	11/16/2024		21:10	3-6	.500	3-6	.500	0-0	.000	0	2	2	1.8	3	2	0	1	2	9	9.5
vs Nevada	11/21/2024		14:44	0-0	.000	0-0	.000	0-0	.000	0	1	1	1.6	3	1	0	0	2	0	7.6
vs Seton Hall	11/22/2024		20:46	2-3	.667	0-1	.000	0-0	.000	0	1	1	1.5	1	1	0	0	1	4	7.0
vs Drake	11/24/2024		26:36	3-5	.600	1-3	.333	0-0	.000	0	2	2	1.6	0	2	0	0	3	7	7.0
Tennessee Tech	11/29/2024		19:41	2-5	.400	1-2	.500	0-0	.000	0	4	4	1.9	1	3	0	0	2	5	6.8
at Virginia Tech	12/04/2024		18:36	3-4	.750	0-1	.000	3-4	.750	0	3	3	2.0	3	3	0	0	1	9	7.0
vs TCU	12/08/2024		27:20	3-6	.500	0-2	.000	3-3	1.000	0	4	4	2.2	3	3	0	0	5	9	7.2
The Citadel	12/18/2024		20:06	3-6	.500	1-3	.333	0-0	.000	0	1	1	2.1	1	3	0	0	2	7	7.2
Austin Peay	12/21/2024		19:21	2-4	.500	0-1	.000	2-2	1.000	1	3	4	2.3	0	5	0	0	1	6	7.1
Totals		0	252:50	33-61	.541	9-30	.300	10-12	.833	4	23	27	2.3	19	28	0	1	29	85	7.1

Games Played	Minutes/ game	Points/ game	FG Pct	3FG Pct	FT Pct	Rebounds/ game	Assists/ game	Turnovers/ game	Assist/Turnover ratio	Steals/ game	Blocks/ game
12	21.1	7.1	54.1	30.0	83.3	2.3	2.3	0.0	28.0	2.4	0.1





4

Graduate 6'4" // 170 Aurora, Ohio Davidson College

TOP GAMES OF 2024-25

8 pts, 5 ast, 4 reb vs. TCU (12/8/24)

8 pts, 3 ast, 3 reb vs. Tenn. Tech (11/29/24)

6 pts, 6 ast, 5 reb vs. Cal (11/13/24)

				Field G	oals	3-Poir	nt	F-Thro	ws		Rebo	unds							Sco	ring
SEASON	TEAM	GP-GS	MIN/AVG	FG-FGA	FG%	3FG-3FGA	3FG%	FT-FTA	FT%	OFF	DEF	тот	AVG	PF-FO	Α	то	BLK	STL	PTS	AVG
2020-21	DC	22-0	312/14.2	31-61	.508	7-17	.412	5-12	.417	6	20	26	1.2	30-1	23	21	0	14	74	3.4
2021-22	DC	31-5	621/20.0	50-107	.467	13-35	.371	18-33	.545	7	63	70	2.3	45-0	48	30	1	26	131	4.2
2022-23	DC	32-32	994/31.0	119-253	.470	16-65	.246	47-72	.653	10	104	114	3.6	70-1	114	50	2	41	301	9.4
2023-24	DC	32-32	1088/34.0	156-344	.453	18-67	.269	81-112	.723	24	140	164	5.1	77-2	169	66	11	46	411	12.8
2024-25	VU	12-12	268/22.3	24-46	.522	2-11	.182	11-14	.786	6	27	33	2.8	24-0	33	13	4	18	61	5.1
TOTAL F	OR VU	12-12	268/22.3	24-46	.522	2-11	.182	11-14	.786	6	27	33	2.8	24-0	33	13	4	18	61	5.1
тоти	4L	129-81	3282/25.4	380-811	.469	56-195	.287	162-243	.667	53	354	407	3.2	246-4	387	180	18	145	978	7.6

Single Game Highs

Statistic	Value	
Points	24	at George Washington 01/13/24, at Fordham 01/17/24
Rebounds	8	at Loyola Chicago 02/04/24, at Saint Joseph's 03/09/24
Assists	11	at Charlotte 11/29/23
Steals	4	6 times
Blocks	3	vs La Salle 02/13/24
FG Made	10	at George Washington 01/13/24, at Saint Louis 01/24/24, at Loyola Chicago 02/04/24
FG Attempts	19	at Loyola Chicago 02/04/24
3FG Made	3	vs Fordham 03/11/22, at Saint Louis 02/15/23, at Duquesne 02/26/23
3FG Attempts	6	vs Guilford 11/07/22, vs VMI 11/13/22
FT Made	6	vs Richmond 01/11/23
FT Attempts	8	vs Massachusetts 03/02/24

				Tot	al	3-Point	ers	Free th	nrows		Rebo	unds	5							
Opponent	Date	GS	MIN	FG-FGA	РСТ	3FG-3FGA	РСТ	FT-FTA	РСТ	OFF	DEF	тот	AVG	PF	Α	то	BLK	STL	PTS	AVG
UMES	11/04/2024	*	24:04	0-1	.000	0-0	.000	1-2	.500	0	3	3	3.0	3	2	0	1	1	1	1.0
Southeast Mo. St.	11/10/2024	*	18:39	1-2	.500	0-1	.000	2-2	1.000	0	1	1	2.0	1	3	0	0	0	4	2.5
California	11/13/2024	*	24:35	3-5	.600	0-0	.000	0-0	.000	0	5	5	3.0	0	6	1	0	4	6	3.7
Jackson St.	11/16/2024	*	19:31	2-4	.500	1-2	.500	2-2	1.000	1	2	3	3.0	3	3	0	1	0	7	4.5
vs Nevada	11/21/2024	*	18:55	1-2	.500	0-1	.000	0-0	.000	0	1	1	2.6	0	1	2	0	4	2	4.0
vs Seton Hall	11/22/2024	*	24:54	2-2	1.000	0-0	.000	2-2	1.000	2	3	5	3.0	2	2	4	0	2	6	4.3
vs Drake	11/24/2024	*	27:09	3-4	.750	0-1	.000	0-0	.000	1	3	4	3.1	3	3	2	1	1	6	4.6
Tennessee Tech	11/29/2024	*	23:00	4-7	.571	0-2	.000	0-0	.000	0	3	3	3.1	2	3	0	0	1	8	5.0
at Virginia Tech	12/04/2024	*	26:10	4-7	.571	1-1	1.000	0-0	.000	1	2	3	3.1	0	1	2	0	4	9	5.4
vs TCU	12/08/2024	*	26:29	2-6	.333	0-2	.000	4-6	.667	1	3	4	3.2	4	5	1	0	0	8	5.7
The Citadel	12/18/2024	*	18:04	1-3	.333	0-0	.000	0-0	.000	0	0	0	2.9	4	2	0	0	1	2	5.4
Austin Peay	12/21/2024	*	16:21	1-3	.333	0-1	.000	0-0	.000	0	1	1	2.8	2	2	1	1	0	2	5.1
Totals		12	267:51	24-46	.522	2-11	.182	11-14	.786	6	27	33	2.8	24	33	13	4	18	61	5.1

Games Played	Minutes/ game	Points/ game	FG Pct	3FG Pct	FT Pct	Rebounds/ game	Assists/ game	Turnovers/ game	Assist/Turnover ratio	Steals/ game	Blocks/ game
12	22.3	5.1	52.2	18.2	78.6	2.8	2.8	1.1	2.5	1.5	0.3





5

|Junior 6'7" // 220 Harrisonburg, Va. Virginia Tech

TOP GAMES OF 2024-25

15 pts, 4 reb, 2 ast, 4-8 3-pt vs. Jackson St. (11/16/24)

24 pts, 4 reb, 6 3pt vs. Seton Hall (11/22/24)

				Field G	oals	3-Poir	nt	F-Thr	ows		Rebo	ounds	;						Sco	ring
SEASON	TEAM	GP-GS	MIN/AVG	FG-FGA	FG%	3FG-3FGA	3FG%	FT-FTA	FT%	OFF	DEF	тот	AVG	PF-FO	Α	то	BLK	STL	PTS	AVG
2022-23	UNC	25-0	150/6.0	15-40	.375	6-27	.222	16-19	.842	9	7	16	0.6	10-0	7	3	3	3	52	2.1
2023-24	VT	33-7	802/24.3	96-219	.438	59-148	.399	41-50	.820	15	58	73	2.2	47-0	44	24	8	16	292	8.8
2024-25	VU	12-12	268/22.3	38-92	.413	25-71	.352	19-23	.826	9	18	27	2.3	10-0	10	6	6	7	120	10.0
TOTAL FO	OR VU	12-12	268/22.3	38-92	.413	25-71	.352	19-23	.826	9	18	27	2.3	10-0	10	6	6	7	120	10.0
TOTA	AL.	70-19	1220/17.4	149-351	.425	90-246	.366	76-92	.826	33	83	116	1.7	67-0	61	33	17	26	464	6.6

Single Game Highs

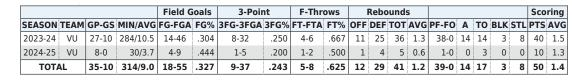
Statistic	Value	
Points	24	vs Clemson 01/10/24, vs Seton Hall 11/22/24
Rebounds	8	vs Southeast Mo. St. 11/10/24
Assists	6	vs Virginia 02/19/24
Steals	2	5 times
Blocks	3	at North Carolina 02/17/24
FG Made	8	vs Seton Hall 11/22/24, vs Clemson 01/10/24
FG Attempts	16	vs Seton Hall 11/22/24
3FG Made	6	vs Seton Hall 11/22/24
3FG Attempts	13	vs Seton Hall 11/22/24
FT Made	6	at Wake Forest 12/30/23
FT Attempts	7	vs Wofford 11/19/23, at Wake Forest 12/30/23

				Tota	al	3-Point	ers	Free t	hrows		Rebo	unds	5							
Opponent	Date	GS	MIN	FG-FGA	РСТ	3FG-3FGA	РСТ	FT-FTA	РСТ	OFF	DEF	тот	AVG	PF	Α	то	BLK	STL	PTS	AVG
UMES	11/04/2024	*	22:07	4-8	.500	3-7	.429	3-4	.750	0	1	1	1.0	0	1	0	1	1	14	14.0
Southeast Mo. St.	11/10/2024	*	25:11	3-10	.300	2-7	.286	3-3	1.000	2	6	8	4.5	2	0	0	0	0	11	12.5
California	11/13/2024	*	23:30	3-6	.500	1-4	.250	1-2	.500	1	1	2	3.7	0	1	0	1	1	8	11.0
Jackson St.	11/16/2024	*	23:15	5-10	.500	4-8	.500	1-2	.500	1	3	4	3.8	0	2	0	1	0	15	12.0
vs Nevada	11/21/2024	*	20:28	1-6	.167	0-4	.000	2-2	1.000	1	1	2	3.4	1	0	1	0	0	4	10.4
vs Seton Hall	11/22/2024	*	25:31	8-16	.500	6-13	.462	2-2	1.000	0	4	4	3.5	0	0	0	1	1	24	12.7
vs Drake	11/24/2024	*	22:02	0-3	.000	0-3	.000	0-0	.000	1	0	1	3.1	0	1	2	1	1	0	10.9
Tennessee Tech	11/29/2024	*	20:44	2-4	.500	2-4	.500	0-0	.000	1	0	1	2.9	2	2	2	0	0	6	10.3
at Virginia Tech	12/04/2024	*	25:33	2-7	.286	0-4	.000	2-3	.667	0	0	0	2.6	0	2	0	1	0	6	9.8
vs TCU	12/08/2024	*	19:10	3-6	.500	3-6	.500	0-0	.000	0	2	2	2.5	3	0	0	0	2	9	9.7
The Citadel	12/18/2024	*	22:00	4-8	.500	3-6	.500	0-0	.000	2	0	2	2.5	1	0	0	0	0	11	9.8
Austin Peay	12/21/2024	*	18:03	3-8	.375	1-5	.200	5-5	1.000	0	0	0	2.3	1	1	1	0	1	12	10.0
Totals		12	267:32	38-92	.413	25-71	.352	19-23	.826	9	18	27	2.3	10	10	6	6	7	120	10.0

Games Played	Minutes/ game	Points/ game	FG Pct	3FG Pct	FT Pct	Rebounds/ game	Assists/ game	Turnovers/ game	Assist/Turnover ratio	Steals/ game	Blocks/ game
12	22.3	10.0	41.3	35.2	82.6	2.3	0.8	0.5	1.7	0.6	0.5



Sophomore 6'2" // 205 Houston, Texas Texas A&M



Single Game Highs

Statistic	Value	
Points	7	at Florida 02/24/24
Rebounds	4	vs Western Caro. 12/19/23, vs Missouri 02/03/24
Assists	3	vs NC State 11/23/23
Steals	2	vs Western Caro. 12/19/23, at Auburn 01/31/24, vs Texas A&M 02/13/24
Blocks	2	at Memphis 12/23/23
FG Made	2	4 times
FG Attempts	5	vs Alabama 01/06/24
3FG Made	2	vs Alabama 01/06/24
3FG Attempts	4	vs Alabama 01/06/24
FT Made	2	vs NC State 11/23/23, at Florida 02/24/24
FT Attempts	2	4 times

				Tot	al	3-Point	ers	Free th	rows		Rebo	unds	5							
Opponent	Date	GS	MIN	FG-FGA	РСТ	3FG-3FGA	РСТ	FT-FTA	РСТ	OFF	DEF	тот	AVG	PF	A	то	BLK	STL	PTS	AVG
UMES	11/04/2024		03:54	0-2	.000	0-2	.000	0-0	.000	0	1	1	1.0	0	0	0	0	0	0	0.0
Southeast Mo. St.	11/10/2024		03:43	1-1	1.000	0-0	.000	0-0	.000	0	1	1	1.0	0	0	0	0	0	2	1.0
California	11/13/2024		02:46	0-0	.000	0-0	.000	0-0	.000	0	0	0	0.7	0	0	0	0	0	0	0.7
Jackson St.	11/16/2024		05:41	0-1	.000	0-1	.000	0-0	.000	0	1	1	0.8	1	0	1	0	0	0	0.5
vs Seton Hall	11/22/2024		02:20	0-1	.000	0-0	.000	0-0	.000	1	0	1	0.8	0	0	0	0	0	0	0.4
Tennessee Tech	11/29/2024		02:53	1-2	.500	1-2	.500	0-0	.000	0	1	1	0.8	0	0	0	0	0	3	0.8
The Citadel	12/18/2024		05:27	1-1	1.000	0-0	.000	0-0	.000	0	0	0	0.7	0	0	1	0	0	2	1.0
Austin Peay	12/21/2024		03:09	1-1	1.000	0-0	.000	1-2	.500	0	0	0	0.6	0	0	1	0	0	3	1.3
Totals		0	29:53	4-9	.444	1-5	.200	1-2	.500	1	4	5	0.6	1	0	3	0	0	10	1.3

Games Played	Minutes/ game	Points/ game	FG Pct	3FG Pct	FT Pct	Rebounds/ game	Assists/ game	Turnovers/ game	Assist/Turnover ratio	Steals/ game	Blocks/ game
8	3.7	1.3	44.4	20.0	50.0	0.6	0.0	0.4	0.0	0.0	0.0



Graduate 6'4" // 220 Coatesville, Pa.

Michigan State TOP GAMES OF 2024-25

11

13 pts, 8 ast, 3 stl vs. The Citadel (12/18/24)

15 pts, 4 ast, 4 reb vs. Tenn. Tech (11/29/24)

13 pts, 4 reb, 3 ast, 3-5 3-pt vs. Jackson St. (11/16/24)

18 pts, 7 ast vs. Nevada (11/21/24)

				Field Go	als	3-Poi	nt	F-Thro	ws		Rebo	unds							Scor	ring
SEASON	TEAM	GP-GS	MIN/AVG	FG-FGA	FG%	3FG-3FGA	3FG%	FT-FTA	FT%	OFF	DEF	тот	AVG	PF-FO	Α	то	BLK	STL	PTS	AVG
2020-21	MSU	26-8	345/13.3	23-75	.307	3-18	.167	15-25	.600	4	45	49	1.9	31-0	51	28	5	9	64	2.5
2021-22	MSU	36-8	727/20.2	97-221	.439	7-32	.219	51-81	.630	14	68	82	2.3	60-0	174	71	17	25	252	7.0
2022-23	MSU	34-33	1041/30.6	143-343	.417	24-73	.329	127-158	.804	6	119	125	3.7	80-0	201	88	11	30	437	12.9
2023-24	MSU	35-34	1003/28.6	132-324	.407	25-72	.347	85-108	.787	21	87	108	3.1	75-0	183	64	11	50	374	10.7
2024-25	VU	11-10	266/24.2	39-91	.429	12-33	.364	23-38	.605	5	27	32	2.9	24-0	44	23	3	15	113	10.3
TOTAL F	OR VU	11-10	266/24.2	39-91	.429	12-33	.364	23-38	.605	5	27	32	2.9	24-0	44	23	3	15	113	10.3
тоти	۱L	142-93	3381/23.8	434-1054	.412	71-228	.311	301-410	.734	50	346	396	2.8	270-0	653	274	47	129	1240	8.7


Statistic	Value	
Points	25	vs Kansas St. 03/23/23
Rebounds	10	vs Maryland 02/07/23
Assists	14	at Nebraska 02/28/23
Steals	4	vs Iowa 01/26/23, vs California 11/13/24, at Indiana 03/10/24
Blocks	2	6 times
FG Made	8	4 times
FG Attempts	19	at Illinois 01/11/24
3FG Made	3	4 times
3FG Attempts	6	vs Villanova 11/18/22, vs Southeast Mo. St. 11/10/24
FT Made	12	at Iowa 02/25/23, vs Illinois 02/10/24
FT Attempts	14	at lowa 02/25/23

				Tot	al:	3-Point	ers	Free th	nrows		Rebo	und	5							
Opponent	Date	GS	MIN	FG-FGA	РСТ	3FG-3FGA	РСТ	FT-FTA	РСТ	OFF	DEF	тот	AVG	PF	Α	то	BLK	STL	PTS	AVG
Southeast Mo. St.	11/10/2024		23:54	2-11	.182	0-6	.000	7-10	.700	0	2	2	2.0	4	4	2	1	2	11	11.0
California	11/13/2024	*	25:03	4-9	.444	1-3	.333	0-0	.000	0	5	5	3.5	4	5	0	0	4	9	10.0
Jackson St.	11/16/2024	*	27:27	4-8	.500	3-5	.600	2-3	.667	0	4	4	3.7	1	3	2	1	1	13	11.0
vs Nevada	11/21/2024	*	26:41	7-12	.583	0-1	.000	4-7	.571	1	1	2	3.3	1	7	3	1	1	18	12.8
vs Seton Hall	11/22/2024	*	27:07	2-8	.250	1-3	.333	2-3	.667	0	3	3	3.2	2	6	1	0	1	7	11.6
vs Drake	11/24/2024	*	23:18	4-12	.333	0-3	.000	1-4	.250	2	1	3	3.2	4	1	2	0	1	9	11.2
Tennessee Tech	11/29/2024	*	22:26	6-9	.667	1-2	.500	2-2	1.000	1	3	4	3.3	2	4	2	0	1	15	11.7
at Virginia Tech	12/04/2024	*	28:00	2-7	.286	1-4	.250	0-0	.000	0	1	1	3.0	0	3	2	0	0	5	10.9
vs TCU	12/08/2024	*	16:27	1-4	.250	0-1	.000	2-4	.500	0	1	1	2.8	2	1	4	0	1	4	10.1
The Citadel	12/18/2024	*	22:08	4-8	.500	2-2	1.000	3-4	.750	1	2	3	2.8	2	8	1	0	3	13	10.4
Austin Peay	12/21/2024	*	23:43	3-3	1.000	3-3	1.000	0-1	.000	0	4	4	2.9	2	2	4	0	0	9	10.3
Totals		10	266:14	39-91	.429	12-33	.364	23-38	.605	5	27	32	2.9	24	44	23	3	15	113	10.3

Player Averages

Games Played	Minutes/ game	Points/ game	FG Pct	3FG Pct	FT Pct	Rebounds/ game	Assists/ game	Turnovers/ game	Assist/Turnover ratio	Steals/ game	Blocks/ game
11	24.2	10.3	42.9	36.4	60.5	2.9	4.0	2.1	1.9	1.4	0.3

Single Game Highs



TOP GAMES OF 2024-25

				Field G	oals	3-Poir	nt	F-Thr	ows		Rebo	unds							Sco	ring
SEASON	TEAM	GP-GS	MIN/AVG	FG-FGA	FG%	3FG-3FGA	3FG%	FT-FTA	FT%	OFF	DEF	тот	AVG	PF-FO	Α	то	BLK	STL	PTS	AVG
2019-20	CU	15-0	183/12.2	25-50	.500	20-42	.476	2-2	1.000	3	10	13	0.9	12-0	6	6	0	0	72	4.8
2020-21	CU	24-11	376/15.7	36-86	.419	24-62	.387	16-18	.889	0	31	31	1.3	33-0	14	19	2	9	112	4.7
2021-22	CU	31-2	454/14.6	50-121	.413	39-96	.406	22-31	.710	6	35	41	1.3	40-0	10	10	0	7	161	5.2
2022-23	CU	20-12	480/24.0	46-92	.500	33-70	.471	12-16	.750	3	32	35	1.8	32-0	21	13	2	9	137	6.9
2023-24	CU	5-0	78/15.6	8-21	.381	8-19	.421	2-4	.500	0	3	3	0.6	5-0	7	4	1	2	26	5.2
TOTAL F	OR VU	0-0	0/0.0	0-0	.000	0-0	.000	0-0	.000	0	0	0	0.0	0-0	0	0	0	0	0	0.0
тоти	AL .	95-25	1571/16.5	165-370	.446	124-289	.429	54-71	.761	12	111	123	1.3	122-0	58	52	5	27	508	5.3



Single Game Highs

Statistic	Value	
Points	18	vs USC Upstate 11/15/22
Rebounds	6	vs California 11/26/22
Assists	3	vs Penn St. 11/29/22, vs Winthrop 11/06/23, vs Rutgers 03/19/21
Steals	2	vs Drake 12/11/21, at Boston College 01/31/23, at Georgia Tech 01/20/21
Blocks	1	5 times
FG Made	7	vs USC Upstate 11/15/22
FG Attempts	10	at Florida St. 02/15/22
3FG Made	5	at Wake Forest 02/24/21
3FG Attempts	9	vs Bellarmine 11/18/22
FT Made	6	vs Morehead St. 12/21/20
FT Attempts	6	vs Morehead St. 12/21/20





TOP GAMES OF 2024-25

13 pts, 10 reb vs. UMES (11/4/24)

11 pts, 9 reb vs. Jackson St. (11/16/24)

12 pts, 7 reb vs. The Citadel (12/18/24)

				Field G	oals	3-Poi	nt	F-Thre	ows		Rebo	unds							Sco	ring
SEASON	TEAM	GP-GS	MIN/AVG	FG-FGA	FG%	3FG-3FGA	3FG%	FT-FTA	FT%	OFF	DEF	тот	AVG	PF-FO	Α	то	BLK	STL	PTS	AVG
2023-24	JMU	36-0	535/14.9	105-157	.669	6-20	.300	36-70	.514	54	99	153	4.3	60-0	27	22	11	24	252	7.0
2024-25	VU	12-1	229/19.1	33-74	.446	2-15	.133	18-33	.545	16	52	68	5.7	29-0	10	15	7	5	86	7.2
TOTAL F	OR VU	12-1	229/19.1	33-74	.446	2-15	.133	18-33	.545	16	52	68	5.7	29-0	10	15	7	5	86	7.2
тот	AL.	48-1	764/15.9	138-231	.597	8-35	.229	54-103	.524	70	151	221	4.6	89-0	37	37	18	29	338	7.0

Single Game Highs

Statistic	Value	
Points	16	vs Keystone 12/03/23
Rebounds	10	at Hampton 12/16/23, vs UMES 11/04/24
Assists	4	vs Austin Peay 12/21/24
Steals	2	4 times
Blocks	2	4 times
FG Made	8	vs Keystone 12/03/23
FG Attempts	10	vs Keystone 12/03/23
3FG Made	2	vs Georgia St. 02/15/24
3FG Attempts	3	vs California 11/13/24, vs Tennessee Tech 11/29/24
FT Made	6	vs Coastal Carolina 02/01/24
FT Attempts	9	vs UMES 11/04/24

				Tot	al	3-Point	ers	Free t	hrows		Rebo	und	5							
Opponent	Date	GS	MIN	FG-FGA	РСТ	3FG-3FGA	РСТ	FT-FTA	РСТ	OFF	DEF	тот	AVG	PF	Α	то	BLK	STL	PTS	AVG
UMES	11/04/2024		21:21	5-8	.625	0-1	.000	3-9	.333	3	7	10	10.0	1	1	0	0	1	13	13.0
Southeast Mo. St.	11/10/2024	*	20:41	2-6	.333	0-1	.000	2-2	1.000	2	3	5	7.5	2	0	2	0	0	6	9.5
California	11/13/2024		18:50	0-6	.000	0-3	.000	3-6	.500	0	4	4	6.3	3	1	2	0	1	3	7.3
Jackson St.	11/16/2024		24:16	3-7	.429	0-1	.000	5-8	.625	3	6	9	7.0	1	3	2	2	0	11	8.3
vs Nevada	11/21/2024		17:25	4-9	.444	1-1	1.000	0-1	.000	3	5	8	7.2	4	0	1	1	0	9	8.4
vs Seton Hall	11/22/2024		20:03	3-5	.600	0-1	.000	0-0	.000	0	8	8	7.3	2	0	2	0	0	6	8.0
vs Drake	11/24/2024		20:43	0-3	.000	0-1	.000	0-2	.000	0	2	2	6.6	2	0	1	0	1	0	6.9
Tennessee Tech	11/29/2024		13:33	2-6	.333	1-3	.333	0-0	.000	1	3	4	6.3	3	0	1	2	0	5	6.6
at Virginia Tech	12/04/2024		15:43	3-3	1.000	0-0	.000	0-0	.000	0	1	1	5.7	3	1	1	0	1	6	6.6
vs TCU	12/08/2024		17:39	2-7	.286	0-1	.000	2-2	1.000	2	1	3	5.4	3	0	1	0	1	6	6.5
The Citadel	12/18/2024		16:39	5-8	.625	0-2	.000	2-2	1.000	2	5	7	5.5	4	0	0	1	0	12	7.0
Austin Peay	12/21/2024		22:00	4-6	.667	0-0	.000	1-1	1.000	0	7	7	5.7	1	4	2	1	0	9	7.2
Totals		1	228:54	33-74	.446	2-15	.133	18-33	.545	16	52	68	5.7	29	10	15	7	5	86	7.2

Games Played	Minutes/ game	Points/ game	FG Pct	3FG Pct	FT Pct	Rebounds/ game	Assists/ game	Turnovers/ game	Assist/Turnover ratio	Steals/ game	Blocks/ game
12	19.1	7.2	44.6	13.3	54.5	5.7	0.8	1.3	0.7	0.4	0.6



JAQUALON "JQ" ROBERTS

24 Sophomore 6'8" // 230 Bloomington, Ind. Bloomington HS North juh-KWAY-lin

TOP GAMES OF 2024-25

				Field G	ioals	3-Poir	nt	F-Thr	ows	I	Rebo	unds	5						Sco	ring
SEASON	TEAM	GP-GS	MIN/AVG	FG-FGA	FG%	3FG-3FGA	3FG%	FT-FTA	FT%	OFF	DEF	тот	AVG	PF-FO	Α	то	BLK	STL	PTS	AVG
2023-24	VU	26-4	349/13.4	16-50	.320	7-27	.259	21-31	.677	28	31	59	2.3	28-0	9	14	8	9	60	2.3
2024-25	VU	9-0	42/4.6	4-6	.667	0-1	.000	8-10	.800	4	4	8	0.9	6-0	1	1	3	2	16	1.8
TOTA	۱L	35-4	391/11.2	20-56	.357	7-28	.250	29-41	.707	32	35	67	1.9	34-0	10	15	11	11	76	2.2

Single Game Highs

Statistic	Value	
Points	10	vs Arkansas 03/13/24
Rebounds	7	vs Florida 03/09/24
Assists	2	at Ole Miss 01/13/24, vs LSU 03/02/24
Steals	2	at Arkansas 02/27/24
Blocks	2	vs UNC Greensboro 11/14/23, vs Jackson St. 11/16/24
FG Made	2	6 times
FG Attempts	4	4 times
3FG Made	2	at Ole Miss 01/13/24, vs Kentucky 02/06/24, vs Arkansas 03/13/24
3FG Attempts	3	vs USC Upstate 11/10/23, at Ole Miss 01/13/24, vs Arkansas 03/13/24
FT Made	5	vs Florida 03/09/24, vs UMES 11/04/24
FT Attempts	6	vs Florida 03/09/24, vs UMES 11/04/24

			-	Tot	al	3-Pointe	ers	Free t	hrows	I	Rebo	ounds	5							
Opponent	Date	GS	MIN	FG-FGA	РСТ	3FG-3FGA	РСТ	FT-FTA	РСТ	OFF	DEF	тот	AVG	PF	A	то	BLK	STL	PTS	AVG
UMES	11/04/2024		08:30	2-3	.667	0-1	.000	5-6	.833	2	1	3	3.0	0	0	0	0	1	9	9.0
California	11/13/2024		04:47	1-1	1.000	0-0	.000	0-0	.000	0	2	2	2.5	0	0	0	0	0	2	5.5
Jackson St.	11/16/2024		05:41	0-0	.000	0-0	.000	0-0	.000	0	0	0	1.7	1	1	0	2	0	0	3.7
vs Seton Hall	11/22/2024		02:20	0-0	.000	0-0	.000	2-2	1.000	0	0	0	1.3	2	0	0	0	0	2	3.3
Tennessee Tech	11/29/2024		04:42	1-1	1.000	0-0	.000	0-0	.000	1	0	1	1.2	0	0	0	0	0	2	3.0
at Virginia Tech	12/04/2024		04:03	0-0	.000	0-0	.000	0-0	.000	0	1	1	1.2	0	0	0	1	0	0	2.5
vs TCU	12/08/2024		01:05	0-0	.000	0-0	.000	0-0	.000	0	0	0	1.0	1	0	0	0	0	0	2.1
The Citadel	12/18/2024		06:37	0-1	.000	0-0	.000	1-2	.500	1	0	1	1.0	2	0	1	0	1	1	2.0
Austin Peay	12/21/2024		03:54	0-0	.000	0-0	.000	0-0	.000	0	0	0	0.9	0	0	0	0	0	0	1.8
Totals		0	41:39	4-6	.667	0-1	.000	8-10	.800	4	4	8	0.9	6	1	1	3	2	16	1.8

Games Played	Minutes/ game	Points/ game	FG Pct	3FG Pct	FT Pct	Rebounds/ game	Assists/ game	Turnovers/ game	Assist/Turnover ratio	Steals/ game	Blocks/ game
9	4.6	1.8	66.7	0.0	80.0	0.9	0.1	0.1	1.0	0.2	0.3



Graduate 6'5" // 215 New Milford, N.J. Cornell

TOP GAMES OF 2024-25

11 pts, 4 reb, 2 blk vs. Tenn. Tech (11/29/24)

6 pts, 5 reb, 5 stl vs. The Citadel (12/18/24)

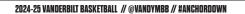
					Field G	oals	3-Poi	nt	F-Thro	ws		Rebo	unds							Sco	oring
SEASC	DN	TEAM	GP-GS	MIN/AVG	FG-FGA	FG%	3FG-3FGA	3FG%	FT-FTA	FT%	OFF	DEF	тот	AVG	PF-FO	Α	то	BLK	STL	PTS	AVG
2021-2	22	CU	26-22	466/17.9	99-207	.478	14-45	.311	46-71	.648	26	71	97	3.7	67-2	46	58	9	47	258	9.9
2022-2	23	CU	28-8	561/20.0	114-204	.559	11-37	.297	70-93	.753	31	69	100	3.6	70-1	64	64	15	63	309	11.0
2023-2	24	CU	29-28	643/22.2	141-250	.564	23-68	.338	57-80	.713	32	85	117	4.0	96-7	86	60	16	63	362	12.5
2024-2	25	VU	12-5	183/15.3	24-40	.600	2-11	.182	14-17	.824	16	27	43	3.6	19-0	13	8	11	19	64	5.3
TOTAL	. FC	DR VU	12-5	183/15.3	24-40	.600	2-11	.182	14-17	.824	16	27	43	3.6	19-0	13	8	11	19	64	5.3
т	DTA	۱L	95-63	1854/19.5	378-701	.539	50-161	.311	187-261	.716	105	252	357	3.8	252-10	209	190	51	192	993	10.5

Single Game Highs

Statistic	Value	
Points	25	vs Dartmouth 02/17/24
Rebounds	11	vs Brown 01/28/23, vs Princeton 01/27/24
Assists	7	vs Columbia 01/09/24
Steals	7	vs Binghamton 12/29/22
Blocks	3	4 times
FG Made	10	vs Princeton 02/04/22, vs Brown 01/28/23
FG Attempts	17	vs Brown 01/28/23, at Princeton 02/03/23
3FG Made	3	at Lafayette 11/12/21, vs Princeton 01/07/23, vs Dartmouth 02/17/24
3FG Attempts	7	vs Penn 01/15/24, vs Dartmouth 02/17/24
FT Made	8	at Columbia 01/16/23
FT Attempts	12	at Binghamton 11/09/21

				Tot	al	3-Point	ers	Free t	hrows		Rebo	und	5							
Opponent	Date	GS	MIN	FG-FGA	PCT	3FG-3FGA	PCT	FT-FTA	РСТ	OFF	DEF	тот	AVG	PF	Α	то	BLK	STL	PTS	AVG
UMES	11/04/2024		16:56	2-6	.333	0-2	.000	2-2	1.000	1	3	4	4.0	2	2	0	0	1	6	6.0
Southeast Mo. St.	11/10/2024		14:51	2-3	.667	0-0	.000	2-2	1.000	2	4	6	5.0	2	0	0	1	1	6	6.0
California	11/13/2024		14:32	1-3	.333	0-2	.000	0-3	.000	1	1	2	4.0	1	2	0	0	2	2	4.7
Jackson St.	11/16/2024		12:29	4-6	.667	1-2	.500	0-0	.000	2	1	3	3.8	2	1	2	0	1	9	5.8
vs Nevada	11/21/2024		12:03	0-0	.000	0-0	.000	0-0	.000	0	3	3	3.6	3	1	0	0	0	0	4.6
vs Seton Hall	11/22/2024		13:20	1-1	1.000	0-0	.000	0-0	.000	0	2	2	3.3	1	3	1	1	1	2	4.2
vs Drake	11/24/2024		13:57	2-4	.500	0-1	.000	5-5	1.000	0	1	1	3.0	1	0	0	0	1	9	4.9
Tennessee Tech	11/29/2024	*	17:59	4-7	.571	0-2	.000	3-3	1.000	2	2	4	3.1	0	0	1	2	1	11	5.6
at Virginia Tech	12/04/2024	*	14:52	2-2	1.000	1-1	1.000	0-0	.000	1	2	3	3.1	4	1	1	3	2	5	5.6
vs TCU	12/08/2024	*	11:23	0-0	.000	0-0	.000	0-0	.000	1	1	2	3.0	0	1	2	0	1	0	5.0
The Citadel	12/18/2024	*	18:37	3-5	.600	0-1	.000	0-0	.000	4	1	5	3.2	0	1	0	1	5	6	5.1
Austin Peay	12/21/2024	*	22:22	3-3	1.000	0-0	.000	2-2	1.000	2	6	8	3.6	3	1	1	3	3	8	5.3
Totals		5	183:22	24-40	.600	2-11	.182	14-17	.824	16	27	43	3.6	19	13	8	11	19	64	5.3

Games Played	Minutes/ game	Points/ game	FG Pct	3FG Pct	FT Pct	Rebounds/ game	Assists/ game	Turnovers/ game	Assist/Turnover ratio	Steals/ game	Blocks/ game
12	15.3	5.3	60.0	18.2	82.4	3.6	1.1	0.7	1.6	1.6	0.9





				Field G	ioals	3-Poir	nt	F-Thr	ows		Rebo	ounds	;						Sco	ring
SEASON	TEAM	GP-GS	MIN/AVG	FG-FGA	FG%	3FG-3FGA	3FG%	FT-FTA	FT%	OFF	DEF	тот	AVG	PF-FO	Α	то	BLK	STL	PTS	AVG
2022-23	USC	29-0	285/9.8	22-47	.468	0-0	.000	12-19	.632	27	26	53	1.8	48-1	10	11	14	2	56	1.9
2023-24	USC	28-0	337/12.0	45-77	.584	0-0	.000	20-28	.714	36	38	74	2.6	34-0	11	18	7	3	110	3.9
TOTAL F	OR VU	0-0	0/0.0	0-0	.000	0-0	.000	0-0	.000	0	0	0	0.0	0-0	0	0	0	0	0	0.0
тот	AL	57-0	622/10.9	67-124	.540	0-0	.000	32-47	.681	63	64	127	2.2	82-1	21	29	21	5	166	2.9

Single Game Highs



TOP GAMES OF 2024-25

Single Game Highs		
Statistic	Value	
Points	12	vs Eastern Wash. 11/29/23, vs Oregon St. 02/03/24
Rebounds	7	vs Arizona St. 03/04/23
Assists	3	vs CSU Bakersfield 11/09/23
Steals	1	5 times
Blocks	2	5 times
FG Made	5	vs Eastern Wash. 11/29/23, vs Oregon St. 02/03/24
FG Attempts	9	vs Eastern Wash. 11/29/23
FT Made	4	vs Arizona 03/02/23
FT Attempts	5	vs Oregon St. 02/03/24



Field Goals 3-Point **F-Throws** Rebounds Scoring FT-FTA FT% OFF DEF TOT AVG PF-FO A TO BLK STL PTS AVG SEASON TEAM GP-GS MIN/AVG FG-FGA FG% 3FG-3FGA 3FG% 2022-23 BC 33-10 577/17.5 74-134 .552 7-14 .500 46-59 .780 49 80 129 3.9 86-2 30 30 24 17 201 6.1 149-259 .575 .727 95 131 226 6.3 112-5 45 36 29 20 368 10.2 2023-24 BC 36-36 1077/29.9 22-60 .367 48-66 2024-25 VU 12-12 275/22.9 58-88 .659 7-19 .368 18-30 .600 41 56 97 8.1 25-1 12 8 19 7 141 11.8 TOTAL FOR VU 12-12 275/22.9 58-88 .659 7-19 .368 18-30 .600 41 56 97 8.1 25-1 12 8 19 7 141 11.8 TOTAL 81-58 1929/23.8 281-481 .584 36-93 .387 112-155 .723 185 267 452 5.6 223-8 87 74 72 44 710 8.8

DEVIN MCGLOCKTON

99 Junior 6'7" // 230 Cumming, Ga. Boston College

TOP GAMES OF 2024-25

24 pts, 13 reb, 10-10 FG vs. UMES (11/4/24)

14 pts, 19 reb vs. SEMO (11/10/24)

19 pts, 8 reb vs. The Citadel (12/18/24)

Statistic	Value	
Points	30	at Georgia Tech 01/06/24
Rebounds	19	vs Southeast Mo. St. 11/10/24
Assists	5	at UNLV 03/24/24
Steals	4	vs Stonehill 12/13/22
Blocks	4	vs Southeast Mo. St. 11/10/24
FG Made	12	at Georgia Tech 01/06/24
FG Attempts	16	vs Virginia Tech 12/21/22
3FG Made	3	at Georgia Tech 01/06/24, at UNLV 03/24/24
3FG Attempts	5	at Louisville 03/09/24
FT Made	10	at Florida St. 02/18/23
FT Attempts	10	at Florida St. 02/18/23

				Tot	al	3-Point	ers	Free th	nrows		Rebo	ound	s							
Opponent	Date	GS	MIN	FG-FGA	PCT	3FG-3FGA	РСТ	FT-FTA	PCT	OFF	DEF	тот	AVG	PF	Α	то	BLK	STL	PTS	AVG
UMES	11/04/2024	*	22:30	10-10	1.000	0-0	.000	4-5	.800	6	7	13	13.0	2	0	0	2	0	24	24.0
Southeast Mo. St.	11/10/2024	*	26:15	4-9	.444	0-0	.000	6-9	.667	11	8	19	16.0	1	2	1	4	0	14	19.0
California	11/13/2024	*	23:04	8-12	.667	1-4	.250	1-1	1.000	2	3	5	12.3	4	0	1	3	0	18	18.7
Jackson St.	11/16/2024	*	18:30	4-4	1.000	2-2	1.000	0-0	.000	0	4	4	10.3	5	2	0	3	1	10	16.5
vs Nevada	11/21/2024	*	29:41	4-7	.571	0-0	.000	1-2	.500	3	5	8	9.8	2	1	0	1	0	9	15.0
vs Seton Hall	11/22/2024	*	19:52	5-7	.714	1-2	.500	2-3	.667	2	2	4	8.8	1	0	0	0	1	13	14.7
vs Drake	11/24/2024	*	17:33	2-4	.500	0-1	.000	0-0	.000	2	0	2	7.9	3	1	1	1	1	4	13.1
Tennessee Tech	11/29/2024	*	25:24	1-4	.250	0-2	.000	1-2	.500	5	9	14	8.6	1	2	0	0	2	3	11.9
at Virginia Tech	12/04/2024	*	22:17	3-3	1.000	0-0	.000	0-1	.000	1	3	4	8.1	1	2	1	1	1	6	11.2
vs TCU	12/08/2024	*	28:03	4-8	.500	1-3	.333	1-2	.500	1	6	7	8.0	2	0	1	2	0	10	11.1
The Citadel	12/18/2024	*	23:18	9-13	.692	1-2	.500	0-1	.000	5	3	8	8.0	1	1	0	0	0	19	11.8
Austin Peay	12/21/2024	*	18:51	4-7	.571	1-3	.333	2-4	.500	3	6	9	8.1	2	1	3	2	1	11	11.8
Totals		12	275:18	58-88	.659	7-19	.368	18-30	.600	41	56	97	8.1	25	12	8	19	7	141	11.8

 ,											
Games Played	Minutes/ game	Points/ game	FG Pct	3FG Pct	FT Pct	Rebounds/ game	Assists/ game	Turnovers/ game	Assist/Turnover ratio	Steals/ game	Blocks/ game
12	22.9	11.8	65.9	36.8	60.0	8.1	1.0	0.7	1.5	0.6	1.6





Graduate 5'10" // 180 Falls Church, Va. James Madison WHOLE-man

				Field G	ioals	3-Poir	nt	F-Th	ows	I	Rebo	und	s						Sco	ring
SEASON	TEAM	GP-GS	MIN/AVG	FG-FGA	FG%	3FG-3FGA	3FG%	FT-FTA	FT%	OFF	DEF	тот	AVG	PF-FO	Α	то	BLK	STL	PTS	AVG
2020-21	JMU	5-0	8/1.5	1-4	.250	1-4	.250	0-0	.000	0	2	2	0.4	0-0	0	1	0	0	3	0.6
2021-22	JMU	6-0	13/2.2	2-3	.667	0-1	.000	0-0	.000	1	2	3	0.5	0-0	1	0	0	0	4	0.7
2022-23	JMU	9-0	48/5.4	7-19	.368	4-9	.444	2-2	1.000	3	5	8	0.9	1-0	2	1	0	2	20	2.2
2023-24	JMU	12-0	30/2.5	2-9	.222	1-7	.143	2-2	1.000	0	7	7	0.6	3-0	0	0	0	1	7	0.6
2024-25	VU	5-0	8/1.7	0-2	.000	0-2	.000	0-0	.000	0	3	3	0.6	1-0	0	0	0	0	0	0.0
TOTAL F	OR VU	5-0	8/1.7	0-2	.000	0-2	.000	0-0	.000	0	3	3	0.6	1-0	0	0	0	0	0	0.0
тоти	AL	37-0	108/2.9	12-37	.324	6-23	.261	4-4	1.000	4	19	23	0.6	5-0	3	2	0	3	34	0.9

Single Game Highs

Statistic	Value	
Points	6	vs Valley Forge 11/07/22
Rebounds	4	vs Gallaudet 12/10/22
Assists	1	vs East. Mennonite 12/02/21, vs Valley Forge 11/07/22, at Buffalo 11/12/22
Steals	1	vs Gallaudet 12/10/22, vs LIU 12/18/22, vs South Alabama 01/11/24
FG Made	2	vs Gallaudet 12/10/22, vs LIU 12/18/22, vs Valley Forge 11/07/22
FG Attempts	10	vs Valley Forge 11/07/22
3FG Made	2	vs Valley Forge 11/07/22
3FG Attempts	5	vs Valley Forge 11/07/22
FT Made	2	vs Coastal Ga. 11/25/22, vs Keystone 12/03/23
FT Attempts	2	vs Coastal Ga. 11/25/22, vs Keystone 12/03/23



GRAHAM CALTON Senior 6'5" // 210

7

Charlotte, N.C. Charlotte Latin School CALL-tin

				Field G	ioals	3-Poir	nt	F-Thr	ows		Rebo	ound	5						Sco	ring
SEASON 1	ГЕАМ	GP-GS	MIN/AVG	FG-FGA	FG%	3FG-3FGA	3FG%	FT-FTA	FT%	OFF	DEF	тот	AVG	PF-FO	Α	то	BLK	STL	PTS	AVG
2021-22	VU	4-0	12/3.0	1-3	.333	1-3	.333	0-0	.000	0	1	1	0.3	1-0	0	0	0	1	3	0.8
2022-23	VU	6-0	30/5.0	0-4	.000	0-3	.000	0-0	.000	1	0	1	0.2	4-0	2	0	0	1	0	0.0
2023-24	VU	7-0	31/4.4	1-8	.125	1-7	.143	2-9	.222	5	0	5	0.7	7-0	0	1	0	2	5	0.7
2024-25	VU	7-0	13/1.8	1-3	.333	0-2	.000	0-0	.000	0	1	1	0.1	1-0	0	0	0	0	2	0.3
ΤΟΤΑ	L	24-0	86/3.6	3-18	.167	2-15	.133	2-9	.222	6	2	8	0.3	13-0	2	1	0	4	10	0.4

Single Game Highs

Statistic	Value	
Points	4	at Tennessee 02/17/24
Rebounds	2	vs Dartmouth 12/30/23
Assists	1	vs Morehead St. 11/18/22, vs Southeastern La. 12/30/22
Steals	1	4 times
FG Made	1	vs Georgia 03/09/22, at Tennessee 02/17/24, vs UMES 11/04/24
FG Attempts	2	4 times
3FG Made	1	at Tennessee 02/17/24, vs Georgia 03/09/22
3FG Attempts	2	vs Southeastern La. 12/30/22, at Mississippi St. 01/20/24
FT Made	1	at Mississippi St. 01/20/24, at Tennessee 02/17/24
FT Attempts	5	at Tennessee 02/17/24



MILES KEEFFE 25 Junior 6'5" // 200 Novato, Calif. So. California Academy KEEF

				Field G	ioals	3-Poi	nt	F-Th	ows		Rebo	unds							Sco	ring
SEASON	TEAM	GP-GS	MIN/AVG	FG-FGA	FG%	3FG-3FGA	3FG%	FT-FTA	FT%	OFF	DEF	ΤΟΤ Αν	GF	PF-FO	Α	то	BLK	STL	PTS	AVG
2022-23	VU	6-1	26/4.3	1-4	.250	0-3	.000	2-2	1.000	1	2	30.	5	1-0	0	0	0	0	4	0.7
2023-24	VU	2-0	7/3.4	0-3	.000	0-1	.000	0-0	.000	0	0	0 0.	0	0-0	0	0	0	0	0	0.0
2024-25	VU	7-0	14/2.0	1-2	.500	1-1	1.000	4-4	1.000	1	3	4 0.	6	0-0	1	1	0	0	7	1.0
тот	۹L	15-1	47/3.1	2-9	.222	1-5	.200	6-6	1.000	2	5	70.	5	1-0	1	1	0	0	11	0.7

Single Game Highs

Statistic	Value	
Points	7	vs The Citadel 12/18/24
Rebounds	2	vs The Citadel 12/18/24
Assists	1	vs UMES 11/04/24
FG Made	1	vs Southeastern La. 12/30/22, vs The Citadel 12/18/24
FG Attempts	2	vs Southeastern La. 12/30/22, at Tennessee 02/17/24
3FG Made	1	vs The Citadel 12/18/24
3FG Attempts	1	5 times
FT Made	4	vs The Citadel 12/18/24
FT Attempts	4	vs The Citadel 12/18/24



				Field G	ioals	3-Poir	nt	F-Thr	ows	I	Rebo	unds							Scoring
SEASON	ASON TEAM GP-GS MIN/A		MIN/AVG	FG-FGA	FG%	3FG-3FGA	3FG%	FT-FTA	FT%	OFF	DEF	тот /	٩VG	PF-FO	Α	το ι	BLK	STL	PTS AVG
2024-25	VU	7-0	14/2.0	0-3	.000	0-2	.000	0-0	.000	0	2	2	0.3	0-0	3	1	0	1	0 0.0
тоти	۱L	7-0	14/2.0	0-3	.000	0-2	.000	0-0	.000	0	2	2	0.3	0-0	3	1	0	1	0 0.0

Single Game Highs

Statistic	Value	
Rebounds	1	vs The Citadel 12/18/24, vs Seton Hall 11/22/24
Assists	1	vs UMES 11/04/24, vs Tennessee Tech 11/29/24, vs The Citadel 12/18/24
Steals	1	vs UMES 11/04/24
FG Attempts	1	vs Tennessee Tech 11/29/24, vs The Citadel 12/18/24, vs Seton Hall 11/22/24
3FG Attempts	1	vs Tennessee Tech 11/29/24, vs The Citadel 12/18/24





Freshman 6'2" // 190 Atlanta, Ga. Riverwood Intl. Charter KARE-iss buh-LAWL

VANDY GAME-BY-GAME

				Tota	I	3-Pointe	ers	Free thr	ows		Rebo	ounds	;							
Opponent	Date	Score		FG-FGA	PCT	3FG-3FGA	PCT	FT-FTA	PCT	OFF	DEF	тот	AVG	PF	Α	то	BLK	STL	PTS	AVG
UMES	11/04/2024	102-63	W	36-72	.500	8-34	.235	22-33	.667	17	31	48	48.0	15	19	1	4	11	102	102.0
Southeast Mo. St.	11/10/2024	85-76	W	25-65	.385	3-25	.120	32-41	.780	20	33	53	50.5	18	10	9	6	7	85	93.5
California	11/13/2024	85-69	W	35-68	.515	7-25	.280	8-15	.533	8	26	34	45.0	17	19	8	4	18	85	90.7
Jackson St.	11/16/2024	94-81	W	33-63	.524	16-38	.421	12-17	.706	7	25	32	41.8	19	23	9	11	7	94	91.5
vs Nevada	11/21/2024	73-71	W	28-59	.475	6-15	.400	11-18	.611	11	19	30	39.4	16	13	13	3	10	73	87.8
vs Seton Hall	11/22/2024	76-60	W	28-54	.519	10-27	.370	10-12	.833	6	26	32	38.2	14	14	11	2	9	76	85.8
vs Drake	11/24/2024	70-81	L	24-54	.444	4-21	.190	18-24	.750	9	11	20	35.6	16	8	15	3	10	70	83.6
Tennessee Tech	11/29/2024	87-56	W	33-71	.465	11-31	.355	10-12	.833	15	33	48	37.1	11	16	9	4	8	87	84.0
at Virginia Tech	12/04/2024	80-64	W	29-55	.527	9-27	.333	13-18	.722	5	22	27	36.0	11	14	8	6	10	80	83.6
vs TCU	12/08/2024	83-74	W	25-59	.424	6-22	.273	27-33	.818	13	24	37	36.1	20	12	12	2	12	83	83.5
The Citadel	12/18/2024	105-53	W	38-68	.559	12-23	.522	17-21	.810	15	23	38	36.3	16	19	3	2	15	105	85.5
Austin Peay	12/21/2024	85-55	W	29-48	.604	8-18	.444	19-27	.704	6	34	40	36.6	14	18	17	7	8	85	85.4
Total		1025		363-736	.493	100-306	.327	199-271	.734	132	307	439	36.6	187	185	115	54	125	1025	85.4
Opponents		803		287-685	.419	84-244	.344	145-212	.684	124	283	407	33.9	214	139	191	40	68	803	66.9

Vanderbilt Averages

Games Played	Points/ game	FG Pct	3FG Pct	FT Pct	Rebounds/ game	Assists/ game	Turnovers/ game	Assist/Turnover ratio	Steals/ game	Blocks/ game
12	85.4	49.3	32.7	73.4	36.6	15.4	9.6	1.6	10.4	4.5

OPPONENT GAME-BY-GAME

		Tota	I	3-Point	ers	Free the	rows		Rebo	ounds	;									
Opponent	Date	Score		FG-FGA	РСТ	3FG-3FGA	PCT	FT-FTA	PCT	OFF	DEF	тот	AVG	PF	Α	то	BLK	STL	PTS	AVG
UMES	11/04/2024	102-63	W	23-52	.442	7-21	.333	10-19	.526	4	26	30	30.0	19	7	15	0	1	63	63.0
Southeast Mo. St.	11/10/2024	85-76	W	28-63	.444	12-25	.480	8-13	.615	4	28	32	31.0	31	18	8	3	3	76	69.5
California	11/13/2024	85-69	W	24-55	.436	5-14	.357	16-21	.762	8	30	38	33.3	12	6	20	3	3	69	69.3
Jackson St.	11/16/2024	94-81	W	25-63	.397	7-19	.368	24-30	.800	18	25	43	35.8	17	8	14	0	4	81	72.3
vs Nevada	11/21/2024	73-71	W	29-54	.537	6-15	.400	7-10	.700	8	25	33	35.2	15	13	16	8	9	71	72.0
vs Seton Hall	11/22/2024	76-60	W	23-63	.365	7-21	.333	7-11	.636	16	21	37	35.5	14	11	16	3	8	60	70.0
vs Drake	11/24/2024	70-81	L	29-54	.537	5-15	.333	18-20	.900	13	24	37	35.7	15	17	20	5	11	81	71.6
Tennessee Tech	11/29/2024	87-56	W	20-64	.313	8-23	.348	8-10	.800	12	23	35	35.6	12	11	15	5	5	56	69.6
at Virginia Tech	12/04/2024	80-64	W	23-60	.383	8-29	.276	10-13	.769	14	23	37	35.8	16	11	15	1	7	64	69.0
vs TCU	12/08/2024	83-74	W	25-51	.490	10-17	.588	14-26	.538	7	22	29	35.1	24	19	18	6	7	74	69.5
The Citadel	12/18/2024	105-53	W	19-46	.413	7-26	.269	8-17	.471	9	18	27	34.4	16	9	20	5	1	53	68.0
Austin Peay	12/21/2024	85-55	W	19-60	.317	2-19	.105	15-22	.682	11	18	29	33.9	23	9	14	1	9	55	66.9
Total		803		287-685	.419	84-244	.344	145-212	.684	124	283	407	33.9	214	139	191	40	68	803	66.9
Vanderbilt		1025		363-736	.493	100-306	.327	199-271	.734	132	307	439	36.6	187	185	115	54	125	1025	85.4

Opponents Averages

Games Played	Points/ game	FG Pct	3FG Pct	FT Pct	Rebounds/ game	Assists/ game	Turnovers/ game	Assist/Turnover ratio	Steals/ game	Blocks/ game
12	66.9	41.9	34.4	68.4	33.9	11.6	15.9	0.7	5.7	3.3

OVERALL STATS



2024-25 Vanderbilt Men's Basketball Combined Team Statistics All games

Page 1/1 as of Dec 28, 2024

Game Records					Score by Periods				
Record	Overall	Home	Away	Neutral	Team	1st	2nd	ОТ	тот
ALL GAMES	11-1	7-0	1-0	3-1	Vanderbilt	507	518	0	1025
CONFERENCE	0-0	0-0	0-0	0-0				0	
NON-CONFERENCE	11-1	7-0	1-0	3-1	Opponents	378	425	0	803

Теа	m Box Score																					
No	Player				Tota	ıl	3-Poi	nt	F-Thr	ow		Rebo	ounds	5								
140.	ridyei	GP-GS	MIN	AVG	FG-FGA	FG%	3FG-3FGA	3FG%	FT-FTA	FT%	OFF	DEF	тот	AVG	PF	DQ	Α	то	BLK	STL	PTS	AVG
1	EDWARDS, Jason	12-7	288:03	24.0	70-141	.496	26-66	.394	61-72	.847	3	25	28	2.3	17	0	20	21	0	14	227	18.9
99	MCGLOCKTON, Devin	12-12	275:18	22.9	58-88	.659	7-19	.368	18-30	.600	41	56	97	8.1	25	1	12	8	19	7	141	11.8
11	HOGGARD, A.J.	11-10	266:14	24.2	39-91	.429	12-33	.364	23-38	.605	5	27	32	2.9	24	0	44	23	3	15	113	10.3
5	NICKEL, Tyler	12-12	267:32	22.3	38-92	.413	25-71	.352	19-23	.826	9	18	27	2.3	10	0	10	6	6	7	120	10.0
2	COLLINS, MJ	12-1	248:41	20.7	34-78	.436	13-37	.351	12-16	.750	8	14	22	1.8	11	0	10	13	0	8	93	7.8
22	CAREY, Jaylen	12-1	228:54	19.1	33-74	.446	2-15	.133	18-33	.545	16	52	68	5.7	29	0	10	15	7	5	86	7.2
3	TANNER, Tyler	12-0	252:50	21.1	33-61	.541	9-30	.300	10-12	.833	4	23	27	2.3	19	0	28	0	1	29	85	7.1
30	MANON, Chris	12-5	183:22	15.3	24-40	.600	2-11	.182	14-17	.824	16	27	43	3.6	19	0	13	8	11	19	64	5.3
4	HUFFMAN, Grant	12-12	267:51	22.3	24-46	.522	2-11	.182	11-14	.786	6	27	33	2.8	24	0	33	13	4	18	61	5.1
24	ROBERTS, JaQualon "JQ"	9-0	41:39	4.6	4-6	.667	0-1	.000	8-10	.800	4	4	8	0.9	6	0	1	1	3	2	16	1.8
10	WILLIAMS, Jordan	8-0	29:53	3.7	4-9	.444	1-5	.200	1-2	.500	1	4	5	0.6	1	0	0	3	0	0	10	1.3
25	KEEFFE, Miles	7-0	14:08	2.0	1-2	.500	1-1	1.000	4-4	1.000	1	3	4	0.6	0	0	1	1	0	0	7	1.0
7	CALTON, Graham	7-0	12:52	1.8	1-3	.333	0-2	.000	0-0	.000	0	1	1	0.1	1	0	0	0	0	0	2	0.3
21	SMITH, Hollman	5-0	08:29	1.7	0-2	.000	0-2	.000	0-0	.000	0	3	3	0.6	1	0	0	0	0	0	0	0.0
15	MESSER, Coleson	7-0	14:13	2.0	0-3	.000	0-2	.000	0-0	.000	0	2	2	0.3	0	0	3	1	0	1	0	0.0
Теа	am										18	21	39					2				
To	tal	12	2400		363-736	.493	100-306	.327	199-271	.734	132	307	439	36.6	187	1	185	115	54	125	1025	85.4
Ор	ponents	12	2400		287-685	.419	84-244	.344	145-212	.684	124	283	407	33.9	214	5	139	191	40	68	803	66.9

Team Statistics

			Team Resul
	VU	OPP	Date
Scoring	1025	803	11/04/2024
Points per game	85.4	66.9	11/10/2024
Scoring margin	+18.5	-	11/13/2024
Field goals-att	363-736	287-685	11/16/2024
Field goal pct	.493	.419	11/21/2024
3 point fg-att	100-306	84-244	11/22/2024
3-point FG pct	.327	.344	11/24/2024
3-pt FG made per game	8.3	7.0	11/29/2024
Free throws-att	199-271	145-212	12/04/2024
Free throw pct	.734	.684	12/08/2024
F-Throws made per game	16.6	12.1	12/18/2024
Rebounds	439	407	12/21/2024
Rebounds per game	36.6	33.9	
Rebounding margin	+2.7	-	
Assists	185	139	
Assists per game	15.4	11.6	
Turnovers	115	191	
Turnovers per game	9.6	15.9	
Turnover margin	+6.3	-	
Assist/turnover ratio	1.6	0.7	
Steals	125	68	
Steals per game	10.4	5.7	
Blocks	54	40	
Blocks per game	4.5	3.3	
Winning streak	5	-	
Home win streak	7	-	
Attendance	41520	4973	
Home games-Avg/Game	7-5931	1-4973	
Neutral site-Avg/Game	-	4-4263	

Team Results										
Date	Opponent	Opponent								
11/04/2024	UMES	W	102-63	5011						
11/10/2024	Southeast Mo. St.	W	85-76	5700						
11/13/2024	California	W	85-69	5945						
11/16/2024	Jackson St.	W	94-81	5249						
11/21/2024	vs Nevada	W	73-71	2291						
11/22/2024	vs Seton Hall	W	76-60	0						
11/24/2024	vs Drake	L	70-81	2119						
11/29/2024	Tennessee Tech	W	87-56	6068						
12/04/2024	at Virginia Tech	W	80-64	4973						
12/08/2024	vs TCU	W	83-74	12642						
12/18/2024	The Citadel	W	105-53	6317						
12/21/2024	Austin Peay	W	85-55	7230						

VANDERBILT COMMODORES // THE FIRST IN COLLEGE BASKETBALL

