GAME II | WEDNESDAY, DEC. 18 | 7 P.M. CT | MEMORIAL GYMNASIUM

VS.

VANDERBILT COMMODORES

9-1 (O-O SEC)

Head Coach: Mark Byington (UNCW, 1988) Record at Vanderbilt: 9-1 | 1st season Career Record: 229-138 | 12th season

TV | SEC NETWORK

Play-by-Play: Mike Morgan Analyst: Mark Wise

DOTENTIAL CTADTING FIVE

| PUI | INITIAL STARTING FIVE | | | | | | | | *BASED | ON PREVIOUS GAI | |
|-----|-----------------------|-----|-----|-----|-------------------|------|-----|-----|--------|-----------------|--|
| No. | Name | Yr. | Ht. | Wt. | Hometown | PPG | RPG | APG | FG% | 3PT% | |
| 4 | Grant Huffman | Gr. | 6-4 | 190 | Aurora, Ohio | 5.7 | 3.2 | 2.7 | 55.0 | 20.0 | |
| 5 | Tyler Nickel | Jr. | 6-7 | 200 | Harrisonburg, Va. | 9.7 | 2.5 | 0.9 | 40.8 | 35.0 | |
| 11 | AJ Hoggard | Gr. | 6-4 | 210 | Coatesville, Pa. | 10.1 | 2.5 | 3.4 | 40.0 | 25.0 | |
| 30 | Chris Mañon | Gr. | 6-5 | 215 | New Milford, N.J. | 5.0 | 3.0 | 1.1 | 56.3 | 20.0 | |
| 99 | Devin McGlockton | Jr. | 6-7 | 220 | Cumming, Ga. | 11.1 | 8.0 | 1.0 | 66.2 | 35.7 | |
| | | | | | | | | | | | |

BACK IN ACTION

• Vanderbilt returns to the court for the first time in 10 days following finals break.

• The Commodores sit at 9-1, already matching their win total from the entire 2023-24 season.

BIG WIN IN TEXAS

• Prior to the break, Vandy capped a week on the road with an 83-74 win vs. TCU in the USLBM Coast-to-Coast Challenge in Fort Worth.

• Jason Edwards powered the Dores with a 30-point outburst. He went 8-of-16 from the field and 13-of-14 at the free throw line.

• Devin McGlockton added 10 points and a critical block in the closing minutes.

• Freshman Tyler Tanner set a career-best with five steals, giving him 26 on the season.

EDWARDS' ELECTRIC RUN

• Junior Jason Edwards has scored in double figures in 37-straight games dating back to last season at North Texas. The streak is the longest active streak in D-I basketball.

• He is averaging 19.2 ppg to lead the Dores this season and ranks third in the SEC in scoring.

• Edwards has reached double figures in all 10 games this season and surpassed 15 points nine times. • The guard recorded his first 30-point game in the black and gold in the win vs. TCU. It was the sixth 30-point game of his career at the D-I level. He is tied for 11th among active players in career 30-point games.

HARD-WORKING HUFFMAN

• He won't be the first one you notice on the stat sheet, but graduate guard Grant Huffman has proven to be vital to Vanderbilt's success.

• The veteran averages just 5.6 ppg but he sits second on the team with 24 assists and 17 steals.

• On Wednesday at Virginia Tech, Huffman matched his career high with four steals, leading directly to nine Commodore points.

• Huffman has already produced three games with four steals on the season. That matches his career total over four seasons at Davidson.

THE CITADEL BULLDOGS

5-5 (O-O SOCON)

Head Coach: Ed Conroy Record at The Citadel: 75-124 | 7th season Career Record: 208-267 | 16th season

RADIO | 102.5 THE GAME | VU COMMODORES APP

Play-by-Play: Kevin Ingram Analyst: Tim Thompson

| risonburg, Va. | 9.7 | 2.5 | 0.9 | 40.8 | 35.0 | Jan. 4 | c |
|---|-----------|------------|---------|----------|------------|---------|---|
| tesville, Pa. | 10.1 | 2.5 | 3.4 | 40.0 | 25.0 | Jan. 7 | M |
| v Milford, N.J. | 5.0 | 3.0 | 1.1 | 56.3 | 20.0 | Jan. 11 | а |
| nming, Ga. | 11.1 | 8.0 | 1.0 | 66.2 | 35.7 | Jan. 15 | 5 |
| | | | | | | Jan. 18 | 1 |
| TENACIOUS TA | | <i>c</i> , | | | | Jan. 21 | a |
| Tyler Tanner l steals through | | | | | | Jan. 25 | ł |
| players in the o | 0 | | alles T | SULATIO | ng att | Feb. 1 | ā |
| • The Brentwoo | od nativ | e has s | nagged | l multip | le steals | Feb. 4 | а |
| in 8-of-10 game | es this s | eason a | and pos | sted a c | areer-best | Feb 8 | 1 |

EVIOUS GAME

in 8-of-10 games t five steals against TCU. • Perhaps even more impressive, Tanner has not

committed a turnover in 213 minutes this season. • Tanner has added 20 assists to his remarkable stat line and is the only player in the country with 10+ steals or 10+ assists and no turnovers this season. • Tanner is the first Vanderbilt freshman to notch three steals in his debut since legendary defender Atiba

Prater did so in 1996-97. **CITADEL CONNECTION**

• Bulldogs head coach Ed Conroy makes his return to Nashville where he served as associate head coach in the 2021-22 season.

• Conroy helped the Dores to 19 wins and an NIT berth.

DEFENSIVE DORES

- Vanderbilt has forced double-digit turnovers in 9-of-10 games this season and 15+ turnovers eight times.
- The Dores have forced 15 or more miscues in six-
- straight games entering Wednesday night.

• Vandy has recorded double-digit steals in six games this season and has at least seven swipes in every game.

• The Dores rank ninth nationally in turnover margin, averaging +6.2 per game.

• Vanderbilt is 13th nationally in steals per game, averaging 10.2 on the year.

DORES CAN SCORE

• Vanderbilt ranks 41st nationally in scoring offense, averaging 83.5 ppg.

• The Dores have reached 80 points seven times this season. In 2023-24, Vandy hit 80 on just two occasions. • The current scoring pace would rank eighth all-time at Vanderbilt and would be the highest mark since 1974-75

MFN'S RASKFTRAL

2024-25 SCHEDULE

| 2024-20 | JUIILDULL | | |
|---------|-------------------------|---------|-----------|
| Nov. 4 | UMES | SECN+ | W, 102-63 |
| Nov. 10 | Southeast Missouri | SECN+ | W, 85-76 |
| Nov. 13 | Cal | SECN+ | W, 85-69 |
| Nov. 16 | Jackson State | SECN+ | W, 94-81 |
| Nov. 21 | Nevada ^ | ESPNU | W, 73-71 |
| Nov. 22 | Seton Hall ^ | ESPN2 | W, 76-60 |
| Nov. 24 | Drake ^ | ESPN | L, 70-81 |
| Nov. 29 | Tennessee Tech | SECN+ | W, 87-56 |
| Dec. 4 | at Virginia Tech + | ACCN | W, 80-64 |
| Dec. 8 | vs. TCU (Dickies Arena) | ESPNU | W, 83-74 |
| Dec. 18 | The Citadel | SECN | 7 PM |
| Dec. 21 | Austin Peay | SECN+ | 2 PM |
| Dec. 30 | New Orleans | SECN+ | 7 PM |
| Jan. 4 | at LSU* | ESPN2 | 3:30 PM |
| Jan. 7 | Mississippi State* | ESPN2/U | J 8 PM |
| Jan. 11 | at Missouri* | SECN | 2:30 PM |
| Jan. 15 | South Carolina* | SECN | 5 PM |
| Jan. 18 | Tennessee* | SECN | 2:30 PM |
| Jan. 21 | at Alabama* | SECN | 6 PM |
| Jan. 25 | Kentucky* | ESPN/2 | 1:30 PM |
| Feb. 1 | at Oklahoma* | SECN | 2:30 PM |
| Feb. 4 | at Florida* | SECN | 6 PM |
| Feb. 8 | Texas* | SECN | Noon |
| Feb. 11 | Auburn* | SECN | 6 PM |
| Feb. 15 | at Tennessee* | SECN | Noon |
| Feb. 19 | at Kentucky* | SECN | 6 PM |
| Feb. 22 | Ole Miss* | SECN | 2:30 PM |
| Feb. 26 | at Texas A&M* | SECN | 6 PM |
| March 1 | Missouri* | SECN | 5 PM |
| March 4 | Arkansas* | SECN | 9 PM |
| March 8 | at Georgia* | ESPNU | 11 AM |

^ Charleston Classic | Charleston, S.C.

+ SEC/ACC Challenge

THE MATCHUP

| All-time vs. The Citadel | 5-0 |
|--------------------------|-------------------------|
| In Nashville | 3-0 |
| Series Streak | W 5 |
| First Meeting | W, 37-22 1921-22 |
| Most Recent Meeting | W, 78-63 Dec. 4, 1978 |
| Vandy's Last Win | W, 78-63 Dec. 4, 1978 |

• Vanderbilt meets The Citadel for the first time in over 45 years when the Bulldogs visit Memorial Gymnasium on Wednesday.

• The Commodores have won 4-of-5 meetings by double digits.

• Vanderbilt is in the midst of a \$300 million fundraising campaign for athletics called Vandy United. • A new, state-of-the-art men's and women's basketball operations center and practice facility is slated to open in December which includes offices, practice courts, weight room and locker rooms. · Vanderbilt also built new game day locker rooms for men's and women's basketball, which were completed in January of 2022.

• The playing surface at Memorial Gymnasium was completely replaced - completed in October of 2022. • A new center-hung videoboard was installed in Memorial prior to the 2023-24 season and eight new videoboards were added to Memorial prior to the start of the 2021-22 season.

5-0

1-0

3-1

0-0

0-0

9-0

0-1

0-0

9-0

1-1

4-0

5-1

0-0

5-0

3-1

1-0

4-0

1-1

4-0

4-0

5-0

8-1

NUMBERS ON THE DORES

LOCATION

Home Road

Neutral

SPECIALTY

AP ranked opp.

AT THE HALF

VANDY SCORING

Overtime

Leading

Trailing

75+ points

Fewer than 75

REBOUNDING Vandy more

Opponent more

VANDY SHOOTING

Tied

Tied

50+ %

50+ %

40-49%

Under 40%

35+ % from 3

TURNOVERS

40-49%

Under 40%

35+ % from 3

OPPONENT SHOOTING

| | | (INTED) | 1 | |
|--------|-----------------------|---------|---|-----|
| S VARS | | | | TWA |
| | and the second second | | | |
| | | 111 Ant | | |

VANDERBILT ROSTER

| NO. | NAME | POS. | CL. | HT. | WT. | HOMETOWN | PREVIOUS SCHOOL |
|-----|-----------------------|------|-------|-----|-----|---------------------|---------------------------------|
| 0 | Karris Bilal | PG | Fr. | 6-3 | 185 | Atlanta, Ga. | Riverwood International Charter |
| 1 | Jason Edwards | PG | Jr. | 6-0 | 170 | Atlanta, Ga. | North Texas |
| 2 | MJ Collins Jr. | PG | Jr. | 6-4 | 195 | Clover, S.C. | Virginia Tech |
| 3 | Tyler Tanner | PG | Fr. | 6-0 | 165 | Brentwood, Tenn. | Brentwood Academy |
| 4 | Grant Huffman | PG | Gr. | 6-4 | 190 | Aurora, Ohio | Davidson College |
| 5 | Tyler Nickel | PG | Jr. | 6-7 | 220 | Harrisonburg, Va. | Virginia Tech |
| 7 | Graham Calton | PG | Sr. | 6-5 | 210 | Charlotte, N.C. | Charlotte Latin School |
| 10 | Jordan Williams | PG | R-So. | 6-2 | 205 | Houston, Texas | Texas A&M |
| 11 | AJ Hoggard | PG | Gr. | 6-4 | 210 | Coatesville, Pa. | Michigan State |
| 12 | Alex Hemenway | PG | Gr. | 6-4 | 190 | Newburgh, Ind. | Clemson |
| 15 | Coleson Messer | PG | R-Fr. | 6-5 | 210 | Dallas, Texas | Highland Park HS |
| 21 | Hollman Smith | PG | Gr. | 6-0 | 185 | Falls Church, Va. | James Madison |
| 22 | Jaylen Carey | PG | So. | 6-8 | 245 | Davie, Fla. | James Madison |
| 24 | JaQualon "JQ" Roberts | PG | So. | 6-8 | 220 | Bloomington, Ind. | Bloomington North |
| 25 | Miles Keeffe | PG | Jr. | 6-5 | 200 | Novato, Calif. | Southern California Academy |
| 30 | Chris Mañon | PG | Gr. | 6-5 | 210 | New Milford, N.J. | Cornell |
| 33 | Kijani Wright | PG | Jr. | 6-9 | 235 | Los Angeles, Calif. | USC |
| 99 | Devin McGlockton | PG | Jr. | 6-7 | 230 | Cumming, Ga. | Boston College |
| | | | | | | | |

Coaching Staff

Head Coach - Mark Byington, 1st season (UNCW, 1988) Assistant Coach - Rick Ray, 1st season (Grand View, 1994) Assistant Coach - Jon Cremins, 1st season (Valdosta State, 2007) Assistant Coach - Xavier Joyner, 1st season (Husson, 1995) Assistant Coach - Matt Bucklin, 1st season (Georgia, 2012) Assistant Coach - Kenneth Mangrum, 1st season (North Texas, 2002)

Support Staff

Director of Operations - Andy Farrell, 1st season Video Coordinator - Brady Mast, 1st season Strength and Conditioning - Jon Sanderson, 1st season Athletic Trainer - Lance Schuemann, 1st season

PRONUNCIATIONS

| 0 | Karris Bilal | KARE-iss buh-LAWL |
|----|------------------|-------------------|
| 7 | Graham Calton | CALL-tin |
| 11 | AJ Hoggard | HOE-guard |
| 21 | Hollman Smith | HOLE-man |
| 24 | JaQualon Roberts | juh-KWAY-lin |
| 30 | Chris Mañon | mon-YŌWN |
| 33 | Kijani Wright | key-JAWN-ee |
| | | |

The Commodores acquired the secondranked transfer portal class according to Evan Miyakawa.

Players joined Vanderbilt via the transfer portal.



Vanderbilt's roster ranks ninth nationally in minutes played last season as the Dores welcomed some of the most experienced transfers in the country.



Combined starts among Vanderbilt's 2024-25 roster heading into the season.

Vandy fewer than opp. MOST INDIVIDUAL POINTS 30, Jason Edwards vs. TCU (Dec. 8) MOST INDIVIDUAL REBOUNDS 19, Devin McGlockton vs. SEMO MOST INDIVIDUAL ASSISTS MOST INDIVIDUAL BLOCKS **BIGGEST LEAD BIGGEST DEFICIT BIGGEST LEAD IN A LOSS BIGGEST DEFICIT IN A WIN BIGGEST HALFTIME LEAD BIGGEST HALFTIME DEFICIT**

BIGGEST HALFTIME LEAD BLOWN BIGGEST HALFTIME DEFICIT ERASED MOST POINTS: 1st HALF MOST POINTS: 2nd HALF **FEWEST POINTS: 1st HALF FEWEST POINTS: 2nd HALF** MOST POINTS ALLOWED: 1st HALF MOST POINTS ALLOWED: 2nd HALF FEWEST POINTS ALLOWED: 1st HALF FEWEST POINTS ALLOWED: 2nd HALF **BIGGEST MARGIN OF VICTORY** 39 vs. UMES (Nov. 4) **BIGGEST MARGIN OF DEFEAT** 11 vs. Drake (Nov. 24)

(Nov. 10) 7, AJ Hoggard vs. Nevada (Nov. 21) 4, Devin McGlockton vs. SEMO (Nov. 10) 39 vs. UMES (Nov. 4), 00:32 of 2nd 15 vs. Drake (Nov. 24), 00:38 of 2nd 26 vs. Tenn. Tech (Nov. 29)

6 vs. Drake 10. 2x last vs. Nevada (Nov. 21) 18 vs. California (Nov. 13) 3 vs. Drake (Nov. 24) 52 vs. Jackson State (Nov. 16) 57 vs. UMES (Nov. 4) 37 vs. Nevada (Nov. 21) 36, 2x last vs. Nevada (Nov. 21) 38 vs. TCU (Dec. 8) 47 vs. Drake (Nov. 24) 28 vs. Seton Hall (Nov. 22)

THE LOCKS

• Yes, that's a Vanderbilt grad assistant wearing a chain with locks on it on the Dores' bench.

• Each lock represents a stretch of three-consecutive defensive possessions without a point allowed by the Dores.

MAÑON MAKES MARK

• Graduate guard Chris Mañon made his first start of the season against Tennessee Tech and produced his best game in the black and gold.

• Mañon scored 11 points on 4-of-7 shooting from the floor while grabbing four boards and rejecting two shots.

Mañon followed with his second start at Virginia Tech where he matched a career high with three blocks.
He also grabbed a pair of steals while hounding the Hokies defensively.

FIRST ROAD W

• In its first true road test of the season, Vanderbilt rolled to an 80-64 win at Virginia Tech in the SEC/ACC Challenge Wednesday night.

• Former Hokie MJ Collins Jr. dropped 15 in his return to Blacksburg while Jason Edwards scored 17 of his 19 in the second half to lead the Dores.

• Vandy won just one game away from Memorial Gymnasium (at Arkansas) in the entirety of the 2023-24 season.

MJ HAMMERS HOKIES

MJ Collins Jr. spent the previous two seasons at Virginia Tech prior to transferring to Vanderbilt. On Wednesday night, Collins exploded for 15 points to drive the Dores to a win at his former home.
Collins went on an 11-0 run all by his lonesome to flip a 1-point deficit into a 26-16 lead. The Dores never

trailed again.
Wednesday marked the second time this season Collins Jr. went on an 11-0 run by himself, having accomplished the feat against Nevada in Charleston.

HEATING UP FROM DEEP

• After a slow start to the season from 3-point range, the Commodores hit 16 threes against Jackson State while shooting 42.1 percent from deep.

• The 16 triples mark the most for the Dores since 2022 and just the ninth time knocking down 16 or more since 1996-97.

• Five Dores hit multiple threes, led by Tyler Nickel who went 4-of-8 from deep. Tyler Tanner and AJ Hoggard each hit three apiece.

• The strong shooting carried over to the first two rounds of the Charleston Classic where Vandy shot 40 percent (6-of-15) against Nevada and 37 percent (10-of-27) against Seton Hall.

• Vanderbilt connected on 11-of-31 attempts against Tennessee Tech to hit 35 percent or better for the third time in four games.

2-1 IN CHARLESTON

• Vanderbilt went 2-1 for a runner-up finish at the Charleston Classic.

• The Commodores knocked off Nevada and Seton Hall to reach the finals.

• The 2-1 week marked just the second time since 2015-16 the Dores left an MTE with a winning record, joining the 2021-22 Diamond Head Invitational.

STEALING THE NIGHT

• In the Commodores' first high-major test of the season, Vanderbilt ran wild over California thanks to 18 steals.

The 18 steals were the most by a Commodore squad since 1998 and are just two shy of the school record.
Eight players recorded a steal while six grabbed more than one takeaway.

• Grant Huffman and AJ Hoggard led the Dores with four steals apiece.

• Freshman Tyler Tanner continued his torrid defensive start with three steals.

GLOCK DOESN'T MISS

• Junior Devin McGlockton set the Vanderbilt school record with a perfect 10-for-10 shooting performance from the field against UMES.

• The transfer finished with 24 points and 13 rebounds to cap his sterling debut in a Vandy uniform.

EDWARDS EFFECTIVE

• Jason Edwards averaged 19.1 points per game in 2023-24 at North Texas and ranks 26th among returning scorers this season.

Edwards' 19.1 ppg ranks 18th among players on highmajor rosters entering the season and fifth in the SEC.
The junior is one of just 13 returning players in DI basketball who scored 650 points last season.

HOGGARD ATOP THE COUNTRY

Graduate transfer guard AJ Hoggard enters the season in elite company, ranking third in the country among active players with 609 career assists.
Hoggard is also 1-of-3 active players with 1,000 career

points and 600 career assists.

• The veteran ranks fourth among active players with a 2.43 assist-to-turnover ratio in his career.

SIX SHOOTER

• Vanderbilt's rebuilt roster includes six players who shot better than 33 percent from three-point range in 2023-24.

• Alex Hemenway is one of the most prolific shooters in college basketball with a .429 career mark from three, hitting 124-of-289.

• Tyler Nickel connected at a .399 clip on 148 attempts a season ago and owns a .371 career mark from three. • Devin McGlockton shot the three at a .367 clip last

season and at a .392 clip for his career.

• Jason Edwards hit on 35 percent of his three-pointers last season en route to averaging 19.1 ppg.

DOUBLE DOUBLE-DOUBLES

 Along with McGlockton's 24-point, 13-rebound double-double in the season opener, sophomore Jaylen Carey picked up his second career doubledouble.

• The transfer from JMU notched 13 points and grabbed 10 boards in the win.

• The two double-doubles marked the first time a Commodore duo accomplished the feat in the same game since Feb. 11, 2023.

• McGlockton picked up his second double-double in as many games with a 14-point, 19-board performance against SEMO.

HOW GOOD IS HOGGARD?

• AJ Hoggard stands among the top players in the game. But how do his career numbers stack up at Vandy?

• With 609 career assists entering the season, Hoggard would own the all-time Commodore record by nearly 100 over Atiba Prater who racked up 517 from 1996-2000.

Hoggard would also own the top two single-season assists marks and three of the top five in Vanderbilt history (201 in 22-23, 183 in 23-24, 174 in 21-22). The Vanderbilt record in 180 set by Prater in 99-00.
Hoggard has over 1,000 points and 600 assists in his career. At Vanderbilt, only five players in program history have recorded 1,000 points and 400 assists - none with more than 500 assists.

VANDERBILT COMMODORES // THE FIRST IN COLLEGE BASKETBALL

BIG GAMES

DOUBLE-FIGURE SCORING GAMES

| Name | 24-25 | Career |
|------------------|-------|--------|
| Jason Edwards | 10 | 41 |
| Devin McGlockton | 6 | 34 |
| AJ Hoggard | 4 | 59 |
| Tyler Nickel | 4 | 22 |
| MJ Collins | 2 | 16 |
| Jaylen Carey | 2 | 11 |
| Chris Mañon | 1 | 50 |
| Tyler Tanner | 1 | 1 |
| 20+ POINT GAMES | | |

| 201 FOINT GAMES | | |
|------------------|-------|--------|
| Name | 24-25 | Career |
| Jason Edwards | 3 | 17 |
| Devin McGlockton | 1 | 3 |
| Tyler Nickel | 1 | 2 |
| AJ Hoggard | - | 7 |
| MJ Collins | - | 1 |
| | | |

30+ POINT GAMES

| Name | 24-25 | Career |
|------------------|-------|--------|
| Jason Edwards | 1 | 6 |
| Devin McGlockton | - | 1 |

10+ REBOUND GAMES

| Name | 24-25 | Career |
|------------------|-------|--------|
| Devin McGlockton | 3 | 8 |
| Jaylen Carey | 1 | 2 |
| AJ Hoggard | - | 1 |

10+ ASSIST GAMES

| Name | 24-25 | Career |
|---------------------------------|--------------|--------------------|
| AJ Hoggard | - | 7 |
| | | |
| DOUBLE-DOUBLES | | |
| | | |
| Name | 24-25 | Career |
| <u>Name</u> Devin McGlockton | 24-25 | Career 5 |
| | | |

PROGRAM HISTORY

| Overall (122 seasons) 1,670-1,250 (.574) SEC Record (91 seasons) |
|---|
| Record at Memorial Gymnasium856-278 (.754) |
| First game1900 • Nashville YMCA • L, 19-22 |
| NCAA Tournament appearances15 • 10-16 (.385) |
| Elite 81 • 1965 |
| Sweet 16 6 • 1965, 1974, 1988, 1993, 2004, 2007 |
| NIT appearances14 • 24-13 (.649) |
| NIT title1990 |
| SEC regular season titles 3 • 1965, 1974, 1993 |
| SEC Tournament titles2 • 1951, 2012 |
| Highest AP ranking2nd • Dec. 28, 1965 |

MEN'S BASKETBALL COMMUNICATIONS

Associate Director • Primary Contact Jacob Bell

jacob.d.bell@vanderbilt.edu • 361-549-3900

Credentials

sportssystems.com/vanderbilt

Media Hub

VUCommodores.com/MBBpressbox

SEC STANDINGS * as of Dec. 16 SEC% TEAM SEC OVR OVR% HOME ROAD NEUTRAL STREAK Florida 0.000 10-0 1.000 5-0 1-0 W10 0-0 4-0 Oklahoma 0.000 10-0 5-0 0-0 5-0 W10 0-0 1.000 Tennessee 0-0 0.000 10-0 1.000 5-0 2-0 3-0 W10 0-0 0.000 10-1 0.909 6-0 4-0 W3 Kentucky 0-1 Auburn 0-0 0.000 9-1 0.900 4-0 0-1 5-0 W2 0.000 Georgia 0-0 9-1 0.900 6-0 1-0 2 - 1W4 Ole Miss 0-0 0.000 9-1 0.900 5-0 1-0 3-1 W3 Mississippi State 0-0 0.000 9-1 0.900 5-0 1-0 3-1 W3 Missouri 0-0 0.000 9-1 0.900 9-0 0-1 0-0 W9 0.000 5-0 W3 Vanderbilt 0-0 9-1 0.900 1-0 3-1 0-0 0.000 9-2 0.818 6-0 1-0 W4 Arkansas 2-2 0-0 0.000 9-2 0.818 6-1 1-0 W2 Texas 2-1 0.000 9-2 5-0 W5 Texas A&M 0-0 0.818 0-1 4-1 Alabama 0-0 0.000 8-2 0.800 4-0 1-1 3-1 W2 LSU 0-0 0.000 8-2 0.800 6-0 1-0 1-2 L1 South Carolina 0.000 7-3 0.700 W4 0-0 5-1 1-1 1-1

BASKETBALL BLOOD

• Freshman Tyler Tanner has the basketball pedigree as both his father, D'Wayne, and mother, Jenifer, played collegiately at Rice.

• D'Wayne holds the Rice record for career (291) and single-season (95) steals. He also owns the Southwestern Conference record for career steals.

• Tyler comes to Vandy as a two-time Tennessee Gatorade Player of the Year (2023, 24) and the 2024

TSSAA Division II-AA Mr. Basketball. • Tanner averaged 26.2 points, 4.4 rebounds, 3.5 steals and 3.3 assists as a senior at Brentwood Academy.

NEW SQUAD, OLD GUYS

While Vandy's roster is almost entirely new from a season ago, the Dores are not lacking for experience.
Vanderbilt's roster ranks eighth nationally and second in the SEC in minutes played from the 23-24 season.
Vandy's roster played a total of 8,307 minutes in 2023-24.

• Five Dores played more than 25 minutes per game last season while two more Dores averaged better than 20 mpg last season.

| 2023-24 Minutes Pla TEAM | MIN. PLAYED |
|-----------------------------|-------------|
| USC | 10,039 |
| Louisville | 9,979 |
| Gonzaga | 9,779 |
| Kansas | 9,785 |
| UCLA | 9,195 |
| Ole Miss | 9,012 |
| Indiana | 8,407 |
| Vanderbilt | 8,307 |

NEW DAWN FOR DORES

• Vanderbilt basketball enters a new era under firstyear head coach Mark Byington, who led JMU to a 31-4 mark last season and round of 32 appearance in the NCAA Tournament.

• Byington is the 29th head coach in program history and is entering his 12th year as a collegiate head coach.

CAREY-ING THE NAME

• You may know a few famous Carey's in the athletics world. Yes, Vanderbilt sophomore Jaylen Carey is the son of Vernon Carey and the younger brother of Vernon Carey, Jr.

• Vernon, Sr., was an All-American offensive tackle at Miami, helping the Hurricanes to the 2001 BCS National Championship. He went on to play eight seasons for the Miami Dolphins.

• Older brother Vernon, Jr., starred at Duke where he was named the National Freshman of the Year in 18-19.

FAST AGGRESSIVE BASKETBALL

• A new style of play is arriving in Nashville alongside coach Byington who's teams have ranked among the nation's leaders in scoring.

• Over the past six seasons, each Byington led team has finished in the top 70 (top-20 percent) in points per game, including three top-15 performances.

| YEAR | TEAM | RANK | PPG |
|---------|------------------|------|------|
| 2023-24 | James Madison | 11th | 83.2 |
| 2022-23 | James Madison | 14th | 80.5 |
| 2021-22 | James Madison | 68th | 75.1 |
| 2020-21 | James Madison | 37th | 78.1 |
| 2019-20 | Georgia Southern | 60th | 75.6 |
| 2018-19 | Georgia Southern | 15th | 82.6 |

• In his final two seasons at JMU, the Dukes ranked ninth nationally in scoring margin in 23-24 and 13th in 22-23.

PG U

Yes, all 18 Commodores are listed as point guards.
Coach Byington's system features a "positionless" concept: Everyone is interchangeable in the offense, everyone can bring the ball up the floor, everyone can initiate the offense, everyone can shoot.

"To me there's only two positions; you're either player or you're not a player. If you ask somebody 'What is a point guard?' they'll say 'It's a playmaker, it's a decision maker, it's somebody that brings the ball down the court.' Well, we have a lot of guys that do that."

JASON'S JOURNEY

• Vanderbilt marks Jason Edwards' fourth stop in as many years as the dynamic scorer has climbed the ranks of college basketball.

• The Atlanta natvie began his collegiate career at Miles College, an HBCU in Birmingham, Alabama, where he redshirted.

Edwards then played one season at Dodge City CC in Kansas where he scored 765 points en route to NJCAA All-America honors. He was also the Kansas Jayhawk Community College Conference Player of the Year.
Edwards spent the 2023-24 season at North Texas where he scored 650 points and averaged 19.1 ppg. He earned AAC All-Conference first team recognition and was an NABC All-District selection as well. SEC STAT RANKINGS

| TEAM | | |
|-------------------------------|------|-------|
| STAT | RANK | VALUE |
| Assist-Turnover Ratio | 6th | 1.56 |
| Assists per Game | 12th | 14.8 |
| Bench Points | 3rd | 34.3 |
| Blocks per Game | 9th | 4.5 |
| Effective FG% | 12th | 54.2 |
| Fast Break Points | 4th | 15.9 |
| Field Goal % | 8th | 47.7 |
| Field Goal % Defense | 16th | 43.0 |
| Fouls per Game | 5th | 15.7 |
| Free Throw Attempts per Game | 8th | 22.3 |
| Free Throw % | 8th | 73.1 |
| Free Throws Made per Game | 7th | 16.3 |
| Rebound Margin | 14th | 1.0 |
| Defensive Rebounds per Game | 13th | 25.0 |
| Offensive Rebounds per Game | 11th | 11.1 |
| Total Rebounds per Game | 12th | 36.1 |
| Scoring Defense | 13th | 69.5 |
| Scoring Margin | 12th | +14.0 |
| Scoring Offense | 8th | 83.5 |
| Three Point Attempts per Game | 5th | 26.5 |
| Three Point % | 16th | 30.2 |
| Three Point % Defense | 15th | 37.7 |
| Three Pointers per Game | 13th | 8.0 |
| Turnover Margin | 2nd | +6.2 |
| Turnovers Forced per Game | 3rd | 15.7 |
| Steals per Game | 2nd | 10.2 |
| Turnovers per game | 5th | 9.5 |

SEC INDIVIDUAL LEADERS

| STAT | PLAYER | RANK | VALUE |
|----------|------------------|------|-------|
| Blocks | Devin McGlockton | 6th | 17 |
| Blk/Gm | Devin McGlockton | 6th | 1.7 |
| Dbl-Dbl | Devin McGlockton | 3rd | 2 |
| FG Att. | Jason Edwards | 9th | 123 |
| FG% | Jason Edwards | 9th | 48.8 |
| FG Made | Jason Edwards | 10th | 60 |
| FT Att. | Jason Edwards | 7th | 58 |
| FT% | Jason Edwards | 6th | 86.2 |
| Points | Jason Edwards | 3rd | 192 |
| PPG | Jason Edwards | 3rd | 19.2 |
| Reb. | Devin McGlockton | 5th | 80 |
| O Reb/Gm | Devin McGlockton | 2nd | 4.7 |
| Reb/Gm | Devin McGlockton | 5th | 8.0 |
| Steals | Tyler Tanner | 1st | 26 |
| Stl/Gm | Tyler Tanner | 1st | 2.6 |
| | | | |

DORE DETAILS

| | I JASON EDWARDS 6-1 • 175 • Jr. • Atlanta, Ga. GP-GS MIN/G FG% 3F6% FT% R/G A/G STL BLK PTS/G 24-25 10-7 24.5 -488 .373 .862 2.2 1.7 12 0 19.2 CAREER 44.29 30.8 .437 .355 .821 2.3 1.5 40 4 19.1 | Played 2023-24 season at North Texas All-AAC first team selection in 23-24 23-24 NABC first team All-District Scored 650 points, 5th in UNT history Five games of 30+ points CSC Academic All-District in 23-24 | TOP GAMES SEASON PTS 26 vs. Drake (11/24/24) REB 3, 2x last vs. Nev. (11/21/24) | CAREER 37 vs. Tulane (1/6/24) 5, 3x last vs. Rice (3/9/24) | |
|-------------|--|--|--|---|--|
| VANDERBILT | CAREER 44-29 30.8 .437 .355 .821 2.3 1.5 40 4 19.1 2 M J COLLINS JR. 6-4 • 190 • Fr. • Clover, S.C. GP-65 MIN/6 FG% 3FG% FT% R/6 A/6 STL BLK PTS/6 24-25 10-1 20.9 .414 .294 .833 1.9 0.8 5 0 7.8 CAREER 76-45 26.2 .355 .278 .828 2.5 1.9 4 6.0 | CSC Academic Alt-District III 23-24 Transferred from Virginia Tech Scored in double figures 11 times Averaged 12.3 ppg in March on 45% FG and 42% from 3-pt range Earned All-ACC Academic honors in 23-24 | AST 6 vs. UMES (11/4/24) TOP GAMES SEASON PTS 15, 2x last at VT (12/4/24) REB 4 vs. SEMO (11/10/24) AST 2 vs. UMES (11/4/24) | 5 vs. UMES (11/4/24) CAREER 20 vs. Louisville (12/3/23) 8, Notre Dame (3/9/24) 7 vs. Clemson (1/10/24) | |
| | 3 TYLER TANNER 6-0 • 170 • Fr. GP-GS MIN/G FG% 3FG% FT% R/G A/G STL BLK PTS/G 24-25 10-0 21.3 -549 -308 -800 2.2 2.0 26 1 7.2 CAREER 10-0 21.3 -549 -308 8.00 2.2 2.0 26 1 7.2 CAREER 10-0 21.3 -549 -308 8.00 2.2 2.0 26 1 7.2 CAREER 10-0 21.3 -549 -308 8.00 2.2 2.0 26 1 7.2 CAREER 10-0 21.3 -549 -308 8.00 2.2 <th colsp<="" td=""><td> Two-time Tennessee Gatorade Player of the Year 2024 TSSAA Division II-AA Mr. Basketball Avg. 26.2 ppg, 4.4 reb, 3.5 stl, 3.3 ast as Sr. No. 1 recruit in Tenn., top-150 nationally Mom & Dad played basketball at Rice </td><td>TOP GAMES SEASON PTS 14 vs. Cal (11/13/24) REB 3, 2x last at VT (12/4/24) AST 4 vs. SEMO (11/10/24)</td><td>CAREER</td></th> | <td> Two-time Tennessee Gatorade Player of the Year 2024 TSSAA Division II-AA Mr. Basketball Avg. 26.2 ppg, 4.4 reb, 3.5 stl, 3.3 ast as Sr. No. 1 recruit in Tenn., top-150 nationally Mom & Dad played basketball at Rice </td> <td>TOP GAMES SEASON PTS 14 vs. Cal (11/13/24) REB 3, 2x last at VT (12/4/24) AST 4 vs. SEMO (11/10/24)</td> <td>CAREER</td> | Two-time Tennessee Gatorade Player of the Year 2024 TSSAA Division II-AA Mr. Basketball Avg. 26.2 ppg, 4.4 reb, 3.5 stl, 3.3 ast as Sr. No. 1 recruit in Tenn., top-150 nationally Mom & Dad played basketball at Rice | TOP GAMES SEASON PTS 14 vs. Cal (11/13/24) REB 3, 2x last at VT (12/4/24) AST 4 vs. SEMO (11/10/24) | CAREER |
| VANDERBILT | GRANT HUFFMAN 6-4 • 190 • Gr. GP-65 MIN/G FG% 3FG% FT% R/G A/G STL BLK PTS/G 24-25 10-10 23.3 .550 .200 .786 3.2 2.9 17 3 5.7 CAREER 127-79 25.6 .470 .289 .667 3.2 3.0 144 17 7.7 | Matched career-high with 4 steals at VT Played four seasons at Davidson Averaged career-best 12.8 points, 5.3 assists and 5.1 rebounds in '23-24 Led A-10 and ranked top-40 nationally in assists per game last season | TOP GAMES SEASON PTS 7 vs. Jackson St. (11/16/24) REB 5 vs. Cal (11/13/24) AST 6 vs. Cal (11/13/24) | CAREER 24, 2x, at Fordham (1/17/24) 8, 2x last at St. Joe's (3/9/24) 11 at Charlotte (11/29/23) | |
| WANDERBILT | TYLER NICKEL 6-7 • 220 • Jr. GP-GS MIN/G FG% 3FG% FT% R/G A/G STL BLK PTS/G 24-25 10-10 22.7 .408 .350 .778 2.5 0.9 6 6 9.7 CAREER 68-17 17.4 .424 .366 .816 1.7 0.9 25 17 6.5 | Made career-high six threes against Seton Hall (Nov. 22) Played 23-24 season at Virginia Tech and 22-23 season at North Carolina Shot 39.9% from three-point range in 23-24 | TOP GAMES SEASON PTS 24 vs. Seton Hall (11/22/24) REB 8 vs. SEMO (11/10/24) AST 2 vs. Jackson St. (11/16/24) | CAREER 24 vs. Clemson (1/10/24) 8 vs. SEMO (11/10/24) 6 vs. Virginia (2/19/24) | |
| VANDERBILT | If AJ HOGGGARD 6-4 • 220 • Gr. • HOE-guard GP-GS MIN/s FG% SFC% R/s A/s SIL BLK PTS/s 24-25 9-8 24.5 .400 .250 .606 2.8 3.8 12 3 10.1 CAREER 140-91 23.8 .409 .296 .736 2.8 4.6 126 4.7 8.7 | Played four seasons at Michigan State Ranks third among active players with 609 career assists Shot career-best .347 from three in 23-24 Led nation in assist rate in 2021-22 | TOP GAMES SEASON PTS 18 vs. Nevada (11/21/24) REB 5 vs. Cal (11/13/24) AST 7 vs. Nevada (11/21/24) | CAREER 25 vs. Kansas State (3/23/23) 10 vs. Maryland (2/7/23) 14 at Nebraska (2/28/23) | |
| VANDERBILIT | 12 ALEX HEMENWAY 6-4 • 190 • Gr. GP-GS MIN/G FG% 3FG% FT% R/G A/G STL BLK PTS/G 24-25 CAREER 95-25 16.6 .446 .429 .761 1.3 0.6 0.3 0.1 5.3 | Played five seasons at Clemson Battled injuries in final two seasons with Tigers One of the best 3-point shooters in the country, hitting at .429 for his career | TOP GAMES SEASON PTS REB AST | CAREER 18 vs. USC Upstate (11/15/22) 6 vs. Cal (11/26/22) 3, 3x last vs. Winthrop (11/6/23) | |
| VANDERBILT | 22 JAYLEN CAREY 6-8 • 265 • So. GP-GS MIN/G FG% 3FG% FT% R/G A/G STL BLK PTS/G 24-25 10-1 19.0 .400 .154 .500 5.4 .6 5 5 .6.5 CAREER 46-1 15.8 .594 .242 .510 4.5 0.7 29 16 6.9 | Played freshman season for coach Byington at JMU Son of Miami All-American & Pro-Bowler Vernon Carey, brother of Duke standout Vernon Carey Jr. Scored 13 points in SBC Championship | TOP GAMES SEASON PTS 13 vs. UMES (11/4/24) REB 10 vs. UMES (11/4/24) AST 3 vs. Jackson St. (11/16/24) | CAREER 16 vs. Keystone (12/3/23) 10, 2x last vs. UMES (11/4/24) 3, 3x last vs. Jackson St. (11/16/24) | |
| VANDERBIIT | 24 JAQUALON "JQ" ROBERTS 6-8 • 230 • So. • juh-KWAY-lin GP-65 MIN/G FG% 3FG% FT% R/G A/G STL BLK PTS/G 24-25 7.0 4.4 800 0.000 8.75 1.0 0.1 1 3 2.1 CAREER 33.4 11.5 3.64 2.50 7.18 2.0 0.3 10 11 2.3 | Played in 26 games as a freshman Scored season-best 10 points in SEC Tournament vs. Arkansas Averaged 9.0 ppg and 3.7 reb over final three games | TOP GAMES SEASON PTS 9 vs. UMES (11/4/24) REB 3 vs. UMES (11/4/24) AST | CAREER 10 vs. Arkansas (3/13/24) 7 vs. Florida (3/9/24) 2, 2x last vs. LSU (3/2/24) | |
| VANDERBILT | 30 CHRIS MAÑON 6-5 • 215 • Gr. • mon-YŌWN GP-6S MIN/G FG% 3FG% FT% R/G A/G STL BLK PTS/G 24-25 10-3 14.2 .563 .200 .800 3.0 1.1 11 7 5.0 CAREER 93-61 19.5 .537 .313 .714 3.7 2.2 184 47 10.5 | Played three seasons at Cornell Unanimous 2023-24 All-Ivy first team selection First-team NABC All-District Led Ivy with 2.17 steals per game 21 double-digit scoring games in 23-24 | TOP GAMES SEASON PTS 11 vs. Tenn. Tech (11/29/24) REB 6 vs. SEMO (11/10/24) AST 2, 2x vs. Cal (11/13/24) | CAREER 25 vs. Dartmouth (2/17/24) 11, 2x last vs. Princeton (1/27/24) 7 vs. Columbia (1/9/24) | |
| VANDERBILT | 33 KIJANI WRIGHT 6-9 • 235 • Jr. • key-JAWN-ee GP-GS MIN/G FG% 3FG% FT% R/G A/G STL BLK PTS/G 24-25 CAREER 57-0 10.9 .540 .000 .681 2.2 0.4 0.1 0.4 2.2 0.4 0.1 0.4 0.1 0.4 0.1 0.4 0.1 0.4 0.1 0.4 0.4 0.4 0.1 0.4 <th 0"0.4<="" colspa="5" td=""><td> Played first two seasons at USC Former McDonald's All-American and a top-60 recruit Won gold with Team USA at 2019 FIBA Americas Championship (U16) </td><td>TOP GAMES SEASON PTS REB AST</td><td>CAREER 12, 2x vs. Oregon St. (2/3/24) 7 vs. Arizona St. (3/4/24) 3 vs. Bakersfield (11/9/23)</td></th> | <td> Played first two seasons at USC Former McDonald's All-American and a top-60 recruit Won gold with Team USA at 2019 FIBA Americas Championship (U16) </td> <td>TOP GAMES SEASON PTS REB AST</td> <td>CAREER 12, 2x vs. Oregon St. (2/3/24) 7 vs. Arizona St. (3/4/24) 3 vs. Bakersfield (11/9/23)</td> | Played first two seasons at USC Former McDonald's All-American and a top-60 recruit Won gold with Team USA at 2019 FIBA Americas Championship (U16) | TOP GAMES SEASON PTS REB AST | CAREER 12, 2x vs. Oregon St. (2/3/24) 7 vs. Arizona St. (3/4/24) 3 vs. Bakersfield (11/9/23) |
| VANDERBILT | 99 DEVIN MCGLOCKTON 6-7 • 230 • Jr. GP-GS MIN/G FG% 3FG% FT% R/G A/G STL BLK PTS/G 24-25 10-10 23.3 .662 .357 .640 8.0 1.0 6 17 11.1 CAREER 79-56 23.9 .581 .386 .733 5.5 1.1 43 70 8.6 | Played first two seasons at Boston College Ranked fourth in ACC with 2.64 offensive rebounds per game in 23-24 First Dore to ever shoot 1.000 on 10+ FGA in 24-pt, 13-reb debut vs. UMES (11/4) BILT BASKETBALL // @VANDYMBB // #ANCHORDOWN | TOP GAMES SEASON PTS 24 vs. UMES (11/4/24) REB 19 vs. SEMO (11/10/24) AST 2, 2x last vs. JSU (11/16/24) | CAREER 30 at Georgia Tech (1/6/24) 19 vs. SEMO (11/10/24) 5 at UNLV (3/24/24) | |

| | | | VANDERBILT COMMODORES // THE FIRST IN COLLEGE BASKETBAL |
|-------------|--|---|--|
| VANDERBLIT | OKARRIS BILAL 6-2 • 190 • Fr. • CARE-iss buh-LAWL GP-GS MIN/G FG% 3FG% FT% R/G A/G STL BLK PTS/G 24-25 CAREER | Ranked No. 20 PG by On3, No. 29 by 247 Avg. 26.0 ppg, 5.4 reb in 2023-24 Two-time Georgia All-State selection Two-time 6A best scorer in Ga. | TOP GAMES SEASON CAREER PTS 25 vs. Yale (3/14/23) REB 10 vs. Ole Miss (2/4/23) AST 4 vs. MVSU (12/13/20) |
| VANDERBILT | GRAHAM CALTON 6-4 · 225 · Sr. · CALL-tin GP-6S MIN/G FG% 3FG% FT% R/G A/G STL BLK PTS/G 24-25 5-0 1.8 .333 .000 .000 0.0 0 0 0.4 CAREER 22-0 3.7 .167 .133 .222 0.3 0.1 4 0 0.5 | Majoring in Neuroscience Spent the summer interning as a research assistant for Dr. Carrie Jones at Vanderbilt | CAREER PTS 2 vs. UMES (11/4/24) 4 at Tennessee (2/17/24) REB 2 vs. Dartmouth (12/30/24) AST 1, 2x last vs. SELA (12/30/22) |
| VANDERBILT | ID JORDAN WILLIAWS 6-2 • 215 • R-So. GP-GS MIN/G FG% 3FG% FT% R/G A/G ST. BLK PTS/G 24-25 6-0 3.5 .286 .200 .000 0.8 .0. 0 0 0.8 CAREER 33-10 9.2 .302 .243 .667 1.2 0.4 8 3 1.4 | Began career at Texas A&M in 22-23 Scored seven points at Florida (2/24/24) Produced two blocks at Memphis (12/23/24) | TOP GAMES SEASON CAREER PTS 2 vs. SEMO (11/10/24) 7 at Florida (2/24/24) REB 1, 2x last vs. SEMO (11/10/24) 4, 2x last vs. Mizzou (2/3/24) AST 3 vs. NC State (11/23/23) |
| VANDERBILT | IS COLESON WESSER 6-4 • 210 • R-Fr. GP-6S MIN/G FG% 3FG% FT% R/G A/G SIL BLK PTS/G 24-25 5-0 1.8 .000 .000 0.2 0.4 1 0 0.00 CAREER 5-0 1.8 .000 .000 0.2 0.4 1 0 0.00 | • Redshirted in his first season in Nashville | TOP GAMES SEASON CAREER PTS REB AST 1 vs. UMES (11/4/24) |
| | 21 HOLLMAN SMITH 5-10 • 185 • Gr. • WHOLE-man GP-6S MIN/G FG% 3FG% FT% R/G A/G STL BLK PTS/G 24-25 3-0 1.8 .000 .000 0.7 0.0 0 0.00 CAREER 35-0 3.0 .324 .261 1.000 0.6 0.1 3 0 1.00 | Played four seasons for coach Byington at James Madison Earned undergrad degree in poitical science | TOP GAMES SEASON CAREER PTS 6 vs. Valley Forge (11/7/22) REB 2 vs. UMES (11/4/24) 4 vs. Gaullaudet (12/10/22) AST 1, 3x last at Buffalo (11/12/22) |
| VANDERBILIT | 25 MILES KEEFFE 6-5 • 200 • Jr. • KEEF GP-GS MIN/G FG% 3FG% FT% R/G A/G STL BLK PTS/G 24-25 5-0 1.8 .000 .000 0.4 0.2 0 0 0.0 24-25 5-0 1.8 .000 .000 0.00 0.4 0.2 0 0 0.0 0.00 CAREER 13-1 3.2 .125 .000 1.000 0.4 0.1 0 0 0.3 0 0.3 | • Spent summer interning with Alta Park Capital in New York City | TOP GAMES SEASON CAREER PTS 2, 2x last vs. Kentucky (1/24/23) REB 1, 4x last vs. UMES (11/4/24) AST 1 vs. UMES (11/4/24) |

| 11 | ЕB | 1.0 |
|----|----|-----|
| | | |

| | | | POINT |
|---------------|-------|-------|--------------|
| GAME | VANDY | OPP | DIFFERENTIAL |
| UMES | 8-34 | 7-21 | +3 |
| SEMO | 3-25 | 12-25 | -27 |
| Cal | 7-25 | 5-14 | +6 |
| Jackson St. | 16-38 | 7-19 | +27 |
| Nevada | 6-15 | 6-15 | |
| Seton Hall | 10-27 | 7-21 | +9 |
| Drake | 4-21 | 5-15 | -3 |
| Tenn. Tech | 11-31 | 8-23 | +9 |
| Virginia Tech | 9-27 | 8-29 | +3 |
| TCU | 6-22 | 10-17 | -12 |

CHARITY STRIPE

| POINT | | | | POINT |
|---------|---------------|-------|-------|--------------|
| RENTIAL | GAME | VANDY | OPP | DIFFERENTIAL |
| +3 | UMES | 22-33 | 10-19 | +12 |
| -27 | SEMO | 32-41 | 8-13 | +24 |
| +6 | Cal | 8-15 | 16-21 | -8 |
| +27 | Jackson St. | 12-17 | 24-30 | -12 |
| | Nevada | 11-18 | 7-10 | +4 |
| +9 | Seton Hall | 10-12 | 7-11 | +3 |
| -3 | Drake | 18-24 | 18-20 | |
| +9 | Tenn. Tech | 10-12 | 8-10 | +2 |
| +3 | Virginia Tech | 13-18 | 10-13 | +3 |
| -12 | TCU | 27-33 | 14-26 | +13 |

NATIONAL LEADERS

| STAT | PLAYER | RANK | VALUE |
|------------|------------------|------|-------|
| TO Margin | | 7th | 6.2 |
| Stl/Gm | Team | 13th | 10.2 |
| , TO/Gm | Team | 15th | 9.5 |
| Bench Pts | Team | 17th | 34.3 |
| FB Pts | Team | 23rd | 15.9 |
| TO Forced | Team | 32nd | 15.7 |
| Ast/TO | Team | 38th | 1.56 |
| Steals | Tyler Tanner | 13th | 26 |
| Stl/Gm | Tyler Tanner | 16th | 2.6 |
| O Reb/Gm | Devin McGlockton | 32nd | 3.3 |
| PPG | Jason Edwards | 34th | 19.2 |

| BENCH PROD | UCTION | | | SPECIALTY ST | ATS | |
|---------------|--------|------|--------------------|---------------|-------|--|
| | | | VANDY LEADING | | | |
| GAME | VU-OPP | DIFF | BENCH SCORER | GAME | PAINT | |
| UMES | 39-15 | +24 | Carey, 13 | UMES | 52 | |
| SEMO | 33-16 | +17 | Hoggard, 11 | SEMO | 42 | |
| Cal | 28-24 | +4 | Tanner, 14 | Cal | 50 | |
| Jackson St. | 33-16 | +17 | Carey, 11 | Jackson St. | 32 | |
| Nevada | 24-28 | -4 | Collins, 15 | Nevada | 38 | |
| Seton Hall | 16-23 | -7 | Carey, 6 | Seton Hall | 32 | |
| Drake | 25-11 | +14 | Mañon & Collins, 9 | Drake | 40 | |
| Tenn. Tech | 44-20 | +24 | Edwards, 23 | Tenn. Tech | 36 | |
| Virginia Tech | 49-20 | +29 | Edwards, 19 | Virginia Tech | 36 | |
| TCU | 52-26 | +26 | Edwards, 30 | TCU | 38 | |
| | | | | | | |

IMPACT RUNS

| (S | tart Sco | re) | |
|---------------|----------|-----------------|-------------|
| GAME | RUN | TIME | FINAL SCORE |
| SEMO | 14-4 | 18:51-16:10 (2) | W, 85-76 |
| | (42-41) | | |
| Cal | 12-0 | 9:50-7:45 (1) | W, 85-69 |
| | (20-18) | | |
| Jackson St. | 11-0 | 12:28-9:58 (1) | W, 94-81 |
| | (18-17) | | |
| Nevada | 20-4 | 13:12-7:54 (1) | W, 73-71 |
| | (6-16) | | |
| Seton Hall | 11-0 | 8:48-5:42 (1) | W, 76-60 |
| | (15-15) | | |
| Tenn. Tech | 11-0 | 16:54-14:23 (2) | W, 87-56 |
| | (45-36) | | |
| Virginia Tech | 11-0 | 11:28-9:05 (1) | W, 80-64 |
| | (15-16) | | |
| TCU | 9-0 | 9:02-5:28 (2) | W, 83-74 |
| | (59-58) | | |
| | | | |

DORES AT TIPOFF

| DATE | OPPONENT | STARTING FIVE | DATE | OPPONENT | STARTING FIVE |
|---------|------------------|---|------|----------|---------------|
| Nov. 4 | UMES | Edwards-Collins JrHuffman-Nickel-McGlockton | | | |
| Nov. 10 | SEMO | Edwards-Huffman-Nickel-Carey-McGlockton | | | |
| Nov. 13 | Cal | Edwards-Huffman-Nickel-Hoggard-McGlockton | | | |
| Nov. 16 | Jackson State | Edwards-Huffman-Nickel-Hoggard-McGlockton | | | |
| Nov. 21 | vs. Nevada | Edwards-Huffman-Nickel-Hoggard-McGlockton | | | |
| Nov. 22 | vs. Seton Hall | Edwards-Huffman-Nickel-Hoggard-McGlockton | | | |
| Nov. 24 | vs. Drake | Edwards-Huffman-Nickel-Hoggard-McGlockton | | | |
| Nov. 29 | Tennessee Tech | Mañon-Huffman-Nickel-Hoggard-McGlockton | | | |
| Dec. 4 | at Virginia Tech | Mañon-Huffman-Nickel-Hoggard-McGlockton | | | |
| Dec. 8 | vs. TCU | Mañon-Huffman-Nickel-Hoggard-McGlockton | | | |
| | | | | | |
| | | | | | |
| | | | | | |
| | | | | | |
| | | | | | |
| | | | | | |
| | | | | | |
| | | | | | |
| | | | | | |
| | | | | | |
| | | | | | |
| | | | | | |
| | | | | | |
| | | | | | |
| | | | | | |
| | | | | | |
| | | | | | |
| | | | | | |

OFF

то

SECOND CHANCE

FB



MARK BYINGTON

- First Season at Vanderbilt
- 29th Head Coach in program history
- Native of Salem, Va.

EDUCATION

UNC Wilmington (1998) - Bachelor's Degree in Physical Education Virginia (2003) - Master's Degree in Sport Psychology

| | | COACHING CAREER | | |
|---------|------------------|------------------------|---------|----------|
| YEAR | ТЕАМ | POSITION | RECORD | NOTE |
| 2002-04 | Charleston | Assistant Coach | | |
| 2004-05 | Virginia | Assistant Coach | | |
| 2005-12 | Charleston | Assistant Coach | | |
| 2012 | Charleston | Interim Head Coach | 7-4 | |
| 2012-13 | Virginia Tech | Assistant Coach | | |
| 2013-14 | Georgia Southern | Head Coach | 15-19 | |
| 2014-15 | Georgia Southern | Head Coach | 22-9 | |
| 2015-16 | Georgia Southern | Head Coach | 14-17 | |
| 2016-17 | Georgia Southern | Head Coach | 18-15 | |
| 2017-18 | Georgia Southern | Head Coach | 21-12 | |
| 2018-19 | Georgia Southern | Head Coach | 21-12 | |
| 2019-20 | Georgia Southern | Head Coach | 20-13 | |
| 2020-21 | James Madison | Head Coach | 13-7 | |
| 2021-22 | James Madison | Head Coach | 15-14 | |
| 2022-23 | James Madison | Head Coach | 22-11 | |
| 2023-24 | James Madison | Head Coach | 32-4 | NCAA R32 |
| 2024-25 | Vanderbilt | Head Coach | 9-1 | |
| CAREER | 11 seasons as HC | | 229-138 | (.624) |

PLAYING CAREER

UNC Wilmington 1994-98

• 1997-98 All-CAA Defensive Team

- 1997-98 Second Team All-CAA
- 38% career three-point shooter

| | VANDEKBILI |
|---------------------|------------|
| OVERALL: 9-1 | YEAR |
| SEC: 0-0 | 2024-25 |
| SEC TOURNAMENT: 0-0 | |
| NIT: 0-0 | |

NDERBILT RECORD

RECORD SEC SEC TOUR POST 9-1

JOURNEY TO NASHVILLE

2023-24

- Led JMU to a school-record 32-4 mark and its first NCAA Tournament victory
- Opened season with a victory at No. 4 Michigan State
- Had JMU ranked in the AP Poll for eight weeks
- Defeated Wisconsin in opening round of NCAA Tournament

2022-23

- Led JMU to a 22-11 season and the highest NET ranking in program history
- Named Virginia State Coach of the Year

2021-22

• Guided Dukes to a 22-win season including victories over Virginia and Florida Atlantic

2020-21

• Voted CAA Coach of the Year in his first season at JMU after helping Dukes to a regular season championship

2013-20

- Built Georgia Southern into perennial contender in the Sun Belt, highlighted by four, 20-win seasons
- Named the NABC District 24 Coach of the Year in 2014-15
- Mentored Tookie Brown to Georgia Southern's first Sun Belt Player of the Year and the first player in league history to be first team allconference four times

PACE OF PLAY

Byington Led Teams' National Rank in PPG

| YEAR | TEAM | RANK | PPG |
|---------|------------------|-------|------|
| 2023-24 | James Madison | 11th | 83.2 |
| 2022-23 | James Madison | 14th | 80.5 |
| 2021-22 | James Madison | 68th | 75.1 |
| 2020-21 | James Madison | 37th | 78.1 |
| 2019-20 | Georgia Southern | 60th | 75.6 |
| 2018-19 | Georgia Southern | 15th | 82.6 |
| 2017-18 | Georgia Southern | 109th | 75.9 |
| 2016-17 | Georgia Southern | 118th | 75.5 |
| 2015-16 | Georgia Southern | 109th | 75.9 |
| 2014-15 | Georgia Southern | 154th | 68.1 |
| 2013-14 | Georgia Southern | 187th | 70.7 |
| | | | |

• Byington's teams have scored 75+ ppg in 10 of his 11 seasons as a HC • In the past six seasons, each of Byington's squad has ranked among the top-70 nationally in scoring, including four top-40 marks and three top-15 performances

• In each of his final two seasons at JMU, the Dukes ranked top-15 in scoring markgin as well (9th - 2023-24 | 1tth - 2022-23)

LAST TIME A COMMODORE...

Scored 25-29 points – Jason Edwards (26) vs. Drake, 11/24/2024 Scored 30-34 points – Jason Edwards (30) vs. TCU, 12/8/2024 Scored 35-39 points – Scotty Pippen Jr. (36) at Cincinnati, 3/4/2021 Scored 40+ points – Shan Foster (42) vs. Mississippi State, 3/5/2008

Two players scored at least 20 points

Ezra Manjon (29) and Ven-Allen Lubin (21) vs. Arkansas, 3/13/2024 **Three players scored at least 20 points** Derrick Byars (28), Shan Foster (21) and Ross Neltner (20) vs. Toledo, 12/2/2006 **Two players scored at least 30 points** Saben Lee (33) and Maxwell Evans (31) vs. LSU, 2/5/2020

Scored at least 20 points in three straight games - Tyrin Lawrence: 21 at Arkansas, 2/27/24; 21 vs. LSU, 3/2/24, 23 at Kentucky, 3/6/24

Scored 20 points in four straight games – Liam Robbins: 32 at Florida, 2/11/23; 24 at South Carolina, 2/14/23; 24 vs. Auburn, 2/18/23, 23 at LSU, 2/22/23

Scored 20 points in five straight games

Scotty Pippen Jr.: 23 at Tennessee, 2/12/22; 29 at Auburn, 2/16/22; 24 vs. Texas A&M, 2/19/22, 26 vs. Alabama, 2/22/22; 32 at Mississippi State, 2/26/2022

Scored 20 points in six straight games – Scotty Pippen Jr.: 23 at Tennessee, 2/12/22; 29 at Auburn, 2/16/22; 24 vs. Texas A&M, 2/19/22, 26 vs. Alabama, 2/22/22; 32 at Mississippi State, 2/26/2022; 29 vs. Florida, 3/1/2022

Scored 20 points in seven straight games – Scotty Pippen Jr.: 23 at Tennessee, 2/12/22; 29 at Auburn, 2/16/22; 24 vs. Texas A&M, 2/19/22, 26 vs. Alabama, 2/22/22; 32 at Missis-sippi State, 2/26/2022; 29 vs. Florida, 3/1/2022; 22 at Ole Miss, 3/5/2022

Five players scored in double figures – vs. Jackson State, 11/16/24: Jason Edwards (16), Tyler Nickel (15), AJ Hoggard (13), Jaylen Carey (11), Devin McGlockton (10) Six players scored in double figures – vs. Florida, 2/25/23: Liam Robbins (18), Ezra Manjon (15), Tyrin Lawrence (13), Colin Smith (11), Myles Stute (11), Trey Thomas (11) Seven players scored in double figures – vs. Detroit, 12/2/2015: Damian Jones (10), Wade Baldwin IV (20), Riley LaChance (10), Nolan Cressler (14), Joe Toye (10), Matthew Fisher-Davis (12) and Josh Henderson (11)

Eight players scored in double figures – vs. Savannah State, 11/27/2018: Aaron Nesmith (20), Simisola Shittu (17), Maxwell Evans (16), Yanni Wetzell (15), Joe Toye (13), Saben Lee (11), Matt Ryan (11) and Matthew Moyer (10)

Four players with 15 or more points – at Kentucky, 1/5/2021: Scotty Pippen Jr. (18), Dylan Disu (18), Jordan Wright (18) and Myles Stute (16)

Double-Double - Devin McGlockton (14 pts, 19 reb) vs. SEMO, 11/10/24

20 points and 10 rebounds Devin McGlockton (24 pts, 13 reb) vs. UMES, 11/4/2024 30 points and 10 rebounds Jeff Roberson (30 points, 10 rebounds) at Auburn, 2/3/2018

Back-to-back 20-point, 10-rebound games – Matt Freije: vs. South Carolina (26 points, 11 rebounds) 1/28/2004 and vs. Kentucky (20 points, 11 rebounds) 1/31/2004

Double-Double in points and rebounds Devin McGlockton (14 pts, 19 reb) vs. SEMO, 11/10/24 Double-Double in points and assists Scotty Pippen Jr.: 18 points, 12 assists vs. Mississippi State, 1/9/2021 Double-Double in points and blocks Luke Kornet: 11 points, 10 blocks vs. Auburn, 1/12/2016 Double-Double in points and steals – Never

Double-Double in two Consecutive games – Devin McGlockton: vs. UMES (24 pts, 13 reb), 11/4/24; vs. SEMO (14 pts, 19 reb) 11/10/24

Double-Double in three consecutive games – Jeff Roberson: vs. Austin Peay (13 points, 10 rebounds), 11/10/2017; at Belmont (13 points, 12 rebounds), 11/13/2017; vs. UNC Asheville (17 points, 12 rebounds), 11/17/2017

Two players record a double-double – Devin McGlockton (24 pts, 13 reb) and Jaylen Carey (13 pts, 10 reb) vs. UMES, 11/4/2024

Triple-Double – Luke Kornet (11 points, 11 rebounds, 10 blocks) vs. Auburn, 1/12/2016 Made 10 field goals in a game –Devin McGlockton (10) vs. UMES, 11/4/2024 Made 16 field goals in a game – Shan Foster vs. Mississippi State, 3/5/2008

Attempted 20 field goals in a game - Scotty Pippen Jr. (21) at Xavier, 3/22/2022

Made 6 3-pointers in a game – Tyler Nickel vs. Seton Hall, 11/22/2024 Made 7 3-pointers in a game – Myles Stute at Texas A&M, 1/28/2023 Made 8 3-pointers in a game – Scotty Pippen Jr. at SMU, 12/4/2021 Made 9 3-pointers in a game – Shan Foster vs. Mississippi State, 3/5/2008

Attempted 10 3-pointers in a game – Jason Edwards (10) vs. UMES, 11/4/2024 Attempted 14 3-pointers in a game – Myles Stute at Texas A&M, 1/28/2023 Attempted 15 3-pointers in a game – John Jenkins (16) vs. Oregon, 11/11/2011

Made 10-14 free throws in a game – Ezra Manjon (12) vs. UNCG, 11/14/2023 Made 15-19 free throws in a game – Liam Robbins (17) vs. Auburn, 2/18/2023 Attempted 20+ free throws in a game – Liam Robbins (20) vs. Auburn, 2/18/2023

10-14 rebounds in a game – Devin McGlockton (13) & Jaylen Carey (10) vs. UMES, 11/4/2024
15 rebounds in a game – Dylan Disu (15) at Alabama, 2/20/2021
16 rebounds in a game – Dylan Disu (16) vs. Kentucky, 2/17/2021
19 rebounds in a game – Devin McGlockton (19) vs. SEMO, 11/10/2024

At least 10 rebounds in three consecutive games – Dylan Disu: 10 vs. Auburn, 2/9/2021; 10 at Mississippi State, 2/13/2021; 16 vs. Kentucky, 2/17/2021 At least 10 rebounds in four consecutive games – Dylan Disu: 10 vs. Auburn, 2/9/2021; 10 at Mississippi State, 2/13/2021; 16 vs. Kentucky, 2/17/2021, 15 at Alabama, 2/20/2021

8 assists - Ezra Manjon (9) vs. Kentucky, 2/6/2023
9 assists - Ezra Manjon (9) vs. Kentucky, 2/6/2023
10 assists - Scotty Pippen Jr. (12) vs. Mississippi State, 1/9/2021
11 assists - Scotty Pippen Jr. (12) vs. Mississippi State, 1/9/2021
12 assists - Scotty Pippen Jr. (12) vs. Mississippi State, 1/9/2021
13 assists - Mario Moore (13) vs. Arkansas, 2/19/2005
14 assists - Billy McCaffrey (14) vs. Kentucky, 1/13/1993

5 or more assists in five consecutive games - Ezra Manjon
7 vs. Ole Miss, 2/4/2023; 5 vs. Tennessee, 2/8/2023; 8 at Florida, 2/11/2023;
6 at South Carolina, 2/14/2023; 5 vs. Auburn, 2/18/2023
8 or more assists in two consecutive games
Scotty Pippen: 8 at Kentucky, 1/5/2021; 12 vs. Mississippi State, 1/9/2021

4 blocked shots - Devin McGlockton vs. SEMO, 11/10/2024
5 blocked shots - Liam Robbins vs. Florida, 2/25/2023
6 blocked shots - Liam Robbins vs. South Carolia, 1/3/2023
8 blocked shots - Liam Robbins vs. Fresno State, 11/24/2022
9 blocked shots - Liam Robbins at LSU, 2/22/2023
10 blocked shots - Luke Kornet vs. Auburn, 1/12/2016

5 steals – Tyler Tanner vs. TCU, 12/8/2024 6 steals – Scotty Pippen Jr vs. Alabama, 2/22/2022 8 steals – James Strong vs. Morehead State, 11/24/1998

Played every minute – Saben Lee vs Texas A&M, 3/13/19 Played more than 40 minutes – Scotty Pippen Jr. (43), vs. Dayton, 3/20/2022

All 5 starters played 40 minutes – Steve Tchiengang (40), Brad Tinsley (40), Lance Goulbourne (41), Jeffery Taylor (41) and John Jenkins (41), at Louisville, 12/2/2011

Technical foul – Jaylen Carey vs. Seton Hall, 11/22/2024 Ejection – Ezra Manjon vs. Arkansas, 1/14/2023 Three fouled out – Saben Lee, Clevon Brown, Djery Baptiste vs. Tennessee, 1/9/2018

LAST TIME VANDERBILT...

Team started game with opponent technical foul - Furman bench, 12/22/2008

Scored 100 or more points - 102 vs. Maryland Eastern Shore, 11/4/2024 (W, 102-63) Scored 100 or more points in an SEC game - 102 at Ole Miss, 2/16/2012 (W, 102-76) Scored 110 or more points - 120 vs. Savannah State, 11/27/2018 (W, 120-85) Scored 110 or more points in an SEC game - 111 vs. Alabama, 2/21/1972 (W, 111-91) Scored 120 or more points - 120 vs. Savannah State, 11/27/2018 (W, 120-85) Scored 120 or more points - 120 vs. Savannah State, 11/27/2018 (W, 120-85) Scored 120 or more points in an SEC game - 130 vs. Ole Miss, 12/22/1970 (W, 130-112) Scored 130 or more points - 130 vs. Ole Miss, 12/22/1970 (W, 130-112)

Scored between 41-50 points – 48 at Florida, 1/22/2022 (L, 42-61) Scored 40 points or fewer – 37 vs. VCU, 11/17/21 (L, 37-48) $\,$

Scored 20 or fewer points in half - 20 (first) at Florida, 2/24/2024 (L, 64-77)

Scored 90 or more points in three consecutive games – 95 vs. Bradley, 11/24/2007 (W, 95-86); 91 vs. South Alabama, 11/29/2007 (W, 91-88); 92 vs. Georgia Tech, 12/1/2007 (W, 92-79)

Scored 100 points in two consecutive games – 111 vs. North Alabama, 12/20/1980 (W, 111-79) and 111 vs. Memphis, 12/23/1980 (W, 111-96) Scored 100 points in three consecutive games – Never

Scored 100 points in consecutive SEC games – 104 vs. LSU 2/19/1972, (W, 104-83) and 111 vs. Alabama 2/21/1972, (W, 111-91)

Won by 60 or more – 71 vs. Union (Tenn.) (W, 95-24), 1911-12 **Won game by 50 or more** – 50 vs. Detroit (W, 102-52) 12/2/2015

Lost by 25 or more - 35 at Tennessee (L, 53-88), 2/17/2024

Game decided by one point – vs. Florida (W, 79-78), 3/9/2024 Two consecutive games decided by one point – at South Carolina (L, 70-71) 1/7/1998 and vs. Tennessee, (W, 80-79) 1/10/1998) Three consecutive games decided by one point – Never

Shot 60 percent or better – .603 vs. South Carolina State, 11/22/2019 (W, 97-60) Shot less than 30 percent from the field – .268 at Auburn, 1/31/2024 (L, 54-81)

Shot 60 percent or better from 3 - .643 vs. Purdue, 12/13/14 (W, 81-71)

Shot 90 percent or better from free throw line (min. 10 att.) .950, vs. Florida (19-20), 3/9/2024 Shot less than 50 percent from free throw line .300, at South Carolina (3-10), 2/10/2024

Attempted five or fewer free throws – 3 at Texas A&M, 1/31/2017 Attempted 30-39 free throws – 32 (23-32) at Arkansas, 2/27/2024 Attempted 40+ free throws – 45 (31-45) vs. Alabama, 3/10/2022

Made 30 free throws - 31 vs. Alabama, 3/10/2022

Made 15 3s – 16 vs. Jackson State, 11/16/2024 Made 0 3s – 0-for-25 vs. Tennessee, 1/18/2020

Had 20 turnovers – 21 vs. Tennessee, 1/18/2022 Had 1 or fewer turnovers – 1 vs. UMES, 11/4/2024

Had 10 blocks - 11 vs. Jackson State, 11/16/2024

Had 10-14 steals – 10 at Virginia Tech, 12/4/2024 Had 15 steals – 18 vs. California, 11/13/2024

Won in overtime – vs. South Carolina, 1/3/2023 (W, 84-79) Lost in overtime – vs. Temple, 12/7/2021 (L, 72-68) Played two overtimes – vs. Yale, 1/3/2015 (W, 79-74) Played three overtimes – at Ole Miss, 2/17/1982 (L, 51-48) Played four overtimes – at Ole Miss, 2/17/1982 (L, 51-48) Played consecutive overtime games vs. Xavier, 11/28/2011 & at Louisville, 12/2/2011

OPPONENT

Scored 90 or more points at Memorial Gym – 109, Kentucky 2/6/2024 (L, 77-109) Scored 100 or more points – 109, Kentucky 2/6/2024 (L, 77-109) Scored 110 or more points – 120, Kentucky 2/7/1996 (L, 81-120) Scored 120 or more points – 120, Kentucky 2/7/1996 (L, 81-120)

Scored between 40-49 points – 43, Morehead State, 11/18/22 (W, 76-43) Scored fewer than 40 points – 36, Mississippi Valley State, 11/29/21 (W, 75-36)

Shot 60 percent or better – .608, Mississippi State, 1/9/2021 (L, 81-84) Shot less than 30 percent – .286, Alabama A&M,12/2/2023 (W, 78-59)

Shot 60 percent or better from 3 – .667 (6-9), Kentucky, 2/11/2020 Shot less than 15 percent from 3 – .100 (2-20), at Florida, 2/11/2023

Held to one 3 - Southeastern Louisiana, 12/30/2022 (W, 12/30/2022) Held without a 3 - Nebraska, 11/18/2010 (W, 59-49)

Shot 90 percent or better from free throw line – .929, Florida, 3/9/2024 (W, 79-78) Shot less than 50 percent from free throw line – .467, Minnesota, 12/3/2016 (L, 52-56)

Attempted zero free throws – TCU, 1/27/2018 Attempted five or fewer free throws – vs. Kentucky (2), 1/24/2023 Attempted 35 free throws – at Memphis (35), 12/23/2023 Attempted 40 free throws – Mississippi State (42), 2/12/2007 Attempted 45 or more free throws – South Carolina (49), 1/28/2009

Made 0 free throws – TCU, 1/27/2018 Made 30 free throws – South Carolina (32), 1/28/2009

Made 15 3s – 15, Kentucky, 2/6/2024 Attempted 30 or more 3s – vs Alabama (34), 3/10/2022


Had 20 or more turnovers – California (20), 11/13/2024

Cofficial Basketball Box Score - Fina

Game Time: 11:30 AM

| | مم | | | | | | | | ickies / 25 Men | | | | | | | | | | | | |
|---|--|-------------|--|---|--|--|---|--|---|--|--|---|--|---|---|--|--|--|---|---|---|
| /and | erbilt - 83 | | Be | cord: 9- | 1 | | | | | | | | | | | Officia | als: Mi | chael C | Freenstein, Chuc | k Jones, E | arron G |
| unu | | | | FG | 3P | FT | Be | bou | nds | Fo | uls | | | | | Blo | ocks | | Shooti | ng By Pe | eriod |
| NO. | Name | | Min | M-A | M-A | M-A | - | | тот | PF | | TP | AS | то | ST | BS | BA | +/- | 1 st FG% | 14-30 | 46.7 |
| 5 | Tyler Nickel | F | 19:10 | 3-6 | 3-6 | 0-0 | 0 | 2 | 2 | 3 | 2 | 9 | 0 | 0 | 2 | 0 | 0 | 6 | 3PT% | 5-13 | 38.5 |
| 99 | Devin McGlockton | F | 28:03 | 4-8 | 1-3 | 1-2 | 1 | 6 | 7 | 2 | 1 | 10 | 0 | 1 | 0 | 2 | 1 | 13 | FT% | 8-10 | 80 |
| 4 | Grant Huffman | G | 26:29 | 2-6 | 0-2 | 4-6 | 1 | 3 | 4 | 4 | 3 | 8 | 5 | 1 | 0 | 0 | 0 | 7 | 2nd FG% | 11-29 | 37.9 |
| 11 | A.J. Hoggard | G | 16:27 | 1-4 | 0-1 | 2-4 | 0 | 1 | 1 | 2 | 3 | 4 | 1 | 4 | 1 | 0 | 0 | -2 | 3PT% | 1-9 | 11.19 |
| 30 | Chris Manon | G | 11:23 | 0-0 | 0-0 | 0-0 | 1 | 1 | 2 | 0 | 0 | 0 | 1 | 2 | 1 | 0 | 0 | -2 | FT% | 19-23 | 82.6 |
| 1 | Jason Edwards | | 27:59 | 8-16 | 1-4 | 13-14 | 1 | 3 | 4 | 1 | 10 | 30 | 1 | 2 | 2 | 0 | 3 | 8 | GM FG% | 25-59 | 42.4 |
| 2 | MJ Collins | | 24:25 | 2-6 | 1-3 | 2-2 | 2 | 1 | 3 | 1 | 1 | 7 | 1 | 0 | 0 | 0 | 1 | -3 | 3PT% | 6-22 | 27.3 |
| 22 | Jaylen Carey | | 17:40 | 2-7 | 0-1 | 2-2 | 2 | 1 | 3 | 3 | 1 | 6 | 0 | 1 | 1 | 0 | 1 | 7 | FT% | 27-33 | 81.8 |
| 3 | Tyler Tanner | | 27:20 | 3-6 | 0-2 | 3-3 | 0 | 4 | 4 | 3 | 3 | 9 | 3 | 0 | 5 | 0 | 0 | 11 | Dead | Ball Rebo | ounds: 5 |
| 24 | JaQualon "JQ" Roberts | | 01:05 | 0-0 | 0-0 | 0-0 | 0 | 0 | 0 | 1 | 0 | 0 | 0 | 0 | 0 | 0 | 0 | 0 | | | |
| [ear | n | | | | | | 5 | 2 | 7 | | | 0 | | 1 | | | | | | | |
| ear | | | | | | | | | | | | | | | | | | | | | |
| | | | | 25-59 | 6-22 | 27-33 | 13 | 24 | 37 | 20 | 24 | 83 | 12 | 12 | 12 | 2 | 6 | 9 | | | |
| Tota | ls | | | | | 27-33 | 13 | 24 | 37 | 20 | 24 | 83 | | | | | | 9 ONE | | | |
| ota | ls | | Re | cord: 5- | 4 | | | | - | | | 83 | | | | Fou | ls::N | - | Ohaati | | |
| Fota | 74 | | | cord: 5- FG | 4 3P | FT | Re | ebou | inds | Fo | uls | 83 TP | Te | | ical | Fou | ls::N | - | | ng By Pe | |
| Fota CU - | 74 Name | - | Min | cord: 5- FG M-A | 4 3P M-A | FT M-A | Re | bou | Inds TOT | Fo | uls FD | ТР | Te AS | echn TO | ical ST | Fou Blo BS | Cks BA | 0NE +/- | 1 st FG% | 12-23 | 52.2 |
| rota cu - NO. 13 | 74 Name Trazarien White | F | Min 26:18 | Cord: 5- FG M-A 3-8 | 4 3P M-A 2-2 | FT M-A 3-4 | Re OR | bou DR 3 | Inds TOT 4 | Fo PF | uls FD 4 | TP | Те АS 1 | TO 3 | ical ST | Fou Blo BS 0 | Cks BA | +/- -5 | 1 st FG% 3PT% | 12-23 5-9 | 52.2 55.6 |
| rota cu - NO. 13 15 | 74 Name Trazarien White David Punch | F | Min 26:18 22:58 | FG M-A 3-8 5-8 | 4 3P M-A 2-2 1-2 | FT M-A 3-4 0-0 | Re OR 1 | bou DR 3 6 | Inds TOT 4 7 | Fo PF 1 2 | uls FD 4 0 | TP 11 | Te AS 1 1 | TO 3 2 | ical ST 3 0 | Blo BS 0 2 | Cks BA 1 0 | +/- -5 -9 | 1 st FG% 3PT% FT% | 12-23 5-9 9-14 | 52.2 55.6 64.3 |
| rota cu - 13 15 8 | 74 Name David Punch Ernest Udeh Jr. | F | Min 26:18 22:58 20:37 | Cord: 5- FG M-A 3-8 5-8 4-5 | 4 3P M-A 2-2 1-2 0-0 | FT M-A 3-4 0-0 3-6 | Re or 1 1 2 | bou DR 3 6 3 | Inds TOT 4 7 5 | Fo PF 1 2 4 | uls FD 4 0 3 | TP 11 11 11 | Te AS 1 1 1 | TO 3 2 1 | ical ST 3 0 2 | Fou Blo BS 0 2 1 | cks BA 1 0 0 | +/- -5 -9 5 | 1 st FG% 3PT% FT% 2 nd FG% | 12-23 5-9 9-14 13-28 | 52.2 55.6 64.3 46.4 |
| rota cu - 13 15 8 3 | 74 Name Trazarien White David Punch Ernest Udeh Jr. Vasean Allette | F C G | Min 26:18 22:58 20:37 22:09 | Cord: 5- FG M-A 3-8 5-8 4-5 3-7 | 4 3P M-A 2-2 1-2 0-0 1-3 | FT M-A 3-4 0-0 3-6 2-5 | Re OR 1 2 0 | 2 2 2 2 | Inds TOT 4 7 5 2 | Fo PF 1 2 4 5 | uls FD 4 0 3 3 | TP 11 11 11 9 | Te AS 1 1 1 4 | TO 3 2 1 2 | ical ST 3 0 2 0 | Fou Blo BS 0 2 1 1 | скз ва 1 0 1 | +/- -5 -9 5 2 | 1 st FG% 3PT% FT% 2 nd FG% 3PT% | 12-23 5-9 9-14 13-28 5-8 | 52.2 55.6 64.3 46.4 62.5 |
| Tota CU - NO. 13 15 8 3 11 | 74 Name David Punch Ernest Udeh Jr. Vasean Allette Frankie Collins | F | Min 26:18 22:58 20:37 22:09 35:00 | cord: 5- FG M-A 3-8 5-8 4-5 3-7 2-9 | 4 3P M-A 2-2 1-2 0-0 1-3 0-1 | FT M-A 3-4 0-0 3-6 2-5 2-5 | Re or 1 2 0 0 | bol DR 3 6 3 2 3 | Inds TOT 4 7 5 2 3 | Fo PF 1 2 4 5 2 | uls FD 4 0 3 3 5 | TP 11 11 11 9 6 | AS 1 1 1 4 7 | TO 3 2 1 2 3 | ical ST 3 0 2 0 2 | Blo BS 0 2 1 1 0 | IS::N BA 1 0 0 1 0 | +/- -5 -9 5 2 -11 | 1 st FG% 3PT% FT% 2 nd FG% 3PT% FT% | 12-23 5-9 9-14 13-28 5-8 5-12 | 52.2 55.6 64.3 46.4 62.5 41.7 |
| Tota Tota NO. 13 15 8 3 11 32 | 15 74 Name David Punch Ernest Udeh Jr. Vasean Allette Frankie Collins Malick Diallo | F C G | Min 26:18 22:58 20:37 22:09 35:00 05:30 | FG M-A 3-8 5-8 4-5 3-7 2-9 0-1 | 4 3P M-A 2-2 1-2 0-0 1-3 0-1 0-0 | FT M-A 3-4 0-0 3-6 2-5 2-5 2-5 0-0 | Ве оп 1 2 0 0 1 | 2 2 2 2 | Inds TOT 4 7 5 2 | Fo PF 1 2 4 5 2 1 | uls FD 4 0 3 3 5 1 | TP 11 11 11 9 6 0 | AS 1 1 1 4 7 1 | TO 3 2 1 2 3 0 | ical ST 3 0 2 0 2 0 | Fou Blo BS 0 2 1 1 0 1 | IS::N BA 1 0 0 1 0 0 | +/- -5 -9 5 2 -11 -5 | 1 st FG% 3PT% FT% 2 nd FG% 3PT% FT% GM FG% | 12-23 5-9 9-14 13-28 5-8 5-12 25-51 | 52.2 55.6 64.3 46.4 62.5 41.7 49.0 |
| NO. 13 15 8 3 11 32 0 | Is 74 74 74 74 74 74 74 74 74 74 74 74 74 | F C G | Min 26:18 22:58 20:37 22:09 35:00 05:30 27:37 | FG M-A 3-8 5-8 4-5 3-7 2-9 0-1 3-3 | 4 3P M-A 2-2 1-2 0-0 1-3 0-1 0-0 3-3 | FT M-A 3-4 0-0 3-6 2-5 2-5 2-5 0-0 2-4 | Re or 1 2 0 0 1 0 | bou 3 6 3 2 3 0 | Inds TOT 4 7 5 2 3 1 1 | Fo PF 1 2 4 5 2 1 4 | uls FD 4 0 3 3 5 | TP 11 11 11 9 6 0 11 | AS 1 1 1 4 7 1 2 | TO 3 2 1 2 3 0 1 | ical ST 3 0 2 0 2 0 0 0 | Blo BS 0 2 1 1 0 1 1 | Cks BA 1 0 0 1 0 0 0 | ONE +/- -5 -9 5 2 -11 -5 -5 | 1 st FG% 3PT% FT% 2 nd FG% 3PT% FT% GM FG% 3PT% | 12-23 5-9 9-14 13-28 5-8 5-12 25-51 10-17 | 52.2 55.6 64.3 46.4 62.5 41.7 49.0 58.8 |
| Tota Tota NO. 13 15 8 3 11 32 | 15 74 Name David Punch Ernest Udeh Jr. Vasean Allette Frankie Collins Malick Diallo | F C G | Min 26:18 22:58 20:37 22:09 35:00 05:30 27:37 25:16 | cord: 5- FG M-A 3-8 5-8 4-5 3-7 2-9 0-1 3-3 3-7 | 4 3P M-A 2-2 1-2 0-0 1-3 0-1 0-0 | FT M-A 3-4 0-0 3-6 2-5 2-5 2-5 0-0 | Ве оп 1 2 0 0 1 | 2 2 3 0 | Inds TOT 4 7 5 2 3 1 | Fo PF 1 2 4 5 2 1 | uls FD 4 0 3 3 5 1 3 | TP 11 11 11 9 6 0 | AS 1 1 1 4 7 1 | TO 3 2 1 2 3 0 1 4 | ical ST 3 0 2 0 2 0 | Fou Blo BS 0 2 1 1 0 1 | IS::N BA 1 0 0 1 0 0 | -5 -9 5 -11 -5 -5 -5 -3 | 1 st FG% 3PT% FT% 2 nd FG% 3PT% FT% GM FG% 3PT% FT% | 12-23 5-9 9-14 13-28 5-8 5-12 25-51 10-17 14-26 | 52.2' 55.6' 64.3' 46.4' 62.5' 41.7' 49.0' 58.8' 53.8' |
| NO. 13 15 8 3 11 32 0 21 | s T4 Trazarien White David Punch Ernest Uden Jr. Vasean Allette Frankie Collins Malick Dialo Brendan Wenzel Noah Reynolds Micah Robinson | F C G | Min 26:18 22:58 20:37 22:09 35:00 05:30 27:37 25:16 11:28 | Cord: 5- FG M-A 3-8 5-8 4-5 3-7 2-9 0-1 3-3 3-7 2-2 | 4 3P M-A 2-2 1-2 0-0 1-3 0-1 0-0 3-3 1-3 | FT M-A 3-4 0-0 3-6 2-5 2-5 0-0 2-4 2-2 | Re or 1 1 2 0 0 1 0 1 0 1 | 2 2 3 3 3 0 1 4 0 | Inds TOT 4 7 5 2 3 1 1 5 | Fo PF 1 2 4 5 2 1 4 1 1 1 | uls FD 4 0 3 3 5 1 3 1 3 1 0 | TP 11 11 11 9 6 0 11 9 6 | Te AS 1 1 1 4 7 1 2 2 | TO 3 2 1 2 3 0 1 4 2 | ical ST 3 0 2 0 2 0 0 0 0 0 0 | Blo BS 0 2 1 1 0 1 1 0 0 0 | Is::N BA 1 0 0 1 0 0 0 0 0 0 0 | +/- -5 -9 5 2 -11 -5 -5 -5 -3 -7 | 1 st FG% 3PT% FT% 2 nd FG% 3PT% FT% GM FG% 3PT% FT% | 12-23 5-9 9-14 13-28 5-8 5-12 25-51 10-17 | 52.2' 55.6' 64.3' 46.4' 62.5' 41.7' 49.0' 58.8' 53.8' |
| NO. 13 15 8 3 11 32 0 21 5 | 5 74 Name Trazarien White David Punch Ernest Udeh Jr. Vasean Allette Frankie Collins Malick Diallo Brendan Wenzel Noah Reynolds Micah Robinson Micah Robinson Sajah Manning | F C G | Min 26:18 22:58 20:37 22:09 35:00 05:30 27:37 25:16 | cord: 5- FG M-A 3-8 5-8 4-5 3-7 2-9 0-1 3-3 3-7 | 4 3P M-A 2-2 1-2 0-0 1-3 0-1 0-0 3-3 1-3 2-2 | FT M-A 3-4 0-0 3-6 2-5 2-5 0-0 2-4 2-2 0-0 | Re OR 1 1 2 0 0 1 0 1 0 1 0 | 2 2 3 6 3 2 3 0 1 4 | Inds TOT 4 7 5 2 3 1 1 5 0 | Fo PF 1 2 4 5 2 1 4 1 4 | uls FD 4 0 3 3 5 1 3 1 3 1 | TP 11 11 11 9 6 0 11 9 | Te AS 1 1 1 1 4 7 1 2 2 0 | TO 3 2 1 2 3 0 1 4 | ical ST 3 0 2 0 2 0 2 0 0 0 0 | Blo B 0 2 1 1 0 1 1 0 1 0 | Cks BA 1 0 1 0 0 0 0 0 0 0 | -5 -9 5 -11 -5 -5 -5 -3 | 1 st FG% 3PT% FT% 2 nd FG% 3PT% FT% GM FG% 3PT% FT% | 12-23 5-9 9-14 13-28 5-8 5-12 25-51 10-17 14-26 | 52.2' 55.6' 64.3' 46.4' 62.5' 41.7' 49.0' 58.8' 53.8' |
| NO. 13 15 8 3 11 32 0 21 5 1 | 74 74 Trazarien White David Punch Ernest Udeh Jr. Vasean Allette Frankie Collins Mailek Diallo Brendan Wenzel Noah Reynolds Micah Robinson Isaiah Manning n | F C G | Min 26:18 22:58 20:37 22:09 35:00 05:30 27:37 25:16 11:28 | Cord: 5- FG M-A 3-8 5-8 4-5 3-7 2-9 0-1 3-3 3-7 2-2 0-1 | 4 3P M-A 2-2 1-2 0-0 1-3 0-1 0-0 3-3 1-3 2-2 0-1 | FT M-A 3-4 0-0 3-6 2-5 2-5 0-0 2-4 2-2 0-0 | Re or 1 2 0 0 1 0 1 0 1 0 1 0 1 | b R 3 6 3 2 3 0 1 4 0 0 | Inds TOT 4 7 5 2 3 1 1 5 0 | Fo PF 1 2 4 5 2 1 4 1 1 3 | uls FD 4 0 3 3 5 1 3 1 3 1 0 | TP 11 11 11 9 6 0 11 9 6 0 | Te AS 1 1 1 1 4 7 1 2 2 0 | TO 3 2 1 2 3 0 1 4 2 0 | ical ST 3 0 2 0 2 0 0 0 0 0 0 | Blo BS 0 2 1 1 0 1 1 0 0 0 | Is::N BA 1 0 0 1 0 0 0 0 0 0 0 | +/- -5 -9 5 2 -11 -5 -5 -5 -3 -7 | 1 st FG% 3PT% FT% 2 nd FG% 3PT% FT% GM FG% 3PT% FT% | 12-23 5-9 9-14 13-28 5-8 5-12 25-51 10-17 14-26 | 52.25 55.65 64.35 46.45 62.55 41.75 49.05 58.85 53.85 |

| | VAN | TCU | | | | | | | |
|------------------|---------------------------|---------------------------|---------------|-----|-----|--------|------|---------|--------|
| | | | Points from | VAN | TCU | Period | by D | ariad S | coring |
| Biggest lead | 10 (2 nd 5:28) | 6 (1 st 18:28) | Turnovers | 22 | 18 | i chou | 1st | 2nd | TOT |
| Best Scoring Run | 9(2 nd 5:28) | 6(1 st 18:28) | Paint | 38 | 28 | | | | |
| Lead Changes | 1 | 5 | Second Chance | 15 | 2 | VAN | 41 | 42 | 83 |
| Times Tied | 1 | 3 | Fast Breaks | 27 | 21 | тси | 38 | 36 | 74 |
| Time with Lead | 16:37 | 15:52 | Bench | 52 | 26 | 100 | 30 | 30 | 74 |



Junior 6'1" // 175 Atlanta, Ga. North Texas

TOP GAMES OF 2024-25

30 pts, 13-14 FT vs. TCU (12/8/24)

1

23 pts, 4-8 3pt vs. Tenn. Tech (11/29/24)

26 pts vs. Drake (11/24/24)

19 pts, 6 ast vs. UMES (11/4/24)

| | | | | Field G | oals | 3-Poir | nt | F-Thro | ws | | Rebo | ounds | 5 | | | | | | Scorin | |
|---------|-------|-------|-----------|---------|------|----------|------|---------|------|-----|------|-------|-----|-------|----|----|-----|-----|--------|------|
| SEASON | TEAM | GP-GS | MIN/AVG | FG-FGA | FG% | 3FG-3FGA | 3FG% | FT-FTA | FT% | OFF | DEF | тот | AVG | PF-FO | Α | то | BLK | STL | PTS | AVG |
| 2023-24 | UNT | 34-22 | 1108/32.6 | 214-504 | .425 | 84-240 | .350 | 138-171 | .807 | 5 | 76 | 81 | 2.4 | 49-0 | 47 | 77 | 4 | 28 | 650 | 19.1 |
| 2024-25 | VU | 10-7 | 245/24.5 | 60-123 | .488 | 22-59 | .373 | 50-58 | .862 | 3 | 19 | 22 | 2.2 | 15-0 | 17 | 19 | 0 | 12 | 192 | 19.2 |
| TOTAL F | OR VU | 10-7 | 245/24.5 | 60-123 | .488 | 22-59 | .373 | 50-58 | .862 | 3 | 19 | 22 | 2.2 | 15-0 | 17 | 19 | 0 | 12 | 192 | 19.2 |
| тот | AL. | 44-29 | 1353/30.8 | 274-627 | .437 | 106-299 | .355 | 188-229 | .821 | 8 | 95 | 103 | 2.3 | 64-0 | 64 | 96 | 4 | 40 | 842 | 19.1 |

Single Game Highs

| Statistic | Value | |
|--------------|-------|---|
| Points | 37 | vs Tulane 01/06/24 |
| Rebounds | 5 | 4 times |
| Assists | 6 | vs UMES 11/04/24 |
| Steals | 3 | at Boise St. 12/05/23, at Seton Hall 03/23/24, vs Nevada 11/21/24 |
| Blocks | 1 | 4 times |
| FG Made | 11 | vs UAB 01/31/24, at UAB 02/18/24, vs Fla. Atlantic 03/06/24 |
| FG Attempts | 24 | vs UAB 01/31/24 |
| 3FG Made | 8 | vs Tulane 01/06/24 |
| 3FG Attempts | 11 | vs East Carolina 03/03/24 |
| FT Made | 13 | vs TCU 12/08/24 |
| FT Attempts | 14 | vs TCU 12/08/24 |

| | | Total | | 3-Pointers | | Free throws | | | | | | | | | | | | | | |
|-------------------|------------|-------|--------|------------|------|-------------|------|--------|-------|-----|-----|-----|-----|----|----|----|-----|-----|-----|------|
| Opponent | Date | GS | MIN | FG-FGA | РСТ | 3FG-3FGA | РСТ | FT-FTA | PCT | OFF | DEF | тот | AVG | PF | Α | то | BLK | STL | PTS | AVG |
| UMES | 11/04/2024 | * | 27:55 | 6-16 | .375 | 3-10 | .300 | 4-5 | .800 | 1 | 1 | 2 | 2.0 | 2 | 6 | 0 | 0 | 1 | 19 | 19.0 |
| Southeast Mo. St. | 11/10/2024 | * | 27:28 | 4-10 | .400 | 1-4 | .250 | 8-9 | .889 | 0 | 3 | 3 | 2.5 | 2 | 1 | 1 | 0 | 0 | 17 | 18.0 |
| California | 11/13/2024 | * | 18:57 | 7-13 | .538 | 2-4 | .500 | 0-0 | .000 | 0 | 1 | 1 | 2.0 | 3 | 1 | 2 | 0 | 1 | 16 | 17.3 |
| Jackson St. | 11/16/2024 | * | 27:40 | 6-13 | .462 | 2-9 | .222 | 2-2 | 1.000 | 0 | 1 | 1 | 1.8 | 0 | 4 | 1 | 0 | 1 | 16 | 17.0 |
| vs Nevada | 11/21/2024 | * | 29:04 | 5-10 | .500 | 2-3 | .667 | 4-5 | .800 | 1 | 2 | 3 | 2.0 | 2 | 2 | 3 | 0 | 3 | 16 | 16.8 |
| vs Seton Hall | 11/22/2024 | * | 14:52 | 4-7 | .571 | 2-5 | .400 | 0-0 | .000 | 0 | 0 | 0 | 1.7 | 3 | 1 | 2 | 0 | 1 | 10 | 15.7 |
| vs Drake | 11/24/2024 | * | 26:33 | 7-13 | .538 | 2-5 | .400 | 10-11 | .909 | 0 | 1 | 1 | 1.6 | 2 | 0 | 5 | 0 | 1 | 26 | 17.1 |
| Tennessee Tech | 11/29/2024 | | 23:37 | 8-15 | .533 | 4-8 | .500 | 3-4 | .750 | 0 | 5 | 5 | 2.0 | 0 | 1 | 2 | 0 | 1 | 23 | 17.9 |
| at Virginia Tech | 12/04/2024 | | 21:18 | 5-10 | .500 | 3-7 | .429 | 6-8 | .750 | 0 | 2 | 2 | 2.0 | 0 | 0 | 1 | 0 | 1 | 19 | 18.0 |
| vs TCU | 12/08/2024 | | 27:59 | 8-16 | .500 | 1-4 | .250 | 13-14 | .929 | 1 | 3 | 4 | 2.2 | 1 | 1 | 2 | 0 | 2 | 30 | 19.2 |
| Totals | | 7 | 245:23 | 60-123 | .488 | 22-59 | .373 | 50-58 | .862 | 3 | 19 | 22 | 2.2 | 15 | 17 | 19 | 0 | 12 | 192 | 19.2 |

| | | weinages | | | | | | | | | | |
|---|-----------------|------------------|-----------------|------|------|--------|-------------------|------------------|--------------------|--------------------------|-----------------|-----------------|
| | Games Played | Minutes/ game | Points/ game | | | FT Pct | Rebounds/ game | Assists/ game | Turnovers/ game | Assist/Turnover ratio | Steals/ game | Blocks/ game |
| 1 | 10 | 24.5 | 19.2 | 48.8 | 37.3 | 86.2 | 2.2 | 1.7 | 1.9 | 0.9 | 1.2 | 0.0 |



A Junior 6'4" // 190 Clover, S.C. Virginia Tech

TOP GAMES OF 2024-25

15 pts, 3-5 3pt vs. Nevada (11/21/24)

_

15 pts, 3 reb at Virginia Tech (12/4/24)

| | | | | Field G | oals | 3-Poir | nt | F-Thr | ows | | Rebo | unds | | | | | | | Sco | ring |
|----------|-------|-------|-----------|---------|------|----------|------|--------|------|-----|------|------|-----|-------|-----|----|-----|-----|-----|------|
| SEASON | TEAM | GP-GS | MIN/AVG | FG-FGA | FG% | 3FG-3FGA | 3FG% | FT-FTA | FT% | OFF | DEF | тот | AVG | PF-FO | Α | то | BLK | STL | PTS | AVG |
| 2022-23 | VT | 34-16 | 840/24.7 | 49-141 | .348 | 18-68 | .265 | 24-30 | .800 | 16 | 64 | 80 | 2.4 | 46-0 | 49 | 18 | 0 | 12 | 140 | 4.1 |
| 2023-24 | VT | 32-28 | 945/29.5 | 85-248 | .343 | 30-107 | .280 | 38-45 | .844 | 15 | 74 | 89 | 2.8 | 39-0 | 87 | 39 | 4 | 30 | 238 | 7.4 |
| 2024-25 | VU | 10-1 | 209/20.9 | 29-70 | .414 | 10-34 | .294 | 10-12 | .833 | 8 | 11 | 19 | 1.9 | 9-0 | 8 | 12 | 0 | 5 | 78 | 7.8 |
| TOTAL FO | DR VU | 10-1 | 209/20.9 | 29-70 | .414 | 10-34 | .294 | 10-12 | .833 | 8 | 11 | 19 | 1.9 | 9-0 | 8 | 12 | 0 | 5 | 78 | 7.8 |
| TOTA | L | 76-45 | 1995/26.2 | 163-459 | .355 | 58-209 | .278 | 72-87 | .828 | 39 | 149 | 188 | 2.5 | 94-0 | 144 | 69 | 4 | 47 | 456 | 6.0 |

Single Game Highs

| Statistic | Value | |
|--------------|-------|--|
| Points | 20 | vs Louisville 12/03/23 |
| Rebounds | 8 | vs North Carolina 12/04/22, vs Notre Dame 03/09/24 |
| Assists | 7 | vs Clemson 01/10/24 |
| Steals | 4 | vs Iowa St. 11/24/23 |
| Blocks | 2 | at Pittsburgh 02/24/24 |
| FG Made | 7 | vs Duke 01/29/24, at North Carolina 02/17/24 |
| FG Attempts | 15 | at North Carolina 02/17/24 |
| 3FG Made | 4 | vs Richmond 03/19/24 |
| 3FG Attempts | 9 | at Virginia Tech 12/04/24 |
| FT Made | 7 | vs Louisville 12/03/23 |
| FT Attempts | 7 | vs Louisville 12/03/23 |

| | | | | Tota | al | 3-Point | ers | Free t | hrows | I | Rebo | unds | 5 | | | | | | | |
|-------------------|------------|----|--------|--------|------|----------|------|--------|-------|-----|------|------|-----|----|---|----|-----|-----|-----|-----|
| Opponent | Date | GS | MIN | FG-FGA | РСТ | 3FG-3FGA | РСТ | FT-FTA | РСТ | OFF | DEF | тот | AVG | PF | Α | то | BLK | STL | PTS | AVG |
| UMES | 11/04/2024 | * | 19:18 | 2-7 | .286 | 1-4 | .250 | 0-0 | .000 | 1 | 2 | 3 | 3.0 | 2 | 2 | 1 | 0 | 1 | 5 | 5.0 |
| Southeast Mo. St. | 11/10/2024 | | 17:41 | 4-7 | .571 | 0-3 | .000 | 0-1 | .000 | 2 | 2 | 4 | 3.5 | 1 | 0 | 3 | 0 | 0 | 8 | 6.5 |
| California | 11/13/2024 | | 16:07 | 2-4 | .500 | 0-1 | .000 | 3-3 | 1.000 | 1 | 1 | 2 | 3.0 | 2 | 1 | 2 | 0 | 2 | 7 | 6.7 |
| Jackson St. | 11/16/2024 | | 11:30 | 2-3 | .667 | 0-1 | .000 | 0-0 | .000 | 0 | 0 | 0 | 2.3 | 2 | 2 | 1 | 0 | 1 | 4 | 6.0 |
| vs Nevada | 11/21/2024 | | 30:59 | 6-13 | .462 | 3-5 | .600 | 0-1 | .000 | 1 | 0 | 1 | 2.0 | 0 | 0 | 2 | 0 | 0 | 15 | 7.8 |
| vs Seton Hall | 11/22/2024 | | 23:46 | 1-3 | .333 | 0-2 | .000 | 0-0 | .000 | 0 | 1 | 1 | 1.8 | 0 | 1 | 1 | 0 | 1 | 2 | 6.8 |
| vs Drake | 11/24/2024 | | 22:08 | 3-6 | .500 | 1-3 | .333 | 2-2 | 1.000 | 0 | 0 | 0 | 1.6 | 1 | 0 | 2 | 0 | 0 | 9 | 7.1 |
| Tennessee Tech | 11/29/2024 | | 20:01 | 2-9 | .222 | 1-3 | .333 | 1-1 | 1.000 | 1 | 1 | 2 | 1.6 | 0 | 0 | 0 | 0 | 0 | 6 | 7.0 |
| at Virginia Tech | 12/04/2024 | | 23:28 | 5-12 | .417 | 3-9 | .333 | 2-2 | 1.000 | 0 | 3 | 3 | 1.8 | 0 | 1 | 0 | 0 | 0 | 15 | 7.9 |
| vs TCU | 12/08/2024 | | 24:25 | 2-6 | .333 | 1-3 | .333 | 2-2 | 1.000 | 2 | 1 | 3 | 1.9 | 1 | 1 | 0 | 0 | 0 | 7 | 7.8 |
| Totals | | 1 | 209:22 | 29-70 | .414 | 10-34 | .294 | 10-12 | .833 | 8 | 11 | 19 | 1.9 | 9 | 8 | 12 | 0 | 5 | 78 | 7.8 |

| Games Played | Minutes/ game | Points/ game | FG Pct | 3FG Pct | FT Pct | Rebounds/ game | Assists/ game | Turnovers/ game | Assist/Turnover ratio | Steals/ game | Blocks/ game |
|-----------------|------------------|-----------------|--------|------------|--------|-------------------|------------------|--------------------|--------------------------|-----------------|-----------------|
| 10 | 20.9 | 7.8 | 41.4 | 29.4 | 83.3 | 1.9 | 0.8 | 1.2 | 0.7 | 0.5 | 0.0 |



TYLER TANNER

Freshman 6'0" // 170 Brentwood, Tenn. Brentwood Academy

TOP GAMES OF 2024-25

9 pts, 5 stl vs. TCU (12/8/24)

3

9 pts, 3 stl vs. UMES (11/4/24)

14 pts, 3 reb, 3 stl vs. Cal (11/13/24)

| | | | | Field G | ioals | 3-Poi | nt | F-Thr | ows | F | Rebo | unds | 5 | | | | | | Sco | ring |
|---------|------|-------|----------|---------|-------|----------|------|--------|------|-----|------|------|-----|-------|----|----|-----|-----|-----|------|
| SEASON | TEAM | GP-GS | MIN/AVG | FG-FGA | FG% | 3FG-3FGA | 3FG% | FT-FTA | FT% | OFF | DEF | тот | AVG | PF-FO | Α | то | BLK | STL | PTS | AVG |
| 2024-25 | VU | 10-0 | 213/21.3 | 28-51 | .549 | 8-26 | .308 | 8-10 | .800 | 3 | 19 | 22 | 2.2 | 18-0 | 20 | 0 | 1 | 26 | 72 | 7.2 |
| тот | AL | 10-0 | 213/21.3 | 28-51 | .549 | 8-26 | .308 | 8-10 | .800 | 3 | 19 | 22 | 2.2 | 18-0 | 20 | 0 | 1 | 26 | 72 | 7.2 |

Single Game Highs

| Statistic | Value | |
|--------------|-------|---|
| Points | 14 | vs California 11/13/24 |
| Rebounds | 4 | vs Tennessee Tech 11/29/24, vs TCU 12/08/24 |
| Assists | 3 | 4 times |
| Steals | 5 | vs TCU 12/08/24 |
| Blocks | 1 | vs Jackson St. 11/16/24 |
| FG Made | 6 | vs California 11/13/24 |
| FG Attempts | 8 | vs UMES 11/04/24, vs California 11/13/24 |
| 3FG Made | 3 | vs Jackson St. 11/16/24 |
| 3FG Attempts | 6 | vs Jackson St. 11/16/24 |
| FT Made | 3 | at Virginia Tech 12/04/24, vs TCU 12/08/24 |
| FT Attempts | 4 | at Virginia Tech 12/04/24 |

| | - | | | Tota | al | 3-Point | ers | Free t | nrows | | Rebo | und | 5 | | | | | | | |
|-------------------|------------|----|--------|--------|------|----------|------|--------|-------|-----|------|-----|-----|----|----|----|-----|-----|-----|-----|
| Opponent | Date | GS | MIN | FG-FGA | РСТ | 3FG-3FGA | РСТ | FT-FTA | РСТ | OFF | DEF | тот | AVG | PF | Α | то | BLK | STL | PTS | AVG |
| UMES | 11/04/2024 | | 18:49 | 4-8 | .500 | 1-5 | .200 | 0-0 | .000 | 0 | 0 | 0 | 0.0 | 1 | 3 | 0 | 0 | 3 | 9 | 9.0 |
| Southeast Mo. St. | 11/10/2024 | | 21:37 | 2-6 | .333 | 0-3 | .000 | 2-3 | .667 | 1 | 1 | 2 | 1.0 | 3 | 0 | 0 | 0 | 4 | 6 | 7.5 |
| California | 11/13/2024 | | 24:05 | 6-8 | .750 | 2-3 | .667 | 0-0 | .000 | 2 | 1 | 3 | 1.7 | 0 | 2 | 0 | 0 | 3 | 14 | 9.7 |
| Jackson St. | 11/16/2024 | | 21:10 | 3-6 | .500 | 3-6 | .500 | 0-0 | .000 | 0 | 2 | 2 | 1.8 | 3 | 2 | 0 | 1 | 2 | 9 | 9.5 |
| vs Nevada | 11/21/2024 | | 14:44 | 0-0 | .000 | 0-0 | .000 | 0-0 | .000 | 0 | 1 | 1 | 1.6 | 3 | 1 | 0 | 0 | 2 | 0 | 7.6 |
| vs Seton Hall | 11/22/2024 | | 20:46 | 2-3 | .667 | 0-1 | .000 | 0-0 | .000 | 0 | 1 | 1 | 1.5 | 1 | 1 | 0 | 0 | 1 | 4 | 7.0 |
| vs Drake | 11/24/2024 | | 26:36 | 3-5 | .600 | 1-3 | .333 | 0-0 | .000 | 0 | 2 | 2 | 1.6 | 0 | 2 | 0 | 0 | 3 | 7 | 7.0 |
| Tennessee Tech | 11/29/2024 | | 19:41 | 2-5 | .400 | 1-2 | .500 | 0-0 | .000 | 0 | 4 | 4 | 1.9 | 1 | 3 | 0 | 0 | 2 | 5 | 6.8 |
| at Virginia Tech | 12/04/2024 | | 18:36 | 3-4 | .750 | 0-1 | .000 | 3-4 | .750 | 0 | 3 | 3 | 2.0 | 3 | 3 | 0 | 0 | 1 | 9 | 7.0 |
| vs TCU | 12/08/2024 | | 27:20 | 3-6 | .500 | 0-2 | .000 | 3-3 | 1.000 | 0 | 4 | 4 | 2.2 | 3 | 3 | 0 | 0 | 5 | 9 | 7.2 |
| Totals | | 0 | 213:23 | 28-51 | .549 | 8-26 | .308 | 8-10 | .800 | 3 | 19 | 22 | 2.2 | 18 | 20 | 0 | 1 | 26 | 72 | 7.2 |

| - | | | | | | | | | | | | |
|---|-----------------|------------------|-----------------|--------|------------|--------|-------------------|------------------|--------------------|--------------------------|-----------------|-----------------|
| | Games Played | Minutes/ game | Points/ game | FG Pct | 3FG Pct | FT Pct | Rebounds/ game | Assists/ game | Turnovers/ game | Assist/Turnover ratio | Steals/ game | Blocks/ game |
| | 10 | 21.3 | 7.2 | 54.9 | 30.8 | 80.0 | 2.2 | 2.0 | 0.0 | 20.0 | 2.6 | 0.1 |





4

Graduate 6'4" // 170 Aurora, Ohio Davidson College

TOP GAMES OF 2024-25

8 pts, 5 ast, 4 reb vs. TCU (12/8/24)

8 pts, 3 ast, 3 reb vs. Tenn. Tech (11/29/24)

6 pts, 6 ast, 5 reb vs. Cal (11/13/24)

| | | | | Field G | oals | 3-Poir | nt | F-Thro | ws | | Rebo | unds | | | | | | | Sco | ring |
|---------|-------|--------|-----------|---------|------|----------|------|---------|------|-----|------|------|-----|-------|-----|-----|-----|-----|-----|------|
| SEASON | TEAM | GP-GS | MIN/AVG | FG-FGA | FG% | 3FG-3FGA | 3FG% | FT-FTA | FT% | OFF | DEF | тот | AVG | PF-FO | Α | то | BLK | STL | PTS | AVG |
| 2020-21 | DC | 22-0 | 312/14.2 | 31-61 | .508 | 7-17 | .412 | 5-12 | .417 | 6 | 20 | 26 | 1.2 | 30-1 | 23 | 21 | 0 | 14 | 74 | 3.4 |
| 2021-22 | DC | 31-5 | 621/20.0 | 50-107 | .467 | 13-35 | .371 | 18-33 | .545 | 7 | 63 | 70 | 2.3 | 45-0 | 48 | 30 | 1 | 26 | 131 | 4.2 |
| 2022-23 | DC | 32-32 | 994/31.0 | 119-253 | .470 | 16-65 | .246 | 47-72 | .653 | 10 | 104 | 114 | 3.6 | 70-1 | 114 | 50 | 2 | 41 | 301 | 9.4 |
| 2023-24 | DC | 32-32 | 1088/34.0 | 156-344 | .453 | 18-67 | .269 | 81-112 | .723 | 24 | 140 | 164 | 5.1 | 77-2 | 169 | 66 | 11 | 46 | 411 | 12.8 |
| 2024-25 | VU | 10-10 | 233/23.3 | 22-40 | .550 | 2-10 | .200 | 11-14 | .786 | 6 | 26 | 32 | 3.2 | 18-0 | 29 | 12 | 3 | 17 | 57 | 5.7 |
| TOTAL F | OR VU | 10-10 | 233/23.3 | 22-40 | .550 | 2-10 | .200 | 11-14 | .786 | 6 | 26 | 32 | 3.2 | 18-0 | 29 | 12 | 3 | 17 | 57 | 5.7 |
| тоти | AL. | 127-79 | 3248/25.6 | 378-805 | .470 | 56-194 | .289 | 162-243 | .667 | 53 | 353 | 406 | 3.2 | 240-4 | 383 | 179 | 17 | 144 | 974 | 7.7 |

Single Game Highs

| Statistic | Value | |
|--------------|-------|--|
| Points | 24 | at George Washington 01/13/24, at Fordham 01/17/24 |
| Rebounds | 8 | at Loyola Chicago 02/04/24, at Saint Joseph's 03/09/24 |
| Assists | 11 | at Charlotte 11/29/23 |
| Steals | 4 | 6 times |
| Blocks | 3 | vs La Salle 02/13/24 |
| FG Made | 10 | at George Washington 01/13/24, at Saint Louis 01/24/24, at Loyola Chicago 02/04/24 |
| FG Attempts | 19 | at Loyola Chicago 02/04/24 |
| 3FG Made | 3 | vs Fordham 03/11/22, at Saint Louis 02/15/23, at Duquesne 02/26/23 |
| 3FG Attempts | 6 | vs Guilford 11/07/22, vs VMI 11/13/22 |
| FT Made | 6 | vs Richmond 01/11/23 |
| FT Attempts | 8 | vs Massachusetts 03/02/24 |

| | | | | Tot | al | 3-Point | ers | Free th | nrows | 1 | Rebo | und | 5 | | | | | | | |
|-------------------|------------|----|--------|--------|-------|----------|-------|---------|-------|-----|------|-----|-----|----|----|----|-----|-----|-----|-----|
| Opponent | Date | GS | MIN | FG-FGA | PCT | 3FG-3FGA | РСТ | FT-FTA | РСТ | OFF | DEF | тот | AVG | PF | Α | то | BLK | STL | PTS | AVG |
| UMES | 11/04/2024 | * | 24:04 | 0-1 | .000 | 0-0 | .000 | 1-2 | .500 | 0 | 3 | 3 | 3.0 | 3 | 2 | 0 | 1 | 1 | 1 | 1.0 |
| Southeast Mo. St. | 11/10/2024 | * | 18:39 | 1-2 | .500 | 0-1 | .000 | 2-2 | 1.000 | 0 | 1 | 1 | 2.0 | 1 | 3 | 0 | 0 | 0 | 4 | 2.5 |
| California | 11/13/2024 | * | 24:35 | 3-5 | .600 | 0-0 | .000 | 0-0 | .000 | 0 | 5 | 5 | 3.0 | 0 | 6 | 1 | 0 | 4 | 6 | 3.7 |
| Jackson St. | 11/16/2024 | * | 19:31 | 2-4 | .500 | 1-2 | .500 | 2-2 | 1.000 | 1 | 2 | 3 | 3.0 | 3 | 3 | 0 | 1 | 0 | 7 | 4.5 |
| vs Nevada | 11/21/2024 | * | 18:55 | 1-2 | .500 | 0-1 | .000 | 0-0 | .000 | 0 | 1 | 1 | 2.6 | 0 | 1 | 2 | 0 | 4 | 2 | 4.0 |
| vs Seton Hall | 11/22/2024 | * | 24:54 | 2-2 | 1.000 | 0-0 | .000 | 2-2 | 1.000 | 2 | 3 | 5 | 3.0 | 2 | 2 | 4 | 0 | 2 | 6 | 4.3 |
| vs Drake | 11/24/2024 | * | 27:09 | 3-4 | .750 | 0-1 | .000 | 0-0 | .000 | 1 | 3 | 4 | 3.1 | 3 | 3 | 2 | 1 | 1 | 6 | 4.6 |
| Tennessee Tech | 11/29/2024 | * | 23:00 | 4-7 | .571 | 0-2 | .000 | 0-0 | .000 | 0 | 3 | 3 | 3.1 | 2 | 3 | 0 | 0 | 1 | 8 | 5.0 |
| at Virginia Tech | 12/04/2024 | * | 26:10 | 4-7 | .571 | 1-1 | 1.000 | 0-0 | .000 | 1 | 2 | 3 | 3.1 | 0 | 1 | 2 | 0 | 4 | 9 | 5.4 |
| vs TCU | 12/08/2024 | * | 26:29 | 2-6 | .333 | 0-2 | .000 | 4-6 | .667 | 1 | 3 | 4 | 3.2 | 4 | 5 | 1 | 0 | 0 | 8 | 5.7 |
| Totals | | 10 | 233:26 | 22-40 | .550 | 2-10 | .200 | 11-14 | .786 | 6 | 26 | 32 | 3.2 | 18 | 29 | 12 | 3 | 17 | 57 | 5.7 |

| Games Played | Minutes/ game | Points/ game | FG Pct | 3FG Pct | FT Pct | Rebounds/ game | Assists/ game | Turnovers/ game | Assist/Turnover ratio | Steals/ game | Blocks/ game |
|-----------------|------------------|-----------------|--------|------------|--------|-------------------|------------------|--------------------|--------------------------|-----------------|-----------------|
| 10 | 23.3 | 5.7 | 55.0 | 20.0 | 78.6 | 3.2 | 2.9 | 1.2 | 2.4 | 1.7 | 0.3 |





5

|Junior 6'7" // 220 Harrisonburg, Va. Virginia Tech

TOP GAMES OF 2024-25

15 pts, 4 reb, 2 ast, 4-8 3-pt vs. Jackson St. (11/16/24)

24 pts, 4 reb, 6 3pt vs. Seton Hall (11/22/24)

| | | | | Field G | oals | 3-Poir | nt | F-Thr | ows | | Rebo | ounds | 5 | | | | | | Sco | ring |
|---------|-------|-------|-----------|---------|------|----------|------|--------|------|-----|------|-------|-----|-------|----|----|-----|-----|-----|------|
| SEASON | TEAM | GP-GS | MIN/AVG | FG-FGA | FG% | 3FG-3FGA | 3FG% | FT-FTA | FT% | OFF | DEF | тот | AVG | PF-FO | Α | то | BLK | STL | PTS | AVG |
| 2022-23 | UNC | 25-0 | 150/6.0 | 15-40 | .375 | 6-27 | .222 | 16-19 | .842 | 9 | 7 | 16 | 0.6 | 10-0 | 7 | 3 | 3 | 3 | 52 | 2.1 |
| 2023-24 | VT | 33-7 | 802/24.3 | 96-219 | .438 | 59-148 | .399 | 41-50 | .820 | 15 | 58 | 73 | 2.2 | 47-0 | 44 | 24 | 8 | 16 | 292 | 8.8 |
| 2024-25 | VU | 10-10 | 227/22.7 | 31-76 | .408 | 21-60 | .350 | 14-18 | .778 | 7 | 18 | 25 | 2.5 | 8-0 | 9 | 5 | 6 | 6 | 97 | 9.7 |
| TOTAL F | OR VU | 10-10 | 227/22.7 | 31-76 | .408 | 21-60 | .350 | 14-18 | .778 | 7 | 18 | 25 | 2.5 | 8-0 | 9 | 5 | 6 | 6 | 97 | 9.7 |
| тоти | ۹L | 68-17 | 1180/17.4 | 142-335 | .424 | 86-235 | .366 | 71-87 | .816 | 31 | 83 | 114 | 1.7 | 65-0 | 60 | 32 | 17 | 25 | 441 | 6.5 |

Single Game Highs

| Statistic | Value | |
|--------------|-------|--|
| Points | 24 | vs Seton Hall 11/22/24, vs Clemson 01/10/24 |
| Rebounds | 8 | vs Southeast Mo. St. 11/10/24 |
| Assists | 6 | vs Virginia 02/19/24 |
| Steals | 2 | 5 times |
| Blocks | 3 | at North Carolina 02/17/24 |
| FG Made | 8 | vs Clemson 01/10/24, vs Seton Hall 11/22/24 |
| FG Attempts | 16 | vs Seton Hall 11/22/24 |
| 3FG Made | 6 | vs Seton Hall 11/22/24 |
| 3FG Attempts | 13 | vs Seton Hall 11/22/24 |
| FT Made | 6 | at Wake Forest 12/30/23 |
| FT Attempts | 7 | at Wake Forest 12/30/23, vs Wofford 11/19/23 |

| | | | | Tota | al | 3-Point | ers | Free t | hrows | I | Rebo | unds | 5 | | | | | | | |
|-------------------|------------|----|--------|--------|------|----------|------|--------|-------|-----|------|------|-----|----|---|----|-----|-----|-----|------|
| Opponent | Date | GS | MIN | FG-FGA | РСТ | 3FG-3FGA | PCT | FT-FTA | PCT | OFF | DEF | тот | AVG | PF | A | то | BLK | STL | PTS | AVG |
| UMES | 11/04/2024 | * | 22:07 | 4-8 | .500 | 3-7 | .429 | 3-4 | .750 | 0 | 1 | 1 | 1.0 | 0 | 1 | 0 | 1 | 1 | 14 | 14.0 |
| Southeast Mo. St. | 11/10/2024 | * | 25:11 | 3-10 | .300 | 2-7 | .286 | 3-3 | 1.000 | 2 | 6 | 8 | 4.5 | 2 | 0 | 0 | 0 | 0 | 11 | 12.5 |
| California | 11/13/2024 | * | 23:30 | 3-6 | .500 | 1-4 | .250 | 1-2 | .500 | 1 | 1 | 2 | 3.7 | 0 | 1 | 0 | 1 | 1 | 8 | 11.0 |
| Jackson St. | 11/16/2024 | * | 23:15 | 5-10 | .500 | 4-8 | .500 | 1-2 | .500 | 1 | 3 | 4 | 3.8 | 0 | 2 | 0 | 1 | 0 | 15 | 12.0 |
| vs Nevada | 11/21/2024 | * | 20:28 | 1-6 | .167 | 0-4 | .000 | 2-2 | 1.000 | 1 | 1 | 2 | 3.4 | 1 | 0 | 1 | 0 | 0 | 4 | 10.4 |
| vs Seton Hall | 11/22/2024 | * | 25:31 | 8-16 | .500 | 6-13 | .462 | 2-2 | 1.000 | 0 | 4 | 4 | 3.5 | 0 | 0 | 0 | 1 | 1 | 24 | 12.7 |
| vs Drake | 11/24/2024 | * | 22:02 | 0-3 | .000 | 0-3 | .000 | 0-0 | .000 | 1 | 0 | 1 | 3.1 | 0 | 1 | 2 | 1 | 1 | 0 | 10.9 |
| Tennessee Tech | 11/29/2024 | * | 20:44 | 2-4 | .500 | 2-4 | .500 | 0-0 | .000 | 1 | 0 | 1 | 2.9 | 2 | 2 | 2 | 0 | 0 | 6 | 10.3 |
| at Virginia Tech | 12/04/2024 | * | 25:33 | 2-7 | .286 | 0-4 | .000 | 2-3 | .667 | 0 | 0 | 0 | 2.6 | 0 | 2 | 0 | 1 | 0 | 6 | 9.8 |
| vs TCU | 12/08/2024 | * | 19:10 | 3-6 | .500 | 3-6 | .500 | 0-0 | .000 | 0 | 2 | 2 | 2.5 | 3 | 0 | 0 | 0 | 2 | 9 | 9.7 |
| Totals | | 10 | 227:29 | 31-76 | .408 | 21-60 | .350 | 14-18 | .778 | 7 | 18 | 25 | 2.5 | 8 | 9 | 5 | 6 | 6 | 97 | 9.7 |

| Games Played | Minutes/ game | Points/ game | FG Pct | 3FG Pct | FT Pct | Rebounds/ game | Assists/ game | Turnovers/ game | Assist/Turnover ratio | Steals/ game | Blocks/ game |
|-----------------|------------------|-----------------|--------|------------|--------|-------------------|------------------|--------------------|--------------------------|-----------------|-----------------|
| 10 | 22.7 | 9.7 | 40.8 | 35.0 | 77.8 | 2.5 | 0.9 | 0.5 | 1.8 | 0.6 | 0.6 |





TOP GAMES OF 2024-25

| | | | | Field G | ioals | 3-Poir | nt | F-Thr | ows | I | Rebo | unds | 5 | | | | | | Sco | ring |
|---------|------|-------|----------|---------|-------|----------|------|--------|------|-----|------|------|-----|-------|----|----|-----|-----|-----|------|
| SEASON | TEAM | GP-GS | MIN/AVG | FG-FGA | FG% | 3FG-3FGA | 3FG% | FT-FTA | FT% | OFF | DEF | тот | AVG | PF-FO | Α | то | BLK | STL | PTS | AVG |
| 2023-24 | VU | 27-10 | 284/10.5 | 14-46 | .304 | 8-32 | .250 | 4-6 | .667 | 11 | 25 | 36 | 1.3 | 38-0 | 14 | 14 | 3 | 8 | 40 | 1.5 |
| 2024-25 | VU | 6-0 | 21/3.5 | 2-7 | .286 | 1-5 | .200 | 0-0 | .000 | 1 | 4 | 5 | 0.8 | 1-0 | 0 | 1 | 0 | 0 | 5 | 0.8 |
| тоти | AL | 33-10 | 305/9.2 | 16-53 | .302 | 9-37 | .243 | 4-6 | .667 | 12 | 29 | 41 | 1.2 | 39-0 | 14 | 15 | 3 | 8 | 45 | 1.4 |

Single Game Highs

| Statistic | Value | |
|--------------|-------|--|
| Points | 7 | at Florida 02/24/24 |
| Rebounds | 4 | vs Western Caro. 12/19/23, vs Missouri 02/03/24 |
| Assists | 3 | vs NC State 11/23/23 |
| Steals | 2 | vs Western Caro. 12/19/23, at Auburn 01/31/24, vs Texas A&M 02/13/24 |
| Blocks | 2 | at Memphis 12/23/23 |
| FG Made | 2 | 4 times |
| FG Attempts | 5 | vs Alabama 01/06/24 |
| 3FG Made | 2 | vs Alabama 01/06/24 |
| 3FG Attempts | 4 | vs Alabama 01/06/24 |
| FT Made | 2 | vs NC State 11/23/23, at Florida 02/24/24 |
| FT Attempts | 2 | vs NC State 11/23/23, at Memphis 12/23/23, at Florida 02/24/24 |

| | | | | Tot | al | 3-Point | ers | Free th | rows | | Rebo | und | 5 | | | | | | | |
|-------------------|------------|----|-------|--------|-------|----------|------|---------|------|-----|------|-----|-----|----|---|----|-----|-------|-----|-----|
| Opponent | Date | GS | MIN | FG-FGA | РСТ | 3FG-3FGA | РСТ | FT-FTA | РСТ | OFF | DEF | тот | AVG | PF | A | то | BLK | STL I | ртs | AVG |
| UMES | 11/04/2024 | | 03:54 | 0-2 | .000 | 0-2 | .000 | 0-0 | .000 | 0 | 1 | 1 | 1.0 | 0 | 0 | 0 | 0 | 0 | 0 | 0.0 |
| Southeast Mo. St. | 11/10/2024 | | 03:43 | 1-1 | 1.000 | 0-0 | .000 | 0-0 | .000 | 0 | 1 | 1 | 1.0 | 0 | 0 | 0 | 0 | 0 | 2 | 1.0 |
| California | 11/13/2024 | | 02:46 | 0-0 | .000 | 0-0 | .000 | 0-0 | .000 | 0 | 0 | 0 | 0.7 | 0 | 0 | 0 | 0 | 0 | 0 | 0.7 |
| Jackson St. | 11/16/2024 | | 05:41 | 0-1 | .000 | 0-1 | .000 | 0-0 | .000 | 0 | 1 | 1 | 0.8 | 1 | 0 | 1 | 0 | 0 | 0 | 0.5 |
| vs Seton Hall | 11/22/2024 | | 02:20 | 0-1 | .000 | 0-0 | .000 | 0-0 | .000 | 1 | 0 | 1 | 0.8 | 0 | 0 | 0 | 0 | 0 | 0 | 0.4 |
| Tennessee Tech | 11/29/2024 | | 02:53 | 1-2 | .500 | 1-2 | .500 | 0-0 | .000 | 0 | 1 | 1 | 0.8 | 0 | 0 | 0 | 0 | 0 | 3 | 0.8 |
| Totals | | 0 | 21:17 | 2-7 | .286 | 1-5 | .200 | 0-0 | .000 | 1 | 4 | 5 | 0.8 | 1 | 0 | 1 | 0 | 0 | 5 | 0.8 |

| Games Played | Minutes/ game | Points/ game | FG Pct | 3FG Pct | FT Pct | Rebounds/ game | Assists/ game | Turnovers/ game | Assist/Turnover ratio | Steals/ game | Blocks/ game |
|-----------------|------------------|-----------------|--------|------------|-----------|-------------------|------------------|--------------------|--------------------------|-----------------|-----------------|
| 6 | 3.5 | 0.8 | 28.6 | 20.0 | 0.0 | 0.8 | 0.0 | 0.2 | 0.0 | 0.0 | 0.0 |

Scoring



Graduate 6'4" // 220

Coatesville, Pa. ^I Michigan State TOP GAMES OF 2024-25

11

15 pts, 4 ast, 4 reb vs. Tenn. Tech (11/29/24)

13 pts, 4 reb, 3 ast, 3-5 3-pt vs. Jackson St. (11/16/24)

18 pts, 7 ast vs. Nevada (11/21/24)

| SEASON | TEAM | GP-GS | MIN/AVG | FG-FGA | FG% | 3FG-3FGA | 3FG% | FT-FTA | FT% | OFF | DEF | тот | AVG | PF-FO | Α | то | BLK | STL | PTS | AVG |
|---------|-------|--------|-----------|----------|------|----------|------|---------|------|-----|-----|-----|-----|-------|-----|-----|-----|-----|------|------|
| 2020-21 | MSU | 26-8 | 345/13.3 | 23-75 | .307 | 3-18 | .167 | 15-25 | .600 | 4 | 45 | 49 | 1.9 | 31-0 | 51 | 28 | 5 | 9 | 64 | 2.5 |
| 2021-22 | MSU | 36-8 | 727/20.2 | 97-221 | .439 | 7-32 | .219 | 51-81 | .630 | 14 | 68 | 82 | 2.3 | 60-0 | 174 | 71 | 17 | 25 | 252 | 7. |
| 2022-23 | MSU | 34-33 | 1041/30.6 | 143-343 | .417 | 24-73 | .329 | 127-158 | .804 | 6 | 119 | 125 | 3.7 | 80-0 | 201 | 88 | 11 | 30 | 437 | 12.9 |
| 2023-24 | MSU | 35-34 | 1003/28.6 | 132-324 | .407 | 25-72 | .347 | 85-108 | .787 | 21 | 87 | 108 | 3.1 | 75-0 | 183 | 64 | 11 | 50 | 374 | 10.7 |
| 2024-25 | VU | 9-8 | 220/24.5 | 32-80 | .400 | 7-28 | .250 | 20-33 | .606 | 4 | 21 | 25 | 2.8 | 20-0 | 34 | 18 | 3 | 12 | 91 | 10.3 |
| TOTAL F | or vu | 9-8 | 220/24.5 | 32-80 | .400 | 7-28 | .250 | 20-33 | .606 | 4 | 21 | 25 | 2.8 | 20-0 | 34 | 18 | 3 | 12 | 91 | 10. |
| тот | AL | 140-91 | 3335/23.8 | 427-1043 | .409 | 66-223 | .296 | 298-405 | .736 | 49 | 340 | 389 | 2.8 | 266-0 | 643 | 269 | 47 | 126 | 1218 | 8. |

3-Point

F-Throws

Rebounds

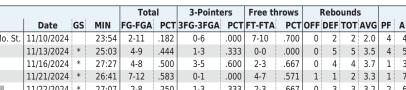
Field Goals


Single Game Highs

| Statistic | Value | |
|--------------|-------|---|
| Points | 25 | vs Kansas St. 03/23/23 |
| Rebounds | 10 | vs Maryland 02/07/23 |
| Assists | 14 | at Nebraska 02/28/23 |
| Steals | 4 | vs Iowa 01/26/23, vs California 11/13/24, at Indiana 03/10/24 |
| Blocks | 2 | 6 times |
| FG Made | 8 | 4 times |
| FG Attempts | 19 | at Illinois 01/11/24 |
| 3FG Made | 3 | vs Villanova 11/18/22, vs Rutgers 01/19/23, vs Jackson St. 11/16/24 |
| 3FG Attempts | 6 | vs Villanova 11/18/22, vs Southeast Mo. St. 11/10/24 |
| FT Made | 12 | at Iowa 02/25/23, vs Illinois 02/10/24 |
| FT Attempts | 14 | at lowa 02/25/23 |

| | | | | Tota | al | 3-Pointe | ers | Free th | hrows | F | Rebo | unds | 5 | | | | | | | |
|-------------------|------------|----|--------|--------|------|----------|------|---------|-------|-----|------|------|-----|----|----|----|-----|-----|-----|------|
| Opponent | Date | GS | MIN | FG-FGA | РСТ | 3FG-3FGA | PCT | FT-FTA | РСТ | OFF | DEF | тот | AVG | PF | Α | то | BLK | STL | PTS | AVG |
| Southeast Mo. St. | 11/10/2024 | | 23:54 | 2-11 | .182 | 0-6 | .000 | 7-10 | .700 | 0 | 2 | 2 | 2.0 | 4 | 4 | 2 | 1 | 2 | 11 | 11.0 |
| California | 11/13/2024 | * | 25:03 | 4-9 | .444 | 1-3 | .333 | 0-0 | .000 | 0 | 5 | 5 | 3.5 | 4 | 5 | 0 | 0 | 4 | 9 | 10.0 |
| Jackson St. | 11/16/2024 | * | 27:27 | 4-8 | .500 | 3-5 | .600 | 2-3 | .667 | 0 | 4 | 4 | 3.7 | 1 | 3 | 2 | 1 | 1 | 13 | 11.0 |
| vs Nevada | 11/21/2024 | * | 26:41 | 7-12 | .583 | 0-1 | .000 | 4-7 | .571 | 1 | 1 | 2 | 3.3 | 1 | 7 | 3 | 1 | 1 | 18 | 12.8 |
| vs Seton Hall | 11/22/2024 | * | 27:07 | 2-8 | .250 | 1-3 | .333 | 2-3 | .667 | 0 | 3 | 3 | 3.2 | 2 | 6 | 1 | 0 | 1 | 7 | 11.6 |
| vs Drake | 11/24/2024 | * | 23:18 | 4-12 | .333 | 0-3 | .000 | 1-4 | .250 | 2 | 1 | 3 | 3.2 | 4 | 1 | 2 | 0 | 1 | 9 | 11.2 |
| Tennessee Tech | 11/29/2024 | * | 22:26 | 6-9 | .667 | 1-2 | .500 | 2-2 | 1.000 | 1 | 3 | 4 | 3.3 | 2 | 4 | 2 | 0 | 1 | 15 | 11.7 |
| at Virginia Tech | 12/04/2024 | * | 28:00 | 2-7 | .286 | 1-4 | .250 | 0-0 | .000 | 0 | 1 | 1 | 3.0 | 0 | 3 | 2 | 0 | 0 | 5 | 10.9 |
| vs TCU | 12/08/2024 | * | 16:27 | 1-4 | .250 | 0-1 | .000 | 2-4 | .500 | 0 | 1 | 1 | 2.8 | 2 | 1 | 4 | 0 | 1 | 4 | 10.1 |
| Totals | | 8 | 220:23 | 32-80 | .400 | 7-28 | .250 | 20-33 | .606 | 4 | 21 | 25 | 2.8 | 20 | 34 | 18 | 3 | 12 | 91 | 10.1 |

| | | | | | | | | | | | |
|-----------------|------------------|-----------------|--------|------------|--------|-------------------|------------------|--------------------|--------------------------|-----------------|-----------------|
| Games Played | Minutes/ game | Points/ game | FG Pct | 3FG Pct | FT Pct | Rebounds/ game | Assists/ game | Turnovers/ game | Assist/Turnover ratio | Steals/ game | Blocks/ game |
| 9 | 24.5 | 10.1 | 40.0 | 25.0 | 60.6 | 2.8 | 3.8 | 2.0 | 1.9 | 1.3 | 0.3 |





TOP GAMES OF 2024-25

| | | | | Field G | oals | 3-Poir | nt | F-Thr | ows | | Rebo | unds | | | | | | | Sco | ring |
|---------|-------|-------|-----------|---------|------|----------|------|--------|-------|-----|------|------|-----|-------|----|----|-----|-----|-----|------|
| SEASON | TEAM | GP-GS | MIN/AVG | FG-FGA | FG% | 3FG-3FGA | 3FG% | FT-FTA | FT% | OFF | DEF | тот | AVG | PF-FO | Α | то | BLK | STL | PTS | AVG |
| 2019-20 | CU | 15-0 | 183/12.2 | 25-50 | .500 | 20-42 | .476 | 2-2 | 1.000 | 3 | 10 | 13 | 0.9 | 12-0 | 6 | 6 | 0 | 0 | 72 | 4.8 |
| 2020-21 | CU | 24-11 | 376/15.7 | 36-86 | .419 | 24-62 | .387 | 16-18 | .889 | 0 | 31 | 31 | 1.3 | 33-0 | 14 | 19 | 2 | 9 | 112 | 4.7 |
| 2021-22 | CU | 31-2 | 454/14.6 | 50-121 | .413 | 39-96 | .406 | 22-31 | .710 | 6 | 35 | 41 | 1.3 | 40-0 | 10 | 10 | 0 | 7 | 161 | 5.2 |
| 2022-23 | CU | 20-12 | 480/24.0 | 46-92 | .500 | 33-70 | .471 | 12-16 | .750 | 3 | 32 | 35 | 1.8 | 32-0 | 21 | 13 | 2 | 9 | 137 | 6.9 |
| 2023-24 | CU | 5-0 | 78/15.6 | 8-21 | .381 | 8-19 | .421 | 2-4 | .500 | 0 | 3 | 3 | 0.6 | 5-0 | 7 | 4 | 1 | 2 | 26 | 5.2 |
| TOTAL F | OR VU | 0-0 | 0/0.0 | 0-0 | .000 | 0-0 | .000 | 0-0 | .000 | 0 | 0 | 0 | 0.0 | 0-0 | 0 | 0 | 0 | 0 | 0 | 0.0 |
| тоти | AL . | 95-25 | 1571/16.5 | 165-370 | .446 | 124-289 | .429 | 54-71 | .761 | 12 | 111 | 123 | 1.3 | 122-0 | 58 | 52 | 5 | 27 | 508 | 5.3 |



Single Game Highs

| Statistic | Value | |
|--------------|-------|---|
| Points | 18 | vs USC Upstate 11/15/22 |
| Rebounds | 6 | vs California 11/26/22 |
| Assists | 3 | vs Penn St. 11/29/22, vs Winthrop 11/06/23, vs Rutgers 03/19/21 |
| Steals | 2 | vs Drake 12/11/21, at Boston College 01/31/23, at Georgia Tech 01/20/21 |
| Blocks | 1 | 5 times |
| FG Made | 7 | vs USC Upstate 11/15/22 |
| FG Attempts | 10 | at Florida St. 02/15/22 |
| 3FG Made | 5 | at Wake Forest 02/24/21 |
| 3FG Attempts | 9 | vs Bellarmine 11/18/22 |
| FT Made | 6 | vs Morehead St. 12/21/20 |
| FT Attempts | 6 | vs Morehead St. 12/21/20 |





TOP GAMES OF 2024-25

13 pts, 10 reb vs. UMES (11/4/24)

11 pts, 9 reb vs. Jackson St. (11/16/24)

| | | | | Field G | oals | 3-Poir | nt | F-Thr | ows | | Rebo | unds | | | | | | | Sco | ring |
|----------|-------|-------|----------|---------|------|----------|------|--------|------|-----|------|------|-----|-------|----|----|-----|-----|-----|------|
| SEASON | TEAM | GP-GS | MIN/AVG | FG-FGA | FG% | 3FG-3FGA | 3FG% | FT-FTA | FT% | OFF | DEF | тот | AVG | PF-FO | Α | то | BLK | STL | PTS | AVG |
| 2023-24 | JMU | 36-0 | 535/14.9 | 105-157 | .669 | 6-20 | .300 | 36-70 | .514 | 54 | 99 | 153 | 4.3 | 60-0 | 27 | 22 | 11 | 24 | 252 | 7.0 |
| 2024-25 | VU | 10-1 | 190/19.0 | 24-60 | .400 | 2-13 | .154 | 15-30 | .500 | 14 | 40 | 54 | 5.4 | 24-0 | 6 | 13 | 5 | 5 | 65 | 6.5 |
| TOTAL FO | OR VU | 10-1 | 190/19.0 | 24-60 | .400 | 2-13 | .154 | 15-30 | .500 | 14 | 40 | 54 | 5.4 | 24-0 | 6 | 13 | 5 | 5 | 65 | 6.5 |
| TOTA | AL. | 46-1 | 725/15.8 | 129-217 | .594 | 8-33 | .242 | 51-100 | .510 | 68 | 139 | 207 | 4.5 | 84-0 | 33 | 35 | 16 | 29 | 317 | 6.9 |

Single Game Highs

| Statistic | Value | |
|--------------|-------|--|
| Points | 16 | vs Keystone 12/03/23 |
| Rebounds | 10 | at Hampton 12/16/23, vs UMES 11/04/24 |
| Assists | 3 | at Arkansas St. 02/07/24, vs Akron 02/10/24, vs Jackson St. 11/16/24 |
| Steals | 2 | 4 times |
| Blocks | 2 | 4 times |
| FG Made | 8 | vs Keystone 12/03/23 |
| FG Attempts | 10 | vs Keystone 12/03/23 |
| 3FG Made | 2 | vs Georgia St. 02/15/24 |
| 3FG Attempts | 3 | vs California 11/13/24, vs Tennessee Tech 11/29/24 |
| FT Made | 6 | vs Coastal Carolina 02/01/24 |
| FT Attempts | 9 | vs UMES 11/04/24 |

| | | | | Tot | al | 3-Point | ers | Free t | nrows | | Rebo | und | 5 | | | | | | | |
|-------------------|------------|----|--------|--------|-------|----------|-------|--------|-------|-----|------|-----|------|----|---|----|-----|-----|-----|------|
| Opponent | Date | GS | MIN | FG-FGA | РСТ | 3FG-3FGA | РСТ | FT-FTA | РСТ | OFF | DEF | тот | AVG | PF | A | то | BLK | STL | PTS | AVG |
| UMES | 11/04/2024 | | 21:21 | 5-8 | .625 | 0-1 | .000 | 3-9 | .333 | 3 | 7 | 10 | 10.0 | 1 | 1 | 0 | 0 | 1 | 13 | 13.0 |
| Southeast Mo. St. | 11/10/2024 | * | 20:41 | 2-6 | .333 | 0-1 | .000 | 2-2 | 1.000 | 2 | 3 | 5 | 7.5 | 2 | 0 | 2 | 0 | 0 | 6 | 9.5 |
| California | 11/13/2024 | | 18:50 | 0-6 | .000 | 0-3 | .000 | 3-6 | .500 | 0 | 4 | 4 | 6.3 | 3 | 1 | 2 | 0 | 1 | 3 | 7.3 |
| Jackson St. | 11/16/2024 | | 24:16 | 3-7 | .429 | 0-1 | .000 | 5-8 | .625 | 3 | 6 | 9 | 7.0 | 1 | 3 | 2 | 2 | 0 | 11 | 8.3 |
| vs Nevada | 11/21/2024 | | 17:25 | 4-9 | .444 | 1-1 | 1.000 | 0-1 | .000 | 3 | 5 | 8 | 7.2 | 4 | 0 | 1 | 1 | 0 | 9 | 8.4 |
| vs Seton Hall | 11/22/2024 | | 20:03 | 3-5 | .600 | 0-1 | .000 | 0-0 | .000 | 0 | 8 | 8 | 7.3 | 2 | 0 | 2 | 0 | 0 | 6 | 8.0 |
| vs Drake | 11/24/2024 | | 20:43 | 0-3 | .000 | 0-1 | .000 | 0-2 | .000 | 0 | 2 | 2 | 6.6 | 2 | 0 | 1 | 0 | 1 | 0 | 6.9 |
| Tennessee Tech | 11/29/2024 | | 13:33 | 2-6 | .333 | 1-3 | .333 | 0-0 | .000 | 1 | 3 | 4 | 6.3 | 3 | 0 | 1 | 2 | 0 | 5 | 6.6 |
| at Virginia Tech | 12/04/2024 | | 15:43 | 3-3 | 1.000 | 0-0 | .000 | 0-0 | .000 | 0 | 1 | 1 | 5.7 | 3 | 1 | 1 | 0 | 1 | 6 | 6.6 |
| vs TCU | 12/08/2024 | | 17:39 | 2-7 | .286 | 0-1 | .000 | 2-2 | 1.000 | 2 | 1 | 3 | 5.4 | 3 | 0 | 1 | 0 | 1 | 6 | 6.5 |
| Totals | | 1 | 190:15 | 24-60 | .400 | 2-13 | .154 | 15-30 | .500 | 14 | 40 | 54 | 5.4 | 24 | 6 | 13 | 5 | 5 | 65 | 6.5 |

| Games Played | Minutes/ game | Points/ game | FG Pct | 3FG Pct | FT Pct | Rebounds/ game | Assists/ game | Turnovers/ game | Assist/Turnover ratio | Steals/ game | Blocks/ game |
|-----------------|------------------|-----------------|--------|------------|--------|-------------------|------------------|--------------------|--------------------------|-----------------|-----------------|
| 10 | 19.0 | 6.5 | 40.0 | 15.4 | 50.0 | 5.4 | 0.6 | 1.3 | 0.5 | 0.5 | 0.5 |



JAQUALON "JQ" ROBERTS

24 Sophomore 6'8" // 230 Bloomington, Ind. Bloomington HS North juh-KWAY-lin

TOP GAMES OF 2024-25

| | | | | Field G | ioals | 3-Poir | nt | F-Thr | ows | I | Rebo | unds | 5 | | | | | | Sco | ring |
|---------|------|-------|----------|---------|-------|----------|------|--------|------|-----|------|------|-----|-------|----|----|-----|-----|-----|------|
| SEASON | TEAM | GP-GS | MIN/AVG | FG-FGA | FG% | 3FG-3FGA | 3FG% | FT-FTA | FT% | OFF | DEF | тот | AVG | PF-FO | Α | то | BLK | STL | PTS | AVG |
| 2023-24 | VU | 26-4 | 349/13.4 | 16-50 | .320 | 7-27 | .259 | 21-31 | .677 | 28 | 31 | 59 | 2.3 | 28-0 | 9 | 14 | 8 | 9 | 60 | 2.3 |
| 2024-25 | VU | 7-0 | 31/4.4 | 4-5 | .800 | 0-1 | .000 | 7-8 | .875 | 3 | 4 | 7 | 1.0 | 4-0 | 1 | 0 | 3 | 1 | 15 | 2.1 |
| TOTA | ۱L | 33-4 | 380/11.5 | 20-55 | .364 | 7-28 | .250 | 28-39 | .718 | 31 | 35 | 66 | 2.0 | 32-0 | 10 | 14 | 11 | 10 | 75 | 2.3 |

Single Game Highs

| Statistic | Value | |
|--------------|-------|---|
| Points | 10 | vs Arkansas 03/13/24 |
| Rebounds | 7 | vs Florida 03/09/24 |
| Assists | 2 | at Ole Miss 01/13/24, vs LSU 03/02/24 |
| Steals | 2 | at Arkansas 02/27/24 |
| Blocks | 2 | vs UNC Greensboro 11/14/23, vs Jackson St. 11/16/24 |
| FG Made | 2 | 6 times |
| FG Attempts | 4 | 4 times |
| 3FG Made | 2 | at Ole Miss 01/13/24, vs Kentucky 02/06/24, vs Arkansas 03/13/24 |
| 3FG Attempts | 3 | vs USC Upstate 11/10/23, at Ole Miss 01/13/24, vs Arkansas 03/13/24 |
| FT Made | 5 | vs Florida 03/09/24, vs UMES 11/04/24 |
| FT Attempts | 6 | vs Florida 03/09/24, vs UMES 11/04/24 |

| | | | | Tot | al | 3-Pointe | ers | Free t | hrows | | Rebo | und | 5 | | | | | | | |
|------------------|------------|----|-------|--------|-------|----------|------|--------|-------|-----|------|-----|-----|----|---|----|-----|-----|-----|-----|
| Opponent | Date | GS | MIN | FG-FGA | РСТ | 3FG-3FGA | РСТ | FT-FTA | РСТ | OFF | DEF | тот | AVG | PF | A | то | BLK | STL | PTS | AVG |
| UMES | 11/04/2024 | | 08:30 | 2-3 | .667 | 0-1 | .000 | 5-6 | .833 | 2 | 1 | 3 | 3.0 | 0 | 0 | 0 | 0 | 1 | 9 | 9.0 |
| California | 11/13/2024 | | 04:47 | 1-1 | 1.000 | 0-0 | .000 | 0-0 | .000 | 0 | 2 | 2 | 2.5 | 0 | 0 | 0 | 0 | 0 | 2 | 5.5 |
| Jackson St. | 11/16/2024 | | 05:41 | 0-0 | .000 | 0-0 | .000 | 0-0 | .000 | 0 | 0 | 0 | 1.7 | 1 | 1 | 0 | 2 | 0 | 0 | 3.7 |
| vs Seton Hall | 11/22/2024 | | 02:20 | 0-0 | .000 | 0-0 | .000 | 2-2 | 1.000 | 0 | 0 | 0 | 1.3 | 2 | 0 | 0 | 0 | 0 | 2 | 3.3 |
| Tennessee Tech | 11/29/2024 | | 04:42 | 1-1 | 1.000 | 0-0 | .000 | 0-0 | .000 | 1 | 0 | 1 | 1.2 | 0 | 0 | 0 | 0 | 0 | 2 | 3.0 |
| at Virginia Tech | 12/04/2024 | | 04:03 | 0-0 | .000 | 0-0 | .000 | 0-0 | .000 | 0 | 1 | 1 | 1.2 | 0 | 0 | 0 | 1 | 0 | 0 | 2.5 |
| vs TCU | 12/08/2024 | | 01:05 | 0-0 | .000 | 0-0 | .000 | 0-0 | .000 | 0 | 0 | 0 | 1.0 | 1 | 0 | 0 | 0 | 0 | 0 | 2.1 |
| Totals | | 0 | 31:08 | 4-5 | .800 | 0-1 | .000 | 7-8 | .875 | 3 | 4 | 7 | 1.0 | 4 | 1 | 0 | 3 | 1 | 15 | 2.1 |

| Games Played | Minutes/ game | Points/ game | FG Pct | 3FG Pct | FT Pct | Rebounds/ game | Assists/ game | Turnovers/ game | Assist/Turnover ratio | Steals/ game | Blocks/ game |
|-----------------|------------------|-----------------|--------|------------|--------|-------------------|------------------|--------------------|--------------------------|-----------------|-----------------|
| 7 | 4.4 | 2.1 | 80.0 | 0.0 | 87.5 | 1.0 | 0.1 | 0.0 | 1.0 | 0.1 | 0.4 |





TOP GAMES OF 2024-25

11 pts, 4 reb, 2 blk vs. Tenn. Tech (11/29/24)

| | | | | Field G | oals | 3-Poir | nt | F-Thro | ws | | Rebo | unds | ; | | | | | | Sco | ring |
|---------|-------|-------|-----------|---------|------|----------|------|---------|------|-----|------|------|-----|--------|-----|-----|-----|-----|-----|------|
| SEASON | TEAM | GP-GS | MIN/AVG | FG-FGA | FG% | 3FG-3FGA | 3FG% | FT-FTA | FT% | OFF | DEF | тот | AVG | PF-FO | Α | то | BLK | STL | PTS | AVG |
| 2021-22 | CU | 26-22 | 466/17.9 | 99-207 | .478 | 14-45 | .311 | 46-71 | .648 | 26 | 71 | 97 | 3.7 | 67-2 | 46 | 58 | 9 | 47 | 258 | 9.9 |
| 2022-23 | CU | 28-8 | 561/20.0 | 114-204 | .559 | 11-37 | .297 | 70-93 | .753 | 31 | 69 | 100 | 3.6 | 70-1 | 64 | 64 | 15 | 63 | 309 | 11.0 |
| 2023-24 | CU | 29-28 | 643/22.2 | 141-250 | .564 | 23-68 | .338 | 57-80 | .713 | 32 | 85 | 117 | 4.0 | 96-7 | 86 | 60 | 16 | 63 | 362 | 12.5 |
| 2024-25 | VU | 10-3 | 142/14.2 | 18-32 | .563 | 2-10 | .200 | 12-15 | .800 | 10 | 20 | 30 | 3.0 | 16-0 | 11 | 7 | 7 | 11 | 50 | 5.0 |
| TOTAL F | OR VU | 10-3 | 142/14.2 | 18-32 | .563 | 2-10 | .200 | 12-15 | .800 | 10 | 20 | 30 | 3.0 | 16-0 | 11 | 7 | 7 | 11 | 50 | 5.0 |
| TOT | AL. | 93-61 | 1813/19.5 | 372-693 | .537 | 50-160 | .313 | 185-259 | .714 | 99 | 245 | 344 | 3.7 | 249-10 | 207 | 189 | 47 | 184 | 979 | 10.5 |

Single Game Highs

| Statistic | Value | |
|--------------|-------|---|
| Points | 25 | vs Dartmouth 02/17/24 |
| Rebounds | 11 | vs Brown 01/28/23, vs Princeton 01/27/24 |
| Assists | 7 | vs Columbia 01/09/24 |
| Steals | 7 | vs Binghamton 12/29/22 |
| Blocks | 3 | at Colgate 12/22/22, vs Yale 02/23/24, at Virginia Tech 12/04/24 |
| FG Made | 10 | vs Princeton 02/04/22, vs Brown 01/28/23 |
| FG Attempts | 17 | vs Brown 01/28/23, at Princeton 02/03/23 |
| 3FG Made | 3 | at Lafayette 11/12/21, vs Princeton 01/07/23, vs Dartmouth 02/17/24 |
| 3FG Attempts | 7 | vs Penn 01/15/24, vs Dartmouth 02/17/24 |
| FT Made | 8 | at Columbia 01/16/23 |
| FT Attempts | 12 | at Binghamton 11/09/21 |

| | | | | Tot | al | 3-Point | ers | Free th | irows | | Rebo | und | 5 | | | | | | | |
|-------------------|------------|----|--------|--------|-------|----------|-------|---------|-------|-----|------|-----|-----|----|----|----|-----|-----|-----|-----|
| Opponent | Date | GS | MIN | FG-FGA | PCT | 3FG-3FGA | PCT | FT-FTA | РСТ | OFF | DEF | тот | AVG | PF | Α | то | BLK | STL | PTS | AVG |
| UMES | 11/04/2024 | | 16:56 | 2-6 | .333 | 0-2 | .000 | 2-2 | 1.000 | 1 | 3 | 4 | 4.0 | 2 | 2 | 0 | 0 | 1 | 6 | 6.0 |
| Southeast Mo. St. | 11/10/2024 | | 14:51 | 2-3 | .667 | 0-0 | .000 | 2-2 | 1.000 | 2 | 4 | 6 | 5.0 | 2 | 0 | 0 | 1 | 1 | 6 | 6.0 |
| California | 11/13/2024 | | 14:32 | 1-3 | .333 | 0-2 | .000 | 0-3 | .000 | 1 | 1 | 2 | 4.0 | 1 | 2 | 0 | 0 | 2 | 2 | 4.7 |
| Jackson St. | 11/16/2024 | | 12:29 | 4-6 | .667 | 1-2 | .500 | 0-0 | .000 | 2 | 1 | 3 | 3.8 | 2 | 1 | 2 | 0 | 1 | 9 | 5.8 |
| vs Nevada | 11/21/2024 | | 12:03 | 0-0 | .000 | 0-0 | .000 | 0-0 | .000 | 0 | 3 | 3 | 3.6 | 3 | 1 | 0 | 0 | 0 | 0 | 4.6 |
| vs Seton Hall | 11/22/2024 | | 13:20 | 1-1 | 1.000 | 0-0 | .000 | 0-0 | .000 | 0 | 2 | 2 | 3.3 | 1 | 3 | 1 | 1 | 1 | 2 | 4.2 |
| vs Drake | 11/24/2024 | | 13:57 | 2-4 | .500 | 0-1 | .000 | 5-5 | 1.000 | 0 | 1 | 1 | 3.0 | 1 | 0 | 0 | 0 | 1 | 9 | 4.9 |
| Tennessee Tech | 11/29/2024 | * | 17:59 | 4-7 | .571 | 0-2 | .000 | 3-3 | 1.000 | 2 | 2 | 4 | 3.1 | 0 | 0 | 1 | 2 | 1 | 11 | 5.6 |
| at Virginia Tech | 12/04/2024 | * | 14:52 | 2-2 | 1.000 | 1-1 | 1.000 | 0-0 | .000 | 1 | 2 | 3 | 3.1 | 4 | 1 | 1 | 3 | 2 | 5 | 5.6 |
| vs TCU | 12/08/2024 | * | 11:23 | 0-0 | .000 | 0-0 | .000 | 0-0 | .000 | 1 | 1 | 2 | 3.0 | 0 | 1 | 2 | 0 | 1 | 0 | 5.0 |
| Totals | | 3 | 142:23 | 18-32 | .563 | 2-10 | .200 | 12-15 | .800 | 10 | 20 | 30 | 3.0 | 16 | 11 | 7 | 7 | 11 | 50 | 5.0 |

| Games Played | Minutes/ game | Points/ game | FG Pct | 3FG Pct | FT Pct | Rebounds/ game | Assists/ game | Turnovers/ game | Assist/Turnover ratio | Steals/ game | Blocks/ game |
|-----------------|------------------|-----------------|--------|------------|--------|-------------------|------------------|--------------------|--------------------------|-----------------|-----------------|
| 10 | 14.2 | 5.0 | 56.3 | 20.0 | 80.0 | 3.0 | 1.1 | 0.7 | 1.6 | 1.1 | 0.7 |



| | | | | Field G | ioals | 3-Poir | nt | F-Thr | ows | | Rebo | ounds | ; | | | | | | Sco | ring |
|---------|-------|-------|----------|---------|-------|----------|------|--------|------|-----|------|-------|-----|-------|----|----|-----|-----|-----|------|
| SEASON | TEAM | GP-GS | MIN/AVG | FG-FGA | FG% | 3FG-3FGA | 3FG% | FT-FTA | FT% | OFF | DEF | тот | AVG | PF-FO | Α | то | BLK | STL | PTS | AVG |
| 2022-23 | USC | 29-0 | 285/9.8 | 22-47 | .468 | 0-0 | .000 | 12-19 | .632 | 27 | 26 | 53 | 1.8 | 48-1 | 10 | 11 | 14 | 2 | 56 | 1.9 |
| 2023-24 | USC | 28-0 | 337/12.0 | 45-77 | .584 | 0-0 | .000 | 20-28 | .714 | 36 | 38 | 74 | 2.6 | 34-0 | 11 | 18 | 7 | 3 | 110 | 3.9 |
| TOTAL F | OR VU | 0-0 | 0/0.0 | 0-0 | .000 | 0-0 | .000 | 0-0 | .000 | 0 | 0 | 0 | 0.0 | 0-0 | 0 | 0 | 0 | 0 | 0 | 0.0 |
| тот | AL | 57-0 | 622/10.9 | 67-124 | .540 | 0-0 | .000 | 32-47 | .681 | 63 | 64 | 127 | 2.2 | 82-1 | 21 | 29 | 21 | 5 | 166 | 2.9 |

Single Game Highs



TOP GAMES OF 2024-25

| Single Game Highs | | |
|-------------------|-------|---|
| Statistic | Value | |
| Points | 12 | vs Eastern Wash. 11/29/23, vs Oregon St. 02/03/24 |
| Rebounds | 7 | vs Arizona St. 03/04/23 |
| Assists | 3 | vs CSU Bakersfield 11/09/23 |
| Steals | 1 | 5 times |
| Blocks | 2 | 5 times |
| FG Made | 5 | vs Eastern Wash. 11/29/23, vs Oregon St. 02/03/24 |
| FG Attempts | 9 | vs Eastern Wash. 11/29/23 |
| FT Made | 4 | vs Arizona 03/02/23 |
| FT Attempts | 5 | vs Oregon St. 02/03/24 |



| | | | | Field G | oals | 3-Poir | nt | F-Thro | ws | | Rebo | unds | | | | | | | Sco | ring |
|---------|-------|-------|-----------|---------|------|----------|------|---------|------|-----|------|------|-----|-------|----|----|-----|-----|-----|------|
| SEASON | TEAM | GP-GS | MIN/AVG | FG-FGA | FG% | 3FG-3FGA | 3FG% | FT-FTA | FT% | OFF | DEF | тот | AVG | PF-FO | Α | то | BLK | STL | PTS | AVG |
| 2022-23 | BC | 33-10 | 577/17.5 | 74-134 | .552 | 7-14 | .500 | 46-59 | .780 | 49 | 80 | 129 | 3.9 | 86-2 | 30 | 30 | 24 | 17 | 201 | 6.1 |
| 2023-24 | BC | 36-36 | 1077/29.9 | 149-259 | .575 | 22-60 | .367 | 48-66 | .727 | 95 | 131 | 226 | 6.3 | 112-5 | 45 | 36 | 29 | 20 | 368 | 10.2 |
| 2024-25 | VU | 10-10 | 233/23.3 | 45-68 | .662 | 5-14 | .357 | 16-25 | .640 | 33 | 47 | 80 | 8.0 | 22-1 | 10 | 5 | 17 | 6 | 111 | 11.1 |
| TOTAL F | OR VU | 10-10 | 233/23.3 | 45-68 | .662 | 5-14 | .357 | 16-25 | .640 | 33 | 47 | 80 | 8.0 | 22-1 | 10 | 5 | 17 | 6 | 111 | 11.1 |
| тоти | ۹L | 79-56 | 1887/23.9 | 268-461 | .581 | 34-88 | .386 | 110-150 | .733 | 177 | 258 | 435 | 5.5 | 220-8 | 85 | 71 | 70 | 43 | 680 | 8.6 |

DEVIN MCGLOCKTON

99 Junior 6'7" // 230 Cumming, Ga. Boston College

TOP GAMES OF 2024-25

24 pts, 13 reb, 10-10 FG vs. UMES (11/4/24)

14 pts, 19 reb vs. SEMO (11/10/24)

| Statistic | Value | |
|--------------|-------|--|
| Points | 30 | at Georgia Tech 01/06/24 |
| Rebounds | 19 | vs Southeast Mo. St. 11/10/24 |
| Assists | 5 | at UNLV 03/24/24 |
| Steals | 4 | vs Stonehill 12/13/22 |
| Blocks | 4 | vs Southeast Mo. St. 11/10/24 |
| FG Made | 12 | at Georgia Tech 01/06/24 |
| FG Attempts | 16 | vs Virginia Tech 12/21/22 |
| 3FG Made | 3 | at Georgia Tech 01/06/24, at UNLV 03/24/24 |
| 3FG Attempts | 5 | at Louisville 03/09/24 |
| FT Made | 10 | at Florida St. 02/18/23 |
| FT Attempts | 10 | at Florida St. 02/18/23 |

| | | | | Tot | al | 3-Point | ers | Free t | nrows | I | Rebo | und | 5 | | | | | | | |
|-------------------|------------|----|--------|--------|-------|----------|-------|--------|-------|-----|------|-----|------|----|----|----|-----|-----|-----|------|
| Opponent | Date | GS | MIN | FG-FGA | PCT | 3FG-3FGA | РСТ | FT-FTA | PCT | OFF | DEF | тот | AVG | PF | Α | то | BLK | STL | PTS | AVG |
| UMES | 11/04/2024 | * | 22:30 | 10-10 | 1.000 | 0-0 | .000 | 4-5 | .800 | 6 | 7 | 13 | 13.0 | 2 | 0 | 0 | 2 | 0 | 24 | 24.0 |
| Southeast Mo. St. | 11/10/2024 | * | 26:15 | 4-9 | .444 | 0-0 | .000 | 6-9 | .667 | 11 | 8 | 19 | 16.0 | 1 | 2 | 1 | 4 | 0 | 14 | 19.0 |
| California | 11/13/2024 | * | 23:04 | 8-12 | .667 | 1-4 | .250 | 1-1 | 1.000 | 2 | 3 | 5 | 12.3 | 4 | 0 | 1 | 3 | 0 | 18 | 18.7 |
| Jackson St. | 11/16/2024 | * | 18:30 | 4-4 | 1.000 | 2-2 | 1.000 | 0-0 | .000 | 0 | 4 | 4 | 10.3 | 5 | 2 | 0 | 3 | 1 | 10 | 16.5 |
| vs Nevada | 11/21/2024 | * | 29:41 | 4-7 | .571 | 0-0 | .000 | 1-2 | .500 | 3 | 5 | 8 | 9.8 | 2 | 1 | 0 | 1 | 0 | 9 | 15.0 |
| vs Seton Hall | 11/22/2024 | * | 19:52 | 5-7 | .714 | 1-2 | .500 | 2-3 | .667 | 2 | 2 | 4 | 8.8 | 1 | 0 | 0 | 0 | 1 | 13 | 14.7 |
| vs Drake | 11/24/2024 | * | 17:33 | 2-4 | .500 | 0-1 | .000 | 0-0 | .000 | 2 | 0 | 2 | 7.9 | 3 | 1 | 1 | 1 | 1 | 4 | 13.1 |
| Tennessee Tech | 11/29/2024 | * | 25:24 | 1-4 | .250 | 0-2 | .000 | 1-2 | .500 | 5 | 9 | 14 | 8.6 | 1 | 2 | 0 | 0 | 2 | 3 | 11.9 |
| at Virginia Tech | 12/04/2024 | * | 22:17 | 3-3 | 1.000 | 0-0 | .000 | 0-1 | .000 | 1 | 3 | 4 | 8.1 | 1 | 2 | 1 | 1 | 1 | 6 | 11.2 |
| vs TCU | 12/08/2024 | * | 28:03 | 4-8 | .500 | 1-3 | .333 | 1-2 | .500 | 1 | 6 | 7 | 8.0 | 2 | 0 | 1 | 2 | 0 | 10 | 11.1 |
| Totals | | 10 | 233:09 | 45-68 | .662 | 5-14 | .357 | 16-25 | .640 | 33 | 47 | 80 | 8.0 | 22 | 10 | 5 | 17 | 6 | 111 | 11.1 |

| Games Played | Minutes/ game | Points/ game | FG Pct | 3FG Pct | FT Pct | Rebounds/ game | Assists/ game | Turnovers/ game | Assist/Turnover ratio | Steals/ game | Blocks/ game |
|-----------------|------------------|-----------------|--------|------------|--------|-------------------|------------------|--------------------|--------------------------|-----------------|-----------------|
| 10 | 23.3 | 11.1 | 66.2 | 35.7 | 64.0 | 8.0 | 1.0 | 0.5 | 2.0 | 0.6 | 1.7 |

Scoring

3 0.8

0 0.0

5 0.7

4 10 0.5

0.4





5'10" // 180 Falls Church, Va. James Madison WHOLE-man

| | | | | Field G | ioals | 3-Poir | nt | F-Th | ows | | Rebo | und | s | | | | | | Sco | ring |
|---------|-------|-------|---------|---------|-------|----------|------|--------|-------|-----|------|-----|-----|-------|---|----|-----|-----|-----|------|
| SEASON | TEAM | GP-GS | MIN/AVG | FG-FGA | FG% | 3FG-3FGA | 3FG% | FT-FTA | FT% | OFF | DEF | тот | AVG | PF-FO | Α | то | BLK | STL | PTS | AVG |
| 2020-21 | JMU | 5-0 | 8/1.5 | 1-4 | .250 | 1-4 | .250 | 0-0 | .000 | 0 | 2 | 2 | 0.4 | 0-0 | 0 | 1 | 0 | 0 | 3 | 0.6 |
| 2021-22 | JMU | 6-0 | 13/2.2 | 2-3 | .667 | 0-1 | .000 | 0-0 | .000 | 1 | 2 | 3 | 0.5 | 0-0 | 1 | 0 | 0 | 0 | 4 | 0.7 |
| 2022-23 | JMU | 9-0 | 48/5.4 | 7-19 | .368 | 4-9 | .444 | 2-2 | 1.000 | 3 | 5 | 8 | 0.9 | 1-0 | 2 | 1 | 0 | 2 | 20 | 2.2 |
| 2023-24 | JMU | 12-0 | 30/2.5 | 2-9 | .222 | 1-7 | .143 | 2-2 | 1.000 | 0 | 7 | 7 | 0.6 | 3-0 | 0 | 0 | 0 | 1 | 7 | 0.6 |
| 2024-25 | VU | 3-0 | 5/1.8 | 0-2 | .000 | 0-2 | .000 | 0-0 | .000 | 0 | 2 | 2 | 0.7 | 1-0 | 0 | 0 | 0 | 0 | 0 | 0.0 |
| TOTAL F | OR VU | 3-0 | 5/1.8 | 0-2 | .000 | 0-2 | .000 | 0-0 | .000 | 0 | 2 | 2 | 0.7 | 1-0 | 0 | 0 | 0 | 0 | 0 | 0.0 |
| тот | 4L | 35-0 | 104/3.0 | 12-37 | .324 | 6-23 | .261 | 4-4 | 1.000 | 4 | 18 | 22 | 0.6 | 5-0 | 3 | 2 | 0 | 3 | 34 | 1.0 |

Single Game Highs

| Statistic | Value | |
|--------------|-------|--|
| Points | 6 | vs Valley Forge 11/07/22 |
| Rebounds | 4 | vs Gallaudet 12/10/22 |
| Assists | 1 | vs East. Mennonite 12/02/21, vs Valley Forge 11/07/22, at Buffalo 11/12/22 |
| Steals | 1 | vs Gallaudet 12/10/22, vs LIU 12/18/22, vs South Alabama 01/11/24 |
| FG Made | 2 | vs Gallaudet 12/10/22, vs LIU 12/18/22, vs Valley Forge 11/07/22 |
| FG Attempts | 10 | vs Valley Forge 11/07/22 |
| 3FG Made | 2 | vs Valley Forge 11/07/22 |
| 3FG Attempts | 5 | vs Valley Forge 11/07/22 |
| FT Made | 2 | vs Coastal Ga. 11/25/22, vs Keystone 12/03/23 |
| FT Attempts | 2 | vs Coastal Ga. 11/25/22, vs Keystone 12/03/23 |

SEASON TEAM GP-GS MIN/AVG FG-FGA FG% 3FG-3FGA 3FG% FT-FTA FT% OFF DEF TOT AVG PF-FO A TO BLK STL PTS AVG

.333

.000.

.143

.000

.133

F-Throws

.000

.000 1 0

.222

.000 0 0 0 0.0

.222

0 1 1 0.3

5

6 1

0-0

0-0

2-9

0-0

2-9

Rebounds

0

1 0.2

5 0.7

7 0.3

1-0 0 0 0 1

1-0 0

13-0 2 1

4-0 2 0

7-0 0 1

0

0 1

0

0

0

2

0 2

3-Point

1-3

0-3

1-7

0-2

2-15

Field Goals

.333

.000.

.125

.333

.167

1-3

0-4

1-8

1-3

3-18



GRAHAM CALTON Senior 6'5" // 210 Charlotte, N.C.

CALL-tin

Charlotte Latin School

Single Game Highs

VU

VU

VU

VU

4-0

6-0

7-0

5-0

22-0

12/3.0

30/5.0

31/4.4

9/1.8

82/3.7

2021-22

2022-23

2023-24

2024-25

TOTAL

Statistic Value at Tennessee 02/17/24 Points 4 Rebounds 2 vs Dartmouth 12/30/23 Assists 1 vs Morehead St. 11/18/22, vs Southeastern La. 12/30/22 Steals 1 4 times 1 vs Georgia 03/09/22, at Tennessee 02/17/24, vs UMES 11/04/24 FG Made FG Attempts 2 4 times 3FG Made at Tennessee 02/17/24, vs Georgia 03/09/22 1 **3FG Attempts** 2 vs Southeastern La. 12/30/22, at Mississippi St. 01/20/24 FT Made 1 at Mississippi St. 01/20/24, at Tennessee 02/17/24 5 at Tennessee 02/17/24 FT Attempts



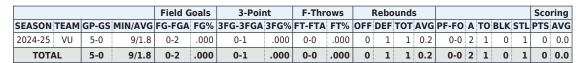
MILES KEEFFE 25 Junior 6'5" // 200 Novato, Calif. So. California Academy KEEF

| | | | | Field G | ioals | 3-Poi | nt | F-Th | ows | F | Rebo | unds | 5 | | | | | | Sco | ring |
|---------|------|-------|---------|---------|-------|----------|------|--------|-------|-----|------|------|-----|-------|---|----|-----|-----|-----|------|
| SEASON | TEAM | GP-GS | MIN/AVG | FG-FGA | FG% | 3FG-3FGA | 3FG% | FT-FTA | FT% | OFF | DEF | тот | AVG | PF-FO | Α | то | BLK | STL | PTS | AVG |
| 2022-23 | VU | 6-1 | 26/4.3 | 1-4 | .250 | 0-3 | .000 | 2-2 | 1.000 | 1 | 2 | 3 | 0.5 | 1-0 | 0 | 0 | 0 | 0 | 4 | 0.7 |
| 2023-24 | VU | 2-0 | 7/3.4 | 0-3 | .000 | 0-1 | .000 | 0-0 | .000 | 0 | 0 | 0 | 0.0 | 0-0 | 0 | 0 | 0 | 0 | 0 | 0.0 |
| 2024-25 | VU | 5-0 | 9/1.8 | 0-1 | .000 | 0-0 | .000 | 0-0 | .000 | 1 | 1 | 2 | 0.4 | 0-0 | 1 | 0 | 0 | 0 | 0 | 0.0 |
| тот | AL | 13-1 | 42/3.2 | 1-8 | .125 | 0-4 | .000 | 2-2 | 1.000 | 2 | 3 | 5 | 0.4 | 1-0 | 1 | 0 | 0 | 0 | 4 | 0.3 |

Single Game Highs

| Statistic | Value | |
|--------------|-------|---|
| Points | 2 | vs Southeastern La. 12/30/22, vs Kentucky 01/24/23 |
| Rebounds | 1 | 5 times |
| Assists | 1 | vs UMES 11/04/24 |
| FG Made | 1 | vs Southeastern La. 12/30/22 |
| FG Attempts | 2 | vs Southeastern La. 12/30/22, at Tennessee 02/17/24 |
| 3FG Attempts | 1 | 4 times |
| FT Made | 2 | vs Kentucky 01/24/23 |
| FT Attempts | 2 | vs Kentucky 01/24/23 |





Single Game Highs

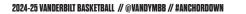
| Statistic | Value | | |
|--------------|-------|--|--|
| Rebounds | 1 | vs Seton Hall 11/22/24 | |
| Assists | 1 | vs UMES 11/04/24, vs Tennessee Tech 11/29/24 | |
| Steals | 1 | vs UMES 11/04/24 | |
| FG Attempts | 1 | vs Tennessee Tech 11/29/24, vs Seton Hall 11/22/24 | |
| 3FG Attempts | 1 | vs Tennessee Tech 11/29/24 | |



Highland Park HS



Freshman 6'2" // 190 Atlanta, Ga. Riverwood Intl. Charter KARE-iss buh-LAWL



VANDY GAME-BY-GAME

| | | | | Tota | I | 3-Pointe | ers | Free the | ows | | Rebo | ounds | ; | | | | | | | |
|-------------------|------------|--------|---|---------|------|----------|------|----------|------|-----|------|-------|------|-----|-----|-----|-----|-----|-----|-------|
| Opponent | Date | Score | | FG-FGA | PCT | 3FG-3FGA | PCT | FT-FTA | PCT | OFF | DEF | тот | AVG | PF | Α | то | BLK | STL | PTS | AVG |
| UMES | 11/04/2024 | 102-63 | W | 36-72 | .500 | 8-34 | .235 | 22-33 | .667 | 17 | 31 | 48 | 48.0 | 15 | 19 | 1 | 4 | 11 | 102 | 102.0 |
| Southeast Mo. St. | 11/10/2024 | 85-76 | W | 25-65 | .385 | 3-25 | .120 | 32-41 | .780 | 20 | 33 | 53 | 50.5 | 18 | 10 | 9 | 6 | 7 | 85 | 93.5 |
| California | 11/13/2024 | 85-69 | W | 35-68 | .515 | 7-25 | .280 | 8-15 | .533 | 8 | 26 | 34 | 45.0 | 17 | 19 | 8 | 4 | 18 | 85 | 90.7 |
| Jackson St. | 11/16/2024 | 94-81 | W | 33-63 | .524 | 16-38 | .421 | 12-17 | .706 | 7 | 25 | 32 | 41.8 | 19 | 23 | 9 | 11 | 7 | 94 | 91.5 |
| vs Nevada | 11/21/2024 | 73-71 | W | 28-59 | .475 | 6-15 | .400 | 11-18 | .611 | 11 | 19 | 30 | 39.4 | 16 | 13 | 13 | 3 | 10 | 73 | 87.8 |
| vs Seton Hall | 11/22/2024 | 76-60 | W | 28-54 | .519 | 10-27 | .370 | 10-12 | .833 | 6 | 26 | 32 | 38.2 | 14 | 14 | 11 | 2 | 9 | 76 | 85.8 |
| vs Drake | 11/24/2024 | 70-81 | L | 24-54 | .444 | 4-21 | .190 | 18-24 | .750 | 9 | 11 | 20 | 35.6 | 16 | 8 | 15 | 3 | 10 | 70 | 83.6 |
| Tennessee Tech | 11/29/2024 | 87-56 | W | 33-71 | .465 | 11-31 | .355 | 10-12 | .833 | 15 | 33 | 48 | 37.1 | 11 | 16 | 9 | 4 | 8 | 87 | 84.0 |
| at Virginia Tech | 12/04/2024 | 80-64 | W | 29-55 | .527 | 9-27 | .333 | 13-18 | .722 | 5 | 22 | 27 | 36.0 | 11 | 14 | 8 | 6 | 10 | 80 | 83.6 |
| vs TCU | 12/08/2024 | 83-74 | W | 25-59 | .424 | 6-22 | .273 | 27-33 | .818 | 13 | 24 | 37 | 36.1 | 20 | 12 | 12 | 2 | 12 | 83 | 83.5 |
| Total | | 835 | | 296-620 | .477 | 80-265 | .302 | 163-223 | .731 | 111 | 250 | 361 | 36.1 | 157 | 148 | 95 | 45 | 102 | 835 | 83.5 |
| Opponents | | 695 | | 249-579 | .430 | 75-199 | .377 | 122-173 | .705 | 104 | 247 | 351 | 35.1 | 175 | 121 | 157 | 34 | 58 | 695 | 69.5 |

Vanderbilt Averages

| Games Played | Points/ game | FG Pct | 3FG Pct | FT Pct | Rebounds/ game | Assists/ game | Turnovers/ game | Assist/Turnover ratio | Steals/ game | Blocks/ game |
|-----------------|-----------------|--------|------------|--------|-------------------|------------------|--------------------|--------------------------|-----------------|-----------------|
| 10 | 83.5 | 47.7 | 30.2 | 73.1 | 36.1 | 14.8 | 9.5 | 1.6 | 10.2 | 4.5 |

OPPONENT GAME-BY-GAME

| | | | | Tota | I | 3-Pointe | ers | Free the | ows | | Rebo | ounds | | | | | | | | |
|-------------------|------------|--------|---|---------|------|----------|------|----------|------|-----|------|-------|------|-----|-----|-----|-----|-----|-----|------|
| Opponent | Date | Score | | FG-FGA | PCT | 3FG-3FGA | РСТ | FT-FTA | PCT | OFF | DEF | тот | AVG | PF | Α | то | BLK | STL | PTS | AVG |
| UMES | 11/04/2024 | 102-63 | W | 23-52 | .442 | 7-21 | .333 | 10-19 | .526 | 4 | 26 | 30 | 30.0 | 19 | 7 | 15 | 0 | 1 | 63 | 63.0 |
| Southeast Mo. St. | 11/10/2024 | 85-76 | W | 28-63 | .444 | 12-25 | .480 | 8-13 | .615 | 4 | 28 | 32 | 31.0 | 31 | 18 | 8 | 3 | 3 | 76 | 69.5 |
| California | 11/13/2024 | 85-69 | W | 24-55 | .436 | 5-14 | .357 | 16-21 | .762 | 8 | 30 | 38 | 33.3 | 12 | 6 | 20 | 3 | 3 | 69 | 69.3 |
| Jackson St. | 11/16/2024 | 94-81 | W | 25-63 | .397 | 7-19 | .368 | 24-30 | .800 | 18 | 25 | 43 | 35.8 | 17 | 8 | 14 | 0 | 4 | 81 | 72.3 |
| vs Nevada | 11/21/2024 | 73-71 | W | 29-54 | .537 | 6-15 | .400 | 7-10 | .700 | 8 | 25 | 33 | 35.2 | 15 | 13 | 16 | 8 | 9 | 71 | 72.0 |
| vs Seton Hall | 11/22/2024 | 76-60 | W | 23-63 | .365 | 7-21 | .333 | 7-11 | .636 | 16 | 21 | 37 | 35.5 | 14 | 11 | 16 | 3 | 8 | 60 | 70.0 |
| vs Drake | 11/24/2024 | 70-81 | L | 29-54 | .537 | 5-15 | .333 | 18-20 | .900 | 13 | 24 | 37 | 35.7 | 15 | 17 | 20 | 5 | 11 | 81 | 71.6 |
| Tennessee Tech | 11/29/2024 | 87-56 | W | 20-64 | .313 | 8-23 | .348 | 8-10 | .800 | 12 | 23 | 35 | 35.6 | 12 | 11 | 15 | 5 | 5 | 56 | 69.6 |
| at Virginia Tech | 12/04/2024 | 80-64 | W | 23-60 | .383 | 8-29 | .276 | 10-13 | .769 | 14 | 23 | 37 | 35.8 | 16 | 11 | 15 | 1 | 7 | 64 | 69.0 |
| vs TCU | 12/08/2024 | 83-74 | W | 25-51 | .490 | 10-17 | .588 | 14-26 | .538 | 7 | 22 | 29 | 35.1 | 24 | 19 | 18 | 6 | 7 | 74 | 69.5 |
| Total | | 695 | | 249-579 | .430 | 75-199 | .377 | 122-173 | .705 | 104 | 247 | 351 | 35.1 | 175 | 121 | 157 | 34 | 58 | 695 | 69.5 |
| Vanderbilt | | 835 | | 296-620 | .477 | 80-265 | .302 | 163-223 | .731 | 111 | 250 | 361 | 36.1 | 157 | 148 | 95 | 45 | 102 | 835 | 83.5 |

Opponents Averages

| Games Played | Points/ game | FG Pct | 3FG Pct | FT Pct | Rebounds/ game | | | Assist/Turnover ratio | Steals/ game | Blocks/ game |
|-----------------|-----------------|--------|------------|--------|-------------------|------|------|--------------------------|-----------------|-----------------|
| 10 | 69.5 | 43.0 | 37.7 | 70.5 | 35.1 | 12.1 | 15.7 | 0.8 | 5.8 | 3.4 |

OVERALL STATS



2024-25 Vanderbilt Men's Basketball Combined Team Statistics All games

Page 1/1 as of Dec 16, 2024

| Game Records | | | | | Score by Periods | | | | |
|----------------|---------|------|------|---------|------------------|-----|-----|----|-----|
| Record | Overall | Home | Away | Neutral | Team | 1st | 2nd | ОТ | тот |
| ALL GAMES | 9-1 | 5-0 | 1-0 | 3-1 | Vanderbilt | 411 | 424 | 0 | 835 |
| CONFERENCE | 0-0 | 0-0 | 0-0 | 0-0 | | | | U | |
| NON-CONFERENCE | 9-1 | 5-0 | 1-0 | 3-1 | Opponents | 337 | 358 | 0 | 695 |

| Теа | m Box Score | | | | | | | | | | | | | | | | | | | | | |
|-----|------------------------|-------|--------|------|---------|------|----------|------|---------|------|-----|------|-------|------|-----|----|-----|-----|-----|-----|-----|------|
| No | Player | | | | Tota | I | 3-Poi | nt | F-Thr | ow | | Rebo | ounds | | | | | | | | | |
| NO. | Flayer | GP-GS | MIN | AVG | FG-FGA | FG% | 3FG-3FGA | 3FG% | FT-FTA | FT% | OFF | DEF | тот | AVG | PF | DQ | Α | то | BLK | STL | PTS | AVG |
| 1 | EDWARDS, Jason | 10-7 | 245:23 | 24.5 | 60-123 | .488 | 22-59 | .373 | 50-58 | .862 | 3 | 19 | 22 | 2.2 | 15 | 0 | 17 | 19 | 0 | 12 | 192 | 19.2 |
| 99 | MCGLOCKTON, Devin | 10-10 | 233:09 | 23.3 | 45-68 | .662 | 5-14 | .357 | 16-25 | .640 | 33 | 47 | 80 | 8.0 | 22 | 1 | 10 | 5 | 17 | 6 | 111 | 11.1 |
| 11 | HOGGARD, A.J. | 9-8 | 220:23 | 24.5 | 32-80 | .400 | 7-28 | .250 | 20-33 | .606 | 4 | 21 | 25 | 2.8 | 20 | 0 | 34 | 18 | 3 | 12 | 91 | 10.1 |
| 5 | NICKEL, Tyler | 10-10 | 227:29 | 22.7 | 31-76 | .408 | 21-60 | .350 | 14-18 | .778 | 7 | 18 | 25 | 2.5 | 8 | 0 | 9 | 5 | 6 | 6 | 97 | 9.7 |
| 2 | COLLINS, MJ | 10-1 | 209:22 | 20.9 | 29-70 | .414 | 10-34 | .294 | 10-12 | .833 | 8 | 11 | 19 | 1.9 | 9 | 0 | 8 | 12 | 0 | 5 | 78 | 7.8 |
| 3 | TANNER, Tyler | 10-0 | 213:23 | 21.3 | 28-51 | .549 | 8-26 | .308 | 8-10 | .800 | 3 | 19 | 22 | 2.2 | 18 | 0 | 20 | 0 | 1 | 26 | 72 | 7.2 |
| 22 | CAREY, Jaylen | 10-1 | 190:15 | 19.0 | 24-60 | .400 | 2-13 | .154 | 15-30 | .500 | 14 | 40 | 54 | 5.4 | 24 | 0 | 6 | 13 | 5 | 5 | 65 | 6.5 |
| 4 | HUFFMAN, Grant | 10-10 | 233:26 | 23.3 | 22-40 | .550 | 2-10 | .200 | 11-14 | .786 | 6 | 26 | 32 | 3.2 | 18 | 0 | 29 | 12 | 3 | 17 | 57 | 5.7 |
| 30 | MANON, Chris | 10-3 | 142:23 | 14.2 | 18-32 | .563 | 2-10 | .200 | 12-15 | .800 | 10 | 20 | 30 | 3.0 | 16 | 0 | 11 | 7 | 7 | 11 | 50 | 5.0 |
| 24 | ROBERTS, JaQualon "JQ" | 7-0 | 31:08 | 4.4 | 4-5 | .800 | 0-1 | .000 | 7-8 | .875 | 3 | 4 | 7 | 1.0 | 4 | 0 | 1 | 0 | 3 | 1 | 15 | 2.1 |
| 10 | WILLIAMS, Jordan | 6-0 | 21:17 | 3.5 | 2-7 | .286 | 1-5 | .200 | 0-0 | .000 | 1 | 4 | 5 | 0.8 | 1 | 0 | 0 | 1 | 0 | 0 | 5 | 0.8 |
| 7 | CALTON, Graham | 5-0 | 08:53 | 1.8 | 1-3 | .333 | 0-2 | .000 | 0-0 | .000 | 0 | 0 | 0 | 0.0 | 1 | 0 | 0 | 0 | 0 | 0 | 2 | 0.4 |
| 21 | SMITH, Hollman | 3-0 | 05:18 | 1.8 | 0-2 | .000 | 0-2 | .000 | 0-0 | .000 | 0 | 2 | 2 | 0.7 | 1 | 0 | 0 | 0 | 0 | 0 | 0 | 0.0 |
| 25 | KEEFFE, Miles | 5-0 | 09:05 | 1.8 | 0-1 | .000 | 0-0 | .000 | 0-0 | .000 | 1 | 1 | 2 | 0.4 | 0 | 0 | 1 | 0 | 0 | 0 | 0 | 0.0 |
| 15 | MESSER, Coleson | 5-0 | 09:05 | 1.8 | 0-2 | .000 | 0-1 | .000 | 0-0 | .000 | 0 | 1 | 1 | 0.2 | 0 | 0 | 2 | 1 | 0 | 1 | 0 | 0.0 |
| Теа | im | | | | | | | | | | 18 | 17 | 35 | | | | | 2 | | | | |
| Tot | al | 10 | 2000 | | 296-620 | .477 | 80-265 | .302 | 163-223 | .731 | 111 | 250 | 361 | 36.1 | 157 | 1 | 148 | 95 | 45 | 102 | 835 | 83.5 |
| Op | ponents | 10 | 2000 | | 249-579 | .430 | 75-199 | .377 | 122-173 | .705 | 104 | 247 | 351 | 35.1 | 175 | 4 | 121 | 157 | 34 | 58 | 695 | 69.5 |

Team Statistics

| | VU | OPP |
|------------------------|---------|---------|
| Scoring | 835 | 695 |
| Points per game | 83.5 | 69.5 |
| Scoring margin | +14.0 | - |
| Field goals-att | 296-620 | 249-579 |
| Field goal pct | .477 | .430 |
| 3 point fg-att | 80-265 | 75-199 |
| 3-point FG pct | .302 | .377 |
| 3-pt FG made per game | 8.0 | 7.5 |
| Free throws-att | 163-223 | 122-173 |
| Free throw pct | .731 | .705 |
| F-Throws made per game | 16.3 | 12.2 |
| Rebounds | 361 | 351 |
| Rebounds per game | 36.1 | 35.1 |
| Rebounding margin | +1.0 | - |
| Assists | 148 | 121 |
| Assists per game | 14.8 | 12.1 |
| Turnovers | 95 | 157 |
| Turnovers per game | 9.5 | 15.7 |
| Turnover margin | +6.2 | - |
| Assist/turnover ratio | 1.6 | 0.8 |
| Steals | 102 | 58 |
| Steals per game | 10.2 | 5.8 |
| Blocks | 45 | 34 |
| Blocks per game | 4.5 | 3.4 |
| Winning streak | 3 | - |
| Home win streak | 5 | - |
| Attendance | 27973 | 4973 |
| Home games-Avg/Game | 5-5595 | 1-4973 |
| Neutral site-Avg/Game | - | 4-4263 |

Team Results

| i cum nesures | | | | |
|---------------|-------------------|---|--------|-------|
| Date | Opponent | | Score | Att. |
| 11/04/2024 | UMES | W | 102-63 | 5011 |
| 11/10/2024 | Southeast Mo. St. | W | 85-76 | 5700 |
| 11/13/2024 | California | W | 85-69 | 5945 |
| 11/16/2024 | Jackson St. | W | 94-81 | 5249 |
| 11/21/2024 | vs Nevada | W | 73-71 | 2291 |
| 11/22/2024 | vs Seton Hall | W | 76-60 | 0 |
| 11/24/2024 | vs Drake | L | 70-81 | 2119 |
| 11/29/2024 | Tennessee Tech | W | 87-56 | 6068 |
| 12/04/2024 | at Virginia Tech | W | 80-64 | 4973 |
| 12/08/2024 | vs TCU | W | 83-74 | 12642 |

VANDERBILT COMMODORES // THE FIRST IN COLLEGE BASKETBALL

