

SCORE BY QUARTERS

Team	1st	2nd	3rd	4th	Total
Vanderbilt	7	0	3	7	17
LSU	7	7	7	3	24

SCORING SUMMARY

Qtr	Time	Scoring Play	V-H
1st	12:49	Vandy - #3 Q.Skinner Jr. 63 yd pass from #2 D.Pavia (#88 B.Taylor kick), 1-63, 00:10	7-0
1st	08:17	LSU - #18 J.Williams 20 yd rush (#34 D.Ramos kick), 8-90, 04:30	7-7
2nd	00:51	LSU - #18 J.Williams 21 yd rush (#34 D.Ramos kick), 9-80, 03:31	7-14
3rd	08:26	Vandy - #88 B.Taylor 47 yd FG, 12-46, 06:34	10-14
3rd	03:32	LSU - #2 K.Lacy 12 yd pass from #13 G.Nussmeier (#34 D.Ramos kick), 10-77, 04:46	10-21
4th	10:41	LSU - #34 D.Ramos 28 yd FG, 13-74, 06:08	10-24
4th	05:47	Vandy - #2 D.Pavia 1 yd rush (#88 B.Taylor kick), 10-75, 04:54	17-24

TIME DETAILS

Kickoff time: 06:55 PM End of Game: 10:00 PM Total elapsed: 03:05

OFFICIALS

Referee: Steve Marlowe Umpire: Rodney Lawary Linesman: Ralph Green Line judge: Ralph Green Back judge: Wayne Gautney Field judge: Allan Nicholson Side judge: Justin Larrew Center judge: Marc Curles Replay Official: Jim LaBorde

WEATHER

Weather: Clear 57 F Wind: 0 mph





FULL GAME

VANDERBILT

RUSHING			No.	Ga	in	Loss	Net	TD	Lg	J.	Avg
Diego Pavia			6	4	6	3	43	1	36	5	7.2
Sedrick Alexander			9	2	4	0	24	0	5		2.7
AJ Newberry			3	2	2	0	22	0	10)	7.3
Nate Johnson			3	2	0	0	20	0	10)	6.7
Jesse Mirco			1	ę)	0	9	0	9		9.0
Moni Jones			1	Э	3	0	3	0	3		3.0
Eli Stowers			1	1		0	1	0	1		1.0
	Tota	ls:	24	12	25	3	122	1	36	;	5.1
PASSING			С	-A-I		Yds	TD	Lo	ng	S	ack
Diego Pavia			13	-24-	0	186	1	6	3		1
	Tot	als:	13	-24-	0	186	1	6	3		1
RECEIVING			TA	RI	No.	Yard	s Y/	AC	TD	L	ong
Quincy Skinner Jr.			7		3	72	З	1	1		63
Loic Fouonji			3		3	55	2	2	0		39
Junior Sherrill			3		3	40	2	2	0		18
Eli Stowers			4		2	11		7	0		9
Sedrick Alexander			1		1	5	1	0	0		5
Richie Hoskins			2		1	3		1	0		3
AJ Newberry			1		0	0	(0	0		0
Cole Spence			1		0	0	(0	0		0
Brycen Coleman			1		0	0	(0	0		0
	Tot	als:	23		13	186	9	3	1		63
PUNTING			No	۰.	/ds	Avg	Lo	ng	In20)	тв
Jesse Mirco			4	2	207	51.8	5	7	2		1
	Tot	als:	4	:	207	51.8	5	7	2		1
RETURNS		Pur	nt			Kickof	f		ntero	cep	ot
	No	Yd	s L	g	No	Yds	Lg	No	Yd	s	Lg
Martel Hight	1	-1	()	0	0	0	0	0		0
Totals:	1	-1	0)	0	0	0	0	0		0

FIELD GOALS	Qtr	Tim	е	Dist	R	esult
Brock Taylor	3rd	08:2	26	47	G	OOD
KICKOFFS	No.	Yard	s	Avg	тв	OB
Brock Taylor	4	231		57.8	1	0
ALL-PURPOSE	Rush	Rcv	KR	PR	IR	Total
Quincy Skinner Jr.	0	72	0	0	0	72
Loic Fouonji	0	55	0	0	0	55
Diego Pavia	43	0	0	0	0	43
Junior Sherrill	0	40	0	0	0	40

FUMBLES

Vanderbilt - Sedrick Alexander 1-0

LSU - Zavion Thomas 1-0

LSU

RUSHING	No.	Gain	Loss	Net	TD	Lg	Avg
Josh Williams	14	91	1	90	2	21	6.4
Caden Durham	14	58	0	58	0	11	4.1
TEAM	3	0	3	-3	0	0	-1.0
Garrett Nussmeier	1	0	6	-6	0	0	-6.0
Totals:	32	149	10	139	2	21	4.3

PASSING			C-A	-I	Yds		ΓD	Lo	ong	Sack
Garrett Nussmeier			28-3	7-0	332		1	:	30	1
	Tot	als:	28-3	7-0	332		1	;	30	1
RECEIVING			TAR	No.	Yaı	ds	YA	AC	TD	Long
Kyren Lacy			9	6	8	5	2	3	1	30
Aaron Anderson			8	6	6	5	3	7	0	21
Josh Williams			4	4	6	1	6	1	0	18
CJ Daniels			4	4	5	6	1	7	0	24
Mason Taylor			5	3	4	0	1	0	0	24
Caden Durham			3	2	6	6	6	6	0	4
Chris Hilton Jr.			1	1	ę)	3	3	0	9
Trey'Dez Green			2	1	5	5	()	0	5
Ka'Morreun Pimpton			1	1	5	5	()	0	5
	Tot	als:	37	28	33	32	157		1	30
PUNTING			No.	Yds	Av	Avg		ng	In20) ТВ
Blake Ochsendorf			2	74	37	.0	4	1	0	0
	Tot	als:	2	74	37	37.0		1	0	0
RETURNS		Pun	t		Kickoff				Inter	cept
	No	Yds	s Lg	No	Yd	s I	Lg	No	y Yd	ls Lg
Zavion Thomas	1	10	10	2	35		20	0	0	0
Josh Williams	0	0	0	1	2		2	0	0	0
Totals:	1	10	10	3	37		20	0	0	0
FIELD GOALS			Qtr	٦	Time		Dis	st	R	esult
Damian Ramos			4th	1	0:41		28	3	G	OOD
KICKOFFS			No.	Ya	ards		Avg		ΤВ	OB
Aeron Burrell			5	3	325		65.0)	5	0
ALL-PURPOSE			Rush	R	cv I	٢R	PI	R	IR	Total
Josh Williams			90	6	1	2	0		0	153
Kyren Lacy			0	8	5	0	0)	0	85
Aaron Anderson			0	6	5	0	0)	0	65
Caden Durham			58	6	6	0	0)	0	64





FIRST DOWNS 13 27 Pasting 6 7 Pasting 6 19 Pearly 0 1 NET VARDS RUSHING 122 139 Rasting Attempts 24 32 Average Prabat 5.1 4.3 Rasting Tochdoons 1 2 Yands Gand Rushing 125 149 Yands Gand Rushing 3 10 Vands Gand Rushing 3 10 Vands Gand Rushing 3 90 Average Par Kath 13.424-0 28.37.0 Average Par Completion 14.3 11.9 Passing Tocchdones 1 1 Total defese palys 48 69 Average Par Completion 14.3 10 Total defese palys 48.3 69 Average Par Completion 14.3 10 Total defese palys 48.3 69 Average Vands Par Pant 1.4 1 Total defese palys 4.42	FULL GAME	Vandy	LSU
Passing\$19Pensity012139Rushing Attempts2432Average Per Rush5.14.3Rushing Tocchiokymis12Yards Gaind Rushing310NET VARDS PASING18832Completions-Attempts-Inti19.24-028.37-0Average Per Rush1.311.9Passing Tocchiokymis1.41.9Passing Tocchiokymis1.41.9Passing Tocchiokymis1.41.9Passing Tocchiokymis1.41.9Passing Tocchiokymis1.41.9Passing Tocchiokymis1.41.9Passing Tocchiokymis3.04.71Total OFFENSE YARDS3084.71Total OFFENSE YARDS3.153.25Passing Tocchiokymis1.01.0Passing Tocchiokymis3.153.25Passing Tocchiokymis3.153.26Passing Tocchiokymis2.00.0So-Yards2.20.0So-Yards2.83.6So-Yards2.83.6So-Yards2.83.6So-Yards2.83.6Paricatchi1.01.0Faricatchi01.0Faricatchi00Paricatchi0.01.0Faricatchi0.01.0Paricatchi Yards0.00.0Paricatchi Yards0.00.0Paricatchi Yards0.00.0Paricatchi Yard	FIRST DOWNS	13	27
Pensity 0 1 RUT YARDS RUBHING 122 139 Rushing Autompts 24 32 Average Por Ruch 5.1 4.3 Rushing Touchforma 1 2 Yards Edit Rubhing 15 149 Yards Edit Rubhing 3 10 NET YARDS PASSING 186 332 Competions Autompt Autompt Autompt Average Por Autompt Ave	Rushing	8	7
NET YARDS RUSHING12199Average Par Flush5.14.3Rushing Iterpits12Yards Gaine Rushing12Yards Gaine Rushing310Yards Gaine Rushing310Yards Gaine Rushing310Start MADS PASSING18832Completions-Attempts-Inf1324-028.370Average Par Attempt7.89.0Average Par Attempt14.311.9ToTAL OFFENSE YARDS308471Total offeres pips4868Average Par Attempt1.01.0Total offeres pips6.46.8Average Par Attempt3.153.26Punters Number-Leat1.01.0Punters Number-Leat1.00.0Punters Number-Leat0.01.0Punters Number-Leat0.00.0Punters Number-Leat0.00.0Punters Number-Leat0.00.0Punters Number-Leat0.00.0Punters Number-Leat0.00.0Punters Number-Leat0.00.0Par Catabh0.00.0Punter Number Yands0.00.0Punter Number-Yands0.00.0Punter Number-Yands0.00.0Punter Number-Yands0.00.0Punter Number-Yands0.00.0Punter Number-Yands0.00.0Punter Number-Yands0.00.0Punter Number-Yands0.00.	Passing	5	19
Pushing Attempts2432Average Per Rush5.14.3Rushing Touchbowns12Yards Garle Rushing125140Yards Garle Rushing125140Nett VARDS PASSING186332Completions-Attempts-Int15:24-028:37-0Average Per Completion7.89.0Average Per Completion1.11Total offerse Tompletion1.4.311.9Passing Touchdowns11Total offerse plays30.047.1Total offerse plays3.153.25PUNTS-YARDS3.153.25PUNTS-YARDS4.2072.74Average Per Completion51.837.0Puntles: Number-Lost1.01.0Puntles: Namber-Lost2.00PUNTS-YARDS4.2072.74Average Per Completion4.2237.5Inside 2020Stardsh10Touchbacks10Fair catch01Wards Per Punt5.3865.0Net Yards Per Kickoff5.323.15Average Per Robert1.15Fair Catch00Punt atums: Kumber Yards-TD0.400Average Per Robert0.00Punt atums: Kumber Yards-TD0.400.0Average Per Robert0.00Average Per Robert0.00Average Per Robert0.00.0Per aturations <td>Penalty</td> <td>0</td> <td>1</td>	Penalty	0	1
Average Par hash5.14.3Rushing Touchdowns12Yards Ganed Rushing310Yards Calarde Rushing310Yards Calarde Rushing310Yards Calarde Rushing188332Completions-Attempts-Int19.44-028.37-0Average Par Attempt7.89.0Average Par Attempt1311.9Passing Touchdowns11Total OFERNES VARDS30847.1Total OFERNES VARDS6.46.8Fundes: Number-Lost1-01-0Pendities: Number-Lost1-01-0Pendities: Number-Lost3-153-95PUNTS VARDS4.2072.74Average Gan Par Punt51.837.0Nut Yards Par Punt4.4.237.5Inside 2020So Yards10Fair catch01Indextop1.10Touchdoxis15-35Average Vards Par Micht5.4240Touchdoxis15-35Average Par Rub1.01.100Nards Par Punt1.01.00Nards Par Kokoff6.43.30Average Par Rub1.00.00Nards Par Kokoff6.24.21Average Par Rub1.00.00Kickoff Par Mas0.00.00Ruber Attacks0.00.00Pair Catch Yards0.400.00Ruber Attacks0.411.02 </td <td>NET YARDS RUSHING</td> <td>122</td> <td>139</td>	NET YARDS RUSHING	122	139
Pusiting Tunchdowns12Yards Galhod Rushing125149Yards Jost Rushing310NET YARDS PASSING188332Completions Attompts In1924-02837.0Average Per Attempt7.89.0Average Per Completion14.311.9Passing Touchdowns11Total offense plays4668Average Per Completion1-01-0Penalties: Number-Lost3-153-25PUNTS-YARDS42072-74Average Per Completion51.837.0Punties: Number-Lost1.10PUNTS-YARDS42.20Solv Yards Per Punt51.837.0Net Yards Per Punt51.837.0Net Yards Per Punt01Fair Catch Per Nathom01RCKOFF-YARDS42.2137.5Average Per Collards10Touchbacks15Touchbacks15Paria Catch Yards00Pur terums: Number Yards-TD1-1-1011.00Average Per Return0.00Paria Catch Yards00Paria Catch Yards00 <td>Rushing Attempts</td> <td>24</td> <td>32</td>	Rushing Attempts	24	32
Yards Cainea Rushing125149Yards Lost Rushing310RT VARDS PASSING186332Completions Attempts Int1924-028370Average Par Completion14.311.9Passing Touchdowns11TOTAL OFFENSE YARDS308471Total offense plays4869Average Par Intervence1-01-0Penelise: Number-Lost1-11Penelise: Number-Lost1-1.9325PuntS-YARDS3-25325PuntS-YARDS4-2072-74Average Vards Par Punt44.237.5Inside 2020Sch Yards20Touchdoaks10Pair catch01Vards Par Rut5.252325Vards Par Rut5.325325Vards Par Rut5.325326Vards Par Rut5.325327Vards Par Kickoff42.2140Touchdoaks10Sair catch00Vards Par Kickoff42.240Touchdoaks11.100Vards Par Rut1.1003370Vards Par Rut00Vards Par Rut00Vards Par Rut1.001.3Kickoff Par Rut0.00Pair Catch Yards00Vards Par Rut1.001.00Kickoff Par Rut0.00Vards Par Rut1.000 <t< td=""><td>Average Per Rush</td><td>5.1</td><td>4.3</td></t<>	Average Per Rush	5.1	4.3
Yards Lost Rushing 3 10 NET YARDS PASSING 186 332 Completions Attempts-Int 13-24-0 28-37-0 Average PE rottemption 14.3 11.9 Passing Touchdowns 1 1 Total OFFENSE YARDS 30.8 471 Total offense plays 48 69 Average PE Completion 1-0 1-0 Penaties: Number-Yards 3-15 3-25 PUNTS-YARDS 4-207 2-74 Average Yards Per Punt 51.8 37.0 Net Yards Per Punt 44.4.2 37.5 Inside 20 2 0 50- Yards 2 0 Touchbacks 1 0 Taids Per Funt 44.2 37.5 Inside 20 2 0 50- Yards 2 0 Touchbacks 1 0 Touchbacks 1 5 Fair Catch Yards 0 0 Punt returms: Number Yards TD 0-0 <td>Rushing Touchdowns</td> <td>1</td> <td>2</td>	Rushing Touchdowns	1	2
NET VARDS PASSING186382Completions Attempts Int1324-028370Average Par Completion14.310Average Par Completion14.310Total OFFENSE VARDS308471Total OFFENSE VARDS308471Total OFFENSE VARDS308471Total OFFENSE VARDS308471Total OFFENSE VARDS48468Fundes: Number-Lost1-03-25PURTS-VARDS42072-74Average Gan Pe Play4423.75PurtS-VARDS42072-74Average Vards Per Punt51.837.0Nut Yards Per Punt51.837.0Nut Yards Per Punt646.8Completions Attempts Vards20Touchbacks10Fair catch01Nut Yards Per Klokoff57.865.0Nut Yards Per Klokoff57.865.0Nut Yards Per Klokoff5240Touchbacks15Fair Catch Yards00Nut Yards Per Klokoff5240Average Per Return0.012.3Average Per Return0.02.3Average Per Return0.02.3Average Per Return0.00.0Average Per Return0.00.0Average Per Return0.00.0Average Per Return0.00.0Inter-ceptors: Number-Vards TD0-400.0Average Per Return0.0	Yards Gained Rushing	125	149
Completions Attempts Int13:24:028:37.0Average Pr Completion7.89.0Average Pr Completion14:311.9Passing Touchdowns11Total OFERSE VARDS308471Total offense plays4868Average Pr Completion1.01.0Penalties: Number Vards3.15325PUNTS VARDS4.2072.74Average Yards Per Play6.46.8Fundles: Number Vards3.15325PUNTS VARDS4.2072.74Average Yards Per Punt51.837.0Inside 2020S0+ Yards20Touchbacks10Fair catch01Nachtage Per Nett57.865.0Netrage Yards Per Kickoff57.865.0Netrage Park Per Nett1.010.0Fair Catch Yards00Netrage Per Return1.010.0Kickoff Per Return1.010.0Average Per Return1.010.0Average Per Return0.00.0Average Per Return0.00.0<	Yards Lost Rushing	3	10
Average Per Completion7.89.0Average Per Completion14.311.9Passing Touchdowns14.311.9TOTAL OFFENSE YARDS308471TOtal offense plays6.46.8Average Gain Per Play6.46.8Fundies: Number-Lost1-01-0Penatities: Number-Yards42072.74Average Vards Per Punt44.237.5Inside 2020Solt Yards20Solt Yards20Touchbacks10Touchbacks10Solt Yards20Solt Yards5.325325Inside 2020Touchbacks10Salt Yards5.325Average Yards Per Kickoff52.240Vards Yards Per Kickoff57.866.0Net Yards Per Kickoff52.240Touchbacks15Salt Catch Yards00Pur teurs: Number Yards-TD1-1-01-10-0Average Per Return0.03.70Average Per Return0.03.70Average Per Return0.00.60Kickoff returns: Number Yards-TD0-0-0Average Per Return0.00.63Interceptions: Number Yards-TD0-0-0Average Per Return0.00.64Interceptions: Number Yards-TD0-0-0Average Per Return0.00.64Interceptions: Number Yards-TD0-0-0 <td>NET YARDS PASSING</td> <td>186</td> <td>332</td>	NET YARDS PASSING	186	332
Average Per Completion 14.3 11.9 Passing Touchdowns 1 1 Total OFERSE VARDS 308 471 Total Ofense plays 48 69 Average Gain Per Play 6.4 6.8 Funtles: Number-Yards 3-15 3-25 PUNTS-YARDS 4207 2-74 Average Yards Per Punt 51.8 37.0 Net Yards Per Punt 44.2 37.5 Inside 20 2 0 50 - Yards 2.8 0 Fouchbacks 1 0 1 Touchbacks 1 0 1 Fair Catch Yards 42.2 40 0 Touchbacks 1 5 5.25 Average Yards Per Kickoff 54.22 40 0 Touchbacks 1 5 5.25 Fair Catch Yards 0 0 0 Purt Hums: Number-Yards-TD 42.2 40 0 Interceptions: Number-Yards-TD 0 0	Completions-Attempts-Int	13-24-0	28-37-0
Passing Touchdowns11TOTAL OFFENSE YARDS308471TOtal offense plays4869Average Gain Per Play6.46.8Fumbles: Number-Lost3-153-25PUNTS: YARDS4-2072.74Average Vards Per Punt44.2037.5Inside 2020Net Yards Per Punt44.237.5Inside 2020Se Yards Per Punt44.237.5Inside 2020Touchbacks10Fair catch10Korkage Yards Per Kickoff42.240Varage Yards Per Kickoff42.240Varage Yards Per Kickoff42.240Touchbacks15-325Average Yards Per Kickoff42.240Varage Yards Per Kickoff42.240Varage Yards Per Kickoff42.240Touchbacks15Sair Catch Yards00Punt returns: Number Yards-TD1-1-01-100Average Per Return0.012.3Interception: Number Yards-TD0-00-0Fumble Returns: Number Yards-TD0-00-0Funble Returns: Number Yards-TD0-00-0Funble Returns: Number Yards-TD0-00-0Fundie Gauter00-0Fundie Gauter00-0Fundie Gauter00-0Fundie Gauter00-0Fundie Gauter00-0	Average Per Attempt	7.8	9.0
TOTAL OFFENSE YARDS308411Total offense plays4869Average Gain Per Play6.46.8Fumbles: Number-Lot1-01-0Penatlies: Number-YardS3-153-25PUNTS-YARDS4.2072.74Average Yards Per Punt44.23.75Inside 202050+ YardS2050+ YardS2050+ YardS2050+ YardS2050+ YardS2050+ YardS2050+ YardS2050+ YardS10Fair catch01KICKOFF-YARDS4-2215325Average Yards Per Kickoff5.865.0Nat'ards Per Kickoff5.865.0Nat'ards Per Kickoff00Yards Per Kickoff1.010.0Kickoff-YardS-TD0-0.43.37.0Average Per Return0.00.0Natiorage Per Return0.00.0Kickoff-Ruff-YardS-TD0-0.40.0Average Per Return0.00.0Fundle Returns: Number-Yds-TD0-0.40.0Moselaneoux Yards00Possession Time25:1734:431st Cunter00Areage Per Return0:1122Ard Quarter0:10:644th Quarter0:10:64Fed-Zones Concersions2:312Fourt-Down Conversions1:4	Average Per Completion	14.3	11.9
Total offense plays 48 69 Average Gain Per Play 6.4 6.8 Punbles : Number-Vards 3.15 3.25 PUNTS VARDS 4.207 2.74 Average Yards Per Punt 4.207 2.74 Net Yards Per Punt 4.42 37.5 Inside 20 2 0 50+ Yards 2 0 Touchbacks 1 0 Fair catch 0 1 KCKOFF-YARDS 4.231 5.325 Average Yards Per Klokoff 5.2 40 Touchbacks 1 0 Fair catch 0 1 KCKOFF-YARDS 4.221 40 Touchbacks 1 5 Part Catch Yards 0 0 Punt returms: Number Yds-TD 1-0 10.0 Average Per Returm -1.0 10.0 Netrage Per Returm -0.0 0 Fair Catch Yards 0 0 Net Yards Per Klokoff 2.2 3	Passing Touchdowns	1	1
Average Gain Per Play 6.4 6.8 Fundbes: Number-Yards 1-0 1-0 Penatlies: Number-Yards 3-15 3-25 PUNTS-YARDS 4-207 2-74 Average Yards Per Punt 51.8 37.0 Net Yards Per Punt 44.2 37.5 Inside 20 2 0 50- Yards 2 0 Touchbacks 1 0 Fair catch 0 1 KICKOFF-YARDS 42.21 5325 Average Yards Per Kickoff 57.8 65.0 Net Yards Per Kickoff 57.8 65.0 Net Yards Per Kickoff 57.8 65.0 Vards Per Kickoff 57.8 65.0 Net Yards Per Kickoff 57.8 65.0 Vards Per Kickoff 0 0 0 Vards Per Kickoff 57.8 65.0 0 Vards Per Return -1.0 10.0 0 Vards Per Return 0.0 0 2 Kickoff returus: Number-Y	TOTAL OFFENSE YARDS	308	471
Funbles: Number-Yards 1-0 1-0 Ponatise: Number-Yards 3-15 3-25 PUNTS-YArds 4207 2-74 Average Yards Per Punt 51.8 37.0 Net Yards Per Punt 44.207 2-74 Inside 20 0 2 0 50- Yards 2 0 2 0 Touchbacks 1 0 1 2 Average Yards Per Kickoff 57.8 65.0 1 325 Average Yards Per Kickoff 57.8 65.0 1 100 1 Fair Catch Yards 0 0 0 100 <	Total offense plays	48	69
Penalties: Number-Yards 3-15 3-25 PUNTS-YARDS 4-207 2.74 Average Yards Per Punt 51.8 37.0 Net Yards Per Punt 44.2 37.5 Inside 20 2 0 50- Yards 2 0 Touchbacks 1 0 Fair catch 0 1 KICKOFF-YARDS 42.21 30.5 Average Yards Per Kickoff 57.8 65.0 Net Yards Per Kickoff 42.2 40 Touchbacks 1 5 Average Yards Per Kickoff 42.2 40 Yards Per Kickoff 42.2 40 Vaerage Park Kickoff 1.0 0 Punt returns: Number Yards-TD 0 0 Vaerage Per Return 1.0 10.0 Kickoff returns: Number-Yds-TD 0.0 0 Interceptions: Number-Yds-TD 0.0 0 Passession Time 25.17 34.43 1st Quarter 03.41 05.26 <	Average Gain Per Play	6.4	6.8
PURTS-YARDS42072.74Average Yards Per Punt51.837.0Net Yards Per Punt44.237.5Inside 202050+ Yards20Touchbacks10Fair catch01KICKOFF-YARDS42.3153.25Average Yards Per Kickoff42.2140Touchbacks15Fair catch00Average Yards Per Kickoff42.240Touchbacks15Fair Catch Yards00Purt returns: Number-Yards-TD1-1-01-100Average Yards0.00.0Purt returns: Number-Yards-TD0.003370Average Per Return0.000.00Interceptions: Number-Yds-TD0-000.00Interceptions: Number-Yds-TD0-000.00Interceptions: Number-Yds-TD0-000.00Inscienceus Yards00Is Clauter0.3370Is Clauter0.34401s Clauter0.34401s Clauter0.34401s Clauter0.35122nd Clauter0.4441.2Thick Down Conversions2.103.5Fourbown Conversions1.23.5Touchbacks1.42Field goals0.41.2Field goals1.61.2PAT Kicks2.23.3Phick Down Conversions1.61.2Field goals	Fumbles: Number-Lost	1-0	1-0
Average Yards Per Punt 51.8 37.0 Net Yards Per Punt 44.2 37.5 Inside 20 2 0 50+ Yards 2 0 Touchbacks 1 0 Fair catch 0 1 KCKOFF-YARDS 4231 5325 Average Yards Per Kickoff 57.8 65.0 Net Yards Per Kickoff 42.2 40 Touchbacks 1 5 Net Yards Per Kickoff 5.2 40 Yards Per Kickoff 42.2 40 Yards Per Return 1.0 1.0 Fair Catch Yards 0 0 Punt returns: Number-Yards-TD 1-10 1.0 Kickoff returns: Number-Yds-TD 0.0 0.0 Average Per Return 0.0 0.0 Interceptions: Number-Yds-TD 0.00 0.0 Fair Catch Xards 0 0 Possession Time 25:17 34:43 1st Quarter 08:17 06:43 4th Quarter<	Penalties: Number-Yards	3-15	3-25
Net Yards Per Punt44.237.5Inside 202050- Yards2050- Yards20Fair catch01KCKOFF-YARDS42315.325Average Yards Per Kickoff42.240Touchbacks15Net Yards Per Kickoff42.240Touchbacks15Fair Catch Yards00Punt returns: Number-Yards-TD1-1-01.10-0Average Per Return1-00.012.3Interceptions: Number-Yds-TD0-00.012.3Interceptions: Number-Yds-TD0-0.00.012.3Interceptions: Number-Yds-TD0.00.012.3Interceptions: Number-Yds-TD0.00.012.3Interceptions: Number-Yds-TD0.00.012.3Interceptions: Number-Yds-TD0.00.012.3Interceptions: Number-Yds-TD0.00.012.3Interceptions: Number-Yds-TD0.00.012.3Interceptions: Number-Yds-TD0.00.012.3Induater0.3212.2813.413.4Induater0.33700.00.012.3Induater0.33700.00.013.4Induater0.10.00.013.4Induater0.10.00.013.4Induater0.30.012.23.5Induater0.31.23.51.2Red-Zone S	PUNTS-YARDS	4-207	2-74
Inside 20 2 0 50- Yards 2 0 Touchbacks 1 0 Fair catch 0 1 KICKOFF-VARDS 4-231 5-285 Average Yards Per Kickoff 42.2 40 Touchbacks 1 5 Fair Catch Yards 0 0 Putt returns: Number Yards-TD 1-1-0 1-10-0 Average Per Return -1.0 10.0 Kickoff returns: Number-Yds-TD 0-0 -0 Average Per Return -1.0 10.0 Kickoff returns: Number-Yds-TD 0-0-0 -0.37-0 Average Per Return -1.0 10.0 Kickoff returns: Number-Yds-TD 0-0-0 0 Miscellaneous Yards 0 0 0 Purble Returns: Number-Yds-TD 0-0-0 0 0 Purble Returns: Number-Yds-TD 0-0.0 0 0 Possession Time 25:17 34:43 15:0 St Quarter 08:17 06:43 10:06<	Average Yards Per Punt	51.8	37.0
50+ Yards 2 0 Touchbacks 1 0 Fair catch 0 1 KCKOFF-YARDS 4-231 5-325 Average Yards Per Kickoff 57.8 65.0 Net Yards Per Kickoff 57.8 65.0 Net Yards Per Kickoff 57.8 65.0 Net Yards Per Kickoff 2.2 40 Touchbacks 1 5 Fair Catch Yards 0 0 Purt returms: Number-Yds-TD 1-1-0 1.00 Average Per Returm 0.0 12.3 Interceptions: Number-Yds-TD 0-0-0 0 Fumble Returms: Number-Yds-TD 0-0-0 0 Fumble Returm: Number-Yds-TD 0-0-0 0 Fumble Returm: Number-Yds-TD 0-0-0 0 Stouter 25:17 34:43 Ist Quarter 08:17 06:43 Ath Quarter 08:17 06:43 Ath Quarter 08:17 06:43 Touchboux Conversions 2:10 8:13	Net Yards Per Punt	44.2	37.5
Touchbacks 1 0 Fair catch 0 1 KICKOFF-YARDS 4231 5-325 Average Yards Per Kickoff 57.8 65.0 Net Yards Per Kickoff 42.2 40 Touchbacks 1 5 Fair Catch Yards 0 0 Putt returns: Number-Yards-TD 1-1-0 11-00 Average Per Return -1.0 10.0 Kickoff returns: Number-Yds-TD 0-0-0 3-37-0 Average Per Return 0.0 12.3 Interceptions: Number-Yds-TD 0-0-0 0-0-0 Funble Returns: Number-Yds-TD 0-0-0 0-0-0 Funble Returns: Number-Yds-TD 0-0-0 0 Ist Quarter 09:34 05:26 3rd Quarter 09:34 05:26 Thid-Down Conversions 2.3 <t< td=""><td>Inside 20</td><td>2</td><td>0</td></t<>	Inside 20	2	0
Fair catch 0 1 KICKOFF-VARDS 4.231 5.325 Average Yards Per Kickoff 65.0 65.0 Net Yards Per Kickoff 42.2 40 Touchbacks 1 5 Fair Catch Yards 0 0 Punt returns: Number-Yards-TD 1-1-0 1-100 Average Per Return -1.0 10.0 Kickoff returns: Number-Yds-TD 0-0 337-0 Average Per Return 0.0 0 Interceptions: Number-Yds-TD 0-00 0-00 Fuirble Returns: Number-Yds-TD 0-00 0 Interceptions: Number-Yds-TD 0-00 0 Fuirble Returns: Number-Yds-TD 0-00 0 Interceptions: Number-Yds-TD 0-00 0 Interceptions: Number-Yds-TD 0-00 0 Interceptions: Number-Yds-TD 0-00 0 Ist Quarter 05.26 12 2nd Quarter 05.31 0 Init-Down Conversions 2.10 8.13 Fourth-Down	50+ Yards	2	0
KCKOFF-YARDS 4231 5-325 Average Yards Per Kickoff 57.8 65.0 Net Yards Per Kickoff 42.2 40 Touchbacks 1 5 Fair Catch Yards 0 0 Punt returms: Number-Yards-TD 1-1-0 1-10-0 Average Per Return -1.0 10.0 Kickoff returms: Number-Yds-TD 0-0-0 3-37.0 Average Per Return 0.0 12.3 Interceptions: Number-Yds-TD 0-0-0 0-0-0 Fumble Returns: Number-Yds-TD 0-0-0 0 Miscellaneous Yards 0 0 0 Possession Time 25:17 34:43 1st Quarter Olarter 09:34 05:26 373 3rd Quarter 08:17 06:43 10:06 Third-Down Conversions 2-10 8-13 12 Fourth-Down Conversions 2-3 1-2 3-5 Touchdowns 1 2 1 1 Field goals 0 0	Touchbacks	1	0
Average Yards Per Kickoff 57.8 65.0 Net Yards Per Kickoff 42.2 40 Touchbacks 1 5 Fair Catch Yards 0 0 Putt returns: Number-Yards-TD 1-1-0 1-100 Average Per Return -1.0 0.0 Kickoff returns: Number-Yds-TD 0-0-0 3-37.0 Average Per Return 0.0 0.0 Interceptions: Number-Yds-TD 0-0-0 0.0 Fundle Returns: Number-Yds-TD 0-0-0 0.0 Fundle Returns: Number-Yds-TD 0-0-0 0.0 Fundle Returns: Number-Yds-TD 0-0-0 0.0 Stocater 0 0 0.0 Possession Time 25:17 34:43 15 Stocater 08:17 06:43 10:06 Third-Down Conversions 2-3 1-2 3-5 Touchdowns 1 2 3-5 Touchdowns 1 2 3-5 Touchdowns 1 1 1 PAT Kic	Fair catch	0	1
Net Yards Per Kickoff 42.2 40 Touchbacks 1 5 Fair Catch Yards 0 0 Punt returms: Number-Yards-TD 1-1-0 1-10-0 Average Per Returm 1.0 10.0 Kickoff returms: Number-Yds-TD 0-0-0 3-37-0 Average Per Return 0.0 12.3 Interceptions: Number-Yds-TD 0-0-0 0-0-0 Fumble Returms: Number-Yds-TD 0-0-0 0 Fumble Returns: Number-Yds-TD 0-0-0 0 Miscellaneous Yards 0 0 0 Possession Time 25:17 34:43 15 St Quarter 09:34 05:26 37 Yard Quarter 09:34 05:26 37 Yard Quarter 09:34 10:06 1 Touchdowns 2-10 8-13 1 Fourth-Down Conversions 2-3 1-2 35 Touchdowns 1-2 35 35 Touchdowns 1 2 36	KICKOFF-YARDS	4-231	5-325
Touchbacks 1 5 Fair Catch Yards 0 0 Punt returns: Number-Yards-TD 1-1-0 1-10-0 Average Per Return -1.0 0.0 Kickoff returns: Number-Yds-TD 0-0-0 3-37-0 Average Per Return 0.0 12.3 Interceptions: Number-Yds-TD 0-0-0 0-0-0 Fumble Returns: Number-Yds-TD 0-0-0 0-0-0 Miscellaneous Yards 0 0 0 Possession Time 25:17 34:43 15:10 34:43 1st Quarter 08:17 06:43 0 0 Yand Quarter 08:17 06:43 0	Average Yards Per Kickoff	57.8	65.0
Fair Catch Yards 0 0 Punt returns: Number-Yards-TD 1-1-0 1-10-0 Average Per Return -1.0 10.0 Kickoff returns: Number-Yds-TD 0-0-0 3-37-0 Average Per Return 0.0 12.3 Interceptions: Number-Yds-TD 0-0 0-0-0 Fumble Returns: Number-Yds-TD 0-0.0 0-0-0 Miscellaneous Yards 0 0 0 Possession Time 25:17 34:43 3151 Quarter 34:43 Yat Quarter 09:34 05:26 337 34:43 Yath Quarter 08:17 06:43 34:43 Yath Quarter 08:17 06:43 34:43 Yath Quarter 04:54 10:06 34:43 Youth-Down Conversions 2.3 1-2 35 Youth-Down Conversions 2.3 1-2 35 Youth-Down Conversions 1 2 35 Youthowns 1 2 35 36 Youthowns 1 2<	Net Yards Per Kickoff	42.2	40
Punt returns: Number-Yards-TD 1-1-0 1-1-0 Average Per Return -1.0 10.0 Kickoff returns: Number-Yds-TD 0-0-0 3-37-0 Average Per Return 0.0 12.3 Interceptions: Number-Yds-TD 0-0-0 0-0-0 Fumble Returns: Number-Yds-TD 0-0-0 0-0-0 Miscellaneous Yards 0 0 0 Possession Time 25:17 34:43 3 1st Quarter 02:32 12:28 2 2nd Quarter 08:17 06:43 0 Yath Quarter 08:17 06:43 0 Fourth-Down Conversions 2-10 8-13 3 Fourth-Down Conversions 2-30 1-2 3 3 Touchdowns 1 2 3<	Touchbacks	1	5
Average Per Return -1.0 10.0 Kickoff returns: Number-Yds-TD 0-0-0 3-37-0 Average Per Return 0.0 12.3 Interceptions: Number-Yds-TD 0-0-0 0-0-0 Fumble Returns: Number-Yds-TD 0-0-0 0-0-0 Miscellaneous Yards 0 0 0 Possession Time 25:17 34:43 34:43 1st Quarter 09:34 05:26 37:0 3rd Quarter 09:34 05:26 37:0 4th Quarter 04:54 10:06 10:06 Third-Down Conversions 2:10 8:13 12:0 Fourth-Down Conversions 2:3 1-2 3:5 12:0	Fair Catch Yards	0	
Kickoff returns: Number-Yds-TD 0-0-0 3-37-0 Average Per Return 0.0 12.3 Interceptions: Number-Yds-TD 0-0-0 0-0-0 Fumble Returns: Number-Yds-TD 0-0-0 0 Miscellaneous Yards 0 0 0 Possession Time 25:17 34:43 34:43 1st Quarter 09:34 05:26 34:43 2nd Quarter 09:34 06:43 0 4th Quarter 04:54 10:06 0 Third-Down Conversions 2-10 8-13 3-5 Fourth-Down Conversions 2-3 1-2 3-5 Touchdowns 1 2 3-5 Touchdowns 1 2 3-5 Field goals 0 1 2 Field goals 1 2 3-3 2Pts Kicks 2-2 3-3 3 2Pts Conversions 1-1 1-1 1-1	Punt returns: Number-Yards-TD	11-0	1-10-0
Average Per Return 0.0 12.3 Interceptions: Number-Yds-TD 0-0-0 0-0-0 Fumble Returns: Number-Yds-TD 0-0-0 0 Miscellaneous Yards 0 0 0 Possession Time 25:17 34:43 34 1st Quarter 02:32 12:28 21 2nd Quarter 09:34 05:26 34 4th Quarter 08:17 06:43 34 4th Quarter 04:54 10:06 34 Third-Down Conversions 2-10 8-13 35 Fourth-Down Conversions 2-3 1-2 35 Fourdh-Down Conversions 1 2 35 Fourdh-Down Conversions 1 2 35 Fourdh-Down Conversions 0 1 2 Field goals 0 1 2 Sacks By: Number-Yards 1-6 1-2 33 PAT Kicks 2-2 3-3 34 Sacks Gy: Number-Yards 0-0 0-0 <tr< td=""><td>Average Per Return</td><td>-1.0</td><td>10.0</td></tr<>	Average Per Return	-1.0	10.0
Interceptions: Number-Yds-TD 0-0-0 0-0-0 Fumble Returns: Number-Yds-TD 0 0 0 Miscellaneous Yards 0 0 0 Possession Time 25:17 34:43 1st Quarter 02:32 12:28 2nd Quarter 09:34 05:26 3rd Quarter 08:17 06:43 4th Quarter 04:54 10:06 Third-Down Conversions 2-10 8-13 Fourth-Down Conversions 2-3 1-2 Red-Zone Scores-Chances 1-2 3-5 Touchdowns 1 2 Field goals 0 1 Sacks By: Number-Yards 1-6 1-2 PAT Kicks 2-2 3-3 2Pts Conversions 0-0 0-0 Field Goals 1-1 1-1	Kickoff returns: Number-Yds-TD	0-0-0	3-37-0
Fumble Returns: Number-Yds-TD 0-0-0 0-0-0 Miscellaneous Yards 0 0 Possession Time 25:17 34:43 1st Quarter 02:32 12:28 2nd Quarter 09:34 05:26 3rd Quarter 08:17 06:43 4th Quarter 04:54 10:06 Third-Down Conversions 2-10 8-13 Fourth-Down Conversions 2-3 1-2 Red-Zone Scores-Chances 1-2 3-5 Touchdowns 1 2 Field goals 0 1 Sacks By: Number-Yards 1-6 1-2 PAT Kicks 2-2 3-3 2Pts Conversions 0-0 0-0 Field Goals 1-1 1-1			12.3
Miscellaneous Yards 0 0 Possession Time 25:17 34:43 1st Quarter 02:32 12:28 2nd Quarter 09:34 05:26 3rd Quarter 08:17 06:43 4th Quarter 04:54 10:06 Third-Down Conversions 2-10 8-13 Fourth-Down Conversions 2-3 1-2 Red-Zone Scores-Chances 1 2 Touchdowns 1 2 Field goals 0 1 Sacks By: Number-Yards 1-6 1-2 PAT Kicks 2-2 3-3 2Pts Conversions 0-0 0-0 Field Goals 1-1 1-1	Interceptions: Number-Yds-TD		0-0-0
Possession Time 25:17 34:43 1st Quarter 02:32 12:28 2nd Quarter 09:34 05:26 3rd Quarter 08:17 06:43 4th Quarter 04:54 10:06 Third-Down Conversions 2-10 8-13 Fourth-Down Conversions 2-3 1-2 Red-Zone Scores-Chances 1-2 3-5 Touchdowns 1 2 Field goals 0 1 Sacks By: Number-Yards 1-6 1-2 PAT Kicks 2-2 3-3 2Pts Conversions 0-0 0-0 Field Goals 1-1 1-1	Fumble Returns: Number-Yds-TD	0-0-0	0-0-0
1st Quarter 02:32 12:28 2nd Quarter 09:34 05:26 3rd Quarter 08:17 06:43 4th Quarter 04:54 10:06 Third-Down Conversions 2-10 8-13 Fourth-Down Conversions 2-3 1-2 Red-Zone Scores-Chances 1-2 3-5 Touchdowns 1 2 Field goals 0 1 Sacks By: Number-Yards 1-6 1-2 PAT Kicks 2-2 3-3 2Pts Conversions 0-0 0-0 Field Goals 1-1 1-1	Miscellaneous Yards		
2nd Quarter 09:34 05:26 3rd Quarter 08:17 06:43 4th Quarter 04:54 10:06 Third-Down Conversions 2-10 8-13 Fourth-Down Conversions 2-3 1-2 Red-Zone Scores-Chances 1-2 3-5 Touchdowns 1 2 Field goals 0 1 Sacks By: Number-Yards 1-6 1-2 PAT Kicks 2-2 3-3 2Pts Conversions 0-0 0-0 Field Goals 1-1 1-1	Possession Time		
3rd Quarter 08:17 06:43 4th Quarter 04:54 10:06 Third-Down Conversions 2-10 8-13 Fourth-Down Conversions 2-3 1-2 Red-Zone Scores-Chances 1-2 3-5 Touchdowns 1 2 Field goals 0 1 Sacks By: Number-Yards 1-6 1-2 PAT Kicks 2-2 3-3 2Pts Conversions 0-0 0-0 Field Goals 1-1 1-1	1st Quarter		
4th Quarter04:5410:06Third-Down Conversions2-108-13Fourth-Down Conversions2-31-2Red-Zone Scores-Chances1-23-5Touchdowns12Field goals01Sacks By: Number-Yards1-61-2PAT Kicks2-23-32Pts Conversions0-00-0Field Goals1-11-1			
Third-Down Conversions2-108-13Fourth-Down Conversions2-31-2Red-Zone Scores-Chances1-23-5Touchdowns12Field goals01Sacks By: Number-Yards1-61-2PAT Kicks2-23-32Pts Conversions0-00-0Field Goals1-11-1			
Fourth-Down Conversions2-31-2Red-Zone Scores-Chances1-23-5Touchdowns12Field goals01Sacks By: Number-Yards1-61-2PAT Kicks2-23-32Pts Conversions0-00-0Field Goals1-11-1			
Red-Zone Scores-Chances1-23-5Touchdowns12Field goals01Sacks By: Number-Yards1-61-2PAT Kicks2-23-32Pts Conversions0-00-0Field Goals1-11-1			
Touchdowns12Field goals01Sacks By: Number-Yards1-61-2PAT Kicks2-23-32Pts Conversions0-00-0Field Goals1-11-1			
Field goals01Sacks By: Number-Yards1-61-2PAT Kicks2-23-32Pts Conversions0-00-0Field Goals1-11-1			
Sacks By: Number-Yards 1-6 1-2 PAT Kicks 2-2 3-3 2Pts Conversions 0-0 0-0 Field Goals 1-1 1-1			
PAT Kicks 2-2 3-3 2Pts Conversions 0-0 0-0 Field Goals 1-1 1-1	-		
2Pts Conversions 0-0 0-0 Field Goals 1-1 1-1			
Field Goals 1-1 1-1			
Points off Turnover 0 0			
	Points off Turnover	0	0





FULL GAME

# Name		Solo	Ast	Total	Sacks-Yds	TFL-Yds	FF	FR-Yds	Int-Yds	BrUp	Blks	QBH
10 Langston Pa	atterson	5	8	13	0.0-0	0.0-0	0	0-0	0-0	1	0	0
2 Randon For	tenette	6	4	10	0.0-0	0.5-1	0	0-0	0-0	1	0	0
19 De'Rickey W	/right	6	1	7	0.0-0	0.0-0	0	0-0	0-0	0	0	0
4 Bryan Longv	vell	2	5	7	0.0-0	0.0-0	0	0-0	0-0	0	0	0
22 Bryce Cowa	n	4	1	5	0.0-0	0.0-0	0	0-0	0-0	1	0	0
24 Nick Rinaldi		2	3	5	0.0-0	0.0-0	0	0-0	0-0	0	0	0
5 Yilanan Oua	ttara	1	4	5	1.0-6	1.5-6	0	0-0	0-0	0	0	0
98 De'Marion T	homas	1	3	4	0.0-0	0.0-0	0	0-0	0-0	0	0	0
91 Christian Ja	mes	1	3	4	0.0-0	0.0-0	0	0-0	0-0	0	0	0
34 Maurice Har	npton Jr.	2	1	3	0.0-0	0.0-0	1	0-0	0-0	0	0	0
1 CJ Taylor		1	2	3	0.0-0	0.0-0	0	0-0	0-0	1	0	0
6 Kolbey Tayle	or	2	0	2	0.0-0	0.0-0	0	0-0	0-0	0	0	0
27 Jaylin Lacke	ey .	2	0	2	0.0-0	0.0-0	0	0-0	0-0	0	0	0
7 Marlen Sewe	ell	0	2	2	0.0-0	0.0-0	0	0-0	0-0	0	0	0
29 Miles Capers	S	0	2	2	0.0-0	0.0-0	0	0-0	0-0	0	0	0
8 Tyson Russ	ell	1	0	1	0.0-0	0.0-0	0	0-0	0-0	0	0	0
25 Martel Hight		1	0	1	0.0-0	0.0-0	0	0-0	0-0	0	0	0
30 Trudell Berry	/	0	1	1	0.0-0	0.0-0	0	0-0	0-0	0	0	0
21 Dontae Cart	er	0	1	1	0.0-0	0.0-0	0	0-0	0-0	0	0	0
53 Glenn Seabr		0	1	1	0.0-0	0.0-0	0	0-0	0-0	0	0	0
	Totals	37	42	79	1.0-6	2.0-7	1	0-0	0-0	4	0	0
SU												

QBH # Name Solo Ast Total Sacks-Yds **TFL-Yds** FF FR-Yds Int-Yds BrUp Blks Whit Weeks 4 3 7 0 0 0 2 40 0.0-0 0.0-0 0-0 0-0 0 4 Bradyn Swinson 6 6 0.5-1 0.5-1 0 0-0 0-0 0 0 3 42 4 5 0.0-0 0 0-0 0-0 0 0 Davhon Keys 1 0.0-0 1 2 Jardin Gilbert 3 1 4 0.0-0 0.0-0 0 0-0 0-0 0 0 0 0 3 3 4 0.0-0 0.0-0 0-0 0-0 0 0 Sage Ryan 1 1 Ashton Stamps 2 2 4 0.0-0 0 0 1 0.0-0 0-0 0-0 0 0 33 West Weeks 1 3 4 0.0-0 0.0-0 0 0-0 0-0 0 0 0 8 Major Burns 0 3 3 0.0-0 0.0-0 0 0-0 0-0 0 0 0 2 2 0 0 11 PJ Woodland 0 0.0-0 0.0-0 0-0 0-0 0 0 2 2 14 Zy Alexander 0 0.0-0 0.0-0 0 0-0 0-0 0 0 0 99 Gio Paez 1 1 2 0.0-0 0.0-0 0 0-0 0-0 0 0 0 0 Paris Shand 1 1 2 0.0-0 0.0-0 0 0-0 0-0 0 0 0 96 Dominick McKinley 0 2 2 0.0-0 0.0-0 0 0-0 0-0 0 0 1 35 0 0 Sai'vion Jones 1 1 0.0-0 1.0-1 0-0 0-0 0 0 1 30 Malachi Lane 1 0 1 0.0-0 0.0-0 0 0-0 0 0 0 0-0 0 93 Ahmad Breaux 1 1 0.0-0 0.0-0 0 0-0 0-0 0 0 0 95 Shone Washington 0 1 1 0.5-1 0.5-1 0 0-0 0-0 0 0 0 18 Greg Penn III 0 1 0.0-0 0.0-0 0 0-0 0-0 0 0 0 1 22 30 52 2.0-3 1 0 0 8 Totals 1.0-2 0-0 0-0





VANDERBILT

	RBILI		LSU			
Pos	##	OFFENSE	Pos	##	OFFENSE	
WR	0	Sherrill, Junior	WR	1	Anderson, Aaron	
TE	16	Spence, Cole	QB	13	Nussmeier, Garrett	
QB	2	Pavia, Diego	WR	2	Lacy, Kyren	
RB	28	Alexander, Sedrick	RB	29	Durham, Caden	
WR	3	Skinner Jr., Quincy	WR	4	Daniels, CJ	
WR	5	Hoskins, Richie	OL	50	Jones Jr., Emery	
OL	50	Mitchell, Chase	OL	65	Mubenga, Paul	
OL	54	Hubbard, Steven	OL	66	Campbell, Will	
OL	55	Hansen, Gunnar	OL	70	Frazier, Miles	
OL	64	Xavier Castillo, Delfin	OL	79	Chester, DJ	
OL	68	Losoya, Steven	TE	86	Taylor, Mason	
Pos	##	DEFENSE	Pos	##	DEFENSE	
Pos S	## 1	DEFENSE Taylor, CJ	Pos DE	## 0	DEFENSE Shand, Paris	
		-				
S	1	Taylor, CJ	DE	0	Shand, Paris	
S LB	1 10	Taylor, CJ Patterson, Langston	DE CB	0 1	Shand, Paris Stamps, Ashton	
S LB DB	1 10 12	Taylor, CJ Patterson, Langston Ugochukwu, Jeffrey	DE CB CB	0 1 14	Shand, Paris Stamps, Ashton Alexander, Zy	
S LB DB S	1 10 12 19	Taylor, CJ Patterson, Langston Ugochukwu, Jeffrey Wright, De'Rickey	DE CB CB LB	0 1 14 18	Shand, Paris Stamps, Ashton Alexander, Zy Penn III, Greg	
S LB DB S DB	1 10 12 19 25	Taylor, CJ Patterson, Langston Ugochukwu, Jeffrey Wright, De'Rickey Hight, Martel	DE CB CB LB S	0 1 14 18 2	Shand, Paris Stamps, Ashton Alexander, Zy Penn III, Greg Gilbert, Jardin	
S LB DB S DB CB	1 10 12 19 25 27	Taylor, CJ Patterson, Langston Ugochukwu, Jeffrey Wright, De'Rickey Hight, Martel Lackey, Jaylin	DE CB CB LB S DB	0 1 14 18 2 3	Shand, Paris Stamps, Ashton Alexander, Zy Penn III, Greg Gilbert, Jardin Ryan, Sage	
S LB DB S DB CB LB	1 10 12 19 25 27 29	Taylor, CJ Patterson, Langston Ugochukwu, Jeffrey Wright, De'Rickey Hight, Martel Lackey, Jaylin Capers, Miles	DE CB CB LB S DB DE	0 1 14 18 2 3 35	Shand, Paris Stamps, Ashton Alexander, Zy Penn III, Greg Gilbert, Jardin Ryan, Sage Jones, Sai'vion	
S LB DB S DB CB LB LB	1 10 12 19 25 27 29 4	Taylor, CJ Patterson, Langston Ugochukwu, Jeffrey Wright, De'Rickey Hight, Martel Lackey, Jaylin Capers, Miles Longwell, Bryan	DE CB CB LB S DB DE DE DE	0 1 14 18 2 3 35 4	Shand, Paris Stamps, Ashton Alexander, Zy Penn III, Greg Gilbert, Jardin Ryan, Sage Jones, Sai'vion Swinson, Bradyn	

1 511

Vanderbilt

0-DiCosmo, Aeneas, 11-Fouonji, Loic, 13-Gillespie, Chase, 18-Gilbert, Jalen, 2-Fontenette, Randon, 20-Kollie, Prince, 21-Carter, Dontae, 22-Cowan, Bryce, 23-Newberry, AJ, 24-Rinaldi, Nick, 29-Mirco, Jesse, 30-Berry, Trudell, 33-Jones, Moni, 34-Hampton Jr., Maurice, 36-Wright, Alan, 37-Ruth, Jailen, 44-Fisher, Gabe, 45-Adebi, Emmanuel, 48-Ashby, Julian, 52-Wesley, Kevo, 53-Seabrooks III, Glenn, 6-Taylor, Kolbey, 7-Sewell, Marlen, 70-McConnell, Cade, 71-Pitchford, Gage, 73-Clark, Charlie, 75-Sandoval, Misael, 8-Russell, Tyson, 8-Johnson, Nate, 80-Brown, Tristen, 82-Coleman, Brycen, 84-Johnson, Kamrean, 87-McVay, Joseph, 88-Taylor, Brock, 9-Stowers, Eli, 91-James, Christian, 95-Zunk, Linus

LSU

0-Thomas, Zavion, 10-Spears, Dashawn, 11-Woodland, PJ, 14-Green, Trey'Dez, 18-Williams, Josh, 19-Reliford, Gabriel, 19-Nicholas, Javen, 21-Turner Jr., Michael, 23-Jackson, Kylin, 25-Toviano, Javien, 27-Ausberry, Austin, 28-Jackson, Kaleb, 3-Hilton Jr., Chris, 30-Lane, Malachi, 31-Suggs, Jay'Viar, 32-Burrell, Aeron, 33-Weeks, West, 34-Ramos, Damian, 38-Todd, Peyton, 43-Edwards, Ty'son, 44-Roy, Slade, 45-Peterson, GiVanni, 46-Singleton, Tylen, 56-Makane'ole, Kimo, 8-Johnson, Ju'Juan, 8-Burns, Major, 88-Pimpton, Ka'Morreun, 89-Bordelon, Bo, 93-Breaux, Ahmad, 95-Washington, Shone, 96-McKinley, Dominick, 99-Ochsendorf, Blake





VANDERBILT

			Drive Started			Drive Ende	ed	Cons	umed
Team	Qtr	Spot	Time	Obtained	Spot	Time	How lost	PI - Yds	TOP
Vandy	1st	Vandy37	12:59	Punt	LSU00	12:49	*TOUCHDOWN	1 - 63	00:10
Vandy		Vandy25	08:17	Kickoff	Vandy29	06:31	Punt	3 - 4	01:46
Vandy		Vandy03	00:36	Downs	LSU47	12:39	Punt	6 - 50	02:57
Vandy	2nd	Vandy40	10:58	Punt	LSU20	04:22	Downs	10 - 40	06:36
Vandy		Vandy25	00:51	Kickoff	Vandy42	00:14	Punt	4 - 17	00:37
Vandy	3rd	Vandy25	15:00	Kickoff	LSU29	08:26	*FIELD GOAL	12 - 46	06:34
Vandy		Vandy25	03:32	Kickoff	Vandy28	01:49	Punt	3 - 3	01:43
Vandy	4th	Vandy25	10:41	Kickoff	LSU00	05:47	*TOUCHDOWN	10 - 75	04:54
Vanderbilt	t		Q1	Q2	Q3	Q4	H1	H2	Total
Time of pos	ssession		02:32	09:34	08:17	04:54	12:06	13:11	25:17
3rd down c	onversions		1-3	1-3	0-3	0-1	2-6	0-4	2-10
Average fie	eld position		Vandy22	Vandy33	Vandy25	Vandy25	Vandy26	Vandy25	Vandy26
4th down c	onversions		0-0	0-1	1-1	1-1	0-1	2-2	2-3

LSU

Average field position 4th down conversions

			Drive Sta	irted			Drive	Ended		Cons	umed
Team	Qtr	Spot	Time	Obtained	Sp	oot	Time		How lost	PI - Yds	TOP
LSU	1st	LSU18	14:53	Kickoff	LSI	J21	12:59		Punt	3 - 3	01:54
LSU		LSU10	12:47	Kickoff	Van	dy00	08:17	*T(OUCHDOWN	8 - 90	04:30
LSU		LSU27	06:31	Punt	Van	dy03	00:36		Downs	12 - 70	05:55
LSU	2nd	LSU20	12:39	Punt	LSI	J27	10:58		Punt	3 - 7	01:41
LSU		LSU20	04:22	Downs	Van	dy00	00:51	*T(OUCHDOWN	9 - 80	03:31
LSU		LSU09	00:14	Punt	LSI	30L	00:00	I	End of half	11	00:14
LSU	3rd	LSU23	08:18	Kickoff	Van	dy00	03:32	*T(OUCHDOWN	10 - 77	04:46
LSU		LSU15	01:49	Punt	Van	dy11	10:41	*F	IELD GOAL	13 - 74	06:08
LSU	4th	LSU25	05:47	Kickoff	Vano	dy09	00:00	I	End of half	11 - 66	05:47
LSU				Q1	Q2	Q3		Q4	H1	H2	Total
Time of po	ossession			12:28	05:26	06:43		10:06	17:54	16:49	34:43
3rd down o	conversions	i		3-5	2-3	2-4		1-1	5-8	3-5	8-13
Average fi	eld position			LSU18	LSU16	LSU19		LSU25	LSU17	LSU21	LSU19

1-1

0-0

0-1

1-1

1-2

0-1

0-0





			Drive Starte	d	1	Drive Er	nded	Consu	med
Team	Qtr	Spot	Time	Obtained	Spot	Time	How lost	PI - Yds	TOP
LSU	1st	LSU18	14:53	Kickoff	LSU21	12:59	Punt	3 - 3	01:54
Vandy		Vandy37	12:59	Punt	LSU00	12:49	*TOUCHDOWN	1 - 63	00:10
LSU		LSU10	12:47	Kickoff	Vandy00	08:17	*TOUCHDOWN	8 - 90	04:30
Vandy		Vandy25	08:17	Kickoff	Vandy29	06:31	Punt	3 - 4	01:46
LSU		LSU27	06:31	Punt	Vandy03	00:36	Downs	12 - 70	05:55
Vandy		Vandy03	00:36	Downs	LSU47	12:39	Punt	6 - 50	02:57
LSU	2nd	LSU20	12:39	Punt	LSU27	10:58	Punt	3 - 7	01:41
Vandy		Vandy40	10:58	Punt	LSU20	04:22	Downs	10 - 40	06:36
LSU		LSU20	04:22	Downs	Vandy00	00:51	*TOUCHDOWN	9 - 80	03:31
Vandy		Vandy25	00:51	Kickoff	Vandy42	00:14	Punt	4 - 17	00:37
LSU		LSU09	00:14	Punt	LSU08	00:00	End of half	11	00:14
Vandy	3rd	Vandy25	15:00	Kickoff	LSU29	08:26	*FIELD GOAL	12 - 46	06:34
LSU		LSU23	08:18	Kickoff	Vandy00	03:32	*TOUCHDOWN	10 - 77	04:46
Vandy		Vandy25	03:32	Kickoff	Vandy28	01:49	Punt	3 - 3	01:43
LSU		LSU15	01:49	Punt	Vandy11	10:41	*FIELD GOAL	13 - 74	06:08
Vandy	4th	Vandy25	10:41	Kickoff	LSU00	05:47	*TOUCHDOWN	10 - 75	04:54
LSU		LSU25	05:47	Kickoff	Vandy09	00:00	End of half	11 - 66	05:47

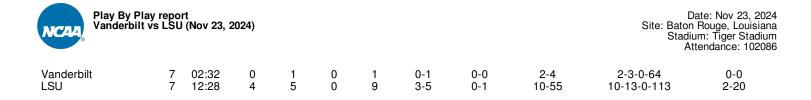




Vana	darbilt wina	1st Quarter	
vanc	Jerdiil Wins	toss and defers; LSU will receive; VAN will defend North end-zone. (15:00) #88 B.Taylor kickoff 62 yards to the LSU03 #0 Z.Thomas return 15 yards to the LSU19 fumbled by #0 Z.Thomas	
		at LSU19 forced by #34 M.Hampton Jr. recovered by LSU #8 J.Johnson at LSU18 (#24 N.Rinaldi; #7 M.Sewell).	
	drive start LSU18	(14:3) Shotgun #29 C.Durham rush middle for 3 yards gain to the LSU21 (#98 D.Thomas).	
	LSU21	(14:19) No Huddle-Shotgun #13 G.Nussmeier pass complete short left to #29 C.Durham caught at LSU20, for 4 yards to the LSU25 (#19 D.Wright), out of bounds.	
3-3	LSU25	PENALTY LSU False Start (#79 D.Chester) 5 yards from LSU25 to LSU20. NO PLAY.	
3-8	LSU20	(13:33) No Huddle-Shotgun #13 G.Nussmeier pass complete short left to #2 K.Lacy caught at LSU21, for 1 yard to the LSU21 (#22 B.Cowan).	
4-7	LSU21	(12:58) #99 B.Ochsendorf punt 41 yards to the Vandy38 #25 M.Hight return for loss of 1 yard to the Vandy37 (#11 P.Woodland).	
Vana	بالمامة الماسما	3 plays, 3 yards, 01:54	
		e starts at 12:59 (12:59) No Huddle-Shotgun #2 D.Pavia pass complete deep right to #3 Q.Skinner Jr. caught at LSU25, for 63 yards to the	P1
	LSU03	LSU00 TOUCHDOWN, clock 12:49, 1ST DOWN. #88 B.Taylor kick attempt good (H: #29 J.Mirco, LS: #48 J.Ashby) PENALTY LSU Face Mask (#99 G.Paez) 15 yards from	
		LSU00 to Vandy50. Vanderbilt 7, LSU 0.	
		1 plays, 63 yards, 00:10	
LSU	drive star	(12:49) #88 B.Taylor kickoff 42 yards to the LSU08 #18 J.Williams return 2 yards to the LSU10 (#22 B.Cowan).	
	LSU10	(12:37) No Huddle-Shotgun #13 G.Nussmeier pass complete short right to #86 M.Taylor caught at LSU10, for 10 yards to	P1
1 10	LSU20	the LSU20 (#2 R.Fontenette), out of bounds, 1ST DOWN. (12:12) No Huddle-Shotgun #29 C.Durham rush right for 6 yards gain to the LSU26 (#10 L.Patterson).	
	LSU20	(11:29) No Huddle-Shotgun #29 C.Durham rush middle for 3 yards gain to the LSU29 (#98 D.Thomas; #5 Y.Ouattara).	
	LSU29	(10:45) No Huddle-Shotgun #29 C.Durham rush middle for 4 yards gain to the LSU33 (#2 R.Fontenette), 1ST DOWN.	R2
1-10	LSU33	(10:11) No Huddle-Shotgun #13 G.Nussmeier pass complete short right to #2 K.Lacy caught at Vandy48, for 30 yards to the Vandy37 (#34 M.Hampton Jr.), 1ST DOWN.	P3
1-10	Vandy37	(09:28) No Huddle-Shotgun #13 G.Nussmeier pass complete short left to #1 A.Anderson caught at Vandy34, for 3 yards to the Vandy34 (#2 R.Fontenette).	
2-7	Vandy34	(08:45) No Huddle-Shotgun #13 G.Nussmeier pass complete short right to #18 J.Williams caught at Vandy35, for 14 yards to the Vandy20 (#8 T.Russell), 1ST DOWN.	P4
1-10	Vandy20	(08:13) No Huddle-Shotgun #18 J.Williams rush middle for 20 yards gain to the Vandy00 TOUCHDOWN, clock 08:17, 1ST DOWN.	R5
-	Vandy03	#34 D.Ramos kick attempt good (H: #38 P.Todd, LS: #44 S.Roy).	
		Vanderbilt 7, LSU 7.	
		<i>8 plays, 90 yards, 04:30</i> (08:17) #32 A.Burrell kickoff 65 yards to the Vandy00, Touchback.	
		e starts at 08:17	
1-10 2-5	Vandy25 Vandy30	(08:17) No Huddle-Shotgun #28 S.Alexander rush middle for 5 yards gain to the Vandy30 (#40 W.Weeks; #4 B.Swinson). (07:29) Shotgun #2 D.Pavia rush middle for 1 yard loss to the Vandy29 (#35 S.Jones).	
3-6	Vandy29	(06:51) Timeout by VAN. (06:51) No Huddle-Shotgun #2 D.Pavia pass incomplete deep right to #3 Q.Skinner Jr. thrown to Vandy50.	
4-6	Vandy29	(06:35) #29 J.Mirco punt 54 yards to the LSU17 #0 Z.Thomas return 10 yards to the LSU27 (#24 N.Rinaldi). 3 plays, 4 yards, 01:46	
	drive star		
	LSU27 LSU27	(06:31) Shotgun #13 G.Nussmeier pass incomplete short left to #29 C.Durham thrown to LSU28. (06:14) No Huddle-Shotgun #29 C.Durham rush right for 1 yard gain to the LSU28 (#10 L.Patterson; #30 T.Berry).	
3-9	LSU28	(05:37) No Huddle-Shotgun #13 G.Nussmeier pass complete deep right to #86 M.Taylor caught at Vandy48, for 24 yards to the Vandy48 (#2 R.Fontenette), out of bounds, 1ST DOWN.	P6
1-10	Vandy48	(05:10) No Huddle-Shotgun #18 J.Williams rush right for 6 yards gain to the Vandy42 (#7 M.Sewell; #29 M.Capers).	
2-4	Vandy42	(04:43) No Huddle-Shotgun #13 G.Nussmeier pass incomplete deep left to #2 K.Lacy thrown to Vandy12.	D -
3-4		(04:36) No Huddle-Shotgun #29 C.Durham rush middle for 7 yards gain to the Vandy35 (#24 N.Rinaldi; #91 C.James), 1ST DOWN.	R7
	-	(04:13) No Huddle-Shotgun #13 G.Nussmeier pass complete short left to #2 K.Lacy caught at Vandy30, for 16 yards to the Vandy19 (#4 B.Longwell), 1ST DOWN.	P8
		(03:26) No Huddle-Shotgun #29 C.Durham rush middle for 11 yards gain to the Vandy08 (#19 D.Wright), 1ST DOWN.	R9
		(02:55) Shotgun #13 G.Nussmeier sacked for loss of 6 yards to the Vandy14 (#5 Y.Ouattara).	
2-G	Vandy14	(02:15) No Huddle-Shotgun #13 G.Nussmeier pass complete short right to #1 A.Anderson caught at Vandy18, for 6 yards to the Vandy08 (#10 L.Patterson; #1 C.Taylor).	
3-G	Vandy08	(01:29) No Huddle-Shotgun #13 G.Nussmeier pass complete short left to #14 T.Green caught at Vandy03, for 5 yards to the Vandy03 (#19 D.Wright).	
4-G	Vandy03	(00:33) No Huddle-Shotgun #13 G.Nussmeier pass incomplete short middle to #14 T.Green thrown to Vandy00, TURNOVER ON DOWNS.	
		12 plays, 70 yards, 05:55	
Vano	aerbilt driv	e starts at 00:36	
1 10	Vanduas	(00.28) No Huddlo Shataun #2 D Pavia pass complete short left to #2 O Skipper Ir equipt at Vandv02 for t yard to the	
1-10	Vandy03	(00:28) No Huddle-Shotgun #2 D.Pavia pass complete short left to #3 Q.Skinner Jr. caught at Vandy02, for 1 yard to the Vandy04 (#8 M.Burns; #42 D.Keys).	

Time1st DownsConversionsSummaryScorePossRPXT3rd4tdRushingPassingPenalties

POWERED BY **Sequences**







FIRST QUARTER								/andy				LSU		
Score								7				7		
FIRST DOWNS								1				9		
RUSHES-YARDS (NE	:T)							2-4				10-55	5	
PASSING YDS (NET))							64				113		
Passes Cmp-Att-Int								2-3-0				10-13-	0	
TOTAL OFFENSE PL	AYS-YAF	RDS						5-68				23-16	8	
Fumble Returns-Yards	3							0-0				0-0		
Punt Returns-Yards								11				1-10		
Kickoff Returns-Yards	;							0-0				2-17		
Interception Returns-Y	ards							0-0				0-0		
Punts (Number-Avg)								1-54.0				1-41.0	C	
Fumbles-Lost								0-0				1-0		
Penalties-Yards								0-0				2-20		
Possession Time								02:32				12:28	3	
Third-Down Conversio	ns							0 of 1				3 of 5	5	
Fourth-Down Conversi	ions							0 of 0				0 of 1		
Red-Zone Scores-Cha	inces							0-0				1-2		
	V	ANDE	RBILT						LS	U				
Rushing	No.	Gain	Loss	Net	TD L	.g Avg	Rushing	No.	Gain	Loss	Net	TD	Lg	Av
Sedrick Alexander	1	5	0	5	0 !	5 5.0	Caden Durham	7	35	0	35	0	11	5.0
Diego Pavia	1	0	1	-1	0 0	0 -1.0	Josh Williams	2	26	0	26	1	20	13.
-							Garrett Nussmeier	1	0	6	-6	0	0	-6.
Passing	C-A-I	١	Yds T	D	Long	Sack	Passing	C-A	-1	Yds	TD	Lon	g	Sack
Diego Pavia	2-3-0		64 1	1	63	0	Garrett Nussmeier	10-13	3-0	113	0	30		1
Receiving	TAR	No.	Yards	YAC	с тр	Long	Receiving	TAR	No.	Yards	YA	C .	TD	Long
Quincy Skinner Jr.	3	2	64	27	1	63	Kyren Lacy	4	3	47	22	2	0	30
							Mason Taylor	2	2	34	1()	0	24
							Aaron Anderson	2	2	9	1()	0	6
							Josh Williams	1	1	14	15	5	0	14
														тв
Punting	No.	Yds	Avg	Long	g In2	0 TB	Punting	No.	Yds	Avg	Lon		In20	
	No. 1	Yds 54	Avg 54.0	Long 54	j In2 0		Punting Blake Ochsendorf	No. 1	Yds 41	Avg 41.0		g	In20	
Jesse Mirco					0						Lon 41	g	0	0 .ong
Jesse Mirco Punt Returns	1		54.0	54	0 D	0	Blake Ochsendorf	1		41.0	Lon 41	g	0 L	0
Jesse Mirco Punt Returns Martel Hight	1 No.		54.0 Yards	54 T I	0 D	0 Long	Blake Ochsendorf Punt Returns	1 No.		41.0 Yards	Lon 41 1	g FD	0 L	0 . ong
Punting Jesse Mirco Punt Returns Martel Hight Kick Returns	1 No. 1		54.0 Yards -1	54 T I	0 D	0 Long 0	Blake Ochsendorf Punt Returns Zavion Thomas	1 No. 1		41.0 Yards 10	Lon 41 1	g r D 0	0 L	0 . ong 10
Jesse Mirco Punt Returns Martel Hight	1 No. 1		54.0 Yards -1	54 T I	0 D	0 Long 0	Blake Ochsendorf Punt Returns Zavion Thomas Kick Returns Zavion Thomas	1 No. 1 No.		41.0 Yards 10 Yards	Lon 41 1	ng rD 0 rD	0 L	0 .ong 10 .ong
Jesse Mirco Punt Returns Martel Hight	1 No. 1	54	54.0 Yards -1	54 TI C	0 D	0 Long 0	Blake Ochsendorf Punt Returns Zavion Thomas Kick Returns	1 No. 1 No. 1	41	41.0 Yards 10 Yards 15	Lon 41 1	ng TD 0 TD 0	0 L	0 .ong 10 .ong 15
Jesse Mirco Punt Returns Martel Hight Kick Returns Tackles	1 No. 1 No.	54 A	54.0 Yards -1 Yards	54 TI 0 TI Sa	0 D D D	0 Long 0 Long	Blake Ochsendorf Punt Returns Zavion Thomas Kick Returns Zavion Thomas Josh Williams	1 No. 1 No. 1 1	41 A	41.0 Yards 10 Yards 15 2	Lon 41 1	g 7 D 0 7 D 0 0	0 L	0 10 10 15 2
Jesse Mirco Punt Returns Martel Hight Kick Returns Tackles Randon Fontenette	1 No. 1 No.	54 A	54.0 Yards -1 Yards Total	54 TI C TI	0 D D D acks	0 Long Long TFL	Blake Ochsendorf Punt Returns Zavion Thomas Kick Returns Zavion Thomas Josh Williams Tackles	1 No. 1 No. 1 1 UA-	41 A	41.0 Yards 10 Yards 15 2 Total	Lon 41 1	g 7 D 0 7 D 0 0 0 3 acks	0 L	0 10 15 2 TFL
Jesse Mirco Punt Returns Martel Hight Kick Returns	1 No. 1 No. UA-4 4-0	54 A	54.0 Yards -1 Yards Total 4	54 TI C TI Sa	0 D D D acks 0.0	0 Long Long TFL 0.0	Blake Ochsendorf Punt Returns Zavion Thomas Kick Returns Zavion Thomas Josh Williams Tackles Bradyn Swinson	1 No. 1 No. 1 1 UA-, 0-1	41 A	41.0 Yards 10 Yards 15 2 Total 1	Lon 41 1	g TD 0 TD 0 0 0 0 5acks 0.0	0 L	0 .ong 10 .ong 15 2 TFL 0.0
Jesse Mirco Punt Returns Martel Hight Kick Returns Tackles Randon Fontenette De'Rickey Wright Langston Patterson	1 No. 1 No. UA-4 4-0 3-0 1-2	54 A	54.0 Yards -1 Yards Total 4 3 3	54 TI C TI	0 D D D acks 0.0 0.0	0 Long Long TFL 0.0 0.0 0.0	Blake Ochsendorf Punt Returns Zavion Thomas Kick Returns Zavion Thomas Josh Williams Tackles Bradyn Swinson Davhon Keys	1 No. 1 No. 1 1 UA 0-1 0-1	41 A	41.0 Yards 10 Yards 15 2 Total 1 1 1	Lon 41 1	g 7D 0 7D 0 0 0 0 0 0 0 0 0 0 0 0 0 0 0 0	0 L	0 .ong 10 .ong 15 2 TFL 0.0 0.0 0.0
Jesse Mirco Punt Returns Martel Hight Kick Returns Tackles Randon Fontenette De'Rickey Wright	1 No. 1 No. UA-4 4-0 3-0 1-2 1-2	54 A	54.0 Yards -1 Yards Total 4 3	54 TI C TI	0 D D D D D D D D D D D D D D D D D D D	0 Long Long TFL 0.0 0.0	Blake Ochsendorf Punt Returns Zavion Thomas Kick Returns Zavion Thomas Josh Williams Tackles Bradyn Swinson Davhon Keys Major Burns	1 No. 1 No. 1 1 UA- <i>i</i> 0-1 0-1	41 A	41.0 Yards 10 Yards 15 2 Total 1 1 1 1	Lon 41 1	g 7D 0 7D 0 0 0 0 3acks 0.0 0.0	0 L	0 .ong 10 .ong 15 2 TFL 0.0 0.0

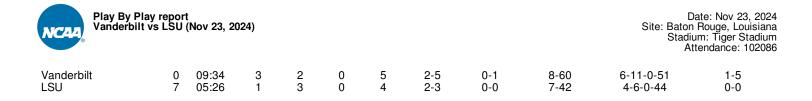




2nd Quarter

					2	2nd Qua	rter					
2-9	Vandy04	(15:00) No Hudo		2 D.Pavia pa	ass com	plete sho	ort left to #3	Q.Skinner	Jr. caught at V	andy08, for 8 ya	rds to the	
3-1	Vandy12	Vandy12 (#14 Z (14:05) No Hudo DOWN.		2 D.Pavia ru	ish left fo	or 36 yar	ds gain to t	he Vandy4	8 (#2 J.Gilbert)	, out of bounds, ⁻	1ST	R2
		(13:35) No Hudo		2 D.Pavia pa	ass incoi	mplete de	eep left to #	3 Q.Skinne	er Jr. thrown to	LSU24.		
		(13:31) No Hudo #96 D.McKinley.	dle-Shotgun #2	2 D.Pavia pa	ass incoi	mplete sł	nort right to	#23 A.Nev	vberry thrown t	o Vandy49 QB hi	urried by	
3-10	Vandy48	(13:18) No Hudo LSU47 (#2 J.Gill	dle-Shotgun #2		ass com	plete sho	rt left to #2	8 S.Alexan	der caught at V	/andy43, for 5 ya	rds to the	
4-5	LSU47	(12:46) #29 J.M					ck. ds, 02:57					
LSU	drive star	s at 12:39					,					
2-7	LSU20 LSU23 LSU27	(12:29) Shotgun (11:50) No Hudo (11:05) No Hudo L.Patterson.	dle-Shotgun #2	29 C.Durhai	m rush n	niddle for	4 yards ga	in to the L	SU27 (#91 Ć.J.	ames). ι LSU40 broken ι	ıp by #10	
4-3	LSU27	(11:05) #99 B.O	chsendorf pur	nt 33 yards t		andy40 fa <i>ys, 7 yarc</i>		#25 M.Higl	ht at Vandy40.			
		e starts at 10:58			, ,		-					
	Vandy40 Vandy50	(10:49) No Hudo (10:01) No Hudo LSU41 (#1 A.Sta	dle-Shotgun #2									R3
	LSU41 LSU38		#28 S.Alexan	der rush lef	t for 3 ya	ards gain	to the LSU	38 (#42 D. 5 (#4 B Swi	Keys; #93 A.B nson: #1 A Sta	reaux), 1ST DOW	/N.	R4
2-7	LSU35 LSU35	(07:58) No Hudo	dle-Shotgun #2	28 S.Alexan	der rush	n middle f	or 0 yards	to the LSU	35 (#96 D.McK	inley; #33 W.Wee SU28, for 7 yards		P5
	LSU28		dle-Shotgun #2	28 S.Alexan						.Paez; #42 D.Key	/s).	
	LSU23 LSU21	(05:42) Shotgun (05:04) Shotgun										
4-2	LSU20	(04:29) Shotgun TURNOVER ON		ass incompl		•		er Jr. throv	vn to LSU12 Q	B hurried by #40	W.Weeks,	
					10 play	ys, 40 ya	rds, 06:36					
	LSU20	ts at 04:22 (04:22) No Hudo to the LSU25 (#		13 G.Nussm	neier pas	ss comple	ete short mi	iddle to #88	3 K.Pimpton ca	ught at LSU25, fo	or 5 yards	
	LSU25 LSU24	(03:34) No Hudo	dle-Shotgun [®]	13 G.Nussm	neier pas	ss comple				nette; #5 Y.Ouatta at LSU29, for 9 ya		P10
1-10	LSU33		dle-Shotgun # ⁻				olete short i	middle to #	86 M.Taylor th	rown to LSU46 b	roken up	
	LSU33 LSU41	(01:55) No Hudo	dle-Shotgun # ⁻ dle-Shotgun # ⁻ S K.Taylor), ou	13 G.Nussm	neier pas	ss comple	ete short lef	t to #4 C.D	aniels caught a	ngwell; #22 B.Cov at Vandy45, for 1		P11
	Vandy45 Vandy37	(01:55) Shotgun (01:15) Shotgun	#18 J.William #13 G.Nussm	neier pass c	omplete	short rig				35, for 16 yards t	to the	P12
1-10	Vandy21		_ongwell; #2 H dle-Shotgun # ⁻	18 J.William	e), 1ST L s rush ri	DOWN. ight for 2 ⁻	1 yards gaiı	n to the Va	ndy00 TOUCH	DOWN, clock 00:	51, 1ST	R13
	Vandy03	DOWN. #34 D.Ramos ki	ck attempt god	od (H: #38 F								T
						lerbilt 7,						l
		(00:51) #32 A.B	urrell kickoff G	5 varde to th			ds, 03:31					
Vand	erbilt driv	e starts at 00:51		o yarus io li	ie vanu	yoo, rouo	UNDAUN.					
		(00:41) No Hudo Vandy38 (#11 P	dle-Shotgun #2				rt right to #	0 J.Sherrill	caught at Van	dy30, for 13 yard	s to the	P6
1-10	Vandy38		dle-Shotgun #2 Burns; #1 A.St	2 D.Pavia pa	ass com	plete sho	rt right to #	0 J.Sherrill	caught at Van	dy43, for 9 yards	to the	
2-1	Vandy47	(00:36) No Hudo	dle-Shotgun #2	2 D.Pavia pa	ass incoi	mplete sł	nort left to #	5 R.Hoskir	ns thrown to LS	SU40.		
3-1 3-6		(00:31) PENALT (00:31) No Hudo	Y Vandy False	e Start (#9 I	E.Stower	rs) 5 yard	ls from Van	dy47 to Va	ndy42. NO PL	AY.	urried by	
4-6	Vandy42	#42 D.Keys. (00:11) #29 J.M	irco punt 49 ya	ards to the l		/s. 17 var	ds, 00:37					
	drive star LSU09	t s at 00:14 (00:03) Kneel do	own by LSU at	LSU08 for								
							ds, 00:14					
		-	ime	1st Dow			Conversi		_	_	_	
Sum	mary	Score Po	oss R	Р	X	Т	3rd	4td	Rushing	Passing	Penaltie	es

POWERED BY **Senius sports**





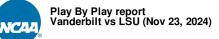


0-7

SECOND QUARTER								V	andy				LSU	l	
Score									0				7		
FIRST DOWNS									5				4		
RUSHES-YARDS (NE	T)							8	3-60				7-42		
PASSING YDS (NET))								51				44		
Passes Cmp-Att-Int								6	-11-0				4-6-0)	
TOTAL OFFENSE PL	AYS-YA	RDS						1	9-111				13-86	3	
Fumble Returns-Yards	6								0-0				0-0		
Punt Returns-Yards									0-0				0-0		
Kickoff Returns-Yards	;								0-0				0-0		
Interception Returns-Y	ards								0-0				0-0		
Punts (Number-Avg)								2	-48.0				1-33.	0	
Fumbles-Lost									0-0				0-0		
Penalties-Yards									1-5				0-0		
Possession Time								C	9:34				05:20	6	
Third-Down Conversio	ns							2	of 5				2 of 3	3	
Fourth-Down Conversi	ions							C	of 1				0 of (C	
Red-Zone Scores-Cha	inces								0-1				0-0		
	V	ANDE	RBILT							LS	U				
Rushing	No.	Gain	Loss	Net	TD	Lg	Avg	Rushing	No.	Gain	Loss	Net	TD	Lg	Avg
Diego Pavia	2	38	0	38	0	36	19.0	Josh Williams	4	37	1	36	1	21	9.0
Nate Johnson	1	10	0	10	0	10	10.0	Caden Durham	2	7	0	7	0	4	3.5
Sedrick Alexander	3	8	0	8	0	5	2.7	TEAM	1	0	1	-1	0	0	-1.0
Moni Jones	1	3	0	3	0	3	3.0								
Passing	C-A-	I	Yds	TD	Lon	g	Sack	Passing	C-A-I	Y	′ds T	D	Long	3	Sack
Diego Pavia	6-11-	0	51	0	13		0	Garrett Nussmeier	4-6-0	4	44	0	16		0
Receiving	TAR	No.	Yard	s Y/	AC	TD	Long	Receiving	TAR	No.	Yards	Y	AC	TD	Long
Junior Sherrill	2	2	22	1	2	0	13	CJ Daniels	2	2	23	4	4	0	14
Loic Fouonji	2	2	16	Į	5	0	9	Josh Williams	1	1	16	1	4	0	16
Quincy Skinner Jr.	4	1	8	4	4	0	8	Ka'Morreun Pimpton	1	1	5	(C	0	5
Sedrick Alexander	1	1	5	1	0	0	5	Kyren Lacy	1	0	0	(C	0	0
Punting	No.	Yds	Avg	Lo	ng	In20	тв	Punting	No.	Yds	Avg	Loi	ng	In20	ТВ
Jesse Mirco	2	96	48.0	49	9	1	1	Blake Ochsendorf	1	33	33.0	33	3	0	0
Punt Returns	No.		Yards		TD	L	.ong	Punt Returns	No.		Yards		TD	L	ong
Kick Returns	No.		Yards		TD	L	.ong	Kick Returns	No.		Yards		TD	L	ong
Tackles	UA-	A	Total		Sacks	;	TFL	Tackles	UA-A	A	Total		Sacks		TFL
Bryan Longwell	0-2		2		0.0		0.0	Ashton Stamps	1-2		3		0.0		0.0
Bryce Cowan	1-1		2		0.0		0.0	Davhon Keys	0-2		2		0.0		0.0
Randon Fontenette	0-2		2		0.0		0.5	Gio Paez	1-1		2		0.0		0.0
Christian James	1-0		1		0.0		0.0	Jardin Gilbert	2-0		2		0.0		0.0
Qtr Time Scoring	Play														V-H
0						kiek)	0 00 00.	01		_			_		

2nd 00:51 LSU - #18 J.Williams 21 yd rush (#34 D.Ramos kick), 9-80, 03:31





3rd Quarter

		3rd Quarter	
		#32 A.Burrell kickoff 65 yards to the Vandy00, Touchback.	
		e starts at 15:00	
2-5	Vandy30	No Huddle-Shotgun #28 S.Alexander rush left for 5 yards gain to the Vandy30 (#40 W.Weeks; #4 B.Swinson). No Huddle-Shotgun #23 A.Newberry rush left for 6 yards gain to the Vandy36 (#2 J.Gilbert), 1ST DOWN. Shotgun #2 D.Pavia pass incomplete short left to #9 E.Stowers thrown to Vandy41 QB hurried by #4 B.Swinson.	R7
2-10	Vandy36	No Huddle-Shotgun #2 D.Pavia pass complete short middle to #9 E.Stowers caught at Vandy35, for 2 yards to the Vandy38 (#0 P.Shand).	
3-8	,	Shotgun #2 D.Pavia rush middle for 7 yards gain to the Vandy45 (#42 D.Keys). The previous play is under automatic review - "Short of the line to gain". PLAY OVERTURNED. (Original Play: Shotgun #2 D.Pavia rush middle for 8 yards gain to the Vandy46 (#42 D.Keys), 1ST DOWN).	
4-1	-	No Huddle #28 S.Alexander rush middle for 2 yards gain to the Vandy47 fumbled by #28 S.Alexander at Vandy47 forced by #3 S.Ryan recovered by Vandy #28 S.Alexander at Vandy47 (#3 S.Ryan; #18 G.Penn III), 1ST DOWN.	R8
	-	No Huddle-Shotgun #2 D.Pavia pass incomplete short right to #16 C.Spence thrown to LSU45 QB hurried by #4 B.Swinson.	
2-10	Vandy47	No Huddle-Shotgun #2 D.Pavia pass complete short right to #0 J.Sherrill caught at LSU45, for 18 yards to the LSU35 (#3 S.Ryan), 1ST DOWN.	P9
	LSU35 LSU34	No Huddle-Shotgun #28 S.Alexander rush middle for 1 yard gain to the LSU34 (#0 P.Shand; #4 B.Swinson). No Huddle-Shotgun #8 N.Johnson rush left for 7 yards gain to the LSU27 (#40 W.Weeks).	
	LSU27	PENALTY Vandy False Start (#55 G.Hansen) 5 yards from LSU27 to LSU32. NO PLAY.	
	LSU32	No Huddle-Shotgun #2 D.Pavia pass complete short middle to #5 R.Hoskins caught at LSU30, for 3 yards to the LSU29 (#40 W.Weeks). (08:30) Timeout by LSU.	
4-4	LSU29	#88 B.Taylor field goal attempt from 47 yards GOOD (H: #29 J.Mirco, LS: #48 J.Ashby), clock 08:26.	
	20020	Vanderbilt 10, LSU 14.	
		12 plays, 46 yards, 06:34	
		#88 B.Taylor kickoff 62 yards to the LSU03 #0 Z.Thomas return 20 yards to the LSU23 (#22 B.Cowan).	
LSU	drive star		
1-10	LSU23	No Huddle-Shotgun #13 G.Nussmeier pass incomplete short left to #1 A.Anderson thrown to LSU25 broken up by #1 C.Taylor.	
2-10	LSU23	No Huddle-Shotgun #29 C.Durham rush right for 1 yard gain to the LSU24 (#10 L.Patterson; #5 Y.Ouattara).	
	LSU24	No Huddle-Shotgun #13 G.Nussmeier pass complete short middle to #4 C.Daniels caught at LSU28, for 9 yards to the LSU33 (#29 M.Capers; #34 M.Hampton Jr.), 1ST DOWN.	P14
	LSU33	No Huddle-Shotgun #29 C.Durham rush right for 5 yards gain to the LSU38 (#10 L.Patterson).	
2-5	LSU38	No Huddle-Shotgun #13 G.Nussmeier pass complete short left to #1 A.Anderson caught at Vandy43, for 21 yards to the Vandy41 (#25 M.Hight), 1ST DOWN.	P15
1-10 2-9	Vandy41 Vandy40	No Huddle-Shotgun #29 C.Durham rush middle for 1 yard gain to the Vandy40 (#10 L.Patterson; #91 C.James). No Huddle-Shotgun #13 G.Nussmeier pass complete short left to #29 C.Durham caught at Vandy39, for 2 yards to the	
	ranaj ro	Vandy38 (#4 B.Longwell).	
3-7	Vandy38	No Huddle-Shotgun #18 J.Williams rush middle for 2 yards gain to the Vandy36 (#91 C.James; #10 L.Patterson).	
4-5	Vandy36	No Huddle-Shotgun #13 G.Nussmeier pass complete short middle to #4 C.Daniels caught at Vandy20, for 24 yards to the Vandy12 (#6 K.Taylor), 1ST DOWN.	P16
1-10	-	No Huddle-Shotgun #13 G.Nussmeier pass complete short right to #2 K.Lacy caught at Vandy00, for 12 yards to the Vandy00 TOUCHDOWN, clock 03:32, 1ST DOWN.	P17
·	Vandy03	#34 D.Ramos kick attempt good (H: #38 P.Todd, LS: #44 S.Roy).	
		Vanderbilt 10, LSU 21.	
		10 plays, 77 yards, 04:46	
Vand	larhilt driv	#32 A.Burrell kickoff 65 yards to the Vandy00, Touchback.	
		e starts at 03:32 No Huddle-Shotgun #28 S.Alexander rush left for 2 yards gain to the Vandy27 (#40 W.Weeks).	
2-8		Shotgun #28 S.Alexander rush middle for 1 yard gain to the Vandy28 (#96 D.McKinley; #4 B.Swinson).	
2-0 3-7	Vandv28	Shotgun #26 S.Alexander rush hiddle for 1 yard gain to the varidy26 (#96 D.McKilley, #4 B.Swillson). Shotgun #2 D.Pavia pass incomplete short right to #9 E.Stowers thrown to Vandy30 QB hurried by #40 W.Weeks.	
3-7 4-7		#29 J.Mirco punt 57 yards to the LSU15.	
• •		3 nlave 3 varde 01:43	

3 plays, 3 yards, 01:43

LSU drive starts at 01:49

1-10 LSU15 No Huddle-Shotgun #18 J.Williams rush left for 2 yards gain to the LSU17 (#1 C.Taylor).

2-8 LSU17 No Huddle-Shotgun #13 G.Nussmeier pass complete short middle to #18 J.Williams caught at LSU20, for 13 yards to the P18 LSU30 (#2 R.Fontenette), 1ST DOWN.

#2 R.Fontenette injured on the play.

1-10 LSU30 Shotgun #13 G.Nússmeier pass complete short right to #1 A.Anderson caught at LSU48, for 18 yards to the LSU48 (#19 P19 D.Wright), 1ST DOWN.

(10:45) Timeout by VAN.

		Time		1st D	owns		Conve	ersions			
Summary	Score	Poss	R	Р	Х	т	3rd	4td	Rushing	Passing	Penalties
Vanderbilt	3	08:17	2	1	0	3	0-3	1-1	8-31	3-6-0-23	1-5
LSU	7	06:43	0	6	0	6	1-2	1-1	5-11	7-8-0-99	0-0



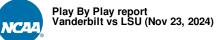


3-7

THIRD QUARTER									Vandy				LSU		
Score									3				7		
FIRST DOWNS									3				6		
RUSHES-YARDS (NE	T)								8-31				5-11		
PASSING YDS (NET)									23				99		
Passes Cmp-Att-Int									3-6-0				7-8-0)	
TOTAL OFFENSE PL	AYS-YAF	RDS							14-54				13-110	0	
Fumble Returns-Yards	3								0-0				0-0		
Punt Returns-Yards									0-0				0-0		
Kickoff Returns-Yards									0-0				1-20		
Interception Returns-Y	'ards								0-0				0-0		
Punts (Number-Avg)									1-57.0				0-0.0)	
Fumbles-Lost									1-0				0-0		
Penalties-Yards									1-5				0-0		
Possession Time									08:17				06:43	3	
Third-Down Conversion	ns								0 of 3				1 of 2	2	
Fourth-Down Conversi	ons								1 of 1				1 of 1	1	
Red-Zone Scores-Cha	nces								0-0				2-2		
			RBILT							LS	U				
Rushing	No.	Gain	Loss	Net	TD	Lg	Avg	Rushing	No.	Gain	Loss	Net	TD	Lg	Av
Sedrick Alexander	5	11	0	11	0	5	2.2	Caden Durham	3	7	0	7	0	5	2.
Diego Pavia	1	7	0	7	0	7	7.0	Josh Williams	2	4	0	4	0	2	2.
Nate Johnson	1	7	0	7	0	7	7.0								
AJ Newberry	1	6	0	6	0	6	6.0								
Passing	C-A-I	Y	′ds [·]	ГD	Long	Į	Sack	Passing	C-A-I	Y	′ds 1	D	Long	I	Sack
Diego Pavia	3-6-0	:	23	0	18		0	Garrett Nussmeier	7-8-0	ę	99	1	24		0
Receiving	TAR	No.	Yards	S YA	AC .	TD	Long	Receiving	TAR	No.	Yards	YA	C T	TD	Long
Junior Sherrill	1	1	18	1	0	0	18	Aaron Anderson	3	2	39	2		0	21
Richie Hoskins	1	1	3	1	1	0	3	CJ Daniels	2	2	33	1	3	0	24
Eli Stowers	3	1	2	3	3	0	2	Josh Williams	1	1	13	1	0	0	13
Cole Spence	1	0	0	()	0	0	Kyren Lacy	1	1	12	()	1	12
Punting	No.	Yds	Avg	Lor	ng	In20	тв	Punting	No.	Yds	Avg	Lor	ıg	In20	Т
Jesse Mirco	1	57	57.0	57	7	1	0								
Punt Returns	No.		Yards		TD	L	.ong	Punt Returns	No.		Yards		TD	L	ong
Kick Returns	No.		Yards		TD	L	.ong	Kick Returns	No.		Yards		TD	L	.ong
								Zavion Thomas	1		20		0		20
Tackles	UA-A	4	Total	:	Sacks		TFL	Tackles	UA-A	4	Total	:	Sacks		TFL
Langston Patterson	1-3		4		0.0		0.0	Whit Weeks	3-1		4		0.0		0.0
Christian James	0-2		2		0.0		0.0	Bradyn Swinson	0-3		3		0.0		0.0
Bryan Longwell	1-0		1		0.0		0.0	Sage Ryan	2-1		3		0.0		0.0
Bryce Cowan	1-0		1		0.0		0.0	Paris Shand	1-1		2		0.0		0.0
Qtr Time Scoring I	Play														V-I
3rd 08:26 Vandy - #	-	or 47 v	d FG, 12	-46, 06	5:34										3-0
		, , , ,	.,	,		• • •									

3rd 03:32 LSU - #2 K.Lacy 12 yd pass from #13 G.Nussmeier (#34 D.Ramos kick), 10-77, 04:46





4th Quarter

Vande LSU	erdiit	7 3	04:54 10:06	3 2	1 5	0 1	4 8	0-1 2-3	1-1 0-0	6-27 10-31	2-4-0-48 7-10-0-76	1-5 1-5	
Sum		Score	Time Poss	R	1st Dov P	Х	Т	Convers 3rd	4td	Rushing	Passing	Penalti	es
			T !				<i>xy</i> 3, 0						
2-G	Vandy08	Kneel down	by LSU at	Vandy09 f	for loss o	of 1 yard	ł.	6 yards, 05:47	,				
1-G	Vandy07	(01:14) Time (01:14) Knee	el down by	LSU at Va	andy08 f	for loss o	of 1 ya	ard.					
		1ST DOWN.		•	2mall			set o jardo g					/
2-2	Vandv13	(01:47) Time (01:47) No H			J.William	ns rush i	middle	e for 6 vards o	ain to the	Vandv07 (#98 D	.Thomas; #2 R.F	ontenette)	R27
3-4 1-10		No Huddle-S	Shotgun #1	8 J.Willian						3 (#1 C.Taylor; #	DOWN. NO PLAY #19 D.Wright).		X26
	-	Vandy26 (#2	27 J.Lacke	y), out of b	oounds.			•		• •			Voc
2-9		(02:00) Time	eout.				,	U		,	27, for 5 yards to		
1-10	Vandy32	Vandy32 (#2 No Huddle-S					or 1 y	ard gain to the	Vandy31	(#10 L.Patterso	n; #5 Y.Ouattara)		
1-10	Vandy42	No Huddle-S					olete s	short right to #	1 A.Ande	rson caught at Va	andy45, for 10 ya	rds to the	P25
3-1											tte; #4 B.Longwe		R24
	LSU46 Vandy48	No Huddle-S	Shotgun #2								is; #4 B.Longwell		
1-10	LSU25	Play, 1ST D	OWN.			•	0		0		ds to the LSU46,		P23
		#88 B.Taylor s at 05:47								0			
		#88 B Taylor	r kickoff 65	varda ta t	the L SL !!	10 pla	ays, 7	5 yards, 04:54					I
	LSU03	#88 B.Taylo	r kick atten	npt good (<u>н: #29 J</u>			18 J.Ashby). t 17, LSU 24.					
	LSU01	No Huddle-S	Shotgun #2	D.Pavia r	ush mid	Idle for 1	yard	gain to the LS	U00 TOL	ICHDOWN, clock	05:47.		nij
	LSU07	D.Keys; #33	W.Weeks)		•			-	/eeks; #8 M.Burn	•	\" -=	R13
1-10	LSU16	A.Stamps), 1 No Huddle-S			bass con	nplete sł	hort le	ft to #9 E.Stov	vers cauc	ht at LSU11, for	9 yards to the LS	U07 (#42	
		Shotgun #2	D.Pavia pa	iss comple						0 QB hurried by # 33, for 39 yards	#4 B.Swinson. to the LSU16 (#1		P12
	-	DOWN.	-		-						eks; #2 J.Gilbert)	, 131	R11
	-	automatic re	view - "Fir	st down". I	PLAY ŚT	TANDS.		•					
											ied by #35 S.Jon The previous play		R10
2-7	Vandy28	Shotgun #2	D.Pavia sa	cked for lo	oss of 2	yards to	the V	/andy26 (#95 \$	S.Washin	14 Z.Alexander). gton, #4 B.Swins	on).		
		e starts at 10	0:41	-		-							
		#32 A.Burrel	II kickoff 65	varde to t	the Vanc		ays, 7	4 yards, 06:08					
4-10	Vandy11	#34 D.Ramo	os field goa	attempt f	from 28			<u>(H: #38 P.Tod</u> t 10, LSU 24.	a, LS: #4	4 S.Roy), clock 1	0:41.		[
	N	1ST DOWN) (10:45) Time	eout by VA				005	/11 //00 D T ·			0.44		
		pass comple	ete short le								UCHDOWN, cloc		
3-10	Vandy11	No Huddle-S	Shotgun #1								andy00. The prev e-Shotgun #13 G.		
			Shotgun #1								ndy00 broken up	by #2	
1-10	Vandy11	Shotgun #18	3 J.Williams	s rush mid	Idle for 0) yards to	o the '	Vandy11 (#10	L.Patters	son).	/n". PLAY STANE		
		No Huddle-S	Shotgun #1	3 G.Nussi	meier pa	ass comp	olete s	short left to #3	C.Hilton		dy14, for 9 yards		P22
1-15	Vandy26	No Huddle-S	Shotgun #1	8 J.Willian	ns rush i	middle fo	or 6 y	ards gain to th	e Vandy2	20 (#10 L.Patters	on; #53 G.Seabro	ooks III).	
	-	Vandy21 (#1	0 L.Patter	son), out o	of bound	ls, 1ST È	DOWN			•			
1-10	Vandv39	Vandy39 (#2 No Huddle-S						short right to #	- 18 J.Willia	ams caught at Va	undy43, for 18 yai	rds to the	P21
2-3	Vandy45		Shotgun #1	3 G.Nussr				short left to #8	6 M.Taylo	or caught at Vanc	ly39, for 6 yards t	to the	P20
1-10	LSU48				complete	e short le	eft to	#1 A.Andersor	n caught a	at LSU43, for 7 y	ards to the Vandy	/45 (#19	
							401	JUAILEI					





FOURTH QUARTER									Vandy				LSU	J	
Score									7				3		
FIRST DOWNS									4				8		
RUSHES-YARDS (NE	T)								6-27				10-3	1	
PASSING YDS (NET)									48				76		
Passes Cmp-Att-Int									2-4-0				7-10	-0	
TOTAL OFFENSE PL	AYS-YA	RDS							10-75				20-10)7	
Fumble Returns-Yards									0-0				0-0		
Punt Returns-Yards									0-0				0-0		
Kickoff Returns-Yards									0-0				0-0		
Interception Returns-Y	ards								0-0				0-0		
Punts (Number-Avg)									0-0.0				0-0.	0	
Fumbles-Lost									0-0				0-0		
Penalties-Yards									1-5				1-5		
Possession Time									04:54				10:0	6	
Third-Down Conversion	าร								0 of 1				2 of	3	
Fourth-Down Conversion	ons								1 of 1				0 of	0	
Red-Zone Scores-Char	nces								1-1				0-1		
	V	ANDE	RBILT							LS	U				
Rushing	No.	Gain	Loss	Net	TD	Lg	Avg	Rushing	No.	Gain	Loss	Net	TD	Lg	Avg
AJ Newberry	2	16	0	16	0	10	8.0	Josh Williams	6	24	0	24	0	8	4.0
Jesse Mirco	1	9	0	9	0	9	9.0	Caden Durham	2	9	0	9	0	6	4.5
Nate Johnson	1	3	0	3	0	3	3.0	TEAM	2	0	2	-2	0	0	-1.0
Diego Pavia	2	1	2	-1	1	1	-0.5								
Passing	C-A-I	Y	'ds Tl	D	Lon	g	Sack	Passing	C-A	-1	Yds	TD	Lon	ıg	Sack
Diego Pavia	2-4-0	4	48 0)	39		1	Garrett Nussmeier	7-10	-0	76	0	21		0
Receiving	TAR	No.	Yards	YA	C	TD	Long	Receiving	TAR	No.	Yards	Y/	C	TD	Long
		110.		IA	0	TD	Long	neocrying						-	
Loic Fouonji	1	1	39	17	-	0	39	Kyren Lacy	3	2	26	1		0	21
Loic Fouonji Eli Stowers	1				7		•					1		0	21 10
,		1	39	17	7	0	39	Kyren Lacy	3	2	26		5	-	
Eli Stowers	1	1 1	39 9	17 4	7	0 0	39 9	Kyren Lacy Aaron Anderson	3 3	2 2	26 17	2	5 2	0	10
Eli Stowers	1	1 1	39 9	17 4	7	0 0	39 9	Kyren Lacy Aaron Anderson Josh Williams	3 3 1	2 2 1	26 17 18	2	5 2 }	0 0	10 18
Eli Stowers Brycen Coleman	1 1	1 1 0	39 9 0	17 4 0 Lon	7	0 0 0 In20	39 9 0	Kyren Lacy Aaron Anderson Josh Williams Chris Hilton Jr.	3 3 1 1	2 2 1 1	26 17 18 9	2 2 3 Lor	5 2 }	0 0 0 In20	10 18 9
Eli Stowers Brycen Coleman Punting	1 1 No .	1 1 0	39 9 0 Avg	17 4 0 Lon T	7 9	0 0 0 In20	39 9 0 TB	Kyren Lacy Aaron Anderson Josh Williams Chris Hilton Jr. Punting	3 3 1 1 No.	2 2 1 1	26 17 18 9 Avg	2 2 3 Lor	5 2 3 1 g	0 0 0 In20	10 18 9 TB
Eli Stowers Brycen Coleman Punting Punt Returns	1 1 No. No.	1 1 0 Yds	39 9 0 Avg Yards	17 4 0 Lon T	g D	0 0 0 In20	39 9 0 TB .ong	Kyren Lacy Aaron Anderson Josh Williams Chris Hilton Jr. Punting Punt Returns	3 3 1 1 No. No.	2 2 1 1 Yds	26 17 18 9 Avg Yards	2 2 3 Lor	5 2 3 1g TD	0 0 0 In20 L	10 18 9 TB
Eli Stowers Brycen Coleman Punting Punt Returns Kick Returns	1 1 No. No. No.	1 0 Yds	39 9 0 Avg Yards Yards	17 4 0 Lon T	g D D	0 0 0 In20	39 9 0 TB .ong	Kyren Lacy Aaron Anderson Josh Williams Chris Hilton Jr. Punting Punt Returns Kick Returns	3 3 1 1 No. No. No.	2 2 1 Yds	26 17 18 9 Avg Yards Yards	2 2 3 Lor	5 2 ng TD TD	0 0 0 In20 L	10 18 9 TB .ong
Eli Stowers Brycen Coleman Punting Punt Returns Kick Returns Tackles	1 1 No. No. No. UA-	1 1 0 Yds	39 9 0 Avg Yards Yards Total	17 4 0 Lon T	g D D Sacks	0 0 0 In20	39 9 0 TB .ong TFL	Kyren Lacy Aaron Anderson Josh Williams Chris Hilton Jr. Punting Punt Returns Kick Returns Tackles	3 3 1 1 No. No. UA-	2 2 1 Yds	26 17 18 9 Avg Yards Yards	2 2 3 Lor	5 2 ng TD TD Sacks	0 0 0 In20 L	10 18 9 TB .ong .ong TFL

4th 10:41 LSU - #34 D.Ramos 28 yd FG, 13-74, 06:08

0-2

De'Marion Thomas

Qtr Time Scoring Play

4th 05:47 Vandy - #2 D.Pavia 1 yd rush (#88 B.Taylor kick), 10-75, 04:54

2

0.0

0.0

Davhon Keys

0-1

1

0.0

0.0

V-H

0-3

7-3

