## **NEVADA WOLF PACK**

2024-25 MEN'S BASKETBALL GAME NOTES

11 NCAA TOURNAMENT APPEARANCES 22 CONFERENCE CHAMPIONSHIPS 16 NBA DRAFT PICKS | 6 ALL-AMERICANS

### **2024-25 SCHEDULE**

GAME 4

Thurs., Nov. 21-4:30 P.M.• TD Arena - Charleston, SC.

### NOVEMBER

4	Sam Houston	W 91-75
9	Washington	W 63-53
13	Weber State	W 88-58
16	Santa Clara	W 85-59
21	# vs. Vanderbilt	4:30 p.m.
22	# vs. Seton Hall/VCU	TBA
24	# vs. TBD	TBA

#### DECEMBER

2	<b>Washington State</b>	7:00 PM
7	at LMU	6:00 PM
11	South Dakota State	7:00 PM
14	Texas Southern	7:00 PM
21 *	Colorado State	2:00 PM
28 *	at Wyoming	1:00 PM
31 *	Utah State	7:00 PM

### IANUARY

JANUANI	
4 * at New Mexico	8:00 PM
11 * at Fresno State	4:00 PM
14 * Air Force	7:00 PM
18 * San José State	3:00 PM
21 * at Utah State	6:00 PM
25 * San Diego State	7:00 PM
28 * at Boise State	7:00 PM

### FEBRUARY

1	*	UNLV	8:00 PM
4	*	at Air Force	6:00 PM
11	*	Fresno State	8:00 PM
15	*	at San José State	7:00 PM
18	*	at Colorado State	6:00 PM
22	*	Boise State	3:00 PM
25	*	Wyoming	7:00 PM

### MARCH

1	*	at UNLV	8:00 PM
4	*	New Mexico	6:00 PM
8	*	at San Diego State	7:30 PM

Home games in **bold**; All times listed in Pacific \* Mountain West contest # Shriners Children's Charleston Classic (Charleston, S.C.)

### **NEVADA WOLF PACK** 4-0



VS



**VANDERBILT COMMODORES** 

Nevada will play the Vanderbilt
Commodores in the first game of the
Shriners Children's Charleston Classic. The
civerage is on ESPNU and will be accessible

civerage is on ESPNU and will be accessible to all with ESPNU. The other teams in the MTE Tournament also include Oklahoma State, VCU, Seton Hall, Miami, Florida Atlantic, and Drake.

### **UP NEXT**

A win Thursday, and the Pack will play the winner of Seton Hall/VCU at the Shriner's Children Charleston Classic on Friday, November 22nd on ESPNU.

### **ALL-TIME SERIES**

Series	Tied 0-0
Current Streak	T0
Last Meeting	November 21 2024
	Nevada - Vanderbilt -
	Charleston, South Carolina

STAT COMPARISON	VU	NEV
Points per game	91.5	81.8
Points per game allowed	41.5	61.3
Scoring margin	19.3	20.5
FG percentage	48.1	51.7
FG percentage allowed	42.9	36.0
3FG percentage	27.9	48.6
3FG percentage allowed	39.2	26.2
FT percentage	69.8	67.8
Rebounds per game	41.8	36.8
Rebounding margin	6.0	5.0
Assists per game	17.8	16.8
Assist/Turnover ratio	2.6	1.8
Steals per game	10.8	6.0
Current streak	W4	W4

### PROJECTED STARTERS



Kobe Sanders 5th | 6-9 | G

GP/GS	PPG	RPG	Α	В	S
3/3	16.8	3.3	19	2	3



Xavier DuSell 5th | 6-5 | G

GP/GS	PPG	RPG	Α	В	S
3/3	8.8	2.3	5	0	1




Tré Coleman 5th| 6-7 | G

GP/GS	PPG	RPG	Α	В	S
3/3	12.5	2.3	14	0	5



Nick Davidson R-Jr. | 6-10 | F

GP/GS	PPG	RPG	Α	В	S
3/3	18.0	8.0	11	4	4





Brandon Love Sr. | 6-10 | F GP/GS PPG RPG A B S 3/2 8.0 5.0 2 8 4

NEVADA COMMUNICATIONS Legacy Hall/MS 232

20	24-25 NEVADA ME	N'S	BAS	KET	BALL	ROSTER
#	Name	Pos.	Yr.	Ht.	Wt.	Hometown/Last School
0	Chuck Bailey III	G	So.	6-4	220	Detroit, Mich. (Hamtramck HS / Evansville)
3	Tyler Robison	PG	So.	6-0	186	Los Angeles, Calif. (St. Bernard HS)
4	Tré Coleman	F	5Y	6-7	225	Jeffersonville, Ind. (Jeffersonville HS)
5	Amire Robinson	G	So.	6-3	196	Akron, Ohio (John R. Buchtel Community Learning Center)
7	Brandon Love	F	Sr.	6-10	230	Houston, Texas (George Bush HS / Texas State)
8	Kobe Sanders	G	5Y	6-9	207	San Diego, Calif. (Christian HS / Cal Poly)
10	Yuto Yamanouchi-Williams	F	Jr.	6-10	230	Aizuwakamatsu, Japan (Ribet Academy / Portland)
11	Nick Davidson	F	R-Jr.	6-10	238	Santa Ana, Calif. (Mater Dei HS)
12	Jeriah Coleman	F	5Y	7-1	248	Anchorage, Alaska (Great Bridge Christian (Va.) /
						Clarendon College / Saint Francis)
15	Jordan Malmlov	G	So.	6-0	146	Prescott, Wis.
20	Daniel Foster	G	5Y	6-6	215	Melbourne, Australia (Golden State Prep)
21	Justin McBride	F	So.	6-7	238	Plano, Texas (Plano HS / Oklahoma State)
42	K.J. Hymes	F	6Y	6-10	225	Phoenix. Ariz. (Hillcrest Prep)
53	Xavier DuSell	G	5Y	6-5	200	Scottsdale, Ariz. (Arizona Compass Prep / Wyoming / Fresno State)

### **NEVADA MEN'S BASKETBALL COACHING STAFF**

Head Coach: Steve Alford (Indiana, 1987) - Sixth season at Nevada, 34th overall

**Associate Head Coach:** Craig Neal (Georgia Tech, 1988) – Sixth season **Assistant Coach:** Nate Dixon (UNC Wilmington, 1994) – First season

**Assistant Coach:** Bil Duany (Indiana, 2009) – Sixth season

**Assistant Coach / Director of Player Development:** Justin Hawkins (UNLV, 2013) - Third season **Assistant Coach / Video Coordinator:** Michael Furlong (Hillsdale College, 2015) - Second season

**Director of Operations:** Claire Donnelly (Michigan State, 2023) - Second season

Strength & Conditioning Coach: Matt Eck (Kansas State, 2008 - Nevada, 2010) – 24th season

**Special Assistant:** Trey Moore (Hastings College, 2017) – 1st season

### **Pronunciation Guide**

Jeriah Coleman Juh-rye-uh
Tré Coleman TRAY
K.J. Hymes Hime-zz
Bil Duany Dew-ay-nee

Yuto Yamanouchi Williams You-Toe Ya-MaH-No-Chee

Xavier DuSell Z-avier Doo-Sell

Nevada neh-VAD-uh (NOT: Neh-VAH-duh)

### **PROPER BRANDING**

For the purpose of athletics branding, please **DO NOT** refer to the team as Reno, Nevada Reno, or UNR; it is simply "Nevada." When using an abbreviation please use either NV or NEV. The team mascot should be two words, Wolf Pack. Also, pronunciation of the state should be pronounced in the following way: neh-VAD-duh.

# **QUICK FACTS**

ABOUT NEVADA	
Location	Reno, Nev.
Enrollment	
Nickname	. Wolf Pack (two words)
Colors	Navy Blue and Silver
Conference	
President	
Athletics Director	
SWA	
Athletic Dept. Phone	
Ticket Office Phone	
Website	NevadaWolfPack.com
MEN'S BASKETBALL ST	
Head Coach	
Alma Mater	
Record at Nevada	100-59 (Sixth year)
Career Record	
Mountain West Record	122-63 (12th year)
Assoc. Head CoachCraig	
Asst. Coach	
Asst. CoachNate Dixo	
Dir. of Player Personnel Ju	
Director of OperationsClaire Do	onnelly (Michigan State'23)
COMMUNICATIONS	
COMMUNICATIONS	D I.M. IZ ! .
MBB Contact	
Emailraym	
Cell	(925) 978-7680
DDOCDAM LUCTODY	
PROGRAM HISTORY	1012
First Season	
All-Time Record	
All-Time Conference Record	
Conference Tournament Re	cord49-39
NCAA Tournament Appeara	ances 11 (last in 2024)
NCAA Tournament Record.	6-11
NIT Appearances	5 (last in 2012)
NIT Record	5-5
CBI Appearances	
CBI Record	
CBI Record	
PLAYING IN RENO	
Arena	Lawler Events Center
Capacity	
Year Built	
First year for MBB	
Press Row Phone	775-784-4404
TEAN INCOME.	
TEAM INFORMATION	
2024-25 Overall Record	
2024-25 MW Record/Finish	
Letterwinners Returning/Lo	ost8/7
Ctautaus Datumain au/Last	2/2

Starters Returning/Lost ......3/2

### **LAST SEASON RECAP**

- ESPN NATIONAL TEAM OF THE WEEK
- MOST QUAD 1 WINS IN A SEASON (6)
- -1ST TIME IN SCHOOL HISTORY BEATING 2 RANKED TEAMS IN SAME WEEK
- -8 ROAD WINS (MOST IN MWC)
- -48 WINS LAST 2 YEARS
- -BACK TO BACK NCAA BIDS
- -26-8 (13-5 MWC)
- -2ND LARGEST ATTENDANCE IN SCHOOL HISTORY
- MTE CHAMPIONSHIP (DIAMONDHEAD CLASSIC)
- 1 OF 13 TEAMS IN TOP 40 OFFENSE AND DEFENSE (KENPOM)

### THE WOLF PACK SECURE THE WIN OVER SANTA CLARA

The Wolf Pack showed signs of great progression in their 85-59 win over the Santa Clara Broncos. The Wolf Pack remain undefeated as coach Steve Alford collects his 100th win during his tenure at Nevada. Alford is among a special group with Lefty Drisell in collecting 100 wins at four different institutions. He has earned 100 wins at lowa, New Mexico, UCLA, and now Nevada.

The Wolf Pack led the game through the first half, shooting 63 percent from the field on 27 attempts and 62.5 percent from three-point range on eight attempts. The current Santa Clara team is known for its high number of attempts from three, but the Wolf Pack held them to an impressive 12.5 percent from three-point range on eight attempts, which is a season-low in attempts and scoring for the Broncos this season.

Mahi led the Santa Clara Broncos with 22 points. 2 rebounds, and 2 steals on 75 percent shooting from the field. The Wolf Pack had four starters in double figures for points at the end of the game as they cruised to the win.

All scorers were led by Coleman, who finished with 21 points and four assists on six of seven from the field and 100 percent from the three-point line on three attempts.

Love had an impressive game, finishing with 15 points, eight rebounds, and two blocks while shooting 100 percent from the field on five attempts.

Davidson had yet another double-figure game, collecting 18 points, eight rebounds, and three assists on 5 of 7 from the field and shooting 100 percent from the three-point line on two attempts.

DuSell also had a double-figure performance, finishing with 11 points, three assists, and two rebounds.

With the dominating win, the Wolf Pack will now play in their MTE event, the Shriner Children's Charleston Classic, in Charleston, South Carolina. Their first game is against the Vanderbilt Commodores at 4:30 p.m. PST. The Wolf Pack will look to secure some quality quad 1 wins ahead of the rest of the non-conference schedule.

## **MEDIA INFORMATION**

### **SOCIAL MEDIA**

Nevada Wolf Pack Athletics Twitter: @NevadaWolfPack Facebook.com/NevadaWolfPack Instagram: NevadaWolfPack

Nevada Men's Basketball Twitter: @NevadaHoops Facebook.com/NevadaMBB Instagram: nevadahoops

### **ON THE AIR**

Head coach Steve Alford will make a postgame press conference appearance after every home game with two select players of his choice.

### **POSTGAME INTERVIEWS**

Nevada's locker room is closed to the media. Interview requests should be directed to director of communications Aaron Juarez. Head coach Steve Alford and selected players will be available to the media following a 10-minute cooling off period.

For home contests, Nevada will be returning to in-person, postgame press conferences, located in the Lawlor Media Room.

For road contests, postgame availability will be held outside of Nevada's locker room.

### **BRAND USAGE**

For the purpose of athletics branding, please do not refer to the team as Reno, Nevada Reno or UNR. Also, pronunciation of the state should be stated in the following way: neh-VA-duh.

### 2024-25 STATISTICAL RANKINGS

	Actual	MW
Scoring Offense	125th	-
Scoring Defense	36th	-
Field Goal Pct.	34th	-
Field Goal Pct. Defense	41st	-
3-Pt FG Pct.	2nd	-
3-Pt FG Pct. Defense	48th	-
Free Throw Pct.	241st	-
Turnovers per game	35th	-
Assists per game	42nd	-
Steals per game	257th	-
Assist/Turnover ratio	35th	-

### **KOBE SANDERS**

Kobe Sanders, a 6-foot-9, 207-pound guard from San Diego, California Sanders was named the Mountain West's Preseason Newcomer of the Year following a stellar season with Cal Poly prior to transferring to Nevada. Sanders averaged 19.7 points, 3.7 assists, and 3.2 rebounds per game in the 2023-24 season. Sanders is now averaging 16.8 points, 4.8 assists, and 3.3 rebounds per game, shooting 47.7 percent from the field and an astonishing 60 percent from the three-point line ahead of the Shriners Children's Charleston Classic.

#### **NICK DAVIDSON**

Redshirt junior Nick Davidson is a 6'10, 238-pound forward recognized on the preseason All-Mountain West Team. Nick Davidson is the only Wolf Pack player to receive Preseason All-Mountain West team honors for the Wolf Pack in the previous three years.

Davidson averaged 6.9 points and 4.1 rebounds in 17.5 minutes per game during the 2022-23 season; Davidson's production surged in 2023-24. He averaged 28.9 minutes per game, scored 12.2 points, and grabbed 7.3 rebounds per game, nearly doubling his impact on both ends of the floor.

His efficiency has also improved, as he shoots 54.5 percent from the field, up from 44.2 percent last season. He has also become a better passer, averaging 1.4 assists per game, and makes more robust defensive contributions, averaging 0.7 blocks and 0.7 per game.

Davidson is averaging 18 points, eight rebounds, 2.8 assists, a steal, and a block per game, shooting 70% from the field and an impressive 81.8 percent from the three-point line ahead of the Shriners Children Charleston Classic.

### TRÉ COLEMAN

Coleman is a 6-7 225-pound forward all-around player. Coleman has earned two consecutive All-Mountain West Defensive Team nominations, recognizing his ability to be a proficient two-way player. Coleman is averaging 12.5 points, 4.5 assists, and 1.3 steals per game while shooting 48% from the field, an impressive 46.2 percent from the three-point line ahead of the Shriners Children Charleston Classic. Coleman will be looking to finish his eligibility with a third consecutive All-Mountain West Defensive Team nomination and All-Mountain West Defensive Player of the Year. Tré Coleman has started 110 games for the Nevada Wolf Pack men's basketball team, placing him 20 starts shy of Deonte Burton's record of 130 starts. Coleman can surpass this record with the current season underway, provided he remains healthy.

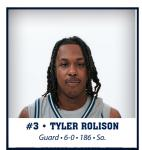
### **DUSELL'S QUEST TO ALL TIME MW 3PT LEADER**

DuSell is familiar with the Mountain West after playing the last four seasons in the league, including three at Wyoming and one at Fresno State. DuSell led the MW in 3-point accuracy at 39.5 percent last season, hitting a career-best 88 3-pointers. With Nevada losing its top two 3-pointer shooters, Lucas and Hunter McIntosh, who made a combined 124 3-pointers at a 41.2 percent clip, Nevada desperately needed somebody who could keep defenses honest from the 3-point line, and that man is DuSell.

DuSell is en route to becoming the all-time Mountain West 3-Point Leader. He is chasing Justinian Jessup, who played at Boise State from 2017 to 2020 and knocked down a record-high 325 3-pointers in his stint there. Dusell currently has 271-pointers, placing seventh on the all-time Mountain West 3-pointermade leaderboard.

## TV/RADIO ROSTER















































## **HEAD COACH STEVE ALFORD**



## STEVE ALFORD

SIXTH SEASON (34TH OVERALL)

Head Coach

Hometown: New Castle, Ind.

Birthdate: Nov. 23, 1964 in Franklin, Ind. Family: Wife - Tanya

> Sons - Kory & Bryce Daughter - Kayla

**Education:** Indiana, 1987

**Playing Career:** 

1983-87 – Indiana University

1987-91 - NBA (Dallas, Golden State)

### **Honors**

-11th among active Division I Coaches in career wins (683 wins)

-Third all-time in Mountain West Conference wins (122 wins)

-12 NCAA Tournament appearances (most among active MW Coaches) -Four Sweet-16 appearnces (1999,

2014, 2015, 2017)

-4x MW Regular Season Champion

(2009, 2010, 2012, 2013) -2x MW Tournament Champion (2012,

-3x MW Coach of the Year (2009, 2010, 2013)

-2023 NABC District 17 Coach of the

-20 seasons with 20+ victories

-Three seasons with 30+ victories

-One of four coaches all-time to lead five different DI schools to the NCAA

Tournament

NCAA Champion, All-American, and Olympic Gold Medalist Steve Alford enters his sixth season at the helm of the Wolf Pack program in 2024-25. Alford is in his 34th season overall as a head coach, boasting a career record of 683-357.

Alford's career-win total of 683 victories places him 11th among all active Division I coaches in career wins. Alford also ranks third all-time and second among active coaches in career Mountain West victories (122).

Heading into the 2024-25 campaign, Alford has the Wolf Pack continuing its upward momentum on the heels of back-to-back NCAA Tournament appearances. Nevada earned an at-large bid to the 2024 NCAA Tournament and finished the 2023-24 season with a 26-8 overall record while going 13-5 and finishing tied for second in a highly-competitive Mountain West which earned a record six bids to the Big Dance.

Over his five seasons at the Wolf Pack helm, Alford has won 96 games (an average of 19.2 per season), and, over the past two seasons, gone an impressive 29-3 (.906) at Lawlor Events Center.

The 2024-25 campaign featured numerous high points, including Alford leading the Wolf Pack back into the Associated Press Top 25 for the first time since 2019. Furthermore, four members of the Wolf Pack were named All-Mountain West following the regular season: Jarod Lucas (Second Team), Kenan Blackshear (Second Team), Nick Davidson (Third Team), and Tré Coleman (All-Defensive Team).

Lucas had a sensational season for the Pack. Appearing in and starting all 34 games, Lucas averaged a career-high 17.8 points per game on 42.1 percent shooting from the field, 39.4 percent from behind the arc, and 89.9 percent at the free throw line.

In Mountain West play, Lucas completed the regular season ranked second in the Mountain West in scoring (17.8 PPG), second in free throw percentage (90.1%), second in made free throws (155), third in made 3-pointers (75), and ninth in 3-point field goal percentage (40.1%).

During his time at Nevada, Alford has mentored three Mountain West Newcomers of the Year (Jarod Lucas, 2022-23; Grant Sherfield, 2020-21; Jalen Harris, 2019-20), the program's first Mountain West Freshman of the Year (Darrion Williams, 2022-23), a Mountain West Sixth Man of the Year (Nisré Zouzoua, 2019-20), two Mountain West All-Defensive Team selections (Tre Coleman, 2022-23; Kenan Blackshear, 2022-23), and nine All-Mountain West selections, including first-teamers Harris and Sherfield.

The 2022-23 campaign displayed Alford's ability to tap the full potential of his roster. After losing 58.1 percent of the scoring output from the previous season to the transfer portal, and losing seniors K.J. Hymes and Hunter McIntosh to injury at the beginning of the season, Alford led the Pack to a 22-11 overall record, fourth-place finish in the Mountain West, and the program's first NCAA Tournament appearance since the 2018-19 season. The 22 wins marked one of the biggest turnarounds in all of Division I, as the Pack increased their win total by nine from the previous season.

Nevada had an impressive outing at the 2022 Cayman Islands Classic at the beginning of the season, claiming a third-place finish in the outstanding field. Nevada earned victories over Tulane and Akron, while only suffering one defeat at the hands of Kansas State, an 87-96 overtime loss in the semifinal round to the Wildcats who went on to win the tournament.

Nevada produced an exceptional record of 14-1 on their home court, and the team earned back-to-back victories over ranked opponents at Lawlor for the first time in program history, beating #25 New Mexico (1/23/23) before taking down #22 San Diego State (1/31/23).

The Pack matched a program record following the completion of the regular season, as five different players earned All-MW recognition. Nevada also set a program record by obtaining seven different All-MW awards by players only.

Nevada earned its 10th NCAA Tournament berth in program history following the completion of the regular season, marking Alford's 12th career appearance in the tournament. The selection also signified the fifth different school that Alford has taken to the NCAA Division I Tournament, making him just one of four coaches throughout history to accomplish the feat (Lon Kruger, Rick Pitino, Tubby Smith).

Alford was named the NABC District 17 Coach of the Year at the end of the season, and Blackshear garnered First Team All-District honors while Lucas was named to the All-District Second Team.

In the 2020-21 campaign, Alford also showcased his ability to make the most of his roster. Entering the season returning just 20 percent of the scoring output from the previous year's team, Alford's young Wolf Pack squad opened up by capturing the Golden Window Classic title, highlighted by a last-second victory over Nebraska on the Cornhuskers' home court.

Nevada would navigate the challenges and turns of a season operating under the increased safety protocols as a result of the COVID-19 pandemic, going 16-10 overall and reaching the Mountain West Championship semifinals.

The 2019-20 campaign was highlighted by Alford winning his 600thcareer game Jan. 25, 2020, when Nevada defeated New Mexico 96-74 at Lawlor Events Center. The win made him, at the time, the 16th active NCAA Division I coach to reach the 600-win mark.

Alford became the first coach to win two Paradise Jam titles as the Pack swept the field, winning all three games by double figures in the U.S. Virgin Islands. In 2012, he led his New Mexico squad to the title. Junior Jalen Harris was the MVP and was joined on the All-Tournament Team by Jazz Johnson.

Four members of Alford's first Nevada team garnered postseason honors led by Harris. Harris was named to the NABC and USBWA all-

## **HEAD COACH STEVE ALFORD**

district teams after leading the Mountain West in scoring at 21.6 points per game. He was also a Mountain West coaches and media first team selection. Three times he was named the Mountain West Player of the Week, and on Feb. 9 was the Oscar Robertson Player of the Week. He scored 30 or more points six times including becoming the first Pack player with four-consecutive games of 30 or more points.

Johnson was named to the Mountain West coaches second team and media third team. Senior Nizre Zouzoua was the Mountain West Sixth Man of the Year as selected by the coaches and media. Johnson earned the Sixth Man of the Year honor in 2019. Another of the Pack seniors, Lindsey Drew, was named the Mountain West All-Defensive team for the second time in his career and was an honorable mention pick by the coaches and media. He was named the Mountain West Player of the Week the first week of the season.

Alford, a highly successful coach with 11 NCAA Tournament berths and four Sweet 16 appearances, signed a 10-year deal to lead Nevada.

Alford is the 19th coach in the history of the Nevada program. Alford has a career record of 683-357 (.657) in 33 seasons as a collegiate head coach and is 605-328 (.648) in 29 seasons as a Division I head coach.

No stranger to the Mountain West, Alford led New Mexico to four regular season and two tournament titles in six seasons (2007-14) as the Lobos head coach. In 2009, 2010 and 2013 he was named the Mountain West Coach of the Year. He posted a record of 155-52 at New Mexico and was 68-26 in conference play. Three of his New Mexico players; JR Giddens (2008), Darington Hobson (2010) and Kendal Williams (2013) were named Mountain West Player of the Year. The Lobos 30 wins in 2012 and 29 in 2013 are the two highest win totals in program history. The 2012 and 2013 teams secured No. 3 seeds in the NCAA Tournament, which tied New Mexico's record for highest-seeded team.

In 17 seasons he has led his teams to 20 or more wins, and thrice to 30 or more victories. His 2016-17 UCLA squad posted a 31-5 record with the 28 regular-season victories tying the Bruins' record for wins.

During his UCLA tenure he coached 11 NBA Draft picks, including seven first-rounders: Zach Lavine, Jordan Adams, and Kyle Anderson (2014), Kevon Looney (2015), Lonzo Ball and TJ Leaf (2017), and Aaron Holiday (2018). While at New Mexico, JR Giddens and Tony Snell were first-round NBA picks.

At Manchester College, Alford earned conference coach of the year honors three times. The 1994-95 team was inducted into the school's hall of fame and in 1999 Alford was inducted into the Manchester Hall of Fame.

As a college senior Alford led Indiana to the 1987 NCAA Championship. Playing his Hoosier career under legendary head coach Bob Knight, the 1983 Indiana Mr. Basketball was a two-time consensus NCAA All-American (1986-87), a three-time selection to the All-Big Ten First Team, and the Big Ten MVP in 1987. He ended his collegiate career as Indiana's all-time leading scorer, with 2,438 points, and ranks second in the Hoosier record book through the 2020-21 season.

At the 1984 Olympic Games in Los Angeles, Alford earned gold with the United States team coached by Knight, which was also the last United States' amateur team to win Olympic Gold.

Against France Aug. 3, 1984, Alford set the USA Basketball Olympic single-game record for field-goal percentage, going a perfect 8-for-8 from the field.

In 1997 he was inducted into the Indiana University Hall of Fame and in 2001 was one 15 players named to Indiana's All-Century team.

Following his career at Indiana he was selected 26th overall in 1987 NBA Draft by the Dallas Mavericks. He played four years from 1987-1991 in the NBA for Dallas and Golden State.

He is married to the former Tanya Frost. The couple has two sons Kory and Bryce and a daughter Kayla.

# **HEAD COACH STEVE ALFORD**

Collegiate Coach	ning Record			
College	Year	<b>Overall Record</b>	Conference Record/Finish	<u>Postseason</u>
Manchester	1991-92	4-16	3-11 (Heartland-T6th)	
Manchester	1992-93	20-8	7-5 (Heartland-T2nd)	NCAA III Trny - First Round (0-1)
Manchester	1993-94	23-4	10-2 (Heartland-1st)	NCAA III Trny - First Round (0-1)
Manchester	1994-95	31-1	12-0 (Heartland-1st)	NCAA III Trny - Runner-up (5-1)
Missouri State	1995-96	16-12	11-7 (Missouri Valley-4th)	
Missouri State	1996-97	24-9	12-6 (Missouri Valley-T2nd)	NIT First Round (0-1)
Missouri State	1997-98	16-16	11-7 (Missouri Valley-T3rd)	
Missouri State	1998-99	22-11	11-7 (Missouri Valley-T2nd)	NCAA Sweet 16 (2-1)
Iowa	1999-00	14-16	6-10 (Big Ten-T7th)	
Iowa	2000-01	23-12	7-9 (Big Ten-T6th/Big Ten Trny Cha	amps) NCAA Second Round (1-
1)				
Iowa	2001-02	19-16	5-11 (Big Ten-T8th)	NIT First Round (0-1)
Iowa	2002-03	17-14	7-9 (Big Ten-T8th)	NIT Second Round (2-1)
Iowa	2003-04	16-13	9-7 (Big Ten-4th)	NIT First Round (0-1)
Iowa	2004-05	21-12	7-9 (Big Ten-7th)	NCAA First Round (0-1)
Iowa	2005-06	25-9	11-5 (Big Ten-T2nd/Big Ten Trny C	hamps) NCAA First Round (0-1)
Iowa	2006-07	17-14	9-7 (Big Ten-4th)	
New Mexico	2007-08	24-9	11-5 (Mountain West-3rd)	NIT First Round (0-1)
New Mexico	2008-09	22-12	12-4 (Mountain West-T1st)	NIT Second Round (1-1)
New Mexico	2009-10	30-5	14-2 (Mountain West-1st)	NCAA Second Round (1-1)
New Mexico	2010-11	22-13	8-8 (Mountain West-5th)	NIT Second Round (1-1)
New Mexico	2011-12	28-7	10-4 (Mountain West-T1st/MW Trr	ny Champs) NCAA Second Round (1-
1)				
New Mexico	2012-13	29-6	13-3 (Mountain West-1st/MW Trny	y Champs) NCAA First Round (0-1)
UCLA	2013-14	28-9	12-6 (Pac-12-2nd/Pac-12 Trny Cha	amps)NCAA Sweet 16 (2-1)
UCLA	2014-15	22-14	11-7 (Pac-12-4th)	NCAA Sweet 16 (2-1)
UCLA	2015-16	15-17	6-12 (Pac-12-10th)	
UCLA	2016-17	31-5	15-3 (Pac-12-3rd)	NCAA Sweet 16 (2-1)
UCLA	2017-18	21-12	11-7 (Pac-12-T3rd)	NCAA First Round (0-1)
UCLA	2018	7-6	n/a	
Nevada	2019-20	19-12	12-6 (Mountain West -T2nd)	
Nevada	2020-21	16-10	10-7 (Mountain West - 5th)	
Nevada	2021-22	13-18	6-12 (Mountain West -8th)	
Nevada	2022-23	22-11	12-6 (Mountain West - 4th)	NCAA First Four (0-1)
Nevada	2023-24	26-8	13-5 (Mountain West - T2nd)	NCAA First Round (0-1)
Totals (33 years)	1991-Pres.	683-357	314-209	16 NCAA Tournaments (13 at Division
l level)				

### COACH STEVE ALFORD MAKES HISTORY WITH HIS 100TH WIN AT NEVADA

Coach Steve Alford has cemented his place in college basketball history by becoming one of only two Division I coaches to achieve 100 victories at four different schools. With a milestone win at Nevada, Alford joined the ranks of coaching legend Lefty Driesell, who previously accomplished this remarkable feat after securing the win over Santa Clara at home on Saturday November 16th, 2024. Alford's path to this achievement has been marked by consistent success, earning 100 wins at the University of Iowa, the University of New Mexico, UCLA, and now the University of Nevada.

The only other coach to achieve this distinction, Lefty Driesell, was a pioneer of college basketball. Driesell's legendary career saw him achieve 100 wins at Georgia State University, James Madison University, the University of Maryland, and Davidson College. Driesell is perhaps best remembered for his time at Maryland, where he transformed the program into a national powerhouse, recruiting iconic players and competing at the highest levels. Beyond his on-court achievements, Driesell left a lasting legacy by introducing Midnight Madness, a concept that became a staple of college basketball culture.

Driesell's career spanned nearly five decades, and his contributions to the sport were recognized with his induction into the Naismith Memorial Basketball Hall of Fame. Though known for his fiery demeanor and innovative coaching, Driesell's influence extended beyond wins and losses, as he mentored countless players and coaches who carried forward his lessons. Tragically, Driesell passed away last year, leaving behind a legacy of excellence and passion for the game that continues to inspire.

The parallels between Alford and Driesell highlight their shared dedication to building winning cultures and fostering competitive teams. While Alford continues to guide Nevada's basketball program, his latest milestone not only celebrates his individual achievements but also ties his name to the storied history of Lefty Driesell. Together, they exemplify the rare blend of longevity and success that defines the greatest

## **WINNINGEST ACTIVE DI COACHES**

Rank	Coach	Current School	Overall Record
1	John Calipari	Arkansas	856-261
2	Rick Barnes	Tennessee	809-415
3	Bill Self	Kansas	807-243
4	Kelvin Sampson	Houston	765-351
5	Dana Altman	Oregon	757-395
6	Jim Larranaga	Miami	742-500
7	Rick Pitino	St. John's	731-303
8	Mark Few	Gonzaga	719-143
9	Tom Izzo	Michigan State	708-295
10	Greg Kampe	Oakland	700-537
11	Steve Alford	Nevada	687-357
12	Bruce Pearl	Auburn	678-264
13	Leonard Hamilton	Florida State	645-491
14	Greg McDermott	Creighton	605-355

# **KOBE SANDERS**

Fifth Year | 6-9 | 207 | G | San Diego, Calif.



### 2024-25 SEASON HIGHS

27, vs. Sam Houston (11/4/24)
6, vs. Sam Houston (11/4/24)
11, vs. Sam Houston (11/4/24)
2, vs. Weber State (11/13/24)
3, vs. Sam Houston (11/4/24)
9 , vs. Washington (11/9/24)
10, vs. Washington (11/9/24)
6, vs. Sam Houston (11/4/24)
6, vs. Weber State (11/13/24)
1, vs. Sam Houston (11/4/24)
1, vs. Sam Houston (11/4/24)
36, vs. Washington (11/9/24)

Points	35, vs. UC Riverside (2/25/24)
2FG Made	10, vs. UC Riverside (2/25/24)
2FG Att.	15, vs. Denver (11/10/23)
3Pt. FG Made	5, vs. Long Beach St. (2/06/22)
3Pt. FG Att.	12. vs. CSUN (2/11/22)
FT Made	17. vs. CSUN (12/29/23)
FT Att.	17. vs. CSUN (12/29/23)
Rebounds	10, vs. Hawaii (1/28/24)
Assists	9. vs. Long Beach St. (1/05/24)

4, vs. Long Beach St. (1/05/24)

3, vs. Omaha (12/22/23)

43. vs. CSUN (2/11/22)

**CAREER HIGHS** 

Steals Blocks

Minutes

### **PLAYER NOTES**

Kobe Sanders is a 6'9" guard who transferred to Nevada for the 2024-2025 season from Cal Poly. Known for his versatility and size at the guard position, Sanders brings a solid offensive and defensive presence to the Wolf Pack. During his time at Cal Poly, Sanders showcased his ability to score, pass, and defend, averaging 19.6 points, 3.7 rebounds, and 3.2 assists per game during the 2023-2024 season.

### 2024-25 GAME-BY-GAME

. - --...- ----, ..---

				Tota	al	3-Point	ers	Free t	hrows	R	ebo	unds	;						
Opponent	Date	GS	MIN	FG-FGA	PCT	3FG-3FGA	PCT	FT-FTA	PCT	OFF [	DEF	тот	AVG	PF /	١,	TO BL	STL	PTS	AVG
Sam Houston	11/04/2024	*	33:52	9-14	.643	2-3	.667	7-8	.875	0	6	6	6.0	3	4	3 1	1	27	27.0
Washington	11/09/2024	*	36:13	5-16	.313	1-4	.250	9-10	.900	0	4	4	5.0	0	5	2; 1	1	20	23.5
Weber St.	11/13/2024	*	29:25	4-8	.500	2-2	1.000	1-2	.500	1	1	2	4.0	2	6	2: 0	1	11	19.3
Santa Clara	11/16/2024	*	30:00	3-6	.500	1-1	1.000	2-2	1.000	0	1	1	3.3	1	4	0 0	0	9	16.8
Totals		4	129:30	21-44	.477	6-10	.600	19-22	.864	1	12	13	3.3	6 1	9	7 2	3	67	16.8

## Sanders' Career Statistics

				Field G	oals	3-Poir	nt	F-Thro	ws		Rebo	unds							Scor	ing
EASON	TEAM	GP-GS	MIN/AVG	FG-FGA	FG%	3FG-3FGA	3FG%	FT-FTA	FT%	OFF	DEF	TOT /	٩VG	PF-FO	A	то	BLK	STL	PTS	AVG
020-21	CPO	20-8	321/16.0	30-80	.375	16-44	.364	7-15	.467	3	24	27	1.4	30-1	25	20	4	7	83	4.2
021-22	CPO	27-14	666/24.7	54-145	.372	30-90	.333	34-56	.607	17	50	67	2.5	78-3	51	47	7	18	172	6.4
:022-23	CPO	24-20	666/27.8	61-172	.355	21-78	.269	42-54	.778	12	65	77	3.2	73-3	53	50	8	28	185	7.7
023-24	CPO	29-29	975/33.6	178-388	.459	38-112	.339	174-199	.874	25	83	108	3.7	81-1	92	85	10	24	568	19.6

## XAVIER DuSELL Fifth Year | 6-5 | 200 | G | Scottsdale, Ariz.



### 2024-25 SEASON HIGHS

Points	17, vs. Weber State (11/13/24)
2FG Made	1, vs. Weber State (11/13/24)
2FG Att.	2, vs. Sam Houston (11/4/24)
3Pt. FG Made	5 , vs. Weber State (11/13/24)
3Pt. FG Att.	10, vs. Santa Clara (11/16/24)
FT Made	1, vs. Sam Houston (11/4/24)
FT Att.	4, vs. Sam Houston (11/4/24)
Rebounds	2, vs. Weber State (11/13/24)
Assists	3, vs. Santa Clara (11/16/24)
Steals	1, vs. Weber State (11/13/24)
Blocks	0,, vs. Weber State (11/13/24)
Minutes	25, vs. Santa Clara (11/16/24)

CAREER I	HIGHS
Points	29, vs. Air Force (02/10/24)
2Pt. FG Made	4, vs. New Mexico (2/17/21)
2Pt. FG Att.	6, vs. New Mexico (3/7/24)
<b>3Pt. FG Made</b>	7, vs. Air Force (2/10/24)
3Pt. FG Att.	13, vs. Fresno State (3/05/22)
FT Made	6, vs. Air Force (2/10/24)
FT Att.	6, vs. Air Force (2/10/24)
Rebounds	6, vs. San Diego State St. (3/11/2)
Assists	6, vs. Hashtings College(11/27/21)
Steals	3, vs. Arizona (12/09/21)
Blocks	1, vs. Utah Valley (12/12/21)
Minutes	44, vs. Washington (12/19/21)

### **PLAYER NOTES**

Xavier DuSell is a 6'5" guard who transferred to Nevada for the 2024-2025 season from Fresno State. Known for his strong perimeter shooting and defensive versatility, DuSell adds depth and experience to Nevada's backcourt. Before transferring, DuSell played key roles at Fresno State, where he contributed both as a scorer and defender. His college career has been marked by solid shooting percentages from three-point range and his ability to guard multiple positions. DuSell's experience and skills will be crucial for Nevada in the upcoming season.

### 2024-25 GAME-BY-GAME

				Tota	al	3-Point	ers	Free throws		Rebounds										
Opponent	Date	GS	MIN	FG-FGA	PCT	3FG-3FGA	PCT	FT-FTA	PCT	0FF	DEF	TOT	AVG	PF	A	TO	BLK	STL	PTS	AVG
Sam Houston	11/04/2024	*	25:49	2-5	.400	2-3	.667	1-4	.250	2	0	2	2.0	0	0	0	0	0	7	7.0
Washington	11/09/2024	*	23:04	0-6	.000	0-2	.000	0-0	.000	2	1	3	2.5	3	0	0	0	0	0	3.5
Weber St.	11/13/2024	*	24:59	6-9	.667	5-7	.714	0-0	.000	0	2	2	2.3	2	2	0	0	1	17	8.0
Santa Clara	11/16/2024	*	24:54	4-11	.364	3-10	.300	0-0	.000	0	2	2	2.3	2	3	0	0	0	11	8.8
Totals		4	98:46	12-31	.387	10-22	.455	1-4	.250	4	5	9	2.3	7	5	0	0	1	35	8.8

DuSell'	s Care	er Sta	atistics																	
				Field G	oals	3-Point		F-Throws		Rebounds						Scoring				
SEASON	TEAM	GP-GS	MIN/AVG	FG-FGA	FG%	3FG-3FGA	3FG%	FT-FTA	FT%	OFF	DEF	TOT	AVG	PF-FO	A	TO	BLK	STL	PTS	AVG
2020-21	UW	25-11	600/24.0	82-165	.497	57-125	.456	21-30	.700	5	43	48	1.9	59-1	22	21	0	9	242	9.7
2021-22	UW	30-20	840/28.0	74-208	.356	54-165	.327	23-30	.767	4	66	70	2.3	81-1	30	27	3	14	225	7.5
2022-23	UW	31-20	807/26.0	82-206	.398	62-147	.422	21-30	.700	8	72	80	2.6	68-4	17	19	2	21	247	8.0
2023-24	Fresno	33-33	1063/32.2	124-293	.423	88-223	.395	43-52	.827	3	67	70	2.1	54-0	17	23	4	19	379	11.5

## TRÉ COLEMAN Fifth Year | 6-7 | 225 | F | Jeffersonville, Ind.



### 2024-25 SEASON HIGHS

Points	21, vs. Santa Clara (11/16/24)
2FG Made	3, vs. Santa Clara (11/16/24)
2FG Att.	4, vs. Weber State (11/13/24)
3Pt. FG Made	3, vs. Santa Clara (11/16/24)
3Pt. FG Att.	6, vs. Sam Houston (11/4/24)
FT Made	6 , vs. Santa Clara (11/16/24)
FT Att.	9 , vs. Santa Clara (11/16/24)
Rebounds	4, vs. Washington (11/9/24)
Assists	8, vs. Sam Houston (11/4/24)
Steals	3 , vs. Sam Houston (11/4/24)
Blocks	0, vs. Sam Houston (11/4/24)
Minutes	32, vs. Sam Houston (11/4/24)

### **CAREER HIGHS**

Points	23, vs. Wyoming (1/21/24)
2FG Made	5, vs. UNLV (2/02/22)
2FG Att.	8, vs. Washington (11/13/23)
3Pt. FG Made	4, vs. Utah State (2/28/21)
3Pt. FG Att.	8, vs. Wyoming (1/21/24)
FT Made	8, vs. New Mexico (12/31/20)
FT Att.	8, vs. New Mexico (12/31/20)
Rebounds	9, vs. Washington (11/13/23)
Assists	9, vs. New Mexico (1/24/23)
Steals	5, vs. Fresno State (2/25/23)
Blocks	4, vs. Fresno State (3/02/24)
Minutes	42, vs. Kansas State (11/23/22)

### **PLAYER NOTES**

A 6'7" forward from Jeffersonville, Indiana, who played for the Nevada Wolf Pack during the 2023-2024 season. Coleman is known for his defensive skills and versatility on the court, often tasked with guarding the opponent's best player. During the 2023-2024 season, he was named to the All-Mountain West Defensive Team for the second consecutive year, reflecting his impact on the defensive end. Coleman averaged 8.5 points, 3.8 rebounds, 2.8 assists, and 1.3 steals per game. He shot 45.6% from the field, 37.0% from three-point range, and 71.2% from the free-throw line.

### 2024-25 GAME-BY-GAME

				Tota	al	3-Point	ers	Free th	irows		Rebo	unds	;						
Opponent	Date	GS	MIN	FG-FGA	PCT	3FG-3FGA	PCT	FT-FTA	PCT	OFF	DEF	тот	AVG	PF /	ΔŢ	O BLK	STL	PTS	AVG
Sam Houston	11/04/2024	*	32:33	3-10	.300	2-6	.333	5-6	.833	1	2	3	3.0	2	8	1 0	3	13	13.0
Washington	11/09/2024	*	31:37	3-8	.375	1-2	.500	3-4	.750	2	2	4	3.5	2	0	1 0	1	10	11.5
Weber St.	11/13/2024	*	26:28	2-4	.500	0-2	.000	2-2	1.000	0	0	0	2.3	2:	6:	1 0	1	6	9.7
Santa Clara	11/16/2024	*	30:45	6-7	.857	3-3	1.000	6-9	.667	0	1	1	2.0	1	4	2 0	0	21	12.5
Totals		4	121:23	14-29	.483	6-13	.462	16-21	.762	3	5	8	2.0	7 1	8	5 0	5	50	12.5

Colen	nan's	Caree	r Statis	tics																
				Field G	oals	3-Poir	nt	F-Thro	ws		Rebo	unds							Sco	ring
SEASON	TEAM	GP-GS	MIN/AVG	FG-FGA	FG%	3FG-3FGA	3FG%	FT-FTA	FT%	OFF	DEF	TOT	AVG	PF-FO	Α	TO	BLK	STL	PTS	AVG
2020-21	Nevada	26-22	674/25.9	45-108	.417	26-72	.361	27-42	.643	17	61	78	3.0	59-0	46	31	9	21	143	5.5
2021-22	Nevada	31-22	870/28.1	50-149	.336	18-70	.257	30-41	.732	20	70	90	2.9	68-4	35	31	11	33	148	4.8
2022-23	Nevada	33-33	1009/30.6	72-161	.447	29-81	.358	34-50	.680	21	81	102	3.1	75-2	86	27	31	34	207	6.3
2023-24	Nevada	34-33	1031/30.3	104-228	.456	40-108	.370	42-59	.712	32	96	128	3.8	62-1	94	47	22	44	290	8.5

# **NICK DAVIDSON**

RS Junior | 6-10 | 238 | F | Mission Viejo, Calif.



### 2024-25 SEASON HIGHS

Points	26, vs. Sam Houston (11/4/24)
2FG Made	5, vs. Sam Houston (11/4/24)
2FG Att.	5, vs. Sam Houston (11/4/24)
3Pt. FG Made	3 , vs. Weber State (11/13/24)
3Pt. FG Att.	5, vs. Sam Houston (11/4/24)
FT Made	6 , vs. Santa Clara (11/16/24)
FT Att.	10, vs. Santa Clara (11/16/24)
Rebounds	10, vs. Sam Houston (11/4/24)
Assists	4, vs. Weber State (11/13/24)
Steals	3, vs. Sam Houston (11/4/24)
Blocks	2, vs. Sam Houston (11/4/24)
Minutes	38, vs. Sam Houston (11/4/24)

CAREER I	HIGHS
Points	26, vs. Sam Houston (11/4/24)
2FG Made	8, vs. New Mexico (2/14/24)
2FG Att.	11, vs. New Mexico (2/14/24)
3Pt. FG Made	3, vs. Sam Houston St. (11/29/22)
3Pt. FG Att.	5, vs. Dayton (3/21/24)
FT Made	8, vs. Air Force (2/4/23)
FT Att.	9, vs. Sam Houston (11/4/24)
Rebounds	16, vs. Temple (12/21/23)
Assists	4, vs. Weber State (11/13/24)
Steals	3, vs. Sam Houston (11/4/24)
Blocks	3, vs. Weber State (12/14/23)
Minutes	38, vs. Sam Houston (11/4/24)

### **PLAYER NOTES**

Nick Davidson is a 6'10" forward for the Nevada Wolf Pack. During the 2023-2024 season, Davidson earned Third Team All-Mountain West honors, playing in and starting all 34 games. He averaged 12.2 points, 7.3 rebounds, and 1.4 assists per game. Davidson shot an impressive 54.5% from the field, though his three-point shooting percentage was 29.2%, and he made 75.7% of his free throws. His contributions were crucial to Nevada's success, and he was recognized for his standout performances with Mountain West Player of the Week honors during the season. Originally from Mission Viejo, California, Davidson is known for his scoring ability and rebounding presence in the frontcourt.

### **2024-25 GAME-BY-GAME**

				Tota	al	3-Point	ers	Free th	rows		Rebo	und	5							
Opponent	Date	GS	MIN	FG-FGA	PCT	3FG-3FGA	PCT	FT-FTA	PCT	OFF	DEF	TOT	AVG	PF	Α	то	BLK	STL F	τs	AVG
Sam Houston	11/04/2024	*	37:54	8-10	.800	3-5	.600	7-9	.778	2	8	10	10.0	2	3	3	2	2	26	26.0
Washington	11/09/2024	*	38:08	5-9	.556	1-1	1.000	3-4	.750	0	9	9	9.5	2	1	0	1	0	14	20.0
Weber St.	11/13/2024	*	26:44	3-4	.750	3-3	1.000	5-7	.714	0	5	5	8.0	3	4	1	0	1	14	18.0
Santa Clara	11/16/2024	*	28:50	5-7	.714	2-2	1.000	6-10	.600	3	5	8	8.0	0	3	2	1	1	18	18.0
Totals		4	131:36	21-30	.700	9-11	.818	21-30	.700	5	27	32	8.0	7	11	6	4	4	72	18.0

Davids	son's	Care	er Statis	stics																	
				Field G	oals	3-Poir	nt	F-Thro	W5		Rebo	unds							Scoring		
SEASON	TEAM	GP-GS	MIN/AVG	FG-FGA	FG%	3FG-3FGA	3FG%	FT-FTA	FT%	OFF	DEF	TOT	AVG	PF-FO	A	TO	BLK	STL	PTS	AVG	
2022-23	Nevada	33-0	579/17.6	68-154	.442	24-67	.358	69-86	.802	49	85	134	4.1	84-3	14	27	16	14	229	6.9	
2023-24	Nevada	34-34	985/29.0	151-277	.545	26-89	.292	87-115	.757	62	186	248	7.3	85-1	46	43	24	25	415	12.2	

# BRANDON LOVE Senior | 6-10 | 230 | F | Houston, Texas





### 2024-25 SEASON HIGHS

Points	15, vs. Santa Clara (11/16/24))
2FG Made	5 , vs. Santa Clara (11/16/24)
2FG Att.	5 , vs. Santa Clara (11/16/24)
3Pt. FG Made	0 , vs. Sam Houston (11//24)
3Pt. FG Att.	0, vs. Sam Houston (11/4/24)
FT Made	5, vs. Santa Clara (11/16/24)
FT Att.	7 , vs. Santa Clara (11/16/24)
Rebounds	8 , vs. Santa Clara (11/16/24)
Assists	1 , vs. Weber State (11/13/24)
Steals	2 , vs. Washington (11/9/24)
Blocks	3, vs. Weber State (11/13/24)
Minutes	26, vs. Santa Clara (11/16/24)

### CAREER HIGHS

CRILLELI I	HOHO
Points	23, vs. Marshall (1/06/24)
2 Pt. FG Made	11, vs. Marshall (1/06/24)
2 Pt. FG Att.	13, vs. Texas (11/30/23)
3Pt. FG Made	0
3Pt. FG Att.	1, vs. Texas (12/1/23)
FT Made	7, vs. South Alabama (2/16/24)
FT Att.	13, vs. UTSA (11/18/23)
Rebounds	14, vs. UTSA (11/18/23)
Assists	2, vs. Georgia Southern (2/24/24)
Steals	3, vs. LeTourneau (11/25/21)
Blocks	5,, vs. Oklahoma(11/15/23)
Minutes	32, vs. Southern Utah (11/22/23)

### **PLAYER NOTES**

Brandon Love is a 6'10" forward/center who transferred to the Nevada Wolf Pack for the 2024-2025 season from Texas State. During the 2023-2024 season at Texas State, Love started all 34 games and averaged 10.4 points, 5.4 rebounds, and 1.4 blocks per game. He shot 54.9% from the field, making him an efficient scorer inside the paint, and added defensive value with his shot-blocking abilities. Love's physical presence and experience will bolster Nevada's frontcourt as they aim for success in the upcoming season.

### **2024-25 GAME-BY-GAME**

				To	tal	3-Point	ers	Free th	rows		Rebo	unds	,							
Opponent	Date	GS	MIN	FG-FGA	PCT	3FG-3FGA	PCT	FT-FTA	PCT	OFF	DEF	TOT	AVG	PF	A	TO E	LK	STL	PTS	AVG
Sam Houston	11/04/2024	*	21:20	3-4	.750	0-0	.000	0-2	.000	3	2	5	5.0	2	0	1	2	1	6	6.0
Washington	11/09/2024	*	21:24	1-1	1.000	0-0	.000	1-5	.200	1	2	3	4.0	3	1	3	1	2	3	4.5
Weber St.	11/13/2024		20:20	3-4	.750	0-0	.000	2-6	.333	1	3	4	4.0	5	1	0	3	1	8	5.7
Santa Clara	11/16/2024	*	25:44	5-5	1.000	0-0	.000	5-7	.714	2	6	8	5.0	3	0	2	2	0	15	8.0
Totals		3	88:48	12-14	.857	0-0	.000	8-20	.400	7	13	20	5.0	13	2	6	8	4	32	8.0

## Love's Career Statistics

				Field G	oals	3-Poi	nt	F-Thre	ows	Rebo	unds				Scoring			
SEASON	TEAM	GP-GS	MIN/AVG	FG-FGA	FG%	3FG-3FGA	3FG%	FT-FTA	FT%	OFF DEF	TOT AV	G PF-FO	Α	то	BLK	STL	PTS	AVG
2021-22	TXST	17-0	107/6.3	10-21	.476	0-0	.000	3-7	.429	4 10	14 0	8 16-0	2	4	11	8	23	1.4
2022-23	TXST	34-7	404/11.9	58-108	.537	0-0	.000	16-44	.364	21 40	61 1	8 58-1	9	20	27	20	132	3.9
2023-24	TXST	34-34	859/25.3	141-257	.549	0-0	.000	70-132	.530	82 102	184 5	4 111-3	26	69	49	25	352	10.4

# **K.J. HYMES**Seventh Year | 6-10 | 225 | F | Phoenix, Ariz.



### 2024-25 SEASON HIGHS

Points	7 , vs. Weber State (11/13/24)
2FG Made	2, vs. Weber State (11/13/24)
2FG Att.	3 , vs. Weber State (11/13/24)
3Pt. FG Made	0, vs. Sam Houston (11/4/24)
3Pt. FG Att.	0, vs. Sam Houston (11/4/24)
FT Made	3 , vs. Weber State (11/13/24)
FT Att.	5 , vs. Weber State (11/13/24)
Rebounds	6 , vs. Weber State (11/13/24)
Assists	0, vs. Sam Houston (11/4/24)
Steals	1, vs. Washington (11/9/24)
Blocks	0, vs. Sam Houston (11/4/24)
Minutes	16, vs. Weber State (11/13/24)

## CAREER HIGHS

Points	17, vs. Boise State (02/5/21)
2 Pt. FG Made	7, vs. Boise State (02/5/21)
2 Pt. FG Att.	9, vs. Utah State (2/26/21)
<b>3Pt. FG Made</b>	2, vs. UNLV (2/19/20)
3Pt. FG Att.	3, vs. Pacific (11/30/20)
FT Made	9, vs. Montana (11/30/23)
FT Att.	12, vs. Montana (11/30/23)
Rebounds	8, vs. Santa Clara (12/4/19)
Assists	3, vs. San Diego State (2/29/20)
Steals	2, vs. UNLV (01/31/21)
Blocks	5, vs. Utah Tech (11/8/22)
Minutes	24, vs. Utah State (2/26/21)

### **PLAYER NOTES**

K.J. Hymes is a 6'10" forward for the Nevada Wolf Pack, known for his size and defensive presence. Throughout his career at Nevada, Hymes has been a key contributor in blocking shots and rebounding. As of the 2023-2024 season, he has averaged 4.4 points, 3.2 rebounds, and 1.1 blocks per game over his collegiate career. Hymes' length and athleticism make him a valuable rim protector, and he continues to play an important role in Nevada's rotation as they compete in the Mountain West.

### 2024-25 GAME-BY-GAME

				Tota	ı	3-Point	ers	Free t	hrows		Rebo	und	S							
Opponent	Date	GS	MIN	FG-FGA	PCT	3FG-3FGA	PCT	FT-FTA	PCT	0FF	DEF	TOT	AVG	PF	A ·	TO	BLK S	TL F	TS	AVG
Sam Houston	11/04/2024		09:19	0-0	.000	0-0	.000	0-0	.000	1	1	2	2.0	3	0	2	0	0	0	0.0
Washington	11/09/2024		11:50	2-3	.667	0-0	.000	1-2	.500	3	2	5	3.5	1	0	0	0	2	5	2.5
Weber St.	11/13/2024	*	16:59	2-3	.667	0-0	.000	3-5	.600	2	4	6	4.3	5	0	0	0 !	0	7	4.0
Santa Clara	11/16/2024		08:26	0-0	.000	0-0	.000	2-2	1.000	0	1	1	3.5	5	0	0	0 :	0	2	3.5
Totals		1	46:34	4-6	.667	0-0	.000	6-9	.667	6	8	14	3.5	14	0	2	0	2	14	3.5

### **Hymes' Career Statistics**

	Field Goals						3-Point F-Throws			Rebounds									Scoring	
SEASON	TEAM	GP-GS	MIN/AVG	FG-FGA	FG%	3FG-3FGA	3FG%	FT-FTA	FT%	OFF	DEF	TOT	AVG	PF-FO	A	TO	BLK	STL	PTS	AVG
2019-20	Nevada	31-1	430/13.9	41-77	.532	2-6	.333	43-67	.642	39	57	96	3.1	101-4	15	35	31	6	127	4.1
2020-21	Nevada	26-5	414/15.9	59-113	.522	7-20	.350	42-61	.689	22	66	88	3.4	86-7	12	30	24	6	167	6.4
2021-22	Nevada	22-0	257/11.7	22-43	.512	0-6	.000	25-45	.556	15	36	51	2.3	45-2	4	12	8	4	69	3.1
2022-23	Nevada	4-1	65/16.4	12-18	.667	2-2	1.000	10-19	.526	7	11	18	4.5	12-0	2	2	12	1	36	9.0
2023-24	Nevada	32-31	506/15.8	59-97	.608	0-1	.000	64-118	.542	35	60	95	3.0	85-4	11	28	27	6	182	5.7

DANIEL FOSTER
Fifth Year | 6-6 | 215 | G | Melbourne, Australia



### 2024-25 SEASON HIGHS

6, vs. Sam Houston (11/4/24)
1, vs. Sam Houston (11/4/24)
1, vs. Sam Houston (11/4/24)
0, vs. Sam Houston (11/4/24)
1, vs. Sam Houston (11/4/24)
1, vs. Sam Houston (11/4/24)
0, vs. Sam Houston (11/4/24)
0, vs. Sam Houston (11/4/24)
6, vs. Sam Houston (11/4/24)

110110
14, vs. Portland (11/19/23)
3, vs. William Jessup (11/16/22)
4, vs. Colorado State (02/09/22)
2, vs. Portland (11/19/23)
3, vs. Wyoming (01/24/21)
8, vs. Air Force (01/14/22)
10, vs. Air Force (01/14/22)
10, vs. San José State (02/23/24)
6, vs. New Mexico (02/08/23)
2, vs. Wyoming (02/27/22)

2, vs. Temple (12/21/23) 31, vs. UNLV (02/02/22)

CAREER HIGHS

Blocks

Minutes

### **PLAYER NOTES**

A 6'6" guard/forward from Australia, Foster is recognized for his defensive versatility and high basketball IQ. He's capable of guarding multiple positions, which gives Nevada flexibility on the defensive end. Offensively, Foster can drive to the basket and facilitate for his teammates, providing a steady presence on both ends of the court.

### 2024-25 GAME-BY-GAME

			Tot	al	3-Point	ers	Free th	rows	F	lebou	nds						
Opponent	Date GS	MIN	FG-FGA	PCT	3FG-3FGA	PCT	FT-FTA	PCT	0FF	DEF <sub>.</sub> T	OT AVG	PF A	TO	BLK S	TL P	TS A	VG
Sam Houston	11/04/2024	05:40	1-1	1.000	0-0	.000	0-0	.000	0	1	1 1.0	3 1	1	0	0	2 :	2.0
Totals	0	05:40	1-1	1.000	0-0	.000	0-0	.000	0	1	1 1.0	3 1	1	0	0	2 7	2.0

### **Foster's Career Statistics**

																		- 1		
SEASON	TEAM	GP-GS	MIN/AVG	FG-FGA	FG%	3FG-3FGA	3FG%	FT-FTA	FT%	OFF	DEF	TOT	AVG	PF-FO	Α	то	BLK	STL	PTS	AVG
2020-21	Nevada	11-8	258/23.5	18-37	.486	5-11	.455	6-12	.500	7	27	34	3.1	38-4	15	18	2	6	47	4.3
2021-22	Nevada	31-4	613/19.8	19-62	.306	6-28	.214	33-44	.750	33	54	87	2.8	78-3	44	38	5	20	77	2.5
2022-23	Nevada	24-3	331/13.8	15-31	.484	1-6	.167	6-12	.500	15	30	45	1.9	37-0	25	15	4	11	37	1.5
2023-24	Nevada	34-4	771/22.7	48-97	.495	11-31	.355	39-55	.709	43	111	154	4.5	70-1	51	27	14	27	146	4.3

 $\mathbb{C}$ 

# CHUCK BAILEY III Sophomore | 6-4 | 220 | G | Detroit, Mich.



### 2024-25 SEASON HIGHS

Points	7, vs. Weber State (11/13/24)
2FG Made	2, vs. Weber State (11/13/24)
2FG Att.	4 , vs. Weber State (11/13/24)
3Pt. FG Made	2 , vs. Weber State (11/13/24)
3Pt. FG Att.	2, vs. Weber State (11/13/24)
FT Made	0, vs. Sam Houston (11/4/24)
FT Att.	0, vs. Sam Houston (11/4/24)
Rebounds	4, vs. Santa Clara (11/16/24)
Assists	1, vs. Washington (11/9/24)
Steals	1 , vs. Weber State (11/13/24)
Blocks	1 , vs. Weber State (11/13/24)
Minutes	15, vs. Weber State (11/13/24)

CAREER I	HIGHS
Points	27, vs. Missouri State (11/30/23)
2FG Made	8, vs. Missouri State (11/30/23)
2FG Att.	11, vs. Missouri State (11/30/23)
<b>3Pt. FG Made</b>	3, vs. Bellarmine (12/16/23)
3Pt. FG Att.	6, vs. Missouri State (11/30/23)
FT Made	10, vs. Bradley (01/11/24)
FT Att.	13, vs. Bradley (01/11/24)
Rebounds	6, vs. Tennessee Martin (12/19/23)
Assists	3, vs. Valparasio (01/18/24)
Steals	2, vs. Illinois-Chicago (2/01/24)
Blocks	1, vs. BYU (12/06/23)
Minutes	25, vs. Seattle (03/25/24)

### **PLAYER NOTES**

Chuck Bailey III is a 6'4", 220-pound guard who transferred to the University of Nevada, Reno basketball team for the 2024-25 season. Prior to joining Nevada, he played at the University of Evansville, where he averaged 8.4 points and 2.6 rebounds per game as a freshman. Bailey was a key contributor, appearing in 34 games during his time at Evansville. Known for his athleticism and versatility, he plays multiple positions in the backcourt. Before college, Bailey was highly rated as a high school player and is expected to add depth and scoring ability to the Wolf Pack's lineup.

### 2024-25 GAME-BY-GAME

Opponent	Date	65	MIN	FG-FGA	PCI	3FG-3FGA	PCT	FI-FIA	PCI	OFF DI	EF IO	I AVG	PF A IO	RTK:2	ILP	IS AVG
Sam Houston	11/04/2024		06:39	1-3	.333	0-2	.000	0-0	.000	0	0	0.0	0 0 0	0	0	2 2.0
Washington	11/09/2024		05:41	0-3	.000	0-0	.000	0-0	.000	0	1	0.5	1 1 0	0	0	0 1.0
Weber St.	11/13/2024		15:21	3-6	.500	1-2	.500	0-0	.000	0	3	3 1.3	1 0 0	1	1	7 3.0
Santa Clara	11/16/2024		13:31	2-2	1.000	0-0	.000	0-0	.000	1	3 4	4 2.0	2 1 1	0	0	4 3.3
Totals		0	41:12	6-14	.429	1-4	.250	0-0	.000	1	7	2.0	4 2 1	1	1	13 3.3

#### **Bailey III's Career Statistics** GP-GS MIN/AVG FG-FGA FG% 3FG-3FGA 3FG% FT-FTA FT% OFF DEF TOT AVG PF-FO A **SEASON TEAM** TO BLK STL PTS AVG 34-1 19-54 2023-24 **Evans** 628/18.5 101-247 .409 .352 65-80 .813 16 90 2.6 50-0 27 10 286 8.4

# TYLER ROLISON Sophomore | 6-0 | 186 | PG | Los Angeles, Calif.



### 2024-25 SEASON HIGHS

Points	9, vs. Washington (11/9/24)
FG Made	2 , vs. Santa Clara (11/16/24)
FG Att.	6 , vs. Santa Clara (11/16/24)
3Pt. FG Made	1, vs. Washington (11/9/24)
3Pt. FG Att.	3, vs. Sam Houston (11/4/24)
FT Made	1 , vs. Santa Clara(11/16/24)
FT Att.	2, vs. Sam Houston (11/4/24)
Rebounds	3 , vs. Washington (11/9/24)
Assists	2 , vs. Santa Clara (11/16/24)
Steals	1, vs. Washington (11/9/24)
Blocks	0, vs. Sam Houston (11/4/24)
Minutes	23, vs. Washington (11/9/24)

CAREER I	HIGHS
Points	12, vs.San José State (2/03/24)
2FG Made	3, vs. Pacific (11/16/23)
2FG Att.	8, vs. Pacific (11/16/23)
3Pt. FG Made	3, vs. Drake (12/10/23)
3Pt. FG Att.	4, vs. Drake (12/10/23)
FT Made	6, vs. Colorado State (03/15/24)
FT Att.	8, vs.San José State (2/03/24)
Rebounds	6, vs. Drake (12/10/23)
Assists	5, vs. Weber State (12/14/23)
Steals	2, vs. Wyoming (2/21/24)
Blocks	1, vs. Hawaii (12/18/23)
Minutes	24, vs. Pacific (11/16/23)

### **PLAYER NOTES**

Highly skilled and athletic point guard who provides an extra burst of speed and explosion every time he steps on the court ... As a freshman during the 2023-2024 season, Tyler Rolison appeared in 31 games for Nevada, averaging 4.0 points, 1.5 rebounds, and 1.4 assists per game. He shot 36.8% from the field, 36.8% from three-point range, and 78.0% from the free-throw line. His season highlights included a career-high 12 points against San Jose State and grabbing a career-high 6 rebounds against Drake. Rolison also set a personal best with 5 assists in a win over Weber

2024-25 GAME-BY-GAME																			
				Tota	al	3-Point	ers	Free t	hrows		Rebo	unds	5						
Opponent	Date	GS	MIN	FG-FGA	PCT	3FG-3FGA	PCT	FT-FTA	PCT	OFF	DEF	TOT	AVG	PF	A.	ΓO I	BLK S1	L PT	AVG
Sam Houston	11/04/2024		15:53	2-5	.400	1-3	.333	1-2	.500	0	1	1	1.0	2	0	1	0:	1 6	6.0
Washington	11/09/2024		23:25	4-6	.667	1-1	1.000	0-0	.000	1	2	3	2.0	3	0	2	0	1 9	7.5
Weber St.	11/13/2024		17:42	0-2	.000	0-1	.000	0-0	.000	0	3	3	2.3	3	3	0	0 ;	1 (	5.0
Santa Clara	11/16/2024		19:23	2-6	.333	0-0	.000	1-1	1.000	1	1	2	2.3	2	2	3	0	0 5	5.0
Totals		0	76:23	8-19	.421	2-5	.400	2-3	.667	2	7	9	2.3	10	5	6	0 :	3 20	5.0

### **Rolison's Career Statistics**

					Field G	ioals	3-Poir	nt	F-Thr	ows	ı	Rebo	unds	5						Scor	ring
5	SEASON	TEAM	GP-GS	MIN/AVG	FG-FGA	FG%	3FG-3FGA	3FG%	FT-FTA	FT%	OFF	DEF	тот	AVG	PF-FO	Α	то	BLK	STL	PTS	AVG
	2023-24	Nevada	33-0	422/12.8	36-100	.360	16-42	.381	39-50	.780	5	45	50	1.5	52-0	50	24	1	21	127	3.8

# JUSTIN McBRIDE

Sophomore | 6-7 | 238 | F | Plano, Texas



### 2024-25 SEASON HIGHS

Points	16 , vs. Weber State (11/13/24)
2FG Made	4, vs. Weber State (11/9/24)
2FG Att.	6 , vs. Weber State(11/13/24)
3Pt. FG Made	1, vs. Weber State (11/13/24)
3Pt. FG Att.	3, vs. Weber State (11/13/24)
FT Made	5 , vs. Weber State (11/13/24)
FT Att.	6 , vs. Weber State (11/13/24)
Rebounds	7 , vs. Santa Clara (11/16/24)
Assists	1 , vs. Weber State (11/13/24)
Steals	1, vs. Sam Houston (11/4/24)
Blocks	1, vs. Santa Clara (11/16/24)
Minutes	20, vs. Weber State (11/13/24)

### CAREER HIGHS

Points	16, vs. Weber State (11/13/24)
2 Pt. FG Made	3, vs. Chicago State (01/3/24)
2 Pt. FG Att.	7, vs. Sam Houston (11/12/23)
3Pt. FG Made	2, vs. Sam Houston (11/12/23)
3Pt. FG Att.	4, vs. Sam Houston (11/12/23)
FT Made	5 , vs. Weber State (11/13/24)
FT Att.	6 , vs. Weber State (11/13/24)
Rebounds	7, vs. Santa Clara (11/16/24)
Assists	1, vs. UCF (3/12/24)
Steals	1, vs. South Carolina St (12/31/23)
Blocks	1, vs. Texas Tech (3/05/24)
Minutes	20, vs. Weber State (11/13/24)

### **PLAYER NOTES**

Justin McBride is a 6'7", 238-pound forward who transferred to Nevada for the 2024-2025 season from Oklahoma State. Known for his size, athleticism, and versatility, McBride provides a strong presence in the frontcourt. During the 2023-2024 season at Oklahoma State, McBride appeared in 24 games, averaging 2.5 points and 1.5 rebounds per game. He shot 52.1% from the field, demonstrating efficiency around the rim. McBride's ability to play both inside and outside will be a key addition to Nevada's rotation as they look to bolster their frontcourt.

### **2024-25 GAME-BY-GAME**

						3-Point	Free th	F	Rebou									
Opponent	Date	GS	MIN	FG-FGA	PCT	3FG-3FGA	PCT	FT-FTA	PCT	OFF	DEF T	OT AVG	PF A	TO E	BLK	STL F	'TS A	٩VG
Sam Houston	11/04/2024		11:01	1-1	1.000	0-0	.000	0-0	.000	1	3	4 4.0	3 1	0	0	1	2	2.0
Washington	11/09/2024		08:38	1-3	.333	0-0	.000	0-0	.000	1	2	3 3.5	2 0	2	0	0	2	2.0
Weber St.	11/13/2024		20:25	5-9	.556	1-3	.333	5-6	.833	1	2	3 3.3	1 1	0	1	0	16	6.7
Santa Clara	11/16/2024		16:30	0-3	.000	0-2	.000	0-0	.000	0	7	7 4.3	0   1	0	1	0	0	5.0
Totals		0	56:35	7-16	.438	1-5	.200	5-6	.833	3	14	17 4.3	6 3	2	2	1	20	5.0

### **McBride's Career Statistics**

		Field G	oals	3-Poir	nt	F-Thr	ows	F	Rebo	unds	5						Sco	ring		
SEASON	TEAM	GP-GS	MIN/AVG	FG-FGA	FG%	3FG-3FGA	3FG%	FT-FTA	FT%	OFF	DEF	тот	AVG	PF-FO	A	TO	BLK	STL	PTS	AVG
2023-24	OSU	24-0	154/6.4	25-48	.521	6-21	.286	4-19	.211	13	23	36	1.5	21-0	2	10	3	4	60	2.5

## AMIRE ROBINSON Sophomore | 6-3 | 196 | G | Akron, Ohio



### 2024-25 SEASON HIGHS

Points	0, vs. Sam Houston (11/4/24)
FG Made	0, vs. Sam Houston (11/4/24)
FG Att.	0, vs. Sam Houston (11/4/24)
3Pt. FG Made	0, vs. Sam Houston (11/4/24)
3Pt. FG Att.	0, vs. Sam Houston (11/4/24)
FT Made	0, vs. Sam Houston (11/4/24)
FT Att.	0 , vs. Sam Houston (11/4/24)
Rebounds	0 , vs. Sam Houston (11/4/24)
Assists	0, vs. Sam Houston (11/4/24)
Steals	0 , vs. Sam Houston (11/4/24)
Blocks	0 , vs. Sam Houston (11/4/24)
Minutes	0, vs. Sam Houston (11/4/24)

### **PLAYER NOTES**

Amire Robinson is a 6'4" guard from Akron, Ohio, playing for the Nevada Wolf Pack. As a freshman during the 2023-2024 season, Robinson appeared in 13 games off the bench. He averaged 0.5 points and 0.5 rebounds per game in limited minutes. Despite the small statistical output, Robinson's potential lies in his athleticism and ability to develop into a key contributor for Nevada in future seasons. His background includes a strong high school career at John R. Buchtel Community Learning Center in Akron, where he was known for his versatility as a combo guard.

### **2024-25 GAME-BY-GAME**

### CAREER HIGHS

CALALMENT	
Points	2, vs. Pacific (11/16/23)
2FG Made	1, vs. Pacific (11/16/23)
2FG Att.	1, vs. Pacific (11/16/23)
3Pt. FG Made	0
3Pt. FG Att.	1, vs. Pacific (11/16/23)
FT Made	0
FT Att.	0
Rebounds	4, vs. Pacific (11/16/23)
Assists	1, vs. Pacific (11/16/23)
Steals	0
Blocks	1, vs. Pacific (11/16/23)
Minutes	17, vs. Pacific (11/16/23)

### **Robinson's Career Statistics**

														1		
SEAS	ON	TΕΔΜ	GP-GS	MIN/AVG	FG-FGA	FG%	3FG-3FGA	3FG%	FT-FTA	FT%	OFF	DEF TOT	AVG	PF-FO A TO	BLKS	TL PTS AV
<b>5 -</b> <i>1</i> <b>. .</b>	•	. =/	0. 00	, , , , , , , ,		. • , •	D. C D. CA	J. 070		/0	•••					
2023	-24	Nevada	13-0	63/4.9	3-5	.600	0-2	.000	0-0	.000	1	9 10	0.8	6-0 3 1	1	0 6 0

# YUTO YAMANOUCHI-WILLIAMS Junior | 6-10 | 230 | F | Aizuwakamatsu, Japan



### 2024-25 SEASON HIGHS

Points	0, vs. Sam Houston (11/4/24)
2FG Made	0, vs. Sam Houston (11/4/24)
2FG Att.	0, vs. Sam Houston (11/4/24)
3Pt. FG Made	0, vs. Sam Houston (11/4/24)
3Pt. FG Att.	0, vs. Sam Houston (11/4/24)
FT Made	0, vs. Sam Houston (11/4/24)
FT Att.	0, vs. Sam Houston (11/4/24)
Rebounds	0, vs. Sam Houston (11/4/24)
Assists	0, vs. Sam Houston (11/4/24)
Steals	0, vs. Sam Houston (11/4/24)
Blocks	0, vs. Sam Houston (11/4/24)
Minutes	0, vs. Sam Houston (11/4/24)

### **PLAYER NOTES**

Yuto Yamanouchi-Williams is a forward who transferred from Portland to Nevada for the 2024-2025 season. Known for his height and athleticism, he brings versatility to Nevada's frontcourt. His experience and skills add depth and physical presence to Nevada's lineup, as they look to strengthen their interior play in the upcoming season.

### **2024-25 GAME-BY-GAME**

# CAREER HIGHS

Points	18, vs. TAMC (1/14/23)
2Pt. FG Made	6, at Southeastern LA (1/07/23)
2Pt. FG Att.	12, at Southeastern LA (1/07/23)
3Pt. FG Made	4, vs. Saint Mary's (1/12/24)
3Pt. FG Att.	9, vs. Pacific(1/07/24)
FT Made	6, vs. TAMC (1/14/23)
FT Att.	8, vs. Pacific (12/21/22)
Rebounds	19, at Southeastern LA (1/07/23)
Assists	2, vs. Pepperdine (2/18/24)
Steals	1, vs. Incarnate Word (1/22/23)
Blocks	3, vs. Southern Miss (12/14/22)
Minutes	37, at Southeastern LA (1/07/23)

Yamanouchi-Williams' Career Statistics																				
SEASON	TEAM	GP-GS	MIN/AVG	FG-FGA	FG%	3FG-3FGA	3FG%	FT-FTA	FT%	OFF	DEF	тот	AVG	PF-FO	A	T0	BLK	STL	PTS	AVG
2022-23	Lamar	28-24	601/21.5	68-167	.407	2-12	.167	55-73	.753	74	125	199	7.1	72-3	8	34	22	6	193	6.9
2023-24	UP	12-11	241/20.1	35-80	.438	16-45	.356	17-30	.567	13	49	62	5.2	29-1	7	15	10	2	103	8.6

# JERIAH COLEMAN Fifth Year | 7-1 | 248 | F | Anchorage, Alaska



### 2024-25 SEASON HIGHS

Points	0 , vs. Sam Houston (11/4/24)
FG Made	0, vs. Sam Houston (11/4/24)
FG Att.	0, vs. Sam Houston (11/4/24)
3Pt. FG Made	0, vs. Sam Houston (11/4/24)
3Pt. FG Att.	0, vs. Sam Houston (11/4/24)
FT Made	0, vs. Sam Houston (11/4/24)
FT Att.	0, vs. Sam Houston (11/4/24)
Rebounds	0, vs. Sam Houston (11/4/24)
Assists	0, vs. Sam Houston (11/4/24)
Steals	0 , vs. Sam Houston (11/4/24)
Blocks	0, vs. Sam Houston (11/4/24)
Minutes	0, vs. Sam Houston (11/4/24)

# PLAYER NOTES Jeriah Coleman is a 7'1" ce

Jeriah Coleman is a 7'1" center who joined the Nevada Wolf Pack for the 2023-2024 season. Known for his shot-blocking ability and size, Coleman played a crucial defensive role for the team. Originally from Anchorage, Alaska, Coleman played at Clarendon College before transferring to Nevada. His length and athleticism make him a key figure in Nevada's interior defense, contributing with rebounds and blocks. While his offensive game is still developing, his presence on the defensive end is vital to the team's success during the 2024-2025 season.

### **2024-25 GAME-BY-GAME**

#### **CAREER HIGHS Points** 8, vs. Bryant (1/18/22) 2 Pt. FG Made 4, vs. Bryant (1/18/22) **2 Pt. FG Att.** 4, vs. Bryant (1/18/22) 3Pt. FG Made 0 3Pt. FG Att. 8, at Air Force (1/15/22) **FT Made** FT Att. 10, at Air Force (1/15/22) 7, vs. Bryant (1/18/22) Rebounds **Assists** 2, vs. LIU (1/08/22) **Steals** 1, vs. Pittsburg (2/26/22) **Blocks** 3, vs. Pacific (11/16/23) Minutes 14, vs. St. Francis (1/7/22)

Coleman's Career Statistics																				
				Field G	oals	3-Poi	nt	F-Thr	ows	l	Rebo	unds	5						Sco	ring
SEASON	TEAM	GP-GS	MIN/AVG	FG-FGA	FG%	3FG-3FGA	3FG%	FT-FTA	FT%	OFF	DEF	тот	AVG	PF-FO	Α	TO	BLK	STL	PTS	AVG
2020-21	SF-PA	14-0	42/3.0	2-5	.400	0-0	.000	3-5	.600	3	9	12	0.9	10-0	0	3	4	2	7	0.5
2021-22	SF-PA	28-0	171/6.1	26-40	.650	0-0	.000	11-22	.500	14	43	57	2.0	27-0	3	12	18	4	63	2.3
2023-24	Nevada	16-0	52/3.3	4-11	.364	0-0	.000	4-9	.444	6	9	15	0.9	4-0	0	3	7	0	12	0.8

## JORDAN MALMLOV Sophomore | 6-0 | 146 | G | Prescott, Wis.



### 2024-25 SEASON HIGHS

Points	2, vs. Weber State (11/13/24)
FG Made	1, vs. Weber State (11/13/24)
FG Att.	1 , vs. Weber State (11/13/24)
3Pt. FG Made	0, vs. Sam Houston (11/4/24)
3Pt. FG Att.	1, vs. Weber State (11/13/24)
FT Made	0, vs. Sam Houston (11/4/24)
FT Att.	0, vs. Sam Houston (11/4/24)
Rebounds	0, vs. Sam Houston (11/4/24)
Assists	1, vs. Weber State (11/13/24)
Steals	0 , vs. Sam Houston (11/4/24)
Blocks	0, vs. Sam Houston (11/4/24)
Minutes	1, vs. Weber State (11/13/24)

## CAREER HIGHS

Points	2, vs. Weber State (11/13/24)
2Pt. FG Made	1 , vs. Weber State (11/13/24)
2Pt.FG Att.	1 , vs. Weber State (11/13/24)
<b>3Pt. FG Made</b>	0 , vs. Sam Houston (11/4/24)
3Pt. FG Att.	1 , vs. Weber State (11/13/24)
FT Made	0, vs. Sam Houston (11/4/24)
FT Att.	0 , vs. Sam Houston (11/4/24)
Rebounds	0, vs. Sam Houston (11/4/24)
Assists	1 , vs. Weber State (11/13/24)
Steals	0, vs. Sam Houston (11/4/24)
Blocks	0 , vs. Sam Houston (11/4/24)
Minutes	1 , vs. Weber State (11/13/24)

### **PLAYER NOTES**

Jordan Malmlov is a 6'0" guard and a walk-on sophomore for the Nevada Wolf Pack. He attended Prescott High School in Wisconsin, where he was a standout player, contributing significantly to his team's success. During his high school career, Malmlov was known for his shooting ability, basketball IQ, and leadership on the court.

## 2024-25 GAME-BY-GAME

	Tot	al	3-Pointe	ers	Free th	rows	R	tebo	unds	5								
Opponent	Date	GS	MIN	FG-FGA	PCT	3FG-3FGA	PCT	FT-FTA	PCT	OFF	DEF	TOT	AVG	PF A	TO	BLK	STL	PTS AVG
Weber St.	11/13/2024		01:37	1-2	.500	0-1	.000	0-0	.000	0	0	0	0.0	0 1	. 0	0	0	2 2.0
Totals		0	01:37	1-2	.500	0-1	.000	0-0	.000	0	0	0	0.0	0 1	. 0	0	0	2 2.0

## **Malmlov's Career Statistics**