

NESSEET



4-3

0-0

4-3

1-1

90-80

83-78

89-74

76-73

83-58

80-69

90-75 2:00 PM

6:00 PM

1:00 PM

7:30 PM

7:30 PM

1:00 PM

7:30 PM

3:00 PM

7:30 PM

3:30 PM

7:30 PM

3:00 PM

7:30 PM

3:30 PM

6:30 PM

3:30 PM

7:30 PM

3:00 PM

7:00 PM

3:45 PM

7:30 PM

3:00 PM

7:30 PM

3:00 PM

TBA

100-56

TIME/RESULT

L

W

W

W

W

2024-25 >> SCHEDULE & RECORD

THE SCHEDULE

OVERALL RECORD:

NON-CONFERENCE

EAGLE BASKETBA OLDEN

TENNESSEE TECH (4-3) vs. VANDERBILT (6-1)

NOV. 29 >> MEMORIAL GYMNASIUM >> NASHVILLE, TN >> 2:00 PM

THE MATCHUP

TENNESSEE TECH



VANDERBILT COMMODORE

RECORD

H

022

029

N4

N7

N12

N16

N19

N27

N29

D7

D17

D19

D29

J2

J4

<u>J9</u>

J11

J16

J18

J30

F6

F8

F15

F20

F22

F27

M1

M5-8

OVC

HOME

AWAY

NEUTRAL

DATE OPPONENT (TV)

at Georgia

vs. UTRGV

at UCF

Austin Peay EXH

Bryan College

West Georgia

Presbyterian

at Vanderbilt (SECN+)

at North Alabama (ESPN+)

at Western Illinois * (ESPN+)

Southern Indiana * (ESPN+)

Morehead State * (ESPN+)

at Eastern Illinois * (ESPN+)

at Tennessee State * (ESPN+)

at Morehead State * (ESPN+)

at Southern Indiana * (ESPN+)

at Southeast Missouri * (ESPN+)

Eastern Illinois * (ESPN+)

Tennessee State * (ESPN+)

Western Illinois * (ESPN+)

Lindenwood * (ESPN+)

OVC Tournament^

at Little Rock * (ESPN+)

UT Martin * (ESPN+)

Southeast Missouri * (ESPN+)

at Lindenwood * (ESPN+)

Milligan (ESPN+)

at SIUE * (ESPN+)

SIUE * (ESPN+)

Little Rock * (ESPN+)

at UT Martin * (ESPN+)

at West Georgia (ESPN+)

Oakland City EXH



	QUICK COMPARISON	
76.0 ppg	Points Per Game	83.6 ppg
77.0 ppg	Points Allowed Per Game	71.6 ppg
31.1 rpg	Rebounding Per Game	35.6 rpg
43.6 rpg	Rebounding Defense	35.7 rpg
.453	Field Goal Pct.	.480
.362	3-Point Pct.	.292



VUCOMMODORES.COM

TENNESSEE TECH QUICK FACTS

Head Coach: John Pelphrey

Record at Tennessee Tech: 55-106/6th season

Overall Record: 204-232 / 15th season

Scoring Leader: Rodney Johnson Jr. (14.3 ppg) Rebounds Leader: Daniel Egbuniwe (5.1 rpg)

Assists Leader: Jaylon Johnson (5.6 apg)

VANDERBILT QUICK FACTS

Head Coach: Mark Byington Record at Vanderbilt: 6-1 / 1st season Overall Record: 226-138 / 12th season Scoring Leader: Jason Edwards (17.1 ppg) Rebounds Leader: Devin McGlockton (7.9 rpg) Assists Leader: A.J. Hoggard (4.3 apg)

KEY STORYLINES

INSIDE THE SERIES

Overall: Vandy leads, 13-6

In Cookeville: Tech leads, 4-1 In Nashville: Vandy leads, 11-2

Neutral sites: Vandy leads, 1-0

Current Streak: Vandy has won six straight in the series

Last Meeting: Vandy won, 83-63 in Nashville on 12/20/08

Pelphrey vs. Vandy: 3-2

Pelphrey vs. Byington: 0-0

NOTEWORTHY

Tech has drained 10 more 3s in each of its 7 contests on the year, the most consecutive games to start a season in school history.

The last time the Golden Eagles sunk 10+ triples in 7 games in a row came in 2022-23 with a 14-game streak.

In his head coaching career, Coach Pelphrey's teams are 55-16 all-time when scoring at least 80 points in a game.

LAST TIME OUT

Tech drained a season-high 14 treys to defeat Presbyterian in the Eblen Center, 90-75.

The Golden Eagles led by as much as 26 in the contest, scoring a season-high 90 pts.

Jaylon Johnson flirted with a triple-double, dropping 20 pts, 10 reb, & 8 ast with 5 triples.

Daniel Egbuniwe tallied 16 pts & 6 reb, Kyle Layton drilled 5 treys for 15 pts, & Rodney Johnson Jr. tacked on 14 pts.

EXPERIENCE THE ACTION

RADIO GESN

106.1 The Eagle Roger Ealey (PxP)



STREAM ESFIT+ ESPN+

Andrew Allegretta (PxP) Shan Foster (analyst)

TV

SEC Network+

Andrew Allegretta (PxP) Shan Foster (analyst)



All times Central

* Ohio Valley Conference game ^ OVC Tournament (Evansville, Ind.)

EXH Exhibition game
SECN+ (SEC Network Plus) PTBL (passthaballlive.com) Greenbrier Tip-Off game (White Sulphur Springs, W.Va.)

TECH PROJECTED STARTERS



O DANIEL EGBUNIWE

Jr. | F | 6-7 | 210 | Memphis, Tenn. PPG RPG APG FG% 3FG% 14.0 5.1 3.1 .507 .353



1 **MEKHI CAMERON**

Sr. G 6-4 195 Atlanta, Ga.									
PPG	RPG	APG	FG%	3FG%					
11.3	2.3	0.7	.462	.357					



KYLE LAYTON 2

So. | G | 6-0 | 175 | McKinney, Texas PPG RPG APG SPG 3FG% 10.4 2.0 2.6 1.7 .404



3 JAYLON JOHNSON

Jr. G 6-0 170 Houston, Texas										
PPG	RPG	APG	3FG%	FT%						
13.4	5.0	5.6	.365	.929						



RODNEY JOHNSON JR. 5

Sr | F | 6-5 | 220 | Bryan Tayas

OI. I O O EEO Biyan, icxas								
PPG	RPG	APG	FG%	3FG%				
14.3	5.0	1.7	.597	.500				

QUICK FACTS

THE BASICS

Location: Cookeville, Tenn.

Founded: 1915 Enrollment: 10,117

Conference: Ohio Valley (OVC) Nickname: Golden Eagles Colors: Purple & Gold Mascot: Awesome Eagle

University President: Dr. Phil Oldham **Director of Athletics:** Mark Wilson

Athletic Department Phone: 800-825-3948 **Ticket Office Phone:** 931-372-3940

COURT FACTS

Hooper Eblen Center Capacity: 7,500

Record in Hoop: 434-209 (.675), 48th season

Since 2000: 222-96 (.698)

Largest Crowd: 10,352 vs. Tennessee (3/14/85) **First Game:** 72-71 win vs. Vanderbilt (11/26/77)

MEDIA INFORMATION

CREDENTIALS

Passes will be distributed on a game-by-game basis, and requests must be made at least 24 hours prior to any game through the Sports Information Office. All press credentials will be left at the Eblen Center ticket office, located on the east side of the building. Parking is available to media members in the lower lot on the East side of the Eblen Center.

COVERING PRACTICE & INTERVIEWS

Generally, practices will be open to the media. All player and coaching staff interviews must be arranged through Mike Lehman in the Sports Information Office. Interviews with head coach John Pelphrey, or members of his staff, can be arranged any time Monday through Friday by contacting Mike Lehman.

POSTGAME PRESS CONFERENCES

Immediately following each home contest, head coach John Pelphrey will conduct interviews with home video and radio broadcasts. Following a 10-minute cooling off period, Pelphrey and at least one player will be made available for a postgame comments in the men's basketball conference room on the fourth floor of the Eblen Center. Please speak with either Thomas Corhern or Mike Lehman by halftime for access to Coach Pelphrey following the game. For more information or to request players for interviews, please contact Mike Lehman.



Front Row, (L-R): Kyle Layton, Matthew Sells, Daniel Egbuniwe, Ola Ajiboye, David Craig, JaJuan Nicholls, Rylee Samons, Bogdan Zimonjic, Jaylon Johnson, Colin Ayers. Middle Row, (L-R): Mekhi Cameron, Josh Heard, Grant Slatten, assistant coach Alex Fain, associate head coach Blake Gray, head coach John Pelphrey, assistant coach Andrew Steele, assistant coach Stefan King, Rodney Johnson Jr., Grant Strong, Ray Glasgow. Back Row, (L-R): Manager Luke Linder, manager David Hilliard, manager Fogus Phasomkusolsil, head manager Jayden Baker, graduate manager Jonas Alger, manager Brayden Holliman, manager Brayden Summers, manager Kaleb McCoy. Not pictured: Assistant coach Milos Babic, athletic trainer Chuck Cushman, strength & conditioning coach Matt Hewett.

TENNESSEE TECH ROSTER

No.	Name	Pos.	Ht.	Wt.	Class	Hometown (Previous School)
0	Daniel Egbuniwe	F	6-7	210	Jr.	Memphis, Tenn. (Little Rock)
1	Mekhi Cameron	G	6-4	195	Sr.	Atlanta, Ga. (Northern Colorado)
_2	Kyle Layton	G	6-0	175	So.	McKinney, Texas (Mountain Brook [AL] HS)
_3	Jaylon Johnson	G	6-0	170	Jr.	Houston, Texas (College of Southern Idaho)
_4	Ray Glasgow	G	6-3	180	Jr.	The Bronx, N.Y. (Yavapai College)
_5	Rodney Johnson Jr.	F	6-5	220	Sr.	Bryan, Texas (Weatherford College)
_7	JaJuan Nicholls	F	6-8	220	So.	Scranton, Pa. (Spartanburg Methodist)
_8	Ola Ajiboye	F	6-8	210	Jr.	Chicago, Ill. (Central Michigan/Valparaiso)
<u>10</u>	Grant Slatten	G	6-5	195	R-Jr.	Sparta, Tenn. (Ole Miss)
<u>11</u>	Grant Strong	G	6-6	185	R-So.	Celina, Tenn. (Clay County HS)
<u>12</u>	Matthew Sells	G	6-3	180	Sr.	Rickman, Tenn. (Lincoln Memorial)
<u>15</u>	Rylee Samons	F	6-7	195	So.	Pikeville, Ky. (Pikeville HS)
<u>30</u>	Colin Ayers	G	6-0	170	Fr.	Hilham, Tenn. (Cookeville HS)
33	Bogdan Zimonjic	G	6-5	190	Sr.	Belgrade, Serbia (Florida Atlantic)
<u>34</u>	David Craig	C	7-2	235	Jr.	Johannesburg, South Africa (Mercer)
<u>40</u>	Josh Heard	G	6-5	180	Fr.	Cookeville, Tenn. (Cookeville HS)

COACHING STAFF

Head Coach	John Pelphrey
Record at Tennessee Tech	55-106 (6th Year)
Overall Record	204-232 (15th Year)
Associate Head Coach	Blake Gray
Assistant Coach	Alex Fain
Assistant Coach	Andrew Steele
Assistant Coach	Stefan King
Assistant Coach	Milos Babic
Athletic Trainer	Chuck Cushman
Strength & Conditioning Coach	Matt Hewett
Graduate Manager	Jonas Alger
Head Manager	Jayden Baker
Managers	David Hilliard, Brayden Holliman, Luke Linder, Kaleb
	Kaleb McCoy, Fogus Phasomkusolsil, Brayden Summers

PRONUNCIATION GUIDE

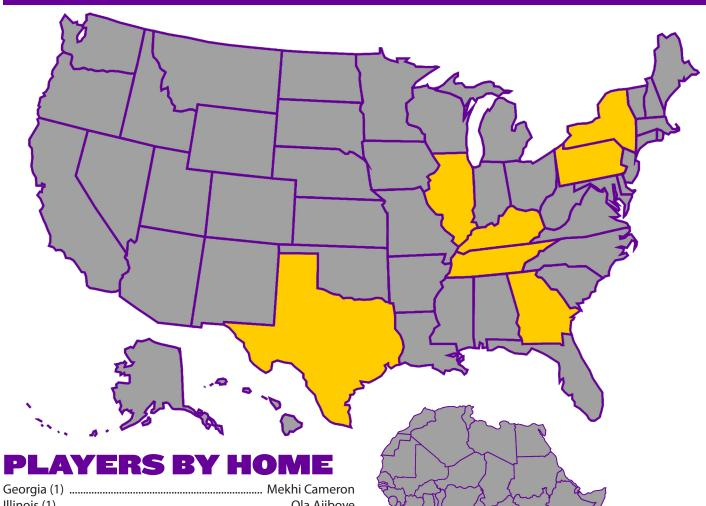
0	Daniel Egbuniwe	e (egg-BOO-nuh-way)	15	Rylee Samons	(SAM-uns)
1	Mekhi Cameron	(meh-KY)	30	Colin Ayers	(AY-ers)
4	Ray Glasgow	(GLASS-go)	33	Bogdan Zimonjic	(BOHG-don) (zee-MON-zich)
7	JaJuan Nicholls	(juh-WAHN)		John Pelphrey	(PELL-free)
8	Ola Ajiboye	(OH-lah) (ah-jih-BOY-ay)	AC	Milos Babic	(MEE-lowsh) (BOB-itch)

2024-25 TENNESSEE TECH BASKETBALL SPORTS INFORMATION CONTACTS

Mike Lehman Sports Information Director Cell: 931-319-3975 / Office: 931-372-3088 Email: Thomas Corhern Sports Information Coordinator Cell: 931-703-4927 / Office: 931-372-6139 Email:

Email: mlehman@tntech.edu Email: tcorhern@tntech.edu

PLAYER INFORMATION



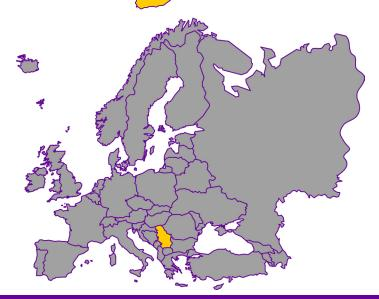
Georgia (1)	Mekhi Cameron
Illinois (1)	Ola Ajiboye
Kentucky (1)	Rylee Samons
New York (1)	Ray Glasgow
Pennsylvania (1)	JaJuan Nicholls
Serbia (1) E	Bogdan Zimonjic
South Africa (1)	David Craig
Tennessee (6) Colin Ayers / Daniel Egbun	iwe / Josh Heard
Matthew Sells / Grant Slatte	n / Grant Strong
Texas (3) Jaylon Johnson / Rodney Johnson	Jr. / Kyle Layton

PLAYERS BY YEAR

Seniors (4)	Mekhi Cameron / Rodney Johnson Jr.
	Matthew Sells / Bogdan Zimonjic
Juniors (5)	
	Ray Glasgow / Jaylon Johnson / Grant Slatten (RS)
Sophomore	es (4)Kyle Layton / JaJuan Nicholls
•••••	Rylee Samons / Grant Strong (RS)
Freshmen (2) Colin Ayers / Josh Heard

PLAYERS BY POSITION

Guards (10) Colin Ayers	/ Mekhi Cameron / Ray Glasgow
Josh Hea	ard /Jaylon Johnson / Kyle Layton
Matthew Sells / Grant Slatten /	Grant Strong / Bogdan Zimonjic
Forwards (5)	Ola Ajiboye / Daniel Egbuniwe
Rodney Johnson Jr.	/ JaJuan Nicholls / Rylee Samons
Centers (1)	David Craig



2024-25 OVC STANDINGS as of Nov. 27, 2024

TEAM	ovc	PCT.	STRK	OVRL	PCT.	Н	Α	N	STRK
SIUE	0-0	.000		5-3	.625	2-0	2-3	1-0	W1
Tennessee Tech	0-0	.000		4-3	.571	3-0	0-2	1-1	W1
Little Rock	0-0	.000		5-4	.556	3-0	2-4	0-0	W2
Western Illinois	0-0	.000		4-4	.500	2-1	2-2	0-1	L1
Southern Indiana	0-0	.000		3-4	.429	2-1	1-3	0-0	W2
Tennessee State	0-0	.000		3-5	.375	3-0	0-3	0-2	L2
Morehead State	0-0	.000		2-4	.333	2-0	0-3	0-1	L1
Southeast Missouri	0-0	.000		2-4	.333	1-1	1-2	0-1	L1
Lindenwood	0-0	.000		2-5	.286	1-0	0-4	1-1	L2
UT Martin	0-0	.000		2-5	.286	1-0	1-4	0-1	L5
Eastern Illinois	0-0	.000		1-5	.167	1-0	0-5	0-0	L4

TECH VS. THE OVC

Tech has faced 24 different opponents that are or were, at one time, a member of the OVC. In those tilts, Tech owns a 636-755 record, but remove the series with Murray State and WKU, it improves to 565-536.

OPPONENT	FIRST	RECORD	TOT
Murray State	1930	51-138	189
Morehead State	1949	68-95	163
Austin Peay	1942	77-73	150
Middle Tennessee	1926	83-60	143
Eastern Kentucky	1951	63-79	142
WKU	1933	20-81	101
Tennessee State	1980	38-40	78
ETSU	1923	38-38	76
Southeast Missouri	1992	39-22	61
UT Martin	1968	42-19	61
Eastern Illinois	1981	32-19	51
Jacksonville State	1937	22-20	42
Belmont	1956	14-17	31
SIUE	1992	13-9	22
Youngstown State	1981	10-8	18
Akron	1980	8-9	17
Evansville	1949	3-13	16
Samford	1968	8-6	14
Little Rock	2023	1-3	4
Southern Indiana	2023	3-1	4
Marshall	1950	1-3	4
Lindenwood	2022	2-1	3
Louisville	2001	0-1	1
Western Illinois	2024	0-1	1

TECH VS. VOLUNTEER STATE

Tech has played 10 or more games vs. 15 different teams from the state of Tennessee over its history, boasting a mark of 472-373.

OPPONENT	FIRST	RECORD	TOT
Austin Peay	1942	77-73	150
Middle Tennessee	1926	83-60	143
Tennessee State	1980	38-40	78
ETSU	1923	38-38	76
Chattanooga	1938	42-23	65
UT Martin	1968	42-19	61
Lipscomb	1941	43-13	56
Memphis	1931	24-30	54
Belmont	1956	14-17	31
Cumberland	1924	23-6	29
Tennessee	1939	1-27	28
Union	1932	14-12	26
Vanderbilt	1929	6-13	19
Bethel	1924	13-2	15
Sewanee	1934	14-0	14

2024-25 OVC PLAYERS OF THE WEEK

PLAYER

N11 Rodney Johnson Jr., Tennessee Tech **N18** Ray'Sean Taylor, SIUE Johnathan Lawson, Little Rock N25 D2 D9 D16 D23 D30 J6 120 J27 F3 F10

NEWCOMER

F17 F24 M3

D16 D23

D30 J6

J13 J20 J27

F10

F17

F24

M3

F10

F17

F24

N11 Josué Grullon, UT Martin
 N18 Brandon Weston, Tennessee State
 N25 Johnathan Lawson, Little Rock
 D2
 D9

FRESHMAN

N11 Jadis Jones, Lindenwood
N18 Clayton Jackson, Lindenwood
N25 Jadis Jones, Lindenwood
D2
D9
D16
D23
D30
J6
J13
J20
J27
F3

INTERNATIONAL FLAVOR

Tennessee Tech has seen a fair share of international players make the long journey to Cookeville to become a member of the Golden Eagle family over the years. The 2024-25 campaign is no different with two players suiting up in the purple and gold after leaving their homes.

YEARS	PLAYER	COUNTRY
2023-	David Craig	South Africa
2022-	Bogdan Zimonjic	Serbia
2023-24	Josiah Davis	Canada
2022-24	Jérôme Beya D.R	. of the Congo
2021-22	Mamoudou Diarra	Mali
2019-22	Dane Quest	Canada
2019-22	Amadou Sylla	Mali
2017-18	Joan Duran Dom	ninican Republic
2017-18	Domen Omladič	Slovenia
2016-18	Stephaun Adams	Virgin Islands
2015-16	Ryan Martin	England
2014-18	Aleksa Jugovic	Serbia
2013-16	Josiah Moore	Canada
2012-14	Ammanuel Diressa	Canada
2010-14	Dennis Ogbe	Germany
2010-12	Liam McMorrow	Canada
2005-07	Francis Kabore	Burkina Faso
1997-99	Arnaldo Febres	Puerto Rico
1997-98		Canary Islands
1991-93	John Dykstra	Canada
1987-90	Milos Babic Yugo	slavia (Serbia)
1984-87	Ed deHaas	Holland
1983-86	James Henry	Virgin Islands





CURRENT TECH PROS

TECH ON INTERNATIONAL ROSTERS											
Name	Country	Club									
Courtney Alexander II	Finland	Kobrat									
Jr. Clay	Kosovo	Bora									
Charles Jackson	Japan	Kyoto									
Aleksa Jugovic	Serbia	Mladost ZE									
Ryan Martin	Venezuela	Heroes									
Anthony Morse	Taiwan	Kaohsiung									
Kevin Murphy	Lybia	Al Ahly Tripoli									
Ty Perry	Cyprus	APOP									

TECH ON NBA G LEAGUE ROSTERS Name Team C

Jaylen Sebree Swarm Greensboro

TECH ON ABA ROSTERS

NameTeamCityDarius AllenSunsChula Vista

COEN "COCO" BROWN

DIED MAY 24, 2023

A statement from Coach PEL on Coen and wearing Jordan's during games:

"The reason I wear Air Jordan shoes during games is in memory of my nephew Coen Brown, who died at 19 years old due to an extremely rare and deadly type of cancer; desmoplastice small round cell tumors (DSRCT), which primarily effects young males in their teens.

Coen, affectionately known by friends, family, and teammates by "CoCo," asked me before the 2022-23 college basketball season if I would wear a pair of Jordan Cherry II's (Coen's favorite Jordan shoe) during one of our games so he could feel like he was on the court in a college game, since this disease was going to prevent him from realizing his lifelong dream. Obviously, I said yes, and I've taken it to another level by wearing Jordan's in every single game since.



I wear them not only to honor CoCo's memory, but to bring awareness to the fight we are ALL still engaged in against this deadly, mean, unforgiving opponent. The only way to Win vs. Cancer is to do it TOGETHER...like a great Team!

So, let's not get weary, discouraged, and beaten down. Instead let's be resilient and tough! This vicious competitor will NOT give in or just go away and give victory. Like any great accomplishment, we will have to earn it by being constant and consistent in our learning and research; plus, tons and tons of resilience and toughness! WE CAN DO IT! We just have to "Stay with it!"



A 2022 graduate of Sacred Heart School in Sedalia, Mo., Coen was an All-State member of the Gremlin boy's basketball team, leading SHS to a win in the sectional round of the Missouri State Basketball Tournament in 2021-22. He established a new school scoring record as a Gremlin, finishing with 2,212 points over his career.



amed the 13th head coach in Tennessee Tech men's basketball history on Friday, Apr. 12, 2019, former University of Kentucky All-American and Hall of Famer **John Pelphrey** is in his sixth season at the helm of the Golden Eagle program.

The 2023-24 season saw the Golden Eagles struggle to find consistency in the lineup, battling numerous key injuries and illnesses from before the year even started up until the final whistle of the campaign. Just three members of the Tech squad played in all 31 games on the year, all new to the program. Established veterans such as Grant Strong, Grant Slatten, and Erik Oliver combined to miss 81 games between the three, while newcomers Rodney Johnson Jr., David Early, and David Craig all missed significant time on the year as well. The purple and gold battled to 10 wins, providing valuable playing time for the younger members of squad and future of the program.

Despite returning just five student-athletes for the 2022-23 campaign, Pelphrey and his coaching staff brought in a class of 11 new-comers that helped lift the program to its highest point in more than a decade. While it took the squad some time to adapt and adjust to one another, come OVC play, the Golden Eagles got after it.

Following back-to-back losses to open league action, Tech flipped the script and rolled off five straight victories, embarking on an 11-7 conference record that saw the purple and gold secure a second-place finish in the regular season standings, the best by the program since 2004-05. Tech entered the OVC Tournament as the No. 2 seed, its highest since claiming the No. 1 position after winning the league's regular-season crown in 2004-05. It earned them an automatic berth to the semifinals as well, the team's 20th trip to the final four of the OVC's postseason event.

After besting UT Martin by 15 points to earn the program's fourthever appearance in the OVC Tournament title game, the Golden Eagles

came within a single inch of snapping their 60-year drought of attending the Big Dance. Trailing by two points against Southeast Missouri, All-OVC First Teamer Jaylen Sebree threw a full-court pass to a leaping Diante Wood. The Anniston, Ala. native turned and buried a buzzer-beater off his back foot, appearing to win the game with what was initially ruled a 3-pointer. After an official review, it was revealed that Wood's foot was barely touching the 3-point arc, resulting in a tie game instead. The Redhawks went on to defeat the Golden Eagles, 89-82, to capture their first OVC title since 2000. Both Sebree and Wood were later named to the OVC All-Tournament Team.

Pelphrey guided the Golden Eagles back to the Ohio Valley Conference Tournament for the first time since 2017-18 during the 2021-22 season, banking in a first-round blowout over Austin Peay for the final time as league foes. Tech's 78-51 win carried the team to a quarterfinal matchup with Morehead State. The purple and gold won five of the last seven regular-season contests to clinch its spot in the postseason tournament.

Senior guard Jr. Clay earned All-OVC Second Team honors for the fourth straight year after leading the team in scoring, becoming just the second Golden Eagle ever to collect four honors of that magnitude from the conference.

The 2020-21 campaign saw its fair share of challenges, with numerous players and even Pelphrey himself, affected by COVID-19 during the early portion of the schedule. The Golden Eagles battled through the obstacles of the pandemic and numerous injuries that affected the team's depth, ending the year with back-to-back wins against long-time OVC rivals Austin Peay and Murray State. Tech closed the year ranked fifth in the league in assists per game (14.1) and in 3-point field goals made per game (7.7).

Clay was selected to the All-OVC Second Team for the third time in as many years, finishing second in the league in scoring at 17.3 points per

THE JOHN **PELPHREY** FILE

BORN

July 18, 1968 / Paintsville, Ky.

HIGH SCHOOL

Paintsville High School / Forward / 1984-87

COLLEGE CAREER

Kentucky / Forward / 1988-92

COLLEGE DEGREE

Kentucky / 1992

COACHING CAREER

Assistant Coach / Oklahoma State / 1993-94 Assistant Coach / Marshall / 1994-96 Assistant Coach / Florida / 1996-2002 Head Coach / South Alabama / 2002-07 Head Coach / Arkansas / 2007-11 Associate Head Coach / Florida / 2011-15 Associate Head Coach / Alabama / 2016-19 Head Coach / Tennessee Tech / 2019-Present

COACHING HONORS

2006 Sun Belt Conference Coach of the Year / Sun Belt Conference 2008 Arkansas program record for wins by first-year head coach (23) 2008 Arkansas first first-year head coach to earn postseason bid

PLAYER NOTES

Painstville High School: 1987 Mr. Basketball in the state of Kentucky; finished prep career with 2,477 points and 1,316 rebounds *Kentucky:* 1989 Kentucky Student-Athlete of the Year / 1990 UK Best Playmaker and Mr. Deflection Team Awards / 1991 All-American Honorable Mention; All-SEC First Team (Coaches); All-SEC Second Team (AP); Team MVP; Team Captain / 1992 Team Captain; Jersey number (34) retired at Kentucky / 2005 Inducted into Kentucky Hall of Fame / started 90 of 114 career games; career scoring average of 11.0 points

FAMILY

Wife - Tracy Son - Jaxson Daughter - Grace

PELP	HREY (AREE	R COACHIN	G REC	ORD	
YEAR	OVERALL	PCT.	CONFERENCE	PCT.	FINISH	POSTSEASON
2002-03	14-14	.500	7-8	.467	T-3rd West	SBC Tournament Quarterfinals
2003-04	12-16	.429	6-9	.400	T-4th West	SBC Tournament Quarterfinals
2004-05	10-18	.357	6-9	.400	T-4th West	SBC Tournament First Round
2005-06	24-7	.774	12-3	.800	Ist West	NCAA Tournament First Round
2006-07	20-12	.625	13-5	.722	Ist East	NIT First Round
5 Years	80-67	.544	44-34	.564	AT SOUTH A	ALABAMA (Sun Belt Conference)
2007-08	23-12	.657	9-7	.563	2nd West	NCAA Tournament Second Round
2008-09	14-16	.467	2-14	.125	6th West	SEC Tournament First Round
2009-10	14-18	.438	7-9	.438	T-3rd West	SEC Tournament First Round
2010-11	18-13	.581	7-9	.438	T-3rd West	SEC Tournament First Round
4 Years	69-59	.539	25-39	.391	AT ARKANS	AS (Southeastern Conference)
2019-20	9-22	.290	6-12	.333	9th	None
2020-21	5-22	.185	5-15	.250	llth	None
2021-22	11-21	.344	7-10	.412	7th	OVC Tournament Quarterfinals
2022-23	16-17	.485	11-7	.611	2nd	OVC Tournament Runner-Up
2023-24	10-21	.323	5-13	.278	T-8th	None
2024-25	4-3	.571	0-0	.000		
6 Years	55-106	.342	34-57	.374	AT TENNES	SEE TECH (Ohio Valley Conference)
15 Years	204-232	.468	103-130	.442	TOTAL	

game. He also concluded the year earning his first career OVC Player of the Week honor.

In his first year with the program, Pelphrey saw a lot of growth from the young squad, earning six of the team's nine victories over the final 14 games. Tech finished just a game out from earning a berth into the OVC Tournament, completing the year ranked in the top-four in the league in assists per game (13.9), steals per game (6.9) and 3-point field goals made per game (8.3).

Clay earned All-OVC Second Team honors for the second time in his career and first under the direction of Pelphrey. Other accolades on the year went to sophomore forward Amadou Sylla (OVC Newcomer of the Week once) and freshman guard Keishawn Davidson (OVC Freshman of the Week once).

Boasting over 25 years of Division I coaching experience, Pelphrey's most recent stop prior to the move to Tech came as the associate head coach at the University of Alabama under former head coach Avery Johnson. He spent three seasons (2016-19) with the Crimson Tide, assisting the staff in the recruiting and signing of one of the top classes in school history, including eventual NBA Lottery pick Collin Sexton.

The 2017 signing class boasted two players among the top-25 recruits in the country, both five-star recruits as listed by Rivals.com, as well as two four-star players and a three-star, while four of the five signees were ranked among the top-100 players in the nation, according to the site. Combined, the Alabama signing class was ranked as high as No. 6 in the nation.

Prior to spending time as an analyst for ESPN and the SEC Network throughout the 2015-16 basketball season, Pelphrey spent four seasons (2011-15) in what was his second stint as an assistant coach under former head coach Billy Donovan at the University of Florida. In his 10 total years with the Gators, Pelphrey was instrumental in helping the team claim four SEC championships and secure seven total NCAA Tournament bids, including appearances in the 2000 national championship game, the 2014 Final Four, the 2012 and 2013 Elite Eight and a Sweet 16 showing in 1999.

In between his two stops at Florida, the Paintsville, Ky. native earned head coach opportunities at the University of South Alabama for five seasons from 2002-07 and the University of Arkansas for four seasons from 2007-11. Pelphrey held a combined 149-126 record (.542) as head coach between the two programs, including an 80-67 (.544) mark at South Alabama and a record of 69-59 (.539) at Arkansas.

In 2007, Pelphrey was selected to lead the Arkansas program and responded by guiding the team to 23 wins in 2007-08, the best total by a first-year coach in the school's history. They went on to an appearance in the SEC Tournament final, reaching the second round of the NCAA Tournament. That 2007-08 Razorbacks finished with a 23-12 record, including an impressive 6-2 mark against ranked opponents. The 23 wins were the most at Arkansas since 1999.





Throughout his stint as the Razorbacks' head coach, Pelphrey coached four All-SEC performers (Sonny Weems, Michael Washington, Courtney Fortson, Rotnei Clarke) and two SEC All-Freshman honorees (Fortson, Marshawn Powell). He was also instrumental in recruiting eventual All-SEC performer B.J. Young.

During his five seasons as the head coach of South Alabama, Pelphrey led the Jaguars to a Sun Belt regular season championship and a conference tournament title. That 2005-06 USA squad earned a trip to the NCAA Tournament after leading the Sun Belt Conference in scoring margin and 3-point defense. Earning Sun Belt Coach of the Year honors, Pelphrey guided South Alabama to a 24-7 mark, with the team improving its offensive output by 11 points over the previous season.

In his final season at USA, Pelphrey took the Jaguars to an appearance in the National Invitation Tournament (NIT) following a 20-12 record, including a 13-5 mark in Sun Belt play.

Prior to Pelphrey's first stop in Gainesville as a Florida assistant, he spent two seasons on Donovan's staff at Marshall University, where the Thundering Herd went 18-9 in 1995 and 17-11 in 1996 after going 9-18 the year before they arrived. Prior to that, Pelphrey spent a season as an assistant coach under Eddie Sutton at Oklahoma State in 1994, where the Cowboys achieved a 24-10 record and reached the second round of the NCAA Tournament.

Throughout his time in the SEC, Pelphrey coached 14 players that were drafted in the NBA including World Champions: Udonis Haslem (3x), Mike Miller (2x), Matt Bonner (2x), Jason Williams and David Lee, who was also a 2-time NBA All-Star.

Pelphrey began his coaching career following one season playing professionally in France and Spain.He played two years at Kentucky under Sutton and three under Rick Pitino. Part of UK's class known as "The Unforgettables," he was inducted into the Kentucky Hall of Fame in 2005 and named the Wildcats' Student-Athlete of the Year in 1989. His jersey number (No. 34) was retired in 1992. During his Kentucky career, he started 90 of 114 games and finished with a career scoring average of 11.0 points.

Named Mr. Basketball in the state of Kentucky as a senior at Paintsville High School in 1987, he scored 2,477 points and grabbed 1,316 rebounds in his career. Pelphrey is married to the former Tracy Lyon and they have a son, Jaxson, and a daughter, Grace.

THE STAFF



BLAKE GRAY

- Associate Head Coach Alabama, 2014
- 6th season at Tech; 4th season as an assistant coach at the Division I level.
- Previously worked as an assistant coach (2021-24) and the director of operations for Tech (2019-21) and as the director of player development at Alabama (2017-19).
- Served as a graduate manager at Alabama (2015-17). Also served as a manager for Alabama for 4 seasons (2011-15) – Native of Huntsville, Ala.; Earned his bachelor's degree (2014) and 2 master's degrees (2015 & 2017) from Alabama.



ALEY FAIN

- Assistant Coach Alabama, 2013
- 6th season at Tech; 6th season as an assistant coach at the Division I level.
 Previously worked as the scouting and recruiting coordinator (2017-19) and video coordinator (2014-17) at Alabama. Also served as a video coordinator at Indiana (2013-14).
- Earned his bachelor's degree from Alabama (2013).
- Native of Wetumpka, Ala.



ANDREW STEELE

Assistant Coach • Alabama, 2012

- 4th season at Tech; 5th season as an assistant coach at the Division I level.
- Previously worked as an assistant coach at Alabama State (2020-21) and as the director of video services at Alabama (2019-20).
- Served as the director of operations at Troy (2018-19) and at Samford (2017-18). Also served as a graduate assistant at Samford (2016-17).

 Native of Birmingham, Ala.; Earned his bachelor's degree from Alabama (2012) and his master's degree from South Alabama (2018). Played at Alabama from 2008-13.



STEFAN KING

Assistant Coach • Troy, 2018

- 3rd season at Tech; 1st season as an assistant coach at the Division I level.
- Previously worked the director of basketball operations for Tech (2022-24) as a graduate assistant at the University of Mobile for 3 years (2019-22).
- Served as an assistant coach at Luverne High School (2018-19) and at Brantley High School (2017-18).
- Native of Brantley, Ala.; Earned his bachelor's degree from Troy (2018) and his master's degree from the Universtiy of Mobile (2022).



MILOS BABIC

Assistant Coach • Tennessee Tech, 1992

- 1st season at Tech; 1st season as an assistant coach at the Division I level.
- Played at Tennessee Tech from 1987-90, earning All-OVC Second Team honors in 1989-90 and ending his career as the program's all-time blocked shots leader (ranks third today).
- Inducted into the TTU Sports Hall of Fame in 2019.
 Native of Kraljevo, Serbia (previosly Yugoslavia); Earned his bachelor's degree from Tennessee Tech (1992).

CHUCK CUSHMAN

Athletic Trainer • Western Carolina, 2008

- 5th season with Tech basketball; 12th season as an athletic trainer in collegiate/professional sports.
- Previously served as the athletic trainer for the Golden Eagle volleyball and softball teams; also served as athletic trainer for the Tech baseball team.
- Joined the Tech sports medicine staff as a graduate assistant in 2011-12 and was promoted in 2013-14.
- Native of Marshall, Ill.; Earned his bachelor's degree from Southern Illinois (2010) and his master's degree from Tennessee Tech (2013).




MATT HEWETT

Strength & Conditioning Coach • UT Martin, 2011

- 1st season with Tech basketball; 14th season as a strength & conditioning coach or graduate assistant in Division I athletics.
- Named the director of athletic performance at Tech in 2018. Previously served as an assistant strength & conditioning coach (2014-18) and graduate assistant at Tennessee Tech (2011-14).
- Member of the National Strength & Conditioning Association (NSCA).
- Native of Dresden, Tenn.; Lettered in football and earned his bachelor's degree from the UT Martin (2011) and earned his master's degree from Tennessee Tech (2014).

HOOPER EBLEN CENTER



HOME COURT ADVANTAGE

Originally opened back in 1977, the Hooper Eblen Center, named for former athlete and head coach Hooper Eblen, has provided a great advantage for the Golden Eagles over the years.

Tech has won nearly 70 percent of its contests at home since the Hoop was built. That number remains firm since the new millennium began, with three undefeated seasons to show for it. In 2015-16, Tech nearly notched its fourth perfect season on the homecourt, posting a 14-1 mark, falling in the team's final home game of the season.

The Hoop has received many improvements over the past few years, including brand new seats and lighting, a state-of-the-art video board and a 3D floor projection system.

Tech will get 14 chances to send its fans home elated with a victory and the 2024-25 squad is poised to provide the place it calls home with yet another undefeated mark in "The Temple of Doom."

CAPACITY IN THE OVC

Are	na/School	Capacity
1.	Gentry Center	10,500
	Tennessee State	
2.	Eblen Center	7,500
	Tennessee Tech	
3.	Show Me Center	7,000
	Southeast Missouri	
4.	Johnson Arena	6,500
	Morehead State	
5.	Western Hall	5,626
	Western Illinois	
6.	Jack Stephens Center	5,600
	Little Rock	
7.	Lantz Arena	5,300
	Eastern Illinois	
8.	Screaming Eagles Arena	4,800
	Southern Indiana	
9.	Skyhawk Arena	4,300
	UT Martin	
10.	First Community Arena	4,000
	SIUE	
11.	Hyland Arena	3,270
	Lindenwood	
_	Lindenwood	

ON THE BIG BOARD

"The video board and all of the features it provides has been a huge enhancement to the gameday experience for fans attending games in Eblen Center."

- Mark Wilson, TTU Director of Athletics

Back and better than ever, the Eblen Center video board is always provides all Golden Eagle fans the best experience possible, featuring exciting replays, enhanced graphics, and post-game interviews with both coaches and players and of course, the 98.5 KISS cam.

EBLEN CENTER BY THE NUMBERS

The Eblen Center enters its 48th season as the home to Golden Eagle basketball in 2024-25, and in that time it has provided a brutal atmosphere for opposing teams, going as far as to earn the nickname, "The Temple of Doom."

- Tennessee Tech is 434-209 (.675) in 48 seasons in the Eblen Center.
- \bullet Since the 2000 season, Tech is 222-96 (.698) in the Eblen Center.
- The Golden Eagles have won 44 of their 48 home openers in the Eblen Center.
- Tech basketball set a home win streak record of 33 games from Dec. 2, 2000 to Jan. 4, 2003.
- •TTU defeated Vanderbilt, 72-71, in the arena's first basketball game on Nov. 26, 1977.
- •The Golden Eagles finished the 2000-01, 2001-02 and 2004-05 seasons undefeated at home.
- The Eblen Center played host to a record-crowd of 10,352 when Tech hosted Tennessee in the opening round of the NIT.

TECH'S RETIRED JERSEYS

Name	No.	All-OVC Honors
Stephen Kite	23	1983, 1984, 1985
Top 5 in scoring, i	reboui	nds, steals & field goal %
Earl Wise	32	1988, 1989, 1990
All-time leading s	corer	& top 5 in rebounds
Kenny Sidwell	40	1955, 1957, 1958
Two-time OVC ch	ampi	on & top 10 in scoring
Jimmy Hagan	42	1959, 1960
All-time leading i	rebour	nder & top 10 in scoring

TEMPLE OF DOOM

O DANIEL EGBUNIWE

JR Forward | 6-7 | 210 Memphis, Tenn. | Little Rock



EGBUNIWE NOTES

Last Name Pronounced: egg-BOO-nuh-way

- · Named to the Greenbrier Tip-Off River Division All-Tournament Team, averaging 10 pts & 5.5 reb
- Dropped a career-high of 22 pts with 4 triples & 5 ast against Bryan College (Nov. 7)
- Selected as 1 of Tech's 2 OVC Preseason Players to Watch (Rodney Johnson Jr.)
- Posted 3 double-doubles in 2023-24, including 14 pts & 10 reb vs. SEMO (Jan. 13)
- Recorded 6 blk vs. Midway (Nov. 16), the most by a Golden Eagle since Charles Jackson in 2013
- Named TSSAA Division II-A State Tournament MVP after leading FAC to its 1st state title
- 1 of 4 Mr. Basketball finalists on the Tech roster (Tennessee Division II-A, 2022)
- 1 of 6 Division I transfers on the 2024-25 Tech roster
- Route to Tech: First Assembly Christian School [TN] > Little Rock
- Claimed the 2023-24 President's Award | Earned the 2023-24 OVC Community Service Award
- Majoring in marketing | Named to the OVC Commissioner's HR twice & AD HR twice

Points

Season 22 vs. Bryan College (11/7/24) Career Same

Rebounds

Season 8 vs. UTRGV (11/16/24) Career 11 at UT Martin (2/29/24)

Assists

Season 5 twice, last vs. VMI (11/15/24) Career 8 vs. Alice Lloyd (12/3/23)

Blocks

Season 5 vs. West Georgia (11/12/24) Career 6 vs. Midway (11/16/23)

Steals

Season 1 three times, last vs. PC (11/27/24) Career 4 vs. Bethel (12/12/23)

4 vs. betilei (12/12/25)

Minutes

Season 34 vs. West Georgia (11/12/24) Career 39 vs. Western Carolina (11/28/23)

Field Goals Made

Season 8 vs. Bryan College (11/7/24)

Career Same

Field Goals Attempted

Season 13 vs. Presbyterian (11/27/24)

Career Same

3-Pt. Field Goals Made

Season 4 vs. Bryan College (11/7/24) Career 4 twice, last vs. BC (11/7/24)

3-Pt. Field Goals Attempted

Season 7 twice, last vs. PC (11/27/24)
Career 7 three times, last vs. PC (11/27/24)

Free Throws Made

Season 6 at UCF (11/19/24) Career 6 twice, last at UCF (11/19/24)

Free Throws Attempted

Season 8 at UCF (11/19/24)

Career 8 twice, last at UCF (11/19/24)

2024-25 GAME-BY-GAME STATS

OPPONENT	DATE	GS	MIN	FG-FGA	PCT	3FG-FGA	PCT	FT-FTA	PCT	0FF	DEF	TOT	PF	Α	T0	BLK	STL	PTS
at Georgia	11/04/24	F	28	4-9	.444	1-4	.250	0-0	.000	0	3	3	1	2	1	0	0	9
Bryan College	11/07/24	F	29	8-12	.667	4-7	.571	2-3	.667	1	4	5	0	5	0	1	0	22
West Georgia	11/12/24	F	34	7-10	.700	2-4	.500	2-6	.333	2	5	7	1	3	4	5	1	18
vs. VMI	11/15/24	F	22	5-8	.625	2-4	.500	0-0	.000	2	1	3	4	5	2	1	0	12
vs. UTRGV	11/16/24	F	21	4-8	.500	0-3	.000	0-0	.000	3	5	8	4	3	3	0	0	8
at UCF	11/19/24	F	33	3-11	.273	1-5	.200	6-8	.750	2	2	4	4	2	2	0	1	13
Presbyterian	11/27/24	F	25	5-13	.385	2-7	.286	4-4	1.000	2	4	6	3	2	2	1	1	16
at Vanderbilt	11/29/24																	
at North Alabama	12/04/24																	
at West Georgia	12/07/24																	
at Western Illinois*	12/17/24																	
at Lindenwood*	12/19/24																	
Milligan	12/29/24																	
Southern Indiana*	01/02/25																	
Morehead State*	01/04/25																	
at Eastern Illinois*	01/09/25																	
at SIUE*	01/11/25																	
SE Missouri*	01/16/25																	
Little Rock*	01/18/25																	
at Tennessee St.*	01/23/25																	
at UT Martin*	01/25/25																	
at Morehead St.*	01/30/25																	
at Southern Ind.*	02/01/25																	
SIUE*	02/06/25																	
Eastern Illinois*	02/08/25																	
at Little Rock*	02/13/25																	
at SE Missouri*	02/15/25																	
UT Martin*	02/20/25																	
Tennessee State*	02/22/25																	
Western Illinois*	02/27/25																	
Lindenwood*	03/01/25																	

DI PRODUCTION TRACKER

	Last Season	This Season	Career
Had a Double-Double	3	-	3
Scored 10+ Points	9	5	14
Scored 15+ Points	3	3	6
Scored 20+ Points	-	11	1
Double-Digit Rebounds	3	-	3
Led Tech in Scoring	-	11	1
Led Tech in Rebounds	15	2	17
Led Tech in Assists	5	11	6
Led Tech in Blocks	16	2	18
Had 5+ Rebounds	18	4	22
Had 5+ Assists	3	2	5
Had 3+ Blocks	4	1	5



				Field G	oals	3-Poi	nt	F-Thr	ows		Rebo	unds	5					Scoring		
SEASON	TEAM	GP-GS	MIN/AVG	FG-FGA	FG%	3FG-3FGA	3FG%	FT-FTA	FT%	OFF	DEF	TOT	AVG	PF-FO	Α	то	BLK	STL	PTS	AVG
2022-23	LR	12-0	83/6.9	8-22	.364	2-12	.167	2-4	.500	6	10	16	1.3	6-0	2	6	1	5	20	1.7
2023-24	TNTech	31-29	847/27.3	91-196	.464	29-81	.358	25-45	.556	22	158	180	5.8	52-2	57	57	34	27	236	7.6
2024-25	TNTech	7-7	192/27.5	36-71	.507	12-34	.353	14-21	.667	12	24	36	5.1	17-0	22	14	8	3	98	14.0
TOTAL FO	R TNTech	38-36	1039/27.3	127-267	.476	41-115	.357	39-66	.591	34	182	216	5.7	69-2	79	71	42	30	334	8.8
тот	AL	50-36	1122/22.4	135-289	.467	43-127	.339	41-70	.586	40	192	232	4.6	75-2	81	77	43	35	354	7.1

1 MEKHI CAMERON

SR Guard | 6-4 | 195 Atlanta, Ga. | Northern Colorado



CAMERON NOTES

First Name Pronounced: meh-KY

- · Missed Tech's 4 straight contests with a lower-body injury
- Dropped 21 pts at Georgia (Nov. 4), the 1st Tech hooper with 20+ in a season opener since Micaiah Henry posted 23 pts & 13 reb at Memphis (Nov. 6, 2018)
- Averaged 17 pts, 6 reb, & 3.5 ast while shooting 60 FG% & 50 3FG% in Tech's 2 exhibitions
- Earned 2022-23 All-Jayhawk Conference First Team in his 2nd season at Cowley College
- Led Cowley with 18.3 pts, 88 treys, 38.8 3FG%, 120 free throws, & 81.1 FT% in 2022-23
- Paced Cowley with 79 triples and 75.6 FT% as a freshman, averaging 12.7 pts in 2021-22
- Enrolled at Morehouse College in 2020-21, but saw the season cancelled due to COVID-19
- Older brother, Daz, currently plays for the (formerly Oakland) Athletics
- Father, Mike, was a 2001 All-Star for the Seattle Mariners & 3-time Gold Glover in 16 MLB seasons
- 1 of 6 Division I transfers on the 2024-25 Tech roster
- · Route to Tech: Eagles Landing Christian Academy [GA] > Morehouse > Cowley College > Northern Colorado
- · Majoring in interdisciplinary studies

Points Season 21 at Georgia (11/4/24) Career Same

Rebounds

Season 4 vs. Presbyterian (11/27/24) Career

Assists

1 twice, last vs. PC (11/27/24) Season 2 twice, last vs. CSU (3/24/24)* Career

Blocks

Season Career

Steals

Season Career

1 at Texas A&M-Commerce (12/11/23)*

Minutes

at Northern Colordado

35 at Georgia (11/4/24) Season

Same Career

Field Goals Made

Season 7 at Georgia (11/4/24)

Career Same

Field Goals Attempted

Season 11 twice, last vs. PC (11/27/24)

3-Pt. Field Goals Made

Season 3 at Georgia (11/4/24)

Career Same

3-Pt. Field Goals Attempted

Season 6 at Georgia (11/4/24)

Career Same

Free Throws Made

4 at Georgia (11/4/24) Season Career

Same

Free Throws Attempted

Season 6 at Georgia (11/4/24)

2024-25 GAME-BY-GAME STATS

OPPONENT	DATE	GS	MIN	FG-FGA	PCT	3FG-FGA	PCT	FT-FTA	PCT	0FF	DEF	TOT	PF	Α	T0	BLK	STL	PTS
<u>at Georgia</u>	11/04/24	G	35	7-11	.636	3-6	.500	4-6	.667	0	3	3	3	1_	3	0	0	21
Bryan College	11/07/24							INJ										
West Georgia	11/12/24							INJ										
vs. VMI	11/15/24							INJ										
vs. UTRGV	11/16/24							INJ										
at UCF	11/19/24		19	0-4	.000	0-4	.000	0-0	.000	0	0	0	3	0	1	0	0	0
<u>Presbyterian</u>	11/27/24	G	30	5-11	.455	2-4	.500	1-2	.500	0	4	4	0	1_	0	0	0	13
at Vanderbilt	11/29/24																	
<u>at North Alabama</u>	12/04/24																	
at West Georgia	12/07/24																	
at Western Illinois*	12/17/24																	
at Lindenwood*	12/19/24																	
<u>Milligan</u>	12/29/24																	
Southern Indiana*	01/02/25																	
Morehead State*	01/04/25																	
at Eastern Illinois*	01/09/25																	
at SIUE*	01/11/25																	
SE Missouri*	01/16/25																	
Little Rock*	01/18/25																	
at Tennessee St.*	01/23/25																	
at UT Martin*	01/25/25																	
at Morehead St.*	01/30/25																	
at Southern Ind.*	02/01/25																	
SIUE*	02/06/25																	
Eastern Illinois*	02/08/25																	
at Little Rock*	02/13/25																	
at SE Missouri*	02/15/25																	
<u>UT Martin*</u>	02/20/25																	
Tennessee State*	02/22/25																	
Western Illinois*	02/27/25																	
<u>Lindenwood*</u>	03/01/25																	

DI PRODUCTION TRACKER

	Last Season	This Season	Career
Had a Double-Double	-	-	-
Scored 10+ Points	-	2	2
Scored 15+ Points	-	1	1
Scored 20+ Points	-	1	1
Double-Digit Rebounds	-	-	-
Led Tech in Scoring	-	1	1
Led Tech in 3-Pointers (Made)	-	11	1
Led Tech in Rebounds	-	-	-
Led Tech in Assists	-	_	-
Made 3+ 3-Pointers	-	1	1
Had 5+ Rebounds		_	-
Had 5+ Assists	-	-	-



				Field G	ioals	3-Point		F-Throws		Rebounds									Scoring		
SEASON	TEAM	GP-GS	MIN/AVG	FG-FGA	FG%	3FG-3FGA	3FG%	FT-FTA	FT%	OFF	DEF	TOT	AVG	PF-FO	Α	то	BLK	STL	PTS	AVG	
2023-24	UNC	13-0	76/5.8	6-26	.231	5-18	.278	4-5	.800	1	7	8	0.6	6-0	4	3	0	1	21	1.6	
2024-25	TNTech	3-2	84/28.1	12-26	.462	5-14	.357	5-8	.625	0	7	7	2.3	6-0	2	4	0	0	34	11.3	
TOTAL FO	R TNTech	3-2	84/28.1	12-26	.462	5-14	.357	5-8	.625	0	7	7	2.3	6-0	2	4	0	0	34	11.3	
TOT	ΓAL	16-2	160/10.0	18-52	.346	10-32	.313	9-13	.692	1	14	15	0.9	12-0	6	7	0	1	55	3.4	

2 KYLE LAYTON

SO Guard | 6-0 | 175 McKinney, Texas | Mountain Brook [AL] HS



LAYTON NOTES

- Dropped a career-high 16 pts on 4-for-5 shooting from distance at UCF (Nov. 19)
- Tied his previous career-high with 14 pts & set a career-best of 4 stl at Georgia (Nov. 4)
- Named OVC Freshman of the Week (Mar. 4) to close the 2023-24 season
- Started each of Tech's final 14 games of the 2023-24 campaign
- Matched his season-high with 14 pts to lead Tech in the 2023-24 finale at Little Rock (Mar. 2)
- Missed most of senior season of HS due to lower-body injury, played just final few weeks
- Led MBHS to runner-up finish in Alabama Class 6A state title game as a senior
- Came off the bench in the state title game to hit 5-of-8 tries from distance for 15 pts
- 1 of 5 walk-ons on the 2024-25 Tech roster
- Route to Tech: Mountain Brook [AL] HS
- Majoring in basic business | Named to the AD Honor Roll once.

Points Season

16 at UCF (11/19/24) Career Same

Rebounds

4 vs. Bryan College (11/7/24) Season 5 at UT Martin (2/29/24) Career

Assists

6 vs. VMI (11/15/24) Season

Career

Blocks

1 at UCF (11/19/24) Season Career

1 twice, last at UCF (11/19/24)

Steals

Season 4 at Georgia (11/4/24)

Career

Minutes

34 twice, last vs. UWG (11/12/24) Season 39 vs. Tennessee State (2/13/24) Career

Field Goals Made

Season 6 at Georgia (11/4/24)

Career Same

Field Goals Attempted

Season 11 at Georgia (11/4/24) 12 at Little Rock (3/2/24)

3-Pt. Field Goals Made

Season 5 vs. Presbyterian (11/27/24)

Career Same

3-Pt. Field Goals Attempted

Season 8 three times, last vs. PC (11/27/24)

Career Same

Free Throws Made

4 at UCF (11/19/24) Season

4 three times, last at UCF (11/19/24)

Free Throws Attempted

Season 5 at UCF (11/19/24)

Career

2024-25 GAME-BY-GAME STATS

OPPONENT	DATE	GS	MIN	FG-FGA	PCT	3FG-FGA	PCT	FT-FTA	PCT	0FF	DEF	TOT	PF	Α	T0	BLK	STL	PTS
<u>at Georgia</u>	11/04/24	G	34	6-11	.545	2-6	.333	0-0	.000	1	_1_	2	2	0	1	0	4	14
Bryan College	11/07/24	G	31	1-5	.200	1-5	.200	0-0	.000	1	3	4	1	2	1_	0	0	3
West Georgia	11/12/24	G	34	4-10	.400	2-8	.250	0-0	.000	0	1	_1_	4	_1_	4	0	2	10
vs. VMI	11/15/24	G	30	3-8	.375	3-8	.375	0-1	.000	0	3	3	2	6	1	0	1	9
vs. UTRGV	11/16/24	G	30	2-8	.250	2-7	.286	0-0	.000	0	0	0	2	1	1	0	2	6
at UCF	11/19/24	G	32	4-6	.667	4-5	.800	4-5	.800	1	1	2	4	4	2	1	1	16
<u>Presbyterian</u>	11/27/24	G	31	5-10	.500	5-8	.625	0-1	.000	0	2	2	1	4	0	0	2	15
<u>at Vanderbilt</u>	11/29/24																	
at North Alabama	12/04/24																	
at West Georgia	12/07/24																	
at Western Illinois*	12/17/24																	
at Lindenwood*	12/19/24																	
Milligan	12/29/24																	
Southern Indiana*	01/02/25																	
Morehead State*	01/04/25																	
at Eastern Illinois*	01/09/25																	
at SIUE*	01/11/25																	
SE Missouri*	01/16/25																	
<u>Little Rock*</u>	01/18/25																	
at Tennessee St.*	01/23/25																	
at UT Martin*	01/25/25																	
at Morehead St.*	01/30/25																	
at Southern Ind.*	02/01/25																	
SIUE*	02/06/25																	
Eastern Illinois*	02/08/25																	
at Little Rock*	02/13/25																	
at SE Missouri*	02/15/25																	
UT Martin*	02/20/25																	
Tennessee State*	02/22/25																	
Western Illinois*	02/27/25																	
Lindenwood*	03/01/25																	

DI PRODUCTION TRACKER

	Last Season	This Season	Career
Had a Double-Double	-	-	-
Scored 10+ Points	5	4	9
Scored 15+ Points	-	2	2
Scored 20+ Points	-	-	-
Double-Digit Assists	-	-	-
Led Tech in Scoring	11	1	2
Led Tech in 3-Pointers (Made)	9	4	13
Led Tech in Assists	11	2	3
Led Tech in Steals	5	3	8
Made 3+ 3-Pointers	3	3	6
Had 5+ Assists	-	1	1
Had 3+ Steals	-	1	1



				Field G	ioals	3-Poii	nt	F-Thr	ows	I	Rebo	unds	5						Sco	ring
SEASON	TEAM	GP-GS	MIN/AVG	FG-FGA	FG%	3FG-3FGA	3FG%	FT-FTA	FT%	OFF	DEF	тот	AVG	PF-FO	Α	то	BLK	STL	PTS	AVG
2023-24	TNTech	31-14	647/20.9	43-115	.374	32-95	.337	19-23	.826	5	40	45	1.5	41-0	33	23	1	18	137	4.4
2024-25	TNTech	7-7	222/31.7	25-58	.431	19-47	.404	4-7	.571	3	11	14	2.0	16-0	18	10	1	12	73	10.4
ТОТ	AL	38-21	868/22.8	68-173	.393	51-142	.359	23-30	.767	8	51	59	1.6	57-0	51	33	2	30	210	5.5

3 JAYLON JOHNSON

JR Guard | 6-0 | 170 Houston, Texas | College of Southern Idaho



JOHNSON NOTES

- Flirted with a triple-double vs. Presbyterian (Nov. 27), settling for his 1st double-double with 20 pts, 10 reb, & 8 ast; added 5 triples to mix as well
- Nearly posted a double-double vs. Bryan College (Nov. 7), tallying 16 pts, 9 ast, 6 reb, & 2 stl
- Averaged 13 pts, 2 reb, 8 ast, & a stl while shooting 60 FG% & 44.4 3FG% in Tech's 2 exhibitions
- Took home 2023-24 Region 18 All-Tournament TM & All-Region 18 2nd TM honors
- Led CSI with 446 pts, 129 ast, 67 3FG, & 67 stl while averaging 14.9 pts, 4.8 reb, 2.2 stl & 2.2 triples
- · Named the 2022-23 American Southwest Conference Freshman of the Year, All-ASC 2nd TM, & All-ASC Freshman TM
- Also named D3hoops.com Region 10 Rookie of the Year
- Led Concordia Texas & ASC shooting 41.8 3FG% while averaging 19.6 pts, 4.3 ast, & 2 stl
- Route to Tech: Summer Creek [TX] HS > Concordia Texas > College of Southern Idaho
- · Majoring in interdisciplinary studies

Points Season Career

20 vs. Presbyterian (11/27/24) Same

Rebounds

Season 10 vs. Presbyterian (11/27/24) Career

Assists

9 twice, last vs. UWG (11/12/24) Season

Career

Blocks

Season Career

Steals

Season 5 vs. West Georgia (11/12/24) Career

Minutes Season

39 at UCF (11/19/24)

Same Career

Field Goals Made

Season 7 vs. Presbyterian (11/27/24)

Career Same

Field Goals Attempted

Season 13 vs. VMI (11/15/24)

3-Pt. Field Goals Made

Season 5 vs. Presbyterian (11/27/24)

Career Same

3-Pt. Field Goals Attempted

Season 8 four times, last vs. PC (11/27/24)

Career Same

Free Throws Made

5 vs. Bryan College (11/7/24) Season

Career Same

Free Throws Attempted

5 vs. Bryan College (11/7/24) Season

2024-25 GAME-BY-GAME STATS

OPPONENT	DATE	GS	MIN	FG-FGA	PCT	3FG-FGA	PCT	FT-FTA	PCT	0FF	DEF	TOT	PF	Α	TO	BLK	STL	PTS
<u>at Georgia</u>	11/04/24	G	36	4-12	.333	1-6	.167	3-4	.750	0	2	2	3	7	6	0	1	12
Bryan College	11/07/24	G	34	4-9	.444	3-8	.375	5-5	1.000	0	6	6	2	9	2	0	2	16
West Georgia	11/12/24	G	38	3-12	.250	2-7	.286	0-0	.000	0	4	4	_1_	9	2	0	5	8
vs. VMI	11/15/24	G	33	5-13	.385	3-7	.429	0-0	.000	1	3	4	2	1	1	0	2	13
vs. UTRGV	11/16/24	G	35	5-11	.455	3-8	.375	0-0	.000	0	3	3	0	3	0	0	2	13
at UCF	11/19/24	G	39	3-12	.250	2-8	.250	4-4	1.000	1	5	6	1	2	2	0	4	12
<u>Presbyterian</u>	11/27/24	G	32	7-11	.636	5-8	.625	1-1	1.000	4	6	10	0	8	2	0	1_	20
at Vanderbilt	11/29/24																	
<u>at North Alabama</u>	12/04/24																	
<u>at West Georgia</u>	12/07/24																	
at Western Illinois*	12/17/24																	
at Lindenwood*	12/19/24																	
Milligan	12/29/24																	
Southern Indiana*	01/02/25																	
Morehead State*	01/04/25																	
at Eastern Illinois*	01/09/25																	
at SIUE*	01/11/25																	
SE Missouri*	01/16/25																	
<u>Little Rock*</u>	01/18/25																	
at Tennessee St.*	01/23/25																	
at UT Martin*	01/25/25																	
at Morehead St.*	01/30/25																	
at Southern Ind.*	02/01/25																	
SIUE*	02/06/25																	
Eastern Illinois*	02/08/25																	
at Little Rock*	02/13/25																	
at SE Missouri*	02/15/25																	
UT Martin*	02/20/25																	
Tennessee State*	02/22/25																	
Western Illinois*	02/27/25																	
<u>Lindenwood*</u>	03/01/25																	

DI PRODUCTION TRACKER

	Last Season	This Season	Career
Had a Double-Double	-	1	1
Scored 10+ Points	-	6	6
Scored 15+ Points	-	2	2
Scored 20+ Points	-	1	1
Double-Digit Assists	-	-	-
Led Tech in Scoring	-	3	3
Led Tech in 3-Pointers (Made)	-	4	4
Led Tech in Assists	-	5	5
Led Tech in Steals	-	5	5
Made 3+ 3-Pointers	-	4	4
Had 5+ Assists	-	4	4
Had 3+ Steals	-	2	2



				Field G	oals	3-Poi	nt	F-Thro	ws		Rebo	ounds	6						Sco	ring
SEASON	TEAM	GP-GS	MIN/AVG	FG-FGA	FG%	3FG-3FGA	3FG%	FT-FTA	FT%	OFF	DEF	TOT	AVG	PF-FO	Α	то	BLK	STL	PTS	AVG
2022-23	CTX	25-22	787/31.5	155-381	.407	69-165	.418	110-143	.769	18	55	73	2.9	47-0	108	66	4	50	489	19.6
2024-25	TNTech	7-7	246/35.2	31-80	.388	19-52	.365	13-14	.929	6	29	35	5.0	9-0	39	15	0	17	94	13.4
TOTAL FO	R TNTech	7-7	246/35.2	31-80	.388	19-52	.365	13-14	.929	6	29	35	5.0	9-0	39	15	0	17	94	13.4
тот	AL	32-29	1033/32.3	186-461	.403	88-217	.406	123-157	.783	24	84	108	3.4	56-0	147	81	4	67	583	18.2

4 RAY GLASGOW

JR Guard | 6-3 | 180 The Bronx, N.Y. | Yavapai College



GLASGOW NOTES

Last Name Pronounced: GLASS-ao

- Made his Golden Eagle debut with 10 pts, 4 reb, & 3 ast vs. Bryan College (Nov. 7)
- Turned in 9 pts & 5 reb in Tech's exhibition contest against Austin Peay (Oct. 22)
- Named to the 2023-24 Region 1 Second TM & All-Arizona Community College Athletic Conference 1st TM
- Led Yavapai and ranked 3rd in the ACCAC with 20.0 ppg
- Also averaged 4.1 reb, 2.6 ast, & 1.2 stl while shooting 49.4 FG, 36.1 3FG%, & 79.2 FT%
- Dropped a season-high 41 pts with 15 FG & 6 triples at Pima CC (Feb. 10) for Yavapai
- 1 of just 3 known natives of New York to play for Tech & the 1st since Ricky Cabrera (1996-98)
- Route to Tech: Monsignor Scanlan [NY] HS > Benedict College > Seward County CC > Yavapai
- · Majoring in interdisciplinary studies

Points Season

11 vs. VMI (11/15/24) Career Same

Rebounds

5 twice, last at UCF (11/19/24) Season Career

Assists

3 twice, last vs. VMI (11/15/24) Season

Career

Blocks

1 vs. Presbyterian (11/27/24) Season

Career

Steals

Season 2 vs. VMI (11/15/24)

Career

Minutes Season

22 vs. VMI (11/15/24)

Career Same

Field Goals Made

Season 4 vs. West Georgia (11/12/24)

Career Same

Field Goals Attempted

Season 9 at UCF (11/19/24)

3-Pt. Field Goals Made

Season 2 vs. West Georgia (11/12/24)

Career Same

3-Pt. Field Goals Attempted

Season 4 vs. West Georgia (11/12/24)

Career Same

Free Throws Made

4 vs. VMI (11/15/24) Season

Career Same

Free Throws Attempted

Season 5 vs. VMI (11/15/24)

Career

2024-25 GAME-BY-GAME STATS

OPPONENT	DATE	GS	MIN	FG-FGA	PCT	3FG-FGA	PCT		PCT	0FF	DEF	TOT	PF	Α	T0	BLK	STL	PTS
<u>at Georgia</u>	11/04/24							DNP										
Bryan College	11/07/24		18	3-5	.600	1-3	.333	3-4	.750	0	4	4	2	3	0	0	0	10
West Georgia	11/12/24		13	4-7	.571	2-4	.500	0-0	.000	_1_	2	3	_1_	0	0	0	_1_	10
vs. VMI	11/15/24		22	3-7	.429	1-2	.500	4-5	.800	1	4	5	1	3	4	0	2	11
vs. UTRGV	11/16/24		12	2-6	.333	0-3	.000	0-0	.000	0	0	0	3	1_	2	0	0	4
at UCF	11/19/24		18	3-9	.333	1-3	.333	0-0	.000	2	3	5	2	0	1	0	1	7
<u>Presbyterian</u>	11/27/24		20	1-7	.143	0-1	.000	2-2	1.000	0	4	4	1	1	0	1	0	4
at Vanderbilt	11/29/24																	
<u>at North Alabama</u>	12/04/24																	
<u>at West Georgia</u>	12/07/24																	
at Western Illinois*	12/17/24																	
at Lindenwood*	12/19/24																	
Milligan	12/29/24																	
Southern Indiana*	01/02/25																	
Morehead State*	01/04/25																	
at Eastern Illinois*	01/09/25																	
at SIUE*	01/11/25																	
SE Missouri*	01/16/25																	
Little Rock*	01/18/25																	
at Tennessee St.*	01/23/25																	
at UT Martin*	01/25/25																	
at Morehead St.*	01/30/25																	
at Southern Ind.*	02/01/25																	
SIUE*	02/06/25																	
Eastern Illinois*	02/08/25																	
at Little Rock*	02/13/25																	
at SE Missouri*	02/15/25																	
UT Martin*	02/20/25																	
Tennessee State*	02/22/25																	
Western Illinois*	02/27/25																	
Lindenwood*	03/01/25																	

DI PRODUCTION TRACKER

	Last Season	This Season	Career
Had a Double-Double	-	-	-
Scored 10+ Points	-	3	3
Scored 15+ Points	-	-	-
Scored 20+ Points	-	-	-
Double-Digit Rebounds	-	-	-
Led Tech in Scoring	-	-	-
Led Tech in 3-Pointers (Made)	-	1	1
Led Tech in Rebounds	-	-	-
Led Tech in Assists	-	-	-
Made 3+ 3-Pointers	-	-	-
Had 5+ Rebounds	-	1	1
Had 5+ Assists	-	-	-



				Field G	ioals	3-Poir	nt	F-Thr	ows	R	Rebo	unds	5						Sco	ring
SEASON	TEAM	GP-GS	MIN/AVG	FG-FGA	FG%	3FG-3FGA	3FG%	FT-FTA	FT%	OFF	DEF	тот	AVG	PF-FO	Α	то	BLK	STL	PTS	AVG
2024-25	TNTech	6-0	102/17.0	16-41	.390	5-16	.313	9-11	.818	4	17	21	3.5	10-0	8	7	1	4	46	7.7
TOT	ΓAL	6-0	102/17.0	16-41	.390	5-16	.313	9-11	.818	4	17	21	3.5	10-0	8	7	1	4	46	7.7

5 RODNEY JOHNSON JR.

SR Forward | 6-5 | 220 Bryan, Texas | Weatherford College



JOHNSON NOTES

- Exploded for a career-high 27 pts on 12-for-17 shooting vs. Bryan College (Nov. 7)
- Sat out both of Tech's exhibition contests while recovering from a lower-body injury
- Selected as 1 of Tech's 2 OVC Preseason Players to Watch (Daniel Egbuniwe)
- Earned first DI double-double with team-highs of 13 pts & 10 reb at Eastern Illinois (Jan. 25)
- · Hauled in a career-high 12 reb vs. North Alabama (Dec. 16) after missing 5 games due to illness
- Ripped off a season-high 21 pts with 7 reb at Presbyterian (Nov. 22)
- Averaged 14.3 pts & 8.3 reb as a sophomore at Weatherford College
- Racked up 9 double-doubles in 2022-23, scoring in double figures 23 times
- Named NJCAA All-Region V 1st Team, All-NTJCAC 1st Team, & NTJCAC Player of the Week in 22-23
- Route to Tech: Travis B. Bryan [TX] HS > Panola College > Weatherford College
- Majoring in interdisciplinary studies | Named to the AD Honor Roll once

Season 27 vs. Bryan College (11/7/24) Career

Rebounds

8 at UCF (11/19/24) Season Career

12 vs. North Alabama (12/16/23)

Assists

3 twice, last vs. PC (11/27/24) Season

5 vs. Midway (11/16/23) Career

Blocks

2 at UCF (11/19/24) Season

4 twice, last at USI (1/6/24) Career

Steals

Season 2 vs. UTRGV (11/16/24) 2 twice, last vs. UTRGV (11/16/24) Career

Minutes Season

31 vs. West Georgia (11/12/24) 37 twice, last vs. UTM (12/30/23) Career

Field Goals Made

12 vs. Bryan College (11/7/24) Season

Career Same

Field Goals Attempted

Season 17 vs. Bryan College (11/7/24) 17 twice, last vs. BC (11/7/24)

3-Pt. Field Goals Made

3 twice, last vs. UTRGV (11/16/24) 3 four times, last vs. UTRGV (11/16/24)

3-Pt. Field Goals Attempted

Season 6 vs. UTRGV (11/16/24) 8 vs. UT Martin (12/30/23) Career

Free Throws Made

3 vs. UTRGV (11/16/24) Season 6 at Presbyterian (11/22/23)

Free Throws Attempted

6 vs. UTRGV (11/16/24)

6 twice, last vs. UTRGV (11/16/24)

2024-25 GAME-BY-GAME STATS

OPPONENT	DATE	GS	MIN	FG-FGA	PCT	3FG-FGA	PCT	FT-FTA	PCT	0FF	DEF	TOT	PF	Α	T0	BLK	STL	PTS
<u>at Georgia</u>	11/04/24		21	5-8	.625	2-2	1.000	0-1	.000	3	4	7	3	2	0	0	1	12
Bryan College	11/07/24	F	28	12-17	.706	3-4	.750	0-0	.000	0	3	3	2	1	1	0	0	27
West Georgia	11/12/24	F	31	5-7	.714	0-2	.000	0-1	.000	_1_	6	7	2	3	2	1	_1_	10
vs. VMI	11/15/24	F	28	5-11	.455	0-2	.000	3-6	.500	0	5	5	3	2	0	0	1	13
vs. UTRGV	11/16/24	F	30	4-11	.364	3-6	.500	1-2	.500	0	3	3	0	0	3	0	2	12
at UCF	11/19/24	F	28	5-10	.500	1-2	.500	1-2	.500	2	6	8	0	1	0	2	0	12
<u>Presbyterian</u>	11/27/24	F	21	7-8	.875	0-0	.000	0-0	.000	1	1_	2	2	3	0	1	1	14
at Vanderbilt	11/29/24																	
<u>at North Alabama</u>	12/04/24																	
<u>at West Georgia</u>	12/07/24																	
at Western Illinois*	12/17/24																	
at Lindenwood*	12/19/24																	
Milligan	12/29/24																	
Southern Indiana*	01/02/25																	
Morehead State*	01/04/25																	
at Eastern Illinois*	01/09/25																	
at SIUE*	01/11/25																	
SE Missouri*	01/16/25																	
Little Rock*	01/18/25																	
at Tennessee St.*	01/23/25																	
at UT Martin*	01/25/25																	
at Morehead St.*	01/30/25																	
at Southern Ind.*	02/01/25																	
SIUE*	02/06/25																	
Eastern Illinois*	02/08/25																	
at Little Rock*	02/13/25																	
at SE Missouri*	02/15/25																	
UT Martin*	02/20/25																	
Tennessee State*	02/22/25																	
Western Illinois*	02/27/25																	
Lindenwood*	03/01/25																	

DI PRODUCTION TRACKER

	Last Season	This Season	Career
<u>Had a Double-Double</u>	1	-	1
Scored 10+ Points	10	7	17
Scored 15+ Points	4	11	5
Scored 20+ Points	1	1	2
Double-Digit Rebounds	2	-	2
Led Tech in Scoring	4	2	6
Led Tech in Rebounds	7	3	10
Led Tech in Blocks	8	1	9
Led Tech in Steals	1	1	2
Had 5+ Rebounds	12	4	16
Had 3+ Blocks	3	-	3
Had 3+ Steals	-	_	-



				Field G	oals	3-Poi	nt	F-Thr	ows		Rebo	unds							Sco	ring
SEASON	TEAM	GP-GS	MIN/AVG	FG-FGA	FG%	3FG-3FGA	3FG%	FT-FTA	FT%	OFF	DEF	TOT	AVG	PF-FO	Α	то	BLK	STL	PTS	AVG
2023-24	TNTech	26-14	691/26.6	116-253	.458	16-62	.258	29-35	.829	32	100	132	5.1	41-0	18	34	25	10	277	10.7
2024-25	TNTech	7-6	186/26.6	43-72	.597	9-18	.500	5-12	.417	7	28	35	5.0	12-0	12	6	4	6	100	14.3
TO	ΓAL	33-20	877/26.6	159-325	.489	25-80	.313	34-47	.723	39	128	167	5.1	53-0	30	40	29	16	377	11.4

7 JaJUAN NICHOLLS

SO Forward | 6-8 | 220 Scranton, Pa. | Spartanburg Methodist



NICHOLLS NOTES

First Name Pronounced: juh-WAHN

- Expected to miss time to start the 2024-25 season due to a lower-body injury
- Hauled in a pair of boards in just under 3 min in Tech's exhibition vs. Austin Peay (Oct. 22) before going down with the injury
- Led Spartanburg with 33 blk & a 60.8 FG% in 2023-24 as a true freshman
- Averaged 13.2 pts, 8.0 reb, & 1.1 blk with Spartanburg
- Chalked up 9 double-doubles on the year, including a season-high 28 pts with 13 reb at Brunswick CC (Feb. 25)
- Ripped down a season-best 16 boards with 25 pts against Denmark Technical College (Feb. 27)
- Route to Tech: NC Good Better Best Academy [NC] > Spartanburg Methodist
- · Majoring in marketing

Points

Season Career Rebounds Season Career

Assists Season Career **Blocks**

Season Career

Steals

Season Career	<u>-</u>

Minutes Season Career

Field Goals Made Season Career

Field Goals Attempted Season Career

3-Pt. Field Goals Made Career

3-Pt. Field Goals Attempted

Season Career

Free Throws Made

Season Career

Free Throws Attempted

Season Career

2024-25 GAME-BY-GAME STATS

OPPONENT	DATE	GS	MIN	FG-FGA	PCT	3FG-FGA	PCT		PCT	0FF	DEF	TOT	PF	Α	T0	BLK	STL	PTS
<u>at Georgia</u>	11/04/24							INJ										
Bryan College	11/07/24							INJ										
West Georgia	11/12/24							INJ										
vs. VMI	11/15/24							INJ										
vs. UTRGV	11/16/24							INJ										
at UCF	11/19/24							INJ										
<u>Presbyterian</u>	11/27/24							INJ										
at Vanderbilt	11/29/24																	
<u>at North Alabama</u>	12/04/24																	
<u>at West Georgia</u>	12/07/24																	
at Western Illinois*																		
at Lindenwood*	12/19/24																	
<u>Milligan</u>	12/29/24																	
Southern Indiana*	01/02/25																	
Morehead State*	01/04/25																	
at Eastern Illinois*	01/09/25																	
at SIUE*	01/11/25																	
SE Missouri*	01/16/25																	
<u>Little Rock*</u>	01/18/25																	
at Tennessee St.*	01/23/25																	
at UT Martin*	01/25/25																	
at Morehead St.*	01/30/25																	
at Southern Ind.*	02/01/25																	
SIUE*	02/06/25																	
Eastern Illinois*	02/08/25																	
at Little Rock*	02/13/25																	
at SE Missouri*	02/15/25																	
UT Martin*	02/20/25																	
Tennessee State*	02/22/25																	
Western Illinois*	02/27/25																	
<u>Lindenwood*</u>	03/01/25																	

DI PRODUCTION TRACKER

	Last Season	This Season	Career
Had a Double-Double	-	-	-
Scored 10+ Points	-	-	-
Scored 15+ Points	-	-	-
Scored 20+ Points	-	-	-
Double-Digit Rebounds	-	-	-
Led Tech in Scoring	-	-	-
Led Tech in Rebounds	-	_	-
Led Tech in Blocks	-	_	-
Led Tech in Steals	-	_	-
Had 5+ Rebounds	-	_	-
Had 3+ Blocks	-	_	-
Had 3+ Steals	-	_	-



				Field G	oals	3-Poi	nt	F-Thr	ows	R	ebo	unds							Sco	ring
SEASON	TEAM	GP-GS	MIN/AVG	FG-FGA	FG%	3FG-3FGA	3FG%	FT-FTA	FT%	OFF [DEF	TOT A	VG	PF-FO	Α	то	BLK	STL	PTS	AVG
2024-25	TNTech	0-0	0/0.0	0-0	.000	0-0	.000	0-0	.000	0	0	0 (0.0	0-0	0	0	0	0	0	0.0
TOTAL FOR	TNTech	0-0	0/0.0	0-0	.000	0-0	.000	0-0	.000	0	0	0 (0.0	0-0	0	0	0	0	0	0.0
TOTA	\L	0-0	0/0.0	0-0	.000	0-0	.000	0-0	.000	0	0	0 (0.0	0-0	0	0	0	0	0	0.0

8 OLA AJIBOYE

JR Forward | 6-8 | 210 Chicago, III. | Central Michigan/Valparaiso



AJIBOYE NOTES

Pronounced: OH-lah ah-jih-BOY-ay

- Blocked a career-high-tying 4 shots vs. Bryan College (11/7/24)
- Tallied 2 pts, 2 ast, 1 reb, & 2 blk in 18 minutes at Georgia (11/4/24)
- Averaged 6.5 pts, 5 reb, 2 ast, & 1.5 blk while firing 50 FG% in Tech's 2 exhibitions
- At Valpo in 2023-24, averaged 3.7 pts & 3.4 reb while shooting a team-high 52.7 FG%
- As a rookie at Central Michigan, averaged 3 pts & 3.4 reb while shooting 44.1 FG% in 2022-23
- · Made his collegiate debut with CMU against Eastern Illinois (Nov. 13) during 2022-23 season
- Named a top-25 Chicago Area Elite player
- 1 of 6 Division I transfers on the 2024-25 Tech roster | 1 of 5 walk-ons on the 2024-25 Tech roster
- Route to Tech: Steuben [IL] HS > Evanston [IL] HS > Bosco Institute [IN] > Central Michigan > Valparaiso
- · Majoring in interdisciplinary studies

Points

Season 6 twice, last vs. PC (11/27/24)
Career 21 vs. Western Illinois (11/21/23)*

Rebounds

Season 5 vs. Presbyterian (11/27/24) Career 11 vs. Alma (12/3/22)^

Assists

Season 2 twice, last at UCF (11/19/24) Career 4 vs. Alma (12/3/22)^

Blocks

Season 4 vs. Bryan College (11/7/24)
Career 4 three times, last vs. BC (11/7/24)

Steals

Season 1 five times, last vs. PC (11/27/24) Career 3 twice, last vs. Miami [0H] (1/3/23)^

Minutes

Season 19 vs. Presbyterian (11/27/24) Career 35 at Ohio (1/21/23)^

Field Goals Made

Season 3 twice, last vs. PC (11/27/24) Career 8 vs. Western Illinois (11/21/23)*

Field Goals Attempted

Season 6 vs. UTRGV (11/16/24) Career 10 vs. Western Illinois (11/21/23)*

3-Pt. Field Goals Made

Season – Career –

3-Pt. Field Goals Attempted

Season

Career 2 vs. Buffalo (1/14/23)^

Free Throws Made

Season 2 at UCF (11/19/24)
Career 8 vs. Trinity Christian (11/6/23)*

Free Throws Attempted

Season 2 three times, last at UCF (11/19/24) Career 12 vs. Trinity Christian (11/6/23)*

2024-25 GAME-BY-GAME STATS

OPPONENT	DATE	GS	MIN	FG-FGA	PCT	3FG-FGA	PCT	FT-FTA	PCT	0FF	DEF	TOT	PF	Α	T0	BLK	STL	PTS
at Georgia	11/04/24	F	18	1-3	.333	0-0	.000	0-0	.000	0	1	1	5	2	2	2	1	2
Bryan College	11/07/24		12	1-2	.500	0-0	.000	0-0	.000	0	2	2	0	0	0	4	0	2
West Georgia	11/12/24		9	1-1	1.000	0-0	.000	1-2	.500	0	2	2	2	1_	0	0	1	3
vs. VMI	11/15/24		6	0-2	.000	0-0	.000	1-2	.500	0	0	0	0	0	0	1	1	1
vs. UTRGV	11/16/24		17	3-6	.500	0-0	.000	0-0	.000	2	0	2	4	0	1_	0	1	6
at UCF	11/19/24		9	1-1	1.000	0-0	.000	2-2	1.000	1	0	1	2	2	1_	0	0	4
Presbyterian	11/27/24		19	3-4	.750	0-0	.000	0-0	.000	2	3	5	2	1	0	2	1	6
at Vanderbilt	11/29/24																	
at North Alabama	12/04/24																	
at West Georgia	12/07/24																	
at Western Illinois*	12/17/24																	
at Lindenwood*	12/19/24																	
<u>Milligan</u>	12/29/24																	
Southern Indiana*	01/02/25																	
Morehead State*	01/04/25																	
at Eastern Illinois*	01/09/25																	
at SIUE*	01/11/25																	
SE Missouri*	01/16/25																	
Little Rock*	01/18/25																	
at Tennessee St.*	01/23/25																	
at UT Martin*	01/25/25																	
at Morehead St.*	01/30/25																	
at Southern Ind.*	02/01/25																	
SIUE*	02/06/25																	
Eastern Illinois*	02/08/25																	
at Little Rock*	02/13/25																	
at SE Missouri*	02/15/25																	
UT Martin*	02/20/25																	
Tennessee State*	02/22/25																	
Western Illinois*	02/27/25																	
<u>Lindenwood*</u>	03/01/25																	

DI PRODUCTION TRACKER

	Last Season	This Season	Career
Had a Double-Double	-	-	-
Scored 10+ Points	3	-	3
Scored 15+ Points	2	-	2
Scored 20+ Points	1	-	1
Double-Digit Rebounds	-	-	1
Led Tech in Scoring	-	-	-
Led Tech in Rebounds	-	-	-
Led Tech in Blocks	-	4	4
Led Tech in Steals	-	-	-
Had 5+ Rebounds	10	2	22
Had 3+ Blocks	2	1	5
Had 3+ Steals	-	_	2



				Field G	ioals	3-Poi	nt	F-Thre	ows		Rebo	unds							Sco	ring
SEASON	TEAM	GP-GS	MIN/AVG	FG-FGA	FG%	3FG-3FGA	3FG%	FT-FTA	FT%	OFF	DEF	TOT	AVG	PF-FO	Α	то	BLK	STL	PTS	AVG
2022-23	CMU	30-14	575/19.2	30-68	.441	0-5	.000	29-47	.617	47	56	103	3.4	82-4	18	28	25	20	89	3.0
2023-24	VALPO	31-0	440/14.2	39-74	.527	0-0	.000	38-61	.623	48	57	105	3.4	76-0	13	19	20	15	116	3.7
2024-25	TNTech	7-1	90/12.8	10-19	.526	0-0	.000	4-6	.667	5	8	13	1.9	15-1	6	4	9	5	24	3.4
TOTAL FO	R TNTech	7-1	90/12.8	10-19	.526	0-0	.000	4-6	.667	5	8	13	1.9	15-1	6	4	9	5	24	3.4
TOT	ΓAL	68-15	1105/16.2	79-161	.491	0-5	.000	71-114	.623	100	121	221	3.3	173-5	37	51	54	40	229	3.4

10 GRANT SLATTEN

R-JR Guard | 6-5 | 195 Sparta, Tenn. | Ole Miss



SLATTEN NOTES

- Turned in season-highs 10 pts & 6 reb against VMI (Nov. 15)
- Sat out the 2023-24 campaign as a redshirt due to an upper-body injury
- Recorded his 1st career double-double with 10 pts & career-high 15 reb vs. KCU (Dec. 20, 2022)
- 1 of 3 Golden Eagles to boast a regional school's career scoring mark (2,765 pts @ White County)
- Dropped a WCHS single-game record 59 pts as a senior
- 1 of 8 known local Sparta natives to play for Tech & the 1st since Cade Crosland (2017-20)
- 1 of 4 Mr. Basketball finalists on the Tech roster (Tennessee Class AAA, 2021)
- 1 of 6 Division I transfers on the 2024-25 Tech roster
- Grandfather, Bill, was a member of the Golden Eagle basketball team from 1946-50
- Route to Tech: White County [TN] HS > Ole Miss
- Majoring in finance | Named to the AD Honor Roll 3 times

Points

Season 10 vs. VMI (11/15/24) Career 12 twice, last at EIU (2/25/23)

Rebounds

Season 6 vs. VMI (11/15/24) Career 15 vs. Kentucky Christian (12/20/22)

Assists

Season 2 vs. VMI (11/15/24)

Career 5 vs. Kentucky Christian (12/20/22)

Blocks

Season 1 twice, last vs. UTRGV (11/16/24)
Career 1 four times, last vs. UTRGV (11/16/24)

Steals

Season - Career 3

3 vs. Tennessee Wesleyan (11/10/22)

Minutes

Season 18 vs. VMI (11/15/24)

Career 30 vs. Kentucky Christian (12/20/22)

Field Goals Made

Season 2 twice, last vs. VMI (11/15/24) Career 4 three times, last at EIU (2/25/23)

Field Goals Attempted

Season 4 twice, last vs. PC (11/27/24) Career 7 twice, last at EIU (2/25/23)

3-Pt. Field Goals Made

Season 1 three times, last at UCF (11/19/24) Career 2 four times, last at EIU (2/25/23)

3-Pt. Field Goals Attempted

Season 3 vs. Bryan College (11/7/24) Career 4 twice, last at EIU (2/25/23)

Free Throws Made

Season 5 vs. VMI (11/15/24) Career 5 twice, last vs. VMI (11/15/24)

Free Throws Attempted

Season 7 vs. VMI (11/15/24)

Career Same

2024-25 GAME-BY-GAME STATS

OPPONENT	DATE	GS	MIN	FG-FGA	PCT	3FG-FGA	PCT	FT-FTA	PCT	0FF	DEF	TOT	PF	Α	T0	BLK	STL	PTS
at Georgia	11/04/24		10	2-3	.667	1-1	1.000	0-0	.000	0	0	0	0	1_	0	0	0	5
Bryan College	11/07/24		13	0-4	.000	0-3	.000	1-2	.500	0	3	3	1	1	1	1	0	1
West Georgia	11/12/24		9	1-2	.500	0-1	.000	3-3	1.000	0	1	1	1_	0	2	0	0	5
vs. VMI	11/15/24		18	2-3	.667	1-2	.500	5-7	.714	1	5	6	2	2	1	0	0	10
vs. UTRGV	11/16/24		15	0-2	.000	0-1	.000	0-0	.000	0	1	1	0	1_	0	11	0	0
at UCF	11/19/24	G	15	1-2	.500	1-2	.500	0-0	.000	1	0	1	0	0	1	0	0	3
Presbyterian	11/27/24		15	1-4	.250	0-2	.000	0-0	.000	0	1	1	0	1_	0	0	0	2
at Vanderbilt	11/29/24																	
at North Alabama	12/04/24																	
at West Georgia	12/07/24																	
at Western Illinois*	12/17/24																	
at Lindenwood*	12/19/24																	
Milligan	12/29/24																	
Southern Indiana*	01/02/25																	
Morehead State*	01/04/25																	
at Eastern Illinois*	01/09/25																	
at SIUE*	01/11/25																	
SE Missouri*	01/16/25																	
Little Rock*	01/18/25																	
at Tennessee St.*	01/23/25																	
at UT Martin*	01/25/25																	
at Morehead St.*	01/30/25																	
at Southern Ind.*	02/01/25																	
SIUE*	02/06/25																	
Eastern Illinois*	02/08/25																	
at Little Rock*	02/13/25																	
at SE Missouri*	02/15/25																	
UT Martin*	02/20/25																	
Tennessee State*	02/22/25																	
Western Illinois*	02/27/25																	
Lindenwood*	03/01/25																	

DI PRODUCTION TRACKER

Last Season	This Season	Career
-	-	1
-	11	4
-	-	-
-	-	-
-	_	2
-	_	-
-	_	-
-	1	3
-	_	4
-	_	-
-	1	6
-	_	1
	Last Season	Last Season This Season



				Field G	oals	3-Poir	nt	F-Thr	ows		Rebo	ounds	5						Sco	ring
SEASON	TEAM	GP-GS	MIN/AVG	FG-FGA	FG%	3FG-3FGA	3FG%	FT-FTA	FT%	OFF	DEF	TOT	AVG	PF-FO	Α	TO	BLK	STL	PTS	AVG
2021-22	UM	6-0	14/2.4	2-5	.400	0-1	.000	0-1	.000	1	1	2	0.3	1-0	1	3	0	2	4	0.7
2022-23	TNTech	33-5	474/14.4	45-110	.409	12-45	.267	31-42	.738	37	61	98	3.0	28-0	24	21	2	22	133	4.0
2024-25	TNTech	7-1	96/13.6	7-20	.350	3-12	.250	9-12	.750	2	11	13	1.9	4-0	6	5	2	0	26	3.7
TOTAL FO	R TNTech	40-6	569/14.2	52-130	.400	15-57	.263	40-54	.741	39	72	111	2.8	32-0	30	26	4	22	159	4.0
ТОТ	'AL	46-6	584/12.7	54-135	.400	15-58	.259	40-55	.727	40	73	113	2.5	33-0	31	29	4	24	163	3.5

11 GRANT STRONG

R-SO Guard | 6-6 | 185 Celina, Tenn. | Clay County HS



STRONG NOTES

- Tallied 9 pts, 4 reb, & 2 ast on 50 FG% shooting in Tech's exhibition against Oakland City (Oct. 29)
- Played 8 games before sitting out the rest of 2023-24 as a redshirt due to an upper-body injury
- Turned in a career-high 22 points vs. Kentucky Christian (Dec. 20, 2022)
- Named OVC Freshman of the Week twice in 2022-23 (Nov. 14 & Dec. 26)
- · Led Clay County to its 1st state title, earning TSSAA Class A State Tournament MVP honors in 2021
- Finished 2nd on CCHS' all-time scoring list (2,774 pts); averaged 36.1 pts & 9.8 reb as a senior
- Recorded 6 of the top-10 single game scoring efforts in Clay County history
- 1 of 4 known local Celina natives to play for Tech & the 1st since Joey Coe (1989-90)
- 1 of 4 Mr. Basketball finalists for Tech (Tennessee Class A, 2021 Class 1A, 2022), winning twice
- Route to Tech: Clay County [TN] HS | Named to the AD Honor Roll 3 times
- Majoring in EXPW/pre-physical therapy. | Named to the OVC Commissioner's Honor Roll once

Points

Season 8 vs. Bryan College (11/7/24)
Career 22 vs. Kentucky Christian (12/20/22)

Rebounds

Season 5 vs. Bryan College (11/7/24) Career 7 vs. Truett McConnell (11/22/22)

Assists

Season 2 vs. Bryan College (11/7/24) Career 6 vs. Kentucky Christian (12/20/22)

Blocks

SEASON / CAREER STAT

Season 1 vs. West Georgia (11/12/24)
Career 1 five times, last vs. UWG (11/12/24)

Steals

Season 1 vs. Bryan College (11/7/24) Career 3 vs. Eastern Illinois (1/5/23)

Minutes

Season 20 twice, last vs. VMI (11/15/24) Career 30 vs. Midway (11/16/23)

Field Goals Made

Season 2 twice, last vs. UWG (11/12/24) Career 9 vs. Kentucky Christian (12/20/22)

Field Goals Attempted

Season 5 vs. Bryan College (11/7/24) Career 12 vs. Kentucky Christian (12/20/22)

3-Pt. Field Goals Made

Season 1 twice, last vs. UWG (11/12/24) Career 2 four times, last vs. LIP (11/14/23)

3-Pt. Field Goals Attempted

Season 4 vs. Bryan College (11/7/24) Career 5 twice, last vs. EIU (1/5/23)

Free Throws Made

Season 3 vs. Bryan College (11/7/24) Career 4 vs. Kentucky Christian (12/20/22)

Free Throws Attempted

Season 3 vs. Bryan College (11/7/24) Career 4 twice, last vs. MID (11/16/23)

2024-25 GAME-BY-GAME STATS

OPPONENT	DATE	GS	MIN		PCT	3FG-FGA		FT-FTA	PCT	0FF	DEF	TOT	PF	Α	T0	BLK	STL	PTS
<u>at Georgia</u>	11/04/24		3	0-1	.000	0-1	.000	0-0	.000	0	0	0	0	0	0	0	0	0
Bryan College	11/07/24		20	2-5	.400	1-4	.250	3-3	1.000	1	4	5	0	2	1	0	1	8
West Georgia	11/12/24	G	18	2-3	.667	1-2	.500	0-0	.000	0	2	2	0	0	1_	1	0	5
vs. VMI	11/15/24	G	20	0-3	.000	0-1	.000	0-0	.000	1	2	3	1	0	0	0	0	0
vs. UTRGV	11/16/24	G	18	0-2	.000	0-1	.000	0-0	.000	0	0	0	2	1_	1_	0	0	0
at UCF	11/19/24							DNP										
<u>Presbyterian</u>	11/27/24							DNP										
at Vanderbilt	11/29/24																	
at North Alabama	12/04/24																	
<u>at West Georgia</u>	12/07/24																	
at Western Illinois*	12/17/24																	
at Lindenwood*	12/19/24																	
<u>Milligan</u>	12/29/24																	
Southern Indiana*	01/02/25																	
Morehead State*	01/04/25																	
at Eastern Illinois*	01/09/25																	
at SIUE*	01/11/25																	
SE Missouri*	01/16/25																	
<u>Little Rock*</u>	01/18/25																	
at Tennessee St.*	01/23/25																	
at UT Martin*	01/25/25																	
at Morehead St.*	01/30/25																	
at Southern Ind.*	02/01/25																	
SIUE*	02/06/25																	
Eastern Illinois*	02/08/25																	
at Little Rock*	02/13/25																	
at SE Missouri*	02/15/25																	
<u>UT Martin*</u>	02/20/25																	
Tennessee State*	02/22/25																	
Western Illinois*	02/27/25																	
<u>Lindenwood*</u>	03/01/25																	

DI PRODUCTION TRACKER

	Last Season	This Season	Career
Had a Double-Double	-	-	-
Scored 10+ Points	11	-	5
Scored 15+ Points	-	-	1
Scored 20+ Points	-	-	1
Double-Digit Rebounds	-	-	-
Led Tech in Scoring	-	-	1
Led Tech in 3-Pointers (Made)	11	-	1
Led Tech in Rebounds	11	-	3
Led Tech in Assists	2	-	3
Made 3+ 3-Pointers	-	-	-
Had 5+ Rebounds	2	1	6
Had 5+ Assists	_	_	2



				Field G	oals	3-Poi	nt	F-Thr	ows	ı	Rebo	unds	5						Sco	ring
SEASON	TEAM	GP-GS	MIN/AVG	FG-FGA	FG%	3FG-3FGA	3FG%	FT-FTA	FT%	OFF	DEF	TOT	AVG	PF-FO	Α	то	BLK	STL	PTS	AVG
2022-23	TNTech	31-11	435/14.0	51-118	.432	12-50	.240	18-22	.818	11	39	50	1.6	35-0	40	27	3	14	132	4.3
2023-24	TNTech	8-2	155/19.3	11-30	.367	5-14	.357	5-8	.625	2	21	23	2.9	14-0	12	10	1	0	32	4.0
2024-25	TNTech	5-3	78/15.7	4-14	.286	2-9	.222	3-3	1.000	2	8	10	2.0	3-0	3	3	1	1	13	2.6
TO	TAL	44-16	668/15.2	66-162	.407	19-73	.260	26-33	.788	15	68	83	1.9	52-0	55	40	5	15	177	4.0

12 MATTHEW SELLS

SR Guard | 6-3 | 180 Rickman, Tenn. | Lincoln Memorial



SELLS NOTES

- Drained a season-high 3 triples for a season-high 9 pts vs. UTRGV (Nov. 16)
- Made his Tech debut with 3 pts & 1 reb in 12 minutes off the bench at Georgia (Nov. 4)
- Played for former Tech guard and current LMU head coach Jeremiah Samarrippas (2012-14)
- Named to the 2021-22 South Atlantic Conference All-Freshman TM
- Led LMU with 80 triples as a freshman & 82 treys as a sophomore
- Shot 40.8 3FG% in 2021-22, 39.6 3FG% in 2022-23, & 37.6 3FG% in 2023-24
- 1 of 3 Golden Eagles to boast a regional school's career scoring mark (2,672 pts @ Livingston), breaking former Tech guard Chase Dunn's (2009-11) mark
- Also broke Dunn's LA single-game record with 51 pts as a senior
- 1 of 3 known local Rickman natives to play for Tech & the 1st since Jon Miller (1984-86)
- 1 of 5 walk-ons on the 2024-25 Tech roster
- Route to Tech: Livingston Academy [TN] > Lincoln Memorial
- · Majoring in interdisciplinary studies

Points

9 vs. UTRGV (11/16/24) Season Career Same

Rebounds

2 vs. VMI (11/15/24) Season Career

Assists

3 vs. VMI (11/15/24) Season

Career

Blocks

Season Career

Steals

Season 1 twice, last vs. VMI (11/15/24) Career

Minutes Season

19 vs. UTRGV (11/16/24) Same Career

Field Goals Made

Season 3 vs. UTRGV (11/16/24)

Career Same

Field Goals Attempted

Season 5 vs. UTRGV (11/16/24)

3-Pt. Field Goals Made

Season 3 vs. UTRGV (11/16/24)

Career Same

3-Pt. Field Goals Attempted

Season 5 vs. UTRGV (11/16/24)

Career Same

Free Throws Made

2 vs. West Georgia (11/12/24) Season

Career Same

Free Throws Attempted

4 vs. West Georgia (11/12/24) Season

2024-25 GAME-BY-GAME STATS

OPPONENT	DATE	GS	MIN	FG-FGA	PCT	3FG-FGA	PCT	FT-FTA	PCT	0FF	DEF	TOT	PF	Α	T0	BLK	STL	PTS
<u>at Georgia</u>	11/04/24		12	1-2	.500	1-2	.500	0-0	.000	0	_1_	1	1	0	0	0	0	3
Bryan College	11/07/24	G	15	0-4	.000	0-4	.000	0-0	.000	0	0	0	0	1_	0	0	0	0
West Georgia	11/12/24		10	1-2	.500	1-2	.500	2-4	.500	0	1	_1_	_1_	0	0	0	_1_	<u>5</u>
vs. VMI	11/15/24		18	1-4	.250	1-4	.250	0-0	.000	0	2	2	1	3	2	0	1	3
vs. UTRGV	11/16/24		19	3-6	.500	3-5	.600	0-0	.000	0	1	1	1	0	2	0	0	9
at UCF	11/19/24		4	0-1	.000	0-1	.000	0-0	.000	0	0	0	0	1	0	0	0	0
<u>Presbyterian</u>	11/27/24		8	0-0	.000	0-0	.000	0-0	.000	0	1_	1	0	1_	0	0	0	0
at Vanderbilt	11/29/24																	
<u>at North Alabama</u>	12/04/24																	
<u>at West Georgia</u>	12/07/24																	
at Western Illinois*	12/17/24																	
at Lindenwood*	12/19/24																	
<u>Milligan</u>	12/29/24																	
Southern Indiana*	01/02/25																	
Morehead State*	01/04/25																	
at Eastern Illinois*	01/09/25																	
at SIUE*	01/11/25																	
SE Missouri*	01/16/25																	
Little Rock*	01/18/25																	
at Tennessee St.*	01/23/25																	
at UT Martin*	01/25/25																	
at Morehead St.*	01/30/25																	
at Southern Ind.*	02/01/25																	
SIUE*	02/06/25																	
Eastern Illinois*	02/08/25																	
at Little Rock*	02/13/25																	
at SE Missouri*	02/15/25																	
UT Martin*	02/20/25																	
Tennessee State*	02/22/25																	
Western Illinois*	02/27/25																	
<u>Lindenwood*</u>	03/01/25																	

DI PRODUCTION TRACKER

	Last Season	This Season	Career
Had a Double-Double	-	-	-
Scored 10+ Points	-	-	-
Scored 15+ Points	-	-	-
Scored 20+ Points	-	-	-
Double-Digit Rebounds	-	-	-
Led Tech in Scoring	-	-	-
Led Tech in 3-Pointers (Made)	-	1	1
Led Tech in Rebounds	-	_	-
Led Tech in Assists	-	_	-
Made 3+ 3-Pointers	-	1	1
Had 5+ Rebounds	_	_	-
Had 5+ Assists	-	-	-



				Field G	oals	3-Poi	nt	F-Thro	ws		Rebo	unds	;						Sco	ring
SEASON	TEAM	GP-GS	MIN/AVG	FG-FGA	FG%	3FG-3FGA	3FG%	FT-FTA	FT%	OFF	DEF	TOT	AVG	PF-FO	Α	то	BLK	STL	PTS	AVG
2021-22	LM	31-11	773/24.9	110-245	.449	80-196	.408	30-35	.857	4	82	86	2.8	52-0	37	21	3	16	330	10.6
2022-23	LM	35-20	842/24.0	110-260	.423	82-207	.396	48-58	.828	6	86	92	2.6	58-1	76	27	2	24	350	10.0
2023-24	LM	30-19	762/25.4	82-194	.423	56-149	.376	31-41	.756	4	64	68	2.3	40-0	43	29	1	14	251	8.4
2024-25	TNTech	7-1	86/12.3	6-19	.316	6-18	.333	2-4	.500	0	6	6	0.9	4-0	6	4	0	2	20	2.9
TOTAL FO	R TNTech	7-1	86/12.3	6-19	.316	6-18	.333	2-4	.500	0	6	6	0.9	4-0	6	4	0	2	20	2.9
тот	AL	103-51	2462/23.9	308-718	.429	224-570	.393	111-138	.804	14	238	252	2.4	154-1	162	81	6	56	951	9.2

15 RYLEE SAMONS

SO Forward | 6-7 | 195 Pikeville, Ky. | Pikeville HS



SAMONS NOTES

Last Name Pronounced: SAM-uns

- Played 23 games off the bench last season, firing 38.8% from distance
- 19 of his 24 made FG in 2023-24 came from beyond the arc
- Dropped a season-high 20 pts vs. Alice Lloyd (Dec. 3), firing 6-of-6 FG, 5-of-5 3FG, & 3-of-3 FT
- Named OVC co-Freshman of the Week (Dec. 4) last season
- · As a senior, named All-State 2nd TM, All-Mountain 1st TM, & KABC Region 15 Player of the Year
- · Helped lead PHS to an All "A" State title, claiming State Championship MVP honors as a senior
- Fired 89 makes from distance while shooting 43.6% from deep as a senior
- Scored 2,351 pts, hauled in 668 reb, & drained in more than 331 triples in his prep career
- 1 of 4 Mr. Basketball finalists on the Tech roster (Kentucky Region 15, 2023)
- Route to Tech: Pikeville [KY] HS
- Majoring in business management | Named to the OVC Commissioner's HR once & AD HR 2x

2024-25 GAME-BY-GAME STATS

OPPONENT	DATE	GS	MIN	FG-FGA	PCT	3FG-FGA	PCT	FT-FTA	PCT	0FF	DEF	TOT	PF	Α	T0	BLK	STL	PTS
<u>at Georgia</u>	11/04/24							INJ										
Bryan College	11/07/24							INJ										
West Georgia	11/12/24							DNP										
vs. VMI	11/15/24							DNP										
vs. UTRGV	11/16/24		2	0-0	.000	0-0	.000	0-0	.000	0	1	1	0	0	0	0	0	0
at UCF	11/19/24							DNP										
<u>Presbyterian</u>	11/27/24							DNP										
at Vanderbilt	11/29/24																	
<u>at North Alabama</u>	12/04/24																	
at West Georgia	12/07/24																	
at Western Illinois*	12/17/24																	
at Lindenwood*	12/19/24																	
Milligan	12/29/24																	
Southern Indiana*	01/02/25																	
Morehead State*	01/04/25																	
at Eastern Illinois*	01/09/25																	
at SIUE*	01/11/25																	
SE Missouri*	01/16/25																	
Little Rock*	01/18/25																	
at Tennessee St.*	01/23/25																	
at UT Martin*	01/25/25																	
at Morehead St.*	01/30/25																	
at Southern Ind.*	02/01/25																	
SIUE*	02/06/25																	
Eastern Illinois*	02/08/25																	
at Little Rock*	02/13/25																	
at SE Missouri*	02/15/25																	
UT Martin*	02/20/25																	
Tennessee State*	02/22/25																	
Western Illinois*	02/27/25																	
Lindenwood*	03/01/25																	

DI PRODUCTION TRACKER

	Last Season	This Season	Career
Had a Double-Double	-	-	
Scored 10+ Points	2	-	2
Scored 15+ Points	11	-	1
Scored 20+ Points	11	-	1
Double-Digit Rebounds	-	-	
Led Tech in Scoring	-	-	
Led Tech in 3-Pointers (Made)	2	-	2
Led Tech in Rebounds	-	-	
Led Tech in Steals	-	-	
Made 3+ 3-Pointers	2	-	2
Had 5+ Rebounds	-	-	
Had 3+ Steals	-	-	



Points Season

20 vs. Alice Lloyd (12/3/23)

Rebounds

Career

1 vs. UTRGV (11/16/24) Season 4 at UT Martin (2/29/24) Career

Assists

Season

2 three times, last vs. USI (2/1/24) Career

Blocks

Season

1 twice, last vs. USI (2/1/24) Career

Steals

Season Career

1 twice, last at SIUE (1/27/24)

Minutes

2 vs. UTRGV (11/16/24) Season 30 vs. Southern Indiana (2/1/24) Career

Field Goals Made

Season

6 vs. Alice Lloyd (12/3/23) Career

Field Goals Attempted

Season

8 vs. Southern Indiana (2/1/24)

3-Pt. Field Goals Made

5 vs. Alice Lloyd (12/3/23) Career

3-Pt. Field Goals Attempted

Season

6 at SIUE (1/27/24) Career

Free Throws Made

Season Career

3 vs. Alice Lloyd (12/3/23)

Free Throws Attempted

3 vs. Alice Lloyd (12/3/23)

				Field G	ioals	3-Poir	nt	F-Th	ows		Rebo	unds	5						Sco	ring
SEASON	TEAM	GP-GS	MIN/AVG	FG-FGA	FG%	3FG-3FGA	3FG%	FT-FTA	FT%	OFF	DEF	тот	AVG	PF-FO	Α	то	BLK	STL	PTS	AVG
2023-24	TNTech	23-0	323/14.1	24-60	.400	19-49	.388	3-3	1.000	5	16	21	0.9	27-0	10	8	2	3	70	3.0
2024-25	TNTech	1-0	2/2.3	0-0	.000	0-0	.000	0-0	.000	0	1	1	1.0	0-0	0	0	0	0	0	0.0
TO	ΓAL	24-0	325/13.6	24-60	.400	19-49	.388	3-3	1.000	5	17	22	0.9	27-0	10	8	2	3	70	2.9

30 COLIN AYERS

FR Guard | 6-0 | 170 Hilham, Tenn. | Cookeville HS



AYERS NOTES

Last Name Pronounced: AY-ers

- Played for former Tech star and Cookeville head coach Josh Heard and with current Golden Eagle teammate Josh Heard
- Helped lead Cookeville to the TSSAA 4A regular season title, a district championship, region crown, sub-state boat, & runner-up finish at the 2024 state tournament
- · Named to TSSAA 4A State All-Tournament TM & was MVP of both the district & region tourneys
- Represents the first known local Hilham native to play for Tech
- 1 of 5 walk-ons on the 2024-25 Tech roster
- 1 of 2 true freshman on the 2024-25 Tech roster
- Route to Tech: Cookeville [TN] HS
- · Majoring in biology health sciences

Points Season Career Rebounds Season Career **Assists** Season Career Blocks Season Career Steals Season Career Minutes Season Career **Field Goals Made** Season Career **Field Goals Attempted** Season 3-Pt. Field Goals Made Career 3-Pt. Field Goals Attempted Season Career **Free Throws Made** Season Career

2024-25 GAME-BY-GAME STATS

OPPONENT	DATE	GS	MIN	FG-FGA	PCT	3FG-FGA	PCT	FT-FTA	PCT	0FF	DEF	TOT	PF	Α	T0	BLK	STL	PTS
at Georgia	11/04/24							DNP										
Bryan College	11/07/24							DNP										
West Georgia	11/12/24							DNP										
vs. VMI	11/15/24							DNP										
vs. UTRGV	11/16/24							DNP										
at UCF	11/19/24							DNP										
<u>Presbyterian</u>	11/27/24							DNP										
<u>at Vanderbilt</u>	11/29/24																	
at North Alabama	12/04/24																	
at West Georgia	12/07/24																	
at Lindenwood*	12/19/24																	
Milligan	12/29/24																	
Southern Indiana*	01/02/25																	
Morehead State*	01/04/25																	
at Eastern Illinois*	01/09/25																	
at SIUE*	01/11/25																	
SE Missouri*	01/16/25																	
Little Rock*	01/18/25																	
at Tennessee St.*	01/23/25																	
at UT Martin*	01/25/25																	
at Morehead St.*	01/30/25																	
at Southern Ind.*	02/01/25																	
SIUE*	02/06/25																	
Eastern Illinois*	02/08/25																	
at Little Rock*	02/13/25																	
at SE Missouri*	02/15/25																	
UT Martin*	02/20/25																	
Tennessee State*	02/22/25																	
Western Illinois*	02/27/25																	
<u>Lindenwood*</u>	03/01/25																	

IDENTIFY AND PRODUCTION TRACKER

	Last Season	This Season	Career
Had a Double-Double	-	-	-
Scored 10+ Points	-	-	-
Scored 15+ Points	-	-	-
Scored 20+ Points	-	-	-
Double-Digit Assists	-	-	-
Led Tech in Scoring	-	-	-
Led Tech in 3-Pointers (Made)	-	-	-
Led Tech in Assists	-	-	-
Led Tech in Steals	-	-	-
Made 3+ 3-Pointers	-	-	-
Had 5+ Assists	_	_	-
Had 3+ Steals	-	-	-



CAREER STATS

Free Throws Attempted

Season Career

				Field G	oals	3-Poi	nt	F-Thr	ows	R	ebo	unds						Sco	ring
SEASON	TEAM	GP-GS	MIN/AVG	FG-FGA	FG%	3FG-3FGA	3FG%	FT-FTA	FT%	OFF D)EF	TOT AV	G PF-	FO A	A TO	BLK	STL	PTS	AVG
2024-25	TNTech	0-0	0/0.0	0-0	.000	0-0	.000	0-0	.000	0	0	0 0.) (-0	0 0	0	0	0	0.0
TOTAL FOR	TNTech	0-0	0/0.0	0-0	.000	0-0	.000	0-0	.000	0	0	0 0.	0	-0	0 0	0	0	0	0.0
TOTA	\L	0-0	0/0.0	0-0	.000	0-0	.000	0-0	.000	0	0	0 0.	0	-0	0 0	0	0	0	0.0

33 BOGDAN ZIMONJIC

SR Guard | 6-5 | 190 Belgrade, Serbia | Florida Atlantic



ZIMONJIC NOTES

Pronounced: BOHG-don zee-MON-zich

- Competed in 22 of 31 games last season for Tech, averaging 1.8 pts & 1.2 reb
- Matched his career-high with 8 pts and 2-for-3 showing from deep at SEMO (Feb. 8) last season
- Tied career-high with 8 pts vs. Alice Lloyd (Dec. 3), finishing 3-for-3 FG with 3 ast last year
- Played in the U-19 Serbian league in 2020-21, averaging 16.7 pts, 3.6 reb, & 2.5 ast per game
- 3rd Tech hooper from Serbia, joining assistant coach Milos Babic (1987-90) & Aleksa Jugovic (2014-18) | • 1 of 2 international Golden Eagles on the 2024-25 roster
- 1 of 6 Division I transfers on the 2024-25 Tech roster
- Route to Tech: Gimnazjia Svet Sava [Serbia] > Florida Atlantic
- · Named to the C-USA Commissioner's Honor Roll once
- Named to the OVC Commissioner's Honor Roll twice | Named to the AD Honor Roll 4 times
- Majoring in business with a concentration in information and technology

Points Season

Career

8 three times, last at SEMO (2/8/24)

Rebounds

Season

4 three times, last at SEMO (2/8/24)

Assists

Season

Career 3 twice, last vs. ALC (12/3/23)

Blocks

Season Career

Steals

Season

3 vs. Kentucky Christian (12/20/22) Career

Minutes Season

2 vs. UTRGV (11/16/24) Career 23 at Southeast Missouri (2/8/24)

Field Goals Made

Season

3 three times, last vs. ALC (12/3/23) Career

Field Goals Attempted

1 vs. UTRGV (11/16/24) Season

7 vs. Tennesse Wesleyan (11/10/22) Career

3-Pt. Field Goals Made

Season

2 twice, last at SEMO (2/8/24) Career

3-Pt. Field Goals Attempted

vs. UTRGV (11/16/24) Season Career

5 vs. Tennesse Wesleyan (11/10/22)

Free Throws Made

Season

3 vs. Kentucky Christian (12/20/22) Career

Free Throws Attempted

Season

4 twice, last at SIUE (1/27/24) Career

2024-25 GAME-BY-GAME STATS

OPPONENT	DATE	GS	MIN	FG-FGA	PCT	3FG-FGA	PCT		PCT	0FF	DEF	TOT	PF	Α	T0	BLK	STL	PTS
<u>at Georgia</u>	11/04/24							DNP										
Bryan College	11/07/24							DNP										
West Georgia	11/12/24							ILL										
vs. VMI	11/15/24							DNP										
vs. UTRGV	11/16/24		2	0-1	.000	0-1	.000	0-0	.000	0	0	0	0	0	0	0	0	0
at UCF	11/19/24							DNP										
<u>Presbyterian</u>	11/27/24							DNP										
at Vanderbilt	11/29/24																	
at North Alabama	12/04/24																	
at West Georgia	12/07/24																	
at Western Illinois*	12/17/24																	
at Lindenwood*	12/19/24																	
<u>Milligan</u>	12/29/24																	
Southern Indiana*	01/02/25																	
Morehead State*	01/04/25																	
at Eastern Illinois*	01/09/25																	
at SIUE*	01/11/25																	
SE Missouri*	01/16/25																	
Little Rock*	01/18/25																	
at Tennessee St.*	01/23/25																	
at UT Martin*	01/25/25																	
at Morehead St.*	01/30/25																	
at Southern Ind.*	02/01/25																	
SIUE*	02/06/25																	
Eastern Illinois*	02/08/25																	
at Little Rock*	02/13/25																	
at SE Missouri*	02/15/25																	
UT Martin*	02/20/25																	
Tennessee State*	02/22/25																	
Western Illinois*	02/27/25																	
<u>Lindenwood*</u>	03/01/25																	

DI PRODUCTION TRACKER

	Last Season	illis Season	Career
Had a Double-Double	-	-	-
Scored 10+ Points	-	-	-
Scored 15+ Points	-	-	-
Scored 20+ Points	-	-	-
Double-Digit Rebounds	-	-	-
Led Tech in Scoring	-	-	-
Led Tech in 3-Pointers (Made)	1	-	1
Led Tech in Rebounds	-	-	-
Led Tech in Assists	-	-	-
Made 3+ 3-Pointers	-	-	-
Had 5+ Rebounds	-	-	-
Had 5+ Assists	-	-	-



				Field G	ioals	3-Poir	nt	F-Thr	ows	I	Rebo	und	s						Sco	ring
SEASON	TEAM	GP-GS	MIN/AVG	FG-FGA	FG%	3FG-3FGA	3FG%	FT-FTA	FT%	OFF	DEF	тот	AVG	PF-FO	Α	то	BLK	STL	PTS	AVG
2021-22	FAU	18-0	103/5.7	13-31	.419	8-17	.471	4-6	.667	6	8	14	0.8	6-0	4	2	0	6	38	2.1
2022-23	TNTech	17-0	118/7.0	8-32	.250	3-16	.188	4-7	.571	7	10	17	1.0	13-0	6	5	0	4	23	1.4
2023-24	TNTech	22-0	169/7.7	13-35	.371	6-21	.286	7-11	.636	8	18	26	1.2	6-0	7	9	0	3	39	1.8
2024-25	TNTech	1-0	2/2.3	0-1	.000	0-1	.000	0-0	.000	0	0	0	0.0	0-0	0	0	0	0	0	0.0
TOTAL FO	R TNTech	40-0	289/7.2	21-68	.309	9-38	.237	11-18	.611	15	28	43	1.1	19-0	13	14	0	7	62	1.6
TOT	AL	58-0	392/6.8	34-99	.343	17-55	.309	15-24	.625	21	36	57	1.0	25-0	17	16	0	13	100	1.7

34 DAVID CRAIG

JR Center | 7-2 | 235 Johannesburg, South Africa | Mercer



CRAIG NOTES

- Racked up 5 dunks while averaging 7 pts & 3 reb in Tech's 2 exhibitions
- Missed the entire OVC season in 2023-24 due to an upper-body injury
- Piled up a season-high 12 pts on 6-for-7 shooting with 4 dunks vs. Alice Lloyd (Dec. 3) last year
- Delivered a double-double of 10 pts & 12 reb at Florida State (Nov. 21, 2022) for Mercer
- Rocked the rim for 16 dunks with Mercer in 2022-23, averaging 5.5 pts & 4.2 reb in 26 games
- All-State as a senior at The McCallie School, setting school's single-season FG% record of 75.0%
- Just the 5th Golden Eagle from Africa since 1983-84
- 1 of 2 international Golden Eagles on the 2024-25 roster | 1st Tech hooper from South Africa
- 1 of 6 Division I transfers on the 2023-24 Tech roster
- Route to Tech: The McCallie School [TN] > Mercer
- Majoring in English with a concentration in creative writing | Named to the AD honor roll once

Points

2 twice, last at UCF (11/19/24) Season Career 18 vs. Fairfield (11/26/22)*

Rebounds

1 vs. West Georgia (11/12/24) Season 12 at Florida State (11/21/22)* Career

Assists

Season

2 at Georgia State (11/15/22)* Career

Blocks

Season Career

3 vs. Bethel (12/12/23)

Steals

Season Career

1 five times, last at UT (11/6/23)

Minutes

4 vs. West Georgia (11/12/24) Season 26 vs. Wofford (1/4/23)* Career

Field Goals Made

Season 1 twice, last at UCF (11/19/24) Career 7 vs. Fairfield (11/26/22)*

Field Goals Attempted

Season 1 three times, last at UCF (11/19/24) 10 vs. Fairfield (11/26/22)*

3-Pt. Field Goals Made

Career

3-Pt. Field Goals Attempted

Season Career

Free Throws Made

Season Career

4 two times, last vs. FU (11/26/22)*

Free Throws Attempted

1 at UCF (11/19/24) Season 7 vs. Fairfield (11/26/22)*

2024-25 GAME-BY-GAME STATS

at Georgia 11/04/24 2 0-1 .000 0-0 .000 0-0 .000 0 0 0 0 0 0 0 0
West Georgia 11/12/24 4 1-1 1.000 0-0 .000 0-0 .000 0 1 1 0 0 0 0 2 vs. VMI 11/15/24 3 0-0 .000 0-0 .000 0-0 .000 0 0 0 1 0 0 0 0
vs.VMI 11/15/24 3 0-0 .000 0-0 .000 0-0 .000 0 0 0 1 0 1 0 0 0
11/15/21 5 00 1000 00 1000 0 0 1000 0 0 0 0 0 0
vs. UTRGV 11/16/24 DNP
at UCF 11/19/24 3 1-1 1.000 0-0 .000 0-1 .000 0 0 0 0 0 0 0 0 0 2
Presbyterian 11/27/24 DNP
at Vanderbilt 11/29/24
at North Alabama 12/04/24
at West Georgia 12/07/24
at Western Illinois* 12/17/24
at Lindenwood* 12/19/24
Milligan 12/29/24
Southern Indiana* 01/02/25
Morehead State* 01/04/25
at Eastern Illinois* 01/09/25
at SIUE* 01/11/25
SE Missouri* 01/16/25
Little Rock* 01/18/25
at Tennessee St.* 01/23/25
at UT Martin* 01/25/25
at Morehead St.* 01/30/25
at Southern Ind.* 02/01/25
SIUE* 02/06/25
Eastern Illinois* 02/08/25
at Little Rock* 02/13/25
at SE Missouri* 02/15/25
UT Martin* 02/20/25
Tennessee State* 02/22/25
Western Illinois* 02/27/25
Lindenwood* 03/01/25

DI PRODUCTION TRACKER

	Last Season	This Season	Career
Had a Double-Double	-	-	3
Scored 10+ Points	1	-	7
Scored 15+ Points	-	-	2
Scored 20+ Points	-	-	-
Double-Digit Rebounds	-	-	4
Led Tech in Scoring	-	-	-
Led Tech in Rebounds	1	-	1
Led Tech in Blocks	3	-	3
Led Tech in Steals	-	-	-
Had 5+ Rebounds	3	-	13
Had 3+ Blocks	1	-	1
Had 3+ Steals	-	-	-



				Field G	ioals	3-Poii	nt	F-Thr	ows		Rebo	unds	3						Sco	ring
SEASON	TEAM	GP-GS	MIN/AVG	FG-FGA	FG%	3FG-3FGA	3FG%	FT-FTA	FT%	OFF	DEF	TOT	AVG	PF-FO	Α	то	BLK	STL	PTS	AVG
2022-23	Mercer	26-10	354/13.6	56-101	.554	0-0	.000	30-51	.588	27	82	109	4.2	30-0	12	24	11	3	142	5.5
2023-24	TNTech	13-8	146/11.2	12-24	.500	0-0	.000	8-22	.364	9	24	33	2.5	13-0	2	9	5	2	32	2.5
2024-25	TNTech	4-0	13/3.2	2-3	.667	0-0	.000	0-1	.000	0	1	1	0.3	1-0	0	1	0	0	4	1.0
TOTAL FO	OR TNTech	17-8	158/9.3	14-27	.519	0-0	.000	8-23	.348	9	25	34	2.0	14-0	2	10	5	2	36	2.1
то	TAL	43-18	512/11.9	70-128	.547	0-0	.000	38-74	.514	36	107	143	3.3	44-0	14	34	16	5	178	4.1

40 JOSH HEARD

FR Guard | 6-5 | 180 Cookeville, Tenn. | Cookeville HS



HEARD NOTES

- Helped lead Cookeville to the TSSAA 4A regular season title, a district championship, region crown, sub-state boat, & runner-up finish at the 2024 state tournament
- Played for his father, Josh Heard, who was a 2-time All-OVC honoree for the Golden Eagles (1998-00), still owns the top 2 single-season 3-point FG marks, & ranks 4th in career 3FG for Tech
- · Named All-State, All-Region, & All-District while earning District & Region MVP honors as a senior
- The 17th known local Cookeville native to play for Tech & first since Bailey Gilliam (2021-23)
- 1 of 3 Golden Eagles to boast a regional school's career scoring mark (1,780 pts @ Cookeville), breaking former Tech guard Mitchell Hill's (2010-14) mark
- 1 of 5 walk-ons on the 2024-25 Tech roster | 1 of 2 true freshman on the 2024-25 Tech roster
- Route to Tech: Cookeville [TN] HS
- · Majoring in political science

2024-25 GAME-BY-GAME STATS

OPPONENT	DATE	GS	MIN	FG-FGA	PCT	3FG-FGA	PCT	FT-FTA	PCT	0FF	DEF	TOT	PF	Α	T0	BLK	STL	PTS
at Georgia	11/04/24							INJ										
Bryan College	11/07/24							INJ										
West Georgia	11/12/24							INJ										
vs. VMI	11/15/24							INJ										
vs. UTRGV	11/16/24							INJ										
at UCF	11/19/24							INJ										
<u>Presbyterian</u>	11/27/24							DNP										
<u>at Vanderbilt</u>	11/29/24																	
at North Alabama	12/04/24																	
at West Georgia	12/07/24																	
at Lindenwood*	12/19/24																	
Milligan	12/29/24																	
Southern Indiana*	01/02/25																	
Morehead State*	01/04/25																	
at Eastern Illinois*	01/09/25																	
at SIUE*	01/11/25																	
SE Missouri*	01/16/25																	
Little Rock*	01/18/25																	
at Tennessee St.*	01/23/25																	
at UT Martin*	01/25/25																	
at Morehead St.*	01/30/25																	
at Southern Ind.*	02/01/25																	
SIUE*	02/06/25																	
Eastern Illinois*	02/08/25																	
at Little Rock*	02/13/25																	
at SE Missouri*	02/15/25																	
UT Martin*	02/20/25																	
Tennessee State*	02/22/25																	
Western Illinois*	02/27/25																	
<u>Lindenwood*</u>	03/01/25																	

IDENTIFY AND PRODUCTION TRACKER

	Last Season	This Season	Career
Had a Double-Double	-	-	
Scored 10+ Points	-	-	
Scored 15+ Points	-	-	
Scored 20+ Points	-	-	
Double-Digit Rebounds	-	-	
Led Tech in Scoring	-	-	
Led Tech in 3-Pointers (Made)	-	-	
Led Tech in Rebounds	-	-	
Led Tech in Assists	-	-	
Made 3+ 3-Pointers	-	-	
Had 5+ Rebounds	-	-	
Had 5+ Assists	-	_	



Points Season Career

Rebounds

Season – Career –

Assists Season

Career -

Blocks

Season --Career --

Steals

Season – Career –

Minutes

Season – Career –

Field Goals Made

Season – Career –

Caleei –

Field Goals Attempted

Season – Career –

3-Pt. Field Goals Made

Season – Career –

3-Pt. Field Goals Attempted

Season – Career –

Free Throws Made

Season – Career –

Free Throws Attempted

Season – Career –

				Field G	oals	3-Poii	nt	F-Thr	ows	F	Rebou	ınds					Scoring
SEASON	TEAM	GP-GS	MIN/AVG	FG-FGA	FG%	3FG-3FGA	3FG%	FT-FTA	FT%	OFF	DEF T	OT AVG	PF-FO	A T	O BLK	STL	PTS AVG
2024-25	TNTech	0-0	0/0.0	0-0	.000	0-0	.000	0-0	.000	0	0	0.0	0-0	0 (0 0	0	0.0
TOTAL FOR	TNTech	0-0	0/0.0	0-0	.000	0-0	.000	0-0	.000	0	0	0.0	0-0	0 (0 0	0	0.0
тот	AL	0-0	0/0.0	0-0	.000	0-0	.000	0-0	.000	0	0	0.0	0-0	0 (0 0	0	0.0

THE LAST TIME

LAST TIME A TENNESSEE TECH PLAYER...

Scored 40+ Points: 50 by Kevin Murphy vs. SIUE (1-30-12) Scored 35+ Points: 35 by Torrance Rowe vs. Jackson State (11-24-15)

Scored 30+ Points: 31 by Jr. Clay vs. Austin Peay (2-25-21)
Scored 25+ Points: 27 by Rodney Johnson Jr. vs.

Bryan College (11-7-24)

Scored 30 or More Points in Back-To-Back Games:

Kevin Murphy with 50 vs. SIUE (1-30-13) and 33 at Austin Peay (2-2-12)

Scored 25 or More Points in Back-To-Back Games:

Aleksa Jugovic with 25 at UT Martin (1-13-16) and 27 vs. Southeast Missouri (1-16-16)

Scored 20 or More Points in Back-To-Back Games:

Josiah Davis with 20 at Southeast Missouri (2-8-24) and 20 at Lindenwood (2-10-24)
David Early with 26 vs. Bethel (12-12-23) and 21 vs. North Alabama (12-16-23)
Jayvis Harvey with 22 at ETSU (12-10-23) and 24 vs. Bethel (12-12-23)

Grabbed 20+ Rebounds: 20 by Lorenzo Coleman vs. Middle Tennessee (2-8-96)

Grabbed 15+ Rebounds: 15 by Grant Slatten vs. Kentucky Christian (12-20-22)

Grabbed 10+ Rebounds: 10 by Jaylon Johnson vs. Presbyterian (11-27-24)

Made 15+ Field Goals: 16 by Kevin Murphy vs. SIUE (1-30-12)

Made 10+ Field Goals: 12 by Rodney Johnson Jr. vs. Bryan College (11-7-24)

Went Perfect From the Field (min 6): 6-of-6 by Rylee Samons vs. Alice Lloyd (12-3-23)

Made 8+ 3-Pointers: 10 by Corey Tillery vs. Warren Wilson (12-6-18)

Made 7+ 3-Pointers: 7 by Cade Crosland vs. Jacksonville State (2-13-20)

Made 6+ 3-Pointers: 6 by Jayvis Harvey vs. Bethel (12-12-23)

6 by David Early vs. Alice Lloyd (12-3-23)

Made a 3-Pointer in 10+ Straight Games:

13 by Jayvis Harvey from (12-10-23) to (2-3-24) 10 by David Early from (11-19-23) to (12-28-23)

Made a 3-Pointer in 15+ Straight Games:

21 by Ty Perry from (12-20-22) to (3-4-23)

Made a 3-Pointer in 20+ Straight Games:

21 by Ty Perry from (12-20-22) to (3-4-23)

40 by Jr. Clay from (1-18-20) to (11-16-21)

Made 15+ Free Throws: 15 by Torrance Rowe at Murray State (1-7-16)

Made 10+ Free Throws: 10 by Jayvis Harvey at Southern Indiana (1-6-24)

Attempted 15+ Free Throws: 15 by Torrance Rowe at Murray State (1-7-16)

Attempted 10+ Free Throws: 10 by Jayvis Harvey at Southern Indiana (1-6-24)

Went Perfect From the Free Throw Line (min 8):

8-of-8 by Jayvis Harvey vs. Southeast Missouri (1-13-24) 10-of-10 by Jayvis Harvey at Southern Indiana (1-6-24)

Had 15+ Assists: 15 by Maurice Houston vs. Morehead State (3-5-93)

Had 10+ Assists: 11 by Keishawn Davidson vs. Belmont (2-5-22)

Had 12+ Assists and 0 Turnovers: 12 by Torrance Rowe vs. Southeast Missouri (1-16-16)

Had 8+ Assists and 0 Turnovers: 8 by Keishawn Davidson vs. SIUE (1-20-22)

Had 7+ Steals: 7 by Courtney Alexander II at Eastern Kentucky (11-21-17)

Had 5+ Steals: 5 by Jaylon Johnson vs. West Georgia (11-12-24)

6 by Jaylen Sebree vs. Chattanooga (11-30-22)

Had 5+ Blocks: 5 by Daniel Egbuniwe vs. West Georgia (11-12-24)

Played Every Minute of a Game: 40 by Jayvis Harvey vs. SIUE (2-22-24)

Had a Double-Double: Jaylon Johnson with 20 points & 10 rebounds at Lindenwood (11-27-24)

Had a Triple-Double: Lorenzo Coleman with 18 points, 11 rebounds, and 10 blocks at Oral Roberts (1-30-95)

Had a Double-Double Without Points:

Will Moore with 10 rebounds and 11 assists vs. East Tennessee State (12-17-03)

Hit a Shot at the Buzzer to Win a Game:

Brett Thompson hit a pull-up jumper just outside the paint to defeat Southeast Missouri, 82-80 (2-4-23)

Hit a Shot in the Closing Seconds to Win a Game:

Jaylon Johnson turned in a layup with 6 seconds to defeat VMI at the Greenbrier Tip-Off, 72-71 (11-15-24)

Hit a Free Throw in the Closing Seconds to Win a Game:

Dane Quest sunk two free throws with 5.7 seconds remaining to give Tech a 62-60 victory at Southeast Missouri (2-8-20)

LAST TIME TENNESSEE TECH...

Scored 110+ Points: 117 vs. Montreat (12-16-21) Scored 105+ Points: 109 vs. Oakwood (11-14-21) Scored 100+ Points: 108 vs. Alice Lloyd (12-3-23)

Allowed 100+ Points: 100 vs. UT Martin (2-18-23)

Held an Opponent Under 30 Points: 29 vs. Carolina (11-14-14)

Held an OVC Opponent Under 50 Points: 49 vs. Eastern Illinois (1-5-23)

Scored 60+ Points in a Half: 60 (1st half) vs. Kentucky Christian (12-20-22)

Scored 50+ Points in a Half: 52 (2nd half) vs. Bryan College (11-7-24)

Did Not Score 20+ Points in a Half: 19 (1st half) at SIUE (1-27-24)

Grabbed 55+ Rebounds: 55 vs. Kentucky Christian (12-20-22)

Grabbed 50+ Rebounds: 54 vs. Oakwood (11-14-21) **Grabbed 45+ Rebounds:** 45 vs. UT Martin (3-4-23)

Made 40+ Field Goals: 40 vs. Alice Lloyd (12-3-23) **Made 35+ Field Goals:** 37 vs. Belmont (2-5-22)

Attempted 80+ Field Goals: 86 vs. Kentucky Christian (12-20-22)

Attempted 70+ Field Goals: 71 vs. Coppin State (11-17-22)

Attempted 65+ Field Goals: 68 vs. Presbyterian (11-27-24)

Made 15 3-Pointers: 18 vs. Alice Lloyd (12-3-23)
Made 10 3-Pointers: 14 vs. Presbyterian (11-27-24)

Attempted 30 3-Pointers: 30 vs. Presbyterian (11-27-24) Attempted 25 3-Pointers: 25 vs. Eastern Illinois (2-24-24)

Made 35+ Free Throws: 37 vs. Lipscomb (11-29-17)
Made 30+ Free Throws: 34 at Murray State (1-7-16)

Attempted 45+ Free Throws: 49 vs. Lipscomb (11-29-15)
Attempted 40+ Free Throws: 40 vs. ETSU (11-27-13)

Had 25+ Assists: 31 vs. Alice Lloyd (12-3-23) **Had 20+ Assists:** 22 vs. Presbyterian (11-27-24)

Had 20+ Steals: 20 vs. Hillsdale College (12-19-13) **Had 15+ Steals:** 17 vs. Tennessee Wesleyan (11-10-22)

Had 10+ Blocks: 11 vs. Oakwood (11-14-21)

Never Trailed in a Game: vs. Alice Lloyd (12-3-23)

Overcame a 15-Point Deficit to Win:

Trailed 45-25 in first half, won 79-75 in overtime at Presbyterian (11-22-23)

Overcame a 10-Point Deficit to Win:

Trailed 14-0 in first half, won 62-53 in overtime at Lindenwood (2-10-24)

Overcame a 15-Point Halftime Deficit to Win:

Trailed 52-37 in second half, won 63-61 vs. East Tennessee State (12-2-15)

Overcame a 10-Point Halftime Deficit to Win:

Trailed 40-28 at the break, won 79-75 in overtime at Presbyterian (11-22-23)

Did Not Make a 3-Pointer: vs. UNC Asheville (11-18-21)

Had Two Players with 20+ Points: Josiah Davis (24) and Jayvis Harvey (23) vs. SIUE (2-22-24)

Had Three Players with 20+ Points: Jayvis Harvey (22), Rodney Johnson Jr. (21) and David Early (20) at Presbyterian (11-22-23)

Had Two Players with 30+ Points: Frank Jones (32) and Tom Schmidt (30) vs. Eastern Kentucky (1-31-76)

Had Six Players in Double-Figures: Grant Strong (22),
Jaylen Sebree (16), Erik Oliver (13), Nolan Causwell (12),
Grant Slatten (10), and Walter Peggs Jr. (10) vs.
Kentucky Christian (12-20-22)

Had Two Players with a Double-Double:

Jaylen Sebree (16 pts., 10 reb.) and Grant Slatten (10 pts., 15 reb.) vs. Kentucky Christian (12-20-22)

Had Three Players with a Double-Double:

Milos Babic (17 pts., 10 reb.), Jerome Rodgers (20 pts., 10 reb.) and Earl Wise (30 pts., 14 reb.) vs. Freed-Hardeman (1-5-89)

Had Four Players with a Double-Double:

Anthony Avery (22 pts., 10 reb.), Milos Babic (17 pts., 11 reb.), Jerome Rodgers (21 pts., 12 reb.), and Earl Wise (21 pts., 12 reb.) vs. Newberry (2-4-89)

Did Not Have a Player Score in Double-Figures: at UNCG (11-15-19) & vs. Montana State (11-17-19)

Held an Opponent Without a Double-Figure Scorer:

vs. Eastern Illinois (1-5-23)

Won in Overtime: 62-53 at Lindenwood (2-10-24) 79-75 at Presbyterian (11-22-23)

Won in 2 OT: 90-83 vs. Samford (2-5-04)

Won in 3 OT: 109-105 vs. UT Martin (1-13-11)

Won in 4 OT: N/A

Won in 5 OT: 85-80 vs. Eastern Kentucky (12-6-54)

Won After Trailing with 2 Minutes to Play:

Trailed 67-64 with 1:42 left to play in regulation and won 70-67 against North Alabama (12-16-23)

Had a 5-Game Winning Streak: 5 (1-5-23) to (1-19-23) Had a 5-Game Losing Streak: 6 (1-18-24) to (2-8-24) 6 (11-27-22) to (12-17-22)

RESULTS

Record:	Overall	Home	Away	Neutral
All Games	4-3	3-0	0-2	1-1
Conference	0-0	0-0	0-0	0-0
Non-Conference	4-3	3-0	0-2	1-1

Date	Opponent	W/L	Score	Attendance	Record	ovc	Scoring Leader	Rebounds Leader	Assist Leader
11/04/24	at Georgia	L	83-78	6,193	0-1	0-0	Cameron (21)	Johnson Jr. (7)	Johnson (7)
11/07/24	Bryan College	W	89-74	639	1-1	0-0	Johnson Jr. (27)	Johnson (6)	Johnson (9)
11/12/24	West Georgia	W	76-73	716	2-1	0-0	Egbuniwe (18)	Egbuniwe (7)	Johnson (9)
	-						•	Johnson Jr. (7)	
11/15/24	vs. VMI^	W	72-71	508	3-1	0-0	Johnson (13)	Slatten (6)	Layton (6)
							Johnson Jr. (13)		•
11/16/24	vs. UTRGV^	W	83-58	218	3-2	0-0	Johnson (13)	Egbuniwe (8)	Egbuniwe (3)
									Johnson (3)
11/19/24	at UCF	L	80-69	7,522	3-3	0-0	Layton (16)	Johnson Jr. (8)	Layton (4)
11/27/24	Presbyterian	W	90-75	642	4-3	0-0	Johnson (20)	Johnson (10)	Johnson (8)
11/29/24	at Vanderbilt								
12/04/24	at North Alabama								
12/07/24	at West Georgia								
12/17/24	at Western Illinois*								
12/19/24	at Lindenwood*								
12/29/24	Milligan								
01/02/25	Southern Indiana*								
01/04/25	Morehead State*								
01/09/25	at Eastern Illinois*								
01/11/25	at SIUE*								
01/16/25	Southeast Missouri*								
01/18/25	Little Rock*								
01/23/25	at Tennessee State*								
01/25/25	at UT Martin*								
01/30/25	at Morehead State*								
02/01/25	at Southern Indiana*								
02/06/25	SIUE*								
02/08/25	Eastern Illinois*								
02/13/25	at Little Rock*								
02/15/25	at Southeast Missouri*								
02/20/25	UT Martin*								
02/22/25	Tennessee State*								
02/27/25	Western Illinois*								
03/01/25	Lindenwood*								

^{*} Indicates Ohio Valley Conference game ^ Indicates Greenbrier Tip-Off game (White Sulphur Springs, W.Va.)

SUPERLATIVES

ATTENDANCE SUMMARY

	Games	Totals	Average
Home	3	1,997	667
Away	2	13,715	6,858
Neutral	2	726	363
Total	7	16,438	2,348

Starting Lineups 2-

W-L	G	G	G/F	G/F	F/C
2-1	Johnson	Layton	Strong	Egbuniwe	Johnson Jr.
1-0	Johnson	Layton	Cameron	Egbuniwe	Johnson Jr.
1-0	Johnson	Layton	Sells	Egbuniwe	Johnson Jr.
0-1	Johnson	Layton	Slatten	Egbuniwe	Johnson Jr.
0-1	Johnson	Layton	Cameron	Egbuniwe	Ajiboye

TECH'S RECORD WHEN
Leading at the half4-0 Trailing at the half0-3 Tied at the half0-0
Tech leads in rebounds
Tech has more fouls
Tech has more assists4-0 Opponent has more assists0-2 Assists are equal0-1
Tech has more turnovers0-1 Opponent has more turnovers4-1 Turnovers are equal0-1
Tech has more blocks3-1 Opponent has more blocks1-1 Blocks are equal0-1
Tech has more steals2-0 Opponent has more steals1-1 Steals are equal1-2
Tech shoots 50% or better 2-0 Opponent shoots 50% or better 0-1 Tech has a better FG % 4-0 Opponent has a better FG % 0-3
Tech has a better 3-pt. FG %2-1 Opponent has a better 3-pt. FG %1-2
Tech attempts more free throws3-1 Opponent attempts more free throws1-2 Tech has a better free throw %1-2 Opp. has a better free throw %3-1
Tech scores 80+ points2-0 Tech scores 65 or fewer points0-1 Opponent scores 80+ points0-3 Opponent scores 65 or fewer points0-0
In November .4-3 In December .0-0 In January .0-0 In February .0-0 In March .0-0
On Monday

Margin	of Vic	tory/	Defeat

	1	2	3	4	5	6	7	8	9	10	11-15	16-19	20-24	25+
Wins	1	-	1	-	-	-	-	-	-	-	2	-	-	-
Losses	-	-	-	-	1	-	-	-	-	-	1	-	-	1

Most First Half Points

2x, last - Presbyterian (11/27/24) Tech 45 at UCF (11/19/24) Opponents 47

Fewest First Half Points

31 vs. UTRGV (11/16/24) Opponents 29 Presbyterian (11/27/24)

Largest Halftime Lead

Tech 16 Presbyterian (11/27/24) Opponents 15 at UCF (11/19/24)

4

2

1

2

1

Most Second Half Points

52 vs. Bryan College (11/7/24) Tech 46 Presbyterian (11/27/24) Opponents

Fewest Second Half Points

27 vs. UTRGV (11/16/24) Opponents 33 at UCF (11/19/24)

Largest Margin of Victory

15 2x, last - Presbyterian (11/27/24) Opponents 25 vs. UTRGV (11/16/24)

Jump Balls Controlled Tech 5 Opponents 2

How Scored First F	oints
3-Pointer	3
Jump Shot	3
Lay-up	1
Free Throw	0
Tip-In	0
Dunk	0
Hook Shot	0

Scored Tech's First Points R. Johnson Jr. Kyle Layton

D. Egbuniwe

First Off Tech Bench Ray Glasgow Ola Ajiboye David Craig **Grant Slatten** Mekhi Cameron Matthew Sells **Grant Strong**

Dunks Sea Car R. Johnson Jr. 5 17 Ola Ajiboye 12 3 D. Egbuniwe David Craig 21 **Grant Slatten** 3 B. Zimonjic **Grant Strong** Matthews Sells

Pts. Leader*	Sea	Car
J. Johnson	3	3
R. Johnson Jr.	2	6
Kyle Layton	1	2
M. Cameron	1	1
D. Egbuniwe	1	1
Grant Strong	_	1
Reb. Leader*	Sea	Car
R. Johnson Jr.	3	10
D. Egbuniwe	2	17
J. Johnson	2	2
		_
Grant Slatten	1	3
Grant Slatten Grant Strong	1	:

David Craig

Ast. Leader*

J. Johnson

Kyle Layton

D. Egbuniwe

B. Zimonjic

Sea Car

> 5 5

2 2

1

Grant Strong	_	3
Grant Slatten	-	1
Stl. Leader*	Sea	Car
J. Johnson	5	5
Kyle Layton	3	8
R. Johnson Jr.	1	2
Ray Glasgow	1	1
Grant Slatten	-	4
Grant Strong	-	4
D. Egbuniwe	-	11
David Craig	_	1

l	Blk. Leader*	Sea	Car
ı	Ola Ajiboye	4	4
ı	D. Egbuniwe	2	14
ı	R. Johnson Jr.	1	9
ı	Grant Slatten	1	2
ı	David Craig	_	3
ı	Rylee Samons	_	2
ı	Grant Strong	_	2
l	Kyle Layton	-	1
l	3FG Leader*	Sea	Car
ı	Kyle Layton	4	13
ı	J. Johnson	4	4
ı	D. Egbuniwe	2	2
ı	R. Johnson Jr.	1	5
ı	M. Cameron	1	1
ı	Ray Glasgow	1	1
ı	Matthew Sells	1	1

B. Zimonjic	-	1
10+ Points	Sea	Car
R. Johnson Jr.	7	17
J. Johnson	6	6
D. Egbuniwe	5	14
Kyle Layton	4	9
Ray Glasgow	3	3
M. Cameron	2	2
Grant Slatten	1	4
David Craig	-	7
Grant Strong	-	5
01 41		_

1

1

Rylee Samons Grant Strong

David Craig	_	7
Grant Strong	_	5
Ola Ajiboye	_	3
Rylee Samons	_	2
20+ Points	Sea	Car
20+ Points R. Johnson Jr.	Sea 1	Car 2
	Sea 1 1	
R. Johnson Jr.	1	2

J. Johnson **Rylee Samons Grant Strong**

30+ Points	Sea	Car
-	-	-
10+ Reb.	Sea	Car
J. Johnson	1	1
D. Craig	-	4
D. Egbuniwe	_	3
R. Johnson Jr.	_	2
Grant Slatten	_	2
Ola Ajiboye	-	1
10 +Ast.	Sea	Car
_	-	-

Double-Doubles	Sea	Car
J. Johnson	1	1
D. Craig	-	3
D. Egbuniwe	-	3
R. Johnson Jr.	-	1
Grant Slatten	-	1

Free Throws in Fi	nal
Four Minutes + C	T
D. Egbuniwe	3-4
J. Johnson	2-2
M. Cameron	2-4
Matthew Sells	2-4
Ola Ajiboye	1-2
Kyle Layton	1-3
R. Johnson Jr.	0-3

* includes all ties

INDIVIDUAL POINTS-REBOUNDS-ASSISTS / BLOCKS

	0	1	2	3	4	5	7	8
OPPONENT	EGBUNIWE	CAMERON	LAYTON	JOHNSON	GLASGOW	JOHNSON JR.	NICHOLLS	AJIBOYE
at Georgia	9-3-0	21-3-1	14-2-0	12-2-7	DNP	12-7-0	INJ	2-1-2
Bryan College	22-5-1	INJ	3-4-2	16-6-9	10-4-3	27-3-0	INJ	2-2-4
West Georgia	18-7-5	INJ	10-1-1	8-4-9	10-3-0	10-7-1	INJ	3-2-0
vs. VMI^	12-3-1	INJ	9-3-6	13-4-1	11-5-3	13-5-0	INJ	1-0-1
vs. UTRGV^	8-8-0	INJ	6-0-1	13-3-3	4-0-1	12-3-0	INJ	6-2-0
at UCF	13-4-0	0-0-0	16-2-4	12-6-2	7-5-0	12-8-2	INJ	4-2-0
Presbyterian at Vanderbilt	16-6-1	13-4-1	15-2-4	20-10-8	4-4-1	14-2-1	INJ	6-5-2

at North Alabama

at West Georgia

at Western Illinois*

at Lindenwood*

Milligan

Southern Indiana*

Morehead State*

at Eastern Illinois*

at SIUE*

Southeast Missouri*

Little Rock*

at Tennessee State*

at UT Martin*

at Morehead State*

at Southern Indiana*

SIUE*

Eastern Illinois*

at Little Rock*

at Southeast Missouri*

UT Martin*

Tennessee State*

Western Illinois*

Lindenwood*

Bold indicates double-double / Third statistic for Egbuniwe, Johnson Jr., Nicholls, and Ajiboye is blocks.

INDIVIDUAL POINTS-REBOUNDS-ASSISTS / BLOCKS

	10	11	12	15	30	33	34	40
OPPONENT	SLATTEN	STRONG	SELLS	SAMONS	AYERS	ZIMONJIC	CRAIG	HEARD
at Georgia	5-0-1	0-0-0	3-1-0	INJ	DNP	DNP	0-0-0	INJ
Bryan College	1-3-1	8-5-2	0-0-1	INJ	DNP	DNP	DNP	INJ
West Georgia	5-1-0	5-2-0	5-1-0	DNP	DNP	ILL	5-2-0	INJ
vs. VMI^	10-6-2	0-3-0	3-2-3	DNP	DNP	DNP	0-0-0	INJ
vs. UTRGV^	0-1-1	0-0-1	9-1-0	0-1-0	DNP	0-0-0	DNP	INJ
at UCF	3-1-0	DNP	0-0-1	DNP	DNP	DNP	2-0-0	INJ
Presbyterian	2-1-1	DNP	0-1-1	DNP	DNP	DNP	DNP	DNP

at Vanderbilt

at North Alabama

at West Georgia at Western Illinois*

at Lindenwood*

Milligan

Southern Indiana*

Morehead State*

at Eastern Illinois*

at SIUE*

Southeast Missouri*

Little Rock*

at Tennessee State*

at UT Martin*

at Morehead State*

at Southern Indiana*

SIUE*

Eastern Illinois*

at Little Rock*

at Southeast Missouri*

UT Martin*

Tennessee State*

Western Illinois*

Lindenwood*

Bold indicates double-double / Third statistic for Craig is blocks.

2024-25 TECH GAME-BY-GAME

				Tota	I	3-Pointe	ers	Free th	rows		Rebo	ounds	3							
Opponent	Date	Score		FG-FGA	PCT	3FG-3FGA	PCT	FT-FTA	PCT	OFF	DEF	TOT	AVG	PF	Α	то	BLK	STL	PTS	AVG
at Georgia	11/04/2024	78-83	L	30-61	.492	11-28	.393	7-11	.636	6	19	25	25.0	18	15	13	2	7	78	78.0
Bryan	11/07/2024	89-74	W	31-63	.492	13-38	.342	14-17	.824	3	33	36	30.5	8	24	6	6	3	89	83.5
West Ga.	11/12/2024	76-73	W	29-55	.527	10-30	.333	8-16	.500	5	25	30	30.3	13	17	15	7	12	76	81.0
vs VMI	11/15/2024	72-71	W	24-59	.407	11-30	.367	13-21	.619	9	26	35	31.5	17	22	12	2	8	72	78.8
vs UTRGV	11/16/2024	58-83	L	23-61	.377	11-35	.314	1-2	.500	7	17	24	30.0	16	10	13	1	7	58	74.6
at UCF	11/19/2024	69-80	L	21-57	.368	10-30	.333	17-22	.773	10	19	29	29.8	16	12	10	3	7	69	73.7
Presbyterian	11/27/2024	90-75	W	34-68	.500	14-30	.467	8-10	.800	11	28	39	31.1	9	22	6	5	6	90	76.0
Total		532		192-424	.453	80-221	.362	68-99	.687	51	167	218	31.1	97	122	75	26	50	532	76.0
Opponents		539		205-471	.435	58-174	.333	71-96	.740	107	198	305	43.6	97	114	84	12	51	539	77.0

2024-25 OPPONENT GAME-BY-GAME

				Tota	I	3-Pointe	ers	Free t	hrows		Rebo	ounds	3							
Opponent	Date	Score		FG-FGA	PCT	3FG-3FGA	PCT	FT-FTA	PCT	OFF	DEF	TOT	AVG	PF	Α	то	BLK	STL	PTS	AVG
at Georgia	11/04/2024	78-83	L	34-66	.515	4-18	.222	11-18	.611	16	28	44	44.0	14	15	13	4	10	83	83.0
Bryan	11/07/2024	89-74	W	29-72	.403	10-28	.357	6-6	1.000	9	30	39	41.5	11	17	8	2	6	74	78.5
West Ga.	11/12/2024	76-73	W	29-69	.420	6-18	.333	9-12	.750	17	26	43	42.0	14	15	16	1	11	73	76.7
vs VMI	11/15/2024	72-71	W	23-64	.359	8-32	.250	17-18	.944	15	29	44	42.5	17	16	15	3	8	71	75.3
vs UTRGV	11/16/2024	58-83	L	31-64	.484	10-30	.333	11-15	.733	16	31	47	43.4	10	17	12	1	7	83	76.8
at UCF	11/19/2024	69-80	L	30-70	.429	9-23	.391	11-15	.733	22	30	52	44.8	18	18	13	0	7	80	77.3
Presbyterian	11/27/2024	90-75	W	29-66	.439	11-25	.440	6-12	.500	12	24	36	43.6	13	16	7	1	2	75	77.0
Total		539		205-471	.435	58-174	.333	71-96	.740	107	198	305	43.6	97	114	84	12	51	539	77.0
Tennessee Tech		532		192-424	.453	80-221	.362	68-99	.687	51	167	218	31.1	97	122	75	26	50	532	76.0

2024-25 OVERALL/CONFERENCE STATS

Summary

•				Over	all Sta	tistics	1						Co	nferer	ice St	atist	ics			
Player	GP-GS	MIN/G	FG%	3FG%	FT%	R/G	A/G	STL	BLK	PTS/G	GP-GS	MIN/G	FG%	3FG%	FT%	R/G	A/G	STL	BLK	PTS/G
JOHNSON JR., Rodney	7-6	26.6	.597	.500	.417	5.0	1.7	6	4	14.3	0-0	0.0	.000	.000	.000	0.0	0.0	0	0	0.0
EGBUNIWE, Daniel	7-7	27.5	.507	.353	.667	5.1	3.1	3	8	14.0	0-0	0.0	.000	.000	.000	0.0	0.0	0	0	0.0
JOHNSON, Jaylon	7-7	35.2	.388	.365	.929	5.0	5.6	17	0	13.4	0-0	0.0	.000	.000	.000	0.0	0.0	0	0	0.0
CAMERON, Mekhi	3-2	28.1	.462	.357	.625	2.3	0.7	0	0	11.3	0-0	0.0	.000	.000	.000	0.0	0.0	0	0	0.0
LAYTON, Kyle	7-7	31.7	.431	.404	.571	2.0	2.6	12	1	10.4	0-0	0.0	.000	.000	.000	0.0	0.0	0	0	0.0
GLASGOW, Ray	6-0	17.0	.390	.313	.818	3.5	1.3	4	1	7.7	0-0	0.0	.000	.000	.000	0.0	0.0	0	0	0.0
SLATTEN, Grant	7-1	13.6	.350	.250	.750	1.9	0.9	0	2	3.7	0-0	0.0	.000	.000	.000	0.0	0.0	0	0	0.0
AJIBOYE, Ola	7-1	12.8	.526	.000	.667	1.9	0.9	5	9	3.4	0-0	0.0	.000	.000	.000	0.0	0.0	0	0	0.0
SELLS, Matthew	7-1	12.3	.316	.333	.500	0.9	0.9	2	0	2.9	0-0	0.0	.000	.000	.000	0.0	0.0	0	0	0.0
STRONG, Grant	5-3	15.7	.286	.222	1.000	2.0	0.6	1	1	2.6	0-0	0.0	.000	.000	.000	0.0	0.0	0	0	0.0
CRAIG, David	4-0	3.2	.667	.000	.000	0.3	0.0	0	0	1.0	0-0	0.0	.000	.000	.000	0.0	0.0	0	0	0.0
ZIMONJIC, Bogdan	1-0	2.3	.000	.000	.000	0.0	0.0	0	0	0.0	0-0	0.0	.000	.000	.000	0.0	0.0	0	0	0.0
SAMONS, Rylee	1-0	2.3	.000	.000	.000	1.0	0.0	0	0	0.0	0-0	0.0	.000	.000	.000	0.0	0.0	0	0	0.0
Totals	7		.453	.362	.687	31.1	17.4	50	26	76.0	0		.000	.000	.000	0.0	0.0	0	0	0.0
Opponent	7		.435	.333	.740	43.6	16.3	51	12	77.0	0		.000	.000	.000	0.0	0.0	0	0	0.0

Scoring

			Overa	II Stat	tistics						Confere	nce St	tatistics			
Player	FG-FGA	FG%	3FG-3FGA	3FG%	FT-FTA	FT%	PTS	PTS/G	FG-FGA	FG%	3FG-3FGA	3FG%	FT-FTA	FT%	PTS	PTS/G
JOHNSON JR., Rodney	43-72	.597	9-18	.500	5-12	.417	100	14.3	0-0	.000	0-0	.000	0-0	.000	0	0.0
EGBUNIWE, Daniel	36-71	.507	12-34	.353	14-21	.667	98	14.0	0-0	.000	0-0	.000	0-0	.000	0	0.0
JOHNSON, Jaylon	31-80	.388	19-52	.365	13-14	.929	94	13.4	0-0	.000	0-0	.000	0-0	.000	0	0.0
CAMERON, Mekhi	12-26	.462	5-14	.357	5-8	.625	34	11.3	0-0	.000	0-0	.000	0-0	.000	0	0.0
LAYTON, Kyle	25-58	.431	19-47	.404	4-7	.571	73	10.4	0-0	.000	0-0	.000	0-0	.000	0	0.0
GLASGOW, Ray	16-41	.390	5-16	.313	9-11	.818	46	7.7	0-0	.000	0-0	.000	0-0	.000	0	0.0
SLATTEN, Grant	7-20	.350	3-12	.250	9-12	.750	26	3.7	0-0	.000	0-0	.000	0-0	.000	0	0.0
AJIBOYE, Ola	10-19	.526	0-0	.000	4-6	.667	24	3.4	0-0	.000	0-0	.000	0-0	.000	0	0.0
SELLS, Matthew	6-19	.316	6-18	.333	2-4	.500	20	2.9	0-0	.000	0-0	.000	0-0	.000	0	0.0
STRONG, Grant	4-14	.286	2-9	.222	3-3	1.000	13	2.6	0-0	.000	0-0	.000	0-0	.000	0	0.0
CRAIG, David	2-3	.667	0-0	.000	0-1	.000	4	1.0	0-0	.000	0-0	.000	0-0	.000	0	0.0
ZIMONJIC, Bogdan	0-1	.000	0-1	.000	0-0	.000	0	0.0	0-0	.000	0-0	.000	0-0	.000	0	0.0
SAMONS, Rylee	0-0	.000	0-0	.000	0-0	.000	0	0.0	0-0	.000	0-0	.000	0-0	.000	0	0.0
Totals	192-424	.453	80-221	.362	68-99	.687	532	76.0	0-0	.000	0-0	.000	0-0	.000	0	0.0
Opponent	205-471	.435	58-174	.333	71-96	.740	539	77.0	0-0	.000	0-0	.000	0-0	.000	0	0.0

			Ove	erall :	Stati	stics						Confere	ence	Stat	tisti	cs		
Player	O-REB	D-REB	TOTAL	PF	FO	Α	то	A/TO	HI PTS	O-REB	D-REB	TOTAL	PF	FO	Α	TO	A/TO	HI PTS
JOHNSON JR., Rodney	7	28	35	12	0	12	6	2.0	27	0	0	0	0	0	0	0	0.0	0
EGBUNIWE, Daniel	12	24	36	17	0	22	14	1.6	22	0	0	0	0	0	0	0	0.0	0
JOHNSON, Jaylon	6	29	35	9	0	39	15	2.6	20	0	0	0	0	0	0	0	0.0	0
CAMERON, Mekhi	0	7	7	6	0	2	4	0.5	21	0	0	0	0	0	0	0	0.0	0
LAYTON, Kyle	3	11	14	16	0	18	10	1.8	16	0	0	0	0	0	0	0	0.0	0
GLASGOW, Ray	4	17	21	10	0	8	7	1.1	11	0	0	0	0	0	0	0	0.0	0
SLATTEN, Grant	2	11	13	4	0	6	5	1.2	10	0	0	0	0	0	0	0	0.0	0
AJIBOYE, Ola	5	8	13	15	1	6	4	1.5	6	0	0	0	0	0	0	0	0.0	0
SELLS, Matthew	0	6	6	4	0	6	4	1.5	9	0	0	0	0	0	0	0	0.0	0
STRONG, Grant	2	8	10	3	0	3	3	1.0	8	0	0	0	0	0	0	0	0.0	0
CRAIG, David	0	1	1	1	0	0	1	0.0	2	0	0	0	0	0	0	0	0.0	0
ZIMONJIC, Bogdan	0	0	0	0	0	0	0	0.0	0	0	0	0	0	0	0	0	0.0	0
SAMONS, Rylee	0	1	1	0	0	0	0	0.0	0	0	0	0	0	0	0	0	0.0	0
Totals	51	167	218	97	1	122	75	1.6	90	0	0	0	0	0	0	0	0.0	0
Opponent	107	198	305	97	2	114	84	1.4	83	0	0	0	0	0	0	0	0.0	0

TTU INDIVIDUAL HIGHS

Rodney Johnson Jr. vs Bryan (11/07/2024) 27 22 Daniel Egbuniwe vs Bryan (11/07/2024) 21 20 18 Mekhi Cameron at Georgia (11/04/2024) Jaylon Johnson vs Presbyterian (11/27/2024) Daniel Egbuniwe vs West Ga. (11/12/2024) Rodney Johnson Jr. vs Bryan (11/07/2024) FIELD GOALS MADE 12 Rodney Johnson Jr. vs Bryan (11/07/2024) Daniel Egbuniwe vs Bryan (11/07/2024) Rodney Johnson Jr. vs Bryan (11/07/2024) Daniel Egbuniwe vs Presbyterian (11/27/2024) FIELD GOAL ATTEMPTS 17 13 Jaylon Johnson vs VMI (N) (11/15/2024) Rodney Johnson Jr. vs Presbyterian (11/27/2024) Rodney Johnson Jr. vs West Ga. (11/12/2024) FIELD GOAL PERCENTAGE (min 5 made) 875 .714 3 PT FG MADE Jaylon Johnson vs Presbyterian (11/27/2024) Kyle Layton vs Presbyterian (11/27/2024) Jaylon Johnson vs Presbyterian (11/27/2024) 3 PT FG ATTEMPTS Kyle Layton vs Presbyterian (11/27/2024) Jaylon Johnson at UCF (11/19/2024) Jaylon Johnson vs UTRGV (N) (11/16/2024) Kyle Layton vs VMI (N) (11/15/2024) Kyle Layton vs West Ga. (11/12/2024) Jaylon Johnson vs Bryan (11/07/2024) Rodney Johnson Jr. at Georgia (11/04/2024) Kyle Layton at UCF (11/19/2024) Daniel Egbuniwe at UCF (11/19/2024) 3 PT FG PERCENTAGE (min 2 made) FREE THROWS MADE Grant Slatten vs VMI (N) (11/15/2024) Jaylon Johnson vs Bryan (11/07/2024) Daniel Egbuniwe at UCF (11/19/2024) Daniel Egouniwe at UC+ (11/19/2024) Grant Slatten vs VMI (N) (11/15/2024) Jaylon Johnson vs Bryan (11/07/2024) Daniel Egbuniwe vs Presbyterian (11/27/2024) Jaylon Johnson at UC+ (11/19/2024) Grant Slatten vs West Ga. (11/12/2024) FREE THROW PERCENTAGE (min 3 made) 1.000 1.000 1.000 1.000 Grant Strong vs Bryan (11/07/2024) Jaylon Johnson vs Presbyterian (11/27/202 Rodney Johnson Jr. at UCF (11/19/2024) Daniel Egbuniwe vs UTRGV (N) (11/16/2024) Jaylon Johnson vs West Ga. (11/12/2024) ASSISTS Jaylon Johnson vs Bryan (11/07/2024) Jaylon Johnson vs West Ga. (11/12/2024) Jaylon Johnson at UCF (11/19/2024) Kyle Layton at Georgia (11/04/2024) STEALS BLOCKED SHOTS Daniel Egbuniwe vs West Ga. (11/12/2024) Ola Ajiboye vs Bryan (11/07/2024) Jaylon Johnson at Georgia (11/04/2024) Ray Glasgow vs VMI (N) (11/15/2024) TURNOVERS Daniel Egbuniwe vs West Ga. (11/12/2024) Daniel Egbuniwe vs West Ga. (111/2/024) Kyle Layton vs West Ga. (111/2/024) Ola Ajiboye at Georgia (11/04/2024) Daniel Egbuniwe at UCF (11/19/2024) Kyle Layton at UCF (11/19/2024) Ola Ajiboye vs UTRGV (N) (11/16/2024) Daniel Egbuniwe vs UTRGV (N) (11/16/2024) Daniel Egbuniwe vs UTRGV (N) (11/16/2024) FOULS Kyle Layton vs West Ga. (11/12/2024)

OPPONENT INDIVIDUAL HIGHS

POINTS	26		Asa Newell at Georgia (11/04/2024)
	22		Dalen Gales vs Bryan (11/07/2024)
	21		Augustinas Kiudulas vs VMI (N) (11/15/2024)
	20		Keyshawn Hall at UCF (11/19/2024)
	20		Shelton Williams-Dryden vs West Ga. (11/12/2024)
FIELD GOALS MADE	13		Asa Newell at Georgia (11/04/2024)
	9		Kyric Davis vs West Ga. (11/12/2024)
FIELD GOAL ATTEMPTS	22		Asa Newell at Georgia (11/04/2024)
	19		Kyric Davis vs West Ga. (11/12/2024)
FIELD GOAL PERCENTAGE (min 5 made)	1.000	(5-5)	Howie Fleming Jr. vs UTRGV (N) (11/16/2024)
	.727	(8-11)	Dalen Gales vs Bryan (11/07/2024)
3 PT FG MADE	4		Dalen Gales vs Bryan (11/07/2024)
	4		Dakota Leffew at Georgia (11/04/2024)
3 PT FG ATTEMPTS	8		TJ Johnson vs VMI (N) (11/15/2024)
	7		Jamahri Harvey vs Presbyterian (11/27/2024)
	7		Kory Mincy vs Presbyterian (11/27/2024)
	7		K.T. Raimey vs UTRGV (N) (11/16/2024)
	7		Demetrus Johnson II vs West Ga. (11/12/2024)
	7		Kole Torres vs Bryan (11/07/2024)
3 PT FG PERCENTAGE (min 2 made)	.800	(4-5)	Dalen Gales vs Bryan (11/07/2024)
	.750	(3-4)	Quadir Pettaway vs Presbyterian (11/27/2024)
FREE THROWS MADE	8		Augustinas Kiudulas vs VMI (N) (11/15/2024)
	5		Keyshawn Hall at UCF (11/19/2024)
	5		Tyrin Lawrence at Georgia (11/04/2024)
FREE THROW ATTEMPTS	8		Augustinas Kiudulas vs VMI (N) (11/15/2024)
	7		Tyrin Lawrence at Georgia (11/04/2024)
FREE THROW PERCENTAGE (min 3 made)	1.000	(8-8)	Augustinas Kiudulas vs VMI (N) (11/15/2024)
	1.000	(3-3)	Jordan Ivy-Curry at UCF (11/19/2024)
REBOUNDS	12		Augustinas Kiudulas vs VMI (N) (11/15/2024)
	11		Jaylen Peterson vs Presbyterian (11/27/2024)
	11		Asa Newell at Georgia (11/04/2024)
ASSISTS	7		Josh Baugher vs Bryan (11/07/2024)
	6		Kobe Stewart vs Presbyterian (11/27/2024)
	6		Tan Yildizoglu vs VMI (N) (11/15/2024)
	6		Demetrus Johnson II vs West Ga. (11/12/2024)
STEALS	4		Jordan Ivy-Curry at UCF (11/19/2024)
	4		Kyric Davis vs West Ga. (11/12/2024)
BLOCKED SHOTS	3		Augustinas Kiudulas vs VMI (N) (11/15/2024)
	3		Asa Newell at Georgia (11/04/2024)
TURNOVERS	8		Kyric Davis vs West Ga. (11/12/2024)
	5		Tan Yildizoglu vs VMI (N) (11/15/2024)
FOULS	5		Iverson King vs Presbyterian (11/27/2024)
IOULS	5		Augustinas Kiudulas vs VMI (N) (11/15/2024)
))		Augustilias Kiuuulas vs vmi (N) (11/15/2024)

78

83

Shooting By Pe st FG% 19-35 3PT% 2-11 FT% 2-3 and FG% 15-31 3PT% 2-7 FT% 9-15 SM FG% 34-66 3PT% 4-18 FT% 11-18

54.39 18.29 66.79

66.7% 48.4% 28.6% 60% 51.5% 22.2% 61.1%

TENNESSEE TECH GEORGIA

Nov. 4, 2024 at Athens, Ga. - Stegeman Coliseum

enne	essee Tech - 78	Re	cord: 0-	1																_
			FG	3P	FT	Re	bou	nds	Fo	uls	TD	40	то	ст	Blo	cks	+/-	Shootii	ng By Pe	riod
NO.	Name	Min	M-A	M-A	M-A	OR	DR	TOT	PF	FD	11-	AS	10	31	BS	BA	+/-	1 st FG%	15-33	45.5%
0	Daniel Egbuniwe F	28:26	4-9	1-4	0-0	0	3	3	1	0	9	2	1	0	0	1	-4	3PT%	7-17	41.2%
8	Ola Ajiboye F	17:54	1-3	0-0	0-0	0	1	1	5	0	2	2	2	1	2	0	-6	FT%	1-1	100%
1	Mekhi Cameron G	35:22	7-11	3-6	4-6	0	3	3	3	4	21	1	3	0	0	2	0	2 nd FG%	15-28	53.6%
2	Kyle Layton G	34:10	6-11	2-6	0-0	1	1	2	2	2	14	0	1	4	0	0	-8	3PT%	4-11	36.4%
3	Jaylon Johnson G	36:04	4-12	1-6	3-4	0	2	2	3	4	12	7	6	1	0	0	-5	FT%	6-10	60%
12	Matthew Sells	11:49	1-2	1-2	0-0	0	1	1	1	1	3	0	0	0	0	0	-1	GM FG%	30-61	49.2%
34	David Craig	01:55	0-1	0-0	0-0	0	0	0	0	1	0	0	0	0	0	0	-2	3PT%	11-28	39.3%
5	Rodney Johnson Jr.	21:03	5-8	2-2	0-1	3	4	7	3	2	12	2	0	1	0	0	7	FT%	7-11	63.6%
10	Grant Slatten	10:17	2-3	1-1	0-0	0	0	0	0	0	5	1	0	0	0	1	-3	Dead	Ball Rebo	unds: 1, 0
11	Grant Strong	03:00	0-1	0-1	0-0	0	0	0	0	0	0	0	0	0	0	0	-3			
Tear	n					2	4	6			0		0							
Γota	ls		30-61	11-28	7-11	6	19	25	18	14	78	15	13	7	2	4	-5			
												Τe	chn	ical	Foul	s::N	ONE			

Georg	gia - 83	Re	cord: 1-	0													
NO.	Name	Min	FG M-A	3P M-A	FT M-A		bou DR	nds TOT		uls FD	ΤP	AS	то	ST	Blo BS	CKS BA	+/-
10	RJ Godfrey F	25:01	5-8	0-0	0-0	4	6	10	4	4	10	3	4	1	0	0	0
14	Asa Newell	32:25	13-22	0-4	0-0	6	5	11	1	0	26	0	0	1	3	1	11
0	Blue Cain G	26:53	4-9	0-5	1-1	1	0	1	0	2	9	2	2	1	0	0	12
5	Silas Demary Jr. G	23:35	1-6	0-2	4-6	1	2	3	4	5	6	1	2	1	0	1	-13
7	Tyrin Lawrence G	34:34	1-6	0-1	5-7	0	7	7	2	4	7	3	2	2	0	0	10
1	Dakota Leffew	27:54	7-10	4-6	0-0	0	3	3	0	1	18	3	1	3	0	0	9
6	Somto Cyril	09:58	1-1	0-0	0-2	1	0	1	3	1	2	1	1	1	1	0	7
13	Dylan James	09:58	1-1	0-0	1-2	0	2	2	0	1	3	2	0	0	0	0	-3
25	Justin Abson	09:42	1-3	0-0	0-0	1	0	1	0	0	2	0	0	0	0	0	-8
Tear	n					2	3	5			0		1				
Tota	ile		34-66	4-18	11-18	16	28	44	14	18	83	15	13	10	4	2	5

	TTU	UGA	Poi
Biggest lead	2 (1 st 2:51)	9 (2 nd 7:00)	Tur
Best Scoring Run	8(2 nd 18:46)	9(1st 0:53)	Pai
Lead Changes	1:	2	Sec
Times Tied	2	2	Fas
Time with Lead	03:13	35:33	Bei

ints from	TTU	UGA	Period	by Pe	eriod S	coring
novers	10	18		1st	2nd	TOT
nt	36	58	TTU	38		70
cond Chance	6	16	110	38	40	78
st Breaks	17	14	UGA	42	41	83
nch	20	25	UGA	42	41	83

Technical Fouls::NONE

GAME

Bryan College - 74

NO. Name 33 Kheller Die

33 Kheller Die 21 Josh Baugher 1 lan Johnson 4 Regale Moore 5 Dalen Gales 22 Trey Morrow 32 Cal Drake 20 Kole Torres 14 Haydn Moten 13 Andrew Lawrence 12 Riley Holliman 15 Nick Chambless Team

BRYAN COLLEGE

TENNESSEE TECH Nov. 7, 2024 at Cookevile, Tenn. - Eblen Center

M-A 0-0 1-1 0-5 0-2 4-5 1-4 0-0 3-7 0-2 0-1 0-0 1-1

Min FG MA F 09:57 0-0 C 28:20 5-10 G 20:36 1-6 G 22:35 8-11 24:48 6-14 23:29 0-3 21:54 3-9 14:43 0-3 0-130 0-0 01:30 0-1

89

/-	Shoot	ing By P	eriod
	1st FG%	14-36	38.9%
7	3PT%	5-13	38.5%
4	FT%	0-0	0%
8	2 nd FG%	15-36	41.7%
4	3PT%	5-15	33.3%
4	FT%	6-6	100%
3	GM FG%	29-72	40.3%
3	3PT%	10-28	35.7%
6	FT%	6-6	100.0%

Tenn	essee Tech - 89		Re	cord: 1-	1													
				FG	3P	FT	Re	bou	nds	Fo	uls	TD	AS	то	ст	Blo	cks	
NO.	Name		Min	M-A	M-A	M-A	OR	DR	TOT	PF	FD	115	AS	10	31	BS	BA	+/-
0	Daniel Egbuniwe	F	29:01	8-12	4-7	2-3	1	4	5	0	2	22	5	0	0	1	1	12
5	Rodney Johnson Jr.	F	27:31	12-17	3-4	0-0	0	3	3	2	0	27	1	1	0	0	0	10
2	Kyle Layton	G	30:33	1-5	1-5	0-0	1	3	4	1	0	3	2	1	0	0	0	9
3	Jaylon Johnson	5-5	0	6	6	2	4	16	9	2	2	0	0	19				
12	Matthew Sells	0-0	0	0	0	0	0	0	1	0	0	0	0	4				
4	Ray Glasgow		18:18	3-5	1-3	3-4	0	4	4	2	2	10	3	0	0	0	0	11
8	Ola Ajiboye		12:29	1-2	0-0	0-0	0	2	2	0	0	2	0	0	0	4	1	5
10	Grant Slatten		13:02	0-4	0-3	1-2	0	3	3	1	2	1	1	1	0	1	0	-2
11	Grant Strong		19:45	2-5	1-4	3-3	1	4	5	0	1	8	2	1	1	0	0	7
Tea	m						0	4	4			0		0				
Tota	als	14-17	3	33	36	8	11	89	24	6	3	6	2	15				
											Te	chn	call	Foul	s::N0	ONE		

29-72 10-28 6-6 9 30 39 11 8 74

FG% 3PT% FT% 11-28 6-18 9-11 39.3% 33.3% 81.8% 57.1% 35.0% 83.3% 49.2% 34.2% 82.4% 9-11 20-35 7-20 5-6 31-63 13-38 14-17

Lions Tech Lions Tech
4 13
22 30
e 8 8
7 19
29 21 Period by Period Scoring

1st 2nd TOT 11 (1st 11:29) 15 (2nd 3:27) **Best Scoring Run** 9(2nd 6:43) 9(1st 9:57) 33 41 37

GAME 3

Biggest lead

0 (1st 20: est Scoring Run 7(1st 2:0 ead Changes Time with Lead 00:00

WEST GEORGIA

73 76

47.2% 47.2% 38.5% 66.7% 42.0% 33.3% 75.0%

3PT% FT% 1-5 5-6 20.0%

FG% 3PT% FT% FG%

3PT% 3-12 FT% 6-12 M FG% 29-55 3PT% 10-30 FT% 8-16

^d FG% 17-36 3PT% 5-13 FT% 4-6

29-69 6-18 9-12

ing By Period

18-32 56.3%

7-18 38.9%
2-4 50%

11-23 47.8%
3-12 25.0%
6-12 50%
29-55 52.7%
10-30 33.3%
8-16 50.0%

TENNESSEE TECH

Nov. 12, 2024 at Cookevile, Tenn. - Eblen Center

West	Georgia - 73		Re	cord: 0-	3													
				FG	3P	FT	Re	bou	nds	Fo	uls	ΤP	AS	τ0	СТ	Blo	cks	. 1
NO.	Name		Min	M-A	M-A	M-A	OR	DR	TOT	PF	FD	IP	AS	10	31	BS	BA	+/-
5	Shelton Williams-Dryden	F	31:19	8-12	0-0	4-5	6	4	10	3	3	20	0	0	2	0	1	3
11	Kolten Griffin	F	30:14	6-16	2-5	3-4	3	1	4	4	1	17	2	2	0	0	4	8
0	Kyric Davis	G	35:42	9-19	1-5	0-1	1	8	9	4	2	19	3	8	4	0	0	1
2	Demetrus Johnson II	G	36:02	2-11	2-7	0-0	0	4	4	0	1	6	6	3	3	0	0	0
10	Michael Griffin	G	20:00	0-2	0-0	2-2	2	4	6	2	3	2	2	0	1	1	1	9
4	Rickey Ballard		16:56	1-1	0-0	0-0	0	0	0	0	0	2	0	1	1	0	0	-14
1	Brady Hardewig		14:53	2-3	1-1	0-0	0	0	0	0	1	5	1	2	0	0	0	-9
24	Tamaury Releford		08:41	0-3	0-0	0-0	1	2	3	0	1	0	0	0	0	0	1	-6
21	Tauris Watson		06:13	1-2	0-0	0-0	0	1	1	1	0	2	1	0	0	0	0	-7
Tear	n	•				4	2	6			0		0					
Tota	ls			29-69	6-18	9-12	17	26	43	14	12	73	15	16	11	1	7	-3

21	Tauris Watson	06:13	1-2	0-0	0-0	0	1	1	1	0	2	1	0	0	0	0	-7
Tear	n					4	2	6			0		0				
Tota	ıls		29-69	6-18	9-12	17	26	43	14	12	73	15	16	11	1	7	-3
												Te	echn	ical	Foul	s::N	ONE
Tenn	essee Tech - 76	Re	cord: 2-1														
			FG	3P	FT	Re	ebou	ınds	Fo	uls	TP	AS	то	ςт	Blo	cks	+/-
NO.	Name	Min	M-A	M-A	M-A	OR	DR	TOT	PF	FD		~~	١.٠	٥.	BS	BA	T/-
0		33:52	7-10	2-4	2-6	2	5	7	1	3	18	3	4	1	5	0	-1
0 5	Daniel Egbuniwe F			2-4 0-2	_	2	5 6	7	1 2	3	18 10	3	4	1	5	0	-1 -4

	FG 3P FT I						Re	hou	ınds	Fo	ule					Rin	cks	
NO.	Name		Min	M-A	M-A	M-A		DR	тот	-	FD	TP	AS	то	ST	BS	BA	+/-
0	Daniel Egbuniwe	F	33:52	7-10	2-4	2-6	2	5	7	1	3	18	3	4	1	5	0	-1
5	Rodney Johnson Jr.	F	30:30	5-7	0-2	0-1	1	6	7	2	3	10	3	2	1	1	0	-4
2	Kyle Layton	G	34:18	4-10	2-8	0-0	0	1	1	4	2	10	1	4	2	0	0	1
3	Jaylon Johnson	G	38:11	3-12	2-7	0-0	0	4	4	1	1	8	9	2	5	0	1	-1
11	Grant Strong	G	17:39	2-3	1-2	0-0	0	2	2	0	0	5	0	1	0	1	0	5
4	Ray Glasgow	0-0	1	2	3	1	0	10	0	0	1	0	0	6				
34	David Craig		04:25	1-1	0-0	0-0	0	1	1	0	0	2	0	0	0	0	0	7
10	Grant Slatten		09:09	1-2	0-1	3-3	0	1	1	1	2	5	0	2	0	0	0	7
12	Matthew Sells		10:26	1-2	1-2	2-4	0	1	1	1	2	5	0	0	1	0	0	-5
8	Ola Ajiboye		08:54	1-1	0-0	1-2	0	2	2	2	1	3	1	0	1	0	0	0
Tear	n						1	0	1			0		0				
Tota	ls			29-55	10-30	8-16	5	25	30	13	14	76	17	15	12	7	1	3
					Te	chn	ical l	Foul	s:Sla	atten	2 nd 1	0:41						

Points from	Tech	
	21 (1 st 3:26)	00)
Paint	13(1st 10:53)	9)
Second Change	0	
Fast Breaks	2	
Bench	38:34	

			recinii	cai r	Juis.o	ialleli 2
ts from	UWG	Tech	Period I	oy Pe	riod S	coring
overs	16	9		1st	2nd	TOT
t	42	32	UWG	30	43	73
ond Chance	11	10	UWG	30	43	/3
Breaks	14	9	Tech	45	31	76
ch	9	25	recn	45	31	/6

GAME 4

Lead Changes Times Tied

TENNESSEE TECH

72 71

VMI

Nov. 15, 2024 at White Sulphur Springs, W.Va. - Colonial Hall at The Greenbrier

Tenn	essee Tech - 72	Re	cord: 3	-1													
			FG	3P	FT	Re	bοι	ınds	Fo	uls	TD	AS	τ0	СТ	Blo	cks	
NO.	Name	Min	M-A	M-A	M-A	OR	DR	TOT	PF	FD	IP	AS	10	31	BS	BA	+/-
0	Daniel Egbuniwe	22:00	5-8	2-4	0-0	2	1	3	4	1	12	5	2	0	1	0	3
5	Rodney Johnson Jr.	27:57	5-11	0-2	3-6	0	5	5	3	3	13	2	0	1	0	0	4
2	Kyle Layton (29:57	3-8	3-8	0-1	0	3	3	2	3	9	6	1	1	0	0	-1
3	Jaylon Johnson (32:30	5-13	3-7	0-0	1	3	4	2	2	13	1	1	2	0	1	-4
11	Grant Strong	20:25	0-3	0-1	0-0	1	2	3	1	0	0	0	0	0	0	0	-12
34	David Craig	03:09	0-0	0-0	0-0	0	0	0	1	0	0	0	1	0	0	0	2
4	Ray Glasgow	21:57	3-7	1-2	4-5	1	4	5	1	2	11	3	4	2	0	0	-1
10	Grant Slatten	17:59	2-3	1-2	5-7	1	5	6	2	4	10	2	1	0	0	0	10
12	Matthew Sells	17:46	1-4	1-4	0-0	0	2	2	1	0	3	3	2	1	0	0	12
8	Ola Ajiboye	06:20	0-2	0-0	1-2	0	0	0	0	2	1	0	0	1	1	2	-8
Tea	m					3	1	4			0		0				
Tota	als		11-30	13-21	9	26	35	17	17	72	22	12	8	2	3	1	
				•								_			_		

3PT% 6-15 FT% 8-10 40.0% 80% d FG% 12-28 42.9% 3PT% 5-15 33.3% FT% 5-11 45.5% 24-59 11-30 13-21 40.7% 36.7% 61.9% FT%

							T	echn	ical	Fou	ls::N	ONE										
VMI -	71		Re	cord: 3-	1																	
				FG	3P	FT	Re	bou	ınds	Fo	uls	TP	AS	то	ст	Blo	cks	+/-		Shootii	ng By Pe	eriod
NO.	Name		Min	M-A	M-A	M-A	OR	DR	TOT	PF	FD	ir.	АЗ	10	31	BS	ВА	+/-	1 st	FG%	10-34	29.4
6	Kaden Stuckey	F	12:10	1-2	0-1	1-2	1	0	1	3	1	3	0	1	0	0	0	-5		3PT%	3-18	16.7
11	Augustinas Kiudulas	F	32:02	5-16	3-6	8-8	5	7	12	5	4	21	1	3	2	3	0	6		FT%	8-8	100
44	TJ Johnson	F	30:53	3-11	2-8	2-2	0	2	2	3	3	10	1	1	2	0	1	6	2 ^{ne}	FG%	13-30	43.3
1	Rickey Bradley	G	31:42	3-8	0-0	2-2	2	3	5	0	2	8	1	1	0	0	0	4		3PT%	5-14	35.7
30	Tan Yildizoglu	G	28:38	2-5	1-4	0-0	0	2	2	1	1	5	6	5	0	0	0	11		FT%	9-10	90
32	Robert Peters		08:28	3-6	0-3	0-0	1	1	2	3	2	6	0	0	0	0	0	-6	GN	IFG%	23-64	35.9
0	Cal Liston		10:45	1-1	0-0	0-0	1	1	2	2	0	2	2	1	0	0	0	-10		3PT%	8-32	25.0
4	Linus Holmstrom		15:05	1-5	0-4	2-2	0	1	1	0	1	4	4	1	2	0	0	-5		FT%	17-18	94.4
5	AJ Clark		18:02	3-5	2-3	0-0	0	4	4	0	2	8	1	0	2	0	1	3		Dead	Ball Rebo	ounds: 1
14	Walker Andrews	2-2	0	1	1	0	1	4	0	1	0	0	0	-9								
Tear	n		5	7	12			0		1		•										
Tota	ils			23-64	8-32	17-18	15	29	44	17	17	71	16	15	8	3	2	-1				

1	st FG%	10-34	29.4%
	3PT%	3-18	16.7%
	FT%	8-8	100%
2	nd FG%	13-30	43.3%
	3PT%	5-14	35.7%
	FT%	9-10	90%
G	M FG%	23-64	35.9%
1	3PT%	8-32	25.0%
	FT%	17-18	94.4%
	Dead	Ball Rebo	ounds: 1, 0

	TTU	VMI	Points from	TT11	VMI				
Biggest lead	14 (1 st 10:11)	1 (2nd 0.12)		_		Period	by P	eriod S	
	, ,	,	Turriovers	12	6		1st	2nd	TOT
Best Scoring Run	8(1st 12:49)	9(1st 4:16)	Paint	20	26				70
Lead Changes	2		Second Chance	3	13	TTU	38	34	72
Times Tied	2		Fast Breaks	11	8	VMI	31	40	71
Time with Lead	37:11	00:06	Bench	25	24	VIVII	31	40	/ 1

GAME

UTRGV - 83

UTRGV TENNESSEE TECH

83 58 **TENNESSEE TECH**

69 80

GAME 6

UCF

Nov. 19, 2024 at Orlando, Fla. - Addition Financial Arena

		Re	cord: 3-	2																	
			FG	3P	FT	Re	bοι	ınds	Fo	uls	TD	AS	τ0	СТ	Blo	cks			Shootii	ng By Pe	riod
		Min	M-A	M-A	M-A	OR	DR	TOT	PF	FD	IP	AS	10	31	BS	BA	+/-	1 st	FG%	15-29	51.7%
	F	26:28	5-11	0-5	1-1	1	1	2	0	2	11	4	1	2	0	0	11		3PT%	5-15	33.3%
nkhuyag	С	15:43	3-7	1-4	1-2	1	3	4	0	2	8	1	1	0	1	0	11		FT%	6-9	66.7%
	G	21:19	2-6	2-5	0-0	3	4	7	0	1	6	2	1	1	0	0	7	2 ^{no}	FG%	16-35	45.7%
ıl Hakim	G	29:35	5-11	2-3	3-4	2	3	5	1	4	15	2	1	0	0	1	9		3PT%	5-15	33.3%
	G	27:56	4-10	1-4	3-4	0	1	1	1	2	12	4	2	2	0	0	17		FT%	5-6	83.3%
/		20:24	3-8	3-7	0-0	0	1	1	2	1	9	1	2	0	0	0	17	GN	IFG%	31-64	48.4%
ing Jr.		19:41	5-5	1-1	0-0	3	6	9	1	0	11	3	0	2	0	0	26		3PT%	10-30	33.3%
stremau		09:08	1-2	0-1	0-0	1	4	5	3	1	2	0	2	0	0	0	0		FT%	11-15	73.3%
		09:59	0-1	0-0	0-0	0	0	0	0	0	0	0	0	0	0	0	11	_	Dead	Ball Rebo	unds: 4, 0
		15.00	0.0	0.0	0.4		0		0	0	7					^	4.4				

Nov. 16, 2024 at White Sulphur Springs, W.Va. - Colonial Hall at The Greenbrier

Ю.	Name	Min	M-A	M-A	M-A	OR	DR	TOT	PF	FD	IP	AS	10	31	BS	BA	+/-	1st FG%	15-29
3	DK Thorn F	26:28	5-11	0-5	1-1	1	1	2	0	2	11	4	1	2	0	0	11	3PT%	5-15
33	Tommy Gankhuyag C	15:43	3-7	1-4	1-2	1	3	4	0	2	8	1	1	0	1	0	11	FT%	6-9
10	Cliff Davis G	21:19	2-6	2-5	0-0	3	4	7	0	1	6	2	1	1	0	0	7	2 nd FG%	16-35
14	Hasan Abdul Hakim G	29:35	5-11	2-3	3-4	2	3	5	1	4	15	2	1	0	0	1	9	3PT%	5-15
25	Trey Miller G	27:56	4-10	1-4	3-4	0	1	1	1	2	12	4	2	2	0	0	17	FT%	5-6
	K.T. Raimey	20:24	3-8	3-7	0-0	0	1	1	2	1	9	1	2	0	0	0	17	GM FG%	31-64
5	Howie Fleming Jr.	19:41	5-5	1-1	0-0	3	6	9	1	0	11	3	0	2	0	0	26	3PT%	10-30
21	Marshal Destremau	09:08	1-2	0-1	0-0	1	4	5	3	1	2	0	2	0	0	0	0	FT%	11-15
0	J.J. Howard	09:59	0-1	0-0	0-0	0	0	0	0	0	0	0	0	0	0	0	11	Dead	Ball Rebo
12	Kwo Agwa	15:09	2-2	0-0	3-4	2	2	4	2	3	7	0	2	0	0	0	14		
1	RJ Nance	02:19	1-1	0-0	0-0	0	0	0	0	0	2	0	0	0	0	0	1		
2	Jaylen Washington	02:19	0-0	0-0	0-0	0	1	1	0	0	0	0	0	0	0	0	1		
ear	n					3	5	8			0		0						
ota	ils		31-64	10-30	11-15	16	31	47	10	16	83	17	12	7	1	1	25		
									Te	chni	cal I	Foul	s::N0	ONE					

				FG	3P	FT	Re	bou	nds	Fo	uls	TP	AS			Blo	cks	
NO.	Name		Min	M-A	M-A	M-A	OR	DR	тот	PF	FD	IP	AS	10	SI	BS	ВА	+/-
0	Daniel Egbuniwe	F	21:02	4-8	0-3	0-0	3	5	8	4	0	8	3	3	0	0	0	-9
5	Rodney Johnson Jr.	F	30:04	4-11	3-6	1-2	0	3	3	0	5	12	0	3	2	0	0	-18
2	Kyle Layton	G	29:32	2-8	2-7	0-0	0	0	0	2	2	6	1	1	2	0	1	-15
3	Jaylon Johnson	G	34:54	5-11	3-8	0-0	0	3	3	0	1	13	3	0	2	0	0	-10
11	Grant Strong	G	17:33	0-2	0-1	0-0	0	0	0	2	1	0	1	1	0	0	0	-13
8	Ola Ajiboye		16:37	3-6	0-0	0-0	2	0	2	4	1	6	0	1	1	0	0	-1
10	Grant Slatten		15:15	0-2	0-1	0-0	0	1	1	0	0	0	1	0	0	1	0	-2
4	Ray Glasgow		11:46	2-6	0-3	0-0	0	0	0	3	0	4	1	2	0	0	0	-8
12	Matthew Sells		18:39	3-6	3-5	0-0	0	1	1	1	0	9	0	2	0	0	0	-15
15	Rylee Samons		02:19	0-0	0-0	0-0	0	1	1	0	0	0	0	0	0	0	0	-1
33	Bogdan Zimonjic		02:19	0-1	0-1	0-0	0	0	0	0	0	0	0	0	0	0	0	-1
Tear	n						2	3	5			0		0				
Tota	ls			23-61	11-35	1-2	7	17	24	16	10	58	10	13	7	1	1	-2

-/-		Shooti	ng By Pe	riod
	1 st	FG%	12-28	42.9%
9		зрт%	6-16	37.5%
18		FT%	1-2	50%
15	2 nd	FG%	11-33	33.3%
13		зрт%	5-19	26.3%
13		FT%	0-0	0%
10	GM	FG%	23-61	37.7%
22		3PT%	11-35	31.4%
-8		FT%	1-2	50.0%
15	_	Dead	Ball Rebo	unds: 1, 0
-1				
-1				

. ,		Shooti	ng By Pe	riod
+/-	1 st	FG%	12-28	42.9%
φ		зрт%	6-16	37.5%
18		FT%	1-2	50%
15	2 nd	FG%	11-33	33.3%
13		зрт%	5-19	26.3%
13		FT%	0-0	0%
10	GM	FG%	23-61	37.7%
22		3PT%	11-35	31.4%
-8		FT%	1-2	50.0%
15	_	Dead	Ball Rebo	unds: 1, 0
-1				
-1				

		1 ear	
	Ш	Tota	ls
	П		
	Ш	UCF -	80
	П	NO.	Name
eriod	Ш	52	Moustapha Ti
42.9%	ш	0	Jordan Ivy-Cu
37.5%	Ш	3	Darius Johnson
50%	Ш	4	Keyshawn Ha
33.3%	ш	6	Dallan "Deebo
26.3%	ш	5	Benny William
0%	Ш	2	
37.7%	ш	7	
31.4%	ш	22	
50.0%	ш	35	Rokas Jocius
ounds: 1, 0	Ш	Tean	n
	Ш	Tota	ls
	Ш		
	П		
	П	Bigg	est lead
		_	

nne	essee Tech - 69	He	cord: 3-	-3														_			
			FG	3P	FT	Re	bou	nds	Fo	uls	J	AS	Τ0	7	Blo	cks	+/-		Shootin	ng By Pe	riod
0.	Name	Min	M-A	M-A	M-A	OR	DR	тот	PF	FD	IP	AS	10	31	BS	ВА	+/-	1 st	FG%	11-29	37.9%
)	Daniel Egbuniwe F	32:39	3-11	1-5	6-8	2	2	4	4	5	13	2	2	1	0	0	-14		3PT%	4-16	25.0%
5	Rodney Johnson Jr. F	28:12	5-10	1-2	1-2	2	6	8	0	1	12	1	0	0	2	0	-12		FT%	6-9	66.7%
2	Kyle Layton G	32:23	4-6	4-5	4-5	1	1	2	4	3	16	4	2	1	1	0	-7	2 nd	FG%	10-28	35.7%
3	Jaylon Johnson G	38:38	3-12	2-8	4-4	1	5	6	1	1	12	2	2	4	0	0	-8		3PT%	6-14	42.9%
0	Grant Slatten G	15:12	1-2	1-2	0-0	1	0	1	0	1	3	0	1	0	0	0	0		FT%	11-13	84.6%
1	Mekhi Cameron	19:17	0-4	0-4	0-0	0	0	0	3	1	0	0	1	0	0	0	-12	GN	IFG%	21-57	36.8%
4	Ray Glasgow	17:47	3-9	1-3	0-0	2	3	5	2	1	7	0	1	1	0	0	-1		3PT%	10-30	33.3%
3	Ola Ajiboye	08:38	1-1	0-0	2-2	1	0	1	2	3	4	2	1	0	0	0	8		FT%	17-22	77.3%
2	Matthew Sells	04:04	0-1	0-1	0-0	0	0	0	0	0	0	1	0	0	0	0	-2	_	Dead I	Ball Rebou	unds: 1, 2
4	David Craig	03:10	1-1	0-0	0-1	0	0	0	0	1	2	0	0	0	0	0	-7				
ear	n					0	2	2			0		0								
ota	ils		21-57	10-30	17-22	10	19	29	16	17	69	12	10	7	3	0	-11				
												Te	chn	ical	Fou	ls::N	ONE				
F-	- 80	Re	cord: 4-	-0																	
FG 3P FT Rebounds Fouls TP AS TO ST Blocks									,		Shootin	ng By Pe	riod								
0.	Name	Min	M-A	M-A	M-A	OR	DR	тот	PF	FD	TP	AS	10	51	BS	ВА	+/-	1 st	FG%	19-40	47.5%

				FG	3P	FT	Re	bou	ınds	Fo	uls	TP	46	то	СТ	Blo	cks	+/-
NO.	Name		Min	M-A	M-A	M-A	OR	DR	TOT	PF	FD	IP	AS	10	51	BS	ВА	+/-
52	Moustapha Thiam	С	20:38	2-5	1-2	0-0	2	2	4	4	1	5	0	4	0	0	0	3
0	Jordan Ivy-Curry	G	28:41	6-12	0-4	3-3	2	0	2	3	3	15	3	1	4	0	0	13
3	Darius Johnson	G	35:44	2-8	2-4	0-1	0	7	7	1	2	6	4	3	2	0	0	12
4	Keyshawn Hall	G	29:44	7-15	1-3	5-6	2	7	9	2	5	20	5	3	1	0	1	10
6	Dallan "Deebo" Coleman	G	23:28	6-9	2-4	0-1	4	1	5	2	2	14	1	0	0	0	1	10
5	Benny Williams		21:55	2-7	0-1	0-0	2	3	5	3	0	4	1	0	0	0	1	2
2	JJ Taylor		14:32	4-9	2-4	1-2	0	2	2	2	2	11	0	1	0	0	0	-1
7	Dior Johnson		04:16	0-3	0-0	0-0	3	1	4	0	0	0	1	1	0	0	0	-1
22	Nils Machowski		13:09	0-1	0-0	0-0	0	3	3	0	0	0	1	0	0	0	0	-3
35	Rokas Jocius	07:53	1-1	1-1	2-2	2	2	4	1	1	5	2	0	0	0	0	10	
Tear	n					5	2	7			0		0					
Tota	ls			30-70	9-23	11-15	22	30	52	18	16	80	18	13	7	0	3	11
											Te	echn	ical	Foul	s:.lo	hnsc	n 1s	t2:(

. ,	Shootii	ng By Pe	eriod
-/-	1st FG%	19-40	47.5%
3	3PT%	5-14	35.7%
13	FT%	4-5	80%
12	2 nd FG%	11-30	36.7%
10	3PT%	4-9	44.4%
10	FT%	7-10	70%
2	GM FG%	30-70	42.9%
-1	3PT%	9-23	39.1%
-1	FT%	11-15	73.3%
-3	Dead	Ball Rebo	unds: 1, 0
10			

						reciiii	carre	ui3.00	1113011 1
	TTU	UCF	Points from	TTII	UCF	n			
Biggest lead	1 (1st 17:43)	20 (2 nd 18:41)	Turnovers	15	13	Period	1st	2nd	TOT
Best Scoring Run	11(2 nd 8:03)	9(1 st 4:55)	Paint	20	36				
Lead Changes		2	Second Chance	5	27	TTU	32	37	69
Times Tied		4	Fast Breaks	14	21	UCF	47	33	80
Time with Lead	00:18	38:12	Bench	13	20	UCF	47	3	80

GAME

est Scoring Run 10(2nd 19:51) 6(1st 18:03)

Biggest lead

Lead Changes

TGV TTU 25 (2nd 0:31) 6 (1st 18:03)

PRESBYTERIAN

75

TENNESSEE TECH

Nov. 27, 2024 at Cookeville, Tenn. - Eblen Center

| Points from | TGV | TTU | Turnovers | 16 | 8 | Paint | 42 | 24 | Second Chance | 17 | 5 | Fast Breaks | 10 | 8 | Bench | 31 | 19 | | TTU | 31 |

1st 2nd TOT

TGV 41 42 83

Prest	oyterian - 75		Re	cord: 5-	4																
				FG	3P	FT	Re	eboυ	ınds	Fo	uls	TP	••	то		Blo	cks	,	Shooti	ng By Pe	eriod
NO.	Name		Min	M-A	M-A	M-A	OR	DR	TOT	PF	FD	IP	AS	10	51	BS	BA	+/-	1 st FG%	12-33	36
14	Jaylen Peterson	F	29:07	5-8	0-0	1-2	5	6	11	1	1	11	1	0	0	1	1	-13	3PT%	2-11	18
30	Kaleb Scott	F	26:47	6-10	0-0	2-6	6	1	7	1	3	14	1	0	0	0	0	4	FT%	3-4	
3	Kobe Stewart	G	34:32	3-14	1-4	0-0	0	4	4	1	0	7	6	0	1	0	1	-9	2 nd FG%	17-33	5
4	Kory Mincy	G	26:15	4-12	3-7	0-0	0	4	4	0	1	11	1	3	0	0	1	-22	3PT%	9-14	64
10	Jamahri Harvey	G	31:29	3-10	3-7	1-2	0	6	6	3	1	10	1	2	0	0	2	1	FT%	3-8	37
0	Iverson King		16:10	4-5	1-1	2-2	0	1	1	5	3	11	2	0	1	0	0	-5	GM FG%	29-66	43
12	Carl Parrish		12:52	0-1	0-1	0-0	0	1	1	1	0	0	0	2	0	0	0	-19	3PT%	11-25	44
11	Quadir Pettaway		20:01	4-5	3-4	0-0	0	0	0	1	0	11	3	0	0	0	0	-13	FT%	6-12	50
5	Houston Jones		02:47	0-1	0-1	0-0	0	0	0	0	0	0	1	0	0	0	0	1	Dead	Ball Rebo	und:
Tear	n		•	•		•	1	1	2			0		0		•					
Tota	ıls			29-66	11-25	6-12	12	24	36	13	9	75	16	7	2	1	5	-15			
													T	echn	ical	Fou	ls::N	IONE			
Tenn	essee Tech - 90		Re	cord: 4-	3																
																	-				

													16	cnn	icai	roui	Silv	OINE	
Tenn	essee Tech - 90		Re	cord: 4-	3														
				FG	3P	FT	Re	bou	ınds	Fo	uls	TP	AS	то.	СТ	Blo	cks	+/-	Sho
NO.	Name		Min	M-A	M-A	M-A	OR	DR	TOT	PF	FD	IP	AS	10	31	BS	ВА	+/-	1st FG%
0	Daniel Egbuniwe	F	25:21	5-13	2-7	4-4	2	4	6	3	2	16	2	2	1	1	0	-6	3PT
5	Rodney Johnson Jr.	F	21:05	7-8	0-0	0-0	1	1	2	2	0	14	3	0	1	1	0	19	FT%
1	Mekhi Cameron	G	29:46	5-11	2-4	1-2	0	4	4	0	2	13	1	0	0	0	1	-6	2 nd FG%
2	Kyle Layton	G	30:42	5-10	5-8	0-1	0	2	2	1	3	15	4	0	2	0	0	10	3PT
3	Jaylon Johnson	G	31:57	7-11	5-8	1-1	4	6	10	0	3	20	8	2	1	0	0	21	FT%
4	Ray Glasgow		19:32	1-7	0-1	2-2	0	4	4	1	2	4	1	0	0	1	0	26	GM FG%
8	Ola Ajiboye		18:55	3-4	0-0	0-0	2	3	5	2	1	6	1	0	1	2	0	-4	3РТ
12	Matthew Sells		08:03	0-0	0-0	0-0	0	1	- 1	0	0	0	1	0	0	0	0	-6	FT%
10	Grant Slatten		14:39	1-4	0-2	0-0	0	1	1	0	0	2	1	0	0	0	0	21	De
Tear	n				•	•	2	2	4			0		2		•			
Tota	ıls			34-68	14-30	8-10	11	28	39	9	13	90	22	6	6	5	1	15	
							_			_		•	-					ONE	

FT	Re	bou	nds	Fo	uls	тв	۸.	то	ст	Blo	cks	+/-		Shootii	ng By Pe	riod
M-A	OR	DR	TOT	PF	FD	ir.	АЗ	10	31	BS	ВА	+/-	1 st	FG%	17-35	48.6
4-4	2	4	6	3	2	16	2	2	1	1	0	-6		3PT%	8-19	42.1
0-0	1	1	2	2	0	14	3	0	1	1	0	19		FT%	3-3	100
1-2	0	4	4	0	2	13	1	0	0	0	1	-6	2 nd	FG%	17-33	51.5
0-1	0	2	2	1	3	15	4	0	2	0	0	10		3PT%	6-11	54.5
1-1	4	6	10	0	3	20	8	2	1	0	0	21		FT%	5-7	71.4
2-2	0	4	4	1	2	4	1	0	0	1	0	26	GM	FG%	34-68	50.0
0-0	2	3	5	2	1	6	1	0	1	2	0	-4		3PT%	14-30	46.7
0-0	0	1	1	0	0	0	1	0	0	0	0	-6		FT%	8-10	80.0
0-0	0	1	1	0	0	2	1	0	0	0	0	21		Dead	Ball Rebo	unds: 1
	2	2	4			0		2								

								Tec	hnical	Fouls:	:1
	PC	Tech	Points from	PC	Tech	_					
Biggest lead	4 (1 st 15:51)	26 (2 nd 7:50)	Turnovers	10	4	Per	lod	by Pe	2nd	Coring TOT	ı
Best Scoring Run	8(2 nd 14:29)	11(1 st 0:00)	Paint	34	34	-					ı
Lead Changes		5	Second Chance	15	18	P	С	29	46	75	ı
Times Tied		3	Fast Breaks	3	10	Te	oh.	45	45	90	ı
Time with Lead	07:29	30:31	Bench	22	12	16	CII	2	2	50	ı

2024-25 OVERALL STATS

Game Records

dame necords				
Record	Overall	Home	Away	Neutral
ALL GAMES	4-3	3-0	0-2	1-1
CONFERENCE	0-0	0-0	0-0	0-0
NON-CONFERENCE	4-3	3-0	0-2	1-1

Score by Periods

Team	1st	2nd	ОТ	тот
Tennessee Tech	266	266	0	532
Opponents	253	286	0	539

Team Box Score

N.	Diamen				Tota	ıl	3-Poi	nt	F-Th	row		Rebo	ounds	;								
NO.	Player	GP-GS	MIN	AVG	FG-FGA	FG%	3FG-3FGA	3FG%	FT-FTA	FT%	OFF	DEF	TOT	AVG	PF	DQ	Α	то	BLK	STL	PTS	AVG
5	JOHNSON JR., Rodney	7-6	186:22	26.6	43-72	.597	9-18	.500	5-12	.417	7	28	35	5.0	12	0	12	6	4	6	100	14.3
0	EGBUNIWE, Daniel	7-7	192:21	27.5	36-71	.507	12-34	.353	14-21	.667	12	24	36	5.1	17	0	22	14	8	3	98	14.0
3	JOHNSON, Jaylon	7-7	246:29	35.2	31-80	.388	19-52	.365	13-14	.929	6	29	35	5.0	9	0	39	15	0	17	94	13.4
1	CAMERON, Mekhi	3-2	84:25	28.1	12-26	.462	5-14	.357	5-8	.625	0	7	7	2.3	6	0	2	4	0	0	34	11.3
2	LAYTON, Kyle	7-7	221:35	31.7	25-58	.431	19-47	.404	4-7	.571	3	11	14	2.0	16	0	18	10	1	12	73	10.4
4	GLASGOW, Ray	6-0	101:56	17.0	16-41	.390	5-16	.313	9-11	.818	4	17	21	3.5	10	0	8	7	1	4	46	7.7
10	SLATTEN, Grant	7-1	95:33	13.6	7-20	.350	3-12	.250	9-12	.750	2	11	13	1.9	4	0	6	5	2	0	26	3.7
8	AJIBOYE, Ola	7-1	89:46	12.8	10-19	.526	0-0	.000	4-6	.667	5	8	13	1.9	15	1	6	4	9	5	24	3.4
12	SELLS, Matthew	7-1	85:53	12.3	6-19	.316	6-18	.333	2-4	.500	0	6	6	0.9	4	0	6	4	0	2	20	2.9
11	STRONG, Grant	5-3	78:22	15.7	4-14	.286	2-9	.222	3-3	1.000	2	8	10	2.0	3	0	3	3	1	1	13	2.6
34	CRAIG, David	4-0	12:39	3.2	2-3	.667	0-0	.000	0-1	.000	0	1	1	0.3	1	0	0	1	0	0	4	1.0
33	ZIMONJIC, Bogdan	1-0	02:19	2.3	0-1	.000	0-1	.000	0-0	.000	0	0	0	0.0	0	0	0	0	0	0	0	0.0
15	SAMONS, Rylee	1-0	02:19	2.3	0-0	.000	0-0	.000	0-0	.000	0	1	1	1.0	0	0	0	0	0	0	0	0.0
Tea	ım										10	16	26					2				
Tot	tal	7	1400		192-424	.453	80-221	.362	68-99	.687	51	167	218	31.1	97	1	122	75	26	50	532	76.0
Ор	ponents	7	1400		205-471	.435	58-174	.333	71-96	.740	107	198	305	43.6	97	2	114	84	12	51	539	77.0

Team Statistics

	TNTECH	OPP
Scoring	532	539
Points per game	76.0	77.0
Scoring margin	-1.0	-
Field goals-att	192-424	205-471
Field goal pct	.453	.435
3 point fg-att	80-221	58-174
3-point FG pct	.362	.333
3-pt FG made per game	11.4	8.3
Free throws-att	68-99	71-96
Free throw pct	.687	.740
F-Throws made per game	9.7	10.1
Rebounds	218	305
Rebounds per game	31.1	43.6
Rebounding margin	-12.4	-
Assists	122	114
Assists per game	17.4	16.3
Turnovers	75	84
Turnovers per game	10.7	12.0
Turnover margin	+1.3	-
Assist/turnover ratio	1.6	1.4
Steals	50	51
Steals per game	7.1	7.3
Blocks	26	12
Blocks per game	3.7	1.7
Winning streak	1	-
Home win streak	3	-
Attendance	1997	13715
Home games-Avg/Game	3-666	2-6858
Neutral site-Avg/Game	-	2-363

Team Results

Date	Opponent		Score	Att.
11/04/2024	at Georgia	L	78-83	6193
11/07/2024	Bryan	W	89-74	639
11/12/2024	West Ga.	W	76-73	716
11/15/2024	vs VMI	W	72-71	508
11/16/2024	vs UTRGV	L	58-83	218
11/19/2024	at UCF	L	69-80	7522
11/27/2024	Presbyterian	W	90-75	642

BROADCAST MEDIA CHEAT SHEET (probable starters noted with purple numbers)







GP-GS PPG RPG BPG FG% 3FG% FT% 4.6 0.9 .467 Career 50-36 7.1 4.6 0.9 .467 .33 Career Highs Pts: 22 Reb: 11 Ast: 8 Blk: 6 .339



Dropped a career-high of 22 points with 4 triples & 5 assists against Bryan College (Nov. 7)

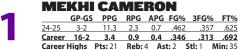
- Selected as 1 of Tech's 2 OVC Preseason Players to Watch (Rodney Johnson Jr.) - 1 of 4 Mr. Basketball finalists on the Tech roster (Tennessee - Division II-A, 2022

1 of 6 Division I transfers on the 2024-25 Tech roster | Last name is pronounced **egg-BOO-nuh-way**









Sr. • G • 6-4 • 195 • Atlanta, Ga. (Northern Colorado) Missed 4 contests with a lower-body injury

– Scored 21 points at Georgia (Nov. 4), the most for Tech in a season opener since Micaiah Henry at Memphis (Nov. 6, 2018) Father, Mike, was a 2001 All-Star for the Seattle Mariners & 3-time Gold Glover in 16 MLB seasons

- 1 of 6 Division | transfers on the 2024-25 Tech roster | First name is pronounced meh-KY



KYLE LAYTON
 GP-GS
 PPG
 RPG
 APG
 FG%
 3FG%
 FT%

 24-25
 7-7
 10.4
 2.0
 2.6
 .431
 .404
 .571

 Career
 38-21
 5.5
 1.6
 1.3
 .393
 .359
 .767

 Career Highs
 Pts: 16
 Reb: 5
 Ast: 6
 Stl: 4
 Min: 39

So. • G • 6-0 • 175 • McKinney, Texas (Mountain Brook [AL] HS)

- Dropped a career-high 16 points on 4-for-5 shooting from distance at UCF (Nov. 19) - Named OVC Freshman of the Week (Mar. 4) to close the 2023-24 season | Started Tech's final 14 games of 2023-24 – Led MBHS to a runner-up finish in the Alabama Class 6A state title game as a senior, scoring 15 points off the bench

- 1 of 5 walk-ons on the 2024-25 Tech roster





	GP-GS	PPG	RPG	APG	FG%	3FG%	FT%
24-25	7-7	13.4	5.0	5.6	.388	.365	.929
Career	32-29	18.2	3.4	4.6	.403	.406	.783
Career	Highs	Pts: 20	Reb: 10	As	t: 9	Stl: 5	Vin: 39

Jr. • G • 6-0 • 170 • Houston, Texas (College of Southern Idaho)

- Flirted with a triple-double vs. Presbyterian (Nov. 27), settling for his 1st double-double with 20 pts, 10 reb, & 8 ast

- Took home 2023-24 Region 18 All-Tournament Team & All-Region 18 2nd Team honors

- Named the 2022-23 American Southwest Conference Freshman of the Year, All-ASC 2nd Team, & All-ASC Freshman Team

- Also named D3hoops.com Region 10 Rookie of the Year





RAY GLASGOW

	GP-GS	PPG	RPG	APG	FG%	3FG%	FT9
24-25	6-0	7.7	3.5	1.3	.390	.313	.81
Career	6-0	7.7	3.5	1.3	.390	.313	.81
Career	Highs	Pts: 11	Reb: 5	As	t: 3	Stl: 2	Min: 2

Jr. • G • 6-3 • 180 • The Bronx, N.Y. (Yavapai College)

Made his Golden Eagle debut with 10 points, 4 rebounds, & 3 assists vs. Bryan College (Nov. 3

Named to the 2023-24 Region 1 2nd Team & All-ACCAC 1st Team | Last name is pronounced *GLASS-go* Dropped 41 points with 15 field goals & 6 triples at Pima CC (Feb. 10) last season for Yavapai

 1 of just 3 known natives of New York to play for Tech & the 1st since Ricky Cabrera (1996-98)





RODNEY JOHNSON JR.

	GP-GS	PPG	RPG	BPG	FG%	3FG%	FT%
24-25	7-6	14.3	5.0	0.6	.597	.500	.417
Career	33-20	11.4	5.1	0.9	.489	.313	.723
Career	Highs	Pts: 27	Reb: 1	2 Bl l	k: 4	5tl: 2 /	Min: 37

Sr. • F • 6-5 • 220 • Bryan, Texas (Weatherford College)

– Exploded for a career-high 27 points on 12-for-17 shooting vs. Bryan College (Nov. 7)

Selected as 1 of Tech's 2 OVC Preseason Players to Watch (Daniel Egbuniwe)
 Earned his first DI double-double with team-highs of 13 points & 10 rebounds at Eastern Illinois (Jan. 25) last season

– Named NJCAA All-Region V 1st Team, All-NTJCAC 1st Team, & NTJCAC Player of the Week in 2022-23









	GP-GS	PPG	RPG	BPG	SPG	FG%	FT%
24-25	-/-	-	-	-	-	-	
Career	-/-	-	-	-	-	-	
Career	Highs	Pts: -	Reb:	Blk	:- St	tl: –	Min: -

So. • F • 6-8 • 220 • Scranton, Pa. (Spartanburg Methodist)

– Expected to miss time to start the 2024-25 season due to a lower-body injury – Led Spartanburg with 33 blocks & a 60.8 field goal% in 2023-24 as a true freshman

Averaged 13.2 points, 8.0 rebounds, & 1.1 blocks with Spartanburg | First name is pronounced **juh-WAHN**Chalked up 9 double-doubles on the year, including a season-high 28 points with 13 rebounds at Brunswick CC (Feb. 25)





OLA AJIBOYE

	GP-GS	PPG	KPG	RPG	SPG	FG%	F19
24-25	7-1	3.4	1.9	1.3	0.7	.526	.66
Career	68-15	3.4	3.3	0.8	0.6	.491	.62
Career	Highs	Pts: 21	Reb: 1	1 Blk	:4 S	tl: 3 N	lin: 3

Jr. • F • 6-8 • 210 • Chicago, III. (Central Michigan/Valparaiso)

Blocked a career-high-tying 4 shots vs. Bryan College (11/7/24) | Name is pronounced OH-lah ah-jih-BOY-ay
 At Valpo in 2023-24, averaged 3.7 points & 3.4 rebounds while shooting a team-high 52.7% from the field

- As a rookie at Central Michigan, averaged 3 points & 3.4 rebounds while shooting 44.1% from the floor in 2022-23

- 1 of 6 Division I transfers on the 2024-25 Tech roster | 1 of 5 walk-ons on the 2024-25 Tech roster





GRANT SLATTEN GP-GS PPG RPG SPG FG% 3FG% FT% 24-25 7-1 3.7 1.9 0.0 350 250 750 24-25 7-1 3.7 1.9 0.0 .350 .250 .750 Career 46-6 3.5 2.5 0.5 .400 .259 .727 Career Highs Pts: 12 Reb: 15 Ast: 5 Stl: 3 Min: 30

R-Jr. • G • 6-5 • 195 • Sparta, Tenn. (Ole Miss)

- Sat out the 2023-24 campaign as a redshirt due to an upper-body injury

1 of 3 current Golden Eagles to boast a regional high school's career scoring mark (2,765 pts @ White County)

Grandfather, Bill, was a member of the Golden Eagle basketball team from 1946-50
 1 of 4 Mr. Basketball finalists on the Tech roster (Tennessee - Class AAA, 2021) | 1 of 6 Division I transfers on the roster





GRANT STRONG

_	GP-GS	PPG	RPG	APG	FG%	3FG%	FT%
24-25		2.6					
Career	44-16	4.0	1.9	1.3	.407	.260	.788
Career	Highs	Pts: 22	Reb: 7	As	t:6 5	5tl: 3	Min: 30

R-So. • G • 6-6 • 185 • Celina, Tenn. (Clay County HS) - Played 8 games before sitting out the rest of 2023-24 as a redshirt due to an upper-body injury

- Named OVC Freshman of the Week twice last season (Nov. 14 & Dec. 26)

– Led Clay County to its 1st state title, earning TSSAA Class A State Tournament MVP honors in 2021

- 1 of 4 Mr. Basketball finalists on the Tech roster (Tennessee - Class A, 2021 & Class 1A, 2022), winning twice





MATTHEW SELLS

	GP-GS	PPG	RPG	APG	FG%	3FG%	FT%
24-25	7-1	2.9	0.9	0.9	.316	.333	.500
Career	103-51	9.2	2.4	1.6	.429	.393	.804
_							

Sr. • G • 6-3 • 180 • Rickman, Tenn. (Lincoln Memorial)

Played for former Tech guard and current LMU head coach Jeremiah Samarrippas (2012-14)

– Shot 40.8% from deep in 2021-22, 39.6% in 2022-23, & 37.6% in 2023-24, leading LMU with 80 treys as a FR & 82 as a SO – 1 of 3 Golden Eagles to boast a regional high school's career scoring mark (2,672 pts @ Livingston)

RYLEE SAMONS

COLIN AYERS

	GP-GS	PPG	RPG	APG	FG%	3FG%	FT%
24-25	1-0	0.0	1.0	0.0	.000	.000	.000
Career	24-0	2.9	0.9	0.4	.400	.388	1.000
Career	Highs	Pts: 20	Reb: 4	1 As	t: 2 S	Stl: 1 /	/lin: 30

So. • F • 6-7 • 195 • Pikeville, Ky. (Pikeville HS)

- 19 of his 24 made field goals in 2023-24 came from beyond the arc | Last name is pronounced **SAM-uns** - Dropped 20 points vs. Alice Lloyd (Dec. 3) last season, firing 6-of-6 from the floor, 5-of-5 from deep, & 3-of-3 from the line

1 of 5 walk-ons on the 2024-25 Tech roster | Also broke Livingston Academy's single-game record with 51 pts as a senior

- Named OVC co-Freshman of the Week (Dec. 4) last season, after averaging 13.0 points on 77.8% from deep



GP-GS PPG RPG APG FG% 3FG% FT% Career Highs Pts: - Reb: - Ast: - Stl: - Min: -

Fr. • G • 6-0 • 170 • Hilham, Tenn. (Cookeville HS)

- 1 of 4 Mr. Basketball finalists on the Tech roster (Kentucky - Region 15, 2023)

- Played for former Tech star and Cookeville head coach Josh Heard and with current Golden Eagle teammate Josh Heard - Named to the TSSAA 4A State All-Tournament Team & was MVP of both the district & region tournaments

Represents the first known local Hilham native to play for Tech | 1 of 2 true freshman on the 2024-25 Tech roster - 1 of 5 walk-ons on the 2024-25 Tech roster | Last name is pronounced **AY-ers**



BOGDAN ZIMONJIC GP-GS PPG RPG APG FG% 3FG% FT% <u>24-25 1-0 0.0 0.0 0.0 .000 .000 .000</u>
 Career
 58-0
 1.7
 1.0
 0.3
 .343
 .309
 .625

 Career Highs
 Pts: 8
 Reb: 4
 Ast: 3
 Stl: 3
 Min: 23

Sr. • G • 6-5 • 190 • Belgrade, Serbia (Florida Atlantic)

- Competed in 22 of 31 games last season for Tech, averaging 1.8 points & 1.2 rebounds

Matched his career-high with 8 points and 2-for-3 showing from deep at Southeast Missouri (Feb. 8) last season

3rd Tech hooper from Serbia, joining assistant coach Milos Babic (1987-90) & Aleksa Jugovic (2014-18) - 1 of 6 Division I transfers on the 2024-25 Tech roster | Name is pronounced **BOHG-don zee-MON-zich**





DAVID CRAIG

 GP-GS
 PPG
 RPG
 BPG
 SPG
 FG%
 FT%

 24-25
 4-0
 1.0
 0.3
 0.0
 0.0
 .667
 .000

 Career
 43-18
 4.1
 3.3
 0.4
 0.1
 .547
 .514

 Career Highs
 Pts: 18
 Reb: 12
 Blk: 3
 Stl: 1
 Min: 26

Jr. • C • 7-2 • 235 • Johannesburg, South Africa (Mercer)

Racked up 5 dunks while averaging 7 points & 3 rebounds in Tech's 2 exhibition games Missed the entire OVC campaign in 2023-24 due to an upper-body injury

– Piled up a season-high 12 points on 6-for-7 shooting with 4 dunks vs. Alice Lloyd (Dec. 3) last year – 1 of 6 Division I transfers on the 2024-25 roster | 1st Tech hooper from South Africa



JOSH HEARD

GP-GS PPG RPG APG FG% 3FG% FT% 24-25 Career Pts: -Reb: - Ast: - Stl: -Min: -

Fr. • G • 6-5 • 180 • Cookeville, Tenn. (Cookeville HS)

- Played for his father, Josh Heard, who was a 2-time All-OVC honoree for the Golden Eagles (1998-00), & with Colin Ayers

- Father still owns the top 2 single-season 3-point field goal records for Tech & ranks 4th in career 3-pointers 1 of 3 Golden Eagles to boast a regional high school's career scoring mark (1,780 pts @ Cookeville)

- 1 of 5 walk-ons on the 2024-25 Tech roster | 1 of 2 true freshman on the 2024-25 Tech roster