

# SECTOURNAMENT CHAMPIONSHIPS: 28 NCAA TOURNAMENTS: TFINAL FOUR:

2024-25 GAME NOTES · GAME 6 · vs. SAMFORD

#### **2024-25 SCHEDULE**

Overall: 5-0 | SEC: 0-0 Home: 4-0 | Away: 1-0 | Neutral: 0-0 '23-24 NET Ranking: 55 | Streak: W-5

#### NOVEMBER (5-0)

4	Lipscomb	Win	102-50
8	Austin Peay	Win	93-37
14	at South Florida	Win	62-49
17	Butler	Win	81-52
20	Hampton	Win	94-45
22	Samford	6:30 p.m.	SEC Network+
26	vs. Arizona^	3:30 p.m.	TruTV
27	vs. Cal/Michigan State^	1/3:30 p.m.	TruTV

#### DECEMBER (0-0)

1	Appalachian State	2 p.m.	SEC Network
4	at Miami#	4 p.m.	ACC Network
14	Evansville	2 p.m.	SEC Network+
19	at Dayton	6 p.m.	ESPN+
21	West Georgia	11 a.m.	SEC Network
29	Alabama A&M	11 a.m.	SEC Network
JΑ	NUARY (0-0)		

<u> </u>	(140 AIX I (0-0)		
2	Georgia*	6:30 p.m.	SEC Network+
5	Kentucky*	2 p.m.	SEC Network+
9	at Ole Miss*	6:30 p.m.	SEC Network+
11	at LSU*	6 p.m.	SEC Network
19	Tennessee*	2 p.m.	SEC Network+
23	Arkansas*	6:30 p.m.	SEC Network+
26	at Alabama*	1 p.m.	SEC Network
30	at Florida*	6 p.m.	SEC Network+

#### FEBRUARY (0-0)

2	Ole Miss*	2 p.m.	SEC Network+
6	at Texas*	8 p.m.	SEC Network
13	Mississippi State*	8 p.m.	SEC Network
16	at Auburn*	3 p.m.	SEC Network
20	at Oklahoma*	6 p.m.	SEC Network+
23	South Carolina*	2 p.m.	SEC Network+
<u>27</u>	Texas A&M*	6:30 p.m.	SEC Network+

#### MARCH (0-0)

2	at Missouri*	2 p.m.	SEC Network+
6-9	SEC Tournament	TBD	TBD

All times Central • Home games in bold • Neutral games in italics

\*SEC game • ^Acrisure Classic (Palm Springs, Calif.) • #SEC/ACC Challenge • %SEC Tournament Rankings: AP/Coaches • All games times and dates are subject to change

#### **GAME 6**



VANDERBILT (RV/--) (5-0, 0-0 SEC) VS. SAMFORD (2-4, 0-0 SoCon)



FRIDAY, NOV. 22

6:30 p.m. CT



NASHVILLE, TENN. Memorial Gymnasium (14,326)



**SEC NETWORK+** 

Alex Gould • Richard Hendrix



#### 102.1 THE VILLE

Vanderbilt Athletics App • Jake Lyman

#### **STARTING FIVE**

>> The Dores enter Friday's matchup a perfect 5-0 after Vanderbilt collected a 94-45 victory over Hampton at Memorial Gym Wednesday night. Freshman Mikayla Blakes scored a game-high 22 points to extend her double-digit scoring streak to five games, while sophomore Khamil Pierre had 15 points and 12 rebounds to post her fourth double-double of the season. Vanderbilt broke a 23-23 tie early in the second quarter by using a 51-7 run over the spanned through the second and third quarters and gave the Commodores a commanding 70-34 lead before claiming the 49-point victory.

>> Vanderbilt is 28-5 at Memorial Gym vs. nonconference foes under Shea Ralph. The Commodores have won 15 straight home games against nonconference teams, a streak that dates back to the 2022-23 campaign. In total, Vandy is 37-13 against non-SEC schools in the Ralph era.

>> The Commodores enter Friday's games a perfect 5-0. Vandy is among 53 undefeated teams remaining in NCAA Division I. Vandy is seeking to open a second-straight season at 6-0. The last time that happened came during the 2003-04 and 2004-05 campaigns.

>> Vandy and Samford will meet for the fifth time on the hardwood this Friday. The Dores own a perfect 4-0 record against the Bulldogs, with all four games taking place in the Music City. The last meeting came on Nov. 10, 2022, with Vanderbilt posting an 81-51 win.

>> Vandy is in the midst of one of its busiest stretches of the season, as the Commodores are playing six games over 13 days to close out November. Friday's contest marks the fourth game in that stretch. Vanderbilt previously won at South Florida (62-49) on Nov. 14 and defeated Butler (81-52) on Nov. 17 and Hampton (95-45) on Nov. 20 at Memorial Gym. The Dores close the stretch in Palm Springs, California, where they'll play in the Acrisure Classic to take on Arizona (Nov. 26) in the first game and then California or Michigan State (Nov. 27) in the next round.

## $\bigvee$



WOMEN'S BASKETBALL



#### **TEAM COMPARISON**

5-0	<b>Overall Record</b>	2-4
86.4	Points Per Game	73.2
+39.8	Opp. Per Game	80.8
48.4	Field Goal Pct.	41.0
33.5	Opp. Field Goal Pct.	43.7
32.4	3-Point Pct.	30.0
24.7	Opp. 3-Point Pct.	30.3
74.7	Free Throw Pct.	58.7
43.8	Rebounds Per Game	42.7
+13.4	<b>Rebounding Margin</b>	+5.3
15.6	<b>Assists Per Game</b>	15.7
13.6	Turnovers Per Game	20.0
12.2	Steals Per Game	7.7
3.4	<b>Blocks Per Game</b>	3.3

#### SEDIES HISTORY

SERIES	SHISTO	RY
Games:		4
Vanderbilt Series	Record:	4-0
Games in Nashvi	lle:	4-0
Games in Birming	gham, Ala.:	0-0
Neutral Site Gam	ies:	0-0
First Meeting: N		Nashville ilt, 67-50
Last Meeting:	Nov. 11, 2022 in Vander	Nashville bilt, 81-51
Last Vandy Win:		Nashville bilt, 81-51
Last Home Win:	Nov. 11, 20	022, 81-51
Last Road Win:		Never
Last Neutral Win:		Never
Last Home Loss:		Never
Last Road Loss:		Never

#### **ALL-TIME SERIES**

Last Neutral Loss:

Current Vanderbilt Streak:

Date	Location	Vandy Result	Score
11/28/03	Nashville	Win	67-50
11/18/10	Nashville	Win	70-60
12/28/18	Nashville	Win	77-52
11/10/22	Nashville	Win	81-51

#### **PROJECTED STARTERS**



MIKAYLA BLAKES G•5-8• Fr. Somerset, N.J. Rutgers Prep HS Points•21.2 FG%•52.8 Boards•3.0 Assists•3.4 Steals•2.6



JANE
NWABA
G•5-10• Gr.
Carlson, Calif.
Pepperdine
Points•7.2
FG%•50.0
Boards•3.4
Assists•1.6
Steals•1.2



JORDYN
OLIVER
G•5-10• Gr.
Prosper, Texas
Duke •Baylor
Points•4.0
FG%•35.0
Boards•4.8
Assists•3.2
Steals•0.8



KHAMIL PIERRE F • 6-2 • SO. Phoenix, Ariz. Perry HS Points • 18.8 FG% • 57.7 Boards • 10.8 Assists • 0.8 Steals • 2.6



IYANA MOORE G • 5-8 • Sr. Milwaukee, Wis. Blackman HS Points • 11.3 FG% • 51.5 Boards • 3.0 Assists • 1.6 Steals • 0.3



#### VANDERBILT WBB QUICK FACTS

HOME ARENA: MEMORIAL GYMNASIUM (14,316)

**2023-24 RECORD:** 23-10 **2023-24 SEC RECORD:** 9-7

POSTSEASON: 1-1 (NCAA FIRST ROUND) LETTERWINNERS RETURNING/LOST: 9/4 STARTERS RETURNING/LOST: 5/1

**NEWCOMERS: 4** 

#### THE UNIVERSITY

LOCATION: NASHVILLE, TENN.
AFFILIATION: NCAA DIVISION I
CONFERENCE: SOUTHEASTERN (SEC)

MASCOT: COMMODORES
COLORS: BLACK & GOLD
CHANCELLOP: DANIEL DIERMEIE

CHANCELLOR: DANIEL DIERMEIER

**DIRECTOR OF ATHLETICS:** CANDICE STOREY LEE **FACULTY ATHLETICS REP:** TRACE WILGUS

#### **PROGRAM HISTORY**

ALL-TIME RECORD: 888-544 (.619) ALL-TIME SEC RECORD: 265-273 (.493)

ALL-TIME SEC TOURNAMENT RECORD: 49-38 (.563) SEC TOURNAMENT TITLES: 6 ('93, '95, '02, '04, '07, '09)

NCAA TOURNAMENT APPEARANCES: 28 NCAA TOURNAMENT RECORD: 40-28 (.588) LAST NCAA TOURNAMENT APPEARANCE: 2024 LAST POSTSEASON APPEARANCE: 2024 (NCAA)

#### **SOCIAL MEDIA**

FACEBOOK: /VANDYWBB
INSTAGRAM: @VANDYWBB
X/TWITTER: @VANDYWBB
WEBSITE: VUCOMMODORES.COM

#### **DORE NOTES**

#### **GAME COVERAGE**

Friday's contest against Samford will stream live on SEC Network+ via the Watch ESPN app, with Alex Gould and Richard Hendrix calling the action. Fans can listen to Jake Lyman locally on 94.9 The Fan and the Vanderbilt Commodores app outside of Nashville.

#### **BLAKES NAME SEC FRESHMAN OF THE WEEK**

Mikayla Blakes earned the first SEC weekly honor of her career, as she was named the SEC Freshman of the Week on Tuesday. The Somerset, New Jersey, native led all SEC freshmen in scoring during the week, putting up 22.5 points per game in a pair of Commodore wins. She is the first Commodore to be named SEC Freshman of the Week since Khamil Pierre, who captured the award a school-record five times during the 2023-24 campaign. Blakes becomes the fifth player to win the conference's weekly freshman honor under head coach Shea Ralph, joining Pierre, Ryanne Allen, Iyana Moore, and Sacha Washington.

#### **PIERRE'S STREAK**

Sophomore Khamil Pierre enters Friday's game on an eight-game double-digit scoring streak dating back to last season. It is the longest double-digit scoring streak of her career, as the 6-2 forward averages 16.5 points per game during the stretch.

#### **ELITE DEFENSE**

The Dores have been locking up teams and cleaning up the glass with high efficiency this season. Vanderbilt ranks sixth in the nation in points allowed at 46.6 points per game. The Commodores have held foes to 52 or fewer points in all five of their games this season. Vandy's 25.0 turnovers forced per game rank 22nd-best in all of NCAA Division I, while their +11.4 turnover margin is 15th nationally. Vanderbilt is also holding teams to the 29th-lowest field goal percentage in the nation at 33.5 percent.

#### **BLAKES' BIG NIGHT**

Freshman Mikayla Blakes dropped a career-high 29 points in Sunday's 81-52 home win against Butler. Her 29-point performance vs. the Bulldogs is tied for the fifth-most points scored in a game by a Vanderbilt freshman. She matches with Kady Schrann (vs. LSU, Jan. 29, 2012), Barbara Brackman (vs. Duke, March 13, 1982), and Harriet Brumfield (at Delta State, Feb. 20, 1982, and vs. Northwestern, Nov. 27, 1981).

#### STILL PICKING UP VOTES IN THE AP POLL

The Dores earned 14 votes in this week's Associate Press Top 25 Poll. It marks their third-straight appearance in the AP poll this season.

#### **DOUBLE-DOUBLE MACHINE**

Khamil Pierre ranks second in NCAA Division I this season with four double-doubles. She is one of three players nationally to collect four or more double-doubles this season. Pierre is also among seven NCAA Division I players who have posted a double-double in all but one game their team has played this season.

#### **HISTORIC START**

Freshman Mikayla Blakes has scored 15-plus points and collected at least two steals in each of her first five games to begin her Vanderbilt career. She is the first Dore since at least 2009-10 to open their Vandy career with four-straight games with 15-plus points and two-plus steals.

#### **PUTTING UP BIG NUMBERS**

Khamil Pierre has been one of the nation's most elite scorers and rebounders in the early stages of the 2024-25 campaign. The Phoenix, Arizona, native is one of eight NCAA Division I players who are currently averaging over 18.5 points and 10.5 rebounds per game.

#### PIERRE'S SEASON-OPENING DOUBLE-DOUBLE STREAK

Khamil Pierre opened the 2024-25 season posting a double-double in three-straight games. She became the first Commodore since Koi Love in 2020-21 to open a season collecting three-straight double-doubles.

#### **GREENE MAKING THE MOST OF HER FIRST START**

Sophomore Madison Greene shined in her first career start at Vanderbilt in the 62-49 win at South Florida on Nov. 14. The guard was inserted into the lineup with senior Iyana Moore battling back spasms and turned in a season-high 15 points. Greene hit a career-best five 3-point field goals against the Bulldogs. She is the first Commodore to hit five 3-pointers in a game since Justine Pissott against Dayton on Dec. 20, 2023.





#### ROSTER BREAKDOWN

#### **CLASS**

GRADUATE (3): Leilani Kapinus, Jane Nwaba,

Jordyn Oliver

SENIOR (2): Iyana Moore, Sacha Washington

JUNIOR (2): Jada Brown, Justine Pissott

SOPHOMORE (4): Madison Greene, Aga Makurat,

Aiyana Mitchell, Khamil Pierre

FRESHMAN (2): Mikayla Blakes, Trinity Wilson

#### **POSITION**

FORWARD (6): Aiyana Mitchell, Jane Nwaba, Khamil Pierre, Justine Pissott, Sacha Washington, Trinity Wilson

GUARD (8): Mikayla Blakes, Jada Brown, Madison Greene, Leilani Kapinus, Aga Makurat, Iyana Moore, Jordyn Oliver, Justine Pissott

#### **HOME STATE/COUNTRY**

NEW JERSEY (2): Mikayla Blakes, Justine Pissott

WISCONSIN (2): Leilani Kapinus, Iyana Moore

CALIFORNIA (1): Jane Nwaba

**GEORGIA (1):** Sacha Washington

ARIZONA (1): Khamil Pierre

ARKANSAS (1): Jada Brown COLORADO (1): Aiyana Mitchell

MINNESOTA (1): Trinity Wilson

OHIO (1): Madison Greene POLAND (1): Aga Makurat

TEXAS (1): Jordyn Oliver

#### COACHES & STAFF

HEAD COACH: SHEA RALPH · 4TH SEASON

ASSOCIATE HEAD COACH: TOM GARRICK · 4TH SEASON

ASSISTANT COACH: ASHLEY EARLEY • 4TH SEASON

ASSISTANT COACH: KEVIN DEMILLE . 4TH SEASON

ACH/AST. DIR. OF OPS: ERIC MUNDINGER · 3RD SEASON

CHIEF OF STAFF/EXECUTIVE DIR. OF OPS: CHRIS BRANN · 4TH SEASON

DIR OF STUDENT-ATHLETE SUCCESS & COMMUNITY RELATIONS: KYL A IRWIN 4TH SEASON

DIR. OF STRENGTH & CONDITIONING: JENA READY . 1ST SEASON

SENIOR ASSO. ATHLETIC TRAINER: ALLISON SHEPHERD · 4TH SEASON


DIR. OF CREATIVE CONTENT: LEAH DUSTERHOFT + 4TH SEASON

SPECIAL PROJECTS & ATHLETIC CULTURE: YVONNE HAWKINS · 1ST SEASON DIR. OF PLAYER ENGAGEMENT & INFLUENCE: AUDREY MONTGOMERY · 1ST SEASON

VIDEO COORDINATOR: JT OREM • 1ST SEASON

SPORTS INFORMATION DIRECTOR: CHRIS CASKEY 2ND SEASON





BACK ROW (L-R) SACHA WASHINGTON, KHAMIL PIERRE, AGA MAKURAT, AIYANA MITCHELL, JUSTINE PISSOTT, TRÍNITY WILSON, JANE NWABA

#### 2024-25 ROSTER

No.	Name	POS	HT	YR	EXP	Hometown (Previous School)
1	Mikayla Blakes	G	5-8	Fr.	HS	Somerset, N.J. (Rutgers Prep)
2	Jada Brown	G	5-8	Jr.	2V	Bentonville, Ark. (Bentonville HS)
4	Madison Greene	G	5-6	So.	1V	Columbus, Ohio (Pickerington Central HS)
5	Leilani Kapinus	G	5-10	Gr.	TR	Madison, Wis. (Penn State)
10	Jane Nwaba	F	5-10	Gr.	TR	Carson, Calif. (Pepperdine)
11	Jordyn Oliver	G	5-10	Gr.	1V	Prosper, Texas (Duke)
12	Khamil Pierre	F	6-2	So.	1V	Phoenix, Ariz. (Perry HS)
13	Justine Pissott	G/F	6-4	Jr.	1V	Toms River, N.J. (Tennessee)
14	Aiyana Mitchell	F	6-4	So.	1V	Colorado Springs, Colo. (Fountain-Fort Carson HS)
23	Iyana Moore	G	5-8	Sr.	2V	Milwaukee, Wis. (Blackman HS)
24	Aga Makurat	G	6-2	So.	1V	Sierakowice, Poland (Sopocka Akademia Tenisowa)
30	Trinity Wilson	F	6-3	Fr.	HS	Lakeville, Minn. (Lakeville North HS)
35	Sacha Washington	F	6-2	Sr.	3V	Lawrenceville, Ga. (Collins Hill HS)

#### COACHING STAFF

HEAD COACH: Shea Ralph - 4th Season - UConn '01

ASSOCIATE HEAD COACH: Tom Garrick - 4th Season - Rhode Island '88 ASSISTANT COACH: Ashley Earley - 4th Season - Vanderbilt '05

ASSISTANT COACH: Kevin DeMille - 4th Season - UConn '13

ASSISTANT COACH/AST. DIRECTOR OF OPERATIONS: Eric Mundinger - 3rd Season - Memphis '20

#### PRONUNCIATION

JADA BROWN: (Jay-Duh)

LEILANI KAPINUS: (LAY-lawn-EE, Cap-n-IS) AGA MAKURAT: (Ah-gah, Mock-ew-Rah)

AIYANA MITCHELL: (Eye-on-Uh) IYANA MOORE: (Eve-on-Uh)

JANE NWABA: (Wah-Buh) KHAMIL PIERRE: (KAH-Meel, Pea-Air)

JUSTINE PISSOTT: (Jus-TEEN, Pih-SOT) SACHA WASHINGTON: (Sah-SHUH)

#### SEC STANDINGS (AS OF NOV. 20, 2024)

Team	Record	SEC	Streak
24/22 Alabama	6-0	0-0	W-6
7/7 LSU	6-0	0-0	W-6
1/1 South Carolina	5-0	0-0	W-43
15/16 Kentucky	5-0	0-0	W-5
Vanderbilt (RV/)	5-0	0-0	W-5
Mississippi State (/RV)	5-0	0-0	W-5
4/4 Texas	4-0	0-0	W-4
9/9 Oklahoma	4-0	0-0	W-4
Tennessee (RV/RV)	4-0	0-0	W-4
17/20 Ole Miss	3-1	0-0	W-3
Auburn (/RV)	3-1	0-0	L-1
Florida	3-1	0-0	L-1
Missouri	4-2	0-0	W-3
Arkansas	3-2	0-0	L-1
Georgia	3-2	0-0	L-2
Texas A&M	3-2	0-0	W-1

#### **Associated Press Top 25** as of Nov. 18

1) South Carolina\* (31) 14) Duke 2) UConn 15) Kentucky\*

3) Southern Cal 16) North Carolina 4) Texas 17) Ole Missi

5) UCLA 18) Baylor 19) TCU 6) Notre Dame

7) LSU\* 20) NC State 8) Iowa State 21) Nebraska 9) Oklahoma\* 22) Illinois 10) Kansas State 23) Oregon

11) Maryland 24) Alahama\* 12) Ohio State 25) Louisville 13) West Virginia

Received Votes: Iowa, Michigan, Michigan State Vanderbilt, Stanford, Florida State, Miami (Fla.)\* South Dakota St., Tennessee\*, Richmond

#### USA Today/WBCA Coaches Top 25 as of Nov. 19

1) South Carolina\* (28) 14) Duke

13) Maryland

2) UConn (1) 15) North Carolina

3) Southern Cal (1) 16) Kentucky 4) Texas\* 17) Baylor 5) Notre Dame

18) NC State 6) UCLA 19) Nebraska 7) LSU\* 20) Ole Miss

8) Iowa State 21) Alabama\* 9) Oklahoma\* 22) Louisville 10) Kansas State 23) Illinois 24) TCU 11) Ohio State 25) Oregon 12) West Virginia

\*Vanderbilt Opponent



#### TV/RADIO ROSTER



Mikayla Blakes G // 5-8 // Fr. Somerset, N.J. Rutgers Prep HS



2 Jada Brown G // 5-8 // Jr. Bentonville, Ark. Bentonville HS



Madison Greene G // 5-6 // So. Columbus, Ohio Pickerington Central HS



Leilani Kapinus G // 5-10 // Gr. Madison, Wis. Penn State James Madison Memorial HS



Jane Nwaba F // 5-10 // Gr. Carlson, Calif. Pepperdine Palisades Charter HS



Jordyn Oliver G // 5-10 // Gr. Prosper, Texas Duke // Baylor Prosper HS



12 Khamil Pierre F // 6-2 // So. Phoenix, Ariz. Perry HS



Justine Pissott

G/F // 6-4 // Jr.

Toms River, N.J.

Tennessee

Red Bank Catholic HS



Aiyana Mitchell F // 6-4 // So. Colorado Springs, Colo. Fountain-Fort Carson HS



23 Iyana Moore G // 5-8 // Sr. Milwaukee, Wis. Blackman HS



AGA
Makurat
G // 6-2 // So.
Sierakowice, Poland
Sopocka Akademia
Tenisowa



Trinity Wilson
F // 6-3 // Fr.
Lakeville, Minn.
Lakeville North HS



Sacha Washington
F // 6-2 // Sr.
Lawrenceville, Ga.
Lawrenceville HS

#### **COACHING STAFF**



Shea Ralph Head Coach 4th Season



Tom Garrick Associate Head Coach 4th Season



Ashley Earley Assistant Coach 4th Season



Kevin DeMille Assistant Coach 4th Season



Eric Mundinger Assistant Coach 3rd Season

CADEED



#### PLAYER QUICK NOTES



#### 1 · MIKAYLA BLAKES

G • 5-8 • Fr. • Somerset, N.J. (Rutgers Prep HS) Undeclared

	01 -03	minit/0	1 0 /0	JI 0 /0	11/0	N	n o	311	DLI	1 13/0
	5-5									
CAREER	5-5	27.4	52.8	33.3	76.0	3.0	3.4	2.6	0.2	21.2

GD-GS MIN/G EG% 3EG% ET% D/G A/G STI RIK DTS/G



- First Dore to score double-digit points in all 5 games to begin her Vandy career since at least 2009-10
- Her 29 pts vs. Butler ties her for the 5th-most points scored by a Vandy freshman
- Had 23 pts, 5 reb, 5 ast, 2 stl in her first collegiate game vs. Lipscomb

#### TOP GAMES 24 25 554501

24-23	SEASON	CARE	CAREER		
PTS	29, Butler (11/17/24)	PTS	29, Butler (11/17/24)		
REB	5, Lipscomb (11/4/24)	REB	5, Lipscomb (11/4/24)		
AST	8, Hampton (11/20/24)	AST	8, Hampton (11/20/24)		



#### 2 · JADA BROWN

G · 5-8 · Jr. · Bentonville, Ark. (Bentonville HS) Human & Organizational Development • (Jay-Duh)

	GP-GS	MIN/G	FG%	3FG%	FT%	R/G	A/G	STL	BLK	PTS/G	
24-25	5-0	6.1	25.0	0.0	1.000	1.2	0.4	0.4	0.0	0.8	
CAREER	54-22	14.7	27.6	27.9	81.8	0.9	0.6	0.3	0.0	2.7	

- · Scored 4 pts in 13 min. vs. Lipscomb in the 2024-25 season opener
- Two-time SEC Winter Academic Honor Roll
- Made 22 career starts, all in '22-23
- · Scored career-high 12 points vs. No. 13/11 NC State (11/24/22)

career-best 5 3-pt FG made

#### **TOP GAMES** 24-25 SEASON

24-23	JEASON	0,111	
PTS	4, Lipscomb (11/4/24)	PTS	12, vs. NC State (11/24/22)
REB	2 (2x), Hampton (11/20/24)	REB	4 (4x), Last: Radford (12/31/22)
AST	1 (2x), Last: Butler (11/17/24)	AST	5, Tarleton State (11/15/22)



#### 4 . MADISON GREENE

G • 5-6 • So. • Columbus, Ohio (Pickerington Central HS) Medicine, Health & Society

		MIN/G								
	5-2									
CAREER	16-2	22.3	44.5	40.5	87.5	2.1	1.4	1.8	0.1	8.1

TOP GAMES • Leads the team in points off the bench at 12.6 ppg • Made her first career start at South Fla. (11/14) and scored a season-high 15 points with a

	OAM		
24-2	5 SEASON	CARE	ER
PTS	15, at South Fla. (11/14/24)	PTS	17, La. Tech (12/3/23)
REB	5, Lipscomb (11/4/24)	REB	5, Lipscomb (11/4/24)
AST	4, Lipscomb (11/4/24)	AST	4 (2x), Last: Lipscomb (11/4/24)



#### 5 · LEILANI KAPINUS

G · 5-10 · Gr. · Madison, Wis. (Penn State) Human Development Studies • (LAY-lawn-EE, Cap-N-IS)

		MIN/G								
	4-0									
CAREER	99-94	26.9	48.3	28.2	66.3	62	2.2	2.4	1.1	10.6

Made her Vanderhilt debut on Nov. 8 vs. Austin Peav

Scored 14 pts and set career-highs in FGM (6), Reb (5), Ast (4), Stl (6), and minutes played

(28) vs. Lipscomb in the season opener

- Two-Time All-Big Ten HM & Defensive Team ('23, '24)
- Her 228 steals at Penn State ranks 11th in school history
- Collected 1,029 pts, 610 reb, and 210 ast at PSU
- Ranked 2nd in the Big Ten in steals (72) and steals per game (2.06) in '23-24

TOP GAME	5

ı	24-25	SEASON	CAREER					
	PTS	9, Hampton (11/20/24)	PTS	25, vs. Saint Francis (12/17/23)				
	REB	6, Austin Peay (11/8/24)	REB	15, vs. George Mason (3/21/24)				
	AST	5, Hampton (11/20/24)	AST	6, Michigan State (2/25/23)				



10 . JANE NWARA

G · 5-10 · Gr. · Carlson, Calif. (Pepperdine) Medicine, Health & Society . (Wah-BUH)

	GP-GS	MIN/G	FG%	3FG%	FI%	R/G	A/G	SIL	RFK	P15/G	
24-25	5-5	21.5	50.0	33.3	1.000	3.4	1.6	1.5	1.5	7.2	
CAREER	110-69	24.2	42.0	23.9	60.3	5.2	1.8	1.0	0.4	7.4	

- Scored a season-high 9 pts vs. Austin Peay (Nov. 8) and Butler (Nov. 17)
- All-WCC Honorable Mention ('24)
- Collected 11 career double-doubles, with nine coming during '23-24
- Averaged 10.0 pts, 6.9 reb, 2.6 ast, & 1.1 stl over her final two seasons at Pepperdine

#### 24-25 SEASON

	- DE110011		
PTS	9 (2x), Last: Butler (11/17/24)	PTS	22, San Francisco (2/1/24)
REB	6, Lipscomb (11/4/24)	REB	12 (3x), Last: at LMU (1/27/24)
AST	3, Lipscomb (11/4/24)	AST	8, at San Francisco (1/11/24)
	PTS REB	PTS 9 (2x), Last: Butler (11/17/24)  REB 6, Lipscomb (11/4/24)  AST 3, Lipscomb (11/4/24)	PTS         9 (2x), Last: Butler (11/17/24)         PTS           REB         6, Lipscomb (11/4/24)         REB

CAREER

CAREER

CAREER

CARFER

CAREER



#### 11 · JORDYN OLIVER

G • 5-10 • Gr. • Carlson, Calif. (Baylor • Duke) Leadership & Organizational Performance

	GP-GS	MIN/G	FG%	3FG%	FT%	R/G	A/G	STL	BLK	PTS/G	
24-25	5-5	21.5	50.0	0.0	1.000	4.8	3.2	0.8	0.0	3.2	
CAREER	118-38	17.3	49.8	23.1	50.0	3.4	2.3	0.8	0.3	4.0	

- Started a career-high 23 games in 23-24
- Appeared in 118 collegiate games with 38 starts
- $\bullet$  Shot 70% from the field or better in 10 games in 23-24
- Played 2 seasons at Baylor then 1 year at Duke • ESPN 5-Star Recruit & McDonald's All-American in '19

#### **TOP GAMES** 24-25 SEASON

PTS	4 (3x), Last Hampton (11/20/24)	PTS	15 (2x), Last: WKU (11/15/23)
REB	7 (2x), Last at South Fla. (11/14/24)	REB	11 (2x), Last: vs. UNI (11/25/23)
AST	6, Butler (11/17/24)	AST	10, Northwestern St. (12/18/20)



#### **12 · KHAMIL PIERRE** F.6-2.So. Phoenix Ariz (Perry HS)

Undeclared • (KAH-Meel, Pea-Air)

		MIN/G								
	5-5									
CAREER	38-16	19.8	45.3	18.2	67.2	6.0	0.7	1.2	0.4	10.2

- · Collected four double-doubles this season
- Ranks second in NCAA in double-doubles (4) • One of 8 NCAA D-I players to average at least
- 18.5 ppg and 10.5 rpg this season
- · Second on the team in scoring at 18.8 ppg
- SEC Freshman of the Week Program Record Five Times

#### **TOP GAMES** 24-25 SEASON

PTS	25, Lipscomb (11/4/24)	PTS	28, at Georgia (2/11/24)
REB	14, Lipscomb (11/4/24)	REB	15, vs. Florida (3/7/24)
AST	3, Butler (11/17/24)	AST	3(3x), Last: Butler (11/17/2



#### 13 · JUSTINE PISSOTT

G/F · 6-4 · Jr. · Toms River, N.J. (Tennessee) Human & Organizational Development • (Pih-SOT)

			MIN/G								
24	4-25	2-0	12.1	22.2	20.0	1.000	4.0	0.0	0.5	0.0	3.5
CAR	EER	62-28	14.7	34.7	33.9	80.0	1.7	0.6	0.2	0.3	4.6

- Made season debut vs. Butler (Nov. 17)
- Appeared in 33 games and made 28 starts in her first season at Vanderbilt in '23-24
- Second on the team with 52 made 3-pointers
- Registered double-digit points in eight games
- Played one seasons at Tennessee

#### **TOP GAMES** 24-25 SEASON

27 20	JERJON	•					
PTS	4, Butler (11/17/24)	PTS	17, Dayton (12/20/23)				
REB	6, Butler (11/17/24)	REB	6 (3x), Last: Butler (11/17/24				
AST		AST	4 (2x), Last: at UT Martin (11/9/23				



#### **14 · AIYANA MITCHELL**

F·6-4·So.·Colorado Springs, Colo. (Fountain-Carson HS) Undeclared • (EYE-ON-UH)

	GP-GS	MIN/G	FG%	3FG%	FT%	R/G	A/G	STL	BLK	PTS/G
24-25	5-0	13.5	61.1	0.0	37.5	3.4	0.4	0.2	0.2	5.0
CAREER	20-0	6.3	58.6	0.0	41.7	1.4	0.1	0.1	0.3	2.0

<ul> <li>Averaging 5.0 ppg and 3.4 rpg in four games in '24-25</li> </ul>
<ul> <li>Scored a career-high 8 pts vs. Lipscomb in the</li> </ul>

- Comes into Friday pulling down a career-high 5 reb. in two of her last three games
- Appeared in 15 games as a true freshman

#### TOP GAMES

24-25	SEASON	CAREER					
PTS	8, Lipscomb (11/4/24)	PTS	8, Lipscomb (11/4/24)				
REB	5 (2x), Last: Butler (11/17/24)	REB	5, at South Florida (11/14/24)				
AST	1, Butler (11/17/24)	AST					



#### 23 · IYANA MOORE

G • 5-8 • Sr. • Milwaukee, Wis. (Blackman HS) Human & Organizational Development • (EYE-ON-UH)

		MIN/G								
24-25	4-3	21.5	51.5	31.3	66.7	3.0	1.3	0.3	0.0	11.3
CAREER	72-53	32.1	38.2	35.8	81.1	3.2	2.6	1.4	0.1	13.3

- Third on the team in scoring at 11.3 ppg
- Needs 42 more pts to score 1,000 career pts
- All-SEC Second Team ('24)

season opener

- Ranekd 6th in SEC games at 17.6 ppg in '23-24
- Scored 20-or-more points in 9 games in '23-24

#### TOP GAMES

24-25	SEASON	CARE	CAREER					
PTS	16, Austin Peay (11/8/24)	PTS	37, at Kentucky (1/11/24)					
REB	6, Lipscomb (11/4/24)	REB	9, at Missouri (2/29/24)					
AST	3, Austin Peay (11/8/24)	AST	8, at Kentucky (1/11/24)					



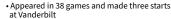
#### PLAYER QUICK NOTES



#### 24 · AGA MAKURAT

G·6-2·So.·Sierakowice, Poland (Sopocka Akademia Tenisowa) Human & Organizational Development • (AH-Gah MOCK-ew-RAH)

	GP-GS	MIN/G	FG%	3FG%	FT%	R/G	A/G	STL	BLK	PTS/G
24-25	5-0	14.7	25.9	27.3	0.0	3.0	0.8	0.2	0.8	4.0
CAREER	38-3	14.3	32.7	31.3	78.6	1.7	0.6	0.3	0.4	3.9



- Made 29 3-pointers in '23-24
- Shot 32.2% from behind the arc in '23-24
- Vanderbilt was 3-0 in games she started
- · Led the Commodores in scoring twice in '23-24

5 SEASON	CAREER					
6 (2x), Last: Hampton (11/20/24)	PTS	18 (2x), Last: at South Carolina (1/28/24)				
5, Hampton (11/20/24)	REB	7, at South Carolina (1/28/24)				
2, Austin Peay (11/8/24)	AST	3 (2x), Last: at Kentucky (1/11/24)				
	5 SEASON 6 (2x), Last: Hampton (11/20/24) 5, Hampton (11/20/24) 2, Austin Peay (11/8/24)	6 (2x), Last: Hampton (11/20/24) <b>PTS</b> 5, Hampton (11/20/24) <b>REB</b>				



#### **30 · TRINITY WILSON**

F • 6-3 • Fr. • Lakeville, Minn. (Lakeville North HS)

		GP-GS	MIN/G	FG%	3FG%	FT%	R/G	A/G	STL	BLK	PTS/G	
	24-25	4-0	5.5	33.3		0.0	2.5	0.5	0.0	0.3	1.5	
(	CAREER	4-0	5.5	33.3		0.0	2.5	0.5	0.0	0.3	1.5	

- Pulled down 5 reb and scored 2 pts in her debut vs. Lipscomb (11/4/24)
- Ranked the fifth-best player in Minnesota according to PrepGirlsHoops.com
- Selected to Minnesota All-Star Basketball Game
- · Collected over 1,000 pts and 1,000 reb during her prep career

4-25	SEASON	

TODGAMES

TOP GAMES

CAREER PTS 4, Austin Peay (11/8/24) **PTS** 4, Austin Peay (11/8/24) REB 5 (2x), Last: APSU (11/8/24) **REB** 5 (2x), Last: APSU (11/8/24) **AST** 1 (2x), Last: Hampton (11/20/24) **AST** 1, Lipscomb (11/4/24)



#### 35 · SACHA WASHINGTON

 $F \cdot 6-2 \cdot Sr. \cdot$  Lawrenceville, Ga. (Collins Hill HS) Human & Organizational Development • (Sah-SHUH)

	GP-GS	MIN/G	FG%	3FG%	FT%	R/G	A/G	STL	BLK	PTS/G	
24-25											
CAREER	99-72	24.9	.487	.000	.639	7.3	1.1	1.0	1.1	10.2	

- Cheryl Miller Award Preseason Watchlist
- Appeared in 99 games and made 72 starts in three seasons at Vanderbilt
- Led the team with 8 double-doubles in '23-24
- Led Vandy with 7.9 rpg in '23-24
- Led the Dores in scoring seven times in '23-24

#### TOP GAMES

24-25 SEASON	CAREER			
PTS	<b>PTS</b> 33, vs. La. Tech (12/03/22)			
REB	<b>REB</b> 17, Fairfield (11/12/23)			
AST	<b>AST</b> 7, Fairfield (11/12/23			



#### **HC SHEARALPH**

Fourth Season • UConn 'O1

7-Time NCAA National Champion • 2000 NCAA Tournament MOP

- 55-48 overall record through three seasons at Vanderbilt
- Guided Vanderbilt to its first NCAA Tournament bid since the 2014 NCAA Tournament in 2023-24 and posted the Dores' first NCAA Tournament victory since 2013
- Posted the largest win improvement from one season to next in school history during the 2023-24 season, as Vandy's 23 victories marked an 11-win improvement from 2022-23
- Guided Vandy to a school record six SEC road wins in '23-'24
- Five players have earned All-SEC honors under Ralph

### **RALPH COACHING CAREER AT VANDERBILT**

SEASON	OVERALL	SEC	SEC FINISH	POSTSEASON
2021-22	16-19	4-12	T-12th	WNIT Sweet 16
2022-23	12-19	3-13	12th	
2023-24	23-10	9-7	6th	NCAA 1st Rd
2024-25	5-0	0-0		
TOTAL	56-48	16-32		1 NCAA, 1 WNIT

#### **DORE NOTES**

#### **WINNING BIG**

Vanderbilt has won three of its four home games this season by 49 points or more. Vandy opened the season with a 102-50 (+52) win over Lipscomb, then went on to collect a 93-37 (+56) victory against Austin Peay on Nov. 8. It marked the first time since the 1992-93 season that the Dores posted two consecutive 50-plus-point wins. The last time it occurred was when Vandy collected a 66-point win over Oral Roberts (124-58) on Jan. 14, 1993, then posted a 64-point victory over Mississippi State (108-44) on Jan. 17, 1993, with both games taking place at Memorial Gym. The Commodores are coming off a 94-45 (+49) win over Hampton at Memorial Gym on Wednesday.

#### SEASON-OPENING DOUBLE-DOUBLE FOR KHAMIL

Khamil Pierre got her sophomore campaign started in a big way, as the 6-2 forward scored 25 points and pulled down 14 rebounds in the season-opening win over Lipscomb. It was the first time that a Commodore posted a double-double in a season opener since Koi Love's 24-point, 10-rebound performance at Little Rock in the first game of the 2020-21 season. It is Pierre's fifth career double-double, while she extended her double-digit scoring streak to four games dating back to last season.

Freshman Mikayla Blakes put on a spectacular showing in her Vanderbilt debut this past Monday, as she recorded 23 points, five assists, and five rebounds to go along with a pair of steals. She is the first Commodore to score 23 or more points in their debut game since Rebekah Dahlman's 23-point outing in her debut on Nov. 11, 2013, against Appalachian State.

#### **GREENE'S RETURN**

Madison Greene had a standout return to the court after missing the final 22 games last season. Greene recorded 14 points in 28 minutes off the bench in the season opener vs. Lipscomb on Nov. 4. She also established new career highs in steals (6), assists (4), and field goals made (6) in her return against the Bisons.

#### **100-POINT BREAKOUT**

Vanderbilt scored 100-plus points in a game for the first time since putting up 106 points in a 106-55 win at Tennessee State on Nov. 25, 2019. It was the first time under head coach Shea Ralph that the Commodores have tallied 100 or more points in a game. It was also the first time that Vandy scored 100-plus points at Memorial Gym since they knocked off Quinnipiac, 111-53, on Nov. 26, 2010. It is also the 47th time that Vanderbilt women's basketball has scored 100 or more points in a game in program history.

#### **RETURNING FIRE POWER**

Vanderbilt returns 78.4 percent of its scoring from last season as the Commodores bring back nine players from the 2023-24 roster. The group of returnees includes five players who started 10 or more games for the Dores a year ago, four of which started for Vandy during last year's NCAA Tournament run.



#### **DORE NOTES**

#### **EXPERIENCED ROSTER**

Vanderbilt is one of the most experienced teams in the SEC this season, as they have four players who have played in 90-plus games during their college career. That list includes Jordyn Oliver (114), Jane Nwaba (106), Sacha Washington (99), and Leilani KAPINUS (95). The Commodores are one of four SEC teams that have four or more players who have played in 90 more collegiate games.

#### **WATCH OUT FOR WASHINGTON**

Senior Sacha Washington was among 20 players named to the 2025 Cheryl Miller Award preseason watchlist, which goes to the nation's top small forward. Washington is the first Commodore to be considered for the Miller Award. The Lawrenceville, Georgia, native had a career year in 2023-24, as she averaged a personal-best 12.1 points and 7.9 rebounds per game. She shot 52.6 percent from the floor, had a team-best 44 blocks, and started in all 33 contests. The 6-2 forward scored double-digits in 18 games, which included a career-high 33 points against Louisiana Tech. She pulled down 10 or more rebounds in 10 contests and had nine double-doubles last season.

#### **MOORE PRODUCTION**

Senior Iyana Moore comes into Friday riding an nine-game double-digit scoring streak. The guard averaged a team-high 14.2 points per game a year ago. Her 17.6 points per game in SEC games ranked sixth in the conference last year. Her career-high 37-point performance at Kentucky was the most points scored by a player in an SEC contest last season.

#### 2024-25 GAME-BY-GAME STARTERS

Team	G	G	G	F	F	Result
Lipscomb	Blakes	Moore	Nwaba	Oliver	Pierre	W, 102-50
Austin Peay	Blakes	Moore	Nwaba	Oliver	Pierre	W, 93-37
at South Florida	Blakes	Greene	Nwaba	Oliver	Pierre	W, 62-49
Butler	Blakes	Greene	Nwaba	Oliver	Pierre	W, 81-52
Hampton	Blakes	Moore	Nwaba	Oliver	Pierre	W, 94-46
LINEUP RECORDS						

#### LINEUP RECORDS

Blakes/Moore/Nwaba/Oliver/Pierre	3-0
Blakes/Greene/Nwaba/Oliver/Pierre	2-0

#### **STAT SUPERLATIVES**

#### MOST GAMES PLAYED

118, JORDYN OLIVER\*

#### MOST GAMES PLAYED AT VANDY

99, SACHA WASHINGTON

#### **MOST GAMES STARTED**

94, LEILANI KAPINUS\*

#### MOST GAMES STARTED AT VANDY

76, SACHA WASHINGTON

#### MOST CONSECUTIVE GAMES PLAYED

38, AGA MAKURAT/KHAMIL PIERRE

#### MOST CONSECUTIVE GAMES STARTED

14, KHAMIL PIERRE

#### **GAMES W/ DOUBLE-DIGIT POINTS**

	2024-25	CAREER	
KHAMIL PIERRE	5	19	
MIKAYLA BLAKES	5	5	
MADISON GREENE	4	7	
IYANA MOORE	3	46	
LEILANI KAPINUS*		59	
SACHA WASHINGTON		50	
JANE NWABA*		36	
JORDYN OLIVER*		10	
JUSTINE PISSOTT*		8	
AGA MAKURAT		3	
JADA BROWN		2	

#### **GAMES W/ DOUBLE-DIGIT REBOUNDS**

	2024-25 CAREER				
KHAMIL PIERRE	4	8			
SACHA WASHINGTON		27			
LEILANI KAPINUS*		14			
JANE NWABA*		14			
JORDYN OLIVER*		3			

#### **DOUBLE-DOUBLES**

	2024-25 CAREER			
KHAMIL PIERRE	4	8		
SACHA WASHINGTON		22		
LEILANI KAPINUS*		12		
JANE NWABA*		11		
JORDYN OLIVER*		3		

#### 20-POINT GAMES

2024-25 CAREER				
MIKAYLA BLAKES	3	3		
KHAMIL PIERRE	2	3		
IYANA MOORE		13		
SACHA WASHINGTON		6		
LEILANI KAPINUS*		6		
JANE NWABA*		1		

#### 30-POINT GAMES

	2024-25 CAREER
IYANA MOORE	2
SACHA WASHINGTON	1

#### CURRENT DOUBLE-DIGIT SCORING STREAK

8, KHAMIL PIERRE

#### CONSECUTIVE GAMES W/ MADE 3-POINTER

5, MIKAYLA BLAKES

#### CONSECUTIVE GAMES W/ AN ASSIST

10, JORDYN OLIVER

#### CONSECUTIVE GAMES W/ A BLOCK

2, JANE NWABA

#### CONSECUTIVE GAMES W/ A STEAL

5, MIKAYLA BLAKES/MADISON GREENE

<sup>\*</sup> STARTED COLLEGIATE CAREER AT ANOTHER SCHOOL

GAME 6 • vs. SAMFORD



#### **DORE NOTES**

#### **ONE OF THE SEC'S BEST**

Senior Sacha Washington, 2024-25 season, is one of two SEC players who have collected over 1,000 points, 700 rebounds, and 100 blocks in their career, joined by Ole Miss' Madison Scott. Washington became the 41st Commodore to score 1,000 career points during Vanderbilt's NCAA Tournament run last season. She comes into the year having amassed 1,008 points, 720 rebounds, 108 blocks, and 105 assists in 99 career games.

#### A TANGIBLE IMPROVEMENT

Vanderbilt's 23 wins this season marks an 11-win improvement from last year's win total of 12. It was tied for the largest improvement in win total from year-to-year in program history, matching the 1983-84 team.

#### **SEC PROJECTIONS**

Vanderbilt will be out to prove the preseason prognosticators wrong this year once again. The Commodores were selected to finish 10th in the SEC Preseason Media Poll and 12th in the SEC Coaches Poll. Vandy has finished better than projected in the preseason polls each year under head coach Shea Ralph. Last season, the Dores were picked to finish 13th in the preseason coaches poll and 14th in the preseason media poll, then went 9-7 in SEC games last season to finish in sixth place.



#### STATISTICAL RANKINGS

#### LEADERS & MISCELLANEOUS STATS

29 pts - Mikayla Blakes

vs. Lipscomb (11/4/24)

Ind. High FTM - Game

7 FTM - Mikayla Blakes

5 3PM - Madison Greene

at South Florida (11/14/24)

Ind. High Assists - Game

vs. Butler (11/17/24)

8 - Mikavla Blakes

Ind. High Rebounds - Game 14 reb - Khamil Pierre

Ind. High 3-Pt FGM - Game

vs. Butler (11/17/24)

		NKING	
Statistic	NCAA D-1		
Assist/Turnover Ratio (353 ranked)	50	8	1.15
Assists Per Game (353 ranked)	89	11	15.6
Bench Points Per Game (353 ranked)	110	10	24.4
Blocks Per Game (353 ranked)	141	13	3.4
Field Goal Percentage (353 ranked)	27	6	48.4
Field Goal Percentage Defense (353 ranked)	29	6	33.5
Fouls Per Game (353 ranked)	28	3	14.0
Free Throw Attempts Per Game (353 ranked)	205	14	16.60
Free Throw Percentage (353 ranked)	73	6	74.7
Free Throws Made Per Game (353 ranked)	159	13	12.40
Rebound Margin (353 ranked)	16	6	13.4
Rebounds (Defensive) Per Game (353 ranked	1) 111	11	27.2
Rebounds (Offensive) Per Game (353 ranked	) 26	6	16.6
Rebounds Per Game (349 ranked)	35	9	43.80
Scoring Defense (353 ranked)	6	4	46.6
Scoring Margin (349 ranked)	8	4	39.8
Scoring Offense (353 ranked)	19	7	86.4
Steals Per Game (353 ranked)	45	6	12.2
Three Point Attempts Per Game (353 ranked)	133	7	21.0
Three Point Percentage (353 ranked)	146	10	32.4
Three Point Percentage Defense (353 ranked	) 64	4	24.7
Three Pointers Per Game (353 ranked)	130	10	6.8
Turnover Margin (353 ranked)	15	5	11.40
Turnovers Forced Per Game (353 ranked)	22	5	25.00
Turnovers Per Game (353 ranked)	44	5	13.6
Winning Percentage (321 ranked)	1	1	100.0
<del> </del>			

William Greentage (SEE Tallica)			100.0
Individual	RANKINGS NCAA D-1		Value
Mikayla Blakes			
Assists Per Game	234	17	3.4
Field Goal Attempts	48	8	72
Field Goal Percentage	128	15	52.8
Field Goals Made	16	5	38
Free Throw Attempts	95	9	25
Free Throw Made	86	7	19
Points Scored	17	5	106
Points Per Game	28	5	21.2
Steals	55	4	13
Steals Per Game	103	6	2.60
Three Point Attempts	50	4	33
Three Point Percentage	217	11	33.3
Three Pointers Made	94	7	11
Three Pointers Per Game	162	11	2.20
Khamil Pierre			
Double Doubles	2	2	4
Field Goal Attempts	53	9	71
Field Goal Percentage	56	5	57.7
Field Goals	8	4	41
Points Scored	34	7	94
Points Per Game	61	8	18.8
Rebounds	9	2	54
Rebounds Per Game	17	3	10.8
Steals	55	4	13
Steals Per Game	103	6	2.60
Madison Greene			
Steals	55	4	13
Steals Per Game	103	6	2.60
Jane Nwaba			
Blocks	114	12	6
Blocks Per Game	203	18	1.20
Jordyn Oliver			
Acciet/Turnover Patio	76	7	2.67

#### SEC PLAYER OF THE WEEK

Assist/Turnover Ratio

Week	Player	Week Player
11-12	Raegen Beers, OU	
11-19	Talaysia Cooper Tenn.	

#### EC EDESHMAN OF THE WEEK

<b>SEC FRESHMAI</b>	AOL THE MEEK
Week Player	Week Player
11-12 Clara Silva, UK	
11-19 Mikayla Blakes, VU	
,	

Leading Scorer - Season Mikayla Blakes - 21.2 ppg

Leader in FG% - Season Khamil Pierre - 57.7% (41-71)

Leader in FT% - Season

Madison Greene - 1.000% (10-10)

Leader in 3-P FG% - Season Madison Greene - 50.0% (7-14)

Leader in 3-P FGM - Season Mikayla Blakes - 11 3PFGM

Leading Rebounder - Season Khamil Pierre - 10.8 rpg

Leader in Assists - Season Mikayla Blakes - 3.4 apg

Leader in Steals - Season M. Blakes/K. Pierre/M. Greene - 2.6 spg

Leader in Blocks - Season Jane Nwaba - 1.2 bpg

20-Pt Scoring Games Mikayla Blakes - 3 Khamil Pierre - 2

30-Pt Scoring Games

Ind. High Blocks - Game 3 - Jane Nwaba vs. Hampton (11/20/24)

vs. Hampton (11/20/24)

Ind. High Steals - Game 5 - Madison Greene vs. Lipscomb (11/4/24)

Largest Margin of Victory 56 pts - 97-37 vs. Austin Peay (11/8/24)

Ind. High Points - Game Largest Halftime Lead 28 pts - 53-25 vs. Lipscomb (11/4/24)

Largest Halftime Deficit

Largest Vandy Lead

56 pts - 93-37 vs. Austin Peay (11/8/24)

56 pts - 92-36 vs. Hampton (11/20/24)

Largest Vandy Deficit 4 pts - 4-0 vs. Austin Peay (11/8/24)

Longest Scoring Run 26-0 vs. Hampton (11/20/24)

Longest Opp. Scoring Run 10-0 - at South Florida (11/14/24)

Largest 1st Half Deficit in a Win 4 pts - 4-0

vs. Austin Peay (11/8/24)

Largest 2nd Half Deficit in a Win

#### ODING HIGH-I OW QUADTEDS

SCORING HIGH-LOW Q	UARTERS
Most 1st Quarter Points Scored	Most 1st Quarter Points Allowed
31, vs. Lipscomb - 11.4.24	21, vs. Hampton - 11.20.24
Most 1st Quarter Points Scored (SEC Games)	Most 1st Quarter Points Allowed (SEC Games)
Fewest 1st Quarter Points Scored	Fewest 1st Quarter Points Allowed
17, vs. Butler - 11.17.24	8, vs. Butler - 11.17.24
Fewest 1st Quarter Points Scored (SEC Games)	Fewest 1st Quarter Points Allowed (SEC Games)
Most 2nd Quarter Points Scored	Most 2nd Quarter Points Allowed
28 (2x), Last: vs. Hampton - 11.20.24	12, vs. Butler - 11.17.24
Most 2nd Quarter Points Scored (SEC Games)	Most 2nd Quarter Points Allowed (SEC Games)
Fewest 2nd Quarter Points Scored	Fewest 2nd Quarter Points Allowed
15, at South Florida - 11.14.24	7, vs. Hampton - 11.20.24
Fewest 2nd Quarter Points Scored (SEC Games)	Fewest 2nd Quarter Points Allowed (SEC Games)

Most 3rd Quarter Points Scored Most 3rd Quarter Points Allowed 28, vs. Lipscomb - 11.4.24 16, vs. Butler - 11.17.24 Most 3rd Quarter Points Scored (SEC Games) Most 3rd Quarter Points Allowed (SEC Games)

Fewest 3rd Quarter Points Scored Fewest 3rd Quarter Points Allowed 20, at South Florida - 11.14.24 4 (2x), vs. Hampton - 11.20.24 Fewest 3rd Quarter Points Scored (SEC Games) Fewest 3rd Quarter Points Allowed (SEC Games)

Most 4th Quarter Points Scored 22, vs. Butler - 11.17.24

Most 4th Quarter Points Scored (SEC Games)

**Fewest 4th Quarter Points Scored** 8, at South Florida - 11.14.24

Fewest 4th Quarter Points Scored (SEC Games)

Most 4th Quarter Points Allowed 16, vs. Butler - 11.17.24

Most 4th Quarter Points Allowed (SEC Games)

**Fewest 4th Quarter Points Allowed** 

7, vs. Austin Peay - 11.8.24

Fewest 4th Quarter Points Allowed (SEC Games)



#### **2024-25 OVERALL STATS**

#### **Game Records**

Record	Overall	Home	Away	Neutral
ALL GAMES	5-0	4-0	1-0	0-0
CONFERENCE	0-0	0-0	0-0	0-0
NON-CONFERENCE	5-0	4-0	1-0	0-0

#### **Score by Periods**

Team	1st	2nd	3rd	4th	ОТ	ТОТ
Vanderbilt	114	113	121	84	0	432
Opponents	77	48	49	59	0	233

#### **Team Box Score**

	III DOX SCOTE	1					2.0 .				ì	- I			1							
No	Player				Tota		3-Poir		F-Th			Reb	ounds	<u> </u>								
	layer	GP-GS	MIN	AVG	FG-FGA	FG%	3FG-3FGA	3FG%	FT-FTA	FT%	OFF	DEF	TOT	AVG	PF	DQ	Α	TO	BLK	STL	PTS	AVG
1	BLAKES, Mikayla	5-5	137:13	27.4	38-72	.528	11-33	.333	19-25	.760	6	9	15	3.0	9	0	17	13	1	13	106	21.2
12	PIERRE, Khamil	5-5	120:08	24.0	41-71	.577	0-2	.000	12-17	.706	19	35	54	10.8	10	0	4	7	0	13	94	18.8
23	MOORE, Iyana	4-3	86:02	21.5	17-33	.515	5-16	.313	6-9	.667	4	8	12	3.0	6	0	5	4	0	1	45	11.3
4	GREENE, Madison	5-2	139:00	27.8	18-37	.486	7-14	.500	10-10	1.000	3	14	17	3.4	11	0	10	15	1	13	53	10.6
10	NWABA, Jane	5-5	107:45	21.5	15-30	.500	3-9	.333	3-3	1.000	6	11	17	3.4	6	0	8	6	6	6	36	7.2
5	KAPINUS, Leilani	4-0	69:36	17.4	8-17	.471	1-3	.333	3-3	1.000	4	4	8	2.0	6	0	8	6	3	6	20	5.0
14	MITCHELL, Aiyana	5-0	67:22	13.5	11-18	.611	0-0	.000	3-8	.375	10	7	17	3.4	3	0	2	3	1	1	25	5.0
24	MAKURAT, Aga	5-0	73:32	14.7	7-27	.259	6-22	.273	0-0	.000	3	12	15	3.0	3	0	4	3	4	1	20	4.0
13	PISSOTT, Justine	2-0	24:13	12.1	2-9	.222	1-5	.200	2-2	1.000	3	5	8	4.0	4	0	0	1	0	1	7	3.5
11	OLIVER, Jordyn	5-5	122:31	24.5	7-20	.350	0-0	.000	2-2	1.000	12	12	24	4.8	5	0	16	6	0	4	16	3.2
30	WILSON, Trinity	4-0	22:08	5.5	3-9	.333	0-0	.000	0-2	.000	4	6	10	2.5	2	0	2	1	1	0	6	1.5
2	BROWN, Jada	5-0	30:31	6.1	1-4	.250	0-1	.000	2-2	1.000	4	2	6	1.2	5	0	2	1	0	2	4	0.8
Tea	ım										5	11	16					2				
Tot	tal	5	1000		168-347	.484	34-105	.324	62-83	.747	83	136	219	43.8	70	0	78	68	17	61	432	86.4
Ор	ponents	5	1000		89-266	.335	24-97	.247	31-53	.585	49	103	152	30.4	87	0	46	125	13	36	233	46.6

#### **Team Statistics**

	VU	OPP
Scoring	432	233
Points per game	86.4	46.6
Scoring margin	+39.8	-
Field goals-att	168-347	89-266
Field goal pct	.484	.335
3 point fg-att	34-105	24-97
3-point FG pct	.324	.247
3-pt FG made per game	6.8	4.8
Free throws-att	62-83	31-53
Free throw pct	.747	.585
F-Throws made per game	12.4	6.2
Rebounds	219	152
Rebounds per game	43.8	30.4
Rebounding margin	+13.4	-
Assists	78	46
Assists per game	15.6	9.2
Turnovers	68	125
Turnovers per game	13.6	25.0
Turnover margin	+11.4	-
Assist/turnover ratio	1.1	0.4
Steals	61	36
Steals per game	12.2	7.2
Blocks	17	13
Blocks per game	3.4	2.6
Winning streak	5	-
Home win streak	4	-
Attendance	12593	2606
Home games-Avg/Game	4-3148	1-2606
Neutral site-Avg/Game	-	0-0

#### **Team Results**

Date	Opponent		Score	Att.
11/04/2024	Lipscomb	W	102-50	5282
11/08/2024	Austin Peay	W	93-37	2343
11/14/2024	at South Fla.	W	62-49	2606
11/17/2024	Butler	W	81-52	2615
11/20/2024	Hampton	W	94-45	2353



#### **2023-24 SEC STATS**

#### **Game Records**

Record	Overall	Home	Away	Neutral
ALL GAMES	9-7	3-5	6-2	0-0
CONFERENCE	9-7	3-5	6-2	0-0
NON-CONFERENCE	0-0	0-0	0-0	0-0

#### **Score by Periods**

Team	1st	2nd	3rd	4th	ОТ	ТОТ
Vanderbilt	225	249	296	275	0	1045
Opponents	240	230	302	284	0	1056

#### **Team Box Score**

N.a.	Diamen				Tota	I	3-Poir	nt	F-Thre	ow		Rebo	unds	;								
NO.	Player	GP-GS	MIN	AVG	FG-FGA	FG%	3FG-3FGA	3FG%	FT-FTA	FT%	OFF	DEF	TOT	AVG	PF	DQ	Α	то	BLK	STL	PTS	AVG
23	MOORE, Iyana	16-16	603:39	37.7	89-214	.416	35-96	.365	69-75	.920	11	50	61	3.8	41	0	47	47	2	22	282	17.6
12	PIERRE, Khamil	16-7	355:20	22.2	60-147	.408	2-9	.222	45-61	.738	30	69	99	6.2	45	1	13	29	5	18	167	10.4
35	WASHINGTON, Sacha	16-16	462:13	28.9	63-138	.457	0-0	.000	34-50	.680	51	62	113	7.1	46	3	15	42	18	17	160	10.0
3	CAMBRIDGE, Jordyn	16-16	559:44	35.0	55-191	.288	17-83	.205	30-43	.698	17	58	75	4.7	48	3	71	48	4	43	157	9.8
13	PISSOTT, Justine	16-14	354:25	22.2	39-101	.386	29-71	.408	0-0	.000	5	35	40	2.5	24	1	8	23	9	7	107	6.7
11	OLIVER, Jordyn	16-10	420:05	26.3	31-56	.554	0-1	.000	6-9	.667	25	46	71	4.4	28	0	43	23	3	18	68	4.3
24	MAKURAT, Aga	16-0	206:52	12.9	17-54	.315	12-42	.286	3-4	.750	7	17	24	1.5	9	0	7	16	5	5	49	3.1
5	ALLEN, Ryanne	15-0	83:25	5.6	9-21	.429	8-19	.421	3-5	.600	1	7	8	0.5	9	0	0	4	1	2	29	1.9
14	MITCHELL, Aiyana	6-0	31:16	5.2	4-5	.800	0-0	.000	1-2	.500	2	2	4	0.7	6	0	0	1	3	0	9	1.5
2	BROWN, Jada	9-0	60:29	6.7	2-9	.222	2-7	.286	4-6	.667	1	1	2	0.2	7	0	2	2	0	1	10	1.1
21	LACHANCE, Bella	13-1	62:31	4.8	2-4	.500	0-1	.000	3-4	.750	0	6	6	0.5	6	0	4	1	0	2	7	0.5
Tea	im										35	36	71					8				
Tot	:al	16	3200		371-940	.395	105-329	.319	198-259	.764	185	389	574	35.9	269	8	210	244	50	135	1045	65.3
Op	ponents	16	3200		392-929	.422	85-287	.296	187-257	.728	178	395	573	35.8	261	6	192	248	51	120	1056	66.0

#### **Team Statistics**

	VU	OPF
Scoring	1045	1056
Points per game	65.3	66.0
Scoring margin	-0.7	-
Field goals-att	371-940	392-929
Field goal pct	.395	.422
3 point fg-att	105-329	85-287
3-point FG pct	.319	.296
3-pt FG made per game	6.6	5.3
Free throws-att	198-259	187-257
Free throw pct	.764	.728
F-Throws made per game	12.4	11.7
Rebounds	574	573
Rebounds per game	35.9	35.8
Rebounding margin	+0.1	
Assists	210	192
Assists per game	13.1	12.0
Turnovers	244	248
Turnovers per game	15.3	15.5
Turnover margin	+0.3	-
Assist/turnover ratio	0.9	0.8
Steals	135	120
Steals per game	8.4	7.5
Blocks	50	51
Blocks per game	3.1	3.2
Winning streak	3	
Home win streak	1	
Attendance	29660	48852
Home games-Avg/Game	8-3708	8-6107
Neutral site-Avg/Game	-	0-0

#### **Team Results**

Date	Opponent		Score	Att.
01/04/2024	at Mississippi St.	W	71-66	4261
01/07/2024	Florida	W	63-57	4737
01/11/2024	at Kentucky	W	95-73	3339
01/14/2024	Missouri	L	63-65	2560
01/18/2024	Auburn	W	53-50	1848
01/21/2024	at Tennessee	L	64-73	9088
01/28/2024	at South Carolina	L	74-91	18000
02/01/2024	Ole Miss	L	61-67	2106
02/05/2024	Alabama	L	66-74	2057
02/08/2024	LSU	L	62-85	6354
02/11/2024	at Georgia	W	61-55	3187
02/15/2024	at Texas A&M	W	49-45	3067
02/18/2024	Tennessee	L	61-86	6259
02/25/2024	at Arkansas	W	62-53	3839
02/29/2024	at Missouri	W	68-61	4071
03/03/2024	Georgia	W	72-55	3739



#### **MEMORIAL GYMNASIUM**



Memorial Gymnasium, the Southeastern Conference's most historic venue for college basketball, serves as the home court for the Vanderbilt Commodores. Dedicated in 1952 as a memorial to all Vanderbilt men and women who served in World War II, the arena was built as a combination gymnasium and concert hall by the late master architect Edwin Keeble.

Decades later, the unique style of Memorial Gym—with its benches on the baselines, a playing court that sits above portions of the crowd and deafening acoustics—continues to make the Commodores' home a dreaded stop for opponents. "Memorial Magic," with its capacity crowds, overflowing student section and lively pep band, have assisted in numerous Commodore victories. In the stands, fans across Middle Tennessee have helped Memorial Gymnasium rank among the NCAA's Top 30 attendance leaders on numerous occassions.

Connected to the facility sits a practice gym that includes three cross-court playing floors, coaches offices, a donor room, private suites and a Hall of Champions.

In all, Memorial Gym has been expanded three times.

Constructed with a seating capacity of 6,583, the University saw its first need to increase seating in 1965 with the addition of two north-side balconies. Two years later, a pair of balancing balconies were erected on the south side of the gym and dubbed "The Balconies That Clyde Lee Built."

Capacity has fluctuated throughout the history of the building. It reached its highest number of 15,646 in 1969 when 4,000 seats were added in the east and west ends. When chairback seats in the end zones and suites on the north side were installed in the late 1990s capacity lowered to 14,168. Shortly thereafter, university officials removed portions of media press row on the south side in an effort to expand the student section by nearly 150 seats. Official capacity is now 14,326.

#### YEAR-BY-YEAR HOME RECORD

<u>Year W-L</u>
2024-255-0
2023-2412-5
2022-239-7
2021-2212-5
2020-21*3-2
2019-2010-6
2018-195-9
2017-184-11
2016-1710-5
2015-1610-6
2014-15 9-6
2013-1412-5
2012-1312-2
2011_12 19_2
2010-11 12-3
2009_10 12_4
2008-0915-1
2007-08 13-3
2005-0613-3
2004-05
2003-04
2002-0311-2
2001-0218-1
2000-0116-2
1999-0011-3
1998-99 9-5
1997-9812-2
1996-9713-1
1995-9613-2
1994-9516-1
1993-9414-2
1992-9315-1
1991-9213-2
1990-91 11-3
1989-9015-2
1988-8910-1
1987-8812-2
1986-8715-2
1985-86 11-3
1984-85 6-4
1983-84 9-3
1982-83 5-6
1981-82 10-4
1980-81 6-5
1979-80 6-5
1978-79 7-5
<u>1977-78</u> 10-2
Total 527-163 (.763)

Vanderbilt has ranked among the top attendance draws in women's basketball over the years. Here is a year-by-year look at VU's home attendance figures, including where the team has ranked nationally since the 1999-00 season:

Year	Games	Total	Average	National Rank
2024-25	3	7,625	3,813	
2023-24	17	47,479	2,793	
2022-23	16	38,640	2,415	
2021-22	18	31,211	1,734	51st
2020-21*	5	209	42	_
2019-20	16	37,391	2,369	54th
2018-19	14	33,129	2,366	64th
2017-18	15	42,705	2,847	45th
2016-17	15	42,685	2,846	40th
2015-16	16	46,496	2,906	37th
2014-15	15	53,280	3,552	30th
2013-14	17	66,338	3,902	25th
2012-13	14	56,309	4,022	24th
2011-12	20	82,261	4,113	23rd
2010-11	15	68,828	4,589	20th
2009-10	16	69,521	4,345	21st
2008-09	16	76,150	4,759	18th
2007-08	17	91,279	5,369	17th
2006-07	16	72,215	4,513	23rd
2005-06	16	65,693	4,106	23rd
2004-05	14	51,682	3,692	31st
2003-04	14	44,352	3,168	33rd
2002-03	13	57,709	4,439	21st
2001-02	19	90,800	4,779	16th
2000-01	18	50,650	2,814	36th
1999-00	14	44,982	3,213	30th
1998-99	14	65,046	4,646	30111
1997-98	14	91,056	6,504	
1996-97	14	67,967	4,854	
1995-96	15	88,151	5,877	
1994-95	17	69,788	4,105	
1993-94	14	73,686	5,253	
1992-93	14	67,871	4,848	
1991-92	15	36,266	2,418	
1990-91	14	20,205	1,443	
1989-90	17	25,887	1,522	
1988-89	11	14,265	1,297	
1987-88	13	7,324	563	
1986-87	17	12,248	721	
1985-86	14	5,750	411	
1984-85	10	4,450	411	
1983-84	10	,	722	
1982-83	11	8,664	632	
1982-83	11	6,950 6.310	632 451	
		6,310		
1980-81	10	2,525	253 COVID 19 pandomi	

\*Vanderbilt discontinued its 2020-21 season due to the COVID-19 pandemic

#### Memorial Gym Women's Basketball Crowds Over 10,000

Memorial Gym Women's Basketball Crowds Over 10,000			
Rank	Attendance	Opponent	Date
1.	15,317	Tennessee	1/30/1993
2.	15,311	Tennessee	2/7/1999
3.	15,187	Tennessee	2/25/1996
4.	14,848	Tennessee	2/16/1998
5.	14,316	Tennessee	2/17/2008
6.	14,168	Tennessee	2/16/2002
7.	13,227	Tennessee	12/31/1994
8.	13,127	Tennessee	1/19/2006
9.	12,645	Tennessee	1/31/1994
10.	12,417	Tennessee	1/19/1997
11.	12,131	Ohio State	1/6/1993
12.	12,034	Tennessee	2/9/2012
13.	12,009	Tennessee	1/25/2007
14.	11,401	Tennessee	2/2/2003
15.	11,386	Tennessee	2/14/2011
16.	10,561	Tennessee	2/15/2004
17.	10,154	Tennessee	1/24/2013
18.	10,149	Tennessee	2/24/2000

11 • Eva Lemeh vs. Murray State, 12.14.80



#### RECORDS AT A GLANCE

#### **Points**

41 • Ciaja Harbison vs. Texas A&M, 1.29.23 Game 41 • Chantelle Anderson at Mississippi State, 2.8.01 37 • Iyana Moore at Kentucky, 1.11.24 35 • Five Times, Last: Chantelle Anderson at Tenn., 2.27.03 2024-25 29 • Mikayla Blakes vs. Butler, 11.17.24 Season 855 • Wendy Scholtens, 1989-90 612 • Sheri Sam, 1995-96 2024-25 106 • Mikayla Blakes Career 2,604 • Chantelle Anderson, 2000-03 1,618 • Jasmine Lister, 2011-14 Active 1,008 • Sacha Washington, 2022-present

#### **Field Goals Made**

19 • Chantelle Anderson at Portland State, 12.23.00 15 • 8 Times, Last: Sacha Washington vs. La. Tech, 12.3.23 2024-25 12 • Khamil Pierre vs. Lipscomb. 11.4.24 309 • Wendy Scholtens, 1989-90 241 • Aljeanette Bramlett, 1981-82 2024-25 41 • Khamil Pierre Career 1,020 • Chantelle Anderson, 2000-03 625 • Sheri Sam, 1992-96 Active 403 • Sacha Washington, 2022-present

#### **Field Goals Attempted**

31 • Eva Lemeh at Georgia, 2.16.81 24 • Christina Foggie vs. Georgia, 1.26.12 2024-25 18 • Mikayla Blakes vs. Butler, 11.17.24 571 • Barbara Brackman, 1981-82 Season 463 • Donna Atkinson, 1983-84 2024-25 72 • Mikayla Blakes 1,655 • Wendy Scholtens, 1988-91 Career 1,301 • Carla Thomas, 2004-2007 Active 824 • Sacha Washington, 2022-present

#### **Field Goal Percentage**

1.000 • 4 Times, Last: Hannah Tuomi, 10-10 vs. UF, 2.24.10 (Min. 10 FGM) .917 • 3 Times, Last: Ashley Earley, 11-12 at Tenn., 2.13.05 2024-25 .706 (12-17) • Khamil Pierre vs. Lipscomb, 11.4.24 .723 (292-404) • Chantelle Anderson, 2000-01 Season (Min. 150 FGM) 10. .602 (103-171) • Nicole Jules, 2005-06 2024-25 .577 (41-71) • Khamil Pierre .651 (1,020-1,568) • Chantelle Anderson, 2000-03 (Min 400 FGM) 10 543 (706-1 301) • Carla Thomas 2004-07 Active .487 (403-824) • Sacha Washington, 2022-present

#### 3-Pointers Made

Game

7 • 11 Times, Last: Marnelle Garraud at Arkansas, 1.16.23 2024-25 5 • Madison Greene at South Florida, 11.14.24 95 • Caroline Williams, 2005-06 Season 80 • Christina Wirth, 2008-09 2024-25 11 • Mikayla Blakes 276 • Christina Foggie, 2011-14 Career 171 • Rhonda Blades, 1992-95

9 • Iyana Moore, vs. Alabama State, 12.28.21

#### **3-Pointers Attempted**

Active 141 • Iyana Moore, 2022-present

17 • Christina Foggie vs. Virginia, 11.23.12 17 • Christina Foggie vs. Maryland, 3.28.09 13 • 12 Times, Last: Marnelle Garraud, vs. Georgia, 2.5.23 2024-25 9 • Mikayla Blakes vs. Butler, 11.17.24 225 • Merideth Marsh, 2009-10 Season 241 • Aljeanette Bramlett, 1981-82 2024-25 33 • Mikayla Blakes Career 735 • Christina Foggie, 2011-14 456 • Michelle Palmisano, 1995-97 Active 394 • Iyana Moore, 2022-present

#### **3-Point Percentage**

1.000 • Seven Times, Last: Erin Whalen (5-5) at Ala. 1.21.18 2024-25 .625 (5-8) • Madison Greene at South Florida. 11.14.24 (Min 53PM) Season .505 (48-95) • Caroline Williams, 2004-05 (Min. 40 3PA) .446 (37-83) • Christa Reed, 2016-17 2024-25 .500 (7-14) • Madison Greene 465 (238-512) • Caroline Williams 2004-07 Career (Min. 100 3PM) 10. 394 (145-368) • Donna Harris, 1990-94 Active 358 (141-394) • Ivana Moore 2022-present

#### **Free Throws Made**

18 • Ashley McElhiney vs. LSU, 2.15.01 18 • Wendy Scholtens at Tenn. Tech, 1.11.89 14 • 5 Times, Last: Chantelle Anderson vs. North Carolina, 3 23 02 2024-25 7 • Mikayla Blakes vs. Butler, 11.17.24 236 • Wendy Scholtens, 1989-90 Season 133 • Tiffany Clarke, 2012-13 133 • Harriet Brumfield, 1981-82 2024-25 19 • Mikayla Blakes Career 681 • Wendy Scholtens, 1988-91

298 • Ashley McElhiney, 2000-03

202 • Sacha Washington, 2022-present

#### **Free Throws Attempted**

19 • Ashley McElhiney vs. LSU, 2.15.01 Game 16 • 6 Times, Last: Sacha Washington vs. Fairfield, 11.12.23 6 2024-25 8 • Mikayla Blakes/Khamil Pierre vs. Butler, 11.17.24 Season 264 • Wendy Scholtens, 1989-90 10. 190 • Christina Foggie, 2013-14 2024-25 25 • Mikayla Blakes 1. 785 • Wendy Scholtens, 1988-91 Career 413 • Dee Davis, 2004-07

316 • Sacha Washington, 2022-present

#### **Free Throw Percentage**

1.000 • 19 Times, Last: Iyana Moore (10-10) vs Ga., 3.3.24 (Min 10 FTM) 2024-25 1.000 (6-6) • Madison Greene vs. Austin Peay, 11.8.24 Season 938 (61-65) • Christa Reed, 2017-18 10. .870 (47-54) • Bella LaChance, 2022-23 2024-25 1.000 (10-10) • Madison Greene Career .868 (681-785) • Wendy Scholtens, 1988-91 (Min. 169 FTM) 5. .817 (179-219) • Iyana Moore, 2022-present .789 (195-247) • Julie Powell, 1991-94 Active .811 (185-228) • Iyana Moore, 2022-present

#### Rebounds

Game

22 • Wendy Scholtens vs. Wright State, 12.9.89 22 • Barbara Brackman vs. Union, 1.4.83 19 • 6 Times, Last: Jennifer Holmes vs. Florida, 2.25.99 2024-25 14 • Khamil Pierre vs. Lipscomb, 11.4.24 389 • Wendy Scholtens, 1989-90 Season 283 • Barbara Brackman, 1981-82 10. 2024-25 54 • Khamil Pierre 1,272 • Wendy Scholtens, 1988-91 Career 822 • Chantelle Anderson, 2000-03 720 • Sacha Washington, 2022-present Active

22 • Wendy Scholtens vs. Lipscomb, 1.9.90

#### Assists

Game 17 • Ashley McElhiney at Louisville, 1.2.03 13 • 5 Times, Last: Jasmine Lister vs. Tenn., 2.9.12 5 8 • Mikayla Blakes vs. Hampton, 11.20.24 262 • Cathy Bender, 1981-82 Season 168 • Jasmine Lister, 2012-13 2024-25 17 • Mikayla Blakes 730 • Dee Davis, 2004-07 Career 438 • Jordyn Cambridge, 2018-24 Active 185 • Iyana Moore, 2022-present

#### Steals

Game

Game

8 • 7 Times, Last: Jordyn Cambridge vs. Radford, 12.31.23 6 2024-25 6 • Madison Greene vs. Lipscomb, 11.4.24 Season 129 • Jordyn Cambridge, 2021-22 87 • Karen Booker, 1989-90 87 • Jade Huntington, 1989-90 2024-25 13 • Mikayla Blakes/Khamil Pierre/Madison Greene 351 • Jordyn Cambridge, 2018-24 Career 221 • Jennifer Risper, 2006-09 103 • Sacha Washington, 2022-present

10 • Angela Gorsica vs. Wingate, 12.28.95

#### **Blocked Shots**

10 • Heidi Gillingham vs. Middle Tennessee, 1.30.92 8 • 15 Times, Last: Angela Gorsica vs. DePaul, 2.19.97 2024-25 3 • Jane Nwaba vs. Hampton, 11.20.24 309 • Wendy Scholtens, 1989-90 Season 241 • Aljeanette Bramlett, 1981-82 2024-25 3 • Leliani Kapnus/Aga Makurat Career 413 • Heidi Gillingham, 1991-94 112 • Harriet Brumfield, 1982-85 Active 108 • Sacha Washington, 2022-present

#### **Points Per Game**

25.2 (855) • Wendy Scholtens, 1989-90 Season 19.7 (671) • Harriet Brumfield, 1981-82 2024-25 21.2 (106) • Mikayla Blakes 21.3 (122) • Wendy Scholtens, 1988-91 Career (Min. 100 GP) 12.8 (119) • Karen Booker, 1984-87 Active 13.3 (72) • Iyana Moore, 2022-present

#### **Games Plaved**

137 • Jessica Mooney, 2007-10 Career 137 • Chantelle Anderson, 2000-03 132 • Six times, Last: Tiffany Clarke, 2010-13 Active 99 • Sacha Washington, 2022-present

#### **Minutes Played**

Game

50 • Karen McGinn vs. Auburn, 12.13.78 50 • Ann Morrow vs. Auburn, 12.13.78 46 • Chavonne Hammond vs. Kansas, 3.18.00 46 • Ashley Smith vs. George Washington, 12.22.98 2024-25 37 • Madison Greene at South Florida, 11.14.24 1,298 • Ashley McElhiney, 2001-02 Season 1,179 • Zuzi Klimesova, 2000-01 2024-25 139 • Madison Greene Career 4,626 • Jasmine Lister, 2011-14 3.779 • Christina Werth, 2006-09

Active 2,465 • Sacha Washington, 2022-present



#### THE LAST TIME WHEN...

RI	

Less than 40 pts	31 • East Tennessee St. • Johnson City, Tenn. • 12.01.22
40-49 pts	49 • Texas A&M • College Station, Texas • 02.15.24
Less than 50 pts & Won	49 • Texas A&M • College Station, Texas • 02.15.24
90-99 pts	94 • Hampton • Nashville, Tenn. • 11.20.24
100+ pts (regulation)	102 • Lipscomb • Memorial Gym • 11.4.24
100+ pts	102 • Lipscomb • Memorial Gym • 11.4.24

#### **OPPONENT SCORING**

Less than 40 pts	37 • Austin Peay • Nashville, Tenn. • 11.08.24
40-49 pts	45 • Hampton • Nashville, Tenn. • 11.20.24
Less than 50 pts & Won	44 • East Tennessee St. • Johnson City, Tenn. • 12.01.22
90-99 pts	91 • South Carolina • Columbia, S.C. • 01.28.24
100+ pts (regulation)	106 • South Carolina • Nashville, Tenn. • 01.14.21
100+ pts	106 • South Carolina • Nashville, Tenn. • 01.14.21
100+ pts	106 • South Carolina • Nashville, Tenn. • 01.1-

#### FIELD GOAL PERCENTAGE

20.0%-29.9%	27.9% (19-68) • Florida • Gainesville, Fla. • 1.22.23
30.0%-39.9%	38.2% (26-68) • South Florida • Tampa, Fla. • 11.14.24
30.0%-39.9% & Won	38.2% (26-68) • South Florida • Tampa, Fla. • 11.14.24
50.0%-59.9%	54.3% (38-70) • Hampton • Nashville, Tenn. • 11.20.24
60.0% or higher	69.2% (36-52) • Air Force • Nashville, Tenn. • 11.30.15

#### OPPONENT FIELD GOAL PERCENTAGE

20.0%-29.9%	28.8% (15-52) • Austin Peay • Nashville, Tenn. • 11.8.24
20.0%-29.9% & won	27.4% (17-62) • East Tenn. St. • Johnson City, Tenn. • 12.1.22
30.0%-39.9%	36.7% (18-49) • Hampton • Nashville, Tenn. • 11.20.24
30.0%-39.9% & won	39.0% (23-59) • NC State • Raleigh, N.C. • 11.29.23
50.0%-59.9%	52.5% (31-59) • Tennessee • Nashville, Tenn. • 2.18.24
60.0% or higher	66.7% (28-42) • Georgia • Nashville, Tenn. • 2.5.23

#### FREE THROW PERCENTAGE

Less than 50.0%	37.5% (3-8) • South Florida • Tampa, Fla. • 11.14.24
90.0%-99.9%	92.3% (12-13) • South Carolina • Columbia, S.C. • 1.28.24
1.000%	10-10 • Mississippi St. • Starkville, Miss. • 1.4.24
1.000% w/ 10 or more	makes 10-10 • Mississippi St. • Starkville, Miss. • 1.4.24

#### OPPONENT FREE THROW PERCENTAGE

Less than 50.0%	28.6% (4-14) • Austin Peay • Nashville, Tenn. • 11.08.24
90.0%-99.9%	91.3% (21-23) • Kansas • Lawrence, Kan. • 12.2.24
1.000%	3-3 • South Florida • Tampa, Fla. • 11.14.24
1.000% w/ 10 or more makes	12-12 • Texas A&M • College Station, Texas • 2.10.22

#### BASKETS MADE

40+ field goals made	43 • Lipscomb • Memorial Gym • 11.4.24
10-14 3-point field goals ma	de 10 • Radford • Nashville, Tenn. • 12.31.23
15+ 3-point field goals made	• 17 • Alabama State • Nashville, Tenn. • 12.28.2
Did not make a 3-pointer	0-9 • Butler • Indianapolis • 12.7.23
Made 20+ free throws	23 (23-30) • Austin Peay • Nashville, Tenn. • 11.08.24
Made less than five free thro	ws 3 (3-8) • South Florida • Tampa, Fla. • 11.14.24
Made 5-10 free throws	10 (10-12) • Hampton • Nashville, Tenn. • 11.20.24

#### OPPONENT BASKETS MADE

40+ field goals made	42 • South Carolina • Nashville, Tenn. • 1.14.21
10-14 3-point field goals made	12 • Western Kentucky • Nashville, Tenn. • 11.16.23
15+ 3-point field goals made	16 • Alabama • Tuscaloosa, Ala. • 2.16.23
Did not make a 3-pointer	0-8 • Ole Miss • Nashville, Tenn. • 2.20.22
Made 20+ free throws	20 (20-24) • Ole Miss • Nashville, Tenn. • 2.1.24
Made less than five free throws	3 (3-3) • South Florida • Tampa, Fla. • 11.14.24
Made 5-10 free throws	6 (6-8) • Hampton • Nashville, Tenn. • 11.20.24

#### REBOUNDS

10-20 rebounds	20 • Georgia • Nashville, Tenn. • 2.5.23
50+ rebounds	55 · Austin Peay · Nashville, Tenn. · 11.08.24
20+ rebound margin	+27 • Austin Peay • Nashville, Tenn. • 11.08.24

#### **OPPONENT REBOUNDS**

20-30 rebounds	25 • Butler • Nashville, Tenn. • 11.17.24
50+ rebounds	50 • NC State • Raleigh, N.C. • 11.29.23
20+ rebound margin	+22 • LSU • Nashville, Tenn. • 2.8.24

#### STEALS

O-5 steals	3 • South Carolina • Columbia, S.C. • 1.28.24
10-15 steals	11 • Hampton • Nashville, Tenn. • 11.20.24
16-19 steals	17 • Butler • Nashville, Tenn. • 11.17.24
20+ steals	25 • UCLA • Boston, Mass. • 11.26.95

#### **OPPONENT STEALS**

O-5 steals	5 • South Florida • Tampa, Fla. • 11.14.24
10-15 steals	12 • Butler • Nashville, Tenn. • 11.17.24
15-19 steals	17 • Florida • Nashville, Tenn. • 1.7.24
20+ steals	22 • UCLA • Boston, Mass. • 11.26.95

#### **ASSISTS**

O-9 assists	6 • South Florida • Tampa, Fla. • 11.14.24
15-19 assists	18 • Butler • Nashville, Tenn. • 11.17.24
20-25 assists	22 • Hampton • Nashville, Tenn. • 11.20.24
25-30 assists	29 • Kentucky • Lexington, Kv. • 1.11.24

#### **OPPONENT ASSISTS**

O-9 assists	9 • Hampton • Nashville, Tenn. • 11.20.24	
15-19 assists	13 • South Florida • Tampa, Fla. • 11.14.24	
20-25 assists	20 • South Carolina • Columbia, S.C. • 1,28,24	

#### **TURNOVERS**

5-10 turnovers	8 • Tennessee • Nashville, Tenn. • 2.18.24
20-24 turnovers	21 • Butler • Nashville, Tenn. • 11.17.24
25-29 turnovers	25 • Florida • Nashville, Tenn. • 1.7.24
30-40 turnovers	37 • UCLA • Boston, Mass. • 11.26.95

#### **OPPONENT TURNOVERS**

5-10 turnovers	6 • South Carolina • Columbia, S.C. • 1.28.24
20-24 turnovers	24 • Hampton • Nashville, Tenn. • 11.20.24
25-29 turnovers	25 • Austin Peay • Nashville, Tenn. • 11.08.24
30-40 turnovers	30 • Butler • Nashville, Tenn. • 11.17.24

#### **BLOCKED SHOTS**

O Blocks	0 • South Florida • Tampa, Fla. • 11.14.24
5-9 blocked shots	6 • Hampton • Nashville Tenn • 11 20 24

#### **OPPONENT BLOCKED SHOTS**

O Blocks	0 • Butler • Nashville, Tenn. • 11.17.24
5-9 blocked shots	8 • South Florida • Tampa, Fla. • 11.14.24
10+ blocked shots	14 • South Carolina • Nashville, Tenn. • 1.19.23

#### MARGIN OF VICTORY

1 point	vs. Lipscomb (72-71) • Nashville, Tenn. • 12.18.22
2 points	vs. UT Martin (70-68) • Martin, Tenn. • 11.9.23
20-30 points	29 • Butler • Nashville, Tenn. • 11.17.24
Back-to-back 20+ points	52 • Lipscomb (102-50) • Memorial Gym • 11.04.24
	56 • Austin Peay (93-37) • Nashville, Tenn. • 11.08.24
30-39 points	32 • FDU (73-41) • Nashville, Tenn. • 12.29.23
40-49 points	49 • Hampton (94-45) • Nashville, Tenn. • 11.20.24
50+ points	56 • Austin Peay (93-37) • Nashville, Tenn. • 11.08.24
Back-to-back 50+ points	52 • Lipscomb (102-50) • Memorial Gym • 11.04.24
	56 • Austin Peay (93-37) • Nashville, Tenn. • 11.08.24
Single-overtime win	vs. Lipscomb (72-71) • Nashville, Tenn. • 12.18.22
Double-overtime win	at Florida (106-98) • Gainesville, Fla. • 2.6.1
Triple-overtime win	NEVER OCCURRED

#### OPPONENT MARGIN OF VICTORY

1 point	vs. Florida (53-52) • Greenville, S.C. • 3.3.22
2 points	vs. Missouri (65-63) • Nashville, Tenn. • 1.14.24
20-30 points	25 • Tennessee • Nashville, Tenn. • 2.18.24
Back-to-back 20+ points	25 • LSU (88-63) • Baton Rouge, La. • 1.1.23
	21 • Ole Miss (74-53) • Oxford, Miss. • 1.5.23
30-39 points	37 • Alabama (98-61) • Tuscaloosa, Ala. • 1.26.20
40-49 points	48 • South Carolina (96-48) • Nashville, Tenn. • 1.19.23
50+ points	55 • South Carolina () • Columbia, S.C. • 01.24.22
Single-overtime win	Alabama (77-71) • Nashville, Tenn. • 2.6.22
Double-overtime win	Auburn (96-93) • Auburn, Ala. • 1.20.90
Triple-overtime win	NEVER OCCURRED





#### LAST TIME...

#### A DORE SCORED 30 OR MORE PTS Ivana Moore • 37 Pts at Kentucky • 111 24

AN OPP. SCORED 30 OR MORE PTS
Aliyah Matharu, Florida • 35 Pts • 3.7.24

A DORE COLLECTED 15 OR MORE REBS
Sacha Washington • 15 Reb vs. Columbia • 3.20.24

AN OPP. COLLECTED 15 OR MORE REBS

Angel Reese, LSU • 16 Reb • 2.8.24

A DORE COLLECTED 10 OR MORE AST

Jordyn Cambridge • 12 Ast at Kentucky • 1.11.24

AN OPP. COLLECTED 10 OR MORE AST Alexis Morris, LSU • 12 Ast • 1.1.23

A DORE HAD FIVE OR MORE STL Madison Greene • 6 Stl vs. Lipscomb • 11.4.24

AN OPP. COLLECTED FIVE OR MORE STL Mama Dembele, Missouri • 5 Stl • 2.29.24

A DORE HAD FIVE OR MORE BLK Sacha Washington • 6 Blk vs. Dayton • 12.20.23

AN OPP. COLLECTED FIVE OR MORE BLK L'or Mputu, South Florida • 6 Blk • 11 .14.24

A DORE MADE 10 OR MORE FG

Khamil Pierre • 12 FGM vs. Lipscomb • 11.4.24

AN OPP. MADE 10 OR MORE FG
Aliyah Matharu, Florida • 14 FGM • 3.7.24

A DORE ATTEMPTED 20 OR MORE FG

Jordyn Cambridge • 20 FGA vs. Tennessee • 2.18.24

AN OPP. ATTEMPTED 20 OR MORE FG Aliyah Matharu, Florida • 25 FGA • 3.7.24

A DORE MADE 10 OR MORE FREE THROWS
Ivana Moore • 11 FTM vs. Georgia • 3.3.24

AN OPP. MADE 10 OR MORE FREE THROWS
Diamond Battles, Georgia • 10 FTM • 2.5.23

A DORE MADE 5 OR MORE 3-PT FG
Madison Greene • 5 3PT FGM at South Florida • 11.17.14

AN OPP. MADE 5 OR MORE 3-PT FG
Caroline Strande, Butler • 6 3PT FGM • 11.17.24

VANDY HAD 5 OR PLAYERS IN DBL FIGURES
Five Players • vs. Kennesaw State • 11.6.23

AN OPP. HAD 5 OR PLAYERS IN DBL FIGURES
LSU • Five Players • 2.8.24

VANDY PLAYER HAD A DOUBLE-DOUBLE Khamil Pierre • 15 pt/12 reb vs. Hampton • 11.20.24

AN OPP. HAD A DOUBLE-DOUBLE

Javyn Nicholson, Georgia • 15 pts, 11 reb • 2.11.24

VANDY HAD 2 PLAYERS POST A DBL-DBL

vs. Florida • 3.7.24 Khamil Pierre • 16 pts, 15 reb Sacha Washington • 10 pts, 11 reb

AN OPP. HAD 2 PLAYERS POST A DBL-DBL LSU • 2.8.24

Angel Reese • 15 pts, 16 reb Aneesha Morrow • 13 pts, 10 reb

VANDY HAD 3 PLAYERS POST A DBL-DBL

vs. Western Kentucky • 11.15.23 Sacha Washington • 18 pts, 10 reb Jordyn Oliver • 15 pts, 10 reb Jordyn Cambridge • 11 pts, 13 reb

VANDY PLAYER HAD A TRIPLE-DOUBLE Jordyn Cambridge • vs. Texas A&M • 3.2.23 15 reb, 13 pts, 10 ast

**ALL VANDY PLAYERS THAT PLAYED SCORED** 10 players vs. Lipscomb • 11.4.24

#### **RECORD WHEN...**

2024-25 OVERALL	5-0
AT HOME	4-0
ON THE ROAD	1-0
NEUTRAL GAMES	0-0
IN OVERTIME	0-0
IN DOUBLE OVERTIME	0-0
AFTER A WIN	4-0
AFTER A LOSS	0-0
LEADING AT HALFTIME	5-0
TRAILING AT HALFTIME	0-0
TIED AT HALFTIME	0-0
LEADING AFTER 1ST QUARTER	5-0
TRAILING AFTER 1ST QUARTER	0-0
TIED SCORE AFTER 1ST QUARTER	0-0
OUTSCORING OPP. IN 2ND HALF	5-0
OUTSCORED BY OPP. IN 2ND HALF	0-0
SCORING SAME PTS IN 2ND HALF	0-0
LEADING WITH 5 MIN. REMAINING	5-0
TRAILING WITH 5 MIN. REMAINING	0-0
TIED WITH 5 MIN. REMAINING	0-0
SCORING FEWER THAN 50 POINTS	0-0
SCORING 50-59 POINTS	0-0
SCORING 60-69 POINTS	1-0
SCORING 70-79 POINTS	0-0
SCORING 80-89 POINTS	1-0
SCORING 90-99 POINTS	2-0
SCORING 100+ POINTS	1-0
ALLOWING 39-OR-FEWER POINTS	1-0
ALLOWING 40-49 POINTS	2-0
ALLOWING 50-59 POINTS	2-0
ALLOWING 60-69 POINTS	0-0
ALLOWING 70-79 POINTS	0-0
ALLOWING 80-89 POINTS	0-0
ALLOWING 90-OR-MORE POINTS	0-0
GAME DECIDED BY 1-POINT	0-0
GAME DECIDED BY 2-3 POINTS	0-0
GAME DECIDED BY 4-5 POINTS	0-0
GAME DECIDED BY 6-9 POINTS	0-0
GAME DECIDED BY 10-19 POINTS	1-0
GAME DECIDED BY 20-29 POINTS	1-0
GAME DECIDED BY 30+ POINTS	3-0
HIGHER FIELD GOAL PERCENTAGE	5-0
LOWER FIELD GOAL PERCENTAGE	0-0
SAME FIELD GOAL PERCENTAGE	0-0
SHOOTING LESS THAN 30%	0-0
SHOOTING 30-39%	1-0
SHOOTING 40-49%	1-0
SHOOTING 50+%	3-0
OPP. SHOOTING LESS 30% OPP. SHOOTING 30-39%	2-0
	3-0
OPP. SHOOTING 40-49%	0-0
OPP. SHOOTING 50+%	0-0
MORE MADE 3-PT THAN OPP.	3-0
FEWER MADE 3-PT THAN OPP.	1-0
SAME 3-PT MAKES AS OPP.	1-0
MAKING FEWER THAN FIVE 3-PT FG	0-0
MAKING BETWEEN 5-9 3-PT FG	5-0
MAKING 10+ 3-PT FG	0-0
ALLOWING FEWER THAN 5 3-PT FG	4-0
ALLOWING BETWEEN 5-9 3-PT FG	1-0
ALLOWING 10+ 3-PT FG	0-0
MAKING MORE FREE THROWS	4-0
MAKING FEWER FREE THROWS	0-0
MAKING SAME FREE THROWS	1-0
MAKING FEWER THEN 10 FREE THROWS	1-0
MAKING 10-19 FREE THROWS	3-0
MAKINGS 20+ FREE THROWS	1-0

OPP. MAKES 0-10 FREE THROWS	3-0
OPP. MAKES 10-19 FREE THROWS	2-0
OPP. MAKES 20+ FREE THROWS	0-0
OUTREBOUNDING OPP.	4-0
OUTREBOUNDED BY OPP.	1-0
SAME TOTAL OF REBOUNDS	0-0
FEWER THAN 10 ASSISTS	1-0
10-19 ASSISTS	3-0
20+ ASSISTS	1-0
NO BLOCKS	0-0
1-4 BLOCKS	2-0
5+ BLOCKS	3-0
COMMITTING FEWER TURNOVERS	5-0
COMMITTING MORE TURNOVERS	0-0
COMMITTING SAME TURNOVERS	0-0
FORCING FEWER THAN 10 TURNOVERS	0-0
FORCING 10-19 TURNOVERS	0-0
FORCING 20+ TURNOVERS	<u>5-0</u>
IN DAY GAMES	2-0
IN NIGHT GAMES	3-0
ON SUNDAY	1-0
ON MONDAY	1-0
ON TUESDAY	0-0
ON WEDNESDAY	1-0
ON THURSDAY	1-0
ON FRIDAY	1-0
ON SATURDAY	0-0
IN NOVEMBER	5-0
IN DECEMBER	0-0
IN JANUARY	0-0
IN FEBRUARY	0-0
IN MARCH	0-0
VS. SEC	0-0
VS. SEC AT MEMORIAL GYM	0-0
VS. SEC ON THE ROAD	0-0
VS. RANKED OPPONENTS	0-0
WINNING THE OPENING TIP	4-0
LOSING THE OPENING TIP	1-0
WEARING WHITE	2-0
WEARING VANDY SCRIPT WHITE	1-0
WEARING GOLD	1-0
WEARING BLACK	1-0
WEARING GRAY	0-0
WEARING PLAY4KAY JERSEY	0-0



#### **2024-25 GAME LEADERS**

OPPONENT	DATE	SCORE	W/L	POINTS	REBOUNDS	ASSI	STS	STEALS	BLOCKS	
Lipscomb	11-04-24	102-50	W	Pierre (25)	Pierre (14)	Blake	es (5)	Greene (6)	Mitchell (1)	
Austin Peay	11-08-24	93-37	W	Blakes/Moore (16)	Pierre (10)	Greene/N	loore (3)	Blakes (3)	Kapinus/Makurat/N	waba (2)
at South Florida	11-14-24	62-49	W	Pierre (17)	Pierre (10)	Olive	r (3) Bl	akes/Oliver (2)		
Butler	11-17-24	81-52	W	Blakes (29)	Pierre (8)	Olive	er (6)	Pierre (4)	Kapinus/Nwaba	(1)
Hampton	11-20-24	94-45	W	Blakes (22)	Pierre (12)	Blake	es (8) Bl	akes/Pierre (3)	Nwaba (3)	
Samford	11-22-24									
vs. Arizona	11-26-24									
vs. Cal/Mich. State	11-27-24									
Appalachian State	12-01-24									
at Miami (Fla.)	12-04-24									
Evansville	12-14-24									
at Dayton	12-19-24									
West Georgia	12-21-24									
Alabama A&M	12-29-24									
Georgia	01-02-25									
Kentucky	01-05-25									
at Ole Miss	01-09-25									
at LSU	01-13-25									
Tennessee	01-19-25									
Arkansas	01-23-25									
at Alabama	01-26-25									
at Florida	01-30-25									
Ole Miss	02-02-25									
at Texas	02-06-25									
Mississippi State	02-13-25									
at Auburn	02-16-25									
at Oklahoma	02-20-25									
South Carolina	02-23-25									
Texas A&M	02-27-25									
at Missouri	03-02-25									
POINTS			REBOU	NDS	ASSISTS		STEALS		BLOCKS	
Mikayla Blakes	3 (3-	0)	Khamil Pi	_	Mikayla Blakes	2 (2-0)	Mikayla Blakes	3 (3-0)	Jane Nwaba	3 (3-0)
Khamil Pierre	2 (2-		MianilFi	J (3-0)	Jordyn Oliver	2 (2-0)	Khamil Pierre	2 (2-0)	Lelilani Kapinus	2 (2-0
Iyana Moore	1 (1-				Madison Greene	1 (1-0)	Madison Greene	1 (1-0)	Aiyana Mitchell	1 (1-0)
iyana Moore	T (T-	<b>0</b> ,			lyana Moore	1 (1-0)	Jordyn Oliver	1 (1-0)	Aga Makurat	1 (1-0)

#### **2024-25 GAME HIGHS & LOWS**

#### **HIGHS**

Points	102	vs. Lipscomb (11/4/24)
FG Made	43	vs. Lipscomb (11/4/24)
FG Attempts	81	vs. Lipscomb (11/4/24)
3-Pt FG Made	8	vs. Butler (11/17/24)
		vs. Hampton (11/20/24)
3-PT FG Attempts	28	at South Florida (11/14/24)
FT Made	23	vs. Austin Peay (11/8/24)
FT Attempts	30	vs. Austin Peay (11/8/24)
Rebounds	55	vs. Austin Peay (11/8/24)
Assists	22	vs. Hampton (11/20/24)
Steals	17	vs. Butler (11/17/24)
Blocks	8	vs. Austin Peay (11/8/24)
Turnovers	21	vs. Butler (11/17/24)
Fouls	17	vs. Lipscomb (11/4/24)

#### **LOWS**

Points	62	at South Florida (11/14/24)
FG Made	26	at South Florida (11/14/24)
FG Attempts	57	vs. Butler (11/17/24)
3-Pt FG Made	5	vs. Lipscomb (11/4/24)
3-PT FG Attempts	17	vs. Lipscomb (11/4/24)
		vs. Austin Peay (11/8/24)
FT Made	3	at South Florida (11/14/24)
FT Attempts	8	at South Florida (11/14/24)
Rebounds	33	vs. Butler (11/17/24)
Assists	6	at South Florida (11/14/24)
Steals	8	at South Florida (11/14/24)
Blocks	0	at South Florida (11/14/24)
Turnovers	11	vs. Hampton (11/20/24)
Fouls	11	at South Florida (11/14/24)
		vs. Hampton (11/20/24)

GAME 6 • vs. SAMFORD



#### **VANDERBILT STATS**

#### **BENCH PRODUCTION**

<u>Game</u>	VU-OPP	Diff.	Top Bench Scorer
Lipscomb	31-25	+6	Madison Greene, 14
Austin Peay	35-12	+23	Madison Greene, 13
at South Fla.	6-32	-26	Makurat/Mitchell/Moore, 2
Butler	17-18	-1	Aiyana Mitchell, 6
Hampton	33-18	+15	Madison Greene. 11

SPECIAL	<b>FY STAT</b>	5	2nd	
Game	Paint	Off TO	Chance	Fastbreak
Lipscomb	70-22	22-8	23-8	27-3
Austin Peay	42-20	33-10	20-4	24-1
at South Fla.	28-24	19-12	12-7	3-4
Butler	30-20	41-13	10-7	14-7
Hampton	46-28	36-12	19-4	13-6
Total	216-114	151-55	84-30	81-21
AVG.	43.2-22.8	30.2-11.0	16.8-6.0	16.2-4.2



#### **2024-25 GAME COMPARISON**

Opponent	1st	2nd	3rd	4th	Final	Mar	Total FG	FG Pct	3-Pointers	3FG Pct	Free Throws	FT Pct	Rebs	Mar	Ast	TOver	Block	Steal	Fouls
Lipscomb	<b>31</b> -15	22-10	28-14	<b>21</b> -11	<b>102</b> -50	+52	43-81/17-61	.531/.279	<i>5-17</i> /6-35	.294/ <b>.171</b>	11-14/10-17	.786/.588	54/32	+22	17/6	12/23	1/2	15/2	15/17
Austin Peay	24-16	<b>28</b> -10	26- <b>4</b>	15-7	93- <b>37</b>	+56	32-71/ <b>15</b> -52	.451/.288	6- <b>17/3</b> -14	.353/.214	23-30/4-14	.767/.286	<b>55</b> /28	+27	15/6	12/25	8/2	10/6	27/15
at South Florida	<b>19</b> -17	<b>15</b> -9	20-11	8-12	<b>62</b> -49	+13	<b>26</b> -68/ <b>21</b> -57	<b>.382</b> /.368	7- <b>28</b> /4-18	<b>.250</b> /.222	3-8/3-3	.375/1.000	37/43	-6	6/13	12/23	0/8	8/5	11/14
Butler	17-8	20- <b>12</b>	22- <b>16</b>	22-16	81- <b>52</b>	+19	29-57/18-47	.509/ <b>.383</b>	8-18/8-18	.444/.444	15-19/8-11	.789/.727	33/25	+8	18/12	21/30	2/0	17/12	16/16
Hampton	23- <b>21</b>	28-7	25-4	18-13	94-45	+49	38-70/18-49	.543/.367	8-25/ <b>3-12</b>	.320/.250	10-12/6-8	.833/.750	40/24	+16	<b>22</b> /9	11/24	6/1	11/7	<b>11</b> /15
Samford																			
vs. Arizona																			
vs. Cal/Michigan	St.																		
Appalachian Stat	e																		
at Miami																			
Evansville																			
at Dayton																			
West Georgia																			
Alabama A&M																			
Georgia																			
Kentucky																			
at Ole Miss																			
at LSU																			
Tennessee																			
Arkansas																			
at Alabama																			
at Florida																			
Ole Miss																			
at Texas																			
Mississippi State																			
at Auburn																			
at Oklahoma																			
South Carolina																			
Texas A&M																			
at Missouri																			
SEASON TOTAL	114-77	113-48	121-49	84-59	432-233	+199	168-347/89-266	.484/.335	34-105/24-97	.324/.247	62-83/31-53	.747/.585	219/152	+67	78/46	68/125	17/13	61/36	70/87
SEASON AVG	22.8-15.4	22.6-9.6	24.2-9.8		86.4-46.6		33.6-69.4/17.8-53.2	-	6.8-21.0/4.8-19.4	-	12.4-16.6/6.2-10.6	-		-		13.6/25.0	-	-	.,
							,		, =+		, =		,		,	,	.,		

SEASON HIGH | SEASON LOW

#### **2024-25 GAME-BY-GAME STATS**

				Total		3-Pointe	3-Pointers		Free throws		Rebounds									
Opponent	Date	Score		FG-FGA	PCT	3FG-3FGA	PCT	FT-FTA	PCT	OFF	DEF	TOT	AVG	PF	Α	то	BLK	STL	PTS	AVG
Lipscomb	11/04/2024	102-50	W	43-81	.531	5-17	.294	11-14	.786	22	32	54	54.0	17	17	12	1	15	102	102.0
Austin Peay	11/08/2024	93-37	W	32-71	.451	6-17	.353	23-30	.767	21	34	55	54.5	15	15	12	8	10	93	97.5
at South Fla.	11/14/2024	62-49	W	26-68	.382	7-28	.250	3-8	.375	12	25	37	48.7	11	6	12	0	8	62	85.7
Butler	11/17/2024	81-52	W	29-57	.509	8-18	.444	15-19	.789	13	20	33	44.8	16	18	21	2	17	81	84.5
Hampton	11/20/2024	94-45	W	38-70	.543	8-25	.320	10-12	.833	15	25	40	43.8	11	22	11	6	11	94	86.4
Total		432		168-347	.484	34-105	.324	62-83	.747	83	136	219	43.8	70	78	68	17	61	432	86.4
Opponents		233		89-266	.335	24-97	.247	31-53	.585	49	103	152	30.4	87	46	125	13	36	233	46.6

#### **Vanderbilt Averages**

		<b>J</b>								
Games Played	Points/ game	FG Pct	3FG Pct	FT Pct	Rebounds/ game	Assists/ game	Turnovers/ game	Assist/Turnover ratio	Steals/ game	Blocks/ game
5	86.4	48.4	32.4	74.7	43.8	15.6	13.6	1.1	12.2	3.4





#### THE SHEA RALPH FILE

#### Head Coach Vanderbilt (2021-Current)

- 56-48 overall record in four seasons at Vanderbilt
- Guided Vanderbilt to its first NCAA Tournament bid since the 2014 NCAA Tournament in 2023-24 and posted the Dores' first NCAA Tournament victory since 2013
- Posted the largest win improvement from one season to next in school history during the 2023-24 season, as Vandy's 23 victories marked an 11-win improvement from 2022-23
- Led Vanderbilt to its first postseason bid since the 2013-14 campaign with an appearance in the 2022 WNIT in her debut season in 2021-22
- Guided Vandy to a school record six SEC road wins in '23-'24
- Five players have earned All-SEC honors under Ralph

#### Assistant Coach UConn (2008-2021)

- 462-22 in 13 seasons as an assistant coach at UConn

- Won Six NCAA National Championships
- 12 Final Four Appearances
- 16 Conference Titles

- Coached 21 WNBA Draft Picks, 9 top-5 picks, three No. 1 picks

#### Assistant Coach Pittsburgh (2003-2008)

- 86-66 in five seasons as an assistant coach at Pittsburgh

- 2008 Sweet 16 Appearance

- Two NCAA Tournament Appearances (2007 & 08)

- 2006 WNIT Final Four

#### Player UConn (1996-2001)

- Drafted by Utah Starzz in 2001 WNBA Draft

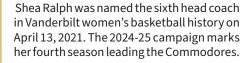
- Scored 1,678 career points, Ranks 8th in UConn history
- Won 2000 NCAA National Championship
- 2000 NCAA Women's Final Four MVP

- 2000 Big East Player of the Year

- 2000 All-American
- 2000 Sports Illustrated Women's College Player of the Year
- Honda Award Winner

## SHEA RALPH

HEAD COACH FOURTH SEASON UConn - '01



Ralph orchestrated one of the biggest turnarounds in program history during the 2023-24 season, as the Commodores went from being projected last in the SEC preseason polls to earning the program's first bid into the NCAA Tournament in 10 seasons.

Vanderbilt went 23-10 in Year 3 under Ralph's direction, as the Commodores made their first appearance in the NCAA Tournament since the 2013-14 campaign. The 23 wins marked an 11-win improvement from a season ago, which is the second-largest win improvement from one season to the next in program history.

The Commodores went out and proved the preseason prognosticators wrong in 2023-24, as Vandy finished sixth in the SEC after being picked 13th in the Preseason SEC Coaches Poll and 14th in the Preseason SEC Media Poll. The Dores went 9-7 in SEC play and won a program-record six road SEC games. The nine SEC wins were the most for Vanderbilt since the 2012-13 campaign. The Commodores earned the No. 6 seed in the 2024 SEC Women's Basketball Tournament, which was the program's highest seed at the SEC Tournament since 2011.

Vanderbilt's at-large bid into the 2024 NCAA





Tournament marked the second time in her three seasons that Ralph has led the Commodores to the postseason.

A total of three Commodores earned All-SEC honors in Year 3 under Ralph. Iyana Moore made her first appearance on the All-SEC second team, while Jordyn Cambridge was named to the All-SEC defensive team for a school-record third time. Khamil Pierre was named to the All-SEC freshman team, making her the third Commodore to earn a spot on the team under Ralph, joining Moore and Sacha Washington. Pierre also was named SEC Freshman of the Week a program record five times during the season.

Vanderbilt's hard-nosed and gritty approach helped the Commodores become one of the elite defensive teams in the SEC, as Vandy ranked third in steals per game at 10.2 steals. The Dores' 315 steals during the 2023-24 campaign are the third-most in a season in program history.

Vanderbilt was hit hard with a plethora of preseason injuries to begin the 2022-23 campaign. Coach Ralph was able to rally the Commodores and record a second-straight double-digit win season, marking the first time in six years that Vandy has posted back-to-back double-digit win campaigns.

During the 2022-23 campaign, Ralph guided Vanderbilt to a winning record inside Memorial Gymnasium for the 38th time in the last 40 seasons. The Commodores won nine games at Memorial Gym, which included victories over Texas A&M, Arkansas, and Kentucky.

Ralph was key in the development of Ciaja Harbison, who transferred into the program for her graduate season and become one of the most prolific scorers in the SEC. Harbison earned second team All-SEC honors after averaging 19.6 points per game and shot 40.6% from the field. The only player in the SEC to score 40 points in a game this season, Harbison had three outings with 30-plus points among the 23 times she has scored in double figures while recording the



highest scoring average of her collegiate career. Harbison has led the Commodores in scoring 16 times, assists on 20 occasions and steals in 15 games. Harbison tied a school record with 41 points and added five steals in a January win over Texas A&M

In her inaugural season, Ralph led Vanderbilt to its first postseason appearance since 2014. The Commodores reached the third round of the Women's National Invitation Tournament, their longest postseason run since 2013. Vanderbilt also recorded its first SEC Tournament victory in six years when it defeated Texas A&M 85-69 on March 2, 2022.



In all, Ralph accrued the third-most wins of any women's basketball coach in a debut season. That included a 63-59 victory against No. 15 Florida in Memorial Gymnasium on Feb. 24, 2022, the program's first win against a ranked opponent since 2020.

Ralph wasted no time helping individual student-athletes realize their full potential. Jordyn Cambridge, Iyana Moore and Sacha Washington earned All-SEC accolades during the 2021-22 campaign. Cambridge recorded the program's first postseason triple-double during the SEC Tournament, while she and Moore contributed to a program-record 17 3-pointers against Alabama State on Dec. 28, 2021.

A seven-time national champion as a student-athlete or coach, Ralph arrived at Vanderbilt after spending the previous 13 seasons as an assistant coach alongside Geno Auriemma at the University of Connecticut. While serving as a coach at her alma mater, Ralph helped guide the Huskies to 12 Final Four appearances and six national championships, including a record four consecutive titles from 2013-16.

Ralph was an instrumental figure in recruiting and player development with the Huskies. She mentored standouts like Paige Bueckers, who in 2020-21 became the first freshman to sweep the major national player-of-the-year awards:

#### RALPH'S CAREER RECORD

SEASON         TEAM         OVERALL         CONF.         CONF. FINISH         POSTSEASON           1996-97         UConn (Player)         33-1         18-0         1st         Elite Eight           1997-98         UConn (Player)         29-5         17-1         1st         Seet 16           1998-99         UConn (Player)         36-1         18-0         T-1st         NCAA Champions           2000-01         UConn (Player)         32-3         17-1         1st         Final Four           2003-04         Pittsburgh (AC)         6-20         2-14         13th            2004-05         Pittsburgh (AC)         13-15         5-11         10th            2005-06         Pittsburgh (AC)         22-11         9-7         T-6th         WNIT Final Four           2007-08         Pittsburgh (AC)         24-9         10-6         T-5th         NCAA Champions           2009-10         UConn (AC)         39-0         16-0         1st         NCAA Champions           2010-11         UConn (AC)         39-0         16-0         1st         NCAA Champions           2011-12         UConn (AC)         36-2         16-0         1st         Final Four		I I O CAILLI	<u> </u>	\ <u>\</u>		
1997-98         UConn (Player)         34-3         17-1         1st         Elite Eight           1998-99         UConn (Player)         36-1         18-0         T-1st         NCAA Champions           2000-01         UConn (Player)         32-3         17-1         1st         Final Four           2003-04         Pittsburgh (AC)         6-20         2-14         13th            2004-05         Pittsburgh (AC)         13-15         5-11         10th            2005-06         Pittsburgh (AC)         22-11         9-7         T-6th         WNIT Final Four           2006-07         Pittsburgh (AC)         24-9         10-6         T-5th         NCAA 2nd Rd           2007-08         Pittsburgh (AC)         24-9         10-6         T-5th         NCAA Champions           2008-09         UConn (AC)         39-0         16-0         1st         NCAA Champions           2009-10         UConn (AC)         39-0         16-0         1st         NCAA Champions           2010-11         UConn (AC)         36-2         16-0         1st         NCAA Champions           2011-12         UConn (AC)         35-4         14-2         2nd         NCAA Champions	SEASON	TEAM	OVERALL	CONF.	CONF. FINISH	POSTSEASON
1998-99         UConn (Player)         36-1         18-0         T-1st         NCAA Champions           2000-01         UConn (Player)         32-3         17-1         1st         Final Four           2003-04         Pittsburgh (AC)         6-20         2-14         13th            2004-05         Pittsburgh (AC)         13-15         5-11         10th            2005-06         Pittsburgh (AC)         22-11         9-7         T-6th         WNIT Final Four           2006-07         Pittsburgh (AC)         24-9         10-6         T-5th         NCAA 2nd Rd           2007-08         Pittsburgh (AC)         24-9         10-6         T-5th         NCAA Champions           2008-09         UConn (AC)         39-0         16-0         1st         NCAA Champions           2009-10         UConn (AC)         39-0         16-0         1st         NCAA Champions           2010-11         UConn (AC)         36-2         16-0         1st         Final Four           2011-12         UConn (AC)         35-4         14-2         2nd         NCAA Champions           2013-14         UConn (AC)         38-1         18-0         1st         NCAA Champions <t< td=""><td>1996-97</td><td>UConn (Player)</td><td>33-1</td><td>18-0</td><td>1st</td><td>Elite Eight</td></t<>	1996-97	UConn (Player)	33-1	18-0	1st	Elite Eight
1999-00         UConn (Player)         36-1         18-0         T-1st         NCAA Champions           2000-01         UConn (Player)         32-3         17-1         1st         Final Four           2003-04         Pittsburgh (AC)         6-20         2-14         13th            2004-05         Pittsburgh (AC)         13-15         5-11         10th            2005-06         Pittsburgh (AC)         22-11         9-7         T-6th         WNIT Final Four           2006-07         Pittsburgh (AC)         24-9         10-6         T-5th         NCAA 2nd Rd           2007-08         Pittsburgh (AC)         24-11         10-6         T-5th         Sweet 16           2008-09         UConn (AC)         39-0         16-0         1st         NCAA Champions           2009-10         UConn (AC)         39-0         16-0         1st         NCAA Champions           2010-11         UConn (AC)         36-2         16-0         1st         Final Four           2011-12         UConn (AC)         35-4         14-2         2nd         NCAA Champions           2013-13         UConn (AC)         35-4         14-2         2nd         NCAA Champions	1997-98	UConn (Player)	34-3	17-1	1st	Elite Eight
2000-01         UConn (Player)         32-3         17-1         1st         Final Four           2003-04         Pittsburgh (AC)         6-20         2-14         13th            2004-05         Pittsburgh (AC)         13-15         5-11         10th            2005-06         Pittsburgh (AC)         22-11         9-7         T-6th         WNIT Final Four           2006-07         Pittsburgh (AC)         24-9         10-6         T-5th         NCAA 2nd Rd           2007-08         Pittsburgh (AC)         24-11         10-6         T-5th         Sweet 16           2008-09         UConn (AC)         39-0         16-0         1st         NCAA Champions           2009-10         UConn (AC)         39-0         16-0         1st         NCAA Champions           2010-11         UConn (AC)         36-2         16-0         1st         Final Four           2011-12         UConn (AC)         35-4         14-2         2nd         NCAA Champions           2012-13         UConn (AC)         35-4         14-2         2nd         NCAA Champions           2013-14         UConn (AC)         38-1         18-0         1st         NCAA Champions	1998-99	UConn (Player)	29-5	17-1	T-1st	Sweet 16
2003-04         Pittsburgh (AC)         6-20         2-14         13th            2004-05         Pittsburgh (AC)         13-15         5-11         10th            2005-06         Pittsburgh (AC)         22-11         9-7         T-6th         WNIT Final Four           2006-07         Pittsburgh (AC)         24-9         10-6         T-5th         NCAA 2nd Rd           2007-08         Pittsburgh (AC)         24-11         10-6         T-5th         Sweet 16           2008-09         UConn (AC)         39-0         16-0         1st         NCAA Champions           2009-10         UConn (AC)         39-0         16-0         1st         NCAA Champions           2010-11         UConn (AC)         36-2         16-0         1st         Final Four           2011-12         UConn (AC)         33-5         13-3         T-2nd         Final Four           2012-13         UConn (AC)         35-4         14-2         2nd         NCAA Champions           2013-14         UConn (AC)         38-1         18-0         1st         NCAA Champions           2014-15         UConn (AC)         38-1         18-0         1st         NCAA Champions <t< td=""><td>1999-00</td><td>UConn (Player)</td><td>36-1</td><td>18-0</td><td>T-1st</td><td>NCAA Champions</td></t<>	1999-00	UConn (Player)	36-1	18-0	T-1st	NCAA Champions
2004-05         Pittsburgh (AC)         13-15         5-11         10th            2005-06         Pittsburgh (AC)         22-11         9-7         T-6th         WNIT Final Four           2006-07         Pittsburgh (AC)         24-9         10-6         T-5th         NCAA 2nd Rd           2007-08         Pittsburgh (AC)         24-11         10-6         T-5th         Sweet 16           2008-09         UConn (AC)         39-0         16-0         1st         NCAA Champions           2009-10         UConn (AC)         36-2         16-0         1st         NCAA Champions           2010-11         UConn (AC)         36-2         16-0         1st         Final Four           2011-12         UConn (AC)         33-5         13-3         T-2nd         Final Four           2012-13         UConn (AC)         35-4         14-2         2nd         NCAA Champions           2013-14         UConn (AC)         35-4         14-2         2nd         NCAA Champions           2014-15         UConn (AC)         38-1         18-0         1st         NCAA Champions           2015-16         UConn (AC)         38-0         18-0         1st         NCAA Champions	2000-01	UConn (Player)	32-3	17-1	1st	Final Four
2005-06         Pittsburgh (AC)         22-11         9-7         T-6th         WNIT Final Four           2006-07         Pittsburgh (AC)         24-9         10-6         T-5th         NCAA 2nd Rd           2007-08         Pittsburgh (AC)         24-11         10-6         T-5th         Sweet 16           2008-09         UConn (AC)         39-0         16-0         1st         NCAA Champions           2009-10         UConn (AC)         36-2         16-0         1st         Final Four           2010-11         UConn (AC)         36-2         16-0         1st         Final Four           2011-12         UConn (AC)         33-5         13-3         T-2nd         Final Four           2012-13         UConn (AC)         35-4         14-2         2nd         NCAA Champions           2013-14         UConn (AC)         35-4         14-2         2nd         NCAA Champions           2014-15         UConn (AC)         38-1         18-0         1st         NCAA Champions           2015-16         UConn (AC)         38-0         18-0         1st         NCAA Champions           2016-17         UConn (AC)         36-1         16-0         1st         Final Four	2003-04	Pittsburgh (AC)	6-20	2-14	13th	
2006-07         Pittsburgh (AC)         24-9         10-6         T-5th         NCAA 2nd Rd           2007-08         Pittsburgh (AC)         24-11         10-6         T-5th         Sweet 16           2008-09         UConn (AC)         39-0         16-0         1st         NCAA Champions           2009-10         UConn (AC)         39-0         16-0         1st         NCAA Champions           2010-11         UConn (AC)         36-2         16-0         1st         Final Four           2011-12         UConn (AC)         33-5         13-3         T-2nd         Final Four           2012-13         UConn (AC)         35-4         14-2         2nd         NCAA Champions           2013-14         UConn (AC)         35-4         14-2         2nd         NCAA Champions           2014-15         UConn (AC)         38-1         18-0         1st         NCAA Champions           2015-16         UConn (AC)         38-0         18-0         1st         NCAA Champions           2016-17         UConn (AC)         36-1         16-0         1st         Final Four           2017-18         UConn (AC)         35-3         16-0         1st         Final Four           201	2004-05	Pittsburgh (AC)	13-15	5-11	10th	
2007-08         Pittsburgh (AC)         24-11         10-6         T-5th         Sweet 16           2008-09         UConn (AC)         39-0         16-0         1st         NCAA Champions           2009-10         UConn (AC)         39-0         16-0         1st         NCAA Champions           2010-11         UConn (AC)         36-2         16-0         1st         Final Four           2011-12         UConn (AC)         33-5         13-3         T-2nd         Final Four           2012-13         UConn (AC)         35-4         14-2         2nd         NCAA Champions           2013-14         UConn (AC)         40-0         18-0         1st         NCAA Champions           2014-15         UConn (AC)         38-1         18-0         1st         NCAA Champions           2015-16         UConn (AC)         38-0         18-0         1st         NCAA Champions           2016-17         UConn (AC)         36-1         16-0         1st         Final Four           2017-18         UConn (AC)         36-1         16-0         1st         Final Four           2018-19         UConn (AC)         29-3         16-0         1st         Tournament Canceled           20	2005-06	Pittsburgh (AC)	22-11	9-7	T-6th	WNIT Final Four
2008-09         UConn (AC)         39-0         16-0         1st         NCAA Champions           2009-10         UConn (AC)         39-0         16-0         1st         NCAA Champions           2010-11         UConn (AC)         36-2         16-0         1st         Final Four           2011-12         UConn (AC)         33-5         13-3         T-2nd         Final Four           2012-13         UConn (AC)         35-4         14-2         2nd         NCAA Champions           2013-14         UConn (AC)         40-0         18-0         1st         NCAA Champions           2014-15         UConn (AC)         38-1         18-0         1st         NCAA Champions           2015-16         UConn (AC)         38-0         18-0         1st         NCAA Champions           2016-17         UConn (AC)         36-1         16-0         1st         Final Four           2017-18         UConn (AC)         36-1         16-0         1st         Final Four           2018-19         UConn (AC)         35-3         16-0         1st         Tournament Canceled           2020-21         UConn (AC)         29-3         16-0         1st         Final Four           2021-22<	2006-07	Pittsburgh (AC)	24-9	10-6	T-5th	NCAA 2nd Rd
2009-10         UConn (AC)         39-0         16-0         1st         NCAA Champions           2010-11         UConn (AC)         36-2         16-0         1st         Final Four           2011-12         UConn (AC)         33-5         13-3         T-2nd         Final Four           2012-13         UConn (AC)         35-4         14-2         2nd         NCAA Champions           2013-14         UConn (AC)         40-0         18-0         1st         NCAA Champions           2014-15         UConn (AC)         38-1         18-0         1st         NCAA Champions           2015-16         UConn (AC)         38-0         18-0         1st         NCAA Champions           2016-17         UConn (AC)         36-1         16-0         1st         Final Four           2017-18         UConn (AC)         36-1         16-0         1st         Final Four           2018-19         UConn (AC)         35-3         16-0         1st         Final Four           2019-20         UConn (AC)         29-3         16-0         1st         Tournament Canceled           2020-21         UConn (AC)         28-2         18-0         1st         Final Four           2021-22	2007-08	Pittsburgh (AC)	24-11	10-6	T-5th	Sweet 16
2010-11         UConn (AC)         36-2         16-0         1st         Final Four           2011-12         UConn (AC)         33-5         13-3         T-2nd         Final Four           2012-13         UConn (AC)         35-4         14-2         2nd         NCAA Champions           2013-14         UConn (AC)         40-0         18-0         1st         NCAA Champions           2014-15         UConn (AC)         38-1         18-0         1st         NCAA Champions           2015-16         UConn (AC)         38-0         18-0         1st         NCAA Champions           2016-17         UConn (AC)         36-1         16-0         1st         Final Four           2017-18         UConn (AC)         36-1         16-0         1st         Final Four           2018-19         UConn (AC)         35-3         16-0         1st         Tournament Canceled           2020-21         UConn (AC)         29-3         16-0         1st         Final Four           2021-22         Vanderbilt (HC)         16-19         4-12         T-12th         WNIT Sweet 16           2022-23         Vanderbilt (HC)         12-19         3-13         12th            2023-	2008-09	UConn (AC)	39-0	16-0	1st	NCAA Champions
2011-12         UConn (AC)         33-5         13-3         T-2nd         Final Four           2012-13         UConn (AC)         35-4         14-2         2nd         NCAA Champions           2013-14         UConn (AC)         40-0         18-0         1st         NCAA Champions           2014-15         UConn (AC)         38-1         18-0         1st         NCAA Champions           2015-16         UConn (AC)         38-0         18-0         1st         NCAA Champions           2016-17         UConn (AC)         36-1         16-0         1st         Final Four           2017-18         UConn (AC)         36-1         16-0         1st         Final Four           2018-19         UConn (AC)         35-3         16-0         1st         Final Four           2019-20         UConn (AC)         29-3         16-0         1st         Tournament Canceled           2020-21         UConn (AC)         28-2         18-0         1st         Final Four           2021-22         Vanderbilt (HC)         16-19         4-12         T-12th         WNIT Sweet 16           2022-23         Vanderbilt (HC)         12-19         3-13         12th            2023-	2009-10	UConn (AC)	39-0	16-0	1st	NCAA Champions
2012-13         UConn (AC)         35-4         14-2         2nd         NCAA Champions           2013-14         UConn (AC)         40-0         18-0         1st         NCAA Champions           2014-15         UConn (AC)         38-1         18-0         1st         NCAA Champions           2015-16         UConn (AC)         38-0         18-0         1st         NCAA Champions           2016-17         UConn (AC)         36-1         16-0         1st         Final Four           2017-18         UConn (AC)         36-1         16-0         1st         Final Four           2018-19         UConn (AC)         35-3         16-0         1st         Final Four           2019-20         UConn (AC)         29-3         16-0         1st         Tournament Canceled           2020-21         UConn (AC)         28-2         18-0         1st         Final Four           2021-22         Vanderbilt (HC)         16-19         4-12         T-12th         WNIT Sweet 16           2022-23         Vanderbilt (HC)         12-19         3-13         12th            2023-24         Vanderbilt (HC)         23-10         9-7         6th         NCAA 1st Rd	2010-11	UConn (AC)	36-2	16-0	1st	Final Four
2013-14         UConn (AC)         40-0         18-0         1st         NCAA Champions           2014-15         UConn (AC)         38-1         18-0         1st         NCAA Champions           2015-16         UConn (AC)         38-0         18-0         1st         NCAA Champions           2016-17         UConn (AC)         36-1         16-0         1st         Final Four           2017-18         UConn (AC)         36-1         16-0         1st         Final Four           2018-19         UConn (AC)         35-3         16-0         1st         Final Four           2019-20         UConn (AC)         29-3         16-0         1st         Tournament Canceled           2020-21         UConn (AC)         28-2         18-0         1st         Final Four           2021-22         Vanderbilt (HC)         16-19         4-12         T-12th         WNIT Sweet 16           2022-23         Vanderbilt (HC)         12-19         3-13         12th            2023-24         Vanderbilt (HC)         23-10         9-7         6th         NCAA 1st Rd	2011-12	UConn (AC)	33-5	13-3	T-2nd	Final Four
2014-15         UConn (AC)         38-1         18-0         1st         NCAA Champions           2015-16         UConn (AC)         38-0         18-0         1st         NCAA Champions           2016-17         UConn (AC)         36-1         16-0         1st         Final Four           2017-18         UConn (AC)         36-1         16-0         1st         Final Four           2018-19         UConn (AC)         35-3         16-0         1st         Final Four           2019-20         UConn (AC)         29-3         16-0         1st         Tournament Canceled           2020-21         UConn (AC)         28-2         18-0         1st         Final Four           2021-22         Vanderbilt (HC)         16-19         4-12         T-12th         WNIT Sweet 16           2022-23         Vanderbilt (HC)         12-19         3-13         12th            2023-24         Vanderbilt (HC)         23-10         9-7         6th         NCAA 1st Rd	2012-13	UConn (AC)	35-4	14-2	2nd	NCAA Champions
2015-16         UConn (AC)         38-0         18-0         1st         NCAA Champions           2016-17         UConn (AC)         36-1         16-0         1st         Final Four           2017-18         UConn (AC)         36-1         16-0         1st         Final Four           2018-19         UConn (AC)         35-3         16-0         1st         Final Four           2019-20         UConn (AC)         29-3         16-0         1st         Tournament Canceled           2020-21         UConn (AC)         28-2         18-0         1st         Final Four           2021-22         Vanderbilt (HC)         16-19         4-12         T-12th         WNIT Sweet 16           2022-23         Vanderbilt (HC)         12-19         3-13         12th            2023-24         Vanderbilt (HC)         23-10         9-7         6th         NCAA 1st Rd	2013-14	UConn (AC)	40-0	18-0	1st	NCAA Champions
2016-17         UConn (AC)         36-1         16-0         1st         Final Four           2017-18         UConn (AC)         36-1         16-0         1st         Final Four           2018-19         UConn (AC)         35-3         16-0         1st         Final Four           2019-20         UConn (AC)         29-3         16-0         1st         Tournament Canceled           2020-21         UConn (AC)         28-2         18-0         1st         Final Four           2021-22         Vanderbilt (HC)         16-19         4-12         T-12th         WNIT Sweet 16           2022-23         Vanderbilt (HC)         12-19         3-13         12th            2023-24         Vanderbilt (HC)         23-10         9-7         6th         NCAA 1st Rd	2014-15	UConn (AC)	38-1	18-0	1st	NCAA Champions
2017-18         UConn (AC)         36-1         16-0         1st         Final Four           2018-19         UConn (AC)         35-3         16-0         1st         Final Four           2019-20         UConn (AC)         29-3         16-0         1st         Tournament Canceled           2020-21         UConn (AC)         28-2         18-0         1st         Final Four           2021-22         Vanderbilt (HC)         16-19         4-12         T-12th         WNIT Sweet 16           2022-23         Vanderbilt (HC)         12-19         3-13         12th            2023-24         Vanderbilt (HC)         23-10         9-7         6th         NCAA 1st Rd	2015-16	UConn (AC)	38-0	18-0	1st	NCAA Champions
2018-19         UConn (AC)         35-3         16-0         1st         Final Four           2019-20         UConn (AC)         29-3         16-0         1st         Tournament Canceled           2020-21         UConn (AC)         28-2         18-0         1st         Final Four           2021-22         Vanderbilt (HC)         16-19         4-12         T-12th         WNIT Sweet 16           2022-23         Vanderbilt (HC)         12-19         3-13         12th            2023-24         Vanderbilt (HC)         23-10         9-7         6th         NCAA 1st Rd	2016-17	UConn (AC)	36-1	16-0	1st	Final Four
2019-20       UConn (AC)       29-3       16-0       1st       Tournament Canceled         2020-21       UConn (AC)       28-2       18-0       1st       Final Four         2021-22       Vanderbilt (HC)       16-19       4-12       T-12th       WNIT Sweet 16         2022-23       Vanderbilt (HC)       12-19       3-13       12th          2023-24       Vanderbilt (HC)       23-10       9-7       6th       NCAA 1st Rd	2017-18	UConn (AC)	36-1	16-0	1st	Final Four
2020-21       UConn (AC)       28-2       18-0       1st       Final Four         2021-22       Vanderbilt (HC)       16-19       4-12       T-12th       WNIT Sweet 16         2022-23       Vanderbilt (HC)       12-19       3-13       12th          2023-24       Vanderbilt (HC)       23-10       9-7       6th       NCAA 1st Rd	2018-19	UConn (AC)	35-3	16-0	1st	Final Four
2021-22       Vanderbilt (HC)       16-19       4-12       T-12th       WNIT Sweet 16         2022-23       Vanderbilt (HC)       12-19       3-13       12th          2023-24       Vanderbilt (HC)       23-10       9-7       6th       NCAA 1st Rd	2019-20	UConn (AC)	29-3	16-0	1st	Tournament Canceled
2022-23       Vanderbilt (HC)       12-19       3-13       12th          2023-24       Vanderbilt (HC)       23-10       9-7       6th       NCAA 1st Rd	2020-21		28-2	18-0	1st	Final Four
2023-24 Vanderbilt (HC) 23-10 9-7 6th NCAA 1st Rd	2021-22		16-19	4-12	T-12th	WNIT Sweet 16
	2022-23	Vanderbilt (HC)	12-19	3-13	12th	
2024-25 Vanderbilt (HC) 5-0 0-0	2023-24	Vanderbilt (HC)	23-10	9-7	6th	NCAA 1st Rd
	2024-25	Vanderbilt (HC)	5-0	0-0		

AT VANDERBILT: 56-48 (.538) - Three Seasons TOTAL: 771-149 (.838) - 27 Seasons

7- NCAA National Titles ('00, '09, '10, '13, '14, '15, '16)

14 - NCAA Final Fours ('00, '01, '09, '10, '11, '12, '13, '14, '15, '16, '17, '18, '19)

16 - NCAA Elite Eights ('97, '98, '00, '01, '09, '10, '11, '12, '13, '14, '15, '16, '17, '18, '19)

18 - NCAA Sweet 16 Appearances | 16 - Conference Regular Season Championships

the Naismith Trophy, Associated Press Player of the Year, USBWA National Player of the Year, Lieberman Award and Wooden Award.

In all, Ralph worked with 21 WNBA draft picks at UConn, including nine top-five picks and three No. 1 overall selections: Tina Charles, Maya Moore and Breanna Stewart.

Prior to returning to UConn as an assistant, Ralph spent five seasons at the University of Pittsburgh from 2003-08. She was instrumental in a period of unprecedented success, helping the Panthers improve from single-digit victories to at least 22 victories in each of her final three seasons. Pitt also reached the Sweet 16 for the first time in program history in 2008.

As one of the most celebrated student-athletes in women's basketball history, Ralph ranks eighth in UConn's storied record book with 1,678 points. She also ranks among the program's all-time top 10 in career assists (456), steals (252) and field goal percentage (57.9). Ralph graduated from Connecticut in 2001 with a degree in exercise physiology.

In leading UConn to a national championship in 2000, Ralph was named an All-American and Big East Player of the Year. She was selected at the most valuable player in the 2000 NCAA Women's Final Four. She also won the Honda Award, presented to the premier female student-athlete in 12 collegiate sports, and the "Sports Illustrated for Women" Player of the Year.

Ralph was selected by the Utah Starzz in the 2001 WNBA Draft, but was unable to pursue a professional career due to a knee injury.

Ralph and her husband, Tom Garrick, have one daughter, Maysen. Currently a member of the Vanderbilt coaching staff, Garrick served as head coach of the UMass-Lowell women's basketball program from 2018-21 and previously served as a Vanderbilt assistant from 2009-15.





### 1 MIKAYLA BLAKES

@ @mikaylablakesd @mikaylablakes\ @mikaylablakes

G // 5-8 // Fr. // Somerset, N.J. (Rutgers Prep HS)

#### **SEASON HIGHS**

Minutes // 36, Butler (11/17/24)

Points // 29, Butler (11/17/24)
FG Made // 9 (3x), Last: Hampton (11/20/24)
FG Attempts // 18 (2x), Last: Butler (11/17/24)
3-Pt Made // 4, Butler (11/17/24)
3-Pt Attempt // 9, Butler (11/17/24)
FT Made // 7, Butler (11/17/24)
FT Attempt // 8, Butler (11/17/24)
FT Attempt // 8, Butler (11/17/24)
Rebounds // 5, Lipscomb (11/4/24)
Assists // 8, Hampton (11/20/24)
Steals // 3 (3x), Last: Hampton (11/20/24)
Blocks // 1, Austin Peay (11/8/24)

#### **CAREER HIGHS**

Points // 29, Butler (11/17/24)
FG Made // 9 (3x), Last: Hampton (11/20/24)
FG Attempts // 18 (2x), Last: Butler (11/17/24)
3-Pt Made // 4, Butler (11/17/24)
3-Pt Attempt // 9, Butler (11/17/24)
FT Made // 7, Butler (11/17/24)
FT Attempt // 8, Butler (11/17/24)
Rebounds // 5, Lipscomb (11/4/24)
Assists // 8, Hampton (11/20/24)
Steals // 3 (3x), Last: Hampton (11/20/24)
Blocks // 1, Austin Peay (11/8/24)
Minutes // 36, Butler (11/17/24)

- SEC Freshman of the Week Nov. 19
- First Dore to score double-digit points in all 5 games to begin her Vandy career since at least 2009-10
- Her 29 pts vs. Butler ties her for the 5th-most points scored by a Vandy freshman
- Had 23 pts, 5 reb, 5 ast, 2 stl in her first collegiate game vs. Lipscomb
- Ranked No. 8 nationally in the Class of 2024 by HoopGurlz/espnW
- $\hbox{\bf \cdot Highest-ranked prospect to sign with Vanderbilt under Coach Ralph}$

SUPERLATIVES	24-25	CAREER	SUPERLATIVES	24-25	CAREER
10+ POINTS	5	5	3+ STEALS	3	3
15+ POINTS	5	5	2+ BLOCKS		
20+ POINTS	3	3	DOUBLE-DOUBLES		
30+ POINTS			LED VANDY IN PTS	3	3
MADE 3+ 3-PT FG	1	1	LED VANDY IN REB		
	'	'	LED VANDY IN AST	2	2
10+ REBS			LED VANDY IN STL	2	2
3+ ASSISTS	2	2	LED VANDY IN BLK		

#### **GAME-BY-GAME**

DATE	OPPONENT	GS	MIN	FGM/A	FG%	3FG/A	3P%	FTM/A	FG%	OFF	DEF	TOT	AVG	PF	AST	T/O	BLK	STL	PTS	AVG
11.4.24	LIPSCOMB	*	25:31	9-18	.500	2-7	.286	3-3	1.000	2	3	5	5.0	2	5	0	0	2	23	23.0
11.8.24	AUSTIN PEAY	*	15:31	5-8	.625	2-4	.500	4-5	.800	2	1	3	4.0	11	1	2	1	3	16	19.5
11.14.24	AT SOUTH FLORIDA	Α *	31:24	6-14	.429	2-8	.250	2-4	.500	0	2	2	3.3	11	1	5	0	2	16	18.3
11.17.24	BUTLER	*	35:34	9-18	.500	4-9	.444	7-8	.875	1	1	2	3.0	3	2	3	0	3	29	21.0
11.20.24	HAMPTON	*	29:14	9-14	.643	1-5	.200	3-5	.600	1	2	3	3.0	2	8	3	0	3	22	21.2
11.22.24	SAMFORD																			
11.26.24	VS. ARIZONA																			
11.27.24	VS. CAL/MICH. ST.																			
12.4.24	APPALACHIAN ST.																			
12.14.24	EVANSVILLE																			
12.19.24	AT DAYTON																			
12.21.24	WEST GEORGIA																			
12.29.24	ALABAMA A&M																			
1.2.25	GEORGIA																			
1.5.25	KENTUCKY																			
1.9.25	AT OLE MISS																			
1.13.25	AT LSU																			
1.19.25	TENNESSEE																			
1.23.25	ARKANSAS																			
1.26.25	AT ALABAMA																			
1.30.25	AT FLORIDA																			
2.2.25	OLE MISS																			
2.6.25	AT TEXAS																			
2.13.25	MISSISSIPPI STATE	<u> </u>																		
2.16.25	AT AUBURN																			
2.20.25	AT OKLAHOMA																			
2.23.25	SOUTH CAROLINA																			
2.27.25	TEXAS A&M																			
3.2.25	AT MISSOURI																			
TOTAL		5	137:13	38-72	.528	11-33	.333	19-25	.760	6	9	15	3.0	9	17	13	1	13	106	21.2

YEAR	GP	GS	MIN	AVG	FG	FGA	PCT	3FG	3FGA	3PCT	FT	FTA	PCT	OFF	DEF	TOT	AVG	PF	FO	AST	TO	BLK	STL	PTS	AVG
2024-25	5	5	137	27.4	38	72	.528	11	33	.333	19	25	.760	6	9	15	3.0	9	0	17	13	1	13	106	21.2
CAREER	5	5	137	27.4	38	72	.528	11	33	.333	19	25	.760	6	9	15	3.0	9	0	17	13	1	13	106	21.2





### 2 JADA BROWN

@\_jadabrown@brownjadaa@ @jadabrown\_\_

G // 5-8 // Jr. // Bentonville, Ark. (Bentonville HS)

#### **SEASON HIGHS**

Points // 4, Lipscomb (11/4/24)
FG Made // 1, Lipscomb (11/4/24)
FG Attempts // 2, Lipscomb (11/4/24)
3-Pt Made // -3-Pt Attempt // 1, Austin Peay (11/8/24)
FT Made // 2, Lipscomb (11/4/24)
FT Attempt // 2, Lipscomb (11/4/24)
Rebounds // 2 (2x), Hampton (11/20/24)
Assists // 1 (2x), Butler (11/17/24)
Steals // 2, Austin Peay (11/8/24)
Blocks // -Minutes // 13, Lipscomb (11/4/24)

#### **CAREER HIGHS**

Points // 12, vs. NC State (11/24/22)
FG Made // 4, vs. NC State (11/24/22)
FG Attempts // 12, Samford (11/10/22)
3-Pt Made // 4, vs. NC State (11/24/22)
3-Pt Attempt // 8, at LSU (01/01/23)
FT Made // 2 (2x), Last: at Texas A&M (02/15/24)
FT Attempt // 2 (4x), Last: at Texas A&M (02/15/24)
Rebounds // 4 (4x), Last Radford (12/31/23)
Assists // 5, Tarleton State (11/15/22)
Steals // 2 (4x), Last: Austin Peay (11/8/24)
Blocks // 1 (2x), Last: Florida (01/22/23)
Minutes // 42, Lipscomb (12/18/22)

- Scored 4 pts in 13 min. vs. Lipscomb in the 2024-25 season opener
- Played in 54 career games with 22 starts at Vanderbilt
- Scored career-best 12 pts vs. NC State after 4-of-4 from 3-pt range on 11.24.22
- SEC Winter Academic Honor Roll ('24)
- Majoring in Human & Organizational Development

SUPERLATIVES	24-25	CAREER	SUPERLATIVES	24-25	CAREER
10+ POINTS		2	3+ STEALS		
15+ POINTS			2+ BLOCKS		
20+ POINTS			DOUBLE-DOUBLES		
30+ POINTS			LED VANDY IN PTS		
		0	LED VANDY IN REB		
MADE 3+3-PT FG		3	LED VANDY IN AST		1
10+ REBS			LED VANDY IN STL		
3+ ASSISTS		1	LED VANDY IN BLK		
			1		

#### **GAME-BY-GAME**

DATE	OPPONENT	GS	MIN	FGM/A	FG%	3FG/A	3P%	FTM/A	FG%	OFF	DEF	TOT	AVG	PF	AST	T/O	BLK	STL	PTS	AVG
11.4.24	LIPSCOMB		12:44	1-2	.500	0-0	.000	2-2	1.000	1	0	1	1.0	3	0	0	0	0	4	4.0
11.8.24	AUSTIN PEAY		08:06	0-1	.000	0-1	.000	0-0	.000	1	1	2	1.5	2	1	0	0	2	0	2.0
11.14.24	AT SOUTH FLORIDA	Δ	01:49	0-0	.000	0-0	.000	0-0	.000	0	0	0	1.0	0	0	0	0	0	0	1.3
11.17.24	BUTLER		03:55	0-1	.000	0-0	.000	0-0	.000	1	0	1	1.0	0	1	0	0	0	0	1.0
11.20.24	HAMPTON		03:57	0-0	.000	0-0	.000	0-0	.000	1	1	2	1.2	0	0	1	0	0	0	0.8
11.22.24	SAMFORD																			
11.26.24	VS. ARIZONA																			
11.27.24	VS. CAL/MICH. ST.																			
12.4.24	APPALACHIAN ST.																			
12.14.24	EVANSVILLE																			
12.19.24	AT DAYTON																			
12.21.24	WEST GEORGIA																			
12.29.24	ALABAMA A&M																			
1.2.25	GEORGIA																			
1.5.25	KENTUCKY																			
1.9.25	AT OLE MISS																			
1.13.25	AT LSU																			
1.19.25	TENNESSEE																			
1.23.25	ARKANSAS																			
1.26.25	AT ALABAMA																			
1.30.25	AT FLORIDA																			
2.2.25	OLE MISS																			
2.6.25	AT TEXAS																			
2.13.25	MISSISSIPPI STATE	<u> </u>																		
2.16.25	AT AUBURN																			
2.20.25	AT OKLAHOMA																			
2.23.25	SOUTH CAROLINA																			
2.27.25	TEXAS A&M																			
3.2.25	AT MISSOURI																			
TOTAL		0	30:31	1-4	.250	0-1	.000	2-2	1.000	4	2	6	1.2	5	2	1	0	2	4	0.8

YEAR	GP	GS	MIN	AVG	FG	FGA	PCT	3FG	3FGA	3РСТ	FT	FTA	PCT	OFF	DEF	TOT	AVG	PF	FO	AST	TO	BLK	STL	PTS	AVG
2022-23	30	22	637	21.3	44	150	.293	32	105	.305	12	14	.857	13	19	32	1.1	35	0	24	44	1	14	132	4.4
2023-24	18	0	123	6.8	3	19	.158	2	15	.133	4	6	.667	2	9	11	0.6	12	0	7	6	0	2	12	0.7
2024-25	5	0	31	6.1	1	4	.250	0	1	.000	2	2	1.000	4	2	6	1.2	5	0	2	1	0	2	4	0.8
CAREER	54	22	796	14.7	48	174	.276	34	122	.279	18	22	.818	19	30	49	0.9	52	0	33	51	1	18	148	2.7





# 4 MADISON GREENE

@mad1son\_04

Mad1son\_04

G // 5-6 // So. // Columbus, Ohio (Pickerington Central HS)

#### **SEASON HIGHS**

Points // 15, at South Florida (11/14/24)
FG Made // 6, Lipscomb (11/4/24)
FG Attempts // 10 (2x), Last: Austin Peay (11/8/24)
3-Pt Made // 5, at South Florida (11/14/24)
3-Pt Attempt // 8, at South Florida (11/14/24)
FT Made // 6, Austin Peay (11/8/24)
FT Attempt // 6, Austin Peay (11/8/24)
Rebounds // 5, Lipscomb (11/4/24)
Assists // 4, Lipscomb (11/4/24)
Steals // 6, Lipscomb (11/4/24)
Blocks // 1, Austin Peay (11/8/24)
Minutes // 37, at South Florida (11/14/24)

#### **CAREER HIGHS**

Points // 17, Louisiana Tech (12/03/23)
FG Made // 6 (2x), Last: Lipscomb (11/4/24)
FG Attempts // 13, Louisiana Tech (12/03/23)
3-Pt Made // 5, at South Florida (11/14/24)
3-Pt Attempt // 8, at South Florida (11/14/24)
FT Made // 6, Austin Peay (11/8/24)
FT Attempt // 6, Austin Peay (11/8/24)
Rebounds // 5, Lipscomb (11/4/24)
Assists // 4 (2x), Last: Lipscomb (11/4/24)
Steals // 6, Lipscomb (11/4/24)
Blocks // 1, Austin Peay (11/8/24)
Minutes // 37, at South Florida (11/14/24)

- · Leads the team in points off the bench at 12.7 ppg
- Made her first career start at South Fla. (11/14) and scored a season-high 15 points with a career-best 5 3-pt FG made
- Scored 14 pts and set career-highs in FGM (6), Reb (5), Ast (4), Stl (6), and vs. Lipscomb in the season opener
- Scored a career-high 17 points vs. Louisiana Tech on 12.03.23
- Majoring in Medicine, Health & Society

SUPERLATIVES	24-25 (	CAREER	SUPERLATIVES	24-25	CAREER
10+ POINTS	4	7	3+ STEALS	2	3
15+ POINTS	1	2	2+ BLOCKS		
20+ POINTS			DOUBLE-DOUBLES		
30+ POINTS			LED VANDY IN PTS		
MADE 3+ 3-PT FG	4	2	LED VANDY IN REB		
	1	2	LED VANDY IN AST		
10+ REBS			LED VANDY IN STL	1	1
3+ ASSISTS	2	3	LED VANDY IN BLK		

#### **GAME-BY-GAME**

DATE	OPPONENT	GS	MIN	FGM/A	FG%	3FG/A	3P%	FTM/A	FG%	OFF	DEF	TOT	AVG	PF	AST	T/O	BLK	STL	PTS	AVG
11.4.24	LIPSCOMB		28:25	6-10	.600	0-1	.000	2-2	1.000	0	5	5	5.0	2	4	4	0	6	14	14.0
11.8.24	AUSTIN PEAY		30:15	3-10	.300	1-1	1.000	6-6	1.000	1	3	4	4.5	2	3	2	1	2	13	13.5
11.14.24	AT SOUTH FLORIDA	<b>*</b>	37:10	5-9	.556	5-8	.625	0-0	.000	2	2	4	4.3	1	1	3	0	1	15	14.0
11.17.24	BUTLER	*	20:20	0-2	.000	0-2	.000	0-0	.000	0	2	2	3.8	3	1	5	0	3	0	10.5
11.20.24	HAMPTON		22:50	4-6	.667	1-2	.500	2-2	1.000	0	2	2	3.4	3	1	1	0	1	11	10.6
11.22.24	SAMFORD																			
11.26.24	VS. ARIZONA																			
11.27.24	VS. CAL/MICH. ST.																			
12.4.24	APPALACHIAN ST.																			
12.14.24	EVANSVILLE																			
12.19.24	AT DAYTON																			
12.21.24	WEST GEORGIA																			
12.29.24	ALABAMA A&M																			
1.2.25	GEORGIA																			
1.5.25	KENTUCKY																			
1.9.25	AT OLE MISS																			
1.13.25	AT LSU																			
1.19.25	TENNESSEE																			
1.23.25	ARKANSAS																			
1.26.25	AT ALABAMA																			
1.30.25	AT FLORIDA																			
2.2.25	OLE MISS																			
2.6.25	AT TEXAS																			
2.13.25	MISSISSIPPI STATE	· 																		
2.16.25	AT AUBURN																			
2.20.25	AT OKLAHOMA																			
2.23.25	SOUTH CAROLINA																			
2.27.25	TEXAS A&M																			
3.2.25	AT MISSOURI																			
TOTAL		2	139:00	18-37	.486	7-14	.500	10-10	1.000	3	14	17	3.4	11	10	15	11	13	53	10.6

YEAR	GP	GS	MIN	AVG	FG	FGA	PCT	3FG	3FGA	3РСТ	FT	FTA	PCT	OFF	DEF	TOT	AVG	PF	FO	AST	TO	BLK	STL	PTS	AVG
2023-24	11	0	217	19.7	31	73	.425	10	28	.357	4	6	.667	5	11	16	1.5	22	0	13	14	0	15	76	6.9
2024-25	5	2	139	27.8	18	37	.486	7	14	.500	10	10	1.000	3	14	17	3.4	11	0	10	15	1	13	53	10.6
CAREER	16	2	356	22.3	49	110	.445	17	42	.405	14	16	.875	8	25	33	2.1	33	0	23	29	1	28	129	8.1





# LEILANI KAPINUS



G // 5-10 // Gr. // Madison, Wis. (Penn State)

10+ POINTS

15+ POINTS

#### **SEASON HIGHS**

**Points** // 9, Hampton (11/20/24) **FG Made** // 3 (2x), Last: Hampton (11/20/24) FG Attempts // 8, Austin Peay (11/8/24) 3-Pt Made // 1, Hampton (11/20/24) **3-Pt Attempt** // 1 (3x), Last: Hampton (11/20/24) FT Made // 2, Hampton (11/20/24) FT Attempt // 2, Hampton (11/20/24)

Rebounds // 6, Austin Peay (11/8/24) Assists // 5, Hampton (11/20/24)

**Steals** // 3, Butler (11/17/24)

**Blocks** // 2, Austin Peay (11/8/24) Minutes // 21, Austin Peay (11/8/24)

SUPERLATIVES 24-25 CAREER

Minutes // 41, at Rutgers (01/26/23) **SUPERLATIVES** 24-25 CAREER 3+ STEALS 2+ BLOCKS

- · Made her Vanderbilt debut on Nov. 8 vs. Austin Peay and scored 7 pts
- · Comes to Vanderbilt after a being a three-year starter at Penn State
- Scored 1,029 points, pulled down 610 rebounds, and dished out 210 assists in three seasons with the Nittany Lions
- · Ranks ninth in Penn State history in steals per game (2.4) and blocks per game (1.1)
- Two-Time All-Big Ten Honorable Mention ('23, '24)

20+ POINTS			DOUBLE-DOUBLES		
30+ POINTS			LED VANDY IN PTS		
			LED VANDY IN REB		
MADE 3+ 3-PT FG		3	LED VANDY IN AST		
10+ REBS			LED VANDY IN STL		
3+ ASSISTS	1	2	LED VANDY IN STE	4	4
0.7.00.010		_	LED VAINDY IN BLK	- 1	1

2

**CAREER HIGHS** 

FG Made // 10, Navy (11/10/23)

Points // 25, vs. Saint Francis (Pa.) (12/17/23)

**3-Pt Made** // 3 (2x), Last: vs. Iowa (03/08/24)

**Rebounds** // 15, George Mason (03/21/24)

Blocks // 5, vs. Mississippi State (03/28/24)

**FG Attempts** // 18, at Rutgers (02/13/22)

**3-Pt Attempt** // 6, vs. Iowa (03/08/24)

FT Made // 9, vs. Rutgers (03/02/22)

FT Attempt // 12, at Iowa (01/14/23)

Assists // 6, Michigan State (02/25/23)

Steals // 9, Fairfield (11/11/22)

#### **GAME-BY-GAME**

DATE	OPPONENT	GS	MIN	FGM/A	FG%	3FG/A	3P%	FTM/A	FG%	OFF	DEF	TOT	AVG	PF	AST	T/O	BLK	STL	PTS	AVG
11.4.24	LIPSCOMB							DN	IP - INJU	JRY										
11.8.24	AUSTIN PEAY		21:15	3-8	.375	0-1	.000	1-1	1.000	2	4	6	6.0	1	1	2	2	1	7	7.0
11.14.24	AT SOUTH FLORIDA	4	10:59	0-2	.000	0-1	.000	0-0	.000	0	0	0	3.0	2	0	1	0	0	0	3.5
11.17.24	BUTLER		19:58	2-3	.667	0-0	.000	0-0	.000	0	0	0	2.0	1	2	2	1	3	4	3.7
11.20.24	HAMPTON		17:23	3-4	.750	1-1	1.000	2-2	1.000	2	0	2	2.0	2	5	1	0	2	9	5.0
11.22.24	SAMFORD																			
11.26.24	VS. ARIZONA																			
11.27.24	VS. CAL/MICH. ST.																			
12.4.24	APPALACHIAN ST.																			
12.14.24	EVANSVILLE																			
12.19.24	AT DAYTON																			
12.21.24	WEST GEORGIA																			
12.29.24	1 ALABAMA A&M																			
1.2.25	GEORGIA																			
1.5.25	KENTUCKY																			
1.9.25	AT OLE MISS																			
1.13.25	AT LSU																			
1.19.25	TENNESSEE																			
1.23.25	ARKANSAS																			
1.26.25	AT ALABAMA																			
1.30.25	AT FLORIDA																			
2.2.25	OLE MISS																			
2.6.25	AT TEXAS																			
2.13.25	MISSISSIPPI STATE																			
2.16.25	AT AUBURN																			
2.20.25	AT OKLAHOMA																			
2.23.25	SOUTH CAROLINA																			
2.27.25	TEXAS A&M																			
3.2.25	AT MISSOURI																			
TOTAL		0	69:36	8-17	.471	1-3	.333	3-3	1.000	4	4	8	2.0	6	8	6	3	6	20	5.0

#### **CAREER STATS**

YEAR	GP GS	MIN	AVG	FG	FGA	PCT	3FG	3FGA	3РСТ	FT	FTA	PCT	OFF	DEF	TOT	AVG	PF	FO	AST	то	BLK	STL	PTS	AVG
2020-21	*								М	ISSE	D SE/	<b>I</b> SON I	DUE T	O INJ	IURY									
2021-22	* 29 29	746	25.7	104	242	.430	13	56	.232	57	85	.671	45	120	165	5.7	85	2	46	74	33	59	278	9.6
2022-22	* 31 31	930	30.0	126	288	.438	10	54	.185	86	129	.667	53	155	208	6.7	98	7	90	111	31	97	348	11.2
2023-24	* 35 34	921	26.3	156	269	.580	25	61	.410	66	103	.641	43	194	237	6.8	105	6	74	89	45	72	403	11.5
2024-25	4 0	70	17.4	8	17	.471	1	3	.333	3	3	1.000	4	4	8	2.0	6	0	8	6	3	6	20	5.0
CAREER	99 94	2667	26.9	394	816	.483	49	174	.282	212	320	.663	145	473	618	6.2	294	15	218	280	112	234	1049	10.6

\* at Penn State





### 10 JANE NWABA

@jane11nwaba

@jane11nwaba

\chi @janenwaba

G // 5-10 // Gr. // Carson, Calif. (Pepperdine)

#### **SEASON HIGHS**

Points // 9 (2x), Last: Butler (11/17/24)
FG Made // 4, Austin Peay (11/8/24)
FG Attempts // 10, Austin Peay (11/8/24)
3-Pt Made // 3, Butler (11/17/24)
3-Pt Attempt // 3, Butler (11/17/24)
FT Made // 2, Hampton (11/20/24)
FT Attempt // 2, Hampton (11/20/24)
Rebounds // 6, Lipscomb (11/4/24)
Assists // 3, Lipscomb (11/4/24)
Steals // 2, Austin Peay (11/8/24)
Blocks // 3, Hampton (11/20/24)
Minutes // 26, Butler (11/17/24)

#### **CAREER HIGHS**

Points // 22, San Francisco (02/01/24)
FG Made // 8, San Francisco (02/01/24)
FG Attempts // 18, Pacific (02/22/24)
3-Pt Made // 3 (2x), Last: Butler (11/17/24)
3-Pt Attempt // 7, at Saint Mary's (01/07/23)
FT Made // 8, Gonzaga (12/29/22)
FT Attempt // 12, Cal State LA (12/29/23)
Rebounds // 12 (3x), Last: at LMU (01/27/24)
Assists // 8, at San Francisco (02/01/24)
Steals // 4, Cal State LA (12/29/23)
Blocks // 3, Hampton (11/20/24)
Minutes // 40 (2x), Last: Gonzaga (02/24/24)

- Scored a season-high 9 pts vs. Austin Peay (Nov. 8) and Butler (Nov. 17)
- Played four seasons at Pepperdine
- All-WCC Honorable Mention ('24)
- Collected 11 career double-doubles, with nine coming during '23-24
- Averaged 10.0 pts, 6.9 reb, 2.6 ast, & 1.1 stl over the last two seasons
- 19 double-digit scoring games in '23-24 led the Waves
- Appeared in 108 collegiate games with 66 starts

SUPERLATIVES	24-25	CAREER	SUPERLATIVES	24-25	CAREER
10+ POINTS		36	3+ STEALS		8
15+ POINTS		9	2+ BLOCKS	2	10
20+ POINTS		1	DOUBLE-DOUBLES		11
30+ POINTS			LED VANDY IN PTS		
MADE 3+ 3-PT FG	1	2	LED VANDY IN REB		
	'	_	LED VANDY IN AST		
10+ REBS		14	LED VANDY IN STL		
3+ ASSISTS	1	31	LED VANDY IN BLK	2	2

#### **GAME-BY-GAME**

DATE	OPPONENT	GS	MIN	FGM/A	FG%	3FG/A	3P%	FTM/A	FG%	OFF	DEF	TOT	AVG	PF	AST	T/O	BLK	STL	PTS	AVG
11.4.24	LIPSCOMB	*	22:39	3-4	.750	0-0	.000	0-0	.000	1	5	6	6.0	2	3	1	0	1	6	6.0
11.8.24	AUSTIN PEAY	*	20:30	4-10	.400	0-2	.000	1-1	1.000	3	0	3	4.5	1	2	0	2	2	9	7.5
11.14.24	AT SOUTH FLORIDA	*	22:54	2-7	.286	0-2	.000	0-0	.000	0	3	3	4.0	1	1	1	0	1	4	6.3
11.17.24	BUTLER	*	25:51	3-4	.750	3-3	1.000	0-0	.000	2	2	4	4.0	2	1	2	1	1	9	7.0
11.20.24	HAMPTON	*	15:51	3-5	.600	0-2	.000	2-2	1.000	0	1	1	3.4	0	1	2	3	1	8	7.2
11.22.24	SAMFORD																			
11.26.24	VS. ARIZONA																			
11.27.24	VS. CAL/MICH. ST.																			
12.4.24	APPALACHIAN ST.																			
12.14.24	EVANSVILLE																			
12.19.24	AT DAYTON																			
12.21.24	WEST GEORGIA																			
12.29.24	ALABAMA A&M																			
1.2.25	GEORGIA																			
1.5.25	KENTUCKY																			
1.9.25	AT OLE MISS																			
1.13.25	AT LSU																			
1.19.25	TENNESSEE																			
1.23.25	ARKANSAS																			
1.26.25	AT ALABAMA																			
1.30.25	AT FLORIDA																			
2.2.25	OLE MISS																			
2.6.25	AT TEXAS																			
2.13.25	MISSISSIPPI STATE																			
2.16.25	AT AUBURN																			
2.20.25	AT OKLAHOMA																			
2.23.25	SOUTH CAROLINA																			
2.27.25	TEXAS A&M																			
3.2.25	AT MISSOURI																			
TOTAL		5	107:45	15-30	.500	3-9	.333	3-3	1.000	6	11	17	3.4	6	8	6	6	6	36	7.2

#### **CAREER STATS**

YEAR	GP	GS	MIN	AVG	FG	FGA	PCT	3FG	3FGA	3PCT	FT	FTA	PCT	OFF	DEF	TOT	AVG	PF	FO	AST	TO	BLK	STL	PTS	AVG
2020-21	* 23	1	335	14.6	35	76	.461	0	3	.000	10	25	.400	35	42	77	3.3	27	0	12	24	5	19	80	3.5
2021-22	* 23	4	364	15.8	45	100	.450	5	24	.208	17	23	.739	26	51	77	3.3	51	4	21	27	10	16	112	4.9
2022-22	* 29	29	920	31.7	95	244	.389	18	69	.261	61	94	.649	79	98	177	6.1	76	2	70	65	10	28	269	9.3
2023-24	* 30	30	930	31.0	131	314	.417	12	54	.222	47	84	.560	79	149	228	7.6	74	1	84	122	19	39	321	10.7
2024-25	5	5	108	21.5	15	30	.500	3	9	.333	3	3	1.000	6	11	17	3.4	6	0	8	6	6	6	36	7.2
CAREER	110	69	2657	24.2	321	764	.420	38	159	.239	138	229	.603	225	35	576	5.2	234	7	195	244	50	108	818	7.4

\* at Pepperdine





### 11 JORDYN OLIVER

@jordynoliver11

d @jordynoliver11

\chi @jordynoliver11

G // 5-10 // Gr. // Prosper, Texas (Baylor • Duke)

#### **SEASON HIGHS**

Points // 4 (3x), Last: Hampton (11/20/24)
FG Made // 2 (2x), Last: Hampton (11/20/24)
FG Attempts // 7, at South Florida (11/14/24)
3-Pt Made // --

3-Pt Attempt // --

**FT Made** // 2, Austin Peay (11/8/24)

FT Attempt // 2, Austin Peay (11/8/24)

Rebounds // 7 (2x), Last: at South Florida (11/14/24)

**Assists** // 6, Butler (11/17/24)

**Steals** // 2 (2x), Last: Butler (11/17/24)

Blocks // --

Minutes // 32, Butler (11/17/24)

# 3-Pt Made // 1 (3x), Last: Northern Iowa (11/25/23) 3-Pt Attempt // 2 (2x), Last: at Kansas (01/15/20) FT Made // 4, Grambling State (11/08/19) FT Attempt // 6, Grambling State (11/08/19) Rebounds // 11 (2x), Last: Northern Iowa (11/25/23) Assists // 10, Northwestern State (12/18/20) Steals // 4 (2x), Last: at Mississippi State (01/04/24) Blocks // 3, TCU (01/26/21) Minutes // 34 (2x), Last: Dayton (12/30/23)

Points // 15 (2x), Last: Western Kentucky (11/15/23)

FG Attempts // 11, vs. Jackson State (03/21/21)

FG Made // 7, Western Kentucky (11/15/23)

- Started a career-high 23 games in her first season at Vanderbilt
- Appeared in 118 collegiate games with 38 starts
- Shot 70% from the field or better in 10 games in '23-24
- Averaged a career-best 5.3 pts & 4.9 reb per game in '23-24
- Played two years at Baylor ('19-21) then one season at Duke ('22-23)
- ESPN 5-Star Recruit & McDonald's All-American ('19)
- SEC First-Year Academic Honor Roll ('24)

SUPERLATIVES	24-25	CAREER	SUPERLATIVES	24-25	CAREER
10+ POINTS		10	3+ STEALS		6
15+ POINTS		2	2+ BLOCKS		3
20+ POINTS			DOUBLE-DOUBLES		3
30+ POINTS			LED VANDY IN PTS		2
MADE 3+ 3-PT FG			LED VANDY IN REB	1	6
			LED VANDY IN AST	2	12
10+ REBS		3	LED VANDY IN STL	1	6
3+ ASSISTS	2	45	LED VANDY IN BLK		5
I .			1		

**CAREER HIGHS** 

#### **GAME-BY-GAME**

DATE	OPPONENT	GS	MIN	FGM/A	FG%	зFG/A	3P%	FTM/A	FG%	OFF	DEF	TOT	AVG	PF	AST	T/O	BLK	STL	PTS	AVG
11.4.24	LIPSCOMB	*	19:02	1-2	.500	0-0	.000	0-0	.000	3	1	4	4.0	1	2	2	0	0	2	2.0
11.8.24	AUSTIN PEAY	*	23:00	1-4	.250	0-0	.000	2-2	1.000	2	5	7	5.5	1	2	1	0	0	4	3.0
11.14.24	AT SOUTH FLORIDA	Δ *	29:24	2-7	.286	0-0	.000	0-0	.000	4	3	7	6.0	1	3	1	0	2	4	3.3
11.17.24	BUTLER	*	32:48	1-3	.333	0-0	.000	0-0	.000	1	2	3	5.3	2	6	1	0	2	2	3.0
11.20.24	HAMPTON	*	18:18	2-4	.500	0-0	.000	0-0	.000	2	1	3	4.8	0	3	1	0	0	4	3.2
11.22.24	SAMFORD																			
11.26.24	VS. ARIZONA																			
11.27.24	VS. CAL/MICH. ST.																			
12.4.24	APPALACHIAN ST.																			
12.14.24	EVANSVILLE																			
12.19.24	AT DAYTON																			
12.21.24	WEST GEORGIA																			
12.29.24	ALABAMA A&M																			
1.2.25	GEORGIA																			
1.5.25	KENTUCKY																			
1.9.25	AT OLE MISS																			
1.13.25	AT LSU																			
1.19.25	TENNESSEE																			
1.23.25	ARKANSAS																			
1.26.25	AT ALABAMA																			
1.30.25	AT FLORIDA																			
2.2.25	OLE MISS																			
2.6.25	AT TEXAS																			
2.13.25	MISSISSIPPI STATE																			
2.16.25	AT AUBURN																			
2.20.25	AT OKLAHOMA																			
2.23.25	SOUTH CAROLINA																			
2.27.25	TEXAS A&M																			
3.2.25	AT MISSOURI																			
TOTAL		4	122:31	7-20	.350	0-0	.000	2-2	1.000	12	12	24	4.8	5	16	6	0	4	16	3.2

#### **CAREER STATS**

YEAR	GP	GS	MIN	AVG	FG	FGA	PCT	3FG	3FGA	3PCT	FT	FTA	PCT	OFF	DEF	TOT	AVG	PF	FO	AST	TO	BLK	STL	PTS	AVG
2019-20	)* 23	0	220	9.6	25	62	.403	2	9	.222	13	31	.419	5	33	38	1.7	19	0	54	26	9	9	65	2.8
2020-2	L* 25	3	279	11.2	42	80	.525	0	0	.000	16	27	.593	25	37	62	2.5	19	0	50	19	8	19	100	4.0
2021-22	2^									MI	SSEI	D SEA	ASON E	DUE T	OINJ	URY									
2022-23	3^ 33	7	571	17.3	56	121	.463	0	2	.000	12	32	.375	27	89	116	3.5	28	0	63	38	9	31	124	3.8
2023-24	1 32	23	852	26.6	76	131	.580	1	2	.500	16	26	.615	58	100	158	4.9	42	0	92	47	9	33	169	5.3
2024-2	5 5	5	123	24.5	7	20	.350	0	0	.000	2	2	1.000	12	12	24	4.8	5	0	16	6	0	4	16	3.2
CAREE	₹ 118	38	2045	17.3	206	414	.498	3	13	.231	59	118	.500	127	271	398	3.4	113	0	275	136	35	96	474	4.0

\*at Baylor ^at Duke





### **KHAMIL** PIERRE

@khamil.Pierre

**M** @KhamilPierre

F // 6-2 // So. // Phoenix, Ariz. (Perry HS)

#### **SEASON HIGHS**

Blocks // --

**Points** // 25, Lipscomb (11/4/24) **FG Made // 12, Lipscomb (11/4/24) FG Attempts** // 17, Lipscomb (11/4/24) 3-Pt Made // --**3-Pt Attempt** // 1 (2x), Last: Butler (11/17/24) FT Made // 6, Butler (11/17/24) FT Attempt // 8, Butler (11/17/24) **Rebounds** // 14, Lipscomb (11/4/24) Assists // 3, Butler (11/17/24) Steals // 5, Lipscomb (11/4/24)

Minutes // 28, at South Florida (11/14/24)

**Assists** // 3 (2x), Last: Radford (12/31/23) Steals // 5, Lipscomb (11/4/24)

**Rebounds** // 15, vs. Florida (03/07/24)

**CAREER HIGHS** 

FT Made // 9, LSU (02/08/24)

FT Attempt // 10, LSU (02/08/24)

Points // 28, at Georgia (02/11/24)

FG Attempts // 17, Lipscomb (11/4/24)

Blocks // 2 (4x), Last: vs. Florida (03/07/24)

**FG Made** // 12 (2x), Last: Lipscomb (11/4/24)

**3-Pt Made** // 1 (2x), Last: at Texas A&M (02/15/24)

**3-Pt Attempt** // 1 (11x), Last: Butler (11/17/24)

Minutes // 34 (2x), Last: vs. Florida (03/07/24)

- · Comes into Wednesday on a eight-game double-digit scoring streak
- One of eight NCAA Division I players to average over 18.5 ppg & 10.5 rpg
- Leads the team in rebounds (10.8 rpg) and is second in scoring (18.8 ppg)
- · Ranks second in NCAA Division I in double-doubles with four
- SEC Freshman of the Week Program Record Five Times in '23-24
- Made 11 starts as a true freshman & started the last 10 games of '23-24
- · All-SEC Freshman Team ('24)

SUPERLATIVES	24-25	CAREER	SUPERLATIVES	24-25	CAREER
10+ POINTS	5	19	3+ STEALS	3	7
15+ POINTS	4	9	2+ BLOCKS		4
20+ POINTS	2	3	DOUBLE-DOUBLES	4	8
30+ POINTS			LED VANDY IN PTS	2	6
MADE 3+ 3-PT FG			LED VANDY IN REB	5	13
10+ REBS	4	8	LED VANDY IN AST		
	4	0	LED VANDY IN STL	2	5
3+ ASSISTS	1	3	LED VANDY IN BLK		7

#### **GAME-BY-GAME**

DATE	OPPONENT	GS	MIN	FGM/A	FG%	зFG/A	3P%	FTM/A	FG%	OFF	DEF	тот	AVG	PF	AST	T/O	BLK	STL	PTS	AVG
11.4.24	LIPSCOMB	*	23:39	12-17	.706	0-0	.000	1-1	1.000	6	8	14	14.0	4	1	2	0	5	25	25.0
11.8.24	AUSTIN PEAY	*	18:11	5-9	.556	0-0	.000	3-5	.600	3	7	10	12.0	0	0	2	0	0	13	19.0
11.14.24	AT SOUTH FLORIDA	*	27:40	8-16	.500	0-1	.000	1-2	.500	2	8	10	11.3	2	0	1	0	1	17	18.3
11.17.24	BUTLER	*	23:18	9-15	.600	0-1	.000	6-8	.750	2	6	8	10.5	2	3	1	0	4	24	19.8
11.20.24	HAMPTON	*	27:20	7-14	.500	0-0	.000	1-1	1.000	6	6	12	10.8	2	0	1	0	3	15	18.8
11.22.24	SAMFORD																			
11.26.24	VS. ARIZONA																			
11.27.24	VS. CAL/MICH. ST.																			
12.4.24	APPALACHIAN ST.																			
12.14.24	EVANSVILLE																			
12.19.24	AT DAYTON																			
12.21.24	WEST GEORGIA																			
12.29.24	ALABAMA A&M																			
1.2.25	GEORGIA																			
1.5.25	KENTUCKY																			
1.9.25	AT OLE MISS																			
1.13.25	AT LSU																			
1.19.25	TENNESSEE																			
1.23.25	ARKANSAS																			
1.26.25	AT ALABAMA																			
1.30.25	AT FLORIDA																			
2.2.25	OLE MISS																			
2.6.25	AT TEXAS																			
2.13.25	MISSISSIPPI STATE																			
2.16.25	AT AUBURN																			
2.20.25	AT OKLAHOMA																			
2.23.25	SOUTH CAROLINA																			
	TEXAS A&M																			
3.2.25	AT MISSOURI																			
TOTAL		5	120:08	41-71	.577	0-2	.000	12-17	.706	19	35	54	10.8	10	4	7	0	13	94	18.8

YEAR	GP	GS	MIN	AVG	FG	FGA	PCT	3FG	3FGA	3РСТ	FT	FTA	PCT	OFF	DEF	TOT	AVG	PF	FO	AST	то	BLK	STL	PTS	AVG
2023-24	33	11	634	19.2	112	267	.419	2	9	.222	68	102	.667	63	112	175	5.3	86	2	22	55	15	33	294	8.9
2024-25	5	5	120	24.0	41	71	.577	0	2	.000	12	17	.706	19	35	54	10.8	10	0	4	7	0	13	94	18.8
CAREER	38	16	754	19.8	153	338	.453	2	11	.182	80	119	.672	82	147	229	6.0	96	2	26	62	15	46	388	10.2





# 13 JUSTINE PISSOTT

@justinepissott

aj.usssssyyy

@justinepissott

G/F // 6-4 // Jr. // Toms River, N.J. (Tennessee)

#### **SEASON HIGHS**

**Points** // 4, Butler (11/17/24) **FG Made** // 1 (2x), Last: Hampton (11/20/24) **FG Attempts** // 5, Hampton (11/20/24) **3-Pt Made // 1, Hampton (11/20/24) 3-Pt Attempt** // 3, Hampton (11/20/24) FT Made // 2, Butler (11/17/24)

**FT Attempt** // 2, Butler (11/17/24)

**Rebounds** // 6, Butler (11/17/24)

Assists // --

**Steals** // 1, Hampton (11/20/24)

Blocks // --

Minutes // 14, Butler (11/17/24)

#### CAREER HIGHS

Points // 17, Dayton (12/20/23)

FG Made // 6, Dayton (12/20/23)

**FG Attempts** // 13, Radford (12/31/23)

**3-Pt Made** // 5, Dayton (12/20/23)

**3-Pt Attempt** // 8, Georgia (03/03/24)

FT Made // 3, vs. Alabama State (11/20/23)

FT Attempt // 3, vs. Alabama State (11/20/23)

**Rebounds** // 6 (3x), Last: Butler (11/17/24)

**Assists** // 4 (2x), Last: at UT Martin (11/09/23)

**Steals** // 2 (2x), Last: at Missouri (02/29/24)

Blocks // 3, at UT Martin (11/09/23)

Minutes // 33 (2x), Last: Georgia (03/03/24)

- Made her 2024-25 debut vs. Butler on Nov. 17 and scored 4 pts
- · Appeared in 33 games and made 28 starts in her first season at Vanderbilt in '23-24
- Registered double-digit points in eight games
- · Averaged 1.6 3-pt FGM per game in '23-24
- · Played one seasons at Tennessee
- · Majoring in Human & Organizational Development

SUPERLATIVES	24-25 (	CAREER	SUPERLATIVES	24-25	CAREER
10+ POINTS		7	3+ STEALS		
15+ POINTS		2	2+ BLOCKS		2
20+ POINTS			DOUBLE-DOUBLES		
30+ POINTS			LED VANDY IN PTS		
MADE 3+ 3-PT FG		10	LED VANDY IN REB		
10+ REBS			LED VANDY IN AST		
		_	LED VANDY IN STL		
3+ ASSISTS		3	LED VANDY IN BLK		5

#### **GAME-BY-GAME**

DATE	OPPONENT	GS	MIN	FGM/A	FG%	зFG/A	3P%	FTM/A	FG%	OFF	DEF	тот	AVG	PF	AST	T/O	BLK	STL	PTS	AVG
11.4.24	LIPSCOMB						DNF	- COA	CHES D	ECISI	ON									
11.8.24	AUSTIN PEAY						DNF	- COA	CHES D	ECISI	ON									
11.14.24	AT SOUTH FLORIDA	Δ					DNF	- COA	CHES D	ECISI	ON									
11.17.24	BUTLER		14:22	1-4	.250	0-2	.000	2-2	1.000	2	4	6	6.0	2	0	1	0	0	4	4.0
11.20.24	HAMPTON		09:51	1-5	.200	1-3	.333	0-0	.000	1	1	2	4.0	2	0	0	0	1	3	3.5
11.22.24	SAMFORD																			
11.26.24	VS. ARIZONA																			
11.27.24	VS. CAL/MICH. ST.																			
12.4.24	APPALACHIAN ST.																			
12.14.24	EVANSVILLE																			
12.19.24	AT DAYTON																			
12.21.24	WEST GEORGIA																			
12.29.24	ALABAMA A&M																			
1.2.25	GEORGIA																			
1.5.25	KENTUCKY																			
1.9.25	AT OLE MISS																			
1.13.25	AT LSU																			
1.19.25	TENNESSEE																			
1.23.25	ARKANSAS																			
1.26.25	AT ALABAMA																			
1.30.25	AT FLORIDA																			
2.2.25	OLE MISS																			
2.6.25	AT TEXAS																			
2.13.25	MISSISSIPPI STATE																			
2.16.25	AT AUBURN																			
2.20.25	AT OKLAHOMA																			
2.23.25	SOUTH CAROLINA																			
2.27.25	TEXAS A&M																			
3.2.25	AT MISSOURI																			
TOTAL		0	24:13	2-9	.222	1-5	.200	2-2	1.000	3	5	8	4.0	4	0	1	0	1	7	3.5

#### **CAREER STATS**

YEAR	GP	GS	MIN	AVG	FG	FGA	PCT	3FG	3FGA	3PCT	FT	FTA	PCT	OFF	DEF	TOT	AVG	PF	FO	AST	TO	BLK	STL	PTS	AVG
2022-23*	27	0	189	7.0	20	60	.333	12	46	.261	2	2	1.000	6	20	26	1.0	20	0	10	12	4	1	54	2.0
2023-24	33	28	698	21.2	80	225	.356	52	141	.369	12	16	.750	14	57	71	2.2	54	1	25	40	17	10	224	6.8
2024-25	2	0	24	12.1	2	9	.222	1	5	.200	2	2	1.000	3	5	8	4.0	4	0	0	1	0	1	7	3.5
CAREER	62	28	912	14.7	102	294	.347	65	192	.339	16	20	.800	23	82	105	1.7	78	1	35	53	21	12	285	4.6

\*at Tennessee





# AIYANA MITCHELL

 @AiyanaMitchell7 d @aiyanamitchell2

aiyanajm22

F // 6-4 // So. // Colorado Springs, Colo. (Fountain-Fort Carson HS)

#### **SEASON HIGHS**

**Points** // 8, Lipscomb (11/4/24) **FG Made** // 3 2(x), Last: Butler (11/17/24) **FG Attempts** // 5, Butler (11/17/24) 3-Pt Made // --3-Pt Attempt // --FT Made // 2, Lipscomb (11/4/24) FT Attempt // 5, Lipscomb (11/4/24) **Rebounds** // 5 (2x), Last: Butler (11/17/24) **Assists** // 1 (2x), Last: Hampton (11/20/24) Steals // 1, at South Florida (11/14/24) Blocks // 1, Lipscomb (11/4/24)

Minutes // 13, Hampton (11/20/24)

#### **CAREER HIGHS**

**Points** // 8, Lipscomb (11/4/24) **FG Made** // 3 2(x), Last: Butler (11/17/24) **FG Attempts** // 5, Butler (11/17/24) 3-Pt Made // --3-Pt Attempt // --FT Made // 2, Lipscomb (11/4/24) FT Attempt // 5, Lipscomb (11/4/24) **Rebounds** // 5 (2x), Last: Butler (11/17/24) **Assists** // 1 (2x), Last: Hampton (11/20/24) Steals // 1, at South Florida (11/14/24) **Blocks** // 1 (5x), Last: Lipscomb (11/4/24) Minutes // 16, Austin Peay (11/8/24)

- · Averaging a career-best 5.3 ppg and 3.4 rpg in five games in '24-25
- Scored a career-high 8 pts vs. Lipscomb in the '24-25 season opener
- · Comes into Wed. pulling down a career-high 5 reb. in back-to-back games
- · Appeared in 15 games as a true freshman
- Fourth player in program history from Colorado
- SEC First -Year Academic Honor Roll ( '24)

SUPERLATIVES	24-25	CAREER	SUPERLATIVES	24-25	CAREER
10+ POINTS			3+ STEALS		
15+ POINTS			2+ BLOCKS		
20+ POINTS			DOUBLE-DOUBLES		
30+ POINTS			LED VANDY IN PTS		
MADE 3+ 3-PT FG			LED VANDY IN REB		
10+ REBS			LED VANDY IN AST		
			LED VANDY IN STL		
3+ ASSISTS			LED VANDY IN BLK	1	4

#### **GAME-BY-GAME**

DATE	OPPONENT	GS	MIN	FGM/A	FG%	3FG/A	3P%	FTM/A	FG%	OFF	DEF	TOT	AVG	PF	AST	T/O	BLK	STL	PTS	AVG
11.4.24	LIPSCOMB		11:58	3-4	.750	0-0	.000	2-5	.400	1	1	2	2.0	0	0	0	1	0	8	8.0
11.8.24	AUSTIN PEAY		16:19	2-4	.500	0-0	.000	1-2	.500	2	2	4	3.0	2	0	0	0	0	5	6.5
11.14.24	AT SOUTH FLORIDA	Δ	12:20	1-3	.333	0-0	.000	0-0	.000	3	2	5	3.7	1	0	0	0	1	2	5.0
11.17.24	BUTLER		14:11	3-5	.600	0-0	.000	0-1	.000	4	1	5	4.0	0	1	3	0	0	6	5.3
11.20.24	HAMPTON		12:33	2-2	1.000	0-0	.000	0-0	.000	0	1	1	3.4	0	1	0	0	0	4	5.0
11.22.24	SAMFORD																			
11.26.24	VS. ARIZONA																			
11.27.24	VS. CAL/MICH. ST.																			
12.4.24	APPALACHIAN ST.																			
12.14.24	EVANSVILLE																			
12.19.24	AT DAYTON																			
12.21.24	WEST GEORGIA																			
12.29.24	ALABAMA A&M																			
1.2.25	GEORGIA																			
1.5.25	KENTUCKY																			
1.9.25	AT OLE MISS																			
1.13.25	AT LSU																			
1.19.25	TENNESSEE																			
1.23.25	ARKANSAS																			
1.26.25	AT ALABAMA																			
1.30.25	AT FLORIDA																			
2.2.25	OLE MISS																			
2.6.25	AT TEXAS																			
2.13.25	MISSISSIPPI STATE																			
2.16.25	AT AUBURN																			
2.20.25	AT OKLAHOMA																			
2.23.25	SOUTH CAROLINA																			
	TEXAS A&M																			
3.2.25	AT MISSOURI																			
TOTAL		0	67:22	11-18	.611	0-0	.000	3-8	.375	10	7	17	3.4	3	2	3	1	1	25	5.0

YEAR	GP	GS	MIN	AVG	FG	FGA	PCT	3FG	3FGA	3РСТ	FT	FTA	PCT	OFF	DEF	TOT	AVG	PF	FO	AST	ТО	BLK	STL	PTS	AVG
2023-24	15	0	58	3.9	6	11	.545	0	0	.000	2	4	.500	4	7	11	0.7	10	0	0	3	4	0	14	0.9
2024-25	5	0	67	13.5	11	18	.611	0	0	.000	3	8	.375	10	7	17	3.4	3	0	2	3	1	1	25	5.0
CAREER	20	0	126	6.3	17	29	.586	0	0	.000	5	12	.417	14	14	28	1.4	13	0	2	6	5	1	39	2.0





### 23 IYANA MOORE

@iyanamoore\_

d @yanam23

\chi @imoore\_23

G // 5-8 // Sr. // Milwaukee, Wis. (Blackman HS)

#### **SEASON HIGHS**

Points // 16, Austin Peay (11/8/24)
FG Made // 6, Lipscomb (11/4/24)
FG Attempts // 12, Lipscomb (11/4/24)
3-Pt Made // 2 (2x), Last: Hampton (11/20/24)
3-Pt Attempt // 7, Hampton (11/20/24)
FT Made // 5, Austin Peay (11/8/24)
FT Attempt // 6, Austin Peay (11/8/24)
Rebounds // 6, Lipscomb (11/4/24)
Assists // 3, Austin Peay (11/8/24)
Steals // 1, Lipscomb (11/4/24)
Blocks // -Minutes // 27, Lipscomb (11/4/24)

#### **CAREER HIGHS**

Points // 37, at Kentucky (01/11/14)
FG Made // 14, at Kentucky (01/11/14)
FG Attempts // 21, Alabama State (12/28/21)
3-Pt Made // 9, Alabama State (12/28/21)
3-Pt Attempt // 12, Alabama State (12/28/21)
FT Made // 9, vs. Iowa State (11/24/23)
FT Attempt // 10, vs. Iowa State (11/24/23)
Rebounds // 9, at Missouri (02/29/24)
Assists // 8, at Kentucky (02/17/22)
Steals // 4 (4x), Last: Fairfield (11/12/23)
Blocks // 1 (8x), Last: at Missouri (02/29/24)
Minutes // 43, Alabama (02/06/22)

- Third on the team in scoring at 11.3 ppg
- Needs 42 more points to score 1,000 career points
- · All-SEC Second Team ('24)
- Scored 20 or more points in 13 games in her career
- Led the team at 14.2 ppg in '23-24
- Her 17.6 ppg in SEC games ranked 6th in the SEC in '23-24
- Majoring in Human & Organizational Development


SUPERLATIVES	24-25	CAREER	SUPERLATIVES	24-25	CAREER
10+ POINTS	3	46	3+ STEALS		12
15+ POINTS	2	29	2+ BLOCKS		
20+ POINTS		13	DOUBLE-DOUBLES		
30+ POINTS		2	LED VANDY IN PTS	1	30
		_	LED VANDY IN REB		
MADE 3+ 3-PT FG		21	LED VANDY IN AST	1	13
10+ REBS			LED VANDY IN STL		9
3+ ASSISTS	1	32	LED VANDY IN BLK		4
			I control of the cont		

#### **GAME-BY-GAME**

DATE	OPPONENT	GS	MIN	FGM/A	FG%	3FG/A	3P%	FTM/A	FG%	OFF	DEF	TOT	AVG	PF	AST	T/O	BLK	STL	PTS	AVG
11.4.24	LIPSCOMB	*	27:18	6-12	.500	2-4	.500	1-1	1.000	3	3	6	6.0	1	1	1	0	1	15	15.0
11.8.24	AUSTIN PEAY	*	24:23	5-8	.625	1-3	.333	5-6	.833	1	2	3	4.5	3	3	2	0	0	16	15.5
11.14.24	AT SOUTH FLORIDA	۸	12:04	1-3	.333	0-2	.000	0-2	.000	0	0	0	3.0	2	0	0	0	0	2	11.0
11.17.24	BUTLER							DNI	⊃ - INJU	JRY										
11.20.24	HAMPTON	*	22:16	5-10	.500	2-7	.286	0-0	.000	0	3	3	3.0	0	1	1	0	0	12	11.3
11.22.24	SAMFORD																			
11.26.24	VS. ARIZONA																			
11.27.24	VS. CAL/MICH. ST.																			
12.4.24	APPALACHIAN ST.																			
12.14.24	EVANSVILLE																			
12.19.24	AT DAYTON																			
12.21.24	WEST GEORGIA																			
12.29.24	I ALABAMA A&M																			
1.2.25	GEORGIA																			
1.5.25	KENTUCKY																			
1.9.25	AT OLE MISS																			
1.13.25	AT LSU																			
1.19.25	TENNESSEE																			
1.23.25	ARKANSAS																			
1.26.25	AT ALABAMA																			
1.30.25	AT FLORIDA																			
2.2.25	OLE MISS																			
2.6.25	AT TEXAS																			
2.13.25	MISSISSIPPI STATE																			
2.16.25	AT AUBURN																			
2.20.25	AT OKLAHOMA																			
2.23.25	SOUTH CAROLINA																			
2.27.25	TEXAS A&M																			
3.2.25	AT MISSOURI																			
TOTAL		3	86:02	17-33	.515	5-16	.313	6-9	.667	4	8	12	3.0	6	5	4	0	1	45	11.3

YEAR	GP	GS	MIN	AVG	FG	FGA	PCT	3FG	3FGA	3PCT	FT	FTA	PCT	OFF	DEF	TOT	AVG	PF	FO	AST	TO	BLK	STL	PTS	AVG
2021-22	35	17	1136	32.5	148	396	.374	79	207	.382	69	86	.802	32	71	103	2.9	67	1	89	99	6	55	444	12.7
2022-23										MI	SSEC	SEA	SON D	UE TO	J INJI	JRY									
2023-24	33	33	1089	33.0	151	399	.378	57	171	.333	110	133	.827	32	83	115	3.5	81	0	91	83	3	45	469	14.2
2024-25	4	3	86	21.5	17	33	.515	5	16	.313	6	9	.667	4	8	12	3.0	6	0	5	4	0	1	45	11.3
TOTAL	72	53	2312	32.1	316	828	.382	141	394	.358	185	228	.811	68	162	230	3.2	154	1	185	186	9	101	958	13.3





### 24 AGA MAKURAT

@a.makurat24

G // 6-3 // So. // Sierakowice, Poland (Sopocka Akademia Tenisowa)

#### **SEASON HIGHS**

Points // 6 (2x), Last: Hampton (11/20/24)
FG Made // 2 (2x), Last: Hampton (11/20/24)
FG Attempts // 8, Lipscomb (11/4/24)
3-Pt Made // 2 (2x), Last: Hampton (11/20/24)
3-Pt Attempt // 6, at South Florida (11/14/24)
FT Made // -FT Attempt // -Rebounds // 5, Hampton (11/20/24)
Assists // 2, Austin Peay (11/8/24)

Steals // 2, Austin Pedy (11/8/24)

Steals // 1, Butler (11/17/24)

Blocks // 2 (2x), Last: Hampton (11/20/24)

Minutes // 18, Lipscomb (11/4/24)

Minutes // 24, at South Carolina (01/28/24)

#### **CAREER HIGHS**

Points // 18 (2x), Last: at South Carolina (01/28/24)
FG Made // 6, at South Carolina (01/28/24)
FG Attempts // 9 (3x), Last: at South Carolina (01/28/24)
3-Pt Made // 5, Western Kentucky (11/15/23)
3-Pt Attempt // 7 (2x), Last: at South Carolina (01/28/24)
FT Made // 3, Western Kentucky (11/15/23)
FT Attempt // 4, Western Kentucky (11/15/23)
Rebounds // 7. at South Carolina (01/28/24)
Assists // 3 (2x), Last: at Kentucky (01/11/24)
Steals // 2, Kennesaw State (11/06/23)

- Appeared in 38 games and made three starts at Vanderbilt
- Made 29 3-pointers in '23-24
- · Shot 32.2% from behind the arc in '23-24
- · Vanderbilt was 3-0 in games she started
- Led the Commodores in scoring twice in '23-24
- Majoring in Human & Organizational Development

SUPERLATIVES	24-25 (	CAREER	SUPERLATIVES	24-25	CAREER
10+ POINTS		3	3+ STEALS		
15+ POINTS		2	2+ BLOCKS	2	5
20+ POINTS			DOUBLE-DOUBLES		
30+ POINTS			LED VANDY IN PTS		2
MADE 3+ 3-PT FG		3	LED VANDY IN REB		1
		9	LED VANDY IN AST		
10+ REBS			LED VANDY IN STL		
3+ ASSISTS		2	LED VANDY IN BLK		4
			The second secon		

#### **GAME-BY-GAME**

DATE	OPPONENT	GS	MIN	FGM/A	FG%	3FG/A	3P%	FTM/A	FG%	OFF	DEF	TOT	AVG	PF	AST	T/O	BLK	STL	PTS	AVG
11.4.24	LIPSCOMB		18:13	1-8	.125	1-5	.200	0-0	.000	1	3	4	4.0	1	0	1	0	0	3	3.0
11.8.24	AUSTIN PEAY		17:21	2-5	.400	2-5	.400	0-0	.000	0	4	4	4.0	1	2	1	2	0	6	4.5
11.14.24	AT SOUTH FLORIDA	Δ	14:16	1-7	.143	0-6	.000	0-0	.000	1	1	2	3.3	0	0	0	0	0	2	3.7
11.17.24	BUTLER		07:12	1-2	.500	1-1	1.000	0-0	.000	0	0	0	2.5	1	1	1	0	1	3	3.5
11.20.24	HAMPTON		16:30	2-5	.400	2-5	.400	0-0	.000	1	4	5	3.0	0	1	0	2	0	6	4.0
11.22.24	SAMFORD																			
11.26.24	VS. ARIZONA																			
11.27.24	VS. CAL/MICH. ST.																			
12.4.24	APPALACHIAN ST.																			
12.14.24	EVANSVILLE																			
12.19.24	AT DAYTON																			
12.21.24	WEST GEORGIA																			
12.29.24	ALABAMA A&M																			
1.2.25	GEORGIA																			
1.5.25	KENTUCKY																			
1.9.25	AT OLE MISS																			
1.13.25	AT LSU																			
1.19.25	TENNESSEE																			
1.23.25	ARKANSAS																			
1.26.25	AT ALABAMA																			
1.30.25	AT FLORIDA																			
2.2.25	OLE MISS																			
2.6.25	AT TEXAS																			
2.13.25	MISSISSIPPI STATE																			
2.16.25	AT AUBURN																			
2.20.25	AT OKLAHOMA																			
2.23.25	SOUTH CAROLINA																			
2.27.25	TEXAS A&M																			
3.2.25	AT MISSOURI																			
TOTAL		0	73:32	7-27	.259	6-22	.273	0-0	.000	3	12	15	3.0	3	4	3	4	1	20	4.0

YEAR	GP	GS	MIN	AVG	FG	FGA	PCT	3FG	3FGA	3PCT	FT	FTA	PCT	OFF	DEF	TOT	AVG	PF	FO	AST	TO	BLK	STL	PTS	AVG
2023-24	33	3	469	14.2	44	129	.341	29	90	.322	11	14	.786	12	37	49	1.5	29	0	19	32	13	10	128	3.9
2024-25	5	0	74	14.7	7	27	.259	6	22	.273	0	0	.000	3	12	15	3.0	3	0	4	3	4	1	20	4.0
CAREER	38	3	543	14.3	51	156	.327	35	112	.313	11	14	.786	15	49	64	1.7	32	0	23	35	17	11	148	3.9





# 

F // 6-3 // Fr. // Lakeville, Minn. (Lakeville North HS)

#### **SEASON HIGHS**

**Points** // 4, Austin Peay (11/8/24) FG Made // 2, Austin Peay (11/8/24) FG Attempts // 4 (2x), Last: Austin Peay (11/8/24) 3-Pt Made // --3-Pt Attempt // --FT Made // --FT Attempt // 2, Austin Peay (11/8/24)

Rebounds // 5 (2x), Last: Austin Peay (11/8/24) Assists // 1 (2x), Last: Hampton (11/20/24) Steals // --

**Blocks** // 1, Hampton (11/20/24) Minutes // 11, Lipscomb (11/4/24)

#### **CAREER HIGHS** Points // 4, Austin Peay (11/8/24)

FG Made // 2, Austin Peay (11/8/24) FG Attempts // 4 (2x), Last: Austin Peay (11/8/24) 3-Pt Made // --3-Pt Attempt // --FT Made // --

FT Attempt // 2, Austin Peay (11/8/24)

Rebounds // 5 (2x), Last: Austin Peay (11/8/24)

Assists // 1 (2x), Last: Hampton (11/20/24) Steals // --

Blocks // 1, Hampton (11/20/24) Minutes // 11, Lipscomb (11/4/24)

- Pulled down 5 reb and scored 2 pts in her debut vs. Lipscomb (11/4/24)
- · Ranked the fifth-best player in Minnesota according to PrepGirlsHoops.com
- · Selected to Minnesota All-Star Basketball Game
- · Collected over 1,000 pts and 1,000 reb during her prep career
- · All-state honorable mention ('23)

SUPERLATIVES	24-25 (	CAREER	SUPERLATIVES	24-25	CAREER
10+ POINTS			3+ STEALS		
15+ POINTS			2+ BLOCKS		
20+ POINTS			DOUBLE-DOUBLES		
30+ POINTS			LED VANDY IN PTS		
MADE 3+ 3-PT FG			LED VANDY IN REB		
			LED VANDY IN AST		
10+ REBS			LED VANDY IN STL		
3+ ASSISTS			LED VANDY IN BLK		
			•		

#### **GAME-BY-GAME**

DATE	OPPONENT	GS	MIN	FGM/A	FG%	3FG/A	3P%	FTM/A	FG%	OFF	DEF	TOT	AVG	PF	AST	T/O	BLK	STL	PTS	AVG
11.4.24	LIPSCOMB		10:31	1-4	250	0-0	.000	0-0	.000	2	3	5	5.0	1	1	1	0	0	2	2.0
11.8.24	AUSTIN PEAY		05:09	2-4	.500	0-0	.000	0-2	.000	2	3	5	5.0	1	0	0	0	0	4	3.0
11.14.24	AT SOUTH FLORIDA	۸					DN	IP - COA	CHES D	DECIS	ION									
11.17.24	BUTLER		02:31	0-0	.000	0-0	.000	0-0	.000	0	0	0	3.3	0	0	0	0	0	0	2.0
11.20.24	HAMPTON		03:57	0-1	.000	0-0	.000	0-0	.000	0	0	0	2.5	0	1	0	1	0	0	1.5
11.22.24	SAMFORD																			
11.26.24	VS. ARIZONA																			
11.27.24	VS. CAL/MICH. ST.																			
12.4.24	APPALACHIAN ST.																			
12.14.24	EVANSVILLE																			
12.19.24	AT DAYTON																			
12.21.24	WEST GEORGIA																			
12.29.24	ALABAMA A&M																			
1.2.25	GEORGIA																			
1.5.25	KENTUCKY																			
1.9.25	AT OLE MISS																			
1.13.25	AT LSU																			
1.19.25	TENNESSEE																			
1.23.25	ARKANSAS																			
1.26.25	AT ALABAMA																			
1.30.25	AT FLORIDA																			
2.2.25	OLE MISS																			
2.6.25	AT TEXAS																			
2.13.25	MISSISSIPPI STATE																			
2.16.25	AT AUBURN																			
2.20.25	AT OKLAHOMA																			
2.23.25	SOUTH CAROLINA																			
2.27.25	TEXAS A&M																			
3.2.25	AT MISSOURI																			
TOTAL		0	22:08	3-9	.333	0-0	.000	0-2	.000	4	6	10	2.5	2	2	1	1	0	6	1.5

YEAR	GP	GS	MIN	AVG	FG	FGA	PCT	3FG	3FGA	3РСТ	FT	FTA	PCT	OFF	DEF	TOT	AVG	PF	FO	AST	то	BLK	STL	PTS	AVG
2024-25	4	0	22	5.5	3	9	.333	0	0	.000	0	2	.000	4	6	10	2.5	2	0	2	1	1	0	6	1.5
CAREER	4	0	22	5.5	3	9	.333	0	0	.000	0	2	.000	4	6	10	2.5	2	0	2	1	1	0	6	1.5



@sacha\_washington





## 35 SACHA © @sacha\_washington & @sachawas

F // 6-2 // Sr. // Lawrenceville, Ga. (Collins Hill HS)

#### **SEASON HIGHS**

# Points // -FG Made // -FG Attempts // -3-Pt Made // -3-Pt Attempt // -FT Made // -FT Attempt // -Rebounds // -Assists // -Steals // -Blocks // -Minutes // --

#### **CAREER HIGHS**

Points // 33, Louisiana Tech (12/03/23)
FG Made // 15, Louisiana Tech (12/03/23)
FG Attempts // 20, Louisiana Tech (12/03/23)
3-Pt Made // -3-Pt Attempt // 1, Lipscomb (12/18/22)
FT Made // 10, Fairfield (11/12/23)
FT Attempt // 16, Fairfield (11/12/23)
Rebounds // 17, Fairfield (11/12/23)
Assists // 7, Fairfield (11/12/23)
Steals // 8, Louisiana Tech (12/03/23)
Blocks // 6, Dayton (12/20/23)
Minutes // 40, vs. Florida (03/07/24)

- Preseason Cheryl Miller Award Watch List ('25)
- Appeared in 99 games and made 72 starts in three seasons at Vanderbilt
- · Averaged a career-best 12.1 ppg as a junior
- Led the team with 8 double-doubles in '23-24
- Led Vandy with 7.9 rpg in '23-24
- All-SEC freshman team ('22)

SUPERLATIVES	24-25	CAREER
10+ POINTS		48
15+ POINTS		20
20+ POINTS		6
30+ POINTS		1
MADE 3+ 3-PT FG		
10+ REBS		24
3+ ASSISTS		8

I	SUPERLATIVES	24-25	CAREER
	3+ STEALS		9
	2+ BLOCKS		28
	DOUBLE-DOUBLES		22
	LED VANDY IN PTS		13
	LED VANDY IN REB		53
	LED VANDY IN AST		5
	LED VANDY IN STL		5
	LED VANDY IN BLK		54
ı			

#### **GAME-BY-GAME**

DATE	OPPONENT	GS	MIN	FGM/A	A FG%	3FG/A	3P%	FTM/A	FG%	OFF	DEF	TOT	AVG	PF	AST	T/O	BLK	STL	PTS	AVG
11.4.24	LIPSCOMB						DN	P - INJU	JRY											
11.8.24	AUSTIN PEAY						DN	P - INJU	JRY											
11.14.24	AT SOUTH FLORIDA	٦					DN	P - INJU	JRY											
11.17.24	BUTLER						DN	P - INJU	JRY											
11.20.24	HAMPTON						DN	P - INJU	JRY											
11.22.24	SAMFORD																			
11.26.24	VS. ARIZONA																			
11.27.24	VS. CAL/MICH. ST.																			
12.4.24	APPALACHIAN ST.																			
12.14.24	EVANSVILLE																			
12.19.24	AT DAYTON																			
12.21.24	WEST GEORGIA																			
12.29.24	1 ALABAMA A&M																			
1.2.25	GEORGIA																			
1.5.25	KENTUCKY																			
1.9.25	AT OLE MISS																			
1.13.25	AT LSU																			
1.19.25	TENNESSEE																			
1.23.25	ARKANSAS																			
1.26.25	AT ALABAMA																			
1.30.25	AT FLORIDA																			
2.2.25	OLE MISS																			
2.6.25	AT TEXAS																			
2.13.25	MISSISSIPPI STATE																			
2.16.25	AT AUBURN																			
2.20.25	AT OKLAHOMA																			
2.23.25	SOUTH CAROLINA																			
2.27.25	TEXAS A&M																			
3.2.25	AT MISSOURI																			
TOTAL		0	00.00	0-0	.000	0-0	.000	0-0	.000	0	0	0	0.0	0	0	0	0	0	0	0.0

YEAR	GP	GS	MIN	AVG	FG	FGA	PCT	3FG	3FGA	3PCT	FT	FTA	PCT	OFF	DEF	TOT	AVG	PF	FO	AST	TO	BLK	STL	PTS	AVG
2021-22	35	8	708	20.2	104	224	.464	0	0	.000	58	85	.682	113	117	230	6.6	87	2	26	57	19	26	266	7.6
2022-23	31	31	798	25.7	136	294	.463	0	1	.000	72	114	.632	91	137	228	7.4	87	5	35	67	45	25	344	11.1
2023-24	33	33	959	29.1	163	310	.526	0	0	.000	72	117	.615	118	144	262	7.9	91	4	44	90	44	52	398	12.1
2024-25																									
CAREER	99	72	2465	24.9	403	828	.487	0	1	.000	202	316	.639	322	398	720	7.3	265	11	105	214	108	103	1008	10.2



#### **GAME RECAPS**

#### **GAME 1 Vanderbilt vs. Lipscomb**

	1	2	3	4	TOTAL
L	15	10	14	11	50
V	31	22	28	21	102

DATE Nov. 4, 2024 SITE Memorial Gymnasium (Nashville, Tenn.)

TIPOFF 11:00 a.m. END 12:48 p.m. ELAPSED 1:48 ATTENDANCE 5,282

#### **DORES DOMINATE BISONS**

NASHVILLE, Tenn. - The Vanderbilt women's basketball team began the 2024-25 campaign in a big way, as the Commodores blitzed Lipscomb, 102-50, in Monday's season oper

Vanderbilt scored 100-plus points for the first time under head coach Shea Ralph in the season-opening victory over the Bisons. The last time the Dores registered 100 or more points came on Nov. 25, 2019, when Vandy posted a 106-55 win at Tennessee State.

The Commodores move to 1-0 on the year, while Lipscomb falls to 0-1. With the win, Vanderbilt improves to 4-0 in season openers under Ralph. She becomes the first Vandy women's basketball coach to win four-straight season openers to begin their career.

Sophomore Khamil Pierre registered her fifth career double-double in the season opener. The 6-2 forward scored a team-high 25 points and pulled down a team-best 14 rebounds in 24 minutes of action. The Phoenix, Arizona, native went 12-of-17 from the field and added five steals to her stat line. Pierre is the first Dore to record a double-double in the season opener since Koi Love's 19-point, 12-rebound effort against East Tennessee State in the first game of the 2020-21 campaign.

Pierre was one of four Vanderbilt players to register double-digit points against Lipscomb. Freshman Mikayla Blakes tallied 23 points in her Vanderbilt debut. Meanwhile, senior lyana Moore added 15 points to extend her double-digit scoring streak to eight games, and sophomore Madison Greene collected 14 points off the bench in her first game with the Commodores since her season-ending knee injury against Lipscomb last year.

The Commodores used its size advantage against Lipscomb throughout the game, as Vandy scored 70 points in the paint, which allowed the Dores to shoot 53.1 percent from the field. Defensively, Vanderbilt held LU to 27.9 percent from the field and forced its Music City counterpart into 23 turnovers.

#### BOX SCORE

ipso	omb - 50		Re	cord: 0	1																	
				FG	3P	FT	Re	bou	ınds	Fo	uls	TD	AS	то	от	Blo	icks	+/-	Sho	otin	g By Po	eriod
NO.	Name		Min	M-A	M-A	M-A	OR	DR	TOT	PF	FD		МЗ	10	31	BS	BA	*/*	1 <sup>st</sup> FG <sup>9</sup>	6	6-16	37.59
1	Claira McGowan	G	20:55	3-8	0-2	2-4	3	1	4	2	5	8	1	2	2	0	0	-24	зет	%	3-10	30.09
3	Molly Heard	G	13:07	4-10	1-4	0-0	3	1	4	2	0	9	0	1	1	0	1	-21	FT9		0.0	09
14	Ainhoa Cea	G	20:48	1-3	0-1	1-2	2	1	3	1	2	3	1	6	0	0	0	-31	2nd FGS	6	3-14	21.49
21	Bella Vinson	G	21:38	1-7	1-5	0-0	2	1	3	1	0	3	2	2	0	0	0	-37	3P1	%	2-10	20.09
23	Jalyn Holcomb	G	22:13	0-7	0-7	2-2	0	2	2	2	2	2	1	2	1	0	0	-40	FT9	6	2-4	509
32	Taylor Bowen		18:40	0-4	0-4	0-0	1	3	4	1	1	0	0	0	0	0	0	-21	3rd FGS		6.19	31.69
0	Olivia Vandergriff		19:38	0-2	0-2	0-0	1	2	3	2	0	0	1	1	0	0	0	-16	3P1		0.10	0.03
2	Elena Bertrand		25:49	6-11	2-3	2-5	0	2	2	1	5	16	0	4	2	0	0	-29	FT9		2-4	509
22	Addison Melton		21:52	2-9	2-7	2-2	1	1	2	2	1	8	0	1	0	1	0	-27	4th FGS		2.12	16.79
31	Isabella Pitta		15:20	0-0	0-0	1-2	1	1	2	1	1	1	0	1	0	1	0	-14	3P1		1.5	20.09
Tear	n						1	2	3			0		3					FT9		6.9	66.79
Tota	ls			17-61	6-35	10-17	15	17	32	15	17	50	6	23	6	2	1	-52	GM FG	6	17-61	27.99
													т	echr	ical	For	le::N	ONE	3P1		6-35	17.19
													-						FT9	6	10-17	58.8%

and)	erbilt - 102		Rec	cord: 1-0	0															Dead	Jall Hebo	ounds: 4, 0
		$\neg$		FG	3P	FT	Re	bou	ınds	Fo	uls					Blo	cks			Shootin	ng By Pe	riod
NO.	. Name		Min	M-A	M-A	M-A	OR	DR	TOT	PF	FD	TP	AS	то	SI	BS	BA	+/-	1 st	FG%	14-26	53.8%
10	Jane Nwaba	F 22	2:39	3-4	0-0	0-0	1	5	6	2	0	6	3	1	1	0	0	28	1	3PT%	2-7	28.6%
12	Khamil Pierre	F 23	3:39	12-17	0-0	1-1	6	8	14	4	2	25	1	2	5	0	0	36	1	FT%	1-2	50%
1	Mikayla Blakes	G 25	5:31	9-18	2-7	3-3	2	3	5	2	5	23	5	0	2	0	0	40	2 <sup>md</sup>	FG%	9-19	47.4%
11	Jordyn Oliver	G 19	9:02	1-2	0-0	0-0	3	1	4	1	0	2	2	2	0	0	0	22	Г	3PT%	1-4	25.0%
23	Iyana Moore	G 27	7:18	6-12	2-4	1-1	3	3	6	1	2	15	1	1	1	0	0	34		FT%	3-3	100%
4	Madison Greene	28	8:25	6-10	0-1	2-2	0	5	5	2	2	14	4	4	6	0	0	36	3°d	FG%	11-13	84.6%
14	Aiyana Mitchell	11	1:58	3-4	0-0	2-5	1	1	2	0	3	8	0	0	0	1	0	14	Г	3PT%	2-3	66.7%
30	Trinity Wilson	10	0:31	1-4	0-0	0-0	2	3	5	1	0	2	1	1	0	0	1	17	1	FT%	4-5	80%
24	Aga Makurat	18	8:13	1-8	1-5	0-0	1	3	4	1	0	3	0	1	0	0	0	20	ath	FG%	9-23	39.1%
2	Jada Brown	12	2:44	1-2	0-0	2-2	1	0	1	3	1	4	0	0	0	0	1	13	1	3PT%	0.3	0.0%
Tear	n		_		_		2	0	2	Г		0	$\neg$	0	Г	_	_	п		FT%	3.4	75%
Tota	As			43-81	5-17	11-14	22	32	54	17	15	102	17	12	15	1	2	52	GM	I FG%	43-81	53.1%
_		_	_	_	_	_	_	_	_	_	_	_		echni	ical '	Foul			_	3PT%	5-17	29.4%

	BISONS	VANDY	Points from	BISONS	VANDY	Period				_	
Biggest lead	0 (15 10-00)	52 (4th 0:30)		DIOUNU							
			Tuttiovers	8	22		1st	2nd	3rd	4th	TOT
Best Scoring Run	5(1st 7:53)	10(1st 2:32)	Paint	22	70						
Lead Changes	-	0	Second Chance	8	23	BISONS	15	10	14	11	50
Times Tied		1	Fast Breaks	3	27	VANDY	21	22	20	21	100
Time with Lead	00:00	39:41	Bench	25	31	VANDI	31	22	20	ī	102

#### INDIVIDUAL LEADERS



#### **GAME 2** Vanderbilt vs. Austin Peay

	1	2	3	4	TOTAL
•	16	10	4	7	37
$\bigvee$	24	28	26	15	93

DATE Nov. 8, 2024 SITE Memorial Gymnasium (Nashville, Tenn.)

TIPOFF 6:30 p.m. END 8:31 p.m. ELAPSED 2:01 ATTENDANCE 2,343

#### **DORES RUN AWAY FROM GOVERNORS**

NASHVILLE, Tenn. - The Vanderbilt women's basketball rolled to a second-straight victory to open the 2024-25 season, as the Commodores collected a 93-37 win over Austin Peay Friday night at Memorial Gym.

Sophomore Khamil Pierre posted her second-consecutive double-double to begin her 2024-25 campaign, as she scored 13 points and pulled down 10 rebounds against the Governors. Pierre becomes the first Dore since Koi Love in 2020-21 to start a season with two-straight double-doubles. It was also Pierre's sixth career double-double at Vandy.

The win moves Vanderbilt to 2-0 on the year, while Austin Peay falls to 0-2. It marks the second-straight season that the Dores have won the first two games of a season. The Commodores also improve to 26-5 against nonconference foes at Memorial Gym under head coach Shea Ralph. Vandy moved to 18-1 all-time against APSU, as the Dores have won 18-straight games against the Govs.

Pierre led a quartet of double-digit scorers for the Commodores in Friday's victory. She was joined by senior lyana Moore and freshman Mikayla Blakes, who each scored a game-high 16 points. Moore's 16-point effort extended her double-digit scoring streak to nine games dating back to last season. Sophomore Madison Greene registered a team-best 13 points off the bench in a career-high 30 minutes of action. Greene and Moore each dished out a game-best three assists, while Blakes paced the Vandy with three steals.

Vanderbilt used a 24-0 run that started at the 1:46 mark of the second quarter and ended with 6:27 left to play in the third to put the Govs away for good. The Commodores scored the final 11 points of the second quarter, then registered the first 13 points of the third stanza.

Vanderbilt's extended run turned a 15-point lead into a 39-point advantage for the Dores.

The Vandy defense locked up Austin Peay over the final two frames, as the Commodores allowed 11 points over the final 20 minutes of play. Vanderbilt held APSU to four points in the third quarter. That marks the lowest point total allowed by the Commodores in a stanza since last season's contest at Butler, where Vandy held the Bulldogs to four second-quarter

The Dores shot 45.1 percent from the floor Friday while holding the Governors to a 28.8 field goal percentage. Vanderbilt scored 42 points in the paint and forced Austin Peay into 25 turnovers that turned into 33 points.

#### **BOX SCORE**

				FG	3P	FT	Re	bou	nds	Fo	uls	3	AS			Blo	icks	4/-	Shooti	ng By Po	eriod
10.	Name		Min	M-A	M-A	M-A	OR	DR	TOT	PF	FD	IP	AS	10	51	BS	BA	+/-	1st FG%	7-16	43.89
20	Sa'Mya Wyatt	F	23:16	4-7	0-0	0-2	1	0	1	3	1	8	0	3	2	0	1	-32	3PT%	1-2	50.09
34	Jenny Ntambwe	F	16:31	0-3	0-0	1-2	2	1	3	2	1	1	0	0	0	0	2	-28	FT%	1-2	509
2	Nariyah Simmons	G	18:17	2-4	1-1	0-0	0	0	0	2	1	5	1	1	0	0	0	-30	2 <sup>nd</sup> FG%	4-10	40.03
5	Abby Cater	G	23:18	4-7	0-1	0-0	1	2	3	3	1	8	0	1	2	0	0	-30	3PT%	2-4	50.09
10	La'Nya Foster	G	21:47	1-6	1-2	0-0	0	4	4	3	2	3	1	7	1	2	0	-25	FT%	0.2	09
3	Anala Nelson		18:48	0-3	0-1	0-2	0	1	1	2	1	0	0	3	0	0	0	-43	3rd FG%	1-14	7.19
4	Anovia Sheals		27:53	3-13	0-4	1-4	0	5	5	3	3	7	2	6	0	0	3	-33	3PT%	0-6	0.03
0	Nisea Burrell		18:30	0-3	0-0	2-4	1	2	3	4	4	2	2	1	1	0	2	-19	FT%	2-6	33.39
22	Jeanine Brandsma		12:47	0-1	0-0	0-0	1	1	2	4	0	0	0	0	0	0	0	-22	4th FG%	3-12	25.09
15	Briana Rivera		16:08	1-4	1-4	0-0	0	0	0	1	0	3	0	0	0	0	0	-16	3PT%	0.2	0.03
21	Rose Azmoudeh		02:45	0-1	0-1	0-0	0	0	0	0	1	0	0	0	0	0	0	-2	FT%	1.4	259
ean	n						2	4	6			0		3					GM FG%	15-52	28.89
ota	ls			15-52	3-14	4-14	8	20	28	27	15	37	6	25	6	2	8	-56	3PT%	3.14	21.49
										_			Т	echi	nical	For	de::N	ONE	FT%	4-14	28.69
																			Dead	Ball Rebo	ounds: 5,
ande	arbilt - 93		Re	cord: 2-l	0																
				FG	3P	FT	IR	ebo	unds	F	ouls	Т	AS	Г	Г	RI	ocks	4/-	Shooti	ng By Po	eriod

	erbilt - 93			FG	3P	FT	Re	bou	ınds	Fo	uls	TD.	AS			Blo	cks	,	Shootii	ng By Po	eriod
NO.	Name		Min	M-A	M-A	M-A	OR	DR	TOT	PF	FD	IΡ	AS	10	SI	BS	ВА	+/-	1 <sup>st</sup> FG%	7-15	46.
10	Jane Nwaba	F	20:30	4-10	0-2	1-1	3	0	3	1	2	9	2	0	2	2	1	40	3PT%	1-4	25.
12	Khamil Pierre	F	18:11	5-9	0-0	3-5	3	7	10	0	4	13	0	2	0	0	0	41	FT%	9-12	7
1	Mikayla Blakes	G		5-8	2-4	4-5	2	1	3	1	6	16	1	2	3	1	0	28	2nd FG%	11-17	64.
11	Jordyn Oliver	G	22:60	1-4	0-0	2-2	2	5	7	1	2	4	2	1	0	0	0	38	3PT%	2-4	50.
23	Iyana Moore	G	24:23	5-8	1-3	5-6	1	2	3	3	3	16	3	2	0	0	0	40	FT%	4-4	10
4	Madison Greene		30:15	3-10	1-1	6-6	1	3	4	2	5	13	3	2	2	1	1	37	3rd FG%	8-20	40.
	Aiyana Mitchell		16:19	2-4	0-0	1-2	2	2	4	2	2	5	0	0	0	0	0	13	3PT%	2-5	40.
24	Aga Makurat		17:21	2-5	2-5	0-0	0	4	4	1	0	6	2	1	0	2	0	17	FT%	8-10	
5	Leilani Kapinus		21:15	3-8	0-1	1-1	2	4	6	1	1	7	1	2	1	2	0	21	4th FG%	6-19	31.
2	Jada Brown		08:06	0-1	0-1	0-0	1	1	2	2	1	0	1	0	2	0	0	2	3PT%	1.4	25.
30	Trinity Wilson		05:09	2-4	0-0	0-2	2	3	5	1	1	4	0	0	0	0	0	3	FT%	2-4	- 5
Tear	n						2	2	4	П		0		0					GM FG%	32-71	45
Tota	ls			32-71	6-17	23-30	21	34	55	15	27	93	15	12	10	8	2	56	3PT%	6-17	35
							_						т.	oho	iool	Foul	au Al	OAIE	FT%	23-30	76

	APSU	VANDY	Points from	* DOLL	VANDY	_					
iggest lead	61					Period	l by	Peri	od S	Scor	ing
		56 (4 <sup>th</sup> 1:33)		10	33		181	2nd	3rd	4th	TOT
est Scoring Run	4(1 <sup>st</sup> 9:00)	24(3 <sup>rd</sup> 6:27)	Paint	20	42	-	-				
ead Changes	1	1	Second Chance	4	20	APSU	16	10	4	7	37
mes Tied		0	Fast Breaks	1	24						93
me with Lead	01:08	38:21	Bench	12	35	VANDY	24	28	26	15	93

#### INDIVIDUAL LEADERS

Points

Rebound Assists

Blocks



	_	
	M. Blakes/I. Moore - 16 pts K. Pierre/M. Greene - 13 pts	A. Cater/S.Wyatt - 8 pts Anovia Sheals - 7 pts
ds	Khamil Pierre - 10 reb Jordyn Oliver - 7 reb	Anovia Sheals - 5 reb La'Nya Foster - 4 reb
	I. Moore/M. Greene - 3 ast Three tied with 2 ast	N. Burrell/A. Sheals - 2 ast L. Foster/N. Simmons - 1 ast
	Mikayla Blakes - 3 stl Three tied with 2 stl	A. Cater/S.Wyatt - 2 stl N. Burrell/N. Foster - 1 stl
	Three tied with 2 blk	La'Nya Foster - 2 blk

#### **GAME 3** Vanderbilt at South Florida

	1	2	3	4	TOTAL	
V	19	15	20	8	62	
خرايح	17	9	11	12	49	

DATE Nov. 14, 2024 SITE Yuengling Center (Tampa, Fla.)

TIPOFF 6:00 p.m. END 7:44 p.m. ELAPSED 1:44 ATTENDANCE 2,606

#### **DORES DORES REIN IN BULLS**

TAMPA, Fla. - The Vanderbilt women's basketball team continued to play stellar defense in the early stages of the 2024-25 season, as the Commodores locked up South Florida on Thursday night to pick up a 62-49 win on the road.

The Dores forced the Bulls into 23 turnovers that turned into 19 points for Vanderbilt. Vandy limited USF to 36.8 percent from the floor, as the Dores did not allow a 3-point field goal over the final two quarters of play. Vanderbilt held South Florida to 12 or fewer points in the second and fourth quarters, marking the seventh time Vandy has accomplished the feat in 12 quarters this season

The win moves the Commodores to 3-0 on the year, while South Florida falls to an even 2-2. Vandy has now won its first three games of the year in back-to-back seasons

Sophomore Khamil Pierre registered her third-straight double-double to lead a trio of double-digit scorers for Vanderbilt. The 6-2 forward tallied a game-high 17 points and 10 rebounds in the win. She becomes the first Dore since Koi Love in 2020-21 to begin a season with three consecutive double-doubles. Pierre joins Fresno State's Mia Jacobs as the only two NCAA Division I players to post three double-doubles this season.

Freshman Mikayla Blakes scored double-digit points for the third game in a row to start her Vanderbilt career, as the Somerset, New Jersey, native tallied 16 points. Sophomore Madison Greene, who made her first career start at Vanderbilt on Thursday, drilled a career-best five 3-point field goals en route to a 15-point performance in a career-high 37 minutes of action.

As a team, Vanderbilt shot 38.2 percent from the floor against South Florida. Despite being outrebounded 43-37, the Commodores were still able to outscore the Bulls in the paint. 28-24, and held a 12-7 edge in second-chance points.

#### BOX SCORE

				FG	3P	FT	Re	bou	ınds	Fo	uls	TD	AS	то	ет	Blo	cks	4/-
NO.	Name		Min	M-A	M-A	M-A	OR	DR	TOT	PF	FD		МЭ	10	31	85	BA	***
10	Jane Nwaba	F	22:54	2-7	0.2	0-0	0	3	3	1	1	4	1	1	1	0	2	19
12	Khamil Pierre	F	27:40	8-16	0-1	1-2	2	8	10	2	3	17	0	1	1	0	3	19
1	Mikayla Blakes	G	31:24	6-14	2-8	2-4	0	2	2	1	6	16	1	5	2	0	0	21
4	Madison Greene	G	37:10	5-9	5-8	0-0	2	2	4	1	2	15	1	3	1	0	0	13
11	Jordyn Oliver	G	29:24	2-7	0-0	0-0	4	3	7	1	0	4	3	1	2	0	1	18
5	Leilani Kapinus		10:59	0-2	0-1	0-0	0	0	0	2	0	0	0	1	0	0	1	-10
14	Aiyana Mitchell		12:20	1-3	0-0	0-0	3	2	5	1	1	2	0	0	1	0	1	-6
24	Aga Makurat		14:16	1-7	0-6	0-0	1	1	2	0	0	2	0	0	0	0	0	-6
2	Jada Brown		01:49	0-0	0-0	0-0	0	0	0	0	0	0	0	0	0	0	0	-6
23	lyana Moore		12:04	1-3	0.2	0.2	0	0	0	2	1	2	0	0	0	0	0	3
Tean	n						0	4	4			0		0				
Tota	is			26-68	7-28	3-8	12	25	37	11	14	62	6	12	8	0	8	13
				•						_				ech	nical	For	ds::N	ION

			26-68	7-28	3-8	12	25	37	11	14	62	6	12	8	0	8	13	GM	FG%	26-68
												T	echi	nical	Fou	ıls::N	IONE		3PT%	7-28
																		L	FT%	3-8
																			Dead	Ball Re
Fla 49		Rec	cord: 2-2															_		
			FG	3P	FT	Re	bou	ınds	Fo	uls	тр	AS	то	ет	Blo	cks	+/-		Shooti	ng By
lame		Min	M-A	M-A	M-A	on	DR	TOT	PF			~		٠.	85	BA		1 <sup>st</sup>	FG%	7-18
or Mputu	F	26:52	2-6	0-0	0.0	2	4	6	4	3	4	0	6	0	6	0	-17		3PT%	3-6
Carla Brito	F	28:35	2-5	0.2	0-0	2	7	9	1	2	4	1	4	0	0	0	-14		FT%	0.0
Sammie Puisis	G	27:33	3-10	1-5	0-0	1	4	5	0	2	7	0	2	1	0	0	-19	2 <sup>nd</sup>	FG%	4-15
Mama Dembele	G	34:09	0-6	0-1	0-0	1	2	3	3	0	0	5	2	1	0	0	-9		3PT%	1-7
Romi Levy	G	05:59	1-3	0-1	0-0	0	2	2	0	0	2	0	1	0	0	0	-4		FT%	0.0
/ittoria Blasigh		31:16	6-11	3-6	0-0	1	4	5	2	1	15	2	2	0	0	0	-4	and	FG%	5-14
nes Piper		18:39	4-9	0-0	1-1	3	2	5	3	1	9	2	4	1	0	0	0	Г	3PT%	0-3
Raina Tomasicka		12:27	1-4	0-2	2.2	0	0	0	0	2	4	2	0	0	0	0	6		FT%	1-1
lanette Aamio		05:51	0-0		0-0	0	1	1	0	0	0	1	1	2	0	0	-4	4th	FG%	5-10
Amy Thompson		02:45	0-1	0-1	0-0	0	0	0	1	0	0	0	1	0	0	0	-5	ľ	3PT%	0.2
Total Production		05.50	0.0	0.0	0.0															3.2

	VAN	USF	Points from	MAN	USF	_				_	
Biggest lead	20,140,200	0 (1st 10:00)				Peri					
				19	12		1st	2nd	3rd	4th	TOT
Best Scoring Run	10(3 <sup>rd</sup> 9:45)	10(4th 0:00)	Paint	28	24						
Lead Changes	-	Ď	Second Chance	12	7	VAN	19	15	20	8	62
Times Tied		1	Fast Breaks	3	4	USF	47	9			40
Time with Lead	38:11	00:00	Bench	6	32	USF	17	9	111	12	49

#### INDIVIDUAL LEADERS



Khamil Pierre - 17 pts Points Mikayla Blakes - 16 pts Khamil Pierre - 10 reb Rebounds Jordyn Oliver - 7 reb Jordyn Oliver - 3 ast Three tied with 1 ast Janette Aarnio - 2 stl

Three tied with 1 stl

Blocks No Blocks

Steals



Vittoria Blasigh - 15 pts Ines Piper - 9 pts Carla Brito - 9 reb L'or Mputu - 6 reb

Mama Dembele - 5 ast Three tied with 2 ast A. Cater/S.Wyatt - 2 stl N. Burrell/N. Foster - 1 stl

L'or Moutu - 6 blk Fatou Diakite - 2 blk



M. Blakes/M. Greene - 1 blk



#### **GAME RECAPS**

#### **GAME 4** Vanderbilt vs. Butler

	1	2	3	4	TOTAL	
<b>3</b>	8	12	16	16	52	
V	17	20	22	22	81	

DATE Nov. 17, 2024 SITE Memorial Gymnasium (Nashville, Tenn.)

TIPOFF 2:00 p.m. END 3:45 p.m. ELAPSED 1:45 ATTENDANCE 2,615

#### **DORES CAGE BULLDOGS**

NASHVILLE, Tenn. – The duo of freshman Mikayla Blakes and sophomore Khamil Pierre sparked the Vanderbilt women's basketball team to an 81-52 win over Butler on Sunday to kick off a three-game homestand at Memorial Gymnasium.

The Commodore underclassmen outscored Butler by a point, as they combined to register 53 points against the Bulldogs. Blakes registered a career-high 29 points in Sunday's win, while Pierre chipped in 24 points. They are the first set of Vandy women's basketball players to score 20 points in a game since Jan. 7, 2024, when Jordyn Cambridge (24 points) and Iyana Moore (20 points) accomplished the feat against Florida at Memorial Gym.

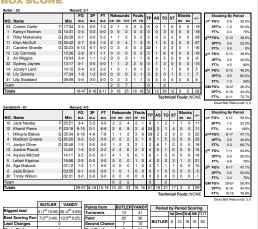
The win improves Vanderbilt to 4-0 on the year, as the Dores handed the Bulldogs, who are now 3-1, their first loss of the 2024-25 campaign.

Blakes' 29-point performance against Butler is tied for the fifth-most points scored by a Vanderbillt freshman in a game. She matches with Kady Schrann (vs. LSU, Jan. 29, 2012), Barbara Brackman (vs. Duke, March 13, 1982), and Harriet Brumfield (at Delta State, Feb. 20, 1982, and vs. Northwestern, Nov. 27, 1981). Blakes also extends her double-digit scoring streak to four games to open her Vanderbilt career.

Pierre had a 24-point performance to extend her double-digit scoring streak to seven games dating back to last season. The 6-2 forward pulled down a game-high eight rebounds, bringing her three-game double-double streak to an end. It is the third time in Pierre's collegiate career that she has scored 20 or more points in a game. She also collected a game-best four steals against the Bulldogs.

The Commodores shot 50.9 percent from the field on Sunday while limiting Butler to a 38.3 percent success rate from the floor. The Dores hit a season-high eight 3-pointers in the win and held a 33-25 edge on the glass. Vandy forced Butler into 30 turnovers, which turned into 41 points for the Commodores.

#### **BOX SCORE**



#### INDIVIDUAL LEADERS

Assists

Steals

Blocks



Points Mikayla Blakes - 29 pts Khamil Pierre - 24 pts Rebounds Khamil Pierre - 8 reb Justine Pissott - 6 reb

Jordyn Oliver - 6 ast Khamil Pierre - 3 ast Khamil Pierre - 4 stl Three tied with 3 stl

L. Kapinus/J. Nwaba - 1 blk No Blocks

Elena Bertrand - 16 pts Molly Heard - 9 pts Three tied with 4 reb Three tied with 3 reb Bella Vinson - 2 ast

Elena Bertrand - 2 stl Claira McGowan - 2 stl GAME 5 Vanderbilt vs. Hampton

	1	2	3	4	TOTAL	
	21	7	4	13	45	
$\bigvee$	23	28	25	18	94	

DATE Nov. 20, 2024 SITE Memorial Gymnasium (Nashville, Tenn.)

**TIPOFF** 6:30 p.m. **END** 8:11 p.m. **ELAPSED** 1:41 **ATTENDANCE** 2,353

#### **DORES SINK LADY PIRATES**

NASHVILLE, Tenn. – The Vanderbilt women's basketball team rolled to a 94-45 victory over Hampton Wednesday night at Memorial Gymnasium, as the Commodores remain perfect at 5-0 to open the 2024-25 season.

With the win, Vanderbilt improves to 5-0 for the third year in a row. It marks the first time in program history that the Dores have opened three consecutive seasons at 5-0. The loss drops Hampton to 1-3 overall this season.

The Commodores got off to a slow start but used a 51-7 run between the second and third quarters that broke a 23-23 tie and gave Vandy a 44-30 advantage. The Dores held the Lady Pirates scoreless for 7:05 of game time and rolled off 26-straight points during the stretch to post its longest-scoring run of the season. It is also the second time that Vanderbilt has scored 20-plus points in a row this season, as the Commodores put up 24-straight points against Austin Peay on Nov. 8.

Freshman Mikayla Blakes turned in another spectacular performance. She scored a gamehigh 22 points and dished out a career-best eight assists to go along with three steals. Blakes, who was named the SEC Freshman of the Week for the first time in her career earlier this week, is the only Commodore since at least 2009-10 to register at least 15-plus points and two or more steals in each of their first five games at Vanderbilt.

Sophomore Khamil Pierre collected her fourth double-double of the season with a 15-point, 12-rebound effort against the Lady Pirates. The 6-2 forward was one of four double-digit scorers for the Commodores in Wednesday's victory. Senior lyana Moore returned from a one-game absence and scored 12 points, going 5-of-10 from the floor. Sophomore Madison Greene chipped in 11 points off the bench after starting in the last two games in Moore's place. Greene has now scored double-digit points in all three games she has come off the

Vanderbilt shot 54.3 percent from the field. It is the third time that the Commodores have shot over 50 percent from the floor in 2024-25. The Dores held Hampton to 36.7 percent from the floor and allowed a season-low three 3-point field goals. Vandy forced HU into 24 turnovers, which the Commodores turned into 36 points.

#### **BOX SCORE**

				FG	3P	FT	Reb	out	nds	For	uls	TP	AS	то	ST	Blo	cks	+/-	Shooti	ng By P	eriod
NO.	Name		Min	M-A	M-A	M-A	OR I	DR	TOT	PF	FD		но	10	31	BS	BA	*/*	1# FG%	9-15	60.0%
24	Aisha Dabo	F	25:01	5-7	2-3	0-0		3	4	4	1	12	0	2	0	0	0	-10	3PT%	2-3	66.7%
43	Arina Nikishina	С	08:58	1-3	0-0	0-0	0	0	0	1	0	2	0	0	0	0	0	-21	FT%	1-2	50%
0	CeCe Thomas	G	23:15	2-5	1-1		0	0	0	1	0	5	3	4	0	0	0	-22	2nd FG%	3-9	33.3%
1	Le'Asia Foreman	G	27:37	2-6	0-0			4	5	2	2	4	0	4	0	0	0	-39	3PT%	1-4	25.0%
22	Amyah Reaves	G	33:10	1-5	0-2			3	4	3	5	4	4	3	2	0	1	-35	FT%	0.0	0%
10	Tyra Kennedy		20:24	0-5	0-1			0	0	0	1	0	1	0	1	0	2	-23	3rd FG%	1-11	9.1%
3	Jenae Dublin		24:46	5-8	0-0			5	6	0	1	12	1	2	2	0	1	-32	3PT%	0-4	0.0%
	Diamond Wiggins		08:26	1-3	0-0			0	0	2	0	2	0	0	0	0	2	-17	FT%	2.2	100%
25	Tiani Abrams		09:48	0-4	0-4			0	0	0	0	0	0	1	0	1	0	-16	4th FG%	5-14	35.7%
2	Malaka Cobb		07:08	0-1	0-1			0	0	0	0	0	0	2	1	0	0	-11	3PT%	0-1	0.0%
	Casey Miller		11:27	1-2	0-0			1	1	2	1	4	0	0	1	0	0	-19	FT%	3-4	75%
Tean								2	4			0		6					GM FG%	18-49	36.7%
Total	s			18-49	3-12	6-8	6	18	24	15	11	45	9	24	7	1	6	-49	3PT%	3-12	25.0%
													T	echr	ical	Fou	ls::N	ONE	FT%	6-8	75.0%
																			Dead	Ball Reb	ounds: 2, 0
ande	rbilt - 94		Re	cord: 5			_			_					_			_			
				FG	3P	FT			unds		oul		AS	то	ST		ocks	4/-		ng By P	
	Name		Min	M-A	M-A	M-A	OR					ь				BS	BA		1 <sup>st</sup> FG%	10-20	50.0%
	Jane Nwaba	F	15:51	3-5	0-2	2-2	0	- 1	- 1	0			1	2	1	3	0	17	3PT%	1-6	16.7%
	Khamil Pierre	F	27:20	7-14	0-0	1-1	6	6		2			0	1	3	0	0	41	FT%	2-2	100%
	Mikayla Blakes	G	29:14	9-14	1-5	3-5	1	2		2				3	3	0	0	47	2 <sup>nd</sup> FG%	12-17	70.6%
	Jordyn Oliver	G	18:18	2-4	0-0	0-0	2	- 1	3	0			3	1	0	0	0	32	3PT%	4-7	57.1%
23	lyana Moore	G	22:16	5-10	2-7	0-0	0	3		0			1	1	0	0	0	37	FT%	0-0	0%
	Madison Greene		22:50	4-6	1-2	2-2	0	2		3			1	1	1	0	1	29	3rd FG%	9-15	60.0%
	Leilani Kapinus		17:23	3-4	1-1	2-2	2	0		2			5	1	2	0	0	14	3PT%	2-7	28.6%
	Aiyana Mitchell		12:33	2-2	0-0	0-0	0	- 1	- 1	0			1	0	0	0	0	20	FT%	5-6	83.3%
24	Aga Makurat		16:30	2-5	2-5	0-0	1	4		0			1	0	0	2	0	10	4th FG%	7-18	38.9%
	Justine Pissott		09:51	1-5	1-3	0-0	1	- 1	2	2			0	0	1	0	0	12	3PT%	1-5	20.0%
	Jada Brown		03:57	0-0	0-0	0-0	1	1	2	0			0	1	0	0	0	-7	FT%	3-4	75%
	Trinity Wilson		03:57	0-1	0-0	0-0	0	0		0	- (		1	0	0	1	0	-7	GM FG%	38-70	54.3%
Tean						_	1	3		_		0	_	0	_			_	3PT%	8-25	32.0%
Total	s			38-70	8-25	10-12	15	25	5 40	11	1	5 94	22	11	11	6	1	49	FT%	10-12	83.3%
													T	echr	ical	Fou	ls::N	ONE	Dead	Ball Reb	ounds: 1, I
	HAI	MP	Vandy	٦.			- 14														
Rigg					oints f		Н	łΑΝ		and	4 [	Peri	od b								
- 00	est lead 2 (1 <sup>st</sup>	8:25) 56	(4 <sup>th</sup> 4:	18) T	urnow		н	12		36	1	Peri	od b			Sco 4th		r			
Best	est lead 2 (1st Scoring Run 6(4 <sup>th</sup>	8:25) 56 1:02) 26		18) T	urnove aint	ers	Í	12		36 46	Ì	Peri HAM	1st								
Best Lead	est lead 2 (1st Scoring Run 6(4 <sup>th</sup> Changes	8:25) 56 1:02) 26	(4 <sup>th</sup> 4:	18) T (3) P	urnove aint econd	ers Chan	Í	12 28 4		36 46 19		нам	1si P 21	7 2nc	4 3rd	13	TO:	r			
Best Lead Time	est lead 2 (1st Scoring Run 6(4 <sup>th</sup>	8:25) 56 1:02) 26 9 6	(4 <sup>th</sup> 4:	18) T (3) P S	urnove aint	ers Chan	Í	12		36 46			1si P 21	7 2nc	4 3rd	13	TO				

#### INDIVIDUAL LEADERS

Steals

Blocks



 
 Points
 Mikayla Blakes - 22 pts Khamil Pierre - 15 pts

 Rebounds
 Khamil Pierre - 12 reb Aga Makurat - 5 reb

 Assists
 Mikayla Blakes - 8 ast Leilani Kapinus - 5 ast

M. Blakes/K. Pierre - 3 stl Leilani Kapinus - 2 stl Jane Nwaba - 3 blk Aga Makurat - 2 blk A.Dabo/J. Dublin - 12 pts

CeCe Thomas - 5 pts
Jenae Dublin - 6 reb
Le'Asia Foreman - 5 reb
Amyah Reaves - 4 ast
CeCe Thomas - 3 ast
A. Reaves/J. Dublin - 2 stl
Triani Ahrams - 1 blk