

# BASKETBALL

2023-24 VANDERBILT WOMEN'S BASKETBALL GAME NOTES - GAME 32 NCAA TOURNAMENT FIRST ROUND

#### SCHEDULE // RESULTS

Overall: 23-9 | SEC: 9-7

Home: 12-5 | Away: 8-3 | Neutral: 3-1 NET Ranking: 56 | Streak: W-1

	-	
<u>Nc</u>	<u>ovember</u>	(7-1)
6	Kennesaw State	W, 98-51 W, 70-68
9	at UT Martin	W, 70-68
12	Fairfield	W, 73-70
15	Western Kentucky	W, 77-74
20	Alabama State	W, 88-42
24	vs. Iowa State <sup>\$</sup>	W, 68-53
25	vs. Northern Iowa <sup>\$</sup>	W, 68-64
29	at #5/10 NC State&	L, 62-70
De	cember	(6-0)
3	Louisiana Tech	W, 71-63
7	at Butler	W, 51-39
17	Lipscomb	W, 72-50
20	Dayton	W, 70-53
29	FDU	W, 73-41
31	Radford	W, 80-53
Ja	nuary	(4-3)
4	at Mississippi State <sup>^</sup>	W, 71-66
7	Florida <sup>^</sup>	W, 63-57
11	at Kentucky <sup>^</sup>	W, 95-73
14	Missouri <sup>^</sup>	L, 63-65
18	Auburn^(RV/)	w, 53-50
21	at Tennessee^	L, 64-73
28	at #1/1 South Carolina	
<u>Fe</u>	bruary	(4-4)
1	Ole Miss <sup>^</sup> (RV/RV)	L, 61-67
5	Alabama <sup>^</sup>	L, 66-74
8	#13/12 LSU^	L, 62-85
11	at Georgia <sup>^</sup>	W, 61-55
15	at Texas A&M^	W, 49-45
18	Tennessee <sup>^</sup> (RV/RV)	L, 61-86
25	at Arkansas^	W, 62-53
29	at Missouri <sup>^</sup>	W, 68-61
	<u>arch</u>	(2-1)
3	Georgia <sup>^</sup>	W, 72-55
7	Florida <sup>*</sup>	L, 59-62
20	Columbia <sup>&amp;</sup> (RV/)	W, 72-68
22	#19/18 Baylor &	5 p.m.
\$ - Sc * - St	EC Conference Game outhpoint Shootout (Las Vegas, Ne EC Tournament (Greenville, S.C.) CAA First Four (Blacksburg, Va.)	v.)

games are played at Memorial Gymnasium listed are Central Time & subject to change AP Top-25 / WBCA Coaches Poll

#### #12 SEED VANDERBILT (23-9) vs. #5 SEED BAYLOR (#19/#18) (24-7)

Friday, March 22, 2024 // 5 p.m. CT // Blacksburg, Va. // Cassell Coliseum TV/Stream: ESPNU (Jay Alter & Kelly Gramlich)

Radio: 94.9 FM (Jake Lyman)/Vanderbilt Athletics App (Jake Lyman) // Live Stats: VandyStats.com



#### **SERIES HISTORY** -

#### vs. BAYLOR

Games:	First Meeting
Vanderbilt Series Record:	0-0
Games in Nashville:	0-0
Games in Waco:	0-0
First Meeting:	Never
Last Meeting:	Never
Last Win:	Never
Last Home Win:	Never
Last Road Win:	Never
Last Neutral Win:	Never
Last Loss:	Never
Last Home Loss:	Never
Last Road Loss:	Never
Last Neutral Loss:	Never
Current Vandy Streak	

#### ALL-TIME SERIES vs. BAYLOR

Date	Location	Vandy Result	Score

#### **TEAM COMPARISONS**

$\bigvee$	CATEGORY	剧
23-9	Overall Record	24-7
68.7	Points Per Game	74.8
61.8	Opp. Per Game	59.5
40.9	Field Goal Pct.	44.5
40.2	Opp. Field Goal Pct.	39.5
32.4	3-Point Pct.	33.3
28.8	Opp. 3-Point Pct.	26.1
71.9	Free Throw Pct.	70.4
37.8	Rebounds Per Game	40.4
+2.2	<b>Rebounding Margin</b>	+7.8
14.8	Assists Per Game	18.5
14.5	Turnovers Per Game	16.0
10.1	Steals Per Game	9.4
3.5	Blocks Per Game	2.4

#### THE STARTING 5

>> Vanderbilt advanced to the first round of the 2024 NCAA Tournament by collecting a 72-68 win over No. 12-seeded Columbia in the First Four on Wednesday. It marked the program's first NCAA Tournament win since 2013. Junior Iyana Moore scored a game-high 22 points, while she sank four 3-pointers. Junior Sacha Washington registered her third-straight double-double with a 16-point, 15-rebound performance against the Lions. Moore and Washington were two of four Commodores to score double-digit points in the First Four victory, as they were joined by freshman Khamil Pierre (11 pts) and sophomore Justine Pissott (10 pts).

>> Vanderbilt is playing in its 28th NCAA Tournament. That is tied for 12th-most appearances in NCAA women's basketball history with Ohio State. The Commodores are playing in the first round of the NCAA Tournament since 2014. The Dores are 40-27 all-time in the NCAA Tournament. Vanderbilt has made 14 appearances in the Sweet 16, while Vandy has advanced to the Elite Eight five different times. The Dores have made a run to the Final Four once, having played in the 1993 NCAA Final Four against Texas Tech in Atlanta.

>> Friday's contest marks the first time that Vanderbilt and Baylor played against each other. Baylor has made 20-straight NCAA Tournaments, while the Bears are making their 22nd overall March Madness appearance. Baylor has won three NCAA titles (2005, 2012, 2019) and has made the Final Four a total of four times, with the last appearance coming in 2019.

>> Vanderbilt earned its first bid into the NCAA Tournament since the 2013-14 season after going 22-9 overall and finishing sixth in the SEC. The Commodores posted their first 20-win since in 11 years, while Vandy collected a school-record six SEC road wins to help them go 9-7 in SEC play. Vanderbilt comes into March Madness with a NET ranking of 56.

>> The winner of Friday's contest will advance to the second round of the NCAA Tournament, where they will take on the winner between No. 4-seed Virginia Tech and No. 13-seed Marshall. The last time Vandy advanced to the second round of the NCAA Tournament came in 2013.

#### **PROJECTED STARTERS**



Points // 11.9 FG% // 33.9% Boards // 5.9 Assists // 4.4 Steals // 3.5



Points // 8.8 FG% // 41.7% Boards // 5.3 O-Boards // 1.9 Steals // 1.0



Points // 6.9 FG% // 35.6% 3PT% // 38.0% 3PM // 1.6 Boards // 2.2



Points // 14.2 FG% // 38.4% 3P% // 33.5% Assists // 2.7 3PM // 1.7



Points // 12.2 FG% // 52.3% Boards // 8.1 O-Boards // 3.6 Steals // 1.5



## **QUICK FACTS**

#### **The University**

LOCATION: NASHVILLE, TENN.
AFFILIATION: NCAA DIVISION I
CONFERENCE: SOUTHEASTERN (SEC)

MASCOT: COMMODORES

COLORS: BLACK & GOLD

**CHANCELLOR: DANIEL DIERMEIER** 

DIRECTOR OF ATHLETICS: CANDICE STOREY LEE SPORT ADMINISTRATOR: TRACE WILGUS

#### <u>Vandy Women's Basketball Info</u>

HOME ARENA: MEMORIAL GYMNASIUM (14,316) 2022-23 RECORD: 12-19

2022-23 SEC RECORD: 3-13

POSTSEASON: N/A

LETTERWINNERS RETURNING/LOST: 6/4

STARTERS RETURNING/LOST: 2/3

**NEWCOMERS: 7** 

#### Athletic Communications

ASSOCIATE ATHLETIC DIRECTOR: BRIAN FREMUND WBB CONTACT: CHRIS CASKEY E-MAIL: CHRIS.CASKEY@VANDERBILT.EDU PHONE: 606-207-7481 (C)

ATHLETIC WEBSITE: VUCOMMODORES.COM

X/TWITTER: @VANDYWBB INSTAGRAM: @VANDYWBB FACEBOOK: /VANDYWBB

#### **Program History**

ALL-TIME RECORD: 871-535 (.619)

ALL-TIME SEC RECORD: 256-266 (.490) ALL-TIME SEC TOURNAMENT RECORD: 49-37

SEC TOURNAMENT TITLES: 6 ('93, '95, '02, '04, '07, '09)

NCAA TOURNAMENT APPEARANCES: 27

NCAA TOURNAMENT RECORD: 39-27

LAST NCAA TOURNAMENT APPEARANCE: 2014

LAST POSTSEASON APPEARANCE: 2022 (WNIT)



#### THE COMMODORES



#### **2023-24 ROSTER**

No.	Name	POS	нт	YR	EXP	Hometown (Previous School)
2	Jada Brown	G	5-8	So.	1V	Bentonville, Ark. (Bentonville HS)
3	Jordyn Cambridge	G	5-9	Gr.	4V	Nashville, Tenn. (Ensworth HS)
4	Madison Greene	G	5-6	Fr.	HS	Columbus, Ohio (Pickerington Central HS)
5	Ryanne Allen	G	6-1	So.	1V	Warminster, Pa. (Archbishop Wood)
10	Bailey Gilmore	F	6-3	Fr.	HS	Midway, Ga. (Bradwell Institute)
11	Jordyn Oliver	G	5-10	Gr.	TR	Prosper, Texas (Duke)
12	Khamil Pierre	F	6-2	Fr.	HS	Queen Creek, Ariz. (Perry HS)
13	Justine Pissott	G/F	6-4	So.	TR	Toms River, N.J. (Tennessee)
14	Aiyana Mitchell	F	6-4	Fr.	HS	Fountain, Colo. (Fountain-Fort Carson HS)
21	Bella LaChance	G	5-6	Sr.	3V	Davie, Fla. (St. Thomas Aquinas HS)
23	Iyana Moore	G	5-8	Jr.	1V	Murfreesboro, Tenn. (Blackman HS)
24	Aga Makurat	G	6-2	Fr.	HS	Sierakowice, Poland (Sopocka Akademia Tenisowa)
35	Sacha Washington	F	6-2	Jr.	2V	Lawrenceville, Ga. (Collins Hill HS)

#### **COACHING STAFF**

HEAD COACH: Shea Ralph - 3rd Season - UConn '01

ASSOCIATE HEAD COACH: Tom Garrick - 3rd Season - Rhode Island '88 ASSISTANT COACH: Ashley Earley - 3rd Season - Vanderbilt '05

ASSISTANT COACH: Kevin DeMille - 3rd Season - UConn '13

#### **PRONUNCIATIONS**

RYANNE ALLEN: (Ryan) JADA BROWN: (jay-duh)

AGA MAKURAT: (Ah-guh, Mock-ew-Rah)

AIYANA MITCHELL: (eye-on-uh)
IYANA MOORE: (eye-on-uh)
KHAMIL PIERRE: (Kah-meal)
JUSTINE PISSOTT: (Pih-Sot)
SACHA WASHINGTON: (Sah-shuh)

#### SEC STANDINGS (Through March 21, 2024)

ı		_		
l	TEAM	SEC Record	Record	Streak
l	1/1 South Carolina	16-0	32-0	W-32
l	8/6 LSU	13-3	28-5	L-1
l	Ole Miss (RV/)	12-4	23-8	L-1
l	Alabama	10-6	23-9	L-1
l	Tennessee (RV/RV)	10-6	19-12	L-1
l	Vanderbilt	9-7	23-9	W-1
l	Auburn	8-8	20-11	L-1
l	Mississippi State	8-8	21-11	L-1
l	Texas A&M	6-10	19-12	L-1
l	Arkansas	6-10	18-14	L-5
l	Florida	5-11	16-15	L-1
l	Kentucky	4-12	12-20	L-1
l	Georgia	3-13	12-18	L-3
	Missouri	2-14	11-19	L-12

#### **POLLS**

#### Associated Press Top 25 March 18

1) South Carolina\* (35) 14) Indiana 15) Kansas State 2) Iowa 3) Southern Cal 16) Gonzaga 17) Colorado 4) Texas 5) Stanford 18) Oklahoma 6) UCLA 19) Baylor 7) Ohio State 20) UNLV 8) LSU\* 21) Utah 9) Notre Dame 22) Syracuse 10) UConn 23) Louisville 11) NC State\* 24) Creighton 12) Oregon State 25) Fairfield\* 13) Virginia Tech \*Vanderbilt Opponent

Received Votes: Princeton, Nebraska, Ole Miss\*, Iowa State\*, West Virginia, Columbia\*, Tennessee\*, Florida State, Kansas, Drake

#### USA Today/WBCA Coaches Top 25 March 18

1) South Carolina\* (32) 14) Indiana 15) Oregon State 2) Iowa 3) Southern Cal 16) Kansas State 4) Texas 17) Colorado 5) Stanford 18) Baylor 6) LSU\* 19) UNLV 7) UConn 20) Creighton 8) UCLA 21) Oklahoma 9) Ohio State 22) Utah 10) Notre Dame 23) Syracuse

11) NC State\*

12) Virginia Tech

13) Gonzaga "Vanderbilt Opponent Received Votes: Richmond, West Virginia, Tennessee", Fairfield\*, lowa State\*, Nebraska, South Dakota State, Jackson State, Marshall, Middle Tennessee State



24) Princeton

25) Louisville



## **TELEVISION/RADIO ROSTER**



2 Jada Brown G // 5-8 // So. Bentonville, Ark. Bentonville HS



Jordyn Cambridge G // 5-9 // Gr. Nashville, Tenn. Ensworth HS



4 Madison Greene G // 5-6 // Fr. Columbus, Ohio Pickerington Central HS



5 Ryanne Allen G // 6-1 // So. Warminster, Pa. Archbishop Wood



Bailey Gilmore F // 6-3 // Fr. Midway, Ga. Bradwell Ins



Jordyn Oliver G // 5-10 // Gr. Prosper, Texas Duke



12 Khamil Pierre F // 6-2 // Fr. Queen Creek, Ariz. Perry HS



Justine Pissott

G/F // 6-4 // So. Toms River, N.J. Tennessee



14 Aiyana Mitchell F // 6-4 // Fr. Fountain, Colo. Fountain-Ft.Carson HS



21 Bella LaChance G // 5-6 // Sr. Davie, Fla. St. Thomas Aquinas HS



23 Iyana Moore G // 5-8 // Jr. Murfreesboro, Tenn. Blackman HS



Aga Makurat G // 6-2 // Fr. Sierakowice, Poland Sopocka Akademia Tenisowa



Sacha Washington F // 6-2 // Jr. Lawrenceville, Ga. Collins Hill HS

#### **COACHING STAFF**



Shea Ralph Head Coach 3rd Season



Tom Garrick Associate Head Coach 3rd Season



Ashley Earley Assistant Coach 3rd Season



Kevin DeMillie Assistant Coach 3rd Season



## **VANDERBILT IN THE NCAA TOURNAMENT**

# VANDERBILT HISTORY NCAA TOURNAMENT

All-time NCAA Tournament record: 40-27

Tournament Appearances: 28 (T-12th Most in NCAA History)

**Last Appearance: 2024** 

Final Four Appearances: One, 1993

Elite Eight Appearances: Five (2002, 2001, 1996, 1993, 1992)

Sweet 16 Appearances: 14 - Last: 2009



#### **VANDERBILT'S YEAR-BY-YEAR NCAA TOURNAMENT RESULTS**

**2024** — No. 12 seed - Region 3 Portland - 1-0 Vanderbilt 72, Columbia 68

**2014** — No. 8 seed - South Bend Region - 0-1 Arizona State 69, Vanderbilt 61

**2013** — No. 8 seed - Bridgeport Region - 1-1 Vanderbilt 60, St. Joseph's 54 Connecticut 77, Vanderbilt 44

**2012** — No. 7 seed - Fresno Region - 1-1 Vanderbilt 60, Middle Tennessee 46 Duke 96, Vanderbilt 80

**2011** — No. 10 seed - Spokane Region - 0-1 Louisville 81, Vanderbilt 62

**2010** — No. 6 seed - Sacramento Region - 1-1 Vanderbilt 83, DePaul 76 (OT) Xavier 63, Vanderbilt 62

**2009** — No. 4 seed - Raleigh Region - 2-1 Vanderbilt 73, Western Carolina 44 Vanderbilt 74, Kansas State 61 Maryland 78, Vanderbilt 74

**2008** — No. 4 seed - Spokane Region - 2-1 Vanderbilt 75, Montana 47 Vanderbilt 64, West Virginia 46 Maryland 80, Vanderbilt 66

**2007** — No. 2 seed - Greensboro Region - 1-1 Vanderbilt 62, Delaware State 47 Bowling Green 59, Vanderbilt 56

**2006** — No. 8 seed - Cleveland Region - 1-1 Vanderbilt 76, Louisville 64 North Carolina 89, Vanderbilt 70

**2005** — No. 5 seed - Kansas City Region - 2-1 Vanderbilt 77, Montana 44 Vanderbilt 63, Kansas State 60 Michigan State 76, Vanderbilt 64 2004 — No. 2 seed - Midwest Region - 2-1 Vanderbilt 76, Lipscomb 45 Vanderbilt 60, Chattanooga 44 Stanford 57, Vanderbilt 55

**2003** — No. 4 seed - East Region - 1-1 Vanderbilt 55, Liberty 44 Boston College 86, Vanderbilt 85 (OT)

**2002** — No. 1 seed - Midwest Region - 3-1 Vanderbilt 63, Oakland 38 Vanderbilt 61, Arizona State 35 Vanderbilt 70, North Carolina 61 Tennessee 68, Vanderbilt 63

2001 — No. 3 seed - Midwest Region - 3-1 Vanderbilt 83, Idaho State 57 Vanderbilt 65, Colorado 59 Vanderbilt 84, Iowa State 65 Notre Dame 72, Vanderbilt 64

**2000** — No. 9 seed - Midwest Region - 1-1 Vanderbilt 71, Kansas 69 (20T) Louisiana Tech 66, Vanderbilt 65

**1998**—- No. 6 seed - Mideast Region - 0-1 UC-Santa Barbara 76, Vandy 71 (OT)

**1997** — No. 6 seed - West Region - 2-1 Vanderbilt 74, Washington 62 Vanderbilt 51, Kansas 44 Georgia 66, Vanderbilt 52

1996 — No. 3 seed - Mideast Region - 3-1 Vanderbilt 100, Harvard 83 Vanderbilt 96, Wisconsin 82 Vanderbilt 74, Iowa 63 Connecticut 67, Vanderbilt 57

1995 — No. 1 seed - West Region - 2-1 Vanderbilt 90, Northern Illinois 44 Vanderbilt 95, Memphis 68 Purdue 67, Vanderbilt 66 1994 — No. 2 seed - East Region - 2-1 Vanderbilt 95, Grambling 85 Vanderbilt 98, Minnesota 72 North Carolina 73, Vanderbilt 69

1993 — No. 1 seed - East Region - 3-1 Vanderbilt 82, California 63 Vanderbilt 59, Stephen F. Austin 56 Vanderbilt 58, Louisiana Tech 53 Texas Tech 60, Vanderbilt 46

1992 — No. 3 seed - East Region - 2-1 Vanderbilt 75, Connecticut 47 Vanderbilt 77, Miami (Fla.) 67 Virginia 70, Vanderbilt 58

1991 — No. 10 seed - Mideast Region - 2-1 Vanderbilt 73, South Carolina 64 Vanderbilt 69, Purdue 63 Auburn 58, Vanderbilt 45

1990 — No. 6 seed - Mideast Region - 2-1 Vanderbilt 78, Rutgers 75 Vanderbilt 61, Iowa 56 Auburn 89, Vanderbilt 67

**1989** — No. 7 seed - East Region - 0-1 St. Joseph's 82, Vanderbilt 68

**1987** — No. 5 seed - East Region - 0-1 James Madison 68, Vanderbilt 60

**1986** — No. 5 seed - Midwest Region - 0-1 Oklahoma 86, Vanderbilt 67



## **VANDERBILT IN THE NCAA TOURNAMENT**

#### **VANDERBILT'S NCAA TOURNAMENT COACHING RESULTS**

28 NCAA Tournament Appearances • Record: 40-27

Res	Site	• 1 Appearance • Record: 1-0 Region/Round	Opponent	Year
W, 72	Blacksburg, Va.	Region 3 Portland/First Four	Columbia	2024
	Blacksburg, Va.	Region 3 Portland/1st	Baylor	.024
		10\ 10 Ammana	ank Malania Dalannak (200	
Res	Site	-16) • 12 Appearances • Record: 14-12 Region/Round	Opponent	iead Co ear
L, 61	Toledo, Ohio	South Bend/1st	Arizona State	014
W, 60	Storrs, Conn.	Bridgeport/1st	Saint Joseph's	013
L, 44	N 1 31 T	2nd	Connecticut	010
W, 60	Nashville, Tenn.	Fresno/1st 2nd	Middle Tennessee Duke	2012
L, 80 L, 62	Cincinnati, Ohio	Spokane/1st	Louisville	011
W, 83-76 (	Cincinnati, Ohio	Sacramento/1st	DePaul	010
L, 62	·	2nd	Xavier	
W, 73	Albuquerque, N.M.	Raleigh/1st	Western Carolina	.009
W, 74 L, 74	Raleigh, N.C.	2nd Regional SF	Kansas State Maryland	
L, 74 W, 75	Albuquerque, N.M.	Spokane/1st	Montana	.008
W, 64		2nd	West Virginia	
L, 66	Spokane, Wash.	Regional SF	Maryland	
W, 62	East Lansing, Mich.	Greensboro/1st	Delaware State	.007
L, 56	Nachvilla Tann	2nd Cleveland/1st	Bowling Green Louisville	.006
W, 76 L, 70	Nashville, Tenn.	2nd	North Carolina	.000
W, 77	Seattle, Wash.	Kansas City/1st	Montana	005
W, 63	,	2nd	Kansas State	
L, 64	Kansas City, Mo.	Regional SF	Michigan State	
W, 76	Chattanooga, Tenn.	Midwest/1st	Lipscomb	.004
W, 60 L, 55	Norman, Okla.	2nd Regional SF	Chattanooga Stanford	
W, 55	Norfolk, Va.	East/1st	Liberty	2003
L, 85-86 (	,	2nd	Boston College	
		5.4 B   1.01.10	l 1' E   (1000 00)	
Res	Site	5 Appearances • Record: 21-10 Region/Round	oach: Jim Foster (1992-02) • Opponent	lead Co 'ear
W, 63	Nashville, Tenn.	Midwest/1st	Oakland	002
W, 61	rasirine, reinii	2nd	Arizona State	
W, 70	Ames, Iowa	Regional SF	North Carolina	
L, 63		Regional Final	Tennessee	
W, 83	Nashville, Tenn.	Midwest/1st 2nd	Idaho State Colorado	2001
W, 65 W, 84	Denver, Colo.	Regional SF	lowa State	
L, 64	Deliver, coto.	Regional Final	Notre Dame	
W, 71-69 (2	Ruston, La.	Midwest/1st	Kansas	2000
L, 65		2nd	Louisiana Tech	
L, 71-76 (	Champaign, Ill. Lawrence, Kan.	Mideast/1st	UC-Santa Barbara	.998 .997
W, 74 W, 51	Lawrence, Kan.	West/1st 2nd	Washington Kansas	.991
L, 52	Missoula, Mont.	Regional SF	Georgia	
W, 100	Nashville, Tenn.	Mideast/1st	Harvard	.996
W, 96		2nd	Wisconsin	
W, 74	Rosemont, Ill.	Regional SF	lowa	
L, 57 W, 90	Nashville, Tenn.	Regional Final West/1st	Connecticut Northern Illinois	.995
W, 95	Nasiiville, Teilii.	2nd	Memphis	333
L, 66	Los Angeles, Calif.	Regional SF	Purdue	
W, 95	Nashville, Tenn.	East/1st	Grambling	994
W, 98	D: 1 N.1	2nd	Minnesota	
L, 69	Piscataway, N.J. Nashville, Tenn.	Regional SF	North Carolina	002
W, 82 W, 59	Nacogdoches, Texas	Midwest/2nd Regional SF	California Stephen F. Austin	993
W, 58	Nacoguoches, Texas	Regional Final	Louisiana Tech	
L, 46	Atlanta, Ga.	Final Four	Texas Tech	
W, 75	Nashville, Tenn.	East/2nd	Connecticut	992
W, 7	Charlottesville, Va.	Regional SF	Miami	
L, 5		Regional Final	Virginia	
		ord: 4-5	oach: Phil Lee (1986-91) • Re	lead Co
Res	Site	Region/Round	Opponent	ear
W, 73	Nashville, Tenn.	Mideast/1st	South Carolina*	991
W, 69	West Lafayette, Ind.	2nd	Purdue*	
	Knoxville, Tenn. Nashville, Tenn.	Regional SF Mideast/1st	Auburn* Rutgers	990
L, 45 W 78		2nd	lowa	550
W, 78	lowa City Iowa	ZIIU		
	Iowa City, Iowa	Regional SF	Auburn	
W, 78 W, 61	Iowa City, Iowa Philadelphia, Pa.	East/1st	St. Joseph's	.989
W, 78 W, 61 L, 67				.989 .987 .986

NCAA Tournament Regional Breakdown	
Records By Round	
First Four	1-0
1st Round	
2nd Round	
Regional Semifinals	
Regional Finals	
Final Four	
Total	40-27
Designal Describe	
Regional Records East	
Mideast	
Midwest	
West Regional	
Bridgeport	
Cleveland	
Fresno	
Greensboro	
Kansas City	2-1
Raleigh	2-1
Sacramento	1-1
South Bend	0-1
Region 3 Portland	
Spokane	2-2
Total	40-27
East Region	
2003	1-1
1994	2-1
1992	2-1
1989	
1987	
Total	5-5
Mideast Region	
1998	0-1
1996	
1991	2-1
1990	2-1
Total	7-4
Midwest Region	
2004	
2002	
2001	
1993	
1986	
Total	
West Region	
1997	2-1
1995	
Total	
Snokana Dagian	
Spokane Region 2011	0.1
2008	
Total	



#### **PLAYER QUICK NOTES**



**JADA BROWN** 

(jay-duh) Bentonville, Ark Rentonville HS G // 5-8 // So.

2022-23 SEC First-Year Academic Honor Roll

- Scored career-high 12 points vs. No. 13/11 NC State (11/24/22) after going 4 of 4 from 3-point range

Recorded 10 points in a home matchup against LSU (02/23/23)

- Has made 22 career starts at Vanderbilt

					Field G	ioals	3-Point		F-Throws		Rebounds									Scoring	
SEA	SON	TEAM	GP-GS	MIN/AVG	FG-FGA	FG%	3FG-3FGA	3FG%	FT-FTA	FT%	OFF	DEF	TOT	AVG	PF-FO	Α	то	BLK	STL	PTS	AVG
202	2-23	Vandy	30-22	638/21.3	44-150	.293	32-105	.305	12-14	.857	13	19	32	1.1	35-0	24	44	1	14	132	4.4
202	3-24	Vandy	18-0	123/6.8	3-19	.158	2-15	.133	4-6	.667	2	9	11	0.6	12-0	7	6	0	2	12	0.7
	тот	AL	48-22	760/15.8	47-169	.278	34-120	.283	16-20	.800	15	28	43	0.9	47-0	31	50	1	16	144	3.0



**JORDYN CAMBRIDGE** 

Nashville, Tenn. **Ensworth HS** G // 5-9 // Gr.

- Ranks 4th in NCAA Division I in Steals with 113

- 3-Time All-SEC Defensive Team ('20, '22, '24)

Program's All-Time Leader in Steals with 347

Recorded the second-ever triple-double at the SEC Tourney w/ 15-reb, 13-pt, 10-ast vs. Texas A&M on March 2, 2022

				Ticia could 5-1 ollic				1-11110003												
ASON	TEAM	GP-GS	MIN/AVG	FG-FGA	FG%	3FG-3FGA	3FG%	FT-FTA	FT%	OFF	DEF	TOT	AVG	PF-FO	Α	то	BLK	STL	PTS	AV
18-19	Vandy	24-0	369/15.4	28-83	.337	4-19	.211	18-31	.581	13	29	42	1.8	43-1	40	40	2	20	78	3.
19-20	Vandy	30-30	876/29.2	78-225	.347	14-58	.241	40-60	.667	35	122	157	5.2	82-4	105	99	14	85	210	7.
21-22	Vandy	33-33	1120/34.0	128-315	.406	12-70	.171	86-140	.614	61	124	185	5.6	82-0	146	110	6	129	354	10.
23-24	Vandy	32-32	1107/34.6	130-384	.339	43-158	.272	78-107	.729	54	134	188	5.9	85-4	141	87	7	113	381	11.
TOT	AL	119-95	3472/29.2	364-1007	.361	73-305	.239	222-338	.657	163	409	572	4.8	292-9	432	336	29	347	1023	8.
1	18-19 19-20 21-22 23-24	18-19 Vandy 19-20 Vandy 21-22 Vandy	18-19 Vandy 24-0 19-20 Vandy 30-30 21-22 Vandy 33-33 23-24 Vandy 32-32	.8-19 Vandy 24-0 369/15.4 .9-20 Vandy 30-30 876/29.2 .1-22 Vandy 33-33 1120/34.0 .23-24 Vandy 32-32 1107/34.6	18-19     Vandy     24-0     369/15.4     28-83       19-20     Vandy     30-30     876/29.2     78-225       21-22     Vandy     33-33     1120/34.0     128-315       23-24     Vandy     32-32     1107/34.6     130-384	8-19 Vandy 24-0 369/15.4 28-83 .337 19-20 Vandy 30-30 876/29.2 78-225 .347 21-22 Vandy 33-33 1120/34.0 128-315 .406 23-24 Vandy 32-32 1107/34.6 130-384 .339	8-19 Vandy 24-0 369/15.4 28-83 .337 4-19 19-20 Vandy 30-30 876/29.2 78-225 .347 14-58 11-22 Vandy 33-33 1120/34.0 128-315 .406 12-70 13-24 Vandy 32-32 1107/34.6 130-384 .339 43-158	8-19         Vandy         24-0         369/15.4         28-83         .337         4-19         .211           9-20         Vandy         30-30         876/29.2         78-225         .347         14-58         .241           1-122         Vandy         33-33         1120/34.0         128-315         .406         12-70         .171           23-24         Vandy         32-32         1107/34.6         130-384         .339         43-158         .272	18-19 Vandy         24-0         369/15.4         28-83         3.37         4-19         .211         18-31           9-20 Vandy         30-30         876/29.2         78-225         .347         14-58         .241         40-60           1-22 Vandy         33-33         1210/34.6         128-315         A06         12-70         .171         86-10-20           33-24 Vandy         32-32         1107/34.6         130-384         .339         43-158         .272         78-107	8-19 Vandy         24-0         369/15.4         28-83         .337         4-19         .211         18-31         .581           9-20 Vandy         30-30         876/29.2         78-225         .347         14-58         .241         40-60         .667           1-22 Vandy         33-33         120/304         128-315         .406         12-70         .171         86-140         .614           23-24 Vandy         32-32         110/734.6         130-384         .339         43-158         .272         78-107         .729	8.819 Vandy         24-0         369/15.4         28-83         337         4.19         .211         18-31         .581         13           9-20 Vandy         30-30         876/29.2         78-225         .347         14-58         .241         .40-60         .667         35           12-122 Vandy         33-33         1120/34.6         128-315         .405         12-70         .171         86-140         .614         .61           23-24 Vandy         23-22         1107/34.6         130-384         .39         43-158         .272         78-107         .729         54	18-19   Vandy         24-0         369/15.4         28-83         3.37         4.19         .211         18-31         .581         13         29           99-20   Vandy         30-30         876/29.2         78-225         .347         14-58         .241         40-60         .667         35         12           12-122   Vandy         33-33         1120/34-6         128-315         .406         12-70         .171         .86-140         .614         .61         124           32-24   Vandy         32-32         1107/34-6         130-384         .339         43-158         .272         .810-77         .729         54         134	18-19   Vandy         24-0         369/15.4         28-83         3.37         4.19         2.11         18-31         5.81         13         29         42           9-20   Vandy         30-30         876/29.2         78-225         347         14-58         241         40-60         667         35         12         157           1-122   Vandy         33-33         1120/34.6         138-315         406         12-70         1.71         86-140         614         61         12         105           23-24   Vandy         32-32         1107/34.6         130-384         339         43-158         .272         78-107         .729         54         134         188	18-19 Vandy         24-0         369/15.4         28-83         337         41-9         2.11         18-31         .581         13         29         42         1.8           9-20 Vandy         30-30         876/29.2         78-225         .347         14-58         .241         40-60         .667         35         122         157         5.2           1-222 Vandy         33-33         1120/34.6         138-315         .606         12-70         .171         86-140         .614         .61         124         .185         .56           23-24 Vandy         32-32         1107/34.6         130-384         .339         43-158         .272         78-107         .729         54         134         188         5.9	R-19   Vandy   24-0   369/15.4   28-83   .337   .4-19   .211   18-31   .581   13   29   42   1.8   43-1   92-0   Vandy   36-30   876/29.2   78-225   .347   14-58   .241   40-60   .667   35   122   157   5.2   82-4   .212   Vandy   33-31   1120/34.0   128-315   .406   12-70   .171   86-140   .614   61   124   185   5.6   82-0   .2324   Vandy   32-32   1107/34.6   130-384   .339   43-158   .272   78-107   .729   54   134   188   5.9   85-4	R-19   Vandy   24-0   369/15.4   28-83   337   4-19   211   18-31   581   13   29   42   1.8   43-1   40   99-20   Vandy   30-30   876/29.2   78-225   347   14-58   241   40-60   667   35   122   157   5.2   82-4   105   121   122   Vandy   33-3   1120/34.0   128-315   406   12-70   1.71   86-140   6.14   6.1   124   185   5.6   82-0   146   124   149   14	R-19   Vandy   24-0   369/15.4   28-83   337   4.19   .211   18-31   .581   13   29   42   1.8   43.1   40   40   40   99.20   Vandy   30.30   876/29.2   78-225   .347   14-58   .241   40-60   .667   35   122   157   5.2   824   0.8   40   40   40   40   40   40   40   4	R-19   Vandy   Z4-0   369/15.4   Z8-83   337   Z4-19   Z11   18-31   581   13   29   Z4   1.8   Z4-1   Z4   Z4   Z4   Z4   Z4   Z4   Z4   Z	R-19   Vandy   Z4-0   369/15.4   Z8-83   3.37   Z4-19   Z11   18-31   S81   13   Z9   Z4   1.8   Z4-1   Z4   Z4   Z4   Z4   Z4   Z4   Z4   Z	8-19 Vandy 24-0 369/15.4 28-83 337 4.1-9 .211 18-31 .581 13 29 42 1.8 43.1 40 40 2 2 0 78 9-20 Vandy 30.0 876/92.2 78-225 .347 14-58 .241 40-60 .667 35 122 157 5.2 824 10 59 14 85 210 1-122 Vandy 33.3 1120/34.0 128-315 .408 12-70 .171 86-140 .614 61 124 185 .80 40 14 10 6 129 354 13-24 Vandy 32-32 1107/34.6 130-384 .339 43-158 .272 78-107 .729 54 134 188 59 85 41 41 87 7 113 381



**MADISON GREENE** 

Columbus, Ohio **Pickerington Central HS** G // 5-6 // Fr.

Will miss the rest of the 2023-24 Season Due to Injury

> Scored a Career-High 17 pts vs. La Tech on Dec. 3

Ohio High School Basketball Coaches Asso ciation Division I Player of the Year (2023)

- Miss. Ohio Basketball finalist (2023)

				rieia c	oais	3-Point		r-inrows		Rebounds					Scoring					
SEASON	TEAM	GP-GS	MIN/AVG	FG-FGA	FG%	3FG-3FGA	3FG%	FT-FTA	FT%	OFF	DEF	TOT	AVG	PF-FO	Α	то	BLK	STL	PTS	AVG
2023-24	Vandy	11-0	217/19.7	31-73	.425	10-28	.357	4-6	.667	5	11	16	1.5	22-0	13	14	0	15	76	6.9
тот	AL	11-0	217/19.7	31-73	.425	10-28	.357	4-6	.667	5	11	16	1.5	22-0	13	14	0	15	76	6.9



RYANNE ALLEN

(Ryan) Warminster, Pa. Archbishop Wood G // 6-1 // So.

Dished out a career-best 4 ast vs. Kennesaw St. & Fairfield

Two-time SEC Freshman of the Week (12.13.22, 2.14.23)

- Scored career-best 17 points in her second collegiate game against Samford - Ranked No. 82 in 2022 Class by ESPN HoopGurlz

					ioals	3-Point		F-Throws		Rebounds					Scoring					
SEASON	TEAM	GP-GS	MIN/AVG	FG-FGA	FG%	3FG-3FGA	3FG%	FT-FTA	FT%	OFF	DEF	TOT	AVG	PF-FO	Α	то	BLK	STL	PTS	AVG
2022-23	Vandy	30-7	648/21.6	60-160	.375	42-117	.359	29-42	.690	13	62	75	2.5	81-3	30	36	6	14	191	6.4
2023-24	Vandy	29-0	197/6.8	20-50	.400	15-40	.375	12-15	.800	7	20	27	0.9	17-0	13	8	1	8	67	2.3
TOT	ΔΙ	59.7	845/14.3	80-210	381	57-157	363	41.57	719	20	82	102	1.7	98.3	43	44	7	22	258	44



**BAILEY GILMORE** 

Midway, Ga. Bradwell Institute F // 6-3 // Fr.

- Redshirting during the 2023-24 season - 2023 McDonald's All-American Game

Nominee Averaged 12.4 points and 9.1 rebounds

per game as a HS senior Collected seven double-doubles during

her HS senior season



JORDYN **OLIVER** 

Prosper, Texas Prosper HS/Baylor/Duke G // 5-10 // Gr.

Collected a Double-Double with 15 pts & 10 reb vs. Western Kentucky

- Started in 23 games in this season

Played for Duke during the 2022-23 season

Averaging a Career-Best 5.2 PPG & 4.9 RPG

				rieia G	oais	3-P0I	nt	F-Inc	ows	Rebounds							300	ring		
SEASON	TEAM	GP-GS	MIN/AVG	FG-FGA	FG%	3FG-3FGA	3FG%	FT-FTA	FT%	OFF	DEF	TOT	AVG	PF-FO	Α	то	BLK	STL	PTS	AVG
2019-20	Baylor	23-0	220/9.6	25-62	.403	2-9	.222	13-31	.419	5	33	38	1.7	19-0	54	26	9	9	65	2.8
2020-21	Baylor	25-3	279/11.2	42-80	.525	0-0	.000	16-27	.593	25	37	62	2.5	19-0	50	19	8	19	100	4.0
2022-23	DU	33-7	571/17.3	56-121	.463	0-2	.000	12-32	.375	27	89	116	3.5	28-0	63	38	9	31	124	3.8
2023-24	Vandy	31-23	821/26.5	72-123	.585	1-2	.500	15-23	.652	53	98	151	4.9	42-0	90	44	8	32	160	5.2
TOTAL FO	R Vandy	31-23	821/26.5	72-123	.585	1-2	.500	15-23	.652	53	98	151	4.9	42-0	90	44	8	32	160	5.2
тот	AL	112-33	1891/16.9	195-386	.505	3-13	.231	56-113	.496	110	257	367	3.3	108-0	257	127	34	91	449	4.0



**KHAMIL** 

(Kah-Meal) Queen Creek, Ariz. Perry HS F // 6-2 // Fr.

- All-SEC Freshman Team

- Scored Career-Best 28 Pts at Georgia on Feb. 11

Averaging 10.7 ppg in SEC Games

School Record 5-Time SEC Freshman of the Week (Jan. 2/Jan. 16/Feb.13/Feb. 20/March 4)

Field Goals 3-Point F-Throws Rebounds Scoring
SEASON TEAM GP-GS MIN/AVG FG-FGA FG% 3FG-3FGA 3FG% FT-FTA FT% OFF DEF TOT AVG PF-FO A TO BLK STL PTS AVG .222 65-96 .677 62 107 169 5.3 84-2 22 49 14 31 32-10 606/18.9 108-259 .417 2-9 .222 65-96 .677 62 107 169 5.3 84-2 22 49 14 31 283 8.8



**JUSTINE PISSOTT** 

(Pih-Sot) Toms River, N.J. Red Bank Catholic/Tennessee G/F // 6-4 // So.

- Made her first career start vs. Fairfield on Nov. 12, 2023

- First-known player to transfer to Vanderbilt from Tennessee

- 2nd on the team with 52 3-Point FGs

11-ranked overall player, No. 2 wing, in the 2022 espnW Top 100

Ranked as a five star prospect by espnW

				Field G	oals	3-Poir	nt	F-Thr	ows		Rebo	und	s						Sco	ring
SEASON	TEAM	GP-GS	MIN/AVG	FG-FGA	FG%	3FG-3FGA	3FG%	FT-FTA	FT%	OFF	DEF	TOT	AVG	PF-FO	Α	то	BLK	STL	PTS	AVG
2022-23	UT	27-0	189/7.0	20-60	.333	12-46	.261	2-2	1.000	6	20	26	1.0	20-0	10	12	4	1	54	2.0
2023-24	Vandy	32-27	673/21.0	78-219	.356	52-137	.380	12-16	.750	13	56	69	2.2	52-1	24	37	17	10	220	6.9
TOTAL FO	R Vandy	32-27	673/21.0	78-219	.356	52-137	.380	12-16	.750	13	56	69	2.2	52-1	24	37	17	10	220	6.9
тот	AL	59-27	862/14.6	98-279	.351	64-183	.350	14-18	.778	19	76	95	1.6	72-1	34	49	21	11	274	4.6



2023-24 Vandy

TOTAL

**AIYANA MITCHELL** 

(eye-on-uh) Fountain, Colo. Fountain-Fort Carson HS F // 6-4 // Fr.

- Pulled down 4 reb & scored 2 pts vs. Alabama State

- Named second team all-state by the Colorado High School Athletic Association (2023)

Collected 20 double-doubles during her prep career

Scored a career-high 42 points in a prep game

Field Goals 3-Point F-Throws Rebounds Scoring
SEASON TEAM GP-GS MIN/AVG FG-FGA FG% 3FG-3FGA 3FG% FT-FTA FT% OFF DEF TOT AVG PF-FO A TO BLK STL PTS AVG y 14-0 58/4.2 6-11 .545 0-0 .000 2-4 .500 4 7 11 0.8 10-0 0 3 4 0 14 1.0 14-0 58/4.2 6-11 .545 0-0 .000 2-4 .500 4 7 11 0.8 10-0 0 3 4 0 14 1.0



**BELLA LaCHANCE** 

Davie, Fla. St. Thomas Aquinas G // 5-6 // Sr.

2022-23 College Sports Communicators Academic All-District

2-Time SEC Community Service Team (2021-22 & 2023-24)

Three-Time SEC Academic Honor Roll (2020-21/2021-22/2022-23)

- Made 23 career collegiate starts

				Field G	oais	3-2011	nτ	F-Inr	ows		керс	ounas	5						Sco	rıng
SEASON	TEAM	GP-GS	MIN/AVG	FG-FGA	FG%	3FG-3FGA	3FG%	FT-FTA	FT%	OFF	DEF	TOT	AVG	PF-FO	Α	то	BLK	STL	PTS	AVG
2020-21	Vandy	8-0	93/11.7	3-11	.273	0-2	.000	4-6	.667	1	6	7	0.9	11-0	7	4	0	4	10	1.3
2021-22	Vandy	26-14	289/11.1	10-37	.270	5-17	.294	12-16	.750	3	17	20	0.8	20-0	17	6	1	9	37	1.4
2022-23	Vandy	31-9	756/24.4	30-96	.313	9-37	.243	47-54	.870	4	53	57	1.8	58-1	40	33	1	10	116	3.7
2023-24	Vandy	21-1	145/6.9	4-12	.333	0-4	.000	4-6	.667	2	14	16	0.8	9-0	14	4	1	9	12	0.6
тот	AL	86-24	1283/14.9	47-156	.301	14-60	.233	67-82	.817	10	90	100	1.2	98-1	78	47	3	32	175	2.0



**IYANA MOORE** 

(eye-on-uh) Murfreesboro, Tenn. Blackman HS G // 5-8 // Jr.

2023-24 All-SEC Second Team Selection

- Leads the team in scoring at 14.2 ppg - Scored a career-high 37 pts at Kentucky on Jan. 11, 2024

- Scored 20 or more points in 9 games

- Averaged 17.6 ppg in SEC games

				Field G		3-Poi		F-Thro				unds								ring
SEASO	TEAM	GP-GS	MIN/AVG	FG-FGA	FG%	3FG-3FGA	3FG%	FT-FTA	FT%	OFF	DEF	TOT	AVG	PF-FO	Α	то	BLK	STL	PTS	AVG
2021-2	Vandy	35-17	1136/32.5	148-396	.374	79-207	.382	69-86	.802	32	71	103	2.9	67-1	89	99	6	55	444	12.7
2023-24	Vandy	32-32	1052/32.9	148-385	.384	55-164	.335	103-123	.837	31	79	110	3.4	77-0	87	78	3	43	454	14.2
то	TAL	67-49	2188/32.7	296-781	.379	134-371	.361	172-209	.823	63	150	213	3.2	144-1	176	177	9	98	898	13.4



**AGA MAKURAT** 

(Ah-guh, Mock-Ew-Rah) Sierakowice, Poland Sopocka Akademia Tenisov F // 6-2 // Fr.

Scored a career-best 18 pts & hit 5 3-pt FGs vs. Western Kentucky

- Started the first two games of her

Member of Poland's national women's basketball program

A top-15 international recruit in the Class of 2023 by WorldWide Hoops

EASON	TEAM	GP-GS	MIN/AVG	FG-FGA	FG%	3FG-3FGA	3FG%	FT-FTA	FT%	OFF	DEF	тот	AVG	PF-FO	Α	то	BLK	STL	PTS	AVG
2023-24	Vandy	32-3	462/14.4	44-126	.349	29-88	.330	11-14	.786	12	37	49	1.5	28-0	18	32	13	10	128	4.0
TOT	AL	32-3	462/14.4	44-126	.349	29-88	.330	11-14	.786	12	37	49	1.5	28-0	18	32	13	10	128	4.0



**SACHA** WASHINGTON

(Sah-Shuh) Lawrenceville, Ga. Collins Hill HS F // 6-2 // Jr.

Scored a career-best 33 points vs. Louisiana Tech on Dec. 3

- Collected a team-best nine double-doubles

- Pulled down a career-best 17 rebs vs. Fairfield on Nov. 12, 2023

- 2021-22 SEC All-Freshman Team

				Field G	oals	3-Poi	nt	F-Thro	ws		Rebo	unds					Sco	ring		
SEASON	TEAM	GP-GS	MIN/AVG	FG-FGA	FG%	3FG-3FGA	3FG%	FT-FTA	FT%	OFF	DEF	TOT	AVG	PF-FO	Α	то	BLK	STL	PTS	AVG
2021-22	Vandy	35-8	708/20.2	104-224	.464	0-0	.000	58-85	.682	113	117	230	6.6	87-2	26	57	19	26	266	7.6
2022-23	Vandy	31-31	798/25.7	136-294	.463	0-1	.000	72-114	.632	91	137	228	7.4	87-5	35	67	45	25	344	11.1
2023-24	Vandy	32-32	939/29.3	159-304	.523	0-0	.000	72-115	.626	116	143	259	8.1	86-3	44	88	44	49	390	12.2
тот	AL	98-71	2445/24.9	399-822	.485	0-1	.000	202-314	.643	320	397	717	7.3	260-10	105	212	108	100	1000	10.2



#### **GAME COVERAGE**

Friday's contest will air live on ESPNU at 5 p.m. CT. Fans can listen to the game on the Vanderbilt Commodores app or on 94.9 The Fan in the Nashville area.

#### Washington Scores 1,000 Career Points

Junior Sacha Washington recorded her 1,000th career point in Wednesday's First Four win over Columbia. Washington is the 41st Commodore to record 1,000 career points at Vanderbilt. She is the second Commodores to score her 1,000th career point this season, as she joined Jordyn Cambridge.

#### A TANGIBLE IMPROVEMENT

Vanderbilt's 23 wins this season marks an 11-win improvement from last year's win total of 12. That is tied for the largest improvement in win total from year-to-year in program history, matching the 1983-84 team.

#### **GOING FOR WIN NO. 24**

Vanderbilt's 23 wins on the year are the most in a season for the Commodores under third-year Shea Ralph, while it is the 28th time in program history that Vanderbilt has won 20 or more games in a season. The last time Vanderbilt had 24 or more wins in a year came during the 2008-09 campaign, when the Dores collected 26 wins and made a run to the Sweet 16.

#### **MOVING UP THE SEC CAREER STEALS LIST**

Jordyn Cambridge's 347 career steals is Vanderbilt's school record for most career steals, while it ranks eighth on the SEC's all-time steals list. Cambridge needs four more steals to move into seventh place, which is currently occupied by Alabama's Niesa Johnson (350; 1992-95).

#### **WASHINGTON RACKING UP THE DOUBLE-DOUBLES**

Sacha Washington recorded her third-straight double-double in Wednesday's First Four win, as she scored 16 points and pulled down 15 rebounds against Columbia. It is the second time this season that Washington has rolled off three-consecutive double-doubles. It marks her ninth career double-double, while its the 22nd of her career.

#### **MOORE PRODUCTION**

Junior Iyana Moore comes into the first round of the NCAA Tournament on a six-game double-digit scoring streak. Moore registered 22 points in the First Four win over Columbia. The guard is averaging 20.0 points per game during the streak, while she has scored 20 or more points in three-straight games. Moore has also tallied double-digit points in 17 of her last 20 games.

#### **SHOOTING EFFICIENCY**

Graduate student Jordyn Oliver is shooting 58.5% (72-of-123) from the field this season, which would lead the SEC if she had enough shot attempts to qualify.

#### **STEALS QUEEN**

Jordyn Cambridge recently became Vanderbilt's Steals Queen. The Nashville, Tennessee, native holds the program's career and single-season steals records. Her 347 career steals are the most in Vanderbilt basketball history, by either gender, and is ninth all-time in SEC women's basketball history . Cambridge set the single-season steals record back during the 2021-22 season, when she collected 129 steals.

#### **PICKING THEIR POCKETS**

Vanderbilt is third in the SEC in steals per game at 10.1. Vandy's 10.1 steals per game average is also 39th-best nationally. Graduate student Jordyn Cambridge paces the SEC in steals with 113, which are also fourth-most in NCAA Division I this season.

## **TOP-10 WATCH**

#### **SEC ALL-TIME STEALS LIST**

NO.	STL	PLAYER NAME	YEARS
1.	439	LASHONA MONK (MIZ)	2017-22
2.	426	SHERILL BAKER (ÚGA)	2003-06
3.	403	ARMINTIE PRICE (MIZ)	2004-07
4.	373	ALEXIS HORNBUCKLE (UT)	2004-08
5.	372	TAN WHITE (MS)	2001-05
6.	359	JOCELYN PENN (SC)	1998-03
7.	350	NIESA JOHNSOŇ (ÁLA)	1992-95
8.	347	JORDYN CAMBRIDGE (VU) 2	2019-Pres.
9.	346	POKEY CHATMAN (LSU)	1987-91
10.	342	TERESA EDWARDS (UGA)	1982-96

#### **ACTIVE LEADERS**

#### **VANDY ALL-TIME POINTS**

NO.	PTS	PLAYER NAME	<u>YEARS</u>
36.	1,017	PATSY SMITH	1985-98
	1,023	JORDYN CAMBRIDGE	2019-Pres.
40.	1,003	SHELLEY JARRARD	1990-93
	1,000	SACHA WASHINGTON	2021-Pres.

#### **VANDY ALL-TIME REBOUNDS**

NO.	REB	PLAYER NAME	YEARS
10.	822	CHANTELLE ANDERSON	2000-03
	717	SACHA WASHINGTON	2021-Pres

#### **VANDY ALL-TIME ASSISTS**

NO.	AST	PLAYER NAME	YEARS
9.	444	ALLISON FLOYD	1978-81
10.	432	JORDYN CAMBRIDGE	2019-Pres

#### **VANDY ALL-TIME BLOCKS**

NO.	BLK	PLAYER NAME	YEARS
10.	112	HARRIET BRUMFIELD,	1982-85
	108	SACHA WASHINGTON	2021-Pres

#### **VANDY ALL-TIME FIELD GOALS MADE**

<u>NO.</u>	FGM	PLAYER NAME	<u>YEARS</u>
10.	625	SHERI SAM	1992-96
	399	SACHA WASHINGTON	2021-Pres.
	364	JORDYN CAMBRIDGE	2019-Pres.

#### **VANDY ALL-TIME 3-PT MADE**

NO.	3PM	PLAYER NAME	YEARS
10.	171	RHONDA BLADES	1992-95
	134	IYANA MOORE	2021-Pres

#### **VANDY ALL-TIME FREE THROWS MADE**

NO.	FTM	PLAYER NAME	YEARS
10.	298	ASHLEY MCELHINEY	2000-03
	222	JORDYN CAMBRIDGE	2019-Pres.
	202	SACHA WASHINGTON	2021-Pres



#### PIERRE'S RECORD-SETTING SEC FRESHMAN OF THE WEEK HONOR

Khamil Pierre, who was named to the 2024 All-SEC freshman team, was named SEC Freshman of the Week a program-record five times during the 2023-24 season. She won the award on Jan. 2, Jan. 16, Feb. 13, Feb. 20, and March 4. Pierre's five selections tied her with Arkansas' Taliah Scott for the most SEC Freshman of the Week accolades won this season.

#### **CAMBRIDGE'S ALL-AROUND TALENT**

Graduate student Jordyn Cambridge is the only player in Vanderbilt women's basketball history to collect 1,000 points, 500 rebounds, 400 assists, and 300 steals during their Commodore career.

#### 1,000 CAREER POINTS

Graduate student Jordyn Cambridge recently became the 40th Commodore to score 1,000 points during their Vanderbilt career. Cambridge's 1,017 career points currently put her at No. 38 on Vanderbilt's all-time scoring list. She needs three points to move past Rhonda Blades (1,017; 1992-95) for 37th on the list. Cambridge is the only Commodore to collect 1,000 points, 500 rebounds, 400 assists, and 300 steals during their Vanderbilt career.

#### **SUCCESS AGAINST NONCONFERENCE TEAMS**

The Commodores have won 16 of their last 17 games against nonconference teams. The lone loss during this stretch is an eight-point loss at No. 5/10 NC State back on Nov. 29. Vanderbilt is 34-12 against non-SEC teams under head coach Shea Ralph.

#### A COMMODORE TRIO EARNS ALL-SEC HONORS

Graduate student Jordyn Cambridge, junior Iyana Moore, and freshman Khamil Pierre each earned postseason All-SEC honors. Cambridge was named to the All-SEC Defensive Team for a school-record third time. Moore made an appearance on the All-SEC second team for the first time in her career. Pierre became the third Commodore to be selected to the All-SEC freshman team under head coach Shea Ralph, joining Moore and Sacha Washington who made the team in 2021-22.

#### **GAME-BY-GAME STARTERS**

Team	G	G	G	F	F	Result
Kennesaw State	Cambridge	Oliver	Moore	Makurat	Washington	W, 98-51
at UT Martin	Cambridge	Oliver	Moore	Makurat	Washington	W, 70-68
Fairfield	Cambridge	Oliver	Moore	Pissott	Washington	W, 73-70
Western Kentucky	Cambridge	Oliver	Moore	Pissott	Washington	W, 77-74
Alabama State	Cambridge	Oliver	Moore	Pissott	Washington	W, 88-42
vs. Iowa State	Cambridge	Oliver	Moore	Pissott	Washington	W, 68-53
vs. Northern Iowa	Cambridge	Oliver	Moore	Pissott	Washington	W, 68-64
at NC State	Cambridge	Oliver	Moore	Pissott	Washington	L, 62-70
Louisiana Tech	Cambridge	Oliver	Moore	Pissott	Washington	W, 71-63
at Butler	Cambridge	Oliver	Moore	Pissott	Washington	W, 51-39
Lipscomb	Cambridge	Oliver	Moore	Pissott	Washington	W, 72-50
Dayton	Cambridge	Oliver	Moore	Pissott	Washington	W, 70-53
FDU	Cambridge	Oliver	Moore	Makurat	Washington	W, 73-41
Radford	Cambridge	Moore	Pissott	Pierre	Washington	W, 80-53
at Mississippi St.	Cambridge	Oliver	Moore	Pissott	Washington	W, 71-66
Florida	Cambridge	Oliver	Moore	Pissott	Washington	W, 63-57
at Kentucky	Cambridge	Oliver	Moore	Pissott	Washington	W, 95-73
Missouri	Cambridge	Oliver	Moore	Pissott	Washington	L, 63-65
Auburn	Cambridge	Oliver	Moore	Pissott	Washington	W, 53-50
at Tennessee	Cambridge	Oliver	Moore	Pissott	Washington	L, 64-73
at South Carolina	Cambridge	Oliver	Moore	Pissott	Washington	L, 74-91
Ole Miss	Cambridge	Oliver	Moore	Pissott	Washington	L, 61-67
Alabama	Cambridge	Oliver	Moore	Pissott	Washington	L, 66-74
LSU	Cambridge	Oliver	Moore	Pierre	Washington	L, 62-85
at Georgia	Cambridge	Moore	Pissott	Pierre	Washington	W, 61-55
at Texas A&M	Cambridge	Moore	Pissott	Pierre	Washington	W, 49-45
Tennessee	Cambridge	Moore	Pissott	Pierre	Washington	L, 61-86
at Arkansas	Cambridge	Moore	Pissott	Pierre	Washington	W, 62-53
at Missouri	Cambridge	Moore	Pissott	Pierre	Washington	W, 68-61
Georgia	Cambridge	Moore	LaChance	Pierre	Washington	W, 72-55
vs. Florida	Cambridge	Moore	Pissott	Pierre	Washington	L, 59-62
vs. Colu,bia	Cambridge	Moore	Pissott	Pierre	Washington	W, 72-68
LINEUP RECORDS						
Cambridge/Oliver/Moore/Makurat/Washington 3-0						
Cambridge/Oliver/Moore/Pissott/Washington 14-6						
	Cambridge/Moore/Pissott/Pierre/Washington 6-2					
Cambridge/Moore						1-0
Cambridge/Oliver						0-1
Carribriuge/Oliver/	moore, rierre,	vvasiiiigto				0-1

#### **STAT SUPERLATIVES**

MOST GAMES PLAYED
119, JORDYN CAMBRIDGE

MOST GAMES STARTED 95, JORDYN CAMBRIDGE

MOST CONSECUTIVE GAMES PLAYED 98, SACHA WASHINGTON

MOST CONSECUTIVE GAMES STARTED 70, SACHA WASHINGTON

**GAMES WITH DOUBLE-FIGURE SCORING** 

	<u> 2023-24</u>	CARLLE
IYANA MOORE	21	42
SACHA WASHINGTON	20	50
JORDYN CAMBRIDGE	19	50
KHAMIL PIERRE	13	13
JUSTINE PISSOTT <sup>^</sup>	7	8
JORDYN OLIVER*	3	10
MADISON GREENE	3	3
AGA MAKURAT	3	3
RYANNE ALLEN		6
JADA BROWN		2

GAMES WITH DOUBLE-FIGURE REBOUNDING

	<u> 2023-24</u>	CAREER
SACHA WASHINGTON	10	27
JORDYN CAMBRIDGE	6	11
KHAMIL PIERRE	4	4
JORDYN OLIVER*	2	3
	JORDYN CAMBRIDGE KHAMIL PIERRE	SACHA WASHINGTON 10 JORDYN CAMBRIDGE 6 KHAMIL PIERRE 4

#### GAMES WITH A DOUBLE-DOUBLE

	<u> 2023 27 </u>	CAILLI
SACHA WASHINGTON	9	22
JORDYN CAMBRIDGE	6	11
KHAMIL PIERRE	4	4
JORDYN OLIVER*	1	3

**GAMES WITH A TRIPLE-DOUBLE** 

	<u> 2023-24</u>	CAREER
JORDYN CAMBRIDGE		1

#### 20-POINT SCORING GAMES

	<u> 2023-24</u>	CAREER
IYANA MOORE	9	13
JORDYN CAMBRIDGE	4	6
SACHA WASHINGTON	3	6
KHAMIL PIERRE	1	1

#### **30-POINT SCORING GAMES**

	<u> 2023-24                                   </u>	<u>CAREER</u>
IYANA MOORE	1	2
SACHA WASHINGTON	1	1

CURRENT DOUBLE-DIGIT SCORING STREAK
6, I. MOORE/S. WASHINGTON

CONSECUTIVE GAMES WITH A 3-POINTER 6, IYANA MOORE

CONSECUTIVE GAMES WITH AN ASSIST 86, JORDYN CAMBRIDGE

CONSECUTIVE GAMES WITH A BLOCK

CONSECUTIVE GAMES WITH A STEAL 11. IYANA MOORE



#### **RACKING UP THE SEC WINS**

Vanderbilt's nine SEC wins are the most the program has won since winning nine games during the 2012-13 season. The Commodores have set a program record for most SEC road wins in a season with six this year.

#### **MOORE PRODUCTION IN SEC PLAY**

Junior Iyana Moore averaged 17.6 points per game in SEC play and is the sixth-best scoring average in conference games this season. Her career-high 37 points scored at Kentucky on Jan. 11 were the most points scored in an SEC game this season. The guard has also scored double-digit points in 16 of her last 19 games.

#### LONG RANG OPTIONS

Vanderbilt has six players that have hit 10 or more 3-pointers this season. Junior Iyana Moore leads the team with 54 3-pointers, while sophomore Justine Pissott has made 52 3-trifectas. Graduate student Jordyn Cambridge has made a career-high 43 made 3-point field goals. Freshman Aga Makurat has hit 29 3-point field goals and sophomore Ryanne Allen has drilled 15 3-pointers. Freshman Madison Greene sank 10 3-pointers on the year before her season-ending injury vs. Lipscomb on Dec. 17.

#### **CHRISTINA FOGGIE NAMED 2024 SEC LEGEND**

The SEC announced that Vanderbilt women's basketball great Christina Foggie will be one of 14 SEC Legends honored at the 2024 SEC Women's Basketball Tournament. One of the most decorated women's basketball players in Vanderbilt history, Christina Foggie stands as Vanderbilt's seventh-leading scorer with 1,743. As a senior, she was named a WBCA All-American Honorable Mention after leading the SEC in scoring with 19 points per game. Foggie was selected 24th overall by the Minnesota Lynx in the 2014 WNBA Draft. She has held the position of women's basketball Chief of Staff at Vanderbilt since 2021.

#### **CAMBRIDGE NAMED NAISMITH DEFENSIVE POTY SEMIFINALIST**

Graduate student Jordyn Cambridge was one of 10 NCAA Division I women's basketball players selected to the Naismith Defensive Player of the Year Semifinalist. The guard leads the SEC and ranks third nationally in steals with 111, while her 3.6 steals per game average also paces the conference and is third-best nationally this season.

#### **MOVING INTO THE TOP 10**

Graduate student Jordyn Cambridge's 432 career assists puts at No. 10 on Vanderbilt's all-time assists list. She is 13 assists away from moving into ninth place, which is currently held by Allison Floyd (444; 1978-81).

#### **CAMBRIDGE JOINS RARE COMPANY**

Graduate student Jordyn Cambridge is just one of two players in program history to record 400 assists and 300 steals during their Vanderbilt career. The guard has colleceted 428 assists and 345 steals in 118 games at Vanderbilt. Cambridge joins Deborah Denton as the only Commodores to accomplish the feat. Denton had 445 assists and 338 steals in 117 games during her Vanderbilt career.

#### **TIGER QUEEN**

All three of Khamil Pierre's double-doubles this season have come against the Tiger schools of the SEC. The 6-2 freshman recently posted her third double-double of the season in the Feb. 8 matchup against LSU with a 13-point, 11-rebound effort. Pierre recorded her first collegiate double-double against the Tigers of Missouri on Jan. 14, as she scored 16 points and pulled a career-high 12 rebounds. Pierre followed that up with her second collegiate double-double just four days later on Jan. 18, with a career-high 17 points and 10 rebounds against Auburn.

#### **SHARING THE BALL**

The Commodores have been dishing out the assists this season. Vanderbilt's 14.8 assists per game ranks sixth-best in the SEC, while it is 74th nationally. Graduate student Jordyn Cambridge's 4.4 assists per game is the 74th-best average in NCAA Division I, while it is fourth-best in the SEC. Her 141 assists are the fourth-most in the SEC and ranks 74th nationally.

#### **MASTER THIEF**

Graduate student Jordyn Cambridge leads the SEC in steals with 113, which is the fourth-most in NCAA Division I this season. Cambridge's 113 steals this season are the fifth-most in a single season in program history. Her 3.5 steals per game also paces the SEC and is the third-best steals per game average in the nation.

#### **ASSIST-TO-TURNOVER RATIO**

The Commodores' assist-to-turnover ratio is 73rd best in NCAA Division I at 1.05. Graduate student Jordyn Cambridge is seventh in the SEC, and 95th nationally, at 1.73.

#### PRODUCTION OFF THE BENCH

Freshman Aga Makurat's scored 18 points off the bench at No. 1 South Carolina on Jan. 28. It is the most points that a freshman has scored against the Gamecocks in a reserve role this season.

#### **EXPERIENCED BACKCOURT**

Vanderbilt's starting backcourt features a pair of players who have logged over 100 career games at the NCAA Division I level. Graduate student Jordyn Cambridge has played in 119 games in her Vanderbilt career, while fellow graduate student Jordyn Oliver, who is in her first year with the Dores after transferring from Duke, has logged 112 career games.

#### **100 CAREER BLOCKS**

Junior Sacha Washington recently recorded her 100th career block, as she has collected 108 as a Commodores. Washington is four blocks away from breaking into the top 10 on Vanderbilt's all-time blocks list. Her 44 blocks are the ninth-most in the SEC and ranks 78th nationally.

#### **MOORE'S CAREER NIGHT**

Junior Iyana Moore scored a career-high 37 points in the 95-73 win at Kentucky on Jan. 11. The guard shot a blistering 82.4 percent, as she went 14-of-17 from the floor at Rupp Arena. Moore also added a season-high seven assists to her stat line at Kentucky, as she contributed to 54.7 percent of Vanderbilt's 95 points scored against the Wildcats. Her 37 points scored at Kentucky are the most points scored by a player in an SEC game this season.

#### <u>MS. 300</u>

Jordyn Cambridge is just the second Vanderbilt women's basketball player to collect 300 or more steals in their career with 345 career steals. She joins Deborah Denton (1986-89), who had 338 career steals.

#### **LENDING A HAND**

Vanderbilt dished out a season-best 29 assists in the win at Kentucky on Jan. 11. Graduate student Jordyn Cambridge handed out a career-best 12 assists en route to a double-double performance at Rupp Arena. It is the second time that Nashville, Tennessee, native has had double-digit assists in a game, with the first occurrence coming during Cambridge's triple-double performance against Texas A&M in the first round of the 2022 SEC Tournament.





#### **30-POINT PERFORMANCE**

Junior Sacha Washington posted her first 30-point performance at any level in the win over Louisiana Tech on Dec. 3, as she scored a career-high 33 points. The 6-2 forward became the first Commodore to have a 30-plus-point performance since Ciaja Harbison's 41-point effort against Texas A&M on Jan. 29, 2023. It is Washington's sixth career game scoring 20 or more points, three of which have come this season. Washington leads Vanderbilt in scoring this season at 16.8 points per game.

#### **ESPN.COM TEAM OF THE WEEK**

ESPN.com named the Vanderbilt women's basketball team its Team of the Week on Nov. 27 after going undefeated at the South Point Thanksgiving Shootout.

#### **CAMBRIDGE'S PUTTING UP THE POINTS**

Graduate student Jordyn Cambridge scored a career-best 28 points in the win over Northern Iowa to close out the South Point Thanksgiving Shootout. It was Cambridge's third career game with 20-plus points.

#### **BIG THREE**

Vanderbilt had three players collect a double-double in the 77-74 win over Western Kentucky. Graduate student Jordyn Cambridge had a 13-rebound, 11-point performance, while fellow graduate student Jordyn Oliver posted 15 points and 10 rebounds. Junior Sacha Washington collected her third-straight double-double in the win over the Hilltoppers with a 16-point, 10-rebound effort.

#### **PACING THE SEC**

Jordyn Cambridge is the SEC's active leader in steals with 347. The 5-9 guard also has the second-most assists among active SEC players with 432 career assists.

#### **DOUBLE TROUBLE**

Junior Sacha Washington and Jordyn Cambridge each recorded a double-double in the win at UT Martin. Washington had a game-high 18 points and 10 rebounds against the Skyhawks, while Cambridge collected 16 points and a game-best 12 caroms.

Washington and Cambridge were also the last two Commodores to record a double-double in the same game before Thursday's performance. The last time they accomplished the feat was March 2, 2022, against Texas A&M in the first round of the SEC Tournament. Cambridge recorded a triple-double with 15 rebounds, 12 points, and 10 assists against the Aggies, while Washington had 12 points and 10 caroms.

#### **OFFENSIVE BARRAGE**

The Commodores put up the most points in the Shea Ralph era in Monday's season opener, as Vanderbilt scored 98 points in the 47-point win over Kennesaw State. The 98 points are also the most Vandy has scored in a season-opening game since putting up 102 points against Saint Francis (Pa.) to open the 2004-05 campaign.

#### **IMMEDIATE IMPACT**

A total of six players made their Vanderbilt debut in the season-opening win against Kennesaw State. The group made an immediate impact for the Commodores, as they scored a combined 51 points. Freshman Khamil Pierre led the newcomers with 14 points, while Justine Pissott, a transfer from Tennessee, tallied 12 points. Freshman Madison Greene came off the bench and scored nine points, while freshman Aga Makurat and Duke transfer Jordyn Oliver, a transfer from Duke, each registered eight points in a starting role.

#### **WELCOME BACK**

Graduate student Jordyn Cambridge and junior Iyana Moore each had a double-digit scoring performance in their first game back from injury. Each player scored 11 points in the season-opening win against Kennesaw State, which was their first game played for Vanderbilt in 592 days.

#### PRESEASON SEC HONORS FOR CAMBRIDGE

The media named graduate student Jordyn Cambridge to the 2023-24 Preseason All-SEC second team. The 5-9 guard returns after missing the 2022-23 season due to injury. The last time she was on the court, Cambridge averaged a career-best 10.7 points, 4.4 assists, and 3.9 steals per game during the 2021-22 campaign. The two-time All-SEC defensive team selection holds Vanderbilt's single-season record for steals, collecting 129 steals during the 2021-22 season.

#### **RETURNING FIRE POWER**

Vanderbilt has a pair of double-digit scorers returning to the roster that missed the 2022-23 season, with graduate student Jordyn Cambridge and junior Iyana Moore being granted a new bill of health this season. The duo averaged a combined 23.4 points per game in their last healthy season on the court in 2021-22. Moore chipped in 12.7 points per game en route to an All-SEC Freshman Team selection, while Cambridge was putting up 10.7 points per contest and earned a spot on the 2021-22 All-SEC Defensive Team. Junior Sacha Washington also brings back 11.1 points and a team-best 7.4 rebounds per game from a season ago.

#### A TRIPLE-DOUBLE THREAT

Graduate student Jordyn Cambridge is just one of two SEC players heading into the 2023-24 season that has recorded a triple-double in their career. Cambridge's triple-double performance came in the first round of the 2022 SEC Women's Basketball Tournament, where she had 15 rebounds, 13 points, and 10 assists vs. Texas A&M. She is just the second player in SEC history to post a triple-double at the SEC Tournament, joining Georgia's Terese Edwards Georgia (1986). **INCOMING TRANSFERS** 

Vanderbilt landed two players out of the transfer portal this offseason, as head coach Shea Ralph and the Commodores welcome in graduate student Jordyn Oliver from Duke and sophomore Justine Pissott from Tennessee. Both are former McDonald's All-American selections, with Oliver earning the honor back in 2019 and Pissott being selected to the 2022 team. Both players bring NCAA Tournament experience to Memorial Gym, as Oliver and Pissott helped their respective programs collected a win in last season's NCAA Tournament.

#### **SEC PROJECTIONS**

Vanderbilt will be out to prove the preseason prognosticators wrong this year. The Commodores were selected to finish 13th in the SEC Preseason Coaches Poll and 14th in the SEC Media Poll.



#### 2023-24 STATISTICAL RANKINGS

		NKING	
Statistic	NCAA D-1	SEC	<u>Value</u>
Assist/Turnover Ratio (349 ranked)	78	5	1.02
Assists Per Game (349 ranked)	74	6	14.8
Bench Points Per Game (349 ranked)	198	10	16.8
Blocks Per Game (349 ranked)	113	9	3.5
Field Goal Percentage (349 ranked)	160	10	40.9
Field Goal Percentage Defense (349 ranked)	181	11	40.2
Fouls Per Game (349 ranked)	151	9	16.4
Free Throw Attempts Per Game (349 ranked)	162	11	16.59
Free Throw Percentage (349 ranked)	148	5	71.9
Free Throws Made Per Game (349 ranked)	154	11	11.94
Rebound Margin (349 ranked)	129	8	2.2
Rebounds (Defensive) Per Game (349 ranked	1) 219	13	24.5
Rebounds (Offensive) Per Game (349 ranked	) 59	6	13.3
Rebounds Per Game (349 ranked)	122	9	37.75
Scoring Defense (349 ranked)	115	6	61.8
Scoring Margin (349 ranked)	91	8	6.9
Scoring Offense (349 ranked)	116	11	68.7
Steals Per Game (349 ranked)	39	3	10.1
Three Point Attempts Per Game (349 ranked)	135	5	20.2
Three Point Percentage (349 ranked)	111	6	32.4
Three Point Percentage Defense (349 ranked	) 60	3	28.8
Three Pointers Per Game (349 ranked)	126	5	6.5
Turnover Margin (349 ranked)	48	3	3.22
Turnovers Forced Per Game (349 ranked)	80	4	17.69
Turnovers Per Game (349 ranked)	101	4	14.5
Winning Percentage (349 ranked)	58	4	71.9

RANKINGS		
NCAA D-1	SEC	Value
117	7	1.62
74	4	141
78	4	4.4
88	3	34.59
4	1	113
3	1	3.53
76	9	44
94	9	1.38
77	8	259
30	3	3.6
104	8	8.1
68	3	83.7
139	6	103
179	10	454
231	14	14.2
	NCAA D-1  117  74  78  88  4  3  76  94  77  30  104  68  139  179	NCAA D-1 SEC  117 7 74 4 78 4 88 3 4 1 3 1  76 9 94 9 77 8 30 3 104 8  68 3 139 6 179 10

#### 2023-24 SEC PLAYERS OF THE WEEK

Week	Plaver
11-14	Kamilla Cardoso, SC
11-21	Madison Scott, UM
	Raven Johnson, SC
11-28	Aneesah Morrow, LSU
12-05	Aiae Petty, UK
12-11	Te-Hina PaoPao, SC
12-26	Lauren Park-Lane, MSU
01-02	Darrione Rogers MSU
01-09	Rickea Jackson, UT
01-16	Honesty Scott-Grayson, AU
	Jessika Carter, MSU
01-23	Angel Reese, LSU

Week	Plaver
01-30	Jerkaila Jordan, MSU
	Kamilla Cardoso, USC
02-06	Sarah Ashlee Barker, UA
	Jewel Spear, UT
02-13	Angel Reese, LSU
02-20	Madison Scott, MISS
	Kamilla Cardoso, SC
02-27	Angel Reese, LSU
03-04	Ashlvn Watkins, SC

#### 2023-24 SEC FRESHMEN OF THE WEEK

Week	Plaver
11-14	Savannah Scott. AU
11-21	Taliah Scott, ARK
11-28	Essence Cody, ALA
	Taliah Scott, ARK
12-05	Taliah Scott, ARK
12-11	Taliah Scott, ARK
12-26	Taliah Scott, ARK
01-02	Khamil Pierre, VU
	Ouanirah Montague MSU
01-09	Mikaylah Williams, LSU

l	Week	Plaver
1	01-16	Khamil Pierre, VU
1	01-23	MiLavsia Fulwilev. SC
1		Mikavlah Williams, LSU
1	01-30	Essence Cody, Ala
1		Miracle Sheppard, MSU
1	02-06	MiLavsia Fulwilev. SC
1	02-13	Khamil Pierre, VU
1	02-20	Khamil Pierre, VU
1	02-27	Essence Cody, Ala
1	03-04	Khamil Pierre, VU
]		Essence Cody. Ala

#### **LEADERS & MISCELLANEOUS STATS**

<u>Leading Scorer - Season</u> Iyana Moore- 14.2 ppg

<u>Leader in FG% - Season</u> Jordyn Oliver - 58.5%

<u>Leader in FT% - Season</u> Iyana Moore - 83.7%

<u>Leader in 3-P FG% - Season</u> Justine Pissott - 38.0%

<u>Leader in 3-P FG-M - Season</u> lyana Moore - 55 3-Pt FGM

<u>Leading Rebounder - Season</u> Sacha Washington - 8.1 rpg

<u>Leader in Assists - Season</u> Jordyn Cambridge - 4.4 apg

<u>Leader in Blocks - Season</u> Sacha Washington - 1.4 bpg

<u>Leader in Steals - Season</u> Jordyn Cambridge - 3.6 spg

20-Pt Scoring Games lyana Moore, 9 Jordyn Cambridge, 4 Sacha Washington, 3 Khamil Pierre, 1

30-Pt Scoring Games lyana Moore, 1 Sacha Washington, 1 Ind. High Points - Game lyana Moore - 37 pts (Jan. 11, 2024 - at Kentucky)

Ind. High Rebounds - Game Sacha Washington - 17 reb (Nov. 12, 2023 - Fairfield)

Ind. High FT-M - Game Iyana Moore - 11 FTM (March 3, 2024 - Georgia)

Ind. High 3-Pt FG-M - Game Aga Makurat - 5 3-Pt FGM (Nov. 15, 2023 - Western Kentucky)

Jordyn Cambridge 5 3-Pt FGM (Nov. 25, 2023 - Northern Iowa)

Justine Pissott 5 3-Pt FGM (Dec. 20, 2023 - Dayton)

Ind. High Assists - Game
Jordyn Cambridge - 12 ast
(Jan. 11, 2024 - at Kentucky)

Ind. High Blocks - Game Sacha Washington - 6 blk (Dec. 20, 2023 - Dayton)

Ind. High Steals - Game Sacha Washington - 8 stl (Dec. 3, 2023 - Louisiana Tech)

Jordyn Cambridge - 8 stl (Dec. 31, 2023 - Radford) Largest Margin of Victory

47 pts - 98-51 Nov. 6, 2023 - vs. Kennesaw State

Largest Halftime Lead 37 pts - 66-29

Nov. 6, 2023 - vs. Kennesaw State

<u>Largest Halftime Deficit</u>

19 pts - 39-20 Feb. 8, 2024 - vs. LSU

Largest Vandy Lead

51 pts - 80-29

Nov. 6, 2023 - vs. Kennesaw State

<u>Largest Vandy Decficit</u> 26 pts - 62-36

Nov. 29, 2023 - at NC State

26 pts - 81-55 Feb. 8, 2024 - vs. LSU

Longest Scoring Run

Nov. 6, 2023 - vs. Kennesaw State

Longest Opp. Scoring Run 14-0

Feb. 5, 2024 - Alabama

Largest 1st Half Deficit in a Win 9 pts - 9-0 Jan. 18, 2024 - vs. Auburn

Largest 2nd Half Deficit in a Win 12 - Nov. 9, 2023 - at UT Martin

## **SCORING HIGH-LOW QUARTERS**

Most 1st Quarter Points

36 - vs. Alabama State Nov. 20, 2023

Most 1st Quarter Points (SEC Games)

23 - at Kentucky Jan. 11, 2024 **Fewest 1st Quarter Points** 

6 (2x) - Last: Auburn Jan. 18, 2024

Fewest 1st Quarter Points (SEC Games)

6 - Auburn Jan. 18, 2024

**Most 2nd Quarter Points** 

35 - vs. Kennesaw State Nov. 6, 2023

Most 2nd Quarter Points (SEC Games)

31 - at Kentucky Jan. 11, 2024 **Fewest 2nd Quarter Points** 

8 (2x) - Last: vs. Florida March. 7, 2024

Fewest 2Q Points (SEC Games)

8 - vs. Florida March. 7, 2024

**Most 3rd Quarter Points** 

30 - at Kentucky Jan. 11, 2024

Most 3rd Quarter Points (SEC Games)

30 - at Kentucky Jan. 11, 2024

Most 4th Quarter Points (SEC Games)
25 - at South Carolina

Jan. 28, 2024

9 - vs. Dayton Dec. 20, 2023

Fewest 3rd Quarter Points (SEC Games)

10 - at Missouri Feb. 29, 2024

Most 4th Quarter Points Fewest 4th Quarter Points

26 - vs. NC State 11 - Missouri Nov. 29, 2023 Jan. 16, 2024

Fewest 4th Quarter Points (SEC Games)

11 - Missouri Jan. 16, 2024



# **2023-24 OVERALL STATS**

**Game Records** 

Record	Overall	Home	Away	Neutral
ALL GAMES	23-9	12-5	8-3	3-1
CONFERENCE	9-7	3-5	6-2	0-0
NON-CONFERENCE	14-2	9-0	2-1	3-1

#### Score by Periods

1	Team	1st	2nd	3rd	4th	ОТ	тот
l	Vanderbilt	519	537	576	565	0	2197
١	Opponents	449	424	569	535	0	1977

**Team Box Score** 

Na	Diamer				Total	l	3-Poi	nt	F-Thre	ow		Reb	ounds									
NO.	. Player	GP-GS	MIN	AVG	FG-FGA	FG%	3FG-3FGA	3FG%	FT-FTA	FT%	OFF	DEF	TOT	AVG	PF	DQ	Α	то	BLK	STL	PTS	AVG
23	MOORE, Iyana	32-32	1052:05	32.9	148-385	.384	55-164	.335	103-123	.837	31	79	110	3.4	77	0	87	78	3	43	454	14.2
35	WASHINGTON, Sacha	32-32	938:40	29.3	159-304	.523	0-0	.000	72-115	.626	116	143	259	8.1	86	3	44	88	44	49	390	12.2
3	CAMBRIDGE, Jordyn	32-32	1106:45	34.6	130-384	.339	43-158	.272	78-107	.729	54	134	188	5.9	85	4	141	87	7	113	381	11.9
12	PIERRE, Khamil	32-10	606:21	18.9	108-259	.417	2-9	.222	65-96	.677	62	107	169	5.3	84	2	22	49	14	31	283	8.8
4	GREENE, Madison	11-0	217:11	19.7	31-73	.425	10-28	.357	4-6	.667	5	11	16	1.5	22	0	13	14	0	15	76	6.9
13	PISSOTT, Justine	32-27	673:15	21.0	78-219	.356	52-137	.380	12-16	.750	13	56	69	2.2	52	1	24	37	17	10	220	6.9
11	OLIVER, Jordyn	31-23	820:31	26.5	72-123	.585	1-2	.500	15-23	.652	53	98	151	4.9	42	0	90	44	8	32	160	5.2
24	MAKURAT, Aga	32-3	462:04	14.4	44-126	.349	29-88	.330	11-14	.786	12	37	49	1.5	28	0	18	32	13	10	128	4.0
5	ALLEN, Ryanne	29-0	197:17	6.8	20-50	.400	15-40	.375	12-15	.800	7	20	27	0.9	17	0	13	8	1	8	67	2.3
14	MITCHELL, Aiyana	14-0	58:08	4.2	6-11	.545	0-0	.000	2-4	.500	4	7	11	0.8	10	0	0	3	4	0	14	1.0
2	BROWN, Jada	18-0	122:39	6.8	3-19	.158	2-15	.133	4-6	.667	2	9	11	0.6	12	0	7	6	0	2	12	0.7
21	LACHANCE, Bella	21-1	145:05	6.9	4-12	.333	0-4	.000	4-6	.667	2	14	16	0.8	9	0	14	4	1	9	12	0.6
Tea	am										64	68	132					13				
To	tal	32	6400		803-1965	.409	209-645	.324	382-531	.719	425	783	1208	37.8	524	10	473	463	112	322	2197	68.7
Op	ponents	32	6400		731-1818	.402	187-649	.288	328-465	.705	356	781	1137	35.5	538	12	385	566	92	223	1977	61.8

#### **Team Statistics**

	VANDY	OPF
Scoring	2197	1977
Points per game	68.7	61.8
Scoring margin	+6.9	-
Field goals-att	803-1965	731-1818
Field goal pct	.409	.402
3 point fg-att	209-645	187-649
3-point FG pct	.324	.288
3-pt FG made per game	6.5	5.8
Free throws-att	382-531	328-465
Free throw pct	.719	.705
F-Throws made per game	11.9	10.3
Rebounds	1208	1137
Rebounds per game	37.8	35.5
Rebounding margin	+2.2	-
Assists	473	385
Assists per game	14.8	12.0
Turnovers	463	566
Turnovers per game	14.5	17.7
Turnover margin	+3.2	-
Assist/turnover ratio	1.0	0.7
Steals	322	223
Steals per game	10.1	7.0
Blocks	112	92
Blocks per game	3.5	2.9
Winning streak	1	
Home win streak	1	-
Attendance	47479	57212
Home games-Avg/Game	17-2793	11-5201
Neutral site-Avg/Game	-	4-2062

#### **Team Results**

Date	Opponent		Score	Att.
11/06/2023	Kennesaw St.	W	98-51	2943
11/09/2023	at UT Martin	W	70-68	1987
11/12/2023	Fairfield	w	73-70	1886
11/15/2023	Western Ky.	W	77-74	1642
11/20/2023	Alabama St.	w	88-42	1612
11/24/2023	vs Iowa St.	w	68-53	235
11/25/2023	vs UNI	w	68-64	228
11/29/2023	at NC State	L	62-70	5500
12/03/2023	Louisiana Tech	w	71-63	1829
12/07/2023	at Butler	W	51-39	873
12/17/2023	Lipscomb	W	72-50	2258
12/20/2023	Dayton	W	70-53	1855
12/29/2023	FDU	w	73-41	1960
12/31/2023	Radford	W	80-53	1834
01/04/2024	at Mississippi St.	w	71-66	4261
01/07/2024	Florida	W	63-57	4737
01/11/2024	at Kentucky	w	95-73	3339
01/14/2024	Missouri	L	63-65	2560
01/18/2024	Auburn	w	53-50	1848
01/21/2024	at Tennessee	L	64-73	9088
01/28/2024	at South Carolina	L	74-91	18000
02/01/2024	Ole Miss	L	61-67	2106
02/05/2024	Alabama	L	66-74	2057
02/08/2024	LSU	L	62-85	6354
02/11/2024	at Georgia	w	61-55	3187
02/15/2024	at Texas A&M	W	49-45	3067
02/18/2024	Tennessee	L	61-86	6259
02/25/2024	at Arkansas	W	62-53	3839
02/29/2024	at Missouri	w	68-61	4071
03/03/2024	Georgia	w	72-55	3739
03/07/2024	vs Florida	L	59-62	7187
03/20/2024	vs Columbia	W	72-68	599



# **2023-24 SEC STATS**

#### **Game Records**

#### Neutral Record Home Away ALL GAMES 3-5 6-2 9-7 0-0 CONFERENCE 9-7 3-5 6-2 0-0 NON-CONFERENCE 0-0 0-0 0-0 0-0

#### **Score by Periods**

Team	1st	2nd	3rd	4th	ОТ	тот
Vanderbilt	225	249	296	275	0	1045
Opponents	240	230	302	284	0	1056

#### **Team Box Score**

Na	Diaman				Tota	I	3-Poir	nt	F-Thre	w		Rebo	unds	;								
NO.	Player	GP-GS	MIN	AVG	FG-FGA	FG%	3FG-3FGA	3FG%	FT-FTA	FT%	OFF	DEF	TOT	AVG	PF	DQ	Α	то	BLK	STL	PTS	AVG
23	MOORE, Iyana	16-16	603:39	37.7	89-214	.416	35-96	.365	69-75	.920	11	50	61	3.8	41	0	47	47	2	22	282	17.6
12	PIERRE, Khamil	16-7	355:20	22.2	60-147	.408	2-9	.222	45-61	.738	30	69	99	6.2	45	1	13	29	5	18	167	10.4
35	WASHINGTON, Sacha	16-16	462:13	28.9	63-138	.457	0-0	.000	34-50	.680	51	62	113	7.1	46	3	15	42	18	17	160	10.0
3	CAMBRIDGE, Jordyn	16-16	559:44	35.0	55-191	.288	17-83	.205	30-43	.698	17	58	75	4.7	48	3	71	48	4	43	157	9.8
13	PISSOTT, Justine	16-14	354:25	22.2	39-101	.386	29-71	.408	0-0	.000	5	35	40	2.5	24	1	8	23	9	7	107	6.7
11	OLIVER, Jordyn	16-10	420:05	26.3	31-56	.554	0-1	.000	6-9	.667	25	46	71	4.4	28	0	43	23	3	18	68	4.3
24	MAKURAT, Aga	16-0	206:52	12.9	17-54	.315	12-42	.286	3-4	.750	7	17	24	1.5	9	0	7	16	5	5	49	3.1
5	ALLEN, Ryanne	15-0	83:25	5.6	9-21	.429	8-19	.421	3-5	.600	1	7	8	0.5	9	0	0	4	1	2	29	1.9
14	MITCHELL, Aiyana	6-0	31:16	5.2	4-5	.800	0-0	.000	1-2	.500	2	2	4	0.7	6	0	0	1	3	0	9	1.5
2	BROWN, Jada	9-0	60:29	6.7	2-9	.222	2-7	.286	4-6	.667	1	1	2	0.2	7	0	2	2	0	1	10	1.1
21	LACHANCE, Bella	13-1	62:31	4.8	2-4	.500	0-1	.000	3-4	.750	0	6	6	0.5	6	0	4	1	0	2	7	0.5
Tea	im										35	36	71					8				
Tot	:al	16	3200		371-940	.395	105-329	.319	198-259	.764	185	389	574	35.9	269	8	210	244	50	135	1045	65.3
Ор	ponents	16	3200		392-929	.422	85-287	.296	187-257	.728	178	395	573	35.8	261	6	192	248	51	120	1056	66.0

#### **Team Statistics**

	VANDY	OPP
Scoring	1045	1056
Points per game	65.3	66.0
Scoring margin	-0.7	-
Field goals-att	371-940	392-929
Field goal pct	.395	.422
3 point fg-att	105-329	85-287
3-point FG pct	.319	.296
3-pt FG made per game	6.6	5.3
Free throws-att	198-259	187-257
Free throw pct	.764	.728
F-Throws made per game	12.4	11.7
Rebounds	574	573
Rebounds per game	35.9	35.8
Rebounding margin	+0.1	-
Assists	210	192
Assists per game	13.1	12.0
Turnovers	244	248
Turnovers per game	15.3	15.5
Turnover margin	+0.3	-
Assist/turnover ratio	0.9	0.8
Steals	135	120
Steals per game	8.4	7.5
Blocks	50	51
Blocks per game	3.1	3.2
Winning streak	3	-
Home win streak	1	-
Attendance	29660	48852
Home games-Avg/Game	8-3708	8-6107
Neutral site-Avg/Game	-	0-0

#### **Team Results**

Date	Opponent		Score	Att.
01/04/2024	at Mississippi St.	W	71-66	4261
01/07/2024	Florida	W	63-57	4737
01/11/2024	at Kentucky	W	95-73	3339
01/14/2024	Missouri	L	63-65	2560
01/18/2024	Auburn	W	53-50	1848
01/21/2024	at Tennessee	L	64-73	9088
01/28/2024	at South Carolina	L	74-91	18000
02/01/2024	Ole Miss	L	61-67	2106
02/05/2024	Alabama	L	66-74	2057
02/08/2024	LSU	L	62-85	6354
02/11/2024	at Georgia	W	61-55	3187
02/15/2024	at Texas A&M	W	49-45	3067
02/18/2024	Tennessee	L	61-86	6259
02/25/2024	at Arkansas	W	62-53	3839
02/29/2024	at Missouri	W	68-61	4071
03/03/2024	Georgia	W	72-55	3739



2023-24	GAME	LEADERS
---------	------	---------

OPPONENT	DATE	SCORE	W/L	POINTS	REBOUNDS	ASSISTS	STEALS	BLOCKS	
Kennesaw State	11-06-23	98-51	W	Washington (16)	Allen/Pierre/Washington (6)	Cambridge (7)	Cambridge (5)	Makurat/Pierre (2)	
at UT Martin	11-09-23	70-68	W	Washington (18)	Cambridge (12)	Cambridge (6)	Cambridge (4)	Pissott/Washington (2)	
Fairfield	11-12-23	73-70	W	Moore (25)	Washington (17)	Washington (7)	Cambridge (5)	N/A	
Western Kentucky	11-15-23	77-74	W	Makurat (18)	Cambridge (13)	Cambridge (8)	Washington (5)	Washington (4)	
Alabama State	11-20-23	88-42	W	Washington (24)	Washington (7)	Cambridge (7)	Cambridge (5)	Pierre (2)	
vs. Iowa State	11-24-23	68-53	W	Moore (21)	Cambridge (11)	Cambridge/Moore/Oliver (3)	Washington (3)	Oliver/Washington (1)	
vs. Northern Iowa	11-25-23	68-64	W	Cambridge (28)	Oliver (11)	Oliver (6)	Cambridge (7)	4 Tied w/ 1	
at NC State	11-29-23	70-62	L	Cambridge (15)	Oliver (8)	Greene (4)	Cambridge (5)	Washington (5)	
Louisiana Tech	12-03-23	71-63	W	Washington (33)	Cambridge (10)	Oliver (6)	Washington (8)	Washington (2)	
at Butler	12-07-23	51-39	W	Cambridge (12)	Washington (9)	Moore/Oliver (4)	Cambridge (4)	Oliver/Washington (1)	
Lipscomb	12-17-23	72-50	W	Cambridge (23)	Cambridge (14)	Cambridge (5)	Cambridge (4)	4 Tied w/ (1)	
Dayton	12-20-23	70-53	W	Cambridge (22)	Washington (15)	Cambridge/Oliver/Washington (3	) Cambridge (5)	Washington (6)	
FDU	12-29-23	73-41	W	Moore/Washington (14)	Pierre/Washington (7)	Cambridge (6)	Cambridge/Oliver (3)	Pissott (1)	
Radford	12-31-23	80-53	W	Cambridge (18)	Washington (9)	Cambridge (5)	Cambridge (8)	Makurat (2)	
at Mississippi State	01-04-24	71-66	W	Moore (29)	Oliver (9)	Cambridge (4)	Oliver (4)	Washington (3)	
Florida	01-07-24	63-57	W	Cambridge (24)	Cambridge (8)	Cambridge (3)	4 Tied/ 3	Makurat (3)	
at Kentucky	01/11/24	95-73	W	Moore (37)	Pierre/Washington (6)	Cambridge (12)	Cambridge/Moore (3)	5 Tied w/ 1	
Missouri	01/14/24	65-63	L	Pierre (16)	Pierre (12)	Moore (5)	4 Tied w/ 2	Washington (2)	
Auburn	01/18/24	53-50	W	Pierre (17)	Pierre (10)	Cambridge/Oliver (3)	Cambridge (3)	Washington (4)	
at Tennessee	01/21/24	73-64	L	Moore (19)	Cambridge/Washington (6)	Moore/Oliver (5)	Cambridge (3)	Cambridge (2)	
at South Carolina	01/28/24	91-74	L	Makurat/Washington (18)	Makurat/Washington (7)	Cambridge (8)	Cambridge (2)	Pissott (2)	
Ole Miss	02/01/24	67-61	L	Moore (18)	Cambridge/Washington (6)	Oliver (7)	Oliver (3)	Makurat/Pissott/Washington (	1)
Alabama	02/05/24	74-66	L	Moore/Washington (16)	Washington (10)	Moore (5)	Washington (2)	Oliver/Washington (2)	
LSU	02/08/24	85-62	L	Moore (17)	Pierre (11)	Cambridge (6)	Cambridge (5)	Pierre (2)	
at Georgia	02/11/24	61-55	W	Pierre (28)	Washington (11)	Moore (4)	Cambridge/Moore (3)	Pissott (2)	
at Texas A&M	02/15/24	49-45	W	Pierre (11)	Pierre/Washington (8)	Oliver (4)	Moore/Washington (2)	Pissott/Washington (1)	
Tennessee	02/18/24	61-86	L	Moore (25)	Washington (8)	Cambridge (6)	Cambridge/Pierre (3)	Makurat/Mitchell (1)	
at Arkansas	02/25/24	62-53	W	Oliver (12)	Cambridge/Washington (8)	Moore (5)	Cambridge (4)	Moore (1)	
at Missouri	02/29/24	68-61	W	Moore (15)	Moore (9)	Cambridge (8)	Cambridge (4)	Moore (1)	
Georgia	03/04/24	72-55	W	Moore (28)	Washington (13)	Cambridge (5)	Cambridge (5)	Cambridge/Pissott/Washington	(1)
vs. Florida	03/07/24	59-62	L	Moore (20)	Pierre (15)	Washington (5)	Cambridge (4)	Pierre/Washington (2)	
vs. Columbia	03/20/24	72-68	W	Moore (22)	Washington (15)	Cambridge/Oliver (4)	Cambridge/Moore (2)	Oliver/Pissott (1)	
POINTS			REBOUND		ASSISTS	STEALS		BLOCKS	
Moore		4 (8-6)	Washingt		Cambridge	19 (16-3) Cambridge	25 (18-7)		12-5)
Cambridge		(6-1)	Cambridg		Oliver	10 (9-1) Washington	5 (4-1)	Pissott 9 (7-	
Washington		(5-2)	Pierre	8 (5-3)	Moore	7 (4-3) Oliver	5 (3-2)	Makurat 7 (5-	
Pierre Makurat		(3-1) (1-1)	Oliver Allen	3 (3-1) 1 (1-0)	Washington Greene	3 (2-1) Moore 1 (0-1) Pierre	5 (4-1) 3 (1-2)	Cambridge 5 (4- Pierre 6 (4-	

POINTS		REBOUNDS		ASSISTS		STEALS		BLOCKS	
Moore	14 (8-6)	Washington	18 (13-5)	Cambridge	19 (16-3)	Cambridge	25 (18-7)	Washington	17 (12-5)
Cambridge	7 (6-1)	Cambridge	9 (7-2)	Oliver	10 (9-1)	Washington	5 (4-1)	Pissott	9 (7-2)
Washington	7 (5-2)	Pierre	8 (5-3)	Moore	7 (4-3)	Oliver	5 (3-2)	Makurat	7 (5-2)
Pierre	4 (3-1)	Oliver	3 (3-1)	Washington	3 (2-1)	Moore	5 (4-1)	Cambridge	5 (4-1)
Makurat	2 (1-1)	Allen	1 (1-0)	Greene	1 (0-1)	Pierre	3 (1-2)	Pierre	6 (4-2)
Oliver	1 (1-0)	Makurat	1 (0-1)			Greene	1 (0-1)	Oliver	4 (4-0)
		Moore	1 (1-0)					Mitchell	3 (3-0)
								Moore	2 (2-0)

# 2023-24 GAME HIGHS & LOWS

		HIGHS
Points	98	Kennesaw State (11/06/23)
FG Made	38	at Kentucky (01/11/24)
FG Attempts	73	Tennessee (02/18/24)
3-Pt FG Made	10	Kennesaw State (11/06/23)
		Radford (12/31/23)
3-PT FG Attempts	32	LSU (02/08/24)
FT Made	26	Kennesaw State (11/06/23)
FT Attempts	33	Fairfield (11/12/23)
Rebounds	50	Western Kentucky (11/15/23)
Assists	29	at Kentucky (01/11/24)
Steals	17	Radford (12/31/23)
Blocks	8	Dayton (12/20/23)
Turnovers	25	Florida (01/07/24)
Fouls	23	at NC State (11/29/23)
		LSU (02/08/24)

		LOWS
Points	49	at Texas A&M (02/15/24)
FG Made	18	Florida (01/07/24)
		<u> Auburn (01/18.24)</u>
		at Texas A&M (02/15/24)
FG Attempts	47	Auburn (01/18/24)
3-Pt FG Made	0	at Butler (12/07/23)
3-PT FG Attempts	9	at Butler (12/07/23)
		<u>Dayton (12/20/23)</u>
FT Made	4	Radford (12/31/23)
FT Attempts	5	at NC State (11/29/23)
		Radford (12/31/23)
Rebounds	25	at Tennessee (01/21/24)
Assists	8	Florida (01/07/24)
Steals	3	at South Carolina (01/28/24)
Blocks	0	Fairfield (11/12/23)
Turnovers	7	Lipscomb (12/17/23)
Fouls	10	Lipscomb (12/17/23)



#### GAME COMPARISONS

/		Game #33 - 1	vs. Bay

GAME COMPARISONS																			
Opponent	1st	2nd	3rd	4th	Final	Mar	Total FG	FG Pct	3-Pointers	3FG Pct	Free Throws	FTPct	Rbds	Mar	Ast	TOver	Block	Steal	Fouls
Kennesaw State	31-8	<b>35</b> -21	17-8	15-14	<b>98</b> -51	+47	31-66/21-63	.470/.333	<b>10</b> -24/6-12	.417/.250	<b>26</b> -31/6-12	.839/.500	39/42	-3	22/8	9/24	6/3	12/3	15/ <b>26</b>
at UT Martin	13-18	13-12	24- <b>25</b>	20-13	70-68	+2	28-69/28-58	.406/.483	7-21/11-28	.333/.393	7-12/ <b>1-4</b>	.583/ <b>.250</b>	45/30	+15	19/22	12/14	7/3	9/6	11/15
Fairfield	22-17	16-13	21-15	14-25	73-70	+3	23-59/26-52	.390/.500	5-20/10-31	.250/.323	22-33/8-10	.667/.800	37/31	+6	14/19	13/26	0/2	15/4	16/24
Western Kentucky	18-16	13-12	23- <b>25</b>	23-21	77-74	+3	25-66/26-57	.379/.456	9-25/ <b>12</b> -32	.360/.375	18-29/10-12	.621/.833	<b>50</b> /29	+21	17/14	19/18	5/5	12/8	15/22
Alabama State	<b>36</b> -10	<b>8</b> -8	20-16	24-8	88-42	+46	35-59/ <b>13</b> -51	.593/.255	7-17/5-11	.412/ <b>.455</b>	11-17/11-20	.647/.550	32/38	-6	24/8	16/25	3/3	15/10	19-19
vs. Iowa State	11-12	17- <b>4</b>	15-24	25-13	68-53	+15	23-61/22-58	.377/.379	7-28/4-21	.250/.190	15-16/5-10	.938/.500	37/38	-1	13/19	8/16	2/2	10/3	16/15
vs. Northern Iowa	17-12	21-11	17-19	13-22	68-64	+4	28-64/22-53	.438/.415	7-17/7-28	.412/.250	5-13/13-16	<b>.385</b> /.813	39/34	+5	15/13	10/17	4/2	12/5	20/15
at NC State	11-13	15-22	10-19	<b>26</b> -16	62-70	-8	23-67/23-59	<b>.343</b> /.390	7-21/6-18	.333/.333	9-10/18- <b>30</b>	.900/.600	35/50	-15	11/11	13/15	7/ <b>7</b>	12/6	<b>23</b> /15
Louisiana Tech	19-16	11-10	24-15	17-22	71-63	+8	29-65/24-49	.446/.490	5-22/4-16	.227/.250	8-14/11-14	.571/.786	34/31	+3	22/14	15/24	2/4	15/10	16/13
at Butler	6-7	14- <b>4</b>	15-18	16-10	51-39	+12	22-64/14- <b>44</b>	.344/.318	<b>0-9</b> /7-25	<b>.000</b> /.280	7-12/4- <b>4</b>	.538/ <b>1.000</b>	41/31	+10	12/9	12/24	2/1	12/10	12/17
Lipscomb	15-10	24-11	13-17	20-12	72-50	+22	30-71/19/64	.423/.297	5-16/6-28	.313/.214	7-11/6-9	.636/.667	47/42	+5	10/19	<b>7</b> /12	4/1	8/4	<b>10</b> /13
Dayton	17-17	25-9	<b>9</b> -15	19-12	70-53	+17	26-54/19-61	.481/.311	9-16/7-23	<b>.563</b> /.304	9-16/8-10	.563/.800	41/30	+11	16/10	20/19	8/1	10/9	15/13
FDU	23-9	28-11	12- <b>7</b>	<b>10</b> -14	73-41	+32	26-61/15-51	.426/.294	7-25/7- <b>35</b>	.280/.200	14-17/4-7	.824/.571	45/30	+15	16/8	17/22	1/1	11/7	17/23
Radford	28-14	17-18	25- <b>7</b>	<b>10</b> -14	80-53	+27	33-72/19-56	.458/.339	<b>10</b> -24/4-19	.417/.211	<b>4-5</b> /11-14	.800/.786	38/38		22/8	13/24	4/1	<b>17</b> /6	15/12
at Mississippi Stat	e 18-14	18-19	20-17	15-16	71-66	+5	27-55/25-58	.491/.431	7-20/6-20	.350/.300	10-10/10-12	<b>1.000</b> /.833	35/ <b>28</b>	+7	15/14	20/14	3/6	9/13	15/14
Florida	11-19	15-7	16-19	21-12	63-57	+6	<b>18</b> -51/23-59	.353/.390	4-13/3-16	.308/.188	23-30/8-10	.767/.800	39/34	+5	<b>8</b> /8	<b>25</b> /24	4/5	15/ <b>17</b>	14/23
at Kentucky	23-13	21-21	<b>30</b> -19	21-20	95-73	+23	<b>38</b> -65/27-67	.585/.403	9-18/5-19	.500/.263	10-11/14-22	.909/.636	39/32	+7	<b>29</b> /11	13/14	5/3	8/7	15/14
Missouri	14-13	15-11	23-20	11-21	63-65	-2	22-58/25-55	.379/.455	6-23/9-22	.261/.409	13-18/6-11	.722/.545	44/28	+16	12/14	14/10	3/2	8/10	17/14
Auburn	<b>6</b> -9	16-14	18-18	13-9	53-50	+3	<b>18-47</b> /21-59	.383/.356	4-19/ <b>1</b> -13	.211/ <b>.077</b>	13-17/7-12	.765/.583	35/34	+1	10/12	21/15	5/2	6/9	14/18
at Tennessee	17-20	16-13	14-18	17-22	64-73	-9	25-60/26-55	.417/.473	9-24/4-15	.375/.267	5-6/17-18	.833/.944	<b>25</b> /35	-10	14/16	15/19	3/0	7/7	17/10
at South Carolina	17-18	13- <b>24</b>	19- <b>25</b>	25-24	74- <b>91</b>	-17	27-67/ <b>35</b> -68	.403/ <b>.515</b>	8-25/7-23	.320/.304	12-13/14-18	.923/.778	35/37	-2	13/20	9/6	2/7	3/3	14/13
Ole Miss	12-9	17-21	15-21	17-16	61-67	-6	21-53/22-51	.396/.431	8-17/3- <b>10</b>	.471/.300	11-21/ <b>20</b> -24	.524/.833	29/39	-10	10/ <b>3</b>	16/18	3/3	8/5	18/22
Alabama	12-16	21-8	19-22	14-28	66-74	-8	23-59/23-54	.390/.426	9-24/9-20	.375/.450	11-19/19-27	.579/.704	35/40	-5	13/12	12/12	4/5	5/6	21/15
LSU	7-22	13-17	20-19	22-27	62-85	-23	20-64/32- <b>73</b>	.438/.313	6- <b>32</b> /2-13	.188/.154	16-21/19-29	.762/.655	35/ <b>57</b>	-22	11/9	19/18	5/6	13/12	<b>23</b> /18
at Georgia	14-13	12-8	14-13	21-21	61-55	+6	23-52/21-59	.442/.356	2-14/5-18	.143/.278	13-18/8-10	.722/.800	37/31	+6	13/10	17/15	3/2	10/4	13/17
at Texas A&M	11-9	15-11	10-14	13-11	49-45	+4	18-56/18-50	.321/.360	7-20/4-14	.350/.286	6-9/5-10	.667/.500	31/39	-8	12/12	14/20	2/4	10/6	15/18
Tennessee	15- <b>30</b>	14-14	19-22	13-20	61-86	-25	24- <b>73</b> /31-59	.329/.525	5-17/9-21	.294/.429	8-11/15-20	.727/.750	36/43	-7	11-15	8/12	2/3	7/ <b>2</b>	21/12
at Arkansas	12-10	12-13	24-16	14-14	62-53	+9	20-59/17-54	.339/.315	4-16/7-30	.250/.233	18-21/12-18	.857/.667	46/31	+15	10/5	16/14	1/1	6/7	20/18
at Missouri	19-15	18-21	10-12	21-13	68-61	+7	24-61/24-53	.393/.453	9-27/7-20	.333/.350	11-13/6-8	.846/.750	38/30	+8	12/17	14/18	1/1	8/7	15/19
Georgia	17-10	13-8	25-27	17-10	72-55	+17	23-60/22-55	.383/.400	8-20/4-13	.400/.308	18-21/7-8	.857/.875	35/35		17/14	11/19	3/2	12/5	14/19
vs. Florida	14-17	8-15	18-17	19-13	59-62	-3	24-63/25-60	.381/.417	3-13/4-14	.231/.286	8-15/8-13	.533/.615	42/32	+10	13/8	22/19	5/4	9/8	18/14
vs. Columbia	13-13	23-13	17-20	22-19	72-68	+4	26-64/23-53	.406/.434	6-18/5-21	.333/.238	14-21/17-23	.667/.739	32/38	-6	16/12	13/18	2/1	7/4	19/19
SEASON TOTAL	506-436	514-411	559-549	546-513	2125-1909	+216	777-1901/708-1765	.409/.401	203-627/182-628	.324/.290	368-510/311-442	.722/.704	1176/1099	+77	457/373	450/548	110/91	315/219	505/519
SEASON AVG	16.3-14.1	16.6-13.3	18.0-17.7	17.6-16.5	68.5-61.6	+7.0	25.1-61.3/22.8-56.9		6.5-20.2/5.9-20.3		11.9-16.5/10.0-14.3		37.9/35.5	+2.5	14.7/12.0	14.7/17.7	3.5/2.9	10.2/7.1	16.3/16.7

						GAM	E-B	Y-GAM	E ST	ATS										
				Total		3-Point	ers	Free th	rows		Reb	ounds								
Opponent	Date	Score		FG-FGA	PCT	3FG-3FGA	PCT	FT-FTA	PCT	OFF	DEF	TOT	AVG	PF	Α	то	BLK	STL	PTS	AVG
Kennesaw St.	11/06/2023	98-51	W	31-66	.470	10-24	.417	26-31	.839	13	26	39	39.0	15	22	9	6	12	98	98.0
at UT Martin	11/09/2023	70-68	W	28-69	.406	7-21	.333	7-12	.583	22	23	45	42.0	11	19	12	7	9	70	84.0
Fairfield	11/12/2023	73-70	W	23-59	.390	5-20	.250	22-33	.667	17	20	37	40.3	16	14	13	0	15	73	80.3
Western Ky.	11/15/2023	77-74	W	25-66	.379	9-25	.360	18-29	.621	23	27	50	42.8	15	17	19	5	12	77	79.5
Alabama St.	11/20/2023	88-42	W	35-59	.593	7-17	.412	11-17	.647	8	24	32	40.6	19	25	16	3	16	88	81.2
vs Iowa St.	11/24/2023	68-53	W	23-61	.377	7-28	.250	15-16	.938	9	28	37	40.0	16	13	8	2	10	68	79.0
vs UNI	11/25/2023	68-64	W	28-64	.438	7-17	.412	5-13	.385	12	27	39	39.9	20	15	10	4	12	68	77.4
at NC State	11/29/2023	62-70	L	23-67	.343	7-21	.333	9-10	.900	12	23	35	39.3	23	11	13	7	12	62	75.5
Louisiana Tech	12/03/2023	71-63	W	29-65	.446	5-22	.227	8-14	.571	16	18	34	38.7	16	22	15	2	15	71	75.0
at Butler	12/07/2023	51-39	W	22-64	.344	0-9	.000	7-12	.583	21	20	41	38.9	12	12	12	2	12	51	72.6
Lipscomb	12/17/2023	72-50	W	30-71	.423	5-16	.313	7-11	.636	15	32	47	39.6	10	10	7	4	8	72	72.5
Dayton	12/20/2023	70-53	W	26-54	.481	9-16	.563	9-16	.563	13	28	41	39.8	13	16	20	8	10	70	72.3
FDU	12/29/2023	73-41	W	26-61	.426	7-25	.280	14-17	.824	17	28	45	40.2	17	16	17	1	11	73	72.4
Radford	12/31/2023	80-53	W	33-72	.458	10-24	.417	4-5	.800	11	27	38	40.0	15	22	13	4	17	80	72.9
at Mississippi St.	01/04/2024	71-66	W	27-55	.491	7-20	.350	10-10	1.000	9	26	35	39.7	15	15	20	3	9	71	72.8
Florida	01/07/2024	63-57	W	18-51	.353	4-13	.308	23-30	.767	11	28	39	39.6	14	8	25	5	15	63	72.2
at Kentucky	01/11/2024	95-73	W	38-65	.585	9-18	.500	10-11	.909	12	27	39	39.6	15	29	13	5	8	95	73.5
Missouri	01/14/2024	63-65	L	22-58	.379	6-23	.261	13-18	.722	13	31	44	39.8	17	12	14	3	8	63	72.9
Auburn	01/18/2024	53-50	W	18-47	.383	4-19	.211	13-17	.765	6	29	35	39.6	14	10	21	5	6	53	71.9
at Tennessee	01/21/2024	64-73	L	25-60	.417	9-24	.375	5-6	.833	7	18	25	38.9	17	14	15	3	7	64	71.5
at South Carolina	01/28/2024	74-91	L	27-67	.403	8-25	.320	12-13	.923	15	20	35	38.7	14	13	9	2	3	74	71.6
Ole Miss	02/01/2024	61-67	L	21-53	.396	8-17	.471	11-21	.524	11	18	29	38.2	18	10	16	3	8	61	71.1
Alabama	02/05/2024	66-74	L	23-59	.390	9-24	.375	11-19	.579	14	21	35	38.1	21	13	12	4	5	66	70.9
LSU	02/08/2024	62-85	L	20-64	.313	6-32	.188	16-21	.762	14	21	35	38.0	23	11	19	5	13	62	70.5
at Georgia	02/11/2024	61-55	W	23-52	.442	2-14	.143	13-18	.722	10	27	37	37.9	13	13	17	3	10	61	70.2
at Texas A&M	02/15/2024	49-45	W	18-56	.321	7-20	.350	6-9	.667	11	20	31	37.7	18	12	14	2	10	49	69.3
Tennessee	02/18/2024	61-86	L	24-73	.329	5-17	.294	8-11	.727	17	19	36	37.6	21	11	8	2	7	61	69.0
at Arkansas	02/25/2024	62-53	W	20-59	.339	4-16	.250	18-21	.857	11	35	46	37.9	20	10	16	1	6	62	68.8
at Missouri	02/29/2024	68-61	W	24-61	.393	9-27	.333	11-13	.846	13	25	38	37.9	15	12	14	1	8	68	68.8
Georgia	03/03/2024	72-55	W	23-60	.383	8-20	.400	18-21	.857	11	24	35	37.8	14	17	11	3	12	72	68.9
vs Florida	03/07/2024	59-62	L	24-63	.381	3-13	.231	8-15	.533	18	24	42	37.9	18	13	22	5	9	59	68.5
vs Columbia	03/20/2024	72-68	W	26-64	.406	6-18	.333	14-21	.667	13	19	32	37.8	19	16	13	2	7	72	68.7
Total		2197		803-1965	.409	209-645	.324	382-531	.719	425	783	1208	37.8	524	473	463	112	322	2197	68.7
Opponents		1977		731-1818	.402	187-649	.288	328-465	.705	356	781	1137	35.5	538	385	566	92	223	1977	61.8



# **LAST TIME VANDY BASKETBALL...**

			LAJI	IIIVIE	VANL
SCORING					10/01/00
Less than 40 points 40-49 points		t East Tenness			
Less than 50 points and Won		, at Texas A&N , at Texas A&N			
90-99 points	45			exington, Ky	
100+ points (regulation)				te in Nashvill	
100+ points				te in Nashvill	
200		200, 00 1			0, 11, 10, 10
OPPONENT SCORING			00 B II '		10/07/00
Less than 40 points		41 5-1-1-1		ı Indianapoli	
40-49 points Less than 50 points and Won	41	41, Fairle E, East Tenness		n in Nashvill	
90-99 points	43			olumbia, S.C	
100+ points (regulation)				na in Nashvill	
100+ points				na in Nashvill	
FIELD GOAL PERCENTAGE	2-	100/ /10 (0) -1		-:::::::::::::::::::::::::::::::::	01/22/22
20.0%29.9% shooting .30.0%39.9% shooting	20.1	.9% (19-68), at <b>% (24-63), vs.</b>	Florida in G	amesville, Fia	02/07/24
.30.0%39.9% shooting and wo	30.1	38.3% (23-60			
.50.0%59.9% shooting		% (38-65) vs. K			
.60.0% shooting or higher	50.5			ce in Nashvill	
OPPONENT FIELD GOAL PE			iah Diakinaa	n in Naahuill	- 12/20/22
		15-51), Fairle			
20.0%-29.9% shooting and word .30.0%39.9% shooting		% (17-62), East 1 % (17-54), Ark			
.30.0%39.9% shooting and wo		39.0% (23-59			
.50.0%59.9% shooting		6 (31-59), Ten			
.60.0% shooting or higher		,		gia in Náshvill	<del>, , ,</del>
FREE THROW PERCENTAGE		0/ /F 12\ N	authaua law	- i- I V	- 11/25/22
Less than 50.0% 90.0%-99.9% <b>92.3</b> %		% (5-13) vs. N 13) vs. South (			· · ·
1.000%		-10, at Mississ			<del>, , , , , , , , , , , , , , , , , , , </del>
1.000% with 10 or more makes		-10, at Mississ			
ODDONENT EDEE TUDOW	) E D C	TNITACE			
OPPONENT FREE THROW F Less than 50.0%	ERC	25.0% (1-4), l	IT Martin in	Martin Tonn	11/00/22
90.0%-99.9%	9.	.3% (21-23), a			
1.000%				ı Indianapoli	
1.000% with 10 or more makes	1	2-12, Texas A&			
DACKETC MADE					
BASKETS MADE 40+ field goals made		46 at Te	ennessee Sta	te in Nashvill	e 11/25/19
10-14 3-point field goals made				d in Nashvill	
15+ 3-point field goals made				te in Nashvill	
Did not make a 3-pointer				n Indianapoli	
Made 20+ free throws		23 (23-3	0), vs. Florid	a in Nashvill	e, 01/07/24
Made less than five free throws				d in Nashvill	
Made 5-10 free throws	8	8-11), vs. Ten	nessee in Na	shville, Tenn	., 02/18/24
OPPONENT BASKETS MAD	F				
40+ field goals made		42.5	South Carolin	na in Nashvill	e. 01/14/21
10-14 3-point field goals made				y. in Nashvill	
15+ 3-point field goals made				uscaloosa, Ala	
Did not make a 3-pointer			0-8, Ole Mi	ss in Nashvill	e, 02/20/22
Made 20+ free throws		20 (20	-24), Ole Mis	s in Nashvill	e, 02/01/24
Made less than five free throws	5			ı Indianapoli	
Made 5-10 free throws		- 1	ره-ه), Georgi	a in Nashvill	e, U3/U3/24
REBOUNDS					
10-20 rebounds				gia in Nashvill	
50+ rebounds				te in Nashvill	<del>, , , ,</del>
20+ rebound margin		+21, vs. West	ern Kentuck	y in Nashvill	e, 11/15/23
OPPONENT REBOUNDS					
50+ rebounds		5	0, NC State i	n Raleigh, N	C, 11/29/23
20+ rebound margin				U in Nashvill	

0-5 steals	3, vs. South Carolina in Columbia, S.C., 01/28
15-19 steals	15, vs. Florida in Nashville, 01/07
20+ steals	
OPPONENT STEALS	
0-5 steals	4, Columbia in Blacksburg, Va., 03/20
15-19 steals	17, Florida in Nashville, 01/07
20+ steals	22, UCLA in Boston, Mass., 11/26
ASSISTS	
0-9 assists	8, Florida in Nashville, 01/07
15-19 assists	16, vs. Columbia in Blacksburg, Va., 03/20
20-25 assists	22, vs. Radford in Nashville, 12/31
25-30 assists	29, vs. Kentucky in Lexington, Ky., 01/11
OPPONENT ASSISTS	
0-9 assists	5, Arkansas in Fayetteville, Ark., 02/25
15-19 assists	14, Georgia in Nashville, 03/03
20-25 assists	20, South Carolina in Columbia, S.C., 01/28
TURNOVERS	
5-10 turnovers	8, vs. Tennessee in Nashville, Tenn., 02/18
25-30 turnovers	25, vs. Florida in Nashville, 01/07
More than 35 turnovers	37, UCLA in Boston, Mass., 11/26
OPPONENT TURNOVERS	s
5-10 turnovers	6, South Carolina in Columbia, S.C., 01/28
20-25 turnovers	20, Texas A&M in College Station, Texas, 02/15
25-30 turnovers	25, Alabama State in Nashville, 11/20
	, , ,
BLOCKED SHOTS	
0 Blocks	0, vs. Fairfield in Nashville, 11/12
5-9 blocked shots	5, vs. Florida in Greenville, S.C., 03/07
OPPONENT BLOCKED S	HOTS
OPPONENT BLOCKED 3	11013
0 Blocks	0, Tennessee in Knoxville, 01/21
0 Blocks 5-9 blocked shots	0, Tennessee in Knoxville, 01/21 6, LSU in Nashville, 02/08
0 Blocks	0, Tennessee in Knoxville, 01/21 6, LSU in Nashville, 02/08
0 Blocks 5-9 blocked shots	0, Tennessee in Knoxville, 01/21 6, LSU in Nashville, 02/08
0 Blocks 5-9 blocked shots 10+ blocked shots	0, Tennessee in Knoxville, 01/21 6, LSU in Nashville, 02/08 14, South Carolina in Nashville, 01/19
0 Blocks 5-9 blocked shots 10+ blocked shots  MARGIN OF VICTORY 1 point 2 points	0, Tennessee in Knoxville, 01/21 6, LSU in Nashville, 02/08 14, South Carolina in Nashville, 01/19 vs. Lipscomb (72-71) in Nashville, 12/18 vs. UT Martin (70-68) in Martin, Tenn., 11/09
0 Blocks 5-9 blocked shots 10+ blocked shots  MARGIN OF VICTORY 1 point 2 points 20-30 points	0, Tennessee in Knoxville, 01/21 6, LSU in Nashville, 02/08 14, South Carolina in Nashville, 01/19 vs. Lipscomb (72-71) in Nashville, 12/18 vs. UT Martin (70-68) in Martin, Tenn., 11/09 22, vs. Kentucky in Lexington, Ky., 01/11
0 Blocks 5-9 blocked shots 10+ blocked shots  MARGIN OF VICTORY 1 point 2 points	0, Tennessee in Knoxville, 01/21 6, LSU in Nashville, 02/08 14, South Carolina in Nashville, 01/19 vs. Lipscomb (72-71) in Nashville, 12/18 vs. UT Martin (70-68) in Martin, Tenn., 11/09 22, vs. Kentucky in Lexington, Ky., 01/11 32, vs. Fairleigh Dickinson (73-41) in Nashville, 12/29
0 Blocks 5-9 blocked shots 10+ blocked shots  MARGIN OF VICTORY 1 point 2 points 20-30 points Back-to-back 20+ points	0, Tennessee in Knoxville, 01/21 6, LSU in Nashville, 02/08 14, South Carolina in Nashville, 01/19 vs. Lipscomb (72-71) in Nashville, 12/18 vs. UT Martin (70-68) in Martin, Tenn., 11/09 22, vs. Kentucky in Lexington, Ky., 01/11 32, vs. Fairleigh Dickinson (73-41) in Nashville, 12/29 27, vs. Radford (80-53) in Nashville, 12/31
0 Blocks 5-9 blocked shots 10+ blocked shots  MARGIN OF VICTORY 1 point 2 points 20-30 points Back-to-back 20+ points 30-39 points	0, Tennessee in Knoxville, 01/21 6, LSU in Nashville, 02/08 14, South Carolina in Nashville, 01/19  vs. Lipscomb (72-71) in Nashville, 12/18  vs. UT Martin (70-68) in Martin, Tenn., 11/09 22, vs. Kentucky in Lexington, Ky., 01/11 32, vs. Fairleigh Dickinson (73-41) in Nashville, 12/29 27, vs. Radford (80-53) in Nashville, 12/31 32, vs. Fairleigh Dickinson (73-41) in Nashville, 12/29
0 Blocks 5-9 blocked shots 10+ blocked shots  MARGIN OF VICTORY 1 point 2 points 20-30 points Back-to-back 20+ points 30-39 points 40-49 points	0, Tennessee in Knoxville, 01/21 6, LSU in Nashville, 02/08 14, South Carolina in Nashville, 01/19  vs. Lipscomb (72-71) in Nashville, 12/18  vs. UT Martin (70-68) in Martin, Tenn., 11/09 22, vs. Kentucky in Lexington, Ky., 01/11 32, vs. Fairleigh Dickinson (73-41) in Nashville, 12/29 27, vs. Radford (80-53) in Nashville, 12/31 32, vs. Fairleigh Dickinson (73-41) in Nashville, 12/29 46, vs. Alabama State in Nashville, 11/20
0 Blocks 5-9 blocked shots 10+ blocked shots  MARGIN OF VICTORY 1 point 2 points 20-30 points Back-to-back 20+ points 30-39 points 40-49 points 50+ points	0, Tennessee in Knoxville, 01/21 6, LSU in Nashville, 02/08 14, South Carolina in Nashville, 01/19  vs. Lipscomb (72-71) in Nashville, 12/18  vs. UT Martin (70-68) in Martin, Tenn., 11/09 22, vs. Kentucky in Lexington, Ky., 01/11 32, vs. Fairleigh Dickinson (73-41) in Nashville, 12/29 27, vs. Radford (80-53) in Nashville, 12/31 32, vs. Fairleigh Dickinson (73-41) in Nashville, 12/29 46, vs. Alabama State in Nashville, 11/20 52, vs. Alabama State (94-42) in Nashville, 12/28
0 Blocks 5-9 blocked shots 10+ blocked shots  MARGIN OF VICTORY 1 point 2 points 20-30 points Back-to-back 20+ points 30-39 points 40-49 points 50+ points Single-overtime win	0, Tennessee in Knoxville, 01/21 6, LSU in Nashville, 02/08 14, South Carolina in Nashville, 01/19  vs. Lipscomb (72-71) in Nashville, 12/18  vs. UT Martin (70-68) in Martin, Tenn., 11/09 22, vs. Kentucky in Lexington, Ky., 01/11 32, vs. Fairleigh Dickinson (73-41) in Nashville, 12/29 27, vs. Radford (80-53) in Nashville, 12/23 32, vs. Fairleigh Dickinson (73-41) in Nashville, 12/29 46, vs. Alabama State in Nashville, 11/20 52, vs. Alabama State (94-42) in Nashville, 12/28 vs. Lipscomb (72-71) in Nashville, 12/18
0 Blocks 5-9 blocked shots 10+ blocked shots  MARGIN OF VICTORY 1 point 2 points 20-30 points Back-to-back 20+ points 30-39 points 40-49 points 50+ points	0, Tennessee in Knoxville, 01/21 6, LSU in Nashville, 02/08 14, South Carolina in Nashville, 01/19  vs. Lipscomb (72-71) in Nashville, 12/18  vs. UT Martin (70-68) in Martin, Tenn., 11/09 22, vs. Kentucky in Lexington, Ky., 01/11 32, vs. Fairleigh Dickinson (73-41) in Nashville, 12/29 27, vs. Radford (80-53) in Nashville, 12/23 32, vs. Fairleigh Dickinson (73-41) in Nashville, 12/29 46, vs. Alabama State in Nashville, 11/20 52, vs. Alabama State (94-42) in Nashville, 12/28 vs. Lipscomb (72-71) in Nashville, 12/18 at Florida (106-98) in Gainesville, Fla., 02/06
0 Blocks 5-9 blocked shots 10+ blocked shots  MARGIN OF VICTORY 1 point 2 points 20-30 points Back-to-back 20+ points 30-39 points 40-49 points 50+ points Single-overtime win Double-overtime win Triple-overtime win	0, Tennessee in Knoxville, 01/21 6, LSU in Nashville, 02/08 14, South Carolina in Nashville, 01/19  vs. Lipscomb (72-71) in Nashville, 12/18 vs. UT Martin (70-68) in Martin, Tenn., 11/09 22, vs. Kentucky in Lexington, Ky., 01/11 32, vs. Fairleigh Dickinson (73-41) in Nashville, 12/29 27, vs. Radford (80-53) in Nashville, 12/31 32, vs. Fairleigh Dickinson (73-41) in Nashville, 12/29 46, vs. Alabama State in Nashville, 11/20 52, vs. Alabama State (94-42) in Nashville, 12/28 vs. Lipscomb (72-71) in Nashville, 12/18 at Florida (106-98) in Gainesville, Fla., 02/06 NEVER OCCURI
0 Blocks 5-9 blocked shots 10+ blocked shots  MARGIN OF VICTORY 1 point 2 points 20-30 points Back-to-back 20+ points 30-39 points 40-49 points 50+ points Single-overtime win Double-overtime win Triple-overtime win OPPONENT MARGIN OF	0, Tennessee in Knoxville, 01/21 6, LSU in Nashville, 02/08 14, South Carolina in Nashville, 01/19  vs. Lipscomb (72-71) in Nashville, 12/18 vs. UT Martin (70-68) in Martin, Tenn., 11/09 22, vs. Kentucky in Lexington, Ky., 01/11 32, vs. Fairleigh Dickinson (73-41) in Nashville, 12/29 27, vs. Radford (80-53) in Nashville, 12/29 32, vs. Fairleigh Dickinson (73-41) in Nashville, 12/29 46, vs. Alabama State in Nashville, 12/20 52, vs. Alabama State (94-42) in Nashville, 12/28 vs. Lipscomb (72-71) in Nashville, 12/18 at Florida (106-98) in Gainesville, Fla., 02/06 NEVER OCCURE
0 Blocks 5-9 blocked shots 10+ blocked shots  MARGIN OF VICTORY 1 points 2 points 20-30 points Back-to-back 20+ points 30-39 points 40-49 points 50+ points Single-overtime win Double-overtime win Triple-overtime win OPPONENT MARGIN OF 1 point	0, Tennessee in Knoxville, 01/21 6, LSU in Nashville, 02/08 14, South Carolina in Nashville, 01/19  vs. Lipscomb (72-71) in Nashville, 12/18 vs. UT Martin (70-68) in Martin, Tenn., 11/09 22, vs. Kentucky in Lexington, Ky., 01/11 32, vs. Fairleigh Dickinson (73-41) in Nashville, 12/29 27, vs. Radford (80-53) in Nashville, 12/21 32, vs. Fairleigh Dickinson (73-41) in Nashville, 12/21 46, vs. Alabama State in Nashville, 11/20 52, vs. Alabama State (94-42) in Nashville, 12/28 vs. Lipscomb (72-71) in Nashville, 12/18 at Florida (106-98) in Gainesville, Fla., 02/06 NEVER OCCURI
0 Blocks 5-9 blocked shots 10+ blocked shots  MARGIN OF VICTORY 1 point 2 points 20-30 points Back-to-back 20+ points 30-39 points 40-49 points 50+ points Single-overtime win Double-overtime win Triple-overtime win OPPONENT MARGIN OF	0, Tennessee in Knoxville, 01/21 6, LSU in Nashville, 02/08 14, South Carolina in Nashville, 01/19  vs. Lipscomb (72-71) in Nashville, 12/18 vs. UT Martin (70-68) in Martin, Tenn., 11/09 22, vs. Kentucky in Lexington, Ky., 01/11 32, vs. Fairleigh Dickinson (73-41) in Nashville, 12/29 27, vs. Radford (80-53) in Nashville, 12/31 32, vs. Fairleigh Dickinson (73-41) in Nashville, 12/29 46, vs. Alabama State in Nashville, 12/29 52, vs. Alabama State (94-42) in Nashville, 12/28 vs. Lipscomb (72-71) in Nashville, 12/18 at Florida (106-98) in Gainesville, Fla., 02/06 NEVER OCCURI
0 Blocks 5-9 blocked shots 10+ blocked shots  MARGIN OF VICTORY 1 point 2 points 20-30 points Back-to-back 20+ points 30-39 points 40-49 points 50+ points Single-overtime win Double-overtime win Triple-overtime win OPPONENT MARGIN OF 1 point 2 points	0, Tennessee in Knoxville, 01/21 6, LSU in Nashville, 02/08 14, South Carolina in Nashville, 01/19  vs. Lipscomb (72-71) in Nashville, 12/18 vs. UT Martin (70-68) in Martin, Tenn., 11/09 22, vs. Kentucky in Lexington, Ky., 01/11 32, vs. Fairleigh Dickinson (73-41) in Nashville, 12/29 27, vs. Radford (80-53) in Nashville, 12/21 32, vs. Fairleigh Dickinson (73-41) in Nashville, 12/29 46, vs. Alabama State in Nashville, 12/29 52, vs. Alabama State (94-42) in Nashville, 12/28 vs. Lipscomb (72-71) in Nashville, 12/18 at Florida (106-98) in Gainesville, Fla., 02/06 NEVER OCCURI VICTORY  vs. Florida (53-52) in Greenville, S.C., 03/03 vs. Missouri (65-63) in Nashville, 01/14 25 (86-61), vs. Tennessee in Nashville, Tenn., 02/18
0 Blocks 5-9 blocked shots 10+ blocked shots  MARGIN OF VICTORY 1 point 2 points 20-30 points Back-to-back 20+ points 30-39 points 40-49 points 50+ points Single-overtime win Double-overtime win Triple-overtime win Triple-overtime win 0 PPONENT MARGIN OF 1 point 2 points 20-30 points	0, Tennessee in Knoxville, 01/21 6, LSU in Nashville, 02/08 14, South Carolina in Nashville, 01/19  vs. Lipscomb (72-71) in Nashville, 12/18 vs. UT Martin (70-68) in Martin, Tenn., 11/09 22, vs. Kentucky in Lexington, Ky., 01/11 32, vs. Fairleigh Dickinson (73-41) in Nashville, 12/29 27, vs. Radford (80-53) in Nashville, 12/29 32, vs. Fairleigh Dickinson (73-41) in Nashville, 12/29 46, vs. Alabama State in Nashville, 12/29 52, vs. Alabama State in Nashville, 12/28 vs. Lipscomb (72-71) in Nashville, 12/18 at Florida (106-98) in Gainesville, Fla., 02/06 NEVER OCCURI  VICTORY  vs. Florida (53-52) in Greenville, S.C., 03/03 vs. Missouri (65-63) in Nashville, 01/14 25 (86-61), vs. Tennessee in Nashville, Tenn., 02/18
0 Blocks 5-9 blocked shots 10+ blocked shots  MARGIN OF VICTORY 1 point 2 points 20-30 points Back-to-back 20+ points 30-39 points 40-49 points 50+ points Single-overtime win Double-overtime win Triple-overtime win Triple-overtime win 0 PPONENT MARGIN OF 1 point 2 points 20-30 points	0, Tennessee in Knoxville, 01/21 6, LSU in Nashville, 02/08 14, South Carolina in Nashville, 01/19  vs. Lipscomb (72-71) in Nashville, 12/18 vs. UT Martin (70-68) in Martin, Tenn., 11/09 22, vs. Kentucky in Lexington, Ky., 01/11 32, vs. Fairleigh Dickinson (73-41) in Nashville, 12/29 27, vs. Radford (80-53) in Nashville, 12/29 46, vs. Alabama State in Nashville, 12/29 46, vs. Alabama State in Nashville, 11/20 52, vs. Alabama State (94-42) in Nashville, 11/20 vs. Lipscomb (72-71) in Nashville, 12/18 at Florida (106-98) in Gainesville, Fla., 02/06 NEVER OCCURI  VICTORY  vs. Florida (53-52) in Greenville, S.C., 03/03 vs. Missouri (65-63) in Nashville, 01/14 25 (86-61), vs. Tennessee in Nashville, Tenn., 02/18 25, at LSU (88-63) in Baton Rouge, La., 01/01 21, at Ole Miss (74-53) in Oxford, Miss., 01/05 37, Alabama (98-61) in Tuscaloosa, Ala., 01/26
0 Blocks 5-9 blocked shots 10+ blocked shots 10+ blocked shots  MARGIN OF VICTORY 1 point 2 points 20-30 points Back-to-back 20+ points 30-39 points 40-49 points 50+ points 50+ points Single-overtime win Double-overtime win Triple-overtime win OPPONENT MARGIN OF 1 point 2 points 20-30 points Back-to-back 20+ points 30-39 points 40-49 points	0, Tennessee in Knoxville, 01/21 6, LSU in Nashville, 02/08 14, South Carolina in Nashville, 01/19  vs. Lipscomb (72-71) in Nashville, 12/18 vs. UT Martin (70-68) in Martin, Tenn., 11/09 22, vs. Kentucky in Lexington, Ky., 01/11 32, vs. Fairleigh Dickinson (73-41) in Nashville, 12/29 27, vs. Radford (80-53) in Nashville, 12/29 46, vs. Alabama State in Nashville, 12/29 46, vs. Alabama State in Nashville, 11/20 52, vs. Alabama State (94-42) in Nashville, 12/28 vs. Lipscomb (72-71) in Nashville, 12/18 at Florida (106-98) in Gainesville, Fla., 02/06 NEVER OCCURE  VICTORY  vs. Florida (53-52) in Greenville, S.C., 03/03 vs. Missouri (65-63) in Nashville, 01/14 25 (86-61), vs. Tennessee in Nashville, Tenn., 02/18 25, at LSU (88-63) in Baton Rouge, La., 01/01 21, at Ole Miss (74-53) in Oxford, Miss., 01/05 37, Alabama (98-61) in Tuscaloosa, Ala., 01/26 48, South Carolina (96-48) in Nashville, Tenn., 01/13
0 Blocks 5-9 blocked shots 10+ blocked shots WARGIN OF VICTORY 1 point 2 points 20-30 points Back-to-back 20+ points 30-39 points 40-49 points 50+ points Single-overtime win Double-overtime win Triple-overtime win OPPONENT MARGIN OF 1 point 2 points 20-30 points Back-to-back 20+ points 30-39 points 40-49 points 50+ points	0, Tennessee in Knoxville, 01/21 6, LSU in Nashville, 02/08 14, South Carolina in Nashville, 01/19  vs. Lipscomb (72-71) in Nashville, 12/18 vs. UT Martin (70-68) in Martin, Tenn., 11/09 22, vs. Kentucky in Lexington, Ky., 01/19 32, vs. Fairleigh Dickinson (73-41) in Nashville, 12/29 27, vs. Radford (80-53) in Nashville, 12/29 46, vs. Alabama State in Nashville, 12/29 46, vs. Alabama State in Nashville, 11/20 52, vs. Alabama State (94-42) in Nashville, 12/28 vs. Lipscomb (72-71) in Nashville, 12/18 at Florida (106-98) in Gainesville, Fla., 02/06 NEVER OCCURI  VICTORY  vs. Florida (53-52) in Greenville, S.C., 03/03 vs. Missouri (65-63) in Nashville, 01/14 25 (86-61), vs. Tennessee in Nashville, Tenn., 02/18 25, at LSU (88-63) in Baton Rouge, La., 01/01 21, at Ole Miss (74-53) in Oxford, Miss., 01/05 37, Alabama (98-61) in Tuscaloosa, Ala., 01/26 48, South Carolina (96-48) in Nashville, Tenn., 01/19 55, at South Carolina in Columbia, S.C., 01/24
0 Blocks 5-9 blocked shots 10+ blocked shots 10+ blocked shots  MARGIN OF VICTORY 1 point 2 points 20-30 points Back-to-back 20+ points 30-39 points 40-49 points 50+ points 50+ points Single-overtime win Double-overtime win Triple-overtime win OPPONENT MARGIN OF 1 point 2 points 20-30 points Back-to-back 20+ points 30-39 points 40-49 points	0, Tennessee in Knoxville, 01/21 6, LSU in Nashville, 02/08 14, South Carolina in Nashville, 01/19  vs. Lipscomb (72-71) in Nashville, 12/18 vs. UT Martin (70-68) in Martin, Tenn., 11/09 22, vs. Kentucky in Lexington, Ky., 01/11 32, vs. Fairleigh Dickinson (73-41) in Nashville, 12/29 27, vs. Radford (80-53) in Nashville, 12/23 32, vs. Fairleigh Dickinson (73-41) in Nashville, 12/29 46, vs. Alabama State in Nashville, 11/20 52, vs. Alabama State (94-42) in Nashville, 12/28 vs. Lipscomb (72-71) in Nashville, 12/18 at Florida (106-98) in Gainesville, Fla., 02/06 NEVER OCCURF

20+ rebound margin

+22, LSU in Nashville, 02/08/24



#### LAST TIME...

A DORE SCORED 30-OR-MORE POINTS

Jan. 11, 2024 - Iyana Moore - 37 Pts - at Kentucky

AN OPP. SCORED 30-OR-MORE POINTS

March 7, 2024 - Aliyah Matharu, Florida - 35 pts

A DORE COLLECTED 15-OR-MORE REBOUNDS March 20, 2024 - Sacha Washington - 15 Reb vs. Columbiai

AN OPP. COLLECTED 15-OR-MORE REBOUNDS Feb. 8, 2024 - Angel Reese, LSU - 16 Reb

A DORE COLLECTED 10-OR-MORE ASSISTS

Jan. 11, 2024 - Jordyn Cambridge - 12 Ast - at Kentucky

AN OPP. COLLECTED 10-OR-MORE ASSISTS Jan. 1, 2023 - Alexis Morris, at LSU - 12 Ast

A DORE HAD FIVE-OR-MORE STEALS

March 3, 2024 - Jordyn Cambridge - 5 Stl vs. Georgia

AN OPP. HAD FIVE-OR-MORE STEALS
Feb. 29, 2024 - Mama Dembele, Missouri - 5 Stl

A DORE HAD FIVE-OR-MORE BLOCKS

Dec. 20, 2023 - Sacha Washington - 6 BLK vs. Dayton

AN OPP. HAD FIVE-OR-MORE BLOCKS

A DORE MADE 10-OR-MORE FIELD GOALS Feb. 11, 2024 - Khamil Pierre - 12 FGM at Georgia

AN OPP. MADE 10-OR-MORE FIELD GOALS
March 7, 2024 - Aliyah Matharu, Florida - 14 FGM

A DORE ATTEMPTED 20-OR-MORE FIELD GOALS Feb. 18, 2024 - Jordyn Cambridge - 20 FGA vs. Tennessee

AN OPP. ATTEMPTED 20-OR-MORE FIELD GOALS March 7, 2024 - Aliyah Matharu, Florida - 25 FGA

A DORE MADE 10-OR-MORE FREE THROWS March 3, 2024 - Iyana Moore - 11 FTM vs. Georgia

AN OPP. MADE 10-OR-MORE FREE THROWS Feb. 5, 2023 - Diamond Battles, Georgia - 10 FTM

A DORE MADE FIVE-OR-MORE 3-PT FG
Dec. 20, 2023 - Justine Pissott - 5 3PT FGM vs. Dayton

AN OPP. MADE FIVE-OR-MORE 3-PT FG Feb. 5, 2024 - Aaliyah Nye, Alabama - 5 3PT FGM

<u>VANDY HAD 5-OR-MORE PLAYERS IN DOUBLE FIGURES</u> Nov. 6, 2023 - 5 Players, vs. Kennesaw State

AN OPP. HAD 5-OR-MORE PLAYERS IN DOUBLE FIGURES Feb. 8, 2024 - 5 Players, LSU in Nashville

> VANDY PLAYER HAD A DOUBLE-DOUBLE March 7, 2024 - vs. Florida Khamil Pierre (16 pts, 15 reb) Sacha Washington (10 pts, 11 reb)

AN OPP. HAD A DOUBLE-DOUBLE Feb. 11, 2024 - Javyn Nicholson - Georgia 15 pts, 11 reb

VANDY HAD 2 PLAYERS POST A DOUBLE-DOUBLE

March 7, 2024 - vs. Florida

Khamil Pierre (16 pts, 15 reb)

Sacha Washington (10 pts, 11 reb)

VANDY HAD 3-OR-MORE PLAYERS POST A DOUBLE-DOUBLE

Nov. 15, 2023 - vs. Western Kentucky
Sacha Washington (18 pts, 10 reb)
Jordyn Oliver (15 pts, 10 reb)
Jordyn Cambridge (11 pts, 13 reb)

AN OPP. HAD2-OR-MORE PLAYERS POST A DOUBLE-DOUBLE Feb. 8, 2024 - LSU Angel Reese (15 pts, 16 reb) Aneesah Morrow (13 pts, 10 reb)

> VANDY HAD A TRIPLE-DOUBLE March 2, 2023 - Jordyn Cambridge 15 reb, 13 pts, 10 ast. - vs. Texas A&M

### **RECORD WHEN**

2023-24 OVERALL	23-9
AT HOME	13-5
ON THE ROAD	7-3
NEUTRAL GAMES	3-1
IN OVERTIME	0-0
IN DOUBLE OVERTIME	0-0
AFTER A WIN	17-5
AFTER A LOSS	<u>5-4</u>
LEADING AT HALFTIME	19-3
TRAILING AT HALFTIME	3-5
TIED AT HALFTIME	1-1
	16-2
TRAILING AFTER 1ST QUARTER	6-7
TIED SCORE AFTER 1ST QUARTER	
OUTSCORING OPP. IN 2ND HALF	
OUTSCORED BY OPP. IN 2ND HALF	
SCORING SAME PTS IN 2ND HALF	1-0
LEADING WITH 5 MIN. REMAINING	
TRAILING WITH 5 MIN. REMAINING	4-8
TIED WITH 5 MIN. REMAINING	
SCORING FEWER THAN 50 POINTS	1-0
SCORING 50-59 POINTS	2-1
SCORING 60-69 POINTS	6-7
SCORING 70-79 POINTS	10-1
SCORING 80-89 POINTS	2-0
SCORING 90-99 POINTS	2-0
	0-0
ALLOWING 39-OR-FEWER POINTS	
ALLOWING 40-49 POINTS	3-0
ALLOWING 50-59 POINTS	10-0
ALLOWING 60-69 POINTS	5-5
ALLOWING 70-79 POINTS	3-3
ALLOWING 80-89 POINTS	0-2
ALLOWING 90-OR-MORE POINTS	
GAME DECIDED BY 1-POINT	0-0
GAME DECIDED BY 2-3 POINTS	4-2
GAME DECIDED BY 4-5 POINTS	3-0
GAME DECIDED BY 6-9 POINTS	6-4
GAME DECIDED BY 10-19 POINTS	
GAME DECIDED BY 20+ POINTS	
HIGHER FIELD GOAL PERCENTAGE	
LOWER FIELD GOAL PERCENTAGE	
SAME FIELD GOAL PERCENTAGE	
SHOOTING LESS THAN 30%	0-0
SHOOTING 40, 40%	10-7
SHOOTING 40-49%	11-2
SHOOTING 50+%	2-0
OPP. SHOOTING LESS 30%	5-0
OPP. SHOOTING 30-39%	8-1
OPP. SHOOTING 40-49%	9-6
OPP. SHOOTING 50+%	1-2
MORE MADE 3-PT THAN OPP.	15-5
FEWER MADE 3-PT THAN OPP.	6-3
SAME 3-PT MAKES AS OPP.	2-1

MAKING FEWER THAN FIVE 3-PT FG	6-1
MAKING BETWEEN 5-9 3-PT FG	13-
MAKING 10+ 3-PT FG	2-0
ALLOWING FEWER THAN 5 3-PT FG	7-4
ALLOWING BETWEEN 5-9 3-PT FG	15-
ALLOWING 10+ 3-PT FG	2-0
MAKING MORE FREE THROWS	14-
MAKING FEWER FREE THROWS	5-7
MAKING SAME FREE THROWS	2-1
MAKING FEWER THAN 10 FREE THROWS	7-4
MAKING 10-19 FREE THROWS	13-
MAKINGS 20+ FREE THROWS	3-0
OPP. MAKES 0-10 FREE THROWS	15-
OPP. MAKES 10-19 FREE THROWS	8-6
OPP. MAKES 20+ FREE THROWS	0-1
OUTREBOUNDING OPP.	16-
OUTREBOUNDED BY OPP.	5-7
SAME TOTAL OF REBOUNDS	2-0
FEWER THAN 10 ASSISTS	1-0
10-19 ASSISTS	17-
20+ ASSISTS	5-0
NO BLOCKS	1-0
1-4 BLOCKS	15-
5+ BLOCKS	7-3
COMMITTING FEWER TURNOVERS	16-
COMMITTING MORE TURNOVERS	7-5
COMMITTING SAME TURNOVERS	0-1
FORCING FEWER THAN 10 TURNOVERS	0-1
FORCING 10-19 TURNOVERS	14-
FORCING 20+ TURNOVERS	9-0
IN DAY GAMES	14-
IN NIGHT GAMES	9-5
ON SUNDAY	9-4
ON MONDAY	2-1
ON TUESDAY	0-0
ON WEDNESDAY	3-1
ON THURSDAY	7-3
ON FRIDAY	2-0
ON SATURDAY	1-0
IN NOVEMBER	7-1
IN DECEMBER	6-0
IN JANUARY	4-3
IN FEBRUARY	4-4
IN MARCH	2-1
VS. SEC	9-7
VS. SEC AT MEMORIAL GYM	3-5
VS. SEC ON THE ROAD	
VS. RANKED OPPONENTS	
WINNING THE OPENING TIP	17-
LOSING THE OPENING TIP	
WEARING WHITE	7-2
WEARING GOLD	5-1
WEARING BLACK	8-3
WEARING GRAY	2-1
WEARING PLAY4KAY JERSEY	1-1
	_





# **RALPH'S FILE**

#### Head Coach <u>Vanderbilt (2021-Current)</u>

- 51-46 overall record through three seasons at Vanderbilt
- Led Vanderbilt to its first postseason bid since the 2013-14 campaign with an appearance in the 2022 WNIT in her debut season (2021-22)
- Four players have earned All-SEC honors under Ralph's first two seasons

#### Assistant Coach UConn (2008-2021)

- 462-22 in 13 seasons as an assistant coach at UConn
- Won Six NCAA National Championships
- 12 Final Four Appearances
- 16 Conference Titles
- Coached 21 WNBA Draft Picks, 9 top-5 picks, three No. 1 picks

#### Assistant Coach Pittsburgh (2003-2008)

- 86-66 in five seasons as an assistant coach at Pittsburgh
- 2008 Sweet 16 Appearance
- Two NCAA Tournament Appearances (2007 & 08)
- 2006 WNIT Final Four

#### UConn (1996-2001)

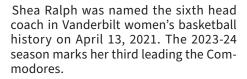
- Drafted by Utah Starzz in 2001 WNBA Draft
- Scored 1,678 career points, Ranks 8th in UConn history
- Won 2000 NCAA National Championship
- 2000 NCAA Women's Final Four MVP
- 2000 Big East Player of the Year
- 2000 All-American
- 2000 Sports Illustrated Women's College Player of the Year
- Honda Award Winner





#### **HEAD COACH**

THIRD SEASON UConn - '01



A seven-time national champion as a student-athlete or coach, Ralph arrived at Vanderbilt after spending the previous 13 seasons as an assistant coach alongside Geno Auriemma at the University of Connecticut. While serving as a coach at her alma mater, Ralph helped guide the Huskies to 12 Final Four appearances and six national championships, including a record four consecutive titles from 2013-16.

Vanderbilt was hit hard with a plethora of preseason injuries to begin the 2022-23 campaign. Coach Ralph was able to rally the Commodores and record a second-straight double-digit win season, marking the first time in six years that Vandy has posted back-to-back double-digit win campaigns.

During the 2022-23 campaign, Ralph guided Vanderbilt to a winning record inside Memorial Gymnasium for the 38th time in the last 40 seasons. The Commodores won nine games at Memorial Gym, which included victories over Texas A&M, Arkansas, and Kentucky.

Ralph was key in the development of Ciaja Harbison, who transferred into the





program for her graduate season and become one of the most prolific scorers in the SEC. Harbison earned second team All-SEC honors after averaging 19.6 points per game and shot 40.6% from the field. The only player in the SEC to score 40 points in a game this season, Harbison had three outings with 30-plus points among the 23 times she has scored in double figures while recording the highest scoring average of her collegiate career. Harbison has led the Commodores in scoring 16 times, assists on 20 occasions and steals in 15 games. Harbison tied a school record with 41 points and added five steals in a January win over Texas A&M

In her inaugural season, Ralph led Vanderbilt to its first postseason appearance since 2014. The Commodores reached the third round of the Women's National Invitation Tournament, their longest postseason run since 2013. Vanderbilt also recorded its first SEC Tournament victory in six years when it defeated Texas A&M 85-69 on March 2, 2022.

In all, Ralph accrued the third-most wins of any women's basketball coach in a debut season. That included a 63-59 victory against No. 15 Florida in Memorial Gymnasium on Feb. 24, 2022, the program's first win against a ranked opponent since 2020.

Ralph wasted no time helping individual student-athletes realize their full potential. Jordyn Cambridge, Iyana Moore and Sacha Washington earned All-SEC accolades during the 2021-22 campaign. Cambridge recorded the program's first postseason triple-double during the SEC Tournament, while she and Moore contributed to a program-record 17 3-pointers against Alabama State on Dec. 28, 2021.

Ralph was an instrumental figure in recruiting and player development with the Huskies. She mentored standouts like Paige Bueckers, who in 2020-21 became the first freshman to sweep the major national player-of-the-year



awards: the Naismith Trophy, Associated Press Player of the Year, USBWA National Player of the Year, Lieberman Award and Wooden Award.

In all, Ralph worked with 21 WNBA draft picks at UConn, including nine top-five picks and three No. 1 overall selections: Tina Charles, Maya Moore and Breanna Stewart.

Prior to returning to UConn as an assistant, Ralph spent five seasons at the University of Pittsburgh from 2003-08. She was instrumental in a period of unprecedented success, helping the Panthers improve from single-digit victories to at least 22 victories in each of her final three seasons. Pitt also reached the Sweet 16 for the first time in



program history in 2008.

As one of the most celebrated student-athletes in women's basketball history, Ralph ranks eighth in UConn's storied record book with 1,678 points. She also ranks among the program's all-time top 10 in career assists (456), steals (252) and field goal percentage (57.9). Ralph graduated from Connecticut in 2001 with a degree in exercise physiology.

In leading UConn to a national championship in 2000, Ralph was named an All-American and Big East Player of the Year. She was selected at the most valuable player in the 2000 NCAA Women's Final Four. She also won the Honda Award, presented to the premier female student-athlete in 12 collegiate sports, and the "Sports Illustrated for Women" Player of the Year.

Ralph was selected by the Utah Starzz in the 2001 WNBA Draft, but was unable to pursue a professional career due to a knee injury.

Ralph and her husband, Tom Garrick, have one daughter, Maysen. Currently a member of the Vanderbilt coaching staff, Garrick served as head coach of the UMass-Lowell women's basketball program from 2018-21 and previously served as a Vanderbilt assistant from 2009-15.

## **RALPH'S CAREER RECORD**

	<u> </u>	<u></u>		IN INLOG	<u> </u>
SEASON	TEAM	OVERALL	CONF.	CONF. FINISH	POSTSEASON
1996-97	UConn (Player)	33-1	18-0	1st	Elite Eight
1997-98	UConn (Player)	34-3	17-1	1st	Elite Eight
1998-99	UConn (Player)	29-5	17-1	T-1st	Sweet 16
1999-00	UConn (Player)	36-1	18-0	T-1st	NCAA Champions
2000-01	UConn (Player)	32-3	17-1	1st	Final Four
2003-04	Pittsburgh (AC)	6-20	2-14	13th	N/A
2004-05	Pittsburgh (AC)	13-15	5-11	10th	N/A
2005-06	Pittsburgh (AC)	22-11	9-7	T-6th	WNIT Final Four
2006-07	Pittsburgh (AC)	24-9	10-6	T-5th	NCAA 2nd Rd
2007-08	Pittsburgh (AC)	24-11	10-6	T-5th	Sweet 16
2008-09	UConn (AC)	39-0	16-0	1st	NCAA Champions
2009-10	UConn (AC)	39-0	16-0	1st	NCAA Champions
2010-11	UConn (AC)	36-2	16-0	1st	Final Four
2011-12	UConn (AC)	33-5	13-3	T-2nd	Final Four
2012-13	UConn (AC)	35-4	14-2	2nd	NCAA Champions
2013-14	UConn (AC)	40-0	18-0	1st	NCAA Champions
2014-15	UConn (AC)	38-1	18-0	1st	NCAA Champions
2015-16	UConn (AC)	38-0	18-0	1st	NCAA Champions
2016-17	UConn (AC)	36-1	16-0	1st	Final Four
2017-18	UConn (AC)	36-1	16-0	1st	Final Four
2018-19	UConn (AC)	35-3	16-0	1st	Final Four
2019-20	UConn (AC)	29-3	16-0	1st	Tournament Canceled
2020-21	UConn (AC)	28-2	18-0	1st	Final Four
2021-22	Vanderbilt (HC)	16-19	4-12	T-12th	WNIT Sweet 16
2022-23	Vanderbilt (HC)	12-19	3-13	12th	N/A
2023-24	Vanderbilt (HC)	23-9	9-7	6th	NCAA Tournament

<u>AT VANDERBILT: 51-47 (.520) - Three Seasons</u> TOTAL: 765-148 (.838) - 26 Seasons

7- NCAA National Titles ('00, '09, '10, '13, '14, '15, '16)

14 - NCAA Final Fours ('00, '01, '09, '10, '11, '12, '13, '14, '15, '16, '17, '18, '19) 16 - NCAA Elite Eights ('97, '98, '00, '01, '09, '10, '11, '12, '13, '14, '15, '16, '17, '18, '19)

18 - NCAA Sweet 16 Appearances 16 - Conference Regular Season Championships







In all, Ralph accrued the third-most wins of any women's basketball coach in a debut season. That included a 63-59 victory against No. 15 Florida in Memorial Gymnasium on Feb. 24, 2022, the program's first win against a ranked opponent since 2020.

Ralph wasted no time helping individual student-athletes realize their full potential. Jordyn Cambridge, Iyana Moore and Sacha Washington earned All-SEC accolades during the 2021-22 campaign. Cambridge recorded the program's first postseason triple-double during the SEC Tournament, while she and Moore contributed to a program-record 17 3-pointers against Alabama State on Dec. 28, 2021.

Ralph was an instrumental figure in recruiting and player development with the Huskies. She mentored standouts like Paige Bueckers, who in 2020-21 became the first freshman to sweep the major national player-of-the-year

awards: the Naismith Trophy, Associated Press Player of the Year, USBWA National Player of the Year, Lieberman Award and



Wooden Award.

In all, Ralph worked with 21 WNBA draft picks at UConn, including nine top-five picks and three No. 1 overall selections: Tina Charles, Maya Moore and Breanna Stewart.

Prior to returning to UConn as an assistant, Ralph spent five seasons at the University of Pittsburgh from 2003-08. She was instrumental in a period of unprecedented success, helping the Panthers improve from single-digit victories to at least 22 victories in each of her final three seasons. Pitt also reached the Sweet 16 for the first time in program history in 2008. As one of the most celebrated student-athletes in women's basketball history, Ralph ranks eighth in UConn's storied record book with 1,678 points. She also ranks among the program's all-time top 10 in career assists (456), steals (252) and field goal

In leading UConn to a national championship in 2000, Ralph was named an All-American and Big East Player of the Year. She was selected at the most valuable player in the 2000 NCAA Women's Final Four. She also won the Honda Award, presented to the premier female student-athlete in 12 collegiate sports, and the "Sports Illustrated for Women" Player of the Year.

percentage (57.9). Ralph graduated from Connecticut in 2001 with a degree in exercise physiology.

Ralph was selected by the Utah Starzz in the 2001 WNBA Draft, but was unable to pursue a professional career due to a knee injury.

Ralph and her husband, Tom Garrick, have one daughter, Maysen. Currently a member of the Vanderbilt coaching staff, Garrick served as head coach of the UMass-Lowell women's basketball program from 2018-21 and previously served as a Vanderbilt assistant from 2009-15.



# VANDERBILT WOMEN'S BASKETBALL



**JADA BROWN** 



@\_jadabrown



\chi @jadabrown\_\_

G // 5-8 // So. // Bentonville, Ark. (Bentonville High School)

#### Season Highs

Points // 4, LSU (02/08/24)

**FG Made** // 1 (3x), Last: at Arkansas (02/25/24)

**FG Attempts** // 4 (2x), Last: Radford (12/31/23)

**3-Pt Made** // 1, (2x), Last: at Arkansas (02/25/24)

**3-Pt Attempt** // 4, Fairleigh Dickinson (12/29/23)

FT Made // 2, at Texas A&M (02/15/24)

FT Attempt // 2 (3x), Last: at Texas A&M (02/15/24)

Rebounds // 4 (2x), Last: Radford (12/31/23)

Assists // 2 (2x), Last: Fairleigh Dickinson (12/29/23)

**Steals** // 1 (2x), Last: at Texas A&M (02/15/24)

Blocks // --

Minutes // 21, LSU (02/08/24)

#### **Career Highs**

**Points** // 12, vs. NC State (11/24/22)

**FG Made** // 4, vs. NC State (11/24/22)

FG Attempts // 12, Samford (11/10/22)

**3-Pt Made** // 4, vs. NC State (11/24/22)

**3-Pt Attempt** // 8, at LSU (01/01/23)

**FT Made** // 2 (2x), Last: at Texas A&M (02/15/24)

FT Attempt // 2 (4x), Last: at Texas A&M (02/15/24)

**Rebounds** // 4 (4x), Last Radford (12/31/23)

Assists // 5, Tarleton State (11/15/22)

**Steals** // 2 (3x), Last: Alabama A&M (12/21/22)

**Blocks** // 1 (2x), Last: Florida (01/22/23)

Minutes // 42, Lipscomb (12/18/22)

- Registered a season-high 4 pts vs. LSU (02/08/24)

VANDERBII

- Scored career-high 12 points as a freshman vs. No. 13/11 NC State (11/24/22) after going 4-of-4 from 3-point range
- Recorded 10 points in a home matchup against LSU (02/23/23) as a freshman
- Made 22 career starts as a freshman at Vanderbilt

10+ POINTS 2 2+ BLOCKS 15+ POINTS DOUBLE-DOUBLES 20+ POINTS LED VANDY IN PTS	SUPERLATIVES	2023-24	CAREER	SUPERLATIVES	2023-24	CAREER
	10+ POINTS		2	2+ BLOCKS		
20+ POINTS LED VANDY IN PTS	15+ POINTS			DOUBLE-DOUBLES		
	20+ POINTS			LED VANDY IN PTS		
MADE 3+3-PT FG 3 LED VANDY IN REB	MADE 3+3-PT FG		3	LED VANDY IN REB		
10+ REBS LED VANDY IN AST	10+ REBS			LED VANDY IN AST		
3+ ASSISTS 1 LED VANDY IN STL 1	3+ ASSISTS		1	LED VANDY IN STL		1
3+ STEALS LED VANDY IN BLK	3+ STEALS			LED VANDY IN BLK		

					(	AN	1E-I	BY-C	GAN	1E									
DATE OPPONE	NT GS	S MIN	FGM/A	A FG%	3FG/A	3P%	FTM/A	FG%	OFF	DEF	TOT	AVG	PF	AST	T/O	BLK	STL	PTS	AVG
11/06/23 KENNESA	W STATE	14:53	0-1	.000	0-1	.000	0-0	.000	0	1	1	1.0	1	1	0	0	0	0	0.0
11/09/23 AT UT MA		00:38	0-0	.000	0-0	.000	0-0	.000	0	0	0	0.5	0	0	0	0	0	0	0.0
11/12/23 FAIRFIELI								AY (COA	CHES D	ECISIO	N)								
	I KENTUCKY	02:07	0-0	.000	0-0	.000	0-0	.000	0	0	0	0.3	0	0	0	0	0	0	0.0
11/20/23 ALABAMA		09:19	0-1	.000	0-1	.000	0-0	.000	0	0	0	0.3	1	2	2	0	1	0	0.0
11/24/23 VS. IOWA								AY (COA											
11/25/23 VS. NORT								AY (COA											
11/29/23 AT NC ST								AY (COA											
12/03/23 LOUISIAN								AY (COA											
12/07/23 AT BUTLE								AY (COA											
12/17/23 LIPSCOM	В	02:05	0-0	.000	0-0	.000	0-0	.000	0	0	0	0.2	0	0	0	0	0	0	0.0
12/20/23 DAYTON		00:54	0-0	.000	0-0	.000	0-0	.000	0	0	0	0.2	0	0	0	0	0	0	0.0
12/29/23 FAIRLEIG		18:46	0-4	.000	0-4	.000	0-0	.000	0	4	4	0.7	2	2	2	0	0	0	0.0
12/31/23 RADFORD		11:29	1-4	.250	0-2	.000	0-0	.000	1	3	4	1.1	1	0	0	0	0	2	0.3
01/04/24 AT MISSIS	SSIPPI STATE							AY (COA											
01/07/24 FLORIDA								AY (COA		<u>ECISIO</u>									
01/11/24 AT KENTU		01:15	0-1	.000	0-0	.000	0-0	.000	0	0	0	1.0	0	0	0	0	0	0	0.2
01/14/23 MISSOUR								AY (COA											
01/18/24 AUBURN								AY (COA											
01/21/24 AT TENNI								AY (COA											
01/28/24 AT SOUTI								AY (COA											
02/01/24 OLE MISS		01:04	0-0	.000	0-0	.000	0-0	.000	0	0	0	0.9	1	0	0	0	0	0	0.2
02/05/24 ALABAMA		20.27	• •	222	• •			AY (COA				0.0	_		-				0.5
02/08/24 LSU	214	20:37	<b>1</b> -3	.333	<b>1</b> -3	.333	1-2	.500	0	0	0	0.8	3	0	1	0	0	4	0.5
02/11/24 AT GEORG		09:41	0-1	.000	0-1	.000	1-2	.500	0	0	0	0.8	11	0	0	0	0	<u>1</u>	0.6
02/15/24 AT TEXAS		07:32	0-0	.000	0-0	.000	2-2	1.000	0			0.8		00		0	1	2	0.7
02/18/24 TENNESS		03:05	0-0	.000	0-0	.000	0-0	.000	0	0	0		1	0	0	0	0	0	0.6
02/25/24 AT ARKAN		08:04	<b>1</b> -1	1.000		1.000	0-0	.000	0	0	0	0.7	0	0	0	0	0	3	0.8
02/29/24 AT MISSO 03/03/24 GEORGIA	URI	06:34	0-3 0-0	.000	0-2 0-0	.000	0-0	.000	0	0	0	0.7	0	2	0	0	0	0	0.8
	IDA	02:36									0			0		0			
03/07/24 VS. FLOR 03/20/24 VS. COLU		02:00	0-0	.000	0-0	.000	0-0 NOT DI	.000 .AY (COA	CHECL	0		0.6	0	0	0	0	0	0	0.7
	WIDIA						NOTPL	AT (CUA	CUE2 D	ECISIO	IN)								
TOTAL		122:39	3-19	.158	2-15	.133	4-6	.667	2	9	11	0.6	12	7	6	0	2	12	0.7

YEAR	GP	GS	MIN	AVG	FG	FGA	PCT	3FG	3FGA	3PCT	FT	FTA	PCT	OFF	DEF	TOT	AVG	PF	FO	AST	TO	BLK	STL	PTS	AVG
2022-23	30	22	637	21.3	44	150	.293	32	105	.305	12	14	.857	13	19	32	1.1	35	0	24	44	1	14	132	4.4
2023-24	18	0	123	6.8	3	19	.158	2	15	.133	4	6	.667	2	9	11	0.6	12	0	7	6	0	2	12	0.7
TOTAL	48	22	760	15.8	47	169	.278	34	120	.283	16	20	.800	15	28	43	0.9	47	0	31	50	1	16	144	3.0





# **JORDYN CAMBRIDGE**

@jordyncambridge3

@jodyforever3

#### G // 5-9 // Gr. // Nashville, Tenn. (Ensworth High School)

#### Season Highs

Points // 28, vs. Northern Iowa (11/25/23)

**FG Made** // 11, vs. Northern Iowa (11/25/23)

FG Attempts // 20, Tennessee (02/18/24)

3-Pt Made // 5, vs. Northern Iowa (11/25/23)

**3-Pt Attempt** // 10, at NC State (11/29/23)

FT Made // 7, Western Kentucky (11/15/23)

FT Attempt // 9 (2x), Last: Western Kentucky (11/15/23)

Rebounds // 14, Lipscomb (12/17/23)

**Assists** // 12, at Kentucky (01/11/24)

Steals // 8, Radford (12/31/23)

Blocks // 2, at Tennessee (01/21/24)

Minutes // 40 (4x), Last: at Missouri (02/29/24)

#### **Career Highs**

**Points** // 28, vs. Northern Iowa (11/25/23)

**FG Made** // 11, vs. Northern Iowa (11/25/23)

FG Attempts // 20, Tennessee (02/18/24)

3-Pt Made // 5 (2x), Last: vs. Northern Iowa (11/25/23)

3-Pt Attempt // 10, at NC State (11/29/23)

FT Made // 7, vs. Western Kentucky (11/15/23)

FT Attempt // 9 (3x), Last: vs. Western Kentucky (11/15/23)

**Rebounds** // 15, vs. Texas A&M (03/02/22)

**Assists** // 12, at Kentucky (01/11/24)

Steals // 10, UAlbany (12/08/21)

Blocks // 3, at Alabama (01/26/20)

Minutes // 44, Alabama (02/06/22)

- Ranks 4th in NCAA Division I in Steals with 113
- Posted Six Double-Doubles this season
- Collected 3 or more steals in 24 games this season
- Three-time All-SEC Defensive Team (2019-20, 2021-22, 2023-24)
- Recorded the second-ever triple-double at the SEC Tournament with a 15-reb, 13-pt, 10-ast effort vs. Texas A&M on March 2, 2022

SUPERLATIVES	2023-24	CAREER	SUPERLATIVES	2023-24	CAREER
10+ POINTS	19	50	DOUBLE-DOUBLES	6	11
15+ POINTS	7	15	TRIPLE-DOUBLES		1
20+ POINTS	4	6	LED VANDY IN PTS	7	13
MADE 3+3-PT FG	4	6	LED VANDY IN REB	8	20
10+ REBS	6	10	LED VANDY IN AST	19	60
3+ ASSISTS	3	81	LED VANDY IN STL	25	78
3+ STEALS	24	67	LED VANDY IN BLK	4	16

#### **GAME-BY-GAME** OPPONENT 3FG/A 3P% FTM/A TOT DATE MIN FGM/A FG% FT% AVG AVG 11/06/23 KENNESAW STATE 1.000 1.000 11.0 21:29 6-6 4.0 AT UT MARTIN 5-10 8.0 13.5 39:22 .500 4-6 16 11/09/23 .400 2-5 .667 11/12/23 FAIRFIELD 40:00 0-3 .667 13.0 WESTERN KENTUCKY .167 0-3 .000 7-9 .778 9.0 37:30 2-12 11/20/23 ALABAMA STATE 27:42 .714 0-1 .000 600 7.8 13 12.6 VS. IOWA STATE VS. NORTHERN IOWA .364 .611 11 11/24/23 34:55 4-11 400 2-2 1.000 8.3 12 12.5 5-8 39:30 11-18 1-2 8.0 28 14.7 11/25/23 .625 .500 40:00 1.000 11/29/23 AT NC STATE 14.8 5-16 4-10 .400 7.4 15 LOUISIANA TECH 2-12 12/03/23 39:34 .000 7.7 13.9 .750 37:42 12 13.7 12/07/23 AT BUTLER 4-12 0-2 4-5 .800 LIPSCOMB 12/17/23 36:28 8-19 .421 .429 4-5 11 14 8.3 14.5 12/20/23 DAYTON 35:15 8-17 471 4-8 .500 2-2 1.000 10 8 4 22 15.2 12/29/23 FAIRLEIGH DICKINSON 300 0-0 14.5 22:25 3-10 1-4 .250 .000 8.1 12/31/23 RADFORD .333 0-0 .000 18 30:33 8-12 .667 7.7 14.8 2-6 01/04/24 AT MISSISSIPPI STATE 0-3 .000 1.000 14.3 23:28 3-8 .375 1-1 01/07/24 FLORIDA 39:22 8-15 .533 7.4 24 14.9 .500 6-8 01/11/24 AT KENTUCKY 4-12 1.000 12 12 14.7 33:08 01/14/23 MISSOURI 31:10 3-9 .200 5-6 14.6 01/18/24 AUBURN 32:27 3-11 .273 .250 0-0 .000 6.9 14.2 40:00 AT TENNESSEE 12 01/21/24 294 0-0 14.1 .000 6.9 14.0 AT SOUTH CAROLINA 6-16 2-9 0-0 .000 14 01/28/24 .375 6.6 38:57 .222 02/01/24 35:25 3-12 .400 6.6 13.9 02/05/24 ALABAMA 30:11 143 4-4 1.000 13.6 02/08/24 LSU 35:57 3-15 1-10 .100 0-2 6.3 13.3 .000 AT GEORGIA 2-8 3-6 13.1 12.8 02/11/24 38:10 250 0-2 .000 750 6.4 500 AT TEXAS A&M 0-0 27:05 .333 .000 02/15/24 6.2 TENNESSEE 12.9 02/18/24 39:46 6-20 .300 .250 1-2 .500 6.2 02/25/24 AT ARKANSAS 0-12 .000 .000 1-2 .500 6.3 AT MISSOURI 40:00 .500 02/29/24 2-10 .200 0-5 .000 6.1 03/03/24 GEORGIA 3-13 .167 .500 6.1 12.1 38:01 03/07/24 VS. FLORIDA 32:47 3-11 .333 .500 6.0 12.0 .182 VS. COLUMBIA 2-11 .750 11.9 03/20/24 31:50 .200 1106:45 130-384 .339 43-158 .272 78-107 .729 134 188 5.9 85 141 TOTAL 54

#### GP GS MIN AVG FG FGA 3FG 3FGA 3PCT FTA PCT OFF DEF TOT AVG PF AST TO FO 3.3 7.0 2018-19 369 42 43 40 58 60 2019-20 30 30 876 29.2 78 225 .347 14 40 .667 35 157 82 105 99 14 85 210 MISSED SEASON DUE TO INJURY 2021-22 33 33 1120 34.0 128 315 .406 70 86 140 .614 61 124 185 5.6 82 0 146 110 6 129 354 10.7 2022-23 MISSED SEASON DUE TO INJURY .272 78 107 .729 54 134 188 .239 222 338 .657 163 409 572 1107 34.6 130 119 95 3472 29.2 364 1007 .361 73 305 4.8 292 9 432 336 29 347 1023 8.6



# **MADISON GREENE**



@mad1son 04



₩ @Mad1son\_04

G // 5-6 // Fr. // Columbus, Ohio (Pickerington Central High School)

#### Season Highs

Points // 17, Louisiana Tech (12/03/23)

**FG Made** // 6, Louisiana Tech (12/03/23)

FG Attempts // 13, Louisiana Tech (12/03/23)

**3-Pt Made** // 3, Louisiana Tech (12/03/23)

**3-Pt Attempt** // 7, Louisiana Tech (12/03/23)

FT Made // 2, Louisiana Tech (12/03/23)

FT Attempt // 2 (3x), Last: Louisiana Tech (12/03/23)

**Rebounds** // 4, at NC State (11/29/23)

Assists // 4, at NC State (11/29/23)

Steals // 3, vs. Fairfield (11/12/23)

Blocks // --

Minutes // 28 (2x), Last: Louisiana Tech (12/03/23)

#### **Career Highs**

**Points** // 17, Louisiana Tech (12/03/23)

**FG Made** // 6, Louisiana Tech (12/03/23)

FG Attempts // 13, Louisiana Tech (12/03/23)

**3-Pt Made** // 3, Louisiana Tech (12/03/23)

**3-Pt Attempt** // 7, Louisiana Tech (12/03/23)

FT Made // 2, Louisiana Tech (12/03/23)

FT Attempt // 2 (3x), Last: Louisiana Tech (12/03/23)

**Rebounds** // 4, at NC State (11/29/23)

Assists // 4, at NC State (11/29/23)

**Steals** // 3, vs. Fairfield (11/12/23)

Blocks // --

Minutes // 28 (2x), Last: Louisiana Tech (12/03/23)

- Will miss the rest of the 2023-24 season due to injury

VANDERBILT

- Scored a career-high 17 pts vs. Louisiana Tech on Dec. 3
- Hit a Career-Best 3 3-Pt FG vs. Louisiana Tech on Dec. 3
- Rated as the No. 3 prospect in Ohio by Prep Girls Hoops Ohio
- Miss. Ohio Basketball finalist (2023)

SUPERLATIVES	2023-24	<u>CAREER</u>	SUPERLATIVES	2023-24	CAREER
10+ POINTS	3	3	2+ BLOCKS		
15+ POINTS	1	1	DOUBLE-DOUBLES		
20+ POINTS			LED VANDY IN PTS		
MADE 3+3-PT FG	1	1	LED VANDY IN REB		
10+ REBS			LED VANDY IN AST	1	1
3+ ASSISTS	1	1	LED VANDY IN STL	1	1
3+ STEALS	1	1	LED VANDY IN BLK		
			•		

#### **GAME-BY-GAME**

DATE	OPPONENT	GS	MIN	FGM/A	FG%	3FG/A	3P%	FTM/A	FG%	OFF	DEF	TOT	AVG	PF	AST	T/O	BLK	STL	PTS	AVG
11/06/23	KENNESAW STATE		18:07	4-9	.444	1-3	.333	0-0	.000	0	2	2	2.0	1	0	1	0	2	9	9.0
11/09/23	AT UT MARTIN		27:51	4-9	.444	2-3	.667	1-2	.500	1	1	2	2.0	3	0	0	0	2	11	10.0
11/12/23	FAIRFIELD		24:43	3-9	.333	1-3	.333	0-0	.000	1	1	2	2.0	2	0	3	0	3	7	9.0
11/15/23	WESTERN KENTUCKY		16:00	1-5	.200	1-4	.250	0-0	.000	11	0	1	1.8	1	0	3	0	11	3	7.5
11/20/23	ALABAMA STATE		14:17	0-2	.000	0-1	.000	0-0	.000	0	0	0	1.4	3	2	2	0	11	0	6.0
11/24/23	VS. IOWA STATE		16:41	2-3	.667	1-2	.500	0-0	.000	0	0	0	1.2	1	1	0	0	1	5	5.8
11/25/23	VS. NORTHERN IOWA		19:21	2-6	.333	0-3	.000	1-2	.500	1	1	2	1.3	3	2	1	0	0	5	5.7
11/29/23	AT NC STATE		21:18	2-4	.500	1-1	1.000	0-0	.000	0	4	4	1.6	2	4	11	0	2	5	5.6
12/03/23	LOUISIANA TECH		27:39	6-13	.462	3-7	.429	2-2	1.000	1	0	1	1.6	3	2	1	0	1	17	6.9
12/07/23	AT BUTLER		25:28	5-10	.500	0-1	.000	0-0	.000	0	2	2	1.6	3	2	2	0	2	10	7.2
12/17/23	LIPSCOMB		05:47	2-3	.667	0-0	.000	0-0	.000	0	0	0	1.5	0	0	0	0	0	4	6.9
12/20/23	DAYTON								NOT PLAY											
12/29/23	FAIRLEIGH DICKINSON								NOT PLAY											
12/31/23	RADFORD								NOT PLAY											
01/04/24	AT MISSISSIPPI STATE								NOT PLAY											
01/07/24	FLORIDA							DID	NOT PLAY	' (INJUR)	<u>()                                    </u>									
01/11/24	AT KENTUCKY								NOT PLAY											
01/14/23	MISSOURI							DID	NOT PLAY	'(INJUR)	()									
01/18/24	AUBURN								NOT PLAY											
01/21/24	AT TENNESSEE							DID	NOT PLAY	'(INJUR)	/)									
01/28/24	AT SOUTH CAROLINA								NOT PLAY											
02/01/24	OLE MISS								NOT PLAY											
02/05/24	ALABAMA							DID	NOT PLAY	' (INJUR)	/)									
02/08/24	LSU								NOT PLAY											
02/11/24	AT GEORGIA							DID N	NOT PLAY	' (INJUR)	<u>')                                    </u>									
02/15/24	AT TEXAS A&M							DID	NOT PLAY	'(INJUR)	/)									
02/18/24	TENNESSEE							DID N	NOT PLAY	'(INJUR)	<b>'</b> )									
02/25/24	AT ARKANSAS							DID N	NOT PLAY	' (INJUR)	()									
02/29/24	AT MISSOURI							DID N	NOT PLAY	' (INJUR)	()									
03/03/24	GEORGIA							DID	NOT PLAY	(INJUR	()									
TOTAL		2	217:11	31-73	.425	10-28	.357	4-6	.667	5	11	16	1.5	22	13	14	0	15	76	6.9

2023-24 11 0 217 19.7 31 73 .425 10 28 .357 4 6 .667 5 11 16 1.5 22 0 13 14 0 15 76 6	YEAR	GP	GS	MIN	AVG	FG	FGA	PCT	3FG	3FGA	3PCT	FT	FTA	PCT	OFF	DEF	TOT	AVG	PF	FO	AST	TO	BLK	STL	PTS	AVG
TOTAL 11 0 217 19.7 31 73 .425 10 28 .357 4 6 .667 5 11 16 1.5 22 0 13 14 0 15 76 6	2023-24	11	0	217	19.7	31	73	.425	10	28	.357	4	6	.667	5	11	16	1.5	22	0	13	14	0	15	76	6.9
	TOTAL	11	0	217	19.7	31	73	.425	10	28	.357	4	6	.667	5	11	16	1.5	22	0	13	14	0	15	76	6.9







@ryanneallenn



**RyRyBuckets** 

#### G // 6-1 // So. // Warminster, Pa. (Archbishop Wood High School)

#### Season Highs

Points // 9, Kennesaw State (11/06/23)

**FG Made // 3, FDU (12/29/23)** 

**FG Attempts** // 6, Radford (12/31/23)

**3-Pt Made** // 2 (4x), Last: LSU (02/08/24)

**3-Pt Attempt** // 5, LSU (02/08/24)

FT Made // 6, vs. Kennesaw State (11/06/23)

FT Attempt // 6, vs. Kennesaw State (11/06/23)

Rebounds // 6, vs. Kennesaw State (11/06/23)

**Assists** // 4 (2x), vs. Fairfield (11/12/23)

**Steals** // 2, vs. Iowa State (11/24/23)

Blocks // 1, LSU (02/08/24)

Minutes // 18, Radford (12/31/23)

#### **Career Highs**

**Points** // 17, Samford (11/10/22)

**FG Made** // 5 (3x), Last: Saint Joseph's (11/20/22)

FG Attempts // 10 (2x), Last: vs. NC State (11/24/22)

3-Pt Made // 4 (2x), Last: at Louisiana Tech (12/08/22)

**3-Pt Attempt** // 8, vs. NC State (11/24/22)

**FT Made** // 6 (2x), Last: vs. Kennesaw State (11/06/23)

FT Attempt // 6 (2x), Last: vs. Kennesaw State (11/06/23)

**Rebounds** // 6 (2x), Last: vs. Kennesaw State (11/06/23)

Assists // 4 (2x), vs. Fairfield (11/12/23)

**Steals** // 2 (4x), Last: vs. Iowa State (11/24/23)

Blocks // 1 (7x), Last: LSU (02/08/24)

Minutes // 33, Arkansas (02/09/23)

- Scored a season-best 9 pts vs. Kennesaw State on Nov. 6
- Scored career-best 17 points in her second collegiate game against Samford
- Two-time SEC Freshman of the Week (12.13.22, 2.14.23)
- Ranked No. 82 in 2022 Class by ESPN HoopGurlz

NOERBILT

SUPERLATIVES	2023-24	<u>CAREER</u>	SUPERLATIVES	2023-24	<u>CAREER</u>
10+ POINTS		6	2+ BLOCKS		
15+ POINTS		1	DOUBLE-DOUBLES		
20+ POINTS			LED VANDY IN PTS		1
MADE 3+3-PT FG		4	LED VANDY IN REB	1	1
10+ REBS			LED VANDY IN AST		1
3+ ASSISTS	2	5	LED VANDY IN STL		
3+ STEALS			LED VANDY IN BLK		2

						(	A	ИE-E	<b>3Y-0</b>	GAN	1E									
DATE	OPPONENT	GS	MIN	FGM/A	FG%	3FG/A	3P%	FTM/A	FG%	OFF	DEF	TOT	AVG	PF	AST	T/O	BLK	STL	PTS	AVG
11/06/23	KENNESAW STATE		14:51	1-4	.250	1-3	.333	6-6	1.000	3	3	6	6.0	1	4	0	0	0	9	9.0
11/09/23	AT UT MARTIN		03:01	0-1	.000	0-1	.000	0-0	.000	0	0	0	3.0	0	1	0	0	0	0	4.5
11/12/23	FAIRFIELD		15:09	0-3	.000	0-3	.000	1-2	.500	0	0	0	2.0	1	4	0	0	0	1	3.3
11/15/23	WESTERN KENTUCKY		01:15	0-0	.000	0-0	.000	0-0	.000	0	0	0	1.5	0	0	0	0	0	0	2.5
11/20/23	ALABAMA STATE		09:25	1-3	.333	0-2	.000	0-0	.000	0	2	2	1.6	1	1	0	0	0	2	2.4
11/24/23	VS. IOWA STATE		04:50	1-2	.500	0-1	.000	0-0	.000	0	1	1	1.5	0	0	0	0	2	2	2.3
11/25/23	VS. NORTHERN IOWA							DID N	IOT PLAY	(COACH	IES DEC	ISION)								
11/29/23	AT NC STATE		03:52	1-2	.500	1-2	.500	0-0	.000	0	0	0	1.3	0	0	0	0	0	3	2.4
12/03/23	LOUISIANA TECH		06:44	0-1	.000	0-1	.000	0-0	.000	0	0	0	1.1	1	1	1	0	1	0	2.1
12/07/23	AT BUTLER							DID N	IOT PLAY	(COACH	IES DEC	ISION)								
12/17/23	LIPSCOMB		08:55	2-3	.667	1-2	.500	0-0	.000	0	2	2	1.2	0	0	0	0	11	5	2.4
12/20/23	DAYTON		05:11	0-0	.000	0-0	.000	0-0	.000	0	1	1	1.2	0	0	0	0	0	0	2.2
12/29/23	FAIRLEIGH DICKINSON		15:38	3-4	.750	<b>2</b> -3	.667	0-0	.000	2	3	5	1.5	4	1	2	0	1	8	2.7
12/31/23	RADFORD		18:18	2-6	.333	<b>2</b> -3	.667	2-2	1.000	1	1	2	1.6	0	11	0	0	11	8	3.2
01/04/24	AT MISSISSIPPI STATE		03:56	1-2	.500	1-2	.500	0-0	.000	0	2	2	1.6	0	0	0	0	0	3	3.2
01/07/24	FLORIDA		00:38	0-0	.000	0-0	.000	0-0	.000	0	0	0	1.5	0	0	0	0	0	0	2.9
01/11/24	AT KENTUCKY		03:05	0-0	.000	0-0	.000	0-0	.000	0	0	0	1.4	0	0	0	0	0	0	2.7
01/14/23	MISSOURI		08:18	2-4	.500	<b>2</b> -4	.500	0-0	.000	0	1	1	1.4	2	0	1	0	0	6	2.9
01/18/24	AUBURN		02:40	0-1	.000	0-1	.000	0-0	.000	0	0	0	1.3	0	0	0	0	0	0	2.8
01/21/24	AT TENNESSEE		01:25	0-0	.000	0-0	.000	0-0	.000	0	0	0	1.2	1	0	0	0	0	0	2.6
01/28/24	AT SOUTH CAROLINA		11:49	0-1	.000	0-1	.000	0-0	.000	0	0	0	1.2	2	0	0	0	0	0	2.5
02/01/24	OLE MISS		01:03	0-0	.000	0-0	.000	0-2	.000	0	0	0	1.1	0	0	1	0	0	0	2.4
02/05/24	ALABAMA								IOT PLAY	(COACH	IES DEC	ISION)								
02/08/24	LSU		14:06	2-5	.400	2-5	.400	0-0	.000	0	1	1	1.1	0	0	0	1	1	6	2.5
02/11/24	AT GEORGIA		07:01	1-2	.500	1-2	.500	0-0	.000	0	0	0	1.0	2	0	1	0	0	3	2.5
02/15/24	AT TEXAS A&M		02:01	0-0	.000	0-0	.000	0-0	.000	0	0	0	1.0	0	0	1	0	0	0	2.4
02/18/24	TENNESSEE		04:33	0-0	.000	0-0	.000	0-0	.000	0	1	1	1.0	2	0	0	0	0	0	2.3
02/25/24	AT ARKANSAS		14:05	2-4	.500	1-3	.333	3-3	1.000	1	1	2	1.0	0	0	0	0	1	8	2.6
02/29/24	AT MISSOURI		04:38	1-2	.500	1-1	1.000	0-0	.000	0	1	1	1.0	0	0	0	0	0	3	2.6
03/03/24	GEORGIA		04:07	0-0	.000	0-0	.000	0-0	.000	0	0	0	1.0	0	0	0	0	0	0	2.5
03/07/24	VS. FLORIDA		01:19	0-0	.000	0-0	.000	0-0	.000	0	0	0	1.0	0	0	0	0	0	0	2.4
03/20/24	VS. COLUMBIA		05:25	0-0	.000	0-0	.000	0-0	.000	0	0	0	0.9	0	0	1	0	0	0	2.3
TOTAL			197:17	20-50	.400	15-40	.375	12-15	.800	7	20	27	0.9	17	13	8	1	8	67	2.3

YEAR	GP	GS	MIN	AVG	FG	FGA	PCT	3FG	3FGA	3PCT	FT	FTA	PCT	OFF	DEF	TOT	AVG	PF	FO	AST	TO	BLK	STL	PTS	AVG
2022-23	30	7	648	21.6	60	160	.375	42	117	.359	29	42	.690	13	62	75	2.5	81	3	30	36	6	14	191	6.4
2023-24	29	0	197	6.8	20	50	.400	15	40	.375	12	15	.800	7	20	27	0.9	17	0	13	8	1	8	67	2.3
TOTAL	59	7	845	14.3	80	210	.381	57	157	.363	41	57	.719	20	82	102	1.7	98	3	43	44	7	22	258	4.4

Game #33 - vs. Baylor







@thebaileygilmore



X @\_baileygilmore

F // 6-3 // Fr. // Midway, Ga. (Bradwell Institute)

## **Season Highs** Points // --

FG Made // --FG Attempts // --

3-Pt Made // --3-Pt Attempt // --

FT Made // --

FT Attempt // --

Rebounds // --Assists // --

Steals // --

Blocks // --

Minutes // --

Assists // --Steals // --Blocks // --

Minutes // --

- Redshirting during the 2023-24 season

- 2023 McDonald's All-American Game Nominee

- Averaged 12.4 points and 9.1 rebounds per game as a senior
- Collected seven double-doubles during her senior season
- Valedictorian at Bradwell Institute

CUDEDI ATIVEC	2022 24 64	DEED	CUDEDI ATIVEC	2022 24 4	** DEED
SUPERLATIVES	2023-24 CA	KEEK	SUPERLATIVES	2023-24 (	AKEEK
10+ POINTS			2+ BLOCKS		
15+ POINTS			DOUBLE-DOUBLES		
20+ POINTS			LED VANDY IN PTS		
MADE 3+3-PT FG			LED VANDY IN REB		
10+ REBS			LED VANDY IN AST		
3+ ASSISTS			LED VANDY IN STL		
3+ STEALS			LED VANDY IN BLK		

**Career Highs** 

Points // --

FG Made // --FG Attempts // --

3-Pt Made // --

FT Made // --

3-Pt Attempt // --

FT Attempt // --

Rebounds // --

#### **GAME-BY-GAME**

DATE	OPPONENT	GS	MIN	FGM/A FG%	3FG/A	3P%	FTM/A	FG%	OFF	DEF	TOT	AVG	PF	AST	T/O	BLK	STL	PTS	AVG
11/06/23	KENNESAW STATE			,			DID	NOT PLAY	(REDSH	IRT)									
11/09/23	AT UT MARTIN						DID N	NOT PLAY	(REDSH	IRT)									
11/12/23	FAIRFIELD							NOT PLAY											
11/15/23	WESTERN KENTUCKY						DID N	NOT PLAY	(REDSH	IRT)									
11/20/23	ALABAMA STATE							NOT PLAY											
11/24/23	VS. IOWA STATE						DID	NOT PLAY	(REDSH	IRT)									
11/25/23	VS. NORTHERN IOWA							NOT PLAY											
11/29/23	AT NC STATE							NOT PLAY											
12/03/23	LOUISIANA TECH							NOT PLAY											
12/07/23	AT BUTLER							NOT PLAY											
12/17/23	LIPSCOMB							NOT PLAY											
12/20/23	DAYTON							NOT PLAY											
12/29/23	FAIRLEIGH DICKINSON							NOT PLAY											
12/31/23	RADFORD							NOT PLAY											
01/04/24	AT MISSISSIPPI STATE							NOT PLAY											
01/07/24	FLORIDA							NOT PLAY											
01/11/24	AT KENTUCKY							NOT PLAY											
01/14/23	MISSOURI							NOT PLAY											
01/18/24	AUBURN							NOT PLAY											
01/21/24	AT TENNESSEE							NOT PLAY											
01/28/24	AT SOUTH CAROLINA							NOT PLAY											
02/01/24	OLE MISS							NOT PLAY											
02/05/24	ALABAMA							NOT PLAY											
02/08/24	LSU							NOT PLAY											
02/11/24	AT GEORGIA							NOT PLAY											
02/15/24	AT TEXAS A&M							NOT PLAY											
02/18/24	TENNESSEE							NOT PLAY											
02/25/24	AT ARKANSAS							NOT PLAY											
02/29/24	AT MISSOURI							NOT PLAY											
03/03/24	GEORGIA						יו טוט	NOT PLAY	(KEDSH	IKI)									
TOTAL																			

YEAR	GP	GS	MIN	AVG	FG	FGA	PCT	3FG	3FGA	3PCT	FT	FTA	PCT	OFF	DEF	TOT	AVG	PF	FO	AST	TO	BLK	STL	PTS	AVG
2023-24																									
TOTAL																									



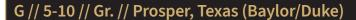
# **JORDYN OLIVER**



@jordynoliver11



X @jordynoliver11



#### Season Highs

Points // 15, Western Kentucky (11/15/23)

FG Made // 7, Western Kentucky (11/15/23)

FG Attempts // 8, Western Kentucky (11/15/23)

**3-Pt Made** // 1, vs. Northern lowa (11/25/23)

**3-Pt Attempt** // 1, vs. Northern Iowa (11/25/23)

**FT Made** // 3 (2x), Last: Florida (01/07/24)

FT Attempt // 4 (2x), Last: Florida (01/07/24)

Rebounds // 11, vs. Northern Iowa (11/25/23)

**Assists** // 7, Ole Miss (02/01/24)

Steals // 4, at Mississippi State (01/04/24)

Blocks // 2, Alabama (02/05/24)

**Minutes** // 37, at Kentucky (01/11/24)

#### **Career Highs**

Points // 15 (2x), Last: Western Kentucky (11/15/23)

FG Made // 7, Western Kentucky (11/15/23)

FG Attempts // 11, vs. Jackson State (03/21/21)

**3-Pt Made** // 1 (3x), Last: Northern Iowa (11/25/23)

**3-Pt Attempt** // 2 (2x), Last: at Kansas (01/15/20)

**FT Made** // 4, Grambling State (11/08/19)

FT Attempt // 6, Grambling State (11/08/19)

Rebounds // 11 (2x), Last: Northern Iowa (11/25/23)

Assists // 10, Northwestern State (12/18/20)

Steals // 4 (2x), Last: at Mississippi State (01/04/24)

**Blocks** // 3, TCU (01/26/21)

Minutes // 34 (2x), Last: Dayton (12/30/23)

- Collected a Double-Double with 15 pts & 10 reb vs. Western Kentucky
- Started in 23 games this season
- Played for Duke during the 2022-23 season

VANDERBILT

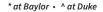
- Averaging a career-best 5.2 ppg & 4.9 rpg with Vanderbilt

SUPERLATIVES	2023-24	CAREER	SUPERLATIVES	2023-24	<u>CAREER</u>
10+ POINTS	3	10	2+ BLOCKS	1	3
15+ POINTS	1	2	DOUBLE-DOUBLES	1	3
20+ POINTS			LED VANDY IN PTS	1	1
MADE 3+3-PT FG			LED VANDY IN REB	3	3
10+ REBS	2	3	LED VANDY IN AST	10	10
3+ ASSISTS	15	43	LED VANDY IN STL	4	4
3+ STEALS	5	6	LED VANDY IN BLK	5	5

#### **GAME-BY-GAME**

DATE	OPPONENT	GS	MIN	FGM/A	FG%	3FG/A	3P%	FTM/A	FT%	OFF	DEF	TOT	AVG	PF	AST	T/O	BLK	STL	PTS	AVG
11/06/23	KENNESAW STATE	*	22:44	4-5	.800	0-0	.000	0-0	.000	0	4	4	4.0	1	2	2	1	1	8	8.0
11/09/23	AT UT MARTIN	*	21:04	2-6	.333	0-0	.000	0-0	.000	4	3	7	5.5	0	5	2	1	0	4	6.0
11/12/23	FAIRFIELD	*	22:59	2-5	.400	0-0	.000	0-0	.000	1	2	3	4.7	0	0	0	0	0	4	5.3
11/15/23	WESTERN KENTUCKY	*	28:38	7-8	.875	0-0	.000	1-2	.500	5	5	10	6.0	0	2	1	0	1	15	7.8
11/20/23	ALABAMA STATE	*	21:20	1-3	.333	0-0	.000	1-1	1.000	1	5	6	6.0	0	3	1	0	2	3	6.8
11/24/23	VS. IOWA STATE	*	32:35	1-3	.333	0-0	.000	0-0	.000	3	5	8	6.3	1	3	1	1	1	2	6.0
11/25/23	VS. NORTHERN IOWA	*	30:00	3-5	.600	1-1	1.000	1-2	.500	3	8	11	7.0	2	6	1	0	0	8	6.3
11/29/23	AT NC STATE	*	29:59	4-5	.800	0-0	.000	1-1	1.000	3	5	8	7.1	1	1	0	0	1	9	6.6
12/03/23	LOUISIANA TECH	*	25:34	2-3	.667	0-0	.000	0-0	.000	2	2	4	6.8	4	6	2	0	2	4	6.3
12/07/23	AT BUTLER	*	34:03	3-4	.750	0-0	.000	0-0	.000	1	3	4	6.5	0	4	4	1	1	6	6.3
12/17/23	LIPSCOMB	*	26:51	1-1	1.000	0-0	.000	0-0	.000	1	1	2	6.1	0	2	0	0	0	2	5.9
12/20/23	DAYTON	*	33:48	4-7	.571	0-0	.000	3-4	.750	0	3	3	5.8	2	3	2	0	0	11	6.3
12/29/23	FAIRLEIGH DICKINSON	*	13:34	3-4	.750	0-0	.000	1-2	.500	1	1	2	5.5	1	4	1	0	3	7	6.4
12/31/23	RADFORD							DID N	NOT PLAY	(INJUR	()									
01/04/24	AT MISSISSIPPI STATE	*	33:58	3-5	.600	0-0	.000	0-0	.000	4	5	9	5.8	1	3	5	0	4	6	6.4
01/07/24	FLORIDA	*	31:14	1-1	1.000	0-0	.000	3-4	.750	2	3	5	5.7	1	1	3	0	3	5	6.3
01/11/24	AT KENTUCKY	*	36:55	2-3	.667	0-0	.000	0-0	.000	2	3	5	5.7	1	2	2	1	0	4	6.1
01/14/23	MISSOURI	*	34:50	4-7	.571	0-0	.000	0-0	.000	3	5	8	5.8	4	3	0	0	2	8	6.2
01/18/24	AUBURN	*	31:39	1-3	.333	0-0	.000	1-1	1.000	2	5	7	5.9	1	3	4	0	0	3	6.1
01/21/24	AT TENNESSEE	*	31:33	2-2	1.000	0-0	.000	0-0	.000	1	0	1	5.6	1	5	1	0	1	4	5.9
01/28/24	AT SOUTH CAROLINA	*	16:13	0-3	.000	0-0	.000	0-0	.000	0	3	3	5.5	2	1	0	0	0	0	5.7
02/01/24	OLE MISS	*	35:32	3-6	.500	0-0	.000	0-1	.000	1	2	3	5.4	1	7	0	0	3	6	5.7
02/05/24	ALABAMA	*	29:55	3-7	.429	0-1	.000	0-0	.000	3	2	5	5.4	2	4	2	2	1	6	5.7
02/08/24	LSU	*	11:54	0-1	.000	0-0	.000	0-0	.000	1	0	1	5.2	4	0	1	0	0	0	5.4
02/11/24	AT GEORGIA		11:54	0-0	.000	0-0	.000	0-0	.000	0	3	3	5.1	1	2	0	0	0	0	5.2
02/15/24	AT TEXAS A&M		25:11	1-2	.500	0-0	.000	0-0	.000	0	4	4	5.0	1	4	0	0	1	2	5.1
02/18/24	TENNESSEE		14:53	1-2	.500	0-0	.000	0-0	.000	1	3	4	5.0	1	2	1	0	0	2	5.0
02/25/24	AT ARKANSAS		26:15	5-7	.714	0-0	.000	2-3	.667	1	5	6	5.0	3	0	2	0	0	12	5.2
02/29/24	AT MISSOURI		23:12	4-5	.800	0-0	.000	0-0	.000	3	0	3	5.0	1	1	2	0	1	8	5.3
03/03/24	GEORGIA		24:57	1-2	.500	0-0	.000	0-0	.000	1	3	4	4.9	3	5	0	0	2	2	5.2
03/07/24	VS. FLORIDA		33:26	2-4	.500	0-0	.000	0-0	.000	3	3	6	5.0	2	2	2	0	1	4	5.2
03/20/24	VS. COLUMBIA		23:49	2-4	.500	0-0	.000	1-2	.500	0	2	2	4.9	0	4	2	1	1	5	5.2
TOTAL			820:31	72-123	.585	1-2	.500	15-23	.652	53	98	151	4.9	42	90	44	8	32	160	5.2

YEAR	GP	GS	MIN	AVG	FG	FGA	PCT	3FG	3FGA	3PCT	<u>FT</u>	FTA	PCT	OFF	DEF	TOT	AVG	PF	FO	AST	TO	BLK	STL	PTS	AVG
2019-207	23	0	220	9.6	25	62	.403	2	9	.222	13	31	.419	5	33	38	1.7	19	0	54	26	9	9	65	2.8
2020-21	1 25	3	279	11.2	42	80	.525	0	0	.000	16	27	.593	25	37	62	2.5	19	0	50	19	8	19	100	4.0
2021-22	١									MI	SSEI	) SEA	SON [	DUE T	О ІИЈ	URY									
2022-23/	<sup>,</sup> 33	7	571	17.3	56	121	.463	0	2	.000	12	32	.375	27	89	116	3.5	28	0	63	38	9	31	124	3.8
2023-24	31	23	821	26.5	72	123	.585	1	2	.500	15	23	.652	53	98	151	4.9	42	0	90	44	8	32	160	5.2
TOTAL	112	33	1891	16.9	195	386	.505	3	13	.231	56	113	.496	110	257	367	3.3	108	0	257	127	34	91	449	4.0





KHAMIL PIERRE



@khamil.pierre



X @khamilpierre

F // 6-2 // Fr. // Queen Creek, Ariz. (Perry High School)

#### Season Highs

Points // 28, at Georgia (02/11/24)

**FG Made** // 12, at Georgia (02/11/24)

**FG Attempts** // 16 (2x), Last: vs.Florida (03/07/24)

**3-Pt Made** // 1 (2x), Last: at Texas A&M (02/15/24)

3-Pt Attempt // 1 (8x), Last: at Texas A&M (02/15/24)

FT Made // 9, LSU (02/08/24)

FT Attempt // 10, LSU (02/08/24)

Rebounds // 15, vs.Florida (03/07/24)

**Assists** // 3 (2x), Last: Radford (12/31/23)

**Steals** // 3 (4x), Last: Tennessee (02/18/24)

**Blocks** // 2 (4x), Last: vs.Florida (03/07/24)

Minutes // 34 (2x), Last: vs.Florida (03/07/24)

#### **Career Highs**

**Points** // 28, at Georgia (02/11/24)

FG Made // 12, at Georgia (02/11/24)

**FG Attempts** // 16 (2x), Last: vs.Florida (03/07/24)

**3-Pt Made** // 1 (2x), Last: at Texas A&M (02/15/24)

3-Pt Attempt // 1 (8x), Last: at Texas A&M (02/15/24)

**FT Made** // 9, LSU (02/08/24)

**FT Attempt** // 10, LSU (02/08/24)

**Rebounds** // 15, vs.Florida (03/07/24)

Assists // 3 (2x), Last: Radford (12/31/23)

**Steals** // 3 (4x), Last: Tennessee (02/18/24)

**Blocks** // 2 (4x), Last: vs.Florida (03/07/24)

Minutes // 34 (2x), Last: vs.Florida (03/07/24)

- 2023-24 All-SEC Freshman Team
- Program Record 5-Time SEC Freshman of the Week (Jan. 2, Jan. 16, Feb. 13, Feb. 20, March 4)
- Averaging 10.6 ppg in SEC Play
- Collected her 1st Career Double-Double with 16 pts, 12 reb vs. Missouri (Jan. 14)
- Scored a career-high 28 pts at Georgia (Feb. 11, 2024)
- 63rd best prospect in the 2023 Class according to ESPN.com

SUPERLATIVES	2023-24	CAREER	SUPERLATIVES	2023-24	<b>CAREER</b>
10+ POINTS	13	13	2+ BLOCKS	4	4
15+ POINTS	5	5	DOUBLE-DOUBLES	4	4
20+ POINTS	1	1	LED VANDY IN PTS	4	4
MADE 3+3-PT FG			LED VANDY IN REB	7	7
10+ REBS	4	4	LED VANDY IN AST		
3+ ASSISTS	2	2	LED VANDY IN STL	3	3
3+ STEALS	4	4	LED VANDY IN BLK	6	6

	GAME-BY-GAME  DATE OPPONENT GS MIN EGM/A % 35C/A % ETM/A % OFE DEE TOT AVG DE AST T/O BLK STI DTS AVG																			
DATE	OPPONENT	GS	MIN	FGM/A	%	3FG/A	%	FTM/A	%	OFF	DEF	TOT	AVG	PF	AST	T/O	BLK	STL	PTS	AVG
11/06/23	KENNESAW STATE		16:27	5-9	.556	0-0	.000	4-5	.800	1	5	6	6.0	4	0	0	2	0	14	14.0
11/09/23	AT UT MARTIN		08:51	1-5	.200	0-0	.000	1-2	.500	2	2	4	5.0	2	0	1	0	0	3	8.5
11/12/23	FAIRFIELD		06:50	0-2	.000	0-0	.000	1-2	.500	1	0	1	3.7	3	0	0	0	1	1	6.0
11/15/23	WESTERN KENTUCKY		04:32	0-3	.000	0-0	.000	0-0	.000	2	0	2	3.3	2	0	2	0	0	0	4.5
11/20/23	ALABAMA STATE		16:04	4-7	.571	0-0	.000	0-0	.000	3	2	5	3.6	3	3	1	2	3	8	5.2
11/24/23	VS. IOWA STATE		10:04	1-5	.200	0-0	.000	0-0	.000	0	0	0	3.0	2	1	2	0	0	2	4.7
11/25/23	VS. NORTHERN IOWA		19:55	4-8	.500	0-0	.000	0-0	.000	1	1	2	2.9	2	0	1	1	3	8	5.1
11/29/23	AT NC STATE		16:17	3-8	.375	0-0	.000	2-2	1.000	0	2	2	2.8	5	0	2	1	2	8	5.5
12/03/23	LOUISIANA TECH		08:34	0-3	.000	0-0	.000	0-0	.000	1	2	3	2.8	1	1	1	0	0	0	4.9
12/07/23	AT BUTLER		10:03	3-6	.500	0-0	.000	0-0	.000	5	2	7	3.2	1	0	1	0	1	6	5.0
12/17/23	LIPSCOMB		18:03	6-9	.667	0-0	.000	2-4	.500	4	3	7	3.5	0	0	1	0	0	14	5.8
12/20/23	DAYTON		12:41	1-3	.333	0-0	.000	2-6	.333	1	0	1	3.3	0	1	1	0	1	4	5.7
12/29/23	FAIRLEIGH DICKINSON		20:03	5-9	.556	0-0	.000	2-2	1.000	4	3	7	3.6	4	0	2	0	0	12	6.2
12/31/23	RADFORD	*	23:55	4-9	.444	0-0	.000	1-1	1.000	0	5	5	3.7	2	3	1	1	0	9	6.4
01/04/24	AT MISSISSIPPI STATE		03:02	1-1	1.000	0-0	.000	0-0	.000	0	1	1	3.5	1	0	0	0	0	2	6.1
01/07/24	FLORIDA		26:31	0-8	.000	0-0	.000	4-6	.667	1	4	5	3.6	3	2	4	0	3	4	5.9
01/11/24	AT KENTUCKY		18:53	8-11	.727	0-1	.000	0-0	.000	2	4	6	3.8	1	2	1	1	0	16	6.5
01/14/23	MISSOURI		21:49	6-12	.500	1-1	1.000	3-7	.429	5	7	12	4.2	1	1	4	0	2	16	7.1
01/18/24	AUBURN		23:42	6-9	.667	0-1	.000	5-8	.625	2	8	10	4.5	2	1	3	1	2	17	7.6
01/21/24	AT TENNESSEE		15:58	3-6	.500	0-0	.000	0-0	.000	1	3	4	4.5	5	1	2	0	1	6	7.5
01/28/24	AT SOUTH CAROLINA		19:40	2-8	.250	0-1	.000	4-4	1.000	0	2	2	4.4	3	0	0	0	0	8	7.5
02/01/24	OLE MISS		29:05	5-10	.500	0-0	.000	4-6	.667	4	1	5	4.4	3	0	3	0	0	14	7.8
02/05/24	ALABAMA		14:59	4-10	.400	0-1	.000	0-2	.000	2	3	5	4.4	3	0	1	0	0	8	7.8
02/08/24	LSU	*	29:56	2-8	.250	0-1	.000	9-10	.900	4	7	11	4.7	4	0	1	2	2	13	8.0
02/11/24	AT GEORGIA	*	34:04	12-16	.750	0- <b>1</b>	.000	4-5	.800	1	6	7	4.8	4	1	1	1	2	28	8.8
02/15/24	AT TEXAS A&M	*	33:05	5-13	.385	1-1	1.000	0-1	.000	2	6	8	4.9	3	1	3	0	1	11	8.9
02/18/24	TENNESSEE	*	25:12	0-11	.000	0-1	.000	0-0	.000	3	3	6	5.0	3	2	1	0	3	0	8.6
02/25/24	AT ARKANSAS	*	18:02	1-5	.200	0-0	.000	6-6	1.000	2	4	6	5.0	3	0	2	0	0	8	8.6
02/29/24	AT MISSOURI	*	23:23	3-9	.333	0-0	.000	4-4	1.000	0	6	6	5.0	4	0	2	0	0	10	8.6
03/03/24	GEORGIA	*	17:31	2-10	.200	0-0	.000	2-2	1.000	1	4	5	5.0	2	2	1	0	2	6	8.5
03/07/24	VS. FLORIDA	*	34:25	7- <b>16</b>	.438	0-0	.000	2-7	.286	6	9	15	5.4	4	0	1	2	1	16	8.8
03/20/24	VS. COLUMBIA	*	24:17	4-10	.400	0-0	.000	3-4	.750	1	2	3	5.3	4	0	3	0	1	11	8.8
03/TOTA	\L		606:21	108-25	9.417	2-9	3/20/24 VS. COLUMBIA 24:17 4-10 .400 0-0 .000 3-4 .750 1 2 3 5.3 4 0 3 0 1 11 8.8													8.8

			S		

GP GS MIN AVG FG FGA PCT 3FG 3FGA 3PCT FT FTA PCT OFF DEF TOT AVG PF FO AST TO AVG 2023-24 **32 10 606 18.9** 108 259 .417 2 9 .222 65 96 .677 62 107 169 5.3 84 22 49 14 31 283 8.8 62 TOTAL 32 10 606 18.9 108 259 .417 .222 65 96 .677 107 169 5.3 283 8.8



# JUSTINE PISSOTT

13



@justinepissott



@justinepissott

**G** // 6-4 // **So**. // **Toms River, N.J. (Tennessee)** 

#### **Season Highs**

**Points** // 17, Dayton (12/20/23)

**FG Made** // 6, Dayton (12/20/23)

**FG Attempts** // 13, Radford (12/31/23)

3-Pt Made // 5, Dayton (12/20/23)

**3-Pt Attempt** // 8, Georgia (03/03/24)

**FT Made** // 3, vs. Alabama State (11/20/23)

FT Attempt // 3, vs. Alabama State (11/20/23)

**Rebounds** // 6 (2x), Last: Dayton (12/20/23)

Assists // 4, at UT Martin (11/09/23)

**Steals** // 2 (2x), Last: at Missouri (02/29/24)

Blocks // 3, at UT Martin (11/09/23)

Minutes // 33 (2x), Last: Georgia (03/03/24)

#### **Career Highs**

**Points** // 17, Dayton (12/20/23)

**FG Made** // 6, Dayton (12/20/23)

**FG Attempts** // 13, Radford (12/31/23)

**3-Pt Made** // 5, Dayton (12/20/23)

**3-Pt Attempt** // 8, Georgia (03/03/24)

**FT Made // 3, vs.** Alabama State (11/20/23)

FT Attempt // 3, vs. Alabama State (11/20/23)

**Rebounds** // 6 (2x), Last: Dayton (12/20/23)

(12/20/25)

**Assists** // 4 (2x), Last: at UT Martin (11/09/23)

**Steals** // 2 (2x), Last: at Missouri (02/29/24)

**Blocks** // 3, at UT Martin (11/09/23)

Minutes // 33 (2x), Last: Georgia (03/03/24)

- Scored a career-high 17 pts vs. Dayton

VANDERBILT

- Second on the team with 52 made 3-point field goals
- Sank a career-best 5 3-PT FG against Dayton on Dec. 20, 2023
- 11-ranked overall player, No. 2 wing, in the 2022 espnW Top 100
- Ranked as a five star prospect by espnW

<u>SUPERLATIVES</u>	2023-24	<u>CAREER</u>	SUPERLATIVES	2023-24	<u>CAREER</u>
10+ POINTS	7	8	2+ BLOCKS	2	2
15+ POINTS	2	2	DOUBLE-DOUBLES		
20+ POINTS			LED VANDY IN PTS		
MADE 3+3-PT FG	9	10	LED VANDY IN REB		
10+ REBS			LED VANDY IN AST		
3+ ASSISTS	2	3	LED VANDY IN STL		
3+ STEALS			LED VANDY IN BLK	6	6

#### **GAME-BY-GAME**

DATE	OPPONENT	GS	MIN	FGM/A	FG%	3FG/A	3P%	FTM/A	FT%	OFF	DEF	TOT	AVG	PF	AST	T/O	BLK	STL	PTS	AVG
11/06/23	KENNESAW STATE		18:15	4-10	.400	3-6	.500	1-2	.500	1	0	1	1.0	0	0	0	0	0	12	12.0
11/09/23	AT UT MARTIN		24:05	3-7	.429	0-2	.000	0-0	.000	0	0	0	0.5	1	4	1	3	0	6	9.0
11/12/23	FAIRFIELD	*	10:48	0-6	.000	0-3	.000	0-0	.000	0	0	0	0.3	3	1	1	0	0	0	6.0
11/15/23	WESTERN KENTUCKY	*	20:18	3-9	.333	2-6	.333	1-2	.500	0	2	2	0.8	2	0	1	1	0	9	6.8
11/20/23	Alabama State	*	19:20	5-8	.625	3-5	.600	3-3	1.000	0	1	1	0.8	2	0	0	0	0	16	8.6
11/24/23	VS. IOWA STATE	*	15:28	3-7	.429	3-7	.429	0-0	.000	0	0	0	0.7	4	1	0	0	0	9	8.7
11/25/23	VS. NORTHERN IOWA	*	24:42	3-9	.333	1-3	.333	1-2	.500	3	3	6	1.4	0	1	0	0	1	8	8.6
11/29/23	AT NC STATE	*	17:34	0-4	.000	0-3	.000	1-2	.500	0	2	2	1.5	4	0	1	0	0	1	7.6
12/03/23	LOUISIANA TECH	*	17:44	2-3	.667	1-2	.500	0-0	.000	0	2	2	1.6	2	3	1	0	0	5	7.3
12/07/23	AT BUTLER	*	17:27	0-6	.000	0-2	.000	0-0	.000	0	0	0	1.4	1	0	0	0	1	0	6.6
12/17/23	LIPSCOMB	*	14:40	2-9	.222	1-4	.250	0-0	.00	0	2	2	1.5	3	0	1	1	0	5	6.5
12/20/23	DAYTON	*	33:22	<b>6</b> -10	.600	<b>5</b> -6	.833	0-0	.000	2	4	6	1.8	1	1	1	0	0	17	7.3
12/29/23	FAIRLEIGH DICKINSON		20:29	1-4	.250	1-4	.250	2-2	1.000	0	1	1	1.8	1	1	2	1	0	5	7.2
12/31/23	RADFORD	*	18:54	4-13	.308	2-6	.333	0-0	.000	11	1	2	1.8	1	1	3	0	0	10	7.4
01/04/24	AT MISSISSIPPI STATE	*	26:18	3-6	.500	3-5	.600	0-0	.000	0	11	1	1.7	11	0	4	0	0	9	7.5
01/07/24	FLORIDA	*	28:56	1-6	.167	0-3	.000	0-0	.000	0	5	5	1.9	2	1	2	1	1	2	7.1
01/11/24	AT KENTUCKY	*	22:56	4-7	.571	1-4	.250	0-0	.000	0	4	4	2.1	2	2	2	0	0	9	7.2
01/14/23	MISSOURI	*	30:33	3-8	.375	1-6	.167	0-0	.000	11	3	4	2.2	11	0	2	11	0	7	7.2
01/18/24	AUBURN	*	19:57	2-7	.286	2-7	.286	0-0	.000	0	4	4	2.3	1	1	1	0	0	6	7.2
01/21/24	AT TENNESSEE	*	18:58	3-9	.333	3-6	.500	0-0	.000	0	3	3	2.3	2	0	0	0	0	9	7.3
01/28/24	AT SOUTH CAROLINA	*	15:45	1-2	.500	1-1	1.000	0-0	.000	0	11	1	2.2	0	0	0	2	0	3	7.0
02/01/24	OLE MISS	*	23:49	2-5	.400	2-3	.667	0-0	.000	1	1	2	2.2	0	1	2	1	0	6	7.0
02/05/24	ALABAMA	*	26:17	3-8	.375	3-7	.429	0-0	.000	0	11	1	2.2	5	0	11	0	11	9	7.1
02/08/24	LSU		09:52	1-6	.167	0-3	.000	0-0	.000	2	0	2	2.2	0	0	3	0	2	2	6.9
02/11/24	AT GEORGIA	*	19:49	1-4	.250	1-4	.250	0-0	.000	0	0	0	2.1	0	2	1	2	0	3	6.7
02/15/24	AT TEXAS A&M	*	14:38	3-7	.429	2-5	.400	0-0	.000	0	2	2	2.1	2	1	1	1	1	8	6.8
02/18/24	TENNESSEE	*	21:05	1-5	.200	1-3	.333	0-0	.000	1	0	1	2.0	1	0	0	0	0	3	6.6
02/25/24	AT ARKANSAS	*	21:41	3-5	.600	1-1	1.000	0-0	.000	0	5	5	2.1	4	0	1	0	0	7	6.6
02/29/24	AT MISSOURI	*	21:25	4-7	.571	4-5	.800	0-0	.000	0	2	2	2.1	2	0	2	0	2	12	6.8
03/03/24	GEORGIA		33:29	4-9	.444	4-8	.500	0-0	.000	0	3	3	2.2	1	0	1	1	0	12	7.0
03/07/24	VS. FLORIDA	*	14:04	0-2	.000	0-2	.000	0-0	.000	0	0	0	2.1	1	0	2	1	0	0	6.8
03/20/24	VS. COLUMBIA	*	31:40	3-11	.273	1-5	.200	3-3	1.000	1	3	4	2.2	2	3	0	1	1	10	6.9
TOTAL			673:15	78-219	.356	52-137	.380	12-16	.750	13	56	69	2.2	52	24	37	17	10	220	6.9

#### **CAREER STATS**

YEAR	GP	GS	MIN	AVG	FG	FGA	PCT	3FG	3FGA	3РСТ	FT	FTA	PCT	OFF	DEF	тот	AVG	PF	FO	AST	то	BLK	STL	PTS	AVG
2022-2	3* 27	0	189	7.0	20	60	.333	12	46	.261	2	2	1.000	6	20	26	1.0	20	0	10	12	4	1	54	2.0
2023-2	4 32	27	673	21.0	78	219	.356	52	137	.380	12	16	.750	13	56	69	2.2	52	1	24	37	17	10	220	6.9
TOTAL	59	27	862	14.6	98	279	.351	64	183	.350	14	18	.778	19	76	95	1.6	72	1	34	49	21	11	274	4.6

W



AIYANA 14



@aiyanajm22



@AiyanaMitchell7

F // 6-4 // Fr. // Fountain, Colo. (Fountain-Fort Collins High School)

#### Season Highs

**Points** // 3, at Kentucky (01/11/24)

**FG Made** // 1 (6x), Last: at Arkansas (02/25/24)

**FG Attempts** // 2, (2x), Last: Radford (12/31/23)

3-Pt Made // --

3-Pt Attempt // --

**FT Made** // 1 (2x), Last: at Kentucky (01/11/24)

**FT Attempt** // 2 (2x), Last: at Kentucky (01/11/24)

Rebounds // 4, Alabama State (11/20/23)

Assists // --

Steals // --

**Blocks** // 1 (4x), Last: Tennessee (02/18/24)

Minutes // 12, Tennessee (02/18/24)

#### **Career Highs**

**Points** // 3, at Kentucky (01/11/24)

**FG Made** // 1 (6x), Last: at Arkansas (02/25/24)

**FG Attempts** // 2, (2x), Last: Radford (12/31/23)

3-Pt Made // --

3-Pt Attempt // --

**FT Made** // 1 (2x), Last: at Kentucky (01/11/24)

**FT Attempt** // 2 (2x), Last: at Kentucky (01/11/24)

Rebounds // 4, Alabama State (11/20/23)

Assists // --

Steals // --

**Blocks** // 1 (4x), Last: Tennessee (02/18/24)

**Minutes** // 12, Tennessee (02/18/24)

- Pulled down 4 reb & scored 2 pts vs. Alabama State

VANDERBI

- Named second team all-state by the Colorado High School Athletic Association (2023)
- Collected 20 double-doubles during her prep career
- Scored a career-high 42 points in a prep game

SUPERLATIVES	2023-24 (	CAREER	SUPERLATIVES	2023-24	<u>CAREER</u>
10+ POINTS			2+ BLOCKS		
15+ POINTS			DOUBLE-DOUBLES		
20+ POINTS			LED VANDY IN PTS		
MADE 3+3-PT FG			LED VANDY IN REB		
10+ REBS			LED VANDY IN AST		
3+ ASSISTS			LED VANDY IN STL		
3+ STEALS			LED VANDY IN BLK	3	3

#### **GAME-BY-GAME**

DATE	OPPONENT	GS	MIN	FGM/A	FG%	3FG/A	3P%	FTM/A	FT%	OFF	DEF	TOT	AVG	PF	AST	T/O	BLK	STL	PTS	AVG
11/06/23	KENNESAW STATE		02:33	0-0	.000	0-0	.000	0-0	.000	0	0	0	0.0	0	0	1	0	0	0	0.0
11/09/23	AT UT MARTIN						DID	NOT PLAY	(COACH	IES DECI	SION)									
11/12/23	FAIRFIELD						DID	NOT PLAY	(COACH	ES DECI	SION)									
11/15/23	WESTERN KENTUCKY		00:30	0-0	.000	0-0	.000	0-0	.000	0	0	0	0.0	1	0	0	0	0	0	0.0
11/20/23	ALABAMA STATE		06:49	<b>1</b> -1	1.000	0-0	.000	0-0	.000	1	3	4	1.3	1	0	0	0	0	2	0.7
11/24/23	VS. IOWA STATE						DID	NOT PLAY	(COACH	<b>IES DECI</b>	SION)									
11/25/23	VS. NORTHERN IOWA						DID	NOT PLAY	(COACH	<b>IES DECI</b>	SION)									
11/29/23	AT NC STATE		01:40	0-0	.000	0-0	.000	0-0	.000	0	0	0	1.0	0	0	0	0	0	0	0.5
12/03/23	LOUISIANA TECH						DID	NOT PLAY	(COACH	IES DECI	SION)									
12/07/23	AT BUTLER						DID	NOT PLAY	(COACH	IES DECI	SION)									
12/17/23	LIPSCOMB		02:20	<b>1</b> -1	1.000	0-0	.000	0-0	.000	0	0	0	0.8	0	0	0	1	0	2	0.8
12/20/23	DAYTON		01:36	0-0	.000	0-0	.000	0-0	.000	0	0	0	0.7	1	0	0	0	0	0	0.7
12/29/23	FAIRLEIGH DICKINSON		08:08	0- <b>2</b>	.000	0-0	.000	0-0	.000	1	2	3	1.0	0	0	1	0	0	0	0.6
12/31/23	RADFORD		03:16	0- <b>2</b>	.000	0-0	.000	1-2	.500	0	0	0	0.9	1	0	0	0	0	1	0.6
01/04/24	AT MISSISSIPPI STATE						DID	NOT PLAY	(COACH	IES DECI	SION)									
01/07/24	FLORIDA						DID	NOT PLAY	(COACH	IES DECI	SION)									
01/11/24	AT KENTUCKY		01:15	<b>1</b> -1	1.000	0-0	.000	1-2	.500	1	0	1	0.9	0	0	0	1	0	3	0.9
01/14/23	MISSOURI						DID	NOT PLAY	(COACH	IES DECI	SION)									
01/18/24	AUBURN						DID	NOT PLAY	(COACH	ES DECI	SION)									
01/21/24	AT TENNESSEE						DID	NOT PLAY	(COACH	IES DECI	SION)									
01/28/24	AT SOUTH CAROLINA		07:16	0-1	.000	0-0	.000	0-0	.000	1	0	1	0.9	1	0	0	0	0	0	0.8
02/01/24	OLE MISS		02:26	0-0	.000	0-0	.000	0-0	.000	0	0	0	0.8	1	0	1	0	0	0	0.7
02/05/24	ALABAMA						DID	NOT PLAY	(COACH	ES DECI	SION)									
02/08/24	LSU		07:09	<b>1</b> -1	1.000	0-0	.000	0-0	.000	0	1	1	0.8	2	0	0	1	0	2	0.8
02/11/24	AT GEORGIA						DID	NOT PLAY	(COACH	ES DECI	SION)									
02/15/24	AT TEXAS A&M						DID	NOT PLAY	(COACH	ES DECI	SION)									
02/18/24	TENNESSEE		11:53	<b>1</b> -1	1.000	0-0	.000	0-0	.000	0	1	1	0.8	2	0	0	1	0	2	0.9
02/25/24	AT ARKANSAS		01:45	<b>1</b> -1	1.000	0-0	.000	0-0	.000	0	0	0	0.8	0	0	0	0	0	2	1.0
02/29/24	AT MISSOURI						DID	NOT PLAY	(COACH	ES DECI	SION)									
03/03/24	GEORGIA						DID	NOT PLAY	(COACH	ES DECI	SION)									
03/20/24	VS. COLUMBIA						DID	NOT PLAY	(COACH	ES DECI	SION)									
TOTAL			58:08	6-11	.545	0-0	.000	2-4	.500	4	7	11	0.8	10	0	3	4	0	14	1.0

YEAR	GP	GS	MIN	AVG	FG	FGA	PCT	3FG	3FGA	3PCT	FT	FTA	PCT	OFF	DEF	TOT	AVG	PF	FO	AST	TO	BLK	STL	PTS	AVG
2023-24	14	0	58	4.2	6	11	.545	0	0	.000	2	4	.500	4	7	11	0.8	10	0	0	3	4	0	14	1.0
TOTAL	14	0	58	4.2	6	11	.545	0	0	.000	2	4	.500	4	7	11	0.8	10	0	0	3	4	0	14	1.0



**BELLA LACHANCE** 



@bella\_lachance



₩ @BELLALACHANCE0

G // 5-8 // Sr. // Davie, Fla. (St. Thomas Aquinas)

#### Season Highs

Points // 4 (2x), Last: Mississippi State (01/04/24) FG Made // 2, Radford (12/31/23)

**FG Attempts** // 2 (3x), Last: Radford (12/31/23) 3-Pt Made // --

**3-Pt Attempt** // 1 (3x), Last: FDU (12/29/23)

FT Made // 2, at Mississippi State (01/04/24)

FT Attempt // 2 (3x), Last: Alabama (02/05/24)

**Rebounds** // 4, Radford (12/31/23)

Assists // 4, Radford (12/31/23)

Steals // 3, Radford (12/31/23)

Blocks // 1, Kennesaw State (11/06/23)

Minutes // 20, Radford (12/31/23)

#### **Career Highs**

Points // 7 (3x), Last: Arkansas (02/09/23)

**FG Made // 3, Arkansas (02/09/23)** 

FG Attempts // 6 (5x), Last: Tennessee (02/12/23)

3-Pt Made // 2 (2x), Last: Georgia (02/05/23)

**3-Pt Attempt** // 5, Georgia (02/05/23)

FT Made // 6, at Auburn (02/26/23)

FT Attempt // 6, at Auburn (02/26/23)

**Rebounds** // 6, USC Upstate (11/29/22)

Assists // 4 (4x), Last: Radford (12/31/23)

Steals // 3 (2x), Last: Radford (12/31/23)

Blocks // 1 (3x), Last: Kennesaw State (11/06/23)

Minutes // 40 (2x), Last: Arkansas (02/09/23)

- 2022-23 College Sports Communicators Academic All-District
- Two-Time SEC Community Service Team ('22, '24)
- 2021-22 SEC Academic Honor Roll

ANDERBILT

- 2020-21 SEC First-Year Academic Honor Roll
- Made 24 career starts at Vanderbilt

SUPERLATIVES	2023-24	CAREER	SUPERLATIVES	2023-24	<u>Career</u>
10+ POINTS			2+ BLOCKS		
15+ POINTS			DOUBLE-DOUBLES		
20+ POINTS			LED VANDY IN PTS		
MADE 3+3-PT FG			LED VANDY IN REB		1
10+ REBS			LED VANDY IN AST		4
3+ ASSISTS		8	LED VANDY IN STL		
3+ STEALS		1	LED VANDY IN BLK		2

#### **GAME-BY-GAME** DATE **OPPONENT** MIN FGM/A FG% 3FG/A 3P% FTM/A FT% TOT AVG AVG AST T/O 11/06/23 KENNESAW STATE .000 0.0 DID NOT PLAY (COACHES DECISION) AT UT MARTIN 11/09/23 11/12/23 FAIRFIELD DID NOT PLAY (COACHES DECISION) 11/15/23 WESTERN KENTUCKY 01:37 0-0 .000 0-0 .000 0 0.0 11/20/23 ALABAMA STATE 0-0 .000 0-0 0-0 .000 0.7 0.0 06:31 .000 11/24/23 VS. IOWA STATE DID NOT PLAY (COACHES DECISION) 00:45 0.5 0.0 11/25/23 VS. NORTHERN IOWA 0-0 .000 0-0 0-0 .000 0 0 0 0 0 DID NOT PLAY (COACHES DECISION) 11/29/23 AT NC STATE LOUISIANA TECH DID NOT PLAY (COACHES DECISION) 12/03/23 12/07/23 AT BUTLER DID NOT PLAY (COACHES DECISION) 14:28 0-2 .000 0.6 0.0 12/17/23 LIPSCOMB 0-1 .000 0-0 .000 12/20/23 DAYTON 0-0 11:25 0-1 .000 .000 .500 0.7 0 0.2 1-2 FAIRLEIGH DICKINSON 18:08 0-2 .000 0-1 .000 0-0 .000 0.9 0.1 12/29/23 12/31/23 RADFORD 20:46 1.000 0-0 .000 0-0 .000 0.6 2-2 1.3 AT MISSISSIPPI STATE 01/04/24 17:48 1.000 0-0 .000 2-2 1.000 1.4 1.0 1-1 01/07/24 FLORIDA 00:38 0-0 .000 0-0 .000 0-0 .000 0.9 AT KENTUCKY 0-0 0-0 0-0 1.4 8.0 01/11/24 05:34 .000 .000 .000 01/14/23 MISSOURI 04:20 0-0 0-0 .000 0-0 .000 0 0.8 01/18/24 AUBURN DID NOT PLAY (COACHES DECISION) 01/21/24 AT TENNESSEE 00:46 0-0 .000 0-0 0-0 .000 1.2 0 0 0 0 0 0 0.7 .000 01/28/24 AT SOUTH CAROLINA DID NOT PLAY (COACHES DECISION) 02/01/24 OLE MISS 00:59 0-0 .000 .000 0-0 .000 0.6 02/05/24 ALABAMA 14.21 0-0 000 0-0 000 1-2 500 1.1 0 0 0 0.7 1.0 02/08/24 LSU 06:10 0-0 .0000-0 .0000-0 .000 0 0 0 0 0.6 AT GEORGIA 02/11/24 02:41 0-0 .000 0-0 .000 0-0 .000 0 0 0.9 0 0 0 0 0 0.6 0-0 0.9 AT TEXAS A&M 0-0 0.6 02/15/24 03:37 .000 0-0 .000 .000 0 TENNESSEE 0.5 02/18/24 00:14 0-0 .000 0-0 0-0 .000 0 .000 0.8 0 AT ARKANSAS 0-0 .000 0.5 02/25/24 02:13 0-2 .000 0-1 0 0.8 0 .000 0 02/29/24 AT MISSOURI DID NOT PLAY (COACHES DECISION) 0.6 03/03/24 GEORGIA 03:11 1.000 0-0 .000 0 8.0 0 VS. COLUMBIA DID NOT PLAY (COACHES DECISION) 03/20/24 145:05 4-12 .333 0-4 16 0.8 9 4 9 12 0.6 .000 4-6 .667 14 TOTAL

										<u></u>	X1 X1	<u> </u>	17.0												
YEAR	GP	GS	MIN	AVG	FG	FGA	PCT	3FG	3FGA	3PCT	FT	FTA	PCT	OFF	DEF	TOT	AVG	PF	FO	AST	TO	BLK	STL	PTS	AVG
2020-21	8	0	93	11.7	3	11	.273	0	2	.000	4	6	.667	1	6	7	0.9	11	0	7	4	0	4	10	1.3
2021-22	26	14	289	11.1	10	37	.270	5	17	.294	12	16	.750	3	17	20	0.8	20	0	17	6	1	9	37	1.4
2022-23	31	9	756	24.4	30	96	.313	9	37	.243	47	54	.870	4	53	57	1.8	58	1	40	33	1	10	116	3.7
2023-24	21	1	145	6.9	4	12	.333	0	4	.000	4	6	.667	2	14	16	8.0	9	0	14	4	1	9	12	0.6
TOTAL	86	24	1283	14.9	47	156	.301	14	60	.233	67	82	.817	10	90	100	1.2	98	1	78	47	3	32	175	2.0

CARFFR STATS



IYANA MOORE

23



@iyanamoore\_

 $\mathbb{X}$ 

@imoore\_23

G // 5-8 // Jr. // Murfreesboro, Tenn. (Blackman High School)

#### Season Highs

Points // 37, at Kentucky (01/11/14)

FG Made // 14, at Kentucky (01/11/14)

FG Attempts // 17 (2x), Last: at Kentucky (01/11/24)

**3-Pt Made** // 4 (4x), Last: vs. Columbia (03/20/24)

**3-Pt Attempt** // 10, at Missouri (02/29/24)

FT Made // 9, vs. Iowa State (11/24/23)

FT Attempt // 10, vs. Iowa State (11/24/23)

**Rebounds** // 9, at Missouri (02/29/24)

Assists // 7, at Kentucky (01/11/14)

**Steals** // 4, Fairfield (11/12/23)

**Blocks** // 1 (3x), Last: at Missouri (02/29/24)

Minutes // 40 (5x), Last: at Texas A&M (02/15/24)

#### **Career Highs**

**Points** // 37, at Kentucky (01/11/14)

**FG Made** // 14, at Kentucky (01/11/14)

FG Attempts // 21, Alabama State (12/28/21)

**3-Pt Made** // 9, Alabama State (12/28/21)

**3-Pt Attempt** // 12, Alabama State (12/28/21)

**FT Made** // 9, vs. Iowa State (11/24/23)

**FT Attempt** // 10, vs. lowa State (11/24/23)

Rebounds // 9, at Missouri (02/29/24)

**Assists** // 8, at Kentucky (02/17/22)

**Steals** // 4 (4x), Last: Fairfield (11/12/23)

Blocks // 1 (8x), Last: at Missouri (02/29/24)

Minutes // 43, Alabama (02/06/22)

- Averaging a Team-Best 17.6 ppg in SEC games
- 2023-24 All-SEC Second Team
- Scored a career-high 37 pts at Kentucky on Jan. 11, 2024
- 2021-22 SEC All-Freshman Team
- Set the program record for 3-pointers made per game with 9 against Alabama State during the 2021-22 season

SUPERLATIVES	2023-24	CAREER	SUPERLATIVES	2023-24	CAREER
10+ POINTS	21	42	3+ STEALS	4	12
15+ POINTS	14	27	2+ BLOCKS		
20+ POINTS	8	13	LED VANDY IN PTS	13	29
30+ POINTS	1	2	LED VANDY IN REB		
MADE 3+3-PT FG	9	21	LED VANDY IN AST	7	12
10+ REBS			LED VANDY IN STL	4	9
3+ ASSISTS	17	31	LED VANDY IN BLK	2	4

#### **GAME-BY-GAME**

DATE	OPPONENT	GS	MIN	FGM/A	FG%	3FG/A	3P%	FTM/A	FT%	OFF	DEF	TOT	AVG	PF	AST	T/O	BLK	STL	PTS	AVG
11/06/23	KENNESAW STATE	*	19:20	4-8	.500	2-4	.500	1-1	1.000	1	1	2	2.0	3	3	3	0	1	11	11.0
11/09/23	AT UT MARTIN	*	33:27	4-12	.333	3-8	.375	1-2	.500	1	1	2	2.0	3	2	2	0	2	12	11.5
11/12/23	FAIRFIELD	*	39:27	9-15	.600	3-6	.500	4-4	1.000	3	3	6	3.3	2	1	2	0	4	25	16.0
11/15/23	WESTERN KENTUCKY	*	35:19	1-10	.100	1-5	.200	2-4	.500	1	1	2	3.0	1	3	1	0	1	5	13.3
11/20/23	ALABAMA STATE	*	22:11	4-6	.667	1-2	.500	0-1	.000	0	2	2	2.8	3	4	4	0	0	9	12.4
11/24/23	VS. IOWA STATE	*	35:52	6- <b>17</b>	.353	0-8	.000	9-10	.900	3	2	5	3.2	1	3	1	0	1	21	13.8
11/25/23	VS. NORTHERN IOWA	*	30:48	2-6	.333	0-2	.000	1-5	.200	11	3	4	3.3	3	0	1	0	1	5	12.6
11/29/23	AT NC STATE	*	24:06	0-10	.000	0-3	.000	2-2	1.000	1	2	3	3.3	3	2	2	0	11	2	11.3
12/03/23	LOUISIANA TECH	*	17:17	0-4	.000	0-3	.000	0-0	.000	0	1	1	3.0	2	2	2	0	0	0	10.0
12/07/23	AT BUTLER	*	34:21	3-15	.200	0-3	.000	2-4	.500	3	3	6	3.3	2	4	1	0	0	8	9.8
12/17/23	LIPSCOMB	*	24:23	3-10	.300	0-1	.000	0-0	.000	0	1	11	3.1	0	0	1	0	11	6	9.5
12/20/23	DAYTON	*	15:51	1-4	.250	0-1	.000	0-0	.000	2	0	2	3.0	2	2	3	1	1	2	8.8
12/29/23	FAIRLEIGH DICKINSON	*	20:31	4-8	.500	2-5	.400	4-5	.800	1	2	3	3.0	2	2	1	0	2	14	9.2
12/31/23	RADFORD	*	24:27	4-10	.400	2-3	.667	0-0	.000	1	3	4	3.1	4	4	1	0	2	10	9.3
01/04/24	AT MISSISSIPPI STATE	*	38:45	10-16	.625	3-6	.500	6-6	1.000	1	4	5	3.2	2	2	4	0	1	29	10.6
01/07/24	FLORIDA	*	40:00	6-12	.500	2-5	.400	6-6	1.000	0	3	3	3.2	2	0	4	0	3	20	11.2
01/11/24	AT KENTUCKY	*	36:55	<b>14</b> -17	.824	<b>4</b> -5	.800	5-5	1.000	1	3	4	3.2	2	7	0	0	3	37	12.7
01/14/23	MISSOURI	*	35:36	1-8	.125	1-4	.250	2-2	1.000	0	3	3	3.2	4	5	1	0	2	5	12.3
01/18/24	AUBURN	*	40:00	3-9	.33	1-5	.200	5-5	1.000	1	1	2	3.2	1	0	4	0	0	12	12.3
01/21/24	AT TENNESSEE	*	39:14	7-13	.538	2-6	.333	3-4	.750	0	2	2	3.1	4	5	3	0	0	19	12.6
01/28/24	AT SOUTH CAROLINA	*	40:00	6-16	.375	1-6	.167	0-0	.000	1	4	5	3.2	1	3	3	0	0	13	12.6
02/01/24	OLE MISS	*	33:35	5-14	.357	<b>4</b> -8	.500	4-4	1.000	0	3	3	3.2	3	11	2	0	2	18	12.9
02/05/24	ALABAMA	*	40:00	4-12	.333	<b>4</b> -9	.444	4-4	1.000	0	5	5	3.3	3	5	3	0	11	16	13.0
02/08/24	LSU	*	26:47	6-15	.400	1-5	.200	4-5	.800	0	3	3	3.3	3	3	9	0	1	17	13.2
02/11/24	AT GEORGIA	*	39:09	2-12	.167	0-4	.000	5-7	.714	1	2	3	3.2	1	4	5	0	3	9	13.0
02/15/24	AT TEXAS A&M	*	40:00	3-16	.188	2-7	.286	1-2	.500	2	1	3	3.2	3	2	3	0	2	9	12.8
02/18/24	TENNESSEE	*	37:24	8- <b>19</b>	.421	3-8	.375	6-6	1.000	1	2	3	3.2	3	1	1	0	1	25	13.3
02/25/24	AT ARKANSAS	*	39:10	2-10	.200	1-2	.500	5-6	.833	0	6	6	3.3	3	5	3	1	1	10	13.2
02/29/24	AT MISSOURI	*	39:41	5-13	.385	3- <b>10</b>	.300	2-2	1.000	3	6	9	3.5	3	1	0	1	1	15	13.2
03/03/24	GEORGIA	*	37:24	7-12	.583	3-6	.500	11-11	1.000	0	2	2	3.5	3	3	2	0	1	28	13.7
03/07/24	VS. FLORIDA	*	31:06	7-18	.389	2-7	.286	4-4	1.000	0	2	2	3.4	3	4	5	0	2	20	13.9
3/20/24	VS. COLUMBIA	*	40:00	7-18	.389	<b>4</b> -7	.571	4-6	.667	2	2	4	3.4	2	3	1	0	2	22	14.2
TOTAL			1052:05	148-385	.384	<u>55-164</u>	.335	103-123	.837	31	79	110	3.4	77	87	78	3	43	454	14.2

YEAR	<u> GP</u>	<u>65</u>	MIN	<u>AVG</u>	<u> FG</u>	<u>FGA</u>	<u> </u>	<u> 3FG</u>	<u> 3FGA</u>	<u> </u>	<u>DEF</u>	<u> 101</u>	<u>AVG</u>	<u> </u>	<u> FO</u>	<u> </u>	<u> 10</u>	<u>BLK</u>	<u> </u>	PIS	AVG				
2021-22	35	17	1136	32.5	148	396	.374	79	207	.382	69	86	.802	32	71	103	2.9	67	1	89	99	6	55	444	12.7
2022-23										MI:	SSED	SEA:	SON D	UE TO	J INJU	JRY									
2023-24	32	32	1052	32.9	148	385	.384	55	164	.335	103	123	.837	31	79	110	3.4	77	0	87	78	3	43	454	14.2
TOTAL	67	49	2188	32.7	296	781	.379	134	371	.361	172	209	.823	63	150	213	3.2	144	1	176	177	9	98	898	13.4



Game #33 - vs. Baylor



# **AGA MAKURAT**



G // 6-2 // Fr. // Sierakowice, Poland (Sopocka Akademia Tenisowa)

#### **Season Highs**

Points // 18 (2x), Last: at South Carolina (01/28/24) FG Made // 6, at South Carolina (01/28/24) FG Attempts // 9 (3x), Last: at South Carolina (01/28/24) **3-Pt Made //** 5, Western Kentucky (11/15/23) 3-Pt Attempt // 7 (2x), Last: at South Carolina (01/28/24) FT Made // 3, Western Kentucky (11/15/23) FT Attempt // 4, Western Kentucky (11/15/23) Rebounds // 7. at South Carolina (01/28/24) Assists // 3 (2x), Last: at Kentucky (01/11/24) Steals // 2, Kennesaw State (11/06/23) Blocks // 3, Florida (01/07/24)

Minutes // 24, at South Carolina (01/28/24)

#### **Career Highs**

Points // 18 (2x), Last: at South Carolina (01/28/24) FG Made // 6, at South Carolina (01/28/24) FG Attempts // 9 (3x), Last: at South Carolina (01/28/24) **3-Pt Made** // 5, Western Kentucky (11/15/23) 3-Pt Attempt // 7 (2x), Last: at South Carolina (01/28/24) FT Made // 3, Western Kentucky (11/15/23) FT Attempt // 4, Western Kentucky (11/15/23) Rebounds // 7. at South Carolina (01/28/24) Assists // 3 (2x), Last: at Kentucky (01/11/24) Steals // 2, Kennesaw State (11/06/23) Blocks // 3, Florida (01/07/24) Minutes // 24, at South Carolina (01/28/24)

- Scored a career-best 18 pts & hit 5 3-pt FGs vs. Western Kentucky
- Vanderbilt is 3-0 in games when she starts
- Member of Poland's national women's basketball program
- A top-15 international recruit in the Class of 2023 by WorldWide Hoops

SUPERLATIVES	2023-24	<u>CAREER</u>	SUPERLATIVES	2023-24	CAREER
10+ POINTS	3	3	2+ BLOCKS	3	3
15+ POINTS	2	2	DOUBLE-DOUBLES		
20+ POINTS			LED VANDY IN PTS	2	2
MADE 3+3-PT FG	3	3	LED VANDY IN REB	1	1
10+ REBS			LED VANDY IN AST		
3+ ASSISTS	2	2	LED VANDY IN STL		
3+ STEALS			LED VANDY IN BLK	6	6

#### **GAME-BY-GAME**

DATE	OPPONENT	GS	MIN	FGM/A		3FG/A	3P%	FTM/A	FT%	OFF	DEF	TOT	AVG	PF	AST	T/O	BLK	STL	PTS	AVG
11/06/23	KENNESAW STATE	*	22:51	2-5	.400	2-5	.400	2-2	1.000	0	2	2	2.0	3	3	0	2	2	8	8.0
11/09/23	AT UT MARTIN	*	11:03	0-2	.000	0-2	.000	0-0	.000	11	0	1	1.5	0	0	0	0	0	0	4.0
11/12/23	FAIRFIELD		08:37	1-2	.500	1-2	.500	0-0	.000	0	0	0	1.0	0	0	0	0	1	3	3.7
11/15/23	WESTERN KENTUCKY		16:10	5- <b>9</b>	.556	5-7	.714	3-4	.750	11	11	2	1.3	0	2	11	0	11	18	7.3
11/20/23	ALABAMA STATE		20:40	4-8	.500	3-5	.600	0-0	.000	0	0	0	1.0	2	11	2	11	0	11	8.0
11/24/23	VS. IOWA STATE		23:23	3- <b>9</b>	.333	1-5	.200	2-2	1.000	0	3	3	1.3	2	1	1	0	0	9	8.2
11/25/23	VS. NORTHERN IOWA		14:58	1-3	.333	0-0	.000	0-0	.000	11	2	3	1.6	2	1	11	11	0	2	7.3
11/29/23	AT NC STATE		13:10	2-4	.500	1-2	.500	0-0	.000	11	0	1	1.5	3	0	2	11	0	5	7.0
12/03/23	LOUISIANA TECH		21:32	2-6	.333	1-5	.200	0-0	.000	0	4	4	1.8	0	1	1	0	0	5	6.8
12/07/23	AT BUTLER		05:02	1-3	.333	0-1	.000	0-0	.000	0	11	11	1.7	0	0	11	0	0	2	6.3
12/17/23	LIPSCOMB		20:54	1-4	.250	0-1	.000	0-0	.000	0	3	3	1.8	1	0	0	11	0	2	5.9
12/20/23	DAYTON		16:06	1-3	.333	0-1	.000	0-0	.000	0	0	0	1.7	1	1	4	0	0	2	5.6
12/29/23	FAIRLEIGH DICKINSON	*	23:20	2-7	.286	1-4	.250	1-2	.500	0	1	1	1.6	0	0	2	0	1	6	5.6
12/31/23	RADFORD		20:30	2-5	.400	2-4	.500	0-0	.000	11	11	2	1.6	2	0	0	2	0	6	5.6
01/04/24	AT MISSISSIPPI STATE		13:42	1-5	.200	0-4	.000	0-0	.000	1	1	2	1.7	0	1	0	0	0	2	5.4
01/07/24	FLORIDA		10:26	0-1	.000	0-1	.000	0-0	.000	0	1	1	1.6	0	0	2	3	1	0	5.1
01/11/24	AT KENTUCKY		18:57	2-5	.400	2-4	.500	0-0.	000	0	11	1	1.6	2	3	2	0	11	6	5.1
01/14/23	MISSOURI		11:39	0-4	.000	0-3	.000	0-0	.000	0	0	0	1.5	1	1	2	0	0	0	4.8
01/18/24	AUBURN		16:15	0-1	.000	0-1	.000	0-0	.000	0	1	1	1.5	0	1	1	0	0	0	4.6
01/21/24	AT TENNESSEE		16:08	2-4	.500	2-3	.667	0-0	.000	0	0	0	1.4	0	0	11	0	0	6	4.7
01/28/24	AT SOUTH CAROLINA		24:15	6-9	.667	4- <b>7</b>	.571	2-2	1.000	3	4	7	1.7	1	0	0	0	1	18	5.3
02/01/24	OLE MISS		11:42	0-1	.000	0-1	.000	0-0	.000	0	0	0	1.6	0	0	1	1	0	0	5.0
02/05/24	ALABAMA		08:23	1-2	.500	1-2	.500	0-0	.000	0	0	0	1.5	0	0	11	0	0	3	5.0
02/08/24	LSU		18:09	2-7	.286	1-5	.200	0-0	.000	1	1	2	1.5	1	1	1	0	1	5	5.0
02/11/24	AT GEORGIA		03:27	0-0	.000	0-0	.000	0-0	.000	0	0	0	1.5	0	0	0	0	0	0	4.8
02/15/24	AT TEXAS A&M		13:03	1-5	.200	1-4	.250	1-2	.500	11	2	3	1.5	2	0	11	0	11	4	4.7
02/18/24	TENNESSEE		17:33	1-3	.333	0-1	.000	0-0	.000	0	2	2	1.6	0	0	1	1	0	2	4.6
02/25/24	AT ARKANSAS		06:09	0-2	.000	0-2	.000	0-0	.000	1	1	2	1.6	1	0	2	0	0	0	4.5
02/29/24	AT MISSOURI		11:13	1-5	.200	1-4	.250	0-0	.000	0	3	3	1.6	1	0	1	0	0	3	4.4
03/03/24	GEORGIA		04:49	0-0	.000	0-0	.000	0-0	.000	0	0	0	1.6	0	0	0	0	0	0	4.3
03/07/24	VS. FLORIDA		10:53	0-1	.000	0-1	.000	0-0	.000	0	2	2	1.6	1	0	1	0	0	0	4.1
03/20/24	VS. COLUMBIA		06:04	0-1	.000	0-1	.000	0-0	.000	0	0	0	1.5	2	1	0	0	0	0	4.0
TOTAL			462:04	44-126	.349	29-88	.330	11-14	.786	12	37	49	1.5	28	18	32	13	10	128	4.0

YEAR	GP	GS	MIN	AVG	FG	FGA	PCT	3FG	3FGA	3PCT	FT	FTA	PCT	OFF	DEF	TOT	AVG	PF	FO	AST	ТО	BLK	STL	PTS	AVG
2023-24	32	3	462	14.4	44	126	.349	29	88	.330	11	14	.786	12	37	49	1.5	28	0	18	32	13	10	128	4.0
TOTAL	32	3	462	14.4	44	126	.349	29	88	.330	11	14	.786	12	37	49	1.5	28	0	18	32	13	10	128	4.0





# SACHA WASHINGTON 35



@sacha\_washington

**X** @sachaw33

F // 6-2 // Jr. // Lawrenceville, Ga. (Collins Hill High School)

#### **Season Highs**

Points // 33, Louisiana Tech (12/03/23)

FG Made // 15, Louisiana Tech (12/03/23)

FG Attempts // 20, Louisiana Tech (12/03/23)

3-Pt Made // --

3-Pt Attempt // --

FT Made // 10, Fairfield (11/12/23)

**FT Attempt** // 16, Fairfield (11/12/23)

**Rebounds** // 17, Fairfield (11/12/23)

Assists // 7, Fairfield (11/12/23)

Steals // 8, Louisiana Tech (12/03/23)

Blocks // 6, Dayton (12/20/23)

Minutes // 40, vs. Florida (03/07/24)

#### **Career Highs**

Points // 33, Louisiana Tech (12/03/23)

FG Made // 15, Louisiana Tech (12/03/23)

FG Attempts // 20, Louisiana Tech (12/03/23)

3-Pt Made // - -

**3-Pt Attempt** // 1, Lipscomb (12/18/22)

FT Made // 10, Fairfield (11/12/23)

FT Attempt // 16, Fairfield (11/12/23)

**Rebounds** // 17, Fairfield (11/12/23)

Assists // 7, Fairfield (11/12/23)

Steals // 8, Louisiana Tech (12/03/23)

Blocks // 6, Dayton (12/20/23)

Minutes // 40, vs. Florida (03/07/24)

- Scored a career-best 33 pts in the win over Louisiana Tech on Dec. 3
- Posted a Double-Double in a Team-High Nine Games this Season
- Pulled down a career-best 17 rebs vs. Fairfield on Nov. 12, 2023
- Collected a career-high 8 steals vs. Louisiana Tech on Dec. 3
- 2021-22 SEC All-Freshman Team

SUE	PERLATIVES	2023-24	<u>CAREER</u>	SUPERLATIVES	2023-24	<u>CAREER</u>
10+	POINTS	18	48	2+ BLOCKS	10	28
15+	POINTS	9	20	DOUBLE-DOUBLES	9	22
20+	POINTS	3	6	LED VANDY IN PTS	7	13
MAI	DE 3+3-PT FG			LED VANDY IN REB	16	53
10+	REBS	8	24	LED VANDY IN AST	3	5
3+ <i>F</i>	ASSISTS	5	8	LED VANDY IN STL	4	5
3+5	STEALS	6	9	LED VANDY IN BLK	16	54

#### **GAME-BY-GAME** OPPONENT 3FG/A TOT T/O DATE MIN FGM/A % FTM/A AVG AST BLK STL PTS AVG 11/06/23 KENNESAW STATE 19:37 714 0-0 000 6-9 667 6.0 16 16.0 17.0 11/09/23 AT UT MARTIN 30:38 9-17 0-0 .000 0-0 .000 10 8.0 18 10 5-9 556 10-16 18.0 11/12/23 FAIRFIELD 31:27 0-0 .000.625 17 11.0 20 11/15/23 WESTERN KENTUCKY 17.5 .600 0-0 16 36:05 6-10 .000 4-8 .500 10 10.8 ALABAMA STATE 4-7 11/20/23 26:22 10-13 .769 0-0 .000 10.0 24 18.8 16.7 VS. IOWA STATE .000 1.000 26:12 0-0 2-2 8.7 11/24/23 6 VS. NORTHERN IOWA 0-0 0-0 11/25/23 20:03 2-9 .000 .000 14.9 .222 7.9 11/29/23 AT NC STATE 32:04 0-0 1.000 14 14.8 6-14 .429 .000 7.8 2-2 LOUISIANA TECH 16.8 12/03/23 35:21 15-20 12/07/23 AT BUTLER 35:54 1-3 .333 7.7 15.8 11/17/23 LIPSCOMB 25:08 .000 8.1 15.2 12/20/23 DAYTON 33:51 5-9 .556 0-0 .000 .500 11 8.7 11 14.8 12/29/23 FAIRLEIGH DICKINSON 18:58 5-7 714 0-0 .000 4-4 1.000 8.5 14.8 RADFORD 0-0 14.6 12/31/23 27:52 6-9 0-0 8.6 01/04/24 AT MISSISSIPPI STATE 39:04 4-11 364 0-0 .000 1-1 1.000 8.2 14.2 01/07/24 FLORIDA 22:15 2-8 .250 0-0 .000 4-6 8.1 13.8 .667 01/11/24 AT KENTUCKY 21:07 0-0 .000 1.000 8.0 13.5 13.2 01/14/23 MISSOURI 21:45 500 3-6 0-0 .0003-3 1.000 7.7 01/18/24 AUBURN 33:20 12.9 3-6 .500 0-0 .000 2-3 .667 8 AT TENNESSEE 1.000 01/21/24 35:58 3-9 333 0-0 .0007.6 12.7 7.6 13.0 AT SOUTH CAROLINA 545 6-7 26:04 0-0 .000 18 01/28/24 6-11 .857 OLE MISS 02/01/24 25:20 .600 0-0 .000 0-4 .000 6 7.5 12.6 7-13 10 02/05/24 ALABAMA 35:54 .538 0-0 .000 2-7 7.6 16 12.8 .286 12.5 02/08/24 19:23 1.000 02/11/24 AT GEORGIA 10 12.4 34:04 .000 0-0 .000 7.6 02/15/24 AT TEXAS A&M 33:48 2-7 286 0-0 .000 2-2 1.000 6 12.2 02/18/24 TENNESSEE 24:23 6-12 .500 0-0 .000 7.6 13 12.2 02/25/24 AT ARKANSAS 25:59 .500 0-0 .000 1.000 12.1 AT MISSOURI 4-7 02/29/24 29:54 .571 0-0 1.000 03/03/24 GEORGIA 33.55 .385 0-0 .000 7.8 12.1 03/07/24 VS. FLORIDA 40:00 5-11 .455 0-0 .000 0-0 .000 7.9 10 12.1 .889 .000 03/20/24 VS. COLUMBIA 0-0 0-2 .000 15 8.1 0 16 12.2 TOTAL 938:40 159-304 .523 .000 72-115 .626 259 44 49 390 12.2

YEAR	GP	GS	MIN	AVG	FG	FGA	PCT	3FG	3FGA	3PCT	<u>FT</u>	FTA	PCT	OFF	DEF	TOT	AVG	PF	FO	AST	TO	BLK	STL	PTS	AVG
2021-22	35	8	708	20.2	104	224	.464	0	0	.000	58	85	.682	113	117	230	6.6	87	2	26	57	19	26	266	7.6
2022-23	31	31	798	25.7	136	294	.463	0	1	.000	72	114	.632	91	137	228	7.4	87	5	35	67	45	25	344	11.1
2023-24	32	32	939	29.3	159	304	.523	0	0	.000	72	115	.626	116	143	259	8.1	86	3	44	88	44	49	390	12.2
TOTAL	98	71	2445	24.9	399	822	.485	0	1	.000	202	314	.643	320	397	717	7.3	260	10	105	212	108	100	1000	10.2



#### Game 1 - Kennesaw State - W, 98-51

		_				-		-	_	cu	~		-	٠,	-	•			
Kenne	esaw St 51	Re	cord: 0-	1															
			FG	3P	FT	Reb	ounds	Fo	uls	TP	ΔS	TO	ST	Blo	cks	+/-	Shootii	ng By Pe	riod
NO.	Name	Min	M-A	M-A	M-A	OR I	DR TO	PF	FD	IP	AS	10	51	BS	BA	+/-	1st FG%	4-15	26.7%
4	Layla Hood F	17:56	1-3	0-0	0-0	2	2 4	4	0	2	0	3	1	1	0	-30	3PT%	0-0	0.0%
24	Prencis Harden F	15:09	3-8	0-0	2-2	1	4 5	3	1	8	2	1	0	0	1	-4	FT%	0-2	0%
- 1	Carly Hooks G	20:10	3-9	0-0	0-0	0	3 3	4	1	6	3	3	0	1	0	-13	2 <sup>nd</sup> FG%	9-18	50.0%
3	Lee Lee Willis G	26:26	3-11	1-2	1-3	0	2 2	2	6	8	2	5	1	0	0	-38	3PT%	3-4	75.0%
21	Keyarah Berry G	28:02	6-14	2-3	1-2		4 7	1	2	15	0	0	0	0	2	-40	FT%	0-0	0%
2	Trynce Taylor	14:12	2-3	0-0	0-1		1 3	2	1	4	0	3	0	0	0	-30	3rd FG%	3-14	21.4%
15	Morgan Dillard	09:39	2-2	0-0	0-0	0	0 0	0	0	4	0	1	0	0	0	-2	3PT%	0-3	0.0%
0	Kailyn Fields	08:57	0-2	0-1	0-0	0	0 0	0	0	0	0	2	0	0	1	-10	FT%	2-5	40%
11	Laura Toffali	13:40	0-3	0-1	2-4	1	0 1	0	2	2	0	3	0	0	1	-34	4th FG%	5-16	31.3%
22	Kyndall Golden	16:49	0-1	0-0	0-0	3	2 5	3	1	0	0	0	0	1	0	-18	3PT%	0-5	0.0%
12	Sophia Rueppell	13:06	0-3	0-3	0-0	1	2 3	1	0	0	0	0	0	0	0	-4	FT%	4-5	80%
32	Kayla Massop	08:05	1-2	0-0	0-0	2	1 3	3	0	2	1	0	0	0	1	-10	GM FG%	21-63	33.3%
45	Taylor Cullinan	05:16	0-2	0-2	0-0	0	0 0	0	0	0	0	0	0	0	0	3	3PT%	3-12	25.0%
5	Tania Allen	02:33	0-0	0-0	0-0	1	0 1	3	0	0	0	0	1	0	0	-5	FT%	6-12	50.0%
Tean	n					2	3 5			0		ε					Dead	Ball Rebo	unds:4
Tota	ls		21-63	3-12	6-12	18 2	24 42	26	14	51	8	24	3	3	6	-47			
										Tec	nnic	al Fo	uls:	Hoo	ks 3 <sup>n</sup>	6:16			
	erbilt - 98	D-	oord: 1-	•									u.s.			0.10			
ranioe	BIDIIL - 98	ne	FG.	3P	FT	D	eboun	do E	oul		_	_	_	DI	ocks		Chanti	na By Pe	-14
NO	Name	Min	M-A	M-A	M-A		DR T		F FI		AS	TO	ST	BS		+/-	1st FG%	11-18	61.1%
	Sacha Washington F	19:37	5-7	0-0	6-9	2			0 6		0	0	0	0	0	25	3PT%	3-4	75.0%
	Jordyn Cambridge G	21:29	2-7	1-1	6-6	2		4			7	2	5	0	1	35	FT%	6-8	75.0%
	Jordyn Oliver G	22:44	4-5	0-0	0-0	0													
									1 0		2							11.10	
	Ivana Moore G	10:20	4-8					4		8	2	2	1	1	0	28	2nd FG%	11-19	57.9%
	Iyana Moore G	19:20	4-8	2-4	1-1	1	1 :	2 :	3 1	11	3	3	1	0	o	40	3PT%	3-7	42.9%
24	Aga Makurat G	22:51	2-5	2-4 2-5	1-1	1 0	1 2	2 3	3 1	11	3	3	1 2	0	0	40 16	3PT% FT%	3-7 10-12	42.9% 83.3%
24 13	Aga Makurat G Justine Pissott	22:51 18:15	2-5 4-10	2-4 2-5 3-6	1-1 2-2 1-2	1 0	1 2 0	2 3	3 1 3 1 3 3	11 8 12	3 3 0	3 0 0	1 2 0	0 2 0	0	40 16 29	3PT% FT% 3 <sup>rd</sup> FG%	3-7 10-12 6-16	42.9% 83.3% 37.5%
24 13 4	Aga Makurat G Justine Pissott Madison Greene	22:51 18:15 18:07	2-5 4-10 4-9	2-4 2-5 3-6 1-3	1-1 2-2 1-2 0-0	1 0 1 0	1 2 0 2	2 3	3 1 3 1 0 3	11 8 12 9	3 0 0	3 0 0	1 2 0 2	0 2 0 0	0 0 0 2	40 16 29 24	3PT% FT% 3 <sup>rd</sup> FG% 3PT%	3-7 10-12 6-16 1-4	42.9% 83.3% 37.5% 25.0%
24 13 4 12	Aga Makurat G Justine Pissott Madison Greene Khamil Pierre	22:51 18:15 18:07 16:27	2-5 4-10 4-9 5-9	2-4 2-5 3-6 1-3 0-0	1-1 2-2 1-2 0-0 4-5	1 0 1 0 1	1 2 0 2 5	2 3	3 1 3 1 0 3 1 1 4 5	11 8 12 9	3 0 0	3 0 0 1	1 2 0 2	0 2 0 0 2	0 0 0 2 0	40 16 29 24 20	3PT% FT% 3 <sup>rd</sup> FG% 3PT% FT%	3-7 10-12 6-16 1-4 4-5	42.9% 83.3% 37.5% 25.0% 80%
24 13 4 12 5	Aga Makurat G Justine Pissott Madison Greene Khamil Pierre Ryanne Allen	22:51 18:15 18:07 16:27 14:51	2-5 4-10 4-9 5-9 1-4	2-4 2-5 3-6 1-3 0-0 1-3	1-1 2-2 1-2 0-0 4-5 6-6	1 0 1 1 3	1 2 0 2 5 3	2 3 1 0 2 5 6 6 6	3 1 3 1 0 3 1 1 4 5 1 4	11 8 12 9 14 9	3 0 0 0 4	3 0 0 1 0	1 2 0 2 0 0	0 2 0 0 2	0 0 2 0 0	40 16 29 24 20 15	3PT% FT% 3rd FG% 3PT% FT%	3-7 10-12 6-16 1-4 4-5 3-13	42.9% 83.3% 37.5% 25.0% 80% 23.1%
24 13 4 12 5	Aga Makurat G Justine Pissott Madison Greene Khamil Pierre Ryanne Allen Jada Brown	22:51 18:15 18:07 16:27 14:51 14:53	2-5 4-10 4-9 5-9 1-4 0-1	2-4 2-5 3-6 1-3 0-0 1-3 0-1	1-1 2-2 1-2 0-0 4-5 6-6 0-0	1 0 1 0 1 3 0	1 2 0 2 5 3	2 3 2 3 2 3 3 3 3 3 3 3 3 3 3 3 3 3 3 3	3 1 3 1 0 3 1 1 4 5 1 4	11 8 12 9 14 9	3 0 0 0 4 1	3 0 0 1 0 0	1 2 0 2 0 0	0 2 0 0 2 0 0	0 0 0 2 0 0	40 16 29 24 20 15	3PT% FT% 3rd FG% 3PT% FT% 4 <sup>th</sup> FG% 3PT%	3-7 10-12 6-16 1-4 4-5 3-13 3-9	42.9% 83.3% 37.5% 25.0% 80% 23.1% 33.3%
24 13 4 12 5 2	Aga Makurat G Justine Pissott Madison Greene Khamil Pierre Ryanne Allen Jada Brown Bella LaChance	22:51 18:15 18:07 16:27 14:51 14:53 08:53	2-5 4-10 4-9 5-9 1-4	2-4 2-5 3-6 1-3 0-0 1-3	1-1 2-2 1-2 0-0 4-5 6-6	1 0 1 1 3	1 2 0 2 5 3 1	2 3 2 3 11 (0 2 5 6 4 6 5	3 1 3 1 0 3 1 1 4 5 1 4	11 8 12 9 6 14 9 0	3 0 0 0 4	3 0 0 1 0 0 0	1 2 0 2 0 0	0 2 0 0 2	0 0 2 0 0	40 16 29 24 20 15 1	3PT% FT% 3rd FG% 3PT% FT% 4th FG% 3PT% FT%	3-7 10-12 6-16 1-4 4-5 3-13 3-9 6-6	42.9% 83.3% 37.5% 25.0% 80% 23.1% 33.3% 100%
24 13 4 12 5 2 21 14	Aga Makurat G Justine Pissott Madison Greene Khamil Pierre Ryanne Allen Jada Brown Bella LaChance Alyana Mitchell	22:51 18:15 18:07 16:27 14:51 14:53	2-5 4-10 4-9 5-9 1-4 0-1 0-1	2-4 2-5 3-6 1-3 0-0 1-3 0-1 0-1	1-1 2-2 1-2 0-0 4-5 6-6 0-0 0-0	1 0 1 0 1 3 0 0	1 2 0 2 5 3 1 0	2 3 2 3 11 (0 2 3 6 4 6 5 7 0 (0	3 1 3 1 0 3 1 1 1 4 5 1 4 5	11 8 12 9 14 9 0 0	3 0 0 0 4 1 2	3 0 0 1 0 0 0 0	1 2 0 2 0 0 0	0 2 0 0 2 0 0	0 0 0 2 0 0 0 0	40 16 29 24 20 15	3PT% FT% 3rd FG% 3PT% FT% 4th FG% 3PT% FT% GM FG%	3-7 10-12 6-16 1-4 4-5 3-13 3-9 6-6 31-66	42.9% 83.3% 37.5% 25.0% 80% 23.1% 33.3% 100% 47.0%
24 13 4 12 5 2 21 14 Tean	Aga Makurat G Justine Pissott Madison Greene Khamil Pierre Ryanne Allen Jada Brown Bella LaChance Aiyana Mitchell n	22:51 18:15 18:07 16:27 14:51 14:53 08:53	2-5 4-10 4-9 5-9 1-4 0-1 0-1 0-0	2-4 2-5 3-6 1-3 0-0 1-3 0-1 0-1 0-0	1-1 2-2 1-2 0-0 4-5 6-6 0-0 0-0	1 0 1 0 1 3 0 0 0	1 2 0 2 5 3 1 0 0	2 3 2 3 11 (0 2 5 6 6 6 7 0 (0	3 1 3 1 0 3 1 1 1 4 5 1 4 5 0 0	111 8 122 9 6 144 9 0 0 0	3 3 0 0 4 1 2	3 0 0 1 0 0 0 0 1	1 2 0 2 0 0 0 1	0 2 0 0 2 0 0 1	0 0 0 2 0 0 0	40 16 29 24 20 15 1 -3 5	3PT% FT% 3rd FG% 3PT% FT% 4th FG% 3PT% FT% GM FG% 3PT%	3-7 10-12 6-16 1-4 4-5 3-13 3-9 6-6 31-66 10-24	42.9% 83.3% 37.5% 25.0% 80% 23.1% 33.3% 100% 47.0% 41.7%
24 13 4 12 5 2 21 14	Aga Makurat G Justine Pissott Madison Greene Khamil Pierre Ryanne Allen Jada Brown Bella LaChance Aiyana Mitchell n	22:51 18:15 18:07 16:27 14:51 14:53 08:53	2-5 4-10 4-9 5-9 1-4 0-1 0-1 0-0	2-4 2-5 3-6 1-3 0-0 1-3 0-1 0-1	1-1 2-2 1-2 0-0 4-5 6-6 0-0 0-0	1 0 1 0 1 3 0 0 0	1 2 0 2 5 3 1 0 0	2 3 2 3 11 (0 2 5 6 6 6 7 0 (0	3 1 3 1 0 3 1 1 1 4 5 1 4 5	111 8 12 9 14 19 10 0 0 0 0 0 0	3 0 0 0 4 1 2 0	3 0 0 1 0 0 0 0 1 0	1 2 0 2 0 0 1 0	0 2 0 0 2 0 0 1 0	0 0 0 2 0 0 0 0	40 16 29 24 20 15 1 -3 5	3PT% FT% 3rd FG% 3PT% FT% 4th FG% 3PT% GM FG% 3PT% FT%	3-7 10-12 6-16 1-4 4-5 3-13 3-9 6-6 31-66 10-24 26-31	42.9% 83.3% 37.5% 25.0% 80% 23.1% 33.3% 100% 47.0% 41.7% 83.9%
24 13 4 12 5 2 21 14 Tean	Aga Makurat G Justine Pissott Madison Greene Khamil Pierre Ryanne Allen Jada Brown Bella LaChance Aiyana Mitchell n	22:51 18:15 18:07 16:27 14:51 14:53 08:53	2-5 4-10 4-9 5-9 1-4 0-1 0-1 0-0	2-4 2-5 3-6 1-3 0-0 1-3 0-1 0-1 0-0	1-1 2-2 1-2 0-0 4-5 6-6 0-0 0-0	1 0 1 0 1 3 0 0 0	1 2 0 2 5 3 1 0 0	2 3 2 3 11 (0 2 5 6 6 6 7 0 (0	3 1 3 1 0 3 1 1 1 4 5 1 4 5 0 0	111 8 12 9 14 19 10 0 0 0 0 0 0	3 0 0 0 4 1 2 0	3 0 0 1 0 0 0 0 1 0	1 2 0 2 0 0 1 0	0 2 0 0 2 0 0 1 0	0 0 0 2 0 0 0	40 16 29 24 20 15 1 -3 5	3PT% FT% 3rd FG% 3PT% FT% 4th FG% 3PT% GM FG% 3PT% FT%	3-7 10-12 6-16 1-4 4-5 3-13 3-9 6-6 31-66 10-24	42.9% 83.3% 37.5% 25.0% 80% 23.1% 33.3% 100% 47.0% 41.7% 83.9%
24 13 4 12 5 2 21 14 Tean	Aga Makurat G Justine Pissott Madison Greene Khamil Pierre Ryanne Allen Jada Brown Bella LaChance Aiyana Mitchell n	22:51 18:15 18:07 16:27 14:51 14:53 08:53	2-5 4-10 4-9 5-9 1-4 0-1 0-0 31-66	2-4 2-5 3-6 1-3 0-0 1-3 0-1 0-1 0-0	1-1 2-2 1-2 0-0 4-5 6-6 0-0 0-0	1 0 1 0 1 3 0 0 0 3	1 2 0 2 5 3 1 0 0 2 2 1 26 3	2 3 2 3 11 0 2 5 6 6 6 7 6 7 7 7 8 9 1	3 1 3 1 0 3 1 1 4 5 1 4 5 0 0 0	111 8 9 6 14 9 0 0 0 0 0 0 Tec	3 0 0 4 1 2 0	3 0 0 1 0 0 0 0 1 0 0 1 0	1 2 0 2 0 0 1 0	0 2 0 0 2 0 1 0	0 0 0 2 0 0 0 0 0	40 16 29 24 20 15 1 -3 5	3PT% FT% 3rd FG% 3PT% FT% 4th FG% 3PT% GM FG% 3PT% FT%	3-7 10-12 6-16 1-4 4-5 3-13 3-9 6-6 31-66 10-24 26-31	42.9% 83.3% 37.5% 25.0% 80% 23.1% 33.3% 100% 47.0% 41.7% 83.9%
24 13 4 12 5 2 21 14 Tean	Aga Makurat G Justine Plasott Madison Greene Khamil Pierre Ryanne Allen Jada Brown Bella LäChance Alyana Mitchell  1 15 Kenn	22:51 18:15 18:07 16:27 14:51 14:53 08:53 02:33	2-5 4-10 4-9 5-9 1-4 0-1 0-0 31-66	2-4 2-5 3-6 1-3 0-0 1-3 0-1 0-1 0-0	1-1 2-2 1-2 0-0 4-5 6-6 0-0 0-0 26-31	1 0 1 0 1 3 0 0 0 3	1 2 0 2 5 3 1 0 0 2 1 26 3 enn Va	2 3 2 3 3 1 1 0 2 5 5 1 1 0 0 0 0 5 5 1 1 1 1 1 1 1 1 1 1	3 1 3 1 0 3 1 1 4 5 1 4 5 0 0 0	111 8 12 9 14 19 10 0 0 0 0 0 0	3 0 0 4 1 2 0	3 0 0 1 0 0 0 0 1 0 0 1 9	1 2 0 2 0 0 0 1 0 12 ouls:	0 2 0 0 2 0 1 0 1 0	0 0 0 2 0 0 0 0 0	40 16 29 24 20 15 1 -3 5	3PT% FT% 3rd FG% 3PT% FT% 4th FG% 3PT% GM FG% 3PT% FT%	3-7 10-12 6-16 1-4 4-5 3-13 3-9 6-6 31-66 10-24 26-31	42.9% 83.3% 37.5% 25.0% 80% 23.1% 33.3% 100% 47.0% 41.7% 83.9%
24 13 4 12 5 2 21 14 Tean	Aga Makurat   G	22:51 18:15 18:07 16:27 14:51 14:53 08:53 02:33 Vandy	2-5 4-10 4-9 5-9 1-4 0-1 0-0 31-66	2-4 2-5 3-6 1-3 0-0 1-3 0-1 0-1 0-0 10-24	1-1 2-2 1-2 0-0 4-5 6-6 0-0 0-0 26-31	1 0 1 0 1 3 0 0 0 0 3 1 13	1 2 0 2 5 3 1 0 0 2 1 26 3 enn V3	2 3 2 3 3 1 1 1 1 1 1 1 1 1 1 1 1 1 1 1	3 1 3 1 0 3 1 1 4 5 1 4 5 0 0 0	111 8 9 6 14 9 0 0 0 0 0 0 Tec	3 0 0 4 1 2 0	3 0 0 1 0 0 0 0 1 0 0 1 0	1 2 0 2 0 0 0 1 0 12 ouls:	0 2 0 0 2 0 1 0 1 0	0 0 0 2 0 0 0 0 0	40 16 29 24 20 15 1 -3 5	3PT% FT% 3rd FG% 3PT% FT% 4th FG% 3PT% GM FG% 3PT% FT%	3-7 10-12 6-16 1-4 4-5 3-13 3-9 6-6 31-66 10-24 26-31	42.9% 83.3% 37.5% 25.0% 80% 23.1% 33.3% 100% 47.0% 41.7% 83.9%
24 13 4 12 5 2 21 14 Team Tota	Aga Makurat Justine Pissott Madison Greene Khamil Pierre Ryanne Allen Jada Brown Bella LaChance Alyana Mitchell 10    Kenn     test lead   2 (1 <sup>st</sup> 9.01)   5:   Scoring Run   5(2 <sup>st</sup> 5.54)   1	22:51 18:15 18:07 16:27 14:51 14:53 08:53 02:33	2-5 4-10 4-9 5-9 1-4 0-1 0-1 0-0 31-66	2-4 2-5 3-6 1-3 0-0 1-3 0-1 0-1 0-0 10-24	1-1 2-2 1-2 0-0 4-5 6-6 0-0 0-0 0-0 26-31	1 0 1 0 1 3 0 0 0 0 3 3 1 1 3 8 8 8 8 8 8 8 8 8 8 8 8 8 8 8	1 2 0 2 5 3 1 0 0 2 1 26 3 4 enn Vi	22 3 22 3 32 3 36 4 66 4 67 5 68 7 68 7 68 7 68 7 68 7 68 7 68 7 68 7	3 1 1 3 1 3 3 1 1 1 1 1 4 4 5 5 2 5 2 5 2 5 2 5 2 5 2 5 2 5 2 5	111 8 122 9 6 14 9 0 0 0 0 5 98 Tec	3 0 0 4 1 2 0	3 0 0 1 0 0 0 0 1 0 9 al Fo	1 2 0 2 0 0 0 0 1 1 0 0 12 12 13 13 13 13 13 13 13 13 13 13 13 13 13	0 2 0 0 2 0 1 0 1 0	0 0 0 2 0 0 0 0 0	40 16 29 24 20 15 1 -3 5	3PT% FT% 3rd FG% 3PT% FT% 4th FG% 3PT% GM FG% 3PT% FT%	3-7 10-12 6-16 1-4 4-5 3-13 3-9 6-6 31-66 10-24 26-31	42.9% 83.3% 37.5% 25.0% 80% 23.1% 33.3% 100% 47.0% 41.7% 83.9%
24 13 4 12 5 2 21 14 Team Tota Bigg	Aga Makurat Justine Pissott Madison Greene Khamil Pierre Ryanne Allen Jada Brown Bella LaChance Alyana Mitchell 11  15  Kenn Lest tead 2 (11 <sup>47</sup> 9.01) 5 <sup>4</sup> Scorling Run [52 <sup>20</sup> 5.54] 11  Changes	22:51 18:15 18:07 16:27 14:51 14:53 08:53 02:33 Vandy	2-5 4-10 4-9 5-9 1-4 0-1 0-0 31-66	2-4 2-5 3-6 1-3 0-0 1-3 0-1 0-1 0-0 10-24 oints f urnove aint econd	1-1 2-2 1-2 0-0 4-5 6-6 0-0 0-0 0-0 26-31	1 0 1 0 1 3 0 0 0 0 3 3 1 1 3 8 8 8 8 8 8 8 8 8 8 8 8 8 8 8	1 2 0 2 5 3 1 0 0 2 1 26 3 4 7	22 3 22 3 31 (0 22 3 66 4 66 4 67 1 67 1 68 1 69 1 69 1	3 1 1 3 1 3 3 1 1 1 1 1 4 4 5 5 2 5 2 5 2 5 2 5 2 5 2 5 2 5 2 5	111 8 9 6 14 9 0 0 0 0 0 0 Tec	3 0 0 0 4 1 2 0	3 0 0 1 0 0 0 0 1 0 0 1 9	1 2 0 2 0 0 0 1 0 12 ouls:	0 2 0 0 0 1 0 0 1 0 6 Mood	0 0 0 0 0 0 0 0 0 0 ore 3 <sup>n</sup>	40 16 29 24 20 15 1 -3 5	3PT% FT% 3rd FG% 3PT% FT% 4th FG% 3PT% GM FG% 3PT% FT%	3-7 10-12 6-16 1-4 4-5 3-13 3-9 6-6 31-66 10-24 26-31	42.9% 83.3% 37.5% 25.0% 80% 23.1% 33.3% 100% 47.0% 41.7% 83.9%
24 13 4 12 5 2 21 14 Tean Tota Bigg Best Lead	Aga Makurat Justine Pissott Madison Greene Khamil Pierre Ryanne Allen Jada Brown Bella LaChance Alyana Mitchell 10    Kenn     test lead   2 (1 <sup>st</sup> 9.01)   5:   Scoring Run   5(2 <sup>st</sup> 5.54)   1	22:51 18:15 18:07 16:27 14:51 14:53 08:53 02:33 Vandy	2-5 4-10 4-9 5-9 1-4 0-1 0-0 31-66	2-4 2-5 3-6 1-3 0-0 1-3 0-1 0-1 0-0 10-24	1-1 2-2 1-2 0-0 4-5 6-6 0-0 0-0 0-0 26-31	1 0 1 0 0 0 0 3 3 1 13 KK	1 2 0 2 5 3 1 0 0 0 2 1 26 3 1 26 3 1 5 5 3 4 7 4	22 3 22 3 32 3 36 4 66 4 67 5 68 7 68 7 68 7 68 7 68 7 68 7 68 7 68 7	3 1 1 3 1 1 1 1 1 1 1 1 1 1 1 1 1 1 1 1	111 8 122 9 6 14 9 0 0 0 0 5 98 Tec	3 0 0 0 4 1 2 0	3 0 0 1 0 0 0 0 1 0 9 al Fo	1 2 0 2 0 0 0 0 1 1 0 0 12 12 13 13 13 13 13 13 13 13 13 13 13 13 13	0 2 0 0 0 1 0 0 1 0 6 Mood	0 0 0 0 0 0 0 0 0 0 ore 3 <sup>n</sup>	40 16 29 24 20 15 1 -3 5	3PT% FT% 3rd FG% 3PT% FT% 4th FG% 3PT% GM FG% 3PT% FT%	3-7 10-12 6-16 1-4 4-5 3-13 3-9 6-6 31-66 10-24 26-31	42.9% 83.3% 37.5% 25.0% 80% 23.1% 33.3% 100% 47.0% 41.7% 83.9%

**NASHVILLE, Tenn.** – The Vanderbilt women's basketball team set the program record for most points scored in a first half, as the Commodores cruised to a 98-51 victory over Kennesaw State at Memorial Gymnasium in the 2023-24 season opener.

Vanderbilt unleashed an offensive barrage over the first 20 minutes of play against the Owls and never looked back. The Commodores set the program record for most points scored in a first half by scoring 66 points over the first two halves en route to a 47-point victory. The 98 points scored are the most points Vanderbilt has scored in the Ralph

A total of nine Commodores scored in the season opener, led by junior Sacha Washington's 16-point performance. Graduate student Jordyn Cambridge and junior lyana Moore each took the court for the first time in 592 days after missing the 2022-23 season due to injury. The guards made the most of their return, as each player scored 11 points against the Owls. Cambridge also dished out a game-high seven assists and collected a game-best five steals.

Freshman Khamil Pierre and sophomore Justine Pissott each recorded double-digit points off the bench in their Vanderbilt debut, as Pierre tallied 14 points and six rebounds, while Pissott chipped in 12 points and led the team with three 3-point field goals. Pierre and Pissott were two of six Vanderbilt players who made their program debut against Kennesaw State. Freshman Madison Greene tallied nine points off the bench in her collegiate debut, while graduate student Jordyn Oliver and fellow freshman Aga Makurat each collected eight points in their first career start for Vanderbilt.

Vanderbilt shot 47.0% from the field against Kennesaw State, while limiting the Owls to shoot 33.3% from the floor. The Commodores did not allow a 3-point field goal over the final two quarters of play, as Vandy limited KSU to just 25.0% from behind the arc.

The Commodores jumped out to a 31-8 lead after 10 minutes of play and never looked back. Vanderbilt held a 37-point advantage heading into halftime after scoring a program-record 66 points over the first two quarters. Vandy jumped out to a game-high 51-point advantage late in the third quarter, as the Dores opened the frame by scoring the first 14 points to take an 80-29 lead.

Vando	erbilt - 70		Rec	ord: 2-0																	
				FG	3P	FT			nds	Fo		TP	ΔS	TΩ	ST	Blo		+/-		ing By P	
	Name		Min	M-A	M-A	M-A			TOT	PF		•••			Ψ.	BS	ВА		1st FG%	6-14	42.9%
35	Sacha Washington	F	30:38	9-17	0-0	0-0	6	4	10	0	4	18	1	ω	1	3	0	8	3PT%	0-3	0.0%
3	Jordyn Cambridge	G	39:22	5-10	2-5	4-6	4	8	12	2	5	16	6	2	4	0	1	5	FT%	1-2	50%
11	Jordyn Oliver	G	21:04	2-6	0-0	0-0	4	3	7	0	0	4	5	2	0	1	1	-7	2nd FG%	5-17	29.4%
23	Iyana Moore	G	33:27	4-12	3-8	1-2	1	1	2	3	2	12	2	2	2	0	1	2	3PT%	2-6	33.3%
24	Aga Makurat	G	11:03	0-2	0-2	0-0	1	0	1	0	1	0	0	0	0	0	0	-7	FT%	1-2	50%
12	Khamil Pierre		08:51	1-5	0-0	1-2	2	2	4	2	1	3	0	1	0	0	0	-6	3rd FG%	9-19	47.4%
13	Justine Pissott		24:05	3-7	0-2	0-0	0	0	0	1	1	6	4	1	0	3	0	10	3PT%	3-5	60.0%
4	Madison Greene		27:51	4-9	2-3	1-2	1	1	2	3	1	11	0	0	2	0	0	9	FT%	3-4	75%
5	Ryanne Allen		03:01	0-1	0-1	0-0	0	0	0	0	0	0	1	0	0	0	0	-1	4th FG%	8-19	42.1%
2	Jada Brown		00:38	0-0	0-0	0-0	0	0	0	0	0	0	0	0	0	0	0	-3	3PT%	2-7	28.6%
Tean							3	4	7			0		1					FT%	2-4	50%
Tota	ls			28-69	7-21	7-12	22	23	45	11	15	70	19	12	9	7	3	2	GM FG%	28-69	40.6%
													Τe	chn	ical	Foul	s::N	ONE	3PT%	7-21	33.3%
																			FT%	7-12	58.3%
																			Dead	Ball Reb	ounds: 3, (
UT Ma	artin - 68		Rec	ord: 0-2		FT	-			F		_				DI-	-1		Chart	P D	
				FG	3P	FT			nds	For		TP	AS	то	ST	Blo		<b>+/-</b>		ing By P	
NO.	Name	_	Min	FG M-A	3P M-A	M-A	OR	DR	тот	PF	FD		_		٠.	BS	ВА		1st FG%	8-18	44.4%
NO.	Name Anaya Brown	F	Min 29:31	FG M-A 6-8	3P M-A 1-2	M-A 1-2	or 4	DR 2	тот 6	PF 3	FD 1	14	2	3	3	0	BA 1	9	1 <sup>st</sup> FG% 3PT%	8-18 2-9	44.4% 22.2%
NO. 4 12	Name Anaya Brown Lexi Rubel	F	Min 29:31 28:58	FG M-A 6-8 4-6	3P M-A 1-2 0-1	M-A 1-2 0-0	0R 4 1	DR 2 7	тот 6 8	9F 3 1	FD 1	14	2	3 0	3	0 0	1 0	9 -5	1 <sup>st</sup> FG% 3PT% FT%	8-18 2-9 0-0	44.4% 22.2% 0%
NO. 4 12 2	Name Anaya Brown Lexi Rubel Love Mays	F G	Min 29:31 28:58 33:19	FG M-A 6-8 4-6 7-11	3P M-A 1-2 0-1 1-5	M-A 1-2 0-0 0-0	0R 4 1	DR 2 7 4	6 8 4	9F 3 1 2	1 1 1	14 8 15	3 4	3 0 5	3 0	0 0 1	1 0 0	9 -5 -9	1 <sup>st</sup> FG% 3PT% FT% 2nd FG%	8-18 2-9 0-0 5-11	44.4% 22.2% 0% 45.5%
NO. 4 12 2 11	Name Anaya Brown Lexi Rubel Love Mays Shae Littleford	G G	Min 29:31 28:58 33:19 35:52	FG M-A 6-8 4-6 7-11 5-14	3P M-A 1-2 0-1 1-5 4-9	M-A 1-2 0-0 0-0 0-0	0R 4 1 0 2	2 7 4 0	6 8 4 2	9F 3 1 2 3	1 1 1 2	14 8 15 14	2 3 4 7	3 0 5 3	3 0 1 2	0 0 1 0	1 0 0 2	9 -5 -9 -1	1 <sup>st</sup> FG% 3PT% FT% 2nd FG% 3PT%	8-18 2-9 0-0 5-11 2-4	44.4% 22.2% 0% 45.5% 50.0%
NO. 4 12 2 11 44	Name Anaya Brown Lexi Rubel Love Mays Shae Littleford Kenley McCarn	F G	Min 29:31 28:58 33:19 35:52 39:09	FG M-A 6-8 4-6 7-11 5-14 3-15	3P M-A 1-2 0-1 1-5 4-9 3-8	M-A 1-2 0-0 0-0 0-0 0-2	0R 4 1 0 2	DR 2 7 4 0 4	6 8 4 2 5	9F 3 1 2 3 2	1 1 1 2 5	14 8 15 14 9	2 3 4 7 3	3 0 5 3 2	3 0 1 2 0	0 0 1 0 2	1 0 0 2 4	9 -5 -9 -1 -2	1 <sup>st</sup> FG% 3PT% FT% 2 <sup>nd</sup> FG% 3PT% FT%	8-18 2-9 0-0 5-11 2-4 0-2	44.4% 22.2% 0% 45.5% 50.0%
NO. 4 12 2 11 44 25	Name Anaya Brown Lexi Rubel Love Mays Shae Littleford Kenley McCarn Norah Clark	G G	Min 29:31 28:58 33:19 35:52 39:09 19:40	FG M-A 6-8 4-6 7-11 5-14 3-15 1-2	3P M-A 1-2 0-1 1-5 4-9 3-8 0-1	M-A 1-2 0-0 0-0 0-0 0-2 0-0	OR 4 1 0 2 1 0	DR 2 7 4 0 4 2	6 8 4 2 5	9F 3 1 2 3 2 1	FD 1 1 1 2 5 1	14 8 15 14 9	2 3 4 7 3	3 0 5 3 2 1	3 0 1 2 0 0	0 0 1 0 2	1 0 0 2 4 0	9 -5 -9 -1 -2 3	1st FG% 3PT% FT% 2nd FG% 3PT% FT% 3rd FG%	8-18 2-9 0-0 5-11 2-4 0-2 10-17	44.4% 22.2% 0% 45.5% 50.0% 0% 58.8%
NO. 4 12 2 11 44 25 33	Name Anaya Brown Lexi Rubel Love Mays Shae Littleford Kenley McCarn Norah Clark Josie Storey	G G	Min 29:31 28:58 33:19 35:52 39:09 19:40 11:08	FG M-A 6-8 4-6 7-11 5-14 3-15 1-2 2-2	3P M-A 1-2 0-1 1-5 4-9 3-8 0-1 2-2	M-A 1-2 0-0 0-0 0-0 0-2 0-0 0-0	0R 4 1 0 2 1 0 0	DR 2 7 4 0 4 2 0	6 8 4 2 5 2	9F 3 1 2 3 2 1 2	1 1 1 2 5 1 0	14 8 15 14 9 2 6	2 3 4 7 3 2	3 0 5 3 2 1	3 0 1 2 0 0 0	0 0 1 0 2 0	1 0 0 2 4 0	9 5 9 1 2 3 2	1st FG% 3PT% FT% 2nd FG% 3PT% FT% 3rd FG% 3PT%	8-18 2-9 0-0 5-11 2-4 0-2 10-17 4-8	44.4% 22.2% 0% 45.5% 50.0% 58.8% 50.0%
NO. 4 12 2 11 44 25 33 20	Name Anaya Brown Lexi Rubel Love Mays Shae Littleford Kenley McCarn Norah Clark Josie Storey Tori Rubel	G G	Min 29:31 28:58 33:19 35:52 39:09 19:40 11:08 02:18	FG M-A 6-8 4-6 7-11 5-14 3-15 1-2 2-2 0-0	3P M-A 1-2 0-1 1-5 4-9 3-8 0-1 2-2 0-0	M-A 1-2 0-0 0-0 0-0 0-2 0-0 0-0 0-0	0R 4 1 0 2 1 0 0	DR 2 7 4 0 4 2 0	6 8 4 2 5 2 0	9F 3 1 2 3 2 1 2	1 1 1 2 5 1 0	14 8 15 14 9 2 6	2 3 4 7 3 2 1	3 0 5 3 2 1 0	3 0 1 2 0 0 0 0	0 0 1 0 2 0 0 0	1 0 0 2 4 0 0	9 5 9 1 2 3 2 3	1st FG% 3PT% FT% 2nd FG% 3PT% FT% 3rd FG% 3PT% FT%	8-18 2-9 0-0 5-11 2-4 0-2 10-17 4-8 1-2	44.4% 22.2% 0% 45.5% 50.0% 58.8% 50.0% 50%
NO. 4 12 2 11 44 25 33 20 5	Name Anaya Brown Lexi Rubel Love Mays Shae Littleford Kenley McCarn Norah Clark Josie Storey Tori Rubel Mah Minthe	G G	Min 29:31 28:58 33:19 35:52 39:09 19:40 11:08	FG M-A 6-8 4-6 7-11 5-14 3-15 1-2 2-2	3P M-A 1-2 0-1 1-5 4-9 3-8 0-1 2-2	M-A 1-2 0-0 0-0 0-0 0-2 0-0 0-0	0R 4 1 0 2 1 0 0 0	2 7 4 0 4 2 0 0	6 8 4 2 5 2 0 0	9F 3 1 2 3 2 1 2	1 1 1 2 5 1 0	14 8 15 14 9 2 6 0	2 3 4 7 3 2	3 0 5 3 2 1 0 0	3 0 1 2 0 0 0	0 0 1 0 2 0	1 0 0 2 4 0	9 5 9 1 2 3 2	1st FG% 3PT% FT% 2nd FG% 3PT% FT% 3rd FG% 3PT% FT% 4th FG%	8-18 2-9 0-0 5-11 2-4 0-2 10-17 4-8 1-2 5-12	44.4% 22.2% 0% 45.5% 50.0% 58.8% 50.0% 50% 41.7%
NO. 4 12 2 11 44 25 33 20 5	Name Anaya Brown Lexi Rubel Love Mays Shae Littleford Kenley McCarn Norah Clark Josle Storey Tori Rubel Mah Minthe n	G G	Min 29:31 28:58 33:19 35:52 39:09 19:40 11:08 02:18	FG M-A 6-8 4-6 7-11 5-14 3-15 1-2 2-2 0-0 0-0	3P M-A 1-2 0-1 1-5 4-9 3-8 0-1 2-2 0-0 0-0	M-A 1-2 0-0 0-0 0-0 0-2 0-0 0-0 0-0	OR 4 1 0 2 1 0 0 0 0	DR 2 7 4 0 4 2 0 0 0 0 2	6 8 4 2 5 2 0 0 0	9F 3 1 2 3 2 1 2 0 1	1 1 1 2 5 1 0 0	14 8 15 14 9 2 6 0 0	2 3 4 7 3 2 1 0	3 0 5 3 2 1 0 0	3 0 1 2 0 0 0 0	0 0 1 0 2 0 0 0 0	BA 1 0 0 2 4 0 0 0 0 0 0	9 -5 -9 -1 -2 3 -2 -3 0	1st FG% 3PT% FT% 2nd FG% 3PT% FT% 3rd FG% 3PT% FF% 4th FG% 3PT%	8-18 2-9 0-0 5-11 2-4 0-2 10-17 4-8 1-2 5-12 3-7	44.4% 22.2% 0% 45.5% 50.0% 58.8% 50.0% 50% 41.7% 42.9%
NO. 4 12 2 11 44 25 33 20 5	Name Anaya Brown Lexi Rubel Love Mays Shae Littleford Kenley McCarn Norah Clark Josle Storey Tori Rubel Mah Minthe n	G G	Min 29:31 28:58 33:19 35:52 39:09 19:40 11:08 02:18	FG M-A 6-8 4-6 7-11 5-14 3-15 1-2 2-2 0-0	3P M-A 1-2 0-1 1-5 4-9 3-8 0-1 2-2 0-0	M-A 1-2 0-0 0-0 0-0 0-2 0-0 0-0 0-0	0R 4 1 0 2 1 0 0 0	2 7 4 0 4 2 0 0	6 8 4 2 5 2 0 0	9F 3 1 2 3 2 1 2	1 1 1 2 5 1 0 0	14 8 15 14 9 2 6 0	2 3 4 7 3 2 1 0 0	3 0 5 3 2 1 0 0 0	3 0 1 2 0 0 0 0	0 0 1 0 2 0 0 0	BA 1 0 0 2 4 0 0 0 0	9 -5 -9 -1 -2 3 -2 -3 0	1st FG% 3PT% FT% 2nd FG% 3PT% FT% 3rd FG% 3PT% FT% 4th FG% 3PT% FT%	8-18 2-9 0-0 5-11 2-4 0-2 10-17 4-8 1-2 5-12 3-7 0-0	44.4% 22.2% 0% 45.5% 50.0% 58.8% 50.0% 50% 41.7% 42.9% 0%
NO. 4 12 2 11 44 25 33 20 5	Name Anaya Brown Lexi Rubel Love Mays Shae Littleford Kenley McCarn Norah Clark Josle Storey Tori Rubel Mah Minthe n	G G	Min 29:31 28:58 33:19 35:52 39:09 19:40 11:08 02:18	FG M-A 6-8 4-6 7-11 5-14 3-15 1-2 2-2 0-0 0-0	3P M-A 1-2 0-1 1-5 4-9 3-8 0-1 2-2 0-0 0-0	M-A 1-2 0-0 0-0 0-0 0-2 0-0 0-0 0-0	OR 4 1 0 2 1 0 0 0 0	DR 2 7 4 0 4 2 0 0 0 0 2	6 8 4 2 5 2 0 0 0	9F 3 1 2 3 2 1 2 0 1	1 1 1 2 5 1 0 0	14 8 15 14 9 2 6 0 0	2 3 4 7 3 2 1 0 0	3 0 5 3 2 1 0 0 0	3 0 1 2 0 0 0 0	0 0 1 0 2 0 0 0	BA 1 0 0 2 4 0 0 0 0 0 0	9 -5 -9 -1 -2 3 -2 -3 0	1st FG% 3PT% FT% 2nd FG% 3PT% FT% 3rd FG% 3PT% FT% 4th FG% 3PT% FT% GM FG%	8-18 2-9 0-0 5-11 2-4 0-2 10-17 4-8 1-2 5-12 3-7 0-0 28-58	44.4% 22.2% 0% 45.5% 50.0% 58.8% 50.0% 50% 41.7% 42.9% 0% 48.3%
NO. 4 12 2 11 44 25 33 20 5	Name Anaya Brown Lexi Rubel Love Mays Shae Littleford Kenley McCarn Norah Clark Josle Storey Tori Rubel Mah Minthe n	G G	Min 29:31 28:58 33:19 35:52 39:09 19:40 11:08 02:18	FG M-A 6-8 4-6 7-11 5-14 3-15 1-2 2-2 0-0 0-0	3P M-A 1-2 0-1 1-5 4-9 3-8 0-1 2-2 0-0 0-0	M-A 1-2 0-0 0-0 0-0 0-2 0-0 0-0 0-0	OR 4 1 0 2 1 0 0 0 0	DR 2 7 4 0 4 2 0 0 0 0 2	6 8 4 2 5 2 0 0 0	9F 3 1 2 3 2 1 2 0 1	1 1 1 2 5 1 0 0	14 8 15 14 9 2 6 0 0	2 3 4 7 3 2 1 0 0	3 0 5 3 2 1 0 0 0	3 0 1 2 0 0 0 0	0 0 1 0 2 0 0 0	BA 1 0 0 2 4 0 0 0 0	9 -5 -9 -1 -2 3 -2 -3 0	1st FG% 3PT% FT% 2nd FG% 3PT% FT% 3rd FG% 3PT% FT% 4th FG% 3PT% FT% GM FG% 3PT%	8-18 2-9 0-0 5-11 2-4 0-2 10-17 4-8 1-2 5-12 3-7 0-0 28-58 11-28	44.4% 22.2% 0% 45.5% 50.0% 58.8% 50.0% 41.7% 42.9% 0% 48.3% 39.3%
NO. 4 12 2 11 44 25 33 20 5	Name Anaya Brown Lexi Rubel Love Mays Shae Littleford Kenley McCarn Norah Clark Josle Storey Tori Rubel Mah Minthe n	G G	Min 29:31 28:58 33:19 35:52 39:09 19:40 11:08 02:18	FG M-A 6-8 4-6 7-11 5-14 3-15 1-2 2-2 0-0 0-0	3P M-A 1-2 0-1 1-5 4-9 3-8 0-1 2-2 0-0 0-0	M-A 1-2 0-0 0-0 0-0 0-2 0-0 0-0 0-0	OR 4 1 0 2 1 0 0 0 0	DR 2 7 4 0 4 2 0 0 0 0 2	6 8 4 2 5 2 0 0 0	9F 3 1 2 3 2 1 2 0 1	1 1 1 2 5 1 0 0	14 8 15 14 9 2 6 0 0	2 3 4 7 3 2 1 0 0	3 0 5 3 2 1 0 0 0	3 0 1 2 0 0 0 0	0 0 1 0 2 0 0 0	BA 1 0 0 2 4 0 0 0 0	9 -5 -9 -1 -2 3 -2 -3 0	1st FG% 3PT% FT% 2nd FG% 3PT% FT% 3rd FG% 3PT% FT% 4th FG% 3PT% FT% GM FG% 3PT% FT%	8-18 2-9 0-0 5-11 2-4 0-2 10-17 4-8 1-2 5-12 3-7 0-0 28-58 11-28 1-4	44.4% 22.2% 0% 45.5% 50.0% 58.8% 50.0% 41.7% 42.9% 0% 48.3% 39.3% 25.0%
NO. 4 12 2 11 44 25 33 20 5	Name Anaya Brown Lexi Rubel Lexi Rubel Love Mays Shae Littleford Kenley McCarn Norah Clark Josie Storey Tori Rubel Mah Minithe It	G G	Min 29:31 28:58 33:19 35:52 39:09 19:40 11:08 02:18 00:05	FG M-A 6-8 4-6 7-11 5-14 3-15 1-2 2-2 0-0 0-0	3P M-A 1-2 0-1 1-5 4-9 3-8 0-1 2-2 0-0 0-0	M-A 1-2 0-0 0-0 0-0 0-2 0-0 0-0 0-0	OR 4 1 0 2 1 0 0 0 0	DR 2 7 4 0 4 2 0 0 0 0 2	6 8 4 2 5 2 0 0 0	9F 3 1 2 3 2 1 2 0 1	1 1 1 2 5 1 0 0	14 8 15 14 9 2 6 0 0	2 3 4 7 3 2 1 0 0	3 0 5 3 2 1 0 0 0	3 0 1 2 0 0 0 0	0 0 1 0 2 0 0 0	BA 1 0 0 2 4 0 0 0 0	9 -5 -9 -1 -2 3 -2 -3 0	1st FG% 3PT% FT% 2nd FG% 3PT% FT% 3rd FG% 3PT% FT% 4th FG% 3PT% FT% GM FG% 3PT% FT%	8-18 2-9 0-0 5-11 2-4 0-2 10-17 4-8 1-2 5-12 3-7 0-0 28-58 11-28 1-4	44.4% 22.2% 0% 45.5% 50.0% 58.8% 50.0% 41.7% 42.9% 0% 48.3% 39.3%
NO. 4 12 2 11 444 25 33 20 5 Team	Name Anaya Brown Lexi Rubel Love Mays Shae Littleford Kenley McCarn Norah Clark Josie Storey Tori Rubel Mah Minithe In Is	F G G	Min 29:31 28:58 33:19 35:52 39:09 19:40 11:08 02:18 00:05	FG M-A 6-8 4-6 7-11 5-14 3-15 1-2 2-2 0-0 0-0	3P M-A 1-2 0-1 1-5 4-9 3-8 0-1 2-2 0-0 0-0	M-A 1-2 0-0 0-0 0-0 0-2 0-0 0-0 0-0 0-0	OR 4 1 0 2 1 0 0 0 0	DR 2 7 4 0 4 2 0 0 0 0 2	6 8 4 2 5 2 0 0 0	PF 3 1 2 3 2 1 2 0 1 15	FD 1 1 1 2 5 1 0 0 0 0 111	14 8 15 14 9 2 6 0 0 0	2 3 4 7 3 2 1 0 0	3 0 5 3 2 1 0 0 0 0	3 0 1 2 0 0 0 0 0 0	88 0 0 1 0 2 0 0 0 0 0 7 7	BA 1 0 0 2 4 0 0 0 0	9 -5 -9 -1 -2 3 -2 -3 0	1st FG% 3PT% FT% 2nd FG% 3PT% FT% 3rd FG% 3PT% FT% 4th FG% 3PT% FT% GM FG% 3PT% FT%	8-18 2-9 0-0 5-11 2-4 0-2 10-17 4-8 1-2 5-12 3-7 0-0 28-58 11-28 1-4	44.4% 22.2% 0% 45.5% 50.0% 58.8% 50.0% 41.7% 42.9% 0% 48.3% 39.3% 25.0%
NO. 4 12 2 11 44 25 33 20 5 Tean Tota	Name Anaya Brown Lexi Rubel Love Mays Shae Litteford Kenley McCarn Norah Clark Norah Clark Tori Rubel Mah Minthe Is  VU uest lead 2 (1 <sup>4</sup> 8-45	F G G G G G G G G	Min 29:31 28:58 33:19 35:52 39:09 19:40 11:08 02:18 00:05	FG M-A 6-8 4-6 7-11 5-14 3-15 1-2 2-2 0-0 0-0 28-58	3P M-A 1-2 0-1 1-5 4-9 3-8 0-1 2-2 0-0 0-0	M-A 1-2 0-0 0-0 0-0 0-2 0-0 0-0 0-0 1-4	OR 4 1 0 2 1 0 0 0 0	DR 2 7 4 0 4 2 0 0 0 2 21	TOT 6 8 4 2 5 2 0 0 0 3 30	PF 3 1 2 3 2 1 2 0 1 15	FD 1 1 1 2 5 1 0 0 0 0 111	14 8 15 14 9 2 6 0 0 0	2 3 4 7 3 2 1 0 0	3 0 5 3 2 1 0 0 0 0 14	3 0 1 2 0 0 0 0 0 0 6 ical	88 0 0 1 0 2 0 0 0 0 0 7 7	BA 1 0 0 2 4 0 0 0 0 0 7 s::No	9 -5 -9 -1 -2 3 -2 -3 0	1st FG% 3PT% FT% 2nd FG% 3PT% FT% 3rd FG% 3PT% FT% 4th FG% 3PT% FT% GM FG% 3PT% FT%	8-18 2-9 0-0 5-11 2-4 0-2 10-17 4-8 1-2 5-12 3-7 0-0 28-58 11-28 1-4	44.4% 22.2% 0% 45.5% 50.0% 58.8% 50.0% 41.7% 42.9% 0% 48.3% 39.3% 25.0%
NO. 4 12 2 11 44 25 33 20 5 Tean Tota	Name Anaya Brown Lexi Rubel Love Mays Shae Littleford Kenley McCarn Norah Clark Josie Storey Tori Rubel Mah Minithe In Is	F G G G G G G G G	Min 29:31 28:58 33:19 35:52 39:09 19:40 11:08 02:18 00:05	FG M-A 6-8 4-6 7-11 5-14 3-15 1-2 2-2 0-0 0-0 28-58	3P M-A 1-2 0-1 1-5 4-9 3-8 0-1 2-2 0-0 0-0	M-A 1-2 0-0 0-0 0-0 0-2 0-0 0-0 0-0 1-4	OR 4 1 0 2 1 0 0 0 0	DR 2 7 4 0 4 2 0 0 0 2 21	TOT 6 8 4 2 5 2 0 0 0 3 30	PF 3 1 2 3 2 1 2 0 1 15	FD 1 1 1 2 5 1 0 0 0 0 111	14 8 15 14 9 2 6 0 0 0 68	2 3 4 7 3 2 1 0 0 0	3 0 5 3 2 1 0 0 0 0 14 schn	3 0 1 2 0 0 0 0 0 0 ical	0 0 1 0 2 0 0 0 0 0 0 7 7 7 7 7 7	BA 1 0 0 2 4 0 0 0 0 0 7 s::No	9 -5 -9 -1 -2 3 -2 -3 0	1st FG% 3PT% FT% 2nd FG% 3PT% FT% 3rd FG% 3PT% FT% 4th FG% 3PT% FT% GM FG% 3PT% FT%	8-18 2-9 0-0 5-11 2-4 0-2 10-17 4-8 1-2 5-12 3-7 0-0 28-58 11-28 1-4	44.4% 22.2% 0% 45.5% 50.0% 58.8% 50.0% 41.7% 42.9% 0% 48.3% 39.3% 25.0%
NO. 4 12 2 11 44 25 33 20 5 Tean Tota  Bigg	Name Anaya Brown Lexi Rubel Love Mays Shae Litteford Kenley McCarn Norah Clark Norah Clark Tori Rubel Mah Minthe Is  VU uest lead 2 (1 <sup>4</sup> 8-45	F G G G G G G G G	Min 29:31 28:58 33:19 35:52 39:09 19:40 11:08 02:18 00:05	FG M-A 6-8 4-6 7-11 5-14 3-15 1-2 2-2 0-0 0-0 28-58	3P M-A 1-2 0-1 1-5 4-9 3-8 0-1 2-2 0-0 0-0	M-A 1-2 0-0 0-0 0-0 0-2 0-0 0-0 0-0 0-0 1-4	OR 4 1 0 2 1 0 0 0 0 1 1 9	DR 2 7 4 0 4 2 0 0 0 2 21	TOT 6 8 4 4 2 5 2 0 0 0 3 30	PF 3 1 2 3 2 1 2 0 1 15	FD 1 1 1 2 5 1 0 0 0 0 111	14 8 15 14 9 2 6 0 0 0 68	2 3 4 7 3 2 1 0 0	3 0 5 3 2 1 0 0 0 0 14	3 0 1 2 0 0 0 0 0 0 6 ical	88 0 0 0 1 1 0 2 0 0 0 0 0 0 0 0 0 0 0 0 0	BA 1 0 0 2 4 0 0 0 0 0 7 s::No	9 -5 -9 -1 -2 3 -2 -3 0	1st FG% 3PT% FT% 2nd FG% 3PT% FT% 3rd FG% 3PT% FT% 4th FG% 3PT% FT% GM FG% 3PT% FT%	8-18 2-9 0-0 5-11 2-4 0-2 10-17 4-8 1-2 5-12 3-7 0-0 28-58 11-28 1-4	44.4% 22.2% 0% 45.5% 50.0% 58.8% 50.0% 41.7% 42.9% 0% 48.3% 39.3% 25.0%
NO. 4 12 2 11 44 25 33 30 5 Tean Tota  Bigg Best Lead	Name Anaya Brown Lexi Riubel Love Mays Love Mays Kenley McCarn Norah Clark Josie Storey Tori Riubel Mah Minithe Is  VU Jeest lead 2 (1 <sup>8</sup> 8-48 Scoring Run   72 <sup>8</sup> 1-10	F G G G G G G G G G G G G G G G G G G G	Min 29:31 28:58 33:19 35:52 39:09 19:40 11:08 02:18 00:05	FG M-A 6-8 4-6 7-11 5-14 3-15 1-2 2-2 0-0 0-0 28-58	3P M-A 1-2 0-1 1-5 4-9 3-8 0-1 2-2 0-0 0-0 11-28	M-A 1-2 0-0 0-0 0-0 0-2 0-0 0-0 0-0 0-0 1-4	OR 4 1 0 2 1 0 0 0 0 1 1 9	DR 2 7 4 0 0 4 2 0 0 0 2 21 VU 14 40	TOT 6 8 4 2 5 2 0 0 0 3 3 30 UTM 13 24	9F 3 1 2 3 2 1 2 0 1 15	FD 1 1 1 2 5 1 0 0 0 0 111	14 8 15 14 9 2 6 0 0 0 0 68	2 3 4 7 3 2 1 0 0 0	3 0 5 3 2 1 0 0 0 0 14 schn	3 0 1 2 0 0 0 0 0 0 ical	0 0 1 0 2 0 0 0 0 0 0 7 7 7 7 7 7	BA 1 0 0 2 4 0 0 0 0 0 7 s::No	9 -5 -9 -1 -2 3 -2 -3 0	1st FG% 3PT% FT% 2nd FG% 3PT% FT% 3rd FG% 3PT% FT% 4th FG% 3PT% FT% GM FG% 3PT% FT%	8-18 2-9 0-0 5-11 2-4 0-2 10-17 4-8 1-2 5-12 3-7 0-0 28-58 11-28 1-4	44.4% 22.2% 0% 45.5% 50.0% 58.8% 50.0% 41.7% 42.9% 0% 48.3% 39.3% 25.0%

MARTIN, Tenn. – The Vanderbilt women's basketball team battled back from a double-digit deficit in the second half Thursday night at UT Martin to score a thrilling 70-68 come-from-behind victory against the Skyhawks.

Vanderbilt's defense stood tall down the stretch in the comeback. UT Martin, who led for over 32 minutes of game time, sank a 3-point field goal with 3:39 left to play to give the Skyhawks a 68-65 lead. The Dores got a layup from junior Sacha Washington to bring Vanderbilt to within a point at 68-67 with 1:55 on the clock. The two teams would trade defensive blows before graduate student Jordyn Cambridge nailed a jumper with 35 seconds left to give Vanderbilt a 69-68 advantage.

Holding onto a one-point lead, the Commodores' defense had to make one more stop, as UT Martin had the ball with 11 seconds remaining. The Skyhawks got a baseline shot off, but it rimmed out and fell into the hands of freshman Madison Greene, who immediately called a timeout. After the break, UTM put junior Iyana Moore at the free throw line, where she would seal the 70-68 victory for Vanderbilt.

Vandy held UT Martin scoreless over the final 3:38 of the game, which enabled the Commodores to mount the comeback. Overall, Vanderbilt forced 14 UTM turnovers, which turned into 14 points off turnovers for the Dores.

Cambridge and Washington each recorded a double-double in the win over the Skyhawks. Cambridge flirted with a triple-double, as she put up 16 points and 12 rebounds to go along with a game-high six assists. Meanwhile, Washington registered a game-best 18 points and grabbed 10 caroms on the night.

Moore and Greene also registered double-digit points in the victory over UT Martin. Moore tallied 12 points to give the junior her second-straight double-digit scoring performance of the season, while Greene registered a career-best 11 points off the bench.

#### Game 3 - vs. Fairfield - W, 73-70

_																					
Fairfi	eld - 70		Re	cord: 2-	4																
				FG	3P	FT	Re	bou	nds	Fo	uls	TP	AS	то	ST	Blo	cks	+/-	Shoo	ting By P	eriod
NO.	Name		Min	M-A	M-A	M-A	OR	DR	TOT	PF	FD	IP	AS	10	31	BS	BA	+/-	1st FG%	5-14	35.7%
5	Meghan And	ersen F	28:41	6-11	2-6	1-1	1	0	1	4	2	15	2	0	0	0	0	-3	3PT%	3-11	27.3%
3	Janelle Brow	n G	29:34	2-4	1-1	3-4	0	6	6	5	5	8	5	3	2	0	0	-3	FT%	4-4	100%
4	Kaety L'Amo	reaux G	27:16	5-13	4-12	4-4	2	1	3	1	3	18	2	11	1	1	0	-13	2 <sup>nd</sup> FG%	5-10	50.0%
10	Izabela Nicol		27:31	0-2	0-1	0-0	1	4	5	2	0	0	8	3	1	0	0	2	3PT%	2-5	40.0%
21	Nicole Gallag		20:06	2-4	1-3	0-0	1	2	3	2	0	5	0	0	0	0	0	-12	FT%	1-2	50%
1	Kendall McG		22:51	2-6	1-5	0-0	0	2	2	0	1	5	1	2	0	0	0	1	3rd FG%	6-13	46.2%
11	Karly Fische		07:21	1-1	0-0	0-0	0	1	1	3	1	2	1	0	0	0	0	-1	3PT%	1-7	14.3%
23	Emina Selim		23:11	5-8	0-2	0-1	0	4	4	5	3	10	0	3	0	1	0	5	FT%	2-2	100%
15	Lauren Beac	h	13:29	3-3	1-1	0-0	1	2	3	2	1	7	0	2	0	0	0	9	4th FG%	10-15	66.7%
Tear	n						1	2	3			0		2					3PT%	4-8	50.0%
Tota	ıls			26-52	10-31	8-10	7	24	31	24	16	70	19	26	4	2	0	-3	FT%	1-2	50%
				•									Te	echn	ical	Fou	ls::N	ONE	GM FG%	26-52	50.0%
																			3PT%	10-31	32.3%
																			FT%	8-10	80.0%
																			Dea	d Ball Reb	ounds: 1,
Vand	erbilt - 73		Re	cord: 3-																	
				FG	3P	FT	Re	ebou	nds	Fo	uls	TP	AS	то	ST	Ble	ocks	+/-	Shoo	ting By P	eriod
	Name		Min	M-A	M-A	M-A		DR			FD		_	_	-	BS	BA		1st FG%	7-17	41.2%
35	Sacha Wash	ington F	31:27	5-9	0-0	10-16	7	10	17	2	11	20	7	5	1	0	0	10	3PT%	3-7	42.9%
3	Jordyn Cami		40:00	3-8	0-3	6-9	3	4	7	3	6	12	1	2	5	0	0	3	FT%	5-6	83.3%
11	Jordyn Olive		22:59	2-5	0-0	0-0	1	2	3	0	2	4	0	0	0	0	1	2	2 <sup>nd</sup> FG%	6-12	50.0%
13	Justine Pisso		10:48	0-6	0-3	0-0	0	0	0	3	0	0	1	1	0	0	0	9	3PT%	0-2	0.0%
23	Iyana Moore	G	39:27	9-15	3-6	4-4	3	3	6	2	2	25	1	2	4	0	0	5	FT%	4-7	57.1%
4	Madison Gre		24:43	3-9	1-3	0-0	1	1	2	2	1	7	0	3	3	0	1	-7	3rd FG%	6-17	35.3%
5	Ryanne Aller		15:09	0-3	0-3	1-2	0	0	0	1	1	1	4	0	0	0	0	-5	3PT%	2-5	40.0%
12	Khamil Pierre		06:50	0-2	0-0	1-2	1	0	1	3	1	1	0	0	1	0	0	-3	FT%	7-12	58.3%
24	Aga Makurat		08:37	1-2	1-2	0-0	0	0	0	0	0	3	0	0	1	0	0	1	4th FG%	4-13	30.8%
Tear	n						1	0	1			0		0					3PT%	0-6	0.0%
Tota	ıls			23-59	5-20	22-33	17	20	37	16	24	73	14	13	15	0	2	3	FT%	6-8	75%
													Te	echn	ical	Fou	ls::N	ONE	GM FG%	23-59	39.0%
																			3PT%	5-20	25.0%
																			FT%	22-33	66.7%
																			Dea	d Ball Reb	ounds: 6,
		Stags	Vand	у Ге	oints	4	- 14	Stag	- 1/-	ndv	1 –							_			
Bigg	est lead	1 (1st 7:37) 1	4 (3 <sup>rd</sup> 0		oints Turnov		-	stag 11		nay 21	łĿ	Perio						1			
	Scoring Ru		9(1 <sup>st</sup> 3:4		urnov	rers	_	24			١L		1st	2nc	3rc	4th	TOT	Ц			
	Changes	10(4 0.10)	9(1**3:4			d Chan		5		9	Ηs	Stags	17	13	15	25	70	1			
		4					ce				١Ľ	9-	1	1	1.0	1	_	4			
	es Tied	1			ast B	reaks	_	15		0	Ιlν	and	22	16	21	14	73	1			
Time	with Lead	01:30	37:58	E	Bench			24	1	2	ΙĽ	,	1	1.0	1	1	_	J			

NASHVILLE, Tenn. – The Vanderbilt women's basketball team moved to 3-0 on the year, as the Commodores picked up a 73-70 victory over Fairfield on Sunday at Memorial Gymnasium.

Junior Iyana Moore scored a season-high 25 points and hit three 3-pointers for the second-straight contest, while junior Sacha Washington recorded a double-double for the second-consecutive game by scoring 20 points and pulling down a career-best 17 rebounds. Washington flirted with her first career triple-double, as she dished out a career-best seven assists against the Stags. Graduate student Jordyn Cambridge also recorded double-digit points for the Dores with a 12-point effort.

Vanderbilt held a 14-point lead going into the fourth quarter at 59-45 but had to withstand a late rally from Fairfield. Washington nailed a jump shot to put the Commodores up 67-54 with 5:45 left to play. After Washington's bucket, the Stags went on a 16-4 run to pull to within a point of the Dores at 71-70 with 1:07 remaining in the contest.

The Commodore defense stood tall in the final minute of play, as Vanderbilt kept Fairfield off the scoreboard down the stretch. Washington would extend Vandy's lead to three at 73-70 after making a pair of clutch free throws with two seconds on the clock. Cambridge would seal the deal for the Dores on the ensuing possession, as she collected a steal to secure a three-point win.

The Commodores collected 15 steals in the contest and forced Fairfield into 26 turnovers, which led to 21 points for Vandy. The Dores also pulled down 17 offensive rebounds, which led to 19-5 advantage in second chance points.



#### Game 4 - Western Kentucky - W, 77-74

					FG	3P	FT	Re	bou	nds	Fo	uls					Blo	cks		Shootii	ng By Po	eriod
NO.	Name			Min	M-A	M-A	M-A	OR	DR	тот	PF	FD	TP	AS	то	ST	BS	ВА	+/-	1st FG%	6-16	37.5%
22	Caitlin Staley		F	15:10	3-4	0-0	2-3	0	2	2	5	2	8	0	3	0	2	1	6	3PT%	4-8	50.0%
3	Alexis Mead		G	37:49	9-11	4-6	1-1	0	3	3	3	9	23	6	3	2	0	0	-1	FT%	0-0	0%
10	Acacia Hayes		G	32:50	4-14	4-10	4-4	0	1	1	2	2	16	4	3	1	0	3	5	2nd FG%	3-10	30.0%
14	Teresa Faustin	no	G	30:07	2-10	2-9	0-0	0	4	4	2	0	6	3	3	1	0	1	-5	3PT%	1-7	14.3%
32	Karris Allen		G	18:04	3-7	0-2	0-0	1	3	4	2	0	6	1	0	1	0	0	-12	FT%	5-6	83.3%
2	Aaliyah Pitts			23:00	2-5	1-4	2-2	0	5	5	1	1	7	0	4	1	1	0	-10	ard FG%	8-15	53.3%
21	Odeth Betanco	ourt		17:35	2-4	0-0	1-2	2	2	4	2	1	5	0	1	1	0	0	-4	3PT%	6-10	60.0%
33	Josie Gilvin			18:10	1-2	1-1	0-0	0	3	3	4	0	3	0	0	1	1	0	11	FT%	3-3	100%
13	Jailynn Brill			07:15	0-0	0-0	0-0	0	0	0	1	0	0	0	0	0	1	0	-5	4th FG%	9-16	56.3%
Tear	n			•				1	2	3			0		1					3PT%	1-7	14.3%
Tota	ls				26-57	12-32	10-12	4	25	29	22	15	74	14	18	8	5	5	-3	FT%	2-3	66.7%
									_	_			_	т,	chn	ical	Foul	s::N	ONE	GM FG%	26-57	45.6%
														•••		u			0.42	3PT%	12-32	37.5%
																				FT%	10-12	83.3%
																				Dead	Rall Rehr	unds: 2. 0
/and	erbilt - 77			Re	cord: 4	-0																
					FG	3P	FT	Re	bou	nds	Fo	uls	TP	ΔS	то	ST	Blo	cks	+/-	Shootii	ng By Po	eriod
	Name			Min	M-A	M-A	M-A	OR	DR	TOT	PF	ED	IP	AS	10	21	BS	BA		1st FG%	6-15	40.0%
35	Sacha Washin	ngton	F	36:05	6-10	0-0	4-8	5	5	10	4	7	16	2	2	5	4	0	6	3PT%	2-4	50.0%
			F			0-0							16	2	2	5			6			
35	Sacha Washin	ridge		36:05	6-10		4-8	5	5	10	4	7					4	0		3PT%	2-4	50.0%
35 3	Sacha Washin Jordyn Cambr	ridge	G	36:05 37:30	6-10 2-12	0-3	4-8 7-9	5	5 9	10 13	4	7 5	11	8	8	3	4	0	7	3PT% FT%	2-4 4-5	50.0% 80%
35 3 11	Sacha Washin Jordyn Cambr Jordyn Oliver	ridge t	GG	36:05 37:30 28:38	6-10 2-12 7-8	0-3	4-8 7-9 1-2	5 4 5	5 9 5	10 13 10	4 4 0	7 5 1	11 15	8	8	3	4 0 0	0	7 -5	3PT% FT% 2 <sup>nd</sup> FG%	2-4 4-5 5-17	50.0% 80% 29.4%
35 3 11 13	Sacha Washin Jordyn Cambr Jordyn Oliver Justine Pissott	ridge t	GGG	36:05 37:30 28:38 20:18	6-10 2-12 7-8 3-9	0-3 0-0 2-6	4-8 7-9 1-2 1-2	5 4 5 0	5 9 5	10 13 10 2	4 4 0 2	7 5 1 2	11 15 9	8 2	8 1 1	3 1 0	4 0 0	0 0 1	7 -5 4	3PT% FT% 2 <sup>nd</sup> FG% 3PT%	2-4 4-5 5-17 1-6	50.0% 80% 29.4% 16.7%
35 3 11 13 23	Sacha Washin Jordyn Cambr Jordyn Oliver Justine Pissott Iyana Moore	ridge t ne	GGG	36:05 37:30 28:38 20:18 35:19	6-10 2-12 7-8 3-9 1-10	0-3 0-0 2-6 1-5	4-8 7-9 1-2 1-2 2-4	5 4 5 0	5 9 5 2	10 13 10 2 2	4 4 0 2	7 5 1 2 5	11 15 9 5	8 2 0 3	8 1 1 1	3 1 0 1	4 0 0 1	0 0 1 0	7 -5 4 8	3PT% FT% 2 <sup>nd</sup> FG% 3PT% FT%	2-4 4-5 5-17 1-6 2-5	50.0% 80% 29.4% 16.7% 40%
35 3 11 13 23 4	Sacha Washin Jordyn Cambr Jordyn Oliver Justine Pissott Iyana Moore Madison Gree Bella LaChanc Ryanne Allen	ridge t ne	GGG	36:05 37:30 28:38 20:18 35:19 16:00 01:37 01:15	6-10 2-12 7-8 3-9 1-10 1-5	0-3 0-0 2-6 1-5 1-4	4-8 7-9 1-2 1-2 2-4 0-0	5 4 5 0 1	5 9 5 2 1	10 13 10 2 2	4 4 0 2 1	7 5 1 2 5	11 15 9 5	8 2 0 3 0	8 1 1 1 3	3 1 0 1	4 0 0 1 0	0 0 1 0 1	7 -5 4 8 0	3PT% FT% 2 <sup>nd</sup> FG% 3PT% FT% 3 <sup>rd</sup> FG%	2-4 4-5 5-17 1-6 2-5 9-21	50.0% 80% 29.4% 16.7% 40% 42.9%
35 3 11 13 23 4 21 5	Sacha Washin Jordyn Cambr Jordyn Oliver Justine Pissott Iyana Moore Madison Gree Bella LaChanc Ryanne Allen Khamil Pierre	ridge t ne	GGG	36:05 37:30 28:38 20:18 35:19 16:00 01:37 01:15 04:32	6-10 2-12 7-8 3-9 1-10 1-5 0-0 0-0 0-3	0-3 0-0 2-6 1-5 1-4 0-0 0-0	4-8 7-9 1-2 1-2 2-4 0-0 0-0 0-0	5 4 5 0 1 1 1 0 2	5 9 5 2 1 0 1 0	10 13 10 2 2 1 2 0 2	4 4 0 2 1 1 0 0 2	7 5 1 2 5 0 0 0	11 15 9 5 3 0	8 2 0 3 0 0 0	8 1 1 1 3 0 0 2	3 1 0 1 1 0 0 0	4 0 0 1 0 0 0 0	0 0 1 0 1 1 0 0 2	7 -5 4 8 0 -3 -3 0	3PT% FT% 2 <sup>nd</sup> FG% 3PT% FT% 3 <sup>rd</sup> FG% 3PT%	2-4 4-5 5-17 1-6 2-5 9-21 1-6	50.0% 80% 29.4% 16.7% 40% 42.9% 16.7%
35 3 11 13 23 4 21 5 12 2	Sacha Washin Jordyn Cambr Jordyn Oliver Justine Pissoti Iyana Moore Madison Gree Bella LaChanc Ryanne Allen Khamil Pierre Jada Brown	ridge t ne	GGG	36:05 37:30 28:38 20:18 35:19 16:00 01:37 01:15 04:32 02:07	6-10 2-12 7-8 3-9 1-10 1-5 0-0 0-3 0-0	0-3 0-0 2-6 1-5 1-4 0-0 0-0 0-0	4-8 7-9 1-2 1-2 2-4 0-0 0-0 0-0 0-0	5 4 5 0 1 1 1 0 2	5 9 5 2 1 0 1	10 13 10 2 2 1 2 0 2	4 4 0 2 1 1 0 0 2	7 5 1 2 5 0 0 0 0	11 15 9 5 3 0 0	8 2 0 3 0 0 0	8 1 1 1 3 0 0 2	3 1 0 1 1 0 0	4 0 0 1 0 0 0 0 0	0 0 1 0 1 1 0 0 2	7 -5 4 8 0 -3 -3 0 -4	3PT% FT% 2nd FG% 3PT% FT% 3rd FG% 3PT% FT%	2-4 4-5 5-17 1-6 2-5 9-21 1-6 4-7	50.0% 80% 29.4% 16.7% 40% 42.9% 16.7% 57.1%
35 3 11 13 23 4 21 5 12 2 2	Sacha Washin Jordyn Cambr Jordyn Oliver Justine Pissoti Iyana Moore Madison Gree Bella LaChanc Ryanne Allen Khamil Pierre Jada Brown Aga Makurat	ridge t ene ee	GGG	36:05 37:30 28:38 20:18 35:19 16:00 01:37 01:15 04:32 02:07 16:10	6-10 2-12 7-8 3-9 1-10 1-5 0-0 0-3 0-0 5-9	0-3 0-0 2-6 1-5 1-4 0-0 0-0 0-0 5-7	4-8 7-9 1-2 1-2 2-4 0-0 0-0 0-0 0-0 0-0 3-4	5 4 5 0 1 1 1 0 2 0 1	5 9 5 2 1 0 1 0 0 1	10 13 10 2 2 1 2 0 2 0 2	4 4 0 2 1 1 0 0 2 0 0	7 5 1 2 5 0 0 0 0 0	11 15 9 5 3 0 0 0 18	8 2 0 3 0 0 0 0 0	8 1 1 1 3 0 0 2 0 1	3 1 0 1 1 0 0 0 0	4 0 0 1 0 0 0 0 0 0	0 0 1 0 1 1 0 0 2 0	7 -5 4 8 0 -3 -3 0	3PT% FT% 2nd FG% 3PT% FT% 3rd FG% 3PT% FT% 4 <sup>th</sup> FG%	2-4 4-5 5-17 1-6 2-5 9-21 1-6 4-7 5-13	50.0% 80% 29.4% 16.7% 40% 42.9% 16.7% 57.1% 38.5%
35 3 11 13 23 4 21 5 12 2 24 14	Sacha Washin Jordyn Cambr Jordyn Oliver Justine Pissoti Iyana Moore Madison Gree Bella LaChano Ryanne Allen Khamil Pierre Jada Brown Aga Makurat Aiyana Mitche	ridge t ene ee	GGG	36:05 37:30 28:38 20:18 35:19 16:00 01:37 01:15 04:32 02:07	6-10 2-12 7-8 3-9 1-10 1-5 0-0 0-3 0-0	0-3 0-0 2-6 1-5 1-4 0-0 0-0 0-0	4-8 7-9 1-2 1-2 2-4 0-0 0-0 0-0 0-0	5 4 5 0 1 1 1 0 2 0 1 0	5 9 5 2 1 0 1 0 0 1 0	10 13 10 2 2 1 2 0 2 0 2	4 4 0 2 1 1 0 0 2	7 5 1 2 5 0 0 0 0	11 15 9 5 3 0 0 0 18 0	8 2 0 3 0 0 0	8 1 1 1 3 0 0 2 0 1	3 1 0 1 1 0 0 0	4 0 0 1 0 0 0 0 0	0 0 1 0 1 1 0 0 2	7 -5 4 8 0 -3 -3 0 -4	3PT% FT% 2nd FG% 3PT% FT% 3rd FG% 3PT% FT% 4 <sup>th</sup> FG% 3PT%	2-4 4-5 5-17 1-6 2-5 9-21 1-6 4-7 5-13 5-9	50.0% 80% 29.4% 16.7% 40% 42.9% 16.7% 57.1% 38.5% 55.6%
35 3 11 13 23 4 21 5 12 2 2	Sacha Washin Jordyn Cambr Jordyn Oliver Justine Pissoti Iyana Moore Madison Gree Bella LaChano Ryanne Allen Khamil Pierre Jada Brown Aga Makurat Aiyana Mitche	ridge t ene ee	GGG	36:05 37:30 28:38 20:18 35:19 16:00 01:37 01:15 04:32 02:07 16:10	6-10 2-12 7-8 3-9 1-10 1-5 0-0 0-3 0-0 5-9 0-0	0-3 0-0 2-6 1-5 1-4 0-0 0-0 0-0 5-7 0-0	4-8 7-9 1-2 1-2 2-4 0-0 0-0 0-0 0-0 0-0 3-4	5 4 5 0 1 1 1 0 2 0 1	5 9 5 2 1 0 1 0 0 1	10 13 10 2 2 1 2 0 2 0 2	4 4 0 2 1 1 0 0 2 0 0	7 5 1 2 5 0 0 0 0 0	11 15 9 5 3 0 0 0 18	8 2 0 3 0 0 0 0 0	8 1 1 1 3 0 0 2 0 1	3 1 0 1 1 0 0 0 0	4 0 0 1 0 0 0 0 0 0	0 0 1 0 1 1 0 0 2 0	7 -5 4 8 0 -3 -3 0 -4 6	3PT% FT% 2nd FG% 3PT% FT% 3rd FG% 3PT% FT% 4th FG% 3PT% FT%	2-4 4-5 5-17 1-6 2-5 9-21 1-6 4-7 5-13 5-9 8-12	50.0% 80% 29.4% 16.7% 40% 42.9% 16.7% 57.1% 38.5% 55.6% 66.7%
35 3 11 13 23 4 21 5 12 2 24 14	Sacha Washin Jordyn Cambr Jordyn Oliver Justine Pissott Iyana Moore Madison Gree Bella LaChanc Ryanne Allen Khamil Pierre Jada Brown Aga Makurat Aiyana Mitche	ridge t ene ee	GGG	36:05 37:30 28:38 20:18 35:19 16:00 01:37 01:15 04:32 02:07 16:10	6-10 2-12 7-8 3-9 1-10 1-5 0-0 0-3 0-0 5-9	0-3 0-0 2-6 1-5 1-4 0-0 0-0 0-0 5-7 0-0	4-8 7-9 1-2 1-2 2-4 0-0 0-0 0-0 0-0 0-0 3-4 0-0	5 4 5 0 1 1 1 0 2 0 1 0 1 3	5 9 5 2 1 0 1 0 0 1 0	10 13 10 2 2 1 2 0 2 0 2	4 4 0 2 1 1 0 0 2 0 1	7 5 1 2 5 0 0 0 0 0	11 15 9 5 3 0 0 0 18 0	8 2 0 3 0 0 0 0 0	8 1 1 1 3 0 0 2 0 1	3 1 0 1 1 0 0 0 0	4 0 0 1 0 0 0 0 0 0	0 0 1 0 1 1 0 0 2 0	7 -5 4 8 0 -3 -3 0 -4 6	3PT% FT% 2nd FG% 3PT% FT% 3rd FG% 3PT% FT% 4th FG% 3PT% FT% GM FG%	2-4 4-5 5-17 1-6 2-5 9-21 1-6 4-7 5-13 5-9 8-12 25-66	50.0% 80% 29.4% 16.7% 40% 42.9% 16.7% 57.1% 38.5% 55.6% 66.7% 37.9%
35 3 11 13 23 4 21 5 12 2 24 14 Tear	Sacha Washin Jordyn Cambr Jordyn Oliver Justine Pissott Iyana Moore Madison Gree Bella LaChanc Ryanne Allen Khamil Pierre Jada Brown Aga Makurat Aiyana Mitche	ridge t ene ee	GGG	36:05 37:30 28:38 20:18 35:19 16:00 01:37 01:15 04:32 02:07 16:10	6-10 2-12 7-8 3-9 1-10 1-5 0-0 0-3 0-0 5-9 0-0	0-3 0-0 2-6 1-5 1-4 0-0 0-0 0-0 5-7 0-0	4-8 7-9 1-2 1-2 2-4 0-0 0-0 0-0 0-0 0-0 3-4 0-0	5 4 5 0 1 1 1 0 2 0 1 0 1 3	5 9 5 2 1 0 1 0 0 1 0 0 3	10 13 10 2 2 1 2 0 2 0 2 0	4 4 0 2 1 1 0 0 2 0 1	7 5 1 2 5 0 0 0 0 0 2 0	11 15 9 5 3 0 0 0 18 0	8 2 0 3 0 0 0 0 0 2 0	8 1 1 1 3 0 0 2 0 1 0 0	3 1 0 1 1 0 0 0 0 1 0	4 0 0 1 0 0 0 0 0 0 0 0	0 0 1 0 1 1 0 0 0 2 0 0	7 -5 4 8 0 -3 -3 0 -4 6 -1	3PT% FT% 2nd FG% 3PT% FT% 3rd FG% 3PT% FT% 4th FG% 3PT% FT% GM FG% 3PT% FT%	2-4 4-5 5-17 1-6 2-5 9-21 1-6 4-7 5-13 5-9 8-12 25-66 9-25 18-29	50.0% 80% 29.4% 16.7% 40% 42.9% 16.7% 57.1% 55.6% 66.7% 37.9% 36.0%
35 3 11 13 23 4 21 5 12 2 24 14 Tear	Sacha Washin Jordyn Cambr Jordyn Oliver Justine Pissott Iyana Moore Madison Gree Bella LaChanc Ryanne Allen Khamil Pierre Jada Brown Aga Makurat Aiyana Mitche	t t ene e	GGG	36:05 37:30 28:38 20:18 35:19 16:00 01:37 01:15 04:32 02:07 16:10 00:30	6-10 2-12 7-8 3-9 1-10 1-5 0-0 0-3 0-0 5-9 0-0	0-3 0-0 2-6 1-5 1-4 0-0 0-0 0-0 5-7 0-0	4-8 7-9 1-2 1-2 2-4 0-0 0-0 0-0 0-0 0-0 3-4 0-0	5 4 5 0 1 1 1 0 2 0 1 0 3	5 9 5 2 1 0 1 0 0 0 1 0 3	10 13 10 2 2 1 2 0 2 0 2 0 6	4 4 0 2 1 1 0 0 2 0 0 1	7 5 1 2 5 0 0 0 0 0 2 0	11 15 9 5 3 0 0 0 18 0	8 2 0 3 0 0 0 0 0 2 0	8 1 1 1 3 0 0 2 0 1 0 0	3 1 0 1 1 0 0 0 0 1 0	4 0 0 1 0 0 0 0 0 0 0 0	0 0 1 0 1 1 0 0 2 0 0	7 -5 4 8 0 -3 -3 0 -4 6 -1	3PT% FT% 2nd FG% 3PT% FT% 3rd FG% 3PT% FT% 4th FG% 3PT% FT% GM FG% 3PT% FT%	2-4 4-5 5-17 1-6 2-5 9-21 1-6 4-7 5-13 5-9 8-12 25-66 9-25 18-29	50.0% 80% 29.4% 16.7% 40% 42.9% 16.7% 57.1% 38.5% 55.6% 66.7% 37.9% 36.0% 62.1%
35 3 11 13 23 4 21 5 12 2 24 14 Tear	Sacha Washin Jordyn Cambr Jordyn Oliver Justine Pissoti Iyana Moore Madison Gree Bella LaChanc Ryanne Allen Khamil Pierre Jada Brown Aga Makurat Aiyana Mitchen	t tene	G G G G G	36:05 37:30 28:38 20:18 35:19 16:00 01:37 01:15 04:32 02:07 16:10 00:30	6-10 2-12 7-8 3-9 1-10 1-5 0-0 0-3 0-0 5-9 0-0	0-3 0-0 2-6 1-5 1-4 0-0 0-0 0-0 0-0 5-7 0-0	4-8 7-9 1-2 1-2 2-4 0-0 0-0 0-0 0-0 3-4 0-0	5 4 5 0 1 1 1 0 2 0 1 0 3 23	5 9 5 2 1 0 1 0 0 0 1 0 3 27	10 13 10 2 2 1 2 0 2 0 2 0 6 50	4 4 0 2 1 1 0 0 2 0 0 1	7 5 1 2 5 0 0 0 0 0 2 0	11 15 9 5 3 0 0 0 0 18 0	8 2 0 3 0 0 0 0 0 2 0	8 1 1 1 3 0 0 2 0 1 0 0 1 0	3 1 0 1 1 0 0 0 0 1 0	4 0 0 1 0 0 0 0 0 0 0 0	0 0 1 0 1 1 0 0 2 0 0 0	7 -5 4 8 0 -3 -3 0 -4 6 -1	3PT% FT% 2nd FG% 3PT% FT% 3rd FG% 3PT% FT% 4th FG% 3PT% FT% GM FG% 3PT% FT%	2-4 4-5 5-17 1-6 2-5 9-21 1-6 4-7 5-13 5-9 8-12 25-66 9-25 18-29	50.0% 80% 29.4% 16.7% 40% 42.9% 16.7% 57.1% 38.5% 55.6% 66.7% 37.9% 36.0% 62.1%
35 3 11 13 23 4 21 5 12 2 24 14 Tear Tota	Sacha Washin Jordyn Cambr Jordyn Oliver Justine Pissoti Iyana Moore Madison Gree Bella LaChanc Ryanne Allen Khamil Pierre Jada Brown Aga Makurat Alyana Mitche In	t ene ee WKU 1 (1st 8:33)	G G G G	36:05 37:30 28:38 20:18 35:19 16:00 01:37 01:15 04:32 02:07 16:10 00:30 Vandy (3 <sup>rd</sup> 4:3	6-10 2-12 7-8 3-9 1-10 1-5 0-0 0-3 0-0 5-9 0-0	0-3 0-0 2-6 1-5 1-4 0-0 0-0 0-0 5-7 0-0	4-8 7-9 1-2 1-2 2-4 0-0 0-0 0-0 0-0 3-4 0-0	5 4 5 0 1 1 1 0 2 0 1 0 3 23	5 9 5 2 1 0 1 0 0 0 1 0 3	10 13 10 2 2 1 2 0 2 0 2 0 6	4 4 0 2 1 1 0 0 2 0 0 1	7 5 1 2 5 0 0 0 0 0 2 0	11 15 9 5 3 0 0 0 0 18 0 0	8 2 0 3 0 0 0 0 0 0 2 0 0 17 Te	8 1 1 1 3 0 0 2 0 1 0 0 1 9 echn	3 1 0 1 1 1 0 0 0 0 1 0 1 0 1 1 0 0 1 1 0 0 0 1 0	4 0 0 1 0 0 0 0 0 0 0 0 0 0 0 0 0 0 0 0	0 0 1 0 1 1 0 0 2 0 0 0 0	7 -5 4 8 0 -3 -3 0 -4 6 -1	3PT% FT% 2nd FG% 3PT% FT% 3rd FG% 3PT% FT% 4th FG% 3PT% FT% GM FG% 3PT% FT%	2-4 4-5 5-17 1-6 2-5 9-21 1-6 4-7 5-13 5-9 8-12 25-66 9-25 18-29	50.0% 80% 29.4% 16.7% 40% 42.9% 16.7% 57.1% 38.5% 55.6% 66.7% 37.9% 36.0% 62.1%
35 3 11 13 23 4 21 5 12 2 24 14 Tear Tota	Sacha Washin Jordyn Cambr Jordyn Oliver Justine Pissoti Iyana Moore Madison Gree Bella LaChanc Ryanne Allen Khamil Pierre Jada Brown Aga Makurat Alyana Mitche In	t tene	G G G G	36:05 37:30 28:38 20:18 35:19 16:00 01:37 01:15 04:32 02:07 16:10 00:30 Vandy (3 <sup>rd</sup> 4:3	6-10 2-12 7-8 3-9 1-10 1-5 0-0 0-3 0-0 5-9 0-0 25-66	0-3 0-0 2-6 1-5 1-4 0-0 0-0 0-0 5-7 0-0 9-25	4-8 7-9 1-2 1-2 2-4 0-0 0-0 0-0 0-0 0-0 3-4 0-0	5 4 5 0 1 1 1 0 2 0 1 0 3 23	5 9 5 2 1 0 1 0 0 0 1 0 0 3 27	10 13 10 2 2 1 2 0 2 0 2 0 6 50	4 4 0 2 1 1 0 0 2 0 0 1 1 1 5	7 5 1 2 5 0 0 0 0 0 2 0	11 15 9 5 3 0 0 0 0 18 0 77	8 2 0 3 0 0 0 0 0 0 2 0 T T T t by	8 1 1 1 3 0 0 2 0 1 0 0 1 9 echn	3 1 0 1 1 0 0 0 0 1 1 0 0 1 1 0 0 0 1 0 1 0	4 0 0 1 0 0 0 0 0 0 0 0 0 0 5 Foul	0 0 1 0 1 1 0 0 0 0 0 0 0	7 -5 4 8 0 -3 -3 0 -4 6 -1	3PT% FT% 2nd FG% 3PT% FT% 3rd FG% 3PT% FT% 4th FG% 3PT% FT% GM FG% 3PT% FT%	2-4 4-5 5-17 1-6 2-5 9-21 1-6 4-7 5-13 5-9 8-12 25-66 9-25 18-29	50.0% 80% 29.4% 16.7% 40% 42.9% 16.7% 57.1% 38.5% 55.6% 66.7% 37.9% 36.0% 62.1%
35 3 11 13 23 4 21 5 12 2 24 14 Tear Tota	Sacha Washin Jordyn Cambr Jordyn Oliver Justine Pissoti Iyana Moore Madison Gree Bella LaChanc Ryanne Allen Khamil Pierre Jada Brown Aga Makurat Alyana Mitche In	wku 1 (1 <sup>st</sup> 8:33) 6(2 <sup>nd</sup> 9:02)	G G G G	36:05 37:30 28:38 20:18 35:19 16:00 01:37 01:15 04:32 02:07 16:10 00:30 Vandy (3 <sup>rd</sup> 4:3	6-10 2-12 7-8 3-9 1-10 1-5 0-0 0-3 0-0 5-9 0-0 25-66	0-3 0-0 2-6 1-5 1-4 0-0 0-0 0-0 5-7 0-0 9-25	4-8 7-9 1-2 1-2 2-4 0-0 0-0 0-0 0-0 3-4 0-0	5 4 5 0 1 1 1 0 2 0 1 0 3 23	5 9 5 2 1 0 1 0 0 0 1 0 3 27	10 13 10 2 2 1 2 0 2 0 2 0 6 50	4 4 0 2 1 1 0 0 2 0 0 1 1 1 5	7 5 1 2 5 0 0 0 0 0 2 0	11 15 9 5 3 0 0 0 0 18 0 77	8 2 0 3 0 0 0 0 0 0 2 0 T T T t by	8 1 1 1 3 0 0 2 0 1 0 0 1 9 echn	3 1 0 1 1 0 0 0 0 1 1 0 0 1 1 0 0 0 1 0 1 0	4 0 0 1 0 0 0 0 0 0 0 0 0 0 0 0 0 0 0 0	0 0 1 0 1 1 0 0 2 0 0 0 0	7 -5 4 8 0 -3 -3 0 -4 6 -1	3PT% FT% 2nd FG% 3PT% FT% 3rd FG% 3PT% FT% 4th FG% 3PT% FT% GM FG% 3PT% FT%	2-4 4-5 5-17 1-6 2-5 9-21 1-6 4-7 5-13 5-9 8-12 25-66 9-25 18-29	50.0% 80% 29.4% 16.7% 40% 42.9% 16.7% 57.1% 38.5% 55.6% 66.7% 37.9% 36.0% 62.1%
35 3 11 13 23 4 21 5 12 2 24 14 Tear Tota	Sacha Washin Jordyn Cambr Jordyn Oliver Justine Pissoti Iyana Moore Madison Gree Bella LaChanc Ryanne Allen Khamil Piere Jada Brown Aga Makurat Aiyana Mitche Is	### WKU 1 (1#18:33) 6(2 <sup>nd</sup> 9:02)	G G G G T 11	36:05 37:30 28:38 20:18 35:19 16:00 01:37 01:15 04:32 02:07 16:10 00:30 Vandy (3 <sup>rd</sup> 4:3	6-10 2-12 7-8 3-9 1-10 1-5 0-0 0-3 0-0 5-9 0-0 25-66	0-3 0-0 2-6 1-5 1-4 0-0 0-0 0-0 5-7 0-0 9-25	4-8 7-9 1-2 1-2 2-4 0-0 0-0 0-0 0-0 3-4 0-0 18-29	5 4 5 0 1 1 1 0 2 0 1 0 3 23	5 9 5 2 1 0 1 0 0 0 1 0 0 3 27	10 13 10 2 2 1 2 0 2 0 2 0 6 50	4 4 0 2 1 1 0 0 2 0 0 1 1 1 5	7 5 1 2 5 0 0 0 0 0 2 0 0	11 15 9 5 3 0 0 0 0 18 0 77	8 2 0 3 0 0 0 0 0 0 0 17 Te	8 1 1 1 3 0 0 2 0 1 0 0 19 echn	3 1 0 1 1 1 0 0 0 0 1 0 1 1 0 0 1 1 1 0 0 0 1 1 1 0 0 1 0 0 1 2 1 0 1 0	4 0 0 1 0 0 0 0 0 0 0 0 0 0 5 Foul	0 0 1 0 1 1 0 0 0 0 0 0 0	7 -5 4 8 0 -3 -3 0 -4 6 -1	3PT% FT% 2nd FG% 3PT% FT% 3rd FG% 3PT% FT% 4th FG% 3PT% FT% GM FG% 3PT% FT%	2-4 4-5 5-17 1-6 2-5 9-21 1-6 4-7 5-13 5-9 8-12 25-66 9-25 18-29	50.0% 80% 29.4% 16.7% 40% 42.9% 16.7% 57.1% 38.5% 55.6% 66.7% 37.9% 36.0% 62.1%

**NASHVILLE, Tenn.** – A total of three Vanderbilt women's basketball players collected a double-double against Western Kentucky on Wednesday night, as the Commodores collected a thrilling 77-74 victory over the Hilltoppers at Memorial Gymnasium.

Graduate students Jordyn Cambridge and Jordyn Oliver, along with junior Sacha Washington each strung together a double-double on the stat sheet. Cambridge flirted with a triple-double against WKU, as she recorded a game-best 13 rebounds to go along with 11 points and eight assists. Oliver added 15 points and 10 rebounds to her ledger, while Washington posted her third-straight double-double with a 16-point, 10-rebound performance.

Freshman Aga Makurat provided an offensive punch off the bench for the Commodores. The 6-2 guard from Poland registered a career-high 18 points while hitting a season-best five 3-point fields in 16 minutes of action against the Hilltoppers.

With the win, Vanderbilt remains perfect to begin the 2023-24 season, as the Dores now stand at 4-0 on the year. It marks the second-straight season that Vandy has opened back-to-back campaigns perfect through four games. The last time Vanderbilt began two-consecutive seasons with four-straight wins came back during the 2008-09 and 2009-10 campaigns.

The two teams traded blows through the opening two quarters, as there were six lead changes in the first 20 minutes of play. Makurat gave the Commodores a 31-28 lead going into the half, as she sank a 3-point shot from the corner right before the halftime buzzer.

Vanderbilt saw its lead grow to as many as 11 points in the third quarter, as a layup from Washington put the Dores up 46-35 with 4:54 remaining in the stanza. Western Kentucky battled back and took a 53-52 advantage in the closing seconds of the third. Vandy once again ended a quarter with a buzzer-beating shot, this time coming from Cambridge, whose layup gave Vanderbilt a 54-53 lead going into the night's final frame.

Things were just as tight in the fourth, as the two teams were knotted up at 63-all with five minutes left to play. The Commodores got back-to-back 3-pointers from junior lyana Moore and Makurat to go up 69-63 with 4:17 left to play.

The Hilltoppers would not go quietly, as WKU pulled to within a point of Vandy at 73-72 with 39 seconds left on the clock. Vanderbilt was clutch at the free throw line down the stretch, as the Dores went 4-for-4 at the charity stripe in the closing 15 seconds to secure the three-point victory.

#### Game 5 - Alabama State - W, 88-42

	•	<u> </u>	ш																			
Alaba	ma St 42		Rec	ord: 0																		
				FG	3P	FT		bou		Fo		те	AS	то	ST		cks	+/-			ng By P	
	Name		Min	M-A	M-A	M-A		DR		PF	FD		-		_	BS	BA			FG%	3-10	30.0%
20	Cordasia Harris		27:35	4-9	0-0	5-10	6	6	12	2	7	13	0	1	2	2	1	-27		3PT%	2-4	50.0%
21	Shmya Ward		10:04	0-1	0-0	0-0	0	3	3	5	0	0	1	1	0	0	0	-14		FT%	2-2	100%
4	DaKiyah Sanders		24:26	2-5	2-3	1-2	1	3	4	0	2	7	1	3	0	0	0	-38	2 <sup>nd</sup>	FG%	3-11	27.3%
13			14:24	1-4	0-0	0-0	2	0	2	1	0	2	0	6	0	0	0	-31		3PT%	2-4	50.0%
24			25:16	4-13	3-7	0-0	2	0	2	0	2	11	1	4	1	0	1	-35		FT%	0-0	0%
2	Ryin Tillis		07:31	0-1	0-0	0-0	1	0	1	1	1	0	0	1	0	0	0	-13	3 <sup>rd</sup>	FG%	4-15	26.7%
5	Solangelei Akridge		24:07	1-6	0-0	0-0	1	3	4	2	1	2	2	4	0	0	1	-20		3PT%	0-1	0.0%
15	Ashley Gray		12:19	0-0	0-0	2-2	0	1	1	1	2	2	0	1	0	0	0	-14		FT%	8-14	57.1%
23	Che'Mya Carouthers		11:01	0-2	0-1	0-0	0	0	0	1	1	0	1	1	2	0	0	-19	4 <sup>th</sup>	FG%	3-15	20.0%
12	Kristian Jackson		16:14	0-1	0-0	0-2	0	1	1	3	1	0	2	1	5	0	0	-4		3PT%	1-2	50.0%
30	Anaja Hall		15:52	1-4	0-0	1-2	0	0	0	1	1	3	0	0	0	1	0	-12		FT%	1-4	25%
0	Alyssa Green-White		08:28	0-2	0-0	2-2	0	2	2	1	1	2	0	0	0	0	0	-1	GM	FG%	13-51	25.5%
7	Summer Hicks		04:54	0-3	0-0	0-0	1	0	1	1	0	0	0	0	0	0	0	-2		3PT%	5-11	45.5%
Tean	n						4	1	5			0		2						FT%	11-20	55.0%
Tota	ls			13-51	5-11	11-20	18	20	38	19	19	42	8	25	10	3	3	-46	_	Dead	Ball Reb	ounds: 5. 0
					•	•							Te	chn	ical	Fou	s:·N	ONE				
·	erbilt - 88			ord: 5																		
vano	erbiit - 86	_	nec	FG	3P	FT	D.	•boı	ndo	Ea	ule					Die	cks			Ch41	na Bv P	
NO	Name		Min	M-A	M-A	M-A		DB	TOT	PF.	FD	TP	AS	то	ST	BS	RA	+/-		FG%	15-18	83.3%
35	Sacha Washington		26:22	10-13	0-0	4-7	1	6	7	3	5	24	1	1	3	0	3	49		3PT%	4.4	100.0%
3			27:42	5-7	0-1	3-5	1	2	3	0	3	13	7	2	5	0	0	42		FT%	2.4	50%
11			21:20	1-3	0-0	1-1	1	5	6	0	1	3	3	1	2	0	0	17	and	FG%	3-13	23.1%
13			19:20	5-8	3-5	3-3	o	1	1	2	3	16	0	o	0	0	0	31		3PT%	0.6	0.0%
23			22:11	4-6	1-2	0-1	0	2	2	3	1	9	4	4	0	0	0	43		FT%	2-2	100%
4	Madison Greene		14:17	0-2	0-1	0-0	0	0	0	3	1	0	2	2	1	0	0	9		FG%	7:12	58.3%
24	Aga Makurat		20:40	4-8	3-5	0-0	0	0	0	2	2	11	1	2	0	1	0	15		3PT%	1:3	
14	Aivana Mitchell		06:49	1-1	0-0	0-0	1	3	4	1	1	2	0	0	0	0	0	-4		SP1%	1-3 5-8	33.3% 62.5%
12	Khamil Pierre		16:04	4-7	0-0	0-0	3	2	5	3	0	8	3	1	3	2	0	31		FG%		
2	Jada Brown		09:19	0-1	0-1	0-0	0	0	0	1	0	0	2	2	1	0	0	1	-		10-16	62.5%
5	Ryanne Allen		09:25	1-3	0-2	0-0	0	2	2	1	1	2	1	0	0	0	0	-1		3PT%	2-4	50.0%
21	Bella LaChance		06:31	0-0	0-0	0-0	0	0	0	0	1	0	0	1	0	0	0	-3		FT%	2-3	66.7%
Tean			00.01	0.0	0.0	0.0	1	1	2	Ü	_	0		0	Ü	U		U		FG%	35-59	59.3%
			_	35-59	7-17	11-17	8	24	32	19	19	88	24	16	15	3	3	46		3PT% FT%	7-17	41.2%
T-1-							В	24	32	19	19	88							_			64.7%
Tota	ls			00 00																		
Tota				00 00									16	cnn	icai	rou	ls::N	ONE		Dead	Ball Reb	ourids: 2, 0
Tota	ASU	,	VAND	·			_				a -									Dead	Ball Reb	ourids: 2, 0
	ASU		VAND	Y	Points			ASL		NDY	1 [	Per	iod I	by P	erio	d Sc	orin	3		Dead	Ball Reb	ounds: 2, 0
Bigg	ASU gest lead 0 (1 <sup>st</sup> 10:00	48	VAND	Y :32)	Turno			8	;	35	1 E	Per	iod I	by P	erio		orin			Dead	Ball Reb	ounds: 2, 0
Bigg Best	ASU pest lead 0 (1st 10:00) Scoring Run 5(2nd 3:54)	48 18	VAND	Y :32) 36)	Turno Paint	vers		8	-	35 18	] 	Per	iod I	by P	erio	d Sc ird 4	orin	3		Dead	Ball Reb	ounds: 2, 0
Bigg Best Lead	ASU	48 18 0	VAND	Y :32) 36)	Turno Paint Secon	vers d Chan		8 14 11	i	35 18 8		AS	riod I	by P	erio nd 3	d Sc rd 4	oring th To	DT I2		Dead	Ball Reb	surius: 2, 0
Bigg Best Lead	ASU	48 18	VAND	Y 32) 36)	Turno Paint	vers d Chan reaks		8		35 18			riod I	by P	erio nd 3	d Sc rd 4	oring th To	) OT		Dead	Ball Reb	surios: 2, 0

NASHVILLE, Tenn. – The Vanderbilt women's basketball team pounced on Alabama State early on Monday and never looked back, as the Commodores defeated the Lady Hornets, 88-42, in Memorial Gymnasium.

Vanderbilt had a total of nine different players score a basket in the win over Alabama State. Junior Sacha Washington paced the Commodores with a season-high 24-point performance. Sophomore Justine Pissott registered a career-best 16 points, while graduate student Jordyn Cambridge tallied 13 points and seven assists. Freshman Aga Makurat scored double-digit points for the second-straight game with an 11-point effort off the bench for Vanderbilt.

With the victory, Vanderbilt improved to 5-0 on the year. Coupled with last season's 5-0 start, it marks the first time since the 2003-04 and 2004-05 campaigns that the Commodores have begun back-to-back seasons at 5-0.

Vanderbilt shot a season-best 59.3% from the field in the victory, while limiting ASU to 25.5% from the floor. The Commodores outscored the Lady Hornets 35-8 in points off turnovers, while Vandy held a 48-14 edge in points in the paint.

The Dores used an offensive barrage to separate themselves from the Lady Hornets in the opening quarter, as Vanderbilt outscored Alabama State 36-10 in the first stanza. The 36 points scored in the first were the most points the Dores have registered in any quarter this season.

Vanderbilt maintained a double-digit lead for the remainder of the contest against Alabama State. The Commodores used an 18-0 run between the third and fourth quarters to take a 46-point lead at 80-34 with 6:36 left to play. Vanderbilt led by as many as 48 points down the stretch before the Dores walked away with a 46-point victory.

#### Game 6 - vs. Iowa State - W, 68-53

Vand	erbilt - 68		Re	cord: 6																		
				FG	3P	FT		ebou			uls	ΤP	AS	то	ST		ocks	+/-			g By P	eriod
	Name		Min	M-A	M-A	M-A		DR		PF	FD		_		-	BS	BA		1 <sup>st</sup> F0	3%	5-18	27.8%
35	Sacha Washir	ngton i	26:12	2-4	0-0	2-2	1	1	2	4	2	6	0	2	3	1	0	20	3F	PT%	1-11	9.1%
3	Jordyn Cambi	ridge C	34:55	4-11	2-5	2-2	0	11	11	1	1	12	3	1	2	0	- 1	15	FI	F%	0-0	0%
11	Jordyn Oliver		32:35	1-3	0-0	0-0	3	5	8	1	2	2	3	1	1	1	0	28	2nd Fe	G%	7-16	43.8%
13	Justine Pissot	tt C		3-7	3-7	0-0	0	0	0	4	0	9	1	0	0	0	0	3	38	PT%	2-6	33.3%
23	Iyana Moore		35:52	6-17	0-8	9-10	3	2	5	1	7	21	3	1	1	0	0	19	F	T%	1-1	100%
24	Aga Makurat		23:23	3-9	1-5	2-2	0	3	3	2	1	9	1	1	0	0	0	10	3rd F6	G%	5-15	33.3%
4	Madison Gree	ene	16:41	2-3	1-2	0-0	0	0	0	1	0	5	1	0	1	0	0	0	38	PT%	1-6	16.7%
12	Khamil Pierre		10:05	1-5	0-0	0-0	0	0	0	2	2	2	1	2	0	0	0	-15	F	T%	4-4	100%
5	Ryanne Allen		04:50	1-2	0-1	0-0	0	1	1	0	0	2	0	0	2	0	1	-5	4th Fe	G%	6-12	50.0%
Tear	n		•	•			2	5	7			0		0		•				PT%	3.5	60.0%
Tota	is			23-61	7-28	15-16	9	28	37	16	15	68	13	8	10	2	2	15		T%	10-11	90.9%
													Ti	echn	ical	Fou	le::N	ONE	GM F		23-61	37.7%
																. 50				PT%	7-28	25.0%
																			F	T%	15-16	93.8%
																			_	Dead F	Roll Roh	ounds: 1.
lowa	St 53		Re	cord: 2	-2																	
				FG	3P	FT	Re	bou	nds	For	ıls	ΤP	AS	то	ST	Blo	cks	+/-	SI	hootir	g By P	eriod
NO.	Name		Min	M-A	M-A	M-A	OR	DR	тот	PF	FD		АЗ	.0	31	BS	BA		1 <sup>st</sup> F0	3%	5-16	31.3%
5	Nyamer Diew		28:26	4-12	1-4	1-2	0	3	З	5	2	10	2	ω	0	2	1	-5	3F	PT%	1-9	11.1%
24	Addy Brown		35:46	5-10	0-4	1-1	2	3	5	1	2	11	3	3	0	0	1	-15	FI	Г%	1-3	33.3%
0	Isnelle Natabo	ou C	10:42	2-5	0-0	0-0	2	4	6	0	1	4	1	0	0	0	0	-2	2 <sup>nd</sup> F6	G%	2-11	18.2%
13	Hannah Belan	iger C	32:04	1-6	0-4	1-2	0	2	2	1	3	3	4	1	1	0	0	-15	38	PT%	0-1	0.0%
23	Kelsey Joens		25:17	2-9	2-7	0-0	2	2	4	2	0	6	2	3	2	0	0	-6	F1	T%	0-0	0%
2	Arianna Jacks	ion	19:38	1-2	1-2	0-0	1	2	3	1	2	3	5	2	0	0	0	-10	ard Fe	G%	10-17	58.8%
55	Audi Crooks		23:31	6-9	0-0	2-5	0	4	4	2	5	14	0	3	0	0	0	-10		PT%	2-5	40.0%
1	Jalynn Bristov	v	21:20	1-5	0-0	0-0	2	6	8	3	1	2	2	1	0	0	0	-10	F	T%.	2-4	50%
4	Shantavia Dav	wkins	03:16	0-0	0-0	0-0	0	0	0	0	0	0	0	0	0	0	0	-2	ath Fe	G%	5-14	35.7%
Tear	n		•		•		0	3	3			0		0						PT%	1-6	16.7%
Tota	ls			22-58	4-21	5-10	9	29	38	15	16	53	19	16	3	2	2	-15		T%	2-3	66.7%
-					1		_	_		_			т.	achn	ical	Fou	le··N	ONE	GM F		22.58	37.9%
															cui	. 00		0.42		PT%	4-21	19.0%
																				T%	5-10	50.0%
																						ounds: 3.
		VAN	ISU				_		_	_										Dead I	Jan Heb	ounda. o.
Biac	jest lead	17 (4 <sup>th</sup> 1:09)			oints			VAN		J	Per		by P									
			10(3 <sup>rd</sup> 1		Turnov Paint	rers	_	14	8 26	_		15	t 2n	d 3rc	d 4tl	n TO	T					
	Changes	11(3**9:41)	10(3)			d Char	100	13	9	Н	VAI	N 11	1 17	15	25	68	3					
	es Tied	1			ast R			2	0	-	-	+	+	+-	+	+-	-					
	with Lead	37:48	01:2		Rench	CUAS		18	19		ISL	1 12	2 4	24	13	53	3					

LAS VEGAS – The Vanderbilt women's basketball team got a 21-point performance from junior Iyana Moore, while graduate student Jordyn Cambridge collected a double-double, as the Commodores defeated Iowa State, 68-53, on Friday during the first game of the South Point Thanksgiving Shootout.

Moore overcame a slow start to record her second 20-plus point performance of the season, as all 21 of her points were scored over the final three quarters of play. The junior scored nine points in the second quarter and used a personal 7-2 run in the frame to turn a 13-12 Vanderbilt lead into a 20-14 advantage. The Murfreesboro, Tennessee, native was also clutch down the stretch for Vanderbilt, as she registered eight points in the fourth quarter and went 4-of-5 from the free throw line.

Meanwhile, Cambridge recorded her third double-double of the season with a 12-point, 11-rebound performance against the Cyclones. Sophomore Justine Pissott and freshman Aga Makurat each tallied nine points in the win, while all nine players who played for Vanderbilt scored at least two points against ISU.

With the victory, Vanderbilt moves to 6-0 on the season. It is the first time since the 2011-12 campaign that the Commodores have opened a season with six-straight wins.

The two teams traded blows in the opening quarter, as Vanderbilt trailed Iowa State, 12-11, after 10 minutes of play. Junior Sacha Washington scored the first points of the second quarter to give Vanderbilt a 13-12 lead, then Moore would go on to score seven of the game's next nine points to put the Commodores up by six points at 20-14. Vanderbilt allowed only four points in the second quarter to give the Dores a 28-16 advantage going into the locker room.

Vanderbilt led by as many as 15 points in the third quarter, as a pair of free throws from Moore put the Dores up 35-20 with 6:56 left to play in the frame. Iowa State would go on a 20-4 run from that point to cut the Vandy lead to a single point at 41-40 with a minute remaining in the third. Moore came up clutch again to close the third, as she sank a pair of free throws to give her team a 43-40 lead going into the final quarter.

The Commodores opened the fourth on an 11-3 run to take a double-digit lead they would never relinquish. Vanderbilt led by as many as 17 points in the fourth quarter before claiming a 15-point victory over lowa State.





#### Game 7 - Northern Iowa - W, 68-64

															_	_					_	
UNI -	64		Re	cord: 1-	4																	
				FG	3P	FT	R	ebou	ınds	Fo	uls	ТР		то	ST	Blo	cks			Shooti	ng By P	eriod
NO	. Name		Min	M-A	M-A	M-A	OR	DR	TOT	PF	FD	IIP	AS	10	SI	BS	BA	+/-	18	FG%	4-15	26.7%
13	Shateah Weteri	ing F	30:08	2-6	1-4	1-1	3	5	8	2	3	6	2	2	0	0	0	-13		3PT%	1-9	11.1%
42	Grace Boffeli	F	34:31	9-13	0-1	7-10	0	6	6	4	7	25	2	2	2	2	- 1	2		FT%	3-3	100%
0	Maya McDerm	ott G	31:19	4-11	0-4	2-2	0	5	5	2	2	10	4	2	2	0	1	5	2 <sup>n</sup>	d FG%	4-8	50.0%
2	Cailyn Morgan	G		0-4	0-4	0-0	0	3	3	2	1	0	0	2	0	0	0	-7		3PT%	1-5	20.0%
4	Emerson Green	n G		0-4	0-2	0-0	0	3	3	1	0	0	4	3	0	0	1	-9		FT%	2-3	66.7%
22	Taryn Wharton		08:39	0-2	0-1	0-0	0	0	0	0	1	0	0	2	0	0	1	-9	3 <sup>rt</sup>	FG%	7-14	50.0%
24	Kayba Laube		23:17	6-10	6-10	3-3	0	0	0	3	2	21	0	2	1	0	0	5		3PT%	3-7	42.9%
33	Katy Reyerson		01:49	0-0	0-0	0-0	0	0	0	0	0	0	0	0	0	0	0	-1		FT%	2-2	100%
32	Rachael Heittol	la	12:09	0-2	0-2	0-0	1	- 1	2	1	0	0	0	0	0	0	0	4	4 <sup>ti</sup>	FG%	7-16	43.8%
14	Riley Wright		12:22	1-1	0-0	0-0	0	3	3	0	3	2	1	0	0	0	0	3		3PT%	2-7	28.6%
Tea	m						2	2	4			0		2						FT%	6-8	75%
Tota	als			22-53	7-28	13-16	6	28	34	15	19	64	13	17	5	2	4	-4	GI	4 FG%	22-53	41.5%
													T	echr	ical	Fou	ls::N	ONE		3PT%	7-28	25.0%
																				FT%	13-16	81.3%
																				Dead	Ball Reb	ounds: 1, 0
Vand	erbilt - 68		Re	cord: 7-		_	_		_	_			_	_	_			_	_			
				FG	3P	FT		bou		Fo		TP	AS	то	ST		cks	+/-			ng By P	
	. Name		Min	M-A	M-A	M-A			тот		FD			Ĺ		BS	BA		18		8-16	50.0%
35	Sacha Washing			2-9	0-0	0-0	0	3	3	4	1	4	2	3	0	1	0	7		3PT%	1-3	33.3%
3	Jordyn Cambri			11-18	5-8	1-2	2	4	6	4	5	28	3	2	7	1	0	4				
11	Jordyn Oliver	G		3-5	1-1	1-2	3	8	6		1	8	1	1	0	0	0	-11	2"	d FG%	9-18	50.0%
13	Justine Pissott Ivana Moore	G		2-6	0-2	1-2	3	3	4	0	4	8	0	0	1	0	0	-5		3PT%	3-5	60.0%
24	Aga Makurat	G	14:58	1-3	0-2	0-0	1	2	3	2	0	2	1	1	0	1	1	-2		FT%	0-0	0%
12	Khamil Pierre		19:50	4-8	0-0	0-0	1	1	2	2	1	8	0	1	3	1	0	5	3"	FG%	7-19	36.8%
4	Madison Green		19:50	2-6	0-0	1-2	1	1	2	3	2	5	2	1	0	0	1	8		3PT%	2-5	40.0%
21	Bella LaChance		00:45	0-0	0-3	0-0	0	0	0	0	0	0	0	0	0	0	0	2		FT%	1-2	50%
5	Ryanne Allen	7	00:03	0-0	0-0	0-0	0	0	0	0	0	0	0	0	0	0	0	1	411		4-11	36.4%
Tea			00.03	0-0	0-0	0.0	0	2	2	0	U	0	U	0	0	Ü	0			3PT%	1-4	25.0%
Tota				00.04	7 47	5-13			39	20	45	68	15	10	12	4	2	4		FT%	4-10	40%
101	115			26-64	7-17	5-13	12	21	39	20	15	9.0					_		GI	AFG% 3PT%	28-64	43.8%
												Tec	hnic	al Fo	ouls	:Moc	re 3	<sup>d</sup> 0:49		3P1%	7-17 5-13	41.2% 38.5%
																			ᆫ		0.0	
	Г	UNI	VAND	~																Dead	Ball Reb	ounds: 4, 0
-		UNI		T   F				UN		ND	7 -	_			_							
					oints	from		UN	I VA	וטא	11	Pei			erio	d Sc	orin	3				
		2 (1 <sup>st</sup> 9:30) 1	8 (3 <sup>rd</sup> 6		urnov			12		19	4	Per					th T					
		2 (1 <sup>st</sup> 9:30) 1 11(4 <sup>th</sup> 5:21) 1	- (	:16)							1		1	st 2	nd 3	3rd 4	th T	TC				
Bes			- (	:16) T	urnov	ers d Char	nce	12	3	19		UN	1	st 2	nd 3	3rd 4	th T					

LAS VEGAS – The Vanderbilt women's basketball team got a career-best 28-point performance from graduate student Jordyn Cambridge on Saturday to help the Commodores collect a 68-64 victory over Northern Iowa

The Commodores leave Las Vegas going a perfect 2-0 at the South Point Thanksgiving Shootout, with wins over lower State and Northern Iowa. Vanderbilt improves to 7-0 to open the 2023-24 season. It marks the first time since the 2011-12 campaign that Vanderbilt has won seven-straight games to open a season.

Cambridge set new career highs in points (28) and field goals made (11), while she matched her single-game best performance in 3-point field goals made with five against Northern Iowa. The guard also added a season-best seven steals to her ledger, six of which came during the first 20 minutes of play. Cambridge was selected to the South Point Thanksgiving Shootout All-Tournament team after she averaged a team-best 20.0 points per game in Las Vegas.

Graduate student Jordyn Oliver, sophomore Justine Pissott, and freshman Khamil Pierre each registered eight points in the win. The Commodores shot 43.8% from the field in the game and outrebounded the Panthers, 39-34. Oliver just missed a double-double, as she pulled down a season-high 11 rebounds.

The Commodore defense forced UNI into 17 turnovers, which Vandy turned into 19 points.

Vanderbilt used a 10-3 spurt to open things up in the first quarter. Cambridge scored six of the Dores' 10 points during the run, then she capped off the frame with a 3-pointer in the corner to give Vandy a 17-12 advantage. Cambridge scored a total of nine points in the opening frame.

The Commodores turned up the defensive pressure in the second quarter. Vanderbilt opened the frame on an 11-0 run to take a 28-12 advantage. Cambridge would hit her third 3-point field of the half to give Vanderbilt a 17-point lead at 31-14 with 3:48 left before halftime. The Dores forced UNI into nine turnovers in the second quarter, as Vanderbilt collected six total steals in the frame to help the Commodores take a 38-23 lead into the locker room.

Vanderbilt got back-to-back 3-pointers from Cambridge and Pissott early in the third quarter to give the Commodores a game-high 18-point lead at 46-28. Vandy maintained a double-digit lead for the remainder of the frame, as Cambridge ended the stanza by converting an old-fashioned 3-point play to give Vanderbilt a 55-42 advantage going into the fourth.

The Dores had to withstand a 13-2 run by Northern Iowa early in the fourth quarter, as the Panthers made it a one-pos session game at 60-57 after a 4-point play with 5:21 remaining. Vanderbilt responded with a 5-0 run of its own to push its advantage back out to eight points at 65-57 after freshman Madison Greene scored on a putback layup. Vanderbilt was able to keep UNI at arms-length during the closing minute of the game, as the Commodores walked away with a 68-64 win.

		Gam	e	8	- a	t#	‡ <b>5</b> /	1	0	N	C	S	ta	ate	e .	۱.	-,	6	2-	70	)		
Vand	erbilt - 62			Rec	ord: 7-	1																	
					FG	3P	FT	Re	bou	nds	Fo	uls	TP	ΔS	то	ST	Blo	cks	+/-		Shooti	ng By P	eriod
NO.	Name			Min	M-A	M-A	M-A	OR	DR	TOT	PF	FD	IP	AS	10	51	BS	BA	+/-	18	FG%	4-18	22.2%
35	Sacha Washir			32:04	6-14	0-0	2-2	3	4	7	3	2	14	1	3	1	5	1	-2		3PT%	2-8	25.0%
3	Jordyn Camb	ridge (	G.	40:00	5-16	4-10	1-1	2	1	3	2	4	15	3	1	5	0	1	-8		FT%	1-2	50%
11	Jordyn Oliver			29:59	4-5	0-0	1-1	3	5	8	1	1	9	1	0	1	0	0	-19	2 <sup>n</sup>	d FG%	6-13	46.2%
13	Justine Pissot			17:34	0-4	0-3	1-2	0	2	2	4	4	1	0	1	0	0	0	-17		3PT%	3-6	50.0%
23	Iyana Moore			24:06	0-10	0-3	2-2	1	2	3	3	2	2	2	2	1	0	2	3		FT%	0-0	0%
12	Khamil Pierre			16:17	3-8	0-0	2-2	0	2	2	5	1	8	0	2	2	1	- 1	9	3"	FG%	5-19	26.3%
24	Aga Makurat			13:10	2-4	1-2	0-0	1	0	1	3	0	5	0	2	0	1	1	3		3PT%	0-3	0.0%
4	Madison Gree			21:18	2-4	1-1	0-0	0	4	4	2	1	5	4	1	2	0	-1	-2		FT%	0-0	0%
14	Aiyana Mitche	ell		01:40	0-0	0-0	0-0	0	0	0	0	0	0	0	0	0	0	0	-4	411	FG%	8-17	47.1%
5	Ryanne Allen			03:52	1-2	1-2	0-0	0	0	0	0	0	3	0	0	0	0	0	-3		3PT%	2-4	50.0%
Tear								2	3	5			0		1						FT%	8-8	100%
Tota	ıls				23-67	7-21	9-10	12	23	35	23	15	62	11	13	12	7	7	-8	GI	ΛFG%	23-67	34.3%
														T	echr	ical	Fou	ıls::N	IONE		3PT%	7-21	33.3%
																					FT%	9-10	90.0%
																					Dead	Ball Reb	ounds: 1, 0
IC S	late - 70			Rec	ord: 8-		_		_	_		_						_	_	_			
	Name			Min	FG M-A	3P M-A	FT			Inds	Fc	uls	TP	AS	то	ST	Blo	ocks	+/-		Shooti FG%	ng By P	
2			_		0-6	M-A 0-2		4	5			2		-	_	-	-			1*		4-13	30.8%
1	Mimi Collins River Baldwin			24:55 28:55	5-10	0-2	0-2 2-3	5	5	7	2	3	12	0	3	0	0	0	-10 3		3PT%	0-0 5-8	0.0% 62.5%
	Aziaha James			23:42	6-10	2-3	0-3	3	2	5	3	5	14	2	3	0	0	1	21		d FG%		50.0%
10	Madison Have			22:28	0-10	0-4	3-4	2	2	4	3	2	3	3	0	0	2	0	2	2"	3PT%	8-16 3-5	
22	Saniva Rivers			35:09	R-14	2-3	4-8	1	7	8	2	4	22	2	3	2	1	1	6		3PT% FT%	3-5	60.0% 75%
35	Zoe Brooks			27:05	1-4	1-2	7-8	0	4	4	1	5	10	4	3	4	1	1	3				
42	Mallory Collies			11:05	2-6	0-0	0-0	3	1	4	1	0	4	0	1	0	0	- 1	5	3"	FG%	7-16	43.8%
24	Laci Steele			15:15	1-4	1-4	2-2	0	0	0	1	2	5	0	1	0	1	0	-4		3PT%	1-6	16.7%
11	Maddie Cox			11:26	0-1	0-0	0-0	1	0	1	0	0	0	0	0	0	0	0	14	att	FT%	4-7	57.1%
Tear			_	11.20	0.	0.0	00	1	6	7	-	_	0	ř	0	Ŭ		_	1.4	4"		4-14	28.6%
Tota					23-59	6-18	18-30	18		50	15	23	70	11	15	6	7	7	8		3PT%	2-7	28.6%
lota	iis				23-59	0-10	16-30	10	32	50	15	23	70			_	_/				FT%	6-11	54.5%
														Т	echr	nical	FOL	IIS::N	ONE	GI	AFG%	23-59 6-18	39.0%
																				1	3PT%	18-30	33.3% 60.0%
																				_	, .		60.0% nunds: 7_0
		VANDY	٠.	NCSU																	Dead	Delli Heb	ounus: 7, C
D1						oints 1		-	AN	DY N	CS	U [	Pe	riod	by F	erio	d S	corin	g				
	jest lead	1 (1st 9:02) 2				ırnov	ers		14		9	l C			st 2				ОТ				
		9(4th 2:13)		(4 <sup>th</sup> 8:0		aint		Т	30		34	_] i							_				
Leac	Changes	3			Se	cond	Chan	ce	15		11	٦I	VAN	υY	11	15	10	26	62				
Time	s Tied	5	5		Fa	st Br	eaks	$\neg$	9		22	٦t	NO		40	200	40	40	70				
Time	with Lead	01:41	- 1	34:06	Be	ench			21		19	7 I	NCS	50	13	22	19	16	70				

RALEIGH, N.C. - The Vanderbilt women's basketball team was handed its first loss of the 2023-24 season Wednesday night, as the Commodores fell at No. 5/10-ranked NC State, 70-62, as part of the ACC/SEC Challenge.

Vanderbilt got a double-digit performance from graduate student Jordyn Cambridge and Junior Sacha Washington in the loss at NC State. Cambridge scored a team-best 15 points against the Wolfpack to extend her double-digit streak to 11 games dating back to the 2021-22 season. Meanwhile, Washington collected 14 points against the Wolfpack to register her sixth double-digit scoring performance this season. Graduate student Jordyn Oliver nearly had a double-double, as she registered nine points and a team-best eight rebounds.

The loss snaps Vanderbilt's seven-game winning streak to open the 2023-24 season, as the Commodores now hold a 7-1 overall record.

Vanderbilt outscored NC State 21-19 in points off the bench. Freshman Khamil Pierre scored a team-best eight bench points in 16 minutes of action. Vanderbilt shot 34.3% from the field against the Wolfpack, while NC State posted a 40% shooting percentage against the Commodores.

Both teams traded blows in the first quarter, as the frame featured five ties. Cambridge hit a pair of 3-pointers in the opening stanza, as the Commodores trailed the Wolfpack 13-11 after 10 minutes of play.

Vanderbilt used a 7-3 run early in the second stanza to take a 19-18 lead after Cambridge's third 3-point field goal of the half. NC State responded to Cambridge's trifecta with 11-consecutive points to retake a 29-19 lead and force Vanderbilt to call a timeout with 2:23 left before the half. Sophomore Ryanne Allen ended the drought with a 3-pointer as the Commodores went into the locker room trailing the Wolfpack by nine points at 35-26.

NC State scored the first seven points out of the half to push Vanderbilt's deficit to 16 points at 42-26 at the 8:30 mark of the third quarter. The Commodore's couldn't pull to within single digits for the remainder of the quarter, as the Wolfpack took a 54-36 lead into the fourth.

Despite falling behind 26 points in the fourth quarter, the Commodores showed no quit in Raleigh. Vanderbilt was able to cut its deficit back to 16 points after Cambridge made a pair of free throws with 4:02 left to play. Cambridge's charity tosses sparked a 14-4 run that pulled the Commodores to within single digits of NC State at 70-62, which would be the final score.

#### Game 9 - Louisiana Tech - W, 71-63

Louis	ilana Tech - 63		Re	cord: 2-																		
				FG	3P	FT			ınds		uls	TP	AS	то	ST		ocks	+/-			ng By Po	
	Name		Min	M-A	M-A	M-A		DR		PF	FD		_			BS	BA		1 <sup>st</sup>	FG%	6-12	50.0%
33	Mackenzie Wurm	F	06:15	1-3	0-0	0-0	0	0	0	2	0	2	0	4	0	1	1	-7		3PT%	3-7	42.9%
44	Anna Larr Roberson	F	35:10	13-18	1-2	0-1	3	3	6	0	3	27	0	0	1	0	1	-8		FT%	1-2	50%
10	Salma Bates	G	37:45	4-10	2-6	3-3	0	2	2	1	2	13	3	3	4	0	0	-4	2 <sup>nd</sup>	FG%	3-11	27.3%
22	Jianna Morris	G	30:06	1-5	0-3	5-6	0	2	2	0	5	7	1	2	0	0	0	-8		3PT%	0-3	0.0%
23	Silvia Nativi	G	33:26	2-6	1-5	0-0	0	2	2	2	1	5	7	9	0	1	0	-8		FT%	4-6	66.7%
3	Robyn Lee		14:26	3-5	0-0	2-2	1	1	2	2	3	8	2	0	1	0	0	11	3rd	FG%	6-12	50.0%
32	Kate Thompson		20:35	0-2	0-0	1-2	1	7	8	3	2	1	0	1	3	2	0	-4	П	3PT%	1-3	33.3%
34	Ayen Angoi		12:58	0-0	0-0	0-0	0	3	3	2	0	0	0	1	1	0	0	-3		FT%	2-2	100%
0	Evie Goetz		05:43	0-0	0-0	0-0	0	0	0	0	0	0	1	0	0	0	0	-3	4th	FG%	9-14	64.3%
45	Anja Bukvic		03:36	0-0	0-0	0-0	0	0	0	1	0	0	0	1	0	0	0	-6		3PT%	0-3	0.0%
Tear	n						4	2	6			0		3						FT%	4-4	100%
Tota	ls			24-49	4-16	11-14	9	22	31	13	16	63	14	24	10	4	2	-8	GM	FG%	24-49	49.0%
													Te	echn	ical	Fou	ls::N	ONE		3PT%	4-16	25.0%
																				FT%	11-14	78.6%
																				Dead	Ball Rebo	unds: 1, 0
Vand	erbilt - 71		Re	cord: 8-	1																	
				FG	3P	FT		bou		For		TP	AS	то	ST		cks	+/-		Shooti	ng By Po	riod
NO.	Name		Min	M-A	M-A	M-A		DR	TOT		FD			.0	٠.	BS	BA		1 <sup>st</sup>	FG%	8-18	44.4%
35	Sacha Washington	F	35:22	15-20	0-0	3-8	6	0	6	2	5	33	1	4	8	2	1	10		3PT%	0-5	0.0%
3	Jordyn Cambridge	G	39:34	2-12	0-4	3-4	4	6	10	1	3	7	5	1	3	0	1	9		FT%	3-4	75%
11	Jordyn Oliver	G	25:34	2-3	0-0	0-0	2	2	4	4	0	4	6	2	2	0	0	9	2 <sup>nd</sup>	FG%	5-14	35.7%
13	Justine Pissott	G	17:44	2-3	1-2	0-0	0	2	2	2	1	5	3	1	0	0	0	11		3PT%	1-5	20.0%
23	Iyana Moore	G	17:17	0-4	0-3	0-0	0	1	1	2	0	0	2	2	0	0	- 1	7		FT%	0-0	0%
24	Aga Makurat		21:32	2-6	1-5	0-0	0	4	4	0	2	5	1	1	0	0	0	-3	3rd	FG%	9-17	52.9%
4	Madison Greene		27:39	6-13	3-7	2-2	1	0	1	3	1	17	2	1	1	0	0	0		3PT%	4-8	50.0%
12	Khamil Pierre		08:34	0-3	0-0	0-0	1	2	3	1	1	0	1	1	0	0	1	-6		FT%	2-4	50%
5	Ryanne Allen		06:44	0-1	0-1	0-0	0	0	0	1	0	0	1	1	1	0	0	3	4 <sup>th</sup>	FG%	7-16	43.8%
Tear							2	1	3			0		1						зрт%	0-4	0.0%
Tota	ils			29-65	5-22	8-14	16	18	34	16	13	71	22	15	15	2	4	8		FT%	3-6	50%
													Te	chn	ical	Fou	ls::N	ONE	GM	FG%	29-65	44.6%
																				3PT%	5-22	22.7%
																				FT%	8-14	57.1%
																				Dead	Ball Rebo	unds: 4, 0
	LATECH	1 1	VANDY	_ E	oints 1		- 14	***	сн		D.V.	_							_			
Bigg	jest lead 2 (1st 3:5)	3) 17	(3 <sup>rd</sup> 4:0		irnov		-	8 8		2		$\vdash$	Peri				Sco		_			
Bast	Scoring Run 5(1st 3:53		(3 <sup>rd</sup> 6:1		aint	015	-	30		41		_		- 1	st 2	nd 3	rd 4t	h TO	) [			
	Changes	2	(3 6:1			Chan		8		11		LA	ATE	CH 1	6 1	0 1	5 2	2 63	3			
	changes es Tied	3			st Br		ue	7		17		$\vdash$		_	_	-	_	+	-			
	with Lead 00:28	1	36:53		ench	cuns	+	9		2		v	AND	Y 1	9 1	1 2	24 1	7 7	1			
i ime	with Leau 00:28		30:03	В	enen			9		- 2.	E.	-		_	_	_	_	-	_			

NASHVILLE, Tenn. - The Vanderbilt women's basketball team got career-high scoring performances from junior Sacha Washington and freshman Madison Greene, as the Commodores collected a 71-63 win over Louisiana Tech at Memorial Gymnasium on Sunday.

 $Washington\ registered\ a\ career-best\ 33\ points\ in\ the\ win\ over\ the\ Lady\ Techsters.\ The\ 6-2\ forward\ shot\ a\ blistering\ 75\%$ from the field, as she became the first Commodore to score 30 or more points in a game since Ciaja Harbison's 41-point performance against Texas A&M back on Jan. 29, 2023.

Greene also established a new career-high in points scored against Louisiana Tech, as the Columbus, Ohio, native tallied 17 points off the bench. Greene made a career-best three 3-point field goals in the victory, as she has now hit at least one 3-pointer in eight of her nine games played this season.

With the victory, Vanderbilt improves to 8-1 overall on the year. It is Vandy's best start to a season since the Commodores opened the 2016-17 season at 10-1. Vanderbilt shot 44.6% from the field in the victory and forced Louisiana Tech into 24 turnovers, which turned into 27 points for the Dores.

Neither team held more than a four-point lead in the first quarter, as Vanderbilt led 19-16 after 10 minutes of play. Washington scored 11 of her 33 points in the opening frame, as she went 5-of-6 from the floor in the first period.

After Vanderbilt took a 23-18 lead early in the second quarter, Louisiana Tech knotted things up at 23-all with 5:26 left to play before halftime after hitting a trio of free throws. Vanderbilt went on a 7-0 run from that point to take a 30-23 advantage after back-to-back layups from Washington. Vanderbilt would go into the locker room holding a four-point lead at 30-26.

Vandy came out of the break on an 18-5 run to take a game-high 17-point advantage at 48-31 around the 4-minute mark of the stanza. The Commodores hit four 3-pointers in the third quarter, as Vanderbilt built a 13-point lead at 54-41 going into

Vanderbilt maintained a double-digit lead for the majority of the fourth quarter. The Dores had to withstand one final rally from Louisiana Tech, as the Lady Techsters pulled to within single digits in the closing minute before Vanderbilt pulled out the 71-63 win.



#### Game 10 - at Butler - W. 51-39

				FG	3P	FT	Re	bou	nds	Fo	uls					Blo	cks		Shoo	ting By F	eriod
NO.	Name		Min	M-A	M-A	M-A	OR	DR	тот	PF	FD	TP	AS	то	ST	BS	BA	+/-	1st FG%	3-18	16.7%
35	Sacha Washin	gton F	35:54	3-8	0-0	1-3	5	4	9	2	5	7	0	1	3	1	0	8	3PT9	0-3	0.0%
3	Jordyn Cambr	idge G	37:42	4-12	0-2	4-5	5	3	8	3	8	12	2	2	4	0	0	15	FT%	0-0	0%
11	Jordyn Oliver	G	34:03	3-4	0-0	0-0	1	3	4	0	1	6	4	4	1	1	0	12	2 <sup>nd</sup> FG%	6-15	40.0%
13	Justine Pissott	t G	17:27	0-6	0-2	0-0	0	0	0	1	0	0	0	0	1	0	0	4	3PT9	6 0-2	0.0%
23	Iyana Moore	G	34:21	3-15	0-3	2-4	3	3	6	2	3	8	4	1	0	0	1	8	FT%	2-3	66.7%
4	Madison Green	ne	25:28	5-10	0-1	0-0	0	2	2	3	0	10	2	2	2	0	0	14	3rd FG%	6-16	37.5%
12	Khamil Pierre		10:03	3-6	0-0	0-0	5	2	7	1	0	6	0	1	1	0	0	4	3PT9	6 0-3	0.0%
24	Aga Makurat		05:02	1-3	0-1	0-0	0	1	1	0	0	2	0	1	0	0	0	-5	FT%	3-5	60%
Tear	n						2	2	4			0		0					4th FG%	7-15	46.7%
Tota	ıls			22-64	0-9	7-12	21	20	41	12	17	51	12	12	12	2	-1	12	3PT9	6 0-1	0.0%
													Т	echr	nical	Fou	ls::N	ONE	FT%	2-4	50%
																			GM FG%	22-64	34.4%
																			3PT9		0.0%
																			FT%	7-12	58.3%
																			Dea	d Ball Rel	oounds: 3, 0
Butle	r - 39		Rec	ord: 6-3		-	_		_	_		_	_	_	_						
				FG	3P	FT	не	bour		Fo						Blo					
												TP	AS	TO	ST			+/-		ting By F	
	Name		Min	M-A	M-A	M-A			тот	PF	FD					BS	ВА		1st FG%	3-10	30.0%
32	Sydney Jayne		33:54	2-9	0-1	2-2	3	5	8	2	4	6	0	2	0	BS 1	BA O	-13	1 <sup>st</sup> FG% 3PT9	3-10 1-6	30.0% 16.7%
32 3	Sydney Jayne Ari Wiggins	G	33:54 22:26	2-9 1-3	0-1 1-3	2-2 0-0	3	5	8	2	4	6	0	2	0 4	88 1 0	0 0	-13 -7	1 <sup>st</sup> FG% 3PT% FT%	3-10 1-6 0-0	30.0% 16.7% 0%
32 3 10	Sydney Jayne Ari Wiggins Rachel Kent	G G	33:54 22:26 39:26	2-9 1-3 1-8	0-1 1-3 0-6	2-2 0-0 0-0	3 1 0	5 0 2	8 1 2	1 3	4 2 1	6 3 2	0 1 4	6	0 4 2	1 0 0	0 0 1	-13 -7 -10	1 <sup>st</sup> FG% 3PT% FT% 2 <sup>nd</sup> FG%	3-10 1-6 0-0 1-6	30.0% 16.7% 0% 16.7%
32 3 10 21	Sydney Jayne Ari Wiggins Rachel Kent Caroline Strand	G G de G	33:54 22:26 39:26 26:10	2-9 1-3 1-8 4-7	0-1 1-3 0-6 2-3	2-2 0-0 0-0 2-2	3 1 0 2	5 0 2 4	8 1 2 6	2 1 3 4	4 2 1 2	6 3 2 12	0 1 4 2	2 6 1 3	0 4 2 2	1 0 0 0	0 0 1	-13 -7 -10 -8	1 <sup>st</sup> FG% 3PT9 FT% 2 <sup>nd</sup> FG% 3PT9	3-10 1-6 0-0 1-6 6 0-4	30.0% 16.7% 0% 16.7% 0.0%
32 3 10 21 23	Sydney Jayne Ari Wiggins Rachel Kent Caroline Strand Jordan Meulen	G G de G	33:54 22:26 39:26 26:10 35:21	2-9 1-3 1-8 4-7 4-12	0-1 1-3 0-6 2-3 3-9	2-2 0-0 0-0 2-2 0-0	3 1 0 2 0	5 0 2 4 2	8 1 2 6 2	2 1 3 4 3	4 2 1 2 0	6 3 2 12	0 1 4 2 1	2 6 1 3 2	0 4 2 2 0	1 0 0 0 0	0 0 1 0	-13 -7 -10 -8 -12	1 <sup>st</sup> FG% 3PT? FT% 2 <sup>nd</sup> FG% 3PT? FT%	3-10 1-6 0-0 1-6 6 0-4 2-2	30.0% 16.7% 0% 16.7% 0.0% 100%
32 3 10 21 23 31	Sydney Jayne Ari Wiggins Rachel Kent Caroline Strand Jordan Meulen Lilly Stoddard	G G de G mans G	33:54 22:26 39:26 26:10 35:21 03:27	2-9 1-3 1-8 4-7 4-12 0-0	0-1 1-3 0-6 2-3 3-9 0-0	2-2 0-0 0-0 2-2 0-0 0-0	3 1 0 2 0	5 0 2 4 2	8 1 2 6 2	2 1 3 4 3 2	4 2 1 2 0	6 3 2 12 11	0 1 4 2 1	2 6 1 3 2	0 4 2 2 0 0	8S 1 0 0 0 0 0	0 0 1 0 1 0	-13 -7 -10 -8 -12	1 <sup>st</sup> FG% 3PT9 FT% 2 <sup>nd</sup> FG% 3PT9 FT% 3 <sup>rd</sup> FG%	3-10 1-6 0-0 1-6 0-4 2-2 7-17	30.0% 16.7% 0% 16.7% 0.0% 100% 41.2%
32 3 10 21 23 31 1	Sydney Jayne Ari Wiggins Rachel Kent Caroline Strand Jordan Meulen Lilly Stoddard Karsyn Norma	G G de G mans G	33:54 22:26 39:26 26:10 35:21 03:27 17:34	2-9 1-3 1-8 4-7 4-12 0-0 2-3	0-1 1-3 0-6 2-3 3-9 0-0 1-2	2-2 0-0 0-0 2-2 0-0 0-0 0-0	3 1 0 2 0 0	5 0 2 4 2 2	8 1 2 6 2 2 4	2 1 3 4 3 2 2	4 2 1 2 0 0 3	6 3 2 12 11 0 5	0 1 4 2 1 0	2 6 1 3 2 1 2	0 4 2 2 0 0 2	1 0 0 0 0 0 0	0 0 1 0 1 0 1 0	-13 -7 -10 -8 -12 -1	1 <sup>st</sup> FG% 3PT? FT% 2 <sup>nd</sup> FG% 3PT? FT% 3 <sup>rd</sup> FG% 3PT?	3-10 1-6 0-0 1-6 6 0-4 2-2 7-17 6 4-8	30.0% 16.7% 0% 16.7% 0.0% 100% 41.2% 50.0%
32 3 10 21 23 31 1	Sydney Jayne Ari Wiggins Rachel Kent Caroline Strand Jordan Meulen Lilly Stoddard Karsyn Norma Riley Makalusi	G G de G mans G	33:54 22:26 39:26 26:10 35:21 03:27 17:34 12:58	2-9 1-3 1-8 4-7 4-12 0-0 2-3 0-2	0-1 1-3 0-6 2-3 3-9 0-0 1-2 0-1	2-2 0-0 0-0 2-2 0-0 0-0 0-0	3 1 0 2 0 0 0	5 0 2 4 2 2 4 1	8 1 2 6 2 2 4 1	2 1 3 4 3 2 2	4 2 1 2 0 0 3	6 3 2 12 11 0 5	0 1 4 2 1 0 0	2 6 1 3 2 1 2 1	0 4 2 2 0 0 2 0	8S 1 0 0 0 0 0 0 0	BA 0 0 1 0 1 0 0 0 0 0	-13 -7 -10 -8 -12 -1 -5 2	1st FG% 3PT9 FT% 2nd FG% 3PT9 FT% 3rd FG% 3PT9 FT%	3-10 1-6 0-0 1-6 6 0-4 2-2 7-17 6 4-8 0-0	30.0% 16.7% 0% 16.7% 0.0% 100% 41.2% 50.0%
32 3 10 21 23 31 1	Sydney Jayne Ari Wiggins Rachel Kent Caroline Stranı Jordan Meulen Lilly Stoddard Karsyn Norma Riley Makalusi Cristen Carter	G G de G nans G un	33:54 22:26 39:26 26:10 35:21 03:27 17:34 12:58 06:50	2-9 1-3 1-8 4-7 4-12 0-0 2-3 0-2 0-0	0-1 1-3 0-6 2-3 3-9 0-0 1-2	2-2 0-0 0-0 2-2 0-0 0-0 0-0 0-0	3 1 0 2 0 0 0 0	5 0 2 4 2 2	8 1 2 6 2 2 4	2 1 3 4 3 2 2	4 2 1 2 0 0 3	6 3 2 12 11 0 5	0 1 4 2 1 0	2 6 1 3 2 1 2 1 0	0 4 2 2 0 0 2	1 0 0 0 0 0 0	0 0 1 0 1 0 1 0	-13 -7 -10 -8 -12 -1 -5 2	1st FG% 3PT9 FT% 2nd FG% 3PT9 FT% 3rd FG% 3PT9 FT% 4th FG%	3-10 1-6 0-0 1-6 6 0-4 2-2 7-17 6 4-8 0-0 3-11	30.0% 16.7% 0% 16.7% 0.0% 100% 41.2% 50.0% 0%
32 3 10 21 23 31 1 2 24 55	Sydney Jayne Ari Wiggins Rachel Kent Caroline Stram Jordan Meulen Lilly Stoddard Karsyn Norma Riley Makalus Cristen Carter Kendall Wingle	G G de G nans G un	33:54 22:26 39:26 26:10 35:21 03:27 17:34 12:58	2-9 1-3 1-8 4-7 4-12 0-0 2-3 0-2	0-1 1-3 0-6 2-3 3-9 0-0 1-2 0-1 0-0	2-2 0-0 0-0 2-2 0-0 0-0 0-0	3 1 0 2 0 0 0 0 0	5 0 2 4 2 2 4 1 0	8 1 2 6 2 2 4 1 0	1 3 4 3 2 0 0	4 2 1 2 0 0 3 0	6 3 2 12 11 0 5 0	0 1 4 2 1 0 0	2 6 1 3 2 1 2 1	0 4 2 2 0 0 2 0 0	88 1 0 0 0 0 0 0 0 0	BA 0 0 1 0 1 0 0 0 0 0 0	-13 -7 -10 -8 -12 -1 -5 2	1st FG% 3PT9 FT% 2nd FG% 3PT9 FT% 3rd FG% 3PT9 FT% 4th FG% 3PT9	3-10 1-6 0-0 1-6 6 0-4 2-2 7-17 6 4-8 0-0 3-11 6 2-7	30.0% 16.7% 0% 16.7% 0.0% 100% 41.2% 50.0% 0% 27.3% 28.6%
32 3 10 21 23 31 1 2 24 55 Tear	Sydney Jayne Ari Wiggins Rachel Kent Caroline Stram Jordan Meulen Lilly Stoddard Karsyn Norma Riley Makalus Cristen Carter Kendall Wingle	G G de G nans G un	33:54 22:26 39:26 26:10 35:21 03:27 17:34 12:58 06:50	2-9 1-3 1-8 4-7 4-12 0-0 2-3 0-2 0-0 0-0	0-1 1-3 0-6 2-3 3-9 0-0 1-2 0-1 0-0 0-0	2-2 0-0 0-0 2-2 0-0 0-0 0-0 0-0 0-0	3 1 0 2 0 0 0 0 0 0	5 0 2 4 2 2 4 1 0 0	8 1 2 6 2 2 4 1 0 0	2 1 3 4 3 2 2 0 0	4 2 1 2 0 0 3 0 0 0	6 3 2 12 11 0 5 0 0	0 1 4 2 1 0 0 1 0	2 6 1 3 2 1 0 2 4	0 4 2 0 0 2 0 0 0	BS 1 0 0 0 0 0 0 0 0 0 0 0 0 0 0 0 0 0 0	BA 0 0 1 1 0 1 0 0 0 0 0 0 0	-13 -7 -10 -8 -12 -1 -5 2 -4 -2	1st FG% 3PT* FT% 2nd FG% 3PT* FT% 3rd FG% 3PT* FT% 4th FG% 3PT* FT%	3-10 1-6 0-0 1-6 6 0-4 2-2 7-17 6 4-8 0-0 3-11 6 2-7 2-2	30.0% 16.7% 0% 16.7% 0.0% 100% 41.2% 50.0% 27.3% 28.6% 100%
32 3 10 21 23 31 1 2 24 55	Sydney Jayne Ari Wiggins Rachel Kent Caroline Stram Jordan Meulen Lilly Stoddard Karsyn Norma Riley Makalus Cristen Carter Kendall Wingle	G G de G nans G un	33:54 22:26 39:26 26:10 35:21 03:27 17:34 12:58 06:50	2-9 1-3 1-8 4-7 4-12 0-0 2-3 0-2 0-0	0-1 1-3 0-6 2-3 3-9 0-0 1-2 0-1 0-0	2-2 0-0 0-0 2-2 0-0 0-0 0-0 0-0 0-0	3 1 0 2 0 0 0 0 0	5 0 2 4 2 2 4 1 0	8 1 2 6 2 2 4 1 0	1 3 4 3 2 0 0	4 2 1 2 0 0 3 0	6 3 2 12 11 0 5 0	0 1 4 2 1 0 0 1 0 0	2 6 1 3 2 1 2 1 0 2 4	0 4 2 2 0 0 2 0 0	BS 1 0 0 0 0 0 0 0 0 0 0 0 0 0 0 0 0 0 0	BA 0 0 1 1 0 1 0 0 0 0 0 0 0 0	-13 -7 -10 -8 -12 -1 -5 2 -4 -2	1st FG% 3PT9 FT% 2nd FG% 3PT9 FT% 3rd FG% 3PT9 FT% 4th FG% 3PT9 FT% GM FG%	3-10 1-6 0-0 1-6 0-4 2-2 7-17 4-8 0-0 3-11 2-7 2-2 14-44	30.0% 16.7% 0% 16.7% 0.0% 100% 41.2% 50.0% 27.3% 28.6% 100% 31.8%
32 3 10 21 23 31 1 2 24 55 Tear	Sydney Jayne Ari Wiggins Rachel Kent Caroline Stram Jordan Meulen Lilly Stoddard Karsyn Norma Riley Makalus Cristen Carter Kendall Wingle	G G de G nans G un	33:54 22:26 39:26 26:10 35:21 03:27 17:34 12:58 06:50	2-9 1-3 1-8 4-7 4-12 0-0 2-3 0-2 0-0 0-0	0-1 1-3 0-6 2-3 3-9 0-0 1-2 0-1 0-0	2-2 0-0 0-0 2-2 0-0 0-0 0-0 0-0 0-0	3 1 0 2 0 0 0 0 0 0	5 0 2 4 2 2 4 1 0 0	8 1 2 6 2 2 4 1 0 0	2 1 3 4 3 2 2 0 0	4 2 1 2 0 0 3 0 0 0	6 3 2 12 11 0 5 0 0	0 1 4 2 1 0 0 1 0 0	2 6 1 3 2 1 2 1 0 2 4	0 4 2 2 0 0 2 0 0	BS 1 0 0 0 0 0 0 0 0 0 0 0 0 0 0 0 0 0 0	BA 0 0 1 1 0 1 0 0 0 0 0 0 0 0	-13 -7 -10 -8 -12 -1 -5 2 -4 -2	1st FG% 3PT9 FT% 2nd FG% 3PT9 FT% 3rd FG% 3PT9 FT% 4th FG% 3PT9 FT% GM FG% 3PT9	3-10 1-6 0-0 1-6 6 0-4 2-2 7-17 6 4-8 0-0 3-11 6 2-7 2-7 14-44 7-25	30.0% 16.7% 0% 16.7% 0.0% 100% 41.2% 50.0% 0% 27.3% 28.6% 31.8% 28.0%
32 3 10 21 23 31 1 2 24 55 Tear	Sydney Jayne Ari Wiggins Rachel Kent Caroline Stram Jordan Meulen Lilly Stoddard Karsyn Norma Riley Makalus Cristen Carter Kendall Wingle	G G de G nans G un	33:54 22:26 39:26 26:10 35:21 03:27 17:34 12:58 06:50	2-9 1-3 1-8 4-7 4-12 0-0 2-3 0-2 0-0 0-0	0-1 1-3 0-6 2-3 3-9 0-0 1-2 0-1 0-0	2-2 0-0 0-0 2-2 0-0 0-0 0-0 0-0 0-0	3 1 0 2 0 0 0 0 0 0	5 0 2 4 2 2 4 1 0 0	8 1 2 6 2 2 4 1 0 0	2 1 3 4 3 2 2 0 0	4 2 1 2 0 0 3 0 0 0	6 3 2 12 11 0 5 0 0	0 1 4 2 1 0 0 1 0 0	2 6 1 3 2 1 2 1 0 2 4	0 4 2 2 0 0 2 0 0	BS 1 0 0 0 0 0 0 0 0 0 0 0 0 0 0 0 0 0 0	BA 0 0 1 1 0 1 0 0 0 0 0 0 0 0	-13 -7 -10 -8 -12 -1 -5 2 -4 -2	1st FG% 3PT9 FT% 2nd FG% 3PT9 FT% 3rd FG% 3PT9 FT% 4th FG% 3PT9 FT% GM FG% 3PT9 FT%	3-10 1-6 0-0 1-6 6 0-4 2-2 7-17 6 4-8 0-0 3-11 6 2-7 2-2 14-44 7-25 4-4	30.0% 16.7% 0% 16.7% 0.0% 100% 41.2% 50.0% 0% 27.3% 28.6% 100% 31.8% 28.0%
32 3 10 21 23 31 1 2 24 55 Tear	Sydney Jayne Ari Wiggins Rachel Kent Caroline Stram Jordan Meulen Lilly Stoddard Karsyn Norma Riley Makalus Cristen Carter Kendall Wingle	G G G de G mans G in in ky	33:54 22:26 39:26 26:10 35:21 03:27 17:34 12:58 06:50 01:55	2-9 1-3 1-8 4-7 4-12 0-0 2-3 0-2 0-0 0-0	0-1 1-3 0-6 2-3 3-9 0-0 1-2 0-1 0-0 0-0	2-2 0-0 0-0 2-2 0-0 0-0 0-0 0-0 0-0 0-0	3 1 0 2 0 0 0 0 0 0	5 0 2 4 2 2 4 1 0 0 2 2 2 2 4 2 2 2 4 2 2 2 2 2 2 2 2 2	8 1 2 6 2 2 4 1 0 0 5	2 1 3 4 3 2 2 0 0 0	4 2 1 2 0 0 3 0 0 0	6 3 2 12 11 0 5 0 0	0 1 4 2 1 0 0 1 0 0	2 6 1 3 2 1 2 1 0 2 4	0 4 2 2 0 0 2 0 0	BS 1 0 0 0 0 0 0 0 0 0 0 0 0 0 0 0 0 0 0	BA 0 0 1 1 0 1 0 0 0 0 0 0 0 0	-13 -7 -10 -8 -12 -1 -5 2 -4 -2	1st FG% 3PT9 FT% 2nd FG% 3PT9 FT% 3rd FG% 3PT9 FT% 4th FG% 3PT9 FT% GM FG% 3PT9 FT%	3-10 1-6 0-0 1-6 6 0-4 2-2 7-17 6 4-8 0-0 3-11 6 2-7 2-2 14-44 7-25 4-4	30.0% 16.7% 0% 16.7% 0.0% 100% 41.2% 50.0% 0% 27.3% 28.6% 31.8% 28.0%
32 3 10 21 23 31 1 2 24 55 Tear	Sydney Jayne Ari Wiggins Rachel Kent Caroline Strain Jordan Meule Lilly Stoddard Karsyn Norma Riley Makalusl Cristen Carter Kendall Wingle	G G G de G nans G un ky	33:54 22:26 39:26 26:10 35:21 03:27 17:34 12:58 06:50 01:55	2-9 1-3 1-8 4-7 4-12 0-0 2-3 0-2 0-0 0-0	0-1 1-3 0-6 2-3 3-9 0-0 1-2 0-1 0-0	2-2 0-0 0-0 2-2 0-0 0-0 0-0 0-0 0-0 0-0	3 1 0 2 0 0 0 0 0 0	5 0 2 4 2 2 4 1 0 0 2 2 2 4 7	8 1 2 6 2 2 4 1 0 0 5 31	2 1 3 4 3 2 2 0 0 0	4 2 1 2 0 0 3 0 0 0 0 0	6 3 2 12 11 0 5 0 0 0 0 39	0 1 4 2 1 0 0 1 0 0	2 6 1 3 2 1 2 1 0 2 4	0 4 2 2 0 0 2 0 0 0	8S 1 0 0 0 0 0 0 0 0 0 0 0 T 1	BA 0 0 1 0 1 0 0 0 0 0 0 0 2 2 3 3 4 5 6 7 8 9 9 9 9 9 9 9 9 9 9 9 9 9	-13 -7 -10 -8 -12 -1 -5 2 -4 -2	1st FG% 3PT9 FT% 2nd FG% 3PT9 FT% 3rd FG% 3PT9 FT% 4th FG% 3PT9 FT% GM FG% 3PT9 FT%	3-10 1-6 0-0 1-6 6 0-4 2-2 7-17 6 4-8 0-0 3-11 6 2-7 2-2 14-44 7-25 4-4	30.0% 16.7% 0% 16.7% 0.0% 100% 41.2% 50.0% 0% 27.3% 28.6% 100% 31.8% 28.0%
32 3 10 21 23 31 1 2 24 55 Tear	Sydney Jayne Ari Wiggins Rachel Kent Caroline Strann Jordan Meuler Lilly Stoddard Karsyn Norma Riley Makalusi Cristen Carter Kendall Wingle Tenden Strann Jest Lead	de G mans G in ky	33:54 22:26 39:26 26:10 35:21 03:27 17:34 12:58 06:50 01:55	2-9 1-3 1-8 4-7 4-12 0-0 2-3 0-2 0-0 0-0 14-44	0-1 1-3 0-6 2-3 3-9 0-0 1-2 0-1 0-0 0-0	2-2 0-0 0-0 2-2 0-0 0-0 0-0 0-0 0-0 4-4	3 1 0 2 0 0 0 0 0 0	5 0 2 4 2 2 4 1 0 0 2 2 2 2 4 2 2 2 4 2 2 2 2 2 2 2 2 2	8 1 2 6 6 2 2 4 1 0 0 5 31 BU	2 1 3 4 3 2 2 0 0 0	4 2 1 2 0 0 3 0 0 0 0 0	6 3 2 12 11 0 5 0 0 0 0 39	0 1 4 2 1 0 0 0 1 0 0	2 6 1 3 2 1 2 1 0 2 4 24	0 4 2 2 0 0 2 0 0 0 0	85 1 0 0 0 0 0 0 0 0 0 0 0 0 0 0 0 0 0 0	BA 0 0 1 0 1 0 0 0 0 0 0 0 2 2 3 3 4 5 6 7 8 9 9 9 9 9 9 9 9 9 9 9 9 9	-13 -7 -10 -8 -12 -1 -5 2 -4 -2	1st FG% 3PT9 FT% 2nd FG% 3PT9 FT% 3rd FG% 3PT9 FT% 4th FG% 3PT9 FT% GM FG% 3PT9 FT%	3-10 1-6 0-0 1-6 6 0-4 2-2 7-17 6 4-8 0-0 3-11 6 2-7 2-2 14-44 7-25 4-4	30.0% 16.7% 0% 16.7% 0.0% 100% 41.2% 50.0% 0% 27.3% 28.6% 100% 31.8% 28.0%
32 3 10 21 23 31 1 2 24 55 Tear	Sydney Jayne Ari Wiggins Rachel Kent Caroline Strann Jordan Meuler Lilly Stoddard Karsyn Norma Riley Makalusi Cristen Carter Kendall Wingle Tenden Strann Jest Lead	de G mans G in ky YU 12 (4 <sup>th</sup> 0:21) (3	33:54 22:26 39:26 26:10 35:21 03:27 17:34 12:58 06:50 01:55	2-9 1-3 1-8 4-7 4-12 0-0 2-3 0-2 0-0 0-0 14-44	0-1 1-3 0-6 2-3 3-9 0-0 1-2 0-1 0-0 0-0 7-25	2-2 0-0 0-0 0-0 0-0 0-0 0-0 0-0 0-0 0-0	3 1 0 2 0 0 0 0 0 0 0 3 9	5 0 2 4 2 2 4 1 0 0 2 22 2 4 1 9 9 9 9 9 9 9 9 9 9 9 9 9 9 9 9 9 9	8 1 2 6 2 2 4 1 0 0 5 31	2 1 3 4 3 2 2 0 0 0	4 2 1 2 0 0 3 0 0 0 0 12	6 3 2 12 11 0 5 0 0 0 0 39 iod t	0 1 4 2 1 0 0 1 0 0 0 7	2 6 1 3 2 1 2 1 0 2 4 24 24 24 24	0 4 2 2 0 0 2 0 0 0 0 10	88 1 0 0 0 0 0 0 0 0 0 0 0 TOT	BA 0 0 1 0 1 0 0 0 0 0 0 0 2 2 3 3 4 5 6 7 8 9 9 9 9 9 9 9 9 9 9 9 9 9	-13 -7 -10 -8 -12 -1 -5 2 -4 -2	1st FG% 3PT9 FT% 2nd FG% 3PT9 FT% 3rd FG% 3PT9 FT% 4th FG% 3PT9 FT% GM FG% 3PT9 FT%	3-10 1-6 0-0 1-6 6 0-4 2-2 7-17 6 4-8 0-0 3-11 6 2-7 2-2 14-44 7-25 4-4	30.0% 16.7% 0% 16.7% 0.0% 100% 41.2% 50.0% 27.3% 28.6% 100% 28.0% 100.0%
32 3 10 21 23 31 1 2 24 55 Tear Tota	Sydney Jayne Ari Wiggins Rachel Kent Caroline Strann Jordan Meuler Lilly Stoddard Karsyn Norma Riley Makalusi Cristen Carter Kendall Wingle Tenden Strann Jest Lead	de G mans G in ky	33:54 22:26 39:26 26:10 35:21 03:27 17:34 12:58 06:50 01:55	2-9 1-3 1-8 4-7 4-12 0-0 2-3 0-2 0-0 0-0 14-44	0-1 1-3 0-6 2-3 3-9 0-0 1-2 0-1 0-0 0-0	2-2 0-0 0-0 0-0 0-0 0-0 0-0 0-0 0-0 0-0	3 1 0 2 0 0 0 0 0 0 0 3 9	5 0 2 4 2 2 4 1 0 0 2 22 2 4 1 0 0 2	8 1 2 6 6 2 2 4 1 0 0 5 31 BU	2 1 3 4 3 2 2 0 0 0	4 2 1 2 0 0 3 0 0 0 0 0	6 3 2 12 11 0 5 0 0 0 0 39	0 1 4 2 1 0 0 0 1 0 0	2 6 1 3 2 1 2 1 0 2 4 24	0 4 2 2 0 0 2 0 0 0 0	85 1 0 0 0 0 0 0 0 0 0 0 0 0 0 0 0 0 0 0	BA 0 0 1 0 1 0 0 0 0 0 0 0 2 2 3 3 4 5 6 7 8 9 9 9 9 9 9 9 9 9 9 9 9 9	-13 -7 -10 -8 -12 -1 -5 2 -4 -2	1st FG% 3PT9 FT% 2nd FG% 3PT9 FT% 3rd FG% 3PT9 FT% 4th FG% 3PT9 FT% GM FG% 3PT9 FT%	3-10 1-6 0-0 1-6 6 0-4 2-2 7-17 6 4-8 0-0 3-11 6 2-7 2-2 14-44 7-25 4-4	30.0% 16.7% 0% 16.7% 0.0% 100% 41.2% 50.0% 0% 27.3% 28.6% 100% 31.8% 28.0%
32 3 10 21 23 31 1 2 24 55 Tear Tota Bes	Sydney Jayne Ari Wiggins Rachel Kent Caroline Strain Jordan Meul Lilly Stoddard Karsyn Norma Riley Makalusi Cristen Carter Kendall Wingle Tals Jest lead Scoring Run	G G G G G G G G G G G G G G G G G G G	33:54 22:26 39:26 26:10 35:21 03:27 17:34 12:58 06:50 01:55	2-9 1-3 1-8 4-7 4-12 0-0 2-3 0-2 0-0 0-0 14-44	0-1 1-3 0-6 2-3 3-9 0-0 1-2 0-1 0-0 0-0 7-25	2-2 0-0 0-0 0-0 0-0 0-0 0-0 14-4 Chairom	3 1 0 2 0 0 0 0 0 0 0 3 9	5 0 2 4 2 2 4 1 0 0 2 22 2 4 1 9 9 9 9 9 9 9 9 9 9 9 9 9 9 9 9 9 9	8 1 2 6 2 2 4 1 0 0 5 31	2 1 3 4 3 2 2 0 0 0	4 2 1 2 0 0 3 0 0 0 0 12	6 3 2 12 11 0 5 0 0 0 0 39 iod t	0 1 4 2 1 0 0 1 0 0 0 7	2 6 1 3 2 1 2 1 0 2 4 24 24 24 24	0 4 2 2 0 0 2 0 0 0 0 10	88 1 0 0 0 0 0 0 0 0 0 0 0 TOT	BA 0 0 1 0 1 0 0 0 0 0 0 0 2 2 3 3 4 5 6 7 8 9 9 9 9 9 9 9 9 9 9 9 9 9	-13 -7 -10 -8 -12 -1 -5 2 -4 -2	1st FG% 3PT9 FT% 2nd FG% 3PT9 FT% 3rd FG% 3PT9 FT% 4th FG% 3PT9 FT% GM FG% 3PT9 FT%	3-10 1-6 0-0 1-6 6 0-4 2-2 7-17 6 4-8 0-0 3-11 6 2-7 2-2 14-44 7-25 4-4	30.0% 16.7% 0% 16.7% 0.0% 100% 41.2% 50.0% 0% 27.3% 28.6% 100% 31.8% 28.0%

INDIANAPOLIS - The Vanderbilt women's basketball team had its best defensive performance of the season Thursday at Hinkle Fieldhouse, as the Commodores collected a gritty 51-39 victory over

The Commodores allowed a season-low 39 points against the Bulldogs. Vanderbilt collected 12 steals on the night, while Vandy forced Butler into 24 turnovers. Graduate student Jordyn Cambridge collected a game-high four steals in the win, while junior Sacha Washington added three steals.

Vanderbilt got a double-digit scoring performance from Cambridge and freshman Madison Greene. Cambridge tallied a team-high 12 points, while Greene came off to bench to score 10 points. Eight of Greene's 10 points were scored during a 12-2 run late in the fourth quarter that sealed the victory for the Commodores. Additionally, six of the eight Vanderbilt players that played against Butler scored at least six points in the win.

With the victory, Vanderbilt improves to 9-1 on the year. The Commodores are off to their best start to a season since the 2016-17 campaign, in which Vanderbilt held a 10-1 overall record through 11 games.

It was a cold night shooting inside Hinkle for both teams. Vanderbilt shot 34.4% from the floor in the victory and held Butler to 31.8% from the field. The Commodores used their size advantage over the Bulldogs to post a 42-10 edge in points in the paint. Vandy pulled down a season-high 21 offensive rebounds that allowed the Commodores to outscore Butler 15-4 in second chance points.

lpsc	omb - 50		Rec	ord: 6-5	<u> </u>																
				FG	3P	FT		bour		Fou		TP	AS	то	ST	Blo		+/-		ting By P	
	Name		Min	M-A	M-A	M-A	OR			•••	FD	•••			٠.	BS	BA		1st FG%	4-17	23.5%
5	Aleah Sorrentino	F	22:56	5-10	0-0	0-0	1	4	5	1	1	10	1	1	0	0	1	-3	3PT%	1-7	14.3%
3	Molly Heard	G	24:20	3-8	0-3	2-2	0	4	4	4	1	8	1	1	1	0	0	-7	FT%	1-3	33.3%
11	Blythe Pearson	G	32:00	4-15	2-9	2-5		10	13	3	4	12	3	2	1	0	0	-14	2 <sup>nd</sup> FG%	5-14	35.7%
14	Ainhoa Cea	G	21:58	0-3	0-1	0-0	0	3	3	0	1	0	3	1	1	0	0	-16	3PT%		20.0%
21	Bella Vinson	G	33:16	4-12	3-8	0-0	3	3	6	0	1	11	1	1	0	1	1	-21	FT%	0-0	0%
1	Claira McGowan		28:33	1-10	1-6	0-0	2	1	3	2	1	3	1	3	0	0	0	-11	3rd FG%	6-15	40.0%
33	Diana Saleh		08:09	0-0	0-0	0-0	0	0	0	1	0	0	0	0	0	0	0	-7	3PT%	3-7	42.9%
32	Taylor Bowen		12:18	1-3	0-1	0-0	0	0	0	0	0	2	0	0	0	0	0	-15	FT%	2-2	100%
0	Olivia Vandergriff		04:14	0-0	0-0	0-0	0	0	0	0	0	0	0	1	0	0	0	-4	4th FG%	4-18	22.2%
4	Isabella Pitta		04:14	0-1	0-0	2-2	1	1	2	1	1	2	0	0	0	0	1	-4	3PT%	1-9	11.1%
13	Kamil Collier		04:14	0-1	0-0	0-0	0	0	0	1	0	0	0	0	1	0	1	-4	FT%	3-4	75%
2	Elena Bertrand		03:50	1-1	0-0	0-0	0	0	0	0	0	2	0	2	0	0	0	-4	GM FG%	19-64	29.7%
Tean	n						4	2	6			0		0					3PT%	6-28	21.4%
Fota	ls			19-64	6-28	6-9	14	28	42	13	10	50	10	12	4	1	4	-22	FT%	6-9	66.7%
ande	erbilt - 72		Rec	ord: 10		ET	D.	abau	ndo	Ea	ulo		1	ecnr	ical			ONE		d Ball Reb	
	Name		Rec	FG M-A	3P M-A	FT M-A		ebou DR	nds тот	Fo	uls FD	TP	AS	то	ST		cks	e/-		ting By P	
		F		FG	3P							<b>TP</b>	AS	TO 2		Blo	ocks		Shoo	ting By P	eriod
NO.	Name	F G	Min	FG M-A	3P M-A	M-A	OR	DR	тот	PF	FD	9 23	AS	то	ST	Blo	ocks BA	+/-	Shoo 1st FG% 3PT% FT%	ting By P	eriod 36.8%
NO. 35	Name Sacha Washington Jordyn Cambridge Jordyn Oliver	G	Min 25:08 36:28 26:51	FG M-A 4-10 8-19 1-1	3P M-A 0-0 3-7 0-0	M-A 1-2 4-5 0-0	5 3 1	7 11 1	12 14 2	3 3 0	4 4 1	9 23 2	1 5 2	2 2 0	<b>ST</b> 2 4 0	BIG BS 0 1 0	BA 0 0 0	+/- 12 16 5	Shoo 1st FG% 3PT%	7-19 1-5	eriod 36.8% 20.0%
NO. 35 3 11 13	Name Sacha Washington Jordyn Cambridge Jordyn Oliver Justine Pissott	G	Min 25:08 36:28 26:51 14:40	FG M-A 4-10 8-19 1-1 2-9	3P M-A 0-0 3-7 0-0 1-4	M-A 1-2 4-5 0-0 0-0	5 3 1 0	7 11 1 2	12 14 2 2	3 3 0 3	4 4 1 0	9 23 2 5	AS 1 5 2	TO 2 2 0	ST 2 4 0 0	Bic BS 0 1 0	0 0 0 0	+/- 12 16 5 -3	Shoo 1 <sup>st</sup> FG% 3PT% FT% 2 <sup>nd</sup> FG% 3PT%	7-19 1-5 0-0 9-17	eriod 36.8% 20.0% 0%
NO. 35 3 11 13 23	Name Sacha Washington Jordyn Cambridge Jordyn Oliver Justine Pissott Iyana Moore	G	Min 25:08 36:28 26:51 14:40 24:23	FG M-A 4-10 8-19 1-1 2-9 3-10	3P M-A 0-0 3-7 0-0 1-4 0-1	M-A 1-2 4-5 0-0 0-0 0-0	5 3 1 0	7 11 1 2 1	12 14 2 2 1	3 3 0 3 0	4 4 4 1 0 0	9 23 2 5 6	1 5 2 0 0	TO 2 2 0 1	ST 2 4 0 0	BIG BS 0 1 0 1 0	0 0 0 0 1	+/- 12 16 5 -3	Shoo 1st FG% 3PT% FT% 2nd FG%	7-19 1-5 0-0 9-17	eriod 36.8% 20.0% 0% 52.9%
NO. 35 3 11 13 23 4	Name Sacha Washington Jordyn Cambridge Jordyn Oliver Justine Pissott Iyana Moore Madison Greene	G	Min 25:08 36:28 26:51 14:40 24:23 05:47	FG M-A 4-10 8-19 1-1 2-9 3-10 2-3	3P M-A 0-0 3-7 0-0 1-4 0-1 0-0	M-A 1-2 4-5 0-0 0-0 0-0 0-0	5 3 1 0 0	7 11 1 2 1 0	12 14 2 2 1 0	3 3 0 3 0	4 4 4 1 0 0	9 23 2 5 6 4	1 5 2 0 0 0	TO 2 2 0 1 1	ST 2 4 0 0 1 1 0	Bic BS 0 1 0 1 0	0 0 0 0 0 1	+/- 12 16 5 -3 10 6	Shoo 1 <sup>st</sup> FG% 3PT% FT% 2 <sup>nd</sup> FG% 3PT%	7-19 7-19 1-5 0-0 9-17	eriod 36.8% 20.0% 0% 52.9% 75.0%
NO. 35 3 11 13 23 4 12	Name Sacha Washington Jordyn Cambridge Jordyn Oliver Justine Pissott Iyana Moore Madison Greene Khamil Pierre	G	Min 25:08 36:28 26:51 14:40 24:23 05:47 18:03	FG M-A 4-10 8-19 1-1 2-9 3-10 2-3 6-9	3P M-A 0-0 3-7 0-0 1-4 0-1 0-0 0-0	M-A 1-2 4-5 0-0 0-0 0-0 0-0 2-4	5 3 1 0 0 4	7 11 1 2 1 0 3	12 14 2 2 1 0 7	3 3 0 3 0 0	4 4 4 1 0 0 0	9 23 2 5 6 4 14	1 5 2 0 0 0 0 0	2 2 0 1 1 0	ST 2 4 0 0 1 0 0 0	Bic BS 0 1 0 1 0 0 0	0 0 0 0 0 1 0	+/- 12 16 5 -3 10 6 16	Shoo 1st FG% 3PT% FT% 2nd FG% 3PT%	7-19 1-5 0-0 9-17 3-4 3-3 6-18	96.8% 20.0% 0% 52.9% 75.0% 100%
NO. 35 3 11 13 23 4 12 24	Name Sacha Washington Jordyn Cambridge Jordyn Oliver Justine Pissott Iyana Moore Madison Greene Khamil Pierre Aga Makurat	G	Min 25:08 36:28 26:51 14:40 24:23 05:47 18:03 20:54	FG M-A 4-10 8-19 1-1 2-9 3-10 2-3 6-9 1-4	3P M-A 0-0 3-7 0-0 1-4 0-1 0-0 0-0 0-1	M-A 1-2 4-5 0-0 0-0 0-0 0-0 2-4 0-0	5 3 1 0 0 4 0	7 11 1 2 1 0 3	12 14 2 2 1 0 7	3 3 0 3 0 0 0	4 4 1 0 0 0 2 2	9 23 2 5 6 4 14 2	1 5 2 0 0 0 0 0 0 0	TO 2 2 0 1 1 0 1 0	ST 2 4 0 0 1 0 0 0 0	BIC BS 0 1 0 1 0 0 0	0 0 0 0 0 1 0 0	+/- 12 16 5 -3 10 6 16 16	Shoo 1st FG% 3PT% FT% 2nd FG% 3PT% FT% 3rd FG%	7-19 1-5 0-0 9-17 3-4 3-3 6-18	eriod 36.8% 20.0% 0% 52.9% 75.0% 100% 33.3%
NO. 35 3 11 13 23 4 12 24 21	Name Sacha Washington Jordyn Cambridge Jordyn Oliver Justine Pissott Iyana Moore Madison Greene Khamil Pierre Aga Makurat Bella LaChance	G	Min 25:08 36:28 26:51 14:40 24:23 05:47 18:03 20:54 14:28	FG M-A 4-10 8-19 1-1 2-9 3-10 2-3 6-9 1-4 0-2	3P M-A 0-0 3-7 0-0 1-4 0-1 0-0 0-0 0-1 0-1	M-A 1-2 4-5 0-0 0-0 0-0 0-0 2-4 0-0 0-0	5 3 1 0 0 4 0	7 11 1 2 1 0 3 3	12 14 2 2 1 0 7 3	3 3 0 3 0 0 0 1	4 4 1 0 0 2 2	9 23 2 5 6 4 14 2	AS 1 5 2 0 0 0 0 0 0 0 2	TO 2 2 0 1 1 0 1 0 0	ST 2 4 0 0 1 0 0 0 0 0	BIC BS 0 1 0 1 0 0 0 1 0	0 0 0 0 0 1 0 0 0	+/- 12 16 5 -3 10 6 16 16	Shoo 1st FG% 3PT% FT% 2nd FG% 3PT% FT% 3rd FG% 3PT%	7-19 7-19 1-5 0-0 9-17 3-4 3-3 6-18	96.8% 20.0% 0% 52.9% 75.0% 100% 33.3% 0.0%
NO. 35 3 11 13 23 4 12 24 21 5	Name Sacha Washington Jordyn Cambridge Jordyn Oilver Justine Pissott Jyana Moore Madison Greene Khamil Pierre Aga Makurat Bella LaChance Ryanne Allen	G	Min 25:08 36:28 26:51 14:40 24:23 05:47 18:03 20:54 14:28 08:55	FG M-A 4-10 8-19 1-1 2-9 3-10 2-3 6-9 1-4 0-2 2-3	3P M-A 0-0 3-7 0-0 1-4 0-1 0-0 0-0 0-1 1-2	M-A 1-2 4-5 0-0 0-0 0-0 0-0 2-4 0-0 0-0 0-0	5 3 1 0 0 4 0 0	7 11 1 2 1 0 3 3 1 2	12 14 2 2 1 0 7 3 1 2	3 3 0 3 0 0 0 1 0	4 4 4 1 0 0 0 2 2 0	9 23 2 5 6 4 14 2 0 5	AS 1 5 2 0 0 0 0 0 0 2 0	TO 2 2 0 1 1 0 1 0 0 0	ST 2 4 0 0 1 0 0 0 0 1	Bic BS 0 1 0 1 0 0 0 0 1 0	0 0 0 0 0 1 0 0 0	+/- 12 16 5 -3 10 6 16 16 17 11	Shoo 1st FG% 3PT% FT% 2nd FG% 3PT% FT% 3rd FG% 3PT% FT%	7-19 1-5 0-0 9-17 3-4 3-3 6-18 0-4 1-2 8-17	eriod 36.8% 20.0% 0% 52.9% 75.0% 100% 33.3% 0.0% 50%
NO. 35 3 11 13 23 4 12 24 21 5	Name Sacha Washington Jordyn Cambridge Jordyn Oliver Justine Pissott Iyana Mooren Khamil Pierre Aga Makurat Bella LaChance Ryanne Allen Aiyana Mitchell	G	Min 25:08 36:28 26:51 14:40 24:23 05:47 18:03 20:54 14:28 08:55 02:20	FG M-A 4-10 8-19 1-1 2-9 3-10 2-3 6-9 1-4 0-2 2-3 1-1	3P M-A 0-0 3-7 0-0 1-4 0-1 0-0 0-1 0-1 1-2 0-0	M-A 1-2 4-5 0-0 0-0 0-0 2-4 0-0 0-0 0-0	5 3 1 0 0 4 0 0 0	7 11 1 2 1 0 3 3 1 2	12 14 2 2 1 0 7 3 1 2 0	3 3 0 3 0 0 0 0 1 0 0	4 4 1 0 0 0 2 2 0 0	9 23 2 5 6 4 14 2 0 5	AS 1 5 2 0 0 0 0 0 0 2 0 0 0	TO 2 2 0 1 1 0 0 0 0 0 0 0	ST 2 4 0 0 1 0 0 0 0 1 0 0 0 1 0 0 0 0 0 0 0	Bic BS 0 1 0 1 0 0 0 1 0 0 1 0 0	0 0 0 0 0 1 0 0 0 0 0	+/- 12 16 5 -3 10 6 16 16 17 11 2	Shoo 1st FG% 3PT% FT% 2nd FG% 3PT% FT% 3rd FG% 3PT% FT% 4th FG%	7-19 1-5 0-0 9-17 3-4 3-3 6-18 0-4 1-2 8-17	eriod 36.8% 20.0% 0% 52.9% 75.0% 100% 33.3% 0.0% 50% 47.1%
NO. 35 3 11 13 23 4 12 24 21 5 14 2	Name Sacha Washington Jordyn Cambridge Jordyn Oilver Justine Pissott Iyana Moore Madison Greene Khamil Pierre Aga Makurat Bella LaChance Ryanne Allen Ayana Mitchell Jada Brown	G	Min 25:08 36:28 26:51 14:40 24:23 05:47 18:03 20:54 14:28 08:55	FG M-A 4-10 8-19 1-1 2-9 3-10 2-3 6-9 1-4 0-2 2-3	3P M-A 0-0 3-7 0-0 1-4 0-1 0-0 0-0 0-1 1-2	M-A 1-2 4-5 0-0 0-0 0-0 0-0 2-4 0-0 0-0 0-0	5 3 1 0 0 4 0 0 0 0	7 11 1 2 1 0 3 3 1 2 0	12 14 2 2 1 0 7 3 1 2 0 0	3 3 0 3 0 0 0 1 0	4 4 4 1 0 0 0 2 2 0	9 23 2 5 6 4 14 2 0 5 2	AS 1 5 2 0 0 0 0 0 0 2 0	TO 2 2 0 1 1 0 0 0 0 0 0 0 0	ST 2 4 0 0 1 0 0 0 0 1	Bic BS 0 1 0 1 0 0 0 0 1 0	0 0 0 0 0 1 0 0 0	+/- 12 16 5 -3 10 6 16 16 17 11	Shoo 1st FG% 3PT% 2nd FG% 3PT% FT% 3rd FG% 3PT% FT% 4th FG% 3PT% FT%	7-19 7-19 1-5 0-0 9-17 3-4 3-3 6-18 0-4 1-2 8-17 1-3 3-6 30-71	eriod 36.8% 20.0% 0% 52.9% 75.0% 100% 33.3% 50% 47.1% 33.3% 42.3%
NO. 35 3 11 13 23 4 12 24 21 5 14 2 Tean	Name Sacha Washington Jordyn Cambridge Jordyn Oliver Justine Pissott Justine Pissott Justine Pissott Justine Pissott Handson Greene Khamil Pierre Aga Makurat Bella LaChance Ryanne Allen Ayana Mitchell Jada Brown	G	Min 25:08 36:28 26:51 14:40 24:23 05:47 18:03 20:54 14:28 08:55 02:20	FG M-A 4-10 8-19 1-1 2-9 3-10 2-3 6-9 1-4 0-2 2-3 1-1 0-0	3P M-A 0-0 3-7 0-0 1-4 0-1 0-0 0-0 0-1 1-2 0-0 0-0	M-A 1-2 4-5 0-0 0-0 0-0 2-4 0-0 0-0 0-0 0-0	5 3 1 0 0 0 4 0 0 0 0	7 11 1 2 1 0 3 3 1 2 0 0	12 14 2 2 1 0 7 3 1 2 0 0 3	3 3 0 3 0 0 0 1 0 0	4 4 1 0 0 0 2 2 0 0 0 0	9 23 2 5 6 4 14 2 0 5 2 0	AS 1 5 2 0 0 0 0 0 0 2 0 0 0 0 0	TO 2 2 0 1 1 0 0 0 0 0 0	ST 2 4 0 0 1 0 0 0 1 0 0 0 0 0 0 0 0 0 0 0 0	BIC BS 0 1 0 1 0 0 0 1 0 0 1 0 0 1 0	0 0 0 0 0 1 0 0 0 0 0	+/- 12 16 5 -3 10 6 16 16 17 11 2	Shoo 1st FG% 3PT% FT% 2nd FG% 3PT% FT% 3rd FG% 3PT% 4th FG% 3PT% FT% GM FG% 3PT%	ting By P 7-19 1-5 0-0 9-17 3-4 3-3 6-18 0-4 1-2 8-17 1-3 3-6 30-71	20.0% 20.0% 0% 52.9% 75.0% 100% 33.3% 50% 47.1% 33.3% 50% 42.3% 31.3%
NO. 35 3 11 13 23 4 12 24 21 5 14 2 Tean	Name Sacha Washington Jordyn Cambridge Jordyn Oliver Justine Pissott Justine Pissott Justine Pissott Justine Pissott Handson Greene Khamil Pierre Aga Makurat Bella LaChance Ryanne Allen Ayana Mitchell Jada Brown	G	Min 25:08 36:28 26:51 14:40 24:23 05:47 18:03 20:54 14:28 08:55 02:20	FG M-A 4-10 8-19 1-1 2-9 3-10 2-3 6-9 1-4 0-2 2-3 1-1	3P M-A 0-0 3-7 0-0 1-4 0-1 0-0 0-1 0-1 1-2 0-0	M-A 1-2 4-5 0-0 0-0 0-0 2-4 0-0 0-0 0-0	5 3 1 0 0 4 0 0 0 0	7 11 1 2 1 0 3 3 1 2 0	12 14 2 2 1 0 7 3 1 2 0 0	3 3 0 3 0 0 0 0 1 0 0	4 4 1 0 0 0 2 2 0 0 0 0	9 23 2 5 6 4 14 2 0 5 2 0 72	AS 1 5 2 0 0 0 0 0 0 2 0 0 0 0 0 0 0 0 0 0 0	TO 2 2 0 1 1 0 0 0 0 0 0 0 0 7	ST 2 4 0 0 1 1 0 0 0 1 1 0 0 0 0 0 0 1 8	Bic 88 0 1 1 0 0 0 0 1 1 0 0 0 0 1 1 0 0 0 0 1 1 0 0 0 0 1 1 0 0 0 0 1 1 0 0 0 0 1 1 0 0 0 0 0 1 1 0 0 0 0 0 0 1 1 0	0 0 0 0 0 1 0 0 0 0 0 0 0 0 0 0 0 0 0 0	+/- 12 16 5 -3 10 6 16 16 17 11 2 2	Shoo 1st FG% 3PT% 2nd FG% 3PT% FT% 3rd FG% 3PT% FT% 4th FG% 3PT% FT%	7-19 7-19 1-5 0-0 9-17 3-4 3-3 6-18 0-4 1-2 8-17 1-3 3-6 30-71	eriod 36.8% 20.0% 0% 52.9% 75.0% 100% 33.3% 50% 47.1% 33.3% 42.3%
NO. 35 3 11 13 23 4 12 24 21 5 14 2 Tean	Name Sacha Washington Jordyn Gambridge Jordyn Gliver Justine Pissott Iyana Moore Madison Greene Khamil Pierre Aga Makurat Bella LaChance Ryanne Allen Alyana Mitchell Jada Brown n	G G G	Min 25:08 36:28 26:51 14:40 24:23 05:47 18:03 20:54 14:28 08:55 02:20 02:05	FG M-A 4-10 8-19 1-1 2-9 3-10 2-3 6-9 1-4 0-2 2-3 1-1 0-0	3P M-A 0-0 3-7 0-0 1-4 0-1 0-0 0-0 0-1 1-2 0-0 0-0	M-A 1-2 4-5 0-0 0-0 0-0 2-4 0-0 0-0 0-0 0-0	5 3 1 0 0 0 4 0 0 0 0	7 11 1 2 1 0 3 3 1 2 0 0	12 14 2 2 1 0 7 3 1 2 0 0 3	3 3 0 3 0 0 0 1 0 0	4 4 1 0 0 0 2 2 0 0 0 0	9 23 2 5 6 4 14 2 0 5 2 0 72	AS 1 5 2 0 0 0 0 0 0 2 0 0 0 0 0 0 0 0 0 0 0	TO 2 2 0 1 1 0 0 0 0 0 0 0 0 7	ST 2 4 0 0 1 1 0 0 0 1 1 0 0 0 0 0 0 1 8	Bic 88 0 1 1 0 0 0 0 1 1 0 0 0 0 1 1 0 0 0 0 1 1 0 0 0 0 1 1 0 0 0 0 1 1 0 0 0 0 1 1 0 0 0 0 0 1 1 0 0 0 0 0 0 1 1 0	0 0 0 0 0 1 0 0 0 0 0 0 0 0 0 0 0 0 0 0	+/- 12 16 5 -3 10 6 16 16 17 11 2	Shoo 1st FG% 3PT% FT% 2nd FG% 3PT% FT% 3rd FG% 3PT% FT% 4th FG% 3PT% FT% GM FG% 3PT% FT%	7-19 1-5 0-0 9-17 3-4 3-3 6-18 0-4 1-2 8-17 1-3 3-6 30-71 5-16 7-11	20.0% 20.0% 0% 52.9% 75.0% 100% 33.3% 50% 47.1% 33.3% 50% 42.3% 31.3%
NO. 35 3 11 13 23 4 12 24 21 5 14 2 Tean	Name Sacha Washington Jordyn Cambridge Jordyn Oliver Justine Pissott Iyana Moore Madson Greene Khamil Pierre Aga Makunat Bellia LaChancat Bellia LaChancat Bellia LaChancat Bellia LaChancat Bellia LaChancat Bellia LaChancat Bellia Bown 1 168 BISON 189 BISON	G G G	Min 25:08 36:28 26:51 14:40 24:23 05:47 18:03 20:54 14:28 08:55 02:20 02:05	FG M-A 4-10 8-19 1-1 2-9 3-10 2-3 6-9 1-4 0-2 2-3 1-1 0-0	3P M-A 0-0 3-7 0-0 1-4 0-1 0-0 0-0 0-1 1-2 0-0 0-0	M-A 1-2 4-5 0-0 0-0 0-0 2-4 0-0 0-0 0-0 0-0 0-0	5 3 1 0 0 0 4 0 0 0 0 0 0 2 15	DR 7 11 1 2 1 0 3 3 1 2 0 0 1 32	12 14 2 2 1 0 7 3 1 2 0 0 3	9F 3 3 0 0 0 0 1 0 0 0 0	FD 4 4 1 0 0 0 2 2 0 0 0 0 13	9 23 2 5 6 4 14 2 0 5 2 0 0 72	AS 1 5 2 0 0 0 0 0 0 0 0 0 0 0 0 0 0 0 0 0 0	TO 2 2 0 1 1 0 0 0 0 0 0 0 0 7	ST 2 4 0 0 1 0 0 0 0 1 0 0 0 0 0 0 0 0 0 0 0	Bic 88 0 1 0 0 1 0 0 0 1 0 0 1 0 0 1 0 0 1 0 0 1 0 0 1 0 0 1 0 0 0 1 0 0 0 0 1 0	0 0 0 0 0 1 0 0 0 0 0 0 0 0 0 0 0 0 0 0	+/- 12 16 5 -3 10 6 16 16 17 11 2 2	Shoo 1st FG% 3PT% FT% 2nd FG% 3PT% FT% 3rd FG% 3PT% FT% 4th FG% 3PT% FT% GM FG% 3PT% FT%	7-19 1-5 0-0 9-17 3-4 3-3 6-18 0-4 1-2 8-17 1-3 3-6 30-71 5-16 7-11	20.0% 20.0% 0.9% 52.9% 75.0% 100% 33.3% 0.0% 50% 47.1% 33.3% 50% 42.3% 31.3% 63.6%
NO. 35 3 11 13 23 4 12 24 21 5 14 2 Team	Name Sacha Washington Jordyn Cambridge Jordyn Oliver Justine Pissott Madson Greene Madson Greene Aga Makurat Bella LaChance Ryanne Allen Alyana Mitchell Jadia Brown In Is  BISON In Is BISON Interes Allen Interes	G G G G G	Min 25:08 36:28 26:51 14:40 24:23 05:47 18:03 20:54 14:28 08:55 02:20 02:05	FG M-A 4-10 8-19 1-1 2-9 3-10 2-3 6-9 1-4 0-2 2-3 1-1 0-0 30-71	3P M-A 0-0 3-7 0-0 1-4 0-1 0-0 0-1 0-1 1-2 0-0 0-0 5-16	M-A 1-2 4-5 0-0 0-0 0-0 2-4 0-0 0-0 0-0 0-0 7-11	0R 5 3 1 0 0 0 4 0 0 0 0 0 0 0 0 0 0 0 0 0 0 0	7 7 11 1 2 1 0 3 3 1 2 0 0 1 1 3 2 4	12 14 2 2 1 0 7 3 1 2 0 0 3 1 2	9F 3 3 0 0 0 0 0 1 0 0 0 0 0 1 1 0 0 0 0 0	FD 4 4 1 0 0 0 2 2 0 0 0 0 13	9 23 2 5 6 4 14 2 0 5 2 0 0 72	AS 1 5 2 0 0 0 0 0 0 0 0 0 0 0 0 0 0 0 0 0 0	TO 2 2 0 1 1 0 0 0 0 0 0 7 7 all Fo	ST 2 4 0 0 1 0 0 0 0 0 0 0 0 0 0 0 0 0 0 0 0	Bic BS 0 1 0 0 0 0 0 1 0 0 0 1 0 0 Tear od S	0 0 0 0 0 1 0 0 0 0 0 0 0 0 0 0 0 0 0 0	+/- 12 16 5 -3 10 6 16 16 17 11 2 2 22 10:00	Shoo 1st FG% 3PT% FT% 2nd FG% 3PT% FT% 3rd FG% 3PT% FT% 4th FG% 3PT% FT% GM FG% 3PT% FT%	7-19 1-5 0-0 9-17 3-4 3-3 6-18 0-4 1-2 8-17 1-3 3-6 30-71 5-16 7-11	20.0% 20.0% 0.9% 52.9% 75.0% 100% 33.3% 0.0% 50% 47.1% 33.3% 50% 42.3% 31.3% 63.6%
NO. 35 3 11 13 23 4 12 24 21 5 14 2 Team	Name Sacha Washington Jordyn Cambridge Jordyn Cambridge Jordyn Plaest Jordyn Plaest Jordyn Plaest Jordyn Plaest Hyana Moore Madison Greene Khamil Pierre Aga Makurat Aga Makurat Algana Mitchell Jada Brown In  BISON  Jest Iead  1 (19*6;5;5*	G G G G G G G G G G G G G G G G G G G	Min 25:08 36:28 26:51 14:40 24:23 05:47 18:03 20:54 14:28 08:55 02:20 02:05	FG M-A 4-10 8-19 1-1 2-9 3-10 2-3 6-9 1-4 0-2 2-3 1-1 0-0 30-71	3P M-A 0-0 3-7 0-0 1-4 0-1 0-0 0-0 0-1 1-2 0-0 0-0 0-0 5-16	M-A 1-2 4-5 0-0 0-0 0-0 0-0 0-0 0-0 0-0 0-0 0-0 0	0R 5 3 1 0 0 0 4 0 0 0 0 0 0 0 2 1 15	DR 7 11 1 2 1 0 3 3 1 2 0 0 1 32 BISC	12 14 2 2 1 0 7 3 1 2 0 0 3 1 2	9F 3 3 0 0 0 0 0 0 1 1 0 0 0 0 0 1 1 0 0 0 0	FD 4 4 1 0 0 0 2 2 0 0 0 0 13	9 23 2 5 6 4 14 2 0 5 2 0 72 Teci	AS 1 5 2 0 0 0 0 0 0 0 0 0 0 0 0 0 0 0 0 0 0	TO 2 2 0 1 1 0 0 0 0 0 0 7 7 all Fo	ST 2 4 0 0 1 0 0 0 0 0 0 0 0 0 0 0 0 0 0 0 0	Bic BS 0 1 0 0 0 0 0 1 0 0 0 1 0 0 Tear od S	0 0 0 0 0 0 0 0 0 0 0 0 0 0 0 0 0 0 0	+/- 12 16 5 -3 10 6 16 16 17 11 2 2 22 10:00	Shoo 1st FG% 3PT% FT% 2nd FG% 3PT% FT% 3rd FG% 3PT% FT% 4th FG% 3PT% FT% GM FG% 3PT% FT%	7-19 1-5 0-0 9-17 3-4 3-3 6-18 0-4 1-2 8-17 1-3 3-6 30-71 5-16 7-11	20.0% 20.0% 0.9% 52.9% 75.0% 100% 33.3% 0.0% 50% 47.1% 33.3% 50% 42.3% 31.3% 63.6%
NO. 35 3 11 13 23 4 12 24 21 5 14 2 Tean Tota Bigg Best Lead	Name Sacha Washington Jordyn Cambridge Jordyn Oliver Justine Pissott Madson Greene Madson Greene Aga Makurat Bella LaChance Ryanne Allen Alyana Mitchell Jadia Brown In Is  BISON In Is BISON Interes Allen Interes	G G G G G	Min 25:08 36:28 26:51 14:40 24:23 05:47 18:03 20:54 14:28 08:55 02:20 02:05	FG M-A 4-10 8-19 1-1 2-9 3-10 2-3 6-9 1-4 0-2 2-3 1-1 0-0 30-71 Tu 55) Pc Se	3P M-A 0-0 3-7 0-0 1-4 0-1 0-0 0-1 0-1 1-2 0-0 0-0 5-16	M-A 1-2 4-5 0-0 0-0 0-0 0-0 0-0 0-0 0-0 0-0 0-0 7-11  rom ers	0R 5 3 1 0 0 0 4 0 0 0 0 0 0 0 2 1 15	7 7 11 1 2 1 0 3 3 1 2 0 0 1 1 3 2 4	12 14 2 2 1 0 7 3 1 2 0 0 3 1 2	9F 3 3 0 0 0 0 0 1 0 0 0 0 0 1 1 0 0 0 0 0	FD 4 4 1 0 0 0 2 2 0 0 0 0 13	9 23 2 5 6 4 14 2 0 5 2 0 72 Teci	AS 1 5 2 0 0 0 0 0 0 2 0 0 0 0 0 0 0 0 0 0 0	TO 2 2 0 1 1 0 0 0 0 0 0 0 7 al Fo	ST 2 4 0 0 1 0 0 1 0 0 1 Perio	Bic ss 0 1 0 0 0 0 1 1 0 0 0 1 1 0 0 Tear od S 3rd	0 0 0 0 0 0 0 0 0 0 0 0 0 0 0 0 0 0 0	+/- 12 16 5 -3 10 6 16 16 17 11 2 2 22 10:00	Shoo 1st FG% 3PT% FT% 2nd FG% 3PT% FT% 3rd FG% 3PT% FT% 4th FG% 3PT% FT% GM FG% 3PT% FT%	7-19 1-5 0-0 9-17 3-4 3-3 6-18 0-4 1-2 8-17 1-3 3-6 30-71 5-16 7-11	20.0% 20.0% 0.9% 52.9% 75.0% 100% 33.3% 0.0% 50% 47.1% 33.3% 50% 42.3% 31.3% 63.6%

NASHVILLE, Tenn. - Graduate student Jordyn Cambridge recorded her fourth double-double of the season on Sunday, as the Nashville, Tennessee, native registered 23 points and 14 rebounds in a 72-50 victory over Lipscomb at Memorial Gymnasium.

Cambridge was electric all afternoon against the Bisons, as she registered her second 20-point performance of the season, while she pulled down a season-best 14 rebounds. The guard added three steals to her stat line to extend her consecutive steals streak to 49-straight games. Cambridge's 23-point, 14-rebound performance against Lipscomb marks the first time that the Nashville, Tennessee, native has recorded a double-double against an NCAA Division I school from the Music City.

With the win, Vanderbilt improves to 10-1 overall this season. It matches the Commodores' best start to a season through 11 games since the 2016-17 campaign. The victory over Lipscomb also marks Vandy's eighth-straight home win over a nonconference opponent.

The Commodores used their depth to outpace the Bisons on Sunday, as all but two players who played for Vanderbilt scored against Lipscomb. The Dores outscored LU 27-9 in points off the bench, led by freshman Khamil Pierre's 14 points. Pierre's 14-point effort against the Bisons matches her career-best performance in the scoring column, while the 6-2 freshman also tied her career-high in rebounds with seven caroms. Junior Sacha Washington also flirted with a double-double against Lipscomb, as the 6-2 forward grabbed 12 rebounds and scored nine points.

The Commodores shot 42.3% as a team in the victory and made a total of five 3-pointers as a team. Defensively, Vandy limited Lipscomb to just 29.7% from the floor, while the Commodores collected eight steals and forced 12 turnovers.

#### Game 12 - Davton - W. 70-53

Dayto	on - 53		Re	cord: 6-	6																
				FG	3P	FT	Re	bou	nds	Fou	зπ	P AS	з то	ST	Blo	cks	+/-		Shootii	ng By P	eriod
	. Name		Min	M-A	M-A	M-A	OR		TOT	PF I	D			-	BS	BA		18	t FG%	6-18	33.3
5	Arianna Smith	. F	23:50	1-4	0-1	2-3	1	1	2	3	2 4	- 1	0	3	0	1	-5	Ш	3PT%	3-4	75.0
23	Mariah Perez	F	10:45	0-5	0-0	0-0	1	1	2	2	1 (	0	1	1	0	2	-10	Ш	FT%	2-2	100
0	Denika Lightbe	ourne G	01:51	0-0	0-0	0-0	0	0	0	0	0 0	0	1	0	0	0	-2	2"	d FG%	4-15	26.7
10	Ivy Wolf	G		6-13	5-11	1-1	0	0	0		2 1			3	0	0	-16		3PT%	1-7	14.3
53	Destiny Bohar	non G	20:44	0-9	0-4	0-0	1	2	3		2 (			0	0	2	-17		FT%	0-0	Ċ
3	Anyssa Jones	:	31:52	5-11	2-2	3-4	2	1	3	1	2 1	5 1	1	1	0	2	-10	3"	d FG%	5-17	29.4
13	Shannon Whe	eler	19:51	1-4	0-0	0-0	1	1	2		1 2			0	1	1	-3	П	3PT%	2-8	25.0
1	Nayo Lear		26:28	3-7	0-1	2-2	0	3	3	2	2 8	2	5	1	0	0	-5	Ш	FT%	3-4	75
30	Riley Rismiller	r	20:19	3-6	0-2	0-0	0	3	3	1	) 6	1	3	0	0	0	-7	ati	h FG%	4-11	36.4
2	Taisiya Kozlov	va	05:16	0-2	0-2	0-0	0	1	1	0	0 0	0	0	0	0	0	-9	[	3PT%	1:4	25.0
50	Eve Fiala		00:54	0-0	0-0	0-0	2	0	2	0	1 0	0	1	0	0	0	-1		FT%	3-4	7
Tear	m			•			7	2	9		(		2						M FG%	19.61	31.1
Tota	ıls			19-61	7-23	8-10	15	15	30	15	3 5	3 10	19	9	1	8	-17	Ι.	3PT%	7,23	30.4
													Techr	leair	Foul	le··N	ONE	' П	FT%	8-10	80.1
																		_	Dood	Ball Reb	oundo:
and	erbilt - 70		Re	cord: 11	-1																
				FG	3P	FT	Re	bou	nds	Fou	s				Blo	ocks			Shootii	na By P	eriod
NO.	Name		Min	M-A	M-A	M-A	OR	DR	тот	PF	D I	РΑ	s To	ST	BS	BA	+/-	18	t FG%	5-11	45.5
35	Sacha Washir	naton F	33:51																		
3				5-9	0-0	1-2	4	11	15	2	4 1	1 3	3   5	1	6	0	18		3PT%	3-5	60.0
	Jordyn Camb			5-9 8-17	0-0	2-2	3	11	15	2		1 3		1 5	6	0	18		3PT% FT%	3-5 4-8	
11	Jordyn Camb		35:15									2 3	3 4					211			51
		ridge G	35:15 33:49	8-17	4-8	2-2	3	7	10	2	1 2	2 3	3 4	5	1	1	13	2"	FT% id FG%	4-8 10-19	52.
11	Jordyn Oliver	ridge G	35:15 33:49 33:22	8-17 4-7	4-8 0-0	2-2 3-4	3	7	10	2	1 2 3 1 3 1	2 3	3 4 2 1	5	1 0	1 0	13 23	2"	FT% id FG% 3PT%	4-8	52.0 57.
11 13	Jordyn Oliver Justine Pissol	ridge G B tt G	35:15 33:49 33:22	8-17 4-7 6-10	4-8 0-0 5-6	2-2 3-4 0-0	3 0 2	7 3 4	10 3 6	2 2	1 2 3 1 3 1	2 3 7 1 2 2	3 4 3 2 1 1 2 3	5 0	1 0	0 0	13 23 15	Ī	FT% d FG% 3PT% FT%	4-8 10-19 4-7	52.0 57.
11 13 23	Jordyn Oliver Justine Pissol Iyana Moore	ridge G B tt G	35:15 33:49 33:22 15:51	8-17 4-7 6-10 1-4	4-8 0-0 5-6 0-1	2-2 3-4 0-0 0-0	3 0 2 2	7 3 4 0	10 3 6 2	2 1 2	1 2 3 1 3 1 0 :	2 3 7 1 2 2 1 2	3 4 3 2 1 1 2 3 2 0	5 0 0	0 0 1	0 0	13 23 15 9	Ī	FT% d FG% 3PT% FT% d FG%	4-8 10-19 4-7 1-2 4-15	52.1 57. 57. 58.
11 13 23 21	Jordyn Oliver Justine Pissol Iyana Moore Bella LaChand Khamil Pierre	ridge G B tt G	35:15 33:49 33:22 15:51 11:25	8-17 4-7 6-10 1-4 0-1	4-8 0-0 5-6 0-1 0-0	2-2 3-4 0-0 0-0 1-2	3 0 2 2 0	7 3 4 0	10 3 6 2	2 1 2 2	1 2 3 1 3 1 0 :	2 3 7 1 2 2 1 2	3 4 3 2 1 1 2 3 2 0	5 0 0 1	1 0 0 1 0	1 0 0 0	13 23 15 9 5	Ī	FT% 3PT% FT% d FG% 3PT%	4-8 10-19 4-7 1-2 4-15 0-1	52.1 57. 57. 58. 26.
11 13 23 21 12	Jordyn Oliver Justine Pissol Iyana Moore Bella LaChand	ridge G B tt G	35:15 33:49 33:22 15:51 11:25 12:41	8-17 4-7 6-10 1-4 0-1 1-3	4-8 0-0 5-6 0-1 0-0 0-0	2-2 3-4 0-0 0-0 1-2 2-6	3 0 2 2 0	7 3 4 0 1	10 3 6 2 1	2 1 2 2 0	1 2 3 1 3 1 0 :	2 3 7 1 2 2 1 2 1 1	3 4 3 2 1 1 2 3 2 0 1 1 4	5 0 0 1 2	1 0 0 1 0	1 0 0 0 0	13 23 15 9 5	3"	FT% 3PT% FT% d FG% 3PT% FT%	4-8 10-19 4-7 1-2 4-15 0-1 1-1	52.1 57. 51 26.1 0.1
11 13 23 21 12 24	Jordyn Oliver Justine Pissol Iyana Moore Bella LaChan Khamil Pierre Aga Makurat Ryanne Allen	ridge G G tt G Gce	35:15 33:49 33:22 15:51 11:25 12:41 16:06 05:11	8-17 4-7 6-10 1-4 0-1 1-3 1-3	4-8 0-0 5-6 0-1 0-0 0-0	2-2 3-4 0-0 0-0 1-2 2-6 0-0	3 0 2 2 0 1 0	7 3 4 0 1 0	10 3 6 2 1 1	2 1 2 2 0 1	1 2 3 1 3 1 0 :	2 3 7 1 2 2 1 2 1 1 2 1	3 4 3 2 1 1 2 3 2 0 1 1 4 0	5 0 0 1 2 1 0 0	1 0 0 1 0 0 0 0	1 0 0 0 0 0	13 23 15 9 5 -1 4 0	3"	FT%  d FG%  3PT%  FT%  d FG%  3PT%  FT%  h FG%	4-8 10-19 4-7 1-2 4-15 0-1 1-1 7-9	52.6 57. 56. 26. 100 77.1
11 13 23 21 12 24 5	Jordyn Oliver Justine Pissol Iyana Moore Bella LaChan Khamil Pierre Aga Makurat	ridge G G tt G Gce	35:15 33:49 33:22 15:51 11:25 12:41 16:06	8-17 4-7 6-10 1-4 0-1 1-3 1-3 0-0	4-8 0-0 5-6 0-1 0-0 0-0 0-1 0-0	2-2 3-4 0-0 0-0 1-2 2-6 0-0 0-0	3 0 2 2 0 1	7 3 4 0 1 0 0	10 3 6 2 1 1 0	2 2 1 2 2 0 1 0	1 2 3 1 3 1 0 2 1 3 0 2 0 2 0 0	2 3 7 1 2 2 1 2 1 1 2 1 0 0	3 4 3 2 1 1 2 3 2 0 1 1 4 0 0 0	5 0 0 1 2 1	1 0 0 1 0 0	1 0 0 0 0	13 23 15 9 5 -1 4	3"	FT%  d FG%  3PT%  FT%  d FG%  3PT%  FT%  h FG%  3PT%	4-8 10-19 4-7 1-2 4-15 0-1 1-1 7-9 2-3	50.55.55.55.55.55.55.55.55.55.55.55.55.5
11 13 23 21 12 24 5 14 2	Jordyn Oliver Justine Pissol Iyana Moore Bella LaChanc Khamil Pierre Aga Makurat Ryanne Allen Aiyana Mitche Jada Brown	ridge G G tt G Gce	35:15 33:49 33:22 15:51 11:25 12:41 16:06 05:11 01:36	8-17 4-7 6-10 1-4 0-1 1-3 1-3 0-0 0-0	4-8 0-0 5-6 0-1 0-0 0-0 0-1 0-0 0-0	2-2 3-4 0-0 0-0 1-2 2-6 0-0 0-0	3 0 2 2 0 1 0 0	7 3 4 0 1 0 0 1 0 0	10 3 6 2 1 1 0 1 0	2 1 2 2 2 0 1 0	1 2 3 1 3 1 0 3 1 1 0 3 1 1 0 3 0 3 0 0 0 0 0 0	2 3 7 1 2 2 2 1 2 1 2 1 1 2 1 0 0 0 0 0 0 0 0	3 4 3 2 1 1 2 3 2 0 1 1 4 0 0 0 0	5 0 0 1 2 1 0 0	1 0 0 0 1 0 0 0 0 0 0	1 0 0 0 0 0 0	13 23 15 9 5 -1 4 0	3n	FT%  d FG%  3PT%  FT%  d FG%  3PT%  FT%  b FG%  3PT%  FT%	4-8 10-19 4-7 1-2 4-15 0-1 1-1 7-9 2-3 3-5	50 52.0 57. 50 26.1 100 77.1 66.6
11 13 23 21 12 24 5 14 2	Jordyn Oliver Justine Pissol Iyana Moore Bella LaChane Khamil Pierre Aga Makurat Ryanne Allen Aiyana Mitche Jada Brown	ridge G G tt G Gce	35:15 33:49 33:22 15:51 11:25 12:41 16:06 05:11 01:36	8-17 4-7 6-10 1-4 0-1 1-3 1-3 0-0 0-0	4-8 0-0 5-6 0-1 0-0 0-0 0-1 0-0 0-0	2-2 3-4 0-0 0-0 1-2 2-6 0-0 0-0 0-0	3 0 2 2 0 1 0 0 0	7 3 4 0 1 0 0 1 0 0	10 3 6 2 1 1 0 1 0 0	2 2 1 2 2 2 0 1 0 1 0	1 2 3 1 3 1 3 1 0 3 1 0 3 0 0 0 0 0 0	2 3 7 1 2 2 1 2 1 1 2 1 0 0 0 0	3 4 3 2 1 1 2 3 2 0 1 1 4 0 0 0 0 0	5 0 0 1 2 1 0 0 0	1 0 0 1 0 0 0 0 0	1 0 0 0 0 0 0 0	13 23 15 9 5 -1 4 0 0	3n	FT%  d FG%  3PT%  FT%  d FG%  3PT%  FT%  FT%  h FG%  3PT%  FT%  M FG%	4-8 10-19 4-7 1-2 4-15 0-1 1-1 7-9 2-3 3-5 26-54	50 52.0 57.5 50 26.1 100 77.1 66.6 60 48.
11 13 23 21 12 24 5 14 2	Jordyn Oliver Justine Pissol Iyana Moore Bella LaChane Khamil Pierre Aga Makurat Ryanne Allen Aiyana Mitche Jada Brown	ridge G G tt G Gce	35:15 33:49 33:22 15:51 11:25 12:41 16:06 05:11 01:36	8-17 4-7 6-10 1-4 0-1 1-3 1-3 0-0 0-0	4-8 0-0 5-6 0-1 0-0 0-0 0-1 0-0 0-0	2-2 3-4 0-0 0-0 1-2 2-6 0-0 0-0	3 0 2 2 0 1 0 0 0	7 3 4 0 1 0 0 1 0 0	10 3 6 2 1 1 0 1 0	2 1 2 2 2 0 1 0	1 2 3 1 3 1 3 1 0 3 1 0 3 0 0 0 0 0 0	2 3 7 1 2 2 1 2 1 1 2 1 0 0 0 0	3 4 3 2 1 1 2 3 2 0 1 1 4 0 0 0 0 0 0	5 0 0 1 2 1 0 0 0	1 0 0 1 0 0 0 0 0 0	1 0 0 0 0 0 0 0 0 0 0 0	13 23 15 9 5 -1 4 0 0 -1	3n	FT%  d FG%  3PT%  FT%  d FG%  3PT%  FT%  h FG%  3PT%  FT%  M FG%  3PT%	4-8 10-19 4-7 1-2 4-15 0-1 1-1 7-9 2-3 3-5 26-54 9-16	50.52.6 57.1 50.26.7 0.0 100 77.8 66.7 60.48.1
11 13 23 21 12 24 5 14 2 Tear	Jordyn Oliver Justine Pissol Iyana Moore Bella LaChane Khamil Pierre Aga Makurat Ryanne Allen Aiyana Mitche Jada Brown	ridge G G tt G Gce	35:15 33:49 33:22 15:51 11:25 12:41 16:06 05:11 01:36	8-17 4-7 6-10 1-4 0-1 1-3 1-3 0-0 0-0	4-8 0-0 5-6 0-1 0-0 0-0 0-1 0-0 0-0	2-2 3-4 0-0 0-0 1-2 2-6 0-0 0-0 0-0	3 0 2 2 0 1 0 0 0	7 3 4 0 1 0 0 1 0 0	10 3 6 2 1 1 0 1 0 0	2 2 1 2 2 2 0 1 0 1 0	1 2 3 1 3 1 3 1 0 3 1 0 3 0 0 0 0 0 0	2 3 7 1 2 2 1 2 1 1 2 1 0 0 0 0	3 4 3 2 1 1 2 3 2 0 1 1 4 0 0 0 0 0	5 0 0 1 2 1 0 0 0	1 0 0 1 0 0 0 0 0 0	1 0 0 0 0 0 0 0 0 0 0 0	13 23 15 9 5 -1 4 0 0 -1	3n	FT%  d FG%  3PT%  FT%  d FG%  3PT%  FT%  h FG%  3PT%  FT%  M FG%  3PT%  FT%	4-8 10-19 4-7 1-2 4-15 0-1 1-1 7-9 2-3 3-5 26-54 9-16 9-16	50.52.6 57.1 50.26.7 0.0 100 77.8 66.7 60.48.1 56.3 56.3
11 13 23 21 12 24 5 14 2 Tear	Jordyn Oliver Justine Pissol Iyana Moore Bella LaChane Khamil Pierre Aga Makurat Ryanne Allen Aiyana Mitche Jada Brown	ridge G G Ht G G	35:15 33:49 33:22 15:51 11:25 12:41 16:06 05:11 01:36 00:54	8-17 4-7 6-10 1-4 0-1 1-3 1-3 0-0 0-0 0-0	4-8 0-0 5-6 0-1 0-0 0-0 0-1 0-0 0-0	2-2 3-4 0-0 0-0 1-2 2-6 0-0 0-0 0-0	3 0 2 2 0 1 0 0 0	7 3 4 0 1 0 0 1 0 0	10 3 6 2 1 1 0 1 0 0	2 2 1 2 2 2 0 1 0 1 0	1 2 3 1 3 1 3 1 0 3 1 0 3 0 0 0 0 0 0	2 3 7 1 2 2 1 2 1 1 2 1 0 0 0 0	3 4 3 2 1 1 2 3 2 0 1 1 4 0 0 0 0 0 0	5 0 0 1 2 1 0 0 0	1 0 0 1 0 0 0 0 0 0	1 0 0 0 0 0 0 0 0 0 0 0	13 23 15 9 5 -1 4 0 0 -1	3n	FT%  d FG%  3PT%  FT%  d FG%  3PT%  FT%  h FG%  3PT%  FT%  M FG%  3PT%  FT%	4-8 10-19 4-7 1-2 4-15 0-1 1-1 7-9 2-3 3-5 26-54 9-16	50.52.6 57.1 50.26.7 0.0 100 77.8 66.7 60.48.1 56.3 56.3
11 13 23 21 12 24 5 14 2 Tear	Jordyn Oliver Justine Pissol Iyana Moore Bella LaChanc Khamil Pierre Aga Makurat Ryanne Allen Aiyana Mitche Jada Brown m	ridge G G tt G G ce	35:15 33:49 33:22 15:51 11:25 12:41 16:06 05:11 01:36 00:54	8-17 4-7 6-10 1-4 0-1 1-3 1-3 0-0 0-0 0-0	4-8 0-0 5-6 0-1 0-0 0-0 0-1 0-0 0-0	2-2 3-4 0-0 0-0 1-2 2-6 0-0 0-0 0-0 0-0	3 0 2 2 0 1 0 0 0 0 1 13	7 3 4 0 1 0 0 1 0 0 1 2 8	10 3 6 2 1 1 0 1 0 0	2 2 1 2 2 0 1 0 1 0	1 2 3 1 3 1 0 3 1 0 3 1 0 3 0 0 0 0 0 0	2 3 7 1 3 7 1 2 2 2 1 2 1 2 1 2 1 2 1 0 0 0 0 0 0 0	3 4 3 2 1 1 2 3 2 0 1 1 4 4 0 0 0 0 0 0 0 0 0 0 0 0 0 0 0	5 0 0 1 2 1 0 0 0 0	1 0 0 1 0 0 0 0 0 0	1 0 0 0 0 0 0 0 0	13 23 15 9 5 -1 4 0 0 -1	3 <sup>rt</sup>	FT%  d FG%  3PT%  FT%  d FG%  3PT%  FT%  h FG%  3PT%  FT%  M FG%  3PT%  FT%	4-8 10-19 4-7 1-2 4-15 0-1 1-1 7-9 2-3 3-5 26-54 9-16 9-16	50.1 52.1 57.5 26.1 100 77.1 66.1 48.56.1
11 13 23 21 12 24 5 14 2 Tear	Jordyn Oliver Justine Pissol Iyana Moore Bella LaChanc Khamil Pierre Aga Makurat Ryanne Allen Aiyana Mitche Jada Brown m	ridge G G tt G G ce	35:15 33:49 33:22 15:51 11:25 12:41 16:06 05:11 01:36 00:54	8-17 4-7 6-10 1-4 0-1 1-3 1-3 0-0 0-0 0-0 26-54	4-8 0-0 5-6 0-1 0-0 0-0 0-1 0-0 0-0 9-16	2-2 3-4 0-0 0-0 1-2 2-6 0-0 0-0 0-0 9-16	3 0 2 2 0 1 0 0 0 0 1 13	7 3 4 0 1 0 0 1 0 0 1 28	10 3 6 2 1 1 0 0 0 2	2 2 1 2 2 0 1 0 1 0	1 2 3 1 3 1 0 3 1 0 3 1 0 3 0 0 0 0 0 0	2 3 7 1 3 7 1 2 2 2 1 2 1 2 1 2 1 2 1 0 0 0 0 0 0 0	3 4 3 2 1 1 2 3 2 0 1 1 4 0 0 0 0 0 0	5 0 0 1 2 1 0 0 0 0	1 0 0 1 0 0 0 0 0 0 0	1 0 0 0 0 0 0 0 0 0 1 Is::N	13 23 15 9 5 -1 4 0 0 -1	3" 4tt	FT%  d FG%  3PT%  FT%  d FG%  3PT%  FT%  h FG%  3PT%  FT%  M FG%  3PT%  FT%	4-8 10-19 4-7 1-2 4-15 0-1 1-1 7-9 2-3 3-5 26-54 9-16 9-16	50.52.6 57.1 50.26.7 0.0 100 77.8 66.7 60.48.1 56.3 56.3
11 13 23 21 12 24 5 14 2 Tear	Jordyn Oliver Justine Pissol Iyana Moore Bella LaChanc Khamil Pierre Aga Makurat Ryanne Allen Aiyana Mitche Jada Brown m	DAYTON 0 (1st 10:00)	35:15 33:49 33:22 15:51 11:25 12:41 16:06 05:11 01:36 00:54	8-17 4-7 6-10 1-4 0-1 1-3 1-3 0-0 0-0 0-0 0-0	4-8 0-0 5-6 0-1 0-0 0-0 0-1 0-0 0-0 9-16	2-2 3-4 0-0 0-0 1-2 2-6 0-0 0-0 0-0 9-16	3 0 2 2 0 1 0 0 0 0 1 13	7 3 4 0 1 0 0 1 0 0 1 2 8	10 3 6 2 1 1 0 1 0 2 41	2 2 1 2 2 0 1 0 1 0	1 2 3 1 3 1 3 1 3 1 3 4 4 0 1 1 9 1 9 1 9 1 9 1 9 1 9 1 9 1 9 1 9	22 3 11 3 77 11 3 77 11 3 77 11 2 2 2 2 2 2 2 2 2 2 2 2 2 2 2 2 2	3 4 3 2 1 1 1 2 3 2 0 1 1 4 4 0 0 0 0 0 0 0 0 0 0 0 0 0 0 0	5 0 0 1 2 1 0 0 0 0 0	1 0 0 0 1 0 0 0 0 0 0 Perio	1 0 0 0 0 0 0 0 0 0 1 1s::N	13 23 15 9 5 -1 4 0 -1 17 ONE	3" 4" GI	FT%  d FG%  3PT%  FT%  d FG%  3PT%  FT%  h FG%  3PT%  FT%  M FG%  3PT%  FT%	4-8 10-19 4-7 1-2 4-15 0-1 1-1 7-9 2-3 3-5 26-54 9-16 9-16	50.1 52.1 57.5 26.1 100 77.1 66.1 48.56.1
11 13 23 21 12 24 5 14 2 Team Tota	Jordyn Oliver Justine Pissol Iyana Moore Bella LaChanc Khamil Pienre Aga Makurat Ryanne Allen Aiyana Miliche Jada Brown m Jest lead t Scoring Run	DAYTON 0 (1st 10:00)	35:15 33:49 33:22 15:51 11:25 12:41 16:06 05:11 01:36 00:54 VAND	8-17 4-7 6-10 1-4 0-1 1-3 0-0 0-0 0-0 0-0 26-54	4-8 0-0 5-6 0-1 0-0 0-1 0-0 0-0 0-0 9-16	2-2 3-4 0-0 0-0 1-2 2-6 0-0 0-0 0-0 9-16	3 0 2 2 0 1 0 0 0 0 1 1 1 3	7 3 4 0 1 0 0 1 0 0 1 28	10 3 6 2 1 1 0 0 0 2 41	2 2 1 2 2 2 0 1 0 1 0 1 0	11 2 3 1 1 2 3 1 1 1 3 1 1 1 3 1 1 1 1 1 1 1 1 1 1 1	22 3 11 3 77 11 3 77 11 3 77 11 2 2 2 2 2 2 2 2 2 2 2 2 2 2 2 2 2	3 4 3 2 1 1 2 3 2 0 1 1 4 4 0 0 0 0 0 0 0 0 0 0 0 0 0 0 0	5 0 0 1 2 1 0 0 0 0 0	1 0 0 1 0 0 0 0 0 0 0	1 0 0 0 0 0 0 0 0 0 1 Is::N	13 23 15 9 5 -1 4 0 0 -1	3" 4tt	FT%  d FG%  3PT%  FT%  d FG%  3PT%  FT%  h FG%  3PT%  FT%  M FG%  3PT%  FT%	4-8 10-19 4-7 1-2 4-15 0-1 1-1 7-9 2-3 3-5 26-54 9-16 9-16	50.52.6 57.1 50.26.7 0.0 100 77.8 66.7 60.48.1 56.3 56.3
11 13 23 21 12 24 5 14 2 Tear Tota	Jordyn Oliver Justine Pissor Iyana Moore Bella LaChan Khamil Pierre Aga Makurat Ryanne Allen Aiyana Mitche Jada Brown mals	DAYTON 0 (1 <sup>st</sup> 10:00) 9(4 <sup>sh</sup> 9:40)	35:15 33:49 33:22 15:51 11:25 12:41 16:06 05:11 01:36 00:54 VAND	8-17 4-7 6-10 1-4 0-1 1-3 1-3 0-0 0-0 0-0 0-0 26-54	4-8 0-0 5-6 0-1 0-0 0-1 0-0 0-0 9-16	2-2 3-4 0-0 0-0 1-2 2-6 0-0 0-0 0-0 9-16 from	3 0 2 2 0 1 0 0 0 0 1 13	7 3 4 0 1 0 0 1 0 0 1 28	10 3 6 2 1 1 0 1 0 2 41	2 2 1 2 2 2 0 1 0 1 0 1 1 0	1 2 3 1 3 1 0 2 1 1 1 1 1 1 1 1 1 1 1 1 1 1 1 1 1	22 3 1 1 3 7 7 1 1 3 7 7 1 1 3 7 7 1 1 2 2 2 2 1 1 2 1 1 2 1 1 2 1 1 2 1 1 2 1 1 2 1 1 2 1 1 2 1 1 2 1 1 1 2 1 1 1 2 1 1 1 2 1	3 4 3 2 1 1 1 2 3 2 0 1 1 4 4 0 0 0 0 0 0 0 0 0 0 0 0 0 0 0	5 0 0 1 2 1 0 0 0 0 0	1 0 0 0 1 0 0 0 0 0 0 Perio	1 0 0 0 0 0 0 0 0 0 1 1s::N	13 23 15 9 5 -1 4 0 -1 17 ONE	3" 4" GI	FT%  d FG%  3PT%  FT%  d FG%  3PT%  FT%  h FG%  3PT%  FT%  M FG%  3PT%  FT%	4-8 10-19 4-7 1-2 4-15 0-1 1-1 7-9 2-3 3-5 26-54 9-16 9-16	60.0 50.0 52.6 57.1 50.0 26.7 0.0 77.8 66.7 60.7 60.7 60.3 56.3 56.3

NASHVILLE, Tenn. - The Vanderbilt women's basketball team extended its winning streak to four games on Wednesday, as the Commodores collected a 70-53 victory over Dayton inside Memorial Gymnasium.

Vandy got a double-double performance from graduate student Jordyn Cambridge and junior Sacha Washington, while sophomore Justine Pissott drilled a career-best five 3-pointers in the victory over the Flyers. Vanderbilt shot a season-best 48.1% from the field and an even more impressive 56.3% from behind the arc.

With the win, Vanderbilt improves to 11-1 overall on the year. It is the Commodores' best start to a season season the 2011-12 campaign.

It is the second time this season that Cambridge and Washington have each recorded a double-double in the same game, as the last time came back on Nov. 9 in the victory at UT Martin back. Cambridge scored a team-high 22 points against the Flyers and pulled down 10 rebounds to record her second-consecutive double-double and her fifth overall this season. Cambridge's 22 points against Dayton come off the heels of her 23-point effort against Lipscomb, marking the first time in her career that she has scored 20 or more points in back-to-back games. The Nashville, Tennessee, native added five steals to her ledger, as she moved into third on Vanderbilt's all-time steals list with 287 career steals.

Meanwhile, Washington added a team-high 15 rebounds and scored 11 points to post also post her fifth double-double of the 2023-24 campaign. The 6-2 forward also added a career-best six blocks to her stat line against the Flyers.

The Commodores drained nine 3-point field goals in the victory over Dayton. Pissott led the charge from behind the arc for Vanderbilt, as she drilled a career-best five 3-point field goals en route to a career-high 17-point performance. Graduate student Jordyn Oliver rounded out Vandy's quartet of double-digit scorers on the day with an 11-point performance against the Flyers.



#### Game 13 - Fairleigh Dickson - W, 73-41

DU -			1	cord: 2-	3P	FT	Bak	ounds	Fo	ule					Blo	rke			Shootii	ng By Po	eriod
NO.	Name		Min	M-A	M-A			DR TOT	PF	FD	TP	AS	то	ST	BS	BA	+/-		FG%	3-13	23.19
20	Teneisia Brown	n F	20:19	3-6	0-0	1-2	1	3 4	4	3	7	0	2	0	0	0	-5	T.	3PT%	2:10	20.09
45	Lilly Parke	F	28:02	1-12	1-10	2-2	3	2 5	5	2	5	1	2	4	0	1	-24		FT%	1-2	509
1	Staci Williams	G	28:11	5-8	2-4	0-0	0	1 1	3	2	12	1	4	0	0	0	-20	and	FG%	4-11	36.49
11	Abby Conklin	G	40:00	4-13	3-12	0-0	0	2 2	1	1	11	4	2	2	0	0	-32	-	3PT%	2.7	28.6
13	Abaigeal Babon	e G	18:46	0-5	0-4	1-2	1	5 6	2	3	1	0	3	0	0	0	-25		FT%	1-3	33.3
2	Wilma Sorense	en .	12:41	0-0	0-0	0-0	0	1 1	0	2	0	0	0	0	0	0	-10	ord	FG%	2:14	14.3
3	Bella Toomey		07:18	0-0	0-0	0-0	0	0 0	3	0	0	0	3	0	0	0	-17		3PT%	1-10	10.0
14	Nickie Carter		09:44	1-5	1-4	0-0	1	1 2	0	0	3	0	0	0	0	0	-17		FT%	2.2	100
33	Allie McGinn		10:47	0-0	0-0	0-0	0	0 0	1	0	0	0	0	0	1	0	-17	ath	FG%	6:13	46.2
21	Rebecca Osei-	Owusu	13:34	1-1	0-0	0-1	2	2 4	3	3	2	1	4	1	0	0	-1	4	3PT%	2.8	25.0
4	Mia Andrews		08:33	0-1	0-1	0-0	0	0 0	1	0	0	0	0	0	0	0	3		FT%	0.0	25.0
22	Jada Elston		02:05	0-0	0-0	0-0	0	0 0	0	1	0	1	0	0	0	0	5		FG%	15-51	29.4
Tean	n				•	_	2	3 5			0		2	Т					3PT%	7,35	20.0
Tota	ls			15-51	7-35	4-7	10 :	20 30	23	17	41	8	22	7	1	1	-32		FT%	4-7	57.1
						1							oobr	iool	Earl	lau N	ONE	_		Ball Rebo	
	erbilt - 73		-	nord: 12									ecili	iicai	rou	15IV	OIVE		Dead	Delli Prebo	ounus. I
ande	arbiit = 73		ne	FG	3P	FT	D.	hound	e F	ouls	. 1	_			Blo	cke			Shootii	na By Po	eriod
NO.	Name		Min	M-A	M-A	M-A	OB					AS	то	ST	BS	BA	+/-		FG%	8-16	50.0
	Sacha Washing	aton F	18:58	5-7	0-0	4-4	3	4			14	0	3	0	0	0	21		3PT%	2.5	40.0
	Jordyn Cambrid		22:25	3-10	1-4	0-0	1	3 4			7	6	0	3	0	0	24		FT%	5.6	83.3
																					00.0
	Iordun Oliver	G	13:34	3.4	0.0	1.0	1	1 1	1	2	7	4	1	3	0	0	30	and	ECW.	44.47	
	Jordyn Oliver	G	13:34	3-4	0-0	1-2	1	1 2			7	4	1	3	0	0	30	2 <sup>nd</sup>	FG%	11-17	
23	Iyana Moore	G	20:31	4-8	2-5	4-5	1	2 3	2	5	14	2	1	2	0	1	31	ľ	3PT%	3-7	42.9
23 24	Iyana Moore Aga Makurat		20:31 23:20	4-8 2-7	2-5 1-4	4-5 1-2	1 0	2 3	0	5	14	2	1 2	1	0	1	31 15		3PT% FT%	3-7 3-4	42.9°
23 24 13	Iyana Moore Aga Makurat Justine Pissott	G	20:31 23:20 20:29	4-8 2-7 1-4	2-5 1-4 1-4	4-5 1-2 2-2	0 0	2 3	0	5 2 4	14 6 5	0	1 2 2	1 0	0 0 1	1 0	31 15 14	3rd	3PT% FT% FG%	3-7 3-4 3-15	42.9° 75° 20.0°
23 24 13 12	Iyana Moore Aga Makurat Justine Pissott Khamil Pierre	G G	20:31 23:20 20:29 20:03	4-8 2-7 1-4 5-9	2-5 1-4 1-4 0-0	4-5 1-2 2-2 2-2	1 0 0 4	2 3 1 1 1 3 7	0 1 4	5 2 4	14 6 5	0 1 0	1 2 2 2	1 0 0	0 0 1 0	1 0 0 0	31 15 14 22	3rd	3PT% FT% FG% 3PT%	3-7 3-4 3-15 0-6	42.9° 75° 20.0° 0.0°
23 24 13 12 21	Iyana Moore Aga Makurat Justine Pissott Khamil Pierre Bella LaChance	G G	20:31 23:20 20:29 20:03 18:08	4-8 2-7 1-4 5-9 0-2	2-5 1-4 1-4 0-0 0-1	4-5 1-2 2-2 2-2 0-0	1 0 0 4 0	2 3 1 1 1 3 7 2 2	0 1 4	5 2 4 1	14 6 5 12 0	2 0 1 0	1 2 2 2	2 1 0 0	0 0 1 0 0	1 0 0 0	31 15 14 22 9	3 <sup>rd</sup>	3PT% FT% FG% 3PT% FT%	3-7 3-4 3-15 0-6 6-7	42.9° 75° 20.0° 0.0° 85.7°
23 24 13 12 21 2	Iyana Moore Aga Makurat Justine Pissott Khamil Pierre Bella LaChance Jada Brown	G G	20:31 23:20 20:29 20:03 18:08 18:46	4-8 2-7 1-4 5-9 0-2 0-4	2-5 1-4 1-4 0-0 0-1 0-4	4-5 1-2 2-2 2-2 0-0 0-0	1 0 0 4 0 0	2 3 1 1 1 3 2 2 4 4	0 1 1 4 2 0 2	5 2 4 1 1 0	14 6 5 12 0	0 1 0 0 2	1 2 2 2 1	2 1 0 0 1	0 0 1 0 0 0	1 0 0 0 0	31 15 14 22 9 5	3 <sup>rd</sup>	3PT% FT% FG% 3PT% FT%	3-7 3-4 3-15 0-6 6-7 4-13	42.9° 75° 20.0° 0.0° 85.7° 30.8°
23 24 13 12 21 2 5	Iyana Moore Aga Makurat Justine Pissott Khamil Pierre Bella LaChance Jada Brown Ryanne Allen	G G	20:31 23:20 20:29 20:03 18:08 18:46 15:38	4-8 2-7 1-4 5-9 0-2 0-4 3-4	2-5 1-4 1-4 0-0 0-1 0-4 2-3	4-5 1-2 2-2 2-2 0-0 0-0	1 0 0 4 0 0	2 3 1 1 1 3 7 2 2 4 4 4 4 3 5	0 1 4 2 0 1 2 4	5 2 4 1 1 0	14 6 5 12 0 0 8	0 1 0 0 2	1 2 2 2 1 2	2 1 0 0 1 0	0 0 1 0 0 0 0	1 0 0 0 0 0	31 15 14 22 9 5	3 <sup>rd</sup>	3PT% FT% FG% 3PT% FT% FG% 3PT%	3-7 3-4 3-15 0-6 6-7 4-13 2-7	42.9 75 20.0 0.0 85.7 30.8
23 24 13 12 21 2 5 14	Iyana Moore Aga Makurat Justine Pissott Khamil Pierre Bella LaChance Jada Brown Ryanne Allen Aiyana Mitchell	G G	20:31 23:20 20:29 20:03 18:08 18:46	4-8 2-7 1-4 5-9 0-2 0-4	2-5 1-4 1-4 0-0 0-1 0-4	4-5 1-2 2-2 2-2 0-0 0-0	1 0 0 4 0 0 2	2 3 1 1 1 1 3 2 2 2 4 4 4 3 5 2 3	3 2 0 0 1 1 1 4 2 0 4 2 5 4 8 0	5 2 4 1 1 0	14 6 5 12 0 0 8 0	0 1 0 0 2	1 2 2 1 2 1	2 1 0 0 1	0 0 1 0 0 0	1 0 0 0 0	31 15 14 22 9 5	3rd 4th	3PT% FT% FG% 3PT% FT% FG% 3PT% FT%	3-7 3-4 3-15 0-6 6-7 4-13 2-7 0-0	42.9° 75° 20.0° 0.0° 85.7° 30.8° 28.6°
23 24 13 12 21 2 5 14 Tean	Iyana Moore Aga Makurat Justine Pissott Khamil Pierre Bella LaChance Jada Brown Ryanne Allen Aiyana Mitchell	G G	20:31 23:20 20:29 20:03 18:08 18:46 15:38	4-8 2-7 1-4 5-9 0-2 0-4 3-4 0-2	2-5 1-4 1-4 0-0 0-1 0-4 2-3 0-0	4-5 1-2 2-2 2-2 0-0 0-0 0-0	1 0 0 4 0 0 2 1	2 3 1 1 1 1 3 2 2 4 4 4 4 3 5 2 3 2 2 6	3 2 0 0 1 1 1 7 4 9 0 1 2 1 2 1 4 1 2 1 3 1 4 1 4 1 4 1 4 1 4 1 4 1 4 1 4 1 4 1 4	5 2 4 1 1 0 1 0	14 6 5 12 0 0 8 0	2 0 1 0 0 2 1 0	1 2 2 2 1 2 2 1 2 1	2 1 0 0 1 0 1 0	0 0 1 0 0 0 0 0	1 0 0 0 0 0	31 15 14 22 9 5 2 -13	3rd 4th	3PT% FT% FG% 3PT% FT% FG% 3PT% FT% FG%	3-7 3-4 3-15 0-6 6-7 4-13 2-7 0-0 26-61	42.9° 75° 20.0° 0.0° 85.7° 30.8° 28.6° 0° 42.6°
23 24 13 12 21 2 5 14 Tean	Iyana Moore Aga Makurat Justine Pissott Khamil Pierre Bella LaChance Jada Brown Ryanne Allen Aiyana Mitchell	G G	20:31 23:20 20:29 20:03 18:08 18:46 15:38	4-8 2-7 1-4 5-9 0-2 0-4 3-4	2-5 1-4 1-4 0-0 0-1 0-4 2-3	4-5 1-2 2-2 2-2 0-0 0-0 0-0	1 0 0 4 0 0 2 1	2 3 1 1 1 1 3 2 2 2 4 4 4 3 5 2 3	3 2 0 1 1 1 1 4 2 0 1 2 1 2 1 2 1 3 1 4 1 2 1 3 1 3 1 3 1 3 1 3 1 3 1 3 1 3 1 3	5 2 4 1 1 0	14 6 5 12 0 0 8 0	2 0 1 0 0 2 1 0	1 2 2 2 1 2 2 1 0	2 1 0 0 1 0 1 0	0 0 1 0 0 0 0 0	1 0 0 0 0 0 0 0 0 0	31 15 14 22 9 5 2 -13	3 <sup>rd</sup> 4 <sup>th</sup>	3PT% FT% FG% 3PT% FT% FG% 3PT% FT% FG% 3PT%	3-7 3-4 3-15 0-6 6-7 4-13 2-7 0-0 26-61 7-25	42.9 75 20.0 0.0 85.7 30.8 28.6 0 42.6 28.0
23 24 13 12 21 2 5 14 Tean	Iyana Moore Aga Makurat Justine Pissott Khamil Pierre Bella LaChance Jada Brown Ryanne Allen Aiyana Mitchell	G G	20:31 23:20 20:29 20:03 18:08 18:46 15:38	4-8 2-7 1-4 5-9 0-2 0-4 3-4 0-2	2-5 1-4 1-4 0-0 0-1 0-4 2-3 0-0	4-5 1-2 2-2 2-2 0-0 0-0 0-0	1 0 0 4 0 0 2 1	2 3 1 1 1 1 3 2 2 4 4 4 4 3 5 2 3 2 2 6	3 2 0 1 1 1 1 4 2 0 1 2 1 2 1 2 1 3 1 4 1 2 1 3 1 3 1 3 1 3 1 3 1 3 1 3 1 3 1 3	5 2 4 1 1 0 1 0	14 6 5 12 0 0 8 0	2 0 1 0 0 2 1 0	1 2 2 2 1 2 2 1 0	2 1 0 0 1 0 1 0	0 0 1 0 0 0 0 0	1 0 0 0 0 0 0 0 0 0	31 15 14 22 9 5 2 -13	3 <sup>rd</sup> 4 <sup>th</sup>	3PT% FT% FG% 3PT% FG% 3PT% FT% FG% 3PT% FF%	3-7 3-4 3-15 0-6 6-7 4-13 2-7 0-0 26-61 7-25 14-17	42.9° 75° 20.0° 0.0° 85.7° 30.8° 28.6° 0° 42.6° 28.0° 82.4°
23 24 13 12 21 2 5 14 Tean	Iyana Moore Aga Makurat Justine Pissott Khamil Pierre Bella LaChance Jada Brown Ryanne Allen Aiyana Mitchell	G G	20:31 23:20 20:29 20:03 18:08 18:46 15:38 08:08	4-8 2-7 1-4 5-9 0-2 0-4 3-4 0-2 26-61	2-5 1-4 1-4 0-0 0-1 0-4 2-3 0-0	4-5 1-2 2-2 2-2 0-0 0-0 0-0	1 0 0 4 0 0 2 1	2 3 1 1 1 1 3 3 2 2 4 4 4 3 5 2 3 2 6 28 4	2 0 1 1 1 2 0 1 2 1 2 1 3 1 3 1 3 1 3 1 3 1 3 1 3 1 3	5 2 4 1 1 0 1 0 0 7 23	14 6 5 12 0 0 8 0	2 0 1 0 0 2 1 0	1 2 2 2 1 2 2 1 0	2 1 0 0 1 0 1 0	0 0 1 0 0 0 0 0	1 0 0 0 0 0 0 0 0 0	31 15 14 22 9 5 2 -13	3 <sup>rd</sup> 4 <sup>th</sup>	3PT% FT% FG% 3PT% FG% 3PT% FT% FG% 3PT% FF%	3-7 3-4 3-15 0-6 6-7 4-13 2-7 0-0 26-61 7-25	42.9° 75° 20.0° 0.0° 85.7° 30.8° 28.6° 0° 42.6° 28.0° 82.4°
23 24 13 12 21 2 5 14 Team	Iyana Moore Aga Makurat Justine Pissott Khamil Pierre Bella LaChance Jada Brown Ryanne Allen Aiyana Mitchell n	G G	20:31 23:20 20:29 20:03 18:08 18:46 15:38 08:08	4-8 2-7 1-4 5-9 0-2 0-4 3-4 0-2 26-61	2-5 1-4 1-4 0-0 0-1 0-4 2-3 0-0 7-25	4-5 1-2 2-2 2-2 0-0 0-0 0-0 14-17	1 0 0 4 0 0 2 1	2 3 1 1 1 1 3 3 5 2 4 4 4 4 3 5 2 3 2 6 28 4	3 2 0 0 1 1 1 4 2 0 0 4 2 6 4 8 0 6 5 17	5 2 4 1 1 0 1 0 0 7 23	14 6 5 12 0 0 8 0 0 8 73	2 0 1 0 0 2 1 0	1 2 2 2 1 2 2 1 1 0 17 echr	2 1 0 0 1 0 1 0	0 0 1 0 0 0 0	1 0 0 0 0 0 0	31 15 14 22 9 5 2 -13	3 <sup>rd</sup> 4 <sup>th</sup>	3PT% FT% FG% 3PT% FG% 3PT% FT% FG% 3PT% FF%	3-7 3-4 3-15 0-6 6-7 4-13 2-7 0-0 26-61 7-25 14-17	42.95 755 20.05 0.05 85.75 30.85 28.65 05 42.65 28.05 82.45
23 24 13 12 21 2 5 14 Tean	lyana Moore Aga Makurat Justine Pissott Khamil Pierre Bella LaChance Jada Brown Ryanne Allen Aiyana Mitchell n	FDU (1 <sup>st</sup> 10:00) 4	20:31 23:20 20:29 20:03 18:08 18:46 15:38 08:08	4-8 2-7 1-4 5-9 0-2 0-4 3-4 0-2 26-61	2-5 1-4 1-4 0-0 0-1 0-4 2-3 0-0 7-25	4-5 1-2 2-2 2-2 0-0 0-0 0-0 14-17	1 0 0 4 0 0 2 1	2 3 1 1 1 3 3 5 2 4 4 4 4 3 5 2 3 2 6 28 4 4 4 4 4 4 4 4 4 4 4 4 4 4 4 4 4 4	3 2 0 0 1 1 1 2 0 1 2 1 2 1 2 1 3 1 3 1 3 1 3 1 3 1 3 1 3	5 2 4 1 1 0 1 0 0 7 23	14 6 5 12 0 0 8 0 0 8 73	2 0 1 0 2 1 0 2 1 0	1 2 2 2 1 2 2 1 0 17 echr	2 1 0 0 1 0 1 0	0 0 1 0 0 0 0	1 0 0 0 0 0 0 0	31 15 14 22 9 5 2 -13 ONE	3 <sup>rd</sup> 4 <sup>th</sup>	3PT% FT% FG% 3PT% FG% 3PT% FT% FG% 3PT% FF%	3-7 3-4 3-15 0-6 6-7 4-13 2-7 0-0 26-61 7-25 14-17	42.95 755 20.05 0.05 85.75 30.85 28.65 05 42.65 28.05 82.45
23 24 13 12 21 2 5 14 Tean Tota	Iyana Moore Aga Makurat Justine Pissott Khamil Pierre Bella LaChance Jada Brown Ryanne Allen Aiyana Mitchell n Is  est lead  O Scoring Run	FDU (1 <sup>st</sup> 10:00) 47(4 <sup>th</sup> 0:20) 1	20:31 23:20 20:29 20:03 18:08 18:46 15:38 08:08	4-8 2-7 1-4 5-9 0-2 0-4 3-4 0-2 26-61 Y	2-5 1-4 1-4 0-0 0-1 0-4 2-3 0-0 7-25	4-5 1-2 2-2 2-2 0-0 0-0 0-0 14-17	1 0 0 4 0 0 2 1 1 4 4 17	2 3 1 1 1 3 2 2 4 4 4 3 5 2 3 2 6 28 4 4 FDU \( \begin{array}{c} 11 & 12 & 12 & 12 & 12 & 12 & 12 & 12	30 26	5 2 4 1 1 0 1 0 0 7 23	14 6 5 12 0 0 8 0 0 73	2 0 1 0 2 1 0 T	1 2 2 2 1 2 2 1 0 17 echr	2 1 0 0 0 1 0 1 0 1 1 0 0	0 0 1 0 0 0 0 0	1 0 0 0 0 0 0 1 s::N	31 15 14 22 9 5 2 -13 ONE	3 <sup>rd</sup> 4 <sup>th</sup>	3PT% FT% FG% 3PT% FG% 3PT% FT% FG% 3PT% FF%	3-7 3-4 3-15 0-6 6-7 4-13 2-7 0-0 26-61 7-25 14-17	42.9° 75° 20.0° 0.0° 85.7° 30.8° 28.6° 0° 42.6° 28.0° 82.4°
23 24 13 12 21 2 5 14 Tean Tota Bigg	Iyana Moore Aga Makurat Justine Pissott Khamil Pierre Bella LaChance Jada Brown Ryanne Allen Alyana Mitchell Is  set lead O Scoring Run I Changes	FDU (1 <sup>st</sup> 10:00) 4 7(4 <sup>th</sup> 0:20) 1	20:31 23:20 20:29 20:03 18:08 18:46 15:38 08:08	4-8 2-7 1-4 5-9 0-2 0-4 3-4 0-2 26-61 Y (58)	2-5 1-4 1-4 0-0 0-1 0-4 2-3 0-0 7-25 Points Furnov	4-5 1-2 2-2 2-2 0-0 0-0 0-0 14-17 from vers	1 0 0 4 0 0 2 1 1 4 4 17	2 2 1 1 1 1 2 2 2 6 4 4 4 4 4 4 4 4 4 4 4 4 4 4 4 4	30 26 10	5 2 4 1 1 0 1 0 0 7 23	14 6 5 12 0 0 8 0 0 8 73	2 0 1 0 2 1 0 T	1 2 2 2 1 2 2 1 0 17 echr	2 1 0 0 1 0 1 0	0 0 1 0 0 0 0 0 0	1 0 0 0 0 0 0 1 s::N	31 15 14 22 9 5 2 -13 ONE	3 <sup>rd</sup> 4 <sup>th</sup>	3PT% FT% FG% 3PT% FG% 3PT% FT% FG% 3PT% FF%	3-7 3-4 3-15 0-6 6-7 4-13 2-7 0-0 26-61 7-25 14-17	42.95 755 20.05 0.05 85.75 30.85 28.65 05 42.65 28.05 82.45
23 24 13 12 21 2 5 14 Tean Tota Bigg Best Lead	Iyana Moore Aga Makurat Justine Pissott Khamil Pierre Bella LaChance Jada Brown Ryanne Allen Aiyana Mitchell n Is  est lead  O Scoring Run	FDU (1 <sup>st</sup> 10:00) 47(4 <sup>th</sup> 0:20) 1	20:31 23:20 20:29 20:03 18:08 18:46 15:38 08:08	4-8 2-7 1-4 5-9 0-2 0-4 3-4 0-2 26-61 Y (56) F	2-5 1-4 1-4 0-0 0-1 0-4 2-3 0-0 7-25	4-5 1-2 2-2 2-2 0-0 0-0 0-0 14-17 from vers	1 0 0 4 0 0 2 1 1 4 4 17	2 3 1 1 1 3 2 2 4 4 4 3 5 2 3 2 6 28 4 4 FDU \( \begin{array}{c} 11 & 12 & 12 & 12 & 12 & 12 & 12 & 12	30 26	5 2 4 1 1 0 1 0 0 7 23	14 6 5 12 0 0 8 0 0 73	2 0 1 0 2 1 0 1 0 T	1 2 2 2 1 2 2 1 1 0 17 echr	2 1 0 0 1 0 1 1 0 1 1 0 0 1 1 1 0 0 1	0 0 1 0 0 0 0 0 0 0 Foul	1 0 0 0 0 0 0 0 0 1 1s::N	31 15 14 22 9 5 2 -13 ONE	3 <sup>rd</sup> 4 <sup>th</sup>	3PT% FT% FG% 3PT% FG% 3PT% FT% FG% 3PT% FF%	3-7 3-4 3-15 0-6 6-7 4-13 2-7 0-0 26-61 7-25 14-17	64.75 42.95 755 20.05 0.05 85.77 30.85 28.65 05 42.65 28.05 82.45 bunds: 1

NASHVILLE, Tenn. - The Vanderbilt women's basketball team extended its winning streak to five games, as the Commodores collected a 73-41 victory over FDU on Friday at Memorial Gymnasium.

Vanderbilt got a double-digit scoring performance from a trio of Commodores in the victory over the Knights. Juniors Sacha Washington and Iyana Moore each scored 14 points in the win, while freshman Khamil Pierre added 12 points off the bench. It was a full team effort for the Commodores on Friday, as Vandy outscored the Knights 25-5 in points off the bench.

The win improves Vanderbilt's record to 12-1 overall this season. It marks the first time since the 2011-12 campaign that the Commodores have begun a season with a 12-1 mark, which is tied for the second-best start to a season through the first 13 games in program history. The 12 victories for Vanderbilt this season also match last season's win total.

Vanderbilt locked up FDU defensively throughout the night. Vanderbilt limited the Knights to just 29.4% from the field and forced FDU into 22 turnovers, which turned into 30 points off turnovers for the Dores.

Radfo	rd - 53		Rec	ord: 4-																	
				FG M-A	3P M-A	FT M-A			Inds	Fo	uls	TP	AS	то	ST	Blo	CKS BA	+/-	Shooti	ng By Po	
15	Name Terissa Lavoile-Brice	F	Min 29:04	M-A 0-1	M-A 0-0	3-4	0	7 7	7							U.	U.	0.4	1 <sup>81</sup> FG% 3PT%	5-13	38.5%
	Taniva Hanner	F	25:20	2-8	0-0	1-1	2		5	0	5	3	1	2	2	0	0	-24 -32	3PT%	2-6	33.3%
	Pa'Shence Travlor-Walk									1									2nd FG%	6-14	42.9%
1	Pa Sherice Traylor-vvaik	er <sub>G</sub>	19:53	3-7	0-3	0-0	D	1	1	3	2	6	1	3	0	0	0	-23	2 <sup>nd</sup> FG%	1:4	
4	Joi Williams	G	31:46	4-12	2-6	1-2	1	7	8	2	1	11	2	5	1	0	0	-14	3P1% FT%	5-6	25.0% 83.3%
11	Ashlyn Traylor-Walker	G	29:42	6-15	2-4	4-4	2	2	4	1	4	18	0	5	1	0	2	-22	and EG%	3-13	23.1%
2	Reniya Jones		04:42	0-1	0-1	0-0	0	0	0	0	0	0	0	2	0	0	0	-14	3PT%	0.5	0.0%
33	Ellie Taylor		25:14	1-6	0-2	1-2	0	2	2	3	1	3	2	1	0	0	0	-7	3P1% FT%	1:1	100%
3	Maci Rhoades		07:10	0-1	0-1	0-0	0	2	2	0	0	0	0	0	0	0	0	0	4th FG%	5:16	
30	Bria Beverly		16:49	2-4	0-0	1-1	0	2	2	0	1	5	1	0	0	0	2	0			31.3%
23	Kirby Brown		05:01	1-1	0-0	0-0	2	0	2	0	0	2	0	0	1	1	0	2	3PT%	1-4	25.0%
12	Arshae Jackson		03:46	0-0	0-0	0-0	0	0	0	2	0	0	0	1	0	0	0	0			00.0
52	Emma Fox		01:33	0-0	0-0	0-0	2	1	3	0	0	0	0	0	0	0	0	-1	GM FG% 3PT%	19-56	33.9%
Tean	n						1	1	2			0		1					FT%	11-14	78.6%
Tota	ls			19-56	4-19	11-14	1 10	28	38	12	15	53	8	24	6	1	4	-27			
																		ONE	Dead	Ball Rebo	ounds: 5, 0
ande	erbilt - 80		Rec	ord: 13									Te	chn	ical			ONE			
				FG	3P	FT		bou		Fo		TP	_		ST	Blo	cks	e/-	Shooti	ng By Po	eriod
NO.	Name		Min	FG M-A	3P M-A	M-A	OR	DR	тот	PF	FD	•••	AS	то	ST	Blo	cks BA	+/-	Shooti	ng By Pe	eriod 45.8%
NO.	Name Khamil Pierre	F	Min 23:55	FG M-A 4-9	3P M-A 0-0	M-A	OR	DR 5	<b>тот</b>	PF 2	FD 1	9	AS 3	TO 1	ST 0	Blo BS	cks BA	+/-	Shooti 1 <sup>st</sup> FG% 3PT%	ng By Pe 11-24 5-8	eriod 45.8% 62.5%
NO. 12 35	Name Khamil Pierre Sacha Washington	F	Min 23:55 27:52	FG M-A 4-9 6-9	3P M-A 0-0 0-0	M-A	0 4	5 5	тот 5 9	PF 2 2	FD 1 2	9	<b>AS</b> 3 4	TO 1 5	<b>ST</b> 0	Blo BS 1	cks BA 0	+/- 18 27	Shooti 1 <sup>st</sup> FG% 3PT% FT%	ng By Pe 11-24 5-8 1-1	eriod 45.8% 62.5% 100%
NO. 12 35 3	Name Khamil Pierre Sacha Washington Jordyn Cambridge	F G	Min 23:55 27:52 30:33	FG M-A 4-9 6-9 8-12	3P M-A 0-0 0-0 2-6	M-A 1-1 0-0	0 4 0	5 5 3	5 9 3	PF 2 2 1	1 2 3	9 12 18	3 4 5	TO 1 5	ST 0 3 8	Blo BS 1 1 0	Cks BA 0 0	+/- 18 27 35	Shooti 1st FG% 3PT% FT% 2nd FG%	ng By Pe 11-24 5-8 1-1 8-17	45.8% 62.5% 100% 47.1%
NO. 12 35 3 13	Name Khamil Pierre Sacha Washington Jordyn Cambridge Justine Pissott	G G	Min 23:55 27:52 30:33 18:54	FG M-A 4-9 6-9 8-12 4-13	3P M-A 0-0 0-0 2-6 2-6	M-A 1-1 0-0 0-0	0 4 0	5 5 3 1	5 9 3 2	2 2 1	1 2 3 0	9 12 18 10	3 4 5	TO 1 5 1 3	ST 0 3 8	Blo BS 1 1 0 0	0 0 0 0	+/- 18 27 35 7	Shooti 1st FG% 3PT% FT% 2nd FG% 3PT%	11-24 5-8 1-1 8-17 1-4	45.8% 62.5% 100% 47.1% 25.0%
NO. 12 35 3 13 23	Name Khamil Pierre Sacha Washington Jordyn Cambridge Justine Pissott Iyana Moore	F G	Min 23:55 27:52 30:33 18:54 24:27	FG M-A 4-9 6-9 8-12 4-13 4-10	3P M-A 0-0 0-0 2-6 2-6 2-3	M-A 1-1 0-0 0-0 0-0	OR 0 4 0 1	5 5 3 1 3	5 9 3 2 4	PF 2 2 1 1 4	1 2 3 0	9 12 18 10 10	3 4 5 1	TO 1 5 1 3	ST 0 3 8 0 2	Blo BS 1 1 0 0	0 0 0 0 0	+/- 18 27 35 7 16	Shooti 1st FG% 3PT% FT% 2nd FG% 3PT% FT%	11-24 5-8 1-1 8-17 1-4 0-0	45.8% 62.5% 100% 47.1% 25.0%
NO. 12 35 3 13 23 5	Name Khamil Pierre Sacha Washington Jordyn Cambridge Justine Pissott Iyana Moore Ryanne Allen	G G	Min 23:55 27:52 30:33 18:54 24:27 18:18	FG M-A 4-9 6-9 8-12 4-13 4-10 2-6	3P M-A 0-0 0-0 2-6 2-6 2-3 2-3	M-A 1-1 0-0 0-0 0-0 0-0 2-2	0 4 0 1 1 1 1	5 5 3 1 3	5 9 3 2 4 2	2 2 1 1 4 0	1 2 3 0 0 3	9 12 18 10 10	3 4 5 1 4	TO 1 5 1 3 1 0	ST 0 3 8 0 2 1	Blo BS 1 1 0 0 0	0 0 0 0 0 1	+/- 18 27 35 7 16 10	Shooti 1st FG% 3PT% FT% 2nd FG% 3PT% FT% 3rd FG%	11-24 5-8 1-1 8-17 1-4 0-0 10-13	45.8% 62.5% 100% 47.1% 25.0% 0% 76.9%
NO. 12 35 3 13 23 5 24	Name Khamil Pierre Sacha Washington Jordyn Cambridge Justine Pissott Iyana Moore Ryanne Allen Aga Makurat	G G	Min 23:55 27:52 30:33 18:54 24:27 18:18 20:30	FG M-A 4-9 6-9 8-12 4-13 4-10 2-6 2-5	3P M-A 0-0 0-0 2-6 2-6 2-3 2-3 2-4	M-A 1-1 0-0 0-0 0-0 0-0 2-2 0-0	0R 0 4 0 1 1 1	5 5 3 1 3 1	5 9 3 2 4 2	PF 2 2 1 1 4 0 2	1 2 3 0 0 3 1	9 12 18 10 10 8 6	3 4 5 1 4 1 0	TO 1 5 1 3 1 0 0	ST 0 3 8 0 2 1 0	Blo BS 1 1 0 0 0 0	0 0 0 0 0 0 1	+/- 18 27 35 7 16 10 13	Shooti 1 <sup>st</sup> FG% 3PT% FT% 2nd FG% 3PT% FT% 3 <sup>rd</sup> FG% 3PT%	11-24 5-8 1-1 8-17 1-4 0-0 10-13 3-4	45.8% 62.5% 100% 47.1% 25.0% 0% 76.9% 75.0%
NO. 12 35 3 13 23 5 24 21	Name Khamil Pierre Sacha Washington Jordyn Cambridge Justine Pissott Iyana Moore Ryanne Allen Aga Makurat Bella LaChance	G G	Min 23:55 27:52 30:33 18:54 24:27 18:18 20:30 20:46	FG M-A 4-9 6-9 8-12 4-13 4-10 2-6 2-5 2-2	3P M-A 0-0 0-0 2-6 2-6 2-3 2-3 2-4 0-0	M-A 1-1 0-0 0-0 0-0 0-0 0-0 0-0 0-0	OR 0 4 0 1 1 1 1 1 1 1	5 5 3 1 3 1 1 1	5 9 3 2 4 2 2	PF 2 2 1 1 4 0 2 1	1 2 3 0 0 3 1 1	9 12 18 10 10 8 6 4	3 4 5 1 4 1 0 4	TO 1 5 1 3 1 0 0	ST 0 3 8 0 2 1 0 3	Blo BS 1 1 0 0 0 0 0 2	0 0 0 0 0 0 1 0	+/- 18 27 35 7 16 10 13 13	Shooti 1st FG% 3PT% FT% 2nd FG% 3PT% FT% 3rd FG% 3PT% FT%	ng By Pe 11-24 5-8 1-1 8-17 1-4 0-0 10-13 3-4 2-2	45.8% 62.5% 100% 47.1% 25.0% 0% 76.9% 75.0% 100%
NO. 12 35 3 13 23 5 24 21 2	Name Khamil Pierre Sacha Washington Jordyn Cambridge Justine Pissott Iyana Moore Ryanne Allen Aga Makurat Bella LaChance Jada Brown	G G	Min 23:55 27:52 30:33 18:54 24:27 18:18 20:30 20:46 11:29	FG M-A 4-9 6-9 8-12 4-13 4-10 2-6 2-5 2-2 1-4	3P M-A 0-0 0-0 2-6 2-6 2-3 2-3 2-4 0-0 0-2	M-A 1-1 0-0 0-0 0-0 0-0 0-0 0-0 0-0 0-0	OR 0 4 0 1 1 1 1 1 1 1 1 1	5 5 3 1 3 1 1 3 3	5 9 3 2 4 2 2 4 4	PF 2 2 1 1 4 0 2 1 1 1	1 2 3 0 0 3 1 1 0	9 12 18 10 10 8 6 4 2	3 4 5 1 4 1 0 4 0	TO  1 5 1 3 1 0 0 1 0	ST 0 3 8 0 2 1 0 3 0	Bio BS 1 1 0 0 0 0 0 2 0	0 0 0 0 0 1 0 0 0 0 0 0 0 0 0 0 0 0 0 0	+/- 18 27 35 7 16 10 13 13 -4	Shooti 1st FG% 3PT% FT% 2nd FG% 3PT% FT% 3rd FG% 3PT% FT% 4th FG%	11-24 5-8 1-1 8-17 1-4 0-0 10-13 3-4 2-2 4-18	45.8% 62.5% 100% 47.1% 25.0% 0% 76.9% 75.0% 100%
NO. 12 35 3 13 23 5 24 21 2 14	Name Khamil Pierre Sacha Washington Jordyn Cambridge Justine Pissott Iyana Moore Ryanne Allen Aga Makurat Bella LaChance Jada Brown Alyana Mitchell	G G	Min 23:55 27:52 30:33 18:54 24:27 18:18 20:30 20:46	FG M-A 4-9 6-9 8-12 4-13 4-10 2-6 2-5 2-2	3P M-A 0-0 0-0 2-6 2-6 2-3 2-3 2-4 0-0	M-A 1-1 0-0 0-0 0-0 0-0 0-0 0-0 0-0	0R 0 4 0 1 1 1 1 1 1 0	5 5 3 1 3 1 1 3 0	5 9 3 2 4 2 2 4 4 4 0	PF 2 2 1 1 4 0 2 1	1 2 3 0 0 3 1 1	9 12 18 10 10 8 6 4 2	3 4 5 1 4 1 0 4	TO  1 5 1 3 1 0 0 1 0 0	ST 0 3 8 0 2 1 0 3	Blo BS 1 1 0 0 0 0 0 2	0 0 0 0 0 0 1 0	+/- 18 27 35 7 16 10 13 13	Shooti 1st FG% 3PT% FT% 2nd FG% 3PT% FT% 3rd FG% 3PT% FT% 4th FG% 3PT%	11-24 5-8 1-1 8-17 1-4 0-0 10-13 3-4 2-2 4-18 1-8	45.8% 62.5% 100% 47.1% 25.0% 0% 76.9% 100% 12.5%
NO. 12 35 3 13 23 5 24 21 2 14 Tean	Name Khamil Pierre Sacha Washington Jordyn Cambridge Justine Pissott Iyana Moore Ryanne Allen Aga Makurat Bella LaChance Jada Brown Aiyana Mitchell	G G	Min 23:55 27:52 30:33 18:54 24:27 18:18 20:30 20:46 11:29	FG M-A 4-9 6-9 8-12 4-13 4-10 2-6 2-5 2-2 1-4 0-2	3P M-A 0-0 0-0 2-6 2-3 2-3 2-4 0-0 0-2 0-0	M-A 1-1 0-0 0-0 0-0 0-0 0-0 0-0 1-2	OR 0 4 0 1 1 1 1 1 1 1 0 0 1	5 5 3 1 3 1 1 3 0	5 9 3 2 4 2 2 4 4 0 0 3	PF 2 2 1 1 4 0 2 1 1 1 1	1 2 3 0 0 3 1 1 0 1	9 12 18 10 10 8 6 4 2 1	3 4 5 1 4 1 0 4 0	TO  1 5 1 3 1 0 0 1 0 1 1	ST 0 3 8 0 2 1 0 3 0 0	Blo BS 1 1 0 0 0 0 0 2 0 0	0 0 0 0 0 1 0 0 0 0 0 0 0 0 0 0 0 0 0 0	+/- 18 27 35 7 16 10 13 13 -4 0	Shooti 1st FG% 3PT% FT% 2nd FG% 3PT% FT% 3rd FG% 3PT% FT% 4th FG% 3PT% FT%	11-24 5-8 1-1 8-17 1-4 0-0 10-13 3-4 2-2 4-18 1-8 1-2	45.8% 62.5% 100% 47.1% 25.0% 0% 76.9% 100% 22.2% 12.5% 50%
NO. 12 35 3 13 23 5 24 21 2 14 Tean	Name Khamil Pierre Sacha Washington Jordyn Cambridge Justine Pissott Iyana Moore Ryanne Allen Aga Makurat Bella LaChance Jada Brown Aiyana Mitchell	G G	Min 23:55 27:52 30:33 18:54 24:27 18:18 20:30 20:46 11:29	FG M-A 4-9 6-9 8-12 4-13 4-10 2-6 2-5 2-2 1-4	3P M-A 0-0 0-0 2-6 2-3 2-3 2-4 0-0 0-2 0-0	M-A 1-1 0-0 0-0 0-0 0-0 0-0 0-0 1-2	OR 0 4 0 1 1 1 1 1 1 1 0 0 1	5 5 3 1 3 1 1 3 0	5 9 3 2 4 2 2 4 4 4 0	PF 2 2 1 1 4 0 2 1 1 1	1 2 3 0 0 3 1 1 0 1	9 12 18 10 10 8 6 4 2	3 4 5 1 4 1 0 4 0 0 22	TO  1 5 1 3 1 0 0 1 0 1 1 13	ST 0 3 8 0 2 1 0 3 0 0	Blo BS 1 1 0 0 0 0 0 2 0 0 0	0 0 0 0 0 0 1 0 0 0	+/- 18 27 35 7 16 10 13 13 -4 0	Shooti 1st FG% 3PT% FT% 2nd FG% 3PT% FT% 3rd FG% 3PT% FT% 4th FG% 3PT% FT% GM FG%	11-24 5-8 1-1 8-17 1-4 0-0 10-13 3-4 2-2 4-18 1-8 1-2 33-72	45.8% 62.5% 100% 47.1% 25.0% 76.9% 75.0% 100% 22.2% 45.8%
NO. 12 35 3 13 23 5 24 21 2 14 Tean	Name Khamil Pierre Sacha Washington Jordyn Cambridge Justine Pissott Iyana Moore Ryanne Allen Aga Makurat Bella LaChance Jada Brown Aiyana Mitchell	G G	Min 23:55 27:52 30:33 18:54 24:27 18:18 20:30 20:46 11:29	FG M-A 4-9 6-9 8-12 4-13 4-10 2-6 2-5 2-2 1-4 0-2	3P M-A 0-0 0-0 2-6 2-3 2-3 2-4 0-0 0-2 0-0	M-A 1-1 0-0 0-0 0-0 0-0 0-0 0-0 1-2	OR 0 4 0 1 1 1 1 1 1 1 0 0 1 1	5 5 3 1 3 1 1 3 0	5 9 3 2 4 2 2 4 4 0 0 3	PF 2 2 1 1 4 0 2 1 1 1 1	1 2 3 0 0 3 1 1 0 1	9 12 18 10 10 8 6 4 2 1	3 4 5 1 4 1 0 4 0 0 22	TO  1 5 1 3 1 0 0 1 0 1 1 13	ST 0 3 8 0 2 1 0 3 0 0	Blo BS 1 1 0 0 0 0 0 2 0 0 0	0 0 0 0 0 0 1 0 0 0	+/- 18 27 35 7 16 10 13 13 -4 0	Shooti 1st FG% 3PT% FT% 2nd FG% 3PT% FT% 3rd FG% 3PT% FT% 4th FG% 3PT% FT% GM FG% 3PT%	11-24 5-8 1-1 8-17 1-4 0-0 10-13 3-4 2-2 4-18 1-8 1-2 33-72 10-24	45.8% 62.5% 100% 47.1% 25.0% 0% 76.9% 100% 22.2% 12.5% 50% 41.7%
NO. 12 35 3 13 23 5 24 21 2 14 Tean	Name Khamil Pierre Sacha Washington Jordyn Cambridge Justine Pissott Iyana Moore Ryanne Allen Aga Makurat Bella LaChance Jada Brown Aiyana Mitchell	G G	Min 23:55 27:52 30:33 18:54 24:27 18:18 20:30 20:46 11:29	FG M-A 4-9 6-9 8-12 4-13 4-10 2-6 2-5 2-2 1-4 0-2	3P M-A 0-0 0-0 2-6 2-3 2-3 2-4 0-0 0-2 0-0	M-A 1-1 0-0 0-0 0-0 0-0 0-0 0-0 1-2	OR 0 4 0 1 1 1 1 1 1 1 0 0 1 1	5 5 3 1 3 1 1 3 0	5 9 3 2 4 2 2 4 4 0 0 3	PF 2 2 1 1 4 0 2 1 1 1 1	1 2 3 0 0 3 1 1 0 1	9 12 18 10 10 8 6 4 2 1	3 4 5 1 4 1 0 4 0 0 22	TO  1 5 1 3 1 0 0 1 0 1 1 13	ST 0 3 8 0 2 1 0 3 0 0	Blo BS 1 1 0 0 0 0 0 2 0 0 0	0 0 0 0 0 0 1 0 0 0	+/- 18 27 35 7 16 10 13 13 -4 0	Shooti 1st FG% 3PT% FT% 2nd FG% 3PT% FT% 3rd FG% 3PT% FT% 4th FG% 3PT% FT% GM FG% 3PT% FT%	ng By Po 11-24 5-8 1-1 8-17 1-4 0-0 10-13 3-4 2-2 4-18 1-8 1-2 33-72 10-24 4-5	45.8% 62.5% 100% 47.1% 25.0% 0% 76.9% 100% 22.2% 12.5% 50% 45.8% 80.0%
NO. 12 35 3 13 23 5 24 21 2 14 Tean	Name Khami Pierre Khami Pierre Sachia Washington Jordyn Cambridge Justine Pissott Iyana Moore Ryanne Allen Aga Makurat Bella LaChance Jada Brown Alyana Milchell I Is	F G G	Min 23:55 27:52 30:33 18:54 24:27 18:18 20:30 20:46 11:29 03:16	FG M-A 4-9 6-9 8-12 4-13 4-10 2-6 2-5 2-2 1-4 0-2 33-72	3P M-A 0-0 0-0 2-6 2-3 2-3 2-4 0-0 0-2 0-0	M-A 1-1 0-0 0-0 0-0 0-0 0-0 0-0 1-2	OR 0 4 0 1 1 1 1 1 1 1 0 0 1 1	5 5 3 1 3 1 1 3 0	5 9 3 2 4 2 2 4 4 0 0 3	PF 2 2 1 1 4 0 2 1 1 1 1	1 2 3 0 0 3 1 1 0 1	9 12 18 10 10 8 6 4 2 1	3 4 5 1 4 1 0 4 0 0 22	TO  1 5 1 3 1 0 0 1 0 1 1 13	ST 0 3 8 0 2 1 0 3 0 0	Blo BS 1 1 0 0 0 0 0 2 0 0 0	0 0 0 0 0 0 1 0 0 0	+/- 18 27 35 7 16 10 13 13 -4 0	Shooti 1st FG% 3PT% FT% 2nd FG% 3PT% FT% 3rd FG% 3PT% FT% 4th FG% 3PT% FT% GM FG% 3PT% FT%	ng By Po 11-24 5-8 1-1 8-17 1-4 0-0 10-13 3-4 2-2 4-18 1-8 1-2 33-72 10-24 4-5	45.8% 62.5% 100% 47.1% 25.0% 0% 76.9% 100% 22.2% 12.5% 50% 41.7%
NO. 12 35 3 13 23 5 24 21 2 14 Team	Name Khami Pierre Sacha Washington Jordyn Cambridge Justine Pissott Iyana Moore Ryanne Allen Aga Makurat Bella LaChance Jada Brown Alyana Mitchell	F G G G	Min 23:55 27:52 30:33 18:54 24:27 18:18 20:30 20:46 11:29 03:16	FG M-A 4-9 6-9 8-12 4-13 4-10 2-6 2-5 2-2 1-4 0-2 33-72	3P M-A 0-0 0-0 2-6 2-3 2-3 2-4 0-0 0-2 0-0	M-A 1-1 0-0 0-0 0-0 0-0 0-0 0-0 1-2 1 4-5	OR 0 4 0 1 1 1 1 1 1 1 1 0 1 1 1 1 1 1 1 1	5 5 3 1 3 1 1 3 0	5 9 3 2 4 2 2 4 4 0 3 38	PF 2 2 1 1 4 0 2 1 1 1 1 1 1 1 1 1 1 1 1 1 1 1 1 1 1	FD 1 2 3 0 0 3 1 1 0 1 1 12	9 12 18 10 10 8 6 4 2 1	3 4 5 1 4 1 0 4 0 0 22	1 5 1 3 1 0 0 1 0 0 1 13 echn	ST 0 3 8 0 2 1 0 3 0 0 0	Blo BS 1 1 0 0 0 0 0 2 0 0 0 0 4 Foul	0 0 0 0 0 0 0 0 0 0 0 0 0 0 0 0 0 0 0	+/- 18 27 35 7 16 10 13 13 -4 0	Shooti 1st FG% 3PT% FT% 2nd FG% 3PT% FT% 3rd FG% 3PT% FT% 4th FG% 3PT% FT% GM FG% 3PT% FT%	ng By Po 11-24 5-8 1-1 8-17 1-4 0-0 10-13 3-4 2-2 4-18 1-8 1-2 33-72 10-24 4-5	45.8% 62.5% 100% 47.1% 25.0% 0% 76.9% 100% 22.2% 12.5% 50% 45.8% 80.0%
NO. 12 35 3 13 23 5 24 21 2 14 Tean	Name Khamil Pierre Sacha Washington Jordyn Cambridge Justine Pissott Iyana Moore Fyarne Allen Bella LaChance Jada Brown Alyana Mitchell In Is  RAD est lead  1 (1 <sup>48</sup> 5:58	F G G G G G	Min 23:55 27:52 30:33 18:54 24:27 18:18 20:30 20:46 11:29 03:16	FG M-A 4-9 6-9 8-12 4-13 4-10 2-6 2-5 2-2 1-4 0-2 33-72	3P M-A 0-0 0-0 2-6 2-6 2-3 2-3 2-4 0-0 0-2 0-0	M-A-1 1-1 0-0 0-0 0-0 0-0 0-0 0-0 0-0 1-2 1 4-5	OR 0 4 0 1 1 1 1 1 1 1 1 0 1 1 1 1 1 1 1 1	5 5 3 1 3 1 1 3 3 0 2 27	5 9 3 2 4 2 2 4 4 0 3 38	PF 2 2 1 1 4 0 2 1 1 1 1 1 1 1 1 1 1 1 1 1 1 1 1 1 1	FD 1 2 3 0 0 3 1 1 0 1 1 12	9 12 18 10 10 8 6 4 2 1	AS 3 4 5 1 4 1 0 4 0 0 0 22 Te	1 5 1 3 1 0 0 1 0 0 1 1 13 echn	ST 0 3 8 0 2 1 0 3 0 0 0 17 ical	Blo BS 1 1 0 0 0 0 0 2 0 0 0 0 0 4 Foul	Cks BA 0 0 0 0 0 0 0 0 0 0 0 0 0 0 0 0 0 0	+/- 18 27 35 7 16 10 13 13 -4 0	Shooti 1st FG% 3PT% FT% 2nd FG% 3PT% FT% 3rd FG% 3PT% FT% 4th FG% 3PT% FT% GM FG% 3PT% FT%	ng By Po 11-24 5-8 1-1 8-17 1-4 0-0 10-13 3-4 2-2 4-18 1-8 1-2 33-72 10-24 4-5	45.8% 62.5% 100% 47.1% 25.0% 0% 76.9% 100% 22.2% 12.5% 50% 45.8% 80.0%
NO. 12 35 3 13 23 5 24 21 2 14 Tean	Name Khami Pierre Sacha Washington Jordyn Cambridge Justine Pissott Iyana Moore Ryanne Allen Aga Makurat Bella LaChance Jada Brown Alyana Mitchell	F G G G G G	Min 23:55 27:52 30:33 18:54 24:27 18:18 20:30 20:46 11:29 03:16	FG M-A 4-9 6-9 8-12 4-13 4-10 2-6 2-5 2-2 1-4 0-2 33-72	3P M-A 0-0 0-0 2-6 2-6 2-3 2-3 2-3 2-4 0-0 0-2 0-0	M-A-1 1-1 0-0 0-0 0-0 0-0 0-0 0-0 0-0 1-2 1 4-5	OR 0 4 0 1 1 1 1 1 1 1 1 0 1 1 1 1 1 1 1 1	5 5 3 1 3 1 1 3 3 0 2 27	5 9 3 2 4 2 2 4 4 0 3 38	PF 2 2 1 1 4 0 2 1 1 1 1 1 1 1 1 1 1 1 1 1 1 1 1 1 1	FD 1 2 3 0 0 3 1 1 0 1 1 12	9 12 18 10 10 8 6 4 2 1 0 80	AS 3 4 5 1 4 1 0 4 0 0 0 Te	TO 1 5 1 3 1 0 0 1 1 0 1 1 3 techn	ST 0 3 8 0 2 1 0 3 0 0 0 17 ical	Blo BS 1 1 0 0 0 0 0 0 0 0 0 0 0 0 0 0 0 0 0	Cks BA 0 0 0 0 0 0 0 0 0 0 0 0 0 0 0 0 0 0	+/- 18 27 35 7 16 10 13 -4 0	Shooti 1st FG% 3PT% FT% 2nd FG% 3PT% FT% 3rd FG% 3PT% FT% 4th FG% 3PT% FT% GM FG% 3PT% FT%	ng By Po 11-24 5-8 1-1 8-17 1-4 0-0 10-13 3-4 2-2 4-18 1-8 1-2 33-72 10-24 4-5	45.8% 62.5% 100% 47.1% 25.0% 0% 76.9% 100% 22.2% 12.5% 50% 45.8% 80.0%
NO. 12 35 3 13 23 5 24 21 2 14 Tean Tota	Name Khamil Pierre Sacha Washington Jordyn Cambridge Justine Pissott Iyana Moore Fyarne Allen Bella LaChance Jada Brown Alyana Mitchell In Is  RAD est lead  1 (1 <sup>48</sup> 5:58	F G G G G G	Min 23:55 27:52 30:33 18:54 24:27 18:18 20:30 20:46 11:29 03:16	FG M-A 4-9 6-9 8-12 4-13 4-10 2-6 2-5 2-2 1-4 0-2 33-72	3P M-A 0-0 0-0 2-6 2-3 2-3 2-4 0-0 0-2 0-0	M-A-A-A-A-A-A-A-A-A-A-A-A-A-A-A-A-A-A-A	0R 0 4 0 1 1 1 1 1 1 1 1 1 1 1 1 1 1 1 1 1	5 5 5 3 1 3 1 1 3 3 0 2 27	TOT 5 9 3 2 4 4 2 2 4 4 4 0 3 38	PF 2 2 1 1 4 0 2 1 1 1 1 1 1 1 1 1 1 1 1 1 1 1 1 1 1	FD 1 2 3 0 0 3 1 1 0 1 1 12	9 12 18 10 10 8 6 4 2 1	AS 3 4 5 1 4 1 0 4 0 0 0 Te	TO 1 5 1 3 1 0 0 1 1 0 1 1 3 techn	ST 0 3 8 0 2 1 0 3 0 0 0 17 ical	Blo BS 1 1 0 0 0 0 0 0 0 0 0 0 0 0 0 0 0 0 0	Cks BA 0 0 0 0 0 0 0 0 0 0 0 0 0 0 0 0 0 0	+/- 18 27 35 7 16 10 13 -4 0	Shooti 1st FG% 3PT% FT% 2nd FG% 3PT% FT% 3rd FG% 3PT% FT% 4th FG% 3PT% FT% GM FG% 3PT% FT%	ng By Po 11-24 5-8 1-1 8-17 1-4 0-0 10-13 3-4 2-2 4-18 1-8 1-2 33-72 10-24 4-5	45.8% 62.5% 100% 47.1% 25.0% 0% 76.9% 100% 22.2% 12.5% 50% 45.8% 80.0%
NO. 12 35 3 13 23 5 24 21 2 14 Team Tota  Bigg Best Lead	Name Khamil Pierre Sacha Washington Jordyn Cambridge Jordyn Cambridge Lyana Moore Ryanne Allen Aga Makurat Bella LaChance Jada Brown Alyana Milchell  I  FAD  est lead  1 (1 <sup>48</sup> 5:58 Scoring Run [51 <sup>48</sup> 5:58	F G G G G G G	Min 23:55 27:52 30:33 18:54 24:27 18:18 20:30 20:46 11:29 03:16	FG M-A 4-9 6-9 8-12 4-13 4-10 2-6 2-5 2-2 1-4 0-2 33-72	3P M-A 0-0 0-0 2-6 2-3 2-3 2-4 0-0 0-2 0-0 10-24	M-A 1-1 0-0 0-0 0-0 0-0 0-0 0-0 0-0 0-0 0-0	0R 0 4 0 1 1 1 1 1 1 1 1 1 1 1 1 1 1 1 1 1	5 5 5 3 1 3 1 1 3 3 0 2 27	5 9 3 2 4 2 2 4 4 0 3 38	PF 2 2 1 1 4 0 2 1 1 1 1 1 1 1 1 1 1 1 1 1 1 1 1 1 1	FD 1 2 3 0 0 3 1 1 0 1 1 12	9 12 18 10 10 8 6 4 2 1 0 80	3 4 5 1 4 1 0 4 0 0 Technology Technology 14 1 1 1 1 1 1 1 1 1 1 1 1 1 1 1 1 1 1	TO  1 5 1 3 1 0 0 1 1 0 1 1 13 echn	ST 0 3 8 0 2 1 0 3 0 0 0 17 ical	Blo BS 1 1 0 0 0 0 0 2 0 0 0 0 0 0 0 0 0 0 0 0	Cks BA 0 0 0 0 1 0 0 1 5::N	+/- 18 27 35 7 16 10 13 13 -4 0  27 ONE	Shooti 1st FG% 3PT% FT% 2nd FG% 3PT% FT% 3rd FG% 3PT% FT% 4th FG% 3PT% FT% GM FG% 3PT% FT%	ng By Po 11-24 5-8 1-1 8-17 1-4 0-0 10-13 3-4 2-2 4-18 1-8 1-2 33-72 10-24 4-5	45.8% 62.5% 100% 47.1% 25.0% 0% 76.9% 100% 22.2% 12.5% 50% 45.8% 80.0%

NASHVILLE, Tenn. - The Vanderbilt women's basketball team closed out the 2023-24 nonconference portion of its schedule on Sunday with an 80-53 victory over Radford at Memorial Gymnasium.

Vanderbilt got another balanced effort from the entire roster in the win over the Highlanders. A total of four Dores scored double-digit points in the victory, while every Vanderbilt player who played on Sunday scored in the victory.

Graduate student Jordyn Cambridge was electric on both sides of the floor. The Nashville, Tennessee, native scored a team-high 18 points, collected a season-high eight steals, and dished out a team-best five assists. It is the first time this season that Cambridge has had 15-plus points, 5-plus assists, and 5-plus steals in a game, while it is the third time in her career she has accomplished the feat.

The win over the Highlanders improves Vanderbilt's overall record to 13-1 this season, tving the Commodores with the 2006-07 squad for the most wins prior to SEC play in school history.

Junior Sacha Washington nearly had a double-double against the Highlanders with a 12-point, 9-rebound effort. Fellow junior lyana Moore and sophomore Justine Pissott, each scored 10 points in Sunday's victory over Radford. Freshman Khamil Pierre tallied nine points and pulled down five rebounds in her first collegiate start, while sophomore Ryanne Allen provided eight points off the bench for the Dores.

The Commodores forced an opponent into 20-plus turnovers for the second-straight game, as Radford turned the ball over 24 times, which led to 30 points off turnovers for the Dores.

#### Game 15 - at Mississippi State - W, 71-63

	erbilt - 71		Re	cord: 14																	
				FG	3P	FT	Re	bou	nds	Fou	ıls	TP	ΔS	то	ST	Blo	cks	4/-	Shooti	ing By P	eriod
NO.	. Name		Min	M-A	M-A	M-A	OR	DR	TOT	PF	FD		дЗ		31	BS	BA	+/-	1st FG%	8-15	53.39
35	Sacha Washington	П	39:04	4-11	0-0	1-1	0	3	3	3	5	6	3	3	2	3	3	3	3PT%	1-6	16.7
3	Jordyn Cambridge	G	23:28	3-8	0-3	1-1	1	2	3	5	2	7	4	3	2	0	0	-2	FT%	1-1	100
11	Jordyn Oliver	G	33:58	3-5	0-0	0-0	4	5	9	1	2	6	3	5	4	0	2	-7	2 <sup>nd</sup> FG%	7-13	53.8
13	Justine Pissott	G	26:18	3-6	3-5	0-0	0	1	1	1	0	9	0	4	0	0	0	-5	3PT%	3-6	50.0
23	Iyana Moore	G	38:45	10-16	3-6	6-6	1	4	5	2	4	29	2	4	1	0	1	4	FT%	1-1	100
24	Aga Makurat		13:42	1-5	0-4	0-0	1	1	2	0	0	2	1	0	0	0	0	10	3rd FG%	8-16	50.0
12	Khamil Pierre		03:02	1-1	0-0	0-0	0	1	1	1	0	2	0	0	0	0	0	3	3PT%	2-3	66.7
21	Bella LaChance		17:48	1-1	0-0	2-2	0	3	3	2	1	4	2	0	0	0	0	8	FT%	2-2	100
5	Ryanne Allen		03:56	1-2	1-2	0-0	0	2	2	0	0	3	0	0	0	0	0	11	4th FG%	4-11	36.4
Tear	m						2	4	6			0		1					3PT%	1.5	20.0
Tota	als			27-55	7-20	10-10	9	26	35	15	14	71	15	20	9	3	6	5	FT%	6-6	100
													Te	chn	ical	Foul	s::N	ONE	GM FG%	27-55	49.1
																			3PT%	7-20	35.0
																			FT%	10-10	100.0
																			Dead	Ball Reb	ounds: 0
Missi	issippi St 66		Re	cord: 13	-3 (0-1	)															
				FG	3P	FT	Re	bou	nds	Fou	is .	ΤP	AS	Э	ST	Blo	cks	+/-	Shooti	ing By P	eriod
NO.	. Name		Min	M-A	M-A	M-A	OR	DR	тот	PF I	FD		АЗ		31	BS	BA	+/-	1st FG%	6-13	46.2
5	Erynn Barnum	П	16:39	0-3	0-0	2-2	2	1	3	0	2	2	0	0	1	0	1	0	3PT%	1-5	20.0
4	Jessika Carter	С	32:23	3-7	0-0	0-0	4	8	12	4	4	6	1	2	0	3	0	-2	FT%	1-2	50
2	Jerkaila Jordan	G	30:49	8-17	1-7	4-5	0	2	2	3	6	21	5	3	6	0	0	-1	2nd FG%	6-20	30.0
3	Lauren Park-Lane	G	32:20	1-4	1-3	0-0	0	2	2	2	0	3	6	3	0	0	0	-5	3PT%	1-4	25.0
21	Debreasha Powe	G	34:16	7-12	1-5	0-0	0	2	2			15	0	1	0	1	0	-11	FT%	6-7	85.7
							0	1	1	1	2	12	1	3	0	0	0	4	3rd FG%	8:13	61.5
0	Darrione Rogers		20:41	3-6	3-5	3-3															
14	Mjracle Sheppard		23:16	2-5	0-0	0-0	1	0	1	4	0	4	1	1	6	0	1	0	3PT%	1-4	
14 22	Mjracle Sheppard Jasmine Brown-Hagger		23:16 03:46	2-5 0-2	0-0	0-0 0-0		0	1 0	4 0	0	4 0	0	1	0	0	1	0 -11			25.0
14	Mjracle Sheppard		23:16	2-5	0-0	0-0	1	0	1	4 0	0	4					1		3PT%	1-4	25.0 0
14 22	Mjracle Sheppard Jasmine Brown-Hagger Quanirah Montague		23:16 03:46	2-5 0-2	0-0	0-0 0-0	1	0	1 0	4 0	0	4 0	0	1	0	0	1	-11	3PT% FT%	1-4	25.0 0 41.7
14 22 24 Tear	Mjracle Sheppard Jasmine Brown-Hagger Quanirah Montague		23:16 03:46	2-5 0-2	0-0	0-0 0-0	0	0	1 0 1	4 0	0	4 0 3	0	1	0	0	1	-11	3PT% FT% 4 <sup>th</sup> FG%	1-4 0-0 5-12	25.0 0 41.7 42.9
14 22 24 Tear	Mjracle Sheppard Jasmine Brown-Hagger Quanirah Montague		23:16 03:46	2-5 0-2 1-2	0-0 0-0 0-0	0-0 0-0 1-2	1 0 1	0 0 0	1 0 1	4 0 0	0	4 0 3	0 0	1 0 0	0 0	0 2	1 0	-11 1 -5	3PT% FT% 4 <sup>th</sup> FG% 3PT%	1-4 0-0 5-12 3-7	25.0 0 41.7 42.9 100
14 22 24 Tear	Mjracle Sheppard Jasmine Brown-Hagger Quanirah Montague		23:16 03:46	2-5 0-2 1-2	0-0 0-0 0-0	0-0 0-0 1-2	1 0 1	0 0 0	1 0 1	4 0 0	0	4 0 3	0 0	1 0 0	0 0	0 2	1 1 0	-11 1 -5	3PT% FT% 4 <sup>th</sup> FG% 3PT% FT%	1-4 0-0 5-12 3-7 3-3	25.0 41.7 42.9 100 43.1
14 22 24 Tear	Mjracle Sheppard Jasmine Brown-Hagger Quanirah Montague		23:16 03:46	2-5 0-2 1-2	0-0 0-0 0-0	0-0 0-0 1-2	1 0 1	0 0 0	1 0 1	4 0 0	0	4 0 3	0 0	1 0 0	0 0	0 2	1 0	-11 1 -5	3PT% FT% 4 <sup>th</sup> FG% 3PT% FT% GM FG%	1-4 0-0 5-12 3-7 3-3 25-58	25.0 0 41.7 42.9 100 43.1 30.0
14 22 24 Tear	Mjracle Sheppard Jasmine Brown-Hagger Quanirah Montague		23:16 03:46	2-5 0-2 1-2	0-0 0-0 0-0	0-0 0-0 1-2	1 0 1	0 0 0	1 0 1	4 0 0	0	4 0 3	0 0	1 0 0	0 0	0 2	1 0	-11 1 -5	3PT% FT% 4 <sup>th</sup> FG% 3PT% FT% GM FG% 3PT% FT%	1-4 0-0 5-12 3-7 3-3 25-58 6-20 10-12	25.0 0 41.7 42.9 100 43.1 30.0 83.3
14 22 24 Tear	Mjracle Sheppard Jasmine Brown-Hagger Quanirah Montague		23:16 03:46	2-5 0-2 1-2 25-58	0-0 0-0 0-0 0-0	0-0 0-0 1-2 10-12	1 0 1 1 9	0 0 0 3 19	1 0 1 4 28	4 0 0	0 0 1	4 0 3 0 66	0 0 14 Te	1 0 0 14 schn	0 0 13 ical	0 2 6 Foul	1 0	-11 1 -5	3PT% FT% 4 <sup>th</sup> FG% 3PT% FT% GM FG% 3PT% FT%	1-4 0-0 5-12 3-7 3-3 25-58 6-20	25.0 0 41.7 42.9 100 43.1 30.0 83.3
14 22 24 Tear Tota	Mjracle Sheppard Jasmine Brown-Hagger Quanirah Montague m als		23:16 03:46 05:50 MSU	2-5 0-2 1-2 25-58	0-0 0-0 0-0 6-20	0-0 0-0 1-2 10-12	1 0 1 1 9	0 0 0 3 19	1 0 1 4 28	4 0 0	0 0 1	4 0 3 0 66	0 0 14 Te	1 0 0 14 echn	0 0 13 ical	0 2 6 Foul	1 0	-11 1 -5	3PT% FT% 4 <sup>th</sup> FG% 3PT% FT% GM FG% 3PT% FT%	1-4 0-0 5-12 3-7 3-3 25-58 6-20 10-12	25.0 0 41.7 42.9 100 43.1 30.0 83.3
14 22 24 Tear Tota	Miracle Sheppard Jasmine Brown-Hagger Quanirah Montague m ols  VAN gest lead 7 (1 <sup>st</sup> 6:57)		23:16 03:46 05:50 MSU (2 <sup>nd</sup> 5:5	2-5 0-2 1-2 25-58	0-0 0-0 0-0 6-20	0-0 0-0 1-2 10-12	1 0 1 1 9	0 0 0 3 19	1 0 1 4 28	4 0 0	0 0 1	4 0 3 0 66	0 0 14 Te	1 0 0 14 echn	0 0 13 ical	0 2 6 Foul	1 0	-11 1 -5	3PT% FT% 4 <sup>th</sup> FG% 3PT% FT% GM FG% 3PT% FT%	1-4 0-0 5-12 3-7 3-3 25-58 6-20 10-12	25.0 0 41.7 42.9 100 43.1 30.0 83.3
14 22 24 Tear Tota	Mjracle Sheppard Jasmine Brown-Hagger Quanirah Montague m als  VAN gest lead 7 (1 <sup>st</sup> 6.57) 8 Scoring Run  9(2 <sup>st</sup> 9.118)	) 9(	23:16 03:46 05:50 MSU	2-5 0-2 1-2 25-58 25-58 Per 2) Tu 2) Ps	0-0 0-0 0-0 6-20	0-0 0-0 1-2 10-12	1 0 1 1 9	0 0 0 3 19	1 0 1 4 28 MSU 26 28	4 0 0	0 0 1	4 0 3 0 66	0 0 14 Te	1 0 0 14 schn	0 0 13 ical Sco 4th	6 Foul	1 0	-11 1 -5	3PT% FT% 4 <sup>th</sup> FG% 3PT% FT% GM FG% 3PT% FT%	1-4 0-0 5-12 3-7 3-3 25-58 6-20 10-12	25.0 0 41.7 42.9 100 43.1 30.0 83.3
14 22 24 Tear Tota Bigg Best	Mjracle Sheppard   Jasmine Brown-Hagger   Quanirah Montague   Mo	9(	23:16 03:46 05:50 MSU (2 <sup>nd</sup> 5:5	2-5 0-2 1-2 25-58 25-58 Pc 2) Tu 2) Pa Se	0-0 0-0 0-0 6-20 sints f	0-0 0-0 1-2 10-12	1 0 1 1 9 V/	0 0 0 3 19	1 0 1 4 28 MSU 26 28 5	4 0 0	0 0 1	4 0 3 0 66	0 0 14 Te	1 0 0 14 echn	0 0 13 ical	0 2 6 Foul	1 0	-11 1 -5	3PT% FT% 4 <sup>th</sup> FG% 3PT% FT% GM FG% 3PT% FT%	1-4 0-0 5-12 3-7 3-3 25-58 6-20 10-12	25.0 0 41.7 42.9 100 43.1 30.0 83.3
14 22 24 Tear Tota Bigg Best Leac	Mjracle Sheppard Jasmine Brown-Hagger Quanirah Montague m als  VAN gest lead 7 (1 <sup>st</sup> 6.57) 8 Scoring Run  9(2 <sup>st</sup> 9.118)	) 9(	23:16 03:46 05:50 MSU (2 <sup>nd</sup> 5:5	2-5 0-2 1-2 25-58 25-58 Pc 2) Tu 2) Pa Se	0-0 0-0 0-0 6-20	0-0 0-0 1-2 10-12	1 0 1 1 9 V/	0 0 0 3 19	1 0 1 4 28 MSU 26 28	4 0 0 14	0 0 1 15	4 0 3 0 66	0 0 14 Te	1 0 0 14 schn	0 0 13 ical Sco 4th	6 Foul	1 0	-11 1 -5	3PT% FT% 4 <sup>th</sup> FG% 3PT% FT% GM FG% 3PT% FT%	1-4 0-0 5-12 3-7 3-3 25-58 6-20 10-12	25.0 0 41.7 42.9 100 43.1 30.0 83.3

STARKVILLE, Miss. - The Vanderbilt women's basketball team opened SEC play by collecting a 71-66 victory at Mississippi State on Thursday to improve to 14-1 on the year.

The Commodores got a season-best 29-point performance from junior lyana Moore, as the Murfreesboro, Tennessee, native shot a blistering 66.7% from the floor and hit a game-high three 3-pointers. For the second-straight game, every Vanderbilt player that played scored in the victory.

The Dores open SEC play with a road win for the first time since the 2008-09 season, when Vandy collected an 85-76 victory at Alabama back on Jan. 8, 2009. The victory also pushes Vanderbilt's overall record to 14-1, which is the program's best start since the 2006-07 campaign.

Van derbilt shot 49.1% from the floor in the win, while the Commodores outrebounded the Bulldogs 35-28 on the night. The Dores went a perfect 10-of-10 from the free throw in the victory.



#### Game 16 - Florida - W, 63-57

10110	a - 57		Re	cord: 9-			_		_				_	_	_	-	_	_			
NO	Name		Min	FG M-A	3P M-A	FT M-A		DR		Fo	uls	TP	AS	то	ST	Blo	CKS BA	+/-	Shootii	ng By Po	eriod 50.0%
	Faith Dut	F	19:44	2-4	0-0	2-3	1	1	2	5	2	6	1	3	1	1	1	-2	3PT%	2.5	40.0%
	Ra Shaya Kyle	c	14:44	1-3	0-0	0-0	0	5	5	1	0	2	0	2	o	1	1	1	FT%	1:1	100%
	Alivah Matharu	G	21:22	5-17	1-6	2-2	3	2	5	5	6	13	0	3	3	0	2	1	and FG%	3-10	30.0%
	Zipporah Broughton	G	26:13	2-6	0-2	0-0	1	0	1	1	0	4	4	2	1	0	0	-4	3PT%	0-3	0.0%
	Laila Revnolds	G	21:10	0-1	0-0	0-0	1	4	5	1	1	0	0	2	0	0	0	-10	FT%	1-2	50%
	Alberte Rimdal		10:25	0-1	0-1	0-0	0	0	0	0	1	0	1	3	0	0	0	-8	ard FG%	7-17	41.2%
	Leilani Correa		37:59	8-18	2-5	4-5	0	3	3	4	3	22	2	5	5	1	1	-6	3PT%	1-5	20.0%
20	Jeriah Warren		29:44	2-4	0-1	0-0	1	4	5	2	1	4	0	3	5	0	0	-3	FT%	4-5	80%
	Eriny Kindred		15:48	3-4	0-0	0-0	2	1	3	4	0	6	ō	0	2	1	o	2	4th FG%	5-16	31.3%
	Kenza Salques		02:51	0-1	0-1	0-0	0	1	1	0	0	0	0	0	0	0	0	-1	3PT%	0-16	0.0%
Team							0	4	4	ŕ		0	ŕ	1					3P1% FT%	2-2	100%
Total				23-59	3-16	8-10		25	34	23	14	57	8	24	17	4	5	-6	GM FG%	23-59	39.0%
	•			-0 00		0.0	_				• •						_	ONE	3PT%	3-16	18.8%
													٠	ecm	iicai	rou	1514	OIAE	FT%	8-10	80.0%
																					ou.uv
Vande	rbilt - 63		Re	cord: 15	-1 (2-0	)													Dead	Den Aubi	zumula. I , I
				FG	3P	FT	R	ebou	ınds	F	ouls	ТР	AS	то	ST	Blo	ocks		Shootin	ng By P	eriod
NO.	Name		Min	M-A	M-A	M-A	OR	DR	TOT	PF	FD	112	AS	10	SI	BS	BA	+/-	1st FG%	3-12	25.0%
	Name Sacha Washington	F	Min 22:15	M-A 2-8	M-A 0-0	M-A 4-6	3	DR 4	<b>TOT</b>	PF 5	FD 4	8	1	3	1	BS 1	BA 1	2	1 <sup>st</sup> FG% 3PT%	3-12 1-3	25.0% 33.3%
35		F G	22:15									_							1		
35	Sacha Washington		22:15	2-8	0-0	4-6	3	4	7	5	4	8	1	3	1	1	1	2	3PT%	1-3	33.3%
35 3 11	Sacha Washington Jordyn Cambridge	G	22:15 39:22	2-8 8-15	0-0 2-4	4-6 6-8	3	4 8	7 8 5	5 1 1	4 6 3 0	8 24 5 2	1 3	3 7	1 3 3 1	1 0	1	2	3PT% FT%	1-3 4-4	33.3% 100%
35 3 11 13	Sacha Washington Jordyn Cambridge Jordyn Oliver	G	22:15 39:22 31:14	2-8 8-15 1-1	0-0 2-4 0-0	4-6 6-8 3-4	3 0 2	4 8 3	7 8 5	5 1 1	4 6 3	8 24 5	1 3 1	3 7 3	1 3 3	1 0 0	1 1 0	2 6 7	3PT% FT% 2 <sup>nd</sup> FG%	1-3 4-4 6-15	33.3% 100% 40.0%
35 3 11 13 23	Sacha Washington Jordyn Cambridge Jordyn Oliver Justine Pissott	G G	22:15 39:22 31:14 28:56	2-8 8-15 1-1 1-6	0-0 2-4 0-0 0-3	4-6 6-8 3-4 0-0	3 0 2 0	4 8 3 5	7 8 5	5 1 1	4 6 3 0	8 24 5 2	1 3 1	3 7 3 2	1 3 3 1	1 0 0	1 1 0 0	2 6 7 12	3PT% FT% 2 <sup>nd</sup> FG% 3PT%	1-3 4-4 6-15 1-4	33.3% 100% 40.0% 25.0%
35 3 11 13 23 12	Sacha Washington Jordyn Cambridge Jordyn Oliver Justine Pissott Iyana Moore	G G	22:15 39:22 31:14 28:56 40:00	2-8 8-15 1-1 1-6 6-12	0-0 2-4 0-0 0-3 2-5	4-6 6-8 3-4 0-0 6-6	3 0 2 0	4 8 3 5 3	7 8 5 5 3	5 1 1 2 2	4 6 3 0 6	8 24 5 2 20	1 3 1 1 0	3 7 3 2 4	1 3 3 1 3	1 0 0 1	1 1 0 0	2 6 7 12 6	3PT% FT% 2 <sup>nd</sup> FG% 3PT% FT%	1-3 4-4 6-15 1-4 2-2	33.3% 100% 40.0% 25.0% 100%
35 3 11 13 23 12 24 5	Sacha Washington Jordyn Cambridge Jordyn Oliver Justine Pissott Iyana Moore Khamil Pierre Aga Makurat Ryanne Allen	G G	22:15 39:22 31:14 28:56 40:00 26:31 10:26 00:38	2-8 8-15 1-1 1-6 6-12 0-8	0-0 2-4 0-0 0-3 2-5 0-0 0-1 0-0	4-6 6-8 3-4 0-0 6-6 4-6	3 0 2 0 0	4 8 3 5 3 4	7 8 5 5 3 5	5 1 1 2 2 3 0	4 6 3 0 6 4 0	8 24 5 2 20 4 0	1 3 1 1 0 2 0	3 7 3 2 4 4 2	1 3 3 1 3 1 3 1 0	1 0 0 1 0 0 3	1 1 0 0 0	2 6 7 12 6 3	3PT% FT% 2 <sup>nd</sup> FG% 3PT% FT% 3 <sup>rd</sup> FG%	1-3 4-4 6-15 1-4 2-2 3-14	33.3% 100% 40.0% 25.0% 100% 21.4%
35 3 11 13 23 12 24 5	Sacha Washington Jordyn Cambridge Jordyn Oliver Justine Pissott Iyana Moore Khamil Pierre Aga Makurat	G G	22:15 39:22 31:14 28:56 40:00 26:31 10:26	2-8 8-15 1-1 1-6 6-12 0-8 0-1	0-0 2-4 0-0 0-3 2-5 0-0 0-1	4-6 6-8 3-4 0-0 6-6 4-6 0-0	3 0 2 0 0 1	4 8 3 5 3 4 1	7 8 5 5 3 5	5 1 1 2 2 3 0	4 6 3 0 6 4 0	8 24 5 2 20 4 0	1 3 1 1 0 2	3 7 3 2 4 4 2	1 3 3 1 3 1	1 0 0 1 0 0 3	1 1 0 0 0 2	2 6 7 12 6 3 -6	3PT% FT% 2nd FG% 3PT% FT% 3rd FG% 3PT%	1-3 4-4 6-15 1-4 2-2 3-14 0-2	33.3% 100% 40.0% 25.0% 100% 21.4% 0.0%
35 3 11 13 23 12 24 5	Sacha Washington Jordyn Cambridge Jordyn Oliver Justine Pissott Iyana Moore Khamil Pierre Aga Makurat Ryanne Allen Bella LaChance	G G	22:15 39:22 31:14 28:56 40:00 26:31 10:26 00:38	2-8 8-15 1-1 1-6 6-12 0-8 0-1 0-0	0-0 2-4 0-0 0-3 2-5 0-0 0-1 0-0	4-6 6-8 3-4 0-0 6-6 4-6 0-0 0-0	3 0 2 0 0 1 0	4 8 3 5 3 4 1	7 8 5 5 3 5 1	5 1 1 2 2 3 0	4 6 3 0 6 4 0	8 24 5 2 20 4 0	1 3 1 1 0 2 0	3 7 3 2 4 4 2	1 3 3 1 3 1 3 1 0	1 0 0 1 0 0 3	1 1 0 0 0 2 0	2 6 7 12 6 3 -6	3PT% FT% 2 <sup>nd</sup> FG% 3PT% FT% 3 <sup>rd</sup> FG% 3PT% FT%	1-3 4-4 6-15 1-4 2-2 3-14 0-2 10-14	33.3% 100% 40.0% 25.0% 100% 21.4% 0.0% 71.4% 60.0%
35 3 11 13 23 12 24 5 21	Sacha Washington Jordyn Cambridge Jordyn Oliver Justine Pissott Iyana Moore Khamil Pierre Aga Makurat Ryanne Allen Bella LaChance	G G	22:15 39:22 31:14 28:56 40:00 26:31 10:26 00:38	2-8 8-15 1-1 1-6 6-12 0-8 0-1 0-0	0-0 2-4 0-0 0-3 2-5 0-0 0-1 0-0	4-6 6-8 3-4 0-0 6-6 4-6 0-0 0-0	3 0 2 0 0 1 0 0	4 8 3 5 3 4 1 0	7 8 5 5 3 5 1 0	5 1 1 2 2 3 0	4 6 3 0 6 4 0 0	8 24 5 2 20 4 0 0	1 3 1 1 0 2 0	3 7 3 2 4 4 2 0	1 3 3 1 3 1 3 1 0	1 0 0 1 0 0 3	1 1 0 0 0 2 0	2 6 7 12 6 3 -6	3PT% FT% 2nd FG% 3PT% FT% 3rd FG% 3PT% FT% 4th FG%	1-3 4-4 6-15 1-4 2-2 3-14 0-2 10-14 6-10	33.3% 100% 40.0% 25.0% 100% 21.4% 0.0% 71.4%
35 3 11 13 23 12 24 5 21 Team	Sacha Washington Jordyn Cambridge Jordyn Oliver Justine Pissott Iyana Moore Khamil Pierre Aga Makurat Ryanne Allen Bella LaChance	G G	22:15 39:22 31:14 28:56 40:00 26:31 10:26 00:38	2-8 8-15 1-1 1-6 6-12 0-8 0-1 0-0 0-0	0-0 2-4 0-0 0-3 2-5 0-0 0-1 0-0	4-6 6-8 3-4 0-0 6-6 4-6 0-0 0-0	3 0 2 0 0 1 0 0 0 5	4 8 3 5 3 4 1 0 0	7 8 5 5 3 5 1 0 0	5 1 1 2 2 3 0 0	4 6 3 0 6 4 0 0	8 24 5 2 20 4 0 0	1 3 1 1 0 2 0 0	3 7 3 2 4 4 2 0 0	1 3 3 1 3 1 0 0	1 0 0 1 0 0 3 0 0	1 1 0 0 0 2 0 0 0	2 6 7 12 6 3 -6 0	3PT% FT% 2nd FG% 3PT% FT% 3rd FG% 3PT% FT% 4 <sup>th</sup> FG% 3PT%	1-3 4-4 6-15 1-4 2-2 3-14 0-2 10-14 6-10 2-4	33.3% 100% 40.0% 25.0% 100% 21.4% 0.0% 71.4% 60.0% 50.0%
35 3 11 13 23 12 24 5 21 Team	Sacha Washington Jordyn Cambridge Jordyn Oliver Justine Pissott Iyana Moore Khamil Pierre Aga Makurat Ryanne Allen Bella LaChance	G G	22:15 39:22 31:14 28:56 40:00 26:31 10:26 00:38	2-8 8-15 1-1 1-6 6-12 0-8 0-1 0-0 0-0	0-0 2-4 0-0 0-3 2-5 0-0 0-1 0-0	4-6 6-8 3-4 0-0 6-6 4-6 0-0 0-0	3 0 2 0 0 1 0 0 0 5	4 8 3 5 3 4 1 0 0	7 8 5 5 3 5 1 0 0	5 1 1 2 2 3 0 0	4 6 3 0 6 4 0 0	8 24 5 2 20 4 0 0	1 3 1 1 0 2 0 0	3 7 3 2 4 4 2 0 0	1 3 3 1 3 1 0 0	1 0 0 1 0 0 3 0 0	1 1 0 0 0 2 0 0 0	2 6 7 12 6 3 -6 0	3PT% FT% 2nd FG% 3PT% FT% 3rd FG% 3PT% FT% 4th FG% 3PT% FT%	1-3 4-4 6-15 1-4 2-2 3-14 0-2 10-14 6-10 2-4 7-10	33.3% 100% 40.0% 25.0% 100% 21.4% 0.0% 71.4% 60.0% 50.0%
35 3 11 13 23 12 24 5 21 Team	Sacha Washington Jordyn Cambridge Jordyn Oliver Justine Pissott Iyana Moore Khamil Pierre Aga Makurat Ryanne Allen Bella LaChance	G G	22:15 39:22 31:14 28:56 40:00 26:31 10:26 00:38	2-8 8-15 1-1 1-6 6-12 0-8 0-1 0-0 0-0	0-0 2-4 0-0 0-3 2-5 0-0 0-1 0-0	4-6 6-8 3-4 0-0 6-6 4-6 0-0 0-0	3 0 2 0 0 1 0 0 0 5	4 8 3 5 3 4 1 0 0	7 8 5 5 3 5 1 0 0	5 1 1 2 2 3 0 0	4 6 3 0 6 4 0 0	8 24 5 2 20 4 0 0	1 3 1 1 0 2 0 0	3 7 3 2 4 4 2 0 0	1 3 3 1 3 1 0 0	1 0 0 1 0 0 3 0 0	1 1 0 0 0 2 0 0 0	2 6 7 12 6 3 -6 0	3PT% FT% 2nd FG% 3PT% FT% 3rd FG% 3PT% FT% 4th FG% 3PT% FT% GM FG%	1-3 4-4 6-15 1-4 2-2 3-14 0-2 10-14 6-10 2-4 7-10 18-51	33.3% 100% 40.0% 25.0% 100% 21.4% 0.0% 71.4% 60.0% 50.0% 35.3%
35 3 11 13 23 12 24 5 21 Team	Sacha Washington Jordyn Cambridge Jordyn Oliver Justine Pissott Iyana Moore Khamil Pierre Aga Makurat Ryanne Allen Bella LaChance	G G	22:15 39:22 31:14 28:56 40:00 26:31 10:26 00:38	2-8 8-15 1-1 1-6 6-12 0-8 0-1 0-0 0-0	0-0 2-4 0-0 0-3 2-5 0-0 0-1 0-0	4-6 6-8 3-4 0-0 6-6 4-6 0-0 0-0	3 0 2 0 0 1 0 0 0 5	4 8 3 5 3 4 1 0 0	7 8 5 5 3 5 1 0 0	5 1 1 2 2 3 0 0	4 6 3 0 6 4 0 0	8 24 5 2 20 4 0 0	1 3 1 1 0 2 0 0	3 7 3 2 4 4 2 0 0	1 3 3 1 3 1 0 0	1 0 0 1 0 0 3 0 0	1 1 0 0 0 2 0 0 0	2 6 7 12 6 3 -6 0	3PT% FT% 2nd FG% 3PT% FT% 3rd FG% 3PT% FT% 4th FG% 3PT% FT% GM FG% 3PT% FT%	1-3 4-4 6-15 1-4 2-2 3-14 0-2 10-14 6-10 2-4 7-10 18-51 4-13 23-30	33.3% 100% 40.0% 25.0% 100% 21.4% 0.0% 71.4% 50.0% 50.0% 35.3% 30.8% 76.7%
35 3 11 13 23 12 24 5 21 Team	Sacha Washington Jordyn Cambridge Jordyn Oliver Justine Pissott Iyana Moore Khamil Pierre Aga Makurat Ryanne Allen Bella LaChance	G G G G	22:15 39:22 31:14 28:56 40:00 26:31 10:26 00:38	2-8 8-15 1-1 1-6 6-12 0-8 0-1 0-0 0-0	0-0 2-4 0-0 0-3 2-5 0-0 0-1 0-0 0-0	4-6 6-8 3-4 0-0 6-6 4-6 0-0 0-0 0-0	3 0 2 0 0 1 0 0 0 5 11	4 8 3 5 3 4 1 0 0 0	7 8 5 5 3 5 1 0 0 5 3	5 1 1 2 2 3 0 0 0	4 6 3 0 6 4 0 0 0	8 24 5 2 20 4 0 0 0 0	1 3 1 1 0 2 0 0 0 0 0 8 T	3 7 3 2 4 4 2 0 0 0 25	1 3 3 1 3 3 1 0 0 0 15 iical	1 0 0 1 0 3 0 0	1 1 0 0 0 2 0 0 0	2 6 7 12 6 3 -6 0	3PT% FT% 2nd FG% 3PT% FT% 3rd FG% 3PT% FT% 4th FG% 3PT% FT% GM FG% 3PT% FT%	1-3 4-4 6-15 1-4 2-2 3-14 0-2 10-14 6-10 2-4 7-10 18-51 4-13 23-30	33.3% 100% 40.0% 25.0% 100% 21.4% 0.0% 71.4% 50.0% 50.0% 35.3% 30.8% 76.7%
35 3 11 13 23 12 24 5 21 Team	Sacha Washington Jordyn Cambridge Jordyn Oliver Justine Pissott Iyana Moore Khamil Pierre Aga Makurat Ryanne Allen Bella LaChance	G G G G	22:15 39:22 31:14 28:56 40:00 26:31 10:26 00:38 00:38	2-8 8-15 1-1 1-6 6-12 0-8 0-1 0-0 0-0	0-0 2-4 0-0 0-3 2-5 0-0 0-1 0-0 0-0	4-6 6-8 3-4 0-0 6-6 4-6 0-0 0-0 23-30	3 0 2 0 0 1 0 0 0 5	4 8 3 5 3 4 1 0 0 0 28	7 8 5 5 3 5 1 0 0 5 39	5 1 1 2 2 3 0 0 0	4 6 3 0 6 4 0 0 0	8 24 5 2 20 4 0 0 0 0	1 3 1 1 0 2 0 0 0 0 0 8 T	3 7 3 2 4 4 2 0 0 0 0 25 echr	1 3 3 1 3 1 0 0 0 15 ical	1 0 0 1 0 0 0 0 0 0 Fou	1 1 0 0 0 2 0 0 0 0 4 4sis::N	2 6 7 12 6 3 -6 0 0	3PT% FT% 2nd FG% 3PT% FT% 3rd FG% 3PT% FT% 4th FG% 3PT% FT% GM FG% 3PT% FT%	1-3 4-4 6-15 1-4 2-2 3-14 0-2 10-14 6-10 2-4 7-10 18-51 4-13 23-30	33.3% 100% 40.0% 25.0% 100% 21.4% 0.0% 71.4% 50.0% 50.0% 35.3% 30.8% 76.7%
35 3 11 13 23 12 24 5 21 Team	Sacha Washington Jordyn Cambridge Jordyn Oliver Justine Pissott Justine Pissott Justine Pissott Justine Pissott Justine Pissott Justine Pissott Aga Makurat Ryanne Allen Bella LaChance  s  FL est lead 3 (1 <sup>st</sup> ,	G G G G G G G G G G G G G G G G G G G	22:15 39:22 31:14 28:56 40:00 26:31 10:26 00:38 00:38	2-8 8-15 1-1 1-6 6-12 0-8 0-1 0-0 0-0 18-51	0-0 2-4 0-0 0-3 2-5 0-0 0-1 0-0 0-0 4-13	4-6 6-8 3-4 0-0 6-6 4-6 0-0 0-0 23-30	3 0 2 0 0 0 1 0 0 0 5 111	4 8 3 5 3 4 1 0 0 0 28	7 8 5 5 3 5 1 0 0 5 3 9	5 1 1 2 2 3 0 0 0	4 6 3 0 6 4 0 0 0	8 24 5 2 20 4 0 0 0 0	1 3 1 1 0 2 0 0 0 0 0 8 T	3 7 3 2 4 4 2 0 0 0 25	1 3 3 1 3 1 0 0 0 15 ical	1 0 0 1 0 0 0 0 0 0 Fou	1 1 0 0 0 2 0 0 0	2 6 7 12 6 3 -6 0 0	3PT% FT% 2nd FG% 3PT% FT% 3rd FG% 3PT% FT% 4th FG% 3PT% FT% GM FG% 3PT% FT%	1-3 4-4 6-15 1-4 2-2 3-14 0-2 10-14 6-10 2-4 7-10 18-51 4-13 23-30	33.3% 100% 40.0% 25.0% 100% 21.4% 0.0% 71.4% 50.0% 50.0% 35.3% 30.8% 76.7%
35 3 11 13 23 12 24 5 21 Team Total	Sacha Washington Jardyn Cambridge Jordyn Olambridge Jordyn Olambridge Jordyn Olambridge Jordyn Olambridge Jordyn Olambridge Jordyn Olambridge Sacharden Sach	G G G G G G G G G G G G G G G G G G G	22:15 39:22 31:14 28:56 40:00 26:31 10:26 00:38 00:38	2-8 8-15 1-1 1-6 6-12 0-8 0-1 0-0 0-0 18-51	0-0 2-4 0-0 0-3 2-5 0-0 0-1 0-0 0-0 4-13	4-6 6-8 3-4 0-0 6-6 4-6 0-0 0-0 0-0 23-30	3 0 2 0 0 0 1 0 0 0 5 111	4 8 3 5 3 4 1 0 0 0 28	7 8 5 5 3 5 1 0 0 5 39	5 1 1 2 2 3 0 0 0	4 6 3 0 6 4 0 0 0	8 24 5 2 20 4 0 0 0 0	1 3 1 1 0 2 0 0 0 0 0 8 T	3 7 3 2 4 4 2 0 0 0 0 25 echr	1 3 3 1 3 1 0 0 0 15 ical	1 0 0 1 0 0 0 0 0 0 0 0 0 0 0 0 0 0 0 0	1 1 0 0 0 2 0 0 0 0 4 4sis::N	2 6 7 12 6 3 -6 0 0	3PT% FT% 2nd FG% 3PT% FT% 3rd FG% 3PT% FT% 4th FG% 3PT% FT% GM FG% 3PT% FT%	1-3 4-4 6-15 1-4 2-2 3-14 0-2 10-14 6-10 2-4 7-10 18-51 4-13 23-30	33.3% 100% 40.0% 25.0% 100% 21.4% 0.0% 71.4% 60.0% 50.0% 70% 35.3% 30.8%
35 3 11 13 23 12 24 5 21 Team Total	Sacha Washington Jordyn Cambridge Jordyn Oliver Justine Pissott Justine Pissott Justine Pissott Justine Pissott Justine Pissott Justine Pissott Aga Makurat Ryanne Allen Bella LaChance  s  FL est lead 3 (1 <sup>st</sup> ,	G G G G G G G G G G G G G G G G G G G	22:15 39:22 31:14 28:56 40:00 26:31 10:26 00:38 00:38	2-8 8-15 1-1 1-6 6-12 0-8 0-1 0-0 0-0 18-51	0-0 2-4 0-0 0-3 2-5 0-0 0-1 0-0 0-0 4-13	4-6 6-8 3-4 0-0 6-6 4-6 0-0 0-0 0-0 23-30	3 0 2 0 0 0 0 0 5 111	4 8 3 5 3 4 1 0 0 0 28	7 8 5 5 3 5 1 0 0 5 3 9	5 1 1 2 2 3 0 0 0	4 6 3 0 6 4 0 0 0 0	8 24 5 2 20 4 0 0 0 63	1 3 1 1 0 2 0 0 0 0 0 T 1 s 1 5 1 5 1 5 1 5 1 5 1 5 1 5 1 5 1 5	3 7 3 2 4 4 2 0 0 0 0 25 echr	1 3 3 1 3 3 1 0 0 0 15 ical	1 0 0 0 1 0 0 0 0 0 0 0 0 0 0 0 0 0 0 0	1 1 0 0 0 0 0 0 0 0 0 0 0 0 0 0 0 0 0 0	2 6 7 12 6 3 -6 0 0	3PT% FT% 2nd FG% 3PT% FT% 3rd FG% 3PT% FT% 4th FG% 3PT% FT% GM FG% 3PT% FT%	1-3 4-4 6-15 1-4 2-2 3-14 0-2 10-14 6-10 2-4 7-10 18-51 4-13 23-30	33.3% 100% 40.0% 25.0% 100% 21.4% 0.0% 71.4% 60.0% 50.0% 70% 35.3% 30.8% 76.7%

NASHVILLE, Tenn. - The Vanderbilt women's basketball team is off to its second-best start in program history, as the Commodores move to 15-1 on the year after picking up a thrilling 63-57 victory over Florida on Sunday in SEC action.

The Dores got stellar offensive performances from graduate student Jordyn Cambridge and junior Iyana Moore in the win over the Gators. Each player recorded a 20-point performance in Sunday's victory, as Cambridge scored a game-high 24 points against UF, while Moore tallied 20 points. It's the first time the duo has scored 20 or more points in the same contest in their respective collegiate careers.

The victory puts the Commodores at 15-1 overall this season. It is the second-best start in program history through the first 16 games. Only the 1992-93 Dores have had a better start to a season than the 2023-24 team, as the 1993 NCAA Final Four finalists opened that campaign with 16-straight wins en route to a 17-0 start.

The win over Florida gives Vanderbilt its first 2-0 start in SEC play since the 2012-13 season. It is the second-straight home win over the Gators for Vandy, which marks the first time in 13 seasons that the Dores have won back-to-back home games over UF. Vanderbilt also extends its winning streak to a season-high eight games.

Sunday's game featured 13 lead changes and 10 ties. The Commodores shot 35.3% from the floor in the victory, while Vandy outrebounded the Gators, 39-34. Cambridge pulled down a game-high eight rebounds to pace the Dores, while junior Sacha Washington grabbed seven caroms.

	erbilt - 95		Re	cord: 16															_			
				FG	3P	FT			ınds	Fot		TP	AS	то	ST		cks	+/-			ng By Po	
	. Name		Min	M-A	M-A	M-A		DR	TOT		FD				-	BS	BA			FG%	10-19	52.6%
35	Sacha Washingt		21:07	3-8	0-0	2-2	3	3	6	3	4	8	1	2	1	1	1	11		3PT%	0-3	0.0%
3	Jordyn Cambrid		33:08	4-12	2-4	2-2	0	5	5	4	2	12	12	4	3	1	1	25		FT%	3-3	100%
11	Jordyn Oliver	G	36:55	2-3	0-0	0-0	2	3	5	1	0	4	2	2	0	1	0	18		FG%	8-17	47.1%
13	Justine Pissott	G	22:56	4-7	1-4	0-0	0	4	4	2	1	9 37	2	2	0	0	0	9		3PT%	3-7	42.9%
23	Iyana Moore	G	36:55	14-17	0-1	5-5	1	3		2	4	16	7	0	3	0	0	18		FT%	2-2	100%
12	Khamil Pierre		18:53	8-11		0-0			6	2	1				0	1	0	11		FG%	12-16	75.0%
24	Aga Makurat Bella LaChance		18:57	2-5	0-0	0-0	0	1 2	2	0	0	6	3	2	0	0	0	7		3PT%	4-5	80.0%
5	Ryanne Allen		03:05	0-0	0-0	0-0	0	0	0	0	0	0	0	0	0	0	0	4		FT%	2-2	100%
2	Jada Brown		01:15	0-0	0-0	0-0	0	0	0	0	0	0	0	0	0	0	1			FG%	8-13	61.5%
	Aivana Mitchell		01:15	1-1	0-0	1-2	1	0	1	0	1	3	0	0	0	1	0	3		3PT%	2-3	66.7%
14			01:15	1-1	0-0	1-2				٥			٥		U		U	3		FT%	3-4	759
Tea					_		3	2	5			0		0		_				FG%	38-65	58.5%
Tota	als			38-65	9-18	10-11	12	27	39	15	14	95	29	13	8	5	3	22		3PT%	9-18	50.0%
													Te	chn	ical	Foul	ls::N	ONE		FT%	10-11	90.9%
	ucky - 73		_	cord: 8-																Dead I	Ball Rebo	unds: 1,
Centi	иску - 73		He	FG	3P	FT	Da	hou	ndo	Fou	do					Blo	aka			Ch41-	ng By Po	-14
NΟ	. Name		Min	M-A	M-A	M-A			TOT		FD	TP	AS	то	ST	BS	BA	+/-		FG%	5-13	38.5%
13	Ajae Petty	F	35:19	9-21	0-0	5-9																25.0%
0							11	10	21	4	5	23	1 2	4	2	2	4	-11		3PT% FT%	1-4	
0	Brooklynn Miles	G	31:26	5-6	1-2	0-2	1	1	2	3	3	11	2	1	1	0	0	-11		FT%	2-4	50%
5	Brooklynn Miles Cassidy Rowe	G G	31:26 21:49	5-6 1-2	1-2	0-2 0-0	1 0	1	2	3	3	11	2	1	1	0	0	-11 -8	2 <sup>nd</sup>	FT% FG%	2-4 10-17	50% 58.8%
5 22	Brooklynn Miles Cassidy Rowe Maddie Scherr	G G	31:26 21:49 40:00	5-6 1-2 6-16	1-2 1-2 2-6	0-2 0-0 6-6	1 0 1	1	0	3 1 1	3 0 3	11 3 20	2 2 3	1 0 3	0 2	0 1 0	0 0	-11 -8 -22	2 <sup>nd</sup>	FT% FG% 3PT%	2-4 10-17 1-3	50% 58.8% 33.3%
5 22 34	Brooklynn Miles Cassidy Rowe Maddie Scherr Emma King	G G	31:26 21:49 40:00 21:30	5-6 1-2 6-16 2-5	1-2 1-2 2-6 0-1	0-2 0-0 6-6 0-0	1 0 1 1	1 0 0	2 0 1 2	3 1 1	3 0 3 1	11 3 20 4	2 3 1	1 0 3 0	1 0 2 1	0 1 0	0 0 0 1	-11 -8 -22 -18	2 <sup>nd</sup>	FT% FG% 3PT% FT%	2-4 10-17 1-3 0-2	50% 58.8% 33.3% 0%
5 22 34 2	Brooklynn Miles Cassidy Rowe Maddie Scherr Emma King Saniah Tyler	G G	31:26 21:49 40:00 21:30 21:49	5-6 1-2 6-16 2-5 2-9	1-2 1-2 2-6 0-1 1-7	0-2 0-0 6-6 0-0 2-2	1 0 1 1 0	1 0 0 1	0	3 1 1 1 2	3 0 3 1	11 3 20 4 7	2 3 1 0	1 0 3 0 2	1 0 2 1	0 1 0 0	0 0 0 1 0	-11 -8 -22 -18 -14	2 <sup>nd</sup>	FT% FG% 3PT% FT% FG%	2-4 10-17 1-3 0-2 7-19	50% 58.8% 33.3% 0% 36.8%
5 22 34 2 20	Brooklynn Miles Cassidy Rowe Maddie Scherr Emma King Saniah Tyler Amiya Jenkins	G G	31:26 21:49 40:00 21:30 21:49 19:25	5-6 1-2 6-16 2-5 2-9 2-4	1-2 1-2 2-6 0-1 1-7 0-0	0-2 0-0 6-6 0-0 2-2 1-3	1 0 1 1 0 0	1 0 0 1 1	2 0 1 2 1 1	3 1 1 1 2	3 0 3 1 1 2	11 3 20 4 7 5	2 3 1 0 1	1 0 3 0 2 2	1 0 2 1 1 0	0 1 0 0 0	0 0 0 1 0 0	-11 -8 -22 -18 -14 -7	2 <sup>nd</sup>	FT% FG% 3PT% FT% FG% 3PT%	2-4 10-17 1-3 0-2 7-19 1-7	509 58.89 33.39 09 36.89 14.39
5 22 34 2 20 4	Brooklynn Miles Cassidy Rowe Maddie Scherr Emma King Saniah Tyler Amiya Jenkins Eniya Russell	G G	31:26 21:49 40:00 21:30 21:49 19:25 04:01	5-6 1-2 6-16 2-5 2-9 2-4 0-2	1-2 1-2 2-6 0-1 1-7 0-0 0-1	0-2 0-0 6-6 0-0 2-2 1-3 0-0	1 0 1 1 0 0 0	1 0 0 1 1 1 1 1	2 0 1 2 1 1 1	3 1 1 1 2 1 0	3 0 3 1 1 2 0	11 3 20 4 7 5	2 3 1 0 1 0	1 0 3 0 2 2	1 0 2 1 1 0 0	0 1 0 0 0 0	0 0 0 1 0 0 0	-11 -8 -22 -18 -14 -7 -8	2nd 3rd	FT% FG% 3PT% FT% FG% 3PT% FT%	2-4 10-17 1-3 0-2 7-19 1-7 4-7	50% 58.8% 33.3% 0% 36.8% 14.3% 57.1%
5 22 34 2 20 4 44	Brooklynn Miles Cassidy Rowe Maddie Scherr Emma King Saniah Tyler Amiya Jenkins Eniya Russell Janae Walker	G G	31:26 21:49 40:00 21:30 21:49 19:25	5-6 1-2 6-16 2-5 2-9 2-4	1-2 1-2 2-6 0-1 1-7 0-0	0-2 0-0 6-6 0-0 2-2 1-3	1 0 1 1 0 0 0	1 0 0 1 1 1 1 0	2 0 1 2 1 1 1 1	3 1 1 1 2 1 0	3 0 3 1 1 2	11 3 20 4 7 5 0	2 3 1 0 1	1 0 3 0 2 2 1	1 0 2 1 1 0	0 1 0 0 0	0 0 0 1 0 0	-11 -8 -22 -18 -14 -7	2nd 3rd 4th	FT% FG% 3PT% FT% FG% 3PT% FT% FG%	2-4 10-17 1-3 0-2 7-19 1-7 4-7 5-18	50% 58.8% 33.3% 0% 36.8% 14.3% 57.1% 27.8%
5 22 34 2 20 4 44 Tea	Brooklynn Miles Cassidy Rowe Maddie Scherr Emma King Saniah Tyler Amiya Jenkins Eniya Russell Janae Walker	G G	31:26 21:49 40:00 21:30 21:49 19:25 04:01	5-6 1-2 6-16 2-5 2-9 2-4 0-2 0-2	1-2 1-2 2-6 0-1 1-7 0-0 0-1 0-0	0-2 0-0 6-6 0-0 2-2 1-3 0-0 0-0	1 0 1 1 0 0 0 0	1 0 0 1 1 1 1 0 0	2 0 1 2 1 1 1 1 2	3 1 1 1 2 1 0 1	3 0 3 1 1 2 0	11 3 20 4 7 5 0 0	2 3 1 0 1 0 1	1 0 3 0 2 2 1 0	1 0 2 1 1 0 0	0 1 0 0 0 0 0	0 0 0 1 0 0 0 0	-11 -8 -22 -18 -14 -7 -8 -11	2nd 3rd 4th	FT% FG% 3PT% FT% FG% 3PT% FT% FG% 3PT%	2-4 10-17 1-3 0-2 7-19 1-7 4-7 5-18 2-5	50% 58.8% 33.3% 0% 36.8% 14.3% 57.1% 27.8% 40.0%
5 22 34 2 20 4 44	Brooklynn Miles Cassidy Rowe Maddie Scherr Emma King Saniah Tyler Amiya Jenkins Eniya Russell Janae Walker	G G	31:26 21:49 40:00 21:30 21:49 19:25 04:01	5-6 1-2 6-16 2-5 2-9 2-4 0-2	1-2 1-2 2-6 0-1 1-7 0-0 0-1 0-0	0-2 0-0 6-6 0-0 2-2 1-3 0-0	1 0 1 1 0 0 0	1 0 0 1 1 1 1 0	2 0 1 2 1 1 1 1	3 1 1 1 2 1 0 1	3 0 3 1 1 2 0	11 3 20 4 7 5 0	2 3 1 0 1 0 1	1 0 3 0 2 2 1 0	1 0 2 1 1 0 0 0	0 1 0 0 0 0 0 0	0 0 0 1 0 0 0	-11 -8 -22 -18 -14 -7 -8 -11	2nd 3rd 4th	FT% FG% 3PT% FG% 3PT% FT% FG% 3PT% FG% 3PT% FG%	2-4 10-17 1-3 0-2 7-19 1-7 4-7 5-18 2-5 8-9	50% 58.8% 33.3% 0% 36.8% 14.3% 57.1% 27.8% 40.0% 88.9%
5 22 34 2 20 4 44 Tea	Brooklynn Miles Cassidy Rowe Maddie Scherr Emma King Saniah Tyler Amiya Jenkins Eniya Russell Janae Walker	G G	31:26 21:49 40:00 21:30 21:49 19:25 04:01	5-6 1-2 6-16 2-5 2-9 2-4 0-2 0-2	1-2 1-2 2-6 0-1 1-7 0-0 0-1 0-0	0-2 0-0 6-6 0-0 2-2 1-3 0-0 0-0	1 0 1 1 0 0 0 0	1 0 0 1 1 1 1 0 0	2 0 1 2 1 1 1 1 2	3 1 1 1 2 1 0 1	3 0 3 1 1 2 0	11 3 20 4 7 5 0 0	2 3 1 0 1 0 1	1 0 3 0 2 2 1 0	1 0 2 1 1 0 0 0	0 1 0 0 0 0 0 0	0 0 0 1 0 0 0 0	-11 -8 -22 -18 -14 -7 -8 -11	2nd 3rd 4th	FT% FG% 3PT% FG% 3PT% FT% FG% 3PT% FG% 3PT% FG% FT% FG%	2-4 10-17 1-3 0-2 7-19 1-7 4-7 5-18 2-5 8-9 27-67	50% 58.8% 33.3% 0% 36.8% 14.3% 57.1% 27.8% 40.0% 88.9% 40.3%
5 22 34 2 20 4 44 Tea	Brooklynn Miles Cassidy Rowe Maddie Scherr Emma King Saniah Tyler Amiya Jenkins Eniya Russell Janae Walker	G G	31:26 21:49 40:00 21:30 21:49 19:25 04:01	5-6 1-2 6-16 2-5 2-9 2-4 0-2 0-2	1-2 1-2 2-6 0-1 1-7 0-0 0-1 0-0	0-2 0-0 6-6 0-0 2-2 1-3 0-0 0-0	1 0 1 1 0 0 0 0	1 0 0 1 1 1 1 0 0	2 0 1 2 1 1 1 1 2	3 1 1 1 2 1 0 1	3 0 3 1 1 2 0	11 3 20 4 7 5 0 0	2 3 1 0 1 0 1	1 0 3 0 2 2 1 0	1 0 2 1 1 0 0 0	0 1 0 0 0 0 0 0	0 0 0 1 0 0 0	-11 -8 -22 -18 -14 -7 -8 -11	2nd 3rd 4th GM	FT% FG% 3PT% FT% FG% 3PT% FT% FF% FG% 3PT% FF% FG% 3PT%	2-4 10-17 1-3 0-2 7-19 1-7 4-7 5-18 2-5 8-9 27-67 5-19	509 58.89 33.39 09 36.89 14.39 57.19 27.89 40.09 88.99 40.39 26.39
5 22 34 2 20 4 44 Tea	Brooklynn Miles Cassidy Rowe Maddie Scherr Emma King Saniah Tyler Amiya Jenkins Eniya Russell Janae Walker	G G	31:26 21:49 40:00 21:30 21:49 19:25 04:01	5-6 1-2 6-16 2-5 2-9 2-4 0-2 0-2	1-2 1-2 2-6 0-1 1-7 0-0 0-1 0-0	0-2 0-0 6-6 0-0 2-2 1-3 0-0 0-0	1 0 1 1 0 0 0 0	1 0 0 1 1 1 1 0 0	2 0 1 2 1 1 1 1 2	3 1 1 1 2 1 0 1	3 0 3 1 1 2 0	11 3 20 4 7 5 0 0	2 3 1 0 1 0 1	1 0 3 0 2 2 1 0	1 0 2 1 1 0 0 0	0 1 0 0 0 0 0 0	0 0 0 1 0 0 0	-11 -8 -22 -18 -14 -7 -8 -11	2nd 3rd 4th GM	FT% FG% 3PT% FT% FG% 3PT% FT% FG% 3PT% FF% FF% FF% FF% FF% FF%	2-4 10-17 1-3 0-2 7-19 1-7 4-7 5-18 2-5 8-9 27-67 5-19 14-22	509 58.89 09 36.89 14.39 57.19 27.89 40.09 88.99 40.39 26.39 63.69
5 22 34 2 20 4 44 Tea	Brooklynn Miles Cassidy Rowe Maddie Scherr Emma King Saniah Tyler Amiya Jenkins Eniya Russell Janae Walker	G G G	31:26 21:49 40:00 21:30 21:49 19:25 04:01 04:41	5-6 1-2 6-16 2-5 2-9 2-4 0-2 0-2	1-2 1-2 2-6 0-1 1-7 0-0 0-1 0-0	0-2 0-0 6-6 0-0 2-2 1-3 0-0 0-0	1 0 1 1 0 0 0 0	1 0 0 1 1 1 1 0 0	2 0 1 2 1 1 1 1 2	3 1 1 1 2 1 0 1	3 0 3 1 1 2 0	11 3 20 4 7 5 0 0	2 3 1 0 1 0 1	1 0 3 0 2 2 1 0	1 0 2 1 1 0 0 0	0 1 0 0 0 0 0 0	0 0 0 1 0 0 0	-11 -8 -22 -18 -14 -7 -8 -11	2nd 3rd 4th GM	FT% FG% 3PT% FT% FG% 3PT% FT% FG% 3PT% FF% FF% FF% FF% FF% FF%	2-4 10-17 1-3 0-2 7-19 1-7 4-7 5-18 2-5 8-9 27-67 5-19	509 58.89 09 36.89 14.39 57.19 27.89 40.09 88.99 40.39 26.39 63.69
5 22 34 2 20 4 44 Tea	Brooklym Miles Cassidy Rowe Maddie Scherr Emma King Saniah Tyler Amiya Jenkins Eniya Russell Janae Walker m	G G G	31:26 21:49 40:00 21:30 21:49 19:25 04:01 04:41	5-6 1-2 6-16 2-5 2-9 2-4 0-2 0-2 27-67	1-2 1-2 2-6 0-1 1-7 0-0 0-1 0-0	0-2 0-0 6-6 0-0 2-2 1-3 0-0 0-0	1 0 1 1 0 0 0 0 1 2 17	1 0 0 1 1 1 1 0 0	2 0 1 2 1 1 1 1 2	3 1 1 1 2 1 0 1	3 0 3 1 1 2 0 0	11 3 20 4 7 5 0 0 0 73	2 3 1 0 1 0 1	1 0 3 0 2 2 1 0 1 14	1 0 2 1 1 0 0 0	0 0 0 0 0 0 0	0 0 0 1 0 0 0 0	-11 -8 -22 -18 -14 -7 -8 -11	2nd 3rd 4th GM	FT% FG% 3PT% FT% FG% 3PT% FT% FG% 3PT% FF% FF% FF% FF% FF% FF%	2-4 10-17 1-3 0-2 7-19 1-7 4-7 5-18 2-5 8-9 27-67 5-19 14-22	509 58.89 09 36.89 14.39 57.19 27.89 40.09 88.99 40.39 26.39 63.69
5 22 34 2 20 4 44 Tea Tota	Brooklyn Miles Cassidy Rowe Maddie Scherr Emna King Saniah Tyler Amiya Jenkins Eniya Russell Janae Walker m als	G G G G	31:26 21:49 40:00 21:30 21:49 19:25 04:01 04:41	5-6 1-2 6-16 2-5 2-9 2-4 0-2 0-2 27-67	1-2 1-2 2-6 0-1 1-7 0-0 0-1 0-0 5-19	0-2 0-0 6-6 0-0 2-2 1-3 0-0 0-0	1 0 1 1 0 0 0 1 2 17	1 0 0 1 1 1 1 0 0 15	2 0 1 2 1 1 1 1 2 32	3 1 1 1 2 1 0 1	3 0 3 1 1 2 0 0	11 3 20 4 7 5 0 0 0 73	2 3 1 0 1 0 1 Te	1 0 3 0 2 2 1 0 1 14	1 0 2 1 1 0 0 0	0 0 0 0 0 0 0 7	0 0 0 1 0 0 0 0	-11 -8 -22 -18 -14 -7 -8 -11	2nd 3rd 4th GM	FT% FG% 3PT% FT% FG% 3PT% FT% FG% 3PT% FF% FF% FF% FF% FF% FF%	2-4 10-17 1-3 0-2 7-19 1-7 4-7 5-18 2-5 8-9 27-67 5-19 14-22	509 58.89 33.39 09 36.89 14.39 57.19 27.89 40.09 88.99 40.39 26.39 63.69
5 22 34 2 20 4 44 Tea Tota	Brooklyn Miles Cassidy Rowe Maddie Scherr Emma King Sanish Tyler Amiya Jenkins Eniya Russell Janae Walker Mals Janae Walker Janae Walker Mals Janae Walker M	G G G G	31:26 21:49 40:00 21:30 21:49 19:25 04:01 04:41	5-6 1-2 6-16 2-5 2-9 2-4 0-2 0-2 27-67	1-2 1-2 2-6 0-1 1-7 0-0 0-1 0-0 5-19	0-2 0-0 6-6 0-0 2-2 1-3 0-0 0-0	1 0 1 1 0 0 0 1 2 17	1 0 0 1 1 1 1 0 0 15	2 0 1 2 1 1 1 1 2 32 32	3 1 1 1 2 1 0 1	3 0 3 1 1 2 0 0	11 3 20 4 7 5 0 0 0 73	2 3 1 0 1 0 1 Te	1 0 3 0 2 2 1 0 1 14 schn	1 0 2 1 1 0 0 0 7 ical	0 1 0 0 0 0 0 0 0 0 7 Foul	0 0 0 1 0 0 0 0	-11 -8 -22 -18 -14 -7 -8 -11	2nd 3rd 4th GM	FT% FG% 3PT% FT% FG% 3PT% FT% FG% 3PT% FF% FF% FF% FF% FF% FF%	2-4 10-17 1-3 0-2 7-19 1-7 4-7 5-18 2-5 8-9 27-67 5-19 14-22	509 58.89 33.39 09 36.89 14.39 57.19 27.89 40.09 88.99 40.39 26.39 63.69
5 22 34 2 20 4 44 Tea Tota	Brooklynn Miles Cassidy Rowe Maddie Scher Emma kling Saniah Tyler Amiya Jenkins Eniya Russell Janae Walker Males Janae Walker Ja	VAN 4 (4 <sup>th</sup> 9:09) E 5(1 <sup>th</sup> 3:44)	31:26 21:49 40:00 21:30 21:49 19:25 04:01 04:41	5-6 1-2 6-16 2-5 2-9 2-4 0-2 0-2 27-67	1-2 1-2 2-6 0-1 1-7 0-0 0-1 0-0 5-19	0-2 0-0 6-6 0-0 2-2 1-3 0-0 0-0	1 0 1 1 0 0 0 1 2 17	1 0 0 1 1 1 1 0 0 15 25	2 0 1 2 1 1 1 1 2 32 32	3 1 1 1 2 1 0 1	3 0 3 1 1 2 0 0	11 3 20 4 7 5 0 0 0 73	2 2 3 1 0 1 0 1 Te	1 0 3 0 2 2 1 0 1 14	1 0 2 1 1 0 0 0	0 0 0 0 0 0 0 7	0 0 0 1 0 0 0 0	-11 -8 -22 -18 -14 -7 -8 -11	2nd 3rd 4th GM	FT% FG% 3PT% FT% FG% 3PT% FT% FG% 3PT% FF% FF% FF% FF% FF% FF%	2-4 10-17 1-3 0-2 7-19 1-7 4-7 5-18 2-5 8-9 27-67 5-19 14-22	509 58.89 33.39 09 36.89 14.39 57.19 27.89 40.09 88.99 40.39 26.39 63.69
5 22 34 2 20 4 44 Tea Tota	Brooklyn Miles Cassidy Rowe Maddie Scherr Emma King Sanish Tyler Amiya Jenkins Eniya Russell Janae Walker Mals Janae Walker Janae Walker Mals Janae Walker M	G G G G G 4 (4 <sup>th</sup> 9:09) E 5(1 <sup>st</sup> 3:44) §	31:26 21:49 40:00 21:30 21:49 19:25 04:01 04:41	5-6 1-2 6-16 2-5 2-9 2-4 0-2 0-2 27-67	1-2 1-2 2-6 0-1 1-7 0-0 0-1 0-0 5-19	0-2 0-0 6-6 0-0 2-2 1-3 0-0 0-0	1 0 1 1 0 0 0 1 2 177	1 0 0 1 1 1 1 0 0 15	2 0 1 2 1 1 1 1 2 32 32	3 1 1 1 2 1 0 1	3 0 3 1 1 2 0 0	11 3 20 4 7 5 0 0 7 7 7 7 3	2 3 1 0 1 0 1 Te	1 0 3 0 2 2 1 0 1 14 schn	1 0 2 1 1 0 0 0 7 ical	0 1 0 0 0 0 0 0 0 0 7 Foul	0 0 0 1 0 0 0 0	-11 -8 -22 -18 -14 -7 -8 -11	2nd 3rd 4th GM	FT% FG% 3PT% FT% FG% 3PT% FT% FG% 3PT% FF% FF% FF% FF% FF% FF%	2-4 10-17 1-3 0-2 7-19 1-7 4-7 5-18 2-5 8-9 27-67 5-19 14-22	509 58.89 33.39 09 36.89 14.39 57.19 27.89 40.09 88.99 40.39 26.39 63.69

NASHVILLE, Tenn. - Junior Iyana Moore recorded a career-high 37-point performance, while graduate student Jordyn Cambridge posted a double-double as the No. 24-ranked Vanderbilt women's basketball team scored a 95-73 victory at Kentucky on Thursday to move to 3-0 in SEC action.

Moore's scored the most points in a game by a Commodore this season, with the junior shooting a blistering hot 82.4 percent from the floor, as the Murfreesboro, Tennessee, native connected on 14of-17 attempts. It is Moore's second career game with 30 or more points.

The win pushes Vanderbilt's overall record to 16-1 on the year and 3-0 in SEC play. The Commodores' 16-1 record marks the second-best start to a season through the first 17 games in program history. Meanwhile, Vandy opens the SEC season with three-straight victories for the first time since the 2008-09 campaign. Vanderbilt also picked up back-to-back road SEC wins for the first time since Jan. 9, 2014, at Auburn (74-65) and Jan. 16, 2014, at Mississippi State (80-74).

Cambridge picked up her sixth double-double of the season with a 12-point, 12-assist performance against the Wildcats. It is Cambridge's first double-double of the season with 10-plus points and 10-plus assists. The 12 assists for Cambridge set her career high, surpassing the 10 assists she dished out in her triple-double performance against Texas A&M during the first round of the 2022 SEC Tournament. The Nashville, Tennessee, native also added three steals to her stat line, marking the 15th game this season that Cambridge has picked up three or more steals.

The Commodores shot 58.5 percent from the field in the win over the Wildcats. It is the second time this season that Vanderbilt has shot over 50 percent from the floor. That included going 9-of-18 from 3-point range, with the Dores also making 10-of-11 attempts at the free-throw line.

Vandy outrebounded the Wildcats 39-32 and was able to score 25 points off 14 Kentucky turnovers.

#### Game 18 - Missouri - L. 63-65

				_	_	_		,,,	_	_			-,	_	_	_	_			
Misse	ouri - 65	Re	ord: 10	D-7 (1-3)	)															
			FG	3P	FT	Rel	bour	nds	Fo		TP	AS	то	ST		cks	+/-	Shooti	ng By	
	Name	Min	M-A	M-A	M-A	OR		тот		FD	•••	-	-	٠.	BS	BA		1st FG%	6-15	40.0%
34	Hannah Linthacum F		0-1	0-0	0-2	0	2	2	2	1	0	0	-	0	0	0	-4	3PT%	1-7	14.3%
43	Hayley Frank F		6-12	5-8	0-0	0	8	8	3	5	17	1	1	3	0	0	2	FT%	0-2	0%
0	Grace Slaughter G		5-9	2-3	0-2	0	2	2	0	2	12	1	0	0	0	- 1	2	2nd FG%	3-14	21.4%
4	Mama Dembele G		2-8	0-0	2-2	0	5	5	2	1	6	9	2	6	0	- 1	9	3PT%	3-6	50.0%
24	Ashton Judd G		8-13	1-4	2-2	1	6	7	2	5	19	0	4	1	0	0	4	FT%	2-2	100%
20	Sarah Linthacum	02:54	0-1	0-0	0-0	0	0	0	0	0	0	0	0	0	0	1	1	3rd FG%	7-13	53.8%
14	Abby Feit	23:05	4-8	1-4	2-3	0	4	4	4	3	11	1	1	0	2	0	4	3PT%	2-4	50.0%
23	Abbey Schreacke	11:19	0-2	0-2	0-0	0	0	0	1	0	0	2	1	0	0	0	-10	FT%	4-7	57.1%
5	Hilke Feldrappe	07:20	0-1	0-1	0-0	0	0	0	0	0	0	0	0	0	0	0	2	4 <sup>th</sup> FG%	9-13	69.2%
Tear	m					0	0	0			0		0					3PT%	3-5	60.0%
Tota	ils		25-55	9-22	6-11	1	27	28	14	17	65	14	10	10	2	3	2	FT%	0-0	0%
												Te	chn	ical	Fou	ils::N	IONE	GM FG%	25-55	45.5%
																		3PT%	9-22	40.9%
																		FT%	6-11	54.5%
																		Dead	Ball Re	bounds: 3, 0
Vand	erbilt - 63	Re	cord: 16																	
			FG	3P	FT		bou			uls	ТР	AS	то	ST		ocks	+/-	Shooti		
	Name	Min	M-A	M-A	M-A	OR		TOT	PF	FD		-	_	-	BS	BA		1st FG%	6-15	40.0%
35	Sacha Washington F		3-6	0-0	3-3	2	5	7	0	3	9	0	1	0	2	0	1	3PT%	0-4	0.0%
3	Jordyn Cambridge G		3-9	1-5	5-6	0	4	4	3	6	12		2	2	0	0	5	FT%	2-2	100%
11	Jordyn Oliver G		4-7	0-0	0-0	3	5	8	4	0	8	3	0	2	0	1	-2	2nd FG%	4-14	28.6%
13	Justine Pissott G		3-8	1-6	0-0	1	3	4	1	1	7	0	2	0	1	0	10	3PT%	3-8	37.5%
23	Iyana Moore G		1-8	1-4	2-2	0	3	3	4	1	5	5	1	2	0	0	2	FT%	4-4	100%
12	Khamil Pierre	21:49	6-12	1-1	3-7	5	7	12	1	3	16		4	2	0	- 1	-4	3rd FG%	9-17	52.9%
21	Bella LaChance	04:20	0-0	0-0	0-0	0	0	0	1	0	0	0	1	0	0	0	-5	3PT%	2-6	33.3%
24	Aga Makurat	11:39	0-4	0-3	0-0	0	0	0	1	0	0	1	2	0	0	0	-20	FT%	3-6	50%
5	Ryanne Allen	08:18	2-4	2-4	0-0	0	1	1	2	0	6	0	1	0	0	0	3	4th FG%	3-12	25.0%
Tear						2	3	5			0		0					3PT%	1-5	20.0%
Tota	ils		22-58	6-23	13-18	13	31	44	17	14	63	12	14	8	3	2	-2	FT%	4-6	66.7%
												Te	chn	ical	Fou	ils::N	ONE	GM FG%	22-58	37.9%
																		3PT%	6-23	26.1%
																		FT%	13-18	72.2%
																		Dead	Ball Re	bounds: 1, 0
	MIZZOU	VAND	<u></u>	oints f	from		1177	ou	VAN	ınv	1 —	D			-1			-		
Bigg	jest lead 5 (4th 2:54) 1:	2 (3 <sup>rd</sup> 5:		urnov		- "	14		VAI		╌	Perio					ring h TOT	=		
Res	Scoring Run 9(4th 7:35) 1	1(2 <sup>nd</sup> 4:		aint	015	+	24		2		╌		1:	st 2n	nd 3	_		4		
	Changes 8	1(2 4.		econd	Chan	ce	2	-			M	IIZZO	U 1:	3 1	1 2	0 2	1 65			
	es Tied 4			ast Br			12		Ė		۱H		+	+	+	-	+	1		
	with Lead 08:47	28:17		ench		$^{+}$	11		- 2		I۷	'AND'	Y 1	4 1	5 2	13 1	1 63	1		
	00.47	-9.17								_	. –							_		

NASHVILLE, Tenn. - The No. 24-ranked Vanderbilt women's basketball team had its nine-game winning streak come to an end Sunday at Memorial Gymnasium, as the Commodores fell to Missouri, 65-63, in SEC action.

Freshman Khamil Pierre recorded the first double-double of her Vanderbilt career, as the 6-2 forward scored a team-high 16 points and pulled down a game-best 12 rebounds in 22 minutes of action off the bench. She is the first Vanderbilt freshman to record a double-double since Sacha Washington's 12-point, 10-rebound effort back on March 2, 2022, in the first-round win over Texas A&M at the 2022 SEC Tournament

The loss to Missouri brings Vanderbilt's nine-game winning streak to an end, as the Commodores now stand at 16-2 overall this season and 3-1 in SEC play.

Pierre was one of two Vandy players to record double-digit points against Missouri, as graduate student Jordyn Cambridge tallied 12 points in the loss. Junior Sacha Washington scored nine points and pulled down seven rebounds against the Tigers, while graduate student Jordyn Oliver had eight

The Commodores shot 37.9 percent from the field on Sunday, while Missouri connected on 45.5 percent of its shots. Pierre's performance helped Vanderbilt hold a 21-11 edge in points off the bench. The Dores also outrebounded the Tigers, 44-28, as Vanderbilt only allowed one Missouri offensive board during the contest.



#### Game 19 - Auburn - W 53-50

uburn - 50			cord: 12	3P	FT	Rα	hou	nde	Fo	ule					Blo	rke		Shooti	na By P	eriod
NO. Name		Min	M-A	M.A	M-A	OR		TOT	PF		TP	AS	то	ST	BS.	RA	4/-	181 FG%	4-18	22 2%
Celia Sumbane	F		1-2	0-1	1-2	011	0	0	4	1	3	0	2	1	1	0	1	3PT%	1:4	25.0%
14 Taylen Collins	F		5-8	0-0	0-1	5	4	9	4	2	10	0	2	1	1	0	-1	ET%	0.0	0%
2 JaMya Mingo-Young			1-6	0-0	3-4	0	3	3	2	4	5	3	1	3	'n	1	2	and FG%	7-17	41.2%
4 Kaitlyn Duhon	G		3-9	0-2	0-0	0	4	4	2	3	6	0	1	2	0	1	-4	3PT%	0-4	0.0%
23 Honesty Scott-Gray			6-23	1-9	2-2	3	3	6	1	2	15	6	4	1	0	2	-2	FT%	0.0	0.0%
5 Sydney Shaw	3011	24:35	1-3	0-1	0-0	1	4	5	1	0	2	2	2	0	0	0	-6	and EG%	7-14	50.0%
12 Mar'shaun Bostic		18:03	2-5	0-0	0-1	0	2	2	2	1	4	1	2	0	0	1	-5	3PT%	0.4	0.0%
30 Savannah Scott		06:52	1-2	0-0	1-2	0	1	1	1	1	3	0	0	0	0	0	2	FT%	4-7	57 1%
Yakiya Milton		04:57	1-1	0-0	0-0	0	0	0	1	0	2	0	0	1	0	0	-2	4th FG%	3:10	30.0%
eam		1				2	2	4	Ė	Ť	0		1		_		_	3PT%	0-1	0.0%
otals			21-59	1-13	7-12	11	23	34	18	14	50	12	15	9	2	5	-3	3P1% FT%	3.5	60%
otais			21 00	0	, ,,_			04	10		50			-	Foul	_		GM FG%	21-59	35.6%
												16	ecnn	ical	Foul	\$::N	ONE	3PT%	1:13	7.7%
																		FT%	7-12	58.3%
																				ounds: 3. 0
anderbilt - 53		Re	cord: 17	-2 (4-1	١													Desid	Dell Neb	Junus: 3, 0
		1	FG	3P	FT	Re	ebou	ınds	Fo	uls					Blo	cks		Shooti	na By P	eriod
IO. Name		Min	M-A	M-A	M-A	OR	DR	тот	PF	FD	TP	AS	то	ST	BS	BA	4/-	1st FG%	3-13	23.1%
35 Sacha Washington	F	33:20	3-6	0-0	2-3	1	2	3	5	4	8	1	1	1	4	0	-3	3PT%	0-5	0.0%
3 Jordyn Cambridge	G	32:27	3-11	1-4	0-0	0	3	3	4	2	7	3	6	13	0	0	4	FT%	0.0	0%
	G		3-11 1-3	1-4	0-0	2	5	7	1	2	7	3	6	3	0	0	4		0-0 6-11	
11 Jordyn Oliver		31:39																PT% 2 <sup>nd</sup> FG% 3PT%		54.5%
11 Jordyn Oliver 13 Justine Pissott	G	31:39 19:57	1-3	0-0	1-1	2	5	7	1	3	3	3	4	0	0	0	4	2 <sup>nd</sup> FG%	6-11	
11 Jordyn Oliver 13 Justine Pissott	G	31:39 19:57	1-3 2-7	0-0 2-7	1-1	2	5	7	1	3	3 6	3	4	0	0	0	4	2 <sup>nd</sup> FG% 3PT% FT%	6-11 2-6 2-2	54.5% 33.3% 100%
11 Jordyn Oliver 13 Justine Pissott 23 Iyana Moore 12 Khamil Pierre	G	31:39 19:57 40:00	1-3 2-7 3-9	0-0 2-7 1-5	1-1 0-0 5-5	0	5 4	7 4 2	1 1 1	3 0 4	3 6 12	3 1 0	1 4	0	0	0	4 -8 3	2 <sup>nd</sup> FG% 3PT% FT% 3 <sup>rd</sup> FG%	6-11 2-6 2-2 6-13	54.5% 33.3% 100% 46.2%
11 Jordyn Oliver 13 Justine Pissott 23 Iyana Moore 12 Khamil Pierre	G	31:39 19:57 40:00 23:42	1-3 2-7 3-9 6-9	0-0 2-7 1-5 0-1	1-1 0-0 5-5 5-8	0 1 2	5 4 1 8	7 4 2 10	1 1 1 2	3 0 4 4	3 6 12 17	3 1 0 1	4 1 4 3	0 0 0 2	0 0 0 1	0 0 1 1	4 -8 3 9	2 <sup>nd</sup> FG% 3PT% FT% 3 <sup>rd</sup> FG% 3PT%	6-11 2-6 2-2 6-13 2-6	54.5% 33.3% 100% 46.2% 33.3%
11 Jordyn Oliver 13 Justine Pissott 23 Iyana Moore 12 Khamil Pierre 24 Aga Makurat 5 Ryanne Allen	G	31:39 19:57 40:00 23:42 16:15	1-3 2-7 3-9 6-9 0-1	0-0 2-7 1-5 0-1 0-1	1-1 0-0 5-5 5-8 0-0	2 0 1 2 0	5 4 1 8	7 4 2 10 1	1 1 1 2 0	3 0 4 4 1	3 6 12 17 0	3 1 0 1	4 1 4 3 1	0 0 2 0	0 0 0 1	0 0 1 1 0	4 -8 3 9 8	2 <sup>nd</sup> FG% 3PT% FT% 3 <sup>rd</sup> FG% 3PT% FT%	6-11 2-6 2-2 6-13 2-6 4-5	54.5% 33.3% 100% 46.2% 33.3% 80%
11 Jordyn Oliver 13 Justine Pissott 23 Iyana Moore 12 Khamil Pierre 24 Aga Makurat 5 Ryanne Allen	G	31:39 19:57 40:00 23:42 16:15	1-3 2-7 3-9 6-9 0-1	0-0 2-7 1-5 0-1 0-1 0-1	1-1 0-0 5-5 5-8 0-0 0-0	2 0 1 2 0 0	5 4 1 8 1 0	7 4 2 10 1	1 1 1 2 0 0	3 0 4 4 1 0	3 6 12 17 0	3 1 0 1	4 1 4 3 1 0	0 0 0 2 0	0 0 0 1 0	0 0 1 1 0	-8 3 9 8 -2	2 <sup>nd</sup> FG% 3PT% FT% 3 <sup>rd</sup> FG% 3PT% FT% 4 <sup>th</sup> FG%	6-11 2-6 2-2 6-13 2-6 4-5 3-10	54.5% 33.3% 100% 46.2% 33.3% 80% 30.0%
11 Jordyn Oliver 13 Justine Pissott 23 Iyana Moore 12 Khamil Pierre 24 Aga Makurat 5 Ryanne Allen	G	31:39 19:57 40:00 23:42 16:15	1-3 2-7 3-9 6-9 0-1 0-1	0-0 2-7 1-5 0-1 0-1 0-1	1-1 0-0 5-5 5-8 0-0	2 0 1 2 0 0	5 4 1 8 1 0	7 4 2 10 1 0	1 1 1 2 0 0	3 0 4 4 1	3 6 12 17 0 0	3 1 0 1 1 0	4 1 4 3 1 0 1	0 0 2 0 0	0 0 0 1 0 0	0 0 1 1 0 0 0	4 -8 3 9 8 -2	2 <sup>nd</sup> FG% 3PT% FT% 3 <sup>rd</sup> FG% 3PT% FT% 4 <sup>th</sup> FG% 3PT%	6-11 2-6 2-2 6-13 2-6 4-5 3-10 0-2	54.5% 33.3% 100% 46.2% 33.3% 80% 30.0% 0.0%
11 Jordyn Oliver 13 Justine Pissott 23 Iyana Moore 12 Khamil Pierre 24 Aga Makurat 5 Ryanne Allen	G	31:39 19:57 40:00 23:42 16:15	1-3 2-7 3-9 6-9 0-1 0-1	0-0 2-7 1-5 0-1 0-1 0-1	1-1 0-0 5-5 5-8 0-0 0-0	2 0 1 2 0 0	5 4 1 8 1 0	7 4 2 10 1 0	1 1 1 2 0 0	3 0 4 4 1 0	3 6 12 17 0 0	3 1 0 1 1 0	4 1 4 3 1 0 1	0 0 2 0 0	0 0 0 1 0	0 0 1 1 0 0 0	4 -8 3 9 8 -2	2 <sup>nd</sup> FG% 3PT% FT% 3 <sup>rd</sup> FG% 3PT% FT% 4 <sup>th</sup> FG% 3PT% FT%	6-11 2-6 2-2 6-13 2-6 4-5 3-10 0-2 7-10	54.5% 33.3% 100% 46.2% 33.3% 80% 30.0% 0.0% 70%
11 Jordyn Oliver 13 Justine Pissott 23 Iyana Moore 12 Khamil Pierre 24 Aga Makurat 5 Ryanne Allen	G	31:39 19:57 40:00 23:42 16:15	1-3 2-7 3-9 6-9 0-1 0-1	0-0 2-7 1-5 0-1 0-1 0-1	1-1 0-0 5-5 5-8 0-0 0-0	2 0 1 2 0 0	5 4 1 8 1 0	7 4 2 10 1 0	1 1 1 2 0 0	3 0 4 4 1 0	3 6 12 17 0 0	3 1 0 1 1 0	4 1 4 3 1 0 1	0 0 2 0 0	0 0 0 1 0 0	0 0 1 1 0 0 0	4 -8 3 9 8 -2	2 <sup>nd</sup> FG% 3PT% FT% 3 <sup>rd</sup> FG% 3PT% FT% 4th FG% 3PT% FT% GM FG%	6-11 2-6 2-2 6-13 2-6 4-5 3-10 0-2 7-10 18-47	54.5% 33.3% 100% 46.2% 33.3% 80% 30.0% 0.0% 70% 38.3%
11 Jordyn Oliver 13 Justine Pissott 23 Iyana Moore 12 Khamil Pierre 24 Aga Makurat 5 Ryanne Allen	G	31:39 19:57 40:00 23:42 16:15	1-3 2-7 3-9 6-9 0-1 0-1	0-0 2-7 1-5 0-1 0-1 0-1	1-1 0-0 5-5 5-8 0-0 0-0	2 0 1 2 0 0	5 4 1 8 1 0	7 4 2 10 1 0	1 1 1 2 0 0	3 0 4 4 1 0	3 6 12 17 0 0	3 1 0 1 1 0	4 1 4 3 1 0 1	0 0 2 0 0	0 0 0 1 0 0	0 0 1 1 0 0 0	4 -8 3 9 8 -2	2 <sup>nd</sup> FG% 3PT% FT% 3 <sup>rd</sup> FG% 3PT% FT% 4 <sup>th</sup> FG% 3PT% FT%	6-11 2-6 2-2 6-13 2-6 4-5 3-10 0-2 7-10	54.5% 33.3% 100% 46.2% 33.3% 80% 30.0% 0.0% 70% 38.3% 21.1%
11 Jordyn Oliver 13 Justine Pissott 23 Iyana Moore 12 Khamil Pierre 24 Aga Makurat 5 Ryanne Allen	G	31:39 19:57 40:00 23:42 16:15	1-3 2-7 3-9 6-9 0-1 0-1	0-0 2-7 1-5 0-1 0-1 0-1	1-1 0-0 5-5 5-8 0-0 0-0	2 0 1 2 0 0	5 4 1 8 1 0	7 4 2 10 1 0	1 1 1 2 0 0	3 0 4 4 1 0	3 6 12 17 0 0	3 1 0 1 1 0	4 1 4 3 1 0 1	0 0 2 0 0	0 0 0 1 0 0	0 0 1 1 0 0 0	4 -8 3 9 8 -2	2nd FG% 3PT% FT% 3rd FG% 3PT% FT% 4th FG% 3PT% FT% GM FG% 3PT% FT% FT%	6-11 2-6 2-2 6-13 2-6 4-5 3-10 0-2 7-10 18-47 4-19 13-17	54.5% 33.3% 100% 46.2% 33.3% 80% 30.0% 0.0% 70% 38.3% 21.1% 76.5%
11 Jordyn Oliver 13 Justine Pissott 23 Iyana Moore 12 Khamil Pierre 24 Aga Makurat 5 Ryanne Allen	G	31:39 19:57 40:00 23:42 16:15	1-3 2-7 3-9 6-9 0-1 0-1	0-0 2-7 1-5 0-1 0-1 0-1 4-19	1-1 0-0 5-5 5-8 0-0 0-0	2 0 1 2 0 0 0 6	5 4 1 8 1 0 5 29	7 4 2 10 1 0 5 35	1 1 1 2 0 0	3 0 4 4 1 0	3 6 12 17 0 0 0 53	3 1 0 1 1 0	4 1 4 3 1 0 1 21	0 0 2 0 0 0	0 0 1 0 0 5	0 0 1 1 0 0	4 -8 3 9 8 -2	2nd FG% 3PT% FT% 3rd FG% 3PT% FT% 4th FG% 3PT% FT% GM FG% 3PT% FT% FT%	6-11 2-6 2-2 6-13 2-6 4-5 3-10 0-2 7-10 18-47 4-19 13-17	54.5% 33.3% 100% 46.2% 33.3% 80% 30.0% 0.0% 70% 38.3% 21.1%
11 Jordyn Oliver 13 Justine Pissott 23 Iyana Moore 12 Khamil Pierre 24 Aga Makurat 5 Ryanne Allen Feam Totals	G G G	31:39 19:57 40:00 23:42 16:15 02:40 Vandy	1-3 2-7 3-9 6-9 0-1 0-1 18-47	0-0 2-7 1-5 0-1 0-1 0-1 4-19	1-1 0-0 5-5 5-8 0-0 0-0	2 0 1 2 0 0 0 6	5 4 1 8 1 0 5 29	7 4 2 10 1 0 5 35	1 1 1 1 2 0 0	3 0 4 4 1 0	3 6 12 17 0 0 0 53	3 1 0 1 1 0	4 1 4 3 1 0 1 21	0 0 2 0 0 6	0 0 1 0 0 5 Foul:	0 0 1 1 0 0 2 s::No	4 -8 3 9 8 -2 3	2nd FG% 3PT% FT% 3rd FG% 3PT% FT% 4th FG% 3PT% FT% GM FG% 3PT% FT% FT%	6-11 2-6 2-2 6-13 2-6 4-5 3-10 0-2 7-10 18-47 4-19 13-17	54.5% 33.3% 100% 46.2% 33.3% 80% 30.0% 0.0% 70% 38.3% 21.1% 76.5%
11 Jordyn Oliver 13 Justine Pissott 23 Iyana Moore 12 Khamil Pierre 24 Aga Makurat 5 Ryanne Allen Fotals  AUBi Biggest lead 9 (†**	G G G	31:39 19:57 40:00 23:42 16:15 02:40 Vandy (3 <sup>rd</sup> 9:06	1-3 2-7 3-9 6-9 0-1 0-1 18-47	0-0 2-7 1-5 0-1 0-1 0-1 4-19	1-1 0-0 5-5 5-8 0-0 0-0	2 0 1 2 0 0 0 6	5 4 1 8 1 0 5 29	7 4 2 10 1 0 5 35	1 1 1 1 2 0 0 14	3 0 4 4 1 0	3 6 12 17 0 0 0 53	3 1 0 1 1 0	4 1 4 3 1 0 1 21	0 0 2 0 0 6	0 0 1 0 0 5	0 0 1 1 0 0 2 s::No	4 -8 3 9 8 -2 3	2nd FG% 3PT% FT% 3rd FG% 3PT% FT% 4th FG% 3PT% FT% GM FG% 3PT% FT% FT%	6-11 2-6 2-2 6-13 2-6 4-5 3-10 0-2 7-10 18-47 4-19 13-17	54.5% 33.3% 100% 46.2% 33.3% 80% 30.0% 0.0% 70% 38.3% 21.1% 76.5%
11 Jordyn Oliver 13 Justine Pissott 23 Iyana Moore 12 Khamil Pierre 24 Aga Makurat 5 Riyane Allen Totals  AUBI Biggest lead 9 (14%) 248-25 (14%) 258-25 (14%) 268-25 (25%) 269-25 (25%) 269-25 (25%) 278	URN 4:55) 4	31:39 19:57 40:00 23:42 16:15 02:40 Vandy	1-3 2-7 3-9 6-9 0-1 0-1 18-47	0-0 2-7 1-5 0-1 0-1 0-1 4-19	1-1 0-0 5-5 5-8 0-0 0-0	2 0 1 2 0 0 0 6	5 4 1 8 1 0 5 29	7 4 2 10 1 0 5 35	1 1 1 1 2 0 0 14	3 0 4 4 1 0	3 6 12 17 0 0 0 53	3 1 0 1 1 0	4 1 4 3 1 0 1 21 echn	0 0 2 0 0 6	0 0 0 1 0 0 5 Foul:	0 0 1 1 0 0 2 2 s::N	4 -8 3 9 8 -2 3	2nd FG% 3PT% FT% 3rd FG% 3PT% FT% 4th FG% 3PT% FT% GM FG% 3PT% FT% FT%	6-11 2-6 2-2 6-13 2-6 4-5 3-10 0-2 7-10 18-47 4-19 13-17	54.5% 33.3% 100% 46.2% 33.3% 80% 30.0% 0.0% 70% 38.3% 21.1% 76.5%
11 Jordyn Oliver	URN 4:55) 4 4:55) 6	31:39 19:57 40:00 23:42 16:15 02:40 Vandy (3 <sup>rd</sup> 9:06	1-3 2-7 3-9 6-9 0-1 0-1 18-47	0-0 2-7 1-5 0-1 0-1 0-1 4-19	1-1 0-0 5-5 5-8 0-0 0-0 13-17	2 0 1 2 0 0 0 6	5 4 1 8 1 0 5 29 18 36 2	7 4 2 10 1 0 5 35	1 1 1 1 2 0 0 0 14	3 0 4 4 1 0	3 6 12 17 0 0 0 53	3 1 0 1 1 0 10 Te	4 1 4 3 1 0 1 21 echn	0 0 0 2 0 0 0	0 0 0 1 0 0 5 Foul:	0 0 1 1 0 0 2 2 s::N	4 -8 3 9 8 -2 3 ONE	2nd FG% 3PT% FT% 3rd FG% 3PT% FT% 4th FG% 3PT% FT% GM FG% 3PT% FT% FT%	6-11 2-6 2-2 6-13 2-6 4-5 3-10 0-2 7-10 18-47 4-19 13-17	54.5% 33.3% 100% 46.2% 33.3% 80% 30.0% 0.0% 70% 38.3% 21.1% 76.5%
11 Jordyn Oliver 13 Justine Pissott 23 Iyana Moore 12 Khami Pierre 24 Aga Makurat 5 Ryanne Allen Totals  AUBi Biggest lead 9 († st	URN 4:55) 4 4:55) 6 17 8	31:39 19:57 40:00 23:42 16:15 02:40 Vandy (3 <sup>rd</sup> 9:06	1-3 2-7 3-9 6-9 0-1 0-1 18-47 Poi 3) Pui Sec Fas	0-0 2-7 1-5 0-1 0-1 0-1 4-19	1-1 0-0 5-5 5-8 0-0 0-0 13-17	2 0 1 2 0 0 0 6	5 4 1 8 1 0 5 29	7 4 2 10 1 0 5 35	1 1 1 1 2 0 0 14	3 0 4 4 1 0	3 6 12 17 0 0 0 53	3 1 0 1 1 0 10 Te	4 1 4 3 1 0 1 21 echn	0 0 0 2 0 0 0	0 0 0 1 0 0 5 Foul:	0 0 1 1 1 0 0 2 2 s::No	4 -8 3 9 8 -2 3 ONE	2nd FG% 3PT% FT% 3rd FG% 3PT% FT% 4th FG% 3PT% FT% GM FG% 3PT% FT% FT%	6-11 2-6 2-2 6-13 2-6 4-5 3-10 0-2 7-10 18-47 4-19 13-17	54.5% 33.3% 100% 46.2% 33.3% 80% 30.0% 0.0% 70% 38.3% 21.1% 76.5%

NASHVILLE, Tenn. – Freshman Khamil Pierre came up big for the Vanderbilt women's basketball team down the stretch, as the reigning SEC Freshman of the Week helped the Commodores secure a 53-50 win over Auburn Thursday at Memorial Gymnasium.

Pierre scored six points over the final three minutes of play, as she went 4-of-6 at the free throw line down the stretch and collected the game-sealing steal with four seconds left to help Vanderbilt mount a comeback win over the Tigers. The freshman scored a career-high 17 points, as she extended her double-digit scoring streak to three games. The forward also grabbed a game-high 10 rebounds to record her second-consecutive double-double.

Thursday's contest was a battle throughout, as the game featured 17 lead changes and eight lead changes. Neither team led by more than five points over the final three-quarters of play.

The win improves Vanderbilt's record to 17-2 overall on the year and 4-1 in SEC play.

Junior Iyana Moore also registered double-digit points, as the Murfreesboro, Tennessee, native tallied 12 points. Moore went 5-of-5 at the free throw line, as she has now hit 24 consecutive free throws over the last five games.

The Commodores shot 38.3 percent from the floor in the win, while the Dores limited Auburn to 35.6 percent field goal percentage. In total, Auburn led for over 25 minutes of game time on Thursday, while the Dores only led for nearly nine minutes of game play.

		Ga																					
Vand	erbilt - 6	i4	_	Rec	ord: 17	-3 (4-2	,	_			_	_	_		_								
					FG	3P	FT	Rel	bound	is I	Fou	s ,	TP /	AS .	то	ST	Blo	cks	+/-		Shootin	ng By Pe	eriod
NO.	Name			Min	M-A	M-A	M-A	OR	DR T	OT F	PF F	D	IP /	45		51	BS	ВА		1 <sup>st</sup>	FG%	6-16	37.5%
35		Washington	F	35:58	3-9	0-0	2-2	3					8	1	5	2	1	0	-9		3PT%	2-6	33.3%
3		n Cambridge	G	40:00	5-17	2-9	0-0	1						2	3	3	2	0	-9		FT%	3-4	75%
11		n Oliver	G	31:33	2-2	0-0	0-0	1					4	5	1	1	0	0	-2	2 <sup>nc</sup>	FG%	6-12	50.0%
13		e Pissott	G	18:58	3-9	3-6	0-0	0					9		0	0	0	0	-8		3PT%	2-4	50.0%
23	Iyana I		G	39:14	7-13	2-6	3-4	0					19	5	3	0	0	0	-7		FT%	2-2	100%
12		Il Pierre		15:58	3-6	0-0	0-0	1					6	1	2	1	0	0	-1	3 <sup>rd</sup>	FG%	5-14	35.7%
24	Aga M			16:08	2-4	2-3	0-0	0						0	1	0	0	0	-5		3PT%	4-9	44.4%
5		ie Allen		01:25	0-0	0-0	0-0	0							0	0	0	0	-2		FT%	0-0	0%
21		.aChance		00:46	0-0	0-0	0-0	0			0				0	0	0	0	-2	4 <sup>th</sup>	FG%	8-18	44.4%
Гear								1		3		_	0	_	0						3PT%	1-5	20.0%
Fota	ls				25-60	9-24	5-6	7	18 2	25 1	17 1	0 6	64		15	7	3	0	-9		FT%	0-0	0%
														Te	chn	ical	Foul	s::N0	ONE	GN	IFG%	25-60	41.7%
																					3PT%	9-24	37.5%
																					FT%	5-6	83.3%
																							ounds: 0, 1
	essee - 7	73		Red	ord: 12	6 (5-1)															Dead	Ball Heb	
erine	essee - A	73		Rec	FG	-6 (5-1) 3P	FT	R	eboui	nds	Foi	uls	TD	40	то.	OT	Blo	cks	.,			ng By P	
	Name			Min		3P M-A	FT M-A		R DR			FD	TP		то	ST	Blo	cks BA	+/-	1st			
			F		FG	3P			DR 2			FD 2	7	2	TO 4	ST 0			•/- 8	1st	Shootin FG% 3PT%	ng By Po	52.9% 25.0%
NO.	Name Sara P Rickes	Puckett a Jackson	F	Min 32:41 28:35	FG M-A 3-7 7-13	3P M-A 0-1 0-1	M-A 1-2 2-2	OF	2 9	тот	PF 1 0	FD 2 2	7 16	2	4	0	88 0 0	BA 0	8	1st	Shootin	9-17	52.9%
NO. 1 2 11	Name Sara P Rickes Karolin	Puckett a Jackson ne Striplin	F	Min 32:41 28:35 12:00	FG M-A 3-7 7-13 2-4	3P M-A 0-1 0-1 0-1	M-A 1-2 2-2 0-0	1 1 1	2 9 0	3 10 1	PF 1 0 2	2 2 0	7 16 4	2 3 0	4 1 4	0 4 0	0 0 0	0 1 0	8 0 8	Ĺ	Shootin FG% 3PT%	9-17 1-4	52.9% 25.0%
NO. 1 2 11 0	Name Sara P Rickes Karolin Jewel	Puckett a Jackson ne Striplin Spear	F	Min 32:41 28:35 12:00 29:18	FG M-A 3-7 7-13 2-4 2-6	3P M-A 0-1 0-1 0-1 2-5	M-A 1-2 2-2 0-0 6-6	1 1 1 0	2 9 0 4	3 10 1 4	1 0 2 2	2 2 0 3	7 16 4 12	2 3 0 2	4 1 4 0	0 4 0 0	0 0 0 0	0 1 0	8 0 8 7	Ĺ	Shootin FG% 3PT% FT%	9-17 1-4 1-1	52.9% 25.0% 100%
NO. 1 2 11 0 15	Name Sara P Rickes Karolin Jewel Jasmin	Puckett a Jackson ne Striplin Spear ne Powell	F	Min 32:41 28:35 12:00 29:18 33:31	FG M-A 3-7 7-13 2-4 2-6 5-8	3P M-A 0-1 0-1 0-1 2-5 0-2	M-A 1-2 2-2 0-0 6-6 6-6	0F 1 1 1 0	2 9 0 4 4	3 10 1 4 5	1 0 2 2	2 2 0 3 6	7 16 4 12 16	2 3 0 2 8	4 1 4 0 1	0 4 0 0 2	0 0 0 0 0	0 1 0 1 0	8 0 8 7 12	Ĺ	Shootin FG% 3PT% FT%	9-17 1-4 1-1 5-14	52.9% 25.0% 100% 35.7%
NO. 1 2 11 0 15 5	Name Sara P Rickes Karolin Jewel Jasmin Kaiya <sup>1</sup>	Puckett a Jackson ne Striplin Spear ne Powell Wynn	F	Min 32:41 28:35 12:00 29:18 33:31 09:41	FG M-A 3-7 7-13 2-4 2-6 5-8 0-4	3P M-A 0-1 0-1 0-1 2-5 0-2 0-1	M-A 1-2 2-2 0-0 6-6 6-6 0-0	OF 1 1 1 1 0 1	2 9 0 4 4	3 10 1 4 5	PF 1 0 2 2 1 0	2 2 0 3 6	7 16 4 12 16 0	2 3 0 2 8 0	4 1 4 0 1	0 4 0 0 2	0 0 0 0 0	BA 0 1 0 1 0 1 1 0 1	8 0 8 7 12 -7	2 <sup>nc</sup>	Shootin FG% 3PT% FT% FG% 3PT%	9-17 1-4 1-1 5-14 1-4	52.9% 25.0% 100% 35.7% 25.0%
NO. 1 2 11 0 15 5	Name Sara P Rickes Karolin Jewel Jasmii Kaiya <sup>1</sup> Tamar	Puckett a Jackson ne Striplin Spear ne Powell Wynn i Key	F	Min 32:41 28:35 12:00 29:18 33:31 09:41 22:01	FG M-A 3-7 7-13 2-4 2-6 5-8 0-4 5-5	3P M-A 0-1 0-1 0-1 2-5 0-2 0-1 0-0	M-A 1-2 2-2 0-0 6-6 6-6 0-0 0-0	0F 1 1 1 1 0 1 1	2 9 0 4 4 1 4	3 10 1 4 5 2	PF 1 0 2 2 1 0 3	2 2 0 3 6 0	7 16 4 12 16 0 10	2 3 0 2 8 0	4 1 4 0 1 1 4	0 4 0 0 2 0	0 0 0 0 0 0	BA 0 1 0 1 0 1 0 0 1 0	8 0 8 7 12 -7	2 <sup>nc</sup>	Shootin FG% 3PT% FT% FG% 3PT% FT%	9-17 1-4 1-1 5-14 1-4 2-2	52.9% 25.0% 100% 35.7% 25.0% 100%
NO. 1 2 11 0 15 5 20 21	Name Sara P Rickes Karolin Jewel Jasmin Kaiya I Tamar Tess E	Puckett a Jackson ie Striplin Spear ne Powell Wynn i Key Darby	F	Min 32:41 28:35 12:00 29:18 33:31 09:41 22:01 23:11	FG M-A 3-7 7-13 2-4 2-6 5-8 0-4 5-5 2-4	3P M-A 0-1 0-1 2-5 0-2 0-1 0-0 2-4	M-A 1-2 2-2 0-0 6-6 6-6 0-0 0-0 2-2	0F 1 1 1 0 1 1 0 0	2 9 0 4 4 1 4 2	3 10 1 4 5 2 4	PF 1 0 2 2 1 0 3 1	FD 2 2 0 3 6 0 1 2	7 16 4 12 16 0 10 8	2 3 0 2 8 0 0	4 1 4 0 1 1 4 1	0 4 0 0 2 0 1	0 0 0 0 0 0 0	BA 0 1 0 1 0 1 0 0 0	8 0 8 7 12 -7 8 13	2 <sup>nc</sup>	Shootin FG% 3PT% FT% 3PT% FT% FG%	9-17 1-4 1-1 5-14 1-4 2-2 7-15	52.9% 25.0% 100% 35.7% 25.0% 100% 46.7%
NO. 1 2 11 0 15 5 20 21 53	Name Sara P Rickes Karolin Jewel Jasmin Kaiya Tamar Tess E Jillian I	Puckett a Jackson se Striplin Spear ne Powell Wynn i Key Darby Hollingshead	F	Min 32:41 28:35 12:00 29:18 33:31 09:41 22:01 23:11 08:55	FG M-A 3-7 7-13 2-4 2-6 5-8 0-4 5-5 2-4 0-4	3P M-A 0-1 0-1 2-5 0-2 0-1 0-0 2-4 0-0	M-A 1-2 2-2 0-0 6-6 6-6 0-0 0-0 2-2 0-0	0F 1 1 1 0 1 1 0 0 0	2 9 0 4 4 1 4 2 0	3 10 1 4 5 2 4 2	PF 1 0 2 2 1 0 3 1 0	FD 2 2 0 3 6 0 1 2 1	7 16 4 12 16 0 10 8 0	2 3 0 2 8 0 0 0	4 1 4 0 1 1 4 1 1	0 4 0 0 2 0 1 0	0 0 0 0 0 0 0 0	BA 0 1 0 1 0 0 0 0 0	8 0 8 7 12 -7 8 13 -4	2 <sup>nc</sup>	Shootin FG% 3PT% FT% 3PT% FT% FG% 3PT%	9-17 1-4 1-1 5-14 1-4 2-2 7-15 0-3	52.9% 25.0% 100% 35.7% 25.0% 100% 46.7% 0.0%
NO. 1 2 11 0 15 5 20 21 53 13	Name Sara F Rickea Karolir Jewel Jasmir Kaiya Tamar Tess E Jillian I Avery	Puckett a Jackson ie Striplin Spear ne Powell Wynn i Key Darby	F	Min 32:41 28:35 12:00 29:18 33:31 09:41 22:01 23:11	FG M-A 3-7 7-13 2-4 2-6 5-8 0-4 5-5 2-4	3P M-A 0-1 0-1 2-5 0-2 0-1 0-0 2-4	M-A 1-2 2-2 0-0 6-6 6-6 0-0 0-0 2-2	0F 1 1 1 0 1 1 0 0 0 0	2 9 0 4 4 4 1 4 2 0 0 0	3 10 1 4 5 2 4 2 0	PF 1 0 2 2 1 0 3 1	FD 2 2 0 3 6 0 1 2	7 16 4 12 16 0 10 8 0	2 3 0 2 8 0 0	4 1 4 0 1 1 4 1 1 0	0 4 0 0 2 0 1	0 0 0 0 0 0 0	BA 0 1 0 1 0 1 0 0 0	8 0 8 7 12 -7 8 13	2 <sup>nc</sup>	Shootin FG% 3PT% FT% FG% 3PT% FT% FG% 3PT% FT%	9-17 1-4 1-1 5-14 1-4 2-2 7-15 0-3 4-4	52.9% 25.0% 100% 35.7% 25.0% 100% 46.7% 0.0%
NO. 1 2 11 0 15 5 20 21 53 13	Name Sara F Rickes Karolir Jewel Jasmin Kaiya Tamar Tess E Jillian I Avery	Puckett a Jackson se Striplin Spear ne Powell Wynn i Key Darby Hollingshead	F	Min 32:41 28:35 12:00 29:18 33:31 09:41 22:01 23:11 08:55	FG M-A 3-7 7-13 2-4 2-6 5-8 0-4 5-5 2-4 0-4 0-0	3P M-A 0-1 0-1 0-1 2-5 0-2 0-1 0-0 2-4 0-0 0-0	M-A 1-2 2-2 0-0 6-6 6-6 0-0 0-0 2-2 0-0	0F 1 1 1 1 0 1 1 0 0 0 0 0	2 9 0 4 4 1 4 2 0 0 1	3 10 1 4 5 2 4 2 0 0	PF 1 0 2 2 1 0 3 1 0 0	FD 2 2 0 3 6 0 1 2 1 0	7 16 4 12 16 0 10 8 0 0	2 3 0 2 8 0 0 0 1	4 1 4 0 1 1 4 1 1 0 2	0 4 0 0 2 0 1 0	0 0 0 0 0 0 0 0	BA 0 1 0 1 0 1 0 0 0 0 0 0	8 0 8 7 12 -7 8 13 -4 0	2 <sup>nc</sup>	Shootin FG% 3PT% FT% FG% 3PT% FT% FG% 3PT% FF% FF%	9-17 1-4 1-1 5-14 1-4 2-2 7-15 0-3 4-4 5-9	52.9% 25.0% 100% 35.7% 25.0% 100% 46.7% 0.0% 100%
NO.  1 2 11 0 15 5 20 21 53 13 Tear	Name Sara F Rickes Karolir Jewel Jasmin Kaiya Tamar Tess E Jillian I Avery	Puckett a Jackson se Striplin Spear ne Powell Wynn i Key Darby Hollingshead	F	Min 32:41 28:35 12:00 29:18 33:31 09:41 22:01 23:11 08:55	FG M-A 3-7 7-13 2-4 2-6 5-8 0-4 5-5 2-4 0-4 0-0	3P M-A 0-1 0-1 0-1 2-5 0-2 0-1 0-0 2-4 0-0 0-0	M-A 1-2 2-2 0-0 6-6 6-6 0-0 0-0 2-2 0-0	0F 1 1 1 0 1 1 0 0 0 0	2 9 0 4 4 1 4 2 0 0 1	3 10 1 4 5 2 4 2 0	PF 1 0 2 2 1 0 3 1 0 0	FD 2 2 0 3 6 0 1 2 1	7 16 4 12 16 0 10 8 0	2 3 0 2 8 0 0 0	4 1 4 0 1 1 4 1 1 0	0 4 0 0 2 0 1 0	0 0 0 0 0 0 0 0	BA 0 1 0 1 0 0 0 0 0	8 0 8 7 12 -7 8 13 -4	2 <sup>nc</sup> 3 <sup>rd</sup>	Shootin FG% 3PT% FT% FG% 3PT% FT% FG% 3PT% FT% FG% 3PT% FT%	9-17 1-4 1-1 5-14 1-4 2-2 7-15 0-3 4-4 5-9 2-4 10-11 26-55	52.9% 52.9% 25.0% 100% 35.7% 25.0% 100% 46.7% 0.0% 100% 55.6% 50.0% 47.3%
NO. 1 2 11 0 15 5 20 21 53 13	Name Sara F Rickes Karolir Jewel Jasmin Kaiya Tamar Tess E Jillian I Avery	Puckett a Jackson se Striplin Spear ne Powell Wynn i Key Darby Hollingshead	F	Min 32:41 28:35 12:00 29:18 33:31 09:41 22:01 23:11 08:55	FG M-A 3-7 7-13 2-4 2-6 5-8 0-4 5-5 2-4 0-4 0-0	3P M-A 0-1 0-1 0-1 2-5 0-2 0-1 0-0 2-4 0-0 0-0	M-A 1-2 2-2 0-0 6-6 6-6 0-0 0-0 2-2 0-0	0F 1 1 1 1 0 1 1 0 0 0 0 0	2 9 0 4 4 1 4 2 0 0 1	3 10 1 4 5 2 4 2 0 0	PF 1 0 2 2 1 0 3 1 0 0	FD 2 2 0 3 6 0 1 2 1 0	7 16 4 12 16 0 10 8 0 0	2 3 0 2 8 0 0 0 1 0	4 1 4 0 1 1 4 1 1 0 2	0 4 0 0 2 0 1 0 0 0	0 0 0 0 0 0 0 0	BA 0 1 0 1 0 0 0 0 0 0 3	8 0 8 7 12 -7 8 13 -4 0	2 <sup>nc</sup> 3 <sup>rd</sup>	Shootin FG% 3PT% FT% FG% 3PT% FT% FG% 3PT% FG% 3PT% FG% 3PT%	9-17 1-4 1-1 5-14 1-4 2-2 7-15 0-3 4-4 5-9 2-4 10-11 26-55 4-15	52.9% 52.9% 25.0% 100% 35.7% 25.0% 100% 46.7% 0.0% 55.6% 50.0% 90.9% 47.3% 26.7%
NO.  1 2 11 0 15 5 20 21 53 13 Tear	Name Sara F Rickes Karolir Jewel Jasmin Kaiya Tamar Tess E Jillian I Avery	Puckett a Jackson se Striplin Spear ne Powell Wynn i Key Darby Hollingshead	F	Min 32:41 28:35 12:00 29:18 33:31 09:41 22:01 23:11 08:55	FG M-A 3-7 7-13 2-4 2-6 5-8 0-4 5-5 2-4 0-4 0-0	3P M-A 0-1 0-1 0-1 2-5 0-2 0-1 0-0 2-4 0-0 0-0	M-A 1-2 2-2 0-0 6-6 6-6 0-0 0-0 2-2 0-0	0F 1 1 1 1 0 1 1 0 0 0 0 0	2 9 0 4 4 1 4 2 0 0 1	3 10 1 4 5 2 4 2 0 0	PF 1 0 2 2 1 0 3 1 0 0	FD 2 2 0 3 6 0 1 2 1 0	7 16 4 12 16 0 10 8 0 0	2 3 0 2 8 0 0 0 1 0	4 1 4 0 1 1 4 1 1 0 2	0 4 0 0 2 0 1 0 0 0	0 0 0 0 0 0 0 0 0	BA 0 1 0 1 0 0 0 0 0 0 3	8 0 8 7 12 -7 8 13 -4 0	2 <sup>nc</sup> 3 <sup>rd</sup>	Shootin FG% 3PT% FT% FG% 3PT% FT% FG% 3PT% FT% FG% 3PT% FT%	9-17 1-4 1-1 5-14 1-4 2-2 7-15 0-3 4-4 5-9 2-4 10-11 26-55	52.9% 52.9% 25.0% 100% 35.7% 25.0% 100% 46.7% 0.0% 100% 55.6% 50.0% 47.3%
NO. 1 2 11 0 15 5 20 21 53 13	Name Sara F Rickes Karolir Jewel Jasmin Kaiya Tamar Tess E Jillian I Avery	Puckett Jackson e Striplin Spear ne Powell Wynn i Key Jarby Hollingshead Strickland	FFGG	Min 32:41 28:35 12:00 29:18 33:31 09:41 22:01 23:11 08:55 00:07	FG M-A 3-7 7-13 2-4 2-6 5-8 0-4 5-5 2-4 0-4 0-0	3P M-A 0-1 0-1 0-1 2-5 0-2 0-1 0-0 2-4 0-0 0-0	M-A 1-2 2-2 0-0 6-6 6-6 0-0 0-0 2-2 0-0	0F 1 1 1 1 0 1 1 0 0 0 0 0	2 9 0 4 4 1 4 2 0 0 1	3 10 1 4 5 2 4 2 0 0	PF 1 0 2 2 1 0 3 1 0 0	FD 2 2 0 3 6 0 1 2 1 0	7 16 4 12 16 0 10 8 0 0	2 3 0 2 8 0 0 0 1 0	4 1 4 0 1 1 4 1 1 0 2	0 4 0 0 2 0 1 0 0 0	0 0 0 0 0 0 0 0 0	BA 0 1 0 1 0 0 0 0 0 0 3	8 0 8 7 12 -7 8 13 -4 0	2 <sup>nc</sup> 3 <sup>rd</sup>	Shootin FG% 3PT% FT% FG% 3PT% FG% 3PT% FF% 3PT% FT% 1FG% 3PT% FT% 1FG% 3PT% FT%	9-17 1-4 1-1 5-14 1-4 2-2 7-15 0-3 4-4 5-9 2-4 10-11 26-55 4-15 17-18	52.9% 52.9% 25.0% 100% 35.7% 25.0% 100% 46.7% 0.0% 55.6% 50.0% 90.9% 47.3% 26.7%
NO. 1 2 11 0 15 5 20 21 53 13 Tear	Name Sara F Rickes Karolin Jewel Jasmin Kaiya I Tamar Tess E Jillian I Avery	Puckett Jackson e Striplin Spear e Powell Wynn i Key Jarby Strickland	F G G	Min 32:41 28:35 12:00 29:18 33:31 09:41 22:01 23:11 08:55 00:07	FG M-A 3-7 7-13 2-4 2-6 5-8 0-4 5-5 2-4 0-0 26-55	3P M-A 0-1 0-1 0-1 2-5 0-2 0-1 0-0 2-4 0-0 0-0	M-A 1-2 2-2 0-0 6-6 6-6 0-0 0-0 2-2 0-0 0-0	OFF 1 1 1 1 1 0 0 0 0 0 0 3 3 8	2 9 0 4 4 1 4 2 0 0 1	3 10 1 4 5 2 4 2 0 0	PF 1 0 2 2 1 0 3 1 0 0 0	FD 2 2 0 3 6 0 1 2 1 0 17	7 16 4 12 16 0 10 8 0 0 0 73	2 3 0 2 8 0 0 0 1 0	4 1 4 0 1 1 1 4 1 0 2 19	0 4 0 0 2 0 1 0 0 0	8S 0 0 0 0 0 0 0 0 0 0 0 0 0 0 0 0 0 0 0	BA 0 1 0 1 0 0 0 0 0 0 3 3 s::N0	8 0 8 7 12 -7 8 13 -4 0	2 <sup>nc</sup> 3 <sup>rd</sup>	Shootin FG% 3PT% FT% FG% 3PT% FG% 3PT% FF% 3PT% FT% 1FG% 3PT% FT% 1FG% 3PT% FT%	9-17 1-4 1-1 5-14 1-4 2-2 7-15 0-3 4-4 5-9 2-4 10-11 26-55 4-15 17-18	52.9% 25.0% 100% 35.7% 25.0% 100% 46.7% 0.0% 55.6% 50.0% 90.9% 47.3% 26.7% 94.4%
NO. 1 2 11 0 15 5 20 21 53 13 Tear	Name Sara F Rickes Karolir Jewel Jasmin Kaiya Tamar Tess E Jillian I Avery	Puckett  J. Jackson  to Striplin  Spear  Spear  Wynn  I Key  Jarby  Strickland	F G G	Min 32:41 28:35 12:00 29:18 33:31 09:41 22:01 23:11 08:55 00:07	FG M-A 3-7 7-13 2-4 2-6 5-8 0-4 5-5 2-4 0-0 26-55	3P M-A 0-1 0-1 0-1 2-5 0-2 0-1 0-0 2-4 0-0 0-0 4-15	M-A 1-2 2-2 0-0 6-6 6-6 0-0 0-0 2-2 0-0 0-0	OFF 1 1 1 1 1 0 0 0 0 0 0 3 3 8	2 9 0 4 4 1 4 2 0 0 1 27	3 10 1 4 5 2 4 2 0 0 4 35	PF 1 0 2 2 1 0 3 1 0 0 0 10	FD 2 2 0 3 6 0 1 2 1 0 17	7 16 4 12 16 0 10 8 0 0 0 73	2 3 0 2 8 0 0 0 1 0	4 1 4 0 1 1 1 4 1 1 0 2 19 chn	0 4 0 0 2 0 1 0 0 0 0 7	88 0 0 0 0 0 0 0 0 0 0 0 0 0 0 0 0 0 0	BA 0 1 0 1 0 0 0 0 0 0 3 3 se::NO	8 0 8 7 12 -7 8 13 -4 0	2 <sup>nc</sup> 3 <sup>rd</sup>	Shootin FG% 3PT% FT% FG% 3PT% FG% 3PT% FF% 3PT% FT% 1FG% 3PT% FT% 1FG% 3PT% FT%	9-17 1-4 1-1 5-14 1-4 2-2 7-15 0-3 4-4 5-9 2-4 10-11 26-55 4-15 17-18	52.9% 25.0% 100% 35.7% 25.0% 100% 46.7% 0.0% 55.6% 50.0% 90.9% 47.3% 26.7% 94.4%
NO. 1 2 11 0 15 5 20 21 53 13 Tear	Name Sara F Rickes Karolin Jewel Jasmin Kaiya I Tamar Tess E Jillian I Avery	Puckett a Jackson be Striplin Spear ne Powell Wynn i Key Jarby Hollingshead Strickland  VANDY d (148 9:32)	F G G	Min 32:41 28:35 12:00 29:18 33:31 09:41 22:01 23:11 08:55 00:07	FG M-A 3-7 7-13 2-4 2-6 5-8 0-4 5-5 2-4 0-4 0-0 26-55	3P M-A 0-1 0-1 0-1 2-5 0-2 0-1 0-0 2-4 0-0 0-0 4-15	M-A 1-2 2-2 0-0 6-6 6-6 0-0 0-0 2-2 0-0 0-0	OFF 1 1 1 1 1 0 0 0 0 0 0 3 3 8	2 9 0 4 4 1 4 2 0 0 1 27	10 1 1 4 5 2 4 2 0 0 4 35	PF 1 0 2 2 1 0 3 1 0 0 0 10	FD 2 2 0 3 6 0 1 2 1 0 17	7 16 4 12 16 0 10 8 0 0 0 73	2 3 0 2 8 0 0 0 1 0 16 Te	4 1 4 0 1 1 1 4 1 1 0 2 19 chn	0 4 0 0 2 0 1 0 0 0 7	88 0 0 0 0 0 0 0 0 0 0 0 0 0 0 0 0 0 0	BA 0 1 1 0 1 1 0 0 0 0 0 3 s::NO	8 0 8 7 12 -7 8 13 -4 0	2 <sup>nc</sup> 3 <sup>rd</sup>	Shootin FG% 3PT% FT% FG% 3PT% FG% 3PT% FF% 3PT% FT% 1FG% 3PT% FT% 1FG% 3PT% FT%	9-17 1-4 1-1 5-14 1-4 2-2 7-15 0-3 4-4 5-9 2-4 10-11 26-55 4-15 17-18	52.9% 25.0% 100% 35.7% 25.0% 100% 46.7% 0.0% 55.6% 50.0% 90.9% 47.3% 26.7% 94.4%
NO. 1 2 11 0 15 5 20 21 53 13 Tear Tota	Name Sara F Rickes Karolin Jewel Jasmin Kalya I Tamar Tess E Jillian I Avery n Is	Puckett a Jackson te Striplin Spear the Powell Wyrn K Key Sarby Warn VANDY d 3 (1st 9-32) 19 Run 6(1st 4-39)	F G G	Min 32:41 28:35 12:00 29:18 33:31 09:41 22:01 08:55 00:07 TENN 4 <sup>th</sup> 0:42	FG M-A 3-7 7-13 2-4 2-6 5-8 0-4 5-5 2-4 0-0 26-55	3P M-A 0-1 0-1 0-1 2-5 0-2 0-1 0-0 2-4 0-0 0-0 4-15	M-A 1-2 2-2 0-0 6-6 6-6 0-0 0-0 2-2 0-0 0-0 17-18	0F 1 1 1 1 1 0 0 0 0 0 0 3 8	2 9 0 4 4 1 4 2 0 0 1 27	3 10 1 4 5 2 4 2 0 0 4 35	PF 1 0 2 2 1 0 3 1 0 0 0 10 10	FD 2 2 0 3 6 0 1 2 1 0 17	7 16 4 12 16 0 10 8 0 0 0 73	2 3 0 2 8 0 0 0 1 0 16 Te	4 1 4 0 1 1 1 4 1 1 0 2 19 chn	0 4 0 0 2 0 1 0 0 0 0 7	88 0 0 0 0 0 0 0 0 0 0 0 0 0 0 0 0 0 0	BA 0 1 0 1 0 0 0 0 0 0 3 3 se::NO	8 0 8 7 12 -7 8 13 -4 0	2 <sup>nc</sup> 3 <sup>rd</sup>	Shootin FG% 3PT% FT% FG% 3PT% FG% 3PT% FF% 3PT% FT% 1FG% 3PT% FT% 1FG% 3PT% FT%	9-17 1-4 1-1 5-14 1-4 2-2 7-15 0-3 4-4 5-9 2-4 10-11 26-55 4-15 17-18	52.9% 25.0% 100% 35.7% 25.0% 100% 46.7% 0.0% 55.6% 50.0% 90.9% 47.3% 26.7% 94.4%
NO. 1 2 11 0 15 5 20 21 53 13 Tear Tota	Name Sara F Rickes Karolin Jewel Jasmin Kaiya I Tamar Tess E Jillian I Avery n Is	Puckett a Jackson be Striplin Spear ne Powell Wynn i Key Joarby Hollingshead Strickland  VANDY d 3 (1st 9:32) g Run (6(1st 4:09) ges	F F G G	Min 32:41 28:35 12:00 29:18 33:31 09:41 22:01 08:55 00:07 TENN 4 <sup>th</sup> 0:42	FG M-A 3-7 7-13 2-4 2-6 5-8 0-4 5-5 2-4 0-0 26-55	3P M-A 0-1 0-1 0-1 0-1 0-2 0-2 0-0 0-0 0-0 4-15 mts fr nover nt	M-A 1-2 2-2 0-0 6-6 6-6 0-0 0-0 2-2 0-0 0-0 17-18	0F 1 1 1 1 1 0 0 0 0 0 0 3 8	2 9 0 4 4 1 4 2 0 0 1 27 17 26	3 3 10 1 4 5 2 4 2 0 0 4 35	PF 1 0 2 2 1 0 3 1 0 0 0 10 10 NNN 9 3 3 0 0 0 10 10 10 10 10 10 10 10 10 10 10	P P VA	7 16 4 12 16 0 10 8 0 0 0 73	2 3 0 2 8 0 0 0 1 1 0 Te	4 1 4 0 1 1 1 1 1 0 2 19 chn	0 4 0 0 2 0 1 0 0 0 7 ical	0 0 0 0 0 0 0 0 0 0 0 0 0 0 0 0 0 0 0	BA 0 1 1 0 1 1 0 0 0 0 0 3 se::N0 TOT 64	8 0 8 7 12 -7 8 13 -4 0	2 <sup>nc</sup> 3 <sup>rd</sup>	Shootin FG% 3PT% FT% FG% 3PT% FG% 3PT% FF% 3PT% FT% 1FG% 3PT% FT% 1FG% 3PT% FT%	9-17 1-4 1-1 5-14 1-4 2-2 7-15 0-3 4-4 5-9 2-4 10-11 26-55 4-15 17-18	52.9% 25.0% 100% 35.7% 25.0% 100% 46.7% 0.0% 55.6% 50.0% 90.9% 47.3% 26.7% 94.4%
NO. 1 2 11 0 15 5 20 21 13 Fear Total	Name Sara F Rickes Karolin Jewel Jasmin Kaiya Tamar Tess E Jillian I Avery n Is	Puckett Jackson Steplin Spear Normal Supar Spear Normal Spear Normal Spear Normal Spear Vanby d Jackson Jackso	F F G G S 8(	Min 32:41 28:35 12:00 29:18 33:31 09:41 22:01 08:55 00:07 TENN 4 <sup>th</sup> 0:42	FG M-A 3-7 7-13 2-4 2-6 5-8 0-4 5-5 2-4 0-0 26-55	3P M-A 0-1 0-1 0-2 0-2 0-1 0-0 2-4 0-0 0-0 4-15	M-A 1-2 2-2 0-0 6-6 6-6 0-0 0-0 2-2 0-0 0-0 17-18	0F 1 1 1 1 1 0 0 0 0 0 0 3 8	9 0 4 4 1 1 4 2 0 0 1 1 27 27 26 3	10 1 1 4 5 2 4 2 0 0 4 35	PF 1 0 2 2 1 1 0 0 0 10 10 10 10 10 10 10 10 10 10	P P VA	7 16 4 12 16 0 10 8 0 0 0 73	2 3 0 2 8 0 0 0 1 1 0 Te	4 1 4 0 1 1 1 4 1 1 0 2 19 chn	0 4 0 0 2 0 1 0 0 0 7 ical	0 0 0 0 0 0 0 0 0 0 0 0 0 0 0 0 0 0 0	BA 0 1 1 0 1 1 0 0 0 0 0 3 s::NO	8 0 8 7 12 -7 8 13 -4 0	2 <sup>nc</sup> 3 <sup>rd</sup>	Shootin FG% 3PT% FT% FG% 3PT% FG% 3PT% FF% 3PT% FT% 1FG% 3PT% FT% 1FG% 3PT% FT%	9-17 1-4 1-1 5-14 1-4 2-2 7-15 0-3 4-4 5-9 2-4 10-11 26-55 4-15 17-18	52.9% 25.0% 100% 35.7% 25.0% 100% 46.7% 0.0% 55.6% 50.0% 90.9% 47.3% 94.4%

KNOXVILLE, Tenn. - The Vanderbilt women's basketball team dropped a hard-fought contest at Tennessee on Sunday, as the Commodores fell at Food City Center, 73-64.

In a game that featured seven ties and five lead changes, it was a late run by Tennessee that sealed the victory. Vanderbilt pulled to within a point of the Lady Vols after graduate student Jordyn Cambridge's jumper made it a 65-64 game with 3:16 left to play. Tennessee closed the game by scoring eight-straight points to claim a nine-point victory over the Dores.

Cambridge and junior Iyana Moore each scored double-digit points in Sunday's loss. Moore tallied a game-high 19 points, while Cambridge added 12 points. Moore also dished out a team-high five assists, while Cambridge added a team-best six rebounds and three steals to her stat line.

The loss to Tennessee brings Vanderbilt's overall record to 17-3, while the Commodores are now 4-2 in SEC play.

The Dores drilled nine 3-pointers in the game and shot 41.7 percent from the field against the Lady Vols. There were only two free throws missed in Sunday's contest, as Vanderbilt went 5-of-6 at the charity line, while Tennessee made 17 of its 18 free throws.

#### Game 21 - at #1/1 South Carolina - 1 7/1-91

	Gairie																					
Vand	lerbilt - 74		Re	cord: 17	7-4 (4-3	)																
				FG	3P	FT	Rel	bou	nds	Fou	ıls	TP	AS	то	ST	Blo	cks	+/-		Shootii	ng By Po	riod
NO.	. Name		Min	M-A	M-A	M-A	OR	DR	тот	PF	FD	IP	AS	10	51	BS	BA	+/-	1st	FG%	7-16	43.89
35	Sacha Washington		26:05	6-11	0-0	6-7	4	3	7	4	5	18	1	2	0	0	2	-6		3PT%	3-6	50.09
3	Jordyn Cambridge		38:57	6-16	2-9	0-0	1	1	2	0	1	14	8	3	2	0	1	-17		FT%	0-0	0
11	Jordyn Oliver	G	16:13	0-3	0-0	0-0	0	3	3	2	0	0	1	0	0	0	1	-8	2 <sup>nd</sup>	FG%	4-16	25.0
13	Justine Pissott	G	15:45	1-2	1-1	0-0	0	1	1	0	0	3	0	0	0	2	0	-2		3PT%	2-8	25.0
23	Iyana Moore	G	40:00	6-16	1-6	0-0	1	4	5	1	0	13	3	3	0	0	1	-17		FT%	3-4	75
5	Ryanne Allen		11:49	0-1	0-1	0-0	0	0	0	2	0	0	0	0	0	0	0	-9	3 <sup>rd</sup>	FG%	7-15	46.7
24	Aga Makurat		24:15	6-9	4-7	2-2	3	4	7	1	1	18	0	0	1	0	0	-13		3PT%	3-6	50.0
12	Khamil Pierre		19:40	2-8	0-1	4-4	0	2	2	3	5	8	0	0	0	0	2	-8		FT%	2-2	100
14			07:16	0-1	0-0	0-0	1	0	1	1	1	0	0	0	0	0	0	-3	4th	FG%	9-20	45.0
Tear							5	2	7			0		1						3PT%	0-5	0.0
Tota	als			27-67	8-25	12-13	15	20	35	14	13	74	13	9	3	2	7	-17		FT%	7-7	100
													Te	chn	ical	Fou	ls::N	ONE	GM	FG%	27-67	40.3
																				зрт%	8-25	32.0
																				FT%	12-13	92.3
outl	h Carolina - 91		Re	cord: 19	9-0 (7-0	0														Dead	Ball Rebo	unds: 3
				FG	3P	FT	Re	bou	nds	For	uls	ΤD	40	то	от	Blo	ocks			Shootii	ng By Po	riod
NO.	. Name		Min	FG M-A	3P M-A	FT M-A	Re or	DR	тот		FD	ΤP	AS	то	ST	Blo	DCKS BA	+/-	1 st	Shootii FG%	7-15	
NO.	. Name Chloe Kitts	F	Min 20:20									<b>TP</b>	AS 1	<b>TO</b>	ST 0			+/-	1 <sup>st</sup>			46.7
		F		M-A	M-A	M-A	OR	DR	тот	PF	FD		_		-	BS	BA		ľ	FG%	7-15	46.7 0.0
21	Chloe Kitts Kamilla Cardoso Te-Hina Paopao	C	20:20 23:43 31:13	M-A 1-5 9-14 4-12	M-A 0-0 0-0 1-7	M-A 0-0 5-7 0-0	OR 1 4 0	3 2 2	4 6 2	2 1 0	0 6 0	2 23 9	1 0 4	1 3 0	0 0	1 2 0	1 0 0	11 13 17	Ĺ	FG% 3PT%	7-15 0-3	46.7 0.0 80
21 10 0 23	Chloe Kitts Kamilla Cardoso Te-Hina Paopao Bree Hall	C	20:20 23:43 31:13 29:17	M-A 1-5 9-14 4-12 4-6	M-A 0-0 0-0 1-7 1-3	M-A 0-0 5-7 0-0 2-2	OR 1 4 0 3	3 2 2	4 6 2 4	2 1 0	0 6 0	2 23 9 11	1 0 4 3	1 3 0 0	0 0 0	1 2 0 0	1 0 0 0	11 13	Ĺ	FG% 3PT% FT%	7-15 0-3 4-5	46.7 0.0 80 52.6
21 10 0 23 25	Chloe Kitts Kamilla Cardoso Te-Hina Paopao Bree Hall Raven Johnson	C	20:20 23:43 31:13 29:17 26:15	M-A 1-5 9-14 4-12 4-6 4-7	M-A 0-0 0-0 1-7 1-3 2-3	M-A 0-0 5-7 0-0 2-2 0-0	OR 1 4 0 3	3 2 2 1 2	4 6 2 4 3	2 1 0 1	0 6 0 1	2 23 9 11	1 0 4 3 7	1 3 0 0	0 0 0 0	1 2 0 0 0	1 0 0 0	11 13 17 13 11	Ĺ	FG% 3PT% FT% FG%	7-15 0-3 4-5 10-19	46.7 0.0 80 52.6 42.9
21 10 0 23 25 2	Chloe Kitts Kamilla Cardoso Te-Hina Paopao Bree Hall Raven Johnson Ashlyn Watkins	C	20:20 23:43 31:13 29:17 26:15 23:27	M-A 1-5 9-14 4-12 4-6 4-7 5-6	M-A 0-0 0-0 1-7 1-3 2-3 0-0	M-A 0-0 5-7 0-0 2-2 0-0 1-1	OR 1 4 0 3 1 2	3 2 2 1 2 6	4 6 2 4 3 8	PF 2 1 0 1 0 2	0 6 0 1 0	2 23 9 11 10 11	1 0 4 3 7	1 3 0 0 0	0 0 0 0 1	1 2 0 0 0 3	1 0 0 0 0	11 13 17 13 11 11	2 <sup>nd</sup>	FG% 3PT% FT% FG% 3PT%	7-15 0-3 4-5 10-19 3-7	46.7 0.0 80 52.6 42.9 50
21 10 0 23 25 2 12	Chloe Kitts Kamilla Cardoso Te-Hina Paopao Bree Hall Raven Johnson Ashlyn Watkins MiLaysia Fulwiley	C	20:20 23:43 31:13 29:17 26:15 23:27 20:12	M-A 1-5 9-14 4-12 4-6 4-7 5-6 3-11	M-A 0-0 0-0 1-7 1-3 2-3 0-0 2-9	M-A 0-0 5-7 0-0 2-2 0-0 1-1 2-2	OR 1 4 0 3 1 2 1	3 2 2 1 2 6	4 6 2 4 3 8 2	2 1 0 1 0 2 4	0 6 0 1 0 1 3	2 23 9 11 10 11	1 0 4 3 7 1 3	1 3 0 0 0 0	0 0 0 0 1 0	1 2 0 0 0 3 1	1 0 0 0 0 0	11 13 17 13 11 11 11	2 <sup>nd</sup>	FG% 3PT% FT% FG% 3PT% FT%	7-15 0-3 4-5 10-19 3-7 1-2	46.7 0.0 80 52.6 42.9 50 52.6
21 10 0 23 25 2 12 20	Chloe Kitts Kamilla Cardoso Te-Hina Paopao Bree Hall Raven Johnson Ashlyn Watkins MiLaysia Fulwiley Sania Feagin	6	20:20 23:43 31:13 29:17 26:15 23:27 20:12 14:54	M-A 1-5 9-14 4-12 4-6 4-7 5-6 3-11 3-5	M-A 0-0 0-0 1-7 1-3 2-3 0-0 2-9 0-0	M-A 0-0 5-7 0-0 2-2 0-0 1-1 2-2 3-4	OR 1 4 0 3 1 2 1 1	3 2 2 1 2 6 1	4 6 2 4 3 8 2	PF 2 1 0 1 0 2 4 3	0 6 0 1 0 1 3	2 23 9 11 10 11 10 9	1 0 4 3 7 1 3 1	1 3 0 0 0 0 1 1	0 0 0 0 1 0	1 2 0 0 0 3 1 0	1 0 0 0 0 0 0	11 13 17 13 11 11 7	2 <sup>nd</sup>	FG% 3PT% FT% FG% 3PT% FT% FG%	7-15 0-3 4-5 10-19 3-7 1-2 10-19	46.7 0.0 80 52.6 42.9 50 52.6 28.6
21 10 0 23 25 2 12	Chloe Kitts Kamilla Cardoso Te-Hina Paopao Bree Hall Raven Johnson Ashlyn Watkins MiLaysia Fulwiley	6	20:20 23:43 31:13 29:17 26:15 23:27 20:12	M-A 1-5 9-14 4-12 4-6 4-7 5-6 3-11	M-A 0-0 0-0 1-7 1-3 2-3 0-0 2-9	M-A 0-0 5-7 0-0 2-2 0-0 1-1 2-2	OR 1 4 0 3 1 2 1	3 2 2 1 2 6 1 0	4 6 2 4 3 8 2 1	2 1 0 1 0 2 4	0 6 0 1 0 1 3	2 23 9 11 10 11 10 9 6	1 0 4 3 7 1 3	1 3 0 0 0 0 1 1	0 0 0 0 1 0	1 2 0 0 0 3 1	1 0 0 0 0 0	11 13 17 13 11 11 11	2 <sup>nd</sup>	FG% 3PT% FT% FG% 3PT% FT% FG% 3PT%	7-15 0-3 4-5 10-19 3-7 1-2 10-19 2-7	46.7 0.0 80 52.6 42.9 50 52.6 28.6 100
21 10 0 23 25 2 12 20 5 Tear	Chice Kitts Kamilla Cardoso Te-Hina Paopao Bree Hall Raven Johnson Ashlyn Watkins MiLaysia Fulwiley Sania Feagin Tessa Johnson	6	20:20 23:43 31:13 29:17 26:15 23:27 20:12 14:54	M-A 1-5 9-14 4-12 4-6 4-7 5-6 3-11 3-5 2-2	M-A 0-0 0-0 1-7 1-3 2-3 0-0 2-9 0-0 1-1	M-A 0-0 5-7 0-0 2-2 0-0 1-1 2-2 3-4 1-2	OR 1 4 0 3 1 2 1 1	3 2 2 1 2 6 1 0 1	4 6 2 4 3 8 2 1 1	2 1 0 1 0 2 4 3	0 6 0 1 0 1 3 2	2 23 9 11 10 11 10 9 6	1 0 4 3 7 1 3 1 0	1 3 0 0 0 0 1 1	0 0 0 0 1 0	1 2 0 0 0 3 1 0	1 0 0 0 0 0 0	11 13 17 13 11 11 7	2 <sup>nd</sup>	FG% 3PT% FG% 3PT% FT% FG% 3PT% FG% 3PT% FG%	7-15 0-3 4-5 10-19 3-7 1-2 10-19 2-7 3-3	46.7 0.0 80 52.6 42.9 50 52.6 28.6 100 53.3
21 10 0 23 25 2 12 20 5 Tear	Chice Kitts Kamilla Cardoso Te-Hina Paopao Bree Hall Raven Johnson Ashlyn Watkins MiLaysia Fulwiley Sania Feagin Tessa Johnson	6	20:20 23:43 31:13 29:17 26:15 23:27 20:12 14:54	M-A 1-5 9-14 4-12 4-6 4-7 5-6 3-11 3-5	M-A 0-0 0-0 1-7 1-3 2-3 0-0 2-9 0-0	M-A 0-0 5-7 0-0 2-2 0-0 1-1 2-2 3-4	OR 1 4 0 3 1 2 1 1 0	3 2 2 1 2 6 1 0	4 6 2 4 3 8 2 1	2 1 0 1 0 2 4 3 0	0 6 0 1 0 1 3 2	2 23 9 11 10 11 10 9 6	1 0 4 3 7 1 3 1	1 3 0 0 0 0 1 1	0 0 0 0 1 0	1 2 0 0 0 3 1 0	1 0 0 0 0 0 0	11 13 17 13 11 11 7	2 <sup>nd</sup>	FG% 3PT% FG% 3PT% FT% FG% 3PT% FG% FT% FG%	7-15 0-3 4-5 10-19 3-7 1-2 10-19 2-7 3-3 8-15	46.7 0.0 80 52.6 42.9 50 52.6 28.6 100 53.3 33.3
21 10 0 23 25 2 12 20 5 Tear	Chice Kitts Kamilla Cardoso Te-Hina Paopao Bree Hall Raven Johnson Ashlyn Watkins MiLaysia Fulwiley Sania Feagin Tessa Johnson	6	20:20 23:43 31:13 29:17 26:15 23:27 20:12 14:54	M-A 1-5 9-14 4-12 4-6 4-7 5-6 3-11 3-5 2-2	M-A 0-0 0-0 1-7 1-3 2-3 0-0 2-9 0-0 1-1	M-A 0-0 5-7 0-0 2-2 0-0 1-1 2-2 3-4 1-2	OR 1 4 0 3 1 2 1 1 0 1	3 2 2 1 2 6 1 0 1	4 6 2 4 3 8 2 1 1	2 1 0 1 0 2 4 3	0 6 0 1 0 1 3 2	2 23 9 11 10 11 10 9 6	1 0 4 3 7 1 3 1 0	1 3 0 0 0 0 1 1 0	0 0 0 0 1 0 1 0 1	8s 1 2 0 0 0 3 1 0 0	BA 1 0 0 0 0 0 0 0 1 0 0	11 13 17 13 11 11 7 -1 3	2 <sup>nd</sup> 3 <sup>rd</sup>	FG% 3PT% FT% FG% 3PT% FG% 3PT% FF% FG% 3PT%	7-15 0-3 4-5 10-19 3-7 1-2 10-19 2-7 3-3 8-15 2-6	46.7 0.0 80 52.6 42.9 50 52.6 28.6 100 53.3 33.3 75
21 10 0 23 25 2 12 20 5 Tear	Chice Kitts Kamilla Cardoso Te-Hina Paopao Bree Hall Raven Johnson Ashlyn Watkins MiLaysia Fulwiley Sania Feagin Tessa Johnson	6	20:20 23:43 31:13 29:17 26:15 23:27 20:12 14:54	M-A 1-5 9-14 4-12 4-6 4-7 5-6 3-11 3-5 2-2	M-A 0-0 0-0 1-7 1-3 2-3 0-0 2-9 0-0 1-1	M-A 0-0 5-7 0-0 2-2 0-0 1-1 2-2 3-4 1-2	OR 1 4 0 3 1 2 1 1 0 1	3 2 2 1 2 6 1 0 1	4 6 2 4 3 8 2 1 1	2 1 0 1 0 2 4 3	0 6 0 1 0 1 3 2	2 23 9 11 10 11 10 9 6	1 0 4 3 7 1 3 1 0	1 3 0 0 0 0 1 1 0	0 0 0 0 1 0 1 0 1	8s 1 2 0 0 0 3 1 0 0	BA 1 0 0 0 0 0 0 1 0	11 13 17 13 11 11 7 -1 3	2 <sup>nd</sup> 3 <sup>rd</sup>	FG% 3PT% FT% FG% 3PT% FT% 3PT% FF% FG% 3PT% FG% 3PT% FG%	7-15 0-3 4-5 10-19 3-7 1-2 10-19 2-7 3-3 8-15 2-6 6-8	46.7 0.0 80 52.6 42.9 50 52.6 28.6 100 53.3 75 51.5
21 10 0 23 25 2 12 20 5 Tear	Chice Kitts Kamilla Cardoso Te-Hina Paopao Bree Hall Raven Johnson Ashlyn Watkins MiLaysia Fulwiley Sania Feagin Tessa Johnson	6	20:20 23:43 31:13 29:17 26:15 23:27 20:12 14:54	M-A 1-5 9-14 4-12 4-6 4-7 5-6 3-11 3-5 2-2	M-A 0-0 0-0 1-7 1-3 2-3 0-0 2-9 0-0 1-1	M-A 0-0 5-7 0-0 2-2 0-0 1-1 2-2 3-4 1-2	OR 1 4 0 3 1 2 1 1 0 1	3 2 2 1 2 6 1 0 1	4 6 2 4 3 8 2 1 1	2 1 0 1 0 2 4 3	0 6 0 1 0 1 3 2	2 23 9 11 10 11 10 9 6	1 0 4 3 7 1 3 1 0	1 3 0 0 0 0 1 1 0	0 0 0 0 1 0 1 0 1	88 1 2 0 0 0 3 1 0 0	BA 1 0 0 0 0 0 0 1 0	11 13 17 13 11 11 7 -1 3	2 <sup>nd</sup> 3 <sup>rd</sup>	FG% 3PT% FT% FG% 3PT% FT% FG% 3PT% FT% FG% 3PT% FF% FG%	7-15 0-3 4-5 10-19 3-7 1-2 10-19 2-7 3-3 8-15 2-6 6-8 35-68	46.7 0.0 80 52.6 42.9 50 52.6 100 53.3 33.3 75 51.5
21 10 0 23 25 2 12 20 5 Tear	Chibe Kitts Kamilla Cardoso Te-Hina Paopao Bree Hali Reven Johnson Ashlyn Watkins MiLaysia Fulwiey Sania Feagin Tessa Johnson m	6	20:20 23:43 31:13 29:17 26:15 23:27 20:12 14:54 13:03	M-A 1-5 9-14 4-12 4-6 4-7 5-6 3-11 3-5 2-2	M-A 0-0 0-0 1-7 1-3 2-3 0-0 2-9 0-0 1-1	M-A 0-0 5-7 0-0 2-2 0-0 1-1 2-2 3-4 1-2	OR 1 4 0 3 1 2 1 1 0 1	3 2 2 1 2 6 1 0 1	4 6 2 4 3 8 2 1 1	2 1 0 1 0 2 4 3	0 6 0 1 0 1 3 2	2 23 9 11 10 11 10 9 6	1 0 4 3 7 1 3 1 0	1 3 0 0 0 0 1 1 0	0 0 0 0 1 0 1 0 1	88 1 2 0 0 0 3 1 0 0	BA 1 0 0 0 0 0 0 1 0	11 13 17 13 11 11 7 -1 3	2 <sup>nd</sup> 3 <sup>rd</sup>	FG% 3PT% FT% FG% 3PT% FG% 3PT% FT% FG% 3PT% FT% FG% 3PT% FT% FG% 3PT% FF%	7-15 0-3 4-5 10-19 3-7 1-2 10-19 2-7 3-3 8-15 2-6 6-8 35-68 7-23	46.7 0.0 80 52.6 42.9 50 52.6 100 53.3 33.3 75 51.5 30.4 77.8
21 10 0 23 25 2 12 20 5 Tear	Chibe Kitts Kamilla Cardoso Te-Hins Paopao Bree Hall Raven Johnson Ashlyn Watkins MiLaysia Fujiwiley Sania Feagin Tessa Johnson Tessa Johnson Milaysia Fujiwiley Tess	C G G	20:20 23:43 31:13 29:17 26:15 23:27 20:12 14:54 13:03	M-A 1-5 9-14 4-12 4-6 4-7 5-6 3-11 3-5 2-2	M-A 0-0 0-0 1-7 1-3 2-3 0-0 2-9 0-0 1-1	M-A 0-0 5-7 0-0 2-2 0-0 1-1 2-2 3-4 1-2	OR 1 4 0 3 1 2 1 1 0 1 14	3 2 2 1 2 6 1 0 1 5	4 6 2 4 3 8 2 1 1	PF 2 1 0 1 0 2 4 3 0 13	0 6 0 1 0 1 3 2 1	2 23 9 11 10 11 10 9 6 0	1 0 4 3 7 1 3 1 0	1 3 0 0 0 0 0 1 1 0 0 6 echn	0 0 0 0 1 0 1 0 1 3	85 1 2 0 0 0 3 1 0 0 7	BA 1 0 0 0 0 0 0 1 0	11 13 17 13 11 11 7 -1 3	2 <sup>nd</sup> 3 <sup>rd</sup>	FG% 3PT% FT% FG% 3PT% FG% 3PT% FT% FG% 3PT% FT% FG% 3PT% FT% FG% 3PT% FF%	7-15 0-3 4-5 10-19 3-7 1-2 10-19 2-7 3-3 8-15 2-6 6-8 35-68 7-23 14-18	46.7 0.0 80 52.6 42.9 50 52.6 100 53.3 33.3 75 51.5 30.4 77.8
21 10 0 23 25 2 12 20 5 Tear	Chice Kitts Kamilla Cardoso Te-Hina Paopao Bree Hall Raven Johnson Ashiyi Watkins MiLaysia Fulwiley Sania Feagen Gest Johnson All YAN gest lead 2 (1 <sup>41</sup> 9:08	G G G	20:20 23:43 31:13 29:17 26:15 23:27 20:12 14:54 13:03	M-A 1-5 9-14 4-12 4-6 4-7 5-6 3-11 3-5 2-2 35-68	M-A 0-0 0-0 1-7 1-3 2-3 0-0 2-9 0-0 1-1	M-A 0-0 5-7 0-0 2-2 0-0 1-1 2-2 3-4 1-2	OR 1 4 0 3 1 2 1 1 0 1 14	3 2 2 1 2 6 1 0 1 5	4 6 2 4 3 8 2 1 1 6	PF 2 1 0 1 0 2 4 3 0 13	0 6 0 1 0 1 3 2 1	2 23 9 11 10 11 10 9 6 0	1 0 4 3 7 1 3 1 0	1 3 0 0 0 0 0 1 1 0 0 6 6 chm	0 0 0 0 1 0 1 0 1 3	85 1 2 0 0 0 3 1 0 0 7 Fou	BA 1 0 0 0 0 0 0 0 1 0 0 2 2 Is::N	11 13 17 13 11 11 7 -1 3	2 <sup>nd</sup> 3 <sup>rd</sup>	FG% 3PT% FT% FG% 3PT% FG% 3PT% FT% FG% 3PT% FT% FG% 3PT% FT% FG% 3PT% FF%	7-15 0-3 4-5 10-19 3-7 1-2 10-19 2-7 3-3 8-15 2-6 6-8 35-68 7-23 14-18	46.7 0.0 80 52.6 42.9 50 52.6 100 53.3 33.3 75 51.5 30.4 77.8
21 10 0 23 25 2 12 20 5 Tear	Chibe Kitts Kamilla Cardoso Te-Hins Paopao Bree Hall Raven Johnson Ashlyn Watkins MiLaysia Fujiwiley Sania Feagin Tessa Johnson Tessa Johnson Milaysia Fujiwiley Tess	G G G	20:20 23:43 31:13 29:17 26:15 23:27 20:12 14:54 13:03	M-A 1-5 9-14 4-12 4-6 4-7 5-6 3-11 3-5 2-2 35-68	M-A 0-0 0-0 1-7 1-3 2-3 0-0 2-9 0-0 1-1	M-A 0-0 5-7 0-0 2-2 0-0 1-1 2-2 3-4 1-2	OR 1 4 0 3 1 2 1 1 1 0 1 14	3 2 2 1 2 6 1 0 1 5 23	TOT 4 6 2 4 3 8 2 1 1 6 37	2 1 0 1 0 2 4 3 0	0 6 0 1 0 1 3 2 1	2 23 9 11 10 11 10 9 6 0 91	1 0 4 3 7 1 3 1 0 20 Te	1 3 0 0 0 0 1 1 0 0 6 chn	0 0 0 0 1 0 1 0 1 3 ical	85 1 2 0 0 0 3 1 0 0 7 Fou	BA 1 0 0 0 0 0 0 0 1 0 0 2 2 Is::N	11 13 17 13 11 11 7 -1 3	2 <sup>nd</sup> 3 <sup>rd</sup>	FG% 3PT% FT% FG% 3PT% FG% 3PT% FT% FG% 3PT% FT% FG% 3PT% FT% FG% 3PT% FF%	7-15 0-3 4-5 10-19 3-7 1-2 10-19 2-7 3-3 8-15 2-6 6-8 35-68 7-23 14-18	46.7 0.0 80 52.6 42.9 50 52.6 100 53.3 33.3 75 51.5 30.4 77.8
21 10 0 23 25 2 12 20 5 Tear Tota	Chice Kitts Kamilla Cardoso Te-Hina Paopao Bree Hall Raven Johnson Ashiyi Watkins MiLaysia Fulwiley Sania Feagen Gest Johnson All YAN gest lead 2 (1 <sup>41</sup> 9:08	G G G	20:20 23:43 31:13 29:17 26:15 23:27 20:12 14:54 13:03	1-5 9-14 4-12 4-6 4-7 5-6 3-11 3-5 2-2 35-68	M-A 0-0 0-0 1-7 1-3 2-3 0-0 2-9 0-0 1-1 7-23	M-A 0-0 5-7 0-0 2-2 0-0 1-1 2-2 3-4 1-2	OR 1 4 0 3 1 2 1 1 1 0 1 14	DR 3 2 2 1 2 6 1 0 1 5 23	TOT 4 6 2 4 3 8 2 1 1 6 37 USC 14	2 1 0 1 0 2 4 3 0	0 6 0 1 0 1 3 2 1	2 23 9 11 10 11 10 9 6 0	1 0 4 3 7 1 3 1 0	1 3 0 0 0 0 0 1 1 0 0 6 6 chm	0 0 0 0 1 0 1 0 1 3	85 1 2 0 0 0 3 1 0 0 7 Fou	BA 1 0 0 0 0 0 0 0 1 0 0 2 2 Is::N	11 13 17 13 11 11 7 -1 3	2 <sup>nd</sup> 3 <sup>rd</sup>	FG% 3PT% FT% FG% 3PT% FG% 3PT% FT% FG% 3PT% FT% FG% 3PT% FT% FG% 3PT% FF%	7-15 0-3 4-5 10-19 3-7 1-2 10-19 2-7 3-3 8-15 2-6 6-8 35-68 7-23 14-18	46.7 0.0 80 52.6 42.9 50 52.6 100 53.3 33.3 75 51.5 30.4 77.8
21 10 0 23 25 2 12 20 5 Team Total	Chibe Kitts Kamilla Cardoso Te-Hina Paopao Bree Hall Raven Johnson Hashiyn Watkins MiLaysia Fulwiley Sania Feagin Tessa Johnson Mayer Sania Feagin Tessa Johnson Maye	G G G G	20:20 23:43 31:13 29:17 26:15 23:27 20:12 14:54 13:03	1-5 9-14 4-12 4-6 4-7 5-6 3-11 3-5 2-2 35-68	M-A 0-0 0-0 1-7 1-3 2-3 0-0 2-9 0-0 1-1 7-23	M-A 0-0 5-7 0-0 2-2 0-0 1-1 2-2 3-4 1-2 14-18	OR 1 4 0 3 1 2 1 1 0 1 1 1 4 V	3 2 2 1 2 6 1 0 1 5 23	TOT 4 6 2 4 3 8 2 1 1 6 37 USC 14 48	2 1 0 1 0 2 4 3 0	0 6 0 1 0 1 3 2 1	2 23 9 11 10 11 10 9 6 0 91	1 0 4 3 7 1 3 1 0 20 Te	1 3 0 0 0 0 1 1 0 0 6 chn	0 0 0 0 1 0 1 0 1 3 ical	85 1 2 0 0 0 3 1 0 0 7 Fou	BA 1 0 0 0 0 0 0 0 1 0 0 2 2 Is::N	11 13 17 13 11 11 7 -1 3	2 <sup>nd</sup> 3 <sup>rd</sup>	FG% 3PT% FT% FG% 3PT% FG% 3PT% FT% FG% 3PT% FT% FG% 3PT% FT% FG% 3PT% FF%	7-15 0-3 4-5 10-19 3-7 1-2 10-19 2-7 3-3 8-15 2-6 6-8 35-68 7-23 14-18	46.7' 0.0' 80' 52.6' 42.9' 52.6' 100' 53.3' 33.3' 75' 51.5' 30.4' 77.8'

COLUMBIA, S.C. - The Vanderbilt women's basketball team dropped a 91-74 contest at No. 1-ranked South Carolina in SEC action on Sunday.

Freshman Aga Makurat was a spark off the bench for the Commodores, as she matched her career-high scoring performance with 18 points against South Carolina. The guard from Sierakowice, Poland sank four 3-pointers against the Gamecocks, as she scored double-digit points against an SEC opponent for the first time in her career.

Makurat was one of four Dores to score double-figure points against the top-ranked team in the nation. Junior Sacha Washington matched Makurat with an 18-point outing. Both Makurat and Washington each grabbed a team-best seven rebounds in the loss. Graduate student Jordyn Cambridge tallied 14 points and dished out a game-high eight assists. Junior Iyana Moore rounded out Vandy's quartet of double-digit scorers with a 13-point performance at South Carolina.

The loss drops Vanderbilt's overall record to 17-4 overall and 4-3 in SEC games. Meanwhile, South Carolina remains the only undefeated team left in NCAA Division I, as the Gamecocks improve to 19-0 overall and 7-0 in league play.

Vanderbilt shot 40.3 percent from the floor in the loss against USC. The Dores sank eight 3-pointers, led by Makurat's four trifectas. South Carolina outrebounded the Commodores 37-35, though the Dores held a 15-14 advantage over the Gamecocks in offensive boards.



#### Game 22 - Ole Miss - L, 61-67

				FG	3P	FT	Re	bou	nds	F	ouls	TP			ST	Blo	cks			Shootin	ng By Po	eriod
NO.	Name		Min	M-A	M-A	M-A	OR	DR	тот	PF	FD	IP	AS	то	SI	BS	BA	+/-	1 <sup>st</sup>	FG%	2-13	15.4%
2	Marquesha Davis	F	33:50	9-16	1-3	6-6	0	6	6	2	3	25	0	4	1	0	2	4		3PT%	1-4	25.0%
5	Snudda Collins	F	25:54	3-8	2-3	4-4	0	0	0	5	2	12	0	0	0	0	0	12		FT%	4-4	100%
24	Madison Scott	F	33:21	2-6	0-0	5-6	3	0	3	3	4	9	1	5	1	1	0	6	2 <sup>nd</sup>	FG%	8-14	57.1%
32	Rita Igbokwe	F	16:44	1-1	0-0	0-0	1	4	5	5	1	2	0	1	1	0	0	4		3PT%	0-1	0.0%
3	Kennedy Todd-Williams	G	38:40	4-12	0-3	2-2	2	3	5	2	2	10	2	4	0	2	0	3		FT%	5-8	62.5%
22	Tyia Singleton		23:16	0-1	0-0	0-0	4	7	11	3	3	0	0	2	1	0	1	2	3 <sup>rd</sup>	FG%	10-15	66.7%
33	Kharyssa Richardson		23:34	2-6	0-1	2-2	1	2	3	2	- 1	6	0	2	1	0	0	0		3PT%	1-2	50.0%
21	Zakiya Stephenson		04:41	1-1	0-0	1-4	0	2	2	0	2	3	0	0	0	0	0	-1		FT%	0-0	0%
Tear	n						2	2	4			0		0					4th	FG%	2-9	22.2%
Tota	ils			22-51	3-10	20-24	13	26	39	22	18	67	3	18	5	3	3	6		3PT%	1-3	33.3%
													Τe	chn	ical	Foul	s::N	ONE		FT%	11-12	91.7%
																			GM	FG%	22-51	43.1%
																			1	3PT%	3-10	30.0%
																				FT%	20-24	83.3%
																			_	Dead 8	Ball Rebo	unds: 2, 0
/and	erbilt - 61		Re	cord: 1			_			_				_	_		_		_			
				FG	3P	FT		hou		Fo						Blo						
										1 -		TP	AS	TO	ST			-/-		Shootin		
	Name		Min	M-A	M-A	M-A	OR	DR	тот	PF	FD	•••	AS	то		BS	ВА	+/-	1 <sup>st</sup>	FG%	4-10	40.0%
35	Sacha Washington	F	25:20	3-5	0-0	M-A 0-4	0	6	тот	5	FD 5	6	0	2	2	BS 1	BA 0	-4	1 <sup>st</sup>	FG% 3PT%	4·10 2·5	40.0% 40.0%
35 3	Sacha Washington Jordyn Cambridge	G	25:20 35:25	3-5 3-12	0-0 2-5	M-A 0-4 3-4	0	6	тот 6 6	5	FD 5	6	0	2	2	BS 1 0	BA 0 0	-4 -3	1 <sup>st</sup>	FG% 3PT% FT%	4-10 2-5 2-3	40.0% 40.0% 66.7%
35 3 11	Sacha Washington Jordyn Cambridge Jordyn Oliver	G	25:20 35:25 35:32	3-5 3-12 3-6	0-0 2-5 0-0	M-A 0-4 3-4 0-1	0 1 1	6 5 2	6 6 3	5 4 1	5 4 4	6 11 6	0	2 2 0	2 1 3	8S 1 0 0	0 0 0	-4 -3 -4	1 <sup>st</sup> 2 <sup>nd</sup>	FG% 3PT% FT% FG%	4-10 2-5 2-3 7-17	40.0% 40.0% 66.7% 41.2%
35 3 11 13	Sacha Washington Jordyn Cambridge Jordyn Oliver Justine Pissott	GGG	25:20 35:25 35:32 23:49	3-5 3-12 3-6 2-5	0-0 2-5 0-0 2-3	M-A 0-4 3-4 0-1 0-0	0 1 1 1	6 5 2	6 6 3 2	5 4 1 0	5 4 4	6 11 6 6	0 1 7	2 2 0 2	2 1 3 0	1 0 0 1	0 0 0 0	-4 -3 -4 9	1 <sup>st</sup> 2 <sup>nd</sup>	FG% 3PT% FT% FG% 3PT%	4-10 2-5 2-3 7-17 3-5	40.0% 40.0% 66.7% 41.2% 60.0%
35 3 11 13 23	Sacha Washington Jordyn Cambridge Jordyn Oliver Justine Pissott Iyana Moore	G	25:20 35:25 35:32 23:49 33:35	3-5 3-12 3-6 2-5 5-14	0-0 2-5 0-0 2-3 4-8	M-A 0-4 3-4 0-1 0-0 4-4	0 1 1 1 0	6 5 2 1 3	6 6 3 2 3	5 4 1 0 3	5 4 4 1 4	6 11 6 6 18	0 1 7 1	2 0 2 2	2 1 3 0 2	8S 1 0 0 1	0 0 0 0 2	-4 -3 -4 9 -2	1 <sup>st</sup> 2 <sup>nd</sup>	FG% 3PT% FT% FG% 3PT% FT%	4-10 2-5 2-3 7-17 3-5 0-2	40.0% 40.0% 66.7% 41.2% 60.0% 0%
35 3 11 13 23 12	Sacha Washington Jordyn Cambridge Jordyn Oliver Justine Pissott Iyana Moore Khamil Pierre	GGG	25:20 35:25 35:32 23:49 33:35 29:05	3-5 3-12 3-6 2-5 5-14 5-10	0-0 2-5 0-0 2-3 4-8 0-0	M-A 0-4 3-4 0-1 0-0 4-4 4-6	0 1 1 1 0 4	6 5 2 1 3	6 6 3 2 3 5	5 4 1 0 3	5 4 4 1 4 3	6 11 6 6 18 14	0 1 7 1 1	2 2 0 2 2 3	2 1 3 0 2	8S 1 0 0 1 0	BA 0 0 0 0 0 2 1	-4 -3 -4 9 -2 -11	1 <sup>st</sup> 2 <sup>nd</sup> 3 <sup>rd</sup>	FG% 3PT% FT% FG% 3PT% FT% FG%	4-10 2-5 2-3 7-17 3-5 0-2 5-15	40.0% 40.0% 66.7% 41.2% 60.0% 0% 33.3%
35 3 11 13 23 12 24	Sacha Washington Jordyn Cambridge Jordyn Oliver Justine Pissott Iyana Moore Khamil Pierre Aga Makurat	GGG	25:20 35:25 35:32 23:49 33:35 29:05 11:42	3-5 3-12 3-6 2-5 5-14 5-10 0-1	0-0 2-5 0-0 2-3 4-8 0-0 0-1	M-A 0-4 3-4 0-1 0-0 4-4 4-6 0-0	0 1 1 1 0 4 0	6 5 2 1 3 1 0	6 6 3 2 3 5	5 4 1 0 3 3	5 4 4 1 4 3 0	6 11 6 6 18 14 0	0 1 7 1 1 0 0	2 2 0 2 2 3 1	2 1 3 0 2 0	88 1 0 0 1 0 0	BA 0 0 0 0 0 2 1 0 0	-4 -3 -4 9 -2 -11	1 <sup>st</sup> 2 <sup>nd</sup> 3 <sup>rd</sup>	FG% 3PT% FT% FG% 3PT% FT% FG% 3PT%	4-10 2-5 2-3 7-17 3-5 0-2 5-15 1-3	40.0% 40.0% 66.7% 41.2% 60.0% 0% 33.3% 33.3%
35 3 11 13 23 12 24 14	Sacha Washington Jordyn Cambridge Jordyn Oliver Justine Pissott Iyana Moore Khamii Pierre Aga Makurat Aiyana Mitchell	GGG	25:20 35:25 35:32 23:49 33:35 29:05 11:42 02:26	3-5 3-12 3-6 2-5 5-14 5-10 0-1 0-0	0-0 2-5 0-0 2-3 4-8 0-0 0-1 0-0	M-A 0-4 3-4 0-1 0-0 4-4 4-6 0-0 0-0	0 1 1 1 0 4 0	6 5 2 1 3 1 0	6 6 3 2 3 5 0	5 4 1 0 3 3 0 1	5 4 4 1 4 3 0	6 11 6 6 18 14 0	0 1 7 1 1 0 0	2 2 0 2 2 3 1	2 1 3 0 2 0 0	8S 1 0 0 1 0 0 1 0	BA 0 0 0 0 0 2 1 0 0 0	-4 -3 -4 9 -2 -11 -13	1 <sup>st</sup> 2 <sup>nd</sup> 3 <sup>rd</sup>	FG% 3PT% FT% FG% 3PT% FT% FG% 3PT% FT%	4-10 2-5 2-3 7-17 3-5 0-2 5-15	40.0% 40.0% 66.7% 41.2% 60.0% 0% 33.3%
35 3 11 13 23 12 24 14 21	Sacha Washington Jordyn Cambridge Jordyn Oliver Justine Pissott Iyana Moore Khamil Pierre Aga Makurat Aiyana Mitchell Bella LaChance	GGG	25:20 35:25 35:32 23:49 33:35 29:05 11:42 02:26 00:59	3-5 3-12 3-6 2-5 5-14 5-10 0-1 0-0	0-0 2-5 0-0 2-3 4-8 0-0 0-1 0-0 0-0	M-A 0-4 3-4 0-1 0-0 4-4 4-6 0-0 0-0	0 1 1 1 0 4 0 0	6 5 2 1 3 1 0 0	6 6 3 2 3 5 0 0	5 4 1 0 3 3 0 1	5 4 4 1 4 3 0 0	6 11 6 6 18 14 0 0	0 1 7 1 1 0 0	2 2 0 2 2 3 1 1	2 1 3 0 2 0 0 0	88 1 0 0 1 0 0 1 0 0	BA 0 0 0 0 0 2 1 0 0 0 0 0	-4 -3 -4 9 -2 -11 -13 0	1 <sup>st</sup> 2 <sup>nd</sup> 3 <sup>rd</sup>	FG% 3PT% FT% FG% 3PT% FT% FG% 3PT%	4-10 2-5 2-3 7-17 3-5 0-2 5-15 1-3	40.0% 40.0% 66.7% 41.2% 60.0% 0% 33.3% 33.3%
35 3 11 13 23 12 24 14 21 5	Sacha Washington Jordyn Cambridge Jordyn Oliver Justine Pissott Iyana Moore Khamil Pierre Aga Makurat Alyana Mitchell Bella LaChance Ryanne Allen	GGG	25:20 35:25 35:32 23:49 33:35 29:05 11:42 02:26 00:59 01:03	3-5 3-12 3-6 2-5 5-14 5-10 0-1 0-0 0-0	0-0 2-5 0-0 2-3 4-8 0-0 0-1 0-0 0-0	M-A 0-4 3-4 0-1 0-0 4-4 4-6 0-0 0-0 0-0 0-2	0 1 1 1 0 4 0 0 0	6 5 2 1 3 1 0 0 0	6 6 3 2 3 5 0 0	5 4 1 0 3 3 0 1 0	5 4 4 1 4 3 0 0	6 11 6 6 18 14 0 0	0 1 7 1 1 0 0 0	2 0 2 2 3 1 1 0	2 1 3 0 2 0 0 0 0	1 0 0 1 0 0 1 0 0 0 1 0	BA 0 0 0 0 2 1 0 0 0 0 0 0 0 0	-4 -3 -4 9 -2 -11 -13 0 0	2 <sup>nd</sup> 3 <sup>rd</sup>	FG% 3PT% FT% FG% 3PT% FG% 3PT% FF% FF% FF%	4-10 2-5 2-3 7-17 3-5 0-2 5-15 1-3 4-6 5-11 2-4	40.0% 40.0% 66.7% 41.2% 60.0% 0% 33.3% 66.7% 45.5% 50.0%
35 3 11 13 23 12 24 14 21 5	Sacha Washington Jordyn Cambridge Jordyn Oliver Justine Pissott Iyana Moore Khamil Pierre Aga Makurat Aiyana Mitchell Bella LaChance Ryanne Allen Jada Brown	GGG	25:20 35:25 35:32 23:49 33:35 29:05 11:42 02:26 00:59	3-5 3-12 3-6 2-5 5-14 5-10 0-1 0-0	0-0 2-5 0-0 2-3 4-8 0-0 0-1 0-0 0-0	M-A 0-4 3-4 0-1 0-0 4-4 4-6 0-0 0-0	0 1 1 1 0 4 0 0 0	6 5 2 1 3 1 0 0 0	6 6 6 3 2 3 5 0 0 0	5 4 1 0 3 3 0 1	5 4 4 1 4 3 0 0	6 11 6 6 18 14 0 0 0	0 1 7 1 1 0 0	2 0 2 2 3 1 1 0 1	2 1 3 0 2 0 0 0	88 1 0 0 1 0 0 1 0 0	BA 0 0 0 0 0 2 1 0 0 0 0 0	-4 -3 -4 9 -2 -11 -13 0	2 <sup>nd</sup> 3 <sup>rd</sup>	FG% 3PT% FT% FG% 3PT% FT% FG% 3PT% FT% FG%	4-10 2-5 2-3 7-17 3-5 0-2 5-15 1-3 4-6 5-11	40.0% 40.0% 66.7% 41.2% 60.0% 0% 33.3% 66.7% 45.5%
35 3 11 13 23 12 24 14 21 5 2 Tear	Sacha Washington Jordyn Cambridge Jordyn Oilver Justine Pissott Iyana Moore Khamil Pierre Aga Makurat Alyana Mitchell Bella LaChance Ryanne Allen Jada Brown	GGG	25:20 35:25 35:32 23:49 33:35 29:05 11:42 02:26 00:59 01:03	3-5 3-12 3-6 2-5 5-14 5-10 0-1 0-0 0-0 0-0	0-0 2-5 0-0 2-3 4-8 0-0 0-1 0-0 0-0 0-0	M-A 0-4 3-4 0-1 0-0 4-4 4-6 0-0 0-0 0-0 0-2 0-0	0 1 1 1 0 4 0 0 0 0	6 5 2 1 3 1 0 0 0 0	TOT 6 6 6 3 2 3 5 0 0 0 0 0 0 4	5 4 1 0 3 3 0 1 0 0 1	5 4 4 1 4 3 0 0 0 1	6 11 6 6 18 14 0 0 0 0	0 1 7 1 1 0 0 0 0	2 0 2 2 3 1 1 0 1 0 2	2 1 3 0 2 0 0 0 0 0	BS 1 0 0 1 0 0 0 0 0 0 0 0 0	BA 0 0 0 0 2 1 0 0 0 0 0 0 0 0	-4 -3 -4 9 -2 -11 -13 0 0 -2 0	2 <sup>nd</sup> 3 <sup>rd</sup> 4 <sup>th</sup>	FG% 3PT% FT% FG% 3PT% FT% FG% 3PT% FT% FG% 3PT% FF% FG% 5PF% FG%	4-10 2-5 2-3 7-17 3-5 0-2 5-15 1-3 4-6 5-11 2-4 5-10 21-53	40.0% 40.0% 66.7% 41.2% 60.0% 0% 33.3% 66.7% 45.5% 50.0% 39.6%
35 3 11 13 23 12 24 14 21 5	Sacha Washington Jordyn Cambridge Jordyn Oilver Justine Pissott Iyana Moore Khamil Pierre Aga Makurat Alyana Mitchell Bella LaChance Ryanne Allen Jada Brown	GGG	25:20 35:25 35:32 23:49 33:35 29:05 11:42 02:26 00:59 01:03	3-5 3-12 3-6 2-5 5-14 5-10 0-1 0-0 0-0	0-0 2-5 0-0 2-3 4-8 0-0 0-1 0-0 0-0 0-0	M-A 0-4 3-4 0-1 0-0 4-4 4-6 0-0 0-0 0-0 0-2	0 1 1 1 0 4 0 0 0 0	6 5 2 1 3 1 0 0 0	6 6 6 3 2 3 5 0 0 0	5 4 1 0 3 3 0 1 0 0 1	5 4 4 1 4 3 0 0	6 11 6 6 18 14 0 0 0	0 1 7 1 1 0 0 0 0 0	2 2 0 2 2 3 1 1 0 1 0 2	2 1 3 0 2 0 0 0 0 0	BS 1 0 0 1 0 0 0 0 0 0 0 3	BA 0 0 0 0 2 1 0 0 0 0 0	-4 -3 -4 9 -2 -11 -13 0 0 -2 0	2 <sup>nd</sup> 3 <sup>rd</sup> 4 <sup>th</sup>	FG% 3PT% FT% FG% 3PT% FG% 3PT% FG% 3PT% FT% FG% 3PT% FG% 3PT% FG% 3PT%	4-10 2-5 2-3 7-17 3-5 0-2 5-15 1-3 4-6 5-11 2-4 5-10 21-53 8-17	40.0% 40.0% 66.7% 41.2% 60.0% 0% 33.3% 66.7% 45.5% 50% 50% 47.1%
35 3 11 13 23 12 24 14 21 5 2 Tear	Sacha Washington Jordyn Cambridge Jordyn Oilver Justine Pissott Iyana Moore Khamil Pierre Aga Makurat Alyana Mitchell Bella LaChance Ryanne Allen Jada Brown	GGG	25:20 35:25 35:32 23:49 33:35 29:05 11:42 02:26 00:59 01:03	3-5 3-12 3-6 2-5 5-14 5-10 0-1 0-0 0-0 0-0	0-0 2-5 0-0 2-3 4-8 0-0 0-1 0-0 0-0 0-0	M-A 0-4 3-4 0-1 0-0 4-4 4-6 0-0 0-0 0-0 0-2 0-0	0 1 1 1 0 4 0 0 0 0	6 5 2 1 3 1 0 0 0 0	TOT 6 6 6 3 2 3 5 0 0 0 0 0 0 4	5 4 1 0 3 3 0 1 0 0 1	5 4 4 1 4 3 0 0 0 1	6 11 6 6 18 14 0 0 0 0	0 1 7 1 1 0 0 0 0 0	2 2 0 2 2 3 1 1 0 1 0 2	2 1 3 0 2 0 0 0 0 0	BS 1 0 0 1 0 0 0 0 0 0 0 3	BA 0 0 0 0 2 1 0 0 0 0 0 0 0 0	-4 -3 -4 9 -2 -11 -13 0 0 -2 0	2 <sup>nd</sup> 3 <sup>rd</sup> 4 <sup>th</sup>	FG% 3PT% FT% FG% 3PT% FT% FG% 3PT% FT% FG% 3PT% FF% FG% 5PF% FG%	4-10 2-5 2-3 7-17 3-5 0-2 5-15 1-3 4-6 5-11 2-4 5-10 21-53	40.0% 40.0% 66.7% 41.2% 60.0% 0% 33.3% 66.7% 45.5% 50.0% 39.6%
35 3 11 13 23 12 24 14 21 5 2 Tear	Sacha Washington Jordyn Cambridge Jordyn Oliver Justine Pissott Iyana Moore Khamil Pierre Aga Makurat Alyana Mitchell Bella LaChance Ryanne Alen Jada Brown 11 19	G G G G	25:20 35:25 35:32 23:49 33:35 29:05 11:42 02:26 00:59 01:03 01:04	3-5 3-12 3-6 2-5 5-14 5-10 0-1 0-0 0-0 0-0	0-0 2-5 0-0 2-3 4-8 0-0 0-1 0-0 0-0 0-0	M-A 0-4 3-4 0-1 0-0 4-4 4-6 0-0 0-0 0-0 0-2 0-0	0 1 1 1 0 4 0 0 0 0	6 5 2 1 3 1 0 0 0 0	TOT 6 6 6 3 2 3 5 0 0 0 0 0 0 4	5 4 1 0 3 3 0 1 0 0 1	5 4 4 1 4 3 0 0 0 1	6 11 6 6 18 14 0 0 0 0	0 1 7 1 1 0 0 0 0 0	2 2 0 2 2 3 1 1 0 1 0 2	2 1 3 0 2 0 0 0 0 0	BS 1 0 0 1 0 0 0 0 0 0 0 3	BA 0 0 0 0 2 1 0 0 0 0 0	-4 -3 -4 9 -2 -11 -13 0 0 -2 0	2 <sup>nd</sup> 3 <sup>rd</sup> 4 <sup>th</sup>	FG% 3PT% FT% FG% 3PT% FG% 3PT% FG% 3PT% FG% 3PT% FG% 3PT% FG% 3PT% FF% FG% 3PT%	4-10 2-5 2-3 7-17 3-5 0-2 5-15 1-3 4-6 5-11 2-4 5-10 21-53 8-17 11-21	40.0% 40.0% 66.7% 41.2% 60.0% 0% 33.3% 66.7% 45.5% 50.0% 50% 47.1% 52.4%
35 3 11 13 23 12 24 14 21 5 2 Tear	Sacha Washington Jordyn Cambridge Jordyn Oliver Jostin Oliver Justine Pissott Iyana Moore Khamil Pierre Aga Makurat Alyana Mitchell Bella LaChance Ryanne Allen Jada Brown	GGGG	25:20 35:25 35:32 23:49 33:35 29:05 11:42 02:26 02:26 01:03 01:04	3-5 3-12 3-6 2-5 5-14 5-10 0-1 0-0 0-0 0-0 0-0	0-0 2-5 0-0 2-3 4-8 0-0 0-1 0-0 0-0 0-0	M-A 0-4 3-4 0-1 0-0 4-4 4-6 0-0 0-0 0-0 0-2 0-0	0 1 1 1 0 4 0 0 0 0	6 5 2 1 3 1 0 0 0 0 0 0	TOT 6 6 6 3 2 3 5 0 0 0 0 0 0 4	5 4 1 0 3 3 0 1 0 0 1	FD 5 4 4 1 1 4 3 0 0 0 1 1 0	6 11 6 6 18 14 0 0 0 0 0 0	0 1 7 1 1 0 0 0 0 0 0	2 2 0 2 2 3 1 1 0 1 0 2 16	2 1 3 0 2 0 0 0 0 0 0 0	88 1 0 0 1 0 0 1 0 0 0 0 0 0 0 3	BA 0 0 0 0 0 2 1 0 0 0 0 0 0 3 s::N	-4 -3 -4 9 -2 -11 -13 0 0 -2 0	2 <sup>nd</sup> 3 <sup>rd</sup> 4 <sup>th</sup>	FG% 3PT% FT% FG% 3PT% FG% 3PT% FG% 3PT% FG% 3PT% FG% 3PT% FG% 3PT% FF% FG% 3PT%	4-10 2-5 2-3 7-17 3-5 0-2 5-15 1-3 4-6 5-11 2-4 5-10 21-53 8-17 11-21	40.0% 40.0% 66.7% 41.2% 60.0% 0% 33.3% 66.7% 45.5% 50.0% 50% 47.1% 52.4%
35 3 11 13 23 12 24 14 21 5 2 Tear	Sacha Washington Jordyn Cambridge Jordyn Oliver Jostin Oliver Justine Pissott Iyana Moore Khamil Pierre Aga Makurar Aga Makurar Bellat LaChahae Ryanne Allen Jada Brown Tita	GGGG	25:20 35:25 35:32 23:49 33:35 29:05 11:42 02:26 02:26 01:03 01:04	3-5 3-12 3-6 2-5 5-14 5-10 0-1 0-0 0-0 0-0 21-53	0-0 2-5 0-0 2-3 4-8 0-0 0-1 0-0 0-0 0-0 0-0	M-A 0-4 3-4 0-1 0-0 4-4 4-6 0-0 0-0 0-2 0-0	0 1 1 1 0 4 0 0 0 0 0 0 4 1 1	6 5 2 1 3 1 0 0 0 0 0 0 18	6 6 6 3 2 3 5 0 0 0 0 4 29	5 4 1 0 3 3 0 1 0 0 1	FD 5 4 4 1 1 4 3 0 0 0 1 1 0	6 11 6 6 18 14 0 0 0 0 0 0	0 1 7 1 1 0 0 0 0 0	2 2 0 2 2 3 1 1 0 1 0 2 16	2 1 3 0 2 0 0 0 0 0 0 0	88 1 0 0 1 0 0 1 0 0 0 0 0 0 0 0 0 0 0 0 0	BA 0 0 0 0 0 2 1 0 0 0 0 0 0 3 s::N	-4 -3 -4 9 -2 -11 -13 0 0 -2 0	2 <sup>nd</sup> 3 <sup>rd</sup> 4 <sup>th</sup>	FG% 3PT% FT% FG% 3PT% FG% 3PT% FG% 3PT% FG% 3PT% FG% 3PT% FG% 3PT% FF% FG% 3PT%	4-10 2-5 2-3 7-17 3-5 0-2 5-15 1-3 4-6 5-11 2-4 5-10 21-53 8-17 11-21	40.0% 40.0% 66.7% 41.2% 60.0% 0% 33.3% 66.7% 45.5% 50.0% 39.6% 47.1% 52.4%
35 3 11 13 23 12 24 14 21 5 2 Tear Tota	Sacha Washington Jordyn Cambridge Jordyn Oliver Jordyn Oliver Justine Pissott Iyana Moore Khamil Pierre Aga Makurat Ayana Mitchell Bella LaChance Piyanne Allen Jada Brown T Is  Miss gest lead g (4th 8,20) Scoring Run (8,204 6,56)	G G G G 7(	25:20 35:25 35:32 23:49 33:35 29:05 11:42 02:26 02:26 01:03 01:04	3-5 3-12 3-6 2-5 5-14 5-10 0-0 0-0 0-0 0-0 21-53	0-0 2-5 0-0 2-3 4-8 0-0 0-1 0-0 0-0 0-0 0-0 8-17	M-A 0-4 3-4 0-1 0-0 4-4 4-6 0-0 0-0 0-2 0-0 11-21	0 1 1 1 0 4 0 0 0 0 0 0 4 11	6 5 2 1 3 1 0 0 0 0 0 0 0 18	TOT 6 6 6 3 2 3 5 0 0 0 0 4 29 29	5 4 1 0 3 3 0 1 0 0 1	5 4 4 1 1 4 3 3 0 0 0 1 1 0 Per	6 11 6 6 18 14 0 0 0 0 0 61	0 1 7 1 1 0 0 0 0 0 0 0 Te	2 2 0 2 2 2 3 1 1 0 1 0 2 16 chn	2 1 3 0 2 0 0 0 0 0 0 0 0 0 0	88 1 0 0 0 1 0 0 0 0 0 0 0 0 0 0 0 0 0 0 0	BA 0 0 0 0 0 2 1 0 0 0 0 0 0 0 0 0 0 0 0 0	-4 -3 -4 9 -2 -11 -13 0 0 -2 0	2 <sup>nd</sup> 3 <sup>rd</sup> 4 <sup>th</sup>	FG% 3PT% FT% FG% 3PT% FG% 3PT% FG% 3PT% FG% 3PT% FG% 3PT% FG% 3PT% FF% FG% 3PT%	4-10 2-5 2-3 7-17 3-5 0-2 5-15 1-3 4-6 5-11 2-4 5-10 21-53 8-17 11-21	40.0% 40.0% 66.7% 41.2% 60.0% 0% 33.3% 66.7% 45.5% 50.0% 39.6% 47.1% 52.4%
35 3 11 13 23 12 24 14 21 5 2 Tear Tota Bigg	Sacha Washington Jordyn Cambridge Jordyn Oliver Jordyn Oliver Justine Pissott Iyana Moore Khamil Pierre Aga Makuran Bella LaChahle Ryanne Allen Jada Brown  Miss gest lead  9 (4th 8:20) Socring Run (8(246 6:56) S Changes	G G G G G	25:20 35:25 35:32 23:49 33:35 29:05 11:42 02:26 00:59 01:03 01:04	3-5 3-12 3-6 2-5 5-14 5-10 0-0 0-0 0-0 0-0 21-53	0-0 2-5 0-0 2-3 4-8 0-0 0-1 0-0 0-0 0-0 8-17	M-A 0-4 3-4 0-1 0-0 4-4 4-6 0-0 0-0 0-2 0-0 11-21	0 1 1 1 0 4 0 0 0 0 0 4 11	6 5 2 1 3 1 0 0 0 0 0 0 18	TOT 6 6 6 3 2 3 5 0 0 0 0 0 4 29 11 22 8	5 4 1 0 3 3 0 1 0 0 1	FD 5 4 4 1 1 4 3 0 0 0 1 1 0	6 11 6 6 18 14 0 0 0 0 0 61	0 1 7 1 1 0 0 0 0 0 0 0 Te	2 2 0 2 2 2 3 1 1 0 1 0 2 16 chn	2 1 3 0 2 0 0 0 0 0 0 0 0 0 0	88 1 0 0 0 1 0 0 0 0 0 0 0 0 0 0 0 0 0 0 0	BA 0 0 0 0 0 2 1 0 0 0 0 0 0 0 0 0 0 0 0 0	-4 -3 -4 9 -2 -11 -13 0 0 -2 0	2 <sup>nd</sup> 3 <sup>rd</sup> 4 <sup>th</sup>	FG% 3PT% FT% FG% 3PT% FG% 3PT% FG% 3PT% FG% 3PT% FG% 3PT% FG% 3PT% FF% FG% 3PT%	4-10 2-5 2-3 7-17 3-5 0-2 5-15 1-3 4-6 5-11 2-4 5-10 21-53 8-17 11-21	40.0% 40.0% 66.7% 41.2% 60.0% 0% 33.3% 66.7% 45.5% 50.0% 39.6% 47.1% 52.4%
35 3 11 13 23 12 24 14 21 5 2 Tear Tota Bigg	Sacha Washington Jordyn Cambridge Jordyn Oliver Jordyn Oliver Justine Pissott Iyana Moore Khamil Pierre Aga Makurat Ayana Mitchell Bella LaChance Piyanne Allen Jada Brown T Is  Miss gest lead g (4th 8,20) Scoring Run (8,204 6,56)	G G G G G	25:20 35:25 35:32 23:49 33:35 29:05 11:42 02:26 00:59 01:03 01:04	3-5 3-12 3-6 2-5 5-14 5-10 0-1 0-0 0-0 0-0 0-0 21-53 Po 3) Tui Pai See Fai	0-0 2-5 0-0 2-3 4-8 0-0 0-1 0-0 0-0 0-0 0-0 8-17	M-A 0-4 3-4 0-1 0-0 4-4 4-6 0-0 0-0 0-2 0-0 11-21	0 1 1 1 0 4 0 0 0 0 0 0 4 11	6 5 2 1 3 1 0 0 0 0 0 0 18 18 1 0 0 6 6 2	TOT 6 6 6 3 2 3 5 0 0 0 0 4 29 29	5 4 1 0 3 3 0 1 0 0 1	5 4 4 1 1 4 3 3 0 0 0 1 1 0 Per	6 11 6 6 18 14 0 0 0 0 61 15 16 18 15 S S	0 1 7 7 1 1 0 0 0 0 0 0 0 Tee	2 2 0 2 2 3 1 1 0 1 0 2 16 chn	2 1 3 0 0 0 0 0 0 0 0 0 0 0 0 0 0 0 0 1	88 1 0 0 1 0 0 1 0 0 0 0 0 0 0 0 0 0 0 0	BA 0 0 0 0 0 0 2 1 0 0 0 0 0 0 0 0 0 0 0 0	-4 -3 -4 9 -2 -11 -13 0 0 -2 0	2 <sup>nd</sup> 3 <sup>rd</sup> 4 <sup>th</sup>	FG% 3PT% FT% FG% 3PT% FG% 3PT% FG% 3PT% FG% 3PT% FG% 3PT% FG% 3PT% FF% FG% 3PT%	4-10 2-5 2-3 7-17 3-5 0-2 5-15 1-3 4-6 5-11 2-4 5-10 21-53 8-17 11-21	40.0% 40.0% 66.7% 41.2% 60.0% 0% 33.3% 66.7% 45.5% 50% 50% 47.1%

NASHVILLE, Tenn. - The Vanderbilt women's basketball team fell to Ole Miss, 67-61, in SEC action Thursday night at Memorial Gymnasium.

Junior Iyana Moore led the Commodores in scoring, as the Murfreesboro, Tennessee, native scored 18 points. Moore matched her season-best in 3-pointers, as she sank four shots from behind the arc against the Rebels. The guard's 18 points against Ole Miss also extended her double-digit scoring streak to four games.

Moore was one of three Dores that scored double-digit points in Thursday's contest. Freshman Khamil Pierre tallied 14 points off the bench, while graduate student Jordyn Cambridge registered 11 points. For Pierre, it marked the fourth time that she has scored double-digit points in an SEC game this season. Meanwhile, Cambridge extended her personal double-digit scoring streak to three games with an 11-point outing.

Vandy was outscored 21-11 in points off turnovers despite the Dores forcing Mississippi into two more turnovers at 16-18. The Commodores also had trouble keeping the Rebels off the glass, as Ole Miss outrebounded Vanderbilt, 39-29, while outscoring the Commodores 16-8 in second-chance points.

With the loss to Ole Miss, the Commodores have now dropped three-straight games, which has put Vanderbilt's overall record at 17-5 and an even 4-4 in SEC play.

Alabama - 74		Re	cord: 18			_	_		_	_	_		_	_	_	_				
			FG M-A	3P	FT M-A		bou		For	uls FD	ΤP	AS	то	ST	Blo	CKS	+/-		ng By P	
NO. Name		Min								•		-	_	-	ì			1st FG%	6-16	37.5%
21 Essence Cody	F		2-8	0-1	1-2	3	4	7	5	1	5	0	2	0	3	2	7	3PT%	2-8	25.0%
Loyal McQueen     Sarah Ashlee Barker	G	33:39 35:48	4-5 8-17	1-2 3-6	7-8 5-9	3	6	4	2	6	16 24	6	3	2	0	0	9	FT%	2-2	100%
23 Jessica Timmons	G	22:50	0-7	0-4	1-2	1	1	2	2	1	1	2	3	0	0	2	-2	2 <sup>nd</sup> FG%	3-10	30.0%
	G	38:32	8-12	5-6	2-2	1	2	3	2	4	23	0	0	2	0	0	10	3PT%	2-3	66.7%
	G	11:43	1-2	0-0	0-0	0	3	3	3	1	23	0	0	0	0	0	1	FT%	0-0	0%
13 JeAnna Cunningham			0-3	0-0			4	7	0	4	3	2	0	1	1	0		3rd FG%	8-15	53.3%
22 Karly Weathers		27:32			3-4	3					0						7	3PT%	1-5	20.0%
51 Del'Janae Williams 31 Naomi Jones		01:28	0-0	0-0	0-0	0	0	0	0	0		0	1	0	0	0		FT%	5-7	71.4%
		03:18									0						0	4th FG%	6-13	46.2%
42 Meg Newman		02:33	0-0	0-0	0-0	0	1	1	0	0	0	0	0	1	0	0	-1	3PT%	4-4	100.0%
Team						3	1	4	_		0	$\vdash$	0	_			_	FT%	12-18	66.7%
Totals			23-54	9-20	19-27	14	26	40	15	21	74	12	12	6	5	4	8	GM FG%	23-54	42.6%
												Te	chn	ical	Foul	s::N	ONE	3PT%	9-20	45.0%
																		FT%	19-27	70.4%
anderbilt - 66		-	cord: 17															Dead	Ball Reb	ounds: 4,
anderbiit - 66		ne	FG.	3P	FT	Bal	hou	nde	Fou	ıle					Blo	cke		Shooti	na Bv P	orlod
NO. Name		Min	M-A	M-A	M-A		DB			FD	TP	AS	то	ST	BS.	RA	+/-	1st FG%	4-16	25.0%
35 Sacha Washington																				
	F	35:54	7-13	0-0	2-7	4	6	10	0		16	2	2	2	2		-11	3PT%	4-10	40.0%
					2-7				0	5	16	2	2	2	2	2		3PT% FT%		
3 Jordyn Cambridge	G	30:11	1-7	1-4	2-7 4-4 0-0	3	6	10	0	5	7	2 1 4	2	0	0		9		4-10	40.0% 0%
3 Jordyn Cambridge 11 Jordyn Oliver	G	30:11 29:55			4-4	3	1	4	0 5 2	5	7	1 4		0		2		FT% 2nd FG%	4-10 0-0 9-15	40.0% 0% 60.0%
3 Jordyn Cambridge 11 Jordyn Oliver 13 Justine Pissott	G	30:11 29:55 26:17	1-7 3-7	1-4	4-4 0-0	3 0	1 2 1	4	0 5 2 5	5 2 0	7 6 9	1 4 0	2 1	0	2	1 1	9 -6 -12	FT% 2nd FG% 3PT%	4-10 0-0 9-15 3-6	40.0% 0% 60.0% 50.0%
3 Jordyn Cambridge 11 Jordyn Oliver 13 Justine Pissott 23 Iyana Moore	G	30:11 29:55	1-7 3-7 3-8	1-4 0-1 3-7 4-9	4-4 0-0 0-0	3 0 0	1 2	4 5 1	0 5 2 5 3	5 2 0 1	7 6 9 16	1 4	2 1 3	0 1 1	0 2 0	2 1 1 0	9 -6 -12 -8	FT% 2 <sup>nd</sup> FG% 3PT% FT%	4-10 0-0 9-15 3-6 0-2	40.0% 0% 60.0% 50.0%
3 Jordyn Cambridge 11 Jordyn Oliver 13 Justine Pissott	G	30:11 29:55 26:17 40:00	1-7 3-7 3-8 4-12	1-4 0-1 3-7	4-4 0-0 0-0 4-4	3 0 0	1 2 1 5	4 5 1 5	0 5 2 5 3 0	5 2 0 1 4	7 6 9 16 3	1 4 0 5	2 1	0 1 1	0 2 0	2 1 1 0	9 -6 -12 -8 -7	FT% 2nd FG% 3PT% FT% 3rd FG%	4-10 0-0 9-15 3-6 0-2 6-15	40.0% 0% 60.0% 50.0% 0% 40.0%
3 Jordyn Cambridge 11 Jordyn Oliver 13 Justine Pissott 23 Iyana Moore 24 Aga Makurat 12 Khamil Pierre	G	30:11 29:55 26:17 40:00 08:23 14:59	1-7 3-7 3-8 4-12 1-2	1-4 0-1 3-7 4-9 1-2	4-4 0-0 0-0 4-4 0-0 0-2	3 0 0 0 2	1 2 1 5 0	4 5 1 5 0	0 5 2 5 3 0 3	5 2 0 1 4 0 2	7 6 9 16 3 8	1 4 0 5	2 1 3 1 1	0 1 1 1 0	0 2 0 0 0	2 1 1 0 1	9 -6 -12 -8 -7 -3	FT% 2nd FG% 3PT% FT% 3rd FG% 3PT%	4-10 0-0 9-15 3-6 0-2 6-15 1-3	40.0% 0% 60.0% 50.0% 40.0% 33.3%
3 Jordyn Cambridge 11 Jordyn Oliver 13 Justine Pissott 23 Iyana Moore 24 Aga Makurat 12 Khamil Pierre 21 Bella LaChance	G	30:11 29:55 26:17 40:00 08:23	1-7 3-7 3-8 4-12 1-2 4-10	1-4 0-1 3-7 4-9 1-2 0-1	4-4 0-0 0-0 4-4 0-0	3 0 0	1 2 1 5 0 3	4 5 1 5 0 5	0 5 2 5 3 0	5 2 0 1 4 0	7 6 9 16 3	1 4 0 5 0	2 1 3 1	0 1 1 1 0 0	0 2 0 0	2 1 1 0 1 0	9 -6 -12 -8 -7	FT% 2nd FG% 3PT% FT% 3rd FG% 3PT% FT%	4-10 0-0 9-15 3-6 0-2 6-15 1-3 6-7	40.0% 0% 60.0% 50.0% 40.0% 33.3% 85.7%
3 Jordyn Cambridge 11 Jordyn Oliver 13 Justine Pissott 23 Iyana Moore 24 Aga Makurat 12 Khamil Pierre 21 Bella LaChance	G	30:11 29:55 26:17 40:00 08:23 14:59	1-7 3-7 3-8 4-12 1-2 4-10 0-0	1-4 0-1 3-7 4-9 1-2 0-1 0-0	4-4 0-0 0-0 4-4 0-0 0-2 1-2	3 3 0 0 0 2 0 2	1 2 1 5 0 3 1	4 5 1 5 0 5 1	0 5 2 5 3 0 3 3	5 2 0 1 4 0 2	7 6 9 16 3 8 1	1 4 0 5 0 0	2 1 3 1 1 0	0 1 1 1 0 0	0 2 0 0 0 0	2 1 1 0 1 0 0 0	9 -6 -12 -8 -7 -3 -2	FT% 2nd FG% 3PT% FT% 3rd FG% 3PT% FT% 4th FG%	4-10 0-0 9-15 3-6 0-2 6-15 1-3 6-7 4-13	40.0% 0% 60.0% 50.0% 40.0% 33.3% 85.7% 30.8%
3 Jordyn Cambridge 11 Jordyn Oliver 13 Justine Pissott 23 Iyana Moore 24 Aga Makurat 12 Khamil Pierre 21 Bella LaChance	G	30:11 29:55 26:17 40:00 08:23 14:59	1-7 3-7 3-8 4-12 1-2 4-10	1-4 0-1 3-7 4-9 1-2 0-1	4-4 0-0 0-0 4-4 0-0 0-2	3 3 0 0 0 2 0 2	1 2 1 5 0 3 1	4 5 1 5 0 5	0 5 2 5 3 0 3 3	5 2 0 1 4 0 2	7 6 9 16 3 8	1 4 0 5 0 0 1	2 1 3 1 1 0 0	0 1 1 1 0 0 0	0 2 0 0 0 0 0	2 1 1 0 1 0 0 0	9 -6 -12 -8 -7 -3 -2	FT% 2nd FG% 3PT% FT% 3rd FG% 3PT% FT% 4th FG% 3PT%	4-10 0-0 9-15 3-6 0-2 6-15 1-3 6-7 4-13 1-5	40.0% 60.0% 50.0% 40.0% 33.3% 85.7% 30.8% 20.0%
3 Jordyn Cambridge 11 Jordyn Oliver 13 Justine Pissott 23 Iyana Moore 24 Aga Makurat 12 Khamil Pierre 21 Bella LaChance	G	30:11 29:55 26:17 40:00 08:23 14:59	1-7 3-7 3-8 4-12 1-2 4-10 0-0	1-4 0-1 3-7 4-9 1-2 0-1 0-0	4-4 0-0 0-0 4-4 0-0 0-2 1-2	3 3 0 0 0 2 0 2	1 2 1 5 0 3 1	4 5 1 5 0 5 1	0 5 2 5 3 0 3 3	5 2 0 1 4 0 2	7 6 9 16 3 8 1	1 4 0 5 0 0 1	2 1 3 1 1 0 0	0 1 1 1 0 0 0	0 2 0 0 0 0 0	2 1 1 0 1 0 0 0	9 -6 -12 -8 -7 -3 -2	FT% 2nd FG% 3PT% FT% 3rd FG% 3PT% FT% 4th FG% 3PT% FT%	4-10 0-0 9-15 3-6 0-2 6-15 1-3 6-7 4-13 1-5 5-10	40.0% 0% 60.0% 50.0% 40.0% 33.3% 85.7% 30.8% 20.0% 50%
3 Jordyn Cambridge 11 Jordyn Oliver 13 Justine Pissott 23 Iyana Moore 24 Aga Makurat 12 Khamil Pierre 21 Bella LaChance	G	30:11 29:55 26:17 40:00 08:23 14:59	1-7 3-7 3-8 4-12 1-2 4-10 0-0	1-4 0-1 3-7 4-9 1-2 0-1 0-0	4-4 0-0 0-0 4-4 0-0 0-2 1-2	3 3 0 0 0 2 0 2	1 2 1 5 0 3 1	4 5 1 5 0 5 1	0 5 2 5 3 0 3 3	5 2 0 1 4 0 2	7 6 9 16 3 8 1	1 4 0 5 0 0 1	2 1 3 1 1 0 0	0 1 1 1 0 0 0	0 2 0 0 0 0 0	2 1 1 0 1 0 0 0	9 -6 -12 -8 -7 -3 -2	FT% 2nd FG% 3PT% FT% 3rd FG% 3PT% FT% 4th FG% 3PT% FT% GM FG%	4-10 0-0 9-15 3-6 0-2 6-15 1-3 6-7 4-13 1-5 5-10 23-59	40.0% 0% 60.0% 50.0% 40.0% 33.3% 85.7% 30.8% 20.0% 50% 39.0%
3 Jordyn Cambridge 11 Jordyn Oliver 13 Justine Pissott 23 Iyana Moore 24 Aga Makurat 12 Khamil Pierre 21 Bella LaChance	G	30:11 29:55 26:17 40:00 08:23 14:59	1-7 3-7 3-8 4-12 1-2 4-10 0-0	1-4 0-1 3-7 4-9 1-2 0-1 0-0	4-4 0-0 0-0 4-4 0-0 0-2 1-2	3 3 0 0 0 2 0 2	1 2 1 5 0 3 1	4 5 1 5 0 5 1	0 5 2 5 3 0 3 3	5 2 0 1 4 0 2	7 6 9 16 3 8 1	1 4 0 5 0 0 1	2 1 3 1 1 0 0	0 1 1 1 0 0 0	0 2 0 0 0 0 0	2 1 1 0 1 0 0 0	9 -6 -12 -8 -7 -3 -2	FT% 2nd FG% 3PT% FT% 3rd FG% 3PT% FT% 4th FG% 3PT% GM FG% 3PT%	4-10 0-0 9-15 3-6 0-2 6-15 1-3 6-7 4-13 1-5 5-10 23-59 9-24	40.0% 60.0% 50.0% 60.0% 40.0% 33.3% 85.7% 30.8% 20.0% 50% 39.0% 37.5%
3 Jordyn Cambridge 11 Jordyn Oliver 13 Justine Pissott 23 Iyana Moore 24 Aga Makurat 12 Khamil Pierre 21 Bella LaChance	G	30:11 29:55 26:17 40:00 08:23 14:59	1-7 3-7 3-8 4-12 1-2 4-10 0-0	1-4 0-1 3-7 4-9 1-2 0-1 0-0	4-4 0-0 0-0 4-4 0-0 0-2 1-2	3 3 0 0 0 2 0 2	1 2 1 5 0 3 1	4 5 1 5 0 5 1	0 5 2 5 3 0 3 3	5 2 0 1 4 0 2	7 6 9 16 3 8 1	1 4 0 5 0 0 1	2 1 3 1 1 0 0	0 1 1 1 0 0 0	0 2 0 0 0 0 0	2 1 1 0 1 0 0 0	9 -6 -12 -8 -7 -3 -2	FT% 2nd FG% 3PT% FT% 3rd FG% 3PT% FT% 4th FG% 3PT% FT% GM FG% 3PT% FT%	4-10 0-0 9-15 3-6 0-2 6-15 1-3 6-7 4-13 1-5 5-10 23-59 9-24 11-19	40.0% 60.0% 50.0% 9% 40.0% 33.3% 85.7% 30.8% 20.0% 50% 57.9%
3 Jordyn Cambridge 11 Jordyn Oliver 13 Justine Pissott 23 Iyana Moore 24 Aga Makurat 12 Khamil Pierre 21 Bella LaChance Team Totals	G G G G	30:11 29:55 26:17 40:00 08:23 14:59 14:21	1-7 3-7 3-8 4-12 1-2 4-10 0-0 23-59	1-4 0-1 3-7 4-9 1-2 0-1 0-0	4-4 0-0 0-0 4-4 0-0 0-2 1-2	3 3 0 0 0 2 0 2	1 2 1 5 0 3 1 2 21	4 5 1 5 0 5 1 4 35	0 5 2 5 3 0 3 3	5 2 0 1 4 0 2 1	7 6 9 16 3 8 1 0 66	1 4 0 5 0 0 1 1 13	2 1 3 1 1 0 0 12 schn	0 1 1 1 0 0 0	0 0 0 0 0 0	2 1 1 0 1 0 0 0 0	9 -6 -12 -8 -7 -3 -2 -8 ONE	FT% 2nd FG% 3PT% FT% 3rd FG% 3PT% FT% 4th FG% 3PT% FT% GM FG% 3PT% FT%	4-10 0-0 9-15 3-6 0-2 6-15 1-3 6-7 4-13 1-5 5-10 23-59 9-24 11-19	40.0% 60.0% 50.0% 60.0% 40.0% 33.3% 85.7% 30.8% 20.0% 50% 57.9%
3 Jordyn Cambridge 11 Jordyn Oliman 13 Justine Pissott 23 Iyana Moore 24 Aga Makurat 12 Khamil Perre 21 Beila LaChance Team Totals	G G G G	30:11 29:55 26:17 40:00 08:23 14:59 14:21	1-7 3-7 3-8 4-12 1-2 4-10 0-0 23-59	1-4 0-1 3-7 4-9 1-2 0-1 0-0	4-4 0-0 0-0 4-4 0-0 0-2 1-2	3 3 0 0 0 2 0 2	1 2 1 5 0 3 1 2 21	4 5 1 5 0 5 1 4 35	0 5 2 5 3 0 3 3 3	5 2 0 1 4 0 2 1	7 6 9 16 3 8 1 0 66	1 4 0 5 0 0 1	2 1 3 1 1 0 0 12 schn	0 1 1 1 0 0 0	0 0 0 0 0 0	2 1 1 0 1 0 0 0 0	9 -6 -12 -8 -7 -3 -2 -8 ONE	FT% 2nd FG% 3PT% FT% 3rd FG% 3PT% FT% 4th FG% 3PT% FT% GM FG% 3PT% FT%	4-10 0-0 9-15 3-6 0-2 6-15 1-3 6-7 4-13 1-5 5-10 23-59 9-24 11-19	40.0% 60.0% 50.0% 60.0% 40.0% 33.3% 85.7% 30.8% 20.0% 50% 57.9%
3 Jordyn Cambridge 11 Jordyn Olive 13 Justine Pissott 23 Iyana Moore 24 Aga Makurat 12 Khamil Pierre 21 Belal LaChance Team Totals	G G G G	30:11 29:55 26:17 40:00 08:23 14:59 14:21 VAND 2 (2 <sup>nd</sup> 1	1-7 3-7 3-8 4-12 1-2 4-10 0-0 23-59	1-4 0-1 3-7 4-9 1-2 0-1 0-0	4-4 0-0 0-0 4-4 0-0 0-2 1-2	3 3 0 0 0 2 0 2	1 2 1 5 0 3 1 2 21 13	4 5 1 5 0 5 1 4 35	0 5 2 5 3 0 3 3 3 21	5 2 0 1 4 0 2 1	7 6 9 16 3 8 1 0 66	1 4 0 5 0 0 1 1 13	2 2 1 3 1 1 0 0 12 chn	0 1 1 1 0 0 0	0 0 0 0 0 0 4 Foul	2 1 1 0 1 0 0 0 0	9 -6 -12 -8 -7 -3 -2 -8 ONE	FT% 2nd FG% 3PT% FT% 3rd FG% 3PT% FT% 4th FG% 3PT% FT% GM FG% 3PT% FT%	4-10 0-0 9-15 3-6 0-2 6-15 1-3 6-7 4-13 1-5 5-10 23-59 9-24 11-19	40.0% 60.0% 50.0% 9% 40.0% 33.3% 85.7% 30.8% 20.0% 50% 57.9%
3 Jordyn Cambridge 11 Jordyn Oliver 13 Justine Pissott 23 Iyana Moore 24 Agan Makurat 12 Khami Pierre 12 Khami Pierre 15 Khami Pierre 16 Khami Pierre 18 Khami Pierre 18 Khami Pierre 19 Khami Pierre 10 Khami	G G G G G G G G G G G G G G G G G G G	30:11 29:55 26:17 40:00 08:23 14:59 14:21	1-7 3-7 3-8 4-12 1-2 4-10 0-0 23-59 Y	1-4 0-1 3-7 4-9 1-2 0-1 0-0 9-24	4-4 0-0 0-0 4-4 0-0 0-2 1-2	3 3 0 0 0 2 0 2 14	1 2 1 5 0 3 1 2 21 BAN 13 22	4 5 1 5 0 5 1 4 35	0 5 2 5 3 0 3 3 3 21	5 2 0 1 4 0 2 1	7 6 9 16 3 8 1 0 66	1 4 0 5 0 0 1 1 13	2 2 1 3 1 1 0 0 12 chn	0 1 1 1 0 0 0 0	0 0 0 0 0 0 4 Foul	2 1 1 0 0 0 0 0 5 5::N	9 -6 -12 -8 -7 -3 -2 -8 ONE	FT% 2nd FG% 3PT% FT% 3rd FG% 3PT% FT% 4th FG% 3PT% FT% GM FG% 3PT% FT%	4-10 0-0 9-15 3-6 0-2 6-15 1-3 6-7 4-13 1-5 5-10 23-59 9-24 11-19	40.0% 60.0% 50.0% 9% 40.0% 33.3% 85.7% 30.8% 20.0% 50% 57.9%
3 Jordyn Cambridge 13 Jusine Pissott 23 Iyana Moore 12 Iyana Moore 12 Khamil Pierre 12 It Bella LaChance Team  Totals  Biggest lead 9 (4 <sup>th</sup> (14) (4 <sup>th</sup> )  Best Scoring Run 14(4 <sup>th</sup> ).	G G G G G G G G G G G G G G G G G G G	30:11 29:55 26:17 40:00 08:23 14:59 14:21 VAND 2 (2 <sup>nd</sup> 1	1-7 3-7 3-8 4-12 1-2 4-10 0-0 23-59 Y :29)	1-4 0-1 3-7 4-9 1-2 0-1 0-0 9-24	4-4 0-0 0-0 4-4 0-0 0-2 1-2 11-19	3 3 0 0 0 2 0 2 14	1 2 1 5 0 3 1 2 21 10 13 22 10	4 5 1 5 0 5 1 4 35	0 5 2 5 3 0 3 3 3 21	5 2 0 1 4 0 2 1	7 6 9 16 3 8 1 0 66	1 4 0 5 0 0 1 13 Te	2 2 1 3 1 0 0 12 chn	0 1 1 1 0 0 0 5 ical	0 2 0 0 0 0 0 0 4 Foul	2 1 1 0 0 0 0 5 s::N	9 -6 -12 -8 -7 -3 -2 -8 ONE	FT% 2nd FG% 3PT% FT% 3rd FG% 3PT% FT% 4th FG% 3PT% FT% GM FG% 3PT% FT%	4-10 0-0 9-15 3-6 0-2 6-15 1-3 6-7 4-13 1-5 5-10 23-59 9-24 11-19	40.0% 60.0% 50.0% 9% 40.0% 33.3% 85.7% 30.8% 20.0% 50% 57.9%
3 Jordyn Cambridge 11 Jordyn Oliver 13 Justine Pissott 23 Iyana Moore 24 Agan Makurat 12 Khami Pierre 12 Khami Pierre 15 Khami Pierre 16 Khami Pierre 18 Khami Pierre 18 Khami Pierre 19 Khami Pierre 10 Khami	G G G G G G G G G G G G G G G G G G G	30:11 29:55 26:17 40:00 08:23 14:59 14:21 VAND 2 (2 <sup>nd</sup> 1	1-7 3-7 3-8 4-12 1-2 4-10 0-0 23-59 Y :29)	1-4 0-1 3-7 4-9 1-2 0-1 0-0 9-24	4-4 0-0 0-0 4-4 0-0 0-2 1-2 11-19	3 3 0 0 0 2 0 2 14	1 2 1 5 0 3 1 2 21 BAN 13 22	4 5 1 5 0 5 1 4 35	0 5 2 5 3 0 3 3 3 21	5 2 0 1 4 0 2 1	7 6 9 16 3 8 1 0 66	1 4 0 5 0 0 1 13 Te	2 2 1 3 1 0 0 12 chn	0 1 1 1 0 0 0 0	0 2 0 0 0 0 0 0 4 Foul	2 1 1 0 0 0 0 5 s::N	9 -6 -12 -8 -7 -3 -2 -8 ONE	FT% 2nd FG% 3PT% FT% 3rd FG% 3PT% FT% 4th FG% 3PT% FT% GM FG% 3PT% FT%	4-10 0-0 9-15 3-6 0-2 6-15 1-3 6-7 4-13 1-5 5-10 23-59 9-24 11-19	40.0% 60.0% 50.0% 60.0% 40.0% 33.3% 85.7% 30.8% 20.0% 50% 39.0% 37.5%

NASHVILLE, Tenn. - The Vanderbilt women's basketball team dropped a 74-66 decision to Alabama at Memorial Gymnasium in SEC action Monday night.

Juniors Sacha Washington and Iyana Moore each recorded 16 points against the Crimson Tide. Washington also pulled down a game-high 10 rebounds to collect her fifth double-double of the season. Meanwhile, Moore matched her season-best with four 3-point field goals.

The loss drops Vanderbilt's overall record to 17-6, while the Commodores are now 4-5 in SEC play.

The Dores held an 11-point lead at 52-41 with two minutes left to play in the third quarter. Alabama would go on a 19-2 run from that point, as the Crimson Tide took a 60-54 advantage at the 5:33 mark of the fourth quarter. Vanderbilt pulled to within four points of Alabama down the stretch, but the Commodores couldn't get over the hump, as Vandy's losing streak extends to four games.

Vanderbilt shot 39 percent from the field and Alabama connected on 42.6 percent of its shots from the floor. Each team made nine 3-point field goals, while the Crimson Tide outscored Vandy 22-16 in points in the paint. The Dores collected 13 assists on the night, led by Moore's five helpers. Every Commodore that played against Alabama in Monday's game scored.

#### 

Misso	ouri - 65		Re	ord: 10	-7 (1-3	)																
				FG	3P	FT	Rel	bour	nds	Fou	ıls	TP	AS	то	ST	Blo	cks	+/-		Shooti	ng By P	eriod
	Name		Min	M-A	M-A	M-A	OR		тот		FD		-	.0		BS	BA		1 st	FG%	6-15	40.0
34	Hannah Linthacum	F	11:12	0-1	0-0	0-2	0	2	2	2	1	0	0	-	0	0	0	-4		3PT%	1-7	14.3
43	Hayley Frank	F	40:00	6-12	5-8	0-0	0	8	8	3	5	17	1	1	3	0	0	2		FT%	0-2	
0	Grace Slaughter	G	31:07	5-9	2-3	0-2	0	2	2	0	2	12	1	0	0	0	1	2	2 <sup>nd</sup>	FG%	3-14	21.4
4	Mama Dembele	G	34:30	2-8	0-0	2-2	0	5	5	2	1	6	9	2	6	0	1	9		зрт%	3-6	50.0
24	Ashton Judd	G	38:33	8-13	1-4	2-2	1	6	7	2	5	19	0	4	1	0	0	4		FT%	2-2	10
20	Sarah Linthacum		02:54	0-1	0-0	0-0	0	0	0	0	0	0	0	0	0	0	1	1	3 <sup>rd</sup>	FG%	7-13	53.4
14	Abby Feit		23:05	4-8	1-4	2-3	0	4	4	4	3	11	1	1	0	2	0	4		зрт%	2-4	50.0
23	Abbey Schreacke		11:19	0-2	0-2	0-0	0	0	0	1	0	0	2	1	0	0	0	-10		FT%	4-7	57.
5	Hilke Feldrappe		07:20	0-1	0-1	0-0	0	0	0	0	0	0	0	0	0	0	0	2	4 <sup>th</sup>	FG%	9-13	69.3
Tear							0	0	0			0		0						зрт%	3-5	60.1
Tota	ils			25-55	9-22	6-11	1	27	28	14	17	65	14	10	10	2	3	2		FT%	0-0	
													Te	chn	ical	Fou	ls::N	ONE	GM	FG%	25-55	45.5
																				3PT%	9-22	40.5
																				FT%	6-11	54.
																				Dead	Ball Reb	ounds:
and	erbilt - 63		Re	cord: 16	-2 (3-1	)																
									-										_			
				FG	3P	FT		bou		Fo		TP	AS	то	ST		cks	+/-			ng By P	
	Name		Min	M-A	M-A	M-A	OR	DR	тот	PF	FD				ï	BS	ВА	+/-	1 <sup>st</sup>	FG%	6-15	40.
35	Sacha Washington	F	21:45	M-A 3-6	M-A 0-0	M-A 3-3	on 2	DR 5	<b>тот</b>	PF O	FD 3	9	0	1	0	8s 2	0	1	1 st	FG% 3PT%	6-15 0-4	40.0
35 3	Sacha Washington Jordyn Cambridge	G	21:45 31:10	M-A 3-6 3-9	M-A 0-0 1-5	M-A 3-3 5-6	0R 2 0	5 4	7 4	PF 0 3	3 6	9	0	1 2	0	2 0	0 0	1 5	Ĺ	FG% 3PT% FT%	6-15 0-4 2-2	40.0 0.0
35 3 11	Sacha Washington Jordyn Cambridge Jordyn Oliver	G	21:45 31:10 34:50	M-A 3-6 3-9 4-7	M-A 0-0 1-5 0-0	M-A 3-3 5-6 0-0	0R 2 0 3	5 4 5	7 4 8	0 3 4	3 6 0	9 12 8	0 2 3	1 2 0	0 2 2	2 0 0	0 0 1	1 5 -2	Ĺ	FG% 3PT% FT% FG%	6-15 0-4 2-2 4-14	40.0 0.0 100 28.0
35 3 11 13	Sacha Washington Jordyn Cambridge Jordyn Oliver Justine Pissott	G G	21:45 31:10 34:50 30:33	M-A 3-6 3-9 4-7 3-8	M-A 0-0 1-5 0-0 1-6	M-A 3-3 5-6 0-0 0-0	0 0 3 1	5 4 5 3	7 4 8 4	0 3 4 1	3 6 0 1	9 12 8 7	0 2 3 0	1 2 0 2	0 2 2 0	2 0 0 1	0 0 1 0	1 5 -2 10	Ĺ	FG% 3PT% FT% FG% 3PT%	6-15 0-4 2-2 4-14 3-8	40.0 0.0 100 28.0 37.1
35 3 11 13 23	Sacha Washington Jordyn Cambridge Jordyn Oliver Justine Pissott Iyana Moore	G	21:45 31:10 34:50 30:33 35:36	M-A 3-6 3-9 4-7 3-8 1-8	M-A 0-0 1-5 0-0 1-6 1-4	M-A 3-3 5-6 0-0 0-0 2-2	OR 2 0 3 1 0	5 4 5 3	7 4 8 4 3	0 3 4 1 4	3 6 0 1	9 12 8 7 5	0 2 3 0 5	1 2 0 2 1	0 2 2 0 2	2 0 0 1 0	0 0 1 0 0	1 5 -2 10 2	2 <sup>nd</sup>	FG% FT% FG% 3PT% FT%	6-15 0-4 2-2 4-14 3-8 4-4	40.1 0.1 101 28.1 37.1
35 3 11 13 23 12	Sacha Washington Jordyn Cambridge Jordyn Oliver Justine Pissott Iyana Moore Khamil Pierre	G G	21:45 31:10 34:50 30:33 35:36 21:49	M-A 3-6 3-9 4-7 3-8 1-8 6-12	0-0 1-5 0-0 1-6 1-4 1-1	M-A 3-3 5-6 0-0 0-0 2-2 3-7	OR 2 0 3 1 0 5	5 4 5 3 3	7 4 8 4 3 12	PF 0 3 4 1 4 1	3 6 0 1 1 3	9 12 8 7 5	0 2 3 0 5	1 2 0 2 1 4	0 2 2 0 2 2	2 0 0 1 0 0	0 0 1 0 0	1 5 -2 10 2 -4	2 <sup>nd</sup>	FG% 3PT% FT% FG% 3PT% FT% FG%	6-15 0-4 2-2 4-14 3-8 4-4 9-17	40.1 0.1 100 28.1 37.1 100 52.1
35 3 11 13 23 12 21	Sacha Washington Jordyn Cambridge Jordyn Oliver Justine Pissott Iyana Moore Khamil Pierre Bella LaChance	G G	21:45 31:10 34:50 30:33 35:36 21:49 04:20	M-A 3-6 3-9 4-7 3-8 1-8 6-12 0-0	M-A 0-0 1-5 0-0 1-6 1-4 1-1 0-0	M-A 3-3 5-6 0-0 0-0 2-2 3-7 0-0	OR 2 0 3 1 0 5 0	5 4 5 3 3 7	7 4 8 4 3 12 0	0 3 4 1 4 1	3 6 0 1 1 3 0	9 12 8 7 5 16 0	0 2 3 0 5 1	1 2 0 2 1 4	0 2 2 0 2 2 0	2 0 0 1 0 0	0 0 1 0 0 1 0	1 5 -2 10 2 -4 -5	2 <sup>nd</sup>	FG% 3PT% FT% FG% 3PT% FG% 3PT%	6-15 0-4 2-2 4-14 3-8 4-4 9-17 2-6	40.1 0.1 100 28.1 37.1 100 52.1
35 3 11 13 23 12 21 24	Sacha Washington Jordyn Cambridge Jordyn Oliver Justine Pissott Iyana Moore Khamil Pierre Bella LaChance Aga Makurat	G G	21:45 31:10 34:50 30:33 35:36 21:49 04:20 11:39	M-A 3-6 3-9 4-7 3-8 1-8 6-12 0-0 0-4	M-A 0-0 1-5 0-0 1-6 1-4 1-1 0-0 0-3	M-A 3-3 5-6 0-0 0-0 2-2 3-7 0-0 0-0	0R 2 0 3 1 0 5 0 0	5 4 5 3 3 7 0	7 4 8 4 3 12 0	0 3 4 1 4 1 1	3 6 0 1 1 3 0	9 12 8 7 5 16 0	0 2 3 0 5 1 0	1 2 0 2 1 4 1 2	0 2 2 0 2 2 0 0	2 0 0 1 0 0 0 0	0 0 1 0 0 1 0 0	1 5 -2 10 2 -4 -5 -20	2 <sup>nd</sup>	FG% 3PT% FT% 3PT% FT% FG% 3PT% FG% 3PT% FT%	6-15 0-4 2-2 4-14 3-8 4-4 9-17 2-6 3-6	40.1 0.1 100 28.1 37.1 100 52.1 33.1
35 3 11 13 23 12 21 24 5	Sacha Washington Jordyn Cambridge Jordyn Oliver Justine Pissott Iyana Moore Khamil Pierre Bella LaChance Aga Makurat Ryanne Allen	G G	21:45 31:10 34:50 30:33 35:36 21:49 04:20	M-A 3-6 3-9 4-7 3-8 1-8 6-12 0-0	M-A 0-0 1-5 0-0 1-6 1-4 1-1 0-0	M-A 3-3 5-6 0-0 0-0 2-2 3-7 0-0	0R 2 0 3 1 0 5 0 0	5 4 5 3 3 7 0 0	7 4 8 4 3 12 0 0	0 3 4 1 4 1	3 6 0 1 1 3 0	9 12 8 7 5 16 0 6	0 2 3 0 5 1	1 2 0 2 1 4 1 2	0 2 2 0 2 2 0	2 0 0 1 0 0	0 0 1 0 0 1 0	1 5 -2 10 2 -4 -5	2 <sup>nd</sup>	FG% 3PT% FT% FG% 3PT% FG% 3PT% FG% FF% FG%	6-15 0-4 2-2 4-14 3-8 4-4 9-17 2-6 3-6 3-12	40.0 0.0 100 28.6 37.5 100 52.5 33.3 50
35 3 11 13 23 12 21 24 5	Sacha Washington Jordyn Cambridge Jordyn Oliver Justine Pissott Iyana Moore Khamil Pierre Bella LaChance Aga Makurat Ryanne Allen	G G	21:45 31:10 34:50 30:33 35:36 21:49 04:20 11:39	M-A 3-6 3-9 4-7 3-8 1-8 6-12 0-0 0-4 2-4	M-A 0-0 1-5 0-0 1-6 1-4 1-1 0-0 0-3 2-4	M-A 3-3 5-6 0-0 0-0 2-2 3-7 0-0 0-0	0R 2 0 3 1 0 5 0 0 0	5 4 5 3 3 7 0 0 1	7 4 8 4 3 12 0 0 1	0 3 4 1 4 1 1 1 2	3 6 0 1 1 3 0 0	9 12 8 7 5 16 0 6	0 2 3 0 5 1 0	1 2 0 2 1 4 1 2 1	0 2 2 0 2 2 0 0 0	2 0 0 1 0 0 0 0 0	0 0 1 0 0 1 0 0 0	1 5 -2 10 2 -4 -5 -20 3	2 <sup>nd</sup>	FG% 3PT% FT% FG% 3PT% FG% 3PT% FT% FG% 3PT%	6-15 0-4 2-2 4-14 3-8 4-4 9-17 2-6 3-6 3-12 1-5	40.0 0.0 100 28.6 37.5 100 52.5 33.3 50 25.0
35 3 11 13 23 12 21 24 5	Sacha Washington Jordyn Cambridge Jordyn Oliver Justine Pissott Iyana Moore Khamil Pierre Bella LaChance Aga Makurat Ryanne Allen	G G	21:45 31:10 34:50 30:33 35:36 21:49 04:20 11:39	M-A 3-6 3-9 4-7 3-8 1-8 6-12 0-0 0-4	M-A 0-0 1-5 0-0 1-6 1-4 1-1 0-0 0-3 2-4	M-A 3-3 5-6 0-0 0-0 2-2 3-7 0-0 0-0	0R 2 0 3 1 0 5 0 0	5 4 5 3 3 7 0 0	7 4 8 4 3 12 0 0	0 3 4 1 4 1 1	3 6 0 1 1 3 0 0	9 12 8 7 5 16 0 6	0 2 3 0 5 1 0 1 0	1 2 0 2 1 4 1 2 1 0	0 2 2 0 2 0 0 0 0	85 2 0 0 1 0 0 0 0 0	0 0 1 0 0 1 0 0 0 0	1 5 -2 10 2 -4 -5 -20 3	2 <sup>nd</sup> 3 <sup>rd</sup>	FG% 3PT% FT% FG% 3PT% FG% 3PT% FG% 3PT% FG% 3PT% FG%	6-15 0-4 2-2 4-14 3-8 4-4 9-17 2-6 3-6 3-12 1-5 4-6	40.1 0.1 100 28.1 37.1 100 52.1 33.1 50 25.1 66.1
35 3 11 13 23 12 21 24 5 Tear	Sacha Washington Jordyn Cambridge Jordyn Oliver Justine Pissott Iyana Moore Khamil Pierre Bella LaChance Aga Makurat Ryanne Allen	G G	21:45 31:10 34:50 30:33 35:36 21:49 04:20 11:39	M-A 3-6 3-9 4-7 3-8 1-8 6-12 0-0 0-4 2-4	M-A 0-0 1-5 0-0 1-6 1-4 1-1 0-0 0-3 2-4	M-A 3-3 5-6 0-0 0-0 2-2 3-7 0-0 0-0	0R 2 0 3 1 0 5 0 0 0	5 4 5 3 3 7 0 0 1	7 4 8 4 3 12 0 0 1	0 3 4 1 4 1 1 1 2	3 6 0 1 1 3 0 0	9 12 8 7 5 16 0 6	0 2 3 0 5 1 0 1 0	1 2 0 2 1 4 1 2 1 0	0 2 2 0 2 0 0 0 0	85 2 0 0 1 0 0 0 0 0	0 0 1 0 0 1 0 0 0 0	1 5 -2 10 2 -4 -5 -20 3	2 <sup>nd</sup> 3 <sup>rd</sup>	FG% 3PT% FT% FG% 3PT% FG% 3PT% FG% 3PT% FG% 3PT% FG%	6-15 0-4 2-2 4-14 3-8 4-4 9-17 2-6 3-6 3-12 1-5 4-6 22-58	40.1 100 28.1 37.1 100 52.1 33.1 50 25.1 20.1 66.3
35 3 11 13 23 12 21 24 5	Sacha Washington Jordyn Cambridge Jordyn Oliver Justine Pissott Iyana Moore Khamil Pierre Bella LaChance Aga Makurat Ryanne Allen	G G	21:45 31:10 34:50 30:33 35:36 21:49 04:20 11:39	M-A 3-6 3-9 4-7 3-8 1-8 6-12 0-0 0-4 2-4	M-A 0-0 1-5 0-0 1-6 1-4 1-1 0-0 0-3 2-4	M-A 3-3 5-6 0-0 0-0 2-2 3-7 0-0 0-0	0R 2 0 3 1 0 5 0 0 0	5 4 5 3 3 7 0 0 1	7 4 8 4 3 12 0 0 1	0 3 4 1 4 1 1 1 2	3 6 0 1 1 3 0 0	9 12 8 7 5 16 0 6	0 2 3 0 5 1 0 1 0	1 2 0 2 1 4 1 2 1 0	0 2 2 0 2 0 0 0 0	85 2 0 0 1 0 0 0 0 0	0 0 1 0 0 1 0 0 0 0	1 5 -2 10 2 -4 -5 -20 3	2 <sup>nd</sup> 3 <sup>rd</sup>	FG% 3PT% FG% 3PT% FG% 3PT% FG% 3PT% FG% 3PT% FG% 3PT%	6-15 0-4 2-2 4-14 3-8 4-4 9-17 2-6 3-6 3-12 1-5 4-6 22-58 6-23	40.1 0.1 101 28.1 100 52.1 33.1 51 25.1 20.1 66.1 37.1 26.1
35 3 11 13 23 12 21 24 5 Tear	Sacha Washington Jordyn Cambridge Jordyn Oliver Justine Pissott Iyana Moore Khamil Pierre Bella LaChance Aga Makurat Ryanne Allen	G G	21:45 31:10 34:50 30:33 35:36 21:49 04:20 11:39	M-A 3-6 3-9 4-7 3-8 1-8 6-12 0-0 0-4 2-4	M-A 0-0 1-5 0-0 1-6 1-4 1-1 0-0 0-3 2-4	M-A 3-3 5-6 0-0 0-0 2-2 3-7 0-0 0-0	0R 2 0 3 1 0 5 0 0 0	5 4 5 3 3 7 0 0 1	7 4 8 4 3 12 0 0 1	0 3 4 1 4 1 1 1 2	3 6 0 1 1 3 0 0	9 12 8 7 5 16 0 6	0 2 3 0 5 1 0 1 0	1 2 0 2 1 4 1 2 1 0	0 2 2 0 2 0 0 0 0	85 2 0 0 1 0 0 0 0 0	0 0 1 0 0 1 0 0 0 0	1 5 -2 10 2 -4 -5 -20 3	2 <sup>nd</sup> 3 <sup>rd</sup>	FG% 3PT% FT% 3PT% FG% 3PT% FG% 3PT% FG% 3PT% FT% FG% 3PT% FT% FG% 3PT% FT%	6-15 0-4 2-2 4-14 3-8 4-4 9-17 2-6 3-6 3-12 1-5 4-6 22-58 6-23 13-18	40.1 0.1 101 28.1 100 52.1 33.1 51 25.1 26.1 26.7 72.1
35 3 11 13 23 12 21 24 5	Sacha Washington Jordyn Cambridge Jordyn Oliver Justine Plesott Iyana Moore Khamil Pierre Bella LaChance Aga Makurat Ryanne Allen n Isla	G G G	21:45 31:10 34:50 30:33 35:36 21:49 04:20 11:39 08:18	M-A 3-6 3-9 4-7 3-8 1-8 6-12 0-0 0-4 2-4	M-A 0-0 1-5 0-0 1-6 1-4 1-1 0-0 0-3 2-4	M-A 3-3 5-6 0-0 0-0 2-2 3-7 0-0 0-0	0R 2 0 3 1 0 5 0 0 0	5 4 5 3 3 7 0 0 1	7 4 8 4 3 12 0 0 1	0 3 4 1 4 1 1 1 2	3 6 0 1 1 3 0 0	9 12 8 7 5 16 0 6	0 2 3 0 5 1 0 1 0	1 2 0 2 1 4 1 2 1 0	0 2 2 0 2 0 0 0 0	85 2 0 0 1 0 0 0 0 0	0 0 1 0 0 1 0 0 0 0	1 5 -2 10 2 -4 -5 -20 3	2 <sup>nd</sup> 3 <sup>rd</sup>	FG% 3PT% FT% 3PT% FG% 3PT% FG% 3PT% FG% 3PT% FT% FG% 3PT% FT% FG% 3PT% FT%	6-15 0-4 2-2 4-14 3-8 4-4 9-17 2-6 3-6 3-12 1-5 4-6 22-58 6-23	40.0 0.0 100 28.6 37.5 100 52.5 33.3 50 25.0 66.7 26.1 72.2
35 3 11 13 23 12 21 24 5 Tear	Sacha Washington Jordyn Cambridge Jordyn Oliver Justine Pissott Iyana Moore Khamil Pierre Bella LaChance Aga Makurat Ryanne Allen Ti	G G G	21:45 31:10 34:50 30:33 35:36 21:49 04:20 11:39 08:18	M-A 3-6 3-9 4-7 3-8 1-8 6-12 0-0 0-4 2-4	M-A 0-0 1-5 0-0 1-6 1-4 1-1 0-0 0-3 2-4	M-A 3-3 5-6 0-0 0-0 2-2 3-7 0-0 0-0 0-0	OR 2 0 3 1 0 5 0 0 0 2 13	5 4 5 3 3 7 0 0 1 3 3 3 7	7 4 8 4 3 12 0 0 1	0 3 4 1 4 1 1 1 2	3 6 0 1 1 3 0 0 0	9 12 8 7 5 16 0 0 6 0	0 2 3 0 5 1 0 1 0	1 2 0 2 1 4 1 2 1 0 14 echn	0 2 2 0 2 2 0 0 0 0 8 ical	88 2 0 0 1 0 0 0 0 0 0 7 7	BA 0 0 1 0 0 1 0 0 0 1 0 0 2 2 1 2 3 4 5 5 6 7 8 7 8 8 8 8 8 8 8 8 8 8 8 8 8	1 5 -2 10 2 -4 -5 -20 3	2 <sup>nd</sup> 3 <sup>rd</sup>	FG% 3PT% FT% 3PT% FG% 3PT% FG% 3PT% FG% 3PT% FT% FG% 3PT% FT% FG% 3PT% FT%	6-15 0-4 2-2 4-14 3-8 4-4 9-17 2-6 3-6 3-12 1-5 4-6 22-58 6-23 13-18	40.1 0.1 101 28.1 100 52.1 33.1 51 25.1 26.1 26.7 72.1
35 3 11 13 23 12 21 24 5 Tear	Sacha Washington Jordyn Cambridge Jordyn Oliver Justine Pissott Iyana Moore Khamil Pierre Bella LaChance Aga Makurat Ryanne Allen  n  Isla  Mizzo gest lead  5 (4 <sup>th</sup> 2-1	G G G G G G G G G G G G G G G G G G G	21:45 31:10 34:50 30:33 35:36 21:49 04:20 11:39 08:18	M-A 3-6 3-9 4-7 3-8 1-8 6-12 0-0 0-4 2-4 22-58	M-A 0-0 1-5 0-0 1-6 1-4 1-1 0-0 0-3 2-4	M-A 3-3 5-6 0-0 0-0 2-2 3-7 0-0 0-0 13-18	OR 2 0 3 1 0 5 0 0 0 2 13	5 4 5 3 3 7 0 0 1 3 3 3 7	7 4 8 4 3 12 0 0 1 5 44	0 3 4 1 4 1 1 1 2	3 6 0 1 1 3 0 0 0	9 12 8 7 5 16 0 0 6 0	0 2 3 0 5 1 0 1 0	1 2 0 2 1 4 1 2 1 0 14 echn	0 2 2 0 2 2 0 0 0 0 8 ical	85 2 0 0 1 1 0 0 0 0 0 0 7 7	BA 0 0 1 0 0 1 0 0 0 2 Sco	1 5 -2 10 2 -4 -5 -20 3 ONE	2nd 3rd 4 <sup>th</sup> GM	FG% 3PT% FT% 3PT% FG% 3PT% FG% 3PT% FG% 3PT% FT% FG% 3PT% FT% FG% 3PT% FT%	6-15 0-4 2-2 4-14 3-8 4-4 9-17 2-6 3-6 3-12 1-5 4-6 22-58 6-23 13-18	40.1 0.1 101 28.1 100 52.1 33.1 51 25.1 26.1 26.7 72.1
35 3 11 13 23 12 21 24 5 Tear Tota	Sacha Washington Jordyn Cambridge Jordyn Oliver Justine Pissott Iyana Moore Khamil Pierre Bella LaChance Aga Makurat Ryanne Allen Ti	G G G G G G G G G G G G G G G G G G G	21:45 31:10 34:50 30:33 35:36 21:49 04:20 11:39 08:18	M-A 3-6 3-9 4-7 3-8 1-8 6-12 0-0 0-4 2-4 22-58	M-A 0-0 1-5 0-0 1-6 1-4 1-1 0-0 0-3 2-4 6-23	M-A 3-3 5-6 0-0 0-0 2-2 3-7 0-0 0-0 13-18	OR 2 0 3 1 0 5 0 0 0 2 13	5 4 5 3 3 7 0 0 1 3 3 3 1	7 4 8 4 3 12 0 0 1 5 44	0 3 4 1 4 1 1 1 2	3 6 0 1 1 3 0 0 0 1	9 12 8 7 5 16 0 0 6 0	0 2 3 0 5 1 0 1 0	1 2 0 2 1 4 1 2 1 0 14 schn	0 2 2 0 0 0 0 8 ical	85 2 0 0 1 1 0 0 0 0 0 0 0 7 7 8 7 8 9 9 9 9 9 9 9 9 9 9 9 9 9 9 9	0 0 1 0 0 0 1 0 0 0 0 0 0 0 0 0 0 0 0 0	1 5 -2 10 2 -4 -5 -20 3 -2 ONE	2nd 3rd 4 <sup>th</sup> GM	FG% 3PT% FT% 3PT% FG% 3PT% FG% 3PT% FG% 3PT% FT% FG% 3PT% FT% FG% 3PT% FT%	6-15 0-4 2-2 4-14 3-8 4-4 9-17 2-6 3-6 3-12 1-5 4-6 22-58 6-23 13-18	40.1 0.1 101 28.1 100 52.1 33.1 51 25.1 26.1 26.7 72.1
35 3 11 13 23 12 21 24 5 Tear Tota	Sacha Washington Jordyn Cambridge Jordyn Oliver Justine Pissott Iyana Moore Khamil Pierre Bella LaChance Aga Makurat Ryanne Allen  n  Isla  Mizzo gest lead  5 (4 <sup>th</sup> 2-1	G G G G G G G G G G G G G G G G G G G	21:45 31:10 34:50 30:33 35:36 21:49 04:20 11:39 08:18	M-A 3-6 3-9 4-7 3-8 1-8 6-12 0-0 0-4 2-4 22-58	M-A 0-0 1-5 0-0 1-6 1-4 1-1 0-0 0-3 2-4 6-23	M-A 3-3 5-6 0-0 0-0 2-2 3-7 0-0 0-0 13-18	OR 2 0 3 1 0 0 0 0 0 2 13	5 4 5 3 3 7 0 0 1 3 31	7 4 8 4 3 12 0 0 1 5 44	0 3 4 1 1 1 1 2 17	3 6 0 1 1 3 0 0 0 1	9 12 8 7 5 16 0 0 6 0	0 2 3 0 5 1 0 1 0	1 2 0 2 1 4 1 2 1 0 14 schn	0 2 2 0 0 0 0 8 ical	85 2 0 0 1 1 0 0 0 0 0 0 0 7 7 8 7 8 9 9 9 9 9 9 9 9 9 9 9 9 9 9 9	0 0 1 0 0 0 1 0 0 0 0 0 0 0 0 0 0 0 0 0	1 5 -2 10 2 -4 -5 -20 3 -2 ONE	2nd 3rd 4 <sup>th</sup> GM	FG% 3PT% FT% 3PT% FG% 3PT% FG% 3PT% FG% 3PT% FT% FG% 3PT% FT% FG% 3PT% FT%	6-15 0-4 2-2 4-14 3-8 4-4 9-17 2-6 3-6 3-12 1-5 4-6 22-58 6-23 13-18	40.1 0.1 101 28.1 100 52.1 33.1 51 25.1 26.1 26.7 72.1
35 3 11 13 23 12 24 5 Tear Tota	Sacha Washington Jordyn Cambridge Jordyn Oliver Justine Pissott Iyana Moore Khamil Pierre Bella LaChance Aga Makurat Ryanne Allen Totals  MIZZO gest lead  MIZZO Scoring Run   9(48)*7.2*	G G G G G G G G G G G G G G G G G G G	21:45 31:10 34:50 30:33 35:36 21:49 04:20 11:39 08:18	M-A 3-6 3-9 4-7 3-8 1-8 6-12 0-0 0-4 2-4 22-58	M-A 0-0 1-5 0-0 1-6 1-4 1-1 0-0 0-3 2-4 6-23	3-3 5-6 0-0 0-0 2-2 3-7 0-0 0-0 13-18	OR 2 0 3 1 0 0 0 0 0 2 13	5 4 5 5 3 3 7 0 0 1 3 3 3 3 1 1 4 4 5 1 5 1 7 1 1 1 1 1 1 1 1 1 1 1 1 1 1 1	7 4 8 4 3 12 0 0 1 5 44	0 3 4 1 1 1 1 1 2 17	3 6 0 1 1 3 0 0 0 1	9 12 8 7 5 16 0 0 6 0 63	0 2 3 0 5 1 0 1 0	1 2 0 2 1 4 1 2 1 0 14 echn	0 2 2 0 0 0 0 8 ical	2 0 0 1 0 0 0 0 0 0 7 7 8 8 9 9 9 9 9 9 9 9 9 9 9 9 9 9 9 9	8	1 5 -2 10 2 -4 -5 -20 3 -2 ONE	2nd 3rd 4 <sup>th</sup> GM	FG% 3PT% FT% 3PT% FG% 3PT% FG% 3PT% FG% 3PT% FT% FG% 3PT% FT% FG% 3PT% FT%	6-15 0-4 2-2 4-14 3-8 4-4 9-17 2-6 3-6 3-12 1-5 4-6 22-58 6-23 13-18	40.1 0.1 101 28.1 100 52.1 33.1 51 25.1 26.1 26.7 72.1

NASHVILLE, Tenn. - The Vanderbilt women's basketball team closed out its three-game homestand with an 85-62 loss to No. 13/12 LSU on Thursday.

Junior Iyana Moore extended her double-digit scoring streak to a season-long six games, as the Murfreesboro, Tennessee, native tallied a game-high 17 points against the defending national champions. Freshman Khamil Pierre collected her third double-double of the season, as she registered 13 points and a team-best 11 rebounds in her second career start.

The Commodores collected 13 steals on the night, as graduate student Jordyn Cambridge tallied a team-high five steals. Cambridge is now 17 steals away from breaking Deborah Denton's program record of 338. The Nashville, Tennessee, native also dished out a game-high six assists to go along with seven points.

The loss extends Vanderbilt's losing streak to five games. The Commodores are now 17-7 overall this season, while Vandy falls to 4-6 in SEC play.

Vanderbilt shot 31.3 percent from the floor against LSU, while the Tigers connected on 43.8 percent of their shots. The Commodores outshot LSU from behind the arc, as the Dores drilled six 3-pointers while holding the Tigers to two 3-point field goals. Vanderbilt also outscored the No. 13/12-ranked team in the nation in points off the bench, 19-17.



#### Game 25 - at Georgia - W, 61-55

/and	erbilt - 61		Re	cord: 18		)															
				FG	3P	FT	Re	ebou	ınds	Fc	ouls	TP	AS	то	ST	Blo	cks	+/-	Shootii	ng By Po	eriod
NO.	Name		Min	M-A	M-A	M-A	OR	DR	TOT	PF	FD	IP	AS	10	51	BS	BA	4/-	1st FG%	6-13	46.2%
12	Khamil Pierre	F	34:04	12-16	0-1	4-5	1	6	7	4	4	28	1	1	2	1	0	2	3PT%	1-5	20.0%
35	Sacha Washir	ngton F	34:04	5-9	0-0	0-0	4	7	11	4	3	10	1	8	2	0	0	5	FT%	1-2	50%
3	Jordyn Cambr	ridge G	38:10	2-8	0-2	3-4	2	6	8	0	3	7	3	1	3	0	1	8	2 <sup>nd</sup> FG%	4-10	40.0%
13	Justine Pissot	tt G	19:49	1-4	1-4	0-0	0	0	0	0	0	3	2	1	0	2	0	7	3PT%	1-5	20.0%
23	Iyana Moore	G	39:09	2-12	0-4	5-7	1	2	3	1	6	9	4	5	3	0	1	6	FT%	3-5	60%
5	Ryanne Allen		07:01	1-2	1-2	0-0	0	0	0	2		3	0	1	0	0	0	5	3rd FG%	6-13	46.2%
21	Bella LaChano	ce	02:41	0-0	0-0	0-0	0	0	0	0	0	0	0	0	0	0	0	-1	3PT%	0.2	0.0%
24	Aga Makurat		03:27	0-0	0-0	0-0	0	0	0	0	0	0	0	0	0	0	0	-4	FT%	2-3	66.7%
2	Jada Brown		09:41	0-1	0-1	1-2	0	0	0	1	1	1	0	0	0	0	0	-5	4th FG%	7-16	43.8%
11	Jordyn Oliver		11:54	0-0	0-0	0-0	0	3	3	1	0	0	2	0	0	0	0	7	3PT%	0-2	0.0%
Tear	m						2	3	5			0		0					FT%	7-8	87.5%
Tota	ils			23-52	2-14	13-18	10	27	37	13	17	61	13	17	10	3	2	6	GM FG%	23-52	44.2%
													Tr	echn	ical	Foul	s:N	ONE	3PT%	2-14	14.3%
													-						FT%	13-18	72.2%
																			Donal	Rall Rehr	ounds: 3. 0
	gia - 55		P.	cord: 11																	
Seorg					-13 (2-	9)													Dead		
seorg	J		- 110	FG	-13 (2-	FT	Re	bou	nds	Foi	uls					Blo	cks			ng By Pe	eriod
	Name		Min						nds TOT		uls FD	TP	AS	то	ST	Blo	cks BA	+/-			ariod 35.3%
		F	Min 24:19	FG	3P	FT	OR 2	DR 1				TP 4	AS 3	TO 2	ST 0			+/- 0	Shootii	ng By Po	
NO.	Name		Min 24:19	FG M-A	3P M-A 0-0 0-0	FT M-A	2 2	DR 1 9	тот 3 11	PF	FD 1 3	4		2	٠.	8S 1 1	2 0	0	Shootii 1st FG%	ng By Po	35.3%
NO.	Name Jordan Cole	on F	Min 24:19 28:41	FG M-A 2-9	3P M-A 0-0	FT M-A 0-0	OR 2	DR 1	<b>тот</b>	PF 3	FD 1	4	3	2	0	BS 1	BA 2	0	Shootii 1st FG% 3PT%	6-17 1-7	35.3% 14.3%
NO. 20 35	Name Jordan Cole Javyn Nichols	on F	Min 24:19 28:41 36:33	FG M-A 2-9 6-14	3P M-A 0-0 0-0	FT M-A 0-0 3-4	2 2	DR 1 9	тот 3 11	3 3	FD 1 3	4	3	2	0	8S 1 1	2 0	0	Shootii 1st FG% 3PT% FT%	6-17 1-7 0-0	35.3% 14.3% 0%
NO. 20 35 10	Name Jordan Cole Javyn Nichols De'Mauri Flou	ion F irnoy G	Min 24:19 28:41 36:33 30:46	FG M-A 2-9 6-14 6-14	3P M-A 0-0 0-0 3-10	FT M-A 0-0 3-4 4-4	2 2 0	DR 1 9 3	3 11 3	3 3 4	1 3 3	4 15 19	3 0 1	2 1 2	0 1 1	1 1 0	2 0 0	0 3 -5	Shootii 1st FG% 3PT% FT% 2nd FG%	6-17 1-7 0-0 4-15	35.3% 14.3% 0% 26.7%
NO. 20 35 10 11	Jordan Cole Javyn Nichols De'Mauri Flou Asia Avinger	ion F irnoy G	Min 24:19 28:41 36:33 30:46	FG M-A 2-9 6-14 6-14 2-8	3P M-A 0-0 0-0 3-10 2-6	FT M-A 0-0 3-4 4-4 1-2	2 2 0 2	DR 1 9 3	3 11 3 4	3 3 4 1	1 3 3 4	4 15 19 7 4 2	3 0 1 4	2 1 2 7	0 1 1 2	1 1 0 0	2 0 0	0 3 -5	Shootii 1st FG% 3PT% FT% 2nd FG% 3PT%	6-17 1-7 0-0 4-15 0-2	35.3% 14.3% 0% 26.7% 0.0%
NO. 20 35 10 11	Name Jordan Cole Javyn Nichols De'Mauri Flou Asia Avinger Taniyah Thom	on F irnoy G onpson G	Min 24:19 28:41 36:33 30:46 33:04	FG M-A 2-9 6-14 6-14 2-8 2-7	3P M-A 0-0 0-0 3-10 2-6 0-0	FT M-A 0-0 3-4 4-4 1-2 0-0	2 2 0 2 0	1 9 3 2 0	3 11 3 4 0	3 3 4 1 2	1 3 3 4 0	4 15 19 7 4	3 0 1 4	2 1 2 7	0 1 1 2 0	1 1 0 0 0	2 0 0 1	0 3 -5 -2 -3	Shootin 1st FG% 3PT% FT% 2nd FG% 3PT% FT% 3rd FG%	6-17 1-7 0-0 4-15 0-2 0-0 4-13	35.3% 14.3% 0% 26.7% 0.0% 0% 30.8%
NO. 20 35 10 11 12 30	Name Jordan Cole Javyn Nichols De'Mauri Flou Asia Avinger Taniyah Thom Amiya Evans	on F irnoy G npson G	Min 24:19 28:41 36:33 30:46 33:04 05:11	FG M-A 2-9 6-14 6-14 2-8 2-7 1-1	3P M-A 0-0 0-0 3-10 2-6 0-0 0-0	FT M-A 0-0 3-4 4-4 1-2 0-0 0-0	OR 2 2 0 2 0 1	1 9 3 2 0	3 11 3 4 0	3 3 4 1 2 0	1 3 3 4 0	4 15 19 7 4 2	3 0 1 4 1 0	2 1 2 7 1 0	0 1 1 2 0	8S 1 1 0 0 0 0 0 0	2 0 0 1 0	0 3 -5 -2 -3 -2	Shootii 1st FG% 3PT% FT% 2nd FG% 3PT% FT%	6-17 1-7 0-0 4-15 0-2 0-0 4-13 2-4	35.3% 14.3% 0% 26.7% 0.0% 0% 30.8% 50.0%
NO. 20 35 10 11 12 30 33	Jordan Cole Javyn Nichols De'Mauri Flou Asia Avinger Taniyah Thom Amiya Evans Destiny Thom	on F irnoy G inpson G	Min 24:19 28:41 36:33 30:46 33:04 05:11 13:49	FG M-A 2-9 6-14 6-14 2-8 2-7 1-1	3P M-A 0-0 0-0 3-10 2-6 0-0 0-0 0-0	FT M-A 0-0 3-4 4-4 1-2 0-0 0-0	2 2 0 2 0 1	1 9 3 2 0 0	3 11 3 4 0 1 3	9F 3 3 4 1 2 0	1 3 3 4 0 0	4 15 19 7 4 2	3 0 1 4 1 0	2 1 2 7 1 0 0	0 1 1 2 0 0	8S 1 1 0 0 0 0 0	2 0 0 1 0 0	0 3 -5 -2 -3 -2 -12	Shootin 1st FG% 3PT% FT% 2nd FG% 3PT% 5T% 3rd FG% 3PT%	6-17 1-7 0-0 4-15 0-2 0-0 4-13	35.3% 14.3% 0% 26.7% 0.0% 0% 30.8%
NO. 20 35 10 11 12 30 33 21	Name Jordan Cole Javyn Nichols De'Mauri Flou Asia Avinger Taniyah Thom Amiya Evans Destiny Thom Fatima Diakha	on Firmoy G Gnpson G as ate nderson	Min 24:19 28:41 36:33 30:46 33:04 05:11 13:49 07:27	FG M-A 2-9 6-14 6-14 2-8 2-7 1-1 1-1	3P M-A 0-0 0-0 3-10 2-6 0-0 0-0 0-0	FT M-A 0-0 3-4 4-4 1-2 0-0 0-0 0-0 0-0	OR 2 2 0 2 0 1 1 1 1	1 9 3 2 0 0 2	3 11 3 4 0 1 3 1	3 3 4 1 2 0 1	1 3 3 4 0 0 0 2	4 15 19 7 4 2 2	3 0 1 4 1 0 1	2 1 2 7 1 0 0	0 1 1 2 0 0 0	8S 1 1 0 0 0 0 0 0	BA 2 0 0 1 0 0 0 0 0 0	0 3 -5 -2 -3 -2 -12	Shootii 1st FG% 3PT% FT% 2nd FG% 3PT% FT% 3rd FG% 3PT% FT% 4th FG%	6-17 1-7 0-0 4-15 0-2 0-0 4-13 2-4 3-4 7-14	35.3% 14.3% 0% 26.7% 0.0% 0% 30.8% 50.0% 75%
NO. 20 35 10 11 12 30 33 21 2	Name Jordan Cole Javyn Nichols De'Mauri Flou Asia Avinger Taniyah Thom Amiya Evans Destiny Thom Fatima Diakhs Savannah Her	on Firmoy G apson G as ate anderson an	Min 24:19 28:41 36:33 30:46 33:04 05:11 13:49 07:27 12:09	FG M-A 2-9 6-14 6-14 2-8 2-7 1-1 1-1 1-3 0-2	3P M-A 0-0 0-0 3-10 2-6 0-0 0-0 0-0 0-0 0-2	FT M-A 0-0 3-4 4-4 1-2 0-0 0-0 0-0 0-0 0-0	0R 2 2 0 2 0 1 1 1	1 9 3 2 0 0 2 0	3 11 3 4 0 1 3 1 0	3 3 4 1 2 0 1 1	FD 1 3 3 4 0 0 0 2 0	4 15 19 7 4 2 2 2	3 0 1 4 1 0 1 0	2 1 2 7 1 0 0 1	0 1 1 2 0 0 0 0	8S 1 1 0 0 0 0 0 0 0	2 0 0 1 0 0 0 0 0	0 3 -5 -2 -3 -2 -12 -3 -2	Shootii 1st FG% 3PT% FT% 2nd FG% 3PT% FT% 3rd FG% 3PT% 4th FG% 3PT%	6-17 1-7 0-0 4-15 0-2 0-0 4-13 2-4 3-4 7-14 2-5	35.3% 14.3% 0% 26.7% 0.0% 30.8% 50.0% 75% 40.0%
NO. 20 35 10 11 12 30 33 21 2	Name Jordan Cole Javyn Nichols De'Mauri Flou Asia Avinger Taniyah Thom Amiya Evans Destiny Thom Fatima Diakhs Savannah Her Chloe Chapmi Stefanie Ingrai	on Firmoy G apson G as ate anderson an	Min 24:19 28:41 36:33 30:46 33:04 05:11 13:49 07:27 12:09 05:55	FG M-A 2-9 6-14 6-14 2-8 2-7 1-1 1-3 0-2 0-0	3P M-A 0-0 0-0 3-10 2-6 0-0 0-0 0-0 0-0 0-2 0-0	FT M-A 0-0 3-4 4-4 1-2 0-0 0-0 0-0 0-0 0-0 0-0	2 2 0 2 0 1 1 1 0	1 9 3 2 0 0 0 2 0 0 0 0	3 11 3 4 0 1 3 1 0 0	3 3 4 1 2 0 1 1 1	FD 1 3 3 4 0 0 0 0 2 0 0	4 15 19 7 4 2 2 2 0	3 0 1 4 1 0 1 0 0	2 1 2 7 1 0 0 1 0	0 1 1 2 0 0 0 0	8S 1 1 0 0 0 0 0 0 0 0	BA 2 0 0 1 0 0 0 0 0 0 0 0	0 3 -5 -2 -3 -2 -12 -3 -2 -2	Shootii 1st FG% 3PT% FT% 2nd FG% 3PT% FT% 3rd FG% 3PT% FT% 4th FG%	6-17 1-7 0-0 4-15 0-2 0-0 4-13 2-4 3-4 7-14	35.3% 14.3% 0% 26.7% 0.0% 0% 30.8% 50.0% 75% 40.0% 83.3%
NO. 20 35 10 11 12 30 33 21 2 1	Name Jordan Cole Javyn Nichols De'Mauri Flou Asia Avinger Taniyah Thom Amiya Evans Destiny Thom Fatima Diakhs Savannah Her Chloe Chapmi Stefanie Ingrai	on Firmoy G apson G as ate anderson an	Min 24:19 28:41 36:33 30:46 33:04 05:11 13:49 07:27 12:09 05:55	FG M-A 2-9 6-14 6-14 2-8 2-7 1-1 1-3 0-2 0-0	3P M-A 0-0 0-0 3-10 2-6 0-0 0-0 0-0 0-0 0-2 0-0	FT M-A 0-0 3-4 4-4 1-2 0-0 0-0 0-0 0-0 0-0 0-0	OR 2 2 0 1 1 1 0 0 0 3	DR 1 9 3 2 0 0 2 0 0 0 0 0 0	3 11 3 4 0 1 3 1 0 0 0	3 3 4 1 2 0 1 1 1 1 0	FD 1 3 3 4 0 0 0 0 2 0 0 0 0	4 15 19 7 4 2 2 2 0 0	3 0 1 4 1 0 1 0 0	2 1 2 7 1 0 0 1 0 0	0 1 1 2 0 0 0 0	8S 1 1 0 0 0 0 0 0 0 0	BA 2 0 0 1 0 0 0 0 0 0 0 0	0 3 -5 -2 -3 -2 -12 -3 -2 -2	Shootil 1st FG% 3PT% FT% 2nd FG% 3PT% FT% 3rd FG% 3PT% FT% 4th FG% 3PT% FT%	6-17 1-7 0-0 4-15 0-2 0-0 4-13 2-4 3-4 7-14 2-5 5-6 21-59	35.3% 14.3% 0% 26.7% 0.0% 30.8% 50.0% 75% 40.0% 83.3% 35.6%
NO. 20 35 10 11 12 30 33 21 2 1 13 Tear	Name Jordan Cole Javyn Nichols De'Mauri Flou Asia Avinger Taniyah Thom Amiya Evans Destiny Thom Fatima Diakhs Savannah Her Chloe Chapmi Stefanie Ingrai	on Firmoy G apson G as ate anderson an	Min 24:19 28:41 36:33 30:46 33:04 05:11 13:49 07:27 12:09 05:55	FG M-A 2-9 6-14 6-14 2-8 2-7 1-1 1-3 0-2 0-0 0-0	3P M-A 0-0 3-10 2-6 0-0 0-0 0-0 0-2 0-0 0-0	FT M-A 0-0 3-4 4-4 1-2 0-0 0-0 0-0 0-0 0-0 0-0	OR 2 2 0 1 1 1 0 0 0 3	DR 1 9 3 2 0 0 2 0 0 0 2 0	3 11 3 4 0 1 3 1 0 0 0 0 0 0 0 0	3 3 4 1 2 0 1 1 1 1 0	FD 1 3 3 4 0 0 0 0 2 0 0 0 0	4 15 19 7 4 2 2 2 0 0	3 0 1 4 1 0 1 0 0 0 0	2 1 2 7 1 0 0 1 0 0 1 0 0	0 1 1 2 0 0 0 0 0 0 0	88 1 1 0 0 0 0 0 0 0 0 0	BA 2 0 0 1 0 0 0 0 0 0 0 0 0 0 0 0 0 0 0 0	0 3 -5 -2 -3 -2 -12 -3 -2 -2 -2 -2 -2	Shootil 1st FG% 3PT% FT% 2nd FG% 3PT% FT% 3rd FG% 3PT% FT% 4th FG% 3PT% FT% GM FG% 3PT%	6-17 1-7 0-0 4-15 0-2 0-0 4-13 2-4 3-4 7-14 2-5 5-6 21-59 5-18	35.3% 14.3% 0% 26.7% 0.0% 0% 30.8% 50.0% 50.0% 50.0% 43.3% 35.6% 27.8%
NO. 20 35 10 11 12 30 33 21 2 1 13 Tear	Name Jordan Cole Javyn Nichols De'Mauri Flou Asia Avinger Taniyah Thom Amiya Evans Destiny Thom Fatima Diakhs Savannah Her Chloe Chapm: Stefanie Ingrai	on Firmoy G apson G as ate anderson an	Min 24:19 28:41 36:33 30:46 33:04 05:11 13:49 07:27 12:09 05:55	FG M-A 2-9 6-14 6-14 2-8 2-7 1-1 1-3 0-2 0-0 0-0	3P M-A 0-0 3-10 2-6 0-0 0-0 0-0 0-2 0-0 0-0	FT M-A 0-0 3-4 4-4 1-2 0-0 0-0 0-0 0-0 0-0 0-0	OR 2 2 0 1 1 1 0 0 0 3	DR 1 9 3 2 0 0 2 0 0 0 2 0	3 11 3 4 0 1 3 1 0 0 0 0 0 0 0 0	3 3 4 1 2 0 1 1 1 1 0	FD 1 3 3 4 0 0 0 0 2 0 0 0 0	4 15 19 7 4 2 2 2 0 0	3 0 1 4 1 0 1 0 0 0 0	2 1 2 7 1 0 0 1 0 0 1	0 1 1 2 0 0 0 0 0 0 0	88 1 1 0 0 0 0 0 0 0 0 0	BA 2 0 0 1 0 0 0 0 0 0 0 0 0 0 0 0 0 0 0 0	0 3 -5 -2 -3 -2 -12 -3 -2 -2 -2 -2 -2	Shootil 1st FG% 3PT% FT% 2nd FG% 3PT% FT% 3PT% FT% 3PT% FT% 4th FG% 3PT% FT% GM FG% 3PT% FT% FT%	6-17 1-7 0-0 4-15 0-2 0-0 4-13 2-4 3-4 7-14 2-5 5-6 21-59 5-18 8-10	35.3% 14.3% 0% 26.7% 0.0% 0% 30.8% 50.0% 75% 50.0% 43.3% 35.6% 27.8% 80.0%
NO. 20 35 10 11 12 30 33 21 2 1 13 Tear	Name Jordan Cole Javyn Nichols De'Mauri Flou Asia Avinger Taniyah Thom Amiya Evans Destiny Thom Fatima Diakhs Savannah Her Chloe Chapm: Stefanie Ingrai	oon F irnoy G apson G ass ate ate aderson an	Min 24:19 28:41 36:33 30:46 33:04 05:11 13:49 07:27 12:09 05:55 02:06	FG M-A 2-9 6-14 6-14 2-8 2-7 1-1 1-3 0-2 0-0 0-0	3P M-A 0-0 3-10 2-6 0-0 0-0 0-0 0-2 0-0 0-0 5-18	FT M-A 0-0 3-4 4-4 1-2 0-0 0-0 0-0 0-0 0-0 0-0 8-10	OR 2 2 0 2 0 1 1 1 0 0 0 3 12	DR 1 9 3 2 0 0 2 0 0 0 2 0 0 2 1 9	TOT 3 11 3 4 0 1 3 1 0 0 0 5 31	9F 3 3 4 1 2 0 1 1 1 1 0 17	FD 1 3 3 4 0 0 0 0 2 0 0 0 0 13	4 15 19 7 4 2 2 2 0 0 0 0	3 0 1 4 1 0 0 0 0 0	2 1 2 7 1 0 0 1 0 0 1 0 0 1 1 5 5 6 6 7	0 1 1 2 0 0 0 0 0 0 0 0	88 1 1 0 0 0 0 0 0 0 0 0 0 0	BA 2 0 0 1 0 0 0 0 0 0 0 0 0 0 0 0 0 0 0 0	0 3 -5 -2 -3 -2 -12 -3 -2 -2 -2 -2 -2	Shootil 1st FG% 3PT% FT% 2nd FG% 3PT% FT% 3PT% FT% 3PT% FT% 4th FG% 3PT% FT% GM FG% 3PT% FT% FT%	6-17 1-7 0-0 4-15 0-2 0-0 4-13 2-4 3-4 7-14 2-5 5-6 21-59 5-18 8-10	35.3% 14.3% 0% 26.7% 0.0% 0% 30.8% 50.0% 50.0% 50.0% 43.3% 35.6% 27.8%
NO. 20 35 10 11 12 30 33 21 2 1 13 Tear	Name Jordan Cole Javyn Nichols De'Mauri Flou Asia Avinger Taniyah Thom Amiya Evans Destiny Thom Fatima Diakhs Savannah Her Chloe Chapmis Stefanie Ingram	on Firnoy G pson	Min 24:19 28:41 36:33 30:46 33:04 05:11 13:49 07:27 12:09 05:55 02:06	FG M-A 2-9 6-14 6-14 2-8 2-7 1-1 1-3 0-2 0-0 0-0	3P M-A 0-0 0-0 3-10 2-6 0-0 0-0 0-0 0-2 0-0 0-0 5-18	FT M-A 0-0 3-4 4-4 1-2 0-0 0-0 0-0 0-0 0-0 0-0 8-10	OR 2 2 0 2 0 1 1 1 0 0 0 3 12	DR 1 9 3 2 0 0 2 0 0 0 0 2 19	3 11 3 4 0 1 3 1 0 0 0 0 5 3 1	9F 3 3 4 1 2 0 1 1 1 1 1 0 0 17	FD 1 3 3 4 0 0 0 0 2 0 0 0 0 13	4 15 19 7 4 2 2 2 0 0 0 0	3 0 1 4 1 0 0 0 0 0	2 1 2 7 1 0 0 1 0 0 1 0 0	0 1 1 2 0 0 0 0 0 0 0 0	85 1 1 0 0 0 0 0 0 0 0 0 0 0 0 0 0 0 0 0	BA 2 0 0 1 0 0 0 0 0 0 0 0 0 0 0 0 0 0 0 0	0 3 -5 -2 -3 -2 -12 -3 -2 -2 -2 -2 -2	Shootil 1st FG% 3PT% FT% 2nd FG% 3PT% FT% 3PT% FT% 3PT% FT% 4th FG% 3PT% FT% GM FG% 3PT% FT% FT%	6-17 1-7 0-0 4-15 0-2 0-0 4-13 2-4 3-4 7-14 2-5 5-6 21-59 5-18 8-10	35.3% 14.3% 0% 26.7% 0.0% 0% 30.8% 50.0% 75% 50.0% 43.3% 35.6% 27.8% 80.0%
NO. 20 35 10 11 12 30 33 21 2 1 13 Team	Name Jordan Cole Javyn Nichols De'Mauri Flou Asia Avinger Taniyah Thom Amiya Evans Destiny Thom Fatima Diakhs Savannah Her Chioe Chapman Stefanie Ingrain m	on Firnoy G onpson G ons as ate ate anderson an m  Vandy 12 (4 <sup>th</sup> 7:20)	Min 24:19 28:41 36:33 30:46 33:04 05:11 13:49 07:27 12:09 05:55 02:06	FG M-A 2-9 6-14 6-14 2-8 2-7 1-1 1-3 0-2 0-0 0-0 21-59	3P M-A 0-0 3-10 2-6 0-0 0-0 0-0 0-2 0-0 0-0 5-18	FT M-A 0-0 3-4 4-4 1-2 0-0 0-0 0-0 0-0 0-0 0-0 8-10	OR 2 2 0 2 0 1 1 1 0 0 0 3 12	DR 1 9 3 2 0 0 0 2 0 0 0 0 2 19 12	111 3 4 0 1 1 3 1 0 0 0 5 31	9F 3 3 4 1 2 0 1 1 1 1 1 0 17	FD 1 3 3 4 0 0 0 0 2 0 0 0 0 13	4 15 19 7 4 2 2 2 0 0 0 0	3 0 1 4 1 0 0 0 0 0 0	2 1 2 7 1 0 0 1 0 0 1 0 0 1 1 5 5 6 6 7	0 1 1 2 0 0 0 0 0 0 0 0	85 1 1 0 0 0 0 0 0 0 0 0 0 0 0 0 0 0 0 0	BA 2 0 0 1 0 0 0 0 0 0 0 0 0 0 0 0 0 0 0 0	0 3 -5 -2 -3 -2 -12 -3 -2 -2 -2 -2 -2	Shootil 1st FG% 3PT% FT% 2nd FG% 3PT% FT% 3PT% FT% 3PT% FT% 4th FG% 3PT% FT% GM FG% 3PT% FT% FT%	6-17 1-7 0-0 4-15 0-2 0-0 4-13 2-4 3-4 7-14 2-5 5-6 21-59 5-18 8-10	35.3% 14.3% 0% 26.7% 0.0% 0% 30.8% 50.0% 75% 50.0% 43.3% 35.6% 27.8% 80.0%
NO. 20 35 10 11 12 30 33 21 2 1 13 Tear Tota	Name Jordan Cole Javyn Nichols De'Mauri Flou Asia Avinger Taniyah Thom Amiya Evans. Destiny Thom Fatima Diakhs Savannah Het Chloe Chapms Stefanie Ingram Istefanie Ingram Istefanie Ingram Istefanie Ingram Istefanie Ingram	on Firnoy G pson	Min 24:19 28:41 36:33 30:46 33:04 05:11 13:49 07:27 12:09 05:55 02:06	FG M-A 2-9 6-14 6-14 2-8 2-7 1-1 1-3 0-2 0-0 0-0 21-59	3P M-A 0-0 0-0 3-10 2-6 0-0 0-0 0-0 0-0 0-0 0-0 5-18	FT M-A 0-0 3-4 4-4 1-2 0-0 0-0 0-0 0-0 0-0 0-0 0-0 0-0	OR 2 2 0 2 0 1 1 1 0 0 0 3 12	DR 1 9 3 2 0 0 0 0 2 0 0 0 0 2 19 12 36	111 3 4 0 1 1 3 1 0 0 0 5 31 1 2 2 1 2 1 2 1 2 1 2 1 2 1 2 1 2 1	3 3 4 1 2 0 1 1 1 1 0 17	FD 1 3 3 4 4 0 0 0 0 2 0 0 0 0 13	4 15 19 7 4 2 2 2 2 0 0 0 0 0	3 0 1 4 1 0 0 0 0 0 0 To	2 1 2 7 1 0 0 1 0 0 1 1 5 9 9 9 9 9 9 9 9 9 9 9 9 9 9 9 9 9	0 1 1 2 0 0 0 0 0 0 0 0 0 0	85 1 1 1 0 0 0 0 0 0 0 0 0 0 0 0 0 0 0 0	BA 2 0 0 0 1 0 0 0 0 0 0 0 0 1 SE::N	0 3 -5 -2 -3 -2 -12 -3 -2 -2 -2 -2 -2	Shootil 1st FG% 3PT% FT% 2nd FG% 3PT% FT% 3PT% FT% 3PT% FT% 4th FG% 3PT% FT% GM FG% 3PT% FT% FT%	6-17 1-7 0-0 4-15 0-2 0-0 4-13 2-4 3-4 7-14 2-5 5-6 21-59 5-18 8-10	35.3% 14.3% 0% 26.7% 0.0% 0% 30.8% 50.0% 75% 50.0% 43.3% 35.6% 27.8% 80.0%
NO. 20 35 10 11 12 30 33 21 2 1 13 Tear Tota	Name Jordan Cole Javyn Nichols De'Mauri Flou Asia Avinger Taniyah Thom Amiya Evans Destiny Thom Fatima Diakhs Savannah He Chloe Chapms Stefanie Ingrai m Is Is Scoring Run I Changes	con Firmoy G conpson G con	Min 24:19 28:41 36:33 30:46 33:04 05:11 13:49 07:27 12:09 05:55 02:06	FG M-A 2-9 6-14 6-14 2-8 2-7 1-1 1-3 0-2 0-0 0-0 21-59	3P M-A 0-0 0-0 3-10 2-6 0-0 0-0 0-0 0-2 0-0 0-0 0-0 0-0	FT M-A 0-0 3-4 4-4 1-2 0-0 0-0 0-0 0-0 0-0 0-0 0-0 0	OR 2 2 0 2 0 1 1 1 0 0 0 3 12	1 9 3 2 0 0 0 2 0 0 0 0 2 19 19 12 36 9	3 11 3 4 0 1 3 1 0 0 0 5 31 1 2 2 1 1	3 3 4 1 2 0 1 1 1 1 0 1 1 1 7	FD 1 3 3 4 4 0 0 0 0 2 0 0 0 0 13	4 15 19 7 4 2 2 2 0 0 0 0	3 0 1 4 1 0 0 0 0 0 0 To	2 1 2 7 1 0 0 1 0 0 1 1 5 Peri	0 1 1 2 0 0 0 0 0 0 0 0	85 1 1 0 0 0 0 0 0 0 0 0 0 0 0 0 0 0 0 0	BA 2 0 0 0 1 0 0 0 0 0 0 0 0 0 0 0 0 0 0 0	0 3 -5 -2 -3 -2 -12 -3 -2 -2 -2 -2 -2	Shootil 1st FG% 3PT% FT% 2nd FG% 3PT% FT% 3PT% FT% 3PT% FT% 4th FG% 3PT% FT% GM FG% 3PT% FT% FT%	6-17 1-7 0-0 4-15 0-2 0-0 4-13 2-4 3-4 7-14 2-5 5-6 21-59 5-18 8-10	35.3% 14.3% 0% 26.7% 0.0% 0% 30.8% 50.0% 75% 50.0% 43.3% 35.6% 27.8% 80.0%
NO. 20 35 10 11 12 30 33 21 2 1 13 Tear Tota  Bigg Best Lead Time	Name Jordan Cole Javyn Nichols De'Mauri Flou Asia Avinger Taniyah Thom Amiya Evans. Destiny Thom Fatima Diakhs Savannah Het Chloe Chapms Stefanie Ingram Istefanie Ingram Istefanie Ingram Istefanie Ingram Istefanie Ingram	on Firnoy G pson	Min 24:19 28:41 36:33 30:46 33:04 05:11 13:49 07:27 12:09 05:55 02:06	FG M-A 2-9 6-14 6-14 2-8 2-7 1-1 1-3 0-2 0-0 0-0 21-59 P T T T S S S S S S S S S S S S S	3P M-A 0-0 0-0 3-10 2-6 0-0 0-0 0-0 0-0 0-0 0-0 5-18	FT M-A 0-0 3-4 4-4 1-2 0-0 0-0 0-0 0-0 0-0 0-0 0-0 0	OR 2 2 0 2 0 1 1 1 0 0 0 3 12	DR 1 9 3 2 0 0 0 0 2 0 0 0 0 2 19 12 36	3 11 3 4 0 1 3 1 0 0 5 31 1 2 2 1 1	3 3 4 1 2 0 1 1 1 1 0 17	FD 1 3 3 4 0 0 0 0 2 0 0 0 13	4 15 19 7 4 2 2 2 2 0 0 0 0 0	3 0 1 4 1 0 0 0 0 0 0	2 1 2 7 1 0 0 1 0 0 1 1 5 9 9 9 9 9 9 9 9 9 9 9 9 9 9 9 9 9	0 1 1 2 0 0 0 0 0 0 0 0 0 0	85 1 1 1 0 0 0 0 0 0 0 0 0 0 0 0 0 0 0 0	BA 2 0 0 0 1 0 0 0 0 0 0 0 0 1 SE::N	0 3 -5 -2 -3 -2 -12 -3 -2 -2 -2 -2 -2	Shootil 1st FG% 3PT% FT% 2nd FG% 3PT% FT% 3PT% FT% 3PT% FT% 4th FG% 3PT% FT% GM FG% 3PT% FT% FT%	6-17 1-7 0-0 4-15 0-2 0-0 4-13 2-4 3-4 7-14 2-5 5-6 21-59 5-18 8-10	35.3% 14.3% 0% 26.7% 0.0% 0% 30.8% 50.0% 75% 50.0% 43.3% 35.6% 27.8% 80.0%

ATHENS, Ga. – Freshman Khamil Pierre came up big for the Vanderbilt women's basketball team down the stretch, as the reigning SEC Freshman of the Week helped the Commodores secure a 53-50 win over Auburn Thursday at Memorial Gymnasium.

Pierre scored six points over the final three minutes of play, as she went 4-of-6 at the free throw line down the stretch and collected the game-sealing steal with four seconds left to help Vanderbilt mount a comeback win over the Tigers. The freshman scored a career-high 17 points, as she extended her double-digit scoring streak to three games. The forward also grabbed a game-high 10 rebounds to record her second-consecutive double-double.

Thursday's contest was a battle throughout, as the game featured 17 lead changes and eight lead changes. Neither team led by more than five points over the final three-quarters of play.

The win improves Vanderbilt's record to 17-2 overall on the year and 4-1 in SEC play.

Junior Iyana Moore also registered double-digit points, as the Murfreesboro, Tennessee, native tallied 12 points. Moore went 5-of-5 at the free throw line, as she has now hit 24 consecutive free throws over the last five games.

The Commodores shot 38.3 percent from the floor in the win, while the Dores limited Auburn to 35.6 percent field goal percentage. In total, Auburn led for over 25 minutes of game time on Thursday, while the Dores only led for nearly nine minutes of game play.

#### Game 26 - at Texas A&M - W 49-45

	erbilt - 49		1160	ord: 19	3P	FT	Be	hou	nde	Eο	ule					Blo	cks		Shootin	na By Pe	riod
NO.	Name		Min	M-A	M-A	M-A			TOT	PF	FD	TP	AS	то	ST	BS	BA	+/-	1st FG%	5-15	33.3%
12	Khamil Pierre	F		5-13	1-1	0-1	2	6	8	3	2	11	1	3	1	0	1	3	3PT%	1.4	25.0%
35	Sacha Washington	F	33:48	2-7	0-0	2-2	6	2	8	3	6	6	1	1	2	1	1	1	FT%	0-0	0%
3	Jordyn Cambridge	G	27:05	3-6	1-3	0-0	0	1	1	3	1	7	3	1	0	0	0	3	and FG%	6-14	42.9%
13	Justine Pissott	G	14:38	3-7	2-5	0-0	0	2	2	2	1	8	1	1	1	1	0	1	3PT%	3.6	50.0%
23	Iyana Moore	G	40:00	3-16	2-7	1-2	2	1	3	3	2	9	2	3	2	0	2	4	FT%	0.0	0%
11	Jordyn Oliver		25:11	1-2	0-0	0-0	0	4	4	1	1	2	4	0	1	0	0	-2	and EG%	3:14	21.4%
24	Aga Makurat		13:03	1-5	1-4	1-2	1	2	3	2	1	4	0	1	1	0	0	10	3PT%	1.5	20.0%
2	Jada Brown		07:32	0-0	0-0	2-2	0	1	1	1	1	2	0	1	1	0	0	4	FT%	3-4	75%
5	Ryanne Allen		02:01	0-0	0-0	0-0	0	0	0	0	0	0	0	1	0	0	0	-7	4th EG%	4-13	30.8%
21	Bella LaChance		03:37	0-0	0-0	0-0	0	0	0	0	0	0	0	0	1	0	0	3	3PT%	2.5	40.0%
Tean	n		•	•	•	•	0	1	1			0		2					FT%	3-5	60%
Tota	ls			18-56	7-20	6-9	11	20	31	18	15	49	12	14	10	2	4	4	GM FG%	18-56	32.1%
													Т	echr	ical	Fou	s::N	ONE	3PT%	7-20	35.0%
																			FT%	6-9	66.7%
																			Dead I	Ball Rebo	unds: 4. 0
	A&M - 45		Po-	ord: 17	7 (5 6)																
				FG	3P	FT		ebou	nds		uls	тр	40	то	от	Blo		. 1		ng By Po	riod
	Name		Min						тот	Fo	uls FD	ТP	AS	то	ST	Blo	CKS BA	+/-	Shootin	4-13	ariod 30.8%
		F		FG	3P	FT				PF 3		<b>TP</b>	AS 1	<b>TO</b>	ST 2			+/- -6			
NO.	Name	F	Min	FG M-A	3P M-A	FT M-A	OR	DR	тот	PF	FD	•••			-	BS	ВА		1st FG%	4-13	30.8%
NO. 2 32 4	Name Janiah Barker Lauren Ware Kay Kay Green	F G	Min 36:19 36:51 17:45	FG M-A 4-12 1-4 0-2	3P M-A 0-2 0-0 0-0	FT M-A 1-2 0-0 0-0	OR 2 2 0	3 5 0	5 7 0	9F 3 2 3	6 0 0	9 2 0	1 0 3	5 6 1	2 0	1 3 0	1 1 0	-6 1 -9	1st FG% 3PT%	4-13 0-4	30.8%
NO. 2 32 4 5	Name Janiah Barker Lauren Ware Kay Kay Green Aicha Coulibaly	F G G	Min 36:19 36:51 17:45 35:42	FG M-A 4-12 1-4 0-2 8-14	3P M-A 0-2 0-0 0-0 2-5	FT M-A 1-2 0-0 0-0 2-4	0R 2 2 0 0	3 5 0 4	5 7 0 4	9F 3 2 3 1	6 0 0 4	9 2 0 20	1 0 3 1	5 6 1 2	2 0 0	1 3 0 0	1 1 0 0	-6 1 -9 3	1st FG% 3PT% FT%	4-13 0-4 1-2	30.8% 0.0% 50%
NO. 2 32 4	Name Janiah Barker Lauren Ware Kay Kay Green Aicha Coulibaly Sahara Jones	F G	Min 36:19 36:51 17:45 35:42 29:39	FG M-A 4-12 1-4 0-2	3P M-A 0-2 0-0 0-0 2-5 1-3	FT M-A 1-2 0-0 0-0 2-4 1-2	0R 2 2 0 0 3	3 5 0 4 6	5 7 0 4 9	9F 3 2 3 1	6 0 0 4 4	9 2 0 20 6	1 0 3 1 0	5 6 1 2	2 0 0 0	1 3 0 0	1 1 0 0	-6 1 -9 3 0	1st FG% 3PT% FT% 2 <sup>nd</sup> FG%	4-13 0-4 1-2 3-14	30.8% 0.0% 50% 21.4%
NO. 2 32 4 5 24 3	Name Janiah Barker Lauren Ware Kay Kay Green Aicha Coulibaly Sahara Jones Tineya Hylton	F G G	Min 36:19 36:51 17:45 35:42 29:39 23:53	FG M-A 4-12 1-4 0-2 8-14 2-6 1-6	3P M-A 0-2 0-0 0-0 2-5 1-3 0-2	FT M-A 1-2 0-0 0-0 2-4 1-2 0-0	OR 2 2 0 0 3 2	3 5 0 4 6 5	5 7 0 4 9 7	3 2 3 1 1	6 0 0 4 4 3	9 2 0 20 6 2	1 0 3 1 0 7	5 6 1 2 1 3	2 0 0	88 1 3 0 0 0	BA 1 1 0 0 0 0 0 0	-6 1 -9 3 0	1st FG% 3PT% FT% 2 <sup>nd</sup> FG% 3PT%	4-13 0-4 1-2 3-14 1-3	30.8% 0.0% 50% 21.4% 33.3%
NO. 2 32 4 5 24 3 00	Name Janiah Barker Lauren Ware Kay Kay Green Aicha Coulibaly Sahara Jones Tineya Hylton Sydney Bowles	F G G	Min 36:19 36:51 17:45 35:42 29:39 23:53 14:53	FG M-A 4-12 1-4 0-2 8-14 2-6 1-6 1-3	3P M-A 0-2 0-0 0-0 2-5 1-3 0-2 1-2	FT M-A 1-2 0-0 0-0 2-4 1-2 0-0 1-2	OR 2 2 0 0 3 2 0	3 5 0 4 6	5 7 0 4 9 7	3 2 3 1 1 2 3	6 0 0 4 4 3	9 2 0 20 6 2	1 0 3 1 0 7	5 6 1 2 1 3 2	2 0 0 0 3 1	1 3 0 0 0 0	BA 1 1 0 0 0 0 0 0 0 0	-6 1 -9 3 0 3 -10	1st FG% 3PT% FT% 2 <sup>nd</sup> FG% 3PT% FT%	4-13 0-4 1-2 3-14 1-3 4-8	30.8% 0.0% 50% 21.4% 33.3% 50%
NO. 2 32 4 5 24 3 00	Name Janiah Barker Lauren Ware Kay Kay Green Aicha Coulibaly Sahara Jones Tineya Hylton Sydney Bowles Vanessa Saidu	F G G	Min 36:19 36:51 17:45 35:42 29:39 23:53	FG M-A 4-12 1-4 0-2 8-14 2-6 1-6	3P M-A 0-2 0-0 0-0 2-5 1-3 0-2	FT M-A 1-2 0-0 0-0 2-4 1-2 0-0	0R 2 2 0 0 3 2 0	3 5 0 4 6 5	5 7 0 4 9 7 1	3 2 3 1 1	6 0 0 4 4 3	9 2 0 20 6 2 4	1 0 3 1 0 7	5 6 1 2 1 3 2	2 0 0 0 3	88 1 3 0 0 0	BA 1 1 0 0 0 0 0 0	-6 1 -9 3 0	1st FG% 3PT% FT% 2nd FG% 3PT% FT% 3rd FG%	4-13 0-4 1-2 3-14 1-3 4-8 6-12	30.8% 0.0% 50% 21.4% 33.3% 50%
NO. 2 32 4 5 24 3 00 11	Name Janiah Barker Lauren Ware Kay Kay Green Aicha Coulibaly Sahara Jones Tineya Hylton Sydney Bowles Vanessa Saidu	F G G	Min 36:19 36:51 17:45 35:42 29:39 23:53 14:53	FG M-A 4-12 1-4 0-2 8-14 2-6 1-6 1-3 1-3	3P M-A 0-2 0-0 0-0 2-5 1-3 0-2 1-2 0-0	FT M-A 1-2 0-0 0-0 2-4 1-2 0-0 1-2 0-0	0R 2 2 0 0 3 2 0 2	3 5 0 4 6 5 1 0	5 7 0 4 9 7 1 2	3 2 3 1 1 2 3 0	FD 6 0 0 4 4 3 1 0	9 2 0 20 6 2 4 2	1 0 3 1 0 7 0	5 6 1 2 1 3 2 0	2 0 0 0 0 3 1	8S 1 3 0 0 0 0 0 0	BA 1 1 0 0 0 0 0 0 0 0 0	-6 1 -9 3 0 3 -10	1st FG% 3PT% FT% 2nd FG% 3PT% FT% 3rd FG% 3PT%	4-13 0-4 1-2 3-14 1-3 4-8 6-12 2-4	30.8% 0.0% 50% 21.4% 33.3% 50% 50.0%
NO. 2 32 4 5 24 3 00 11	Name Janiah Barker Lauren Ware Kay Kay Green Aicha Coulibaly Sahara Jones Tineya Hylton Sydney Bowles Vanessa Saidu	F G G	Min 36:19 36:51 17:45 35:42 29:39 23:53 14:53	FG M-A 4-12 1-4 0-2 8-14 2-6 1-6 1-3	3P M-A 0-2 0-0 0-0 2-5 1-3 0-2 1-2	FT M-A 1-2 0-0 0-0 2-4 1-2 0-0 1-2	0R 2 2 0 0 3 2 0 2	3 5 0 4 6 5 1 0	5 7 0 4 9 7 1	3 2 3 1 1 2 3	FD 6 0 0 4 4 3 1 0	9 2 0 20 6 2 4	1 0 3 1 0 7	5 6 1 2 1 3 2	2 0 0 0 3 1	1 3 0 0 0 0	BA 1 1 0 0 0 0 0 0 0 0	-6 1 -9 3 0 3 -10	1st FG% 3PT% FT% 2nd FG% 3PT% FT% 3rd FG% 3PT% FT%	4-13 0-4 1-2 3-14 1-3 4-8 6-12 2-4 0-0	30.8% 0.0% 50% 21.4% 33.3% 50% 50.0% 0%
NO. 2 32 4 5 24 3 00 11	Name Janiah Barker Lauren Ware Kay Kay Green Aicha Coulibaly Sahara Jones Tineya Hylton Sydney Bowles Vanessa Saidu	F G G	Min 36:19 36:51 17:45 35:42 29:39 23:53 14:53	FG M-A 4-12 1-4 0-2 8-14 2-6 1-6 1-3 1-3	3P M-A 0-2 0-0 0-0 2-5 1-3 0-2 1-2 0-0	FT M-A 1-2 0-0 0-0 2-4 1-2 0-0 1-2 0-0	0R 2 2 0 0 3 2 0 2	3 5 0 4 6 5 1 0	5 7 0 4 9 7 1 2	3 2 3 1 1 2 3 0	FD 6 0 0 4 4 3 1 0	9 2 0 20 6 2 4 2	1 0 3 1 0 7 0 0	5 6 1 2 1 3 2 0	2 0 0 0 0 3 1 0	88 1 3 0 0 0 0 0 0	BA 1 1 0 0 0 0 0 0 0 0 0	-6 1 -9 3 0 3 -10 -2	1st FG% 3PT% FT% 2nd FG% 3PT% FT% 3rd FG% 3PT% FT% 4th FG%	4-13 0-4 1-2 3-14 1-3 4-8 6-12 2-4 0-0 5-11	30.8% 0.0% 50% 21.4% 33.3% 50% 50.0% 50.0% 45.5%
NO. 2 32 4 5 24 3 00 11	Name Janiah Barker Lauren Ware Kay Kay Green Aicha Coulibaly Sahara Jones Tineya Hylton Sydney Bowles Vanessa Saidu	F G G	Min 36:19 36:51 17:45 35:42 29:39 23:53 14:53	FG M-A 4-12 1-4 0-2 8-14 2-6 1-6 1-3 1-3	3P M-A 0-2 0-0 0-0 2-5 1-3 0-2 1-2 0-0	FT M-A 1-2 0-0 0-0 2-4 1-2 0-0 1-2 0-0	0R 2 2 0 0 3 2 0 2	3 5 0 4 6 5 1 0	5 7 0 4 9 7 1 2	3 2 3 1 1 2 3 0	FD 6 0 0 4 4 3 1 0	9 2 0 20 6 2 4 2	1 0 3 1 0 7 0 0	5 6 1 2 1 3 2 0	2 0 0 0 0 3 1 0	88 1 3 0 0 0 0 0 0	BA 1 1 0 0 0 0 0 0 0 0 0 0 0	-6 1 -9 3 0 3 -10 -2	1st FG% 3PT% FT% 2nd FG% 3PT% FT% 3rd FG% 3PT% FT% 4th FG% 3PT%	4-13 0-4 1-2 3-14 1-3 4-8 6-12 2-4 0-0 5-11 1-3	30.8% 0.0% 50% 21.4% 33.3% 50% 50.0% 50.0% 45.5% 33.3%
NO. 2 32 4 5 24 3 00 11	Name Janiah Barker Lauren Ware Kay Kay Green Aicha Coulibaly Sahara Jones Tineya Hylton Sydney Bowles Vanessa Saidu	F G G	Min 36:19 36:51 17:45 35:42 29:39 23:53 14:53	FG M-A 4-12 1-4 0-2 8-14 2-6 1-6 1-3 1-3	3P M-A 0-2 0-0 0-0 2-5 1-3 0-2 1-2 0-0	FT M-A 1-2 0-0 0-0 2-4 1-2 0-0 1-2 0-0	0R 2 2 0 0 3 2 0 2	3 5 0 4 6 5 1 0	5 7 0 4 9 7 1 2	3 2 3 1 1 2 3 0	FD 6 0 0 4 4 3 1 0	9 2 0 20 6 2 4 2	1 0 3 1 0 7 0 0	5 6 1 2 1 3 2 0	2 0 0 0 0 3 1 0	88 1 3 0 0 0 0 0 0	BA 1 1 0 0 0 0 0 0 0 0 0 0 0	-6 1 -9 3 0 3 -10 -2	1st FG% 3PT% FT% 2nd FG% 3PT% FT% 3rd FG% 3PT% FT% 4th FG% 3PT% FT%	4-13 0-4 1-2 3-14 1-3 4-8 6-12 2-4 0-0 5-11 1-3 0-0	30.8% 0.0% 50% 21.4% 33.3% 50% 50.0% 0% 45.5% 33.3% 0%
NO. 2 32 4 5 24 3 00	Name Janiah Barker Lauren Ware Kay Kay Green Aicha Coulibaly Sahara Jones Tineya Hylton Sydney Bowles Vanessa Saidu	F G G	Min 36:19 36:51 17:45 35:42 29:39 23:53 14:53	FG M-A 4-12 1-4 0-2 8-14 2-6 1-6 1-3 1-3	3P M-A 0-2 0-0 0-0 2-5 1-3 0-2 1-2 0-0	FT M-A 1-2 0-0 0-0 2-4 1-2 0-0 1-2 0-0	0R 2 2 0 0 3 2 0 2	3 5 0 4 6 5 1 0	5 7 0 4 9 7 1 2	3 2 3 1 1 2 3 0	FD 6 0 0 4 4 3 1 0	9 2 0 20 6 2 4 2	1 0 3 1 0 7 0 0	5 6 1 2 1 3 2 0	2 0 0 0 0 3 1 0	88 1 3 0 0 0 0 0 0	BA 1 1 0 0 0 0 0 0 0 0 0 0 0	-6 1 -9 3 0 3 -10 -2	1st FG% 3PT% FT% 2nd FG% 3PT% FT% 3rd FG% 3PT% FT% 4th FG% 3PT% FT% GM FG%	4-13 0-4 1-2 3-14 1-3 4-8 6-12 2-4 0-0 5-11 1-3 0-0 18-50	30.8% 0.0% 50% 21.4% 33.3% 50% 50.0% 0% 45.5% 33.3% 0% 36.0%
NO. 2 32 4 5 24 3 00 11 Tean	Name Janiah Barker Lauren Ware Kay Kay Green Aicha Coulibaly Sahara Jones Tineya Hylton Sydney Bowles Vanessa Saidu	F G G	Min 36:19 36:51 17:45 35:42 29:39 23:53 14:53	FG M-A 4-12 1-4 0-2 8-14 2-6 1-6 1-3 1-3	3P M-A 0-2 0-0 0-0 2-5 1-3 0-2 1-2 0-0	FT M-A 1-2 0-0 0-0 2-4 1-2 0-0 1-2 0-0	0R 2 2 0 0 3 2 0 2	3 5 0 4 6 5 1 0	5 7 0 4 9 7 1 2	3 2 3 1 1 2 3 0	FD 6 0 0 4 4 3 1 0	9 2 0 20 6 2 4 2	1 0 3 1 0 7 0 0	5 6 1 2 1 3 2 0	2 0 0 0 0 3 1 0	88 1 3 0 0 0 0 0 0	BA 1 1 0 0 0 0 0 0 0 0 0 0 0	-6 1 -9 3 0 3 -10 -2	1st FG% 3PT% FT% 2nd FG% 3PT% FT% 3rd FG% 3PT% FT% 4th FG% 3PT% FT% GM FG% 3PT% FT% FT% FT%	4+13 0-4 1-2 3-14 1-3 4-8 6-12 2-4 0-0 5-11 1-3 0-0 18-50 4-14 5-10	30.8% 0.0% 50% 21.4% 33.3% 50% 50.0% 50.0% 45.5% 33.3% 26.0% 28.6%
NO. 2 32 4 5 24 3 00 11 Tean	Name Janiah Barker Lauren Ware Lauren Ware Kay Kay Green Aicha Coulibaly Sahara Jones Tineya Hylton Sydney Bowles Vanessa Saidu 11	F G G	Min 36:19 36:51 17:45 35:42 29:39 23:53 14:53	FG M-A 4-12 1-4 0-2 8-14 2-6 1-6 1-3 1-3	3P M-A 0-2 0-0 0-0 2-5 1-3 0-2 1-2 0-0 4-14	FT M-A 1-2 0-0 0-0 2-4 1-2 0-0 1-2 0-0 5-10	0R 2 2 0 0 3 2 0 2	3 5 0 4 6 5 1 0 1 25	5 7 0 4 9 7 1 2 4 39	9F 3 2 3 1 1 2 3 0	6 0 0 4 4 3 1 0	9 2 0 20 6 2 4 2 0 45	1 0 3 1 0 7 0 0	5 6 1 2 1 3 2 0 0 20	2 0 0 0 0 3 1 0	88 1 3 0 0 0 0 0 0 0 0 4 Fou	BA 1 1 0 0 0 0 0 0 0 0	-6 1 -9 3 0 3 -10 -2	1st FG% 3PT% FT% 2nd FG% 3PT% FT% 3rd FG% 3PT% FT% 4th FG% 3PT% FT% GM FG% 3PT% FT% FT% FT%	4+13 0-4 1-2 3-14 1-3 4-8 6-12 2-4 0-0 5-11 1-3 0-0 18-50 4-14 5-10	30.8% 0.0% 50% 21.4% 33.3% 50% 50.0% 0% 45.5% 33.3% 36.0% 28.6% 50.0%
NO. 2 32 4 5 24 3 00 11 Team	Name Janiah Barker Lauren Ware Kay Kay Green Alcha Coulibaly Sahara Jones Tineya Hylton Sydney Bowles Vanessa Saidu Is	F G G G	Min 36:19 36:51 17:45 35:42 29:39 23:53 14:53 04:58	FG M-A 4-12 1-4 0-2 8-14 2-6 1-6 1-3 1-3 18-50	3P M-A 0-2 0-0 0-0 2-5 1-3 0-2 1-2 0-0 4-14	FT M-A 1-2 0-0 0-0 2-4 1-2 0-0 1-2 0-0 5-10	0R 2 2 0 0 3 2 0 2	DR 3 5 0 4 6 6 5 1 0 1 25 VAN	5 7 0 4 9 7 1 2 4 39	9F 3 2 3 1 1 2 3 0 0 15	6 0 0 4 4 3 1 0	9 2 0 20 6 2 4 2	1 0 3 1 0 7 0 0	5 6 1 2 1 3 2 0 0 20 echr	2 0 0 0 0 3 1 0	85 1 3 0 0 0 0 0 0 0 0 0 Fou	BA 1 1 0 0 0 0 0 0 0 0 2 2 1s::N	-6 1 -9 3 0 3 -10 -2	1st FG% 3PT% FT% 2nd FG% 3PT% FT% 3rd FG% 3PT% FT% 4th FG% 3PT% FT% GM FG% 3PT% FT% FT% FT%	4+13 0-4 1-2 3-14 1-3 4-8 6-12 2-4 0-0 5-11 1-3 0-0 18-50 4-14 5-10	30.8% 0.0% 50% 21.4% 33.3% 50% 50.0% 0% 45.5% 33.3% 36.0% 28.6% 50.0%
NO. 2 32 4 5 24 3 00 11 Team Tota	Name Janiah Barker Lauren Ware Kay Kay Green Aicha Coulibaly Sahara Jones Tineya Hylton Sydney Bowles Vanesas Saidu  t  vest lead 11 (2'	G G G	Min 36:19 36:51 17:45 35:42 29:39 23:53 14:53 04:58	FG M-A 4-12 1-4 0-2 8-14 2-6 1-6 1-3 1-3 18-50	M-A 0-2 0-0 0-0 2-5 1-3 0-2 1-2 0-0 4-14	FT M-A 1-2 0-0 0-0 2-4 1-2 0-0 1-2 0-0 5-10	0R 2 2 0 0 3 2 0 2	DR 3 5 0 4 6 6 5 1 0 1 25 VAN 12	5 7 0 4 9 7 1 2 4 39	9F 3 2 3 1 1 2 3 0 15	6 0 0 4 4 3 1 0	9 2 0 20 6 2 4 2 0 45	1 0 3 1 0 7 0 0	5 6 1 2 1 3 2 0 0 20	2 0 0 0 0 3 1 0	85 1 3 0 0 0 0 0 0 0 0 0 Fou	BA 1 1 0 0 0 0 0 0 0 0 2 2 1s::N	-6 1 -9 3 0 3 -10 -2	1st FG% 3PT% FT% 2nd FG% 3PT% FT% 3rd FG% 3PT% FT% 4th FG% 3PT% FT% GM FG% 3PT% FT% FT% FT%	4+13 0-4 1-2 3-14 1-3 4-8 6-12 2-4 0-0 5-11 1-3 0-0 18-50 4-14 5-10	30.8% 0.0% 50% 21.4% 33.3% 50% 50.0% 0% 45.5% 33.3% 36.0% 28.6% 50.0%
NO. 2 32 4 5 24 3 00 11 Tean Tota	Name Janiah Barker Lauren Ware Kay Kay Green Alcha Coulibaly Sahara Jones Tineya Hylton Sydrey Bowles Ineya Hylton Sydrey Bowles Is  V  vest lead  11,22 Scoring Run 10,44	F G G G G G M AN M M 6:24)	Min 36:19 36:51 17:45 35:42 29:39 23:53 14:53 04:58	FG M-A 4-12 1-4 0-2 8-14 2-6 1-6 1-3 1-3 1-3 18-50	3P M-A 0-2 0-0 0-0 2-5 1-3 0-2 1-2 0-0 4-14	FT M-A 1-2 0-0 0-0 2-4 1-2 0-0 1-2 0-0 5-10 from	OR 2 2 0 0 3 2 0 2 3 14	DR 3 5 0 4 6 6 5 1 0 1 25 VAN 12 18	5 7 0 4 9 7 1 2 4 39	9F 3 2 3 1 1 2 3 0 15 15 15 15 15 15 15 15 15 15 15 15 15	FD 6 0 0 4 4 3 1 0 18	9 2 0 20 6 2 4 2 0 45	1 0 3 1 0 7 0 0	5 6 1 2 1 3 2 0 0 20 echr	2 0 0 0 0 3 1 0	85 1 3 0 0 0 0 0 0 0 0 0 Fou	BA 1 1 0 0 0 0 0 0 0 0 2 2 1s::N	-6 1 -9 3 0 3 -10 -2	1st FG% 3PT% FT% 2nd FG% 3PT% FT% 3rd FG% 3PT% FT% 4th FG% 3PT% FT% GM FG% 3PT% FT% FT% FT%	4+13 0-4 1-2 3-14 1-3 4-8 6-12 2-4 0-0 5-11 1-3 0-0 18-50 4-14 5-10	30.8% 0.0% 50% 21.4% 33.3% 50% 50.0% 0% 45.5% 33.3% 36.0% 28.6% 50.0%
NO. 2 32 4 5 24 3 00 11 Team Tota	Name Janiah Barker Lauren Ware Kay Kay Green Aicha Coulibaly Sahara Jones Tineya Hylton Sydney Bowles Vanesas Saidu  t  vest lead 11 (2'	G G G	Min 36:19 36:51 17:45 35:42 29:39 23:53 14:53 04:58	FG M-A 4-12 1-4 0-2 8-14 2-6 1-3 1-3 1-3 18-50	M-A 0-2 0-0 0-0 2-5 1-3 0-2 1-2 0-0 4-14	FT M-A 1-2 0-0 0-0 2-4 1-2 0-0 1-2 0-0 5-10 5-10	OR 2 2 0 0 3 2 0 2 3 14	DR 3 5 0 4 6 6 5 1 0 1 25 VAN 12	707 5 7 0 4 9 9 7 1 2 4 339	9F 3 2 3 1 1 2 3 0 15	FD 6 0 0 4 4 3 1 0 18	9 2 0 200 6 2 4 2 0 45	1 0 3 1 0 7 0 0 0 12 T	5 6 1 2 1 3 2 0 0 20 20 Per	2 0 0 0 0 3 1 0 6 hical	85 1 3 0 0 0 0 0 0 0 4 Fou	BA 1 1 1 0 0 0 0 0 0 0 0 0 0 0 0 0 0 0 0	-6 1 -9 3 0 3 -10 -2	1st FG% 3PT% FT% 2nd FG% 3PT% FT% 3rd FG% 3PT% FT% 4th FG% 3PT% FT% GM FG% 3PT% FT% FT% FT%	4+13 0-4 1-2 3-14 1-3 4-8 6-12 2-4 0-0 5-11 1-3 0-0 18-50 4-14 5-10	30.8% 0.0% 50% 21.4% 33.3% 50% 50.0% 0% 45.5% 33.3% 36.0% 28.6% 50.0%

**COLLEGE STATION, Texas** – The Vanderbilt women's basketball team picked up a hard-fought 49-45 win at Texas A&M on Thursday to collect the program's first victory in College Station since the 1997-98 season.

The Commodores came through clutch down the stretch, as Vanderbilt ended the game on a 10-0 run to capture the program's first road win over the Aggies since Nov. 18, 1997.

Junior Iyana Moore sank a 3-pointer from the corner with 1:04 left on the clock to give the Dores a 47-45 advantage . The Commodores got a defensive stop after Moore's trifecta to get the ball back with 38 seconds left to play. Junior Sacha Washington grabbed a clutch offensive rebound with eight seconds remaining that allowed sophomore Jada Brown to go to the free line for a pair of charity tosses with four seconds on the clock. Brown sank both shots to give the Dores a four-point victory.

The win pushes Vanderbilt's overall record to 19-7, while the Commodores are now an even 6-6 in SEC play with four games remaining in the regular season.

Vanderbilt led for 28:49 of game time in Thursday's victory. The Commodores shot 32.1 percent from the floor in the game, while Texas A&M shot 36 percent from the field. The Dores sank a total of seven 3-pointers, as Moore and sophomore Justine Pissott each hit a pair of trifectas. The Aggies outrebounded the Commodores, 39-31, but Vandy held a 12-4 edge in second chance opportunities

#### Game 27 - Tennessee - L, 61-86

	y	an	16	<u> </u>		16	11	ш	=	2	C	_	-	-,	U.	Τ-	00	<u>,                                      </u>		
Tennessee - 86		Re	ord: 1	6-9 (9-4	)															
			FG	3P	FT		ebou		Fo		TP	ΔS	то	ST		ocks	+/-		ing By Po	
NO. Name		Min	M-A	M-A	M-A	OF			PF	FD				٠.	BS	BA		1st FG%	10-13	76.99
1 Sara Puckett	F	23:43	1-6	0-3	2-2	1	3	4	2	2	4	2	1	0	0	0	10	3PT%	5-6	83.39
2 Rickea Jackson	F	29:53	11-15		0-1	2	5	7	4	1	24	4	1	1	0	0	12	FT%	5-5	1009
20 Tamari Key	С	21:40	2-3	0-0	0-2	2	3	5	4	4	4	1	2	0	2	1	21	2 <sup>nd</sup> FG%	6-14	42.99
Jewel Spear	G	31:08	5-10	3-6	3-3	1	3	4	1	2	16	1	1	0	1	0	20	3PT%	2-7	28.69
15 Jasmine Powell	G	29:39	3-4	1-2	5-6	0	5	5	0	6	12	3	3	0	0	0	15	FT%	0.2	01
21 Tess Darby		21:57	3-7	3-6	0-0	0	2	2	1	0	9	0	1	0	0	1	20	3rd FG%	10-18	55.69
53 Jillian Hollingshead		19:05	2-7	0-0	0-0	2	- 1	3	0	1	4	1	2	1	0	0	13	3PT%	0.4	0.09
5 Kaiya Wynn		16:51	3-5	0-0	1-2	2	4	6	0	2	7	1	0	0	0	0	5	FT%	2-3	66.79
11 Karoline Striplin		03:41	0-1	0-1	2-2	0	- 1	1	0	2	2	2	0	0	0	0	1	4th FG%	5-14	35.79
13 Avery Strickland		01:25	1-1	0-0	2-2	0	- 1	1	0	1	4	0	1	0	0	0	4	3PT%	2.4	50.09
12 Edie Darby		00:58	0-0	0-0	0-0	0	0	0	0	0	0	0	0	0	0	0	4	FT%	8-10	809
Team				•		1	4	5			0		0		•			GM FG%	31.59	52.59
Totals			31-59	9-21	15-20	11	32	43	12	21	86	15	12	2	3	2	25	3PT%	9-21	42.99
												Т4	chn	leai	Fou	le··N	ONE	FT%	15-20	75.09
												•		····			0.42	Dead	Ball Rebo	unds: 3,
anderbilt - 61	_	Re		9-8 (6-7		_				_										
			FG	3P	FT		bou		Fou		TP	AS	то	ST		cks	+/-		ing By Po	
NO. Name		Min	M-A	M-A	M-A			TOT		FD		-	- 1		BS	ВА		1st FG%	7-19	36.89
12 Khamil Pierre	F	25:12	0-11	0-1	0-0	3	3	6		0	0	2	1	3	0	1	-21	3PT%	1-5	20.09
35 Sacha Washington	F	24:23	6-12	0-0	1-3	5	3	8	3	3	13	0	1	0	0	2	-20	FT%	0-0	01
3 Jordyn Cambridge	G	39:46	6-20	1-4	1-2	3	3	6	5	4	14	6	2	3	0	0	-23	2 <sup>nd</sup> FG%	4-14	28.69
13 Justine Pissott	G	21:05	1-5	1-3	0-0	1	0	1	1	1	3	0	0	0	0	0	-2	3PT%	2-7	28.69
23 Iyana Moore	G	37:24	8-19	3-8	6-6	1	2	3	3	4	25	1	1	1	0	0	-19	FT%	4-4	1009
11 Jordyn Oliver		14:53	1-2	0-0	0-0	1	3	4	1	0	2	2	1	0	0	0	-9	3rd FG%	8-20	40.09
24 Aga Makurat		17:33	1-3	0-1	0-0	0	2	2	0	0	2	0	1	0	1	0	-17	3PT%	1-4	25.09
14 Aiyana Mitchell		11:53	1-1	0-0	0-0	0	1	1		0	2	0	0	0	1	0	-5	FT%	2-3	66.79
2 Jada Brown		03:05	0-0	0-0	0-0	0	0	0	1	0	0	0	0	0	0	0	-8	4th FG%	5-20	25.09
5 Ryanne Allen		04:33	0-0	0-0	0-0	0	1	1	2	0	0	0	0	0	0	0	1	3PT%	1.1	100.09
21 Bella LaChance		00:14	0-0	0-0	0-0	0	0	0	0	0	0	0	0	0	0	0	-2	FT%	2.4	509
Team						3	1	4			0		1					GM FG%	24.73	32.99
Totals			24-73	5-17	8-11	17	19	36	21	12	61	11	8	7	2	3	-25	3PT%	5.17	29.49
				-								Te	chn	ical	Fou	le::N	ONE	FT%	8-11	72.79
																		Dead	Ball Rebo	unds: 3
TENN	Т	VAND	Y	Points	from		TEN	N V	MID	~	_		_	_			_			
Biggest lead 25 (4th 0:14	0 (	(1st 10		Turno			7	14 47	4	4	Pe	riod			od S 3rd	corir	TOT			
Best Scoring Run 12(1st 4:10)	1 7	(2 <sup>nd</sup> 4:		Paint	,,,,	_	32		26	-		-				_				
Lead Changes	0			Secon	d Cha	nce	13		9	1	TEI	NN	30	14	22	20	86			
Times Tied	2			Fast B	reaks		8		9	1	VAN		15	14	19	13	61			
Time with Lead 38:29	Т	00:00	)	Bench			26		6	1	VAN	ıυY	10	14	19	13	01			
	_	23.00								_	_						_			

**NASHVILLE, Tenn.** – The Vanderbilt women's basketball team got a 25-point performance from junior lyana Moore against Tennessee on Sunday, but her efforts couldn't lift the Commodores past a hot-shooting Lady Volunteers squad, as the Dores dropped an 86-61 decision at Memorial Gymnasium.

Moore scored a game-high 25 points to lead a trio of double-digit scorers for Vanderbilt. The Murfreesboro, Tennessee, native hit a team-best three 3-point field goals, as Moore recorded her sixth game with 20 or more points this season. The junior averaged 22.0 points per game in a pair of regular season contests against the Lady Vols.

Graduate student Jordyn Cambridge followed Moore's performance with a 14-point effort. The point guard dished out a game-high six assists and pulled down six rebounds. Cambridge's six assists against Tennessee brings her career total to 409, as she is now one helper away from breaking into the top 10 on Vanderbilt's all-time assist list. Junior Sacha Washington nearly had a double-double, as she scored 13 points and grabbed a game-high eight rebounds.

Vanderbilt shot 32.9 percent from the floor against Tennessee, while the Lady Vols made 52.5 percent of their shots. The Dores collected seven steals as a team. Cambridge and freshman Khamil Pierre each registered a game-high three steals.



#### Game 28 - at Arkansas - W, 62-53

	erbilt - 62		ne	FG	3P	FT	р-	ebou	nde	For	ılo.		- 1			Bloc	ko		Shorti	na By P	priod
NO.	. Name		Min	M-A	M-A	M-A		DR			FD	TP /	AS	то	ST		BA	+/-	1 <sup>st</sup> FG%	3-17	17.6%
12	Khamil Pierre	F	18:02	1-5	0-0	6-6	2	4	6	3	3	8	0	2	0	0	0	3	3PT%	1-4	25.0%
35	Sacha Washir	ngton F	25:59	5-10	0-0	1-1	4	4	8	2	2	11	1	4	0	0	0	2	FT%	5-5	100%
3	Jordyn Cambi	ridge G	36:37	0-12	0-6	1-2	2	6	8	4	2	1	4	2	4	0	0	18	2nd FG%	3-15	20.0%
13	Justine Pissot	t G	21:41	3-5	1-1	0-0	0	5	5	4	2		0	1	0	0	0	10	3PT%	2-10	20.0%
23	lyana Moore	G	39:10	2-10	1-2	5-6	0	6	6	3	2		5	3	1	1	1	11	FT%	4-4	100%
5	Ryanne Allen		14:05	2-4	1-3	3-3	1	1	2	0	1		0	0	1	0	0	-3	3rd FG%	9-16	56.3%
24	Aga Makurat		06:09	0-2	0-2	0-0	1	1	2	1	0		0	2	0	0	0	-1	3PT%	1-2	50.0%
21	Bella LaChano	e	02:13	0-2	0-1	0-0	0	0	0	0	0		0	0	0	0	0	-8	FT%	5-6	83.3%
11	Jordyn Oliver		26:15	5-7	0-0	2-3	1	5	6	3	3		0	2	0	0	0	13	4th FG%	5-11	45.5%
14	Aiyana Mitche	di .	01:45	1-1	0-0	0-0	0	0	0	0	0		0	0	0	0	0	2	3PT%	0-0	0.0%
2	Jada Brown		08:04	1-1	1-1	0-0	0	0	0	0	0		0	0	0	0	0	-2	FT%	4-6	66.7%
Tear							0	3	3			0		0					GM FG%	20-59	33.9%
Tota	als			20-59	4-16	18-21	11	35	46	20	15	62	10	16	6	1	1	9	3PT%	4-16	25.0%
									Гесh	nical	l Fo	uls:P	ierre	3rd	5:15	Pierre	3rd	1:44	FT%	18-21	85.7%
																			Dead	Ball Rebi	ounds: 2, 0
Arkar	nsas - 53		Re	cord: 18			_	_	_	_			_	_	_						
				FG	3P	FT		bour		Fou		TP A	s ·	го	ST	Bloc		+/-		ng By P	
	. Name	la F	Min 27:18	M-A 1-6	M-A 1-4	M-A O-O	2	DR 2	TOT			_	_	_	-	BS 1	BA O		1st FG%	4-15	26.7%
30	Maryam Dauc Samara Spen			7-21	1-4	4-7	0	5	5	2	1		0	6	1 2	0	1	-13 -9	3PT% FT%	2-9	22.2%
4	Savior Poffent			1-8	1-8	1-2	0	12	12	3	3		1	3	1	0	0	-5	and FG%	5.9	55 6%
20	Karley Johnson			2-5	1-0	2-4	0	3	3	4	2		0	1	1	0	0	-5	2 <sup>nd</sup> FG% 3PT%	5-9 2-5	
43	Makayla Dani			2-5	1-4	0-0	0	1	1	4	4		2	1	1	0	0	-9	3PT%	1-2	40.0%
				4-9	2-3	3-3	0	1	1	0	1			0	1	0	0	-4	ard FG%	4-14	28.6%
22																				4-14	28.6%
23	Carly Keats		29:50		0.0	2.2		4						0	n						
55	Emrie Ellis		12:42	0-0	0-0	2-2	1	1	2	1	2	2	0	0	0	0	0	4	3PT%	2-9	22.2%
55 34	Emrie Ellis Jenna Lawren				0-0	2-2 0-0	0	1	2			2	0	0	0	0	0	-4	FT%	6-7	85.7%
55 34 Tea	Emrie Ellis Jenna Lawren m		12:42	0-0	0-0	0-0	0	1 2	2 1 2	1	2	0 0	0	0	0	0		-4	FT% 4 <sup>th</sup> FG%	6-7 4-16	85.7% 25.0%
55 34 Tea	Emrie Ellis Jenna Lawren m		12:42 02:41	0-0 0-0	0-0 7-30	0-0	0	1 2 28	2 1 2 31	1 0	2 0	2 0 0 53	0	0	7	0	0	-4 -9	FT% 4 <sup>th</sup> FG% 3PT%	6-7 4-16 1-7	85.7% 25.0% 14.3%
55 34 Tea	Emrie Ellis Jenna Lawren m		12:42 02:41	0-0 0-0	0-0 7-30	0-0	0	1 2 28	2 1 2 31	1 0	2 0	2 0 0 53	0	0	7	0	0	-4 -9	FT% 4 <sup>th</sup> FG% 3PT% FT%	6-7 4-16 1-7 5-7	85.7% 25.0% 14.3% 71.4%
55 34 Tea	Emrie Ellis Jenna Lawren m		12:42 02:41	0-0 0-0	0-0 7-30	0-0	0	1 2 28	2 1 2 31	1 0	2 0	2 0 0 53	0	0	7	0	0	-4 -9	FT% 4 <sup>th</sup> FG% 3PT% FT% GM FG%	6-7 4-16 1-7 5-7 17-54	85.7% 25.0% 14.3% 71.4% 31.5%
55 34 Tea	Emrie Ellis Jenna Lawren m		12:42 02:41	0-0 0-0	0-0 7-30	0-0	0	1 2 28	2 1 2 31	1 0	2 0	2 0 0 53	0	0	7	0	0	-4 -9	FT% 4 <sup>th</sup> FG% 3PT% FT% GM FG% 3PT%	6-7 4-16 1-7 5-7 17-54 7-30	85.7% 25.0% 14.3% 71.4% 31.5% 23.3%
55 34	Emrie Ellis Jenna Lawren m		12:42 02:41	0-0 0-0	0-0 7-30	0-0	0	1 2 28	2 1 2 31	1 0	2 0	2 0 0 53	0	0	7	0	0	-4 -9	FT% 4 <sup>th</sup> FG% 3PT% FT% GM FG% 3PT% FT%	6-7 4-16 1-7 5-7 17-54 7-30 12-18	85.7% 25.0% 14.3% 71.4% 31.5% 23.3% 66.7%
55 34 Tea	Emrie Ellis Jenna Lawren m	ce	12:42 02:41 Tec	0-0 0-0 17-54 hnical	0-0 7-30	0-0	0	1 2 28	2 1 2 31	1 0	2 0	2 0 0 53	0	0	7	0	0	-4 -9	FT% 4 <sup>th</sup> FG% 3PT% FT% GM FG% 3PT% FT%	6-7 4-16 1-7 5-7 17-54 7-30 12-18	85.7% 25.0% 14.3% 71.4% 31.5% 23.3%
55 34 Tear Tota	Emrie Ellis Jenna Lawren m als	VANDY	12:42 02:41 Tec	0-0 0-0 17-54 hnical	7-30 Fouls:	0-0 12-18 Coach	0 0 3 2 <sup>nd</sup>	1 2 28	2 1 2 31 Danie	1 0	2 0 18	2 0 0 53	0 0 5 ida 3	0 0 14 3 <sup>rd</sup> 1	7 :44D:	0 1 aniels	0 1 3 <sup>rd</sup>	-4 -9	FT% 4 <sup>th</sup> FG% 3PT% FT% GM FG% 3PT% FT%	6-7 4-16 1-7 5-7 17-54 7-30 12-18	85.7% 25.0% 14.3% 71.4% 31.5% 23.3% 66.7%
55 34 Tear Tota	Emrie Ellis Jenna Lawren m als	VANDY 10 (3 <sup>rd</sup> 3:12)	12:42 02:41 Tec	0-0 0-0 17-54 hnical	7-30 Fouls:	0-0 12-18 Coach	0 0 3 2 <sup>nd</sup>	1 2 28 0:58E	2 1 2 31 Danie	1 0 18	2 0 18	2 0 0 53 15Dau	o o o o o o o o o	0 0 14 3 <sup>rd</sup> 1	7 :44D:	0 1 aniels	1 3 <sup>rd</sup>	-4 -9 1:44	FT% 4 <sup>th</sup> FG% 3PT% FT% GM FG% 3PT% FT%	6-7 4-16 1-7 5-7 17-54 7-30 12-18	85.7% 25.0% 14.3% 71.4% 31.5% 23.3% 66.7%
55 34 Tear Tota	Emrie Ellis Jenna Lawren m als	VANDY 10 (3 <sup>rd</sup> 3:12)	12:42 02:41 Tec	0-0 0-0 17-54 hnical	7-30 Fouls:	0-0 12-18 Coach	0 0 3 2 <sup>nd</sup>	2 28 0:58E	2 1 2 31 Danie	1 0 18 ds 3	2 0 18 d5:1	2 0 0 53 15Dau	o o o o ida 3	0 0 14 3 <sup>rd</sup> 1	7 44D	1 aniels	1 3rd	-4 -9 1:44	FT% 4 <sup>th</sup> FG% 3PT% FT% GM FG% 3PT% FT%	6-7 4-16 1-7 5-7 17-54 7-30 12-18	85.7% 25.0% 14.3% 71.4% 31.5% 23.3% 66.7%
Tear Tota	Emrie Ellis Jenna Lawren m als	VANDY 10 (3 <sup>rd</sup> 3:12)	12:42 02:41 Tec	0-0 0-0 17-54 hnical I	7-30 Fouls:	0-0 12-18 Coach	0 0 3 2 <sup>nd</sup>	1 2 28 0:58E	2 1 2 31 Danie	1 0 18 ds 3	2 0 18 d5:1	2 0 0 53 15Dau	o o o o ida 3	0 0 14 3 <sup>rd</sup> 1	7 44D	1 aniels	1 3 <sup>rd</sup>	-4 -9 1:44	FT% 4 <sup>th</sup> FG% 3PT% FT% GM FG% 3PT% FT%	6-7 4-16 1-7 5-7 17-54 7-30 12-18	85.7% 25.0% 14.3% 71.4% 31.5% 23.3% 66.7%
Tear Tota Bigg Best	Emrie Ellis Jenna Lawren mis als gest lead t Scoring Run	VANDY 10 (3 <sup>rd</sup> 3:12) 8(3 <sup>rd</sup> 3:12)	12:42 02:41 Tec	0-0 0-0 17-54 hnical I	7-30 Fouls:	0-0 12-18 Coach	0 0 3 2 <sup>nd</sup>	2 28 0:58E	2 1 2 31 Danie	1 0 18 sls 3 1 15 16	2 0 118 18 V/	2 0 0 53 15Dau	o o o o ida 3	0 0 114 3 <sup>rd</sup> 1 Pe	7 344D	0 1 aniels Scor	1 3rd	-4 -9 1:44	FT% 4 <sup>th</sup> FG% 3PT% FT% GM FG% 3PT% FT%	6-7 4-16 1-7 5-7 17-54 7-30 12-18	85.7% 25.0% 14.3% 71.4% 31.5% 23.3% 66.7%

**FAYETTEVILLE, Ark.** – The Vanderbilt women's basketball team collected a clutch 62-53 road win at Arkansas on Sunday to give the Commodores their 20th victory of the 2023-24 season.

The Commodores had to overcome a slow start that saw them shoot 18.8 percent through the first two quarters of play. The Dores shot a blistering 51.9 percent in the second half to seal the nine-point victory. Vanderbilt converted at the free throw line, as the Dores shot 86 percent from the free throw line in the win, hitting 18-of-21 from the charity stripe.

Graduate student Jordyn Oliver led a trio of double-digit scorers for the Commodores, as she registered 12 points. Juniors Sacha Washington and Iyana Moore followed. Washington scored 11 points to go along with eight rebounds, while Moore tallied 10 points. Vanderbilt had six players score seven or more points against Arkansas.

The victory over Arkansas gave the Commodores their 20th win of the season, as Vanderbilt is now 20-8 overall this season. It is the first time since the 2012-13 season that Vandy has won 20 games in a season. Meanwhile, the Dores get back to .500 in SEC play, as Vanderbilt now holds a 7-7 mark in league games.

Vandy was plus-15 on the glass against the Razorbacks, as the Dores held a 46-31 edge over Arkansas in rebounds. Washington and graduate student Jordyn Cambridge pulled down eight rebounds a piece.

Cambridge dished out a game-high four assists, as she moved into the top 10 of Vanderbilt's career assists lists. Cambridge now sits in 10th place on the list, as she now has 413 career assists.

/anderbilt - 68		Rec	ord: 21		)														
			FG	3P	FT		boun		Foul		AS	то	ST	Blo		+/-		ng By Po	
NO. Name		Min	M-A	M-A	M-A				PF FI			-	-	BS	ВА		1st FG%	7-14	50.0%
12 Khamil Pierre	F	23:23	3-9	0-0	4-4	0			4 6		0	2	0	0	0	1	3PT%	2-6	33.3%
35 Sacha Washington			4-7	0-0	3-3	3			2 3			3	0	0	1	15	FT%	3-3	100%
3 Jordyn Cambridge 13 Justine Pissott	G	40:00	2-10	0-5	2-4	1			2 5		8	2	4	0	0	7	2 <sup>nd</sup> FG%	7-19	36.8%
			4-7	4-5	0-0	0						0		0	0	11	3PT%	4-11	36.4%
23 Iyana Moore	G	39:41	5-13	3-10 0-0	0-0	3			3 3		1	2	1	1	0	8	FT%	0-0	0%
11 Jordyn Oliver 24 Aga Makurat		23:12	1-5	1-4	0-0	3			1 0		1	1	0	0	0	3	3 <sup>rd</sup> FG%	4-15	26.7%
			1-2	1-4	0-0											-8	3PT%	2-5	40.0%
5 Ryanne Allen 2 Jada Brown		04:38	0-3	0-2	0-0	0			0 0		0	0	0	0	0	-8	FT%	0-0	0%
Z Jada brown Team		06:34	0-3	0-2	0-0	2		5	U U	0		0	U	U	U	-/	4th FG%	6-13	46.2%
						_	-	~			_	-				_	3PT%	1-5	20.0%
Totals			24-61	9-27	11-13	13	25 3	38	15 1	9 68	12	14	8	1	1	7	FT%	8-10	80%
											Te	chn	ical	Foul	s::N	ONE	GM FG%	24-61	39.3%
																	3PT%	9-27	33.3%
																	FT%	11-13	84.6%
lissouri - 61		Res	ord: 11	-17 (2-	13)												Dead	Ball Rebo	ounds: 2,
			FG	3P	FT	D-L	ounds		ouls	_			_					na By Pe	eriod
								3   F		TO			-	Bloc	ks		Shootin		
NO. Name		Min	M-A	M-A	M-A		OR TO		FD	TP	AS	то	ST		KS BA	<b>+/-</b>	1 <sup>st</sup> FG%	6-13	
NO. Name 14 Abby Feit	F	Min 31:13				OR E			FD	<b>TP</b>	2	TO 1	ST 1			+/- -7			46.2%
	F	31:13 07:15	M-A	M-A	M-A 0-1 0-0	OR E	OR TO	T PF	1 0		2	1 0	1 1	BS	ВА	-7 -5	1st FG%	6-13	46.2% 33.3% 100%
14 Abby Feit		31:13	M-A 4-7	M-A 2-4	M-A 0-1	0 ·	OR TO	T PF	1 0	10	2 1 3	1 0 2	1 1 0	BS O	BA O	-7	1 <sup>st</sup> FG% 3PT%	6-13 1-3	46.2% 33.3%
14 Abby Feit 40 Micah Linthacum	F	31:13 07:15	M-A 4-7 0-0	M-A 2-4 0-0	M-A 0-1 0-0 3-3 1-2	0 · 1	OR TO	T PF	1 0 5	10	2	1 0 2 5	1 1	0 0	0 0	-7 -5	1 <sup>st</sup> FG% 3PT% FT%	6-13 1-3 2-2	46.2% 33.3% 100%
14 Abby Feit 40 Micah Linthacum 43 Hayley Frank 4 Mama Dembele 24 Ashton Judd	F	31:13 07:15 30:10	M-A 4-7 0-0 4-11	M-A 2-4 0-0 3-6	M-A 0-1 0-0 3-3 1-2 2-2	0 1 0 0	0R TO	2 2 3 2 5	1 0 5 3	10 0 14 11 15	2 1 3 7 1	1 0 2 5	1 1 0	0 0 0	0 0 0 0 0	-7 -5 -5 -3 -14	1 <sup>st</sup> FG% 3PT% FT% 2 <sup>nd</sup> FG%	6-13 1-3 2-2 8-12	46.2% 33.3% 100% 66.7% 66.7%
14 Abby Feit 40 Micah Linthacum 43 Hayley Frank 4 Mama Dembele	F G	31:13 07:15 30:10 37:36	M-A 4-7 0-0 4-11 5-8	M-A 2-4 0-0 3-6 0-1	M-A 0-1 0-0 3-3 1-2	0 1 0 0 0 0	OR TO 4 4 0 1 5 5 6 6	2 2 3 2	1 0 5 3	10 0 14 11	2 1 3 7	1 0 2 5	1 1 0 5	0 0 0 0	0 0 0 0	-7 -5 -5 -3	1 <sup>st</sup> FG% 3PT% FT% 2 <sup>nd</sup> FG% 3PT%	6-13 1-3 2-2 8-12 4-6	46.2% 33.3% 100% 66.7% 66.7% 50%
14 Abby Feit 40 Micah Linthacum 43 Hayley Frank 4 Mama Dembele 24 Ashton Judd 0 Grace Slaughter 23 Abbey Schreacke	F G	31:13 07:15 30:10 37:36 28:11 28:43 24:43	M-A 4-7 0-0 4-11 5-8 6-9 4-10 1-8	M-A 2-4 0-0 3-6 0-1 1-1 0-1 1-7	M-A 0-1 0-0 3-3 1-2 2-2 0-0 0-0	0 1 0 0 0 0 0 0 0 0 0 0 0 0 0 0 0 0 0 0	0R TO 4 4 0 1 5 5 6 6 4 4 3 6 0 0	2 2 3 2 5 0	1 0 5 3 2 3	10 0 14 11 15 8 3	2 1 3 7 1 1 2	1 0 2 5 5 3	1 1 0 5 0 0	0 0 0 0 0 0 0	0 0 0 0 0 1	-7 -5 -5 -3 -14 -2 6	1 <sup>st</sup> FG% 3PT% FT% 2 <sup>nd</sup> FG% 3PT% FT%	6-13 1-3 2-2 8-12 4-6 1-2	46.2% 33.3% 100% 66.7% 66.7% 50% 35.7%
14 Abby Feit 40 Micah Linthacum 43 Hayley Frank 4 Mama Dembele 24 Ashton Judd 0 Grace Slaughter	F G	31:13 07:15 30:10 37:36 28:11 28:43	M-A 4-7 0-0 4-11 5-8 6-9 4-10	M-A 2-4 0-0 3-6 0-1 1-1 0-1	M-A 0-1 0-0 3-3 1-2 2-2 0-0	0 1 0 0 0 0 0 0 0 0 0 0 0 0 0 0 0 0 0 0	OR TO  4 4 0 1 5 5 6 6 4 4 3 6	2 2 3 2 5 0	1 0 5 3 2 3	10 0 14 11 15 8	2 1 3 7 1	1 0 2 5 5 3	1 1 0 5 0	0 0 0 0 0 0	0 0 0 0 0 1	-7 -5 -5 -3 -14	1st FG% 3PT% FT% 2nd FG% 3PT% FT% 3rd FG%	6-13 1-3 2-2 8-12 4-6 1-2 5-14	46.2% 33.3% 100% 66.7% 66.7% 50% 35.7% 33.3%
14 Abby Feit 40 Micah Linthacum 43 Hayley Frank 4 Mama Dembele 24 Ashton Judd 0 Grace Slaughter 23 Abbey Schreacke 34 Hannah Linthacum 5 Hilke Feldrappe	F G	31:13 07:15 30:10 37:36 28:11 28:43 24:43	M-A 4-7 0-0 4-11 5-8 6-9 4-10 1-8	M-A 2-4 0-0 3-6 0-1 1-1 0-1 1-7	M-A 0-1 0-0 3-3 1-2 2-2 0-0 0-0 0-0	0 1 0 0 0 0 0 0 0 0 0 0 0 0 0 0 0 0 0 0	0R TO 4 4 0 1 5 5 6 6 4 4 3 6 0 0	2 2 3 2 5 0	1 0 5 3 2 3 1 0	10 0 14 11 15 8 3 0	2 1 3 7 1 1 2	1 0 2 5 5 3	1 1 0 5 0 0 0 0	0 0 0 0 0 0 0	0 0 0 0 0 1	-7 -5 -5 -3 -14 -2 6	1st FG% 3PT% FT% 2nd FG% 3PT% FT% 3rd FG% 3PT%	6-13 1-3 2-2 8-12 4-6 1-2 5-14 2-6	46.2% 33.3% 100% 66.7%
14 Abby Feit 40 Micah Linthacum 43 Hayley Frank 4 Mama Dembele 24 Ashton Judd 0 Grace Slaughter 23 Abbey Schreacke 34 Hannah Linthacum	F G	31:13 07:15 30:10 37:36 28:11 28:43 24:43 06:24	M-A 4-7 0-0 4-11 5-8 6-9 4-10 1-8 0-0	M-A 2-4 0-0 3-6 0-1 1-1 0-1 1-7 0-0	M-A 0-1 0-0 3-3 1-2 2-2 0-0 0-0 0-0	0 1 0 0 0 0 0 0 0 0 0 0 0 0 0 0 0 0 0 0	DR TO 4 4 4 0 1 5 5 6 6 6 4 4 4 3 6 0 0 1 2 0 0 0 0	2 2 3 2 5 0 2 3 0 0 0	1 0 5 3 2 3 1 0 0	10 0 14 11 15 8 3 0	2 1 3 7 1 1 2	1 0 2 5 5 3 2	1 1 0 5 0 0 0	0 0 0 0 0 0 0 0	0 0 0 0 0 1 0	-7 -5 -5 -3 -14 -2 6 -3	1st FG% 3PT% FT% 2nd FG% 3PT% FT% 3rd FG% 3PT% FT%	6-13 1-3 2-2 8-12 4-6 1-2 5-14 2-6 0-1	46.2% 33.3% 100% 66.7% 66.7% 50% 35.7% 33.3%
14 Abby Feit 40 Micah Linthacum 41 Hayley Frank 4 Mama Dembele 24 Ashton Judd 0 Grace Slaughter 23 Abbey Schreacke 44 Hannah Linthacum 55 Hilke Feldrappe 20 Sarah Linthacum	F G	31:13 07:15 30:10 37:36 28:11 28:43 24:43 06:24 04:41	M-A 4-7 0-0 4-11 5-8 6-9 4-10 1-8 0-0 0-0	M-A 2-4 0-0 3-6 0-1 1-1 0-1 1-7 0-0 0-0	M-A 0-1 0-0 3-3 1-2 2-2 0-0 0-0 0-0	0 1 0 0 0 0 1 0 0 0 0 0 0 0 0 0 0 0 0 0	0R TO 4 4 4 0 1 5 5 6 6 6 4 4 3 6 0 0 1 2 0 0	2 2 3 2 5 0 2 3 0 0 0	1 0 5 3 2 3 1 0 0	10 0 14 11 15 8 3 0	2 1 3 7 1 1 2 0	1 0 2 5 5 3 2 0	1 1 0 5 0 0 0 0	0 0 0 0 0 0 0 0 1	BA 0 0 0 0 0 0 1 0 0 0 0 0 0 0 0 0 0 0 0	-7 -5 -5 -3 -14 -2 6 -3 4	1st FG% 3PT% FT% FT% 2nd FG% 3PT% FT% 3rd FG% 3PT% FT% 4th FG%	6-13 1-3 2-2 8-12 4-6 1-2 5-14 2-6 0-1 5-14	46.2% 33.3% 100% 66.7% 66.7% 50% 35.7% 33.3% 0%
14 Abby Feit 40 Micah Linthacum 43 Hayley Frank 4 Mama Dembele 24 Ashton Judd 0 Grace Slaughter 23 Abbey Schreacke 34 Hannah Linthacum 5 Hilke Feldrappe 20 Sarah Linthacum	F G	31:13 07:15 30:10 37:36 28:11 28:43 24:43 06:24 04:41	M-A 4-7 0-0 4-11 5-8 6-9 4-10 1-8 0-0 0-0	M-A 2-4 0-0 3-6 0-1 1-1 0-1 1-7 0-0 0-0	M-A 0-1 0-0 3-3 1-2 2-2 0-0 0-0 0-0	0 1 0 0 1 0 1 0 0 1 1 0 0 1 1	DR TO 4 4 4 0 1 5 5 6 6 6 4 4 4 3 6 0 0 1 2 0 0 0 0	2 2 3 2 5 0 2 2 3 0 0	1 0 5 3 2 3 1 0 0	10 0 14 11 15 8 3 0	2 1 3 7 1 1 2 0 0	1 0 2 5 5 3 2 0 0	1 1 0 5 0 0 0 0	0 0 0 0 0 0 0 0 1	BA 0 0 0 0 0 0 1 0 0 0 0 0 0 0 0 0 0 0 0	-7 -5 -5 -3 -14 -2 6 -3 4	1st FG% 3PT% FT% 2nd FG% 3PT% FT% 3rd FG% 3PT% FT% 4th FG% 3PT%	6-13 1-3 2-2 8-12 4-6 1-2 5-14 2-6 0-1 5-14 0-5	46.2% 33.3% 100% 66.7% 66.7% 50% 35.7% 33.3% 0% 35.7% 0.0%
14 Abby Feit 40 Micah Linthacum 43 Hayley Frank 4 Mama Dembele 24 Ashton Judd 0 Grace Slaughter 23 Abbey Schreacke 34 Hannah Linthacum 5 Hilke Feldrappe 20 Sarah Linthacum	F G	31:13 07:15 30:10 37:36 28:11 28:43 24:43 06:24 04:41	M-A 4-7 0-0 4-11 5-8 6-9 4-10 1-8 0-0 0-0	M-A 2-4 0-0 3-6 0-1 1-1 0-1 1-7 0-0 0-0	M-A 0-1 0-0 3-3 1-2 2-2 0-0 0-0 0-0 0-0	0 1 0 0 1 0 1 0 0 1 1 0 0 1 1	0R TO 4 4 4 0 1 5 5 6 6 4 4 3 6 0 0 1 2 0 0 0 1	2 2 3 2 5 0 2 2 3 0 0	1 0 5 3 2 3 1 0 0 0	10 0 14 11 15 8 3 0 0	2 1 3 7 1 1 2 0 0 0	1 0 2 5 5 3 2 0 0 0	1 1 0 5 0 0 0 0 0	BS 0 0 0 0 0 0 0 0 0 1 0 0 0 0 0 0 0 0 0	BA 0 0 0 0 1 0 0 0	-7 -5 -5 -3 -14 -2 6 -3 4 -4	1st FG% 3PT% FT% 2nd FG% 3PT% FT% 3rd FG% 3PT% FT% 4th FG% 3PT% FT% FT%	6-13 1-3 2-2 8-12 4-6 1-2 5-14 2-6 0-1 5-14 0-5 3-3	46.2% 33.3% 100% 66.7% 66.7% 50% 35.7% 0% 35.7% 0.0% 100% 45.3%
14 Abby Feit 40 Micah Linthacum 43 Hayley Frank 4 Mama Dembele 24 Ashton Judd 0 Grace Slaughter 23 Abbey Schreacke 34 Hannah Linthacum 5 Hilke Feldrappe 20 Sarah Linthacum	F G	31:13 07:15 30:10 37:36 28:11 28:43 24:43 06:24 04:41	M-A 4-7 0-0 4-11 5-8 6-9 4-10 1-8 0-0 0-0	M-A 2-4 0-0 3-6 0-1 1-1 0-1 1-7 0-0 0-0	M-A 0-1 0-0 3-3 1-2 2-2 0-0 0-0 0-0 0-0	0 1 0 0 1 0 1 0 0 1 1 0 0 1 1	0R TO 4 4 4 0 1 5 5 6 6 4 4 3 6 0 0 1 2 0 0 0 1	2 2 3 2 5 0 2 2 3 0 0	1 0 5 3 2 3 1 0 0 0	10 0 14 11 15 8 3 0 0	2 1 3 7 1 1 2 0 0 0	1 0 2 5 5 3 2 0 0 0	1 1 0 5 0 0 0 0 0	BS 0 0 0 0 0 0 0 0 0 1 0 0 0 0 1	BA 0 0 0 0 1 0 0 0	-7 -5 -5 -3 -14 -2 6 -3 4 -4	1st FG% 3PT% FT% 2nd FG% 3PT% FT% 3rd FG% 3PT% FT% 4th FG% 3PT% FT% GM FG%	6-13 1-3 2-2 8-12 4-6 1-2 5-14 2-6 0-1 5-14 0-5 3-3 24-53	46.2% 33.3% 100% 66.7% 66.7% 50% 35.7% 0% 35.7% 0.0% 100% 45.3%
14 Abby Feit 40 Micah Linthacum 43 Hayley Frank 4 Mama Dembele 24 Ashton Judd 0 Grace Slaughter 23 Abbey Schreacke 34 Hannah Linthacum 5 Hilke Feldrappe 20 Sarah Linthacum	F G	31:13 07:15 30:10 37:36 28:11 28:43 24:43 06:24 04:41	M-A 4-7 0-0 4-11 5-8 6-9 4-10 1-8 0-0 0-0	M-A 2-4 0-0 3-6 0-1 1-1 0-1 1-7 0-0 0-0	M-A 0-1 0-0 3-3 1-2 2-2 0-0 0-0 0-0 0-0	0 1 0 0 1 0 1 0 0 1 1 0 0 1 1	0R TO 4 4 4 0 1 5 5 6 6 4 4 3 6 0 0 1 2 0 0 0 1	2 2 3 2 5 0 2 2 3 0 0	1 0 5 3 2 3 1 0 0 0	10 0 14 11 15 8 3 0 0	2 1 3 7 1 1 2 0 0 0	1 0 2 5 5 3 2 0 0 0	1 1 0 5 0 0 0 0 0	BS 0 0 0 0 0 0 0 0 0 1 0 0 0 0 1	BA 0 0 0 0 1 0 0 0	-7 -5 -5 -3 -14 -2 6 -3 4 -4	1st FG% 3PT% FT% 2nd FG% 3PT% FT% 3rd FG% 3PT% FT% 4th FG% 4th FG% 3PT% FT% GM FG% 3PT% FT% FT%	6-13 1-3 2-2 8-12 4-6 1-2 5-14 2-6 0-1 5-14 0-5 3-3 24-53 7-20 6-8	46.2% 33.3% 100% 66.7% 50% 35.7% 33.3% 0% 35.7% 0.00% 45.3% 35.0% 75.0%
14 Abby Feit 40 Micah Linthacum 43 Hayley Frank 4 Mama Dembele 24 Ashton Judd 0 Grace Slaughter 23 Abbey Schreacke 34 Hannah Linthacum 5 Hilke Feldrappe 20 Sarah Linthacum	F F G G	31:13 07:15 30:10 37:36 28:11 28:43 24:43 06:24 04:41	M-A 4-7 0-0 4-11 5-8 6-9 4-10 1-8 0-0 0-0 0-0	M-A 2-4 0-0 3-6 0-1 1-1 0-1 1-7 0-0 0-0 0-0	M-A 0-1 0-0 3-3 1-2 2-2 0-0 0-0 0-0 0-0 0-0	OR E	DR TO 4 4 4 0 1 5 5 6 6 6 4 4 3 3 6 0 0 1 2 0 0 0 1 2 24 30	2 2 3 2 5 0 2 3 0 0 0 19	5 1 0 5 3 2 3 1 0 0 0 0 0 0 15	10 0 14 11 15 8 3 0 0 0 0	2 1 3 7 1 1 2 0 0 0	1 0 2 5 5 5 3 2 0 0 0 0 18	1 1 0 5 0 0 0 0 0 0	88 0 0 0 0 0 0 0 1 0 0	BA 0 0 0 0 0 0 0 0 0 0 0 0 0 1 1 0 0 0 0	-7 -5 -5 -3 -14 -2 6 -3 4 -4	1st FG% 3PT% FT% 2nd FG% 3PT% FT% 3rd FG% 3PT% FT% 4th FG% 4th FG% 3PT% FT% GM FG% 3PT% FT% FT%	6-13 1-3 2-2 8-12 4-6 1-2 5-14 2-6 0-1 5-14 0-5 3-3 24-53 7-20 6-8	46.2% 33.3% 100% 66.7% 50% 35.7% 33.3% 0% 35.7% 0.00% 45.3% 35.0% 75.0%
14 Abby Feit 40 Micash Linthacum 43 Hayley Frank 4 Mama Dembele 24 Ashton Judd 0 Grace Slaughter 23 Abbey Schreacke 34 Hannah Linthacum 5 Hilke Feldrappe 20 Sarah Linthacum Team	F G G	31:13 07:15 30:10 37:36 28:11 28:43 24:43 06:24 04:41 01:04	M-A 4-7 0-0 4-11 5-8 6-9 4-10 1-8 0-0 0-0 0-0 24-53	M-A 2-4 0-0 3-6 0-1 1-1 0-1 1-7 0-0 0-0 7-20	M-A 0-1 0-0 3-3 1-2 2-2 0-0 0-0 0-0 0-0 6-8	OR E	08 TO 4 4 4 0 1 5 5 6 6 6 4 4 3 3 6 0 0 1 2 0 0 0 0 1 2 24 30	2 2 2 3 3 2 2 5 0 0 2 2 3 0 0 0 0 15 Mizz	FD 5 3 2 3 1 1 0 0 0 0 0 0 0 0 0 0 0 0 0 0 0 0 0	10 0 14 11 15 8 3 0 0 0 0	2 1 3 7 1 1 2 0 0 0	1 0 2 5 5 5 3 2 0 0 0 0 18 echn	1 1 0 5 0 0 0 0 0 0 0	85 0 0 0 0 0 0 0 0 0 0 0 0 0 0 0 0 0 0 0	BA 0 0 0 0 0 0 1 0 0 0 0 1 1 0 0 0 0 1 1 0	-7 -5 -5 -3 -14 -2 6 -3 4 -4	1st FG% 3PT% FT% 2nd FG% 3PT% FT% 3rd FG% 3PT% FT% 4th FG% 4th FG% 3PT% FT% GM FG% 3PT% FT% FT%	6-13 1-3 2-2 8-12 4-6 1-2 5-14 2-6 0-1 5-14 0-5 3-3 24-53 7-20 6-8	46.2% 33.3% 100% 66.7% 50% 35.7% 33.3% 0% 35.7% 0.00% 45.3% 35.0% 75.0%
14 Abby Felt 40 Meah Linthacum 43 Hayley Frank 4 Mama Dembele 24 Ashton Judd 0 Grace Slaughter 34 Hannah Linthacum 54 Hannah Linthacum Totals  Van Biggest lead 10 (2 <sup>rd</sup>	F G G 7:15)	31:13 07:15 30:10 37:36 28:11 28:43 24:43 06:24 04:41 01:04 Mizzo 3 (1st 4:3	M-A 4-7 0-0 4-11 5-8 6-9 4-10 1-8 0-0 0-0 0-0 24-53	M-A 2-4 0-0 3-6 0-1 1-1 0-1 1-7 0-0 0-0 7-20	M-A 0-1 0-0 3-3 1-2 2-2 0-0 0-0 0-0 0-0 6-8	OR E	08 TO 4 4 0 1 5 5 6 6 4 4 3 6 0 0 1 2 0 0 1 2 24 30 /andy	2 2 2 3 3 2 2 5 5 0 0 2 2 3 3 0 0 0 0 1 1 5	FD 10 0 5 3 2 3 3 1 0 0 0 0 0 0 0 0 0 0 0 0 0 0 0 0 0	10 0 14 11 15 8 3 0 0 0 0	2 1 3 7 1 1 2 0 0 0	1 0 2 5 5 5 3 2 0 0 0 0 18 echn	1 1 0 5 0 0 0 0 0 0 0	88 0 0 0 0 0 0 0 1 0 0	BA 0 0 0 0 0 0 1 0 0 0 0 1 1 0 0 0 0 1 1 0	-7 -5 -5 -3 -14 -2 6 -3 4 -4	1st FG% 3PT% FT% 2nd FG% 3PT% FT% 3rd FG% 3PT% FT% 4th FG% 4th FG% 3PT% FT% GM FG% 3PT% FT% FT%	6-13 1-3 2-2 8-12 4-6 1-2 5-14 2-6 0-1 5-14 0-5 3-3 24-53 7-20 6-8	46.2% 33.3% 100% 66.7% 66.7% 50% 35.7% 33.3% 0% 45.3% 45.3% 35.0% 75.0%
14 Abby Feit	edy 7:15) :7:44)	31:13 07:15 30:10 37:36 28:11 28:43 24:43 06:24 04:41 01:04	M-A 4-7 0-0 4-11 5-8 6-9 4-10 1-8 0-0 0-0 0-0 24-53	M-A 2-4 0-0 3-6 0-1 1-1 0-1 1-7 0-0 0-0 0-0 7-20	M-A 0-1 0-0 3-3 1-2 2-2 0-0 0-0 0-0 0-0 0-0 0-0	OR E	7 Andy	2 2 2 3 3 2 2 5 5 0 0 2 2 3 3 0 0 0 0 1 1 5 1 1 2 2 1	1 0 5 3 2 3 1 0 0 0 0 9 15 <b>zoou</b> 1 8	10 0 14 11 15 8 3 0 0 0 0 61	2 1 3 7 1 1 2 0 0 0 0	1 0 2 5 5 3 2 0 0 0 0 118 echn	1 1 0 5 0 0 0 0 0 0 0 0 0 0 0 0 0 0 0 0	85 0 0 0 0 0 0 0 0 0 0 0 0 0 0 0 0 0 0 0	BA 0 0 0 0 0 0 0 0 0 0 0 0 0 0 0 0 0 0 0	-7 -5 -5 -3 -14 -2 6 -3 4 -4	1st FG% 3PT% FT% 2nd FG% 3PT% FT% 3rd FG% 3PT% FT% 4th FG% 4th FG% 3PT% FT% GM FG% 3PT% FT% FT%	6-13 1-3 2-2 8-12 4-6 1-2 5-14 2-6 0-1 5-14 0-5 3-3 24-53 7-20 6-8	46.2% 33.3% 100% 66.7% 66.7% 50% 35.7% 33.3% 0% 45.3% 45.3% 35.0% 75.0%
14 Abby Felt 40 Mieah Linthacum 43 Hayley Frank 4 Mama Dembele 24 Ashton Judd 0 Grace Slaughter 23 Abby Schreacke 24 Ashton Judd 5 Hikle Fedrapp 20 Sarah Linthacum Totals  Van Biggest lead 10 (2 <sup>nd</sup> Beat Scoring Run (3/3 <sup>rd</sup> )	dy 7:15) : 7:44)	31:13 07:15 30:10 37:36 28:11 28:43 24:43 06:24 04:41 01:04 Mizzo 3 (1st 4:3	M-A 4-7 0-0 4-11 5-8 6-9 4-10 1-8 0-0 0-0 0-0 24-53	M-A 2-4 0-0 3-6 0-1 1-1 1-7 0-0 0-0 0-0 17-20 Doints	M-A 0-1 0-0 3-3 1-2 2-2 0-0 0-0 0-0 0-0 0-0 0-0	OR E	7 Andy 7 Andy	7 PFF 2 2 2 3 3 2 2 5 5 0 0 2 3 3 0 0 0 0 1 1 5 1 1 1 2 2 1 4 4	1 0 5 3 2 3 1 0 0 0 0 0 0 0 0 0 0 0 0 0 0 0 0 0 0	10 0 14 11 15 8 3 0 0 0 0	2 1 3 7 1 1 2 0 0 0 0	1 0 2 5 5 3 2 0 0 0 0 118 echn	1 1 0 5 0 0 0 0 0 0 0 0 0 0 0 0 0 0 0 0	0 0 0 0 0 0 0 0 0 0 0 0 0 0 0 0 0 0 0	BA 0 0 0 0 0 0 0 0 0 0 0 0 0 0 0 0 0 0 0	-7 -5 -5 -3 -14 -2 6 -3 4 -4	1st FG% 3PT% FT% 2nd FG% 3PT% FT% 3rd FG% 3PT% FT% 4th FG% 4th FG% 3PT% FT% GM FG% 3PT% FT% FT%	6-13 1-3 2-2 8-12 4-6 1-2 5-14 2-6 0-1 5-14 0-5 3-3 24-53 7-20 6-8	46.2% 33.3% 100% 66.7% 50% 35.7% 33.3% 0% 35.7% 100% 45.3% 35.0% 75.0%
40 Micah Linhacuri 43 Hayley Frank 4 Mama Dembele 24 Ashton Judd 0 Grace Slaughter 23 Abbey Schreacke 34 Hannah Linhacuri 5 Hilke Fedrappe 20 Sarah Linhacuri Team Totals	F F G G G 7:15) : 7:44) 8 1	31:13 07:15 30:10 37:36 28:11 28:43 24:43 06:24 04:41 01:04 Mizzo 3 (1st 4:3	M-A 4-7 0-0 4-11 5-8 6-9 4-10 1-8 0-0 0-0 24-53	M-A 2-4 0-0 3-6 0-1 1-1 0-1 1-7 0-0 0-0 0-0 7-20	M-A 0-1 0-0 3-3 1-2 2-2 0-0 0-0 0-0 0-0 0-0 0-0	OR E	7 Andy	2 2 2 3 3 2 2 5 5 0 0 2 2 3 3 0 0 0 0 1 1 5 1 1 2 2 1	5 1 0 5 3 2 2 3 3 1 0 0 0 0 0 0 0 0 0 0 0 0 0 0 0 0 0	10 0 14 11 15 8 3 0 0 0 0 61	2 1 3 7 1 1 1 2 0 0 0 0 0	1 0 2 5 5 5 3 2 0 0 0 0 18 echn	1 1 0 5 0 0 0 0 0 0 0 0 0 0 0 0 0 0 0 0	0 0 0 0 0 0 0 1 1 0 0 0 1 1 Foul:	BA 0 0 0 0 0 0 0 0 1 1 0 0 0 0 0 1 1 1 6 1 1 6	-7 -5 -5 -3 -14 -2 6 -3 4 -4	1st FG% 3PT% FT% 2nd FG% 3PT% FT% 3rd FG% 3PT% FT% 4th FG% 4th FG% 3PT% FT% GM FG% 3PT% FT% FT%	6-13 1-3 2-2 8-12 4-6 1-2 5-14 2-6 0-1 5-14 0-5 3-3 24-53 7-20 6-8	46.2% 33.3% 100% 66.7% 66.7% 50% 35.7% 35.7% 0.0% 45.3% 35.0%

**COLUMBIA, Mo.** – The Vanderbilt women's basketball team collected a 68-61 victory at Missouri to pick up a program record sixth SEC road win this season.

The Commodores had to withstand a Missouri rally in the third quarter, as the Tiger erased a 10-point Vanderbilt lead in the stanza. Trailing by a point going into the fourth quarter, the Dores opened the final frame on an 11-2 run to take a 58-50 lead with three minutes left to play. Vandy hit six free throws over the final minute of play to secure the seven-point victory.

Junior Iyana Moore led a quartet of double-digit scorers for the Commodores, as she registered 15 points to extend her double-digit scoring streak to three games. Sophomore Justine Pissott collected 12 points in the win, while junior Sacha Washington tallied 11 points. Freshman Khamil Pierre rounded out the group with her 10-point performance.

The win pushes Vandy's overall record to 21-8 on the year, while the Commodores improve to 8-7 in SEC play.

Vanderbilt shot 39.3 percent in the win and outrebounded the Tigers, 38-30, led by Moore's career-high nine caroms. The Dores' performance on the glass allowed Vanderbilt to hold a 19-6 edge in second chance points. The Commodores also hit nine 3-pointers in the win, as Pissott paced the team with four makes from behind the arc, while Moore drilled three trifectas.

#### Game 30 - Georgia - W, 72-55

20 Jordan Cole   F   1958   2-3   0-0   1-2   3   6   4   4   14   3   5   2   1   0   1   15   5 Jayryn Nicholson   F   3325   5-13   0-0   4-3   6   9   4   4   14   3   5   1   1   1   0   1   15   5 Jayryn Nicholson   F   3225   5-13   0-0   4-3   6   9   4   4   14   3   5   1   1   1   1   0   0   14   5 Jayryn Nicholson   F   3225   5-13   0-0   1-7   8   8   4   1   1   1   1   0   0   14   5 Jayryn Nicholson   F   3225   7-7   0-3   0-3   0   1   7   8   1   1   1   1   1   0   0   14   5 Jayryn Nicholson   F   3225   7-7   0-3   0-3   0   1   7   8   1   1   1   1   1   1   0   0   14   5 Jayryn Nicholson   F   3225   7-7   0-3   0-3   0   1   7   8   1   1   1   1   1   1   0   0   14   5 Jayryn Nicholson   F   3225   7-7   0-3   0-3   0   1   1   2   2   0   1   1   1   1   1   0   0   14   5 Jayryn Nicholson   F   3225   7-7   0-3   0-3   0   1   1   2   2   0   1   1   1   1   1   0   0   0   14   5 Jayryn Nicholson   F   3225   1-7   0   0   0   0   0   0   0   0   0	Georg	gia - 55		Re	cord: 12	2-17 (3-	13)															
O. Name					FG	3P							TD	40	TO	от			. /		ing By P	eriod
S. Jawy Nicholson   F   33.22   5.13   0.0   6.43   3   6   9   4   4   14   3   5   1   1   1   9   10   10   10   10   1	NO.	Name		Min	M-A	M-A	M-A	OR	DR	TOT	PF	FD	IP	AS	10	51	BS	BA	+/-	1st FG%	5-14	35.7%
10 DeMaul Flournoy	20	Jordan Cole	F	19:58	2-3	0-0	1-2	3	3	6	4	4	5	1	2	1	0	- 1	-15	3PT%	0-2	0.0%
13 Asia Avinger	35		F	33:22	5-13	0-0	4-4	3		9		4		3	5	1	1	- 1	-9	FT%	0-0	0%
12 Tanyah Thompson   G   32:33   4:10   1:1   2:2   0   5   5   5   0   2   11   1   1   0   0   0   18   18   18	10			20:23	3-8	2-4		0	0	0	2	1	8	1	1	1	0	0	-14	2 <sup>nd</sup> FG%	4-17	23.5%
1. Cilos Chagman 1. Ch	11		G	28:27	0-7	0-3		1					0	5	3	1	0	1	-14	3PT%	0-4	0.0%
30 Am/ya Evans	12	Taniyah Thompson	G	32:33	4-10	1-1	2-2	0	5	5		2	11	1	1	0	0	0	-18	FT%	0-0	0%
28 Savamanh Henderson   28:35   1-5   1-5   0-0   0   1   1   1   1   3   0   1   0   4   0   0   1   5   2   3   1-7    Formula   13:40   2-3   0-0   0   0   0   1   1   1   1   3   0   0   1   0   5   2    Sam   29	1	Chloe Chapman		14:58	4-4	0-0	0-0	0	1	1	2	0	8	1	1	1	0	0	-4	3rd FG%	10-15	66.7%
21 Fatina Diakhate   13:40   2:3   0:0   0:0   0   0   0   1   0   2       2       2       2       2	30																			3PT%	3-4	75.0%
Second Change   Second Chang	2	Savannah Henderson		26:35	1-5	1-5	0-0	0	1	1	1	1	3	1	3	0	0	0	-5	FT%	4-4	1009
Debis	21	Fatima Diakhate		13:40	2-3	0-0	0-0	0	0		1	0	4	0		0	1	0	2	4th FG%	3-9	33.39
Technical Fouts: NORE   Record: 224 (9.7)	Tear	n						3	1	4			0		2					3PT%	1-3	33.39
Record: 22-8 (8-7)   Record:	Tota	ls			22-55	4-13	7-8	10	25	35	19	14	55	14	19	5	2	3	-17	FT%	3-4	759
														1	echr	nical	Fo	uls::N	ONE	GM FG%	22-55	40.0%
Coast Ball Flatework																				3PT%	4-13	30.8%
Name																				FT%	7-8	87.5%
Name																				Dear	Ball Reb	ounds: 0,
O, Name	Vand	erbilt - 72		Re	ord: 22	2-8 (9-7	)															
0. Name Perere    Min   MA   MA   MA   On 0 n 70   Per Po   0   0   0   0   0					FG	3P	FT	F	tebo	unds			3 то	۸.	т т о	ОТ	. В	locks				eriod
15 Sacha Washington   F   33.55   5-13   0-10   3-4   7   6   13   2   5   13   2   3   1   1   12   12   12   1													٠				BS					35.0%
3 Jordyn Cambridge C 3801 3-13 1-16 2-4 1 5 6 3 4 9 5 4 5 1 0 17 17 18 18 18 14 18 18 14 18 14 18 14 18 14 18 14 18 14 18 14 18 14 18 18 14 18 18 14 18 18 18 18 18 18 18 18 18 18 18 18 18	12			17:31	2-10	0-0	2-2	1	4	- 5							0	- 1	6			37.59
28 Belfa LaChance	35																				0-0	09
23 yana Moore G 3724 7-12 3-6 11-11 0 2 2 3 6 6 2 6 2 1 0 0 19 1 3 3 3 4 5 6 6 2 6 6 2 6 6 2 6 6 2 6 6 2 6 6 2 6 6 2 6 6 2 6 6 2 6 6 2 6 6 2 6 6 2	3																			2 <sup>nd</sup> FG%	3-13	23.19
33 Justine Pissott   33:29   4-9   4-8   0-0   0   3   3   1   2   12   0   1   0   1   0   21   1   1   1   1   1   1   1   1	21																			3PT%		33.3%
11 Jodryn Oliver   24.57   1.2   0-0   0-0   1.3   4   3   1   2   5   0   2   0   0   13   3   3   3   3   3   2   5   0   2   0   0   13   3   3   3   3   3   3   3   3	23		G																	FT%	6-6	100%
5. Ryame Allen   04407   0-0   0-0   0-0   0   0   0   0   0	13																			3rd FG%	6-13	46.2%
24. Agal Makurat 04.49   0-0   0-0   0-0   0   0   0   0   0	11																			3PT%	2-4	50.0%
2 Jada Brown   Q236   Q-0   Q-	5																			FT%	11-13	84.6%
September	24																			4th FG%	7-14	50.0%
23-60   8-20   18-21   11   24   35   14   19   72   17   11   12   3   2   17   17   19   19   19   19   19   19	2	Jada Brown		02:36	0-0	0-0	0-0				0	0		0		0	0	0	-2	3PT%	2-5	40.0%
Technical Fouls: NONE   SPTs   8:20   4:00   Fig.   18:7   8:20   4:00   Fig.   18:7   8:20   4:00   Fig.   18:7   8:7   Fig.   8:7   8:7   Fig.	Tear	n													0					FT%	1-2	50%
UGA   Vandy	Tota	ls			23-60	8-20	18-2	1 1	1 2	4 35	14	1 19	9 72	17	11	12	3	2	17	GM FG%	23-60	38.3%
UGA   Vandy														1	Techr	nical	Fo	uls::N	ONE	3PT%	8-20	40.0%
UGA   Vandy																				FT%	18-21	85.7%
Iggest lead   2 (1 11 7 29)   17 (4 11 325)   Turnovers   7   16   18   27   10   10   18   27   10   19   19   19   19   19   19   19																				Dear	Ball Reb	ounds: 4,
		UGA		Vandy		-14- 4		_			- etc.	_			_		_					
set Scoring Run   3 3 4 126    3 3 4 4 24  Paint   20   22   20   20   3 3 4 4 24  Paint   20   22   20   20   3 3 4 4 24  Paint   20   22   20   20   3 3 4 4 3 4 3 4 4 4 4 4 4 4 4 4 4 4 4	Bigg	est lead 2 (1st 7:29	17	(4th 3:2				- 1				F										
sad Changes         1         Second Chance         7         6         UGA         10         8         27         10         55           mes Tied         1         Fast Breaks         8         8         Nondo 17         13         26         17         73	Rest						ers					Н		1st	2nd	3rd	4th	TOT				
mes Tied 1 Fast Breaks 8 8 Nondo 17 13 25 17 73			1	q . 4.2			Char	nce				U	IGA	10	8	27	10	55				
			1									$\vdash$	_	$\vdash$	-	-						
			Ť	36:24			cuits	-	17			V٤	andy	17	13	25	17	72				

**NASHVILLE, Tenn.** – Graduate student Jordyn Cambridge made some Memorial Magic in her final game at Memorial Gymnasium, as the Nashville, Tennessee, native became Vanderbilt women's basketball's all-time leader in steals and she joined the 1,000-point club in a 72-55 victory over Georgia on Senior Day.

Cambridge, whose Vanderbilt career was honored before the game along with senior Bella LaChance, scored her 1,000th career point with a 3-pointer to close out the third quarter. Cambridge didn't wait long after that to notch her next milestone, as the guard picked off a pass to become Vanderbilt's career steals leader just 1:35 of game time after scoring her 1,000th point. The Nashville native collected a game-high five steals to give her 341 in her career, while Cambridge's nine-point outing against the Lady Bulldogs now gives her 1,006 career points. She is the only Commodore in program history to amass 1,000 points, 500 rebounds, 400 assists, and 300 steals during their Vanderbilt career.

Junior Iyana Moore paced a trio of double-digit scorers for Vanderbilt with a 28-point effort against Georgia. The guard shot 58.3 percent from the field (7-of-12) and hit three 3-point field goals in the win. Fellow junior Sacha Washington notched her seventh double-double of the season by scoring 13 points and pulling down a game-high 13 rebounds. Sophomore Justine Pissott rounded out the group of double-figure scorers for the Commodores with a 12-point outing. Pissott hit a team-high four 3-pointers in the win to notch double-digit points in back-to-back games for the first time in her collegiate career.

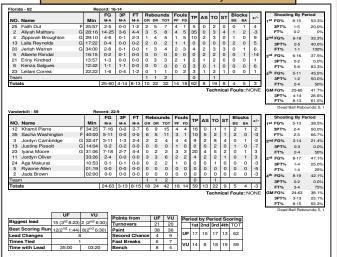
With the victory, Vanderbilt improves to 22-8 on the year and 9-7 in SEC play. It marks Vandy's first winning season in SEC play since the 2012-13 season. Meanwhile, the 22 victories by the Commodores are the most wins in a season for the program since collecting 23 victories during the 2011-12 campaign. Vanderbilt ends the 2023-24 regular season by winning five of its last six games.

Vanderbilt posted a 38.3 percent field goal percentage against the Lady Bulldogs and hit eight shots from behind the arc. The Commodores were extremely efficient from the free throw line, as Vandy went 18-of-21 from the charity stripe in the victory.

V



#### Game 31 - vs. Florida - L, 59-62



**GREENVILLE, S.C.** – The Vanderbilt women's basketball team's fourth-quarter rally against Florida came up short on Thursday, as the Commodores dropped a 62-59 decision to the Gators in the second round of the SEC Women's Basketball Tournament.

Trailing by as many as 15 points in the second half, Vanderbilt used a late fourth-quarter rally, as the Commodores made it a 60-57 contest with 32 seconds remaining in the game. Graduate student Jordyn Cambridge picked off a Gator pass and found freshman Khamil Pierre for a transition layup to make it a one-point contest at 60-59 with 28 seconds to play.

Vanderbilt sent Florida to the free throw line on the ensuing possession, where the Gators went 1-of-2 to give the Dores the ball back with a chance to tie or take the lead. Vandy missed a layup in the paint and UF grabbed the rebound with 11 seconds remaining. The Gators would once again go 1-of-2 from the charity line to keep hope alive for the Commodores. Vanderbilt got a look from behind the arc to tie the game in the closing seconds, but the final shot fell short, as Florida secured a 62-59 win to advance to the quarterfinals of the SEC Women's Basketball Tournament.

The Commodores got a double-double performance from Pierre and junior Sacha Washington in the loss. Pierre scored 16 points and pulled down a career-high 15 rebounds to post her fourth double-double of the season. Meanwhile, Washington turned in an 11-rebound, 10-point outing against the Gators, as she now has a team-high eight rebounds.

Junior Iyana Moore also registered double-digit points in the loss, as she scored a team-high 20 points. Moore's performance extend her double-double digit streak to five games, while she has scored double figures in 16 of her last 19 games. It is also Moore's eighth game this season with 20 or more points.

Vandy shot 38.1 percent from the field, while Florida held a 41.7 percent success rate from the floor. Vanderbilt outrebounded the Gators, 42-32, and forced UF into 19 turnovers. Florida led for 35 minutes of game time on Thursday.