

ASKETBALL

2023-24 VANDERBILT WOMEN'S BASKETBALL GAME NOTES - GAME 31 SEC TOURNAMENT 2ND RD

SCHEDULE // RESULTS

Overall: 22-8 | SEC: 9-7

Home: 12-5 | Away: 8-3 | Neutral: 2-0 NET Ranking: 56 | Streak: W-3

No	ovember	(7-1)
6	Kennesaw State	W, 98-51
9	at UT Martin	W, 70-68
12	Fairfield	W, 73-70
15	Western Kentucky	W, 77-74
20	Alabama State	W, 88-42
24	vs. Iowa State ^{\$}	W, 68-53
25	vs. Northern Iowa ^{\$}	W, 68-64
29	at #5/10 NC State&	L, 62-70
Dε	cember	<u>(6-0)</u>
3	Louisiana Tech	W, 71-63
7	at Butler	W, 51-39
17	Lipscomb	W, 72-50
20	Dayton	W, 70-53
29	FDU	W, 73-41
31	Radford	W, 80-53
Ja	nuary	(4-3)
4	at Mississippi State [^]	W, 71-66
7	Florida [^]	W, 63-57
11	at Kentucky^	W, 95-73
14	Missouri [^]	L, 63-65
18	Auburn^ (RV/)	W, 53-50
21	at Tennessee [^]	L, 64-73
28	at #1/1 South Carolina	a^ L, 74-91
<u>Fe</u>	bruary	(4-4)
1	Ole Miss [^] (RV/RV)	L, 61-67
5	Alabama [^]	L, 66-74
8	#13/12 LSU^	L, 62-85
11	at Georgia [^]	W, 61-55
15	at Texas A&M^	W, 49-45
18	Tennessee [^] (RV/RV)	L, 61-86
25	at Arkansas^	W, 62-53
29	at Missouri [^]	W, 68-61
<u>Ma</u>	<u>arch</u>	(1-0)
3	Georgia [^]	W, 72-55
7	Florida/Missouri ^{\$}	7:30 p.m.
8	SEC Quarterfinals ^{\$}	7:30 p.m.
9	SEC Semifinals ^{\$}	6 p.m.
10	SEC Championship ^{\$}	2 p.m.
*- SE	C Conference Game	

- point Shootout (Las Ve

All home games are played at Memorial Gymnasium All times listed are Central Time & subject to change Rankings: AP Top-25 / WBCA Coaches Poll

GAME

NO. 6 VANDERBILT (22-8) VS. NO. 11 FLORIDA OR NO. 14 MISSOURI

Thursday, March 7, 2024 // 7:30 p.m. CT // Greenville, S.C. // Memorial Gymnasium TV/Stream: SEC Network (Courtney Lyle & Carolyn Peck)

Radio: 94.9 FM (Jake Lyman)/Vanderbilt Athletics App (Jake Lyman) // Live Stats: VandyStats.com



SERIES HISTORY

vs. FLORIDA

Games:		63
Vanderbilt Series	Record:	35-28
Games in Nashvil	lle:	18-10
Games in Gaines	ville:	9-20
Games in Neutra	Locations:	4-4
First Meeting:	Jan. 4, 1979 in Starkvi	lle, Miss.: VU 76-66
Last Meeting:	Jan.7, 2024 in I	Nashville: VU 63-57
Last Win:	Jan. 7, 2024	in Nashville: 63-57
Last Home Win:		Jan. 7, 2024: 63-57
Last Road Win:	Feb. 1	9, 2015: 76-75 (OT)
Last Neutral Win:	March 2, 2007 in I	Duluth, Ga.: 105-77
Last Loss:	Jan. 22, 2023 in Gai	nesville, Fla.: 55-73
Last Home Loss:	M	arch 3, 2019: 66-78
Last Road Loss:	J	an. 22, 2023: 55-73
Last Neutral Loss	: March 3, 2022 at Bridg	estone Arena: 43-52
Current Vandy St	reak	W-1

vs. MISSOURI	
Games:	1
Vanderbilt Series Reco	ord: 4-1
Games in Nashville:	1-
Games in Columbia:	1-
Games in Neutral Loca	ations: 1-
First Meeting:	Feb. 14, 2013 in Nashville: VU 62-4
Last Meeting:	Feb. 29, 2024 in Columbia: VU 68-6
Last Win:	Feb. 29, 2024 in Columbia: 68-6
Last Home Win:	Feb. 14, 2013: 62-4
Last Road Win:	Feb. 29, 2024: 68-6
Last Neutral Win:	March 7, 2013 in Duluth, Ga.: 53-4
Last Loss:	Jan. 14, 2024 in Nashville: 63-6
Last Home Loss:	Jan. 14, 2024: 63-6
Last Road Loss:	Feb. 2, 2023: 69-8
Last Neutral Loss:	Neve
Current Vandy Streak	W-

TEAM COMPARISONS

\bigvee	CATEGORY	120222	
22-8	Overall Record	14-14	11-18
68.9	Points Per Game	76.0	70.3
61.6	Opp. Per Game	71.4	71.2
41.0	Field Goal Pct.	43.4	44.6
40.1	Opp. Field Goal Pct.	40.7	42.1
32.6	3-Point Pct.	32.3	35.5
29.0	Opp. 3-Point Pct.	33.0	31.6
72.7	Free Throw Pct.	71.2	76.6
37.8	Rebounds Per Game	37.1	35.2
+2.2	Rebounding Margin	-2.9	-1.3
14.8	Assists Per Game	12.1	14.6
14.3	Turnovers Per Game	15.2	16.3
10.2	Steals Per Game	9.9	6.8
3.5	Blocks Per Game	3.3	2.0

THE STARTING 5

- >> The Commodores head into the 2024 SEC Women's Basketball holding a 22-8 overall record. The Dores earned the tournament's No. 6 seed thanks to their 9-7 finish in SEC play. It is the highest seed that the Commodores have held at the SEC Tournament since 2011 when Vanderbilt was the No. 3 seed.
- >> Vanderbilt is 49-37 all-time at the SEC Tournament, while the Commodores are 1-2 under head coach Shea Ralph. Vanderbilt received a bye in this year's tournament, which marks the first time since the 2010-11 campaign that the Dores have earned a bye in the SEC Women's Basketball Tournament.
- >> The Commodores have won a total of six SEC Tournament Championships, with the most recent coming at the 2009 SEC Women's Basketball Tournament. Vanderbilt has made eight appearances in the SEC Championship Game, with the last coming in 2009. Vandy has made a total of 18 SEC Tournament Semifinal appearances, with the last coming in 2011.
- >> Vanderbilt will take on the winner of Wednesday's game between Florida and Missouri. The Commodores defeated the Gators in their lone matchup of the season, with Vandy picking up the 63-57 win at Memorial Gymnasium back on Jan. 7. Vandy split the season series with Missouri. The Tigers collected a 65-63 win in Nashville on Jan. 14, then Vanderbilt collected a 68-61
- >> A trio of Commodores earned All-SEC postseason honors, as announced by the league offices on Tuesday. Graduate student Jordyn Cambridge made her third career appearance on the All-SEC defensive team, while Iyana Moore was selected to the All-SEC second team for the first time in her career. Forward Khamil Pierre rounded out the trio of honorees for Vanderbilt, as she earned a place on the All-SEC freshman team.

PROJECTED STARTERS



Points // 12.1 FG% // 34.5% Boards // 6.1 Assists // 4.5 Steals // 3.6



Points // 8.5 FG% // 41.6% Boards // 5.0 O-Boards // 1.8 Steals // 1.0



Points // 7.0 FG% // 36.4% 3PT% // 39.2% 3PM // 1.7 Boards // 2.2



Points // 13.7 FG% // 38.4% 3P% // 32.7% Assists // 2.7 3PM // 1.6



Points // 12.1 FG% // 51.4% Boards // 7.8 O-Boards // 3.4 Steals // 1.6



QUICK FACTS

The University

LOCATION: NASHVILLE, TENN. AFFILIATION: NCAA DIVISION I

CONFERENCE: SOUTHEASTERN (SEC)

MASCOT: COMMODORES COLORS: BLACK & GOLD

CHANCELLOR: DANIEL DIERMEIER

DIRECTOR OF ATHLETICS: CANDICE STOREY LEE

SPORT ADMINISTRATOR: TRACE WILGUS

<u>Vandy Women's Basketball Info</u>

HOME ARENA: MEMORIAL GYMNASIUM (14,316)

2022-23 RECORD: 12-19

2022-23 SEC RECORD: 3-13

POSTSEASON: N/A

LETTERWINNERS RETURNING/LOST: 6/4

STARTERS RETURNING/LOST: 2/3

NEWCOMERS: 7

Athletic Communications

ASSOCIATE ATHLETIC DIRECTOR: BRIAN FREMUND
WBB CONTACT: CHRIS CASKEY

E-MAIL: CHRIS.CASKEY@VANDERBILT.EDU

PHONE: 606-207-7481 (C)

ATHLETIC WEBSITE: VUCOMMODORES.COM

X/TWITTER: @VANDYWBB

INSTAGRAM: @VANDYWBB

FACEBOOK: /VANDYWBB

<u>Program History</u>

ALL-TIME RECORD: 871-535 (.619)

ALL-TIME SEC RECORD: 256-266 (.490)

ALL-TIME SEC TOURNAMENT RECORD: 49-37

SEC TOURNAMENT TITLES: 6 ('93, '95, '02, '04, '07, '09)
NCAA TOURNAMENT APPEARANCES: 27

NCAA TOURNAMENT APPEARANCES: 2

NCAA TOURNAMENT RECORD: 39-27

LAST NCAA TOURNAMENT APPEARANCE: 2014

LAST POSTSEASON APPEARANCE: 2022 (WNIT)



THE COMMODORES



2023-24 ROSTER

No.	Name	POS	HT	YR	EXP	Hometown (Previous School)
2	Jada Brown	G	5-8	So.	1V	Bentonville, Ark. (Bentonville HS)
3	Jordyn Cambridge	G	5-9	Gr.	4V	Nashville, Tenn. (Ensworth HS)
4	Madison Greene	G	5-6	Fr.	HS	Columbus, Ohio (Pickerington Central HS)
5	Ryanne Allen	G	6-1	So.	1V	Warminster, Pa. (Archbishop Wood)
10	Bailey Gilmore	F	6-3	Fr.	HS	Midway, Ga. (Bradwell Institute)
11	Jordyn Oliver	G	5-10	Gr.	TR	Prosper, Texas (Duke)
12	Khamil Pierre	F	6-2	Fr.	HS	Queen Creek, Ariz. (Perry HS)
13	Justine Pissott	G/F	6-4	So.	TR	Toms River, N.J. (Tennessee)
14	Aiyana Mitchell	F	6-4	Fr.	HS	Fountain, Colo. (Fountain-Fort Carson HS)
21	Bella LaChance	G	5-6	Sr.	3V	Davie, Fla. (St. Thomas Aquinas HS)
23	Iyana Moore	G	5-8	Jr.	1V	Murfreesboro, Tenn. (Blackman HS)
24	Aga Makurat	G	6-2	Fr.	HS	Sierakowice, Poland (Sopocka Akademia Tenisowa)
35	Sacha Washington	F	6-2	Jr.	2V	Lawrenceville, Ga. (Collins Hill HS)

COACHING STAFF

HEAD COACH: Shea Ralph - 3rd Season - UConn '01

ASSOCIATE HEAD COACH: Tom Garrick - 3rd Season - Rhode Island '88 ASSISTANT COACH: Ashley Earley - 3rd Season - Vanderbilt '05

ASSISTANT COACH: Kevin DeMille - 3rd Season - UConn '13

PRONUNCIATIONS

RYANNE ALLEN: (Ryan) JADA BROWN: (jay-duh)

AGA MAKURAT: (Ah-guh, Mock-ew-Rah)

AIYANA MITCHELL: (eye-on-uh)
IYANA MOORE: (eye-on-uh)
KHAMIL PIERRE: (Kah-meal)
JUSTINE PISSOTT: (Pih-Sot)
SACHA WASHINGTON: (Sah-shuh)

SEC STANDINGS (Through March 5, 2024)

TEAM	SEC Record	Record	Streak
1/1 South Carolina	16-0	29-0	W-29
8/5 LSU	13-3	26-4	W-8
Ole Miss (RV/)	12-4	22-7	W-6
Alabama	10-6	23-8	W-3
Tennessee (/RV)	10-6	17-11	L-1
Vanderbilt	9-7	22-8	W-3
Auburn	8-8	19-10	W-3
Mississippi State	8-8	21-10	W-1
Texas A&M	6-10	18-11	L-3
Arkansas	6-10	18-13	L-4
Florida	5-11	14-14	L-3
Kentucky	4-12	11-19	L-3
Georgia	3-13	12-17	L-2
Missouri	2-14	11-18	L-11

POLLS

Associated Press Top 25 March 5

1) South Carolina* (35) 14) Notre Dame 2) Stanford 15) Gonzaga 16) Kansas State 3) Iowa 4) Ohio State 17) Baylor 5) Southern Cal 18) Colorado 19) Oklahoma 6) Texas 7) UCLA 20) Syracuse 8) LSU* 21) Creighton 9) UConn 22) Utah 10) NC State* 23) UNLV 11) Virginia Tech 24) Louisville 12) Indiana 25) Fairfield* 13) Oregon State *Vanderbilt Opponent

Received Votes: Princeton, Michigan State, West Virginia, Ole Miss*, Duke, Columbia, North Carolina, Richmond, Kansas, Toledo, Jackson State, Iowa State*

USA Today/WBCA Coaches Top 25 March 6

1) South Carolina* (32) 14) Notre Dame 2) Stanford 15) Oregon State 3) Iowa 16) Kansas State 4) Ohio State 17) Baylor 5) LSU* 18) Creighton 19) Colorado 6) Texas 7) UCLA 20) Syracuse 8) Southern Cal 21) Oklahoma 22) Utah 9) UConn 10) NC State* 23) UNCV 11) Virginia Tech 24) Louisville 12) Indiana 25) Princeton *Vanderbilt Opponent 13) Gonzaga Received Votes: Fairfield*, West Virginia, Ball State, Richmond,

Tennessee*, Michigan State, Toledo, Kansas



TELEVISION/RADIO ROSTER



2 Jada Brown G // 5-8 // So. Bentonville, Ark. Bentonville HS



Jordyn Cambridge G // 5-9 // Gr. Nashville, Tenn. Ensworth HS



4 Madison Greene G // 5-6 // Fr. Columbus, Ohio Pickerington Central HS



5 Ryanne Allen G // 6-1 // So. Warminster, Pa. Archbishop Wood



Bailey Gilmore F // 6-3 // Fr. Midway, Ga. Bradwell Ins



Jordyn Oliver G // 5-10 // Gr. Prosper, Texas Duke



12 Khamil Pierre F // 6-2 // Fr. Queen Creek, Ariz. Perry HS



Justine Pissott

G/F // 6-4 // So. Toms River, N.J. Tennessee



Aiyana Mitchell F // 6-4 // Fr. Fountain, Colo. Fountain-Ft.Carson HS



21 Bella LaChance G // 5-6 // Sr. Davie, Fla. St. Thomas Aquinas HS



23 Iyana Moore G // 5-8 // Jr. Murfreesboro, Tenn. Blackman HS



Aga Makurat G // 6-2 // Fr. Sierakowice, Poland Sopocka Akademia Tenisowa



Sacha Washington F // 6-2 // Jr. Lawrenceville, Ga. Collins Hill HS

COACHING STAFF



Shea Ralph Head Coach 3rd Season



Tom Garrick Associate Head Coach 3rd Season



Ashley Earley Assistant Coach 3rd Season



Kevin DeMillie Assistant Coach 3rd Season



VANDERBILT IN THE SEC TOURNAMENT

VANDERBILT HISTORY SEC TOURNAMENT

All-time SEC Tournament record: 49-37

Tournament titles: Six (2009, 2007, 2004, 2002, 1995, 1993)

Championship Game Appearances: Eight (2009, 2007, 2004, 2002, 2001, 1995,

1994, 1993)

Semifinal Appearances: 18



VANDERBILT'S YEAR-BY-YEAR SEC TOURNAMENT RESULTS

2023 — Greenville, S.C. (Vanderbilt 0-1) Texas A&M 77, Vanderbilt 70

2022 — Nashville, Tenn. (Vanderbilt: 1-1) Vanderbilt 85, Texas A&M 69 Florida 53, Vanderbilt 52

2021 — Greenville, S.C. *Did not compete due to COVID-19*

2020 — Greenville, S.C. (Vanderbilt 0-1) Auburn 77, Vanderbilt 67

2019 — Greenville, S.C. (Vanderbilt 0-1) Alabama 74, Vanderbilt 57

2018 — Nashville (Vanderbilt: 0-1) Arkansas 88, Vanderbilt 76

2017 — Greenville, S.C. (Vanderbilt: 0-1) Alabama 74, Vanderbilt 54

2016 — Jacksonville, Fla. (Vanderbilt: 2-1) Vanderbilt 74, Ole Miss 59 Vanderbilt 54, Georgia 49 (OT) Mississippi State 63, Vanderbilt 46

2015 — Little Rock, Ark. (Vanderbilt: 1-1) Vanderbilt 66, Alabama 56 Kentucky 67, Vanderbilt 61

2014 — Duluth, Ga. (Vanderbilt: 0-1) Georgia 53, Vanderbilt 43

2013 — Duluth, Ga. (Vanderbilt: 1-1) Vanderbilt 53, Missouri 40 Kentucky 76, Vanderbilt 65 **2012** — Nashville (Vanderbilt: 1-1) Vanderbilt 67, Mississippi State 51 Tennessee 68, Vanderbilt 57

2011 — Nashville (Vanderbilt: 1-1) Vanderbilt 69, Mississippi State 55 Kentucky 69, Vanderbilt 56

2010 — Duluth, Ga. (Vanderbilt: 2-1) Vanderbilt 65, Arkansas 64 (OT) Vanderbilt 63, LSU 61 Tennessee 68, Vanderbilt 49

2009 — Little Rock, Ark. (Vanderbilt: 3-0) SEC Tournament Champions Vanderbilt 69, Georgia 61 Vanderbilt 61, LSU 47 Vanderbilt 61, Auburn 54

2008 — Nashville (Vanderbilt: 1-1) Vanderbilt 49, Auburn 44 Tennessee 63, Vanderbilt 48

2007 — Duluth, Ga. (Vanderbilt: 3-0) SEC Tournament Champions Vanderbilt 105, Florida 77 Vanderbilt 81, Georgia 56 Vanderbilt 51, LSU 45

2006 — Little Rock, Ark. (Vanderbilt: 1-1) Vanderbilt 86, Alabama 62 Georgia 69, Vanderbilt 47

2005 — Greenville, S.C. (Vanderbilt: 1-1) Vanderbilt 79, Arkansas 60 Tennessee 76, Vanderbilt 73 2004 — Nashville (Vanderbilt: 4-0) SEC Tournament Champions Vanderbilt 60, Kentucky 41 Vanderbilt 76, Auburn 74 Vanderbilt 78, LSU 66 Vanderbilt 62, Georgia 56

2003 — Little Rock, Ark. (Vanderbilt: 2-1) Vanderbilt 74, Florida 58 Vanderbilt 74, Georgia 70 LSU 78, Vanderbilt 69

2002 — Nashville (Vanderbilt: 3-0) *SEC Tournament Champions* Vanderbilt 55, Auburn 39 Vanderbilt 81, Arkansas 78 Vanderbilt 63, LSU 48

2001 — Memphis (Vanderbilt: 2-1) Vanderbilt 70, LSU 58 Vanderbilt 77, Tennessee 74 Georgia 62, Vanderbilt 60 (*Championship*)

2000 — Chattanooga (Vanderbilt: 2-1) Vanderbilt 80, South Carolina 58 Vanderbilt 59, LSU 46 Tennessee 61, Vanderbilt 53 1999 — Chattanooga (Vanderbilt: 0-1) Florida 64, Vanderbilt 61

1998 — Columbus, Ga. (Vanderbilt: 1-1) Vanderbilt 76, Ole Miss 64 Tennessee 106, Vanderbilt 45

1997 — Chattanooga (Vanderbilt: 1-1) Vanderbilt 70, Mississippi State 42 Florida 68, Vanderbilt 54



VANDERBILT IN THE SEC TOURNAMENT

VANDERBILT'S YEAR-BY-YEAR SEC TOURNAMENT RESULTS

1996 — Chattanooga (Vanderbilt: 0-1) Vanderbilt 83, Florida 73

1995 — Chattanooga (Vanderbilt: 3-0) SEC Tournament Champions Vanderbilt 64, Ole Miss 57 Vanderbilt 82, Georgia 56 Vanderbilt 67, Tennessee 61

1994 — Chattanooga (Vanderbilt: 2-1) Vanderbilt 83, Kentucky 80 Vanderbilt 94, Florida 72 Tennessee 82, Vanderbilt 57 (*Championship*)

1993 — Chattanooga (Vanderbilt: 3-0) SEC Tournament Champions Vanderbilt 68, Kentucky 61 Vanderbilt 79, Ole Miss 54 Vanderbilt 78, Georgia 64

1992 — Albany, Ga. (Vanderbilt: 1-1) Vanderbilt 58, South Carolina 47 Georgia 58, Vanderbilt 57

1991 — Albany, Ga. (Vanderbilt: 0-1) Tennessee 62, Vanderbilt 60

1990 — Albany, Ga. (Vanderbilt: 0-1) Georgia 79, Vanderbilt 72

1989 — Albany, Ga. (Vanderbilt: 0-1) LSU 79, Vanderbilt 73

1988 — Albany, Ga. (Vanderbilt: 0-1) Kentucky 75, Vanderbilt 67

1987 — Albany, Ga. (Vanderbilt: 1-1) Vanderbilt 65, Ole Miss 64 Georgia 54, Vanderbilt 52

1986 — Athens, Ga. (Vanderbilt: 2-1) Vanderbilt 83, Mississippi State 69 Vanderbilt 89, Auburn 79 LSU 83, Vanderbilt 60

1985 — Oxford, Miss. (Vanderbilt: 1-1) Vanderbilt 87, Alabama 85 (ot) Georgia 79, Vanderbilt 69 **1984** — Athens, Ga. (Vanderbilt: 2-1) Vanderbilt 72, Mississippi State 47 Vanderbilt 78, Ole Miss 73 Alabama 83, Vanderbilt 73

1983 — Knoxville, Tenn. (Vanderbilt: 0-1) Mississippi State 53, Vanderbilt 51

1982 — Lexington, Ky. (Vanderbilt: 1-1) Vanderbilt 87, Mississippi State 67 Tennessee 80, Vanderbilt 75

1981 — Baton Rouge, La. (Vanderbilt: 0-1) Mississippi State 84, Vanderbilt 76

1980 — Knoxville, Tenn. (Vanderbilt: 0-1) Alabama 69, Vanderbilt 53



PLAYER QUICK NOTES



2 JADA BROWN

(jay-duh)
Bentonville, Ark.
Bentonville HS
G // 5-8 // So.

2022-23 SEC First-Year Academic Honor Role

- Scored career-high 12 points vs. No. 13/11 NC State (11/24/22) after going 4 of 4 from 3-point range

- Recorded 10 points in a home matchup against LSU (02/23/23)

- Has made 22 career starts at Vanderbilt

SeaSon Team GP-05 Minayor FG-FGA FG% SFG-3FGA SFG% FT-FTA FT% OFF DEF TOT AVG PF-FO A TO Bit STI PTS AVG PF-D 2022-23 Vandy 30-22 638/13 44-150 293 32-105 305 12-14 857 13 19 32 1.1 35-0 2 44 1 12 12 12 12 12					rieia c	ioais	3-201	nic .	F-IIII	ows		venc	unu	5						300	ing
2023-24 Vandy 17-0 121/7.1 3-19 .158 2-15 .133 4-6 .667 2 9 11 0.6 12-0 7 6 0 2 12 0.7	SEASON	TEAM	GP-GS	MIN/AVG	FG-FGA	FG%	3FG-3FGA	3FG%	FT-FTA	FT%	OFF	DEF	TOT	AVG	PF-FO	Α	то	BLK	STL	PTS	AVG
	2022-23	Vandy	30-22	638/21.3	44-150	.293	32-105	.305	12-14	.857	13	19	32	1.1	35-0	24	44	1	14	132	4.4
TOTAL 47-22 758/16.1 47-169 .278 34-120 .283 16-20 .800 15 28 43 0.9 47-0 31 50 1 16 144 3.1	2023-24	Vandy	17-0	121/7.1	3-19	.158	2-15	.133	4-6	.667	2	9	11	0.6	12-0	7	6	0	2	12	0.7
	тот	AL	47-22	758/16.1	47-169	.278	34-120	.283	16-20	.800	15	28	43	0.9	47-0	31	50	1	16	144	3.1



3 JORDYN CAMBRIDGE

Nashville, Tenn. Ensworth HS G // 5-9 // Gr. - Ranks 3rd in NCAA Division I in Steals with 107

> - 3-Time All-SEC Defensive Team ('20, '22, '24)

- Program's All-Time Leader in Steals with 341

- Recorded the second-ever triple-double at the SEC Tourney w/ 15-reb, 13-pt, 10-ast vs. Texas A&M on March 2, 2022

SE	ASON	TEAM	GP-GS	MIN/AVG	FG-FGA	FG%	3FG-3FGA	3FG%	FT-FTA	FT%	OFF	DEF	TOT	AVG	PF-FO	Α	то	BLK	STL	PTS	AVG
20	18-19	Vandy	24-0	369/15.4	28-83	.337	4-19	.211	18-31	.581	13	29	42	1.8	43-1	40	40	2	20	78	3.3
20	19-20	Vandy	30-30	876/29.2	78-225	.347	14-58	.241	40-60	.667	35	122	157	5.2	82-4	105	99	14	85	210	7.0
20	21-22	Vandy	33-33	1120/34.0	128-315	.406	12-70	.171	86-140	.614	61	124	185	5.6	82-0	146	110	6	129	354	10.7
20	23-24	Vandy	30-30	1042/34.7	125-362	.345	41-150	.273	73-99	.737	51	132	183	6.1	76-3	135	78	7	107	364	12.1
	TOT	AL	117-93	3407/29.1	359-985	.364	71-297	.239	217-330	.658	160	407	567	4.8	283-8	426	327	29	341	1006	8.6



4 MADISON GREENE

Columbus, Ohio Pickerington Central HS G // 5-6 // Fr. - Will miss the rest of the 2023-24 Season Due to Injury

> - Scored a Career-High 17 pts vs. La Tech on Dec. 3

- Ohio High School Basketball Coaches Association Division I Player of the Year (2023)

- Miss. Ohio Basketball finalist (2023)

				Field G	ioals	3-Poil	nt	F-Thr	ows		Rebo	ounds	5						Sco	rınç
SEASON	TEAM	GP-GS	MIN/AVG	FG-FGA	FG%	3FG-3FGA	3FG%	FT-FTA	FT%	OFF	DEF	TOT	AVG	PF-FO	Α	то	BLK	STL	PTS	ΑV
2023-24	Vandy	11-0	217/19.7	31-73	.425	10-28	.357	4-6	.667	5	11	16	1.5	22-0	13	14	0	15	76	6.9
тот	AL	11-0	217/19.7	31-73	.425	10-28	.357	4-6	.667	5	11	16	1.5	22-0	13	14	0	15	76	6.9



RYANNE ALLEN

(Ryan) Warminster, Pa. Archbishop Wood G // 6-1 // So. - Dished out a career-best 4 ast vs. Kennesaw St. & Fairfield Two-time SEC Freshman of the Week

(12.13.22, 2.14.23)
- Scored career-best 17 points in her

- Scored career-best 17 points in her second collegiate game against Samford

- Ranked No. 82 in 2022 Class by ESPN HoopGurlz

				Field G	ioals	3-Poir	nt	F-Thr	ows		Rebo	ounds	;						Sco	ring
SEASON	TEAM	GP-GS	MIN/AVG	FG-FGA	FG%	3FG-3FGA	3FG%	FT-FTA	FT%	OFF	DEF	TOT	AVG	PF-FO	Α	то	BLK	STL	PTS	AVG
2022-23	Vandy	30-7	648/21.6	60-160	.375	42-117	.359	29-42	.690	13	62	75	2.5	81-3	30	36	6	14	191	6.4
2023-24	Vandy	27-0	191/7.1	20-50	.400	15-40	.375	12-15	.800	7	20	27	1.0	17-0	13	7	1	8	67	2.5
тот	AL	57-7	839/14.7	80-210	.381	57-157	.363	41-57	.719	20	82	102	1.8	98-3	43	43	7	22	258	4.5



10 BAILEY GILMORE

Midway, Ga. Bradwell Institute F // 6-3 // Fr.

- Redshirting during the 2023-24 season
- 2023 McDonald's All-American Game Nominee
- Averaged 12.4 points and 9.1 rebounds per game as a HS senior
- Collected seven double-doubles during her HS senior season



11 JORDYN OLIVER

Prosper, Texas Prosper HS/Baylor/Duke G // 5-10 // Gr.

- Collected a Double-Double with 15 pts & 10 reb vs. Western Kentucky
 - Started in 23 games in this season
- Played for Duke during the 2022-23 season
- Averaging a Career-Best 5.2 PPG & 4.9 RPG at Vanderbilt

SEASON	TEAM	GP-GS	MIN/AVG	FG-FGA	FG%	3FG-3FGA	3FG%	FT-FTA	FT%	OFF	DEF	TOT	AVG	PF-FO	Α	то	BLK	STL	PTS	AVG
2019-20	Baylor	23-0	220/9.6	25-62	.403	2-9	.222	13-31	.419	5	33	38	1.7	19-0	54	26	9	9	65	2.8
2020-21	Baylor	25-3	279/11.2	42-80	.525	0-0	.000	16-27	.593	25	37	62	2.5	19-0	50	19	8	19	100	4.0
2022-23	DU	33-7	571/17.3	56-121	.463	0-2	.000	12-32	.375	27	89	116	3.5	28-0	63	38	9	31	124	3.8
2023-24	Vandy	29-23	763/26.3	68-115	.591	1-2	.500	14-21	.667	50	93	143	4.9	40-0	84	40	7	30	151	5.2
TOTAL FO	R Vandy	29-23	763/26.3	68-115	.591	1-2	.500	14-21	.667	50	93	143	4.9	40-0	84	40	7	30	151	5.2
тот	AL	110-33	1834/16.7	191-378	.505	3-13	.231	55-111	.495	107	252	359	3.3	106-0	251	123	33	89	440	4.0



12 KHAMIL PIERRE

(Kah-Meal) Queen Creek, Ariz. Perry HS F // 6-2 // Fr. - Scored Career-Best 28 Pts at Georgia on Feb. 11

- All-SEC Freshman Team

- Averaging 10.7 ppg in SEC Games

- School Record 5-Time SEC Freshman of the Week (Jan. 2/Jan. 16/Feb.13/Feb. 20/March 4)

				Field G	ioals	3-Poir	nt	F-Thr	ows		Rebo	unds	;						Scor	ing
ASON	TEAM	GP-GS	MIN/AVG	FG-FGA	FG%	3FG-3FGA	3FG%	FT-FTA	FT%	OFF	DEF	TOT	AVG	PF-FO	Α	то	BLK	STL	PTS	AVG
023-24	Vandy	30-8	548/18.3	97-233	.416	2-9	.222	60-85	.706	55	96	151	5.0	76-2	22	45	12	29	256	8.5
тот	AL	30-8	548/18.3	97-233	.416	2-9	.222	60-85	.706	55	96	151	5.0	76-2	22	45	12	29	256	8.5



13 JUSTINE PISSOTT

(Pih-Sot)
Toms River, N.J.
Red Bank Catholic/Tenness
G/F // 6-4 // So.

- Made her first career start vs. Fairfield on Nov. 12, 2023
 - First-known player to transfer to Vanderbilt from Tennessee
 - Leads the team with 51 3-Point FGs
- 11-ranked overall player, No. 2 wing, in the 2022 espnW Top 100
- Ranked as a five star prospect by espnW

				Field G	ioals	3-Poi	nt	F-Thr	ows		Rebo	und	s						Sco	ring
SEASON	TEAM	GP-GS	MIN/AVG	FG-FGA	FG%	3FG-3FGA	3FG%	FT-FTA	FT%	OFF	DEF	TOT	AVG	PF-FO	Α	то	BLK	STL	PTS	AVG
2022-23	UT	27-0	189/7.0	20-60	.333	12-46	.261	2-2	1.000	6	20	26	1.0	20-0	10	12	4	1	54	2.0
2023-24	Vandy	30-25	628/20.9	75-206	.364	51-130	.392	9-13	.692	12	53	65	2.2	49-1	21	35	15	9	210	7.0
OTAL FO	R Vandy	30-25	628/20.9	75-206	.364	51-130	.392	9-13	.692	12	53	65	2.2	49-1	21	35	15	9	210	7.0
тот	AL	57-25	817/14.3	95-266	.357	63-176	.358	11-15	.733	18	73	91	1.6	69-1	31	47	19	10	264	4.6



14 AIYANA MITCHELL

(eye-on-uh)
Fountain, Colo.
Fountain-Fort Carson HS
F // 6-4 // Fr.

- Pulled down 4 reb & scored 2 pts vs. Alabama State
- Named second team all-state by the Colorado High School Athletic Association (2023)
- Collected 20 double-doubles during her prep career
- Scored a career-high 42 points in a prep game

			Field G	oals	3-Poi	nt	F-Thr	ows		Rebo	und	5						Sco	ring	
EASON	TEAM	GP-GS	MIN/AVG	FG-FGA	FG%	3FG-3FGA	3FG%	FT-FTA	FT%	OFF	DEF	TOT	AVG	PF-FO	Α	то	BLK	STL	PTS	AVG
023-24	Vandy	14-0	58/4.2	6-11	.545	0-0	.000	2-4	.500	4	7	11	0.8	10-0	0	3	4	0	14	1.0
TOT	AL	14-0	58/4.2	6-11	.545	0-0	.000	2-4	.500	4	7	11	0.8	10-0	0	3	4	0	14	1.0



21 BELLA LACHANCE

Davie, Fla. St. Thomas Aquinas G // 5-6 // Sr.

- 2022-23 College Sports Communicators Academic All-District
- 2-Time SEC Community Service Team (2021-22 & 2023-24)
- Three-Time SEC Academic Honor Roll (2020-21/2021-22/2022-23)
 - Made 23 career collegiate starts

TEAM	GP-GS	MIN/AVG	FG-FGA	FG%	3FG-3FGA	3FG%	FT-FTA	FT%	OFF	DEF	TOT	AVG	PF-FO	Α	то	BLK	STL	PTS	AVG
Vandy	8-0	93/11.7	3-11	.273	0-2	.000	4-6	.667	1	6	7	0.9	11-0	7	4	0	4	10	1.3
Vandy	26-14	289/11.1	10-37	.270	5-17	.294	12-16	.750	3	17	20	0.8	20-0	17	6	1	9	37	1.4
Vandy	31-9	756/24.4	30-96	.313	9-37	.243	47-54	.870	4	53	57	1.8	58-1	40	33	1	10	116	3.7
Vandy	21-1	145/6.9	4-12	.333	0-4	.000	4-6	.667	2	14	16	0.8	9-0	14	4	1	9	12	0.6
AL	86-24	1283/14.9	47-156	.301	14-60	.233	67-82	.817	10	90	100	1.2	98-1	78	47	3	32	175	2.0
	Vandy Vandy Vandy	Vandy 8-0 Vandy 26-14 Vandy 31-9 Vandy 21-1	Vandy 8-0 93/11.7 Vandy 26-14 289/11.1 Vandy 31-9 756/24.4 Vandy 21-1 145/6.9	Vandy 8-0 93/11.7 3-11 Vandy 26-14 289/11.1 10-37 Vandy 31-9 756/24.4 30-96 Vandy 21-1 145/6.9 4-12	Vandy 8-0 93/11.7 3-11 .273 Vandy 26-14 289/11.1 10-37 .270 Vandy 31-9 756/24.4 30-96 .313 Vandy 21-1 145/6.9 4-12 .333	Vandy 8-0 93/11.7 3-11 .273 0-2 Vandy 26-14 289/11.1 10-37 .270 5-17 Vandy 31-9 756/24.4 30-96 .313 9-37 Vandy 21-1 145/6.9 4-12 .333 0-4	Vandy 8-0 93/11.7 3-11 .273 0-2 .000 Vandy 26-14 289/11.1 10-37 .270 5-17 .294 Vandy 31-9 756/24.4 30-96 .313 9-37 .294 Vandy 21-1 145/6.9 4-12 .333 0-4 .000	Vandy 8-0 93/11.7 3-11 .273 .02 .000 4-6 Vandy 26-14 289/11.1 10-37 .270 5-17 .294 12-16 Vandy 31-9 756/24.4 30-96 .313 9-37 .243 47-54 Vandy 21-1 145/6.9 4-12 .333 0-4 .000 4-6	Vandy 8-0 93/11.7 3-11 2.73 0-2 .000 4-6 .667 Vandy 26-14 289/11.1 10-37 .270 5-17 .294 12-16 .750 Vandy 31-9 756/24-4 30-96 .313 9-37 .243 47-54 .870 Vandy 21-1 145/69 4-12 .333 0-4 .000 4-6 .667	Vandy 8-0 93/11.7 3-11 .273 0-2 .000 4-6 .667 1 Vandy 26-14 289/11.1 10-37 .270 5-17 294 12-16 .750 3 Vandy 31-9 756/24 30-96 .313 9-37 243 47-54 .870 4 Vandy 21-1 145/69 4-12 .333 0-4 .000 4-6 .667 2	Vandy 8-0 93/11.7 3-11 .273 0-2 .000 4-6 .667 1 6 Vandy 26-14 289/11.1 10-37 .270 5-17 .294 12-16 .750 3 1 Vandy 31-9 756/244 30-96 .313 9-37 .243 475-48 870 4 Vandy 21-1 145/69 4-12 .333 0-4 .000 4-6 .667 2 1	Vandy 8-0 93/11.7 3-11 .273 0-2 .000 4-6 .667 1 6 7 Vandy 26-14 289/11.1 10-37 .270 5-17 .294 12-16 .750 3 1.7 20 Vandy 31-9 756/244 39-6 .313 9-37 .243 47-8 870 4 53 57 Vandy 21-1 145/69 4-12 .333 0-4 .000 4-6 .667 2 14 16	Vandy 8-0 93/11.7 3-11 .273 0-2 .000 4-6 .667 1 6 7 0 9.9 Vandy 26-14 289/11.1 10-37 .270 5-17 .294 12-16 .750 3 17 20 0.8 Vandy 31-9 756/244 30-96 .313 9-37 .243 47-54 870 4 33 5-1 10 8.0 4 33 7 8.0 4 2 1 16 0.8 8 9 1 16 7 0 9 9 1 8 9 1 1 6 7 0 0 8 0 1 0 3 0 8 0 4 1 3 3 1 2 0 0 4 0 0 4 0 2 1 1 1 0 0 0 0 0 0 0	Vandy 8-0 93/11.7 3-11 2.73 0-2 .000 4-6 .667 1 6 7 0.9 11-0 Vandy 26-14 289/11.1 10-37 .270 5-17 .294 12-16 .750 3 17 20 .08 20-0 Vandy 31-9 756/24.4 30-96 .313 9-37 .243 .454 870 4 53 57 4 58-16 2 14 16 0.8 59-0 Vandy 21-1 145/69 4-12 .33 0-4 .000 4-6 .667 2 14 16 0.8 9-0	Vandy 8-0 93/11.7 3-11 .273 0-2 .000 4-6 .667 1 6 7 0.9 11-0 7 Vandy 26-14 289/11.1 10-37 .270 5-17 294 12-16 .750 3 17 20 0.8 20-0 17 Vandy 31-9 756/24 30-9 313 3-37 243 47-54 870 4 35 57 18-1 58-1 40 Vandy 21-1 145/69 4-12 .333 0-4 .000 4-6 .667 2 1 16 18 58-1 40	Vandy 8-0 93/11.7 3-11 .273 0-2 .000 4-6 .667 1 6 7 0.9 11.0 7 4 Vandy 26-14 289/11.1 10-37 .270 5-17 .294 12-16 .750 3 17 2 0 8-20-17 6 Vandy 31-9 756/244 30-96 .313 9-37 .243 47-54 4870 45 45 57 1.8 58-1 40 3 Vandy 21-1 145/69 4-12 .333 0-4 .000 4-6 .667 2 14 16 .8 9-0 14 4	Vandy 8-0 93/11.7 3-11 273 0-2 .000 4-6 .66 7 0 9 11-0 7 4 0 Vandy 26-14 289/11.1 10-37 .270 5-17 .294 12-16 .750 3 17 2 0 8 20-0 17 6 1 Vandy 31-9 756/244 30-96 .313 9-37 243 47-74 870 4 53 57 8-81 40 3 Vandy 21-1 145/69 4-12 .333 0-4 .000 4-6 .667 2 14 16 8-1 49 4 1	Vandy 8-0 93/11.7 3.11 2.73 0-2 .000 4-6 .667 1 6 7 0.9 1.0 1 7 4 0 0 4 1 4 1 1 1 1 1 1 1 1 1 1 1 1 1 1	Vandy 26-14 289/11.1 10-37 270 5-17 2.94 12-16 .750 3 17 20 0.8 20-0 17 6 1 9 37 Vandy 31-9 756/24-8 30-96 .313 9-37 .243 47-54 .870 4 53 57 1.8 58-1 40 33 1 10 16 Vandy 21-1 145/6.9 4-12 .333 0-4 .000 4-6 .66 7 2 14 16 .8 9-0 14 4 1 9 12



23 IYANA MOORE

(eye-on-uh) Murfreesboro, Tenn. Blackman HS

G // 5-8 // Jr.

- Scored a career-high 37 pts at Kentucky on Jan. 11, 2024 - Scored 20 or more points in 7 aames
- Averaging 17.6 ppg in SEC games
- 2023-24 All-SEC Second Team Selection
- Leads the team in scoring at 13.7 ppg

	EASON TEAM GP-GS MIN/AVG			Field G	oals	3-Poir	nt	F-Thro	ws		Rebo	unds							Sco	ring
SEASON	TEAM	GP-GS	MIN/AVG	FG-FGA	FG%	3FG-3FGA	3FG%	FT-FTA	FT%	OFF	DEF	TOT	AVG	PF-FO	Α	то	BLK	STL	PTS	AVG
2021-22	Vandy	35-17	1136/32.5	148-396	.374	79-207	.382	69-86	.802	32	71	103	2.9	67-1	89	99	6	55	444	12.7
2023-24	Vandy	30-30	981/32.7	134-349	.384	49-150	.327	95-113	.841	29	75	104	3.5	72-0	80	72	3	39	412	13.7
тот	AL	65-47	2117/32.6	282-745	.379	128-357	.359	164-199	.824	61	146	207	3.2	139-1	169	171	9	94	856	13.2



24 AGA MAKURAT

(Ah-guh, Mock-Ew-Rah) Sierakowice, Poland

Sopocka Akademia Tenisowa

F // 6-2 // Fr.

- Started the first two games of her collegiate career

- Scored a career-best 18 pts & hit 5 3-pt FGs vs. Western Kentucky

- Member of Poland's national women's basketball program

- A top-15 international recruit in the Class of 2023 by WorldWide Hoops

					Field G	ioals	3-Poi	nt	F-Thr	ows		Rebo	ound:	5						Sco	ring
	EASON	TEAM	GP-GS	MIN/AVG	FG-FGA	FG%	3FG-3FGA	3FG%	FT-FTA	FT%	OFF	DEF	TOT	AVG	PF-FO	Α	то	BLK	STL	PTS	AVC
Γ	2023-24	Vandy	30-3	445/14.8	44-124	.355	29-86	.337	11-14	.786	12	35	47	1.6	25-0	17	31	13	10	128	4.3
	TOT	AL	30-3	445/14.8	44-124	.355	29-86	.337	11-14	.786	12	35	47	1.6	25-0	17	31	13	10	128	4.3



SACHA WASHINGTON

(Sah-Shuh) Lawrenceville, Ga. Collins Hill HS F // 6-2 // Jr.

- Scored a career-best 33 points vs. Louisiana Tech on Dec. 3
- Collected a team-best seven double-doubles
- Pulled down a career-best 17 rebs vs. Fairfield on Nov. 12, 2023
- 2021-22 SEC All-Freshman Team

					Field G	oais	3-P01	nt.	r-inre	ws		Kebo	unas							300	ring
SE	ASON	TEAM	GP-GS	MIN/AVG	FG-FGA	FG%	3FG-3FGA	3FG%	FT-FTA	FT%	OFF	DEF	TOT	AVG	PF-FO	Α	то	BLK	STL	PTS	AVG
20	21-22	Vandy	35-8	708/20.2	104-224	.464	0-0	.000	58-85	.682	113	117	230	6.6	87-2	26	57	19	26	266	7.6
20	22-23	Vandy	31-31	798/25.7	136-294	.463	0-1	.000	72-114	.632	91	137	228	7.4	87-5	35	67	45	25	344	11.1
20	23-24	Vandy	30-30	862/28.7	146-284	.514	0-0	.000	72-113	.637	103	130	233	7.8	79-3	38	81	42	48	364	12.1
	тот	AL	96-69	2368/24.7	386-802	.481	0-1	.000	202-312	.647	307	384	691	7.2	253-10	99	205	106	99	974	10.1



GAME COVERAGE

Thursday's contest will air live on SEC Network, 30 minutes after the conclusion of 5 p.m. CT SEC Tournament contest. Fans can listen to the game on the Vanderbilt Commodores app or on 94.9 The Fan in the Nashville area.

NET RANKING

Vanderbilt holds a NET ranking of 56 coming into Sunday's game. The Commodores have the ninth-best NET ranking in the SEC entering conference play. The NET is an evaluation tool used by the NCAA Tournament Selection Committee to determine seeding and at-large bids.

A TANGIBLE IMPROVEMENT

Vanderbilt's 22 wins this season marks a 10-win improvement from last year's win total of 12. That is the second-largest improvement in win total from year to year in program history. The largest improvement in wins from one season to the next in program history is 11, which came during the 1983-84 team's 23-win campaign.

GOING FOR WIN NO. 23

Vanderbilt comes into the SEC Tournament with 22 wins on the year. That is the most wins in a season for the Commodores under third-year Shea Ralph, while it is the 28th time in program history that Vanderbilt has won 20 or more games in a season. The last Vanderbilt had 23 or more wins in a year came during the 2011-12 campaign when the Dores collected 23 wins.

MOVING UP THE SEC CAREER STEALS LIST

Jordyn Cambridge's 341 career steals is the Vanderbilt record for most steals, while it ranks 10th on the SEC's all-time steals list. Cambridge needs two more steals to pass Georgia's Teresa Edwards (342; 1982-86) for ninth on the list and six more steals to move into eighth place, which is currently occupied by LSU's Pokey Chatman (346; 1987-91).

1,000 CAREER POINTS

Graduate student Jordyn Cambridge recently became the 40th Commodore to score 1,000 points during their Vanderbilt career. Cambridge's 1,0006 career points currently put her at No. 38 on Vanderbilt's all-time scoring list. She needs 12 points to move past Rhonda Blades (1,017; 1992-95) for 37th on the list. Cambridge is the only Commodore to collect 1,000 points, 500 rebounds, 400 assists, and 300 steals during their Vanderbilt career.

RACKING UP THE SEC WINS

Vanderbilt goes into the 2024 SEC Tournament with nine conference wins. The nine SEC wins are the most the program has won since winning nine games during the 2012-13 season. The Commodores have set a program record for most SEC road wins in a season with six this year.

PICKING THEIR POCKETS

Vanderbilt is third in the SEC in steals per game at 10.2. Vandy's 10.2 steals per game average is also 41st-best nationally. Graduate student Jordyn Cambridge paces the SEC in steals with 107. Cambridge's 107 total steals are third-most in NCAA Division I this season.

MOORE PRODUCTION IN SEC PLAY

Junior Iyana Moore is averaging 17.6 points per game in SEC play and is the sixthbest scoring average in conference games this season. Her career-high 37 points scored at Kentucky on Jan. 11 are the most points scored in an SEC game this season. The guard has also scored double-digit points in 15 of her last 18 games.

SHOOTING EFFICIENCY

Graduate student Jordyn Oliver is shooting 59.1% (68-of-115) from the field this season, which would lead the SEC if she had enough shot attempts to qualify.

PIERRE'S RECORD-SETTING SEC FRESHMAN OF THE WEEK HONOR

On March 4, Khamil Pierre was named SEC Freshman of the Week for a programrecord fifth time. It was the third time in four weeks that Pierre was named SEC Freshman of the Week.

TOP-10 WATCH

SEC ALL-TIME STEALS LIST

NO.	STL	PLAYER NAME	YEARS
1.	439	LASHONA MONK (MIZ)	2017-22
2.	426	SHERILL BAKER (ÚGA)	2003-06
3.	403	ARMINTIE PRICE (MIZ)	2004-07
4.	373	ALEXIS HORNBUCKLE (UT)	2004-08
5.	372	TAN WHITE (MS)	2001-05
6.	359	JOCELYN PENN (SC)	1998-03
7.	350	NIESA JOHNSON (ALA)	1992-95
8.	235	POKEY CHATMAN (LSÚ)	1987-91
9.	221	TERESA EDWARDS (UGA)	1982-96
10.	341	JORDYN CAMBRIDGE (VU) 2	2019-Pres.

ACTIVE LEADERS

VANDY ALL-TIME POINTS

NO.	PTS	PLAYER NAME	YEARS
10.	1,017	RHONDA BLADES	1992-95
	1,006	JORDYN CAMBRIDGE	2019-Pres.
	974	SACHA WASHINGTON	2021-Pres.

VANDY ALL-TIME REBOUNDS

NO.	REB	PLAYER NAME	YEARS
10.	822	CHANTELLE ANDERSON	2000-03
	691	SACHA WASHINGTON	2021-Pres.

VANDY ALL-TIME ASSISTS

NO.	AST	PLAYER NAME	YEARS
9.	444	ALLISON FLOYD	1978-81
10.	426	JORDYN CAMBRIDGE	2019-Pres.

VANDY ALL-TIME BLOCKS

NO.	BLK	PLAYER NAME	YEARS
10.	112	HARRIET BRUMFIELD,	1982-85
	106	SACHA WASHINGTON	2021-Pres

VANDY ALL-TIME FIELD GOALS MADE

NO.	FGM	PLAYER NAME	YEARS
10.	625	SHERI SAM	1992-96
	386	SACHA WASHINGTON	2021-Pres.
	359	JORDYN CAMBRIDGE	2019-Pres.

VANDY ALL-TIME 3-PT MADE

NO.	3PM	PLAYER NAME	YEARS
10.	171	RHONDA BLADES	1992-95
	128	IYANA MOORE	2021-Pres.

VANDY ALL-TIME FREE THROWS MADE

NO.	FTM	PLAYER NAME	YEARS
10.	298	ASHLEY MCELHINEY	2000-03
	217	JORDYN CAMBRIDGE	2019-Pres.
	202	SACHA WASHINGTON	2021-Pres.



LONG RANG OPTIONS

Vanderbilt has six players that have hit 10 or more 3-pointers this season. Sophomore Justine Pissott leads the team with 51 made 3-pointers, while junior Iyana Moore is just behind her with 49. Graduate student Jordyn Cambridge has made a career-high 41 made 3-point field goals. Freshman Aga Makurat has hit 29 3-point field goals and sophomore Ryanne Allen has drilled 15 3-pointers. Freshman Madison Greene sank 10 3-pointers on the year before her season-ending injury vs. Lipscomb on Dec. 17.

CHRISTINA FOGGIE NAMED 2024 SEC LEGEND

The SEC announced that Vanderbilt women's basketball great Christina Foggie will be one of 14 SEC Legends honored at the 2024 SEC Women's Basketball Tournament. One of the most decorated women's basketball players in Vanderbilt history, Christina Foggie stands as Vanderbilt's seventh-leading scorer with 1,743. As a senior, she was named a WBCA All-American Honorable Mention after leading the SEC in scoring with 19 points per game. Foggie was selected 24th overall by the Minnesota Lynx in the 2014 WNBA Draft. She has held the position of women's basketball Chief of Staff at Vanderbilt since 2021.

WATCH OUT FOR CAMBRIDGE

Graduate student Jordyn Cambridge was one of 15 NCAA Division I women's basketball players selected to the Naismith Defensive Player of the Year Mid-Season Team. The guard leads the SEC and ranks second nationally in steals with 91, while her 3.6 steals per game average also paces the conference and is third-best nationally this season.

MOVING INTO THE TOP 10

Graduate student Jordyn Cambridge's 426 career assists puts at No. 10 on Vanderbilt's all-time assists list. She is 19 assists away from moving into ninth place, which is currently held by Allison Floyd (444; 1978-81).

CAMBRIDGE JOINS RARE COMPANY

GAME-BY-GAME STARTERS

Team	G	G	G	F	F	Result
Kennesaw State	Cambridge	Oliver	Moore	Makurat	Washington	W, 98-51
at UT Martin	Cambridge	Oliver	Moore	Makurat	Washington	W, 70-68
Fairfield	Cambridge	Oliver	Moore	Pissott	Washington	W, 73-70
Western Kentucky	Cambridge	Oliver	Moore	Pissott	Washington	W, 77-74
Alabama State	Cambridge	Oliver	Moore	Pissott	Washington	W, 88-42
vs. Iowa State	Cambridge	Oliver	Moore	Pissott	Washington	W, 68-53
vs. Northern Iowa	Cambridge	Oliver	Moore	Pissott	Washington	W, 68-64
at NC State	Cambridge	Oliver	Moore	Pissott	Washington	L, 62-70
Louisiana Tech	Cambridge	Oliver	Moore	Pissott	Washington	W, 71-63
at Butler	Cambridge	Oliver	Moore	Pissott	Washington	W, 51-39
Lipscomb	Cambridge	Oliver	Moore	Pissott	Washington	W, 72-50
Dayton	Cambridge	Oliver	Moore	Pissott	Washington	W, 70-53
FDÚ	Cambridge	Oliver	Moore	Makurat	Washington	W, 73-41
Radford	Cambridge	Moore	Pissott	Pierre	Washington	W, 80-53
at Mississippi St.	Cambridge	Oliver	Moore	Pissott	Washington	W, 71-66
Florida	Cambridge	Oliver	Moore	Pissott	Washington	W, 63-57
at Kentucky	Cambridge	Oliver	Moore	Pissott	Washington	W, 95-73
Missouri	Cambridge	Oliver	Moore	Pissott	Washington	L, 63-65
Auburn	Cambridge	Oliver	Moore	Pissott	Washington	W, 53-50
at Tennessee	Cambridge	Oliver	Moore	Pissott	Washington	L, 64-73
at South Carolina		Oliver	Moore	Pissott	Washington	L, 74-91
Ole Miss	Cambridge	Oliver	Moore	Pissott	Washington	L, 61-67
Alabama	Cambridge	Oliver	Moore	Pissott	Washington	L, 66-74
LSU	Cambridge	Oliver	Moore	Pierre	Washington	L, 62-85
at Georgia	Cambridge	Moore	Pissott	Pierre	Washington	W, 61-55
at Texas A&M	Cambridge	Moore	Pissott	Pierre	Washington	W, 49-45
Tennessee	Cambridge	Moore	Pissott	Pierre	Washington	L, 61-86
at Arkansas	Cambridge	Moore	Pissott	Pierre	Washington	W, 62-53
at Missouri	Cambridge	Moore	Pissott	Pierre	Washington	W, 68-61
Georgia	Cambridge	Moore	LaChance	Pierre	Washington	W, 72-55
LINEUP RECORDS	/s.a. /s.a. l				0	
Cambridge/Oliver,						3-0
Cambridge/Oliver,						13-6
Cambridge/Moore						6-1
Cambridge/Moore	/LaChance/Pi	erre/Washir	ngton			1-0
Cambridge/Oliver	/Moore/Pierre	/Washingto	n			0-1

STAT SUPERLATIVES

MOST GAMES PLAYED
117, JORDYN CAMBRIDGE

MOST GAMES STARTED 93, JORDYN CAMBRIDGE

MOST CONSECUTIVE GAMES PLAYED 96, SACHA WASHINGTON

MOST CONSECUTIVE GAMES STARTED 68, SACHA WASHINGTON

GAMES WITH DOUBLE-FIGURE SCORING

	<u> 2023-27</u>	CAILLI
JORDYN CAMBRIDGE	19	50
IYANA MOORE	19	41
SACHA WASHINGTON	18	48
KHAMIL PIERRE	11	11
JUSTINE PISSOTT^	6	7
JORDYN OLIVER*	3	10
MADISON GREENE	3	3
AGA MAKURAT	3	3
RYANNE ALLEN		6
JADA BROWN		2

GAMES WITH DOUBLE-FIGURE REBOUNDING

	<u> </u>	CANLLI
SACHA WASHINGTON	8	24
JORDYN CAMBRIDGE	6	11
JORDYN OLIVER*	2	3
KHAMIL PIERRE	3	3

GAMES WITH A DOUBLE-DOUBLE

	<u> 2023-24</u>	CAREER
SACHA WASHINGTON	7	20
JORDYN CAMBRIDGE	6	11
KHAMIL PIERRE	3	3
JORDYN OLIVER*	1	3

GAMES WITH A TRIPLE-DOUBLE

		<u>2023-24</u>	CAREEF
ı	JORDYN CAMBRIDGE		1

20-POINT SCORING GAMES

	<u> 2023-24</u>	CAREER
IYANA MOORE	7	11
JORDYN CAMBRIDGE	4	6
SACHA WASHINGTON	3	6
KHAMIL PIERRE	1	1

30-POINT SCORING GAMES

	<u> 2023-24 </u>	<u>CAREER</u>
IYANA MOORE	1	2
SACHA WASHINGTON	1	1

CURRENT DOUBLE-DIGIT SCORING STREAK 4, I. MOORE/S. WASHINGTON

CONSECUTIVE GAMES WITH A 3-POINTER 6, JUSTINE PISSOTT

CONSECUTIVE GAMES WITH AN ASSIST 84, JORDYN CAMBRIDGE

CONSECUTIVE GAMES WITH A BLOCK

CONSECUTIVE GAMES WITH A STEAL 8, IYANA MOORE



Graduate student Jordyn Cambridge is just one of two players in program history to record 400 assists and 300 steals during their Vanderbilt career. The guard has colleceted 426 assists and 341 steals at Vanderbilt. Cambridge joins Deborah Denton as the only Commodores to accomplish the feat. Denton had 445 assists and 338 steals in 117 games during her Vanderbilt career.

TIGER QUEEN

All three of Khamil Pierre's double-doubles this season have come against the Tiger schools of the SEC. The 6-2 freshman recently posted her third double-double of the season in the Feb. 8 matchup against LSU with a 13-point, 11-rebound effort. Pierre recorded her first collegiate double-double against the Tigers of Missouri on Jan. 14, as she scored 16 points and pulled a career-high 12 rebounds. Pierre followed that up with her second collegiate double-double just four days later on Jan. 18, with a career-high 17 points and 10 rebounds against Auburn.

SHARING THE BALL

The Commodores have been dishing out the assists this season. Vanderbilt's 14.8 assists per game ranks sixth-best in the SEC, while it is 76th nationally. Graduate student Jordyn Cambridge's 4.5 assists per game is the 73rd-best average in NCAA Division I, while it is fourth-best in the SEC. Her 135 assists are the fourth-most in the SEC and ranks 58th nationally.

MASTER THIEF

Graduate student Jordyn Cambridge leads the SEC in steals with 107, which is the third-most in NCAA Division I this season. Cambridge's 107 steals this season are the fifth-most in a single season in program history. Her 3.6 steals per game also paces the SEC and is the third-best steals per game average in the nation.

ASSIST-TO-TURNOVER RATIO

The Commodores' assist-to-turnover ratio is 73rd best in NCAA Division I at 1.05. Graduate student Jordyn Cambridge is seventh in the SEC, and 95th nationally, at 1.73.

PRODUCTION OFF THE BENCH

Freshman Aga Makurat's scored 18 points off the bench at No. 1 South Carolina on Jan. 28. It is the most points that a freshman has scored against the Gamecocks in a reserve role this season.

EXPERIENCED BACKCOURT

Vanderbilt's starting backcourt features a pair of players who have logged over 100 career games at the NCAA Division I level. Graduate student Jordyn Cambridge has played in 117 games in her Vanderbilt career, while fellow graduate student Jordyn Oliver, who is in her first year with the Dores after transferring from Duke, has logged 110 career games.

100 CAREER BLOCKS

Junior Sacha Washington recently recorded her 100th career block, as she has collected 106 as a Commodores. Washington is six blocks away from breaking into the top 10 on Vanderbilt's all-time blocks list. Her 42 blocks are the eighthmost in the SEC and ranks 68th nationally.

SEC FRESHMAN OF THE WEEK (2X)

On Jan. 16, Khamil Pierre was named the SEC Freshman of the Week for the second time this season. Pierre averaged 16.0 points and 9.0 rebounds per game in a pair of SEC contests against Kentucky and Missouri. The 6-2 freshman opened this week by scoring a career-high 17 points and collecting 10 rebounds in Thursday's 53-50 win over Auburn to record her second-straight double-double.

Junior Iyana Moore scored a career-high 37 points in the 95-73 win at Kentucky on Jan. 11. The guard shot a blistering 82.4 percent, as she went 14-of-17 from the floor at Rupp Arena. Moore also added a season-high seven assists to her stat line at Kentucky, as she contributed to 54.7 percent of Vanderbilt's 95 points scored against the Wildcats. Her 37 points scored at Kentucky are the most points scored by a player in an SEC game this season.

MS. 300

Jordyn Cambridge recently became just the second Vanderbilt women's basketball player to collect 300 or more steals in their career with 336 career steals. She joins Deborah Denton (1986-89), who holds the school record with 338 career steals.

LENDING A HAND

Vanderbilt dished out a season-best 29 assists in the win at Kentucky on Jan. 11. Graduate student Jordyn Cambridge handed out a career-best 12 assists en route to a double-double performance at Rupp Arena. It is the second time that Nashville, Tennessee, native has had double-digit assists in a game, with the first occurrence coming during Cambridge's triple-double performance against Texas A&M in the first round of the 2022 SEC Tournament.

CO-SEC FRESHMAN OF THE WEEK

Khamil Pierre was named the SEC Co-Freshman of the Week for the week of Jan. 2. The Queen Creek, Arizona, native averaged 10.5 points and 6.0 rebounds in a pair of Commodore wins over Fairleigh Dickinson and Radford. It is the first SEC weekly honor for Pierre, while she is the first Vanderbilt women's basketball player to earn a conference weekly accolade this season.

SUCCESS AGAINST NONCONFERENCE TEAMS

The Commodores have won 15 of their last 16 games against nonconference teams. The lone loss during this stretch is an eight-point loss at No. 5/10 NC State back on Nov. 29. Vanderbilt is 33-12 against non-SEC teams under head coach Shea Ralph.

DOUBLE-DOUBLE DUO

Graduate student Jordyn Cambridge and junior Sacha Washington each collected a double-double in the same game for the second time this season against Dayton. Cambridge scored 22 points and pulled down 10 rebounds, while Washington grabbed 15 caroms to go along with 11 points. The duo also had a double-double at UT Martin back on Nov. 9.

30-POINT PERFORMANCE

Junior Sacha Washington posted her first 30-point performance at any level in the win over Louisiana Tech on Dec. 3, as she scored a career-high 33 points. The 6-2 forward became the first Commodore to have a 30-plus-point performance since Ciaja Harbison's 41-point effort against Texas A&M on Jan. 29, 2023. It is Washington's sixth career game scoring 20 or more points, three of which have come this season. Washington leads Vanderbilt in scoring this season at 16.8 points per game.

ESPN.COM TEAM OF THE WEEK

ESPN.com named the Vanderbilt women's basketball team its Team of the Week on Nov. 27 after going undefeated at the South Point Thanksgiving Shootout.

CAMBRIDGE'S PUTTING UP THE POINTS

Graduate student Jordyn Cambridge scored a career-best 28 points in the win over Northern Iowa to close out the South Point Thanksgiving Shootout. It was Cambridge's third career game with 20-plus points.

BIG THREE

Vanderbilt had three players collect a double-double in the 77-74 win over Western Kentucky. Graduate student Jordyn Cambridge had a 13-rebound, 11-point performance, while fellow graduate student Jordyn Oliver posted 15 points and 10 rebounds. Junior Sacha Washington collected her third-straight double-double in the win over the Hilltoppers with a 16-point, 10-rebound effort.

PACING THE SEC



Jordyn Cambridge is the SEC's active leader in steals with 341. The 5-9 guard also has the second-most assists among active SEC players with 426 career assists.

DOUBLE TROUBLE

Junior Sacha Washington and Jordyn Cambridge each recorded a doubledouble in the win at UT Martin. Washington had a game-high 18 points and 10 rebounds against the Skyhawks, while Cambridge collected 16 points and a game-best 12 caroms.

Washington and Cambridge were also the last two Commodores to record a double-double in the same game before Thursday's performance. The last time they accomplished the feat was March 2, 2022, against Texas A&M in the first round of the SEC Tournament. Cambridge recorded a triple-double with 15 rebounds, 12 points, and 10 assists against the Aggies, while Washington had 12 points and 10 caroms.

OFFENSIVE BARRAGE

The Commodores put up the most points in the Shea Ralph era in Monday's season opener, as Vanderbilt scored 98 points in the 47-point win over Kennesaw State. The 98 points are also the most Vandy has scored in a season-opening game since putting up 102 points against Saint Francis (Pa.) to open the 2004-05 campaign.

IMMEDIATE IMPACT

A total of six players made their Vanderbilt debut in the season-opening win against Kennesaw State. The group made an immediate impact for the Commodores, as they scored a combined 51 points. Freshman Khamil Pierre led the newcomers with 14 points, while Justine Pissott, a transfer from Tennessee, tallied 12 points. Freshman Madison Greene came off the bench and scored nine points, while freshman Aga Makurat and Duke transfer Jordyn Oliver, a transfer from Duke, each registered eight points in a starting role.

WELCOME BACK

Graduate student Jordyn Cambridge and junior Iyana Moore each had a double-digit scoring performance in their first game back from injury. Each player scored 11 points in the season-opening win against Kennesaw State, which was their first game played for Vanderbilt in 592 days.

PRESEASON SEC HONORS FOR CAMBRIDGE

The media named graduate student Jordyn Cambridge to the 2023-24 Preseason All-SEC second team. The 5-9 guard returns after missing the 2022-23 season due to injury. The last time she was on the court, Cambridge averaged a career-best 10.7 points, 4.4 assists, and 3.9 steals per game during the 2021-22 campaign. The two-time All-SEC defensive team selection holds Vanderbilt's single-season record for steals, collecting 129 steals during the 2021-22 season.

RETURNING FIRE POWER

Vanderbilt has a pair of double-digit scorers returning to the roster that missed the 2022-23 season, with graduate student Jordyn Cambridge and junior Iyana Moore being granted a new bill of health this season. The duo averaged a combined 23.4 points per game in their last healthy season on the court in 2021-22. Moore chipped in 12.7 points per game en route to an All-SEC Freshman Team selection, while Cambridge was putting up 10.7 points per contest and earned a spot on the 2021-22 All-SEC Defensive Team. Junior Sacha Washington also brings back 11.1 points and a team-best 7.4 rebounds per game from a season ago.

A TRIPLE-DOUBLE THREAT

Graduate student Jordyn Cambridge is just one of two SEC players heading into the 2023-24 season that has recorded a triple-double in their career. Cambridge's triple-double performance came in the first round of the 2022 SEC Women's Basketball Tournament, where she had 15 rebounds, 13 points, and 10 assists vs. Texas A&M. She is just the second player in SEC history to post a triple-double at the SEC Tournament, joining Georgia's Terese Edwards Georgia (1986).
INCOMING TRANSFERS

Vanderbilt landed two players out of the transfer portal this offseason, as head coach Shea Ralph and the Commodores welcome in graduate student Jordyn Oliver from Duke and sophomore Justine Pissott from Tennessee. Both are former McDonald's All-American selections, with Oliver earning the honor back in 2019 and Pissott being selected to the 2022 team. Both players bring NCAA Tournament experience to Memorial Gym, as Oliver and Pissott helped their respective programs collected a win in last season's NCAA Tournament.

SEC PROJECTIONS

Vanderbilt will be out to prove the preseason prognosticators wrong this year. The Commodores were selected to finish 13th in the SEC Preseason Coaches Poll and 14th in the SEC Media Poll.



2023-24 STATISTICAL RANKINGS

	RAI	NKING	
Statistic	NCAA D-1	SEC	Value
Assist/Turnover Ratio (349 ranked)	73	5	1.04
Assists Per Game (349 ranked)	76	6	14.8
Bench Points Per Game (349 ranked)	179	8	17.6
Blocks Per Game (349 ranked)	112	9	3.5
Field Goal Percentage (349 ranked)	157	9	41.0
Field Goal Percentage Defense (349 ranked)	168	11	40.1
Fouls Per Game (349 ranked)	138	8	16.2
Free Throw Attempts Per Game (349 ranked)	168	11	16.50
Free Throw Percentage (349 ranked)	128	5	72.7
Free Throws Made Per Game (349 ranked)	152	10	12.00
Rebound Margin (349 ranked)	128	8	2.2
Rebounds (Defensive) Per Game (349 ranked	l) 207	12	24.7
Rebounds (Offensive) Per Game (349 ranked) 66	8	13.1
Rebounds Per Game (349 ranked)	121	10	37.80
Scoring Defense (349 ranked)	113	6	61.6
Scoring Margin (349 ranked)	87	8	7.3
Scoring Offense (349 ranked)	116	9	68.9
Steals Per Game (349 ranked)	41	3	10.2
Three Point Attempts Per Game (349 ranked)	129	5	20.5
Three Point Percentage (349 ranked)	108	5	32.6
Three Point Percentage Defense (349 ranked) 75	4	29.0
Three Pointers Per Game (349 ranked)	117	5	6.7
Turnover Margin (349 ranked)	47	3	3.37
Turnovers Forced Per Game (349 ranked)	83	4	17.63
Turnovers Per Game (349 ranked)	84	4	14.3
Winning Percentage (348 ranked)	58	5	73.3

	RANKINGS			
Individual NCAA D-1 SEC Val		Value		
Jordyn Cambridge				
Assist/Turnover Ratio	95	8	1.73	
Assists	58	4	135	_
Assists Per Game	73	4	4.5	
Field Goal Attempts	146	10	362	
Minutes Per Game	76	2	34.74	_
Steals	3	1	107	
Steals Per Game	3	1	3.57	
Sacha Washington				_
Blocks	68	8	42	
Blocks Per Game	88	9	1.40	
Rebounds	92	8	233	
Rebounds Per Game	123	10	7.8	
Iyana Moore				
Free Throw Percentage	68	3	84.1	_
Free Throws Made	146	6	95	
Points Scored	199	16	412	

2023-24 SEC PLAYERS OF THE WEEK

Week	Player
11-14	Kamilla Cardoso, SC
11-21	Madison Scott, UM
	Raven Johnson, SC
11-28	Aneesah Morrow, LSU
12-05	Ajae Petty, UK
12-11	Te-Hina PaoPao, SC
12-26	Lauren Park-Lane, MSU
01-02	Darrione Rogers MSU
01-09	Rickea Jackson, UT
01-16	Honesty Scott-Grayson, AU
	Jessika Carter, MSU
01-23	Angel Reese, LSU

Week	Plaver
01-30	Jerkaila Jordan, MSU
	Kamilla Cardoso, USC
02-06	Sarah Ashlee Barker, UA
	Jewel Spear, UT
02-13	Angel Reese, LSU
02-20	Madison Scott, MISS
	Kamilla Cardoso, SC
02-27	Angel Reese, LSU
03-04	Ashlyn Watkins, SC
	-

2023-24 SEC FRESHMEN OF THE WEEK

Week	Plaver
11-14	Savannah Scott, AU
11-21	Taliah Scott, ARK
11-28	Essence Cody, ALA
	Taliah Scott, ARK
12-05	Taliah Scott, ARK
12-11	Taliah Scott, ARK
12-26	Taliah Scott, ARK
01-02	Khamil Pierre, VU
	Ouanirah Montague MSU
01-09	Mikaylah Williams, LSU

]	Week	Plaver
1	01-16	Khamil Pierre, VU
1	01-23	MiLaysia Fulwiley, SC
1		Mikavlah Williams, LSU
1	01-30	Essence Codv. Ala
		Miracle Sheppard, MSU
	02-06	MiLaysia Fulwiley, SC
	02-13	Khamil Pierre, VU
	02-20	Khamil Pierre, VU
	02-27	Essence Codv. Ala
	03-04	Khamil Pierre, VU
J		Essence Cody, Ala

LEADERS & MISCELLANEOUS STATS

<u>Leading Scorer - Season</u> lyana Moore- 13.7 ppg

<u>Leader in FG% - Season</u> Jordyn Oliver - 59.1%

<u>Leader in FT% - Season</u> lyana Moore - 84.1%

<u>Leader in 3-P FG% - Season</u> Justine Pissott - 39.2%

<u>Leader in 3-P FG-M - Season</u> Justine Pissott - 51 3-Pt FGM

<u>Leading Rebounder - Season</u> Sacha Washington - 7.8 rpg

<u>Leader in Assists - Season</u> Jordyn Cambridge - 4.5 apg

<u>Leader in Blocks - Season</u> Sacha Washington - 1.4 bpg

<u>Leader in Steals - Season</u> Jordyn Cambridge - 3.6 spg

20-Pt Scoring Games Iyana Moore, 7

Jordyn Cambridge, 4 Sacha Washington, 3 Khamil Pierre, 1

30-Pt Scoring Games Iyana Moore, 1 Sacha Washington, 1 Ind. High Points - Game lyana Moore - 37 pts (Jan. 11, 2024 - at Kentucky)

Ind. High Rebounds - Game

Sacha Washington - 17 reb (Nov. 12, 2023 - Fairfield)

Ind. High FT-M - Game Iyana Moore - 11 FTM (March 3, 2024 - Georgia)

Ind. High 3-Pt FG-M - Game Aga Makurat - 5 3-Pt FGM (Nov. 15, 2023 - Western Kentucky)

Jordyn Cambridge 5 3-Pt FGM (Nov. 25, 2023 - Northern Iowa)

Justine Pissott 5 3-Pt FGM (Dec. 20, 2023 - Dayton)

Ind. High Assists - Game
Jordyn Cambridge - 12 ast
(Jan. 11, 2024 - at Kentucky)

Ind. High Blocks - Game Sacha Washington - 6 blk (Dec. 20, 2023 - Dayton)

Ind. High Steals - Game Sacha Washington - 8 stl (Dec. 3, 2023 - Louisiana Tech)

Jordyn Cambridge - 8 stl (Dec. 31, 2023 - Radford) Largest Margin of Victory

47 pts - 98-51

Nov. 6, 2023 - vs. Kennesaw State

Largest Halftime Lead 37 pts - 66-29

Nov. 6, 2023 - vs. Kennesaw State

Largest Halftime Deficit 19 pts - 39-20 Feb. 8, 2024 - vs. LSU

Largest Vandy Lead

51 pts - 80-29 Nov. 6, 2023 - vs. Kennesaw State

Largest Vandy Decficit 26 pts - 62-36

Nov. 29, 2023 - at NC State

26 pts - 81-55 Feb. 8, 2024 - vs. LSU

Feb. 8, 2024 - vs. LSU

<u>Longest Scoring Run</u> 19-0

Longest Opp. Scoring Run

Nov. 6, 2023 - vs. Kennesaw State

14-0 Feb. 5, 2024 - Alabama

Largest 1st Half Deficit in a Win

9 pts - 9-0 Jan. 18, 2024 - vs. Auburn

Largest 2nd Half Deficit in a Win

12 Nov. 9, 2023 - at UT Martin

SCORING HIGH-LOW QUARTERS

Most 1st Quarter Points

36 - vs. Alabama State Nov. 20, 2023

Most 1st Quarter Points (SEC Games)

23 - at Kentucky Jan. 11, 2024 Fewest 1st Quarter Points

6 (2x) - Last: Auburn Jan. 18, 2024

Fewest 1st Quarter Points (SEC Games)

6 - Auburn Jan. 18, 2024

Most 2nd Quarter Points

35 - vs. Kennesaw State Nov. 6, 2023

Most 2nd Quarter Points (SEC Games)

31 - at Kentucky Jan. 11, 2024 Fewest 2nd Quarter Points

8 - vs. Alabama State Nov. 20, 2023

Fewest 2Q Points (SEC Games)

11 - at Texas A&M Feb. 15, 2024

Most 3rd Quarter Points

30 - at Kentucky Jan. 11, 2024

Most 3rd Quarter Points (SEC Games) 30 - at Kentucky Jan. 11, 2024

> Most 4th Quarter Points 26 - vs. NC State

> > Nov. 29, 2023

Most 4th Quarter Points (SEC Games)

25 - at South Carolina

Jan. 28, 2024

Fewest 3rd Quarter Points

9 - vs. Dayton Dec. 20, 2023

Fewest 3rd Quarter Points (SEC Games)

10 - at Missouri Feb. 29, 2024

Fewest 4th Quarter Points

11 - Missouri Jan. 16, 2024

Fewest 4th Quarter Points (SEC Games)

11 - Missouri Jan. 16, 2024



2023-24 OVERALL STATS

Game Records

Record	Overall	Home	Away	Neutral
ALL GAMES	22-8	12-5	8-3	2-0
CONFERENCE	9-7	3-5	6-2	0-0
NON-CONFERENCE	13-1	9-0	2-1	2-0

Score by Periods

Team	1st	2nd	3rd	4th	ОТ	тот
Vanderbilt	492	506	541	527	0	2066
Opponents	419	396	532	500	0	1847

Team Box Score

	zok otoro																					
No	Player						3-Poir	nt	F-Thre	ow		Reb	ounds									
NO.	riayei	GP-GS	MIN	AVG	FG-FGA	FG%	3FG-3FGA	3FG%	FT-FTA	FT%	OFF	DEF	TOT	AVG	PF	DQ	Α	то	BLK	STL	PTS	AVG
23	MOORE, Iyana	30-30	980:59	32.7	134-349	.384	49-150	.327	95-113	.841	29	75	104	3.5	72	0	80	72	3	39	412	13.7
3	CAMBRIDGE, Jordyn	30-30	1042:08	34.7	125-362	.345	41-150	.273	73-99	.737	51	132	183	6.1	76	3	135	78	7	107	364	12.1
35	WASHINGTON, Sacha	30-30	861:45	28.7	146-284	.514	0-0	.000	72-113	.637	103	130	233	7.8	79	3	38	81	42	48	364	12.1
12	PIERRE, Khamil	30-8	547:39	18.3	97-233	.416	2-9	.222	60-85	.706	55	96	151	5.0	76	2	22	45	12	29	256	8.5
13	PISSOTT, Justine	30-25	627:31	20.9	75-206	.364	51-130	.392	9-13	.692	12	53	65	2.2	49	1	21	35	15	9	210	7.0
4	GREENE, Madison	11-0	217:11	19.7	31-73	.425	10-28	.357	4-6	.667	5	11	16	1.5	22	0	13	14	0	15	76	6.9
11	OLIVER, Jordyn	29-23	763:16	26.3	68-115	.591	1-2	.500	14-21	.667	50	93	143	4.9	40	0	84	40	7	30	151	5.2
24	MAKURAT, Aga	30-3	445:06	14.8	44-124	.355	29-86	.337	11-14	.786	12	35	47	1.6	25	0	17	31	13	10	128	4.3
5	ALLEN, Ryanne	27-0	190:33	7.1	20-50	.400	15-40	.375	12-15	.800	7	20	27	1.0	17	0	13	7	1	8	67	2.5
14	MITCHELL, Aiyana	14-0	58:08	4.2	6-11	.545	0-0	.000	2-4	.500	4	7	11	0.8	10	0	0	3	4	0	14	1.0
2	BROWN, Jada	17-0	120:39	7.1	3-19	.158	2-15	.133	4-6	.667	2	9	11	0.6	12	0	7	6	0	2	12	0.7
21	LACHANCE, Bella	21-1	145:05	6.9	4-12	.333	0-4	.000	4-6	.667	2	14	16	0.8	9	0	14	4	1	9	12	0.6
Tea	ım										62	65	127					12				
Tot	:al	30	6000		753-1838	.410	200-614	.326	360-495	.727	394	740	1134	37.8	487	9	444	428	105	306	2066	68.9
Op	ponents	30	6000		683-1705	.401	178-614	.290	303-429	.706	334	733	1067	35.6	505	12	365	529	87	211	1847	61.6

Team Statistics

	VANDY	OPI
Scoring	2066	1847
Points per game	68.9	61.6
Scoring margin	+7.3	-
Field goals-att	753-1838	683-1705
Field goal pct	.410	.401
3 point fg-att	200-614	178-614
3-point FG pct	.326	.290
3-pt FG made per game	6.7	5.9
Free throws-att	360-495	303-429
Free throw pct	.727	.706
F-Throws made per game	12.0	10.1
Rebounds	1134	1067
Rebounds per game	37.8	35.6
Rebounding margin	+2.2	-
Assists	444	365
Assists per game	14.8	12.2
Turnovers	428	529
Turnovers per game	14.3	17.6
Turnover margin	+3.4	-
Assist/turnover ratio	1.0	0.7
Steals	306	211
Steals per game	10.2	7.0
Blocks	105	87
Blocks per game	3.5	2.9
Winning streak	3	-
Home win streak	1	-
Attendance	47479	57212
Home games-Avg/Game	17-2793	11-5201
Neutral site-Avg/Game	-	2-232

Team Results

Date	Opponent		Score	Att.
11/06/2023	Kennesaw St.	W	98-51	2943
11/09/2023	at UT Martin	W	70-68	1987
11/12/2023	Fairfield	W	73-70	1886
11/15/2023	Western Ky.	W	77-74	1642
11/20/2023	Alabama St.	W	88-42	1612
11/24/2023	vs Iowa St.	W	68-53	235
11/25/2023	vs UNI	W	68-64	228
11/29/2023	at NC State	L	62-70	5500
12/03/2023	Louisiana Tech	W	71-63	1829
12/07/2023	at Butler	W	51-39	873
12/17/2023	Lipscomb	W	72-50	2258
12/20/2023	Dayton	W	70-53	1855
12/29/2023	FDU	W	73-41	1960
12/31/2023	Radford	W	80-53	1834
01/04/2024	at Mississippi St.	W	71-66	4261
01/07/2024	Florida	W	63-57	4737
01/11/2024	at Kentucky	W	95-73	3339
01/14/2024	Missouri	L	63-65	2560
01/18/2024	Auburn	W	53-50	1848
01/21/2024	at Tennessee	L	64-73	9088
01/28/2024	at South Carolina	L	74-91	18000
02/01/2024	Ole Miss	L	61-67	2106
02/05/2024	Alabama	L	66-74	2057
02/08/2024	LSU	L	62-85	6354
02/11/2024	at Georgia	W	61-55	3187
02/15/2024	at Texas A&M	W	49-45	3067
02/18/2024	Tennessee	L	61-86	6259
02/25/2024	at Arkansas	W	62-53	3839
02/29/2024	at Missouri	W	68-61	4071
03/03/2024	Georgia	W	72-55	3739



2023-24 SEC STATS

Game Records

Neutral Record Home Away ALL GAMES 9-7 3-5 6-2 0-0 CONFERENCE 9-7 3-5 6-2 0-0 NON-CONFERENCE 0-0 0-0 0-0 0-0

Score by Periods

Team	1st	2nd	3rd	4th	ОТ	ТОТ
Vanderbilt	225	249	296	275	0	1045
Opponents	240	230	302	284	0	1056

Team Box Score

Ma	Diaman				Tota	I	3-Poir	nt	F-Thre	ow		Rebo	unds	3								
NO.	Player	GP-GS	MIN	AVG	FG-FGA	FG%	3FG-3FGA	3FG%	FT-FTA	FT%	OFF	DEF	TOT	AVG	PF	DQ	Α	то	BLK	STL	PTS	AVG
23	MOORE, Iyana	16-16	603:39	37.7	89-214	.416	35-96	.365	69-75	.920	11	50	61	3.8	41	0	47	47	2	22	282	17.6
12	PIERRE, Khamil	16-7	355:20	22.2	60-147	.408	2-9	.222	45-61	.738	30	69	99	6.2	45	1	13	29	5	18	167	10.4
35	WASHINGTON, Sacha	16-16	462:13	28.9	63-138	.457	0-0	.000	34-50	.680	51	62	113	7.1	46	3	15	42	18	17	160	10.0
3	CAMBRIDGE, Jordyn	16-16	559:44	35.0	55-191	.288	17-83	.205	30-43	.698	17	58	75	4.7	48	3	71	48	4	43	157	9.8
13	PISSOTT, Justine	16-14	354:25	22.2	39-101	.386	29-71	.408	0-0	.000	5	35	40	2.5	24	1	8	23	9	7	107	6.7
11	OLIVER, Jordyn	16-10	420:05	26.3	31-56	.554	0-1	.000	6-9	.667	25	46	71	4.4	28	0	43	23	3	18	68	4.3
24	MAKURAT, Aga	16-0	206:52	12.9	17-54	.315	12-42	.286	3-4	.750	7	17	24	1.5	9	0	7	16	5	5	49	3.1
5	ALLEN, Ryanne	15-0	83:25	5.6	9-21	.429	8-19	.421	3-5	.600	1	7	8	0.5	9	0	0	4	1	2	29	1.9
14	MITCHELL, Aiyana	6-0	31:16	5.2	4-5	.800	0-0	.000	1-2	.500	2	2	4	0.7	6	0	0	1	3	0	9	1.5
2	BROWN, Jada	9-0	60:29	6.7	2-9	.222	2-7	.286	4-6	.667	1	1	2	0.2	7	0	2	2	0	1	10	1.1
21	LACHANCE, Bella	13-1	62:31	4.8	2-4	.500	0-1	.000	3-4	.750	0	6	6	0.5	6	0	4	1	0	2	7	0.5
Tea	m										35	36	71					8				
Tot	al	16	3200		371-940	.395	105-329	.319	198-259	.764	185	389	574	35.9	269	8	210	244	50	135	1045	65.3
Ор	ponents	16	3200		392-929	.422	85-287	.296	187-257	.728	178	395	573	35.8	261	6	192	248	51	120	1056	66.0

Team Statistics

	VANDY	OPF
Scoring	1045	1056
Points per game	65.3	66.0
Scoring margin	-0.7	-
Field goals-att	371-940	392-929
Field goal pct	.395	.422
3 point fg-att	105-329	85-287
3-point FG pct	.319	.296
3-pt FG made per game	6.6	5.3
Free throws-att	198-259	187-257
Free throw pct	.764	.728
F-Throws made per game	12.4	11.7
Rebounds	574	573
Rebounds per game	35.9	35.8
Rebounding margin	+0.1	-
Assists	210	192
Assists per game	13.1	12.0
Turnovers	244	248
Turnovers per game	15.3	15.5
Turnover margin	+0.3	-
Assist/turnover ratio	0.9	0.8
Steals	135	120
Steals per game	8.4	7.5
Blocks	50	51
Blocks per game	3.1	3.2
Winning streak	3	-
Home win streak	1	-
Attendance	29660	48852
Home games-Avg/Game	8-3708	8-6107
Neutral site-Avg/Game	-	0-0

Team Results

Date	Opponent	Opponent		
01/04/2024	at Mississippi St.	W	71-66	4261
01/07/2024	Florida	W	63-57	4737
01/11/2024	at Kentucky	W	95-73	3339
01/14/2024	Missouri	L	63-65	2560
01/18/2024	Auburn	W	53-50	1848
01/21/2024	at Tennessee	L	64-73	9088
01/28/2024	at South Carolina	L	74-91	18000
02/01/2024	Ole Miss	L	61-67	2106
02/05/2024	Alabama	L	66-74	2057
02/08/2024	LSU	L	62-85	6354
02/11/2024	at Georgia	W	61-55	3187
02/15/2024	at Texas A&M	W	49-45	3067
02/18/2024	Tennessee	L	61-86	6259
02/25/2024	at Arkansas	W	62-53	3839
02/29/2024	at Missouri	W	68-61	4071
03/03/2024	Georgia	W	72-55	3739



2023-24 GAME LEADERS

				20.	23-24 GAME L	LEAVERS		
OPPONENT	DATE	SCORE	W/L	POINTS	REBOUNDS	ASSISTS	STEALS	BLOCKS
Kennesaw State	11-06-23	98-51	W	Washington (16)	Allen/Pierre/Washington (6) Cambridge (7)	Cambridge (5)	Makurat/Pierre (2)
at UT Martin	11-09-23	70-68	W	Washington (18)	Cambridge (12)	Cambridge (6)	Cambridge (4)	Pissott/Washington (2)
Fairfield	11-12-23	73-70	W	Moore (25)	Washington (17)	Washington (7)	Cambridge (5)	N/A
Western Kentucky	11-15-23	77-74	W	Makurat (18)	Cambridge (13)	Cambridge (8)	Washington (5)	Washington (4)
Alabama State	11-20-23	88-42	W	Washington (24)	Washington (7)	Cambridge (7)	Cambridge (5)	Pierre (2)
vs. Iowa State	11-24-23	68-53	W	Moore (21)	Cambridge (11)	Cambridge/Moore/Oliver (3)	Washington (3)	Oliver/Washington (1)
vs. Northern Iowa	11-25-23	68-64	W	Cambridge (28)	Oliver (11)	Oliver (6)	Cambridge (7)	4 Tied w/ 1
at NC State	11-29-23	70-62	L	Cambridge (15)	Oliver (8)	Greene (4)	Cambridge (5)	Washington (5)
Louisiana Tech	12-03-23	71-63	W	Washington (33)	Cambridge (10)	Oliver (6)	Washington (8)	Washington (2)
at Butler	12-07-23	51-39	W	Cambridge (12)	Washington (9)	Moore/Oliver (4)	Cambridge (4)	Oliver/Washington (1)
Lipscomb	12-17-23	72-50	W	Cambridge (23)	Cambridge (14)	Cambridge (5)	Cambridge (4)	4 Tied w/ (1)
Dayton	12-20-23	70-53	W	Cambridge (22)	Washington (15)	Cambridge/Oliver/Washington	(3) Cambridge (5)	Washington (6)
FDU	12-29-23	73-41	W	Moore/Washington (14)	Pierre/Washington (7)	Cambridge (6)	Cambridge/Oliver (3) Pissott (1)
Radford	12-31-23	80-53	W	Cambridge (18)	Washington (9)	Cambridge (5)	Cambridge (8)	Makurat (2)
at Mississippi State	01-04-24	71-66	W	Moore (29)	Oliver (9)	Cambridge (4)	Oliver (4)	Washington (3)
Florida	01-07-24	63-57	W	Cambridge (24)	Cambridge (8)	Cambridge (3)	4 Tied/ 3	Makurat (3)
at Kentucky	01/11/24	95-73	W	Moore (37)	Pierre/Washington (6)	Cambridge (12)	Cambridge/Moore (3	3) 5 Tied w/ 1
Missouri	01/14/24	65-63	L	Pierre (16)	Pierre (12)	Moore (5)	4 Tied w/ 2	Washington (2)
Auburn	01/18/24	53-50	W	Pierre (17)	Pierre (10)	Cambridge/Oliver (3)	Cambridge (3)	Washington (4)
at Tennessee	01/21/24	73-64	L	Moore (19)	Cambridge/Washington (6)	Moore/Oliver (5)	Cambridge (3)	Cambridge (2)
at South Carolina	01/28/24	91-74	L	Makurat/Washington (18)	Makurat/Washington (7)	Cambridge (8)	Cambridge (2)	Pissott (2)
Ole Miss	02/01/24	67-61	L	Moore (18)	Cambridge/Washington (6)	Oliver (7)	Oliver (3)	Makurat/Pissott/Washington (1)
Alabama	02/05/24	74-66	L	Moore/Washington (16)	Washington (10)	Moore (5)	Washington (2)	Oliver/Washington (2)
LSU	02/08/24	85-62	L	Moore (17)	Pierre (11)	Cambridge (6)	Cambridge (5)	Pierre (2)
at Georgia	02/11/24	61-55	W	Pierre (28)	Washington (11)	Moore (4)	Cambridge/Moore (3	3) Pissott (2)
at Texas A&M	02/15/24	49-45	W	Pierre (11)	Pierre/Washington (8)	Oliver (4)	Moore/Washington (2	
Tennessee	02/18/24	61-86	L	Moore (25)	Washington (8)	Cambridge (6)	Cambridge/Pierre (3) Makurat/Mitchell (1)
at Arkansas	02/25/24	62-53	W	Oliver (12)	Cambridge/Washington (8)	Moore (5)	Cambridge (4)	Moore (1)
at Missouri	02/29/24	68-61	W	Moore (15)	Moore (9)	Cambridge (8)	Cambridge (4)	Moore (1)
Georgia	03/04/24	72-55	W	Moore (28)	Washington (13)	Cambridge (5)	Cambridge (5)	Cambridge/Pissott/Washington (1)
POINTS		REB	OUNDS		ASSISTS	STEALS	ВІ	LOCKS
Moore	12 (7-5		shington			(15-3) Cambridge		ashington 16 (12-4)
Cambridge	7 (6-1)		nbridge			(8-1) Washington		ssott 8 (6-2)
Washington	7 (5-2)	Pier				(4-3) Oliver		akurat 7 (5-2)
Pierre	4 (3-1)	Oliv		3 (3-1)		(2-0) Moore		ambridge 5 (4-1)
Makurat	2 (1-1)	Alle	n kurat		Greene 1	(0-1) Pierre		erre 5 (4-1) liver 3 (3-0)
Oliver	1 (1-0)	ман Мос		1 (0-1) 1 (1-0)		Greene		liver 3 (3-0) itchell 3 (3-0)
		MOC	JIE	1 (1-0)				oore 2 (2-0)
								2 (2 0)

GAME-BY-GAME STATS

				Total		3-Pointe	ers	Free th	rows		Reb	ounds								
Opponent	Date	Score		FG-FGA	PCT	3FG-3FGA	PCT	FT-FTA	PCT	OFF	DEF	TOT	AVG	PF	Α	то	BLK	STL	PTS	AVG
Kennesaw St.	11/06/2023	98-51	W	31-66	.470	10-24	.417	26-31	.839	13	26	39	39.0	15	22	9	6	12	98	98.0
at UT Martin	11/09/2023	70-68	W	28-69	.406	7-21	.333	7-12	.583	22	23	45	42.0	11	19	12	7	9	70	84.0
Fairfield	11/12/2023	73-70	W	23-59	.390	5-20	.250	22-33	.667	17	20	37	40.3	16	14	13	0	15	73	80.3
Western Ky.	11/15/2023	77-74	W	25-66	.379	9-25	.360	18-29	.621	23	27	50	42.8	15	17	19	5	12	77	79.5
Alabama St.	11/20/2023	88-42	W	35-59	.593	7-17	.412	11-17	.647	8	24	32	40.6	19	25	16	3	16	88	81.2
vs Iowa St.	11/24/2023	68-53	W	23-61	.377	7-28	.250	15-16	.938	9	28	37	40.0	16	13	8	2	10	68	79.0
vs UNI	11/25/2023	68-64	W	28-64	.438	7-17	.412	5-13	.385	12	27	39	39.9	20	15	10	4	12	68	77.4
at NC State	11/29/2023	62-70	L	23-67	.343	7-21	.333	9-10	.900	12	23	35	39.3	23	11	13	7	12	62	75.5
Louisiana Tech	12/03/2023	71-63	W	29-65	.446	5-22	.227	8-14	.571	16	18	34	38.7	16	22	15	2	15	71	75.0
at Butler	12/07/2023	51-39	W	22-64	.344	0-9	.000	7-12	.583	21	20	41	38.9	12	12	12	2	12	51	72.6
Lipscomb	12/17/2023	72-50	W	30-71	.423	5-16	.313	7-11	.636	15	32	47	39.6	10	10	7	4	8	72	72.5
Dayton	12/20/2023	70-53	W	26-54	.481	9-16	.563	9-16	.563	13	28	41	39.8	13	16	20	8	10	70	72.3
FDU	12/29/2023	73-41	W	26-61	.426	7-25	.280	14-17	.824	17	28	45	40.2	17	16	17	1	11	73	72.4
Radford	12/31/2023	80-53	W	33-72	.458	10-24	.417	4-5	.800	11	27	38	40.0	15	22	13	4	17	80	72.9
at Mississippi St.	01/04/2024	71-66	W	27-55	.491	7-20	.350	10-10	1.000	9	26	35	39.7	15	15	20	3	9	71	72.8
Florida	01/07/2024	63-57	W	18-51	.353	4-13	.308	23-30	.767	11	28	39	39.6	14	8	25	5	15	63	72.2
at Kentucky	01/11/2024	95-73	W	38-65	.585	9-18	.500	10-11	.909	12	27	39	39.6	15	29	13	5	8	95	73.5
Missouri	01/14/2024	63-65	L	22-58	.379	6-23	.261	13-18	.722	13	31	44	39.8	17	12	14	3	8	63	72.9
Auburn	01/18/2024	53-50	W	18-47	.383	4-19	.211	13-17	.765	6	29	35	39.6	14	10	21	5	6	53	71.9
at Tennessee	01/21/2024	64-73	L	25-60	.417	9-24	.375	5-6	.833	7	18	25	38.9	17	14	15	3	7	64	71.5
at South Carolina	01/28/2024	74-91	L	27-67	.403	8-25	.320	12-13	.923	15	20	35	38.7	14	13	9	2	3	74	71.6
Ole Miss	02/01/2024	61-67	L	21-53	.396	8-17	.471	11-21	.524	11	18	29	38.2	18	10	16	3	8	61	71.1
Alabama	02/05/2024	66-74	L	23-59	.390	9-24	.375	11-19	.579	14	21	35	38.1	21	13	12	4	5	66	70.9
LSU	02/08/2024	62-85	L	20-64	.313	6-32	.188	16-21	.762	14	21	35	38.0	23	11	19	5	13	62	70.5
at Georgia	02/11/2024	61-55	W	23-52	.442	2-14	.143	13-18	.722	10	27	37	37.9	13	13	17	3	10	61	70.2
at Texas A&M	02/15/2024	49-45	W	18-56	.321	7-20	.350	6-9	.667	11	20	31	37.7	18	12	14	2	10	49	69.3
Tennessee	02/18/2024	61-86	L	24-73	.329	5-17	.294	8-11	.727	17	19	36	37.6	21	11	8	2	7	61	69.0
at Arkansas	02/25/2024	62-53	W	20-59	.339	4-16	.250	18-21	.857	11	35	46	37.9	20	10	16	1	6	62	68.8
at Missouri	02/29/2024	68-61	W	24-61	.393	9-27	.333	11-13	.846	13	25	38	37.9	15	12	14	1	8	68	68.8
Georgia	03/03/2024	72-55	W	23-60	.383	8-20	.400	18-21	.857	11	24	35	37.8	14	17	11	3	12	72	68.9
Total		2066		753-1838	.410	200-614	.326	360-495	.727	394	740	1134	37.8	487	444	428	105	306	2066	68.9
Opponents		1847		683-1705	.401	178-614	.290	303-429	.706	334	733	1067	35.6	505	365	529	87	211	1847	61.6



GAME COMPARISONS

Opponent	1st	2nd	3rd	4th	Final	Mar	Total FG	FG Pct	3-Pointers	3FG Pct	Free Throws	FT Pct	Rbds	Mar	Ast	TOver	Block	Steal	Fouls
Kennesaw State	31-8	35 -21	17-8	15-14	98 -51	+47	31-66/21-63	.470/.333	10 -24/6-12	.417/.250	26 -31/6-12	.839/.500	39/42	-3	22/8	9/24	6/3	12/3	15/ 26
at UT Martin	13-18	13-12	24- 25	20-13	70-68	+2	28-69/28-58	.406/.483	7-21/11-28	.333/.393	7-12/ 1-4	.583/ .250	45/30	+15	19/22	12/14	7/3	9/6	11/15
Fairfield	22-17	16-13	21-15	14-25	73-70	+3	23-59/26-52	.390/.500	5-20/10-31	.250/.323	22-33/8-10	.667/.800	37/31	+6	14/19	13/26	0 /2	15/4	16/24
Western Kentucky	18-16	13-12	23- 25	23-21	77-74	+3	25-66/26-57	.379/.456	9-25/ 12 -32	.360/.375	18-29/10-12	.621/.833	50 /29	+21	17/14	19/18	5/5	12/8	15/22
Alabama State	36 -10	8 -8	20-16	24-8	88-42	+46	35-59/ 13 -51	.593/.255	7-17/5-11	.412/.455	11-17/11-20	.647/.550	32/38	-6	24/8	16/25	3/3	15/10	19-19
vs. Iowa State	11-12	17- 4	15-24	25-13	68-53	+15	23-61/22-58	.377/.379	7-28/4-21	.250/.190	15-16/5-10	.938/.500	37/38	-1	13/19	8/16	2/2	10/3	16/15
vs. Northern Iowa	17-12	21-11	17-19	13-22	68-64	+4	28-64/22-53	.438/.415	7-17/7-28	.412/.250	5-13/13-16	.385 /.813	39/34	+5	15/13	10/17	4/2	12/5	20/15
at NC State	11-13	15-22	10-19	26 -16	62-70	-8	23-67/23-59	.343 /.390	7-21/6-18	.333/.333	9-10/18-30	.900/.600	35/50	-15	11/11	13/15	7/ 7	12/6	23 /15
Louisiana Tech	19-16	11-10	24-15	17-22	71-63	+8	29-65/24-49	.446/.490	5-22/4-16	.227/.250	8-14/11-14	.571/.786	34/31	+3	22/14	15/24	2/4	15/10	16/13
at Butler	6-7	14- 4	15-18	16-10	51-39	+12	22-64/14- 44	.344/.318	0-9 /7-25	.000 /.280	7-12/4- 4	.538/1.000	41/31	+10	12/9	12/24	2/1	12/10	12/17
Lipscomb	15-10	24-11	13-17	20-12	72-50	+22	30-71/19/64	.423/.297	5-16/6-28	.313/.214	7-11/6-9	.636/.667	47/42	+5	10/19	7 /12	4/1	8/4	10 /13
Dayton	17-17	25-9	9 -15	19-12	70-53	+17	26-54/19-61	.481/.311	9-16/7-23	.563 /.304	9-16/8-10	.563/.800	41/30	+11	16/10	20/19	8/1	10/9	15/13
FDU	23-9	28-11	12- 7	10 -14	73-41	+32	26-61/15-51	.426/.294	7-25/7- 35	.280/.200	14-17/4-7	.824/.571	45/30	+15	16/8	17/22	1/1	11/7	17/23
Radford	28-14	17-18	25- 7	10 -14	80-53	+27	33-72/19-56	.458/.339	10 -24/4-19	.417/.211	4-5 /11-14	.800/.786	38/38		22/8	13/24	4/1	17 /6	15/12
at Mississippi Stat	e 18-14	18-19	20-17	15-16	71-66	+5	27-55/25-58	.491/.431	7-20/6-20	.350/.300	10-10/10-12	1.000 /.833	35/ 28	+7	15/14	20/14	3/6	9/13	15/14
Florida	11-19	15-7	16-19	21-12	63-57	+6	18 -51/23-59	.353/.390	4-13/3-16	.308/.188	23-30/8-10	.767/.800	39/34	+5	8 /8	25 /24	4/5	15/ 17	14/23
at Kentucky	23-13	21-21	30 -19	21-20	95-73	+23	38 -65/27-67	.585/.403	9-18/5-19	.500/.263	10-11/14-22	.909/.636	39/32	+7	29 /11	13/14	5/3	8/7	15/14
Missouri	14-13	15-11	23-20	11-21	63-65	-2	22-58/25-55	.379/.455	6-23/9-22	.261/.409	13-18/6-11	.722/.545	44/28	+16	12/14	14/10	3/2	8/10	17/14
Auburn	6 -9	16-14	18-18	13-9	53-50	+3	18-47 /21-59	.383/.356	4-19/ 1 -13	.211/ .077	13-17/7-12	.765/.583	35/34	+1	10/12	21/15	5/2	6/9	14/18
at Tennessee	17-20	16-13	14-18	17-22	64-73	-9	25-60/26-55	.417/.473	9-24/4-15	.375/.267	5-6/17-18	.833/.944	25 /35	-10	14/16	15/19	3/0	7/7	17/ 10
at South Carolina	17-18	13- 24	19- 25	25-24	74- 91	-17	27-67/ 35 -68	.403/ .515	8-25/7-23	.320/.304	12-13/14-18	.923/.778	35/37	-2	13/20	9/6	2/7	3/3	14/13
Ole Miss	12-9	17-21	15-21	17-16	61-67	-6	21-53/22-51	.396/.431	8-17/3- 10	.471/.300	11-21/ 20 -24	.524/.833	29/39	-10	10/3	16/18	3/3	8/5	18/22
Alabama	12-16	21-8	19-22	14-28	66-74	-8	23-59/23-54	.390/.426	9-24/9-20	.375/.450	11-19/19-27	.579/.704	35/40	-5	13/12	12/12	4/5	5/6	21/15
LSU	7-22	13-17	20-19	22-27	62-85	-23	20-64/32- 73	.438/.313	6- 32 /2-13	.188/.154	16-21/19-29	.762/.655	35/ 57	-22	11/9	19/18	5/6	13/12	23 /18
at Georgia	14-13	12-8	14-13	21-21	61-55	+6	23-52/21-59	.442/.356	2-14/5-18	.143/.278	13-18/8-10	.722/.800	37/31	+6	13/10	17/15	3/2	10/4	13/17
at Texas A&M	11-9	15-11	10-14	13-11	49-45	+4	18-56/18-50	.321/.360	7-20/4-14	.350/.286	6-9/5-10	.667/.500	31/39	-8	12/12	14/20	2/4	10/6	15/18
Tennessee	15-30	14-14	19-22	13-20	61-86	-25	24- 73 /31-59	.329/.525	5-17/9-21	.294/.429	8-11/15-20	.727/.750	36/43	-7	11-15	8/12	2/3	7/2	21/12
at Arkansas	12-10	12-13	24-16	14-14	62-53	+9	20-59/17-54	.339/.315	4-16/7-30	.250/.233	18-21/12-18	.857/.667	46/31	+15	10/5	16/14	1/1	6/7	20/18
at Missouri	19-15	18-21	10-12	21-13	68-61	+7	24-61/24-53	.393/.453	9-27/7-20	.333/.350	11-13/6-8	.846/.750	38/30	+8	12/17	14/18	1/1	8/7	15/19
Georgia	17-10	13-8	25-27	17-10	72-55	+17	23-60/22-55	.383/.400	8-20/4-13	.400/.308	18-21/7-8	.857/.875	35/35		17/14	11/19	3/2	12/5	14/19
SEASON TOTAL	492-419	506-396	541-532	527-500	2066-1847	+219	753-1838/683-1705	.410/.401	200-614/178-1705	.326/.290	360-495/303-429		1134/1067	+67	444/365	428/529	-	306/211	487/505
SEASON AVG		16.9-13.2	18.0-17.7	17.6-16.7	68.9-61.6	+7.3	25.2-61.3/22.8-56.1	,	6.7-20.5/5.9-20.7	,	12.0-16.3/10.1-14.5	7	37.8/35.6	_	,	14.3/17.6	-	-	16.8/16.8
							1 11,7 11 4 41		,		,		.,,		, -	,	1.7 %	,	,

KEY - SEASON HIGH | SEASON LOW

2023-24 GAME HIGHS & LOWS

HIGHS										
Points	98	Kennesaw State (11/06/23)								
FG Made	38	at Kentucky (01/11/24)								
FG Attempts	73	Tennessee (02/18/24)								
3-Pt FG Made	10	Kennesaw State (11/06/23)								
		Radford (12/31/23)								
3-PT FG Attempts	32	LSU (02/08/24)								
FT Made	26	Kennesaw State (11/06/23)								
FT Attempts	33	Fairfield (11/12/23)								
Rebounds	50	Western Kentucky (11/15/23)								
Assists	29	at Kentucky (01/11/24)								
Steals	17	Radford (12/31/23)								
Blocks	8	Dayton (12/20/23)								
Turnovers	25	Florida (01/07/24)								
Fouls	23	at NC State (11/29/23)								
		LSU (02/08/24)								

LOWS									
Points	49	at Texas A&M (02/15/24)							
FG Made	18	Florida (01/07/24)							
		Auburn (01/18.24)							
		at Texas A&M (02/15/24)							
FG Attempts	47	Auburn (01/18/24)							
3-Pt FG Made	0	at Butler (12/07/23)							
3-PT FG Attempts	9	at Butler (12/07/23)							
		<u>Dayton (12/20/23)</u>							
FT Made	4	Radford (12/31/23)							
FT Attempts	5	at NC State (11/29/23)							
		Radford (12/31/23)							
Rebounds	25	at Tennessee (01/21/24)							
Assists	8	Florida (01/07/24)							
Steals	3	at South Carolina (01/28/24)							
Blocks	0	Fairfield (11/12/23)							
Turnovers	7	Lipscomb (12/17/23)							
Fouls	10	Lipscomb (12/17/23)							



LAST TIME VANDY BASKETBALL...

	LASI	I IME VAIVE
SCORING	21 - LF LT	City Tayan 12/01/22
Less than 40 points	31, at East Tennessee St., Johns	
40-49 points Less than 50 points and Won	49, at Texas A&M in College 9 49, at Texas A&M in College 9	Station, Texas, 02/15/24
90-99 points		Lexington, Ky., 01/11/24
100+ points (regulation)		ite in Nashville, 11/25/19
100+ points (regulation)		ite in Nashville, 11/25/19
200	200, 40 1000000 004	10 11 11 10 11 11 10 11 11 11 11 11 11 1
OPPONENT SCORING		
Less than 40 points		n Indianapolis, 12/07/23
40-49 points		n in Nashville, 12/29/23
Less than 50 points and Won	43, East Tennessee St., Johns	
90-99 points 100+ points (regulation)		Columbia, S.C., 01/28/24 na in Nashville, 01/14/21
100+ points (regulation)		na in Nashville, 01/14/21
1001 points	100, 300011 Carolli	14 111 Washville, 01/14/21
FIELD GOAL PERCENTAGE		
20.0%29.9% shooting	27.9% (19-68), at Florida in G	
.30.0%39.9% shooting	38.3% (23-60), vs. Georgi	
.30.0%39.9% shooting and wo		
.50.0%59.9% shooting	58.5% (38-65) vs. Kentucky in L	exington, Ky., 01/11/24
.60.0% shooting or higher	69.2% (36-52) VS. AIT FOR	ce in Nashville, 11/30/15
OPPONENT FIELD GOAL PE	RCENTAGE	
20.0%29.9% shooting 29	.4% (15-51), Fairleigh Dickinso	n in Nashville, 12/29/23
	n 27.4% (17-62), East Tennessee St. ir	
.30.0%39.9% shooting	31.5% (17-54), Arkansas in Fay	
.30.0%39.9% shooting and wo		
.50.0%59.9% shooting	52.5% (31-59), Tennessee in Na	
.60.0% shooting or higher	66.7% (28-42) Georg	gia in Nashville, 02/05/23
FREE THROW PERCENTAGE	<u> </u>	
Less than 50.0%	38.5% (5-13) vs. Northern low	a in Lac Vegas 11/25/23
	(12-13) vs. South Carolina in C	
1.000%	10-10, at Mississippi St. in St	
1.000% with 10 or more makes	10-10, at Mississippi St. in St	
OPPONENT FREE THROW P		Martin Tana 11/00/22
Less than 50.0%	25.0% (1-4), UT Martin in	
90.0%-99.9%	91.3% (21-23), at Kansas in L	n Indianapolis, 12/07/23
1.000% with 10 or more makes	12-12, Texas A&M in College	
2.000/0 20 01	12 12, resultation in conlege	0.000, 0.000, 0.00, 0.00
BASKETS MADE		
40+ field goals made		ite in Nashville, 11/25/19
10-14 3-point field goals made		d in Nashville, 12/31/23
15+ 3-point field goals made Did not make a 3-pointer		ite in Nashville, 12/28/21
Made 20+ free throws		n Indianapolis, 12/07/23 la in Nashville, 01/07/24
Made less than five free throws		d in Nashville, 12/31/23
Made 5-10 free throws	8 (8-11), vs. Tennessee in Na	
	0 (0 ==/, 10/ 10/110/	,,,,,,,
OPPONENT BASKETS MADE		
40+ field goals made		na in Nashville, 01/14/21
10-14 3-point field goals made		y. in Nashville, 11/16/23
15+ 3-point field goals made		uscaloosa, Ala., 02/16/23
Did not make a 3-pointer		ss in Nashville, 02/20/22
Made 20+ free throws		ss in Nashville, 02/01/24
Made less than five free throws Made 5-10 free throws		n Indianapolis, 12/07/23
made 3-10 free tillows	ı (ı-8), Georgi	ia in Nashville, 03/03/24
REBOUNDS		
10-20 rebounds		gia in Nashville, 02/05/23
50+ rebounds		ite in Nashville, 12/28/21
20+ rebound margin	+21, vs. Western Kentuck	y in Nashville, 11/15/23

STEALS 0-5 steals	3, vs. South Carolina in Columbia, S.C., 01/28/24
15-19 steals	15, vs. Florida in Nashville, 01/07/24
20+ steals	13, vs. Florida ili Nasilville, 01/07/24
20. 316413	
OPPONENT STEALS	
0-5 steals	3, Georgia in Nashville, 03/03/24
15-19 steals	17, Florida in Nashville, 01/07/24
20+ steals	22, UCLA in Boston, Mass., 11/26/95
ASSISTS	
0-9 assists	8, Florida in Nashville, 01/07/24
15-19 assists	17, vs. Georgia in Nashville, 03/03/24
20-25 assists	22, vs. Radford in Nashville, 12/31/23
25-30 assists	29, vs. Kentucky in Lexington, Ky., 01/11/24
OPPONENT ASSISTS	
0-9 assists	5, Arkansas in Fayetteville, Ark., 02/25/24
15-19 assists	14, Georgia in Nashville, 03/03/24
20-25 assists	20, South Carolina in Columbia, S.C., 01/28/24
TURNOVERS	
TURNOVERS 5-10 turnovers	8, vs. Tennessee in Nashville, Tenn., 02/18/24
25-30 turnovers	8, vs. Tennessee in Nashville, 1enn., 02/18/24 25, vs. Florida in Nashville, 01/07/24
More than 35 turnovers	37, UCLA in Boston, Mass., 11/26/95
More than 33 turnovers	31, OCLA III BOSLOII, Mass., 11/20/33
OPPONENT TURNOVER	
5-10 turnovers	6, South Carolina in Columbia, S.C., 01/28/24
20-25 turnovers	20, Texas A&M in College Station, Texas, 02/15/24
25-30 turnovers	25, Alabama State in Nashville, 11/20/23
BLOCKED SHOTS	
0 Blocks	0, vs. Fairfield in Nashville, 11/12/23
5-9 blocked shots	5, vs. LSU in Nashville, 02/08/24
5-9 blocked shots OPPONENT BLOCKED S	5, vs. LSU in Nashville, 02/08/24
	5, vs. LSU in Nashville, 02/08/24
OPPONENT BLOCKED S 0 Blocks 5-9 blocked shots	5, vs. LSU in Nashville, 02/08/24 SHOTS 0, Tennessee in Knoxville, 01/21/24 6, LSU in Nashville, 02/08/24
OPPONENT BLOCKED S 0 Blocks	5, vs. LSU in Nashville, 02/08/24 SHOTS 0, Tennessee in Knoxville, 01/21/24
OPPONENT BLOCKED S 0 Blocks 5-9 blocked shots	5, vs. LSU in Nashville, 02/08/24 SHOTS 0, Tennessee in Knoxville, 01/21/24 6, LSU in Nashville, 02/08/24
OPPONENT BLOCKED S 0 Blocks 5-9 blocked shots 10+ blocked shots	5, vs. LSU in Nashville, 02/08/24 SHOTS 0, Tennessee in Knoxville, 01/21/24 6, LSU in Nashville, 02/08/24
OPPONENT BLOCKED S 0 Blocks 5-9 blocked shots 10+ blocked shots MARGIN OF VICTORY 1 point	5, vs. LSU in Nashville, 02/08/24 SHOTS 0, Tennessee in Knoxville, 01/21/24 6, LSU in Nashville, 02/08/24 14, South Carolina in Nashville, 01/19/23
OPPONENT BLOCKED S 0 Blocks 5-9 blocked shots 10+ blocked shots MARGIN OF VICTORY 1 point 2 points 20-30 points	5, vs. LSU in Nashville, 02/08/24 6, LSU in Nashville, 01/21/24 6, LSU in Nashville, 01/21/24 14, South Carolina in Nashville, 01/19/23 vs. Lipscomb (72-71) in Nashville, 12/18/22 vs. UT Martin (70-68) in Martin, Tenn., 11/09/23 22, vs. Kentucky in Lexington, Ky., 01/11/24
OPPONENT BLOCKED S 0 Blocks 5-9 blocked shots 10+ blocked shots MARGIN OF VICTORY 1 point 2 points	5, vs. LSU in Nashville, 02/08/24 6, LSU in Nashville, 01/21/24 6, LSU in Nashville, 01/21/24 14, South Carolina in Nashville, 01/19/23 vs. Lipscomb (72-71) in Nashville, 12/18/22 vs. UT Martin (70-68) in Martin, Tenn., 11/09/23 22, vs. Kentucky in Lexington, Ky., 01/11/24 32, vs. Fairleigh Dickinson (73-41) in Nashville, 12/29/23
OPPONENT BLOCKED S 0 Blocks 5-9 blocked shots 10+ blocked shots MARGIN OF VICTORY 1 point 2 points 20-30 points Back-to-back 20+ points	5, vs. LSU in Nashville, 02/08/24 6, LSU in Nashville, 01/21/24 6, LSU in Nashville, 01/21/24 14, South Carolina in Nashville, 01/19/23 vs. Lipscomb (72-71) in Nashville, 12/18/22 vs. UT Martin (70-68) in Martin, Tenn., 11/09/23 22, vs. Kentucky in Lexington, Ky., 01/11/24 32, vs. Fairleigh Dickinson (73-41) in Nashville, 12/29/23 27, vs. Radford (80-53) in Nashville, 12/31/23
OPPONENT BLOCKED S 0 Blocks 5-9 blocked shots 10+ blocked shots MARGIN OF VICTORY 1 point 2 points 20-30 points Back-to-back 20+ points 30-39 points	5, vs. LSU in Nashville, 02/08/24 6, LSU in Nashville, 01/21/24 6, LSU in Nashville, 02/08/24 14, South Carolina in Nashville, 01/19/23 vs. Lipscomb (72-71) in Nashville, 12/18/22 vs. UT Martin (70-68) in Martin, Tenn., 11/09/23 22, vs. Kentucky in Lexington, Ky., 01/11/24 32, vs. Fairleigh Dickinson (73-41) in Nashville, 12/29/23 27, vs. Radford (80-53) in Nashville, 12/31/23 32, vs. Fairleigh Dickinson (73-41) in Nashville, 12/29/23
OPPONENT BLOCKED S 0 Blocks 5-9 blocked shots 10+ blocked shots MARGIN OF VICTORY 1 point 2 points 20-30 points Back-to-back 20+ points 30-39 points 40-49 points	5, vs. LSU in Nashville, 02/08/24 6, LSU in Nashville, 01/21/24 6, LSU in Nashville, 02/08/24 14, South Carolina in Nashville, 01/19/23 vs. Lipscomb (72-71) in Nashville, 12/18/22 vs. UT Martin (70-68) in Martin, Tenn., 11/09/23 22, vs. Kentucky in Lexington, Ky., 01/11/24 32, vs. Fairleigh Dickinson (73-41) in Nashville, 12/29/23 27, vs. Radford (80-53) in Nashville, 12/31/23 32, vs. Fairleigh Dickinson (73-41) in Nashville, 12/29/23 46, vs. Alabama State in Nashville, 11/20/23
OPPONENT BLOCKED S 0 Blocks 5-9 blocked shots 10+ blocked shots MARGIN OF VICTORY 1 point 2 points 20-30 points Back-to-back 20+ points 30-39 points 40-49 points 50+ points	5, vs. LSU in Nashville, 02/08/24 6, LSU in Nashville, 01/21/24 6, LSU in Nashville, 02/08/24 14, South Carolina in Nashville, 01/19/23 vs. Lipscomb (72-71) in Nashville, 12/18/22 vs. UT Martin (70-68) in Martin, Tenn., 11/09/23 22, vs. Kentucky in Lexington, Ky., 01/11/24 32, vs. Fairleigh Dickinson (73-41) in Nashville, 12/29/23 27, vs. Radford (80-53) in Nashville, 12/31/23 32, vs. Fairleigh Dickinson (73-41) in Nashville, 12/29/23 46, vs. Alabama State in Nashville, 11/20/23 52, vs. Alabama State (94-42) in Nashville, 12/28/21
OPPONENT BLOCKED S 0 Blocks 5-9 blocked shots 10+ blocked shots MARGIN OF VICTORY 1 point 2 points 20-30 points Back-to-back 20+ points 30-39 points	5, vs. LSU in Nashville, 02/08/24 6, LSU in Nashville, 01/21/24 6, LSU in Nashville, 02/08/24 14, South Carolina in Nashville, 01/19/23 vs. Lipscomb (72-71) in Nashville, 12/18/22 vs. UT Martin (70-68) in Martin, Tenn., 11/09/23 22, vs. Kentucky in Lexington, Ky., 01/11/24 32, vs. Fairleigh Dickinson (73-41) in Nashville, 12/29/23 27, vs. Radford (80-53) in Nashville, 12/29/23 32, vs. Fairleigh Dickinson (73-41) in Nashville, 12/29/23 46, vs. Alabama State in Nashville, 11/20/23 52, vs. Alabama State (94-42) in Nashville, 12/28/21 vs. Lipscomb (72-71) in Nashville, 12/18/22
OPPONENT BLOCKED S 0 Blocks 5-9 blocked shots 10+ blocked shots MARGIN OF VICTORY 1 point 2 points 20-30 points Back-to-back 20+ points 30-39 points 40-49 points 50+ points Single-overtime win	5, vs. LSU in Nashville, 02/08/24 6, LSU in Nashville, 01/21/24 6, LSU in Nashville, 02/08/24 14, South Carolina in Nashville, 01/19/23 vs. Lipscomb (72-71) in Nashville, 12/18/22 vs. UT Martin (70-68) in Martin, Tenn., 11/09/23 22, vs. Kentucky in Lexington, Ky., 01/11/24 32, vs. Fairleigh Dickinson (73-41) in Nashville, 12/29/23 27, vs. Radford (80-53) in Nashville, 12/31/23 32, vs. Fairleigh Dickinson (73-41) in Nashville, 12/29/23 46, vs. Alabama State in Nashville, 11/20/23 52, vs. Alabama State (94-42) in Nashville, 12/28/21
OPPONENT BLOCKED S 0 Blocks 5-9 blocked shots 10+ blocked shots MARGIN OF VICTORY 1 point 2 points 20-30 points Back-to-back 20+ points 30-39 points 40-49 points 50+ points Single-overtime win Double-overtime win	5, vs. LSU in Nashville, 02/08/24 6, LSU in Nashville, 01/21/24 6, LSU in Nashville, 01/21/24 14, South Carolina in Nashville, 01/19/23 vs. Lipscomb (72-71) in Nashville, 12/18/22 vs. UT Martin (70-68) in Martin, Tenn., 11/09/23 22, vs. Kentucky in Lexington, Ky., 01/11/24 32, vs. Fairleigh Dickinson (73-41) in Nashville, 12/31/23 27, vs. Radford (80-53) in Nashville, 12/29/23 27, vs. Radford (80-53) in Nashville, 12/29/23 52, vs. Alabama State in Nashville, 11/20/23 52, vs. Alabama State (94-42) in Nashville, 12/28/21 vs. Lipscomb (72-71) in Nashville, 12/18/22 at Florida (106-98) in Gainesville, Fla., 02/06/11 NEVER OCCURRED
OPPONENT BLOCKED S 0 Blocks 5-9 blocked shots 10+ blocked shots MARGIN OF VICTORY 1 point 2 points 20-30 points Back-to-back 20+ points 30-39 points 40-49 points 50+ points Single-overtime win Double-overtime win Triple-overtime win	5, vs. LSU in Nashville, 02/08/24 6, LSU in Nashville, 01/21/24 6, LSU in Nashville, 01/21/24 14, South Carolina in Nashville, 01/19/23 vs. Lipscomb (72-71) in Nashville, 12/18/22 vs. UT Martin (70-68) in Martin, Tenn., 11/09/23 22, vs. Kentucky in Lexington, Ky., 01/11/24 32, vs. Fairleigh Dickinson (73-41) in Nashville, 12/29/23 27, vs. Radford (80-53) in Nashville, 12/29/23 32, vs. Fairleigh Dickinson (73-41) in Nashville, 12/29/23 46, vs. Alabama State in Nashville, 11/20/23 52, vs. Alabama State (94-42) in Nashville, 12/28/21 vs. Lipscomb (72-71) in Nashville, 12/18/22 at Florida (106-98) in Gainesville, Fla., 02/06/11 NEVER OCCURRED
OPPONENT BLOCKED S 0 Blocks 5-9 blocked shots 10+ blocked shots MARGIN OF VICTORY 1 point 2 points 20-30 points Back-to-back 20+ points 30-39 points 40-49 points 50+ points Single-overtime win Double-overtime win Triple-overtime win OPPONENT MARGIN OF	5, vs. LSU in Nashville, 02/08/24 6, LSU in Nashville, 01/21/24 6, LSU in Nashville, 01/21/24 14, South Carolina in Nashville, 01/19/23 vs. Lipscomb (72-71) in Nashville, 12/18/22 vs. UT Martin (70-68) in Martin, Tenn., 11/09/23 22, vs. Kentucky in Lexington, Ky., 01/11/24 32, vs. Fairleigh Dickinson (73-41) in Nashville, 12/29/23 27, vs. Radford (80-53) in Nashville, 12/29/23 32, vs. Fairleigh Dickinson (73-41) in Nashville, 12/29/23 46, vs. Alabama State in Nashville, 12/29/23 52, vs. Alabama State (94-42) in Nashville, 12/28/21 vs. Lipscomb (72-71) in Nashville, 12/18/22 at Florida (106-98) in Gainesville, Fla., 02/06/11 NEVER OCCURRED
OPPONENT BLOCKED S 0 Blocks 5-9 blocked shots 10+ blocked shots MARGIN OF VICTORY 1 point 2 points 20-30 points Back-to-back 20+ points 30-39 points 40-49 points 50+ points Single-overtime win Double-overtime win Triple-overtime win OPPONENT MARGIN OF 1 point 2 points	5, vs. LSU in Nashville, 02/08/24 6, LSU in Nashville, 01/21/24 6, LSU in Nashville, 01/21/24 14, South Carolina in Nashville, 01/19/23 vs. Lipscomb (72-71) in Nashville, 12/18/22 vs. UT Martin (70-68) in Martin, Tenn., 11/09/23 22, vs. Kentucky in Lexington, Ky., 01/11/24 32, vs. Fairleigh Dickinson (73-41) in Nashville, 12/29/23 27, vs. Radford (80-53) in Nashville, 12/29/23 32, vs. Fairleigh Dickinson (73-41) in Nashville, 12/29/23 46, vs. Alabama State in Nashville, 12/29/23 52, vs. Alabama State (94-42) in Nashville, 12/28/21 vs. Lipscomb (72-71) in Nashville, 12/18/22 at Florida (106-98) in Gainesville, Fla., 02/06/11 NEVER OCCURRED Vs. Florida (53-52) in Greenville, S.C., 03/03/22 vs. Missouri (65-63) in Nashville, 01/14/24
OPPONENT BLOCKED S 0 Blocks 5-9 blocked shots 10+ blocked shots MARGIN OF VICTORY 1 point 2 points 20-30 points Back-to-back 20+ points 30-39 points 40-49 points 50+ points Single-overtime win Double-overtime win Triple-overtime win OPPONENT MARGIN OF 1 point 2 points 20-30 points	5, vs. LSU in Nashville, 02/08/24 6, LSU in Nashville, 01/21/24 6, LSU in Nashville, 01/21/24 14, South Carolina in Nashville, 01/19/23 vs. Lipscomb (72-71) in Nashville, 12/18/22 vs. UT Martin (70-68) in Martin, Tenn., 11/09/23 22, vs. Kentucky in Lexington, Ky., 01/11/24 32, vs. Fairleigh Dickinson (73-41) in Nashville, 12/29/23 27, vs. Radford (80-53) in Nashville, 12/29/23 32, vs. Fairleigh Dickinson (73-41) in Nashville, 12/29/23 46, vs. Alabama State in Nashville, 12/29/23 52, vs. Alabama State (94-42) in Nashville, 12/28/21 vs. Lipscomb (72-71) in Nashville, 12/18/22 at Florida (106-98) in Gainesville, Fla., 02/06/11 NEVER OCCURRED
OPPONENT BLOCKED S 0 Blocks 5-9 blocked shots 10+ blocked shots MARGIN OF VICTORY 1 point 2 points 20-30 points Back-to-back 20+ points 30-39 points 40-49 points 50+ points Single-overtime win Double-overtime win Triple-overtime win OPPONENT MARGIN OF 1 point 2 points 20-30 points	5, vs. LSU in Nashville, 02/08/24 6, LSU in Nashville, 01/21/24 6, LSU in Nashville, 01/21/24 14, South Carolina in Nashville, 01/19/23 vs. Lipscomb (72-71) in Nashville, 12/18/22 vs. UT Martin (70-68) in Martin, Tenn., 11/09/23 22, vs. Kentucky in Lexington, Ky., 01/11/24 32, vs. Fairleigh Dickinson (73-41) in Nashville, 12/29/23 27, vs. Radford (80-53) in Nashville, 12/12/23 32, vs. Fairleigh Dickinson (73-41) in Nashville, 12/29/23 46, vs. Alabama State in Nashville, 11/20/23 52, vs. Alabama State (94-42) in Nashville, 12/28/21 vs. Lipscomb (72-71) in Nashville, 12/18/22 at Florida (106-98) in Gainesville, Fla., 02/06/11 NEVER OCCURRED Vs. Florida (53-52) in Greenville, S.C., 03/03/22 vs. Missouri (65-63) in Nashville, 01/14/24 25 (86-61), vs. Tennessee in Nashville, Tenn., 02/18/24
OPPONENT BLOCKED S 0 Blocks 5-9 blocked shots 10+ blocked shots MARGIN OF VICTORY 1 point 2 points 20-30 points Back-to-back 20+ points 30-39 points 40-49 points 50+ points Single-overtime win Double-overtime win Triple-overtime win Triple-overtime win OPPONENT MARGIN OF 1 point 2 points 20-30 points Back-to-back 20+ points	5, vs. LSU in Nashville, 02/08/24 6, LSU in Nashville, 01/21/24 6, LSU in Nashville, 02/08/24 14, South Carolina in Nashville, 01/19/23 vs. Lipscomb (72-71) in Nashville, 12/18/22 vs. UT Martin (70-68) in Martin, Tenn., 11/09/23 22, vs. Kentucky in Lexington, Ky., 01/11/24 32, vs. Fairleigh Dickinson (73-41) in Nashville, 12/29/23 27, vs. Radford (80-53) in Nashville, 12/29/23 32, vs. Fairleigh Dickinson (73-41) in Nashville, 12/29/23 46, vs. Alabama State in Nashville, 11/20/23 52, vs. Alabama State (94-42) in Nashville, 12/28/21 vs. Lipscomb (72-71) in Nashville, 12/28/21 vs. Lipscomb (72-71) in Nashville, 12/28/21 vs. Lipscomb (76-63) in Gainesville, Fla., 02/06/11 NEVER OCCURRED *VICTORY vs. Florida (53-52) in Greenville, S.C., 03/03/22 vs. Missouri (65-63) in Nashville, 01/14/24 25 (86-61), vs. Tennessee in Nashville, Tenn., 02/18/24 25, at LSU (88-63) in Baton Rouge, La., 01/01/23
OPPONENT BLOCKED S 0 Blocks 5-9 blocked shots 10+ blocked shots MARGIN OF VICTORY 1 point 2 points 20-30 points Back-to-back 20+ points 30-39 points 50+ points 50+ points Single-overtime win Double-overtime win Triple-overtime win OPPONENT MARGIN OF 1 point 2 points 20-30 points Back-to-back 20+ points 30-39 points	5, vs. LSU in Nashville, 02/08/24 6, LSU in Nashville, 01/21/24 6, LSU in Nashville, 02/08/24 14, South Carolina in Nashville, 01/19/23 vs. Lipscomb (72-71) in Nashville, 12/18/22 vs. UT Martin (70-68) in Martin, Tenn., 11/09/23 22, vs. Kentucky in Lexington, Ky., 01/11/24 32, vs. Fairleigh Dickinson (73-41) in Nashville, 12/29/23 27, vs. Radford (80-53) in Nashville, 12/29/23 27, vs. Radford (80-53) in Nashville, 12/29/23 46, vs. Alabama State in Nashville, 11/20/23 52, vs. Alabama State (94-42) in Nashville, 11/20/23 52, vs. Alabama State (94-42) in Nashville, 12/28/21 vs. Lipscomb (72-71) in Nashville, 12/18/22 at Florida (106-98) in Gainesville, Fla., 02/06/11 NEVER OCCURRED FVICTORY vs. Florida (53-52) in Greenville, S.C., 03/03/22 vs. Missouri (65-63) in Nashville, 01/14/24 25 (86-61), vs. Tennessee in Nashville, Tenn., 02/18/24 25, at LSU (88-63) in Baton Rouge, La., 01/01/23 21, at Ole Miss (74-53) in Oxford, Miss., 01/05/23 37, Alabama (98-61) in Tuscaloosa, Ala., 01/26/20 48, South Carolina (96-48) in Nashville, Tenn., 01/19/23
OPPONENT BLOCKED S 0 Blocks 5-9 blocked shots 10+ blocked shots MARGIN OF VICTORY 1 point 2 points 20-30 points Back-to-back 20+ points 30-39 points 40-49 points 50+ points Single-overtime win Double-overtime win Triple-overtime win OPPONENT MARGIN OF 1 point 2 points 20-30 points Back-to-back 20+ points 30-39 points 40-49 points 50+ points	5, vs. LSU in Nashville, 02/08/24 6, LSU in Nashville, 01/21/24 6, LSU in Nashville, 02/08/24 14, South Carolina in Nashville, 01/19/23 vs. Lipscomb (72-71) in Nashville, 12/18/22 vs. UT Martin (70-68) in Martin, Tenn., 11/09/23 22, vs. Kentucky in Lexington, Ky., 01/11/24 32, vs. Fairleigh Dickinson (73-41) in Nashville, 12/29/23 27, vs. Radford (80-53) in Nashville, 12/29/23 27, vs. Radford (80-53) in Nashville, 12/29/23 46, vs. Alabama State in Nashville, 11/20/23 52, vs. Alabama State (94-42) in Nashville, 11/20/23 vs. Lipscomb (72-71) in Nashville, 12/18/22 at Florida (106-98) in Gainesville, Fla., 02/06/11 NEVER OCCURRED VS. Florida (53-52) in Greenville, S.C., 03/03/22 vs. Missouri (65-63) in Nashville, 01/14/24 25 (86-61), vs. Tennessee in Nashville, Tenn., 02/18/24 25, at LSU (88-63) in Baton Rouge, La., 01/01/23 21, at Ole Miss (74-53) in Oxford, Miss., 01/05/23 37, Alabama (98-61) in Tuscaloosa, Ala., 01/26/20 48, South Carolina (96-48) in Nashville, Tenn., 01/19/23 55, at South Carolina in Columbia, S.C., 01/24/22
OPPONENT BLOCKED S 0 Blocks 5-9 blocked shots 10+ blocked shots MARGIN OF VICTORY 1 point 2 points 20-30 points Back-to-back 20+ points 30-39 points 40-49 points 50+ points Single-overtime win Double-overtime win Triple-overtime win 7 point 2 points 20-30 points 30-39 points 40-49 points 50+ point 50+ points 50+ points 50+ points 50+ points 50+ points 50+ points	5, vs. LSU in Nashville, 02/08/24 6, LSU in Nashville, 01/21/24 6, LSU in Nashville, 01/21/24 14, South Carolina in Nashville, 01/19/23 vs. Lipscomb (72-71) in Nashville, 12/18/22 vs. UT Martin (70-68) in Martin, Tenn., 11/09/23 22, vs. Kentucky in Lexington, Ky., 01/11/24 32, vs. Fairleigh Dickinson (73-41) in Nashville, 12/29/23 27, vs. Radford (80-53) in Nashville, 12/29/123 27, vs. Radford (80-53) in Nashville, 12/29/23 46, vs. Alabama State in Nashville, 12/29/23 52, vs. Alabama State (94-42) in Nashville, 12/28/21 vs. Lipscomb (72-71) in Nashville, 12/18/22 at Florida (106-98) in Gainesville, Fla., 02/06/11 NEVER OCCURRED FVICTORY vs. Florida (53-52) in Greenville, S.C., 03/03/22 vs. Missouri (65-63) in Nashville, 01/14/24 25, at LSU (88-63) in Baton Rouge, La., 01/01/23 21, at Ole Miss (74-53) in Oxford, Miss., 01/05/23 37, Alabama (98-61) in Tuscaloosa, Ala., 01/26/20 48, South Carolina (96-48) in Nashville, Tenn., 01/19/23 55, at South Carolina in Columbia, S.C., 01/24/22 Alabama (77-71) in Nashville, 02/06/22
OPPONENT BLOCKED S 0 Blocks 5-9 blocked shots 10+ blocked shots MARGIN OF VICTORY 1 point 2 points 20-30 points Back-to-back 20+ points 30-39 points 40-49 points 50+ points Single-overtime win Double-overtime win Triple-overtime win	5, vs. LSU in Nashville, 02/08/24 6, LSU in Nashville, 01/21/24 6, LSU in Nashville, 02/08/24 14, South Carolina in Nashville, 01/19/23 vs. Lipscomb (72-71) in Nashville, 12/18/22 vs. UT Martin (70-68) in Martin, Tenn., 11/09/23 22, vs. Kentucky in Lexington, Ky., 01/11/24 32, vs. Fairleigh Dickinson (73-41) in Nashville, 12/29/23 27, vs. Radford (80-53) in Nashville, 12/29/23 27, vs. Radford (80-53) in Nashville, 12/29/23 46, vs. Alabama State in Nashville, 11/20/23 52, vs. Alabama State (94-42) in Nashville, 11/20/23 vs. Lipscomb (72-71) in Nashville, 12/18/22 at Florida (106-98) in Gainesville, Fla., 02/06/11 NEVER OCCURRED VS. Florida (53-52) in Greenville, S.C., 03/03/22 vs. Missouri (65-63) in Nashville, 01/14/24 25 (86-61), vs. Tennessee in Nashville, Tenn., 02/18/24 25, at LSU (88-63) in Baton Rouge, La., 01/01/23 21, at Ole Miss (74-53) in Oxford, Miss., 01/05/23 37, Alabama (98-61) in Tuscaloosa, Ala., 01/26/20 48, South Carolina (96-48) in Nashville, Tenn., 01/19/23 55, at South Carolina in Columbia, S.C., 01/24/22

50+ rebounds

20+ rebound margin

OPPONENT REBOUNDS

50, NC State in Raleigh, NC, 11/29/23

+22, LSU in Nashville, 02/08/24



LAST TIME...

A DORE SCORED 30-OR-MORE POINTS

Jan. 11, 2024 - Iyana Moore - 37 Pts - at Kentucky

AN OPP. SCORED 30-OR-MORE POINTS
Feb. 9, 2023 - Makayla Daniels, Arkansas - 31 pts

A DORE COLLECTED 15-OR-MORE REBOUNDS Nov. 12, 2023 - Sacha Washington - 17 Reb vs. Fairfield

AN OPP. COLLECTED 15-OR-MORE REBOUNDS Feb. 8, 2024 - Angel Reese, LSU - 16 Reb

A DORE COLLECTED 10-OR-MORE ASSISTS

Jan. 11, 2024 - Jordyn Cambridge - 12 Ast - at Kentucky

AN OPP. COLLECTED 10-OR-MORE ASSISTS Jan. 1, 2023 - Alexis Morris, at LSU - 12 Ast

A DORE HAD FIVE-OR-MORE STEALS

March 3, 2024 - Jordyn Cambridge - 5 Stl vs. Georgia

AN OPP. HAD FIVE-OR-MORE STEALS
Feb. 29, 2024 - Mama Dembele, Missouri - 5 Stl

A DORE HAD FIVE-OR-MORE BLOCKS
Dec. 20, 2023 - Sacha Washington - 6 BLK vs. Dayton

AN OPP. HAD FIVE-OR-MORE BLOCKS

A DORE MADE 10-OR-MORE FIELD GOALS Feb. 11, 2024 - Khamil Pierre - 12 FGM at Georgia

AN OPP. MADE 10-OR-MORE FIELD GOALS
Feb. 18, 2024 - Rickea Jackson, Tennessee - 11 FGM

A DORE ATTEMPTED 20-OR-MORE FIELD GOALS
Feb. 18, 2024 - Jordyn Cambridge - 20 FGA vs. Tennessee

AN OPP. ATTEMPTED 20-OR-MORE FIELD GOALS Feb. 25, 2024 - Samara Spencer - 21 FGA - Arkansas

A DORE MADE 10-OR-MORE FREE THROWS
March 3, 2024 - Iyana Moore - 11 FTM vs. Georgia

AN OPP. MADE 10-OR-MORE FREE THROWS Feb. 5, 2023 - Diamond Battles, Georgia - 10 FTM

A DORE MADE FIVE-OR-MORE 3-PT FG
Dec. 20, 2023 - Justine Pissott - 5 3PT FGM vs. Dayton

AN OPP. MADE FIVE-OR-MORE 3-PT FG Feb. 5, 2024 - Aaliyah Nye, Alabama - 5 3PT FGM

VANDY HAD 5-OR-MORE PLAYERS IN DOUBLE FIGURES Nov. 6, 2023 - 5 Players, vs. Kennesaw State

AN OPP. HAD 5-OR-MORE PLAYERS IN DOUBLE FIGURES Feb. 8, 2024 - 5 Players, LSU in Nashville

VANDY PLAYER HAD A DOUBLE-DOUBLE Feb. 11, 2024 - Sacha Washington - at Georgia 10 pts, 11 reb

AN OPP. HAD A DOUBLE-DOUBLE Feb. 11, 2024 - Javyn Nicholson - Georgia 15 pts, 11 reb

VANDY HAD 2 PLAYERS POST A DOUBLE-DOUBLE
Dec. 20, 2023 - vs. Dayton
Jordyn Cambridge (22 pts, 10 reb)
Sacha Washington (11 pts, 15 reb)

VANDY HAD 3-OR-MORE PLAYERS POST A DOUBLE-DOUBLE
Nov. 15, 2023 - vs. Western Kentucky
Sacha Washington (18 pts, 10 reb)
Jordyn Oliver (15 pts, 10 reb)
Jordyn Cambridge (11 pts, 13 reb)

AN OPP. HAD 2-OR-MORE PLAYERS POST A DOUBLE-DOUBLE Feb. 8, 2024 - LSU Angel Reese (15 pts, 16 reb) Aneesah Morrow (13 pts, 10 reb)

> VANDY HAD A TRIPLE-DOUBLE March 2, 2023 - Jordyn Cambridge 15 reb, 13 pts, 10 ast. - vs. Texas A&M

RECORD WHEN

2023-24 OVERALL	22-8
AT HOME	13-5
ON THE ROAD	7-3
NEUTRAL GAMES	2-0
IN OVERTIME	0-0
IN DOUBLE OVERTIME	0-0
AFTER A WIN	17-4
AFTER A LOSS	4-4
LEADING AT HALFTIME	18-2
TRAILING AT HALFTIME	3-5
TIED AT HALFTIME	1-1
LEADING AFTER 1ST QUARTER	16-2
TRAILING AFTER 1ST QUARTER	6-6
TIED SCORE AFTER 1ST QUARTER	1-0
OUTSCORING OPP. IN 2ND HALF	18-1
OUTSCORED BY OPP. IN 2ND HALF	4-7
SCORING SAME PTS IN 2ND HALF	1-0
LEADING WITH 5 MIN. REMAINING	17-0
TRAILING WITH 5 MIN. REMAINING	4-7
TIED WITH 5 MIN. REMAINING	1-1
SCORING FEWER THAN 50 POINTS	1-0
SCORING 50-59 POINTS	2-0
SCORING 60-69 POINTS	6-7
SCORING 70-79 POINTS	9-1
SCORING 80-89 POINTS	2-0
SCORING 90-99 POINTS	2-0
SCORING 100+ POINTS	0-0
ALLOWING 39-OR-FEWER POINTS	1-0
ALLOWING 40-49 POINTS	3-0
ALLOWING 50-59 POINTS	10-0
ALLOWING 60-69 POINTS	5-3
ALLOWING 70-79 POINTS	3-3
ALLOWING 80-89 POINTS	0-2
ALLOWING 90-OR-MORE POINTS	0-1
GAME DECIDED BY 1-POINT	0-0
GAME DECIDED BY 2-3 POINTS	4-1
GAME DECIDED BY 4-5 POINTS	2-0
GAME DECIDED BY 6-9 POINTS	6-4
GAME DECIDED BY 10-19 POINTS	4-1
GAME DECIDED BY 20+ POINTS	6-2
HIGHER FIELD GOAL PERCENTAGE	13-0
LOWER FIELD GOAL PERCENTAGE	9-8
SAME FIELD GOAL PERCENTAGE	0-0
SHOOTING LESS THAN 30%	0-0
SHOOTING 30-39%	10-6
SHOOTING 40-49%	10-2
SHOOTING 50+%	2-0
OPP. SHOOTING LESS 30%	5-0
OPP. SHOOTING 30-39%	8-1
OPP. SHOOTING 40-49%	8-5
OPP. SHOOTING 50+%	1-2
MORE MADE 3-PT THAN OPP.	14-5
FEWER MADE 3-PT THAN OPP.	6-2
SAME 3-PT MAKES AS OPP.	2-1

MAKING FEWER THAN FIVE 3-PT FG	6-0
MAKING BETWEEN 5-9 3-PT FG	13-8
MAKING 10+ 3-PT FG	2-0
ALLOWING FEWER THAN 5 3-PT FG	7-3
ALLOWING BETWEEN 5-9 3-PT FG	14-5
ALLOWING 10+ 3-PT FG	2-0
MAKING MORE FREE THROWS	14-1
MAKING FEWER FREE THROWS	4-7
MAKING SAME FREE THROWS	2-0
MAKING FEWER THAN 10 FREE THROWS	7-3
MAKING 10-19 FREE THROWS	12-5
MAKINGS 20+ FREE THROWS	3-0
OPP. MAKES 0-10 FREE THROWS	15-
OPP. MAKES 10-19 FREE THROWS	7-6
OPP. MAKES 20+ FREE THROWS	0-1
OUTREBOUNDING OPP.	16-2
OUTREBOUNDED BY OPP.	4-7
SAME TOTAL OF REBOUNDS	2-0
FEWER THAN 10 ASSISTS	1-0
10-19 ASSISTS	16-8
20+ ASSISTS	5-0
NO BLOCKS	1-0
1-4 BLOCKS	14-6
5+ BLOCKS	7-2
COMMITTING FEWER TURNOVERS	15-3
COMMITTING MORE TURNOVERS	7-4
COMMITTING SAME TURNOVERS	0-1
FORCING FEWER THAN 10 TURNOVERS	0-1
FORCING 10-19 TURNOVERS	13-
FORCING 20+ TURNOVERS	9-0
IN DAY GAMES	14-4
IN NIGHT GAMES	8-4
ON SUNDAY	9-4
ON MONDAY	2-1
ON TUESDAY	0-0
ON WEDNESDAY	2-1
ON THURSDAY	7-2
ON FRIDAY	2-0
ON SATURDAY	1-0
IN NOVEMBER	7-1
IN DECEMBER	6-0
IN JANUARY	4-3
IN FEBRUARY	4-4
IN MARCH	1-0
VS. SEC	9-7
VS. SEC AT MEMORIAL GYM	3-5
VS. SEC ON THE ROAD	6-2
VS. RANKED OPPONENTS	
WINNING THE OPENING TIP	16-3
LOSING THE OPENING TIP	
WEARING WHITE	6-2
WEARING GOLD	5-1
WEARING BLACK	8-3
WEARING GRAY	2-1
WEARING PLAY4KAY JERSEY	1-1





RALPH'S FILE

Head Coach Vanderbilt (2021-Current)

- 50-46 overall record through three seasons at Vanderbilt
- Led Vanderbilt to its first postseason bid since the 2013-14 campaign with an appearance in the 2022 WNIT in her debut season (2021-22)
- Four players have earned All-SEC honors under Ralph's first two seasons

Assistant Coach UConn <u>(2008-2021)</u>

- 462-22 in 13 seasons as an assistant coach at UConn
- Won Six NCAA National Championships
- 12 Final Four Appearances
- 16 Conference Titles
- Coached 21 WNBA Draft Picks, 9 top-5 picks, three No. 1 picks

Assistant Coach Pittsburgh (2003-2008)

- 86-66 in five seasons as an assistant coach at Pittsburgh
- 2008 Sweet 16 Appearance
- Two NCAA Tournament Appearances (2007 & 08)
- 2006 WNIT Final Four

Player

UConn (1996-2001)

- Drafted by Utah Starzz in 2001 WNBA Draft
- Scored 1,678 career points, Ranks 8th in UConn history
- Won 2000 NCAA National Championship
- 2000 NCAA Women's Final Four MVP
- 2000 Big East Player of the Year
- 2000 All-American
- 2000 Sports Illustrated Women's College Player of the Year
- Honda Award Winner

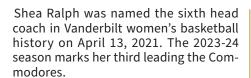


SHEA RALPH

HEAD COACH

THIRD SEASON

UConn - '01



A seven-time national champion as a student-athlete or coach, Ralph arrived at Vanderbilt after spending the previous 13 seasons as an assistant coach alongside Geno Auriemma at the University of Connecticut. While serving as a coach at her alma mater, Ralph helped guide the Huskies to 12 Final Four appearances and six national championships, including a record four consecutive titles from 2013-16.

Vanderbilt was hit hard with a plethora of preseason injuries to begin the 2022-23 campaign. Coach Ralph was able to rally the Commodores and record a second-straight double-digit win season, marking the first time in six years that Vandy has posted back-to-back double-digit win campaigns.

During the 2022-23 campaign, Ralph guided Vanderbilt to a winning record inside Memorial Gymnasium for the 38th time in the last 40 seasons. The Commodores won nine games at Memorial Gym, which included victories over Texas A&M, Arkansas, and Kentucky.

Ralph was key in the development of Ciaja Harbison, who transferred into the





program for her graduate season and become one of the most prolific scorers in the SEC. Harbison earned second team All-SEC honors after averaging 19.6 points per game and shot 40.6% from the field. The only player in the SEC to score 40 points in a game this season, Harbison had three outings with 30-plus points among the 23 times she has scored in double figures while recording the highest scoring average of her collegiate career. Harbison has led the Commodores in scoring 16 times, assists on 20 occasions and steals in 15 games. Harbison tied a school record with 41 points and added five steals in a January win over Texas A&M

In her inaugural season, Ralph led Vanderbilt to its first postseason appearance since 2014. The Commodores reached the third round of the Women's National Invitation Tournament, their longest postseason run since 2013. Vanderbilt also recorded its first SEC Tournament victory in six years when it defeated Texas A&M 85-69 on March 2, 2022.

In all, Ralph accrued the third-most wins of any women's basketball coach in a debut season. That included a 63-59 victory against No. 15 Florida in Memorial Gymnasium on Feb. 24, 2022, the program's first win against a ranked opponent since 2020.

Ralph wasted no time helping individual student-athletes realize their full potential. Jordyn Cambridge, Iyana Moore and Sacha Washington earned All-SEC accolades during the 2021-22 campaign. Cambridge recorded the program's first postseason triple-double during the SEC Tournament, while she and Moore contributed to a program-record 17 3-pointers against Alabama State on Dec. 28, 2021.

Ralph was an instrumental figure in recruiting and player development with the Huskies. She mentored standouts like Paige Bueckers, who in 2020-21 became the first freshman to sweep the major national player-of-the-year



awards: the Naismith Trophy, Associated Press Player of the Year, USBWA National Player of the Year, Lieberman Award and Wooden Award.

In all, Ralph worked with 21 WNBA draft picks at UConn, including nine top-five picks and three No. 1 overall selections: Tina Charles, Maya Moore and Breanna Stewart.

Prior to returning to UConn as an assistant, Ralph spent five seasons at the University of Pittsburgh from 2003-08. She was instrumental in a period of unprecedented success, helping the Panthers improve from single-digit victories to at least 22 victories in each of her final three seasons. Pitt also reached the Sweet 16 for the first time in



program history in 2008.

As one of the most celebrated student-athletes in women's basketball history, Ralph ranks eighth in UConn's storied record book with 1,678 points. She also ranks among the program's all-time top 10 in career assists (456), steals (252) and field goal percentage (57.9). Ralph graduated from Connecticut in 2001 with a degree in exercise physiology.

In leading UConn to a national championship in 2000, Ralph was named an All-American and Big East Player of the Year. She was selected at the most valuable player in the 2000 NCAA Women's Final Four. She also won the Honda Award, presented to the premier female student-athlete in 12 collegiate sports, and the "Sports Illustrated for Women" Player of the Year.

Ralph was selected by the Utah Starzz in the 2001 WNBA Draft, but was unable to pursue a professional career due to a knee injury.

Ralph and her husband, Tom Garrick, have one daughter, Maysen. Currently a member of the Vanderbilt coaching staff, Garrick served as head coach of the UMass-Lowell women's basketball program from 2018-21 and previously served as a Vanderbilt assistant from 2009-15.

RALPH'S CAREER RECORD


TEAM	OVERALL	CONF.	CONF. FINISH	POSTSEASON							
UConn (Player)	33-1	18-0	1st	Elite Eight							
UConn (Player)	34-3	17-1	1st	Elite Eight							
UConn (Player)	29-5	17-1	T-1st	Sweet 16							
UConn (Player)	36-1	18-0	T-1st	NCAA Champions							
UConn (Player)	32-3	17-1	1st	Final Four							
Pittsburgh (AC)	6-20	2-14	13th	N/A							
Pittsburgh (AC)	13-15	5-11	10th	N/A							
Pittsburgh (AC)	22-11	9-7	T-6th	WNIT Final Four							
Pittsburgh (AC)	24-9	10-6	T-5th	NCAA 2nd Rd							
Pittsburgh (AC)	24-11	10-6	T-5th	Sweet 16							
UConn (AC)	39-0	16-0	1st	NCAA Champions							
UConn (AC)	39-0	16-0	1st	NCAA Champions							
UConn (AC)	36-2	16-0	1st	<u>Final Four</u>							
UConn (AC)	33-5	13-3	T-2nd	Final Four							
UConn (AC)	35-4	14-2	2nd	NCAA Champions							
UConn (AC)	40-0	18-0	1st	NCAA Champions							
UConn (AC)	38-1	18-0	1st	NCAA Champions							
UConn (AC)	38-0	18-0	1st	NCAA Champions							
UConn (AC)	36-1	16-0	1st	<u>Final Four</u>							
UConn (AC)	36-1	16-0	1st	Final Four							
UConn (AC)	35-3	16-0	<u> 1st</u>	Final Four							
UConn (AC)	29-3	16-0	<u> 1st</u>	Tournament Canceled							
UConn (AC)	28-2	18-0	1st	Final Four							
Vanderbilt (HC)	16-19	4-12	T-12th	WNIT Sweet 16							
Vanderbilt (HC)	12-19	3-13	12th	N/A							
Vanderbilt (HC)	22-8	9-7	6th								
	UConn (Player) UConn (Player) UConn (Player) UConn (Player) UConn (Player) UConn (Player) Pittsburgh (AC) Pittsburgh (AC) Pittsburgh (AC) Pittsburgh (AC) Pittsburgh (AC) UConn (AC)	UConn (Player) 33-1 UConn (Player) 34-3 UConn (Player) 29-5 UConn (Player) 36-1 UConn (Player) 32-3 Pittsburgh (AC) 6-20 Pittsburgh (AC) 13-15 Pittsburgh (AC) 22-11 Pittsburgh (AC) 24-9 Pittsburgh (AC) 24-11 UConn (AC) 39-0 UConn (AC) 39-0 UConn (AC) 36-2 UConn (AC) 35-4 UConn (AC) 35-4 UConn (AC) 38-1 UConn (AC) 38-1 UConn (AC) 36-1 UConn (AC) 36-1 UConn (AC) 36-1 UConn (AC) 36-1 UConn (AC) 35-3 UConn (AC) 29-3 UConn (AC) 29-3 UConn (AC) 28-2 Vanderbilt (HC) 16-19 Vanderbilt (HC)	UConn (Player) 33-1 18-0 UConn (Player) 34-3 17-1 UConn (Player) 29-5 17-1 UConn (Player) 36-1 18-0 UConn (Player) 32-3 17-1 Pittsburgh (AC) 6-20 2-14 Pittsburgh (AC) 13-15 5-11 Pittsburgh (AC) 22-11 9-7 Pittsburgh (AC) 24-9 10-6 Pittsburgh (AC) 24-11 10-6 UConn (AC) 39-0 16-0 UConn (AC) 39-0 16-0 UConn (AC) 36-2 16-0 UConn (AC) 33-5 13-3 UConn (AC) 35-4 14-2 UConn (AC) 35-4 14-2 UConn (AC) 38-1 18-0 UConn (AC) 38-1 18-0 UConn (AC) 36-1 16-0 UConn (AC) 36-1 16-0 UConn (AC) 35-3 16-0 UConn (AC) 29-3 16-0 <	UConn (Player) 33-1 18-0 1st UConn (Player) 34-3 17-1 1st UConn (Player) 29-5 17-1 T-1st UConn (Player) 36-1 18-0 T-1st UConn (Player) 32-3 17-1 1st UConn (Player) 32-3 17-1 1st Pittsburgh (AC) 6-20 2-14 13th Pittsburgh (AC) 13-15 5-11 10th Pittsburgh (AC) 13-15 5-11 10th Pittsburgh (AC) 22-11 9-7 T-6th Pittsburgh (AC) 24-9 10-6 T-5th Pittsburgh (AC) 24-9 10-6 T-5th Pittsburgh (AC) 39-0 16-0 1st UConn (AC) 39-0 16-0 1st UConn (AC) 39-0 16-0 1st UConn (AC) 33-5 13-3 T-2nd UConn (AC) 33-5 13-3 T-2nd UConn (AC) 35-1							

AT VANDERBILT: 50-46 (.521) - Three Seasons TOTAL: 766-146 (.840) - 26 Seasons

7- NCAA National Titles ('00, '09, '10, '13, '14, '15, '16)
14 - NCAA Final Fours ('00, '01, '09, '10, '11, '12, '13, '14, '15, '16, '17, '18, '19)
16 - NCAA Elite Eights ('97, '98, '00, '01, '09, '10, '11, '12, '13, '14, '15, '16, '17, '18, '19)
18 - NCAA Sweet 16 Appearances
16 - Conference Regular Season Championships



WOMEN'S BASKETBALL







JADA BROWN

2



@_jadabrown



@jadabrown__

G // 5-8 // So. // Bentonville, Ark. (Bentonville High School)

Season Highs

Points // 4, LSU (02/08/24)

FG Made // 1 (3x), Last: at Arkansas (02/25/24)

FG Attempts // 4 (2x), Last: Radford (12/31/23)

3-Pt Made // 1, (2x), Last: at Arkansas (02/25/24)

3-Pt Attempt // 4, Fairleigh Dickinson (12/29/23)

FT Made // 2, at Texas A&M (02/15/24)

FT Attempt // 2 (3x), Last: at Texas A&M (02/15/24)

Rebounds // 4 (2x), Last: Radford (12/31/23)

Assists // 2 (2x), Last: Fairleigh Dickinson (12/29/23)

Steals // 1 (2x), Last: at Texas A&M (02/15/24)

Blocks // --

Minutes // 21, LSU (02/08/24)

Career Highs

Points // 12, vs. NC State (11/24/22)

FG Made // 4, vs. NC State (11/24/22)

FG Attempts // 12, Samford (11/10/22)

3-Pt Made // 4, vs. NC State (11/24/22)

3-Pt Attempt // 8, at LSU (01/01/23)

FT Made // 2 (2x), Last: at Texas A&M (02/15/24)

FT Attempt // 2 (4x), Last: at Texas A&M (02/15/24)

Rebounds // 4 (4x), Last Radford (12/31/23)

Assists // 5, Tarleton State (11/15/22)

A3313(3 // 3, Tarteton State (11/13/22)

Steals // 2 (3x), Last: Alabama A&M (12/21/22)

Blocks // 1 (2x), Last: Florida (01/22/23)

Minutes // 42, Lipscomb (12/18/22)

- Registered a season-high 4 pts vs. LSU (02/08/24)
- Scored career-high 12 points as a freshman vs. No. 13/11 NC State (11/24/22) after going 4-of-4 from 3-point range
- Recorded 10 points in a home matchup against LSU (02/23/23) as a freshman
- Made 22 career starts as a freshman at Vanderbilt

SUPERLATIVES	2023-24	<u>CAREER</u>	SUPERLATIVES	2023-24	CAREER
10+ POINTS		2	2+ BLOCKS		
15+ POINTS			DOUBLE-DOUBLES		
20+ POINTS			LED VANDY IN PTS		
MADE 3+3-PT FG		3	LED VANDY IN REB		
10+ REBS			LED VANDY IN AST		
3+ ASSISTS		1	LED VANDY IN STL		1
3+ STEALS			LED VANDY IN BLK		

GAME-BY-GAME

DATE OPPONENT	GS MIN	FGM/A FG%	3FG/A	3P%	FTM/A	FG%	OFF	DEF	TOT	AVG	PF	AST	T/O	BLK	STL	PTS	AVG
11/06/23 KENNESAW STATE	14:53	0-1 .000		.000	0-0	.000	0	1	1	1.0	1	1	0	0	0	0	0.0
11/09/23 AT UT MARTIN	00:38	0-0 .000	0-0	.000	0-0	.000	0	0	0	0.5	0	0	0	0	0	0	0.0
11/12/23 FAIRFIELD					NOT PL	.AY (COA	CHES D	ECISIO	N)								
11/15/23 WESTERN KENTUCKY	02:07	0-0 .000		.000	0-0	.000	0	0	0	0.3	0	0	0	0	0	0	0.0
11/20/23 ALABAMA STATE	09:19	0-1 .000	0-1	.000	0-0	.000	0	0	0	0.3	1	2	2	0	1	0	0.0
11/24/23 VS. IOWA STATE				DID	NOT PL	.AY (COA	CHES D	ECISIO	N)								
11/25/23 VS. NORTHERN IOWA						.AY (COA											
11/29/23 AT NC STATE						.AY (COA											
12/03/23 LOUISIANA TECH				DID	NOT PL	.AY (COA	CHES D	ECISIO	N)								
12/07/23 AT BUTLER				DID	NOT PL	.AY (COA	CHES D	ECISIO	N)								
12/17/23 LIPSCOMB	02:05	0-0 .000	0-0	.000	0-0	.000	0	0	0	0.2	0	0	0	0	0	0	0.0
12/20/23 DAYTON	00:54	0-0 .000	0-0	.000	0-0	.000	0	0	0	0.2	0	0	0	0	0	0	0.0
12/29/23 FAIRLEIGH DICKINSON	18:46	0-4 .000	0-4	.000	0-0	.000	0	4	4	0.7	2	2	2	0	0	0	0.0
12/31/23 RADFORD	11:29	1-4 .250	0-2	.000	0-0	.000	1	3	4	1.1	1	0	0	0	0	2	0.3
01/04/24 AT MISSISSIPPI STATE				DID	NOT PL	.AY (COA	CHES D	ECISIO	N)								
01/07/24 FLORIDA				DID	NOT PL	.AY (COA	CHES D	ECISIO	N)								
01/11/24 AT KENTUCKY	01:15	0-1 .000	0-0	.000	0-0	.000	0	0	0	1.0	0	0	0	0	0	0	0.2
01/14/23 MISSOURI				DID	NOT PL	.AY (COA	CHES D	ECISIO	N)								
01/18/24 AUBURN						.AY (COA											
01/21/24 AT TENNESSEE				DID	NOT PL	AY (COA	CHES D	ECISIO	N)								
01/28/24 AT SOUTH CAROLINA				DID	NOT PL	.AY (COA	CHES D	ECISIO	N)								
02/01/24 OLE MISS	01:04	0-0 .000	0-0	.000	0-0	.000	0	0	0	0.9	1	0	0	0	0	0	0.2
02/05/24 ALABAMA				DID	NOT PL	.AY (COA	CHES D	ECISIO	N)								
02/08/24 LSU	20:37	1 -3 .333	1 -3	.333	1- 2	.500	0	0	0	0.8	3	0	1	0	0	4	0.5
02/11/24 AT GEORGIA	09:41	0-1 .000	0-1	.000	1- 2	.500	0	0	0	0.8	1	0	0	0	0	1	0.6
02/15/24 AT TEXAS A&M	07:32	0-0 .000	0-0	.000	2-2	1.000	0	1	1	0.8	1	0	1	0	1	2	0.7
02/18/24 TENNESSEE	03:05	0-0 .000	0-0	.000	0-0	.000	0	0	0	0.7	1	0	0	0	0	0	0.6
02/25/24 AT ARKANSAS	08:04	1 -1 1.00	1 -1	1.000	0-0	.000	0	0	0	0.7	0	0	0	0	0	3	0.8
02/29/24 AT MISSOURI	06:34	0-3 .000	0-2	.000	0-0	.000	1	0	1	0.7	0	2	0	0	0	0	0.8
03/03/24 GEORGIA	02:36	0-0 .000	0-0	.000	0-0	.000	0	0	0	0.6	0	0	0	0	0	0	0.7
TOTAL	120:39	3-19 .15	2-15	.133	4-6	.667	2	9	11	0.6	12	7	6	0	2	12	0.7

YEAR	GP	GS	MIN	AVG	FG	FGA	PCT	3FG	3FGA	3PCT	FT	FTA	PCT	OFF	DEF	TOT	AVG	PF	FO	AST	TO	BLK	STL	PTS	AVG
2022-23	30	22	637	21.3	44	150	.293	32	105	.305	12	14	.857	13	19	32	1.1	35	0	24	44	1	14	132	4.4
2023-24	17	0	121	7.1	3	19	.158	2	15	.133	4	6	.667	2	9	11	0.6	12	0	7	6	0	2	12	0.7
TOTAL	47	22	758	16.1	47	169	.278	34	120	.283	16	20	.800	15	28	43	0.9	47	0	31	50	1	16	144	3.1



JORDYN CAMBRIDGE G // 5-9 // Gr. // Nashville, Tenn. (Ensworth High School)

@jordyncambridge3

@jodyforever3

Season Highs

Points // 28, vs. Northern Iowa (11/25/23)

FG Made // 11, vs. Northern Iowa (11/25/23)

FG Attempts // 20, Tennessee (02/18/24)

3-Pt Made // 5, vs. Northern Iowa (11/25/23)

3-Pt Attempt // 10, at NC State (11/29/23)

FT Made // 7, Western Kentucky (11/15/23)

FT Attempt // 9 (2x), Last: Western Kentucky (11/15/23)

Rebounds // 14, Lipscomb (12/17/23)

Assists // 12, at Kentucky (01/11/24)

Steals // 8, Radford (12/31/23)

Blocks // 2, at Tennessee (01/21/24)

Minutes // 40 (4x), Last: at Missouri (02/29/24)

Career Highs

Points // 28, vs. Northern Iowa (11/25/23)

FG Made // 11, vs. Northern Iowa (11/25/23)

FG Attempts // 20, Tennessee (02/18/24)

3-Pt Made // 5 (2x), Last: vs. Northern Iowa (11/25/23)

3-Pt Attempt // 10, at NC State (11/29/23)

FT Made // 7, vs. Western Kentucky (11/15/23)

FT Attempt // 9 (3x), Last: vs. Western Kentucky (11/15/23)

Rebounds // 15, vs. Texas A&M (03/02/22)

Assists // 12, at Kentucky (01/11/24)

Steals // 10, UAlbany (12/08/21)

Blocks // 3, at Alabama (01/26/20)

Minutes // 44, Alabama (02/06/22)

- Ranks 3rd in NCAA Division I in Steals with 107

VANDERBILT

- Posted Six Double-Doubles this season
- Collected 3 or more steals in 23 games this season
- Three-time All-SEC Defensive Team (2019-20, 2021-22, 2023-24)
- Recorded the second-ever triple-double at the SEC Tournament with a 15-reb, 13-pt, 10-ast effort vs. Texas A&M on March 2, 2022

SUPERLATIVES	2023-24	CAREER	SUPERLATIVES	2023-24	CAREER
10+ POINTS	19	50	DOUBLE-DOUBLES	6	11
15+ POINTS	7	15	TRIPLE-DOUBLES		1
20+ POINTS	4	6	LED VANDY IN PTS	7	13
MADE 3+3-PT FG	4	6	LED VANDY IN REB	8	20
10+ REBS	6	10	LED VANDY IN AST	18	59
3+ ASSISTS	22	80	LED VANDY IN STL	23	76
3+ STEALS	23	66	LED VANDY IN BLK	4	16

GAME-BY-GAME

DATE	OPPONENT	GS	MIN	FGM/A	FG%	3FG/A	3P%	FTM/A	FT%	OFF	DEF	TOT	AVG	PF	AST	T/O	BLK	STL	PTS	AVG
11/06/23	KENNESAW STATE	*	21:29	2-7	.286	1-1	1.000	6-6	1.000	2	2	4	4.0	1	7	2	0	5	11	11.0
11/09/23	AT UT MARTIN	*	39:22	5-10	.500	2-5	.400	4-6	.667	4	8	12	8.0	2	6	2	0	4	16	13.5
11/12/23	FAIRFIELD	*	40:00	3-8	.375	0-3	.000	6- 9	.667	3	4	7	7.7	3	1	2	0	5	12	13.0
11/15/23	WESTERN KENTUCKY	*	37:30	2-12	.167	0-3	.000	7-9	.778	4	9	13	9.0	4	8	8	0	3	11	12.5
11/20/23	ALABAMA STATE	*	27:42	5-7	.714	0-1	.000	3-5	.600	1	2	3	7.8	0	7	2	0	5	13	12.6
11/24/23	VS. IOWA STATE	*	34:55	4-11	.364	2-5	.400	2-2	1.000	0	11	11	8.3	1	3	1	0	2	12	12.5
11/25/23	VS. NORTHERN IOWA	*	39:30	11 -18	.611	5 -8	.625	1-2	.500	2	4	6	8.0	4	3	2	1	7	28	14.7
11/29/23	AT NC STATE	*	40:00	5-16	.313	4- 10	.400	1-1	1.000	2	1	3	7.4	2	3	1	0	5	15	14.8
12/03/23	LOUISIANA TECH	*	39:34	2-12	.167	0-4	.000	3-4	.750	4	6	10	7.7	1	5	1	0	3	7	13.9
12/07/23	AT BUTLER	*	37:42	4-12	.333	0-2	.000	4-5	.800	5	3	8	7.7	3	2	2	0	4	12	13.7
12/17/23	LIPSCOMB	*	36:28	8-19	.421	3-7	.429	4-5	.800	3	11	14	8.3	3	5	2	1	4	23	14.5
12/20/23	DAYTON	*	35:15	8-17	.471	4-8	.500	2-2	1.000	3	7	10	8.4	2	3	4	1	5	22	15.2
12/29/23	FAIRLEIGH DICKINSON	*	22:25	3-10	.300	1-4	.250	0-0	.000	1	3	4	8.1	1	6	0	0	3	7	14.5
12/31/23	RADFORD	*	30:33	8-12	.667	2-6	.333	0-0	.000	0	3	3	7.7	1	5	1	0	8	18	14.8
01/04/24	AT MISSISSIPPI STATE	*	23:28	3-8	.375	0-3	.000	1-1	1.000	1	2	3	7.4	5	4	3	0	2	7	14.3
01/07/24	FLORIDA	*	39:22	8-15	.533	2-4	.500	6-8	.750	0	8	8	7.4	1	3	7	0	3	24	14.9
01/11/24	AT KENTUCKY	*	33:08	4-12	.333	2-4	.500	2-2	1.000	0	5	5	7.3	4	12	4	1	3	12	14.7
01/14/23	MISSOURI	*	31:10	3-9	.333	1-5	.200	5-6	.833	0	4	4	7.1	3	2	2	0	2	12	14.6
01/18/24	AUBURN	*	32:27	3-11	.273	1-4	.250	0-0	.000	0	3	3	6.9	4	3	6	0	3	7	14.2
01/21/24	AT TENNESSEE	*	40:00	5-17	.294	2-9	.222	0-0	.000	1	5	6	6.9	3	2	3	2	3	12	14.1
01/28/24	AT SOUTH CAROLINA	*	38:57	6-16	.375	2-9	.222	0-0	.000	1	1	2	6.6	0	8	3	0	2	14	14.0
02/01/24	OLE MISS	*	35:25	3-12	.250	2-5	.400	3-4	.750	1	5	6	6.6	4	1	2	0	1	11	13.9
02/05/24	ALABAMA	*	30:11	1-7	.143	1-4	.250	4-4	1.000	3	1	4	6.5	5	1	2	0	0	7	13.6
02/08/24	LSU	*	35:57	3-15	.200	1-10	.100	0-2	.000	1	2	3	6.3	2	6	2	0	5	7	13.3
02/11/24	AT GEORGIA	*	38:10	2-8	.250	0-2	.000	3-4	.750	2	6	8	6.4	0	3	1	0	3	7	13.1
02/15/24	AT TEXAS A&M	*	27:05	3-6	.500	1-3	.333	0-0	.000	0	1	1	6.2	3	3	1	0	0	7	12.8
02/18/24	TENNESSEE	*	39:46	6- 20	.300	1-4	.250	1-2	.500	3	3	6	6.2	5	6	2	0	3	14	12.9
02/25/24	AT ARKANSAS	*	36:37	0-12	.000	0-6	.000	1-2	.500	2	6	8	6.3	4	4	2	0	4	1	12.5
02/29/24	AT MISSOURI	*	40:00	2-10	.200	0-5	.000	2-4	.500	1	1	2	6.1	2	8	4	0	4	6	12.2
03/03/24	GEORGIA	*	38:01	3-13	.231	1-6	.167	2-4	.500	1	5	6	6.1	3	5	4	1	5	9	12.1
TOTAL			1042:08	125-362	.345	41-150	.273	73-99	.737	51	132	183	6.1	76	135	78	7	107	364	12.1

YEAR	GP GS	MIN	AVG	FG	FGA	PCT	3FG	3FGA	3PCT	<u>FT</u>	FTA	PCT	OFF	DEF	TOT	AVG	PF	FO	AST	TO	BLK	STL	PTS	AVG
2018-19	24 0	369	15.4	28	83	.337	4	19	.211	18	31	.581	13	29	42	1.8	43	1	40	40	2	20	78	3.3
2019-20	30 30	876	29.2	78	225	.347	14	58	.241	40	60	.667	35	122	157	5.2	82	4	105	99	14	85	210	7.0
2020-21									MIS	SED	SEAS	ON DL	IE TO	INJUI	RY									
2021-22	33 33	1120	34.0	128	315	.406	12	70	.171	86	140	.614	61	124	185	5.6	82	0	146	110	6	129	354	10.7
2022-23									MIS	SED	SEAS	ON DL	IE TO	INJUI	RY									
2023-24	30 30	1042	34.7	125	362	.345	41	150	.273	73	99	.737	51	132	183	6.1	76	3	135	78	7	107	364	12.1
TOTAL	117 93	3407	29.1	359	985	.364	71	297	.239	217	330	.658	160	407	567	4.8	283	8	426	327	29	341	1006	8.6
TOTAL	111 33	JTUI	23.1	333	303	.507		231	.233	<u> </u>	330	.030	100	TU1	301	7.0	203	<u> </u>	720	321		JTI	1000	0.0





MADISON GREENE



@mad1son 04



 \mathcal{N} @Mad1son_04

G // 5-6 // Fr. // Columbus, Ohio (Pickerington Central High School)

Season Highs

Points // 17, Louisiana Tech (12/03/23)

FG Made // 6, Louisiana Tech (12/03/23)

FG Attempts // 13, Louisiana Tech (12/03/23)

3-Pt Made // 3, Louisiana Tech (12/03/23)

3-Pt Attempt // 7, Louisiana Tech (12/03/23)

FT Made // 2, Louisiana Tech (12/03/23)

FT Attempt // 2 (3x), Last: Louisiana Tech (12/03/23)

Rebounds // 4, at NC State (11/29/23)

Assists // 4, at NC State (11/29/23)

Steals // 3, vs. Fairfield (11/12/23)

Blocks // --

Minutes // 28 (2x), Last: Louisiana Tech (12/03/23)

Career Highs

Points // 17, Louisiana Tech (12/03/23)

FG Made // 6, Louisiana Tech (12/03/23)

FG Attempts // 13, Louisiana Tech (12/03/23)

3-Pt Made // 3, Louisiana Tech (12/03/23)

3-Pt Attempt // 7, Louisiana Tech (12/03/23)

FT Made // 2, Louisiana Tech (12/03/23)

FT Attempt // 2 (3x), Last: Louisiana Tech (12/03/23)

Rebounds // 4, at NC State (11/29/23)

Assists // 4, at NC State (11/29/23)

Steals // 3, vs. Fairfield (11/12/23)

Blocks // --

Minutes // 28 (2x), Last: Louisiana Tech (12/03/23)

- Will miss the rest of the 2023-24 season due to injury
- Scored a career-high 17 pts vs. Louisiana Tech on Dec. 3
- Hit a Career-Best 3 3-Pt FG vs. Louisiana Tech on Dec. 3
- Rated as the No. 3 prospect in Ohio by Prep Girls Hoops Ohio
- Miss. Ohio Basketball finalist (2023)

SUPERLATIVES	2023-24	<u>CAREER</u>	SUPERLATIVES	2023-24	<u>CAREER</u>
10+ POINTS	3	3	2+ BLOCKS		
15+ POINTS	1	1	DOUBLE-DOUBLES		
20+ POINTS			LED VANDY IN PTS		
MADE 3+3-PT FG	1	1	LED VANDY IN REB		
10+ REBS			LED VANDY IN AST	1	1
3+ ASSISTS	1	1	LED VANDY IN STL		
3+ STEALS	1	1	LED VANDY IN BLK		

GAME-BY-GAME

DATE	OPPONENT	GS	MIN	FGM/A	FG%	3FG/A	3P%	FTM/A	FG%	OFF	DEF	TOT	AVG	PF	AST	T/O	BLK	STL	PTS	AVG
11/06/23	KENNESAW STATE		18:07	4-9	.444	1-3	.333	0-0	.000	0	2	2	2.0	1	0	1	0	2	9	9.0
11/09/23	AT UT MARTIN		27:51	4-9	.444	2-3	.667	1-2	.500	1	1	2	2.0	3	0	0	0	2	11	10.0
11/12/23	FAIRFIELD		24:43	3-9	.333	1-3	.333	0-0	.000	1	1	2	2.0	2	0	3	0	3	7	9.0
11/15/23	WESTERN KENTUCKY		16:00	1-5	.200	1-4	.250	0-0	.000	1	0	1	1.8	1	0	3	0	1	3	7.5
11/20/23	ALABAMA STATE		14:17	0-2	.000	0-1	.000	0-0	.000	0	0	0	1.4	3	2	2	0	1	0	6.0
11/24/23	VS. IOWA STATE		16:41	2-3	.667	1-2	.500	0-0	.000	0	0	0	1.2	1	1	0	0	1	5	5.8
11/25/23	VS. NORTHERN IOWA		19:21	2-6	.333	0-3	.000	1-2	.500	1	1	2	1.3	3	2	1	0	0	5	5.7
11/29/23	AT NC STATE		21:18	2-4	.500	1-1	1.000	0-0	.000	0	4	4	1.6	2	4	1	0	2	5	5.6
12/03/23	LOUISIANA TECH		27:39	6-13	.462	3-7	.429	2-2	1.000	1	0	1	1.6	3	2	1	0	1	17	6.9
12/07/23	AT BUTLER		25:28	5-10	.500	0-1	.000	0-0	.000	0	2	2	1.6	3	2	2	0	2	10	7.2
12/17/23	LIPSCOMB		05:47	2-3	.667	0-0	.000	0-0	.000	0	0	0	1.5	0	0	0	0	0	4	6.9
12/20/23	DAYTON							DID N	NOT PLAY	(INJUR)	()									
12/29/23	FAIRLEIGH DICKINSON							DID	NOT PLAY	(INJUR)	()									
12/31/23	RADFORD							DID	NOT PLAY	(INJUR)	')									
01/04/24	AT MISSISSIPPI STATE							DID N	NOT PLAY	(INJUR)	()									
01/07/24	FLORIDA							DID	NOT PLAY	(INJUR)	()									
01/11/24	AT KENTUCKY							DID	NOT PLAY	(INJUR)	')									
01/14/23	MISSOURI							DID N	NOT PLAY	(INJUR)	()									
01/18/24	AUBURN							DID N	NOT PLAY	(INJUR)	/)									
01/21/24	AT TENNESSEE							DID	NOT PLAY	(INJUR)	')									
01/28/24	AT SOUTH CAROLINA							DID N	NOT PLAY	(INJUR)	()									
02/01/24	OLE MISS							DID	NOT PLAY	(INJUR)	()									
02/05/24	ALABAMA							DID	NOT PLAY	(INJUR)	')									
02/08/24	LSU							DID N	NOT PLAY	(INJUR)	()									
02/11/24	AT GEORGIA							DID N	NOT PLAY	(INJUR)	/)									
02/15/24	AT TEXAS A&M							DID	NOT PLAY	(INJUR)	()									
02/18/24	TENNESSEE								NOT PLAY											
02/25/24	AT ARKANSAS							DID N	NOT PLAY	(INJUR)	/)									
02/29/24	AT MISSOURI							DID	NOT PLAY	(INJUR)	()									
03/03/24	GEORGIA							DID N	NOT PLAY	(INJUR)	()									
TOTAL		2	217:11	31-73	.425	10-28	.357	4-6	.667	5	11	16	1.5	22	13	14	0	15	76	6.9

YEAR	GP	GS	MIN	AVG	FG	FGA	PCT	3FG	3FGA	3PCT	FT	FTA	PCT	OFF	DEF	TOT	AVG	PF	FO	AST	TO	BLK	STL	PTS	AVG
2023-24	11	0	217	19.7	31	73	.425	10	28	.357	4	6	.667	5	11	16	1.5	22	0	13	14	0	15	76	6.9
TOTAL	11	0	217	19.7	31	73	.425	10	28	.357	4	6	.667	5	11	16	1.5	22	0	13	14	0	15	76	6.9





RYANNE ALLEN



@ryanneallenn



@RyRyBuckets

G // 6-1 // So. // Warminster, Pa. (Archbishop Wood High School)

Season Highs

Points // 9, Kennesaw State (11/06/23)

FG Made // 3, FDU (12/29/23)

FG Attempts // 6, Radford (12/31/23)

3-Pt Made // 2 (4x), Last: LSU (02/08/24)

3-Pt Attempt // 5, LSU (02/08/24)

FT Made // 6, vs. Kennesaw State (11/06/23)

FT Attempt // 6, vs. Kennesaw State (11/06/23)

Rebounds // 6, vs. Kennesaw State (11/06/23)

Assists // 4 (2x), vs. Fairfield (11/12/23)

Steals // 2, vs. Iowa State (11/24/23)

Blocks // 1, LSU (02/08/24)

Minutes // 18, Radford (12/31/23)

Career Highs

Points // 17, Samford (11/10/22)

FG Made // 5 (3x), Last: Saint Joseph's (11/20/22)

FG Attempts // 10 (2x), Last: vs. NC State (11/24/22)

3-Pt Made // 4 (2x), Last: at Louisiana Tech (12/08/22)

3-Pt Attempt // 8, vs. NC State (11/24/22)

FT Made // 6 (2x), Last: vs. Kennesaw State (11/06/23)

FT Attempt // 6 (2x), Last: vs. Kennesaw State (11/06/23)

Rebounds // 6 (2x), Last: vs. Kennesaw State (11/06/23)

Assists // 4 (2x), vs. Fairfield (11/12/23)

Steals // 2 (4x), Last: vs. Iowa State (11/24/23)

Blocks // 1 (7x), Last: LSU (02/08/24)

Minutes // 33, Arkansas (02/09/23)

- Scored a season-best 9 pts vs. Kennesaw State on Nov. 6
- Scored career-best 17 points in her second collegiate game against Samford
- Two-time SEC Freshman of the Week (12.13.22, 2.14.23)
- Ranked No. 82 in 2022 Class by ESPN HoopGurlz

SUPERLATIVES	2023-24	<u>CAREER</u>	SUPERLATIVES	2023-24	<u>CAREER</u>
10+ POINTS		6	2+ BLOCKS		
15+ POINTS		1	DOUBLE-DOUBLES		
20+ POINTS			LED VANDY IN PTS		1
MADE 3+3-PT FG		4	LED VANDY IN REB	1	1
10+ REBS			LED VANDY IN AST		1
3+ ASSISTS	2	5	LED VANDY IN STL		
3+ STEALS			LED VANDY IN BLK		2

GAME-BY-GAME

DATE	OPPONENT	GS MIN	FGM/A	FG%	3FG/A	3P%	FTM/A	FG%	OFF	DEF	TOT	AVG	PF	AST	T/O	BLK	STL	PTS	AVG
11/06/23	KENNESAW STATE	14:51	1-4	.250	1-3	.333	6-6	1.000	3	3	6	6.0	1	4	0	0	0	9	9.0
11/09/23	AT UT MARTIN	03:01	0-1	.000	0-1	.000	0-0	.000	0	0	0	3.0	0	1	0	0	0	0	4.5
11/12/23	FAIRFIELD	15:09	0-3	.000	0-3	.000	1-2	.500	0	0	0	2.0	1	4	0	0	0	1	3.3
11/15/23	WESTERN KENTUCKY	01:15	0-0	.000	0-0	.000	0-0	.000	0	0	0	1.5	0	0	0	0	0	0	2.5
11/20/23	ALABAMA STATE	09:25	1-3	.333	0-2	.000	0-0	.000	0	2	2	1.6	1	1	0	0	0	2	2.4
11/24/23	VS. IOWA STATE	04:50	1-2	.500	0-1	.000	0-0	.000	0	1	1	1.5	0	0	0	0	2	2	2.3
11/25/23	VS. NORTHERN IOWA						DID N	NOT PLAY	(COACH	IES DEC	ISION)								
11/29/23	AT NC STATE	03:52	1-2	.500	1-2	.500	0-0	.000	0	0	0	1.3	0	0	0	0	0	3	2.4
12/03/23	LOUISIANA TECH	06:44	0-1	.000	0-1	.000	0-0	.000	0	0	0	1.1	1	1	1	0	1	0	2.1
12/07/23	AT BUTLER						DID	NOT PLAY	(COACH	IES DEC	ISION)								
12/17/23	LIPSCOMB	08:55	2-3	.667	1-2	.500	0-0	.000	0	2	2	1.2	0	0	0	0	1	5	2.4
12/20/23	DAYTON	05:11	0-0	.000	0-0	.000	0-0	.000	0	1	1	1.2	0	0	0	0	0	0	2.2
12/29/23	FAIRLEIGH DICKINSON	15:38	3 -4	.750	2 -3	.667	0-0	.000	2	3	5	1.5	4	1	2	0	1	8	2.7
12/31/23	RADFORD	18:18	2-6	.333	2 -3	.667	2-2	1.000	1	1	2	1.6	0	1	0	0	1	8	3.2
01/04/24	AT MISSISSIPPI STATE	03:56	1-2	.500	1-2	.500	0-0	.000	0	2	2	1.6	0	0	0	0	0	3	3.2
01/07/24	FLORIDA	00:38	0-0	.000	0-0	.000	0-0	.000	0	0	0	1.5	0	0	0	0	0	0	2.9
01/11/24	AT KENTUCKY	03:05	0-0	.000	0-0	.000	0-0	.000	0	0	0	1.4	0	0	0	0	0	0	2.7
01/14/23	MISSOURI	08:18	2-4	.500	2 -4	.500	0-0	.000	0	1	1	1.4	2	0	1	0	0	6	2.9
01/18/24	AUBURN	02:40	0-1	.000	0-1	.000	0-0	.000	0	0	0	1.3	0	0	0	0	0	0	2.8
01/21/24	AT TENNESSEE	01:25	0-0	.000	0-0	.000	0-0	.000	0	0	0	1.2	1	0	0	0	0	0	2.6
01/28/24	AT SOUTH CAROLINA	11:49	0-1	.000	0-1	.000	0-0	.000	0	0	0	1.2	2	0	0	0	0	0	2.5
02/01/24	OLE MISS	01:03	0-0	.000	0-0	.000	0-2	.000	0	0	0	1.1	0	0	1	0	0	0	2.4
02/05/24	ALABAMA						DID N	NOT PLAY	(COACH	IES DEC	ISION)								
02/08/24	LSU	14:06	2-5	.400	2-5	.400	0-0	.000	0	1	1	1.1	0	0	0	11	11	6	2.5
02/11/24	AT GEORGIA	07:01	1-2	.500	1-2	.500	0-0	.000	0	0	0	1.0	2	0	1	0	0	3	2.5
02/15/24	AT TEXAS A&M	02:01	0-0	.000	0-0	.000	0-0	.000	0	0	0	1.0	0	0	1	0	0	0	2.4
02/18/24	TENNESSEE	04:33	0-0	.000	0-0	.000	0-0	.000	0	1	1	1.0	2	0	0	0	0	0	2.3
02/25/24	AT ARKANSAS	14:05	2-4	.500	1-3	.333	3-3	1.000	1	1	2	1.0	0	0	0	0	1	8	2.6
02/29/24	AT MISSOURI	04:38	1-2	.500	1-1	1.000	0-0	.000	0	1	1	1.0	0	0	0	0	0	3	2.6
03/03/24	GEORGIA	04:07	0-0	.000	0-0	.000	0-0	.000	0	0	0	1.0	0	0	0	0	0	0	2.5
TOTAL		190:3	3 20-50	.400	15-40	.375	12-15	.800	7	20	27	1.0	17	13	7	1	8	67	2.5

YEAR	GP	GS	MIN	AVG	FG	FGA	PCT	3FG	3FGA	3PCT	FT	FTA	PCT	OFF	DEF	TOT	AVG	PF	FO	AST	ТО	BLK	STL	PTS	AVG
2022-23	30	7	648	21.6	60	160	.375	42	117	.359	29	42	.690	13	62	75	2.5	81	3	30	36	6	14	191	6.4
2023-24	27	0	191	7.1	20	50	.400	15	40	.375	12	15	.800	7	20	27	1.0	17	0	13	7	1	8	67	2.5
TOTAL	57	7	839	14.7	80	210	.381	57	157	.363	41	57	.719	20	82	102	1.8	98	3	43	43	7	22	258	4.5



BAILEY GILMORE



@thebaileygilmore



F // 6-3 // Fr. // Midway, Ga. (Bradwell Institute)

Season Highs

Points // --FG Made // --FG Attempts // --3-Pt Made // --3-Pt Attempt // --FT Made // --FT Attempt // --Rebounds // --Assists // --Steals // --Blocks // --Minutes // --

Points // --FG Made // --FG Attempts // --3-Pt Made // --3-Pt Attempt // --FT Made // --FT Attempt // --

- Rebounds // --Assists // --
- Steals // --

Career Highs

Blocks // --Minutes // --

- Redshirting during the 2023-24 season
- 2023 McDonald's All-American Game Nominee
- Averaged 12.4 points and 9.1 rebounds per game as a senior
- Collected seven double-doubles during her senior season
- Valedictorian at Bradwell Institute

SUPERLATIVES	2023-24	CAREER	SUPERLATIVES	2023-24	CAREER
10+ POINTS			2+ BLOCKS		
15+ POINTS			DOUBLE-DOUBLES		
20+ POINTS			LED VANDY IN PTS		
MADE 3+3-PT FG			LED VANDY IN REB		
10+ REBS			LED VANDY IN AST		
3+ ASSISTS			LED VANDY IN STL		
3+ STEALS			LED VANDY IN BLK		

GAME-BY-GAME

DATE	OPPONENT	GS	MIN	FGM/A FG%	3FG/A	3P%	FTM/A	FG%	OFF	DEF	TOT	AVG	PF	AST	T/O	BLK	STL	PTS	AVG
11/06/23	KENNESAW STATE							NOT PLAY							-,, -				
11/09/23	AT UT MARTIN						DID	NOT PLAY	(REDSH	IIRT)									
11/12/23	FAIRFIELD							NOT PLAY											
11/15/23	WESTERN KENTUCKY						DID	NOT PLAY	(REDSH	IIRT)									
11/20/23	ALABAMA STATE						DID N	NOT PLAY	(REDSH	IIRT)									
11/24/23	VS. IOWA STATE						DID N	NOT PLAY	(REDSH	IIRT)									
11/25/23	VS. NORTHERN IOWA						DID N	NOT PLAY	(REDSH	IIRT)									
11/29/23	AT NC STATE						DID	NOT PLAY	(REDSH	IIRT)									
12/03/23	LOUISIANA TECH						DID N	NOT PLAY	(REDSH	IIRT)									
12/07/23	AT BUTLER						DID N	NOT PLAY	(REDSH	IIRT)									
12/17/23	LIPSCOMB							NOT PLAY											
12/20/23	DAYTON						DID	NOT PLAY	(REDSH	IIRT)									
12/29/23	FAIRLEIGH DICKINSON						DID	NOT PLAY	(REDSH	IIRT)									
12/31/23	RADFORD							NOT PLAY											
01/04/24	AT MISSISSIPPI STATE							NOT PLAY											
01/07/24	FLORIDA							NOT PLAY											
01/11/24	AT KENTUCKY							NOT PLAY											
01/14/23	MISSOURI							NOT PLAY											
01/18/24	AUBURN							NOT PLAY											
01/21/24	AT TENNESSEE							NOT PLAY											
01/28/24	AT SOUTH CAROLINA							NOT PLAY											
02/01/24	OLE MISS							NOT PLAY											
02/05/24	ALABAMA							NOT PLAY											
02/08/24	LSU							NOT PLAY											
02/11/24	AT GEORGIA							NOT PLAY											
02/15/24	AT TEXAS A&M							NOT PLAY											
02/18/24	TENNESSEE							NOT PLAY											
02/25/24	AT ARKANSAS							NOT PLAY											
02/29/24	AT MISSOURI						DID	NOT PLAY	(REDSH	IIRT)									
03/03/24	GEORGIA						DID N	NOT PLAY	(REDSH	IIRT)									
TOTAL																			

YEAR	GP	GS	MIN	AVG	FG	FGA	PCT	3FG	3FGA	3PCT	FT	FTA	PCT	OFF	DEF	TOT	AVG	PF	FO	AST	TO	BLK	STL	PTS	AVG
2023-24																									
TOTAL																									





JORDYN OLIVER



@jordynoliver11



\chi @jordynoliver11

G // 5-10 // Gr. // Prosper, Texas (Baylor/Duke)

Season Highs

Points // 15, Western Kentucky (11/15/23) FG Made // 7, Western Kentucky (11/15/23) **FG Attempts** // 8, Western Kentucky (11/15/23) **3-Pt Made // 1**, vs. Northern Iowa (11/25/23) **3-Pt Attempt** // 1, vs. Northern lowa (11/25/23) **FT Made** // 3 (2x), Last: Florida (01/07/24) FT Attempt // 4 (2x), Last: Florida (01/07/24) Rebounds // 11, vs. Northern Iowa (11/25/23)

Assists // 7, Ole Miss (02/01/24) Steals // 4, at Mississippi State (01/04/24)

Blocks // 2, Alabama (02/05/24)

Minutes // 37, at Kentucky (01/11/24)

Career Highs

Points // 15 (2x), Last: Western Kentucky (11/15/23) FG Made // 7, Western Kentucky (11/15/23) FG Attempts // 11, vs. Jackson State (03/21/21) **3-Pt Made** // 1 (3x), Last: Northern Iowa (11/25/23) **3-Pt Attempt** // 2 (2x), Last: at Kansas (01/15/20) FT Made // 4, Grambling State (11/08/19) FT Attempt // 6, Grambling State (11/08/19) Rebounds // 11 (2x), Last: Northern Iowa (11/25/23) Assists // 10, Northwestern State (12/18/20) Steals // 4 (2x), Last: at Mississippi State (01/04/24)

- Minutes // 34 (2x), Last: Dayton (12/30/23)
- Blocks // 3, TCU (01/26/21)

- Collected a Double-Double with 15 pts & 10 reb vs. Western Kentucky
- Started in 23 games this season
- Played for Duke during the 2022-23 season
- Averaging a career-best 5.2 ppg & 4.9 rpg with Vanderbilt

SUPERLATIVES	2023-24	CAREER	SUPERLATIVES	2023-24	CAREER
10+ POINTS	3	10	2+ BLOCKS	1	3
15+ POINTS	1	2	DOUBLE-DOUBLES	1	3
20+ POINTS			LED VANDY IN PTS	1	1
MADE 3+3-PT FG			LED VANDY IN REB	3	3
10+ REBS	2	3	LED VANDY IN AST	9	9
3+ ASSISTS	14	42	LED VANDY IN STL	4	4
3+ STEALS	5	6	LED VANDY IN BLK	4	4

						(SAN	ИE-E	3Y-(SAN	ΛE									
DATE	OPPONENT	GS	MIN	FGM/A	FG%	3FG/A	3P%	FTM/A	FT%	OFF	DEF	TOT	AVG	PF	AST	T/O	BLK	STL	PTS	AVG
11/06/23	KENNESAW STATE	*	22:44	4-5	.800	0-0	.000	0-0	.000	0	4	4	4.0	1	2	2	1	1		8.0
11/09/23	AT UT MARTIN	*	21:04	2-6	.333	0-0	.000	0-0	.000	4	3	7	5.5	0	5	2	1	0	4	6.0
11/12/23	FAIRFIELD	*	22:59	2-5	.400	0-0	.000	0-0	.000	1	2	3	4.7	0	0	0	0	0	4	5.3
11/15/23	WESTERN KENTUCKY	*	28:38	7-8	.875	0-0	.000	1-2	.500	5	5	10	6.0	0	2	1	0	1	15	7.8
11/20/23	ALABAMA STATE	*	21:20	1-3	.333	0-0	.000	1-1	1.000	1	5	6	6.0	0	3	1	0	2	3	6.8
11/24/23	VS. IOWA STATE	*	32:35	1-3	.333	0-0	.000	0-0	.000	3	5	8	6.3	1	3	1	1	1	2	6.0
11/25/23	VS. NORTHERN IOWA	*	30:00	3-5	.600	1-1	1.000	1-2	.500	3	8	11	7.0	2	6	1	0	0	8	6.3
11/29/23	AT NC STATE	*	29:59	4-5	.800	0-0	.000	1-1	1.000	3	5	8	7.1	1	1	0	0	1	9	6.6
12/03/23	LOUISIANA TECH	*	25:34	2-3	.667	0-0	.000	0-0	.000	2	2	4	6.8	4	6	2	0	2	4	6.3
12/07/23	AT BUTLER	*	34:03	3-4	.750	0-0	.000	0-0	.000	1	3	4	6.5	0	4	4	1	1	6	6.3
12/17/23	LIPSCOMB	*	26:51	1-1	1.000	0-0	.000	0-0	.000	1	1	2	6.1	0	2	0	0	0	2	5.9
12/20/23	DAYTON	*	33:48	4-7	.571	0-0	.000	3-4	.750	0	3	3	5.8	2	3	2	0	0	11	6.3
12/29/23	FAIRLEIGH DICKINSON	*	13:34	3-4	.750	0-0	.000	1-2	.500	1	1	2	5.5	1	4	1	0	3	7	6.4
12/31/23	RADFORD								NOT PLAY	'(INJUR	Y)									
01/04/24	AT MISSISSIPPI STATE	*	33:58	3-5	.600	0-0	.000	0-0	.000	4	5	9	5.8	1	3	5	0	4	6	6.4
01/07/24	FLORIDA	*	31:14	1-1	1.000	0-0	.000	3-4	.750	2	3	5	5.7	1	11	3	0	3	5	6.3
01/11/24	AT KENTUCKY	*	36:55	2-3	.667	0-0	.000	0-0	.000	2	3	5	5.7	1	2	2	11	0	4	6.1
01/14/23	MISSOURI	*	34:50	4-7	.571	0-0	.000	0-0	.000	3	5	8	5.8	4	3	0	0	2	8	6.2
01/18/24	AUBURN	*	31:39	1-3	.333	0-0	.000	1-1	1.000	2	5	7	5.9	1	3	4	0	0	3	6.1
01/21/24	AT TENNESSEE	*	31:33	2-2	1.000	0-0	.000	0-0	.000	1	0	1	5.6	1	5	1	0	1	4	5.9
01/28/24	AT SOUTH CAROLINA	*	16:13	0-3	.000	0-0	.000	0-0	.000	0	3	3	5.5	2	1	0	0	0	0	5.7
02/01/24	OLE MISS	*	35:32	3-6	.500	0-0	.000	0-1	.000	1	2	3	5.4	1	7	0	0	3	6	5.7
02/05/24	ALABAMA	*	29:55	3-7	.429	0-1	.000	0-0	.000	3	2	5	5.4	2	4	2	2	1	6	5.7
02/08/24	LSU	*	11:54	0-1	.000	0-0	.000	0-0	.000	1	0	1	5.2	4	0	1	0	0	0	5.4
02/11/24	AT GEORGIA		11:54	0-0	.000	0-0	.000	0-0	.000	0	3	3	5.1	1	2	0	0	0	0	5.2
02/15/24	AT TEXAS A&M		25:11	1-2	.500	0-0	.000	0-0	.000	0	4	4	5.0	1	4	0	0	1	2	5.1
02/18/24	TENNESSEE		14:53	1-2	.500	0-0	.000	0-0	.000	1	3	4	5.0	1	2	1	0	0	2	5.0
02/25/24	AT ARKANSAS		26:15	5-7	.714	0-0	.000	2-3	.667	1	5	6	5.0	3	0	2	0	0	12	5.2
02/29/24	AT MISSOURI		23:12	4-5	.800	0-0	.000	0-0	.000	3	0	3	5.0	1	1	2	0	1	88	5.3
03/03/24	GEORGIA		24:57	1-2	.500	0-0	.000	0-0	.000	1	3	4	4.9	3	5	0	0	2	2	5.2
TOTAL			763:16	68-115	.591	1-2	.500	14-21	.667	50	93	143	4.9	40	84	40	7	30	151	5.2

										<u></u>	4777		17 3	IA	1 3										
YEAR	GP	GS	MIN	AVG	FG	FGA	PCT	3FG	3FGA	3РСТ	FT	FTA	PCT	OFF	DEF	TOT	AVG	PF	FO	AST	ТО	BLK	STL	PTS	AVG
2019-207	1 23	0	220	9.6	25	62	.403	2	9	.222	13	31	.419	5	33	38	1.7	19	0	54	26	9	9	65	2.8
2020-21	1 25	3	279	11.2	42	80	.525	0	0	.000	16	27	.593	25	37	62	2.5	19	0	50	19	8	19	100	4.0
2021-22	١.									MI	ISSEI	D SEA	SON E	DUE T	о імј	URY									
2022-23/	٠ 33	7	571	17.3	56	121	.463	0	2	.000	12	32	.375	27	89	116	3.5	28	0	63	38	9	31	124	3.8
2023-24	29	23	763	26.3	68	115	.591	1	2	.500	14	21	.667	50	93	143	4.9	40	0	84	40	7	30	151	5.2
TOTAL	110	33	1834	16.7	101	378	505	3	12	221	55	111	195	107	252	350	2 2	106	n	251	122	33	ΩQ	440	4.0

CADEED STATS

^{*} at Baylor • ^ at Duke W



KHAMIL PIERRE



@khamil.pierre

F // 6-2 // Fr. // Queen Creek, Ariz. (Perry High School)

Season Highs

Points // 28, at Georgia (02/11/24)

FG Made // 12, at Georgia (02/11/24)

FG Attempts // 16, at Georgia (02/11/24)

3-Pt Made // 1 (2x), Last: at Texas A&M (02/15/24)

3-Pt Attempt // 1 (8x), Last: at Texas A&M (02/15/24)

FT Made // 9, LSU (02/08/24)

FT Attempt // 10, LSU (02/08/24)

Rebounds // 12, Missouri (01/14/24)

Assists // 3 (2x), Last: Radford (12/31/23)

Steals // 3 (4x), Last: Tennessee (02/18/24)

Blocks // 2 (3x), Last: LSU (02/08/24)

Minutes // 34, at Georgia (02/11/24)

Career Highs

Points // 28, at Georgia (02/11/24)

FG Made // 12, at Georgia (02/11/24)

FG Attempts // 16, at Georgia (02/11/24)

3-Pt Made // 1 (2x), Last: at Texas A&M (02/15/24)

3-Pt Attempt // 1 (8x), Last: at Texas A&M (02/15/24)

FT Made // 9, LSU (02/08/24)

FT Attempt // 10, LSU (02/08/24)

Rebounds // 12, Missouri (01/14/24)

Assists // 3 (2x), Last: Radford (12/31/23)

Steals // 3 (4x), Last: Tennessee (02/18/24)

Blocks // 2 (3x), Last: LSU (02/08/24)

Minutes // 34, at Georgia (02/11/24)

- Program Record 5-Time SEC Freshman of the Week (Jan. 2, Jan. 16, Feb. 13, March 4)
- Averaging 10.6 ppg in SEC Play
- Collected her 1st Career Double-Double with 16 pts, 12 reb vs. Missouri (Jan. 14)
- Scored a career-high 28 pts at Georgia (Feb. 11, 2024)
- 2023-24 All-SEC Freshman Team
- 63rd best prospect in the 2023 Class according to ESPN.com

SUPERLATIVES	2023-24	<u>CAREER</u>	SUPERLATIVES	2023-24	<u>Careei</u>
10+ POINTS	11	11	2+ BLOCKS	3	3
15+ POINTS	4	4	DOUBLE-DOUBLES	3	3
20+ POINTS	1	1	LED VANDY IN PTS	4	4
MADE 3+3-PT FG			LED VANDY IN REB	6	6
10+ REBS	3	3	LED VANDY IN AST		
3+ ASSISTS	2	2	LED VANDY IN STL	3	3
3+ STEALS	4	4	LED VANDY IN BLK	5	5

GAME-BY-GAME

DATE	OPPONENT	GS	MIN	FGM/A	%	3FG/A	%	FTM/A	%	OFF	DEF	TOT	AVG	PF	AST	T/O	BLK	STL	PTS	AVG
11/06/23	KENNESAW STATE		16:27	5-9	.556	0-0	.000	4-5	.800	1	5	6	6.0	4	0	0	2	0	14	14.0
11/09/23	AT UT MARTIN		08:51	1-5	.200	0-0	.000	1-2	.500	2	2	4	5.0	2	0	1	0	0	3	8.5
11/12/23	FAIRFIELD		06:50	0-2	.000	0-0	.000	1-2	.500	1	0	1	3.7	3	0	0	0	1	1	6.0
11/15/23	WESTERN KENTUCKY		04:32	0-3	.000	0-0	.000	0-0	.000	2	0	2	3.3	2	0	2	0	0	0	4.5
11/20/23	ALABAMA STATE		16:04	4-7	.571	0-0	.000	0-0	.000	3	2	5	3.6	3	3	1	2	3	8	5.2
11/24/23	VS. IOWA STATE		10:04	1-5	.200	0-0	.000	0-0	.000	0	0	0	3.0	2	1	2	0	0	2	4.7
11/25/23	VS. NORTHERN IOWA		19:55	4-8	.500	0-0	.000	0-0	.000	1	1	2	2.9	2	0	1	1	3	8	5.1
11/29/23	AT NC STATE		16:17	3-8	.375	0-0	.000	2-2	1.000	0	2	2	2.8	5	0	2	1	2	8	5.5
12/03/23	LOUISIANA TECH		08:34	0-3	.000	0-0	.000	0-0	.000	1	2	3	2.8	1	1	1	0	0	0	4.9
12/07/23	AT BUTLER		10:03	3-6	.500	0-0	.000	0-0	.000	5	2	7	3.2	1	0	1	0	1	6	5.0
12/17/23	LIPSCOMB		18:03	6-9	.667	0-0	.000	2-4	.500	4	3	7	3.5	0	0	1	0	0	14	5.8
12/20/23	DAYTON		12:41	1-3	.333	0-0	.000	2-6	.333	1	0	1	3.3	0	1	1	0	1	4	5.7
12/29/23	FAIRLEIGH DICKINSON		20:03	5-9	.556	0-0	.000	2-2	1.000	4	3	7	3.6	4	0	2	0	0	12	6.2
12/31/23	RADFORD	*	23:55	4-9	.444	0-0	.000	1-1	1.000	0	5	5	3.7	2	3	1	1	0	9	6.4
01/04/24	AT MISSISSIPPI STATE		03:02	1-1	1.000	0-0	.000	0-0	.000	0	1	1	3.5	1	0	0	0	0	2	6.1
01/07/24	FLORIDA		26:31	0-8	.000	0-0	.000	4-6	.667	1	4	5	3.6	3	2	4	0	3	4	5.9
01/11/24	AT KENTUCKY		18:53	8-11	.727	0- 1	.000	0-0	.000	2	4	6	3.8	1	2	1	1	0	16	6.5
01/14/23	MISSOURI		21:49	6-12	.500	1-1	1.000	3-7	.429	5	7	12	4.2	1	1	4	0	2	16	7.1
01/18/24	AUBURN		23:42	6-9	.667	0-1	.000	5-8	.625	2	8	10	4.5	2	1	3	1	2	17	7.6
01/21/24	AT TENNESSEE		15:58	3-6	.500	0-0	.000	0-0	.000	1	3	4	4.5	5	1	2	0	1	6	7.5
01/28/24	AT SOUTH CAROLINA		19:40	2-8	.250	0-1	.000	4-4	1.000	0	2	2	4.4	3	0	0	0	0	8	7.5
02/01/24	OLE MISS		29:05	5-10	.500	0-0	.000	4-6	.667	4	1	5	4.4	3	0	3	0	0	14	7.8
02/05/24	ALABAMA		14:59	4-10	.400	0- 1	.000	0-2	.000	2	3	5	4.4	3	0	1	0	0	8	7.8
02/08/24	LSU	*	29:56	2-8	.250	0-1	.000	9-10	.900	4	7	11	4.7	4	0	1	2	2	13	8.0
02/11/24	AT GEORGIA	*	34:04	12-16	.750	0-1	.000	4-5	.800	1	6	7	4.8	4	1	1	1	2	28	8.8
02/15/24	AT TEXAS A&M	*	33:05	5-13	.385	1-1	1.000	0-1	.000	2	6	8	4.9	3	1	3	0	11	11	8.9
02/18/24	TENNESSEE	*	25:12	0-11	.000	0-1	.000	0-0	.000	3	3	6	5.0	3	2	1	0	3	0	8.6
02/25/24	AT ARKANSAS	*	18:02	1-5	.200	0-0	.000	6-6	1.000	2	4	6	5.0	3	0	2	0	0	8	8.6
02/29/24	AT MISSOURI	*	23:23	3-9	.333	0-0	.000	4-4	1.000	0	6	6	5.0	4	0	2	0	0	10	8.6
03/03/24	GEORGIA	*	17:31	2-10	.200	0-0	.000	2-2	1.000	1	4	5	5.0	2	2	1	0	2	6	8.5
TOTAL			547:39	97-233	.416	2-9	.222	60-85	.706	55	96	151	5.0	76	22	45	12	29	256	8.5

YEAR	GP	GS	MIN	AVG	FG	FGA	PCT	3FG	3FGA	3РСТ	FT	FTA	PCT	OFF	DEF	TOT	AVG	PF	FO	AST	ТО	BLK	STL	PTS	AVG
2023-24	30	8	548	18.3	97	233	.416	2	9	.222	60	85	.706	55	96	151	5.0	76	2	22	45	12	29	256	8.5
TOTAL	30	8	548	18.3	97	233	.416	2	9	.222	60	85	.706	55	96	151	5.0	76	2	22	45	12	29	256	8.5



VANDERBILT

JUSTINE PISSOTT



@justinepissott

₩ @justinepissott

G // 6-4 // So. // Toms River, N.J. (Tennessee)

Season Highs

Points // 17, Dayton (12/20/23)

FG Made // 6, Dayton (12/20/23)

FG Attempts // 13, Radford (12/31/23) 3-Pt Made // 5, Dayton (12/20/23)

3-Pt Attempt // 8, Georgia (03/03/24)

FT Made // 3, vs. Alabama State (11/20/23) FT Attempt // 3, vs. Alabama State (11/20/23)

Rebounds // 6 (2x), Last: Dayton (12/20/23)

Assists // 4, at UT Martin (11/09/23)

Steals // 2 (2x), Last: at Missouri (02/29/24)

Blocks // 3, at UT Martin (11/09/23)

Minutes // 33 (2x), Last: Georgia (03/03/24)

Career Highs

Points // 17, Dayton (12/20/23)

FG Made // 6, Dayton (12/20/23)

FG Attempts // 13, Radford (12/31/23)

3-Pt Made // 5, Dayton (12/20/23)

3-Pt Attempt // 8, Georgia (03/03/24)

FT Made // 3, vs. Alabama State (11/20/23)

FT Attempt // 3, vs. Alabama State (11/20/23)

Rebounds // 6 (2x), Last: Dayton (12/20/23)

Assists // 4 (2x), Last: at UT Martin (11/09/23)

Steals // 2 (2x), Last: at Missouri (02/29/24)

Blocks // 3, at UT Martin (11/09/23)

Minutes // 33 (2x), Last: Georgia (03/03/24)

- Scored a career-high 17 pts vs. Dayton
- Leads the team with 51 made 3-point field goals
- Sank a career-best 5 3-PT FG against Dayton on Dec. 20, 2023
- 11-ranked overall player, No. 2 wing, in the 2022 espnW Top 100
- Ranked as a five star prospect by espnW

SUPERLATIVES	2023-24	CAREER	SUPERLATIVES	2023-24	<u>CAREER</u>
10+ POINTS	6	7	2+ BLOCKS	2	2
15+ POINTS	2	2	DOUBLE-DOUBLES		
20+ POINTS			LED VANDY IN PTS		
MADE 3+3-PT FG	9	10	LED VANDY IN REB		
10+ REBS			LED VANDY IN AST		
3+ ASSISTS	2	3	LED VANDY IN STL		
3+ STEALS			LED VANDY IN BLK	5	5

GAME-BY-GAME

DATE	OPPONENT	GS	MIN	FGM/A	FG%	3FG/A	3P%	FTM/A	FT%	OFF	DEF	TOT	AVG	PF	AST	T/O	BLK	STL	PTS	AVG
11/06/23	KENNESAW STATE		18:15	4-10	.400	3-6	.500	1-2	.500	1	0	1	1.0	0	0	0	0	0	12	12.0
11/09/23	AT UT MARTIN		24:05	3-7	.429	0-2	.000	0-0	.000	0	0	0	0.5	1	4	1	3	0	6	9.0
11/12/23	FAIRFIELD	*	10:48	0-6	.000	0-3	.000	0-0	.000	0	0	0	0.3	3	1	1	0	0	0	6.0
11/15/23	WESTERN KENTUCKY	*	20:18	3-9	.333	2-6	.333	1-2	.500	0	2	2	0.8	2	0	1	1	0	9	6.8
11/20/23	Alabama State	*	19:20	5-8	.625	3-5	.600	3-3	1.000	0	1	1	0.8	2	0	0	0	0	16	8.6
11/24/23	VS. IOWA STATE	*	15:28	3-7	.429	3-7	.429	0-0	.000	0	0	0	0.7	4	1	0	0	0	9	8.7
11/25/23	VS. NORTHERN IOWA	*	24:42	3-9	.333	1-3	.333	1-2	.500	3	3	6	1.4	0	1	0	0	1	8	8.6
11/29/23	AT NC STATE	*	17:34	0-4	.000	0-3	.000	1-2	.500	0	2	2	1.5	4	0	1	0	0	1	7.6
12/03/23	LOUISIANA TECH	*	17:44	2-3	.667	1-2	.500	0-0	.000	0	2	2	1.6	2	3	1	0	0	5	7.3
12/07/23	AT BUTLER	*	17:27	0-6	.000	0-2	.000	0-0	.000	0	0	0	1.4	1	0	0	0	1	0	6.6
12/17/23	LIPSCOMB	*	14:40	2-9	.222	1-4	.250	0-0	.00	0	2	2	1.5	3	0	1	1	0	5	6.5
12/20/23	DAYTON	*	33:22	6 -10	.600	5 -6	.833	0-0	.000	2	4	6	1.8	1	1	1	0	0	17	7.3
12/29/23	FAIRLEIGH DICKINSON		20:29	1-4	.250	1-4	.250	2-2	1.000	0	1	1	1.8	1	1	2	1	0	5	7.2
12/31/23	RADFORD	*	18:54	4-13	.308	2-6	.333	0-0	.000	1	1	2	1.8	1	1	3	0	0	10	7.4
01/04/24	AT MISSISSIPPI STATE	*	26:18	3-6	.500	3-5	.600	0-0	.000	0	11	1	1.7	1	0	4	0	0	9	7.5
01/07/24	FLORIDA	*	28:56	1-6	.167	0-3	.000	0-0	.000	0	5	5	1.9	2	1	2	1	1	2	7.1
01/11/24	AT KENTUCKY	*	22:56	4-7	.571	1-4	.250	0-0	.000	0	4	4	2.1	2	2	2	0	0	9	7.2
01/14/23	MISSOURI	*	30:33	3-8	.375	1-6	.167	0-0	.000	1	3	4	2.2	1	0	2	1	0	7	7.2
01/18/24	AUBURN	*	19:57	2-7	.286	2-7	.286	0-0	.000	0	4	4	2.3	1	1	1	0	0	6	7.2
01/21/24	AT TENNESSEE	*	18:58	3-9	.333	3-6	.500	0-0	.000	0	3	3	2.3	2	0	0	0	0	9	7.3
01/28/24	AT SOUTH CAROLINA	*	15:45	1-2	.500	1-1	1.000	0-0	.000	0	11	1	2.2	0	0	0	2	0	3	7.0
02/01/24	OLE MISS	*	23:49	2-5	.400	2-3	.667	0-0	.000	11	1	2	2.2	0	11	2	11	0	6	7.0
02/05/24	ALABAMA	*	26:17	3-8	.375	3-7	.429	0-0	.000	0	1	1	2.2	5	0	1	0	1	9	7.1
02/08/24	LSU		09:52	1-6	.167	0-3	.000	0-0	.000	2	0	2	2.2	0	0	3	0	2	2	6.9
02/11/24	AT GEORGIA	*	19:49	1-4	.250	1-4	.250	0-0	.000	0	0	0	2.1	0	2	11	2	0	3	6.7
02/15/24	AT TEXAS A&M	*	14:38	3-7	.429	2-5	.400	0-0	.000	0	2	2	2.1	2	1	1	1	1	8	6.8
02/18/24	TENNESSEE	*	21:05	1-5	.200	1-3	.333	0-0	.000	1	0	1	2.0	1	0	0	0	0	3	6.6
02/25/24	AT ARKANSAS	*	21:41	3-5	.600	1-1	1.000	0-0	.000	0	5	5	2.1	4	0	11	0	0	7	6.6
02/29/24	AT MISSOURI	*	21:25	4-7	.571	4-5	.800	0-0	.000	0	2	2	2.1	2	0	2	0	2	12	6.8
03/03/24	GEORGIA		33:29	4-9	.444	4-8	.500	0-0	.000	0	3	3	2.2	1	0	1	1	0	12	7.0
TOTAL			627:31	75-206	.364	51-130	.392	9-13	.692	12	53	65	2.2	49	21	35	15	9	210	7.0

CAREER STATS

YEAR	GP	GS	MIN	AVG	FG	FGA	PCT	3FG	3FGA	3РСТ	FT	FTA	PCT	OFF	DEF	TOT	AVG	PF	FO	AST	то	BLK	STL	PTS	AVG
2022-23*	27	0	189	7.0	20	60	.333	12	46	.261	2	2	1.000	6	20	26	1.0	20	0	10	12	4	1	54	2.0
2023-24	30	25	628	20.9	75	206	.364	51	130	.392	9	13	.692	12	53	65	2.2	49	1	21	35	15	9	210	7.0
TOTAL	57	25	817	14.3	95	266	.357	63	176	.358	11	15	.733	18	73	91	1.6	69	1	31	47	19	10	264	4.6

W





AIYANA MITCHELL

14



@aiyanajm22

X

@AiyanaMitchell7

F // 6-4 // Fr. // Fountain, Colo. (Fountain-Fort Collins High School)

Season Highs

Points // 3, at Kentucky (01/11/24)

FG Made // 1 (6x), Last: at Arkansas (02/25/24)

FG Attempts // 2, (2x), Last: Radford (12/31/23)

3-Pt Made // --

3-Pt Attempt // --

FT Made // 1 (2x), Last: at Kentucky (01/11/24)

FT Attempt // 2 (2x), Last: at Kentucky (01/11/24)

Rebounds // 4, Alabama State (11/20/23)

Assists // --

Steals // --

Blocks // 1 (4x), Last: Tennessee (02/18/24)

Minutes // 12, Tennessee (02/18/24)

Career Highs

Points // 3, at Kentucky (01/11/24)

FG Made // 1 (6x), Last: at Arkansas (02/25/24)

FG Attempts // 2, (2x), Last: Radford (12/31/23)

3-Pt Made // --

3-Pt Attempt // --

FT Made // 1 (2x), Last: at Kentucky (01/11/24)

FT Attempt // 2 (2x), Last: at Kentucky (01/11/24)

Rebounds // 4, Alabama State (11/20/23)

Assists // --

Steals // --

Blocks // 1 (4x), Last: Tennessee (02/18/24)

Minutes // 12, Tennessee (02/18/24)

- Pulled down 4 reb & scored 2 pts vs. Alabama State
- Named second team all-state by the Colorado High School Athletic Association (2023)
- Collected 20 double-doubles during her prep career
- Scored a career-high 42 points in a prep game

SUPERLATIVES	2023-24	CAREER	SUPERLATIVES	2023-24	CAREER
10+ POINTS			2+ BLOCKS		
15+ POINTS			DOUBLE-DOUBLES		
20+ POINTS			LED VANDY IN PTS		
MADE 3+3-PT FG			LED VANDY IN REB		
10+ REBS			LED VANDY IN AST		
3+ ASSISTS			LED VANDY IN STL		
3+ STEALS			LED VANDY IN BLK	3	3

GAME-BY-GAME

DATE	OPPONENT	GS	MIN	FGM/A	FG%	3FG/A	3P%	FTM/A	FT%	OFF	DEF	TOT	AVG	PF	AST	T/O	BLK	STL	PTS	AVG
11/06/23	KENNESAW STATE		02:33	0-0	.000	0-0	.000	0-0	.000	0	0	0	0.0	0	0	1	0	0	0	0.0
11/09/23	AT UT MARTIN						DID	NOT PLAY	(COACH	IES DECI	SION)									
11/12/23	FAIRFIELD						DID	NOT PLAY	(COACH	IES DECI	SION)									
11/15/23	WESTERN KENTUCKY		00:30	0-0	.000	0-0	.000	0-0	.000	0	0	0	0.0	1	0	0	0	0	0	0.0
11/20/23	ALABAMA STATE		06:49	1 -1	1.000	0-0	.000	0-0	.000	1	3	4	1.3	1	0	0	0	0	2	0.7
11/24/23	VS. IOWA STATE						DID	NOT PLAY	(COACH	IES DECI	SION)									
11/25/23	VS. NORTHERN IOWA						DID	NOT PLAY	(COACH	IES DECI	SION)									
11/29/23	AT NC STATE		01:40	0-0	.000	0-0	.000	0-0	.000	0	0	0	1.0	0	0	0	0	0	0	0.5
12/03/23	LOUISIANA TECH						DID	NOT PLAY	(COACH	IES DECI	SION)									
12/07/23	AT BUTLER						DID	NOT PLAY	(COACH	IES DECI	SION)									
12/17/23	LIPSCOMB		02:20	1 -1	1.000	0-0	.000	0-0	.000	0	0	0	0.8	0	0	0	1	0	2	0.8
12/20/23	DAYTON		01:36	0-0	.000	0-0	.000	0-0	.000	0	0	0	0.7	1	0	0	0	0	0	0.7
12/29/23	FAIRLEIGH DICKINSON		08:08	0- 2	.000	0-0	.000	0-0	.000	1	2	3	1.0	0	0	1	0	0	0	0.6
12/31/23	RADFORD		03:16	0- 2	.000	0-0	.000	1-2	.500	0	0	0	0.9	1	0	0	0	0	1	0.6
01/04/24	AT MISSISSIPPI STATE						DID	NOT PLAY	(COACH	IES DECI	SION)									
01/07/24	FLORIDA						DID	NOT PLAY	(COACH	IES DECI	SION)									
01/11/24	AT KENTUCKY		01:15	1 -1	1.000	0-0	.000	1-2	.500	1	0	1	0.9	0	0	0	1	0	3	0.9
01/14/23	MISSOURI							NOT PLAY												
01/18/24	AUBURN						DID	NOT PLAY	(COACH	IES DECI	SION)									
01/21/24	AT TENNESSEE						DID	NOT PLAY		IES DECI	SION)									
01/28/24	AT SOUTH CAROLINA		07:16	0-1	.000	0-0	.000	0-0	.000	1	0	1	0.9	1	0	0	0	0	0	0.8
02/01/24	OLE MISS		02:26	0-0	.000	0-0	.000	0-0	.000	0	0	0	0.8	1	0	1	0	0	0	0.7
02/05/24	ALABAMA							NOT PLAY		IES DECI	SION)									
02/08/24	LSU		07:09	1 -1	1.000	0-0	.000	0-0	.000	0	1	1	0.8	2	0	0	1	0	2	0.8
02/11/24	AT GEORGIA							NOT PLAY												
02/15/24	AT TEXAS A&M						DID	NOT PLAY		IES DECI	SION)									
02/18/24	TENNESSEE		11:53	1 -1	1.000	0-0	.000	0-0	.000	0	1	1	0.8	2	0	0	1	0	2	0.9
02/25/24	AT ARKANSAS		01:45	1 -1	1.000	0-0	.000	0-0	.000	0	0	0	0.8	0	0	0	0	0	2	1.0
02/29/24	AT MISSOURI							NOT PLAY												
03/03/24	GEORGIA						DID	NOT PLAY	(COACH	IES DECI	SION)									
TOTAL			58:08	6-11	.545	0-0	.000	2-4	.500	4	7	11	0.8	10	0	3	4	0	14	1.0

YEAR	GP	GS	MIN	AVG	FG	FGA	PCT	3FG	3FGA	3PCT	FT	FTA	PCT	OFF	DEF	TOT	AVG	PF	FO	AST	TO	BLK	STL	PTS	AVG
2023-24	14	0	58	4.2	6	11	.545	0	0	.000	2	4	.500	4	7	11	0.8	10	0	0	3	4	0	14	1.0
TOTAL	14	0	58	4.2	6	11	.545	0	0	.000	2	4	.500	4	7	11	0.8	10	0	0	3	4	0	14	1.0





BELLA LACHANCE

@bella lachance



₩ @BELLALACHANCE0

G // 5-8 // Sr. // Davie, Fla. (St. Thomas Aquinas)

Season Highs

Points // 4 (2x), Last: Mississippi State (01/04/24)

FG Made // 2, Radford (12/31/23)

FG Attempts // 2 (3x), Last: Radford (12/31/23)

3-Pt Made // --

3-Pt Attempt // 1 (3x), Last: FDU (12/29/23)

FT Made // 2, at Mississippi State (01/04/24)

FT Attempt // 2 (3x), Last: Alabama (02/05/24)

Rebounds // 4, Radford (12/31/23)

Assists // 4, Radford (12/31/23)

Steals // 3, Radford (12/31/23)

Blocks // 1, Kennesaw State (11/06/23)

Minutes // 20, Radford (12/31/23)

Career Highs

Points // 7 (3x), Last: Arkansas (02/09/23)

FG Made // 3, Arkansas (02/09/23)

FG Attempts // 6 (5x), Last: Tennessee (02/12/23)

3-Pt Made // 2 (2x), Last: Georgia (02/05/23)

3-Pt Attempt // 5, Georgia (02/05/23)

FT Made // 6, at Auburn (02/26/23)

FT Attempt // 6, at Auburn (02/26/23)

Rebounds // 6, USC Upstate (11/29/22)

Assists // 4 (4x), Last: Radford (12/31/23)

Steals // 3 (2x), Last: Radford (12/31/23)

Blocks // 1 (3x), Last: Kennesaw State (11/06/23)

Minutes // 40 (2x), Last: Arkansas (02/09/23)

- 2022-23 College Sports Communicators Academic All-District
- Two-Time SEC Community Service Team ('22, '24)
- 2021-22 SEC Academic Honor Roll
- 2020-21 SEC First-Year Academic Honor Roll
- Made 24 career starts at Vanderbilt

Sl	JPERLATIVES	2023-24 (CAREER	SUPERLATIVES	2023-24	CAREER
10	+ POINTS			2+ BLOCKS		
15	+ POINTS			DOUBLE-DOUBLES		
20	+ POINTS			LED VANDY IN PTS		
M	ADE 3+3-PT FG			LED VANDY IN REB		1
10	+ REBS			LED VANDY IN AST		4
3+	ASSISTS		8	LED VANDY IN STL		
3+	STEALS		1	LED VANDY IN BLK		2

GAME-BY-GAME

DATE	OPPONENT	GS	MIN	FGM/A	FG%	3FG/A	3P%	FTM/A	FT%	OFF	DEF	TOT	AVG	PF	AST	T/O	BLK	STL	PTS	AVG
11/06/23	KENNESAW STATE		08:53	0-1	.000	0-1	.000	0-0	.000	0	0	0	0.0	0	2	0	1	1	0	0.0
11/09/23	AT UT MARTIN						DID	NOT PLA	Y (COACH	ES DECI	SION)									
11/12/23	FAIRFIELD						DID	NOT PLA	Y (COACH	ES DECI	SION)									
11/15/23	WESTERN KENTUCKY		01:37	0-0	.000	0-0	.000	0-0	.000	1	1	2	1.0	0	0	0	0	0	0	0.0
11/20/23	ALABAMA STATE		06:31	0-0	.000	0-0	.000	0-0	.000	0	0	0	0.7	0	0	1	0	0	0	0.0
11/24/23	VS. IOWA STATE						DID	NOT PLAY	Y (COACH	IES DECI	SION)									
11/25/23	VS. NORTHERN IOWA		00:45	0-0	.000	0-0	.000	0-0	.000	0	0	0	0.5	0	0	0	0	0	0	0.0
11/29/23	AT NC STATE						DID	NOT PLAY	Y (COACH	IES DECI	SION)									
12/03/23	LOUISIANA TECH						DID	NOT PLAY	Y (COACH	IES DECI	SION)									
12/07/23	AT BUTLER						DID	NOT PLAY	Y (COACH	IES DECI	SION)									
12/17/23	LIPSCOMB		14:28	0- 2	.000	0-1	.000	0-0	.000	0	1	1	0.6	0	2	0	0	0	0	0.0
12/20/23	DAYTON		11:25	0-1	.000	0-0	.000	1-2	.500	0	1	1	0.7	2	2	0	0	2	1	0.2
12/29/23	FAIRLEIGH DICKINSON		18:08	0- 2	.000	0-1	.000	0-0	.000	0	2	2	0.9	0	0	1	0	1	0	0.1
12/31/23	RADFORD		20:46	2-2	1.000	0-0	.000	0-0	.000	1	3	4	1.3	1	4	1	0	3	4	0.6
01/04/24	AT MISSISSIPPI STATE		17:48	1-1	1.000	0-0	.000	2-2	1.000	0	3	3	1.4	2	2	0	0	0	4	1.0
01/07/24	FLORIDA		00:38	0-0	.000	0-0	.000	0-0	.000	0	0	0	1.3	0	0	0	0	0	0	0.9
01/11/24	AT KENTUCKY		05:34	0-0	.000	0-0	.000	0-0	.000	0	2	2	1.4	0	0	0	0	0	0	0.8
01/14/23	MISSOURI		04:20	0-0	.000	0-0	.000	0-0	.000	0	0	0	1.3	1	0	1	0	0	0	0.8
01/18/24	AUBURN						DID	NOT PLAY	Y (COACH	IES DECI	SION)									
01/21/24	AT TENNESSEE		00:46	0-0	.000	0-0	.000	0-0	.000	0	0	0	1.2	0	0	0	0	0	0	0.7
01/28/24	AT SOUTH CAROLINA						DID	NOT PLAY	Y (COACH	IES DECI	SION)									
02/01/24	OLE MISS		00:59	0-0	.000	0-0	.000	0-0	.000	0	0	0	1.1	0	0	0	0	0	0	0.6
02/05/24	ALABAMA		14:21	0-0	.000	0-0	.000	1-2	.500	0	1	1	1.1	3	1	0	0	0	11	0.7
02/08/24	LSU		06:10	0-0	.000	0-0	.000	0-0	.000	0	0	0	1.0	0	11	0	0	0	0	0.6
02/11/24	AT GEORGIA		02:41	0-0	.000	0-0	.000	0-0	.000	0	0	0	0.9	0	0	0	0	0	0	0.6
02/15/24	AT TEXAS A&M		03:37	0-0	.000	0-0	.000	0-0	.000	0	0	0	0.9	0	0	0	0	1	0	0.6
02/18/24	TENNESSEE		00:14	0-0	.000	0-0	.000	0-0	.000	0	0	0	0.8	0	0	0	0	0	0	0.5
02/25/24	AT ARKANSAS		02:13	0-2	.000	0-1	.000	0-0	.000	0	0	0	0.8	0	0	0	0	0	0	0.5
02/29/24	AT MISSOURI						DID	NOT PLAY	Y (COACH	IES DECI	SION)									
03/03/24	GEORGIA	*	03:11	1-1	1.000	0-0	.000	0-0	.000	0	0	0	0.8	0	0	0	0	1	2	0.6
TOTAL		1	145:05	4-12	.333	0-4	.000	4-6	.667	2	14	16	0.8	9	14	4	1	9	12	0.6

YEAR	GP	GS	MIN	AVG	FG	FGA	PCT	3FG	3FGA	3PCT	FT	FTA	PCT	OFF	DEF	TOT	AVG	PF	FO	AST	TO	BLK	STL	PTS	AVG
2020-21	8	0	93	11.7	3	11	.273	0	2	.000	4	6	.667	1	6	7	0.9	11	0	7	4	0	4	10	1.3
2021-22	26	14	289	11.1	10	37	.270	5	17	.294	12	16	.750	3	17	20	0.8	20	0	17	6	1	9	37	1.4
2022-23	31	9	756	24.4	30	96	.313	9	37	.243	47	54	.870	4	53	57	1.8	58	1	40	33	1	10	116	3.7
2023-24	21	1	145	6.9	4	12	.333	0	4	.000	4	6	.667	2	14	16	0.8	9	0	14	4	1	9	12	0.6
TOTAL	86	24	1283	14.9	47	156	.301	14	60	.233	67	82	.817	10	90	100	1.2	98	1	78	47	3	32	175	2.0





IYANA MOORE



@iyanamoore

@imoore 23

G // 5-8 // Jr. // Murfreesboro, Tenn. (Blackman High School)

Season Highs

Points // 37, at Kentucky (01/11/14) **FG Made // 14**, at Kentucky (01/11/14)

FG Attempts // 17 (2x), Last: at Kentucky (01/11/24)

3-Pt Made // 4 (3x), Last: Alabama (02/05/24)

3-Pt Attempt // 10, at Missouri (02/29/24)

FT Made // 9, vs. lowa State (11/24/23)

FT Attempt // 10, vs. Iowa State (11/24/23)

Rebounds // 9, at Missouri (02/29/24)

Assists // 7, at Kentucky (01/11/14)

Steals // 4, Fairfield (11/12/23)

Blocks // 1 (3x), Last: at Missouri (02/29/24)

Minutes // 40 (5x), Last: at Texas A&M (02/15/24)

Career Highs

Points // 37, at Kentucky (01/11/14) **FG Made // 14**, at Kentucky (01/11/14)

FG Attempts // 21, Alabama State (12/28/21)

3-Pt Made // 9, Alabama State (12/28/21)

3-Pt Attempt // 12, Alabama State (12/28/21)

FT Made // 9, vs. Iowa State (11/24/23)

FT Attempt // 10, vs. lowa State (11/24/23)

Rebounds // 9, at Missouri (02/29/24)

Assists // 8, at Kentucky (02/17/22)

Steals // 4 (4x), Last: Fairfield (11/12/23)

Blocks // 1 (8x), Last: at Missouri (02/29/24)

Minutes // 43, Alabama (02/06/22)

- Averaging a Team-Best 17.6 ppg in SEC games
- 2023-24 All-SEC Second Team
- Scored a career-high 37 pts at Kentucky on Jan. 11, 2024
- 2021-22 SEC All-Freshman Team
- Set the program record for 3-pointers made per game with 9 against Alabama State during the 2021-22 season

SUPERLATIVES	2023-24	CAREER	SUPERLATIVES	2023-24	CAREER
10+ POINTS	19	40	3+ STEALS	4	12
15+ POINTS	12	25	2+ BLOCKS		
20+ POINTS	6	10	LED VANDY IN PTS	11	27
30+ POINTS	1	2	LED VANDY IN REB		
MADE 3+3-PT FG	8	20	LED VANDY IN AST	7	12
10+ REBS			LED VANDY IN STL	4	9
3+ ASSISTS	15	29	LED VANDY IN BLK	2	4

GAME-BY-GAME

DATE	OPPONENT	GS	MIN	FGM/A	FG%	3FG/A	3P%	FTM/A	FT%	OFF	DEF	TOT	AVG	PF	AST	T/O	BLK	STL	PTS	AVG
11/06/23	KENNESAW STATE	*	19:20	4-8	.500	2-4	.500	1-1	1.000	1	1	2	2.0	3	3	3	0	1	11	11.0
11/09/23	AT UT MARTIN	*	33:27	4-12	.333	3-8	.375	1-2	.500	1	1	2	2.0	3	2	2	0	2	12	11.5
11/12/23	FAIRFIELD	*	39:27	9-15	.600	3-6	.500	4-4	1.000	3	3	6	3.3	2	1	2	0	4	25	16.0
11/15/23	WESTERN KENTUCKY	*	35:19	1-10	.100	1-5	.200	2-4	.500	1	1	2	3.0	1	3	1	0	1	5	13.3
11/20/23	ALABAMA STATE	*	22:11	4-6	.667	1-2	.500	0-1	.000	0	2	2	2.8	3	4	4	0	0	9	12.4
11/24/23	VS. IOWA STATE	*	35:52	6-17	.353	0-8	.000	9-10	.900	3	2	5	3.2	1	3	1	0	1	21	13.8
11/25/23	VS. NORTHERN IOWA	*	30:48	2-6	.333	0-2	.000	1-5	.200	1	3	4	3.3	3	0	1	0	1	5	12.6
11/29/23	AT NC STATE	*	24:06	0-10	.000	0-3	.000	2-2	1.000	1	2	3	3.3	3	2	2	0	1	2	11.3
12/03/23	LOUISIANA TECH	*	17:17	0-4	.000	0-3	.000	0-0	.000	0	1	1	3.0	2	2	2	0	0	0	10.0
12/07/23	AT BUTLER	*	34:21	3-15	.200	0-3	.000	2-4	.500	3	3	6	3.3	2	4	1	0	0	8	9.8
12/17/23	LIPSCOMB	*	24:23	3-10	.300	0-1	.000	0-0	.000	0	1	1	3.1	0	0	1	0	1	6	9.5
12/20/23	DAYTON	*	15:51	1-4	.250	0-1	.000	0-0	.000	2	0	2	3.0	2	2	3	1	1	2	8.8
12/29/23	FAIRLEIGH DICKINSON	*	20:31	4-8	.500	2-5	.400	4-5	.800	1	2	3	3.0	2	2	1	0	2	14	9.2
12/31/23	RADFORD	*	24:27	4-10	.400	2-3	.667	0-0	.000	1	3	4	3.1	4	4	1	0	2	10	9.3
01/04/24	AT MISSISSIPPI STATE	*	38:45	10-16	.625	3-6	.500	6-6	1.000	1	4	5	3.2	2	2	4	0	1	29	10.6
01/07/24	FLORIDA	*	40:00	6-12	.500	2-5	.400	6-6	1.000	0	3	3	3.2	2	0	4	0	3	20	11.2
01/11/24	AT KENTUCKY	*	36:55	14 -17	.824	4 -5	.800	5-5	1.000	1	3	4	3.2	2	7	0	0	3	37	12.7
01/14/23	MISSOURI	*	35:36	1-8	.125	1-4	.250	2-2	1.000	0	3	3	3.2	4	5	1	0	2	5	12.3
01/18/24	AUBURN	*	40:00	3-9	.33	1-5	.200	5-5	1.000	1	1	2	3.2	1	0	4	0	0	12	12.3
01/21/24	AT TENNESSEE	*	39:14	7-13	.538	2-6	.333	3-4	.750	0	2	2	3.1	4	5	3	0	0	19	12.6
01/28/24	AT SOUTH CAROLINA	*	40:00	6-16	.375	1-6	.167	0-0	.000	1	4	5	3.2	1	3	3	0	0	13	12.6
02/01/24	OLE MISS	*	33:35	5-14	.357	4 -8	.500	4-4	1.000	0	3	3	3.2	3	1	2	0	2	18	12.9
02/05/24	ALABAMA	*	40:00	4-12	.333	4 -9	.444	4-4	1.000	0	5	5	3.3	3	5	3	0	1	16	13.0
02/08/24	LSU	*	26:47	6-15	.400	1-5	.200	4-5	.800	0	3	3	3.3	3	3	9	0	11	17	13.2
02/11/24	AT GEORGIA	*	39:09	2-12	.167	0-4	.000	5-7	.714	1	2	3	3.2	1	4	5	0	3	9	13.0
02/15/24	AT TEXAS A&M	*	40:00	3-16	.188	2-7	.286	1-2	.500	2	1	3	3.2	3	2	3	0	2	9	12.8
02/18/24	TENNESSEE	*	37:24	8-19	.421	3-8	.375	6-6	1.000	1	2	3	3.2	3	1	1	0	11	25	13.3
02/25/24	AT ARKANSAS	*	39:10	2-10	.200	1-2	.500	5-6	.833	0	6	6	3.3	3	5	3	1	1	10	13.2
02/29/24	AT MISSOURI	*	39:41	5-13	.385	3- 10	.300	2-2	1.000	3	6	9	3.5	3	1	0	1	1	15	13.2
03/03/24	GEORGIA	*	37:24	7-12	.583	3-6	.500	11-11	1.000	0	2	2	3.5	3	3	2	0	1	28	13.7
TOTAL			980:59	134-349	.384	49-150	.327	95-113	.841	29	75	104	3.5	72	80	72	3	39	412	13.7

YEAR	GP	GS	MIN	AVG	FG	FGA	PCT	3FG	3FGA	3PCT	FT	FTA	PCT	OFF	DEF	TOT	AVG	PF	FO	AST	TO	BLK	STL	PTS	AVG
2021-22	35	17	1136	32.5	148	396	.374	79	207	.382	69	86	.802	32	71	103	2.9	67	1	89	99	6	55	444	12.7
2022-23										MI:	SSED	SEAS	SON D	UE TO	J INJU	JRY									
2023-24	30	30	981	32.7	134	349	.384	49	150	.327	95	113	.841	29	75	104	3.5	72	0	80	72	3	39	412	13.7
TOTAL	65	47	2117	32.6	282	745	.379	128	357	.359	164	199	.824	61	146	207	3.2	139	1	169	171	9	94	856	13.2





AGA MAKURAT



@a.makurat24

G // 6-2 // Fr. // Sierakowice, Poland (Sopocka Akademia Tenisowa)

Season Highs

Points // 18 (2x), Last: at South Carolina (01/28/24) FG Made // 6, at South Carolina (01/28/24) FG Attempts // 9 (3x), Last: at South Carolina (01/28/24) **3-Pt Made** // 5, Western Kentucky (11/15/23) 3-Pt Attempt // 7 (2x), Last: at South Carolina (01/28/24) FT Made // 3, Western Kentucky (11/15/23) FT Attempt // 4, Western Kentucky (11/15/23) Rebounds // 7. at South Carolina (01/28/24) **Assists** // 3 (2x), Last: at Kentucky (01/11/24) Steals // 2, Kennesaw State (11/06/23)

Blocks // 3, Florida (01/07/24)

Minutes // 24, at South Carolina (01/28/24)

Career Highs

Points // 18 (2x), Last: at South Carolina (01/28/24) FG Made // 6, at South Carolina (01/28/24) FG Attempts // 9 (3x), Last: at South Carolina (01/28/24) **3-Pt Made** // 5, Western Kentucky (11/15/23) 3-Pt Attempt // 7 (2x), Last: at South Carolina (01/28/24) FT Made // 3, Western Kentucky (11/15/23) FT Attempt // 4, Western Kentucky (11/15/23) Rebounds // 7. at South Carolina (01/28/24) **Assists** // 3 (2x), Last: at Kentucky (01/11/24) Steals // 2, Kennesaw State (11/06/23) Blocks // 3, Florida (01/07/24)

Minutes // 24, at South Carolina (01/28/24)

- Scored a career-best 18 pts & hit 5 3-pt FGs vs. Western Kentucky
- Vanderbilt is 3-0 in games where she starts
- Member of Poland's national women's basketball program
- A top-15 international recruit in the Class of 2023 by WorldWide Hoops

SUPERLATIVES	2023-24	CAREER	SUPERLATIVES	2023-24	CAREER
10+ POINTS	3	3	2+ BLOCKS	3	3
15+ POINTS	2	2	DOUBLE-DOUBLES		
20+ POINTS			LED VANDY IN PTS	2	2
MADE 3+3-PT FG	3	3	LED VANDY IN REB	1	1
10+ REBS			LED VANDY IN AST		
3+ ASSISTS	2	2	LED VANDY IN STL		
3+ STEALS			LED VANDY IN BLK	6	6

GAME-BY-GAME

DATE	OPPONENT	GS	MIN	FGM/A	FG%	3FG/A	3P%	FTM/A	FT%	OFF	DEF	TOT	AVG	PF	AST	T/O	BLK	STL	PTS	AVG
11/06/23	KENNESAW STATE	*	22:51	2-5	.400	2-5	.400	2-2	1.000	0	2	2	2.0	3	3	0	2	2	8	8.0
11/09/23	AT UT MARTIN	*	11:03	0-2	.000	0-2	.000	0-0	.000	1	0	11	1.5	0	0	0	0	0	0	4.0
11/12/23	FAIRFIELD		08:37	1-2	.500	1-2	.500	0-0	.000	0	0	0	1.0	0	0	0	0	1	3	3.7
11/15/23	WESTERN KENTUCKY		16:10	5- 9	.556	5-7	.714	3-4	.750	1	1	2	1.3	0	2	1	0	1	18	7.3
11/20/23	ALABAMA STATE		20:40	4-8	.500	3-5	.600	0-0	.000	0	0	0	1.0	2	1	2	11	0	11	8.0
11/24/23	VS. IOWA STATE		23:23	3- 9	.333	1-5	.200	2-2	1.000	0	3	3	1.3	2	1	1	0	0	9	8.2
11/25/23	VS. NORTHERN IOWA		14:58	1-3	.333	0-0	.000	0-0	.000	1	2	3	1.6	2	1	1	1	0	2	7.3
11/29/23	AT NC STATE		13:10	2-4	.500	1-2	.500	0-0	.000	1	0	11	1.5	3	0	2	11	0	5	7.0
12/03/23	LOUISIANA TECH		21:32	2-6	.333	1-5	.200	0-0	.000	0	4	4	1.8	0	11	1	0	0	5	6.8
12/07/23	AT BUTLER		05:02	1-3	.333	0-1	.000	0-0	.000	0	1	1	1.7	0	0	1	0	0	2	6.3
12/17/23	LIPSCOMB		20:54	1-4	.250	0-1	.000	0-0	.000	0	3	3	1.8	1	0	0	11	0	2	5.9
12/20/23	DAYTON		16:06	1-3	.333	0-1	.000	0-0	.000	0	0	0	1.7	11	11	4	0	0	2	5.6
12/29/23	FAIRLEIGH DICKINSON	*	23:20	2-7	.286	1-4	.250	1-2	.500	0	1	1	1.6	0	0	2	0	1	6	5.6
12/31/23	RADFORD		20:30	2-5	.400	2-4	.500	0-0	.000	1	11	2	1.6	2	0	0	2	0	6	5.6
01/04/24	AT MISSISSIPPI STATE		13:42	1-5	.200	0-4	.000	0-0	.000	1	1	2	1.7	0	1	0	0	0	2	5.4
01/07/24	FLORIDA		10:26	0-1	.000	0-1	.000	0-0	.000	0	1	1	1.6	0	0	2	3	1	0	5.1
01/11/24	AT KENTUCKY		18:57	2-5	.400	2-4	.500	0-0.	000	0	11	11	1.6	2	3	2	0	1	6	5.1
01/14/23	MISSOURI		11:39	0-4	.000	0-3	.000	0-0	.000	0	0	0	1.5	1	1	2	0	0	0	4.8
01/18/24	AUBURN		16:15	0-1	.000	0-1	.000	0-0	.000	0	1	1	1.5	0	1	1	0	0	0	4.6
01/21/24	AT TENNESSEE		16:08	2-4	.500	2-3	.667	0-0	.000	0	0	0	1.4	0	0	1	0	0	6	4.7
01/28/24	AT SOUTH CAROLINA		24:15	6-9	.667	4-7	.571	2-2	1.000	3	4	7	1.7	11	0	0	0	11	18	5.3
02/01/24	OLE MISS		11:42	0-1	.000	0-1	.000	0-0	.000	0	0	0	1.6	0	0	1	1	0	0	5.0
02/05/24	ALABAMA		08:23	1-2	.500	1-2	.500	0-0	.000	0	0	0	1.5	0	0	1	0	0	3	5.0
02/08/24	LSU		18:09	2-7	.286	1-5	.200	0-0	.000	11	11	2	1.5	1	11	1	0	11	5	5.0
02/11/24	AT GEORGIA		03:27	0-0	.000	0-0	.000	0-0	.000	0	0	0	1.5	0	0	0	0	0	0	4.8
02/15/24	AT TEXAS A&M		13:03	1-5	.200	1-4	.250	1-2	.500	1	2	3	1.5	2	0	1	0	1	4	4.7
02/18/24	TENNESSEE		17:33	1-3	.333	0-1	.000	0-0	.000	0	2	2	1.6	0	0	1	11	0	2	4.6
02/25/24	AT ARKANSAS		06:09	0-2	.000	0-2	.000	0-0	.000	1	1	2	1.6	1	0	2	0	0	0	4.5
02/29/24	AT MISSOURI		11:13	1-5	.200	1-4	.250	0-0	.000	0	3	3	1.6	1	0	1	0	0	3	4.4
03/03/24	GEORGIA		04:49	0-0	.000	0-0	.000	0-0	.000	0	0	0	1.6	0	0	0	0	0	0	4.3
TOTAL			445:06	44-124	.355	29-86	.337	11-14	.786	12	35	47	1.6	25	17	31	13	10	128	4.3

YEAR	GP	GS	MIN	AVG	FG	FGA	PCT	3FG	3FGA	3PCT	FT	FTA	PCT	OFF	DEF	TOT	AVG	PF	FO	AST	TO	BLK	STL	PTS	AVG
2023-24	29	3	440	15.2	44	124	.355	29	86	.337	11	14	.786	12	35	47	1.6	25	0	17	31	13	10	128	4.4
TOTAL	29	3	440	15.2	44	124	.355	29	86	.337	11	14	.786	12	35	47	1.6	25	0	17	31	13	10	128	4.4





SACHA WASHINGTON 35



@sacha washington

©sachaw33

F // 6-2 // Jr. // Lawrenceville, Ga. (Collins Hill High School)

Season Highs

Points // 33, Louisiana Tech (12/03/23)

FG Made // 15, Louisiana Tech (12/03/23)

FG Attempts // 20, Louisiana Tech (12/03/23)

3-Pt Made // --

3-Pt Attempt // --

FT Made // 10, Fairfield (11/12/23)

FT Attempt // 16, Fairfield (11/12/23)

Rebounds // 17, Fairfield (11/12/23)

Assists // 7, Fairfield (11/12/23)

Steals // 8, Louisiana Tech (12/03/23)

Blocks // 6, Dayton (12/20/23)

Minutes // 39, at Mississippi State (01/04/24)

Career Highs

Points // 33, Louisiana Tech (12/03/23)

FG Made // 15, Louisiana Tech (12/03/23)

FG Attempts // 20, Louisiana Tech (12/03/23)

3-Pt Made // - -

3-Pt Attempt // 1, Lipscomb (12/18/22)

FT Made // 10, Fairfield (11/12/23)

FT Attempt // 16, Fairfield (11/12/23)

Rebounds // 17, Fairfield (11/12/23)

Assists // 7, Fairfield (11/12/23)

Steals // 8, Louisiana Tech (12/03/23)

Blocks // 6, Dayton (12/20/23)

Minutes // 39, at Mississippi State (01/04/24)

- Scored a career-best 33 pts in the win over Louisiana Tech on Dec. 3
- Posted a Double-Double in a Team-High Seven Games this Season
- Pulled down a career-best 17 rebs vs. Fairfield on Nov. 12, 2023
- Collected a career-high 8 steals vs. Louisiana Tech on Dec. 3
- 2021-22 SEC All-Freshman Team

SUPERLATIVES	2023-24	CAREER	SUPERLATIVES	2023-24	CAREER
10+ POINTS	16	46	2+ BLOCKS	9	27
15+ POINTS	8	19	DOUBLE-DOUBLES	6	19
20+ POINTS	3	6	LED VANDY IN PTS	7	13
MADE 3+3-PT FG			LED VANDY IN REB	15	52
10+ REBS	6	22	LED VANDY IN AST	2	4
3+ ASSISTS	4	7	LED VANDY IN STL	4	5
3+ STEALS	6	9	LED VANDY IN BLK	15	53

GAME-BY-GAME

DATE	OPPONENT	GS	MIN	FGM/A	%	3FG/A	%	FTM/A	%	OFF	DEF	TOT	AVG	PF	AST	T/O	BLK	STL	PTS	AVG
11/06/23	KENNESAW STATE	*	19:37	5-7	.714	0-0	.000	6-9	.667	2	4	6	6.0	0	0	0	0	0	16	16.0
11/09/23	AT UT MARTIN	*	30:38	9-17	.529	0-0	.000	0-0	.000	6	4	10	8.0	0	1	3	3	1	18	17.0
11/12/23	FAIRFIELD	*	31:27	5-9	.556	0-0	.000	10-16	.625	7	10	17	11.0	2	7	5	0	1	20	18.0
11/15/23	WESTERN KENTUCKY	*	36:05	6-10	.600	0-0	.000	4-8	.500	5	5	10	10.8	4	2	2	4	5	16	17.5
11/20/23	ALABAMA STATE	*	26:22	10-13	.769	0-0	.000	4-7	.571	1	6	7	10.0	3	1	1	0	3	24	18.8
11/24/23	VS. IOWA STATE	*	26:12	2-4	.500	0-0	.000	2-2	1.000	1	1	2	8.7	4	0	2	1	3	6	16.7
11/25/23	VS. NORTHERN IOWA	*	20:03	2-9	.222	0-0	.000	0-0	.000	0	3	3	7.9	4	2	3	1	0	4	14.9
11/29/23	AT NC STATE	*	32:04	6-14	.429	0-0	.000	2-2	1.000	3	4	7	7.8	3	1	3	5	1	14	14.8
12/03/23	LOUISIANA TECH	*	35:21	15-20	.750	0-0	.000	3-8	.375	6	0	6	7.6	2	1	4	2	8	33	16.8
12/07/23	AT BUTLER	*	35:54	3-8	.375	0-0	.000	1-3	.333	5	4	9	7.7	2	0	1	1	3	7	15.8
11/17/23	LIPSCOMB	*	25:08	4-10	.400	0-0	.000	1-2	.500	5	7	12	8.1	3	1	2	0	2	9	15.2
12/20/23	DAYTON	*	33:51	5-9	.556	0-0	.000	1-2	.500	4	11	15	8.7	2	3	5	6	1	11	14.8
12/29/23	FAIRLEIGH DICKINSON	*	18:58	5-7	.714	0-0	.000	4-4	1.000	3	4	7	8.5	2	0	3	0	0	14	14.8
12/31/23	RADFORD	*	27:52	6-9	.667	0-0	.000	0-0	.000	4	5	9	8.6	2	4	5	1	3	12	14.6
01/04/24	AT MISSISSIPPI STATE	*	39:04	4-11	.364	0-0	.000	1-1	1.000	0	3	3	8.2	3	3	3	3	2	9	14.2
01/07/24	FLORIDA	*	22:15	2-8	.250	0-0	.000	4-6	.667	3	4	7	8.1	5	1	3	1	1	8	13.8
01/11/24	AT KENTUCKY	*	21:07	3-8	.375	0-0	.000	2-2	1.000	3	3	6	8.0	3	1	2	1	1	8	13.5
01/14/23	MISSOURI	*	21:45	3-6	.500	0-0	.000	3-3	1.000	2	5	7	7.9	0	0	1	2	0	9	13.2
01/18/24	AUBURN	*	33:20	3-6	.500	0-0	.000	2-3	.667	1	2	3	7.7	5	1	1	4	1	8	12.9
01/21/24	AT TENNESSEE	*	35:58	3-9	.333	0-0	.000	2-2	1.000	3	3	6	7.6	1	1	5	1	2	8	12.7
01/28/24	AT SOUTH CAROLINA	*	26:04	6-11	.545	0-0	.000	6-7	.857	4	3	7	7.6	4	1	2	0	0	18	13.0
02/01/24	OLE MISS	*	25:20	3-5	.600	0-0	.000	0-4	.000	0	6	6	7.5	5	0	2	1	2	6	12.6
02/05/24	ALABAMA	*	35:54	7-13	.538	0-0	.000	2-7	.286	4	6	10	7.6	0	2	2	2	2	16	12.8
02/08/24	LSU	*	19:23	2-3	.667	0-0	.000	2-2	1.000	2	2	4	7.5	4	0	1	1	1	6	12.5
02/11/24	AT GEORGIA	*	34:04	5-9	.556	0-0	.000	0-0	.000	4	7	11	7.6	4	1	8	0	2	10	12.4
02/15/24	AT TEXAS A&M	*	33:48	2-7	.286	0-0	.000	2-2	1.000	6	2	8	7.6	3	1	1	1	2	6	12.2
02/18/24	TENNESSEE	*	24:23	6-12	.500	0-0	.000	1-3	.333	5	3	8	7.6	3	0	1	0	0	13	12.2
02/25/24	AT ARKANSAS	*	25:59	5-10	.500	0-0	.000	1-1	1.000	4	4	8	7.6	2	1	4	0	0	11	12.1
02/29/24	AT MISSOURI	*	29:54	4-7	.571	0-0	.000	3-3	1.000	3	3	6	7.6	2	0	3	0	0	11	12.1
03/03/24	GEORGIA	*	33:55	5-13	.385	0-0	.000	3-4	.750	7	6	13	7.8	2	2	3	1	1	13	12.1
TOTAL		8	361:45	146-284	1 .514	l 0-0	.000	72-113	.637	103	130	233	7.8	79	38	81	42	48	364	12.1

YEAR	GP (GS	MIN	AVG	FG	FGA	PCT	3FG	3FGA	3PCT	FT	FTA	PCT	OFF	DEF	TOT	AVG	PF	FO	AST	ТО	BLK	STL	PTS	AVG
2021-22	35	8	708	20.2	104	224	.464	0	0	.000	58	85	.682	113	117	230	6.6	87	2	26	57	19	26	266	7.6
2022-23	31 3	31	798	25.7	136	294	.463	0	1	.000	72	114	.632	91	137	228	7.4	87	5	35	67	45	25	344	11.1
2023-24	30 3	30	862	28.7	146	284	.514	0	0	.000	72	113	.637	103	130	233	7.8	79	3	38	81	42	48	364	12.1
TOTAL	96 (69	2368	24.7	386	802	.481	0	1	.000	202	312	.647	307	384	691	7.2	253	10	99	205	106	99	974	10.1



Game 1 - Kennesaw State - W, 98-51

Kenn	esaw St 51	Re	cord: 0-	1																	
			FG	3P	FT	Re	bou	ınds	Fo	uls	TO	AS	то.		Blo	cks	+/-	- :	Shootin	ng By Pe	riod
NO.	Name	Min	M-A	M-A	M-A	OR	DR	TOT	PF	FD	IP	AS	10	51	BS	BA	+/-	1 st I	FG%	4-15	26.7%
4	Layla Hood F	17:56	1-3	0-0	0-0	2	2	4	4	0	2	0	3	1	1	0	-30		3PT%	0-0	0.0%
24	Prencis Harden F	15:09	3-8	0-0	2-2	1	4	5	3	1	8	2	1	0	0	1	-4	1 1	FT%	0-2	0%
1	Carly Hooks G	20:10	3-9	0-0	0-0	0	3	3	4	1	6	3	3	0	1	0	-13	2 nd	FG%	9-18	50.0%
3	Lee Lee Willis G	26:26	3-11	1-2	1-3	0	2	2	2	6	8	2	5	1	0	0	-38		3PT%	3-4	75.0%
21	Keyarah Berry G	28:02	6-14	2-3	1-2	3	4	7	1	2	15	0	0	0	0	2	-40	1	FT%	0-0	0%
2	Trynce Taylor	14:12	2-3	0-0	0-1	2	1	3	2	1	4	0	3	0	0	0	-30	3rd	FG%	3-14	21.4%
15	Morgan Dillard	09:39	2-2	0-0	0-0	0	0	0	0	0	4	0	1	0	0	0	-2		3PT%	0-3	0.0%
0	Kailyn Fields	08:57	0-2	0-1	0-0	0	0	0	0	0	0	0	2	0	0	1	-10		FT%	2-5	40%
11	Laura Toffali	13:40	0-3	0-1	2-4	1	0	1	0	2	2	0	3	0	0	1	-34	4th	FG%	5-16	31.3%
22	Kyndall Golden	16:49	0-1	0-0	0-0	3	2	5	3	1	0	0	0	0	1	0	-18		3PT%	0.5	0.0%
12	Sophia Rueppell	13:06	0-3	0-3	0-0	1	2	3	1	0	0	0	0	0	0	0	-4		FT%	4-5	80%
32	Kayla Massop	08:05	1-2	0-0	0-0	2	1	3	3	0	2	1	0	0	0	1	-10	GM	EG%	21-63	33.3%
45	Taylor Cullinan	05:16	0-2	0-2	0-0	0	0	0	0	0	0	0	0	0	0	0	3		3PT%	3-12	25.0%
5	Tania Allen	02:33	0-0	0-0	0-0	1	0	1	3	0	0	0	0	1	0	0	-5	1 1	FT%	6-12	50.0%
Tear	n			•	•	2	3	5			0		3					_	Dead	Rall Reby	unds: 4. 0
Tota	ls		21-63	3-12	6-12	18	24	42	26	14	51	8	24	3	3	6	-47				

					1	ech	nica	ΙFοι	ıls:l	Hooks 3 rd	6:1
Re	cord: 1-	0									
	F0	ΔD	гт	Debermele	Faula					DII	

			FG	3P	FT	Re	bou	ınds	Fo	uls	TP	AS	-		Blo	cks	+/-	lΓ	
NO.	Name	Min	M-A	M-A	M-A	OR	DR	TOT	PF	FD	IP	AS	10	51	BS	BA	+/-	Н	at
35	Sacha Washington	19:37	5-7	0-0	6-9	2	4	6	0	6	16	0	0	0	0	0	25	Н	
3	Jordyn Cambridge C	21:29	2-7	1-1	6-6	2	2	4	1	4	11	7	2	5	0	1	35	Н	
11	Jordyn Oliver 0	22:44	4-5	0-0	0-0	0	4	4	1	0	8	2	2	1	1	0	28	l k	2nd
23	Iyana Moore C	19:20	4-8	2-4	1-1	1	1	2	3	1	11	3	3	1	0	0	40	Н	
24	Aga Makurat C	22:51	2-5	2-5	2-2	0	2	2	3	1	8	3	0	2	2	0	16	Н	
13	Justine Pissott	18:15	4-10	3-6	1-2	1	0	1	0	3	12	0	0	0	0	0	29	l	3rd
4	Madison Greene	18:07	4-9	1-3	0-0	0	2	2	1	1	9	0	1	2	0	2	24	П	
12	Khamil Pierre	16:27	5-9	0-0	4-5	1	5	6	4	5	14	0	0	0	2	0	20	Н	
5	Ryanne Allen	14:51	1-4	1-3	6-6	3	3	6	1	4	9	4	0	0	0	0	15	ΙL	1th
2	Jada Brown	14:53	0-1	0-1	0-0	0	1	1	1	0	0	1	0	0	0	0	1	П	•
21	Bella LaChance	08:53	0-1	0-1	0-0	0	0	0	0	0	0	2	0	1	1	0	-3	Н	
14	Aiyana Mitchell	02:33	0-0	0-0	0-0	0	0	0	0	0	0	0	1	0	0	0	5	H	зм
Tea	m					3	2	5			0		0					П	
Tota	als		31-66	10-24	26-31	13	26	39	15	25	98	22	9	12	6	3	47	Н	
										_						- 200			_

11-18 3-4 6-8 11-19 3-7 10-12 6-16 1-4 4-5 3-13 3-9 6-6 31-66 10-24

8-18 2-9 0-0 5-11 2-4 0-2 10-17 4-8 1-2 5-12 3-7 0-0 28-58 11-28

7-17 3-7 5-6 6-12 0-2 4-7 6-17 2-5 7-12 4-13 0-6 6-8 23-59 5-20

Biggest lead	. ct	rd	1	Points from	Nenn	vandy	Perio	d by	Per	iod :	Sco	ring
biggest lead	2 (1**9:01)	51 (3 rd 3:18)	1	Turnovers	5	28		1st	2nd	3rd	4th	TOT
Best Scoring Run	5(2 nd 5:54)	19(3 rd 3:18)	ı	Paint	34	38		-		_	ĺ	
Lead Changes		1	1	Second Chance	7	15	Kenn	8	21	8	14	51
Times Tied		1	1	Fast Breaks	4	19	Vandv	~	35	47	45	98
Time with Lead	01:41	37:01	1	Bench	12	44	vandy	31	35	17	15	98

NASHVILLE, Tenn. - The Vanderbilt women's basketball team set the program record for most points scored in a first half, as the Commodores cruised to a 98-51 victory over Kennesaw State at Memorial Gymnasium in the 2023-24 season opener.

Vanderbilt unleashed an offensive barrage over the first 20 minutes of play against the Owls and never looked back. The Commodores set the program record for most points scored in a first half by scoring 66 points over the first two halves en route to a 47-point victory. The 98 points scored are the most points Vanderbilt has scored in the Ralph

A total of nine Commodores scored in the season opener, led by junior Sacha Washington's 16-point performance. Graduate student Jordyn Cambridge and junior Iyana Moore each took the court for the first time in 592 days after missing the 2022-23 season due to injury. The guards made the most of their return, as each player scored 11 points against the Owls. Cambridge also dished out a game-high seven assists and collected a game-best five steals.

Freshman Khamil Pierre and sophomore Justine Pissott each recorded double-digit points off the bench in their Vanderbilt debut, as Pierre tallied 14 points and six rebounds, while Pissott chipped in 12 points and led the team with three 3-point field goals. Pierre and Pissott were two of six Vanderbilt players who made their program debut against Kennesaw State. Freshman Madison Greene tallied nine points off the bench in her collegiate debut, while graduate student Jordyn Oliver and fellow freshman Aga Makurat each collected eight points in their first career start for Vanderbilt.

Vanderbilt shot 47.0% from the field against Kennesaw State, while limiting the Owls to shoot 33.3% from the floor. The Commodores did not allow a 3-point field goal over the final two quarters of play, as Vandy limited KSU to just 25.0% from behind the arc.

The Commodores jumped out to a 31-8 lead after 10 minutes of play and never looked back. Vanderbilt held a 37-point advantage heading into halftime after scoring a program-record 66 points over the first two quarters. Vandy jumped out to a game-high 51-point advantage late in the third quarter, as the Dores opened the frame by scoring the first 14 points to take an 80-29 lead.

Game 2 - at UT Martin - W, 70-68

| bilt - 70 | | Record: 2-4 |) | |
 |

 |
 |
 | | |
 | | | | | |
 | | |
|------------------|---|--|--|--
--
--
--

--
---|--|---|---

--|--|------|--|--|--|----------|--|
| | | FG | 3P | FT | Re
 | bou

 | nds
 | Fo
 | uls | TD | 40
 | то | от | Blo | cks | | Shoot
 | ng By Pe | eriod |
| Name | Mi | n M-A | M-A | M-A | OR
 | DR

 | TOT
 | PF
 | FD | | АЗ
 | | 31 | BS | BA | 4/- | 1st FG%
 | 6-14 | 42.9% |
| Sacha Washington | 30:3 | 88 9-17 | 0-0 | 0-0 | 6
 | 4

 | 10
 | 0
 | 4 | 18 | 1
 | 3 | 1 | 3 | 0 | 8 | 3PT%
 | 0-3 | 0.0% |
| Jordyn Cambridge | 39:2 | 22 5-10 | 2-5 | 4-6 | 4
 | 8

 | 12
 | 2
 | 5 | 16 | 6
 | 2 | 4 | 0 | 1 | 5 | FT%
 | 1-2 | 50% |
| Jordyn Oliver | 21:0 | 2-6 | 0-0 | 0-0 | 4
 | 3

 | 7
 | 0
 | 0 | 4 | 5
 | 2 | 0 | 1 | 1 | -7 | 2 nd FG% |
5-17 | 29.4% |
| yana Moore | 33:2 | 7 4-12 | 3-8 | 1-2 | 1
 | 1

 | 2
 | 3
 | 2 | 12 | 2
 | 2 | 2 | 0 | 1 | 2 | 3PT%
 | 2-6 | 33.3% |
| Aga Makurat (| 11:0 | 0-2 | 0-2 | 0-0 | 1
 | 0

 | 1
 | 0
 | 1 | 0 | 0
 | 0 | 0 | 0 | 0 | -7 | FT%
 | 1-2 | 50% |
| Khamil Pierre | 08:5 | 1-5 | 0-0 | 1-2 | 2
 | 2

 | 4
 | 2
 | 1 | 3 | 0
 | 1 | 0 | 0 | 0 | -6 | ard FG%
 | 9-19 | 47.4% |
| Justine Pissott | 24:0 | 3-7 | 0-2 | 0-0 | 0
 | 0

 | 0
 | 1
 | 1 | 6 | 4
 | 1 | 0 | 3 | 0 | 10 | 3PT%
 | 3-5 | 60.0% |
| Madison Greene | 27:5 | 1 4-9 | 2-3 | 1-2 | 1
 | 1

 | 2
 | 3
 | 1 | 11 | 0
 | 0 | 2 | 0 | 0 | 9 | FT%
 | 3-4 | 75% |
| Ryanne Allen | 03:0 | 0-1 | 0-1 | 0-0 | 0
 | 0

 | 0
 | 0
 | 0 | 0 | 1
 | 0 | 0 | 0 | 0 | -1 | 4th EG%
 | 8-19 | 42.1% |
| Jada Brown | 00:3 | 88 0-0 | 0-0 | 0-0 | 0
 | 0

 | 0
 | 0
 | 0 | 0 | 0
 | 0 | 0 | 0 | 0 | -3 |
 | | 28.6% |
| | | | • | • | 3
 | 4

 | 7
 |
 | | 0 |
 | 1 | | | | | FT%
 | 2-4 | 50% |
| 3 | | 28-69 | 7-21 | 7-12 | 22
 | 23

 | 45
 | 11
 | 15 | 70 | 19
 | 12 | 9 | 7 | 3 | 2 | GM FG%
 | 28-69 | 40.6% |
| | | | | |
 |

 |
 |
 | | | Te
 | chn | ical | Foul | s::N | ONE | 3PT%
 | 7-21 | 33.3% |
| | | | | |
 |

 |
 |
 | | |
 | | | | | | FT%
 | 7-12 | 58.3% |
| | Sacha Washington Jordyn Cambridge Clordyn Oliver Cyana Moore Aga Makurat Chamil Pierre Justine Pissott Wadison Greene Ryanne Allen Jada Brown | Sacha Washington F 305 Jordyn Cambridge G8 215 Jordyn Oliver G 215 Jordyn Oliver G 215 Yana Moore G 335 Yaga Makurat G115 6 Ghamil Pierre 005 115 Lustine Pissott 245 4 Vadadison Greene 275 2 Yagane Allen 033 3 Jada Brown 003 3 | Name Min #Ax Sacha Washington F 90.38 39.22 5-10.10 Jordyn Cambridge G 39.22 5-10.10 5-10.10 5-10.10 5-10.10 5-10.10 5-10.10 4-10.10 | Name Min Ms. RMs. Sacha Washington F 90.98 91.7 0-0 Jordyn Cambridge G 39.22 5-10 2-6 0-0 Jordyn Chiver G 1210.4 2-6 0-0 0-0 2-0 2-0 2-0 2-0 0-2 | Name Min Ms. LAS. Sacha Washington F 90.98 9.17 0.0 0.0 10.0 0.0 10.0 0.0 10.0 0.0 10.0 0.0 0.0 10.0 0.0 10.0 0.0 10.0 0.0 <td>Name Min ts.A ts.A op. On Sacha Washington F 30.38 91.7 0.9 0.0 6.0 6.0 0.0 3.92.2 5.0 2.5 4.6 0.0 0.0 4.2 2.0 0.0 0.0 4.2 3.0 0.0 0.0 4.2 3.0 0.0 0.0 4.2 3.0 0.0 0.0 4.2 3.0 0.0 0.0 1.5 1.0 0.0 1.2 2.0 0.0 1.0 1.0 0.0 1.2 2.0 1.0 1.0 1.0 0.0 1.2 2.0 1.0 1.0 1.0 0.0 1.2 2.0 1.0 1.0 1.0 0.0 1.2 2.0 1.0 1.0 1.0 0.0 1.2 2.0 1.0<td>Name Min M. M. M. M. 0.6 0.6 Sachat Washington F 303.8 1:0 0.0 0.6 0.6 0.6 0.6 0.6 0.6 0.6 0.6 0.6 0.6 0.6 0.6 0.6 0.0 0.0 0.0 0.0 0.0 1.0 1.0 0.0 0.0 1.0 1.0 0.0 1.0 1.0 0.0 0.0 1.0 1.0 0.0 1.0 1.0 0.0 1.0 1.0 0.0 1.0 1.0 0.0 1.0 1.0 1.0 0.0 1.0 1.0 1.0 0.0 0.0 1.0 1.0 0.0 0.0 1.0 0.0 1.0 0.0 1.0 0.0 0.0 1.0 0.0 <t< td=""><td>Name Min MA MA 0.0</td><td>Name Min Ms Les Les 0.8 0.8 0.8 0.7 70</td><td>Name Min teA MA OR OR TOT FF OR Schah Washington F 30.39 1-7 0-0 6 4 10 0</td><td>Name Min MA MA MA OR 0 N TO 7 PF p3 TP Sacha-Washington F 303 ag 1-7 0-0 0-0 0-1<!--</td--><td>Name Min Ma, Ma, </td><td>Name Min Ma, Ma, </td><td> Name</td><td>Name Min Ma. Ma. </td><td>Name Min Ma, Ma, </td><td>Name Min MA MA MA N DE DE DE DE DE DE DE</td><td> Name</td><td>Name Min Ma Ma Ma Ma Ma Ma Ma </td></td></t<></td></td> | Name Min ts.A ts.A op. On Sacha Washington F 30.38 91.7 0.9 0.0 6.0 6.0 0.0 3.92.2 5.0 2.5 4.6 0.0 0.0 4.2 2.0 0.0 0.0 4.2 3.0 0.0 0.0 4.2 3.0 0.0 0.0 4.2 3.0 0.0 0.0 4.2 3.0 0.0 0.0 1.5 1.0 0.0 1.2 2.0 0.0 1.0 1.0 0.0 1.2 2.0 1.0 1.0 1.0 0.0 1.2 2.0 1.0 1.0 1.0 0.0 1.2 2.0 1.0 1.0 1.0 0.0 1.2 2.0 1.0 1.0 1.0 0.0 1.2 2.0 1.0 <td>Name Min M. M. M. M. 0.6 0.6 Sachat Washington F 303.8 1:0 0.0 0.6 0.6 0.6 0.6 0.6 0.6 0.6 0.6 0.6 0.6 0.6 0.6 0.6 0.0 0.0 0.0 0.0 0.0 1.0 1.0 0.0 0.0 1.0 1.0 0.0 1.0 1.0 0.0 0.0 1.0 1.0 0.0 1.0 1.0 0.0 1.0 1.0 0.0 1.0 1.0 0.0 1.0 1.0 1.0 0.0 1.0 1.0 1.0 0.0 0.0 1.0 1.0 0.0 0.0 1.0 0.0 1.0 0.0 1.0 0.0 0.0 1.0 0.0 <t< td=""><td>Name Min MA MA 0.0</td><td>Name Min Ms Les Les 0.8 0.8 0.8 0.7 70</td><td>Name Min teA MA OR OR TOT FF OR Schah Washington F 30.39 1-7 0-0 6 4 10 0</td><td>Name Min MA MA MA OR 0 N TO 7 PF p3 TP Sacha-Washington F 303 ag 1-7 0-0 0-0 0-1<!--</td--><td>Name Min Ma, Ma, </td><td>Name Min Ma, Ma, </td><td> Name</td><td>Name Min Ma. Ma. </td><td>Name Min Ma, Ma, </td><td>Name Min MA MA MA N DE DE DE DE DE DE DE</td><td> Name</td><td>Name Min Ma Ma Ma Ma Ma Ma Ma </td></td></t<></td> | Name Min M. M. M. M. 0.6 0.6 Sachat Washington F 303.8 1:0 0.0 0.6 0.6 0.6 0.6 0.6 0.6 0.6 0.6 0.6 0.6 0.6 0.6 0.6 0.0 0.0 0.0 0.0 0.0 1.0 1.0 0.0 0.0 1.0 1.0 0.0 1.0 1.0 0.0 0.0 1.0 1.0 0.0 1.0 1.0 0.0 1.0 1.0 0.0 1.0 1.0 0.0 1.0 1.0 1.0 0.0 1.0 1.0 1.0 0.0 0.0 1.0 1.0 0.0 0.0 1.0 0.0 1.0 0.0 1.0 0.0 0.0 1.0 0.0 <t< td=""><td>Name Min MA MA 0.0</td><td>Name Min Ms Les Les 0.8 0.8 0.8 0.7 70</td><td>Name Min teA MA OR OR TOT FF OR Schah Washington F 30.39 1-7 0-0 6 4 10 0</td><td>Name Min MA MA MA OR 0 N TO 7 PF p3 TP Sacha-Washington F 303 ag 1-7 0-0 0-0 0-1<!--</td--><td>Name Min Ma, Ma, </td><td>Name Min Ma, Ma, </td><td> Name</td><td>Name Min Ma. Ma. </td><td>Name Min Ma, Ma, </td><td>Name Min MA MA MA N DE DE DE DE DE DE DE</td><td> Name</td><td>Name Min Ma Ma Ma Ma Ma Ma Ma </td></td></t<> | Name Min MA MA 0.0 | Name Min Ms Les Les 0.8 0.8 0.8 0.7 70 | Name Min teA MA OR OR TOT FF OR Schah Washington F 30.39 1-7 0-0 6 4 10 0 | Name Min MA MA MA OR 0 N TO 7 PF p3 TP Sacha-Washington F 303 ag 1-7 0-0 0-0 0-1 </td <td>Name Min Ma, Ma, </td> <td>Name Min Ma, Ma, </td> <td> Name</td> <td>Name Min Ma. Ma. </td> <td>Name Min Ma, Ma, </td> <td>Name Min MA MA MA N DE DE DE DE DE DE DE</td> <td> Name</td> <td>Name Min Ma Ma Ma Ma Ma Ma Ma </td> | Name Min Ma, Ma, | Name Min Ma, Ma, | Name | Name Min Ma. Ma. | Name Min Ma, Ma, | Name Min MA MA MA N DE DE DE DE DE DE DE | Name | Name Min Ma Ma Ma Ma Ma Ma Ma |

			FG	3P	FT	Re	bou	nds	Fo	uls	TP	AS		~	Blo	cks	+/-	- 1	
NO.	Name	Min	M-A	M-A	M-A	OR	DR	TOT	PF	FD	IP	AS	10	51	BS	BA	+/-	-	1 st
4	Anaya Brown F	29:31	6-8	1-2	1-2	4	2	6	3	1	14	2	3	3	0	1	9	1	
12	Lexi Rubel F	28:58	4-6	0-1	0-0	1	7	8	1	1	8	3	0	0	0	0	-5	1	
2	Love Mays G	33:19	7-11	1-5	0-0	0	4	4	2	1	15	4	5	1	1	0	-9	ŀ	2 ⁿ
11	Shae Littleford G	35:52	5-14	4-9	0-0	2	0	2	3	2	14	7	3	2	0	2	-1	1	
44	Kenley McCarn G	39:09	3-15	3-8	0-2	1	4	5	2	5	9	3	2	0	2	4	-2	1	
25	Norah Clark	19:40	1-2	0-1	0-0	0	2	2	1	1	2	2	1	0	0	0	3	ı	310
33	Josie Storey	11:08	2-2	2-2	0-0	0	0	0	2	0	6	1	0	0	0	0	-2	1	
20	Tori Rubel	02:18	0-0	0-0	0-0	0	0	0	0	0	0	0	0	0	0	0	-3	1	
5	Mah Minthe	00:05	0-0	0-0	0-0	0	0	0	1	0	0	0	0	0	0	0	0	1	att
Tean	n					1	2	3			0		0					-[•
Tota	lo.		20 50	11 20	1.4	0	21	20	15	11	60	22	14		2	7	2	- 1	

	VU	UTM	Points from
Biggest lead	2 (1 st 8:49)	12 (3 rd 6:34)	Turnovers
Best Scoring Run	7(3 rd 1:00)	8(2 nd 2:18)	Paint
ead Changes		6	Second Char
imes Tied		5	Fast Breaks
ime with Lead	04:56	32:15	Bench

	VII	UTM									
	٧٥	UIM	Points from	VII	UTM	D	1	n.	-11	0	ring
d	2 (451 0:40)	12 (3rd 6:34)				Per					
			Turnovers	14	13		1st	2nd	3rd	4th	TOT
ng Run	7(3 rd 1:00)	8(2 nd 2:18)	Paint	40	24				-	-	
ges		6	Second Chance	15	18	VU	13	13	24	20	70
		5	Fast Breaks	13	4	UTN		40	25	40	68
ead	04:56	32:15	Bench	20	8	UIK	10	12	25	13	66

MARTIN, Tenn. - The Vanderbilt women's basketball team battled back from a double-digit deficit in the second half Thursday night at UT Martin to score a thrilling 70-68 come-from-behind victory against the Skyhawks.

Vanderbilt's defense stood tall down the stretch in the comeback. UT Martin, who led for over 32 minutes of game time, sank a 3-point field goal with 3:39 left to play to give the Skyhawks a 68-65 lead. The Dores got a layup from junior Sacha Washington to bring Vanderbilt to within a point at 68-67 with 1:55 on the clock. The two teams would trade defensive blows before graduate student Jordyn Cambridge nailed a jumper with 35 seconds left to give

Holding onto a one-point lead, the Commodores' defense had to make one more stop, as UT Martin had the ball with 11 seconds remaining. The Skyhawks got a baseline shot off, but it rimmed out and fell into the hands of freshman Madison Greene, who immediately called a timeout. After the break, UTM put junior Iyana Moore at the free throw line, where she would seal the 70-68 victory for Vanderbilt.

Vandy held UT Martin scoreless over the final 3:38 of the game, which enabled the Commodores to mount the comeback. Overall, Vanderbilt forced 14 UTM turnovers, which turned into 14 points off turnovers for the Dores.

Cambridge and Washington each recorded a double-double in the win over the Skyhawks. Cambridge flirted with a triple-double, as she put up 16 points and 12 rebounds to go along with a game-high six assists. Meanwhile, Washington registered a game-best 18 points and grabbed 10 caroms on the night.

Moore and Greene also registered double-digit points in the victory over UT Martin. Moore tallied 12 points to give $the junior her second-straight double-digit scoring performance of the season, while {\it Greene} \, registered \, a \, career-best$ 11 points off the bench.

Game 3 - vs. Fairfield - W, 73-70

			FG	3P	FT	Re	bou	nds	Fo	uls	TD	40	то	C.T.	Blo	cks	+/-		Shootin	ng By Pe	riod
NO.	Name	Min	M-A	M-A	M-A	OR	DR	TOT	PF	FD	IP	AS	10	31	BS	BA	+/-	18	t FG%	5-14	35.7%
5	Meghan Andersen F	28:41	6-11	2-6	1-1	1	0	1	4	2	15	2	0	0	0	0	-3		3PT%	3-11	27.3%
3	Janelle Brown G	29:34	2-4	1-1	3-4	0	6	6	5	5	8	5	3	2	0	0	-3		FT%	4-4	100%
4	Kaety L'Amoreaux G	27:16	5-13	4-12	4-4	2	1	3	1	3	18	2	11	1	1	0	-13	2 ⁿ	d FG%	5-10	50.0%
10	Izabela Nicoletti-Leite G	27:31	0-2	0-1	0-0	1	4	5	2	0	0	8	3	1	0	0	2		3PT%	2-5	40.0%
21	Nicole Gallagher G	20:06	2-4	1-3	0-0	1	2	3	2	0	5	0	0	0	0	0	-12		FT%	1-2	50%
1	Kendall McGruder	22:51	2-6	1-5	0-0	0	2	2	0	1	5	1	2	0	0	0	1	3rc	fG%	6-13	46.2%
11	Karly Fischer	07:21	1-1	0-0	0-0	0	1	1	3	1	2	1	0	0	0	0	-1	Г	3PT%	1-7	14.3%
23	Emina Selimovic	23:11	5-8	0-2	0-1	0	4	4	5	3	10	0	3	0	1	0	5		FT%	2-2	100%
15	Lauren Beach	13:29	3-3	1-1	0-0	1	2	3	2	1	7	0	2	0	0	0	9	4tl	h FG%	10-15	66.7%
Tear	n					1	2	3			0		2					Γ	3PT%	4-8	50.0%
Tota	ls		26-52	10-31	8-10	7	24	31	24	16	70	19	26	4	2	0	-3		FT%	1-2	50%
												T	echn	ical	Fou	ls::N	ONE	GI	M FG%	26-52	50.0%
																			3PT%	10-31	32.3%
																			FT%	8-10	80.0%

	CIDIII = 73			coru. 34														
				FG	3P	FT	Re	bou	nds	Fo	uls	TD	40	то	СТ	Blo	cks	+/-
NO.	Name		Min	M-A	M-A	M-A	OR	DR	TOT	PF	FD		AS		31	BS	BA	4/-
35	Sacha Washington	F	31:27	5-9	0-0	10-16	7	10	17	2	11	20	7	5	1	0	0	10
3	Jordyn Cambridge	G	40:00	3-8	0-3	6-9	3	4	7	3	6	12	1	2	5	0	0	3
11	Jordyn Oliver	G	22:59	2-5	0-0	0-0	1	2	3	0	2	4	0	0	0	0	1	2
13	Justine Pissott	G	10:48	0-6	0-3	0-0	0	0	0	3	0	0	1	1	0	0	0	9
23	Iyana Moore	G	39:27	9-15	3-6	4-4	3	3	6	2	2	25	1	2	4	0	0	5
4	Madison Greene		24:43	3-9	1-3	0-0	1	1	2	2	1	7	0	3	3	0	1	-7
5	Ryanne Allen		15:09	0-3	0-3	1-2	0	0	0	1	1	1	4	0	0	0	0	-5
12	Khamil Pierre		06:50	0-2	0-0	1-2	1	0	1	3	1	1	0	0	1	0	0	-3
24	Aga Makurat		08:37	1-2	1-2	0-0	0	0	0	0	0	3	0	0	1	0	0	1
Tear	n		•	•		•	1	0	1			0		0				
Tota	ls			23-59	5-20	22-33	17	20	37	16	24	73	14	13	15	0	2	3
													T	ohn	iool	Eaul	A I	ONE

	Stags	Vandv									
			Points from	Stags	Vandy	Perio	d by	Per	ind 5	Scor	rina
iggest lead	1 (1st 7:37)	14 (3 rd 0:01)	Turnovers	11	21			2nd			
est Scoring Run	10(4 th 3:10)	9(1st 3:45)	Paint	24	30		47	13	46	05	70
ead Changes		4	Second Chance	5	19	Stags	17	13	15	25	70
imes Tied		1	Fast Breaks	15	10	Vandy	20	16	0.1		73
ime with Lead	01:30	37:58	Bench	24	12	varidy	22	10	21	14	/3

NASHVILLE, Tenn. - The Vanderbilt women's basketball team moved to 3-0 on the year, as the Commodores picked up a 73-70 victory over Fairfield on Sunday at Memorial Gymnasium.

Junior Iyana Moore scored a season-high 25 points and hit three 3-pointers for the second-straight contest, while junior Sacha Washington recorded a double-double for the second-consecutive game by scoring 20 points and pulling down a career-best 17 rebounds. Washington flirted with her first career triple-double, as she dished out a career-best seven assists against the Stags. Graduate student Jordyn Cambridge also recorded double-digit points for the Dores with a 12-point effort.

Vanderbilt held a 14-point lead going into the fourth quarter at 59-45 but had to withstand a late rally from Fairfield. Washington nailed a jump shot to put the Commodores up 67-54 with 5:45 left to play. After Washington's bucket, the Stags went on a 16-4 run to pull to within a point of the Dores at 71-70 with 1:07 remaining in the contest.

The Commodore defense stood tall in the final minute of play, as Vanderbilt kept Fairfield off the scoreboard down the stretch. Washington would extend Vandy's lead to three at 73-70 after making a pair of clutch free throws with two seconds on the clock. Cambridge would seal the deal for the Dores on the ensuing possession, as she collected a steal to secure a three-point win.

The Commodores collected 15 steals in the contest and forced Fairfield into 26 turnovers, which led to 21 points for Vandy. The Dores also pulled down 17 offensive rebounds, which led to 19-5 advantage in second chance points.



Game 4 - Western Kentucky - W. 77-74

Western Ky 74		ne	cord: 3-	3P	FT	ъ.		ınds	For						DI-	cks			Chanti	ng By Po	-1-4
NO. Name		Min	HG M-A	M.A	M.A		DR		PF		TP	AS	то	ST	BIG	RA	+/-	- at	FG%	6-16	37.59
22 Caitlin Stalev	F	15:10	3-4	0-0	2-3	0	2	2	5	2	8	0	3	0	2	1	6	1	3PT%	4-8	50.03
3 Alexis Mead	G	37:49	9-11	4-6	1-1	0	3	3	3	9	23	6	3	2	0	0	-1		FT%	0-0	09
10 Acacia Haves	G	32:50	4-14	4-10	4-4	0	1	1	2	2	16	4	3	1	0	3	5	and	FG%	3-10	30.03
14 Teresa Faustino) G	30:07	2-10	2-9	0-0	0	4	4	2	0	6	3	3	1	0	1	-5	-	3PT%	1-7	14.39
32 Karris Allen	G	18:04	3-7	0-2	0-0	1	3	4	2	0	6	1	0	1	0	0	-12		FT%	5-6	83.31
2 Aalivah Pitts	Ü	23:00	2-5	1-4	2-2	0	5	5	1	1	7	0	4	1	1	0	-10	ard		8-15	53.3
21 Odeth Betancou	ırt	17:35	2-4	0-0	1-2	2	2	4	2	1	5	0	1	1	0	0	-4	3	3PT%	6-10	60.0
33 Josie Gilvin		18:10	1-2	1-1	0-0	0	3	3	4	0	3	0	0	1	1	0	11		3P1%	3-3	1009
13 Jailynn Brill		07:15	0-0	0-0	0-0	0	0	0	1	0	0	0	0	0	1	0	-5	ath		9-16	56.33
Team						1	2	3			0	Ė	1	_	_			4	3PT%	1-7	14.39
Totals			26-57	12-32	10-12	4	25	29	22	15	74	14	18	8	5	5	-3		FT%	2-3	66.75
rotuis			20 07	IL OL	10 12	-	LU	LU		10	1.4					Is::N			FG%	26-57	45.69
												16	ecnn	icai	Fou	IS::N	ONE	GM	3PT%	12-32	37.59
																			FT%	10-12	83.39
																		_		Rall Rehr	
anderhilt - 77		Re	cord: 4-	n															Dead	Ball Hebo	unas: 2
			FG	3P	FT	Re	bou	nds	Fo	ıls	тр	AS	то		Ble	ocks			Shootin	ng By Po	eriod
NO. Name																					
NO. Name		Min	M-A	M-A	M-A	OR	DR	тот	PF	FD	IP	AS	10	ST	BS	BA	+/-	1st	FG%	6-15	40.09
35 Sacha Washing	ton F	Min 36:05	M-A 6-10	M-A 0-0	M-A 4-8	or 5	DR 5	тот 10	PF 4	FD 7	16	2	2	ST 5	8S 4	BA O	6	1 st	FG% 3PT%	6-15 2-4	
											16	2	-	-				1st			50.03
35 Sacha Washing		36:05	6-10	0-0	4-8	5	5	10	4	7	16	2	2	5	4	0	6	ľ	3PT%	2-4	50.03
35 Sacha Washing 3 Jordyn Cambrid	dge G	36:05 37:30	6-10 2-12	0-0	4-8 7-9	5	5	10	4	7 5	16 11 15 9	2 8 2 0	2	5	4	0	6	ľ	3PT% FT%	2-4 4-5	50.03 803 29.43
35 Sacha Washing 3 Jordyn Cambrid 11 Jordyn Oliver	dge G	36:05 37:30 28:38	6-10 2-12 7-8	0-0 0-3 0-0	4-8 7-9 1-2	5 4 5	5 9 5	10 13 10	4 0 2 1	7 5 1	16 11 15 9 5	2 8 2 0 3	2 8 1	5 3 1	4 0 0	0 0	6 7 -5	ľ	3PT% FT% FG%	2-4 4-5 5-17	50.03 803 29.43 16.73
35 Sacha Washing 3 Jordyn Cambrid 11 Jordyn Oliver 13 Justine Pissott	dge G G G	36:05 37:30 28:38 20:18	6-10 2-12 7-8 3-9	0-0 0-3 0-0 2-6	4-8 7-9 1-2 1-2	5 4 5 0	5 9 5 2	10 13 10 2	4 4 0 2	7 5 1 2	16 11 15 9	2 8 2 0	2 8 1	5 3 1 0	4 0 0	0 0 1 0	6 7 -5 4	2 nd	3PT% FT% FG% 3PT% FT%	2-4 4-5 5-17 1-6	50.09 809 29.49 16.79 409
35 Sacha Washing 3 Jordyn Cambrid 11 Jordyn Oliver 13 Justine Pissott 23 Iyana Moore	dge G G G G	36:05 37:30 28:38 20:18 35:19	6-10 2-12 7-8 3-9 1-10	0-0 0-3 0-0 2-6 1-5	4-8 7-9 1-2 1-2 2-4	5 4 5 0 1	5 9 5 2 1 0	10 13 10 2 2 1	4 4 0 2 1 1	7 5 1 2 5 0	16 11 15 9 5 3	2 8 2 0 3 0	2 8 1 1 1 3 0	5 3 1 0 1 1	4 0 0 1 0 0 0	0 0 1 0 1 1	6 7 -5 4 8 0 -3	2 nd	3PT% FT% FG% 3PT% FT%	2-4 4-5 5-17 1-6 2-5	50.09 809 29.49 16.79 409 42.99
35 Sacha Washing 3 Jordyn Cambrid 11 Jordyn Oliver 13 Justine Pissott 23 Iyana Moore 4 Madison Green	dge G G G G	36:05 37:30 28:38 20:18 35:19 16:00	6-10 2-12 7-8 3-9 1-10 1-5	0-0 0-3 0-0 2-6 1-5 1-4	4-8 7-9 1-2 1-2 2-4 0-0	5 4 5 0 1	5 9 5 2 1 0	10 13 10 2 2	4 4 0 2 1	7 5 1 2 5 0	16 11 15 9 5 3	2 8 2 0 3 0	2 8 1 1 1 3	5 3 1 0 1	4 0 0 1 0 0	0 0 1 0 1	6 7 -5 4 8 0	2 nd	3PT% FT% FG% 3PT% FT% FG%	2-4 4-5 5-17 1-6 2-5 9-21	50.03 803 29.43 16.73 403 42.93 16.73
35 Sacha Washing 3 Jordyn Cambrid 11 Jordyn Oliver 13 Justine Pissott 23 Iyana Moore 4 Madison Green 21 Bella LaChance	dge G G G G	36:05 37:30 28:38 20:18 35:19 16:00 01:37	6-10 2-12 7-8 3-9 1-10 1-5 0-0	0-0 0-3 0-0 2-6 1-5 1-4 0-0	4-8 7-9 1-2 1-2 2-4 0-0 0-0	5 4 5 0 1 1	5 9 5 2 1 0	10 13 10 2 2 1	4 4 0 2 1 1	7 5 1 2 5 0	16 11 15 9 5 3	2 8 2 0 3 0	2 8 1 1 1 3 0	5 3 1 0 1 1	4 0 0 1 0 0 0	0 0 1 0 1 1	6 7 -5 4 8 0 -3	2 nd	3PT% FG% 3PT% FT% FG% 3PT% FF%	2-4 4-5 5-17 1-6 2-5 9-21 1-6	50.03 803 29.43 16.73 403 42.93 16.73 57.13
35 Sacha Washing 3 Jordyn Cambrid 11 Jordyn Oliver 13 Justine Pissott 23 Iyana Moore 4 Madison Green 21 Bella LaChance 5 Ryanne Allen	dge G G G G	36:05 37:30 28:38 20:18 35:19 16:00 01:37 01:15	6-10 2-12 7-8 3-9 1-10 1-5 0-0	0-0 0-3 0-0 2-6 1-5 1-4 0-0 0-0	4-8 7-9 1-2 1-2 2-4 0-0 0-0	5 4 5 0 1 1 1 0	5 9 5 2 1 0 1	10 13 10 2 2 1 2 0	4 4 0 2 1 1 0 0 2 0	7 5 1 2 5 0 0 0 0	16 11 15 9 5 3 0 0	2 8 2 0 3 0 0 0 0	2 8 1 1 1 3 0	5 3 1 0 1 1 0 0	4 0 0 1 0 0 0	0 0 1 0 1 1 0 0 2	6 7 -5 4 8 0 -3	2 nd	3PT% FT% FG% 3PT% FT% FG% 3PT%	2-4 4-5 5-17 1-6 2-5 9-21 1-6 4-7 5-13	50.03 803 29.43 16.73 403 42.93 16.73 57.13 38.53
35 Sacha Washing 3 Jordyn Cambrid 11 Jordyn Oliver 13 Justine Pissott 23 Iyana Moore 4 Madison Green 21 Bella LaChance 5 Ryanne Allen 12 Khamil Pierre	dge G G G G	36:05 37:30 28:38 20:18 35:19 16:00 01:37 01:15 04:32	6-10 2-12 7-8 3-9 1-10 1-5 0-0 0-0	0-0 0-3 0-0 2-6 1-5 1-4 0-0 0-0	4-8 7-9 1-2 1-2 2-4 0-0 0-0 0-0	5 4 5 0 1 1 1 0 2	5 9 5 2 1 0 1 0	10 13 10 2 2 1 2 0	4 4 0 2 1 1 0 0 2	7 5 1 2 5 0 0 0	16 11 15 9 5 3 0 0	2 8 2 0 3 0 0 0	2 8 1 1 1 3 0 0	5 3 1 0 1 1 0 0 0	4 0 0 1 0 0 0 0	0 0 1 0 1 1 0 0 2	6 7 -5 4 8 0 -3 -3	2 nd	3PT% FT% FG% 3PT% FT% FG% 3PT% FT% FT%	2-4 4-5 5-17 1-6 2-5 9-21 1-6 4-7 5-13 5-9	50.03 803 29.43 16.73 403 42.93 16.73 57.13 38.53 55.63
35 Sacha Washing 3 Jordyn Cambrid 11 Jordyn Oliver 13 Justine Pissott 23 Iyana Moore 4 Madison Green 21 Bella LaChance 5 Ryanne Allen 12 Khamil Pierre 2 Jada Brown	dge G G G G	36:05 37:30 28:38 20:18 35:19 16:00 01:37 01:15 04:32 02:07	6-10 2-12 7-8 3-9 1-10 1-5 0-0 0-0 0-3 0-0	0-0 0-3 0-0 2-6 1-5 1-4 0-0 0-0 0-0	4-8 7-9 1-2 1-2 2-4 0-0 0-0 0-0 0-0	5 4 5 0 1 1 1 0 2	5 9 5 2 1 0 1 0 0	10 13 10 2 2 1 2 0	4 4 0 2 1 1 0 0 2 0	7 5 1 2 5 0 0 0 0	16 11 15 9 5 3 0 0	2 8 2 0 3 0 0 0 0	2 8 1 1 1 3 0 0 2	5 3 1 0 1 1 0 0 0 0	4 0 0 1 0 0 0 0 0 0	0 0 1 0 1 1 0 0 2	6 7 -5 4 8 0 -3 -3 0 -4	2 nd 3 rd	3PT% FT% FG% 3PT% FT% FG% 3PT% FT% FG% 3PT%	2-4 4-5 5-17 1-6 2-5 9-21 1-6 4-7 5-13	50.09 809 29.49 16.79 409 42.99 16.79 57.19 38.59 55.69 66.79
35 Sacha Washing 3 Jordyn Cambrid 11 Jordyn Oliver 13 Justine Pissott 23 Iyana Moore 4 Madison Green 21 Bella LaChance 5 Ryanne Allen 12 Khamil Pierre 2 Jada Brown 24 Aga Makurat	dge G G G G	36:05 37:30 28:38 20:18 35:19 16:00 01:37 01:15 04:32 02:07 16:10	6-10 2-12 7-8 3-9 1-10 1-5 0-0 0-0 0-3 0-0 5-9	0-0 0-3 0-0 2-6 1-5 1-4 0-0 0-0 0-0 5-7	4-8 7-9 1-2 1-2 2-4 0-0 0-0 0-0 0-0 0-0 3-4	5 4 5 0 1 1 1 0 2 0 1	5 9 5 2 1 0 1 0 0 1	10 13 10 2 2 1 2 0 2	4 4 0 2 1 1 0 0 2 0	7 5 1 2 5 0 0 0 0 0 2	16 11 15 9 5 3 0 0 0 18	2 8 2 0 3 0 0 0 0 0	2 8 1 1 1 3 0 0 2 0 1	5 3 1 0 1 1 0 0 0 0	4 0 0 1 0 0 0 0 0 0	0 0 1 0 1 1 0 0 2 0	6 7 -5 4 8 0 -3 -3 0 -4 6	2 nd 3 rd	3PT% FT% FG% 3PT% FT% FG% 3PT% FT% FG% 3PT% FT%	2-4 4-5 5-17 1-6 2-5 9-21 1-6 4-7 5-13 5-9 8-12	40.09 50.09 809 29.49 16.79 409 42.99 16.79 57.19 38.59 55.69 66.79 37.99 36.09
35 Sacha Washing 3 Jordyn Cambric 11 Jordyn Oliver 13 Justine Pissott 23 Iyana Moore 4 Madison Green 21 Bella LaChance 5 Ryanne Allen 5 Khamil Pierre 2 Jada Brown 24 Aga Makurat 14 Alyana Mitchell	dge G G G G	36:05 37:30 28:38 20:18 35:19 16:00 01:37 01:15 04:32 02:07 16:10	6-10 2-12 7-8 3-9 1-10 1-5 0-0 0-0 0-3 0-0 5-9	0-0 0-3 0-0 2-6 1-5 1-4 0-0 0-0 0-0 5-7 0-0	4-8 7-9 1-2 1-2 2-4 0-0 0-0 0-0 0-0 0-0 3-4	5 4 5 0 1 1 1 0 2 0 1	5 9 5 2 1 0 1 0 0 1 0	10 13 10 2 2 1 2 0 2 0 2	4 4 0 2 1 1 0 0 2 0	7 5 1 2 5 0 0 0 0 0 2 0	16 11 15 9 5 3 0 0 0 18 0	2 8 2 0 3 0 0 0 0 0	2 8 1 1 1 3 0 0 2 0 1 0	5 3 1 0 1 1 0 0 0 0 0	4 0 0 1 0 0 0 0 0 0	0 0 1 0 1 1 0 0 2 0	6 7 -5 4 8 0 -3 -3 0 -4 6	2 nd 3 rd	3PT% FT% FG% 3PT% FT% FG% 3PT% FT% FG% 3PT% FT% FG%	2-4 4-5 5-17 1-6 2-5 9-21 1-6 4-7 5-13 5-9 8-12 25-66	50.09 809 29.49 16.79 409 42.99 16.79 57.19 38.59 55.69 66.79
35 Sacha Washing 3 Jordyn Cambrid 1 Jordyn Oliver 13 Justine Pissott 21 Iyana Moore 4 Madison Green 21 Bella LaChance 5 Ryanne Allen 12 Khamil Pierre 2 Jada Brown 24 Aga Makurat 14 Aiyana Mitchell	dge G G G G	36:05 37:30 28:38 20:18 35:19 16:00 01:37 01:15 04:32 02:07 16:10	6-10 2-12 7-8 3-9 1-10 1-5 0-0 0-0 0-3 0-0 5-9 0-0	0-0 0-3 0-0 2-6 1-5 1-4 0-0 0-0 0-0 5-7 0-0	4-8 7-9 1-2 1-2 2-4 0-0 0-0 0-0 0-0 0-0 3-4 0-0	5 4 5 0 1 1 1 0 2 0 1 0 3	5 9 5 2 1 0 1 0 0 1 0 0 3	10 13 10 2 2 1 2 0 2 0 2 0	4 4 0 2 1 1 0 0 2 0 0	7 5 1 2 5 0 0 0 0 0 2 0	16 11 15 9 5 3 0 0 0 18 0	2 8 2 0 3 0 0 0 0 0 2 0	2 8 1 1 1 3 0 0 2 0 1 0 0	5 3 1 0 1 1 0 0 0 0 1 0 1 0	4 0 0 1 0 0 0 0 0 0 0 0	0 0 1 0 1 1 0 0 2 0 0	6 7 -5 4 8 0 -3 -3 0 -4 6 -1	2 nd 3 rd	3PT% FG% 3PT% FG% 3PT% FG% 3PT% FG% 3PT% FT% FG% 3PT% FF%	2-4 4-5 5-17 1-6 2-5 9-21 1-6 4-7 5-13 5-9 8-12 25-66 9-25	50.09 809 29.49 16.79 409 42.99 16.79 57.19 38.59 55.69 66.79 37.99 36.09 62.19
35 Sacha Washing 3 Jordyn Cambrid 1 Jordyn Oliver 13 Justine Pissott 21 Iyana Moore 4 Madison Green 21 Bella LaChance 5 Ryanne Allen 12 Khamil Pierre 2 Jada Brown 24 Aga Makurat 14 Aiyana Mitchell	dge G G G G	36:05 37:30 28:38 20:18 35:19 16:00 01:37 01:15 04:32 02:07 16:10 00:30	6-10 2-12 7-8 3-9 1-10 1-5 0-0 0-3 0-0 5-9 0-0	0-0 0-3 0-0 2-6 1-5 1-4 0-0 0-0 0-0 5-7 0-0	4-8 7-9 1-2 1-2 2-4 0-0 0-0 0-0 0-0 0-0 3-4 0-0	5 4 5 0 1 1 1 0 2 0 1 0 3 23	5 9 5 2 1 0 0 0 0 1 0 0 3	10 13 10 2 2 1 2 0 2 0 2 0 6	4 4 0 2 1 1 0 0 2 0 0 1	7 5 1 2 5 0 0 0 0 0 2 0	16 11 15 9 5 3 0 0 0 18 0	2 8 2 0 3 0 0 0 0 0 2 0	2 8 1 1 1 3 0 0 2 0 1 0 0	5 3 1 0 1 1 0 0 0 0 1 0 1 0	4 0 0 1 0 0 0 0 0 0 0 0	0 0 1 0 1 1 0 0 2 0 0	6 7 -5 4 8 0 -3 -3 0 -4 6 -1	2 nd 3 rd	3PT% FG% 3PT% FG% 3PT% FG% 3PT% FG% 3PT% FT% FG% 3PT% FF%	2-4 4-5 5-17 1-6 2-5 9-21 1-6 4-7 5-13 5-9 8-12 25-66 9-25 18-29	50.09 809 29.49 16.79 409 42.99 16.79 57.19 38.59 55.69 66.79 37.99 36.09 62.19
35 Sacha Washing 35 Jordyn Cambris 11 Jordyn Oliver 13 Justine Pissott 13 Justine Pissott 21 Iyana Moore 4 Madison Great 21 Bella LaChance 5 Ryanne Allen 12 Khamil Pierre 2 Jada Brown 24 Aga Makurat 14 Alyana Mitchell Team Totals	wku	36:05 37:30 28:38 20:18 35:19 16:00 01:37 01:15 04:32 02:07 16:10 00:30	6-10 2-12 7-8 3-9 1-10 1-5 0-0 0-0 0-3 0-0 5-9 0-0	0-0 0-3 0-0 2-6 1-5 1-4 0-0 0-0 0-0 5-7 0-0	4-8 7-9 1-2 1-2 2-4 0-0 0-0 0-0 0-0 0-0 3-4 0-0	5 4 5 0 1 1 1 0 2 0 1 0 3 23	5 9 5 2 1 0 1 0 0 1 0 3 27	10 13 10 2 2 1 2 0 2 0 2 0 6 50	4 4 0 2 1 1 0 0 0 2 0 0 1	7 5 1 2 5 0 0 0 0 2 0	16 11 15 9 5 3 0 0 0 18 0 77	2 8 2 0 3 0 0 0 0 0 2 0	2 8 1 1 1 3 0 0 2 0 1 0 0 1 9 Perior	5 3 1 0 1 1 0 0 0 0 1 0 1 0	4 0 0 1 0 0 0 0 0 0 0 0 0 0 0 0 0 0 0 0	0 0 1 0 1 1 0 0 0 0 0 0 0 0 0 0 0 0 0 0	6 7 -5 4 8 0 -3 -3 0 -4 6 -1	2 nd 3 rd	3PT% FG% 3PT% FG% 3PT% FG% 3PT% FG% 3PT% FT% FG% 3PT% FF%	2-4 4-5 5-17 1-6 2-5 9-21 1-6 4-7 5-13 5-9 8-12 25-66 9-25 18-29	50.09 809 29.49 16.79 409 42.99 16.79 57.19 38.59 55.69 66.79 37.99 36.09 62.19
35 Sacha Washing 3 Jordyn Cambris 11 Jordyn Oliver 13 Justine Plissott 23 Iyana Moore 4 Madison Green 5 Ryanne Allen 12 Khamil Pierre 2 Jada Brown 14 Ajyana Mitchell Team Totals	WKU	36:05 37:30 28:38 20:18 35:19 16:00 01:37 01:15 04:32 02:07 16:10 00:30 Vandy	6-10 2-12 7-8 3-9 1-10 1-5 0-0 0-0 0-3 0-0 5-9 0-0	0-0 0-3 0-0 2-6 1-5 1-4 0-0 0-0 0-0 5-7 0-0 9-25	4-8 7-9 1-2 1-2 2-4 0-0 0-0 0-0 0-0 0-0 3-4 0-0	5 4 5 0 1 1 1 0 2 0 1 0 3 23	5 9 5 2 1 0 0 0 1 0 0 3 27	10 13 10 2 2 1 2 0 2 0 6 50	4 4 0 2 1 1 0 0 0 2 0 0 1	7 5 1 2 5 0 0 0 0 2 0	16 11 15 9 5 3 0 0 0 18 0 77	2 8 2 0 3 0 0 0 0 0 2 0	2 8 1 1 1 3 0 0 2 0 1 0 0 1 0 0	5 3 1 0 1 1 0 0 0 0 1 0 1 0	4 0 0 1 0 0 0 0 0 0 0 0 0 0 0 0 0 0 0 0	0 0 1 0 1 1 0 0 0 0 0 0 0 0 0 0 0 0 0 0	6 7 -5 4 8 0 -3 -3 0 -4 6 -1	2 nd 3 rd	3PT% FG% 3PT% FG% 3PT% FG% 3PT% FG% 3PT% FT% FG% 3PT% FF%	2-4 4-5 5-17 1-6 2-5 9-21 1-6 4-7 5-13 5-9 8-12 25-66 9-25 18-29	50.09 809 29.49 16.79 409 42.99 57.19 38.59 55.69 66.79 36.09 62.19
35 Sacha Washing 3 Jodyn Cambrid 11 Jodyn Oliver 12 Jyana Moore 2 Bela LaCharce 2 Bela LaCharce 15 Khamil Pierre 2 Jada Brown 14 Aga Makurat 14 Alyana Mitchell Team Totals Biggest lead 1 Beest Scoring Run	WKU (1 st 8:33) 11	36:05 37:30 28:38 20:18 35:19 16:00 01:37 01:15 04:32 02:07 16:10 00:30 Vandy	6-10 2-12 7-8 3-9 1-10 0-0 0-3 0-0 0-3 0-0 5-9 0-0	0-0 0-3 0-0 2-6 1-5 1-4 0-0 0-0 0-0 5-7 0-0 9-25	4-8 7-9 1-2 1-2 2-4 0-0 0-0 0-0 0-0 0-0 3-4 0-0 18-29	5 4 5 0 1 1 1 0 2 0 1 0 3 23	5 9 5 2 1 0 0 0 0 0 1 0 0 2 7 7	10 13 10 2 2 2 0 2 0 2 0 6 50	4 4 0 2 1 1 0 0 2 0 0 1 1 1 5	7 5 1 2 5 0 0 0 0 2 0	16 11 15 9 5 3 0 0 0 0 18 0 77	2 8 2 0 3 0 0 0 0 0 2 0	2 8 1 1 1 3 0 0 2 0 1 0 0 1 0 0 Perio	5 3 1 0 1 1 0 0 0 0 1 0 1 0	4 0 0 1 0 0 0 0 0 0 0 0 0 0 0 0 0 0 0 0	0 0 1 0 1 1 0 0 0 0 0 0 0 0 0 0 0 0 0 0	6 7 -5 4 8 0 -3 -3 0 -4 6 -1	2 nd 3 rd	3PT% FG% 3PT% FG% 3PT% FG% 3PT% FG% 3PT% FT% FG% 3PT% FF%	2-4 4-5 5-17 1-6 2-5 9-21 1-6 4-7 5-13 5-9 8-12 25-66 9-25 18-29	50.09 809 29.49 16.79 409 42.99 57.19 38.59 55.69 66.79 36.09 62.19
35 Sacha Washing 3 Jordyn Cambris 11 Jordyn Oliver 13 Justine Plissott 23 Iyana Moore 4 Madison Green 5 Ryanne Allen 12 Khamil Pierre 2 Jada Brown 14 Ajyana Mitchell Team Totals	WKU	36:05 37:30 28:38 20:18 35:19 16:00 01:37 01:15 04:32 02:07 16:10 00:30 Vandy	6-10 2-12 7-8 3-9 1-10 0-0 0-3 0-0 0-3 0-0 5-9 0-0 25-66	0-0 0-3 0-0 2-6 1-5 1-4 0-0 0-0 0-0 5-7 0-0 9-25	4-8 7-9 1-2 1-2 2-4 0-0 0-0 0-0 0-0 0-0 3-4 0-0 18-29	5 4 5 0 1 1 1 0 2 0 1 0 3 23	5 9 5 2 1 0 0 0 1 0 0 3 27	10 13 10 2 2 1 2 0 2 0 6 50	4 4 0 2 1 1 0 0 0 0 1 1 15	7 5 1 2 5 0 0 0 0 2 0 2 2	16 11 15 9 5 3 0 0 0 0 18 0 77	2 8 2 0 3 0 0 0 0 0 2 0 Te	2 8 1 1 1 3 0 0 2 0 1 0 0 1 0 0 Perio	5 3 1 0 1 1 0 0 0 0 1 1 0 1 1 0 0 1 1 0 0 0 1 1 0	4 0 0 1 0 0 0 0 0 0 0 0 0 0 0 0 0 0 0 0	0 0 1 0 1 1 0 0 0 0 0 0 0	6 7 -5 4 8 0 -3 -3 0 -4 6 -1	2 nd 3 rd	3PT% FG% 3PT% FG% 3PT% FG% 3PT% FG% 3PT% FT% FG% 3PT% FF%	2-4 4-5 5-17 1-6 2-5 9-21 1-6 4-7 5-13 5-9 8-12 25-66 9-25 18-29	50.09 809 29.49 16.79 409 42.99 57.19 38.59 55.69 66.79 36.09 62.19

NASHVILLE, Tenn. – A total of three Vanderbilt women's basketball players collected a double-double against Western Kentucky on Wednesday night, as the Commodores collected a thrilling 77-74 victory over the Hilltoppers at Memorial Gvmnasium.

Graduate students Jordyn Cambridge and Jordyn Oliver, along with junior Sacha Washington each strung together a double-double on the stat sheet. Cambridge flirted with a triple-double against WKU, as she recorded a game-best 13 rebounds to go along with 11 points and eight assists. Oliver added 15 points and 10 rebounds to her ledger, while Washington posted her third-straight double-double with a 16-point, 10-rebound performance.

Freshman Aga Makurat provided an offensive punch off the bench for the Commodores. The 6-2 guard from Poland $registered\ a\ career-high\ 18\ points\ while\ hitting\ a\ season-best\ five\ 3-point\ fields\ in\ 16\ minutes\ of\ action\ against\ the$ Hilltoppers.

With the win, Vanderbilt remains perfect to begin the 2023-24 season, as the Dores now stand at 4-0 on the year. It marks the second-straight season that Vandy has opened back-to-back campaigns perfect through four games. The last time Vanderbilt began two-consecutive seasons with four-straight wins came back during the 2008-09 and 2009-10 campaigns.

The two teams traded blows through the opening two quarters, as there were six lead changes in the first 20 minutes of play. Makurat gave the Commodores a 31-28 lead going into the half, as she sank a 3-point shot from the corner right before the halftime buzzer.

Vanderbilt saw its lead grow to as many as 11 points in the third quarter, as a layup from Washington put the Dores up 46-35 with 4:54 remaining in the stanza. Western Kentucky battled back and took a 53-52 advantage in the closing seconds of the third. Vandy once again ended a quarter with a buzzer-beating shot, this time coming from Cambridge, whose layup gave Vanderbilt a 54-53 lead going into the night's final frame.

Things were just as tight in the fourth, as the two teams were knotted up at 63-all with five minutes left to play. The Commodores got back-to-back 3-pointers from junior lyana Moore and Makurat to go up 69-63 with 4:17 left to play.

The Hilltoppers would not go quietly, as WKU pulled to within a point of Vandy at 73-72 with 39 seconds left on the clock. Vanderbilt was clutch at the free throw line down the stretch, as the Dores went 4-for-4 at the charity stripe in the closing 15 seconds to secure the three-point victory.

Alaba	ma St 42		Re	cord: 0-	6																	
	Name		Min	FG M-A	3P M-A	FT M-A	Re	bou	nds	For	uls FD	TP	AS	то	ST	Blo	cks BA	+/-	, at		ng By P	eriod 30.0%
20	Cordasia Harris	F		4-9	0-0	5-10	6	6	12	2	7	13	0	1	2	2	1	-27	1**	3PT%	2-4	50.09
21	Shmva Ward	F	10:04	0-1	0-0	0-0	0	3	3	5	0	0	1	1	0	0	0	-14		SF1%	2.2	100%
4	DaKiyah Sanders	G	24:26	2-5	2-3	1-2	1	3	4	0	2	7	1	3	0	0	0	-38		FG%	3:11	27.3%
13	Ariana Simmons	G	14:24	1-4	0-0	0-0	2	0	2	1	0	2	0	6	0	0	0	-31	2	3PT%	2.4	50.0%
24	Whitney Dunn	G	25:16	4-13	3-7	0-0	2	0	2	0	2	11	1	4	1	0	1	-35		FT%	0.0	09
2	Rvin Tillis	_	07:31	0-1	0-0	0-0	1	0	1	1	1	0	0	1	0	0	0	-13	-ret	FG%	4-15	26.79
5	Solangelei Akridge		24:07	1-6	0-0	0-0	1	3	4	2	1	2	2	4	0	0	1	-20	3	3PT%	0-1	0.09
15	Ashley Gray		12:19	0-0	0-0	2-2	0	1	1	1	2	2	0	1	0	0	0	-14		FT%	8-14	57.19
23	Che'Mya Carouthers		11:01	0-2	0-1	0-0	0	0	0	1	1	0	1	1	2	0	0	-19	-10	FG%	3-15	20.09
12	Kristian Jackson		16:14	0-1	0-0	0-2	0	1	1	3	1	0	2	1	5	0	0	-4	4	3PT%	1.2	50.09
30	Anaia Hall		15:52	1-4	0-0	1-2	0	0	0	1	1	3	0	0	0	1	0	-12		FT%	1-4	259
0	Alyssa Green-White		08:28	0-2	0-0	2-2	0	2	2	1	1	2	0	0	0	0	0	-1		FG%	13.51	25.59
7	Summer Hicks		04:54	0-3	0-0	0-0	1	0	1	1	0	0	0	0	0	0	0	-2	Giv	3PT%	5-11	45.59
Fear	n						4	1	5			0		2						FT%	11-20	55.09
Tota	ls			13-51	5-11	11-20	18	20	38	19	19	42	8	25	10	3	3	-46	_		Ball Reb	
	erhilt = 88																					
ano	erbiit - 88		Re	cord: 5-		FT	D.	hou	nde	Eo	ule					BI	ncke		_	Shooti	na By P	eriod
				FG M-A	3P M·A	FT M-A	Re	bou	nds	Fo	uls FD	ΤP	AS	то	ST	Blo	ocks BA	+/-	4 st	Shootii	ng By P	
	Name Sacha Washington	F	Min 26:22	FG	3P							TP 24	AS 1	TO	ST 3			+/- 49	1 st		ng By P 15-18 4-4	83.39
NO.	Name	F	Min	FG M-A	3P M-A	M-A	OR	DR	тот	PF	FD				-	BS	ВА		1 st	FG%	15-18	83.39 100.09
NO.	Name Sacha Washington		Min 26:22	FG M-A 10-13	3P M-A 0-0	M-A 4-7	OR 1	DR 6	TOT	PF 3	FD 5	24	1	1	3	0	ВА	49	Ĺ	FG% 3PT%	15-18 4-4	83.39 100.09 509
NO. 35 3	Name Sacha Washington Jordyn Cambridge	G	Min 26:22 27:42	FG M-A 10-13 5-7	3P M-A 0-0 0-1	M-A 4-7 3-5	0R 1 1	6 2	7 3	9F 3 0	5 3	24 13	1 7	1 2	3	0 0	3 0	49 42	Ĺ	FG% 3PT% FT%	15-18 4-4 2-4	83.39 100.09 509 23.19
NO. 35 3	Name Sacha Washington Jordyn Cambridge Jordyn Oliver	G	Min 26:22 27:42 21:20	FG M-A 10-13 5-7 1-3	3P M-A 0-0 0-1 0-0	M-A 4-7 3-5 1-1	OR 1 1 1	6 2 5	7 3 6	3 0 0	5 3 1	24 13 3	1 7 3	1 2 1 0 4	3 5 2 0	0 0 0	3 0 0	49 42 17	Ĺ	FG% 3PT% FT% FG%	15-18 4-4 2-4 3-13	83.39 100.09 509 23.19 0.09
NO. 35 3 11 13	Name Sacha Washington Jordyn Cambridge Jordyn Oliver Justine Pissott	G G	Min 26:22 27:42 21:20 19:20	FG M-A 10-13 5-7 1-3 5-8	3P M-A 0-0 0-1 0-0 3-5	M-A 4-7 3-5 1-1 3-3	1 1 1 0	6 2 5 1 2	7 3 6 1	9F 3 0 0 2 3 3	5 3 1 3 1	24 13 3 16	1 7 3 0	1 2 1 0 4 2	3 5 2 0 0	0 0 0 0	3 0 0 0	49 42 17 31	2 ^{nc}	FG% 3PT% FT% FG% 3PT%	15-18 4-4 2-4 3-13 0-6	83.39 100.09 509 23.19 0.09 1009
35 3 11 13 23	Name Sacha Washington Jordyn Cambridge Jordyn Oliver Justine Pissott Iyana Moore Madison Greene Aga Makurat	G G	Min 26:22 27:42 21:20 19:20 22:11 14:17 20:40	FG M-A 10-13 5-7 1-3 5-8 4-6 0-2 4-8	3P M-A 0-0 0-1 0-0 3-5 1-2 0-1 3-5	M-A 4-7 3-5 1-1 3-3 0-1 0-0 0-0	1 1 1 0 0 0	6 2 5 1 2 0	7 3 6 1 2 0	9F 3 0 0 2 3 3	5 3 1 3 1 1 2	24 13 3 16 9 0	1 7 3 0 4 2	1 2 1 0 4 2 2	3 5 2 0 0 1	0 0 0 0 0 0	3 0 0 0 0 0	49 42 17 31 43 9 15	2 ^{nc}	FG% 3PT% FT% FG% 3PT% FT%	15-18 4-4 2-4 3-13 0-6 2-2	83.39 100.09 509 23.19 0.09 1009 58.39
NO. 35 3 11 13 23 4 24 14	Name Sacha Washington Jordyn Cambridge Jordyn Oliver Justine Pissott Iyana Moore Madison Greene Aga Makurat Aiyana Mitchell	G G	Min 26:22 27:42 21:20 19:20 22:11 14:17 20:40 06:49	FG M-A 10-13 5-7 1-3 5-8 4-6 0-2 4-8 1-1	3P M-A 0-0 0-1 0-0 3-5 1-2 0-1 3-5 0-0	M-A 4-7 3-5 1-1 3-3 0-1 0-0 0-0 0-0	0R 1 1 1 0 0 0 0	6 2 5 1 2 0 0 3	7 3 6 1 2 0 0	3 0 0 2 3 3 2	5 3 1 3 1 1 2	24 13 3 16 9 0 11 2	1 7 3 0 4 2 1	1 2 1 0 4 2 2	3 5 2 0 0 1 0	0 0 0 0 0 0 0	3 0 0 0 0 0 0	49 42 17 31 43 9 15 -4	2 ^{nc}	FG% 3PT% FT% FG% 3PT% FT% FG%	15-18 4-4 2-4 3-13 0-6 2-2 7-12	83.39 100.09 509 23.19 0.09 1009 58.39 33.39
NO. 35 3 11 13 23 4 24 14 12	Name Sacha Washington Jordyn Cambridge Jordyn Oliver Justine Pissott Iyana Moore Madison Greene Aga Makurat Aiyana Mitchell Khamil Pierre	G G	Min 26:22 27:42 21:20 19:20 22:11 14:17 20:40 06:49 16:04	FG M-A 10-13 5-7 1-3 5-8 4-6 0-2 4-8 1-1 4-7	3P M-A 0-0 0-1 0-0 3-5 1-2 0-1 3-5 0-0 0-0	M-A 4-7 3-5 1-1 3-3 0-1 0-0 0-0 0-0	0R 1 1 1 0 0 0 0 1 3	6 2 5 1 2 0 0 3 2	7 3 6 1 2 0 0 4 5	3 0 0 2 3 3 2 1 3	5 3 1 3 1 1 2 1 0	24 13 3 16 9 0 11 2 8	1 7 3 0 4 2 1 0 3	1 2 1 0 4 2 2 0 1	3 5 2 0 0 1 0 0 3	0 0 0 0 0 0 1 0 2	8A 3 0 0 0 0 0 0 0	49 42 17 31 43 9 15 -4 31	2 ^{nc}	FG% 3PT% FT% FG% 3PT% FT% FG% 3PT%	15-18 4-4 2-4 3-13 0-6 2-2 7-12 1-3	83.39 100.09 509 23.19 0.09 1009 58.39 33.39 62.59
NO. 35 3 11 13 23 4 24 14 12 2	Name Sacha Washington Jordyn Cambridge Jordyn Oilver Justine Pissott Jyana Moore Madison Greene Aga Makurat Ayana Mitchell Khamil Pierre Jada Brown	G G	Min 26:22 27:42 21:20 19:20 22:11 14:17 20:40 06:49 16:04 09:19	FG M-A 10-13 5-7 1-3 5-8 4-6 0-2 4-8 1-1 4-7 0-1	3P M-A 0-0 0-1 0-0 3-5 1-2 0-1 3-5 0-0 0-0	M-A 4-7 3-5 1-1 3-3 0-1 0-0 0-0 0-0 0-0	OR 1 1 1 0 0 0 0 1 3	5 1 2 0 0 3 2 0	7 3 6 1 2 0 0 4 5	3 0 0 2 3 3 2 1 3	5 3 1 3 1 1 2 1 0	24 13 3 16 9 0 11 2 8 0	1 7 3 0 4 2 1 0 3 2	1 2 1 0 4 2 2 0 1 2	3 5 2 0 0 1 0 0 3 1	88 0 0 0 0 0 0 1 0 2	8A 3 0 0 0 0 0 0 0 0	49 42 17 31 43 9 15 -4 31 1	2 ^{nc}	FG% 3PT% FT% FG% 3PT% FT% FG% 3PT% FT%	15-18 4-4 2-4 3-13 0-6 2-2 7-12 1-3 5-8	83.39 100.09 509 23.19 0.09 1009 58.39 33.39 62.59
NO. 35 3 11 13 23 4 24 14 12 2 5	Name Sacha Washington Jordyn Cambridge Jordyn Oilver Justine Pissott lyana Mooren Madison Greene Aga Makurat Aiyana Mitchell Khamil Pierre Jada Brown Ryanne Allen	G G	Min 26:22 27:42 21:20 19:20 22:11 14:17 20:40 06:49 16:04 09:19 09:25	FG M-A 10-13 5-7 1-3 5-8 4-6 0-2 4-8 1-1 4-7 0-1 1-3	3P M-A 0-0 0-1 0-0 3-5 1-2 0-1 3-5 0-0 0-0 0-1 0-2	M-A 4-7 3-5 1-1 3-3 0-1 0-0 0-0 0-0 0-0 0-0 0-0	0R 1 1 1 0 0 0 0 1 3 0	DR 6 2 5 1 2 0 0 3 2 0 2	7 3 6 1 2 0 4 5 0 2	3 0 0 2 3 3 2 1 3	5 3 1 3 1 1 2 1 0 0	24 13 3 16 9 0 11 2 8 0 2	1 7 3 0 4 2 1 0 3 2 1	1 2 1 0 4 2 2 0 1 2 0	3 5 2 0 0 1 0 0 3 1	0 0 0 0 0 0 0 1 0 2 0	BA 3 0 0 0 0 0 0 0 0 0 0 0 0 0 0 0 0 0 0	49 42 17 31 43 9 15 -4 31 1	2 ^{nc}	FG% 3PT% FT% FG% 3PT% FG% 3PT% FT% FT%	15-18 4-4 2-4 3-13 0-6 2-2 7-12 1-3 5-8 10-16	83.39 100.09 509 23.19 0.09 1009 58.39 33.39 62.59 62.59 50.09
NO. 35 3 11 13 23 4 24 14 12 2 5	Name Sacha Washington Jordyn Cambridge Jordyn Oilver Justine Pissott Iyana Moore Madison Greene Aga Makurat Aiyana Mitchell Khamil Pierre Jada Brown Ryanne Allen Bella LaChance	G G	Min 26:22 27:42 21:20 19:20 22:11 14:17 20:40 06:49 16:04 09:19	FG M-A 10-13 5-7 1-3 5-8 4-6 0-2 4-8 1-1 4-7 0-1	3P M-A 0-0 0-1 0-0 3-5 1-2 0-1 3-5 0-0 0-0	M-A 4-7 3-5 1-1 3-3 0-1 0-0 0-0 0-0 0-0	0R 1 1 1 0 0 0 0 1 3 0 0	5 1 2 0 0 3 2 0 2	7 3 6 1 2 0 4 5 0 2	3 0 0 2 3 3 2 1 3	5 3 1 3 1 1 2 1 0	24 13 3 16 9 0 11 2 8 0 2	1 7 3 0 4 2 1 0 3 2	1 2 1 0 4 2 2 0 1 2 0 1	3 5 2 0 0 1 0 0 3 1	88 0 0 0 0 0 0 1 0 2	8A 3 0 0 0 0 0 0 0 0	49 42 17 31 43 9 15 -4 31 1	2 nd	FG% 3PT% FT% FG% 3PT% FT% FG% 3PT% FT% FG% 3PT%	15-18 4-4 2-4 3-13 0-6 2-2 7-12 1-3 5-8 10-16 2-4	eriod 83.3% 100.0% 50% 23.1% 0.0% 100% 58.3% 62.5% 62.5% 50.0% 56.7% 59.3%
NO. 35 3 11 13 23 4 24 14 12 2 5 21	Name Sacha Washington Jordyn Cambridge Jordyn Oliver Justine Pissott Iyana Moore Madison Greene Madison Greene Madison Greene Aga Makurat Ayana Mitchell Khami Pierre Jada Brown Ryanne Allen Bella LaChance n	G G	Min 26:22 27:42 21:20 19:20 22:11 14:17 20:40 06:49 16:04 09:19 09:25	FG M-A 10-13 5-7 1-3 5-8 4-6 0-2 4-8 1-1 4-7 0-1 1-3 0-0	3P M-A 0-0 0-1 0-0 3-5 1-2 0-1 3-5 0-0 0-0 0-1 0-2 0-0	M-A 4-7 3-5 1-1 3-3 0-1 0-0 0-0 0-0 0-0 0-0 0-0 0-0	OR 1 1 1 0 0 0 0 1 3 0 0 0	DR 6 2 5 1 2 0 0 3 2 0 2 0 1	7 3 6 1 2 0 0 4 5 0 2	3 0 0 2 3 3 2 1 3 1	5 3 1 3 1 1 2 1 0 0 1 1	24 13 3 16 9 0 11 2 8 0 2 0	1 7 3 0 4 2 1 0 3 2 1	1 2 1 0 4 2 2 0 1 2 0 1 0	3 5 2 0 0 1 0 3 1 0	85 0 0 0 0 0 0 1 0 2 0 0	BA 3 0 0 0 0 0 0 0 0 0	49 42 17 31 43 9 15 -4 31 1 -1 -3	2 nd	FG% 3PT% FG% 3PT% FT% FG% 3PT% FG% 3PT% FF% FG% 3PT% FF%	15-18 4-4 2-4 3-13 0-6 2-2 7-12 1-3 5-8 10-16 2-4 2-3	83.39 100.09 509 23.19 0.09 1009 58.39 33.39 62.59 62.59 50.09 66.79
NO. 35 3 11 13 23 4 24 14 12 2 5 21 Tear	Name Sacha Washington Jordyn Cambridge Jordyn Oliver Justine Pissott Iyana Moore Madison Greene Madison Greene Madison Greene Aga Makurat Ayana Mitchell Khami Pierre Jada Brown Ryanne Allen Bella LaChance n	G G	Min 26:22 27:42 21:20 19:20 22:11 14:17 20:40 06:49 16:04 09:19 09:25	FG M-A 10-13 5-7 1-3 5-8 4-6 0-2 4-8 1-1 4-7 0-1 1-3 0-0	3P M-A 0-0 0-1 0-0 3-5 1-2 0-1 3-5 0-0 0-0 0-1 0-2 0-0	M-A 4-7 3-5 1-1 3-3 0-1 0-0 0-0 0-0 0-0 0-0 0-0 0-0	OR 1 1 1 0 0 0 0 1 3 0 0 0	DR 6 2 5 1 2 0 0 3 2 0 2 0 1	7 3 6 1 2 0 0 4 5 0 2	3 0 0 2 3 3 2 1 3 1	5 3 1 3 1 1 2 1 0 0 1 1	24 13 3 16 9 0 11 2 8 0 2 0	1 7 3 0 4 2 1 0 3 2 1	1 2 1 0 4 2 2 0 1 2 0 1 0	3 5 2 0 0 1 0 3 1 0	85 0 0 0 0 0 0 1 0 2 0 0	BA 3 0 0 0 0 0 0 0 0 0	49 42 17 31 43 9 15 -4 31 1 -1 -3	2 nd	FG% 3PT%	15-18 4-4 2-4 3-13 0-6 2-2 7-12 1-3 5-8 10-16 2-4 2-3 35-59 7-17	83.3 100.0 50 23.1 0.0 100 58.3 33.3 62.5 50.0 66.7 59.3
NO. 35 3 11 13 23 4 24 14 12 2 5 21 Tear	Name Sacha Washington Jordyn Cambridge Jordyn Oliver Justine Pissort Justine Pissort Madison Greene Aga Makurat Agyana Mitchell Kham Brown Pyanne Allen Bella LaChance n	G G	Min 26:22 27:42 21:20 19:20 22:11 14:17 20:40 06:49 16:04 09:19 09:25 06:31	FG M-A 10-13 5-7 1-3 5-8 4-6 0-2 4-8 1-1 4-7 0-1 1-3 0-0	3P M-A 0-0 0-1 0-0 3-5 1-2 0-1 3-5 0-0 0-0 0-1 0-2 0-0	M-A 4-7 3-5 1-1 3-3 0-1 0-0 0-0 0-0 0-0 0-0 0-0 11-17	0R 1 1 1 0 0 0 0 0 1 3 0 0 0 1 3 8	DR 6 2 5 1 2 0 0 3 2 0 2 0 1 24	7 3 6 1 2 0 0 4 5 0 2 0 2 32	9F 3 0 0 2 3 3 2 1 3 1 1 0	5 3 1 3 1 1 2 1 0 0	24 13 3 16 9 0 11 2 8 0 2	1 7 3 0 4 2 1 0 3 2 1 0	1 2 1 0 4 2 2 0 1 2 0 1 0	3 5 2 0 0 1 0 0 3 1 0 0	88 0 0 0 0 0 0 1 0 2 0 0 0	BA 3 0 0 0 0 0 0 0 0 0 0 0 0 0 0 0 0 0 0	49 42 17 31 43 9 15 -4 31 1 -1 -3	2 nd	FG% 3PT% FG% 3PT% FG% 3PT% FG% 3PT% FG% 3PT% FG% 3PT% FF% FF% FF% FF%	15-18 4-4 2-4 3-13 0-6 2-2 7-12 1-3 5-8 10-16 2-4 2-3 35-59	83.39 100.09 23.19 0.09 1009 58.39 33.39 62.59 62.59 50.09 59.39 41.29 64.79
NO. 35 3 11 13 23 4 24 14 12 2 5 21 Tear	Name Sacha Washington Jordyn Cambridge Jordyn Oliver Justine Piesott Iyana Moore Madison Greene Aga Makurat Ayana Mitchell Khami Pierre Jada Brown Ryanne Allen Bella LaChance Is ASU ASU	G G G	Min 26:22 27:42 21:20 19:20 22:11 14:17 20:40 06:49 16:04 09:19 09:25 06:31	FG M-A 10-13 5-7 1-3 5-8 4-6 0-2 4-8 1-1 4-7 0-1 1-3 0-0 35-59	3P M-A 0-0 0-1 0-0 3-5 1-2 0-1 3-5 0-0 0-0 0-1 0-2 0-0	M-A 4-7 3-5 1-1 3-3 0-1 0-0 0-0 0-0 0-0 0-0 0-0 0-0	0R 1 1 1 0 0 0 0 0 1 3 0 0 0 1 3 8	DR 6 2 5 1 2 0 0 3 2 0 2 0 1	7 3 6 1 2 0 0 4 5 0 2 0 2 32	3 0 0 2 3 3 2 1 3 1	5 3 1 3 1 1 2 1 0 0 1 1	24 13 3 16 9 0 11 2 8 0 2 0 0 88	1 7 3 0 4 2 1 0 3 2 1 0 Te	1 2 1 0 4 2 2 0 1 2 0 1 1 0 16 sechn	3 5 2 0 0 1 0 0 3 1 0 0 0 1 1 0 0	85 0 0 0 0 0 0 0 1 0 2 0 0 0 0 7 7	BA 3 0 0 0 0 0 0 0 0 0 0 0 0 0 0 0 0 0 0	49 42 17 31 43 9 15 -4 31 1 -1 -3	2 nd	FG% 3PT% FG% 3PT% FG% 3PT% FG% 3PT% FG% 3PT% FG% 3PT% FF% FF% FF% FF%	15-18 4-4 2-4 3-13 0-6 2-2 7-12 1-3 5-8 10-16 2-4 2-3 35-59 7-17 11-17	83.39 100.09 509 23.19 0.09 1009 58.39 33.39 62.59 62.59 50.09 59.39 41.29 64.79
NO. 35 3 11 13 23 4 24 14 12 2 5 21 Tear	Name Sacha Washington Jordyn Cambridge Jordyn Oliver Justine Pissott Iyana Moore Madison Greene Alyana Mitchell Khamil Pierre Jada Brown Pyanne Allen Bella LaChance In Is ASU Jest Idea ASU Jest Idea	G G G G	Min 26:22 27:42 21:20 19:20 22:11 14:17 20:40 06:49 16:04 09:19 09:25 06:31	FG M-A 10-13 5-7 1-3 5-8 4-6 0-2 4-8 1-1 4-7 0-1 1-3 0-0	3P M-A 0-0 0-1 0-0 3-5 1-2 0-1 3-5 0-0 0-0 0-1 0-2 0-0	M-A 4-7 3-5 1-1 3-3 0-1 0-0 0-0 0-0 0-0 0-0 0-0 11-17	0R 1 1 1 0 0 0 0 0 1 3 0 0 0 1 3 8	DR 6 2 5 1 2 0 0 3 2 0 2 0 1 24	7 7 3 6 1 2 0 0 4 5 0 2 2 32	9F 3 0 0 2 3 3 2 1 3 1 1 0	5 3 1 3 1 1 2 1 0 0 1 1	24 13 3 16 9 0 11 2 8 0 2 0 0 88	1 7 3 0 4 2 1 0 3 2 1 0 Te	1 2 1 0 4 2 2 0 1 2 0 1 1 0 16 sechn	3 5 2 0 0 1 0 0 3 1 0 0 1 0 0	85 0 0 0 0 0 0 0 1 0 2 0 0 0 0 0 7 0 0 0 0 0 0 0 0 0 0 0 0	8A 3 0 0 0 0 0 0 0 0 0 0 0 0 0 0 0 0 0 0	49 42 17 31 43 9 15 -4 31 1 -1 -3 ONE	2 nd	FG% 3PT% FG% 3PT% FG% 3PT% FG% 3PT% FG% 3PT% FG% 3PT% FF% FF% FF% FF%	15-18 4-4 2-4 3-13 0-6 2-2 7-12 1-3 5-8 10-16 2-4 2-3 35-59 7-17 11-17	83.39 100.09 509 23.19 0.09 1009 58.39 33.39 62.59 62.59 50.09 59.39 41.29 64.79
NO. 35 3 11 13 23 4 24 14 12 2 5 21 Tear	Name Sacha Washington Jordyn Cambridge Jordyn Oliver Justine Piesott Iyana Moore Madison Greene Aga Makurat Ayana Mitchell Khami Pierre Jada Brown Ryanne Allen Bella LaChance Is ASU ASU	G G G G	Min 26:22 27:42 21:20 19:20 22:11 14:17 20:40 06:49 16:04 09:19 09:25 06:31	FG M-A 10-13 5-8 4-6 0-2 4-8 1-1 4-7 0-1 1-3 0-0 35-59	3P M-A 0-0 0-1 0-0 3-5 1-2 0-1 3-5 0-0 0-1 0-2 0-0 7-17	M-A 4-7 3-5 1-1 3-3 0-1 0-0 0-0 0-0 0-0 0-0 0-0 11-17	0R 1 1 1 0 0 0 0 0 1 3 0 0 0 1 3 8	6 2 5 1 2 0 0 3 2 0 2 0 1 2 4	7 3 6 1 2 0 0 4 5 0 2 2 32 VAI	3 0 0 2 3 3 2 1 3 1 1 0	5 3 1 3 1 1 2 1 0 0 1 1	24 13 3 16 9 0 11 2 8 0 2 0 0 88	1 7 3 0 4 2 1 0 3 2 1 0 0 24 Te	1 2 1 0 4 2 2 0 1 2 0 1 0 1 6 cchm	3 5 2 0 0 1 0 3 1 0 0 1 5 1 0 0 0 1 1 0 0 0 0 0 0 0 0 0	88 0 0 0 0 0 0 0 0 0 0 0 0 0 0 0 0 0 0	8A 3 0 0 0 0 0 0 0 0 0 0 0 0 0 0 0 0 0 0	49 42 17 31 43 9 15 -4 31 1 -1 -3 ONE	2 nd	FG% 3PT% FG% 3PT% FG% 3PT% FG% 3PT% FG% 3PT% FG% 3PT% FF% FF% FF% FF%	15-18 4-4 2-4 3-13 0-6 2-2 7-12 1-3 5-8 10-16 2-4 2-3 35-59 7-17 11-17	83.39 100.09 509 23.19 0.09 1009 58.39 33.39 62.59 62.59 50.09 59.39 41.29 64.79
NO. 35 3 11 13 23 4 24 14 12 2 5 21 Tear Tota	Name Sacha Washington Jordyn Cambridge Jordyn Oliver Justine Pissott Iyana Moore Madison Greene Alyana Mitchell Khamil Pierre Jada Brown Pyanne Allen Bella LaChance In Is ASU Jest Idea ASU Jest Idea	G G G G	Min 26:22 27:42 21:20 19:20 22:11 14:17 20:40 06:49 16:04 09:19 09:25 06:31	FG M-A 10-13 5-8 4-6 0-2 4-8 1-1 4-7 0-1 1-3 0-0 35-59 Y F 32) F	3P M-A 0-0 0-1 0-0 3-5 1-2 0-1 3-5 0-0 0-1 0-2 0-0 7-17	M-A 4-7 3-5 1-1 3-3 0-1 0-0 0-0 0-0 0-0 0-0 0-0 11-17	OR 1 1 1 0 0 0 0 0 1 3 0 0 0 1 1 8	DR 6 2 5 1 2 0 0 3 2 0 0 1 24 ASU	7 3 6 1 2 0 0 4 5 0 2 2 32 VAI	3 0 0 2 3 3 2 1 3 1 1 0 0 1 9 9 9 9 9 9 9 9 9 9 9 9 9 9 9	5 3 1 3 1 1 2 1 0 0 1 1	24 13 3 16 9 0 11 2 8 0 2 0 0 88	1 7 3 0 4 2 1 0 3 2 1 0 0 24 Te	1 2 1 0 4 2 2 0 1 2 0 1 0 1 6 cchm	3 5 2 0 0 1 0 3 1 0 0 1 5 1 0 0 0 1 1 0 0 0 0 0 0 0 0 0	88 0 0 0 0 0 0 0 0 0 0 0 0 0 0 0 0 0 0	8A 3 0 0 0 0 0 0 0 0 0 0 0 0 0 0 0 0 0 0	49 42 17 31 43 9 15 -4 31 1 -1 -3 ONE	2 nd	FG% 3PT% FG% 3PT% FG% 3PT% FG% 3PT% FG% 3PT% FG% 3PT% FF% FF% FF% FF%	15-18 4-4 2-4 3-13 0-6 2-2 7-12 1-3 5-8 10-16 2-4 2-3 35-59 7-17 11-17	83.39 100.09 509 23.19 0.09 1009 58.39 33.39 62.59 62.59 50.09 59.39 41.29 64.79
NO. 35 3 11 13 23 4 24 14 12 2 5 21 Tear Tota	Name Sacha Washington Jordyn Cambridge Jordyn Ciliver Jordyn Colliver Jordyn Ciliver Jordyn Ciliver Jordyn Moore Magisan Mitchel Khamil Piere Khamil Piere Ryanne Allen Bella LaChance In ASU Jeest lead O (14" 10.0 Seoring Run 522" 3.55	G G G G G G G G G G G G G G G G G G G	Min 26:22 27:42 21:20 19:20 22:11 14:17 20:40 06:49 16:04 09:19 09:25 06:31	FG M-A 10-13 5-7 1-3 5-8 4-6 0-2 4-8 1-1 4-7 0-1 1-3 0-0 35-59 Y T 332) T 36)	3P M-A 0-0 0-1 0-0 3-5 1-2 0-1 3-5 0-0 0-1 0-2 0-0 7-17	M-A 4-7 3-5 1-1 3-3 0-1 0-0 0-0 0-0 0-0 0-0 0-0 11-17 from vers	OR 1 1 1 0 0 0 0 0 1 3 0 0 0 1 1 8	DR 6 2 5 1 2 0 0 3 2 2 0 1 2 2 4 ASU 8 14	7 3 6 1 2 0 0 4 5 0 2 2 32 VAI	3 0 0 2 3 3 2 1 1 1 0 1 1 9 NDY NDY NDY NDY	5 3 1 3 1 1 2 1 0 0 1 1 1	24 13 3 16 9 0 11 2 8 0 2 0 0 88	1 7 3 0 4 2 1 0 3 2 1 0 Te	1 2 1 0 4 2 2 0 1 2 0 1 1 0 16 sechn	3 5 2 0 0 1 0 0 3 1 0 0 0 1 0 0 0 0 0 0 0 0 0	88 0 0 0 0 0 0 0 0 0 0 0 0 0 0 0 0 0 0 0	3 0 0 0 0 0 0 0 0 0 0 0 0 0 0 0 0 0 0 0	49 42 17 31 43 9 15 -4 31 1 -1 -3 ONE	2 nd	FG% 3PT% FG% 3PT% FG% 3PT% FG% 3PT% FG% 3PT% FG% 3PT% FF% FF% FF% FF%	15-18 4-4 2-4 3-13 0-6 2-2 7-12 1-3 5-8 10-16 2-4 2-3 35-59 7-17 11-17	83.39 100.09 509 23.19 0.09 1009 58.39 33.39 62.59 62.59 50.09 59.39 41.29 64.79

NASHVILLE, Tenn. - The Vanderbilt women's basketball team pounced on Alabama State early on Monday and never looked back, as the Commodores defeated the Lady Hornets, 88-42, in Memorial Gvmnasium.

Vanderbilt had a total of nine different players score a basket in the win over Alabama State. Junior Sacha Washington paced the Commodores with a season-high 24-point performance. Sophomore Justine Pissott registered a career-best 16 points, while graduate student Jordyn Cambridge tallied 13 points and seven assists. Freshman Aga Makurat scored double-digit points for the second-straight game with an 11-point effort off the bench for Vanderbilt.

With the victory, Vanderbilt improved to 5-0 on the year. Coupled with last season's 5-0 start, it marks the first time since the 2003-04 and 2004-05 campaigns that the Commodores have begun back-toback seasons at 5-0.

Vanderbilt shot a season-best 59.3% from the field in the victory, while limiting ASU to 25.5% from the floor. The Commodores outscored the Lady Hornets 35-8 in points off turnovers, while Vandy held a 48-14 edge in points in the paint.

The Dores used an offensive barrage to separate themselves from the Lady Hornets in the opening quarter, as Vanderbilt outscored Alabama State 36-10 in the first stanza. The 36 points scored in the first were the most points the Dores have registered in any quarter this season.

Vanderbilt maintained a double-digit lead for the remainder of the contest against Alabama State. The Commodores used an 18-0 run between the third and fourth quarters to take a 46-point lead at 80-34 with 6:36 left to play. Vanderbilt led by as many as 48 points down the stretch before the Dores walked away with a 46-point victory.

Game 6 - vs. Iowa State - W, 68-53

	erbilt - 68		Re	ord: 6	0																
				FG	3P	FT	Re	ebou	nds	Fo	uls	ΤP	ΔS	то	ST	Blo	cks	4/-	Shootii	ng By P	eriod
NO.	Name		Min	M-A	M-A	M-A	OR	DR	TOT	PF	FD		АЗ		31	BS	BA	4/-	1st FG%	5-18	27.8%
35	Sacha Washington	F	26:12	2-4	0-0	2-2	1	1	2	4	2	6	0	2	3	1	0	20	3PT%	1-11	9.1%
3	Jordyn Cambridge	G	34:55	4-11	2-5	2-2	0	11	11	1	1	12	3	1	2	0	1	15	FT%	0-0	0%
11	Jordyn Oliver	G	32:35	1-3	0-0	0-0	3	5	8	1	2	2	3	1	1	1	0	28	2 nd FG%	7-16	43.8%
13	Justine Pissott	G		3-7	3-7	0-0	0	0	0	4	0	9	1	0	0	0	0	3	3PT%	2-6	33.3%
23	Iyana Moore	G	35:52	6-17	0-8	9-10	3	2	5	1	7	21	3	1	1	0	0	19	FT%	1-1	100%
24	Aga Makurat		23:23	3-9	1-5	2-2	0	3	3	2	1	9	1	1	0	0	0	10	3rd FG%	5-15	33.3%
4	Madison Greene		16:41	2-3	1-2	0-0	0	0	0	1	0	5	1	0	1	0	0	0	3PT%	1-6	16.7%
12	Khamil Pierre		10:05	1-5	0-0	0-0	0	0	0	2	2	2	1	2	0	0	0	-15	FT%	4-4	100%
5	Ryanne Allen		04:50	1-2	0-1	0-0	0	1	1	0	0	2	0	0	2	0	1	-5	4th FG%	6-12	50.0%
Tean	n						2	5	7			0		0					3PT%	3-5	60.0%
Tota	ls			23-61	7-28	15-16	9	28	37	16	15	68	13	8	10	2	2	15	FT%	10-11	90.9%
					•	•							Tr	echn	ical	Fou	le::N	ONE	GM FG%	23-61	37.7%
																			3PT%	7-28	25.0%
																			FT%	15-16	93.8%
																			Dead	Ball Reb	ounds: 1, 1
owa :	St 53		Re	cord: 2	2																
				FG	3P	FT	Rel	bour	nds	Fou	ıls .	TΡ	AS	D	ST	Blo	cks	+/-	Shootii	ng By P	eriod
NO.	Name		Min	M-A	M-A	M-A	OR	DR '	тот	PF	FD		МЗ	.0	31	BS	BA	4.7-	1st FG%	5-16	31.3%
5	Nyamer Diew	F	28:26	4-12	1-4	1-2	0	3	3	5		10	2	ω	0	2	1	-5	3PT%	1-9	11.1%
24	Addy Brown	F	35:46	5-10	0-4	1-1	2	3	5	1	2	11	3	3	0	0	1	-15	FT%	1-3	33.3%
0	Isnelle Natabou	C	10:42	2-5	0-0	0-0	2	4	6	0	1	4	1	0	0	0	0	-2	2 nd FG%	2-11	18.2%
13	Hannah Belanger	G	32:04	1-6	0-4	1-2	0	2	2	1	3	3	4	1	1	0	0	-15	3PT%	0-1	0.0%
23	Kelsey Joens	G	25:17	2-9	2-7	0-0	2	2	4	2	0	6	2	3	2	0	0	-6	FT%	0-0	0%
2	Arianna Jackson		19:38	1-2	1-2	0-0	1	2	3	1	2	3	5	2	0	0	0	-10	3rd FG%	10-17	58.8%
55	Audi Crooks		23:31	6-9	0-0	2-5	0	4	4	2	5	14	0	3	0	0	0	-10	3PT%	2-5	40.0%
1	Jalynn Bristow		21:20	1-5	0-0	0-0	2	6	8	3	1	2	2	1	0	0	0	-10	FT%	2-4	50%
4	Shantavia Dawkins		03:16	0-0	0-0	0-0	0	0	0	0	0	0	0	0	0	0	0	-2	4th FG%	5-14	35.7%
Tean	n						0	3	3			0		0					3PT%	1-6	16.7%
Tota	ls			22-58	4-21	5-10	9	29	38	15	16	53	19	16	ω	2	2	-15	FT%	2-3	66.7%
													Te	echn	ical	Fou	ls::N	ONE	GM FG%	22-58	37.9%
																			3PT%	4-21	19.0%
																			FT%	5-10	50.0%
																			Dead	Ball Reb	ounds: 3, 0
		'AN	ISU		oints		- 1			-1 -							_				
						trom		VAN		41	Per		by P								
Bigg		th 1:09)	3 (1 st 0:		Turno.	1010															
	est lead 17 (4			53)	urno	vers	_	14	- 8 - 26	-11			-	d 3rc		1.0	4				
Best	est lead 17 (4		3 (1 st 0: 0(3 rd 1	53) T	aint	vers d Char	nce	14 18 13	26 9	3	1AV		-	-		1.0	4				
Best Lead	est lead 17 (4 Scoring Run 11(3	rd 9:41)		53) T 01) F	aint	d Char	nce	18	26		VAN	1 11	1 17	-		68	3				

LAS VEGAS - The Vanderbilt women's basketball team got a 21-point performance from junior Iyana Moore, while graduate student Jordyn Cambridge collected a double-double, as the Commodores defeated Iowa State, 68-53, on Friday during the first game of the South Point Thanksgiving Shootout.

Moore overcame a slow start to record her second 20-plus point performance of the season, as all 21 of her points were scored over the final three quarters of play. The junior scored nine points in the second quarter and used a personal 7-2 run in the frame to turn a 13-12 Vanderbilt lead into a 20-14 advantage. The Murfreesboro, Tennessee, native was also clutch down the stretch for Vanderbilt, as she registered eight points in the fourth quarter and went 4-of-5 from the free throw line.

Meanwhile, Cambridge recorded her third double-double of the season with a 12-point, 11-rebound performance against the Cyclones. Sophomore Justine Pissott and freshman Aga Makurat each tallied nine points in the win, while all nine players who played for Vanderbilt scored at least two points against ISU.

With the victory, Vanderbilt moves to 6-0 on the season. It is the first time since the 2011-12 campaign that the Commodores have opened a season with six-straight wins.

The two teams traded blows in the opening quarter, as Vanderbilt trailed Iowa State, 12-11, after 10 minutes of play. Junior Sacha Washington scored the first points of the second quarter to give Vanderbilt a 13-12 lead, then Moore would go on to score seven of the game's next nine points to put the Commodores up by six points at 20-14. Vanderbilt allowed only four points in the second quarter to give the Dores a 28-16 advantage going into the locker room.

Vanderbilt led by as many as 15 points in the third quarter, as a pair of free throws from Moore put the Dores up 35-20 with 6:56 left to play in the frame. Iowa State would go on a 20-4 run from that point to cut the Vandy lead to a single point at 41-40 with a minute remaining in the third. Moore came up clutch again to close the third, as she sank a pair of free throws to give her team a 43-40 lead going into the final quarter.

The Commodores opened the fourth on an 11-3 run to take a double-digit lead they would never relinquish. Vanderbilt led by as many as 17 points in the fourth quarter before claiming a 15-point victory over lowa State.



Game 7 - Northern Iowa - W, 68-64

UNI - 6		- 0-	cord: 1-	_		_		_	_	_				_	_		_			
OIVI - O	•	ne	FG.	3P	FT	R	hou	nde	For	ule	. [BI	ocks		Shooti	na By P	eriod
NO. I	Name	Min	M-A	M-A	M-A	OR		тот		FD		AS	то	ST	BS	BA	+/-	1st FG%	4-15	26.7%
13 3	Shateah Wetering F	30:08	2-6	1-4	1-1	3	5	8	2	3	6	2	2	0	0	0	-13	3PT%	1-9	11.1%
42 (Grace Boffeli F	34:31	9-13	0-1	7-10	0	6	6	4	7	25	2	2	2	2	1	2	FT%	3-3	100%
	Maya McDermott G	31:19	4-11	0-4	2-2	0	5	5	2	2	10	4	2	2	0	1	5	2 nd FG%	4-8	50.0%
2 (Cailyn Morgan G	19:44	0-4	0-4	0-0	0	3	3	2	1	0	0	2	0	0	0	-7	3PT%	1-5	20.0%
	Emerson Green G	26:02	0-4	0-2	0-0	0	3	3	1	0	0	4	3	0	0	1	-9	FT%	2-3	66.7%
	Taryn Wharton	08:39	0-2	0-1	0-0	0	0	0	0	1	0	0	2	0	0	1	-9	3rd FG%	7-14	50.0%
	Kayba Laube	23:17	6-10	6-10	3-3	0	0	0	3	2	21	0	2	1	0	0	5	3PT%	3-7	42.9%
	Katy Reyerson	01:49	0-0	0-0	0-0	0	0	0	0	0	0	0	0	0	0	0	-1	FT%	2-2	100%
	Rachael Heittola	12:09	0-2	0-2	0-0	1	1	2	1	0	0	0	0	0	0	0	4	4th FG%	7-16	43.8%
14 1	Riley Wright	12:22	1-1	0-0	0-0	0	3	3	0	3	2	1	0	0	0	0	3	3PT%	2-7	28.6%
Team						2	2	4			0		2					FT%	6-8	75%
Totals	s		22-53	7-28	13-16	6	28	34	15	19	64	13	17	5	2	4	-4	GM FG%	22-53	41.5%
												Te	echn	ical	Fοι	ıls::N	ONE	3PT%	7-28	25.0%
																		FT%	13-16	81.3%
																		Dead	Ball Rebi	ounds: 1, 0
Vander	rbilt - 68	Re	cord: 7-																	
			FG	3P	FT		bour		Fou		TP	ΔS	то	ST		cks	+/-		ng By P	
	Name	Min	M-A	M-A	M-A	OR		тот		FD		,	- 1		BS	BA		1st FG%	8-16	50.0%
	Sacha Washington F	20:03	2-9	0-0	0-0	0	3	3		1	4	2	3	0	1	0	7	3PT%	1-3	33.3%
	Jordyn Cambridge G	39:30	11-18	5-8	1-2	2	4	6		5	28	3	2	7	1	0	4			0%
	Jordyn Oliver G	30:00	3-5	1-1	1-2	3	8	11		1	8	6	1	0	0	0	-11	2 nd FG%	9-18	50.0%
	Justine Pissott G	24:42	3-9 2-6	1-3	1-2	3	3	6		1	8	1 0	0	1	0	0	11	3PT%	3-5	60.0%
	lyana Moore G Aga Makurat	14:58	1-3	0-2	0-0	1	2	3		0	2	1	1	0	1	1	-5 -2	FT%	0-0	0%
	Aga Makurat Khamil Pierre	19:50	4-8	0-0	0-0	1	1	2		1	8	0	1	3	1	0	5	3rd FG%	7-19	36.8%
	Madison Greene	19:50	2-6	0-0	1-2	1	1	2		2	5	2	1	0	0	1	8	3PT%	2-5	40.0%
	Madison Greene Bella LaChance	00:45	0-0	0-3	0-0	0	0	0		0	0	0	0	0	0	0	2	FT%	1-2	50%
	Ryanne Allen	00:45	0-0	0-0	0-0	0	0	0		0	0	0	0	0	0	0	1	4th FG%	4-11	36.4%
Team	nyaririe Alleri	00.03	0-0	0-0	0.0	0	2	2	U	U	0	U	0	U	U	U		3PT%	1-4	25.0%
				7-17	5-13	_	_		20		-		-		-	2		FT%	4-10	40%
Totals	S		28-64	7-17	5-13	12	27	39	20	15	68	15	10	12	4		4	GM FG%	28-64	43.8%
											Tec	hnic	al Fo	uls:	Mod	re 3 ^r	^d 0:49	3PT%	7-17	41.2%
																			5-13	38.5%
	UNI	VAND																Dead	Ball Reb	ounds: 4, 0
-			· P	oints	from		UNI	VA	NDY	П	Per	riod I	by P	erio	d Sc	orin	9			
		3 (3 rd 6		urnov	rers		12	1	19	٦ŀ						th T				
Best 5	Scoring Run 11(4th 5:21) 1	4(2 nd 4:	58) P	aint			26	3	34	٦ŀ		_	_	_	_	_				
Lead	Changes 3		S	econ	d Char	nce	10	1	1] [UN	11	12 1	1 .	19	22 6	34			
Times	Tied 3		F	ast B	reaks		3	1	1	ΙĪ	VAN	nv -	17 2		17	13 6	88			
Time	with Lead 01:53	35:35	В	ench			23	1	5	IJL	VAN	01	17 2		17	13 6	ю			

LAS VEGAS – The Vanderbilt women's basketball team got a career-best 28-point performance from graduate student Jordyn Cambridge on Saturday to help the Commodores collect a 68-64 victory over Northern Iowa.

The Commodores leave Las Vegas going a perfect 2-0 at the South Point Thanksgiving Shootout, with wins over Iowa $State\ and\ Northern\ low a.\ Van derbilt\ improves\ to\ 7-0\ to\ open\ the\ 2023-24\ season.\ It\ marks\ the\ first\ time\ since\ the\ 2011-12\ season.\ It\ marks\ the\ first\ time\ since\ the\ 2011-12\ season.\ It\ marks\ the\ first\ time\ since\ the\ 2011-12\ season.\ It\ marks\ the\ first\ time\ since\ the\ 2011-12\ season.\ It\ marks\ the\ first\ time\ since\ the\ 2011-12\ season.\ It\ marks\ the\ first\ time\ since\ the\ 2011-12\ season.\ It\ marks\ the\ first\ time\ since\ the\ 2011-12\ season.\ It\ marks\ the\ first\ time\ since\ the\ 2011-12\ season.\ It\ marks\ the\ first\ time\ since\ the\ 2011-12\ season.\ It\ marks\ the\ first\ time\ since\ the\ 2011-12\ season.\ It\ marks\ the\ first\ time\ since\ the\ 2011-12\ season.\ It\ marks\ the\ 2011-12\ season.\ Th$ campaign that Vanderbilt has won seven-straight games to open a season.

Cambridge set new career highs in points (28) and field goals made (11), while she matched her single-game best performance in 3-point field goals made with five against Northern Iowa. The guard also added a season-best seven steals to her ledger, six of which came during the first 20 minutes of play. Cambridge was selected to the South Point Thanksgiving Shootout All-Tournament team after she averaged a team-best 20.0 points per game in Las Vegas.

Graduate student Jordyn Oliver, sophomore Justine Pissott, and freshman Khamil Pierre each registered eight points in the win. The Commodores shot 43.8% from the field in the game and outrebounded the Panthers, 39-34. Oliver just missed a double-double, as she pulled down a season-high 11 rebounds.

The Commodore defense forced UNI into 17 turnovers, which Vandy turned into 19 points.

Vanderbilt used a 10-3 spurt to open things up in the first quarter. Cambridge scored six of the Dores' 10 points during the run, then she capped off the frame with a 3-pointer in the corner to give Vandy a 17-12 advantage. Cambridge scored a total of nine points in the opening frame.

The Commodores turned up the defensive pressure in the second quarter. Vanderbilt opened the frame on an 11-0 run to take a 28-12 advantage. Cambridge would hit her third 3-point field of the half to give Vanderbilt a 17-point lead at 31-14 with 3:48 left before halftime. The Dores forced UNI into nine turnovers in the second quarter, as Vanderbilt collected six total steals in the frame to help the Commodores take a 38-23 lead into the locker room.

Vanderbilt got back-to-back 3-pointers from Cambridge and Pissott early in the third quarter to give the Commodores a game-high 18-point lead at 46-28. Vandy maintained a double-digit lead for the remainder of the frame, as Cambridge ended the stanza by converting an old-fashioned 3-point play to give Vanderbilt a 55-42 advantage going into the fourth.

The Dores had to withstand a 13-2 run by Northern Iowa early in the fourth quarter, as the Panthers made it a one-possession game at 60-57 after a 4-point play with 5:21 remaining. Vanderbilt responded with a 5-0 run of its own to push its advantage back out to eight points at 65-57 after freshman Madison Greene scored on a putback layup. Vanderbilt was able to keep UNI at arms-length during the closing minute of the game, as the Commodores walked away with a 68-64 win.

	- Cuii	16	- 0	- a	t#	t3/	т	U	IV	C	_		46	= -	٠.	-,	O	2-	ľ			
Vande	erbilt - 62		Rei	ord: 7-	1																	
				FG	3P	FT	Re	bou	nds	Fou	ls					Ble	ocks			Shootin	g By P	eriod
NO.	Name		Min	M-A	M-A	M-A	OR	DR	тот	PF	FD	TP	AS	то	ST	BS	BA	+/-	1st F	G%	4-18	22.29
35	Sacha Washington	F	32:04	6-14	0-0	2-2	3	4	7	3	2	14	1	3	1	5	- 1	-2	3	PT%	2-8	25.09
3	Jordyn Cambridge	G	40:00	5-16	4-10	1-1	2	1	3	2	4	15	3	1	5	0	- 1	-8	F	T%	1-2	509
11	Jordyn Oliver	G	29:59	4-5	0-0	1-1	3	5	8	1	1	9	1	0	1	0	0	-19	2nd F	G%	6-13	46.29
13	Justine Pissott	G	17:34	0-4	0-3	1-2	0	2	2	4	4	1	0	1	0	0	0	-17	- 3	BPT%	3-6	50.0
23	Iyana Moore	G	24:06	0-10	0-3	2-2	1	2	3	3	2	2	2	2	1	0	2	3	F	T%	0-0	0'
12	Khamil Pierre		16:17	3-8	0-0	2-2	0	2	2	5	1	8	0	2	2	1	- 1	9	ard p	G%	5-19	26.3
24	Aga Makurat		13:10	2-4	1-2	0-0	1	0	1	3	0	5	0	2	0	1	- 1	3	,	RPT%	0.3	0.0
4	Madison Greene		21:18	2-4	1-1	0-0	0	4	4	2	1	5	4	1	2	0	1	-2	1	-T%	0-0	0.0
14	Aiyana Mitchell		01:40	0-0	0-0	0-0	0	0	0	0	0	0	0	0	0	0	0	-4	4th p	10%	8-17	47.1
5	Ryanne Allen		03:52	1-2	1-2	0-0	0	0	0	0	0	3	0	0	0	0	0	-3		PT%	2:4	50.09
Tean	n						2	3	5			0		1						T%	8-8	100
Tota	ls			23-67	7-21	9-10	12	23	35	23	15	62	11	13	12	7	7	-8	GM F		23-67	34.39
		_													lool	East	uls::N			PT%	7-21	33.39
															cui				1 7	T%	9-10	90.05
																				Dood F	Ball Reb	
NC St	late - 70		Res	ord: 8-	0															Dead	2401 1100	Junius. 1
				FG	3P	FT	Re	bou	ınds	Fo	ıls	TP	AS	то		BI	ocks			Shootin	g By P	eriod
NO.	Name		Min	M-A	M-A	M-A	OR	DR	TOT	PF	FD	IP	AS	10	SI	BS	BA	+/-	1 st F	G%	4-13	30.89
2	Mimi Collins	F	24:55	0-6	0-2	0-2	2	5	7	2	2	0	0	3	0	0	0	-10	3	PT%	0-0	0.09
1	River Baldwin	C	28:55	5-10	0-0	2-3	5	5	10	3	3	12	0	3	0	2	3	3	F	T%	5-8	62.5
10	Aziaha James	G	23:42	6-10	2-3	0-3	3	2	5	2	5	14	2	1	0	0	- 1	21	and p		8-16	50.0
21										2	5	14										
	Madison Hayes	G	22:28	0-4	0-4	3-4	2	2	4	3	2	3	3	0	0	2	0	2		PT%	3-5	
	Madison Hayes Saniya Rivers	G		0-4 8-14	0-4 2-3											2	0		3			60.0
						3-4	2	2	4	3	2	3	3	0	0			2	3	PT%	3-5	60.0°
22	Saniya Rivers		35:09	8-14	2-3	3-4 4-8	2	7	4	3	2	3 22	3	3	2	1	- 1	2 6	3 rd F	PT%	3-5 3-4	60.0° 75° 43.8°
22 35	Saniya Rivers Zoe Brooks		35:09 27:05	8-14 1-4	2-3 1-2	3-4 4-8 7-8	1 0	2 7 4	4 8 4	3 2 1	2 4 5	3 22 10	3 2 4	3	0 2 4	1	1	2 6 3	3 rd F	PT% T%	3-5 3-4 7-16 1-6	60.0° 75° 43.8° 16.7°
22 35 42 24	Saniya Rivers Zoe Brooks Mallory Collier		35:09 27:05 11:05	8-14 1-4 2-6	2-3 1-2 0-0	3-4 4-8 7-8 0-0	2 1 0 3	2 7 4 1	4 8 4 4	3 2 1 1	2 4 5 0	3 22 10 4	3 2 4 0	0 3 3 1	0 2 4 0	1 1 0	1 1	2 6 3 5	3 rd F	BPT% =T% =G% BPT% =T%	3-5 3-4 7-16 1-6 4-7	60.0° 75° 43.8° 16.7° 57.1°
22 35 42 24	Saniya Rivers Zoe Brooks Mallory Collier Laci Steele Maddie Cox		35:09 27:05 11:05 15:15	8-14 1-4 2-6 1-4	2-3 1-2 0-0 1-4	3-4 4-8 7-8 0-0 2-2	2 1 0 3 0	2 7 4 1	4 8 4 4 0	3 2 1 1	2 4 5 0 2	3 22 10 4 5	3 2 4 0	0 3 3 1	0 2 4 0	1 1 0 1	1 1 1 0	2 6 3 5 -4	3rd F 3rd F 4th F	BPT% FG% BPT% FT%	3-5 3-4 7-16 1-6 4-7 4-14	60.0° 75° 43.8° 16.7° 57.1° 28.6°
22 35 42 24 11 Tean	Saniya Rivers Zoe Brooks Mallory Collier Laci Steele Maddie Cox		35:09 27:05 11:05 15:15	8-14 1-4 2-6 1-4 0-1	2-3 1-2 0-0 1-4 0-0	3-4 4-8 7-8 0-0 2-2 0-0	2 1 0 3 0 1	2 7 4 1 0 0	4 8 4 4 0 1	3 2 1 1 1 0	2 4 5 0 2 0	3 22 10 4 5 0	3 2 4 0 0	0 3 3 1 1 0	0 2 4 0 0	1 1 0 1 0	1 1 1 0 0	2 6 3 5 -4 14	3rd F 3rd F 4 th F	BPT% = G% BPT% = T% = G% BPT%	3-5 3-4 7-16 1-6 4-7 4-14 2-7	60.0° 75° 43.8° 16.7° 57.1° 28.6° 28.6°
22 35 42 24 11	Saniya Rivers Zoe Brooks Mallory Collier Laci Steele Maddie Cox		35:09 27:05 11:05 15:15	8-14 1-4 2-6 1-4	2-3 1-2 0-0 1-4	3-4 4-8 7-8 0-0 2-2 0-0	2 1 0 3 0 1	2 7 4 1 0 0	4 8 4 4 0	3 2 1 1	2 4 5 0 2 0	3 22 10 4 5 0	3 2 4 0 0 0	0 3 3 1 1 0 0	0 2 4 0 0 0	1 0 1 0	1 1 1 0 0	2 6 3 5 -4 14	3rd F 3rd F 4th F	BPT% =T% =G% BPT% =T% =G% BPT% =T%	3-5 3-4 7-16 1-6 4-7 4-14 2-7 6-11	60.0° 75° 43.8° 16.7° 57.1° 28.6° 28.6° 54.5°
22 35 42 24 11 Tean	Saniya Rivers Zoe Brooks Mallory Collier Laci Steele Maddie Cox		35:09 27:05 11:05 15:15	8-14 1-4 2-6 1-4 0-1	2-3 1-2 0-0 1-4 0-0	3-4 4-8 7-8 0-0 2-2 0-0	2 1 0 3 0 1	2 7 4 1 0 0	4 8 4 4 0 1	3 2 1 1 1 0	2 4 5 0 2 0	3 22 10 4 5 0	3 2 4 0 0 0	0 3 3 1 1 0 0	0 2 4 0 0 0	1 0 1 0	1 1 1 0 0	2 6 3 5 -4 14	3rd F 3rd F 4th F GM F	BPT% =G% BPT% =T% =G% BPT% =T%	3-5 3-4 7-16 1-6 4-7 4-14 2-7 6-11 23-59	60.0° 75° 43.8° 16.7° 57.1° 28.6° 28.6° 54.5° 39.0°
22 35 42 24 11 Tean	Saniya Rivers Zoe Brooks Mallory Collier Laci Steele Maddie Cox		35:09 27:05 11:05 15:15	8-14 1-4 2-6 1-4 0-1	2-3 1-2 0-0 1-4 0-0	3-4 4-8 7-8 0-0 2-2 0-0	2 1 0 3 0 1	2 7 4 1 0 0	4 8 4 4 0 1	3 2 1 1 1 0	2 4 5 0 2 0	3 22 10 4 5 0	3 2 4 0 0 0	0 3 3 1 1 0 0	0 2 4 0 0 0	1 0 1 0	1 1 1 0 0	2 6 3 5 -4 14	3rd F 3rd F 4th F GM F	BPT% =G% BPT% =T% =G% BPT% =T% =G% BPT%	3-5 3-4 7-16 1-6 4-7 4-14 2-7 6-11 23-59 6-18	60.0° 75° 43.8° 16.7° 57.1° 28.6° 28.6° 54.5° 39.0° 33.3°
22 35 42 24 11 Tean	Saniya Rivers Zoe Brooks Mallory Collier Laci Steele Maddie Cox		35:09 27:05 11:05 15:15	8-14 1-4 2-6 1-4 0-1	2-3 1-2 0-0 1-4 0-0	3-4 4-8 7-8 0-0 2-2 0-0	2 1 0 3 0 1	2 7 4 1 0 0	4 8 4 4 0 1	3 2 1 1 1 0	2 4 5 0 2 0	3 22 10 4 5 0	3 2 4 0 0 0	0 3 3 1 1 0 0	0 2 4 0 0 0	1 0 1 0	1 1 1 0 0	2 6 3 5 -4 14	3rd F 3rd F 4th F GM F	BPT% =G% BPT% =T% =G% BPT% =T% =G% BPT% =T%	3-5 3-4 7-16 1-6 4-7 4-14 2-7 6-11 23-59 6-18 18-30	60.0° 75° 43.8° 16.7° 57.1° 28.6° 28.6° 54.5° 39.0° 33.3° 60.0°
22 35 42 24 11 Tean	Saniya Rivers Zoe Brooks Mallory Collier Laci Steele Maddie Cox n Its	G	35:09 27:05 11:05 15:15 11:26	8-14 1-4 2-6 1-4 0-1 23-59	2-3 1-2 0-0 1-4 0-0	3-4 4-8 7-8 0-0 2-2 0-0	2 1 0 3 0 1 1 18	2 7 4 1 0 0 6 32	4 8 4 4 0 1 7 50	3 2 1 1 1 0	2 4 5 0 2 0	3 22 10 4 5 0	3 2 4 0 0 0	0 3 3 1 1 0 0	0 2 4 0 0 0	1 0 1 0	1 1 1 0 0	2 6 3 5 -4 14	3rd F 3rd F 4th F GM F	BPT% =G% BPT% =T% =G% BPT% =T% =G% BPT% =T%	3-5 3-4 7-16 1-6 4-7 4-14 2-7 6-11 23-59 6-18	60.0° 75° 43.8° 16.7° 57.1° 28.6° 28.6° 54.5° 39.0° 33.3° 60.0°
22 35 42 24 11 Tean Tota	Saniya Rivers Zoe Brooks Mallory Collier Laci Steele Maddle Cox n Ils	G	35:09 27:05 11:05 15:15 11:26	8-14 1-4 2-6 1-4 0-1 23-59	2-3 1-2 0-0 1-4 0-0	3-4 4-8 7-8 0-0 2-2 0-0	2 1 0 3 0 1 1 18	2 7 4 1 0 0 6 32	4 8 4 4 0 1	3 2 1 1 1 0	2 4 5 0 2 0	3 22 10 4 5 0 0 70	3 2 4 0 0 0	0 3 3 1 1 0 0 15	0 2 4 0 0 0 0	1 0 1 0 7	1 1 1 0 0	2 6 3 5 -4 14 8	3rd F 3rd F 4th F GM F	BPT% =G% BPT% =T% =G% BPT% =T% =G% BPT% =T%	3-5 3-4 7-16 1-6 4-7 4-14 2-7 6-11 23-59 6-18 18-30	60.0° 75° 43.8° 16.7° 57.1° 28.6° 28.6° 54.5° 39.0° 33.3° 60.0°
35 42 24 11 Tean Tota	Saniya Rivers Zoe Brooks Mallory Collier Laci Steele Maddie Cox In Is VANDY Jest lead 1 (1st 9.02)	G 26	35:09 27:05 11:05 15:15 11:26	8-14 1-4 2-6 1-4 0-1 23-59	2-3 1-2 0-0 1-4 0-0	3-4 4-8 7-8 0-0 2-2 0-0	2 1 0 3 0 1 1 18	2 7 4 1 0 0 6 32	4 8 4 4 0 1 7 50	3 2 1 1 1 0	2 4 5 0 2 0	3 22 10 4 5 0 0 70	3 2 4 0 0 0 11	0 3 3 1 1 0 0 15 echn	0 2 4 0 0 0 6	1 0 1 0 7	1 1 0 0 7	2 6 3 5 -4 14 8 IONE	3rd F 3rd F 4th F GM F	BPT% =G% BPT% =T% =G% BPT% =T% =G% BPT% =T%	3-5 3-4 7-16 1-6 4-7 4-14 2-7 6-11 23-59 6-18 18-30	60.0° 75° 43.8° 16.7° 57.1° 28.6° 28.6° 54.5° 39.0° 33.3° 60.0°
22 35 42 24 11 Tean Tota	Saniya Rivers Zoe Brooks Mallory Collier Laci Steele Maddle Cox n Ils	G 26	35:09 27:05 11:05 15:15 11:26	8-14 1-4 2-6 1-4 0-1 23-59	2-3 1-2 0-0 1-4 0-0	3-4 4-8 7-8 0-0 2-2 0-0	2 1 0 3 0 1 1 18	2 7 4 1 0 0 6 32	4 8 4 4 0 1 7 50	3 2 1 1 1 0 15	2 4 5 0 2 0	3 22 10 4 5 0 0 70	3 2 4 0 0 0	0 3 1 1 0 0 15 echn	0 2 4 0 0 0 6	1 1 0 1 0 7 Foot Sard	1 1 0 0 7 uls::N	2 6 3 5 -4 14 8 IONE	3rd F 3rd F 4th F GM F	BPT% =G% BPT% =T% =G% BPT% =T% =G% BPT% =T%	3-5 3-4 7-16 1-6 4-7 4-14 2-7 6-11 23-59 6-18 18-30	60.0° 75° 43.8° 16.7° 57.1° 28.6° 28.6° 54.5° 39.0° 33.3° 60.0°
35 42 24 11 Tean Tota Bigg Best	Saniya Rivers Zoe Brooks Mallory Collier Laci Steele Maddie Cox In Is VANDY Jest lead 1 (1st 9.02)	G 26	35:09 27:05 11:05 15:15 11:26 NCSU (4 th 8:0	8-14 1-4 2-6 1-4 0-1 23-59 77) Tu	2-3 1-2 0-0 1-4 0-0 6-18	3-4 4-8 7-8 0-0 2-2 0-0	2 1 0 3 0 1 1 1 18	2 7 4 1 0 0 6 32	4 8 4 4 0 1 7 50	3 2 1 1 1 0 15	2 4 5 0 2 0	3 22 10 4 5 0 0 70	3 2 4 0 0 0	0 3 1 1 0 0 15 echn	0 2 4 0 0 0 6	1 1 0 1 0 7 Foot Sard	1 1 0 0 7 uls::N	2 6 3 5 -4 14 8 IONE	3rd F 3rd F 4th F GM F	BPT% =G% BPT% =T% =G% BPT% =T% =G% BPT% =T%	3-5 3-4 7-16 1-6 4-7 4-14 2-7 6-11 23-59 6-18 18-30	60.09 759 43.89 16.79 57.19 28.69 28.69 54.59 39.09 33.39 60.09
22 35 42 24 11 Tean Tota Bigg Best Lead	Saniya Rivers	G 26	35:09 27:05 11:05 15:15 11:26 NCSU (4 th 8:0	8-14 1-4 2-6 1-4 0-1 23-59 Pr 7) Tu 7) Pr Se	2-3 1-2 0-0 1-4 0-0 6-18	3-4 4-8 7-8 0-0 2-2 0-0 18-30	2 1 0 3 0 1 1 1 18	2 7 4 1 0 0 6 32	4 8 4 4 0 1 7 50	3 2 1 1 1 0 15 CSU 9 34	2 4 5 0 2 0	3 22 10 4 5 0 0 70	3 2 4 0 0 0 111 T	0 3 3 1 1 0 0 15 echn	0 2 4 0 0 0 0 6 nical	1 1 0 1 0 7 Foot Sard	1 1 0 0 7 uls::N	2 6 3 5 -4 14 8 IONE	3rd F 3rd F 4th F GM F	BPT% =G% BPT% =T% =G% BPT% =T% =G% BPT% =T%	3-5 3-4 7-16 1-6 4-7 4-14 2-7 6-11 23-59 6-18 18-30	60.0° 75° 43.8° 16.7° 57.1° 28.6° 28.6° 54.5° 39.0° 33.3° 60.0°

RALEIGH, N.C. - The Vanderbilt women's basketball team was handed its first loss of the 2023-24 season Wednesday night, as the Commodores fell at No. 5/10-ranked NC State, 70-62, as part of the ACC/SEC Challenge.

Vanderbilt got a double-digit performance from graduate student Jordyn Cambridge and junior Sacha Washington in the loss at NC State. Cambridge scored a team-best 15 points against the Wolfpack to extend her double-digit streak to 11 games dating back to the 2021-22 season. Meanwhile, Washington collected 14 points against the Wolfpack to register her sixth double-digit scoring performance this season. Graduate student Jordyn Oliver nearly had a double-double, as she registered nine points and a team-best eight rebounds.

The loss snaps Vanderbilt's seven-game winning streak to open the 2023-24 season, as the Commodores now hold a 7-1 overall record.

 $Van derbilt outscored \, NC \, State \, 21-19 \, in \, points \, off \, the \, bench. \, Freshman \, Khamil \, Pierre \, scored \, a \, team-best \, eight \, bench \, points \, in \, 16 \, minutes \, of \, action. \, Van derbilt \, shot \, 34.3\% \, from \, the \, field \, against \, the \, Wolfpack, \, while \, NC \, State \, posted \, a \, 40\% \, shooting \, percentage \, against \, the \, Commodores.$

Both teams traded blows in the first quarter, as the frame featured five ties. Cambridge hit a pair of 3-pointers in the opening stanza, as the Commodores trailed the Wolfpack 13-11 after 10 minutes of play.

Vanderbilt used a 7-3 run early in the second stanza to take a 19-18 lead after Cambridge's third 3-point field goal of the half. NC State responded to Cambridge's trifecta with 11-consecutive points to retake a 29-19 lead and force Vanderbilt to call a timeout with 2:23 left before the half. Sophomore Ryanne Allen ended the drought with a 3-pointer as the Commodores went into the locker room trailing the Wolfpack by nine points at 35-26.

NC State scored the first seven points out of the half to push Vanderbilt's deficit to 16 points at 42-26 at the 8:30 mark of the third quarter. The Commodores couldn't pull to within single digits for the remainder of the quarter, as the Wolfpack took a 54-36 lead into the fourth.

Despite falling behind 26 points in the fourth quarter, the Commodores showed no quit in Raleigh. Vanderbilt was able to cut its deficit back to 16 points after Cambridge made a pair of free throws with 4:02 left to play. Cambridge's charity tosses sparked a 14-4 run that pulled the Commodores to within single digits of NC State at 70-62, which would be the final score.

Game 9 - Louisiana Tech - W, 71-63

	_	_												_	_						
Louis	iana Tech - 63	Re	FG	3P	FT	Г.		ınds	Fo						DI-	cks		_	Ch 41-	na By P	
NO	Name	Min	M-A	M-A	M-A	OR		TOT	PF	FD	TP	AS	то	ST	BIC	BA	+/-		FG%	6:12	50.0%
33	Mackenzie Wurm F	06:15	1-3	0-0	0-0	0	0	0	2	0	2	0	4	0	1	1	-7		RPT%	3.7	42 9%
44	Anna Larr Boberson E	35:10	13-18	1-2	0-1	3	3	6	0	3	27	0	0	1	0	1	-8		FT%	1,2	50%
10	Salma Bates G	37:45	4-10	2-6	3-3	0	2	2	1	2	13	3	3	4	0	0	-4	and p		3:11	27.3%
22	Jianna Morris G	30:06	1-5	0-3	5-6	0	2	2	0	5	7	1	2	0	0	0	-8		SPT%	0.3	0.0%
23	Silvia Nativi G	33:26	2-6	1-5	0-0	0	2	2	2	1	5	7	9	0	1	0	-8		5F1% FT%	4-6	66.7%
3	Robyn Lee	14:26	3-5	0-0	2-2	1	1	2	2	3	8	2	0	1	0	0	11	ard		6.12	50.0%
32	Kate Thompson	20:35	0-2	0-0	1-2	1	7	8	3	2	1	0	1	3	2	0	-4		3PT%	1,3	33 3%
34	Aven Angoi	12:58	0-0	0-0	0-0	0	3	3	2	0	0	0	1	1	0	0	-3		SF1%	2.2	100%
0	Evie Goetz	05:43	0-0	0-0	0-0	0	0	0	0	0	0	1	0	0	0	0	-3		FG%	9.14	64.3%
45	Anja Bukvic	03:36	0-0	0-0	0-0	0	0	0	1	0	0	0	1	0	0	0	-6		SPT%	0.3	0.0%
Tear	n					4	2	6			0		3		_				FT%	4-4	100%
Tota	is		24-49	4-16	11-14	9	22	31	13	16	63	14	24	10	4	2	-8	GM		24-49	49.0%
_						-			_			T.	ohn	lool	Earri	au Ni	ONE		3PT%	4.16	25.0%
													Cilli	icai	Foui	514	OIVE	1 1	FT%	11-14	78.6%
																		_	Dead F	Roll Roh	ounds: 1.
/and	erbilt - 71	Re	cord: 8-	1																	
			FG	3P	FT	Re	bou	nds	For	ıls	TP	ΔS	то	ST	Blo	cks	+/-		Shootin	ng By P	eriod
NO.	Name	Min	M-A	M-A	M-A	OR	DR	тот	PF	FD		AS	10	51	BS	BA	+/-	1st F	FG%	8-18	44.4%
35	Sacha Washington F	35:22	15-20	0-0	3-8	6	0	6	2	5	33	1	4	æ	2	1	10	3	3PT%	0-5	0.0%
3	Jordyn Cambridge G	39:34	2-12	0-4	3-4	4	6	10	1	3	7	5	1	3	0	1	9		FT%	3-4	75%
11	Jordyn Oliver G	25:34	2-3	0-0	0-0	2	2	4	4	0	4	6	2	2	0	0	9	2 nd I	FG%	5-14	35.7%
13	Justine Pissott G	17:44	2-3	1-2	0-0	0	2	2	2	1	5	3	1	0	0	0	11		3PT%	1-5	20.0%
23	Iyana Moore G	17:17	0-4	0-3	0-0	0	1	1	2	0	0	2	2	0	0	1	7		FT%	0-0	0%
24	Aga Makurat	21:32	2-6	1-5	0-0	0	4	4	0	2	5	1	1	0	0	0	-3	3rd I	FG%	9-17	52.9%
4	Madison Greene	27:39	6-13	3-7	2-2	1	0	1	3	1	17	2	1	1	0	0	0		3PT%	4-8	50.0%
12	Khamil Pierre	08:34	0-3	0-0	0-0	1	2	3	1	1	0	1	1	0	0	1	-6		FT%	2-4	50%
5	Ryanne Allen	06:44	0-1	0-1	0-0	0	0	0	1	0	0	1	1	1	0	0	3	4th I	FG%	7-16	43.8%
Tear						2	1	3			0		1						3PT%	0-4	0.0%
Tota	ls		29-65	5-22	8-14	16	18	34	16	13	71	22	15	15	2	4	8		FT%	3-6	50%
												Te	chn	ical	Foul	s::N	ONE	GM I	FG%	29-65	44.6%
																			3PT%	5-22	22.7%
																			FT%	8-14	57.1%
			_																Dead B	Ball Reb	ounds: 4, 0
	LATECH	VAND	P	oints t	from	п	ΔΤΕ	СНІ	VΔN	IDY	-	Peri				0		_			
Bigg	est lead 2 (1st 3:53) 17	(3rd 4:0		irnov		+	8		2		Н	Peri					ring h TC	T.			
Best	Scoring Run 5(1st 3:53) 10)(3 rd 6:1		aint		+	30		41		۱⊢					_		_			
	Changes 2				Chan	-	8		1:			ATEC	H 1	6 1	0 1	5 2	2 63	3			
	s Tied 3			st Br		-	7		17		Н		+	+	+	+	+	-			
	with Lead 00:28	36:53		ench	cuns	+	9		2		v	AND	Y 1	9 1	1 2	4 1	7 7	1			
	With Code 00.28	JJ.JJ					- 5		-	_	-		_	_							

NASHVILLE, Tenn. - The Vanderbilt women's basketball team got career-high scoring performances from junior Sacha Washington and freshman Madison Greene, as the Commodores collected a 71-63 win over Louisiana Tech at Memorial Gymnasium on Sunday.

Washington registered a career-best 33 points in the win over the Lady Techsters. The 6-2 forward shot a blistering 75% from the field, as she became the first Commodore to score 30 or more points in a game since Ciaja Harbison's 41-point performance against Texas A&M back on Jan. 29, 2023.

Greene also established a new career-high in points scored against Louisiana Tech, as the Columbus, Ohio, native tallied 17 points off the bench. Greene made a career-best three 3-point field goals in the victory, as she has now hit at least one 3-pointer in eight of her nine games played this season.

With the victory, Vanderbilt improves to 8-1 overall on the year. It is Vandy's best start to a season since the Commodores opened the 2016-17 season at 10-1. Vanderbilt shot 44.6% from the field in the victory and forced Louisiana Tech into 24 turnovers, which turned into 27 points for the Dores.

Neither team held more than a four-point lead in the first quarter, as Vanderbilt led 19-16 after 10 minutes of play. Washington scored 11 of her 33 points in the opening frame, as she went 5-of-6 from the floor in the first period.

After Vanderbilt took a 23-18 lead early in the second quarter, Louisiana Tech knotted things up at 23-all with 5:26 left to play before halftime after hitting a trio of free throws. Vanderbilt went on a 7-0 run from that point to take a 30-23 advantage after back-to-back layups from Washington. Vanderbilt would go into the locker room holding a four-point lead at 30-26.

Vandy came out of the break on an 18-5 run to take a game-high 17-point advantage at 48-31 around the 4-minute mark of the stanza. The Commodores hit four 3-pointers in the third quarter, as Vanderbilt built a 13-point lead at 54-41 going into the game's final stanza.

Vanderbilt maintained a double-digit lead for the majority of the fourth quarter. The Dores had to withstand one final rally from Louisiana Tech, as the Lady Techsters pulled to within single digits in the closing minute before Vanderbilt pulled out the 71-63 win.



Game 10 - at Butler - W. 51-39

		U	all	ıc	ΤĆ	<i>,</i> -	а	נו	טכ	ıı	וכ	ш	- '	ν,	J	-	-၁	פ			
/ando	rbilt - 51		Red	ord: 9-1																	
				FG	3P	FT		bou			uls	ΤP	ΔS	то	ST		cks	+/-	Shoot	ing By F	eriod
	Name		Min	M-A	M-A	M-A	OR	DR	TOT	PF	FD		АЗ	2	31	BS	BA	Ψ/-	1st FG%	3-18	16.7
	Sacha Washington	F	35:54	3-8	0-0	1-3	5	4	9	2	5	7	0	1	3	1	0	8	3PT%	0-3	0.0
3	Jordyn Cambridge	G	37:42	4-12	0-2	4-5	5	3	8	3	8	12	2	2	4	0	0	15	FT%	0-0	- 1
11	Jordyn Oliver	G	34:03	3-4	0-0	0-0	1	3	4	0	1	6	4	4	1	1	0	12	2 nd FG%	6-15	40.0
13	Justine Pissott	G	17:27	0-6	0-2	0-0	0	0	0	1	0	0	0	0	1	0	0	4	3PT%	0-2	0.0
23	Iyana Moore	G	34:21	3-15	0-3	2-4	3	3	6	2	3	8	4	1	0	0	1	8	FT%	2-3	66.
4	Madison Greene		25:28	5-10	0-1	0-0	0	2	2	3	0	10	2	2	2	0	0	14	3rd FG%	6-16	37.
12	Khamil Pierre		10:03	3-6	0-0	0-0	5	2	7	1	0	6	0	1	1	0	0	4	3PT%	0-3	0.0
24	Aga Makurat		05:02	1-3	0-1	0-0	0	1	_1_	0	0	2	0	1	0	0	0	-5	FT%	3-5	6
Tean							2	2	4			0		0					4th FG%	7-15	46.
Tota	s			22-64	0-9	7-12	21	20	41	12	17	51	12	12	12	2	1	12	3PT%	0-1	0.0
													Т	echr	nical	Fou	ls::N	ONE	FT%	2-4	51
																			GM FG%	22-64	34.
																			3PT%	0-9	0.0
																			FT%	7-12	58.3
Butler			_	ord: 6-3															Dead	Ball Rel	ounds:
sutier	- 39		нес	FG.	3P	FT	De	hou	ndo	E	uls					Blo	oko		Shoot	ina By F	Pariod
NO.	Name		Min	M.A	M-A	M-A			тот	PF	FD	TP	AS	то	ST	BS.	RA	+/-	181 FG%	3-10	30.
32	Sydney Jaynes	F	33:54	2-9	0-1	2-2	3	5	8	2	4	6	0	2	0	1	0	-13	3PT%	1-6	16.
3	Ari Wiggins	G	22:26	1-3	1-3	0-0	1	0	1	1	2	3	1	6	4	0	0	-7	FT%	0-0	
10	Rachel Kent	G	39:26	1-8	0-6	0-0	0	2	2	3	1	2	4	1	2	0	1	-10	2 nd FG%	1-6	16
21	Caroline Strande	G	26:10	4-7	2-3	2-2	2	4	6	4	2	12	2	3	2	0	0	-8	3PT%	0-4	0.0
23	Jordan Meulemans	G	35:21	4-12	3-9	0-0	0	2	2	3	0	11	1	2	0	0	1	-12	FT%	2-2	10
31	Lilly Stoddard		03:27	0-0	0-0	0-0	0	2	2	2	0	0	0	1	0	0	0	-1	ard FG%	7-17	41
-1	Karsyn Norman		17:34	2-3	1-2	0-0	0	4	4	2	3	5	0	2	2	0	0	-5	3PT%	4-8	50.
2	Riley Makalusky		12:58	0-2	0-1	0-0	0	1	1	0	0	0	1	1	0	0	0	2	FT%	0-0	
24	Cristen Carter		06:50	0-0	0-0	0-0	0	0	0	0	0	0	0	0	0	0	0	-4	4th FG%	3-11	27.
55	Kendall Wingler		01:55	0-0	0-0	0-0	0	0	0	0	0	0	0	2	0	0	0	-2	3PT%	2.7	28.
Tean	1						3	2	5			0		4					FT%	2-2	10
Tota	s			14-44	7-25	4-4	9	22	31	17	12	39	9	24	10	1	2	-12	GM FG%	14-44	31.
													т	echr	nical	Fou	ls::N	ONE	3PT%	7-25	28.
																			FT%	4-4	100.0
																			Dead	Ball Rel	oounds:
	VU	Т	BU	- In-			_		l n		_						,				
Bigg	est lead 12 (4th 0:21	1) 3	(1 st 2·4		ints t			19	BI 5		Per		by Pe				1				
Rest	Scoring Run 9(2 nd 3:54		(3 rd 1:3			ers	_	19	10		_	1st	2nd	3rd	4th	TOT	1				
	Changes	3	(3 1:3			Cha		15	10		νu	6	14	15	16	51					
	Changes s Tied	1			cond st Br		nce	3	0		Ľ	Ŀ					1				
		+				eaKS					вu	7	4	18	10	39	l				
time	with Lead 28:05		07:22	Be	nch			18	5	_							1				

INDIANAPOLIS – The Vanderbilt women's basketball team had its best defensive performance of the season Thursday at Hinkle Fieldhouse, as the Commodores collected a gritty 51-39 victory over Butler.

The Commodores allowed a season-low 39 points against the Bulldogs. Vanderbilt collected 12 steals on the night, while Vandy forced Butler into 24 turnovers. Graduate student Jordyn Cambridge collected a game-high four steals in the win, while junior Sacha Washington added three steals.

Vanderbilt got a double-digit scoring performance from Cambridge and freshman Madison Greene. Cambridge tallied a team-high 12 points, while Greene came off to bench to score 10 points. Eight of Greene's 10 points were scored during a 12-2 run late in the fourth quarter that sealed the victory for the Commodores. Additionally, six of the eight Vanderbilt players that played against Butler scored at least six points in the win.

With the victory, Vanderbilt improves to 9-1 on the year. The Commodores are off to their best start to a season since the 2016-17 campaign, in which Vanderbilt held a 10-1 overall record through 11 games.

It was a cold night shooting inside Hinkle for both teams. Vanderbilt shot 34.4% from the floor in the victory and held Butler to 31.8% from the field. The Commodores used their size advantage over the Bulldogs to post a 42-10 edge in points in the paint. Vandy pulled down a season-high 21 offensive rebounds that allowed the Commodores to outscore Butler 15-4 in second chance points.

_			am																_	
ipsc	omb - 50		Rec	ord: 6-5	3P	FT	D-1-	ounds	I e-	sluc	_	_			ъ.	cks	_	Charat	na Bv P	
NO	Name		Min	M-A	M-A	M-A		R TOT	PF	FD	TP	AS	то	ST	BS	BA	+/-	1st FG%	4-17	23.5%
5	Aleah Sorrentino	F	22:56	5-10	0-0	0-0		4 5	1	1	10	1	1	0	0	1	-3	3PT%	1-7	14.3%
3	Molly Heard	G	24:20	3-8	0-3	2-2		4 4	4	1	8	1	1	1	0	0	-7	FT%	1.3	33.3%
11	Blythe Pearson	G	32:00	4-15	2-9	2-5		0 13	3	4	12	3	2	1	0	0	-14	2 nd FG%	5-14	35.7%
14	Ainhoa Cea	G	21:58	0-3	0-1	0-0	0 :	3 3	0	1	0	3	1	1	0	0	-16	3PT%	1.5	20.0%
21	Bella Vinson	G	33:16	4-12	3-8	0-0		3 6	0	1	11	1	1	0	1	1	-21	FT%	0.0	0%
1	Claira McGowan		28:33	1-10	1-6	0-0	2	1 3	2	1	3	1	3	0	0	0	-11	3rd FG%	6-15	40.0%
33	Diana Saleh		08:09	0-0	0-0	0-0	0 1	0 0	1	0	0	0	0	0	0	0	-7	3PT%	3-7	42.9%
32	Taylor Bowen		12:18	1-3	0-1	0-0	0 1	0 0	0	0	2	0	0	0	0	0	-15	FT%	2.2	100%
0	Olivia Vandergriff		04:14	0-0	0-0	0-0	0 1	0 0	0	0	0	0	1	0	0	0	-4	4th EG%	4-18	22 2%
4	Isabella Pitta		04:14	0-1	0-0	2-2	1 1	1 2	1	1	2	0	0	0	0	1	-4	3PT%	1.9	11 1%
13	Kamil Collier		04:14	0-1	0-0	0-0	0 1	0 0	1	0	0	0	0	1	0	1	-4	FT%	3.4	75%
2	Elena Bertrand		03:50	1-1	0-0	0-0	0 1	0 0	0	0	2	0	2	0	0	0	-4	GM FG%	19-64	29.7%
Tear	n						4 :	2 6			0		0					3PT%	6:28	21.4%
Tota	ils			19-64	6-28	6-9	14 2	8 42	13	10	50	10	12	4	1	4	-22	FT%	6-9	66.7%
10				ord: 10		_	_				_	_	_	_	_		_			
	Name		Min	FG	3P	FT M-A		oounds		ouls	TР	AS	то	ST		ocks	+/-		ng By P	
	Name Sacha Washington	F	Min 25:08			FT M-A	Rel or 5		T PI	F FD	TP	AS		ST	BIG BS	BA 0	+/- 12	Shootii 1st FG% 3PT%	7-19 1-5	eriod 36.8% 20.0%
NO.	Sacha Washington	F		FG M-A	3P M-A	M-A	or 5	DR TO	T PI	F FD		1	2	٠.	BS	BA		1st FG%	7-19	36.8%
NO.			25:08	FG M-A 4-10	3P M-A 0-0	M-A 1-2	or 5	DR TO	T PI	F FD	9			2	0	BA 0	12	1 st FG% 3PT%	7-19 1-5	36.8% 20.0%
NO. 35	Sacha Washington Jordyn Cambridge	G	25:08 36:28	FG M-A 4-10 8-19	3P M-A 0-0 3-7	M-A 1-2 4-5	on 5 3	7 12 11 14	T PI	F FD 4	9 23	1 5	2	2	0 1	0 0	12 16	1 st FG% 3PT% FT%	7-19 1-5 0-0	36.8% 20.0% 0%
35 3 11	Sacha Washington Jordyn Cambridge Jordyn Oliver Justine Pissott Iyana Moore	G G	25:08 36:28 26:51 14:40 24:23	FG M-A 4-10 8-19 1-1 2-9 3-10	3P M-A 0-0 3-7 0-0 1-4 0-1	M-A 1-2 4-5 0-0 0-0 0-0	5 3 1 0	7 12 11 14 1 2 2 2 1 1	2 3 1 3 0 0	F FD 4 4 4 1 4 1 0 0 0	9 23 2	1 5 2 0	2 2 0 1	2 4 0 0	0 1 0 1 0	0 0 0 0	12 16 5 -3	1 st FG% 3PT% FT% 2 nd FG%	7-19 1-5 0-0 9-17	36.8% 20.0% 0% 52.9%
NO. 35 3 11 13 23 4	Sacha Washington Jordyn Cambridge Jordyn Oliver Justine Pissott Iyana Moore Madison Greene	G G	25:08 36:28 26:51 14:40 24:23 05:47	FG M-A 4-10 8-19 1-1 2-9 3-10 2-3	3P M-A 0-0 3-7 0-0 1-4 0-1 0-0	M-A 1-2 4-5 0-0 0-0 0-0 0-0	OR 5 3 1 0 0 0 0	7 12 11 14 1 2 2 2 1 1 0 0	7 PH 3 0 0 0 0 0 0	F FD 4 4 4 1 4 1 0 0 0 0 0 0	9 23 2 5 6 4	1 5 2 0 0	2 2 0 1 1	2 4 0 0 1	0 1 0 1 0 0	0 0 0 0 1	12 16 5 -3 10 6	1 st FG% 3PT% FT% 2 nd FG% 3PT%	7-19 1-5 0-0 9-17 3-4	36.8% 20.0% 0% 52.9% 75.0%
NO. 35 3 11 13 23 4 12	Sacha Washington Jordyn Cambridge Jordyn Oliver Justine Pissott Iyana Moore Madison Greene Khamil Pierre	G G	25:08 36:28 26:51 14:40 24:23 05:47 18:03	FG M-A 4-10 8-19 1-1 2-9 3-10 2-3 6-9	3P M-A 0-0 3-7 0-0 1-4 0-1 0-0 0-0	M-A 1-2 4-5 0-0 0-0 0-0 0-0 2-4	5 3 1 0 0 4	7 12 11 14 1 2 2 2 1 1 0 0 3 7	7 PH 2 3 1 3 0 0 0 0 0 0 0 0 0	F FD 4 4 4 1 4 1 0 0 0 0 0 0 0 2	9 23 2 5 6 4	1 5 2 0 0 0	2 2 0 1 1 0 1	2 4 0 0 1 0 0	0 1 0 1 0 0 0	0 0 0 0 1 0	12 16 5 -3 10 6	1 st FG% 3PT% FT% 2 nd FG% 3PT% FT%	7-19 1-5 0-0 9-17 3-4 3-3	36.8% 20.0% 0% 52.9% 75.0% 100%
NO. 35 3 11 13 23 4 12 24	Sacha Washington Jordyn Cambridge Jordyn Oliver Justine Pissott Iyana Moore Madison Greene Khamil Pierre Aga Makurat	G G	25:08 36:28 26:51 14:40 24:23 05:47 18:03 20:54	FG M-A 4-10 8-19 1-1 2-9 3-10 2-3 6-9 1-4	3P M-A 0-0 3-7 0-0 1-4 0-1 0-0 0-0 0-1	M-A 1-2 4-5 0-0 0-0 0-0 0-0 2-4 0-0	OR 5 3 1 0 0 0 4 4 0	DR TO	7 PH 2 3 3 4 3 0 0 0 0 0 0 0 0 0 1	F FD 4 4 4 1 4 1 0 0 0 0 0 0 2 2	9 23 2 5 6 4 14 2	1 5 2 0 0 0 0	2 2 0 1 1 0 1 0	2 4 0 0 1 0 0 0	0 1 0 1 0 0 0 0	0 0 0 0 1 0 0	12 16 5 -3 10 6 16	1 st FG% 3PT% FT% 2 nd FG% 3PT% FT% 3 rd FG%	7-19 1-5 0-0 9-17 3-4 3-3 6-18	36.8% 20.0% 0% 52.9% 75.0% 100% 33.3%
NO. 35 3 11 13 23 4 12 24 21	Sacha Washington Jordyn Cambridge Jordyn Oliver Justine Pissott Iyana Moore Madison Greene Khamil Pierre Aga Makurat Bella LaChance	G G	25:08 36:28 26:51 14:40 24:23 05:47 18:03 20:54 14:28	FG M-A 4-10 8-19 1-1 2-9 3-10 2-3 6-9 1-4 0-2	3P M-A 0-0 3-7 0-0 1-4 0-1 0-0 0-0 0-1 0-1	M-A 1-2 4-5 0-0 0-0 0-0 0-0 2-4 0-0 0-0	OR 5 3 1 0 0 0 4 0 0 0	DR TO 7 12 11 14 1 2 2 2 1 1 0 0 3 7 3 3 1 1	2 3 1 3 0 0 0 0 0 0	F FD 4 4 4 1 4 1 0 0 0 0 0 0 2 2 0 0	9 23 2 5 6 4 14 2	1 5 2 0 0 0 0 0	2 2 0 1 1 0 1 0 0	2 4 0 0 1 0 0 0 0	0 1 0 1 0 0 0 0	0 0 0 0 1 0 0 0	12 16 5 -3 10 6 16 16	1 st FG% 3PT% FT% 2 nd FG% 3PT% FT% 3 rd FG% 3PT%	7-19 1-5 0-0 9-17 3-4 3-3 6-18 0-4	36.8% 20.0% 0% 52.9% 75.0% 100% 33.3% 0.0%
NO. 35 3 11 13 23 4 12 24 21 5	Sacha Washington Jordyn Cambridge Jordyn Oliver Justine Pissott Iyana Moore Madison Greene Khamil Pierre Aga Makurat Bella LaChance Ryanne Allen	G G	25:08 36:28 26:51 14:40 24:23 05:47 18:03 20:54 14:28 08:55	FG M-A 4-10 8-19 1-1 2-9 3-10 2-3 6-9 1-4 0-2 2-3	3P M-A 0-0 3-7 0-0 1-4 0-1 0-0 0-0 0-1 1-2	M-A 1-2 4-5 0-0 0-0 0-0 2-4 0-0 0-0 0-0	OR 5 3 1 0 0 0 4 0 0 0 0 0	DR TO 7 12 11 14 1 2 2 2 1 1 0 0 3 7 3 3 1 1 2 2	2 3 1 3 0 0 0 0 0 0 0 0	F FD 4 4 1 4 1 0 0 0 0 0 0 2 2 0 0 0 0	9 23 2 5 6 4 14 2 0 5	1 5 2 0 0 0 0 0 0 2	2 2 0 1 1 0 1 0 0	2 4 0 0 1 0 0 0 0 0	0 1 0 1 0 0 0 1 0 0	BA 0 0 0 0 0 1 0 0 0 0 0 0 0 0 0	12 16 5 -3 10 6 16 16 17	1 st FG% 3PT% FT% 2 nd FG% 3PT% FT% 3 rd FG% 3PT% FT%	7-19 1-5 0-0 9-17 3-4 3-3 6-18 0-4 1-2	36.8% 20.0% 0% 52.9% 75.0% 100% 33.3% 0.0%
NO. 35 3 11 13 23 4 12 24 21 5	Sacha Washington Jordyn Cambridge Jordyn Oliver Justine Pissott Iyana Moore Khamil Pierre Aga Makurat Bella LaChance Ryanne Allen Aiyana Mitchell	G G	25:08 36:28 26:51 14:40 24:23 05:47 18:03 20:54 14:28 08:55 02:20	FG M-A 4-10 8-19 1-1 2-9 3-10 2-3 6-9 1-4 0-2 2-3 1-1	3P M-A 0-0 3-7 0-0 1-4 0-1 0-0 0-1 0-1 1-2 0-0	M-A 1-2 4-5 0-0 0-0 0-0 2-4 0-0 0-0 0-0	OR 5 3 1 0 0 0 4 0 0 0 0 0 0 0 0 0 0 0 0 0 0 0	DR TO 7 12 11 14 1 2 2 2 1 1 1 0 0 3 7 3 3 1 1 2 2 0 0	2 3 1 3 0 0 0 0 0 0 0 0	F FD 4 4 1 4 1 0 0 0 0 0 0 0 0 0 0 0 0 0 0 0	9 23 2 5 6 4 14 2 0 5	1 5 2 0 0 0 0 0 0 2 0 0 0 0	2 2 0 1 1 0 1 0 0 0 0	2 4 0 0 1 0 0 0 0 0 0	0 1 0 1 0 0 0 1 0 0 1	BA 0 0 0 0 1 0 0 0 0 0 0	12 16 5 -3 10 6 16 16 17 11	1 st FG% 3PT% FT% 2 nd FG% 3PT% FT% 3 rd FG% 3PT% FT% 4 th FG%	7-19 1-5 0-0 9-17 3-4 3-3 6-18 0-4 1-2 8-17	36.8% 20.0% 0% 52.9% 75.0% 100% 33.3% 0.0% 50%
NO. 35 3 11 13 23 4 12 24 21 5 14 2	Sacha Washington Jordyn Cambridge Jordyn Olivon Justine Pissott Iyana Moore Madison Greene Khamil Pierre Aga Makurat Bella LaChance Ryanne Allen Aiyana Milchell Jada Brown	G G	25:08 36:28 26:51 14:40 24:23 05:47 18:03 20:54 14:28 08:55	FG M-A 4-10 8-19 1-1 2-9 3-10 2-3 6-9 1-4 0-2 2-3	3P M-A 0-0 3-7 0-0 1-4 0-1 0-0 0-0 0-1 1-2	M-A 1-2 4-5 0-0 0-0 0-0 2-4 0-0 0-0 0-0	OR 5 3 1 0 0 0 4 0 0 0 0 0 0 0 0 0 0 0 0 0 0 0	7 12 11 14 1 2 2 2 1 1 1 0 0 3 7 3 3 1 1 2 2 0 0	2 3 1 3 0 0 0 0 0 0 0 0	F FD 4 4 1 4 1 0 0 0 0 0 0 0 0 0 0 0 0 0 0 0	9 23 2 5 6 4 14 2 0 5 2	1 5 2 0 0 0 0 0 0 2	2 2 0 1 1 0 0 0 0 0 0	2 4 0 0 1 0 0 0 0 0	0 1 0 1 0 0 0 1 0 0	BA 0 0 0 0 0 1 0 0 0 0 0 0 0 0 0	12 16 5 -3 10 6 16 16 17	1st FG% 3PT% FT% 2nd FG% 3PT% FT% 3rd FG% 3PT% FT% 4th FG% 3PT%	7-19 1-5 0-0 9-17 3-4 3-3 6-18 0-4 1-2 8-17 1-3	36.8% 20.0% 0% 52.9% 75.0% 100% 33.3% 0.0% 50% 47.1% 33.3%
NO. 35 3 11 13 23 4 12 24 21 5 14 2 7	Sacha Washington Jordyn Cambridge Jordyn Oilver Justine Pissott Iyana Moore Madison Greene Khamil Pierre Aga Makurat Bella LaChance Ryanne Allen Aiyana Mitchell Jada Brown	G G	25:08 36:28 26:51 14:40 24:23 05:47 18:03 20:54 14:28 08:55 02:20	FG M-A 4-10 8-19 1-1 2-9 3-10 2-3 6-9 1-4 0-2 2-3 1-1 0-0	3P M-A 0-0 3-7 0-0 1-4 0-1 0-0 0-1 0-1 1-2 0-0 0-0	M-A 1-2 4-5 0-0 0-0 0-0 2-4 0-0 0-0 0-0 0-0	OR 5 3 1 0 0 0 4 0 0 0 0 0 0 0 0 2	7 12 11 14 1 2 2 2 1 1 1 0 0 3 7 3 3 1 1 2 2 0 0 0 0 1 3	2 3 3 0 0 0 0 0 0 0 0 0 0 0 0 0 0 0 0 0	F FD 4 4 4 1 1 0 0 0 0 0 0 0 0 0 0 0 0 0 0 0	9 23 2 5 6 4 14 2 0 5 2	1 5 2 0 0 0 0 0 2 0 0 0 0 0 0 0 0 0 0 0 0	2 2 0 1 1 1 0 0 0 0 0	2 4 0 0 1 0 0 0 0 0 1 0 0	85 0 1 0 1 0 0 0 1 0 0 1 0	BA 0 0 0 0 1 0 0 0 0 0 0 0	12 16 5 -3 10 6 16 16 17 11 2	1st FG% 3PT% FT% 2nd FG% 3PT% FT% 3rd FG% 3PT% FT% 4th FG% 3PT% FT% GM FG% 3PT% GM FG% 3PT%	7-19 1-5 0-0 9-17 3-4 3-3 6-18 0-4 1-2 8-17 1-3 3-6 30-71 5-16	36.8% 20.0% 0% 52.9% 75.0% 100% 33.3% 0.0% 47.1% 33.3% 42.3% 31.3%
35 3 11 13 23 4 12 24 21 5 14 2	Sacha Washington Jordyn Cambridge Jordyn Oilver Justine Pissott Iyana Moore Madison Greene Khamil Pierre Aga Makurat Bella LaChance Ryanne Allen Aiyana Mitchell Jada Brown	G G	25:08 36:28 26:51 14:40 24:23 05:47 18:03 20:54 14:28 08:55 02:20	FG M-A 4-10 8-19 1-1 2-9 3-10 2-3 6-9 1-4 0-2 2-3 1-1	3P M-A 0-0 3-7 0-0 1-4 0-1 0-0 0-0 0-1 1-2 0-0 0-0	M-A 1-2 4-5 0-0 0-0 0-0 2-4 0-0 0-0 0-0	OR 5 3 1 0 0 0 4 0 0 0 0 0 0 0 0 2	7 12 11 14 1 2 2 2 1 1 1 0 0 3 7 3 3 1 1 2 2 0 0	2 3 3 0 0 0 0 0 0 0 0 0 0 0 0 0 0 0 0 0	F FD 4 4 1 4 1 0 0 0 0 0 0 0 0 0 0 0 0 0 0 0	9 23 2 5 6 4 14 2 0 5 2 0 72	1 5 2 0 0 0 0 0 0 2 0 0 0	2 2 0 1 1 1 0 0 0 0 0 0 0	2 4 0 0 1 0 0 0 0 1 0 0 0 0	0 1 0 1 0 0 0 1 0 0 1 0 0 1 0	BA 0 0 0 0 1 0 0 0 0 0 0 0 0	12 16 5 -3 10 6 16 16 17 11 2 2	1st FG% 3PT% FT% 2nd FG% 3PT% FT% 3rd FG% 3PT% FT% 4th FG% 3PT% FT% GM FG% 3PT% FT%	7-19 1-5 0-0 9-17 3-4 3-3 6-18 0-4 1-2 8-17 1-3 3-6 30-71 5-16 7-11	36.8% 20.0% 0% 52.9% 75.0% 100% 33.3% 50% 47.1% 33.3% 50% 42.3% 31.3% 63.6%
NO. 35 3 11 13 23 4 12 24 21 5 14 2 Tear	Sacha Washington Jordyn Cambridge Jordyn Oilver Justine Pissott Jyana Moore Madison Greene Khamil Pierre Aga Makurat Bella LaChance Ryanne Allen Alyana Mitchell Jada Brown Talls	G G G	25:08 36:28 26:51 14:40 24:23 05:47 18:03 20:54 14:28 08:55 02:20 02:05	FG M-A 4-10 8-19 1-1 2-9 3-10 2-3 6-9 1-4 0-2 2-3 1-1 0-0	3P M-A 0-0 3-7 0-0 1-4 0-1 0-0 0-1 0-1 1-2 0-0 0-0	M-A 1-2 4-5 0-0 0-0 0-0 2-4 0-0 0-0 0-0 0-0	OR 5 3 1 0 0 0 4 0 0 0 0 0 0 0 0 2	7 12 11 14 1 2 2 2 1 1 1 0 0 3 7 3 3 1 1 2 2 0 0 0 0 1 3	2 3 3 0 0 0 0 0 0 0 0 0 0 0 0 0 0 0 0 0	F FD 4 4 4 1 1 0 0 0 0 0 0 0 0 0 0 0 0 0 0 0	9 23 2 5 6 4 14 2 0 5 2 0 72	1 5 2 0 0 0 0 0 0 2 0 0 0	2 2 0 1 1 1 0 0 0 0 0 0 0	2 4 0 0 1 0 0 0 0 1 0 0 0 0	0 1 0 1 0 0 0 1 0 0 1 0 0 1 0	BA 0 0 0 0 1 0 0 0 0 0 0 0	12 16 5 -3 10 6 16 16 17 11 2 2	1st FG% 3PT% FT% 2nd FG% 3PT% FT% 3rd FG% 3PT% FT% 4th FG% 3PT% FT% GM FG% 3PT% FT%	7-19 1-5 0-0 9-17 3-4 3-3 6-18 0-4 1-2 8-17 1-3 3-6 30-71 5-16 7-11	36.8% 20.0% 0% 52.9% 75.0% 100% 33.3% 0.0% 47.1% 33.3% 42.3% 31.3%
NO. 35 3 11 13 23 4 12 24 21 5 14 2 Tear	Sacha Washington Jordyn Cambridge Jordyn Oliver Justine Pissott Jyana Moore Madison Greene Khamil Pierre Aga Makurat Bella LaChance Ryanne Allen Alyana Mitchell Jada Brown Blis	G G G G	25:08 36:28 26:51 14:40 24:23 05:47 18:03 20:54 14:28 08:55 02:20 02:05	FG M-A 4-10 8-19 1-1 2-9 3-10 2-3 6-9 1-4 0-2 2-3 1-1 0-0	3P M-A 0-0 3-7 0-0 1-4 0-1 0-0 0-1 0-1 1-2 0-0 0-0	M-A 1-2 4-5 0-0 0-0 0-0 2-4 0-0 0-0 0-0 0-0 7-11	0R 5 3 1 0 0 0 4 0 0 0 0 0 0 2	7 12 11 14 1 2 2 2 1 1 1 0 0 3 7 3 3 1 1 2 2 0 0 0 0 1 3	2 3 3 0 0 0 0 0 0 0 0 0 0 0 0 0 0 0 0 0	F FD 4 4 4 1 4 1 1 0 0 0 0 0 0 0 0 0 0 0 0 0	9 23 2 5 6 4 14 2 0 5 2 0 72	1 5 2 0 0 0 0 0 0 2 0 0 0 0 0 0 0 0 0 0 0	2 2 0 1 1 0 0 0 0 0 0 7	2 4 0 0 1 0 0 0 0 1 0 0 0 0 0 0 0 8 8 8 8 8	88 0 1 0 1 0 0 0 1 0 0 1 0 0 1 0 0 1 0 0 1 0 0 1 0 0 1 0 1 0 0 1 0 1 0 1 0 0 1 0 1 0 0 1 0 0 1 0	BA 0 0 0 0 0 0 0 0 0 0 0 0 0	12 16 5 -3 10 6 16 16 17 11 2 2	1st FG% 3PT% FT% 2nd FG% 3PT% FT% 3rd FG% 3PT% FT% 4th FG% 3PT% FT% GM FG% 3PT% FT%	7-19 1-5 0-0 9-17 3-4 3-3 6-18 0-4 1-2 8-17 1-3 3-6 30-71 5-16 7-11	36.8% 20.0% 0% 52.9% 75.0% 100% 33.3% 50% 47.1% 33.3% 50% 42.3% 31.3% 63.6%
NO. 35 3 11 13 23 4 12 24 21 5 14 2 Tear	Sacha Washington Jordyn Cambridge Jordyn Oliver Justine Pissott Jyana Mosret Hyana Mosret Madigon Greene Khamil Pierre Aga Makurat Bella LaChance Ryanne Allen Alyana Mitchell Jada Brown Mats Bissessing Bisse	G G G G	25:08 36:28 26:51 14:40 24:23 05:47 18:03 20:54 14:28 08:55 02:20 02:05	FG M-A 4-10 8-19 1-1 2-9 3-10 2-3 6-9 1-4 0-2 2-3 1-1 0-0	3P M-A 0-0 3-7 0-0 1-4 0-1 0-0 0-1 1-2 0-0 0-0 5-16	M-A 1-2 4-5 0-0 0-0 0-0 2-4 0-0 0-0 0-0 0-0 7-11	0R 5 3 1 0 0 0 4 0 0 0 0 0 0 2	7 12 11 14 1 2 2 2 1 1 1 0 0 3 7 3 3 1 1 2 2 0 0 0 0 1 3 32 47	2 3 3 0 0 0 0 0 0 0 0 0 0 0 0 0 0 0 0 0	F FD 4 4 4 1 4 1 1 1 0 0 0 0 0 0 0 0 0 0 0 0	9 23 2 5 6 4 14 2 0 5 2 0 72	1 5 2 0 0 0 0 0 0 2 0 0 0 0 0 0 0 0 0 0 0	2 2 0 1 1 0 0 0 0 0 0 7	2 4 0 0 1 0 0 0 1 0 0 0 0 1 0 0 0 0 0 0 0	88 0 1 1 0 0 1 1 0 0 0 1 1 0 0 Team	0 0 0 0 1 0 0 0 0 0 0 0 0 0 0 0 0 0 0 0	12 16 5 -3 10 6 16 16 17 11 2 2	1st FG% 3PT% FT% 2nd FG% 3PT% FT% 3rd FG% 3PT% FT% 4th FG% 3PT% FT% GM FG% 3PT% FT%	7-19 1-5 0-0 9-17 3-4 3-3 6-18 0-4 1-2 8-17 1-3 3-6 30-71 5-16 7-11	36.8% 20.0% 0% 52.9% 75.0% 100% 33.3% 50% 47.1% 33.3% 50% 42.3% 31.3% 63.6%
NO. 355 3 11 13 23 4 12 24 21 5 14 2 Tear Tota	Sacha Washington Jordyn Cambridge Jordyn Oliver Justine Pissott Jyana Moore Madison Greene Khamil Pierre Aga Makurat Bella LaChance Ryanne Allen Alyana Mitchell Jada Brown Blis	G G G G	25:08 36:28 26:51 14:40 24:23 05:47 18:03 20:54 14:28 08:55 02:20 02:05	FG M-A 4-10 8-19 1-1 2-9 3-10 2-3 6-9 1-4 0-2 2-3 1-1 0-0 30-71	3P M-A 0-0 3-7 0-0 1-4 0-1 0-0 0-1 1-2 0-0 0-0 5-16	M-A 1-2 4-5 0-0 0-0 0-0 2-4 0-0 0-0 0-0 0-0 7-11	0R 5 3 1 0 0 0 4 0 0 0 0 0 0 2	7 12 11 14 1 2 2 2 1 1 1 0 0 3 7 3 3 1 1 2 2 0 0 0 0 1 3 32 47	2 3 3 0 0 0 0 0 0 0 0 0 0 0 0 0 0 0 0 0	F FD 4 4 4 4 4 1 4 1 0 0 0 0 0 0 0 0 0 0 0 0	9 23 2 5 6 4 14 2 0 5 2 0 72	1 5 2 0 0 0 0 0 0 2 0 0 0 0 0 0 0 0 0 0 0	2 2 0 1 1 0 0 0 0 0 0 7 al Fo	2 4 0 0 1 0 0 0 0 1 0 0 0 0 0 0 0 0 0 0 0	88 0 1 0 1 0 0 0 0 1 1 0 0 1 1 0 0 1 1 0 0 1 1 0 0 1 1 0 0 1 1 0 0 1 1 0 0 1 1 0 0 1 1 0 0 1 1 0 0 1 1 0 0 1 1 0 1 1 0 1	0 0 0 0 0 1 0 0 0 0 0 0 0 0 0 0 0 0 0 0	12 16 5 -3 10 6 16 16 16 17 11 2 2	1st FG% 3PT% FT% 2nd FG% 3PT% FT% 3rd FG% 3PT% FT% 4th FG% 3PT% FT% GM FG% 3PT% FT%	7-19 1-5 0-0 9-17 3-4 3-3 6-18 0-4 1-2 8-17 1-3 3-6 30-71 5-16 7-11	36.8% 20.0% 0% 52.9% 75.0% 100% 33.3% 50% 47.1% 33.3% 50% 42.3% 31.3% 63.6%
NO. 35 3 11 13 23 4 12 24 21 5 14 2 Tear Tota	Sacha Washington Jordyn Cambridge Jordyn Oliver Justine Pissott Iyana Moore Madison Greene Khamil Pierre Aga Makurat Bella LaChance Ryanne Allen Aiyana Mitchell Jada Brown Isla Bis pest lead 1 (1 st	G G G G	25:08 36:28 26:51 14:40 24:23 05:47 18:03 20:54 14:28 02:20 02:05	FG M-A 4-10 8-19 1-1 2-9 3-10 2-3 6-9 1-4 0-2 2-3 1-1 0-0 30-71	3P M-A 0-0 3-7 0-0 1-4 0-1 0-0 0-1 0-1 1-2 0-0 0-0 5-16	M-A 1-2 4-5 0-0 0-0 0-0 0-0 0-0 0-0 0-0 0	08 5 3 1 0 0 0 0 4 4 0 0 0 0 0 0 2 15	7 12 11 14 1 2 2 2 1 1 1 0 0 3 3 7 3 3 1 1 2 2 0 0 0 0 1 3 32 47	7 PH 2 3 3 0 0 0 0 0 0 0 0 0 0 0 0 0 0 0 0 0	F FD 4 4 1 4 1 1 1 0 0 0 0 0 0 0 0 0 0 0 0 0	9 23 2 5 6 4 14 2 0 5 2 0 72	1 5 2 0 0 0 0 0 0 2 0 0 0 0 0 0 0 0 0 0 0	2 2 0 1 1 0 0 0 0 0 0 7	2 4 0 0 1 0 0 0 1 0 0 0 0 1 0 0 0 0 0 0 0	88 0 1 1 0 0 1 1 0 0 0 1 1 0 0 Team	0 0 0 0 1 0 0 0 0 0 0 0 0 0 0 0 0 0 0 0	12 16 5 -3 10 6 16 16 17 11 2 2	1st FG% 3PT% FT% 2nd FG% 3PT% FT% 3rd FG% 3PT% FT% 4th FG% 3PT% FT% GM FG% 3PT% FT%	7-19 1-5 0-0 9-17 3-4 3-3 6-18 0-4 1-2 8-17 1-3 3-6 30-71 5-16 7-11	36.8% 20.0% 0% 52.9% 75.0% 100% 33.3% 50% 47.1% 33.3% 50% 42.3% 31.3% 63.6%
NO. 35 3 11 13 23 4 12 24 21 5 14 2 Team Tota Bigg	Sacha Washington Jordyn Cambridge Jordyn Oliver Justine Pissott Iyana Moore Madson Greene Khamil Pierre Aga Makurat Belka LoChance Ryanne Allen Ayana Micheli Jadia Brown Ti Is Bits Bit	G G G G G G G G G G G G G G G G G G G	25:08 36:28 26:51 14:40 24:23 05:47 18:03 20:54 14:28 02:20 02:05	FG M-A 4-10 8-19 1-1 2-9 3-10 2-3 6-9 1-4 0-2 2-3 1-1 0-0 30-71 Tu 55) Pc Se	3P M-A 0-0 3-7 0-0 1-4 0-1 0-0 0-0 0-1 1-2 0-0 0-0 0-0 5-16	M-A 1-2 4-5 0-0 0-0 0-0 0-0 0-0 0-0 0-0 0-0 7-11 rom	08 5 3 1 0 0 0 0 4 4 0 0 0 0 0 0 2 15	7 12 11 14 1 2 2 2 1 1 0 0 3 7 3 3 1 1 1 2 2 0 0 0 0 1 3 32 47	7 PP	F FD 4 4 4 1 1 1 0 0 0 0 0 0 0 0 0 0 0 0 0 0	9 23 2 5 6 4 14 2 0 5 2 0 0 72 Tecl	1 5 2 0 0 0 0 0 0 2 0 0 0 0 0 0 0 0 0 0 0	2 2 2 0 1 1 1 0 0 0 0 0 0 0 0 7 7 1 1 1 1 1 1	2 4 0 0 1 0 0 0 0 1 0 0 0 0 0 0 0 0 0 0 0	88 0 1 0 1 0 0 0 0 1 1 0 0 1 1 0 0 1 1 0 0 1 1 0 0 1 1 0 0 1 1 0 0 1 1 0 0 1 1 0 0 1 1 0 0 1 1 0 0 1 1 0 0 1 1 0 1 1 0 1	0 0 0 0 0 1 0 0 0 0 0 0 0 0 0 0 0 0 0 0	12 16 5 -3 10 6 16 16 16 17 11 2 2	1st FG% 3PT% FT% 2nd FG% 3PT% FT% 3rd FG% 3PT% FT% 4th FG% 3PT% FT% GM FG% 3PT% FT%	7-19 1-5 0-0 9-17 3-4 3-3 6-18 0-4 1-2 8-17 1-3 3-6 30-71 5-16 7-11	36.8% 20.0% 0% 52.9% 75.0% 100% 33.3% 50% 47.1% 33.3% 50% 42.3% 31.3% 63.6%

NASHVILLE, Tenn. – Graduate student Jordyn Cambridge recorded her fourth double-double of the season on Sunday, as the Nashville, Tennessee, native registered 23 points and 14 rebounds in a 72-50 victory over Lipscomb at Memorial Gymnasium.

Cambridge was electric all afternoon against the Bisons, as she registered her second 20-point performance of the season, while she pulled down a season-best 14 rebounds. The guard added three steals to her stat line to extend her consecutive steals streak to 49-straight games. Cambridge's 23-point, 14-rebound performance against Lipscomb marks the first time that the Nashville, Tennessee, native has recorded a double-double against an NCAA Division I school from the Music City.

With the win, Vanderbilt improves to 10-1 overall this season. It matches the Commodores' best start to a season through 11 games since the 2016-17 campaign. The victory over Lipscomb also marks Vandy's eighth-straight home win over a nonconference opponent.

The Commodores used their depth to outpace the Bisons on Sunday, as all but two players who played for Vanderbilt scored against Lipscomb. The Dores outscored LU 27-9 in points off the bench, led by freshman Khamil Pierre's 14 points. Pierre's 14-point effort against the Bisons matches her career-best performance in the scoring column, while the 6-2 freshman also tied her career-high in rebounds with seven caroms. Junior Sacha Washington also flirted with a double-double against Lipscomb, as the 6-2 forward grabbed 12 rebounds and scored nine points.

The Commodores shot 42.3% as a team in the victory and made a total of five 3-pointers as a team. Defensively, Vandy limited Lipscomb to just 29.7% from the floor, while the Commodores collected eight steals and forced 12 turnovers.

Game 12 - Dayton - W, 70-53

Juyto	n - 53	Re	cord: 6-															_			
			FG	3P	FT	Re	bou	ınds	Fo	uls	TP	ΔS	то	ST	Blo	cks	+/-	ΙГ	Shootii	ng By Po	eriod
NO.	Name	Min	M-A	M-A	M-A	OR	DR	TOT	PF	FD		АЗ	10	31	BS	BA	+/-	1	st FG%	6-18	33.3%
5	Arianna Smith F	23:50	1-4	0-1	2-3	1	1	2	3	2	4	1	0	ε	0	1	ģ	Ш	3PT%	3-4	75.09
23	Mariah Perez F	10:45	0-5	0-0	0-0	1	1	2	2	1	0	0	1	1	0	2	-10	Ш	FT%	2-2	1009
0	Denika Lightbourne G		0-0	0-0	0-0	0	0	0	0	0	0	0	1	0	0	0	-2	2	nd FG%	4-15	26.79
10	Ivy Wolf G		6-13	5-11	1-1	0	0	0	3	2	18	3	1	3	0	0	-16	Ш	3PT%	1-7	14.39
53	Destiny Bohanon G		0-9	0-4	0-0	1	2	3	2	2	0	0	2	0	0	2	-17	Ш	FT%	0-0	09
3	Anyssa Jones	31:52	5-11	2-2	3-4	2	1	3	1	2	15	1	1	1	0	2	-10	3	rd FG%	5-17	29.49
13	Shannon Wheeler	19:51	1-4	0-0	0-0	1	1	2	1	1	2	2	2	0	1	1	-3	Ш	3PT%	2-8	25.09
1	Nayo Lear	26:28	3-7	0-1	2-2	0	3	3	2	2	8	2	5	1	0	0	-5	Ш	FT%	3-4	759
30	Riley Rismiller	20:19	3-6	0-2	0-0	0	3	3	1	0	6	1	3	0	0	0	-7	4	th FG%	4-11	36.49
2	Taisiya Kozlova	05:16	0-2	0-2	0-0	0	1	- 1	0	0	0	0	0	0	0	0	-9	ш	3PT%	1-4	25.09
50	Eve Fiala	00:54	0-0	0-0	0-0	2	0	2	0	1	0	0	1	0	0	0	-1	Ш	FT%	3-4	759
Tean						7	2	9			0		2					G	M FG%	19-61	31.19
Tota	ls		19-61	7-23	8-10	15	15	30	15	13	53	10	19	9	1	8	-17	Ш	3PT%	7-23	30.49
												Т	echn	ical	Fou	s::N	ONE	L	FT%	8-10	80.09
																			Dead	Ball Rebo	unds: 1,
ande	erbilt - 70	Re	cord: 11			_												_			
			FG	3P	FT			ınds		uls	TP	AS	то	ST		cks	+/-	ш		ng By Po	
	Name	Min	M-A	M-A	M-A		DR	TOT	PF	FD					BS	BA		1	st FG%	5-11	45.59
35	Sacha Washington F		5-9	0-0	1-2	4	11	15	2	4	11	3	5	1	6	0	18	Ш	3PT%	3-5	60.09
3	Jordyn Cambridge G		8-17	4-8	2-2	3	7	10	2	1	22		4	5	1	-1	13	ш	FT%	4-8	509
11	Jordyn Oliver G		4-7	0-0	3-4	0	3	3	2	3	11	3	2	0	0	0	23	2	nd FG%	10-19	52.69
13	Justine Pissott G		6-10	5-6	0-0	2	4	6	1	3	17	1	1	0	0	0	15	ш	3PT%	4-7	57.19
23	Iyana Moore G		0-1	0-1	0-0	2	0	2	2	0	2	2	3	1 2	1	0	9	ш	FT%	1-2	509
21	Bella LaChance	11:25													0			3	rd FG%	4-15	26.79
12	Khamil Pierre	12:41	1-3	0-0	2-6	1	0	1	0	3	4	1	1	1	0	0	-1	Ш	3PT%	0-1	0.09
24	Aga Makurat	16:06	1-3	0-1	0-0	0	0	0	1	0	2	1	4	0	0	0	4	ш	FT%	1-1	1009
5	Ryanne Allen	05:11	0-0	0-0	0-0	0	1	1	0	0	0	0	0	0	0	0	0	4	th FG%	7-9	77.89
14	Aiyana Mitchell	00:54	0-0	0-0	0-0		0	0	0	0	0	0	0	0	0	0		Ш	3PT%	2-3	66.79
Tean		00:54	0-0	0.0	0-0	0	1	2	U	U	0	U	0	U	U	U	-1	ш	FT%	3-5	609
			26-54					41	13		70	16			_	-		G	M FG%	26-54	48.19
							28	41	13	15	70		20	10	8	1	17	ш	3PT%	9-16	56.39 56.39
Tota	ls		26-54	5 10																	
	ıls		26-54	5 10		•						т	echn	iicai	rou	s::N	ONE	_			
				5 10								т	echn	iicai	rou	s::N	ONE	L		Ball Rebo	
Tota	DAYTON	VAND	Y	Points	from		DA	IOTY	N V	AND	Y		echn					_ a			
Tota	DAYTON lest lead 0 (1st 10:00)	19 (3 rd 7	Y :16)					YTO 1	N V	15	Υ			by	Perio	od S	orin		Dead		
Tota	DAYTON lest lead 0 (1st 10:00)		Y :16)	Points					N V		Υ	Pi	eriod	by 1st	Perio	d S	orin 4th	TO	Dead T		
Tota Bigg Best	DAYTON lest lead 0 (1st 10:00)	19 (3 rd 7	Y (:16)	Points	vers	nce		18	N V	15	Y	Pi		by 1st	Perio	od S	orin		Dead T		
Tota Bigg Best Lead	DAYTON est lead 0 (1st 10:00) Scoring Run 9(4st 9:40)	19 (3 rd 7	Y (16) (10) (10) (10) (10) (10) (10) (10) (10	Points Turnov Paint	vers d Cha	nce		18 18	N V	15 32	Y	DAY	eriod	by 1st	Perio	d S	orin 4th	TO	Dead		

NASHVILLE, Tenn. – The Vanderbilt women's basketball team extended its winning streak to four games on Wednesday, as the Commodores collected a 70-53 victory over Dayton inside Memorial Gymnasium.

Vandy got a double-double performance from graduate student Jordyn Cambridge and junior Sacha Washington, while sophomore Justine Pissott drilled a career-best five 3-pointers in the victory over the Flyers. Vanderbilt shot a season-best 48.1% from the field and an even more impressive 56.3% from behind the arc.

With the win, Vanderbilt improves to 11-1 overall on the year. It is the Commodores' best start to a season season the 2011-12 campaign.

It is the second time this season that Cambridge and Washington have each recorded a double-double in the same game, as the last time came back on Nov. 9 in the victory at UT Martin back. Cambridge scored a team-high 22 points against the Flyers and pulled down 10 rebounds to record her second-consecutive double-double and her fifth overall this season. Cambridge's 22 points against Dayton come off the heels of her 23-point effort against Lipscomb, marking the first time in her career that she has scored 20 or more points in back-to-back games. The Nashville, Tennessee, native added five steals to her ledger, as she moved into third on Vanderbilt's all-time steals list with 287 career steals.

Meanwhile, Washington added a team-high 15 rebounds and scored 11 points to post also post her fifth double-double of the 2023-24 campaign. The 6-2 forward also added a career-best six blocks to her stat line against the Flyers.

The Commodores drained nine 3-point field goals in the victory over Dayton. Pissott led the charge from behind the arc for Vanderbilt, as she drilled a career-best five 3-point field goals en route to a career-high 17-point performance. Graduate student Jordyn Oliver rounded out Vandy's quartet of double-digit scorers on the day with an 11-point performance against the Flyers.



Game 13 - Fairleigh Dickson - W, 73-41

		<u> </u>		_		<u> </u>		<u> </u>	2			_	<u> </u>					,	_				
FDU -	41			Record																_			
					G	3P			DR T		FOL	JIS FD	TP	AS	то	ST		ocks	+/-		Shootii		
	Name		Mi		I-A	M-A				от	•••		_	_		-	BS			18	1 0 70	3-13	23.1
20	Teneisia Brov	m	F 20:		-6	0-0	1-2	1		4	4	3	7	0	2	0	0	0	-5		3PT% FT%	2-10	20.0
45	Lilly Parke		F 28:		-12 8	1-10	0-0	3	2	1	5	2	5	1	2	4	0	1	-24				
11	Staci Williams Abby Conklin		G 28:		-13	2-4	0-0	0		2	3	1	12	4	2	0	0	0	-20 -32	2 ⁿ	d FG%	4-11 2-7	36.4
13	Abaigeal Babi		G 18:		1-5	0-4	1-2	1		6	2	3	1	0	3	0	0	0	-25		3PT% FT%	1:3	28.6
2	Wilma Sorens		125		I-O	0-4	0-0	0	1	1	0	2	0	0	0	0	0	0	-10		FT%	2:14	33.3
3	Bella Toomey		07:		I-O	0-0	0-0	0		0	3	0	0	0	3	0	0	0	-17	314			14.3
14	Nickie Carter		07:		-5	1-4	0-0	1		2	0	0	3	0	0	0	0	0	-17		3PT% FT%	1-10	10.0
33	Allie McGinn		105		1-0	0-0	0-0	0		0	1	0	0	0	0	0	1	0	-17				
21	Rebecca Ose	i-Ownen	135		-1	0-0	0-0	2		4	3	3	2	1	4	1	0	0	-1	411	FG%	6-13	46.2
4	Mia Andrews	0 44030	08:		1-1	0-1	0-0	0		0	1	0	0	0	0	i o	0	0	3		3PT% FT%	2-8	25.0
22	Jada Elston		023	25 0	1-0	0-0	0-0	0	0	0	0	1	0	1	0	0	0	0	5		M FG%		-
Tean			UL.	0		00	0.0	2		5	-	_	0	-	2	-	-	-	-	GI	M FG% 3PT%	15-51 7-35	29.4
Tota				16	-51	7-35	4-7			30	23	17	41	8	22	7	1	- 1	-32		3PT% FT%	7-35 4-7	20.0 57.1
iota	is			10	roi	7-35	4-7	10	20 .	30	23	17	41						IONE	_			
				_											ecn	nica	FO	uis::r	IONE		Dead	Ball Re	bounds: 1
/ande	erbilt - 73		_	Record			FT	-		_	1-	_		_					_			_	
	Name		Mi	F M-		3P M-A	M-A	OF	ebou	nds	PF	ouls		AS	TC	ST	BI	ocks BA	4/-	, s	Shootii	8-16	Ferioa 50 0
35		_				0-0	4-4		4	7		3	14		+-	0	0	0		1-	3PT%	2.5	
35	Sacha Washii Jordyn Camb		F 18:5			1-4	0-0	3	3	4	1	4	7		3	3	0	0	21		3PT% FT%	2-5 5-6	40.0 83.3
11	Jordyn Camb Jordyn Oliver		G 13:3			0-0	1-2	1	1	2	1	2	7		1	3	0	0	30		d FG%	11-17	
23	Ivana Moore		G 20:3			2-5	4-5	1	2	3	2	5	14		1	2	0	1	31	2"	3PT%	3-7	42.9
24	Aga Makurat		G 23:2			1-4	1-2	0	1	1	0	2	6		2	1	0	o o	15		FT%	3-4	75
13	Justine Pisso		20:2			1-4	2-2	0	1	1	1	4	5		2	0	1	0	14		FG%	3:15	20.0
12	Khamil Pierre		20:0			0-0	2-2	4	3	7	4	- 1	12		2	0	o .	0	22	3"	3PT%	0.6	0.0
21	Bella LaChani	ne ne	18:0			0-1	0-0	0	2	2	0	1	0		1	1	0	0	9		3P1% FT%	6.7	85.7
2	Jada Brown		18:4		4	0-4	0-0	0	4	4	2	0	0		2	0	0	0	5		FG%	4-13	30.8
5	Ryanne Allen		15:3		4	2-3	0-0	2	3	5	4	1	8		2	1	0	0	2	4"	3PT%	2-7	
14	Aiyana Mitche	ell	08:0	08 0	-2	0-0	0-0	1	2	3	0	0	0	0	1	0	0	0	-13		3P1% FT%	0.0	28.6
Tean	1							4	2	6			0		0						M FG%	26-61	42.6
Tota	is			26-	-61	7-25	14-17	17	28	45	17	23	73	3 16	17	11	1 1	1	32	١.	3PT%	7-25	28.0
								_	_	_	_		_	_	ech	nica	Eo	ulenh	IONE		FT%	14-17	82.4
																				_	Dead	Rall Re	bounds: 1
		FDU	VAI	NDY	1 🕳	oints			FDU	1111	ND		_										
Biaa	est lead	0 (1st 10:00)	40 (4 ¹	8.08)		urnov			11		30	T	P					corin					
	Scoring Run	7(4 th 0:20)	14(2 ⁿ			urnov	ers		11		26	4			1st	2nd	3rd	4th T	ОТ				
	Changes		14(2	0.00)		econo	Cho		0	+	10	-	F	DU	9	11	7	14	41				
			U					nce		-		-	_		\vdash			_	_				
	e Tied		n																				
Time	s Tied with Lead	00:00	0 30	:51		ast Br	eaks		5	+	14 25	-	VAI	NDY	23	28	12	10	73				

NASHVILLE, Tenn. – The Vanderbilt women's basketball team extended its winning streak to five games, as the Commodores collected a 73-41 victory over FDU on Friday at Memorial Gymnasium.

Vanderbilt got a double-digit scoring performance from a trio of Commodores in the victory over the Knights. Juniors Sacha Washington and Iyana Moore each scored 14 points in the win, while freshman Khamil Pierre added 12 points off the bench. It was a full team effort for the Commodores on Friday, as Vandy outscored the Knights 25-5 in points off the bench.

The win improves Vanderbilt's record to 12-1 overall this season. It marks the first time since the 2011-12 campaign that the Commodores have begun a season with a 12-1 mark, which is tied for the second-best start to a season through the first 13 games in program history. The 12 victories for Vanderbilt this season also match last season's win total.

Vanderbilt locked up FDU defensively throughout the night. Vanderbilt limited the Knights to just 29.4% from the field and forced FDU into 22 turnovers, which turned into 30 points off turnovers for the Dores.

Game 14 - Radford - W, 80-53

Radfe	ord - 53		Rec	ord: 4-																		
		Τ		FG	3P	FT			ınds		uls	TP /	AS	то	ST	Blo		+/-			ng By P	eriod
	Name		Min	M-A	M-A	M-A		DR			FD		-	-	-	BS	BA		1 st		5-13	38.5%
15	Terissa Lavoile-Brice F		29:04	0-1	0-0	3-4	0	7	7	0	5	3	1	2	2	0	0	-24		зрт%	2-6	33.3%
22	Taniya Hanner F	1	25:20	2-8	0-2	1-1	2	3	5	1	1	5	1	4	1	0	0	-32		FT%	2-2	100%
1	Pa'Shence Traylor-Walker	ŀ	19:53	3-7	0-3	0-0	0	- 1	1	3	2	6	1	3	0	0	0	-23	2 ^{nc}	FG%	6-14	42.9%
4	Joi Williams G		31:46	4-12	2-6	1-2	1	7	8	2	1	11	2	5	1	0	0	-14		3PT%	1-4	25.0%
11	Ashlyn Traylor-Walker G		29:42	6-15	2-4	4-4	2	2	4	1	4	18	0	5	1	0	2	-22		FT%	5-6	83.3%
2	Reniva Jones		04:42	0-1	0-1	0-0	0	0	0	0	0	0	0	2	o	0	0	-14	3rd	FG%	3-13	23.1%
33	Ellie Taylor		25:14	1-6	0-2	1-2	0	2	2	3	1	3	2	1	0	0	0	-7		3PT%	0-5	0.0%
3	Maci Rhoades		07:10	0-1	0-1	0-0	0	2	2	0	0	0	0	0	0	0	0	o		FT%	1-1	100%
30	Bria Beverly		16:49	2-4	0-0	1-1	0	2	2	0	1	5	1	0	0	0	2	0	4 th	FG%	5-16	31.3%
23	Kirby Brown		05:01	1-1	0-0	0-0	2	0	2	0	0	2	0	0	1	1	0	2		3PT%	1-4	25.0%
12	Arshae Jackson		03:46	0-0	0-0	0-0	0	0	0	2	0	0	0	1	0	0	0	0	T	FT%	3-5	60%
52	Emma Fox		01:33	0-0	0-0	0-0	2	1	3	0	0	0	0	0	0	0	0	-1	GN	IFG%	19-56	33.9%
Tea		1	v 1.33	0.0	0.0	0.0	1	÷	2	0	- 0	0	_	1	<i>-</i>		J	-	1	3РТ%	4-19	21.1%
Tota		-	_	19-56	4-19	11-14	10	_	38	40	15	53	8	24	6	-	4	-27		FT%	11-14	78.6%
IOR	115	_		19-00	4-15	11-14	10	20	30	12	-10	U.S				_	_	ONE		Dead I	Ball Reb	ounds: 3, 0
and	erbilt - 80		Rec	ord: 13	-1 3P	FT	D.	•hou	ndo	E	uls		_			Die	cks	_	_	Chard	ng By P	
NΟ	. Name	П	Min	M-A	M-A	M-A	OR	DB	TOT	DE	FD	TP /	AS	то	ST	BS	RA	+/-	- 81	FG%	11-24	45.8%
12	Khamil Pierre F	ŧΙ		4-9	0-0	1-1	0	- 5	5	2	1	9	3	1	0	1	0	18		3PT%	5.8	62 5%
	Khamil Pierre F Sacha Washington F		23:55	6-9	0-0	1-1 0-0	0		5	2		9	3	1	0	1		18		3PT%	5-8	62.5%
12 35 3	Khamil Pierre F Sacha Washington F Jordyn Cambridge G	=	23:55 27:52 30:33					5	5 9 3	2	2		3 4 5	5	3		0	18 27 35	one	FT%		100%
35	Sacha Washington F	6	27:52	6-9	0-0	0-0	4	5	9	2	2	12	4	5	3	1	0	27	2 ^{nc}	FT% FG%	1-1	100% 47.1%
35	Sacha Washington Jordyn Cambridge Justine Pissott G	-	27:52 30:33	6-9 8-12	0-0 2-6	0-0	4	5	9	2	2	12 18	4	5	3	1	0	27 35	2 ^{nc}	FT%	1-1	100%
35 3 13	Sacha Washington Jordyn Cambridge Justine Pissott Iyana Moore	6	27:52 30:33 18:54	6-9 8-12 4-13	0-0 2-6 2-6	0-0 0-0 0-0	4 0 1	5 3 1	9 3 2	1	3	12 18 10	4 5 1	5 1 3	3 8 0	0 0	0	27 35 7	Ī	FT% FG% 3PT% FT%	1-1 8-17 1-4 0-0	100% 47.1% 25.0% 0%
35 3 13 23	Sacha Washington Jordyn Cambridge Justine Pissott G	60.00	27:52 30:33 18:54 24:27	6-9 8-12 4-13 4-10	0-0 2-6 2-6 2-3	0-0 0-0 0-0	4 0 1 1	5 3 1 3	9 3 2 4	1 1 4	3 0 0	12 18 10 10	4 5 1 4	5 1 3 1	3 8 0 2	1 0 0	0 0 0	27 35 7 16	Ī	FT% FG% 3PT%	1-1 8-17 1-4 0-0 10-13	100% 47.1% 25.0% 0% 76.9%
35 3 13 23 5	Sacha Washington Jordyn Cambridge G Justine Pissott Iyana Moore Ryanne Allen	-	27:52 30:33 18:54 24:27 18:18	6-9 8-12 4-13 4-10 2-6	0-0 2-6 2-6 2-3 2-3	0-0 0-0 0-0 0-0 2-2	4 0 1 1	5 3 1 3 1	9 3 2 4 2	1 1 4 0	3 0 0 3	12 18 10 10 8	4 5 1 4	5 1 3 1	3 8 0 2	1 0 0 0	0 0 0 0 1	27 35 7 16 10	Ī	FT% FG% 3PT% FT%	1-1 8-17 1-4 0-0	100% 47.1% 25.0% 0%
35 3 13 23 5 24	Sacha Washington Jordyn Cambridge Justine Pissott Iyana Moore Ryanne Allen Aga Makurat		27:52 30:33 18:54 24:27 18:18 20:30	6-9 8-12 4-13 4-10 2-6 2-5	0-0 2-6 2-6 2-3 2-3 2-4	0-0 0-0 0-0 0-0 2-2 0-0	4 0 1 1 1	5 3 1 3 1	9 3 2 4 2 2	1 1 4 0 2	2 3 0 0 3 1	12 18 10 10 8 6	4 5 1 4 1 0	5 1 3 1 0	3 8 0 2 1 0	1 0 0 0 0	0 0 0 0 1	27 35 7 16 10 13	3rd	FT% FG% 3PT% FT% FG% 3PT% FT%	1-1 8-17 1-4 0-0 10-13 3-4 2-2	100% 47:1% 25:0% 0% 76:9% 75:0% 100%
35 3 13 23 5 24 21	Sacha Washington Jordyn Cambridge Justine Pissott Iyana Moore Ryanne Allen Aga Makurat Bella LaChance	6	27:52 30:33 18:54 24:27 18:18 20:30 20:46	6-9 8-12 4-13 4-10 2-6 2-5 2-2	0-0 2-6 2-6 2-3 2-3 2-4 0-0	0-0 0-0 0-0 0-0 2-2 0-0 0-0	4 0 1 1 1 1 1 1	5 3 1 3 1 1 3	9 3 2 4 2 2	2 1 1 4 0 2 1	2 3 0 0 3 1	12 18 10 10 8 6 4	4 5 1 4 1 0 4	5 1 3 1 0 0	3 8 0 2 1 0 3	1 0 0 0 0 2	0 0 0 0 1 0	27 35 7 16 10 13	Ī	FT% FG% 3PT% FT% FG% 3PT% FT% FT%	1-1 8-17 1-4 0-0 10-13 3-4 2-2 4-18	100% 47.1% 25.0% 0% 76.9% 75.0% 100%
35 3 13 23 5 24 21 2	Sacha Washington F. Jordyn Cambridge G. Justine Pissott G. Iyana Moore Ryanne Allen Aga Makurat Bella LaChance Jada Brown Alyana Milchell	6	27:52 30:33 18:54 24:27 18:18 20:30 20:46 11:29	6-9 8-12 4-13 4-10 2-6 2-5 2-2 1-4	0-0 2-6 2-6 2-3 2-3 2-4 0-0 0-2	0-0 0-0 0-0 0-0 2-2 0-0 0-0	4 0 1 1 1 1 1	5 3 1 3 1 1 3 3 3	9 3 2 4 2 2 4 4	1 1 4 0 2 1	2 3 0 0 3 1 1	12 18 10 10 8 6 4 2	4 5 1 4 1 0 4	5 1 3 1 0 0 1	3 8 0 2 1 0 3	1 0 0 0 0 2 0	0 0 0 0 1 0 0	27 35 7 16 10 13 13 -4	3rd	FT% FG% 3PT% FT% FG% 3PT% FT% FG% 3PT%	1-1 8-17 1-4 0-0 10-13 3-4 2-2 4-18 1-8	100% 47.1% 25.0% 0% 76.9% 75.0% 100% 22.2% 12.5%
35 3 13 23 5 24 21 2 14	Sacha Washington F Jordyn Cambridge G Justine Pissott G Iyana Moore G Ryanne Allen Aga Makurat Bella LaChance Jada Brown Aliyana Milchell	6	27:52 30:33 18:54 24:27 18:18 20:30 20:46 11:29	6-9 8-12 4-13 4-10 2-6 2-5 2-2 1-4	0-0 2-6 2-6 2-3 2-3 2-4 0-0 0-2	0-0 0-0 0-0 0-0 2-2 0-0 0-0 1-2	4 0 1 1 1 1 1 1 0	5 3 1 3 1 1 3 3 0	9 3 2 4 2 2 4 4 4 0	2 1 4 0 2 1 1	2 3 0 0 3 1 1	12 18 10 10 8 6 4 2 1	4 5 1 4 1 0 4	5 1 3 1 0 0 1 0	3 8 0 2 1 0 3	1 0 0 0 0 2 0	0 0 0 0 1 0 0	27 35 7 16 10 13 13 -4	3rd 4 th	FT% FG% 3PT% FT% FG% 3PT% FT% FT%	1-1 8-17 1-4 0-0 10-13 3-4 2-2 4-18	100% 47.1% 25.0% 0% 76.9% 75.0% 100% 22.2% 12.5% 50%
35 3 13 23 5 24 21 2 14 Tea	Sacha Washington F Jordyn Cambridge G Justine Pissott G Iyana Moore G Ryanne Allen Aga Makurat Bella LaChance Jada Brown Aliyana Milchell	6	27:52 30:33 18:54 24:27 18:18 20:30 20:46 11:29	6-9 8-12 4-13 4-10 2-6 2-5 2-2 1-4 0-2	0-0 2-6 2-6 2-3 2-3 2-4 0-0 0-2 0-0	0-0 0-0 0-0 0-0 2-2 0-0 0-0 1-2	4 0 1 1 1 1 1 1 0	5 3 1 3 1 1 3 3 0	9 3 2 4 2 2 4 4 0	2 1 4 0 2 1 1	2 3 0 0 3 1 1 0 1	12 18 10 10 8 6 4 2 1	4 5 1 4 1 0 4 0 0	5 1 3 1 0 0 1 0 0 1 1 0	3 8 0 2 1 0 3 0 0	1 0 0 0 0 2 0 0 0	0 0 0 0 1 0 0 0	27 35 7 16 10 13 13 -4 0	3rd 4 th	FT% FG% 3PT% FT% FG% 3PT% FT% FG% 3PT% FT%	1-1 8-17 1-4 0-0 10-13 3-4 2-2 4-18 1-8 1-2	100% 47.1% 25.0% 0% 76.9% 75.0% 100% 22.2% 12.5%
35 3 13 23 5 24 21 2 14 Tea	Sacha Washington F Jordyn Cambridge G Justine Pissott G Iyana Moore G Ryanne Allen Aga Makurat Bella LaChance Jada Brown Aliyana Milchell	6	27:52 30:33 18:54 24:27 18:18 20:30 20:46 11:29	6-9 8-12 4-13 4-10 2-6 2-5 2-2 1-4 0-2	0-0 2-6 2-6 2-3 2-3 2-4 0-0 0-2 0-0	0-0 0-0 0-0 0-0 2-2 0-0 0-0 1-2	4 0 1 1 1 1 1 1 0	5 3 1 3 1 1 3 3 0	9 3 2 4 2 2 4 4 0	2 1 4 0 2 1 1	2 3 0 0 3 1 1 0 1	12 18 10 10 8 6 4 2 1	4 5 1 4 1 0 4 0 0	5 1 3 1 0 0 1 0 0 1 1 0	3 8 0 2 1 0 3 0 0	1 0 0 0 0 2 0 0 0	0 0 0 0 1 0 0 0	27 35 7 16 10 13 13 -4 0	3rd 4 th	FT% FG% 3PT% FT% FG% 3PT% FT% FG% 3PT% FT% FG%	1-1 8-17 1-4 0-0 10-13 3-4 2-2 4-18 1-8 1-2 33-72	100% 47.1% 25.0% 0% 76.9% 75.0% 100% 22.2% 12.5% 50% 45.8%
35 3 13 23 5 24 21 2 14 Tea	Sacha Washington F Jordyn Cambridge G Justine Pissott G Iyana Moore G Ryanne Allen Aga Makurat Bella LaChance Jada Brown Aliyana Milchell	6	27:52 30:33 18:54 24:27 18:18 20:30 20:46 11:29	6-9 8-12 4-13 4-10 2-6 2-5 2-2 1-4 0-2	0-0 2-6 2-6 2-3 2-3 2-4 0-0 0-2 0-0	0-0 0-0 0-0 0-0 2-2 0-0 0-0 1-2	4 0 1 1 1 1 1 1 0	5 3 1 3 1 1 3 3 0	9 3 2 4 2 2 4 4 0	2 1 4 0 2 1 1	2 3 0 0 3 1 1 0 1	12 18 10 10 8 6 4 2 1	4 5 1 4 1 0 4 0 0	5 1 3 1 0 0 1 0 0 1 1 0	3 8 0 2 1 0 3 0 0	1 0 0 0 0 2 0 0 0	0 0 0 0 1 0 0 0	27 35 7 16 10 13 13 -4 0	3rd 4 th	FT% FG% 3PT% FG% 3PT% FT% FG% 3PT% FT% FG% 3PT% FT% FF% FF%	1-1 8-17 1-4 0-0 10-13 3-4 2-2 4-18 1-8 1-2 33-72 10-24 4-5	100% 47.1% 25.0% 0% 76.9% 75.0% 100% 22.2% 12.5% 50% 45.8% 41.7%
35 3 13 23 5 24 21 2 14 Tea	Sacha Washington F. Jordyn Cambridge G. Justine Pissott G. Justine Pissott G. Jyana Moore G. Ryanne Allen Aga Makurat Bella LaChance Jada Brown Alyana Mitchell The Common Mitchell The Common Mitchell The Common Mitchell		27:52 30:33 18:54 24:27 18:18 20:30 20:46 11:29	6-9 8-12 4-13 4-10 2-6 2-5 2-2 1-4 0-2 33-72	0-0 2-6 2-6 2-3 2-3 2-4 0-0 0-2 0-0	0-0 0-0 0-0 0-0 2-2 0-0 0-0 0-0 1-2	4 0 1 1 1 1 1 1 0 1 1 1	5 3 1 3 1 1 3 3 0 2 27	9 3 2 4 2 2 4 4 0 3	2 1 1 4 0 2 1 1 1 1	2 3 0 0 3 1 1 0 1	12 18 10 10 8 6 4 2 1 0	4 5 1 4 1 0 4 0 0 0	5 1 3 1 0 0 1 0 0 1 1 3 1 0 0 0 1	3 8 0 2 1 0 3 0 0	1 0 0 0 0 2 0 0 0	0 0 0 0 1 0 0 0	27 35 7 16 10 13 13 -4 0	3rd 4 th	FT% FG% 3PT% FG% 3PT% FT% FG% 3PT% FT% FG% 3PT% FT% FF% FF%	1-1 8-17 1-4 0-0 10-13 3-4 2-2 4-18 1-8 1-2 33-72 10-24 4-5	100% 47.1% 25.0% 0% 76.9% 100% 22.2% 12.5% 50% 45.8% 41.7% 80.0%
35 3 13 23 5 24 21 2 14 Tear	Sacha Washington F. Jordyn Cambridge G. Justine Pissott G. Justine Pis	V	27:52 30:33 18:54 24:27 18:18 20:30 20:46 11:29 03:16	6-9 8-12 4-13 4-10 2-6 2-5 2-2 1-4 0-2	0-0 2-6 2-6 2-3 2-3 2-4 0-0 0-2 0-0	0-0 0-0 0-0 0-0 2-2 0-0 0-0 1-2 4-5	4 0 1 1 1 1 1 1 0 1 1 1	5 3 1 3 1 1 3 3 0 2 27	9 3 2 4 2 2 4 4 0 3 38	2 1 1 4 0 2 1 1 1	2 3 0 0 3 1 1 0 1	12 18 10 10 8 6 4 2 1	4 5 1 4 1 0 4 0 0 0	5 1 3 1 0 0 1 0 0 1 1 3 1 0 0 0 1	3 8 0 2 1 0 3 0 0 0	1 0 0 0 0 0 2 0 0 0 0	0 0 0 0 1 0 0 0 0	27 35 7 16 10 13 13 -4 0	3rd 4 th	FT% FG% 3PT% FG% 3PT% FT% FG% 3PT% FT% FG% 3PT% FT% FF% FF%	1-1 8-17 1-4 0-0 10-13 3-4 2-2 4-18 1-8 1-2 33-72 10-24 4-5	100% 47.1% 25.0% 0% 76.9% 100% 22.2% 12.5% 50% 45.8% 41.7% 80.0%
35 3 13 23 5 24 21 2 14 Teaa Tota	Sacha Washington Jordyn Cambridge C Justine Pissott Lyana Moore C Ryanne Allen Aga Makurat Bella LaChance Jada Brown Ayana Mitchell T Lacha Lachance	V 2 (27:52 30:33 18:54 24:27 18:18 20:30 20:46 11:29 03:16 ANDY (4 th 5:4	6-9 8-12 4-13 4-10 2-6 2-5 2-2 1-4 0-2 33-72	0-0 2-6 2-6 2-3 2-3 2-4 0-0 0-2 0-0	0-0 0-0 0-0 0-0 2-2 0-0 0-0 1-2 4-5	4 0 1 1 1 1 1 1 0 1 1 1	5 3 1 3 1 1 3 3 0 2 27	9 3 2 4 2 2 4 4 0 3 38	2 1 1 4 0 2 1 1 1 1 1 15	2 3 0 0 3 1 1 0 1	12 18 10 10 8 6 4 2 1 0	4 5 1 4 1 0 4 0 0 0	5 1 3 1 0 0 1 0 0 1 1 3 1 0 0 0 1	3 8 0 2 1 0 3 0 0	1 0 0 0 0 0 2 0 0 0 0	0 0 0 0 1 0 0 0 0	27 35 7 16 10 13 13 -4 0	3rd 4 th	FT% FG% 3PT% FG% 3PT% FT% FG% 3PT% FT% FG% 3PT% FT% FF% FF%	1-1 8-17 1-4 0-0 10-13 3-4 2-2 4-18 1-8 1-2 33-72 10-24 4-5	100% 47.1% 25.0% 0% 76.9% 100% 22.2% 12.5% 50% 45.8% 41.7% 80.0%
35 3 13 23 5 24 21 2 14 Tear Tota	Sacha Washington Jordyn Cambridge C Justine Pissott I Lyana Moore C Ryanne Alten Aga Makurate Lake Brown Lake Storm Rahag Makurate Lake Lake Lake Lake Lake Lake Lake Lak	V 2 (27:52 30:33 18:54 24:27 18:18 20:30 20:46 11:29 03:16	8-12 4-13 4-10 2-6 2-5 2-2 1-4 0-2 33-72	0-0 2-6 2-6 2-3 2-3 2-4 0-0 0-2 0-0	0-0 0-0 0-0 0-0 0-0 2-2 0-0 0-0 1-2 4-5	4 0 1 1 1 1 1 1 1 1 1 1 1 1 1 1 1 1 1 1	5 3 1 3 1 1 3 3 0 2 27	9 3 2 4 2 2 4 4 0 3 38	2 1 4 0 2 1 1 1 1 15	2 3 0 0 3 1 1 0 1 1 1 1 2	12 18 10 10 8 6 4 2 1 0	4 5 1 4 1 0 4 0 0 0	5 1 3 1 0 0 1 0 0 1 1 3 1 0 0 1 1 0 0 1 1 1 1	3 8 0 2 1 0 3 0 0 0	1 0 0 0 0 0 2 0 0 0 0	0 0 0 0 1 0 0 0 0 1 s::N	27 35 7 16 10 13 13 -4 0	3rd 4 th	FT% FG% 3PT% FG% 3PT% FT% FG% 3PT% FT% FG% 3PT% FT% FF% FF%	1-1 8-17 1-4 0-0 10-13 3-4 2-2 4-18 1-8 1-2 33-72 10-24 4-5	100% 47.1% 25.0% 0% 76.9% 100% 22.2% 12.5% 50% 45.8% 41.7% 80.0%
35 3 13 23 5 24 21 2 14 Teau Tota	Sacha Washington Jordyn Cambridge C Justine Plesott I Lyana Moore C Flyanne Allen Eelia LaChance Jada Brown Alyana Milchell III See Lead 1 (14*5.58) 22 Secring Run [c1*5.58) 22 Secring Run [c1*5.58) 2	V 2 (27:52 30:33 18:54 24:27 18:18 20:30 20:46 11:29 03:16 ANDY (4 th 5:4	8-12 4-13 4-10 2-6 2-5 2-2 1-4 0-2 33-72	0-0 2-6 2-6 2-3 2-3 2-4 0-0 0-2 0-0	0-0 0-0 0-0 0-0 2-2 0-0 0-0 1-2 4-5	4 0 1 1 1 1 1 1 1 1 1 1 1 1 1 1 1 1 1 1	5 3 1 3 1 1 3 3 0 2 27	9 3 2 4 2 2 4 4 0 3 38 8 VAN	2 1 1 4 0 2 1 1 1 1 1 1 1 5	2 3 0 0 3 1 1 0 1 1 1 1 2	12 18 10 10 8 6 4 2 1 0 80	4 5 1 4 1 0 4 0 0 0 Te	5 1 3 1 0 0 1 0 0 1 1 3 1 0 0 1 1 0 0 1 1 1 1	3 8 0 2 1 0 3 0 0 0	1 0 0 0 0 0 2 0 0 0 0 4 Foul	0 0 0 0 1 0 0 0 0 1 s::N	27 35 7 16 10 13 13 -4 0	3rd 4 th	FT% FG% 3PT% FG% 3PT% FT% FG% 3PT% FT% FG% 3PT% FT% FF% FF%	1-1 8-17 1-4 0-0 10-13 3-4 2-2 4-18 1-8 1-2 33-72 10-24 4-5	100% 47.1% 25.0% 0% 76.9% 100% 22.2% 12.5% 50% 45.8% 41.7% 80.0%
35 3 13 23 5 24 21 2 14 Tear Tots	Sacha Washington Jordyn Cambridge C Justine Pissott I Lyana Moore C Ryanne Alten Aga Makurate Lake Brown Lake Storm Rahag Makurate Lake Lake Lake Lake Lake Lake Lake Lak	V 2 (6(27:52 30:33 18:54 24:27 18:18 20:30 20:46 11:29 03:16 ANDY (4 th 5:4	6-9 8-12 4-13 4-10 2-6 2-5 2-2 1-4 0-2 33-72 33-72	0-0 2-6 2-6 2-3 2-3 2-4 0-0 0-2 0-0	0-0 0-0 0-0 0-0 2-2 0-0 0-0 1-2 4-5	4 0 1 1 1 1 1 1 1 1 1 1 1 1 1 1 1 1 1 1	5 3 1 3 1 1 3 3 0 2 27	9 3 2 4 2 2 4 4 0 3 38	2 1 1 4 0 2 1 1 1 1 1 1 1 5 1 1 1 1 1 1 1 1 1 1 1	2 3 0 0 3 1 1 0 1 12	12 18 10 10 8 6 4 2 1 0 80	4 5 1 1 0 4 1 0 0 0 Te	5 1 3 1 0 0 1 0 0 1 1 3 1 0 0 1 1 1 3 1 1 1 1	3 8 0 2 1 0 3 0 0 0 17 ical I	1 0 0 0 0 0 0 0 0 0 0 0 0 0 0 0 0 0 0 0	0 0 0 0 0 1 0 0 0 0 1 s::N	27 35 7 16 10 13 13 -4 0	3rd 4 th	FT% FG% 3PT% FG% 3PT% FT% FG% 3PT% FT% FG% 3PT% FT% FF% FF%	1-1 8-17 1-4 0-0 10-13 3-4 2-2 4-18 1-8 1-2 33-72 10-24 4-5	100% 47.1% 25.0% 0% 76.9% 100% 22.2% 12.5% 50% 45.8% 41.7% 80.0%

NASHVILLE, Tenn. – The Vanderbilt women's basketball team closed out the 2023-24 nonconference portion of its schedule on Sunday with an 80-53 victory over Radford at Memorial Gymnasium.

Vanderbilt got another balanced effort from the entire roster in the win over the Highlanders. A total of four Dores scored double-digit points in the victory, while every Vanderbilt player who played on Sunday scored in the victory.

Graduate student Jordyn Cambridge was electric on both sides of the floor. The Nashville, Tennessee, native scored a team-high 18 points, collected a season-high eight steals, and dished out a team-best five assists. It is the first time this season that Cambridge has had 15-plus points, 5-plus assists, and 5-plus steals in a game, while it is the third time in her career she has accomplished the feat.

The win over the Highlanders improves Vanderbilt's overall record to 13-1 this season, tying the Commodores with the 2006-07 squad for the most wins prior to SEC play in school history.

Junior Sacha Washington nearly had a double-double against the Highlanders with a 12-point, 9-rebound effort. Fellow junior Iyana Moore and sophomore Justine Pissott, each scored 10 points in Sunday's victory over Radford. Freshman Khamil Pierre tallied nine points and pulled down five rebounds in her first collegiate start, while sophomore Ryanne Allen provided eight points off the bench for the Dores.

The Commodores forced an opponent into 20-plus turnovers for the second-straight game, as Radford turned the ball over 24 times, which led to 30 points off turnovers for the Dores.

Game 15 - at Mississippi State - W, 71-63

	erbilt - 71		Re	cord: 14))																
				FG	3P	FT	Re	bou	ınds	For	uls	тр	AS	то	ST	Blo	cks	+/-		Shootii	ng By P	eriod
NO.	Name		Min	M-A	M-A	M-A	OR	DR	TOT	PF	FD		АЗ		31	BS	BA	+/-	1 st	FG%	8-15	53.3%
35	Sacha Washing	gton F	39:04	4-11	0-0	1-1	0	3	3	3	5	9	3	3	2	3	3	3		3PT%	1-6	16.79
3	Jordyn Cambrid			3-8	0-3	1-1	1	2	3	5	2	7	4	3	2	0	0	-2		FT%	1-1	1009
11	Jordyn Oliver	G	33:58	3-5	0-0	0-0	4	5	9	1	2	6	3	5	4	0	2	-7	2 nd	FG%	7-13	53.89
13	Justine Pissott	G	26:18	3-6	3-5	0-0	0	1	1	1	0	9	0	4	0	0	0	-5		3PT%	3-6	50.09
23	Iyana Moore	G		10-16	3-6	6-6	1	4	5	2	4	29	2	4	1	0	1	4		FT%	1-1	1009
24	Aga Makurat		13:42	1-5	0-4	0-0	1	1	2	0	0	2	1	0	0	0	0	10	3rd	FG%	8-16	50.09
12	Khamil Pierre		03:02	1-1	0-0	0-0	0	1	1	1	0	2	0	0	0	0	0	3		3PT%	2-3	66.79
21	Bella LaChance	•	17:48	1-1	0-0	2-2	0	3	3	2	1	4	2	0	0	0	0	8		FT%	2.2	1009
5	Ryanne Allen		03:56	1-2	1-2	0-0	0	2	2	0	0	3	0	0	0	0	0	11	ath	FG%	4-11	36.49
Tean	n						2	4	6			0		1					1	3PT%	1-5	20.09
Tota	ls			27-55	7-20	10-10	9	26	35	15	14	71	15	20	9	3	6	5		FT%	6-6	1009
													Te	chn	ical	Foul	s::N	ONE	GM	FG%	27-55	49.19
																				зрт%	7-20	35.09
																				FT%	10-10	100.09
																			_	Dead	Ball Reb	unds: 0.
Alasi:	ssippi St 66		Re	cord: 13																		
				FG	3P	FT	Re	bou	nds	Fou	ıls	TP	AS	то	ST	Blo	cks	+/-			ng By P	eriod
NO.	Name		Min	M-A	M-A	M-A	OR	DR	TOT	PF	FD		дЗ		31	BS	BA	+/-	1 st	FG%	6-13	46.29
5	Erynn Barnum	F	16:39	0-3	0-0	2-2	2	1	3	0	2	2	0	0	1	0	1	0		3PT%	1-5	20.09
4	Jessika Carter	С	32:23	3-7	0-0	0-0	4	8	12	4	4	6	1	2	0	3	0	-2		FT%	1-2	509
2	Jerkaila Jordan	G	30:49	3-7 8-17	1-7	4-5	0	2	2	3	6	21	5	3	6	0	0	-1		FT% FG%	1-2 6-20	
3	Jerkaila Jordan Lauren Park-La	ine G	30:49 32:20	8-17 1-4	1-7	4-5 0-0	0	2	2	3	6	21 3	5	3	6	0	0	-1 -5				30.09
2	Jerkaila Jordan Lauren Park-Lar Debreasha Pow	ine G	30:49 32:20 34:16	8-17 1-4 7-12	1-7 1-3 1-5	4-5 0-0 0-0	0	2 2	2 2	3 2 0	6 0 0	21 3 15	5 6 0	3 1	6 0 0	0	0 0	-1 -5 -11		FG%	6-20	30.09 25.09
3	Jerkaila Jordan Lauren Park-La Debreasha Pow Darrione Rogers	ine G ve G	30:49 32:20 34:16 20:41	8-17 1-4 7-12 3-6	1-7 1-3 1-5 3-5	4-5 0-0 0-0 3-3	0	2 2 1	2 2 1	3 2 0 1	6 0 0 2	21 3 15 12	5	3 1 3	6 0 0	0 0 1 0	0	-1 -5 -11 4	2 nd	FG% 3PT% FT%	6-20 1-4	30.09 25.09 85.79
2 3 21 0 14	Jerkaila Jordan Lauren Park-Lar Debreasha Pow Darrione Rogers Mjracle Sheppa	Gine G ve G s ard	30:49 32:20 34:16 20:41 23:16	8-17 1-4 7-12 3-6 2-5	1-7 1-3 1-5 3-5 0-0	4-5 0-0 0-0 3-3 0-0	0 0 0 0	2 2 1 0	2 2 1 1	3 2 0 1 4	6 0 0 2 0	21 3 15 12 4	5 6 0 1	3 1 3	6 0 0 0 6	0 0 1 0	0 0	-1 -5 -11 4 0	2 nd	FG% 3PT% FT%	6-20 1-4 6-7	30.09 25.09 85.79 61.59
2 3 21 0 14 22	Jerkaila Jordan Lauren Park-La Debreasha Pow Darrione Rogers Mjracle Sheppa Jasmine Brown	ine G ine G ve G is ird n-Hagger	30:49 32:20 34:16 20:41 23:16 03:46	8-17 1-4 7-12 3-6 2-5 0-2	1-7 1-3 1-5 3-5 0-0 0-0	4-5 0-0 0-0 3-3 0-0 0-0	0 0 0	2 2 1 0	2 2 1	3 2 0 1 4 0	6 0 0 2	21 3 15 12 4 0	5 6 0 1 1	3 1 3 1	600060	0 0 1 0 0	0 0 0 0 1	-1 -5 -11 4	2 nd	FG% 3PT% FT% FG%	6-20 1-4 6-7 8-13	30.09 25.09 85.79 61.59 25.09
2 3 21 0 14	Jerkaila Jordan Lauren Park-Lar Debreasha Pow Darrione Rogers Mjracle Sheppa	ine G ine G ve G is ird n-Hagger	30:49 32:20 34:16 20:41 23:16	8-17 1-4 7-12 3-6 2-5	1-7 1-3 1-5 3-5 0-0	4-5 0-0 0-0 3-3 0-0	0 0 0 0 1 0	2 2 2 1 0 0	2 2 1 1 0 1	3 2 0 1 4	6 0 0 2 0	21 3 15 12 4 0 3	5 6 0 1	3 1 3 1 1 0	6 0 0 0 6	0 0 1 0	0 0 0 0	-1 -5 -11 4 0	2 nd	FG% 3PT% FT% FG% 3PT%	6-20 1-4 6-7 8-13 1-4	30.09 25.09 85.79 61.59 25.09
2 3 21 0 14 22	Jerkaila Jordan Lauren Park-Lai Debreasha Pow Darrione Rogers Mjracle Sheppa Jasmine Brown Quanirah Monta	ine G ine G ve G is ird n-Hagger	30:49 32:20 34:16 20:41 23:16 03:46	8-17 1-4 7-12 3-6 2-5 0-2	1-7 1-3 1-5 3-5 0-0 0-0	4-5 0-0 0-0 3-3 0-0 0-0 1-2	0 0 0 0 1	2 2 1 0	2 2 1 1 0	3 2 0 1 4 0	6 0 0 2 0 0	21 3 15 12 4 0	5 6 0 1 1	3 1 3 1	600060	0 0 1 0 0	0 0 0 0 1	-1 -5 -11 4 0 -11	2 nd 3 rd	FG% 3PT% FT% FG% 3PT% FT%	6-20 1-4 6-7 8-13 1-4 0-0	30.09 25.09 85.79 61.59 25.09 09 41.79
2 3 21 0 14 22 24 Tean	Jerkaila Jordan Lauren Park-Lai Debreasha Pow Darrione Rogers Mjracle Sheppa Jasmine Brown Quanirah Montan	ine G ine G ve G is ird n-Hagger	30:49 32:20 34:16 20:41 23:16 03:46	8-17 1-4 7-12 3-6 2-5 0-2	1-7 1-3 1-5 3-5 0-0 0-0	4-5 0-0 0-0 3-3 0-0 0-0	0 0 0 0 1 0	2 2 2 1 0 0	2 2 1 1 0 1	3 2 0 1 4 0	6 0 0 2 0 0	21 3 15 12 4 0 3	5 6 0 1 1	3 1 3 1 1 0	600060	0 0 1 0 0	0 0 0 0 1	-1 -5 -11 4 0 -11	2 nd 3 rd	FG% 3PT% FT% FG% 3PT% FT% FG%	6-20 1-4 6-7 8-13 1-4 0-0 5-12	30.09 25.09 85.79 61.59 25.09 09 41.79 42.99
2 3 21 0 14 22 24 Tean	Jerkaila Jordan Lauren Park-Lai Debreasha Pow Darrione Rogers Mjracle Sheppa Jasmine Brown Quanirah Montan	ine G ine G ve G is ird n-Hagger	30:49 32:20 34:16 20:41 23:16 03:46	8-17 1-4 7-12 3-6 2-5 0-2 1-2	1-7 1-3 1-5 3-5 0-0 0-0	4-5 0-0 0-0 3-3 0-0 0-0 1-2	0 0 0 1 0 1	2 2 2 1 0 0 0 3	2 2 2 1 1 0 1	3 2 0 1 4 0	6 0 0 2 0 0	21 3 15 12 4 0 3	5 6 0 1 1 0 0	3 1 3 1 1 0 0	6 0 0 0 6 0	0 0 1 0 0 0 2	0 0 0 0 1 1 0	-1 -5 -11 4 0 -11 1	2 nd 3 rd 4 th	FG% 3PT% FT% FG% 3PT% FT% FG% 3PT%	6-20 1-4 6-7 8-13 1-4 0-0 5-12 3-7	30.09 25.09 85.79 61.59 25.09 09 41.79 42.99 1009
2 3 21 0 14 22 24 Tean	Jerkaila Jordan Lauren Park-Lai Debreasha Pow Darrione Rogers Mjracle Sheppa Jasmine Brown Quanirah Montan	ine G ine G ve G is ird n-Hagger	30:49 32:20 34:16 20:41 23:16 03:46	8-17 1-4 7-12 3-6 2-5 0-2 1-2	1-7 1-3 1-5 3-5 0-0 0-0	4-5 0-0 0-0 3-3 0-0 0-0 1-2	0 0 0 1 0 1	2 2 2 1 0 0 0 3	2 2 2 1 1 0 1	3 2 0 1 4 0	6 0 0 2 0 0	21 3 15 12 4 0 3	5 6 0 1 1 0 0	3 1 3 1 1 0 0	6 0 0 0 6 0	0 0 1 0 0 0 2	0 0 0 0 1 1 0	-1 -5 -11 4 0 -11 1	2 nd 3 rd 4 th	FG% 3PT% FT% FG% 3PT% FT% FG% 3PT% FT%	6-20 1-4 6-7 8-13 1-4 0-0 5-12 3-7 3-3	30.09 25.09 85.79 61.59 25.09 09 41.79 42.99 1009
2 3 21 0 14 22 24 Tean	Jerkaila Jordan Lauren Park-Lai Debreasha Pow Darrione Rogers Mjracle Sheppa Jasmine Brown Quanirah Montan	ine G ine G ve G is ird n-Hagger	30:49 32:20 34:16 20:41 23:16 03:46	8-17 1-4 7-12 3-6 2-5 0-2 1-2	1-7 1-3 1-5 3-5 0-0 0-0	4-5 0-0 0-0 3-3 0-0 0-0 1-2	0 0 0 1 0 1	2 2 2 1 0 0 0 3	2 2 2 1 1 0 1	3 2 0 1 4 0	6 0 0 2 0 0	21 3 15 12 4 0 3	5 6 0 1 1 0 0	3 1 3 1 1 0 0	6 0 0 0 6 0	0 0 1 0 0 0 2	0 0 0 0 1 1 0	-1 -5 -11 4 0 -11 1	2 nd 3 rd 4 th	FG% 3PT% FT% FG% 3PT% FG% 3PT% FT% FG%	6-20 1-4 6-7 8-13 1-4 0-0 5-12 3-7 3-3 25-58	30.09 25.09 85.79 61.59 25.09 09 41.79 42.99 1009 43.19 30.09
2 3 21 0 14 22 24 Tean	Jerkaila Jordan Lauren Park-Lai Debreasha Pow Darrione Rogers Mjracle Sheppa Jasmine Brown Quanirah Montan	ine G ine G ve G is ird n-Hagger	30:49 32:20 34:16 20:41 23:16 03:46	8-17 1-4 7-12 3-6 2-5 0-2 1-2	1-7 1-3 1-5 3-5 0-0 0-0	4-5 0-0 0-0 3-3 0-0 0-0 1-2	0 0 0 1 0 1	2 2 2 1 0 0 0 3	2 2 2 1 1 0 1	3 2 0 1 4 0	6 0 0 2 0 0	21 3 15 12 4 0 3	5 6 0 1 1 0 0	3 1 3 1 1 0 0	6 0 0 0 6 0	0 0 1 0 0 0 2	0 0 0 0 1 1 0	-1 -5 -11 4 0 -11 1	2 nd 3 rd 4 th	FG% 3PT% FT% FG% 3PT% FG% 3PT% FT% FG% 3PT% FG% 3PT% FF%	6-20 1-4 6-7 8-13 1-4 0-0 5-12 3-7 3-3 25-58 6-20	30.0% 25.0% 85.7% 61.5% 25.0% 0% 41.7% 42.9% 100% 43.1% 30.0% 83.3%
2 3 21 0 14 22 24	Jerkaila Jordan Lauren Park-Lai Debreasha Pow Darrione Rogers Mjracle Sheppa Jasmine Brown Quanirah Montan	ine G ine G ve G is ird n-Hagger	30:49 32:20 34:16 20:41 23:16 03:46	8-17 1-4 7-12 3-6 2-5 0-2 1-2 25-58	1-7 1-3 1-5 3-5 0-0 0-0 0-0	4-5 0-0 0-0 3-3 0-0 0-0 1-2	0 0 0 0 1 0 1 1	2 2 2 1 0 0 0 3 19	2 2 2 1 1 0 1 4 28	3 2 0 1 4 0 0	6 0 0 2 0 0 1	21 3 15 12 4 0 3 0 66	5 6 0 1 1 0 0	3 1 3 1 1 0 0	6 0 0 6 0 0	0 0 1 0 0 0 2 Foul	0 0 0 0 1 1 0	-1 -5 -11 4 0 -11 1	2 nd 3 rd 4 th	FG% 3PT% FT% FG% 3PT% FG% 3PT% FT% FG% 3PT% FG% 3PT% FF%	6-20 1-4 6-7 8-13 1-4 0-0 5-12 3-7 3-3 25-58 6-20 10-12	30.0% 25.0% 85.7% 61.5% 25.0% 0% 41.7% 42.9% 100% 43.1% 30.0% 83.3%
2 3 21 0 14 22 24 Tean	Jerkaila Jordan Lauren Park-Lai Debreasha Pow Darrione Rogers Mjracle Sheppa Jasmine Brown Quanirah Montan	Gine Give Gis ard in-Hagger ague	30:49 32:20 34:16 20:41 23:16 03:46 05:50	8-17 1-4 7-12 3-6 2-5 0-2 1-2 25-58	1-7 1-3 1-5 3-5 0-0 0-0 0-0 6-20	4-5 0-0 0-0 3-3 0-0 0-0 1-2 10-12	0 0 0 0 1 0 1 1	2 2 2 1 0 0 0 3 19	2 2 2 1 1 0 1 4 28	3 2 0 1 4 0 0	6 0 0 2 0 0 1	21 3 15 12 4 0 3 0 66	5 6 0 1 1 0 0	3 3 1 3 1 1 0 0 14 schn	6 0 0 0 6 0 0 13	0 0 1 0 0 0 2 Foul	0 0 0 0 1 1 0	-1 -5 -11 4 0 -11 1	2 nd 3 rd 4 th	FG% 3PT% FT% FG% 3PT% FG% 3PT% FT% FG% 3PT% FG% 3PT% FF%	6-20 1-4 6-7 8-13 1-4 0-0 5-12 3-7 3-3 25-58 6-20 10-12	30.09 25.09 85.79 61.59 25.09 09 41.79 42.99 1009 43.19 30.09 83.39
2 3 21 0 14 22 24 Tean Tota	Jerkaila Jordan Lauren Park-Lau Debreasha Pow Darrione Roger Mjracle Sheppa Jasmine Brown Quanirah Montan Is	re G ve G s ard n-Hagger ague	30:49 32:20 34:16 20:41 23:16 03:46 05:50 MSU (2 nd 5:5	8-17 1-4 7-12 3-6 2-5 0-2 1-2 25-58	1-7 1-3 1-5 3-5 0-0 0-0 0-0	4-5 0-0 0-0 3-3 0-0 0-0 1-2 10-12	0 0 0 0 1 0 1 1 9	2 2 2 1 0 0 0 3 19	2 2 2 1 1 0 1 4 28	3 2 0 1 4 0 0	6 0 0 2 0 0 1	21 3 15 12 4 0 3 0 66	5 6 0 1 1 0 0	3 3 1 3 1 1 0 0 14 schn	6 0 0 0 6 0 0 13	0 0 1 0 0 0 2 Foul	0 0 0 0 1 1 0	-1 -5 -11 4 0 -11 1	2 nd 3 rd 4 th	FG% 3PT% FT% FG% 3PT% FG% 3PT% FT% FG% 3PT% FG% 3PT% FF%	6-20 1-4 6-7 8-13 1-4 0-0 5-12 3-7 3-3 25-58 6-20 10-12	30.09 25.09 85.79 61.59 25.09 09 41.79 42.99 1009 43.19 30.09 83.39
2 3 21 0 14 22 24 Tean Tota	Jerkaila Jordan Lauren Park-La Debreasha Pow Darrione Rogera Mjracle Sheppa Jasmine Brown Quanirah Monta n lis jest lead 7 Scoring Run 9 9	Gane G ve G s rrd n-Hagger ague VAN r (1st 6:57) 7 R(2nd 1:18) 9	30:49 32:20 34:16 20:41 23:16 03:46 05:50	8-17 1-4 7-12 3-6 2-5 0-2 1-2 25-58 Per 22) Pur	1-7 1-3 1-5 3-5 0-0 0-0 0-0 6-20	4-5 0-0 0-0 3-3 0-0 0-0 1-2	0 0 0 0 1 0 1 1 9	2 2 2 1 0 0 0 3 19	2 2 2 1 1 0 1 4 28	3 2 0 1 4 0 0	6 0 0 2 0 0 1	21 3 15 12 4 0 3 0 66	5 6 0 1 1 0 0	3 3 1 3 1 1 0 0 14 schn	6 0 0 0 6 0 0 13	0 0 1 0 0 0 2 Foul	0 0 0 0 1 1 0	-1 -5 -11 4 0 -11 1	2 nd 3 rd 4 th	FG% 3PT% FT% FG% 3PT% FG% 3PT% FT% FG% 3PT% FG% 3PT% FF%	6-20 1-4 6-7 8-13 1-4 0-0 5-12 3-7 3-3 25-58 6-20 10-12	30.09 25.09 85.79 61.59 25.09 09 41.79 42.99 1009 43.19 30.09 83.39
2 3 21 0 14 22 24 Tean Tota	Jerkaila Jordan Lauren Park-Lau Debreasha Pow Darrione Roger Mjracle Sheppa Jasmine Brown Quanirah Montan Is	re G ve G s ard n-Hagger ague	30:49 32:20 34:16 20:41 23:16 03:46 05:50 MSU (2 nd 5:5	8-17 1-4 7-12 3-6 2-5 0-2 1-2 25-58 25-58	1-7 1-3 1-5 3-5 0-0 0-0 0-0 6-20	4-5 0-0 0-0 3-3 0-0 1-2 10-12	0 0 0 0 1 1 1 9	2 2 2 1 0 0 0 3 19	2 2 2 1 1 0 1 4 28	3 2 0 1 4 0 0	6 0 0 2 0 0 1	21 3 15 12 4 0 3 0 66	5 6 0 1 1 0 0 1 14 Te	3 3 1 3 1 1 0 0 14 echn	6 0 0 0 6 0 0 13 ical	0 0 1 0 0 2 6 Foul	0 0 0 0 1 1 0	-1 -5 -11 4 0 -11 1	2 nd 3 rd 4 th	FG% 3PT% FT% FG% 3PT% FG% 3PT% FT% FG% 3PT% FG% 3PT% FF%	6-20 1-4 6-7 8-13 1-4 0-0 5-12 3-7 3-3 25-58 6-20 10-12	50% 30.0% 25.0% 85.7% 61.5% 0% 41.7% 42.9% 100% 43.1% 30.0% 83.3% sunds: 0,

STARKVILLE, Miss. – The Vanderbilt women's basketball team opened SEC play by collecting a 71-66 victory at Mississippi State on Thursday to improve to 14-1 on the year.

The Commodores got a season-best 29-point performance from junior Iyana Moore, as the Murfreesboro, Tennessee, native shot a blistering 66.7% from the floor and hit a game-high three 3-pointers. For the second-straight game, every Vanderbilt player that played scored in the victory.

The Dores open SEC play with a road win for the first time since the 2008-09 season, when Vandy collected an 85-76 victory at Alabama back on Jan. 8, 2009. The victory also pushes Vanderbilt's overall record to 14-1, which is the program's best start since the 2006-07 campaign.

Van derbilt shot 49.1% from the floor in the win, while the Commodores outrebounded the Bulldogs 35-28 on the night. The Dores went a perfect 10-of-10 from the free throw in the victory.



Game 16 - Florida - W. 63-57

lorida - 57		Re	cord: 9-	5 (0-2)																
			FG	3P	FT	Rebo	unds	Fo	uls	TP	AS	то	ST	Blo	cks	+/-		Shootin	ng By Po	riod
NO. Name		Min	M-A	M-A	M-A	OR D	R TOT	PF	FD	IP.	AS	10	51	BS	BA	+/-	1 st	FG%	8-16	50.0%
25 Faith Dut	F	19:44	2-4	0-0	2-3	1 1	2	5	2	6	1	3	1	1	1	-2		3PT%	2-5	40.0%
24 Ra Shaya K	(yle C	14:44	1-3	0-0	0-0	0 5	5	1	0	2	0	2	0	1	1	1		FT%	1-1	100%
2 Aliyah Math		21:22	5-17	1-6	2-2	3 2	5	5	6	13	0	3	3	0	2	1	2 nd	FG%	3-10	30.09
4 Zipporah Br		26:13	2-6	0-2	0-0	1 (1	0	4	4	2	1	0	0	-4		3PT%	0-3	0.09
13 Laila Reyno	olds G	21:10	0-1	0-0	0-0	1 4	5	1	1	0	0	2	0	0	0	-10		FT%	1-2	50%
5 Alberte Rim	idal	10:25	0-1	0-1	0-0	0 0	0	0	1	0	1	3	0	0	0	-8	3rd	FG%	7-17	41.29
23 Leilani Corre	ea	37:59	8-18	2-5	4-5	0 3	3	4	3	22	2	5	5	1	1	-6	1	3PT%	1-5	20.09
20 Jeriah Warr	en	29:44	2-4	0-1	0-0	1 4	5	2	1	4	0	3	5	0	0	-3		FT%	4-5	80%
21 Eriny Kindre	ed	15:48	3-4	0-0	0-0	2 1	3	4	0	6	0	0	2	1	0	2	ath.	FG%	5-16	31.39
6 Kenza Salgi	ues	02:51	0-1	0-1	0-0	0 1	- 1	0	0	0	0	0	0	0	0	-1	-	3PT%	0.3	0.09
Team		•	•	•		0 4	4			0		1	•					FT%	2-2	100%
Totals			23-59	3-16	8-10	9 2	5 34	23	14	57	8	24	17	4	5	-6	GM	FG%	23-59	39.09
											Te	chn	ical	Foul	e··N	ONE		3PT%	3-16	18.89
											•••		····			0142		FT%	8-10	80.09
																	_	Dond	Ball Rebo	
Vanderbilt - 63		Re	cord: 15	-1 (2-0))													Dead	Dan Hebu	unua. 1,
			FG	3P	FT	Reb	ound	s F	ouls					Blo	cks			Shootin	ng By Po	riod
NO. Name		Min	M-A	M-A	M-A			-	FD	TP	AS	TO	ST	RS.		+/-		FG%	3-12	25.09
							OR TO	T PF							BA					
35 Sacha Was	hington F		2-8	0-0	4-6		9R TO	T PF	4 4	8	1	3	1	1	BA 1	2	121	3PT%	1-3	
35 Sacha Was 3 Jordyn Cam						3				8	1 3	3	1 3			2	181			33.39
	nbridge G	22:15	2-8	0-0	4-6	3	4 7	5	4					1	1		ľ	3PT%	1-3	33.3%
3 Jordyn Cam	nbridge G er G	22:15 39:22	2-8 8-15	0-0 2-4	4-6 6-8	3	4 7 8 8	5	4 6 3	24	3	7	3	1 0	1	6	ľ	3PT% FT%	1-3 4-4	33.3% 100% 40.0%
3 Jordyn Cam 11 Jordyn Olive	nbridge G er G sott G	22:15 39:22 31:14	2-8 8-15 1-1	0-0 2-4 0-0	4-6 6-8 3-4	3 0 2 0	4 7 8 8 3 5	5 1 1	4 6 3 0	24 5	3	7	3	1 0 0	1 0	6 7	ľ	3PT% FT% FG%	1-3 4-4 6-15	33.3% 100% 40.0% 25.0%
3 Jordyn Cam 11 Jordyn Olive 13 Justine Piss	nbridge G er G sott G e G	22:15 39:22 31:14 28:56	2-8 8-15 1-1 1-6	0-0 2-4 0-0 0-3	4-6 6-8 3-4 0-0	3 0 2 0	4 7 8 8 3 5 5 5	5 1 1	4 6 3 0 6	24 5 2	3 1 1	7 3 2	3 3	1 0 0 1	1 1 0	6 7 12	2 nd	3PT% FT% FG% 3PT% FT%	1-3 4-4 6-15 1-4 2-2	33.3% 100% 40.0% 25.0% 100%
3 Jordyn Cam 11 Jordyn Olivi 13 Justine Piss 23 Iyana Moore 12 Khamil Piere	nbridge G er G sott G e G re	22:15 39:22 31:14 28:56 40:00 26:31	2-8 8-15 1-1 1-6 6-12	0-0 2-4 0-0 0-3 2-5	4-6 6-8 3-4 0-0 6-6	3 0 2 0 0	4 7 8 8 3 5 5 5 3 3	5 1 1 2 2 3	4 6 3 0 6 4	24 5 2 20 4	3 1 1 0 2	7 3 2 4 4	3 3 1 3	1 0 0 1 0	1 1 0 0	6 7 12 6 3	2 nd	3PT% FT% FG% 3PT% FT% FG%	1-3 4-4 6-15 1-4 2-2 3-14	33.39 1009 40.09 25.09 1009 21.49
3 Jordyn Cam 11 Jordyn Olivi 13 Justine Piss 23 Iyana Moore	nbridge G er G sott G e G re	22:15 39:22 31:14 28:56 40:00	2-8 8-15 1-1 1-6 6-12 0-8	0-0 2-4 0-0 0-3 2-5 0-0	4-6 6-8 3-4 0-0 6-6 4-6	3 0 2 0 0 1	4 7 8 8 3 5 5 5 3 3 4 5	5 1 1 2 2 3 0	4 6 3 0 6 4 0	24 5 2 20	3 1 1 0	7 3 2 4	3 1 3 3	1 0 0 1 0	1 1 0 0 0 2	6 7 12 6	2 nd	3PT% FT% FG% 3PT% FT% FG% 3PT%	1-3 4-4 6-15 1-4 2-2 3-14 0-2	33.39 1009 40.09 25.09 1009 21.49 0.09
3 Jordyn Cam 11 Jordyn Oliv 13 Justine Piss 23 Iyana Moord 12 Khamil Pier 24 Aga Makura 5 Ryanne Alle	nbridge G er G sott G e G re at	22:15 39:22 31:14 28:56 40:00 26:31 10:26 00:38	2-8 8-15 1-1 1-6 6-12 0-8 0-1 0-0	0-0 2-4 0-0 0-3 2-5 0-0 0-1	4-6 6-8 3-4 0-0 6-6 4-6 0-0	3 0 2 0 0 1 0	4 7 8 8 3 5 5 5 3 3 4 5 1 1	5 1 1 2 2 3 0	4 6 3 0 6 4 0	24 5 2 20 4 0	3 1 1 0 2	7 3 2 4 4 2	3 3 1 3 3	1 0 0 1 0 0 3	1 1 0 0 0 2	6 7 12 6 3 -6 0	2 nd	3PT% FT% FG% 3PT% FT% FG% 3PT% FT%	1-3 4-4 6-15 1-4 2-2 3-14 0-2 10-14	33.3% 100% 40.0% 25.0% 100% 21.4% 0.0% 71.4%
3 Jordyn Cam 11 Jordyn Olivi 13 Justine Piss 23 Iyana Moord 12 Khamil Pieri 24 Aga Makura 5 Ryanne Alle 21 Bella LaCha	nbridge G er G sott G e G re at	22:15 39:22 31:14 28:56 40:00 26:31 10:26	2-8 8-15 1-1 1-6 6-12 0-8 0-1	0-0 2-4 0-0 0-3 2-5 0-0 0-1 0-0	4-6 6-8 3-4 0-0 6-6 4-6 0-0	3 0 2 0 0 1 0 0	4 7 8 8 3 5 5 5 3 3 4 5 1 1 0 0	5 1 1 2 2 3 0	4 6 3 0 6 4 0	24 5 2 20 4 0 0	3 1 1 0 2 0	7 3 2 4 4 2 0 0	3 3 1 3 3 1 0	1 0 0 1 0 0 3 0	1 1 0 0 0 2 0	6 7 12 6 3 -6	2 nd	3PT% FT% FG% 3PT% FT% FG% 3PT% FT% FT%	1-3 4-4 6-15 1-4 2-2 3-14 0-2 10-14 6-10	33.3% 100% 40.0% 25.0% 100% 21.4% 0.0% 71.4%
3 Jordyn Cam 11 Jordyn Olivi 13 Justine Piss 23 Iyana Moori 12 Khamil Pien 24 Aga Makura 5 Ryanne Alle 21 Bella LaCha	nbridge G er G sott G e G re at	22:15 39:22 31:14 28:56 40:00 26:31 10:26 00:38	2-8 8-15 1-1 1-6 6-12 0-8 0-1 0-0	0-0 2-4 0-0 0-3 2-5 0-0 0-1 0-0 0-0	4-6 6-8 3-4 0-0 6-6 4-6 0-0 0-0	3 0 2 0 0 1 0 0 0 5	4 7 8 8 3 5 5 5 3 3 4 5 1 1 0 0 0 0	5 1 1 2 2 3 0 0	4 6 3 0 6 4 0 0	24 5 2 20 4 0 0 0	3 1 1 0 2 0 0	7 3 2 4 4 2 0 0	3 3 1 3 3 1 0	1 0 0 1 0 0 3 0	1 1 0 0 0 2 0 0	6 7 12 6 3 -6 0	2 nd	3PT% FT% FG% 3PT% FT% FG% 3PT% FT% FG% 3PT%	1-3 4-4 6-15 1-4 2-2 3-14 0-2 10-14 6-10 2-4	33.3% 100% 40.0% 25.0% 100% 21.4% 0.0% 71.4% 60.0% 50.0%
3 Jordyn Cam 11 Jordyn Olivi 13 Justine Piss 23 Iyana Moord 12 Khamil Pieri 24 Aga Makura 5 Ryanne Alle 21 Bella LaCha	nbridge G er G sott G e G re at	22:15 39:22 31:14 28:56 40:00 26:31 10:26 00:38	2-8 8-15 1-1 1-6 6-12 0-8 0-1 0-0	0-0 2-4 0-0 0-3 2-5 0-0 0-1 0-0	4-6 6-8 3-4 0-0 6-6 4-6 0-0	3 0 2 0 0 1 0 0 0 5	4 7 8 8 3 5 5 5 3 3 4 5 1 1 0 0	5 1 1 2 2 3 0 0	4 6 3 0 6 4 0 0	24 5 2 20 4 0 0	3 1 1 0 2 0 0	7 3 2 4 4 2 0 0	3 3 1 3 1 0 0	1 0 0 1 0 0 3 0 0	1 0 0 0 2 0 0 0	6 7 12 6 3 -6 0 0	2 nd 3 rd	3PT% FT% FG% 3PT% FG% 3PT% FT% FG% 3PT% FF%	1-3 4-4 6-15 1-4 2-2 3-14 0-2 10-14 6-10 2-4 7-10	33.3% 100% 40.0% 25.0% 100% 21.4% 0.0% 71.4% 60.0% 50.0%
3 Jordyn Cam 11 Jordyn Olivi 13 Justine Piss 23 Iyana Moori 12 Khamil Pien 24 Aga Makura 5 Ryanne Alle 21 Bella LaCha	nbridge G er G sott G e G re at	22:15 39:22 31:14 28:56 40:00 26:31 10:26 00:38	2-8 8-15 1-1 1-6 6-12 0-8 0-1 0-0	0-0 2-4 0-0 0-3 2-5 0-0 0-1 0-0 0-0	4-6 6-8 3-4 0-0 6-6 4-6 0-0 0-0	3 0 2 0 0 1 0 0 0 5	4 7 8 8 3 5 5 5 3 3 4 5 1 1 0 0 0 0	5 1 1 2 2 3 0 0	4 6 3 0 6 4 0 0	24 5 2 20 4 0 0 0	3 1 1 0 2 0 0	7 3 2 4 4 2 0 0	3 3 1 3 1 0 0	1 0 0 1 0 0 3 0 0	1 0 0 0 2 0 0 0	6 7 12 6 3 -6 0	2 nd 3 rd	3PT% FG% 3PT% FT% FG% 3PT% FT% FG% 3PT% FF% FG%	1-3 4-4 6-15 1-4 2-2 3-14 0-2 10-14 6-10 2-4 7-10 18-51	33.3% 100% 40.0% 25.0% 100% 21.4% 0.0% 71.4% 60.0% 50.0% 70% 35.3%
3 Jordyn Cam 11 Jordyn Olivi 13 Justine Piss 23 Iyana Moori 12 Khamil Pien 24 Aga Makura 5 Ryanne Alle 21 Bella LaCha	nbridge G er G sott G e G re at	22:15 39:22 31:14 28:56 40:00 26:31 10:26 00:38	2-8 8-15 1-1 1-6 6-12 0-8 0-1 0-0	0-0 2-4 0-0 0-3 2-5 0-0 0-1 0-0 0-0	4-6 6-8 3-4 0-0 6-6 4-6 0-0 0-0	3 0 2 0 0 1 0 0 0 5	4 7 8 8 3 5 5 5 3 3 4 5 1 1 0 0 0 0	5 1 1 2 2 3 0 0	4 6 3 0 6 4 0 0	24 5 2 20 4 0 0 0	3 1 1 0 2 0 0	7 3 2 4 4 2 0 0	3 3 1 3 1 0 0	1 0 0 1 0 0 3 0 0	1 0 0 0 2 0 0 0	6 7 12 6 3 -6 0 0	2 nd 3 rd	3PT% FG% 3PT% FF% FG% 3PT% FF% FG% 3PT% FF% FG% 3PT%	1-3 4-4 6-15 1-4 2-2 3-14 0-2 10-14 6-10 2-4 7-10 18-51 4-13	33.3° 100° 40.0° 25.0° 100° 21.4° 0.0° 71.4° 60.0° 50.0° 70° 35.3° 30.8°
3 Jordyn Cam 11 Jordyn Olivi 13 Justine Piss 23 Iyana Moori 12 Khamil Pien 24 Aga Makura 5 Ryanne Alle 21 Bella LaCha	nbridge G er G sott G e G re at	22:15 39:22 31:14 28:56 40:00 26:31 10:26 00:38	2-8 8-15 1-1 1-6 6-12 0-8 0-1 0-0	0-0 2-4 0-0 0-3 2-5 0-0 0-1 0-0 0-0	4-6 6-8 3-4 0-0 6-6 4-6 0-0 0-0	3 0 2 0 0 1 0 0 0 5	4 7 8 8 3 5 5 5 3 3 4 5 1 1 0 0 0 0	5 1 1 2 2 3 0 0	4 6 3 0 6 4 0 0	24 5 2 20 4 0 0 0	3 1 1 0 2 0 0	7 3 2 4 4 2 0 0	3 3 1 3 1 0 0	1 0 0 1 0 0 3 0 0	1 0 0 0 2 0 0 0	6 7 12 6 3 -6 0 0	2 nd 3 rd	3PT% FF% FG% 3PT% FG% 3PT% FF% FG% 3PT% FF% FG% 3PT% FF% FF%	1-3 4-4 6-15 1-4 2-2 3-14 0-2 10-14 6-10 2-4 7-10 18-51 4-13 23-30	33.3° 100° 40.0° 25.0° 100° 21.4° 0.0° 71.4° 60.0° 50.0° 70° 35.3° 30.8° 76.7°
3 Jordyn Cam 11 Jordyn Olivi 13 Justine Piss 23 Iyana Moori 12 Khamil Pien 24 Aga Makura 5 Ryanne Alle 21 Bella LaCha	nbridge G er G sott G e G re at	22:15 39:22 31:14 28:56 40:00 26:31 10:26 00:38 00:38	2-8 8-15 1-1 1-6 6-12 0-8 0-1 0-0 0-0	0-0 2-4 0-0 0-3 2-5 0-0 0-1 0-0 0-0	4-6 6-8 3-4 0-0 6-6 4-6 0-0 0-0 0-0	3 0 2 0 0 1 0 0 0 5 11:	4 7 8 8 8 3 5 5 5 3 3 3 4 5 1 1 0 0 0 0 5 28 39	5 1 1 2 2 3 0 0 0	4 6 3 0 6 4 0 0	24 5 2 20 4 0 0 0	3 1 1 0 2 0 0	7 3 2 4 4 2 0 0	3 3 1 3 1 0 0	1 0 0 1 0 0 3 0 0	1 0 0 0 2 0 0 0	6 7 12 6 3 -6 0 0	2 nd 3 rd	3PT% FF% FG% 3PT% FG% 3PT% FF% FG% 3PT% FF% FG% 3PT% FF% FF%	1-3 4-4 6-15 1-4 2-2 3-14 0-2 10-14 6-10 2-4 7-10 18-51 4-13	33.3° 100° 40.0° 25.0° 100° 21.4° 0.0° 71.4° 60.0° 50.0° 70° 35.3° 30.8° 76.7°
3 Jordyn Cam 11 Jordyn Oliv 13 Justine Piss 23 Iyana Moor 12 Aga Makurs 5 Ryanne Alle 21 Bella LaCha Team	mbridge G er G soutt G e G re at at an ance	22:15 39:22 31:14 28:56 40:00 26:31 10:26 00:38 00:38	2-8 8-15 1-1 1-6 6-12 0-8 0-1 0-0 0-0	0-0 2-4 0-0 0-3 2-5 0-0 0-1 0-0 0-0	4-6 6-8 3-4 0-0 6-6 4-6 0-0 0-0 0-0	3 0 2 0 0 1 0 0 0 5	4 7 8 8 8 3 5 5 5 3 3 3 4 5 1 1 0 0 0 0 5 28 39	5 1 1 2 2 3 0 0 0	4 6 3 0 6 4 0 0 0	24 5 2 20 4 0 0 0	3 1 1 0 2 0 0 0	7 3 2 4 4 2 0 0 0 25	3 3 1 3 3 1 0 0	1 0 0 1 0 3 0 0	1 1 0 0 0 2 0 0 0	6 7 12 6 3 -6 0 0	2 nd 3 rd	3PT% FF% FG% 3PT% FG% 3PT% FF% FG% 3PT% FF% FG% 3PT% FF% FF%	1-3 4-4 6-15 1-4 2-2 3-14 0-2 10-14 6-10 2-4 7-10 18-51 4-13 23-30	33.3° 100° 40.0° 25.0° 100° 21.4° 0.0° 71.4° 60.0° 50.0° 70° 35.3° 30.8° 76.7°
3 Jordyn Cam 11 Jordyn Olivi 13 Justine Piss 23 Iyana Moori 12 Khamil Pien 24 Aga Makura 5 Ryanne Alle 21 Bella LaCha	mbridge G er G sott G e G re at at annoce FLA B (1st 0:03) 6	22:15 39:22 31:14 28:56 40:00 26:31 10:26 00:38 00:38	2-8 8-15 1-1 1-6 6-12 0-8 0-1 0-0 0-0 18-51	0-0 2-4 0-0 0-3 2-5 0-0 0-1 0-0 0-0	4-6 6-8 3-4 0-0 6-6 4-6 0-0 0-0 23-30	3 0 2 0 0 1 0 0 0 5 11:	4 7 8 8 8 3 5 5 5 3 3 3 4 5 1 1 0 0 0 0 5 28 39	5 1 1 1 2 2 3 0 0 0 0	4 6 3 0 6 4 0 0 0	24 5 2 20 4 0 0 0 0 63	3 1 1 0 2 0 0 0	7 3 2 4 4 2 0 0 0 25	3 3 1 3 3 1 0 0	1 0 0 1 0 0 3 0 0 0	1 1 0 0 0 2 0 0 0	6 7 12 6 3 -6 0 0	2 nd 3 rd	3PT% FF% FG% 3PT% FG% 3PT% FF% FG% 3PT% FF% FG% 3PT% FF% FF%	1-3 4-4 6-15 1-4 2-2 3-14 0-2 10-14 6-10 2-4 7-10 18-51 4-13 23-30	33.3° 100° 40.0° 25.0° 100° 21.4° 0.0° 71.4° 60.0° 50.0° 70° 35.3° 30.8° 76.7°
3 Jordyn Cam 11 Jordyn Oliv 13 Justine Piss 23 Iyana Moor 12 Aga Makurs 5 Ryanne Alle 21 Bella LaCha Team	mbridge G er G sott G e G re at at annee	22:15 39:22 31:14 28:56 40:00 26:31 10:26 00:38 00:38	2-8 8-15 1-1 1-6 6-12 0-8 0-1 0-0 0-0 18-51	0-0 2-4 0-0 0-3 2-5 0-0 0-1 0-0 0-0 4-13	4-6 6-8 3-4 0-0 6-6 4-6 0-0 0-0 23-30	3 0 2 0 0 1 0 0 0 5	4 7 8 8 3 5 5 5 3 3 4 5 1 1 0 0 0 0 0 5 28 39	5 1 1 1 2 2 3 0 0 0 0 0	4 6 3 0 6 4 0 0 0	24 5 2 20 4 0 0 0 63	3 1 1 0 2 0 0 0 0	7 3 2 4 4 2 0 0 0 25 echn	3 3 1 3 3 1 0 0	1 0 0 1 0 0 0 0 0 Foul	1 1 0 0 0 2 0 0 0 0 4	6 7 12 6 3 -6 0 0	2 nd 3 rd	3PT% FF% FG% 3PT% FG% 3PT% FF% FG% 3PT% FF% FG% 3PT% FF% FF%	1-3 4-4 6-15 1-4 2-2 3-14 0-2 10-14 6-10 2-4 7-10 18-51 4-13 23-30	33.3° 100° 40.0° 25.0° 100° 21.4° 0.0° 71.4° 60.0° 50.0° 70° 35.3° 30.8° 76.7°
3 Jordyn Carr 11 Jordyn Oliv. 13 Justine Piss 23 Iyana Moor 12 Khamil Pier 24 Aga Makurs 24 Aga Makurs 25 Bella LaCha Team Totals	mbridge G er G sott G e G re at at annoce FLA B (1st 0:03) 6	22:15 39:22 31:14 28:56 40:00 26:31 10:26 00:38 00:38	2-8 8-15 1-1 1-6 6-12 0-8 0-1 0-0 0-0 18-51	0-0 2-4 0-0 0-3 2-5 0-0 0-1 0-0 0-0 4-13	4-6 6-8 3-4 0-0 6-6 4-6 0-0 0-0 23-30	3 0 2 0 0 1 0 0 0 5 11:	4 7 8 8 3 5 5 5 3 3 4 5 1 1 0 0 0 0 5 28 39	5 1 1 1 2 2 3 0 0 0 0 0	4 6 3 0 6 4 0 0 0	24 5 2 20 4 0 0 0 0 63	3 1 1 0 2 0 0 0	7 3 2 4 4 2 0 0 0 25	3 3 1 3 3 1 0 0	1 0 0 1 0 0 0 0 0 Foul	1 1 0 0 0 2 0 0 0 0 4	6 7 12 6 3 -6 0 0	2 nd 3 rd	3PT% FF% FG% 3PT% FG% 3PT% FF% FG% 3PT% FF% FG% 3PT% FF% FF%	1-3 4-4 6-15 1-4 2-2 3-14 0-2 10-14 6-10 2-4 7-10 18-51 4-13 23-30	33.3° 100° 40.0° 25.0° 100° 21.4° 0.0° 71.4° 60.0° 50.0° 70° 35.3° 30.8° 76.7°
3 Jordyn Car 11 Jordyn Oliv 13 Justine Piss 23 Iyana Moor 12 Khamil Pien 24 Aga Makurs 5 Ryanna Ella LaCha Team Totals Biggest lead Best Scoring Ru	mbridge G er G sott G e G re at at annce FLA 1 8 (1st 0:03) 6 In 9(1st 0:03) 7/	22:15 39:22 31:14 28:56 40:00 26:31 10:26 00:38 00:38	2-8 8-15 1-1 1-6 6-12 0-8 0-1 0-0 0-0 18-51 Poi Final Sec	0-0 2-4 0-0 0-3 2-5 0-0 0-1 0-0 0-0 4-13	4-6 6-8 3-4 0-0 6-6 4-6 0-0 0-0 23-30	3 0 2 0 0 1 0 0 0 5 11:	4 7 8 8 8 3 5 5 5 3 3 4 5 1 1 0 0 0 0 0 5 28 39	5 1 1 1 2 2 2 3 3 0 0 0 0 0 0 0 0 0 0 0 0 0 0 0	4 6 3 0 6 4 0 0 0 0 F 23	24 5 2 20 4 0 0 0 63	3 1 1 0 2 0 0 0 0 8 Te	7 3 2 4 4 2 0 0 0 25 echn	3 3 1 3 3 1 0 0	1 0 0 0 1 0 0 0 5 Foul 4th 12	1 1 0 0 0 2 0 0 0 0 4	6 7 12 6 3 -6 0 0	2 nd 3 rd	3PT% FF% FG% 3PT% FG% 3PT% FF% FG% 3PT% FF% FG% 3PT% FF% FF%	1-3 4-4 6-15 1-4 2-2 3-14 0-2 10-14 6-10 2-4 7-10 18-51 4-13 23-30	33.3° 100° 40.0° 25.0° 100° 21.4° 0.0° 71.4° 60.0° 50.0° 70° 35.3° 30.8° 76.7°

NASHVILLE, Tenn. – The Vanderbilt women's basketball team is off to its second-best start in program history, as the Commodores move to 15-1 on the year after picking up a thrilling 63-57 victory over Florida on Sunday in SEC action.

The Dores got stellar offensive performances from graduate student Jordyn Cambridge and junior Iyana Moore in the win over the Gators. Each player recorded a 20-point performance in Sunday's victory, as Cambridge scored a game-high 24 points against UF, while Moore tallied 20 points. It's the first time the duo has scored 20 or more points in the same contest in their respective collegiate careers.

The victory puts the Commodores at 15-1 overall this season. It is the second-best start in program history through the first 16 games. Only the 1992-93 Dores have had a better start to a season than the 2023-24 team, as the 1993 NCAA Final Four finalists opened that campaign with 16-straight wins en route to a 17-0 start.

The win over Florida gives Vanderbilt its first 2-0 start in SEC play since the 2012-13 season. It is the second-straight home win over the Gators for Vandy, which marks the first time in 13 seasons that the Dores have won back-to-back home games over UF. Vanderbilt also extends its winning streak to a season-high eight games.

Sunday's game featured 13 lead changes and 10 ties. The Commodores shot 35.3% from the floor in the victory, while Vandy outrebounded the Gators, 39-34. Cambridge pulled down a game-high eight rebounds to pace the Dores, while junior Sacha Washington grabbed seven caroms.

Game 17 - at Kentucky - W, 95-73

Vander		Gai	IIIC	<u> </u>		aι	N	EI	IU	u	Cr	<u>vу</u>	_	VV	',	J	<u></u>	13			
	rbilt - 95		Re	ord: 1		1)															
				FG	3P	FT			ınds		ouls	TP	AS	то	ST	Blo		+/-		ng By P	
NO. I			Min	M-A	M-A	M-A		DR	TOT	PF						BS	BA		1st FG%	10-19	52.6%
	Sacha Washir			3-8	0-0	2-2	3	3	6	3	4	8	1	2	1	1	1	11	3PT%	0-3	0.0%
	Jordyn Cambi			4-12	2-4	2-2	0	5	5	4	2	12	12	4	3	1	1	25	FT%	3-3	100%
	Jordyn Oliver	G		2-3	0-0	0-0	2	3	5	1	0	4	2	2	0	1	0	18	2 nd FG%	8-17	47.1%
	Justine Pissot			4-7	1-4	0-0	0	4	4	2	1	9	2	2	0	0	0	9	3PT%	3-7	42.9%
	lyana Moore	G		14-17	4-5	5-5	1	3	4	2	4	37	7	0	3	0	0	18	FT%	2-2	100%
	Khamil Pierre		18:53	8-11	0-1	0-0	2	4	6	1	1	16	2	1	0	1	0	11	3rd FG%	12-16	75.0%
	Aga Makurat		18:57	2-5	2-4	0-0	0	1	1	2	0	6	3	2	1	0	0	7	3PT%	4-5	80.0%
	Bella LaChano	e	05:34	0-0	0-0	0-0	0	2	2	0	1	0	0	0	0	0	0	1	FT%	2-2	100%
	Ryanne Allen		03:05	0-0	0-0	0-0	0	0	0	0	0	0	0	0	0	0	0	4	4th FG%	8-13	61.5%
	Jada Brown		01:15	0-1	0-0	0-0	0	0	0	0	0	0	0	0	0	0	1	3	3PT%	2-3	66.7%
	Aiyana Mitche	dl	01:15	1-1	0-0	1-2	1	0	- 1	0	1	3	0	0	0	1	0	3	FT%	3-4	75%
Team							3	2	5			0		0					GM FG%	38-65	58.5%
Totals	s			38-65	9-18	10-11	12	27	39	15	14	95	29	13	8	5	3	22	3PT%	9-18	50.0%
													Te	chn	ical	Foul	eNI	ONE	FT%	10-11	90.9%
															····	· oui		U.4L	Dead	Rell Reh	ounds: 1. C
Centuc	ky - 73		Re	ord: 8	-9 (1-2)																
				FG	3P	FT	Re	bou	ınds	Fo	uls	ΤP	AS	то	ST	Bloc	cks	+/-	Shooti	ng By P	eriod
NO. I	Name		Min	M-A	M-A	M-A	OR	DR	TOT	PF	FD	IP	AS	10	51	BS	BA	+/-	1st FG%	5-13	38.5%
13 /	Ajae Petty	F	35:19	9-21	0-0	5-9	11	10	21	4	5	23	1	4	2	2	4	-11	3PT%	1-4	25.0%
0 E	Brooklynn Mile	es G	31:26	5-6	1-2	0-2	1	1	2	3	3	11	2	1	1	0	0	-11	FT%	2-4	50%
5 0	Cassidy Rowe	. G	21:49	1-2	1-2	0-0	0	0	0	1	0	3	2	0	0	1	0	-8	2 nd FG%	10:17	58.8%
22 1	Maddie Scher	r G	40:00	6-16	2-6	6-6	1	0	1	1	3	20	3	3	2	0	0	-22	3PT%	1-3	33.3%
34 E	Emma King	G	21:30	2-5	0-1	0-0	1	1	2	1	1	4	1	0	1	0	1	-18	FT%	0.2	0%
2 5	Saniah Tyler		21:49	2-9	1-7	2-2	0	1	1	2	1	7	0	2	1	0	0	-14	3rd FG%	7-19	36.8%
	Amiva Jenkins	3	19:25	2-4	0-0	1-3	0	1	1	1	2	5	1	2	0	0	0	-7	3PT%	1.7	14.3%
4 E	Eniva Russell		04:01	0-2	0-1	0-0	0	1	1	0	0	0	0	1	0	0	0	-8	FT%	4.7	57.1%
44 .	Janae Walker		04:41	0-2	0-0	0-0	1	Ω	- 1	1	0	0	1	0	0	0	0	-11	4th FG%	5.18	27.8%
Team							2	0	2			0		1	1				3PT%	2-5	40.0%
Totals				27-67	5-19	14-22	17	15		14	15	73	11	14	7	3	5	-22	3P1% FT%	2-5 8-9	40.0% 88.9%
· Judi				-/-0/	0-19	.4-22	17	10	32	14	10	10							FT% GM FG%	8-9 27-67	
													16	cnn	ıcal	Foul	s::N	ONE	3PT%	5-19	40.3% 26.3%
																			FT%	14-22	63.6%
																					63.6% nunds: 4.0
			UKY	_															Dead	Delli Hebi	punas: 4, C
	1				ointe	from		'ΑΝ	UKY	ĪГ	Perio	od b	v Pe	riod	Sco	rina					
		VAN		_									2nd			TOT					
		24 (4 th 9:09)	5 (1 st 8:4	(S)	urnov	ers		25	10	11											
	est lead Scoring Run	24 (4 th 9:09)		(S)		ers		25 52	10	╁											
Best S	Scoring Run	24 (4 th 9:09)	5 (1 st 8:4	(3) T	urnov aint	ers Chanc				‡;	VAN		21a	3rd 30	4th 21	95					
Best S	Scoring Run Changes	24 (4 th 9:09) 15(1 st 3:44)	5 (1 st 8:4	(3) T (6) P S	urnov aint	Chanc	e	52	40	4 ⊦	VAN	23									

NASHVILLE, Tenn. – Junior Iyana Moore recorded a career-high 37-point performance, while graduate student Jordyn Cambridge posted a double-double as the No. 24-ranked Vanderbilt women's basketball team scored a 95-73 victory at Kentucky on Thursday to move to 3-0 in SEC action.

Moore's scored the most points in a game by a Commodore this season, with the junior shooting a blistering hot 82.4 percent from the floor, as the Murfreesboro, Tennessee, native connected on 14-of-17 attempts. It is Moore's second career game with 30 or more points.

The win pushes Vanderbilt's overall record to 16-1 on the year and 3-0 in SEC play. The Commodores' 16-1 record marks the second-best start to a season through the first 17 games in program history. Meanwhile, Vandy opens the SEC season with three-straight victories for the first time since the 2008-09 campaign. Vanderbilt also picked up back-to-back road SEC wins for the first time since Jan. 9, 2014, at Auburn (74-65) and Jan. 16, 2014, at Mississippi State (80-74).

Cambridge picked up her sixth double-double of the season with a 12-point, 12-assist performance against the Wildcats. It is Cambridge's first double-double of the season with 10-plus points and 10-plus assists. The 12 assists for Cambridge set her career high, surpassing the 10 assists she dished out in her triple-double performance against Texas A&M during the first round of the 2022 SEC Tournament. The Nashville, Tennessee, native also added three steals to her stat line, marking the 15th game this season that Cambridge has picked up three or more steals.

The Commodores shot 58.5 percent from the field in the win over the Wildcats. It is the second time this season that Vanderbilt has shot over 50 percent from the floor. That included going 9-of-18 from 3-point range, with the Dores also making 10-of-11 attempts at the free-throw line.

Vandy outrebounded the Wildcats 39-32 and was able to score 25 points off 14 Kentucky turnovers.

Game 18 - Missouri - L. 63-65

											_		_							
Missouri - 65		Re	ord: 10	-7 (1-3)															
			FG	3P	FT		oour		For		TP	ΔS	ъ	ST	Blo		+/-		oting I	By Period
NO. Name		Min	M-A	M-A		OR		тот		FD	•••				BS	ВА		1 st FG9	6	15 40.
34 Hannah Lintha	acum F	11:12	0-1	0-0	0-2	0	2	2	2	1	0	0	-	0	0	0	-4	3PT	% 1	-7 14
43 Hayley Frank	F	40:00	6-12	5-8	0-0	0	8	8	3	5	17	1	1	3	0	0	2	FT%	. 0	-2
 Grace Slaugh 			5-9	2-3	0-2	0	2	2	0	2	12	1	0	0	0	1	2	2 nd FG9	6 3	14 21.
4 Mama Dembi	ele G	34:30	2-8	0-0	2-2	0	5	5	2	1	6	9	2	6	0	1	9	3PT	% 3	-6 50.
24 Ashton Judd	G	38:33	8-13	1-4	2-2	1	6	7	2	5	19	0	4	1	0	0	4	FT%	. 2	-2 10
20 Sarah Linthac	cum	02:54	0-1	0-0	0-0	0	0	0	0	0	0	0	0	0	0	1	1	ard FG9	6 7	13 53.
14 Abby Feit		23:05	4-8	1-4	2-3	0	4	4	4	3	11	1	1	0	2	0	4	3PT	% 2	4 50
23 Abbey Schrea	acke	11:19	0-2	0-2	0-0	0	0	0	1	0	0	2	1	0	0	0	-10	FT%		-7 57.
5 Hilke Feldraps	pe	07:20	0-1	0-1	0-0	0	0	0	0	0	0	0	0	0	0	0	2	4th FG9		13 69.
Team						0	0	0			0		0					3PT		-5 60.
Totals			25-55	9-22	6-11	1 :	27	28	14	17	65	14	10	10	2	3	2	FT%		-5 60. -0
rotuis			20 00	JLL	0	-			1.4	.,	00						ONE	GM FG9		-0 -55 45
													ecnn	iicai	rou	15:::	ONE	3PT		.22 40
																		FT%		11 54
																				Rebounds
anderbilt - 63		Pos	ord: 16	-2 (2-1														De	MO DHII	nebounds
anderbiit - 00			FG	3P	FT	Da	hou	nde	Eo	uls					Ble	cks		Sho	otina l	By Period
NO Name		Min	M.A	M.A	M-A	OB		TOT	DF	FD	TP	AS	то	ST	BS		+/-			15 40
	ington E	Min 21:45	M-A	M-A	M-A		DR	тот				_		٠.	88	ВА		1 st FG9		15 40.
35 Sacha Washi		21:45	3-6	0-0	3-3	2	DR 5	TOT	0	3	9	0	1	0	8s 2	0	1	1 st FG9 3PT	% 0	4 0.
35 Sacha Washi 3 Jordyn Camb	oridge G	21:45	3-6 3-9	0-0 1-5	3-3 5-6	2	5 4	7 4	0	3	9	0	1 2	0 2	2 0	0 0	1 5	1 ⁸¹ FG9 3PT FT%	% 0	4 0.
35 Sacha Washi 3 Jordyn Camb 11 Jordyn Oliver	oridge G	21:45 31:10 34:50	3-6 3-9 4-7	0-0 1-5 0-0	3-3 5-6 0-0	0 3	5 4 5	7 4 8	0 3 4	3 6 0	9 12 8	0 2 3	1 2 0	0 2 2	2 0 0	0 0 1	1 5 -2	1 ^{8t} FG9 3PT FT% 2 nd FG9	% 0 2	4 0.
35 Sacha Washi 3 Jordyn Camb 11 Jordyn Oliver 13 Justine Pisso	oridge G	21:45 31:10 34:50 30:33	3-6 3-9 4-7 3-8	0-0 1-5 0-0 1-6	3-3 5-6 0-0 0-0	2 0 3	5 4 5 3	7 4 8 4	0 3 4 1	3 6 0	9 12 8 7	0 2 3 0	1 2 0 2	0 2 2 0	2 0 0 1	0 0 1 0	1 5 -2 10	1 ⁸¹ FG9 3PT FT% 2 nd FG9 3PT	% 0 2 6 4 % 3	4 0. 2 10 14 28 18 37
35 Sacha Washi 3 Jordyn Camb 11 Jordyn Oliver 13 Justine Pisso 23 Iyana Moore	oridge G G att G	21:45 31:10 34:50 30:33 35:36	3-6 3-9 4-7 3-8 1-8	0-0 1-5 0-0 1-6 1-4	3-3 5-6 0-0 0-0 2-2	2 0 3 1 0	5 4 5 3	7 4 8 4 3	0 3 4 1 4	3 6 0 1	9 12 8 7 5	0 2 3 0 5	1 2 0 2	0 2 2 0 2	2 0 0 1	0 0 1 0	1 5 -2 10 2	1 ⁸¹ FG9 3PT FT% 2 nd FG9 3PT FT%	% 0 2 6 4 % 3	4 0. 2 10 14 28 48 37 4 10
35 Sacha Washi 3 Jordyn Camb 11 Jordyn Oliver 13 Justine Pisso 23 Iyana Moore 12 Kharnil Pierre	oridge G G ott G	21:45 31:10 34:50 30:33 35:36 21:49	3-6 3-9 4-7 3-8 1-8 6-12	0-0 1-5 0-0 1-6 1-4 1-1	3-3 5-6 0-0 0-0 2-2 3-7	2 0 3 1 0 5	5 4 5 3 3	7 4 8 4 3 12	0 3 4 1 4	3 6 0 1 1 3	9 12 8 7 5	0 2 3 0 5	1 2 0 2 1 4	0 2 2 0 2 2	2 0 0 1 0 0	0 0 1 0 0	1 5 -2 10 2 -4	1 ⁸¹ FG9 3PT FT% 2 nd FG9 3PT FT% 3 rd FG9	% 0 2 6 4 % 3 6 4	4 0. 2 10 14 28 48 37 4 10
35 Sacha Washi 3 Jordyn Camb 11 Jordyn Oliver 13 Justine Pisso 23 Iyana Moore 12 Khamil Pierre 21 Bella LaChan	oridge G G ott G	21:45 31:10 34:50 30:33 35:36 21:49 04:20	3-6 3-9 4-7 3-8 1-8 6-12 0-0	0-0 1-5 0-0 1-6 1-4 1-1 0-0	3-3 5-6 0-0 0-0 2-2 3-7 0-0	2 0 3 1 0 5 0	5 4 5 3 3 7	7 4 8 4 3 12 0	0 3 4 1 4 1 1 1	3 6 0 1 1 3 0	9 12 8 7 5 16	0 2 3 0 5 1	1 2 0 2 1 4	0 2 2 0 2 2 0	2 0 0 1 0 0 0	0 0 1 0 0 1 0	1 5 -2 10 2 -4 -5	1 st FG% 3PT FT% 2 nd FG% 3PT FT% 3 rd FG% 3PT	% 0 2 6 4 % 3 6 4 6 9	4 0. 2 10 14 28 48 37 4 10 17 52 6 33
35 Sacha Washi 3 Jordyn Camb 11 Jordyn Oliver 13 Justine Pisso 23 Iyana Moore 12 Khamil Pierre 21 Bella LaChan 24 Aga Makurat	oridge G G Stt G G	21:45 31:10 34:50 30:33 35:36 21:49 04:20 11:39	3-6 3-9 4-7 3-8 1-8 6-12 0-0 0-4	0-0 1-5 0-0 1-6 1-4 1-1 0-0 0-3	3-3 5-6 0-0 0-0 2-2 3-7 0-0	2 0 3 1 0 5 0	5 4 5 3 3 7 0	7 4 8 4 3 12 0	0 3 4 1 4 1 1 1 1	3 6 0 1 1 3 0	9 12 8 7 5 16 0	0 2 3 0 5 1 0	1 2 0 2 1 4 1 2	0 2 2 0 2 2 0 0	2 0 0 1 0 0 0 0	0 0 1 0 0 1 0 0	1 5 -2 10 2 -4 -5 -20	1 st FG9 3PT FT% 2 nd FG9 3PT FT% 3 rd FG9 3PT FT%	% 0 2 6 4 % 3 6 9 6 9 7 2	4 0. 2 10 14 28 48 37 4 10 17 52 6 33
35 Sacha Washi 3 Jordyn Camb 11 Jordyn Oliver 13 Justine Pisso 23 Iyana Moore 12 Khamil Pierre 21 Bella LaChan 24 Aga Makurat 5 Ryanne Allen	oridge G G Stt G G	21:45 31:10 34:50 30:33 35:36 21:49 04:20	3-6 3-9 4-7 3-8 1-8 6-12 0-0	0-0 1-5 0-0 1-6 1-4 1-1 0-0	3-3 5-6 0-0 0-0 2-2 3-7 0-0	2 0 3 1 0 5 0 0	5 4 5 3 3 7 0 0	7 4 8 4 3 12 0 0	0 3 4 1 4 1 1 1	3 6 0 1 1 3 0	9 12 8 7 5 16 0 6	0 2 3 0 5 1	1 2 0 2 1 4 1 2	0 2 2 0 2 2 0	2 0 0 1 0 0 0	0 0 1 0 0 1 0	1 5 -2 10 2 -4 -5	1 st FG% 3PT FT% 2 nd FG% 3PT FT% 3 rd FG% 3PT	% 0 2 6 4 % 3 6 9 6 9 7 2	4 0. 2 10 14 28 48 37 4 10 17 52 6 33
35 Sacha Washi 3 Jordyn Camb 11 Jordyn Oliver 13 Justine Pisso 23 Iyana Moore 12 Khamil Pierre 21 Bella LaChan 24 Aga Makurat 5 Ryanne Allen	oridge G G Stt G G	21:45 31:10 34:50 30:33 35:36 21:49 04:20 11:39	3-6 3-9 4-7 3-8 1-8 6-12 0-0 0-4 2-4	0-0 1-5 0-0 1-6 1-4 1-1 0-0 0-3 2-4	3-3 5-6 0-0 0-0 2-2 3-7 0-0 0-0	2 0 3 1 0 5 0 0	5 4 5 3 3 7 0 0 1	7 4 8 4 3 12 0 0 1	0 3 4 1 4 1 1 1 1 2	3 6 0 1 1 3 0 0	9 12 8 7 5 16 0 6	0 2 3 0 5 1 0	1 2 0 2 1 4 1 2 1	0 2 2 0 2 2 0 0 0	2 0 0 1 0 0 0 0	0 0 1 0 0 1 0 0 1 0	1 5 -2 10 2 -4 -5 -20 3	1 st FG9 3PT FT% 2 nd FG9 3PT FT% 3 rd FG9 3PT FT%	% 0 6 4 % 3 6 9 % 2 6 3	4 0. 2 10 14 28 48 37 4 10 17 52 6 33
35 Sacha Washi 3 Jordyn Camb 11 Jordyn Oliver 13 Justine Pisso 23 Iyana Moore 12 Khamil Pierre 21 Bella LaChan 24 Aga Makurat 5 Ryanne Allen	oridge G G Stt G G	21:45 31:10 34:50 30:33 35:36 21:49 04:20 11:39	3-6 3-9 4-7 3-8 1-8 6-12 0-0 0-4 2-4	0-0 1-5 0-0 1-6 1-4 1-1 0-0 0-3	3-3 5-6 0-0 0-0 2-2 3-7 0-0	2 0 3 1 0 5 0 0	5 4 5 3 3 7 0 0	7 4 8 4 3 12 0 0	0 3 4 1 4 1 1 1 1	3 6 0 1 1 3 0	9 12 8 7 5 16 0 6	0 2 3 0 5 1 0	1 2 0 2 1 4 1 2	0 2 2 0 2 2 0 0	2 0 0 1 0 0 0 0	0 0 1 0 0 1 0 0	1 5 -2 10 2 -4 -5 -20	1 st FG9 3PT FT% 2 nd FG9 3PT FT% 3 rd FG9 3PT FT% 4 th FG9	% 0 2 2 4 4 4 4 9 4 9 2 3 3 4 3 4 3 4 4 4 4 5 6 6 9 6 6 6 7 8 6 6 7 8 6 7 8 8 8 8 8 8 8 8 8 8 8 8 8	4 0. 2 10 14 28. 18 37. 14 10 17 52. 16 33. 16 5
35 Sacha Washi 3 Jordyn Camb 11 Jordyn Oliver 13 Justine Pisso 23 Iyana Moore 12 Kharnil Pierre 21 Bella LaChan 24 Aga Makurat 5 Ryanne Allen Team	oridge G G Stt G G	21:45 31:10 34:50 30:33 35:36 21:49 04:20 11:39	3-6 3-9 4-7 3-8 1-8 6-12 0-0 0-4 2-4	0-0 1-5 0-0 1-6 1-4 1-1 0-0 0-3 2-4	3-3 5-6 0-0 0-0 2-2 3-7 0-0 0-0	2 0 3 1 0 5 0 0	5 4 5 3 3 7 0 0 1	7 4 8 4 3 12 0 0 1	0 3 4 1 4 1 1 1 1 2	3 6 0 1 1 3 0 0	9 12 8 7 5 16 0 6	0 2 3 0 5 1 0 1 0	1 2 0 2 1 4 1 2 1 0	0 2 2 0 2 2 0 0 0	2 0 0 1 0 0 0 0 0	BA 0 0 1 0 0 1 0 0 0 0 0	1 5 -2 10 2 -4 -5 -20 3	1 st FG9 3PT FT% 2 nd FG9 3PT FT% 3 rd FG9 3PT FT% 4 th FG9	% 0 2 6 4 % 3 6 9 2 3 6 3 6 3 6 3 6 4 4 9 6 4 9 6 9 6 9 6 9 6 9 6 9 6 9 6 9 6 9 6 9 8 9 9 9 9 9 9 9 9 9 9 9 9 9	4 0. 2 10 14 28. 48 37. 44 10 17 52. 66 33. 66 5 12 25.
35 Sacha Washi 3 Jordyn Camb 11 Jordyn Oliver 13 Justine Pisso 23 Iyana Moore 12 Khamil Pierre 21 Bella LaChan 24 Aga Makurat 5 Ryanne Allen	oridge G G Stt G G	21:45 31:10 34:50 30:33 35:36 21:49 04:20 11:39	3-6 3-9 4-7 3-8 1-8 6-12 0-0 0-4 2-4	0-0 1-5 0-0 1-6 1-4 1-1 0-0 0-3 2-4	3-3 5-6 0-0 0-0 2-2 3-7 0-0 0-0	2 0 3 1 0 5 0 0	5 4 5 3 3 7 0 0 1	7 4 8 4 3 12 0 0 1	0 3 4 1 4 1 1 1 1 2	3 6 0 1 1 3 0 0	9 12 8 7 5 16 0 6	0 2 3 0 5 1 0 1 0	1 2 0 2 1 4 1 2 1 0	0 2 2 0 2 2 0 0 0	2 0 0 1 0 0 0 0 0	BA 0 0 1 0 0 1 0 0 0 0 0	1 5 -2 10 2 -4 -5 -20 3	1st FG9 3PT FT% 2nd FG9 3PT FT% 3rd FG9 3PT FT% 4th FG9 3PT FT% GM FG9 3PT	% 0 2 2 4 4 4 4 6 3 6 3 6 3 6 3 6 3 6 4 6 4 6 9 6 6 9 7 8 9 8 9 8 9 8 9 8 9 8 9 8 9 8 9 8 9 8 9	4 0. 2 10 14 28. 48 37. 4 10 17 52 6 33. 6 5 12 25. 6 66. 6 66. 558 37. 23 26.
35 Sacha Washi 3 Jordyn Camb 11 Jordyn Oliver 13 Justine Pisso 23 Iyana Moore 12 Khamil Pierre 21 Bella LaChan 24 Aga Makurat 5 Ryanne Allen	oridge G G Stt G G	21:45 31:10 34:50 30:33 35:36 21:49 04:20 11:39	3-6 3-9 4-7 3-8 1-8 6-12 0-0 0-4 2-4	0-0 1-5 0-0 1-6 1-4 1-1 0-0 0-3 2-4	3-3 5-6 0-0 0-0 2-2 3-7 0-0 0-0	2 0 3 1 0 5 0 0	5 4 5 3 3 7 0 0 1	7 4 8 4 3 12 0 0 1	0 3 4 1 4 1 1 1 1 2	3 6 0 1 1 3 0 0	9 12 8 7 5 16 0 6	0 2 3 0 5 1 0 1 0	1 2 0 2 1 4 1 2 1 0	0 2 2 0 2 2 0 0 0	2 0 0 1 0 0 0 0 0	BA 0 0 1 0 0 1 0 0 0 0 0	1 5 -2 10 2 -4 -5 -20 3	1st FG9 3PT FT% 2nd FG9 3PT FT% 3rd FG9 3PT FT% 4th FG9 3PT FT% GM FG9	% 0 2 2 4 4 4 4 6 3 6 3 6 3 6 3 6 3 6 4 6 4 6 9 6 6 9 7 8 9 8 9 8 9 8 9 8 9 8 9 8 9 8 9 8 9 8 9	4 0.2 10 14 28.48 37.44 10 17 52.66 33.46 5.12 25.45 20.46 66.65 37.
35 Sacha Washi 3 Jordyn Camb 11 Jordyn Oliver 13 Justine Pisso 23 Iyana Moore 12 Khamil Pierre 21 Bella LaChan 24 Aga Makurat 5 Ryanne Allen	oridge G G Stt G G	21:45 31:10 34:50 30:33 35:36 21:49 04:20 11:39	3-6 3-9 4-7 3-8 1-8 6-12 0-0 0-4 2-4	0-0 1-5 0-0 1-6 1-4 1-1 0-0 0-3 2-4	3-3 5-6 0-0 0-0 2-2 3-7 0-0 0-0	2 0 3 1 0 5 0 0	5 4 5 3 3 7 0 0 1	7 4 8 4 3 12 0 0 1	0 3 4 1 4 1 1 1 1 2	3 6 0 1 1 3 0 0	9 12 8 7 5 16 0 6	0 2 3 0 5 1 0 1 0	1 2 0 2 1 4 1 2 1 0	0 2 2 0 2 2 0 0 0	2 0 0 1 0 0 0 0 0	BA 0 0 1 0 0 1 0 0 0 0 0	1 5 -2 10 2 -4 -5 -20 3	1** FG9 3PT FT% 2nd FG9 3PT FT% 3rd FG9 3PT FT% 4th FG9 3PT FT% GM FG9 3PT FT%	% 0 2 2 4 4 6 4 6 9 6 3 6 3 6 3 6 3 6 3 6 4 6 22 8 6 22 8 6 22 8 6 23 8 6 3	4 0. 2 10 14 28. 48 37. 4 10 17 52 6 33. 6 5 12 25. 6 66. 6 66. 558 37. 23 26.
35 Sacha Washi 3 Jordyn Camb 11 Jordyn Oliver 13 Justine Pisso 23 Iyana Moore 12 Kharnil Pierre 21 Bella LaChan 24 Aga Makurat 5 Ryanne Allen Team	ridge G G Sttt G G S S S S S S S S S S S S S S S S S S	21:45 31:10 34:50 30:33 35:36 21:49 04:20 11:39	3-6 3-9 4-7 3-8 1-8 6-12 0-0 0-4 2-4	0-0 1-5 0-0 1-6 1-4 1-1 0-0 0-3 2-4	3-3 5-6 0-0 0-0 2-2 3-7 0-0 0-0 0-0	2 0 3 1 0 5 0 0 0 0 2	5 4 5 3 3 7 0 0 1 3 3 3 7	7 4 8 4 3 12 0 0 1 5	0 3 4 1 4 1 1 1 1 2	3 6 0 1 1 3 0 0 0	9 12 8 7 5 16 0 0 6 0	0 2 3 0 5 1 0 1 0	1 2 0 2 1 4 1 2 1 0 14 echn	0 2 2 0 2 2 0 0 0 0	2 0 0 1 0 0 0 0 0 0 7	BA 0 0 1 0 0 1 0 0 0 1 0 0 2 1 1 1 1 1 1 1 1 1 1 1 1 1	1 5 -2 10 2 -4 -5 -20 3	1** FG9 3PT FT% 2nd FG9 3PT FT% 3rd FG9 3PT FT% 4th FG9 3PT FT% GM FG9 3PT FT%	% 0 2 2 4 4 6 4 6 9 6 3 6 3 6 3 6 3 6 3 6 4 6 22 8 6 22 8 6 22 8 6 23 8 6 3	4 0.0 2 10 114 28. 18 37. 14 10 117 52. 16 33. 16 5 112 25. 15 20. 16 66. 17 65. 18 37. 18 37. 23 26.
3 Jordyn Camb 11 Jordyn Oliver 13 Justine Pisso 23 Iyana Moore 12 Khamil Pierre 21 Bella LaChan 24 Aga Makurat 5 Ryanne Allen Team	widge G G H G G G G G G G G G G G G G G G G G	21:45 31:10 34:50 30:33 35:36 21:49 04:20 11:39 08:18	3-6 3-9 4-7 3-8 1-8 6-12 0-0 0-4 2-4	0-0 1-5 0-0 1-6 1-4 1-1 0-0 0-3 2-4 6-23	3-3 5-6 0-0 0-0 2-2 3-7 0-0 0-0 13-18	2 0 3 1 0 5 0 0 0 0 2	5 4 5 3 3 7 0 0 1 3 3 3 7	7 4 8 4 3 12 0 0 1 5 44	0 3 4 1 4 1 1 1 2	3 6 0 1 1 3 0 0 0	9 12 8 7 5 16 0 0 6 0	0 2 3 0 5 1 0 1 0	1 2 0 2 1 4 1 2 1 0 14 echnood b	0 2 2 0 0 2 2 0 0 0 0 8 ical	85 2 0 0 1 0 0 0 0 0 0 7	BA 0 0 0 1 1 0 0 0 1 1 0 0 0 0 1 1 Scool S	1 5 -2 10 2 -4 -5 -20 3	1 st FG9 3PT FT% 2nd FG9 3PT FT% 3rd FG9 3PT FT% 4th FG9 3PT FT% GM FG9 3PT FT%	% 0 2 2 4 4 6 4 6 9 6 3 6 3 6 3 6 3 6 3 6 4 6 22 8 6 22 8 6 22 8 6 23 8 6 3	4 0.0 2 10 114 28. 18 37. 14 10 117 52. 16 33. 16 5 112 25. 15 20. 16 66. 17 65. 18 37. 18 37. 23 26.
35 Sacha Washi 3 Jordyn Camb 11 Jordyn Oliver 13 Justine Pisa 23 Iyana Moore 12 Khamil Pierre 12 Khamil Pierre 12 Bella LaChan 24 Aga Makurat 5 Ryanne Allen Team Totals	mizzou 5 (4 th 2:54) 12	21:45 31:10 34:50 30:33 35:36 21:49 04:20 11:39 08:18	3-6 3-9 4-7 3-8 1-8 6-12 0-0 0-4 2-4 22-58	0-0 1-5 0-0 1-6 1-4 1-1 0-0 0-3 2-4 6-23	3-3 5-6 0-0 0-0 2-2 3-7 0-0 0-0 13-18	2 0 3 1 0 5 0 0 0 0 2	5 4 5 3 3 7 0 0 1 3 3 3 1 1	7 4 8 4 3 12 0 0 1 5 44	0 3 4 1 1 1 1 1 1 2	3 6 0 1 1 3 0 0 0	9 12 8 7 5 16 0 0 6 0	0 2 3 0 5 1 0 1 0	1 2 0 2 1 4 1 2 1 0 14 echnood b	0 2 2 0 0 2 2 0 0 0 0 8 ical	85 2 0 0 1 0 0 0 0 0 0 7	BA 0 0 0 1 1 0 0 0 1 1 0 0 0 0 1 1 Scool S	1 5 -2 10 2 -4 -5 -20 3	1 st FG9 3PT FT% 2nd FG9 3PT FT% 3rd FG9 3PT FT% 4th FG9 3PT FT% GM FG9 3PT FT%	% 0 2 2 4 4 6 4 6 9 6 3 6 3 6 3 6 3 6 3 6 4 6 22 8 6 22 8 6 22 8 6 23 8 6 3	4 0.0 2 10 114 28. 18 37. 14 10 117 52. 16 33. 16 5 112 25. 15 20. 16 66. 17 65. 18 37. 18 37. 23 26.
35 Sacha Washi 3 Jordyn Camb 11 Jordyn Comb 12 Justine Pisso 23 Jyana Moore 12 Khamil Pierre 12 Rella LaChan 24 Aga Makurat 5 Ryanne Allen Team Totals Biggest lead Best Scoring Run	MIZZOU 5 (4 th 2:54) 12 (4 th 7:35) 1	21:45 31:10 34:50 30:33 35:36 21:49 04:20 11:39 08:18	3-6 3-9 4-7 3-8 1-8 6-12 0-0 0-4 2-4 22-58	0-0 1-5 0-0 1-6 1-4 1-1 0-0 0-3 2-4 6-23	3-3 5-6 0-0 0-0 2-2 3-7 0-0 0-0 13-18	2 0 3 1 0 5 0 0 0 2	5 4 5 3 3 7 0 0 1 3 3 3 1 1 4 4 5 3 3 3 7 0 1 1 1 1 1 1 1 1 1 1 1 1 1 1 1 1 1 1	7 4 8 4 3 12 0 0 1 5 44	0 3 4 1 1 1 1 1 1 2 17	3 6 0 1 1 3 0 0 0	9 12 8 7 5 16 0 0 6 0 63	0 2 3 0 5 1 0 1 0	1 2 0 2 1 4 1 2 1 0 14 echn	0 2 2 0 0 2 2 0 0 0 0 8 ical	2 0 0 1 0 0 0 0 0 0 7	0 0 0 1 0 0 0 1 0 0 0 0 0 1 0 0 0 0 0 0	1 5 -2 10 2 -4 -5 -20 3 -2 ONE	1 st FG9 3PT FT% 2nd FG9 3PT FT% 3rd FG9 3PT FT% 4th FG9 3PT FT% GM FG9 3PT FT%	% 0 2 2 4 4 6 4 6 9 6 3 6 3 6 3 6 3 6 3 6 4 6 22 8 6 22 8 6 22 8 6 23 8 6 3	4 0.0 2 10 114 28. 18 37. 14 10 117 52. 16 33. 16 5 112 25. 15 20. 16 66. 17 65. 18 37. 18 37. 23 26.
35 Sacha Washi 3 Jordyn Gamb 11 Jordyn Gliven 13 Justine Piesco 23 Iyana Moore 12 Rhamil Pierre 12 Bella LaChan 14 Aga Makurat 15 Ryanne Allen Totals Biggest lead Beet Scorring Run Lead Changes	MIZZOU 5 (4 th 2:54) 11 9(4 th 7:35) 1	21:45 31:10 34:50 30:33 35:36 21:49 04:20 11:39 08:18	3-6 3-9 4-7 3-8 1-8 6-12 0-0 0-4 2-4 22-58	0-0 1-5 0-0 1-6 1-4 1-1 0-0 0-3 2-4 6-23	3-3 5-6 0-0 0-0 2-2 3-7 0-0 0-0 13-18	2 0 3 1 0 5 0 0 0 2	5 4 5 3 3 7 0 0 1 3 3 3 1 1 4 5 3 3 3 7 0 1 1 1 1 1 1 1 1 1 1 1 1 1 1 1 1 1 1	7 4 8 4 3 112 0 0 1 5 444	0 3 4 1 1 1 1 1 2 17	3 6 0 1 1 3 0 0 0	9 12 8 7 5 16 0 0 6 0 63	0 2 3 0 5 1 0 1 0 1 0	1 2 0 2 1 4 1 2 1 0 14 echn	0 2 2 0 0 2 2 0 0 0 0 8 ical	85 2 0 0 1 0 0 0 0 0 0 0 7 7	0 0 0 1 0 0 0 1 0 0 0 0 0 1 0 0 0 0 0 0	1 5 -2 10 2 -4 -5 -20 3 -2 ONE	1 st FG9 3PT FT% 2nd FG9 3PT FT% 3rd FG9 3PT FT% 4th FG9 3PT FT% GM FG9 3PT FT%	% 0 2 2 4 4 4 4 5 4 5 4 6 9 6 3 7 1 6 3 7 1 6 4 6 22 7 6 23 6 3 7 6 4 6 22 7 6 6 7 6 6 7 6 6 7 6 7 6	4 0.0 2 10 114 28. 18 37. 14 10 117 52. 16 33. 16 5 112 25. 15 20. 16 66. 17 65. 18 37. 18 37. 23 26.
35 Sacha Washi 3 Jordyn Camb 11 Jordyn Comb 12 Justine Pisso 23 Jyana Moore 12 Khamil Pierre 12 Rella LaChan 24 Aga Makurat 5 Ryanne Allen Team Totals Biggest lead Best Scoring Run	MIZZOU 5 (4 th 2:54) 12 (4 th 7:35) 1	21:45 31:10 34:50 30:33 35:36 21:49 04:20 11:39 08:18	3-6 3-9 4-7 3-8 1-8 6-12 0-0 0-4 2-4 22-58	0-0 1-5 0-0 1-6 1-4 1-1 0-0 0-3 2-4 6-23	3-3 5-6 0-0 0-0 2-2 3-7 0-0 0-0 13-18	2 0 3 1 0 5 0 0 0 2	5 4 5 3 3 7 0 0 1 3 3 3 1 1 4 4 5 3 3 3 7 0 1 1 1 1 1 1 1 1 1 1 1 1 1 1 1 1 1 1	7 4 8 4 3 112 0 0 1 5 444	0 3 4 1 1 1 1 1 1 2 17	3 6 0 1 1 3 0 0 0	9 12 8 7 5 16 0 0 6 0	0 2 3 0 5 1 0 1 0 1 0	1 2 0 2 1 4 1 2 1 0 14 echnod b	0 2 2 0 0 2 2 0 0 0 0 8 sical	2 0 0 1 0 0 0 0 0 0 0 0 7 7 8 7	0 0 1 0 0 1 0 0 0 1 0 0 0 0 0 0 0 0 0 0	1 5 -2 10 2 -4 -5 -20 3 -2 ONE	1 st FG9 3PT FT% 2nd FG9 3PT FT% 3rd FG9 3PT FT% 4th FG9 3PT FT% GM FG9 3PT FT%	% 0 2 2 4 4 4 4 5 4 5 4 6 9 6 3 7 1 6 3 7 1 6 4 6 22 7 6 23 6 3 7 6 4 6 22 7 6 6 7 6 6 7 6 6 7 6 7 6	4 0.0 2 10 114 28. 18 37. 14 10 117 52. 16 33. 16 5 112 25. 15 20. 16 66. 17 65. 18 37. 18 37. 23 26.

NASHVILLE, Tenn. – The No. 24-ranked Vanderbilt women's basketball team had its nine-game winning streak come to an end Sunday at Memorial Gymnasium, as the Commodores fell to Missouri, 65-63, in SEC action.

Freshman Khamil Pierre recorded the first double-double of her Vanderbilt career, as the 6-2 forward scored a team-high 16 points and pulled down a game-best 12 rebounds in 22 minutes of action off the bench. She is the first Vanderbilt freshman to record a double-double since Sacha Washington's 12-point, 10-rebound effort back on March 2, 2022, in the first-round win over Texas A&M at the 2022 SEC Tournament.

The loss to Missouri brings Vanderbilt's nine-game winning streak to an end, as the Commodores now stand at 16-2 overall this season and 3-1 in SEC play.

Pierre was one of two Vandy players to record double-digit points against Missouri, as graduate student Jordyn Cambridge tallied 12 points in the loss. Junior Sacha Washington scored nine points and pulled down seven rebounds against the Tigers, while graduate student Jordyn Oliver had eight points.

The Commodores shot 37.9 percent from the field on Sunday, while Missouri connected on 45.5 percent of its shots. Pierre's performance helped Vanderbilt hold a 21-11 edge in points off the bench. The Dores also outrebounded the Tigers, 44-28, as Vanderbilt only allowed one Missouri offensive board during the contest.



Game 19 - Auburn - W. 53-50

Auburn - 50	_	Hei	ord: 12			_			_		-	_	_		_	_			
			FG M.A	3P	FT M-A		ounds	Fouls		AS	го	ST	Bloo	CKS RA	4/-			ng By P	
NO. Name	-	Min								0	_		1	U.		1 st		4-18	22.25
	F	16:31	1-2 5-8	0-1	1-2 0-1	5	0 0	4 1	10	0	2	1	1	0	1 -1		3PT% FT%	1-4	25.09
14 Taylen Collins 2 JaMya Mingo-Young	G	31:53	1-6	0-0	3-4	0	3 3	2 4	5	3	1	3	0	1	2		FG%		
4 Kaitlyn Duhon	G	29:40	3-9	0-0	0-0	0	4 4	2 3	6	0	1	2	0	1	-4	2110	PG%	7-17	41.2
23 Honesty Scott-Grayson	G	32:58	6-23	1-9	2-2	3	3 6	1 2	15		4	1	0	2	-4		3PT% FT%		0.0
5 Sydney Shaw	G	24:35	1-3	0-1	0-0	1	4 5	1 0	2		2	0	0	0	-6	١.		0-0 7-14	01
12 Mar'shaun Bostic		18:03	2-5	0-1	0-0	0	2 2	2 1	4	1	2	0	0	1	-5	3rd	FG%		50.0
30 Savannah Scott		06:52	1-2	0-0	1-2	0	1 1	1 1	3		0	0	0	0	2		3PT%	0-4 4-7	0.0
0 Yakiya Milton		04:57	1-1	0-0	0-0	0	0 0	1 0	2		0	1	0	0	-2				57.19
Team	_	04.57	1-1	0-0	0.0	2	2 4	1 0	0	·	1		-	0	-2	4 th	FG%	3-10	30.0
Totals			21-59	1-13	7-12		23 34	18 14		12	15	9	2	5	-3		3PT%	0-1	0.0
lotais	_		21-59	1-13	7-12	11.	23 34	10 14	1 50		_				_		FT%	3-5	601
										Tec	chni	cal	Foul	s::N(ONE	GM	FG%	21-59	35.6
																	3PT%	1-13	7.7° 58.3°
																_	FT%		
anderbilt - 53			ord: 17														Dead	Ball Reb	ounds: 3
anderbiit - 55			FG	3P	FT	Do	bounds	Foul					Blo	oko			Shootii	na By P	oriod
NO. Name		Min	M-A	M-A	M-A		DR TO			AS	то	ST	BS	BA	+/-	, at	FG%	3-13	23.1
35 Sacha Washington	F	33:20	3-6	0-0	2-3	1	2 3	5 4	8	1	1	1	4	0	-3	Ι'	3PT%	0.5	0.0
3 Jordyn Cambridge	G	32:27	3-11	1-4	0-0	0	3 3	4 2		3	6	3	0	0	4		FT%	0-0	0
	G	32:27 31:39	3-11	1-4	0-0	0			7		6	3	0	0		and		0-0	
3 Jordyn Cambridge	G						3 3	4 2	7 3	3					4	2 nd	FG% 3PT%		54.5
3 Jordyn Cambridge 11 Jordyn Oliver	G	31:39	1-3	0-0	1-1	2	3 3 5 7	1 3	3 6	3 3 1	4	0	0	0	4	2 nd	FG%	6-11	54.5 33.3
3 Jordyn Cambridge 11 Jordyn Oliver 13 Justine Pissott	GGG	31:39 19:57	1-3	0-0 2-7	1-1	0	3 3 5 7 4 4	1 3	2 7 3 3 6 12	3 3 1 0	4	0	0	0	4 4 -8	Ī	FG% 3PT%	6-11 2-6	54.5° 33.3° 100°
3 Jordyn Cambridge 11 Jordyn Oliver 13 Justine Pissott 23 Iyana Moore 12 Khamil Pierre	GGG	31:39 19:57 40:00	1-3 2-7 3-9	0-0 2-7 1-5	1-1 0-0 5-5	0	3 3 5 7 4 4 1 2	1 3	2 7 3 3 0 6	3 3 1 0	1 4	0	0	0 0 1	4 4 -8 3	Ī	FG% 3PT% FT% FG%	6-11 2-6 2-2 6-13	54.5° 33.3° 100° 46.2°
3 Jordyn Cambridge 11 Jordyn Oliver 13 Justine Pissott 23 Iyana Moore 12 Khamil Pierre	GGG	31:39 19:57 40:00 23:42	1-3 2-7 3-9 6-9	0-0 2-7 1-5 0-1	1-1 0-0 5-5 5-8	2 0 1 2	3 3 5 7 4 4 1 2 8 10	1 3 1 4 2 4	2 7 3 3 0 6 1 12 1 17	3 3 1 0 1	4 1 4 3	0 0 0 2	0 0 0	0 0 1 1	4 4 8 3 9	Ī	FG% 3PT% FT%	6-11 2-6 2-2	54.5 33.3 100 46.2 33.3
3 Jordyn Cambridge 11 Jordyn Oliver 13 Justine Pissott 23 Iyana Moore 12 Khamil Pierre 24 Aga Makurat	GGG	31:39 19:57 40:00 23:42 16:15	1-3 2-7 3-9 6-9 0-1	0-0 2-7 1-5 0-1 0-1	1-1 0-0 5-5 5-8 0-0	2 0 1 2 0	3 3 5 7 4 4 1 2 8 10 1 1	1 0 1 4 2 4 0 1	2 7 3 3 0 6 1 12 1 17	3 3 1 1 0 1 1 1	4 1 4 3 1	0 0 0 2 0	0 0 0 1	0 0 1 1 0	4 4 8 3 9 8	3rd	FG% 3PT% FT% FG% 3PT% FT%	6-11 2-6 2-2 6-13 2-6 4-5	54.5° 33.3° 100° 46.2° 33.3°
3 Jordyn Cambridge 11 Jordyn Oliver 13 Justine Pissott 23 Iyana Moore 12 Khamil Pierre 24 Aga Makurat 5 Ryanne Allen	GGG	31:39 19:57 40:00 23:42 16:15 02:40	1-3 2-7 3-9 6-9 0-1	0-0 2-7 1-5 0-1 0-1 0-1	1-1 0-0 5-5 5-8 0-0	2 0 1 2 0	3 3 5 7 4 4 1 2 8 10 1 1 0 0	4 2 1 3 1 4 2 4 0 5 0 0 0	7 3 3 6 6 4 12 4 17 0 0	3 3 1 1 0 1 1 0	4 1 4 3 1	0 0 0 2 0	0 0 0 1	0 0 1 1 0	4 4 8 3 9 8	3rd	FG% 3PT% FT% FG% 3PT% FT% FG%	6-11 2-6 2-2 6-13 2-6 4-5 3-10	54.5° 33.3° 100° 46.2° 33.3° 80° 30.0°
3 Jordyn Cambridge 11 Jordyn Oliver 13 Justine Pissott 23 Iyana Moore 12 Khamil Pierre 24 Aga Makurat 5 Ryanne Allen	GGG	31:39 19:57 40:00 23:42 16:15 02:40	1-3 2-7 3-9 6-9 0-1 0-1	0-0 2-7 1-5 0-1 0-1 0-1	1-1 0-0 5-5 5-8 0-0 0-0	2 0 1 2 0 0	3 3 5 7 4 4 4 1 2 8 10 1 1 0 0 5 5 5	4 2 1 3 1 4 2 4 0 5 0 0 0	7 3 3 6 6 4 12 4 17 0 0	3 3 1 1 0 1 1 0	4 1 4 3 1 0 1	0 0 0 2 0 0	0 0 0 1 0 0	0 0 1 1 0 0 0	4 4 -8 3 9 8 -2	3rd	FG% 3PT% FT% FG% 3PT% FT%	6-11 2-6 2-2 6-13 2-6 4-5	54.5° 33.3° 100° 46.2° 33.3° 80° 30.0°
3 Jordyn Cambridge 11 Jordyn Oliver 13 Justine Pissott 23 Iyana Moore 12 Khamil Pierre 24 Aga Makurat 5 Ryanne Allen	GGG	31:39 19:57 40:00 23:42 16:15 02:40	1-3 2-7 3-9 6-9 0-1 0-1	0-0 2-7 1-5 0-1 0-1 0-1	1-1 0-0 5-5 5-8 0-0 0-0	2 0 1 2 0 0	3 3 5 7 4 4 4 1 2 8 10 1 1 0 0 5 5 5	4 2 1 3 1 4 2 4 0 5 0 0 0	7 3 3 6 6 4 12 4 17 0 0	3 3 1 1 0 1 1 0	4 1 4 3 1 0 1	0 0 0 2 0 0	0 0 0 1 0	0 0 1 1 0 0 0	4 4 -8 3 9 8 -2	3rd 4 th	FG% 3PT% FT% FG% 3PT% FT% FG% 3PT% FT%	6-11 2-6 2-2 6-13 2-6 4-5 3-10 0-2 7-10	54.5° 33.3° 100° 46.2° 33.3° 80° 30.0° 70°
3 Jordyn Cambridge 11 Jordyn Oliver 13 Justine Pissott 23 Iyana Moore 12 Khamil Pierre 24 Aga Makurat 5 Ryanne Allen	GGG	31:39 19:57 40:00 23:42 16:15 02:40	1-3 2-7 3-9 6-9 0-1 0-1	0-0 2-7 1-5 0-1 0-1 0-1	1-1 0-0 5-5 5-8 0-0 0-0	2 0 1 2 0 0	3 3 5 7 4 4 4 1 2 8 10 1 1 0 0 5 5 5	4 2 1 3 1 4 2 4 0 5 0 0 0	7 3 3 6 6 4 12 4 17 0 0	3 3 1 1 0 1 1 0	4 1 4 3 1 0 1	0 0 0 2 0 0	0 0 0 1 0 0	0 0 1 1 0 0 0	4 4 -8 3 9 8 -2	3rd 4 th	FG% 3PT% FT% FG% 3PT% FT% FG% 3PT%	6-11 2-6 2-2 6-13 2-6 4-5 3-10 0-2	54.5° 33.3° 100° 46.2° 33.3° 80° 30.0° 70° 38.3°
3 Jordyn Cambridge 11 Jordyn Oliver 13 Justine Pissott 23 Iyana Moore 12 Khamil Pierre 24 Aga Makurat 5 Ryanne Allen	GGG	31:39 19:57 40:00 23:42 16:15 02:40	1-3 2-7 3-9 6-9 0-1 0-1	0-0 2-7 1-5 0-1 0-1 0-1	1-1 0-0 5-5 5-8 0-0 0-0	2 0 1 2 0 0	3 3 5 7 4 4 4 1 2 8 10 1 1 0 0 5 5 5	4 2 1 3 1 4 2 4 0 5 0 0 0	7 3 3 6 6 4 12 4 17 0 0	3 3 1 1 0 1 1 0	4 1 4 3 1 0 1	0 0 0 2 0 0	0 0 0 1 0 0	0 0 1 1 0 0 0	4 4 -8 3 9 8 -2	3rd 4 th	FG% 3PT% FT% FG% 3PT% FT% FG% 3PT% FT%	6-11 2-6 2-2 6-13 2-6 4-5 3-10 0-2 7-10 18-47	54.5° 33.3° 100° 46.2° 33.3° 80° 30.0° 70° 38.3° 21.1°
3 Jordyn Cambridge 11 Jordyn Oliver 13 Justine Pissott 23 Iyana Moore 12 Khamil Pierre 24 Aga Makurat 5 Ryanne Allen	GGG	31:39 19:57 40:00 23:42 16:15 02:40	1-3 2-7 3-9 6-9 0-1 0-1	0-0 2-7 1-5 0-1 0-1 0-1	1-1 0-0 5-5 5-8 0-0 0-0	2 0 1 2 0 0	3 3 5 7 4 4 4 1 2 8 10 1 1 0 0 5 5 5	4 2 1 3 1 4 2 4 0 5 0 0 0	7 3 3 6 6 4 12 4 17 0 0	3 3 1 1 0 1 1 0	4 1 4 3 1 0 1	0 0 0 2 0 0	0 0 0 1 0 0	0 0 1 1 0 0 0	4 4 -8 3 9 8 -2	3rd 4 th	FG% 3PT% FT% FG% 3PT% FT% FG% 3PT% FT% FG% 3PT% FT% FF% FF% 1FG% 3PT% FT% FF% FF% FT% FT% FT% FT% FT% FT% F	6-11 2-6 2-2 6-13 2-6 4-5 3-10 0-2 7-10 18-47 4-19 13-17	54.5° 33.3° 100° 46.2° 33.3° 80° 30.0° 70° 38.3° 21.1° 76.5°
3 Jordyn Cambridge 11 Jordyn Oliver 13 Justine Pissott 23 Iyana Moore 12 Khamil Pierre 24 Aga Makurat 5 Ryanne Allen	. G G G G	31:39 19:57 40:00 23:42 16:15 02:40	1-3 2-7 3-9 6-9 0-1 0-1	0-0 2-7 1-5 0-1 0-1 0-1 4-19	1-1 0-0 5-5 5-8 0-0 0-0	2 0 1 2 0 0 0	3 3 3 5 7 4 4 4 1 2 8 10 0 0 5 5 5 29 35	4 2 4 1 1 4 1 1 1 4 1	7 8 3 9 6 4 12 1 17 0 0 0 0	3 3 1 1 0 1 1 0 Tec	4 1 4 3 1 0 1 21	0 0 0 2 0 0	0 0 0 1 0 0 5	0 0 1 1 0 0	4 4 -8 3 9 8 -2	3rd 4 th	FG% 3PT% FT% FG% 3PT% FT% FG% 3PT% FT% FG% 3PT% FT% FF% FF% 1FG% 3PT% FT% FF% FF% FT% FT% FT% FT% FT% FT% F	6-11 2-6 2-2 6-13 2-6 4-5 3-10 0-2 7-10 18-47 4-19 13-17	01 54.55 33.33 1000 46.22 33.33 800 30.00 700 700 38.33 21.11 76.50
3 Jordyn Cambridge 11 Jordyn Oliver 13 Justine Pissott 23 Iyana Moore 12 Khamil Pierre 24 Aga Makurat 5 Ryanne Allen Team Totals	GGGG	31:39 19:57 40:00 23:42 16:15 02:40	1-3 2-7 3-9 6-9 0-1 0-1	0-0 2-7 1-5 0-1 0-1 0-1 4-19	1-1 0-0 5-5 5-8 0-0 0-0	2 0 1 2 0 0 0	3 3 3 5 7 4 4 4 1 2 8 10 1 1 0 0 5 5 5 29 35	4 2 4 1 1 2 4 0 1 1 4 1 1 1 1 1 1 1 1 1 1 1 1 1 1 1	7 8 3 9 6 4 12 1 17 0 0 0 0	3 3 1 1 0 1 1 0	4 1 4 3 1 0 1 21	0 0 0 2 0 0	0 0 0 1 0 0 5 Fouls	0 0 1 1 0 0 2 s::N0	4 4 -8 3 9 8 -2 ONE	3rd 4 th GM	FG% 3PT% FT% FG% 3PT% FT% FG% 3PT% FT% FG% 3PT% FT% FF% FF% 1FG% 3PT% FT% FF% FF% FT% FT% FT% FT% FT% FT% F	6-11 2-6 2-2 6-13 2-6 4-5 3-10 0-2 7-10 18-47 4-19 13-17	54.5° 33.3° 100° 46.2° 33.3° 80° 30.0° 70° 38.3° 21.1° 76.5°
3 Jordyn Cambridge 11 Jordyn Oliver 13 Justine Pissott 23 Iyana Moore 12 Khamil Pierre 24 Aga Makurat 5 Ryanne Allen Team Totals Biggest lead 9 (1 st 4:55)	G G G G G	31:39 19:57 40:00 23:42 16:15 02:40 /andy	1-3 2-7 3-9 6-9 0-1 0-1 18-47	0-0 2-7 1-5 0-1 0-1 0-1 4-19	1-1 0-0 5-5 5-8 0-0 0-0	2 0 1 2 0 0 0	3 3 3 5 7 4 4 4 1 2 8 10 1 1 0 0 5 5 5 29 35 BURN 18	4 2 4 1 1 1 4 1 1 1 4 1 1 1 1 4 1 1 Vandy	7 8 3 9 6 4 12 1 17 0 0 0 0	3 3 1 1 0 1 1 0 Tec	4 1 4 3 1 0 1 21	0 0 0 2 0 0	0 0 0 1 0 0 5	0 0 1 1 0 0 2 s::N0	4 4 -8 3 9 8 -2 ONE	3rd 4 th GM	FG% 3PT% FT% FG% 3PT% FT% FG% 3PT% FT% FG% 3PT% FT% FF% FF% 1FG% 3PT% FT% FF% FF% FT% FT% FT% FT% FT% FT% F	6-11 2-6 2-2 6-13 2-6 4-5 3-10 0-2 7-10 18-47 4-19 13-17	54.5° 33.3° 100° 46.2° 33.3° 80° 30.0° 70° 38.3° 21.1° 76.5°
3 Jordyn Cambridge 13 Justine Pissott 13 Justine Pissott 13 Justine Pissott 23 Iyana Moore 12 Khami Pierre 12 Khami Pierre 12 Khami Pierre 12 Khami Pierre 13 Khami Pierre 14 Khami Pierre 15 Khami Pierre 16 Khami Pierre 16 Khami Pierre 17 Khami Pierre 18	G G G G G G G G G G G G G G G G G G G	31:39 19:57 40:00 23:42 16:15 02:40	1-3 2-7 3-9 6-9 0-1 0-1 18-47	0-0 2-7 1-5 0-1 0-1 0-1 4-19	1-1 0-0 5-5 5-8 0-0 0-0 13-17	2 0 1 2 0 0 0 6	3 3 3 5 7 4 4 4 1 2 8 10 0 5 5 5 29 35 BURN 18 36	4 2 4 1 3 1 0 1 4 1 0 1 1 4 1 1 1 1 1 1 1 1 1 1 1	2 7 2 7 3 3 3 3 3 6 4 12 4 17 0 0 0 0 0	3 3 1 1 0 1 1 0 Tec	4 1 4 3 1 0 1 21	0 0 0 2 0 0	0 0 0 1 0 0 5 Fouls	0 0 1 1 0 0 2 s::N0	4 4 -8 3 9 8 -2 ONE	3rd 4 th GM	FG% 3PT% FT% FG% 3PT% FT% FG% 3PT% FT% FG% 3PT% FT% FF% FF% 1FG% 3PT% FT% FF% FF% FT% FT% FT% FT% FT% FT% F	6-11 2-6 2-2 6-13 2-6 4-5 3-10 0-2 7-10 18-47 4-19 13-17	54.5° 33.3° 100° 46.2° 33.3° 80° 30.0° 70° 38.3° 21.1° 76.5°
3 Jordyn Cambridge 13 Justine Pissort 13 Justine Pissort 13 Justine Pissort 14 Justine Pissort 15 Iyaria Moren 24 Aga Makurat 55 Ryanne Allen Totalis Biggest lead 9 (18 4.55) Beat Scoring Run 9 (18 4.55) Beat Scoring Run 9 (18 4.55)	G G G G G	31:39 19:57 40:00 23:42 16:15 02:40 /andy	1-3 2-7 3-9 6-9 0-1 0-1 18-47	0-0 2-7 1-5 0-1 0-1 0-1 4-19	1-1 0-0 5-5 5-8 0-0 0-0 13-17	2 0 1 2 0 0 0 6	3 3 3 5 7 4 4 4 1 2 8 10 1 1 0 0 5 5 5 29 35 BURN 18	4 2 4 1 1 1 4 1 1 1 4 1 1 1 1 4 1 1 Vandy	2 7 2 7 3 3 3 3 3 6 4 12 4 17 0 0 0 0 0	3 3 1 1 0 1 1 0 Tec	4 1 4 3 1 0 1 21 21 bhni	0 0 0 2 0 0 6 cal	0 0 1 0 0 0 5 Fouls	0 0 1 1 0 0 2 2 cori	4 4 -8 3 9 8 -2 3 3 DNE	3rd 4 th GM	FG% 3PT% FT% FG% 3PT% FT% FG% 3PT% FT% FG% 3PT% FT% FF% FF% 1FG% 3PT% FT% FF% FF% FT% FT% FT% FT% FT% FT% F	6-11 2-6 2-2 6-13 2-6 4-5 3-10 0-2 7-10 18-47 4-19 13-17	54.5° 33.3° 100° 46.2° 33.3° 80° 30.0° 70° 38.3° 21.1° 76.5°

NASHVILLE, Tenn. – Freshman Khamil Pierre came up big for the Vanderbilt women's basketball team down the stretch, as the reigning SEC Freshman of the Week helped the Commodores secure a 53-50 win over Auburn Thursday at Memorial Gymnasium.

Pierre scored six points over the final three minutes of play, as she went 4-of-6 at the free throw line down the stretch and collected the game-sealing steal with four seconds left to help Vanderbilt mount a comeback win over the Tigers. The freshman scored a career-high 17 points, as she extended her double-digit scoring streak to three games. The forward also grabbed a game-high 10 rebounds to record her second-consecutive double-double.

Thursday's contest was a battle throughout, as the game featured 17 lead changes and eight lead changes. Neither team led by more than five points over the final three-quarters of play.

The win improves Vanderbilt's record to 17-2 overall on the year and 4-1 in SEC play.

Junior Iyana Moore also registered double-digit points, as the Murfreesboro, Tennessee, native tallied 12 points. Moore went 5-of-5 at the free throw line, as she has now hit 24 consecutive free throws over the last five games.

The Commodores shot 38.3 percent from the floor in the win, while the Dores limited Auburn to 35.6 percent field goal percentage. In total, Auburn led for over 25 minutes of game time on Thursday, while the Dores only led for nearly nine minutes of game play.

Game 20 - at Tennessee - L, 64-73

	Gar		20		46		ш		٠.	•	_		-,	•		_			
Vanderbilt - 64		Res	ord: 17	-3 (4-2)	,														
			FG	3P	FT	Reb	ound	s F	ouls	TP	AS	то	ST	Blo	cks	+/-		ting By P	
NO. Name		Min	M-A	M-A			OR TO				-	-	1	BS	BA		1st FG%	6-16	37.5%
35 Sacha Washing		35:58	3-9	0-0			3 €		5	8	1	5	2	1	0	-9	3PT9		33.3%
3 Jordyn Cambrid		40:00	5-17	2-9			5 6		2	12	2	3	3	2	0	-9	FT%	3-4	75%
11 Jordyn Oliver	G	31:33	2-2	0-0			0 1		0	4	5	1	1	0	0	-2	2 nd FG%	6-12	50.0%
13 Justine Pissott	G	18:58	3-9	3-6			3 3			9	0	0	0	0	0	-8	3PT		50.0%
23 Iyana Moore	G	39:14	7-13	2-6			2 2			19	5	3	0	0	0	-7	FT%	2-2	100%
12 Khamil Pierre		15:58	3-6	0-0			3 4		- 1	6	1	2	1	0	0	-1	3rd FG%	5-14	35.7%
24 Aga Makurat		16:08	2-4	2-3			0 0		0	6	0	1	0	0	0	-5	3PT	4-9	44.4%
5 Ryanne Allen		01:25	0-0	0-0			0 0		0	0	0	0	0	0	0	-2	FT%	0-0	0%
21 Bella LaChance	•	00:46	0-0	0-0			0 0		0	0	0	0	0	0	0	-2	4th FG%	8-18	44.4%
"eam							2 3			0		0					3PT	1-5	20.0%
Totals			25-60	9-24	5-6	7 1	18 2	5 17	10	64	14	15	7	3	0	-9	FT%	0-0	0%
											Τe	chn	ical	Foul	s::N	ONE	GM FG%	25-60	41.7%
																	3PT		37.5%
																	FT%	5-6	83.3%
		_															Dea	d Ball Reb	ounds: 0, 1
ennessee - 73		Rec	FG	-6 (5-1) 3P	FT	-	boun		Foul	_			_		cks	_	- 01	ting By P	
NO. Name		Min	M.A	M-A	M-A				F FI		AS	то	ST	BIO	RA	4/-	1st FG%	9-17	52.9%
1 Sara Puckett	F	32:41	3-7	0-1	1-2	1								-					
2 Ricken Jackson	, F						2	3	1 2	7	2	4	0	0	0	8	3PT%		25.0%
2 Rickea Jackson	n F	28:35	7-13	0-1	2-2	1	9	10	0 2	16	3	1	4	0	1	0	FT%	1-1	100%
11 Karoline Striplin	F	28:35 12:00	7-13 2-4	0-1 0-1	2-2 0-0	1	9	10	0 2	16 4	3	1 4	0	0	1	0	FT% 2 nd FG%	1-1 5-14	100% 35.7%
11 Karoline Striplin 0 Jewel Spear	F G	28:35 12:00 29:18	7-13 2-4 2-6	0-1 0-1 2-5	2-2 0-0 6-6	1 1 0	9 0 4	10 1 4	0 2 2 0 2 3	16 4 12	3 0 2	1 4 0	0	0	1 0 1	0 8 7	FT% 2 nd FG% 3PT	1-1 5-14 6 1-4	100% 35.7% 25.0%
11 Karoline Striplin 0 Jewel Spear 15 Jasmine Powell	F G	28:35 12:00 29:18 33:31	7-13 2-4 2-6 5-8	0-1 0-1 2-5 0-2	2-2 0-0 6-6 6-6	1 1 0 1	9 0 4 4	10 1 4 5	0 2 2 0 2 3 1 6	16 4 12 16	3 0 2 8	1 4 0 1	0 0 2	0 0 0	1	0 8 7 12	FT% 2 nd FG% 3PT%	1-1 5-14 5 1-4 2-2	100% 35.7% 25.0% 100%
11 Karoline Striplin 0 Jewel Spear 15 Jasmine Powell 5 Kaiya Wynn	F G	28:35 12:00 29:18 33:31 09:41	7-13 2-4 2-6 5-8 0-4	0-1 0-1 2-5 0-2 0-1	2-2 0-0 6-6 6-6 0-0	1 1 0 1 1	9 0 4 4	10 1 4 5	0 2 2 0 2 3 1 6	16 4 12 16 0	3 0 2 8 0	1 4 0 1	4 0 0 2	0 0 0 0	1 0 1 0 1	0 8 7 12 -7	PT% 2 nd FG% 3PT% FT% 3 rd FG%	1-1 5-14 6 1-4 2-2 7-15	100% 35.7% 25.0% 100% 46.7%
11 Karoline Striplin 0 Jewel Spear 15 Jasmine Powell 5 Kaiya Wynn 20 Tamari Key	F G	28:35 12:00 29:18 33:31 09:41 22:01	7-13 2-4 2-6 5-8 0-4 5-5	0-1 0-1 2-5 0-2 0-1 0-0	2-2 0-0 6-6 6-6 0-0 0-0	1 1 0 1 1 0	9 0 4 4 1	10 1 4 5 2 4	0 2 2 3 1 6 0 0	16 4 12 16 0	3 0 2 8 0 0	1 4 0 1 1 4	4 0 0 2 0	0 0 0 0 0 0	1 0 1 0 1 0	0 8 7 12 -7 8	2 nd FG% 3PT% FT% 3 rd FG% 3PT%	1-1 5-14 6 1-4 2-2 7-15 6 0-3	100% 35.7% 25.0% 100% 46.7% 0.0%
11 Karoline Striplin 0 Jewel Spear 15 Jasmine Powell 5 Kaiya Wynn 20 Tamari Key 21 Tess Darby	F G I G	28:35 12:00 29:18 33:31 09:41 22:01 23:11	7-13 2-4 2-6 5-8 0-4	0-1 0-1 2-5 0-2 0-1 0-0 2-4	2-2 0-0 6-6 6-6 0-0	1 1 0 1 1 0 0	9 0 4 4 1 4 2	10 1 4 5 2 4	0 2 2 0 2 3 1 6 0 0 3 1 1 2	16 4 12 16 0 10 8	3 0 2 8 0	1 4 0 1 1 4 1	4 0 0 2 0 1	0 0 0 0 0 0 0	1 0 1 0 0 0	0 8 7 12 -7 8 13	PT% 2nd FG% 3PT* FT% 3rd FG% 3PT* FT%	1-1 5-14 6 1-4 2-2 7-15 6 0-3 4-4	100% 35.7% 25.0% 100% 46.7% 0.0%
11 Karoline Striplin 0 Jewel Spear 15 Jasmine Powell 5 Kalya Wynn 20 Tamari Key 21 Tess Darby 53 Jillian Hollingshe	F G I G	28:35 12:00 29:18 33:31 09:41 22:01 23:11 08:55	7-13 2-4 2-6 5-8 0-4 5-5 2-4	0-1 0-1 2-5 0-2 0-1 0-0 2-4 0-0	2-2 0-0 6-6 6-6 0-0 0-0 2-2 0-0	1 1 0 1 1 0 0 0	9 0 4 4 1 4 2 0	10 1 4 5 2 4 2 0	0 2 2 0 2 3 1 6 0 0 3 1 1 2 0 1	16 4 12 16 0 10 8 0	3 0 2 8 0 0 0	1 4 0 1 1 4 1	4 0 0 2 0 1 0 0	0 0 0 0 0 0 0 0	1 0 1 0 1 0 0	0 8 7 12 -7 8 13 -4	2nd FG% 3PT% FT% 3rd FG% 3PT% FT% 4th FG%	1-1 5-14 6 1-4 2-2 7-15 6 0-3 4-4 5-9	100% 35.7% 25.0% 100% 46.7% 0.0% 100% 55.6%
11 Karoline Striplin 0 Jewel Spear 15 Jasmine Powell 5 Kaiya Wynn 21 Tess Darby 53 Jillian Hollingshe 13 Avery Strickland	F G I G	28:35 12:00 29:18 33:31 09:41 22:01 23:11	7-13 2-4 2-6 5-8 0-4 5-5 2-4 0-4	0-1 0-1 2-5 0-2 0-1 0-0 2-4	2-2 0-0 6-6 6-6 0-0 0-0 2-2	1 1 0 1 1 0 0 0	9 0 4 4 1 1 4 2 0	10 1 4 5 2 4 2 0	0 2 2 0 2 3 1 6 0 0 3 1 1 2	16 4 12 16 0 10 8 0	3 0 2 8 0 0 0	1 4 0 1 1 4 1 1	4 0 0 2 0 1	0 0 0 0 0 0 0	1 0 1 0 0 0	0 8 7 12 -7 8 13	PT% 2nd FG% 3PT% FT% 3rd FG% 3PT% FT% 4th FG% 3PT%	1-1 5-14 6 1-4 2-2 7-15 6 0-3 4-4 5-9 6 2-4	100% 35.7% 25.0% 100% 46.7% 0.0% 100% 55.6% 50.0%
11 Karoline Striplin 0 Jewel Spear 15 Jasmine Powell 5 Kaiya Wynn 20 Tamari Key 21 Tess Darby 53 Jillian Hollingshe 13 Avery Strickland	F G I G	28:35 12:00 29:18 33:31 09:41 22:01 23:11 08:55	7-13 2-4 2-6 5-8 0-4 5-5 2-4 0-4	0-1 0-1 2-5 0-2 0-1 0-0 2-4 0-0 0-0	2-2 0-0 6-6 6-6 0-0 0-0 2-2 0-0	1 1 0 1 1 0 0 0 0	9 0 4 4 1 4 2 0 0	10 1 4 5 2 4 2 0 0	0 2 2 0 2 3 1 6 0 0 3 1 1 2 0 1	16 4 12 16 0 10 8 0 0	3 0 2 8 0 0 0 1	1 4 0 1 1 4 1 1 0 2	4 0 0 2 0 1 0 0	0 0 0 0 0 0 0 0 0 0	1 0 1 0 0 0 0 0	0 8 7 12 -7 8 13 -4 0	PT% 2nd FG% 3PT% FT% 3rd FG% 3PT% FT% 4th FG% 3PT%	1-1 5-14 6 1-4 2-2 7-15 6 0-3 4-4 5-9 6 2-4 10-11	100% 35.7% 25.0% 100% 46.7% 0.0% 100% 55.6% 50.0%
11 Karoline Striplin 0 Jewel Spear 15 Jasmine Powell 5 Kaiya Wynn 20 Tamari Key 21 Tess Darby 53 Jillian Hollingshe 13 Avery Strickland	F G I G	28:35 12:00 29:18 33:31 09:41 22:01 23:11 08:55	7-13 2-4 2-6 5-8 0-4 5-5 2-4 0-4	0-1 0-1 2-5 0-2 0-1 0-0 2-4 0-0 0-0	2-2 0-0 6-6 6-6 0-0 0-0 2-2 0-0	1 1 0 1 1 0 0 0	9 0 4 4 1 4 2 0 0	10 1 4 5 2 4 2 0 0	0 2 2 0 2 3 1 6 0 0 3 1 1 2 0 1	16 4 12 16 0 10 8 0 0	3 0 2 8 0 0 0 1 0	1 4 0 1 1 4 1 1 0 2	4 0 0 2 0 1 0 0 0	0 0 0 0 0 0 0 0	1 0 1 0 0 0 0 0	0 8 7 12 -7 8 13 -4 0	FT% 2nd FG% 3PT* FT% 3rd FG% 3PT* FT% 4th FG% 3PT* FT% GM FG%	1-1 5-14 6 1-4 2-2 7-15 6 0-3 4-4 5-9 6 2-4 10-11 26-55	100% 35.7% 25.0% 100% 46.7% 0.0% 100% 55.6% 50.0% 90.9% 47.3%
11 Karoline Striplin 0 Jewel Spear 15 Jasmine Powell 5 Kaiya Wynn 20 Tamari Key 21 Tess Darby 53 Jillian Hollingshe 13 Avery Strickland	F G I G	28:35 12:00 29:18 33:31 09:41 22:01 23:11 08:55	7-13 2-4 2-6 5-8 0-4 5-5 2-4 0-4	0-1 0-1 2-5 0-2 0-1 0-0 2-4 0-0 0-0	2-2 0-0 6-6 6-6 0-0 0-0 2-2 0-0	1 1 0 1 1 0 0 0 0	9 0 4 4 1 4 2 0 0	10 1 4 5 2 4 2 0 0	0 2 2 0 2 3 1 6 0 0 3 1 1 2 0 1	16 4 12 16 0 10 8 0 0	3 0 2 8 0 0 0 1 0	1 4 0 1 1 4 1 1 0 2	4 0 0 2 0 1 0 0 0	0 0 0 0 0 0 0 0 0 0	1 0 1 0 0 0 0 0	0 8 7 12 -7 8 13 -4 0	FT% 2nd FG% 3PT* FT% 3rd FG% 3PT* FT% 4th FG% 3PT* FT% GM FG% 3PT*	1-1 5-14 6 1-4 2-2 7-15 6 0-3 4-4 5-9 6 2-4 10-11 26-55 6 4-15	100% 35.7% 25.0% 100% 46.7% 0.0% 100% 55.6% 50.0% 90.9% 47.3% 26.7%
11 Karoline Striplin 0 Jewel Spear 15 Jasmine Powell 5 Kaiya Wynn 20 Tamari Key 21 Tess Darby 53 Jillian Hollingshe 13 Avery Strickland	F G I G	28:35 12:00 29:18 33:31 09:41 22:01 23:11 08:55	7-13 2-4 2-6 5-8 0-4 5-5 2-4 0-4	0-1 0-1 2-5 0-2 0-1 0-0 2-4 0-0 0-0	2-2 0-0 6-6 6-6 0-0 0-0 2-2 0-0	1 1 0 1 1 0 0 0 0	9 0 4 4 1 4 2 0 0	10 1 4 5 2 4 2 0 0	0 2 2 0 2 3 1 6 0 0 3 1 1 2 0 1	16 4 12 16 0 10 8 0 0	3 0 2 8 0 0 0 1 0	1 4 0 1 1 4 1 1 0 2	4 0 0 2 0 1 0 0 0	0 0 0 0 0 0 0 0	1 0 1 0 0 0 0 0	0 8 7 12 -7 8 13 -4 0	2nd FG% 2nd FG% 3PT* FT% 3rd FG% 3PT* FT% 4th FG% 3PT* FT% GM FG% 3PT*	1-1 5-14 1-4 2-2 7-15 6 0-3 4-4 5-9 6 2-4 10-11 26-55 4-15 17-18	100% 35.7% 25.0% 100% 46.7% 0.0% 100% 55.6% 50.0% 90.9% 47.3% 26.7% 94.4%
11 Karoline Striplin 0 Jewel Spear 15 Jasmine Powell 5 Kaiya Wynn 20 Tamari Key 21 Tess Darby 53 Jillian Hollingshe 13 Avery Strickland	F G G	28:35 12:00 29:18 33:31 09:41 22:01 23:11 08:55	7-13 2-4 2-6 5-8 0-4 5-5 2-4 0-0 26-55	0-1 0-1 2-5 0-2 0-1 0-0 2-4 0-0 0-0	2-2 0-0 6-6 6-6 0-0 0-0 2-2 0-0 0-0	1 1 0 1 1 1 0 0 0 0 3 8	9 0 4 4 1 4 2 0 0 1 27	10 1 4 5 2 4 2 0 0 4 35	0 2 2 0 2 3 1 6 0 0 3 1 1 2 0 1 0 0	16 4 12 16 0 10 8 0 0 0	3 0 2 8 0 0 0 1 0	1 4 0 1 1 1 1 1 0 2	4 0 0 2 0 1 0 0 0	0 0 0 0 0 0 0 0	1 0 1 0 0 0 0 0 0	0 8 7 12 -7 8 13 -4 0	2nd FG% 2nd FG% 3PT* FT% 3rd FG% 3PT* FT% 4th FG% 3PT* FT% GM FG% 3PT*	1-1 5-14 1-4 2-2 7-15 6 0-3 4-4 5-9 6 2-4 10-11 26-55 4-15 17-18	100% 35.7% 25.0% 100% 46.7% 0.0% 100% 55.6% 50.0% 90.9% 47.3% 26.7%
11 Karoline Striplin 0 Jewel Spear 15 Jasmine Powell 5 Kaiya Wynn 20 Tamari Key 21 Tess Darby 53 Jillian Hollingshe 13 Avery Strickland	ead d	28:35 12:00 29:18 33:31 09:41 22:01 23:11 08:55 00:07	7-13 2-4 2-6 5-8 0-4 5-5 2-4 0-0 26-55	0-1 0-1 2-5 0-2 0-1 0-0 2-4 0-0 0-0	2-2 0-0 6-6 6-6 0-0 0-0 2-2 0-0 0-0	1 1 0 1 1 0 0 0 0 0 3 8	9 0 4 4 1 1 4 2 0 0 1 27	10 1 4 5 2 4 2 0 0 4 35	0 2 2 0 2 3 1 6 0 0 3 1 1 2 0 1 0 0	16 4 12 16 0 10 8 0 0	3 0 2 8 0 0 0 1 0	1 4 0 1 1 1 1 1 0 2	4 0 0 2 0 1 0 0 0 7	0 0 0 0 0 0 0 0	1 0 1 0 0 0 0 0 0	0 8 7 12 -7 8 13 -4 0	2nd FG% 2nd FG% 3PT* FT% 3rd FG% 3PT* FT% 4th FG% 3PT* FT% GM FG% 3PT*	1-1 5-14 1-4 2-2 7-15 6 0-3 4-4 5-9 6 2-4 10-11 26-55 4-15 17-18	100% 35.7% 25.0% 100% 46.7% 0.0% 100% 55.6% 50.0% 90.9% 47.3% 26.7% 94.4%
11 Karoline Striplin 0 Jewel Spear 15 Jasmine Powell 5 Kaiya Wynn 20 Tamari Key 21 Tess Darby 53 Jillian Hollingsh 13 Avery Strickland Feam Totals Biggest lead 3	ead d	28:35 12:00 29:18 33:31 09:41 22:01 23:11 08:55 00:07	7-13 2-4 2-6 5-8 0-4 5-5 2-4 0-0 26-55	0-1 0-1 2-5 0-2 0-1 0-0 2-4 0-0 0-0 4-15	2-2 0-0 6-6 6-6 0-0 0-0 2-2 0-0 0-0	1 1 0 1 1 0 0 0 0 3 8	9 0 4 4 1 4 2 0 0 1 27	10 1 4 5 2 4 2 0 0 4 35	0 2 2 0 2 3 1 6 0 0 3 1 1 2 0 1 0 0	16 4 12 16 0 10 8 0 0 0	3 0 2 8 0 0 1 0 1 0	1 4 0 1 1 1 4 1 1 0 2 19 echn	4 0 0 2 0 1 0 0 0 7	0 0 0 0 0 0 0 0	1 0 1 0 1 0 0 0 0 3 s::Ne	0 8 7 12 -7 8 13 -4 0	2nd FG% 2nd FG% 3PT* FT% 3rd FG% 3PT* FT% 4th FG% 3PT* FT% GM FG% 3PT*	1-1 5-14 1-4 2-2 7-15 6 0-3 4-4 5-9 6 2-4 10-11 26-55 4-15 17-18	100% 35.7% 25.0% 100% 46.7% 0.0% 100% 55.6% 50.0% 90.9% 47.3% 26.7% 94.4%
11 Karoline Striplin 0 Jewel Spear 15 Jasmine Powell 5 Kaiya Wynn 20 Tamari Key 21 Tess Darby 53 Jillian Hollingshe 13 Avery Strickland Totals Biggest lead 3 Beet Scoring Run 6	F G G G G G G G G G G G G G G G G G G G	28:35 12:00 29:18 33:31 09:41 22:01 23:11 08:55 00:07	7-13 2-4 2-6 5-8 0-4 5-5 2-4 0-0 26-55	0-1 0-1 2-5 0-2 0-1 0-0 2-4 0-0 0-0 4-15	2-2 0-0 6-6 6-6 0-0 0-0 2-2 0-0 0-0	1 1 0 1 1 0 0 0 0 3 8	9 0 4 4 1 4 2 0 0 1 27	10 1 4 5 2 4 2 0 0 4 35	0 22 0 22 3 3 1 6 0 0 0 33 1 1 2 0 0 1 0 0 0	16 4 12 16 0 10 8 0 0 0	3 0 2 8 0 0 1 0 16 Te	1 4 0 1 1 1 4 1 1 0 2 19 echn	4 0 0 2 0 1 0 0 0 0 7 iical	0 0 0 0 0 0 0 0 0 0 Foul	1 0 1 0 1 0 0 0 0 3 s::Ne	0 8 7 12 -7 8 13 -4 0	2nd FG% 2nd FG% 3PT* FT% 3rd FG% 3PT* FT% 4th FG% 3PT* FT% GM FG% 3PT*	1-1 5-14 1-4 2-2 7-15 6 0-3 4-4 5-9 6 2-4 10-11 26-55 4-15 17-18	100% 35.7% 25.0% 100% 46.7% 0.0% 100% 55.6% 50.0% 90.9% 47.3% 26.7% 94.4%
11 Karoline Striplin O Jewel Spear 15 Jasmine Powell 5 15 Jasmine Powell 5 16 Kaya Wynn 16 16 Kaya Wynn 17 Tess Darby 17 Tess Darby 18 Jewel 18 Jew	PANDY (1st 4:09) 8 (1st 4:09) 8	28:35 12:00 29:18 33:31 09:41 22:01 23:11 08:55 00:07	7-13 2-4 2-6 5-8 0-4 5-5 2-4 0-0 26-55 Poil Tur Pail Sec	0-1 0-1 2-5 0-2 0-1 0-0 2-4 0-0 0-0 4-15	2-2 0-0 6-6 6-6 0-0 0-0 2-2 0-0 0-0	1 1 0 1 1 0 0 0 0 0 3 8	9 0 4 4 1 4 2 0 0 1 27 17 26 3	10 1 4 5 2 4 2 0 0 4 35 19 38	0 22 0 22 3 3 1 6 0 0 0 33 1 1 2 0 0 1 0 0 0	16 4 12 16 0 10 8 0 0 0 7 7 73	3 0 2 8 0 0 1 0 16 Te	1 4 0 1 1 1 4 1 1 0 2 19 echn	4 0 0 2 0 1 0 0 0 0 7 iical	0 0 0 0 0 0 0 0 0 0 Foul	1 0 1 1 0 0 0 0 0 0 3 s::No	0 8 7 12 -7 8 13 -4 0	2nd FG% 2nd FG% 3PT* FT% 3rd FG% 3PT* FT% 4th FG% 3PT* FT% GM FG% 3PT*	1-1 5-14 1-4 2-2 7-15 6 0-3 4-4 5-9 6 2-4 10-11 26-55 4-15 17-18	100% 35.7% 25.0% 100% 46.7% 0.0% 100% 55.6% 50.0% 90.9% 47.3% 26.7% 94.4%
11 Karoline Striplin 0 Jewel Spear 15 Jasmine Powell 5 Kaiya Wynn 20 Tamari Key 21 Tees Darby 53 Jillian Hollingshe 1 6 Avery Strickland Fotals 3iggest lead 3 3eest Scoring Run 6	VANDY (1st 9:32) 9 (1st 4:09) 8(28:35 12:00 29:18 33:31 09:41 22:01 23:11 08:55 00:07	7-13 2-4 2-6 5-8 0-4 5-5 2-4 0-0 26-55 Poil Tur Pail Sec	0-1 0-1 2-5 0-2 0-1 0-0 2-4 0-0 0-0 0-0 4-15	2-2 0-0 6-6 6-6 0-0 0-0 2-2 0-0 0-0	1 1 0 1 1 0 0 0 0 0 3 8	9 0 4 4 1 4 2 0 0 1 27	10 1 4 5 2 4 2 0 0 4 35	0 22 00 22 33 11 60 00 00 11 11 11 11 11 11 11 11 11 11 11	16 4 12 16 0 10 8 0 0 0 7 7 73	3 0 2 8 0 0 0 1 0 Te	1 4 0 1 1 1 1 1 0 2 1 1 9 echn	4 0 0 2 0 1 0 0 0 0 7 7 iical	0 0 0 0 0 0 0 0 0 0 0 0 0 0 0 0 0 0 0	1 0 1 1 0 0 0 0 0 0 3 s::No	0 8 7 12 -7 8 13 -4 0	2nd FG% 2nd FG% 3PT* FT% 3rd FG% 3PT* FT% 4th FG% 3PT* FT% GM FG% 3PT*	1-1 5-14 1-4 2-2 7-15 6 0-3 4-4 5-9 6 2-4 10-11 26-55 4-15 17-18	100% 35.7% 25.0% 100% 46.7% 0.0% 100% 55.6% 50.0% 90.9% 47.3% 26.7% 94.4%

KNOXVILLE, Tenn. – The Vanderbilt women's basketball team dropped a hard-fought contest at Tennessee on Sunday, as the Commodores fell at Food City Center, 73-64.

In a game that featured seven ties and five lead changes, it was a late run by Tennessee that sealed the victory. Vanderbilt pulled to within a point of the Lady Vols after graduate student Jordyn Cambridge's jumper made it a 65-64 game with 3:16 left to play . Tennessee closed the game by scoring eight-straight points to claim a nine-point victory over the Dores.

Cambridge and junior Iyana Moore each scored double-digit points in Sunday's loss. Moore tallied a game-high 19 points, while Cambridge added 12 points. Moore also dished out a team-high five assists, while Cambridge added a team-best six rebounds and three steals to her stat line.

The loss to Tennessee brings Vanderbilt's overall record to 17-3, while the Commodores are now 4-2 in SEC play.

The Dores drilled nine 3-pointers in the game and shot 41.7 percent from the field against the Lady Vols. There were only two free throws missed in Sunday's contest, as Vanderbilt went 5-of-6 at the charity line, while Tennessee made 17 of its 18 free throws.

Game 21 - at #1/1 South Carolina - L. 74-91

Vand	erbilt - 7	4		_	Rec	cord: 17							_			_	_				_			
						FG	3P	FT		bou		Fo		TP	AS	то	ST	Blo		+/-			ing By P	
	Name				Min	M-A	M-A	M-A			TOT		FD		_			BS	ВА		181	FG%	7-16	43.8
35		Washing		F	26:05	6-11	0-0	6-7	4	3	7	4	5	18	1	2	0	0	2	-6		зрт%	3-6	50.0
3		Cambric		G	38:57	6-16	2-9	0-0	1	1	2	0	1	14	8	3	2	0	1	-17		FT%	0-0	
11		Oliver		G	16:13	0-3	0-0	0-0	0	3	3	2	0	0	1	0	0	0	1	-8	2 ⁿ	d FG%	4-16	25.0
13		Pissott		G	15:45	1-2	1-1	0-0	0	1	1	0	0	3	0	0	0	2	0	-2		зрт%	2-8	25.0
23	lyana l			G	40:00	6-16	1-6	0-0	1	4	5	1	0	13	3	3	0	0	1	-17		FT%	3-4	75
5		e Allen			11:49	6-9	0-1	0-0	0	0	7	2	0	18	0	0	0	0	0	-9	3rc	FG%	7-15	46.7
12	Aga M	akurat I Pierre			19:40	2-8	0-1	4-4	0	2	2	3	5	18	0	0	0	0	2	-13 -8		зрт%	3-6	50.
14		Mitchell			07:16	0-1	0-1	0-0	1	0	1	1	1	0	0	0	0	0	0	-8		FT%	2-2	100
Tear		iviitorieii		_	07.10	0-1	0-0	0-0	5	2	7	<u> </u>	-	0	٥	1	U	0	0	-3	412	FG%	9-20	45.1
										20	35				13		_	2	7			3PT%	0-5	0.1
ota	IS					27-67	8-25	12-13	15	20	35	14	13	74		9	3	_	_	-17		FT%	7-7	10
															Te	chn	ical	Fou	s::N	ONE	GN	ν FG%	27-67	40.
																						3PT%	8-25	32.0
																					_		12-13	92.
	Carolli	- 04			-	cord: 19																Dead	Ball Reb	ounds:
ouu	Caroni	10 - 91		_	nec	FG			_					_	_	_	_	_						!
																						Choot		
ıo.	Name				Min	FG M.A	3P M.A	FT	Re	bou	Inds		uls	TP	AS	то	ST	Blo	CKS	+/-	181	Shooti	ing By Po	
	Name	Kitte		F	Min 20:20								FD 0		AS 1	TO 1	ST			+/-	1 81		7-15	46.
21	Chloe	Kitts a Cardoso		FC		M-A	M-A	M-A	OR	DR	тот	PF	FD	2 23	_		ï	BS	ВА		181	FG%	7-15	46. 0.
	Chloe				20:20	M-A 1-5	M-A 0-0	M-A 0-0	OR 1	DR 3	тот	PF 2	FD 0	2	1	1	0	BS 1	BA 1	11	ľ	FG% 3PT%	7-15 0-3	46.1 0.1
21 10	Chloe	a Cardoso a Paopao		C	20:20 23:43	M-A 1-5 9-14	M-A 0-0 0-0	M-A 0-0 5-7	OR 1 4	3 2	тот 4 6	PF 2 1	0 6	2 23	1 0	1 3	0	1 2	1 0	11 13	ľ	FG% 3PT% FT%	7-15 0-3 4-5	46.1 0.1 81 52.1
21 10 0	Chloe Kamilli Te-Hir Bree H	a Cardoso a Paopao	•	C	20:20 23:43 31:13	M-A 1-5 9-14 4-12	M-A 0-0 0-0 1-7	M-A 0-0 5-7 0-0	OR 1 4 0	3 2 2	4 6 2	2 1 0	0 6 0	2 23 9	1 0 4	1 3 0	0 0	1 2 0	1 0 0	11 13 17	ľ	FG% 3PT% FT% d FG%	7-15 0-3 4-5 10-19	46.1 0.1 81 52.1 42.1
21 10 0 23	Chloe Kamilli Te-Hir Bree H Raven	a Cardoso a Paopao lali	•	000	20:20 23:43 31:13 29:17	M-A 1-5 9-14 4-12 4-6	M-A 0-0 0-0 1-7 1-3	M-A 0-0 5-7 0-0 2-2	OR 1 4 0 3	3 2 2 1	4 6 2 4	2 1 0 1	0 6 0	2 23 9 11	1 0 4 3	1 3 0 0	0 0 0	1 2 0 0	1 0 0 0	11 13 17 13	2 ⁿ	FG% 3PT% FT% d FG% 3PT% FT%	7-15 0-3 4-5 10-19 3-7	46.1 0.1 81 52.1 42.1
21 10 0 23 25	Chloe Kamilla Te-Hir Bree H Raven Ashlyr	a Cardoso a Paopao lall Johnson		000	20:20 23:43 31:13 29:17 26:15	M-A 1-5 9-14 4-12 4-6 4-7	M-A 0-0 0-0 1-7 1-3 2-3	M-A 0-0 5-7 0-0 2-2 0-0	OR 1 4 0 3	3 2 2 1	4 6 2 4 3	PF 2 1 0 1 0 2 4	0 6 0 1	2 23 9 11	1 0 4 3 7	1 3 0 0	0 0 0 0	1 2 0 0 0	1 0 0 0	11 13 17 13 11	2 ⁿ	FG% 3PT% FT% d FG% 3PT%	7-15 0-3 4-5 10-19 3-7 1-2	46.1 0.1 81 52.1 42.1 51
21 10 0 23 25 2	Chloe Kamilla Te-Hir Bree H Raven Ashlyr	a Cardoso a Paopao lall Johnson Watkins sia Fulwik		000	20:20 23:43 31:13 29:17 26:15 23:27	M-A 1-5 9-14 4-12 4-6 4-7 5-6	M-A 0-0 0-0 1-7 1-3 2-3 0-0	M-A 0-0 5-7 0-0 2-2 0-0 1-1	OR 1 4 0 3 1 2	3 2 2 1 2 6	4 6 2 4 3 8	PF 2 1 0 1 0 2	0 6 0 1 0	2 23 9 11 10	1 0 4 3 7	1 3 0 0 0	0 0 0 0 1	1 2 0 0 0 3	1 0 0 0 0	11 13 17 13 11 11	2 ⁿ	FG% 3PT% FT% d FG% 3PT% FT%	7-15 0-3 4-5 10-19 3-7 1-2 10-19	46.1 0.1 81 52.1 42.1 51 52.1
21 10 0 23 25 2 12	Chloe Kamilla Te-Hir Bree H Raven Ashlyr MiLays Sania	a Cardoso a Paopao lall Johnson Watkins sia Fulwik		000	20:20 23:43 31:13 29:17 26:15 23:27 20:12	M-A 1-5 9-14 4-12 4-6 4-7 5-6 3-11	M-A 0-0 0-0 1-7 1-3 2-3 0-0 2-9	M-A 0-0 5-7 0-0 2-2 0-0 1-1 2-2	OR 1 4 0 3 1 2 1	3 2 2 1 2 6	4 6 2 4 3 8 2	PF 2 1 0 1 0 2 4	0 6 0 1 0 1 3	2 23 9 11 10 11	1 0 4 3 7 1 3	1 3 0 0 0 0	0 0 0 0 1 0	85 1 2 0 0 0 3 1	1 0 0 0 0 0	11 13 17 13 11 11 7	2 ⁿ	FG% 3PT% FT% d FG% 3PT% FT% f FG% 3PT%	7-15 0-3 4-5 10-19 3-7 1-2 10-19 2-7	46.1 0.1 81 52.1 42.1 51 52.1 28.1
21 10 0 23 25 2 12 20 5	Chloe Kamilli Te-Hir Bree H Raven Ashlyr MiLays Sania Tessa	a Cardoso a Paopao lall Johnson Watkins sia Fulwik Feagin		000	20:20 23:43 31:13 29:17 26:15 23:27 20:12 14:54	M-A 1-5 9-14 4-12 4-6 4-7 5-6 3-11 3-5	M-A 0-0 0-0 1-7 1-3 2-3 0-0 2-9 0-0	M-A 0-0 5-7 0-0 2-2 0-0 1-1 2-2 3-4	OR 1 4 0 3 1 2 1 1	3 2 2 1 2 6 1	4 6 2 4 3 8 2	PF 2 1 0 1 0 2 4 3	0 6 0 1 0 1 3 2	2 23 9 11 10 11 10 9	1 0 4 3 7 1 3 1	1 3 0 0 0 0	0 0 0 0 1 0 1	88 1 2 0 0 0 3 1	1 0 0 0 0 0 0	11 13 17 13 11 11 7	2 ⁿ	FG% 3PT% FT% d FG% 3PT% FG% 3PT% FT%	7-15 0-3 4-5 10-19 3-7 1-2 10-19 2-7 3-3 8-15	46.: 0.1 81 52.1 42.! 51 52.1 28.1 100 53.:
21 10 0 23 25 2 12 20 5	Chloe Kamilli Te-Hir Bree H Raven Ashlyr MiLay: Sania Tessa	a Cardoso a Paopao lall Johnson Watkins sia Fulwik Feagin		000	20:20 23:43 31:13 29:17 26:15 23:27 20:12 14:54	M-A 1-5 9-14 4-12 4-6 4-7 5-6 3-11 3-5	M-A 0-0 0-0 1-7 1-3 2-3 0-0 2-9 0-0	M-A 0-0 5-7 0-0 2-2 0-0 1-1 2-2 3-4 1-2	OR 1 4 0 3 1 2 1 1 0	3 2 2 1 2 6 1 0	4 6 2 4 3 8 2 1	PF 2 1 0 1 0 2 4 3 0	0 6 0 1 0 1 3 2	2 23 9 11 10 11 10 9 6	1 0 4 3 7 1 3 1	1 3 0 0 0 0 1 1	0 0 0 0 1 0 1	88 1 2 0 0 0 3 1	1 0 0 0 0 0 0	11 13 17 13 11 11 7	2 ⁿ	FG% 3PT% FT% d FG% 3PT% FG% 3PT% FT%	7-15 0-3 4-5 10-19 3-7 1-2 10-19 2-7 3-3	46.: 0.1 81 52.1 42.! 51 52.1 28.1 100 53.: 33.:
21 10 0 23 25 2 12 20 5	Chloe Kamilli Te-Hir Bree H Raven Ashlyr MiLay: Sania Tessa	a Cardoso a Paopao lall Johnson Watkins sia Fulwik Feagin		000	20:20 23:43 31:13 29:17 26:15 23:27 20:12 14:54	M-A 1-5 9-14 4-12 4-6 4-7 5-6 3-11 3-5 2-2	M-A 0-0 0-0 1-7 1-3 2-3 0-0 2-9 0-0 1-1	M-A 0-0 5-7 0-0 2-2 0-0 1-1 2-2 3-4 1-2	OR 1 4 0 3 1 2 1 1 0	3 2 2 1 2 6 1 0 1	4 6 2 4 3 8 2 1 1	PF 2 1 0 1 0 2 4 3 0	0 6 0 1 0 1 3 2	2 23 9 11 10 11 10 9 6	1 0 4 3 7 1 3 1 0	1 3 0 0 0 0 1 1 1 0	0 0 0 0 1 0 1 0	88 1 2 0 0 0 3 1 0 0 7	BA 1 0 0 0 0 0 0 1 0	11 13 17 13 11 11 7 -1 3	2 ⁿ	FG% 3PT% FT% d FG% 3PT% FT% d FG% 3PT% FG% 3PT%	7-15 0-3 4-5 10-19 3-7 1-2 10-19 2-7 3-3 8-15 2-6	46.: 0.1 81 52.1 52.1 55 52.1 100 53.: 75
21 10 0 23 25 2 12 20 5	Chloe Kamilli Te-Hir Bree H Raven Ashlyr MiLay: Sania Tessa	a Cardoso a Paopao lall Johnson Watkins sia Fulwik Feagin		000	20:20 23:43 31:13 29:17 26:15 23:27 20:12 14:54	M-A 1-5 9-14 4-12 4-6 4-7 5-6 3-11 3-5 2-2	M-A 0-0 0-0 1-7 1-3 2-3 0-0 2-9 0-0 1-1	M-A 0-0 5-7 0-0 2-2 0-0 1-1 2-2 3-4 1-2	OR 1 4 0 3 1 2 1 1 0	3 2 2 1 2 6 1 0 1	4 6 2 4 3 8 2 1 1	PF 2 1 0 1 0 2 4 3 0	0 6 0 1 0 1 3 2	2 23 9 11 10 11 10 9 6	1 0 4 3 7 1 3 1 0	1 3 0 0 0 0 1 1 0	0 0 0 0 1 0 1 0	88 1 2 0 0 0 3 1 0 0 7	BA 1 0 0 0 0 0 0 1 0	11 13 17 13 11 11 7 -1 3	2 ⁿ	FG% 3PT% FT% d FG% 3PT% FT% 3PT% FT% 1 FG% 3PT% FT% 1 FG% 3PT%	7-15 0-3 4-5 10-19 3-7 1-2 10-19 2-7 3-3 8-15 2-6 6-8	46.: 81 52.1 55 52.1 100 53.: 71 51.:
21 10 0 23 25 2 12 20 5	Chloe Kamilli Te-Hir Bree H Raven Ashlyr MiLay: Sania Tessa	a Cardoso a Paopao lall Johnson Watkins sia Fulwik Feagin		000	20:20 23:43 31:13 29:17 26:15 23:27 20:12 14:54	M-A 1-5 9-14 4-12 4-6 4-7 5-6 3-11 3-5 2-2	M-A 0-0 0-0 1-7 1-3 2-3 0-0 2-9 0-0 1-1	M-A 0-0 5-7 0-0 2-2 0-0 1-1 2-2 3-4 1-2	OR 1 4 0 3 1 2 1 1 0	3 2 2 1 2 6 1 0 1	4 6 2 4 3 8 2 1 1	PF 2 1 0 1 0 2 4 3 0	0 6 0 1 0 1 3 2	2 23 9 11 10 11 10 9 6	1 0 4 3 7 1 3 1 0	1 3 0 0 0 0 1 1 0	0 0 0 0 1 0 1 0	88 1 2 0 0 0 3 1 0 0 7	BA 1 0 0 0 0 0 0 1 0	11 13 17 13 11 11 7 -1 3	2 ⁿ	FG% 3PT% FT% FF% 3PT% FF% 3PT% FF% FF% 3PT% FF% 3PT% FF% 3PT%	7-15 0-3 4-5 10-19 3-7 1-2 10-19 2-7 3-3 8-15 2-6 6-8 35-68	46.: 81 52.1 51 52.1 51 52.1 101 53.: 71 51.: 30
21 10 0 23 25 2 12 20 5	Chloe Kamilli Te-Hir Bree H Raven Ashlyr MiLay: Sania Tessa	a Cardoso a Paopao lall Johnson Watkins sia Fulwik Feagin		000	20:20 23:43 31:13 29:17 26:15 23:27 20:12 14:54	M-A 1-5 9-14 4-12 4-6 4-7 5-6 3-11 3-5 2-2	M-A 0-0 0-0 1-7 1-3 2-3 0-0 2-9 0-0 1-1	M-A 0-0 5-7 0-0 2-2 0-0 1-1 2-2 3-4 1-2	OR 1 4 0 3 1 2 1 1 0	3 2 2 1 2 6 1 0 1	4 6 2 4 3 8 2 1 1	PF 2 1 0 1 0 2 4 3 0	0 6 0 1 0 1 3 2	2 23 9 11 10 11 10 9 6	1 0 4 3 7 1 3 1 0	1 3 0 0 0 0 1 1 0	0 0 0 0 1 0 1 0	88 1 2 0 0 0 3 1 0 0 7	BA 1 0 0 0 0 0 0 1 0	11 13 17 13 11 11 7 -1 3	2 ⁿ	FG% 3PT% FT% 4 FG% 3PT% FT% 5 FG% 3PT% FT% 1 FG% 3PT% FT% 1 FG% 3PT% 5 FT% 1 FG% 3PT% 5 FT% 5 FT% 5 FT%	7-15 0-3 4-5 10-19 3-7 1-2 10-19 2-7 3-3 8-15 2-6 6-8 3-5-68 7-23	46.7 0.0 80 52.6 42.5 50 52.6 100 53.3 33.5 75 51.5 30.4 77.8
21 10 0 23 25 2 12 20 5	Chloe Kamilli Te-Hir Bree H Raven Ashlyr MiLay: Sania Tessa	a Cardoso a Paopao lall Johnson Watkins sia Fulwik Feagin		000	20:20 23:43 31:13 29:17 26:15 23:27 20:12 14:54	M-A 1-5 9-14 4-12 4-6 4-7 5-6 3-11 3-5 2-2 35-68	M-A 0-0 0-0 1-7 1-3 2-3 0-0 2-9 0-0 1-1	M-A 0-0 5-7 0-0 2-2 0-0 1-1 2-2 3-4 1-2	OR 1 4 0 3 1 2 1 1 0 1 14	3 2 2 1 2 6 1 0 1 5	4 6 2 4 3 8 2 1 1 6 37	PF 2 1 0 1 0 2 4 3 0 13	FD 0 6 0 1 0 1 3 2 1 14	2 23 9 11 10 11 10 9 6 0	1 0 4 3 7 1 3 1 0	1 3 0 0 0 1 1 1 0 0 6	0 0 0 0 1 0 1 0 1 3	85 1 2 0 0 0 3 1 0 0	BA 1 0 0 0 0 0 0 1 0	11 13 17 13 11 11 7 -1 3	2 ⁿ	FG% 3PT% FT% 4 FG% 3PT% FT% 5 FG% 3PT% FT% 1 FG% 3PT% FT% 1 FG% 3PT% 5 FT% 1 FG% 3PT% 5 FT% 5 FT% 5 FT%	7-15 0-3 4-5 10-19 3-7 1-2 10-19 2-7 3-3 8-15 2-6 6-8 35-68 7-23 14-18	46.7 0.0 80 52.6 42.5 50 52.6 100 53.3 33.5 75 51.5 30.4 77.8
21 10 0 23 25 2 12 20 5 Tear	Chloe Kamilli Te-Hir Bree H Raven Ashlyr MiLay: Sania Tessa	a Cardosc a Paopac lall Johnson i Watkins sia Fulwik Feagin Johnson	ey VAN	CGGG	20:20 23:43 31:13 29:17 26:15 23:27 20:12 14:54 13:03	M-A 1-5 9-14 4-12 4-6 4-7 5-6 3-11 3-5 2-2 35-68	M-A 0-0 0-0 1-7 1-3 2-3 0-0 2-9 0-0 1-1	M-A 0-0 5-7 0-0 2-2 0-0 1-1 2-2 3-4 1-2	OR 1 4 0 3 1 2 1 1 0 1 14	DR 3 2 2 1 2 6 1 0 1 5 23	1 1 6 37	PF 2 1 0 1 0 2 4 3 0 13	FD 0 6 0 1 0 1 3 2 1 14	2 23 9 11 10 11 10 9 6 0	1 0 4 3 7 1 3 1 0	1 3 0 0 0 0 0 1 1 0 0 6 echn	0 0 0 0 1 0 1 0 1 3	88 1 2 0 0 0 3 1 0 0 7	BA 1 0 0 0 0 0 0 1 0	11 13 17 13 11 11 7 -1 3	2 ⁿ	FG% 3PT% FT% 4 FG% 3PT% FT% 5 FG% 3PT% FT% 1 FG% 3PT% FT% 1 FG% 3PT% 5 FT% 1 FG% 3PT% 5 FT% 5 FT% 5 FT%	7-15 0-3 4-5 10-19 3-7 1-2 10-19 2-7 3-3 8-15 2-6 6-8 35-68 7-23 14-18	46.7 0.0 80 52.6 42.5 50 52.6 100 53.3 33.5 75 51.5 30.4 77.8
21 10 0 23 25 2 12 20 5 Tear	Chloe Kamilla Te-Hir Bree F Raven Ashlyr MiLay: Sania Tessa n Is	a Cardosc a Paopac lall Johnson Watkins sia Fulwik Feagin Johnson	VAN (1 st 9:08)	C G G G	20:20 23:43 31:13 29:17 26:15 23:27 20:12 14:54 13:03	M-A 1-5 9-14 4-12 4-6 4-7 5-6 3-11 3-5 2-2 35-68	M-A 0-0 0-0 1-7 1-3 2-3 0-0 2-9 0-0 1-1 7-23	M-A 0-0 5-7 0-0 2-2 0-0 1-1 2-2 3-4 1-2	OR 1 4 0 3 1 2 1 1 0 1 14	DR 3 2 2 1 2 6 1 0 1 5 23	101 4 6 2 4 3 8 2 1 1 1 6 3 37	PF 2 1 0 1 0 2 4 3 0 13	FD 0 6 0 1 0 1 3 2 1 14	2 23 9 11 10 11 10 9 6 0	1 0 4 3 7 1 3 1 0	1 3 0 0 0 1 1 1 0 0 6	0 0 0 0 1 0 1 0 1 3	88 1 2 0 0 0 3 1 0 0 7	BA 1 0 0 0 0 0 0 1 0	11 13 17 13 11 11 7 -1 3	2 ⁿ	FG% 3PT% FT% 4 FG% 3PT% FT% 5 FG% 3PT% FT% 1 FG% 3PT% FT% 1 FG% 3PT% 5 FT% 1 FG% 3PT% 5 FT% 5 FT% 5 FT%	7-15 0-3 4-5 10-19 3-7 1-2 10-19 2-7 3-3 8-15 2-6 6-8 35-68 7-23 14-18	46. 0.1 81 52.1 51 52.1 101 53.1 71 51.1 30.1
21 10 0 23 25 2 12 20 5 Tear Tota	Chloe Kamilli Te-Hir Bree F Raven Ashlyr MiLay: Sania Tessa n Is	a Cardosc a Paopac lall Johnson Watkins sia Fulwik Feagin Johnson	VAN (1 ⁸¹ 9:08) (4 th 8:28)	C G G G	20:20 23:43 31:13 29:17 26:15 23:27 20:12 14:54 13:03	1-5 9-14 4-12 4-6 4-7 5-6 3-11 3-5 2-2 35-68	M-A 0-0 0-0 1-7 1-3 2-3 0-0 2-9 0-0 1-1 7-23	M-A 0-0 5-7 0-0 2-2 0-0 1-1 2-2 3-4 1-2	OR 1 4 0 3 1 2 1 1 1 0 1 1 1 4	DR 3 2 2 1 2 6 1 0 1 5 23	4 6 2 4 3 8 2 1 1 6 37	PF 2 1 0 1 0 2 4 3 0 13	FD 0 6 0 1 0 1 3 2 1 14	2 23 9 11 10 11 10 9 6 0	1 0 4 3 7 1 3 1 0 20 Te	1 3 0 0 0 0 0 1 1 0 0 6 echn	0 0 0 0 1 0 1 0 1 3	88 1 2 0 0 0 3 1 0 0 7	BA 1 0 0 0 0 0 0 1 0	11 13 17 13 11 11 7 -1 3	2 ⁿ	FG% 3PT% FT% d FG% 3PT% FT% 3PT% FT% 3PT% FF% 3PT% FF% 3PT% 5PT% 4FG% 3PT% 5PT% 5PT% 5PT% 5PT% 5PT% 5PT%	7-15 0-3 4-5 10-19 3-7 1-2 10-19 2-7 3-3 8-15 2-6 6-8 35-68 7-23 14-18	46. 0.1 81 52.1 51 52.1 101 53.1 71 51.1 30.1
21 10 0 23 25 2 12 20 5 Tear Tota	Chloe Kamilli Te-Hir Bree F Raven Ashlyr MiLay Sania Tessa n Is	a Cardosc a Paopac lall Johnson Watkins sia Fulwik Feagin Johnson	VAN (1 st 9:08)	C G G G	20:20 23:43 31:13 29:17 26:15 23:27 20:12 14:54 13:03	M-A 1-5 9-14 4-12 4-6 4-7 5-6 3-11 3-5 2-2 35-68	M-A 0-0 0-0 1-7 1-3 2-3 0-0 2-9 0-0 1-1 7-23	M-A 0-0 5-7 0-0 2-2 0-0 1-1 2-2 3-4 1-2 14-18	OR 1 4 0 3 1 1 2 1 1 0 1 1 1 1 1 4	DR 3 2 2 1 2 6 1 0 1 5 23	TOT 4 6 2 4 3 8 2 1 1 6 6 37	PF 2 1 0 1 0 2 4 3 0 13	Peri	2 23 9 11 10 11 10 9 6 0 91	1 0 4 3 7 1 3 1 0 20 Te	1 3 0 0 0 1 1 0 0 6 echn	0 0 0 0 1 0 1 0 1 3 ical	88 1 2 0 0 0 0 3 1 0 0 7 Foul	BA 1 0 0 0 0 0 0 1 0	11 13 17 13 11 11 7 -1 3	2 ⁿ	FG% 3PT% FT% d FG% 3PT% FT% 3PT% FT% 3PT% FF% 3PT% FF% 3PT% 5PT% 4FG% 3PT% 5PT% 5PT% 5PT% 5PT% 5PT% 5PT%	7-15 0-3 4-5 10-19 3-7 1-2 10-19 2-7 3-3 8-15 2-6 6-8 35-68 7-23 14-18	46.7 0.0 80 52.6 42.5 50 52.6 100 53.3 33.5 75 51.5 30.4 77.8
21 10 0 23 25 2 12 20 5 Tear Tota	Chloe Kamilli Te-Hir Bree F Raven Ashlyr MiLay: Sania Tessa n Is	a Cardosc a Paopacia I Johnson I Watkins sia Fulwik Feagin Johnson	VAN (1 st 9:08)	C G G G	20:20 23:43 31:13 29:17 26:15 23:27 20:12 14:54 13:03	M-A 1-5 9-14 4-12 4-6 4-7 5-6 3-11 3-5 2-2 35-68 Pc Es	M-A 0-0 0-0 1-7 1-3 2-3 0-0 2-9 0-0 1-1 7-23	M-A 0-0 5-7 0-0 2-2 0-0 1-1 2-2 3-4 1-2 14-18	OR 1 4 0 3 1 1 2 1 1 1 0 1 1 1 1 1 1 1 1 1 1 1 1 1	DR 3 2 2 1 2 6 1 0 1 5 23	4 6 2 4 3 8 2 1 1 6 37	PF 2 1 0 1 1 0 2 4 3 0 0 1 1 3	Peri	2 23 9 11 10 11 10 9 6 0 91	1 0 4 3 7 1 3 1 0 20 Te	1 3 0 0 0 1 1 0 0 6 echn	0 0 0 0 1 0 1 0 1 3 ical	88 1 2 0 0 0 0 3 1 0 0 7 Foul	BA 1 0 0 0 0 0 0 1 0	11 13 17 13 11 11 7 -1 3	2 ⁿ	FG% 3PT% FT% d FG% 3PT% FT% 3PT% FT% 3PT% FF% 3PT% FF% 3PT% 5PT% 4FG% 3PT% 5PT% 5PT% 5PT% 5PT% 5PT% 5PT%	7-15 0-3 4-5 10-19 3-7 1-2 10-19 2-7 3-3 8-15 2-6 6-8 35-68 7-23 14-18	46.7 0.0 80 52.6 42.5 50 52.6 100 53.3 33.5 75 51.5 30.4 77.8

COLUMBIA, S.C. – The Vanderbilt women's basketball team dropped a 91-74 contest at No. 1-ranked South Carolina in SEC action on Sunday.

Freshman Aga Makurat was a spark off the bench for the Commodores, as she matched her career-high scoring performance with 18 points against South Carolina. The guard from Sierakowice, Poland sank four 3-pointers against the Gamecocks, as she scored double-digit points against an SEC opponent for the first time in her career.

Makurat was one of four Dores to score double-figure points against the top-ranked team in the nation. Junior Sacha Washington matched Makurat with an 18-point outing. Both Makurat and Washington each grabbed a team-best seven rebounds in the loss. Graduate student Jordyn Cambridge tallied 14 points and dished out a game-high eight assists. Junior Iyana Moore rounded out Vandy's quartet of double-digit scorers with a 13-point performance at South Carolina.

The loss drops Vanderbilt's overall record to 17-4 overall and 4-3 in SEC games. Meanwhile, South Carolina remains the only undefeated team left in NCAA Division I, as the Gamecocks improve to 19-0 overall and 7-0 in league play.

Vanderbilt shot 40.3 percent from the floor in the loss against USC. The Dores sank eight 3-pointers, led by Makurat's four trifectas. South Carolina outrebounded the Commodores 37-35, though the Dores held a 15-14 advantage over the Gamecocks in offensive boards.



Game 22 - Ole Miss - L. 61-67

Jie N	liss - 67		Re	cord: 16			_			-	_	_	_					_			
				FG	3P	FT			ınds	Fo	ouls	TP	AS	то	ST	Blo	CKS	+/-		ng By P	
	Name	_	Min	M-A	M-A	M-A	•					_							1st FG%	2-13	15.4%
2	Marquesha Davis	F	33:50	9-16	1-3	6-6	0	6	6	2	3	25 12	0	4	1	0	0	12	3PT%	1-4	25.0%
5	Snudda Collins	-	25:54	3-8		4-4	0	0		5			0	0	0	0			FT%	4-4	100%
24	Madison Scott	F	33:21	2-6	0-0	5-6	3	0	3	3	4	9	1	5	1	1	0	6	2 nd FG%	8-14	57.1%
32	Rita Igbokwe Kennedy Todd-Williams	G	16:44 38:40	1-1	0-0	0-0	1 2	3	5	2	1 2	10	2	1	0	0	0	4	3PT%	0-1	0.0%
3	Tyla Singleton	G	23:16	0-1	0-0	0-0	4	7	11	3	3	0	0	2	1	0	1	2	FT%	5-8	62.5%
33	Kharyssa Richardson		23:16	2-6	0-0	2-2	1	2	3	2		6	0	2	1	0	0	0	3rd FG%	10-15	66.7%
21	Zakiva Stephenson		04:41	1-1	0-0	1-4	0	2	2	0		3	0	0	0	0	0	-1	3PT%	1-2	50.0%
Tear			04:41	1-1	0-0	1-4	2	2	4	U	- 2	0	U	0	U	U	U	-1	FT%	0-0	0%
Tota				22-51	3-10	20-24		26	39	22	18	67	3	18	5	3	3	6	4th FG%	2-9	22.2%
IOta	lis			22-51	3-10	20-24	13	20	39	22	: 10	67					_		3PT%	1-3	33.3%
													Te	chn	ical	Foul	s::N	ONE	FT%	11-12	91.7%
																			GM FG%	22-51	43.1%
																			FT%	20-24	83.3%
																					83.3% ounds: 2. 0
/and	erhilt - 61		Re	cord: 17	-5 (4-4	a													Dead	Ball Heb	ounds: 2, 0
				FG	3P	FT	Rel	bou	nds	Fo	uls					Blo	cks		Shooti	ng By P	eriod
NO.	Name		Min	FG M-A	3P M-A	FT M-A			nds TOT		ouls FD	TP	AS	то	ST	Blo	cks BA	+/-	Shooti 1st FG%	ng By P	eriod 40.0%
NO .	Name Sacha Washington	F	Min 25:20									TP	AS 0	TO	ST			+/- -4			
		F		M-A	M-A	M-A	OR	DR	тот	PF 5 4	FD	6	0	2		BS	ВА		1st FG%	4-10	40.0%
35	Sacha Washington		25:20	M-A 3-5	M-A 0-0 2-5 0-0	M-A 0-4	OR O	DR 6	тот 6	PF 5	FD 5	6	0	2 2 0	2	BS 1	BA O	-4	1st FG% 3PT%	4-10 2-5	40.0% 40.0%
35 3	Sacha Washington Jordyn Cambridge Jordyn Oliver Justine Pissott	GG	25:20 35:25 35:32 23:49	M-A 3-5 3-12 3-6 2-5	M-A 0-0 2-5 0-0 2-3	M-A 0-4 3-4 0-1 0-0	0 1 1	DR 6 5 2	6 6 3 2	9F 5 4 1	5 4 4	6 11 6	0 1 7	2 2 0 2	2 1 3 0	1 0 0	0 0 0 0	-4 -3 -4 9	1st FG% 3PT% FT%	4-10 2-5 2-3	40.0% 40.0% 66.7%
35 3 11 13 23	Sacha Washington Jordyn Cambridge Jordyn Oliver Justine Pissott Iyana Moore	G	25:20 35:25 35:32 23:49 33:35	M-A 3-5 3-12 3-6 2-5 5-14	M-A 0-0 2-5 0-0 2-3 4-8	M-A 0-4 3-4 0-1 0-0 4-4	0 1 1 1 0	DR 6 5 2 1	6 6 3 2 3	PF 5 4 1 0 3	5 4 4 1	6 11 6 6 18	0 1 7 1	2 2 0 2 2	2 1 3 0 2	8S 1 0 0 1 0	0 0 0 0 2	-4 -3 -4 9 -2	1st FG% 3PT% FT% 2 nd FG%	4-10 2-5 2-3 7-17	40.0% 40.0% 66.7% 41.2%
35 3 11 13 23 12	Sacha Washington Jordyn Cambridge Jordyn Oliver Justine Pissott Iyana Moore Khamil Pierre	GG	25:20 35:25 35:32 23:49 33:35 29:05	M-A 3-5 3-12 3-6 2-5 5-14 5-10	M-A 0-0 2-5 0-0 2-3 4-8 0-0	M-A 0-4 3-4 0-1 0-0 4-4 4-6	OR 0 1 1 1 0 4	DR 6 5 2 1 3	6 6 3 2 3 5	PF 5 4 1 0 3 3	5 4 4 1 4 3	6 11 6 6 18 14	0 1 7 1 1 0	2 2 0 2 2 3	2 1 3 0 2	8S 1 0 0 1 0 0	BA 0 0 0 0 0 2 1	-4 -3 -4 9 -2 -11	1st FG% 3PT% FT% 2 nd FG% 3PT%	4-10 2-5 2-3 7-17 3-5	40.0% 40.0% 66.7% 41.2% 60.0%
35 3 11 13 23 12 24	Sacha Washington Jordyn Cambridge Jordyn Oliver Justine Pissott Iyana Moore Khamil Pierre Aga Makurat	GG	25:20 35:25 35:32 23:49 33:35 29:05 11:42	M-A 3-5 3-12 3-6 2-5 5-14 5-10 0-1	M-A 0-0 2-5 0-0 2-3 4-8 0-0 0-1	M-A 0-4 3-4 0-1 0-0 4-4 4-6 0-0	OR 0 1 1 1 0 4 0	6 5 2 1 3 1	6 6 3 2 3 5	PF 5 4 1 0 3 3 0	5 4 4 1 4 3 0	6 11 6 6 18 14 0	0 1 7 1 1 0 0	2 2 0 2 2 3 1	2 1 3 0 2 0	88 1 0 0 1 0 0	BA 0 0 0 0 0 2 1 0	-4 -3 -4 9 -2 -11	1st FG% 3PT% FT% 2 nd FG% 3PT% FT%	4-10 2-5 2-3 7-17 3-5 0-2	40.0% 40.0% 66.7% 41.2% 60.0% 0%
35 3 11 13 23 12 24 14	Sacha Washington Jordyn Cambridge Jordyn Oliver Justine Pissott Iyana Moore Khamii Pierre Aga Makurat Aiyana Mitchell	GG	25:20 35:25 35:32 23:49 33:35 29:05 11:42 02:26	M-A 3-5 3-12 3-6 2-5 5-14 5-10 0-1 0-0	M-A 0-0 2-5 0-0 2-3 4-8 0-0 0-1 0-0	M-A 0-4 3-4 0-1 0-0 4-4 4-6 0-0 0-0	0 1 1 1 0 4 0	6 5 2 1 3 1 0	6 6 3 2 3 5 0	PF 5 4 1 0 3 3 0 1	5 4 4 1 4 3 0	6 11 6 6 18 14 0	0 1 7 1 1 0 0	2 2 0 2 2 3 1	2 1 3 0 2 0 0	88 1 0 0 1 0 0 1 0	BA 0 0 0 0 2 1 0 0 0	-4 -3 -4 9 -2 -11 -13	1st FG% 3PT% FT% 2nd FG% 3PT% FT% 3rd FG%	4-10 2-5 2-3 7-17 3-5 0-2 5-15	40.0% 40.0% 66.7% 41.2% 60.0% 0% 33.3%
35 3 11 13 23 12 24 14 21	Sacha Washington Jordyn Cambridge Jordyn Oliver Justine Pissott Iyana Moore Khamil Pierre Aga Makurat Aiyana Mitchell Bella LaChance	GG	25:20 35:25 35:32 23:49 33:35 29:05 11:42 02:26 00:59	M-A 3-5 3-12 3-6 2-5 5-14 5-10 0-1 0-0 0-0	M-A 0-0 2-5 0-0 2-3 4-8 0-0 0-1 0-0 0-0	M-A 0-4 3-4 0-1 0-0 4-4 4-6 0-0 0-0	0 1 1 1 0 4 0 0	6 5 2 1 3 1 0 0	6 6 6 3 2 3 5 0 0	PF 5 4 1 0 3 3 0 1 0	5 4 4 1 4 3 0 0	6 11 6 6 18 14 0 0	0 1 7 1 1 0 0	2 2 0 2 2 3 1 1 0	2 1 3 0 2 0 0 0	1 0 0 1 0 0 1 0 0	BA 0 0 0 0 2 1 0 0 0 0	-4 -3 -4 9 -2 -11 -13 0	1st FG% 3PT% FT% 2nd FG% 3PT% FT% 3rd FG% 3PT%	4-10 2-5 2-3 7-17 3-5 0-2 5-15 1-3	40.0% 40.0% 66.7% 41.2% 60.0% 0% 33.3% 33.3%
35 3 11 13 23 12 24 14 21 5	Sacha Washington Jordyn Cambridge Jordyn Oliver Justine Pissott Iyana Moore Khamil Pierre Aga Makurat Aiyana Mitchell Bella LaChance Ryanne Allen	GG	25:20 35:25 35:32 23:49 33:35 29:05 11:42 02:26 00:59 01:03	M-A 3-5 3-12 3-6 2-5 5-14 5-10 0-1 0-0 0-0 0-0	M-A 0-0 2-5 0-0 2-3 4-8 0-0 0-1 0-0 0-0 0-0	M-A 0-4 3-4 0-1 0-0 4-4 4-6 0-0 0-0 0-2	OR 0 1 1 1 0 4 0 0 0 0 0 0	6 5 2 1 3 1 0 0	6 6 6 3 2 3 5 0 0	PF 5 4 1 0 3 3 0 1 0 0	5 4 4 1 4 3 0 0	6 11 6 6 18 14 0 0	0 1 7 1 1 0 0 0	2 2 0 2 2 3 1 1 0	2 1 3 0 2 0 0 0 0	88 1 0 0 1 0 0 1 0 0 0	BA 0 0 0 0 2 1 0 0 0 0 0 0	-4 -3 -4 9 -2 -11 -13 0 0 -2	1st FG% 3PT% FT% 2nd FG% 3PT% FT% 3rd FG% 3PT% FT% 4th FG% 3PT%	4-10 2-5 2-3 7-17 3-5 0-2 5-15 1-3 4-6	40.0% 40.0% 66.7% 41.2% 60.0% 0% 33.3% 66.7%
35 3 11 13 23 12 24 14 21 5	Sacha Washington Jordyn Cambridge Jordyn Oliver Justine Pissott Iyana Moore Khamil Pierre Aga Makurat Aiyana Mitchell Bella LaChance Ryanne Allen Jada Brown	GG	25:20 35:25 35:32 23:49 33:35 29:05 11:42 02:26 00:59	M-A 3-5 3-12 3-6 2-5 5-14 5-10 0-1 0-0 0-0	M-A 0-0 2-5 0-0 2-3 4-8 0-0 0-1 0-0 0-0	M-A 0-4 3-4 0-1 0-0 4-4 4-6 0-0 0-0	OR 0 1 1 1 0 4 0 0 0 0 0 0 0	DR 6 5 2 1 3 1 0 0 0 0	5 0 0 0 0	PF 5 4 1 0 3 3 0 1 0	5 4 4 1 4 3 0 0	6 11 6 6 18 14 0 0 0	0 1 7 1 1 0 0	2 2 0 2 2 3 1 1 0 1 0	2 1 3 0 2 0 0 0	1 0 0 1 0 0 1 0 0	BA 0 0 0 0 2 1 0 0 0 0	-4 -3 -4 9 -2 -11 -13 0	1st FG% 3PT% FT% 2nd FG% 3PT% FT% 3PT% FT% 3rd FG% 3PT% FT% 4th FG%	4-10 2-5 2-3 7-17 3-5 0-2 5-15 1-3 4-6 5-11	40.0% 40.0% 66.7% 41.2% 60.0% 0% 33.3% 66.7% 45.5%
35 3 11 13 23 12 24 14 21 5 2 Tear	Sacha Washington Jordyn Cambridge Jordyn Oliver Justine Pissott Iyana Moore Khamil Pierre Aga Makurat Alyana Mitchell Bella LaChance Ryanne Allen Jada Brown n	GG	25:20 35:25 35:32 23:49 33:35 29:05 11:42 02:26 00:59 01:03	M-A 3-5 3-12 3-6 2-5 5-14 5-10 0-1 0-0 0-0 0-0	M-A 0-0 2-5 0-0 2-3 4-8 0-0 0-1 0-0 0-0 0-0 0-0	M-A 0-4 3-4 0-1 0-0 4-4 4-6 0-0 0-0 0-0 0-2 0-0	OR 0 1 1 1 0 4 0 0 0 0 0 0 4	DR 6 5 2 1 3 1 0 0 0 0	TOT 6 6 3 2 3 5 0 0 0 0 0 0 4	PF 5 4 1 0 3 3 0 1 0 0 1	5 4 4 1 4 3 0 0 0 1	6 11 6 6 18 14 0 0 0	0 1 7 1 1 0 0 0 0	2 2 0 2 2 3 1 1 0 1	2 1 3 0 2 0 0 0 0 0	BS 1 0 0 1 0 0 0 0 0 0 0	BA 0 0 0 0 0 2 1 0 0 0 0 0 0 0	-4 -3 -4 9 -2 -11 -13 0 0 -2 0	1st FG% 3PT% FT% 2nd FG% 3PT% FT% 3rd FG% 3PT% FT% 4th FG% 3PT% FT% GM FG%	4-10 2-5 2-3 7-17 3-5 0-2 5-15 1-3 4-6 5-11 2-4	40.0% 40.0% 66.7% 41.2% 60.0% 0% 33.3% 66.7% 45.5% 50.0%
35 3 11 13 23 12 24 14 21 5	Sacha Washington Jordyn Cambridge Jordyn Oliver Justine Pissott Iyana Moore Khamil Pierre Aga Makurat Alyana Mitchell Bella LaChance Ryanne Allen Jada Brown n	GG	25:20 35:25 35:32 23:49 33:35 29:05 11:42 02:26 00:59 01:03	M-A 3-5 3-12 3-6 2-5 5-14 5-10 0-1 0-0 0-0 0-0	M-A 0-0 2-5 0-0 2-3 4-8 0-0 0-1 0-0 0-0 0-0	M-A 0-4 3-4 0-1 0-0 4-4 4-6 0-0 0-0 0-2	OR 0 1 1 1 0 4 0 0 0 0 0 0 4	DR 6 5 2 1 3 1 0 0 0 0	5 0 0 0 0	PF 5 4 1 0 3 3 0 1 0 0 1	5 4 4 1 4 3 0 0	6 11 6 6 18 14 0 0 0	0 1 7 1 1 0 0 0 0	2 2 0 2 2 3 1 1 0 1 0 2	2 1 3 0 2 0 0 0 0 0	BS 1 0 0 1 0 0 0 0 0 0 0 0 3	BA 0 0 0 0 0 2 1 0 0 0 0 0 0 0 0 0 0 0 0 0	-4 -3 -4 9 -2 -11 -13 0 0 -2 0	1st FG% 3PT% FT% 2nd FG% 3PT% FT% 3rd FG% 3PT% FT% 4th FG% 3PT% FT% GM FG% 3PT% 3PT%	4-10 2-5 2-3 7-17 3-5 0-2 5-15 1-3 4-6 5-11 2-4 5-10 21-53 8-17	40.0% 40.0% 66.7% 41.2% 60.0% 0% 33.3% 66.7% 45.5% 50.0% 50% 39.6% 47.1%
35 3 11 13 23 12 24 14 21 5 2 Tear	Sacha Washington Jordyn Cambridge Jordyn Oliver Justine Pissott Iyana Moore Khamil Pierre Aga Makurat Alyana Mitchell Bella LaChance Ryanne Allen Jada Brown n	GG	25:20 35:25 35:32 23:49 33:35 29:05 11:42 02:26 00:59 01:03	M-A 3-5 3-12 3-6 2-5 5-14 5-10 0-1 0-0 0-0 0-0	M-A 0-0 2-5 0-0 2-3 4-8 0-0 0-1 0-0 0-0 0-0 0-0	M-A 0-4 3-4 0-1 0-0 4-4 4-6 0-0 0-0 0-0 0-2 0-0	OR 0 1 1 1 0 4 0 0 0 0 0 0 4	DR 6 5 2 1 3 1 0 0 0 0	TOT 6 6 3 2 3 5 0 0 0 0 0 0 4	PF 5 4 1 0 3 3 0 1 0 0 1	5 4 4 1 4 3 0 0 0 1	6 11 6 6 18 14 0 0 0	0 1 7 1 1 0 0 0 0	2 2 0 2 2 3 1 1 0 1 0 2	2 1 3 0 2 0 0 0 0 0	BS 1 0 0 1 0 0 0 0 0 0 0 0 3	BA 0 0 0 0 0 2 1 0 0 0 0 0 0 0	-4 -3 -4 9 -2 -11 -13 0 0 -2 0	1st FG% 3PT% FT% 2nd FG% 3PT% FT% 3rd FG% 3PT% FT% 4th FG% 3PT% FT% GM FG% 3PT% FT%	4-10 2-5 2-3 7-17 3-5 0-2 5-15 1-3 4-6 5-11 2-4 5-10 21-53 8-17 11-21	40.0% 40.0% 66.7% 41.2% 60.0% 0% 33.3% 66.7% 45.5% 50.0% 50% 39.6% 47.1% 52.4%
35 3 11 13 23 12 24 14 21 5 2 Tear	Sacha Washington Jordyn Cambridge Jordyn Oliver Justine Piseot I yana Moore Khamil Pierre Aga Makurat Alyana Mitchell Bella LaChance Ryanne Allen Jada Brown In	G G G G	25:20 35:25 35:32 23:49 33:35 29:05 11:42 02:26 00:59 01:03 01:04	M-A 3-5 3-12 3-6 2-5 5-14 5-10 0-1 0-0 0-0 0-0	M-A 0-0 2-5 0-0 2-3 4-8 0-0 0-1 0-0 0-0 0-0 0-0	M-A 0-4 3-4 0-1 0-0 4-4 4-6 0-0 0-0 0-0 0-2 0-0	OR 0 1 1 1 0 4 0 0 0 0 0 0 4	DR 6 5 2 1 3 1 0 0 0 0	TOT 6 6 3 2 3 5 0 0 0 0 0 0 4	PF 5 4 1 0 3 3 0 1 0 0 1	5 4 4 1 4 3 0 0 0 1	6 11 6 6 18 14 0 0 0	0 1 7 1 1 0 0 0 0	2 2 0 2 2 3 1 1 0 1 0 2	2 1 3 0 2 0 0 0 0 0	BS 1 0 0 1 0 0 0 0 0 0 0 0 3	BA 0 0 0 0 0 2 1 0 0 0 0 0 0 0 0 0 0 0 0 0	-4 -3 -4 9 -2 -11 -13 0 0 -2 0	1st FG% 3PT% FT% 2nd FG% 3PT% FT% 3rd FG% 3PT% FT% 4th FG% 3PT% FT% GM FG% 3PT% FT%	4-10 2-5 2-3 7-17 3-5 0-2 5-15 1-3 4-6 5-11 2-4 5-10 21-53 8-17 11-21	40.0% 40.0% 66.7% 41.2% 60.0% 0% 33.3% 66.7% 45.5% 50.0% 50% 39.6% 47.1%
35 3 11 13 23 12 24 14 21 5 2 Tear	Sacha Washington Jordyn Cambridge Jordyn Oliver Jostin Pissott Iyana Moore Khamil Pierre Aga Makurat Ayana Mitchell Bella LaChance Ryanne Allen Jada Brown T It	GGGG	25:20 35:25 35:32 23:49 33:35 29:05 11:42 02:26 00:26 00:03 01:04 Vandy	M-A 3-5 3-12 3-6 2-5 5-14 5-10 0-1 0-0 0-0 0-0 21-53	M-A 0-0 2-5 0-0 2-3 4-8 0-0 0-1 0-0 0-0 0-0 0-0	M-A 0-4 3-4 0-1 0-0 4-4 4-6 0-0 0-0 0-2 0-0	OR 0 1 1 1 0 4 0 0 0 0 0 0 4	DR 6 5 2 1 3 1 0 0 0 0 0 0 18	TOT 6 6 3 2 3 5 0 0 0 0 0 0 4	9F 5 4 1 0 3 3 0 1 0 0 1 1	FD 5 4 4 1 1 4 3 0 0 0 1 0 22	6 11 6 6 18 14 0 0 0 0 0 6 6	0 1 7 1 1 0 0 0 0 0	2 2 0 2 2 3 1 1 0 1 0 2 2 3 1 1 0 1 0 1 0 1 0 1 0 1 0 1 0 1 0 1 0	2 1 3 0 2 0 0 0 0 0 0	88 1 0 0 1 0 0 1 0 0 0 0 0 0 0 0 0 0 0 0 0	BA 0 0 0 0 0 2 1 0 0 0 0 0 0 0 0 0 0 0 0 0	-4 -3 -4 9 -2 -11 -13 0 0 -2 0	1st FG% 3PT% FT% 2nd FG% 3PT% FT% 3rd FG% 3PT% FT% 4th FG% 3PT% FT% GM FG% 3PT% FT%	4-10 2-5 2-3 7-17 3-5 0-2 5-15 1-3 4-6 5-11 2-4 5-10 21-53 8-17 11-21	40.0% 40.0% 66.7% 41.2% 60.0% 0% 33.3% 66.7% 45.5% 50.0% 50% 39.6% 47.1% 52.4%
35 3 11 13 23 12 24 14 21 5 2 Tear	Sachs Washington Jordyn Cambridge Jordyn Oliver Jordyn Oliver Justine Pissott I yana Moore Khamil Pierre Aga Makurai Belle LaChane Ryanne Allen Jada Brown Is Miss eest lead 9 (4*8 8:20)	G G G G	25:20 35:25 35:32 23:49 33:35 29:05 11:42 02:26 00:26 01:03 01:04 Vandy	M-A 3-5 3-12 3-6 2-5 5-14 5-10 0-1 0-0 0-0 0-0 0-0 21-53	M-A 0-0 2-5 0-0 2-3 4-8 0-0 0-1 0-0 0-0 0-0 0-0	M-A 0-4 3-4 0-1 0-0 4-4 4-6 0-0 0-0 0-2 0-0 11-21	OR 0 1 1 1 0 4 0 0 0 0 0 0 4 11	DR 6 5 2 1 3 1 0 0 0 0 0 0 18	TOT 6 6 6 3 2 3 5 0 0 0 0 0 0 4 29	9F 5 4 1 0 3 3 0 1 0 0 1 1	FD 5 4 4 1 1 4 3 0 0 0 1 0 22	6 11 6 6 18 14 0 0 0 0 0 6 6 1	0 1 7 1 1 0 0 0 0 0 0	2 2 0 2 2 3 1 1 0 1 0 2 16	2 1 3 0 2 0 0 0 0 0 0 0 0	88 1 0 0 1 1 0 0 0 1 0 0 0 0 0 0 0 0 0 0	BA 0 0 0 0 0 2 1 0 0 0 0 0 0 0 0 3 SE::No	-4 -3 -4 9 -2 -11 -13 0 0 -2 0	1st FG% 3PT% FT% 2nd FG% 3PT% FT% 3rd FG% 3PT% FT% 4th FG% 3PT% FT% GM FG% 3PT% FT%	4-10 2-5 2-3 7-17 3-5 0-2 5-15 1-3 4-6 5-11 2-4 5-10 21-53 8-17 11-21	40.0% 40.0% 66.7% 41.2% 60.0% 0% 33.3% 66.7% 45.5% 50.0% 50% 39.6% 47.1% 52.4%
35 3 11 13 23 12 24 14 21 5 2 Tear Tota	Sacha Washington Jordyn Cambridge Jordyn Oliver Jostin Pissott Iyana Moore Khamil Pierre Aga Makurat Ayana Mitchell Bella LaChance Ryanne Allen Jada Brown T It	G G G G	25:20 35:25 35:32 23:49 33:35 29:05 11:42 02:26 00:26 00:03 01:04 Vandy	M-A 3-5 3-12 3-6 2-5 5-14 5-10 0-1 0-0 0-0 0-0 0-0 21-53	M-A 0-0 2-5 0-0 2-3 4-8 0-0 0-1 0-0 0-0 0-0 0-0 8-17	M-A 0-4 3-4 0-1 0-0 4-4 4-6 0-0 0-0 0-2 0-0 11-21	OR 0 1 1 1 0 4 0 0 0 0 0 4 11	DR 6 5 2 1 3 1 0 0 0 0 0 0 18	TOT 6 6 6 3 2 2 3 5 0 0 0 0 0 4 29	9F 5 4 1 0 3 3 0 1 0 0 1 1	5 4 4 1 1 4 3 3 0 0 0 1 0 Per	6 11 6 6 18 14 0 0 0 0 0 61	0 1 7 1 1 0 0 0 0 0 0 Tee	2 2 0 2 2 3 1 1 0 1 0 2 16 echn	2 1 3 0 2 0 0 0 0 0 0 0 0 0	88 1 0 0 0 1 1 0 0 0 0 0 0 0 0 0 0 0 0 0	BA 0 0 0 0 0 0 0 0 0 0 0 0 0 0 0 0 0 0 0	-4 -3 -4 9 -2 -11 -13 0 0 -2 0	1st FG% 3PT% FT% 2nd FG% 3PT% FT% 3rd FG% 3PT% FT% 4th FG% 3PT% FT% GM FG% 3PT% FT%	4-10 2-5 2-3 7-17 3-5 0-2 5-15 1-3 4-6 5-11 2-4 5-10 21-53 8-17 11-21	40.0% 40.0% 66.7% 41.2% 60.0% 0% 33.3% 66.7% 45.5% 50.0% 50% 39.6% 47.1% 52.4%
35 3 11 13 23 12 24 14 21 5 2 Tear Tota	Sachs Washington Jordyn Cambridge Jordyn Oliver Jostin Pissott Iyana Moore Khamil Pierre Aga Makurat Ayana Michell Bella LaChance Flyanne Allen Jada Brown In Is Miss Miss Lest lead g (4 th 8.20) Scoring Run g(2 th 6.56)	G G G G	25:20 35:25 35:32 23:49 33:35 29:05 11:42 02:26 00:26 01:03 01:04 Vandy	M-A 3-5 3-12 3-6 2-5 5-14 5-10 0-1 0-0 0-0 0-0 0-0 21-53	M-A 0-0 2-5 0-0 2-3 4-8 0-0 0-1 0-0 0-0 0-0 0-0 8-17	M-A 0-4 3-4 0-1 0-0 4-4 4-6 0-0 0-0 0-2 0-0 11-21	OR 0 1 1 1 0 4 0 0 0 0 0 4 11 1 1 1 1 1 1	DR 6 5 2 1 3 1 0 0 0 0 0 0 18 18	TOT 6 6 6 3 2 3 5 0 0 0 0 4 29 //and 11	9F 5 4 1 0 3 3 0 1 0 0 1 1	FD 5 4 4 1 1 4 3 0 0 0 1 0 22	6 11 6 6 18 14 0 0 0 0 0 61	0 1 7 1 1 0 0 0 0 0 0	2 2 0 2 2 3 1 1 0 1 0 2 16 echn	2 1 3 0 2 0 0 0 0 0 0 0 0 0	88 1 0 0 0 1 1 0 0 0 0 0 0 0 0 0 0 0 0 0	BA 0 0 0 0 0 0 0 0 0 0 0 0 0 0 0 0 0 0 0	-4 -3 -4 9 -2 -11 -13 0 0 -2 0	1st FG% 3PT% FT% 2nd FG% 3PT% FT% 3rd FG% 3PT% FT% 4th FG% 3PT% FT% GM FG% 3PT% FT%	4-10 2-5 2-3 7-17 3-5 0-2 5-15 1-3 4-6 5-11 2-4 5-10 21-53 8-17 11-21	40.0% 40.0% 66.7% 41.2% 60.0% 0% 33.3% 66.7% 45.5% 50.0% 50% 39.6% 47.1% 52.4%
35 3 11 13 23 12 24 14 21 5 2 Tear Tota	Sacha Washington Jordyn Cambridge Jordyn Oliver Jordyn Oliver Justine Pissott I yana Moore Khamil Pierre Aga Makurat Aga Makurat Bella LaChande Ryanne Alten Jada Brown It Is Miss eest lead g (4th 8:20) Sooring Run (8(2th 6:56) Sooring Run (8(2th 6:56) Sooring Run (8(2th 6:56) Stochage 5:56)	G G G G	25:20 35:25 35:32 23:49 33:35 29:05 11:42 02:26 00:26 01:03 01:04 Vandy	M-A 3-5 3-12 3-6 2-5 5-14 5-10 0-1 0-0 0-0 0-0 21-53 Poi	M-A 0-0 2-5 0-0 2-3 4-8 0-0 0-1 0-0 0-0 0-0 0-0 8-17	M-A 0-4 3-4 0-1 0-0 4-4 4-6 0-0 0-0 0-2 0-0 11-21 Om	OR 0 1 1 1 0 4 0 0 0 0 0 0 4 1 1 1 1 1 1 1	DR 6 5 2 1 3 1 0 0 0 0 0 0 18 1 1 0 0 6	TOT 6 6 6 3 2 3 5 0 0 0 0 0 4 29 4 29 4 29	PF 5 4 1 0 3 3 0 1 0 0 1 1 18	5 4 4 1 1 4 3 3 0 0 0 1 0 Per	6 11 6 6 18 14 0 0 0 0 61 1 1 s	0 1 7 1 1 0 0 0 0 0 0 Tee	2 2 0 2 2 3 1 1 0 1 0 2 16 echn	2 1 3 0 0 0 0 0 0 0 0 0 0 0 0 0 0 0 0 1	88 1 0 0 0 1 0 0 0 0 0 0 0 0 0 0 0 0 0 0	BA 0 0 0 0 0 2 1 0 0 0 0 0 0 0 0 0 0 0 0 0	-4 -3 -4 9 -2 -11 -13 0 0 -2 0	1st FG% 3PT% FT% 2nd FG% 3PT% FT% 3rd FG% 3PT% FT% 4th FG% 3PT% FT% GM FG% 3PT% FT%	4-10 2-5 2-3 7-17 3-5 0-2 5-15 1-3 4-6 5-11 2-4 5-10 21-53 8-17 11-21	40.0% 40.0% 66.7% 41.2% 60.0% 0% 33.3% 66.7% 45.5% 50.0% 50% 39.6% 47.1% 52.4%

NASHVILLE, Tenn. – The Vanderbilt women's basketball team fell to Ole Miss, 67-61, in SEC action Thursday night at Memorial Gymnasium.

Junior Iyana Moore led the Commodores in scoring, as the Murfreesboro, Tennessee, native scored 18 points. Moore matched her season-best in 3-pointers, as she sank four shots from behind the arc against the Rebels. The guard's 18 points against Ole Miss also extended her double-digit scoring streak to four games.

Moore was one of three Dores that scored double-digit points in Thursday's contest. Freshman Khamil Pierre tallied 14 points off the bench, while graduate student Jordyn Cambridge registered 11 points. For Pierre, it marked the fourth time that she has scored double-digit points in an SEC game this season. Meanwhile, Cambridge extended her personal double-digit scoring streak to three games with an 11-point outing.

Vandy was outscored 21-11 in points off turnovers despite the Dores forcing Mississippi into two more turnovers at 16-18. The Commodores also had trouble keeping the Rebels off the glass, as Ole Miss outrebounded Vanderbilt, 39-29, while outscoring the Commodores 16-8 in second-chance points.

With the loss to Ole Miss, the Commodores have now dropped three-straight games, which has put Vanderbilt's overall record at 17-5 and an even 4-4 in SEC play.

Game 23 - Alabama - L. 66-74

	G	an	IC	23	, - ,	1L	aı	Ja	ш	IC	•	-	<u>, '</u>	36)- /					
Alabama - 74		Re		18-6 (5-4	1)															
			FG	3P	FT			ınds		uls	тр	AS	то	ST		cks	+/-		ng By P	
NO. Name		Min	M-A	M-A	M-A		DR	TOT		FD			_		BS	BA		1st FG%	6-16	37.5%
21 Essence Coo			2-8	0-1	1-2	3	4	7	5	1	5	0	2	0	3	2	7	3PT%	2-8	25.0%
 Loyal McQue 			4-5	1-2	7-8	0	4	4	0	4	16	2	3	0	0	0	9	FT%	2-2	100%
3 Sarah Ashlee			8-17		5-9	3	6	9	2	6	24	6	3	2	1	0	11	2 nd FG%	3-10	30.0%
23 Jessica Timn			0-7	0-4	1-2	1	1	2	2	1	1	2	3	0	0	2	-2	3PT%	2-3	66.7%
32 Aaliyah Nye	G		8-12		2-2	1	2	3	2	4	23		0	2	0	0	10	FT%	0-0	0%
13 JeAnna Cunn		11:43	1-2	0-0	0-0	0	3	3	3	1	2	0	0	0	0	0	1	3rd FG%	8-15	53.3%
22 Karly Weather 51 Del'Janae Wi		27:32	0-3	0-1	3-4 0-0	3	4	7	0	4	3	2	0	1	1	0	7	3PT%	1-5	20.0%
	liams	01:28	0-0	0-0	0-0	0	0	0	0	0	0	0	0	0	0	0	-2	FT%	5-7	71.4%
		03:18	0-0	0-0			1					0		0		0		4th FG%	6-13	46.2%
42 Meg Newmai	1	02:33	0-0	0-0	0-0	3	1	1 4	0	0	0	0	0	1	0	U	-1	3PT%	4-4	100.0%
Team				_			_					_	-		_		_	FT%	12-18	66.7%
Totals			23-54	9-20	19-27	14	26	40	15	21	74	12	12	6	5	4	8	GM FG%	23-54	42.6%
												Te	chn	ical	Foul	s::N	ONE	3PT%	9-20	45.0%
																		FT%	19-27	70.4%
anderbilt - 66		-		17-6 (4-5	-													Dead	Ball Reb	ounds: 4,
anderbiit - 66		ne	FG	3P	FT	Da	hou	mdo	For	ula					Blo	aka		Shooti	ng By P	orlod
NO. Name		Min	M-A	M-A	M-A	OR		TOT		FD	TP	AS	то	ST	BIO	BA	+/-	4st FG%	4-16	25.0%
35 Sacha Washi	naton F		7-13	0-0	2-7	4	6	10	0	5	16	2	2	2	2	2	-11	3PT%	4-10	40.0%
3 Jordyn Camb			1-7	1-4	4-4	3	1	4	5	2	7	1	2	0	0	1	9	5F1%	0.0	40.0%
11 Jordyn Oliver			3-7	0-1	0-0	3	2	5	2	0	6	4	2	1	2	1	-6	2nd FG%	9:15	60.0%
13 Justine Pisso			3-8	3-7	0-0	0	1	1	5	1	9	0	1	1	0	0	-12	3PT%	3-6	50.0%
23 Ivana Moore			4-12		4-4	0	5	5	3	4	16	5	3	1	0	1	-8	FT%	0-2	0%
24 Aga Makurat		08:23	1-2	1-2	0-0	0	0	0	0	0	3	0	1	o	0	0	-7	ard FG%	6:15	40.0%
12 Khamil Pierre		14:59	4-10		0-2	2	3	5	3	2	8	0	1	0	0	0	-3	3 ¹⁰ FG%	1:3	33.3%
21 Bella LaChan	ce	14:21	0-0	0-0	1-2	0	1	1	3	1	1	1	0	0	0	0	-2	FT%	6-7	85.7%
Team		1				2	2	4		_	0	-	0	-			_	4th FG%	4-13	30.8%
Fotals			23-59	9-24	11-19		21	35	21	15	66	13	12	5	4	5	-8	4" FG% 3PT%	4-13 1-5	20.0%
Ottais			20 00	J 224	11 15	1.4		UU		10	00				_	-	ONE	FT%	5-10	50%
												ie	cnn	icai	roui	SIIN	ONE	GM FG%	23-59	39.0%
																		3PT%	9:24	37.5%
																		FT%	11-19	57.9%
																				nunds: 4
	BAMA	VAND	Y							_										
Biggest lead	9 (4 th 0:40) 1	2 (2 nd 1	1.20)	Points		_ '		MA V		ŊΥ	P	Period								
				Turno	vers		13		12	_			1st	2nd	3rd	4th	TOT			
00				Paint			22	2	16		1	ΔΜΔ	16	8	3	28	74			
Best Scoring Run		10(2 nd 5	(:43)																	
Best Scoring Run Lead Changes	4	10(2 ^{rid} 5	:43)	Secon	d Char	ıce	10		10		В	AMA	0)		20	/4			
Biggest lead Best Scoring Run Lead Changes Times Tied Time with Lead		21:29			reaks	ıce	10 8 5		10 5		Ë	NDY	12	21	19	14	66			

NASHVILLE, Tenn. – The Vanderbilt women's basketball team dropped a 74-66 decision to Alabama at Memorial Gymnasium in SEC action Monday night.

Juniors Sacha Washington and Iyana Moore each recorded 16 points against the Crimson Tide. Washington also pulled down a game-high 10 rebounds to collect her fifth double-double of the season. Meanwhile, Moore matched her season-best with four 3-point field goals.

The loss drops Vanderbilt's overall record to 17-6, while the Commodores are now 4-5 in SEC play.

The Dores held an 11-point lead at 52-41 with two minutes left to play in the third quarter. Alabama would go on a 19-2 run from that point, as the Crimson Tide took a 60-54 advantage at the 5:33 mark of the fourth quarter. Vanderbilt pulled to within four points of Alabama down the stretch, but the Commodores couldn't get over the hump, as Vandy's losing streak extends to four games.

Vanderbilt shot 39 percent from the field and Alabama connected on 42.6 percent of its shots from the floor. Each team made nine 3-point field goals, while the Crimson Tide outscored Vandy 22-16 in points in the paint. The Dores collected 13 assists on the night, led by Moore's five helpers. Every Commodore that played against Alabama in Monday's game scored.

Game 24 - #13/12 LSU - L, 62-85

Misso	uri - 65			cord: 10									_									
				FG	3P	FT		bou		Fou		те	AS	то	ST	Blo		+/-			ng By P	
	Name		Min	M-A	M-A	M-A	OR		тот		D			- 1	-	BS	ВА		1 st	FG%	6-15	40.0
34	Hannah Linthacum	F	11:12	0-1	0-0	0-2	0	2	2		1	0	0	1	0	0	0	4		зрт%	1-7	14.3
43	Hayley Frank	F	40:00	6-12	5-8	0-0	0	8	8	3	5	17	1	1	3	0	0	2		FT%	0-2	C
0	Grace Slaughter	G	31:07	5-9	2-3	0-2	0	2	2		2	12	1	0	0	0	1	2	2 ^{no}	FG%	3-14	21.4
4	Mama Dembele	G	34:30	2-8	0-0	2-2	0	5	5		1	6	9	2	6	0	1	9		3PT%	3-6	50.0
24	Ashton Judd	G	38:33	8-13	1-4	2-2	1	6	7		5	19	0	4	1	0	0	4		FT%	2-2	100
20	Sarah Linthacum		02:54	0-1	0-0	0-0	0	0	0		0	0	0	0	0	0	1	1	3rd	FG%	7-13	53.8
14	Abby Feit		23:05	4-8	1-4	2-3	0	4	4			11	1	1	0	2	0	4		3PT%	2-4	50.0
23	Abbey Schreacke		11:19	0-2	0-2	0-0	0	0	0	1	0	0	2	1	0	0	0	-10		FT%	4-7	57.1
5	Hilke Feldrappe		07:20	0-1	0-1	0-0	0	0	0	0	0	0	0	0	0	0	0	2	ath	FG%	9:13	69.2
Fear	n						0	0	0		Т	0		0					-	3PT%	3.5	60.0
Tota	ls			25-55	9-22	6-11	1	27	28	14	7	65	14	10	10	2	3	2		FT%	0-0	00.0
				•	•								Tr	chn	ical	Foul	e-N	ONE	GN	IFG%	25-55	45.5
																				3PT%	9-22	40.9
																				FT%	6-11	54.5
																				Dead	Ball Reb	ounds:
ande	erbilt - 63		Re	cord: 16	5-2 (3-1)																
																Blo						eriod
				FG	3P	FT	Re	bou	ınds	Fo	IIS					BIO	cks			Shooti	ng By P	
NO.	Name		Min	FG M-A	3P M-A	FT M-A	OR		тот		FD	TP	AS	то	ST	BS	BA	+/-	1 st	Shooti FG%	6-15	
NO.	Name Sacha Washington	F	Min 21:45		M-A 0-0					PF O		TP	0	TO	0		BA O	+/- 1	1 st			40.0
	Sacha Washington Jordyn Cambridge	G	21:45 31:10	M-A 3-6 3-9	M-A 0-0 1-5	M-A 3-3 5-6	0R 2 0	5 4	7 4	0 3	3 6	9	0 2	1 2	0 2	2 0	0 0	1 5	1 st	FG%	6-15	40.0
35	Sacha Washington		21:45	M-A 3-6	M-A 0-0	M-A 3-3	on 2	DR 5	TOT	0 3 4	3	9 12 8	0 2 3	1	0 2 2	2	0 0 1	1	Ĺ	FG% 3PT%	6·15 0-4	40.0 0.0 100
35 3	Sacha Washington Jordyn Cambridge	G	21:45 31:10	M-A 3-6 3-9	M-A 0-0 1-5	M-A 3-3 5-6	0R 2 0	5 4	7 4	0 3	3 6	9 12 8 7	0 2 3 0	1 2	0 2	2 0	0 0	1 5	Ĺ	FG% 3PT% FT%	6-15 0-4 2-2	40.0 0.0 100 28.6
35 3 11 13 23	Sacha Washington Jordyn Cambridge Jordyn Oliver Justine Pissott Iyana Moore	G	21:45 31:10 34:50 30:33 35:36	M-A 3-6 3-9 4-7 3-8 1-8	M-A 0-0 1-5 0-0 1-6 1-4	M-A 3-3 5-6 0-0 0-0 2-2	0 0 3 1	5 4 5 3	7 4 8 4 3	0 3 4 1 4	3 6 0 1	9 12 8 7 5	0 2 3 0 5	1 2 0 2 1	0 2 2 0 2	2 0 0 1	0 0 1 0	1 5 -2 10 2	Ĺ	FG% 3PT% FT%	6-15 0-4 2-2 4-14	40.0 0.0 100 28.6 37.5
35 3 11 13	Sacha Washington Jordyn Cambridge Jordyn Oliver Justine Pissott Iyana Moore Khamil Pierre	G G	21:45 31:10 34:50 30:33 35:36 21:49	M-A 3-6 3-9 4-7 3-8 1-8 6-12	M-A 0-0 1-5 0-0 1-6 1-4 1-1	M-A 3-3 5-6 0-0 0-0 2-2 3-7	OR 2 0 3 1 0 5	5 4 5 3 3	7 4 8 4 3 12	0 3 4 1 4	3 6 0 1 1 3	9 12 8 7 5	0 2 3 0 5	1 2 0 2	0 2 2 0 2 2	2 0 0 1 0 0	0 0 1 0 0	1 5 -2 10 2 -4	2 ^{nc}	FG% 3PT% FT% FG% 3PT%	6-15 0-4 2-2 4-14 3-8	40.0 0.0 100 28.6 37.5
35 3 11 13 23	Sacha Washington Jordyn Cambridge Jordyn Oliver Justine Pissott Iyana Moore	G G	21:45 31:10 34:50 30:33 35:36 21:49 04:20	M-A 3-6 3-9 4-7 3-8 1-8 6-12 0-0	M-A 0-0 1-5 0-0 1-6 1-4 1-1 0-0	M-A 3-3 5-6 0-0 0-0 2-2 3-7 0-0	0R 2 0 3 1 0 5 0	5 4 5 3 3 7 0	7 4 8 4 3	0 3 4 1 4 1	3 6 0 1 1 3	9 12 8 7 5 16 0	0 2 3 0 5 1	1 2 0 2 1 4 1	0 2 2 0 2	2 0 0 1 0 0 0	0 0 1 0 0 1 0	1 5 -2 10 2 -4 -5	2 ^{nc}	FG% 3PT% FT% FG% 3PT% FT%	6-15 0-4 2-2 4-14 3-8 4-4	40.0 0.0 100 28.6 37.5 100 52.5
35 3 11 13 23 12	Sacha Washington Jordyn Cambridge Jordyn Oliver Justine Pissott Iyana Moore Khamil Pierre	G G	21:45 31:10 34:50 30:33 35:36 21:49	M-A 3-6 3-9 4-7 3-8 1-8 6-12	M-A 0-0 1-5 0-0 1-6 1-4 1-1	M-A 3-3 5-6 0-0 0-0 2-2 3-7	OR 2 0 3 1 0 5	5 4 5 3 3	7 4 8 4 3 12	0 3 4 1 4	3 6 0 1 1 3	9 12 8 7 5	0 2 3 0 5	1 2 0 2 1 4	0 2 2 0 2 2	2 0 0 1 0 0	0 0 1 0 0	1 5 -2 10 2 -4	2 ^{nc}	FG% 3PT% FT% FG% 3PT% FT%	6-15 0-4 2-2 4-14 3-8 4-4 9-17	40.0 0.0 100 28.6 37.5 100 52.5 33.3
35 3 11 13 23 12 21	Sacha Washington Jordyn Cambridge Jordyn Oliver Justine Pissott Iyana Moore Khamil Pierre Bella LaChance	G G	21:45 31:10 34:50 30:33 35:36 21:49 04:20	M-A 3-6 3-9 4-7 3-8 1-8 6-12 0-0	M-A 0-0 1-5 0-0 1-6 1-4 1-1 0-0	M-A 3-3 5-6 0-0 0-0 2-2 3-7 0-0	0R 2 0 3 1 0 5 0	5 4 5 3 3 7 0	7 4 8 4 3 12 0	0 3 4 1 4 1	3 6 0 1 1 3	9 12 8 7 5 16 0	0 2 3 0 5 1	1 2 0 2 1 4 1	0 2 2 0 2 0 2	2 0 0 1 0 0 0	0 0 1 0 0 1 0	1 5 -2 10 2 -4 -5	2 ^{ne}	FG% 3PT% FT% FG% 3PT% FT% FG% 3PT%	6·15 0·4 2·2 4·14 3·8 4·4 9·17 2·6	40.0 0.0 100 28.6 37.5 100 52.9 33.3
35 3 11 13 23 12 21 21 24 5	Sacha Washington Jordyn Cambridge Jordyn Oliver Justine Pissott Iyana Moore Khamil Pierre Bella LaChance Aga Makurat Ryanne Allen	G G	21:45 31:10 34:50 30:33 35:36 21:49 04:20 11:39	M-A 3-6 3-9 4-7 3-8 1-8 6-12 0-0 0-4	M-A 0-0 1-5 0-0 1-6 1-4 1-1 0-0 0-3	M-A 3-3 5-6 0-0 0-0 2-2 3-7 0-0 0-0	0R 2 0 3 1 0 5 0	5 4 5 3 3 7 0	7 4 8 4 3 12 0	0 3 4 1 4 1 1	3 6 0 1 1 3 0	9 12 8 7 5 16 0	0 2 3 0 5 1 0	1 2 0 2 1 4 1 2	0 2 2 0 2 2 0	2 0 0 1 0 0 0 0 0	0 0 1 0 0 1 0	1 5 -2 10 2 -4 -5 -20	2 ^{ne}	FG% 3PT% FT% FG% 3PT% FG% 3PT% FT%	6-15 0-4 2-2 4-14 3-8 4-4 9-17 2-6 3-6	40.0 0.0 100 28.6 37.5 100 52.5 33.3 50 25.0
35 3 11 13 23 12 21 24 5	Sacha Washington Jordyn Cambridge Jordyn Oliver Justine Pissott Iyana Moore Kharnil Pierre Bella LaChance Aga Makurat Ryanne Allen	G G	21:45 31:10 34:50 30:33 35:36 21:49 04:20 11:39	M-A 3-6 3-9 4-7 3-8 1-8 6-12 0-0 0-4	M-A 0-0 1-5 0-0 1-6 1-4 1-1 0-0 0-3	M-A 3-3 5-6 0-0 0-0 2-2 3-7 0-0 0-0	0R 2 0 3 1 0 5 0 0	5 4 5 3 3 7 0 0	7 4 8 4 3 12 0 0	0 3 4 1 4 1 1 1 1 2	3 6 0 1 1 3 0	9 12 8 7 5 16 0 0	0 2 3 0 5 1 0	1 2 0 2 1 4 1 2 1	0 2 2 0 2 2 0	2 0 0 1 0 0 0 0 0	0 0 1 0 0 1 0	1 5 -2 10 2 -4 -5 -20	2 ^{ne}	FG% 3PT% FT% FG% 3PT% FG% 3PT% FT% FT%	6-15 0-4 2-2 4-14 3-8 4-4 9-17 2-6 3-6 3-12	40.0 0.0 100 28.6 37.5 100 52.5 33.3 50 25.0
35 3 11 13 23 12 21 24 5	Sacha Washington Jordyn Cambridge Jordyn Oliver Justine Pissott Iyana Moore Kharnil Pierre Bella LaChance Aga Makurat Ryanne Allen	G G	21:45 31:10 34:50 30:33 35:36 21:49 04:20 11:39	M-A 3-6 3-9 4-7 3-8 1-8 6-12 0-0 0-4 2-4	M-A 0-0 1-5 0-0 1-6 1-4 1-1 0-0 0-3 2-4	M-A 3-3 5-6 0-0 0-0 2-2 3-7 0-0 0-0	0R 2 0 3 1 0 5 0 0 0	5 4 5 3 7 0 0 1	7 4 8 4 3 12 0 0 1 5	0 3 4 1 4 1 1 1 1 2	3 6 0 1 1 3 0 0	9 12 8 7 5 16 0 6	0 2 3 0 5 1 0 1 0	1 2 0 2 1 4 1 2 1	0 2 2 0 2 2 0 0 0	85 2 0 0 1 0 0 0 0 0	BA 0 0 1 0 0 1 0 0 0 0 0 0	1 5 -2 10 2 -4 -5 -20 3	2 nd	FG% 3PT% FT% FG% 3PT% FT% FG% 3PT% FG% 3PT%	6-15 0-4 2-2 4-14 3-8 4-4 9-17 2-6 3-6 3-12 1-5	40.0 0.0 100 28.6 37.5 100 52.5 33.3 50 25.0 66.7
35 3 11 13 23 12 21 24 5	Sacha Washington Jordyn Cambridge Jordyn Oliver Justine Pissott Iyana Moore Kharnil Pierre Bella LaChance Aga Makurat Ryanne Allen	G G	21:45 31:10 34:50 30:33 35:36 21:49 04:20 11:39	M-A 3-6 3-9 4-7 3-8 1-8 6-12 0-0 0-4 2-4	M-A 0-0 1-5 0-0 1-6 1-4 1-1 0-0 0-3 2-4	M-A 3-3 5-6 0-0 0-0 2-2 3-7 0-0 0-0	0R 2 0 3 1 0 5 0 0 0	5 4 5 3 7 0 0 1	7 4 8 4 3 12 0 0 1 5	0 3 4 1 4 1 1 1 1 2	3 6 0 1 1 3 0 0	9 12 8 7 5 16 0 6	0 2 3 0 5 1 0 1 0	1 2 0 2 1 4 1 2 1	0 2 2 0 2 2 0 0 0	85 2 0 0 1 0 0 0 0 0	BA 0 0 1 0 0 1 0 0 0 0 0 0	1 5 -2 10 2 -4 -5 -20 3	2 nd	FG% 3PT% FT% 3PT% FG% 3PT% FG% 3PT% FG% 3PT% FG% 3PT% FG%	6-15 0-4 2-2 4-14 3-8 4-4 9-17 2-6 3-6 3-12 1-5 4-6	40.0 0.0 100 28.6 37.5 100 52.5 33.3 50 25.0 20.0 66.7
35 3 11 13 23 12 21 24 5	Sacha Washington Jordyn Cambridge Jordyn Oliver Justine Pissott Iyana Moore Kharnil Pierre Bella LaChance Aga Makurat Ryanne Allen	G G	21:45 31:10 34:50 30:33 35:36 21:49 04:20 11:39	M-A 3-6 3-9 4-7 3-8 1-8 6-12 0-0 0-4 2-4	M-A 0-0 1-5 0-0 1-6 1-4 1-1 0-0 0-3 2-4	M-A 3-3 5-6 0-0 0-0 2-2 3-7 0-0 0-0	0R 2 0 3 1 0 5 0 0 0	5 4 5 3 7 0 0 1	7 4 8 4 3 12 0 0 1 5	0 3 4 1 4 1 1 1 1 2	3 6 0 1 1 3 0 0	9 12 8 7 5 16 0 6	0 2 3 0 5 1 0 1 0	1 2 0 2 1 4 1 2 1	0 2 2 0 2 2 0 0 0	85 2 0 0 1 0 0 0 0 0	BA 0 0 1 0 0 1 0 0 0 0 0 0	1 5 -2 10 2 -4 -5 -20 3	2 nd	FG% 3PT% FT% 3PT% FG% 3PT% FG% 3PT% FG% 3PT% FT% FG% 3PT% FG% 3PT% FG%	6-15 0-4 2-2 4-14 3-8 4-4 9-17 2-6 3-6 3-12 1-5 4-6 22-58	40.1 100 28.1 37.1 100 52.1 33.1 50 25.1 20.1 66.1
35 3 11 13 23 12 21 24 5	Sacha Washington Jordyn Cambridge Jordyn Oliver Justine Pissott Iyana Moore Kharnil Pierre Bella LaChance Aga Makurat Ryanne Allen	G G	21:45 31:10 34:50 30:33 35:36 21:49 04:20 11:39	M-A 3-6 3-9 4-7 3-8 1-8 6-12 0-0 0-4 2-4	M-A 0-0 1-5 0-0 1-6 1-4 1-1 0-0 0-3 2-4	M-A 3-3 5-6 0-0 0-0 2-2 3-7 0-0 0-0	0R 2 0 3 1 0 5 0 0 0	5 4 5 3 7 0 0 1	7 4 8 4 3 12 0 0 1 5	0 3 4 1 4 1 1 1 1 2	3 6 0 1 1 3 0 0	9 12 8 7 5 16 0 6	0 2 3 0 5 1 0 1 0	1 2 0 2 1 4 1 2 1	0 2 2 0 2 2 0 0 0	85 2 0 0 1 0 0 0 0 0	BA 0 0 1 0 0 1 0 0 0 0 0 0	1 5 -2 10 2 -4 -5 -20 3	2 nd	FG% 3PT% FT% 3PT% FT% 3PT% FG% 3PT% FG% 3PT% FG% 3PT% FG% 3PT% FT% FF% FF% FF% FF%	6-15 0-4 2-2 4-14 3-8 4-4 9-17 2-6 3-6 3-12 1-5 4-6 22-58 6-23	40.0 0.0 100 28.6 37.5 100 52.9 33.3 50 25.0 20.0 66.7 26.1
35 3 11 13 23 12 21 24 5	Sacha Washington Jordyn Cambridge Jordyn Oliver Justine Pissott Iyana Moore Kharnil Pierre Bella LaChance Aga Makurat Ryanne Allen	G G G G	21:45 31:10 34:50 30:33 35:36 21:49 04:20 11:39	M-A 3-6 3-9 4-7 3-8 1-8 6-12 0-0 0-4 2-4	M-A 0-0 1-5 0-0 1-6 1-4 1-1 0-0 0-3 2-4	M-A 3-3 5-6 0-0 0-0 2-2 3-7 0-0 0-0 0-0 13-18	OR 2 0 3 1 0 5 0 0 0 2 13	5 4 5 3 3 7 0 0 1 3 3 3 7	7 4 8 4 3 12 0 0 1 5	0 3 4 1 4 1 1 1 2	3 6 0 1 1 3 0 0 0	9 12 8 7 5 16 0 0 6 0 63	0 2 3 0 5 1 0 1 0	1 2 0 2 1 4 1 2 1 0 14 echn	0 2 2 0 0 2 2 0 0 0 0 0	85 2 0 0 1 0 0 0 0 0 0 0 0 0 7 7	BA 0 0 1 0 0 1 0 0 0 0 2	1 5 -2 10 2 -4 -5 -20 3	2 nd	FG% 3PT% FT% 3PT% FT% 3PT% FG% 3PT% FG% 3PT% FG% 3PT% FG% 3PT% FT% FF% FF% FF% FF%	6-15 0-4 2-2 4-14 3-8 4-4 9-17 2-6 3-6 3-12 1-5 4-6 22-58 6-23 13-18	40.0 0.0 100 28.6 37.5 100 52.9 33.3 50 25.0 20.0 66.7 26.1
35 3 11 13 23 12 21 24 5 Team	Sacha Washington Jordyn Cambridge Jordyn Oliver Justine Pissott Iyana Moore Khamil Pierre Bella LaChance Aga Makurat Ryanne Allen Is	G G G	21:45 31:10 34:50 30:33 35:36 21:49 04:20 11:39 08:18	M-A 3-6 3-9 4-7 3-8 1-8 6-12 0-0 0-4 2-4	M-A 0-0 1-5 0-0 1-6 1-4 1-1 0-0 0-3 2-4 6-23	M-A 3-3 5-6 0-0 0-0 2-2 3-7 0-0 0-0 13-18	OR 2 0 3 1 0 5 0 0 0 2 13	5 4 5 3 3 7 0 0 1 3 3 3 7	7 4 8 4 3 12 0 0 1 5 44	0 3 4 1 1 1 1 1 2	3 6 0 1 1 3 0 0 0	9 12 8 7 5 16 0 0 6 0 63	0 2 3 0 5 1 0 1 0	1 2 0 2 1 4 1 2 1 0 14 echn	0 2 2 0 0 2 2 0 0 0 0 0	85 2 0 0 1 1 0 0 0 0 0 0 0 0 0 0 0 0 0 0 0	BA 0 0 0 1 1 0 0 0 1 0 0 0 0 2 SE::No	1 5 -2 10 2 -4 -5 -20 3	2 nd 3 rd 4 th	FG% 3PT% FT% 3PT% FT% 3PT% FG% 3PT% FG% 3PT% FG% 3PT% FG% 3PT% FT% FF% FF% FF% FF%	6-15 0-4 2-2 4-14 3-8 4-4 9-17 2-6 3-6 3-12 1-5 4-6 22-58 6-23 13-18	40.0 0.0 100 28.6 37.5 100 52.9 33.3 50 25.0 20.0 66.7 26.1
35 3 11 13 23 12 21 24 5 Team	Sacha Washington Jordyn Cambridge Jordyn Oliver Justine Pissott Iyana Moore Khamil Pierre Bella LaChance Aga Makurat Ryanne Allen 1 is	G G G G G G G G G G G G G G G G G G G	21:45 31:10 34:50 30:33 35:36 21:49 04:20 11:39 08:18	M-A 3-6 3-9 4-7 3-8 6-12 0-0 0-4 2-4 22-58	M-A 0-0 1-5 0-0 1-6 1-4 1-1 0-0 0-3 2-4 6-23	M-A 3-3 5-6 0-0 0-0 2-2 3-7 0-0 0-0 13-18	OR 2 0 3 1 0 5 0 0 0 2 13	5 4 5 3 3 7 0 0 1 3 3 3 7	77 4 8 8 4 3 12 0 0 1 5 44	0 3 4 1 1 1 1 1 2 17	3 6 0 1 1 3 0 0 0	9 12 8 7 5 16 0 0 6 0 63	0 2 3 0 5 1 0 1 0	1 2 0 2 1 4 1 2 1 0 14 echn	0 2 2 0 2 2 2 0 0 0 0	2 0 0 1 0 0 0 0 0 0 0 0 0 0 0 0 0 0 0 0	0 0 1 0 0 1 0 0 0 1 0 0 0 2 s::No	1 5 -2 10 2 -4 -5 -20 3 -2 ONE	2 nd 3 rd 4 th	FG% 3PT% FT% 3PT% FT% 3PT% FG% 3PT% FG% 3PT% FG% 3PT% FG% 3PT% FT% FF% FF% FF% FF%	6-15 0-4 2-2 4-14 3-8 4-4 9-17 2-6 3-6 3-12 1-5 4-6 22-58 6-23 13-18	40.0 0.0 100 28.6 37.5 100 52.9 33.3 50 25.0 20.0 66.7 26.1
35 3 11 13 23 21 21 24 5 Team	Sacha Washington Jordyn Cambridge Jordyn Oliver Justine Pissott Iyana Moore Khamil Pierre Bella LaChance Aga Makurat Ryanne Allen 1 is	G G G G G G G G G G G G G G G G G G G	21:45 31:10 34:50 30:33 35:36 21:49 04:20 11:39 08:18	M-A 3-6 3-9 4-7 3-8 1-8 6-12 0-0 0-4 2-4 22-58	M-A 0-0 1-5 0-0 1-6 1-4 1-1 0-0 0-3 2-4 6-23	M-A 3-3 5-6 0-0 0-0 2-2 3-7 0-0 0-0 13-18	OR 2 0 3 1 1 0 5 0 0 0 2 1 1 3	5 4 5 3 7 0 0 1 3 31	7 4 8 4 3 12 0 0 1 5 44	0 3 4 1 1 1 1 1 2	3 6 0 1 1 3 0 0 0	9 12 8 7 5 16 0 0 6 0 63	0 2 3 0 5 1 0 1 0	1 2 0 2 1 4 1 2 1 0 14 echn	0 2 2 0 2 2 2 0 0 0 0	2 0 0 1 0 0 0 0 0 0 0 0 0 0 0 0 0 0 0 0	0 0 1 0 0 1 0 0 0 1 0 0 0 2 s::No	1 5 -2 10 2 -4 -5 -20 3 -2 ONE	2 nd 3 rd 4 th	FG% 3PT% FT% 3PT% FT% 3PT% FG% 3PT% FG% 3PT% FG% 3PT% FG% 3PT% FT% FF% FF% FF% FF%	6-15 0-4 2-2 4-14 3-8 4-4 9-17 2-6 3-6 3-12 1-5 4-6 22-58 6-23 13-18	40.0 0.0 100 28.6 37.5 100 52.9 33.3 50 25.0 20.0 66.7 26.1
35 3 11 13 23 12 21 24 5 Tean Tota	Sacha Washington Jordyn Cambridge Jordyn Oliver Justine Pissott Iyana Moore Khamil Pierre Bella LaChance Aga Makurat Ryanne Allen n Is MIZZ est lead 5 (48*) Scoring Bun (9(4*)	G G G G G G G G G G G G G G G G G G G	21:45 31:10 34:50 30:33 35:36 21:49 04:20 11:39 08:18	M-A 3-6 3-9 4-7 3-8 6-12 0-0 0-4 2-4 22-58	M-A 0-0 1-5 0-0 1-6 1-4 1-1 0-0 0-3 2-4 6-23	M-A 3-3 5-6 0-0 0-0 2-2 3-7 0-0 0-0 13-18	OR 2 0 3 1 1 0 5 0 0 0 2 1 1 3	5 4 5 3 7 0 0 1 3 3 3 7	7 4 8 4 3 12 0 0 1 5 44	0 3 4 1 1 1 1 1 2 17	3 6 0 1 1 3 0 0 0	9 12 8 7 5 16 0 0 6 0 63	0 2 3 0 5 1 0 1 0	1 2 0 2 1 4 1 2 1 0 14 echn	0 2 2 2 0 0 0 0 8 ical / Per tt 2n	2 0 0 1 0 0 0 0 0 0 0 0 0 0 0 0 0 0 0 0	0 0 1 0 0 0 1 0 0 0 0 0 0 0 0 0 0 0 0 0	1 5 -2 10 2 -4 -5 -20 3 3 -2 ONE	2 nd 3 rd 4th GN	FG% 3PT% FT% 3PT% FT% 3PT% FG% 3PT% FG% 3PT% FG% 3PT% FG% 3PT% FT% FF% FF% FF% FF%	6-15 0-4 2-2 4-14 3-8 4-4 9-17 2-6 3-6 3-12 1-5 4-6 22-58 6-23 13-18	40.0 0.0 100 28.6 37.5 100 52.9 33.3 50 25.0 20.0 66.7 37.9 26.1

NASHVILLE, Tenn. – The Vanderbilt women's basketball team closed out its three-game homestand with an 85-62 loss to No. 13/12 LSU on Thursday.

Junior Iyana Moore extended her double-digit scoring streak to a season-long six games, as the Murfreesboro, Tennessee, native tallied a game-high 17 points against the defending national champions. Freshman Khamil Pierre collected her third double-double of the season, as she registered 13 points and a team-best 11 rebounds in her second career start.

The Commodores collected 13 steals on the night, as graduate student Jordyn Cambridge tallied a team-high five steals. Cambridge is now 17 steals away from breaking Deborah Denton's program record of 338. The Nashville, Tennessee, native also dished out a game-high six assists to go along with seven points.

The loss extends Vanderbilt's losing streak to five games. The Commodores are now 17-7 overall this season, while Vandy falls to 4-6 in SEC play.

Vanderbilt shot 31.3 percent from the floor against LSU, while the Tigers connected on 43.8 percent of their shots. The Commodores outshot LSU from behind the arc, as the Dores drilled six 3-pointers while holding the Tigers to two 3-point field goals. Vanderbilt also outscored the No. 13/12-ranked team in the nation in points off the bench, 19-17.



/and	erbilt - 61		Re	cord: 18	3-7 (5-6)																
				FG	3P	FT		ebou		Fou		AS	то	ST		cks	+/-			ng By Po	
	Name		Min	M-A	M-A	M-A			TOT		FD		_		BS	BA			FG%	6-13	46.2
	Khamil Pierre	F	34:04	12-16	0-1	4-5	1	6	7	4	4 28	1	1	2	1	0	2		3PT%	1-5	20.0
35	Sacha Washir		34:04	5-9	0-0	0-0	4	7	11	4	3 10	1	8	2	0	0	5		FT%	1-2	50
3	Jordyn Cambi		38:10	2-8	0-2	3-4	2	6	8	0	3 7	3	1	3	0	- 1	8		FG%	4-10	40.0
13	Justine Pissot		19:49	1-4	1-4	0-0	0	0	0	0	0 3	2	1	0	2	0	7		3PT%	1-5	20.0
23	Iyana Moore	G	39:09	2-12	0-4	5-7	1	2	3	1	6 9	4	5	3	0	1	6		FT%	3-5	60
5	Ryanne Allen		07:01	1-2	1-2	0-0	0	0	0	2	0 3	0	1	0	0	0	5		FG%	6-13	46.2
21	Bella LaChano	ce	02:41	0-0	0-0	0-0	0	0	0	0	0 0	0	0	0	0	0	-1		3PT%	0-2	0.0
24	Aga Makurat Jada Brown		03:27	0-0	0-0	1-2	0	0	0	1	0 0	0	0	0	0	0	-4 -5		FT%	2-3	66.7
11	Jaga Brown Jordyn Oliver		11:54	0-0	0-0	0-0	0	3	3	1	0 0	2	0	0	0	0	7		FG%	7-16	43.8
Tear			11:54	0-0	0-0	0-0	2	3	5	-	0 0	- 2	0	U	U	U	/		3PT%	0-2	0.0
									37				-		-	_	-		FT%	7-8	87.5
Tota	ils			23-52	2-14	13-18	10	27	37	13	17 61	13	17	10	3	2	6		FG%	23-52	44.2
												T	echn	ical	Fou	ls::N	ONE		3PT%	2-14	14.3
																		_	FT%	13-18	72.2
20000	aia - 55		Po	cord: 11	-12 (2.0	2)													Dead	Ball Rebo	ounds:
reors	31ta - 55		- 110																		
				FG	3P	FT	Re	hour	abr	Foul	9				Rio	cks			Shootin	na By Po	eriod
NO.	Name		Min	FG M-A	3P M-A	FT M-A	Rel		nds TOT	Foul		AS	то	ST	Blo	CKS BA	+/-	1 st	Shootii	ng By Po 6-17	
NO.	Name Jordan Cole	F	Min 24:19								TP	AS 3	TO 2	ST 0			+/-				35.3
				M-A	M-A	M-A	OR	DR	тот	PF F	TP 1 4			٠.	BS	BA		ľ	FG%	6-17	35.3 14.3
20	Jordan Cole	ion F irnoy G	24:19	M-A 2-9	M-A 0-0	M-A 0-0	2 2 0	DR 1 9 3	тот 3	PF F	TP 1 4 3 15 3 19	3 0 1	2 1 2	0 1 1	BS 1	BA 2	0 3 -5	ľ	FG% 3PT%	6-17 1-7	35.3 14.3
20 35 10 11	Jordan Cole Javyn Nichols De'Mauri Flou Asia Avinger	on F rnoy G G	24:19 28:41 36:33 30:46	M-A 2-9 6-14 6-14 2-8	M-A 0-0 0-0 3-10 2-6	M-A 0-0 3-4 4-4 1-2	2 2 0 2	1 9 3 2	3 11 3 4	3 3 3 4 3 4 3 1 4	TP 4 3 15 3 19 4 7	3 0 1 4	2 1 2 7	0 1 1 2	1 1 0 0	2 0 0 1	0 3 -5 -2	2 nd	FG% 3PT% FT%	6-17 1-7 0-0	35.3 14.3 0 26.7
20 35 10	Jordan Cole Javyn Nichols De'Mauri Flou	on F rnoy G G	24:19 28:41 36:33	M-A 2-9 6-14 6-14	M-A 0-0 0-0 3-10	M-A 0-0 3-4 4-4	2 2 0	DR 1 9 3	3 11 3	3 3 4	TP 1 4 3 15 3 19 4 7 0 4	3 0 1 4	2 1 2	0 1 1 2 0	1 1 0	2 0 0	0 3 -5 -2 -3	2 nd	FG% 3PT% FT% FG%	6-17 1-7 0-0 4-15	35.3 14.3 0 26.7 0.0
20 35 10 11 12 30	Jordan Cole Javyn Nichols De'Mauri Flou Asia Avinger Taniyah Thom Amiya Evans	on F irnoy G G npson G	24:19 28:41 36:33 30:46 33:04 05:11	M-A 2-9 6-14 6-14 2-8 2-7 1-1	M-A 0-0 0-0 3-10 2-6 0-0 0-0	M-A 0-0 3-4 4-4 1-2 0-0 0-0	OR 2 2 0 2 0 1	1 9 3 2 0	3 11 3 4 0	3 3 3 4 3 1 4 2 1 0 1	TP 1 4 3 15 3 19 4 7 0 4 0 2	3 0 1 4 1	2 1 2 7 1	0 1 1 2 0	1 1 0 0 0 0	2 0 0 1 0	0 3 -5 -2 -3 -2	2 nd	FG% 3PT% FT% FG% 3PT%	6-17 1-7 0-0 4-15 0-2	35.3 14.3 0 26.7 0.0
20 35 10 11 12 30 33	Jordan Cole Javyn Nichols De'Mauri Flou Asia Avinger Taniyah Thom Amiya Evans Destiny Thom	on F irnoy G G npson G	24:19 28:41 36:33 30:46 33:04 05:11 13:49	M-A 2-9 6-14 6-14 2-8 2-7 1-1	M-A 0-0 0-0 3-10 2-6 0-0 0-0	M-A 0-0 3-4 4-4 1-2 0-0 0-0 0-0	OR 2 2 0 2 0 1 1	1 9 3 2 0 0	3 11 3 4 0 1 3	3 3 3 4 3 4 3 1 4	TP 4 3 15 3 19 4 7 0 4 0 2 0 2	3 0 1 4 1 0 1	2 1 2 7 1 0 0	0 1 1 2 0 0	1 1 0 0 0 0	2 0 0 1 0 0	0 3 -5 -2 -3 -2 -12	2 nd 3 rd	FG% 3PT% FT% FG% 3PT% FT%	6-17 1-7 0-0 4-15 0-2 0-0	35.3 14.3 0 26.7 0.0 0 30.8
20 35 10 11 12 30 33 21	Jordan Cole Javyn Nichols De'Mauri Flou Asia Avinger Taniyah Thom Amiya Evans Destiny Thom Fatima Diakha	ion F irnoy G G npson G	24:19 28:41 36:33 30:46 33:04 05:11 13:49 07:27	M-A 2-9 6-14 6-14 2-8 2-7 1-1 1-3	M-A 0-0 0-0 3-10 2-6 0-0 0-0 0-0	M-A 0-0 3-4 4-4 1-2 0-0 0-0 0-0 0-0	OR 2 2 0 2 0 1 1 1 1	1 9 3 2 0 0 2 0 0	3 11 3 4 0 1 3	3 3 4 3 4 3 4 3 4 3 4 3 4 3 4 3 4 3 4 3	TP 1 4 3 15 3 19 4 7 0 4 0 2 0 2 2 2	3 0 1 4 1 0	2 1 2 7 1 0 0	0 1 1 2 0 0 0	1 1 0 0 0 0 0	2 0 0 1 0 0 0 0	0 3 -5 -2 -3 -12 -3	2 nd 3 rd	FG% 3PT% FT% FG% 3PT% FT% FG% 3PT% FT%	6-17 1-7 0-0 4-15 0-2 0-0 4-13	35.3 14.3 0 26.7 0.0 0 30.8 50.0
20 35 10 11 12 30 33 21 2	Jordan Cole Javyn Nichols De'Mauri Flou Asia Avinger Taniyah Thom Amiya Evans Destiny Thom Fatima Diakhs Savannah Hei	on Firnoy G G npson G as ate nderson	24:19 28:41 36:33 30:46 33:04 05:11 13:49 07:27 12:09	M-A 2-9 6-14 6-14 2-8 2-7 1-1 1-1 1-3 0-2	M-A 0-0 0-0 3-10 2-6 0-0 0-0 0-0 0-0 0-2	M-A 0-0 3-4 4-4 1-2 0-0 0-0 0-0 0-0 0-0	OR 2 2 0 1 1 1 1 0	DR 1 9 3 2 0 0 2 0 0 0	3 11 3 4 0 1 3 1 0	3 : 4 : 1 : 2 : 1 : 1 : 1 : 1	TP 1 4 3 15 3 19 4 7 4 0 4 0 2 2 2 0 0	3 0 1 4 1 0 1 0	2 1 2 7 1 0 0 1	0 1 1 2 0 0 0 0	1 1 0 0 0 0 0 0	2 0 0 1 0 0 0 0 0 0	0 3 -5 -2 -3 -2 -12 -3 -2	2 nd 3 rd	FG% 3PT% FT% FG% 3PT% FT% FG% 3PT%	6-17 1-7 0-0 4-15 0-2 0-0 4-13 2-4	35.3 14.3 0 26.7 0.0 0 30.8 50.0 75
20 35 10 11 12 30 33 21 2	Jordan Cole Javyn Nichols De'Mauri Flou Asia Avinger Taniyah Thom Amiya Evans Destiny Thom Fatima Diakhs Savannah Hei Chloe Chapm	on F irnoy G G npson G as ate inderson an	24:19 28:41 36:33 30:46 33:04 05:11 13:49 07:27 12:09 05:55	M-A 2-9 6-14 6-14 2-8 2-7 1-1 1-3 0-2 0-0	M-A 0-0 0-0 3-10 2-6 0-0 0-0 0-0 0-0 0-2 0-0	M-A 0-0 3-4 4-4 1-2 0-0 0-0 0-0 0-0 0-0 0-0	OR 2 2 0 2 0 1 1 1 0 0	DR 1 9 3 2 0 0 0 2 0 0 0 0	3 11 3 4 0 1 3 1 0	9F F 3 3 3 3 4 3 4 3 4 3 4 3 4 3 4 3 4 3	TP 1 4 3 15 3 19 4 7 0 4 0 2 0 2 2 2 0 0 0 0	3 0 1 4 1 0 1 0 0	2 1 2 7 1 0 0 1 0	0 1 1 2 0 0 0 0 0	88 1 1 0 0 0 0 0 0 0 0	BA 2 0 0 1 0 0 0 0 0 0 0 0 0	0 3 5 2 3 2 12 3 2 2	2 nd 3 rd	FG% 3PT% FT% FG% 3PT% FT% FG% 3PT% FT%	6-17 1-7 0-0 4-15 0-2 0-0 4-13 2-4 3-4	35.3 14.3 0 26.7 0.0 0 30.8 50.0 75
20 35 10 11 12 30 33 21 2 1	Jordan Cole Javyn Nichols De'Mauri Flou Asia Avinger Taniyah Thom Amiya Evans Destiny Thom Fatima Diakhs Savannah Hei Chloe Chapm Stefanie Ingra	on F irnoy G G npson G as ate inderson an	24:19 28:41 36:33 30:46 33:04 05:11 13:49 07:27 12:09	M-A 2-9 6-14 6-14 2-8 2-7 1-1 1-1 1-3 0-2	M-A 0-0 0-0 3-10 2-6 0-0 0-0 0-0 0-0 0-2	M-A 0-0 3-4 4-4 1-2 0-0 0-0 0-0 0-0 0-0	OR 2 2 0 2 0 1 1 1 0 0 0 0	DR 1 9 3 2 0 0 2 0 0 0 0 0 0	3 11 3 4 0 1 3 1 0 0	3 : 4 : 1 : 2 : 1 : 1 : 1 : 1	TP 4 4 5 15 15 15 15 15 15 15 15 15 15 15 15 1	3 0 1 4 1 0 1 0	2 1 2 7 1 0 0 1 0 0	0 1 1 2 0 0 0 0	1 1 0 0 0 0 0 0	2 0 0 1 0 0 0 0 0 0	0 3 -5 -2 -3 -2 -12 -3 -2	2 nd 3 rd	FG% 3PT% FG% 3PT% FT% FG% 3PT% FG% FF%	6-17 1-7 0-0 4-15 0-2 0-0 4-13 2-4 3-4 7-14	35.3 14.3 0 26.7 0.0 0 30.8 50.0 75 50.0 40.0
20 35 10 11 12 30 33 21 2 1 13 Tear	Jordan Cole Javyn Nichols De'Mauri Flou Asia Avinger Taniyah Thom Amiya Evans Destiny Thom Fatima Diakhs Savannah He Chloe Chapm Stefanie Ingra	on F irnoy G G npson G as ate inderson an	24:19 28:41 36:33 30:46 33:04 05:11 13:49 07:27 12:09 05:55	M-A 2-9 6-14 6-14 2-8 2-7 1-1 1-3 0-2 0-0 0-0	M-A 0-0 0-0 3-10 2-6 0-0 0-0 0-0 0-0 0-0 0-2 0-0 0-0	M-A 0-0 3-4 4-4 1-2 0-0 0-0 0-0 0-0 0-0 0-0	OR 2 2 0 1 1 1 0 0 0 3	DR 1 9 3 2 0 0 0 2 0 0 0 0 2	3 11 3 4 0 1 3 1 0 0 0 0 0	9F F 3 3 3 4 3 4 3 4 3 4 3 4 3 4 3 4 3 4	TP 1 4 3 15 3 19 4 7 0 4 2 2 2 2 0 0 0 0 0 0	3 0 1 4 1 0 1 0 0	2 1 2 7 1 0 0 1 0 0	0 1 1 2 0 0 0 0 0	8S 1 1 0 0 0 0 0 0 0 0	BA 2 0 0 1 0 0 0 0 0 0 0 0 0	0 3 5 2 3 2 12 3 2 2	2 nd 3 rd 4 th	FG% 3PT% FT% FG% 3PT% FT% FG% 3PT% FT% FG% 3PT% FF% FG%	6-17 1-7 0-0 4-15 0-2 0-0 4-13 2-4 3-4 7-14 2-5 5-6 21-59	35.3 14.3 0 26.7 0.0 30.8 50.0 75 50.0 40.0 83.3 35.6
20 35 10 11 12 30 33 21 2 1 13 Tear	Jordan Cole Javyn Nichols De'Mauri Flou Asia Avinger Taniyah Thom Amiya Evans Destiny Thom Fatima Diakhs Savannah He Chloe Chapm Stefanie Ingra	on F irnoy G G npson G as ate inderson an	24:19 28:41 36:33 30:46 33:04 05:11 13:49 07:27 12:09 05:55	M-A 2-9 6-14 6-14 2-8 2-7 1-1 1-3 0-2 0-0	M-A 0-0 0-0 3-10 2-6 0-0 0-0 0-0 0-0 0-0 0-2 0-0 0-0	M-A 0-0 3-4 4-4 1-2 0-0 0-0 0-0 0-0 0-0 0-0	OR 2 2 0 1 1 1 0 0 0 3	DR 1 9 3 2 0 0 2 0 0 0 0 0 0	3 11 3 4 0 1 3 1 0 0	9F F 3 3 3 3 4 3 4 3 4 3 4 3 4 3 4 3 4 3	TP 1 4 3 15 3 19 4 7 0 4 2 2 2 2 0 0 0 0 0 0	3 0 1 4 1 0 1 0 0	2 1 2 7 1 0 0 1 0 0	0 1 1 2 0 0 0 0 0	88 1 1 0 0 0 0 0 0 0 0	BA 2 0 0 1 0 0 0 0 0 0 0 0 0	0 3 5 2 3 2 12 3 2 2	2 nd 3 rd 4 th	FG% 3PT% FT% FG% 3PT% FG% 3PT% FG% 3PT% FG% 3PT% FG% 3PT% FG% 3PT%	6-17 1-7 0-0 4-15 0-2 0-0 4-13 2-4 3-4 7-14 2-5 5-6 21-59 5-18	35.3 14.3 0 26.7 0.0 30.8 50.0 75 50.0 40.0 83.3 35.6 27.8
20 35 10 11 12 30 33 21 2 1 13 Tear	Jordan Cole Javyn Nichols De'Mauri Flou Asia Avinger Taniyah Thom Amiya Evans Destiny Thom Fatima Diakhs Savannah He Chloe Chapm Stefanie Ingra	on F irnoy G G npson G as ate inderson an	24:19 28:41 36:33 30:46 33:04 05:11 13:49 07:27 12:09 05:55	M-A 2-9 6-14 6-14 2-8 2-7 1-1 1-3 0-2 0-0 0-0	M-A 0-0 0-0 3-10 2-6 0-0 0-0 0-0 0-0 0-0 0-2 0-0 0-0	M-A 0-0 3-4 4-4 1-2 0-0 0-0 0-0 0-0 0-0 0-0	OR 2 2 0 1 1 1 0 0 0 3	DR 1 9 3 2 0 0 0 2 0 0 0 0 2	3 11 3 4 0 1 3 1 0 0 0 0 0	9F F 3 3 3 4 3 4 3 4 3 4 3 4 3 4 3 4 3 4	TP 1 4 3 15 3 19 4 7 0 4 2 2 2 2 0 0 0 0 0 0	3 0 1 4 1 0 0 0 0	2 1 2 7 1 0 0 1 0 0	0 1 1 2 0 0 0 0 0 0	BS 1 1 0 0 0 0 0 0 0 0 0 0 0 0 0 0 0 0 0	BA 2 0 0 1 0 0 0 0 0 0 0 0 0 0 0 0 0 0 0 0	0 3 -5 -2 -3 -2 -2 -2 -2 -6	2 nd 3 rd 4 th	FG% 3PT% FF% FG% 3PT% FG% 3PT% FF% FG% 3PT% FG% 3PT% FG% 3PT% FF% FF% FF%	6-17 1-7 0-0 4-15 0-2 0-0 4-13 2-4 3-4 7-14 2-5 5-6 21-59 5-18 8-10	35.3 14.3 0 26.7 0.0 30.8 50.0 75 50.0 40.0 83.3 35.6 27.8 80.0
20 35 10 11 12 30 33 21 2 1 13 Tear	Jordan Cole Javyn Nichols De'Mauri Flou Asia Avinger Taniyah Thom Amiya Evans Destiny Thom Fatima Diakhs Savannah He Chloe Chapm Stefanie Ingra	con Firnoy G G ppson G ass ate anderson an	24:19 28:41 36:33 30:46 33:04 05:11 13:49 07:27 12:09 05:55 02:06	M-A 2-9 6-14 6-14 2-8 2-7 1-1 1-1 1-3 0-2 0-0 0-0	M-A 0-0 0-0 3-10 2-6 0-0 0-0 0-0 0-0 0-0 0-2 0-0 0-0	M-A 0-0 3-4 4-4 1-2 0-0 0-0 0-0 0-0 0-0 0-0	OR 2 2 0 1 1 1 0 0 0 3	DR 1 9 3 2 0 0 0 2 0 0 0 0 2	3 11 3 4 0 1 3 1 0 0 0 0 0	9F F 3 3 3 4 3 4 3 4 3 4 3 4 3 4 3 4 3 4	TP 1 4 3 15 3 19 4 7 0 4 2 2 2 2 0 0 0 0 0 0	3 0 1 4 1 0 0 0 0	2 1 2 7 1 0 0 1 0 0 1 1 0	0 1 1 2 0 0 0 0 0 0	BS 1 1 0 0 0 0 0 0 0 0 0 0 0 0 0 0 0 0 0	BA 2 0 0 1 0 0 0 0 0 0 0 0 0 0 0 0 0 0 0 0	0 3 -5 -2 -3 -2 -2 -2 -2 -6	2 nd 3 rd 4 th	FG% 3PT% FF% FG% 3PT% FG% 3PT% FF% FG% 3PT% FG% 3PT% FG% 3PT% FF% FF% FF%	6-17 1-7 0-0 4-15 0-2 0-0 4-13 2-4 3-4 7-14 2-5 5-6 21-59 5-18	35.3 14.3 0 26.7 0.0 30.8 50.0 75 50.0 40.0 83.3 35.6 27.8 80.0
20 35 10 11 12 30 33 21 2 1 13 Tear	Jordan Cole Javyn Nichols De'Mauri Flou Asia Avinger Taniyah Thom Amiya Evans Destiny Thom Fatima Diakht Savannah He Chice Chapm Stefanie Ingra n	rnoy G apson G ass ass atate anderson an m	24:19 28:41 36:33 30:46 33:04 05:11 13:49 07:27 12:09 05:55 02:06	M-A 2-9 6-14 6-14 2-8 2-7 1-1 1-1 1-3 0-2 0-0 0-0	M-A 0-0 0-0 3-10 2-6 0-0 0-0 0-0 0-0 0-0 0-2 0-0 0-0	M-A 0-0 3-4 4-4 1-2 0-0 0-0 0-0 0-0 0-0 0-0 0-0	OR 2 2 0 1 1 1 0 0 0 3 12	DR 1 9 3 2 0 0 0 2 0 0 0 0 2	3 11 3 4 0 1 3 1 0 0 0 0 0 5 3	9F F F 3 3 3 3 4 3 4 3 4 3 4 3 4 3 4 3 4	TP	3 0 1 4 1 0 0 0 0	2 1 2 7 1 0 0 1 0 0 1 0 0	0 1 1 2 0 0 0 0 0 0 0 0	85 1 1 0 0 0 0 0 0 0 0 0 0 0	BA 2 0 0 1 0 0 0 0 0 0 0 0 0 0 0 0 0 0 0 0	0 3 -5 -2 -3 -2 -2 -2 -2 -6	2 nd 3 rd 4 th	FG% 3PT% FF% FG% 3PT% FG% 3PT% FF% FG% 3PT% FG% 3PT% FG% 3PT% FF% FF% FF%	6-17 1-7 0-0 4-15 0-2 0-0 4-13 2-4 3-4 7-14 2-5 5-6 21-59 5-18 8-10	35.3 14.3 0 26.7 0.0 30.8 50.0 75 50.0 40.0 83.3 35.6 27.8 80.0
20 35 10 11 12 30 33 21 2 1 13 Tear	Jordan Cole Javyn Nichols De'Mauri Flou Asia Avinger Taniyah Thom Amiya Evans Destiny Thom Fatima Diakhs Savannah He Chloe Chapm Stefanie Ingra	con Firnoy G G ppson G ass ate anderson an	24:19 28:41 36:33 30:46 33:04 05:11 13:49 07:27 12:09 05:55 02:06	M-A 2-9 6-14 6-14 2-8 2-7 1-1 1-3 0-2 0-0 0-0	M-A 0-0 0-0 3-10 2-6 0-0 0-0 0-0 0-0 0-0 0-2 0-0 0-0 5-18	M-A 0-0 3-4 4-4 1-2 0-0 0-0 0-0 0-0 0-0 0-0 8-10	OR 2 2 0 1 1 1 0 0 0 3 12	DR 1 9 3 2 0 0 0 2 0 0 0 0 2 19	3 11 3 4 0 1 3 1 0 0 0 0 5	9F F F 3 3 3 3 4 3 4 3 4 3 4 3 4 3 4 3 4	TP 1 4 3 15 3 19 4 7 0 4 2 2 2 2 0 0 0 0 0 0	3 0 1 4 1 0 0 0 0 0 0 To	2 1 2 7 1 0 0 1 0 0 1 1 15	0 1 1 2 0 0 0 0 0 0 0 0 0 0 0 0 0 0 0 0	85 1 1 0 0 0 0 0 0 0 0 0 0 0 0 0 0 0 0 0	BA 2 0 0 0 1 0 0 0 0 0 0 0 0 0 0 0 0 0 0 0	0 3 -5 -2 -3 -2 -2 -2 -2 -6	2 nd 3 rd 4 th	FG% 3PT% FF% FG% 3PT% FG% 3PT% FF% FG% 3PT% FG% 3PT% FG% 3PT% FF% FF% FF%	6-17 1-7 0-0 4-15 0-2 0-0 4-13 2-4 3-4 7-14 2-5 5-6 21-59 5-18 8-10	35.3 14.3 0 26.7 0.0 30.8 50.0 75 50.0 40.0 83.3 35.6 27.8 80.0
20 35 10 11 12 30 33 21 2 1 13 Tear	Jordan Cole Javyn Nichols De'Mauri Flou Asia Avinger Taniyah Thom Amiya Evans Destiny Thom Fatima Diakht Savannah He Chice Chapm Stefanie Ingra n	on Firnoy G onpson G onpson G onson G	24:19 28:41 36:33 30:46 33:04 05:11 13:49 07:27 12:09 05:55 02:06	M-A 2-9 6-14 6-14 2-8 2-7 1-1 1-3 0-2 0-0 0-0 21-59	M-A 0-0 0-0 3-10 2-6 0-0 0-0 0-0 0-0 0-2 0-0 0-0 5-18	M-A 0-0 3-4 4-4 1-2 0-0 0-0 0-0 0-0 0-0 0-0 8-10	OR 2 2 0 1 1 1 0 0 0 3 12	1 9 3 2 0 0 2 0 0 0 0 0 2 19	3 11 3 4 0 1 3 1 0 0 0 0 5 31	PF F S S S S S S S S S S S S S S S S S S	Perio	3 0 1 4 1 0 0 0 0 0 0 To	2 1 2 7 1 0 0 1 0 0 1 1 5 echn	0 1 1 2 0 0 0 0 0 0 0 0 0 0 0	85 1 1 0 0 0 0 0 0 0 0 0 0 0 0 0 0 0 0 0	2 0 0 0 1 0 0 0 0 0 0 0 0 0 0 0 0 0 0 0	0 3 -5 -2 -3 -2 -2 -2 -2 -6	2 nd 3 rd 4 th	FG% 3PT% FF% FG% 3PT% FG% 3PT% FF% FG% 3PT% FG% 3PT% FG% 3PT% FF% FF% FF%	6-17 1-7 0-0 4-15 0-2 0-0 4-13 2-4 3-4 7-14 2-5 5-6 21-59 5-18 8-10	35.3 14.3 0 26.7 0.0 30.8 50.0 75 50.0 40.0 83.3 35.6 27.8 80.0
20 35 10 11 12 30 33 21 1 13 Tear Tota	Jordan Cole Javyn Nichols DefMauri Flou Asia Avinger Taniyah Thom Amiya Evans Destiny Thom Fatima Diakhs Savannah Het Chloe Chapm Stefanie Ingra n Is Jest lead Scoring Run	on Frinoy G appson G as ate	24:19 28:41 36:33 30:46 33:04 05:11 13:49 07:27 12:09 05:55 02:06	M-A 2-9 6-14 6-14 2-8 2-7 1-1 1-3 0-2 0-0 0-0 21-59	M-A 0-0 0-0 3-10 2-6 0-0 0-0 0-0 0-0 0-0 0-2 0-0 0-0 5-18	M-A 0-0 3-4 4-4 1-2 0-0 0-0 0-0 0-0 0-0 0-0 0-0 8-10	OR 2 2 0 0 1 1 1 0 0 0 3 12	1 9 3 2 0 0 0 2 0 0 0 0 2 19 Vand	3 111 3 4 4 0 1 1 3 1 1 0 0 0 5 31 1 1 2 2	3 3 3 4 3 4 3 1 4 3 1 1 1 1 1 1 1 1 1 1	TP	3 0 1 4 1 0 0 0 0 0 0 To	2 1 2 7 1 0 0 1 0 0 1 1 15	0 1 1 2 0 0 0 0 0 0 0 0 0 0 0 0 0 0 0 0	85 1 1 0 0 0 0 0 0 0 0 0 0 0 0 0 0 0 0 0	BA 2 0 0 0 1 0 0 0 0 0 0 0 0 0 0 0 0 0 0 0	0 3 -5 -2 -3 -2 -2 -2 -2 -6	2 nd 3 rd 4 th	FG% 3PT% FF% FG% 3PT% FG% 3PT% FF% FG% 3PT% FG% 3PT% FG% 3PT% FF% FF% FF%	6-17 1-7 0-0 4-15 0-2 0-0 4-13 2-4 3-4 7-14 2-5 5-6 21-59 5-18 8-10	35.3 14.3 0 26.7 0.0 30.8 50.0 75 50.0 40.0 83.3 35.6 27.8 80.0
20 35 10 11 12 30 33 21 2 1 13 Tear Tota	Jordan Cole Javyn Nichols De'Mauri Flou Asia Avinger Taniyah Thom Amiya Evans Destiny Thom Fatima Diakhs Savannah Het Chloe Chapm Isteration Ingra Ing	on Firnoy G onpson G onpson G onson G	24:19 28:41 36:33 30:46 33:04 05:11 13:49 07:27 12:09 05:55 02:06	M-A 2-9 6-14 6-14 2-8 2-7 1-1 1-3 0-2 0-0 0-0 21-59 P 42) F F 59) S	M-A 0-0 0-0 3-10 2-6 0-0 0-0 0-0 0-0 0-0 0-0 0-0 5-18	M-A 0-0 3-4 4-4 1-2 0-0 0-0 0-0 0-0 0-0 0-0 0-0 0	OR 2 2 0 0 1 1 1 0 0 0 3 12	1 9 3 2 0 0 0 2 0 0 0 0 2 19 19 12 36	3 111 3 4 0 1 1 3 1 0 0 0 5 3 1 1 0 0 0 1 1 2 1 1 1 1 1 1 1 1 1 1 1 1	PF F F S S S S S S S S S S S S S S S S S	Perio	3 0 1 4 1 0 0 0 0 0 0 To	2 1 2 7 1 0 0 1 0 0 1 1 5 echn	0 1 1 2 0 0 0 0 0 0 0 0 0 0 0 0 0 0	85 1 1 0 0 0 0 0 0 0 0 0 0 0 0 0 0 0 0 0	2 0 0 0 1 0 0 0 0 0 0 0 0 0 0 0 0 0 0 0	0 3 -5 -2 -3 -2 -2 -2 -2 -6	2 nd 3 rd 4 th	FG% 3PT% FF% FG% 3PT% FG% 3PT% FF% FG% 3PT% FG% 3PT% FG% 3PT% FF% FF% FF%	6-17 1-7 0-0 4-15 0-2 0-0 4-13 2-4 3-4 7-14 2-5 5-6 21-59 5-18 8-10	35.3 14.3 0 26.7 0.0 30.8 50.0 75 50.0 40.0 83.3 35.6 27.8 80.0

ATHENS, Ga. – Freshman Khamil Pierre came up big for the Vanderbilt women's basketball team down the stretch, as the reigning SEC Freshman of the Week helped the Commodores secure a 53-50 win over Auburn Thursday at Memorial Gymnasium.

Pierre scored six points over the final three minutes of play, as she went 4-of-6 at the free throw line down the stretch and collected the game-sealing steal with four seconds left to help Vanderbilt mount a comeback win over the Tigers. The freshman scored a career-high 17 points, as she extended her double-digit scoring streak to three games. The forward also grabbed a game-high 10 rebounds to record her second-consecutive double-double.

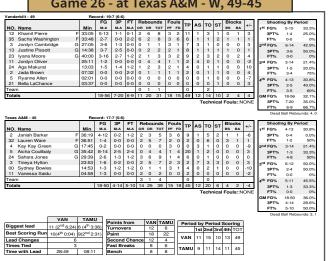
Thursday's contest was a battle throughout, as the game featured 17 lead changes and eight lead changes. Neither team led by more than five points over the final three-quarters of play.

The win improves Vanderbilt's record to 17-2 overall on the year and 4-1 in SEC play.

Junior Iyana Moore also registered double-digit points, as the Murfreesboro, Tennessee, native tallied 12 points. Moore went 5-of-5 at the free throw line, as she has now hit 24 consecutive free throws over the last five games.

The Commodores shot 38.3 percent from the floor in the win, while the Dores limited Auburn to 35.6 percent field goal percentage. In total, Auburn led for over 25 minutes of game time on Thursday, while the Dores only led for nearly nine minutes of game play.

Game 26 - at Texas A&M - W, 49-45



COLLEGE STATION, Texas - The Vanderbilt women's basketball team picked up a hard-fought 49-45 win at Texas A&M on Thursday to collect the program's first victory in College Station since the 1997-

The Commodores came through clutch down the stretch, as Vanderbilt ended the game on a 10-0 run to capture the program's first road win over the Aggies since Nov. 18, 1997.

Junior Iyana Moore sank a 3-pointer from the corner with 1:04 left on the clock to give the Dores a 47-45 advantage . The Commodores got a defensive stop after Moore's trifecta to get the ball back with 38 seconds left to play. Junior Sacha Washington grabbed a clutch offensive rebound with eight seconds remaining that allowed sophomore Jada Brown to go to the free line for a pair of charity tosses with four seconds on the clock. Brown sank both shots to give the Dores a four-point victory.

The win pushes Vanderbilt's overall record to 19-7, while the Commodores are now an even 6-6 in SEC play with four games remaining in the regular season.

Vanderbilt led for 28:49 of game time in Thursday's victory. The Commodores shot 32.1 percent from the floor in the game, while Texas A&M shot 36 percent from the field. The Dores sank a total of seven 3-pointers, as Moore and sophomore Justine Pissott each hit a pair of trifectas. The Aggies outrebounded the Commodores, 39-31, but Vandy held a 12-4 edge in second chance opportuni-

Game 27 - Tennessee - L. 61-86

Tenne	essee - 86	_	Re	FG	-9 (9-4 3P	FT	1 =	eboi	_	For			_	_	_	1	_	_	_		
NO.	. Name		Min	M-A	M-A	M-A		ebou t DR	TOT		JIS FD	TP	AS	то	ST	BI	BA	+/-	1 ⁸¹ FG%	oting By P	eriod 76.9
1	Sara Puckett	F	23:43	1-6	0-3	2-2	1	3	4	2	2	4	2	1	0	0	0	10	3PT	% 5-6	83.3
2	Rickea Jackson	F	29:53	11-15	2-3	0-1	2	5	7	4	1	24	4	1	1	0	0	12	FT%	5-5	100
20	Tamari Key	С	21:40	2-3	0-0	0-2	2	3	5	4	4	4	1	2	0	2	1	21	2nd FG%	6-14	42.9
0	Jewel Spear	G	31:08	5-10	3-6	3-3	1	3	4	1	2	16	1	1	0	1	0	20	3PT	6 2-7	28.6
15	Jasmine Powell	G	29:39	3-4	1-2	5-6	0	5	5	0	6	12	3	3	0	0	0	15	FT%	0.2	C
21	Tess Darby		21:57	3-7	3-6	0-0	0	2	2	1	0	9	0	1	0	0	1	20	3rd FG%	10-18	55.€
53	Jillian Hollingshead		19:05	2-7	0-0	0-0	2	- 1	3	0	1	4	1	2	1	0	0	13	3PT	6 0-4	0.0
5	Kaiya Wynn		16:51	3-5	0-0	1-2	2	4	6	0	2	7	1	0	0	0	0	5	FT%	2-3	66.7
11	Karoline Striplin		03:41	0-1	0-1	2-2	0	- 1	- 1	0	2	2	2	0	0	0	0	1	4th FG%	5-14	35.7
13	Avery Strickland		01:25	1-1	0-0	2-2	0	- 1	1	0	1	4	0	1	0	0	0	4	3PT	% 2-4	50.0
12	Edie Darby		00:58	0-0	0-0	0-0	0	0	0	0	0	0	0	0	0	0	0	4	FT%	8-10	80
Tear							1	4	5			0		0					GM FG%	31-59	52.5
Tota	nis			31-59	9-21	15-20	11	32	43	12	21	86	15	12	2	3	2	25	3PT		42.9
													Te	chn	ical	Fou	ls::N	ONE	FT%	15-20	75.0
	erbilt - 61		_	cord: 19															De	ad Ball Reb	ounds:
and	erbiit - 61		ne	FG.	3P	FT	De	hou	nde	Foul	e	_				Blo	cke		Sho	otina By P	orlad
NO.	. Name		Min	M-A	M-A	M-A		DR	тот	PF F		TP.	AS	то	ST	BS	BA	+/-	1st FG%		36.8
12	Khamil Pierre	F	25:12	0-11	0-1	0-0	3	3	6	3	0	0	2	1	3	0	1	-21	3PT	% 1-5	20.0
35	Sacha Washington	F	24:23	6-12	0-0	1-3	5	3	8	3 :	3	13	0	1	0	0	2	-20	FT%	0-0	C
3	Jordyn Cambridge	G	39:46	6-20																	
					1-4	1-2	3	3	6		4	14	6	2	3	0	0	-23	2 nd FG%	4-14	28.6
13	Justine Pissott	G	21:05	1-5	1-3	0-0	1	0	1	1	1	3	0	0	0	0	0	-2	2 nd FG%		
23	Justine Pissott Iyana Moore		21:05 37:24	1-5 8-19	1-3 3-8	0-0 6-6	1	0	1 3	3	1	3 25	0	0	0	0	0	-2 -19	3PT FT%	% 2-7 4-4	28.6
23	Justine Pissott Iyana Moore Jordyn Oliver	G	21:05 37:24 14:53	1-5 8-19 1-2	1-3 3-8 0-0	0-0 6-6 0-0	1 1 1	0 2 3	1 3 4	1 3 1	1 4 0	3 25 2	0 1 2	0 1 1	0 1 0	0	0 0	-2 -19 -9	зрт	% 2-7 4-4	28.6
23 11 24	Justine Pissott Iyana Moore Jordyn Oliver Aga Makurat	G	21:05 37:24 14:53 17:33	1-5 8-19 1-2 1-3	1-3 3-8 0-0 0-1	0-0 6-6 0-0 0-0	1 1 0	3 2	1 3 4 2	1 3 1	1 4 0	3 25 2 2	0 1 2 0	0 1 1	0 1 0 0	0 0 0 1	0 0 0	-2 -19 -9 -17	3PT FT%	% 2-7 4-4 8-20	28.6 100 40.0
23 11 24 14	Justine Pissott Iyana Moore Jordyn Oliver Aga Makurat Aiyana Mitchell	G	21:05 37:24 14:53 17:33 11:53	1-5 8-19 1-2 1-3 1-1	1-3 3-8 0-0 0-1 0-0	0-0 6-6 0-0 0-0	1 1 0 0	0 2 3 2	1 3 4 2	1 3 1 0 2	1 4 0 0 0 0	3 25 2 2 2	0 1 2 0	0 1 1 1 0	0 1 0 0	0 0 0 1 1	0 0 0 0	-2 -19 -9 -17 -5	3PT* FT% 3 rd FG% 3PT* FT%	% 2-7 4-4 8-20 % 1-4 2-3	28.6 100 40.0 25.0
23 11 24 14 2	Justine Pissott Iyana Moore Jordyn Oliver Aga Makurat Aiyana Mitchell Jada Brown	G	21:05 37:24 14:53 17:33 11:53 03:05	1-5 8-19 1-2 1-3 1-1 0-0	1-3 3-8 0-0 0-1 0-0 0-0	0-0 6-6 0-0 0-0 0-0	1 1 0 0 0	0 2 3 2 1	1 3 4 2 1 0	1 3 1 0 2 1	1 4 0 0 0 0 0 0	3 25 2 2 2 2 0	0 1 2 0 0	0 1 1 1 0 0	0 1 0 0 0 0	0 0 0 1 1 0	0 0 0 0 0 0	-2 -19 -9 -17 -5 -8	3PT FT% 3 rd FG% 3PT	% 2-7 4-4 8-20 % 1-4 2-3	28.6 100 40.0 25.0 66.7
23 11 24 14 2 5	Justine Pissott Iyana Moore Jordyn Oliver Aga Makurat Aiyana Mitchell Jada Brown Ryanne Allen	G	21:05 37:24 14:53 17:33 11:53 03:05 04:33	1-5 8-19 1-2 1-3 1-1 0-0 0-0	1-3 3-8 0-0 0-1 0-0 0-0	0-0 6-6 0-0 0-0 0-0 0-0	1 1 0 0 0 0	0 2 3 2 1 0	1 3 4 2 1 0	1 0 0 2 1 2	1 4 0 0 0	3 25 2 2 2 2 0	0 1 2 0 0 0	0 1 1 1 0 0	0 1 0 0 0 0	0 0 0 1 1 0 0	0 0 0 0 0 0 0	-2 -19 -9 -17 -5 -8 1	3PT FT% 3rd FG% 3PT FT% 4th FG% 3PT	% 2-7 4-4 8-20 % 1-4 2-3 5-20 % 1-1	28.6 100 40.0 25.0 66.7 25.0
23 11 24 14 2 5 21	Justine Pissott Iyana Moore Jordyn Oliver Aga Makurat Aiyana Mitchell Jada Brown Ryanne Allen Bella LaChance	G	21:05 37:24 14:53 17:33 11:53 03:05	1-5 8-19 1-2 1-3 1-1 0-0	1-3 3-8 0-0 0-1 0-0 0-0	0-0 6-6 0-0 0-0 0-0	1 1 0 0 0 0 0	0 2 3 2 1 0 1	1 3 4 2 1 0 1	1 0 0 2 1 2	1 4 0 0 0 0 0 0	3 25 2 2 2 2 0 0	0 1 2 0 0	0 1 1 1 0 0 0	0 1 0 0 0 0	0 0 0 1 1 0	0 0 0 0 0 0	-2 -19 -9 -17 -5 -8	3PT FT% 3rd FG% 3PT FT% 4th FG% 3PT FT%	% 2-7 4-4 8-20 % 1-4 2-3 5-20 % 1-1 2-4	28.6 100 40.0 25.0 66.7 25.0 100.0
23 11 24 14 2 5 21	Justine Pissott Iyana Moore Jordyn Oliver Aga Makurat Aiyana Mitchell Jada Brown Ryanne Allen Bella LaChance	G	21:05 37:24 14:53 17:33 11:53 03:05 04:33	1-5 8-19 1-2 1-3 1-1 0-0 0-0	1-3 3-8 0-0 0-1 0-0 0-0 0-0	0-0 6-6 0-0 0-0 0-0 0-0 0-0	1 1 0 0 0 0 0 0 3	0 2 3 2 1 0 1 0	1 3 4 2 1 0 1 0	1 3 1 0 2 1 2 0	1 4 0 0 0 0 0 0 0 0 0 0 0 0 0 0 0 0 0 0	3 25 2 2 2 2 0 0	0 1 2 0 0 0 0	0 1 1 1 0 0 0 0	0 1 0 0 0 0 0	0 0 0 1 1 0 0 0	0 0 0 0 0 0 0 0	-2 -19 -9 -17 -5 -8 1	3PT FT% 3rd FG% 3PT FT% 4th FG% 3PT FT% GM FG%	% 2-7 4-4 8-20 % 1-4 2-3 5-20 % 1-1 2-4 24-73	28.6 100 40.0 25.0 66.7 25.0 100.0 50
23 11 24 14 2 5 21	Justine Pissott Iyana Moore Jordyn Oliver Aga Makurat Aiyana Mitchell Jada Brown Ryanne Allen Bella LaChance	G	21:05 37:24 14:53 17:33 11:53 03:05 04:33	1-5 8-19 1-2 1-3 1-1 0-0 0-0	1-3 3-8 0-0 0-1 0-0 0-0 0-0	0-0 6-6 0-0 0-0 0-0 0-0 0-0	1 1 0 0 0 0 0	0 2 3 2 1 0 1	1 3 4 2 1 0 1 0	1 3 1 0 2 1 2 0	1 4 0 0 0 0 0 0 0 0 0 0 0 0 0 0 0 0 0 0	3 25 2 2 2 2 0 0	0 1 2 0 0 0 0 0	0 1 1 1 0 0 0 0 1 8	0 1 0 0 0 0 0	0 0 0 1 1 0 0 0	0 0 0 0 0 0 0 0 0 0	-2 -19 -9 -17 -5 -8 1 -2	3PT FT% 3rd FG% 3PT FT% 4th FG% 3PT FT% GM FG% 3PT	% 2-7 4-4 8-20 % 1-4 2-3 5-20 % 1-1 2-4 24-73 % 5-17	28.6 100 40.0 25.0 66.7 25.0 100.0 50 32.9 29.4
23 11 24 14 2 5 21	Justine Pissott Iyana Moore Jordyn Oliver Aga Makurat Aiyana Mitchell Jada Brown Ryanne Allen Bella LaChance	G	21:05 37:24 14:53 17:33 11:53 03:05 04:33	1-5 8-19 1-2 1-3 1-1 0-0 0-0	1-3 3-8 0-0 0-1 0-0 0-0 0-0	0-0 6-6 0-0 0-0 0-0 0-0 0-0	1 1 0 0 0 0 0 0 3	0 2 3 2 1 0 1 0	1 3 4 2 1 0 1 0	1 3 1 0 2 1 2 0	1 4 0 0 0 0 0 0 0 0 0 0 0 0 0 0 0 0 0 0	3 25 2 2 2 2 0 0	0 1 2 0 0 0 0 0	0 1 1 1 0 0 0 0 1 8	0 1 0 0 0 0 0	0 0 0 1 1 0 0 0	0 0 0 0 0 0 0 0	-2 -19 -9 -17 -5 -8 1 -2	3PT FT% 3rd FG% 3PT FT% 4th FG% 3PT FT% GM FG% 3PT FT%	% 2-7 4-4 8-20 % 1-4 2-3 5-20 % 1-1 2-4 24-73 % 5-17 8-11	28.6 100 40.0 25.0 66.7 25.0 100.0 50 32.9 29.4 72.7
23 11 24 14 2 5 21	Justine Pissott Iyana Moore Jordyn Oliver Aga Makurat Aiyana Mitchell Jada Brown Ryanne Allen Bella LaChance m	G	21:05 37:24 14:53 17:33 11:53 03:05 04:33 00:14	1-5 8-19 1-2 1-3 1-1 0-0 0-0 0-0	1-3 3-8 0-0 0-1 0-0 0-0 0-0	0-0 6-6 0-0 0-0 0-0 0-0 0-0	1 1 0 0 0 0 0 0 3	0 2 3 2 1 0 1 0	1 3 4 2 1 0 1 0	1 3 1 0 2 1 2 0	1 4 0 0 0 0 0 0 0 0 0 0 0 0 0 0 0 0 0 0	3 25 2 2 2 2 0 0	0 1 2 0 0 0 0 0	0 1 1 1 0 0 0 0 1 8	0 1 0 0 0 0 0	0 0 0 1 1 0 0 0	0 0 0 0 0 0 0 0 0 0	-2 -19 -9 -17 -5 -8 1 -2	3PT FT% 3rd FG% 3PT FT% 4th FG% 3PT FT% GM FG% 3PT FT%	% 2-7 4-4 8-20 % 1-4 2-3 5-20 % 1-1 2-4 24-73 % 5-17	28.6 100 40.0 25.0 66.7 25.0 100.0 50 32.9 29.4 72.7
23 11 24 14 2 5 21 Tear	Justine Pissott Jyana Moore Jordyn Oliver Aga Makurat Ajyana Mitchell Jada Brown Ryanne Allen Bella LaChance m Its	G	21:05 37:24 14:53 17:33 11:53 03:05 04:33 00:14	1-5 8-19 1-2 1-3 1-1 0-0 0-0 0-0	1-3 3-8 0-0 0-1 0-0 0-0 0-0	0-0 6-6 0-0 0-0 0-0 0-0 0-0 0-0	1 1 0 0 0 0 0 0 3	0 2 3 2 1 0 1 0	1 3 4 2 1 0 1 0	1 3 1 0 2 1 1 2 0 0 1 1 1	11 4 4 0 0 0 0 0 0 0 0 0 0 0 0 0 0 0 0 0	3 25 2 2 2 2 0 0 0 0	0 1 2 0 0 0 0 0	0 1 1 1 0 0 0 0 1 8	0 1 0 0 0 0 0 0	0 0 0 1 1 0 0 0	0 0 0 0 0 0 0 0 0 0	-2 -19 -9 -17 -5 -8 1 -2 -25	3PT FT% 3rd FG% 3PT FT% 4th FG% 3PT FT% GM FG% 3PT FT%	% 2-7 4-4 8-20 % 1-4 2-3 5-20 % 1-1 2-4 24-73 % 5-17 8-11	28.6 100 40.0 25.0 66.7 25.0 100.0 50 32.9 29.4 72.7
23 11 24 14 2 5 21 Tear	Justine Pissott Jyana Moore Jordyn Oliver Aga Makurat Alyana Mitchell Jada Brown Flyanne Allene Bella LaChance mals TENIN gest lead 25 (4th 0:	G G	21:05 37:24 14:53 17:33 11:53 03:05 04:33 00:14 VANE	1-5 8-19 1-2 1-3 1-1 0-0 0-0 0-0 24-73	1-3 3-8 0-0 0-1 0-0 0-0 0-0 5-17	0-0 6-6 0-0 0-0 0-0 0-0 0-0 8-11	1 1 0 0 0 0 0 0 3	0 2 3 2 1 0 1 0 1 19	1 3 4 2 1 0 1 0 4 36	1 3 1 0 2 1 2 1 2 0	11 4 4 0 0 0 0 0 0 0 0 0 0 0 0 0 0 0 0 0	3 25 2 2 2 2 0 0 0 0	0 1 2 0 0 0 0 0 0	0 1 1 1 0 0 0 0 1 8	0 0 0 0 0 0 0 7	0 0 0 1 1 0 0 0	0 0 0 0 0 0 0 0	-2 -19 -9 -17 -5 -8 1 -2 -25 ONE	3PT FT% 3rd FG% 3PT FT% 4th FG% 3PT FT% GM FG% 3PT FT%	% 2-7 4-4 8-20 % 1-4 2-3 5-20 % 1-1 2-4 24-73 % 5-17 8-11	28.6 100 40.0 25.0 66.7 25.0 100.0 50 32.9 29.4 72.7
23 11 24 14 2 5 21 Tear Tota	Justine Pissott Jyana Moore Jordyn Oliver Jordyn Oliver Aga Makurat Aiyana Mitchell Jada Brown Ryanne Allen Bella LaChance m Josef Led 125 (4th 10: Scoring Run 122(1st 4:1) Scoring Run 122(1st 4:1)	G G 14) 0	21:05 37:24 14:53 17:33 11:53 03:05 04:33 00:14	1-5 8-19 1-2 1-3 1-1 0-0 0-0 0-0 24-73	1-3 3-8 0-0 0-1 0-0 0-0 0-0 5-17	0-0 6-6 0-0 0-0 0-0 0-0 0-0 0-0 8-11	1 1 1 0 0 0 0 0 3 17	0 2 3 2 1 0 1 0 1 19	1 3 4 2 1 0 1 0 4 36	1 3 1 0 2 1 2 1 2 0	11 4 4 0 0 0 0 0 0 0 0 0 0 0 0 0 0 0 0 0	3 25 2 2 2 2 0 0 0 0	0 1 2 0 0 0 0 0	0 1 1 0 0 0 0 1 8 echn	0 1 0 0 0 0 0 0 0 0	0 0 0 1 1 0 0 0 Fou	0 0 0 0 0 0 0 0 0 18::N	-2 -19 -9 -17 -5 -8 1 -2 -25 ONE	3PT FT% 3rd FG% 3PT FT% 4th FG% 3PT FT% GM FG% 3PT FT%	% 2-7 4-4 8-20 % 1-4 2-3 5-20 % 1-1 2-4 24-73 % 5-17 8-11	28.6 100 40.0 25.0 66.7 25.0 100.0 50 32.9 29.4 72.7
23 11 24 14 2 5 21 Tear Tota Bigg	Justine Pissott Jyana Moore Jordyn Oliver Aga Makurat Ayana Mitchel Jada Brown Ryanne Allen Bella LaChance m Jest lead 25 (4 th 0: 1 Scoring Run 12(1 st .4:1 3 Changes	G G 14) 0	21:05 37:24 14:53 17:33 11:53 03:05 04:33 00:14 VANE	1-5 8-19 1-2 1-3 1-1 0-0 0-0 0-0 24-73	1-3 3-8 0-0 0-1 0-0 0-0 0-0 5-17	0-0 6-6 0-0 0-0 0-0 0-0 0-0 8-11	1 1 1 0 0 0 0 0 3 17	0 2 3 2 1 0 1 0 1 1 9	1 3 4 2 1 0 1 0 4 36	1 3 1 0 2 1 2 1 2 0 2 1 2 4 26 9	11 4 4 0 0 0 0 0 0 0 0 0 0 0 0 0 0 0 0 0	3 25 2 2 2 2 0 0 0 0	0 1 2 0 0 0 0 0	0 1 1 1 0 0 0 0 1 8	0 0 0 0 0 0 0 7	0 0 0 1 1 0 0 0	0 0 0 0 0 0 0 0 0 18::N	-2 -19 -9 -17 -5 -8 1 -2 -25 ONE	3PT FT% 3rd FG% 3PT FT% 4th FG% 3PT FT% GM FG% 3PT FT%	% 2-7 4-4 8-20 % 1-4 2-3 5-20 % 1-1 2-4 24-73 % 5-17 8-11	28.6 100 40.0 25.0 66.7 25.0 100.0 50 32.9 29.4 72.7
23 11 24 14 2 5 21 Tear Tota Bigg Best Leac Time	Justine Pissott Jyana Moore Jordyn Oliver Jordyn Oliver Aga Makurat Aiyana Mitchell Jada Brown Ryanne Allen Bella LaChance m Josef Led 125 (4th 10: Scoring Run 122(1st 4:1) Scoring Run 122(1st 4:1)	G G 14) 0	21:05 37:24 14:53 17:33 11:53 03:05 04:33 00:14 VANE	1-5 8-19 1-2 1-3 1-1 0-0 0-0 0-0 0-0 1 24-73	1-3 3-8 0-0 0-1 0-0 0-0 0-0 5-17	0-0 6-6 0-0 0-0 0-0 0-0 0-0 8-11	1 1 1 0 0 0 0 0 3 17	0 2 3 2 1 0 1 0 1 19	1 3 4 2 1 0 1 0 4 36	1 3 1 0 2 1 2 1 2 0	11 4 4 0 0 0 0 0 0 0 0 0 0 0 0 0 0 0 0 0	3 25 2 2 2 2 0 0 0 0	0 1 2 0 0 0 0 0 0 0 0 0	0 1 1 0 0 0 0 1 8 echn	0 1 0 0 0 0 0 0 0 0	0 0 0 1 1 0 0 0 Fou	0 0 0 0 0 0 0 0 0 1 1 1 1 2 1 2 1 2 1 2	-2 -19 -9 -17 -5 -8 1 -2 -25 ONE	3PT FT% 3rd FG% 3PT FT% 4th FG% 3PT FT% GM FG% 3PT FT%	% 2-7 4-4 8-20 % 1-4 2-3 5-20 % 1-1 2-4 24-73 % 5-17 8-11	28.6 28.6 100 40.0 25.0 25.0 100.0 50 32.9 29.4 72.7 ounds: 3

NASHVILLE, Tenn. - The Vanderbilt women's basketball team got a 25-point performance from junior Iyana Moore against Tennessee on Sunday, but her efforts couldn't lift the Commodores past a hot-shooting Lady Volunteers squad, as the Dores dropped an 86-61 decision at Memorial Gymnasium.

Moore scored a game-high 25 points to lead a trio of double-digit scorers for Vanderbilt. The Murfreesboro, Tennessee, native hit a team-best three 3-point field goals, as Moore recorded her sixth game with 20 or more points this season. The junior averaged 22.0 points per game in a pair of regular season contests against the Lady Vols.

Graduate student Jordyn Cambridge followed Moore's performance with a 14-point effort. The point guard dished out a game-high six assists and pulled down six rebounds. Cambridge's six assists against Tennessee brings her career total to 409, as she is now one helper away from breaking into the top 10 on Vanderbilt's all-time assist list. Junior Sacha Washington nearly had a double-double, as she scored 13 points and grabbed a game-high eight rebounds.

Vanderbilt shot 32.9 percent from the floor against Tennessee, while the Lady Vols made 52.5 percent of their shots. The Dores collected seven steals as a team. Cambridge and freshman Khamil Pierre each registered a game-high three steals.



Game 28 - at Arkansas - W. 62-53

		Gu			_	at	-	٠	NC	ш	3	u	•	_	٠,	0.	_	J.			
Vande	erbilt - 62		Re	cord: 20	-8 (7-7)															
				FG	3P	FT		bou			uls	тр	AS	тο	ST	Blo	cks	+/-	Shoot	ing By F	eriod
NO.	Name		Min	M-A	M-A	M-A	OR	DR	TOT	PF	FD	1.	АЗ		31	BS	BA	4/-	1st FG%	3-17	17.69
12	Khamil Pierre	F		1-5	0-0	6-6	2	4	6	3	3	8	0	2	0	0	0	3	3PT%	1-4	25.03
	Sacha Washir			5-10	0-0	1-1	4	4	8	2	2	11	1	4	0	0	0	2	FT%	5-5	1009
3	Jordyn Camb			0-12	0-6	1-2	2	6	8	4	2	1	4	2	4	0	0	18	2 nd FG%	3-15	20.03
13	Justine Pissot			3-5	1-1	0-0	0	5	5	4	2	7	0	1	0	0	0	10	3PT%	2-10	20.09
23	Iyana Moore	G		2-10	1-2	5-6	0	6	6	3	2	10	5	3	1	1	1	11	FT%	4-4	1009
5	Ryanne Allen		14:05	2-4	1-3	3-3	1	1	2	0	1	8	0	0	1	0	0	-3	3rd FG%	9-16	56.35
24	Aga Makurat		06:09	0-2	0-2	0-0	1	1	2	1	0	0	0	2	0	0	0	-1	3PT%	1-2	50.09
21	Bella LaChano	ce	02:13	0-2	0-1	0-0	0	0	0	0	0	0	0	0	0	0	0	-8	FT%	5-6	83.39
11	Jordyn Oliver		26:15	5-7	0-0	2-3	1	5	6	3	3	12	0	2	0	0	0	13	4th FG%	5-11	45.55
	Aiyana Mitche	ell	01:45	1-1	0-0	0-0	0	0	0	0	0	2	0	0	0	0	0	2	3PT%	0-0	0.05
2	Jada Brown		08:04	1-1	1-1	0-0	0	0	0	0	0	3	0	0	0	0	0	-2	FT%	4-6	66.75
Tean	n						0	3	3			0		0					GM FG%	20-59	33.99
Tota	ls			20-59	4-16	18-21	11	35	46	20	15	62	10	16	6	1	1	9	3PT%	4-16	25.09
					•	•		-	Tech	nica	I F	uile:	Diarr	a grd	5:15	Pierr	o 310	1:44	FT%	18-21	85.79
	Technical Fouls:Pierre 3 rd 5:15Pierre 3 rd 1:44													Deac	Ball Rel	ounds: 2,					
Arkan	sas - 53		Re	cord: 18	-11 (6-	8)															
				FG	3P	FT		bou	nds	Fo		TP	AS	TO ST Blocks			+/-			g By Period	
	Name		Min	M-A	M-A	M-A	OR		TOT	PF	FD		АЗ	.0	31	BS	BA		1st FG%	4-15	26.79
30	Maryam Dauc		27:18	1-6	1-4	0-0	2	2	4	4	1	3	0	6	1	1	0	-13	3PT%	2-9	22.25
2	Samara Spen	cer G	40:00	7-21	1-7	4-7	0	5	5	2	5	19	2	3	2	0	1	-9	FT%	0-2	05
4	Saylor Poffeni		32:07	1-8	1-8	1-2	0	12	12	3	3	4	1	3	1	0	0	-5	2 nd FG%	5-9	55.69
20	Karley Johnson		28:12	2-5	1-4	2-4	0	3	3	4	2	7	0	1	1	0	0	-5	3PT%	2-5	40.05
43	Makayla Dani	els G		2-5	1-4	0-0	0	1	1	4	4	5	2	1	1	0	0	-9	FT%	1-2	509
23	Carly Keats		29:50	4-9	2-3	3-3	0	1	1	0	1	13	0	0	1	0	0	-4	3rd FG%	4-14	28.69
55	Emrie Ellis		12:42	0-0	0-0	2-2	1	1	2	1	2	2	0	0	0	0	0	4	3PT%	2-9	22.25
34	Jenna Lawren	nce	02:41	0-0	0-0	0-0	0	1	1	0	0	0	0	0	0	0	0	-4	FT%	6-7	85.79
Tean	n						0	2	2			0		0					4th FG%	4-16	25.09
Tota	ls			17-54	7-30	12-18	3	28	31	18	18	53	5	14	7	1	1	-9	3PT%	1-7	14.35
			Tool	holost	Foule	Coach	and	0.50)onle	alo 2	rde -	1ED	udo	ord4	:44F	anial	n 20	11:44	FT%	5-7	71.49
			rec	micai	odis	Coacn	2	0.361	Jarille	215 3	- 5:	. IODE	BDui	3 -1	.44L	/ai litti	5 3	1.44	GM FG%	17-54	31.5
																			3PT%	7-30	23.39
																			FT%	12-18	66.75
																			Dead	Ball Rel	ounds: 5
		VANDY	ARK	P	oints	from	V	ANE	ΥΔ	RK	-	Dorl	ad b	, Do	riod	Sco	vina	_			
Bigg	est lead	10 (3 rd 3:12) 3	3 (1 st 8:		urnov		+*	13		15	ΙH	Peri				d 4th		-			
Best	Scoring Run		7(2 nd 5:		aint		+	26		16	ΙH		_	+-	-	_	1110	4			
_	Changes	- D. IL)	· · · · · ·			Chanc	-	14	_	5	١v	AND	Y 12	2 12	2 2	4 14	6	2 I			

FAYETTEVILLE, Ark. – The Vanderbilt women's basketball team collected a clutch 62-53 road win at Arkansas on Sunday to give the Commodores their 20th victory of the 2023-24 season.

The Commodores had to overcome a slow start that saw them shoot 18.8 percent through the first two quarters of play. The Dores shot a blistering 51.9 percent in the second half to seal the nine-point victory. Vanderbilt converted at the free throw line, as the Dores shot 86 percent from the free throw line in the win, hitting 18-of-21 from the charity stripe.

Graduate student Jordyn Oliver led a trio of double-digit scorers for the Commodores, as she registered 12 points. Juniors Sacha Washington and Iyana Moore followed. Washington scored 11 points to go along with eight rebounds, while Moore tallied 10 points. Vanderbilt had six players score seven or more points against Arkansas.

The victory over Arkansas gave the Commodores their 20th win of the season, as Vanderbilt is now 20-8 overall this season. It is the first time since the 2012-13 season that Vandy has won 20 games in a season. Meanwhile, the Dores get back to .500 in SEC play, as Vanderbilt now holds a 7-7 mark in league games.

Vandy was plus-15 on the glass against the Razorbacks, as the Dores held a 46-31 edge over Arkansas in rebounds. Washington and graduate student Jordyn Cambridge pulled down eight rebounds a piece.

Cambridge dished out a game-high four assists, as she moved into the top 10 of Vanderbilt's career assists lists. Cambridge now sits in 10th place on the list, as she now has 413 career assists.

/anderbilt - 68		Record: 2	1-8 (8-7))															
		FG	3P	FT	R	ebou	nds	Foul	ТР	AS	то	ST	Blo	cks	+/-		Shootin	ng By Pe	eriod
NO. Name	Mi	M-A	M-A	M-A	OF	R DR	тот	PF FI	112	AS	10	51	BS	BA	+/-	1 st	FG%	7-14	50.0%
12 Khamil Pierre	F 23:2		0-0	4-4	0		6	4 6		0	2	0	0	0	1		3PT%	2-6	33.3%
35 Sacha Washington	F 29:5		0-0	3-3	3		6	2 3		0	3	0	0	1	15		FT%	3-3	100%
3 Jordyn Cambridge	G 40:0		0-5	2-4	1		2	2 5		8	4	4	0	0	7	2 nd	FG%	7-19	36.8%
13 Justine Pissott	G 21:2		4-5	0-0			2	2 1		0	2	2	0	0	11		3PT%	4-11	36.4%
23 Iyana Moore	G 39:4		3-10	2-2	3		9	3 3		1	0	1	1	0	8		FT%	0-0	0%
11 Jordyn Oliver	23:1		0-0	0-0	3		3	1 1	8	1	2	1	0	0	5	3rd	FG%	4-15	26.7%
24 Aga Makurat	11:1		1-4	0-0	0		3	1 0		0	1	0	0	0	3		3PT%	2-5	40.0%
5 Ryanne Allen	04:3		1-1	0-0	0		1	0 0		0	0	0	0	0	-8		FT%	0-0	0%
2 Jada Brown	06:3	4 0-3	0-2	0-0			1	0 0		2	0	0	0	0	-7	4 th	FG%	6-13	46.2%
Гeam					2		5		0	_	0						3PT%	1-5	20.0%
Fotals		24-61	9-27	11-1	3 13	3 25	38	15 1	9 68	12	14	8	1	1	7		FT%	8-10	80%
										Te	echn	ical	Fou	s::N	ONE	GM	FG%	24-61	39.3%
																	3PT%	9-27	33.3%
																	FT%	11-13	84.6%
Name of the state	Dead Ball Rebounds: 2, 0																		
ssouri - 61 Record: 11-17 (2-13) FG 3P FT Rebounds Fouls Blocks																	Dead	Ball Heb	
11350UTT = 01		Record: 1	1-17 (2- 3P	13) FT	Rel	bounc	is i	Fouls	I I				Blo	cks		Ξ		ng By Pe	
	Мі	FG				bound DR TO		Fouls	TP	AS	то	ST	Blo	cks BA	+/-	1 st			
		FG M-A	3P	FT		DR TO	OT F		TP	AS	TO	ST 1			+/- -7		Shootin	ng By Po	eriod 46.2%
NO. Name	Mi	FG M-A 3 4-7	3P M-A	FT M-A	OR	DR TO	OT 6	2 1 2 0		2	1 0		BS	ВА		Ι'	Shootir	6-13	eriod
NO. Name 14 Abby Feit	F 31: F 07: F 30:	FG M-A 3 4-7 5 0-0	3P M-A 2-4 0-0 3-6	FT M-A 0-1	OR 0	0 TO	OT #	2 1 2 0 3 5	10	2 1 3	1 0 2	1 1 0	BS 0	BA O	-7	Ĺ	Shootin FG% 3PT%	6-13 1-3	46.2% 33.3%
NO. Name 14 Abby Felt 40 Micah Linthacum 43 Hayley Frank 4 Mama Dembele	F 31: F 07: F 30: G 37:	FG M-A 3 4-7 5 0-0 0 4-11 16 5-8	3P M-A 2-4 0-0	FT M-A 0-1 0-0 3-3 1-2	OR 0 1	0 TO	1 : 5 : 5 : 5	2 1 2 0 3 5 2 3	10 0 14 11	2	1 0 2 5	1 1 0 5	0 0	0 0 0 0	-7 -5	2 nd	Shootin FG% 3PT% FT%	6-13 1-3 2-2	46.2% 33.3% 100%
NO. Name 14 Abby Feit 40 Micah Linthacum 43 Hayley Frank 4 Mama Dembele 24 Ashton Judd	F 31: F 07: F 30: G 37: G 28:	FG M-A 3 4-7 5 0-0 0 4-11 16 5-8 1 6-9	3P M-A 2-4 0-0 3-6 0-1 1-1	FT M-A 0-1 0-0 3-3 1-2 2-2	OR 0 1 0 0 0	DR T0	1 : 5 : 6 :	2 1 2 0 3 5 2 3 5 2	10 0 14 11 15	2 1 3 7	1 0 2 5	1 1 0 5	0 0 0 0 0	BA 0 0 0 0 0	-7 -5 -5 -3 -14	2 nd	Shootin FG% 3PT% FT% FG%	6-13 1-3 2-2 8-12	46.2% 33.3% 100% 66.7%
NO. Name 14 Abby Feit 40 Micah Linthacum 43 Hayley Frank 4 Mama Dembele 24 Ashton Judd 0 Grace Slaughter	F 31: F 07: F 30: G 37:	FG M-A 3 4-7 5 0-0 0 4-11 16 5-8 1 6-9 13 4-10	3P M-A 2-4 0-0 3-6 0-1 1-1 0-1	FT M-A 0-1 0-0 3-3 1-2	OR 0 1 0 0 0 3	DR TO 4 4 5 5 6 6 4 4 3 6	DT F	2 1 2 0 3 5 2 3	10 0 14 11	2 1 3 7 1	1 0 2 5 5	1 1 0 5 0	0 0 0 0	0 0 0 0 0 0	-7 -5 -5 -3	2 nd	Shootin FG% 3PT% FT% FG% 3PT%	6-13 1-3 2-2 8-12 4-6	46.2% 33.3% 100% 66.7% 66.7%
NO. Name 14 Abby Felt 40 Micah Linthacum 43 Hayley Frank 4 Mama Dembele 24 Ashton Judd 0 Grace Slaughter 23 Abbey Schreacke	F 31: F 07: F 30: G 37: G 28: 28: 24:	FG 3 4-7 5 0-0 0 4-11 16 5-8 1 6-9 13 4-10 13 1-8	3P M-A 2-4 0-0 3-6 0-1 1-1 0-1 1-7	FT M-A 0-1 0-0 3-3 1-2 2-2 0-0 0-0	OR 0 1 0 0 0 3 0	DR TO 4 4 0 5 6 6 4 4 3 6 0 0	OT 6	PF FD 2 1 2 0 3 5 2 3 5 2 0 3 2 1	10 0 14 11 15 8 3	2 1 3 7 1 1 2	1 0 2 5 5 3	1 1 0 5 0 0	0 0 0 0 0 0	BA 0 0 0 0 0 0 0 1 0 0	-7 -5 -5 -3 -14 -2 6	2 nd	Shootin FG% 3PT% FT% FG% 3PT% FT%	6-13 1-3 2-2 8-12 4-6 1-2	46.2% 33.3% 100% 66.7% 66.7% 50%
NO. Name 14 Abby Feit 40 Micah Linthacum 43 Hayley Frank 4 Mama Dembele 24 Ashton Judd 0 Grace Slaughter 23 Abbey Schreacke 34 Hannah Linthacum	Mi F 31: F 07: F 30: G 37: G 28: 28: 24: 06:	FG 3 4-7 5 0-0 0 4-11 16 5-8 1 6-9 13 4-10 13 1-8 14 0-0	3P M-A 2-4 0-0 3-6 0-1 1-1 0-1 1-7 0-0	FT M-A 0-1 0-0 3-3 1-2 2-2 0-0 0-0 0-0	OR 0 1 0 0 0 3 0 1	DR TO 4 4 5 5 6 1 4 4 3 1 0 1	OT F	PF FD 2 1 2 0 3 5 2 3 5 2 0 3 2 1 3 0	10 0 14 11 15 8 3	2 1 3 7 1 1 2	1 0 2 5 5 3 2	1 1 0 5 0 0 0	0 0 0 0 0 0 0 0	BA 0 0 0 0 0 0 1 0 0 0 0	-7 -5 -5 -3 -14 -2	2 nd	Shootin FG% 3PT% FT% FG% 3PT% FT%	6-13 1-3 2-2 8-12 4-6 1-2 5-14	46.2% 33.3% 100% 66.7% 66.7% 50% 35.7%
NO. Name 14 Abby Feit 40 Micah Linthacum 43 Hayley Frank 4 Maman Dembele 24 Ashton Judd 0 Grace Slaughter 23 Abbey Schreacke 34 Hannah Linthacum 5 Hilke Feidrappe	Mi F 31: F 07: F 30: G 37: G 28: 28: 24: 06: 04:	FG M-A 3 4-7 5 0-0 0 4-11 66 5-8 1 6-9 13 4-10 13 1-8 14 0-0 11 0-0	3P M-A 2-4 0-0 3-6 0-1 1-1 0-1 1-7 0-0 0-0	FT M-A 0-1 0-0 3-3 1-2 2-2 0-0 0-0 0-0 0-0	OR 0 1 0 0 3 0 1 0	DR TO 4 4 6 6 6 6 6 6 6 6 6 6 6 6 6 6 6 6 6 6	DT 6	# FD 2 1 2 0 3 5 2 3 5 2 0 3 2 1 3 0 0 0	10 0 14 11 15 8 3 0	2 1 3 7 1 1 2 0	1 0 2 5 5 3 2 0	1 1 0 5 0 0 0	0 0 0 0 0 0 0 1	BA 0 0 0 0 0 1 0 0 0 0 0 0 0 0 0 0 0 0 0	-7 -5 -5 -3 -14 -2 6	2 nd	Shootin FG% 3PT% FT% FG% 3PT% FT% FG% 3PT%	6-13 1-3 2-2 8-12 4-6 1-2 5-14 2-6	46.2% 33.3% 100% 66.7% 66.7% 50% 35.7% 33.3%
NO. Name 14 Abby Feit 40 Micah Linthacum 43 Hayley Frank 4 Mama Dembele 24 Ashton Judd 0 Grace Slaughter 23 Abbey Schreacke 4 Hannah Linthacum 5 Hilke Feldrappe 2 Sarah Linthacum	Mi F 31: F 07: F 30: G 37: G 28: 28: 24: 06:	FG M-A 3 4-7 5 0-0 0 4-11 16 5-8 1 6-9 13 4-10 13 1-8 14 0-0 11 0-0	3P M-A 2-4 0-0 3-6 0-1 1-1 0-1 1-7 0-0	FT M-A 0-1 0-0 3-3 1-2 2-2 0-0 0-0 0-0	OR 0 1 0 0 3 0 1 0 0	DR TO 4 4 6 6 6 6 6 6 6 6 6 6 6 6 6 6 6 6 6 6	DT F	PF FD 2 1 2 0 3 5 2 3 5 2 0 3 2 1 3 0	10 0 14 11 15 8 3 0	2 1 3 7 1 1 2	1 0 2 5 5 3 2 0 0	1 1 0 5 0 0 0	0 0 0 0 0 0 0 0	BA 0 0 0 0 0 0 1 0 0 0 0	-7 -5 -5 -3 -14 -2 6 -3	2 nd 3 rd	Shootin FG% 3PT% FT% FG% 3PT% FT% FG% 3PT% FT%	6-13 1-3 2-2 8-12 4-6 1-2 5-14 2-6 0-1	46.2% 33.3% 100% 66.7% 66.7% 50% 35.7% 33.3%
NO. Name 14 Abby Feit 40 Micah Linthacum 43 Hayley Frank 4 Mama Dembele 24 Ashton Judd 0 Grace Slaughter 23 Abbey Schreacke 4 Hannah Linthacum 5 Hilke Feldrappe 2 Sarah Linthacum	Mi F 31: F 07: F 30: G 37: G 28: 28: 24: 06: 04:	FG M-A 3 4-7 5 0-0 0 4-11 16 5-8 1 6-9 13 4-10 13 1-8 14 0-0 11 0-0	3P M-A 2-4 0-0 3-6 0-1 1-1 0-1 1-7 0-0 0-0	FT M-A 0-1 0-0 3-3 1-2 2-2 0-0 0-0 0-0 0-0	OR 0 1 0 0 3 0 1 0	DR TO 4 0 5 8 6 0 4 4 6 3 0 1 2 0 0 1 2	DT # 1 1 1 1 1 1 1 1 1 1 1 1 1 1 1 1 1 1	# FD 2 1 2 0 3 5 2 3 5 2 0 3 2 1 3 0 0 0	10 0 14 11 15 8 3 0	2 1 3 7 1 1 2 0	1 0 2 5 5 3 2 0	1 1 0 5 0 0 0	0 0 0 0 0 0 0 1	BA 0 0 0 0 0 1 0 0 0 0 0 0 0 0 0 0 0 0 0	-7 -5 -3 -14 -2 6 -3 4	2 nd 3 rd	Shootin FG% 3PT% FT% FG% 3PT% FT% FG% 3PT% FT% FF%	6-13 1-3 2-2 8-12 4-6 1-2 5-14 2-6 0-1 5-14	46.2% 33.3% 100% 66.7% 66.7% 50% 35.7% 33.3% 0%
NO. Name 14 Abby Felt 40 Micah Linthacum 43 Hayley Frank 4 Mama Dembele 24 Ashton Judd 0 Grace Slaughter 23 Abbey Schreacke 34 Hannah Linthacum 5 Hilke Feldrappe 20 Sarah Linthacum	Mi F 31: F 07: F 30: G 37: G 28: 28: 24: 06: 04:	FG M-A 3 4-7 5 0-0 0 4-11 16 5-8 1 6-9 13 4-10 13 1-8 14 0-0 11 0-0	3P M-A 2-4 0-0 3-6 0-1 1-1 0-1 1-7 0-0 0-0 0-0	FT M-A 0-1 0-0 3-3 1-2 2-2 0-0 0-0 0-0 0-0	OR 0 1 0 0 3 0 1 0 0 1	DR TO 4 0 5 8 6 0 4 4 6 3 0 1 2 0 0 1 2	5 : 5 : 5 : 5 : 5 : 5 : 5 : 5 : 5 : 5 :	# FD 2 1 2 0 3 5 2 3 5 2 0 3 2 1 3 0 0 0	10 0 14 11 15 8 3 0	2 1 3 7 1 1 2 0	1 0 2 5 5 3 2 0 0	1 1 0 5 0 0 0	0 0 0 0 0 0 0 1	BA 0 0 0 0 0 1 0 0 0 0 0 0 0 0 0 0 0 0 0	-7 -5 -3 -14 -2 6 -3 4	2 nd 3 rd	Shootin FG% 3PT% FT% FG% 3PT% FT% FG% 3PT% FF% FG% 3PT%	6-13 1-3 2-2 8-12 4-6 1-2 5-14 2-6 0-1 5-14 0-5	9710d 46.2% 33.3% 100% 66.7% 66.7% 50% 35.7% 33.3% 0% 35.7% 0.0%
NO. Name 14 Abby Felt 40 Micah Linthacum 43 Hayley Frank 4 Mama Dembele 24 Ashton Judd 0 Grace Slaughter 23 Abbey Schreacke 34 Hannah Linthacum 5 Hilke Feldrappe 20 Sarah Linthacum	Mi F 31: F 07: F 30: G 37: G 28: 28: 24: 06: 04:	FG M-A 3 4-7 5 0-0 0 4-11 16 5-8 1 6-9 13 4-10 13 1-8 14 0-0 14 0-0	3P M-A 2-4 0-0 3-6 0-1 1-1 0-1 1-7 0-0 0-0 0-0	FT M-A 0-1 0-0 3-3 1-2 2-2 0-0 0-0 0-0 0-0	OR 0 1 0 0 3 0 1 0 0 1	DR TO 4 0 5 8 6 0 4 4 6 3 0 1 2 0 0 1 2	DT # 1 1 1 1 1 1 1 1 1 1 1 1 1 1 1 1 1 1	PF FD 2 1 2 0 3 5 2 3 5 2 0 3 2 1 3 0 0 0 0 0 0	10 0 14 11 15 8 3 0 0	2 1 3 7 1 1 2 0 0	1 0 2 5 5 3 2 0 0 0	1 1 0 5 0 0 0 0 0	BS 0 0 0 0 0 0 0 1 0 0 0 0 0 0 1	BA 0 0 0 0 0 1 0 0 0 0 0 0 0 0 0	-7 -5 -5 -3 -14 -2 6 -3 4 -4	2 nd 3 rd	Shootin FG% 3PT% FT% FG% 3PT% FT% FG% 3PT% FT% FG% 3PT% FF%	6-13 1-3 2-2 8-12 4-6 1-2 5-14 2-6 0-1 5-14 0-5 3-3	eriod 46.2% 33.3% 100% 66.7% 66.7% 50% 35.7% 33.3% 0% 0% 00%
NO. Name 14 Abby Felt 14 Abby Felt 15 Man Dembel 24 Ashron Judd 0 Grace Slaughter 23 Abbey Schreacke 34 Hannah Linthacum 5 Hilke Feldrappe 20 Sarah Linthacum	Mi F 31: F 07: F 30: G 37: G 28: 28: 24: 06: 04:	FG M-A 3 4-7 5 0-0 0 4-11 16 5-8 1 6-9 13 4-10 13 1-8 14 0-0 14 0-0	3P M-A 2-4 0-0 3-6 0-1 1-1 0-1 1-7 0-0 0-0 0-0	FT M-A 0-1 0-0 3-3 1-2 2-2 0-0 0-0 0-0 0-0	OR 0 1 0 0 3 0 1 0 0 1	DR TO 4 0 5 8 6 0 4 4 6 3 0 1 2 0 0 1 2	DT # 1 1 1 1 1 1 1 1 1 1 1 1 1 1 1 1 1 1	PF FD 2 1 2 0 3 5 2 3 5 2 0 3 2 1 3 0 0 0 0 0 0	10 0 14 11 15 8 3 0 0	2 1 3 7 1 1 2 0 0	1 0 2 5 5 3 2 0 0 0	1 1 0 5 0 0 0 0 0	BS 0 0 0 0 0 0 0 1 0 0 0 0 0 0 1	BA 0 0 0 0 0 1 0 0 0 0 0 0 0 0 0 0 0 0 0	-7 -5 -5 -3 -14 -2 6 -3 4 -4	2 nd 3 rd	Shootin FG% 3PT% FG% 3PT% FT% FG% 3PT% FT% FG% 3PT% FF% FG%	6-13 1-3 2-2 8-12 4-6 1-2 5-14 2-6 0-1 5-14 0-5 3-3 24-53	500 46.2% 33.3% 100% 66.7% 66.7% 50% 33.3% 0% 100% 45.3% 45.3%
NO. Name 14 Abby Fet 40 Micah Linthacum 43 Hayley Frank 43 Hayley Frank 41 Mama Dembele 24 Ashton Judd 0 Grace Slaughter 23 Abbey Schreacke 23 Abbey Schreacke Hiller Fedrappe 20 Sarah Linhacum Tetals	Mi F 31: F 07: F 30: G 37: G 28: 28: 24: 06: 04: 01:	FG M-A 3 4-7 5-7 0-0 0 4-11 166 5-8 1 6-9 3 4-10 13 1-8 4-10 14 0-0 14 0-0 124-53	3P M-A 2-4 0-0 3-6 0-1 1-1 0-1 1-7 0-0 0-0 0-0	FT M-A 0-1 0-0 3-3 1-2 2-2 0-0 0-0 0-0 0-0	OR 0 1 0 0 3 0 1 0 0 1	DR TO 4 0 5 8 6 0 4 4 6 3 0 1 2 0 0 1 2	DT # 1 1 1 1 1 1 1 1 1 1 1 1 1 1 1 1 1 1	PF FD 2 1 2 0 3 5 2 3 5 2 0 3 2 1 3 0 0 0 0 0 0	10 0 14 11 15 8 3 0 0	2 1 3 7 1 1 2 0 0	1 0 2 5 5 3 2 0 0 0	1 1 0 5 0 0 0 0 0	BS 0 0 0 0 0 0 0 1 0 0 0 0 0 0 1	BA 0 0 0 0 0 1 0 0 0 0 0 0 0 0 0 0 0 0 0	-7 -5 -5 -3 -14 -2 6 -3 4 -4	2 nd 3 rd	Shootin FG% 3PT% FT% FG% 3PT% FT% FF% FF% FG% 3PT% FG% 3PT% FG% 3PT% FG% 3PT% FG%	6-13 1-3 2-2 8-12 4-6 1-2 5-14 2-6 0-1 5-14 0-5 3-3 24-53 7-20 6-8	sriod 46.2% 33.3% 100% 66.7% 66.7% 35.7% 0% 100% 45.3% 35.0% 35.0%
NO. Name 14 Abby Fet 40 Micah Linthacum 43 Hayley Frank 43 Hayley Frank 43 Hayley Frank 40 Astron Judd 6 Grace Slaughter 20 Abstron Judd 6 Grace Slaughter 23 Abbey Schreacke 34 Hannah Linthacum 5 Hilke Fetrappe 20 Sasah Linthacum Totala	Mize Mize Mize Mize Mize Mize Mize Mize	FG M-A 3 4-7 5 0-0 0 4-11 166 5-8 1 6-9 13 4-10 13 1-8 40 0-0 11 0-0 14 0-0 124-53	3P M-A 2-4 0-0 3-6 0-1 1-1 0-1 1-7 0-0 0-0 0-0	FT M-A 0-1 0-0 3-3 1-2 2-2 0-0 0-0 0-0 0-0 0-0	OR 0 1 0 0 0 3 0 1 0 0 1 6	DR TO 4 0 5 8 6 0 4 4 6 3 0 1 2 0 0 1 2	F F F F F F F F F F F F F F F F F F F	PF FD 2 1 1 2 0 0 3 5 2 3 5 2 0 3 2 1 3 0 0 0 0 0 0 1 1 5	10 0 14 11 15 8 3 0 0 0	2 1 3 7 1 1 2 0 0 0	1 0 2 5 5 5 3 2 0 0 0 0 18 eechn	1 1 0 5 0 0 0 0 0 0 7 iical	88 0 0 0 0 0 0 0 0 0 1 0 0 0	BA 0 0 0 0 0 0 1 0 0 0 0 0 1 s::No	-7 -5 -5 -3 -14 -2 6 -3 4 -4	2 nd 3 rd	Shootin FG% 3PT% FT% FG% 3PT% FT% FF% FF% FG% 3PT% FG% 3PT% FG% 3PT% FG% 3PT% FG%	6-13 1-3 2-2 8-12 4-6 1-2 5-14 2-6 0-1 5-14 0-5 3-3 24-53 7-20 6-8	sriod 46.2% 33.3% 100% 66.7% 66.7% 35.7% 0% 100% 45.3% 35.0% 75.0% 75.0%
NO. Name 14 Abby Fet 40 Micah Linthacum 43 Hayley Frank 43 Hayley Frank 41 Mama Dembele 24 Ashton Judd 0 Grace Slaughter 23 Abbey Schreacke 23 Abbey Schreacke Hiller Fedrappe 20 Sarah Linhacum Tetals	Mize Mize Mize Mize Mize Mize Mize Mize	FG M-A 3 4-7 5 0-0 0 4-11 166 5-8 1 6-9 13 4-10 13 1-8 14 0-0 14 0-0 124-53	3P M-A 2-4 0-0 3-6 0-1 1-1 0-1 1-7 0-0 0-0 0-0	FT M-A 0-1 0-0 0-0 0-0 0-0 0-0 0-0 0-0 0-0 0-0	OR 0 1 0 0 0 3 0 1 0 0 1 6	DR TO 4 0 5 6 4 3 0 1 1 2 4 3	4 : 4 : 1 : 1 : 1 : 1 : 1 : 1 : 1 : 1 :	PF FD 2 1 1 2 0 0 3 5 2 3 5 2 0 3 2 1 3 0 0 0 0 0 0 1 1 5	10 0 14 11 15 8 3 0 0 0	2 1 3 7 1 1 2 0 0 0	1 0 2 5 5 5 3 2 0 0 0 0 18 echn	1 1 0 5 0 0 0 0 0 0	88 0 0 0 0 0 0 0 0 0 0 0 1 1 0 0 0 1 1 Foul	BA 0 0 0 0 0 0 1 0 0 0 0 0 1 s::No	-7 -5 -5 -3 -14 -2 6 -3 4 -4	2 nd 3 rd	Shootin FG% 3PT% FT% FG% 3PT% FT% FF% FF% FG% 3PT% FG% 3PT% FG% 3PT% FG% 3PT% FG%	6-13 1-3 2-2 8-12 4-6 1-2 5-14 2-6 0-1 5-14 0-5 3-3 24-53 7-20 6-8	sriod 46.2% 33.3% 100% 66.7% 66.7% 35.7% 0% 100% 45.3% 35.0% 75.0% 75.0%
NO. Name 14 Abby Fet 40 Micah Linthacum 43 Hayley Frank 43 Hayley Frank 43 Hayley Frank 40 Astron Judd 6 Grace Slaughter 20 Abstron Judd 6 Grace Slaughter 23 Abbey Schreacke 34 Hannah Linthacum 5 Hilke Fetrappe 20 Sasah Linthacum Totala	Miz F 31: F 07: F 30: G 37: G 28: 28: 24: 06: 04: 01: Miz 5) 3 (1 st	FG M-A 3 4-7 5 0-0 0 4-11 16 5-8 1 6-9 3 4-10 0-0 14 0-0 24-53	3P M-A 2-4 0-0 3-6 0-1 1-1 0-1 1-7 0-0 0-0 0-0	FT M-A 0-1 0-0 0-0 0-0 0-0 0-0 0-0 0-0 0-0 0-0	OR 0 1 0 0 0 3 0 1 0 0 1 6	DR To 4 4 4 5 5 5 5 6 6 6 4 4 4 3 6 0 6 1 1 2 2 4 3 3 Vande	4 : 4 : 1 : 1 : 1 : 1 : 1 : 1 : 1 : 1 :	PF FD 2 1 1 2 0 0 3 5 2 3 5 2 0 3 2 1 3 0 0 0 0 0 0 1 1 5	10 0 14 11 15 8 3 0 0 0 0 61	2 1 3 7 1 1 2 0 0 0 0	1 0 2 5 5 3 2 0 0 0 0 18 echn	1 1 0 5 0 0 0 0 0 0 7 iical	88 0 0 0 0 0 0 0 0 0 0 0 1 1 Foul	BA 0 0 0 0 0 0 0 0 0 0 0 0 0 0 0 0 0 0 0	-7 -5 -5 -3 -14 -2 6 -3 4 -4	2 nd 3 rd	Shootin FG% 3PT% FT% FG% 3PT% FT% FF% FF% FG% 3PT% FG% 3PT% FG% 3PT% FG% 3PT% FG%	6-13 1-3 2-2 8-12 4-6 1-2 5-14 2-6 0-1 5-14 0-5 3-3 24-53 7-20 6-8	sriod 46.2% 33.3% 100% 66.7% 66.7% 35.7% 35.7% 0% 35.7% 100% 45.3% 45.3% 75.0%
NO. Name 14 Abby Feit 43 Hayley Feat 43 Hayley Frank 43 Hayley Frank 43 Hayley Frank 44 Ashton Judd 6 Grace Slaughter 23 Abby Schreacke 34 Hannan Linthacum 5 Hilke Feitrappe 20 Sarah Linthacum Count Count 10 (20 ²⁵) 3 Biggest lead Vandy 8 Best Scoring Run 10 (20 ²⁵)	Miz F 31: F 07: F 30: G 37: G 28: 28: 24: 06: 04: 01: Miz 5) 3 (1 st	FG M-A 3 4-7 5 0-0 0 4-11 16 5-8 1 6-9 13 4-10 13 1-8 44 0-0 14 0-0 24-53 24-53 FG COU F FG C	3P M-A 2-4 0-0 3-6 0-1 1-1 0-1 1-7 0-0 0-0 0-0 0-0	FT M-A 0-1 0-0 3-3 1-2 2-2 0-0 0-0 0-0 0-0 0-0 0-0 0-0 0-0 0	OR 0 1 0 0 0 3 0 1 0 0 0 1 6	DR To 4 4 6 6 6 6 6 6 6 6 6 6 6 6 6 6 6 6 6	y Mi:	PF FD 2 1 2 0 3 5 2 3 5 2 0 3 2 1 0 0 0 0 0 0 1 1 5 1 5 1 5 1 5 1 5 1 5	10 0 14 11 15 8 3 0 0 0	2 1 3 7 1 1 2 0 0 0 0	1 0 2 5 5 3 2 0 0 0 0 18 echn	1 1 0 5 0 0 0 0 0 0 7 iical	88 0 0 0 0 0 0 0 0 0 0 0 1 1 Foul	BA 0 0 0 0 0 0 0 1 1 0 0 0 0 1 1 s::Ne	-7 -5 -5 -3 -14 -2 6 -3 4 -4	2 nd 3 rd	Shootin FG% 3PT% FT% FG% 3PT% FT% FF% FF% FG% 3PT% FG% 3PT% FG% 3PT% FG% 3PT% FG%	6-13 1-3 2-2 8-12 4-6 1-2 5-14 2-6 0-1 5-14 0-5 3-3 24-53 7-20 6-8	sriod 46.2% 33.3% 100% 66.7% 66.7% 35.7% 35.7% 0% 35.7% 100% 45.3% 45.3% 75.0%
NO. Name 14 Abby Fet 14 Abby Fet 40 Micah Inthacum 43 Hayley Frank 41 Mama Dembele 24 Ashton Judd of 9 Grace Slaugheck 24 Ashton Judd of 9 Hayley Frank 5 Hilke Fetzappe 20 Sarah Linthacum Totals Vandy 3iggest lead 10 (2°0 7: 10 (2	Mizes	FG M-A 3 0-0 0 4-11 0-0 11 0-0 14 0-0 124-53 1-8 (5-3) 1	3P M-A 2-4 0-0 3-6 0-1 1-1 0-1 1-7 0-0 0-0 0-0 0-0	FT M-A 0-1 0-0 3-3 1-2 2-2 0-0 0-0 0-0 0-0 0-0 0-0 0-0 0-0 0	OR 0 1 0 0 0 3 0 1 0 0 0 1 6	DR TO 4 4 0 5 8 6 6 6 4 4 6 3 6 6 1 6 6 1 7 24 3	5	PF FD 2 1 2 0 3 5 2 3 5 2 0 3 2 1 0 0 0 0 0 0 0 0 0 0 0 0 0 0 0 0 0 0	10 0 14 11 15 8 3 0 0 0 0 61	2 1 3 7 1 1 1 2 0 0 0 0 0 Terriod	1 0 2 5 5 3 2 0 0 0 0 18 eechn	1 1 0 5 0 0 0 0 0 0 0 0 0 0 0 0 0 0 0 0	0 0 0 0 0 0 0 0 0 0 0 0 0 0 0 0 0 0 0	0 0 0 0 0 0 1 0 0 0 0 0 0 0 0 0 0 0 0 0	-7 -5 -5 -3 -14 -2 6 -3 4 -4	2 nd 3 rd	Shootin FG% 3PT% FT% FG% 3PT% FT% FF% FF% FG% 3PT% FG% 3PT% FG% 3PT% FG% 3PT% FG%	6-13 1-3 2-2 8-12 4-6 1-2 5-14 2-6 0-1 5-14 0-5 3-3 24-53 7-20 6-8	sriod 46.2% 33.3% 100% 66.7% 66.7% 35.7% 35.7% 0% 35.7% 100% 45.3% 45.3% 75.0%

COLUMBIA, Mo. – The Vanderbilt women's basketball team collected a 68-61 victory at Missouri to pick up a program record sixth SEC road win this season.

The Commodores had to withstand a Missouri rally in the third quarter, as the Tiger erased a 10-point Vanderbilt lead in the stanza. Trailing by a point going into the fourth quarter, the Dores opened the final frame on an 11-2 run to take a 58-50 lead with three minutes left to play. Vandy hit six free throws over the final minute of play to secure the seven-point victory.

Junior Iyana Moore led a quartet of double-digit scorers for the Commodores, as she registered 15 points to extend her double-digit scoring streak to three games. Sophomore Justine Pissott collected 12 points in the win, while junior Sacha Washington tallied 11 points. Freshman Khamil Pierre rounded out the group with her 10-point performance.

The win pushes Vandy's overall record to 21-8 on the year, while the Commodores improve to 8-7 in SEC play.

Vanderbilt shot 39.3 percent in the win and outrebounded the Tigers, 38-30, led by Moore's career-high nine caroms. The Dores' performance on the glass allowed Vanderbilt to hold a 19-6 edge in second chance points. The Commodores also hit nine 3-pointers in the win, as Pissott paced the team with four makes from behind the arc, while Moore drilled three trifectas.

Game 30 - Georgia - W, 72-55

Georgia - 55	Re	cord: 12	-17 (3-	13)																
		FG	3P	FT	Rel	bou	nds	Fot	ıls	ΤP	ΔS	то	ST	Blo	ocks	+/-			ng By Po	
NO. Name	Min	M-A	M-A	M-A		DR	тот	PF	FD	IP	AS	10	51	BS	BA	+/-	1st FG	1%	5-14	35.7%
20 Jordan Cole	19:58	2-3	0-0	1-2	3	3	6	4	4	5	1	2	1	0	1	-15		T%	0-2	0.0%
35 Javyn Nicholson	33:22	5-13	0-0	4-4	3	6	9	4	4	14	3	5	1	1	1	-9	FT	%	0-0	0%
10 De'Mauri Flournoy C		3-8	2-4	0-0	0	0	0	2	1	8	1	1	1	0	0	-14	2 nd FG	1%	4-17	23.5%
11 Asia Avinger C	28:27	0-7	0-3	0-0	1	7	8	4	2	0	5	3	1	0	1	-14	3P	T%	0-4	0.0%
12 Taniyah Thompson C	32:33	4-10	1-1	2-2	0	5	5	0	2	11	1	1	0	0	0	-18	FT	%	0-0	0%
1 Chloe Chapman	14:58	4-4	0-0	0-0	0	1	1	2	0	8	1	1	1	0	0	-4	3rd FG	1%	10-15	66.7%
30 Amiya Evans	10:05	1-2	0-0	0-0	0	1	1	1	0	2	1	1	0	0	0	-8	3P	Т%	3-4	75.0%
2 Savannah Henderson	26:35	1-5	1-5	0-0	0	1	1	1	1	3	1	3	0	0	0	-5	FT	%	4-4	100%
21 Fatima Diakhate	13:40	2-3	0-0	0-0	0	0	0	1	0	4	0	0	0	1	0	2	4th FG	1%	3-9	33.3%
Team					3	1	4			0		2					3P	T%	1-3	33.3%
Totals		22-55	4-13	7-8	10	25	35	19	14	55	14	19	5	2	3	-17	FT	%	3-4	75%
			•								Т	echr	ical	For	ıls::N	ONE	GM FG	1%	22-55	40.0%
																	3P	Т%	4-13	30.8%
																	FT	%	7-8	87.5%
																	-	ead	Ball Rebo	unds: 0, 0
Vanderbilt - 72	Re	ord: 22	-8 (9-7))																
		FG	3P	FT			unds		ouls	TP	AS	то	ST		ocks	+/-	Sh	ooti	ng By Po	riod
NO. Name	Min	M-A	M-A	M-A	OF	R DF	R TOT	PF	FD	1	A3	1.0	31	BS	BA	4/-	1 st FG	%	7-20	35.0%
12 Khamil Pierre		2-10	0-0	2-2	1		5	2		6	2	1	2	0	- 1	6	3P	T%	3-8	37.5%
35 Sacha Washington I	33:55	5-13	0-0	3-4	7	6	13	2	5	13	2	3	1	1	- 1	12	FT		0-0	0%
3 Jordyn Cambridge C		3-13	1-6	2-4	1	5	6	3	4	9	5	4	5	1	0	17	2 nd FG	1%	3-13	23.1%
21 Bella LaChance C		1-1	0-0	0-0	0		0	0	0	2	0	0	1	0	0	2	3P	T%	1-3	33.3%
23 Iyana Moore C	37:24	7-12	3-6	11-1	1 0	2	2	3	6	28	3	2	1	0	0	19	FT	%	6-6	100%
13 Justine Pissott	33:29	4-9	4-8	0-0	0		3	1	2	12	0	1	0	1	0	21	3rd FG	1%	6-13	46.2%
11 Jordyn Oliver	24:57	1-2	0-0	0-0	1		4	3	- 1	2	5	0	2	0	0	13	3P	Т%	2-4	50.0%
5 Ryanne Allen	04:07	0-0	0-0	0-0	0		0	0	0	0	0	0	0	0	0	1	FT	%	11-13	84.6%
24 Aga Makurat	04:49	0-0	0-0	0-0	0		0	0	0	0	0	0	0	0	0	-4	4th FG	1%	7-14	50.0%
2 Jada Brown	02:36	0-0	0-0	0-0	0		0	0	0	0	0	0	0	0	0	-2	3P	T%	2-5	40.0%
Team					1	1	2			0		0					FT	%	1-2	50%
Totals		23-60	8-20	18-2	1 11	1 24	35	14	19	72	17	11	12	3	2	17	GM FG	1%	23-60	38.3%
											Т	echr	iical	Fou	ıls::N	ONE	3P	Т%	8-20	40.0%
																	FT	%	18-21	85.7%
																		ead	Ball Rebo	unds: 4, 0
UGA	Vandy		ints f			IGA	Van	- 1	_											
Biggest lead 2 (1st 7:29) 1	7 (Ath 3:5		ints t		_ '	7	Van		P	erio		Peri								
	3(1 st 4:2		irnove	ers	_	20	2:		_		1st	2nd	3rd	4th	TOT					
Lead Changes 1	J(114:2		cond	Char	100	7	6		U	GA	10	8	27	10	55					
Times Tied 1			st Bre			8	8		\vdash		H	-	\dashv	-	_					
Time with Lead 00:18	36:24		nch		+	17	14		Va	ndy	17	13	25	17	72					
			_	_		_		_	_	_	_			_	_					

NASHVILLE, Tenn. – Graduate student Jordyn Cambridge made some Memorial Magic in her final game at Memorial Gymnasium, as the Nashville, Tennessee, native became Vanderbilt women's basketball's all-time leader in steals and she joined the 1,000-point club in a 72-55 victory over Georgia on Senior Day.

Cambridge, whose Vanderbilt career was honored before the game along with senior Bella LaChance, scored her 1,000th career point with a 3-pointer to close out the third quarter. Cambridge didn't wait long after that to notch her next milestone, as the guard picked off a pass to become Vanderbilt's career steals leader just 1:35 of game time after scoring her 1,000th point. The Nashville native collected a game-high five steals to give her 341 in her career, while Cambridge's nine-point outing against the Lady Bulldogs now gives her 1,006 career points. She is the only Commodore in program history to amass 1,000 points, 500 rebounds, 400 assists, and 300 steals during their Vanderbilt career.

Junior Iyana Moore paced a trio of double-digit scorers for Vanderbilt with a 28-point effort against Georgia. The guard shot 58.3 percent from the field (7-of-12) and hit three 3-point field goals in the win. Fellow junior Sacha Washington notched her seventh double-double of the season by scoring 13 points and pulling down a game-high 13 rebounds. Sophomore Justine Pissott rounded out the group of double-figure scorers for the Commodores with a 12-point outing. Pissott hit a team-high four 3-pointers in the win to notch double-digit points in back-to-back games for the first time in her collegiate career.

With the victory, Vanderbilt improves to 22-8 on the year and 9-7 in SEC play. It marks Vandy's first winning season in SEC play since the 2012-13 season. Meanwhile, the 22 victories by the Commodores are the most wins in a season for the program since collecting 23 victories during the 2011-12 campaign. Vanderbilt ends the 2023-24 regular season by winning five of its last six games.

Vanderbilt posted a 38.3 percent field goal percentage against the Lady Bulldogs and hit eight shots from behind the arc. The Commodores were extremely efficient from the free throw line, as Vandy went 18-of-21 from the charity stripe in the victory.