

# BASKETBALL

2023-24 VANDERBILT WOMEN'S BASKETBALL GAME NOTES - GAME 29 AT MISSOURI

# SCHEDULE // RESULTS

Overall: 20-8 | SEC: 7-7 Home: 11-5 | Away: 7-3 | Neutral: 2-0 NET Ranking: 58 | Streak: W-1

# November

6	Kennesaw State	W, 98-51
9	at UT Martin	W, 70-68
12	Fairfield	W, 73-70
15	Western Kentucky	W, 77-74
20	Alabama State	W, 88-42
24	vs. Iowa State <sup>\$</sup>	W, 68-53
25	vs. Northern Iowa <sup>\$</sup>	W, 68-64
29	at #5/10 NC State&	1 62-70

# <u>December</u>

3	Louisiana Tech	W, 71-63
7	at Butler	W, 51-39
17	Lipscomb	W, 72-50
20	Dayton	W, 70-53
29	FDU	W, 73-41
31	Radford	W. 80-53

# January

4	at Mississippi State <sup>^</sup>	W, 71-66
7	Florida <sup>^</sup>	W, 63-57
11	at Kentucky <sup>^</sup>	W, 95-73
14	Missouri <sup>^</sup>	L, 63-65
18	Auburn^ (RV/)	W, 53-50
21	at Tennessee <sup>^</sup>	L, 64-73
28	at #1/1 South Carolina	^ I . 74-91

# <u>February</u>

1	Ole Miss^ (RV/RV)	L, 61-67
5	Alabama^	L, 66-74
8	#13/12 LSU^	L, 62-85
11	at Georgia <sup>^</sup>	W, 61-55
15	at Texas A&M^	W, 49-45
18	Tennessee <sup>^</sup> (RV/RV)	L, 61-86
25	at Arkansas^	W, 62-53
29	at Missouri <sup>^</sup>	7 p.m.

### March

3	Georgia <sup>^</sup>	1 p.m.
6-10	SEC Tournament	TBA

- SEC Conference Game
- ^ Southpoint Shootout (Las Vegas, Nev.) \$ SEC Tournament (Greenville, S.C.)

All home games are played at Memorial Gymnasium All times listed are Central Time & subject to change Rankings: AP Top-25 / WBCA Coaches Poll

# **VANDERBILT** (20-8, 7-7) at **MISSOURI** (11-16, 2-12)

Thursday, Feb. 29, 2024 // 7 p.m. CT // Columbia, Mo. // Mizzou Arena TV/Stream: SEC Network+ (Ben Arnet & Jordan Roundtree) Radio: 94.9 FM (Jake Lyman)/Vanderbilt Athletics App (Jake Lyman) // Live Stats: VandyStats.com



### **SERIES HISTORY -**

### vs. MISSOURI

Games:	13						
Vanderbilt Series Record:	3-10						
Games in Nashville:	1-5						
Games in Columbia:	1-4						
First Meeting: Feb. 14, 2013 in Nashville: VU	J 62-46						
Last Meeting: Jan. 14, 2024 in Nashville: MU	J 65-63						
Last Win: Feb. 28, 2016 in Columbia	: 56-52						
Last Home Win: Feb. 14, 2013	: 62-46						
Last Road Win: Feb. 28, 2016	: 56-52						
Last Neutral Win: March 7, 2013 in Duluth, Ga	.: 53-40						
Last Loss: Jan. 14, 2024 in Nashville	: 63-65						
Last Home Loss: Jan. 14, 2014	: 63-65						
Last Road Loss: Feb. 2, 2023	: 69-86						
Last Neutral Loss: Nev							
Current Vandy Streak	L-8						

### **LAST 5 GAMES vs. MISSOURI**

Date	Location	Vandy Result	Score
01/14/24	Nashville	L	63-65
02/02/23	Columbia	L	69-86
01/10/22	Nashville	L	52-66
02/20/20	Nashville	L	66-78
02/10/19	Columbia	L	46-69

# TEAM COMPARISONS

$\bigvee$	CATEGORY	
20-8	Overall Record	11-16
68.8	<b>Points Per Game</b>	70.5
61.8	Opp. Per Game	70.6
41.1	Field Goal Pct.	44.3
39.9	Opp. Field Goal Pct.	41.7
32.3	3-Point Pct.	35.8
28.7	Opp. 3-Point Pct.	30.7
71.8	Free Throw Pct.	76.5
37.9	Rebounds Per Game	35.7
+2.1	<b>Rebounding Margin</b>	-1.0
14.8	Assists Per Game	14.5
14.4	Turnovers Per Game	16.3
10.2	Steals Per Game	6.9
3.6	Blocks Per Game	2.0

# THE STARTING 5

- >> Vanderbilt heads to the heart of the Show Me State sporting a 20-8 overall record, while the Commodores are an even 7-7 in SEC play. The Dores are coming off a 62-53 win at Arkansas this past Sunday. Graduate student Jordyn Oliver scored a team-high 12 points off the bench to lead a trio of double-digit scorers for
- >> Thursday's matchup will be the 14th meeting between Vanderbilt and Missouri. The Tigers hold the 10-3 series lead and have won eight-straight games against the Commodores. Vandy is 1-4 all-time at Mizzou Arena. Vanderbilt's last win over Missouri came back on Feb. 28, 2016, when the Dores picked up a 56-52 victory in Columbia.
- >> The Dores are 9-3 away from Memorial Gymnasium this season. Vanderbilt is 7-3 in true road games and 2-0 in natural site contests. The Commodores are 5-2 in SEC road games this season. The five SEC road wins are the most road conference games that Vanderbilt has won since the 2010-11 season.
- >> Vanderbilt posted its first 20-win season in 11 seasons by picking up a victory at Arkansas last Sunday. It is the 28th time in program history that Vandy has won 20 or more games in a season. The Commodores will be looking to win 21 games in a season for the first time since the 2012-13 campaign.
- >> Vandy heads into Thursday's contest looking to extend its three-game winning streak on the road. The Commodores have won three straight SEC road games at Georgia (61-55), at Texas (49-45), and at Arkansas (62-53). Vanderbilt comes into Missouri attempting to win its fourth-consecutive SEC road games for the first time since the 2010-11 campaign.

# **PROJECTED STARTERS**



Points // 12.5 FG% // 35.4% Boards // 6.3 Assists // 4.4 Steals // 3.5 12 KHAMIL PIERRE

Points // 8.6 FG% // 43.0% Boards // 5.0 O-Boards // 2.0 Steals // 1.0



Points // 6.6 FG% // 35.3% 3PT% // 36.8% 3PM // 1.5 Boards // 2.1



Points // 13.2 FG% // 37.7% 3P% // 32.1% Assists // 2.7 3PM // 1.5



Points // 12.1 FG% // 51.9% Boards // 7.6 O-Boards // 3.3 Steals // 1.7



# **QUICK FACTS**

# The University

LOCATION: NASHVILLE, TENN.
AFFILIATION: NCAA DIVISION I

CONFERENCE: SOUTHEASTERN (SEC)

MASCOT: COMMODORES COLORS: BLACK & GOLD

CHANCELLOR: DANIEL DIERMEIER

DIRECTOR OF ATHLETICS: CANDICE STOREY LEE SPORT ADMINISTRATOR: TRACE WILGUS

# Vandy Women's Basketball Info

HOME ARENA: MEMORIAL GYMNASIUM (14,316)

2022-23 RECORD: 12-19

2022-23 SEC RECORD: 3-13

POSTSEASON: N/A

LETTERWINNERS RETURNING/LOST: 6/4

STARTERS RETURNING/LOST: 2/3

**NEWCOMERS: 7** 

# **Athletic Communications**

ASSOCIATE ATHLETIC DIRECTOR: BRIAN FREMUND

WBB CONTACT: CHRIS CASKEY

E-MAIL: CHRIS.CASKEY@VANDERBILT.EDU

PHONE: 606-207-7481 (C)

ATHLETIC WEBSITE: VUCOMMODORES.COM

X/TWITTER: @VANDYWBB

INSTAGRAM: @VANDYWBB

FACEBOOK: /VANDYWBB

# <u>Program History</u>

ALL-TIME RECORD: 871-535 (.619)

ALL-TIME SEC RECORD: 256-266 (.490)

ALL-TIME SEC TOURNAMENT RECORD: 49-37

SEC TOURNAMENT TITLES: 6 ('93, '95, '02, '04, '07, '09)

NCAA TOURNAMENT APPEARANCES: 27

NCAA TOURNAMENT RECORD: 39-27

LAST NCAA TOURNAMENT APPEARANCE: 2014

LAST POSTSEASON APPEARANCE: 2022 (WNIT)



# THE COMMODORES



# **2023-24 ROSTER**

No.	Name	POS	HT	YR	EXP	Hometown (Previous School)
2	Jada Brown	G	5-8	So.	1V	Bentonville, Ark. (Bentonville HS)
3	Jordyn Cambridge	G	5-9	Gr.	4V	Nashville, Tenn. (Ensworth HS)
4	Madison Greene	G	5-6	Fr.	HS	Columbus, Ohio (Pickerington Central HS)
5	Ryanne Allen	G	6-1	So.	1V	Warminster, Pa. (Archbishop Wood)
10	Bailey Gilmore	F	6-3	Fr.	HS	Midway, Ga. (Bradwell Institute)
11	Jordyn Oliver	G	5-10	Gr.	TR	Prosper, Texas (Duke)
12	Khamil Pierre	F	6-2	Fr.	HS	Queen Creek, Ariz. (Perry HS)
13	Justine Pissott	G/F	6-4	So.	TR	Toms River, N.J. (Tennessee)
14	Aiyana Mitchell	F	6-4	Fr.	HS	Fountain, Colo. (Fountain-Fort Carson HS)
21	Bella LaChance	G	5-6	Sr.	3V	Davie, Fla. (St. Thomas Aquinas HS)
23	Iyana Moore	G	5-8	Jr.	1V	Murfreesboro, Tenn. (Blackman HS)
24	Aga Makurat	G	6-2	Fr.	HS	Sierakowice, Poland (Sopocka Akademia Tenisowa)
35	Sacha Washington	F	6-2	Jr.	2V	Lawrenceville, Ga. (Collins Hill HS)

# **COACHING STAFF**

HEAD COACH: Shea Ralph - 3rd Season - UConn '01

ASSOCIATE HEAD COACH: Tom Garrick - 3rd Season - Rhode Island '88 ASSISTANT COACH: Ashley Earley - 3rd Season - Vanderbilt '05 ASSISTANT COACH: Kevin DeMille - 3rd Season - UConn '13

# **PRONUNCIATIONS**

RYANNE ALLEN: (Ryan) JADA BROWN: (jay-duh)

AGA MAKURAT: (Ah-guh, Mock-ew-Rah)

AIYANA MITCHELL: (eye-on-uh)
IYANA MOORE: (eye-on-uh)
KHAMIL PIERRE: (Kah-meal)
JUSTINE PISSOTT: (Pih-Sot)
SACHA WASHINGTON: (Sah-shuh)

# SEC STANDINGS (Through Feb. 27, 2024)

TEAM	SEC Record	Record	Streak
1/1 South Carolina	14-0	27-0	W-27
9/7 LSU	10-3	23-4	W-6
Ole Miss (RV/)	10-4	20-7	W-4
Tennessee (/RV)	9-5	16-10	L-1
Alabama	8-6	21-8	W-1
Vanderbilt	7-7	20-8	W-1
Mississippi State	7-7	20-9	L-4
Texas A&M	6-8	18-9	L-1
Auburn	6-8	17-10	W-2
Arkansas	6-8	18-11	L-2
Florida	5-9	14-12	L-1
Kentucky	4-10	11-17	L-1
Georgia	3-11	12-15	W-1
Missouri	2-12	11-16	L-9

# **POLLS**

#### Associated Press Top 25 Feb. 26

1) South Carolina\* (35) 14) Indiana 2) Ohio State 15) Kansas State 16) Gonzaga 3) Texas 4) Stanford 17) Notre Dame 5) Virginia Tech 18) Utah 19) Syracuse 6) Iowa 7) Southern Cal 20) Oklahoma 8) UCLA 21) Baylor 9) LSU\* 22) Louisville 10) UConn 23) Creighton 11) Oregon State 24) UNLV 12) NC State\* 25) West Virginia 13) Colorado \*Vanderbilt Opponent

Received Votes: Fairfield\*, Duke, Princeton, Florida State, Columbia, Ole Miss\*

### USA Today/WBCA Coaches Top 25 Feb. 27

1) South Carolina\* (32) 14) Kansas State 2) Ohio State 15) Colorado 3) Texas 16) Oregon State 4) Virginia Tech 17) Notre Dame 5) Stanford 18) Utah 6) Iowa 19) Syracuse 7) LSU\* 20) Creighton 8) UCLA 21) Baylor 9) Southern Cal 22) Oklahoma 10) UConn 23) Louisville 11) NC State\* 24) UNIV 12) Indiana 25) West Virginia \*Vanderbilt Opponent 13) Gonzaga Received Votes: Princeton, Fairfield\*, Duke, Saint Joseph's Ball State, Michigan State, Kansas, Richmond, Tennessee



# **TELEVISION/RADIO ROSTER**



2 Jada Brown G // 5-8 // So. Bentonville, Ark. Bentonville HS



Jordyn Cambridge G // 5-9 // Gr. Nashville, Tenn. Ensworth HS



4 Madison Greene G // 5-6 // Fr. Columbus, Ohio Pickerington Central HS



5 Ryanne Allen G // 6-1 // So. Warminster, Pa. Archbishop Wood



Bailey Gilmore F // 6-3 // Fr. Midway, Ga. Bradwell Ins



Jordyn Oliver G // 5-10 // Gr. Prosper, Texas Duke



12 Khamil Pierre F // 6-2 // Fr. Queen Creek, Ariz. Perry HS



Justine Pissott

G/F // 6-4 // So. Toms River, N.J. Tennessee



14 Aiyana Mitchell F // 6-4 // Fr. Fountain, Colo. Fountain-Ft.Carson HS



21 Bella LaChance G // 5-6 // Sr. Davie, Fla. St. Thomas Aquinas HS



23 Iyana Moore G // 5-8 // Jr. Murfreesboro, Tenn. Blackman HS



Aga Makurat G // 6-2 // Fr. Sierakowice, Poland Sopocka Akademia Tenisowa



Sacha Washington F // 6-2 // Jr. Lawrenceville, Ga. Collins Hill HS

# **COACHING STAFF**



Shea Ralph Head Coach 3rd Season



Tom Garrick Associate Head Coach 3rd Season



Ashley Earley Assistant Coach 3rd Season



Kevin DeMillie Assistant Coach 3rd Season



# **PLAYER QUICK NOTES**



**JADA BROWN** 

(jay-duh) Bentonville, Ark. Bentonville HS G // 5-8 // So.

2022-23 SEC First-Year Academic Honor Role

Scored career-high 12 points vs. No. 13/11 NC State (11/24/22) after going 4 of 4 from 3-point range

- Recorded 10 points in a home matchup against LSU (02/23/23)

Has made 22 career starts at Vanderbilt

				Field G				F-Throws											Scoring		
SEASON	TEAM	GP-GS	MIN/AVG	FG-FGA	FG%	3FG-3FGA	3FG%	FT-FTA	FT%	OFF	DEF	TOT	AVG	PF-FO	Α	то	BLK	STL	PTS	AV	
2022-23	Vandy	30-22	638/21.3	44-150	.293	32-105	.305	12-14	.857	13	19	32	1.1	35-0	24	44	1	14	132	4.4	
2023-24	Vandy	15-0	111/7.4	3-16	.188	2-13	.154	4-6	.667	1	9	10	0.7	12-0	5	6	0	2	12	0.8	
TOTAL		45-22	749/16.6	47-166	.283	34-118	.288	16-20	.800	14	28	42	0.9	47-0	29	50	1	16	144	3.2	



**JORDYN CAMBRIDGE** 

Nashville, Tenn. **Ensworth HS** G // 5-9 // Gr.

- Ranks 3rd in NCAA Division I in Steals with 98

Posted Six Double-Doubles this season

Collected 3 or more steals in 21 games during the 2023-24 season

Recorded the second-ever triple-double at the SEC Tourney w/ 15-reb, 13-pt, 10-ast vs. Texas A&M on March 2, 2022

			Field G	oals	3-Poi	nt	F-Thro	ws		Rebo	unds							Sco	ring	
SEASON	TEAM	GP-GS	MIN/AVG	FG-FGA	FG%	3FG-3FGA	3FG%	FT-FTA	FT%	OFF	DEF	TOT	AVG	PF-FO	Α	то	BLK	STL	PTS	AVG
2018-19	Vandy	24-0	369/15.4	28-83	.337	4-19	.211	18-31	.581	13	29	42	1.8	43-1	40	40	2	20	78	3.3
2019-20	Vandy	30-30	876/29.2	78-225	.347	14-58	.241	40-60	.667	35	122	157	5.2	82-4	105	99	14	85	210	7.0
2021-22	Vandy	33-33	1120/34.0	128-315	.406	12-70	.171	86-140	.614	61	124	185	5.6	82-0	146	110	6	129	354	10.7
2023-24	Vandy	28-28	964/34.4	120-339	.354	40-139	.288	69-91	.758	49	126	175	6.3	71-3	122	70	6	98	349	12.5
TO	AL	115-91	3329/28.9	354-962	.368	70-286	.245	213-322	.661	158	401	559	4.9	278-8	413	319	28	332	991	8.6



**MADISON GREENE** 

Columbus, Ohio **Pickerington Central HS** G // 5-6 // Fr.

- Will miss the rest of the 2023-24 Season Due to Injury

> - Scored a Career-High 17 pts vs. La Tech on Dec. 3

Ohio High School Basketball Coaches Asso ciation Division I Player of the Year (2023)

- Miss. Ohio Basketball finalist (2023)

				Field C	oals	3-Poli	nt	F-Inn	ows		Kebo	una	5						Sco	rıng
SEASON	TEAM	GP-GS	MIN/AVG	FG-FGA	FG%	3FG-3FGA	3FG%	FT-FTA	FT%	OFF	DEF	TOT	AVG	PF-FO	Α	то	BLK	STL	PTS	AVG
2023-24	Vandy	11-0	217/19.7	31-73	.425	10-28	.357	4-6	.667	5	11	16	1.5	22-0	13	14	0	15	76	6.9
тот	AL	11-0	217/19.7	31-73	.425	10-28	.357	4-6	.667	5	11	16	1.5	22-0	13	14	0	15	76	6.9



RYANNE **ALLEN** 

(Ryan) Warminster, Pa. Archbishop Wood G // 6-1 // So.

- Dished out a career-best 4 ast vs. Kennesaw St. & Fairfield

- Two-time SEC Freshman of the Week (12.13.22, 2.14.23)

- Scored career-best 17 points in her second collegiate game against Samford

- Ranked No. 82 in 2022 Class by ESPN HoopGurlz

				Field G	ioals	3-Poir	nt	F-Thr	ows		Rebo	ounds	;						Sco	ring
SEASON	TEAM	GP-GS	MIN/AVG	FG-FGA	FG%	3FG-3FGA	3FG%	FT-FTA	FT%	OFF	DEF	TOT	AVG	PF-FO	Α	то	BLK	STL	PTS	AVG
2022-23	Vandy	30-7	648/21.6	60-160	.375	42-117	.359	29-42	.690	13	62	75	2.5	81-3	30	36	6	14	191	6.4
2023-24	Vandy	25-0	182/7.3	19-48	.396	14-39	.359	12-15	.800	7	19	26	1.0	17-0	13	7	1	8	64	2.6
тот	AL	55-7	830/15.1	79-208	.380	56-156	.359	41-57	.719	20	81	101	1.8	98-3	43	43	7	22	255	4.6




BAILEY **GILMORE** 

Midway, Ga. **Bradwell Institute** F // 6-3 // Fr.

- Redshirting during the 2023-24 season
- 2023 McDonald's All-American Game Nominee

Averaged 12.4 points and 9.1 rebounds per game as a HS senior

Collected seven double-doubles during her HS senior season





JORDYN **OLIVER** 

Prosper, Texas Prosper HS/Baylor/Duke G // 5-10 // Gr.

Collected a Double-Double with 15 pts & 10 reb vs. Western Kentucky

- Started in 23 games in this season

- Played for Duke during the 2022-23 season

Averaging a Career-Best 5.2 PPG & 5.0 RPG at Vanderbilt

				Field G	oals	3-Poi	nt	F-Thr	ows		Rebo	unds							Sco	ring
SEASON	TEAM	GP-GS	MIN/AVG	FG-FGA	FG%	3FG-3FGA	3FG%	FT-FTA	FT%	OFF	DEF	TOT	AVG	PF-FO	Α	то	BLK	STL	PTS	AVC
2019-20	Baylor	23-0	220/9.6	25-62	.403	2-9	.222	13-31	.419	5	33	38	1.7	19-0	54	26	9	9	65	2.8
2020-21	Baylor	25-3	279/11.2	42-80	.525	0-0	.000	16-27	.593	25	37	62	2.5	19-0	50	19	8	19	100	4.0
2022-23	DU	33-7	571/17.3	56-121	.463	0-2	.000	12-32	.375	27	89	116	3.5	28-0	63	38	9	31	124	3.8
2023-24	Vandy	27-23	715/26.5	63-108	.583	1-2	.500	14-21	.667	46	90	136	5.0	36-0	78	38	7	27	141	5.2
TOTAL F	OR Vandy	27-23	715/26.5	63-108	.583	1-2	.500	14-21	.667	46	90	136	5.0	36-0	78	38	7	27	141	5.2
TO	TAL	108-33	1785/16.5	186-371	.501	3-13	.231	55-111	.495	103	249	352	3.3	102-0	245	121	33	86	430	4.0



**KHAMIL PIERRE** 

(Kah-Meal) Queen Creek, Ariz. Perry HS F // 6-2 // Fr.

- Scored Career-Best 28 Pts at Georgia on Feb. 11

- Arizona's Gatorade Player of the Year (2023)

Averaging 10.8 ppg in SEC Games - School Record 4-Time SEC Freshman of the Week (Jan. 2/Jan. 16/Feb.13/Feb. 20)

				Field G	ioals	3-Poi	nt	F-Thr	ows		Rebo	ounds							Sco	ring
SEASON	TEAM	GP-GS	MIN/AVG	FG-FGA	FG%	3FG-3FGA	3FG%	FT-FTA	FT%	OFF	DEF	TOT	AVG	PF-FO	Α	то	BLK	STL	PTS	AVG
2023-24	Vandy	28-6	507/18.1	92-214	.430	2-9	.222	54-79	.684	54	86	140	5.0	70-2	20	42	12	27	240	8.6
тот	AL	28-6	507/18.1	92-214	.430	2-9	.222	54-79	.684	54	86	140	5.0	70-2	20	42	12	27	240	8.6



**JUSTINE PISSOTT** 

(Pih-Sot)

Toms River, N.J. Red Bank Catholic/Tennesse G/F // 6-4 // So.

- Made her first career start vs. Fairfield on Nov. 12, 2023

- First-known player to transfer to Vanderbilt from Tennessee

- Leads the team with 43 3-Point FGs

- 11-ranked overall player, No. 2 wing, in the 2022 espnW Top 100

Ranked as a five star prospect by espnW

			Field G	ioals	3-Poi	nt	F-Thr	ows		Rebo	und	5						Sco	ring
TEAM	GP-GS	MIN/AVG	FG-FGA	FG%	3FG-3FGA	3FG%	FT-FTA	FT%	OFF	DEF	TOT	AVG	PF-FO	Α	то	BLK	STL	PTS	AVG
UT	27-0	189/7.0	20-60	.333	12-46	.261	2-2	1.000	6	20	26	1.0	20-0	10	12	4	1	54	2.0
Vandy	28-24	573/20.5	67-190	.353	43-117	.368	9-13	.692	12	48	60	2.1	46-1	21	32	14	7	186	6.6
R Vandy	28-24	573/20.5	67-190	.353	43-117	.368	9-13	.692	12	48	60	2.1	46-1	21	32	14	7	186	6.6
AL	55-24	762/13.8	87-250	.348	55-163	.337	11-15	.733	18	68	86	1.6	66-1	31	44	18	8	240	4.4
	UT Vandy R Vandy	UT 27-0 Vandy 28-24 R Vandy 28-24	UT 27-0 189/7.0 Vandy 28-24 573/20.5 R Vandy 28-24 573/20.5	TEAM         GP-GS         MIN/AVG         FG-FGA           UT         27-0         189/7.0         20-60           Vandy         28-24         573/20.5         67-190           R Vandy         28-24         573/20.5         67-190	TEAM         GP-GS         MIN/AVG         FG-FGA         FG%           UT         27-0         189/7.0         20-60         .333           Vandy         28-24         573/20.5         67-190         .353           R Vandy         28-24         573/20.5         67-190         .353	TEAM         GP-GS         MIN/AVG         FG-FGA         FG%         3FG-3FGA           UT         27-0         1897.0         20-60         .333         12-46           Vandy         28-24         573/20.5         67-190         .353         43-117           R Vandy         28-24         573/20.5         67-190         .353         43-117	TEAM         GP-GS         MIN/AVG         FG-FGA         FG%         3FG-3FGA         3FG%           UT         27-0         1897.0         20-60         .333         12-46         .261           Vandy         28-24         573/20-5         67-190         .353         43-117         .368           R Vandy         28-24         573/20-5         67-190         .353         43-117         .368	TEAM         GP-GS         MIN/AVG         FG-FGA         FG         3FG-3FGA         3FG         FF-FTA           UT         27-0         189/7.0         20-60         ,333         12-46         .261         2-2           Vandy         28-24         573/20.5         67-190         353         43-117         .368         9-13           R Vandy         28-24         573/20.5         67-190         .353         43-117         .368         9-13	TEAM         GP-GS         MIN/AVG         FG-FGA         FGW         3FG-3FGA         3FG-7FTA         FT%           UT         27-0         1897/0         20-60         333         12-46         .261         2-2         1.000           Vandy         28-24         573/20.5         67-190         .353         43-117         .368         9-13         .692           R Vandy         28-24         573/20.5         67-190         .353         43-117         .368         9-13         .692	TEAM         GP-GS         MIN/AVG         FG-FGA         FGW         3FG-3FGA         3FG-7FGA         FF-FTA         FT%         OFF           UT         27-0         1897/0         20-60         .333         12-46         .261         2-2         1.000         6           Vandy         28-24         573/20.5         67-190         .353         43-117         .368         9-13         .692         12           R Vandy         28-24         573/20.5         67-190         .353         43-117         .368         9-13         .692         12	TEAM         GP-GS         MIN/AVG         FG-FGA         FG%         3FG-3FGA         3FF.FTA         FT%         OFF DEF           UT         27-0         1897.0         20-60         .333         12-46         .261         2-2         1000         62         24           Vandy         28-24         573/20.5         67-190         .353         43-117         .368         9-13         .692         12         48           R Vandy         28-24         573/20.5         67-190         .353         43-117         .368         9-13         .692         12         48	TEAM         GP-GS         MIN/AVG         FG-FGA         FG%         3FG-3FGA         FGF         FF-FTA         TFW         OFF DEF TOT           UT         27-0         1897.0         20-60         .333         12-46         .261         12-2         1000         6         20         26           Vandy         28-24         573/20.5         67-190         .353         43-117         .368         9-13         .692         12         48         60           R Vandy         28-24         573/20.5         67-190         .353         43-117         .368         9-13         .692         12         48         60	TEAM         GP-GS         MIN/AVG         FG-FGA         FG%         3FG-3FGA         3FF-FTA         T-FTA         FOF DEF TOT AVG           UT         27-0         1897.0         20-60         .333         12-46         .261         1-2         1.000         6         20         26         1.0           Vandy         28-24         573/20.5         67-190         .353         43-117         .368         9-13         .692         12         48         60         2.1           R Vandy         28-24         573/20.5         67-190         .353         43-117         .368         9-13         .692         12         48         60         2.1	TEAM         GP-GS         MIN/AVG         FG-FGA         FG-W         3FG-3FGA         FF-FF         FTF-FA         FTF         DF         DF         DF         OF-FO         PF-FO           UT         27-0         1897.0         20-60         .333         12-46         .261         .2-2         1.000         62         20         26         1.0         20-0           Vandy         28-24         573/20.5         67-190         .353         43-117         .368         9-13         .692         12         48         60         2.1         46-1           R Vandy         28-24         573/20.5         67-190         .353         43-117         .368         9-13         .692         12         48         60         2.1         46-1	TEAM         GP-GS         MIN/AVG         FG-FGA         FG%         3FG-3FGA 3FG%         FT-FTA         FT%         OFF DEF TOT AVG         PF-FO         A           UT         27-0         1897.0         20-60         .333         12-46         .261         1-2         .1000         6         20         26         1.0         .20-0         1           Vandy         28-24         573/20.5         67-190         .353         43-117         .368         9-13         .692         12         48         60         2.1         46-1         21           R Vandy         28-24         573/20.5         67-190         .353         43-117         .368         9-13         .692         12         48         60         2.1         46-1         21	TEAM         GP-GS         MIN/AVG         FG-FGA         FG%         3FG-3FGA 3FG%         FT-FTA         FT%         OFF         DEF TOT AVG         PFO         A         TO           UT         27-0         1897.0         20-60         333         12-46         261         2-2         1.000         6         20         26         1.0         20-0         10         12           Vandy         28-24         573/20.5         67-190         353         43-117         368         9-13         .692         12         48         60         2.1         46-1         21         32           R Vandy         28-24         573/20.5         67-190         .353         43-117         .368         9-13         .692         12         48         60         2.1         46-1         21         32           R Vandy         28-24         573/20.5         67-190         .353         43-117         .368         9-13         .692         12         48         60         2.1         46-1         21         32	TEAM         GP-GS         MIN/AVG         FG-FGA         FG%         3FG-3FGA         FG*         FT-FTA         FT         OFF         DEF TOT AVG         PF. PG         A         TO         BLK           UT         27-0         1897.0         250-0         333         12-46         .61         2-2         1.000         6         20         26         1.0         20         12         4           Vandy         28-24         573/20.5         67-190         353         43-117         .368         9-13         .692         12         48         60         2.1         46-1         21         32         14           R Vandy         28-24         573/20.5         67-190         .353         43-117         .368         9-13         .692         12         48         60         2.1         46-1         21         32         14	TEAM GP-GS MIN/AVG FG-FGA FG% 3FG-3FGA 3FG% FT-FTA FT% 0FF DET TOT AVG PF-D0 A TO BLK STL UT 27-0 1897.0 26-60 333 12-46 261 2-2 1.000 6 20 26 1.0 20-0 10 12 4 10 Avandy 28-24 573/20.5 67-190 353 43-117 368 9-13 .692 12 48 60 2.1 46-1 21 32 14 7  R VANDY 28-24 573/20.5 67-190 353 43-117 .368 9-13 .692 12 48 60 2.1 46-1 21 32 14 7	TEAM GP-GS MIN/AVG FG-FGA FG% 3FG-3FGA3FG% FT-FTA FT% OFF DEF TOT AVG PF-0 A TO BLK STL PTS UT 27-0 1897.0 26-60 333 12-46 261 2-2 1.000 6 20 26 1.0 20-0 10 12 4 1 5 7 18 18 18 19 19 19 19 19 19 19 19 19 19 19 19 19



**AIYANA MITCHELL** 

(eve-on-uh) Fountain, Colo. Fountain-Fort Carson HS F // 6-4 // Fr.

- Pulled down 4 reb & scored 2 pts vs. Alabama State

Named second team all-state by the Colorado High School Athletic Association (2023)

Collected 20 double-doubles during her

prep career - Scored a career-high 42 points in a

prep găme

				Field G	ioals	3-Poir	nt	F-Thr	ows	1	Rebo	und	5						Sco	ring
EASON	TEAM	GP-GS	MIN/AVG	FG-FGA	FG%	3FG-3FGA	3FG%	FT-FTA	FT%	OFF	DEF	TOT	AVG	PF-FO	Α	то	BLK	STL	PTS	AVG
023-24	Vandy	14-0	58/4.2	6-11	.545	0-0	.000	2-4	.500	4	7	11	0.8	10-0	0	3	4	0	14	1.0
тот	AL	14-0	58/4.2	6-11	.545	0-0	.000	2-4	.500	4	7	11	0.8	10-0	0	3	4	0	14	1.0



BELLA **LaCHANCE** 

Davie, Fla. St. Thomas Aquinas G // 5-6 // Sr.

2022-23 College Sports Communicators Academic All-District

2021-22 SEC Community Service Team

- 2021-22 SEC Academic Honor Roll 2020-21 SEC First-Year Academic Honor

Roll - Made 23 career collegiate starts

				Field G	oais	3-2011	ıτ	F-Inr	ows		Kepo	ounas	,						Scol	ring
SEASON	TEAM	GP-GS	MIN/AVG	FG-FGA	FG%	3FG-3FGA	3FG%	FT-FTA	FT%	OFF	DEF	TOT	AVG	PF-FO	Α	то	BLK	STL	PTS	AVG
2020-21	Vandy	8-0	93/11.7	3-11	.273	0-2	.000	4-6	.667	1	6	7	0.9	11-0	7	4	0	4	10	1.3
2021-22	Vandy	26-14	289/11.1	10-37	.270	5-17	.294	12-16	.750	3	17	20	0.8	20-0	17	6	1	9	37	1.4
2022-23	Vandy	31-9	756/24.4	30-96	.313	9-37	.243	47-54	.870	4	53	57	1.8	58-1	40	33	1	10	116	3.7
2023-24	Vandy	20-0	142/7.1	3-11	.273	0-4	.000	4-6	.667	2	14	16	0.8	9-0	14	4	1	8	10	0.5
тот	AL	85-23	1280/15.1	46-155	.297	14-60	.233	67-82	.817	10	90	100	1.2	98-1	78	47	3	31	173	2.0



**IYANA MOORE** 

(eye-on-uh)

Murfreesboro, Tenn. Blackman HS G // 5-8 // Jr.

- Scored a career-high 37 pts at Kentucky on Jan. 11, 2024

- Scored 20 or more points in 6 games

- Averaging 17.1 ppg in SEC games

- Set the program record for 3-point-ers made per game with nine against Alabama State

				Field G	oals	3-Poir	nt	F-Thro	ws		Rebo	unds							Sco	ring
SEASON	TEAM	GP-GS	MIN/AVG	FG-FGA	FG%	3FG-3FGA	3FG%	FT-FTA	FT%	OFF	DEF	TOT	AVG	PF-FO	Α	то	BLK	STL	PTS	AVG
2021-22	Vandy	35-17	1136/32.5	148-396	.374	79-207	.382	69-86	.802	32	71	103	2.9	67-1	89	99	6	55	444	12.7
2023-24	Vandy	28-28	904/32.3	122-324	.377	43-134	.321	82-100	.820	26	67	93	3.3	66-0	76	70	2	37	369	13.2
тот	AL	63-45	2040/32.4	270-720	.375	122-341	.358	151-186	.812	58	138	196	3.1	133-1	165	169	8	92	813	12.9



**AGA MAKURAT** 

(Ah-auh, Mock-Ew-Rah) Sierakowice, Poland Sopocka Akademia Tenisowa

F // 6-2 // Fr.

- Scored a career-best 18 pts & hit 5 3-pt FGs vs. Western Kentucky

- Started the first two games of her collegiate career Member of Poland's national women's basketball program

A top-15 international recruit in the Class of 2023 by WorldWide Hoops

Field Goals 3-Point F-Throws Rebounds Scoring
SEASON TEAM GP-GS MIN/AVG FG-FGA FG% 3FG-3FGA 3FG% FT-FTA FT% OFF DEF TOT AVG PF-F0 A TO BLK/STL PTS AVG 2023-24 Vandy 28-3 429/15.3 43-119 .361 28-82 .341 11-14 .786 12 32 44 1.6 24-0 17 30 13 10 125 4.5 TOTAL 28-3 429/15.3 43-119 .361 28-82 .341 11-14 .786 12 32 44 1.6 24-0 17 30 13 10 125 4.5



SACHA WASHINGTON

(Sah-Shuh) Lawrenceville, Ga. Collins Hill HS F // 6-2 // Jr.

Scored a career-best 33 points vs. Louisiana Tech on Dec. 3

- Collected a team-best six double-doubles

- Pulled down a career-best 17 rebs vs. Fairfield on Nov. 12, 2023

- 2021-22 SEC All-Freshman Team

				Field G	oals	3-Poi	nt	F-Thro	ws		Rebo	unds							Sco	ring
SEASON	TEAM	GP-GS	MIN/AVG	FG-FGA	FG%	3FG-3FGA	3FG%	FT-FTA	FT%	OFF	DEF	TOT	AVG	PF-FO	Α	то	BLK	STL	PTS	AVG
2021-22	Vandy	35-8	708/20.2	104-224	.464	0-0	.000	58-85	.682	113	117	230	6.6	87-2	26	57	19	26	266	7.6
2022-23	Vandy	31-31	798/25.7	136-294	.463	0-1	.000	72-114	.632	91	137	228	7.4	87-5	35	67	45	25	344	11.1
2023-24	Vandy	28-28	798/28.5	137-264	.519	0-0	.000	66-106	.623	93	121	214	7.6	75-3	36	75	41	47	340	12.1
тот	AL	94-67	2304/24.5	377-782	.482	0-1	.000	196-305	.643	297	375	672	7.1	249-10	97	199	105	98	950	10.1



# **DORE NOTES**

### **GAME COVERAGE**

Thursday's contest will stream live at 7 p.m. on SEC Network+. Fans can listen to the game on the Vanderbilt Commodores app or on 94.9 The Fan in the Nashville area.

### **NET RANKING**

Vanderbilt holds a NET ranking of 58 coming into Thursday's game. The Commodores have the ninth-best NET ranking in the SEC entering conference play. The NET is an evaluation tool used by the NCAA Tournament Selection Committee to determine seeding and at-large bids.

### A TANGIBLE IMPROVEMENT

Vanderbilt's 20 wins this season marks an eight-win improvement from last year's win total of 12. That is tied for the second-largest improvement in win total from year-to-year in program history. It is the fourth time in program history that the Commodores have had an eight-win improvement from one season to the next. The most recent occurrence took place during the 1999-00 season's 21-win campaign. The largest improvement in wins from one season to the next in program history is 11, which came during the 1983-84 team's 23-win campaign.

### **GOING FOR WIN NO. 21**

Vanderbilt comes into Sunday's game with 20 wins on the year. That is the most wins in a season for the Commodores under third-year Shea Ralph, while it is the 28th time in program history that Vanderbilt has won 20 games in a season. The last time came during the 2012-13 campaign when the Dores collected 21 wins. The Commodores go into Columbia, Missouri looking to match the 2012-13 team's win total.

### **MOVING UP THE STEALS LIST**

Jordyn Cambridge's 332 career steals are the second-most in program history. The guard needs seven more steals to move past Deborah Denton (338; 1986-89) for first on the list.

# **CLOSING IN ON 1,000 CAREER POINTS**

Graduate student Jordyn Cambridge needs nine more points to join Vanderbilt's 1,000-point club. The sixth-year player has currently scored 991 points over 115 games as a Commodore. When she hits the mark, Cambridge will become the 40th Vanderbilt women's basketball player to score 1,000 career points.

### **PICKING THEIR POCKETS**

Vanderbilt is third in the SEC in steals per game at 10.2. Vandy's 10.2 steals per game average is also 42nd-best nationally. Graduate student Jordyn Cambridge paces the SEC in steals with 98. Cambridge's 98 total steals are third-most in NCAA Division I this season.

### **MOORE PRODUCTION IN SEC PLAY**

Junior Iyana Moore is averaging 17.1 points per game in SEC play and is the eighthbest scoring average in conference games this season. Her career-high 37 points scored at Kentucky on Jan. 11 are the most points scored in an SEC game this season. The guard has also scored double-digit points in eight of her last 10 games.

# **SHOOTING EFFICIENCY**

Graduate student Jordyn Oliver is shooting 58.3% (63-of-108) from the field this season, which would be the second-best in the SEC if she had enough shot attempts to qualify. The Prosper, Texas, native is coming off a 12-points at Arkansas. Oliver's 12 points off the bench against the Razorbacks are the most she has scored in an SEC game.

### PIERRE'S RECORD-SETTING SEC FRESHMAN OF THE WEEK HONOR

On Feb. 20, Khamil Pierre was named SEC Freshman of the Week for a program-record fourth time. It was the second-straight week that Pierre was named SEC Freshman of the Week, as she averaged 5.5 points, 7.0 rebounds, and 2.0 steals in a pair of games last week. The forward scored 11 points and pulled down a gamehigh eight rebounds at Texas A&M to help the Commodores pick up their first win over the Aggies in College Station since Nov. 18, 1997.

# **TOP-10 WATCH**

# **VANDY ALL-TIME STEALS LIST**

NO.	STL	PLAYER NAME	YEARS
1.	338	DEBORAH DENTON	1986-89
2.	<i>332</i>	JORDYN CAMBRIDGE	2019-Pres.
3.	293	KAREN BOOKER	1984-87
4.	286	DONNA ATKINSON	1983-86
5.	277	CATHY BENDER	1979-82
6.	263	JADE HUNTINGTON	1989-92
7.	241	DEE DAVIS	2004-07
8.	235	JACKIE COWAN	1983-86
9.	221	JENNIFER RISPER	2006-09
10.	218	RHONDA BLADES	1992-95

# **ACTIVE LEADERS**

# **VANDY ALL-TIME POINTS**

NO.	PTS	PLAYER NAME	YEARS
10.	1,618	JASMINE LISTER	2011-14
	991	JORDYN CAMBRIDGE	2019-Pres.
	950	SACHA WASHINGTON	2021-Pres.

# **VANDY ALL-TIME REBOUNDS**

NO.	REB	PLAYER NAME	YEARS
10.	822	CHANTELLE ANDERSON	2000-03
	664	SACHA WASHINGTON	2021-Pres.

# **VANDY ALL-TIME ASSISTS**

<u>NO.</u>	AST	PLAYER NAME	YEARS
9.	444	ALLISON FLOYD	1978-81
10.	413	JORDYN CAMBRIDGE	2019-Pres.

# **VANDY ALL-TIME BLOCKS**

NO.	BLK	PLAYER NAME	YEARS
10.	112	HARRIET BRUMFIELD,	1982-85
	105	SACHA WASHINGTON	2021-Pres.

# **VANDY ALL-TIME FIELD GOALS MADE**

NO.	FGM	PLAYER NAME	YEARS
10.	625	SHERI SAM	1992-96
	377	SACHA WASHINGTON	2021-Pres.
	354	JORDYN CAMBRIDGE	2019-Pres.

# **VANDY ALL-TIME 3-PT MADE**

NO.	3PM	PLAYER NAME	YEARS
10.	171	RHONDA BLADES	1992-95
	122	IYANA MOORE	2021-Pres

# **VANDY ALL-TIME FREE THROWS MADE**

NO.	FTM	PLAYER NAME	YEARS
10.	298	ASHLEY MCELHINEY	2000-03
	213	JORDYN CAMBRIDGE	2019-Pres
	196	SACHA WASHINGTON	2021-Pres

2023-24 CARFFR



# **DORE NOTES**

### **LONG RANG OPTIONS**

Vanderbilt has six players that have hit 10 or more 3-pointers this season. Junior Iyana Moore and sophomore Justine Pissott leads the team with 43 made 3-pointers. Graduate student Jordyn Cambridge is right behind with 40 made 3-point field goals each. Freshman Aga Makurat has hit 28 3-point field goals and sophomore Ryanne Allen has drilled 14 3-pointers. Freshman Madison Greene sank 10 3-pointers on the year before her seasonending injury vs. Lipscomb on Dec. 17.

### **CHRISTINA FOGGIE NAMED 2024 SEC LEGEND**

The SEC announced that Vanderbilt women's basketball great Christina Foggie will be one of 14 SEC Legends honored at the 2024 SEC Women's Basketball Tournament. One of the most decorated women's basketball players in Vanderbilt history, Christina Foggie stands as Vanderbilt's seventh-leading scorer with 1,743. As a senior, she was named a WBCA All-American Honorable Mention after leading the SEC in scoring with 19 points per game. Foggie was selected 24th overall by the Minnesota Lynx in the 2014 WNBA Draft. She has held the position of women's basketball Chief of Staff at Vanderbilt since 2021.

### WATCH OUT FOR CAMBRIDGE

Graduate student Jordyn Cambridge was one of 15 NCAA Division I women's basketball players selected to the Naismith Defensive Player of the Year Mid-Season Team. The guard leads the SEC and ranks second nationally in steals with 91, while her 3.6 steals per game average also paces the conference and is third-best nationally this season.

### **MOVING INTO THE TOP 10**

Graduate student Jordyn Cambridge's 413 career assists puts at No. 10 on Vanderbilt's all-time assists list. She is 32 assists away from moving into ninth place, which is currently held by Allison Floyd (444; 1978-81).

# **GAME-BY-GAME STARTERS**

Team	G	G	G	F	F	Result
Kennesaw State	Cambridge	Oliver	Moore	Makurat	Washington	W. 98-51
at UT Martin	Cambridge	Oliver	Moore	Makurat	Washington	W, 70-68
Fairfield	Cambridge	Oliver	Moore	Pissott	Washington	W, 73-70
Western Kentucky	Cambridge	Oliver	Moore	Pissott	Washington	W, 77-74
Alabama State	Cambridge	Oliver	Moore	Pissott	Washington	W, 88-42
vs. Iowa State	Cambridge	Oliver	Moore	Pissott	Washington	W, 68-53
vs. Northern Iowa	Cambridge	Oliver	Moore	Pissott	Washington	W, 68-64
at NC State	Cambridge	Oliver	Moore	Pissott	Washington	L, 62-70
Louisiana Tech	Cambridge	Oliver	Moore	Pissott	Washington	W, 71-63
at Butler	Cambridge	Oliver	Moore	Pissott	Washington	W, 51-39
Lipscomb	Cambridge	Oliver	Moore	Pissott	Washington	W, 72-50
Dayton	Cambridge	Oliver	Moore	Pissott	Washington	W, 70-53
FDU	Cambridge	Oliver	Moore	Makurat	Washington	W, 73-41
Radford	Cambridge	Moore	Pissott	Pierre	Washington	W, 80-53
at Mississippi St.	Cambridge	Oliver	Moore	Pissott	Washington	W, 71-66
Florida	Cambridge	Oliver	Moore	Pissott	Washington	W, 63-57
at Kentucky	Cambridge	Oliver	Moore	Pissott	Washington	W, 95-73
Missouri	Cambridge	Oliver	Moore	Pissott	Washington	L, 63-65
Auburn	Cambridge	Oliver	Moore	Pissott	Washington	W, 53-50
at Tennessee	Cambridge	Oliver	Moore	Pissott	Washington	L, 64-73
at South Carolina		Oliver	Moore	Pissott	Washington	L, 74-91
Ole Miss	Cambridge	Oliver	Moore	Pissott	Washington	L, 61-67
Alabama	Cambridge	Oliver	Moore	Pissott	Washington	L, 66-74
LSU	Cambridge	Oliver	Moore	Pierre	Washington	L, 62-85
at Georgia	Cambridge	Moore	Pissott	Pierre	Washington	W, 61-55
at Texas A&M	Cambridge	Moore	Pissott	Pierre	Washington	W, 49-45
Tennessee	Cambridge	Moore	Pissott	Pierre	Washington	L, 61-86
at Arkansas	Cambridge	Moore	Pissott	Pierre	Washington	W, 62-53
LINEUP RECORDS						
Cambridge/Oliver/	/Moore/Makui	rat/Washingt	on			3-0
Cambridge/Oliver						13-6
Cambridge/Moore						4-1
Cambridge/Oliver	Moore/Pierre	/Washingtor	1			0-1

# **STAT SUPERLATIVES**

MOST GAMES PLAYED

115, JORDYN CAMBRIDGE

MOST GAMES STARTED 91, JORDYN CAMBRIDGE

MOST CONSECUTIVE GAMES PLAYED 94, SACHA WASHINGTON

MOST CONSECUTIVE GAMES STARTED 66, SACHA WASHINGTON

<b>GAMES</b>	WITH	DOUBL	F-FIGI	IRF SC	ORING
UNIVILO	V V I I I I I	DOODL	_L-1 10 C	ハレン	DININO.

	<u> 2023 2 1 </u>	CHILLE
JORDYN CAMBRIDGE	19	50
IYANA MOORE	17	39
SACHA WASHINGTON	16	46
KHAMIL PIERRE	10	10
JUSTINE PISSOTT^	4	5
JORDYN OLIVER*	3	10
MADISON GREENE	3	3
AGA MAKURAT	3	3
RYANNE ALLEN		6
JADA BROWN		2

### **GAMES WITH DOUBLE-FIGURE REBOUNDING**

<u> </u>	CANLLIN
7	23
6	11
2	3
3	3
	2

## **GAMES WITH A DOUBLE-DOUBLE**

	<u> 2023-24                                   </u>	<u>CAREER</u>
SACHA WASHINGTON	6	19
JORDYN CAMBRIDGE	6	11
KHAMIL PIERRE	3	3
JORDYN OLIVER*	1	3

### **GAMES WITH A TRIPLE-DOUBLE**

	<u>2023-24</u>	CAREER
JORDYN CAMBRIDGE		1

### **20-POINT SCORING GAMES**

	<u> 2023-24</u>	CAREER
IYANA MOORE	6	10
JORDYN CAMBRIDGE	4	6
SACHA WASHINGTON	3	6
KHAMIL PIERRE	1	1

### **30-POINT SCORING GAMES**

	<u> 2023-24                                   </u>	<u>CAREER</u>
IYANA MOORE	1	2
SACHA WASHINGTON	1	1

CURRENT DOUBLE-DIGIT SCORING STREAK 2, I. MOORE/S. WASHINGTON

CONSECUTIVE GAMES WITH A 3-POINTER 4, JUSTINE PISSOTT

CONSECUTIVE GAMES WITH AN ASSIST 82, JORDYN CAMBRIDGE

CONSECUTIVE GAMES WITH A BLOCK

CONSECUTIVE GAMES WITH A STEAL 7, IYANA MOORE



# **DORE NOTES**

#### **CAMBRIDGE JOINS RARE COMPANY**

Graduate student Jordyn Cambridge is just one of two players in program history to record 400 assists and 300 steals during their Vanderbilt career. The guard has colleceted 413 assists and 332 steals at Vanderbilt. Cambridge joins Deborah Denton as the only Commodores to accomplish the feat. Denton had 445 assists and a school-record 338 steals in 117 games during her Vanderbilt career.

### **TIGER QUEEN**

All three of Khamil Pierre's double-doubles this season have come against the Tiger schools of the SEC. The 6-2 freshman recently posted her third double-double of the season in the Feb. 8 matchup against LSU with a 13-point, 11-rebound effort. Pierre recorded her first collegiate double-double against the Tigers of Missouri on Jan. 14, as she scored 16 points and pulled a career-high 12 rebounds. Pierre followed that up with her second collegiate double-double just four days later on Jan. 18, with a career-high 17 points and 10 rebounds against Auburn.

### **SHARING THE BALL**

The Commodores have been dishing out the assists this season. Vanderbilt's 14.8 assists per game ranks sixth-best in the SEC, while it is 75th nationally. Graduate student Jordyn Cambridge's 4.4 assists per game is the 83rd-best average in NCAA Division I, while it is fifth-best in the SEC. Her 122 assists are the fourth-most in the SEC and ranks 67th nationally.

### **MASTER THIEF**

Graduate student Jordyn Cambridge leads the SEC in steals with 98, which is the third-most in NCAA Division I this season. Cambridge's 98 steals this season are the fifth-most in a single season in program history. Her 3.5 steals per game also paces the SEC and is the third-best steals per game average in the nation.

### **ASSIST-TO-TURNOVER RATIO**

The Commodores' assist-to-turnover ratio is 74th best in NCAA Division I at 1.03. Graduate student Jordyn Cambridge is seventh in the SEC, and 95th nationally, at 1.74.

### **PRODUCTION OFF THE BENCH**

Freshman Aga Makurat's scored 18 points off the bench at No. 1 South Carolina on Jan. 28. It is the most points that a freshman has scored against the Gamecocks in a reserve role this season.

### **EXPERIENCED BACKCOURT**

Vanderbilt's starting backcourt features a pair of players who have logged over 100 career games at the NCAA Division I level. Graduate student Jordyn Cambridge has played in 115 games in her Vanderbilt career, while fellow graduate student Jordyn Oliver, who is in her first year with the Dores after transferring from Duke, has logged 108 career games.

# **100 CAREER BLOCKS**

Junior Sacha Washington recently recorded her 100th career block, as she has collected 105 as a Commodores. Washington is seven blocks away from breaking into the top 10 on Vanderbilt's all-time blocks list. Her 41 blocks are the eighth-most in the SEC and ranks 48th nationally.

## **SEC FRESHMAN OF THE WEEK (2X)**

On Jan. 16, Khamil Pierre was named the SEC Freshman of the Week for the second time this season. Pierre averaged 16.0 points and 9.0 rebounds per game in a pair of SEC contests against Kentucky and Missouri. The 6-2 freshman opened this week by scoring a career-high 17 points and collecting 10 rebounds in Thursday's 53-50 win over Auburn to record her second-straight double-double.

#### **MOORE'S CAREER NIGHT**

Junior Iyana Moore scored a career-high 37 points in the 95-73 win at Kentucky on Jan. 11. The guard shot a blistering 82.4 percent, as she went 14-of-17 from the floor at Rupp Arena. Moore also added a season-high seven assists to her stat line at Kentucky, as she contributed to 54.7 percent of Vanderbilt's 95 points scored against the Wildcats. Her 37 points scored at Kentucky are the most points scored by a player in an SEC game this season.

#### MS, 300

Jordyn Cambridge recently became just the second Vanderbilt women's basketball player to collect 300 or more steals in their career with 332 career steals. She joins Deborah Denton (1986-89), who holds the school record with 338 career steals.

### **LENDING A HAND**

Vanderbilt dished out a season-best 29 assists in the win at Kentucky on Jan. 11. Graduate student Jordyn Cambridge handed out a career-best 12 assists en route to a double-double performance at Rupp Arena. It is the second time that Nashville, Tennessee, native has had double-digit assists in a game, with the first occurrence coming during Cambridge's triple-double performance against Texas A&M in the first round of the 2022 SEC Tournament.

# **CO-SEC FRESHMAN OF THE WEEK**

Khamil Pierre was named the SEC Co-Freshman of the Week for the week of Jan. 2. The Queen Creek, Arizona, native averaged 10.5 points and 6.0 rebounds in a pair of Commodore wins over Fairleigh Dickinson and Radford. It is the first SEC weekly honor for Pierre, while she is the first Vanderbilt women's basketball player to earn a conference weekly accolade this season.

### **SUCCESS AGAINST NONCONFERENCE TEAMS**

The Commodores have won 15 of their last 16 games against nonconference teams. The lone loss during this stretch is an eight-point loss at No. 5/10 NC State back on Nov. 29. Vanderbilt is 33-12 against non-SEC teams under head coach Shea Ralph.

### **DOUBLE-DOUBLE DUO**

Graduate student Jordyn Cambridge and junior Sacha Washington each collected a double-double in the same game for the second time this season against Dayton. Cambridge scored 22 points and pulled down 10 rebounds, while Washington grabbed 15 caroms to go along with 11 points. The duo also had a double-double at UT Martin back on Nov. 9.

### **30-POINT PERFORMANCE**

Junior Sacha Washington posted her first 30-point performance at any level in the win over Louisiana Tech on Dec. 3, as she scored a career-high 33 points. The 6-2 forward became the first Commodore to have a 30-plus-point performance since Ciaja Harbison's 41-point effort against Texas A&M on Jan. 29, 2023. It is Washington's sixth career game scoring 20 or more points, three of which have come this season. Washington leads Vanderbilt in scoring this season at 16.8 points per game.

## **ESPN.COM TEAM OF THE WEEK**

ESPN.com named the Vanderbilt women's basketball team its Team of the Week on Nov. 27 after going undefeated at the South Point Thanksgiving Shootout.

# **CAMBRIDGE'S PUTTING UP THE POINTS**

Graduate student Jordyn Cambridge scored a career-best 28 points in the win over Northern Iowa to close out the South Point Thanksgiving Shootout. It was Cambridge's third career game with 20-plus points.

### **BIG THREE**

Vanderbilt had three players collect a double-double in the 77-74 win over Western Kentucky. Graduate student Jordyn Cambridge had a 13-rebound, 11-point performance, while fellow graduate student Jordyn Oliver posted 15 points and 10 rebounds. Junior Sacha Washington collected her third-straight double-double in the win over the Hilltoppers with a 16-point, 10-rebound effort.



# **DORE NOTES**

### **PACING THE SEC**

Jordyn Cambridge is the SEC's active leader in steals with 332. The 5-9 guard also has the second-most assists among active SEC players with 413 career assists.

#### **DOUBLE TROUBLE**

Junior Sacha Washington and Jordyn Cambridge each recorded a double-double in the win at UT Martin. Washington had a game-high 18 points and 10 rebounds against the Skyhawks, while Cambridge collected 16 points and a game-best 12 caroms.

Washington and Cambridge were also the last two Commodores to record a double-double in the same game before Thursday's performance. The last time they accomplished the feat was March 2, 2022, against Texas A&M in the first round of the SEC Tournament. Cambridge recorded a triple-double with 15 rebounds, 12 points, and 10 assists against the Aggies, while Washington had 12 points and 10 caroms.

### **OFFENSIVE BARRAGE**

The Commodores put up the most points in the Shea Ralph era in Monday's season opener, as Vanderbilt scored 98 points in the 47-point win over Kennesaw State. The 98 points are also the most Vandy has scored in a season-opening game since putting up 102 points against Saint Francis (Pa.) to open the 2004-05 campaign.

### **IMMEDIATE IMPACT**

A total of six players made their Vanderbilt debut in the season-opening win against Kennesaw State. The group made an immediate impact for the Commodores, as they scored a combined 51 points. Freshman Khamil Pierre led the newcomers with 14 points, while Justine Pissott, a transfer from Tennessee, tallied 12 points. Freshman Madison Greene came off the bench and scored nine points, while freshman Aga Makurat and Duke transfer Jordyn Oliver, a transfer from Duke, each registered eight points in a starting role.

## WELCOME BACK

Graduate student Jordyn Cambridge and junior Iyana Moore each had a double-digit scoring performance in their first game back from injury. Each player scored 11 points in the season-opening win against Kennesaw State, which was their first game played for Vanderbilt in 592 days.

# PRESEASON SEC HONORS FOR CAMBRIDGE

The media named graduate student Jordyn Cambridge to the 2023-24 Preseason All-SEC second team. The 5-9 guard returns after missing the 2022-23 season due to injury. The last time she was on the court, Cambridge averaged a career-best 10.7 points, 4.4 assists, and 3.9 steals per game during the 2021-22 campaign. The two-time All-SEC defensive team selection holds Vanderbilt's single-season record for steals, collecting 129 steals during the 2021-22 season.

### **RETURNING FIRE POWER**

Vanderbilt has a pair of double-digit scorers returning to the roster that missed the 2022-23 season, with graduate student Jordyn Cambridge and junior lyana Moore being granted a new bill of health this season. The duo averaged a combined 23.4 points per game in their last healthy season on the court in 2021-22. Moore chipped in 12.7 points per game en route to an All-SEC Freshman Team selection, while Cambridge was putting up 10.7 points per contest and earned a spot on the 2021-22 All-SEC Defensive Team. Junior Sacha Washington also brings back 11.1 points and a team-best 7.4 rebounds per game from a season ago.

# A TRIPLE-DOUBLE THREAT

Graduate student Jordyn Cambridge is just one of two SEC players heading into the 2023-24 season that has recorded a triple-double in their career. Cambridge's triple-double performance came in the first round of the 2022 SEC Women's Basketball Tournament, where she had 15 rebounds, 13 points, and 10 assists vs. Texas A&M. She is just the second player in SEC history to post a triple-double at the SEC Tournament, joining Georgia's Terese Edwards Georgia (1986).

#### **INCOMING TRANSFERS**

Vanderbilt landed two players out of the transfer portal this offseason, as head coach Shea Ralph and the Commodores welcome in graduate student Jordyn Oliver from Duke and sophomore Justine Pissott from Tennessee. Both are former McDonald's All-American selections, with Oliver earning the honor back in 2019 and Pissott being selected to the 2022 team. Both players bring NCAA Tournament experience to Memorial Gym, as Oliver and Pissott helped their respective programs collected a win in last season's NCAA Tournament.

#### **SEC PROJECTIONS**

Vanderbilt will be out to prove the preseason prognosticators wrong this year. The Commodores were selected to finish 13th in the SEC Preseason Coaches Poll and 14th in the SEC Media Poll.



# **2023-24 STATISTICAL RANKINGS**

	RA		
Statistic	NCAA D-1	SEC	Value
Assist/Turnover Ratio (349 ranked)	74	5	1.03
Assists Per Game (349 ranked)	75	6	14.8
Bench Points Per Game (349 ranked)	179	8	17.8
Blocks Per Game (349 ranked)	103	9	3.6
Field Goal Percentage (349 ranked)	152	8	41.1
Field Goal Percentage Defense (349 ranked)	159	11	39.9
Fouls Per Game (349 ranked)	144	8	16.4
Free Throw Attempts Per Game (349 ranked)	179	12	16.46
Free Throw Percentage (349 ranked)	149	5	71.8
Free Throws Made Per Game (349 ranked)	162	11	11.82
Rebound Margin (349 ranked)	133	8	2.1
Rebounds (Defensive) Per Game (349 ranked	d) 205	12	24.7
Rebounds (Offensive) Per Game (349 ranked	) 61	8	13.2
Rebounds Per Game (349 ranked)	122	10	37.89
Scoring Defense (349 ranked)	122	6	61.8
Scoring Margin (349 ranked)	95	8	7.0
Scoring Offense (349 ranked)	117	9	68.8
Steals Per Game (349 ranked)	42	3	10.2
Three Point Attempts Per Game (349 ranked)	135	5	20.2
Three Point Percentage (349 ranked)	121	6	32.3
Three Point Percentage Defense (349 ranked	l) 63	5	28.7
Three Pointers Per Game (349 ranked)	125	6	6.5
Turnover Margin (349 ranked)	54	4	3.18
Turnovers Forced Per Game (349 ranked)	93	5	17.57
Turnovers Per Game (349 ranked)	90	3	14.4
Winning Percentage (349 ranked)	63	5	71.4

	RANKINGS					
Individual	NCAA D-1	SEC	Value			
Jordyn Cambridge						
Assist/Turnover Ratio	95	7	1.74			
Assists	67	4	122			
Assists Per Game	83	5	4.4			
Field Goal Attempts	146	10	339			
Minutes Per Game	95	3	34.35			
Steals	3	1	98			
Steals Per Game	3	1	3.50			
Sacha Washington						
Blocks	62	8	41			
Blocks Per Game	77	9	1.46			
Rebounds	100	9	214			
Rebounds Per Game	132	10	7.6			
Steals Per Game	229	15	1.68			
Iyana Moore						
Free Throw Percentage	95	4	82.0			

### 2023-24 SEC PLAYERS OF THE WEEK

Week	Player
11-14	Kamilla Cardoso, SC
11-21	Madison Scott, UM
	Raven Johnson, SC
11-28	Aneesah Morrow, LSU
12-05	Ajae Petty, UK
12-11	Te-Hina PaoPao, SC
12-26	Lauren Park-Lane, MSU
01-02	Darrione Rogers MSU
01-09	Rickea Jackson, UT
01-16	Honesty Scott-Grayson, AU
	Jessika Carter, MSU
01-23	Angel Reese, LSU

Week	Plaver
01-30	Jerkaila Jordan, MSU
	Kamilla Cardoso, USC
02-06	Sarah Ashlee Barker, UA
	Jewel Spear, UT
02-13	Angel Reese, LSU
02-20	Madison Scott, MISS
	Kamilla Cardoso, SC
02-27	Angel Reese, LSU

# 2023-24 SEC FRESHMEN OF THE WEEK

Week	Plaver
11-14	Savannah Scott, AU
11-21	Taliah Scott, ARK
11-28	Essence Cody, ALA
	Taliah Scott, ARK
12-05	Taliah Scott, ARK
12-11	Taliah Scott, ARK
12-26	Taliah Scott, ARK
01-02	Khamil Pierre, VU
	Ouanirah Montague MSU
01-09	Mikaylah Williams, LSU

	Week	Plaver
	01-16	Khamil Pierre, VU
Ī	01-23	MiLaysia Fulwiley, SC
Ī		Mikaylah Williams, LSU
Ī	01-30	Essence Cody. Ala
		Miracle Sheppard, MSU
	02-06	MiLavsia Fulwilev. SC
Ī	02-13	Khamil Pierre, VU
Ī	02-20	Khamil Pierre, VU
Ī	02-27	Essence Cody. Ala
		7.

# **LEADERS & MISCELLANEOUS STATS**

Leading Scorer - Season lyana Moore- 13.2 ppg

<u>Leader in FG% - Season</u> Jordyn Oliver - 58.3%

<u>Leader in FT% - Season</u> Iyana Moore - 82.0%

<u>Leader in 3-P FG% - Season</u> Justine Pissott - 36.8%

<u>Leader in 3-P FG-M - Season</u>

I. Moore/J. Pissott - 43 3-Pt FGM

<u>Leading Rebounder - Season</u> Sacha Washington - 7.6 rpg

<u>Leader in Assists - Season</u> Jordyn Cambridge - 4.4 apg

<u>Leader in Blocks - Season</u> Sacha Washington - 1.5 bpg

<u>Leader in Steals - Season</u> Jordyn Cambridge - 3.5 spg

20-Pt Scoring Games lyana Moore, 6 Jordyn Cambridge, 4 Sacha Washington, 3

30-Pt Scoring Games Iyana Moore, 1 Sacha Washington, 1

Khamil Pierre, 1

Ind. High Points - Game Iyana Moore - 37 pts (Jan. 11, 2024 - at Kentucky)

Ind. High Rebounds - Game Sacha Washington - 17 reb (Nov. 12, 2023 - Fairfield)

Ind. High FT-M - Game Sacha Washington - 10 FTM (2x) (Last: Nov. 20, 2023 - Alabama State)

<u>Ind. High 3-Pt FG-M - Game</u> Aga Makurat - 5 3-Pt FGM (Nov. 15, 2023 - Western Kentucky)

Jordyn Cambridge 5 3-Pt FGM (Nov. 25, 2023 - Northern Iowa)

Justine Pissott 5 3-Pt FGM (Dec. 20, 2023 - Dayton)

Ind. High Assists - Game
Jordyn Cambridge - 12 ast
(Jan. 11, 2024 - at Kentucky)

Ind. High Blocks - Game Sacha Washington - 6 blk (Dec. 20, 2023 - Dayton)

Ind. High Steals - Game Sacha Washington - 8 stl (Dec. 3, 2023 - Louisiana Tech)

Jordyn Cambridge - 8 stl (Dec. 31, 2023 - Radford) <u>Largest Margin of Victory</u>

47 pts - 98-51

Nov. 6, 2023 - vs. Kennesaw State

Largest Halftime Lead 37 pts - 66-29

Nov. 6, 2023 - vs. Kennesaw State

Largest Halftime Deficit 19 pts - 39-20 Feb. 8, 2024 - vs. LSU

Largest Vandy Lead 51 pts - 80-29

Nov. 6, 2023 - vs. Kennesaw State

Largest Vandy Decficit 26 pts - 62-36

Nov. 29, 2023 - at NC State

26 pts - 81-55 Feb. 8, 2024 - vs. LSU

Longest Scoring Run

Nov. 6, 2023 - vs. Kennesaw State

Longest Opp. Scoring Run 14-0

Feb. 5, 2024 - Alabama

Largest 1st Half Deficit in a Win

9 pts - 9-0

Jan. 18, 2024 - vs. Auburn Largest 2nd Half Deficit in a Win

12

Nov. 9, 2023 - at UT Martin

# **SCORING HIGH-LOW QUARTERS**

#### **Most 1st Quarter Points**

36 - vs. Alabama State Nov. 20, 2023

### Most 1st Quarter Points (SEC Games)

23 - at Kentucky Jan. 11, 2024

### Fewest 1st Quarter Points

6 (2x) - Last: Auburn Jan. 18, 2024

### Fewest 1st Quarter Points (SEC Games)

6 - Auburn Jan. 18, 2024

### **Most 2nd Quarter Points**

35 - vs. Kennesaw State Nov. 6, 2023

## Most 2nd Quarter Points (SEC Games)

31 - at Kentucky Jan. 11, 2024

#### Fewest 2nd Quarter Points 8 - vs. Alabama State

3 - vs. Alabama State Nov. 20, 2023

# Fewest 2Q Points (SEC Games)

11 - at Texas A&M Feb. 15, 2024

### **Most 3rd Quarter Points**

30 - at Kentucky Jan. 11, 2024

### Most 3rd Quarter Points (SEC Games)

30 - at Kentucky Jan. 11, 2024

### Most 4th Quarter Points

26 - vs. NC State Nov. 29, 2023

#### Most 4th Quarter Points (SEC Games)

25 - at South Carolina Jan. 28, 2024

### **Fewest 3rd Quarter Points**

9 - vs. Dayton Dec. 20, 2023

# Fewest 3rd Quarter Points (SEC Games)

14 (2x) - Last: at Georgia Feb. 11, 2024

### **Fewest 4th Quarter Points**

11 - Missouri Jan. 16, 2024

#### Fewest 4th Quarter Points (SEC Games)

11 - Missouri Jan. 16, 2024



# **2023-24 OVERALL STATS**

**Game Records** 

Record	Overall	Home	Away	Neutral
ALL GAMES	20-8	11-5	7-3	2-0
CONFERENCE	7-7	2-5	5-2	0-0
NON-CONFERENCE	13-1	9-0	2-1	2-0

Score by Periods

Team	1st	2nd	3rd	4th	ОТ	тот
Vanderbilt	456	475	506	489	0	1926
Opponents	394	367	493	477	0	1731

### **Team Box Score**

N.a	Diamen				Total		3-Poir	nt	F-Thro	w		Reb	ounds									
NO.	Player	GP-GS	MIN	AVG	FG-FGA	FG%	3FG-3FGA	3FG%	FT-FTA	FT%	OFF	DEF	TOT	AVG	PF	DQ	Α	то	BLK	STL	PTS	AVG
23	MOORE, Iyana	28-28	903:54	32.3	122-324	.377	43-134	.321	82-100	.820	26	67	93	3.3	66	0	76	70	2	37	369	13.2
3	CAMBRIDGE, Jordyn	28-28	964:07	34.4	120-339	.354	40-139	.288	69-91	.758	49	126	175	6.3	71	3	122	70	6	98	349	12.5
35	WASHINGTON, Sacha	28-28	797:56	28.5	137-264	.519	0-0	.000	66-106	.623	93	121	214	7.6	75	3	36	75	41	47	340	12.1
12	PIERRE, Khamil	28-6	506:45	18.1	92-214	.430	2-9	.222	54-79	.684	54	86	140	5.0	70	2	20	42	12	27	240	8.6
4	GREENE, Madison	11-0	217:11	19.7	31-73	.425	10-28	.357	4-6	.667	5	11	16	1.5	22	0	13	14	0	15	76	6.9
13	PISSOTT, Justine	28-24	572:37	20.5	67-190	.353	43-117	.368	9-13	.692	12	48	60	2.1	46	1	21	32	14	7	186	6.6
11	OLIVER, Jordyn	27-23	715:06	26.5	63-108	.583	1-2	.500	14-21	.667	46	90	136	5.0	36	0	78	38	7	27	141	5.2
24	MAKURAT, Aga	28-3	429:05	15.3	43-119	.361	28-82	.341	11-14	.786	12	32	44	1.6	24	0	17	30	13	10	125	4.5
5	ALLEN, Ryanne	25-0	181:48	7.3	19-48	.396	14-39	.359	12-15	.800	7	19	26	1.0	17	0	13	7	1	8	64	2.6
14	MITCHELL, Aiyana	14-0	58:08	4.2	6-11	.545	0-0	.000	2-4	.500	4	7	11	0.8	10	0	0	3	4	0	14	1.0
2	BROWN, Jada	15-0	111:29	7.4	3-16	.188	2-13	.154	4-6	.667	1	9	10	0.7	12	0	5	6	0	2	12	0.8
21	LACHANCE, Bella	20-0	141:54	7.1	3-11	.273	0-4	.000	4-6	.667	2	14	16	0.8	9	0	14	4	1	8	10	0.5
Tea	nm										59	61	120					12				
Tot	tal	28	5600		706-1717	.411	183-567	.323	331-461	.718	370	691	1061	37.9	458	9	415	403	101	286	1926	68.8
Op	ponents	28	5600		637-1597	.399	167-581	.287	290-413	.702	318	684	1002	35.8	467	11	334	492	84	199	1731	61.8

# **Team Statistics**

	VANDY	OPP
Scoring	1926	1731
Points per game	68.8	61.8
Scoring margin	+7.0	-
Field goals-att	706-1717	637-1597
Field goal pct	.411	.399
3 point fg-att	183-567	167-581
3-point FG pct	.323	.287
3-pt FG made per game	6.5	6.0
Free throws-att	331-461	290-413
Free throw pct	.718	.702
F-Throws made per game	11.8	10.4
Rebounds	1061	1002
Rebounds per game	37.9	35.8
Rebounding margin	+2.1	-
Assists	415	334
Assists per game	14.8	11.9
Turnovers	403	492
Turnovers per game	14.4	17.6
Turnover margin	+3.2	-
Assist/turnover ratio	1.0	0.7
Steals	286	199
Steals per game	10.2	7.1
Blocks	101	84
Blocks per game	3.6	3.0
Winning streak	1	-
Home win streak	0	-
Attendance	43740	53141
Home games-Avg/Game	16-2734	10-5314
Neutral site-Avg/Game	-	2-232

# **Team Results**

Date	Opponent	Score	Att.	
11/06/2023	Kennesaw St.	W	98-51	2943
11/09/2023	at UT Martin	W	70-68	1987
11/12/2023	Fairfield	W	73-70	1886
11/15/2023	Western Ky.	W	77-74	1642
11/20/2023	Alabama St.	W	88-42	1612
11/24/2023	vs Iowa St.	W	68-53	235
11/25/2023	vs UNI	W	68-64	228
11/29/2023	at NC State	L	62-70	5500
12/03/2023	Louisiana Tech	W	71-63	1829
12/07/2023	at Butler	W	51-39	873
12/17/2023	Lipscomb	W	72-50	2258
12/20/2023	Dayton	W	70-53	1855
12/29/2023	FDU	W	73-41	1960
12/31/2023	Radford	W	80-53	1834
01/04/2024	at Mississippi St.	W	71-66	4261
01/07/2024	Florida	W	63-57	4737
01/11/2024	at Kentucky	W	95-73	3339
01/14/2024	Missouri	L	63-65	2560
01/18/2024	Auburn	W	53-50	1848
01/21/2024	at Tennessee	L	64-73	9088
01/28/2024	at South Carolina	L	74-91	18000
02/01/2024	Ole Miss	L	61-67	2106
02/05/2024	Alabama	L	66-74	2057
02/08/2024	LSU	L	62-85	6354
02/11/2024	at Georgia	W	61-55	3187
02/15/2024	at Texas A&M	W	49-45	3067
02/18/2024	Tennessee	L	61-86	6259
02/25/2024	at Arkansas	W	62-53	3839



# **2023-24 SEC STATS**

**Game Records** 

Record	Overall	Home	Away	Neutral
ALL GAMES	7-7	2-5	5-2	0-0
CONFERENCE	7-7	2-5	5-2	0-0
NON-CONFERENCE	0-0	0-0	0-0	0-0

#### Score by Periods

5 co. c						
Team	1st	2nd	3rd	4th	ОТ	ТОТ
Vanderbilt	189	218	261	237	0	905
Opponents	215	201	263	261	0	940

### **Team Box Score**

N.a	Diaves				Tota	ıl	3-Poi	nt	F-Thro	w		Rebo	unds									
NO.	Player	GP-GS	MIN	AVG	FG-FGA	FG%	3FG-3FGA	3FG%	FT-FTA	FT%	OFF	DEF	TOT	AVG	PF	DQ	Α	то	BLK	STL	PTS	AVG
23	MOORE, Iyana	14-14	526:35	37.6	77-189	.407	29-80	.363	56-62	.903	8	42	50	3.6	35	0	43	45	1	20	239	17.1
12	PIERRE, Khamil	14-5	314:26	22.5	55-128	.430	2-9	.222	39-55	.709	29	59	88	6.3	39	1	11	26	5	16	151	10.8
3	CAMBRIDGE, Jordyn	14-14	481:43	34.4	50-168	.298	16-72	.222	26-35	.743	15	52	67	4.8	43	3	58	40	3	34	142	10.1
35	WASHINGTON, Sacha	14-14	398:24	28.5	54-118	.458	0-0	.000	28-43	.651	41	53	94	6.7	42	3	13	36	17	16	136	9.7
13	PISSOTT, Justine	14-13	299:30	21.4	31-85	.365	21-58	.362	0-0	.000	5	30	35	2.5	21	1	8	20	8	5	83	5.9
11	OLIVER, Jordyn	14-10	371:56	26.6	26-49	.531	0-1	.000	6-9	.667	21	43	64	4.6	24	0	37	21	3	15	58	4.1
24	MAKURAT, Aga	14-0	190:51	13.6	16-49	.327	11-38	.289	3-4	.750	7	14	21	1.5	8	0	7	15	5	5	46	3.3
5	ALLEN, Ryanne	13-0	74:40	5.7	8-19	.421	7-18	.389	3-5	.600	1	6	7	0.5	9	0	0	4	1	2	26	2.0
14	MITCHELL, Aiyana	6-0	31:16	5.2	4-5	.800	0-0	.000	1-2	.500	2	2	4	0.7	6	0	0	1	3	0	9	1.5
2	BROWN, Jada	7-0	51:18	7.3	2-6	.333	2-5	.400	4-6	.667	0	1	1	0.1	7	0	0	2	0	1	10	1.4
21	LACHANCE, Bella	12-0	59:21	4.9	1-3	.333	0-1	.000	3-4	.750	0	6	6	0.5	6	0	4	1	0	1	5	0.4
Tea	am										32	32	64					8				
To	tal	14	2800		324-819	.396	88-282	.312	169-225	.751	161	340	501	35.8	240	8	181	219	46	115	905	64.6
Ор	ponents	14	2800		346-821	.421	74-254	.291	174-241	.722	162	346	508	36.3	223	5	161	211	48	108	940	67.1

# **Team Statistics**

	VANDY	OPF
Scoring	905	940
Points per game	64.6	67.1
Scoring margin	-2.5	-
Field goals-att	324-819	346-821
Field goal pct	.396	.421
3 point fg-att	88-282	74-254
3-point FG pct	.312	.291
3-pt FG made per game	6.3	5.3
Free throws-att	169-225	174-241
Free throw pct	.751	.722
F-Throws made per game	12.1	12.4
Rebounds	501	508
Rebounds per game	35.8	36.3
Rebounding margin	-0.5	-
Assists	181	161
Assists per game	12.9	11.5
Turnovers	219	211
Turnovers per game	15.6	15.1
Turnover margin	-0.6	-
Assist/turnover ratio	0.8	0.8
Steals	115	108
Steals per game	8.2	7.7
Blocks	46	48
Blocks per game	3.3	3.4
Winning streak	1	-
Home win streak	0	-
Attendance	25921	44781
Home games-Avg/Game	7-3703	7-6397
Neutral site-Avg/Game	-	0-0

# **Team Results**

Date	Opponent		Score	Att.
01/04/2024	at Mississippi St.	W	71-66	4261
01/07/2024	Florida	W	63-57	4737
01/11/2024	at Kentucky	W	95-73	3339
01/14/2024	Missouri	L	63-65	2560
01/18/2024	Auburn	W	53-50	1848
01/21/2024	at Tennessee	L	64-73	9088
01/28/2024	at South Carolina	L	74-91	18000
02/01/2024	Ole Miss	L	61-67	2106
02/05/2024	Alabama	L	66-74	2057
02/08/2024	LSU	L	62-85	6354
02/11/2024	at Georgia	W	61-55	3187
02/15/2024	at Texas A&M	W	49-45	3067
02/18/2024	Tennessee	L	61-86	6259
02/25/2024	at Arkansas	W	62-53	3839



# 2023-24 GAME LEADERS

OPPONENT	DATE	SCORE	W/L	POINTS	REBOUNDS	ASSISTS	STEALS	BLOCKS
Kennesaw State	11-06-23	98-51	W	Washington (16)	Allen/Pierre/Washington (6)	0 17	Cambridge (5)	Makurat/Pierre (2)
at UT Martin	11-09-23	70-68	W	Washington (18)	Cambridge (12)	Cambridge (6)	Cambridge (4)	Pissott/Washington (2)
Fairfield	11-12-23	73-70	W	Moore (25)	Washington (17)	Washington (7)	Cambridge (5)	N/A
Western Kentucky	11-15-23	77-74	W	Makurat (18)	Cambridge (13)	Cambridge (8)	Washington (5)	Washington (4)
Alabama State	11-20-23	88-42	W	Washington (24)	Washington (7)	Cambridge (7)	Cambridge (5)	Pierre (2)
vs. Iowa State	11-24-23	68-53	W	Moore (21)	Cambridge (11)	Cambridge/Moore/Oliver (3)	Washington (3)	Oliver/Washington (1)
vs. Northern Iowa	11-25-23	68-64	W	Cambridge (28)	Oliver (11)	Oliver (6)	Cambridge (7)	4 Tied w/ 1
at NC State	11-29-23	70-62	L	Cambridge (15)	Oliver (8)	Greene (4)	Cambridge (5)	Washington (5)
Louisiana Tech	12-03-23	71-63	W	Washington (33)	Cambridge (10)	Oliver (6)	Washington (8)	Washington (2)
at Butler	12-07-23	51-39	W	Cambridge (12)	Washington (9)	Moore/Oliver (4)	Cambridge (4)	Oliver/Washington (1)
Lipscomb	12-17-23	72-50	W	Cambridge (23)	Cambridge (14)	Cambridge (5)	Cambridge (4)	4 Tied w/ (1)
Dayton	12-20-23	70-53	W	Cambridge (22)	Washington (15)	Cambridge/Oliver/Washington (	3) Cambridge (5)	Washington (6)
FDU	12-29-23	73-41	W	Moore/Washington (14)	Pierre/Washington (7)	Cambridge (6)	Cambridge/Oliver (3)	Pissott (1)
Radford	12-31-23	80-53	W	Cambridge (18)	Washington (9)	Cambridge (5)	Cambridge (8)	Makurat (2)
at Mississippi State	01-04-24	71-66	W	Moore (29)	Oliver (9)	Cambridge (4)	Oliver (4)	Washington (3)
Florida	01-07-24	63-57	W	Cambridge (24)	Cambridge (8)	Cambridge (3)	4 Tied/ 3	Makurat (3)
at Kentucky	01/11/24	95-73	W	Moore (37)	Pierre/Washington (6)	Cambridge (12)	Cambridge/Moore (3)	5 Tied w/ 1
Missouri	01/14/24	65-63	L	Pierre (16)	Pierre (12)	Moore (5)	4 Tied w/ 2	Washington (2)
Auburn	01/18/24	53-50	W	Pierre (17)	Pierre (10)	Cambridge/Oliver (3)	Cambridge (3)	Washington (4)
at Tennessee	01/21/24	73-64	L	Moore (19)	Cambridge/Washington (6)	Moore/Oliver (5)	Cambridge (3)	Cambridge (2)
at South Carolina	01/28/24	91-74	L	Makurat/Washington (18)	Makurat/Washington (7)	Cambridge (8)	Cambridge (2)	Pissott (2)
Ole Miss	02/01/24	67-61	L	Moore (18)	Cambridge/Washington (6)	Oliver (7)	Oliver (3)	Makurat/Pissott/Washington (1)
Alabama	02/05/24	74-66	L	Moore/Washington (16)	Washington (10)	Moore (5)	Washington (2)	Oliver/Washington (2)
LSU	02/08/24	85-62	L	Moore (17)	Pierre (11)	Cambridge (6)	Cambridge (5)	Pierre (2)
at Georgia	02/11/24	61-55	W	Pierre (28)	Washington (11)	Moore (4)	Cambridge/Moore (3)	Pissott (2)
at Texas A&M	02/15/24	49-45	W	Pierre (11)	Pierre/Washington (8)	Oliver (4)	Moore/Washington (2)	Pissott/Washington (1)
Tennessee	02/18/24	61-86	L	Moore (25)	Washington (8)	Cambridge (6)	Cambridge/Pierre (3)	Makurat/Mitchell (1)
at Arkansas	02/25/24	62-53	W	Oliver (12)	Cambridge/Washington (8)	Moore (5)	Cambridge (4)	Moore (1)
POINTS		REE	BOUNDS		ASSISTS	STEALS	BL	OCKS
Moore	10 (5-5		shington			(13-3) Cambridge		shington 15 (11-4)
Cambridge	7 (6-1)		nbridge			8-1) Washington		kurat 7 (5-2)
Washington	7 (5-2)	Pie				4-3) Oliver		sott 7 (5-2)
Pierre	4 (3-1)	Oliv				2-0) Moore		erre 5 (4-1)
Makurat	2 (1-1)	Alle		\ ''	Greene 1 (	0-1) Pierre		mbridge 4 (3-1)
Oliver	1 (1-0)	Mai	kurat	1 (0-1)		Greene		ver 3 (3-0) chell 3 (3-0)
								ore 1 (1-0)
							IVIO	1 (1-0)

# GAME-BY-GAME STATS

			1	T. 1 . 1		2.0.1.1		F 11			D . I.									
		-		Total		3-Pointe		Free th				ounds			_					
Opponent	Date	Score		G-FGA		3FG-3FGA	PCT	FT-FTA	PCT	OFF	DEF	TOT	AVG	PF	Α	то	BLK		PTS	AVG
Kennesaw St.	11/06/2023	98-51 \		31-66	.470	10-24	.417	26-31	.839	13	26	39	39.0	15	22	9	6	12	98	98.0
at UT Martin	11/09/2023	70-68 \	-	28-69	.406	7-21	.333	7-12	.583	22	23	45	42.0	11	19	12	7	9	70	84.0
Fairfield	11/12/2023	73-70 \	N 2	23-59	.390	5-20	.250	22-33	.667	17	20	37	40.3	16	14	13	0	15	73	80.3
Western Ky.	11/15/2023	77-74 \	N 2	25-66	.379	9-25	.360	18-29	.621	23	27	50	42.8	15	17	19	5	12	77	79.5
Alabama St.	11/20/2023	88-42 \	N 3	35-59	.593	7-17	.412	11-17	.647	8	24	32	40.6	19	25	16	3	16	88	81.2
vs Iowa St.	11/24/2023	68-53 \	N 2	23-61	.377	7-28	.250	15-16	.938	9	28	37	40.0	16	13	8	2	10	68	79.0
vs UNI	11/25/2023	68-64 \	N 2	28-64	.438	7-17	.412	5-13	.385	12	27	39	39.9	20	15	10	4	12	68	77.4
at NC State	11/29/2023	62-70	L   2	23-67	.343	7-21	.333	9-10	.900	12	23	35	39.3	23	11	13	7	12	62	75.5
Louisiana Tech	12/03/2023	71-63 \	N 2	29-65	.446	5-22	.227	8-14	.571	16	18	34	38.7	16	22	15	2	15	71	75.0
at Butler	12/07/2023	51-39 \	N 2	22-64	.344	0-9	.000	7-12	.583	21	20	41	38.9	12	12	12	2	12	51	72.6
Lipscomb	12/17/2023	72-50 \	N 3	30-71	.423	5-16	.313	7-11	.636	15	32	47	39.6	10	10	7	4	8	72	72.5
Dayton	12/20/2023	70-53 \	N 2	26-54	.481	9-16	.563	9-16	.563	13	28	41	39.8	13	16	20	8	10	70	72.3
FDU	12/29/2023	73-41 \	N 2	26-61	.426	7-25	.280	14-17	.824	17	28	45	40.2	17	16	17	1	11	73	72.4
Radford	12/31/2023	80-53 \	N 3	33-72	.458	10-24	.417	4-5	.800	11	27	38	40.0	15	22	13	4	17	80	72.9
at Mississippi St.	01/04/2024	71-66 \	N 2	27-55	.491	7-20	.350	10-10	1.000	9	26	35	39.7	15	15	20	3	9	71	72.8
Florida	01/07/2024	63-57 \	N 1	L8-51	.353	4-13	.308	23-30	.767	11	28	39	39.6	14	8	25	5	15	63	72.2
at Kentucky	01/11/2024	95-73 \	N 3	38-65	.585	9-18	.500	10-11	.909	12	27	39	39.6	15	29	13	5	8	95	73.5
Missouri	01/14/2024	63-65	L 2	22-58	.379	6-23	.261	13-18	.722	13	31	44	39.8	17	12	14	3	8	63	72.9
Auburn	01/18/2024	53-50 \	N 1	L8-47	.383	4-19	.211	13-17	.765	6	29	35	39.6	14	10	21	5	6	53	71.9
at Tennessee	01/21/2024	64-73	L 2	25-60	.417	9-24	.375	5-6	.833	7	18	25	38.9	17	14	15	3	7	64	71.5
at South Carolina	01/28/2024	74-91	L 2	27-67	.403	8-25	.320	12-13	.923	15	20	35	38.7	14	13	9	2	3	74	71.6
Ole Miss	02/01/2024	61-67	L 2	21-53	.396	8-17	.471	11-21	.524	11	18	29	38.2	18	10	16	3	8	61	71.1
Alabama	02/05/2024	66-74	L 2	23-59	.390	9-24	.375	11-19	.579	14	21	35	38.1	21	13	12	4	5	66	70.9
LSU	02/08/2024	62-85	L 2	20-64	.313	6-32	.188	16-21	.762	14	21	35	38.0	23	11	19	5	13	62	70.5
at Georgia	02/11/2024	61-55 \	N 2	23-52	.442	2-14	.143	13-18	.722	10	27	37	37.9	13	13	17	3	10	61	70.2
at Texas A&M	02/15/2024	49-45 \	N 1	L8-56	.321	7-20	.350	6-9	.667	11	20	31	37.7	18	12	14	2	10	49	69.3
Tennessee	02/18/2024	61-86	L 2	24-73	.329	5-17	.294	8-11	.727	17	19	36	37.6	21	11	8	2	7	61	69.0
at Arkansas	02/25/2024	62-53 \	N 2	20-59	.339	4-16	.250	18-21	.857	11	35	46	37.9	20	10	16	1	6	62	68.8
Total		1926	706	6-1717	.411	183-567	.323	331-461	.718	370	691	1061	37.9	458	415	403	101	286	1926	68.8
Opponents		1731	63	7-1597	.399	167-581	.287	290-413	.702	318	684	1002	35.8	467	334	492	84	199	1731	61.8



# **GAME COMPARISONS**

Opponent	1st	2nd	3rd	4th	Final	Mar	Total FG	FG Pct	3-Pointers	3FG Pct	Free Throws	FT Pct	Rbds	Mar	Ast	TOver	Block	Steal	Fouls
Kennesaw State	31-8	<b>35</b> -21	17-8	15-14	<b>98</b> -51	+47	31-66/21-63	.470/.333	<b>10</b> -24/6-12	.417/.250	<b>26</b> -31/6-12	.839/.500	39/42	-3	22/8	9/24	6/3	12/3	15/ <b>26</b>
at UT Martin	13-18	13-12	24- <b>25</b>	20-13	70-68	+2	28-69/28-58	.406/.483	7-21/11-28	.333/.393	7-12/ <b>1-4</b>	.583/ <b>.250</b>	45/30	+15	19/22	12/14	7/3	9/6	11/15
Fairfield	22-17	16-13	21-15	14-25	73-70	+3	23-59/26-52	.390/.500	5-20/10-31	.250/.323	22-33/8-10	.667/.800	37/31	+6	14/19	13/26	<b>0</b> /2	15/4	16/24
Western Kentucky	18-16	13-12	23- <b>25</b>	23-21	77-74	+3	25-66/26-57	.379/.456	9-25/ <b>12</b> -32	.360/.375	18-29/10-12	.621/.833	<b>50</b> /29	+21	17/14	19/18	5/5	12/8	15/22
Alabama State	<b>36</b> -10	<b>8</b> -8	20-16	24-8	88-42	+46	35-59/ <b>13</b> -51	.593/.255	7-17/5-11	.412/ <b>.455</b>	11-17/11-20	.647/.550	32/38	-6	24/8	16/25	3/3	15/10	19-19
vs. Iowa State	11-12	17- <b>4</b>	15-24	25-13	68-53	+15	23-61/22-58	.377/.379	7-28/4-21	.250/.190	15-16/5-10	.938/.500	37/38	-1	13/19	8/16	2/2	10/3	16/15
vs. Northern Iowa	17-12	21-11	17-19	13-22	68-64	+4	28-64/22-53	.438/.415	7-17/7-28	.412/.250	5-13/13-16	<b>.385</b> /.813	39/34	+5	15/13	10/17	4/2	12/5	20/15
at NC State	11-13	15-22	10-19	<b>26</b> -16	62-70	-8	23-67/23-59	<b>.343</b> /.390	7-21/6-18	.333/.333	9-10/18- <b>30</b>	.900/.600	35/50	-15	11/11	13/15	7/ <b>7</b>	12/6	<b>23</b> /15
Louisiana Tech	19-16	11-10	24-15	17-22	71-63	+8	29-65/24-49	.446/.490	5-22/4-16	.227/.250	8-14/11-14	.571/.786	34/31	+3	22/14	15/24	2/4	15/10	16/13
at Butler	6-7	14- <b>4</b>	15-18	16-10	51-39	+12	22-64/14- <b>44</b>	.344/.318	<b>0-9</b> /7-25	<b>.000</b> /.280	7-12/4- <b>4</b>	.538/ <b>1.000</b>	41/31	+10	12/9	12/24	2/1	12/10	12/17
Lipscomb	15-10	24-11	13-17	20-12	72-50	+22	30-71/19/64	.423/.297	5-16/6-28	.313/.214	7-11/6-9	.636/.667	47/42	+5	10/19	<b>7</b> /12	4/1	8/4	<b>10</b> /13
Dayton	17-17	25-9	<b>9</b> -15	19-12	70-53	+17	26-54/19-61	.481/.311	9-16/7-23	<b>.563</b> /.304	9-16/8-10	.563/.800	41/30	+11	16/10	20/19	8/1	10/9	15/13
FDU	23-9	28-11	12- <b>7</b>	<b>10</b> -14	73-41	+32	26-61/15-51	.426/.294	7-25/7- <b>35</b>	.280/.200	14-17/4-7	.824/.571	45/30	+15	16/8	17/22	1/1	11/7	17/23
Radford	28-14	17-18	25- <b>7</b>	<b>10</b> -14	80-53	+27	33-72/19-56	.458/.339	<b>10</b> -24/4-19	.417/.211	<b>4-5</b> /11-14	.800/.786	38/38		22/8	13/24	4/1	<b>17</b> /6	15/12
at Mississippi Stat	e 18-14	18-19	20-17	15-16	71-66	+5	27-55/25-58	.491/.431	7-20/6-20	.350/.300	10-10/10-12	<b>1.000</b> /.833	35/ <b>28</b>	+7	15/14	20/14	3/6	9/13	15/14
Florida	11-19	15-7	16-19	21-12	63-57	+6	<b>18</b> -51/23-59	.353/.390	4-13/3-16	.308/.188	23-30/8-10	.767/.800	39/34	+5	<b>8</b> /8	<b>25</b> /24	4/5	15/ <b>17</b>	14/23
at Kentucky	23-13	21-21	<b>30</b> -19	21-20	95-73	+23	<b>38</b> -65/27-67	.585/.403	9-18/5-19	.500/.263	10-11/14-22	.909/.636	39/32	+7	<b>29</b> /11	13/14	5/3	8/7	15/14
Missouri	14-13	15-11	23-20	11-21	63-65	-2	22-58/25-55	.379/.455	6-23/9-22	.261/.409	13-18/6-11	.722/.545	44/28	+16	12/14	14/10	3/2	8/10	17/14
Auburn	<b>6</b> -9	16-14	18-18	13-9	53-50	+3	<b>18-47</b> /21-59	.383/.356	4-19/ <b>1</b> -13	.211/ <b>.077</b>	13-17/7-12	.765/.583	35/34	+1	10/12	21/15	5/2	6/9	14/18
at Tennessee	17-20	16-13	14-18	17-22	64-73	-9	25-60/26-55	.417/.473	9-24/4-15	.375/.267	5-6/17-18	.833/.944	<b>25</b> /35	-10	14/16	15/19	3/0	7/7	17/ <b>10</b>
at South Carolina	17-18	13- <b>24</b>	19- <b>25</b>	25-24	74- <b>91</b>	-17	27-67/ <b>35</b> -68	.403/ <b>.515</b>	8-25/7-23	.320/.304	12-13/14-18	.923/.778	35/37	-2	13/20	9/6	2/7	3/3	14/13
Ole Miss	12-9	17-21	15-21	17-16	61-67	-6	21-53/22-51	.396/.431	8-17/3- <b>10</b>	.471/.300	11-21/ <b>20</b> -24	.524/.833	29/39	-10	10/3	16/18	3/3	8/5	18/22
Alabama	12-16	21-8	19-22	14-28	66-74	-8	23-59/23-54	.390/.426	9-24/9-20	.375/.450	11-19/19-27	.579/.704	35/40	-5	13/12	12/12	4/5	5/6	21/15
LSU	7-22	13-17	20-19	22-27	62-85	-23	20-64/32- <b>73</b>	.438/.313	6- <b>32</b> /2-13	.188/.154	16-21/19-29	.762/.655	35/ <b>57</b>	-22	11/9	19/18	5/6	13/12	<b>23</b> /18
at Georgia	14-13	12-8	14-13	21-21	61-55	+6	23-52/21-59	.442/.356	2-14/5-18	.143/.278	13-18/8-10	.722/.800	37/31	+6	13/10	17/15	3/2	10/4	13/17
at Texas A&M	11-9	15-11	10-14	13-11	49-45	+4	18-56/18-50	.321/.360	7-20/4-14	.350/.286	6-9/5-10	.667/.500	31/39	-8	12/12	14/20	2/4	10/6	15/18
Tennessee	15- <b>30</b>	14-14	19-22	13-20	61-86	-25	24- <b>73</b> /31-59	.329/.525	5-17/9-21	.294/.429	8-11/15-20	.727/.750	36/43	-7	11-15	8/12	2/3	7/2	21/12
at Arkansas	12-10	12-13	24-16	14-14	62-53	+9	20-59/17-54	.339/.315	4-16/7-30	.250/.233	18-21/12-18	.857/.667	46/31	+15	10/5	16/14	1/1	6/7	20/18
SEASON TOTAL	456-394	475-367	506-493	489-477	1926-1731	+195	706-1717/637-1597	.411/.399	183-567/167-581	.323/.287	331-461/290-413	.718/.702	1061/1002	+59	415/334	403/492	101/84	286/199	458/467
SEASON AVG	16.3-14.1	17.0-13.1	18.1-17.6	17.5-17.0	69.8-61.8	+7.0	25.2-61.3/22.8-57.0		6.5-20.5/6.0-20.8		11.8-16.5/10.4-14.8		37.9/35.8	+2.1	14.8/11.9	14.4/17.6	3.6/3.0	10.2/7.1	16.4/16.7

KEY - SEASON HIGH | SEASON LOW

# 2023-24 GAME HIGHS & LOWS

		HIGHS
Points	98	Kennesaw State (11/06/23)
FG Made	38	at Kentucky (01/11/24)
FG Attempts	73	Tennessee (02/18/24)
3-Pt FG Made	10	Kennesaw State (11/06/23)
		Radford (12/31/23)
3-PT FG Attempts	32	LSU (02/08/24)
FT Made	26	Kennesaw State (11/06/23)
FT Attempts	33	Fairfield (11/12/23)
Rebounds	50	Western Kentucky (11/15/23)
Assists	29	at Kentucky (01/11/24)
Steals	17	Radford (12/31/23)
Blocks	8	Dayton (12/20/23)
Turnovers	25	Florida (01/07/24)
Fouls	23	at NC State (11/29/23)
		<u>LSU (02/08/24)</u>

		LOWS
Points	49	at Texas A&M (02/15/24)
FG Made	18	Florida (01/07/24)
		Auburn (01/18.24)
		at Texas A&M (02/15/24)
FG Attempts	47	Auburn (01/18/24)
3-Pt FG Made	0	at Butler (12/07/23)
3-PT FG Attempts	9	at Butler (12/07/23)
		<u>Dayton (12/20/23)</u>
FT Made	4	Radford (12/31/23)
FT Attempts	5	at NC State (11/29/23)
		Radford (12/31/23)
Rebounds	25	at Tennessee (01/21/24)
Assists	8	Florida (01/07/24)
Steals	3	at South Carolina (01/28/24)
Blocks	0	Fairfield (11/12/23)
Turnovers	7	Lipscomb (12/17/23)
Fouls	10	Lipscomb (12/17/23)



# **LAST TIME VANDY BASKETBALL...**

	LASI	TIME VAIVE
SCORING		
Less than 40 points	31, at East Tennessee St., Johns	
40-49 points	49, at Texas A&M in College S	
Less than 50 points and Won	49, at Texas A&M in College S	
90-99 points 100+ points (regulation)		<b>exington, Ky., 01/11/24</b> te in Nashville, 11/25/19
100+ points (regulation)		te in Nashville, 11/25/19
1001 points	100, at Tellilessee Stat	le III Nasiiville, 11/25/15
OPPONENT SCORING		
Less than 40 points	39, Butler in	Indianapolis, 12/07/23
40-49 points		n in Nashville, 12/29/23
Less than 50 points and Won	43, East Tennessee St., Johns	
90-99 points	91, South Carolina in Co	olumbia, S.C., 01/28/24
100+ points (regulation)		na in Nashville, 01/14/21
100+ points	106, South Carolin	na in Nashville, 01/14/21
FIELD GOAL PERCENTAGE		
20.0%29.9% shooting	27.9% (19-68), at Florida in Ga	
	9% (20-59), vs. Arkansas in Fayo	
	n 33.9% (20-59), vs. Arkansas in Fa 58.5% (38-65) vs. Kentucky in L	
.60.0% shooting or higher	69.2% (36-52) vs. Air Ford	0 , , , , ,
.00.0% SHOOting of Higher	09.270 (30-32) VS. All 1 010	.e III Nasiiville, 11/30/13
OPPONENT FIELD GOAL PE	RCENTAGE	
	.4% (15-51), Fairleigh Dickinson	n in Nashville, 12/29/23
	27.4% (17-62), East Tennessee St. in	
.30.0%39.9% shooting	31.5% (17-54), Arkansas in Faye	
.30.0%39.9% shooting and wo		
.50.0%59.9% shooting	52.5% (31-59), Tennessee in Na	shville, Tenn., 02/18/24
.60.0% shooting or higher	66.7% (28-42) Georg	ia in Nashville, 02/05/23
EDEE TUDOW DEDCEMTAGE		
FREE THROW PERCENTAGE		
Less than 50.0% 90.0%-99.9% 92.3%	38.5% (5-13) vs. Northern Iowa (12-13) vs. South Carolina in Co	
1.000%	10-10, at Mississippi St. in Sta	
1.000% with 10 or more makes	10-10, at Mississippi St. in Sta	
1.000 /0 With 10 of more makes	10 10, at mississippi st. iii st.	11 KVIIIC, 141331, 01/04/24
OPPONENT FREE THROW P	ERCENTAGE	
Less than 50.0%	25.0% (1-4), UT Martin in	Martin, Tenn., 11/09/23
90.0%-99.9%	91.3% (21-23), at Kansas in La	
1.000%		Indianapolis, 12/07/23
1.000% with 10 or more makes	12-12, Texas A&M in College	Station, Texas, 02/10/22
DACKETS MADE		
BASKETS MADE 40+ field goals made	46 at Tonnossoo Stat	te in Nashville, 11/25/19
10-14 3-point field goals made		d in Nashville, 12/31/23
15+ 3-point field goals made		te in Nashville, 12/28/21
Did not make a 3-pointer		Indianapolis, 12/07/23
Made 20+ free throws		a in Nashville, 01/07/24
Made less than five free throws		d in Nashville, 12/31/23
Made 5-10 free throws	8 (8-11), vs. Tennessee in Na	
OPPONENT BASKETS MADE		
40+ field goals made		ia in Nashville, 01/14/21
10-14 3-point field goals made	· · · · · · · · · · · · · · · · · · ·	v. in Nashville, 11/16/23
15+ 3-point field goals made		scaloosa, Ala., 02/16/23
Did not make a 3-pointer		ss in Nashville, 02/20/22
Made loss than five free throws	, ,,	s in Nashville, 02/01/24
Made less than five free throws  Made 5-10 free throws		Indianapolis, 12/07/23
Made 2-10 liee fillows	5 (5-10), Texas A&M in College S	tation, rexas, 02/15/24
REBOUNDS		
10-20 rebounds	20, vs. Georg	ia in Nashville, 02/05/23

STEALS 0-5 steals	3, vs. South Carolina in Columbia, S.C., 01/28/24
15-19 steals	15, vs. Florida in Nashville, 01/07/24
20+ steals	15, VS. Florida III Nasilville, 01/07/24
20 · Steats	
OPPONENT STEALS	
0-5 steals	2, Tennessee in Nashville, Tenn., 02/18/24
15-19 steals	17, Florida in Nashville, 01/07/24
20+ steals	22, UCLA in Boston, Mass., 11/26/95
ASSISTS	
0-9 assists	8, Florida in Nashville, 01/07/24
15-19 assists	16, vs. Fairleigh Dickinson in Nashville, 12/29/23
20-25 assists	22, vs. Radford in Nashville, 12/31/23
25-30 assists	29, vs. Kentucky in Lexington, Ky., 01/11/24
OPPONENT ASSISTS	
0-9 assists	5, Arkansas in Fayetteville, Ark., 02/25/24
15-19 assists	15, Tennessee in Nashville, Tenn., 02/18/24
20-25 assists	20, South Carolina in Columbia, S.C., 01/28/24
TUDNOVEDS	
TURNOVERS 5-10 turnovers	8, vs. Tennessee in Nashville, Tenn., 02/18/24
25-30 turnovers	25, vs. Florida in Nashville, 01/07/24
More than 35 turnovers	37, UCLA in Boston, Mass., 11/26/95
More than 35 turnovers	31, OCEA III BOSCOII, Mass., 11/20/33
OPPONENT TURNOVER	
5-10 turnovers	6, South Carolina in Columbia, S.C., 01/28/24
20-25 turnovers	20, Texas A&M in College Station, Texas, 02/15/24
25-30 turnovers	25, Alabama State in Nashville, 11/20/23
BLOCKED SHOTS	
0 Blocks	0, vs. Fairfield in Nashville, 11/12/23
0 Blocks 5-9 blocked shots	0, vs. Fairfield in Nashville, 11/12/23 5, vs. LSU in Nashville, 02/08/24
	5, vs. LSU in Nashville, 02/08/24
5-9 blocked shots	5, vs. LSU in Nashville, 02/08/24
5-9 blocked shots  OPPONENT BLOCKED S	5, vs. LSU in Nashville, 02/08/24  SHOTS  0, Tennessee in Knoxville, 01/21/24 6, LSU in Nashville, 02/08/24
5-9 blocked shots  OPPONENT BLOCKED S 0 Blocks	5, vs. LSU in Nashville, 02/08/24 SHOTS  0, Tennessee in Knoxville, 01/21/24
5-9 blocked shots  OPPONENT BLOCKED S  0 Blocks 5-9 blocked shots	5, vs. LSU in Nashville, 02/08/24  SHOTS  0, Tennessee in Knoxville, 01/21/24 6, LSU in Nashville, 02/08/24
5-9 blocked shots  OPPONENT BLOCKED S  0 Blocks 5-9 blocked shots  10+ blocked shots	5, vs. LSU in Nashville, 02/08/24  SHOTS  0, Tennessee in Knoxville, 01/21/24 6, LSU in Nashville, 02/08/24
5-9 blocked shots  OPPONENT BLOCKED S  0 Blocks 5-9 blocked shots  10+ blocked shots  MARGIN OF VICTORY 1 point 2 points	5, vs. LSU in Nashville, 02/08/24  SHOTS  0, Tennessee in Knoxville, 01/21/24 6, LSU in Nashville, 02/08/24 14, South Carolina in Nashville, 01/19/23  vs. Lipscomb (72-71) in Nashville, 12/18/22 vs. UT Martin (70-68) in Martin, Tenn., 11/09/23
5-9 blocked shots  OPPONENT BLOCKED S  0 Blocks 5-9 blocked shots  10+ blocked shots  MARGIN OF VICTORY 1 point 2 points 20-30 points	5, vs. LSU in Nashville, 02/08/24  6, LSU in Nashville, 01/21/24  6, LSU in Nashville, 01/21/24  14, South Carolina in Nashville, 01/19/23  vs. Lipscomb (72-71) in Nashville, 12/18/22  vs. UT Martin (70-68) in Martin, Tenn., 11/09/23  22, vs. Kentucky in Lexington, Ky., 01/11/24
5-9 blocked shots  OPPONENT BLOCKED S  0 Blocks 5-9 blocked shots  10+ blocked shots  MARGIN OF VICTORY 1 point 2 points	5, vs. LSU in Nashville, 02/08/24  6, LSU in Nashville, 01/21/24 6, LSU in Nashville, 02/08/24 14, South Carolina in Nashville, 01/19/23  vs. Lipscomb (72-71) in Nashville, 12/18/22 vs. UT Martin (70-68) in Martin, Tenn., 11/09/23 22, vs. Kentucky in Lexington, Ky., 01/11/24 32, vs. Fairleigh Dickinson (73-41) in Nashville, 12/29/23
5-9 blocked shots  OPPONENT BLOCKED S 0 Blocks 5-9 blocked shots 10+ blocked shots  MARGIN OF VICTORY 1 point 2 points 20-30 points Back-to-back 20+ points	5, vs. LSU in Nashville, 02/08/24  SHOTS  0, Tennessee in Knoxville, 01/21/24 6, LSU in Nashville, 02/08/24 14, South Carolina in Nashville, 01/19/23  vs. Lipscomb (72-71) in Nashville, 12/18/22 vs. UT Martin (70-68) in Martin, Tenn., 11/09/23 22, vs. Kentucky in Lexington, Ky., 01/11/24 32, vs. Fairleigh Dickinson (73-41) in Nashville, 12/29/23 27, vs. Radford (80-53) in Nashville, 12/31/23
5-9 blocked shots  OPPONENT BLOCKED S  0 Blocks 5-9 blocked shots  10+ blocked shots  MARGIN OF VICTORY 1 point 2 points 20-30 points Back-to-back 20+ points 30-39 points	5, vs. LSU in Nashville, 02/08/24  6, LSU in Nashville, 01/21/24 6, LSU in Nashville, 02/08/24 14, South Carolina in Nashville, 01/19/23  vs. Lipscomb (72-71) in Nashville, 12/18/22 vs. UT Martin (70-68) in Martin, Tenn., 11/09/23 22, vs. Kentucky in Lexington, Ky., 01/11/24 32, vs. Fairleigh Dickinson (73-41) in Nashville, 12/29/23 27, vs. Radford (80-53) in Nashville, 12/31/23 32, vs. Fairleigh Dickinson (73-41) in Nashville, 12/29/23
5-9 blocked shots  OPPONENT BLOCKED S 0 Blocks 5-9 blocked shots 10+ blocked shots  MARGIN OF VICTORY 1 point 2 points 20-30 points Back-to-back 20+ points	5, vs. LSU in Nashville, 02/08/24  6, LSU in Nashville, 01/21/24 6, LSU in Nashville, 02/08/24 14, South Carolina in Nashville, 01/19/23  vs. Lipscomb (72-71) in Nashville, 12/18/22 vs. UT Martin (70-68) in Martin, Tenn., 11/09/23 22, vs. Kentucky in Lexington, Ky., 01/11/24 32, vs. Fairleigh Dickinson (73-41) in Nashville, 12/29/23 27, vs. Radford (80-53) in Nashville, 12/31/23 32, vs. Fairleigh Dickinson (73-41) in Nashville, 12/29/23 46, vs. Alabama State in Nashville, 11/20/23
5-9 blocked shots  OPPONENT BLOCKED S  0 Blocks 5-9 blocked shots  10+ blocked shots  MARGIN OF VICTORY 1 point 2 points 20-30 points Back-to-back 20+ points  30-39 points 40-49 points	5, vs. LSU in Nashville, 02/08/24  6, LSU in Nashville, 01/21/24 6, LSU in Nashville, 02/08/24 14, South Carolina in Nashville, 01/19/23  vs. Lipscomb (72-71) in Nashville, 12/18/22 vs. UT Martin (70-68) in Martin, Tenn., 11/09/23 22, vs. Kentucky in Lexington, Ky., 01/11/24 32, vs. Fairleigh Dickinson (73-41) in Nashville, 12/29/23 27, vs. Radford (80-53) in Nashville, 12/31/23 32, vs. Fairleigh Dickinson (73-41) in Nashville, 12/29/23
5-9 blocked shots  OPPONENT BLOCKED S 0 Blocks 5-9 blocked shots 10+ blocked shots  MARGIN OF VICTORY 1 point 2 points 20-30 points Back-to-back 20+ points 30-39 points 40-49 points 50+ points	5, vs. LSU in Nashville, 02/08/24  6, LSU in Nashville, 01/21/24 6, LSU in Nashville, 02/08/24 14, South Carolina in Nashville, 01/19/23  vs. Lipscomb (72-71) in Nashville, 12/18/22 vs. UT Martin (70-68) in Martin, Tenn., 11/09/23 22, vs. Kentucky in Lexington, Ky., 01/11/24 32, vs. Fairleigh Dickinson (73-41) in Nashville, 12/29/23 27, vs. Radford (80-53) in Nashville, 12/31/23 32, vs. Fairleigh Dickinson (73-41) in Nashville, 12/29/23 46, vs. Alabama State in Nashville, 11/20/23 52, vs. Alabama State (94-42) in Nashville, 12/28/21
5-9 blocked shots  OPPONENT BLOCKED S 0 Blocks 5-9 blocked shots 10+ blocked shots  MARGIN OF VICTORY 1 point 2 points 20-30 points Back-to-back 20+ points 30-39 points 40-49 points 50+ points Single-overtime win	5, vs. LSU in Nashville, 02/08/24  6, LSU in Nashville, 01/21/24  6, LSU in Nashville, 02/08/24  14, South Carolina in Nashville, 01/19/23  vs. Lipscomb (72-71) in Nashville, 12/18/22  vs. UT Martin (70-68) in Martin, Tenn., 11/09/23  22, vs. Kentucky in Lexington, Ky., 01/11/24  32, vs. Fairleigh Dickinson (73-41) in Nashville, 12/29/23  27, vs. Radford (80-53) in Nashville, 12/29/23  32, vs. Fairleigh Dickinson (73-41) in Nashville, 12/29/23  46, vs. Alabama State in Nashville, 11/20/23  52, vs. Alabama State (94-42) in Nashville, 12/28/21  vs. Lipscomb (72-71) in Nashville, 12/18/22
5-9 blocked shots  OPPONENT BLOCKED S 0 Blocks 5-9 blocked shots 10+ blocked shots  MARGIN OF VICTORY 1 point 2 points 20-30 points Back-to-back 20+ points 30-39 points 40-49 points 50+ points Single-overtime win Double-overtime win	5, vs. LSU in Nashville, 02/08/24 6, LSU in Nashville, 01/21/24 6, LSU in Nashville, 02/08/24 14, South Carolina in Nashville, 01/19/23  vs. Lipscomb (72-71) in Nashville, 12/18/22 vs. UT Martin (70-68) in Martin, Tenn., 11/09/23 22, vs. Kentucky in Lexington, Ky., 01/11/24 32, vs. Fairleigh Dickinson (73-41) in Nashville, 12/29/23 27, vs. Radford (80-53) in Nashville, 12/29/23 32, vs. Fairleigh Dickinson (73-41) in Nashville, 12/29/23 46, vs. Alabama State in Nashville, 11/20/23 52, vs. Alabama State (94-42) in Nashville, 12/28/21 vs. Lipscomb (72-71) in Nashville, 12/18/22 at Florida (106-98) in Gainesville, Fla., 02/06/11 NEVER OCCURRED
5-9 blocked shots  OPPONENT BLOCKED S  0 Blocks 5-9 blocked shots  10+ blocked shots  MARGIN OF VICTORY 1 point 2 points 20-30 points Back-to-back 20+ points  30-39 points 40-49 points 50+ points Single-overtime win Double-overtime win Triple-overtime win	5, vs. LSU in Nashville, 02/08/24 6, LSU in Nashville, 01/21/24 6, LSU in Nashville, 02/08/24 14, South Carolina in Nashville, 01/19/23  vs. Lipscomb (72-71) in Nashville, 12/18/22 vs. UT Martin (70-68) in Martin, Tenn., 11/09/23 22, vs. Kentucky in Lexington, Ky., 01/11/24 32, vs. Fairleigh Dickinson (73-41) in Nashville, 12/29/23 27, vs. Radford (80-53) in Nashville, 12/29/23 32, vs. Fairleigh Dickinson (73-41) in Nashville, 12/29/23 46, vs. Alabama State in Nashville, 11/20/23 52, vs. Alabama State (94-42) in Nashville, 12/28/21 vs. Lipscomb (72-71) in Nashville, 12/18/22 at Florida (106-98) in Gainesville, Fla., 02/06/11 NEVER OCCURRED
5-9 blocked shots  OPPONENT BLOCKED S  0 Blocks 5-9 blocked shots  10+ blocked shots  MARGIN OF VICTORY 1 point 2 points 20-30 points Back-to-back 20+ points  30-39 points 40-49 points 50+ points Single-overtime win Double-overtime win Triple-overtime win OPPONENT MARGIN OF	5, vs. LSU in Nashville, 02/08/24  6, LSU in Nashville, 01/21/24  6, LSU in Nashville, 01/21/24  14, South Carolina in Nashville, 01/19/23  vs. Lipscomb (72-71) in Nashville, 12/18/22  vs. UT Martin (70-68) in Martin, Tenn., 11/09/23  22, vs. Kentucky in Lexington, Ky., 01/11/24  32, vs. Fairleigh Dickinson (73-41) in Nashville, 12/29/23  27, vs. Radford (80-53) in Nashville, 12/29/23  32, vs. Fairleigh Dickinson (73-41) in Nashville, 12/29/23  46, vs. Alabama State in Nashville, 11/20/23  52, vs. Alabama State (94-42) in Nashville, 12/28/21  vs. Lipscomb (72-71) in Nashville, 12/18/22  at Florida (106-98) in Gainesville, Fla., 02/06/11  NEVER OCCURRED
5-9 blocked shots  OPPONENT BLOCKED S  0 Blocks 5-9 blocked shots  10+ blocked shots  MARGIN OF VICTORY 1 point 2 points 20-30 points Back-to-back 20+ points  30-39 points 40-49 points 50+ points Single-overtime win Double-overtime win Triple-overtime win  OPPONENT MARGIN OF 1 point	5, vs. LSU in Nashville, 02/08/24  6, LSU in Nashville, 01/21/24  6, LSU in Nashville, 01/21/24  14, South Carolina in Nashville, 01/19/23  vs. Lipscomb (72-71) in Nashville, 12/18/22  vs. UT Martin (70-68) in Martin, Tenn., 11/09/23  22, vs. Kentucky in Lexington, Ky., 01/11/24  32, vs. Fairleigh Dickinson (73-41) in Nashville, 12/29/23  27, vs. Radford (80-53) in Nashville, 12/29/23  32, vs. Fairleigh Dickinson (73-41) in Nashville, 12/29/23  46, vs. Alabama State in Nashville, 11/20/23  52, vs. Alabama State (94-42) in Nashville, 12/28/21  vs. Lipscomb (72-71) in Nashville, 12/18/22  at Florida (106-98) in Gainesville, Fla., 02/06/11  NEVER OCCURRED
5-9 blocked shots  OPPONENT BLOCKED S  0 Blocks 5-9 blocked shots  10+ blocked shots  MARGIN OF VICTORY 1 point 2 points 20-30 points Back-to-back 20+ points  30-39 points 40-49 points 50+ points Single-overtime win Double-overtime win Triple-overtime win  OPPONENT MARGIN OF 1 point 2 points	5, vs. LSU in Nashville, 02/08/24  6, LSU in Nashville, 01/21/24 6, LSU in Nashville, 01/21/24 14, South Carolina in Nashville, 01/19/23  vs. Lipscomb (72-71) in Nashville, 12/18/22 vs. UT Martin (70-68) in Martin, Tenn., 11/09/23 22, vs. Kentucky in Lexington, Ky., 01/11/24 32, vs. Fairleigh Dickinson (73-41) in Nashville, 12/29/23 27, vs. Radford (80-53) in Nashville, 12/31/23 32, vs. Fairleigh Dickinson (73-41) in Nashville, 12/29/23 46, vs. Alabama State in Nashville, 11/20/23 52, vs. Alabama State (94-42) in Nashville, 12/28/21 vs. Lipscomb (72-71) in Nashville, 12/28/21 vs. Lipscomb (72-71) in Nashville, 12/18/22 at Florida (106-98) in Gainesville, Fla., 02/06/11 NEVER OCCURRED  FVICTORY  vs. Florida (53-52) in Greenville, S.C., 03/03/22 vs. Missouri (65-63) in Nashville, 01/14/24 25 (86-61), vs. Tennessee in Nashville, Tenn., 02/18/24 25, at LSU (88-63) in Baton Rouge, La., 01/01/23
5-9 blocked shots  OPPONENT BLOCKED S  0 Blocks 5-9 blocked shots  10+ blocked shots  MARGIN OF VICTORY 1 point 2 points 20-30 points Back-to-back 20+ points  30-39 points 40-49 points 50+ points Single-overtime win Double-overtime win Triple-overtime win  OPPONENT MARGIN OF 1 point 2 points 20-30 points	5, vs. LSU in Nashville, 02/08/24  6, LSU in Nashville, 01/21/24  6, LSU in Nashville, 02/08/24  14, South Carolina in Nashville, 01/19/23  vs. Lipscomb (72-71) in Nashville, 12/18/22  vs. UT Martin (70-68) in Martin, Tenn., 11/09/23  22, vs. Kentucky in Lexington, Ky., 01/11/24  32, vs. Fairleigh Dickinson (73-41) in Nashville, 12/29/23  27, vs. Radford (80-53) in Nashville, 12/31/23  32, vs. Fairleigh Dickinson (73-41) in Nashville, 12/29/23  46, vs. Alabama State in Nashville, 12/29/23  52, vs. Alabama State (94-42) in Nashville, 12/28/21  vs. Lipscomb (72-71) in Nashville, 12/28/21  vs. Lipscomb (72-71) in Nashville, 12/18/22  at Florida (106-98) in Gainesville, Fla., 02/06/11  NEVER OCCURRED  FVICTORY  vs. Florida (53-52) in Greenville, S.C., 03/03/22  vs. Missouri (65-63) in Nashville, 01/14/24  25 (86-61), vs. Tennessee in Nashville, Tenn., 02/18/24  25, at LSU (88-63) in Baton Rouge, La., 01/01/23  21, at Ole Miss (74-53) in Oxford, Miss., 01/05/23
5-9 blocked shots  OPPONENT BLOCKED S  0 Blocks 5-9 blocked shots  10+ blocked shots  MARGIN OF VICTORY 1 point 2 points 20-30 points Back-to-back 20+ points  30-39 points 40-49 points 50+ points Single-overtime win Double-overtime win Triple-overtime win  OPPONENT MARGIN OF 1 point 2 points 20-30 points	5, vs. LSU in Nashville, 02/08/24 6, LSU in Nashville, 01/21/24 6, LSU in Nashville, 02/08/24 14, South Carolina in Nashville, 01/19/23  vs. Lipscomb (72-71) in Nashville, 12/18/22 vs. UT Martin (70-68) in Martin, Tenn., 11/09/23 22, vs. Kentucky in Lexington, Ky., 01/11/24 32, vs. Fairleigh Dickinson (73-41) in Nashville, 12/29/23 27, vs. Radford (80-53) in Nashville, 12/29/23 32, vs. Fairleigh Dickinson (73-41) in Nashville, 12/29/23 46, vs. Alabama State in Nashville, 11/20/23 52, vs. Alabama State (94-42) in Nashville, 12/28/21 vs. Lipscomb (72-71) in Nashville, 12/28/21 vs. Lipscomb (72-71) in Nashville, 12/18/22 at Florida (106-98) in Gainesville, Fla., 02/06/11 NEVER OCCURRED  FVICTORY  vs. Florida (53-52) in Greenville, S.C., 03/03/22 vs. Missouri (65-63) in Nashville, 01/14/24 25 (86-61), vs. Tennessee in Nashville, Tenn., 02/18/24 25, at LSU (88-63) in Baton Rouge, La., 01/01/23 21, at Ole Miss (74-53) in Oxford, Miss., 01/05/23 37, Alabama (98-61) in Tuscaloosa, Ala., 01/26/20
5-9 blocked shots  OPPONENT BLOCKED S 0 Blocks 5-9 blocked shots 10+ blocked shots  MARGIN OF VICTORY 1 point 2 points 20-30 points Back-to-back 20+ points 30-39 points 40-49 points 50+ points Single-overtime win Double-overtime win Triple-overtime win Triple-overtime win OPPONENT MARGIN OF 1 point 2 points 20-30 points Back-to-back 20+ points	5, vs. LSU in Nashville, 02/08/24 6, LSU in Nashville, 01/21/24 6, LSU in Nashville, 02/08/24 14, South Carolina in Nashville, 01/19/23  vs. Lipscomb (72-71) in Nashville, 12/18/22 vs. UT Martin (70-68) in Martin, Tenn., 11/09/23 22, vs. Kentucky in Lexington, Ky., 01/11/24 32, vs. Fairleigh Dickinson (73-41) in Nashville, 12/29/23 27, vs. Radford (80-53) in Nashville, 12/29/23 27, vs. Radford (80-53) in Nashville, 12/29/23 46, vs. Alabama State in Nashville, 11/20/23 52, vs. Alabama State (94-42) in Nashville, 12/28/21 vs. Lipscomb (72-71) in Nashville, 12/18/22 at Florida (106-98) in Gainesville, Fla., 02/06/11 NEVER OCCURRED  FVICTORY  vs. Florida (53-52) in Greenville, S.C., 03/03/22 vs. Missouri (65-63) in Nashville, 01/14/24 25 (86-61), vs. Tennessee in Nashville, Tenn., 02/18/24 25, at LSU (88-63) in Baton Rouge, La., 01/01/23 21, at Ole Miss (74-53) in Oxford, Miss., 01/05/23 37, Alabama (98-61) in Tuscaloosa, Ala., 01/26/20 48, South Carolina (96-48) in Nashville, Tenn., 01/19/23
5-9 blocked shots  OPPONENT BLOCKED S 0 Blocks 5-9 blocked shots 10+ blocked shots  MARGIN OF VICTORY 1 point 2 points 20-30 points Back-to-back 20+ points 30-39 points 40-49 points 50+ points Single-overtime win Double-overtime win Triple-overtime win 7 point 2 points 20-30 points Back-to-back 20+ points 30-39 points 30-39 points 30-39 points 40-49 points 50+ points	5, vs. LSU in Nashville, 02/08/24 6, LSU in Nashville, 01/21/24 6, LSU in Nashville, 02/08/24 14, South Carolina in Nashville, 01/19/23  vs. Lipscomb (72-71) in Nashville, 12/18/22 vs. UT Martin (70-68) in Martin, Tenn., 11/09/23 22, vs. Kentucky in Lexington, Ky., 01/11/24 32, vs. Fairleigh Dickinson (73-41) in Nashville, 12/29/23 27, vs. Radford (80-53) in Nashville, 12/31/23 32, vs. Fairleigh Dickinson (73-41) in Nashville, 12/29/23 46, vs. Alabama State in Nashville, 11/20/23 52, vs. Alabama State (94-42) in Nashville, 12/28/21 vs. Lipscomb (72-71) in Nashville, 12/18/22 at Florida (106-98) in Gainesville, Fla., 02/06/11 NEVER OCCURRED  FVICTORY  vs. Florida (53-52) in Greenville, S.C., 03/03/22 vs. Missouri (65-63) in Nashville, 01/14/24 25 (86-61), vs. Tennessee in Nashville, Tenn., 02/18/24 25, at LSU (88-63) in Baton Rouge, La., 01/01/23 21, at Ole Miss (74-53) in Oxford, Miss., 01/05/23 37, Alabama (98-61) in Tuscaloosa, Ala., 01/26/20 48, South Carolina (96-48) in Nashville, Tenn., 01/19/23 55, at South Carolina in Columbia, S.C., 01/24/22
5-9 blocked shots  OPPONENT BLOCKED S 0 Blocks 5-9 blocked shots 10+ blocked shots  MARGIN OF VICTORY 1 point 2 points 20-30 points Back-to-back 20+ points 30-39 points 40-49 points 50+ points Single-overtime win Double-overtime win Triple-overtime win 7 point 2 points 20-30 points 30-39 points 40-49 points 50+ point 2 points 30-39 points 30-39 points 30-39 points 40-49 points 50+ points 50+ points 50+ points 50+ points 50+ points	5, vs. LSU in Nashville, 02/08/24 6, LSU in Nashville, 01/21/24 6, LSU in Nashville, 01/21/24 14, South Carolina in Nashville, 01/19/23  vs. Lipscomb (72-71) in Nashville, 12/18/22 vs. UT Martin (70-68) in Martin, Tenn., 11/09/23 22, vs. Kentucky in Lexington, Ky., 01/11/24 32, vs. Fairleigh Dickinson (73-41) in Nashville, 12/29/23 27, vs. Radford (80-53) in Nashville, 12/31/23 32, vs. Fairleigh Dickinson (73-41) in Nashville, 12/31/23 52, vs. Alabama State in Nashville, 11/20/23 46, vs. Alabama State in Nashville, 11/20/23 52, vs. Alabama State (94-42) in Nashville, 12/28/21 vs. Lipscomb (72-71) in Nashville, 12/18/22 at Florida (106-98) in Gainesville, Fla., 02/06/11 NEVER OCCURRED  F VICTORY  vs. Florida (53-52) in Greenville, S.C., 03/03/22 vs. Missouri (65-63) in Nashville, 01/14/24 25 (86-61), vs. Tennessee in Nashville, Tenn., 02/18/24 25, at LSU (88-63) in Baton Rouge, La., 01/01/23 31, Alabama (98-61) in Tuscaloosa, Ala., 01/26/20 48, South Carolina (96-48) in Nashville, Tenn., 01/19/23 55, at South Carolina in Columbia, S.C., 01/24/22 Alabama (77-71) in Nashville, 02/06/22
5-9 blocked shots  OPPONENT BLOCKED S 0 Blocks 5-9 blocked shots 10+ blocked shots  MARGIN OF VICTORY 1 point 2 points 20-30 points Back-to-back 20+ points 30-39 points 40-49 points 50+ points Single-overtime win Double-overtime win Triple-overtime win 7 point 2 points 20-30 points Back-to-back 20+ points 30-39 points 30-39 points 30-39 points 40-49 points 50+ points	5, vs. LSU in Nashville, 02/08/24 6, LSU in Nashville, 01/21/24 6, LSU in Nashville, 02/08/24 14, South Carolina in Nashville, 01/19/23  vs. Lipscomb (72-71) in Nashville, 12/18/22 vs. UT Martin (70-68) in Martin, Tenn., 11/09/23 22, vs. Kentucky in Lexington, Ky., 01/11/24 32, vs. Fairleigh Dickinson (73-41) in Nashville, 12/29/23 27, vs. Radford (80-53) in Nashville, 12/31/23 32, vs. Fairleigh Dickinson (73-41) in Nashville, 12/29/23 46, vs. Alabama State in Nashville, 11/20/23 52, vs. Alabama State (94-42) in Nashville, 12/28/21 vs. Lipscomb (72-71) in Nashville, 12/18/22 at Florida (106-98) in Gainesville, Fla., 02/06/11 NEVER OCCURRED  FVICTORY  vs. Florida (53-52) in Greenville, S.C., 03/03/22 vs. Missouri (65-63) in Nashville, 01/14/24 25 (86-61), vs. Tennessee in Nashville, Tenn., 02/18/24 25, at LSU (88-63) in Baton Rouge, La., 01/01/23 21, at Ole Miss (74-53) in Oxford, Miss., 01/05/23 37, Alabama (98-61) in Tuscaloosa, Ala., 01/26/20 48, South Carolina (96-48) in Nashville, Tenn., 01/19/23 55, at South Carolina in Columbia, S.C., 01/24/22

50+ rebounds

50+ rebounds

20+ rebound margin

20+ rebound margin

OPPONENT REBOUNDS

53, Alabama State in Nashville, 12/28/21

50, NC State in Raleigh, NC, 11/29/23 +22, LSU in Nashville, 02/08/24

+21, vs. Western Kentucky in Nashville, 11/15/23



2023-24 OVERALL

# **LAST TIME...**

A DORE SCORED 30-OR-MORE POINTS

Jan. 11, 2024 - Iyana Moore - 37 Pts - at Kentucky

AN OPP. SCORED 30-OR-MORE POINTS
Feb. 9, 2023 - Makayla Daniels, Arkansas - 31 pts

A DORE COLLECTED 15-OR-MORE REBOUNDS Nov. 12, 2023 - Sacha Washington - 17 Reb vs. Fairfield

AN OPP. COLLECTED 15-OR-MORE REBOUNDS Feb. 8, 2024 - Angel Reese, LSU - 16 Reb

A DORE COLLECTED 10-OR-MORE ASSISTS

Jan. 11, 2024 - Jordyn Cambridge - 12 Ast - at Kentucky

AN OPP. COLLECTED 10-OR-MORE ASSISTS Jan. 1, 2023 - Alexis Morris, at LSU - 12 Ast

A DORE HAD FIVE-OR-MORE STEALS Feb. 8, 2024 - Jordyn Cambridge - 5 Stl vs. LSU

AN OPP. HAD FIVE-OR-MORE STEALS Feb. 8, 2024 - Aneesah Morrow, LSU - 6 Stl

A DORE HAD FIVE-OR-MORE BLOCKS
Dec. 20, 2023 - Sacha Washington - 6 BLK vs. Dayton

AN OPP. HAD FIVE-OR-MORE BLOCKS

A DORE MADE 10-OR-MORE FIELD GOALS Feb. 11, 2024 - Khamil Pierre - 12 FGM at Georgia

AN OPP. MADE 10-OR-MORE FIELD GOALS
Feb. 18, 2024 - Rickea Jackson, Tennessee - 11 FGM

A DORE ATTEMPTED 20-OR-MORE FIELD GOALS
Feb. 18, 2024 - Jordyn Cambridge - 20 FGA vs. Tennessee

AN OPP. ATTEMPTED 20-OR-MORE FIELD GOALS Feb. 25, 2024 - Samara Spencer - 21 FGA - Arkansas

A DORE MADE 10-OR-MORE FREE THROWS Nov. 12, 2023 - Sacha Washington - 10 FTM vs. Fairfield

AN OPP. MADE 10-OR-MORE FREE THROWS Feb. 5, 2023 - Diamond Battles, Georgia - 10 FTM

A DORE MADE FIVE-OR-MORE 3-PT FG
Dec. 20, 2023 - Justine Pissott - 5 3PT FGM vs. Dayton

AN OPP. MADE FIVE-OR-MORE 3-PT FG Feb. 5, 2024 - Aaliyah Nye, Alabama - 5 3PT FGM

VANDY HAD 5-OR-MORE PLAYERS IN DOUBLE FIGURES Nov. 6, 2023 - 5 Players, vs. Kennesaw State

AN OPP. HAD 5-OR-MORE PLAYERS IN DOUBLE FIGURES Feb. 8, 2024 - 5 Players, LSU in Nashville

VANDY PLAYER HAD A DOUBLE-DOUBLE Feb. 11, 2024 - Sacha Washington - at Georgia 10 pts, 11 reb

AN OPP. HAD A DOUBLE-DOUBLE Feb. 11, 2024 - Javyn Nicholson - Georgia 15 pts, 11 reb

VANDY HAD 2 PLAYERS POST A DOUBLE-DOUBLE
Dec. 20, 2023 - vs. Dayton
Jordyn Cambridge (22 pts, 10 reb)
Sacha Washington (11 pts, 15 reb)

VANDY HAD 3-OR-MORE PLAYERS POST A DOUBLE-DOUBLE

Nov. 15, 2023 - vs. Western Kentucky

Sacha Washington (18 pts, 10 reb)

Jordyn Oliver (15 pts, 10 reb)

Jordyn Cambridge (11 pts, 13 reb)

AN OPP. HAD 2-OR-MORE PLAYERS POST A DOUBLE-DOUBLE Feb. 8, 2024 - LSU Angel Reese (15 pts, 16 reb) Aneesah Morrow (13 pts, 10 reb)

> VANDY HAD A TRIPLE-DOUBLE March 2, 2023 - Jordyn Cambridge 15 reb, 13 pts, 10 ast. - vs. Texas A&M

# **RECORD WHEN**

20-8

ZOZO Z I OVLIVILL	200
AT HOME	11-5
ON THE ROAD	7-3
NEUTRAL GAMES	2-0
IN OVERTIME	0-0
IN DOUBLE OVERTIME	0-0
AFTER A WIN	15-4
AFTER A LOSS	4-4
LEADING AT HALFTIME	16-2
TRAILING AT HALFTIME	3-5
TIED AT HALFTIME	1-1
LEADING AFTER 1ST QUARTER	14-2
TRAILING AFTER 1ST QUARTER	
TIED SCORE AFTER 1ST QUARTER	1-0
OUTSCORING OPP. IN 2ND HALF	
OUTSCORED BY OPP. IN 2ND HALF	
SCORING SAME PTS IN 2ND HALF	
LEADING WITH 5 MIN. REMAINING	
TRAILING WITH 5 MIN. REMAINING	
TIED WITH 5 MIN. REMAINING	
SCORING FEWER THAN 50 POINTS	
SCORING 50-59 POINTS	2-0
SCORING 60-69 POINTS	5-7
SCORING 70-79 POINTS	8-1
SCORING 80-89 POINTS	2-0
SCORING 90-99 POINTS	2-0
SCORING 100+ POINTS	0-0
ALLOWING 39-OR-FEWER POINTS	1-0
ALLOWING 40-49 POINTS	3-0
ALLOWING 50-59 POINTS	9-0
ALLOWING 60-69 POINTS	4-3
ALLOWING 70-79 POINTS	3-3
ALLOWING 80-89 POINTS	0-2
ALLOWING 90-OR-MORE POINTS	
	0-0
GAME DECIDED BY 1-POINT  GAME DECIDED BY 2-3 POINTS  GAME DECIDED BY 4-5 POINTS	4-1
GAME DECIDED BY 4-5 POINTS	2-0
GAME DECIDED BY 6-9 POINTS	2-0 5-4
GAME DECIDED BY 10-19 POINTS	3-4
GAME DECIDED BY 20+ POINTS	
HIGHER FIELD GOAL PERCENTAGE	13-0
LOWER FIELD GOAL PERCENTAGE	7-8
SAME FIELD GOAL PERCENTAGE	
SHOOTING LESS THAN 30%	0-0
SHOOTING 30-39%	8-6
SHOOTING 40-49%	10-2
SHOOTING 50+%	2-0
OPP. SHOOTING LESS 30%	5-0
OPP. SHOOTING 30-39%	8-1
OPP. SHOOTING 40-49%	6-5
OPP. SHOOTING 50+%	1-2
MORE MADE 3-PT THAN OPP.	12-5
FEWER MADE 3-PT THAN OPP.	6-2
SAME 3-PT MAKES AS OPP.	2-1

MAKING FEWER THAN FIVE 3-PT FG	6-0
MAKING BETWEEN 5-9 3-PT FG	11-8
MAKING 10+ 3-PT FG	2-0
ALLOWING FEWER THAN 5 3-PT FG	6-3
ALLOWING BETWEEN 5-9 3-PT FG	12-5
ALLOWING 10+ 3-PT FG	2-0
MAKING MORE FREE THROWS	12-1
MAKING FEWER FREE THROWS	4-7
MAKING SAME FREE THROWS	2-0
MAKING FEWER THAN 10 FREE THROWS	7-3
MAKING 10-19 FREE THROWS	10-5
MAKINGS 20+ FREE THROWS	3-0
OPP. MAKES 0-10 FREE THROWS	13-1
OPP. MAKES 10-19 FREE THROWS	7-6
OPP. MAKES 20+ FREE THROWS	0-1
OUTREBOUNDING OPP.	15-1
OUTREBOUNDED BY OPP.	4-7
SAME TOTAL OF REBOUNDS	1-0
FEWER THAN 10 ASSISTS	1-0
10-19 ASSISTS	14-8
20+ ASSISTS	5-0
NO BLOCKS	1-0
1-4 BLOCKS	12-6
5+ BLOCKS	7-2
COMMITTING FEWER TURNOVERS	13-3
COMMITTING MORE TURNOVERS	7-4
COMMITTING SAME TURNOVERS	0-1
FORCING FEWER THAN 10 TURNOVERS	0-1
FORCING 10-19 TURNOVERS	11-7
FORCING 20+ TURNOVERS	9-0
IN DAY GAMES	13-4
IN NIGHT GAMES	7-4
ON SUNDAY	8-4
ON MONDAY	2-1
ON TUESDAY	0-0
ON WEDNESDAY	2-1
ON THURSDAY	6-2
ON FRIDAY	2-0
ON SATURDAY	1-0
IN NOVEMBER	7-1
IN DECEMBER	6-0
IN JANUARY	4-3
IN FEBRUARY	3-4
IN MARCH	0-0
VS. SEC	7-7
VS. SEC AT MEMORIAL GYM	2-5
VS. SEC ON THE ROAD	5-2
	0-3
WINNING THE OPENING TIP	14-3
	6-5
WEARING WHITE	5-2
WEARING GOLD	5-1
WEARING BLACK	7-3
WEARING GRAY	2-1
WEARING PLAY4KAY JERSEY	1-1





# RALPH'S FILE

### Head Coach Vanderbilt (2021-Current)

- 48-46 overall record through three seasons at Vanderbilt
- Led Vanderbilt to its first postseason bid since the 2013-14 campaign with an appearance in the 2022 WNIT in her debut season (2021-22)
- Four players have earned All-SEC honors under Ralph's first two seasons

### Assistant Coach UConn <u>(2008-2021)</u>

- 462-22 in 13 seasons as an assistant coach at UConn
- Won Six NCAA National Championships
- 12 Final Four Appearances
- 16 Conference Titles
- Coached 21 WNBA Draft Picks, 9 top-5 picks, three No. 1 picks

### Assistant Coach Pittsburgh (2003-2008)

- 86-66 in five seasons as an assistant coach at Pittsburgh
- 2008 Sweet 16 Appearance
- Two NCAA Tournament Appearances (2007 & 08)
- 2006 WNIT Final Four

### Player

## UConn (1996-2001)

- Drafted by Utah Starzz in 2001 WNBA Draft
- Scored 1,678 career points, Ranks 8th in UConn history
- Won 2000 NCAA National Championship
- 2000 NCAA Women's Final Four MVP
- 2000 Big East Player of the Year
- 2000 All-American
- 2000 Sports Illustrated Women's College Player of the Year
- Honda Award Winner



# SHEA RALPH

# HEAD COACH THIRD SEASON

UConn - '01



Shea Ralph was named the sixth head coach in Vanderbilt women's basketball history on April 13, 2021. The 2023-24 season marks her third leading the Commodores.

A seven-time national champion as a student-athlete or coach, Ralph arrived at Vanderbilt after spending the previous 13 seasons as an assistant coach alongside Geno Auriemma at the University of Connecticut. While serving as a coach at her alma mater, Ralph helped guide the Huskies to 12 Final Four appearances and six national championships, including a record four consecutive titles from 2013-16.

Vanderbilt was hit hard with a plethora of preseason injuries to begin the 2022-23 campaign. Coach Ralph was able to rally the Commodores and record a second-straight double-digit win season, marking the first time in six years that Vandy has posted back-to-back double-digit win campaigns.

During the 2022-23 campaign, Ralph guided Vanderbilt to a winning record inside Memorial Gymnasium for the 38th time in the last 40 seasons. The Commodores won nine games at Memorial Gym, which included victories over Texas A&M, Arkansas, and Kentucky.

Ralph was key in the development of Ciaja Harbison, who transferred into the



program for her graduate season and become one of the most prolific scorers in the SEC. Harbison earned second team All-SEC honors after averaging 19.6 points per game and shot 40.6% from the field. The only player in the SEC to score 40 points in a game this season, Harbison had three outings with 30-plus points among the 23 times she has scored in double figures while recording the highest scoring average of her collegiate career. Harbison has led the Commodores in scoring 16 times, assists on 20 occasions and steals in 15 games. Harbison tied a school record with 41 points and added five steals in a January win over Texas A&M

In her inaugural season, Ralph led Vanderbilt to its first postseason appearance since 2014. The Commodores reached the third round of the Women's National Invitation Tournament, their longest postseason run since 2013. Vanderbilt also recorded its first SEC Tournament victory in six years when it defeated Texas A&M 85-69 on March 2, 2022.

In all, Ralph accrued the third-most wins of any women's basketball coach in a debut season. That included a 63-59 victory against No. 15 Florida in Memorial Gymnasium on Feb. 24, 2022, the program's first win against a ranked opponent since 2020.

Ralph wasted no time helping individual student-athletes realize their full potential. Jordyn Cambridge, Iyana Moore and Sacha Washington earned All-SEC accolades during the 2021-22 campaign. Cambridge recorded the program's first postseason triple-double during the SEC Tournament, while she and Moore contributed to a program-record 17 3-pointers against Alabama State on Dec. 28, 2021.

Ralph was an instrumental figure in recruiting and player development with the Huskies. She mentored standouts like Paige Bueckers, who in 2020-21 became the first freshman to sweep the major national player-of-the-year



awards: the Naismith Trophy, Associated Press Player of the Year, USBWA National Player of the Year, Lieberman Award and Wooden Award.

In all, Ralph worked with 21 WNBA draft picks at UConn, including nine top-five picks and three No. 1 overall selections: Tina Charles, Maya Moore and Breanna Stewart.

Prior to returning to UConn as an assistant, Ralph spent five seasons at the University of Pittsburgh from 2003-08. She was instrumental in a period of unprecedented success, helping the Panthers improve from single-digit victories to at least 22 victories in each of her final three seasons. Pitt also reached the Sweet 16 for the first time in



program history in 2008.

As one of the most celebrated student-athletes in women's basketball history, Ralph ranks eighth in UConn's storied record book with 1,678 points. She also ranks among the program's all-time top 10 in career assists (456), steals (252) and field goal percentage (57.9). Ralph graduated from Connecticut in 2001 with a degree in exercise physiology.

In leading UConn to a national championship in 2000, Ralph was named an All-American and Big East Player of the Year. She was selected at the most valuable player in the 2000 NCAA Women's Final Four. She also won the Honda Award, presented to the premier female student-athlete in 12 collegiate sports, and the "Sports Illustrated for Women" Player of the Year.

Ralph was selected by the Utah Starzz in the 2001 WNBA Draft, but was unable to pursue a professional career due to a knee injury.

Ralph and her husband, Tom Garrick, have one daughter, Maysen. Currently a member of the Vanderbilt coaching staff, Garrick served as head coach of the UMass-Lowell women's basketball program from 2018-21 and previously served as a Vanderbilt assistant from 2009-15.



	IVAL	<u> 5 C</u>	AILL	IN INL CO	
SEASON	TEAM	OVERALL	CONF.	CONF. FINISH	POSTSEASON
1996-97	UConn (Player)	33-1	18-0	1st	Elite Eight
1997-98	UConn (Player)	34-3	17-1	1st	Elite Eight
1998-99	UConn (Player)	29-5	17-1	T-1st	Sweet 16
1999-00	UConn (Player)	36-1	18-0	T-1st	NCAA Champions
2000-01	UConn (Player)	32-3	17-1	1st	Final Four
2003-04	Pittsburgh (AC)	6-20	2-14	13th	N/A
2004-05	Pittsburgh (AC)	13-15	5-11	10th	N/A
2005-06	Pittsburgh (AC)	22-11	9-7	T-6th	WNIT Final Four
2006-07	Pittsburgh (AC)	24-9	10-6	T-5th	NCAA 2nd Rd
2007-08	Pittsburgh (AC)	24-11	10-6	T-5th	Sweet 16
2008-09	UConn (AC)	39-0	16-0	1st	NCAA Champions
2009-10	UConn (AC)	39-0	16-0	1st	NCAA Champions
2010-11	UConn (AC)	36-2	16-0	1st	<u>Final Four</u>
2011-12	UConn (AC)	33-5	13-3	T-2nd	Final Four
2012-13	UConn (AC)	35-4	14-2	2nd	NCAA Champions
2013-14	UConn (AC)	40-0	18-0	1st	NCAA Champions
2014-15	UConn (AC)	38-1	18-0	1st	NCAA Champions
2015-16	UConn (AC)	38-0	18-0	1st	NCAA Champions
2016-17	UConn (AC)	36-1	16-0	1st	<u>Final Four</u>
2017-18	UConn (AC)	36-1	16-0	1st	Final Four
2018-19	UConn (AC)	35-3	16-0	1st	Final Four
2019-20	UConn (AC)	29-3	16-0	1st	Tournament Canceled
2020-21	UConn (AC)	28-2	18-0	1st	Final Four
2021-22	Vanderbilt (HC)	16-19	4-12	T-12th	WNIT Sweet 16
2022-23	Vanderbilt (HC)	12-19	3-13	12th	N/A
2022-23	Vanderbilt (HC)	20-8	7-7		<u> </u>

AT VANDERBILT: 48-46 (.511) - Three Seasons TOTAL: 764-146 (.840) - 26 Seasons

7- NCAA National Titles ('00, '09, '10, '13, '14, '15, '16)
14 - NCAA Final Fours ('00, '01, '09, '10, '11, '12, '13, '14, '15, '16, '17, '18, '19)
16 - NCAA Elite Eights ('97, '98, '00, '01, '09, '10, '11, '12, '13, '14, '15, '16, '17, '18, '19)
18 - NCAA Sweet 16 Appearances
16 - Conference Regular Season Championships









# **JADA BROWN**



@ jadabrown



@jadabrown\_\_

G // 5-8 // So. // Bentonville, Ark. (Bentonville High School)

# Season Highs

Points // 4, LSU (02/08/24)

**FG Made** // 1 (3x), Last: at Arkansas (02/25/24)

**FG Attempts** // 4 (2x), Last: Radford (12/31/23)

**3-Pt Made** // 1, (2x), Last: at Arkansas (02/25/24)

3-Pt Attempt // 4, Fairleigh Dickinson (12/29/23)

FT Made // 2, at Texas A&M (02/15/24)

**FT Attempt** // 2 (3x), Last: at Texas A&M (02/15/24)

Rebounds // 4 (2x), Last: Radford (12/31/23)

Assists // 2 (2x), Last: Fairleigh Dickinson (12/29/23)

**Steals** // 1 (2x), Last: at Texas A&M (02/15/24)

Blocks // --

Minutes // 21, LSU (02/08/24)

# **Career Highs**

**Points** // 12, vs. NC State (11/24/22)

**FG Made // 4**, vs. NC State (11/24/22)

**FG Attempts** // 12, Samford (11/10/22)

**3-Pt Made // 4**, vs. NC State (11/24/22)

**3-Pt Attempt** // 8, at LSU (01/01/23)

**FT Made** // 2 (2x), Last: at Texas A&M (02/15/24)

**FT Attempt** // 2 (4x), Last: at Texas A&M (02/15/24)

**Rebounds** // 4 (4x), Last Radford (12/31/23)

Assists // 5, Tarleton State (11/15/22)

**Steals** // 2 (3x), Last: Alabama A&M (12/21/22)

**Blocks** // 1 (2x), Last: Florida (01/22/23)

Minutes // 42, Lipscomb (12/18/22)

- Registered a season-high 4 pts vs. LSU (02/08/24)
- Scored career-high 12 points as a freshman vs. No. 13/11 NC State (11/24/22) after going 4-of-4 from 3-point range
- Recorded 10 points in a home matchup against LSU (02/23/23) as a freshman
- Made 22 career starts as a freshman at Vanderbilt

SUPERLATIVES	2023-24	<u>CAREER</u>	SUPERLATIVES	2023-24	CAREER
10+ POINTS		2	2+ BLOCKS		
15+ POINTS			DOUBLE-DOUBLES		
20+ POINTS			LED VANDY IN PTS		
MADE 3+3-PT FG		3	LED VANDY IN REB		
10+ REBS			LED VANDY IN AST		
3+ ASSISTS		1	LED VANDY IN STL		1
3+ STEALS			LED VANDY IN BLK		

# **GAME-BY-GAME**

DATE	OPPONENT	GS N	ΛIN	FGM/A	FG%	3FG/A	3P%	FTM/A	FG%	OFF	DEF	TOT	AVG	PF	AST	T/O	BLK	STL	PTS	AVG
	16/23 KENNESAW STATE																			
		00	0:38	0-0	.000	0-0							0.5	0	0	0	0	0	0	0.0
										CHES D	ECISIO	N)								
		09	9:19	0-1	.000	0-1							0.3	1	2	2	0	1	0	0.0
										CHES D	ECISIO	N)								
										0				2						
		1	1:29	1-4	.250	0-2				1			1.1	1	0	0	0	0	2	0.3
01/04/24	AT MISSISSIPPI STATE						DID	NOT PL	.ay (coa	CHES D	ECISIO	N)								
										CHES D	ECISIO	N)								
,,-		0.	1:15	0-1	.000	0-0					0		1.0	00	0	0	00	0	00	0.2
										CHES D	ECISIO									
		0.	1:04	0-0	.000	0-0					0		0.9	1	0	0	0	0	0	0.2
,,																				
														3		1			4	
											0	0		1		0			1	
											1	1		1		1				
														1						
,,		08	8:04	<b>1</b> -1	1.000	<b>1</b> -1	1.000	0-0	.000	0	0	0	0.7	0	0	0	0	0	3	0.8
03/03/24	GEORGIA																			
TOTAL		11	1:29	3-16	.188	2-13	.15	4-6	.667	1	9	10	0.7	12	5	6	0	2	12	0.8

YEAR	GP	GS	MIN	AVG	FG	FGA	PCT	3FG	3FGA	3PCT	FT	FTA	PCT	OFF	DEF	TOT	AVG	PF	FO	AST	TO	BLK	STL	PTS	AVG
2022-23	30	22	637	21.3	44	150	.293	32	105	.305	12	14	.857	13	19	32	1.1	35	0	24	44	1	14	132	4.4
2023-24	15	0	111	7.4	3	16	.188	2	13	.154	4	6	.667	1	9	10	0.7	12	0	5	6	0	2	12	0.8
TOTAL	45	22	749	16.6	47	166	.283	34	118	.288	16	20	.800	14	28	42	0.9	47	0	29	50	1	16	144	3.2



# **JORDYN CAMBRIDGE**



@jordyncambridge3

@jodyforever3

G // 5-9 // Gr. // Nashville, Tenn. (Ensworth High School)

# Season Highs

**Points** // 28, vs. Northern Iowa (11/25/23)

**FG Made** // 11, vs. Northern Iowa (11/25/23)

**FG Attempts** // 20, Tennessee (02/18/24)

**3-Pt Made** // 5, vs. Northern Iowa (11/25/23)

**3-Pt Attempt** // 10, at NC State (11/29/23)

FT Made // 7, Western Kentucky (11/15/23)

FT Attempt // 9 (2x), Last: Western Kentucky (11/15/23)

Rebounds // 14, Lipscomb (12/17/23)

Assists // 12, at Kentucky (01/11/24)

Steals // 8, Radford (12/31/23)

**Blocks** // 2, at Tennessee (01/21/24)

Minutes // 40 (3x), Last: at Tennessee (01/21/24)

# **Career Highs**

**Points** // 28, vs. Northern Iowa (11/25/23)

**FG Made** // 11, vs. Northern Iowa (11/25/23)

FG Attempts // 20, Tennessee (02/18/24)

**3-Pt Made** // 5 (2x), Last: vs. Northern Iowa (11/25/23)

**3-Pt Attempt** // 10, at NC State (11/29/23)

FT Made // 7, vs. Western Kentucky (11/15/23)

FT Attempt // 9 (3x), Last: vs. Western Kentucky (11/15/23)

**Rebounds** // 15, vs. Texas A&M (03/02/22)

**Assists** // 12, at Kentucky (01/11/24)

Steals // 10, UAlbany (12/08/21)

Blocks // 3, at Alabama (01/26/20)

Minutes // 44, Alabama (02/06/22)

- Ranks 3rd in NCAA Division I in Steals with 98

VANDERBILT

- Posted Six Double-Doubles this season
- Collected 3 or more steals in 21 games this season
- Two-time All-SEC Defensive Team (2019-20, 2021-22)
- Recorded the second-ever triple-double at the SEC Tournament with a 15-reb, 13-pt, 10-ast effort vs. Texas A&M on March 2, 2022

SUPERLATIVES	2023-24	CAREER	SUPERLATIVES	2023-24	CAREER
10+ POINTS	19	50	DOUBLE-DOUBLES	6	11
15+ POINTS	7	15	TRIPLE-DOUBLES		1
20+ POINTS	4	6	LED VANDY IN PTS	7	13
MADE 3+3-PT FG	4	6	LED VANDY IN REB	8	20
10+ REBS	6	10	LED VANDY IN AST	16	57
3+ ASSISTS	20	78	LED VANDY IN STL	21	74
3+ STEALS	21	64	LED VANDY IN BLK	4	16

### **GAME-BY-GAME**

DATE	OPPONENT	GS	MIN	FGM/A	FG%	3FG/A	3P%	FTM/A	FT%	OFF	DEF	TOT	AVG	PF	AST	T/O	BLK	STL	PTS	AVG
11/06/23	KENNESAW STATE	*	21:29	2-7	.286	1-1	1.000	6-6	1.000	2	2	4	4.0	1	7	2	0	5	11	11.0
11/09/23	AT UT MARTIN	*	39:22	5-10	.500	2-5	.400	4-6	.667	4	8	12	8.0	2	6	2	0	4	16	13.5
11/12/23	FAIRFIELD	*	40:00	3-8	.375	0-3	.000	6- <b>9</b>	.667	3	4	7	7.7	3	1	2	0	5	12	13.0
11/15/23	WESTERN KENTUCKY	*	37:30	2-12	.167	0-3	.000	7-9	.778	4	9	13	9.0	4	8	8	0	3	11	12.5
11/20/23	ALABAMA STATE	*	27:42	5-7	.714	0-1	.000	3-5	.600	1	2	3	7.8	0	7	2	0	5	13	12.6
11/24/23	VS. IOWA STATE	*	34:55	4-11	.364	2-5	.400	2-2	1.000	0	11	11	8.3	1	3	1	0	2	12	12.5
11/25/23	VS. NORTHERN IOWA	*	39:30	<b>11</b> -18	.611	<b>5</b> -8	.625	1-2	.500	2	4	6	8.0	4	3	2	1	7	28	14.7
11/29/23	AT NC STATE	*	40:00	5-16	.313	4- <b>10</b>	.400	1-1	1.000	2	1	3	7.4	2	3	1	0	5	15	14.8
12/03/23	LOUISIANA TECH	*	39:34	2-12	.167	0-4	.000	3-4	.750	4	6	10	7.7	1	5	1	0	3	7	13.9
12/07/23	AT BUTLER	*	37:42	4-12	.333	0-2	.000	4-5	.800	5	3	8	7.7	3	2	2	0	4	12	13.7
12/17/23	LIPSCOMB	*	36:28	8-19	.421	3-7	.429	4-5	.800	3	11	14	8.3	3	5	2	1	4	23	14.5
12/20/23	DAYTON	*	35:15	8-17	.471	4-8	.500	2-2	1.000	3	7	10	8.4	2	3	4	1	5	22	15.2
12/29/23	FAIRLEIGH DICKINSON	*	22:25	3-10	.300	1-4	.250	0-0	.000	1	3	4	8.1	1	6	0	0	3	7	14.5
12/31/23	RADFORD	*	30:33	8-12	.667	2-6	.333	0-0	.000	0	3	3	7.7	1	5	1	0	8	18	14.8
01/04/24	AT MISSISSIPPI STATE	*	23:28	3-8	.375	0-3	.000	1-1	1.000	1	2	3	7.4	5	4	3	0	2	7	14.3
01/07/24	FLORIDA	*	39:22	8-15	.533	2-4	.500	6-8	.750	0	8	8	7.4	1	3	7	0	3	24	14.9
01/11/24	AT KENTUCKY	*	33:08	4-12	.333	2-4	.500	2-2	1.000	0	5	5	7.3	4	12	4	1	3	12	14.7
01/14/23	MISSOURI	*	31:10	3-9	.333	1-5	.200	5-6	.833	0	4	4	7.1	3	2	2	0	2	12	14.6
01/18/24	AUBURN	*	32:27	3-11	.273	1-4	.250	0-0	.000	0	3	3	6.9	4	3	6	0	3	7	14.2
01/21/24	AT TENNESSEE	*	40:00	5-17	.294	2-9	.222	0-0	.000	1	5	6	6.9	3	2	3	2	3	12	14.1
01/28/24	AT SOUTH CAROLINA	*	38:57	6-16	.375	2-9	.222	0-0	.000	1	1	2	6.6	0	8	3	0	2	14	14.0
02/01/24	OLE MISS	*	35:25	3-12	.250	2-5	.400	3-4	.750	1	5	6	6.6	4	1	2	0	1	11	13.9
02/05/24	ALABAMA	*	30:11	1-7	.143	1-4	.250	4-4	1.000	3	1	4	6.5	5	1	2	0	0	7	13.6
02/08/24	LSU	*	35:57	3-15	.200	1-10	.100	0-2	.000	1	2	3	6.3	2	6	2	0	5	7	13.3
02/11/24	AT GEORGIA	*	38:10	2-8	.250	0-2	.000	3-4	.750	2	6	8	6.4	0	3	1	0	3	7	13.1
02/15/24	AT TEXAS A&M	*	27:05	3-6	.500	1-3	.333	0-0	.000	0	1	1	6.2	3	3	1	0	0	7	12.8
02/18/24	TENNESSEE	*	39:46	6- <b>20</b>	.300	1-4	.250	1-2	.500	3	3	6	6.2	5	6	2	0	3	14	12.9
02/25/24	AT ARKANSAS	*	36:37	0-12	.000	0-6	.000	1-2	.500	2	6	8	6.3	4	4	2	0	4	1	12.5
02/29/24	AT MISSOURI																			
03/03/24	GEORGIA																			
TOTAL	·		964:07	120-339	.354	40-139	.288	69-91	.758	49	126	175	6.3	71	122	70	6	98	349	12.5

YEAR	GP GS	MIN	AVG	FG	FGA	PCT	3FG	3FGA	3PCT	<u>FT</u>	FTA	PCT	OFF	DEF	TOT	AVG	PF	FO	AST	TO	BLK	STL	PTS	AVG
2018-19	24 0	369	15.4	28	83	.337	4	19	.211	18	31	.581	13	29	42	1.8	43	1	40	40	2	20	78	3.3
2019-20	30 30	876	29.2	78	225	.347	14	58	.241	40	60	.667	35	122	157	5.2	82	4	105	99	14	85	210	7.0
2020-21									MIS	SED:	SEAS	ON DL	IE TO	INJU	RY									
2021-22	33 33	1120	34.0	128	315	.406	12	70	.171	86	140	.614	61	124	185	5.6	82	0	146	110	6	129	354	10.7
2022-23									MIS	SED:	SEAS	ON DL	IE TO	INJU	RY									
2023-24	28 28	964	34.4	120	339	.354	40	139	.288	69	91	.758	49	126	175	6.3	71	3	122	70	6	98	349	12.5
TOTAL	115 91	3329	28.9	354	962	.368	70	286	.245	213	322	.661	158	401	559	4.9	278	8	413	319	28	332	991	8.6
2022-23 2023-24	28 28	964	34.4	120	339	.354	40	139	MIS .288	SED :	SEAS 91	ON DU .758	IE TO 49	INJUI 126	RY 175	6.3	71	3 8	122	70	6	98	349	12

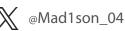




# MADISON GREENE

4





G // 5-6 // Fr. // Columbus, Ohio (Pickerington Central High School)

# **Season Highs**

**Points** // 17, Louisiana Tech (12/03/23)

FG Made // 6, Louisiana Tech (12/03/23)

FG Attempts // 13, Louisiana Tech (12/03/23)

**3-Pt** Made // 3, Louisiana Tech (12/03/23)

**3-Pt Attempt** // 7, Louisiana Tech (12/03/23)

FT Made // 2, Louisiana Tech (12/03/23)

FT Attempt // 2 (3x), Last: Louisiana Tech (12/03/23)

**Rebounds** // 4, at NC State (11/29/23)

Assists // 4, at NC State (11/29/23)

Steals // 3, vs. Fairfield (11/12/23)

Blocks // --

Minutes // 28 (2x), Last: Louisiana Tech (12/03/23)

# **Career Highs**

**Points** // 17, Louisiana Tech (12/03/23)

FG Made // 6, Louisiana Tech (12/03/23)

FG Attempts // 13, Louisiana Tech (12/03/23)

3-Pt Made // 3, Louisiana Tech (12/03/23)

**3-Pt Attempt** // 7, Louisiana Tech (12/03/23)

**FT Made** // 2, Louisiana Tech (12/03/23)

FT Attempt // 2 (3x), Last: Louisiana Tech (12/03/23)

**Rebounds** // 4, at NC State (11/29/23)

**Assists** // 4, at NC State (11/29/23)

**Steals** // 3, vs. Fairfield (11/12/23)

Blocks // --

Minutes // 28 (2x), Last: Louisiana Tech (12/03/23)

- Will miss the rest of the 2023-24 season due to injury
- Scored a career-high 17 pts vs. Louisiana Tech on Dec. 3
- Hit a Career-Best 3 3-Pt FG vs. Louisiana Tech on Dec. 3
- Rated as the No. 3 prospect in Ohio by Prep Girls Hoops Ohio
- Miss. Ohio Basketball finalist (2023)

SUPERLATIVES	2023-24	CAREER	SUPERLATIVES	2023-24	CAREER
10+ POINTS	3	3	2+ BLOCKS		
15+ POINTS	1	1	DOUBLE-DOUBLES		
20+ POINTS			LED VANDY IN PTS		
MADE 3+3-PT FG	1	1	LED VANDY IN REB		
10+ REBS			LED VANDY IN AST	1	1
3+ ASSISTS	1	1	LED VANDY IN STL		
3+ STEALS	1	1	LED VANDY IN BLK		

# **GAME-BY-GAME**

DATE	OPPONENT	GS	MIN	FGM/A	FG%	3FG/A	3P%	FTM/A	FG%	OFF	DEF	TOT	AVG	PF	AST	T/O	BLK	STL	PTS	AVG
11/06/23	KENNESAW STATE		18:07	4-9	.444	1-3	.333	0-0	.000	0	2	2	2.0	1	0	1	0	2	9	9.0
11/09/23	AT UT MARTIN		27:51	4-9	.444	2-3	.667	1-2	.500	1	1	2	2.0	3	0	0	0	2	11	10.0
11/12/23	FAIRFIELD		24:43	3-9	.333	1-3	.333	0-0	.000	1	1	2	2.0	2	0	3	0	3	7	9.0
11/15/23	WESTERN KENTUCKY		16:00	1-5	.200	1-4	.250	0-0	.000	1	0	1	1.8	1	0	3	0	1	3	7.5
11/20/23	ALABAMA STATE		14:17	0-2	.000	0-1	.000	0-0	.000	0	0	0	1.4	3	2	2	0	1	0	6.0
11/24/23	VS. IOWA STATE		16:41	2-3	.667	1-2	.500	0-0	.000	0	0	0	1.2	1	1	0	0	1	5	5.8
11/25/23	VS. NORTHERN IOWA		19:21	2-6	.333	0-3	.000	1-2	.500	1	1	2	1.3	3	2	1	0	0	5	5.7
11/29/23	AT NC STATE		21:18	2-4	.500	1-1	1.000	0-0	.000	0	4	4	1.6	2	4	1	0	2	5	5.6
12/03/23	LOUISIANA TECH		27:39	6-13	.462	3-7	.429	2-2	1.000	1	0	11	1.6	3	2	1	0	11	17	6.9
12/07/23	AT BUTLER		25:28	5-10	.500	0-1	.000	0-0	.000	0	2	2	1.6	3	2	2	0	22	10	7.2
12/17/23	LIPSCOMB		05:47	2-3	.667	0-0	.000	0-0	.000	0	0	0	1.5	0	0	0	0	0	4	6.9
12/20/23	DAYTON							DID N	NOT PLAY	(INJUR)	()									
12/29/23	FAIRLEIGH DICKINSON							DID	NOT PLAY	(INJUR)	/)									
12/31/23	RADFORD							DID	NOT PLAY	(INJUR)	<b>'</b> )									
01/04/24	AT MISSISSIPPI STATE							DID N	NOT PLAY	(INJUR)	()									
01/07/24	FLORIDA							DID	NOT PLAY	(INJUR)	/)									
01/11/24	AT KENTUCKY							DID	NOT PLAY	(INJUR)	<b>'</b> )									
01/14/23	MISSOURI							DID N	NOT PLAY	(INJUR)	()									
01/18/24	AUBURN							DID	NOT PLAY	(INJUR)	/)									
01/21/24	AT TENNESSEE							DID	NOT PLAY	(INJUR)	<b>'</b> )									
01/28/24	AT SOUTH CAROLINA							DID N	NOT PLAY	(INJUR)	()									
02/01/24	OLE MISS							DID	NOT PLAY	(INJUR)	/)									
02/05/24	ALABAMA							DID	NOT PLAY	(INJUR)	<b>'</b> )									
02/08/24	LSU							DID N	NOT PLAY	(INJUR)	()									
02/11/24	AT GEORGIA							DID	NOT PLAY	(INJUR)	/)									
02/15/24	AT TEXAS A&M							DID	NOT PLAY	(INJUR)	<b>'</b> )									
02/18/24	TENNESSEE							DID N	NOT PLAY	(INJUR)	()									
02/25/24	AT ARKANSAS							DID	NOT PLAY	(INJUR)	/)									
02/29/24	AT MISSOURI							DID	NOT PLAY	(INJUR)	<b>'</b> )									
03/03/24	GEORGIA							DID N	NOT PLAY	(INJUR)	<b>'</b> )									
TOTAL			217:11	31-73	.425	10-28	.357	4-6	.667	5	11	16	1.5	22	13	14	0	15	76	6.9

YEAR	GP	GS	MIN	AVG	FG	FGA	PCT	3FG	3FGA	3PCT	FT	FTA	PCT	OFF	DEF	TOT	AVG	PF	FO	AST	TO	BLK	STL	PTS	AVG
2023-24	11	0	217	19.7	31	73	.425	10	28	.357	4	6	.667	5	11	16	1.5	22	0	13	14	0	15	76	6.9
TOTAL	11	0	217	19.7	31	73	.425	10	28	.357	4	6	.667	5	11	16	1.5	22	0	13	14	0	15	76	6.9





# RYANNE ALLEN



@ryanneallenn



@RyRyBuckets

G // 6-1 // So. // Warminster, Pa. (Archbishop Wood High School)

# Season Highs

Points // 9, Kennesaw State (11/06/23)

**FG Made //** 3, FDU (12/29/23)

**FG Attempts** // 6, Radford (12/31/23)

**3-Pt Made** // 2 (4x), Last: LSU (02/08/24)

**3-Pt Attempt** // 5, LSU (02/08/24)

**FT Made** // 6, vs. Kennesaw State (11/06/23)

FT Attempt // 6, vs. Kennesaw State (11/06/23)

Rebounds // 6, vs. Kennesaw State (11/06/23)

**Assists** // 4 (2x), vs. Fairfield (11/12/23)

**Steals** // 2, vs. Iowa State (11/24/23)

Blocks // 1, LSU (02/08/24)

Minutes // 18, Radford (12/31/23)

# **Career Highs**

Points // 17, Samford (11/10/22)

**FG Made** // 5 (3x), Last: Saint Joseph's (11/20/22)

FG Attempts // 10 (2x), Last: vs. NC State (11/24/22)

3-Pt Made // 4 (2x), Last: at Louisiana Tech (12/08/22)

**3-Pt Attempt** // 8, vs. NC State (11/24/22)

FT Made // 6 (2x), Last: vs. Kennesaw State (11/06/23)

FT Attempt // 6 (2x), Last: vs. Kennesaw State (11/06/23)

Rebounds // 6 (2x), Last: vs. Kennesaw State (11/06/23)

Assists // 4 (2x), vs. Fairfield (11/12/23)

**Steals** // 2 (4x), Last: vs. Iowa State (11/24/23)

Blocks // 1 (7x), Last: LSU (02/08/24)

Minutes // 33, Arkansas (02/09/23)

- Scored a season-best 9 pts vs. Kennesaw State on Nov. 6
- Scored career-best 17 points in her second collegiate game against Samford
- Two-time SEC Freshman of the Week (12.13.22, 2.14.23)
- Ranked No. 82 in 2022 Class by ESPN HoopGurlz

SUPERLATIVES	2023-24	<u>CAREER</u>	SUPERLATIVES	2023-24	<u>CAREER</u>
10+ POINTS		6	2+ BLOCKS		
15+ POINTS		1	DOUBLE-DOUBLES		
20+ POINTS			LED VANDY IN PTS		1
MADE 3+3-PT FG		4	LED VANDY IN REB	1	1
10+ REBS			LED VANDY IN AST		1
3+ ASSISTS	2	5	LED VANDY IN STL		
3+ STEALS			LED VANDY IN BLK		2

# **GAME-BY-GAME**

DATE	OPPONENT	GS MIN	FGM/	A FG%	3FG/A	3P%	FTM/A	FG%	OFF	DEF	TOT	AVG	PF	AST	T/O	BLK	STL	PTS	AVG
11/06/23	KENNESAW STATE	14:5	1 1-4	.250	1-3	.333	6-6	1.000	3	3	6	6.0	1	4	0	0	0	9	9.0
11/09/23	AT UT MARTIN	03:0	1 0-1	.000	0-1	.000	0-0	.000	0	0	0	3.0	0	1	0	0	0	0	4.5
11/12/23	FAIRFIELD	15:0	9 0-3	.000	0-3	.000	1-2	.500	0	0	0	2.0	1	4	0	0	0	1	3.3
11/15/23	WESTERN KENTUCKY	01:1	5 0-0	.000	0-0	.000	0-0	.000	0	0	0	1.5	0	0	0	0	0	0	2.5
11/20/23	ALABAMA STATE	09:2	5 1-3	.333	0-2	.000	0-0	.000	0	2	2	1.6	1	1	0	0	0	2	2.4
11/24/23	VS. IOWA STATE	04:5	1-2	.500	0-1	.000	0-0	.000	0	1	1	1.5	0	0	0	0	2	2	2.3
11/25/23	VS. NORTHERN IOWA						1 DID	NOT PLAY	(COACH	ES DEC	ISION)								
11/29/23	AT NC STATE	03:5	2 1-2	.500	1-2	.500	0-0	.000	0	0	0	1.3	0	0	0	0	0	3	2.4
12/03/23	LOUISIANA TECH	06:4	4 0-1	.000	0-1	.000	0-0	.000	0	0	0	1.1	1	11	1	0	11	0	2.1
12/07/23	AT BUTLER							NOT PLAY	(COACH	ES DEC	ISION)								
12/17/23	LIPSCOMB	08:5		.667	1-2	.500	0-0	.000	0	2	2	1.2	0	0	0	0	1	5	2.4
12/20/23	DAYTON	05:1	1 0-0	.000	0-0	.000	0-0	.000	0	11	11	1.2	0	0	0	0	0	0	2.2
12/29/23	FAIRLEIGH DICKINSON	15:3		.750	<b>2</b> -3	.667	0-0	.000	2	3	5	1.5	4	1	2	0	1	8	2.7
12/31/23	RADFORD	18:1		.333	<b>2</b> -3	.667	2-2	1.000	1	1	2	1.6	0	1	0	0	1	8	3.2
01/04/24	AT MISSISSIPPI STATE	03:5	5 1-2	.500	1-2	.500	0-0	.000	0	2	2	1.6	0	0	0	0	0	3	3.2
01/07/24	FLORIDA	00:3		.000	0-0	.000	0-0	.000	0	0	0	1.5	0	0	0	0	0	0	2.9
01/11/24	AT KENTUCKY	03:0		.000	0-0	.000	0-0	.000	0	0	0	1.4	0	0	0	0	0	0	2.7
01/14/23	MISSOURI	08:1		.500	<b>2</b> -4	.500	0-0	.000	0	1	11	1.4	2	0	1	0	0	6	2.9
01/18/24	AUBURN	02:4		.000	0-1	.000	0-0	.000	0	0	0	1.3	0	0	0	0	0	0	2.8
01/21/24	AT TENNESSEE	01:2		.000	0-0	.000	0-0	.000	0	0	0	1.2	1	0	0	0	0	0	2.6
01/28/24	AT SOUTH CAROLINA	11:4	0-1	.000	0-1	.000	0-0	.000	0	0	0	1.2	2	0	0	0	0	0	2.5
02/01/24	OLE MISS	01:0	3 0-0	.000	0-0	.000	0-2	.000	0	0	0	1.1	0	0	1	0	0	0	2.4
02/05/24	ALABAMA							NOT PLAY	_	ES DEC	ISION)								
02/08/24	LSU	14:0		.400	2-5	.400	0-0	.000	0	1	1	1.1	0	0	0	1	11	6	2.5
02/11/24	AT GEORGIA	07:0		.500	1-2	.500	0-0	.000	0	0	0	1.0	2	0	1	0	0	3	2.5
02/15/24	AT TEXAS A&M	02:0		.000	0-0	.000	0-0	.000	0	0	0	1.0	0	0	1	0	0	0	2.4
02/18/24	TENNESSEE	04:3		.000	0-0	.000	0-0	.000	0	1	11	1.0	2	0	0	0	0	0	2.3
02/25/24	AT ARKANSAS	14:0	5 2-4	.500	1-3	.333	3-3	1.000	1	1	2	1.0	0	0	0	0	1	8	2.6
02/29/24	AT MISSOURI																		
03/03/24	GEORGIA																		
TOTAL		181:	18 19-4	3 .396	14-39	.359	12-15	.800	7	19	26	1.0	17	13	7	1	8	64	2.6

YEAR	GP	GS	MIN	AVG	FG	FGA	PCT	3FG	3FGA	3PCT	FT	FTA	PCT	OFF	DEF	TOT	AVG	PF	FO	AST	ТО	BLK	STL	PTS	AVG
2022-23	30	7	648	21.6	60	160	.375	42	117	.359	29	42	.690	13	62	75	2.5	81	3	30	36	6	14	191	6.4
2023-24	25	0	182	7.3	19	48	.396	14	39	.359	12	15	.800	7	19	26	1.0	17	0	13	7	1	8	64	2.6
TOTAL	55	7	830	15.1	79	208	.380	56	156	.359	41	57	.719	20	81	101	1.8	98	3	43	43	7	22	255	4.6





# **BAILEY GILMORE**



@thebaileygilmore

F // 6-3 // Fr. // Midway, Ga. (Bradwell Institute)

# **Season Highs**

Points // --FG Made // --FG Attempts // --3-Pt Made // --3-Pt Attempt // --FT Made // --FT Attempt // --Rebounds // --Assists // --Steals // --Blocks // --Minutes // --

# **Career Highs**

Points // --**FG Made // --**FG Attempts // --3-Pt Made // --3-Pt Attempt // --FT Made // --FT Attempt // --Rebounds // --Assists // --Steals // --Blocks // --Minutes // --

- Redshirting during the 2023-24 season
- 2023 McDonald's All-American Game Nominee
- Averaged 12.4 points and 9.1 rebounds per game as a senior
- Collected seven double-doubles during her senior season
- Valedictorian at Bradwell Institute

SUPERLATIVES	2023-24 C	AREER	SUPERLATIVES	2023-24 0	AREER
10+ POINTS			2+ BLOCKS		
15+ POINTS			DOUBLE-DOUBLES		
20+ POINTS			LED VANDY IN PTS		
MADE 3+3-PT FG			LED VANDY IN REB		
10+ REBS			LED VANDY IN AST		
3+ ASSISTS			LED VANDY IN STL		
3+ STEALS			LED VANDY IN BLK		

# GAME-BY-GAME

DATE	OPPONENT	GS	MIN	FGM/A FG%	3FG/A	3P%	FTM/A	FG%	OFF	DEF	TOT	AVG	PF	AST	T/O	BLK	STL	PTS	AVG
11/06/23	KENNESAW STATE							NOT PLAY							-,, -				
11/09/23	AT UT MARTIN						DID	NOT PLAY	(REDSH	IIRT)									
11/12/23	FAIRFIELD							NOT PLAY											
11/15/23	WESTERN KENTUCKY						DID	NOT PLAY	(REDSH	IIRT)									
11/20/23	ALABAMA STATE						DID N	NOT PLAY	(REDSH	IIRT)									
11/24/23	VS. IOWA STATE						DID N	NOT PLAY	(REDSH	IIRT)									
11/25/23	VS. NORTHERN IOWA						DID N	NOT PLAY	(REDSH	IIRT)									
11/29/23	AT NC STATE						DID	NOT PLAY	(REDSH	IIRT)									
12/03/23	LOUISIANA TECH						DID N	NOT PLAY	(REDSH	IIRT)									
12/07/23	AT BUTLER						DID N	NOT PLAY	(REDSH	IIRT)									
12/17/23	LIPSCOMB							NOT PLAY											
12/20/23	DAYTON						DID	NOT PLAY	(REDSH	IIRT)									
12/29/23	FAIRLEIGH DICKINSON						DID	NOT PLAY	(REDSH	IIRT)									
12/31/23	RADFORD							NOT PLAY											
01/04/24	AT MISSISSIPPI STATE							NOT PLAY											
01/07/24	FLORIDA							NOT PLAY											
01/11/24	AT KENTUCKY							NOT PLAY											
01/14/23	MISSOURI							NOT PLAY											
01/18/24	AUBURN							NOT PLAY											
01/21/24	AT TENNESSEE							NOT PLAY											
01/28/24	AT SOUTH CAROLINA							NOT PLAY											
02/01/24	OLE MISS							NOT PLAY											
02/05/24	ALABAMA							NOT PLAY											
02/08/24	LSU							NOT PLAY											
02/11/24	AT GEORGIA							NOT PLAY											
02/15/24	AT TEXAS A&M							NOT PLAY											
02/18/24	TENNESSEE							NOT PLAY											
02/25/24	AT ARKANSAS							NOT PLAY											
02/29/24	AT MISSOURI						DID N	NOT PLAY	(REDSH	IIRT)									
03/03/24	GEORGIA						DID N	NOT PLAY	(REDSH	IIRT)									
TOTAL																			

YEAR	GP	GS	MIN	AVG	FG	FGA	PCT	3FG	3FGA	3PCT	FT	FTA	PCT	OFF	DEF	TOT	AVG	PF	FO	AST	TO	BLK	STL	PTS	AVG
2023-24																									
TOTAL																									





# **JORDYN OLIVER**



@jordynoliver11

\chi @jordynoliver11

G // 5-10 // Gr. // Prosper, Texas (Baylor/Duke)

# Season Highs

Points // 15, Western Kentucky (11/15/23) FG Made // 7, Western Kentucky (11/15/23) **FG Attempts** // 8, Western Kentucky (11/15/23) **3-Pt Made** // 1, vs. Northern Iowa (11/25/23) **3-Pt Attempt** // 1, vs. Northern Iowa (11/25/23)

**FT Made** // 3 (2x), Last: Florida (01/07/24)

FT Attempt // 4 (2x), Last: Florida (01/07/24)

Rebounds // 11, vs. Northern Iowa (11/25/23)

**Assists** // 7, Ole Miss (02/01/24)

Steals // 4, at Mississippi State (01/04/24)

Blocks // 2, Alabama (02/05/24)

Minutes // 37, at Kentucky (01/11/24)

# **Career Highs**

Points // 15 (2x), Last: Western Kentucky (11/15/23) FG Made // 7, Western Kentucky (11/15/23)

FG Attempts // 11, vs. Jackson State (03/21/21)

**3-Pt Made** // 1 (3x), Last: Northern Iowa (11/25/23)

**3-Pt Attempt** // 2 (2x), Last: at Kansas (01/15/20)

**FT Made // 4**, Grambling State (11/08/19)

FT Attempt // 6, Grambling State (11/08/19)

Rebounds // 11 (2x), Last: Northern Iowa (11/25/23)

Assists // 10, Northwestern State (12/18/20)

Steals // 4 (2x), Last: at Mississippi State (01/04/24)

**Blocks** // 3, TCU (01/26/21)

Minutes // 34 (2x), Last: Dayton (12/30/23)

- Collected a Double-Double with 15 pts & 10 reb vs. Western Kentucky
- Started in 23 games this season
- Played for Duke during the 2022-23 season
- Averaging a career-best 5.2 ppg & 5.0 rpg with Vanderbilt

SUPERLATIVES	2023-24	CAREER	SUPERLATIVES	2023-24	CAREER
10+ POINTS	3	10	2+ BLOCKS	1	3
15+ POINTS	1	2	DOUBLE-DOUBLES	1	3
20+ POINTS			LED VANDY IN PTS	1	1
MADE 3+3-PT FG			LED VANDY IN REB	3	3
10+ REBS	2	3	LED VANDY IN AST	9	9
3+ ASSISTS	14	42	LED VANDY IN STL	4	4
3+ STEALS	5	6	LED VANDY IN BLK	4	4

							SAN	ME-E	3Y-0	GAN	1E									
DATE	OPPONENT	GS	MIN	FGM/A	FG%	3FG/A	3P%	FTM/A	FT%	OFF	DEF	TOT	AVG	PF	AST	T/O	BLK	STL	PTS	AVG
11/06/23	KENNESAW STATE	*	22:44	4-5	.800	0-0	.000	0-0	.000	0	4	4	4.0	1	2	2	1	1	8	8.0
11/09/23	AT UT MARTIN	*	21:04	2-6	.333	0-0	.000	0-0	.000	4	3	7	5.5	0	5	2	1	0	4	6.0
11/12/23	FAIRFIELD	*	22:59	2-5	.400	0-0	.000	0-0	.000	1	2	3	4.7	0	0	0	0	0	4	5.3
11/15/23	WESTERN KENTUCKY	*	28:38	7-8	.875	0-0	.000	1-2	.500	5	5	10	6.0	0	2	1	0	1	15	7.8
11/20/23	ALABAMA STATE	*	21:20	1-3	.333	0-0	.000	1-1	1.000	1	5	6	6.0	0	3	1	0	2	3	6.8
11/24/23	VS. IOWA STATE	*	32:35	1-3	.333	0-0	.000	0-0	.000	3	5	8	6.3	1	3	1	1	1	2	6.0
11/25/23	VS. NORTHERN IOWA	*	30:00	3-5	.600	1-1	1.000	1-2	.500	3	8	11	7.0	2	6	1	0	0	8	6.3
11/29/23	AT NC STATE	*	29:59	4-5	.800	0-0	.000	1-1	1.000	3	5	8	7.1	1	1	0	0	1	9	6.6
12/03/23	LOUISIANA TECH	*	25:34	2-3	.667	0-0	.000	0-0	.000	2	2	4	6.8	4	6	2	0	2	4	6.3
12/07/23	AT BUTLER	*	34:03	3-4	.750	0-0	.000	0-0	.000	1	3	4	6.5	0	4	4	1	1	6	6.3
12/17/23	LIPSCOMB	*	26:51	1-1	1.000	0-0	.000	0-0	.000	1	1	2	6.1	0	2	0	0	0	2	5.9
12/20/23	DAYTON	*	33:48	4-7	.571	0-0	.000	3-4	.750	0	3	3	5.8	2	3	2	0	0	11	6.3
12/29/23	FAIRLEIGH DICKINSON	*	13:34	3-4	.750	0-0	.000	1-2	.500	1	1	2	5.5	1	4	1	0	3	7	6.4
12/31/23	RADFORD							DID N	NOT PLAY	'(INJUR	Y)									
01/04/24	AT MISSISSIPPI STATE	*	33:58	3-5	.600	0-0	.000	0-0	.000	4	5	9	5.8	1	3	5	0	4	6	6.4
01/07/24	FLORIDA	*	31:14	1-1	1.000	0-0	.000	3-4	.750	2	3	5	5.7	1	1	3	0	3	5	6.3
01/11/24	AT KENTUCKY	*	36:55	2-3	.667	0-0	.000	0-0	.000	2	3	5	5.7	1	2	2	1	0	4	6.1
01/14/23	MISSOURI	*	34:50	4-7	.571	0-0	.000	0-0	.000	3	5	8	5.8	4	3	0	0	2	8	6.2
01/18/24	AUBURN	*	31:39	1-3	.333	0-0	.000	1-1	1.000	2	5	7	5.9	1	3	4	0	0	3	6.1
01/21/24	AT TENNESSEE	*	31:33	2-2	1.000	0-0	.000	0-0	.000	11	0	11	5.6	1	5	1	0	11	4	5.9
01/28/24	AT SOUTH CAROLINA	*	16:13	0-3	.000	0-0	.000	0-0	.000	0	3	3	5.5	2	1	0	0	0	0	5.7
02/01/24	OLE MISS	*	35:32	3-6	.500	0-0	.000	0-1	.000	11	2	3	5.4	1	7	0	0	3	6	5.7
02/05/24	ALABAMA	*	29:55	3-7	.429	0-1	.000	0-0	.000	3	2	5	5.4	2	4	2	2	11	6	5.7
02/08/24	LSU	*	11:54	0-1	.000	0-0	.000	0-0	.000	11	0	11	5.2	4	0	1	0	0	0	5.4
02/11/24	AT GEORGIA		11:54	0-0	.000	0-0	.000	0-0	.000	0	3	3	5.1	1	2	0	0	0	0	5.2
02/15/24	AT TEXAS A&M		25:11	1-2	.500	0-0	.000	0-0	.000	0	4	4	5.0	1	4	0	0	11	2	5.1
02/18/24	TENNESSEE		14:53	1-2	.500	0-0	.000	0-0	.000	1	3	4	5.0	1	2	1	0	0	2	5.0
02/25/24	AT ARKANSAS		26:15	5-7	.714	0-0	.000	2-3	.667	1	5	6	5.0	3	0	2	0	0	12	5.2
02/29/24	AT MISSOURI																			
03/03/24	GEORGIA																			
TOTAL			715:06	63-108	.583	1-2	.500	14-21	.667	46	90	136	5.0	36	78	38	7	27	141	5.2

CAREER	STATS	

YEAR	GP	GS	MIIN	AVG	FG	FGA	PCI	3FG	3FGA	3PC1	<u> </u>	FIA	PCI	OFF	DEF	101	AVG	PF	FU	ASI	10	BLK	SIL	PIS	AVG
2019-20*	23	0	220	9.6	25	62	.403	2	9	.222	13	31	.419	5	33	38	1.7	19	0	54	26	9	9	65	2.8
2020-21*	25	3	279	11.2	42	80	.525	0	0	.000	16	27	.593	25	37	62	2.5	19	0	50	19	8	19	100	4.0
2021-22^										MI	SSEI	) SEA	SON [	DUE T	о імл	URY									
2022-231	33	7	571	17.3	56	121	.463	0	2	.000	12	32	.375	27	89	116	3.5	28	0	63	38	9	31	124	3.8
2023-24	27	23	715	26.5	63	108	.583	1	2	.500	14	21	.667	46	90	136	5.0	36	0	78	38	7	27	141	5.2
TOTAL	108	33	1785	16.5	186	371	.501	3	13	.231	55	111	.495	103	249	352	3.3	102	0	245	121	33	86	430	4.0





# **KHAMIL** PIERRE



F // 6-2 // Fr. // Queen Creek, Ariz. (Perry High School)

# Season Highs

Points // 28, at Georgia (02/11/24) **FG Made** // 12, at Georgia (02/11/24)

FG Attempts // 16, at Georgia (02/11/24)

**3-Pt Made** // 1 (2x), Last: at Texas A&M (02/15/24)

3-Pt Attempt // 1 (8x), Last: at Texas A&M (02/15/24)

FT Made // 9, LSU (02/08/24)

FT Attempt // 10, LSU (02/08/24)

Rebounds // 12, Missouri (01/14/24)

**Assists** // 3 (2x), Last: Radford (12/31/23)

**Steals** // 3 (4x), Last: Tennessee (02/18/24)

**Blocks** // 2 (3x), Last: LSU (02/08/24)

**Minutes** // 34, at Georgia (02/11/24)

# **Career Highs**

**Points** // 28, at Georgia (02/11/24)

**FG Made** // 12, at Georgia (02/11/24)

**FG Attempts** // 16, at Georgia (02/11/24)

**3-Pt Made** // 1 (2x), Last: at Texas A&M (02/15/24)

3-Pt Attempt // 1 (8x), Last: at Texas A&M (02/15/24)

**FT Made** // 9, LSU (02/08/24)

FT Attempt // 10, LSU (02/08/24)

**Rebounds** // 12, Missouri (01/14/24)

**Assists** // 3 (2x), Last: Radford (12/31/23)

**Steals** // 3 (4x), Last: Tennessee (02/18/24)

Blocks // 2 (3x), Last: LSU (02/08/24)

Minutes // 34, at Georgia (02/11/24)

- Program Record 4-Time SEC Freshman of the Week (Jan. 2, Jan. 16, Feb. 13)
- Averaging 10.8 ppg in SEC Play

DATE

- Collected her 1st Career Double-Double with 16 pts, 12 reb vs. Missouri (Jan. 14)
- Scored a career-high 28 pts at Georgia (Feb. 11, 2024)
- Arizona's Gatorade Player of the Year (2023)

ODDONENT

- 63rd best prospect in the 2023 Class according to ESPN.com

SUPERLATIVES	2023-24	CAREER	SUPERLATIVES	2023-24	CAREER
10+ POINTS	10	10	2+ BLOCKS	3	3
15+ POINTS	4	4	DOUBLE-DOUBLES	3	3
20+ POINTS	1	1	LED VANDY IN PTS	4	4
MADE 3+3-PT FG			LED VANDY IN REB	6	6
10+ REBS	3	3	LED VANDY IN AST		
3+ ASSISTS	2	2	LED VANDY IN STL	3	3
3+ STEALS	4	4	LED VANDY IN BLK	5	5

# **GAME-BY-GAME**

DATE	OPPONENT	GS	MIN	FGM/A	%	3FG/A	%	FIM/A	%	UFF	DEF	101	AVG	PF_	ASI	1/0	BLK	SIL	PIS	AVG
11/06/23	KENNESAW STATE		16:27	5-9	.556	0-0	.000	4-5	.800	1	5	6	6.0	4	0	0	2	0	14	14.0
11/09/23	AT UT MARTIN		08:51	1-5	.200	0-0	.000	1-2	.500	2	2	4	5.0	2	0	1	0	0	3	8.5
11/12/23	FAIRFIELD		06:50	0-2	.000	0-0	.000	1-2	.500	11	0	11	3.7	3	0	0	0	11	11	6.0
11/15/23	WESTERN KENTUCKY		04:32	0-3	.000	0-0	.000	0-0	.000	2	0	2	3.3	2	0	2	0	0	0	4.5
11/20/23	ALABAMA STATE		16:04	4-7	.571	0-0	.000	0-0	.000	3	2	5	3.6	3	3	1	2	3	8	5.2
11/24/23	VS. IOWA STATE		10:04	1-5	.200	0-0	.000	0-0	.000	0	0	0	3.0	2	11	2	0	0	2	4.7
11/25/23	VS. NORTHERN IOWA		19:55	4-8	.500	0-0	.000	0-0	.000	1	1	2	2.9	2	0	11	11	3	8	5.1
11/29/23	AT NC STATE		16:17	3-8	.375	0-0	.000	2-2	1.000	0	2	2	2.8	5	0	2	1	2	8	5.5
12/03/23	LOUISIANA TECH		08:34	0-3	.000	0-0	.000	0-0	.000	1	2	3	2.8	1	1	1	0	0	0	4.9
12/07/23	AT BUTLER		10:03	3-6	.500	0-0	.000	0-0	.000	5	2	7	3.2	1	0	11	0	11	6	5.0
12/17/23	LIPSCOMB		18:03	6-9	.667	0-0	.000	2-4	.500	4	3	7	3.5	0	0	1	0	0	14	5.8
12/20/23	DAYTON		12:41	1-3	.333	0-0	.000	2-6	.333	11	0	11	3.3	0	11	11	0	11	4	5.7
12/29/23	FAIRLEIGH DICKINSON		20:03	5-9	.556	0-0	.000	2-2	1.000	4	3	7	3.6	4	0	2	0	0	12	6.2
12/31/23	RADFORD	*	23:55	4-9	.444	0-0	.000	1-1	1.000	0	5	5	3.7	2	3	1	1	0	9	6.4
01/04/24	AT MISSISSIPPI STATE		03:02	1-1	1.000	0-0	.000	0-0	.000	0	1	1	3.5	1	0	0	0	0	2	6.1
01/07/24	FLORIDA		26:31	0-8	.000	0-0	.000	4-6	.667	1	4	5	3.6	3	2	4	00	3	4	5.9
01/11/24	AT KENTUCKY		18:53	8-11	.727	0-1	.000	0-0	.000	2	4	6	3.8	1	2	1	1	0	16	6.5
01/14/23	MISSOURI		21:49	6-12	.500	1-1	1.000	3-7	.429	5	7	12	4.2	1	1	4	0	2	16	7.1
01/18/24	AUBURN		23:42	6-9	.667	0-1	.000	5-8	.625	2	8	10	4.5	2	1	3	11	2	17	7.6
01/21/24	AT TENNESSEE		15:58	3-6	.500	0-0	.000	0-0	.000	1	3	4	4.5	5	1	2	0	1	6	7.5
01/28/24	AT SOUTH CAROLINA		19:40	2-8	.250	0-1	.000	4-4	1.000	0	2	2	4.4	3	0	0	0	0	8	7.5
02/01/24	OLE MISS		29:05	5-10	.500	0-0	.000	4-6	.667	4	1	5	4.4	3	0	3	00	0	14	7.8
02/05/24	ALABAMA		14:59	4-10	.400	0-1	.000	0-2	.000	2	3	5	4.4	3	0	1	0	0	8	7.8
02/08/24	LSU	*	29:56	2-8	.250	0-1	.000	9-10	.900	4	7	11	4.7	4	0	1	2	2	13	8.0
02/11/24	AT GEORGIA	*	34:04	12-16	.750	0-1	.000	4-5	.800	1	6	7	4.8	4	11	11	1	22	28	8.8
02/15/24	AT TEXAS A&M	*	33:05	5-13	.385	1-1	1.000	0-1	.000	2	6	8	4.9	3	1	3	0	1	11	8.9
02/18/24	TENNESSEE	*	25:12	0-11	.000	0-1	.000	0-0	.000	3	3	6	5.0	3	2	1	0	3	0	8.6
02/25/24	AT ARKANSAS	*	18:02	1-5	.200	0-0	.000	6-6	1.000	2	4	6	5.0	3	0	2	0	0	8	8.6
02/29/24	AT MISSOURI																			
03/03/24	GEORGIA																			

# CAREER STATS

506:45 92-214.430 2-9 .222 54-79 .684 54 86 140 5.0 70 20 42 12 27 240

YEAR	GP	GS	MIN	AVG	FG	FGA	PCT	3FG	3FGA	3РСТ	FT	FTA	PCT	OFF	DEF	TOT	AVG	PF	FO	AST	TO	BLK	STL	PTS	AVG
2023-24	28	6	507	18.1	92	214	.430	2	9	.222	54	79	.684	54	86	140	5.0	70	2	20	42	12	27	240	8.6
TOTAL	28	6	507	18.1	92	214	.430	2	9	.222	54	79	.684	54	86	140	5.0	70	2	20	42	12	27	240	8.6

**TOTAL** 





# **JUSTINE PISSOTT**



@justinepissott

₩ @justinepissott

G // 6-4 // So. // Toms River, N.J. (Tennessee)

# Season Highs

Points // 17, Dayton (12/20/23)

**FG Made //** 6, Dayton (12/20/23)

**FG Attempts** // 13, Radford (12/31/23)

3-Pt Made // 5, Dayton (12/20/23)

**3-Pt Attempt** // 7 (2x), Last: Auburn (01/18/24)

FT Made // 3, vs. Alabama State (11/20/23)

FT Attempt // 3, vs. Alabama State (11/20/23)

**Rebounds** // 6 (2x), Last: Dayton (12/20/23)

Assists // 4, at UT Martin (11/09/23)

Steals // 2, LSU (02/08/24)

**Blocks** // 3, at UT Martin (11/09/23)

Minutes // 33, Dayton (12/20/23)

# **Career Highs**

**Points** // 17, Dayton (12/20/23)

**FG Made** // 6, Dayton (12/20/23)

**FG Attempts** // 13, Radford (12/31/23)

3-Pt Made // 5, Dayton (12/20/23)

**3-Pt Attempt** // 7 (2x), Last: Auburn (01/18/24)

**FT Made // 3**, vs. Alabama State (11/20/23)

FT Attempt // 3, vs. Alabama State (11/20/23)

**Rebounds** // 6 (2x), Last: Dayton (12/20/23)

**Assists** // 4 (2x), Last: at UT Martin (11/09/23)

**Steals** // 2, LSU (02/08/24)

Blocks // 3, at UT Martin (11/09/23)

Minutes // 33, Dayton (12/20/23)

- Scored a career-high 17 pts vs. Dayton
- Leads the team with 43 made 3-point field goals
- Sank a career-best 5 3-PT FG against Dayton on Dec. 20, 2023
- 11-ranked overall player, No. 2 wing, in the 2022 espnW Top 100
- Ranked as a five star prospect by espnW

ODDONENT

DATE

SUPERLATIVES	2023-24	<u>CAREER</u>	SUPERLATIVES	2023-24	<u>CAREER</u>
10+ POINTS	4	5	2+ BLOCKS	2	2
15+ POINTS	2	2	DOUBLE-DOUBLES		
20+ POINTS			LED VANDY IN PTS		
MADE 3+3-PT FG	6	7	LED VANDY IN REB		
10+ REBS			LED VANDY IN AST		
3+ ASSISTS	2	3	LED VANDY IN STL		
3+ STEALS			LED VANDY IN BLK	5	5

# **GAME-BY-GAME**

OPPONENT	GS	MIN	FGM/A	FG%	3FG/A	3P%	FTM/A	FT%	OFF	DEF	TOT	AVG	PF	AST	T/O	BLK	STL	PTS	AVG
KENNESAW STATE		18:15	4-10	.400	3-6	.500	1-2	.500	1	0	1	1.0	0	0	0	0	0	12	12.0
AT UT MARTIN		24:05	3-7	.429	0-2	.000	0-0	.000	0	0	0	0.5	1	4	1	3	0	6	9.0
FAIRFIELD	*	10:48	0-6	.000	0-3	.000	0-0	.000	0	0	0	0.3	3	1	1	0	0	0	6.0
WESTERN KENTUCKY	*	20:18	3-9	.333	2-6	.333	1-2	.500	0	2	2	0.8	2	0	1	1	0	9	6.8
Alabama State	*	19:20	5-8	.625	3-5	.600	3-3	1.000	0	1	1	0.8	2	0	0	0	0	16	8.6
VS. IOWA STATE	*	15:28		.429	3- <b>7</b>	.429	0-0	.000	0	0	0	0.7	4	1	0	0	0	9	8.7
VS. NORTHERN IOWA	*	24:42	3-9	.333	1-3	.333	1-2	.500	3	3	6	1.4	0	1	0	0	1	8	8.6
AT NC STATE	*	17:34	0-4	.000	0-3	.000	1-2	.500	0	2	2	1.5	4	0	1	0	0	1	7.6
LOUISIANA TECH	*	17:44	2-3	.667	1-2	.500	0-0	.000	0	2	2	1.6	2	3	1	0	0	5	7.3
AT BUTLER	*	17:27	0-6	.000	0-2	.000	0-0	.000	0	0	0	1.4	1	0	0	0	1	0	6.6
LIPSCOMB	*	14:40	2-9	.222	1-4	.250	0-0	.00	0	2	2	1.5	3	0	1	1	0	5	6.5
DAYTON	*	33:22	<b>6</b> -10	.600	<b>5</b> -6	.833	0-0	.000	2	4	6	1.8	1	1	1	0	0	17	7.3
FAIRLEIGH DICKINSON		20:29	1-4	.250	1-4	.250	2-2	1.000	0	1	1	1.8	1	1	2	1	0	5	7.2
RADFORD	*	18:54	4-13	.308	2-6	.333	0-0	.000	1	1	2	1.8	1	1	3	0	0	10	7.4
AT MISSISSIPPI STATE	*	26:18	3-6	.500	3-5	.600	0-0	.000	0	1	1	1.7	1	0	4	0	0	9	7.5
FLORIDA	*	28:56	1-6	.167	0-3	.000	0-0	.000	0	5	5	1.9	2	1	2	1	1	2	7.1
AT KENTUCKY	*	22:56	4-7	.571	1-4	.250	0-0	.000	0	4	4	2.1	2	2	2	0	0	9	7.2
MISSOURI	*	30:33	3-8	.375	1-6	.167	0-0	.000	1	3	4	2.2	1	0	2	1	0	7	7.2
AUBURN	*	19:57	2-7	.286	2-7	.286	0-0	.000	0	4	4	2.3	1	1	1	0	0	6	7.2
AT TENNESSEE	*	18:58	3-9	.333	3-6	.500	0-0	.000	0	3	3	2.3	2	0	0	0	0	9	7.3
AT SOUTH CAROLINA	*	15:45	1-2	.500	1-1	1.000	0-0	.000	0	1	1	2.2	0	0	0	2	0	3	7.0
OLE MISS	*	23:49	2-5	.400	2-3	.667	0-0	.000	1	1	2	2.2	0	1	2	1	0	6	7.0
ALABAMA	*	26:17	3-8	.375	3-7	.429	0-0	.000	0	1	1	2.2	5	0	1	0	1	9	7.1
LSU		09:52	1-6	.167	0-3	.000	0-0	.000	2	0	2	2.2	0	0	3	0	2	2	6.9
AT GEORGIA	*	19:49	1-4	.250	1-4	.250	0-0	.000	0	0	0	2.1	0	2	1	2	0	3	6.7
AT TEXAS A&M	*	14:38	3-7	.429	2-5	.400	0-0	.000	0	2	2	2.1	2	1	1	1	1	8	6.8
TENNESSEE	*	21:05	1-5	.200	1-3	.333	0-0	.000	1	0	1	2.0	1	0	0	0	0	3	6.6
AT ARKANSAS	*	21:41	3-5	.600	1-1	1.000	0-0	.000	0	5	5	2.1	4	0	1	0	0	7	6.6
AT MISSOURI																			
GEORGIA																			
		572:37	67-190	.353	43-117	.368	9-13	.692	12	48	60	2.1	46	21	32	14	7	186	6.6
	KENNESAW STATE AT UT MARTIN FAIRFIELD WESTERN KENTUCKY Alabama State VS. IOWA STATE VS. NORTHERN IOWA AT NC STATE LOUISIANA TECH AT BUTLER LIPSCOMB DAYTON FAIRLEIGH DICKINSON RADFORD AT MISSISSIPPI STATE FLORIDA AT KENTUCKY MISSOURI AUBURN AT TENNESSEE AT SOUTH CAROLINA OLE MISS ALABAMA LSU AT GEORGIA AT TEXAS A&M TENNESSEE AT ARKANSAS AT MISSOURI	KENNESAW STATE AT UT MARTIN FAIRFIELD  *WESTERN KENTUCKY Alabama State  VS. IOWA STATE  VS. NORTHERN IOWA AT NC STATE  LOUISIANA TECH AT BUTLER  LIPSCOMB DAYTON *AILEIGH DICKINSON RADFORD AT MISSISSIPPI STATE FLORIDA AT KENTUCKY MISSOURI AUBURN AT TENNESSEE AT SOUTH CAROLINA OLE MISS ALABAMA LSU AT GEORGIA AT TEXAS A&M TENNESSEE AT ARKANSAS AT MISSOURI	KENNESAW STATE	KENNESAW STATE 18:15 4-10 AT UT MARTIN 24:05 3-7 FAIRFIELD 10:48 0-6 WESTERN KENTUCKY 20:18 3-9 Alabama State 19:20 5-8 VS. IOWA STATE 15:28 3-7 VS. NORTHERN IOWA 24:42 3-9 AT NC STATE 17:34 0-4 LOUISIANA TECH 17:34 0-3 AT BUTLER 17:27 0-6 LIPSCOMB 14:40 2-9 DAYTON 33:22 6-10 FAIRLEIGH DICKINSON 20:29 1-4 RADFORD 18:54 4-13 AT MISSISSIPPI STATE 26:18 3-6 FLORIDA 28:56 1-6 AT KENTUCKY 22:56 4-7 MISSOURI 30:33 3-8 AUBURN 19:57 2-7 AT TENNESSEE 18:58 3-9 AT SOUTH CAROLINA 15:45 1-2 OLE MISS 23:49 2-5 ALABAMA 26:17 3-8 LSU 09:52 1-6 AT GEORGIA 19:49 1-4 AT TEXAS A&M 14:38 3-7 TENNESSEE 21:05 1-5 AT MISSOURI GEORGIA	KENNESAW STATE         18:15         4-10         .400           AT UT MARTIN         24:05         3-7         .429           FAIRFIELD         10:48         0-6         .000           WESTERN KENTUCKY         20:18         3-9         .333           Alabama State         19:20         5-8         .625           VS. IOWA STATE         15:28         3-7         .429           VS. NORTHERN IOWA         24:42         3-9         .333           AT NC STATE         17:34         0-4         .000           LOUISIANA TECH         17:44         2-3         .667           AT BUTLER         17:27         0-6         .000           LIPSCOMB         14:40         2-9         .222           DAYTON         33:22         6-10         .600           FAIRLEIGH DICKINSON         20:29         1-4         .250           RADFORD         18:54         4-13         .308           AT MISSISSIPPI STATE         26:18         3-6         .500           FLORIDA         28:56         1-6         .167           AT KENTUCKY         22:56         4-7         .571           MISSOURI         30:33         3-8	KENNESAW STATE         18:15         4-10         .400         3-6           AT UT MARTIN         24:05         3-7         .429         0-2           FAIRFIELD         10:48         0-6         .000         0-3           WESTERN KENTUCKY         20:18         3-9         333         2-6           Alabama State         19:20         5-8         .625         3-5           VS. IOWA STATE         15:28         3-7         .429         3-7           VS. NORTHERN IOWA         24:42         3-9         .333         1-3           AT NC STATE         17:34         0-4         .000         0-3           LOUISIANA TECH         17:44         2-3         .667         1-2           AT BUTLER         17:27         0-6         .000         0-2           LIPSCOMB         14:40         2-9         .222         1-4           DAYTON         33:22         6-10         .600         5-6           FAIRLEIGH DICKINSON         20:29         1-4         .250         1-4           RADFORD         18:54         4-13         308         2-6           AT KENTUCKY         22:56         4-7         .571         1-4	KENNESAW STATE         18:15         4-10         .400         3-6         .500           AT UT MARTIN         24:05         3-7         .429         0-2         .000           FAIRFIELD         10:48         0-6         .000         0-3         .000           WESTERN KENTUCKY         20:18         3-9         .333         2-6         .333           Alabama State         19:20         5-8         .625         3-5         .600           VS. IOWA STATE         15:28         3-7         .429         3-7         .429           VS. NORTHERN IOWA         24:42         3-9         .333         1-3         .333           AT NC STATE         17:34         0-4         .000         0-3         .000           LOUISIANA TECH         17:44         2-3         .667         1-2         .500           AT BUTLER         17:27         0-6         .000         0-2         .000           LIPSCOMB         14:40         2-9         .222         1-4         .250           DAYTON         33:22         6-10         .600         5-6         .833           FAIRLEIGH DICKINSON         20:29         1-4         .250         1-4         .2	KENNESAW STATE         18:15         4-10         .400         3-6         .500         1-2           AT UT MARTIN         24:05         3-7         429         0-2         .000         0-0           FAIRFIELD         * 10:48         0-6         .000         0-3         .000         0-0           WESTERN KENTUCKY         * 20:18         3-9         .333         2-6         .333         1-2           Alabama State         * 19:20         5-8         .625         3-5         .600         3-3           VS. IOWA STATE         * 15:28         3-7         .429         3-7         .429         0-0           VS. NORTHERN IOWA         * 24:42         3-9         .333         1-3         .333         1-2           AT NC STATE         * 17:34         0-4         .000         0-3         .000         1-2           LOUISIANA TECH         * 17:44         2-3         .667         1-2         .500         0-0           AT BUTLER         * 17:27         0-6         .000         0-2         .000         0-0           LIPSCOMB         * 14:40         2-9         .222         1-4         .250         0-0           BAJTON         * 33:22	RENNESAW STATE   18:15	RENNESAW STATE	KENNESAW STATE         18:15         4-10         .400         3-6         .500         1-2         .500         1         0           AT UT MARTIN         24:05         3-7         .429         0-2         .000         0-0         .000         0         0           FAIRFIELD         * 10:48         0-6         .000         0-3         .000         0-0         .000         0         0           WESTERN KENTUCKY         * 20:18         3-9         .333         2-6         .333         1-2         .500         0         2           Alabama State         * 19:20         5-8         .625         3-5         .600         3-3         1.000         0         1           VS. IOWA STATE         * 15:28         3-7         .429         3-7         .429         0-0         .000         0         0           VS. NORTHERN IOWA         * 24:42         3-9         .333         1-3         .333         1-2         .500         3         3           AT NC STATE         * 17:34         0-4         .000         0-3         .000         1-2         .500         0         2           LOUISIANA TECH         * 17:27         0-6         .000	RENNESAW STATE	RENNESAW STATE	KENNESAW STATE  18:15  4-10  .400  3-6  .500  1-2  .500  1  0  1  0  1  1.0  0  AT UT MARTIN  24:05  3-7  .429  0-2  .000  0-0  .000  0  0  0  0  0  0  0  0  0  0  0	KENNESAW STATE  18:15  4-10  .400  3-6  .500  1-2  .500  1  0  1  0  1  1.0  0  0  AT UT MARTIN  24:05  3-7  .429  0-2  .000  0-0  .000  0  0  0  0  0  0  0  0  0  0  0	KENNESAW STATE  18:15  4-10  400  3-6  500  1-2  500  1  0  1  0  1  1.0  0  0  0  0  AT UT MARTIN  24:05  3-7  429  0-2  0.00  0-0  0.00  0  0  0  0  0  0  0  0  0  0  0	KENNESAW STATE  18:15  4-10  .400  3-6  .500  1-2  .500  1  0  1  1.0  0  0  0  0  0  0  AT UT MARTIN  24:05  3-7  .429  0-2  .000  0-0  .000  0  0  0  0  0  0  0  0  0  0  0	KENNESAW STATE	KENNESAW STATE   18:15

# **CAREER STATS**

YEAR	GP	GS	MIN	AVG	FG	FGA	РСТ	3FG	3FGA	3РСТ	FT	FTA	PCT	OFF	DEF	TOT	AVG	PF	FO	AST	то	BLK	STL	PTS	AVG
2022-23*	27	0	189	7.0	20	60	.333	12	46	.261	2	2	1.000	6	20	26	1.0	20	0	10	12	4	1	54	2.0
2023-24	28	24	573	20.5	67	190	.353	43	117	.368	9	13	.692	12	48	60	2.1	46	1	21	32	14	7	186	6.6
TOTAL	55	24	762	13.8	87	250	.348	55	163	.337	11	15	.733	18	68	86	1.6	66	1	31	44	18	8	240	4.4

W





# AIYANA MITCHELL

14



@aiyanajm22

 $\mathbb{X}$ 

@AiyanaMitchell7

F // 6-4 // Fr. // Fountain, Colo. (Fountain-Fort Collins High School)

# **Season Highs**

Points // 3, at Kentucky (01/11/24)

**FG Made** // 1 (6x), Last: at Arkansas (02/25/24)

**FG Attempts** // 2, (2x), Last: Radford (12/31/23)

3-Pt Made // --

3-Pt Attempt // --

FT Made // 1 (2x), Last: at Kentucky (01/11/24)

**FT Attempt** // 2 (2x), Last: at Kentucky (01/11/24)

Rebounds // 4, Alabama State (11/20/23)

Assists // --

Steals // --

**Blocks** // 1 (4x), Last: Tennessee (02/18/24)

Minutes // 12, Tennessee (02/18/24)

# **Career Highs**

**Points** // 3, at Kentucky (01/11/24)

**FG Made** // 1 (6x), Last: at Arkansas (02/25/24)

**FG Attempts** // 2, (2x), Last: Radford (12/31/23)

3-Pt Made // --

3-Pt Attempt // --

**FT Made** // 1 (2x), Last: at Kentucky (01/11/24)

**FT Attempt** // 2 (2x), Last: at Kentucky (01/11/24)

Rebounds // 4, Alabama State (11/20/23)

Assists // --

Steals // --

**Blocks** // 1 (4x), Last: Tennessee (02/18/24)

Minutes // 12, Tennessee (02/18/24)

- Pulled down 4 reb & scored 2 pts vs. Alabama State
- Named second team all-state by the Colorado High School Athletic Association (2023)
- Collected 20 double-doubles during her prep career
- Scored a career-high 42 points in a prep game

SUPERLATIVES	2023-24	<u>CAREER</u>	SUPERLATIVES	2023-24	<u>CAREER</u>
10+ POINTS			2+ BLOCKS		
15+ POINTS			DOUBLE-DOUBLES		
20+ POINTS			LED VANDY IN PTS		
MADE 3+3-PT FG			LED VANDY IN REB		
10+ REBS			LED VANDY IN AST		
3+ ASSISTS			LED VANDY IN STL		
3+ STEALS			LED VANDY IN BLK	3	3

# **GAME-BY-GAME**

DATE	OPPONENT	GS	MIN	FGM/A	. %	3FG/A	%	FTM/A	%	OFF	DEF	TOT	AVG	PF	AST	T/O	BLK	STL	PTS	AVG
11/06/23	KENNESAW STATE		02:33	0-0	.000	0-0	.000	0-0	.000	0	0	0	0.0	0	0	1	0	0	0	0.0
11/09/23	AT UT MARTIN						DID	NOT PLAY	(COACH	HES DECI	SION)									
11/12/23	FAIRFIELD						DID	NOT PLAY	Y (COACH	HES DECI	SION)									
11/15/23	WESTERN KENTUCKY		00:30	0-0	.000	0-0	.000	0-0	.000	0	0	0	0.0	1	0	0	0	0	0	0.0
11/20/23	ALABAMA STATE		06:49	<b>1</b> -1	1.000	0-0	.000	0-0	.000	1	3	4	1.3	1	0	0	0	0	2	0.7
11/24/23	VS. IOWA STATE						DID	NOT PLA	Y (COACH	HES DECI	SION)									
11/25/23	VS. NORTHERN IOWA						DID	NOT PLA	Y (COACH	HES DECI	SION)									
11/29/23	AT NC STATE		01:40	0-0	.000	0-0	.000	0-0	.000	0	0	0	1.0	0	0	0	0	0	0	0.5
12/03/23	LOUISIANA TECH							NOT PLA												
12/07/23	AT BUTLER						DID	NOT PLA	Y (COACH	HES DECI	SION)									
12/17/23	LIPSCOMB		02:20	<b>1</b> -1	1.000	0-0	.000	0-0	.000	0	0	0	0.8	0	0	0	1	0	2	0.8
12/20/23	DAYTON		01:36	0-0	.000	0-0	.000	0-0	.000	0	0	0	0.7	1	0	0	0	0	0	0.7
12/29/23	FAIRLEIGH DICKINSON		08:08	0- <b>2</b>	.000	0-0	.000	0-0	.000	1	2	3	1.0	0	0	1	0	0	0	0.6
12/31/23	RADFORD		03:16	0- <b>2</b>	.000	0-0	.000	1-2	.500	0	0	0	0.9	1	0	0	0	0	1	0.6
01/04/24	AT MISSISSIPPI STATE							NOT PLA												
01/07/24	FLORIDA							NOT PLA		IES DECI	SION)									
01/11/24	AT KENTUCKY		01:15	<b>1</b> -1	1.000	0-0	.000	1-2	.500	1	0	1	0.9	0	0	0	1	0	3	0.9
01/14/23	MISSOURI							NOT PLA												
01/18/24	AUBURN							NOT PLA												
01/21/24	AT TENNESSEE							NOT PLA		IES DECI	SION)									
01/28/24	AT SOUTH CAROLINA		07:16	0-1	.000	0-0	.000	0-0	.000	1	0	1	0.9	1	0	0	0	0	0	0.8
02/01/24	OLE MISS		02:26	0-0	.000	0-0	.000	0-0	.000	0	0	0	0.8	1	0	1	0	0	0	0.7
02/05/24	ALABAMA							NOT PLA			SION)									
02/08/24	LSU		07:09	<b>1</b> -1	1.000	0-0	.000	0-0	.000	0	1	1	0.8	2	0	0	1	0	2	0.8
02/11/24	AT GEORGIA							NOT PLA												
02/15/24	AT TEXAS A&M							NOT PLA			SION)									
02/18/24	TENNESSEE		11:53	<b>1</b> -1	1.000	0-0	.000	0-0	.000	0	1	1	0.8	2	0	0	1	0	2	0.9
02/25/24	AT ARKANSAS		01:45	<b>1</b> -1	1.000	0-0	.000	0-0	.000	0	0	0	0.8	0	0	0	0	0	2	1.0
02/29/24	AT MISSOURI																			
03/03/24	GEORGIA																			
TOTAL			58:08	6-11	.545	0-0	.000	2-4	.500	4	7	11	0.8	10	0	3	4	0	14	1.0

YEAR	GP	GS	MIN	AVG	FG	FGA	PCT	3FG	3FGA	3PCT	FT	FTA	PCT	OFF	DEF	TOT	AVG	PF	FO	AST	TO	BLK	STL	PTS	AVG
2023-24	14	0	58	4.2	6	11	.545	0	0	.000	2	4	.500	4	7	11	0.8	10	0	0	3	4	0	14	1.0
TOTAL	14	0	58	4.2	6	11	.545	0	0	.000	2	4	.500	4	7	11	0.8	10	0	0	3	4	0	14	1.0





# **BELLA LACHANCE**

@bella\_lachance

₩ @BELLALACHANCE0

G // 5-8 // Sr. // Davie, Fla. (St. Thomas Aquinas)

# **Season Highs**

Points // 4 (2x), Last: Mississippi State (01/04/24)

**FG Made** // 2, Radford (12/31/23)

**FG Attempts** // 2 (3x), Last: Radford (12/31/23)

3-Pt Made // --

**3-Pt Attempt** // 1 (3x), Last: FDU (12/29/23)

FT Made // 2, at Mississippi State (01/04/24)

**FT Attempt** // 2 (3x), Last: Alabama (02/05/24)

Rebounds // 4, Radford (12/31/23)

**Assists** // 4, Radford (12/31/23)

**Steals** // 3, Radford (12/31/23)

Blocks // 1, Kennesaw State (11/06/23)

Minutes // 20, Radford (12/31/23)

# **Career Highs**

**Points** // 7 (3x), Last: Arkansas (02/09/23)

**FG Made // 3, Arkansas (02/09/23)** 

FG Attempts // 6 (5x), Last: Tennessee (02/12/23)

**3-Pt Made** // 2 (2x), Last: Georgia (02/05/23)

**3-Pt Attempt** // 5, Georgia (02/05/23)

FT Made // 6, at Auburn (02/26/23)

**FT Attempt** // 6, at Auburn (02/26/23)

**Rebounds** // 6, USC Upstate (11/29/22)

Assists // 4 (4x), Last: Radford (12/31/23)

**Steals** // 3 (2x), Last: Radford (12/31/23)

Blocks // 1 (3x), Last: Kennesaw State (11/06/23)

Minutes // 40 (2x), Last: Arkansas (02/09/23)

- 2022-23 College Sports Communicators Academic All-District
- 2021-22 SEC Community Service Team
- 2021-22 SEC Academic Honor Roll
- 2020-21 SEC First-Year Academic Honor Roll
- Made 23 career starts at Vanderbilt

SUPERLATIVES	2023-24 C	AREER	SUPERLATIVES	2023-24	<u>CAREER</u>
10+ POINTS			2+ BLOCKS		
15+ POINTS			DOUBLE-DOUBLES		
20+ POINTS			LED VANDY IN PTS		
MADE 3+ 3-PT FG			LED VANDY IN REB		1
10+ REBS			LED VANDY IN AST		4
3+ ASSISTS		8	LED VANDY IN STL		
3+ STEALS		1	LED VANDY IN BLK		2

9 14 4

# **GAME-BY-GAME**

DATE	OPPONENT	GS	MIN	FGM/A	%	3FG/A	%	FTM/A	%	OFF	DEF	TOT	AVG	PF	AST	T/O	BLK	STL	PTS	AVG
11/06/23	KENNESAW STATE		08:53	0-1	.000	0-1	.000	0-0	.000	0	0	0	0.0	0	2	0	1	1	0	0.0
11/09/23	AT UT MARTIN						DID	NOT PLA	Y (COACH	IES DECI	SION)									
11/12/23	FAIRFIELD						DID	NOT PLA	(COACH	IES DECI	SION)									
11/15/23	WESTERN KENTUCKY		01:37	0-0	.000	0-0	.000	0-0	.000	1	1	2	1.0	0	0	0	0	0	0	0.0
11/20/23	ALABAMA STATE		06:31	0-0	.000	0-0	.000	0-0	.000	0	0	0	0.7	0	0	1	0	0	0	0.0
11/24/23	VS. IOWA STATE						DID	NOT PLA	Y (COACH	IES DECI	SION)									
11/25/23	VS. NORTHERN IOWA		00:45	0-0	.000	0-0	.000	0-0	.000	0	0	0	0.5	0	0	0	0	0	0	0.0
11/29/23	AT NC STATE						DID	NOT PLA	Y (COACH	IES DECI	SION)									
12/03/23	LOUISIANA TECH						DID	NOT PLA	Y (COACH	IES DECI	SION)									
12/07/23	AT BUTLER							NOT PLA		IES DECI	SION)									
12/17/23	LIPSCOMB		14:28	0- <b>2</b>	.000	0-1	.000	0-0	.000	0	1	1	0.6	0	2	0	0	0	0	0.0
12/20/23	DAYTON		11:25	0-1	.000	0-0	.000	1-2	.500	0	11	11	0.7	2	2	0	0	2	11	0.2
12/29/23	FAIRLEIGH DICKINSON		18:08	0- <b>2</b>	.000	0-1	.000	0-0	.000	0	2	2	0.9	0	0	1	0	1	0	0.1
12/31/23	RADFORD		20:46	2-2	1.000	0-0	.000	0-0	.000	1	3	4	1.3	1	4	1	0	3	4	0.6
01/04/24	AT MISSISSIPPI STATE		17:48	1-1	1.000	0-0	.000	2-2	1.000	0	3	3	1.4	2	2	0	0	0	4	1.0
01/07/24	FLORIDA		00:38	0-0	.000	0-0	.000	0-0	.000	0	0	0	1.3	0	0	0	0	0	0	0.9
01/11/24	AT KENTUCKY		05:34	0-0	.000	0-0	.000	0-0	.000	0	2	2	1.4	0	0	0	0	0	0	0.8
01/14/23	MISSOURI		04:20	0-0	.000	0-0	.000	0-0	.000	0	0	0	1.3	1	0	1	0	0	0	0.8
01/18/24	AUBURN							NOT PLA			SION)									
01/21/24	AT TENNESSEE		00:46	0-0	.000	0-0	.000	0-0	.000	0	0	0	1.2	0	0	0	0	0	0	0.7
01/28/24	AT SOUTH CAROLINA							NOT PLA			SION)									
02/01/24	OLE MISS		00:59	0-0	.000	0-0	.000	0-0	.000	0	0	0	1.1	0	0	0	0	0	0	0.6
02/05/24	ALABAMA		14:21	0-0	.000	0-0	.000	1-2	.500	0	1	1	1.1	3	1	0	00	00	1	0.7
02/08/24	LSU		06:10	0-0	.000	0-0	.000	0-0	.000	0	0	0	1.0	0	1	0	0	0	0	0.6
02/11/24	AT GEORGIA		02:41	0-0	.000	0-0	.000	0-0	.000	0	0	0	0.9	0	0	0	0	0	0	0.6
02/15/24	AT TEXAS A&M		03:37	0-0	.000	0-0	.000	0-0	.000	0	0	0	0.9	0	0	0	0	1	00	0.6
02/18/24	TENNESSEE		00:14	0-0	.000	0-0	.000	0-0	.000	0	0	0	0.8	0	0	0	0	0	0	0.5
02/25/24	AT ARKANSAS		02:13	0-2	.000	0-1	.000	0-0	.000	0	0	0	0.8	0	0	0	0	0	0	0.5
02/29/24	AT MISSOURI																			
03/03/24	GEORGIA																			

# CAREER STATS

<u>141:54 3-11 .273 0-4 .000 4-6 .667 2 14 16 0.8</u>

YEAR	GP	GS	MIN	AVG	FG	FGA	PCT	3FG	3FGA	3PCT	FT	FTA	PCT	OFF	DEF	TOT	AVG	PF	FO	AST	TO	BLK	STL	PTS	AVG
2020-21	8	0	93	11.7	3	11	.273	0	2	.000	4	6	.667	1	6	7	0.9	11	0	7	4	0	4	10	1.3
2021-22	26	14	289	11.1	10	37	.270	5	17	.294	12	16	.750	3	17	20	0.8	20	0	17	6	1	9	37	1.4
2022-23	31	9	756	24.4	30	96	.313	9	37	.243	47	54	.870	4	53	57	1.8	58	1	40	33	1	10	116	3.7
2023-24	20	0	142	7.1	3	11	.273	0	4	.000	4	6	.667	2	14	16	0.8	9	0	14	4	1	8	10	0.5
TOTAL	85	23	1280	15.1	46	155	.297	14	60	.233	67	82	.817	10	90	100	1.2	98	1	78	47	3	31	173	2.0

**TOTAL** 





# IYANA **MOORE**



@iyanamoore

@imoore 23

G // 5-8 // Jr. // Murfreesboro, Tenn. (Blackman High School)

# Season Highs

Points // 37, at Kentucky (01/11/14) **FG Made // 14**, at Kentucky (01/11/14)

**FG Attempts** // 17 (2x), Last: at Kentucky (01/11/24)

**3-Pt Made** // 4 (3x), Last: Alabama (02/05/24)

**3-Pt Attempt** // 9, Alabama (02/05/24)

FT Made // 9, vs. lowa State (11/24/23)

FT Attempt // 10, vs. Iowa State (11/24/23)

**Rebounds** // 6 (3x), Last: at Arkansas (02/25/24)

**Assists** // 7, at Kentucky (01/11/14)

**Steals** // 4, Fairfield (11/12/23)

**Blocks** // 1, Dayton (12/20/23)

Minutes // 40 (5x), Last: at Texas A&M (02/15/24)

# **Career Highs**

Points // 37, at Kentucky (01/11/14) **FG Made // 14**, at Kentucky (01/11/14)

FG Attempts // 21, Alabama State (12/28/21)

**3-Pt Made** // 9, Alabama State (12/28/21)

**3-Pt Attempt** // 12, Alabama State (12/28/21)

FT Made // 9, vs. lowa State (11/24/23)

**FT Attempt** // 10, vs. lowa State (11/24/23)

**Rebounds** // 7 (2x), Last: at LSU (01/16/22)

**Assists** // 8, at Kentucky (02/17/22)

**Steals** // 4 (4x), Last: Fairfield (11/12/23)

**Blocks** // 1 (7x), Last: Dayton (12/20/23)

Minutes // 43, Alabama (02/06/22)

- Averaging a Team-Best 17.1 ppg in SEC games
- Scored a career-high 37 pts at Kentucky on Jan. 11, 2024
- 2021-22 SEC All-Freshman Team
- SEC Co-Freshman of the Week (1.4.22)
- Set the program record for 3-pointers made per game with 9 against Alabama State during the 2021-22 season

SUPERLATIVES	2023-24	CAREER	SUPERLATIVES	2023-24	CAREER
10+ POINTS	18	39	3+ STEALS	4	12
15+ POINTS	10	23	2+ BLOCKS		
20+ POINTS	6	94	LED VANDY IN PTS	10	26
30+ POINTS	1	2	LED VANDY IN REB		
MADE 3+3-PT FG	7	19	LED VANDY IN AST	7	12
10+ REBS			LED VANDY IN STL	4	9
3+ ASSISTS	14	28	LED VANDY IN BLK	1	3

### **GAME-BY-GAME**

DATE	OPPONENT	GS	MIN	FGM/A	%	3FG/A	%	FTM/A	%	OFF	DEF	TOT	AVG	PF	AST	T/O	BLK	STL	PTS	AVG
11/06/23	KENNESAW STATE	*	19:20	4-8	.500	2-4	.500	1-1	1.000	1	1	2	2.0	3	3	3	0	1	11	11.0
11/09/23	AT UT MARTIN	*	33:27	4-12	.333	3-8	.375	1-2	.500	1	1	2	2.0	3	2	2	0	2	12	11.5
11/12/23	FAIRFIELD	*	39:27	9-15	.600	3-6	.500	4-4	1.000	3	3	6	3.3	2	1	2	0	4	25	16.0
11/15/23	WESTERN KENTUCKY	*	35:19	1-10	.100	1-5	.200	2-4	.500	11	11	2	3.0	1	3	11	0	11	5	13.3
11/20/23	ALABAMA STATE	*	22:11	4-6	.667	1-2	.500	0-1	.000	0	2	2	2.8	3	4	4	0	0	9	12.4
11/24/23	VS. IOWA STATE	*	35:52	6-17	.353	0-8	.000	9-10	.900	3	2	5	3.2	1	3	1	0	11	21	13.8
11/25/23	VS. NORTHERN IOWA	*	30:48	2-6	.333	0-2	.000	1-5	.200	11	3	4	3.3	3	0	11	0	11	5	12.6
11/29/23	AT NC STATE	*	24:06	0-10	.000	0-3	.000	2-2	1.000	1	2	3	3.3	3	2	2	0	1	2	11.3
12/03/23	LOUISIANA TECH	*	17:17	0-4	.000	0-3	.000	0-0	.000	0	1	1	3.0	2	2	2	0	0	0	10.0
12/07/23	AT BUTLER	*	34:21	3-15	.200	0-3	.000	2-4	.500	3	3	6	3.3	2	4	1	0	0	88	9.8
12/17/23	LIPSCOMB	*	24:23	3-10	.300	0-1	.000	0-0	.000	0	1	1	3.1	0	0	1	0	1	6	9.5
12/20/23	DAYTON	*	15:51	1-4	.250	0-1	.000	0-0	.000	2	0	2	3.0	2	2	3	1	1	2	8.8
12/29/23	FAIRLEIGH DICKINSON	*	20:31	4-8	.500	2-5	.400	4-5	.800	11	2	3	3.0	2	2	11	0	2	14	9.2
12/31/23	RADFORD	*	24:27	4-10	.400	2-3	.667	0-0	.000	1	3	4	3.1	4	4	1	0	2	10	9.3
01/04/24	AT MISSISSIPPI STATE	*	38:45	10-16	.625	3-6	.500	6-6	1.000	11	4	5	3.2	2	2	4	0	11	29	10.6
01/07/24	FLORIDA	*	40:00	6-12	.500	2-5	.400	6-6	1.000	0	3	3	3.2	2	0	4	0	3	20	11.2
01/11/24	AT KENTUCKY	*	36:55	<b>14</b> -17	.824	<b>4</b> -5	.800	5-5	1.000	1	3	4	3.2	2	7	0	0	3	37	12.7
01/14/23	MISSOURI	*	35:36	1-8	.125	1-4	.250	2-2	1.000	0	3	3	3.2	4	5	1	0	2	5	12.3
01/18/24	AUBURN	*	40:00	3-9	.33	1-5	.200	5-5	1.000	11	11	2	3.2	1	0	4	0	0	12	12.3
01/21/24	AT TENNESSEE	*	39:14	7-13	.538	2-6	.333	3-4	.750	0	2	2	3.1	4	5	3	0	0	19	12.6
01/28/24	AT SOUTH CAROLINA	*	40:00	6-16	.375	1-6	.167	0-0	.000	11	4	5	3.2	1	3	3	0	0	13	12.6
02/01/24	OLE MISS	*	33:35	5-14	.357	<b>4</b> -8	.500	4-4	1.000	0	3	3	3.2	3	11	2	0	2	18	12.9
02/05/24	ALABAMA	*	40:00	4-12	.333	4-9	.444	4-4	1.000	0	5	5	3.3	3	5	3	0	1	16	13.0
02/08/24	LSU	*	26:47	6-15	.400	1-5	.200	4-5	.800	0	3	3	3.3	3	3	9	0	11	17	13.2
02/11/24	AT GEORGIA	*	39:09	2-12	.167	0-4	.000	5-7	.714	11	2	3	3.2	1	4	5	0	3	9	13.0
02/15/24	AT TEXAS A&M	*	40:00	3-16	.188	2-7	.286	1-2	.500	2	1	3	3.2	3	2	3	0	2	9	12.8
02/18/24	TENNESSEE	*	37:24	8-19	.421	3-8	.375	6-6	1.000	1	2	3	3.2	3	1	1	0	11	25	13.3
02/25/24	AT ARKANSAS	*	39:10	2-10	.200	1-2	.500	5-6	.833	0	6	6	3.3	3	5	3	11	11	10	13.2
02/29/24	AT MISSOURI																			
03/03/24	GEORGIA																			
TOTAL			903:54	122-324	.377	43-134	.321	82-100	.820	26	67	93	3.3	66	76	70	2	37	369	13.2

YEAR	GP	GS	MIN	AVG	FG	FGA	PCT	3FG	3FGA	3PCT	<u>FT</u>	FTA	PCT	OFF	DEF	TOT	AVG	PF	FO	AST	TO	BLK	STL	PTS	AVG
2021-22	35	17	1136	32.5	148	396	.374	79	207	.382	69	86	.802	32	71	103	2.9	67	1	89	99	6	55	444	12.7
2022-23										MI:	SSEC	SEA:	SON D	UE TO	J INJU	JRY									
2023-24	28	28	904	32.3	122	324	.377	43	134	.321	82	100	.820	26	67	93	3.3	66	0	76	70	2	37	369	13.2
TOTAL	63	45	2040	32.4	270	720	.375	122	341	.358	151	186	.812	58	138	196	3.1	133	1	165	169	8	92	813	12.9





# AGA MAKURAT 24



@a.makurat24

G // 6-2 // Fr. // Sierakowice, Poland (Sopocka Akademia Tenisowa)

# **Season Highs**

Points // 18 (2x), Last: at South Carolina (01/28/24)
FG Made // 6, at South Carolina (01/28/24)
FG Attempts // 9 (3x), Last: at South Carolina (01/28/24)
3-Pt Made // 5, Western Kentucky (11/15/23)
3-Pt Attempt // 7 (2x), Last: at South Carolina (01/28/24)
FT Made // 3, Western Kentucky (11/15/23)
FT Attempt // 4, Western Kentucky (11/15/23)
Rebounds // 7. at South Carolina (01/28/24)
Assists // 3 (2x), Last: at Kentucky (01/11/24)

**Steals** // 2, Kennesaw State (11/06/23)

**Blocks** // 3, Florida (01/07/24)

Minutes // 24, at South Carolina (01/28/24)

# **Career Highs**

Points // 18 (2x), Last: at South Carolina (01/28/24)
FG Made // 6, at South Carolina (01/28/24)
FG Attempts // 9 (3x), Last: at South Carolina (01/28/24)
3-Pt Made // 5, Western Kentucky (11/15/23)
3-Pt Attempt // 7 (2x), Last: at South Carolina (01/28/24)
FT Made // 3, Western Kentucky (11/15/23)
FT Attempt // 4, Western Kentucky (11/15/23)
Rebounds // 7. at South Carolina (01/28/24)
Assists // 3 (2x), Last: at Kentucky (01/11/24)
Steals // 2, Kennesaw State (11/06/23)
Blocks // 3, Florida (01/07/24)

Minutes // 24, at South Carolina (01/28/24)

- Scored a career-best 18 pts & hit 5 3-pt FGs vs. Western Kentucky
- Vanderbilt is 3-0 in games where she starts
- Member of Poland's national women's basketball program
- A top-15 international recruit in the Class of 2023 by WorldWide Hoops

SUPERLATIVES	2023-24	CAREER	SUPERLATIVES	2023-24	CAREER
10+ POINTS	3	3	2+ BLOCKS	3	3
15+ POINTS	2	2	DOUBLE-DOUBLES		
20+ POINTS			LED VANDY IN PTS	2	2
MADE 3+3-PT FG	3	3	LED VANDY IN REB	1	1
10+ REBS			LED VANDY IN AST		
3+ ASSISTS	2	2	LED VANDY IN STL		
3+ STEALS			LED VANDY IN BLK	6	6

# **GAME-BY-GAME**

DATE	OPPONENT	GS	MIN	FGM/A	%	3FG/A	%	FTM/A	%	OFF	DEF	TOT	AVG	PF	AST	T/O	BLK	STL	PTS	AVG
11/06/23	KENNESAW STATE	*	22:51	2-5	.400	2-5	.400	2-2	1.000	0	2	2	2.0	3	3	0	2	2	8	8.0
11/09/23	AT UT MARTIN	*	11:03	0-2	.000	0-2	.000	0-0	.000	1	0	1	1.5	0	0	0	0	0	0	4.0
11/12/23	FAIRFIELD		08:37	1-2	.500	1-2	.500	0-0	.000	0	0	0	1.0	0	0	0	0	11	3	3.7
11/15/23	WESTERN KENTUCKY		16:10	5- <b>9</b>	.556	5-7	.714	3-4	.750	1	1	2	1.3	0	2	1	0	1	18	7.3
11/20/23	ALABAMA STATE		20:40	4-8	.500	3-5	.600	0-0	.000	0	0	0	1.0	2	1	2	1	0	11	8.0
11/24/23	VS. IOWA STATE		23:23	3- <b>9</b>	.333	1-5	.200	2-2	1.000	0	3	3	1.3	2	1	11	0	0	9	8.2
11/25/23	VS. NORTHERN IOWA		14:58	1-3	.333	0-0	.000	0-0	.000	1	2	3	1.6	2	1	1	1	0	2	7.3
11/29/23	AT NC STATE		13:10	2-4	.500	1-2	.500	0-0	.000	1	0	1	1.5	3	0	2	1	0	5	7.0
12/03/23	LOUISIANA TECH		21:32	2-6	.333	1-5	.200	0-0	.000	0	4	4	1.8	0	1	11	0	0	5	6.8
12/07/23	AT BUTLER		05:02	1-3	.333	0-1	.000	0-0	.000	0	1	1	1.7	0	0	1	0	0	2	6.3
12/17/23	LIPSCOMB		20:54	1-4	.250	0-1	.000	0-0	.000	0	3	3	1.8	1	0	0	1	0	2	5.9
12/20/23	DAYTON		16:06	1-3	.333	0-1	.000	0-0	.000	0	0	0	1.7	1	1	4	0	0	2	5.6
12/29/23	FAIRLEIGH DICKINSON	*	23:20	2-7	.286	1-4	.250	1-2	.500	0	1	1	1.6	0	0	2	0	1	6	5.6
12/31/23	RADFORD		20:30	2-5	.400	2-4	.500	0-0	.000	1	1	2	1.6	2	0	0	2	0	6	5.6
01/04/24	AT MISSISSIPPI STATE		13:42	1-5	.200	0-4	.000	0-0	.000	11	1	2	1.7	0	1	0	0	0	2	5.4
01/07/24	FLORIDA		10:26	0-1	.000	0-1	.000	0-0	.000	0	1	1	1.6	0	0	2	3	1	0	5.1
01/11/24	AT KENTUCKY		18:57	2-5	.400	2-4	.500	0-0.	000	0	1	1	1.6	2	3	2	0	1	6	5.1
01/14/23	MISSOURI		11:39	0-4	.000	0-3	.000	0-0	.000	0	0	0	1.5	1	1	2	0	0	0	4.8
01/18/24	AUBURN		16:15	0-1	.000	0-1	.000	0-0	.000	0	1	1	1.5	0	1	1	0	0	0	4.6
01/21/24	AT TENNESSEE		16:08	2-4	.500	2-3	.667	0-0	.000	0	0	0	1.4	0	0	1	0	0	6	4.7
01/28/24	AT SOUTH CAROLINA		24:15	6-9	.667	4- <b>7</b>	.571	2-2	1.000	3	4	7	1.7	1	0	0	0	1	18	5.3
02/01/24	OLE MISS		11:42	0-1	.000	0-1	.000	0-0	.000	0	0	0	1.6	0	0	1	1	0	0	5.0
02/05/24	ALABAMA		08:23	1-2	.500	1-2	.500	0-0	.000	0	0	0	1.5	0	0	1	0	0	3	5.0
02/08/24	LSU		18:09	2-7	.286	1-5	.200	0-0	.000	11	1	2	1.5	1	1	11	0	1	5	5.0
02/11/24	AT GEORGIA		03:27	0-0	.000	0-0	.000	0-0	.000	0	0	0	1.5	0	0	0	0	0	0	4.8
02/15/24	AT TEXAS A&M		13:03	1-5	.200	1-4	.250	1-2	.500	1	2	3	1.5	2	0	1	0	1	4	4.7
02/18/24	TENNESSEE		17:33	1-3	.333	0-1	.000	0-0	.000	0	2	2	1.6	0	0	11	1	0	2	4.6
02/25/24	AT ARKANSAS		06:09	0-2	.000	0-2	.000	0-0	.000	1	1	2	1.6	1	0	2	0	0	0	4.5
02/29/24	AT MISSOURI																			
03/03/24	GEORGIA																			
TOTAL			<u>429:05</u>	43-119	.361	28-82	.341	11-14	.786	12	32	44	1.6	24	17	30	13	10	125	4.5

YEAR	GP	GS	MIN	AVG	FG	FGA	PCT	3FG	3FGA	3PCT	FT	FTA	PCT	OFF	DEF	TOT	AVG	PF	FO	AST	TO	BLK	STL	PTS	AVG
2023-24	28	3	429	15.3	43	119	.361	28	82	.341	11	14	.786	12	32	44	1.6	24	0	17	30	13	10	125	4.5
TOTAL	28	3	429	15.3	43	119	.361	28	82	.341	11	14	.786	12	32	44	1.6	24	0	17	30	13	10	125	4.5





# SACHA WASHINGTON 35



@sacha washington

©sachaw33

F // 6-2 // Jr. // Lawrenceville, Ga. (Collins Hill High School)

# **Season Highs**

**Points** // 33, Louisiana Tech (12/03/23)

**FG Made** // 15, Louisiana Tech (12/03/23)

FG Attempts // 20, Louisiana Tech (12/03/23)

3-Pt Made // --

3-Pt Attempt // --

FT Made // 10, Fairfield (11/12/23)

**FT Attempt** // 16, Fairfield (11/12/23)

**Rebounds** // 17, Fairfield (11/12/23)

**Assists** // 7, Fairfield (11/12/23)

Steals // 8, Louisiana Tech (12/03/23)

**Blocks** // 6, Dayton (12/20/23)

Minutes // 39, at Mississippi State (01/04/24)

# **Career Highs**

**Points** // 33, Louisiana Tech (12/03/23)

**FG Made** // 15, Louisiana Tech (12/03/23)

FG Attempts // 20, Louisiana Tech (12/03/23)

3-Pt Made // - -

**3-Pt Attempt** // 1, Lipscomb (12/18/22)

**FT Made** // 10, Fairfield (11/12/23)

**FT Attempt** // 16, Fairfield (11/12/23)

**Rebounds** // 17, Fairfield (11/12/23)

**Assists** // 7, Fairfield (11/12/23)

Steals // 8, Louisiana Tech (12/03/23)

**Blocks** // 6, Dayton (12/20/23)

Minutes // 39, at Mississippi State (01/04/24)

- Scored a career-best 33 pts in the win over Louisiana Tech on Dec. 3
- Posted a Double-Double Six Games this season
- Pulled down a career-best 17 rebs vs. Fairfield on Nov. 12, 2023
- Collected a career-high 8 steals vs. Louisiana Tech on Dec. 3
- 2021-22 SEC All-Freshman Team

<u>SUPERLATIVES</u>	2023-24	<u>CAREER</u>	SUPERLATIVES	2023-24	CAREER
10+ POINTS	15	45	2+ BLOCKS	9	27
15+ POINTS	8	19	DOUBLE-DOUBLES	6	19
20+ POINTS	3	6	LED VANDY IN PTS	7	13
MADE 3+3-PT FG			LED VANDY IN REB	15	52
10+ REBS	6	22	LED VANDY IN AST	2	4
3+ ASSISTS	4	7	LED VANDY IN STL	4	5
3+ STEALS	6	9	LED VANDY IN BLK	15	53

# **GAME-BY-GAME**

DATE	OPPONENT	GS	MIN	FGM/A	%	3FG/A	%	FTM/A	%	OFF	DEF	TOT	AVG	PF	AST	T/O	BLK	STL	PTS	AVG
11/06/23	KENNESAW STATE	*	19:37	5-7	.714	0-0	.000	6-9	.667	2	4	6	6.0	0	0	0	0	0	16	16.0
11/09/23	AT UT MARTIN	*	30:38	9-17	.529	0-0	.000	0-0	.000	6	4	10	8.0	0	1	3	3	1	18	17.0
11/12/23	FAIRFIELD	*	31:27	5-9	.556	0-0	.000	10-16	.625	7	10	17	11.0	2	7	5	0	1	20	18.0
11/15/23	WESTERN KENTUCKY	*	36:05	6-10	.600	0-0	.000	4-8	.500	5	5	10	10.8	4	2	2	4	5	16	17.5
11/20/23	ALABAMA STATE	*	26:22	10-13	.769	0-0	.000	4-7	.571	1	6	7	10.0	3	1	1	0	3	24	18.8
11/24/23	VS. IOWA STATE	*	26:12	2-4	.500	0-0	.000	2-2	1.000	1	1	2	8.7	4	0	2	1	3	6	16.7
11/25/23	VS. NORTHERN IOWA	*	20:03	2-9	.222	0-0	.000	0-0	.000	0	3	3	7.9	4	2	3	1	0	4	14.9
11/29/23	AT NC STATE	*	32:04	6-14	.429	0-0	.000	2-2	1.000	3	4	7	7.8	3	1	3	5	1	14	14.8
12/03/23	LOUISIANA TECH	*	35:21	15-20	.750	0-0	.000	3-8	.375	6	0	6	7.6	2	1	4	2	8	33	16.8
12/07/23	AT BUTLER	*	35:54	3-8	.375	0-0	.000	1-3	.333	5	4	9	7.7	2	0	1	1	3	7	15.8
11/17/23	LIPSCOMB	*	25:08	4-10	.400	0-0	.000	1-2	.500	5	7	12	8.1	3	1	2	0	2	9	15.2
12/20/23	DAYTON	*	33:51	5-9	.556	0-0	.000	1-2	.500	4	11	15	8.7	2	3	5	6	1	11	14.8
12/29/23	FAIRLEIGH DICKINSON	*	18:58	5-7	.714	0-0	.000	4-4	1.000	3	4	7	8.5	2	0	3	0	0	14	14.8
12/31/23	RADFORD	*	27:52	6-9	.667	0-0	.000	0-0	.000	4	5	9	8.6	2	4	5	1	3	12	14.6
01/04/24	AT MISSISSIPPI STATE	*	39:04	4-11	.364	0-0	.000	1-1	1.000	0	3	3	8.2	3	3	3	3	2	9	14.2
01/07/24	FLORIDA	*	22:15	2-8	.250	0-0	.000	4-6	.667	3	4	7	8.1	5	1	3	1	1	8	13.8
01/11/24	AT KENTUCKY	*	21:07	3-8	.375	0-0	.000	2-2	1.000	3	3	6	8.0	3	11	2	11	11	8	13.5
01/14/23	MISSOURI	*	21:45	3-6	.500	0-0	.000	3-3	1.000	2	5	7	7.9	0	0	1	2	0	9	13.2
01/18/24	AUBURN	*	33:20	3-6	.500	0-0	.000	2-3	.667	1	2	3	7.7	5	1	1	4	1	8	12.9
01/21/24	AT TENNESSEE	*	35:58	3-9	.333	0-0	.000	2-2	1.000	3	3	6	7.6	1	1	5	1	2	8	12.7
01/28/24	AT SOUTH CAROLINA	*	26:04	6-11	.545	0-0	.000	6-7	.857	4	3	7	7.6	4	1	2	0	0	18	13.0
02/01/24	OLE MISS	*	25:20	3-5	.600	0-0	.000	0-4	.000	0	6	6	7.5	5	0	2	1	2	6	12.6
02/05/24	ALABAMA	*	35:54	7-13	.538	0-0	.000	2-7	.286	4	6	10	7.6	0	2	2	2	2	16	12.8
02/08/24	LSU	*	19:23	2-3	.667	0-0	.000	2-2	1.000	2	2	4	7.5	4	0	1	1	1	6	12.5
02/11/24	AT GEORGIA	*	34:04	5-9	.556	0-0	.000	0-0	.000	4	7	11	7.6	4	1	8	0	2	10	12.4
02/15/24	AT TEXAS A&M	*	33:48	2-7	.286	0-0	.000	2-2	1.000	6	2	8	7.6	3	1	1	1	2	6	12.2
02/18/24	TENNESSEE	*	24:23	6-12	.500	0-0	.000	1-3	.333	5	3	8	7.6	3	0	1	0	0	13	12.2
02/25/24	AT ARKANSAS	*	25:59	5-10	.500	0-0	.000	1-1	1.000	4	4	8	7.6	2	1	4	0	0	11	12.1
02/29/24	AT MISSOURI																			
03/03/24	GEORGIA																			
TOTAL		7	797:56	137-264	1 .519	0-0	.000	66-106	.623	93	121	214	7.6	75	36	75	41	47	340	12.1

YEAR	GP	GS	MIN	AVG	FG	FGA	PCT	3FG	3FGA	3PCT	FT	FTA	PCT	OFF	DEF	TOT	AVG	PF	FO	AST	TO	BLK	STL	PTS	AVG
2021-22	35	8	708	20.2	104	224	.464	0	0	.000	58	85	.682	113	117	230	6.6	87	2	26	57	19	26	266	7.6
2022-23	31	31	798	25.7	136	294	.463	0	1	.000	72	114	.632	91	137	228	7.4	87	5	35	67	45	25	344	11.1
2023-24	28	28	798	28.5	137	264	.519	0	0	.000	66	106	.623	93	121	214	7.6	75	3	36	75	41	47	340	12.1
TOTAL	94	67	2304	24.5	377	782	.482	0	1	.000	196	305	.643	297	375	672	7.1	249	10	97	199	105	98	950	10.1



# Game 1 - Kennesaw State - W, 98-51

Kennesaw St 51 Record: 0-1																				
			FG	3P	FT	Re	bou	nds	Fo	uls	TP	•	то	ОТ.	Blo	cks	+/-	Sho	ting By P	eriod
NO.	Name	Min	M-A	M-A	M-A	OR	DR	TOT	PF	FD	IP	AS	10	51	BS	BA	+/-	1st FG%	4-15	26.7%
4	Layla Hood F	17:56	1-3	0-0	0-0	2	2	4	4	0	2	0	3	1	1	0	-30	3PT	6 0-0	0.0%
24	Prencis Harden F	15:09	3-8	0-0	2-2	1	4	5	3	1	8	2	1	0	0	1	-4	FT%	0-2	0%
1	Carly Hooks G	20:10	3-9	0-0	0-0	0	3	3	4	1	6	3	3	0	1	0	-13	2 <sup>nd</sup> FG%	9-18	50.0%
3	Lee Lee Willis G	26:26	3-11	1-2	1-3	0	2	2	2	6	8	2	5	1	0	0	-38	3PT	6 3-4	75.0%
21	Keyarah Berry G	28:02	6-14	2-3	1-2	3	4	7	1	2	15	0	0	0	0	2	-40	FT%	0-0	0%
2	Trynce Taylor	14:12	2-3	0-0	0-1	2	1	3	2	1	4	0	3	0	0	0	-30	ard FG%	3-14	21.4%
15	Morgan Dillard	09:39	2-2	0-0	0-0	0	0	0	0	0	4	0	1	0	0	0	-2	3PT	6 0-3	0.0%
0	Kailyn Fields	08:57	0-2	0-1	0-0	0	0	0	0	0	0	0	2	0	0	1	-10	FT%	2-5	40%
11	Laura Toffali	13:40	0-3	0-1	2-4	1	0	1	0	2	2	0	3	0	0	1	-34	4th FG%	5-16	31.3%
22	Kyndall Golden	16:49	0-1	0-0	0-0	3	2	5	3	1	0	0	0	0	1	0	-18	3PT		0.0%
12	Sophia Rueppell	13:06	0-3	0-3	0-0	1	2	3	1	0	0	0	0	0	0	0	-4	FT%	4-5	80%
32	Kayla Massop	08:05	1-2	0-0	0-0	2	1	3	3	0	2	1	0	0	0	1	-10	GM FG%		33.3%
45	Taylor Cullinan	05:16	0-2	0-2	0-0	0	0	0	0	0	0	0	0	0	0	0	3	3PT		25.0%
5	Tania Allen	02:33	0-0	0-0	0-0	1	0	1	3	0	0	0	0	1	0	0	-5	FT%	6-12	50.0%
Tear	n			2	3	5			0		3					De	d Ball Reb	nunds: 4.0		
Tota	ls		21-63	3-12	6-12	18	24	42	26	14	51	8	24	3	3	6	-47			

	Technical Fouls: Hooks 3rd 6:
Record: 1-0	

	erbiit - 36	_		cora: I			_		-	-	-	_	_	_	_		-	_	
				FG	3P	FT			ınds		uls	TP	AS	TO	ST		cks	+/-	
10.	Name		Min	M-A	M-A	M-A	OR	DR	TOT	PF	FD		~~		٠.	BS	BA		Ш
35	Sacha Washington	F	19:37	5-7	0-0	6-9	2	4	6	0	6	16	0	0	0	0	0	25	1
3	Jordyn Cambridge	G	21:29	2-7	1-1	6-6	2	2	4	1	4	11	7	2	5	0	1	35	1
11	Jordyn Oliver	G	22:44	4-5	0-0	0-0	0	4	4	1	0	8	2	2	1	1	0	28	1
23	Iyana Moore	G	19:20	4-8	2-4	1-1	1	1	2	3	1	11	3	3	1	0	0	40	ı
24	Aga Makurat	G	22:51	2-5	2-5	2-2	0	2	2	3	1	8	3	0	2	2	0	16	ı
13	Justine Pissott		18:15	4-10	3-6	1-2	1	0	1	0	3	12	0	0	0	0	0	29	l
4	Madison Greene		18:07	4-9	1-3	0-0	0	2	2	1	1	9	0	1	2	0	2	24	ı
12	Khamil Pierre		16:27	5-9	0-0	4-5	1	5	6	4	5	14	0	0	0	2	0	20	ı
5	Ryanne Allen		14:51	1-4	1-3	6-6	3	3	6	1	4	9	4	0	0	0	0	15	l
2	Jada Brown		14:53	0-1	0-1	0-0	0	1	1	1	0	0	1	0	0	0	0	1	ı
21	Bella LaChance		08:53	0-1	0-1	0-0	0	0	0	0	0	0	2	0	1	1	0	-3	l
14	Aiyana Mitchell		02:33	0-0	0-0	0-0	0	0	0	0	0	0	0	1	0	0	0	5	ı
ea	m			•			3	2	5			0		0					ı
ota	ils			31-66	10-24	26-31	13	26	39	15	25	98	22	9	12	6	3	47	ı

		reci	nnic	al Fo	ouis	Mod	ore 3"	-6
Kenn	Vandy	Perio	d by	Per	iod :	Sco	ring	Ì
5	28		1st	2nd	3rd	4th	TOT	
34	38							

0	_			_	3PT%	10-24	41.7%
9	12	6	3	47	FT%	26-31	83.9%

3P1%	3-4	75.0%
FT%	6-8	75%
2 <sup>nd</sup> FG%	11-19	57.9%
3PT%	3-7	42.9%
FT%	10-12	83.3%
3rd FG%	6-16	37.5%
3PT%	1-4	25.0%
FT%	4-5	80%
th FG%	3-13	23.1%
3PT%	3-9	33.3%
FT%	6-6	100%
GM FG%	31-66	47.0%

FT%	6-6	100% 47.0% 41.7% 83.9%	ı
GM FG%	31-66	47.0%	ı
3PT%	10-24	41.7%	ı
FT%	26.21	92.0%	

NASHVILLE, Tenn. - The Vanderbilt women's basketball team set the program record for most points scored in a first half, as the Commodores cruised to a 98-51 victory over Kennesaw State at Memorial Gymnasium in the 2023-24 season opener.

Vanderbilt unleashed an offensive barrage over the first 20 minutes of play against the Owls and never looked back. The Commodores set the program record for most points scored in a first half by scoring 66 points over the first two halves en route to a 47-point victory. The 98 points scored are the most points Vanderbilt has scored in the Ralph

A total of nine Commodores scored in the season opener, led by junior Sacha Washington's 16-point performance. Graduate student Jordyn Cambridge and junior Iyana Moore each took the court for the first time in 592 days after missing the 2022-23 season due to injury. The guards made the most of their return, as each player scored 11 points against the Owls. Cambridge also dished out a game-high seven assists and collected a game-best five steals.

Freshman Khamil Pierre and sophomore Justine Pissott each recorded double-digit points off the bench in their Vanderbilt debut, as Pierre tallied 14 points and six rebounds, while Pissott chipped in 12 points and led the team with three 3-point field goals. Pierre and Pissott were two of six Vanderbilt players who made their program debut against Kennesaw State. Freshman Madison Greene tallied nine points off the bench in her collegiate debut, while graduate student Jordyn Oliver and fellow freshman Aga Makurat each collected eight points in their first career start for Vanderbilt.

Vanderbilt shot 47.0% from the field against Kennesaw State, while limiting the Owls to shoot 33.3% from the floor. The Commodores did not allow a 3-point field goal over the final two quarters of play, as Vandy limited KSU to just 25.0% from behind the arc.

The Commodores jumped out to a 31-8 lead after 10 minutes of play and never looked back. Vanderbilt held a 37-point advantage heading into halftime after scoring a program-record 66 points over the first two quarters. Vandy jumped out to a game-high 51-point advantage late in the third quarter, as the Dores opened the frame by scoring the first 14 points to take an 80-29 lead.

MARTIN, Tenn. - The Vanderbilt women's basketball team battled back from a double-digit deficit in the second half

with 11 seconds remaining. The Skyhawks got a baseline shot off, but it rimmed out and fell into the hands of freshman Madison Greene, who immediately called a timeout. After the break, UTM put junior Iyana Moore at the free

### Game 2 - at UT Martin - W. 70-68

Vand	erbilt - 70		Rec	ord: 2-0	,																	
				FG	3P	FT	Re	bou	nds	Fo	uls	тр	AS	то	от	Blo	cks	+/-		Shootii	ng By Pe	eriod
NO.	Name		Min	M-A	M-A	M-A	OR	DR	TOT	PF	FD		АЗ		31	BS	BA	4/-	12	t FG%	6-14	42.9%
35	Sacha Washington	F	30:38	9-17	0-0	0-0	6	4	10	0	4	18	1	3	1	3	0	8	ı	3PT%	0-3	0.0%
3	Jordyn Cambridge	G	39:22	5-10	2-5	4-6	4	8	12	2	5	16	6	2	4	0	1	5	ı	FT%	1-2	50%
11	Jordyn Oliver	G	21:04	2-6	0-0	0-0	4	3	7	0	0	4	5	2	0	1	1	-7	21	id FG%	5-17	29.4%
23	Iyana Moore	G	33:27	4-12	3-8	1-2	1	1	2	3	2	12	2	2	2	0	1	2		3PT%	2-6	33.3%
24	Aga Makurat	G	11:03	0-2	0-2	0-0	1	0	1	0	1	0	0	0	0	0	0	-7		FT%	1.2	50%
12	Khamil Pierre		08:51	1-5	0-0	1-2	2	2	4	2	1	3	0	1	0	0	0	-6	31	d FG%	9-19	47.4%
13	Justine Pissott		24:05	3-7	0-2	0-0	0	0	0	1	1	6	4	1	0	3	0	10	Г	3PT%	3-5	60.0%
4	Madison Greene		27:51	4-9	2-3	1-2	1	1	2	3	1	11	0	0	2	0	0	9	ı	FT%	3-4	75%
5	Ryanne Allen		03:01	0-1	0-1	0-0	0	0	0	0	0	0	1	0	0	0	0	-1	41	h FG%	8-19	42.1%
2	Jada Brown		00:38	0-0	0-0	0-0	0	0	0	0	0	0	0	0	0	0	0	-3	Г	3PT%	2.7	28.6%
Tear	n						3	4	7			0		1						FT%	2-4	50%
Tota	ls			28-69	7-21	7-12	22	23	45	11	15	70	19	12	9	7	3	2	G	M FG%	28-69	40.6%
													Te	chn	ical	Foul	s::N	ONE	ı	3PT%	7-21	33.3%
																			1	FT%	7-12	58.3%
			_																	Dead	Ball Rebo	ounds: 3, 0

			FG	3P	FT	Re	bou	nds	Fo	uls	TP	••	то		Blo	cks	+/-	ıſ	
NO.	Name	Min	M-A	M-A	M-A	OR	DR	TOT	PF	FD	IP	AS	10	51	BS	BA	+/-	Н	1 <sup>st</sup>
4	Anaya Brown F	29:31	6-8	1-2	1-2	4	2	6	3	1	14	2	3	3	0	1	9	П	
12	Lexi Rubel F	28:58	4-6	0-1	0-0	1	7	8	1	1	8	3	0	0	0	0	-5	М	
2	Love Mays G	33:19	7-11	1-5	0-0	0	4	4	2	1	15	4	5	1	1	0	-9	ıŀ	2 <sup>n</sup>
11	Shae Littleford G	35:52	5-14	4-9	0-0	2	0	2	3	2	14	7	3	2	0	2	-1	П	
44	Kenley McCarn G	39:09	3-15	3-8	0-2	1	4	5	2	5	9	3	2	0	2	4	-2	П	
25	Norah Clark	19:40	1-2	0-1	0-0	0	2	2	1	1	2	2	1	0	0	0	3	ı	3rc
33	Josie Storey	11:08	2-2	2-2	0-0	0	0	0	2	0	6	1	0	0	0	0	-2	М	
20	Tori Rubel	02:18	0-0	0-0	0-0	0	0	0	0	0	0	0	0	0	0	0	-3	М	
5	Mah Minthe	00:05	0-0	0-0	0-0	0	0	0	1	0	0	0	0	0	0	0	0	ıl	att
Tear	n					1	2	3			0		0					ıI	7
Tota	ls		28-58	11-28	1-4	9	21	30	15	11	68	22	14	6	3	7	-2	П	

	VU	UTM	Points from	VII	UTM	Perio	ad b	v Do	riod	Car
iggest lead	2 (1 <sup>st</sup> 8:49)	12 (3 <sup>rd</sup> 6:34)	Turnovers	14	13			2nd		
est Scoring Run	7(3 <sup>rd</sup> 1:00)	8(2 <sup>nd</sup> 2:18)	Paint	40	24			ĺ		
ead Changes		6	Second Chance	15	18	VU	13	13	24	20
imes Tied		5	Fast Breaks	13	4	UTM	18	40	25	40
ime with Lead	04:56	32:15	Bench	20	8	UTM	10	12	25	13

Thursday night at UT Martin to score a thrilling 70-68 come-from-behind victory against the Skyhawks Vanderbilt's defense stood tall down the stretch in the comeback. UT Martin, who led for over 32 minutes of game time, sank a 3-point field goal with 3:39 left to play to give the Skyhawks a 68-65 lead. The Dores got a layup from junior Sacha Washington to bring Vanderbilt to within a point at 68-67 with 1:55 on the clock. The two teams would trade defensive blows before graduate student Jordyn Cambridge nailed a jumper with 35 seconds left to give Holding onto a one-point lead, the Commodores' defense had to make one more stop, as UT Martin had the ball

throw line, where she would seal the 70-68 victory for Vanderbilt. 8-18 2-9 0-0 5-11 2-4 0-2 10-17 4-8 1-2 5-12 3-7 0-0 28-58 11-28 Vandy held UT Martin scoreless over the final 3:38 of the game, which enabled the Commodores to mount the comeback. Overall, Vanderbilt forced 14 UTM turnovers, which turned into 14 points off turnovers for the Dores. Cambridge and Washington each recorded a double-double in the win over the Skyhawks. Cambridge flirted with a triple-double, as she put up 16 points and 12 rebounds to go along with a game-high six assists. Meanwhile, Washington registered a game-best 18 points and grabbed 10 caroms on the night.

> Moore and Greene also registered double-digit points in the victory over UT Martin. Moore tallied 12 points to give the junior her second-straight double-digit scoring performance of the season, while Greene registered a career-best 11 points off the bench.

# Game 3 - vs. Fairfield - W, 73-70

			FG	3P	FT	Re	bou	nds	Fo	uls	TD	40	то	C.T.	Blo	cks	+/-	Г	Shooti	ng By Pe	riod
NO.	Name	Min	M-A	M-A	M-A	OR	DR	TOT	PF	FD	IP	AS	10	31	BS	BA	+/-	18	FG%	5-14	35.7%
5	Meghan Andersen F	28:41	6-11	2-6	1-1	1	0	1	4	2	15	2	0	0	0	0	-3		3PT%	3-11	27.3%
3	Janelle Brown G	29:34	2-4	1-1	3-4	0	6	6	5	5	8	5	3	2	0	0	-3		FT%	4-4	100%
4	Kaety L'Amoreaux G	27:16	5-13	4-12	4-4	2	1	3	1	3	18	2	11	1	1	0	-13	2 <sup>n</sup>	d FG%	5-10	50.0%
10		27:31	0-2	0-1	0-0	1	4	5	2	0	0	8	3	1	0	0	2		3PT%	2-5	40.0%
21		20:06	2-4	1-3	0-0	1	2	3	2	0	5	0	0	0	0	0	-12		FT%	1-2	50%
1	Kendall McGruder	22:51	2-6	1-5	0-0	0	2	2	0	1	5	1	2	0	0	0	1	3"	FG%	6-13	46.2%
11	Karly Fischer	07:21	1-1	0-0	0-0	0	1	1	3	1	2	1	0	0	0	0	-1	Г	3PT%	1-7	14.3%
23	Emina Selimovic	23:11	5-8	0-2	0-1	0	4	4	5	3	10	0	3	0	1	0	5		FT%	2-2	100%
	Lauren Beach	13:29	3-3	1-1	0-0	1	2	3	2	1	7	0	2	0	0	0	9	ati	FG%	10-15	66.7%
Tear	n					1	2	3			0		2					1	3PT%	4-8	50.0%
Tota	ls		26-52	10-31	8-10	7	24	31	24	16	70	19	26	4	2	0	-3		FT%	1-2	50%
												Te	echn	ical	Fou	s::N	ONE	GI	II FG%	26-52	50.0%
																			3PT%	10-31	32.3%
																		L	FT%	8-10	80.0%
																			Dead	Ball Rebo	unds: 1, 0

Vand	erbilt - 73		Re	cord: 3-	0														
				FG	3P	FT	Re	bou	nds	Fo	uls	TP	40	то	СТ	Blo	cks	+/-	
NO.	Name		Min	M-A	M-A	M-A	OR	DR	TOT	PF	FD	IP	AS	10	31	BS	BA	+/-	
35	Sacha Washington	F	31:27	5-9	0-0	10-16	7	10	17	2	11	20	7	5	1	0	0	10	
3	Jordyn Cambridge	G	40:00	3-8	0-3	6-9	3	4	7	3	6	12	1	2	5	0	0	3	
11	Jordyn Oliver	G	22:59	2-5	0-0	0-0	1	2	3	0	2	4	0	0	0	0	1	2	
13	Justine Pissott	G	10:48	0-6	0-3	0-0	0	0	0	3	0	0	1	1	0	0	0	9	
23	Iyana Moore	G	39:27	9-15	3-6	4-4	3	3	6	2	2	25	1	2	4	0	0	5	
4	Madison Greene		24:43	3-9	1-3	0-0	1	1	2	2	1	7	0	3	3	0	1	-7	
5	Ryanne Allen		15:09	0-3	0-3	1-2	0	0	0	1	1	1	4	0	0	0	0	-5	
12	Khamil Pierre		06:50	0-2	0-0	1-2	1	0	1	3	1	1	0	0	1	0	0	-3	
24	Aga Makurat		08:37	1-2	1-2	0-0	0	0	0	0	0	3	0	0	1	0	0	1	
Tear	n		•	•	•	•	1	0	1			0		0					
Tota	ls			23-59	5-20	22-33	17	20	37	16	24	73	14	13	15	0	2	3	
													Te	echn	ical	Foul	s::N	ONE	

	Stags	Vandy	Points from	Ctono	Vandv			_		_	
liggest lead	4 (451 7.07)	14 (3 <sup>rd</sup> 0:01)		,		Perio					
55			Turnovers	11	21		1st	2nd	3rd	4th	TOT
est Scoring Run	10(4 <sup>th</sup> 3:10)	9(1st 3:45)	Paint	24	30	۵.	47	13	46	05	70
ead Changes		4	Second Chance	5	19	Stags	17	13	15	25	70
imes Tied		1	Fast Breaks	15	10	Vandv	20	16	21		73
ime with Lead	01:30	37:58	Bench	24	12	varidy	22	10	21	14	/3

NASHVILLE, Tenn. - The Vanderbilt women's basketball team moved to 3-0 on the year, as the Commodores picked up a 73-70 victory over Fairfield on Sunday at Memorial Gymnasium.

Junior Iyana Moore scored a season-high 25 points and hit three 3-pointers for the second-straight contest, while junior Sacha Washington recorded a double-double for the second-consecutive game by scoring 20 points and pulling down a career-best 17 rebounds. Washington flirted with her first career triple-double, as she dished out a career-best seven assists against the Stags. Graduate student Jordyn Cambridge also recorded double-digit points for the Dores with a 12-point effort.

Vanderbilt held a 14-point lead going into the fourth quarter at 59-45 but had to withstand a late rally from Fairfield. Washington nailed a jump shot to put the Commodores up 67-54 with 5:45 left to play. After Washington's bucket, the Stags went on a 16-4 run to pull to within a point of the Dores at 71-70 with 1:07 remaining in the contest.

The Commodore defense stood tall in the final minute of play, as Vanderbilt kept Fairfield off the scoreboard down the stretch. Washington would extend Vandy's lead to three at 73-70 after making a pair of clutch free throws with two seconds on the clock. Cambridge would seal the deal for the Dores on the ensuing possession, as she collected a steal to secure a three-point win

The Commodores collected 15 steals in the contest and forced Fairfield into 26 turnovers, which led to 21 points for Vandy. The Dores also pulled down 17 offensive rebounds, which led to 19-5 advantage in second chance points.



### Game 4 - Western Kentucky - W. 77-74

/estern Ky 74		Re	cord: 3-														_			
			FG	3P	FT		boun		Foul		AS	то	ST		cks	+/-			ng By P	
NO. Name		Min	M-A	M-A	M-A	•			PF FE					BS	BA		1 <sup>st</sup>	FG%	6-16	37.5%
22 Caitlin Staley	F	15:10	3-4	0-0	2-3	0			5 2		0	3	0	2	1	6		3PT%	4-8	50.09
3 Alexis Mead	G	37:49	9-11	4-6	1-1	0			3 9	23	6	3	2	0	0	-1		FT%	0-0	09
10 Acacia Hayes	G	32:50	4-14	4-10	4-4	0	1		2 2	16	4	3	1	0	3	5	2 <sup>nc</sup>	FG%	3-10	30.09
14 Teresa Faustino	G	30:07	2-10	2-9	0-0	0			2 0	6	3	3	1	0	1	-5		3PT%	1-7	14.39
32 Karris Allen	G	18:04	3-7	0-2	0-0	1			2 0	6	1	0	1	0	0	-12		FT%	5-6	83.39
2 Aaliyah Pitts		23:00	2-5	1-4	2-2	0			1 1	7	0	4	1	1	0	-10	3 <sup>rd</sup>	FG%	8-15	53.39
21 Odeth Betancourt		17:35	2-4	0-0	1-2	2			2 1	5	0	1	1	0	0	-4		3PT%	6-10	60.09
33 Josie Gilvin		18:10	1-2	1-1	0-0	0			4 0	3	0	0	1	1	0	11		FT%	3-3	100%
13 Jailynn Brill		07:15	0-0	0-0	0-0	0			1 0	0	0	0	0	1	0	-5	4 <sup>th</sup>	FG%	9-16	56.3%
leam eam						1	2	3		0		1						3PT%	1-7	14.3%
Totals			26-57	12-32	10-12	4	25 :	29 2	22 15	74	14	18	8	5	5	-3		FT%	2-3	66.7%
-											T	echn	ical	Fou	ls::N	ONE	GN	IFG%	26-57	45.6%
																		3PT%	12-32	37.5%
																		FT%	10-12	83.3%
																		Dead	Ball Reb	ounds: 2,
anderbilt - 77		Re	cord: 4-														_			
			FG	3P	FT	Rel	boun	ds I	Fouls	TP.	AS	то	ST	Blo	ocks	+/-			ng By P	
NO. Name		Min	M-A	M-A	M-A	OR	DR T	TOT I	PF FI		~~		١٠.	BS	RΔ		180	FG%	6-15	40.0%
35 Sacha Washington	F	36:05	6-10	0-0	4-8	5		10	4 7	16	2	2	5	4	0	6	l l'	зрт%	2-4	
3 Jordyn Cambridge	G	37:30	2-12	0-3	7-9	4	9 .	10 13	4 5	11	8	8	3	0	0	7	ľ	FT%	2-4 4-5	
3 Jordyn Cambridge 11 Jordyn Oliver	G	37:30 28:38	2-12 7-8	0-3	7-9 1-2	4	9 5	10 13 10	4 5	11 15	8	8	3	0	0	7 -5	2 <sup>nc</sup>			80%
3 Jordyn Cambridge 11 Jordyn Oliver 13 Justine Pissott	G	37:30 28:38 20:18	2-12 7-8 3-9	0-3 0-0 2-6	7-9 1-2 1-2	4 5 0	9 5	10 13 10 2	4 5 0 1 2 2	11 15 9	8 2	8 1 1	3 1 0	0 0	0 1 0	7 -5 4	2 <sup>nc</sup>	FT%	4-5	29.4%
3 Jordyn Cambridge 11 Jordyn Oliver 13 Justine Pissott 23 Iyana Moore	G	37:30 28:38 20:18 35:19	2-12 7-8 3-9 1-10	0-3 0-0 2-6 1-5	7-9 1-2 1-2 2-4	4 5 0 1	9 5	10 13 10 2 2	4 5 0 1 2 2 1 5	11 15 9 5	8 2 0 3	8 1 1 1	3 1 0 1	0 0 1 0	0 1 0 1	7 -5 4 8	2 <sup>nc</sup>	FT% FG%	4-5 5-17	80% 29.4% 16.7%
3 Jordyn Cambridge 11 Jordyn Oliver 13 Justine Pissott 23 Iyana Moore 4 Madison Greene	G	37:30 28:38 20:18 35:19 16:00	2-12 7-8 3-9 1-10 1-5	0-3 0-0 2-6 1-5 1-4	7-9 1-2 1-2 2-4 0-0	4 5 0 1	9 · 5 · 2 1	10 13 10 2 2	4 5 0 1 2 2 1 5 1 0	11 15 9 5 3	8 2 0 3 0	8 1 1 1 3	3 1 0 1	0 0 1 0 0	0 1 0 1 1	7 -5 4 8 0	Ī	FT% FG% 3PT%	4-5 5-17 1-6	29.4% 16.7% 40%
3 Jordyn Cambridge 11 Jordyn Oliver 13 Justine Pissott 23 Iyana Moore 4 Madison Greene 21 Bella LaChance	G	37:30 28:38 20:18 35:19 16:00 01:37	2-12 7-8 3-9 1-10 1-5 0-0	0-3 0-0 2-6 1-5 1-4 0-0	7-9 1-2 1-2 2-4 0-0 0-0	4 5 0 1 1	9 · 5 · 2 · 1 · 0 · 1	10 13 10 2 2 1	4 5 0 1 2 2 1 5 1 0	11 15 9 5 3 0	8 2 0 3 0	8 1 1 1 3 0	3 1 0 1 1	0 0 1 0 0	0 1 0 1 1 0	7 -5 4 8 0 -3	Ī	FT% FG% 3PT% FT%	4-5 5-17 1-6 2-5	29.4% 16.7% 40% 42.9%
3 Jordyn Cambridge 11 Jordyn Oliver 13 Justine Pissott 23 Iyana Moore 4 Madison Greene 21 Bella LaChance 5 Ryanne Allen	G	37:30 28:38 20:18 35:19 16:00 01:37 01:15	2-12 7-8 3-9 1-10 1-5	0-3 0-0 2-6 1-5 1-4 0-0	7-9 1-2 1-2 2-4 0-0	4 5 0 1	9 · 5 · 2 · 1 · 0 · 1	10 13 10 2 2 1 2	4 5 0 1 2 2 1 5 1 0 0 0	11 15 9 5 3	8 2 0 3 0	8 1 1 1 3 0	3 1 0 1 1 0 0	0 0 1 0 0	0 1 0 1 1	7 -5 4 8 0	Ī	FT% FG% 3PT% FT%	4-5 5-17 1-6 2-5 9-21	80% 29.4% 16.7% 40% 42.9% 16.7%
3 Jordyn Cambridge 11 Jordyn Oliver 13 Justine Pissott 23 Iyana Moore 4 Madison Greene 21 Bella LaChance 5 Ryanne Allen 12 Khamil Pierre	G	37:30 28:38 20:18 35:19 16:00 01:37 01:15 04:32	2-12 7-8 3-9 1-10 1-5 0-0 0-0	0-3 0-0 2-6 1-5 1-4 0-0 0-0	7-9 1-2 1-2 2-4 0-0 0-0 0-0	4 5 0 1 1 1 0 2	9 · · · · · · · · · · · · · · · · · · ·	10 13 10 2 2 1 2 0	4 5 0 1 2 2 1 5 1 0 0 0 0 0	11 15 9 5 3 0 0	8 2 0 3 0 0 0	8 1 1 1 3 0 0 2	3 1 0 1 1 0 0 0	0 0 1 0 0 0 0	0 1 0 1 1 0 0 2	7 -5 4 8 0 -3 -3	3 <sup>rd</sup>	FT% FG% 3PT% FT% FG% 3PT%	4-5 5-17 1-6 2-5 9-21 1-6	80% 29.4% 16.7% 40% 42.9% 16.7% 57.1%
3 Jordyn Cambridge 11 Jordyn Oliver 13 Justine Pissott 23 Iyana Moore 4 Madison Greene 21 Bella LaChance 5 Ryanne Allen 15 Khamil Pierre 2 Jada Brown	G	37:30 28:38 20:18 35:19 16:00 01:37 01:15 04:32 02:07	2-12 7-8 3-9 1-10 1-5 0-0 0-0 0-3 0-0	0-3 0-0 2-6 1-5 1-4 0-0 0-0 0-0	7-9 1-2 1-2 2-4 0-0 0-0 0-0 0-0	4 5 0 1 1 1 0 2	9 · · · · · · · · · · · · · · · · · · ·	10 13 10 2 2 1 2 0 2	4 5 0 1 2 2 1 5 1 0 0 0 0 0 2 0	11 15 9 5 3 0 0	8 2 0 3 0 0 0 0	8 1 1 1 3 0 0 2	3 1 0 1 1 0 0 0 0	0 0 1 0 0 0 0 0 0	0 1 0 1 1 0 0 2	7 -5 4 8 0 -3 -3 0 -4	3 <sup>rd</sup>	FT% FG% 3PT% FT% FG% 3PT% FT%	4-5 5-17 1-6 2-5 9-21 1-6 4-7	80% 29.4% 16.7% 40% 42.9% 16.7% 57.1% 38.5%
3 Jordyn Cambridge 11 Jordyn Oilvert 13 Justine Pissott 23 Iysna Moore 4 Madison Greene 21 Bella LaChance 5 Ryanne Allen 12 Khamil Pierre 2 Jada Brown 24 Aga Makurat	G	37:30 28:38 20:18 35:19 16:00 01:37 01:15 04:32 02:07 16:10	2-12 7-8 3-9 1-10 1-5 0-0 0-0 0-3 0-0 5-9	0-3 0-0 2-6 1-5 1-4 0-0 0-0 0-0 5-7	7-9 1-2 1-2 2-4 0-0 0-0 0-0 0-0 0-0 3-4	4 5 0 1 1 1 0 2 0 1	9 · · · · · · · · · · · · · · · · · · ·	10 13 10 2 2 1 2 0 2 0 2	4 5 0 1 2 2 1 5 1 0 0 0 0 0 0 0 0 0	11 15 9 5 3 0 0 0 0	8 2 0 3 0 0 0 0 0	8 1 1 1 3 0 0 2 0 1	3 1 0 1 1 0 0 0 0	0 0 1 0 0 0 0 0 0 0	0 1 0 1 1 0 0 0 2	7 -5 4 8 0 -3 -3 0 -4 6	3 <sup>rd</sup>	FT% FG% 3PT% FT% FG% 3PT% FT% FG%	4-5 5-17 1-6 2-5 9-21 1-6 4-7 5-13	80% 29.4% 16.7% 40% 42.9% 16.7% 57.1% 38.5% 55.6%
3 Jordyn Cambridge 11 Jordyn Oliver 13 Justine Pissott 23 Iyana Moore 4 Madison Greene 21 Bella LaChance 5 Ryanne Allen 15 Khamil Pierre 2 Jada Brown	G	37:30 28:38 20:18 35:19 16:00 01:37 01:15 04:32 02:07	2-12 7-8 3-9 1-10 1-5 0-0 0-0 0-3 0-0	0-3 0-0 2-6 1-5 1-4 0-0 0-0 0-0	7-9 1-2 1-2 2-4 0-0 0-0 0-0 0-0	4 5 0 1 1 1 0 2	9 · · · · · · · · · · · · · · · · · · ·	10 13 10 2 2 1 2 0 2 0 2	4 5 0 1 2 2 1 5 1 0 0 0 0 0 2 0	11 15 9 5 3 0 0	8 2 0 3 0 0 0 0	8 1 1 1 3 0 0 2	3 1 0 1 1 0 0 0 0	0 0 1 0 0 0 0 0 0	0 1 0 1 1 0 0 2	7 -5 4 8 0 -3 -3 0 -4	3 <sup>rd</sup>	FT% FG% 3PT% FT% FG% 3PT% FT% FG% 3PT%	4-5 5-17 1-6 2-5 9-21 1-6 4-7 5-13 5-9	80% 29.4% 16.7% 40% 42.9% 16.7% 57.1% 38.5% 55.6% 66.7%
3 Jordyn Cambridge 11 Jordyn Oliver 13 Justine Pissott 23 Iyana Moore 4 Madson Greene 21 Bella LaChance 5 Ryanne Allen 12 Khamil Pierre 2 Jada Brown 24 Aga Makurat 14 Alyana Mitchell	G	37:30 28:38 20:18 35:19 16:00 01:37 01:15 04:32 02:07 16:10	2-12 7-8 3-9 1-10 1-5 0-0 0-0 0-3 0-0 5-9	0-3 0-0 2-6 1-5 1-4 0-0 0-0 0-0 5-7	7-9 1-2 1-2 2-4 0-0 0-0 0-0 0-0 0-0 3-4	4 5 0 1 1 1 0 2 0 1	9 · · · · · · · · · · · · · · · · · · ·	10 13 10 2 2 1 2 0 2 0 2	4 5 0 1 2 2 1 5 1 0 0 0 0 0 0 0 0 0	11 15 9 5 3 0 0 0 0	8 2 0 3 0 0 0 0 0	8 1 1 1 3 0 0 2 0 1	3 1 0 1 1 0 0 0 0	0 0 1 0 0 0 0 0 0 0	0 1 0 1 1 0 0 0 2	7 -5 4 8 0 -3 -3 0 -4 6	3 <sup>rd</sup>	FT% FG% 3PT% FT% FG% 3PT% FT% FG% 3PT% FT%	4-5 5-17 1-6 2-5 9-21 1-6 4-7 5-13 5-9 8-12	80% 29.4% 16.7% 40% 42.9% 16.7% 57.1% 38.5% 55.6% 66.7% 37.9%
3 Jordyn Cambridge 11 Jordyn Oliver 13 Justine Pissott 23 Iyana Moore 4 Madison Greene 21 Bella LaChance 5 Ryanne Allen 12 Khamil Pierre 2 Jada Brown 24 Aga Makurat	G	37:30 28:38 20:18 35:19 16:00 01:37 01:15 04:32 02:07 16:10	2-12 7-8 3-9 1-10 1-5 0-0 0-0 0-3 0-0 5-9	0-3 0-0 2-6 1-5 1-4 0-0 0-0 0-0 5-7	7-9 1-2 1-2 2-4 0-0 0-0 0-0 0-0 0-0 3-4	4 5 0 1 1 1 0 2 0 1 0 3	9 : 5 : 2 : 1 : 0 : 1 : 0 : 0 : 0 : 1 : 0 : 3	10 13 10 2 2 1 2 0 2 0 2 0	4 5 0 1 2 2 1 5 1 0 0 0 0 0 0 0 0 0	11 15 9 5 3 0 0 0 0 18 0	8 2 0 3 0 0 0 0 0	8 1 1 1 3 0 0 2 0 1	3 1 0 1 1 0 0 0 0	0 0 1 0 0 0 0 0 0 0	0 1 0 1 1 0 0 0 2	7 -5 4 8 0 -3 -3 0 -4 6	3 <sup>rd</sup>	FT% FG% 3PT% FT% FG% 3PT% FT% FG% 3PT% FT%	4-5 5-17 1-6 2-5 9-21 1-6 4-7 5-13 5-9 8-12 25-66	50.0% 80% 29.4% 16.7% 40% 42.9% 16.7% 57.1% 38.5% 55.6% 66.7% 37.9% 36.0%
3 Jordyn Cambridge 11 Jordyn Oliver 123 Justine Pissott 23 Iyana Moore 4 Madison Greene 21 Bella LaChance 5 Ryanne Allen 12 Khamil Pierre 2 Jada Brown 24 Aga Makurat 14 Ajyana Milchell	G	37:30 28:38 20:18 35:19 16:00 01:37 01:15 04:32 02:07 16:10	2-12 7-8 3-9 1-10 1-5 0-0 0-0 0-3 0-0 5-9 0-0	0-3 0-0 2-6 1-5 1-4 0-0 0-0 0-0 5-7 0-0	7-9 1-2 1-2 2-4 0-0 0-0 0-0 0-0 0-0 3-4 0-0	4 5 0 1 1 1 0 2 0 1 0 3	9 : 5 : 2 : 1 : 0 : 1 : 0 : 0 : 0 : 1 : 0 : 3	10 13 10 2 2 1 2 0 2 0 2 0	4 5 0 1 2 2 1 5 1 0 0 0 0 0 0 0 0 0 0 0	11 15 9 5 3 0 0 0 0 18 0	8 2 0 3 0 0 0 0 0 2 0	8 1 1 1 3 0 0 2 0 1 0 0	3 1 0 1 1 1 0 0 0 0 1 0	0 0 0 0 0 0 0 0 0	0 1 0 1 1 1 0 0 2 0 0	7 -5 4 8 0 -3 -3 0 -4 6 -1	3 <sup>rd</sup>	FT% FG% 3PT% FG% 3PT% FT% FG% 3PT% FT% 3PT% FT% FG% 3PT% FT% FF%	4-5 5-17 1-6 2-5 9-21 1-6 4-7 5-13 5-9 8-12 25-66 9-25 18-29	80% 29.4% 16.7% 40% 42.9% 57.1% 38.5% 55.6% 66.7% 37.9% 36.0%
3 Jordyn Cambridge 11 Jordyn Oliver 13 Justine Pissott 23 Iyana Moore 4 Madison Greene 21 Bella LaChance 5 Ryanne Allen 12 Khamil Pierre 2 Jada Brown 24 Aga Makurat 14 Alyana Mitchell	G	37:30 28:38 20:18 35:19 16:00 01:37 01:15 04:32 02:07 16:10 00:30	2-12 7-8 3-9 1-10 1-5 0-0 0-0 0-3 0-0 5-9 0-0	0-3 0-0 2-6 1-5 1-4 0-0 0-0 0-0 5-7 0-0	7-9 1-2 1-2 2-4 0-0 0-0 0-0 0-0 0-0 3-4 0-0	4 5 0 1 1 1 0 2 0 1 0 3	9 : 5 : 2 : 1 : 0 : 1 : 0 : 0 : 0 : 1 : 0 : 3	10 13 10 2 2 1 2 0 2 0 2 0	4 5 0 1 2 2 1 5 1 0 0 0 0 0 0 0 0 0 0 0	11 15 9 5 3 0 0 0 0 18 0	8 2 0 3 0 0 0 0 0 2 0	8 1 1 1 3 0 0 2 0 1 0 0	3 1 0 1 1 1 0 0 0 0 1 0	0 0 0 0 0 0 0 0 0	0 1 0 1 1 0 0 2 0 0	7 -5 4 8 0 -3 -3 0 -4 6 -1	3 <sup>rd</sup>	FT% FG% 3PT% FG% 3PT% FT% FG% 3PT% FT% 3PT% FT% FG% 3PT% FT% FF%	4-5 5-17 1-6 2-5 9-21 1-6 4-7 5-13 5-9 8-12 25-66 9-25 18-29	80% 29.4% 16.7% 40% 42.9% 16.7% 57.1% 38.5% 55.6% 66.7% 37.9% 36.0% 62.1%
3 Jordyn Cambridge 11 Jurdyn Ollver 13 Justine Pissott 13 Justine Pissott 23 Iyana Moore 4 Madison Greene 5 Ryanne Allen 5 Ryanne Allen 12 Khamil Pierre 2 Jada Brown 24 Aga Makurat 14 Alyana Mitchell Feam Totals  WKU	G G G	37:30 28:38 20:18 35:19 16:00 01:37 01:15 04:32 02:07 16:10 00:30	2-12 7-8 3-9 1-10 1-5 0-0 0-3 0-0 5-9 0-0	0-3 0-0 2-6 1-5 1-4 0-0 0-0 0-0 5-7 0-0	7-9 1-2 1-2 2-4 0-0 0-0 0-0 0-0 0-0 3-4 0-0	4 5 0 1 1 1 0 2 0 1 0 3 23	9 · 5 · 2 · 1 · 0 · 1 · 0 · 0 · 1 · 0 · 0 · 3 · 27 · 5	10 13 10 2 2 1 2 0 2 0 2 0	4 5 0 1 2 2 1 5 1 0 0 0 0 0 0 0 0 0 1 0	11 15 9 5 3 0 0 0 18 0 0	8 2 0 3 0 0 0 0 0 2 0 Tr	8 1 1 1 3 0 0 2 0 1 0 1 0	3 1 0 1 1 0 0 0 0 1 0	0 0 1 0 0 0 0 0 0 0	0 1 0 1 1 0 0 0 0 0 0	7 -5 4 8 0 -3 -3 0 -4 6 -1	3 <sup>rd</sup>	FT% FG% 3PT% FG% 3PT% FT% FG% 3PT% FT% 3PT% FT% FG% 3PT% FT% FF%	4-5 5-17 1-6 2-5 9-21 1-6 4-7 5-13 5-9 8-12 25-66 9-25 18-29	80% 29.4% 16.7% 40% 42.9% 16.7% 57.1% 38.5% 55.6% 66.7% 37.9% 36.0% 62.1%
3. Jordyn Cambridge 11. Jordyn Oliver 13. Justine Pissott 13. Justine Pissott 23. Iyana Moore 4. Madison Greene 4. Madison Greene 5. Riyanne Allen 5. Riyanne Allen 12. Khamil Pierre 2. Jada Brown 24. Aga Makurat 14. Ayana Mikchell 4. Ayana Mikche	G G G G G G G G	37:30 28:38 20:18 35:19 16:00 01:37 01:15 04:32 02:07 16:10 00:30 Vandy (3 <sup>rd</sup> 4:1	2-12 7-8 3-9 1-10 1-5 0-0 0-3 0-0 5-9 0-0 25-66	0-3 0-0 2-6 1-5 1-4 0-0 0-0 0-0 5-7 0-0	7-9 1-2 1-2 2-4 0-0 0-0 0-0 0-0 0-0 3-4 0-0	4 5 0 1 1 1 0 2 0 1 0 3 23	9 · 5 · 2 · 1 · 0 · 1 · 0 · 0 · 1 · 0 · 0 · 3 · 27 · 5	10 13 10 2 2 1 2 0 2 0 2 0 6	4 5 0 1 2 2 1 5 1 0 0 0 0 0 0 0 0 0 1 0	11 15 9 5 3 0 0 0 0 18 0	8 2 0 3 0 0 0 0 0 2 0 17 To	8 1 1 1 3 0 0 2 0 1 0 0 1 9 echn	3 1 0 1 1 1 0 0 0 0 1 0 1 0 1 0 1 0 0 1 0	0 0 1 0 0 0 0 0 0 0 0 0 0 0 0 0	0 1 0 1 1 0 0 2 0 0 0 0	7 -5 4 8 0 -3 -3 0 -4 6 -1	3 <sup>rd</sup>	FT% FG% 3PT% FG% 3PT% FT% FG% 3PT% FT% 3PT% FT% FG% 3PT% FT% FF%	4-5 5-17 1-6 2-5 9-21 1-6 4-7 5-13 5-9 8-12 25-66 9-25 18-29	80% 29.4% 16.7% 40% 42.9% 16.7% 57.1% 38.5% 55.6% 66.7% 37.9% 36.0% 62.1%
3. Jordyn Cambridge 13. Justine Pissott 13. Justine Pissott 23. Iyana Moore 4. Madison Greene 4. Madison Greene 5. Bysanne Allen 5. Rysanne Allen 12. Khamil Pierre 2. Jacks Brown 2. Jacks Brown 7. Jack	G G G G G G G G	37:30 28:38 20:18 35:19 16:00 01:37 01:15 04:32 02:07 16:10 00:30 Vandy (3 <sup>rd</sup> 4:1	2-12 7-8 3-9 1-10 1-5 0-0 0-3 0-0 5-9 0-0 25-66	0-3 0-0 2-6 1-5 1-4 0-0 0-0 0-0 5-7 0-0	7-9 1-2 1-2 2-4 0-0 0-0 0-0 0-0 0-0 3-4 0-0	4 5 0 1 1 1 0 2 0 1 0 3 23	9 5 5 2 1 0 0 0 0 1 0 3 27 5	10 13 10 2 2 1 2 0 2 0 2 0 6	4 5 0 11 2 2 2 11 5 11 0 0 0 0 0 0 0 0 0 0 0 15 2 1 0	111 155 9 5 3 0 0 0 0 18 0 0	8 2 0 3 0 0 0 0 0 2 0 17 To	8 1 1 1 3 0 0 2 0 1 0 0 1 9 0 1 9 Perind	3 1 0 1 1 0 0 0 0 1 0 0 1 1 0 0 1 1 0 0 1 0 1 0 0 1 0 0 1 0	0 0 1 0 0 0 0 0 0 0 0 5	0 1 0 1 1 1 0 0 2 0 0 0 0	7 -5 4 8 0 -3 -3 0 -4 6 -1	3 <sup>rd</sup>	FT% FG% 3PT% FG% 3PT% FT% FG% 3PT% FT% 3PT% FT% FG% 3PT% FT% FF%	4-5 5-17 1-6 2-5 9-21 1-6 4-7 5-13 5-9 8-12 25-66 9-25 18-29	80% 29.4% 16.7% 40% 42.9% 16.7% 57.1% 38.5% 55.6% 66.7% 37.9% 36.0% 62.1%
3. Jordyn Cambridge 11. Jordyn Ollver 13. Justine Pilssott 13. Justine Pilssott 23. Iyana Moore 24. Madision Greene 24. Madision Greene 5. Riyanne Allen 25. Ryanne Allen 26. Allen 26. Allen 26. Allen 26. Allen 27. Allen 27. Allen 28. Al	G G G G G G G G G G G G G G G G G G G	37:30 28:38 20:18 35:19 16:00 01:37 01:15 04:32 02:07 16:10 00:30 Vandy (3 <sup>rd</sup> 4:1	2-12 7-8 3-9 1-10 1-5 0-0 0-3 0-0 5-9 0-0 25-66	0-3 0-0 2-6 1-5 1-4 0-0 0-0 0-0 5-7 0-0	7-9 1-2 1-2 2-4 0-0 0-0 0-0 0-0 3-4 0-0 18-29	4 5 0 1 1 1 0 2 0 1 0 3 23	9 5 5 2 1 0 0 0 0 1 0 3 27 5 KU V	10 13 10 2 2 1 2 0 2 0 2 0 6 14 32	4 5 0 11 2 2 2 11 5 11 0 0 0 0 0 0 0 0 0 0 0 15 2 1 0	11 15 9 5 3 0 0 0 18 0 0	8 2 0 3 0 0 0 0 0 2 0 17 To	8 1 1 1 3 0 0 2 0 1 0 0 1 9 echn	3 1 0 1 1 0 0 0 0 0 1 1 0 0 0 1 1 0	0 0 1 0 0 0 0 0 0 0 0 0 0 0 0 0	0 1 0 1 1 0 0 2 0 0 0 0	7 -5 4 8 0 -3 -3 0 -4 6 -1	3 <sup>rd</sup>	FT% FG% 3PT% FG% 3PT% FT% FG% 3PT% FT% 3PT% FT% FG% 3PT% FT% FF%	4-5 5-17 1-6 2-5 9-21 1-6 4-7 5-13 5-9 8-12 25-66 9-25 18-29	80% 29.4% 16.7% 40% 42.9% 16.7% 57.1% 38.5% 55.6% 66.7% 37.9% 36.0% 62.1%
3 Jordyn Cambridge 13 Justine Pissott 13 Justine Pissott 13 Justine Pissott 21 Jyana Moore 4 Maddson Greene 4 Maddson Greene 5 Hyanne Allen 12 Khamil Pierre 2 Jada Brown 24 Aga Makurat 14 Alyana Michell cam 10tal  WKU 1	G G G G G G G G	37:30 28:38 20:18 35:19 16:00 01:37 01:15 04:32 02:07 16:10 00:30 Vandy (3 <sup>rd</sup> 4:1	2-12 7-8 3-9 1-10 0-0 0-3 0-0 0-3 0-0 5-9 0-0 25-66	0-3 0-0 2-6 1-5 1-4 0-0 0-0 0-0 5-7 0-0	7-9 1-2 1-2 2-4 0-0 0-0 0-0 0-0 0-0 3-4 0-0 18-29	4 5 0 1 1 1 0 2 0 1 0 3 23	9 5 5 2 1 0 0 0 0 1 0 0 3 27 5 KU V	10 113 110 2 2 1 1 2 0 0 2 0 0 6 14	4 5 5 4 5 5 5 5 5 5 5 5 5 5 5 5 5 5 5 5	111 155 9 5 3 0 0 0 0 18 0 0	8 2 0 3 0 0 0 0 0 2 0 17 To	8 1 1 1 3 0 0 2 0 1 0 0 1 9 0 1 9 Perind	3 1 0 1 1 0 0 0 0 1 0 0 1 1 0 0 1 1 0 0 1 0 1 0 0 1 0 0 1 0	0 0 1 0 0 0 0 0 0 0 0 5 Fou	0 1 0 1 1 1 0 0 2 0 0 0 0	7 -5 4 8 0 -3 -3 0 -4 6 -1	3 <sup>rd</sup>	FT% FG% 3PT% FG% 3PT% FT% FG% 3PT% FT% 3PT% FT% FG% 3PT% FT% FF%	4-5 5-17 1-6 2-5 9-21 1-6 4-7 5-13 5-9 8-12 25-66 9-25 18-29	80% 29.4% 16.7% 40% 42.9% 16.7% 57.1% 38.5% 55.6% 66.7% 37.9% 36.0% 62.1%

NASHVILLE, Tenn. – A total of three Vanderbilt women's basketball players collected a double-double against Western Kentucky on Wednesday night, as the Commodores collected a thrilling 77-74 victory over the Hilltoppers at Memorial Gymnasium.

Graduate students Jordyn Cambridge and Jordyn Oliver, along with junior Sacha Washington each strung together a double-double on the stat sheet. Cambridge flirted with a triple-double against WKU, as she recorded a game-best 13 rebounds to go along with 11 points and eight assists. Oliver added 15 points and 10 rebounds to her ledger, while Washington posted her third-straight double-double with a 16-point, 10-rebound performance.

Freshman Aga Makurat provided an offensive punch off the bench for the Commodores. The 6-2 guard from Poland registered a career-high 18 points while hitting a season-best five 3-point fields in 16 minutes of action against the Hilltoppers.

With the win, Vanderbilt remains perfect to begin the 2023-24 season, as the Dores now stand at 4-0 on the year. It marks the second-straight season that Vandy has opened back-to-back campaigns perfect through four games. The last time Vanderbilt began two-consecutive seasons with four-straight wins came back during the 2008-09 and 2009-10 campaigns.

The two teams traded blows through the opening two quarters, as there were six lead changes in the first 20 minutes of play. Makurat gave the Commodores a 31-28 lead going into the half, as she sank a 3-point shot from the corner right before the halftime buzzer.

Vanderbilt saw its lead grow to as many as 11 points in the third quarter, as a layup from Washington put the Dores up 46-35 with 4:54 remaining in the stanza. Western Kentucky battled back and took a 53-52 advantage in the closing seconds of the third. Vandy once again ended a quarter with a buzzer-beating shot, this time coming from Cambridge, whose layup gave Vanderbilt a 54-53 lead going into the night's final frame.

Things were just as tight in the fourth, as the two teams were knotted up at 63-all with five minutes left to play. The Commodores got back-to-back 3-pointers from junior Iyana Moore and Makurat to go up 69-63 with 4:17 left to play.

The Hilltoppers would not go quietly, as WKU pulled to within a point of Vandy at 73-72 with 39 seconds left on the clock. Vanderbilt was clutch at the free throw line down the stretch, as the Dores went 4-for-4 at the charity stripe in the closing 15 seconds to secure the three-point victory.

### Game 5 - Alabama State - W, 88-42

Alaba	ma St 42		Re	cord: 0-	5																	
				FG	3P	FT		bou		For	uls FD	TP	AS	то	ST	Blo	cks BA	+/-	ast		ng By P	
	Name	_	Min	M-A 4-9	M-A	M-A			тот				_		_			-	1 81	FG%	3-10	30.0%
20	Cordasia Harris	F	27:35	4-9 0-1	0-0	5-10	6	6	12	2	7	13	0	1	2	2	1	-27 -14		зрт%	2-4	50.0%
21	Shmya Ward		10:04		0-0	0-0	0	3	3	5	0	7	1		0	0	0			FT%	2-2	100%
13	DaKiyah Sanders Ariana Simmons	G	24:26	2-5	2-3	1-2	2	3	2	0	0	2	0	6	0	0	0	-38 -31	2 <sup>nc</sup>	FG%	3-11	27.3%
24	Ariana Simmons Whitney Dunn	G	25:16	4-13	3-7	0-0	2	0	2	0	2	11	1	4	1	0	1	-31		зрт%	2-4	50.0%
2	Rvin Tillis	G	07:31	0-1	0-0	0-0	1	0	1	1	1	0	0	1	0	0	0	-35		FT%	0-0	0%
				1-6	0-0	0-0	1	3	4		1	2		4	0	0	1		3rd	FG%	4-15	26.7%
5	Solangelei Akridge		24:07		0-0	2-2	0	1	4	2	2	2	2	1				-20 -14		зрт%	0-1	0.0%
15	Ashley Gray		12:19	0-0	0-0	0-0		0	0		1	0	0	1	0	0	0			FT%	8-14	57.1%
23	Che'Mya Carouthers		11:01	0-2	0-0	0-0	0	1	1	1				1			0	-19	4 <sup>th</sup>	FG%	3-15	20.0%
12	Kristian Jackson		16:14	1-4	0-0		0			3	1	0	2		5	0	0	-4		3PT%	1-2	50.0%
30	Anaja Hall		15:52			1-2	0	0	0			2	0	0	0	1	0			FT%	1-4	25%
7	Alyssa Green-White		08:28	0-2	0-0	2-2	0		1	1	1	0	0	0	0	0	0	-1	GN	IFG%	13-51	25.5%
	Summer Hicks		04:54	0-3	0-0	0-0	1	0		1	0		0	0	0	0	0	-2		3PT%	5-11	45.5%
Fear									5			0		2						FT%	11-20	55.0%
ota	ls			13-51	5-11	11-20	18	20	38	19	19	42	8	25	10	3	3	-46		Dead	Ball Reb	ounds:5,
and	erbilt - 88	_	Re	cord: 5-		FT	lie.			le v			_		_	l nı			_	Ch	D D	
				FG	3P	FT		bou		Fo		TР	AS	то	ST		cks	+/-	. 91		ng By P	
NO.	Name	_	Min	FG M-A	3P M-A	M-A	OR	DR	тот	PF	FD		AS		-	BS	ВА		1 <sup>st</sup>	FG%	15-18	83.39
<b>NO</b> .	Name Sacha Washington	F	Min 26:22	FG M-A 10-13	3P M-A 0-0	M-A 4-7	OR 1	DR 6	<b>TOT</b>	9F	FD 5	24	1	1	3	0	<b>ВА</b>	49	1 <sup>st</sup>	FG% 3PT%	15-18 4-4	83.39 100.09
NO. 35 3	Name Sacha Washington Jordyn Cambridge	G	Min 26:22 27:42	FG M-A 10-13 5-7	3P M-A 0-0 0-1	M-A 4-7 3-5	0R 1 1	6 2	7 3	3 0	FD	24 13	1 7	1 2	3	0 0	3 0	49 42	Ĺ	FG% 3PT% FT%	15-18 4-4 2-4	83.3% 100.0% 50%
35 3 11	Name Sacha Washington Jordyn Cambridge Jordyn Oliver	G	Min 26:22 27:42 21:20	FG M-A 10-13 5-7 1-3	3P M-A 0-0 0-1 0-0	M-A 4-7 3-5 1-1	1 1 1	6 2 5	7 3 6	3 0 0	5 3 1	24 13 3	1 7 3	1 2 1	3 5 2	0 0 0	3 0 0	49 42 17	Ĺ	FG% 3PT% FT% FG%	15-18 4-4 2-4 3-13	83.39 100.09 509 23.19
NO. 35 3 11 13	Name Sacha Washington Jordyn Cambridge Jordyn Oliver Justine Pissott	GGG	Min 26:22 27:42 21:20 19:20	FG M-A 10-13 5-7 1-3 5-8	3P M-A 0-0 0-1 0-0 3-5	M-A 4-7 3-5 1-1 3-3	1 1 1 0	6 2 5 1	7 3 6 1	3 0 0 2	5 3	24 13 3 16	1 7 3 0	1 2 1 0	3 5 2 0	0 0 0 0	3 0 0 0	49 42 17 31	Ĺ	FG% 3PT% FT% FG% 3PT%	15-18 4-4 2-4 3-13 0-6	83.39 100.09 509 23.19 0.09
35 3 11 13 23	Name Sacha Washington Jordyn Cambridge Jordyn Oliver Justine Pissott Iyana Moore	G	Min 26:22 27:42 21:20 19:20 22:11	FG M-A 10-13 5-7 1-3 5-8 4-6	3P M-A 0-0 0-1 0-0 3-5 1-2	M-A 4-7 3-5 1-1 3-3 0-1	1 1 1 0 0	6 2 5 1	7 3 6 1 2	3 0 0 2 3	5 3 1 3	24 13 3 16 9	1 7 3 0 4	1 2 1 0 4	3 5 2 0	0 0 0 0 0	3 0 0 0	49 42 17 31 43	2 <sup>nc</sup>	FG% 3PT% FT% FG% 3PT% FT%	15-18 4-4 2-4 3-13 0-6 2-2	83.3% 100.0% 50% 23.1% 0.0% 100%
35 3 11 13 23 4	Name Sacha Washington Jordyn Cambridge Jordyn Oliver Justine Pissott Iyana Moore Madison Greene	GGG	Min 26:22 27:42 21:20 19:20 22:11 14:17	FG M-A 10-13 5-7 1-3 5-8 4-6 0-2	3P M-A 0-0 0-1 0-0 3-5 1-2 0-1	M-A 4-7 3-5 1-1 3-3 0-1 0-0	0R 1 1 1 0 0	6 2 5 1 2	7 3 6 1 2	3 0 0 2 3 3	5 3 1 3 1	24 13 3 16 9	1 7 3 0 4 2	1 2 1 0 4 2	3 5 2 0 0	0 0 0 0 0 0	3 0 0 0 0	49 42 17 31 43 9	2 <sup>nc</sup>	FG% 3PT% FT% FG% 3PT% FT% FG%	15-18 4-4 2-4 3-13 0-6 2-2 7-12	83.3% 100.0% 50% 23.1% 0.0% 100% 58.3%
NO. 35 3 11 13 23 4 24	Name Sacha Washington Jordyn Cambridge Jordyn Oliver Justine Pissott Iyana Moore Madison Greene Aga Makurat	GGG	Min 26:22 27:42 21:20 19:20 22:11 14:17 20:40	FG M-A 10-13 5-7 1-3 5-8 4-6 0-2 4-8	3P M-A 0-0 0-1 0-0 3-5 1-2 0-1 3-5	M-A 4-7 3-5 1-1 3-3 0-1 0-0 0-0	1 1 1 0 0 0	6 2 5 1 2 0	7 3 6 1 2 0	3 0 0 2 3 3	5 3 1 3 1 1 2	24 13 3 16 9 0	1 7 3 0 4 2	1 2 1 0 4 2	3 5 2 0 0 1	0 0 0 0 0 0 1	3 0 0 0 0 0	49 42 17 31 43 9 15	2 <sup>nc</sup>	FG% 3PT% FT% FG% 3PT% FT% FG% 3PT%	15-18 4-4 2-4 3-13 0-6 2-2 7-12 1-3	83.39 100.09 509 23.19 0.09 1009 58.39 33.39
35 3 11 13 23 4	Name Sacha Washington Jordyn Cambridge Jordyn Oliver Justine Pissott Iyana Moore Madison Greene	GGG	Min 26:22 27:42 21:20 19:20 22:11 14:17 20:40 06:49	FG M-A 10-13 5-7 1-3 5-8 4-6 0-2	3P M-A 0-0 0-1 0-0 3-5 1-2 0-1	M-A 4-7 3-5 1-1 3-3 0-1 0-0	0R 1 1 1 0 0 0 0	6 2 5 1 2 0 0	7 3 6 1 2	3 0 0 2 3 3 2 1	5 3 1 3 1 1 2	24 13 3 16 9 0 11 2	1 7 3 0 4 2 1	1 2 1 0 4 2	3 5 2 0 0 1 0	0 0 0 0 0 0 0 1	3 0 0 0 0	49 42 17 31 43 9 15 -4	2 <sup>nc</sup>	FG% 3PT% FT% FG% 3PT% FT% FG% 3PT% FT%	15-18 4-4 2-4 3-13 0-6 2-2 7-12 1-3 5-8	83.39 100.09 509 23.19 0.09 1009 58.39 33.39 62.59
35 3 11 13 23 4 24 14	Name Sacha Washington Jordyn Cambridge Jordyn Oliver Justine Pissott Iyana Moore Madison Greene Aga Makurat Aiyana Mitchell Khamil Pierre	GGG	Min 26:22 27:42 21:20 19:20 22:11 14:17 20:40 06:49 16:04	FG M-A 10-13 5-7 1-3 5-8 4-6 0-2 4-8 1-1 4-7	3P M-A 0-0 0-1 0-0 3-5 1-2 0-1 3-5 0-0	M-A 4-7 3-5 1-1 3-3 0-1 0-0 0-0 0-0	0R 1 1 1 0 0 0 0 1 3	6 2 5 1 2 0 0 3 2	7 3 6 1 2 0 0 4 5	3 0 0 2 3 3 2 1	5 3 1 3 1 1 2 1 0	24 13 3 16 9 0 11 2 8	1 7 3 0 4 2 1 0 3	1 2 1 0 4 2 2 0	3 5 2 0 0 1 0 3	0 0 0 0 0 0 1 0 2	8A 3 0 0 0 0 0 0 0	49 42 17 31 43 9 15 -4 31	2 <sup>nc</sup>	FG% 3PT% FT% FG% 3PT% FG% 3PT% FG% FF% FG%	15-18 4-4 2-4 3-13 0-6 2-2 7-12 1-3 5-8 10-16	83.3% 100.0% 50% 23.1% 0.0% 100% 58.3% 33.3% 62.5% 62.5%
35 3 11 13 23 4 24 14 12 2	Name Sacha Washington Jordyn Cambridge Jordyn Oliver Justine Pissott Iyana Moore Madison Greene Aga Makurat Aiyana Mitchell Khamil Pierre Jada Brown	GGG	Min 26:22 27:42 21:20 19:20 22:11 14:17 20:40 06:49 16:04 09:19	FG M-A 10-13 5-7 1-3 5-8 4-6 0-2 4-8 1-1	3P M-A 0-0 0-1 0-0 3-5 1-2 0-1 3-5 0-0 0-0	M-A 4-7 3-5 1-1 3-3 0-1 0-0 0-0	0R 1 1 1 0 0 0 0	6 2 5 1 2 0 0	7 3 6 1 2 0 0	3 0 0 2 3 3 2 1	5 3 1 3 1 1 2	24 13 3 16 9 0 11 2 8 0	1 7 3 0 4 2 1	1 2 1 0 4 2 2 0 1 2	3 5 2 0 0 1 0 0 3 1	0 0 0 0 0 0 0 1 0 2	3 0 0 0 0 0 0	49 42 17 31 43 9 15 -4	2 <sup>nc</sup>	FG% 3PT% FT% FG% 3PT% FT% FG% 3PT% FT% FG% 3PT%	15-18 4-4 2-4 3-13 0-6 2-2 7-12 1-3 5-8 10-16 2-4	83.3% 100.0% 50% 23.1% 0.0% 100% 58.3% 33.3% 62.5% 62.5% 50.0%
35 3 11 13 23 4 24 14 12 2	Name Sacha Washington Jordyn Cambridge Jordyn Oliver Justine Pissott Iyana Moore Madison Greene Aga Makurat Aiyana Mitchell Khamil Pierre Jada Brown Ryanne Allen	GGG	Min 26:22 27:42 21:20 19:20 22:11 14:17 20:40 06:49 16:04 09:19 09:25	FG M-A 10-13 5-7 1-3 5-8 4-6 0-2 4-8 1-1 4-7 0-1 1-3	3P M-A 0-0 0-1 0-0 3-5 1-2 0-1 3-5 0-0 0-0 0-1 0-2	M-A 4-7 3-5 1-1 3-3 0-1 0-0 0-0 0-0 0-0 0-0	0R 1 1 1 0 0 0 0 1 3 0	DR 6 2 5 1 2 0 0 3 2 0 2	7 3 6 1 2 0 4 5 0 2	3 0 0 2 3 3 2 1 3	5 3 1 3 1 1 2 1 0	24 13 3 16 9 0 11 2 8 0 2	1 7 3 0 4 2 1 0 3 2 1	1 2 1 0 4 2 2 0 1 2	3 5 2 0 0 1 0 3 1 0	0 0 0 0 0 0 0 1 0 2 0	8A 0 0 0 0 0 0 0 0 0	49 42 17 31 43 9 15 -4 31 1	2 <sup>nd</sup> 3 <sup>rd</sup> 4 <sup>th</sup>	FG% 3PT% FG% 3PT% FT% FG% 3PT% FF% 3PT% FF% FG% 3PT% FF%	15-18 4-4 2-4 3-13 0-6 2-2 7-12 1-3 5-8 10-16 2-4 2-3	83.39 100.09 509 23.19 0.09 1009 58.39 33.39 62.59 62.59 50.09 66.79
NO. 35 3 11 13 23 4 24 14 12 2 5	Name Sacha Washington Jordyn Cambridge Jordyn Oliver Justine Pissott Iyana Moore Madison Greene Aga Makurat Aiyana Mitchell Khamil Pierre Jada Brown Ryanne Allen Bella LaChance	GGG	Min 26:22 27:42 21:20 19:20 22:11 14:17 20:40 06:49 16:04 09:19	FG M-A 10-13 5-7 1-3 5-8 4-6 0-2 4-8 1-1 4-7 0-1	3P M-A 0-0 0-1 0-0 3-5 1-2 0-1 3-5 0-0 0-0 0-1	M-A 4-7 3-5 1-1 3-3 0-1 0-0 0-0 0-0 0-0	OR 1 1 1 0 0 0 0 1 3 0 0	5 1 2 0 0 3 2	7 3 6 1 2 0 0 4 5 0 2	3 0 0 2 3 3 2 1 3	5 3 1 3 1 1 2 1 0 0	24 13 3 16 9 0 11 2 8 0 2	1 7 3 0 4 2 1 0 3 2	1 2 1 0 4 2 2 0 1 2 0 1	3 5 2 0 0 1 0 0 3 1	0 0 0 0 0 0 0 1 0 2	8A 0 0 0 0 0 0 0 0	49 42 17 31 43 9 15 -4 31 1	2 <sup>nd</sup> 3 <sup>rd</sup> 4 <sup>th</sup>	FG% 3PT% FG% 3PT% FG% 3PT% FG% 3PT% FG% 3PT% FG% 3PT% FG%	15-18 4-4 2-4 3-13 0-6 2-2 7-12 1-3 5-8 10-16 2-4 2-3 35-59	83.39 100.09 509 23.19 0.09 1009 58.39 33.39 62.59 62.59 50.09 66.79 59.39
NO. 35 3 11 13 23 4 24 14 12 2 5 21	Name Sacha Washington Jordyn Cambridge Jordyn Cliver Justine Pissott Iyana Moore Madison Greene Aga Makurat Alyana Mitchell Khamil Pierre Jada Brown Ryanne Allen Bella LaChance n	GGG	Min 26:22 27:42 21:20 19:20 22:11 14:17 20:40 06:49 16:04 09:19 09:25	FG M-A 10-13 5-7 1-3 5-8 4-6 0-2 4-8 1-1 4-7 0-1 1-3 0-0	3P M-A 0-0 0-1 0-0 3-5 1-2 0-1 3-5 0-0 0-0 0-1 0-2 0-0	M-A 4-7 3-5 1-1 3-3 0-1 0-0 0-0 0-0 0-0 0-0 0-0 0-0	OR 1 1 1 0 0 0 0 1 3 0 0	DR 6 2 5 1 2 0 0 3 2 0 2 0 1	7 3 6 1 2 0 0 4 5 0 2	3 0 0 2 3 3 2 1 3 1	5 3 1 3 1 1 2 1 0 0 1 1 1	24 13 3 16 9 0 11 2 8 0 2 0	1 7 3 0 4 2 1 0 3 2 1 0	1 2 1 0 4 2 2 0 1 2 0 1	3 5 2 0 0 1 0 3 1 0	85 0 0 0 0 0 0 1 0 2 0 0	BA 3 0 0 0 0 0 0 0 0 0	49 42 17 31 43 9 15 -4 31 1 -1 -3	2 <sup>nd</sup> 3 <sup>rd</sup> 4 <sup>th</sup>	FG% 3PT%	15-18 4-4 2-4 3-13 0-6 2-2 7-12 1-3 5-8 10-16 2-4 2-3 35-59 7-17	83.39 100.09 509 23.19 0.09 1009 58.39 33.39 62.59 62.59 50.09 41.29
NO. 35 3 11 13 23 4 24 14 12 2 5 21	Name Sacha Washington Jordyn Cambridge Jordyn Cliver Justine Pissott Iyana Moore Madison Greene Aga Makurat Alyana Mitchell Khamil Pierre Jada Brown Ryanne Allen Bella LaChance n	GGG	Min 26:22 27:42 21:20 19:20 22:11 14:17 20:40 06:49 16:04 09:19 09:25	FG M-A 10-13 5-7 1-3 5-8 4-6 0-2 4-8 1-1 4-7 0-1 1-3	3P M-A 0-0 0-1 0-0 3-5 1-2 0-1 3-5 0-0 0-0 0-1 0-2	M-A 4-7 3-5 1-1 3-3 0-1 0-0 0-0 0-0 0-0 0-0	OR 1 1 1 0 0 0 0 1 3 0 0	6 2 5 1 2 0 0 3 2 0 2	7 3 6 1 2 0 0 4 5 0 2	3 0 0 2 3 3 2 1 3	5 3 1 3 1 1 2 1 0 0 1 1 1	24 13 3 16 9 0 11 2 8 0 2	1 7 3 0 4 2 1 0 3 2 1 0	1 2 1 0 4 2 2 0 1 2 0 1	3 5 2 0 0 1 0 0 3 1 0 0	85 0 0 0 0 0 0 1 0 2 0 0 0	BA 3 0 0 0 0 0 0 0 0 0 0 0 0 0	49 42 17 31 43 9 15 -4 31 1 -1 -3	2 <sup>nd</sup> 3 <sup>rd</sup> 4 <sup>th</sup>	FG% 3PT% FG% 3PT% FG% 3PT% FG% 3PT% FG% 3PT% FG% 3PT% FF% FF% FF% FF%	15-18 4-4 2-4 3-13 0-6 2-2 7-12 1-3 5-8 10-16 2-4 2-3 35-59 7-17 11-17	83.39 100.09 509 23.19 0.09 1009 58.39 33.39 62.59 62.59 50.09 59.39 41.29 64.79
NO. 35 3 11 13 23 4 24 14 12 2 5 21	Name Sacha Washington Jordyn Cambridge Jordyn Oliver Justine Pissott Iyana Moore Madison Greene Madison Greene Alyana Mitchel Khamil Pierre Jada Brown Ryanne Allen Bella LaChance n Is	GGG	Min 26:22 27:42 21:20 19:20 22:11 14:17 12:14 06:49 16:04 09:19 09:25 06:31	FG M-A 10-13 5-7 1-3 5-8 4-6 0-2 4-8 1-1 4-7 0-1 1-3 0-0	3P M-A 0-0 0-1 0-0 3-5 1-2 0-1 3-5 0-0 0-0 0-1 0-2 0-0	M-A 4-7 3-5 1-1 3-3 0-1 0-0 0-0 0-0 0-0 0-0 0-0 0-0	0R 1 1 1 0 0 0 0 1 3 0 0 0 1 1 8	DR 6 2 5 1 2 0 0 3 2 0 2 0 1 24	7 3 6 1 2 0 0 4 5 0 2 0 2 32	3 0 0 2 3 3 2 1 3 1 1 0	FD 5 3 1 3 1 1 2 1 0 0 1 1 1 1 1 1 1 1 1 1 1 1 1 1	24 13 3 16 9 0 11 2 8 0 2 0	1 7 3 0 4 2 1 0 3 2 1 0	1 2 1 0 4 2 2 0 1 2 0 1	3 5 2 0 0 1 0 0 3 1 0 0	85 0 0 0 0 0 0 1 0 2 0 0 0	BA 3 0 0 0 0 0 0 0 0 0 0 0 0 0	49 42 17 31 43 9 15 -4 31 1 -1 -3	2 <sup>nd</sup> 3 <sup>rd</sup> 4 <sup>th</sup>	FG% 3PT% FG% 3PT% FG% 3PT% FG% 3PT% FG% 3PT% FG% 3PT% FF% FF% FF% FF%	15-18 4-4 2-4 3-13 0-6 2-2 7-12 1-3 5-8 10-16 2-4 2-3 35-59 7-17 11-17	83.39 100.09 509 23.19 0.09 1009 58.39 33.39 62.59 62.59 50.09 41.29 64.79
NO. 35 3 11 13 23 4 24 14 12 2 5 21 Tear	Name Sacha Washington Jordyn Cambridge Jordyn Oliver Jordyn Oliver Jordyn Oliver Madison Greene Madison Greene Madison Greene Mayana Mitchel Khamil Pierre Ryanne Allen Bella LaChance In  ASU  ASU	G G G G	Min 26:22 27:42 21:20 19:20 22:11 14:17 20:40 06:49 16:04 09:19 09:25 06:31	FG M-A 10-13 5-7 1-3 5-8 4-6 0-2 4-8 1-1 4-7 0-1 1-3 0-0	3P M-A 0-0 0-1 0-0 3-5 1-2 0-1 3-5 0-0 0-1 0-2 0-0 7-17	M-A 4-7 3-5 1-1 3-3 0-1 0-0 0-0 0-0 0-0 0-0 0-0 11-17	0R 1 1 1 0 0 0 0 1 3 0 0 0 1 1 8	DR 6 2 5 1 2 0 0 3 2 0 2 0 1 24	7 7 3 6 1 2 0 0 4 5 0 2 2 32	9F 3 0 0 2 3 3 2 1 3 1 1 0	FD 5 3 1 3 1 1 2 1 0 0 1 1 1 1 1 1 1 1 1 1 1 1 1 1	24 13 3 16 9 0 11 2 8 0 2 0 0 88	1 7 3 0 4 2 1 0 3 2 1 0	1 2 1 0 4 2 2 0 1 2 0 1 0 16 cchn	3 5 2 0 0 1 0 0 3 1 0 0	85 0 0 0 0 0 0 0 1 0 2 0 0 0 0 0 7	BA 3 0 0 0 0 0 0 0 0 0 0 0 0 0 0 0 0 0 0	49 42 17 31 43 9 15 -4 31 1 -1 -3	2 <sup>nd</sup> 3 <sup>rd</sup> 4 <sup>th</sup>	FG% 3PT% FG% 3PT% FG% 3PT% FG% 3PT% FG% 3PT% FG% 3PT% FF% FF% FF% FF%	15-18 4-4 2-4 3-13 0-6 2-2 7-12 1-3 5-8 10-16 2-4 2-3 35-59 7-17 11-17	83.39 100.09 509 23.19 0.09 1009 58.39 33.39 62.59 62.59 50.09 41.29 64.79
NO. 35 3 11 13 23 4 24 14 12 2 5 21 Tear	Name Sacha Washington Jordyn Cambridge Jordyn Oliver Justine Pissott Iyana Moore Iyana Moore Iyana Moore Iyana Moore Iyana Michell Isana Miche	G G G G	Min 26:22 27:42 21:20 19:20 22:11 14:17 20:40 06:49 16:04 09:19 09:25 06:31	FG M-A 10-13 5-8 4-6 0-2 4-8 1-1 4-7 0-1 1-3 0-0 35-59	3P M-A 0-0 0-1 0-0 3-5 1-2 0-1 3-5 0-0 0-1 0-2 0-0 7-17	M-A 4-7 3-5 1-1 3-3 0-1 0-0 0-0 0-0 0-0 0-0 0-0 11-17	0R 1 1 1 0 0 0 0 1 3 0 0 0 1 1 8	DR 6 2 5 1 2 0 0 3 2 0 2 0 1 24	7 3 6 1 2 0 0 4 5 0 2 2 32 VAI	9F 3 0 0 2 3 3 2 1 1 1 0 0 1 9 1 9 1 9 1 9 1 9 1 9 1 9 1	FD 5 3 1 3 1 1 2 1 0 0 1 1 1 1 1 1 1 1 1 1 1 1 1 1	24 13 3 16 9 0 11 2 8 0 2 0 0 88	1 7 3 0 4 2 1 0 3 2 1 0 Te	1 2 1 0 4 2 2 0 1 2 0 1 6 echn	3 5 2 0 0 1 0 3 1 0 0 1 5 ical	85 0 0 0 0 0 0 0 1 0 2 0 0 0 0 0 7	8A 3 0 0 0 0 0 0 0 0 0 0 0 0 0 0 0 0 0 0	49 42 17 31 43 9 15 -4 31 1 -1 -3	2 <sup>nd</sup> 3 <sup>rd</sup> 4 <sup>th</sup>	FG% 3PT% FG% 3PT% FG% 3PT% FG% 3PT% FG% 3PT% FG% 3PT% FF% FF% FF% FF%	15-18 4-4 2-4 3-13 0-6 2-2 7-12 1-3 5-8 10-16 2-4 2-3 35-59 7-17 11-17	83.39 100.09 509 23.19 0.09 1009 58.39 33.39 62.59 62.59 50.09 41.29 64.79
NO. 35 3 11 13 23 4 24 14 12 2 5 17 Fear	Name Sacha Washington Jordyn Cambridge Jordyn Oliver Jordyn Oliver Jordyn Oliver Madison Greene Magna Mitchel Maryan Mitchel Maryan Mitchel Magna Mit	G G G G H	Min 26:22 27:42 21:20 19:20 22:11 14:17 20:40 06:49 16:04 09:19 09:25 06:31	FG M-A 10-13 5-8 4-6 0-2 4-8 1-1 4-7 0-1 1-3 0-0 35-59 Y F 32) F	3P M-A 0-0 0-1 0-0 3-5 1-2 0-0 0-1 3-5 0-0 0-1 0-2 0-0 7-17	M-A 4-7 3-5 1-1 3-3 0-1 0-0 0-0 0-0 0-0 0-0 0-0 11-17	0R 1 1 1 1 0 0 0 0 1 3 0 0 0 0 1 1 8 8	0 0 1 24 ASU	7 3 6 1 2 0 0 4 5 0 2 2 32 VAI	9F 3 0 0 0 2 3 3 2 1 1 1 0 19 NDY	FD 5 3 1 3 1 1 2 1 0 0 1 1 1 1 1 1 1 1 1 1 1 1 1 1	24 13 3 16 9 0 11 2 8 0 2 0 0 88	1 7 3 0 4 2 1 0 3 2 1 0 Te	1 2 1 0 4 2 2 0 1 2 0 1 1 0 16 eechn	3 5 2 0 0 1 0 3 1 0 0 1 5 1 0 0 1 0 0 0 1 0 0 0 0 0 0 0	0 0 0 0 0 0 1 0 0 0 0 0 0 0 0 0 0 0 0 0	8A 3 0 0 0 0 0 0 0 0 0 0 0 0 0	49 42 17 31 43 9 15 -4 31 1 -1 -3 ONE	2 <sup>nd</sup> 3 <sup>rd</sup> 4 <sup>th</sup>	FG% 3PT% FG% 3PT% FG% 3PT% FG% 3PT% FG% 3PT% FG% 3PT% FF% FF% FF% FF%	15-18 4-4 2-4 3-13 0-6 2-2 7-12 1-3 5-8 10-16 2-4 2-3 35-59 7-17 11-17	83.39 100.09 509 23.19 0.09 1009 58.39 33.39 62.59 62.59 50.09 41.29 64.79
NO. 35 3 11 13 23 4 24 14 12 2 5 17 Fear Fota	Name Sacha Washington Jordyn Cambridge Jordyn Oliver Justine Pissott Iyana Moore Iyana Moore Iyana Moore Iyana Moore Iyana Michell Isana Miche	G G G G	Min 26:22 27:42 21:20 19:20 22:11 14:17 20:40 06:49 16:04 09:19 09:25 06:31	FG M-A 10-13 5-7 1-3 5-8 4-6 0-2 4-8 1-1 4-7 0-1 1-3 0-0 35-59 Y T 332) F S S F S F S S S S S S S S S S S S S	3P M-A 0-0 0-1 0-0 1-2 0-1 3-5 0-0 0-1 3-5 0-0 0-1 0-2 0-0 7-17	M-A 4-7 3-5 1-1 3-3 0-1 0-0 0-0 0-0 0-0 0-0 0-0 11-17	0R 1 1 1 1 0 0 0 0 1 3 0 0 0 0 1 1 8 8	DR 6 2 5 1 2 0 0 3 2 0 2 0 1 24	7 3 6 1 2 0 0 4 5 0 2 2 32 VAI	9F 3 0 0 2 3 3 2 1 1 1 0 0 1 9 1 9 1 9 1 9 1 9 1 9 1 9 1	FD 5 3 1 3 1 1 2 1 0 0 1 1 1 1 1 1 1 1 1 1 1 1 1 1	24 13 3 16 9 0 11 2 8 0 2 0 0 88	1 7 3 0 4 2 1 0 3 2 1 0 Te	1 2 1 0 4 2 2 0 1 2 0 1 1 0 16 eechn	3 5 2 0 0 1 0 3 1 0 0 1 5 ical	0 0 0 0 0 0 1 0 0 0 0 0 0 0 0 0 0 0 0 0	8A 3 0 0 0 0 0 0 0 0 0 0 0 0 0	49 42 17 31 43 9 15 -4 31 1 -1 -3 ONE	2 <sup>nd</sup> 3 <sup>rd</sup> 4 <sup>th</sup>	FG% 3PT% FG% 3PT% FG% 3PT% FG% 3PT% FG% 3PT% FG% 3PT% FF% FF% FF% FF%	15-18 4-4 2-4 3-13 0-6 2-2 7-12 1-3 5-8 10-16 2-4 2-3 35-59 7-17 11-17	83.39 100.09 509 23.19 0.09 1009 58.39 33.39 62.59 62.59 50.09 41.29

NASHVILLE, Tenn. – The Vanderbilt women's basketball team pounced on Alabama State early on Monday and never looked back, as the Commodores defeated the Lady Hornets, 88-42, in Memorial Gymnasium.

Vanderbilt had a total of nine different players score a basket in the win over Alabama State. Junior Sacha Washington paced the Commodores with a season-high 24-point performance. Sophomore Justine Pissott registered a career-best 16 points, while graduate student Jordyn Cambridge tallied 13 points and seven assists. Freshman Aga Makurat scored double-digit points for the second-straight game with an 11-point effort off the bench for Vanderbilt.

With the victory, Vanderbilt improved to 5-0 on the year. Coupled with last season's 5-0 start, it marks the first time since the 2003-04 and 2004-05 campaigns that the Commodores have begun back-to-back seasons at 5-0.

Vanderbilt shot a season-best 59.3% from the field in the victory, while limiting ASU to 25.5% from the floor. The Commodores outscored the Lady Hornets 35-8 in points off turnovers, while Vandy held a 48-14 edge in points in the paint.

The Dores used an offensive barrage to separate themselves from the Lady Hornets in the opening quarter, as Vanderbilt outscored Alabama State 36-10 in the first stanza. The 36 points scored in the first were the most points the Dores have registered in any quarter this season.

Vanderbilt maintained a double-digit lead for the remainder of the contest against Alabama State. The Commodores used an 18-0 run between the third and fourth quarters to take a 46-point lead at 80-34 with 6:36 left to play. Vanderbilt led by as many as 48 points down the stretch before the Dores walked away with a 46-point victory.

### Game 6 - vs. Iowa State - W, 68-53

			110	cord: 6-							_										
				FG	3P	FT			ınds	Fo		ΤP	AS	то	ST		ocks	+/-		ng By P	
	. Name		Min	M-A	M-A	M-A			тот	PF	FD			_	-	BS	BA		1st FG%	5-18	27.8%
35	Sacha Washington			2-4	0-0	2-2	1	- 1	2	4	2	6	0	2	3	1	0	20	3PT%	1-11	9.1%
3	Jordyn Cambridge		34:55	4-11	2-5	2-2	0	11	11	1	1	12	3	1	2	0	- 1	15	FT%	0-0	0%
11	Jordyn Oliver	G	32:35	1-3	0-0	0-0	3	5	8	1	2	2	3	1	1	1	0	28	2 <sup>nd</sup> FG%	7-16	43.8%
13	Justine Pissott	G	15:28	3-7	3-7	0-0	0	0	0	4	0	9	1	0	0	0	0	3	3PT%	2-6	33.3%
23	Iyana Moore	G	35:52	6-17	0-8	9-10	3	2	5	1	7	21	3	1	1	0	0	19	FT%	1-1	100%
24	Aga Makurat		23:23	3-9	1-5	2-2	0	3	3	2	1	9	1	1	0	0	0	10	3rd FG%	5-15	33.3%
4	Madison Greene		16:41	2-3	1-2	0-0	0	0	0	1	0	5	1	0	1	0	0	0	3PT%	1-6	16.7%
12	Khamil Pierre		10:05	1-5	0-0	0-0	0	0	0	2	2	2	1	2	0	0	0	-15	FT%	4-4	100%
5	Ryanne Allen		04:50	1-2	0-1	0-0	0	1	- 1	0	0	2	0	0	2	0	1	-5	4 <sup>th</sup> FG%	6-12	50.0%
Tear							2	5	7			0		0					3PT%	3-5	60.0%
Tota	als			23-61	7-28	15-16	9	28	37	16	15	68	13	8	10	2	2	15	FT%	10-11	90.9%
													Te	echn	ical	Fou	ls::N	ONE	GM FG%	23-61	37.7%
																			3PT%	7-28	25.0%
																			FT%	15-16	93.8%
																			Dead	Ball Reb	ounds: 1,
lowa	St 53		Re	cord: 2-			_			_		_	_	_	_	_	_	_		na By P	
				FG M-A	3P M-A	FT M-A		bou ne	nds	Fou	IIS FD	TP	AS	то	ST	BIO	CKS BA	+/-	at FG%		
NO.	Name Nyamer Diew	F	Min 28:26	M-A 4-12	M-A	M-A	0	3	3	5	2	10	2	3	0	2	1	-5	1 <sup>81</sup> FG% 3PT%	5-16	31.3%
			28:26	4-12									2	3	O	2	- 1		3PT%	1-9	11.1%
									-												
24	Addy Brown	F	35:46	5-10	0-4	1-1	2	3	5	1	2	11	3	3	0	0	1	-15	FT%	1-3	
0	Isnelle Natabou	ċ	10:42	2-5	0-0	0-0	2	4	6	0	1	4	1	0	0	0	0	-2	2 <sup>nd</sup> FG%	2-11	18.2%
0 13	Isnelle Natabou Hannah Belanger	C G	10:42 32:04	2-5 1-6	0-0 0-4	0-0 1-2	0	4	6	0	1	3	1	0	0	0	0	-2 -15	2 <sup>nd</sup> FG% 3PT%	2-11 0-1	18.2%
0 13 23	Isnelle Natabou Hannah Belanger Kelsey Joens	ċ	10:42 32:04 25:17	2-5 1-6 2-9	0-0 0-4 2-7	0-0 1-2 0-0	0	2 2	6 2 4	0 1 2	1 3 0	4 3 6	1 4 2	0 1 3	0 1 2	0	0	-2 -15 -6	2 <sup>nd</sup> FG% 3PT% FT%	2-11 0-1 0-0	18.2% 0.0% 0%
0 13 23 2	Isnelle Natabou Hannah Belanger Kelsey Joens Arianna Jackson	C G	10:42 32:04 25:17 19:38	2-5 1-6 2-9 1-2	0-0 0-4 2-7 1-2	0-0 1-2 0-0 0-0	2 0 2 1	4 2 2 2	6 2 4 3	0 1 2 1	1 3 0 2	4 3 6 3	1 4 2 5	0 1 3 2	0 1 2 0	0 0	0 0 0	-2 -15 -6 -10	2 <sup>nd</sup> FG% 3PT% FT% 3 <sup>rd</sup> FG%	2-11 0-1 0-0 10-17	18.2% 0.0% 0% 58.8%
0 13 23 2 55	Isnelle Natabou Hannah Belanger Kelsey Joens Arianna Jackson Audi Crooks	C G	10:42 32:04 25:17 19:38 23:31	2-5 1-6 2-9 1-2 6-9	0-0 0-4 2-7 1-2 0-0	0-0 1-2 0-0 0-0 2-5	2 0 2 1 0	4 2 2 2 4	6 2 4 3 4	0 1 2 1 2	1 3 0 2 5	4 3 6 3 14	1 4 2 5 0	0 1 3 2 3	0 1 2 0 0	0 0 0	0 0 0 0	-2 -15 -6 -10 -10	2 <sup>nd</sup> FG% 3PT% FT% 3 <sup>rd</sup> FG% 3PT%	2-11 0-1 0-0 10-17 2-5	33.3% 18.2% 0.0% 0% 58.8% 40.0%
0 13 23 2 55 1	Isnelle Natabou Hannah Belanger Kelsey Joens Arianna Jackson Audi Crooks Jalynn Bristow	G G	10:42 32:04 25:17 19:38 23:31 21:20	2-5 1-6 2-9 1-2 6-9 1-5	0-0 0-4 2-7 1-2 0-0 0-0	0-0 1-2 0-0 0-0 2-5 0-0	2 0 2 1 0 2	4 2 2 2 4 6	6 2 4 3 4 8	0 1 2 1 2 3	1 3 0 2 5	4 3 6 3 14 2	1 4 2 5 0 2	0 1 3 2 3 1	0 1 2 0 0 0	0 0 0 0 0	0 0 0 0 0 0	-2 -15 -6 -10 -10	2 <sup>nd</sup> FG% 3PT% FT% 3 <sup>rd</sup> FG% 3PT% FT%	2-11 0-1 0-0 10-17 2-5 2-4	18.2% 0.0% 0% 58.8% 40.0% 50%
0 13 23 2 55 1 4	Isnelle Natabou Hannah Belanger Kelsey Joens Arianna Jackson Audi Crooks Jalynn Bristow Shantavia Dawkins	G G	10:42 32:04 25:17 19:38 23:31	2-5 1-6 2-9 1-2 6-9	0-0 0-4 2-7 1-2 0-0	0-0 1-2 0-0 0-0 2-5	2 0 2 1 0 2 0	4 2 2 2 4 6	6 2 4 3 4 8 0	0 1 2 1 2	1 3 0 2 5	4 3 6 3 14 2 0	1 4 2 5 0	0 1 3 2 3 1	0 1 2 0 0	0 0 0	0 0 0 0	-2 -15 -6 -10 -10	2nd FG% 3PT% FT% 3rd FG% 3PT% FT% 4th FG%	2-11 0-1 0-0 10-17 2-5 2-4 5-14	18.2% 0.0% 0% 58.8% 40.0% 50% 35.7%
0 13 23 2 55 1 4 Tear	Isnelle Natabou Hannah Belanger Kelsey Joens Arianna Jackson Audi Crooks Jalynn Bristow Shantavia Dawkins	G G	10:42 32:04 25:17 19:38 23:31 21:20	2-5 1-6 2-9 1-2 6-9 1-5 0-0	0-0 0-4 2-7 1-2 0-0 0-0 0-0	0-0 1-2 0-0 0-0 2-5 0-0 0-0	2 0 2 1 0 2 0	4 2 2 2 4 6 0	6 2 4 3 4 8 0	0 1 2 1 2 3 0	1 3 0 2 5 1	4 3 6 3 14 2 0	1 4 2 5 0 2	0 1 3 2 3 1 0	0 1 2 0 0 0	0 0 0 0 0	0 0 0 0 0 0 0	-2 -15 -6 -10 -10 -10 -2	2nd FG% 3PT% FT% 3rd FG% 3PT% FT% 4th FG% 3PT%	2-11 0-1 0-0 10-17 2-5 2-4 5-14 1-6	18.2% 0.0% 0% 58.8% 40.0% 50% 35.7% 16.7%
0 13 23 2 55 1 4	Isnelle Natabou Hannah Belanger Kelsey Joens Arianna Jackson Audi Crooks Jalynn Bristow Shantavia Dawkins	G G	10:42 32:04 25:17 19:38 23:31 21:20	2-5 1-6 2-9 1-2 6-9 1-5	0-0 0-4 2-7 1-2 0-0 0-0	0-0 1-2 0-0 0-0 2-5 0-0	2 0 2 1 0 2 0	4 2 2 2 4 6	6 2 4 3 4 8 0	0 1 2 1 2 3 0	1 3 0 2 5 1	4 3 6 3 14 2 0	1 4 2 5 0 2 0	0 1 3 2 3 1 0	0 1 2 0 0 0	0 0 0 0 0 0	0 0 0 0 0 0 0	-2 -15 -6 -10 -10 -10 -2	2nd FG% 3PT% FT% 3rd FG% 3PT% FT% 4th FG% 3PT% FT%	2-11 0-1 0-0 10-17 2-5 2-4 5-14 1-6 2-3	18.2% 0.0% 0% 58.8% 40.0% 50% 35.7% 16.7% 66.7%
0 13 23 2 55 1 4 Tear	Isnelle Natabou Hannah Belanger Kelsey Joens Arianna Jackson Audi Crooks Jalynn Bristow Shantavia Dawkins	G G	10:42 32:04 25:17 19:38 23:31 21:20	2-5 1-6 2-9 1-2 6-9 1-5 0-0	0-0 0-4 2-7 1-2 0-0 0-0 0-0	0-0 1-2 0-0 0-0 2-5 0-0 0-0	2 0 2 1 0 2 0	4 2 2 2 4 6 0	6 2 4 3 4 8 0	0 1 2 1 2 3 0	1 3 0 2 5 1	4 3 6 3 14 2 0	1 4 2 5 0 2 0	0 1 3 2 3 1 0	0 1 2 0 0 0	0 0 0 0 0 0	0 0 0 0 0 0 0	-2 -15 -6 -10 -10 -10 -2	2nd FG% 3PT% FT% 3rd FG% 3PT% FT% 4th FG% 3PT% FT% GM FG%	2-11 0-1 0-0 10-17 2-5 2-4 5-14 1-6 2-3 22-58	18.2% 0.0% 0% 58.8% 40.0% 50% 35.7% 16.7% 66.7% 37.9%
0 13 23 2 55 1 4 Tear	Isnelle Natabou Hannah Belanger Kelsey Joens Arianna Jackson Audi Crooks Jalynn Bristow Shantavia Dawkins	G G	10:42 32:04 25:17 19:38 23:31 21:20	2-5 1-6 2-9 1-2 6-9 1-5 0-0	0-0 0-4 2-7 1-2 0-0 0-0 0-0	0-0 1-2 0-0 0-0 2-5 0-0 0-0	2 0 2 1 0 2 0	4 2 2 2 4 6 0	6 2 4 3 4 8 0	0 1 2 1 2 3 0	1 3 0 2 5 1	4 3 6 3 14 2 0	1 4 2 5 0 2 0	0 1 3 2 3 1 0	0 1 2 0 0 0	0 0 0 0 0 0	0 0 0 0 0 0 0	-2 -15 -6 -10 -10 -10 -2	2nd FG% 3PT% FT% 3rd FG% 3PT% FT% 4th FG% 3PT% FT% GM FG% 3PT%	2-11 0-1 0-0 10-17 2-5 2-4 5-14 1-6 2-3 22-58 4-21	18.2% 0.0% 0% 58.8% 40.0% 50% 35.7% 16.7% 66.7% 37.9%
0 13 23 2 55 1 4 Tear	Isnelle Natabou Hannah Belanger Kelsey Joens Arianna Jackson Audi Crooks Jalynn Bristow Shantavia Dawkins	G G	10:42 32:04 25:17 19:38 23:31 21:20	2-5 1-6 2-9 1-2 6-9 1-5 0-0	0-0 0-4 2-7 1-2 0-0 0-0 0-0	0-0 1-2 0-0 0-0 2-5 0-0 0-0	2 0 2 1 0 2 0	4 2 2 2 4 6 0	6 2 4 3 4 8 0	0 1 2 1 2 3 0	1 3 0 2 5 1	4 3 6 3 14 2 0	1 4 2 5 0 2 0	0 1 3 2 3 1 0	0 1 2 0 0 0	0 0 0 0 0 0	0 0 0 0 0 0 0	-2 -15 -6 -10 -10 -10 -2	2nd FG% 3PT% FT% 3rd FG% 3PT% FT% 4th FG% 3PT% FT% GM FG% 3PT% FT% FT% FT%	2-11 0-1 0-0 10-17 2-5 2-4 5-14 1-6 2-3 22-58 4-21 5-10	18.2% 0.0% 0% 58.8% 40.0% 50% 35.7% 16.7% 66.7% 37.9% 19.0% 50.0%
0 13 23 2 55 1 4 Tear	Isnelle Natabou Hannah Belanger Kelsey Joens Arianna Jackson Audi Crooks Jalynn Bristow Shantavia Dawkins Mals	G G	10:42 32:04 25:17 19:38 23:31 21:20 03:16	2-5 1-6 2-9 1-2 6-9 1-5 0-0	0-0 0-4 2-7 1-2 0-0 0-0 0-0	0-0 1-2 0-0 0-0 2-5 0-0 0-0	2 0 2 1 0 2 0 0	4 2 2 2 4 6 0 3	6 2 4 3 4 8 0 3 3 3 8	0 1 2 1 2 3 0	1 3 0 2 5 1	4 3 6 3 14 2 0	1 4 2 5 0 2 0	0 1 3 2 3 1 0	0 1 2 0 0 0	0 0 0 0 0 0	0 0 0 0 0 0 0	-2 -15 -6 -10 -10 -10 -2	2nd FG% 3PT% FT% 3rd FG% 3PT% FT% 4th FG% 3PT% FT% GM FG% 3PT% FT% FT% FT%	2-11 0-1 0-0 10-17 2-5 2-4 5-14 1-6 2-3 22-58 4-21 5-10	18.2% 0.0% 0% 58.8% 40.0% 50% 35.7% 16.7% 66.7% 37.9% 19.0% 50.0%
0 13 23 2 55 1 4 Tear	Isnelle Natabou Hannah Belanger Kelsey Joens Arianna Jackson Audi Crooks Jalynn Bristow Shantavia Dawkins m	G G	10:42 32:04 25:17 19:38 23:31 21:20 03:16	2-5 1-6 2-9 1-2 6-9 1-5 0-0	0-0 0-4 2-7 1-2 0-0 0-0 0-0	0-0 1-2 0-0 0-0 2-5 0-0 0-0	2 0 2 1 0 2 0 0	4 2 2 2 4 6 0	6 2 4 3 4 8 0 3 3 3 8	0 1 2 1 2 3 0	1 3 0 2 5 1 0	4 3 6 3 14 2 0 53	1 4 2 5 0 2 0	0 1 3 2 3 1 0 0	0 1 2 0 0 0 0	0 0 0 0 0 0	0 0 0 0 0 0 0	-2 -15 -6 -10 -10 -10 -2	2nd FG% 3PT% FT% 3rd FG% 3PT% FT% 4th FG% 3PT% FT% GM FG% 3PT% FT% FT% FT%	2-11 0-1 0-0 10-17 2-5 2-4 5-14 1-6 2-3 22-58 4-21 5-10	18.2% 0.0% 0% 58.8% 40.0% 50% 35.7% 16.7% 66.7% 37.9% 19.0% 50.0%
0 13 23 2 55 1 4 Tear	Isnelle Natabou Hannah Belanger Kelsey Joens Arianna Jackson Audi Crooks Jalynn Bristow Shantavia Dawkins m Jest Lead 17 (4	G G G	10:42 32:04 25:17 19:38 23:31 21:20 03:16	2-5 1-6 2-9 1-2 6-9 1-5 0-0	0-0 0-4 2-7 1-2 0-0 0-0 0-0	0-0 1-2 0-0 0-0 2-5 0-0 0-0 5-10	2 0 2 1 0 2 0 0	4 2 2 2 4 6 0 3	6 2 4 3 4 8 0 3 38 38	0 1 2 1 2 3 0	1 3 0 2 5 1 0	4 3 6 3 14 2 0 53	1 4 2 5 0 2 0	0 1 3 2 3 1 0 0	0 1 2 0 0 0 0 0	0 0 0 0 0 0	0 0 0 0 0 0 0	-2 -15 -6 -10 -10 -10 -2	2nd FG% 3PT% FT% 3rd FG% 3PT% FT% 4th FG% 3PT% FT% GM FG% 3PT% FT% FT% FT%	2-11 0-1 0-0 10-17 2-5 2-4 5-14 1-6 2-3 22-58 4-21 5-10	18.2% 0.0% 0% 58.8% 40.0% 50% 35.7% 16.7% 66.7% 37.9% 19.0% 50.0%
0 13 23 2 55 1 4 Tear Tota	Isnelle Natabou Hannah Belanger Kelsey Joens Arianna Jackson Audi Crooks Jalynn Bristow Shantavia Dawkins m als  y gest lead 17 (4 t Scoring Run	G G	10:42 32:04 25:17 19:38 23:31 21:20 03:16	2-5 1-6 2-9 1-2 6-9 1-5 0-0	0-0 0-4 2-7 1-2 0-0 0-0 0-0 4-21	0-0 1-2 0-0 0-0 2-5 0-0 0-0 5-10	2 0 2 1 0 2 0 0	4 2 2 2 4 6 0 3 29	6 2 4 3 4 8 0 3 38 38 8 26	0 1 2 1 2 3 0	1 3 0 2 5 1 0	4 3 6 3 14 2 0 0 53	1 4 2 5 0 2 0 19 Te	0 1 3 2 3 1 0 0 16 echn	0 1 2 0 0 0 0 0 3 3	0 0 0 0 0 0 0	0 0 0 0 0 0 0	-2 -15 -6 -10 -10 -10 -2	2nd FG% 3PT% FT% 3rd FG% 3PT% FT% 4th FG% 3PT% FT% GM FG% 3PT% FT% FT% FT%	2-11 0-1 0-0 10-17 2-5 2-4 5-14 1-6 2-3 22-58 4-21 5-10	18.2% 0.0% 0% 58.8% 40.0% 50% 35.7% 16.7% 66.7% 37.9% 19.0% 50.0%
0 13 23 2 55 1 4 Tear Tota	Isnelle Natabou Hannah Belanger Kelsey Joens Arianna Jackson Audi Crooks Jalynn Bristow Shantavia Dawkins m Jest Lead 17 (4	G G G	10:42 32:04 25:17 19:38 23:31 21:20 03:16	2-5 1-6 2-9 1-2 6-9 1-5 0-0 22-58	0-0 0-4 2-7 1-2 0-0 0-0 0-0 4-21	0-0 1-2 0-0 0-0 2-5 0-0 0-0 5-10	2 0 2 1 0 2 0 0 9	4 2 2 2 4 6 0 3 29	6 2 4 3 4 8 0 3 38 38	0 1 2 1 2 3 0	1 3 0 2 5 1 0	4 3 6 3 14 2 0 0 53	1 4 2 5 0 2 0 19 Te	0 1 3 2 3 1 0 0 16 echn	0 1 2 0 0 0 0 0 3 3	0 0 0 0 0 0 0	0 0 0 0 0 0 0	-2 -15 -6 -10 -10 -10 -2	2nd FG% 3PT% FT% 3rd FG% 3PT% FT% 4th FG% 3PT% FT% GM FG% 3PT% FT% FT% FT%	2-11 0-1 0-0 10-17 2-5 2-4 5-14 1-6 2-3 22-58 4-21 5-10	18.2% 0.0% 0% 58.8% 40.0% 50% 35.7% 16.7% 66.7% 37.9% 19.0% 50.0%
0 13 23 2 55 1 4 Tear Tota Bigg	Isnelle Natabou Hannah Belanger Kelsey Joens Arianna Jackson Audi Crooks Jalynn Bristow Shantavia Dawkins m als  y gest lead 17 (4 t Scoring Run	C G G G G W 1:00 (1) (1) (1) (1) (1) (1) (1) (1) (1) (1)	10:42 32:04 25:17 19:38 23:31 21:20 03:16	2-5 1-6 2-9 1-2 6-9 1-5 0-0 22-58	0-0 0-4 2-7 1-2 0-0 0-0 0-0 4-21	0-0 1-2 0-0 0-0 2-5 0-0 0-0 5-10	2 0 2 1 0 2 0 0 9	4 2 2 2 4 6 0 3 29	6 2 4 3 4 8 0 3 38 38 8 26	0 1 2 1 2 3 0	1 3 0 2 5 1 0	4 3 6 3 14 2 0 0 53	1 4 2 5 0 2 0 2 0 19 Te	0 1 3 2 3 1 0 0 16 echn	0 1 2 0 0 0 0 0 0 0 0 0 0 0 0 0 0 0 0 0	0 0 0 0 0 0 0 0 0 0 0 0 0 0 0	0 0 0 0 0 0 0 0 0 0	-2 -15 -6 -10 -10 -10 -2	2nd FG% 3PT% FT% 3rd FG% 3PT% FT% 4th FG% 3PT% FT% GM FG% 3PT% FT% FT% FT%	2-11 0-1 0-0 10-17 2-5 2-4 5-14 1-6 2-3 22-58 4-21 5-10	18.2% 0.0% 0% 58.8% 40.0% 50% 35.7% 16.7% 66.7% 37.9%

LAS VEGAS – The Vanderbilt women's basketball team got a 21-point performance from junior lyana Moore, while graduate student Jordyn Cambridge collected a double-double, as the Commodores defeated lowa State, 68-53, on Friday during the first game of the South Point Thanksgiving Shootout.

Moore overcame a slow start to record her second 20-plus point performance of the season, as all 21 of her points were scored over the final three quarters of play. The junior scored nine points in the second quarter and used a personal 7-2 run in the frame to turn a 13-12 Vanderbilt lead into a 20-14 advantage. The Murfreesboro, Tennessee, native was also clutch down the stretch for Vanderbilt, as she registered eight points in the fourth quarter and went 4-of-5 from the free throw line.

Meanwhile, Cambridge recorded her third double-double of the season with a 12-point, 11-rebound performance against the Cyclones. Sophomore Justine Pissott and freshman Aga Makurat each tallied nine points in the win, while all nine players who played for Vanderbilt scored at least two points against ISU.

With the victory, Vanderbilt moves to 6-0 on the season. It is the first time since the 2011-12 campaign that the Commodores have opened a season with six-straight wins.

The two teams traded blows in the opening quarter, as Vanderbilt trailed Iowa State, 12-11, after 10 minutes of play. Junior Sacha Washington scored the first points of the second quarter to give Vanderbilt a 13-12 lead, then Moore would go on to score seven of the game's next nine points to put the Commodores up by six points at 20-14. Vanderbilt allowed only four points in the second quarter to give the Dores a 28-16 advantage going into the locker room.

Vanderbilt led by as many as 15 points in the third quarter, as a pair of free throws from Moore put the Dores up 35-20 with 6:56 left to play in the frame. Iowa State would go on a 20-4 run from that point to cut the Vandy lead to a single point at 41-40 with a minute remaining in the third. Moore came up clutch again to close the third, as she sank a pair of free throws to give her team a 43-40 lead going into the final quarter.

The Commodores opened the fourth on an 11-3 run to take a double-digit lead they would never relinquish. Vanderbilt led by as many as 17 points in the fourth quarter before claiming a 15-point victory over lowa State.



### Game 7 - Northern Iowa - W, 68-64

														_			_			_	
UNI -	64	Re	cord: 1-	4																	
			FG	3P	FT	Re	bour	nds	Fo	uls	TP	AS	то	ST	Blo	cks	,	Sh	ootii	ng By Po	riod
NO.	Name	Min	M-A	M-A	M-A	OR	DR	тот	PF	FD	112	AS	10	31	BS	BA	+/-	1 <sup>st</sup> FG	1%	4-15	26.7%
13	Shateah Wetering F	30:08	2-6	1-4	1-1	3	5	8	2	3	6	2	2	0	0	0	-13	3P	T%	1-9	11.1%
42	Grace Boffeli F	34:31	9-13	0-1	7-10	0	6	6	4	7	25	2	2	2	2	- 1	2	FT	%	3-3	100%
0	Maya McDermott G	31:19	4-11	0-4	2-2	0	5	5	2	2	10	4	2	2	0	- 1	5	2 <sup>nd</sup> FG	1%	4-8	50.0%
2	Cailyn Morgan G	19:44	0-4	0-4	0-0	0	3	3	2	1	0	0	2	0	0	0	-7	3P	T%	1-5	20.0%
4	Emerson Green G	26:02	0-4	0-2	0-0	0	3	3	1	0	0	4	3	0	0	1	-9	FT	%	2-3	66.7%
22	Taryn Wharton	08:39	0-2	0-1	0-0	0	0	0	0	1	0	0	2	0	0	1	-9	3rd FG	1%	7-14	50.0%
24	Kayba Laube	23:17	6-10	6-10	3-3	0	0	0	3	2	21	0	2	1	0	0	5	3P	T%	3-7	42.9%
33	Katy Reyerson	01:49	0-0	0-0	0-0	0	0	0	0	0	0	0	0	0	0	0	-1	FT	%	2-2	100%
32	Rachael Heittola	12:09	0-2	0-2	0-0	1	1	2	1	0	0	0	0	0	0	0	4	4th FG	1%	7-16	43.8%
14	Riley Wright	12:22	1-1	0-0	0-0	0	3	3	0	3	2	1	0	0	0	0	3	3P	T%	2-7	28.6%
Tear	n					2	2	4			0		2					FT	%	6-8	75%
Tota	ls		22-53	7-28	13-16	6	28	34	15	19	64	13	17	5	2	4	-4	GM FG	1%	22-53	41.5%
												Te	echr	nical	Fou	ls::N	IONE	3P	T%	7-28	25.0%
																		FT	%	13-16	81.3%
																			lead	Ball Rebo	unds: 1,
Vand	erbilt - 68	Re	cord: 7-																		
			FG	3P	FT		ooun		Fou		тр	ΔS	то	ST		cks	+/-			ng By Po	
	Name	Min	M-A	M-A	M-A	OR		тот		FD			_	٠.	BS	BA		1st FG		8-16	50.0%
35	Sacha Washington F	20:03	2-9	0-0	0-0	0	3	3	4	1	4	2	3	0	1	0	7		T%	1-3	33.3%
3	Jordyn Cambridge G	39:30	11-18	5-8	1-2	2	4	6	4	5	28	3	2	7	1	0	4	FT		0-1	0%
11	Jordyn Oliver G	30:00	3-5	1-1	1-2	3		11	2	1	8	6	1	0	0	0	-11	2 <sup>nd</sup> FG		9-18	50.0%
13	Justine Pissott G	24:42	3-9	1-3	1-2	3	3	6	0	1	8	1	0	1	0	0	11	3P	T%	3-5	60.0%
23	Iyana Moore G	30:48	2-6	0-2	1-5	1	3	4	3	4	5	0	1	1	0	0	-5	FT		0-0	0%
24	Aga Makurat	14:58	1-3	0-0	0-0	1	2	3	2	0	2	1	1	0	1	-1	-2	3rd FG	1%	7-19	36.8%
12	Khamil Pierre	19:50	4-8	0-0	0-0	1	1	2	2	1	8	0	1	3	1	0	5		T%	2-5	40.0%
4	Madison Greene	19:21	2-6	0-3	1-2	1	1	2	3	2	5	2	1	0	0	1	8	FT		1-2	50%
21	Bella LaChance	00:45	0-0	0-0	0-0	0	0	0	0	0	0	0	0	0	0	0	2	4th FG	1%	4-11	36.4%
5	Ryanne Allen	00:03	0-0	0-0	0-0	0	0	0	0	0	0	0	0	0	0	0	1	3P	T%	1-4	25.0%
Tear						0	2	2			0		0		_		_	FT		4-10	40%
Tota	ls		28-64	7-17	5-13	12	27	39	20	15	68	15	10	12	4	2	4	GM FG		28-64	43.8%
											Tec	hnic	al Fo	ouls	:Moc	re 3	<sup>rd</sup> 0:49		T%	7-17	41.2%
																		FT	%	5-13	38.5%
																			lead	Ball Rebo	unds: 4,
	UNI	VAND		oints	from	$\neg$	UNI	VΔ	NDY	7 6	Do	riod I	by D	orio	400	orin	~				
Bigg	est lead 2 (1st 9:30) 18	3 (3 <sup>rd</sup> 6:		urnov		$\overline{}$	12		19	4 ا	Per				a Sc 3rd 4						
Best	Scoring Run 11(4th 5:21) 1	1/2 <sup>nd</sup> 4		aint	3	$\rightarrow$	26		34	4١		1	st 2	nd 3	ord 4	tn I	UI				
	Changes 3	T(2 4.			d Char		10		11	H١	UN	11 1	12	11	19 2	22	64				
	es Tied 3			ast B		ice	3		11	4 1		_	+	_	-+	-	_				
	with Lead 01:53	35:35		Bench	eaks	_	23		15	41	VAN	DY 1	17 :	21	17	13	68				
1 ime	with Lead 01:53	35:35		ench			23	1 7	10	11											

LAS VEGAS – The Vanderbilt women's basketball team got a career-best 28-point performance from graduate student Jordyn Cambridge on Saturday to help the Commodores collect a 68-64 victory over Northern Iowa.

The Commodores leave Las Vegas going a perfect 2-0 at the South Point Thanksgiving Shootout, with wins over Iowa State and Northern Iowa. Vanderbilt improves to 7-0 to open the 2023-24 season. It marks the first time since the 2011-12 campaign that Vanderbilt has won seven-straight games to open a season.

Cambridge set new career highs in points (28) and field goals made (11), while she matched her single-game best performance in 3-point field goals made with five against Northern Iowa. The guard also added a season-best seven steals to her ledger, six of which came during the first 20 minutes of play. Cambridge was selected to the South Point Thanksgiving Shootout All-Tournament team after she averaged a team-best 20.0 points per game in Las Vegas.

Graduate student Jordyn Oliver, sophomore Justine Pissott, and freshman Khamil Pierre each registered eight points in the win. The Commodores shot 43.8% from the field in the game and outrebounded the Panthers, 39-34. Oliver just missed a double-double, as she pulled down a season-high 11 rebounds.

The Commodore defense forced UNI into 17 turnovers, which Vandy turned into 19 points.

Vanderbilt used a 10-3 spurt to open things up in the first quarter. Cambridge scored six of the Dores' 10 points during the run, then she capped off the frame with a 3-pointer in the corner to give Vandy a 17-12 advantage. Cambridge scored a total of nine points in the opening frame.

The Commodores turned up the defensive pressure in the second quarter. Vanderbilt opened the frame on an 11-0 run to take a 28-12 advantage. Cambridge would hit her third 3-point field of the half to give Vanderbilt a 17-point lead at 31-14 with 3:48 left before halftime. The Dores forced UNI into nine turnovers in the second quarter, as Vanderbilt collected six total steals in the frame to help the Commodores take a 38-23 lead into the locker room.

Vanderbilt got back-to-back 3-pointers from Cambridge and Pissott early in the third quarter to give the Commodores a game-high 18-point lead at 46-28. Vandy maintained a double-digit lead for the remainder of the frame, as Cambridge ended the stanza by converting an old-fashioned 3-point play to give Vanderbilt a 55-42 advantage going into the fourth.

The Dores had to withstand a 13-2 run by Northern lowa early in the fourth quarter, as the Panthers made it a one-possession game at 60-57 after a 4-point play with 5:21 remaining. Vanderbilt responded with a 5-0 run of its own to push its advantage back out to eight points at 65-57 after freshman Madison Greene scored on a putback layup. Vanderbilt was able to keep UNI at arms-length during the closing minute of the game, as the Commodores walked away with a 68-64 win.

# Game 8 - at #5/10 NC State - L, 62-70

																				_	
Vanderbilt - 62		Re	cord: 7-		_	_					_	_	_	_				_			
NO. Name		Min	FG	3P	FT	Re OR	bou	nds	Fou	IIS	TP	AS	то	ST	BI	ocks	+/-		Shooti FG%	ng By P	22 24
35 Sacha Washington	F	32:04	M-A 6-14	M-A	M-A 2-2	3	4	7	3	2	14	1	3	1	5	1 1	-2	184	3PT%	4-18 2-8	25.0
	G						4												3PT% FT%	1-2	25.09
Jordyn Cambridge     Jordyn Oliver	G	40:00 29:59	5-16 4-5	4-10 0-0	1-1	2	5	3	2	4	15	3	1 0	5	0	1	-8 -19		FG%		
13 Justine Pissott	G	17:34	0-4	0-0	1-2	0	2	2	4	4	1	0	1	0	0	0	-17	2 <sup>nd</sup>	FG% 3PT%	6-13	46.25
23 Ivana Moore	G	24:06	0-4	0-3	2-2	1	2	3	3	2	2	2	2	1	0	2	3		3PT% FT%	3-6	50.0
12 Khamil Pierre	G	16:17	3-8	0-0	2-2	0	2	2	5	1	8	0	2	2	1	1	9	3rd		5-19	05
24 Aga Makurat		13:10	2-4	1-2	0-0	1	0	1	3	0	5	0	2	0	1	1	3	310			26.3
4 Madison Greene		21:18	2-4	1-1	0-0	0	4	4	2	1	5	4	1	2	0	1	-2		3PT% FT%	0-3	0.09
14 Aivana Mitchell		01:40	0-0	0-0	0-0	0	0	0	0	0	0	0	0	0	0	0	-4				
5 Ryanne Allen		03:52	1-2	1-2	0-0	0	0	0	0	0	3	0	0	0	0	0	-3	4 <sup>th</sup>	FG%	8-17	47.15
Team		00.02			00	2	3	5		_	0	٠	1	-	0		Ü		3PT%	2-4	50.09
Totals			23-67	7 21	9-10	12		35	23	15	62	11	13	12	7	7	-8		FT%	8-8	1003
Iotais			23-07	7-21	9-10	12	23	35	23	15	02					_	-e IONE	GM	FG% 3PT%	23-67 7-21	34.39
													ecnr	nicai	Fo	uis::r	IONE		FT%	9-10	90.03
																		_		0.0	
NC State - 70		Rei	cord: 8-	n															Dead	Ball Reb	ounds: 1
			FG	3P	FT	R	eboi	ınds	Fo	uls					BI	ncks			Shooti	na By P	eriod
NO. Name		Min	FG M-A	3P M-A	FT M-A	Re		unds TOT	Fo	uls FD	TP	AS	то	ST	BI	ocks BA	+/-	1st	Shooti	ng By P 4-13	
NO. Name 2 Mimi Collins	F	Min 24:55									<b>TP</b>	AS 0	то	ST			+/- -10	1 <sup>st</sup>			30.89
	F		M-A	M-A	M-A	OR 2	DR	тот	PF 2	FD		_	_	_	BS	ВА		1 <sup>st</sup>	FG%	4-13	30.8
2 Mimi Collins		24:55	M-A 0-6	M-A 0-2	M-A 0-2	OR	DR 5	<b>TOT</b>	PF	FD 2	0	0	3	0	0	BA O	-10	ľ	FG% 3PT%	4-13 0-0	30.89 0.09 62.59
2 Mimi Collins 1 River Baldwin	C	24:55 28:55	M-A 0-6 5-10	M-A 0-2 0-0	M-A 0-2 2-3	2 5	5 5	7 10	PF 2 3	2 3	0	0	3	0	0 2	0 3	-10 3	ľ	FG% 3PT% FT%	4-13 0-0 5-8	30.8° 0.0° 62.5° 50.0°
2 Mimi Collins 1 River Baldwin 10 Aziaha James	C	24:55 28:55 23:42	M-A 0-6 5-10 6-10	M-A 0-2 0-0 2-3	M-A 0-2 2-3 0-3	2 5 3	5 5 2	7 10 5	2 3 2	2 3 5	0 12 14	0 0 2	3 3 1	0 0	0 2 0	0 3 1	-10 3 21	ľ	FG% 3PT% FT% FG%	4-13 0-0 5-8 8-16	30.8° 0.0° 62.5° 50.0°
2 Mimi Collins 1 River Baldwin 10 Aziaha James 21 Madison Hayes	CGG	24:55 28:55 23:42 22:28	M-A 0-6 5-10 6-10 0-4	M-A 0-2 0-0 2-3 0-4	M-A 0-2 2-3 0-3 3-4	2 5 3 2	5 5 2 2	7 10 5 4	2 3 2 3	2 3 5 2	0 12 14 3	0 0 2 3	3 3 1 0	0 0 0	0 2 0 2	0 3 1	-10 3 21 2	2 <sup>nd</sup>	FG% 3PT% FT% FG% 3PT%	4-13 0-0 5-8 8-16 3-5	30.89 0.09 62.59 50.09 60.09
2 Mimi Collins 1 River Baldwin 10 Aziaha James 21 Madison Hayes 22 Saniya Rivers	CGG	24:55 28:55 23:42 22:28 35:09	M-A 0-6 5-10 6-10 0-4 8-14	M-A 0-2 0-0 2-3 0-4 2-3	M-A 0-2 2-3 0-3 3-4 4-8	0R 2 5 3 2	5 5 2 2 7	7 10 5 4 8	2 3 2 3 2	2 3 5 2 4	0 12 14 3 22	0 0 2 3 2	3 3 1 0 3	0 0 0 0 2	0 2 0 2	0 3 1 0	-10 3 21 2 6	2 <sup>nd</sup>	FG% 3PT% FT% FG% 3PT% FT%	4-13 0-0 5-8 8-16 3-5 3-4	30.85 0.05 62.55 50.05 60.05 755 43.85
2 Mimi Collins 1 River Baldwin 10 Aziaha James 21 Madison Hayes 22 Saniya Rivers 35 Zoe Brooks	CGG	24:55 28:55 23:42 22:28 35:09 27:05	M-A 0-6 5-10 6-10 0-4 8-14 1-4	M-A 0-2 0-0 2-3 0-4 2-3 1-2	M-A 0-2 2-3 0-3 3-4 4-8 7-8	0R 2 5 3 2 1	5 5 2 2 7 4	7 10 5 4 8 4	2 3 2 3 2	2 3 5 2 4 5	0 12 14 3 22 10	0 0 2 3 2 4	3 3 1 0 3	0 0 0 0 2 4	0 2 0 2 1	0 3 1 0 1	-10 3 21 2 6	2 <sup>nd</sup>	FG% 3PT% FT% FG% 3PT% FT% FG%	4-13 0-0 5-8 8-16 3-5 3-4 7-16	30.85 0.05 62.55 50.05 60.05 755 43.85 16.75
2 Mimi Collins 1 River Baldwin 10 Aziaha James 21 Madison Hayes 22 Saniya Rivers 35 Zoe Brooks 42 Mallory Collier	CGG	24:55 28:55 23:42 22:28 35:09 27:05 11:05	M-A 0-6 5-10 6-10 0-4 8-14 1-4 2-6	M-A 0-2 0-0 2-3 0-4 2-3 1-2 0-0	M-A 0-2 2-3 0-3 3-4 4-8 7-8 0-0	0R 2 5 3 2 1 0 3	5 5 2 2 7 4	7 10 5 4 8 4 4	2 3 2 3 2 1	2 3 5 2 4 5 0	0 12 14 3 22 10 4	0 0 2 3 2 4 0	3 3 1 0 3 3	0 0 0 0 2 4 0	0 2 0 2 1 1	0 3 1 0 1 1	-10 3 21 2 6 3 5	2 <sup>nd</sup>	FG% 3PT% FT% FG% 3PT% FT% FG% 3PT%	4-13 0-0 5-8 8-16 3-5 3-4 7-16 1-6	30.89 0.09 62.59 50.09 759 43.89 16.79 57.19
2 Mimi Collins 1 River Baldwin 10 Aziaha James 21 Madison Hayes 22 Saniya Rivers 35 Zoe Brooks 42 Mallory Collier 24 Laci Steele	CGG	24:55 28:55 23:42 22:28 35:09 27:05 11:05 15:15	M-A 0-6 5-10 6-10 0-4 8-14 1-4 2-6 1-4	M-A 0-2 0-0 2-3 0-4 2-3 1-2 0-0 1-4	M-A 0-2 2-3 0-3 3-4 4-8 7-8 0-0 2-2	0R 2 5 3 2 1 0 3	5 5 2 2 7 4 1	7 10 5 4 8 4 4 0	2 3 2 3 2 1 1	2 3 5 2 4 5 0 2	0 12 14 3 22 10 4 5	0 0 2 3 2 4 0	3 3 1 0 3 3 1	0 0 0 0 2 4 0	0 2 0 2 1 1 0	0 3 1 0 1 1 1	-10 3 21 2 6 3 5	2 <sup>nd</sup>	FG% 3PT% FG% 3PT% FT% FG% 3PT% FG% 3PT% FG%	4-13 0-0 5-8 8-16 3-5 3-4 7-16 1-6 4-7 4-14	30.89 0.09 62.59 50.09 60.09 759 43.89 16.79 57.19
2 Mimi Collins 1 River Baldwin 10 Aziaha James 21 Madison Hayes 22 Saniya Rivers 35 Zoe Brooks 42 Mallory Collier 24 Laci Steele 11 Maddie Cox	CGG	24:55 28:55 23:42 22:28 35:09 27:05 11:05 15:15	M-A 0-6 5-10 6-10 0-4 8-14 1-4 2-6 1-4	M-A 0-2 0-0 2-3 0-4 2-3 1-2 0-0 1-4	M-A 0-2 2-3 0-3 3-4 4-8 7-8 0-0 2-2	2 5 3 2 1 0 3 0	5 5 2 2 7 4 1 0 0	7 10 5 4 8 4 4 0	2 3 2 3 2 1 1	2 3 5 2 4 5 0 2	0 12 14 3 22 10 4 5 0	0 0 2 3 2 4 0	3 1 0 3 1 1 1	0 0 0 0 2 4 0	0 2 0 2 1 1 0	0 3 1 0 1 1 1	-10 3 21 2 6 3 5	2 <sup>nd</sup>	FG% 3PT% FT% FG% 3PT% FT% FG% 3PT% FT% FG%	4-13 0-0 5-8 8-16 3-5 3-4 7-16 1-6 4-7	30.89 0.09 62.59 50.09 759 43.89 16.79 57.19 28.69 28.69
2 Mimi Collins 1 River Baldwin 10 Aziaha James 21 Madison Hayees 22 Saniya Rivers 35 Zoe Brooks 42 Mallory Collier 24 Laci Steele 11 Maddie Cox Team	CGG	24:55 28:55 23:42 22:28 35:09 27:05 11:05 15:15	M-A 0-6 5-10 6-10 0-4 8-14 1-4 2-6 1-4 0-1	M-A 0-2 0-0 2-3 0-4 2-3 1-2 0-0 1-4 0-0	M-A 0-2 2-3 0-3 3-4 4-8 7-8 0-0 2-2 0-0	0R 2 5 3 2 1 0 3 0 1	5 5 2 2 7 4 1 0 0	7 10 5 4 8 4 4 0 1	2 3 2 3 2 1 1 1 0	2 3 5 2 4 5 0 2	0 12 14 3 22 10 4 5 0	0 0 2 3 2 4 0 0	3 1 0 3 3 1 1 0 0 15	0 0 0 0 2 4 0 0	89 0 2 0 2 1 1 0 1 0	BA 0 3 1 0 1 1 1 0 0	-10 3 21 2 6 3 5 -4 14	2 <sup>nd</sup> 3 <sup>rd</sup> 4 <sup>th</sup>	FG% 3PT% FT% FG% 3PT% FG% 3PT% FT% FG% 3PT% FF%	4-13 0-0 5-8 8-16 3-5 3-4 7-16 1-6 4-7 4-14 2-7 6-11	30.8° 0.0° 62.5° 50.0° 60.0° 75° 43.8° 16.7° 57.1° 28.6° 54.5° 54.5°
2 Mimi Collins 1 River Baldwin 10 Aziaha James 21 Madison Hayees 22 Saniya Rivers 35 Zoe Brooks 42 Mallory Collier 24 Laci Steele 11 Maddie Cox Team	CGG	24:55 28:55 23:42 22:28 35:09 27:05 11:05 15:15	M-A 0-6 5-10 6-10 0-4 8-14 1-4 2-6 1-4 0-1	M-A 0-2 0-0 2-3 0-4 2-3 1-2 0-0 1-4 0-0	M-A 0-2 2-3 0-3 3-4 4-8 7-8 0-0 2-2 0-0	0R 2 5 3 2 1 0 3 0 1	5 5 2 2 7 4 1 0 0	7 10 5 4 8 4 4 0 1	2 3 2 3 2 1 1 1 0	2 3 5 2 4 5 0 2	0 12 14 3 22 10 4 5 0	0 0 2 3 2 4 0 0	3 1 0 3 3 1 1 0 0 15	0 0 0 0 2 4 0 0	89 0 2 0 2 1 1 0 1 0	BA 0 3 1 0 1 1 1 0 0	-10 3 21 2 6 3 5 -4 14	2 <sup>nd</sup> 3 <sup>rd</sup> 4 <sup>th</sup>	FG% 3PT% FT% FG% 3PT% FG% 3PT% FT% FG% 3PT%	4-13 0-0 5-8 8-16 3-5 3-4 7-16 1-6 4-7 4-14 2-7	30.8° 0.0° 62.5° 50.0° 60.0° 75° 43.8° 16.7° 57.1° 28.6° 54.5° 39.0° 54.5° 39.0°
2 Mimi Collins 1 River Baldwin 10 Aziaha James 21 Madison Hayees 22 Saniya Rivers 35 Zoe Brooks 42 Mallory Collier 24 Laci Steele 11 Maddie Cox Team	CGG	24:55 28:55 23:42 22:28 35:09 27:05 11:05 15:15	M-A 0-6 5-10 6-10 0-4 8-14 1-4 2-6 1-4 0-1	M-A 0-2 0-0 2-3 0-4 2-3 1-2 0-0 1-4 0-0	M-A 0-2 2-3 0-3 3-4 4-8 7-8 0-0 2-2 0-0	0R 2 5 3 2 1 0 3 0 1	5 5 2 2 7 4 1 0 0	7 10 5 4 8 4 4 0 1	2 3 2 3 2 1 1 1 0	2 3 5 2 4 5 0 2	0 12 14 3 22 10 4 5 0	0 0 2 3 2 4 0 0	3 1 0 3 3 1 1 0 0 15	0 0 0 0 2 4 0 0	89 0 2 0 2 1 1 0 1 0	BA 0 3 1 0 1 1 1 0 0	-10 3 21 2 6 3 5 -4 14	2 <sup>nd</sup> 3 <sup>rd</sup> 4 <sup>th</sup>	FG% 3PT% FT% FG% 3PT% FT% FG% 3PT% FF% FG% 3PT% FT% FG%	4-13 0-0 5-8 8-16 3-5 3-4 7-16 1-6 4-7 4-14 2-7 6-11 23-59	30.89 0.09 62.59 50.09 759 43.89 16.79 57.19 28.69 28.69 54.59 39.09 33.39
2 Mimi Collins 1 River Baldwin 10 Aziaha James 21 Madison Hayees 22 Saniya Rivers 35 Zoe Brooks 42 Mallory Collier 24 Laci Steele 11 Maddie Cox Team	CGG	24:55 28:55 23:42 22:28 35:09 27:05 11:05 15:15	M-A 0-6 5-10 6-10 0-4 8-14 1-4 2-6 1-4 0-1	M-A 0-2 0-0 2-3 0-4 2-3 1-2 0-0 1-4 0-0	M-A 0-2 2-3 0-3 3-4 4-8 7-8 0-0 2-2 0-0	0R 2 5 3 2 1 0 3 0 1	5 5 2 2 7 4 1 0 0	7 10 5 4 8 4 4 0 1	2 3 2 3 2 1 1 1 0	2 3 5 2 4 5 0 2	0 12 14 3 22 10 4 5 0	0 0 2 3 2 4 0 0	3 1 0 3 3 1 1 0 0 15	0 0 0 0 2 4 0 0	89 0 2 0 2 1 1 0 1 0	BA 0 3 1 0 1 1 1 0 0	-10 3 21 2 6 3 5 -4 14	2 <sup>nd</sup> 3 <sup>rd</sup> 4 <sup>th</sup>	FG% 3PT% FF% FF%	4-13 0-0 5-8 8-16 3-5 3-4 7-16 1-6 4-7 4-14 2-7 6-11 23-59 6-18 18-30	eriod 30.83 0.03 62.53 50.03 60.03 753 43.83 16.73 57.13 28.63 39.03 30.33 60.03
2 Mimi Collins 1 River Baldwin 10 Aziaha James 21 Madison Hayees 22 Saniya Rivers 35 Zoe Brooks 42 Mallory Collier 24 Laci Steele 11 Maddie Cox Team	0000	24:55 28:55 23:42 22:28 35:09 27:05 11:05 15:15	M-A 0-6 5-10 6-10 0-4 8-14 1-4 2-6 1-4 0-1 23-59	M-A 0-2 0-0 2-3 0-4 2-3 1-2 0-0 1-4 0-0	M-A 0-2 2-3 0-3 3-4 4-8 7-8 0-0 2-2 0-0	OR 2 5 3 2 1 0 3 0 1 1 18	5 5 5 2 2 7 4 1 0 0 6	7 10 5 4 8 4 4 0 1 7	PF 2 3 2 2 3 2 1 1 1 0 0 15	FD 2 3 5 2 4 5 0 2 0 23	0 12 14 3 22 10 4 5 0	0 0 2 3 2 4 0 0 0	3 3 1 0 3 3 1 1 0 0 0 15	0 0 0 0 2 4 0 0 0	88 0 2 0 2 1 1 0 1 0	BA 0 3 1 0 1 1 1 0 0 7	-10 3 21 2 6 3 5 -4 14	2 <sup>nd</sup> 3 <sup>rd</sup> 4 <sup>th</sup>	FG% 3PT% FF% FF%	4-13 0-0 5-8 8-16 3-5 3-4 7-16 1-6 4-7 4-14 2-7 6-11 23-59 6-18 18-30	30.8° 0.0° 62.5° 50.0° 60.0° 75° 43.8° 16.7° 57.1° 28.6° 54.5° 39.0° 33.3° 60.0°
2 Mimil Collins 1 River Baldwin 10 Aziaha James 21 Madison Hayes 22 Saniya Rivers 35 Zoe Brooks 42 Mallony Collier 42 Mallony Collier 11 Maddie Cox Team Totals	G G G	24:55 28:55 23:42 22:28 35:09 27:05 11:05 15:15 11:26	M-A 0-6 5-10 6-10 0-4 8-14 1-4 2-6 1-4 0-1	M-A 0-2 0-0 2-3 0-4 2-3 1-2 0-0 1-4 0-0 6-18	M-A  0-2  2-3  0-3  3-4  4-8  7-8  0-0  2-2  0-0  18-30	OR 2 5 3 2 1 0 3 0 1 1 18	5 5 2 2 7 4 1 0 0 6 6 32	7 10 5 4 8 4 4 0 1 1 7 50	PF 2 3 2 2 1 1 1 0 15	FD 2 3 5 2 4 5 0 2 0 23	0 12 14 3 22 10 4 5 0	0 0 2 3 2 4 0 0 0	3 3 1 0 3 3 1 1 0 0 15	0 0 0 0 2 4 0 0 0	88 0 2 0 2 1 1 0 1 0 7	BA 0 3 3 1 0 1 1 1 1 0 0 0 7 7 uls::h	-10 3 21 2 6 3 5 -4 14	2 <sup>nd</sup> 3 <sup>rd</sup> 4 <sup>th</sup>	FG% 3PT% FF% FF%	4-13 0-0 5-8 8-16 3-5 3-4 7-16 1-6 4-7 4-14 2-7 6-11 23-59 6-18 18-30	30.8° 0.0° 62.5° 50.0° 60.0° 75° 43.8° 16.7° 57.1° 28.6° 54.5° 39.0° 33.3° 60.0°
2 Mimil Collins 1 River Baldwin 10 Aziaha James 21 Madison Hayes 22 Sannya Rivers 35 Zoe Brocks 44 Madiso Collier 45 Madiso Collier 46 Madiso Collier 47 Madis Cox Team  Totals  VANIC Biggest lead  1 (1419:	G G G G G G G G G G G G G G G G G G G	24:55 28:55 23:42 22:28 35:09 27:05 11:05 15:15 11:26	M-A 0-6 5-10 6-10 0-4 8-14 1-4 2-6 1-4 0-1 23-59	M-A 0-2 0-0 2-3 0-4 2-3 1-2 0-0 1-4 0-0 6-18	M-A  0-2  2-3  0-3  3-4  4-8  7-8  0-0  2-2  0-0  18-30	OR 2 5 3 2 1 0 3 0 1 1 18	5 5 2 2 7 4 1 0 0 6 32	7 10 5 4 8 4 4 0 1 7 50 DY	PF 2 3 2 2 1 1 1 0 15 15 15 16 16 16 16 16 16 16 16 16 16 16 16 16	FD 2 3 5 2 4 5 0 2 0 23	0 12 14 3 22 10 4 5 0	0 0 2 3 2 4 0 0 0	3 3 1 0 3 3 1 1 0 0 15	0 0 0 0 2 4 0 0 0	88 0 2 0 2 1 1 0 1 0 7	BA 0 3 1 0 1 1 1 0 0 7	-10 3 21 2 6 3 5 -4 14	2 <sup>nd</sup> 3 <sup>rd</sup> 4 <sup>th</sup>	FG% 3PT% FF% FF%	4-13 0-0 5-8 8-16 3-5 3-4 7-16 1-6 4-7 4-14 2-7 6-11 23-59 6-18 18-30	30.8° 0.0° 62.5° 50.0° 60.0° 75° 43.8° 16.7° 57.1° 28.6° 54.5° 39.0° 33.3° 60.0°
2 Mimil Collins 1 River Baldwin 10 Aziaha James 21 Madison Hayes 22 Saniya Rivers 35 Zoe Brooks 42 Mallony Collier 42 Mallony Collier 42 Mallony Collier 11 Maddle Cox Team Totals  VANE Biggest lead   1,11/43; Best Scoring Run   3,4/4*2;	G G G G G G G G G G G G G G G G G G G	24:55 28:55 23:42 22:28 35:09 27:05 11:05 15:15 11:26	M-A  0-6  5-10  6-10  0-4  8-14  1-4  2-6  1-4  0-1  23-59	M-A  0-2  0-0  2-3  0-4  2-3  1-2  0-0  1-4  0-0  6-18	M-A 0-2 2-3 0-3 3-4 4-8 0-0 2-2 0-0 18-30	0R 2 5 3 2 1 0 3 0 1 1 1 18	5 5 2 2 7 4 1 0 0 6 32 7 ANI 14 30	7 10 5 4 8 4 4 0 1 7 50 DY	PF 2 3 2 2 1 1 1 0 15	FD 2 3 5 2 4 5 0 2 0 23	0 12 14 3 22 10 4 5 0	0 0 2 3 2 4 0 0 0	3 3 1 0 3 3 1 1 0 0 15 echr	0 0 0 0 2 4 0 0 0	88 0 2 0 2 1 1 0 1 0 7	BA 0 3 3 1 0 1 1 1 1 0 0 0 7 7 corir 4th 1	-10 3 21 2 6 3 5 -4 14	2 <sup>nd</sup> 3 <sup>rd</sup> 4 <sup>th</sup>	FG% 3PT% FF% FF%	4-13 0-0 5-8 8-16 3-5 3-4 7-16 1-6 4-7 4-14 2-7 6-11 23-59 6-18 18-30	30.8° 0.0° 62.5° 50.0° 60.0° 75° 43.8° 16.7° 57.1° 28.6° 54.5° 39.0° 33.3° 60.0°
2 Mimil Collins 1 River Baldwin 10 Aziaha James 21 Madison Hayes 22 Sannya Rivers 35 Zoe Brocks 44 Madiso Collier 45 Madiso Collier 46 Madiso Collier 47 Madis Cox Team  Totals  VANIC Biggest lead  1 (1419:	G G G G G G G G G G G G G G G G G G G	24:55 28:55 23:42 22:28 35:09 27:05 11:05 15:15 11:26	M-A  0-6  5-10  6-10  0-4  8-14  1-4  2-6  1-4  0-1  23-59	M-A  0-2  0-0  2-3  0-4  2-3  1-2  0-0  1-4  0-0  6-18	M-A 0-2 2-3 0-3 3-4 4-8 7-8 0-0 2-2 0-0 18-30	0R 2 5 3 2 1 0 3 0 1 1 1 18	5 5 2 2 7 4 1 0 0 6 32	7 10 5 4 8 4 4 0 1 7 50 DY	PF 2 3 2 2 3 2 2 1 1 1 0 15 15 15 15 15 15 15 15 15 15 15 15 15	FD 2 3 5 2 4 5 0 2 0 23	0 12 14 3 22 10 4 5 0 70	0 0 2 3 2 4 0 0 0	3 3 1 0 3 3 1 1 0 0 15 echr	0 0 0 0 0 2 4 0 0 0 0 0 0 0 0 0 0 0 0 0	0 2 0 2 1 1 0 1 0 For For Sard	8A 0 3 3 1 0 1 1 1 1 0 0 0 7 7 uls:: h	-10 3 21 2 6 3 5 -4 14 8 NONE	2 <sup>nd</sup> 3 <sup>rd</sup> 4 <sup>th</sup>	FG% 3PT% FF% FF%	4-13 0-0 5-8 8-16 3-5 3-4 7-16 1-6 4-7 4-14 2-7 6-11 23-59 6-18 18-30	30.89 0.09 62.59 50.09 759 43.89 16.79 57.19 28.69 28.69 33.39 60.09

 $\label{eq:RALEIGH, N.C.} \textbf{-} The Vanderbilt women's basketball team was handed its first loss of the 2023-24 season Wednesday night, as the Commodores fell at No. 5/10-ranked NC State, 70-62, as part of the ACC/SEC Challenge.$ 

Vanderbilt got a double-digit performance from graduate student Jordyn Cambridge and junior Sacha Washington in the loss at NC State. Cambridge scored a team-best 15 points against the Wolfpack to extend her double-digit streak to 11 games dating back to the 2021-22 season. Meanwhile, Washington collected 14 points against the Wolfpack to register her sixth double-digit scoring performance this season. Graduate student Jordyn Oliver nearly had a double-double, as she registered nine points and a team-best eight rebounds.

The loss snaps Vanderbilt's seven-game winning streak to open the 2023-24 season, as the Commodores now hold a 7-1 overall record.

 $Van derbilt outscored \, NC \, State \, 21-19 \, in \, points \, off \, the \, bench. \, Freshman \, Khamil \, Pierre \, scored \, a \, team-best \, eight \, bench \, points \, in \, 16 \, minutes \, of \, action. \, Van derbilt \, shot \, 34.3\% \, from \, the \, field \, against \, the \, Wolfpack, \, while \, NC \, State \, posted \, a \, 40\% \, shooting \, percentage \, against \, the \, Commodores.$ 

Both teams traded blows in the first quarter, as the frame featured five ties. Cambridge hit a pair of 3-pointers in the opening stanza, as the Commodores trailed the Wolfpack 13-11 after 10 minutes of play.

Vanderbilt used a 7-3 run early in the second stanza to take a 19-18 lead after Cambridge's third 3-point field goal of the half. NC State responded to Cambridge's trifecta with 11-consecutive points to retake a 29-19 lead and force Vanderbilt to call a timeout with 2:23 left before the half. Sophomore Ryanne Allen ended the drought with a 3-pointer as the Commodores went into the locker room trailing the Wolfpack by nine points at 35-26.

NC State scored the first seven points out of the half to push Vanderbilt's deficit to 16 points at 42-26 at the 8:30 mark of the third quarter. The Commodores couldn't pull to within single digits for the remainder of the quarter, as the Wolfpack took a 54-36 lead into the fourth.

Despite falling behind 26 points in the fourth quarter, the Commodores showed no quit in Raleigh. Vanderbilt was able to cut its deficit back to 16 points after Cambridge made a pair of free throws with 4:02 left to play. Cambridge's charity tosses sparked a 14-4 run that pulled the Commodores to within single digits of NC State at 70-62, which would be the final score.

### Game 9 - Louisiana Tech - W, 71-63

Louis	iana Tech - 63		Re	cord: 2-	5																	
				FG	3P	FT	Re	ebou	ınds	Fo	uls	TР			ST	Blo	cks			Shootin	ng By Po	eriod
NO.	Name		Min	M-A	M-A	M-A	OR	DR	тот	PF	FD	IP	AS	то	SI	BS	BA	+/-	18	FG%	6-12	50.0%
33	Mackenzie Wurm	F	06:15	1-3	0-0	0-0	0	0	0	2	0	2	0	4	0	1	1	-7		3PT%	3-7	42.9%
44	Anna Larr Roberson	F	35:10	13-18	1-2	0-1	3	3	6	0	3	27	0	0	1	0	1	-8		FT%	1-2	50%
10	Salma Bates	G	37:45	4-10	2-6	3-3	0	2	2	1	2	13	3	3	4	0	0	-4	2 <sup>n</sup>	d FG%	3-11	27.3%
22	Jianna Morris	G	30:06	1-5	0-3	5-6	0	2	2	0	5	7	1	2	0	0	0	-8		3PT%	0-3	0.0%
23	Silvia Nativi	G	33:26	2-6	1-5	0-0	0	2	2	2	1	5	7	9	0	1	0	-8		FT%	4-6	66.7%
3	Robyn Lee		14:26	3-5	0-0	2-2	1	1	2	2	3	8	2	0	1	0	0	11	3"	FG%	6-12	50.0%
32	Kate Thompson		20:35	0-2	0-0	1-2	1	7	8	3	2	1	0	1	3	2	0	-4	- 1	3PT%	1-3	33.3%
34	Ayen Angoi		12:58	0-0	0-0	0-0	0	3	3	2	0	0	0	1	1	0	0	-3		FT%	2-2	100%
0	Evie Goetz		05:43	0-0	0-0	0-0	0	0	0	0	0	0	1	0	0	0	0	-3	411	FG%	9-14	64.3%
45	Anja Bukvic		03:36	0-0	0-0	0-0	0	0	0	1	0	0	0	1	0	0	0	-6		3PT%	0-3	0.0%
Tear							4	2	6			0		3						FT%	4-4	100%
Tota	ils			24-49	4-16	11-14	9	22	31	13	16	63	14	24	10	4	2	-8	GI	M FG%	24-49	49.0%
													Te	chn	ical	Foul	s::N	ONE		3PT%	4-16	25.0%
																				FT%	11-14	78.6%
																			_	Dead	Ball Rebo	unds: 1, 0
Vand	erbilt - 71		Re	cord: 8-															_			
				FG	3P	FT		bou		For		TP	AS	то	ST	Blo		+/-			ng By Po	
	Name		Min	M-A	M-A	M-A	OR		TOT		FD			-	-	BS	BA		18		8-18	44.4%
35	Sacha Washington	F	35:22	15-20	0-0	3-8	6	0	6	2	5	33	1	4	8	2	1	10		3PT%	0-5	0.0%
3	Jordyn Cambridge	G	39:34	2-12	0-4	3-4	4	6	10	1	3	7	5	1	3	0	1	9		FT%	3-4	75%
11	Jordyn Oliver	G	25:34	2-3	0-0	0-0	2	2	4	4	0	4	6	2	2	0	0	9	2 <sup>n</sup>	d FG%	5-14	35.7%
13	Justine Pissott	G	17:44	2-3	1-2	0-0	0	2	2	2	1	5	3		0	0	0	11		3PT%	1-5	20.0%
23	Iyana Moore	G	17:17	0-4 2-6	0-3	0-0	0		4	2	0	5	2	2	0	0	1	7		FT%	0-0	0%
24	Aga Makurat Madison Greene		21:32	6-13	3-7	0.0	0	4	4	3	2	17			0	0	0	-3	310		9-17	52.9%
4				0-3		0-0	1	2					2	1				0 -6		3PT%	4-8	50.0%
12	Khamil Pierre		08:34		0-0		1		3	1	1	0	1 1	1	0	0	1			FT%	2-4	50%
- 5	Ryanne Allen		06:44	0-1	0-1	0-0	0	0	0	1	0	0	1	1	1	0	0	3	411	FG%	7-16	43.8%
Tear								1				71				_	-	_		3PT%	0-4	0.0%
Tota	ils			29-65	5-22	8-14	16	18	34	16	13	/1	22	15	15	2	4	8		FT%	3-6	50%
													Te	chn	ical	Foul	s::N	ONE	GI	M FG%	29-65	44.6%
																				зрт%	5-22	22.7%
																			ᆫ	FT%	8-14	57.1%
				_																Dead I	Ball Rebo	unds: 4, 0
	LATECH		VAND	- IP	oints 1	from	L	ATE	CH	VAN	IDY		Perio	nd h	v De	riod	Sco	rina	_			
Bigg	jest lead 2 (1st 3:53)	17	(3rd 4:0	08) Tu	ırnov	ers		8		2	7	ΙН						hITC	ıΤ			
Best	Scoring Run 5(1st 3:53)	10	)(3 <sup>rd</sup> 6:1		aint		_	30	)	41		١H		_	_	_	_	_	_			
Leac	Changes	2			cond	Chan	ce	8		12		L	ATEC	H 1	6 1	0 1	5 2	2 6	3			
	s Tied	3			st Br			7	_	17		١,						-1-	.1			
Time	with Lead 00:28	Т	36:53	B	ench		_	9		2	2	II۷	AND	Y 1	9 1	1 2	4 1	7 7	1			
_		_			_			_				_										

NASHVILLE, Tenn. – The Vanderbilt women's basketball team got career-high scoring performances from junior Sacha Washington and freshman Madison Greene, as the Commodores collected a 71-63 win over Louisiana Tech at Memorial Gymnasium on Sunday.

Washington registered a career-best 33 points in the win over the Lady Techsters. The 6-2 forward shot a blistering 75% from the field, as she became the first Commodore to score 30 or more points in a game since Ciaja Harbison's 41-point performance against Texas A&M back on Jan. 29, 2023.

Greene also established a new career-high in points scored against Louisiana Tech, as the Columbus, Ohio, native tallied 17 points off the bench. Greene made a career-best three 3-point field goals in the victory, as she has now hit at least one 3-pointer in eight of her nine games played this season.

With the victory, Vanderbilt improves to 8-1 overall on the year. It is Vandy's best start to a season since the Commodores opened the 2016-17 season at 10-1. Vanderbilt shot 44.6% from the field in the victory and forced Louisiana Tech into 24 turnovers, which turned into 27 points for the Dores.

Neither team held more than a four-point lead in the first quarter, as Vanderbilt led 19-16 after 10 minutes of play. Washington scored 11 of her 33 points in the opening frame, as she went 5-of-6 from the floor in the first period.

After Vanderbilt took a 23-18 lead early in the second quarter, Louisiana Tech knotted things up at 23-all with 5:26 left to play before halftime after hitting a trio of free throws. Vanderbilt went on a 7-0 run from that point to take a 30-23 advantage after back-to-back layups from Washington. Vanderbilt would go into the locker room holding a four-point lead at 20-26

Vandy came out of the break on an 18-5 run to take a game-high 17-point advantage at 48-31 around the 4-minute mark of the stanza. The Commodores hit four 3-pointers in the third quarter, as Vanderbilt built a 13-point lead at 54-41 going into the game's final stanza.

Vanderbilt maintained a double-digit lead for the majority of the fourth quarter. The Dores had to withstand one final rally from Louisiana Tech, as the Lady Techsters pulled to within single digits in the closing minute before Vanderbilt pulled out the 71-63 win.



# Game 10 - at Butler - W. 51-39

		G																			_	
/and	erbilt - 51		Rec	ord: 9-1			_			_		_			_				_			
				FG	3P	FT		ebou			uls	TP	ΔS	то	ST		cks	+/-			ng By Po	
	Name		Min	M-A	M-A	M-A		DR	TOT	PF	FD			-		BS	BA		1 <sup>st</sup>	FG%	3-18	16.7
35	Sacha Washington	F	35:54	3-8	0-0	1-3	5	4	9	2	5	7	0	1	3	1	0	8		3PT%	0-3	0.0
3	Jordyn Cambridge	G	37:42	4-12	0-2	4-5	5	3	8	3	8	12	2	2	4	0	0	15		FT%	0-0	0
11	Jordyn Oliver	G	34:03	3-4	0-0	0-0	1	3	4	0	1	6	4	4	1	1	0	12	2 <sup>nc</sup>	FG%	6-15	40.0
13	Justine Pissott	G	17:27	0-6	0-2	0-0	0	0	0	1	0	0	0	0	1	0	0	4		3PT%	0-2	0.0
23	Iyana Moore	G	34:21	3-15	0-3	2-4	3	3	6	2	3	8	4	1	0	0	1	8		FT%	2-3	66.7
4	Madison Greene		25:28	5-10	0-1	0-0	0	2	2	3	0	10	2	2	2	0	0	14	3 <sup>rd</sup>	FG%	6-16	37.5
12	Khamil Pierre		10:03	3-6	0-0	0-0	5	2	7	1	0	6	0	1	1	0	0	4		3PT%	0-3	0.0
24	Aga Makurat		05:02	1-3	0-1	0-0	0	1	1	0	0	2	0	1	0	0	0	-5		FT%	3-5	60
Tear							2	2	4			0		0					4 <sup>th</sup>	FG%	7-15	46.7
Tota	ils			22-64	0-9	7-12	21	20	41	12	17	51	12	12	12	2	- 1	12		3PT%	0-1	0.0
													Т	echi	nical	Fou	ls::N	ONE		FT%	2-4	50
																			GN	IFG%	22-64	34.4
																				3PT%	0-9	0.0
																				FT%	7-12	58.3
																				Dead	Ball Rebo	ounds: 3
Butle	r - 39		Rec	ord: 6-3															_			
				FG	3P	FT		bou			uls	TP	AS	то	ST	Blo		+/-			ng By Po	
	Name	_	Min	M-A	M-A	M-A		DR	TOT	PF	FD					BS	BA		1st	FG%	3-10	30.0
32	Sydney Jaynes	F																				
			33:54	2-9	0-1	2-2	3	5	8	2	4	6	0	2	0	1	0	-13		3PT%	1-6	
3	Ari Wiggins	G	22:26	1-3	1-3	0-0	1	0	1	1	2	3	1	6	4	0	0	-7		FT%	0-0	0
3 10	Ari Wiggins Rachel Kent	G	22:26 39:26	1-3	1-3	0-0	1 0	0	1	1	2	3	1 4	6	4	0	0	-7 -10	2 <sup>nc</sup>	FT% FG%		16.7
3 10 21	Ari Wiggins Rachel Kent Caroline Strande	G	22:26 39:26 26:10	1-3 1-8 4-7	1-3 0-6 2-3	0-0 0-0 2-2	1 0 2	0 2 4	1 2 6	1 3 4	1 2	3 2 12	1 4 2	6 1 3	2 2	0 0	0 1 0	-7 -10 -8	2 <sup>nc</sup>	FT% FG% 3PT%	0-0 1-6 0-4	16.7 0.0
3 10 21 23	Ari Wiggins Rachel Kent Caroline Strande Jordan Meulemans	G	22:26 39:26 26:10 35:21	1-3 1-8 4-7 4-12	1-3 0-6 2-3 3-9	0-0 0-0 2-2 0-0	1 0 2 0	0 2 4 2	1 2 6 2	1 3 4 3	1 2 0	3 2 12 11	1 4 2 1	6 1 3 2	4 2 2 0	0 0 0	0 1 0 1	-7 -10 -8 -12	Ī	FT% FG% 3PT% FT%	0-0 1-6 0-4 2-2	0 16.7 0.0 100
3 10 21 23 31	Ari Wiggins Rachel Kent Caroline Strande Jordan Meulemans Lilly Stoddard	G	22:26 39:26 26:10 35:21 03:27	1-3 1-8 4-7 4-12 0-0	1-3 0-6 2-3 3-9 0-0	0-0 0-0 2-2 0-0 0-0	1 0 2 0	0 2 4 2 2	1 2 6 2 2	1 3 4 3 2	2 0 0	3 2 12 11 0	1 4 2 1 0	6 1 3 2 1	4 2 0 0	0 0 0 0	0 1 0 1	-7 -10 -8 -12 -1	Ī	FT% FG% 3PT% FT%	0-0 1-6 0-4 2-2 7-17	0.0 100 41.2
3 10 21 23 31 1	Ari Wiggins Rachel Kent Caroline Strande Jordan Meulemans Lilly Stoddard Karsyn Norman	G	22:26 39:26 26:10 35:21 03:27 17:34	1-3 1-8 4-7 4-12 0-0 2-3	1-3 0-6 2-3 3-9 0-0 1-2	0-0 0-0 2-2 0-0 0-0 0-0	1 0 2 0 0	0 2 4 2 2 4	1 2 6 2 2 4	1 3 4 3 2 2	2 0 0 3	3 2 12 11 0 5	1 4 2 1 0	6 1 3 2 1	4 2 2 0 0 2	0 0 0 0 0	0 1 0 1 0 0	-7 -10 -8 -12 -1 -5	Ī	FT% FG% 3PT% FT%	0-0 1-6 0-4 2-2	0.0 100 41.2
3 10 21 23 31 1 2	Ari Wiggins Rachel Kent Caroline Strande Jordan Meulemans Lilly Stoddard Karsyn Norman Riley Makalusky	G	22:26 39:26 26:10 35:21 03:27 17:34 12:58	1-3 1-8 4-7 4-12 0-0 2-3 0-2	1-3 0-6 2-3 3-9 0-0 1-2 0-1	0-0 0-0 2-2 0-0 0-0 0-0	1 0 2 0 0 0	0 2 4 2 2 4 1	1 2 6 2 2 4 1	1 3 4 3 2 2 0	2 1 2 0 0 3 0	3 2 12 11 0 5 0	1 4 2 1 0 0	6 1 3 2 1 2	4 2 2 0 0 2 0	0 0 0 0 0 0 0	0 1 0 1 0 0 0	-7 -10 -8 -12 -1 -5 2	Ī	FT% FG% 3PT% FT%	0-0 1-6 0-4 2-2 7-17	0 16.7 0.0 100 41.2 50.0
3 10 21 23 31 1 2 24	Ari Wiggins Rachel Kent Caroline Strande Jordan Meulemans Lilly Stoddard Karsyn Norman Rilley Makalusky Cristen Carter	G	22:26 39:26 26:10 35:21 03:27 17:34 12:58 06:50	1-3 1-8 4-7 4-12 0-0 2-3 0-2 0-0	1-3 0-6 2-3 3-9 0-0 1-2 0-1 0-0	0-0 0-0 2-2 0-0 0-0 0-0 0-0	1 0 2 0 0 0 0	0 2 4 2 2 4 1	1 2 6 2 2 4 1	1 3 4 3 2 2 0	2 1 2 0 0 3 0 0	3 2 12 11 0 5 0	1 4 2 1 0 0 1	6 1 3 2 1 2 1 0	4 2 2 0 0 2 0 0	0 0 0 0 0 0 0 0	0 1 0 1 0 0 0	-7 -10 -8 -12 -1 -5 2 -4	3 <sup>rd</sup>	FT% FG% 3PT% FG% 3PT%	0-0 1-6 0-4 2-2 7-17 4-8	0 16.7 0.0 100 41.2 50.0
3 10 21 23 31 1 2 24 55	Ari Wiggins Rachel Kent Caroline Strande Jordan Meulemans Lilly Stoddard Karsyn Norman Riley Makalusky Cristen Carter Kendall Wingler	G	22:26 39:26 26:10 35:21 03:27 17:34 12:58	1-3 1-8 4-7 4-12 0-0 2-3 0-2	1-3 0-6 2-3 3-9 0-0 1-2 0-1	0-0 0-0 2-2 0-0 0-0 0-0	1 0 2 0 0 0 0	0 2 4 2 2 4 1 0	1 2 6 2 2 4 1 0	1 3 4 3 2 2 0	2 1 2 0 0 3 0	3 2 12 11 0 5 0 0	1 4 2 1 0 0	6 1 3 2 1 2 1 0 2	4 2 2 0 0 2 0	0 0 0 0 0 0 0	0 1 0 1 0 0 0	-7 -10 -8 -12 -1 -5 2	3 <sup>rd</sup>	FT%  FG%  3PT%  FG%  3PT%  FG%  3PT%  FT%	0-0 1-6 0-4 2-2 7-17 4-8 0-0	16.7° 0.0° 100° 41.2° 50.0° 0°
3 10 21 23 31 1 2 24 55 Tear	Ari Wiggins Rachel Kent Caroline Strande Jordan Meulemans Lilly Stoddard Karsyn Norman Riley Makalusky Cristen Carter Kendall Wingler	G	22:26 39:26 26:10 35:21 03:27 17:34 12:58 06:50	1-3 1-8 4-7 4-12 0-0 2-3 0-2 0-0 0-0	1-3 0-6 2-3 3-9 0-0 1-2 0-1 0-0	0-0 0-0 2-2 0-0 0-0 0-0 0-0 0-0	1 0 2 0 0 0 0 0	0 2 4 2 2 4 1 0 0	1 2 6 2 2 4 1 0 0	1 3 4 3 2 2 0 0	2 1 2 0 0 3 0 0	3 2 12 11 0 5 0 0	1 4 2 1 0 0 1 0	6 1 3 2 1 2 1 0 2	4 2 2 0 0 2 0 0	0 0 0 0 0 0 0 0	0 1 0 1 0 0 0 0	-7 -10 -8 -12 -1 -5 2 -4 -2	3 <sup>rd</sup>	FT% FG% 3PT% FG% 3PT% FG% 3PT% FT%	0-0 1-6 0-4 2-2 7-17 4-8 0-0 3-11	0 16.7 0.0 100 41.2 50.0 0 27.3 28.6
3 10 21 23 31 1 2 24 55 Tear	Ari Wiggins Rachel Kent Caroline Strande Jordan Meulemans Lilly Stoddard Karsyn Norman Riley Makalusky Cristen Carter Kendall Wingler	G	22:26 39:26 26:10 35:21 03:27 17:34 12:58 06:50	1-3 1-8 4-7 4-12 0-0 2-3 0-2 0-0	1-3 0-6 2-3 3-9 0-0 1-2 0-1 0-0	0-0 0-0 2-2 0-0 0-0 0-0 0-0 0-0	1 0 2 0 0 0 0	0 2 4 2 2 4 1 0	1 2 6 2 2 4 1 0	1 3 4 3 2 2 0	2 1 2 0 0 3 0 0	3 2 12 11 0 5 0 0	1 4 2 1 0 0 1	6 1 3 2 1 2 1 0 2	4 2 2 0 0 2 0 0	0 0 0 0 0 0 0 0	0 1 0 1 0 0 0	-7 -10 -8 -12 -1 -5 2 -4	3 <sup>rd</sup>	FT% FG% 3PT% FT% FG% 3PT% FT% FG% 3PT%	0-0 1-6 0-4 2-2 7-17 4-8 0-0 3-11 2-7	0 16.7 0.0 100 41.2 50.0 0 27.3 28.6 100
3 10 21 23 31 1 2 24 55 Tear	Ari Wiggins Rachel Kent Caroline Strande Jordan Meulemans Lilly Stoddard Karsyn Norman Riley Makalusky Cristen Carter Kendall Wingler	G	22:26 39:26 26:10 35:21 03:27 17:34 12:58 06:50	1-3 1-8 4-7 4-12 0-0 2-3 0-2 0-0 0-0	1-3 0-6 2-3 3-9 0-0 1-2 0-1 0-0	0-0 0-0 2-2 0-0 0-0 0-0 0-0 0-0	1 0 2 0 0 0 0 0	0 2 4 2 2 4 1 0 0	1 2 6 2 2 4 1 0 0	1 3 4 3 2 2 0 0	2 1 2 0 0 3 0 0	3 2 12 11 0 5 0 0	1 4 2 1 0 0 1 0 0	6 1 3 2 1 2 1 0 2 4	4 2 0 0 2 0 0 0	0 0 0 0 0 0 0 0	0 1 0 1 0 0 0 0	-7 -10 -8 -12 -1 -5 2 -4 -2	3 <sup>rd</sup>	FT% FG% 3PT% FT% FG% 3PT% FT% FG% 3PT% FT%	0-0 1-6 0-4 2-2 7-17 4-8 0-0 3-11 2-7 2-2	0 16.7 0.0 100 41.2 50.0 0 27.3 28.6 100 31.8
3 10 21 23 31 1 2 24 55 Tear	Ari Wiggins Rachel Kent Caroline Strande Jordan Meulemans Lilly Stoddard Karsyn Norman Riley Makalusky Cristen Carter Kendall Wingler	G	22:26 39:26 26:10 35:21 03:27 17:34 12:58 06:50	1-3 1-8 4-7 4-12 0-0 2-3 0-2 0-0 0-0	1-3 0-6 2-3 3-9 0-0 1-2 0-1 0-0	0-0 0-0 2-2 0-0 0-0 0-0 0-0 0-0	1 0 2 0 0 0 0 0	0 2 4 2 2 4 1 0 0	1 2 6 2 2 4 1 0 0	1 3 4 3 2 2 0 0	2 1 2 0 0 3 0 0	3 2 12 11 0 5 0 0	1 4 2 1 0 0 1 0 0	6 1 3 2 1 2 1 0 2 4	4 2 0 0 2 0 0 0	0 0 0 0 0 0 0 0	0 1 0 1 0 0 0 0	-7 -10 -8 -12 -1 -5 2 -4 -2	3 <sup>rd</sup>	FT%  FG%  3PT%  FG%  3PT%  FT%  FG%  3PT%  FG%  3PT%  FT%	0-0 1-6 0-4 2-2 7-17 4-8 0-0 3-11 2-7 2-2 14-44	0° 16.7° 0.0° 100° 41.2° 50.0° 0° 27.3° 28.6° 100° 31.8° 28.0°
3 10 21 23 31 1 2 24 55 Tear	Ari Wiggins Rachel Kent Caroline Strande Jordan Meulemans Lilly Stoddard Karsyn Norman Riley Makalusky Cristen Carter Kendall Wingler n	G	22:26 39:26 26:10 35:21 03:27 17:34 12:58 06:50	1-3 1-8 4-7 4-12 0-0 2-3 0-2 0-0 0-0	1-3 0-6 2-3 3-9 0-0 1-2 0-1 0-0	0-0 0-0 2-2 0-0 0-0 0-0 0-0 0-0	1 0 2 0 0 0 0 0	0 2 4 2 2 4 1 0 0	1 2 6 2 2 4 1 0 0	1 3 4 3 2 2 0 0	2 1 2 0 0 3 0 0	3 2 12 11 0 5 0 0	1 4 2 1 0 0 1 0 0	6 1 3 2 1 2 1 0 2 4	4 2 0 0 2 0 0 0	0 0 0 0 0 0 0 0	0 1 0 1 0 0 0 0	-7 -10 -8 -12 -1 -5 2 -4 -2	3 <sup>rd</sup>	FT%  FG%  3PT%  FG%  3PT%  FT%  FG%  3PT%  FG%  3PT%  FT%  FF%  FF%  FF%	0-0 1-6 0-4 2-2 7-17 4-8 0-0 3-11 2-7 2-2 14-44 7-25	16.7' 0' 16.7' 0.0' 100' 41.2' 50.0' 0' 27.3' 28.6' 100' 31.8' 28.0' 100.0' bunds: 1
3 10 21 23 31 1 2 24 55 Tear	Ari Wiggins Rachel Kent Caroline Strande Jordan Meulemans Lilly Stoddard Karsyn Norman Riley Makalusky Cristen Carter Kendall Wingler	G	22:26 39:26 26:10 35:21 03:27 17:34 12:58 06:50	1-3 1-8 4-7 4-12 0-0 2-3 0-2 0-0 0-0	1-3 0-6 2-3 3-9 0-0 1-2 0-1 0-0 0-0	0-0 0-0 2-2 0-0 0-0 0-0 0-0 0-0	1 0 2 0 0 0 0 0	0 2 4 2 2 4 1 0 0 2 22 2	1 2 6 2 2 4 1 0 0 5	1 3 4 3 2 2 0 0 0	2 1 2 0 0 3 0 0 0	3 2 12 11 0 5 0 0 0 0	1 4 2 1 0 0 1 0 0	6 1 3 2 1 2 1 0 2 4 24 echi	4 2 0 0 0 2 0 0 0	0 0 0 0 0 0 0 0	0 1 0 1 0 0 0 0	-7 -10 -8 -12 -1 -5 2 -4 -2	3 <sup>rd</sup>	FT%  FG%  3PT%  FG%  3PT%  FT%  FG%  3PT%  FG%  3PT%  FT%  FF%  FF%  FF%	0-0 1-6 0-4 2-2 7-17 4-8 0-0 3-11 2-7 2-2 14-44 7-25 4-4	00 16.7 0.0 100 41.2 50.0 0 27.3 28.6 100 31.8 28.0 100.0
3 10 21 23 31 1 2 24 55 Tear	Ari Wiggins Rachel Kent Caroline Strande Jordan Meulemans Lilly Stoddard Karsyn Norman Riley Makalusky Cristen Carter Kendall Wingler 11	G G G	22:26 39:26 26:10 35:21 03:27 17:34 12:58 06:50 01:55	1-3 1-8 4-7 4-12 0-0 2-3 0-2 0-0 0-0	1-3 0-6 2-3 3-9 0-0 1-2 0-1 0-0 0-0	0-0 0-0 2-2 0-0 0-0 0-0 0-0 0-0 4-4	1 0 2 0 0 0 0 0	0 2 4 2 2 4 1 0 0 2 2 2 2	1 2 6 2 2 4 1 0 0 5 31	1 3 4 3 2 2 0 0 0	2 1 2 0 0 3 0 0 0	3 2 12 11 0 5 0 0 0 0 39	1 4 2 1 0 0 1 0 0	6 1 3 2 1 2 1 0 2 4 24 Techi	4 2 2 0 0 2 0 0 0 0 0	0 0 0 0 0 0 0 0	0 1 0 1 0 0 0 0 0	-7 -10 -8 -12 -1 -5 2 -4 -2	3 <sup>rd</sup>	FT%  FG%  3PT%  FG%  3PT%  FT%  FG%  3PT%  FG%  3PT%  FT%  FF%  FF%  FF%	0-0 1-6 0-4 2-2 7-17 4-8 0-0 3-11 2-7 2-2 14-44 7-25 4-4	0 16.7 0.0 100 41.2 50.0 0 27.3 28.6 100 31.8 28.0 100.0
3 10 21 23 31 1 2 24 55 Tear	Ari Wiggins Rachel Kent Caroline Strande Caroline Strande Jordan Meulemans Lilly Stoddard Karayn Norman Riley Makalusky Cristen Carter Kendall Wingler The Its  VU gest lead  12 (4 <sup>th</sup> 0: 12 (4 <sup>th</sup> 0:	G G G	22:26 39:26 26:10 35:21 03:27 17:34 12:58 06:50 01:55	1-3 1-8 4-7 4-12 0-0 2-3 0-2 0-0 0-0	1-3 0-6 2-3 3-9 0-0 1-2 0-1 0-0 7-25	0-0 0-0 2-2 0-0 0-0 0-0 0-0 0-0 4-4	1 0 2 0 0 0 0 0	0 2 4 2 2 4 1 0 0 2 22 2 2 2 2 2 2 2 2 2 2 2 2 2 2	1 2 6 2 2 4 1 0 0 5 31 BI	1 3 4 3 2 2 0 0 0	2 1 2 0 0 3 0 0 0	3 2 12 11 0 5 0 0 0 0 39	1 4 2 1 0 0 1 0 0	6 1 3 2 1 2 1 0 2 4 24 Techi	4 2 2 0 0 2 0 0 0 0	0 0 0 0 0 0 0 0	0 1 0 1 0 0 0 0 0	-7 -10 -8 -12 -1 -5 2 -4 -2	3 <sup>rd</sup>	FT%  FG%  3PT%  FG%  3PT%  FT%  FG%  3PT%  FG%  3PT%  FT%  FF%  FF%  FF%	0-0 1-6 0-4 2-2 7-17 4-8 0-0 3-11 2-7 2-2 14-44 7-25 4-4	0 16.7 0.0 100 41.2 50.0 0 27.3 28.6 100 31.8 28.0 100.0
3 10 21 23 31 1 2 24 55 Tear Tota	Ari Wiggins Rachel Kent Caroline Strande Caroline Strande Lilly Stoddard Karsyn Norman Riley Makalusky Cristen Carter Kendall Wingler Teles  VU Jeet lead 12 (4th 0: Scorring Run 9(2th d 3: Scorring	G G G G G G G G G G G G G G G G G G G	22:26 39:26 26:10 35:21 03:27 17:34 12:58 06:50 01:55	1-3 1-8 4-7 4-12 0-0 2-3 0-2 0-0 0-0 14-44	1-3 0-6 2-3 3-9 0-0 1-2 0-1 0-0 0-0	0-0 0-0 2-2 0-0 0-0 0-0 0-0 0-0 0-0	1 0 2 0 0 0 0 0 0 3 9	0 2 4 2 2 4 1 0 0 2 22 22 2 2 4 1 1 0 0 2 2 2 2 2 2 2 2 2 2 2 2 2 2 2 2	1 2 6 2 2 4 1 1 0 0 5 31 Bi	1 3 4 3 2 2 0 0 0 0	2 1 2 0 0 3 0 0 0	3 2 12 11 0 5 0 0 0 0 39	1 4 2 1 0 0 1 0 0	6 1 3 2 1 2 1 0 2 4 24 Techi	4 2 2 0 0 2 0 0 0 0 0	0 0 0 0 0 0 0 0	0 1 0 1 0 0 0 0 0	-7 -10 -8 -12 -1 -5 2 -4 -2	3 <sup>rd</sup>	FT%  FG%  3PT%  FG%  3PT%  FT%  FG%  3PT%  FG%  3PT%  FT%  FF%  FF%  FF%	0-0 1-6 0-4 2-2 7-17 4-8 0-0 3-11 2-7 2-2 14-44 7-25 4-4	0 16.7 0.0 100 41.2 50.0 0 27.3 28.6 100 31.8 28.0 100.0
3 10 21 23 31 1 2 24 55 Tear Tota	Ari Wigoins Rachel Kent Caroline Strande Caroline Strande Lilly Stoddard Karsyn Norman Riley Makalusky Cristen Carter Kendall Wingler To Is  VU gest lead  12 (4 <sup>th</sup> 0: 15 Congng Run 9(2 <sup>th</sup> 3:5 C Changes	G G G G G G G G G G G G G G G G G G G	22:26 39:26 26:10 35:21 03:27 17:34 12:58 06:50 01:55	1-3 1-8 4-7 4-12 0-0 2-3 0-2 0-0 0-0 14-44	1-3 0-6 2-3 3-9 0-0 1-2 0-1 0-0 0-0 7-25	0-0 0-0 0-0 2-2 0-0 0-0 0-0 0-0 0-0 0-0	1 0 2 0 0 0 0 0 0 3 9	0 2 4 2 2 4 1 0 0 2 22 22 24 1 1 9 1 9 1 9 1 9 1 9 1 9 1 9 1 9 1 9	1 2 6 2 2 4 1 1 0 0 5 31 Bi 5 1 1 4	1 3 4 3 2 2 0 0 0 0	2 1 2 0 0 3 0 0 0 12	3 2 12 11 0 5 0 0 0 0 39 iod	1 4 2 1 0 0 1 0 0 1 0 0	6 1 3 2 1 2 1 0 2 4 24 24 24 26 66 66 66 66 66 66 66 66 66 66 66 66	4 2 2 0 0 2 0 0 0 0 10 10 nical	0 0 0 0 0 0 0 0 0 0 TOT	0 1 0 1 0 0 0 0 0	-7 -10 -8 -12 -1 -5 2 -4 -2	3 <sup>rd</sup>	FT%  FG%  3PT%  FG%  3PT%  FT%  FG%  3PT%  FG%  3PT%  FT%  FF%  FF%  FF%	0-0 1-6 0-4 2-2 7-17 4-8 0-0 3-11 2-7 2-2 14-44 7-25 4-4	0 16.7 0.0 100 41.2 50.0 0 27.3 28.6 100 31.8 28.0 100.0
3 10 21 23 31 1 2 24 55 Tear Tota	Ari Wiggins Rachel Kent Caroline Strande Caroline Strande Lilly Stoddard Karsyn Norman Riley Makalusky Cristen Carter Kendall Wingler Teles  VU Jeet lead 12 (4th 0: Scorring Run 9(2th d 3: Scorring	G G G G G G G G G G G G G G G G G G G	22:26 39:26 26:10 35:21 03:27 17:34 12:58 06:50 01:55	1-3 1-8 4-7 4-12 0-0 2-3 0-2 0-0 0-0 14-44	1-3 0-6 2-3 3-9 0-0 1-2 0-1 0-0 0-0	0-0 0-0 0-0 2-2 0-0 0-0 0-0 0-0 0-0 0-0	1 0 2 0 0 0 0 0 0 3 9	0 2 4 2 2 4 1 0 0 2 22 22 2 2 4 1 1 0 0 2 2 2 2 2 2 2 2 2 2 2 2 2 2 2 2	1 2 6 2 2 4 1 1 0 0 5 31 Bi	1 3 4 3 2 2 0 0 0 0 17	2 1 2 0 0 3 0 0 0 12	3 2 12 11 0 5 0 0 0 0 39 iod	1 4 2 1 0 0 1 0 0 1 0 0	6 1 3 2 1 2 1 0 2 4 24 24 24 26 66 66 66 66 66 66 66 66 66 66 66 66	4 2 2 0 0 2 0 0 0 0 10 10 nical	0 0 0 0 0 0 0 0 0 0 TOT	0 1 0 1 0 0 0 0 0	-7 -10 -8 -12 -1 -5 2 -4 -2	3 <sup>rd</sup>	FT%  FG%  3PT%  FG%  3PT%  FT%  FG%  3PT%  FG%  3PT%  FT%  FF%  FF%  FF%	0-0 1-6 0-4 2-2 7-17 4-8 0-0 3-11 2-7 2-2 14-44 7-25 4-4	0 16.7 0.0 100 41.2 50.0 0 27.3 28.6 100 31.8 28.0 100.0

INDIANAPOLIS – The Vanderbilt women's basketball team had its best defensive performance of the season Thursday at Hinkle Fieldhouse, as the Commodores collected a gritty 51-39 victory over Butler.

The Commodores allowed a season-low 39 points against the Bulldogs. Vanderbilt collected 12 steals on the night, while Vandy forced Butler into 24 turnovers. Graduate student Jordyn Cambridge collected a game-high four steals in the win, while junior Sacha Washington added three steals.

Vanderbilt got a double-digit scoring performance from Cambridge and freshman Madison Greene. Cambridge tallied a team-high 12 points, while Greene came off to bench to score 10 points. Eight of Greene's 10 points were scored during a 12-2 run late in the fourth quarter that sealed the victory for the Commodores. Additionally, six of the eight Vanderbilt players that played against Butler scored at least six points in the win.

With the victory, Vanderbilt improves to 9-1 on the year. The Commodores are off to their best start to a season since the 2016-17 campaign, in which Vanderbilt held a 10-1 overall record through 11 games.

It was a cold night shooting inside Hinkle for both teams. Vanderbilt shot 34.4% from the floor in the victory and held Butler to 31.8% from the field. The Commodores used their size advantage over the Bulldogs to post a 42-10 edge in points in the paint. Vandy pulled down a season-high 21 offensive rebounds that allowed the Commodores to outscore Butler 15-4 in second chance points.

		Ga	m	e 1	1 -	- L	ip	S	0	n	nl	<b>)</b> -	٠ ٧	Ν,	7	2	-5	0			
ipsc	omb - 50		Bec	ord: 6-5					_	_	_	_	_		_	_					
				FG	3P	FT		ounc		Fοι		TP	AS	то	ST	Blo		+/-		ng By P	eriod
	Name		Min	M-A	M-A	M-A	OR I				FD		-		1	BS	BA	4,-	1st FG%	4-17	23.5%
5	Aleah Sorrentino	F	22:56	5-10	0-0	0-0			5	1	1	10	1	1	0	0	1	-3	3PT%	1-7	14.3%
3	Molly Heard	G	24:20	3-8	0-3	2-2			4	4	1	8	1	1	1	0	0	-7	FT%	1-3	33.3%
11	Blythe Pearson	G	32:00	4-15	2-9	2-5			13	3	4	12	3	2	1	0	0	-14	2 <sup>nd</sup> FG%	5-14	35.7%
14	Ainhoa Cea	G	21:58	0-3	0-1	0-0			3	0	1	0	3	1	1	0	0	-16	3PT%	1-5	20.0%
21	Bella Vinson	G	33:16	4-12	3-8	0-0			6	0	1	11	1	1	0	1	1	-21	FT%	0-0	0%
1	Claira McGowan		28:33	1-10	1-6	0-0			3	2	1	3	1	3	0	0	0	-11	3rd FG%	6-15	40.0%
33	Diana Saleh		08:09	0-0	0-0	0-0			0	1	0	0	0	0	0	0	0	-7	3PT%	3-7	42.9%
32	Taylor Bowen		12:18	1-3	0-1	0-0				0	0	2	0	0	0	0	0	-15	FT%	2-2	100%
0	Olivia Vandergriff		04:14	0-0	0-0	0-0			0	0	0	0	0	1	0	0	0	-4	4th FG%	4-18	22.2%
4	Isabella Pitta		04:14	0-1	0-0	2-2			2	1	1	2	0	0	0	0	1	-4	3PT%	1-9	11.1%
13	Kamil Collier		04:14	0-1	0-0	0-0			0	1	0	0	0	0	1	0	1	-4	FT%	3-4	75%
2	Elena Bertrand		03:50	1-1	0-0	0-0				0	0	2	0	2	0	0	0	-4	GM FG%	19-64	29.7%
Tear	n						4	2	6			0		0					3PT%	6-28	21.4%
Tota	ls			19-64	6-28	6-9	14 2	28 4	12	13	10	50	10	12	4	1	4	-22	FT%	6-9	66.7%
and	erbilt - 72		Rec	ord: 10-	4																
				FG	3P	FT		boun			uls	TP	AS	то	ST		ocks	+/-		ng By P	
NO.	Name		Min	FG M-A	3P M-A	M-A	OR	DR '	тот	PF	FD				٠.	BS	BA		1st FG%	7-19	36.8%
NO.	Name Sacha Washington	F	Min 25:08	FG M-A 4-10	3P M-A 0-0	M-A	on 5	DR 7	12	PF 3	FD 4	9	1	2	2	0	BA 0	12	1 <sup>st</sup> FG% 3PT%	7-19 1-5	36.8% 20.0%
NO. 35 3	Name Sacha Washington Jordyn Cambridge	G	Min 25:08 36:28	FG M-A 4-10 8-19	3P M-A 0-0 3-7	M-A 1-2 4-5	0R 5	7 11	12 14	3 3	4 4	9 23	1 5	2	2	0 1	0 0	12 16	1 <sup>st</sup> FG% 3PT% FT%	7-19 1-5 0-0	36.8% 20.0% 0%
NO. 35 3	Name Sacha Washington Jordyn Cambridge Jordyn Oliver	G	Min 25:08 36:28 26:51	FG M-A 4-10 8-19 1-1	3P M-A 0-0 3-7 0-0	M-A 1-2 4-5 0-0	5 3 1	7 11 1	12 14 2	3 3 0	4 4 1	9 23 2	1 5 2	2 2 0	2 4 0	0 1 0	0 0 0	12 16 5	1 <sup>st</sup> FG% 3PT% FT% 2 <sup>nd</sup> FG%	7-19 1-5 0-0 9-17	36.8% 20.0% 0% 52.9%
NO. 35 3 11 13	Name Sacha Washington Jordyn Cambridge Jordyn Oliver Justine Pissott	G	Min 25:08 36:28 26:51 14:40	FG M-A 4-10 8-19 1-1 2-9	3P M-A 0-0 3-7 0-0 1-4	M-A 1-2 4-5 0-0 0-0	OR 5 3 1 0	7 11 1 2	12 14 2 2	3 3 0 3	4 4 1 0	9 23 2 5	1 5 2 0	2 2 0 1	2 4 0	0 1 0 1	0 0 0 0	12 16 5 -3	1 <sup>st</sup> FG% 3PT% FT% 2 <sup>nd</sup> FG% 3PT%	7-19 1-5 0-0 9-17 3-4	36.8% 20.0% 0% 52.9% 75.0%
NO. 35 3 11 13 23	Name Sacha Washington Jordyn Cambridge Jordyn Oliver Justine Pissott Iyana Moore	G	Min 25:08 36:28 26:51 14:40 24:23	FG M-A 4-10 8-19 1-1 2-9 3-10	3P M-A 0-0 3-7 0-0 1-4 0-1	M-A 1-2 4-5 0-0 0-0 0-0	5 3 1 0	7 11 1 2	12 14 2 2 1	3 3 0 3 0	4 4 1 0 0	9 23 2 5 6	1 5 2 0	2 2 0 1	2 4 0 0	0 1 0 1 0	0 0 0 0	12 16 5 -3	1 <sup>st</sup> FG% 3PT% FT% 2 <sup>nd</sup> FG% 3PT% FT%	7-19 1-5 0-0 9-17 3-4 3-3	36.8% 20.0% 0% 52.9% 75.0% 100%
NO. 35 3 11 13 23 4	Name Sacha Washington Jordyn Cambridge Jordyn Oliver Justine Pissott Iyana Moore Madison Greene	G	Min 25:08 36:28 26:51 14:40 24:23 05:47	FG M-A 4-10 8-19 1-1 2-9 3-10 2-3	3P M-A 0-0 3-7 0-0 1-4 0-1 0-0	M-A 1-2 4-5 0-0 0-0 0-0 0-0	5 3 1 0 0	7 11 1 2 1 0	12 14 2 2 1 0	3 3 0 3 0	4 4 1 0 0	9 23 2 5 6 4	1 5 2 0 0	2 2 0 1 1	2 4 0 0 1	0 1 0 1 0 0	0 0 0 0 1	12 16 5 -3 10 6	1 <sup>st</sup> FG% 3PT% FT% 2 <sup>nd</sup> FG% 3PT% FT% 3 <sup>rd</sup> FG%	7-19 1-5 0-0 9-17 3-4 3-3 6-18	36.8% 20.0% 0% 52.9% 75.0% 100% 33.3%
NO. 35 3 11 13 23 4 12	Name Sacha Washington Jordyn Cambridge Jordyn Oliver Justine Pissott Iyana Moore Madison Greene Khamil Pierre	G	Min 25:08 36:28 26:51 14:40 24:23 05:47 18:03	FG M-A 4-10 8-19 1-1 2-9 3-10 2-3 6-9	3P M-A 0-0 3-7 0-0 1-4 0-1 0-0 0-0	M-A 1-2 4-5 0-0 0-0 0-0 0-0 2-4	5 3 1 0 0 4	7 11 1 2 1 0 3	12 14 2 2 1 0 7	3 3 0 3 0 0 0	4 4 1 0 0 0 2	9 23 2 5 6 4 14	1 5 2 0 0 0	2 2 0 1 1 0	2 4 0 0 1 0 0	0 1 0 1 0 0 0	0 0 0 0 1 0	12 16 5 -3 10 6	1 <sup>st</sup> FG% 3PT% FT% 2 <sup>nd</sup> FG% 3PT% FT% 3 <sup>rd</sup> FG% 3PT%	7-19 1-5 0-0 9-17 3-4 3-3 6-18 0-4	36.8% 20.0% 0% 52.9% 75.0% 100% 33.3% 0.0%
NO. 35 3 11 13 23 4 12 24	Name Sacha Washington Jordyn Cambridge Jordyn Oliver Justine Pissott Iyana Moore Madison Greene Khamil Pierre Aga Makurat	G	Min 25:08 36:28 26:51 14:40 24:23 05:47 18:03 20:54	FG M-A 4-10 8-19 1-1 2-9 3-10 2-3 6-9 1-4	3P M-A 0-0 3-7 0-0 1-4 0-1 0-0 0-0 0-1	M-A 1-2 4-5 0-0 0-0 0-0 0-0 2-4 0-0	0R 5 3 1 0 0 0 4 4 0	7 11 1 2 1 0 3	12 14 2 2 1 0 7	3 3 0 3 0 0 0	4 4 1 0 0 0 2 2	9 23 2 5 6 4 14 2	1 5 2 0 0 0 0	2 2 0 1 1 0 1 0	2 4 0 0 1 0 0 0	0 1 0 1 0 0 0 0	0 0 0 0 1 0 0	12 16 5 -3 10 6 16	1 <sup>st</sup> FG% 3PT% FT% 2 <sup>nd</sup> FG% 3PT% FT% 3 <sup>rd</sup> FG% 3PT% FT%	7-19 1-5 0-0 9-17 3-4 3-3 6-18 0-4 1-2	36.8% 20.0% 0% 52.9% 75.0% 100% 33.3% 0.0% 50%
NO. 35 3 11 13 23 4 12 24 24 21	Name Sacha Washington Jordyn Cambridge Jordyn Oliver Justine Pissott Iyana Moore Madison Greene Khamil Pierre Aga Makurat Bella LaChance	G	Min 25:08 36:28 26:51 14:40 24:23 05:47 18:03 20:54 14:28	FG M-A 4-10 8-19 1-1 2-9 3-10 2-3 6-9	3P M-A 0-0 3-7 0-0 1-4 0-1 0-0 0-0 0-1 0-1	M-A 1-2 4-5 0-0 0-0 0-0 2-4 0-0 0-0	0R 5 3 1 0 0 0 4 0 0 0	7 11 1 2 1 0 3 3	12 14 2 2 1 0 7	3 3 0 3 0 0 0 1	4 4 1 0 0 2 2 0	9 23 2 5 6 4 14 2	1 5 2 0 0 0 0 0	2 2 0 1 1 0 1 0 0	2 4 0 0 1 0 0 0 0	88 0 1 0 1 0 0 0 0	0 0 0 0 1 0 0 0	12 16 5 -3 10 6 16 16	1 <sup>st</sup> FG% 3PT% FT% 2 <sup>nd</sup> FG% 3PT% FT% 3 <sup>rd</sup> FG% 3PT% FT% 4 <sup>th</sup> FG%	7-19 1-5 0-0 9-17 3-4 3-3 6-18 0-4 1-2 8-17	36.8% 20.0% 0% 52.9% 75.0% 100% 33.3% 0.0% 50%
NO. 35 3 11 13 23 4 12 24 21 5	Name Sacha Washington Jordyn Cambridge Jordyn Oliver Justine Pissott Jyana Moore Madison Greene Khamil Pierre Aga Makurat Bella LaChance Ryanne Allen	G	Min 25:08 36:28 26:51 14:40 24:23 05:47 18:03 20:54 14:28 08:55	FG M-A 4-10 8-19 1-1 2-9 3-10 2-3 6-9 1-4 0-2 2-3	3P M-A 0-0 3-7 0-0 1-4 0-1 0-0 0-0 0-1 1-2	M-A 1-2 4-5 0-0 0-0 0-0 0-0 2-4 0-0 0-0 0-0	0R 5 3 1 0 0 0 0 4 0 0 0 0 0	7 11 1 2 1 0 3 3 1 2	12 14 2 2 1 0 7 3 1 2	3 3 0 3 0 0 0 1 0	4 4 1 0 0 0 2 2 0 0	9 23 2 5 6 4 14 2 0 5	1 5 2 0 0 0 0 0 2 0	2 2 0 1 1 0 1 0 0	2 4 0 0 1 0 0 0 0 0	85 0 1 0 1 0 0 0 1 0 0	BA 0 0 0 0 0 1 0 0 0 0 0 0 0 0 0	12 16 5 -3 10 6 16 16 17	1st FG% 3PT% FT% 2nd FG% 3PT% FT% 3rd FG% 3PT% FT% 4th FG% 3PT%	7-19 1-5 0-0 9-17 3-4 3-3 6-18 0-4 1-2 8-17 1-3	36.8% 20.0% 0% 52.9% 75.0% 100% 33.3% 0.0% 50% 47.1% 33.3%
NO. 35 3 11 13 23 4 12 24 24 21	Name Sacha Washington Jordyn Cambridge Jordyn Oliver Justine Pissott Iyana Moore Madison Greene Khamil Pierre Aga Makurat Bella LaChance Ryanne Allen Aiyana Mikchell	G	Min 25:08 36:28 26:51 14:40 24:23 05:47 18:03 20:54 14:28 08:55 02:20	FG M-A 4-10 8-19 1-1 2-9 3-10 2-3 6-9 1-4 0-2	3P M-A 0-0 3-7 0-0 1-4 0-1 0-0 0-0 0-1 0-1	M-A 1-2 4-5 0-0 0-0 0-0 2-4 0-0 0-0 0-0	0R 5 3 1 0 0 0 4 0 0 0	7 11 1 2 1 0 3 3	12 14 2 2 1 0 7 3	3 3 0 3 0 0 0 0 1 0 0	4 4 1 0 0 2 2 0	9 23 2 5 6 4 14 2 0 5 2	1 5 2 0 0 0 0 0	2 2 0 1 1 0 1 0 0 0 0	2 4 0 0 1 0 0 0 0	85 0 1 0 1 0 0 0 1 0 0 1	0 0 0 0 1 0 0 0	12 16 5 -3 10 6 16 16 17 11 2	1st FG% 3PT% FT% 2nd FG% 3PT% FT% 3rd FG% 3PT% FT% 4th FG% 3PT% FT%	7-19 1-5 0-0 9-17 3-4 3-3 6-18 0-4 1-2 8-17 1-3 3-6	36.8% 20.0% 0% 52.9% 75.0% 100% 33.3% 0.0% 50% 47.1% 33.3% 50%
NO. 35 3 11 13 23 4 12 24 21 5 14 2	Name Sacha Washington Jordyn Cambridge Jordyn Oliver Justine Pissott Iyana Moore Madison Greene Khami Pierre Aga Makurat Bella LaChance Ryanne Allen Alyana Mitchell Jadda Brown	G	Min 25:08 36:28 26:51 14:40 24:23 05:47 18:03 20:54 14:28 08:55	FG M-A 4-10 8-19 1-1 2-9 3-10 2-3 6-9 1-4 0-2 2-3 1-1	3P M-A 0-0 3-7 0-0 1-4 0-1 0-0 0-1 0-1 1-2 0-0	M-A 1-2 4-5 0-0 0-0 0-0 0-0 2-4 0-0 0-0 0-0	0R 5 3 1 0 0 0 0 4 0 0 0 0 0	7 11 1 2 1 0 3 3 1 2 0	12 14 2 2 1 0 7 3 1 2 0	3 3 0 3 0 0 0 1 0	4 4 1 0 0 0 2 2 0 0 0	9 23 2 5 6 4 14 2 0 5	1 5 2 0 0 0 0 0 0 0	2 2 0 1 1 0 1 0 0	2 4 0 0 1 0 0 0 0 0 0 0	85 0 1 0 1 0 0 0 1 0 0	BA 0 0 0 0 1 0 0 0 0 0 0	12 16 5 -3 10 6 16 16 17	1st FG% 3PT% FT% 2nd FG% 3PT% FT% 3rd FG% 3PT% FT% 4th FG% 3PT% FT% GM FG%	7-19 1-5 0-0 9-17 3-4 3-3 6-18 0-4 1-2 8-17 1-3 3-6 30-71	36.8% 20.0% 0% 52.9% 75.0% 100% 33.3% 50% 47.1% 33.3% 50% 42.3%
NO. 35 3 11 13 23 4 12 24 21 5 14 2 Tear	Name Sacha Washington Jordyn Cambridge Jordyn Oliver Justine Pissott Justine Pissott Justine Pissott Hyana Moore Madison Greene Madison Greene Khamil Pierre Aga Makurat Bella LaChance Ryanne Allen Alyana Mitchell Jada Brown	G	Min 25:08 36:28 26:51 14:40 24:23 05:47 18:03 20:54 14:28 08:55 02:20	FG M-A 4-10 8-19 1-1 2-9 3-10 2-3 6-9 1-4 0-2 2-3 1-1 0-0	3P M-A 0-0 3-7 0-0 1-4 0-1 0-0 0-1 0-1 1-2 0-0 0-0	M-A 1-2 4-5 0-0 0-0 0-0 2-4 0-0 0-0 0-0 0-0	OR 5 3 1 0 0 0 0 4 0 0 0 0 0 0 0 0 2	DR 7 11 1 2 1 0 3 3 1 2 0 0 1 1	12 14 2 1 1 0 7 3 1 2 0 0 3	3 3 0 3 0 0 0 1 0 0 0	FD 4 4 1 0 0 0 2 2 0 0 0 0 0	9 23 2 5 6 4 14 2 0 5 0	1 5 2 0 0 0 0 0 2 0 0	2 2 0 1 1 1 0 0 0 0 0	2 4 0 0 1 0 0 0 0 1 0 0	BS 0 1 0 1 0 0 0 1 0 0 1 0 0 1 0 0 1 0 0 0 1 0 0 0 1 0 0 0 1 0	BA 0 0 0 0 1 0 0 0 0 0 0 0	12 16 5 -3 10 6 16 16 17 11 2	1st FG% 3PT% FT% 2nd FG% 3PT% FT% 3rd FG% 3PT% FF% 4th FG% 3PT% FT% GM FG% 3PT%	7-19 1.5 0.0 9-17 3.4 3.3 6-18 0.4 1.2 8-17 1.3 3-6 30-71 5-16	36.8% 20.0% 0% 52.9% 75.0% 100% 33.3% 0.0% 50% 47.1% 33.3% 42.3% 31.3%
NO. 35 3 11 13 23 4 12 24 21 5 14 2	Name Sacha Washington Jordyn Cambridge Jordyn Oliver Justine Pissott Justine Pissott Justine Pissott Hyana Moore Madison Greene Madison Greene Khamil Pierre Aga Makurat Bella LaChance Ryanne Allen Alyana Mitchell Jada Brown	G	Min 25:08 36:28 26:51 14:40 24:23 05:47 18:03 20:54 14:28 08:55 02:20	FG M-A 4-10 8-19 1-1 2-9 3-10 2-3 6-9 1-4 0-2 2-3 1-1 0-0	3P M-A 0-0 3-7 0-0 1-4 0-1 0-0 0-1 0-1 1-2 0-0	M-A 1-2 4-5 0-0 0-0 0-0 2-4 0-0 0-0 0-0	OR 5 3 1 0 0 0 0 4 0 0 0 0 0 0 0 0 2	DR 7 11 1 2 1 0 3 3 1 2 0 0 1 1	12 14 2 1 0 7 3 1 2 0 0	3 3 0 3 0 0 0 1 0 0 0	FD 4 4 4 1 0 0 0 2 2 0 0 0 0 0 13	9 23 2 5 6 4 14 2 0 5 2 0 72	1 5 2 0 0 0 0 0 2 0 0 0	2 2 0 1 1 1 0 0 0 0 0 0 0	2 4 0 0 1 0 0 0 0 0 1 0 0 0	BS 0 1 0 1 0 0 0 1 0 0 1 0 0 1 0 0 0 1 0 0 0 1 0 0 0 0 1 0	BA 0 0 0 0 1 0 0 0 0 0 0	12 16 5 -3 10 6 16 16 17 11 2 2	1st FG% 3PT% FT% 2nd FG% 3PT% FT% 3rd FG% 3PT% FT% 4th FG% 3PT% FT% GM FG% 3PT% FT%	7-19 1-5 0-0 9-17 3-4 3-3 6-18 0-4 1-2 8-17 1-3 3-6 30-71 5-16 7-11	36.8% 20.0% 0% 52.9% 75.0% 100% 33.3% 50% 47.1% 33.3% 50% 42.3%
NO. 35 3 11 13 23 4 12 24 21 5 14 2 Tear	Name Sacha Washington Jordyn Cambridge Jordyn Oliver Justine Pissott Justine Pissott Justine Pissott Hyana Moore Madison Greene Madison Greene Khamil Pierre Aga Makurat Bella LaChance Ryanne Allen Alyana Mitchell Jada Brown	G G G	Min 25:08 36:28 26:51 14:40 24:23 05:47 18:03 20:54 14:28 08:55 02:20	FG M-A 4-10 8-19 1-1 2-9 3-10 2-3 6-9 1-4 0-2 2-3 1-1 0-0 30-71	3P M-A 0-0 3-7 0-0 1-4 0-1 0-0 0-1 1-2 0-0 0-0 5-16	M-A 1-2 4-5 0-0 0-0 0-0 2-4 0-0 0-0 0-0 0-0 7-11	OR 5 3 1 0 0 0 0 4 0 0 0 0 0 0 0 2 15	DR 7 7 11 1 2 1 0 3 3 1 2 0 0 1 32	12 14 2 14 2 1 0 7 3 1 2 0 0 3	9F 3 3 0 0 0 0 1 0 0 0 0 0	FD 4 4 1 0 0 0 2 2 0 0 0 0 0 13	9 23 2 5 6 4 14 2 0 5 2 0 72 Tech	1 5 2 0 0 0 0 0 0 0 0 0 0 0 0 0 0 0 0 0 0	2 2 0 1 1 0 0 0 0 0 0 7	2 4 0 0 1 0 0 0 0 1 0 0 0 0 0 1 0 0 8 8 8 8	85 0 1 0 1 0 0 0 1 0 0 1 0 0 1 0 0 1 0 0 1 0 0 1 0 0 1 0 0 1 0 1 0 0 1 0 0 1 0 0 1 0 0 1 0 0 1 0 0 1 0 0 1 0 0 1 0 0 1 0 0 1 0	BA 0 0 0 0 0 0 0 0 0 0 0 0 0	12 16 5 -3 10 6 16 16 17 11 2 2	1st FG% 3PT% FT% 2nd FG% 3PT% FT% 3rd FG% 3PT% FT% 4th FG% 3PT% FT% GM FG% 3PT% FT%	7-19 1-5 0-0 9-17 3-4 3-3 6-18 0-4 1-2 8-17 1-3 3-6 30-71 5-16 7-11	36.8% 20.0% 0% 52.9% 75.0% 100% 50% 47.1% 33.3% 50% 42.3% 42.3% 63.6%
NO. 35 3 11 13 23 4 12 24 21 5 14 2 Tear	Name Sacha Washington Jordyn Cambridge Jordyn Oliwer Justine Pissott Iyana Moore Madison Greene Khamil Pierre Aga Makurat Bella LaChance Flyanne Allen Alyana Mitchell adda Brown	G G G	Min 25:08 36:28 26:51 14:40 24:23 05:47 18:03 20:54 14:28 08:55 02:20 02:05	FG M-A 4-10 8-19 1-1 2-9 3-10 2-3 6-9 1-4 0-2 2-3 1-1 0-0	3P M-A 0-0 3-7 0-0 1-4 0-1 0-0 0-1 1-2 0-0 0-0 5-16	M-A 1-2 4-5 0-0 0-0 0-0 0-0 2-4 0-0 0-0 0-0 0-0 7-11	OR 5 3 1 0 0 0 0 4 0 0 0 0 0 0 0 2 15	7 7 11 1 2 1 0 3 3 1 2 0 0 1 3 3	12 14 2 2 1 0 7 3 1 2 0 0 3	9F 3 3 0 0 3 0 0 0 0 0 0 0 0 0 0 0 0 0 0 0	FD 4 4 1 0 0 0 2 2 0 0 0 0 0 13	9 23 2 5 6 4 14 2 0 5 2 0 72 Tech	1 5 2 0 0 0 0 0 0 0 0 0 0 0 0 0 0 0 0 0 0	2 2 0 1 1 0 0 0 0 0 0 7	2 4 0 0 1 0 0 0 0 1 0 0 0 0 1 0 0 0 0 1 0	88 0 1 0 0 1 0 0 0 1 0 0 1 0 0 Tear	0 0 0 0 1 0 0 0 0 0 0 0 0 0 0 0 0 0 0 0	12 16 5 -3 10 6 16 16 17 11 2 2	1st FG% 3PT% FT% 2nd FG% 3PT% FT% 3rd FG% 3PT% FT% 4th FG% 3PT% FT% GM FG% 3PT% FT%	7-19 1-5 0-0 9-17 3-4 3-3 6-18 0-4 1-2 8-17 1-3 3-6 30-71 5-16 7-11	36.8% 20.0% 0% 52.9% 75.0% 100% 50% 47.1% 33.3% 50% 42.3% 42.3% 63.6%
NO. 35 3 11 13 23 4 12 24 21 5 14 2 Tear	Name Sacha Washington Jordyn Cambridge Jordyn Oliwer Justine Pissott Iyana Moore Madison Greene Khamil Pierre Khamil Pierre Aga Makurat Bella LaChance Ryanne Allen Alyana Mitchell Jadda Brown II	G G G G S S S S S S S S S S S S S S S S	Min 25:08 36:28 26:51 14:40 24:23 05:47 18:03 20:54 14:28 08:55 02:20 02:05	FG M-A 4-10 8-19 1-1 2-9 3-10 2-3 6-9 1-4 0-2 2-3 1-1 0-0 30-71	3P M-A 0-0 3-7 0-0 1-4 0-1 0-0 0-1 1-2 0-0 0-0 5-16	M-A 1-2 4-5 0-0 0-0 0-0 0-0 2-4 0-0 0-0 0-0 0-0 7-11	OR 5 3 1 0 0 0 0 4 0 0 0 0 0 0 0 2 15	DR 7 7 11 1 2 1 0 3 3 1 2 0 0 1 32	12 14 2 2 1 0 7 3 1 2 0 0 3	9F 3 3 0 0 0 0 1 0 0 0 0 0	FD 4 4 1 0 0 0 2 2 0 0 0 0 0 13	9 23 2 5 6 4 14 2 0 5 2 0 72 Tech	1 5 2 0 0 0 0 0 0 0 0 0 0 0 0 0 0 0 0 0 0	2 2 0 1 1 0 0 0 0 0 0 0 7	2 4 0 0 1 0 0 0 0 1 0 0 0 0 0 0 0 0 0 0 0	88 0 1 0 0 1 0 0 0 1 1 0 0 0 1 1 0 0 Tear od S 3rd	0 0 0 0 0 1 0 0 0 0 0 0 0 0 0 0 0 0 0 0	12 16 5 -3 10 6 16 16 17 11 2 2	1st FG% 3PT% FT% 2nd FG% 3PT% FT% 3rd FG% 3PT% FT% 4th FG% 3PT% FT% GM FG% 3PT% FT%	7-19 1-5 0-0 9-17 3-4 3-3 6-18 0-4 1-2 8-17 1-3 3-6 30-71 5-16 7-11	36.8% 20.0% 0% 52.9% 75.0% 100% 50% 47.1% 33.3% 50% 42.3% 42.3% 63.6%
NO. 35 3 11 13 23 4 12 24 21 5 14 2 Tear Tota	Name Sacha Washington Jardyn Cambridge Jardyn Oliver Justine Plasott Iyara Moore Madison Greene Khamil Pierre Aga Makurat Bolla Lada Maria Bolla Lada Maria Jada Brown It	G G G G S S S S S S S S S S S S S S S S	Min 25:08 36:28 26:51 14:40 24:23 05:47 18:03 20:54 14:28 08:55 02:20 02:05	FG M-A 4-10 8-19 1-1 2-9 3-10 2-3 6-9 1-4 0-2 2-3 1-1 0-0 30-71	3P M-A 0-0 3-7 0-0 1-4 0-1 0-0 0-0 0-1 1-2 0-0 0-0 0-0 5-16	M-A 1-2 4-5 0-0 0-0 0-0 0-0 2-4 0-0 0-0 0-0 0-0 0-0 0-0 0-0	0R 5 3 1 0 0 0 0 4 4 0 0 0 0 0 0 2 2 15	7 11 1 2 1 0 3 3 1 2 0 0 1 3 3 2 4 24	12 14 2 2 1 0 7 3 1 2 0 0 3	9F 3 3 0 0 0 0 0 1 0 0 0 0 0 1 1 0 0 0 0 0	FD 4 4 1 0 0 0 2 2 0 0 0 0 0 13	9 23 2 5 6 4 14 2 0 5 2 0 72 Tech	1 5 2 0 0 0 0 0 0 0 0 0 0 0 0 0 0 0 0 0 0	2 2 0 1 1 0 0 0 0 0 0 7	2 4 0 0 1 0 0 0 0 1 0 0 0 0 1 0 0 0 0 1 0	88 0 1 0 0 1 0 0 0 1 0 0 1 0 0 Tear	0 0 0 0 1 0 0 0 0 0 0 0 0 0 0 0 0 0 0 0	12 16 5 -3 10 6 16 16 17 11 2 2	1st FG% 3PT% FT% 2nd FG% 3PT% FT% 3rd FG% 3PT% FT% 4th FG% 3PT% FT% GM FG% 3PT% FT%	7-19 1-5 0-0 9-17 3-4 3-3 6-18 0-4 1-2 8-17 1-3 3-6 30-71 5-16 7-11	36.8% 20.0% 0% 52.9% 75.0% 100% 50% 47.1% 33.3% 50% 42.3% 42.3% 63.6%
NO. 35 3 11 13 23 4 12 24 21 5 14 2 Tear Tota	Name Sacha Washington Sacha Washington Jordyn Cambridge Jordyn Oliver Justine Pissott Iyana Moore Iyana Moore Khamil Pierre Aga Makurat Bella LaChance Ryanne Allen Alyana Mitchell Jada Brown In Is  BISON In Is	G G G G G G G G G G G G G G G G G G G	Min 25:08 36:28 26:51 14:40 24:23 05:47 18:03 20:54 14:28 08:55 02:20 02:05	FG M-A 4-10 8-19 1-1 2-9 3-10 2-3 6-9 1-4 0-2 2-3 1-1 0-0 30-71 Po 5) Pa Se	3P M-A 0-0 3-7 0-0 1-4 0-1 0-0 0-1 0-1 1-2 0-0 0-0 5-16	M-A 1-2 4-5 0-0 0-0 0-0 0-0 0-0 0-0 0-0 0-0 7-11  rom ers	0R 5 3 1 0 0 0 0 4 4 0 0 0 0 0 0 2 2 15	7 11 1 2 1 0 3 3 1 2 0 0 1 3 3 1 2 0 4	12 14 2 2 1 0 7 3 1 2 0 0 3	9F 3 3 0 0 0 0 0 0 0 0 0 0 0 0 0 0 0 0 0 0	FD 4 4 1 0 0 0 2 2 0 0 0 0 0 13	9 23 2 5 6 4 14 2 0 5 2 0 72 Tech	1 5 2 0 0 0 0 0 0 2 0 0 0 0 0 0 0 0 0 0 0	2 2 0 1 1 1 0 0 0 0 0 0 0 0 7 7 1st 10	2 4 0 0 1 0 0 0 0 1 0 0 0 0 0 0 0 0 0 0 0	88 0 1 0 0 1 0 0 0 1 1 0 0 0 1 1 0 0 Tear od S 3rd	0 0 0 0 0 1 0 0 0 0 0 0 0 0 0 0 0 0 0 0	12 16 5 -3 10 6 16 16 17 11 2 2	1st FG% 3PT% FT% 2nd FG% 3PT% FT% 3rd FG% 3PT% FT% 4th FG% 3PT% FT% GM FG% 3PT% FT%	7-19 1-5 0-0 9-17 3-4 3-3 6-18 0-4 1-2 8-17 1-3 3-6 30-71 5-16 7-11	36.8% 20.0% 0% 52.9% 75.0% 100% 50% 47.1% 33.3% 50% 42.3% 42.3% 63.6%

**NASHVILLE, Tenn.** – Graduate student Jordyn Cambridge recorded her fourth double-double of the season on Sunday, as the Nashville, Tennessee, native registered 23 points and 14 rebounds in a 72-50 victory over Lipscomb at Memorial Gymnasium.

Cambridge was electric all afternoon against the Bisons, as she registered her second 20-point performance of the season, while she pulled down a season-best 14 rebounds. The guard added three steals to her stat line to extend her consecutive steals streak to 49-straight games. Cambridge's 23-point, 14-rebound performance against Lipscomb marks the first time that the Nashville, Tennessee, native has recorded a double-double against an NCAA Division I school from the Music City.

With the win, Vanderbilt improves to 10-1 overall this season. It matches the Commodores' best start to a season through 11 games since the 2016-17 campaign. The victory over Lipscomb also marks Vandy's eighth-straight home win over a nonconference opponent.

The Commodores used their depth to outpace the Bisons on Sunday, as all but two players who played for Vanderbilt scored against Lipscomb. The Dores outscored LU 27-9 in points off the bench, led by freshman Khamil Pierre's 14 points. Pierre's 14-point effort against the Bisons matches her career-best performance in the scoring column, while the 6-2 freshman also tied her career-high in rebounds with seven caroms. Junior Sacha Washington also flirted with a double-double against Lipscomb, as the 6-2 forward grabbed 12 rebounds and scored nine points.

The Commodores shot 42.3% as a team in the victory and made a total of five 3-pointers as a team. Defensively, Vandy limited Lipscomb to just 29.7% from the floor, while the Commodores collected eight steals and forced 12 turnovers.

# Game 12 - Dayton - W, 70-53

Dayto	n - 53		Re	ord: 6-	6																	
				FG	3P	FT	Re	bou	nds	For	ıls	TP	AS	то	ST	Blo	cks	+/-	П	Shootii	ng By Po	eriod
NO.	Name		Min	M-A	M-A	M-A	OR	DR	TOT	PF	FD	IP	AS	10	51	BS	BA	+/-	1	st FG%	6-18	33.39
5	Arianna Smith	F	23:50	1-4	0-1	2-3	1	1	2	3	2	4	1	0	ε	0	1	-5	Ш	3PT%	3-4	75.0
23	Mariah Perez	F	10:45	0-5	0-0	0-0	1	1	2	2	1	0	0	1	1	0	2	-10	Ш	FT%	2-2	100
0	Denika Lightbourne	G	01:51	0-0	0-0	0-0	0	0	0	0	0	0	0	1	0	0	0	-2	2	nd FG%	4-15	26.7
10	Ivy Wolf	G	38:12	6-13	5-11	1-1	0	0	0	3	2	18	3	1	3	0	0	-16	Ш	3PT%	1-7	14.3
53	Destiny Bohanon	G	20:44	0-9	0-4	0-0	1	2	3	2	2	0	0	2	0	0	2	-17	Ш	FT%	0-0	0
3	Anyssa Jones		31:52	5-11	2-2	3-4	2	1	3	1	2	15	1	1	1	0	2	-10	3	rd FG%	5-17	29.4
13	Shannon Wheeler		19:51	1-4	0-0	0-0	1	1	2	1	1	2	2	2	0	1	1	-3	Ш	3PT%	2-8	25.0
1	Nayo Lear		26:28	3-7	0-1	2-2	0	3	3	2	2	8	2	5	1	0	0	-5	Ш	FT%	3-4	75
30	Riley Rismiller		20:19	3-6	0-2	0-0	0	3	3	1	0	6	1	3	0	0	0	-7	4	th FG%	4-11	36.4
2	Taisiya Kozlova		05:16	0-2	0-2	0-0	0	1	1	0	0	0	0	0	0	0	0	-9	Ш	3PT%	1-4	25.0
50	Eve Fiala		00:54	0-0	0-0	0-0	2	0	2	0	1	0	0	1	0	0	0	-1	Ш	FT%	3-4	75
Tear							7	2	9			0		2					c	M FG%	19-61	31.1
Tota	ils			19-61	7-23	8-10	15	15	30	15	13	53	10	19	9	1	8	-17	Ш	3PT%	7-23	30.4
													T	echn	ical	Fou	ls::N	ONE	L	FT%	8-10	80.0
																				Dead	Ball Rebo	ounds: 1
/and	erbilt - 70		Re	cord: 11		_	_			_					_			_	-			
			Min	FG M-A	3P M-A	FT M-A		bou	TOT	FO	uls	TP	AS	то	ST	BIG	CKS	+/-	Ш	at FG%	ng By Po	
35	Name Sacha Washington	F	33:51	M-A 5-9	M-A	1-2	4	11	15	2	4	11	3	5	1	6	O.	18	1	3PT%	5-11	45.5 60.0
35	Jordyn Cambridge	G	35:15	8-17	4-8	2-2	3	7	10	2	1	22	3	4	5	1	1	13	Ш	3P1% FT%	3-5 4-8	50.0
11																0			ш.	nd FCov		FO 6
11	Jordyn Oliver	G	33:49	4-7	0-0	3-4	0	3	3	2	3	11	3	2	0	0	o	23	2	nd FG%	10-19	
13	Jordyn Oliver Justine Pissott	G	33:49 33:22	4-7 6-10	0-0	3-4 0-0	2	3	3	2	3	11 17	3	2	0	0	0	23 15	2	3PT%	10-19 4-7	57.1
13	Jordyn Oliver Justine Pissott Iyana Moore	G	33:49 33:22 15:51	4-7	0-0	3-4	2 2	3	3	1 2	3	11	3 1 2	1 3	0	0	0	23 15 9	Ī	3PT% FT%	10-19 4-7 1-2	57.1 50
13	Jordyn Oliver Justine Pissott	G	33:49 33:22	4-7 6-10 1-4	0-0 5-6 0-1	3-4 0-0 0-0	2	3 4 0	3 6 2	2 1 2 2	3	11 17 2	3	2	0	0	0	23 15	Ī	3PT% FT% rd FG%	10-19 4-7 1-2 4-15	57.1 50 26.7
13 23 21	Jordyn Oliver Justine Pissott Iyana Moore Bella LaChance Khamil Pierre	G	33:49 33:22 15:51 11:25	4-7 6-10 1-4 0-1	0-0 5-6 0-1 0-0	3-4 0-0 0-0 1-2	0 2 2 0 1	3 4 0 1	3 6 2 1	2 1 2 2 0	3 0 1	11 17 2 1 4	3 1 2 2 1	2 1 3 0 1	0 1 2 1	0 1 0 0	0 0 0	23 15 9 5	Ī	3PT% FT% rd FG% 3PT%	10-19 4-7 1-2 4-15 0-1	57.1 50 26.7 0.0
13 23 21 12	Jordyn Oliver Justine Pissott Iyana Moore Bella LaChance Khamil Pierre Aga Makurat	G	33:49 33:22 15:51 11:25 12:41	4-7 6-10 1-4 0-1 1-3	0-0 5-6 0-1 0-0 0-0	3-4 0-0 0-0 1-2 2-6	0 2 2 0	3 4 0 1	3 6 2 1	2 1 2 2	3 0 1 3	11 17 2 1	3 1 2 2	1 3 0	0 1 2	0 1 0	0 0 0	23 15 9 5 -1	3	3PT% FT% rd FG% 3PT% FT%	10-19 4-7 1-2 4-15 0-1 1-1	57.1 50 26.7 0.0 100
13 23 21 12 24	Jordyn Oliver Justine Pissott Iyana Moore Bella LaChance Khamil Pierre Aga Makurat Ryanne Allen	G	33:49 33:22 15:51 11:25 12:41 16:06	4-7 6-10 1-4 0-1 1-3 1-3	0-0 5-6 0-1 0-0 0-0 0-1	3-4 0-0 0-0 1-2 2-6 0-0	0 2 2 0 1 0	3 4 0 1 0	3 6 2 1 1 0	2 1 2 2 0 1	3 0 1 3 0	11 17 2 1 4 2	3 1 2 2 1	2 1 3 0 1 4	0 1 2 1 0	0 1 0 0 0	0 0 0 0	23 15 9 5 -1 4	3	3PT% FT% rd FG% 3PT% FT%	10-19 4-7 1-2 4-15 0-1 1-1 7-9	57.1 50 26.7 0.0 100 77.8
13 23 21 12 24 5	Jordyn Oliver Justine Pissott Iyana Moore Bella LaChance Khamil Pierre Aga Makurat	G	33:49 33:22 15:51 11:25 12:41 16:06 05:11	4-7 6-10 1-4 0-1 1-3 1-3 0-0	0-0 5-6 0-1 0-0 0-0 0-1 0-0	3-4 0-0 0-0 1-2 2-6 0-0 0-0	0 2 2 0 1 0	3 4 0 1 0 0	3 6 2 1 1 0	2 1 2 2 0 1	3 0 1 3 0 0	11 17 2 1 4 2 0	3 1 2 2 1 1 0	2 1 3 0 1 4 0	0 1 2 1 0	0 1 0 0 0 0	0 0 0 0 0	23 15 9 5 -1 4 0	3	3PT% FT% rd FG% 3PT% FT% th FG% 3PT%	10-19 4-7 1-2 4-15 0-1 1-1 7-9 2-3	57.1 50 26.7 0.0 100 77.8 66.7
13 23 21 12 24 5 14	Jordyn Oliver Justine Pissott Iyana Moore Bella LaChance Khamil Pierre Aga Makurat Ryanne Allen Aiyana Mitchell Jada Brown	G	33:49 33:22 15:51 11:25 12:41 16:06 05:11 01:36	4-7 6-10 1-4 0-1 1-3 1-3 0-0 0-0	0-0 5-6 0-1 0-0 0-0 0-1 0-0 0-0	3-4 0-0 0-0 1-2 2-6 0-0 0-0	0 2 2 0 1 0 0	3 4 0 1 0 0 1 0	3 6 2 1 1 0 1	2 1 2 2 0 1 0	3 3 0 1 3 0 0	11 17 2 1 4 2 0	3 1 2 2 1 1 0 0	2 1 3 0 1 4 0	0 0 1 2 1 0 0	0 1 0 0 0 0	0 0 0 0 0 0 0 0	23 15 9 5 -1 4 0	3	3PT% FT% rd FG% 3PT% FT% th FG% 3PT% FT%	10-19 4-7 1-2 4-15 0-1 1-1 7-9 2-3 3-5	57.1 50 26.7 0.0 100 77.8 66.7
13 23 21 12 24 5 14 2 Tear	Jordyn Oliver Justine Pissott Iyana Moore Bella LaChance Khamil Pierre Aga Makurat Ryanne Allen Aiyana Mitchell Jada Brown	G	33:49 33:22 15:51 11:25 12:41 16:06 05:11 01:36	4-7 6-10 1-4 0-1 1-3 1-3 0-0 0-0	0-0 5-6 0-1 0-0 0-0 0-1 0-0 0-0 0-0	3-4 0-0 0-0 1-2 2-6 0-0 0-0 0-0	0 2 2 0 1 0 0 0 0	3 4 0 1 0 0 1 0 0	3 6 2 1 1 0 1 0	2 1 2 2 0 1 0 1 0	3 3 0 1 3 0 0 0	11 17 2 1 4 2 0 0 0	3 1 2 2 1 1 0 0	2 1 3 0 1 4 0 0 0	0 0 1 2 1 0 0	0 1 0 0 0 0 0	0 0 0 0 0 0 0 0	23 15 9 5 -1 4 0 0 -1	3	3PT% FT% rd FG% 3PT% FT% sth FG% 3PT% FT%	10-19 4-7 1-2 4-15 0-1 1-1 7-9 2-3 3-5 26-54	57.1 50 26.7 0.0 77.8 66.7 60 48.1
13 23 21 12 24 5 14 2 Tear	Jordyn Oliver Justine Pissott Iyana Moore Bella LaChance Khamil Pierre Aga Makurat Ryanne Allen Aiyana Mitchell Jada Brown	G	33:49 33:22 15:51 11:25 12:41 16:06 05:11 01:36	4-7 6-10 1-4 0-1 1-3 1-3 0-0 0-0	0-0 5-6 0-1 0-0 0-0 0-1 0-0 0-0 0-0	3-4 0-0 0-0 1-2 2-6 0-0 0-0	0 2 2 0 1 0 0	3 4 0 1 0 0 1 0 0	3 6 2 1 1 0 1 0 0	2 1 2 2 0 1 0 1 0	3 3 0 1 3 0 0	11 17 2 1 4 2 0 0	3 1 2 2 1 1 0 0 0	2 1 3 0 1 4 0 0 0 0	0 0 1 2 1 0 0 0 0	0 1 0 0 0 0 0 0	0 0 0 0 0 0 0 0 0	23 15 9 5 -1 4 0 0 -1	3	3PT% FT% rd FG% 3PT% FT% th FG% 3PT% FT%	10-19 4-7 1-2 4-15 0-1 1-1 7-9 2-3 3-5	57.1 50 26.7 0.0 100 77.8 66.7 60 48.1 56.3
13 23 21 12 24 5 14 2 Tear	Jordyn Oliver Justine Pissott Iyana Moore Bella LaChance Khamil Pierre Aga Makurat Ryanne Allen Aiyana Mitchell Jada Brown	G	33:49 33:22 15:51 11:25 12:41 16:06 05:11 01:36	4-7 6-10 1-4 0-1 1-3 1-3 0-0 0-0	0-0 5-6 0-1 0-0 0-0 0-1 0-0 0-0 0-0	3-4 0-0 0-0 1-2 2-6 0-0 0-0 0-0	0 2 2 0 1 0 0 0 0	3 4 0 1 0 0 1 0 0	3 6 2 1 1 0 1 0 0	2 1 2 2 0 1 0 1 0	3 3 0 1 3 0 0 0	11 17 2 1 4 2 0 0 0	3 1 2 2 1 1 0 0 0	2 1 3 0 1 4 0 0 0 0	0 0 1 2 1 0 0 0 0	0 1 0 0 0 0 0 0	0 0 0 0 0 0 0 0 0	23 15 9 5 -1 4 0 0 -1	3	3PT% FT% rd FG% 3PT% FT% sh FG% 3PT% FT% 3PT% FT% FT%	10-19 4-7 1-2 4-15 0-1 1-1 7-9 2-3 3-5 26-54 9-16 9-16	57.1 50 26.7 0.0 100 77.8 66.7 60 48.1 56.3 56.3
13 23 21 12 24 5 14 2	Jordyn Oliver Justine Pissott Iyana Moore Bella LaChance Khamil Pierre Aga Makurat Ryanne Allen Aiyana Mitchell Jada Brown	G G	33:49 33:22 15:51 11:25 12:41 16:06 05:11 01:36	4-7 6-10 1-4 0-1 1-3 1-3 0-0 0-0 0-0	0-0 5-6 0-1 0-0 0-0 0-1 0-0 0-0 0-0	3-4 0-0 0-0 1-2 2-6 0-0 0-0 0-0 0-0	0 2 2 0 1 0 0 0 0	3 4 0 1 0 0 1 0 0 1 28	3 6 2 1 1 0 1 0 0 2	2 1 2 2 0 1 0 1 0	3 3 0 1 3 0 0 0	11 17 2 1 4 2 0 0 0 0 70	3 1 2 2 1 1 0 0 0	2 1 3 0 1 4 0 0 0 0 0	0 0 1 2 1 0 0 0 0	0 1 0 0 0 0 0 0	0 0 0 0 0 0 0 0	23 15 9 5 -1 4 0 0 -1	4	3PT% FT% rd FG% 3PT% FT% sh FG% 3PT% FT% 3PT% FT% FT%	10-19 4-7 1-2 4-15 0-1 1-1 7-9 2-3 3-5 26-54 9-16	57.1 50 26.7 0.0 100 77.8 66.7 60 48.1 56.3 56.3
13 23 21 12 24 5 14 2 Tear	Jordyn Oliver Justine Pissott Jyana Moore Bella LaChance Khamil Pierre Aga Makurat Flyanne Allen Aiyana Mitchell Jada Brown n Daytro	G G G	33:49 33:22 15:51 11:25 12:41 16:06 05:11 01:36 00:54	4-7 6-10 1-4 0-1 1-3 1-3 0-0 0-0 0-0	0-0 5-6 0-1 0-0 0-0 0-1 0-0 0-0 0-0	3-4 0-0 0-0 1-2 2-6 0-0 0-0 0-0 9-16	0 2 2 0 1 0 0 0 0	3 4 0 1 0 0 1 0 0 1 28	3 6 2 1 1 0 1 0 0 2 41	2 1 2 2 0 1 0 1 0	3 3 0 1 3 0 0 0 0	11 17 2 1 4 2 0 0 0 0 70	3 1 2 2 1 1 0 0 0	2 1 3 0 1 4 0 0 0 0 0	0 0 1 2 1 0 0 0 0	0 1 0 0 0 0 0 0	0 0 0 0 0 0 0 0	23 15 9 5 -1 4 0 0 -1	4	3PT% FT% rd FG% 3PT% FT% sh FG% 3PT% FT% 3PT% FT% FT%	10-19 4-7 1-2 4-15 0-1 1-1 7-9 2-3 3-5 26-54 9-16 9-16	57.1 50 26.7 0.0 100 77.8 66.7 60 48.1 56.3 56.3
13 23 21 12 24 5 14 2 Tear Tota	Jordyn Oliver Justine Pissott Iyana Moore Bella LaChance Khamil Pierre Aga Makurat Ryanne Allen Aiyana Mitchell Jada Brown To Jest lead  O (1 <sup>st</sup> 10:	G G G	33:49 33:22 15:51 11:25 12:41 16:06 05:11 01:36 00:54 VAND 9 (3 <sup>rd</sup> 7	4-7 6-10 1-4 0-1 1-3 1-3 0-0 0-0 0-0 26-54	0-0 5-6 0-1 0-0 0-0 0-1 0-0 0-0 0-0 9-16	3-4 0-0 0-0 1-2 2-6 0-0 0-0 0-0 9-16	0 2 2 0 1 0 0 0 0	3 4 0 1 0 0 1 0 0 1 28	3 6 2 1 1 0 0 2 41	2 1 2 2 0 1 0 1 0	3 3 0 1 3 0 0 0 0 0	11 17 2 1 4 2 0 0 0 0 70	3 1 2 2 1 1 0 0 0	2 1 3 0 1 4 0 0 0 0 0	0 0 1 2 1 0 0 0 0	0 1 0 0 0 0 0 0	0 0 0 0 0 0 0 0 0	23 15 9 5 -1 4 0 0 -1	4	3PT% FT% SPT% 3PT% FT% 3PT% FT% 3PT% SM FG% 3PT% FT% Dead	10-19 4-7 1-2 4-15 0-1 1-1 7-9 2-3 3-5 26-54 9-16 9-16	57.1 50 26.7 0.0 100 77.8 66.7 60 48.1 56.3
13 23 21 12 24 5 14 2 Tear Tota	Jordyn Oliver Justine Pissott Iyana Moore Bella LaChance Khami Pierre Aga Makurat Ryanne Allen Aiyana Mitchell Jada Brown  Is  DAYTC  jeest lead    Q (1 <sup>st</sup> 10.   Q (2 <sup>st</sup> 0.   Q (3 <sup>st</sup>	G G G G G G G G G G G G G G G G G G G	33:49 33:22 15:51 11:25 12:41 16:06 05:11 01:36 00:54	4-7 6-10 1-4 0-1 1-3 1-3 0-0 0-0 0-0 26-54	0-0 5-6 0-1 0-0 0-0 0-1 0-0 0-0 0-0 9-16	3-4 0-0 0-0 1-2 2-6 0-0 0-0 0-0 9-16 from	0 2 2 0 1 0 0 0 0 1 1 13	3 4 0 1 0 0 1 0 0 1 28	3 6 2 1 1 0 0 0 2 41	2 1 2 2 0 1 0 1 0	3 3 0 1 3 0 0 0 0 0 0 1 15	11 17 2 1 4 2 0 0 0 0 70	3 1 2 2 1 1 0 0 0	2 1 3 0 1 4 0 0 0 0 20	0 0 1 2 1 0 0 0 0 0	0 1 0 0 0 0 0 0 0 0	0 0 0 0 0 0 0 0 0 1 s::N	23 15 9 5 -1 4 0 -1 17 ONE	3 4 0	3PT% FT% rd FG% 3PT% ST FG% 3PT% ST FG% 3PT% 5PT% Dead	10-19 4-7 1-2 4-15 0-1 1-1 7-9 2-3 3-5 26-54 9-16 9-16	57.1 50 26.7 0.0 100 77.8 66.7 60 48.1 56.3 56.3
13 23 21 12 24 5 14 2 Tear Tota Bigg Best	Jordyn Oliver Justine Pissott Iyana Moore Bella LaChance Khamil Pierre Aga Makurat Ryanne Allen Aiyana Mitchell Jada Brown Tolest lead 0 (1st 10: Scoring Run) 9(4st 9:45 Changes	G G G G O O O O O	33:49 33:22 15:51 11:25 12:41 16:06 05:11 01:36 00:54 VAND 9 (3 <sup>rd</sup> 7	4-7 6-10 1-4 0-1 1-3 1-3 0-0 0-0 0-0 0-0 26-54	0-0 5-6 0-1 0-0 0-0 0-1 0-0 0-0 0-0 9-16	3-4 0-0 0-0 1-2 2-6 0-0 0-0 0-0 9-16 from	0 2 2 0 1 0 0 0 0 1 1 13	3 4 0 1 0 0 1 0 0 1 28	3 6 2 1 1 0 0 0 2 41 7	2 1 2 2 0 1 0 1 0	3 3 0 1 3 0 0 0 0 0 0 15 3 15 32 17	11 17 2 1 4 2 0 0 0 0 70	3 1 2 2 1 1 0 0 0	2 1 3 0 1 4 0 0 0 0 0	0 0 1 2 1 0 0 0 0 0	0 1 0 0 0 0 0 0	0 0 0 0 0 0 0 0 0	23 15 9 5 -1 4 0 0 -1 17 ONE	4	3PT% FT% rd FG% 3PT% ST FG% 3PT% ST FG% 3PT% 5PT% Dead	10-19 4-7 1-2 4-15 0-1 1-1 7-9 2-3 3-5 26-54 9-16 9-16	52.6 57.1' 50 26.7 0.0 100 77.8 66.7 60.7 48.1' 56.3 56.3
13 23 21 12 24 5 14 2 Tear Tota Bigg Best Leac	Jordyn Oliver Justine Pissott Iyana Moore Bella LaChance Khami Pierre Aga Makurat Ryanne Allen Aiyana Mitchell Jada Brown  Is  DAYTC  jeest lead    Q (1 <sup>st</sup> 10.   Q (2 <sup>st</sup> 0.   Q (3 <sup>st</sup>	G G G G O) 1	33:49 33:22 15:51 11:25 12:41 16:06 05:11 01:36 00:54 VAND 9 (3 <sup>rd</sup> 7	4-7 6-10 1-4 0-1 1-3 0-0 0-0 0-0 0-0 26-54	0-0 5-6 0-1 0-0 0-0 0-1 0-0 0-0 0-0 9-16	3-4 0-0 0-0 1-2 2-6 0-0 0-0 0-0 9-16 from	0 2 2 0 1 0 0 0 0 1 1 13	3 4 0 1 0 0 1 0 0 1 28	3 6 2 1 1 0 0 0 2 41	2 1 2 2 0 1 0 1 0	3 3 0 1 3 0 0 0 0 0 0 1 15	11 17 2 1 4 2 0 0 0 0 70	3 1 2 2 1 1 0 0 0 0	2 1 3 0 1 4 0 0 0 0 20	0 0 1 2 1 0 0 0 0 0	0 1 0 0 0 0 0 0 0 0	0 0 0 0 0 0 0 0 0 1 s::N	23 15 9 5 -1 4 0 -1 17 ONE	3 4 0	3PT% FT% FT% SPT% SPT% SPT% SPT% SPT% SPT% SPT% SP	10-19 4-7 1-2 4-15 0-1 1-1 7-9 2-3 3-5 26-54 9-16 9-16	57.1 50 26.7 0.0 100 77.8 66.7 60 48.1 56.3 56.3

**NASHVILLE, Tenn.** – The Vanderbilt women's basketball team extended its winning streak to four games on Wednesday, as the Commodores collected a 70-53 victory over Dayton inside Memorial Gymnasium.

Vandy got a double-double performance from graduate student Jordyn Cambridge and junior Sacha Washington, while sophomore Justine Pissott drilled a career-best five 3-pointers in the victory over the Flyers. Vanderbilt shot a season-best 48.1% from the field and an even more impressive 56.3% from behind the arc.

With the win, Vanderbilt improves to 11-1 overall on the year. It is the Commodores' best start to a season season the 2011-12 campaign.

It is the second time this season that Cambridge and Washington have each recorded a double-double in the same game, as the last time came back on Nov. 9 in the victory at UT Martin back. Cambridge scored a team-high 22 points against the Flyers and pulled down 10 rebounds to record her second-consecutive double-double and her fifth overall this season. Cambridge's 22 points against Dayton come off the heels of her 23-point effort against Lipscomb, marking the first time in her career that she has scored 20 or more points in back-to-back games. The Nashville, Tennessee, native added five steals to her ledger, as she moved into third on Vanderbilt's all-time steals list with 287 career steals.

Meanwhile, Washington added a team-high 15 rebounds and scored 11 points to post also post her fifth double-double of the 2023-24 campaign. The 6-2 forward also added a career-best six blocks to her stat line against the Flyers.

The Commodores drained nine 3-point field goals in the victory over Dayton. Pissott led the charge from behind the arc for Vanderbilt, as she drilled a career-best five 3-point field goals en route to a career-high 17-point performance. Graduate student Jordyn Oliver rounded out Vandy's quartet of double-digit scorers on the day with an 11-point performance against the Flyers.



## Game 13 - Fairleigh Dickson - W. 73-41

					FG	3F	F	т	Bak	oun	oh	For	ile					BI	ocks		Shooti	ng By Po	riod
NO.	Name			Min	M-A				OR I		TOT		FD	TP	AS	то	ST	BS	BA	+/-	1st FG%	3-13	23.1%
20	Teneisia Brow	vn	F	20:19	3-6	0-1	1 1-	2	1	3	4	4	3	7	0	2	0	Ω	0	-5	3PT%	2-10	20.0%
45	Lilly Parke		F	28:02	1-13	2 1-1	0 2-	2	3	2	5	5	2	5	1	2	4	0	1	-24	FT%	1-2	50%
1	Staci Williams	3	G	28:11	5-8	2-	1 0-	0	0	1	1	3	2	12	1	4	0	0	0	-20	2nd FG%	4-11	36.4%
11	Abby Conklin		G	40:00	4-13	3 3-1	2 0-	0	0	2	2	1	1	11	4	2	2	0	0	-32	3PT%	2.7	28.6%
13	Abaigeal Bab	ore	G	18:46	0-5	0	1 1-	2	1	5	6	2	3	1	0	3	0	0	0	-25	FT%	1-3	33.39
2	Wilma Sorens	sen		12:41	0-0	0-1	0-	0	0	1	1	0	2	0	0	0	0	0	0	-10	ard FG%	2-14	14.3%
3	Bella Toomey			07:18	0-0	0-1	0-	0	0	0	0	3	0	0	0	3	0	0	0	-17	3PT%	1-10	10.0%
14	Nickie Carter			09:44	1-5	1-	1 0-	0	1	1	2	0	0	3	0	0	0	0	0	-17	FT%	2-2	100%
33	Allie McGinn			10:47	0-0	0-1	0-	0	0	0	0	1	0	0	0	0	0	1	0	-17	4th FG%	6:13	46.2%
21	Rebecca Ose	ei-Owusu		13:34	1-1	0-1	0-	1	2	2	4	3	3	2	1	4	1	0	0	-1	3PT%	2.8	25.0%
4	Mia Andrews			08:33	0-1	0-	1 0-	0	0	0	0	1	0	0	0	0	0	0	0	3	FT%	0-0	0%
22	Jada Elston			02:05	0-0	0-1	0-	0	0	0	0	0	1	0	1	0	0	0	0	5	GM FG%	15-51	29.4%
Tear	n							Т	2	3	5			0		2					3PT%	7-35	20.0%
Tota	ls				15-5	1 7-3	5 4-	7 1	10 :	20	30	23	17	41	8	22	7	-1	- 1	-32	FT%	4-7	57.1%
															Т	ech	nica	Fo	uls::t	IONE	Dead	Ball Rebo	unds: 1.
and	erbilt - 73			Pos	ord:	12-1																	
					FG	3P	F	т	B.	hou	ınde	E/	ouls	. 1				BI	ocks		Shooti	ng By Po	riod
NO.	Name			Min	M-A	M-A	ı,		OR		тот	PE	FD		AS	TC	ST	BS		+/-	1st EG%	8-16	50.0%
35	Sacha Washi	naton	F	18:58	5-7	0-0	4	.1	3	4	7	2	3	14	. 0	3	0	0	0	21	3PT%	2-5	40.0%
3	Jordyn Camb			22:25	3-10		0		1	3	4	1	4	7	6	0	3	0	0	24	FT%	5-6	83.3%
11	Jordyn Oliver		G	13:34	3-4	0-0	1	2	1	1	2	1	2	7	4	1	3	0	0	30	and FG%	11-17	64.7%
23	Ivana Moore		G	20:31	4-8	2-5	4	5	1	2	3	2	5	14	2	1	2	0	1	31	3PT%	3-7	42.9%
24	Aga Makurat		G	23:20	2-7	1-4	1	2	0	1	1	0	2	6	0	2	1	0	0	15	FT%	3-4	75%
13	Justine Pisso	tt	ì	20:29	1-4	1-4	2	2	0	1	1	1	4	5	1	2	0	1	0	14	ard FG%	3-15	20.0%
12	Khamil Pierre			20:03	5-9	0-0	2	2	4	3	7	4	- 1	12	0	2	0	0	0	22	3PT%	0.6	0.0%
21	Bella LaChan	ce		18:08	0-2	0-1	0	0	0	2	2	0	- 1	0	0	1	1	0	0	9	FT%	6-7	85.7%
2	Jada Brown			18:46	0-4	0-4	0	0	0	4	4	2	0	0	2	2	0	0	0	5	4th FG%	4:13	30.8%
5	Ryanne Allen			15:38	3-4	2-3	0	0	2	3	5	4	- 1	8	1	2	1	0	0	2	3PT%	2-7	28.6%
14	Aiyana Mitche	ell		08:08	0-2	0-0	0	0	1	2	3	0	0	0	0	1	0	0	0	-13	FT%	0.0	20.0%
Tear	n								4	2	6			0		0				_	GM FG%	26-61	42.6%
Tota	is				26-6	1 7-29	14	17	17	28	45	17	23	73	16	17	11	1 1	- 1	32	3PT%	7-25	28.0%
			_				-	_	_	_	_	_			-	ook	nion	Eo	ulout	ONE		14:17	82.4%
																ecn	ilica	· FO	uis	OIVE		Ball Rebo	
		FDU	т	VAND	Y				_				_								Dead	Den Hebt	unua. 1,
Riaa	est lead	0 (1st 10:00)	40	0 (4 <sup>th</sup> 8	UB)	Point			_	FDL		ND	Y	Pe	riod								
	Scoring Run	7(4 <sup>th</sup> 0:20)		4(2 <sup>nd</sup> 8			over:	3	_	11		30 26	4			1st	2nd	3rd	4th	ОТ			
	Changes		0	4(2 8	50)	Paint Seco	0			12		10	-	FD	υ	9	11	7	14	41			
	Changes s Tied		0		-	Fast			ıce	4		10	-	_	_	_	_		-	_			
	with Lead	00:00	ř	39:51	-	Benc			_	5		25	-	1AV	NDY	23	28	12	10	73			

**NASHVILLE, Tenn.** – The Vanderbilt women's basketball team extended its winning streak to five games, as the Commodores collected a 73-41 victory over FDU on Friday at Memorial Gymnasium.

Vanderbilt got a double-digit scoring performance from a trio of Commodores in the victory over the Knights. Juniors Sacha Washington and Iyana Moore each scored 14 points in the win, while freshman Khamil Pierre added 12 points off the bench. It was a full team effort for the Commodores on Friday, as Vandy outscored the Knights 25-5 in points off the bench.

The win improves Vanderbilt's record to 12-1 overall this season. It marks the first time since the 2011-12 campaign that the Commodores have begun a season with a 12-1 mark, which is tied for the second-best start to a season through the first 13 games in program history. The 12 victories for Vanderbilt this season also match last season's win total.

Vanderbilt locked up FDU defensively throughout the night. Vanderbilt limited the Knights to just 29.4% from the field and forced FDU into 22 turnovers, which turned into 30 points off turnovers for the Dores.

### Game 14 - Radford - W, 80-53

Radfo	ord - 53	_	Res	FG						_	_	_	_		_			_	_			
			Min	M-A	3P M-A	FT M-A			Inds		uls	TP	AS	то	ST	Blo	BA	+/-		Shootir FG%	ng By P	
15	Name Terissa Lavoile-Brice	E	29:04	M-A 0-1	M-A 0-0	3-4	0	7	7	0	5	3	1	2	2	0	0	-24		FG% 3PT%	5-13	38.5%
22			25:20	2-8	0-0	1-1	2	3	5	1	1	5	1	4	1	0	0	-32		SP1% FT%	2-6	100%
22	Taniya Hanner						1		5			-						-				
1	Pa'Shence Traylor-Walker	G	19:53	3-7	0-3	0-0	0	- 1	- 1	3	2	6	1	3	0	0	0	-23		FG%	6-14	42.9%
4	Joi Williams	G	31:46	4-12	2-6	1-2	1	7	8	2	1	11	2	5	1	0	0	-14		3PT%	1-4	25.0%
11	Ashlyn Traylor-Walker	G	29:42	6-15	2-4	4-4	2	2	4	1	4	18	0	5	1	0	2	-22		FT%	5-6	83.3%
2	Reniva Jones		04:42	0-1	0-1	0-0	0	0	0	0	0	0	0	2	0	0	0	-14		FG%	3-13	23.1%
33	Ellie Taylor		25:14	1-6	0-2	1-2	0	2	2	3	1	3	2	1	0	0	0	-7		зрт%	0-5	0.0%
3	Maci Rhoades		07:10	0-1	0-1	0-0	0	2	2	0	0	0	0	0	0	0	0	0		FT%	1-1	100%
30	Bria Beverly		16:49	2-4	0-0	1-1	0	2	2	0	1	5	1	0	0	0	2	0		FG%	5-16	31.3%
23	Kirby Brown		05:01	1-1	0-0	0-0	2	0	2	0	0	2	0	0	1	1	0	2		3PT%	1-4	25.0%
12	Arshae Jackson		03:46	0-0	0-0	0-0	0	0	0	2	0	0	0	1	0	0	0	0		FT%	3-5	60%
52	Emma Fox		01:33	0-0	0-0	0-0	2	1	3	0	0	0	0	0	0	0	0	-1		FG%	19-56	33.9%
Tear		_,					1	- 1	2	-		0		1	-	-	_	_		3PT%	4-19	21.1%
Tota				19-56	4-19	11-14	10	28	38	10	15	53	8	24	6	1	4	-27		FT%	11-14	78.6%
·				10 00	4 10		10	- 20	00	12.	10	3						ONE		Dead I	Ball Reb	ounds: 3, 0
uno	erbilt - 80		1100	cord: 13	3P	FT	_		_	_	_	_										
							He	bou	nds	Fo	uls		• •		~~	Blo	cks	,		Shootin	ng By P	eriod
NO.	Name		Min	M-A	M-A	M-A	OR	DR	nds TOT	PF		TP	AS	то	ST	Blo	CKS BA	+/-		Shootir FG%	11-24	45.8%
NO.	Khamil Pierre	F	23:55	M-A 4-9	M-A 0-0	M-A 1-1	OR O	DR 5	<b>тот</b>	PF 2	FD 1	9	3	1	0	BS 1	0	18	1 <sup>st</sup>			
	Khamil Pierre Sacha Washington	F	23:55 27:52	M-A 4-9 6-9	M-A 0-0 0-0	M-A 1-1 0-0	0 4	5 5	тот 5 9	2 2	1 2	9	3 4	1 5	0	88 1 1	0 0	18 27	1 <sup>st</sup>	FG% 3PT% FT%	11-24	45.8%
12	Khamil Pierre Sacha Washington Jordyn Cambridge	F	23:55 27:52 30:33	M-A 4-9 6-9 8-12	M-A 0-0 0-0 2-6	M-A 1-1 0-0 0-0	0 4 0	5 5 3	5 9 3	2 2 1	1 2 3	9 12 18	3 4 5	1 5 1	0 3 8	1 1 0	0 0 0	18 27 35	1 <sup>st</sup>	FG% 3PT%	11-24 5-8	45.8% 62.5%
12 35	Khamil Pierre Sacha Washington Jordyn Cambridge	F	23:55 27:52	M-A 4-9 6-9	M-A 0-0 0-0	M-A 1-1 0-0 0-0 0-0	0 4	5 5	тот 5 9	2 2	1 2	9	3 4	1 5	0 3 8 0	88 1 1	0 0	18 27	1 <sup>st</sup> 2 <sup>nd</sup>	FG% 3PT% FT%	11:24 5-8 1-1	45.8% 62.5% 100%
12 35 3 13 23	Khamil Pierre Sacha Washington Jordyn Cambridge Justine Pissott Iyana Moore	F	23:55 27:52 30:33 18:54 24:27	M-A 4-9 6-9 8-12 4-13 4-10	M-A 0-0 0-0 2-6 2-6 2-3	M-A 1-1 0-0 0-0 0-0 0-0	0 4 0 1	5 5 3 1 3	5 9 3 2 4	2 2 1 1 4	1 2 3 0	9 12 18 10 10	3 4 5 1 4	1 5 1 3	0 3 8 0 2	1 1 0 0 0	0 0 0 0 0	18 27 35 7 16	1 <sup>st</sup> 2 <sup>nd</sup>	FG% 3PT% FT% FG%	11-24 5-8 1-1 8-17	45.8% 62.5% 100% 47.1%
12 35 3 13 23 5	Khamil Pierre Sacha Washington Jordyn Cambridge Justine Pissott Iyana Moore Ryanne Allen	FGG	23:55 27:52 30:33 18:54 24:27 18:18	M-A 4-9 6-9 8-12 4-13 4-10 2-6	M-A 0-0 0-0 2-6 2-6 2-3 2-3	M-A 1-1 0-0 0-0 0-0 0-0 2-2	0 4 0 1	5 5 3 1 3	5 9 3 2 4 2	2 2 1 1 4 0	1 2 3 0 0 3	9 12 18 10 10 8	3 4 5 1 4	1 5 1 3 1 0	0 3 8 0 2 1	1 1 0 0 0	0 0 0 0 0 0	18 27 35 7 16	1 <sup>st</sup> 2 <sup>nd</sup>	FG% 3PT% FT% FG% 3PT%	11-24 5-8 1-1 8-17 1-4	45.8% 62.5% 100% 47.1% 25.0%
12 35 3 13 23	Khamil Pierre Sacha Washington Jordyn Cambridge Justine Pissott Iyana Moore	FGG	23:55 27:52 30:33 18:54 24:27	M-A 4-9 6-9 8-12 4-13 4-10	M-A 0-0 0-0 2-6 2-6 2-3	M-A 1-1 0-0 0-0 0-0 0-0	0 4 0 1	5 5 3 1 3	5 9 3 2 4	2 2 1 1 4	1 2 3 0	9 12 18 10 10	3 4 5 1 4	1 5 1 3 1 0	0 3 8 0 2 1	1 1 0 0 0	0 0 0 0 0	18 27 35 7 16	1 <sup>st</sup> 2 <sup>nd</sup> 3 <sup>rd</sup>	FG% 3PT% FT% FG% 3PT% FT%	11-24 5-8 1-1 8-17 1-4 0-0	45.8% 62.5% 100% 47.1% 25.0% 0%
12 35 3 13 23 5	Khamil Pierre Sacha Washington Jordyn Cambridge Justine Pissott Iyana Moore Ryanne Allen Aga Makurat Bella LaChance	FGG	23:55 27:52 30:33 18:54 24:27 18:18 20:30 20:46	M-A 4-9 6-9 8-12 4-13 4-10 2-6 2-5 2-2	M-A 0-0 0-0 2-6 2-6 2-3 2-3 2-4 0-0	M-A 1-1 0-0 0-0 0-0 0-0 2-2 0-0 0-0	0 4 0 1 1	5 5 3 1 3 1 1 1	5 9 3 2 4 2	PF 2 2 1 1 4 0 2 1	1 2 3 0 0 3 1	9 12 18 10 10 8 6 4	3 4 5 1 4 1 0 4	1 5 1 3 1 0 0	0 3 8 0 2 1 0 3	1 1 0 0 0 0 2	0 0 0 0 0 1 0	18 27 35 7 16	1 <sup>st</sup> 2 <sup>nd</sup> 3 <sup>rd</sup>	FG% 3PT% FT% FG% 3PT% FT%	11-24 5-8 1-1 8-17 1-4 0-0 10-13	45.8% 62.5% 100% 47.1% 25.0% 0% 76.9%
12 35 3 13 23 5 24	Khamil Pierre Sacha Washington Jordyn Cambridge Justine Pissott Iyana Moore Ryanne Allen Aga Makurat Bella LaChance Jada Brown	FGG	23:55 27:52 30:33 18:54 24:27 18:18 20:30 20:46 11:29	M-A 4-9 6-9 8-12 4-13 4-10 2-6 2-5 2-2 1-4	M-A 0-0 0-0 2-6 2-6 2-3 2-3 2-4 0-0 0-2	M-A 1-1 0-0 0-0 0-0 2-2 0-0 0-0 0-0	0 4 0 1 1 1 1 1 1 1	5 5 3 1 3 1 1 3 3	5 9 3 2 4 2 2 4 4	2 2 1 1 4 0 2 1	1 2 3 0 0 3 1 1	9 12 18 10 10 8 6 4 2	3 4 5 1 4 1 0 4 0	1 5 1 3 1 0 0 1	0 3 8 0 2 1 0 3	1 1 0 0 0 0 2 0	0 0 0 0 0 1 0 0	18 27 35 7 16 10 13 13 -4	1 <sup>st</sup> 2 <sup>nd</sup> 3 <sup>rd</sup>	FG% 3PT% FT% FG% 3PT% FT% FG% 3PT%	11-24 5-8 1-1 8-17 1-4 0-0 10-13 3-4	45.8% 62.5% 100% 47.1% 25.0% 0% 76.9% 75.0%
12 35 3 13 23 5 24 21	Khamil Pierre Sacha Washington Jordyn Cambridge Justine Pissott Iyana Moore Ryanne Allen Aga Makurat Bella LaChance	FGG	23:55 27:52 30:33 18:54 24:27 18:18 20:30 20:46	M-A 4-9 6-9 8-12 4-13 4-10 2-6 2-5 2-2	M-A 0-0 0-0 2-6 2-6 2-3 2-3 2-4 0-0	M-A 1-1 0-0 0-0 0-0 0-0 2-2 0-0 0-0	0 4 0 1 1 1 1	5 5 3 1 3 1 1 1	5 9 3 2 4 2 2	PF 2 2 1 1 4 0 2 1	1 2 3 0 0 3 1	9 12 18 10 10 8 6 4	3 4 5 1 4 1 0 4	1 5 1 3 1 0 0	0 3 8 0 2 1 0 3	1 1 0 0 0 0 2	0 0 0 0 0 1 0	18 27 35 7 16 10 13	1 <sup>st</sup> 2 <sup>nd</sup> 3 <sup>rd</sup>	FG% 3PT% FT% FG% 3PT% FT% FG% 3PT% FT%	11-24 5-8 1-1 8-17 1-4 0-0 10-13 3-4 2-2	45.8% 62.5% 100% 47.1% 25.0% 0% 76.9% 75.0% 100%
12 35 3 13 23 5 24 21 2	Khamil Pierre Sacha Washington Jordyn Cambridge Justine Pissott Iyana Moore Ryanne Allen Aga Makurat Bella LaChance Jada Brown Aiyana Mitchell	FGG	23:55 27:52 30:33 18:54 24:27 18:18 20:30 20:46 11:29	M-A 4-9 6-9 8-12 4-13 4-10 2-6 2-5 2-2 1-4	M-A 0-0 0-0 2-6 2-6 2-3 2-3 2-4 0-0 0-2	M-A 1-1 0-0 0-0 0-0 2-2 0-0 0-0 0-0	0 4 0 1 1 1 1 1 1 1	5 5 3 1 3 1 1 3 3	5 9 3 2 4 2 2 4 4	2 2 1 1 4 0 2 1	1 2 3 0 0 3 1 1	9 12 18 10 10 8 6 4 2	3 4 5 1 4 1 0 4 0	1 5 1 3 1 0 0 1	0 3 8 0 2 1 0 3	1 1 0 0 0 0 2 0	0 0 0 0 0 1 0 0	18 27 35 7 16 10 13 13 -4	1 <sup>st</sup> 2 <sup>nd</sup> 3 <sup>rd</sup> 4 <sup>th</sup>	FG% 3PT% FT% FG% 3PT% FG% 3PT% FT% FT%	11-24 5-8 1-1 8-17 1-4 0-0 10-13 3-4 2-2 4-18	45.8% 62.5% 100% 47.1% 25.0% 0% 76.9% 75.0% 100%
12 35 3 13 23 5 24 21 2 14	Khamil Pierre Sacha Washington Jordyn Cambridge Justine Pissott Iyana Moore Ryanne Allen Aga Makurat Bella LaChance Jada Brown Aiyana Mitchell	FGG	23:55 27:52 30:33 18:54 24:27 18:18 20:30 20:46 11:29	M-A 4-9 6-9 8-12 4-13 4-10 2-6 2-5 2-2 1-4	M-A 0-0 0-0 2-6 2-6 2-3 2-3 2-4 0-0 0-2	M-A 1-1 0-0 0-0 0-0 2-2 0-0 0-0 1-2	0R 0 4 0 1 1 1 1 1 1 0	5 5 3 1 3 1 1 3 3 0	5 9 3 2 4 2 2 4 4 4 0	PF 2 2 1 1 4 0 2 1 1 1 1	1 2 3 0 0 3 1 1	9 12 18 10 10 8 6 4 2	3 4 5 1 4 1 0 4 0	1 5 1 3 1 0 0 1 0	0 3 8 0 2 1 0 3	1 1 0 0 0 0 2 0	0 0 0 0 0 1 0 0	18 27 35 7 16 10 13 13 -4	2 <sup>nd</sup> 3 <sup>rd</sup> 4 <sup>th</sup>	FG% 3PT% FT% FG% 3PT% FG% 3PT% FT% FG% 3PT%	11-24 5-8 1-1 8-17 1-4 0-0 10-13 3-4 2-2 4-18 1-8	45.8% 62.5% 100% 47.1% 25.0% 0% 76.9% 75.0% 100% 22.2% 12.5%
12 35 3 13 23 5 24 21 2 14 Tear	Khamil Pierre Sacha Washington Jordyn Cambridge Justine Pissott Iyana Moore Ryanne Allen Aga Makurat Bella LaChance Jada Brown Aiyana Mitchell	FGG	23:55 27:52 30:33 18:54 24:27 18:18 20:30 20:46 11:29	M-A 4-9 6-9 8-12 4-13 4-10 2-6 2-5 2-2 1-4 0-2	M-A 0-0 0-0 2-6 2-6 2-3 2-3 2-4 0-0 0-2 0-0	M-A 1-1 0-0 0-0 0-0 2-2 0-0 0-0 1-2	0R 0 4 0 1 1 1 1 1 1 1	5 5 3 1 3 1 1 3 3 0	5 9 3 2 4 2 2 4 4 0 0 3	PF 2 2 1 1 4 0 2 1 1 1 1	1 2 3 0 0 3 1 1 0	9 12 18 10 10 8 6 4 2 1	3 4 5 1 4 1 0 4 0 0	1 5 1 3 1 0 0 1 0 0	0 3 8 0 2 1 0 3 0 0	8S 1 1 0 0 0 0 0 2 0 0 0	BA 0 0 0 0 0 1 0 0 0 0	18 27 35 7 16 10 13 13 -4 0	2 <sup>nd</sup> 3 <sup>rd</sup> 4 <sup>th</sup>	FG% 3PT% FT% FG% 3PT% FT% 3PT% FT% FG% 3PT% FF% FG% 3PT%	11-24 5-8 1-1 8-17 1-4 0-0 10-13 3-4 2-2 4-18 1-8 1-2	45.8% 62.5% 100% 47.1% 25.0% 0% 76.9% 75.0% 100% 22.2% 12.5% 50%
12 35 3 13 23 5 24 21 2 14 Tear	Khamil Pierre Sacha Washington Jordyn Cambridge Justine Pissott Iyana Moore Ryanne Allen Aga Makurat Bella LaChance Jada Brown Aiyana Mitchell	FGG	23:55 27:52 30:33 18:54 24:27 18:18 20:30 20:46 11:29	M-A 4-9 6-9 8-12 4-13 4-10 2-6 2-5 2-2 1-4 0-2	M-A 0-0 0-0 2-6 2-6 2-3 2-3 2-4 0-0 0-2 0-0	M-A 1-1 0-0 0-0 0-0 2-2 0-0 0-0 1-2	0R 0 4 0 1 1 1 1 1 1 1	5 5 3 1 3 1 1 3 3 0	5 9 3 2 4 2 2 4 4 0 0 3	PF 2 2 1 1 4 0 2 1 1 1 1	1 2 3 0 0 3 1 1 0	9 12 18 10 10 8 6 4 2 1	3 4 5 1 4 1 0 4 0 0	1 5 1 3 1 0 0 1 0 0	0 3 8 0 2 1 0 3 0 0	8S 1 1 0 0 0 0 0 2 0 0 0	BA 0 0 0 0 0 1 0 0 0 0	18 27 35 7 16 10 13 13 -4 0	2 <sup>nd</sup> 3 <sup>rd</sup> 4 <sup>th</sup>	FG% 3PT% FT% FG% 3PT% FT% 3PT% FT% FG% 3PT% FF% FG% 3PT% FG%	11-24 5-8 1-1 8-17 1-4 0-0 10-13 3-4 2-2 4-18 1-8 1-2 33-72	45.8% 62.5% 100% 47.1% 25.0% 0% 76.9% 75.0% 100% 22.2% 50% 45.8%
12 35 3 13 23 5 24 21 2 14 Tear	Khamil Pierre Sacha Washington Jordyn Cambridge Justine Pissott Iyana Moore Ryanne Allen Aga Makurat Bella LaChance Jada Brown Aiyana Mitchell	FGG	23:55 27:52 30:33 18:54 24:27 18:18 20:30 20:46 11:29	M-A 4-9 6-9 8-12 4-13 4-10 2-6 2-5 2-2 1-4 0-2	M-A 0-0 0-0 2-6 2-6 2-3 2-3 2-4 0-0 0-2 0-0	M-A 1-1 0-0 0-0 0-0 2-2 0-0 0-0 1-2	0R 0 4 0 1 1 1 1 1 1 1	5 5 3 1 3 1 1 3 3 0	5 9 3 2 4 2 2 4 4 0 0 3	PF 2 2 1 1 4 0 2 1 1 1 1	1 2 3 0 0 3 1 1 0	9 12 18 10 10 8 6 4 2 1	3 4 5 1 4 1 0 4 0 0	1 5 1 3 1 0 0 1 0 0	0 3 8 0 2 1 0 3 0 0	8S 1 1 0 0 0 0 0 2 0 0 0	BA 0 0 0 0 0 1 0 0 0 0	18 27 35 7 16 10 13 13 -4 0	2 <sup>nd</sup> 3 <sup>rd</sup> 4 <sup>th</sup>	FG% 3PT% FT% FG% 3PT% FT% FG% 3PT% FT% FG% 3PT% FF% FG% 3PT% FT% FF% FF% FF%	11-24 5-8 1-1 8-17 1-4 0-0 10-13 3-4 2-2 4-18 1-8 1-2 33-72 10-24 4-5	45.8% 62.5% 100% 47.1% 25.0% 0% 76.9% 75.0% 100% 22.2% 45.8% 41.7%
12 35 3 13 23 5 24 21 2 14 Tear	Khamil Pierre Sacha Washington Jordyn Cambridge Justine Pissott Iyana Moore Ryanne Allen Aga Makurat Bella LaChance Jada Brown Aiyana Mitchell	F G G G	23:55 27:52 30:33 18:54 24:27 18:18 20:30 20:46 11:29	M-A 4-9 6-9 8-12 4-13 4-10 2-6 2-5 2-2 1-4 0-2	M-A 0-0 0-0 2-6 2-6 2-3 2-3 2-4 0-0 0-2 0-0	M-A 1-1 0-0 0-0 0-0 0-0 2-2 0-0 0-0 0-0 1-2	OR 0 4 0 1 1 1 1 1 1 1 1 1 1 1 1 1 1 1 1 1	DR 5 5 3 1 3 1 1 3 3 0 2 27	5 9 3 2 4 2 2 4 4 0 3 38	PF 2 2 1 1 4 0 2 1 1 1 1 1 1 1 1 1 1 1 1 1 1 1 1 1 1	FD 1 2 3 0 0 3 1 1 0 1 1 1 1 2	9 12 18 10 10 8 6 4 2 1 0	3 4 5 1 4 1 0 4 0 0	1 5 1 3 1 0 0 1 1 0 0 1 1 1 3 sechn	0 3 8 0 2 1 0 3 0 0	88 1 1 0 0 0 0 2 0 0 0 0	BA 0 0 0 0 0 0 1 0 0 0 0 0 0 1 1 Is::N	18 27 35 7 16 10 13 13 -4 0	2 <sup>nd</sup> 3 <sup>rd</sup> 4 <sup>th</sup>	FG% 3PT% FT% FG% 3PT% FT% FG% 3PT% FT% FG% 3PT% FF% FG% 3PT% FT% FF% FF% FF%	11-24 5-8 1-1 8-17 1-4 0-0 10-13 3-4 2-2 4-18 1-8 1-2 33-72 10-24 4-5	45.8% 62.5% 100% 47.1% 25.0% 0% 76.9% 75.0% 100% 22.2% 45.8% 41.7% 80.0%
12 35 3 13 23 5 24 21 2 14 Tear	Khamil Pierre Sacha Washington Jordyn Cambridge Justine Pissott Iyana Moore Ryanne Allen Aga Makurat Bella LaChance Jada Brown Alyana Mitchell T RAD	F G G G	23:55 27:52 30:33 18:54 24:27 18:18 20:30 20:46 11:29 03:16	M-A 4-9 6-9 8-12 4-13 4-10 2-6 2-5 2-2 1-4 0-2	M-A 0-0 0-0 2-6 2-6 2-3 2-3 2-4 0-0 0-2 0-0	M-A 1-1 0-0 0-0 0-0 0-0 2-2 0-0 0-0 1-2 4-5	OR 0 4 0 1 1 1 1 1 1 1 1 1 1 1 1 1 1 1 1 1	5 5 3 1 3 1 1 3 3 0 2 2 27	5 9 3 2 4 2 2 4 4 0 3 38	PF 2 2 1 1 4 0 2 1 1 1 1 1 1 1 1 1 1 1 1 1 1 1 1 1 1	FD 1 2 3 0 0 3 1 1 0 1 1 1 1 2	9 12 18 10 10 8 6 4 2 1	3 4 5 1 4 1 0 4 0 0	1 5 1 3 1 0 0 1 0 0 1 13 sechn	0 3 8 0 2 1 0 3 0 0	88 1 1 0 0 0 0 0 0 0 0 0 0 0 0 0 0 0 0 0 0	BA 0 0 0 0 0 0 1 0 0 0 1 1 0 0 0	18 27 35 7 16 10 13 13 -4 0	2 <sup>nd</sup> 3 <sup>rd</sup> 4 <sup>th</sup>	FG% 3PT% FT% FG% 3PT% FT% FG% 3PT% FT% FG% 3PT% FF% FG% 3PT% FT% FF% FF% FF%	11-24 5-8 1-1 8-17 1-4 0-0 10-13 3-4 2-2 4-18 1-8 1-2 33-72 10-24 4-5	45.8% 62.5% 100% 47.1% 25.0% 0% 76.9% 75.0% 100% 22.2% 45.8% 41.7% 80.0%
12 35 3 13 23 5 24 21 2 14 Tear Tota	Khamil Pierre Sacha Washington Jordyn Cambridge Justine Pissott Iyana Moore Ryamin Allen Aga Makurat Aga Makurat Jada Broom Aiyana Mitchell III III III III III III III III III	F G G G	23:55 27:52 30:33 18:54 24:27 18:18 20:30 20:46 11:29 03:16	M-A 4-9 6-9 8-12 4-13 4-10 2-6 2-5 2-2 1-4 0-2 33-72	M-A 0-0 0-0 2-6 2-6 2-3 2-3 2-4 0-0 0-2 0-0 10-24	M-A 1-1 0-0 0-0 0-0 0-0 2-2 0-0 0-0 1-2 4-5	OR 0 4 0 1 1 1 1 1 1 1 1 1 1 1 1 1 1 1 1 1	5 5 3 1 3 1 1 3 3 0 0 2 27	TOT 5 9 3 2 4 4 2 2 4 4 4 0 3 38	PF 2 2 1 1 4 0 2 1 1 1 1 1 1 1 1 1 1 1 1 1 1 1 1 1 1	FD 1 2 3 0 0 3 1 1 0 1 1 1 1 2	9 12 18 10 10 8 6 4 2 1 0	3 4 5 1 4 1 0 4 0 0	1 5 1 3 1 0 0 1 0 0 1 13 sechn	0 3 8 0 2 1 0 3 0 0	88 1 1 0 0 0 0 0 0 0 0 0 0 0 0 0 0 0 0 0 0	BA 0 0 0 0 0 0 1 0 0 0 1 1 0 0 0	18 27 35 7 16 10 13 13 -4 0	2 <sup>nd</sup> 3 <sup>rd</sup> 4 <sup>th</sup>	FG% 3PT% FT% FG% 3PT% FT% FG% 3PT% FT% FG% 3PT% FF% FG% 3PT% FT% FF% FF% FF%	11-24 5-8 1-1 8-17 1-4 0-0 10-13 3-4 2-2 4-18 1-8 1-2 33-72 10-24 4-5	45.8% 62.5% 100% 47.1% 25.0% 0% 76.9% 75.0% 100% 22.2% 45.8% 41.7% 80.0%
12 35 3 13 23 5 24 21 2 14 Tear Tota	Khamil Pierre Sacha Washington Jordyn Cambridge Justine Pissott Iyana Moore Ryanne Allen Aga Makurat Bella LaChance Jada Brown Ayana Mitchell In  RAD Igest lead  1 (1 <sup>16</sup> ,55) Sooring Run (1 <sup>6</sup> ,55)	F G G G	23:55 27:52 30:33 18:54 24:27 18:18 20:30 20:46 11:29 03:16	M-A 4-9 6-9 8-12 4-13 4-10 2-6 2-5 2-2 1-4 0-2 33-72	M-A 0-0 0-0 2-6 2-6 2-3 2-3 2-4 0-0 0-2 0-0 10-24	M-A 1-1 0-0 0-0 0-0 0-0 0-0 0-0 0-0 0-0 1-2 4-5	OR 0 4 0 1 1 1 1 1 1 1 1 1 1 1 1 1 1 1 1 1	5 5 5 3 1 1 3 1 1 3 3 0 2 27	5 9 3 2 4 2 2 4 4 0 0 3 38	PF 2 2 1 1 4 0 2 1 1 1 1 1 1 1 1 1 1 1 1 1 1 1 1 1 1	FD 1 2 3 0 0 3 1 1 1 0 1 1 1 2	9 12 18 10 10 8 6 4 2 1 0	3 4 5 1 4 1 0 4 0 0	1 5 1 3 1 0 0 0 1 1 3 schm	0 3 8 0 2 1 0 3 0 0	88 1 1 0 0 0 0 0 0 0 0 0 0 0 0 0 0 0 0 0	8A 0 0 0 0 0 0 0 0 0 0 0 0 0 0 0 0 0 0 0	18 27 35 7 16 10 13 13 -4 0	2 <sup>nd</sup> 3 <sup>rd</sup> 4 <sup>th</sup>	FG% 3PT% FT% FG% 3PT% FT% FG% 3PT% FT% FG% 3PT% FF% FG% 3PT% FT% FF% FF% FF%	11-24 5-8 1-1 8-17 1-4 0-0 10-13 3-4 2-2 4-18 1-8 1-2 33-72 10-24 4-5	45.8% 62.5% 100% 47.1% 25.0% 0% 76.9% 75.0% 100% 22.2% 45.8% 41.7% 80.0%
12 35 3 13 23 5 24 21 2 14 Tear Tota	Khamil Pierre Sacha Washington Jordyn Cambridge Justine Pissott Iyana Moore Ryanna Allen Aga Makurat Bella LaCibroce Aliyana Mitchell  II	F G G G G 32	23:55 27:52 30:33 18:54 24:27 18:18 20:30 20:46 11:29 03:16	M-A 4-9 6-9 8-12 4-13 4-10 2-6 2-5 2-2 1-4 0-2 33-72	M-A 0-0 0-0 2-6 2-3 2-3 2-4 0-0 0-2 0-0	M-A 1-1 0-0 0-0 0-0 0-0 0-0 0-0 0-0 1-2 4-5  Chan	OR 0 4 0 1 1 1 1 1 1 1 1 1 1 1 1 1 1 1 1 1	5 5 5 3 1 1 3 3 0 2 27 RAD 8 26 3	5 9 3 2 4 2 2 4 4 0 3 3 38 VAN 36 42 8	PF 2 2 1 1 4 0 2 1 1 1 1 1 1 1 1 1 1 1 1 1 1 1 1 1 1	FD 1 2 3 0 0 3 1 1 1 0 1 1 1 2	9 12 18 10 10 8 6 4 2 1 0 80	3 4 5 1 4 1 0 4 0 0	1 5 1 3 1 0 0 0 1 1 3 schm	0 3 8 0 2 1 0 3 0 0 1 7 iical	88 1 1 0 0 0 0 0 0 0 0 0 0 0 0 0 0 0 0 0	8A 0 0 0 0 0 0 0 0 0 0 0 0 0 0 0 0 0 0 0	18 27 35 7 16 10 13 13 -4 0	2 <sup>nd</sup> 3 <sup>rd</sup> 4 <sup>th</sup>	FG% 3PT% FT% FG% 3PT% FT% FG% 3PT% FT% FG% 3PT% FF% FG% 3PT% FT% FF% FF% FF%	11-24 5-8 1-1 8-17 1-4 0-0 10-13 3-4 2-2 4-18 1-8 1-2 33-72 10-24 4-5	45.8% 62.5% 100% 47.1% 25.0% 0% 76.9% 75.0% 100% 22.2% 45.8% 41.7% 80.0%
12 35 3 13 23 5 24 21 2 14 Tear Tota	Khamil Pierre Sacha Washington Jordyn Cambridge Justine Pissott Iyana Moore Ryanne Allen Aga Makurat Bella LaChance Jada Brown Ayana Mitchell In  RAD Igest lead  1 (1 <sup>16</sup> ,55) Sooring Run (1 <sup>6</sup> ,55)	F G G G G 32	23:55 27:52 30:33 18:54 24:27 18:18 20:30 20:46 11:29 03:16	M-A 4-9 6-9 8-12 4-13 4-10 2-6 2-5 2-2 1-4 0-2 33-72	M-A 0-0 0-0 2-6 2-6 2-3 2-3 2-4 0-0 0-2 0-0 10-24	M-A 1-1 0-0 0-0 0-0 0-0 0-0 0-0 0-0 1-2 4-5  Chan	OR 0 4 0 1 1 1 1 1 1 1 1 1 1 1 1 1 1 1 1 1	5 5 5 3 1 1 3 1 1 3 3 0 2 27	5 9 3 2 4 2 2 4 4 0 0 3 38	PF 2 2 1 1 4 0 2 1 1 1 1 1 1 1 1 1 1 1 1 1 1 1 1 1 1	FD 1 2 3 0 0 0 3 1 1 0 1 1 1 1 2	9 12 18 10 10 8 6 4 2 1 0 80	3 4 5 1 4 1 0 4 0 0 0 22 Te	1 5 1 3 1 0 0 0 1 1 0 0 0 1 1 13 echn	0 3 8 0 2 1 0 3 0 0 1 7 iical	888 1 1 0 0 0 0 0 0 0 0 0 0 0 0 0 0 0 0	BA 0 0 0 0 0 0 0 0 0 0 0 0 0 0 0 0 0 0 0	18 27 35 7 16 10 13 13 -4 0 ONE	2 <sup>nd</sup> 3 <sup>rd</sup> 4 <sup>th</sup>	FG% 3PT% FT% FG% 3PT% FT% FG% 3PT% FT% FG% 3PT% FF% FG% 3PT% FT% FF% FF% FF%	11-24 5-8 1-1 8-17 1-4 0-0 10-13 3-4 2-2 4-18 1-8 1-2 33-72 10-24 4-5	45.8% 62.5% 100% 47.1% 25.0% 0% 76.9% 75.0% 100% 22.2% 45.8% 41.7% 80.0%

NASHVILLE, Tenn. – The Vanderbilt women's basketball team closed out the 2023-24 nonconference portion of its schedule on Sunday with an 80-53 victory over Radford at Memorial Gymnasium.

Vanderbilt got another balanced effort from the entire roster in the win over the Highlanders. A total of four Dores scored double-digit points in the victory, while every Vanderbilt player who played on Sunday scored in the victory.

Graduate student Jordyn Cambridge was electric on both sides of the floor. The Nashville, Tennessee, native scored a team-high 18 points, collected a season-high eight steals, and dished out a team-best five assists. It is the first time this season that Cambridge has had 15-plus points, 5-plus assists, and 5-plus steals in a game, while it is the third time in her career she has accomplished the feat.

The win over the Highlanders improves Vanderbilt's overall record to 13-1 this season, tying the Commodores with the 2006-07 squad for the most wins prior to SEC play in school history.

Junior Sacha Washington nearly had a double-double against the Highlanders with a 12-point, 9-rebound effort. Fellow junior Iyana Moore and sophomore Justine Pissott, each scored 10 points in Sunday's victory over Radford. Freshman Khamil Pierre tallied nine points and pulled down five rebounds in her first collegiate start, while sophomore Ryanne Allen provided eight points off the bench for the Dores

The Commodores forced an opponent into 20-plus turnovers for the second-straight game, as Radford turned the ball over 24 times, which led to 30 points off turnovers for the Dores.

# Game 15 - at Mississippi State - W, 71-63

Vand	erbilt - 71		Re	cord: 14																		
				FG	3P	FT			nds	Fou		тр	ΔS	то	ST		cks	+/-		ooting	Ву Ро	eriod
	Name		Min	M-A	M-A	M-A	OR	DR	TOT		FD				ï	BS	BA		1 <sup>st</sup> FG	% 8	-15	53.3%
35	Sacha Washington	F	39:04	4-11	0-0	1-1	0	3	3	3	5	9	3	3	2	3	3	3	3P1	196	1-6	16.7%
3	Jordyn Cambridge	G	23:28	3-8	0-3	1-1	1	2	3	5	2	7	4	3	2	0	0	-2	FT?	6	1-1	100%
11	Jordyn Oliver	G	33:58	3-5	0-0	0-0	4	5	9	1	2	6	3	5	4	0	2	-7	2 <sup>nd</sup> FG	% 7	-13	53.8%
13	Justine Pissott	G	26:18	3-6	3-5	0-0	0	1	1	1	0	9	0	4	0	0	0	-5	3P1	P% :	3-6	50.0%
23	Iyana Moore	G	38:45	10-16	3-6	6-6	1	4	5	2	4	29	2	4	1	0	- 1	4	FT9	16	1-1	100%
24	Aga Makurat		13:42	1-5	0-4	0-0	1	1	2	0	0	2	1	0	0	0	0	10	3rd FG	% 8	-16	50.09
12	Khamil Pierre		03:02	1-1	0-0	0-0	0	1	1	1	0	2	0	0	0	0	0	3	3P1	P% :	2-3	66.79
21	Bella LaChance		17:48	1-1	0-0	2-2	0	3	3	2	1	4	2	0	0	0	0	8	FT9	۱ <b>۵</b> :	2-2	1009
5	Ryanne Allen		03:56	1-2	1-2	0-0	0	2	2	0	0	3	0	0	0	0	0	11	4th FG	% 4	-11	36.49
Tear	n						2	4	6			0		1					3P1	P% :	1-5	20.09
Tota	ls			27-55	7-20	10-10	9	26	35	15	14	71	15	20	9	3	6	5	FT9	16 1	5-6	1009
													Te	chn	ical	Foul	ls::N	ONE	GM FG	% 2	7-55	49.19
																			3P1	P% 7	-20	35.09
																			FTS	No. 1	0-10	100.09
																			D	ead Bal	Rebo	unds: 0,
Missi	ssippi St 66		Re	cord: 13																		
				FG	3P	FT		bou		Fou		TP	AS	то	ST	Blo		+/-		ooting		
	Name		Min	M-A	M-A	M-A	OR			PF I				-	-	BS	BA		1st FG		-13	46.29
5	Erynn Barnum	F	16:39	0-3	0-0	2-2	2	1	3		2	2	0	0	1	0	1	0	3P1		1-5	20.09
4	Jessika Carter	С	32:23	3-7	0-0	0-0	4	8	12		4	6	1	2	0	3	0	-2	FT?		1-2	509
2	Jerkaila Jordan	G	30:49	8-17	1-7	4-5	0	2	2		6	21	5	3	6	0	0	-1	2 <sup>nd</sup> FG		-20	30.09
3	Lauren Park-Lane	G	32:20	1-4	1-3	0-0	0	2	2		0	3	6	3	0	0	0	-5	3P1		1-4	25.09
21	Debreasha Powe	G	34:16	7-12	1-5	0-0	0	2	2		0	15	0	1	0	1	0	-11	FT9		5-7	85.79
0	Darrione Rogers		20:41	3-6	3-5	3-3	0	1	1		2	12	1	3	0	0	0	4	3rd FG	% 8	-13	61.59
14	Mjracle Sheppard		23:16	2-5	0-0	0-0	1	0	1		0	4	1	1	6	0	1	0	3P1	F% :	1-4	25.09
22	Jasmine Brown-Hagger		03:46	0-2	0-0	0-0	0	0	0		0	0	0	1	0	0	1	-11	FT9	16 1	0-0	09
24	Quanirah Montague		05:50	1-2	0-0	1-2	1	0	1	0	1	3	0	0	0	2	0	1	4th FG	% 5	-12	41.79
Tear							1	3	4			0		0					3P1	P% :	3-7	42.99
Tota	ls			25-58	6-20	10-12	9	19	28	14	15	66	14	14	13	6	3	-5	FT9	۱۵ :	3-3	1009
													Te	chn	ical	Foul	ls::N	ONE	GM FG	% 2	5-58	43.19
																			3P1	P% 6	-20	30.09
																			FT9	No. 1	0-12	83.39
																			D	ead Bal	Rebo	unds: 0,
	VAN		MSU	T 150	nints f		1.7	ΔΝ	MSU	_							-					
Biac	est lead 7 (1st 6:57)	7 /	(2 <sup>nd</sup> 5:5		irnove			AN 16	26	P	eric			riod			1					
Reet	Scoring Run 9(2 <sup>nd</sup> 1:18)		2 <sup>nd</sup> 8:0		int	ers		96	28	_		1st	2nd	3rd	4th	тот	1					
		3	2 8:0			Chance		15	5	V	٩N	18	18	20	15	71						
		5			et Bre			6	12	$\vdash$				H			ŧ					
		-									SII	14	19	17	16	66						
	with Lead 32:33		05:00		ench		_	11	19	IV.	30	14	10	17	16	99						

STARKVILLE, Miss. – The Vanderbilt women's basketball team opened SEC play by collecting a 71-66 victory at Mississippi State on Thursday to improve to 14-1 on the year.

The Commodores got a season-best 29-point performance from junior Iyana Moore, as the Murfreesboro, Tennessee, native shot a blistering 66.7% from the floor and hit a game-high three 3-pointers. For the second-straight game, every Vanderbilt player that played scored in the victory.

The Dores open SEC play with a road win for the first time since the 2008-09 season, when Vandy collected an 85-76 victory at Alabama back on Jan. 8, 2009. The victory also pushes Vanderbilt's overall record to 14-1, which is the program's best start since the 2006-07 campaign.

Van derbilt shot 49.1% from the floor in the win, while the Commodores outrebounded the Bulldogs 35-28 on the night. The Dores went a perfect 10-of-10 from the free throw in the victory.



## Game 16 - Florida - W 63-57

Floric	ia - 57		Re	ord: 9-																		
				FG	3P	FT		bou		Fou		TP	AS	то	ST	Blo		+/-			ng By P	
NO.	Name		Min	M-A	M-A	M-A	OR	DR	TOT		FD	1.	дЗ	.0	31	BS	BA		181	FG%	8-16	50.05
25	Faith Dut	F	19:44	2-4	0-0	2-3	1	1	2	5	2	6	1	3	1	1	1	-2		3PT%	2-5	40.05
24	Ra Shaya Kyle	С	14:44	1-3	0-0	0-0	0	5	5	1	0	2	0	2	0	1	1	1		FT%	1-1	100
2	Aliyah Matharu	G	21:22	5-17	1-6	2-2	3	2	5	5	6	13	0	3	3	0	2	1	2 <sup>n</sup>	d FG%	3-10	30.0
4	Zipporah Broughton	G	26:13	2-6	0-2	0-0	1	0	1	1	0	4	4	2	1	0	0	-4		3PT%	0-3	0.0
13	Laila Reynolds	G	21:10	0-1	0-0	0-0	1	4	5	1	1	0	0	2	0	0	0	-10		FT%	1-2	501
5	Alberte Rimdal		10:25	0-1	0-1	0-0	0	0	0	0	1	0	1	3	0	0	0	-8	3rc	FG%	7-17	41.2
23	Leilani Correa		37:59	8-18	2-5	4-5	0	3	3	4	3	22	2	5	5	1	1	-6	- 1	3PT%	1-5	20.0
20	Jeriah Warren		29:44	2-4	0-1	0-0	1	4	5	2	1	4	0	3	5	0	0	-3		FT%	4-5	80'
21	Eriny Kindred		15:48	3-4	0-0	0-0	2	1	3	4	0	6	0	0	2	1	0	2	att	FG%	5-16	31.3
6	Kenza Salgues		02:51	0-1	0-1	0-0	0	1	1	0	0	0	0	0	0	0	0	-1	1	3PT%	0-3	0.0
Tear	n						0	4	4			0		1						FT%	2-2	100
Tota	ls			23-59	3-16	8-10	9	25	34	23	14	57	8	24	17	4	5	-6	GI	4 FG%	23-59	39.0
_													Te	achn	ical	Fou	le··N	ONE	1	3PT%	3-16	18.8
																		0.42		FT%	8-10	80.0
																			_	Dead	Rall Rehi	unds: 1
and	erbilt - 63		Res	ord: 15	-1 (2-0	)																
				FG	3P	FT	_				nils						ocks				na By Pe	eriod
									ınds	II Fo												
NO.	Name		Min	M-A	M-A	M-A			TOT		ouls FD	TP	AS	то	ST	BIG	BA	+/-	191	FG%	3-12	
<b>NO</b> .	Name Sacha Washington	F	Min 22:15									<b>TP</b>	AS 1	<b>TO</b>	ST 1			+/- 2	181			25.0
		F		M-A	M-A	M-A	OR	DR	тот	PF	FD			-	-	BS	ВА		191	FG%	3-12	25.0 33.3
35	Sacha Washington		22:15	M-A 2-8	M-A 0-0	M-A 4-6	OR 3	DR 4	<b>тот</b>	PF 5	FD 4	8	1	3	1	BS 1	BA 1	2	ľ	FG% 3PT%	3-12 1-3	25.0 33.3 100
35 3	Sacha Washington Jordyn Cambridge	G	22:15 39:22	M-A 2-8 8-15	M-A 0-0 2-4	M-A 4-6 6-8	0R 3	DR 4 8	7 8	PF 5	4 6	8 24	1	3	1	1 0	1 1	2	ľ	FG% 3PT% FT%	3-12 1-3 4-4	25.0° 33.3° 100° 40.0°
35 3 11	Sacha Washington Jordyn Cambridge Jordyn Oliver	G	22:15 39:22 31:14	M-A 2-8 8-15 1-1	M-A 0-0 2-4 0-0	M-A 4-6 6-8 3-4	0R 3 0 2	DR 4 8 3	7 8 5	PF 5 1 1	4 6 3	8 24 5	1 3 1	3 7 3	1 3 3	1 0 0	1 1 0	2 6 7	ľ	FG% 3PT% FT%	3-12 1-3 4-4 6-15	25.0 33.3 100 40.0 25.0
35 3 11 13	Sacha Washington Jordyn Cambridge Jordyn Oliver Justine Pissott	G	22:15 39:22 31:14 28:56	M-A 2-8 8-15 1-1 1-6	M-A 0-0 2-4 0-0 0-3	M-A 4-6 6-8 3-4 0-0	0R 3 0 2	4 8 3 5	7 8 5 5	5 1 1 2	4 6 3 0	8 24 5	1 3 1 1	3 7 3 2	1 3 3 1	1 0 0 1	1 1 0 0	2 6 7 12	2 <sup>n</sup>	FG% 3PT% FT% d FG% 3PT% FT%	3-12 1-3 4-4 6-15 1-4	25.0 33.3 100 40.0 25.0 100
35 3 11 13 23	Sacha Washington Jordyn Cambridge Jordyn Oliver Justine Pissott Iyana Moore	G	22:15 39:22 31:14 28:56 40:00	2-8 8-15 1-1 1-6 6-12	M-A 0-0 2-4 0-0 0-3 2-5	M-A 4-6 6-8 3-4 0-0 6-6	OR 3 0 2 0 0	9 8 3 5 3	7 8 5 5 3	PF 5 1 1 2 2	4 6 3 0 6	8 24 5 2	1 3 1 1 0	3 7 3 2 4	1 3 3 1 3	1 0 0 1 0	1 1 0 0	2 6 7 12 6	2 <sup>n</sup>	FG% 3PT% FT% FG% 3PT% FT%	3-12 1-3 4-4 6-15 1-4 2-2 3-14	25.0 33.3 100 40.0 25.0 100 21.4
35 3 11 13 23 12	Sacha Washington Jordyn Cambridge Jordyn Oliver Justine Pissott Iyana Moore Khamil Pierre	G	22:15 39:22 31:14 28:56 40:00 26:31	M-A 2-8 8-15 1-1 1-6 6-12 0-8	M-A 0-0 2-4 0-0 0-3 2-5 0-0	M-A 4-6 6-8 3-4 0-0 6-6 4-6	OR 3 0 2 0 0 1	DR 4 8 3 5 3 4	7 8 5 5 3 5	PF 5 1 1 2 2 3	4 6 3 0 6 4	8 24 5 2 20 4	1 3 1 1 0 2	3 7 3 2 4 4	1 3 3 1 3 3	1 0 0 1 0 0	1 1 0 0 0 2	2 6 7 12 6 3	2 <sup>n</sup>	FG% 3PT% FT% d FG% 3PT% FT%	3-12 1-3 4-4 6-15 1-4 2-2	25.0 33.3 100 40.0 25.0 100 21.4 0.0
35 3 11 13 23 12 24	Sacha Washington Jordyn Cambridge Jordyn Oliver Justine Pissott Iyana Moore Khamil Pierre Aga Makurat	G	22:15 39:22 31:14 28:56 40:00 26:31 10:26	M-A 2-8 8-15 1-1 1-6 6-12 0-8 0-1	M-A 0-0 2-4 0-0 0-3 2-5 0-0 0-1	M-A 4-6 6-8 3-4 0-0 6-6 4-6 0-0	OR 3 0 2 0 0 1 0	DR 4 8 3 5 3 4 1	7 8 5 5 3 5	5 1 1 2 2 3 0	6 3 0 6 4 0	8 24 5 2 20 4 0	1 3 1 1 0 2	3 7 3 2 4 4 4	1 3 3 1 3 3	1 0 0 1 0 0 3	1 1 0 0 0 2	2 6 7 12 6 3 -6	2 <sup>n</sup>	FG% 3PT% FT% d FG% 3PT% FT% 3PT% FT%	3-12 1-3 4-4 6-15 1-4 2-2 3-14 0-2 10-14	25.0° 33.3° 100° 40.0° 25.0° 100° 21.4° 0.0° 71.4°
35 3 11 13 23 12 24 5	Sacha Washington Jordyn Cambridge Jordyn Oliver Justine Pissott Iyana Moore Khamil Pierre Aga Makurat Ryanne Allen Bella LaChance	G	22:15 39:22 31:14 28:56 40:00 26:31 10:26 00:38	M-A 2-8 8-15 1-1 1-6 6-12 0-8 0-1 0-0	M-A 0-0 2-4 0-0 0-3 2-5 0-0 0-1 0-0	M-A 4-6 6-8 3-4 0-0 6-6 4-6 0-0 0-0	OR 3 0 2 0 0 1 0 0 0	DR 4 8 3 5 3 4 1	7 8 5 5 3 5 1 0	5 1 1 2 2 3 0	6 3 0 6 4 0 0	8 24 5 2 20 4 0	1 3 1 1 0 2 0	3 7 3 2 4 4 2 0	1 3 3 1 3 1 0	1 0 0 1 0 0 3 0	1 1 0 0 0 2 0	2 6 7 12 6 3 -6	2 <sup>n</sup>	FG% 3PT% FT% d FG% 3PT% FT% 3PT% FT%	3-12 1-3 4-4 6-15 1-4 2-2 3-14 0-2 10-14 6-10	25.0° 33.3° 100° 40.0° 25.0° 100° 21.4° 0.0° 71.4°
35 3 11 13 23 12 24 5 21 Tear	Sacha Washington Jordyn Cambridge Jordyn Oliver Justine Pissott Iyana Moore Khamil Pierre Aga Makurat Ryanne Allen Bella LaChance	G	22:15 39:22 31:14 28:56 40:00 26:31 10:26 00:38	M-A 2-8 8-15 1-1 1-6 6-12 0-8 0-1 0-0 0-0	M-A 0-0 2-4 0-0 0-3 2-5 0-0 0-1 0-0	M-A 4-6 6-8 3-4 0-0 6-6 4-6 0-0 0-0	OR 3 0 2 0 0 1 0 0 0 5	DR 4 8 3 5 3 4 1 0	7 8 5 5 3 5 1 0 0 5	PF 5 1 1 2 2 3 0 0 0	4 6 3 0 6 4 0 0	8 24 5 2 20 4 0 0	1 3 1 1 0 2 0 0	3 7 3 2 4 4 2 0 0	1 3 3 1 3 3 1 0 0	8S 1 0 0 1 0 0 3 0 0	BA 1 1 0 0 0 2 0 0	2 6 7 12 6 3 -6 0	2 <sup>n</sup>	FG% 3PT% FT%  FG% 3PT% FG% 3PT% FT%  FG% 3PT% FT%	3-12 1-3 4-4 6-15 1-4 2-2 3-14 0-2 10-14 6-10 2-4	25.0° 33.3° 100° 40.0° 25.0° 100° 21.4° 0.0° 71.4° 60.0° 50.0°
35 3 11 13 23 12 24 5 21	Sacha Washington Jordyn Cambridge Jordyn Oliver Justine Pissott Iyana Moore Khamil Pierre Aga Makurat Ryanne Allen Bella LaChance	G	22:15 39:22 31:14 28:56 40:00 26:31 10:26 00:38	M-A 2-8 8-15 1-1 1-6 6-12 0-8 0-1 0-0	M-A 0-0 2-4 0-0 0-3 2-5 0-0 0-1 0-0	M-A 4-6 6-8 3-4 0-0 6-6 4-6 0-0 0-0	OR 3 0 2 0 0 1 0 0	DR 4 8 3 5 3 4 1 0 0	7 8 5 5 3 5 1 0	PF 5 1 1 2 2 3 0 0 0	6 3 0 6 4 0 0	8 24 5 2 20 4 0 0	1 3 1 1 0 2 0 0	3 7 3 2 4 4 2 0 0	1 3 3 1 3 1 0 0	1 0 0 1 0 0 0 0 0 0 0 0 0 0 0 0 0 0 0 0	BA 1 1 0 0 0 2 0 0 0	2 6 7 12 6 3 -6 0 0	2 <sup>n</sup>	FG% 3PT% FT% 4 FG% 3PT% FT% 3PT% FT% 4 FG% 3PT% FT%	3-12 1-3 4-4 6-15 1-4 2-2 3-14 0-2 10-14 6-10 2-4 7-10	25.0° 33.3° 100° 40.0° 25.0° 100° 21.4° 0.0° 71.4° 60.0° 50.0° 70°
35 3 11 13 23 12 24 5 21 Tear	Sacha Washington Jordyn Cambridge Jordyn Oliver Justine Pissott Iyana Moore Khamil Pierre Aga Makurat Ryanne Allen Bella LaChance	G	22:15 39:22 31:14 28:56 40:00 26:31 10:26 00:38	M-A 2-8 8-15 1-1 1-6 6-12 0-8 0-1 0-0 0-0	M-A 0-0 2-4 0-0 0-3 2-5 0-0 0-1 0-0	M-A 4-6 6-8 3-4 0-0 6-6 4-6 0-0 0-0	OR 3 0 2 0 0 1 0 0 0 5	DR 4 8 3 5 3 4 1 0 0	7 8 5 5 3 5 1 0 0 5	PF 5 1 1 2 2 3 0 0 0	4 6 3 0 6 4 0 0	8 24 5 2 20 4 0 0	1 3 1 1 0 2 0 0	3 7 3 2 4 4 2 0 0	1 3 3 1 3 1 0 0	1 0 0 1 0 0 0 0 0 0 0 0 0 0 0 0 0 0 0 0	BA 1 1 0 0 0 2 0 0 0	2 6 7 12 6 3 -6 0	2 <sup>n</sup>	FG% 3PT% FT% d FG% 3PT% FT% 3PT% FG% 3PT% FT% 4 FG% 3PT% FT% 4 FG% 4 FG%	3-12 1-3 4-4 6-15 1-4 2-2 3-14 0-2 10-14 6-10 2-4 7-10 18-51	25.0° 33.3° 100° 40.0° 25.0° 100° 21.4° 0.0° 71.4° 60.0° 50.0° 70° 35.3°
35 3 11 13 23 12 24 5 21 Tear	Sacha Washington Jordyn Cambridge Jordyn Oliver Justine Pissott Iyana Moore Khamil Pierre Aga Makurat Ryanne Allen Bella LaChance	G	22:15 39:22 31:14 28:56 40:00 26:31 10:26 00:38	M-A 2-8 8-15 1-1 1-6 6-12 0-8 0-1 0-0 0-0	M-A 0-0 2-4 0-0 0-3 2-5 0-0 0-1 0-0	M-A 4-6 6-8 3-4 0-0 6-6 4-6 0-0 0-0	OR 3 0 2 0 0 1 0 0 0 5	DR 4 8 3 5 3 4 1 0 0	7 8 5 5 3 5 1 0 0 5	PF 5 1 1 2 2 3 0 0 0	4 6 3 0 6 4 0 0	8 24 5 2 20 4 0 0	1 3 1 1 0 2 0 0	3 7 3 2 4 4 2 0 0	1 3 3 1 3 1 0 0	1 0 0 1 0 0 0 0 0 0 0 0 0 0 0 0 0 0 0 0	BA 1 1 0 0 0 2 0 0 0	2 6 7 12 6 3 -6 0 0	2 <sup>n</sup>	FG% 3PT% FT% d FG% 3PT% FT% 3PT% FT% 4 FG% 3PT% FT% 4 FG% 3PT% 4 FG% 3PT% 4 FG% 3PT%	3-12 1-3 4-4 6-15 1-4 2-2 3-14 0-2 10-14 6-10 2-4 7-10 18-51 4-13	25.0 33.3 100 40.0 25.0 100 21.4 0.0 71.4 60.0 50.0 70 35.3 30.8
35 3 11 13 23 12 24 5 21 Tear	Sacha Washington Jordyn Cambridge Jordyn Oliver Justine Pissott Iyana Moore Khamil Pierre Aga Makurat Ryanne Allen Bella LaChance	G	22:15 39:22 31:14 28:56 40:00 26:31 10:26 00:38	M-A 2-8 8-15 1-1 1-6 6-12 0-8 0-1 0-0 0-0	M-A 0-0 2-4 0-0 0-3 2-5 0-0 0-1 0-0	M-A 4-6 6-8 3-4 0-0 6-6 4-6 0-0 0-0	OR 3 0 2 0 0 1 0 0 0 5	DR 4 8 3 5 3 4 1 0 0	7 8 5 5 3 5 1 0 0 5	PF 5 1 1 2 2 3 0 0 0	4 6 3 0 6 4 0 0	8 24 5 2 20 4 0 0	1 3 1 1 0 2 0 0	3 7 3 2 4 4 2 0 0	1 3 3 1 3 1 0 0	1 0 0 1 0 0 0 0 0 0 0 0 0 0 0 0 0 0 0 0	BA 1 1 0 0 0 2 0 0 0	2 6 7 12 6 3 -6 0 0	2 <sup>n</sup>	FG% 3PT% FT% d FG% 3PT% FT% 3PT% FT% 3PT% FG% 3PT% FG% 3PT% FG% 3PT% FT%	3-12 1-3 4-4 6-15 1-4 2-2 3-14 0-2 10-14 6-10 2-4 7-10 18-51 4-13 23-30	25.0° 33.3° 100° 40.0° 25.0° 100° 21.4° 0.0° 71.4° 60.0° 50.0° 70° 35.3° 30.8° 76.7°
35 3 11 13 23 12 24 5 21 Tear	Sacha Washington Jordyn Cambridge Jordyn Oliver Justine Plasott Iyana Moore Khamil Pierre Aga Makurat Ryanne Allen Bella LaChance	G G G G	22:15 39:22 31:14 28:56 40:00 26:31 10:26 00:38 00:38	M-A 2-8 8-15 1-1 1-6 6-12 0-8 0-1 0-0 0-0	M-A 0-0 2-4 0-0 0-3 2-5 0-0 0-1 0-0	M-A 4-6 6-8 3-4 0-0 6-6 4-6 0-0 0-0	OR 3 0 2 0 0 1 0 0 0 5	DR 4 8 3 5 3 4 1 0 0	7 8 5 5 3 5 1 0 0 5	PF 5 1 1 2 2 3 0 0 0	4 6 3 0 6 4 0 0	8 24 5 2 20 4 0 0	1 3 1 1 0 2 0 0	3 7 3 2 4 4 2 0 0	1 3 3 1 3 1 0 0	1 0 0 1 0 0 0 0 0 0 0 0 0 0 0 0 0 0 0 0	BA 1 1 0 0 0 2 0 0 0	2 6 7 12 6 3 -6 0 0	2 <sup>n</sup>	FG% 3PT% FT% d FG% 3PT% FT% 3PT% FT% 3PT% FG% 3PT% FG% 3PT% FG% 3PT% FT%	3-12 1-3 4-4 6-15 1-4 2-2 3-14 0-2 10-14 6-10 2-4 7-10 18-51 4-13	25.0° 33.3° 100° 40.0° 25.0° 100° 21.4° 0.0° 71.4° 60.0° 50.0° 70° 35.3° 30.8° 76.7°
35 3 11 13 23 12 24 5 21 Tear Tota	Sacha Washington Jordyn Cambridge Jordyn Oliver Justine Pissott Iyana Moore Khamil Pierre Aga Makurat Ryanne Allen Bella LaChance Is Is	G G G G	22:15 39:22 31:14 28:56 40:00 26:31 10:26 00:38 00:38	M-A 2-8 8-15 1-1 1-6 6-12 0-8 0-1 0-0 0-0	M-A 0-0 2-4 0-0 0-3 2-5 0-0 0-1 0-0	M-A 4-6 6-8 3-4 0-0 6-6 4-6 0-0 0-0 0-0	OR 3 0 2 0 0 1 0 0 0 5	DR 4 8 3 5 3 4 1 0 0 0 28	7 8 5 5 3 5 1 0 0	PF 5 1 1 2 2 3 0 0 0 0 14	FD 4 6 3 0 6 4 0 0 0 0 23	8 24 5 2 20 4 0 0	1 3 1 1 0 2 0 0 0 0 8 Te	3 7 3 2 4 4 2 0 0 0 25	1 3 3 1 0 0 0 15 ical	88 1 0 0 1 0 0 3 0 0 0	BA 1 1 0 0 0 2 0 0 0 0 4	2 6 7 12 6 3 -6 0 0	2 <sup>n</sup>	FG% 3PT% FT% d FG% 3PT% FT% 3PT% FT% 3PT% FG% 3PT% FG% 3PT% FG% 3PT% FT%	3-12 1-3 4-4 6-15 1-4 2-2 3-14 0-2 10-14 6-10 2-4 7-10 18-51 4-13 23-30	25.0° 33.3° 100° 40.0° 25.0° 100° 21.4° 0.0° 71.4° 60.0° 50.0° 70° 35.3° 30.8° 76.7°
35 3 11 13 23 12 24 5 21 Tear Tota	Sacha Washington Jordyn Cambridge Jordyn Oliver Justine Pissott Iyana Moore Khamil Pierre Aga Makurat Ryanne Allen Bella LaChance  n is	G G G G	22:15 39:22 31:14 28:56 40:00 26:31 10:26 00:38 00:38	M-A 2-8 8-15 1-1 1-6 6-12 0-8 0-1 0-0 0-0 18-51	M-A 0-0 2-4 0-0 0-3 2-5 0-0 0-1 0-0 0-0	M-A 4-6 6-8 3-4 0-0 6-6 4-6 0-0 0-0 0-0 23-30	OR 3 0 2 0 0 1 0 0 0 0 1 1 0 0 1	DR 4 8 3 5 3 4 1 0 0 0 28	7 8 5 5 3 5 1 0 0 5 3	PF 5 1 1 2 2 3 0 0 0 0 14	FD 4 6 3 0 6 4 0 0 0 0 23	8 24 5 2 20 4 0 0 0	1 3 1 1 0 2 0 0 0 0 8 Te	3 7 3 2 4 4 2 0 0 0 0 25	1 3 3 1 3 3 1 0 0 1 15 ical	88 1 0 0 0 1 0 0 0 0 0 5 Four	BA 1 1 1 0 0 0 2 0 0 0 0 0 1 1 s::N	2 6 7 12 6 3 -6 0 0	2 <sup>n</sup>	FG% 3PT% FT% d FG% 3PT% FT% 3PT% FT% 3PT% FG% 3PT% FG% 3PT% FG% 3PT% FT%	3-12 1-3 4-4 6-15 1-4 2-2 3-14 0-2 10-14 6-10 2-4 7-10 18-51 4-13 23-30	25.0 33.3 100 40.0 25.0 100 21.4 0.0 71.4 60.0 50.0 70 35.3 30.8 76.7
35 3 11 13 23 12 24 5 21 Tear Tota	Sacha Washington Jordyn Cambridge Jordyn Oliver Justine Pissott Iyana Moore Khamil Pierre Aga Makurat Ryanne Allen Bella LaChance Is Is	G G G G	22:15 39:22 31:14 28:56 40:00 26:31 10:26 00:38 00:38	M-A 2-8 8-15 1-1 1-6 6-12 0-8 0-1 0-0 0-0 18-51	M-A 0-0 2-4 0-0 0-3 2-5 0-0 0-1 0-0 0-0 4-13	M-A 4-6 6-8 3-4 0-0 6-6 4-6 0-0 0-0 0-0 23-30	OR 3 0 2 0 0 1 0 0 0 5 11	DR 4 8 3 5 3 4 1 0 0 0 28	77 8 5 5 1 0 0 5 39	PF 5 1 1 2 2 3 0 0 0 0 14	FD 4 6 3 0 6 4 0 0 0 0 23	8 24 5 2 20 4 0 0 0 63	1 3 1 1 0 2 0 0 0 Te	3 7 3 2 4 4 2 0 0 0 25 echn	1 3 3 1 3 3 1 0 0 0 15 ical	88 1 1 0 0 0 1 1 0 0 0 0 0 0 0 0 0 0 0 0	BA 1 1 0 0 0 0 2 0 0 0 0 0 0 1 1 1 1 1 1 1	2 6 7 12 6 3 -6 0 0	2 <sup>n</sup>	FG% 3PT% FT% d FG% 3PT% FT% 3PT% FT% 3PT% FG% 3PT% FG% 3PT% FG% 3PT% FT%	3-12 1-3 4-4 6-15 1-4 2-2 3-14 0-2 10-14 6-10 2-4 7-10 18-51 4-13 23-30	25.0 33.3 100 40.0 25.0 100 21.4 0.0 71.4 60.0 50.0 70 35.3 30.8 76.7
35 3 11 13 23 12 24 5 21 Tear Tota	Sacha Washington Jordyn Cambridge Jordyn Oliver Justine Pissott Iyana Moore Khamil Pierre Aga Makurat Ryanne Allen Bella LaChance To Is  FLA  estat lead 8 (1 <sup>21</sup> 0.0 Scorring Run)	G G G G	22:15 39:22 31:14 28:56 40:00 26:31 10:26 00:38 00:38	2-8 8-15 1-1 1-6 6-12 0-8 0-1 0-0 0-0 18-51	M-A 0-0 2-4 0-0 0-3 2-5 0-0 0-1 0-0 0-0 4-13	M-A 4-6 6-8 3-4 0-0 6-6 4-6 0-0 0-0 0-0 23-30	OR 3 0 2 0 0 0 1 0 0 0 5 11 1	DR 4 8 3 5 3 4 1 0 0 0 28 A 1 1 1 18	77 8 5 5 5 3 5 1 0 0 5 3 39	PF 5 1 1 2 2 3 0 0 0 0 14	FD 4 6 3 0 6 4 0 0 0 0 23	8 24 5 2 20 4 0 0 0	1 3 1 1 0 2 0 0 0 0 8 Te	3 7 3 2 4 4 2 0 0 0 0 25	1 3 3 1 3 3 1 0 0 1 15 ical	88 1 1 0 0 0 1 1 0 0 0 0 0 0 0 0 0 0 0 0	BA 1 1 1 0 0 0 2 0 0 0 0 0 1 1 s::N	2 6 7 12 6 3 -6 0 0	2 <sup>n</sup>	FG% 3PT% FT% d FG% 3PT% FT% 3PT% FT% 3PT% FG% 3PT% FG% 3PT% FG% 3PT% FT%	3-12 1-3 4-4 6-15 1-4 2-2 3-14 0-2 10-14 6-10 2-4 7-10 18-51 4-13 23-30	25.0 33.3 100 40.0 25.0 100 21.4 0.0 71.4 60.0 50.0 70 35.3 30.8 76.7
35 3 11 13 23 12 24 5 21 Tear Tota Bigg	Sacha Washington Jordyn Cambridge Jordyn Oliver Justine Pissott Iyana Moore Khamil Pierre Aga Makurat Ryanne Allen Bella LaChance  n is	G G G G G G G G G G G G G G G G G G G	22:15 39:22 31:14 28:56 40:00 26:31 10:26 00:38 00:38	M-A 2-8 8-15 1-1 1-6 6-12 0-8 0-1 0-0 0-0 18-51 Poil	M-A 0-0 2-4 0-0 0-3 2-5 0-0 0-1 0-0 0-0 4-13	M-A 4-6 6-8 3-4 0-0 6-6 4-6 0-0 0-0 23-30	OR 3 0 2 0 0 0 1 0 0 0 5 11 1	DR 4 8 3 5 5 3 4 1 0 0 0 28	7 8 5 5 3 5 1 0 0 5 39	PF 5 1 1 2 2 3 0 0 0 0 14	FD 4 6 3 0 6 4 0 0 0 0 0 23	8 24 5 2 20 4 0 0 0 63	1 3 1 1 0 2 0 0 0 0 Te	3 7 3 2 4 4 2 0 0 0 25 echn	1 3 3 1 3 3 1 0 0 0 15 ical	88 1 0 0 0 1 1 0 0 0 3 0 0 0 5 Four Scool 4th	BA 1 1 0 0 0 0 2 0 0 0 0 0 0 1 1 1 1 1 1 1	2 6 7 12 6 3 -6 0 0	2 <sup>n</sup>	FG% 3PT% FT% d FG% 3PT% FT% 3PT% FT% 3PT% FG% 3PT% FG% 3PT% FG% 3PT% FT%	3-12 1-3 4-4 6-15 1-4 2-2 3-14 0-2 10-14 6-10 2-4 7-10 18-51 4-13 23-30	25.0 33.3 100 40.0 25.0 100 21.4 0.0 71.4 60.0 50.0 70 35.3 30.8 76.7

NASHVILLE, Tenn. - The Vanderbilt women's basketball team is off to its second-best start in program history, as the Commodores move to 15-1 on the year after picking up a thrilling 63-57 victory over Florida on Sunday in SEC action.

The Dores got stellar offensive performances from graduate student Jordyn Cambridge and junior Iyana Moore in the win over the Gators. Each player recorded a 20-point performance in Sunday's victory, as Cambridge scored a game-high 24 points against UF, while Moore tallied 20 points. It's the first time the duo has scored 20 or more points in the same contest in their respective collegiate

The victory puts the Commodores at 15-1 overall this season. It is the second-best start in program history through the first 16 games. Only the 1992-93 Dores have had a better start to a season than the 2023-24 team, as the 1993 NCAA Final Four finalists opened that campaign with 16-straight wins en route to a 17-0 start.

The win over Florida gives Vanderbilt its first 2-0 start in SEC play since the 2012-13 season. It is the second-straight home win over the Gators for Vandy, which marks the first time in 13 seasons that the Dores have won back-to-back home games over UF. Vanderbilt also extends its winning streak to a season-high eight games.

Sunday's game featured 13 lead changes and 10 ties. The Commodores shot 35.3% from the floor in the victory, while Vandy outrebounded the Gators, 39-34. Cambridge pulled down a game-high eight rebounds to pace the Dores, while junior Sacha Washington grabbed seven caroms.

Vande	erbilt - 95		Re	cord: 16														_			
				FG	3P	FT		bour		Fouls	тр	AS	то	ST	Blo		+/-			ng By Po	
	Name		Min	M-A	M-A	M-A	OR			PF FD					BS	ВА		1 <sup>st</sup>	FG%	10-19	52.6%
	Sacha Washin			3-8	0-0	2-2	3	3	6	3 4	8	1	2	1	1	1	11		3PT%	0-3	0.0%
3	Jordyn Cambr			4-12	2-4	2-2	0	5	5	4 2	12	12	4	3	1	1	25		FT%	3-3	100%
11	Jordyn Oliver	G		2-3	0-0	0-0	2	3	5	1 0	4	2	2	0	1	0	18	2 <sup>nd</sup>	FG%	8-17	47.1%
13	Justine Pissot			4-7	1-4	0-0	0	4	4	2 1	9	2	2	0	0	0	9		3PT%	3-7	42.9%
23	Iyana Moore	G		14-17	4-5	5-5	1	3	4	2 4	37	7	0	3	0	0	18		FT%	2-2	100%
12	Khamil Pierre		18:53	8-11	0-1	0-0	2	4	6	1 1	16	2	1	0	1	0	11	3 <sup>rd</sup>	FG%	12-16	75.0%
24	Aga Makurat		18:57	2-5	2-4	0-0	0	1	1	2 0	6	3	2	1	0	0	7	1	3PT%	4-5	80.0%
	Bella LaChano	ce	05:34	0-0	0-0	0-0	0	2	2	0 1	0	0	0	0	0	0	1		FT%	2-2	100%
5	Ryanne Allen		03:05	0-0	0-0	0-0	0	0	0	0 0	0	0	0	0	0	0	4	4 <sup>th</sup>	FG%	8-13	61.5%
2	Jada Brown		01:15	0-1	0-0	0-0	0	0	0	0 0	0	0	0	0	0	1	3	1	3PT%	2-3	66.7%
14	Aiyana Mitche	il	01:15	1-1	0-0	1-2	1	0	1	0 1	3	0	0	0	1	0	3		FT%	3-4	75%
Tean	n						3	2	5		0		0					GM	FG%	38-65	58.5%
Tota	is			38-65	9-18	10-11	12	27	39	15 14	95	29	13	8	5	3	22		3PT%	9-18	50.0%
												Te	chn	leai	Foul	eNIC	ONE		FT%	10-11	90.9%
																			Dead	Ball Rebo	
entu	cky - 73		Re	cord: 8-														_			
				FG	3P	FT		ooun		Fouls	тр	AS	τo	ет	Blo		*/-		Shootii	all Rebo	
NO.	Name		Min	FG M-A	3P M-A	M-A	OR	DR 1	тот	PF FD	TP	•		ST	BS	BA	+/-		Shootii		
	Name Ajae Petty	F	Min 35:19	FG M-A 9-21	3P M-A 0-0	M-A 5-9	OR 11	DR 1	21	<b>PF FD</b>	23	1	4	2	2	ва 4	-11		Shootii	ng By Po	riod
NO. 13 0	Name Ajae Petty Brooklynn Mile	es G	Min 35:19 31:26	FG M-A 9-21 5-6	3P M-A 0-0 1-2	M-A 5-9 0-2	OR 11 1	DR 1	21 2	4 5 3 3	23	1 2	4	2	2 0	<b>BA</b> 4 0	-11 -11		Shootii	5-13	ariod 38.5%
NO. 13 0 5	Name Ajae Petty Brooklynn Mile Cassidy Rowe	es G	Min 35:19 31:26 21:49	FG M-A 9-21 5-6 1-2	3P M-A 0-0 1-2 1-2	M-A 5-9 0-2 0-0	OR 11 1 0	DR 1	21 2 0	PF FD 4 5 3 3 1 0	23 11 3	1 2 2	4 1 0	2 1 0	2 0 1	4 0 0	-11 -11 -8	ľ	Shootii FG% 3PT%	5-13 1-4	38.5% 25.0%
NO. 13 0 5 22	Name Ajae Petty Brooklynn Mile Cassidy Rowe Maddie Schen	es G	Min 35:19 31:26 21:49 40:00	FG M-A 9-21 5-6 1-2 6-16	3P M-A 0-0 1-2 1-2 2-6	M-A 5-9 0-2 0-0 6-6	OR 11 1 0	DR 1 10 1 0 0	21 2 0 1	PF FD 4 5 3 3 1 0 1 3	23 11 3 20	1 2 2 3	4 1 0 3	2 1 0 2	2 0 1 0	4 0 0 0	-11 -11 -8 -22	ľ	Shootii FG% 3PT% FT%	5-13 1-4 2-4	38.5% 25.0% 50%
NO. 13 0 5 22	Name Ajae Petty Brooklynn Mile Cassidy Rowe	es G	Min 35:19 31:26 21:49 40:00 21:30	FG M-A 9-21 5-6 1-2 6-16 2-5	3P M-A 0-0 1-2 1-2 2-6 0-1	M-A 5-9 0-2 0-0 6-6 0-0	OR 11 1 0 1	DR 1 10 1 0 0	21 2 0 1 2	9F FD 4 5 3 3 1 0 1 3 1 1	23 11 3 20 4	1 2 2 3 1	4 1 0 3 0	2 1 0 2	2 0 1 0 0	4 0 0 0	-11 -11 -8	ľ	Shootii FG% 3PT% FT% FG%	5-13 1-4 2-4 10-17	38.5% 25.0% 50% 58.8%
NO. 13 0 5 22 34 2	Name Ajae Petty Brooklynn Mile Cassidy Rowe Maddie Schen Emma King Saniah Tyler	es G e G r G	Min 35:19 31:26 21:49 40:00 21:30 21:49	FG M-A 9-21 5-6 1-2 6-16 2-5 2-9	3P M-A 0-0 1-2 1-2 2-6 0-1 1-7	M-A 5-9 0-2 0-0 6-6 0-0 2-2	OR 11 1 0 1 1 1 0 0	DR 1 10 1 0 0 1 1	21 2 0 1 2	FF FD 4 5 3 3 1 0 1 3 1 1 2 1	23 11 3 20 4 7	1 2 2 3 1	4 1 0 3 0 2	2 1 0 2 1	2 0 1 0 0 0	4 0 0 0 1	-11 -11 -8 -22 -18	2 <sup>nd</sup>	Shootii FG% 3PT% FT% FG% 3PT%	5-13 1-4 2-4 10-17 1-3	38.5% 25.0% 50% 58.8% 33.3%
NO. 13 0 5 22 34	Name Ajae Petty Brooklynn Mile Cassidy Rowe Maddie Schen Emma King	es G e G r G	Min 35:19 31:26 21:49 40:00 21:30	FG M-A 9-21 5-6 1-2 6-16 2-5	3P M-A 0-0 1-2 1-2 2-6 0-1	M-A 5-9 0-2 0-0 6-6 0-0	OR 11 1 0 1	DR 1 10 1 0 0	21 2 0 1 2	9F FD 4 5 3 3 1 0 1 3 1 1	23 11 3 20 4	1 2 2 3 1 0	4 1 0 3 0	2 1 0 2	2 0 1 0 0	4 0 0 0	-11 -11 -8 -22 -18	2 <sup>nd</sup>	Shootii FG% 3PT% FT% FG% 3PT% FT%	5-13 1-4 2-4 10-17 1-3 0-2	58.8% 38.5% 50% 50% 58.8% 33.3%
NO. 13 0 5 22 34 2	Name Ajae Petty Brooklynn Mile Cassidy Rowe Maddie Schen Emma King Saniah Tyler	es G e G r G	Min 35:19 31:26 21:49 40:00 21:30 21:49	FG M-A 9-21 5-6 1-2 6-16 2-5 2-9	3P M-A 0-0 1-2 1-2 2-6 0-1 1-7	M-A 5-9 0-2 0-0 6-6 0-0 2-2	OR 11 1 0 1 1 1 0 0	DR 1 10 1 0 0 1 1	21 2 0 1 2 1 1	FF FD 4 5 3 3 1 0 1 3 1 1 2 1	23 11 3 20 4 7	1 2 2 3 1	4 1 0 3 0 2	2 1 0 2 1	2 0 1 0 0 0	4 0 0 0 1	-11 -11 -8 -22 -18	2 <sup>nd</sup>	Shootin FG% 3PT% FT% FG% 3PT% FT%	5-13 1-4 2-4 10-17 1-3 0-2 7-19	58.8% 50% 58.8% 33.3% 0% 36.8%
NO. 13 0 5 22 34 2 20 4	Name Ajae Petty Brooklynn Mile Cassidy Rowe Maddie Schen Emma King Saniah Tyler Amiya Jenkins	es G e G r G	Min 35:19 31:26 21:49 40:00 21:30 21:49 19:25	FG M-A 9-21 5-6 1-2 6-16 2-5 2-9 2-4	3P M-A 0-0 1-2 1-2 2-6 0-1 1-7 0-0	M-A 5-9 0-2 0-0 6-6 0-0 2-2 1-3	OR 11 1 0 1 1 0 0 0	10 1 0 0 0 1 1 1 1 1 1	21 2 0 1 2 2 1 1 1 1 1 1	PF FD 4 5 3 3 1 0 1 3 1 1 2 1 1 2	23 11 3 20 4 7 5	1 2 2 3 1 0	4 1 0 3 0 2 2	2 1 0 2 1 1 0	2 0 1 0 0 0 0	4 0 0 0 1 0	-11 -11 -8 -22 -18 -14 -7	2 <sup>nd</sup>	Shootii FG% 3PT% FT% FG% 3PT% FT% FG% 3PT%	5-13 1-4 2-4 10-17 1-3 0-2 7-19 1-7	58.8% 50% 58.8% 33.3% 0% 36.8% 14.3% 57.1%
NO. 13 0 5 22 34 2 20 4	Name Ajae Petty Brooklynn Mild Cassidy Rowe Maddie Schen Emma King Saniah Tyler Amiya Jenkins Eniya Russell Janae Walker	es G e G r G	Min 35:19 31:26 21:49 40:00 21:30 21:49 19:25 04:01	FG M-A 9-21 5-6 1-2 6-16 2-5 2-9 2-4 0-2	3P M-A 0-0 1-2 1-2 2-6 0-1 1-7 0-0 0-1	M-A 5-9 0-2 0-0 6-6 0-0 2-2 1-3 0-0	0R 11 1 0 1 1 1 0 0 0	10 1 0 0 0 1 1 1 1 1 1 1 1	21 2 0 1 2 2 1 1 1 1 1 1	9F FD 4 5 3 3 1 0 1 3 1 1 2 1 1 2 0 0	23 11 3 20 4 7 5	1 2 2 3 1 0 1	4 1 0 3 0 2 2	2 1 0 2 1 1 0 0	2 0 1 0 0 0 0 0	BA 4 0 0 0 1 0 0 0 0 0 0 0 0 0 0 0 0 0 0 0	-11 -11 -8 -22 -18 -14 -7 -8	2 <sup>nd</sup>	Shootlii FG% 3PT% FT% FG% 3PT% FT% FG% 3PT% FT% FG%	5-13 1-4 2-4 10-17 1-3 0-2 7-19 1-7 4-7 5-18	58.8% 50% 58.8% 33.3% 0% 36.8% 14.3% 57.1% 27.8%
NO. 13 0 5 22 34 2 20 4 44 Tean	Name Ajae Petty Brooklynn Mile Cassidy Rowe Maddie Schen Emma King Saniah Tyler Amiya Jenkins Eniya Russell Janae Walker	es G e G r G	Min 35:19 31:26 21:49 40:00 21:30 21:49 19:25 04:01	FG M-A 9-21 5-6 1-2 6-16 2-5 2-9 2-4 0-2	3P M-A 0-0 1-2 1-2 2-6 0-1 1-7 0-0 0-1 0-0	M-A 5-9 0-2 0-0 6-6 0-0 2-2 1-3 0-0	OR 11 1 0 1 1 0 0 0 0 1	DR 1 10 1 0 0 1 1 1 1 1 0	21 2 0 1 2 1 2 1 1 1 1 1 2 2 1 1 1 1 2 2 1 1 1 1 1 1 1 2 2 1 1 1 1 2 2 1 1 1 1 1 1 2 2 1	9F FD 4 5 3 3 1 0 1 3 1 1 2 1 1 2 0 0	23 11 3 20 4 7 5 0	1 2 2 3 1 0 1	4 1 0 3 0 2 2 1 0	2 1 0 2 1 1 0 0	2 0 1 0 0 0 0 0	BA 4 0 0 0 1 0 0 0 0 0 0 0 0 0 0 0 0 0 0 0	-11 -11 -8 -22 -18 -14 -7 -8	2 <sup>nd</sup>	Shootii FG% 3PT% FT% FG% 3PT% FG% 3PT% FG% 3PT%	5-13 1-4 2-4 10-17 1-3 0-2 7-19 1-7 4-7	50% 50% 50% 58.8% 33.3% 0% 36.8% 14.3% 57.1% 40.0%
NO. 13 0 5 22 34 2 20 4 44 Tean	Name Ajae Petty Brooklynn Mile Cassidy Rowe Maddie Schen Emma King Saniah Tyler Amiya Jenkins Eniya Russell Janae Walker	es G e G r G	Min 35:19 31:26 21:49 40:00 21:30 21:49 19:25 04:01	FG M-A 9-21 5-6 1-2 6-16 2-5 2-9 2-4 0-2 0-2	3P M-A 0-0 1-2 1-2 2-6 0-1 1-7 0-0 0-1 0-0	M-A 5-9 0-2 0-0 6-6 0-0 2-2 1-3 0-0 0-0	OR 11 1 0 1 1 0 0 0 0 1	DR 1 10 1 0 0 1 1 1 1 1 0	21 2 0 1 2 1 2 1 1 1 1 1 2 2 1 1 1 1 2 2 1 1 1 1 1 1 1 2 2 1 1 1 1 2 2 1 1 1 1 1 1 2 2 1	PF FD 4 5 3 3 1 0 1 3 1 1 2 1 1 2 0 0 0 1 0	23 11 3 20 4 7 5 0	1 2 2 3 1 0 1 0 1	4 1 0 3 0 2 2 1 0 1	2 1 0 2 1 1 0 0 0	8S 2 0 1 0 0 0 0 0 0	BA 4 0 0 0 1 0 0 0 0 0 0 0 0 5	-11 -8 -22 -18 -14 -7 -8 -11	2 <sup>nd</sup> 3 <sup>rd</sup>	Shootiii FG% 3PT% FT% FG% 3PT% FG% 3PT% FT% FG% 3PT%	5-13 1-4 2-4 10-17 1-3 0-2 7-19 1-7 4-7 5-18 2-5	58.8% 50% 58.8% 33.3% 0% 36.8% 14.3% 57.1% 27.8%
NO. 13 0 5 22 34 2 20 4 44 Tean	Name Ajae Petty Brooklynn Mile Cassidy Rowe Maddie Schen Emma King Saniah Tyler Amiya Jenkins Eniya Russell Janae Walker	es G e G r G	Min 35:19 31:26 21:49 40:00 21:30 21:49 19:25 04:01	FG M-A 9-21 5-6 1-2 6-16 2-5 2-9 2-4 0-2 0-2	3P M-A 0-0 1-2 1-2 2-6 0-1 1-7 0-0 0-1 0-0	M-A 5-9 0-2 0-0 6-6 0-0 2-2 1-3 0-0 0-0	OR 11 1 0 1 1 0 0 0 0 1	DR 1 10 1 0 0 1 1 1 1 1 0	21 2 0 1 2 1 2 1 1 1 1 1 2 2 1 1 1 1 2 2 1 1 1 1 1 1 1 2 2 1 1 1 1 2 2 1 1 1 1 1 1 2 2 1	PF FD 4 5 3 3 1 0 1 3 1 1 2 1 1 2 0 0 0 1 0	23 11 3 20 4 7 5 0	1 2 2 3 1 0 1 0 1	4 1 0 3 0 2 2 1 0 1	2 1 0 2 1 1 0 0 0	88 2 0 1 0 0 0 0 0 0	BA 4 0 0 0 1 0 0 0 0 0 0 0 0 5	-11 -8 -22 -18 -14 -7 -8 -11	2 <sup>nd</sup> 3 <sup>rd</sup>	Shootii FG% 3PT% FT% FG% 3PT% FG% 3PT% FT% FG% 3PT% FG% 3PT%	5-13 1-4 2-4 10-17 1-3 0-2 7-19 1-7 4-7 5-18 2-5 8-9	57.1% 38.5% 25.0% 50% 58.8% 33.3% 0% 36.8% 14.3% 40.0% 88.9% 40.3%
NO. 13 0 5 22 34 2 20 4 44 Tean	Name Ajae Petty Brooklynn Mile Cassidy Rowe Maddie Schen Emma King Saniah Tyler Amiya Jenkins Eniya Russell Janae Walker	es G e G r G	Min 35:19 31:26 21:49 40:00 21:30 21:49 19:25 04:01	FG M-A 9-21 5-6 1-2 6-16 2-5 2-9 2-4 0-2 0-2	3P M-A 0-0 1-2 1-2 2-6 0-1 1-7 0-0 0-1 0-0	M-A 5-9 0-2 0-0 6-6 0-0 2-2 1-3 0-0 0-0	OR 11 1 0 1 1 0 0 0 0 1	DR 1 10 1 0 0 1 1 1 1 1 0	21 2 0 1 2 1 2 1 1 1 1 1 2 2 1 1 1 1 2 2 1 1 1 1 1 1 1 2 2 1 1 1 1 2 2 1 1 1 1 1 1 2 2 1	PF FD 4 5 3 3 1 0 1 3 1 1 2 1 1 2 0 0 0 1 0	23 11 3 20 4 7 5 0	1 2 2 3 1 0 1 0 1	4 1 0 3 0 2 2 1 0 1	2 1 0 2 1 1 0 0 0	8S 2 0 1 0 0 0 0 0 0	BA 4 0 0 0 1 0 0 0 0 0 0 0 0 5	-11 -8 -22 -18 -14 -7 -8 -11	2 <sup>nd</sup> 3 <sup>rd</sup>	Shootin FG% 3PT% FT% FG% 3PT% FT% FG% 3PT% FT% FG% 3PT% FF% FG% FF% FG%	5-13 1-4 2-4 10-17 1-3 0-2 7-19 1-7 4-7 5-18 2-5 8-9 27-67	50% 50% 50% 58.8% 33.3% 09% 36.8% 14.3% 57.1% 40.0% 88.9%
NO. 13 0 5 22 34 2 20 4 44 Tean	Name Ajae Petty Brooklynn Mile Cassidy Rowe Maddie Schen Emma King Saniah Tyler Amiya Jenkins Eniya Russell Janae Walker	es G e G r G	Min 35:19 31:26 21:49 40:00 21:30 21:49 19:25 04:01	FG M-A 9-21 5-6 1-2 6-16 2-5 2-9 2-4 0-2 0-2	3P M-A 0-0 1-2 1-2 2-6 0-1 1-7 0-0 0-1 0-0	M-A 5-9 0-2 0-0 6-6 0-0 2-2 1-3 0-0 0-0	OR 11 1 0 1 1 0 0 0 0 1	DR 1 10 1 0 0 1 1 1 1 1 0	21 2 0 1 2 1 2 1 1 1 1 1 2 2 1 1 1 1 2 2 1 1 1 1 1 1 1 2 2 1 1 1 1 2 2 1 1 1 1 1 1 2 2 1	PF FD 4 5 3 3 1 0 1 3 1 1 2 1 1 2 0 0 0 1 0	23 11 3 20 4 7 5 0	1 2 2 3 1 0 1 0 1	4 1 0 3 0 2 2 1 0 1	2 1 0 2 1 1 0 0 0	8S 2 0 1 0 0 0 0 0 0	BA 4 0 0 0 1 0 0 0 0 0 0 0 0 5	-11 -8 -22 -18 -14 -7 -8 -11	2 <sup>nd</sup> 3 <sup>rd</sup>	Shootin FG% 3PT% FT% FG% 3PT% FF% FG% 3PT% FF% FG% 3PT% FF% FG% 3PT% FF% FG% 5PT% FF%	5-13 1-4 2-4 10-17 1-3 0-2 7-19 1-7 4-7 5-18 2-5 8-9 27-67 5-19	sriod 38.5%, 25.0%, 50%, 50%, 33.3%, 0%, 36.8%, 14.3%, 57.1%, 40.0%, 88.9%, 40.3%, 63.6%, 63.6%
NO. 13 0 5 22 34 2 20 4 44	Name Ajae Petty Brooklynn Mile Cassidy Rowe Maddie Schen Emma King Saniah Tyler Amiya Jenkins Eniya Russell Janae Walker	es G e G r G	Min 35:19 31:26 21:49 40:00 21:30 21:49 19:25 04:01	FG M-A 9-21 5-6 1-2 6-16 2-5 2-9 2-4 0-2 0-2 27-67	3P M-A 0-0 1-2 1-2 2-6 0-1 1-7 0-0 0-1 0-0 5-19	M-A 5-9 0-2 0-0 6-6 0-0 2-2 1-3 0-0 0-0	OR 11 1 0 1 1 0 0 0 1 1 2 17	DR 1 10 0 0 1 1 1 1 0 0 1 1 1 1 1 1 1 1 1	21 2 0 1 2 1 1 1 1 1 2 32 ·	9F FD 4 5 3 3 1 0 1 3 1 1 2 1 1 2 0 0 1 1 0 1 4 15	23 11 3 20 4 7 5 0 0 0 73	1 2 2 3 1 0 1 0 1 Te	4 1 0 3 0 2 2 1 0 1 14	2 1 0 2 1 1 0 0 0 0	88 2 0 1 0 0 0 0 0 0 0	BA 4 0 0 0 1 0 0 0 0 0 0 0 0 5	-11 -8 -22 -18 -14 -7 -8 -11	2 <sup>nd</sup> 3 <sup>rd</sup>	Shootin FG% 3PT% FT% FG% 3PT% FF% FG% 3PT% FF% FG% 3PT% FF% FG% 3PT% FF% FG% 5PT% FF%	5-13 1-4 2-4 10-17 1-3 0-2 7-19 1-7 4-7 5-18 2-5 8-9 27-67 5-19 14-22	sriod 38.5%, 25.0%, 50%, 50%, 33.3%, 0%, 36.8%, 14.3%, 57.1%, 40.0%, 88.9%, 40.3%, 63.6%, 63.6%
NO. 13 0 5 22 34 2 20 4 44 Team	Name Ajae Petty Brooklynn Mill Cassidy Rowe Maddie Schen Emma King Saniah Tyler Amiya Jenkins Eniya Rusae Jenae Walker Is	es G e G r G	Min 35:19 31:26 21:49 40:00 21:30 21:49 19:25 04:01 04:41	FG M-A 9-21 5-6 1-2 6-16 2-5 2-9 2-4 0-2 0-2 27-67	3P M-A 0-0 1-2 1-2 2-6 0-1 1-7 0-0 0-1 0-0 5-19	M-A 5-9 0-2 0-0 6-6 0-0 2-2 1-3 0-0 0-0	OR 11 1 1 0 0 1 1 1 0 0 0 1 1 2 17	DR 1 10 0 0 1 1 1 1 1 0 0 1 1 1 1 1 1 0 0 1 1 1 1 1 0 0 1 1 1 1 0 0 1 1 1 1 0 0 1 1 1 1 0 0 1 1 1 1 0 0 1 1 1 1 0 0 1 1 1 1 0 0 1 1 1 1 0 0 1 1 1 1 0 0 1 1 1 1 0 0 1 1 1 1 0 0 1 1 1 1 0 0 1 1 1 1 0 0 0 1 1 1 1 0 0 0 1 1 1 1 0 0 0 1 1 1 1 0 0 0 1 1 1 1 0 0 0 1 1 1 1 0 0 0 1 1 1 1 0 0 0 1 1 1 1 0 0 0 1 1 1 1 0 0 0 1 1 1 1 0 0 0 1 1 1 1 0 0 0 1 1 1 1 0 0 0 1 1 1 1 0 0 0 1 1 1 1 0 0 0 1 1 1 1 0 0 0 1 1 1 1 0 0 0 1 1 1 1 0 0 0 1 1 1 1 0 0 0 1 1 1 1 0 0 0 0 1 1 1 1 0 0 0 0 1 1 1 1 0 0 0 0 1 1 1 1 0 0 0 0 1 1 1 1 0 0 0 0 1 1 1 1 0 0 0 0 1 1 1 0	21 2 0 1 2 1 1 1 1 1 2 32 1	9F FD 4 5 3 3 1 0 1 3 1 1 2 1 1 2 0 0 1 1 0 1 4 15	23 111 3 200 4 7 5 0 0 0 73	1 2 2 3 1 0 1 0 1 Te	4 1 0 3 0 2 2 1 0 1 14	2 1 0 2 1 1 0 0 0 0	85 2 0 1 0 0 0 0 0 0 0 0 0 7 7	BA 4 0 0 0 1 0 0 0 0 0 0 0 0 5	-11 -8 -22 -18 -14 -7 -8 -11	2 <sup>nd</sup> 3 <sup>rd</sup>	Shootin FG% 3PT% FT% FG% 3PT% FF% FG% 3PT% FF% FG% 3PT% FF% FG% 3PT% FF% FG% 5PT% FF%	5-13 1-4 2-4 10-17 1-3 0-2 7-19 1-7 4-7 5-18 2-5 8-9 27-67 5-19 14-22	sriod 38.5%, 25.0%, 50%, 50%, 33.3%, 0%, 36.8%, 14.3%, 57.1%, 40.0%, 88.9%, 40.3%, 63.6%, 63.6%
NO. 13 0 5 22 34 2 20 4 44 Team Tota	Name Ajae Petty Brooklynn Milit Cassidy Rowe Maddie Schen Emma King Saniah Tyler Amiya Jenkins Eniya Russell Janae Walker II Is	es G e G r G s  VAN 24 (4 <sup>81</sup> 9:09)	Min 35:19 31:26 21:49 40:00 21:30 21:49 19:25 04:41 04:41	9-21 5-6 1-2 6-16 2-5 2-9 2-4 0-2 27-67	3P M-A 0-0 1-2 1-2 2-6 0-1 1-7 0-0 0-1 0-0 5-19	M-A 5-9 0-2 0-0 6-6 0-0 2-2 1-3 0-0 0-0	0R 11 1 1 0 0 1 1 1 0 0 0 1 1 2	DR 1 1 0 0 0 1 1 1 0 0 0 1 1 1 1 1 0 0 0 1 1 5 0 0 0 1 1 5 0 0 0 1 1 5 0 0 0 1 1 5 0 0 0 1 1 5 0 0 0 1 1 5 0 0 0 0	21 2 0 1 2 1 1 1 1 1 2 32 1 1 1 1 1 1 1 1 1 1	9F FD 4 5 3 3 1 0 1 3 1 1 2 1 1 2 0 0 1 1 0 1 4 15	23 11 3 20 4 7 5 0 0 0 73	1 2 2 3 1 0 1 0 1 Te	4 1 0 3 0 2 2 1 0 1 14	2 1 0 2 1 1 0 0 0 0	85 2 0 1 0 0 0 0 0 0 0 0 0 7 7	BA 4 0 0 0 1 0 0 0 0 0 0 0 0 5	-11 -8 -22 -18 -14 -7 -8 -11	2 <sup>nd</sup> 3 <sup>rd</sup>	Shootin FG% 3PT% FT% FG% 3PT% FF% FG% 3PT% FF% FG% 3PT% FF% FG% 3PT% FF% FG% 5PT% FF%	5-13 1-4 2-4 10-17 1-3 0-2 7-19 1-7 4-7 5-18 2-5 8-9 27-67 5-19 14-22	sriod 38.5%, 25.0%, 50%, 50%, 33.3%, 0%, 36.8%, 14.3%, 57.1%, 40.0%, 88.9%, 40.3%, 63.6%, 63.6%
NO. 13 0 5 22 34 2 20 4 44 Team Tota	Name Ajae Petty Brooklynn Milit Cassidy Rowe Maddie Schen Emma King Saniah Tyler Amiya Jenkine Eniya Russell Janae Walker n Is  est lead Scoring Run	es G e G r G S  VAN 24 (4 <sup>®</sup> 9:09) 15(1 <sup>st</sup> 3:44)	Min 35:19 31:26 21:49 40:00 21:30 21:49 19:25 04:01 04:41	FG M-A 9-21 5-6 1-2 6-16 2-5 2-4 0-2 0-2 27-67	3P M-A 0-0 1-2 1-2 2-6 0-1 1-7 0-0 0-1 0-0 5-19	M-A 5-9 0-2 0-0 6-6 0-0 2-2 1-3 0-0 0-0 14-22	0R 11 1 0 0 1 1 0 0 0 1 2 17	DR 1 1 0 0 0 1 1 1 0 0 0 1 1 5 0 0 1 1 5 0 0 1 1 5 0 0 1 1 5 0 0 1 1 5 0 0 1 1 5 0 0 1 1 5 0 0 1 1 5 0 0 1 1 5 0 0 1 1 5 0 0 1 1 5 0 0 0 1 1 5 0 0 0 1 1 5 0 0 0 1 1 5 0 0 0 0	21 21 2 0 1 2 1 1 1 1 1 1 2 32	9F FD 4 5 3 3 1 0 1 3 1 1 2 1 1 2 0 0 1 1 0 1 4 15	23 11 3 20 4 7 5 0 0 0 73	1 2 2 3 1 0 1 0 1 Te	4 1 0 3 0 2 2 1 0 1 14	2 1 0 2 1 1 0 0 0 0	85 2 0 1 0 0 0 0 0 0 0 0 0 7 7	BA 4 0 0 0 1 0 0 0 0 0 0 0 0 5	-11 -8 -22 -18 -14 -7 -8 -11	2 <sup>nd</sup> 3 <sup>rd</sup>	Shootin FG% 3PT% FT% FG% 3PT% FF% FG% 3PT% FF% FG% 3PT% FF% FG% 3PT% FF% FG% 5PT% FF%	5-13 1-4 2-4 10-17 1-3 0-2 7-19 1-7 4-7 5-18 2-5 8-9 27-67 5-19 14-22	sriod 38.5%, 25.0%, 50%, 50%, 33.3%, 0%, 36.8%, 14.3%, 57.1%, 40.0%, 88.9%, 40.3%, 63.6%, 63.6%
NO. 13 0 5 22 34 2 20 4 44 Tean Tota  Bigg Best Lead	Name Ajae Petty Brooklynn Milic Cassidy Rowe Maddie Schen Emma King Saniah Tyler Amiya Jenkins Eniya Russell Janae Walker Is sest lead Scoring Run I Changes	VAN 24 (4 <sup>th</sup> 9:09) 15(1 <sup>st</sup> 3:44)	Min 35:19 31:26 21:49 40:00 21:30 21:49 19:25 04:41 04:41	FG M-A 9-21 5-6 1-2 6-16 2-5 2-9 0-2 0-2 0-2 27-67	3P M-A 0-0 1-2 2-6 0-1 1-7 0-0 0-1 0-0 5-19 5-19	M-A 5-9 0-2 0-0 6-6 0-0 2-2 1-3 0-0 0-0 14-22	0R 111 1 0 0 1 1 0 0 0 1 1 2 17	10 1 0 0 1 1 1 1 1 1 0 0 0 1 1 5 5 5 5 5	21 2 0 1 2 0 1 2 1 1 1 1 1 2 32 32 32 32 34 34 34 34 34 34 34 34 34 34 34 34 34	PF FD 4 5 3 3 1 0 1 3 1 1 1 2 1 1 2 1 0 0 1 1 0 1 4 15	23 11 3 20 4 7 5 0 0 0 73	1 2 2 3 1 0 1 0 1 Te	4 1 0 3 0 2 2 1 0 1 14 chn	2 1 0 2 1 1 0 0 0 0 7 ical	2 0 1 0 0 0 0 0 0 0 7 Foul	BA 4 0 0 0 1 0 0 0 0 0 0 0 0 5	-11 -8 -22 -18 -14 -7 -8 -11	2 <sup>nd</sup> 3 <sup>rd</sup>	Shootin FG% 3PT% FT% FG% 3PT% FF% FG% 3PT% FF% FG% 3PT% FF% FG% 3PT% FF% FG% 5PT% FF%	5-13 1-4 2-4 10-17 1-3 0-2 7-19 1-7 4-7 5-18 2-5 8-9 27-67 5-19 14-22	sriod 38.5%, 25.0%, 50%, 50%, 33.3%, 0%, 36.8%, 14.3%, 57.1%, 40.0%, 88.9%, 40.3%, 63.6%, 63.6%
NO. 13 0 5 22 20 4 44 Tean Tota  Bigg Best Lead Time	Name Ajae Petty Brooklynn Milit Cassidy Rowe Maddie Schen Emma King Saniah Tyler Amiya Jenkine Eniya Russell Janae Walker n Is  est lead Scoring Run	es G e G r G S  VAN 24 (4 <sup>®</sup> 9:09) 15(1 <sup>st</sup> 3:44)	Min 35:19 31:26 21:49 40:00 21:30 21:49 19:25 04:41 04:41	FG M-A 9-21 5-6 1-2 6-16 2-5 2-9 2-4 0-2 0-2 0-2 27-67	3P M-A 0-0 1-2 1-2 2-6 0-1 1-7 0-0 0-1 0-0 5-19	M-A 5-9 0-2 0-0 6-6 0-0 2-2 1-3 0-0 0-0 14-22	0R 111 1 0 0 1 1 1 0 0 0 1 2 17	DR 1 1 0 0 0 1 1 1 0 0 0 1 1 5 0 0 1 1 5 0 0 1 1 5 0 0 1 1 5 0 0 1 1 5 0 0 1 1 5 0 0 1 1 5 0 0 1 1 5 0 0 1 1 5 0 0 1 1 5 0 0 1 1 5 0 0 0 1 1 5 0 0 0 1 1 5 0 0 0 1 1 5 0 0 0 0	21 21 2 0 1 2 1 1 1 1 1 1 2 32	PF FD 4 5 3 3 1 0 1 3 1 1 1 2 1 1 2 1 0 0 1 1 0 1 4 15	23 111 3 200 4 7 5 0 0 0 73	1 2 2 3 1 0 1 0 1 Te	4 1 0 3 0 2 2 1 0 1 14 chn	2 1 0 2 1 1 0 0 0 0 7 ical	2 0 1 0 0 0 0 0 0 0 7 Foul	BA 4 0 0 0 1 0 0 0 0 0 0 0 0 5	-11 -8 -22 -18 -14 -7 -8 -11	2 <sup>nd</sup> 3 <sup>rd</sup>	Shootin FG% 3PT% FT% FG% 3PT% FF% FG% 3PT% FF% FG% 3PT% FF% FG% 3PT% FF% FG% 5PT% FF%	5-13 1-4 2-4 10-17 1-3 0-2 7-19 1-7 4-7 5-18 2-5 8-9 27-67 5-19 14-22	sriod 38.5%, 25.0%, 50%, 50%, 33.3%, 0%, 36.8%, 14.3%, 57.1%, 40.0%, 88.9%, 40.3%, 63.6%, 63.6%

NASHVILLE, Tenn. - Junior Iyana Moore recorded a career-high 37-point performance, while graduate student Jordyn Cambridge posted a double-double as the No. 24-ranked Vanderbilt women's basketball team scored a 95-73 victory at Kentucky on Thursday to move to 3-0 in SEC action.

Moore's scored the most points in a game by a Commodore this season, with the junior shooting a blistering hot 82.4 percent from the floor, as the Murfreesboro, Tennessee, native connected on 14of-17 attempts. It is Moore's second career game with 30 or more points.

The win pushes Vanderbilt's overall record to 16-1 on the year and 3-0 in SEC play. The Commodores' 16-1 record marks the second-best start to a season through the first 17 games in program history. Meanwhile, Vandy opens the SEC season with three-straight victories for the first time since the 2008-09 campaign. Vanderbilt also picked up back-to-back road SEC wins for the first time since Jan. 9, 2014, at Auburn (74-65) and Jan. 16, 2014, at Mississippi State (80-74).

Cambridge picked up her sixth double-double of the season with a 12-point, 12-assist performance against the Wildcats. It is Cambridge's first double-double of the season with 10-plus points and 10-plus assists. The 12 assists for Cambridge set her career high, surpassing the 10 assists she dished out in her triple-double performance against Texas A&M during the first round of the 2022 SEC Tournament. The Nashville, Tennessee, native also added three steals to her stat line, marking the 15th game this season that Cambridge has picked up three or more steals.

The Commodores shot 58.5 percent from the field in the win over the Wildcats. It is the second time this season that Vanderbilt has shot over 50 percent from the floor. That included going 9-of-18 from 3-point range, with the Dores also making 10-of-11 attempts at the free-throw line.

Vandy outrebounded the Wildcats 39-32 and was able to score 25 points off 14 Kentucky turnovers.

# Game 18 - Missouri - L. 63-65

													_							
lissouri - 65		Reg	cord: 10		1)															
			FG	3P	FT			nds	For		TP	ΔS	то	ST	Blo		+/-		ing By P	eriod
NO. Name		Min	M-A	M-A	M-A	OR		TOT		FD			-		BS	BA		1st FG%	6-15	40.09
34 Hannah Linthacum	F		0-1	0-0	0-2	0	2	2	2	1	0	0	1	0	0	0	-4	3PT%	1-7	14.39
43 Hayley Frank	F		6-12	5-8	0-0	0	8	8	3	5	17	1	1	3	0	0	2	FT%	0.2	09
<ol> <li>Grace Slaughter</li> </ol>	G	31:07	5-9	2-3	0-2	0	2	2	0	2	12	1	0	0	0	1	2	2 <sup>nd</sup> FG%	3-14	21.49
4 Mama Dembele	G	34:30	2-8	0-0	2-2	0	5	5	2	1	6	9	2	6	0	1	9	3PT%	3-6	50.0
24 Ashton Judd	G	38:33	8-13	1-4	2-2	1	6	7	2	5	19	0	4	1	0	0	4	FT%	2-2	100
20 Sarah Linthacum		02:54	0-1	0-0	0-0	0	0	0	0	0	0	0	0	0	0	1	1	3rd FG%	7-13	53.8
14 Abby Feit		23:05	4-8	1-4	2-3	0	4	4	4	3	11	1	1	0	2	0	4	3PT%	2.4	50.0
23 Abbey Schreacke		11:19	0-2	0-2	0-0	0	0	0	1	0	0	2	1	0	0	0	-10	FT%	4-7	57.19
5 Hilke Feldrappe		07:20	0-1	0-1	0-0	0	0	0	0	0	0	0	0	0	0	0	2	4th FG%	9-13	69.2
Team .						0	0	0			0		0					3PT%	3-5	60.0
lotals			25-55	9-22	6-11	1	27	28	14	17	65	14	10	10	2	3	2	FT%	0-0	01
				•								Te	echr	ical	Fou	le::N	ONE	GM FG%	25-55	45.59
												•			. 50			3PT%	9-22	40.9
																		FT%	6-11	54.59
																		Dead	Ball Reb	ounds: 3
anderbilt - 63		Ren	cord: 16	5-2 (3-1	)															
			FG	3P	FT	Re	bou	unds	Fo	uls	TP	AS	то	ST	Blo	cks	+/-	Shooti	ng By P	eriod
NO. Name		Min	M-A	M-A	M-A	OR		TOT	PF	FD		МЗ	10	31	BS	BA	4/-	1st FG%	6-15	40.09
35 Sacha Washington	F		3-6	0-0	3-3	2	5	7	0	ε	9	0	1	0	2	0	1	3PT%	0-4	0.09
3 Jordyn Cambridge	G	31:10	3-9	1-5	5-6	0	4	4	3	6	12	2	2	2	0	0	5	FT%	2-2	100
11 Jordyn Oliver	G	34:50	4-7	0-0	0-0	3	5	8	4	0	8	3	0	2	0	1	-2	2 <sup>nd</sup> FG%	4-14	28.6
13 Justine Pissott	G	30:33	3-8	1-6	0-0	1	3	4	1	1	7	0	2	0	1	0	10	3PT%	3-8	37.59
23 Iyana Moore	G	35:36	1-8	1-4	2-2	0	3	3	4	1	5	5	1	2	0	0	2	FT%	4-4	1009
12 Khamil Pierre		21:49	6-12	1-1	3-7	5	7	12	1	3	16	1	4	2	0	1	-4	ard FG%	9.17	52.99
21 Bella LaChance		04:20	0-0	0-0	0-0	0	0	0	1	0	0	0	1	0	0	0	-5	3PT%	2.6	33.39
24 Aga Makurat		11:39	0-4	0-3	0-0	0	0	0	1	0	0	1	2	0	0	0	-20	FT%	3-6	50
5 Ryanne Allen		08:18	2-4	2-4	0-0	0	1	- 1	2	0	6	0	1	0	0	0	3	4th FG%	3.12	25.0
eam						2	3	- 5			0		0				_	3PT%	1-5	20.09
													_							
otale			22.58	6.23			31	44	17	14	63									
Totals			22-58	6-23	13-18	13	31	44	17	14	63	12	14	8	3	2	-2	FT%	4-6	
Totals			22-58	6-23	13-18	13	31	44	17	14	63						-2 IONE	GM FG%	22-58	37.9
Fotals			22-58	6-23	13-18	13	31	44	17	14	63							GM FG% 3PT%	22-58 6-23	37.9° 26.1°
Fotals			22-58	6-23	13-18	13	31	44	17	14	63							GM FG% 3PT% FT%	22-58 6-23 13-18	37.99 26.19 72.29
		VANDY							1.55			Te	echr	ical	Fou	ls::N	IONE	GM FG% 3PT% FT%	22-58 6-23	66.79 37.99 26.19 72.29 bunds: 1
MIZZO	-	VANDY	/ P	oints	from		AIZZ	zou	VAN	IDY			echr	ical	Fou	ls::N	IONE	GM FG% 3PT% FT%	22-58 6-23 13-18	37.99 26.19 72.29
MIZZO Siggest lead 5 (4 <sup>th</sup> 2:5	54) 12	2 (3 <sup>rd</sup> 5:2	/ P.	oints	from		AIZZ	ZOU 4	VAN	IDY		Te	echr	y Pe	Fou	Sco	IONE	GM FG% 3PT% FT% Dead	22-58 6-23 13-18	37.9° 26.1° 72.2°
MIZZO  Biggest lead 5 (4 <sup>th</sup> 2:5  Best Scoring Run 9(4 <sup>th</sup> 7:3	54) 12 85) 11		7 P. 27) Ti 32) P.	oints urnov aint	from	N	<b>AIZZ</b>	<b>ZOU</b>	<b>VAN</b> 4	IDY B		Te	od b	y Pe	Fou	Sco	ring	GM FG% 3PT% FT% Dead	22-58 6-23 13-18	37.99 26.19 72.29
MIZZO   Biggest lead	54) 12 85) 11	2 (3 <sup>rd</sup> 5:2	7 P. 27) Ti 32) P. S.	oints urnov aint econo	from ers	N	#IZZ 14 24 2	ZOU 4	VAN 4 21	IDY B		Te Perie	od b	y Pe	Fou	Sco	ring	GM FG% 3PT% FT% Dead	22-58 6-23 13-18	37.99 26.19 72.29
MIZZO  Biggest lead 5 (4 <sup>th</sup> 2:5  Best Scoring Run 9(4 <sup>th</sup> 7:3	54) 12 85) 11	2 (3 <sup>rd</sup> 5:2	7 P. 27) T(32) P. Sc	oints urnov aint	from ers	N	<b>AIZZ</b>	2 <b>OU</b> 4	<b>VAN</b> 4	IDY B	м	Te Perie	od b	y Pe st 2r	Found 3i	Scord 4t	ring h TO	GM FG% 3PT% FT% Dead	22-58 6-23 13-18	37.9° 26.1° 72.2°

NASHVILLE, Tenn. - The No. 24-ranked Vanderbilt women's basketball team had its nine-game winning streak come to an end Sunday at Memorial Gymnasium, as the Commodores fell to Missouri, 65-63, in SEC action.

Freshman Khamil Pierre recorded the first double-double of her Vanderbilt career, as the 6-2 forward scored a team-high 16 points and pulled down a game-best 12 rebounds in 22 minutes of action off the bench. She is the first Vanderbilt freshman to record a double-double since Sacha Washington's 12-point, 10-rebound effort back on March 2, 2022, in the first-round win over Texas A&M at the 2022 SEC Tournament.

The loss to Missouri brings Vanderbilt's nine-game winning streak to an end, as the Commodores now stand at 16-2 overall this season and 3-1 in SEC play.

Pierre was one of two Vandy players to record double-digit points against Missouri, as graduate student Jordyn Cambridge tallied 12 points in the loss. Junior Sacha Washington scored nine points and pulled down seven rebounds against the Tigers, while graduate student Jordyn Oliver had eight points.

The Commodores shot 37.9 percent from the field on Sunday, while Missouri connected on 45.5 percent of its shots. Pierre's performance helped Vanderbilt hold a 21-11 edge in points off the bench. The Dores also outrebounded the Tigers, 44-28, as Vanderbilt only allowed one Missouri offensive board during the contest.



# Game 19 - Auburn - W, 53-50

Auburn - 50		Rec	ord: 12			_			_	_	_			_			_	_			
			FG	3P	FT		bour		Fou		TP	AS 1	го	ST	Blo		+/-	Ш.		ng By P	
NO. Name		Min	M-A	M-A	M-A			тот		D			-	-	BS	ВА		188	FG%	4-18	22.29
1 Celia Sumbane	F	16:31	1-2	0-1	1-2	0	0	0		1	3	0	2	1	1	0	1		3РТ%	1-4	25.09
14 Taylen Collins	F	34:33	5-8	0-0	0-1	5	4	9		2	10		2	1	1	0	-1		FT%	0-0	09
2 JaMya Mingo-Young	G	31:53	1-6	0-0	3-4	0	3	3		4	5	3	1	3	0	1	2	2 <sup>nc</sup>	FG%	7-17	41.25
4 Kaitlyn Duhon	G	29:40	3-9	0-2	0-0	0	4	4		3	6 15	0	1	2	0	1 2	-4		зрт%	0-4	0.09
23 Honesty Scott-Grayson	G	32:58	6-23	1-9	2-2	3	3	6		2			4	1	0		-2		FT%	0-0	01
5 Sydney Shaw		24:35	1-3	0-1	0-0	1	4	5		0	2		2	0	0	0	-6 -5	3rd	FG%	7-14	50.0
12 Mar'shaun Bostic 30 Savannah Scott		18:03	2-5	0-0	0-1	0	2	2		1	3	1	2	0	0				3PT%	0-4	0.0
		06:52	1-2	0-0		0		0		1 0	2		0	0	0	0	-2		FT%	4-7	57.19
Yakiya Milton		04:57	1-1	0-0	0-0		0		1	υ		U	0	1	0	0	-2	4 <sup>th</sup>	FG%	3-10	30.09
Team						2	2	4			0		1	_	_	_	-		3PT%	0-1	0.09
Totals			21-59	1-13	7-12	11	23	34	18	4	50		15	9	2	5	-3		FT%	3-5	609
												Tec	chni	cal	Foul	s::N	ONE	GN	IFG%	21-59	35.69
																			зрт%	1-13	7.79
																		_	FT%	7-12	58.3
/anderbilt - 53		_	ord: 17																Dead	Ball Reb	ounds: 3
randerbilt - 53		нес	FG	-2 (4-1 3P	FT	I n	ebou		For		_		_		Blo	-1			Chart	ng By P	
NO. Name		Min	M.A	M-A	M-A			TOT	PF		TP	AS	то	ST	BIO BS	RA	4/-	- 85	FG%	3-13	23.19
35 Sacha Washington	F	33:20	3-6	0-0	2-3	1	2	3	5	4	8	1	1	1	4	0	-3		3PT%	0.5	0.05
3 Jordyn Cambridge	G	32:27	3-11	1-4	0-0	0	3	3	4	2	7	3	6	3	0	0	4		5F1%	0.0	0.01
	G	31:30	1.3	0.0	1-1								4	0	0	0	4	- Pr			F 4 F 5
11 Jordyn Oliver	G	31:39	1-3	0-0 2-7	1-1	2	5	7	1	3	3	3	4	0	0	0	4 -8	2 <sup>n</sup>	FG%	6-11	
11 Jordyn Oliver 13 Justine Pissott	G	19:57	2-7	2-7	0-0	0		7	1		3 6		1 4	0	0	0	-8	2 <sup>n</sup>	FG% 3PT%	2-6	33.39
11 Jordyn Oliver	G					0	5	7	1 1 1	3	3	3	1 4	0		0	-8 3	Ī	FG% 3PT% FT%	2-6	33.39
11 Jordyn Oliver 13 Justine Pissott 23 Iyana Moore 12 Khamil Pierre	G	19:57 40:00	2-7 3-9	2-7 1-5	0-0 5-5	0 1 2	5 4 1	7 4 2	1	3 0 4	3 6 12	3 1 0	1	0	0	0	-8 3 9	Ī	FG% 3PT% FT%	2-6 2-2 6-13	33.31 1001 46.21
11 Jordyn Oliver 13 Justine Pissott 23 Iyana Moore 12 Khamil Pierre	G	19:57 40:00 23:42	2-7 3-9 6-9	2-7 1-5 0-1	0-0 5-5 5-8	0	5 4 1 8	7 4 2 10	1 1 1	3 0 4 4	3 6 12 17	3 1 0	1 4 3	0 0 2	0 0 1	1	-8 3	Ī	FG% 3PT% FT% FG% 3PT%	2-6 2-2 6-13 2-6	33.31 1001 46.21 33.31
11 Jordyn Oliver 13 Justine Pissott 23 Iyana Moore 12 Khamil Pierre 24 Aga Makurat	G	19:57 40:00 23:42 16:15	2-7 3-9 6-9 0-1	2-7 1-5 0-1 0-1	0-0 5-5 5-8 0-0	2 0 1 2 0	5 4 1 8 1	7 4 2 10 1	1 1 1 2 0	3 0 4 4	3 6 12 17 0	3 1 0 1	1 4 3 1	0 0 2 0	0 0 1 0	0 1 1 0	-8 3 9 8	3rd	FG% 3PT% FT% FG% 3PT% FT%	2-6 2-2 6-13 2-6 4-5	33.31 1001 46.21 33.31 801
11 Jordyn Oliver 13 Justine Pissott 23 Iyana Moore 12 Khamil Pierre 24 Aga Makurat 5 Ryanne Allen Team	G	19:57 40:00 23:42 16:15	2-7 3-9 6-9 0-1 0-1	2-7 1-5 0-1 0-1 0-1	0-0 5-5 5-8 0-0 0-0	2 0 1 2 0 0	5 4 1 8 1	7 4 2 10 1 0	1 1 1 2 0	3 0 4 4 1 0	3 6 12 17 0 0	3 1 0 1 1	1 4 3 1	0 0 2 0	0 0 1 0	0 1 1 0	-8 3 9 8 -2	3rd	FG% 3PT% FT% FG% 3PT% FT%	2-6 2-2 6-13 2-6 4-5 3-10	33.31 1001 46.21 33.31 801 30.01
11 Jordyn Oliver 13 Justine Pissott 23 Iyana Moore 12 Khamil Pierre 24 Aga Makurat 5 Ryanne Allen	G	19:57 40:00 23:42 16:15	2-7 3-9 6-9 0-1	2-7 1-5 0-1 0-1	0-0 5-5 5-8 0-0	2 0 1 2 0	5 4 1 8 1 0	7 4 2 10 1 0	1 1 1 2 0	3 0 4 4	3 6 12 17 0 0	3 1 0 1 1 0	1 4 3 1 0	0 0 2 0 0	0 0 1 0 0	0 1 1 0 0	-8 3 9 8 -2	3rd	FG% 3PT% FT% FG% 3PT% FT% FG% 3PT%	2-6 2-2 6-13 2-6 4-5 3-10 0-2	33.31 1001 46.21 33.31 801 30.01 0.01
11 Jordyn Oliver 13 Justine Pissott 23 Iyana Moore 12 Khamil Pierre 24 Aga Makurat 5 Ryanne Allen	G	19:57 40:00 23:42 16:15	2-7 3-9 6-9 0-1 0-1	2-7 1-5 0-1 0-1 0-1	0-0 5-5 5-8 0-0 0-0	2 0 1 2 0 0	5 4 1 8 1 0	7 4 2 10 1 0	1 1 1 2 0	3 0 4 4 1 0	3 6 12 17 0 0	3 1 0 1 1 0	1 4 3 1 0	0 0 2 0 0	0 0 1 0	0 1 1 0 0	-8 3 9 8 -2	3rd	FG% 3PT% FT% FG% 3PT% FG% 3PT% FT%	2-6 2-2 6-13 2-6 4-5 3-10 0-2 7-10	33.31 1001 46.21 33.31 801 30.01 0.01 701
11 Jordyn Oliver 13 Justine Pissott 23 Iyana Moore 12 Khamil Pierre 24 Aga Makurat 5 Ryanne Allen	G	19:57 40:00 23:42 16:15	2-7 3-9 6-9 0-1 0-1	2-7 1-5 0-1 0-1 0-1	0-0 5-5 5-8 0-0 0-0	2 0 1 2 0 0	5 4 1 8 1 0	7 4 2 10 1 0	1 1 1 2 0	3 0 4 4 1 0	3 6 12 17 0 0	3 1 0 1 1 0	1 4 3 1 0	0 0 2 0 0	0 0 1 0 0	0 1 1 0 0	-8 3 9 8 -2	3rd	FG% 3PT% FT% FG% 3PT% FT% FG% 3PT%	2-6 2-2 6-13 2-6 4-5 3-10 0-2	33.3° 100° 46.2° 33.3° 80° 30.0° 70° 38.3°
11 Jordyn Oliver 13 Justine Pissott 23 Iyana Moore 12 Khamil Pierre 24 Aga Makurat 5 Ryanne Allen Team	G	19:57 40:00 23:42 16:15	2-7 3-9 6-9 0-1 0-1	2-7 1-5 0-1 0-1 0-1	0-0 5-5 5-8 0-0 0-0	2 0 1 2 0 0	5 4 1 8 1 0	7 4 2 10 1 0	1 1 1 2 0	3 0 4 4 1 0	3 6 12 17 0 0	3 1 0 1 1 0	1 4 3 1 0	0 0 2 0 0	0 0 1 0 0	0 1 1 0 0	-8 3 9 8 -2	3rd	FG% 3PT% FT% FG% 3PT% FG% 3PT% FT% FT%	2-6 2-2 6-13 2-6 4-5 3-10 0-2 7-10 18-47	33.31 1001 46.21 33.31 801 30.01 701 38.31 21.11
11 Jordyn Oliver 13 Justine Pissott 23 Iyana Moore 12 Khamil Pierre 24 Aga Makurat 5 Ryanne Allen	G	19:57 40:00 23:42 16:15	2-7 3-9 6-9 0-1 0-1	2-7 1-5 0-1 0-1 0-1	0-0 5-5 5-8 0-0 0-0	2 0 1 2 0 0	5 4 1 8 1 0	7 4 2 10 1 0	1 1 1 2 0	3 0 4 4 1 0	3 6 12 17 0 0	3 1 0 1 1 0	1 4 3 1 0	0 0 2 0 0	0 0 1 0 0	0 1 1 0 0	-8 3 9 8 -2	3rd	FG% 3PT% FG% 3PT% FG% 3PT% FF% FF% 3PT% FF% 3PT% FF% 3PT% FF% 3PT% FF% 3PT% FF%	2-6 2-2 6-13 2-6 4-5 3-10 0-2 7-10 18-47 4-19 13-17	33.3° 100° 46.2° 33.3° 80° 30.0° 70° 38.3° 21.1° 76.5°
11 Jordyn Oliver 13 Justine Pissott 23 Iyana Moore 12 Khamil Pierre 24 Aga Makurat 5 Ryanne Allen Team	G	19:57 40:00 23:42 16:15	2-7 3-9 6-9 0-1 0-1	2-7 1-5 0-1 0-1 0-1 4-19	0-0 5-5 5-8 0-0 0-0	2 0 1 2 0 0 0	5 4 1 8 1 0 5 29	7 4 2 10 1 0 5 35	1 1 1 2 0 0	3 0 4 4 1 0	3 6 12 17 0 0 0 53	3 1 0 1 1 0 Tee	1 4 3 1 0 1 21	0 0 2 0 0	0 0 1 0 0 5	0 1 1 0 0	-8 3 9 8 -2 3	3rd	FG% 3PT% FG% 3PT% FG% 3PT% FF% FF% 3PT% FF% 3PT% FF% 3PT% FF% 3PT% FF% 3PT% FF%	2-6 2-2 6-13 2-6 4-5 3-10 0-2 7-10 18-47 4-19 13-17	33.3° 100° 46.2° 33.3° 80° 30.0° 70° 38.3° 21.1° 76.5°
11 Jordyn Oliver 13 Justine Pissott 23 Iyana Moore 12 Khamil Pierre 24 Aga Makurat 5 Ryanne Allen Team Totals	G	19:57 40:00 23:42 16:15 02:40	2-7 3-9 6-9 0-1 0-1 18-47	2-7 1-5 0-1 0-1 0-1 4-19	0-0 5-5 5-8 0-0 0-0	2 0 1 2 0 0 0	5 4 1 8 1 0 5 29	7 4 2 10 1 0 5 35	1 1 1 2 0 0	3 0 4 4 1 0	3 6 12 17 0 0 0 53	3 1 0 1 1 0	1 4 3 1 0 1 21	0 0 2 0 0 6 cal	0 0 1 0 0 5 Foul:	0 1 1 0 0 2 s::No	-8 3 9 8 -2 3 ONE	3rd 4 <sup>th</sup>	FG% 3PT% FG% 3PT% FG% 3PT% FF% FF% 3PT% FF% 3PT% FF% 3PT% FF% 3PT% FF% 3PT% FF%	2-6 2-2 6-13 2-6 4-5 3-10 0-2 7-10 18-47 4-19 13-17	33.3° 100° 46.2° 33.3° 80° 30.0° 70° 38.3° 21.1° 76.5°
11 Jordyn Oliver 13 Justine Pissott 23 Iyana Moore 12 Khami Pierre 24 Aga Makurat 5 Ryame Allen Team Totals  Biggest lead 9 (1 <sup>st</sup> 4.55)	G G	19:57 40:00 23:42 16:15 02:40 Vandy	2-7 3-9 6-9 0-1 0-1 18-47	2-7 1-5 0-1 0-1 0-1 4-19	0-0 5-5 5-8 0-0 0-0	2 0 1 2 0 0 0	5 4 1 8 1 0 5 29	7 4 2 10 1 0 5 35	1 1 1 2 0 0 14	3 0 4 4 1 0	3 6 12 17 0 0 0 53	3 1 0 1 1 0 Tee	1 4 3 1 0 1 21	0 0 2 0 0 6 cal	0 0 1 0 0 5	0 1 1 0 0 2 s::No	-8 3 9 8 -2 3 ONE	3rd 4 <sup>th</sup>	FG% 3PT% FG% 3PT% FG% 3PT% FF% FF% 3PT% FF% 3PT% FF% 3PT% FF% 3PT% FF% 3PT% FF%	2-6 2-2 6-13 2-6 4-5 3-10 0-2 7-10 18-47 4-19 13-17	33.3° 100° 46.2° 33.3° 80° 30.0° 70° 38.3° 21.1° 76.5°
11 Jordyn Oliver   11 Jordyn Oliver   12 Justine Pissott   23 Jyana Moore   23 Jyana Moore   24 Ryana Moore   24 Aga Makurat   25 Ryanne Allen   Totals	G G	19:57 40:00 23:42 16:15 02:40	2-7 3-9 6-9 0-1 0-1 18-47	2-7 1-5 0-1 0-1 0-1 4-19	0-0 5-5 5-8 0-0 0-0 13-17	2 0 1 2 0 0 0 6	5 4 1 8 1 0 5 29	7 4 2 10 1 0 5 35	1 1 1 2 0 0 1 14	3 0 4 4 1 0	3 6 12 17 0 0 0 53	3 1 0 1 1 0 Teo	1 4 3 1 0 1 21 21 21	0 0 2 0 0 0 cal	0 0 1 0 0 5 Foul:	0 1 1 0 0 0	-8 3 9 8 -2 3 ONE	3rd 4 <sup>th</sup>	FG% 3PT% FG% 3PT% FG% 3PT% FF% FF% 3PT% FF% 3PT% FF% 3PT% FF% 3PT% FF% 3PT% FF%	2-6 2-2 6-13 2-6 4-5 3-10 0-2 7-10 18-47 4-19 13-17	33.3° 100° 46.2° 33.3° 80° 30.0° 70° 38.3° 21.1° 76.5°
11 Jordyn Oliver 13 Justine Plesott 23 Iyana Moore 23 Iyana Moore 24 Aga Makurat 54 Riyanira Alen Totals  Biggest lead 9 (144.55) Beat Sooning Run 9 (144.55) Beat Sooning Nun 9 (144.55)	G G G	19:57 40:00 23:42 16:15 02:40 Vandy	2-7 3-9 6-9 0-1 0-1 18-47	2-7 1-5 0-1 0-1 0-1 4-19	0-0 5-5 5-8 0-0 0-0 13-17	2 0 1 2 0 0 0 6	5 4 1 8 1 0 5 29	7 4 2 10 1 0 5 35	1 1 1 2 0 0 1 14	3 0 4 4 1 0	3 6 12 17 0 0 0 53	3 1 0 1 1 0 Tee	1 4 3 1 0 1 21	0 0 2 0 0 6 cal	0 0 1 0 0 5 Foul:	0 1 1 0 0 2 s::No	-8 3 9 8 -2 3 ONE	3rd 4 <sup>th</sup>	FG% 3PT% FG% 3PT% FG% 3PT% FF% FF% 3PT% FF% 3PT% FF% 3PT% FF% 3PT% FF% 3PT% FF%	2-6 2-2 6-13 2-6 4-5 3-10 0-2 7-10 18-47 4-19 13-17	33.3° 100° 46.2° 33.3° 80° 30.0° 70° 38.3° 21.1° 76.5°
11 Jordyn Oliver 13 Justine Plesott 23 Iyana Moore 23 Iyana Moore 24 Aga Makurat 54 Riyanira Alen Totals  Biggest lead 9 (144.55) Beat Sooning Run 9 (144.55) Beat Sooning Nun 9 (144.55)	G G 4 (6)	19:57 40:00 23:42 16:15 02:40 Vandy	2-7 3-9 6-9 0-1 0-1 18-47	2-7 1-5 0-1 0-1 0-1 4-19	0-0 5-5 5-8 0-0 0-0 13-17	2 0 1 2 0 0 0 6	5 4 1 8 1 0 5 29	7 4 2 10 1 0 5 35	1 1 1 2 0 0 1 14	3 0 4 4 1 0	3 6 12 17 0 0 0 53	3 1 0 1 1 0 Teo	1 4 3 1 0 1 21 21 21	0 0 2 0 0 0 cal	0 0 1 0 0 0 5 Fouls	0 1 1 0 0 0 2 2 se::No	-8 3 9 8 -2 3 ONE	3rd 4 <sup>th</sup>	FG% 3PT% FG% 3PT% FG% 3PT% FF% FF% 3PT% FF% 3PT% FF% 3PT% FF% 3PT% FF% 3PT% FF%	2-6 2-2 6-13 2-6 4-5 3-10 0-2 7-10 18-47 4-19 13-17	54.59 33.39 1009 46.29 33.39 809 0.09 709 38.39 21.19 76.59 ounds: 4,

NASHVILLE, Tenn. – Freshman Khamil Pierre came up big for the Vanderbilt women's basketball team down the stretch, as the reigning SEC Freshman of the Week helped the Commodores secure a 53-50 win over Auburn Thursday at Memorial Gymnasium.

Pierre scored six points over the final three minutes of play, as she went 4-of-6 at the free throw line down the stretch and collected the game-sealing steal with four seconds left to help Vanderbilt mount a comeback win over the Tigers. The freshman scored a career-high 17 points, as she extended her double-digit scoring streak to three games. The forward also grabbed a game-high 10 rebounds to record her second-consecutive double-double.

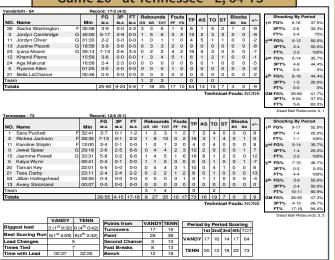
Thursday's contest was a battle throughout, as the game featured 17 lead changes and eight lead changes. Neither team led by more than five points over the final three-quarters of play.

The win improves Vanderbilt's record to 17-2 overall on the year and 4-1 in SEC play.

Junior Iyana Moore also registered double-digit points, as the Murfreesboro, Tennessee, native tallied 12 points. Moore went 5-of-5 at the free throw line, as she has now hit 24 consecutive free throws over the last five games.

The Commodores shot 38.3 percent from the floor in the win, while the Dores limited Auburn to 35.6 percent field goal percentage. In total, Auburn led for over 25 minutes of game time on Thursday, while the Dores only led for nearly nine minutes of game play.

### Game 20 - at Tennessee - L, 64-73



**KNOXVILLE, Tenn.** – The Vanderbilt women's basketball team dropped a hard-fought contest at Tennessee on Sunday, as the Commodores fell at Food City Center, 73-64.

In a game that featured seven ties and five lead changes, it was a late run by Tennessee that sealed the victory. Vanderbilt pulled to within a point of the Lady Vols after graduate student Jordyn Cambridge's jumper made it a 65-64 game with 3:16 left to play . Tennessee closed the game by scoring eight-straight points to claim a nine-point victory over the Dores.

Cambridge and junior Iyana Moore each scored double-digit points in Sunday's loss. Moore tallied a game-high 19 points, while Cambridge added 12 points. Moore also dished out a team-high five assists, while Cambridge added a team-best six rebounds and three steals to her stat line.

The loss to Tennessee brings Vanderbilt's overall record to 17-3, while the Commodores are now 4-2 in SEC play.

The Dores drilled nine 3-pointers in the game and shot 41.7 percent from the field against the Lady Vols. There were only two free throws missed in Sunday's contest, as Vanderbilt went 5-of-6 at the charity line, while Tennessee made 17 of its 18 free throws.

### Game 21 - at #1/1 South Carolina - L. 74-91

					D-	cord: 17																		
Vande	erbilt - 7	74					-4 (4-3																	
						FG	3P	FT	Re	bou	nds	Fo	uls	TP	AS	то	ST	Blo	cks	+/-		Shooti	ng By Po	eriod
NO.	Name				Min	M-A	M-A	M-A	OR	DR	TOT	PF	FD		дЗ	.0	31	BS	BA	4/*	1 <sup>st</sup>	FG%	7-16	43.89
35		Washing		т	26:05	6-11	0-0	6-7	4	3	7	4	5	18	1	2	0	0	2	-6		зрт%	3-6	50.09
3		n Cambri	idge	G	38:57	6-16	2-9	0-0	1	1	2	0	1	14	8	3	2	0	1	-17		FT%	0-0	09
11		n Oliver		G	16:13	0-3	0-0	0-0	0	3	3	2	0	0	1	0	0	0	1	-8	2 <sup>no</sup>	FG%	4-16	25.09
13		e Pissott		G	15:45	1-2	1-1	0-0	0	1	1	0	0	3	0	0	0	2	0	-2		3PT%	2-8	25.09
23		Moore		G	40:00	6-16	1-6	0-0	1	4	5	1	0	13	3	3	0	0	1	-17		FT%	3-4	759
5		ne Allen			11:49	0-1	0-1	0-0	0	0	0	2	0	0	0	0	0	0	0	-9	3rd	FG%	7-15	46.7
24		fakurat			24:15	6-9	4-7	2-2	3	4	7	1	1	18	0	0	1	0	0	-13		3PT%	3-6	50.0
12		il Pierre			19:40	2-8	0-1	4-4	0	2	2	3	5	8	0	0	0	0	2	-8		FT%	2-2	100
14	Aiyan:	a Mitchell			07:16	0-1	0-0	0-0	1	0	1	1	1	0	0	0	0	0	0	-3	4 <sup>th</sup>	FG%	9-20	45.0
Tean	n								5	2	7			0		1						3PT%	0-5	0.0
Γota	ls					27-67	8-25	12-13	15	20	35	14	13	74	13	9	ω	2	7	-17		FT%	7-7	100
															Te	chn	ical	Foul	s::N	ONE	GN	FG%	27-67	40.3
																						3PT%	8-25	32.0
																						FT%	12-13	92.3
																						Dead	Ball Rebo	unds: 3
outh	Caroli	na - 91				ord: 19																		
																				_	_			
						FG	3P	FT			ınds		uls	тр	ΔS	то	ęт		cks	4/4			ng By Po	
	Name				Min	FG M-A	3P M-A	FT M-A	OR	DR	тот	PF	FD	ΤP	AS	то	ST	BS	ВА	+/-	1 st	FG%	ng By Po 7-15	
	Chloe	Kitts		F	Min 20:20	FG M-A 1-5	3P M-A 0-0	FT M-A 0-0	OR 1	DR 3	тот	PF 2	FD 0	2	1	1	0	BS 1	BA 1	11	1 st	FG% 3PT%	7-15 0-3	46.7°
21	Chloe	Kitts la Cardos		С	Min 20:20 23:43	FG M-A 1-5 9-14	3P M-A 0-0 0-0	FT M-A 0-0 5-7	0R 1 4	3 2	тот 4 6	2 1	0 6	2 23	1 0	1 3	0	88 1 2	1 0	11 13	ľ	FG% 3PT% FT%	7-15	46.7°
21 10 0	Chloe Kamill Te-Hir	Kitts la Cardos na Paopa		CG	Min 20:20 23:43 31:13	FG M-A 1-5 9-14 4-12	3P M-A 0-0 0-0 1-7	FT M-A 0-0 5-7 0-0	0R 1 4 0	3 2 2	4 6 2	2 1 0	0 6 0	2 23 9	1 0 4	1 3 0	0 0	1 2 0	1 0 0	11 13 17	ľ	FG% 3PT% FT% FG%	7-15 0-3	46.7° 0.0° 80° 52.6°
21 10 0 23	Chloe Kamill Te-Hir Bree F	Kitts la Cardos na Paopa Hall	30	000	Min 20:20 23:43 31:13 29:17	FG M-A 1-5 9-14 4-12 4-6	3P M-A 0-0 0-0 1-7 1-3	FT M-A 0-0 5-7 0-0 2-2	OR 1 4 0 3	3 2 2 1	4 6 2 4	2 1 0 1	0 6 0	2 23 9 11	1 0 4 3	1 3 0 0	0 0 0	1 2 0 0	1 0 0 0	11 13 17 13	ľ	FG% 3PT% FT%	7-15 0-3 4-5	46.7° 0.0° 80° 52.6°
21 10 0 23 25	Chloe Kamill Te-Hir Bree H Raver	Kitts la Cardos na Paopa Hall n Johnson	n	CG	Min 20:20 23:43 31:13 29:17 26:15	FG M-A 1-5 9-14 4-12 4-6 4-7	3P M-A 0-0 0-0 1-7 1-3 2-3	FT M-A 0-0 5-7 0-0 2-2 0-0	OR 1 4 0 3	3 2 2 1	4 6 2 4 3	2 1 0 1 0	0 6 0 1 0	2 23 9 11	1 0 4 3 7	1 3 0 0	0 0 0 0	1 2 0 0 0	1 0 0 0	11 13 17 13 11	2 <sup>nc</sup>	FG% 3PT% FT% FG% 3PT% FT%	7-15 0-3 4-5 10-19	46.7° 0.0° 80° 52.6° 42.9°
21 10 0 23 25 2	Chloe Kamill Te-Hir Bree H Raver Ashlys	Kitts la Cardos na Paopa Hall n Johnson n Watkins	n s	000	Min 20:20 23:43 31:13 29:17 26:15 23:27	FG M-A 1-5 9-14 4-12 4-6 4-7 5-6	3P M-A 0-0 0-0 1-7 1-3 2-3 0-0	FT M-A 0-0 5-7 0-0 2-2 0-0 1-1	OR 1 4 0 3 1 2	3 2 2 1 2 6	4 6 2 4 3 8	PF 2 1 0 1 0 2	0 6 0 1 0	2 23 9 11 10	1 0 4 3 7	1 3 0 0 0	0 0 0 0 1	1 2 0 0 0 3	1 0 0 0 0	11 13 17 13 11 11	2 <sup>nc</sup>	FG% 3PT% FT% FG% 3PT%	7-15 0-3 4-5 10-19 3-7	46.7° 0.0° 80° 52.6° 42.9°
21 10 0 23 25 2 12	Chloe Kamill Te-Hir Bree H Raver Ashlyr MiLay	Kitts la Cardos na Paopa Hall n Johnson n Watkins sia Fulwi	n s	000	Min 20:20 23:43 31:13 29:17 26:15 23:27 20:12	FG M-A 1-5 9-14 4-12 4-6 4-7 5-6 3-11	3P M-A 0-0 0-0 1-7 1-3 2-3 0-0 2-9	FT M-A 0-0 5-7 0-0 2-2 0-0 1-1 2-2	OR 1 4 0 3 1 2 1	3 2 2 1 2 6	4 6 2 4 3 8 2	2 1 0 1 0 2 4	0 6 0 1 0 1 3	2 23 9 11 10 11	1 0 4 3 7 1 3	1 3 0 0 0 0	0 0 0 0 1	85 1 2 0 0 0 3 1	1 0 0 0 0 0	11 13 17 13 11 11 7	2 <sup>nc</sup>	FG% 3PT% FT% FG% 3PT% FT%	7-15 0-3 4-5 10-19 3-7 1-2	46.7° 0.0° 80° 52.6° 42.9° 50° 52.6°
21 10 0 23 25 2 12 20	Chloe Kamill Te-Hir Bree H Raver Ashlyr MiLay Sania	Kitts la Cardos na Paopa Hall n Johnson n Watkins sia Fulwi Feagin	n s iley	000	Min 20:20 23:43 31:13 29:17 26:15 23:27 20:12 14:54	FG M-A 1-5 9-14 4-12 4-6 4-7 5-6 3-11 3-5	3P M-A 0-0 0-0 1-7 1-3 2-3 0-0 2-9 0-0	FT M-A 0-0 5-7 0-0 2-2 0-0 1-1 2-2 3-4	OR 1 4 0 3 1 2 1 1	3 2 2 1 2 6 1	4 6 2 4 3 8 2	2 1 0 1 0 2 4 3	0 6 0 1 0 1 3 2	2 23 9 11 10 11 10 9	1 0 4 3 7 1 3	1 3 0 0 0 0	0 0 0 0 1 0 1	85 1 2 0 0 0 0 3 1	1 0 0 0 0 0 0	11 13 17 13 11 11 11 7	2 <sup>nc</sup>	FG% 3PT% FT% FG% 3PT% FT%	7-15 0-3 4-5 10-19 3-7 1-2 10-19	46.7° 0.0° 80° 52.6° 42.9° 50° 52.6° 28.6°
21 10 0 23 25 2 12 20 5	Chloe Kamill Te-Hir Bree H Raver Ashlyr MiLay Sania Tessa	Kitts la Cardos na Paopa Hall n Johnson n Watkins sia Fulwi	n s iley	000	Min 20:20 23:43 31:13 29:17 26:15 23:27 20:12	FG M-A 1-5 9-14 4-12 4-6 4-7 5-6 3-11	3P M-A 0-0 0-0 1-7 1-3 2-3 0-0 2-9	FT M-A 0-0 5-7 0-0 2-2 0-0 1-1 2-2	OR 1 4 0 3 1 2 1 1 0	3 2 2 1 2 6 1 0	4 6 2 4 3 8 2 1	2 1 0 1 0 2 4	0 6 0 1 0 1 3	2 23 9 11 10 11 10 9 6	1 0 4 3 7 1 3	1 3 0 0 0 0 1 1	0 0 0 0 1	85 1 2 0 0 0 3 1	1 0 0 0 0 0	11 13 17 13 11 11 7	2 <sup>no</sup>	FG% 3PT% FT% FG% 3PT% FT% FG% 3PT%	7-15 0-3 4-5 10-19 3-7 1-2 10-19 2-7	46.7° 0.0° 80° 52.6° 42.9° 50° 52.6° 28.6° 100°
21 10 0 23 25 2 12 20 5	Chloe Kamill Te-Hir Bree I Raver Ashlyr MiLay Sania Tessa	Kitts la Cardos na Paopa Hall n Johnson n Watkins sia Fulwi Feagin	n s iley	000	Min 20:20 23:43 31:13 29:17 26:15 23:27 20:12 14:54	FG M-A 1-5 9-14 4-12 4-6 4-7 5-6 3-11 3-5 2-2	3P M-A 0-0 0-0 1-7 1-3 2-3 0-0 2-9 0-0 1-1	FT M-A 0-0 5-7 0-0 2-2 0-0 1-1 2-2 3-4 1-2	OR 1 4 0 3 1 2 1 1 0 1	3 2 2 1 2 6 1 0 1	4 6 2 4 3 8 2 1 1	2 1 0 1 0 2 4 3 0	0 6 0 1 0 1 3 2	2 23 9 11 10 11 10 9 6	1 0 4 3 7 1 3 1	1 3 0 0 0 0 1 1 1 0	0 0 0 0 1 0 1 0	8S 1 2 0 0 0 0 3 1 0 0	8A 1 0 0 0 0 0 0 0	11 13 17 13 11 11 11 7 -1 3	2 <sup>no</sup>	FG% 3PT% FT% 3PT% FT% FG% 3PT% FT%	7-15 0-3 4-5 10-19 3-7 1-2 10-19 2-7 3-3	46.7° 0.0° 80° 52.6° 42.9° 50° 52.6° 100° 53.3°
21 10 0 23 25 2 12 20 5	Chloe Kamill Te-Hir Bree I Raver Ashlyr MiLay Sania Tessa	Kitts la Cardos na Paopa Hall n Johnson n Watkins sia Fulwi Feagin	n s iley	000	Min 20:20 23:43 31:13 29:17 26:15 23:27 20:12 14:54	FG M-A 1-5 9-14 4-12 4-6 4-7 5-6 3-11 3-5	3P M-A 0-0 0-0 1-7 1-3 2-3 0-0 2-9 0-0	FT M-A 0-0 5-7 0-0 2-2 0-0 1-1 2-2 3-4	OR 1 4 0 3 1 2 1 1 0	3 2 2 1 2 6 1 0 1	4 6 2 4 3 8 2 1	2 1 0 1 0 2 4 3 0	0 6 0 1 0 1 3 2	2 23 9 11 10 11 10 9 6	1 0 4 3 7 1 3	1 3 0 0 0 0 1 1	0 0 0 0 1 0 1	85 1 2 0 0 0 0 3 1	1 0 0 0 0 0 0	11 13 17 13 11 11 11 7	2 <sup>no</sup>	FG% 3PT% FT% FG% 3PT% FG% 3PT% FT% FG%	7-15 0-3 4-5 10-19 3-7 1-2 10-19 2-7 3-3 8-15	46.75 0.05 805 52.65 42.95 505 52.65 28.65 1005 53.35
21 10 0 23 25 2 12 20 5	Chloe Kamill Te-Hir Bree I Raver Ashlyr MiLay Sania Tessa	Kitts la Cardos na Paopa Hall n Johnson n Watkins sia Fulwi Feagin	n s iley	000	Min 20:20 23:43 31:13 29:17 26:15 23:27 20:12 14:54	FG M-A 1-5 9-14 4-12 4-6 4-7 5-6 3-11 3-5 2-2	3P M-A 0-0 0-0 1-7 1-3 2-3 0-0 2-9 0-0 1-1	FT M-A 0-0 5-7 0-0 2-2 0-0 1-1 2-2 3-4 1-2	OR 1 4 0 3 1 2 1 1 0 1	3 2 2 1 2 6 1 0 1	4 6 2 4 3 8 2 1 1	2 1 0 1 0 2 4 3 0	0 6 0 1 0 1 3 2	2 23 9 11 10 11 10 9 6	1 0 4 3 7 1 3 1 0	1 3 0 0 0 0 1 1 0	0 0 0 0 1 0 1 0	8S 1 2 0 0 0 0 3 1 0 0	BA 1 0 0 0 0 0 0 1 0	11 13 17 13 11 11 7 -1 3	2 <sup>nd</sup>	FG% 3PT% FT% FG% 3PT% FG% 3PT% FT% FG% 3PT%	7-15 0-3 4-5 10-19 3-7 1-2 10-19 2-7 3-3 8-15 2-6	46.7° 0.0° 80° 52.6° 42.9° 52.6° 100° 53.3° 75°
21 10 0 23 25 2 12 20 5	Chloe Kamill Te-Hir Bree I Raver Ashlyr MiLay Sania Tessa	Kitts la Cardos na Paopa Hall n Johnson n Watkins sia Fulwi Feagin	n s iley	000	Min 20:20 23:43 31:13 29:17 26:15 23:27 20:12 14:54	FG M-A 1-5 9-14 4-12 4-6 4-7 5-6 3-11 3-5 2-2	3P M-A 0-0 0-0 1-7 1-3 2-3 0-0 2-9 0-0 1-1	FT M-A 0-0 5-7 0-0 2-2 0-0 1-1 2-2 3-4 1-2	OR 1 4 0 3 1 2 1 1 0 1	3 2 2 1 2 6 1 0 1	4 6 2 4 3 8 2 1 1	2 1 0 1 0 2 4 3 0	0 6 0 1 0 1 3 2	2 23 9 11 10 11 10 9 6	1 0 4 3 7 1 3 1 0	1 3 0 0 0 0 1 1 0	0 0 0 0 1 0 1 0	85 1 2 0 0 0 3 1 0 0	BA 1 0 0 0 0 0 0 1 0	11 13 17 13 11 11 7 -1 3	2 <sup>nd</sup>	FG% 3PT% FT% 3PT% FG% 3PT% FG% 3PT% FG% 3PT% FG% 3PT%	7-15 0-3 4-5 10-19 3-7 1-2 10-19 2-7 3-3 8-15 2-6 6-8	46.7' 0.0' 80' 52.6' 42.9' 50' 52.6' 100' 53.3' 75' 51.5'
21 10 0 23 25 2 12 20 5	Chloe Kamill Te-Hir Bree I Raver Ashlyr MiLay Sania Tessa	Kitts la Cardos na Paopa Hall n Johnson n Watkins sia Fulwi Feagin	n s iley	000	Min 20:20 23:43 31:13 29:17 26:15 23:27 20:12 14:54	FG M-A 1-5 9-14 4-12 4-6 4-7 5-6 3-11 3-5 2-2	3P M-A 0-0 0-0 1-7 1-3 2-3 0-0 2-9 0-0 1-1	FT M-A 0-0 5-7 0-0 2-2 0-0 1-1 2-2 3-4 1-2	OR 1 4 0 3 1 2 1 1 0 1	3 2 2 1 2 6 1 0 1	4 6 2 4 3 8 2 1 1	2 1 0 1 0 2 4 3 0	0 6 0 1 0 1 3 2	2 23 9 11 10 11 10 9 6	1 0 4 3 7 1 3 1 0	1 3 0 0 0 0 1 1 0	0 0 0 0 1 0 1 0	85 1 2 0 0 0 3 1 0 0	BA 1 0 0 0 0 0 0 1 0	11 13 17 13 11 11 7 -1 3	2 <sup>nd</sup>	FG% 3PT% FG% 3PT% FG% 3PT% FG% 3PT% FG% 3PT% FG% 3PT% FG%	7-15 0-3 4-5 10-19 3-7 1-2 10-19 2-7 3-3 8-15 2-6 6-8 35-68	46.7' 0.0' 80' 52.6' 42.9' 50' 52.6' 100' 53.3' 75' 51.5' 30.4'
21 10 0 23 25 2 12 20 5	Chloe Kamill Te-Hir Bree I Raver Ashlyr MiLay Sania Tessa	Kitts la Cardos na Paopa Hall n Johnson n Watkins sia Fulwi Feagin	n s siley	000	Min 20:20 23:43 31:13 29:17 26:15 23:27 20:12 14:54 13:03	FG M-A 1-5 9-14 4-12 4-6 4-7 5-6 3-11 3-5 2-2	3P M-A 0-0 0-0 1-7 1-3 2-3 0-0 2-9 0-0 1-1	FT M-A 0-0 5-7 0-0 2-2 0-0 1-1 2-2 3-4 1-2	OR 1 4 0 3 1 2 1 1 0 1	3 2 2 1 2 6 1 0 1	4 6 2 4 3 8 2 1 1	2 1 0 1 0 2 4 3 0	0 6 0 1 0 1 3 2	2 23 9 11 10 11 10 9 6	1 0 4 3 7 1 3 1 0	1 3 0 0 0 0 1 1 0	0 0 0 0 1 0 1 0	85 1 2 0 0 0 3 1 0 0	BA 1 0 0 0 0 0 0 1 0	11 13 17 13 11 11 7 -1 3	2 <sup>nd</sup>	FG% 3PT% FF% FF%	7-15 0-3 4-5 10-19 3-7 1-2 10-19 2-7 3-3 8-15 2-6 6-8 35-68 7-23	46.7° 0.0° 80° 52.6° 42.9° 52.6° 100° 53.3° 75° 51.5° 30.4° 77.8°
21 10 0 23 25 2 12 20 5	Chloe Kamill Te-Hir Bree I Raver Ashlyr MiLay Sania Tessa	Kitts la Cardos na Paopa Hall n Johnson n Watkins sia Fulwi Feagin	n s iley	000	Min 20:20 23:43 31:13 29:17 26:15 23:27 20:12 14:54	FG M-A 1-5 9-14 4-12 4-6 4-7 5-6 3-11 3-5 2-2 35-68	3P M-A 0-0 1-7 1-3 2-3 0-0 2-9 0-0 1-1	FT M-A 0-0 5-7 0-0 2-2 0-0 1-1 2-2 3-4 1-2	OR 1 4 0 3 1 2 1 1 0 1 14	3 2 2 1 2 6 1 0 1 5	4 6 2 4 3 8 2 1 1 6	PF 2 1 0 1 0 2 4 3 0 13	PD 0 6 0 1 0 1 3 2 1	2 23 9 11 10 11 10 9 6 0	1 0 4 3 7 1 3 1 0	1 3 0 0 0 1 1 1 0 0 6	0 0 0 0 1 0 1 0 1 3	88 1 2 0 0 0 3 1 0 0	BA 1 0 0 0 0 0 0 0 0 0 0 1 0 0 0 0 1 0	11 13 17 13 11 11 7 -1 3	2 <sup>nd</sup>	FG% 3PT% FF% FF%	7-15 0-3 4-5 10-19 3-7 1-2 10-19 2-7 3-3 8-15 2-6 6-8 35-68 7-23 14-18	46.7° 0.0° 80° 52.6° 42.9° 52.6° 100° 53.3° 75° 51.5° 30.4° 77.8°
21 10 0 23 25 2 12 20 5 Team	Chloe Kamill Te-Hir Bree I Raver Ashlyr MiLay Sania Tessa	Kitts la Cardos na Paopa -lall n Johnson n Watkins sia Fulwi Feagin I Johnson	n s sidey n	. 0 0 0 0	Min 20:20 23:43 31:13 29:17 26:15 23:27 20:12 14:54 13:03	FG M-A 1-5 9-14 4-12 4-6 4-7 5-6 3-11 3-5 2-2 35-68	3P M-A 0-0 0-0 1-7 1-3 2-3 0-0 2-9 0-0 1-1	FT M-A 0-0 5-7 0-0 2-2 0-0 1-1 2-2 3-4 1-2	OR 1 4 0 3 1 2 1 1 0 1 14	3 2 2 1 2 6 1 0 1 5 23	1 1 6 37	PF 2 1 0 1 0 2 4 3 0 13	PD 0 6 0 1 0 1 3 2 1	2 23 9 11 10 11 10 9 6 0	1 0 4 3 7 1 3 1 0 20 Te	1 3 0 0 0 0 0 1 1 0 0 6 echn	0 0 0 0 1 0 1 0 1 3	88 1 2 0 0 0 3 1 0 0 7	BA 1 0 0 0 0 0 0 0 0 0 0 1 0 0 0 0 1 0	11 13 17 13 11 11 7 -1 3	2 <sup>nd</sup>	FG% 3PT% FF% FF%	7-15 0-3 4-5 10-19 3-7 1-2 10-19 2-7 3-3 8-15 2-6 6-8 35-68 7-23 14-18	46.7° 0.0° 80° 52.6° 42.9° 52.6° 100° 53.3° 75° 51.5° 30.4° 77.8°
21 10 0 23 25 2 12 20 5 Team	Chloe Kamill Te-Hir Bree I Raver Ashlyi MiLay Sania Tessa n	Kitts la Cardos na Paopa -lall n Johnson n Watkins sia Fulwi Feagin l Johnson	n s illey n VAN 2 (1st 9:08)	. C G G G	Min 20:20 23:43 31:13 29:17 26:15 23:27 20:12 14:54 13:03	FG M-A 1-5 9-14 4-12 4-6 4-7 5-6 3-11 3-5 2-2 35-68	3P M-A 0-0 0-0 1-7 1-3 2-3 0-0 2-9 0-0 1-1	FT M-A 0-0 5-7 0-0 2-2 0-0 1-1 2-2 3-4 1-2	OR 1 4 0 3 1 2 1 1 1 0 1 1 1 4	DR 3 2 2 1 2 6 1 0 1 5 23	101 4 6 2 4 3 8 2 1 1 1 6 3 37	PF 2 1 0 1 0 2 4 3 0 13	PD 0 6 0 1 0 1 3 2 1	2 23 9 11 10 11 10 9 6 0	1 0 4 3 7 1 3 1 0	1 3 0 0 0 0 0 1 1 0 0 6 echn	0 0 0 0 1 0 1 0 1 3	88 1 2 0 0 0 3 1 0 0	BA 1 0 0 0 0 0 0 0 0 0 0 1 0 0 0 0 1 0	11 13 17 13 11 11 7 -1 3	2 <sup>nd</sup>	FG% 3PT% FF% FF%	7-15 0-3 4-5 10-19 3-7 1-2 10-19 2-7 3-3 8-15 2-6 6-8 35-68 7-23 14-18	46.7° 0.0° 80° 52.6° 42.9° 52.6° 100° 53.3° 75° 51.5° 30.4° 77.8°
21 10 0 23 25 2 12 20 5 Team	Chloe Kamill Te-Hir Bree I Raver Ashlyi MiLay Sania Tessa n ils	Kitts la Cardos la Paopa lall lall la Johnson la Watkins service service la Johnson la J	van 2 (1 <sup>st</sup> 9:08) 7(4 <sup>th</sup> 8:28)	. C G G G G	Min 20:20 23:43 31:13 29:17 26:15 23:27 20:12 14:54 13:03	FG M-A 1-5 9-14 4-12 4-6 4-7 5-6 3-11 3-5 2-2 35-68	3P M-A 0-0 0-0 1-7 1-3 2-3 0-0 2-9 0-0 1-1 7-23	FT M-A 0-0 5-7 0-0 2-2 0-0 1-1 2-2 3-4 1-2 14-18	OR 1 4 0 3 1 2 1 1 1 0 1 1 1 4	DR 3 2 2 1 2 6 1 0 1 5 23	4 6 2 4 3 8 2 1 1 6 37	2 1 0 1 0 2 4 3 0	PD 0 6 0 1 0 1 3 2 1	2 23 9 11 10 11 10 9 6 0 91	1 0 4 3 7 1 3 1 0 20 Te	1 3 0 0 0 0 0 1 1 0 0 6 echn	0 0 0 0 1 0 1 0 1 3	88 1 2 0 0 0 3 1 0 0 7	BA 1 0 0 0 0 0 0 0 0 0 0 1 0 0 0 0 1 0	11 13 17 13 11 11 7 -1 3	2 <sup>nd</sup>	FG% 3PT% FF% FF%	7-15 0-3 4-5 10-19 3-7 1-2 10-19 2-7 3-3 8-15 2-6 6-8 35-68 7-23 14-18	46.7° 0.0° 80° 52.6° 42.9° 52.6° 100° 53.3° 75° 51.5° 30.4° 77.8°
21 10 0 23 25 2 12 20 5 Tean Tota	Chloe Kamill Te-Hir Bree I Raver Ashlyi MiLay Sania Tessa n ils	Kitts Ia Cardos Ia Paopa I-lall In Johnson In Watkins Isia Fulwi Feagin I Johnson	van 2 (1 <sup>st</sup> 9:08) 7(4 <sup>th</sup> 8:28)	. C G G G G G	Min 20:20 23:43 31:13 29:17 26:15 23:27 20:12 14:54 13:03	FG M-A 1-5 9-14 4-12 4-6 4-7 5-6 3-11 3-5 2-2 35-68	3P M-A 0-0 0-0 1-7 1-3 2-3 0-0 2-9 0-0 1-1 7-23	FT M-A 0-0 5-7 0-0 2-2 0-0 1-1 2-2 3-4 1-2 14-18	OR 1 4 0 3 1 1 2 1 1 1 0 1 1 1 1 1 1 1 1 1 1 1 1 1	DR 3 2 2 1 2 6 1 0 1 5 23	TOT 4 6 2 4 3 8 2 1 1 6 6 37	2 1 0 1 0 2 4 3 0	0 6 0 1 0 1 3 2 1	2 23 9 11 10 11 10 9 6 0 91	1 0 4 3 7 1 3 1 0 20 Te	1 3 0 0 0 1 1 0 0 6 echn	0 0 0 0 1 0 1 0 1 3 ical	88 1 2 0 0 0 3 1 0 0 0 7 Foul	BA 1 0 0 0 0 0 0 0 0 0 0 1 0 0 0 0 1 0	11 13 17 13 11 11 7 -1 3	2 <sup>nd</sup>	FG% 3PT% FF% FF%	7-15 0-3 4-5 10-19 3-7 1-2 10-19 2-7 3-3 8-15 2-6 6-8 35-68 7-23 14-18	46.7° 0.0° 80° 52.6° 42.9° 52.6° 100° 53.3° 75° 51.5° 30.4° 77.8°
21 10 0 23 25 2 12 20 5 Tean Tota	Chloe Kamill Te-Hir Bree I Raver Ashlyi MiLay Sania Tessa n ils	Kitts Ia Cardos Ia Cardos Ia Cardos Ia II In Johnson In Watkins Isia Fulwi Feagin In Johnson In Johnson In Gardos In	van 2 (1 <sup>st</sup> 9:08) 7(4 <sup>th</sup> 8:28)	. C G G G G	Min 20:20 23:43 31:13 29:17 26:15 23:27 20:12 14:54 13:03	FG M-A 1-5 9-14 4-12 4-6 4-7 5-6 3-11 3-5 2-2 35-68	3P M-A 0-0 0-0 1-7 1-3 2-3 0-0 2-9 0-0 1-1 7-23	FT M-A 0-0 5-7 0-0 2-2 0-0 1-1 2-2 3-4 1-2 14-18	OR 1 4 0 3 1 1 2 1 1 1 0 1 1 1 1 1 1 1 1 1 1 1 1 1	DR 3 2 2 1 2 6 1 0 1 5 23	4 6 2 4 3 8 2 1 1 6 37	2 1 0 1 0 2 4 3 0	0 6 0 1 0 1 3 2 1	2 23 9 11 10 11 10 9 6 0 91	1 0 4 3 7 1 3 1 0 20 Te	1 3 0 0 0 1 1 0 0 6 echn	0 0 0 0 1 0 1 0 1 3 ical	88 1 2 0 0 0 3 1 0 0 0 7 Foul	BA 1 0 0 0 0 0 0 0 0 0 0 1 0 0 0 0 1 0	11 13 17 13 11 11 7 -1 3	2 <sup>nd</sup>	FG% 3PT% FF% FF%	7-15 0-3 4-5 10-19 3-7 1-2 10-19 2-7 3-3 8-15 2-6 6-8 35-68 7-23 14-18	46.79 0.09 809 52.69 509 52.69 28.69 1009 53.39 759 51.59 30.49 77.89

COLUMBIA, S.C. – The Vanderbilt women's basketball team dropped a 91-74 contest at No. 1-ranked South Carolina in SEC action on Sunday.

Freshman Aga Makurat was a spark off the bench for the Commodores, as she matched her career-high scoring performance with 18 points against South Carolina. The guard from Sierakowice, Poland sank four 3-pointers against the Gamecocks, as she scored double-digit points against an SEC opponent for the first time in her career.

Makurat was one of four Dores to score double-figure points against the top-ranked team in the nation. Junior Sacha Washington matched Makurat with an 18-point outing. Both Makurat and Washington each grabbed a team-best seven rebounds in the loss. Graduate student Jordyn Cambridge tallied 14 points and dished out a game-high eight assists. Junior Iyana Moore rounded out Vandy's quartet of double-digit scorers with a 13-point performance at South Carolina.

The loss drops Vanderbilt's overall record to 17-4 overall and 4-3 in SEC games. Meanwhile, South Carolina remains the only undefeated team left in NCAA Division I, as the Gamecocks improve to 19-0 overall and 7-0 in league play.

Vanderbilt shot 40.3 percent from the floor in the loss against USC. The Dores sank eight 3-pointers, led by Makurat's four trifectas. South Carolina outrebounded the Commodores 37-35, though the Dores held a 15-14 advantage over the Gamecocks in offensive boards.



# Game 22 - Ole Miss - L. 61-67

Jie N	liss - 67		Re	ord: 16			_	_	_	-	-	_	_		_						
				FG	3P	FT	Rel		ınds	Fo	ouls	TP	AS	то	ST	Blo	CKS	+/-		ng By Po	
	Name	_	Min	M-A	M-A	M-A	•					_			-			-	1st FG%	2-13	15.4%
2	Marquesha Davis	F	33:50	9-16	1-3	6-6	0	6	6	2	3	25 12	0	4	1	0	0	12	3PT%	1-4	25.0%
5	Snudda Collins	-	25:54	3-8		4-4	0	0		5			0	0	0	0			FT%	4-4	100%
24	Madison Scott	F	33:21	2-6	0-0	5-6	3	0	3	3	4	9	1	5	1	1	0	6	2 <sup>nd</sup> FG%	8-14	57.1%
32	Rita Igbokwe Kennedy Todd-Williams	G	16:44 38:40	1-1	0-0	0-0	1 2	3	5	2	1 2	10	2	1	0	0	0	4	3PT%	0-1	0.0%
3	Tyia Singleton	G	23:16	0-1	0-3	0-0	4	7	11	3	3	0	0	2	1	0	1	2	FT%	5-8	62.5%
33	Kharyssa Richardson		23:16	2-6	0-0	2-2	1	2	3	2	1	6	0	2	1	0	0	0	3rd FG%	10-15	66.7%
21	Zakiva Stephenson		04:41	1-1	0-0	1-4	0	2	2	0	2	3	0	0	0	0	0	-1	3PT%	1-2	50.0%
Tear			04:41	1-1	0-0	1-4	2	2	4	U	- 2	0	U	0	U	U	U	-1	FT%	0-0	0%
Tota				22-51	3-10	20-24		26	39	22	18	67	3	18	5	3	3	6	4th FG%	2-9	22.2%
IOta	lis			22-01	3-10	20-24	13	20	39	22	10	67			-	-	_		3PT%	1-3	33.3%
													Te	chn	ical	Foul	s::N	ONE	FT%	11-12	91.7%
																			GM FG%	22-51	43.1%
																					30.0%
																			FT%	20-24	83.3%
/and	erhilt - 61		n-	ord: 17	.s (A.A														Dead	Ball Rebo	ounds: 2, 0
			ne	FG	3P	FT	Rel	bou	nds	Fo	uls					Blo	cks		Shooti	ng By Po	eriod
NO.	Name		Min						nds тот		uls FD	TP	AS	то	ST	Blo	cks BA	+/-	Shooti	ng By Po	eriod 40.0%
NO. 35	Name Sacha Washington	F		FG	3P	FT						<b>TP</b>	AS 0	<b>TO</b>	ST 2			+/- -4			
		F	Min	FG M-A	3P M-A	FT M-A	OR	DR	тот	PF	FD	• •	-		٠.	BS	ВА		1st FG%	4-10	40.0%
35	Sacha Washington		Min 25:20	FG M-A 3-5	3P M-A 0-0	FT M-A 0-4	OR O	DR 6	тот 6	PF 5	FD 5	6	0	2	2	BS 1	BA O	-4	1st FG% 3PT%	4-10 2-5	40.0% 40.0%
35 3	Sacha Washington Jordyn Cambridge	G	Min 25:20 35:25	FG M-A 3-5 3-12	3P M-A 0-0 2-5	FT M-A 0-4 3-4	OR 0	DR 6 5 2	6 6 3 2	9F 5 4 1	FD 5	6 11 6	0	2 2 0 2	2 1 3 0	88 1 0	0 0 0 0	-4 -3 -4 9	1st FG% 3PT% FT%	4-10 2-5 2-3	40.0% 40.0% 66.7%
35 3 11 13 23	Sacha Washington Jordyn Cambridge Jordyn Oliver Justine Pissott Iyana Moore	G	Min 25:20 35:25 35:32 23:49 33:35	FG M-A 3-5 3-12 3-6 2-5 5-14	3P M-A 0-0 2-5 0-0 2-3 4-8	FT M-A 0-4 3-4 0-1 0-0 4-4	OR 0 1 1 1 0	6 5 2 1 3	6 6 3 2 3	PF 5 4 1 0 3	5 4 4 1	6 11 6 6 18	0 1 7 1	2 2 0 2 2	2 1 3 0 2	1 0 0 1 0	0 0 0 0 2	4 3 4 9 9	1st FG% 3PT% FT% 2 <sup>nd</sup> FG%	4-10 2-5 2-3 7-17	40.0% 40.0% 66.7% 41.2%
35 3 11 13	Sacha Washington Jordyn Cambridge Jordyn Oliver Justine Pissott	GGG	Min 25:20 35:25 35:32 23:49	FG M-A 3-5 3-12 3-6 2-5	3P M-A 0-0 2-5 0-0 2-3	FT M-A 0-4 3-4 0-1 0-0	OR 0 1 1 1 1	DR 6 5 2	6 6 3 2	PF 5 4 1 0 3 3	FD 5 4 4 1 4 3	6 11 6 6 18 14	0 1 7 1 1	2 2 0 2	2 1 3 0 2	1 0 0 1	0 0 0 0	-4 -3 -4 9	1st FG% 3PT% FT% 2 <sup>nd</sup> FG% 3PT%	4-10 2-5 2-3 7-17 3-5	40.0% 40.0% 66.7% 41.2% 60.0%
35 3 11 13 23	Sacha Washington Jordyn Cambridge Jordyn Oliver Justine Pissott Iyana Moore Khamil Pierre Aga Makurat	GGG	Min 25:20 35:25 35:32 23:49 33:35 29:05 11:42	FG M-A 3-5 3-12 3-6 2-5 5-14 5-10 0-1	3P M-A 0-0 2-5 0-0 2-3 4-8 0-0 0-1	FT M-A 0-4 3-4 0-1 0-0 4-4 4-6 0-0	OR 0 1 1 1 0 4 0	DR 6 5 2 1 3 1	6 6 3 2 3 5	PF 5 4 1 0 3 3 0	5 4 4 1 4 3 0	6 11 6 6 18 14 0	0 1 7 1 1 0 0	2 2 0 2 2 3 1	2 1 3 0 2 0	8S 1 0 0 1 0 0	BA 0 0 0 0 0 2 1 0	-4 -3 -4 9 -2 -11 -13	1st FG% 3PT% FT% 2 <sup>nd</sup> FG% 3PT% FT%	4-10 2-5 2-3 7-17 3-5 0-2	40.0% 40.0% 66.7% 41.2% 60.0% 0%
35 3 11 13 23 12	Sacha Washington Jordyn Cambridge Jordyn Oliver Justine Pissott Iyana Moore Khamii Pierre Aga Makurat Aiyana Milchell	GGG	Min 25:20 35:25 35:32 23:49 33:35 29:05 11:42 02:26	FG M-A 3-5 3-12 3-6 2-5 5-14 5-10 0-1 0-0	3P M-A 0-0 2-5 0-0 2-3 4-8 0-0 0-1 0-0	FT M-A 0-4 3-4 0-1 0-0 4-4 4-6 0-0 0-0	OR 0 1 1 1 1 0 4	DR 6 5 2 1 3 1 0	6 6 3 2 3 5 0	PF 5 4 1 0 3 3 0 1	5 4 4 1 4 3 0	6 11 6 6 18 14 0	0 1 7 1 1 0 0	2 2 0 2 2 3 1	2 1 3 0 2 0 0	88 1 0 0 1 0 0 1 0	BA 0 0 0 0 2 1 0 0 0	-4 -3 -4 -9 -2 -11 -13 0	1st FG% 3PT% FT% 2nd FG% 3PT% FT% 3rd FG%	4-10 2-5 2-3 7-17 3-5 0-2 5-15	40.0% 40.0% 66.7% 41.2% 60.0% 0% 33.3%
35 3 11 13 23 12 24 14 21	Sacha Washington Jordyn Cambridge Jordyn Oliver Justine Pissott Iyana Moore Khamil Pierre Aga Makurat Aiyana Mitchell Bella LaChance	GGG	Min 25:20 35:25 35:32 23:49 33:35 29:05 11:42 02:26 00:59	FG M-A 3-5 3-12 3-6 2-5 5-14 5-10 0-1 0-0 0-0	3P M-A 0-0 2-5 0-0 2-3 4-8 0-0 0-1 0-0 0-0	FT M-A 0-4 3-4 0-1 0-0 4-4 4-6 0-0 0-0	OR 0 1 1 1 0 4 0 0 0 0	6 5 2 1 3 1 0 0	6 6 6 3 2 3 5 0 0	PF 5 4 1 0 3 3 0 1 0	5 4 4 1 4 3 0 0	6 11 6 6 18 14 0 0	0 1 7 1 1 0 0	2 0 2 2 3 1 1	2 1 3 0 2 0 0 0	1 0 0 1 0 0 1 0 0	BA 0 0 0 0 2 1 0 0 0 0	-4 -3 -4 9 -2 -11 -13 0	1st FG% 3PT% FT% 2nd FG% 3PT% FT% 3rd FG% 3PT%	4-10 2-5 2-3 7-17 3-5 0-2 5-15 1-3	40.0% 40.0% 66.7% 41.2% 60.0% 0% 33.3% 33.3%
35 3 11 13 23 12 24 14 21 5	Sacha Washington Jordyn Cambridge Jordyn Oliver Justine Pissott Iyana Moore Khamil Pierre Aga Makurat Aiyana Mitchell Bella LaChance Ryanne Allen	GGG	Min 25:20 35:25 35:32 23:49 33:35 29:05 11:42 02:26 00:59 01:03	FG M-A 3-5 3-12 3-6 2-5 5-14 5-10 0-1 0-0 0-0 0-0	3P M-A 0-0 2-5 0-0 2-3 4-8 0-0 0-1 0-0 0-0	FT M-A 0-4 3-4 0-1 0-0 4-4 4-6 0-0 0-0 0-0 0-2	OR 0 1 1 1 0 4 0 0 0 0 0 0	DR 6 5 2 1 3 1 0 0	6 6 6 3 2 3 5 0 0	PF 5 4 1 0 3 3 0 1 0 0	5 4 4 1 4 3 0 0 1	6 11 6 6 18 14 0 0	0 1 7 1 1 0 0 0	2 2 0 2 2 3 1 1 0	2 1 3 0 2 0 0 0 0	1 0 0 1 0 0 1 0 0 0 0 0 0	BA 0 0 0 0 2 1 0 0 0 0 0 0	-4 -3 -4 9 -2 -11 -13 0 -2 -2	1st FG% 3PT% FT% 2nd FG% 3PT% FT% 3rd FG% 3PT% FF%	4-10 2-5 2-3 7-17 3-5 0-2 5-15 1-3 4-6	40.0% 40.0% 66.7% 41.2% 60.0% 0% 33.3% 66.7%
35 3 11 13 23 12 24 14 21 5	Sacha Washington Jordyn Cambridge Jordyn Oliver Justine Pissott Iyana Moore Khamil Pierre Aga Makurat Aiyana Mitchell Bella LaChance Ryanne Allen Jada Brown	GGG	Min 25:20 35:25 35:32 23:49 33:35 29:05 11:42 02:26 00:59	FG M-A 3-5 3-12 3-6 2-5 5-14 5-10 0-1 0-0 0-0	3P M-A 0-0 2-5 0-0 2-3 4-8 0-0 0-1 0-0 0-0	FT M-A 0-4 3-4 0-1 0-0 4-4 4-6 0-0 0-0	OR 0 1 1 1 0 4 0 0 0 0 0 0 0	DR 6 5 2 1 3 1 0 0 0 0	5 0 0 0 0	PF 5 4 1 0 3 3 0 1 0	5 4 4 1 4 3 0 0	6 11 6 6 18 14 0 0 0	0 1 7 1 1 0 0	2 2 0 2 2 3 1 1 0 1 0	2 1 3 0 2 0 0 0	1 0 0 1 0 0 1 0 0	BA 0 0 0 0 2 1 0 0 0 0	-4 -3 -4 9 -2 -11 -13 0	1st FG% 3PT% FT% 2nd FG% 3PT% FT% 3PT% FT% 3rd FG% 3PT% FT% 4th FG%	4-10 2-5 2-3 7-17 3-5 0-2 5-15 1-3 4-6 5-11	40.0% 40.0% 66.7% 41.2% 60.0% 0% 33.3% 66.7% 45.5%
35 3 11 13 23 12 24 14 21 5 2 Tear	Sacha Washington Jordyn Olwer Jordyn Oliver Justine Pissott Ilyana Moore Khamil Pierre Aga Makurat Alyana Mitchell Bella LaChance Ryanne Allen Jada Brown	GGG	Min 25:20 35:25 35:32 23:49 33:35 29:05 11:42 02:26 00:59 01:03	FG M-A 3-5 3-12 3-6 2-5 5-14 5-10 0-1 0-0 0-0 0-0	3P M-A 0-0 2-5 0-0 2-3 4-8 0-0 0-1 0-0 0-0 0-0	FT M-A 0-4 3-4 0-1 0-0 4-4 4-6 0-0 0-0 0-0 0-2 0-0	OR 0 1 1 1 0 4 0 0 0 0 0 0 0 4	6 5 2 1 3 1 0 0 0 0	TOT 6 6 3 2 3 5 0 0 0 0 0 0 4	PF 5 4 1 0 3 3 0 1 0 0 1	5 4 4 1 4 3 0 0 0 1	6 11 6 6 18 14 0 0 0	0 1 7 1 1 0 0 0 0	2 2 0 2 2 3 1 1 0 1	2 1 3 0 2 0 0 0 0 0	88 1 0 0 1 0 0 1 0 0 0 0	BA 0 0 0 0 0 2 1 0 0 0 0 0 0 0	-4 -3 -4 -9 -11 -13 0 -2 0 -2 0	1st FG% 3PT% FT% 2nd FG% 3PT% FT% 3rd FG% 3PT% FT% 4th FG% 3PT%	4-10 2-5 2-3 7-17 3-5 0-2 5-15 1-3 4-6 5-11 2-4	40.0% 40.0% 66.7% 41.2% 60.0% 0% 33.3% 66.7% 45.5% 50.0%
35 3 11 13 23 12 24 14 21 5	Sacha Washington Jordyn Olwer Jordyn Oliver Justine Pissott Ilyana Moore Khamil Pierre Aga Makurat Alyana Mitchell Bella LaChance Ryanne Allen Jada Brown	GGG	Min 25:20 35:25 35:32 23:49 33:35 29:05 11:42 02:26 00:59 01:03	FG M-A 3-5 3-12 3-6 2-5 5-14 5-10 0-1 0-0 0-0 0-0	3P M-A 0-0 2-5 0-0 2-3 4-8 0-0 0-1 0-0 0-0	FT M-A 0-4 3-4 0-1 0-0 4-4 4-6 0-0 0-0 0-0 0-2	OR 0 1 1 1 0 4 0 0 0 0 0 0 0 4	DR 6 5 2 1 3 1 0 0 0 0	5 0 0 0 0	PF 5 4 1 0 3 3 0 1 0 0 1	5 4 4 1 4 3 0 0 1	6 11 6 6 18 14 0 0 0	0 1 7 1 1 0 0 0	2 2 0 2 2 3 1 1 0 1 0	2 1 3 0 2 0 0 0 0	1 0 0 1 0 0 1 0 0 0 0 0 0	BA 0 0 0 0 2 1 0 0 0 0 0 0	-4 -3 -4 9 -2 -11 -13 0 -2 -2	1st FG% 3PT% FT% 2nd FG% 3PT% FT% 3rd FG% 3PT% FT% 4th FG% 3PT% FT% GM FG% 3PT% 3PT%	4-10 2-5 2-3 7-17 3-5 0-2 5-15 1-3 4-6 5-11 2-4 5-10	40.0% 40.0% 66.7% 41.2% 60.0% 0% 33.3% 66.7% 45.5% 50.0%
35 3 11 13 23 12 24 14 21 5 2 Tear	Sacha Washington Jordyn Olwer Jordyn Oliver Justine Pissott Ilyana Moore Khamil Pierre Aga Makurat Alyana Mitchell Bella LaChance Ryanne Allen Jada Brown	GGG	Min 25:20 35:25 35:32 23:49 33:35 29:05 11:42 02:26 00:59 01:03	FG M-A 3-5 3-12 3-6 2-5 5-14 5-10 0-1 0-0 0-0 0-0	3P M-A 0-0 2-5 0-0 2-3 4-8 0-0 0-1 0-0 0-0 0-0	FT M-A 0-4 3-4 0-1 0-0 4-4 4-6 0-0 0-0 0-0 0-2 0-0	OR 0 1 1 1 0 4 0 0 0 0 0 0 0 4	6 5 2 1 3 1 0 0 0 0	TOT 6 6 3 2 3 5 0 0 0 0 0 0 4	PF 5 4 1 0 3 3 0 1 0 0 1	5 4 4 1 4 3 0 0 0 1	6 11 6 6 18 14 0 0 0	0 1 7 1 1 0 0 0 0	2 2 0 2 2 3 1 1 0 1 0 2	2 1 3 0 2 0 0 0 0 0	88 1 0 0 1 0 0 1 0 0 0 0 0	BA 0 0 0 0 0 2 1 0 0 0 0 0 0 0 0 0 0 0 0 0	-4 -3 -4 -9 -11 -13 0 -2 0 -2 0	1st FG% 3PT% FT% 2nd FG% 3PT% FT% 3rd FG% 3PT% FT% 4th FG% 3PT% FT% GM FG%	4-10 2-5 2-3 7-17 3-5 0-2 5-15 1-3 4-6 5-11 2-4 5-10 21-53	40.0% 40.0% 66.7% 41.2% 60.0% 0% 33.3% 66.7% 45.5% 50.0% 39.6%
35 3 11 13 23 12 24 14 21 5 2 Tear	Sacha Washington Jordyn Cambridge Jordyn Oliver Justine Piseot I Justine P	G G G	Min 25:20 35:25 35:32 23:49 33:35 29:05 11:42 02:26 00:29 01:03 01:04	FG M-A 3-5 3-12 3-6 2-5 5-14 5-10 0-1 0-0 0-0 0-0	3P M-A 0-0 2-5 0-0 2-3 4-8 0-0 0-1 0-0 0-0 0-0	FT M-A 0-4 3-4 0-1 0-0 4-4 4-6 0-0 0-0 0-0 0-2 0-0	OR 0 1 1 1 0 4 0 0 0 0 0 0 0 4	6 5 2 1 3 1 0 0 0 0	TOT 6 6 3 2 3 5 0 0 0 0 0 0 4	PF 5 4 1 0 3 3 0 1 0 0 1	5 4 4 1 4 3 0 0 0 1	6 11 6 6 18 14 0 0 0	0 1 7 1 1 0 0 0 0	2 2 0 2 2 3 1 1 0 1 0 2	2 1 3 0 2 0 0 0 0 0	88 1 0 0 1 0 0 1 0 0 0 0 0	BA 0 0 0 0 0 2 1 0 0 0 0 0 0 0 0 0 0 0 0 0	-4 -3 -4 9 -2 -11 -13 0 0 -2 0	1st FG% 3PT% FT% 2nd FG% 3PT% FT% 3rd FG% 3PT% FT% 4th FG% 3PT% FT% GM FG% 3PT% FT% FT%	4-10 2-5 2-3 7-17 3-5 0-2 5-15 1-3 4-6 5-11 2-4 5-10 21-53 8-17 11-21	40.0% 40.0% 66.7% 41.2% 60.0% 0% 33.3% 66.7% 45.5% 50.0% 50% 39.6% 47.1%
35 3 11 13 23 12 24 14 21 5 2 Tear	Sacha Washington Jordyn Cambridge Jordyn Oliver Jordyn Oliver Justline Pissott I yana Moore Khamil Pierre Aga Makurat Ayana Michell Bella LaChance Ryanne Allen Jada Brown n te	G G G	Min 25:20 35:25 35:32 23:49 33:35 29:05 11:42 02:26 00:59 01:03 01:04	FG M-A 3-5 3-12 3-6 2-5 5-14 5-10 0-1 0-0 0-0 0-0 0-0 21-53	3P M-A 0-0 2-5 0-0 2-3 4-8 0-0 0-1 0-0 0-0 0-0 0-0	FT M-A 0-4 3-4 0-1 0-0 4-4 4-6 0-0 0-0 0-2 0-0 11-21	OR 0 1 1 1 1 0 4 0 0 0 0 0 4 111	DR 6 5 2 1 3 1 0 0 0 0 0 0 18	TOT 6 6 6 3 2 3 5 0 0 0 0 0 0 4 29	9F 5 4 1 0 3 3 0 1 0 0 1 1	FD 5 4 4 1 1 4 3 0 0 0 1 0 22	6 11 6 6 18 14 0 0 0 0 0 6 6	0 1 7 1 1 0 0 0 0 0	2 2 0 2 2 3 1 1 0 1 0 2 2 3 1 1 0 1 0 1 0 1 0 1 0 1 0 1 0 1 0 1 0	2 1 3 0 2 0 0 0 0 0 0 0	88 1 0 0 1 0 0 0 0 0 0 0 0 0 0 0 0 0 0 0 0	BA 0 0 0 0 0 2 1 0 0 0 0 0 0 0 0 0 0 0 0 0	-4 -3 -4 9 -2 -11 -13 0 0 -2 0	1st FG% 3PT% FT% 2nd FG% 3PT% FT% 3rd FG% 3PT% FT% 4th FG% 3PT% FT% GM FG% 3PT% FT% FT%	4-10 2-5 2-3 7-17 3-5 0-2 5-15 1-3 4-6 5-11 2-4 5-10 21-53 8-17 11-21	40.0% 40.0% 66.7% 41.2% 60.0% 0% 33.3% 66.7% 45.5% 50.0% 50% 39.6% 47.1% 52.4%
35 3 11 13 23 12 24 14 21 5 2 Tear	Sacha Washington Jordyn Cambridge Jordyn Oliver Justine Piseot I Justine P	G G G	Min 25:20 35:25 35:32 23:49 33:35 29:05 11:42 02:26 00:59 01:03 01:04	FG M-A 3-5 3-12 3-6 2-5 5-14 5-10 0-1 0-0 0-0 0-0 21-53	3P M-A 0-0 2-5 0-0 2-3 4-8 0-0 0-1 0-0 0-0 0-0	FT M-A 0-4 3-4 0-1 0-0 4-4 4-6 0-0 0-0 0-2 0-0 11-21	OR 0 1 1 1 0 4 0 0 0 0 0 0 0 4	DR 6 5 2 1 3 1 0 0 0 0 0 0 18	TOT 6 6 3 2 3 5 0 0 0 0 0 0 4	9F 5 4 1 0 3 3 0 1 0 0 1 1	FD 5 4 4 1 1 4 3 0 0 0 1 0 22	6 11 6 6 18 14 0 0 0 0 0 6 6 1	0 1 7 1 1 0 0 0 0 0 0	2 2 0 2 2 3 1 1 0 1 0 2 2 1 1 1 0 1 1 6 1 1 1 1 1 1 1 1 1 1 1 1 1	2 1 3 0 2 0 0 0 0 0 0 0 0	88 1 0 0 0 1 0 0 0 0 0 0 0 0 0 0 0 0 0 0 0	BA 0 0 0 0 0 2 1 0 0 0 0 0 0 0 0 0 0 0 0 0	-4 -3 -4 9 -2 -11 -13 0 0 -2 0	1st FG% 3PT% FT% 2nd FG% 3PT% FT% 3rd FG% 3PT% FT% 4th FG% 3PT% FT% GM FG% 3PT% FT% FT%	4-10 2-5 2-3 7-17 3-5 0-2 5-15 1-3 4-6 5-11 2-4 5-10 21-53 8-17 11-21	40.0% 40.0% 66.7% 41.2% 60.0% 0% 33.3% 66.7% 45.5% 50.0% 50% 39.6% 47.1% 52.4%
35 3 11 13 23 12 24 14 21 5 2 Tear Tota	Sacha Washington Jordyn Cambridge Jordyn Oliver Jordyn Oliver Justline Pissott I yana Moore Khamil Pierre Aga Makurat Ayana Michell Bella LaChance Ryanne Allen Jada Brown n te	G G G G	Min 25:20 35:25 35:32 23:49 33:35 29:05 11:42 02:26 00:59 01:03 01:04	FG M-A 3-5 3-12 3-6 2-5 5-14 5-10 0-1 0-0 0-0 0-0 0-0 21-53	3P M-A 0-0 2-5 0-0 2-3 4-8 0-0 0-1 0-0 0-0 0-0 8-17	FT M-A 0-4 3-4 0-1 0-0 4-4 4-6 0-0 0-0 0-2 0-0 11-21	OR 0 1 1 1 1 0 4 0 0 0 0 0 4 11	DR 6 5 2 1 3 1 0 0 0 0 0 0 18	TOT 6 6 6 3 2 2 3 5 0 0 0 0 0 4 29	9F 5 4 1 0 3 3 0 1 0 0 1 1	5 4 4 1 4 3 0 0 0 1 0	6 11 6 6 18 14 0 0 0 0 0 61	0 1 7 1 1 0 0 0 0 0 0 Tee	2 2 0 2 2 3 1 1 0 1 0 2 16 echn	2 1 3 0 2 0 0 0 0 0 0 0 0 0	88 1 0 0 1 0 0 1 0 0 0 0 0 0 0 0 0 0 0 0	BA 0 0 0 0 0 0 0 0 0 0 0 0 0 0 0 0 0 0 0	-4 -3 -4 9 -2 -11 -13 0 0 -2 0	1st FG% 3PT% FT% 2nd FG% 3PT% FT% 3rd FG% 3PT% FT% 4th FG% 3PT% FT% GM FG% 3PT% FT% FT%	4-10 2-5 2-3 7-17 3-5 0-2 5-15 1-3 4-6 5-11 2-4 5-10 21-53 8-17 11-21	40.0% 40.0% 66.7% 41.2% 60.0% 0% 33.3% 66.7% 45.5% 50.0% 50% 39.6% 47.1% 52.4%
35 3 11 13 23 12 24 14 21 5 2 Tear Tota	Sacha Washington Jordyn Cambridge Jordyn Oliver Jostin Pissott Iyana Moore Khamil Pierre Aga Makurat Ayana Michell Bella LaChance Flyanne Allen Jada Brown In Is  Miss  Miss Lest lead  9 (4 <sup>th</sup> 8-20) Scoring Run   giz <sup>26</sup> 6:569	G G G G	Min 25:20 35:25 35:32 23:49 33:35 29:05 11:42 02:26 00:59 01:03 01:04	FG M-A 3-5 3-12 3-6 2-5 5-14 5-10 0-0 0-0 0-0 0-0 21-53	3P M-A 0-0 2-5 0-0 2-3 4-8 0-0 0-1 0-0 0-0 0-0 0-0 0-0	FT M-A 0-4 3-4 0-1 0-0 4-4 4-6 0-0 0-0 0-2 0-0 11-21	OR 0 1 1 1 1 0 4 4 0 0 0 0 0 4 11 1 1 1 Miss 21	DR 6 5 2 1 3 1 0 0 0 0 0 0 18	TOT 6 6 6 3 2 3 5 0 0 0 0 4 29 //and 11	9F 5 4 1 0 3 3 0 1 0 0 1 1	FD 5 4 4 1 1 4 3 0 0 0 1 0 22	6 11 6 6 18 14 0 0 0 0 0 61	0 1 7 1 1 0 0 0 0 0 0	2 2 0 2 2 3 1 1 0 1 0 2 16 echn	2 1 3 0 2 0 0 0 0 0 0 0 0 0	88 1 0 0 1 0 0 1 0 0 0 0 0 0 0 0 0 0 0 0	BA 0 0 0 0 0 0 0 0 0 0 0 0 0 0 0 0 0 0 0	-4 -3 -4 9 -2 -11 -13 0 0 -2 0	1st FG% 3PT% FT% 2nd FG% 3PT% FT% 3rd FG% 3PT% FT% 4th FG% 3PT% FT% GM FG% 3PT% FT% FT%	4-10 2-5 2-3 7-17 3-5 0-2 5-15 1-3 4-6 5-11 2-4 5-10 21-53 8-17 11-21	40.0% 40.0% 66.7% 41.2% 60.0% 0% 33.3% 66.7% 45.5% 50.0% 50% 39.6% 47.1% 52.4%
35 3 11 13 23 12 24 14 21 5 2 Tear Tota	Sacha Washington Jordyn Cambridge Jordyn Oliver Jordyn Oliver Justine Pissott I yana Moore Khamil Pierre Aga Makurat Aga Makurat Bella LaChance Ryanne Allen Jada Brown It Is  Miss eest lead    (4 <sup>th</sup> 8:20)   Sooring Run   (2) <sup>cd</sup> 6:56!	G G G G	Min 25:20 35:25 35:32 23:49 33:35 29:05 11:42 02:26 00:59 01:03 01:04	FG M-A 3-5 3-12 3-6 2-5 5-14 5-10 0-1 0-0 0-0 0-0 0-0 21-53	3P M-A 0-0 2-5 0-0 2-3 4-8 0-0 0-1 0-0 0-0 0-0 0-0 0-0	FT M-A 0-4 3-4 0-1 0-0 4-4 4-6 0-0 0-0 0-0 0-2 0-0 11-21	0R 0 1 1 1 1 0 4 4 0 0 0 0 0 4 11 1 1 1 Miss	DR 6 5 2 1 3 1 0 0 0 0 0 0 18 S N	TOT 6 6 6 3 2 3 5 0 0 0 0 0 4 29 4 29 4 4 29	PF 5 4 1 0 3 3 0 1 0 0 1 1 18	5 4 4 1 4 3 0 0 0 1 0	6 11 6 6 18 14 0 0 0 0 61 1 1 s	0 1 7 1 1 0 0 0 0 0 0 Tee	2 2 0 2 2 3 1 1 0 1 0 2 16 echn	2 1 3 0 2 0 0 0 0 0 0 0 0 0 0 0 0 1 1 1 1 1 1	88 1 0 0 0 1 1 0 0 0 0 0 0 0 0 0 0 0 0 0	BA 0 0 0 0 0 2 1 0 0 0 0 0 0 0 0 0 0 0 0 0	-4 -3 -4 9 -2 -11 -13 0 0 -2 0	1st FG% 3PT% FT% 2nd FG% 3PT% FT% 3rd FG% 3PT% FT% 4th FG% 3PT% FT% GM FG% 3PT% FT% FT%	4-10 2-5 2-3 7-17 3-5 0-2 5-15 1-3 4-6 5-11 2-4 5-10 21-53 8-17 11-21	40.0% 40.0% 66.7% 41.2% 60.0% 0% 33.3% 66.7% 45.5% 50.0% 50% 39.6% 47.1% 52.4%

**NASHVILLE, Tenn.** – The Vanderbilt women's basketball team fell to Ole Miss, 67-61, in SEC action Thursday night at Memorial Gymnasium.

Junior Iyana Moore led the Commodores in scoring, as the Murfreesboro, Tennessee, native scored 18 points. Moore matched her season-best in 3-pointers, as she sank four shots from behind the arc against the Rebels. The guard's 18 points against Ole Miss also extended her double-digit scoring streak to four games.

Moore was one of three Dores that scored double-digit points in Thursday's contest. Freshman Khamil Pierre tallied 14 points off the bench, while graduate student Jordyn Cambridge registered 11 points. For Pierre, it marked the fourth time that she has scored double-digit points in an SEC game this season. Meanwhile, Cambridge extended her personal double-digit scoring streak to three games with an 11-point outing.

Vandy was outscored 21-11 in points off turnovers despite the Dores forcing Mississippi into two more turnovers at 16-18. The Commodores also had trouble keeping the Rebels off the glass, as Ole Miss outrebounded Vanderbilt, 39-29, while outscoring the Commodores 16-8 in second-chance points.

With the loss to Ole Miss, the Commodores have now dropped three-straight games, which has put Vanderbilt's overall record at 17-5 and an even 4-4 in SEC play.

# Game 23 - Alabama - L. 66-74

	_	an	10	23		W	aı	Ju		_	_		<u>, `</u>	<i>y</i> •	_	_				
Alabama - 74		Re		8-6 (5-4	1)															
			FG	3P	FT			ınds	Fo		тр	AS	то	ST	Blo		+/-		ng By P	
NO. Name		Min	M-A	M-A	M-A		DR	TOT		FD		-	_		BS	BA		1st FG%	6-16	37.5%
21 Essence Cody	F		2-8	0-1	1-2	3	4	7	5	1	5	0	2	0	3	2	7	3PT%	2-8	25.0%
<ol> <li>Loyal McQueen</li> </ol>	G		4-5	1-2	7-8	0	4	4	0	4	16	2	3	0	0	0	9	FT%	2-2	100%
3 Sarah Ashlee Ba			8-17	3-6	5-9	3	6	9	2	6	24	6	3	2	1	0	11	2 <sup>nd</sup> FG%	3-10	30.0%
23 Jessica Timmor			0-7	0-4	1-2	1	1	2	2	1	1	2	3	0	0	2	-2	3PT%	2-3	66.7%
32 Aaliyah Nye	G		8-12	5-6	2-2	1	2	3	2	4	23	0	0	2	0	0	10	FT%	0-0	0%
13 JeAnna Cunning	ham	11:43	1-2	0-0	0-0	0	3	3	3	1	2	0	0	0	0	0	1	3rd FG%	8-15	53.3%
22 Karly Weathers 51 Del'Janae William		27:32	0-3	0-1	3-4 0-0	3	4	7	0	4	3	2	0	1	1	0	7	3PT%	1-5	20.0%
	ns	01:28	0-0	0-0	0-0	0	0	0	0	0	0	0	0	0	0	0	-2	FT%	5-7	71.4%
		03:18	0-0	0-0			1					0		0		0		4th FG%	6-13	46.2%
42 Meg Newman		02:33	0-0	0-0	0-0	3	1	4	0	0	0	0	0	1	0	U	-1	3PT%	4-4	100.0%
Team							_				0	$\vdash$	-		_		_	FT%	12-18	66.7%
Fotals			23-54	9-20	19-27	14	26	40	15	21	74	12	12	6	5	4	8	GM FG%	23-54	42.6%
												Te	chn	ical	Foul	s::N	ONE	3PT%	9-20	45.0%
																		FT%	19-27	70.4%
anderbilt - 66		-		7-6 (4-5	-													Dead	Ball Reb	unds: 4,
anderbiit - 66		ne	FG.	3P	FT	Do	hou	mdo	For	ulo					Blo	aka		Shooti	ng By P	orlod
NO. Name		Min	M-A	M-A	M-A			TOT		FD	TP	AS	то	ST	BIO	BA	+/-	4st FG%	4:16	25.0%
35 Sacha Washingt	on F		7-13	0-0	2-7	4	6	10	0	5	16	2	2	2	2	2	-11	3PT%	4-10	40.0%
3 Jordyn Cambrid			1-7	1-4	4-4	3	1	4	5	2	7	1	2	0	0	1	9	5F1%	0.0	40.0%
11 Jordyn Oliver	ge G		3-7	0-1	0-0	3	2	5	2	0	6	4	2	1	2	1	-6	2nd FG%	9-15	60.0%
13 Justine Pissott	G		3-8	3-7	0-0	0	1	1	5	1	9	0	1	1	0	0	-12	3PT%	3-6	50.0%
23 Ivana Moore	Č		4-12	4-9	4-4	0	5	5	3	4	16	5	3	1	0	1	-8	FT%	0-2	0%
24 Aga Makurat		08:23	1-2	1-2	0-0	0	0	0	0	0	3	0	1	o	0	0	-7	ard FG%	6:15	40.0%
12 Khamil Pierre		14:59	4-10	0-1	0-2	2	3	5	3	2	8	0	1	0	0	0	-3	3 <sup>10</sup> FG%	1-3	33.3%
21 Bella LaChance		14:21	0-0	0-0	1-2	0	1	1	3	1	-		-			-		FT%	6-7	85.7%
Team												1	Ω	0		Ω				
							2		3	1	1	1		0	0	0	-2			
			22.50	0.24	11-10	14	21	4		Ĺ	0	Ĺ	0	• ,		_		4th FG%	4-13	30.8%
			23-59	9-24	11-19	14	21			15		13	0	5	4	5	-8	4 <sup>th</sup> FG% 3PT%	4-13 1-5	30.8% 20.0%
			23-59	9-24	11-19			4		Ĺ	0	13	0	5	4	5		4 <sup>th</sup> FG% 3PT% FT%	4-13 1-5 5-10	30.8% 20.0% 50%
			23-59	9-24	11-19			4		Ĺ	0	13	0	5	4	5	-8	4 <sup>th</sup> FG% 3PT% FT% GM FG%	4-13 1-5 5-10 23-59	30.8% 20.0% 50% 39.0%
			23-59	9-24	11-19			4		Ĺ	0	13	0	5	4	5	-8	4 <sup>th</sup> FG% 3PT% FT% GM FG% 3PT%	4-13 1-5 5-10 23-59 9-24	30.8% 20.0% 50% 39.0% 37.5%
			23-59	9-24	11-19			4		Ĺ	0	13	0	5	4	5	-8	4 <sup>th</sup> FG% 3PT% FT% GM FG% 3PT% FT%	4-13 1-5 5-10 23-59 9-24 11-19	30.8% 20.0% 50% 39.0% 37.5% 57.9%
	BAMA	VAND	v 1.			14	21	35	21	15	0 66	13 Te	0 12 chn	5 ical	4 Foul	5 s::N	-8 ONE	4 <sup>th</sup> FG% 3PT% FT% GM FG% 3PT% FT%	4-13 1-5 5-10 23-59 9-24	30.8% 20.0% 50% 39.0% 37.5% 57.9%
Totals			ıγ	Points	from	14	21 BAN	4 35	21 ANE	15	0 66	13	0 12 chn	5 ical	4 Foul	5 s::N	-8 ONE	4 <sup>th</sup> FG% 3PT% FT% GM FG% 3PT% FT%	4-13 1-5 5-10 23-59 9-24 11-19	30.8% 20.0% 50% 39.0% 37.5% 57.9%
Totals  Biggest lead 9	(4 <sup>th</sup> 0:40) 1	2 (2 <sup>nd</sup> 1	Y (29)	Points Turno	from	14	21 BAN 13	35 35 MA V	21 ANE 12	15	0 66	13 Te	0 12 chn	5 ical	4 Foul	5 s::N	-8 ONE	4 <sup>th</sup> FG% 3PT% FT% GM FG% 3PT% FT%	4-13 1-5 5-10 23-59 9-24 11-19	30.8% 20.0% 50% 39.0% 37.5% 57.9%
Biggest lead 9 Best Scoring Run 1	(4 <sup>th</sup> 0:40) 1 (4 <sup>th</sup> 5:33)	2 (2 <sup>nd</sup> 1 10(2 <sup>nd</sup> 5	Y (29)	Points Turno Paint	s from vers	14	21 BAN 13	4 35 MA V.	21 12 16	15	0 66	13 Te	0 12 chn	5 ical Peri 2nd	4 Foul od S	5 s::N	-8 ONE ng	4 <sup>th</sup> FG% 3PT% FT% GM FG% 3PT% FT%	4-13 1-5 5-10 23-59 9-24 11-19	30.8% 20.0% 50% 39.0% 37.5% 57.9%
Biggest lead 9 Best Scoring Run 14 Lead Changes	(4 <sup>th</sup> 0:40) 1 (4 <sup>th</sup> 5:33) 4	2 (2 <sup>nd</sup> 1 10(2 <sup>nd</sup> 5	Y (29)	Points Turno Paint Secon	s from vers	14	21 BAN 13 22 10	4 35	21 12 16 10	15	0 66	13 Te	0 12 chn	5 ical	4 Foul	5 s::N	-8 ONE	4 <sup>th</sup> FG% 3PT% FT% GM FG% 3PT% FT%	4-13 1-5 5-10 23-59 9-24 11-19	30.8% 20.0% 50% 39.0% 37.5% 57.9%
Totals  Biggest lead 9	(4 <sup>th</sup> 0:40) 1 (4 <sup>th</sup> 5:33)	2 (2 <sup>nd</sup> 1 10(2 <sup>nd</sup> 5	:29) :43)	Points Turno Paint	s from vers ad Char Breaks	14	21 BAN 13	4 35 35	21 12 16	15	0 66	13 Te	0 12 chn	5 ical Peri 2nd	4 Foul od S	5 s::N	-8 ONE ng	4 <sup>th</sup> FG% 3PT% FT% GM FG% 3PT% FT%	4-13 1-5 5-10 23-59 9-24 11-19	30.8% 20.0% 50% 39.0% 37.5% 57.9%

**NASHVILLE, Tenn.** – The Vanderbilt women's basketball team dropped a 74-66 decision to Alabama at Memorial Gymnasium in SEC action Monday night.

Juniors Sacha Washington and Iyana Moore each recorded 16 points against the Crimson Tide. Washington also pulled down a game-high 10 rebounds to collect her fifth double-double of the season. Meanwhile, Moore matched her season-best with four 3-point field goals.

The loss drops Vanderbilt's overall record to 17-6, while the Commodores are now 4-5 in SEC play.

The Dores held an 11-point lead at 52-41 with two minutes left to play in the third quarter. Alabama would go on a 19-2 run from that point, as the Crimson Tide took a 60-54 advantage at the 5:33 mark of the fourth quarter. Vanderbilt pulled to within four points of Alabama down the stretch, but the Commodores couldn't get over the hump, as Vandy's losing streak extends to four games.

Vanderbilt shot 39 percent from the field and Alabama connected on 42.6 percent of its shots from the floor. Each team made nine 3-point field goals, while the Crimson Tide outscored Vandy 22-16 in points in the paint. The Dores collected 13 assists on the night, led by Moore's five helpers. Every Commodore that played against Alabama in Monday's game scored.

# Game 24 - #13/12 LSU - L, 62-85

Missouri - 65		ne	cord: 10						_	_					_						
			FG	3P	FT		bou		Fou		ге	AS	то	ST	Blo		+/-		Shooti	ng By P	
NO. Name		Min	M-A	M-A	M-A			TOT	PF F	D .		-	-		BS	BA		1 <sup>st</sup>	FG%	6-15	40.0
34 Hannah Linth			0-1	0-0	0-2	0	2	2	2			0	1	0	0	0	-4		3PT%	1-7	14.3
43 Hayley Frank	t F	40:00	6-12	5-8	0-0	0	8	8	3	5 1	17	1	1	3	0	0	2		FT%	0-2	
<ol> <li>Grace Slaugi</li> </ol>			5-9	2-3	0-2	0	2	2	0 :		12	1	0	0	0	1	2	2 <sup>nd</sup>	FG%	3-14	21.4
4 Mama Demb			2-8	0-0	2-2	0	5	5	2			9	2	6	0	1	9		зрт%	3-6	50.0
24 Ashton Judd	G		8-13	1-4	2-2	1	6	7	2			0	4	1	0	0	4		FT%	2-2	10
20 Sarah Lintha	cum	02:54	0-1	0-0	0-0	0	0	0	0		0	0	0	0	0	1	1	3rd	FG%	7-13	53.1
14 Abby Feit		23:05	4-8	1-4	2-3	0	4	4	4		11	1	1	0	2	0	4		3PT%	2-4	50.0
23 Abbey Schre		11:19	0-2	0-2	0-0	0	0	0	1			2	1	0	0	0	-10		FT%	4-7	57.
5 Hilke Feldrap	pe	07:20	0-1	0-1	0-0	0	0	0	0			0	0	0	0	0	2	ath	FG%	9-13	69.
Team						0	0	0			0		0						3PT%	3-5	60.
Totals			25-55	9-22	6-11	1	27	28	14 1	7 6	85	14	10	10	2	3	2		FT%	0-0	
												Te	chn	ical	Fou	s::N	ONE	GM	FG%	25-55	45.5
																			зрт%	9-22	40.5
																			FT%	6-11	54.
																			Dead	Ball Reb	ounds:
anderbilt - 63		Re	cord: 16																		
			FG	3P	FT			ınds	Fou		тр	AS	то	ST		cks	+/-			ng By P	
		Min	M-A	M-A	M-A	OR		TOT		ď					BS	BA			FG%	6-15	
35 Sacha Wash		21:45	3-6	0-0	3-3	2	5	7	0	3	9	0	1	0	2	0	1		3PT%	0-4	0.
35 Sacha Wash 3 Jordyn Camil	oridge G	21:45 31:10	3-6 3-9	0-0 1-5	3-3 5-6	0	5	7	0	3	12	2	2	2	0	0	5		3PT% FT%	0-4 2-2	0. 10
35 Sacha Wash 3 Jordyn Camil 11 Jordyn Olive	oridge G	21:45 31:10 34:50	3-6 3-9 4-7	0-0 1-5 0-0	3-3 5-6 0-0	2 0 3	5 4 5	7 4 8	0 3 4	3 6 0	12 8	2	0	2	2 0 0	0	5	2 <sup>nd</sup>	3PT% FT% FG%	0-4 2-2 4-14	0. 10 28.
35 Sacha Wash 3 Jordyn Cami 11 Jordyn Olive 13 Justine Pisso	oridge G r G ott G	21:45 31:10 34:50 30:33	3-6 3-9 4-7 3-8	0-0 1-5 0-0 1-6	3-3 5-6 0-0 0-0	2 0 3 1	5 4 5 3	7 4 8 4	0 3 4 1	3 6 0 1	12 8 7	3 0	0 2	2 0	2 0 0	0 0 1	5 -2 10	2 <sup>nd</sup>	3PT% FT% FG% 3PT%	0-4 2-2 4-14 3-8	0. 10 28. 37.
35 Sacha Wash 3 Jordyn Camil 11 Jordyn Olive 13 Justine Pisso 23 Iyana Moore	oridge G r G ott G	21:45 31:10 34:50 30:33 35:36	3-6 3-9 4-7 3-8 1-8	0-0 1-5 0-0 1-6 1-4	3-3 5-6 0-0 0-0 2-2	2 0 3 1	5 4 5 3	7 4 8 4 3	0 3 4 1	3 6 0 1	12 8 7 5	2 3 0 5	2 0 2 1	2 2 0 2	2 0 0 1	0 0 1 0	5 -2 10 2	2 <sup>nd</sup>	3PT% FT% FG% 3PT% FT%	0-4 2-2 4-14 3-8 4-4	0. 10 28. 37. 10
35 Sacha Wash 3 Jordyn Cami 11 Jordyn Olive 13 Justine Pisso 23 Iyana Moore 12 Khamil Pierre	oridge G r G ott G G	21:45 31:10 34:50 30:33 35:36 21:49	3-6 3-9 4-7 3-8 1-8 6-12	0-0 1-5 0-0 1-6 1-4 1-1	3-3 5-6 0-0 0-0 2-2 3-7	2 0 3 1 0 5	5 4 5 3 3 7	7 4 8 4 3 12	0 3 4 1 4	3 6 0 1 1 3	12 8 7 5	2 3 0 5 1	2 0 2 1 4	22022	2 0 0 1 0	0 0 1 0 0	5 -2 10 2 -4	2 <sup>nd</sup>	3PT% FT% FG% 3PT%	0-4 2-2 4-14 3-8	0. 10 28. 37. 10
35 Sacha Wash 3 Jordyn Cami 11 Jordyn Olive 13 Justine Pisso 23 Iyana Moore 12 Khamil Pierre 21 Bella LaChar	oridge G r G ott G G	21:45 31:10 34:50 30:33 35:36 21:49 04:20	3-6 3-9 4-7 3-8 1-8 6-12 0-0	0-0 1-5 0-0 1-6 1-4 1-1 0-0	3-3 5-6 0-0 0-0 2-2 3-7 0-0	2 0 3 1 0 5	5 4 5 3 3 7 0	7 4 8 4 3 12 0	0 3 4 1 4 1	3 6 0 1 1 3	12 8 7 5 16	2 3 0 5 1 0	2 0 2 1 4	2 2 0 2 2 0	2 0 0 1 0 0	0 0 1 0 0 1	5 -2 10 2 -4 -5	2 <sup>nd</sup>	3PT% FT% FG% 3PT% FT%	0-4 2-2 4-14 3-8 4-4	0. 10 28. 37. 10
35 Sacha Wash 3 Jordyn Camil 11 Jordyn Olive 13 Justine Pisso 23 Iyana Moore 12 Khamil Pierre 21 Bella LaChar 24 Aga Makurat	oridge G r G ott G G	21:45 31:10 34:50 30:33 35:36 21:49 04:20 11:39	3-6 3-9 4-7 3-8 1-8 6-12 0-0 0-4	0-0 1-5 0-0 1-6 1-4 1-1 0-0 0-3	3-3 5-6 0-0 0-0 2-2 3-7 0-0	2 0 3 1 0 5 0	5 4 5 3 7 0	7 4 8 4 3 12 0	0 3 4 1 4 1 1	3 6 0 1 1 3 0	12 8 7 5 16 0	2 3 0 5 1 0	2 0 2 1 4 1 2	2 2 0 2 2 0 0	2 0 0 1 0 0 0	0 0 1 0 0 1 0	5 -2 10 2 -4 -5 -20	2 <sup>nd</sup>	3PT% FT% FG% 3PT% FT%	0-4 2-2 4-14 3-8 4-4 9-17	0. 10 28. 37. 10 52. 33.
35 Sacha Wash 3 Jordyn Cami 11 Jordyn Olive 13 Justine Pissz 23 Iyana Moore 12 Khamil Pierre 21 Bella LaChar 24 Aga Makurat 5 Ryanne Aller	oridge G r G ott G G	21:45 31:10 34:50 30:33 35:36 21:49 04:20	3-6 3-9 4-7 3-8 1-8 6-12 0-0	0-0 1-5 0-0 1-6 1-4 1-1 0-0	3-3 5-6 0-0 0-0 2-2 3-7 0-0	2 0 3 1 0 5 0 0	5 4 5 3 7 0 0	7 4 8 4 3 12 0 0	0 3 4 1 4 1	3 6 0 1 1 3 0 0	12 8 7 5 16 0 0	2 3 0 5 1 0	2 0 2 1 4 1 2	2 2 0 2 2 0	2 0 0 1 0 0	0 0 1 0 0 1	5 -2 10 2 -4 -5	2 <sup>nd</sup>	3PT% FT% FG% 3PT% FT% FG% 3PT%	0-4 2-2 4-14 3-8 4-4 9-17 2-6	0. 10 28. 37. 10 52. 33.
35 Sacha Wash 3 Jordyn Caml 11 Jordyn Olive 13 Justine Pissc 23 Iyana Moore 12 Khamil Pierre 21 Bella LaChar 24 Aga Makurat 5 Ryanne Aller Team	oridge G r G ott G G	21:45 31:10 34:50 30:33 35:36 21:49 04:20 11:39	3-6 3-9 4-7 3-8 1-8 6-12 0-0 0-4 2-4	0-0 1-5 0-0 1-6 1-4 1-1 0-0 0-3 2-4	3-3 5-6 0-0 0-0 2-2 3-7 0-0 0-0	2 0 3 1 0 5 0 0 0	5 4 5 3 7 0 0 1	7 4 8 4 3 12 0 0 1 5	0 3 4 1 4 1 1 1 1 2	3 6 0 1 1 3 0 0	12 8 7 5 16 0 6	2 3 0 5 1 0 1	2 0 2 1 4 1 2 1	2 2 0 2 2 0 0	2 0 0 1 0 0 0 0	0 0 1 0 0 1 0 0	5 -2 10 2 -4 -5 -20 3	2 <sup>nd</sup> 3 <sup>rd</sup>	3PT% FT% FG% 3PT% FT% FG% 3PT% FT%	0-4 2-2 4-14 3-8 4-4 9-17 2-6 3-6	0. 10 28. 37. 10 52. 33. 5
35 Sacha Wash 3 Jordyn Caml 11 Jordyn Olive 13 Justine Pissc 23 Iyana Moore 12 Khamil Pierre 21 Bella LaChar 24 Aga Makurat 5 Ryanne Aller	oridge G r G ott G G	21:45 31:10 34:50 30:33 35:36 21:49 04:20 11:39	3-6 3-9 4-7 3-8 1-8 6-12 0-0 0-4 2-4	0-0 1-5 0-0 1-6 1-4 1-1 0-0 0-3	3-3 5-6 0-0 0-0 2-2 3-7 0-0	2 0 3 1 0 5 0 0	5 4 5 3 7 0 0	7 4 8 4 3 12 0 0	0 3 4 1 4 1 1 1 1 2	3 6 0 1 1 3 0 0	12 8 7 5 16 0 0	2 3 0 5 1 0	2 0 2 1 4 1 2	2 2 0 2 2 0 0	2 0 0 1 0 0 0	0 0 1 0 0 1 0	5 -2 10 2 -4 -5 -20	2 <sup>nd</sup> 3 <sup>rd</sup> 4 <sup>th</sup>	3PT% FG% 3PT% FT% FG% 3PT% FT% FT%	0-4 2-2 4-14 3-8 4-4 9-17 2-6 3-6 3-12	0. 10 28. 37. 10 52. 33. 5 25. 20.
35 Sacha Wash 3 Jordyn Caml 11 Jordyn Olive 13 Justine Pissc 23 Iyana Moore 12 Khamil Pierre 21 Bella LaChar 24 Aga Makurat 5 Ryanne Aller Team	oridge G r G ott G G	21:45 31:10 34:50 30:33 35:36 21:49 04:20 11:39	3-6 3-9 4-7 3-8 1-8 6-12 0-0 0-4 2-4	0-0 1-5 0-0 1-6 1-4 1-1 0-0 0-3 2-4	3-3 5-6 0-0 0-0 2-2 3-7 0-0 0-0	2 0 3 1 0 5 0 0 0	5 4 5 3 7 0 0 1	7 4 8 4 3 12 0 0 1 5	0 3 4 1 4 1 1 1 1 2	3 6 0 1 1 3 0 0	12 8 7 5 16 0 6	2 3 0 5 1 0 1 0	2 0 2 1 4 1 2 1 0	2 2 0 2 2 0 0 0	2 0 0 1 0 0 0 0 0	0 0 1 0 0 1 0 0 0	5 -2 10 2 -4 -5 -20 3	2 <sup>nd</sup> 3 <sup>rd</sup> 4 <sup>th</sup>	3PT% FT% SPT% FF% 3PT% FG% 3PT% FF% FG% 3PT% FF% FG%	0-4 2-2 4-14 3-8 4-4 9-17 2-6 3-6 3-12 1-5 4-6 22-58	0. 10 28. 37. 10 52. 33. 5 25. 20. 66. 37.
35 Sacha Wash 3 Jordyn Caml 11 Jordyn Olive 13 Justine Pissc 23 Iyana Moore 12 Khamil Pierre 21 Bella LaChar 24 Aga Makurat 5 Ryanne Aller Team	oridge G r G ott G G	21:45 31:10 34:50 30:33 35:36 21:49 04:20 11:39	3-6 3-9 4-7 3-8 1-8 6-12 0-0 0-4 2-4	0-0 1-5 0-0 1-6 1-4 1-1 0-0 0-3 2-4	3-3 5-6 0-0 0-0 2-2 3-7 0-0 0-0	2 0 3 1 0 5 0 0 0	5 4 5 3 7 0 0 1	7 4 8 4 3 12 0 0 1 5	0 3 4 1 4 1 1 1 1 2	3 6 0 1 1 3 0 0	12 8 7 5 16 0 6	2 3 0 5 1 0 1 0	2 0 2 1 4 1 2 1 0	2 2 0 2 2 0 0 0	2 0 0 1 0 0 0 0 0	0 0 1 0 0 1 0 0 0	5 -2 10 2 -4 -5 -20 3	2 <sup>nd</sup> 3 <sup>rd</sup> 4 <sup>th</sup>	3PT% FG% 3PT% FF% FG% 3PT% FF% FG% 3PT% FF% FG% 3PT%	0.4 2.2 4-14 3.8 4.4 9-17 2-6 3-6 3-12 1-5 4-6 22-58 6-23	0. 10 28. 37. 10 52. 33. 5 25. 20. 66. 37. 26.
35 Sacha Wash 3 Jordyn Caml 11 Jordyn Olive 13 Justine Pissc 23 Iyana Moore 12 Khamil Pierre 21 Bella LaChar 24 Aga Makurat 5 Ryanne Aller Team	oridge G r G ott G G	21:45 31:10 34:50 30:33 35:36 21:49 04:20 11:39	3-6 3-9 4-7 3-8 1-8 6-12 0-0 0-4 2-4	0-0 1-5 0-0 1-6 1-4 1-1 0-0 0-3 2-4	3-3 5-6 0-0 0-0 2-2 3-7 0-0 0-0	2 0 3 1 0 5 0 0 0	5 4 5 3 7 0 0 1	7 4 8 4 3 12 0 0 1 5	0 3 4 1 4 1 1 1 1 2	3 6 0 1 1 3 0 0	12 8 7 5 16 0 6	2 3 0 5 1 0 1 0	2 0 2 1 4 1 2 1 0	2 2 0 2 2 0 0 0	2 0 0 1 0 0 0 0 0	0 0 1 0 0 1 0 0 0	5 -2 10 2 -4 -5 -20 3	2 <sup>nd</sup> 3 <sup>rd</sup> 4 <sup>th</sup>	3PT% FT% FG% 3PT% FG% 3PT% FT% FG% 3PT% FT% FG% 3PT% FF% FG%	0.4 2.2 4-14 3.8 4.4 9-17 2.6 3.6 3-12 1-5 4.6 22.58 6-23 13-18	0. 10 28. 37. 10 52. 33. 5 25. 20. 66. 37. 26. 72.
3 Jordyn Camb 11 Jordyn Olive 13 Justine Pissa 23 Iyana Moore 12 Khamil Pierre 21 Bella LaChar 24 Aga Makurat	oridge G r G tatt G e e ence	21:45 31:10 34:50 30:33 35:36 21:49 04:20 11:39 08:18	3-6 3-9 4-7 3-8 1-8 6-12 0-0 0-4 2-4	0-0 1-5 0-0 1-6 1-4 1-1 0-0 0-3 2-4	3-3 5-6 0-0 0-0 2-2 3-7 0-0 0-0	2 0 3 1 0 5 0 0 0	5 4 5 3 7 0 0 1	7 4 8 4 3 12 0 0 1 5	0 3 4 1 4 1 1 1 1 2	3 6 0 1 1 3 0 0	12 8 7 5 16 0 6	2 3 0 5 1 0 1 0	2 0 2 1 4 1 2 1 0	2 2 0 2 2 0 0 0	2 0 0 1 0 0 0 0 0	0 0 1 0 0 1 0 0 0	5 -2 10 2 -4 -5 -20 3	2 <sup>nd</sup> 3 <sup>rd</sup> 4 <sup>th</sup>	3PT% FT% FG% 3PT% FG% 3PT% FT% FG% 3PT% FT% FG% 3PT% FF% FG%	0.4 2.2 4-14 3.8 4.4 9-17 2-6 3-6 3-12 1-5 4-6 22-58 6-23	0. 10 28. 37. 10 52. 33. 5 25. 20. 66. 37. 26. 72.
35 Sacha Wash 3 Jerdyn Caml 11 Jordyn Olive 13 Justine Pisac 23 Iyana Moore 12 Kharnil Pierr 21 Bella LaChar 24 Aga Makurat 5 Ryanne Aller Team Totals	oridge G r G Statt G e e ence	21:45 31:10 34:50 30:33 35:36 21:49 04:20 11:39	3-6 3-9 4-7 3-8 1-8 6-12 0-0 0-4 2-4	0-0 1-5 0-0 1-6 1-4 1-1 0-0 0-3 2-4	3-3 5-6 0-0 0-0 2-2 3-7 0-0 0-0 0-0	2 0 3 1 0 5 0 0 0 2 13	5 4 5 3 3 7 0 0 1 3 3 3 1	7 4 8 4 3 12 0 0 1 5	0 3 4 1 1 1 1 1 2	3 6 0 1 1 1 3 3 0 0 0	12 8 7 5 16 0 0 6	2 3 0 5 1 0 1 0	2 0 2 1 4 1 2 1 0	2 0 2 2 0 0 0 0	2 0 0 1 0 0 0 0 0	0 0 1 0 0 1 0 0 0	5 -2 10 2 -4 -5 -20 3	2 <sup>nd</sup> 3 <sup>rd</sup> 4 <sup>th</sup>	3PT% FT% FG% 3PT% FG% 3PT% FT% FG% 3PT% FT% FG% 3PT% FF% FG%	0.4 2.2 4-14 3.8 4.4 9-17 2.6 3.6 3-12 1-5 4.6 22.58 6-23 13-18	0. 10 28. 37. 10 52. 33. 5 25. 20. 66. 37. 26. 72.
35 Sacha Wash 3 Jerdyn Caml 11 Jordyn Olive 13 Justine Pisac 23 Iyana Moore 12 Kharnil Pierr 21 Bella LaChar 24 Aga Makurat 5 Ryanne Aller Team Totals	oridge G r G tatt G e e ence	21:45 31:10 34:50 30:33 35:36 21:49 04:20 11:39 08:18	3-6 3-9 4-7 3-8 1-8 6-12 0-0 0-4 2-4	0-0 1-5 0-0 1-6 1-4 1-1 0-0 0-3 2-4	3-3 5-6 0-0 0-0 2-2 3-7 0-0 0-0 13-18	2 0 3 1 0 5 0 0 0 2 13	5 4 5 3 3 7 0 0 1 3 31	7 4 8 4 3 12 0 0 1 5	0 3 4 1 4 1 1 1 2	3 6 0 1 1 1 3 3 0 0 0	12 8 7 5 16 0 0 6	2 3 0 5 1 0 1 0	2 0 2 1 4 1 2 1 0 14 echn	2 0 2 2 0 0 0 0	2 0 0 1 0 0 0 0 0 0	0 0 1 0 0 1 0 0 0 0	5 -2 10 2 -4 -5 -20 3	2 <sup>nd</sup> 3 <sup>rd</sup> 4 <sup>th</sup>	3PT% FT% FG% 3PT% FG% 3PT% FT% FG% 3PT% FT% FG% 3PT% FF% FG%	0.4 2.2 4-14 3.8 4.4 9-17 2.6 3.6 3-12 1-5 4.6 22.58 6-23 13-18	0. 10 28. 37. 10 52. 33. 5 25. 20. 66. 37. 26. 72.
35 Sacha Wash 3 Jordyn Cami 11 Jordyn Olive 13 Justine Pisse 13 Justine Pisse 13 Hyana Moore 12 Khamil Pierre 12 Bella LaChar 24 Aga Makurat 5 Ryanne Aller Team Totals	MIZZOU   5 (4 <sup>th</sup> 2:54) 12	21:45 31:10 34:50 30:33 35:36 21:49 04:20 11:39 08:18	3-6 3-9 4-7 3-8 1-8 6-12 0-0 0-4 2-4 22-58	0-0 1-5 0-0 1-6 1-4 1-1 0-0 0-3 2-4	3-3 5-6 0-0 0-0 2-2 3-7 0-0 0-0 13-18	2 0 3 1 0 5 0 0 0 2 13	5 4 5 3 3 7 0 0 1 3 3 3 1	7 4 8 4 3 12 0 0 1 5 44	0 3 4 1 1 1 1 1 2	3 6 0 1 1 1 3 3 0 0 0	12 8 7 5 16 0 0 6 0 63	2 3 0 5 1 0 1 0	2 0 2 1 4 1 2 1 0 14 echn	2 2 0 2 2 0 0 0 0 8 ical	2 0 0 1 0 0 0 0 0 0 0 0 7 7	0 0 1 0 0 1 0 0 0 2	5 -2 10 2 -4 -5 -20 3 -2 ONE	2 <sup>nd</sup> 3 <sup>rd</sup> 4 <sup>th</sup>	3PT% FT% FG% 3PT% FG% 3PT% FT% FG% 3PT% FT% FG% 3PT% FF% FG%	0.4 2.2 4-14 3.8 4.4 9-17 2.6 3.6 3-12 1-5 4.6 22.58 6-23 13-18	0. 10 28. 37. 10 52. 33. 5 25. 20. 66. 37. 26. 72.
35 Sacha Wash 3 Jordyn Cami 11 Jordyn Cliwi 13 Justine Piess 23 Iyana Moore 12 Khamil Piers 21 Bella LaChar 24 Aga Makurat 5 Ryanne Aller Team Totals  Biggest lead Beest Scoring Rur	MIZZOU   5 (4 <sup>th</sup> 2:54) 12	21:45 31:10 34:50 30:33 35:36 21:49 04:20 11:39 08:18	3-6 3-9 4-7 3-8 1-8 6-12 0-0 0-4 2-4 22-58	0-0 1-5 0-0 1-6 1-4 1-1 0-0 0-3 2-4 6-23	3-3 5-6 0-0 0-0 2-2 3-7 0-0 0-0 13-18	2 0 3 1 0 5 0 0 0 2 13	5 4 5 3 7 0 0 1 3 3 3 7	7 4 8 4 3 12 0 0 1 5 44	0 3 4 1 4 1 1 1 2 17	3 6 0 1 1 1 3 3 0 0 0	12 8 7 5 16 0 0 6 0 63	2 3 0 5 1 0 1 0	2 0 2 1 4 1 2 1 0 14 echn	2 2 0 2 2 0 0 0 0 8 ical	2 0 0 1 0 0 0 0 0 0 0 7 7	0 0 1 0 0 1 0 0 0 2	5 -2 10 2 -4 -5 -20 3 -2 ONE	2 <sup>nd</sup> 3 <sup>rd</sup> 4 <sup>th</sup>	3PT% FT% FG% 3PT% FG% 3PT% FT% FG% 3PT% FT% FG% 3PT% FF% FG%	0.4 2.2 4-14 3.8 4.4 9-17 2.6 3.6 3-12 1-5 4.6 22.58 6-23 13-18	0. 10 28. 37. 10 52. 33. 5 25. 20. 66. 37. 26. 72.
35 Sacha Wash 3 Jordyn Caml 11 Jordyn Olive 13 Justine Pissc 23 Iyana Moore 12 Kharril Pierre 21 Bella LaChar 24 Aga Makurat 5 Ryanne Aller Team	MIZZOU  5 (4 <sup>th</sup> 2:54) 11  9 (4 <sup>th</sup> 7:35) 11	21:45 31:10 34:50 30:33 35:36 21:49 04:20 11:39 08:18	3-6 3-9 4-7 3-8 1-8 6-12 0-0 0-4 2-4 22-58	0-0 1-5 0-0 1-6 1-4 1-1 0-0 0-3 2-4 6-23	3-3 5-6 0-0 0-0 2-2 3-7 0-0 0-0 13-18	2 0 3 1 0 5 0 0 0 2 13	5 4 5 3 3 7 0 0 1 1 3 3 3 1 1	7 4 8 4 3 12 0 0 1 5 44	0 3 4 1 4 1 1 1 1 2 17	3 6 0 1 1 1 3 3 0 0 0	12 8 7 5 16 0 6 0 6 0	2 3 0 5 1 0 1 0	2 0 2 1 4 1 2 1 0 14 1 2 1 0 14 1 1 0 1 1 1 1 1 1 1 1 1 1 1 1 1	2 2 0 0 0 0 0 8 ical	2 0 0 1 0 0 0 0 0 0 0 0 7 7	0 0 1 0 0 1 0 0 0 0 2 1 s::N	5 -2 10 2 -4 -5 -20 3 -2 ONE	2 <sup>nd</sup> 3 <sup>rd</sup> 4 <sup>th</sup>	3PT% FT% FG% 3PT% FG% 3PT% FT% FG% 3PT% FT% FG% 3PT% FF% FG%	0.4 2.2 4-14 3.8 4.4 9-17 2.6 3.6 3-12 1-5 4.6 22.58 6-23 13-18	40.0 0.100 28.1 37.1 100 52.2 33.3 55 25.2 20.0 66.3 37.1 26.7 22.7 22.7 22.7 22.7 23.7 24.7 25.7 26.7 27.7 27.7 27.7 27.7 27.7 27.7 27

**NASHVILLE, Tenn.** – The Vanderbilt women's basketball team closed out its three-game homestand with an 85-62 loss to No. 13/12 LSU on Thursday.

Junior Iyana Moore extended her double-digit scoring streak to a season-long six games, as the Murfreesboro, Tennessee, native tallied a game-high 17 points against the defending national champions. Freshman Khamil Pierre collected her third double-double of the season, as she registered 13 points and a team-best 11 rebounds in her second career start.

The Commodores collected 13 steals on the night, as graduate student Jordyn Cambridge tallied a team-high five steals. Cambridge is now 17 steals away from breaking Deborah Denton's program record of 338. The Nashville, Tennessee, native also dished out a game-high six assists to go along with seven points.

The loss extends Vanderbilt's losing streak to five games. The Commodores are now 17-7 overall this season, while Vandy falls to 4-6 in SEC play.

Vanderbilt shot 31.3 percent from the floor against LSU, while the Tigers connected on 43.8 percent of their shots. The Commodores outshot LSU from behind the arc, as the Dores drilled six 3-pointers while holding the Tigers to two 3-point field goals. Vanderbilt also outscored the No. 13/12-ranked team in the nation in points off the bench, 19-17.



# Cama DE at Caaraia

/anderbilt - 61		Re	cord: 18																	
			FG	3P	FT		bound		uls	TP	AS	то	ST		cks	+/-			ng By P	eriod
NO. Name		Min	M-A	M-A	M-A		DR TO		FD					BS	BA		1 at		6-13	46.2
12 Khamil Pierre		34:04	12-16	0-1	4-5	1	6 7	4	4	28	1	1	2	1	0	2		3PT%	1-5	20.0
35 Sacha Wash		34:04	5-9	0-0	0-0	4	7 11	4	3	10	1	8	2	0	0	5		FT%	1-2	50
3 Jordyn Camb		38:10	2-8	0-2	3-4	2	6 8	0	3	7	3	1	3	0	- 1	8	2 <sup>nc</sup>	FG%	4-10	40.0
13 Justine Pisso		19:49	1-4	1-4	0-0	0	0 0	0	0	3	2	1	0	2	0	7		3PT%	1-5	20.0
23 Iyana Moore	G	39:09	2-12	0-4	5-7	1	2 3	1	6	9	4	5	3	0	1	6		FT%	3-5	60
5 Ryanne Allen		07:01	1-2	1-2	0-0	0	0 0	2	0	3	0	1	0	0	0	5	3rd	FG%	6-13	46.2
21 Bella LaChar	ice	02:41	0-0	0-0	0-0	0	0 0	0	0	0	0	0	0	0	0	-1		3PT%	0-2	0.0
24 Aga Makurat		03:27	0-0	0-0	0-0	0	0 0	0	0	0	0	0	0	0	0	-4		FT%	2-3	66.7
2 Jada Brown		09:41	0-1	0-1	1-2	0	0 0	1	1	1	0	0	0	0	0	-5	4 <sup>th</sup>	FG%	7-16	43.8
11 Jordyn Oliver	f	11:54	0-0	0-0	0-0	0	3 3	1	0	0	2	0	0	0	0	7		3PT%	0.2	0.0
Team						2	3 5		_	0	_	0						FT%	7-8	87.5
Totals			23-52	2-14	13-18	10	27 37	13	17	61	13	17	10	3	2	6	GN	1FG%	23-52	44.2
											Te	chn	ical	Foul	ls::N	ONE	1	3PT%	2-14	14.3
																		FT%	13-18	72.2
																		Dead	Ball Reb	ounds:
Seorgia - 55		Re	cord: 11			_		1-		_	_	_	_				_			
			FG M.A	3P M-A	FT M-A	OR	oounds	Fou	FD T	TP	AS	то	ST	Blo	CKS RA	+/-	. at		ng By P 6-17	erioa 35.3
NO. Name		Min																		
									-		_	_	_			_	1 34			
20 Jordan Cole	F	24:19	2-9	0-0	0-0	2	1 3	3	1	4	3	2	0	1	2	0	1**	3PT%	1-7	14.3
35 Javyn Nichol	son F	24:19 28:41	6-14	0-0	3-4	2	1 3	3	1 3	15	0	1	1	1	2	3	ľ	3PT% FT%	1-7 0-0	14.3
35 Javyn Nichol 10 De'Mauri Flor	son F urnoy G	24:19 28:41 36:33	6-14 6-14	0-0 3-10	3-4 4-4	2 2 0	1 3 9 11 3 3	3 4	3 -	15 19	0	1 2	1	1 1 0	0 0	3	ľ	3PT% FT%	1-7 0-0 4-15	14.3 0 26.7
35 Javyn Nichol 10 De'Mauri Flor 11 Asia Avinger	son F urnoy G G	24:19 28:41 36:33 30:46	6-14 6-14 2-8	0-0 3-10 2-6	3-4 4-4 1-2	2 2 0 2	1 3 9 11 3 3 2 4	3 4 1	1 3 3 4	15 19 7	0 1 4	1 2 7	1 1 2	1 1 0 0	2 0 0	3 -5 -2	ľ	3PT% FT% FG% 3PT%	1-7 0-0 4-15 0-2	14.3 0 26.7 0.0
35 Javyn Nichol 10 De'Mauri Flor 11 Asia Avinger 12 Taniyah Thor	son F urnoy G G mpson G	24:19 28:41 36:33 30:46 33:04	6-14 6-14 2-8 2-7	0-0 3-10 2-6 0-0	3-4 4-4 1-2 0-0	2 2 0 2 0	1 3 9 11 3 3 2 4 0 0	3 3 4 1 2	1 3 3 4 0	15 19 7 4	0 1 4 1	1 2 7 1	1 1 2 0	1 1 0 0	2 0 0 1	3 -5 -2 -3	2 <sup>nc</sup>	3PT% FT% FG% 3PT% FT%	1-7 0-0 4-15 0-2 0-0	14.3 0 26.7 0.0
35 Javyn Nichol 10 De'Mauri Flor 11 Asia Avinger 12 Taniyah Thor 30 Amiya Evans	son F urnoy G G npson G	24:19 28:41 36:33 30:46 33:04 05:11	6-14 6-14 2-8 2-7 1-1	0-0 3-10 2-6 0-0 0-0	3-4 4-4 1-2 0-0 0-0	2 2 0 2 0	1 3 9 11 3 3 2 4 0 0	3 3 4 1 2	1 3 3 4 0	15 19 7 4 2	0 1 4 1	1 2 7 1	1 1 2 0	1 1 0 0 0	2 0 0 1 0	3 -5 -2 -3 -2	2 <sup>nc</sup>	3PT% FT% FG% 3PT% FT%	1-7 0-0 4-15 0-2 0-0 4-13	14.3 0 26.7 0.0 0 30.8
35 Javyn Nichol 10 De'Mauri Flor 11 Asia Avinger 12 Taniyah Thor 30 Amiya Evans 33 Destiny Thor	son F urnoy G mpson G nas	24:19 28:41 36:33 30:46 33:04 05:11 13:49	6-14 6-14 2-8 2-7 1-1	0-0 3-10 2-6 0-0 0-0 0-0	3-4 4-4 1-2 0-0 0-0 0-0	2 2 0 2 0 1	1 3 9 11 3 3 2 4 0 0 0 1 2 3	3 3 4 1 2 0	1 3 3 4 0 0	15 19 7 4 2	0 1 4 1 0	1 2 7 1 0	1 1 2 0 0	1 1 0 0 0 0	2 0 0 1 0 0 0	3 -5 -2 -3 -2 -12	2 <sup>nc</sup>	3PT% FT% FG% 3PT% FT% FG% 3PT%	1-7 0-0 4-15 0-2 0-0 4-13 2-4	14.3 0 26.7 0.0 0 30.8 50.0
35 Javyn Nichol 10 De'Mauri Flor 11 Asia Avinger 12 Taniyah Thor 30 Amiya Evans 33 Destiny Thor 21 Fatima Diakh	son Furnoy G Gmpson G anas	24:19 28:41 36:33 30:46 33:04 05:11 13:49 07:27	6-14 6-14 2-8 2-7 1-1 1-1	0-0 3-10 2-6 0-0 0-0 0-0	3-4 4-4 1-2 0-0 0-0 0-0 0-0	2 2 0 2 0 1 1	1 3 9 11 3 3 2 4 0 0 0 1 2 3 0 1	3 3 4 1 2 0 1	1 3 3 4 0 0 0	15 19 7 4 2 2	0 1 4 1 0 1	1 2 7 1 0 0	1 1 2 0 0 0	1 1 0 0 0 0 0	2 0 0 1 0 0 0 0	3 -5 -2 -3 -2 -12 -3	2 <sup>nc</sup>	3PT% FT% FG% 3PT% FT% FG% 3PT% FT%	1-7 0-0 4-15 0-2 0-0 4-13 2-4 3-4	14.3 0 26.7 0.0 0 30.8 50.0 75
35 Javyn Nichol 10 De'Mauri Flor 11 Asia Avinger 12 Taniyah Thor 30 Amiya Evans 33 Destiny Thon 21 Fatima Diakh 2 Savannah He	son Furnoy G Grapson G anas sate	24:19 28:41 36:33 30:46 33:04 05:11 13:49 07:27 12:09	6-14 6-14 2-8 2-7 1-1 1-1 1-3 0-2	0-0 3-10 2-6 0-0 0-0 0-0 0-0 0-0	3-4 4-4 1-2 0-0 0-0 0-0 0-0 0-0	2 2 0 2 0 1 1 1	1 3 9 11 3 3 2 4 0 0 0 1 2 3 0 1 0 0	3 3 4 1 2 0 1 1	1 3 3 4 0 0 0 0 2 0 0	15 19 7 4 2 2 2	0 1 4 1 0 1 0	1 2 7 1 0 0 1	1 1 2 0 0 0 0	1 1 0 0 0 0 0 0	2 0 0 1 0 0 0 0 0	3 -5 -2 -3 -2 -12 -3 -2	2 <sup>nc</sup>	3PT% FT% FG% 3PT% FG% 3PT% FT% FT%	1-7 0-0 4-15 0-2 0-0 4-13 2-4 3-4 7-14	14.3 0 26.7 0.0 0 30.8 50.0 75
35 Javyn Nichol 10 De'Mauri Flo 11 Asia Avinger 12 Taniyah Thor 30 Amiya Evans 33 Destiny Thon 21 Fatima Diakh 2 Savannah He 1 Chloe Chapm	son Furnoy G G npson G nas sate	24:19 28:41 36:33 30:46 33:04 05:11 13:49 07:27 12:09 05:55	6-14 6-14 2-8 2-7 1-1 1-1 1-3 0-2 0-0	0-0 3-10 2-6 0-0 0-0 0-0 0-0 0-2 0-0	3-4 4-4 1-2 0-0 0-0 0-0 0-0 0-0 0-0	2 2 0 2 0 1 1 1 0	1 3 9 11 3 3 2 4 0 0 0 1 2 3 0 1 0 0 0 0	3 3 4 1 2 0 1 1 1	1 3 3 4 0 0 0 0 2 0	15 19 7 4 2 2 2 0	0 1 4 1 0 1 0 0	1 2 7 1 0 0 1 0	1 1 2 0 0 0 0 0 0	1 1 0 0 0 0 0 0 0	2 0 0 1 0 0 0 0 0	3 5 2 3 2 12 3 2 2	2 <sup>nc</sup>	3PT% FT% FG% 3PT% FG% 3PT% FT% FG% 3PT%	1-7 0-0 4-15 0-2 0-0 4-13 2-4 3-4 7-14 2-5	14.3 0 26.7 0.0 30.8 50.0 75 50.0 40.0
35 Javyn Nichol 10 De'Mauri Flot 11 Asia Avinger 12 Taniyah Thor 30 Amiya Evans 33 Destiny Thon 21 Fatima Diakh 2 Savannah He 1 Chloe Chapn 13 Stefanie Ingra	son Furnoy G G npson G nas sate	24:19 28:41 36:33 30:46 33:04 05:11 13:49 07:27 12:09	6-14 6-14 2-8 2-7 1-1 1-1 1-3 0-2	0-0 3-10 2-6 0-0 0-0 0-0 0-0 0-0	3-4 4-4 1-2 0-0 0-0 0-0 0-0 0-0	2 2 0 2 0 1 1 1 0 0	1 3 9 11 3 3 2 4 0 0 0 1 2 3 0 1 0 0 0 0 0 0	3 3 4 1 2 0 1	1 3 3 4 0 0 0 0 2 0 0	15 19 7 4 2 2 2 0 0	0 1 4 1 0 1 0	1 2 7 1 0 0 1 0 0	1 1 2 0 0 0 0	1 1 0 0 0 0 0 0	2 0 0 1 0 0 0 0 0	3 -5 -2 -3 -2 -12 -3 -2	2 <sup>nd</sup>	3PT% FT% 3PT% 3PT% FG% 3PT% FG% 3PT% FG% 3PT% FT%	1-7 0-0 4-15 0-2 0-0 4-13 2-4 3-4 7-14 2-5 5-6	14.3 0 26.7 0.0 30.8 50.0 75 50.0 40.0 83.3
35 Javyn Nichol 10 De'Mauri Filo 11 Asia Avinger 12 Taniyah Thor 30 Amiya Evans 30 Destiny Thon 21 Fatima Diakh 2 Savannah He 1 Chloe Chapn 13 Stefanie Ingra Team	son Furnoy G G npson G nas sate	24:19 28:41 36:33 30:46 33:04 05:11 13:49 07:27 12:09 05:55	6-14 6-14 2-8 2-7 1-1 1-1 1-3 0-2 0-0	0-0 3-10 2-6 0-0 0-0 0-0 0-0 0-2 0-0	3-4 4-4 1-2 0-0 0-0 0-0 0-0 0-0 0-0 0-0	2 2 0 2 0 1 1 1 0 0 0 3	1 3 9 11 3 3 3 2 4 0 0 0 1 2 3 0 1 0 0 0 0 0 0 0	3 3 4 1 2 0 1 1 1 1	1 3 3 4 0 0 0 0 2 0 0	15 19 7 4 2 2 2 0 0	0 1 4 1 0 1 0 0 0	1 2 7 1 0 0 1 0 0 0	1 1 2 0 0 0 0 0 0	1 1 0 0 0 0 0 0 0	2 0 0 1 0 0 0 0 0 0	3 5 2 3 2 12 3 2 2 2	2 <sup>nd</sup>	3PT% FT% 3PT% 3PT% FG% 3PT% FG% 3PT% FG% 3PT% FT%	1-7 0-0 4-15 0-2 0-0 4-13 2-4 3-4 7-14 2-5 5-6 21-59	14.3 0 26.7 0.0 0 30.8 50.0 75 50.0 40.0 83.3 35.6
35 Javyn Nichol 10 De'Mauri Flo 11 Asia Avinger 12 Taniyah Thor 30 Amiya Evans 33 Destiny Thon 21 Fatima Diakh 2 Savannah He 1 Chloe Chapn 13 Stefanie Ingra	son Furnoy G G npson G nas sate	24:19 28:41 36:33 30:46 33:04 05:11 13:49 07:27 12:09 05:55	6-14 6-14 2-8 2-7 1-1 1-1 1-3 0-2 0-0	0-0 3-10 2-6 0-0 0-0 0-0 0-0 0-2 0-0	3-4 4-4 1-2 0-0 0-0 0-0 0-0 0-0 0-0 0-0	2 2 0 2 0 1 1 1 0 0 0 3	1 3 9 11 3 3 2 4 0 0 0 1 2 3 0 1 0 0 0 0 0 0	3 3 4 1 2 0 1 1 1	1 3 3 4 0 0 0 0 2 0 0	15 19 7 4 2 2 2 0 0	0 1 4 1 0 1 0 0 0 0	1 2 7 1 0 0 1 0 0 0 1	1 1 2 0 0 0 0 0 0 0	1 1 0 0 0 0 0 0 0 0	2 0 0 1 0 0 0 0 0 0 0	3 -5 -2 -3 -2 -12 -3 -2 -2 -6	2 <sup>nd</sup>	3PT% FT% FG% 3PT% FG% 3PT% FG% 3PT% FG% 3PT% FG% 3PT%	1-7 0-0 4-15 0-2 0-0 4-13 2-4 3-4 7-14 2-5 5-6 21-59 5-18	14.3 0 26.7 0.0 0 30.8 50.0 75 50.0 40.0 83.3 35.6 27.8
35 Javyn Nichol 10 De'Mauri Filo 11 Asia Avinger 12 Taniyah Thor 30 Amiya Evans 30 Destiny Thon 21 Fatima Diakh 2 Savannah He 1 Chloe Chapn 13 Stefanie Ingra Team	son Furnoy G G npson G nas sate	24:19 28:41 36:33 30:46 33:04 05:11 13:49 07:27 12:09 05:55	6-14 6-14 2-8 2-7 1-1 1-1 1-3 0-2 0-0	0-0 3-10 2-6 0-0 0-0 0-0 0-0 0-2 0-0	3-4 4-4 1-2 0-0 0-0 0-0 0-0 0-0 0-0 0-0	2 2 0 2 0 1 1 1 0 0 0 3	1 3 9 11 3 3 3 2 4 0 0 0 1 2 3 0 1 0 0 0 0 0 0 0	3 3 4 1 2 0 1 1 1 1	1 3 3 4 0 0 0 0 2 0 0	15 19 7 4 2 2 2 0 0	0 1 4 1 0 1 0 0 0 0	1 2 7 1 0 0 1 0 0 0 1	1 1 2 0 0 0 0 0 0 0	1 1 0 0 0 0 0 0 0 0	2 0 0 1 0 0 0 0 0 0 0	3 5 2 3 2 12 3 2 2 2	2 <sup>nd</sup>	3PT% FT% FG% 3PT% FG% 3PT% FT% FG% 3PT% FT% 1FG% 3PT% FT%	1-7 0-0 4-15 0-2 0-0 4-13 2-4 3-4 7-14 2-5 5-6 21-59 5-18 8-10	14.3 0 26.7 0.0 30.8 50.0 75 50.0 40.0 83.3 35.6 27.8 80.0
35 Javyn Nichol 10 De'Mauri Filo 11 Asia Avinger 12 Taniyah Thor 30 Amiya Evans 30 Destiny Thon 21 Fatima Diakh 2 Savannah He 1 Chloe Chapn 13 Stefanie Ingra Team	son F urnoy G npson G npson G nas tate anderson nan	24:19 28:41 36:33 30:46 33:04 05:11 13:49 07:27 12:09 05:55 02:06	6-14 6-14 2-8 2-7 1-1 1-3 0-2 0-0 0-0	0-0 3-10 2-6 0-0 0-0 0-0 0-0 0-2 0-0	3-4 4-4 1-2 0-0 0-0 0-0 0-0 0-0 0-0 0-0	2 2 0 2 0 1 1 1 0 0 0 3	1 3 9 11 3 3 3 2 4 0 0 0 1 2 3 0 1 0 0 0 0 0 0 0	3 3 4 1 2 0 1 1 1 1	1 3 3 4 0 0 0 0 2 0 0	15 19 7 4 2 2 2 0 0	0 1 4 1 0 1 0 0 0 0	1 2 7 1 0 0 1 0 0 0 1	1 1 2 0 0 0 0 0 0 0	1 1 0 0 0 0 0 0 0 0	2 0 0 1 0 0 0 0 0 0 0	3 -5 -2 -3 -2 -12 -3 -2 -2 -6	2 <sup>nd</sup>	3PT% FT% FG% 3PT% FG% 3PT% FT% FG% 3PT% FT% 1FG% 3PT% FT%	1-7 0-0 4-15 0-2 0-0 4-13 2-4 3-4 7-14 2-5 5-6 21-59 5-18	14.3 0 26.7 0.0 30.8 50.0 75 50.0 40.0 83.3 35.6 27.8 80.0
35 Javyn Nichol 10 De'Mauri Flot 11 Asia Avinger 12 Taniyah Thor 30 Amiya Evans 33 Destiny Thor 21 Fatima Diakh 2 Savannah H 1 Chloe Chapn 13 Stefanie Ingra Team Totals	son F urnoy G npson G nssate nas sate enderson nan	24:19 28:41 36:33 30:46 33:04 05:11 13:49 07:27 12:09 05:55 02:06	6-14 6-14 2-8 2-7 1-1 1-3 0-2 0-0 0-0	0-0 3-10 2-6 0-0 0-0 0-0 0-0 0-2 0-0	3-4 4-4 1-2 0-0 0-0 0-0 0-0 0-0 0-0 0-0	2 2 0 2 0 1 1 1 0 0 0 3	1 3 9 11 3 3 3 2 4 0 0 0 1 2 3 0 1 0 0 0 0 0 0 0	3 3 4 1 2 0 1 1 1 1 0	1 3 3 4 0 0 0 0 2 0 0 0	15 19 7 4 2 2 2 0 0 0	0 1 4 1 0 1 0 0 0 0	1 2 7 1 0 0 1 0 0 1 1 5 chn	1 1 2 0 0 0 0 0 0 0	1 1 0 0 0 0 0 0 0 0	2 0 0 1 0 0 0 0 0 0 0	3 -5 -2 -3 -2 -12 -3 -2 -2 -6	2 <sup>nd</sup>	3PT% FT% FG% 3PT% FG% 3PT% FT% FG% 3PT% FT% 1FG% 3PT% FT%	1-7 0-0 4-15 0-2 0-0 4-13 2-4 3-4 7-14 2-5 5-6 21-59 5-18 8-10	14.3 0 26.7 0.0 30.8 50.0 75 50.0 40.0 83.3 35.6 27.8 80.0
35 Javyn Nichol 10 De'Mauri Flot 11 Asia Avinger 12 Taniyah Thor 30 Amiya Evans 33 Destiny Thor 21 Fatima Diakh 2 Savannah H 1 Chloe Chapn 13 Stefanie Ingra Team Totals	son F urnoy G npson G npson G nas tate anderson nan	24:19 28:41 36:33 30:46 33:04 05:11 13:49 07:27 12:09 05:55 02:06	6-14 6-14 2-8 2-7 1-1 1-3 0-2 0-0 0-0	0-0 3-10 2-6 0-0 0-0 0-0 0-2 0-0 0-0	3-4 4-4 1-2 0-0 0-0 0-0 0-0 0-0 0-0 8-10	2 2 0 2 0 1 1 1 0 0 0 3	1 3 9 11 3 3 2 4 0 0 0 1 2 3 0 1 0 0 0 0 0 0 0 2 5 19 31	3 3 4 1 2 0 1 1 1 1 0	1 3 3 4 0 0 0 0 2 0 0 0	15 19 7 4 2 2 2 0 0 0	0 1 4 1 0 1 0 0 0 0 0	1 2 7 1 0 0 1 1 0 0 0 1 1 15 echn	1 1 2 0 0 0 0 0 0 0 0 0 0	1 1 0 0 0 0 0 0 0 0	2 0 0 1 0 0 0 0 0 0 0 0 0 0 0 0 0 0	3 -5 -2 -3 -2 -12 -3 -2 -2 -6	2 <sup>nd</sup>	3PT% FT% FG% 3PT% FG% 3PT% FT% FG% 3PT% FT% 1FG% 3PT% FT%	1-7 0-0 4-15 0-2 0-0 4-13 2-4 3-4 7-14 2-5 5-6 21-59 5-18 8-10	14.3 0 26.7 0.0 30.8 50.0 75 50.0 40.0 83.3 35.6 27.8 80.0
35 Javyn Nichol 10 De'Mauri Filo 11 Asia Avinger 12 Taniyah Thor 30 Amiya Evans 30 Destiny Thon 21 Fatima Diakh 2 Savannah He 1 Chloe Chapn 13 Stefanie Ingra Team	son F urnoy G mpson G mpson G  mas asa sate nederson an  Vandy  12 (4 <sup>th</sup> 7:20) 3	24:19 28:41 36:33 30:46 33:04 05:11 13:49 07:27 12:09 05:55 02:06	6-14 6-14 2-8 2-7 1-1 1-1 1-3 0-2 0-0 0-0 21-59	0-0 3-10 2-6 0-0 0-0 0-0 0-2 0-0 0-0 5-18	3-4 4-4 1-2 0-0 0-0 0-0 0-0 0-0 0-0 8-10	2 2 0 2 0 1 1 1 0 0 0 3	1 3 9 11 3 3 2 4 0 0 0 1 2 3 0 1 0 0 0 0 0 0 2 5 19 31	3 3 4 1 2 0 1 1 1 1 0	1 3 3 4 0 0 0 0 0 0 0 0	15 19 7 4 2 2 2 0 0 0 0	0 1 4 1 0 0 1 0 0 0 0 0	1 2 7 7 1 0 0 0 1 0 0 1 1 15 echn	1 1 2 0 0 0 0 0 0 0 0 0 0 0	1 1 0 0 0 0 0 0 0 0 0 0 0 0 0 0 0 0 0 0	2 0 0 1 0 0 0 0 0 0 0 0 0	3 -5 -2 -3 -2 -12 -3 -2 -2 -6	2 <sup>nd</sup>	3PT% FT% FG% 3PT% FG% 3PT% FT% FG% 3PT% FT% 1FG% 3PT% FT%	1-7 0-0 4-15 0-2 0-0 4-13 2-4 3-4 7-14 2-5 5-6 21-59 5-18 8-10	14.3 0 26.7 0.0 30.8 50.0 75 50.0 40.0 83.3 35.6 27.8 80.0
35 Javyn Nichol 10 De'Mauri Flo 11 Asia Avinger 12 Taniyah Thor 12 Taniyah Thor 23 Destiny Thor 2 Savannah Hd 1 Chloe Chapn 13 Stefanie Ingra Tearr Totals	son F urnoy G mpson G mpson G  mas asa sate nederson an  Vandy  12 (4 <sup>th</sup> 7:20) 3	24:19 28:41 36:33 30:46 33:04 05:11 13:49 07:27 12:09 05:55 02:06	6-14 6-14 2-8 2-7 1-1 1-1 1-3 0-2 0-0 0-0 21-59	0-0 3-10 2-6 0-0 0-0 0-0 0-2 0-0 0-0 5-18	3-4 4-4 1-2 0-0 0-0 0-0 0-0 0-0 0-0 8-10	2 2 0 2 0 1 1 1 0 0 0 3	1 3 9 11 3 3 2 4 0 0 0 1 1 2 3 0 1 0 0 0 0 0 0 0 0 2 5 19 31   /andy l	3 3 4 1 2 0 1 1 1 1 0	1 3 3 4 0 0 0 0 0 0 0 0	15 19 7 4 2 2 2 0 0 0	0 1 4 1 0 0 1 0 0 0 0 0	1 2 7 1 0 0 1 1 0 0 0 1 1 15 echn	1 1 2 0 0 0 0 0 0 0 0 0 0 0	1 1 0 0 0 0 0 0 0 0 0 0 0 0 0 0 0 0 0 0	2 0 0 1 0 0 0 0 0 0 0 0 0 0 0 0 0 0	3 -5 -2 -3 -2 -12 -3 -2 -2 -6	2 <sup>nd</sup>	3PT% FT% FG% 3PT% FG% 3PT% FT% FG% 3PT% FT% 1FG% 3PT% FT%	1-7 0-0 4-15 0-2 0-0 4-13 2-4 3-4 7-14 2-5 5-6 21-59 5-18 8-10	14.3 0 26.7 0.0 30.8 50.0 75 50.0 40.0 83.3 35.6 27.8 80.0
35 Javyn Nichol 10 PeMauri Filo 11 Asia Avinger 12 Taniyah Thor 12 Taniyah Thor 12 Tasiyah Thor 13 Testima Diaki 14 Savannah He 1 Chiloe Cham 13 Stefanie Ingri Testim Totals  Biggest lead Beet Scoring Rur	son F urnoy G G mpson G i nas ate ate anderson nan am  Vandy 12 (4 <sup>th</sup> 7:20) 3 9 (2 <sup>nd</sup> 5:11) 1	24:19 28:41 36:33 30:46 33:04 05:11 13:49 07:27 12:09 05:55 02:06	6-14 6-14 2-8 2-7 1-1 1-3 0-2 0-0 0-0 21-59	0-0 3-10 2-6 0-0 0-0 0-0 0-2 0-0 0-0 5-18	3-4 4-4 1-2 0-0 0-0 0-0 0-0 0-0 0-0 8-10	2 2 0 2 0 1 1 1 0 0 0 3	1 3 9 11 3 3 2 4 0 0 0 0 1 2 3 0 1 0 0 0 0 0 0 0 0 0 0 0 0 0 0 0 0 0	3 3 4 1 2 0 1 1 1 1 0 17	1 3 3 4 0 0 0 0 0 0 0 0	15 19 7 4 2 2 2 0 0 0 0 55	0 1 4 1 0 0 1 0 0 0 0 0	1 2 7 7 1 0 0 0 1 0 0 1 1 15 echn	1 1 2 0 0 0 0 0 0 0 0 0 0 1 1 1 1 1 1 1	1 1 0 0 0 0 0 0 0 0 0 0 0 0 0 0 0 0 0 0	2 0 0 1 0 0 0 0 0 0 0 0 0	3 -5 -2 -3 -2 -12 -3 -2 -2 -6	2 <sup>nd</sup>	3PT% FT% FG% 3PT% FG% 3PT% FT% FG% 3PT% FT% 1FG% 3PT% FT%	1-7 0-0 4-15 0-2 0-0 4-13 2-4 3-4 7-14 2-5 5-6 21-59 5-18 8-10	14.3 0 26.7 0.0 30.8 50.0 75 50.0 40.0 83.3 35.6 27.8 80.0

ATHENS, Ga. – Freshman Khamil Pierre came up big for the Vanderbilt women's basketball team down the stretch, as the reigning SEC Freshman of the Week helped the Commodores secure a 53-50 win over Auburn Thursday at Memorial Gymnasium.

Pierre scored six points over the final three minutes of play, as she went 4-of-6 at the free throw line down the stretch and collected the game-sealing steal with four seconds left to help Vanderbilt mount a comeback win over the Tigers. The freshman scored a career-high 17 points, as she extended her double-digit scoring streak to three games. The forward also grabbed a game-high 10 rebounds to record her second-consecutive double-double.

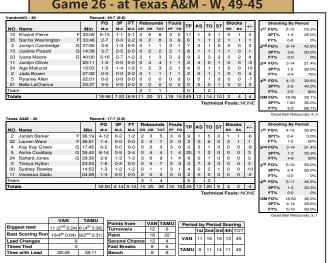
Thursday's contest was a battle throughout, as the game featured 17 lead changes and eight lead changes. Neither team led by more than five points over the final three-quarters of play.

The win improves Vanderbilt's record to 17-2 overall on the year and 4-1 in SEC play.

Junior Iyana Moore also registered double-digit points, as the Murfreesboro, Tennessee, native tallied 12 points. Moore went 5-of-5 at the free throw line, as she has now hit 24 consecutive free throws over the last five games.

The Commodores shot 38.3 percent from the floor in the win, while the Dores limited Auburn to 35.6 percent field goal percentage. In total, Auburn led for over 25 minutes of game time on Thursday, while the Dores only led for nearly nine minutes of game play.

# Game 26 - at Texas A&M - W, 49-45



COLLEGE STATION, Texas - The Vanderbilt women's basketball team picked up a hard-fought 49-45 win at Texas A&M on Thursday to collect the program's first victory in College Station since the 1997-

The Commodores came through clutch down the stretch, as Vanderbilt ended the game on a 10-0 run to capture the program's first road win over the Aggies since Nov. 18, 1997.

Junior Iyana Moore sank a 3-pointer from the corner with 1:04 left on the clock to give the Dores a 47-45 advantage . The Commodores got a defensive stop after Moore's trifecta to get the ball back with 38 seconds left to play. Junior Sacha Washington grabbed a clutch offensive rebound with eight seconds remaining that allowed sophomore Jada Brown to go to the free line for a pair of charity tosses with four seconds on the clock. Brown sank both shots to give the Dores a four-point victory.

The win pushes Vanderbilt's overall record to 19-7, while the Commodores are now an even 6-6 in SEC play with four games remaining in the regular season.

Vanderbilt led for 28:49 of game time in Thursday's victory. The Commodores shot 32.1 percent from the floor in the game, while Texas A&M shot 36 percent from the field. The Dores sank a total of seven 3-pointers, as Moore and sophomore Justine Pissott each hit a pair of trifectas. The Aggies outrebounded the Commodores, 39-31, but Vandy held a 12-4 edge in second chance opportuni-

### Game 27 - Tennessee - L, 61-86

Tenno	essee - 86		Re	ord: 16																	
				FG	3P	FT		ebou		Fot		TP	AS	то	ST		ocks	4/-		ting By P	eriod
NO.	Name		Min	M-A	M-A	M-A	OR		TOT		FD			?	-	BS	BA		1st FG%	10-13	76.9
1	Sara Puckett	F	23:43	1-6	0-3	2-2	1	3	4	2	2	4	2	1	0	0	0	10	3PT%	5-6	83.3
2	Rickea Jackson	F	29:53	11-15	2-3	0-1	2	5	7	4	1	24	4	1	1	0	0	12	FT%	5-5	100
20	Tamari Key	С	21:40	2-3	0-0	0-2	2	3	5	4	4	4	1	2	0	2	1	21	2 <sup>nd</sup> FG%	6-14	42.9
0	Jewel Spear	G	31:08	5-10	3-6	3-3	1	3	4	1	2	16	1	1	0	1	0	20	3PT%	2-7	28.€
15	Jasmine Powell	G	29:39	3-4	1-2	5-6	0	5	5	0	6	12	3	3	0	0	0	15	FT%	0.2	C
21	Tess Darby		21:57	3-7	3-6	0-0	0	2	2	1	0	9	0	1	0	0	1	20	3rd FG%	10-18	55.6
53	Jillian Hollingshead		19:05	2-7	0-0	0-0	2	- 1	3	0	1	4	1	2	1	0	0	13	3PT%	0-4	0.0
5	Kaiya Wynn		16:51	3-5	0-0	1-2	2	4	6	0	2	7	1	0	0	0	0	5	FT%	2-3	66.7
11	Karoline Striplin		03:41	0-1	0-1	2-2	0	- 1	1	0	2	2	2	0	0	0	0	1	4th FG%	5-14	35.7
13	Avery Strickland		01:25	1-1	0-0	2-2	0	1	1	0	1	4	0	1	0	0	0	4	3PT%	2-4	50.0
12	Edie Darby		00:58	0-0	0-0	0-0	0	0	0	0	0	0	0	0	0	0	0	4	FT%	8-10	80
Tean							1	4	5			0		0					GM FG%	31-59	52.5
Tota	ls			31-59	9-21	15-20	11	32	43	12	21	86	15	12	2	3	2	25	3PT%		42.9
													Te	chn	ical	Fοι	ls::N	ONE	FT%	15-20	75.0
																			Dea	d Ball Reb	ounds:
ande	erbilt - 61		Re	ord: 19			_			_		_	_	_	_			_			
	Name			FG	3P	FT		bour		Fou		TP	AS	то	ST		cks	4/-		ting By P	
			Min	M-A	M-A	M-A	OR		тот	PF F		_	-	-		BS	BA		1st FG%	7-19	36.8
12	Khamil Pierre	F	25:12	6-12	0-1	0-0	5	3	6	3		0	2	1	3	0	1 2	-21 -20	3PT%	1-5	20.0
35	Sacha Washington Jordyn Cambridge	G	39:46	6-12	1-4	1-3	3	3	6		3	13	6	2	0	0	0	-20	2nd FG%	4:14	
13	Justine Pissott	G	21:05	1-5	1-3	0-0	1	0	1	1		3	0	0	0	0	0	-23	2"" FG%		28.6
23	Ivana Moore	G	37:24	8-19	3-8	6-6	1	2	3		1	25	1	1	1	0	0	-19	SP1%	4-4	100
11	Jordyn Oliver	G	14:53	1-2	0-0	0-0	1	3	4		0	2	2	1	0	0	0	-9	ard FG%		
24	Aga Makurat		17:33	1-3	0-0	0-0	0	2	2		5	2	0	1	0	1	0	-17		8-20	40.0
14	Aivana Mitchell		11:53	1-1	0-0	0-0	0	1	1		0	2	0	0	0	1	0	-5	3PT%		25.0
2	Jada Brown		03:05	0-0	0-0	0-0	0	0	0		5	0	0	0	0	0	0	-8	FT%	2-3 5-20	66.7
5	Ryanne Allen		04:33	0-0	0-0	0-0	0	1	1		2	0	0	0	0	0	0	1			25.0
21	Rella LaChance		00:14	0-0	0-0	0-0	0	0	ò		5	0	0	0	0	0	0	-2	3PT%	2:4	100.0
Tean	0						3	1	4	_	-	0	-	1	-	Ť	_				50
Tota				24-73	5-17	8.11	17	19	36	21 1	2	61	11	8	7	2	3	-25	GM FG%	24-73	32.9
1010	.5			L4 70	0 17	0.11		10	00		- 1	01	• •					ONE	FT%	8-11	72.7
													16	cnn	icai	FOL	IS::N	ONE		d Ball Reb	
	TENN		VAND	v .															Dea	U Dan Heb	ourius.
n:		_			Points				N VA	ND	1	Pe	riod	by F	Peri	od S	cori	ng			
					Furno	/ers		7		4	1			1st 2	2nd	3rd	4th	гот			
	Scoring Run 12(1st 4:1		7(2 <sup>nd</sup> 4:		Paint			32		26	1	TEN	INI	30	14	22	20	86			
	Changes	0			Secon	d Cha	nce	13	+	9	4.		,								
Time	s Tied with Lead 38:29	2	00:00		-ast B Bench	reaks	_	8 26		9	4	VAN	IDY	15	14	19	13	61			

NASHVILLE, Tenn. - The Vanderbilt women's basketball team got a 25-point performance from junior Iyana Moore against Tennessee on Sunday, but her efforts couldn't lift the Commodores past a hot-shooting Lady Volunteers squad, as the Dores dropped an 86-61 decision at Memorial Gymnasium.

Moore scored a game-high 25 points to lead a trio of double-digit scorers for Vanderbilt. The Murfreesboro, Tennessee, native hit a team-best three 3-point field goals, as Moore recorded her sixth game with 20 or more points this season. The junior averaged 22.0 points per game in a pair of regular season contests against the Lady Vols.

Graduate student Jordyn Cambridge followed Moore's performance with a 14-point effort. The point guard dished out a game-high six assists and pulled down six rebounds. Cambridge's six assists against Tennessee brings her career total to 409, as she is now one helper away from breaking into the top 10 on Vanderbilt's all-time assist list. Junior Sacha Washington nearly had a double-double, as she scored 13 points and grabbed a game-high eight rebounds.

Vanderbilt shot 32.9 percent from the floor against Tennessee, while the Lady Vols made 52.5 percent of their shots. The Dores collected seven steals as a team. Cambridge and freshman Khamil Pierre each registered a game-high three steals.



# Game 28 - at Arkansas - W, 62-53

		ne	cord: 20			_		-	_		_	_	_	_			_			
			FG	3P	FT		bou		For		TP	AS	то	ST		cks	+/-		ng By P	
									• •		_			-						17.
																				25.
																				10
																				20
																				20
	G																			10
																				56
																				50
																				83
															-					45
																		3PT%	0-0	0
		08:04	1-1	1-1	0-0				0	U		U		U	U	U	-2	FT%	4-6	66
																		GM FG%	20-59	33
ls			20-59	4-16	18-21	11	35	46	20	15	62	10	16	6	1	1	9	3PT%	4-16	25
							-	Tech	nica	I Fo	uile:	Pierr	a ard	5:15	Pier	no 310	11:44	FT%	18-21	85
			FG	3P	FT	Re	boui	nds	Fou	ıls					Blo	cks		Shootin	ng By P	eriod
Name		Min					boui			ıls FD	ΤP	AS	то	ST	Blo	cks BA	+/-	Shootii	ng By P	
Name Maryam Dauda	F		FG	3P	FT						<b>TP</b>	AS 0	<b>TO</b>	ST 1			+/-			26
	F	27:18	FG M-A	3P M-A	FT M-A	OR	DR	тот	PF	FD	•••		-	٠.	BS	ВА		1st FG%	4-15	26
Maryam Dauda		27:18 40:00	FG M-A 1-6	3P M-A 1-4	FT M-A 0-0	OR 2	DR 2	тот	PF 4	FD 1	3	0	6	1	BS 1	BA O	-13	1st FG% 3PT%	4-15 2-9	26
Maryam Dauda Samara Spencer	G	27:18 40:00 32:07	FG M-A 1-6 7-21	3P M-A 1-4 1-7	FT M-A 0-0 4-7	0R 2 0	DR 2 5	<b>TOT</b> 4 5	PF 4 2	FD 1 5	3	0	6	1 2	1 0	0 1	-13 -9	1st FG% 3PT% FT%	4-15 2-9 0-2	26 22 55
Maryam Dauda Samara Spencer Saylor Poffenbarger	G	27:18 40:00 32:07 28:12	FG M-A 1-6 7-21 1-8	3P M-A 1-4 1-7 1-8	FT M-A 0-0 4-7 1-2	0R 2 0 0	DR 2 5 12	4 5 12	PF 4 2 3	1 5 3	3 19 4 7 5	0 2 1	6 3 3	1 2 1 1 1	1 0 0	0 1 0	-13 -9 -5	1st FG% 3PT% FT% 2 <sup>nd</sup> FG%	4-15 2-9 0-2 5-9	26 22 55 40
Maryam Dauda Samara Spencer Saylor Poffenbarger Karley Johnson Makayla Daniels Carly Keats	G G	27:18 40:00 32:07 28:12	FG M-A 1-6 7-21 1-8 2-5	3P M-A 1-4 1-7 1-8 1-4	FT M-A 0-0 4-7 1-2 2-4	0R 2 0 0	DR 2 5 12 3	4 5 12 3 1	9F 4 2 3 4	1 5 3 2	3 19 4 7 5	0 2 1 0	6 3 3 1	1 2 1 1 1 1 1	1 0 0 0	0 1 0 0	-13 -9 -5 -5	1st FG% 3PT% FT% 2 <sup>nd</sup> FG% 3PT%	4-15 2-9 0-2 5-9 2-5	26 22 55 40
Maryam Dauda Samara Spencer Saylor Poffenbarger Karley Johnson Makayla Daniels	G G	27:18 40:00 32:07 28:12 27:10	FG M-A 1-6 7-21 1-8 2-5 2-5 4-9 0-0	3P M-A 1-4 1-7 1-8 1-4 1-4	FT M-A 0-0 4-7 1-2 2-4 0-0	0R 2 0 0 0	DR 2 5 12 3 1	4 5 12 3 1	9F 4 2 3 4 4	1 5 3 2 4	3 19 4 7 5	0 2 1 0 2	6 3 1 1	1 2 1 1 1 1 0	1 0 0 0 0	0 1 0 0 0	-13 -9 -5 -5 -9 -4 4	1st FG% 3PT% FT% 2 <sup>nd</sup> FG% 3PT% FT%	4-15 2-9 0-2 5-9 2-5 1-2	26 22 55 40
Maryam Dauda Samara Spencer Saylor Poffenbarger Karley Johnson Makayla Daniels Carly Keats	G G	27:18 40:00 32:07 28:12 27:10 29:50	FG M-A 1-6 7-21 1-8 2-5 2-5 4-9	3P M-A 1-4 1-7 1-8 1-4 1-4 2-3	FT M-A 0-0 4-7 1-2 2-4 0-0 3-3	OR 2 0 0 0 0 0 0	DR 2 5 12 3 1 1	4 5 12 3 1	PF 4 2 3 4 4 0	1 5 3 2 4 1	3 19 4 7 5	0 2 1 0 2 0	6 3 1 1 0	1 2 1 1 1 1 1	1 0 0 0 0	0 1 0 0 0 0	-13 -9 -5 -5 -9 -4	1st FG% 3PT% FT% 2nd FG% 3PT% FT% 3rd FG%	4-15 2-9 0-2 5-9 2-5 1-2 4-14	26 22 55 40 1
Maryam Dauda Samara Spencer Saylor Poffenbarger Karley Johnson Makayla Daniels Carly Keats Emrie Ellis	G G	27:18 40:00 32:07 28:12 27:10 29:50 12:42	FG M-A 1-6 7-21 1-8 2-5 2-5 4-9 0-0	3P M-A 1-4 1-7 1-8 1-4 1-4 2-3 0-0	FT M-A 0-0 4-7 1-2 2-4 0-0 3-3 2-2	OR 2 0 0 0 0 0 1	2 5 12 3 1 1	4 5 12 3 1 1 2	PF 4 2 3 4 4 0 1	FD 1 5 3 2 4 1 2	3 19 4 7 5 13	0 2 1 0 2 0	6 3 1 1 0	1 2 1 1 1 1 0	1 0 0 0 0 0	BA 0 1 0 0 0 0 0 0 0 0	-13 -9 -5 -5 -9 -4 4	1st FG% 3PT% FT% 2nd FG% 3PT% FT% 3rd FG% 3PT%	4-15 2-9 0-2 5-9 2-5 1-2 4-14 2-9	26 22 55 40 1 28 22 85
Maryam Dauda Samara Spencer Saylor Poffenbarger Karley Johnson Makayla Daniels Carly Keats Emrie Ellis Jenna Lawrence	G G	27:18 40:00 32:07 28:12 27:10 29:50 12:42	FG M-A 1-6 7-21 1-8 2-5 2-5 4-9 0-0	3P M-A 1-4 1-7 1-8 1-4 1-4 2-3 0-0 0-0	FT M-A 0-0 4-7 1-2 2-4 0-0 3-3 2-2	OR 2 0 0 0 0 1 0 0 0 0 0	DR 2 5 12 3 1 1 1 1 1	TOT 4 5 12 3 1 1 2 1	PF 4 2 3 4 4 0 1 0	FD 1 5 3 2 4 1 2	3 19 4 7 5 13 2	0 2 1 0 2 0	6 3 1 1 0 0	1 2 1 1 1 1 0	1 0 0 0 0 0	BA 0 1 0 0 0 0 0 0 0 0	-13 -9 -5 -5 -9 -4 4	1st FG% 3PT% FT% 2nd FG% 3PT% FT% 3rd FG% 3PT% FT%	4-15 2-9 0-2 5-9 2-5 1-2 4-14 2-9 6-7	26 22 55 40 28 22 85
Maryam Dauda Samara Spencer Saylor Poffenbarger Karley Johnson Makayla Daniels Carly Keats Emrie Ellis Jenna Lawrence	G G	27:18 40:00 32:07 28:12 27:10 29:50 12:42 02:41	FG M-A 1-6 7-21 1-8 2-5 2-5 4-9 0-0 0-0	3P M-A 1-4 1-7 1-8 1-4 1-4 2-3 0-0 0-0	FT M-A 0-0 4-7 1-2 2-4 0-0 3-3 2-2 0-0	OR 2 0 0 0 0 1 0 0 0 3	DR 2 5 12 3 1 1 1 1 1 2 28	707 4 5 12 3 1 1 2 1 2	PF 4 2 3 4 4 0 1 0 1 1 0	FD 1 5 3 2 4 1 2 0	3 19 4 7 5 13 2 0	0 2 1 0 2 0 0	6 3 3 1 1 0 0 0	1 2 1 1 1 1 0 0	8S 1 0 0 0 0 0 0 0	BA 0 1 0 0 0 0 0 0 0 0 1	-13 -9 -5 -5 -9 -4 4 -4	1st FG% 3PT% FT% 2nd FG% 3PT% FT% 3rd FG% 3PT% FT% 4th FG%	4-15 2-9 0-2 5-9 2-5 1-2 4-14 2-9 6-7 4-16	26 22 55 40 1 28 22 85 25
Maryam Dauda Samara Spencer Saylor Poffenbarger Karley Johnson Makayla Daniels Carly Keats Emrie Ellis Jenna Lawrence	G G	27:18 40:00 32:07 28:12 27:10 29:50 12:42 02:41	FG M-A 1-6 7-21 1-8 2-5 2-5 4-9 0-0 0-0	3P M-A 1-4 1-7 1-8 1-4 1-4 2-3 0-0 0-0	FT M-A 0-0 4-7 1-2 2-4 0-0 3-3 2-2 0-0	OR 2 0 0 0 0 1 0 0 0 3	DR 2 5 12 3 1 1 1 1 1 2 28	707 4 5 12 3 1 1 2 1 2	PF 4 2 3 4 4 0 1 0 1 1 0	FD 1 5 3 2 4 1 2 0	3 19 4 7 5 13 2 0	0 2 1 0 2 0 0	6 3 3 1 1 0 0 0	1 2 1 1 1 1 0 0	8S 1 0 0 0 0 0 0 0	BA 0 1 0 0 0 0 0 0 0 0 1	-13 -9 -5 -5 -9 -4 4 -4	1st FG% 3PT% FT% 2nd FG% 3PT% FT% 3PT% FT% 4th FG% 3PT%	4-15 2-9 0-2 5-9 2-5 1-2 4-14 2-9 6-7 4-16 1-7	26 22 55 40
Maryam Dauda Samara Spencer Saylor Poffenbarger Karley Johnson Makayla Daniels Carly Keats Emrie Ellis Jenna Lawrence	G G	27:18 40:00 32:07 28:12 27:10 29:50 12:42 02:41	FG M-A 1-6 7-21 1-8 2-5 2-5 4-9 0-0 0-0	3P M-A 1-4 1-7 1-8 1-4 1-4 2-3 0-0 0-0	FT M-A 0-0 4-7 1-2 2-4 0-0 3-3 2-2 0-0	OR 2 0 0 0 0 1 0 0 0 3	DR 2 5 12 3 1 1 1 1 1 2 28	707 4 5 12 3 1 1 2 1 2	PF 4 2 3 4 4 0 1 0 1 1 0	FD 1 5 3 2 4 1 2 0	3 19 4 7 5 13 2 0	0 2 1 0 2 0 0	6 3 3 1 1 0 0 0	1 2 1 1 1 1 0 0	8S 1 0 0 0 0 0 0 0	BA 0 1 0 0 0 0 0 0 0 0 1	-13 -9 -5 -5 -9 -4 4 -4	1st FG% 3PT% FT% 2nd FG% 3PT% FT% 3PT% FT% 3rd FG% 3PT% FT% 4th FG% 3PT% FT%	4-15 2-9 0-2 5-9 2-5 1-2 4-14 2-9 6-7 4-16 1-7 5-7	26 22 55 40 28 22 85 25 14
Maryam Dauda Samara Spencer Saylor Poffenbarger Karley Johnson Makayla Daniels Carly Keats Emrie Ellis Jenna Lawrence	G G	27:18 40:00 32:07 28:12 27:10 29:50 12:42 02:41	FG M-A 1-6 7-21 1-8 2-5 2-5 4-9 0-0 0-0	3P M-A 1-4 1-7 1-8 1-4 1-4 2-3 0-0 0-0	FT M-A 0-0 4-7 1-2 2-4 0-0 3-3 2-2 0-0	OR 2 0 0 0 0 1 0 0 0 3	DR 2 5 12 3 1 1 1 1 1 2 28	707 4 5 12 3 1 1 2 1 2	PF 4 2 3 4 4 0 1 0 1 1 0	FD 1 5 3 2 4 1 2 0	3 19 4 7 5 13 2 0	0 2 1 0 2 0 0	6 3 3 1 1 0 0 0	1 2 1 1 1 1 0 0	8S 1 0 0 0 0 0 0 0	BA 0 1 0 0 0 0 0 0 0 0 1	-13 -9 -5 -5 -9 -4 4 -4	1st FG% 3PT% FT% 2nd FG% 3PT% FT% 3rd FG% 3PT% FT% 4th FG% 3PT% FT% GM FG%	4-15 2-9 0-2 5-9 2-5 1-2 4-14 2-9 6-7 4-16 1-7 5-7 17-54	26 22 55 40 28 22 85 25 14 71
Maryam Dauda Samara Spencer Saylor Poffenbarger Karley Johnson Makayla Daniels Carly Keats Emrie Ellis Jenna Lawrence	G G	27:18 40:00 32:07 28:12 27:10 29:50 12:42 02:41	FG M-A 1-6 7-21 1-8 2-5 2-5 4-9 0-0 0-0	3P M-A 1-4 1-7 1-8 1-4 1-4 2-3 0-0 0-0	FT M-A 0-0 4-7 1-2 2-4 0-0 3-3 2-2 0-0	OR 2 0 0 0 0 1 0 0 0 3	DR 2 5 12 3 1 1 1 1 1 2 28	707 4 5 12 3 1 1 2 1 2	PF 4 2 3 4 4 0 1 0 1 1 0	FD 1 5 3 2 4 1 2 0	3 19 4 7 5 13 2 0	0 2 1 0 2 0 0	6 3 3 1 1 0 0 0	1 2 1 1 1 1 0 0	8S 1 0 0 0 0 0 0 0	BA 0 1 0 0 0 0 0 0 0 0 1	-13 -9 -5 -5 -9 -4 4 -4	1st FG% 3PT% FT% 2nd FG% 3PT% 576 F7% 3PT% FT% 4th FG% 3PT% FT% 6M FG% 3PT% FT% 6M FG% 3PT% FT%	4-15 2-9 0-2 5-9 2-5 1-2 4-14 2-9 6-7 4-16 1-7 5-7 17-54 7-30	26 22 55 40 28 22 85 25 14 71 31 23
Maryam Dauda Samara Spencer Saylor Poffenbarger Karley Johnson Makayla Daniels Carly Keats Emrie Ellis Jenna Lawrence	G G G G	27:18 40:00 32:07 28:12 27:10 29:50 12:42 02:41	FG M-A 1-6 7-21 1-8 2-5 2-5 4-9 0-0 0-0	3P M-A 1-4 1-7 1-8 1-4 1-4 2-3 0-0 0-0	FT M-A 0-0 4-7 1-2 2-4 0-0 3-3 2-2 0-0	0R 2 0 0 0 0 0 1 0 0 3 2 <sup>nd</sup>	DR 2 5 12 3 1 1 1 1 1 2 28	4 5 12 3 1 1 2 1 2 31 Danie	PF 4 2 3 4 4 0 1 0 1 1 8 18 3 1	FD 1 5 3 2 4 1 2 0 18 rd5:	3 19 4 7 5 13 2 0 0 53	0 2 1 0 2 0 0 0	6 3 3 1 1 0 0 0	1 2 1 1 1 1 0 0 0 7 7:44E	88 1 0 0 0 0 0 0 0 0 0 0 0 0 0 0 0 0 0 0	BA 0 1 0 0 0 0 0 0 0 0 0 1 1 1 ls 3 7 0	-13 -9 -5 -5 -9 -4 4 -4	1st FG% 3PT% FT% 2nd FG% 3PT% 576 F7% 3PT% FT% 4th FG% 3PT% FT% 6M FG% 3PT% FT% 6M FG% 3PT% FT%	4-15 2-9 0-2 5-9 2-5 1-2 4-14 2-9 6-7 4-16 1-7 5-7 17-54 7-30 12-18	20 21 55 41 21 22 88 21 14 7 7 3 22 66
	Name Khamil Pierre Sacha Washington Jordyn Cambridge Justine Pissott Iyana Moore Ryanne Allen Aga Makurat Beila LaChance Jordyn Oliver Alyana Mitchell Jada Brown In Is	Khamil Pierre F Sacha Washington F Jordyn Cambridge G Justine Pissott G Nyana Moore G Ryanne Allen Aga Makurane Jordyn Oliver Ayana Mitchell Jada Brown	Khamil Pierre	Khamil Piere   1 8.02   1-5	Khamil Piere   1   16.02   1.5   0.0	Khamil Pierre   F   80.2   1-5   0-0   6-6   Sacha Washington   F   25.59   5-10   0-0   1-1     Jodryn Cambridge   G   36.37   0-12   0-6   1-2     Justine Pissott   G   36.37   0-12   0-6   1-2     Justine Pissott   G   39.10   2-10   1-2   5-6     Fiyame Alden   14.05   2-10   1-2   5-6     Fiyame Alden   14.05   2-10   1-2   5-6     Fiyame Alden   0.009   0-2   0-2   0-2     G   0.009   0-2   0-2   0-2     G   0.009   0-3   0-3   0-3     G   0.009   0-3     G	Khamil Piere	Khamil Pierre   F   180.2   1-5   0-0   6-6   2   4   4   4   4   4   4   4   4   4	Khamil Perer   F   1802   1-5   0-0   6-6   2 4   6   Sacha Washington   F   25-50   5-10   0-0   1-1   4 4   8   Sacha Washington   F   25-50   5-10   0-0   1-1   4   4   8   Sacha Washington   F   25-50   5-10   0-0   1-1   4   4   8   Sacha Washington   F   25-50   5-10   0-0   1-1   4   4   8   Sacha Washington   F   25-50   0-10   1-1   2-10   0-0   0	Kriamil Pierre   F   802   1-5   0-0   6-6   2   4   6   3   3   5   5   0   0   6   1   4   4   8   2   5   5   0   0   6   1   4   4   8   2   5   5   0   0   1   1   1   1   1   1   1   1	Khamil Piere	Name   Min   MA   MA   MA   OR   TOT   PF   F0   VI	Name	Min	Name   Min   MA   MA   MA   On 0   TOT   FF   F0   TOT	Name   Min   MA   MA   MA   O   O   O   O   O   O   O   O	Name   Min   MA   MA   MA   OR 0   TOT   FF 70   TO   80   80   80   MA   MA   MA   MA   OR 0   TOT   FF 70   TO   TO   80   80   MA   MA   MA   MA   MA   OR 0   TOT   FF 70   TO   TO   TO   TO   TO   TO   TO   T	Name	Name   Min   MA   MA   MA   OR   OR   OR   OR   OR   OR   OR   O	Name   Mine   Mine   MA   MA   MA   MA   OR   OR   OR   OR   OR   OR   OR   O

**FAYETTEVILLE, Ark.** – The Vanderbilt women's basketball team collected a clutch 62-53 road win at Arkansas on Sunday to give the Commodores their 20th victory of the 2023-24 season.

The Commodores had to overcome a slow start that saw them shoot 18.8 percent through the first two quarters of play. The Dores shot a blistering 51.9 percent in the second half to seal the nine-point victory. Vanderbilt converted at the free throw line, as the Dores shot 86 percent from the free throw line in the win, hitting 18-of-21 from the charity stripe.

Graduate student Jordyn Oliver led a trio of double-digit scorers for the Commodores, as she registered 12 points. Juniors Sacha Washington and Iyana Moore followed. Washington scored 11 points to go along with eight rebounds, while Moore tallied 10 points. Vanderbilt had six players score seven or more points against Arkansas.

The victory over Arkansas gave the Commodores their 20th win of the season, as Vanderbilt is now 20-8 overall this season. It is the first time since the 2012-13 season that Vandy has won 20 games in a season. Meanwhile, the Dores get back to .500 in SEC play, as Vanderbilt now holds a 7-7 mark in league games.

Vandy was plus-15 on the glass against the Razorbacks, as the Dores held a 46-31 edge over Arkansas in rebounds. Washington and graduate student Jordyn Cambridge pulled down eight rebounds a piece.

Cambridge dished out a game-high four assists, as she moved into the top 10 of Vanderbilt's career assists lists. Cambridge now sits in 10th place on the list, as she now has 413 career assists.