

# ASKETBALL

#### 2023-24 VANDERBILT WOMEN'S BASKETBALL GAME NOTES - GAME 15 vs. MISSISSIPPI STATE

#### SCHEDULE // RESULTS

**3AME 15** VANDERBILT (RV) (13-1, 0-0) at MISSISSIPPI ST. (RV) (13-2, 0-0)

Thursday, Jan. 4, 2024 // 6:30 p.m. // Starkville, Miss. // Humphrey Coliseum TV/Stream: SEC Network+ (Bart Gregory and Charlie Winfield)



Overall: 13-1 | SEC: 0-0 Home: 9-0 | Away: 2-1 | Neutral: 2-0 NET Ranking: 58 | Streak: W-6

#### November

6	Kennesaw State	W, 98-51
9	at UT Martin	W, 70-68
12	Fairfield	W, 73-70
15	Western Kentucky	W, 77-74
20	Alabama State	W, 88-42
24	vs. Iowa State <sup>s</sup>	W, 68-53
25	vs. Northern Iowa <sup>s</sup>	W, 68-64
29	at #5/10NC State <sup>&amp;</sup>	L, 70-62
De	<u>ecember</u>	
3	Louisiana Tech	W,71-63
7	at Butler	W, 51-39
17	Lipscomb	W, 72-50

11	Lipscomb	W,72-50
20	Dayton	W, 70-53
29	FDU	W, 73-41
31	Radford	W, 80-53

#### Januarv

4	at Mississippi State^	6:30 p.m
7	Florida <sup>^</sup>	1 p.m.
11	at Kentucky^	6 p.m.
14	Missouri <sup>^</sup>	12 p.m.
18	Auburn^	6:30 p.m
21	at Tennessee^	2 p.m.
28	at South Carolina <sup>^</sup>	2 p.m.
_	-	

#### **February**

1	Ole Miss^	6:30 p.n
5	Alabama^	6 p.m.
8	LSU^	8 p.m.
11	at Georgia^	11 a.m
15	at Texas A&M^	8 p.m.
18	Tennessee <sup>^</sup>	1 p.m.
25	at Arkansas^	2 p.m.
29	at Missouri^	7 p.m.
<u>Ma</u>	arch	
3	Georgia <sup>^</sup>	1 p.m.
6-10	) SEC Tournament	TBA

- SEC Conference Game

- Southpoint Shootout (Las Vegas, Nev.)
 \$ - SEC Tournament (Greenville, S.C.)

All home games are played at Memorial Gymnasium All times listed are Central Time & subject to change Rankings: AP Top-25 / WBCA Coaches Poll

Games		60
Vanderbilt Sei	ries Record	36-24
Games in Nasl	nville	19-6
Games in Star	kville, Miss.	11-15
First Meeting	Nov. 11, 1977 in Nashvil	le; VU 81-66
Last Meeting	Dec. 29, 2022 in Nashville	; MSU 72-44
Last Win	Jan. 11, 2015 in Nas	hville; 78-62
Last Home Wi	n	Same
Last Road Win	Feb. 5, 201	.2; VU 65-59
Last Neutral W	lin March 3, 2012 in Bridgeston	e Arena; 67-51
Last Loss	Dec. 29, 2022 in Nashville	; MSU 72-44
Last Home Lo	5S	Same
Last Road Los	s Jan. 9 2022	; MSU 70-63
Last Neutral 🛙	<b>æss</b> h 4, 2016 in Jacksonvill	e, Fla; 63-46
Current Vandy	Streak	L-9

Date	Location	Vandy Result	Score
12/29/22	Nashville	L	72-44
01/09/22	Starkville	L	70-63
01/23/20	Nashville	L	68-52
02/24/19	Starkville	L	86-70
02/15/18	Nashville	L	95-50

## - TEAM COMPARISONS

$\mathbb{V}$	CATEGORY	ISTATEX
13-1	Overall Record	13-2
72.9	Points Per Game	79.6
56.5	Opp. Per Game	56.9
42.5	Field Goal Pct.	46.1
37.5	Opp. Field Goal Pct.	35.8
33.3	3-Point Pct.	37.5
28.4	Opp. 3-Point Pct.	30.2
68.6	Free Throw Pct.	71.8
40.0	Rebounds Per Game	44.8
+4.7	<b>Rebounding Margin</b>	+12.6
16.7	Assists Per Game	17.9
13.1	Turnovers Per Game	12.8
12.2	Steals Per Game	8.4
3.9	Blocks Per Game	5.7

# - THE STARTING 5 -

>> Vanderbilt enters SEC play boasting a 13-1 overall record. The Commodores closed the nonconference portion of their schedule with an 80-53 win over Radford at Memorial Gymnasium this past Sunday. It was the sixth-straight win for Vanderbilt, while the Commodores improved to 9-0 at home this season.

>> The Dores enter SEC play with 13 wins on the year. The 13 wins tie a program record for most wins going into conference play, matching the 2006-07 team's win total.

>> At 13-1 this season. Vanderbilt is off to its best start through the first 14 games since the 2006-07 campaign. It is the sixth time in program history that Vandy has begun a season at 13-1 or better.

>> Thursday's matchup between the Commodores and Bulldogs will be the 61st meeting all-time between the schools. Vanderbilt holds the all-time series lead at 36-24, though Mississippi State has won each of the last nine contests.

>> The Commodores are 11-15 all-time in Starkville. The last Vanderbilt win in Humphrey Coliseum came on Feb. 5, 2012, when the Dores picked up a 65-59 victory.



# **QUICK FACTS**

# The University

LOCATION: NASHVILLE, TENN. AFFILIATION: NCAA DIVISION I CONFERENCE: SOUTHEASTERN (SEC) MASCOT: COMMODORES COLORS: BLACK & GOLD CHANCELLOR: DANIEL DIERMEIER DIRECTOR OF ATHLETICS: CANDICE STOREY LEE FACULTY ATHLETICS REP: TRACE WILGUS

# Vandy Women's Basketball Info

HOME ARENA: MEMORIAL GYMNASIUM (14,316) 2022-23 RECORD: 12-19 2022-23 SEC RECORD: 3-13 POSTSEASON: N/A LETTERWINNERS RETURNING/LOST: 6/4 STARTERS RETURNING/LOST: 2/3 NEWCOMERS: 7

# Athletic Communications

ASSOCIATE ATHLETIC DIRECTOR: BRIAN FREMUND WBB CONTACT: CHRIS CASKEY E-MAIL: CHRIS.CASKEY@VANDERBILT.EDU PHONE: 606-207-7481 (C) ATHLETIC WEBSITE: VUCOMMODORES.COM X/TWITTER: @VANDYWBB INSTAGRAM: @VANDYWBB FACEBOOK: //ANDYWBB

# **Program History**

ALL-TIME RECORD: 871-535 (.619) ALL-TIME SEC RECORD: 256-266 (.490) ALL-TIME SEC TOURNAMENT RECORD: 49-37 SEC TOURNAMENT TITLES: 6 ('93, '95, '02, '04, '07, '09) NCAA TOURNAMENT APPEARANCES: 27 NCAA TOURNAMENT RECORD: 39-27 LAST NCAA TOURNAMENT APPEARANCE: 2014 LAST POSTSEASON APPEARANCE: 2022 (WNIT)



# THE COMMODORES



# 2023-24 ROSTER

No.	Name	POS	НТ	YR	EXP	Hometown (Previous School)
2	Jada Brown	G	5-8	So.	1V	Bentonville, Ark. (Bentonville HS)
3	Jordyn Cambridge	G	5-9	Gr.	4V	Nashville, Tenn. (Ensworth HS)
4	Madison Greene	G	5-6	Fr.	HS	Columbus, Ohio (Pickerington Central HS)
5	Ryanne Allen	G	6-1	So.	1V	Warminster, Pa. (Archbishop Wood)
10	Bailey Gilmore	F	6-3	Fr.	HS	Midway, Ga. (Bradwell Institute)
11	Jordyn Oliver	G	5-10	Gr.	TR	Prosper, Texas (Duke)
12	Khamil Pierre	F	6-2	Fr.	HS	Queen Creek, Ariz. (Perry HS)
13	Justine Pissott	G/F	6-4	So.	TR	Toms River, N.J. (Tennessee)
14	Aiyana Mitchell	F	6-4	Fr.	HS	Fountain, Colo. (Fountain-Fort Carson HS)
21	Bella LaChance	G	5-6	Sr.	3V	Davie, Fla. (St. Thomas Aquinas HS)
23	Iyana Moore	G	5-8	Jr.	1V	Murfreesboro, Tenn. (Blackman HS)
24	Aga Makurat	G	6-2	Fr.	HS	Sierakowice, Poland (Sopocka Akademia Tenisowa)
35	Sacha Washington	F	6-2	Jr.	2V	Lawrenceville, Ga. (Collins Hill HS)

# **COACHING STAFF**

HEAD COACH: Shea Ralph - 3rd Season - UConn '01 ASSOCIATE HEAD COACH: Tom Garrick - 3rd Season - Rhode Island '88 ASSISTANT COACH: Ashley Earley - 3rd Season - Vanderbilt '05 ASSISTANT COACH: Kevin DeMille - 3rd Season - UConn '13

# PRONUNCIATIONS

RYANNE ALLEN: (Ryan) JADA BROWN: (jay-duh) AGA MAKURAT: (Ah-guh, Mock-ew-Rah) AIYANA MITCHELL: (eye-on-uh) IYANA MOORE: (eye-on-uh) KHAMIL PIERRE: (Kah-meal) JUSTINE PISSOTT: (Pih-Sot) SACHA WASHINGTON: (Sah-shuh)

#### SEC STANDINGS (Through Jan. 1, 2023)

02001/100	(Infough Sun 1,	20237		Mississippi State*, VAND
TEAM	SEC Record	Record	Streak	
1/1 South Carolina	0-0	12-0	W-12	USA Today/
7/5 LSU	0-0	13-1	W-13	1) South Carolina
Vanderbilt (RV)	0-0	13-1	W-6	2) UCLA
Texas A&M (RV)	0-0	12-1	W-10	3) Iowa
Alabama	0-0	13-2	W-6	4) NC State*
Mississippi State (RV)	0-0	13-2	W-5	5) LSU*
Auburn	0-0	11-2	W-8	6) Southern Cal 7) Colorado
Arkansas	0-0	12-3	W-4	8) Stanford
Ole Miss	0-0	10-3	W-4	9) Baylor
Florida	0-0	9-3	W-3	10) Texas
Georgia	0-0	9-4	W-1	11) Virginia Tech
Missouri	0-0	9-4	W-2	12) Utah
Tennessee	0-0	7-5	W-3	13) Kansas State Received Votes: Syracus
Kentucky	0-0	7-7	W-3	UNLV, Oregon State, Davi
				Joseph's

	0		-
-			5
			<b>7</b> •

Associated Press Top 25 Jan. 1				
1) South Carolina* (34)	14) Indiana			
2) UCLA (1)	15) Utah			
<ol> <li>NC State*</li> </ol>	16) Notre Dame			
4) Iowa	17) Louisville			
5) Colorado	18) Gonzaga			
6) Baylor	19) Marquette			
7) LSU*	20) Ohio State			
8) Stanford	21) Creighton			
9) Southern Cal	22) Florida State			
10) Texas	23) TCU			
11) Kansas State	24) West Virginia			
12) UConn	25) Syracuse			
13) Virginia Tech	*Vanderbilt Opponent			
Received Votes: North Carolina, Washington, Oregon State, Texas A&M*, UNLV, Michigan State, Michigan, Miami, Davidson, Mississinni State*. VANDERBILT				
13) Virginia Tech Received Votes: North Carolina, V	*Vanderbilt Opponent Vashington, Oregon State,			

USA Today/WBCA Coaches Top 25 Jan. 2				
1) South Carolina* (32)	14) Indiana			
2) UCLA	15) UConn			
3) Iowa	16) Louisville			
4) NC State*	17) Notre Dame			
5) LSU*	18) Ohio State			
6) Southern Cal	19) Gonzaga			
7) Colorado	20) Marquette			
8) Stanford	21) Creighton			
9) Baylor	22) Florida State			
10) Texas	23) TCU			
11) Virginia Tech	24) Washington			
12) Utah	25) West Virginia			
13) Kansas State	*Vanderbilt Opponent			
Received Votes: Syracuse, Miami (Fla.), Michigan, North Carolina				
UNLV, Oregon State, Davidson, Seton Hall, VANDERBILT, Saint				
Joseph's				

W

# **TELEVISION/RADIO ROSTER**



2 Jada Brown

G // 5-8 // So. Bentonville, Ark. Bentonville HS



**3** Jordyn Cambridge G // 5-9 // Gr. Nashville, Tenn.

**Ensworth HS** 



4 Madison Greene

G // 5-6 // Fr. Columbus, Ohio Pickerington Central HS



**5** Ryanne Allen

G // 6-1 // So. Warminster, Pa. Archbishop Wood



**10** Bailey Gilmore

F // 6-3 // Fr. Midway, Ga. Bradwell Ins



11 Jordyn Oliver G // 5-10 // Gr. Prosper, Texas Duke



12 Khamil Pierre F // 6-2 // Fr.

Queen Creek, Ariz. Perry HS



**13** Justine Pissott G/F // 6-4 // So. Toms River, N.J. Tennessee



14 Aiyana Mitchell F // 6-4 // Fr. Fountain, Colo. Fountain-Ft.Carson HS



21 Bella LaChance G // 5-6 // Sr. Davie, Fla. St. Thomas Aquinas HS



23 Iyana Moore G // 5-8 // Jr. Murfreesboro, Tenn. Blackman HS



24 Aga Makurat G // 6-2 // Fr. Sierakowice, Poland Sopocka Akademia Tenisowa




# 35 Sacha Washington

F // 6-2 // Jr. Lawrenceville, Ga. Collins Hill HS

# **COACHING STAFF**



Shea Ralph Head Coach <sup>3rd Season</sup>



Tom Garrick Associate Head Coach 3rd Season



Ashley Earley Assistant Coach 3rd Season

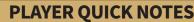


Kevin DeMillie Assistant Coach 3rd Season

#### Vanderbilt Women's Basketball Game Notes

Game #15 - at Mississippi State

Made her first career start vs. Fairfield on Nov. 12, 2023





V



JUSTINE

# **DORE NOTES**

#### **GAME COVERAGE**

Thursday's contest will stream live at 6:30 p.m. on SEC Network+. Fans can also listen to the game on the Vanderbilt Commodores app or on 94.9 The Fan in the Nashville area.

#### **NET RANKING**

Vanderbilt holds a NET ranking of 58 coming into Thursday's game. The Commodores have the seventh-best NET ranking in the SEC entering conference play. The NET is an evaluation tool used by the NCAA Tournament Selection Committee to determine seeding and at-large bids.

#### **COLLECTING THE WINS**

Vanderbilt's 13 wins this season are the second-most in NCAA Division I this season, as the Commodores are one of 10 schools that have won 13 games this season. TCU leads the nation with 14 wins overall. The Commodores' 92.9% winning percentage is currently the eighth-best winning percentage in NCAA Division I.

#### **RECEIVING TOP-25 VOTES**

Vanderbilt earned votes in both major women's college basketball polls this week. The Commodores picked up three votes in both the Associated Press Top 25 and USA Today/WBCA Coaches Poll. It is the first time that Vandy has received votes in the AP Top 25 Poll since Week 8 of the 2016-17 season.

#### **CO-SEC FRESHMAN OF THE WEEK**

Khamil Pierre was named the SEC Co-Freshman of the Week for the week of Jan. 2. The Queen Creek, Arizona, native averaged 10.5 points and 6.0 rebounds in a pair of Commodore wins over Fairleigh Dickinson and Radford. It is the first SEC weekly honor for Pierre, while she is the first Vanderbilt women's basketball player to earn a conference weekly accolade this season.

#### **MOVING UP THE STEALS LIST**

Jordyn Cambridge's 298 career steals are the third-most in program history. The guard needs 41 more steals to move past Deborah Denton (338; 1986-89) for first on the list.

#### WINNING STREAK

Vanderbilt comes into Thursday on a six-game winning streak. It is the second time this season that the Commodores have won five or more consecutive games, as Vandy opened the year by winning seven-straight games.

#### SUCCESS AGAINST NONCONFERENCE TEAMS

The Commodores have won 15 of their last 16 games against nonconference teams. The lone loss during this stretch is an eight-point loss at No. 5/10 NC State back on Nov. 29. Vanderbilt is 33-12 against non-SEC teams under head coach Shea Ralph.

#### BACK TO OVER .500

Friday's victory pushed head coach Shea Ralph's overall career record at Vanderbilt to 41-39 through three seasons. Overall, as a player, assistant coach, or head coach, Ralph holds a record of 756-140.

#### **SHOOTING EFFICIENCY**

Junior Sacha Washington and graduate student Jordyn Oliver are one of three pairs of SEC teammates who are shooting over 56% from the field with 30 or more made field goals this season.

Washington enters the game ranked fourth in the SEC with a 56.8% shooting percentage. Washington's field goal percentage is the 35th-best in NCAA Division I this season. Oliver is shooting 62.7% (37-of-59) from the field this season, which would be the best in the SEC if she had enough shot attempts to qualify.

#### **DOUBLE-DOUBLE DUO**

Graduate student Jordyn Cambridge and junior Sacha Washington each collected a double-double in the same game for the second time this season against Dayton. Cambridge scored 22 points and pulled down 10 rebounds, while Washington grabbed 15 caroms to go along with 11 points. The duo also had a double-double at UT Martin back on Nov. 9.

# **TOP-10 WATCH**

#### VANDY ALL-TIME STEALS LIST

<u>NO.</u>	STL	PLAYER NAME	YEARS
1.	338	DEBORAH DENTON	1986-89
2.	298	JORDYN CAMBRIDGE	2019-Pres.
3.	293	KAREN BOOKER	1984-87
4.	286	DONNA ATKINSON	1983-86
5.	277	CATHY BENDER	1979-82
6.	263	JADE HUNTINGTON	1989-92
7.	241	DEE DAVIS	2004-07
8.	235	JACKIE COWAN	1983-86
9.	221	JENNIFER RISPER	2006-09
10.	218	RHONDA BLADES	1992-95

# **ACTIVE LEADERS**

#### VANDY ALL-TIME POINTS

NO.	PTS	PLAYER NAME	YEARS
10.	1,618	JASMINE LISTER	2011-14
	849	JORDYN CAMBRIDGE	2019-Pres.
	814	SACHA WASHINGTON	2021-Pres.

#### VANDY ALL-TIME REBOUNDS

NO.	REB	PLAYER NAME	YEARS
10.	822	CHANTELLE ANDERSON	2000-03
	578	SACHA WASHINGTON	2021-Pres.

#### VANDY ALL-TIME ASSISTS

NO.	AST	PLAYER NAME	YEARS
10.	410	CATHY BENDER	1979-82
	355	JORDYN CAMBRIDGE	2019-Pres.

#### VANDY ALL-TIME BLOCKS

NO.	AST	PLAYER NAME	YEARS
10.	112	HARRIET BRUMFIELD,	1982-85
	88	SACHA WASHINGTON	2021-Pres.

#### VANDY ALL-TIME FIELD GOALS MADE

NO.	FGM	PLAYER NAME	YEARS
10.	625	SHERI SAM	1992-96
	323	SACHA WASHINGTON	2021-Pres.
	304	JORDYN CAMBRIDGE	2019-Pres.

#### VANDY ALL-TIME 3-PT MADE

NO.	3PM	PLAYER NAME	YEARS
10.	171	RHONDA BLADES	1992-95
	93	IYANA MOORE	2021-Pres.

#### VANDY ALL-TIME FREE THROWS MADE

ARS	YEAR	PLAYER NAME	FTM	<u>NO.</u>
0-03	2000-(	ASHLEY MCELHINEY	298	10.
-Pres.	2019-Pi	JORDYN CAMBRIDGE	187	
-Pres.	2021-Pi	SACHA WASHINGTON	168	

Game #15 - at Mississippi State

# **DORE NOTES**

#### **RACKING UP THE STEALS**

Graduate student Jordyn Cambridge has collected at least one steal in each of her last 52 games. The Nashville, Tennessee, native leads the SEC in steals with 64, which is the second-most in NCAA Division I this season. Cambridge's 4.6 steals per game also paces the SEC and is the second-best steals per game average in the nation.

#### **SHE'S ALSO A SCORING THREAT**

Jordyn Cambridge has displayed an improved set of offensive skills since missing last season due to injury. The guard has had four games this season where she has scored 20 or more points, while she has scored double-digit points in all but two contests this season. Cambridge leads the team with 24 made 3-pointers, which is a new career-high in made 3-point field goals in a season for the Nashville, Tennessee, native. She is shooting a career-high 35.8% from behind the arc, a 10.8% improvement over her career shooting average from behind the arc.

#### LONG RANG OPTIONS

Vanderbilt has five players that have hit 10 or more 3-pointers this season. Graduate student Jordyn Cambridge leads the team with 24 made 3-point field goals, while sophomore Justine Pissott has hit 22 shots from behind the arc each. Freshman Aga Makurat has made 17, sophomore Iyana Moore has made 14 and freshman Madison Green has sank 10 3-pointers on the year.

#### ASSIST-TO-TURNOVER RATIO

The Commodores' assist-to-turnover ratio is 31st best in NCAA Division I at 1.27. Graduate student Jordyn Oliver's 2.41 assist-to-turnover ratio ranks 50th nationally, while it is seventh-best in the SEC.

#### **30-POINT PERFORMANCE**

Junior Sacha Washington posted her first 30-point performance at any level in the win over Louisiana Tech, as she scored a career-high 33 points. The 6-2 forward became the first Commodore to have a 30-plus-point performance since Ciaja Harbison's 41-point effort against Texas A&M on Jan. 29, 2023. It is Washington's sixth career game scoring 20 or more points, three of which have come this season. Washington leads Vanderbilt in scoring this season at 16.8 points per game.

	GA	ME-BY	-GAME	START	ERS	
Team	G	G	G	F	F	Result
Kennesaw State	Cambridge	Oliver	Moore	Makurat	Washington	W, 98-51
at UT Martin	Cambridge	Oliver	Moore	Makurat	Washington	W, 70-68
Fairfield	Cambridge	Oliver	Moore	Pissott	Washington	W, 73-70
Western Kentucky	<u>Cambridge</u>	Oliver	Moore	Pissott	Washington	W, 77-74
Alabama State	Cambridge	Oliver	Moore	Pissott	Washington	W, 88-42
vs. Iowa State	Cambridge	Oliver	Moore	Pissott	Washington	W, 68-53
vs. Northern Iowa	Cambridge	Oliver	Moore	Pissott	Washington	W, 68-64
at NC State	Cambridge	Oliver	Moore	Pissott	Washington	L, 70-62
Louisiana Tech	Cambridge	Oliver	Moore	Pissott	Washington	W, 71-63
at Butler	Cambridge	Oliver	Moore	Pissott	Washington	W, 51-39
Lipscomb	Cambridge	Oliver	Moore	Pissott	Washington	W, 72-50
Dayton	Cambridge	Oliver	Moore	Pissott	Washington	W, 70-53
FDU	Cambridge	Oliver	Moore	Makurat	Washington	W, 73-41
Radford	Cambridge	Moore	Pissott	Pierre	Washington	W, 80-53
1						

LINEUP RECORDS	
Cambridge/Oliver/Moore/Pissott/Washington	9-1
Cambridge/Oliver/Moore/Makurat/Washington	3-0
Cambridge/Moore/Pissott/Pierre/Washington	1-0

# **STAT SUPERLATIVES**

#### MOST GAMES PLAYED 101, JORDYN CAMBRIDGE

MOST GAMES STARTED 77, JORDYN CAMBRIDGE

MOST CONSECUTIVE GAMES PLAYED 80, SACHA WASHINGTON

MOST CONSECUTIVE GAMES STARTED 52, SACHA WASHINGTON

#### GAMES WITH DOUBLE-FIGURE SCORING

GAMES WITT DOODLE-HOOKE SCOKING					
	<u>2023-24</u>	CAREER			
JORDYN CAMBRIDGE	13	44			
SACHA WASHINGTON	10	40			
IYANA MOORE	6	28			
JUSTINE PISSOTT <sup>^</sup>	4	5			
KHAMIL PIERRE	3	3			
MADISON GREENE	3	3			
JORDYN OLIVER*	2	9			
AGA MAKURAT	2	2			
RYANNE ALLEN		6			
JADA BROWN		2			

#### GAMES WITH DOUBLE-FIGURE REBOUNDING

	<u>2023-24</u>	CAREER
JORDYN CAMBRIDGE	6	11
SACHA WASHINGTON	5	21
JORDYN OLIVER*	2	3

#### GAMES WITH A DOUBLE-DOUBLE

	<u>2023-24</u>	CAREER
JORDYN CAMBRIDGE	5	10
SACHA WASHINGTON	4	17
JORDYN OLIVER*	1	3

#### GAMES WITH A TRIPLE-DOUBLE

	<u>2023-24</u>	CAREER
ORDYN CAMBRIDGE		1

#### <u>20-POINT SCORING GAMES</u> 2023-24 CAREER

IORDYN CAMBRIDGE	3	5	
YANA MOORE	2	6	
SACHA WASHINGTON	2	5	

#### 30-POINT SCORING GAMES

SACHA WAS

	<u>2023-24</u>	CAREER
SHINGTON	1	1
RE		1

<u>CURRENT DOUBLE-DIGIT SCORING STREAK</u> 4. SACHA WASHINGTON

CONSECUTIVE GAMES WITH A 3-POINTER 4, JORDYN CAMBRIDGE/JUSTINE PISSOTT

CONSECUTIVE GAMES WITH AN ASSIST 68, JORDYN CAMBRIDGE

CONSECUTIVE GAMES WITH A BLOCK

CONSECUTIVE GAMES WITH A STEAL 52, JORDYN CAMBRIDGE

# **DORE NOTES**

#### **SHARING THE BALL**

The Commodores have been dishing out the assists this season. Vanderbilt's 16.7 assists per game ranks fifth-best in the SEC, while it is 55th nationally. Graduate student Jordyn Cambridge's 4.6 assists per game is the 82nd-best average in NCAA Division I.

#### **ESPN.COM TEAM OF THE WEEK**

ESPN.com named the Vanderbilt women's basketball team its Team of the Week on Nov. 27 after going undefeated at the South Point Thanksgiving Shootout.

#### **PICKING THEIR POCKETS**

Vanderbilt is second in the SEC in steals per game at 12.2. Vandy's 11.8 steals per game average is also 16th-best nationally. Graduate student Jordyn Cambridge also paces the SEC in steals with 64. Cambridge's 64 total steals this season are second-most in NCAA Division I.

#### **CAMBRIDGE'S PUTTING UP THE POINTS**

Graduate student Jordyn Cambridge scored a career-best 28 points in the win over Northern Iowa to close out the South Point Thanksgiving Shootout. It was Cambridge's third career game with 20-plus points.

#### **DOUBLE-DOUBLE THREATS**

Jordyn Cambridge has recorded four double-doubles and Sacha Washington has recorded three double-doubles this season. They are just one of four sets of teammates in NCAA Division I that have collected at least three doubledoubles each this season. The duo recorded a double-double in the same game on two separate occasions this season, with the first coming at UT Martin, and then again vs. Western Kentucky.

#### A MASTER THIEF

Graduate student Jordyn Cambridge's 64 steals are the second most collected by an NCAA Division I player this season. The guard leads the SEC in steals per game at 4.6, which is also the second-best steals-per-game average in the country.

#### **BIG THREE**

Vanderbilt had three players collect a double-double in the 77-74 win over Western Kentucky. Graduate student Jordyn Cambridge had a 13-rebound, 11-point performance, while fellow graduate student Jordyn Oliver posted 15 points and 10 rebounds. Junior Sacha Washington collected her third-straight double-double in the win over the Hilltoppers with a 16-point, 10-rebound effort.

#### **DOUBLE TROUBLE**

Junior Sacha Washington and Jordyn Cambridge each recorded a doubledouble in the win at UT Martin. Washington had a game-high 18 points and 10 rebounds against the Skyhawks, while Cambridge collected 16 points and a game-best 12 caroms.

Washington and Cambridge were also the last two Commodores to record a double-double in the same game before Thursday's performance. The last time they accomplished the feat was March 2, 2022, against Texas A&M in the first round of the SEC Tournament. Cambridge recorded a triple-double with 15 rebounds, 12 points, and 10 assists against the Aggies, while Washington had 12 points and 10 caroms.

#### **OFFENSIVE BARRAGE**

The Commodores put up the most points in the Shea Ralph era in Monday's season opener, as Vanderbilt scored 98 points in the 47-point win over Kennesaw State. The 98 points are also the most Vandy has scored in a season-opening game since putting up 102 points against Saint Francis (Pa.) to open the 2004-05 campaign.

#### PACING THE SEC

Jordyn Cambridge enters the 2023-24 season as the SEC's active leader in steals with 290. The 5-9 guard also has the second-most assists among active SEC players with 250 career assists.

#### WELCOME BACK

Graduate student Jordyn Cambridge and junior Iyana Moore each had a doubledigit scoring performance in their first game back from injury. Each player scored 11 points in the season-opening win against Kennesaw State, which was their first game played for Vanderbilt in 592 days.

#### **IMMEDIATE IMPACT**

A total of six players made their Vanderbilt debut in Monday's win against Kennesaw State. The group made an immediate impact for the Commodores, as they scored a combined 51 points. Freshman Khamil Pierre led the newcomers with 14 points, while Justine Pissott, a transfer from Tennessee, tallied 12 points. Freshman Madison Greene came off the bench and scored nine points, while freshman Aga Makurat and Duke transfer Jordyn Oliver, a transfer from Duke, each registered eight points in a starting role.

#### PRESEASON SEC HONORS FOR CAMBRIDGE

The media named graduate student Jordyn Cambridge to the 2023-24 Preseason All-SEC second team. The 5-9 guard returns after missing the 2022-23 season due to injury. The last time she was on the court, Cambridge averaged a career-best 10.7 points, 4.4 assists, and 3.9 steals per game during the 2021-22 campaign. The two-time All-SEC defensive team selection holds Vanderbilt's single-season record for steals, collecting 129 steals during the 2021-22 season.

#### **RETURNING FIRE POWER**

Vanderbilt has a pair of double-digit scorers returning to the roster that missed the 2022-23 season, with graduate student Jordyn Cambridge and junior Iyana Moore being granted a new bill of health this season. The duo averaged a combined 23.4 points per game in their last healthy season on the court in 2021-22. Moore chipped in 12.7 points per game en route to an All-SEC Freshman Team selection, while Cambridge was putting up 10.7 points per contest and earned a spot on the 2021-22 All-SEC Defensive Team. Junior Sacha Washington also brings back 11.1 points and a team-best 7.4 rebounds per game from a season ago.

#### A TRIPLE-DOUBLE THREAT

Graduate student Jordyn Cambridge is just one of two SEC players heading into the 2023-24 season that has recorded a triple-double in their career. Cambridge's triple-double performance came in the first round of the 2022 SEC Women's Basketball Tournament, where she had 15 rebounds, 13 points, and 10 assists vs. Texas A&M. She is just the second player in SEC history to post a triple-double at the SEC Tournament, joining Georgia's Terese Edwards Georgia (1986).

#### **INCOMING TRANSFERS**

Vanderbilt landed two players out of the transfer portal this offseason, as head coach Shea Ralph and the Commodores welcome in graduate student Jordyn Oliver from Duke and sophomore Justine Pissott from Tennessee. Both are former McDonald's All-American selections, with Oliver earning the honor back in 2019 and Pissott being selected to the 2022 team. Both players bring NCAA Tournament experience to Memorial Gym, as Oliver and Pissott helped their respective programs collected a win in last season's NCAA Tournament.

#### EXPERIENCED BACKCOURT

Vanderbilt's projected starting backcourt will feature a pair of players who have logged over 80 career games at the NCAA Division I level. Graduate student Jordyn Cambridge has played in 88 games in her Vanderbilt career, while fellow graduate student Jordyn Oliver, who is in her first year with the Dores after transferring from Duke, has logged 82 career games.

#### **SHE'LL TAKE THAT**

Jordyn Cambridge enters the 2023-24 season with the eighth-most steals in Vanderbilt history with 234 career steals. The Nashville, Tennessee, native is 105 steals away from breaking the Commodore's all-time steals record of 338 steals, which is currently held by Deborah Denton (1986-89).

#### SEC PROJECTIONS

Vanderbilt will be out to prove the preseason prognosticators wrong this year. The Commodores were selected to finish 13th in the SEC Preseason Coaches Poll and 14th in the SEC Media Poll.

 $\mathbb{V}$ 

# **DORE NOTES**

 $\nabla$ 

## 2023-24 STATISTICAL RANKINGS

2023-24 STATISTICAL F	KAINKI	NG	2
	RA	NKING	
Statistic	NCAA D-1	SEC	Value
Assist/Turnover Ratio (348 ranked)	31	4	1.27
Assists Per Game (348 ranked)	52	5	16.7
Bench Points Per Game (348 ranked)	134	8	21.0
Blocks Per Game (347 ranked)	83	8	3.9
Field Goal Percentage (348 ranked)	113	9	42.5
Field Goal Percentage Defense (348 ranked)	93	11	37.5
Fouls Per Game (348 ranked)	94	7	15.6
Free Throw Attempts Per Game (348 ranked)	164	13	16.86
Free Throw Percentage (348 ranked)	207	9	68.6
Free Throws Made Per Game (348 ranked)	174	14	11.57
Rebound Margin (348 ranked)	94	11	4.7
Rebounds (Defensive) Per Game (348 ranked	1) 184	13	25.1
Rebounds (Offensive) Per Game (348 ranked		5	14.9
Rebounds Per Game (348 ranked)	85	11	40.00
Scoring Defense (348 ranked)	57	6	56.5
Scoring Margin (348 ranked)	47	8	16.4
Scoring Offense (348 ranked)	93	10	72.9
Steals Per Game (348 ranked)	16	2	12.2
Three Point Attempts Per Game (348 ranked	) 141	5	20.4
Three Point Percentage (348 ranked)	104	4	33.3
Three Point Percentage Defense (348 ranked	) 97	6	28.4
Three Pointers Per Game (348 ranked)	124	7	6.8
Turnover Margin (348 ranked)	15	2	6.93
Turnovers Forced Per Game (348 ranked)	46	4	20.07
Turnovers Per Game (348 ranked)	30	4	13.1
Winning Percentage (345 ranked)	8	2	92.9
	RANKINGS		
Individual	NCAA D-1	SEC	Value
Jordyn Cambridge			Future
Assist/Turnover Ratio	78	10	2.13
Assists	53	4	64
Assists Per Game	82	5	4.6
Double-Doubles	40	10	5
Field Goal Attempts	98	6	171
Free Throw Attempts Free Throw Percentage	143 190	<u>14</u> 9	56 76.8
Free Throws Made	190	9	43
Minutes Per Game	68	2	34.46
Deints Second	00	10	207

98 179

68

132

2

35

58

35

62

85

107

193

35

72 43

95

50

10

12

12

11

8

11

13

8

10

6

7

207

14.8

108

7.7 64

4.57

24

1.71

56.8

83

63

204

14.6

120

8.6 31

2.21

2.41

LEADERS	S & MISCELLANEO	<b>US STATS</b>
<u>Leading Scorer - Season</u>	<u>Ind. High Points - Game</u>	Largest Margin of V
Jordyn Cambridge- 14.8 ppg	Sacha Washington - 33 pts	47 pts - 98-51
Leader in FG% - Season	(Dec. 3, 2023 - Louisiana Tech)	Nov. 6, 2023 - vs. Ke
Jordyn Oliver - 62.7%	<u>Ind. High Rebounds - Game</u>	Largest Halftime Le
<u>Leader in FT% - Season</u>	Sacha Washington - 17 reb	37 pts - 66-29
Jordyn Cambridge - 76.8%	(Nov. 12, 2023 - Fairfield)	Nov. 6, 2023 - vs. Ke
<u>Leader in 3-P FG% - Season</u>	<u>Ind. High FT-M - Game</u>	<u>Largest Halftime De</u>
Aga Makurat - 38.6%	Sacha Washington - 10 FTM (2x)	9 pts - 35-26
Leader in 3-P FG-M - Season	(Last: Nov. 20, 2023 - Alabama State)	Nov. 29, 2023 - at No
Jordyn Cambridge - 24 3-Pt FGM	<u>Ind. High 3-Pt FG-M - Game</u>	<u>Largest Vandy Lead</u>
<u>Leading Rebounder - Season</u>	Aga Makurat - 5 3-Pt FGM	51 pts - 80-29
Sacha Washington - 8.6 rpg	(Nov. 15, 2023 - Western Kentucky)	Nov. 6, 2023 - vs. Ke
<u>Leader in Assists - Season</u> Jordyn Cambridge - 4.6 apg	Jordyn Cambridge 5 3-Pt FGM (Nov. 25, 2023 - Northern Iowa)	Largest Vandy Decf 26 pts - 62-36 Nov. 29, 2023 - at No
<u>Leader in Blocks - Season</u> Sacha Washington - 1.7 bpg <u>Leader in Steals - Season</u> Jordyn Cambridge - 4.6 spg	Justine Pissott 5 3-Pt FGM (Dec. 20, 2023 - Dayton) Ind. High Assists - Game Jordyn Cambridge - 8 ast	Longest Scoring Ru 19-0 Nov. 6, 2023 - vs. Ke
<u>20-Pt Scoring Games</u>	(Nov. 15, 2023 - Western Kentucky)	<u>Longest Opp. Scorin</u>
Jordyn Cambridge, 3	Ind. High Blocks - Game	12-0
Sacha Washington, 3	Sacha Washington - 6 blk	Nov. 29, 2023 - at No
Iyana Moore, 2 <u>30-Pt Scoring Games</u> Sacha Washington, 1	(Dec. 20, 2023 - Dayton) <u>Ind. High Steals - Game</u>	<u>Largest 1st Half Deficit</u> 7 pts - 18-11 Nov. 6, 2023 - vs. Ke
<u>40-Pt Scoring Games</u> 	Sacha Washington - 8 stl (Dec. 3, 2023 - Louisiana Tech) Jordyn Cambridge - 8 stl (Dec. 31, 2023 - Radford)	<u>Largest 2nd Half Defic</u> 12 Nov. 9, 2023 - at UT

Largest Margin of Victory 47 pts - 98-51 Nov. 6, 2023 - vs. Kennesaw State Largest Halftime Lead 37 pts - 66-29 Nov. 6, 2023 - vs. Kennesaw State

Largest Halftime Deficit 9 pts - 35-26 Nov. 29, 2023 - at NC State

Largest Vandy Lead 51 pts - 80-29 Nov. 6, 2023 - vs. Kennesaw State

Largest Vandy Decficit 26 pts - 62-36 Nov. 29, 2023 - at NC State

Longest Scoring Run 19-0

Nov. 6, 2023 - vs. Kennesaw State Longest Opp. Scoring Run

12-0 Nov. 29, 2023 - at NC State

Largest 1st Half Deficit in a Win 7 pts - 18-11 Nov. 6, 2023 - vs. Kennesaw State

Largest 2nd Half Deficit in a Win 12 Nov. 9, 2023 - at UT Martin

# **SCORING HIGH-LOW QUARTERS**

Most 1st Quarter Points 36 - vs. Alabama State Nov. 20, 2023

Most 1st Quarter Points (SEC Games)

**Fewest 1st Quarter Points** 6 - at Butler Dec. 7, 2023

Fewest 1st Quarter Points (SEC Games)

Fewest 2nd Quarter Points

8 - vs. Alabama State

Nov. 20, 2023

Fewest 2Q Points (SEC Games)

Most 2nd Quarter Points 35 - vs. Kennesaw State Nov. 6, 2023

Most 2nd Quarter Points (SEC Games)

Most 3rd Quarter Points 25 - Radford Dec. 31, 2023

Most 3rd Quarter Points (SEC Games)

Most 4th Quarter Points

26 - vs. NC State

Nov. 29, 2023

Most 4th Quarter Points (SEC Games)

Fewest 3rd Quarter Points

9 - vs. Dayton Dec. 20, 2023

Fewest 3rd Quarter Points (SEC Games)

Fewest 4th Quarter Points 13 - vs. Northern Iowa Nov. 25, 2023

Fewest 4th Quarter Points (SEC Games)

ek	Plaver	Week	Plaver	
-14	Kamilla Cardoso, SC			
-21	Madison Scott, MISS	]		
	Raven Johnson, SC			

2023-24 SEC PLAYERS OF THE WEEK

	Raven Johnson, SC		
11-28	Aneesah Morrow, LSU		
12-05	Aiae Petty, UK		
12-11	Te-Hina PaoPao. SC		
12-26	Lauren Park-Lane, MSU		
01-02	Darrione Rogers MSU	<u>ا</u> ا	
	0	1	

V

Points Scored

Rebounds

Steals

Blocks

Points Per Game

Steals Per Game

Blocks Per Game

Points Scored

Rebounds

Steals

<u>We</u> 11-11-

Points Per Game

Steals Per Game

Jordyn Oliver

Assist/Turnover Ratio

Field Goal Percentage Field Goals Made

Free Throw Attempts

Rebounds Per Game

**Rebounds Per Game** 

Sacha Washington

#### 2023-24 SEC FRESHMEN OF THE WEEK

Week	Plaver	]	Week	Plaver		
11-14	Savannah Scott, AU					
11-21	Taliah Scott, ARK					
11-28	Essence Cody, ALA					
	Taliah Scott, ARK					
12-05	Taliah Scott, ARK					
12-11	Taliah Scott, ARK					
12-26	Taliah Scott, ARK					
01-02	Khamil Pierre, VU	. '				
	Ouanirah Montague MSU					
	- 0					

W

# 2023-24 OVERALL STATS

 $\nabla$ 

Game Records					Score by Periods						
Record	Overall	Home	Away	Neutral	Team	1st	2nd	3rd	4th	ОТ	тот
ALL GAMES	13-1	9-0	2-1	2-0	Vanderbilt	267	257	245	252	0	1021
CONFERENCE	0-0	0-0	0-0	0-0	vanderblic					-	
NON-CONFERENCE	13-1	9-0	2-1	2-0	Opponents	179	166	230	216	0	791

#### **Team Box Score**

	Discourse				Tota		3-Poi	nt	F-Thre	ow		Rebo	ounds	;								
NO.	Player	GP-GS	MIN	AVG	FG-FGA	FG%	3FG-3FGA	3FG%	FT-FTA	FT%	OFF	DEF	тот	AVG	PF	DQ	Α	то	BLK	STL	PTS	AVG
3	CAMBRIDGE, Jordyn	14-14	482:25	34.5	70-171	.409	24-67	.358	43-56	.768	34	74	108	7.7	28	0	64	30	3	64	207	14.8
35	WASHINGTON, Sacha	14-14	399:32	28.5	83-146	.568	0-0	.000	38-63	.603	52	68	120	8.6	33	0	23	39	24	31	204	14.6
23	MOORE, Iyana	14-14	377:19	27.0	45-135	.333	14-54	.259	26-38	.684	18	25	43	3.1	31	0	33	25	1	17	130	9.3
13	PISSOTT, Justine	14-11	273:06	19.5	36-105	.343	22-59	.373	9-13	.692	7	18	25	1.8	25	0	13	12	6	2	103	7.4
4	GREENE, Madison	11-0	217:11	19.7	31-73	.425	10-28	.357	4-6	.667	5	11	16	1.5	22	0	13	14	0	15	76	6.9
11	OLIVER, Jordyn	13-13	343:10	26.4	37-59	.627	1-1	1.000	8-12	.667	25	47	72	5.5	12	0	41	17	4	12	83	6.4
12	PIERRE, Khamil	14-1	192:19	13.7	37-86	.430	0-0	.000	15-24	.625	25	27	52	3.7	31	1	9	16	7	11	89	6.4
24	MAKURAT, Aga	14-3	238:14	17.0	27-70	.386	17-44	.386	8-10	.800	5	18	23	1.6	16	0	10	15	8	5	79	5.6
5	ALLEN, Ryanne	12-0	107:08	8.9	11-29	.379	7-21	.333	9-10	.900	6	13	19	1.6	8	0	13	3	0	6	38	3.2
21	LACHANCE, Bella	8-0	82:33	10.3	2-8	.250	0-3	.000	1-2	.500	2	8	10	1.3	3	0	10	3	1	7	5	0.6
14	MITCHELL, Aiyana	8-0	26:52	3.4	2-6	.333	0-0	.000	1-2	.500	2	5	7	0.9	4	0	0	2	1	0	5	0.6
2	BROWN, Jada	8-0	60:10	7.5	1-10	.100	0-8	.000	0-0	.000	1	8	9	1.1	5	0	5	4	0	1	2	0.3
Теа	am										27	29	56					4				
Tot	tal	14	2800		382-898	.425	95-285	.333	162-236	.686	209	351	560	40.0	218	1	234	184	55	171	1021	72.9
Op	ponents	14	2800		291-776	.375	93-327	.284	116-172	.674	156	338	494	35.3	244	6	173	281	36	91	791	56.5

#### **Team Statistics**

	VANDY	OPP
Scoring	1021	791
Points per game	72.9	56.5
Scoring margin	+16.4	-
Field goals-att	382-898	291-776
Field goal pct	.425	.375
3 point fg-att	95-285	93-327
3-point FG pct	.333	.284
3-pt FG made per game	6.8	6.6
Free throws-att	162-236	116-172
Free throw pct	.686	.674
F-Throws made per game	11.6	8.3
Rebounds	560	494
Rebounds per game	40.0	35.3
Rebounding margin	+4.7	-
Assists	234	173
Assists per game	16.7	12.4
Turnovers	184	281
Turnovers per game	13.1	20.1
Turnover margin	+6.9	-
Assist/turnover ratio	1.3	0.6
Steals	171	91
Steals per game	12.2	6.5
Blocks	55	36
Blocks per game	3.9	2.6
Winning streak	6	-
Home win streak	9	-
Attendance	17819	8360
Home games-Avg/Game	9-1980	3-2787
Neutral site-Avg/Game	-	2-232

#### **Team Results**

eam Results				
Date	Opponent		Score	Att.
11/06/2023	Kennesaw St.	w	98-51	2943
11/09/2023	at UT Martin	w	70-68	1987
11/12/2023	Fairfield	w	73-70	1886
11/15/2023	Western Ky.	w	77-74	1642
11/20/2023	Alabama St.	w	88-42	1612
11/24/2023	vs Iowa St.	w	68-53	235
11/25/2023	vs UNI	w	68-64	228
11/29/2023	at NC State	L	62-70	5500
12/03/2023	Louisiana Tech	w	71-63	1829
12/07/2023	at Butler	w	51-39	873
12/17/2023	Lipscomb	w	72-50	2258
12/20/2023	Dayton	w	70-53	1855
12/29/2023	FDU	w	73-41	1960
12/31/2023	Radford	w	80-53	1834

# 2022-23 CONFERENCE STATS

Game Records					Score by Periods						
Record	Overall	Home	Away	Neutral	Team	1st	2nd	3rd	4th	ОТ	тот
ALL GAMES	3-13	3-5	0-8	0-0	Vanderbilt	215	252	288	303	0	1058
CONFERENCE	3-13	3-5	0-8	0-0	vanuerbiit	-				0	
NON-CONFERENCE	0-0	0-0	0-0	0-0	Opponents	314	287	340	335	0	1276

#### Team Box Score

Ne	Diawar				Tota		3-Poir	nt	F-Thro	w		Rebo	ounds	;								
NO.	Player	GP-GS	MIN	AVG	FG-FGA	FG%	3FG-3FGA	3FG%	FT-FTA	FT%	OFF	DEF	тот	AVG	PF	DQ	Α	то	BLK	STL	PTS	AVG
11	HARBISON, Ciaja	16-16	597:59	37.4	110-278	.396	21-62	.339	86-109	.789	7	36	43	2.7	25	1	60	60	0	43	327	20.4
14	GARRAUD, Marnelle	16-16	602:23	37.6	82-215	.381	47-117	.402	26-34	.765	13	42	55	3.4	44	1	43	53	3	23	237	14.8
35	WASHINGTON, Sacha	16-16	434:20	27.1	72-164	.439	0-0	.000	38-61	.623	59	61	120	7.5	49	3	20	31	24	15	182	11.4
24	ALLEN, Ryanne	16-6	370:55	23.2	27-77	.351	20-57	.351	15-28	.536	7	31	38	2.4	49	3	20	19	4	6	89	5.6
21	LACHANCE, Bella	16-6	411:29	25.7	17-55	.309	6-26	.231	25-28	.893	0	26	26	1.6	35	1	14	24	0	3	65	4.1
2	BROWN, Jada	15-9	273:03	18.2	18-61	.295	15-50	.300	5-6	.833	4	4	8	0.5	16	0	7	18	1	4	56	3.7
12	WASHINGTON, Demi	16-1	233:47	14.6	19-40	.475	7-11	.636	7-9	.778	11	25	36	2.3	31	0	6	8	3	15	52	3.3
5	CHAMBERS, Yaubryon	16-10	276:05	17.3	19-38	.500	0-0	.000	12-17	.706	23	32	55	3.4	48	1	16	21	4	15	50	3.1
Теа	im										48	37	85					4				
Tot	al	16	3200		364-928	.392	116-323	.359	214-292	.733	172	294	466	29.1	297	10	186	238	39	124	1058	66.1
Ор	ponents	16	3208		480-958	.501	102-290	.352	214-299	.716	210	425	635	39.7	310	5	261	248	83	118	1276	79.8

	VANDY	OPP
Scoring	1058	1276
Points per game	66.1	79.8
Scoring margin	-13.6	-
Field goals-att	364-928	480-958
Field goal pct	.392	.501
3 point fg-att	116-323	102-290
3-point FG pct	.359	.352
3-pt FG made per game	7.3	6.4
Free throws-att	214-292	214-299
Free throw pct	.733	.716
F-Throws made per game	13.4	13.4
Rebounds	466	635
Rebounds per game	29.1	39.7
Rebounding margin	-10.6	-
Assists	186	261
Assists per game	11.6	16.3
Turnovers	238	248
Turnovers per game	14.9	15.5
Turnover margin	+0.6	-
Assist/turnover ratio	0.8	1.1
Steals	124	118
Steals per game	7.8	7.4
Blocks	39	83
Blocks per game	2.4	5.2
Winning streak	0	-
Home win streak	0	-
Attendance	22808	30856
Home games-Avg/Game	8-2851	8-3857
Neutral site-Avg/Game		0-0

eam Results				
Date	Opponent		Score	Att.
12/29/2022	Mississippi St.	L	44-72	2456
01/01/2023	at LSU	L	63-88	7285
01/05/2023	at Ole Miss	L	53-74	2235
01/08/2023	Tennessee	L	71-84	4830
01/16/2023	at Arkansas	L	81-84	3693
01/19/2023	South Carolina	L	48-96	3028
01/22/2023	at Florida	L	55-73	1325
01/29/2023	Texas A&M	W	88-79	2376
02/02/2023	at Missouri	L	69-86	2523
02/05/2023	Georgia	L	61-79	2398
02/09/2023	Arkansas	W	78-70	1978
02/12/2023	at Tennessee	L	59-86	9224
02/16/2023	at Alabama	L	70-88	1884
02/19/2023	Kentucky	W	79-57	2468
02/23/2023	LSU	L	63-82	3274
02/26/2023	at Auburn	L	76-78	2687

# 2023-24 GAME LEADERS

 $\bigvee$ 

OPPONENT	DATE	SCORE	W/L	POINTS	REBOUNDS	ASSISTS	STEALS	BLOCKED SHOTS
Kennesaw State	11-06-23	98-51	W	Washington (16)	Allen/Pierre/Washington (6)	) Cambridge (7)	Cambridge (5)	Makurat/Pierre (2)
at UT Martin	11-09-23	70-68	W	Washington (18)	Cambridge (12)	Cambridge (6)	Cambridge (4)	Pissott/Washington (2)
Fairfield	11-12-23	73-70	W	Moore (25)	Washington (17)	Washington (7)	Cambridge (5)	N/A
Western Kentucky	11-15-23	77-74	W	Makurat (18)	Cambridge (13)	Cambridge (8)	Washington (5)	Washington (4)
Alabama State	11-20-23	88-42	W	Washington (24)	Washington (7)	Cambridge (7)	Cambridge (5)	Pierre (2)
vs. Iowa State	11-24-23	68-53	W	Moore (21)	Cambridge (11)	3 Tied w/ 3	Washington (3)	Oliver/Washington (1)
vs. Northern Iowa	11-25-23	68-64	W	Cambridge (28)	Oliver (11)	Oliver (6)	Cambridge (7)	4 Tied w/ 1
at NC State	11-29-23	70-62	L	Cambridge (15)	Oliver (8)	Greene (4)	Cambridge (5)	Washington (5)
Louisiana Tech	12-03-23	71-63	W	Washington (33)	Cambridge (10)	Oliver (6)	Washington (8)	Washington (2)
at Butler	12-07-23	51-39	W	Cambridge (12)	Washington (9)	Moore/Oliver (4)	Cambridge (4)	Oliver/Washington (1)
Lipscomb	12-17-23	72-50	W	Cambridge (23)	Cambridge (14)	Cambridge (5)	Cambridge (4)	4 Tied w/ (1)
Dayton	12-20-23	70-53	W	Cambridge (22)	Washington (15)	Cambridge/Oliver/Washington (3)	Cambridge (5)	Washington (6)
FDU	12-29-23	73-41	W	Moore/Washington (14)	Pierre/Washington (7)	Cambridge (6)	Cambridge/Oliver (3)	Pissott (1)
Radford	12-31-23	80-53	W	Cambridge (18)	Washington (9)	Cambridge (5)	Cambridge (8)	Makurat (2)

# 2023-24 GAME HIGHS & LOWS

		HIGHS
Points	98	Kennesaw State (11/06/23)
FG Made	35	Alabama State (11/20/23)
FG Attempts	71	Lipscomb (12/17/23)
3-Pt FG Made	10	Kennesaw State (11/06/23)
		<u>Radford (12/31/23)</u>
3-PT FG Attempts	28	vs. Iowa State (11/24/23)
FT Made	26	Kennesaw State (11/06/23)
FT Attempts	33	Fairfield (11/12/23)
Rebounds	50	Western Kentucky (11/15/23)
Assists	24	Alabama State (11/20/23)
Steals	17	Radford (12/31/23)
Blocks	9	Kennesaw State (11/06/23)
Turnovers	22	Kennesaw State (11/06/23)
Fouls	23	at NC State (11/29/23)

		LOWS
Points	51	at Butler (12/07/23)
FG Made	22	at Butler (12/07/23)
FG Attempts	54	Dayton (12/20/23)
3-Pt FG Made	0	<u>at Butler (12/07/23)</u>
3-PT FG Attempts	9	<u>at Butler (12/07/23)</u>
		<u>Dayton (12/20/23)</u>
FT Made	4	Radford (12/31/23)
FT Attempts	5	at NC State (11/29/23)
		<u>Radford (12/31/23)</u>
Rebounds	32	Alabama State (11/20/23)
Assists	10	Lipscomb (12/17/23)
Steals	8	Lipscomb (12/17/23)
Blocks	0	Fairfield (11/12/23)
Turnovers	7	Lipscomb (12/17/23)
Fouls	10	Lipscomb (12/17/23)

# **GAME COMPARISONS**

Opponent	1st	2nd	3rd	4th	Final	Mar	Total FG	FG Pct	3-Pointers	3FG Pct	Free Throws	FT Pct	Rbds	Mar	Ast	TOver	Block	Steal	Fouls
Kennesaw State	31-8	<b>35</b> -21	17-8	15-14	98-51	+47	<b>31</b> -66/ <b>21</b> -63	.470/.333	<b>10</b> -24/6-12	.417/.250	<b>26</b> -31/6- <b>12</b>	.839/.500	39/ <b>42</b>	-3	22/8	9/24	6/3	12/3	15/ <b>26</b>
at UT Martin	13-18	13- <b>12</b>	<b>24</b> -25	20- <b>13</b>	70-68	+2	28- <b>69</b> /28-58	.406/.483	7-21/11-28	.333/.393	7-12/1-4	.583/.250	45/30	+15	19/22	12/14	7/3	9/6	11/15
Fairfield	22-17	16-13	21-15	14-25	73-70	+3	23-59/26- <b>52</b>	.390/.500	5-20/10-31	.250/.323	22- <b>33</b> /8-10	.667/.800	37/31	+6	14/19	13/ <b>26</b>	0/2	<b>15</b> /4	<b>16</b> /24
Western Kentucky	18-16	13- <b>12</b>	23-25	<b>23</b> -21	77-74	+3	25-66/26-57	.379/.456	9-25/ <b>12-32</b>	.360/.375	18-29/ <b>10-12</b>	.621/.833	<b>50</b> /29	+21	17/14	<b>19</b> /18	5/ <b>5</b>	12/8	15/22
Alabama State	36-10	8-8	20-16	24-8	88-42	+46	35-59/13-51	.593/.255	7-17/5-11	.412/.455	11-17/11-20	.647/.550	32/38	-6	24/8	16/25	3/3	15/10	19-19
vs. Iowa State	11-12	17-4	15-24	25-13	68-53	+15	23-61/22-58	.377/.379	7-28/4-21	.250/.190	15-16/5-10	.938/.500	37/38	-1	13/19	8/16	10/3	2/2	16/15
vs. Northern Iowa	17-12	21-11	17-19	13-22	68-64	+4	28-64/22-53	.438/.415	7-17/7-28	.412/.250	5-13/13-16	.385/.813	39/34	+5	15/13	10/17	4/2	12/5	20/15
at NC State	11-13	15-22	10-19	26-16	70-62	-8	23-67/23-59	.343/.390	7-21/6-18	.333/.333	9-10/18-30	.900/.600	35/50	-15	11/11	13/15	7/7	12/6	23/15
Louisiana Tech	19-16	11-10	24-15	17-22	71-63	+8	29-65/24-49	.446/.490	5-22/4-16	.227/.250	8-14/11-14	.571/.786	34/31	+3	22/14	15/24	2/4	15/10	16/13
at Butler	6-7	14-4	15-18	16-10	51-39	+12	22-64/14-44	.344/.318	0-9/7-25	.000/.280	7-12/4-4	.538/1.000	41/31	+10	12/9	12/24	2/1	12/10	12/17
Lipscomb	15-10	24-11	13-17	20-12	72-50	+22	30-71/19/64	.423/.297	5-16/6-28	.313/.214	7-11/6-9	.636/.667	47/42	+5	10/19	7/12	4/1	8/4	10/13
Dayton	17-17	25-9	15-9	19-12	70-53	+17	26-54/19-61	.481/.311	9-16/7-23	.563/.304	9-16/8-10	.563/.800	41/30	+11	16/10	20/19	8/1	10/9	15/13
FDU	23-9	28-11	12-7	10-14	73-41	+32	26-61/15-51	.426/.294	7-25/7-35	.280/.200	14-17/4-7	.824/.571	45/30	+15	16/8	17/22	1/1	11/7	17/23
Radford	28-14	17-18	25-7	10-14	80-53	+27	33-72/19=56	.458/.339	10-24/4-19	.417/.211	4-5/11-14	.800/.786	38/38		22/8	13/24	4/1	17/6	15/12

# **GAME-BY-GAME STATS**

			Tota	I	3-Pointe	ers	Free th	ows		Rebo	ounds	;							
Opponent	Date	Score	FG-FGA	РСТ	3FG-3FGA	РСТ	FT-FTA	РСТ	OFF	DEF	тот	AVG	PF	Α	то	BLK	STL	PTS	AVG
Kennesaw St.	11/06/2023	98-51 W	31-66	.470	10-24	.417	26-31	.839	13	26	39	39.0	15	22	9	6	12	98	98.0
at UT Martin	11/09/2023	70-68 W	28-69	.406	7-21	.333	7-12	.583	22	23	45	42.0	11	19	12	7	9	70	84.0
Fairfield	11/12/2023	73-70 W	23-59	.390	5-20	.250	22-33	.667	17	20	37	40.3	16	14	13	0	15	73	80.3
Western Ky.	11/15/2023	77-74 W	25-66	.379	9-25	.360	18-29	.621	23	27	50	42.8	15	17	19	5	12	77	79.5
Alabama St.	11/20/2023	88-42 W	35-59	.593	7-17	.412	11-17	.647	8	24	32	40.6	19	25	16	3	16	88	81.2
vs Iowa St.	11/24/2023	68-53 W	23-61	.377	7-28	.250	15-16	.938	9	28	37	40.0	16	13	8	2	10	68	79.0
vs UNI	11/25/2023	68-64 W	28-64	.438	7-17	.412	5-13	.385	12	27	39	39.9	20	15	10	4	12	68	77.4
at NC State	11/29/2023	62-70 L	23-67	.343	7-21	.333	9-10	.900	12	23	35	39.3	23	11	13	7	12	62	75.5
Louisiana Tech	12/03/2023	71-63 W	29-65	.446	5-22	.227	8-14	.571	16	18	34	38.7	16	22	15	2	15	71	75.0
at Butler	12/07/2023	51-39 W	22-64	.344	0-9	.000	7-12	.583	21	20	41	38.9	12	12	12	2	12	51	72.6
Lipscomb	12/17/2023	72-50 W	30-71	.423	5-16	.313	7-11	.636	15	32	47	39.6	10	10	7	4	8	72	72.5
Dayton	12/20/2023	70-53 W	26-54	.481	9-16	.563	9-16	.563	13	28	41	39.8	13	16	20	8	10	70	72.3
FDU	12/29/2023	73-41 W	26-61	.426	7-25	.280	14-17	.824	17	28	45	40.2	17	16	17	1	11	73	72.4
Radford	12/31/2023	80-53 W	33-72	.458	10-24	.417	4-5	.800	11	27	38	40.0	15	22	13	4	17	80	72.9
Total		1021	382-898	.425	95-285	.333	162-236	.686	209	351	560	40.0	218	234	184	55	171	1021	72.9
Opponents		791	291-776	.375	93-327	.284	116-172	.674	156	338	494	35.3	244	173	281	36	91	791	56.5

# LAST TIME VANDY BASKETBALL...

1 2

#### SCORING

Less than 40 points	31, at East Tennessee St., Johnson City, Tenn., 12/01/22
40-49 points	43, vs. South Carolina in Nashville, 01/14/21
90-99 points	98, vs. Kennesaw State in Nashville, 11/06/23
100+ points (regulation)	106, at Tennessee State in Nashville, 11/25/19
100+ points	106, at Tennessee State in Nashville, 11/25/19

#### **OPPONENT SCORING**

39, Butler in Indianapolis, 12/07/23
41, Fairleigh Dickinson in Nashville, 12/29/23
96, South Carolina in Nashville, 01/19/23
106, South Carolina in Nashville, 01/14/21
106, South Carolina in Nashville, 01/14/21

#### FIELD GOAL PERCENTAGE

20.0%29.9% shooting	27.9% (19-68), at Florida in Gainesville, Fla., 01/22/23
.30.0%39.9% shooting	34.4% (22-64), at Butler in Indianapolis, 12/07/23
.30.0%39.9% shooting and wor	34.4% (22-64), at Butler in Indianapolis, 12/07/23
.50.0%59.9% shooting 5	9.3% (35-59) vs. Alabama State in Nashville, 11/20/23
.60.0% shooting or higher	69.2% (36-52) vs. Air Force in Nashville, 11/30/15

#### **OPPONENT FIELD GOAL PERCENTAGE**

20.0%29.9% shooting 29.4% (	15-51), vs. Fairleigh Dickinson in Nashville, 12/29/23
20.0%-29.9% shooting and won	27.4% (17-62) East Tennessee St. in Johnson City, TN, 12/01/22
.30.0%39.9% shooting	33.9% (19-56), Radford in Nashville, 12/31/23
.30.0%39.9% shooting and won	39.0% (23-59), NC State in Raleigh, NC, 11/29/23
.50.0%59.9% shooting	50.0% (26-52) Fairfield in Nashville, 11/12/23
.60.0% shooting or higher	66.7% (28-42) Georgia in Nashville, 02/05/23

#### FREE THROW PERCENTAGE

Less than 50.0%	38.5% (5-13) vs. Northern Iowa in Las Vegas, 11/25/23
90.0%-99.9%	90.0% (9-10) vs. NC State in Raleigh, NC, 11/29/23
1.000%	5-5. vs. South Carolina in Columbia. S.C., 1/28/19

#### **OPPONENT FREE THROW PERCENTAGE**

Less than 50.0%	25.0% (1-4) UT Martin in Martin, Tenn., 11/09/23
90.0%-99.9%	91.3% (21-23) at Kansas in Lawrence, Kan., 12/05/21
1.000%	4-4, Butler in Indianapolis, 12/07/23
1.000% with 10 or more makes	12-12, Texas A&M in College Station, Texas, 02/10/22

#### **BASKETS MADE**

40+ field goals made	46, at Tennessee State in Nashville, 11/25/19
10-14 3-point field goals made	10, vs. Radford in Nashville, 12/31/23
15+ 3-point field goals made	17, Alabama State in Nashville, 12/28/21
Did not make a 3-pointer	0-9, at Butler in Indianapolis, 12/07/23
Made 20+ free throws	22, vs. Fairfield in Nashville, 11/12/23
Made less than five free throws	4, vs. Radford in Nashville, 12/31/23
Made 5-10 free throws	7, vs. Lipscomb in Nashville, 12/17/23

#### **OPPONENT BASKETS MADE**

40+ field goals made	42, South Carolina in Nashville, 01/14/21
10-14 3-point field goals made	12, vs. Western Ky. in Nashville, 11/16/23
15+ 3-point field goals made	16, Alabama in Tuscaloosa, Ala., 02/16/23
Did not make a 3-pointer	0-8, Ole Miss in Nashville, 02/20/22
Made 20+ free throws	25, Arkansas in Fayetteville, Ark., 01/16/23
Made less than five free throws	4, Butler in Indianapolis, 12/07/23
Made 5-10 free throws	4, Fairleigh Dickinson in Nashville, 12/29/23

#### REBOUNDS

10-20 rebounds	20, vs. Georgia in Nashville, 02/05/23
50+ rebounds	53, Alabama State in Nashville, 12/28/21
20+ rebound margin	+21, vs. Western Kentucky in Nashville, 11/15/23

#### **OPPONENT REBOUNDS**

50+ rebounds	50, at NC State in Raleigh, NC, 11/29/23
STEALS	
15-19 steals	17, vs. Radford in Nashville, 12/31/23

#### **OPPONENT STEALS**

0-5 steals	4, Lipscomb in Nashville, 12/17/23
15-19 steals	16, Alabama in Tuscaloosa, Ala., 02/16/23
20+ steals	22, UCLA in Boston, Mass., 11/26/95

#### ASSISTS 15-19 assists

15-19 assists	16, vs. Fairleigh Dickinson in Nashville, 12/29/23
20-25 assists	22, vs. Radford in Nashville, 12/31/23

#### **OPPONENT ASSISTS**

15-19 assists	19, Iowa State in Las Vegas, 11/24/23
20-25 assists	22, UT Martin in Martin, Tenn., 11/09/23

#### TURNOVERS

5-10 turnovers	7, vs. Lipscomb in Nashville, 12/17/23
25-30 turnovers	27, vs. Auburn in Nashville, 01/30/22
More than 35 turnovers	37, UCLA in Boston, Mass., 11/26/95

#### **OPPONENT TURNOVERS**

5-10 turnovers	8, Texas A&M in College Station, Texas, 02/10/22
25-30 turnovers	24, Radford in Nashville, 12/31/23

#### **BLOCKED SHOTS**

8, vs. Dayton in Nashville, 12/20/23 5-9 blocked shots

#### **OPPONENT BLOCKED SHOTS**

5-9 blocked shots	7, NC State in Raleigh, NC, 11/29/23
10+ blocked shots	14, South Carolina in Nashville, 01/19/23

#### MARGIN OF VICTORY

1 point	vs. Lipscomb (72-71) in Nashville, 12/18/22
2 points	vs. UT Martin (70-68) in Martin, Tenn., 11/09/23
20-30 points	27, vs. Radford (80-53) in Nashville, 12/31/23
Back-to-back 20+ points	32, vs. Fairleigh Dickinson (73-41) in Nashville, 12/29/23
	27, vs. Radford (80-53) in Nashville, 12/31/23
30-39 points	32, vs. Fairleigh Dickinson (73-41) in Nashville, 12/29/23
40-49 points	46, vs. Alabama State in Nashville, 11/20/23
50+ points	52, vs. Alabama State (94-42) in Nashville, 12/28/21
Single-overtime win	vs. Lipscomb (72-71) in Nashville, 12/18/22
Double-overtime win	at Florida (106-98) in Gainesville, Fla., 02/06/11
Triple-overtime win	NEVER OCCURRED

#### **OPPONENT MARGIN OF VICTORY**

1 point	vs. Florida (53-52) in Greenville, S.C., 03/03/22
2 points	at Auburn (78-76) in Auburn, Ala., 02/26/23
20-30 points	27, at Tennessee (86-59) in Knoxville, Tenn., 02/12/23
Back-to-back 20+ points	25, at LSU (88-63) in Baton Rouge, La., 01/01/23
	21, at Ole Miss (74-53) in Oxford, Miss., 01/05/23
30-39 points	37, Alabama (98-61) in Tuscaloosa, Ala., 01/26/20
40-49 points	48, South Carolina (96-48) in Nashville, Tenn., 01/19/23
50+ points	55, at South Carolina in Columbia, S.C., 01/24/22
Single-overtime win	Alabama (77-71) in Nashville, 02/06/22
Double-overtime win	Auburn (96-93) in Auburn, Ala., 01/20/90
Triple-overtime win	NEVER OCCURRED

# LAST TIME...

<u>A DORE SCORED 30-OR-MORE POINTS</u> Dec. 3, 2023 - Sacha Washington - 33 Pts vs. La Tech

AN OPP. SCORED 30-OR-MORE POINTS Feb. 9, 2023 - Makayla Daniels, Arkansas - 31 pts

A DORE COLLECTED 15-OR-MORE REBOUNDS Nov. 12, 2023 - Sacha Washington - 17 Reb vs. Fairfield

AN OPP. COLLECTED 15-OR-MORE REBOUNDS Feb. 23, 2023 - Angel Reese, LSU - 18 Reb

A DORE COLLECTED 10-OR-MORE ASSISTS March 2, 2022 - Jordyn Cambridge - 10 Ast vs. Texas A&M

AN OPP. COLLECTED 10-OR-MORE ASSISTS Jan. 1, 2023 - Alexis Morris, at LSU - 12 Ast

A DORE HAD FIVE-OR-MORE STEALS Dec. 31, 2023 - Jordyn Cambridge - 8 Stl vs. Radford

AN OPP. HAD FIVE-OR-MORE STEALS Nov. 20, 2023 - Kristian Jackson, Alabama St. - 5 Stl

A DORE HAD FIVE-OR-MORE BLOCKS Dec. 20, 2023 - Sacha Washington - 6 BLK vs. Dayton

AN OPP. HAD FIVE-OR-MORE BLOCKS

<u>A DORE MADE 10-OR-MORE FIELD GOALS</u> Dec. 3, 2023 - Sacha Washington - 15 FGM vs. La Tech

AN OPP. MADE 10-OR-MORE FIELD GOALS Feb. 9, 2023 - Makayla Daniels, Arkansas - 11 FGM

<u>A DORE ATTEMPTED 20-OR-MORE FIELD GOALS</u> Jan. 19, 2023 - Marnelle Garraud - 21 FGA vs. South Carolina

AN OPP. ATTEMPTED 20-OR-MORE FIELD GOALS Feb. 9, 2023 - Makayla Daniels, Arkansas - 23 FGA

A DORE MADE 10-OR-MORE FREE THROWS Nov. 12, 2023 - Sacha Washington - 10 FTM vs. Fairfield

AN OPP. MADE 10-OR-MORE FREE THROWS Feb. 5, 2023 - Diamond Battles, Georgia - 10 FTM

A DORE MADE FIVE-OR-MORE 3-PT FG Dec. 20, 2023 - Justine Pissott - 5 3PT FGM vs. Dayton

AN OPP. MADE FIVE-OR-MORE 3-PT FG Dec. 20, 2023 - Ivy Wolf, Dayton - 5 3PT FGM

VANDY HAD 5-OR-MORE PLAYERS IN DOUBLE FIGURES Nov. 6, 2023 - 5 Players, vs. Kennesaw State

AN OPP. HAD 5-OR-MORE PLAYERS IN DOUBLE FIGURES Nov. 6, 2023 - 5 Players, vs. Kennesaw St. in Nashville

> VANDY PLAYER HAD A DOUBLE-DOUBLE Dec. 20, 2023 - vs. Dayton Jordyn Cambridge (22 pts, 10 reb) Sacha Washington (11 pts, 15 reb)

AN OPP. HAD A DOUBLE-DOUBLE Dec. 17, 2023 - Blythe Pearson - Lipscomb 12 pts, 13 reb

VANDY HAD 2 PLAYERS POST A DOUBLE-DOUBLE Dec. 20, 2023 - vs. Dayton Jordyn Cambridge (22 pts, 10 reb) Sacha Washington (11 pts, 15 reb)

VANDY HAD 3-OR-MORE PLAYERS POST A DOUBLE-DOUBLE Nov. 15, 2023 - vs. Western Kentucky Sacha Washington (18 pts, 10 reb) Jordyn Oliver (15 pts, 10 reb) Jordyn Cambridge (11 pts, 13 reb)

AN OPP. HAD2-OR-MORE PLAYERS POST A DOUBLE-DOUBLE Jan. 19, 2023 - South Carolina Aliyah Boston (16 pts, 10 reb) & Kamilla Cardoso (10 pts, 15 reb)

> VANDY HAD A TRIPLE-DOUBLE March 2, 2023 - Jordyn Cambridge 15 reb, 13 pts, 10 ast. - vs. Texas A&M

2023-24 OVERALL	13-1
AT HOME	9-0
ON THE ROAD	2-1
NEUTRAL GAMES	2-0
IN OVERTIME	0-0
IN DOUBLE OVERTIME	0-0
AFTER A WIN	11-1
AFTER A LOSS	1-0
LEADING AT HALFTIME	11-0
TRAILING AT HALFTIME	2-1
TIED AT HALFTIME	0-0
LEADING AFTER 1ST QUARTER	9-0
TRAILING AFTER 1ST QUARTER	3-1
TIED SCORE AFTER 1ST QUARTER	1-0
OUTSCORING OPP. IN 2ND HALF	10-1
OUTSCORED BY OPP. IN 2ND HALF	3-0
SCORING SAME PTS IN 2ND HALF	1-0
LEADING WITH 5 MIN. REMAINING	12-0
TRAILING WITH 5 MIN. REMAINING	1-1
TIED WITH 5 MIN. REMAINING	0-0
SCORING FEWER THAN 50 POINTS	0-0
SCORING 50-59 POINTS	1-0
SCORING 60-69 POINTS	2-1
SCORING 70-79 POINTS	7-0
SCORING 80-89 POINTS	2-0
SCORING 90-99 POINTS	1-0
	0-0
ALLOWING 39-OR-FEWER POINTS	1-0
ALLOWING 40-49 POINTS	2-0
ALLOWING 50-59 POINTS	2-0 5-0
ALLOWING 60-69 POINTS	3-0
ALLOWING 70-79 POINTS	3-0 2-1
ALLOWING 80-89 POINTS	2-1 0-0
ALLOWING 90-OR-MORE POINTS	0-0
GAME DECIDED BY 1-POINT	0-0
GAME DECIDED BY 2-3 POINTS	3-0
GAME DECIDED BY 4-5 POINTS	1-0
GAME DECIDED BY 6-9 POINTS	1-1
GAME DECIDED BY 10-19 POINTS	3-0
GAME DECIDED BY 20+ POINTS	
HIGHER FIELD GOAL PERCENTAGE	8-0
LOWER FIELD GOAL PERCENTAGE	5-1
SAME FIELD GOAL PERCENTAGE	
SHOOTING LESS THAN 30%	0-0
SHOOTING 30-39%	4-1
SHOOTING 40-49%	8-0
SHOOTING 50+%	1-0
OPP. SHOOTING LESS 30%	4-0
OPP. SHOOTING 30-39%	4-1
OPP. SHOOTING 40-49%	4-0
OPP. SHOOTING 50+%	1-0
MORE MADE 3-PT THAN OPP.	7-1
FEWER MADE 3-PT THAN OPP.	4-0
SAME 3-PT MAKES AS OPP.	2-0

# **RECORD WHEN**

MAKING FEWER THAN FIVE 3-PT FG	2-0
MAKING BETWEEN 5-9 3-PT FG	9-1
MAKING 10+ 3-PT FG	2-0
ALLOWING FEWER THAN 5 3-PT FG	4-0
ALLOWING BETWEEN 5-9 3-PT FG	7-1
ALLOWING 10+ 3-PT FG	2-0
MAKING MORE FREE THROWS	9-0
MAKING FEWER FREE THROWS	3-1
MAKING SAME FREE THROWS	1-0
MAKING FEWER THAN 10 FREE THROWS	6-1
MAKING 10-19 FREE THROWS	5-0
MAKINGS 20+ FREE THROWS	2-0
OPP. MAKES 0-10 FREE THROWS	9-0
OPP. MAKES 10-19 FREE THROWS	4-1
OPP. MAKES 20+ FREE THROWS	0-0
OUTREBOUNDING OPP.	9-0
OUTREBOUNDED BY OPP.	3-1
SAME TOTAL OF REBOUNDS	1-0
FEWER THAN 10 ASSISTS	0-0
10-19 ASSISTS	9-1
20+ ASSISTS	4-0
NO BLOCKS	1-0
1-4 BLOCKS	8-0
5+ BLOCKS	4-1
COMMITTING FEWER TURNOVERS	11-1
COMMITTING MORE TURNOVERS	2-0
COMMITTING SAME TURNOVERS	0-0
FORCING FEWER THAN 10 TURNOVERS	0-0
FORCING 10-19 TURNOVERS	6-1
FORCING 20+ TURNOVERS	7-0
IN DAY GAMES	9-0
IN NIGHT GAMES	4-1
ON SUNDAY	5-0
ON MONDAY	2-0
ON TUESDAY	0-0
ON WEDNESDAY	2-1
ON THURSDAY	2-0
ON FRIDAY	2-0
ON SATURDAY	1-0
IN NOVEMBER	7-1
IN DECEMBER	6-0
IN JANUARY	0-0
IN FEBRUARY	0-0
IN MARCH	0-0
VS. SEC	0-0
VS. SEC AT MEMORIAL	0-0
VS. SEC ON THE ROAD	0-0
VS. RANKED OPPONENTS	0-1
WINNING THE OPENING TIP	8-1
LOSING THE OPENING TIP	4-0
WEARING WHITE	4-0
WEARING GOLD	4-0
WEARING BLACK	0 3-0
WEARING GRAY	2-1
	<u> </u>



# **RALPH'S FILE**

#### Head Coach Vanderbilt (2021-Current)

- 41-39 overall record through three seasons at Vanderbilt - Led Vanderbilt to its first postseason bid since the 2013-14 campaign with an appearance in the 2022 WNIT in her debut

season (2021-22) - Four players have earned All-SEC honors under Ralph's first two seasons

#### Assistant Coach UConn <u>(2008-2021)</u>

- 462-22 in 13 seasons as an assistant coach at UConn - Won Six NCAA National Championships - 12 Final Four Appearances - 16 Conference Titles - Coached 21 WNBA Draft Picks, 9 top-5 picks, three No. 1 picks

#### Assistant Coach <u>Pittsburgh (2003-2008)</u>

- 86-66 in five seasons as an assistant coach at Pittsburgh - 2008 Sweet 16 Appearance - Two NCAA Tournament Appearances (2007 & 08) - 2006 WNIT Final Four

#### Player

UConn (1996-2001) - Drafted by Utah Starzz in 2001 WNBA Draft - Scored 1,678 career points, Ranks 8th in UConn history - Won 2000 NCAA National Championship - 2000 NCAA Women's Final Four MVP - 2000 Big East Player of the Year - 2000 All-American - 2000 Sports Illustrated Women's College Player of the Year - Honda Award Winner



# SHEA BALPH HEAD COACH THIRD SEASON UConn - '01




Shea Ralph was named the sixth head coach in Vanderbilt women's basketball history on April 13, 2021. The 2023-24 season marks her third leading the Commodores.

A seven-time national champion as a student-athlete or coach, Ralph arrived at Vanderbilt after spending the previous 13 seasons as an assistant coach alongside Geno Auriemma at the University of Connecticut. While serving as a coach at her alma mater, Ralph helped guide the Huskies to 12 Final Four appearances and six national championships, including a record four consecutive titles from 2013-16.

Vanderbilt was hit hard with a plethora of preseason injuries to begin the 2022-23 campaign. Coach Ralph was able to rally the Commodores and record a second-straight double-digit win season, marking the first time in six years that Vandy has posted back-to-back double-digit win campaigns.

During the 2022-23 campaign, Ralph guided Vanderbilt to a winning record inside Memorial Gymnasium for the 38th time in the last 40 seasons. The Commodores won nine games at Memorial Gym, which included victories over Texas A&M, Arkansas, and Kentucky.

Ralph was key in the development of Ciaja Harbison, who transferred into the



program for her graduate season and become one of the most prolific scorers in the SEC. Harbison earned second team All-SEC honors after averaging 19.6 points per game and shot 40.6% from the field. The only player in the SEC to score 40 points in a game this season, Harbison had three outings with 30-plus points among the 23 times she has scored in double figures while recording the highest scoring average of her collegiate career. Harbison has led the Commodores in scoring 16 times, assists on 20 occasions and steals in 15 games. Harbison tied a school record with 41 points and added five steals in a January win over Texas A&M

In her inaugural season, Ralph led Vanderbilt to its first postseason appearance since 2014. The Commodores reached the third round of the Women's National Invitation Tournament, their longest postseason run since 2013. Vanderbilt also recorded its first SEC Tournament victory in six years when it defeated Texas A&M 85-69 on March 2, 2022.

In all, Ralph accrued the third-most wins of any women's basketball coach in a debut season. That included a 63-59 victory against No. 15 Florida in Memorial Gymnasium on Feb. 24, 2022, the program's first win against a ranked opponent since 2020.

Ralph wasted no time helping individual student-athletes realize their full potential. Jordyn Cambridge, Iyana Moore and Sacha Washington earned All-SEC accolades during the 2021-22 campaign. Cambridge recorded the program's first postseason triple-double during the SEC Tournament, while she and Moore contributed to a program-record 17 3-pointers against Alabama State on Dec. 28, 2021.

Ralph was an instrumental figure in recruiting and player development with the Huskies. She mentored standouts like Paige Bueckers, who in 2020-21 became the first freshman to sweep the major national player-of-the-year awards: the Naismith Trophy, Associated Press Player of the Year, USBWA National Player of the Year, Lieberman Award and Wooden Award.

In all, Ralph worked with 21 WNBA draft picks at UConn, including nine top-five picks and three No. 1 overall selections: Tina Charles, Maya Moore and Breanna Stewart.

Prior to returning to UConn as an assistant, Ralph spent five seasons at the University of Pittsburgh from 2003-08. She was instrumental in a period of unprecedented success, helping the Panthers improve from single-digit victories to at least 22 victories in each of her final three seasons. Pitt also reached the Sweet 16 for the first time in



program history in 2008.

As one of the most celebrated student-athletes in women's basketball history, Ralph ranks eighth in UConn's storied record book with 1,678 points. She also ranks among the program's all-time top 10 in career assists (456), steals (252) and field goal percentage (57.9). Ralph graduated from Connecticut in 2001 with a degree in exercise physiology.

In leading UConn to a national championship in 2000, Ralph was named an All-American and Big East Player of the Year. She was selected at the most valuable player in the 2000 NCAA Women's Final Four. She also won the Honda Award, presented to the premier female student-athlete in 12 collegiate sports, and the "Sports Illustrated for Women" Player of the Year.

Ralph was selected by the Utah Starzz in the 2001 WNBA Draft, but was unable to pursue a professional career due to a knee injury.

Ralph and her husband, Tom Garrick, have one daughter, Maysen. Currently a member of the Vanderbilt coaching staff, Garrick served as head coach of the UMass-Lowell women's basketball program from 2018-21 and previously served as a Vanderbilt assistant from 2009-15.

	<u>RAL</u>	<u>.PH'S C</u>	<u>AREE</u>	R RECO	<u>RD</u>
SEASON	TEAM	OVERALL	CONF.	CONF. FINISH	POSTSEASON
<u>1996-97</u>	UConn (Player)	33-1	18-0	1st	<u>Elite Eight</u>
<u>1997-98</u>	UConn (Player)	34-3	17-1	1st	Elite Eight
<u>1998-99</u>	UConn (Player)	29-5	17-1	T-1st	Sweet 16
<u>1999-00</u>	UConn (Player)	36-1	18-0	T-1st	NCAA Champions
2000-01	UConn (Player)	32-3	17-1	1st	Final Four
2003-04	Pittsburgh (AC)	6-20	2-14	13th	N/A
2004-05	Pittsburgh (AC)	13-15	5-11	10th	N/A
2005-06	Pittsburgh (AC)	22-11	9-7	T-6th	WNIT Final Four
2006-07	Pittsburgh (AC)	24-9	10-6	T-5th	NCAA 2nd Rd
2007-08	Pittsburgh (AC)	24-11	10-6	T-5th	Sweet 16
2008-09	UConn (AC)	39-0	16-0	1st	NCAA Champions
2009-10	UConn (AC)	39-0	16-0	1st	NCAA Champions
2010-11	UConn (AC)	36-2	16-0	1st	Final Four
2011-12	UConn (AC)	33-5	13-3	T-2nd	Final Four
2012-13	UConn (AC)	35-4	14-2	2nd	NCAA Champions
2013-14	UConn (AC)	40-0	18-0	1st	NCAA Champions
2014-15	UConn (AC)	38-1	18-0	1st	NCAA Champions
2015-16	UConn (AC)	38-0	18-0	1st	NCAA Champions
2016-17	UConn (AC)	36-1	16-0	1st	Final Four
2017-18	UConn (AC)	36-1	16-0	1st	Final Four
2018-19	UConn (AC)	35-3	16-0	1st	Final Four
2019-20	UConn (AC)	29-3	16-0	1st	Tournament Canceled
2020-21	UConn (AC)	28-2	18-0	1st	Final Four
2021-22	<u>Vanderbilt (HC)</u>	16-19	4-12	T-12th	WNIT Sweet 16
2022-23	<u>Vanderbilt (HC)</u>	12-19	3-13	12th	N/A
2022-23	Vanderbilt (HC)	13-1	0-0		
	ΔΤ.)/Δ		1.20/(-12)	Three Coost	

AT VANDERBILT: 41-39 (.513) - Three Seasons TOTAL: 756-140 (.844) - 26 Seasons

7- NCAA National Titles ('00, '09, '10, '13, '14, '15, '16) 14 - NCAA Final Fours ('00, '01, '09, '10, '11, '12, '13, '14, '15, '16, '17, '18, '19) 16 - NCAA Elite Eights ('97, '98, '00, '01, '09, '10, '11, '12, '13, '14, '15, '16, '17, '18, '19) 18 - NCAA Sweet 16 Appearances 16 - Conference Regular Season Championships







# JADA BROWN

G // 5-8 // So. // Bentonville, Ark. (Bentonville High School)

Season Highs

Points // 2, Radford (12/31/23) FG Made // 1, Radford (12/31/23) FG Attempts // 4 (2x), Last: Radford (12/31/23) 3-Pt Made // --3-Pt Attempt // 4, Fairleigh Dickinson (12/29/23) FT Made // --FT Attempt // --Rebounds // 4 (2x), Last: Radford (12/31/23) Assists // 2, Fairleigh Dickinson (12/29/23) Steals // 1, vs. Alabama State (11/20/23) Blocks // --Minutes // 19, Fairleigh Dickinson (12/29/23)

# **Career Highs**

Points // 12, vs. NC State (11/24/22) FG Made // 4, vs. NC State (11/24/22) FG Attempts // 12, Samford (11/10/22) 3-Pt Made // 4, vs. NC State (11/24/22) 3-Pt Attempt // 8, at LSU (01/01/23) FT Made // 2, vs. Texas A&M (03/01/23) FT Attempt // 2 (2x), Last: vs. Texas A&M (03/01/23) Rebounds // 4 (4x), Last Radford (12/31/23) Assists // 5, Tarleton State (11/15/22) Steals // 2 (3x), Last: Alabama A&M (12/21/22) Blocks // 1 (2x), Last: Florida (01/22/23) Minutes // 42, Lipscomb (12/18/22)

Vanderbilt Women's Basketball Game Notes

Game #15 - at Mississippi State

a jadabrown

@jadabrown\_\_\_

- Pulled down a season-high 4 Reb. in Back-to-Back Games vs. FDU (Dec. 29) and Radford (Dec. 31)

- Scored career-high 12 points vs. No. 13/11 NC State (11/24/22) after going 4 of 4 from 3-point range
- Recorded 10 points in a home matchup against LSU (02/23/23)
- Has made 22 career starts at Vanderbilt

SUPERLATIVES	2023-24	CAREER	SUPERLATIVES	2023-24	CAREER
10+ POINTS		2	2+ BLOCKS		
15+ POINTS			DOUBLE-DOUBLES		
20+ POINTS			LED VANDY IN PTS		
MADE 3+ 3-PT FG		3	LED VANDY IN REB		
10+ REBS			LED VANDY IN AST		
3+ ASSISTS		1	LED VANDY IN STL		1
3+ STEALS			LED VANDY IN BLK		

#### **GAME-BY-GAME**

DATE OPPONENT	GS	MIN	FG-FGA	A PCT 3	FG-3FG	GAPCT	FT-FTA	PCT	OFF	DEF	TOT	AVG	PF	Α	TO	BLK	STL	PTS	AVG
11/06/23 KENNESAW STATE		14:53	0-1	.000	0-1	.000	0-0	.000	0	1	1	1.0	1	1	0	0	0	0	0.0
11/09/23 AT UT MARTIN		00:38	0-0	.000	0-0	.000	0-0	.000	0	0	0	0.5	0	0	0	0	0	0	0.0
11/12/23 FAIRFIELD						DID	NOT PL	AY (COA	CHES D	ECISIO	N)								
11/15/23 WESTERN KENTUG	CKY	02:07	0-0	.000	0-0	.000	0-0	.000	0	0	0	0.3	0	0	0	0	0	0	0.0
11/20/23 ALABAMA STATE		09:19	0-1	.000	0-1	.000	0-0	.000	0	0	0	0.3	1	2	2	0	1	0	0.0
11/24/23 VS. IOWA STATE						DID	NOT PL	AY (COA	CHES D	ECISIO	N)								
11/25/23 VS. NORTHERN IO	NA							AY (COA											
11/29/23 AT NC STATE								AY (COA											
12/03/23 LOUISIANA TECH								AY (COA											
<u>12/07/23 AT BUTLER</u>						DID	NOT PL	AY (COA	CHES D	ECISIO	N)								
12/17/23 LIPSCOMB		02:05	0-0	.000	0-0	.000	0-0	.000	0	0	0	0.2	0	0	0	0	0	0	0.0
<u>12/20/23</u> DAYTON		00:54	0-0	.000	0-0	.000	0-0	.000	0	0	0	0.2	0	0	0	0	0	0	0.0
12/29/23 FAIRLEIGH DICKIN	SON	18:46	0-4	.000	0-4	.000	0-0	.000	0	4	4	0.7	2	2	2	0	0	0	0.0
12/31/23 RADFORD		11:29	1-4	.250	0-2	.000	0-0	.000	1	3	4	1.1	1	0	0	0	0	2	0.3
01/04/24 AT MISSISSIPPI ST	ATE																		
01/07/24 FLORIDA																			
01/11/24 AT KENTUCKY																			
01/14/23 MISSOURI																			
01/18/24 AUBURN																			
01/21/24 AT TENNESSEE																			
01/28/24 AT SOUTH CAROLI	NA																		
02/01/24 OLE MISS																			
02/05/24 ALABAMA																			
02/08/24 LSU																			
02/11/24 AT GEORGIA																			
02/15/24 AT TEXAS A&M																			
02/18/24 TENNESSEE																			
02/25/24 AT ARKANSAS																			
02/29/24 AT MISSOURI																			
03/03/24 GEORGIA																			
TOTAL		60:10	1-10	.100	0-8	.000	0-0	.000	1	8	9	1.1	5	5	4	0	1	2	0.3
· • • • • •									-	-	-		-			-	-		

YEAR	GP	GS	MIN	AVG	FG	FGA	РСТ	3FG	3FGA	3PCT	FT	FTA	РСТ	OFF	DEF	тот	AVG	PF	FO	AST	TO	BLK	STL	PTS	AVG
2022-23	30	22	637	21.3	44	150	.293	32	105	.305	12	14	.857	13	19	32	1.1	35	0	24	44	1	14	132	4.4
<u>2023-24</u>	8	0	60	7.5	1	10	.100	0	8	.000	0	0	.000	1	8	9	1.1	5	0	5	4	0	1	2	0.3
TOTAL	38	22	698	18.4	45	160	.281	32	113	.283	12	14	.857	14	27	41	1.1	40	0	29	48	1	15	134	3.5



V

# JORDYN CAMBRIDGE 3

# G // 5-9 // Gr. // Nashville, Tenn. (Ensworth High School)

#### Season Highs

Points // 28, vs. Northern Iowa (11/25/23) FG Made // 11, vs. Northern Iowa (11/25/23) FG Attempts // 19, Lipscomb (12/17/23) 3-Pt Made // 5, vs. Northern Iowa (11/25/23) 3-Pt Attempt // 10, at NC State (11/29/23) FT Made // 7, Western Kentucky (11/15/23) FT Attempt // 9(2x),Last: Western Kentucky (11/15/23) Rebounds // 14, Lipscomb (12/17/23) Assists // 8, Western Kentucky (11/15/23) Steals // 8, Radford (12/31/23) Blocks // 1 (2x), Last: Lipscomb (12/17/23) Minutes // 40 (2x), Last: at NC State (11/29/23)

# **Career Highs**

Points // 28, vs. Northern Iowa (11/25/23) FG Made // 11, vs. Northern Iowa (11/25/23) FG Attempts // 19 (2x), Last: Lipscomb (12/17/23) 3-Pt Made // 5 (2x), Last: vs. Northern Iowa (11/25/23) 3-Pt Attempt // 10, at NC State (11/29/23) FT Made // 7, vs. Western Kentucky (11/15/23) FT Attempt // 9 (3x), Last: vs. Western Kentucky (11/15/23) Rebounds // 15, vs. Texas A&M (03/02/22) Assists // 10, vs. Texas A&M (03/02/22) Steals // 10, UAlbany (12/08/21) Blocks // 3, at Alabama (01/26/20) Minutes // 44, Alabama (02/06/22)

Vanderbilt Women's Basketball Game Notes

@jodyforever3

Game #15 - at Mississippi State

@jordyncambridge3

- Ranks 2nd in NCAA Division I in Steals with 64	SUPERLATIVES	2023-24	CAREER	SUPERLATIVES	2023-24	CAREER
	10+ POINTS	12	44	DOUBLE-DOUBLES	5	10
- Posted Five Double-Doubles this season	15+ POINTS	6	14	TRIPLE-DOUBLES		1
- Collected 3 or more steals in 13 games this season	20+ POINTS	3	5	LED VANDY IN PTS	6	12
- Two-time All-SEC Defensive Team (2019-20, 2021-22)	MADE 3+ 3-PT FG	4	6	LED VANDY IN REB	4	16
	10+ REBS	6	10	LED VANDY IN AST	9	50
<ul> <li>Recorded the second-ever triple-double at the SEC Tournament with a 15-reb, 13-pt, 10-ast effort vs. Texas A&amp;M on March 2, 2022</li> </ul>	3+ ASSISTS	12	70	LED VANDY IN STL	12	65
with a 13-reb, 13-pt, 10-ast enort vs. rexas A&M on March 2, 2022	3+ STEALS	13	56	LED VANDY IN BLK	2	14

## **GAME-BY-GAME**

DATE	OPPONENT	GS	MIN	FGM/A	%	3FG/A	%	FTM/A	%	OFF	DEF	TOT	AVG	PF	AST	T/O	BLK	STL	PTS	AVG
11/06/23	KENNESAW STATE	*	21:29	2-7	.286	1-1	1.000	6-6	1.000	2	2	4	4.0	1	7	2	0	5	11	11.0
11/09/23	AT UT MARTIN	*	39:22	5-10	.500	2-5	.400	4-6	.667	4	8	12	8.0	2	6	2	0	4	16	13.5
11/12/23	FAIRFIELD	*	40:00	3-8	.375	0-3	.000	6-9	.667	3	4	7	7.7	3	1	2	0	5	12	13.0
11/15/23	WESTERN KENTUCKY	*	37:30	2-12	.167	0-3	.000	7-9	.778	4	9	13	9.0	4	8	8	0	3	11	12.5
11/20/23	ALABAMA STATE	*	27:42	5-7	.714	0-1	.000	3-5	.600	1	2	3	7.8	0	7	2	0	5	13	12.6
11/24/23	VS. IOWA STATE	*	34:55	4-11	.364	2-5	.400	2-2	1.000	0	11	11	8.3	1	3	1	0	2	12	12.5
11/25/23	VS. NORTHERN IOWA	*	39:30	11-18	.611	5-8	.625	1-2	.500	2	4	6	8.0	4	3	2	1	7	28	14.7
11/29/23	AT NC STATE	*	40:00	5-16	.313	4-10	.400	1-1	1.000	2	1	3	7.4	2	3	1	0	5	15	14.8
12/03/23	LOUISIANA TECH	*	39:34	2-12	.167	0-4	.000	3-4	.750	4	6	10	7.7	1	5	1	0	3	7	13.9
12/07/23	AT BUTLER	*	37:42	4-12	.333	0-2	.000	4-5	.800	5	3	8	7.7	3	2	2	0	4	12	13.7
12/17/23	LIPSCOMB	*	36:28	8-19	.421	3-7	.429	4-5	.800	3	11	14	8.3	3	5	2	1	4	23	14.5
12/20/23	DAYTON	*	35:15	8-17	.471	4-8	.500	2-2	1.000	3	7	10	8.4	2	3	4	1	5	22	15.2
12/29/23	FAIRLEIGH DICKINSON	*	22:25	3-10	.300	1-4	.250	0-0	.000	1	3	4	8.1	1	6	0	0	3	7	14.5
12/31/23	RADFORD	*	30:33	8-12	.667	2-6	.333	0-0	.000	0	3	3	7.7	1	5	1	0	8	18	14.8
01/04/24	AT MISSISSIPPI STATE																			
01/07/24	FLORIDA																			
01/11/24	AT KENTUCKY																			
01/14/23	MISSOURI																			
01/18/24	AUBURN																			
01/21/24	AT TENNESSEE																			
01/28/24	AT SOUTH CAROLINA																			
02/01/24	OLE MISS																			
02/05/24	ALABAMA																			
02/08/24	LSU																			
02/11/24	AT GEORGIA																			
02/15/24	AT TEXAS A&M																			
02/18/24	TENNESSEE																			
02/25/24	AT ARKANSAS																			
02/29/24	AT MISSOURI																			
03/03/24	GEORGIA																			
TOTAL			482:25	70-171	.409	24-67	.358	43-56	.768	34	74	108	7.7	28	64	30	3	64	207	14.8
																	-			
									-	_										

#### CAREER STATS 3PCT AST PTS YEAR GP GS MIN AVG FG FGA PCT 3FG 3FGA FTA PCT OFF DEF TOT AVG PF FO TO BLK STI AVG FT 2018-19 42 157 3.3 7.0 .337 31 60 29 122 24 0 15.4 <u>13</u> 35 43 40 369 <u>28</u> -83 4 19 18 .581 <u>1.8</u> 40 20 78 2019-20 .347 58 40 .667 30 30 876 29.2 78 225 14 241 5.2 82 105 99 14 85 210 4 MISSED SEASON DUE TO INJURY 2020-21 124 185 33 33 1120 34.0 128 315 146 110 129 354 10.7 2021-22 .406 12 70 <u>.171 86 140 .614 61</u> 5.6 82 0 6 2022-23 MISSED SEASON DUE TO INJURY 358 43 56 .768 14 482 34.5 24 14.8 2023-24 14 70 171 .409 67 108 28 0 64 30 64 207 7.7 74 TOTAL 101 77 2847 28.2 304 794 .383 54 214 .252 187 287 .652 143 349 492 4.9 235 355 279 298 849 8.4 -5 25





3

1

- -

1

- -

1

1

3

1

- -

1

- -

1

1

2+ BLOCKS

DOUBLE-DOUBLES

LED VANDY IN PTS

LED VANDY IN REB

LED VANDY IN AST

LED VANDY IN STL

LED VANDY IN BLK

- -

- -

- -

- -

1

- -

- -

- -

- -

- -

1

- -

- -

- Will miss the rest of the 2023-24 season due to injury

- Scored a career-high 17 pts vs. Louisiana Tech on Dec. 3
- Hit a Career-Best 3 3-Pt FG vs. Louisiana Tech on Dec. 3
- Rated as the No. 3 prospect in Ohio by Prep Girls Hoops Ohio
- Miss. Ohio Basketball finalist (2023)

#### **GAME-BY-GAME**

10+ POINTS

15+ POINTS

20+ POINTS

10+ REBS

3+ ASSISTS

3+ STEALS

MADE 3+ 3-PT FG

DATE	OPPONENT	GS	MIN	FGM/A	0/-	3FG/A	%	FTM/A	%	OFF	DEF	тот	AVG	PF	AST	T/O	BLK	STL	PTS	AVIC
11/06/23	KENNESAW STATE	65	MIN 18:07	4-9	.444	1-3	.333	0-0	.000	0	2	2	2.0	1	0	1/0	0	2	9	<u>AVG</u> 9.0
11/00/23	AT UT MARTIN		27:51	4-9	.444	2-3	.667	1-2	.500	1	1	2	2.0	3	0	0	0	2	11	10.0
11/12/23	FAIRFIELD		24:43	3-9	.333	1-3	.333	0-0	.000	1	1	2	2.0	2	0	3	0	3	7	9.0
11/15/23	WESTERN KENTUCKY		16:00	1-5	.200	1-4	.250	0-0	.000	1	0	1	1.8	1	0	3	0	1	3	7.5
11/20/23	ALABAMA STATE		14:17	0-2	.000	0-1	.000	0-0	.000	0	0	0	1.4	3	2	2	0	1	0	6.0
11/24/23	VS. IOWA STATE		16:41	2-3	.667	1-2	.500	0-0	.000	0	0	Ő	1.2	1	1	0	Ő	1	5	5.8
11/25/23	VS. NORTHERN IOWA		19:21	2-6	.333	0-3	.000	1-2	.500	1	1	2	1.3	3	2	1	0	0	5	5.7
11/29/23	AT NC STATE		21:18	2-4	.500	1-1	1.000	0-0	.000	0	4	4	1.6	2	4	1	0	2	5	5.6
12/03/23	LOUISIANA TECH		27:39	6-13	.462	3-7	.429	2-2	1.000	1	0	1	1.6	3	2	1	0	1	17	6.9
12/07/23	AT BUTLER		25:28	5-10	.500	0-1	.000	0-0	.000	0	2	2	1.6	3	2	2	0	2	10	7.2
12/17/23	LIPSCOMB		05:47	2-3	.667	0-0	.000	0-0	.000	0	0	0	1.5	0	0	0	0	0	4	6.9
12/20/23	DAYTON							DID	IOT PLAY	(INJUR)	()									
12/29/23	FAIRLEIGH DICKINSON							DID	IOT PLAY	(INJUR)	()									
12/31/23	RADFORD							DID	IOT PLAY	(INJUR)	()									
01/04/24	AT MISSISSIPPI STATE																			
01/07/24	FLORIDA																			
01/11/24	AT KENTUCKY																			
01/14/23	MISSOURI																			
<u>01/18/24</u>	AUBURN																			
01/21/24	AT TENNESSEE																			
01/28/24	AT SOUTH CAROLINA																			
02/01/24	OLE MISS																			
02/05/24	ALABAMA																			
02/08/24	LSU																			
02/11/24	AT GEORGIA																			
02/15/24	AT TEXAS A&M																			
02/18/24	TENNESSEE																			
02/25/24	AT ARKANSAS																			
02/29/24	AT MISSOURI																			
03/03/24	GEORGIA																			
TOTAL			217:1	31-73	.425	10-28	.357	4-6	.667	5	11	16	1.5	22	13	14	0	15	76	6.9
					-															

			<u> </u>	10	ASI	10	BLK	<u></u>	<u> PIS</u>	AVG
2023-24 11 0 217 19.7 31 73 .425 10 28 .357 4 6 .6	67 5 11 16	1.5	5 22	0	13	14	0	15	76	6.9
TOTAL 11 0 217 19.7 31 73 .425 10 28 .357 4 6 .6	67 5 11 16	1.5	5 22	0	13	14	0	15	76	6.9



# RYANNE 5

Game #15 - at Mississippi State



G // 6-1 // So. // Warminster, Pa. (Archbishop Wood High School)

#### Season Highs

Points // 9, Kennesaw State (11/06/23) FG Made // 3, FDU (12/29/23) FG Attempts // 4 (2x), Last: FDU (12/29/23) 3-Pt Made // 2 (2x), Last: Radford (12/31/23) 3-Pt Attempt // 3 (4x), Last: Radford (12/31/23) FT Made // 6, vs. Kennesaw State (11/06/23) FT Attempt // 6, vs. Kennesaw State (11/06/23) Rebounds // 6, vs. Kennesaw State (11/06/23) Assists // 4 (2x), vs. Fairfield (11/12/23) Steals // 2, vs. Northern Iowa (11/25/23) Blocks // --Minutes // 18, Radford (12/31/23)

# Career Highs

Points // 17, Samford (11/10/22) FG Made // 5 (3x), Last: Saint Joseph's (11/20/22) FG Attempts // 10 (2x), Last: vs. NC State (11/24/22) 3-Pt Made // 4 (2x), Last: at Louisiana Tech (12/08/22) 3-Pt Attempt // 8, vs. NC State (11/24/22) FT Made // 6 (2x), Last: vs. Kennesaw State (11/06/23) FT Attempt // 6 (2x), Last: vs. Kennesaw State (11/06/23) Rebounds // 6 (2x), Last: vs. Kennesaw State (11/06/23) Assists // 4 (2x), vs. Fairfield (11/12/23) Steals // 2 (4x), Last: vs. Northern Iowa (11/25/23) Blocks // 1 (6x), Last: LSU (02/23/23) Minutes // 33, Arkansas (02/09/23)

- Scored a season-best 9 pts vs. Kennesaw State on Nov. 6

- Scored career-best 17 points in her second collegiate game against Samford
- Two-time SEC Freshman of the Week (12.13.22, 2.14.23)
- Ranked No. 82 in 2022 Class by ESPN HoopGurlz

SUPERLATIVES	2023-24	CAREER	SUPERLATIVES	2023-24	CAREER
10+ POINTS		6	2+ BLOCKS		
15+ POINTS		1	DOUBLE-DOUBLES		
20+ POINTS			LED VANDY IN PTS		1
MADE 3+ 3-PT FG		4	LED VANDY IN REB	1	1
10+ REBS			LED VANDY IN AST		1
3+ ASSISTS	2	5	LED VANDY IN STL		
3+ STEALS			LED VANDY IN BLK		2

## **GAME-BY-GAME**

DATE	OPPONENT	GS	MIN	FGM/A	%	3FG/A	%	FTM/A	%	OFF	DEF	TOT	AVG	PF	AST	T/O	BLK	STL	PTS	AVG
11/06/23	KENNESAW STATE		14:51	1-4	.250	1-3	.333	6-6	1.000	3	3	6	6.0	1	4	0	0	0	9	9.0
11/09/23	AT UT MARTIN		03:01	0-1	.000	0-1	.000	0-0	.000	0	0	0	3.0	0	1	0	0	0	0	4.5
11/12/23	FAIRFIELD		15:09	0-3	.000	0-3	.000	1-2	.500	0	0	0	2.0	1	4	0	0	0	1	3.3
11/15/23	WESTERN KENTUCKY		01:15	0-0	.000	0-0	.000	0-0	.000	0	0	0	1.5	0	0	0	0	0	0	2.5
11/20/23	ALABAMA STATE		09:25	1-3	.333	0-2	.000	0-0	.000	0	2	2	1.6	1	1	0	0	0	2	2.4
11/24/23	VS. IOWA STATE		04:50	1-2	.500	0-1	.000	0-0	.000	0	1	1	1.5	0	0	0	0	2	2	2.3
11/25/23	VS. NORTHERN IOWA							DID	NOT PLAY	(COACH	IES DEC	ISION)								
11/29/23	AT NC STATE		03:52	1-2	.500	1-2	.500	0-0	.000	0	0	0	1.3	0	0	0	0	0	3	2.4
12/03/23	LOUISIANA TECH		06:44	0-1	.000	0-1	.000	0-0	.000	0	0	0	1.1	1	1	1	0	1	0	2.1
12/07/23	AT BUTLER							DID	NOT PLAY	(COACH	IES DEC	ISION)								
12/17/23	LIPSCOMB		08:55	2-3	.667	1-2	.500	0-0	.000	0	2	2	1.2	0	0	0	0	1	5	2.4
12/20/23	DAYTON		05:11	0-0	.000	0-0	.000	0-0	.000	0	1	1	1.2	0	0	0	0	0	0	2.2
12/29/23	FAIRLEIGH DICKINSON		15:38	3-4	.750	2-3	.667	0-0	.000	2	3	5	1.5	4	1	2	0	1	8	2.7
12/31/23	RADFORD		18:18	2-6	.333	2-3	.667	2-2	1.000	1	1	2	1.6	0	1	0	0	1	8	3.2
01/04/24	AT MISSISSIPPI STATE																			
01/07/24	FLORIDA																			
01/11/24	AT KENTUCKY																			
01/14/23	MISSOURI																			
01/18/24	AUBURN																			
01/21/24	AT TENNESSEE																			
01/28/24	AT SOUTH CAROLINA																			
02/01/24	OLE MISS																			
02/05/24	ALABAMA																			
02/08/24	LSU																			
02/11/24	AT GEORGIA																			
02/15/24	AT TEXAS A&M																			
02/18/24	TENNESSEE																			
02/25/24	AT ARKANSAS																			
02/29/24	AT MISSOURI																			
03/03/24	GEORGIA																			
TOTAL			107.00	11-29	270	7.21	222	9-10	.900	6	13	19	1.6	8	13	2	0	6	38	3.2
TUTAL			101.00	11-23	.313	1-21		3-10	.500	0	13	13	1.0	0	13	5	0	0	30	<u> </u>

YEAR	GP	GS	MIN	AVG	FG	FGA	PCT	3FG	3FGA	3PCT	FT	FTA	РСТ	OFF	DEF	тот	AVG	PF	FO	AST	то	BLK	STL	PTS	AVG
2022-23	30	7	648	21.6	60	160	.375	42	117	.359	29	42	.690	13	62	75	2.5	81	3	30	36	6	14	191	6.4
2023-24	12	0	107	8.9	11	29	.379	7	21	.333	9	10	.900	6	13	19	1.6	8	0	13	3	0	6	38	3.2
TOTAL	42	7	755	18.0	71	189	.376	49	138	.355	38	52	.731	19	75	94	2.2	89	3	43	39	6	20	229	5.5

VAINER

- Valedictorian at Bradwell Institute

Van	derbilt Women's Basketball Game Notes
	Game #15 - at Mississippi State
BAILEY GILMORE 10	<ul> <li>∅ ethebaileygilmore</li> <li>∅ e_baileygilmore</li> </ul>
F // 6-3 // Fr. // Midway, Ga. (Bradwell Institute)	

	Season Highs		Career	Highs		
	Points //		Points //			
	FG Made //		FG Made //			
VANDER	FG Attempts //		FG Attempts	'/		
	3-Pt Made //		3-Pt Made //			
	3-Pt Attempt //		3-Pt Attempt	//		
	FT Made //		FT Made //			
	FT Attempt //		FT Attempt //			
	Rebounds //		Rebounds //			
	Assists //		Assists //			
	Steals //		Steals //			
	Blocks //		Blocks //			
	Minutes //		Minutes //			
- Inactive for the first 14 games of the 202	3-24 season	SUPERLATIVES	2023-24 CAREER	SUPERLATIVES	2023-24 (	<u>CAREER</u>
•		10+ POINTS		2+ BLOCKS		
- 2023 McDonald's All-American Game Nor	ninee	15+ POINTS		DOUBLE-DOUBLES		
- Averaged 12.4 points and 9.1 rebounds p	er game as a senior	20+ POINTS MADE 3+ 3-PT FG		LED VANDY IN PTS LED VANDY IN REB		
• • •	-	10+ REBS		LED VANDY IN REB		
- Collected seven double-doubles during l	ter senior season	3+ ASSISTS		LED VANDY IN AST		
Vale distant and Dundarell Institute		3. //00/010				

3+ STEALS

- -

LED VANDY IN BLK

- -

**GAME-BY-GAME** 

						U/		- 01	-07										
DATE	OPPONENT	GS	MIN	FGM/A %	3FG/A	A %	FTM/A	%	OFF	DEF	TOT	AVG	PF	AST	T/O	BLK	STL	PTS	AVG
11/06/23	KENNESAW STATE						DID I	NOT PLAY	' (INACTI	VE)									
11/09/23	AT UT MARTIN						DID I	NOT PLAY	' (INACTI	VE)									
11/12/23	FAIRFIELD							NOT PLAY											
11/15/23	WESTERN KENTUCKY							NOT PLAY											
11/20/23	ALABAMA STATE							NOT PLAY											
11/24/23	VS. IOWA STATE							NOT PLAY											
11/25/23	VS. NORTHERN IOWA							NOT PLAY											
11/29/23	AT NC STATE							NOT PLAY											
12/03/23	LOUISIANA TECH							NOT PLAY											
12/07/23	AT BUTLER							NOT PLAY											
12/17/23	LIPSCOMB							NOT PLAY											
12/20/23	DAYTON							NOT PLAY											
12/29/23	FAIRLEIGH DICKINSON							NOT PLAY											
12/31/23	RADFORD						DIDI	NOT PLAY	(INACTI	VE)									
01/04/24	AT MISSISSIPPI STATE																		
01/07/24	FLORIDA																		
01/11/24	AT KENTUCKY																		
01/14/23	MISSOURI																		
01/18/24	AUBURN																		
01/21/24	AT TENNESSEE																		
01/28/24	AT SOUTH CAROLINA																		
02/01/24	OLE MISS																		
02/05/24	ALABAMA																		
02/08/24 02/11/24	LSU AT GEORGIA																		
02/11/24 02/15/24	AT GEORGIA AT TEXAS A&M																		
02/13/24	TENNESSEE																		
02/18/24 02/25/24	AT ARKANSAS																		
02/29/24	AT MISSOURI																		
03/03/24	GEORGIA																		
TOTAL			329:36	34-55.618	1-1	1.000	7-10	.700	24	46	70	5.8	11	37	16	4	9	76	6.3

CAREER STATS
--------------

YEAR	GP	GS	MIN	AVG	FG	FGA	РСТ	3FG	3FGA	3PCT	FT	FTA	РСТ	OFF	DEF	тот	AVG	PF	FO	AST	ТО	BLK	STL	PTS	AVG
2023-24																									

- -

- -



# Vanderbilt Women's Basketball Game Notes JORDYN **OLIVER**



# @jordynoliver11 🕅 @jordynoliver11

Game #15 - at Mississippi State

# G // 5-10 // Gr. // Prosper, Texas (Baylor/Duke)

Season Highs

Points // 15, vs. Western Kentucky (11/15/23) FG Made // 7, vs. Western Kentucky (11/15/23) FG Attempts // 8, vs. Western Kentucky (11/15/23) 3-Pt Made // 1, vs. Northern Iowa (11/25/23) **3-Pt Attempt** // 1, vs. Northern Iowa (11/25/23) FT Made // 3, Dayton (12/20/23) FT Attempt // 2 (2x), Last: vs. Northern Iowa (11/25/23) **Rebounds** // 11, vs. Northern Iowa (11/25/23) Assists // 6 (2x), Last: Louisiana Tech (12/03/23) Steals // 3, FDU (12/29/23) Blocks // 1 (3x), Last: Iowa State (11/24/23) Minutes // 34 (2x), Last: Dayton (12/30/23)

**Career Highs** 

Points // 15 (2x), Last: vs. Western Kentucky (11/15/23) FG Made // 7, vs. Western Kentucky (11/15/23) FG Attempts // 11, vs. Jackson State (03/21/21) 3-Pt Made // 1 (3x), Last: Northern Iowa (11/25/23) **3-Pt Attempt** // 2 (2x), Last: at Kansas (01/15/20) **FT Made //** 4, Grambling State (11/08/19) FT Attempt // 6, Grambling State (11/08/19) Rebounds // 11 (2x), Last: Northern Iowa (11/25/23) Assists // 10, Northwestern State (12/18/20) Steals // 4, vs. Jackson State (03/21/21) Blocks // 3, TCU (01/26/21) Minutes // 34 (2x), Last: Dayton (12/30/23)

- Collected a Double-Double with 15 pts & 10 reb vs. Western Kentucky

- Started every game she has played in this season

- Played for Duke during the 2022-23 season

- Averaging a career-best 6.4 ppg & 5.5 rpg with Vanderbilt

SUPERLATIVES	2023-24	CAREER	SUPERLATIVES	2023-24	CAREER
10+ POINTS	2	9	2+ BLOCKS		2
15+ POINTS	1	2	DOUBLE-DOUBLES	1	3
20+ POINTS			LED VANDY IN PTS		
MADE 3+ 3-PT FG			LED VANDY IN REB	2	2
10+ REBS	2	3	LED VANDY IN AST	4	4
3+ ASSISTS	8	36	LED VANDY IN STL	1	1
3+ STEALS	3	4	LED VANDY IN BLK		

#### GAME-BV-GAME

							JAI		<b>J</b> 1-(	JAI										
DATE	OPPONENT	GS	MIN	FGM/A	%	3FG/A	%	FTM/A	%	OFF	DEF	тот	AVG	PF	AST	T/O	BLK	STL	PTS	AVG
11/06/23	KENNESAW STATE	*	22:44	4-5	.800	0-0	.000	0-0	.000	0	4	4	4.0	1	2	2	1	1	8	8.0
11/09/23	AT UT MARTIN	*	21:04	2-6	.333	0-0	.000	0-0	.000	4	3	7	5.5	0	5	2	1	0	4	6.0
11/12/23	FAIRFIELD	*	22:59	2-5	.400	0-0	.000	0-0	.000	1	2	3	4.7	0	0	0	0	0	4	5.3
11/15/23	WESTERN KENTUCKY	*	28:38	7-8	.875	0-0	.000	1-2	.500	5	5	10	6.0	0	2	1	0	1	15	7.8
11/20/23	ALABAMA STATE	*	21:20	1-3	.333	0-0	.000	1-1	1.000	1	5	6	6.0	0	3	1	0	2	3	6.8
11/24/23	VS. IOWA STATE	*	32:35	1-3	.333	0-0	.000	0-0	.000	3	5	8	6.3	1	3	1	1	1	2	6.0
11/25/23	VS. NORTHERN IOWA	*	30:00	3-5	.600	1-1	1.000	1-2	.500	3	8	11	7.0	2	6	1	0	0	8	6.3
11/29/23	AT NC STATE	*	29:59	4-5	.800	0-0	.000	1-1	1.000	3	5	8	7.1	1	1	0	0	1	9	6.6
12/03/23	LOUISIANA TECH	*	25:34	2-3	.667	0-0	.000	0-0	.000	2	2	4	6.8	4	6	2	0	2	4	6.3
12/07/23	AT BUTLER	*	34:03	3-4	.750	0-0	.000	0-0	.000	1	3	4	6.5	0	4	4	1	1	6	6.3
12/17/23	LIPSCOMB	*	26:51	1-1	1.000	0-0	.000	0-0	.000	1	1	2	6.1	0	2	0	0	0	2	5.9
12/20/23	DAYTON	*	33:48	4-7	.571	0-0	.000	3-4	.750	0	3	3	5.8	2	3	2	0	0	11	6.3
12/29/23	FAIRLEIGH DICKINSON	*	13:34	3-4	.750	0-0	.000	1-2	.500	1	1	2	5.5	1	4	1	0	3	7	6.4
12/31/23	RADFORD							DID I	NOT PLAY	(INJUR	Y)									
01/04/24	AT MISSISSIPPI STATE																			
01/07/24	FLORIDA																			
01/11/24	AT KENTUCKY																			
01/14/23	MISSOURI																			
01/18/24	AUBURN																			
01/21/24	AT TENNESSEE																			
01/28/24	AT SOUTH CAROLINA																			
02/01/24	OLE MISS																			
02/05/24	ALABAMA																			
02/08/24	LSU																			
02/11/24	AT GEORGIA																			
02/15/24	AT TEXAS A&M																			
02/18/24	TENNESSEE																			
02/25/24	AT ARKANSAS																			
02/29/24	AT MISSOURI																			
03/03/24	GEORGIA																			
TOTAL			343:10	37-59	.627	1-1	1.000	8-12	.667	25	47	72	5.5	12	41	17	4	12	83	6.4
			0.0110	0.00																
						_	C A 1			TAT	FC									
							LA	REE	K S	IAI										

													п Э	IA	13										
YEAR	GP	GS	MIN	AVG	FG	FGA	PCT	3FG	3FGA	3PCT	FT	FTA	РСТ	OFF	DEF	TOT	AVG	PF	FO	AST	то	BLK	STL	PTS	AVG
2019-20*	23	0	220	9.6	25	62	.403	2	9	.222	13	31	.419	5	33	38	1.7	19	0	54	26	9	9	65	2.8
2020-21*	25	3	279	11.2	42	80	.525	0	0	.000	16	27	.593	25	37	62	2.5	19	0	50	19	8	19	100	4.0
2021-22/	<b>\</b>									MI	SSEI	D SEA	SON [	DUE T	O INJ	URY									
2022-23/	<sup>、</sup> 33	7	571	17.3	56	121	.463	0	2	.000	12	32	.375	27	89	116	3.5	28	0	63	38	9	31	124	3.8
2023-24	13	13	343	26.4	37	59	.627	1	1	1.000	8	12	.667	25	47	72	5.5	12	0	41	17	4	12	83	6.4
TOTAL	94	23	1414	15.0	160	322	.497	3	12	.250	49	102	.480	82	206	288	3.1	78	0	208	100	30	71	372	4.0

\* at Baylor • ^ at Duke V



#### Game #15 - at Mississippi State KHAMIL 12 @khamil.pierre (O) PIERRE 🕅 @khamilpierre

F // 6-2 // Fr. // Queen Creek, Ariz. (Perry High School)

Season Highs

**Points** // 14 (2x), Last: Lipscomb (12/17/23) **FG Made** // 6, Lipscomb (12/17/23) FG Attempts // 9 (4x), Last: Radford (12/31/23) 3-Pt Made // --3-Pt Attempt // --**FT Made //** 4, vs. Kennesaw State (11/06/23) **FT Attempt** // 5, vs. Kennesaw State (11/06/23) Rebounds // 7 (3x), Last: FDU (12/29/23)

Assists // 3 (2x), Last: Radford (12/31/23) **Steals** // 3 (2x), Last: vs. Northern Iowa (11/25/23) **Blocks** // 2 (2x), Last: Alabama State (11/20/23) Minutes // 20 (2x), Last: FDU (12/29/23)

# **Career Highs**

**Points** // 14 (2x), Last: Lipscomb (12/17/23) FG Made // 6, Lipscomb (12/17/23) **FG Attempts** // 9 (3x), Last: FDU (12/29/23) 3-Pt Made // --3-Pt Attempt // --**FT Made //** 4, vs. Kennesaw State (11/06/23) FT Attempt // 5, vs. Kennesaw State (11/06/23) Rebounds // 7 (3x), Last: FDU (12/29/23) Assists // 3, Alabama State (11/20/23) **Steals** // 3 (2x), Last: vs. Northern Iowa (11/25/23) Blocks // 2 (2x), Last: Alabama State (11/20/23) Minutes // 20 (2x), Last: FDU (12/29/23)

Vanderbilt Women's Basketball Game Notes

- SEC Co-Freshman of the Week (Jan. 2, 2024)	SUPERLATIVES	2023-24	CAREER	SUPERLATIVES	2023-24	CAREER
- SEC CO-Freshindin of the Week (Juli. 2, 2024)	10+ POINTS	2	2	2+ BLOCKS	1	1
- Made her first collegiate start on Dec. 31 vs. Radford	15+ POINTS			DOUBLE-DOUBLES		
Correct 14 nto 8 led Vandy in Dah (6) and Dlk (2) in her collegiste debut	20+ POINTS			LED VANDY IN PTS		
- Scored 14 pts & led Vandy in Reb (6) and Blk (2) in her collegiate debut	MADE 3+ 3-PT FG			LED VANDY IN REB	2	2
- Arizona's Gatorade Player of the Year (2023)	10+ REBS			LED VANDY IN AST		
	3+ ASSISTS	2	2	LED VANDY IN STL		
- 63rd best prospect in the 2023 Class according to ESPN.com	3+ STEALS	2	2	LED VANDY IN BLK	3	3

# **GAME-BY-GAME**

DATE	OPPONENT	GS	MIN	FGM/A	%	3FG/A	%	FTM/A	%	OFF	DEF	TOT	AVG	PF	AST	T/O	BLK	STL	PTS	AVG
11/06/23	KENNESAW STATE		16:27	5-9	.556	0-0	.000	4-5	.800	1	5	6	6.0	4	0	0	2	0	14	14.0
11/09/23	AT UT MARTIN		08:51	1-5	.200	0-0	.000	1-2	.500	2	2	4	5.0	2	0	1	0	0	3	8.5
11/12/23	FAIRFIELD		06:50	0-2	.000	0-0	.000	1-2	.500	1	0	1	3.7	3	0	0	0	1	1	6.0
11/15/23	WESTERN KENTUCKY		04:32	0-3	.000	0-0	.000	0-0	.000	2	0	2	3.3	2	0	2	0	0	0	4.5
11/20/23	ALABAMA STATE		16:04	4-7	.571	0-0	.000	0-0	.000	3	2	5	3.6	3	3	1	2	3	8	5.2
11/24/23	VS. IOWA STATE		10:04	1-5	.200	0-0	.000	0-0	.000	0	0	0	3.0	2	1	2	0	0	2	4.7
11/25/23	VS. NORTHERN IOWA		19:55	4-8	.500	0-0	.000	0-0	.000	1	1	2	2.9	2	0	1	1	3	8	5.1
11/29/23	AT NC STATE		16:17	3-8	.375	0-0	.000	2-2	1.000	0	2	2	2.8	5	0	2	1	2	8	5.5
12/03/23	LOUISIANA TECH		08:34	0-3	.000	0-0	.000	0-0	.000	1	2	3	2.8	1	1	1	0	0	0	4.9
12/07/23	AT BUTLER		10:03	3-6	.500	0-0	.000	0-0	.000	5	2	7	3.2	1	0	1	0	1	6	5.0
12/17/23	LIPSCOMB		18:03	6-9	.667	0-0	.000	2-4	.500	4	3	7	3.5	0	0	1	0	0	14	5.8
12/20/23	DAYTON		12:41	1-3	.333	0-0	.000	2-6	.333	1	0	1	3.3	0	1	1	0	1	4	5.7
12/29/23	FAIRLEIGH DICKINSON		20:03	5-9	.556	0-0	.000	2-2	1.000	4	3	7	3.6	4	0	2	0	0	12	6.2
12/31/23	RADFORD	*	23:55	4-9	.444	0-0	.000	1-1	1.000	0	5	5	3.7	2	3	1	1	0	9	6.4
01/04/24	AT MISSISSIPPI STATE																			
01/07/24	FLORIDA																			
01/11/24	AT KENTUCKY																			
01/14/23	MISSOURI																			
01/18/24	AUBURN																			
01/21/24	AT TENNESSEE																			
01/28/24	AT SOUTH CAROLINA																			
02/01/24	OLE MISS																			
02/05/24	ALABAMA																			
02/08/24	LSU																			
02/11/24	AT GEORGIA																			
02/15/24	AT TEXAS A&M																			
02/18/24	TENNESSEE																			
02/25/24	AT ARKANSAS																			
02/29/24	AT MISSOURI																			
03/03/24	GEORGIA																			
TOTAL			102.10	37-86	120	0-0	000	15-24	.625	25	27	52	3.7	31	9	16	7	11	89	6.4
TOTAL			192:19	21-00	.430	0-0	.000	10-24	.025	23	21	52	5.1	31	9	10	1	11	09	0.4

YEAR	GP	GS	MIN	AVG	FG	FGA	PCT	3FG	3FGA	3PCT	FT	FTA	PCT	OFF	DEF	TOT	AVG	PF	FO	AST	ΤO	BLK	STL	PTS	AVG
2023-24	14	1	192	13.7	37	86	.430	0	0	.000	15	24	.625	25	27	52	3.7	31	1	9	16	7	11	89	6.4
TOTAL	14	1	192	13.7	37	86	.430	0	0	.000	15	24	.625	25	27	52	3.7	31	1	9	16	7	11	89	6.4



#### Game #15 - at Mississippi State JUSTINE 13 **O** @justinepissott PISSOTT @justinepissott

G // 6-4 // So. // Toms River, N.J. (Tennessee)

#### Season Highs

Points // 17, Dayton (12/20/23) **FG Made //** 6, Dayton (12/20/23) FG Attempts // 13, Radford (12/31/23) 3-Pt Made // 5, Dayton (12/20/23) 3-Pt Attempt // 7, Iowa State (11/24/23) FT Made // 3, vs. Alabama State (11/20/23) FT Attempt // 3, vs. Alabama State (11/20/23) **Rebounds** // 6 (2x), Last: Dayton (12/20/23) Assists // 4, at UT Martin (11/09/23) Steals // 1 (2x), Last: at Butler (12/07/23) Blocks // 3, at UT Martin (11/09/23) Minutes // 33, Dayton (12/20/23)

# **Career Highs**

Points // 17, Dayton (12/20/23) FG Made // 6, Dayton (12/20/23) FG Attempts // 13, Radford (12/31/23) 3-Pt Made // 5, Dayton (12/20/23) 3-Pt Attempt // 7, Iowa State (11/24/23) **FT Made //** 3, vs. Alabama State (11/20/23) FT Attempt // 3, vs. Alabama State (11/20/23) **Rebounds** // 6 (2x), Last: Dayton (12/20/23) Assists // 4 (2x), Last: at UT Martin (11/09/23) Steals // 1 (3x), Last: at Butler (12/07/23) Blocks // 3, at UT Martin (11/09/23) Minutes // 33, Dayton (12/20/23)

Vanderbilt Women's Basketball Game Notes

**SUPERLATIVES** 2023-24 CAREER SUPERLATIVES 2023-24 CAREER - Scored a career-high 17 pts vs. Dayton 10+ POINTS 2+ BLOCKS 4 5 1 1 - Made her first career start vs. Fairfield on Nov. 12, 2023 15+ POINTS 2 DOUBLE-DOUBLES 2 - -- -20+ POINTS - -- -LED VANDY IN PTS - Sank a career-best 5 3-PT FG against Dayton on Dec. 20, 2023 MADE 3+ 3-PT FG 4 5 LED VANDY IN REB - -- -10+ REBS LED VANDY IN AST - 11-ranked overall player, No. 2 wing, in the 2022 espnW Top 100 - -- -- -- -3+ ASSISTS 2 3 LED VANDY IN STL - -- -- Ranked as a five star prospect by espnW 3+ STEALS LED VANDY IN BLK 1 1

## **GAME-BY-GAME**

										JAI										
DATE	OPPONENT	GS	MIN	FGM/A	%	3FG/A	%	FTM/A	%	OFF	DEF	TOT	AVG	PF	AST	T/O	BLK	STL	PTS	AVG
11/06/23	KENNESAW STATE		18:15	4-10	.400	3-6	.500	1-2	.500	1	0	1	1.0	0	0	0	0	0	12	12.0
11/09/23	AT UT MARTIN		24:05	3-7	.429	0-2	.000	0-0	.000	0	0	0	0.5	1	4	1	3	0	6	9.0
11/12/23	FAIRFIELD	*	10:48	0-6	.000	0-3	.000	0-0	.000	0	0	0	0.3	3	1	1	0	0	0	6.0
11/15/23	WESTERN KENTUCKY	*	20:18	3-9	.333	2-6	.333	1-2	.500	0	2	2	0.8	2	0	1	1	0	9	6.8
11/20/23	Alabama State	*	19:20	5-8	.625	3-5	.600	3-3	1.000	0	1	1	0.8	2	0	0	0	0	16	8.6
11/24/23	VS. IOWA STATE	*	15:28	3-7	.429	3-7	.429	0-0	.000	0	0	0	0.7	4	1	0	0	0	9	8.7
11/25/23	VS. NORTHERN IOWA	*	24:42	3-9	.333	1-3	.333	1-2	.500	3	3	6	1.4	0	1	0	0	1	8	8.6
11/29/23	AT NC STATE	*	17:34	0-4	.000	0-3	.000	1-2	.500	0	2	2	1.5	4	0	1	0	0	1	7.6
12/03/23	LOUISIANA TECH	*	17:44	2-3	.667	1-2	.500	0-0	.000	0	2	2	1.6	2	3	1	0	0	5	7.3
12/07/23	AT BUTLER	*	17:27	0-6	.000	0-2	.000	0-0	.000	0	0	0	1.4	1	0	0	0	1	0	6.6
12/17/23	LIPSCOMB	*	14:40	2-9	.222	1-4	.250	0-0	.00	0	2	2	1.5	3	0	1	1	0	5	6.5
12/20/23	DAYTON	*	33:22	6-10	.600	5-6	.833	0-0	.000	2	4	6	1.8	1	1	1	0	0	17	7.3
12/29/23	FAIRLEIGH DICKINSON		20:29	1-4	.250	1-4	.250	2-2	1.000	0	1	1	1.8	1	1	2	1	0	5	7.2
12/31/23	RADFORD	*	18:54	4-13	.308	2-6	.333	0-0	.000	1	1	2	1.8	1	1	3	0	0	10	7.4
01/04/24	AT MISSISSIPPI STATE																			
01/07/24	FLORIDA																			
01/11/24	AT KENTUCKY																			
01/14/23	MISSOURI																			
01/18/24	AUBURN																			
01/21/24	AT TENNESSEE																			
01/28/24	AT SOUTH CAROLINA																			
02/01/24	OLE MISS																			
02/05/24	ALABAMA																			
02/08/24	LSU																			
02/11/24	AT GEORGIA																			
02/15/24	AT TEXAS A&M																			
02/18/24	TENNESSEE																			
02/25/24	AT ARKANSAS																			
02/29/24	AT MISSOURI																			
03/03/24	GEORGIA																			
TOTAL			273:06	36-105	.343	22-59	.373	9-13	.692	7	18	25	1.8	25	13	12	6	2	103	7.4
																	-			

# **CAREER STATS**

YEAR	GP	GS	MIN	AVG	FG	FGA	РСТ	3FG	3FGA	3PCT	FT	FTA	РСТ	OFF	DEF	TOT	AVG	PF	FO	AST	то	BLK	STL	PTS	AVG
2022-23*	27	0	189	7.0	20	60	.333	12	46	.261	2	2	1.000	6	20	26	1.0	20	0	10	12	4	1	54	2.0
2023-24	14	11	273	19.5	36	105	.343	22	59	.373	9	13	.692	7	18	25	1.8	25	0	13	12	6	2	103	7.4
TOTAL	41	11	462	11.3	56	165	.339	34	105	.324	11	15	.733	13	38	51	1.2	45	0	23	24	10	3	157	3.8

\* at Tennessee

V

2023-24 VANDERBILT WOMEN'S BASKETBALL GAME NOTES



F // 6-4 // Fr. // Fountain, Colo. (Fountain-Fort Collins High School)

Season Highs

Points // 2 (2x), Last: Lipscomb (12/17/23) FG Made // 1 (2x), Last: Lipscomb (12/17/23) FG Attempts // 2, (2x), Last: Radford (12/31/23) 3-Pt Made // --3-Pt Attempt // --FT Made // 1, Radford (12/31/23) FT Attempt // 2, Radford (12/31/23) Rebounds // 4, Alabama State (11/20/23) Assists // --Steals // --Blocks // 1, Lipscomb (12/17/23) Minutes // 8, Fairleigh Dickinson (12/29/23)

# **Career Highs**

Points // 2 (2x), Last: Lipscomb (12/17/23) FG Made // 1 (2x), Last: Lipscomb (12/17/23) FG Attempts // 2, (2x), Last: Radford (12/31/23) 3-Pt Made // --3-Pt Attempt // --FT Made // 1, Radford (12/31/23) FT Attempt // 2, Radford (12/31/23) Rebounds // 4, Alabama State (11/20/23) Assists // --Steals // --Blocks // 1, Lipscomb (12/17/23) Minutes // 8, Fairleigh Dickinson (12/29/23)

Vanderbilt Women's Basketball Game Notes

 Pulled down 4 reb & scored 2 pts vs. Alabama State
 Named second team all-state by the Colorado High School Athletic Association (2023)

- Collected 20 double-doubles during her prep career
- Scored a career-high 42 points in a prep game

SUPERLATIVES	2023-24 (	CAREER	SUPERLATIVES	2023-24	CAREER
10+ POINTS			2+ BLOCKS		
15+ POINTS			DOUBLE-DOUBLES		
20+ POINTS			LED VANDY IN PTS		
MADE 3+ 3-PT FG			LED VANDY IN REB		
10+ REBS			LED VANDY IN AST		
3+ ASSISTS			LED VANDY IN STL		
3+ STEALS			LED VANDY IN BLK	1	1

# **GAME-BY-GAME**

DATE	OPPONENT	GS	MIN	FGM/A	%	3FG/A	%	FTM/A	%	OFF	DEF	TOT	AVG	PF	AST	T/O	BLK	STL	PTS	AVG
11/06/23	KENNESAW STATE		02:33	0-0	.000	0-0	.000	0-0	.000	0	0	0	0.0	0	0	1	0	0	0	0.0
11/09/23	AT UT MARTIN						DID	NOT PLAY	Y (COACH	ES DECI	SION)									
11/12/23	FAIRFIELD						DID	NOT PLAY	Y (COACH	ES DECI	SION)									
11/15/23	WESTERN KENTUCKY		00:30	0-0	.000	0-0	.000	0-0	.000	0	0	0	0.0	1	0	0	0	0	0	0.0
11/20/23	ALABAMA STATE		06:49	1-1	1.000	0-0	.000	0-0	.000	1	3	4	1.3	1	0	0	0	0	2	0.7
11/24/23	VS. IOWA STATE						DID	NOT PLAY	Y (COACH	ES DECI	SION)									
11/25/23	VS. NORTHERN IOWA						DID	NOT PLAY	Y (COACH	ES DECI	SION)									
11/29/23	AT NC STATE		01:40	0-0	.000	0-0	.000	0-0	.000	0	0	0	1.0	0	0	0	0	0	0	0.5
12/03/23	LOUISIANA TECH						DID	NOT PLAY	Y (COACH	ES DECI	SION)									
12/07/23	AT BUTLER						DID	NOT PLAY	Y (COACH	ES DECI	SION)									
12/17/23	LIPSCOMB		02:20	1-1	1.000	0-0	.000	0-0	.000	0	0	0	0.8	0	0	0	1	0	2	0.8
12/20/23	DAYTON		01:36	0-0	.000	0-0	.000	0-0	.000	0	0	0	0.7	1	0	0	0	0	0	0.7
12/29/23	FAIRLEIGH DICKINSON		08:08	0-2	.000	0-0	.000	0-0	.000	1	2	3	1.0	0	0	1	0	0	0	0.6
12/31/23	RADFORD		03:16	0-2	.000	0-0	.000	1-2	.500	0	0	0	0.9	1	0	0	0	0	1	0.6
01/04/24	AT MISSISSIPPI STATE																			
01/07/24	FLORIDA																			
01/11/24	AT KENTUCKY																			
01/14/23	MISSOURI																			
01/18/24	AUBURN																			
01/21/24	AT TENNESSEE																			
01/28/24	AT SOUTH CAROLINA																			
02/01/24	OLE MISS																			
02/05/24	ALABAMA																			
02/08/24	LSU																			
02/11/24	AT GEORGIA																			
02/15/24	AT TEXAS A&M																			
02/18/24	TENNESSEE																			
02/25/24	AT ARKANSAS																			
02/29/24	AT MISSOURI																			
03/03/24	GEORGIA																			
TOTAL			26:52	2-6	.333	0-0	.000	1-2	.500	2	5	7	0.9	4	0	2	1	0	5	0.6
TUTAL			20.52	2-0		0-0	.000	1-2	.500		5		0.9	4	0			U	5	0.0

YEAR	GP	GS	MIN	AVG	FG	FGA	РСТ	3FG	3FGA	3PCT	FT	FTA	РСТ	OFF	DEF	тот	AVG	PF	FO	AST	ΤО	BLK	STL	PTS	AVG
2023-24	8	0	27	3.4	2	6	.333	0	0	.000	1	2	.500	2	5	7	0.9	4	0	0	2	1	0	5	0.6
<u>TOTAL</u>	8	0	27	3.4	2	6	.333	0	0	.000	1	2	.500	2	5	7	0.9	4	0	0	2	1	0	5	0.6



V

# Vanderbilt Women's Basketball Game Notes Game #15 - at Mississippi State BELLA Q 1 Image: Comparison of the compariso

# Season Highs

Points // 4, Radford (12/31/23) FG Made // 2, Radford (12/31/23) FG Attempts // 2 (3x), Last: Radford (12/31/23) 3-Pt Made // --3-Pt Attempt // 1 (3x), Last: FDU (12/29/23) FT Made // 1, Dayton (12/20/23) FT Attempt // 2, Dayton (12/20/23) Rebounds // 4, Radford (12/31/23) Assists // 4, Radford (12/31/23) Steals // 3, Radford (12/31/23) Blocks // 1, Kennesaw State (11/06/23) Minutes // 20, Radford (12/31/23)

# Career Highs

Points // 7 (3x), Last: Arkansas (02/09/23) FG Made // 3, Arkansas (02/09/23) FG Attempts // 6 (5x), Last: Tennessee (02/12/23) 3-Pt Made // 2 (2x), Last: Georgia (02/05/23) 3-Pt Attempt // 5, Georgia (02/05/23) FT Made // 6, at Auburn (02/26/23) FT Attempt // 6, at Auburn (02/26/23) Rebounds // 6, USC Upstate (11/29/22) Assists // 4 (4x), Last: Radford (12/31/23) Steals // 3 (2x), Last: Radford (12/31/23) Blocks // 1 (3x), Last: Kennesaw State (11/06/23) Minutes // 40 (2x), Last: Arkansas (02/09/23)

2022 22 College Sporte Communicators Academic All District	SUPERLATIVES	2023-24 CAREE	R SUPERLATIVES	2023-24	CAREER
- 2022-23 College Sports Communicators Academic All-District	10+ POINTS		2+ BLOCKS		
- 2021-22 SEC Community Service Team	15+ POINTS		DOUBLE-DOUBLES		
- 2021-22 SEC Academic Honor Roll	20+ POINTS		LED VANDY IN PTS		
- 2021-22 SEC ACUUEITIIC HOHOF ROLL	MADE 3+ 3-PT FG		LED VANDY IN REB		1
- 2020-21 SEC First-Year Academic Honor Roll	10+ REBS		LED VANDY IN AST		4
Made 22 career collegiste starte	3+ ASSISTS	8	LED VANDY IN STL		
- Made 23 career collegiate starts	3+ STEALS	1	LED VANDY IN BLK		2

# **GAME-BY-GAME**

							<b>97 AI</b>			<b>97 11</b>										
DATE	OPPONENT	GS	MIN	FGM/A	%	3FG/A	%	FTM/A	%	OFF	DEF	TOT	AVG	PF	AST	T/O	BLK	STL	PTS	AVG
11/06/23	KENNESAW STATE		08:53	0-1	.000	0-1	.000	0-0	.000	0	0	0	0	00	2	0	1	1	0	0.0
11/09/23	AT UT MARTIN						DID	NOT PLA	Y (COACH	ES DECI	SION)									
11/12/23	FAIRFIELD						DID	NOT PLA	Y (COACH	ES DECI	SION)									
11/15/23	WESTERN KENTUCKY		01:37	0-0	.000	0-0	.000	0-0	.000	1	1	2	1.0	0	0	0	0	0	0	0.0
11/20/23	ALABAMA STATE		06:31	0-0	.000	0-0	.000	0-0	.000	0	0	0	0.7	0	0	1	0	0	0	0.0
11/24/23	VS. IOWA STATE						DID	NOT PLA	Y (COACH	ES DECI	SION)									
11/25/23	VS. NORTHERN IOWA		00:45	0-0	.000	0-0	.000	0-0	.000	0	0	0	0.5	0	0	0	0	0	0	0.0
11/29/23	AT NC STATE						DID	NOT PLA	Y (COACH	ES DECI	SION)									
12/03/23	LOUISIANA TECH						DID	NOT PLA	Y (COACH	ES DECI	SION)									
12/07/23	AT BUTLER						DID	NOT PLA	Y (COACH	ES DECI	SION)									
12/17/23	LIPSCOMB		14:28	0-2	.000	0-1	.000	0-0	.000	0	1	1	0.6	0	2	0	0	0	0	0.0
12/20/23	DAYTON		11:25	0-1	.000	0-0	.000	1-2	.500	0	1	1	0.7	2	2	0	0	2	1	0.2
12/29/23	FAIRLEIGH DICKINSON		18:08	0-2	.000	0-1	.000	0-0	.000	0	2	2	0.9	0	0	1	0	1	0	0.1
12/31/23	RADFORD		20:46	2-2	1.000	0-0	.000	0-0	.000	1	3	4	1.3	1	4	1	0	3	4	0.6
01/04/24	AT MISSISSIPPI STATE																			
01/07/24	FLORIDA																			
01/11/24	AT KENTUCKY																			
01/14/23	MISSOURI																			
01/18/24	AUBURN																			
01/21/24	AT TENNESSEE																			
01/28/24	AT SOUTH CAROLINA																			
02/01/24	OLE MISS																			
02/05/24	ALABAMA																			
02/08/24	LSU																			
02/11/24	AT GEORGIA																			
02/15/24	AT TEXAS A&M																			
02/18/24	TENNESSEE																			
02/25/24	AT ARKANSAS																			
02/29/24	AT MISSOURI																			
03/03/24	GEORGIA																			
TOTAL		8	82:33	2-8	.250	0-3	.000	1-2	.500	2	8	10	1.3	3	10	3	1	7	5	0.6
			_												_	_				

#### **CAREER STATS** YEAR GP GS MIN AVG FG FGA PCT 3FG 3FGA 3PCT FT FTA PCT OFF DEF TOT AVG PF FO AST TO BLK STL PTS AVG 1.3 2020-21 8 0 93 11.7 3 .273 0 .000 0.9 11 0 4 10 11 2 4 6 .667 1 6 7 4 7 0 .294 9 37 <u>2021-22 26 14 289 11.1</u> 10 .270 5 12 0 1.4 37 17 16 .750 3 17 20 0.8 20 17 6 116 2022-23 31 9 756 24.4 30 96 .313 9 37 .243 47 54 .870 4 53 57 1.8 58 1 40 33 10 3.7 2023-24 8 .250 .000 .500 5 0 83 10.3 8 0 3 1 2 2 8 10 1.3 3 0 10 3 7 0.6 TOTAL 73 23 1220 16.7 45 152 .296 14 59 .237 64 78 .821 10 84 94 74 46 30 168 2.3 1.3 92 1 3



# Game #15 - at Mississippi State INANA BOORE 23 Ø: @iyanamoore\_ @imoore\_23

## Season Highs

Points // 25, Fairfield (11/12/23) FG Made // 9, Fairfield (11/12/23) FG Attempts // 17, vs. Iowa State (11/24/23) 3-Pt Made // 3 (2x), Last: Fairfield (11/12/23) 3-Pt Attempt // 8 (2x), Last: vs. Iowa State (11/24/23) FT Made // 9, vs. Iowa State (11/24/23) FT Attempt // 10, vs. Iowa State (11/24/23) Rebounds // 6 (2x), Last: at Butler (12/07/23) Assists // 4 (3x), Last: Radford (12/31/23) Steals // 4, Fairfield (11/12/23) Blocks // 1, Dayton (12/20/23) Minutes // 39, vs. Fairfield (11/12/23)

# **Career Highs**

Points // 32, Alabama State (12/28/21) FG Made // 11, Alabama State (12/28/21) FG Attempts // 21, Alabama State (12/28/21) 3-Pt Made // 9, Alabama State (12/28/21) 3-Pt Attempt // 12, Alabama State (12/28/21) FT Made // 9, vs. Iowa State (11/24/23) FT Attempt // 10, vs. Iowa State (11/24/23) Rebounds // 7 (2x), Last: at LSU (01/16/22) Assists // 8, at Kentucky (02/17/22) Steals // 4 (4x), Last: Fairfield (11/12/23) Blocks // 1 (7x), Last: Dayton (12/20/23) Minutes // 43, Alabama (02/06/22)

Vanderbilt Women's Basketball Game Notes

- Scored a season-high 25 pts vs. Fairfield on Nov. 12, 2023 - 2021-22 SEC All-Freshman Team

- SEC Co-Freshman of the Week (1.4.22)

V

- Set the program record for 3-pointers made per game with nine against Alabama State during the 2021-22 season

SUPERLATIVES	2023-24	CAREER	SUPERLATIVES	2023-24	CAREER
10+ POINTS	6	28	2+ BLOCKS		
15+ POINTS	2	15	DOUBLE-DOUBLES		
20+ POINTS	2	6	LED VANDY IN PTS	3	10
MADE 3+ 3-PT FG	3	15	LED VANDY IN REB		
10+ REBS			LED VANDY IN AST	1	6
3+ ASSISTS	6	20	LED VANDY IN STL		5
3+ STEALS	1	9	LED VANDY IN BLK		2

#### **GAME-BY-GAME**

DATE	OPPONENT	GS	MIN	FGM/A	%	3FG/A	%	FTM/A	%	OFF	DEF	TOT	AVG	PF	AST	T/O	BLK	STL	PTS	AVG
11/06/23	KENNESAW STATE	*	19:20	4-8	.500	2-4	.500	1-1	1.000	1	1	2	2.0	3	3	3	0	1	11	11.0
11/09/23	AT UT MARTIN	*	33:27	4-12	.333	3-8	.375	1-2	.500	1	1	2	2.0	3	2	2	0	2	12	11.5
11/12/23	FAIRFIELD	*	39:27	9-15	.600	3-6	.500	4-4	1.000	3	3	6	3.3	2	1	2	0	4	25	16.0
11/15/23	WESTERN KENTUCKY	*	35:19	1-10	.100	1-5	.200	2-4	.500	1	1	2	3.0	1	3	1	0	1	5	13.3
11/20/23	ALABAMA STATE	*	22:11	4-6	.667	1-2	.500	0-1	.000	0	2	2	2.8	3	4	4	0	0	9	12.4
11/24/23	VS. IOWA STATE	*	35:52	6-17	.353	0-8	.000	9-10	.900	3	2	5	3.2	1	3	1	0	1	21	13.8
11/25/23	VS. NORTHERN IOWA	*	30:48	2-6	.333	0-2	.000	1-5	.200	1	3	4	3.3	3	0	1	0	1	5	12.6
11/29/23	AT NC STATE	*	24:06	0-10	.000	0-3	.000	2-2	1.000	1	2	3	3.3	3	2	2	0	1	2	11.3
12/03/23	LOUISIANA TECH	*	17:17	0-4	.000	0-3	.000	0-0	.000	0	1	1	3.0	2	2	2	0	0	0	10.0
12/07/23	AT BUTLER	*	34:21	3-15	.200	0-3	.000	2-4	.500	3	3	6	3.3	2	4	1	0	0	8	9.8
12/17/23	LIPSCOMB	*	24:23	3-10	.300	0-1	.000	0-0	.000	0	1	1	3.1	0	0	1	0	1	6	9.5
12/20/23	DAYTON	*	15:51	1-4	.250	0-1	.000	0-0	.000	2	0	2	3.0	2	2	3	1	1	2	8.8
12/29/23	FAIRLEIGH DICKINSON	*	20:31	4-8	.500	2-5	.400	4-5	.800	1	2	3	3.0	2	2	1	0	2	14	9.2
12/31/23	RADFORD	*	24:27	4-10	.400	2-3	.667	0-0	.000	1	3	4	3.1	4	4	1	0	2	10	9.3
01/04/24	AT MISSISSIPPI STATE																			
01/07/24	FLORIDA																			
01/11/24	AT KENTUCKY																			
01/14/23	MISSOURI																			
01/18/24	AUBURN																			
01/21/24	AT TENNESSEE																			
01/28/24	AT SOUTH CAROLINA																			
02/01/24	OLE MISS																			
02/05/24	ALABAMA																			
02/08/24	LSU																			
02/11/24	AT GEORGIA																			
02/15/24	AT TEXAS A&M																			
02/18/24	TENNESSEE																			
02/25/24	AT ARKANSAS																			
02/29/24	AT MISSOURI																			
03/03/24	GEORGIA																			
TOTAL			277.10	45-135	222	14 54	250	26.20	601	18	25	43	3.1	31	33	25	1	17	130	9.3
TOTAL			211:13	40-100	.333	14-34	.239	20-30	.084	10	23	43	3.1	- 21	- 33	20	1	11	130	<u> </u>

YEAR	GΡ	GS	MIN	AVG	FG	FGA	РСТ	3FG	3FGA	3PCT	FT	FTA	PCT	OFF	DEF	TOT	AVG	PF	FO	AST	ΤO	BLK	STL	PTS	AVG
2021-22	35	17	1136	32.5	148	396	.374	79	207	.382	69	86	.802	32	71	103	2.9	67	1	89	99	6	55	444	12.7
2022-23										MIS	SSED	SEA	SON D	UE TO	) INJL	JRY									
2023-24	14	14	377	27.0	45	135	.333	14	54	.259	26	38	.684	18	25	43	3.1	31	0	33	25	1	17	130	9.3
<u>TOTAL</u>	49	31	1514	30.9	193	531	.363	93	261	.356	95	124	.766	50	96	146	3.0	98	1	122	124	7	72	574	11.7



W

# AGA MAKURAT 24 (@ a.makurat24

## G // 6-2 // Fr. // Sierakowice, Poland (Sopocka Akademia Tenisowa)

#### Season Highs

Points // 18, Western Kentucky (11/15/23) FG Made // 5, Western Kentucky (11/15/23) FG Attempts // 9 (2x), Last: vs. Iowa State (11/24/23) 3-Pt Made // 5, Western Kentucky (11/15/23) 3-Pt Attempt // 7, Western Kentucky (11/15/23) FT Made // 3, Western Kentucky (11/15/23) FT Attempt // 4, Western Kentucky (11/15/23) Rebounds // 4, Louisiana Tech (12/03/23) Assists // 3, Kennesaw State (11/06/23) Blocks // 2, Kennesaw State (11/06/23) Minutes // 23 (3x), Last: FDU (12/29/23)

# **Career Highs**

Points // 18, Western Kentucky (11/15/23) FG Made // 5, Western Kentucky (11/15/23) FG Attempts // 9 (2x), Last: vs. Iowa State (11/24/23) 3-Pt Made // 5, Western Kentucky (11/15/23) 3-Pt Attempt // 7, Western Kentucky (11/15/23) FT Made // 3, Western Kentucky (11/15/23) FT Attempt // 4, Western Kentucky (11/15/23) Rebounds // 4, Louisiana Tech (12/03/23) Assists // 3, Kennesaw State (11/06/23) Blocks // 2, Kennesaw State (11/06/23) Minutes // 23 (2x), Last: vs. Iowa State (11/24/23)

Vanderbilt Women's Basketball Game Notes

- Scored a career-best 15 pts & hit 5 3-pt FGs vs. Western Kentucky - Vanderbilt is 3-0 in games where she starts

- Member of Poland's national women's basketball program

- A top-15 international recruit in the Class of 2023 by WorldWide Hoops

SUPERLATIVES	2023-24	CAREER	SUPERLATIVES	2023-24	CAREER
10+ POINTS	2	2	2+ BLOCKS	1	1
15+ POINTS	1	1	DOUBLE-DOUBLES		
20+ POINTS			LED VANDY IN PTS	1	1
MADE 3+ 3-PT FG	2	2	LED VANDY IN REB		
10+ REBS			LED VANDY IN AST		
3+ ASSISTS	1	1	LED VANDY IN STL		
3+ STEALS			LED VANDY IN BLK	3	3
3+ ASSISTS	1	 1 	LED VANDY IN STL	 3	  3

#### **GAME-BY-GAME**

										<u> </u>										
DATE	OPPONENT	GS	MIN	FGM/A	%	3FG/A	%	FTM/A	%	OFF	DEF	TOT	AVG	PF	AST	T/O	BLK	STL	PTS	AVG
11/06/23	KENNESAW STATE	*	22:51	2-5	.400	2-5	.400	2-2	1.000	0	2	2	2.0	3	3	0	2	2	8	8.0
11/09/23	AT UT MARTIN	*	11:03	0-2	.000	0-2	.000	0-0	.000	1	0	1	1.5	0	0	0	0	0	0	4.0
11/12/23	FAIRFIELD		08:37	1-2	.500	1-2	.500	0-0	.000	0	0	0	1.0	0	0	0	0	1	3	3.7
11/15/23	WESTERN KENTUCKY		16:10	5-9	.556	5-7	.714	3-4	.750	1	1	2	1.3	0	2	1	0	1	18	7.3
11/20/23	ALABAMA STATE		20:40	4-8	.500	3-5	.600	0-0	.000	0	0	0	1.0	2	1	2	1	0	11	8.0
11/24/23	VS. IOWA STATE		23:23	3-9	.333	1-5	.200	2-2	1.000	0	3	3	1.3	2	1	1	0	0	9	8.2
11/25/23	VS. NORTHERN IOWA		14:58	1-3	.333	0-0	.000	0-0	.000	1	2	3	1.6	2	1	1	1	0	2	7.3
11/29/23	AT NC STATE		13:10	2-4	.500	1-2	.500	0-0	.000	1	0	1	1.5	3	0	2	1	0	5	7.0
12/03/23	LOUISIANA TECH		21:32	2-6	.333	1-5	.200	0-0	.000	0	4	4	1.8	0	1	1	0	0	5	6.8
12/07/23	AT BUTLER		05:02	1-3	.333	0-1	.000	0-0	.000	0	1	1	1.7	0	0	1	0	0	2	6.3
12/17/23	LIPSCOMB		20:54	1-4	.250	0-1	.000	0-0	.000	0	3	3	1.8	1	0	0	1	0	2	5.9
12/20/23	DAYTON		16:06	1-3	.333	0-1	.000	0-0	.000	0	0	0	1.7	1	1	4	0	0	2	5.6
12/29/23	FAIRLEIGH DICKINSON	*	23:20	2-7	.286	1-4	.250	1-2	.500	0	1	1	1.6	0	0	2	0	1	6	5.6
12/31/23	RADFORD		20:30	2-5	.400	2-4	.500	0-0	.000	1	1	2	1.6	2	0	0	2	0	6	5.6
01/04/24	AT MISSISSIPPI STATE																			
01/07/24	FLORIDA																			
01/11/24	AT KENTUCKY																			
01/14/23	MISSOURI																			
01/18/24	AUBURN																			
01/21/24	AT TENNESSEE																			
01/28/24	AT SOUTH CAROLINA																			
02/01/24	OLE MISS																			
02/05/24	ALABAMA																			
02/08/24	LSU																			
02/11/24	AT GEORGIA																			
02/15/24	AT TEXAS A&M																			
02/18/24	TENNESSEE																			
02/25/24	AT ARKANSAS																			
02/29/24	AT MISSOURI																			
03/03/24	GEORGIA																			
TOTAL			220.14	27 70	206	17 44	206	0 10	000	5	18	23	1.6	16	10	15	8	5	79	E C
TOTAL			238:14	27-70	.380	11-44	.380	<u>8-10</u>	.800	2	10	23	1.0	10	10	12	ð	2	19	<u>5.6</u>

YEAR	GP	GS	MIN	AVG	FG	FGA	PCT	3FG	3FGA	3PCT	FT	FTA	РСТ	OFF	DEF	TOT	AVG	PF	FO	AST	то	BLK	STL	PTS	AVG
2023-24	14	3	238	17.0	27	70	.386	17	44	.386	8	10	.800	5	18	23	1.6	16	0	10	15	8	5	79	5.6
TOTAL	14	3	238	17.0	27	70	.386	17	44	.386	8	10	.800	5	18	23	1.6	16	0	10	15	8	5	79	5.6



# Game #15 - at Mississippi State SACHA WASHINGTON 35 (O)@sacha washington @sachaw33

# F // 6-2 // Jr. // Lawrenceville, Ga. (Collins Hill High School)

#### Season Highs

**Points //** 33, Louisiana Tech (12/03/23) FG Made // 15, Louisiana Tech (12/03/23) FG Attempts // 20, Louisiana Tech (12/03/23) 3-Pt Made // --3-Pt Attempt // --FT Made // 10, Fairfield (11/12/23) FT Attempt // 16, Fairfield (11/12/23) **Rebounds** // 17, Fairfield (11/12/23) Assists // 7, Fairfield (11/12/23) **Steals** // 8, Louisiana Tech (12/03/23) Blocks // 6, Dayton (12/20/23) Minutes // 36, at Butler (12/07/23)

# **Career Hiahs**

**Points //** 33, Louisiana Tech (12/03/23) FG Made // 15, Louisiana Tech (12/03/23) FG Attempts // 20, Louisiana Tech (12/03/23) 3-Pt Made // - -3-Pt Attempt // 1, Lipscomb (12/18/22) FT Made // 10, Fairfield (11/12/23) FT Attempt // 16, Fairfield (11/12/23) **Rebounds** // 17, Fairfield (11/12/23) Assists // 7, Fairfield (11/12/23) **Steals** // 8, Louisiana Tech (12/03/23) Blocks // 6, Dayton (12/20/23) Minutes // 37, at Alabama (02/27/22)

Vanderbilt Women's Basketball Game Notes

- Scored a career-best 33 pts in the win over Louisiana Tech on Dec. 3

- Posted a Double-Double Four Games this season

- Pulled down a career-best 17 rebs vs. Fairfield on Nov. 12, 2023

- Collected a career-high 8 steals vs. Louisiana Tech on Dec. 3
- 2021-22 SEC All-Freshman Team

V

SUPERLATIVES	2023-24	CAREER	SUPERLATIVES	2023-24	CAREER
10+ POINTS	9	39	2+ BLOCKS	5	23
15+ POINTS	6	17	DOUBLE-DOUBLES	4	17
20+ POINTS	3	6	LED VANDY IN PTS	4	10
MADE 3+ 3-PT FG			LED VANDY IN REB	5	42
10+ REBS	5	21	LED VANDY IN AST	2	4
3+ ASSISTS	3	6	LED VANDY IN STL	2	3
3+ STEALS	6	9	LED VANDY IN BLK	8	46

#### **GAME-BY-GAME**

DATE		66	MINI		0/		0/		0/	055	DEE	TOT	AV/C	DE	ACT	T/O	DUZ	CTI	DTC	AV/C
DATE 11/06/23	OPPONENT KENNESAW STATE	GS *	MIN 19:37	FGM/A 5-7	.714	3FG/A 0-0	.000	<u>FTM/A</u> 6-9	<u>%</u> .667	<u>OFF</u> 2	DEF 4	<u>TOT</u> 6	AVG 6.0	PF0	AST 0		BLK 0	<u>STL</u>	PTS 16	AVG 16.0
11/06/23	AT UT MARTIN	*	30:38	9-17	.529	0-0	.000	0-0	.000	6	4	10	8.0	0	1	3	3	1	18	17.0
	FAIRFIELD	*		<u>9-17</u> 5-9		0-0				- 0					7	<u> </u>	-	1	20	
<u>11/12/23</u> 11/15/23	WESTERN KENTUCKY	*	31:27 36:05	6-10	.556	0-0	.000	<u>10-16</u> 4-8	.625	5	<u>10</u> 5	<u>17</u> 10	11.0 10.8	2	2	2	0 4	5	 16	<u>18.0</u> 17.5
11/15/23	ALABAMA STATE	*	26:22	10-13	.769	0-0	.000	4-8	.500	3	-	10	10.8	3	1	2	0	3	24	18.8
		*		2-4						1	6	2			-	2	1	3	<u></u> 6	
11/24/23	VS. IOWA STATE VS. NORTHERN IOWA	*	26:12	2-4	.500	0-0	.000	<u>2-2</u> 0-0	1.000		2	3	<u>8.7</u> 7.9	4	0	3	1		-	<u>16.7</u> 14.9
11/25/23		*	20:03	6-14	.222	0-0				0	3	<u> </u>	7.8	4	2	3	5	0	4	
11/29/23	AT NC STATE	*	32:04		.429		.000	2-2	1.000	-	4			-	-	-	-	1	14	14.8
12/03/23	LOUISIANA TECH		35:21	15-20	.750	0-0	.000	3-8	.375	6	0	6	7.6	2	1	4	2	8	33	16.8
12/07/23	AT BUTLER		35:54	3-8	.375	0-0	.000	1-3	.333	5	4	9	7.7	2	0	1	1	3		15.8
11/17/23	LIPSCOMB		25:08	4-10	.400	0-0	.000	1-2	.500	5	7	12	8.1	3	1	2	0	2	9	15.2
12/20/23	DAYTON	*	33:51	5-9	.556	0-0	.000	1-2	.500	4		15	8.7	2	3	5	6	1	11	14.8
12/29/23	FAIRLEIGH DICKINSON		18:58	5-7	.714	0-0	.000	4-4	1.000	3	4	7	8.5	2	0	3	0	0	14	14.8
12/31/23	RADFORD	*	27:52	6-9	.667	0-0	.000	0-0	.000	4	5	9	8.6	2	4	5	1	3	12	14.6
01/04/24	AT MISSISSIPPI STATE																			
01/07/24	FLORIDA																			
01/11/24	AT KENTUCKY																			
01/14/23	MISSOURI																			
01/18/24	AUBURN																			
01/21/24	AT TENNESSEE																			
01/28/24	AT SOUTH CAROLINA																			
02/01/24	OLE MISS																			
02/05/24	ALABAMA																			
02/08/24	LSU																			
02/11/24	AT GEORGIA																			
02/15/24	AT TEXAS A&M																			
02/18/24	TENNESSEE																			
02/25/24	AT ARKANSAS																			
02/29/24	AT MISSOURI																			
03/03/24	GEORGIA																			
TOTAL			200.22	83-146	568	0-0	000	38-63	.603	52	68	120	8.6	33	23	39	24	31	204	14.6
TOTAL			<u> </u>	05 140	.500	0-0	.000	30.03		52	00	120	0.0	- 55	20	35	27	51	207	14.0

#### CAREER STATS 3FG 3FGA 3PCT FT FTA PCT OFF DEF TOT AVG PF FO YEAR GP GS MIN AVG FG FGA PCT AST TO BLK STL PTS AVG 2021-22 35 8 708 20.2 104 224 .464 0 0 .000 58 85 .682 113 117 230 6.6 87 2 26 57 19 26 266 7.6 2022-23 31 31 798 25.7 136 294 .463 .000 45 25 344 11.1 0 1 72 114 .632 <u>91 137</u> 228 7.4 87 5 35 67 2023-24 14 14 400 28.5 83 146 .568 .000 52 24 31 204 14.6 0 0 38 63 .603 68 120 8.6 33 0 23 39 TOTAL 80 53 1906 23.8 323 664 .486 0 1 .000 168 262 .641 256 322 578 7.2 207 7 84 163 88 82 814 10.2

2023-24 VANDERBILT WOMEN'S BASKETBALL GAME NOTES

# **GAME RECAPS**

42.93 0.03 503 29.43 33.33 503 47.49 60.03 753 42.13 28.63 503 40.63 33.33 58.33 6-14 0-3 1-2 5-17 2-6 1-2 9-19 3-5 3-4 8-19 2-7 2-4 28-65 7-21

44.4% 22.2% 0% 45.5% 50.0% 58.8% 50.0% 50.0% 50.0% 41.7% 42.9% 0% 48.3% 39.3%

FG% 3PT% FT% FG% 3PT% FG% 3PT% FG% 3PT% FT% FG% 3PT%

FG% 3PT% FT% FG% 3PT% FG% 3PT% FT% FG% 3PT% FT% AFG% 3PT% 8-18 2-9 0-0 5-11 2-4 0-2 10-17 4-8 1-2 5-12 3-7 0-0 28-58 11-28

G	ame 1 - Ke	nn	esa	aw	St	at	e -	V	V,	98	8-	-5	1		1				
	esaw St 51		cord: 0		_	_	_	-	-	-	-	-	-	-	_				
			FG	3P	FT	Rebo		Fo		P	AS	то	ST		cks	+/-		ing By Pe	
	Name Lavia Hood F	Min 17:56	M-A 1-3	M-A 0-0	M-A 0-0	OR DR		PF 4	FD		0		-	BS	BA		1 <sup>st</sup> FG%	4-15	26.7%
4							4					3	1	1	0	-30	3PT% FT%	0-0	0.0%
24	Prencis Harden F Carly Hooks G	15:09 20:10	3-8 3-9	0-0	2-2	1 4 0 3	5	3			2	1	0	0	1	-4			
							2				2	3					2 <sup>nd</sup> FG%	9-18	50.0%
3 21	Lee Lee Willis G Keyarah Berry G		3-11	1-2	1-3	0 2 3 4	7	2			2	0	1	0	0	-38	3PT%	3-4	75.0%
21	Trynce Taylor	14:12	2-3	0-0	0-1	3 4	3	2			0	3	0	0	2	-40	FT%	0-0	0%
15	Morgan Dillard	09:39	2-3	0-0	0-0	2 1	0	2			0	3	0	0	0	-30	3 <sup>rd</sup> FG%	3-14	21.4%
0	Kailvn Fields	09:39	0-2	0-0	0-0	0 0	0	0			0	2	0	0	1	-10	3PT%	0-3	0.0%
11	Laura Toffali	13:40	0-2	0-1	2-4	1 0	1	0			0	3	0	0	1	-34	FT%	2-5	40%
22	Kyndall Golden	16:49	0-3	0-0	0-0	3 2	5	3			0	0	0	1	0	-18	4 <sup>th</sup> FG%	5-16	31.3%
12	Sophia Rueppell	13:06	0-3	0-3	0-0	1 2	3	1			0	0	0	0	0	-4	3PT%	0-5	0.0%
32	Kayla Massop	08:05	1-2	0-0	0-0	2 1	3	3			1	0	0	0	1	-10	FT%	4-5	80%
45	Taylor Cullinan	05:16	0-2	0-2	0-0	0 0	0	0			0	0	0	0	0	3	GM FG% 3PT%	21-63	33.3%
5	Tania Allen	02:33	0-0	0-0	0-0	1 0	1	3			0	0	1	0	0	-5	3PT% FT%	3-12	25.0%
Tear		02.00	00	00	00	2 3	5	~		n	<u> </u>	3				0			50.0%
Tota			21-63	3 3-12	6-12	18 24		26			8	24	3	3	6	-47	Dead	Ball Rebo	ounds: 4, 0
			21 04	0 12	0 12	10 24		20					-	-					
Vand	erbilt - 98	Re	cord: 1							ecni	nica	11 FO	uis:		ks 3 <sup>n</sup>	6:16			
			FG	3P	FT		ound		ouls	ΤР	AS	то	ST		ocks	+/-		ing By Pe	
35	Name Sacha Washington F	Min 19:37	M-A 5-7	M-A 0-0	M-A 6-9		0R TO					0		BS	BA	25	1.10.70	11-18	61.1%
										16	0		0				3PT% FT%	3-4	75.0%
3	Jordyn Cambridge G	21:29	2-7	1-1	6-6		2 4			11	7	2	5	0	1	35		6-8	75%
11		22:44	4-5	0-0	0-0		4 4			8	2	2	1	1	0	28	2 <sup>nd</sup> FG%	11-19	57.9%
23		19:20	2-5	2-4	2-2		1 2						1	0	0	40	3PT%	3-7	42.9%
24 13	Aga Makurat G Justine Pissott	18:15	4-10	3-6	1-2		2 2	3		8	3	0	0	0	0	16 29	FT%	10-12	83.3%
	Madison Greene		4-10	1-3	0-0		2 2						2				3rd FG%	6-16	37.5%
4	Madison Greene Khamil Pierre	18:07	4-9	1-3	4-5		2 2 5 6			9 14	0	1	0	0	2	24 20	3PT%	1-4	25.0%
5	Ryanne Allen	14:51	1-4	1-3	4-5		3 6			9	4	0	0	0	0	15	FT%	4-5	80%
2	Jada Brown	14:53	0-1	0-1	0-0		1 1			0	1	0	0	0	0	1	4th FG%	3-13	23.1%
21	Bella LaChance	08:53	0-1	0-1	0-0		0 0			0	2	0	1	1	ŏ	-3	3PT%	3-9	33.3%
	Aivana Mitchell	02:33	0-0	0-0	0-0		0 0			0	0	1	0	0	0	5	FT%	6-6	100%
		02.33	0.0	0-0	0-0		2 5		Ų	0	0	0	0	0	0	0	GM FG%	31-66	47.0%
												0					3PT%	10-24	41.7%
Tear			21 66	10.24	26.21	12 .	20 20	14	- 25					0	0	47	and the second second		
Tear Tota			31-66	10-24	26-31	13 :	26 39	9 18		98	22	9	12	6	3	47	FT%	26-31	83.9%
			31-66	10-24	26-31	13 :	26 39	9 15			-				3 re 3 <sup>n</sup>	_			
		Vandy							т	ech	nica	al Fo	ouls:	Mod	re 3 <sup>n</sup>	_			83.9%
Tota	lls Kenn	Vandy	() [F	Points f	rom	Ker	n Va	ndy	т	ech	nica	al Fo Peri	iod S	Mod	re 3 <sup>n</sup> ing	_			83.9%
Tota Bigg	lis Kenn jest lead 2 (1 <sup>st</sup> 9:01) 5	1 (3 <sup>rd</sup> 3:	/ F	Points f	rom	Ker 5	n Va	ndy 8	т	ech	nica	al Fo	iod S	Mod	re 3 <sup>n</sup> ing	_			83.9%
Tota Bigg Best	lis jest lead 2 (1 <sup>st</sup> 9:01) 5 I Scoring Run 5(2 <sup>nd</sup> 5:54) 1		/ F 18) 18) F	Points f Furnove Paint	rom	Ker 5	nn Vai 2 1 3	ndy 8	т	riod	nica by	al Fo Peri	iod S	Mod	re 3 <sup>n</sup> ing	_			83.9%
Tota Bigg Best Lead	Is Kenn jest lead 2 (1 <sup>st</sup> 9:01) 5 I Scoring Run 5(2 <sup>nd</sup> 5:54) 1 I Changes 1	1 (3 <sup>rd</sup> 3:	( 18) 18) F	Points f Furnove Paint Second	rom ers Chane	Ker 5 34 2e 7	nn Vai 2 1 3	ndy 8 8 5	T	riod	nica by	Peri 2nd	iod S 3rd	Moc Scor 4th	ing TOT	_			83.9%
Bigg Best Lead	lis jest lead 2 (1 <sup>st</sup> 9:01) 5 I Scoring Run 5(2 <sup>nd</sup> 5:54) 1	1 (3 <sup>rd</sup> 3:	/ F 18) T 18) F	Points f Furnove Paint	rom ers Chane	Ker 5	nn Va 2 1 3 1	ndy 8	T	riod 1	nica by 1st 3 8	Peri 2nd	iod S 3rd	Moc Scor 4th	ing TOT	_			83.9%

10 12

2

4 0 2

6 8 4

14 13 40 24 15 18

VU 13 13 24 20

Game 2 - at UT Martin - W, 70-68

6-8 4-6 7-11 5-14 3-15 1-2 2-2 0-0

35:52 39:09 19:40 11:08

UTM

2 (1st 8:49) 12 (3rd 6:34)

est Scoring Run 7(3rd 1:00) 8(2rd 2:18)

ad Chan

0-1 1-5 4-9 3-8 0-1 2-2 0-0

Points from Turnovers Paint

39:22 21:04 5-10 2-6 4-12 0-2 1-5 3-7 4-9 2-5 0-0 3-8 0-2 0-0 0-2 2-3

33:27 11:03 08:51 24:05 27:51

NASHVILLE, Tenn. - The Vanderbilt women's basketball team set the program record for most points scored in a first half, as the Commodores cruised to a 98-51 victory over Kennesaw State at Memorial Gymnasium in the 2023-24 season opener.

Vanderbilt unleashed an offensive barrage over the first 20 minutes of play against the Owls and never looked back. The Commodores set the program record for most points scored in a first half by scoring 66 points over the first two halves en route to a 47-point victory. The 98 points scored are the most points Vanderbilt has scored in the Ralph era.

A total of nine Commodores scored in the season opener, led by junior Sacha Washington's 16-point performance. Graduate student Jordyn Cambridge and junior Iyana Moore each took the court for the first time in 592 days after missing the 2022-23 season due to injury. The guards made the most of their return, as each player scored 11 points against the Owls. Cambridge also dished out a game-high seven assists and collected a game-best five steals.

Freshman Khamil Pierre and sophomore Justine Pissott each recorded double-digit points off the bench in their Vanderbilt debut, as Pierre tallied 14 points and six rebounds, while Pissott chipped in 12 points and led the team with three 3-point field goals. Pierre and Pissott were two of six Vanderbilt players who made their program debut against Kennesaw State. Freshman Madison Greene tallied nine points off the bench in her collegiate debut, while graduate student Jordyn Oliver and fellow freshman Aga Makurat each collected eight points in their first career start for Vanderbilt.

Vanderbilt shot 47.0% from the field against Kennesaw State, while limiting the Owls to shoot 33.3% from the floor. The Commodores did not allow a 3-point field goal over the final two quarters of play, as Vandy limited KSU to just 25.0% from behind the arc.

The Commodores jumped out to a 31-8 lead after 10 minutes of play and never looked back. Vanderbilt held a 37-point advantage heading into halftime after scoring a program-record 66 points over the first two quarters. Vandy jumped out to a game-high 51-point advantage late in the third quarter, as the Dores opened the frame by scoring the first 14 points to take an 80-29 lead.

MARTIN, Tenn. - The Vanderbilt women's basketball team battled back from a double-digit deficit in the second half Thursday night at UT Martin to score a thrilling 70-68 come-from-behind victory against the Skyhawks.

Vanderbilt's defense stood tall down the stretch in the comeback. UT Martin, who led for over 32 minutes of game time, sank a 3-point field goal with 3:39 left to play to give the Skyhawks a 68-65 lead. The Dores got a layup from junior Sacha Washington to bring Vanderbilt to within a point at 68-67 with 1:55 on the clock. The two teams would trade defensive blows before graduate student Jordyn Cambridge nailed a jumper with 35 seconds left to give Vanderbilt a 69-68 advantage.

Holding onto a one-point lead, the Commodores' defense had to make one more stop, as UT Martin had the ball with 11 seconds remaining. The Skyhawks got a baseline shot off, but it rimmed out and fell into the hands of freshman Madison Greene, who immediately called a timeout. After the break, UTM put junior Iyana Moore at the free throw line, where she would seal the 70-68 victory for Vanderbilt.

Vandy held UT Martin scoreless over the final 3:38 of the game, which enabled the Commodores to mount the comeback. Overall, Vanderbilt forced 14 UTM turnovers, which turned into 14 points off turnovers for the Dores.

Cambridge and Washington each recorded a double-double in the win over the Skyhawks. Cambridge flirted with a triple-double, as she put up 16 points and 12 rebounds to go along with a game-high six assists. Meanwhile, Washington registered a game-best 18 points and grabbed 10 caroms on the night.

Moore and Greene also registered double-digit points in the victory over UT Martin. Moore tallied 12 points to give the junior her second-straight double-digit scoring performance of the season, while Greene registered a career-best 11 points off the bench.

Fairfi	eld - 70		Re	cord: 2	-1		_					_								
				FG	3P			oound		ouls	TP	AS	то	ST	Blo		+/-	Shooti	ng By P	eriod
	Name		Min	M-A	M-A		DR I			FD		-	-	-	BS	BA		1 <sup>st</sup> FG%	5-14	35.7
5	Meghan Ande			6-11	2-6			0		2	15	2	0	0	0	0	-3	3PT%	3-11	27.3
3	Janelle Brown		29:34	2-4	1-1				6 5	5	8	5	3	2	0	0	-3	FT%	4-4	100
4	Kaety L'Amore			5-13	4-12				3 1	3	18	2	11	1	1	0	-13	2 <sup>nd FG%</sup>	5-10	50.0
10	Izabela Nicole		27:31	0-2	0-1				5 2	0	0	8	3	1	0	0	2	3PT%	2-5	40.0
21	Nicole Gallagh			2-4	1-3				3 2	0	5	0	0	0	0	0	-12	FT%	1-2	50
1	Kendall McGr	uder	22:51	2-6	1-5				2 0	1	2	1	2	0	0	0	1	3rd FG%	6-13	46.2
11	Karly Fischer Emina Selimo		07:21	1-1 5-8	0-0				1 3 4 5	1	10	1	3	0	0		-1 5	3PT%	1-7	14.3
23		VIC	23:11	3-3							10	0		0	1	0		FT%	2-2	100
15	Lauren Beach		13:29	3-3	1-1				3 2	1	0	0	2	0	0	0	9	4 <sup>th</sup> FG%	10-15	66.7
Tear					1			_			•		-					3PT%	4-8	50.0
Tota	ls			26-52	10-31	8-10	7 :	24 3	1 24	16	70	19	26	4	2	0	-3	FT%	1-2	50
												Τe	chn	ical	Foul	s::N	DNE	GM FG%	26-52	50.0
																		3PT%	10-31	32.3
																		FT%	8-10	
Vand	arbilt - 73		Re	cord · 3	.0														8-10 Ball Rebi	
Vand	erbilt - 73		Re	cord: 3	-0 3P	FT	Ret	boun	ds F	ouls					Blo	cks		Dead	0.10	ounds: 1
_	erbilt - 73 Name		Re					boun		ouls		AS	то	ST	Blo	BA	*/-	Dead	Ball Reb	ounds: 1
_		ngton F	Min	FG	3P M-A	M-A	OR	DR T		FD	TP	<b>AS</b> 7	<b>то</b> 5	<b>ST</b>			*/- 10	Dead Shooti	Ball Reb	ounds: 1 eriod 41.2
NO.	Name		Min 31:27	FG M-A	3P M-A	M-A (	OR 7	DR T	OT PI	FD	TP	-		- · ·	BS	BA		Dead Shooti 1 <sup>st</sup> FG%	Ball Rebi	eriod 41.2 42.9
NO. 35	Name Sacha Washir		Min 31:27 40:00	FG M-A 5-9	3P M-A 0-0	M-A ( 10-16 6-9	0R 7 3	DR T 10 1 4	OT PI	FD 11	20	7	5	1	BS 0	<b>ВА</b> 0	10	Dead Shootii 1 <sup>st</sup> FG% 3PT%	Ball Reb ng By P 7-17 3-7	eriod 41.2 42.9 83.3
NO. 35 3	Name Sacha Washir Jordyn Cambi	idge G G	Min 31:27 40:00 22:59	FG M-A 5-9 3-8	3P M-A 0-0 0-3	M-A 0 10-16 6-9 0-0	0R 7 3 1	DR T 10 1 4 2	от рі 17 2 7 3	FD 11 6 2	20 12	7	5	1 5	85 0 0	ва 0 0	10 3	Dead Shootii 1 <sup>st</sup> FG% 3PT% FT%	Ball Reb <b>ng By P</b> 7-17 3-7 5-6	eriod 41.2 42.9 83.3 50.0
NO. 35 3 11	Name Sacha Washir Jordyn Camb Jordyn Oliver	ridge G G	Min 31:27 40:00 22:59 10:48	FG M-A 5-9 3-8 2-5	3P M-A 0-0 0-3 0-0	M-A 0 10-16 6-9 0-0 0-0	0R 7 3 1	DR T 10 1 4 2 0	от ри 17 2 7 3 3 0 0 3 6 2	FD 11 6 2 0 2	20 12 4 0 25	7 1 0	5 2 0	1 5 0	BS 0 0	ва 0 0	10 3 2 9 5	Dead Shootii 1 <sup>st</sup> FG% 3PT% FT% 2 <sup>nd</sup> FG%	Ball Rebi 7-17 3-7 5-6 6-12	eriod 41.2 42.9 83.3 50.0 0.0
NO. 35 3 11 13	Name Sacha Washir Jordyn Cambi Jordyn Oliver Justine Pissot Iyana Moore Madison Gree	ridge G G t G G	Min 31:27 40:00 22:59 10:48	FG M-A 5-9 3-8 2-5 0-6	3P M-A 0-0 0-3 0-0 0-3	M-A ( 10-16 6-9 0-0 0-0 4-4	0R 7 3 1 0	DR T 10 1 4 2 0 3	от ри 17 2 7 3 3 0 0 3	FD 11 6 2 0 2	20 12 4 0	7 1 0 1	5 2 0 1 2 3	1 5 0 0 4 3	BS 0 0 0	BA 0 0 1 0 0 0	10 3 2 9 5 -7	Dead Shootii 1 <sup>st</sup> FG% 3PT% FT% 2 <sup>nd</sup> FG% 3PT%	Ball Reb 7-17 3-7 5-6 6-12 0-2	eriod 41.2 42.9 83.3 50.0 0.0 57.1
NO. 35 3 11 13 23 4 5	Name Sacha Washir Jordyn Cambi Jordyn Oliver Justine Pissot Iyana Moore Madison Gree Ryanne Allen	ridge G G t G G	Min 31:27 40:00 22:59 10:48 39:27 24:43 15:09	FG M-A 5-9 3-8 2-5 0-6 9-15 3-9 0-3	3P M-A 0-0 0-3 0-0 0-3 0-0 0-3 3-6 1-3 0-3	M-A 0 10-16 6-9 0-0 0-0 4-4 0-0 1-2	0R 7 3 1 0 3 1 0	DR T 10 1 4 2 0 3 1 0	OT PI 17 2 7 3 3 0 0 3 6 2 2 2 0 1	FD 11 6 2 0 2 1 1	TP 20 12 4 0 25 7 1	7 1 0 1 1 0 4	5 2 0 1 2 3 0	1 5 0 0 4 3 0	BS 0 0 0 0 0 0 0	BA 0 0 1 0 0 1 0	10 3 2 9 5 -7 -5	Dead Shootii 1 <sup>st</sup> FG% 3PT% FT% 2 <sup>nd</sup> FG% 3PT% FT%	Ball Rebi 7-17 3-7 5-6 6-12 0-2 4-7	eriod 41.2 42.9 83.3 50.0 0.0 57.1 35.3
NO. 35 3 11 13 23 4	Name Sacha Washir Jordyn Cambo Jordyn Oliver Justine Pissot Iyana Moore Madison Gree Ryanne Allen Khamil Pierre	ridge G G t G G	Min 31:27 40:00 22:59 10:48 39:27 24:43 15:09 06:50	FG M-A 5-9 3-8 2-5 0-6 9-15 3-9 0-3 0-2	3P M-A 0-0 0-3 0-0 0-3 3-6 1-3 0-3 0-3 0-0	M-A 0 10-16 6-9 0-0 0-0 4-4 0-0 1-2	0R 7 3 1 0 3 1	DR T 10 1 4 2 0 3 1 0 0	ot Pi 17 2 7 3 3 0 0 3 6 2 2 2 0 1 1 3	FD 11 6 2 0 2 1 1 1	TP 20 12 4 0 25 7 1 1	7 1 0 1 1 0 4 0	5 2 0 1 2 3	1 5 0 0 4 3	BS 0 0 0 0 0 0 0 0	BA 0 0 1 0 0 0	10 3 2 9 5 -7	Dead Shootii 1 <sup>st</sup> FG% 3PT% FT% 2 <sup>nd</sup> FG% 3PT% FT% 3 <sup>rd</sup> FG%	Ball Reb 7-17 3-7 5-6 6-12 0-2 4-7 6-17	eriod 41.2 42.9 83.3 50.0 0.0 57.1 35.3 40.0
NO. 35 3 11 13 23 4 5	Name Sacha Washir Jordyn Cambi Jordyn Oliver Justine Pissot Iyana Moore Madison Gree Ryanne Allen	ridge G G t G G	Min 31:27 40:00 22:59 10:48 39:27 24:43 15:09	FG M-A 5-9 3-8 2-5 0-6 9-15 3-9 0-3	3P M-A 0-0 0-3 0-0 0-3 0-0 0-3 3-6 1-3 0-3	M-A ( 10-16 6-9 0-0 0-0 4-4 0-0 1-2 1-2	0R 7 3 1 0 3 1 0	DR T 10 1 4 2 0 3 1 0 0 0 0	OT PI 17 2 7 3 3 0 0 3 6 2 2 2 0 1 1 3 0 0	FD 11 6 2 0 2 1 1 1	TP 20 12 4 0 25 7 1 1 3	7 1 0 1 1 0 4	5 2 0 1 2 3 0 0 0	1 5 0 0 4 3 0	BS 0 0 0 0 0 0 0	BA 0 0 1 0 0 1 0	10 3 2 9 5 -7 -5	Dead Shootin 1 <sup>st</sup> FG% 3PT% FT% 2 <sup>nd</sup> FG% 3PT% 3 <sup>rd</sup> FG% 3PT%	Ball Reb ng By Pr 7-17 3-7 5-6 6-12 0-2 4-7 6-17 2-5	eriod 41.2 42.9 83.3 50.0 0.0 57.1 35.3 40.0 58.3
NO. 35 3 11 13 23 4 5 12	Name Sacha Washir Jordyn Cambu Jordyn Oliver Justine Pissot Iyana Moore Madison Gree Ryanne Allen Khamil Pierre Aga Makurat	ridge G G t G G	Min 31:27 40:00 22:59 10:48 39:27 24:43 15:09 06:50	FG M-A 5-9 3-8 2-5 0-6 9-15 3-9 0-3 0-2	3P M-A 0-0 0-3 0-0 0-3 3-6 1-3 0-3 0-3 0-0	M-A ( 10-16 6-9 0-0 0-0 4-4 0-0 1-2 1-2 0-0	0R 7 3 1 0 3 1 0 1 0 1	DR T 10 1 4 2 0 3 1 0 0 0 0	ot Pi 17 2 7 3 3 0 0 3 6 2 2 2 0 1 1 3	FD 11 6 2 0 2 1 1 1	TP 20 12 4 0 25 7 1 1	7 1 0 1 1 0 4 0	5 2 0 1 2 3 0 0	1 5 0 4 3 0 1	BS 0 0 0 0 0 0 0 0	BA 0 0 1 0 0 1 0 0 1 0 0	10 3 2 9 5 -7 -5 -3	Dead Shootii 1 <sup>st</sup> FG% 3PT% FT% 3PT% 3 <sup>rd</sup> FG% 3 <sup>rd</sup> FG% 3PT% FT%	Ball Reb 7-17 3-7 5-6 6-12 0-2 4-7 6-17 2-5 7-12	eriod 41.2 42.9 83.3 50.0 0.0 57.1 35.3 40.0 58.3 30.8
NO. 35 3 11 13 23 4 5 12 24	Name Sacha Washir Jordyn Cambi Jordyn Oliver Justine Pissot Iyana Moore Madison Gree Ryanne Allen Khamil Pierre Aga Makurat Ti	ridge G G t G G	Min 31:27 40:00 22:59 10:48 39:27 24:43 15:09 06:50	FG M-A 5-9 3-8 2-5 0-6 9-15 3-9 0-3 0-2	3P M-A 0-0 0-3 0-0 0-3 3-6 1-3 0-3 0-3 0-0 1-2	M-A 0 10-16 6-9 0-0 0-0 4-4 0-0 1-2 1-2 0-0 0-0 1-2	OR 7 3 1 0 3 1 0 1 0 1 0	DR T 10 1 4 2 0 3 1 0 0 0 0 0	от ри 17 2 7 3 3 0 0 3 6 2 2 2 2 2 0 1 1 3 0 0 1	FD 11 6 2 0 2 1 1 1	TP 20 12 4 0 25 7 1 1 3 0	7 1 0 1 1 0 4 0	5 2 0 1 2 3 0 0 0	1 5 0 4 3 0 1	BS 0 0 0 0 0 0 0 0	BA 0 0 1 0 0 1 0 0 1 0 0	10 3 2 9 5 -7 -5 -3	Dead Shootii 1 <sup>st</sup> FG% 3PT% FT% 2 <sup>nd</sup> FG% 3 <sup>rd</sup> FG% 3 <sup>rd</sup> FG% 4 <sup>th</sup> FG%	Ball Reb 7-17 3-7 5-6 6-12 0-2 4-7 6-17 2-5 7-12 4-13	eriod 41.2 42.9 83.3 50.0 0.0 57.1 35.3 40.0 58.3 30.8 0.0
NO. 35 3 11 13 23 4 5 12 24 Tear	Name Sacha Washir Jordyn Cambi Jordyn Oliver Justine Pissot Iyana Moore Madison Gree Ryanne Allen Khamil Pierre Aga Makurat Ti	ridge G G t G G	Min 31:27 40:00 22:59 10:48 39:27 24:43 15:09 06:50	FG M-A 5-9 3-8 2-5 0-6 9-15 3-9 0-3 0-2 1-2	3P M-A 0-0 0-3 0-0 0-3 3-6 1-3 0-3 0-3 0-0 1-2	M-A 0 10-16 6-9 0-0 0-0 4-4 0-0 1-2 1-2 0-0 0-0 1-2 1-2 0-0	OR 7 3 1 0 3 1 0 1 0 1 0	DR T 10 1 4 2 0 3 1 0 0 0 0 0	от ри 17 2 7 3 3 0 0 3 6 2 2 2 2 2 0 1 1 3 0 0 1	FD 11 6 2 0 2 1 1 1 1 0	TP 20 12 4 0 25 7 1 1 3 0	7 1 0 1 1 0 4 0 0 0	5 2 0 1 2 3 0 0 0 0 0 13	1 5 0 4 3 0 1 1 1 5	BS 0 0 0 0 0 0 0 0 0 0	BA 0 0 1 0 0 1 0 0 0 0 2	10 3 2 9 5 -7 -5 -3 1 3	Dead Shootii 1 <sup>41</sup> FG% 3PT% FT% 2 <sup>nd</sup> FG% 3PT% 5PT% 4 <sup>th</sup> FG% 3PT%	Ball Reb 7-17 3-7 5-6 6-12 0-2 4-7 6-17 2-5 7-12 4-13 0-6	eriod 41.2 42.9 83.3 50.0 0.0 57.1 35.3 40.0 58.3 30.8 0.0 75
NO. 35 3 11 13 23 4 5 12 24 Tear	Name Sacha Washir Jordyn Cambi Jordyn Oliver Justine Pissot Iyana Moore Madison Gree Ryanne Allen Khamil Pierre Aga Makurat Ti	ridge G G t G G	Min 31:27 40:00 22:59 10:48 39:27 24:43 15:09 06:50	FG M-A 5-9 3-8 2-5 0-6 9-15 3-9 0-3 0-2 1-2	3P M-A 0-0 0-3 0-0 0-3 3-6 1-3 0-3 0-3 0-0 1-2	M-A 0 10-16 6-9 0-0 0-0 4-4 0-0 1-2 1-2 0-0 0-0 1-2 1-2 0-0	OR 7 3 1 0 3 1 0 1 0 1 0	DR T 10 1 4 2 0 3 1 0 0 0 0 0	от ри 17 2 7 3 3 0 0 3 6 2 2 2 2 2 0 1 1 3 0 0 1	FD 11 6 2 0 2 1 1 1 1 0	TP 20 12 4 0 25 7 1 1 3 0	7 1 0 1 1 0 4 0 0 0	5 2 0 1 2 3 0 0 0 0 0 13	1 5 0 4 3 0 1 1 1 5	BS 0 0 0 0 0 0 0 0 0 0	BA 0 0 1 0 0 1 0 0 0 0 0	10 3 2 9 5 -7 -5 -3 1 3	Doad Shootii 1 <sup>41</sup> FG% 3PT% FT% 2 <sup>nd</sup> FG% 3 <sup>rd</sup> FG% 3 <sup>rd</sup> FG% 3 <sup>rd</sup> FG% 3 <sup>rd</sup> FG% 3PT% FT%	Ball Reb 7-17 3-7 5-6 6-12 0-2 4-7 6-17 2-5 7-12 4-13 0-6 6-8	eriod 41.2 42.9 83.3 50.0 0.0 57.1 35.3 40.0 58.3 30.8 0.0 75 39.0
NO. 35 3 11 13 23 4 5 12 24 Tear	Name Sacha Washir Jordyn Cambi Jordyn Oliver Justine Pissot Iyana Moore Madison Gree Ryanne Allen Khamil Pierre Aga Makurat Ti	ridge G G t G G	Min 31:27 40:00 22:59 10:48 39:27 24:43 15:09 06:50	FG M-A 5-9 3-8 2-5 0-6 9-15 3-9 0-3 0-2 1-2	3P M-A 0-0 0-3 0-0 0-3 3-6 1-3 0-3 0-3 0-0 1-2	M-A 0 10-16 6-9 0-0 0-0 4-4 0-0 1-2 1-2 0-0 0-0 1-2 1-2 0-0	OR 7 3 1 0 3 1 0 1 0 1 0	DR T 10 1 4 2 0 3 1 0 0 0 0 0	от ри 17 2 7 3 3 0 0 3 6 2 2 2 2 2 0 1 1 3 0 0 1	FD 11 6 2 0 2 1 1 1 1 0	TP 20 12 4 0 25 7 1 1 3 0	7 1 0 1 1 0 4 0 0 0	5 2 0 1 2 3 0 0 0 0 0 13	1 5 0 4 3 0 1 1 1 5	BS 0 0 0 0 0 0 0 0 0 0	BA 0 0 1 0 0 1 0 0 0 0 2	10 3 2 9 5 -7 -5 -3 1 3	Dead Shootii 1 <sup>st</sup> FG% 3PT% FT% 2 <sup>nd</sup> FG% 3PT% FT% 3 <sup>rd</sup> FG% 3PT% FT% GM FG%	Ball Reb 7-17 3-7 5-6 6-12 0-2 4-7 6-17 2-5 7-12 4-13 0-6 6-8 23-59	eriod 41.2 42.9 83.3 50.0 0.0 57.1 35.3 40.0 58.3 30.8 0.0 75 39.0 25.0
NO. 35 3 11 13 23 4 5 12 24 Tear	Name Sacha Washir Jordyn Cambi Jordyn Oliver Justine Pissot Iyana Moore Madison Gree Ryanne Allen Khamil Pierre Aga Makurat Ti	idge G G t G ne	Min 31:27 40:00 22:59 10:48 39:27 24:43 15:09 06:50	FG M-A 5-9 3-8 2-5 0-6 9-15 3-9 0-3 0-2 1-2	3P M-A 0-0 0-3 0-0 0-3 3-6 1-3 0-3 0-3 0-0 1-2	M-A 0 10-16 6-9 0-0 0-0 4-4 0-0 1-2 1-2 0-0 0-0 1-2 1-2 0-0	OR 7 3 1 0 3 1 0 1 0 1 0	DR T 10 1 4 2 0 3 1 0 0 0 0 0	от ри 17 2 7 3 3 0 0 3 6 2 2 2 2 2 0 1 1 3 0 0 1	FD 11 6 2 0 2 1 1 1 1 0	TP 20 12 4 0 25 7 1 1 3 0	7 1 0 1 1 0 4 0 0 0	5 2 0 1 2 3 0 0 0 0 0 13	1 5 0 4 3 0 1 1 1 5	BS 0 0 0 0 0 0 0 0 0 0	BA 0 0 1 0 0 1 0 0 0 0 2	10 3 2 9 5 -7 -5 -3 1 3	Dead Shootii 1 <sup>41</sup> FG% 3PT% FT% 2 <sup>nd</sup> FG% 3PT% 5PT% 4 <sup>th</sup> FG% 3PT% FT% GM FG% 3PT% FT%	Ball Reb ng By P 7-17 3-7 5-6 6-12 0-2 4-7 6-17 2-5 7-12 4-13 0-6 6-8 23-59 5-20	eriod 41.2 42.9 83.3 50.0 0.0 57.1 35.3 40.0 58.3 30.8 0.0 75 39.0 25.0 66.7
NO. 35 3 11 13 23 4 5 12 24 Tear Tota	Name Sacha Washir Jordyn Cambr Jordyn Oliver Justine Pissot Iyana Moore Madison Gree Madison Gre	idge G G t G ne Stags	Min 31:27 40:00 22:59 10:48 39:27 24:43 15:09 06:50 08:37 Vand	FG M-A 5-9 3-8 2-5 0-6 9-15 3-9 0-3 0-2 1-2 23-59	3P M-A 0-0 0-3 0-0 0-3 3-6 1-3 0-3 0-0 1-2 5-20	M-A 0 10-16 6-9 0-0 0-0 4-4 0-0 1-2 1-2 1-2 0-0 22-33	OR 7 3 1 0 3 1 0 1 0 1 1 7	DR T 10 1 4 2 0 3 1 0 0 0 0 20 3	or Pi 17 2 7 3 3 0 0 3 6 2 2 2 0 1 1 3 0 0 1 1 3 7 10	FD 11 6 2 0 2 1 1 1 1 0 0 2 2 1 1 1 0 0 2 2 1 1 1 1	TP 20 12 4 0 25 7 1 1 3 0 73	7 1 0 1 1 0 4 0 0 0	5 2 0 1 2 3 0 0 0 0 0 0 0 13 echn	1 5 0 0 4 3 0 1 1 1 5 ical	BS 0 0 0 0 0 0 0 0 0 0 0 0 0 0 0 0 0 0 0	BA 0 0 1 0 0 1 0 0 0 1 0 0 0 2 1 5::N	10 3 2 9 5 -7 -5 -3 1 3	Dead Shootii 1 <sup>41</sup> FG% 3PT% FT% 2 <sup>nd</sup> FG% 3PT% 5PT% 4 <sup>th</sup> FG% 3PT% FT% GM FG% 3PT% FT%	Ball Reb ng By P 7-17 3-7 5-6 6-12 0-2 4-7 6-17 2-5 7-12 4-13 0-6 8 23-59 5-20 22-33	eriod 41.2 42.9 83.3 50.0 0.0 57.1 35.3 40.0 58.3 30.8 0.0 75 39.0 25.0 66.7
NO. 35 3 11 13 23 4 5 12 24 Tear Tota	Name Sacha Washir Jordyn Cambi Jordyn Oliver Justine Pissot Iyana Moore Madison Gree Ryanne Allen Khamil Pierre Aga Makurat Ti	idge G G t G ne Stags	Min 31:27 40:00 22:59 10:48 39:27 24:43 15:09 06:50 08:37	FG M-A 5-9 3-8 2-5 0-6 9-15 3-9 0-3 0-2 1-2 23-59	3P M-A 0-0 0-3 0-0 0-3 3-6 1-3 0-3 0-3 0-0 1-2	m-A 0 10-16 6-9 0-0 0-0 0-0 4-4 0-0 1-2 1-2 0-0 22-33	OR 7 3 1 0 3 1 0 1 0 1 1 7 5	DR T 10 1 4 2 0 3 1 0 0 0 0 20 3	от ри 17 2 7 3 3 0 0 3 6 2 2 2 2 2 0 1 1 3 0 0 1	FD 11 6 2 0 2 1 1 1 1 0 0 2 2 1 1 1 0 0 2 2 1 1 1 1	TP 20 12 4 0 25 7 1 1 3 0	7 1 0 1 1 0 4 0 0 1 4 0 0 1 4 Te	5 2 0 1 2 3 0 0 0 0 0 0 0 0 1 3 echn	1 5 0 4 3 0 1 1 1 5 ical	BS 0 0 0 0 0 0 0 0 0 0 0 0 0 0 0 0 0 0 0	BA 0 0 1 0 0 1 0 0 0 0 0 0 2 s::N	10 3 2 9 5 -7 -5 -3 1 3	Dead Shootii 1 <sup>41</sup> FG% 3PT% FT% 2 <sup>nd</sup> FG% 3PT% 5PT% 4 <sup>th</sup> FG% 3PT% FT% GM FG% 3PT% FT%	Ball Reb ng By P 7-17 3-7 5-6 6-12 0-2 4-7 6-17 2-5 7-12 4-13 0-6 8 23-59 5-20 22-33	eriod 41.2 42.9 83.3 50.0 0.0 57.1 35.3 40.0 58.3 30.8 0.0 75 39.0 25.0 66.7
NO. 35 3 11 13 23 4 5 12 24 7 Tear Tota Bigg	Name Sacha Washir Jordyn Cambu Jordyn Cliver Justine Pissot Iyana Moore Madison Gree Ryanne Allen Madison Gree Ryanne Allen Khamil Pierre Aga Makurat n Is Sest lead	idge G G t G ne <u>Stags</u> 1 (1 <sup>st</sup> 7:37) 1	Min 31:27 40:00 22:59 10:48 39:27 24:43 15:09 06:50 08:37 Vand	FG M-A 5-9 3-8 2-5 0-6 9-15 3-9 0-3 0-2 1-2 23-59 23-59 (1-2) (1-	3P M-A 0-0 0-3 0-0 0-3 3-6 1-3 0-3 0-0 1-2 5-20	m-A 0 10-16 6-9 0-0 0-0 0-0 4-4 0-0 1-2 1-2 0-0 22-33	OR 7 3 1 0 3 1 0 1 0 1 1 7 5	DR T 10 1 4 2 0 3 1 0 0 0 20 3 tags	or Pr 17 2 3 0 3 0 3 0 3 0 4 2 2 2 2 0 1 1 3 0 0 1 1 3 7 10 Vand	FD 111 6 2 0 2 1 1 1 1 0 0 2 2 1 1 1 0 0 2 2 1	TP 20 12 4 0 25 7 1 1 3 0 7 3 7 7 1 1 3 0 7 7 3 Perio	7 1 0 1 1 0 4 0 0 0 14 Te d by 1st	5 2 0 1 2 3 0 0 0 0 0 1 3 chn 2 2nd	1 5 0 4 3 0 1 1 1 15 ical	BS 0 0 0 0 0 0 0 0 0 0 0 0 0 0 0 0 0 0 0	BA 0 0 1 0 0 1 0 0 0 0 2 5::N	10 3 2 9 5 -7 -5 -3 1 3	Dead Shootii 1 <sup>41</sup> FG% 3PT% FT% 2 <sup>nd</sup> FG% 3PT% 5PT% 4 <sup>th</sup> FG% 3PT% FT% GM FG% 3PT% FT%	Ball Reb ng By P 7-17 3-7 5-6 6-12 0-2 4-7 6-17 2-5 7-12 4-13 0-6 8 23-59 5-20 22-33	eriod 41.2 42.9 83.3 50.0 0.0 57.1 35.3 40.0 58.3 30.8 0.0 75 39.0 25.0 66.7
NO. 35 3 11 13 23 4 5 12 24 Tear Tota Bigg Best	Name Sacha Washir Jordyn Cambu Jordyn Cliver Justine Pissot Iyana Moore Madison Gree Ryanne Allen Madison Gree Ryanne Allen Khamil Pierre Aga Makurat n Is Sest lead	idge G G t G ne <u>Stags</u> 1 (1 <sup>£1</sup> 7:37) 1	Min 31:27 40:00 22:59 10:48 39:27 24:43 15:09 06:50 08:37 Vand 4 (3 <sup>rd</sup> 0	FG M-A 5-9 3-8 2-5 0-6 9-15 3-9 0-3 0-2 1-2 23-59 V F 01) 15 F	3P M-A 0-0 0-3 0-0 0-3 3-6 1-3 0-3 0-3 1-2 5-20 5-20	m-A 0 10-16 6-9 0-0 0-0 0-0 4-4 0-0 1-2 1-2 0-0 22-33	OR 7 3 1 0 3 1 0 1 0 1 1 7 5 1 0 1 1 7 5	DR T 10 1 4 2 0 3 1 0 0 0 0 0 0 0 0 1 1 0 0 0 0 1 1 0 0 0 0 1 1 1 1 1 1 1 1 1 1 1 1 1	or         Pi           17         2           7         3           0         3           6         2           2         2           0         1           3         0           1         3           0         0           1         3           37         14           Vande           21	FD 111 6 2 0 2 1 1 1 1 0 0 2 2 1 1 1 0 0 2 2 1	TP 20 12 4 0 25 7 1 1 3 0 73	7 1 0 1 1 0 4 0 0 1 4 0 0 1 1 4 0 0 1 1 4 0 0 1 1 1 1	5 2 0 1 2 3 0 0 0 0 0 0 0 0 1 3 echn	1 5 0 4 3 0 1 1 1 5 ical	BS 0 0 0 0 0 0 0 0 0 0 0 0 0 0 0 0 0 0 0	BA 0 0 1 0 0 1 0 0 0 0 0 0 2 s::N	10 3 2 9 5 -7 -5 -3 1 3	Dead Shootii 1 <sup>41</sup> FG% 3PT% FT% 2 <sup>nd</sup> FG% 3PT% 5PT% 4 <sup>th</sup> FG% 3PT% FT% GM FG% 3PT% FT%	Ball Reb ng By P 7-17 3-7 5-6 6-12 0-2 4-7 6-17 2-5 7-12 4-13 0-6 8 23-59 5-20 22-33	eriod 41.2 42.9 83.3 50.0 0.0 57.1 35.3 40.0 58.3 30.8 0.0 75 39.0 25.0 66.7
NO. 35 35 3 11 13 23 4 5 12 24 7 Tear Tota Bigg Best Lead	Name Sacha Washir Jordyn Cambu Jordyn Oliver Justine Pissot Iyana Moore Madison Gree Ryanne Allen Khamil Pierre Aga Makurat m Is Piest lead Scoring Run	idge G G t G ne <u>Stags</u> 1 (1 <sup>41</sup> 7:37) 1 10(4 <sup>th</sup> 3:10) 1	Min 31:27 40:00 22:59 10:48 39:27 24:43 15:09 06:50 08:37 Vand 4 (3 <sup>rd</sup> 0	FG M-A 5-9 3-8 2-5 0-6 9-15 3-9 0-3 0-2 1-2 23-59 V (1) 15)	3P M-A 0-0 0-3 0-0 0-3 3-6 1-3 0-3 0-3 1-2 5-20 5-20	M-A 0 10-16 6-9 0-0 0-0 1-2 1-2 1-2 0-0 22-33 rom ers	OR 7 3 1 0 3 1 0 1 0 1 1 1 5 8 9 9 9 9 9 9 9 9 9 9 9 9 9	DR T 10 1 4 2 0 3 1 0 0 0 0 0 0 0 20 3 tags 11 24	Vandd Va	FD 111 6 2 2 2 1 1 1 1 0 3 24	TP 20 12 4 0 25 7 1 1 3 0 7 3 7 7 1 1 3 0 7 7 3 Perio	7 1 0 1 1 0 4 0 0 14 Te d by 1st 17	5 2 0 1 2 3 0 0 0 0 0 1 3 chn 2 2nd	1 5 0 4 3 0 1 1 1 15 ical	BS 0 0 0 0 0 0 0 0 0 0 0 0 0 0 0 0 0 0 0	BA 0 0 1 0 0 1 0 0 0 0 2 5::N	10 3 2 9 5 -7 -5 -3 1 3	Dead Shootii 1 <sup>41</sup> FG% 3PT% FT% 2 <sup>nd</sup> FG% 3PT% 5PT% 4 <sup>th</sup> FG% 3PT% FT% GM FG% 3PT% FT%	Ball Reb ng By P 7-17 3-7 5-6 6-12 0-2 4-7 6-17 2-5 7-12 4-13 0-6 8 23-59 5-20 22-33	eriod 41.2 42.9 83.3 50.0 0.0 57.1 35.3 40.0 58.3 30.8 0.0 75 39.0 25.0 66.7

NASHVILLE, Tenn. - The Vanderbilt women's basketball team moved to 3-0 on the year, as the Commodores picked up a 73-70 victory over Fairfield on Sunday at Memorial Gymnasium.

Junior lyana Moore scored a season-high 25 points and hit three 3-pointers for the second-straight contest, while junior Sacha Washington recorded a double-double for the second-consecutive game by scoring 20 points and pulling down a career-best 17 rebounds. Washington flirted with her first career triple-double, as she dished out a career-best seven assists against the Stags. Graduate student Jordyn Cambridge also recorded double-digit points for the Dores with a 12-point effort.

Vanderbilt held a 14-point lead going into the fourth quarter at 59-45 but had to withstand a late rally from Fairfield. Washington nailed a jump shot to put the Commodores up 67-54 with 5:45 left to play. After Washington's bucket, the Stags went on a 16-4 run to pull to within a point of the Dores at 71-70 with 1:07 remaining in the contest.

The Commodore defense stood tall in the final minute of play, as Vanderbilt kept Fairfield off the scoreboard down the stretch. Washington would extend Vandy's lead to three at 73-70 after making a pair of clutch free throws with two seconds on the clock. Cambridge would seal the deal for the Dores on the ensuing possession, as she collected a steal to secure a three-point win.

The Commodores collected 15 steals in the contest and forced Fairfield into 26 turnovers, which led to 21 points for Vandy. The Dores also pulled down 17 offensive rebounds, which led to 19-5 advantage in second chance points.

# **GAME RECAPS**

		Re	cord: 3																_
NO. Name		Min	FG M-A	3P M-A	FT M-A	Reb	OUNDS		FD	тр	AS	то	sт	Blo BS	CKS RA	<b>*/-</b>	Shootir 1at EG%	ng By Pe 6-16	ariod 37.
22 Caitlin Sta	lev	E 15:10	3.4	0-0	2-3		2 2	5	2	8	0	3	0	2	1	6	3PT%	4-8	50
3 Alexis Me		3 37:49	9-11	4-6	1-1	0	3 3	3	9	23	6	3	2	0	0	-1	FT%	0-0	
10 Acacia Ha			4-14	4-10	4-4		1 1	2	2	16	4	3	1	o	3	5	and EG%	3-10	30
14 Teresa Fa			2-10	2-9	0-0		4 4	2	0	6	3	3	1	0	1	-5	3PT%	1-7	14
32 Karris Alle			3-7	0-2	0-0		3 4	2	0	6	1	0	1	0	0	-12	ET%	5-6	83
2 Aalivah Pi	tts	23:00	2-5	1-4	2-2	0	5 5	1	1	7	0	4	1	1	Ő	-10	and EG%	8-15	53
21 Odeth Bet	ancourt	17:35	2-4	0-0	1-2	2	2 4	2	1	5	0	1	1	0	0	-4	3PT%	6-10	60
33 Josie Gilv		18:10	1-2	1-1	0-0		3 3	4	0	3	Ő	0	1	1	Ő	11	FT%	3-3	1
13 Jailynn Br	មា	07:15	0-0	0-0	0-0	0	0 0	1	0	0	0	0	0	1	0	-5	4th EG%	9-16	F.F
eam		10					2 3	1		0		1					4" FG% 3PT%	1-7	14
otals			26-57	12-32	10-12		25 29	22	15	74	14	18	8	5	5	-3	FT%	2-3	66
otars			20 07	TE OF	10 12				. 10	14		echn					GM FG%	26-57	45
											16	ecnn	cal	Foul	S::N	ONE	GM FG% 3PT%	26-57	45
																	FT%	10-12	83
																		Ball Rebo	-
anderbilt - 77		Re	cord: 4	0													Dead	Dan Trebs	
			FG	3P	FT		ounds		buls	ΤР	AS	то	ST		cks	<b>*/-</b>		ng By Pe	
IO. Name		Min	M-A	M-A	M-A	OR D			FD				-	BS	BA		1 <sup>st</sup> FG%	6-15	4
35 Sacha Wa		F 36:05	6-10	0-0	4-8		5 10	4	7	16	2	2	5	4	0	6	3PT%	2.4	50
3 Jordyn Ca		3 37:30	2-12	0-3	7-9		9 13	4	5	11	8	8	3	0	0	7	FT%	4-5	
11 Jordyn Ol		3 28:38	7-8	0-0	1-2		5 10	0	1	15	2	1	1	0	1	-5	2 <sup>nd</sup> FG%	5-17	29
13 Justine Pi		3 20:18	3-9	2-6	1-2		22	2	2	9	0	1	0	1	0	4	3PT%	1-6	16
23 Iyana Mor		3 35:19	1-10	1-5	2-4		12	1	5	5	3	1	1	0	1	8	FT%	2-5	
4 Madison 0		16:00	1-5	1-4	0-0		0 1	1	0	3	0	3	1	0	1	0	3rd FG%	9-21	43
21 Bella LaC		01:37	0-0	0-0	0-0		12	0	0	0	0	0	0	0	0	-3	3PT%	1-6	16
5 Ryanne A		01:15	0-0	0-0	0-0		0 0	0	0	0	0	0	0	0	0	-3	FT%	4-7	5
12 Khamil Pi		04:32	0-3	0-0	0-0		0 2	2	0	0	0	2	0	0	2	0	4 <sup>th</sup> FG%	5-13	3
2 Jada Brov		02:07	0-0	0-0	0-0		0 0	0	0	0	0	0	0	0	0	-4	3PT%	5-9	58
24 Aga Maku		16:10	5-9	5-7	3-4		1 2	0	2	18	2	1	1	0	0	6	FT%	8-12	6
	itchell	00:30	0-0	0-0	0-0		0 0	1	0	0	0	0	0	0	0	-1	GM FG%	25-66	3
							36			0		0					3PT%	9-25	3
eam			25-66	9-25	18-29	23 2	27 50	15	22	77	17	19	12	5	5	3	FT%	18-29	6
'eam			20.00														Dood	Ball Rebo	ound
eam			20.00								те	echn	cal	Foul	s::N	ONE	Dead		
eam	WKU	Vandy		ointo	kom	1 Miles		velu								ONE	Dead		
eam otals	WKU 1 (1 <sup>st</sup> 8:33) 1		/P	oints		WP			Р	erio	dby	Peri	od S	Scori	ng	ONE	Dead		
Team Totals Biggest lead	1 (1 <sup>st</sup> 8:33) 1	1 (3 <sup>rd</sup> 4	/ P 54) T	oints urnov		WF	D 1	4	E		d by 1st	Peri 2nd	od S Brd	Scori 4th	ng IOT	ONE	Duad		
eam Totals Biggest lead Best Scoring F	1 (1 <sup>st</sup> 8:33) 1 Run 6(2 <sup>nd</sup> 9:02)	1 (3 <sup>rd</sup> 4:	/ P 54) T 54) P	urnov aint	ers	1	D 1 4 3	4	E	erio KU	dby	Peri 2nd	od S Brd	Scori	ng	ONE	Diad		
14 Aiyana Mi Team Totals Biggest lead Best Scoring F Lead Changes Times Tied	1 (1 <sup>st</sup> 8:33) 1 Run 6(2 <sup>nd</sup> 9:02)	1 (3 <sup>rd</sup> 4:	/ P 54) T 54) P	urnov aint	ers I Chanc	1	0 1 4 3 2 2	4 2 6	w	κu	d by 1st	Peri 2nd 12	od S Brd 25	ath 2	<b>ng</b> TOT 74	ONE	Dead		
eam Totals Biggest lead Best Scoring I Lead Changes	1 (1 <sup>st</sup> 8:33) 1 Run 6(2 <sup>nd</sup> 9:02) 8 7	1 (3 <sup>rd</sup> 4:	/ P 54) T 54) P S	urnov aint econd	ers I Chanc	1) 2) ce 2	0 1 4 3 2 2 6 1	4 2 6 5	w		d by 1st	Peri 2nd 12	od S Brd 25	ath 2	ng IOT	ONE	Duad		

NASHVILLE, Tenn. – A total of three Vanderbilt women's basketball players collected a double-double against Western Kentucky on Wednesday night, as the Commodores collected a thrilling 77-74 victory over the Hilltoppers at Memorial Gymnasium.

Graduate students Jordyn Cambridge and Jordyn Oliver, along with junior Sacha Washington each strung together a double-double on the stat sheet. Cambridge flirted with a triple-double against WKU, as she recorded a game-best 13 rebounds to go along with 11 points and eight assists. Oliver added 15 points and 10 rebounds to her ledger, while Washington posted her third-straight double-double with a 16-point, 10-rebound performance.

Freshman Aga Makurat provided an offensive punch off the bench for the Commodores. The 6-2 guard from Poland registered a career-high 18 points while hitting a season-best five 3-point fields in 16 minutes of action against the Hilltoppers.

With the win, Vanderbilt remains perfect to begin the 2023-24 season, as the Dores now stand at 4-0 on the year. It marks the second-straight season that Vandy has opened back-to-back campaigns perfect through four games. The last time Vanderbilt began two-consecutive seasons with four-straight wins came back during the 2008-09 and 2009-10 campaigns.

The two teams traded blows through the opening two quarters, as there were six lead changes in the first 20 minutes of play. Makurat gave the Commodores a 31-28 lead going into the half, as she sank a 3-point shot from the corner right before the halftime buzzer.

Vanderbilt saw its lead grow to as many as 11 points in the third quarter, as a layup from Washington put the Dores up 46-35 with 4:54 remaining in the stanza. Western Kentucky battled back and took a 53-52 advantage in the closing seconds of the third. Vandy once again ended a quarter with a buzzer-beating shot, this time coming from Cambridge, whose layup gave Vanderbilt a 54-53 lead going into the night's final frame.

Things were just as tight in the fourth, as the two teams were knotted up at 63-all with five minutes left to play. The Commodores got back-to-back 3-pointers from junior Iyana Moore and Makurat to go up 69-63 with 4:17 left to play.

The Hilltoppers would not go quietly, as WKU pulled to within a point of Vandy at 73-72 with 39 seconds left on the clock. Vanderbilt was clutch at the free throw line down the stretch, as the Dores went 4-for-4 at the charity stripe in the closing 15 seconds to secure the three-point victory.

Game 5 - Ala	ıba	m	a S	ita	te	<u>-</u>	N	I,	8	8-	-4	2							
Alabama St 42	Re	cord: 0-	6																
		FG	3P	FT	Re	boun	ds	Fou	ıls					Blo	ocks		Shooti	na By P	eriod
NO. Name	Min	M-A	M-A	M-A	OR	DR 1	гот	PF	FD	тр	AS	то	ST	BS	BA	+/-	1 <sup>st</sup> FG%	3-10	30.0%
20 Cordasia Harris F	27:35	4-9	0-0	5-10	6	6	12	2	7	13	0	1	2	2	1	-27	3PT%	2.4	50.0%
21 Shmya Ward F	10:04	0-1	0-0	0-0	0	3	3	5	0	0	1	1	0	0	0	-14	FT%	2-2	100%
4 DaKiyah Sanders G	24:26	2-5	2-3	1-2	1	3	4	0	2	7	1	3	0	0	0	-38	2 <sup>nd</sup> FG%	3-11	27.3%
13 Ariana Simmons G	14:24	1-4	0-0	0-0	2	0	2	1	0	2	0	6	0	0	0	-31	3PT%	2-4	50.0%
24 Whitney Dunn G	25:16	4-13	3-7	0-0	2	0	2	0	2	11	1	4	1	0	1	-35	FT%	0-0	0%
2 Ryin Tillis	07:31	0-1	0-0	0-0	1	0	1	1	1	0	0	1	0	0	0	-13	3rd FG%	4-15	26.7%
5 Solangelei Akridge	24:07	1-6	0-0	0-0	1	з	4	2	1	2	2	4	0	0	1	-20	3PT%	0-1	0.0%
15 Ashley Gray	12:19	0-0	0-0	2-2	0	1	1	1	2	2	0	1	0	0	0	-14	FT%	8-14	57.1%
23 Che'Mya Carouthers	11:01	0-2	0-1	0-0	0		0	1	1	0	1	1	2	0	0	-19	4th FG%	3-15	20.0%
12 Kristian Jackson	16:14	0-1	0-0	0-2	0	1	1	3	1	0	2	1	5	0	0	-4	3PT%	1.2	50.0%
30 Anaja Hall	15:52	1-4	0-0	1-2	0		0	1	1	з	0	0	0	1	0	-12	FT%	1-4	25%
0 Alyssa Green-White	08:28	0-2	0-0	2-2	0		2	1	1	2	0	0	0	0	0	-1	GM FG%	13-51	25.5%
7 Summer Hicks	04:54	0-3	0-0	0-0	1	0	1	1	0	0	0	0	0	0	0	-2	3PT%	5-11	45.5%
Team					4		5			0		2					FT%	11-20	55.0%
Totals		13-51	5-11	11-20	18	20	38	19	19	42	8	25	10	3	3	-46	Dead	Ball Reb	ounds: 5, 0
											т	echr	ical	Fou	Is::N	ONE			
Vanderbilt - 88	Re	cord: 5-															-		
		FG	3P	FT		bour		Fo		тр	AS	то	ST		ocks	+/-		ng By P	priod
NO. Name	Min	M-A	M-A	M-A			тот		FD		-	-	-	BS	BA		1 <sup>st</sup> FG%	15-18	83.3%
35 Sacha Washington F		10-13	0-0	4-7	1	6	7	з	5	24	1	1	з	0	3	49	3PT%	4-4	100.0%
3 Jordyn Cambridge G	27:42	5-7	0-1	3-5	1	2	3	0	з	13	7	2	5	0	0	42	FT%	2-4	50%
11 Jordyn Oliver G	21:20	1-3	0-0	1-1	1	5	6	0	1	3	3	1	2	0	0	17	2 <sup>nd</sup> FG%	3-13	23.1%
13 Justine Pissott G 23 Ivana Moore G	19:20	5-8 4-6	3-5	3-3	0	1	1	2	3	16 9	0	0	0	0	0	31 43	3PT%	0-6	0.0%
23 Iyana Moore G 4 Madison Greene	22:11	4-6	0-1	0-1	0	0	2	3	1	9	4	4	0	0	0	43	FT%	2.2	100%
24 Aga Makurat	20:40	4-8	3-5	0-0	0	0	0	2	2	11	2	2	0	1	0	15	3rd FG%	7-12	58.3%
14 Aiyana Mitchell	20:40	4-8	0-0	0-0	1	3	4	1	2	2	0	0	0	0	0	-4	3PT%	1-3	33.3%
12 Khamil Pierre	16:04	4-7	0-0	0-0	3	2	5	3	0	8	3	1	3	2	0	31	FT%	5-8	62.5%
2 Jada Brown	09:19	0-1	0-1	0-0	0	0	0	1	0	0	2	2	1	0	0	1	4 <sup>th</sup> FG%	10-16	62.5%
5 Ryanne Allen	09:25	1-3	0-2	0-0	0	2	2	1	1	2	1	0	0	0	0	-1	3PT%	2-4	50.0%
21 Bella LaChance	06:31	0-0	0-0	0-0	0	0	0	0	1	0	0	1	0	0	0	-3	FT%	2-3	66.7%
Team					1	1	2		-	0		0				1 -	GM FG% 3PT%	35-59	59.3% 41.2%
Totals		35-59	7-17	11-17	8	24	32	19	19	88	24	16	15	3	3	46	FT%	11-17	64.7%
Totals		00 00	/ 1/		0	24	02	10	10	00					uls::N				ounds: 2.0
												ecili	icai	FUL	15	ONE	Dead	Dan Heb	Junua. E. U
ASU	VAND		Points	from		ASU	VA	NDY	1 г	Der	hoi	by D	erio	4 5/	orin	a			
Biggest lead 0 (1 <sup>st</sup> 10:00) 4	18 (4 <sup>th</sup> 1	:32)	Turno	vers		8	3	35	1 F	1 01					th T				
Best Scoring Run 5(2nd 3:54)	18(4 <sup>th</sup> 6	36)	Paint			14	4	18	1 F		-	-	-	-	-	-			
Lead Changes 0		5	Secon	d Char	ce	11	-	8	11	AS	U	10	8	16	8 4	\$2			
Times Tied 0		1	Fast B	reaks		2	1	4	1 L										
Time with Lead 00:00	39:21		Bench			9	2	23	1 ľ	AN	DY	36	8	20	24 8	38			
							· · · ·								_				

NASHVILLE, Tenn. – The Vanderbilt women's basketball team pounced on Alabama State early on Monday and never looked back, as the Commodores defeated the Lady Hornets, 88-42, in Memorial Gymnasium.

Vanderbilt had a total of nine different players score a basket in the win over Alabama State. Junior Sacha Washington paced the Commodores with a season-high 24-point performance. Sophomore Justine Pissott registered a career-best 16 points, while graduate student Jordyn Cambridge tallied 13 points and seven assists. Freshman Aga Makurat scored double-digit points for the second-straight game with an 11-point effort off the bench for Vanderbilt.

With the victory, Vanderbilt improved to 5-0 on the year. Coupled with last season's 5-0 start, it marks the first time since the 2003-04 and 2004-05 campaigns that the Commodores have begun back-to-back seasons at 5-0.

Vanderbilt shot a season-best 59.3% from the field in the victory, while limiting ASU to 25.5% from the floor. The Commodores outscored the Lady Hornets 35-8 in points off turnovers, while Vandy held a 48-14 edge in points in the paint.

The Dores used an offensive barrage to separate themselves from the Lady Hornets in the opening quarter, as Vanderbilt outscored Alabama State 36-10 in the first stanza. The 36 points scored in the first were the most points the Dores have registered in any quarter this season.

Vanderbilt maintained a double-digit lead for the remainder of the contest against Alabama State. The Commodores used an 18-0 run between the third and fourth quarters to take a 46-point lead at 80-34 with 6:36 left to play. Vanderbilt led by as many as 48 points down the stretch before the Dores walked away with a 46-point victory.

LAS VEGAS – The Vanderbilt women's basketball team got a 21-point performance from junior Iyana Moore, while graduate student Jordyn Cambridge collected a double-double, as the Commodores defeated Iowa State, 68-53, on Friday during the first game of the South Point Thanksgiving Shootout.

Moore overcame a slow start to record her second 20-plus point performance of the season, as all 21 of her points were scored over the final three quarters of play. The junior scored nine points in the second quarter and used a personal 7-2 run in the frame to turn a 13-12 Vanderbilt lead into a 20-14 advantage. The Murfreesboro, Tennessee, native was also clutch down the stretch for Vanderbilt, as she registered eight points in the fourth quarter and went 4-of-5 from the free throw line.

Meanwhile, Cambridge recorded her third double-double of the season with a 12-point, 11-rebound performance against the Cyclones. Sophomore Justine Pissott and freshman Aga Makurat each tallied nine points in the win, while all nine players who played for Vanderbilt scored at least two points against ISU.

With the victory, Vanderbilt moves to 6-0 on the season. It is the first time since the 2011-12 campaign that the Commodores have opened a season with six-straight wins.

The two teams traded blows in the opening quarter, as Vanderbilt trailed lowa State, 12-11, after 10 minutes of play. Junior Sacha Washington scored the first points of the second quarter to give Vanderbilt a 13-12 lead, then Moore would go on to score seven of the game's next nine points to put the Commodores up by six points at 20-14. Vanderbilt allowed only four points in the second quarter to give the Dores a 28-16 advantage going into the locker room.

Vanderbilt led by as many as 15 points in the third quarter, as a pair of free throws from Moore put the Dores up 35-20 with 6:56 left to play in the frame. Iowa State would go on a 20-4 run from that point to cut the Vandy lead to a single point at 41-40 with a minute remaining in the third. Moore came up clutch again to close the third, as she sank a pair of free throws to give her team a 43-40 lead going into the final quarter.

The Commodores opened the fourth on an 11-3 run to take a double-digit lead they would never relinquish. Vanderbilt led by as many as 17 points in the fourth quarter before claiming a 15-point victory over lowa State.

Vanderbilt - 68		Be	cord: 6-																	
			FG	3P	FT	Re	bound	is F	ouls	тр	AS	то	ST	Blo	cks	+/-	1	Shootin	ng By Pe	eriod
NO. Name		Min	M-A	M-A	M-A		DR TO		F FD		-			BS	BA			FG%	5-18	27.8%
35 Sacha Wash			2-4	0-0	2-2	1			1 2	6	0	2	3	1	0	20		3PT%	1-11	9.1%
3 Jordyn Camb		34:55	4-11	2-5	2-2	0	11 1			12	3	1	2	0	1	15		FT%	0-0	0%
11 Jordyn Olive			1-3	0-0	0-0	3		в .		2	з	1	1	1	0	28		FG%	7-16	43.8%
13 Justine Pisso			3-7	3-7	0-0	0			1 0	9	1	0	0	0	0	3		3PT%	2-6	33.3%
23 Iyana Moore	G	35:52	6-17	0-8	9-10	3		5 .		21	3	1	1	0	0	19		FT%	1-1	100%
24 Aga Makurat		23:23	3-9	1-5	2-2	0			2 1	9	1	1	0	0	0	10	3rd I		5-15	33.3%
4 Madison Gre		16:41	2-3	1-2	0-0	0	0 0			5	1	0	1	0	0	0		ЗРТ%	1-6	16.7%
12 Khamil Pierre		10:05	1-5	0-0	0-0	0			2 2	2	1	2	0	0	0	-15		FT%	4-4	100%
5 Ryanne Aller		04:50	1-2	0-1	0-0				0 0		0	0	2	0	1	-5		FG%	6-12	50.09
Team						2		7		0		0						3PT%	3-5	60.0%
Totals			23-61	7-28	15-16	9	28 3	7 1	6 15	68	13	8	10	2	2	15		FT%	10-11	90.9%
											Te	chr	lical	Fou	ls::N	ONE	GM I		23-61	37.7%
																	1 3	3PT%	7-28	25.09
																		FT%	15-16	
owa St. 53		Be	cord: 2	2																
owa St 53		Re	cord: 2-	2 3P	FT	Ret	ound	sF	ouls					Blo	cks			Dead E		ounds: 1,
owa St 53 NO. Name		Re			FT M-A		ound			тр	AS	то	ST	Blo	CKS BA	+/-		Dead E	Ball Rebo	ounds: 1, eriod
	/ F		FG	3P		OR		T PI	FD	<b>TP</b>	<b>AS</b>	<b>то</b> 3	<b>ST</b> 0			*/- -5	1 <sup>st</sup> 1	Dead E	Ball Rebo	aunds: 1, ariod 31.3%
NO. Name	/ F	Min	FG M-A	3P M-A	M-A	08	DR TO	T PI	FD 2		-		÷.,	BS	BA		1 <sup>st</sup> 1	Dead E Shootin FG%	Ball Rebo ng By Pe 5-16	ariod 31.3% 11.1%
NO. Name 5 Nyamer Diev	F	Min 28:26	FG M-A 4-12	3P M-A 1-4	M-A 1-2	0R 0 2 2	ов то 3 3 3 5 4 6	T P1	FD 2 2 1	10 11 4	2	3	0	85 2 0 0	BA 1 1 0	-5	1 <sup>st</sup>   1 <sup>st</sup>   5	Dead E Shootir FG% 3PT%	Ball Rebo ng By Pe 5-16 1-9	ariod 31.3% 11.1% 33.3%
NO. Name 5 Nyamer Diev 24 Addy Brown	ou C	Min 28:26 35:46	FG M-A 4-12 5-10	3P M-A 1-4 0-4	M-A 1-2 1-1	0R 2 2 0	оя то 3 3 3 5 4 6 2 2	T P1 5 1 0	PD 2 2 1 3	10 11 4 3	2 3 1 4	3 3 0 1	0 0 0 1	85 2 0	ва 1	-5 -15	1 <sup>st</sup>   3 1 <sup>st</sup>   3	Dead E Shootin FG% 3PT% FT%	Ball Rebo ng By Pe 5-16 1-9 1-3	ariod 31.3% 11.1% 33.3% 18.2%
NO. Name 5 Nyamer Diev 24 Addy Brown 0 Isnelle Natab	ou C nger G	Min 28:26 35:46 10:42	FG M-A 4-12 5-10 2-5	3P M-A 1-4 0-4 0-0	M-A 1-2 1-1 0-0	0R 2 2 0	ов то 3 3 3 5 4 6	T P1	PD 2 2 1 3	10 11 4 3 6	2 3 1 4 2	3 3 0	0 0 0	85 2 0 0	BA 1 1 0	-5 -15 -2	1 <sup>st</sup>   1 <sup>st</sup>   2 <sup>nd</sup>	Dead E Shootin FG% 3PT% FT% FG%	Ball Rebo 5-16 1-9 1-3 2-11	ariod 31.3% 11.1% 33.3% 18.2% 0.0%
NO. Name 5 Nyamer Diev 24 Addy Brown 0 Isnelle Natab 13 Hannah Bela	ou C nger G s G	Min 28:26 35:46 10:42 32:04	FG M-A 4-12 5-10 2-5 1-6	3P M-A 1-4 0-4 0-0 0-4	M-A 1-2 1-1 0-0 1-2	0R 2 2 0 2	оя то 3 3 3 5 4 6 2 2	T P1 5 1 0 1 2	FD 2 2 1 3 0 2	10 11 4 3	2 3 1 4	3 3 0 1 3 2	0 0 0 1	85 2 0 0 0	BA 1 1 0 0	-5 -15 -2 -15	1 <sup>st</sup>   1 <sup>st</sup>   2 <sup>nd</sup>	Dead E Shootin FG% 3PT% FT% FG% 3PT% FG% SPT%	Ball Rebo 5-16 1-9 1-3 2-11 0-1	ariod 31.3% 11.1% 33.3% 18.2% 0.0% 0%
NO. Name 5 Nyamer Diew 24 Addy Brown 0 Isnelle Natab 13 Hannah Bela 23 Kelsey Joens	ou C nger G s G	Min 28:26 35:46 10:42 32:04 25:17	FG M-A 4-12 5-10 2-5 1-6 2-9	3P M-A 1-4 0-4 0-0 0-4 2-7	M-A 1-2 1-1 0-0 1-2 0-0	0R 2 2 0 2 1	DR TO 3 3 3 5 4 6 2 2 2 4	T PI	FD 2 2 1 3 0 2 5	10 11 4 3 6 3 14	2 3 1 4 2	3 3 0 1 3	0 0 0 1 2	85 2 0 0 0 0	BA 1 1 0 0	-5 -15 -2 -15 -6	1 <sup>st</sup>   2 <sup>nd</sup>   3 <sup>rd</sup>	Dead E Shootin FG% 3PT% FT% FG% 3PT% FG% SPT%	Ball Rebo 5-16 1-9 1-3 2-11 0-1 0-0	ariod 31.39 11.19 33.39 18.29 0.09 09 58.89
NO. Name 5 Nyamer Diev 24 Addy Brown 0 Isnelle Natab 13 Hannah Bela 23 Kelsey Joens 2 Arianna Jack 55 Audi Crooks 1 Jalynn Bristo	Fou C nger G son	Min 28:26 35:46 10:42 32:04 25:17 19:38 23:31 21:20	FG M-A 4-12 5-10 2-5 1-6 2-9 1-2 6-9 1-5	3P M-A 1-4 0-4 0-0 0-4 2-7 1-2 0-0 0-0	M-A 1-2 1-1 0-0 1-2 0-0 0-0 2-5 0-0	0R 2 2 0 2 1 0 2 1 0 2	DR         TO           3         3           3         5           4         6           2         2           2         4           2         3           4         6	T PI 5 1 0 1 2 2 1 2 3	PD 2 2 1 3 0 2 5 1 1	10 11 4 3 6 3 14 2	2 3 1 4 2 5 0 2	3 3 0 1 3 2 3 1	0 0 1 2 0 0 0	85 2 0 0 0 0 0 0 0 0 0	BA 1 1 0 0 0 0 0 0 0 0	-5 -15 -2 -15 -6 -10 -10 -10	1 <sup>st</sup>   2 <sup>nd</sup>   3 <sup>rd</sup>	Dead E Shootin FG% 3PT% FT% FG% 3PT% FT% FG%	Ball Rebo 5-16 1-9 1-3 2-11 0-1 0-0 10-17	ariod 31.3% 11.1% 33.3% 18.2% 0.0% 0% 58.8% 40.0%
NO. Name 5 Nyamer Diev 24 Addy Brown 0 Isnelle Natab 13 Hannah Bela 23 Kelsey Joen 2 Arianna Jack 55 Audi Crooks 1 Jalynn Bristo 4 Shantavia Dá	Fou C nger G son	Min 28:26 35:46 10:42 32:04 25:17 19:38 23:31	FG M-A 4-12 5-10 2-5 1-6 2-9 1-2 6-9	3P M-A 1-4 0-4 0-0 0-4 2-7 1-2 0-0	M-A 1-2 1-1 0-0 1-2 0-0 0-0 2-5	0R 2 2 0 2 1 0 2 0 2 0 2 0 2 0 2 0 2 0 2 0	DR TO 3 3 3 5 4 6 2 2 2 4 2 3 4 4 6 8 0 0	т ри 5 1 1 2 1 2 3 3 0	PD 2 2 1 3 0 2 5 1 1	10 11 4 3 6 3 14 2 0	2 3 1 4 2 5 0	3 3 0 1 3 2 3 1 0	0 0 1 2 0 0	85 2 0 0 0 0 0 0 0 0	BA 1 1 0 0 0 0 0	-5 -15 -2 -15 -6 -10 -10	1 <sup>st</sup>   2 <sup>nd</sup>   3 <sup>rd</sup>	Dead E Shootir FG% 3PT% FG% 3PT% FG% 3PT% 3PT%	Ball Rebo 5-16 1-9 1-3 2-11 0-1 0-0 10-17 2-5	ariod 31.3% 11.1% 33.3% 18.2% 0.0% 58.8% 40.0% 50%
NO. Name 5 Nyamer Diev 24 Addy Brown 0 Isnelle Natab 13 Hannah Bela 23 Kelsey Joens 2 Arianna Jack 55 Audi Crooks 1 Jalynn Bristo 4 Shantavia Da Team	Fou C nger G son	Min 28:26 35:46 10:42 32:04 25:17 19:38 23:31 21:20	FG M-A 4-12 5-10 2-5 1-6 2-9 1-2 6-9 1-5 0-0	3P M-A 1-4 0-4 0-0 0-4 2-7 1-2 0-0 0-0 0-0 0-0	M-A 1-2 1-1 0-0 1-2 0-0 0-0 2-5 0-0 0-0 0-0	0R 0 2 2 0 2 1 0 2 1 0 2 0 0 2 0 0 0	DR TO 3 3 3 5 4 6 2 2 2 4 2 3 4 4 6 8 0 0 3 3	T PH 5 1 0 1 2 1 2 3 0 0	2 2 1 3 0 2 5 1 0	10 11 4 3 6 3 14 2 0	2 3 1 4 2 5 0 2 0	3 3 0 1 3 2 3 1 0 0	0 0 1 2 0 0 0 0 0	85 2 0 0 0 0 0 0 0 0 0 0 0	BA 1 1 0 0 0 0 0 0 0 0 0 0	-5 -15 -2 -15 -6 -10 -10 -10 -10 -2	1 <sup>st</sup>   2 <sup>nd</sup>   3 <sup>rd</sup>   3 <sup>rd</sup>	Dead E Shootin FG% 3PT% FT% FG% 3PT% FG% 3PT% FT%	Ball Rebo 5-16 1-9 1-3 2-11 0-1 0-0 10-17 2-5 2-4	eriod 31.3% 11.1% 33.3% 18.2% 0.0% 58.8% 40.0% 50% 35.7%
NO. Name 5 Nyamer Diev 24 Addy Brown 0 Isnelle Natab 13 Hannah Bela 23 Kelsey Joens 2 Arianna Jack 55 Audi Crooks 1 Jalynn Bristo 4 Shantavia Da Team	Fou C nger G son	Min 28:26 35:46 10:42 32:04 25:17 19:38 23:31 21:20	FG M-A 4-12 5-10 2-5 1-6 2-9 1-2 6-9 1-5	3P M-A 1-4 0-4 0-0 0-4 2-7 1-2 0-0 0-0	M-A 1-2 1-1 0-0 1-2 0-0 0-0 2-5 0-0 0-0 0-0	0R 0 2 2 0 2 1 0 2 1 0 2 0 0 2 0 0 0	DR TO 3 3 3 5 4 6 2 2 2 4 2 3 4 4 6 8 0 0	T PH 5 1 0 1 2 1 2 3 0 0	2 2 1 3 0 2 5 1 0	10 11 4 3 6 3 14 2 0	2 3 1 4 2 5 0 2	3 3 0 1 3 2 3 1 0	0 0 1 2 0 0 0	85 2 0 0 0 0 0 0 0 0 0	BA 1 1 0 0 0 0 0 0 0 0	-5 -15 -2 -15 -6 -10 -10 -10	1 <sup>st</sup>   2 <sup>nd</sup>   3 <sup>rd</sup>   3 <sup>rd</sup>   1	Dead E Shootin FG% 3PT% FT% FG% 3PT% FG% 3PT% FT% FG%	<b>ball Rebo</b> <b>5-16</b> 1-9 1-3 2-11 0-1 0-0 10-17 2-5 2-4 5-14	eriod 31.3% 11.1% 33.3% 18.2% 0.0% 58.8% 40.0% 58.8% 40.0% 55.7% 16.7%
NO. Name 5 Nyamer Diev 24 Addy Brown 0 Isnelle Natab 13 Hannah Bela 23 Kelsey Joens 2 Arianna Jack 55 Audi Crooks 1 Jalynn Bristo 4 Shantavia Da Team	Fou C nger G son	Min 28:26 35:46 10:42 32:04 25:17 19:38 23:31 21:20	FG M-A 4-12 5-10 2-5 1-6 2-9 1-2 6-9 1-5 0-0	3P M-A 1-4 0-4 0-0 0-4 2-7 1-2 0-0 0-0 0-0 0-0	M-A 1-2 1-1 0-0 1-2 0-0 0-0 2-5 0-0 0-0 0-0	0R 0 2 2 0 2 1 0 2 1 0 2 0 0 2 0 0 0	DR TO 3 3 3 5 4 6 2 2 2 4 2 3 4 4 6 8 0 0 3 3	T PH 5 1 0 1 2 1 2 3 0 0	2 2 1 3 0 2 5 1 0	10 11 4 3 6 3 14 2 0	2 3 1 4 2 5 0 2 0 19	3 3 0 1 3 2 3 1 0 0 16	0 0 1 2 0 0 0 0 0 3	BS 2 0 0 0 0 0 0 0 0 0 0 2	BA 1 1 0 0 0 0 0 0 0 0 0 2	-5 -15 -2 -15 -6 -10 -10 -10 -10 -2	1 <sup>st</sup>   2 <sup>nd</sup>   3 <sup>rd</sup>   3 <sup>rd</sup>   1	Dead E Shootir FG% 3PT% FT% FG% 3PT% FG% 3PT% FG% 3PT% FG% 3PT% FT%	<b>ball Rebo</b> <b>5-16</b> 1-9 1-3 2-11 0-1 0-0 10-17 2-5 2-4 5-14 1-6	ariod 31.3% 11.1% 33.3% 18.2% 0.0% 0.% 58.8% 40.0% 50% 35.7% 16.7% 66.7%
NO. Name 5 Nyamer Diev 24 Addy Brown 0 Isnelle Natab 13 Hannah Bela 23 Kelsey Joens 2 Arianna Jack 55 Audi Crooks 1 Jalynn Bristo 4 Shantavia Da Team	Fou C nger G son	Min 28:26 35:46 10:42 32:04 25:17 19:38 23:31 21:20	FG M-A 4-12 5-10 2-5 1-6 2-9 1-2 6-9 1-5 0-0	3P M-A 1-4 0-4 0-0 0-4 2-7 1-2 0-0 0-0 0-0 0-0	M-A 1-2 1-1 0-0 1-2 0-0 0-0 2-5 0-0 0-0 0-0	0R 0 2 2 0 2 1 0 2 1 0 2 0 0 2 0 0 0	DR TO 3 3 3 5 4 6 2 2 2 4 2 3 4 4 6 8 0 0 3 3	T PH 5 1 0 1 2 1 2 3 0 0	2 2 1 3 0 2 5 1 0	10 11 4 3 6 3 14 2 0	2 3 1 4 2 5 0 2 0 19	3 3 0 1 3 2 3 1 0 0 16	0 0 1 2 0 0 0 0 0 3	BS 2 0 0 0 0 0 0 0 0 0 0 2	BA 1 1 0 0 0 0 0 0 0 0 0 2	-5 -15 -2 -15 -6 -10 -10 -10 -2 -15	1 <sup>st</sup>   2 <sup>nd</sup>   3 <sup>rd</sup>   4 <sup>th</sup>   GM	Dead E Shootin FG% 3PT% FT% FG% 3PT% FG% 3PT% FG% 3PT% FT% FG% 3PT% FG% 3PT%	Ball Rebo ag By Pi 5-16 1-9 1-3 2-11 0-1 0-0 10-17 2-5 2-4 5-14 1-6 2-3	sunds: 1, ariod 31.3% 11.1% 33.3% 18.2% 0.0% 0.0% 0.0% 58.8% 40.0% 558.8% 40.0% 558.8% 40.0% 558.8% 40.0% 558.8% 40.0% 558.8% 40.0% 50% 35.7% 16.7% 37.9%
NO. Name 5 Nyamer Diev 24 Addy Brown 0 Isnelle Natab 13 Hannah Bela 23 Kelsey Joens 2 Arianna Jack 55 Audi Crooks 1 Jalynn Bristo 4 Shantavia Da Team	Fou C nger G son	Min 28:26 35:46 10:42 32:04 25:17 19:38 23:31 21:20	FG M-A 4-12 5-10 2-5 1-6 2-9 1-2 6-9 1-5 0-0	3P M-A 1-4 0-4 0-0 0-4 2-7 1-2 0-0 0-0 0-0 0-0	M-A 1-2 1-1 0-0 1-2 0-0 0-0 2-5 0-0 0-0 0-0	0R 0 2 2 0 2 1 0 2 1 0 2 0 0 0 0	DR TO 3 3 3 5 4 6 2 2 2 4 2 3 4 4 6 8 0 0 3 3	T PH 5 1 0 1 2 1 2 3 0 0	2 2 1 3 0 2 5 1 0	10 11 4 3 6 3 14 2 0	2 3 1 4 2 5 0 2 0 19	3 3 0 1 3 2 3 1 0 0 16	0 0 1 2 0 0 0 0 0 3	BS 2 0 0 0 0 0 0 0 0 0 0 2	BA 1 1 0 0 0 0 0 0 0 0 0 2	-5 -15 -2 -15 -6 -10 -10 -10 -2 -15	1 <sup>st</sup>   2 <sup>nd</sup>   3 <sup>rd</sup>   4 <sup>th</sup>   GM	Dead E Shootin FG% 3PT% FT% FG% 3PT% FT% FG% 3PT% FT% FG% 5F% FG%	Ball Rebo 5-16 1-9 1-3 2-11 0-1 10-17 2-5 2-4 5-14 1-6 2-3 22-58	ariod 31.3% 11.1% 33.3% 18.2% 0.0% 0.0% 58.8% 40.0% 58.8% 40.0% 558.8% 40.0% 558.8% 40.0% 558.8% 40.0% 558.8% 40.0% 56.7% 16.7% 37.9% 19.0%
NO. Name 5 Nyamer Diev 24 Addy Brown 0 Isnelle Natab 13 Hannah Bela 23 Kelsey Joens 2 Arianna Jack 55 Audi Crooks 1 Jalynn Bristo 4 Shantavia Da Team	Fou C nger G s G son w wkins	Min 28:26 35:46 10:42 32:04 25:17 19:38 23:31 21:20 03:16	FG M-A 4-12 5-10 2-5 1-6 2-9 1-2 6-9 1-5 0-0	3P M-A 1-4 0-4 0-0 0-4 2-7 1-2 0-0 0-0 0-0 0-0	M-A 1-2 1-1 0-0 1-2 0-0 0-0 2-5 0-0 0-0 0-0	0R 0 2 2 0 2 1 0 2 1 0 2 0 0 0 0	DR TO 3 3 3 5 4 6 2 2 2 4 2 3 4 4 6 8 0 0 3 3	T PH 5 1 0 1 2 1 2 3 0 0	2 2 1 3 0 2 5 1 0	10 11 4 3 6 3 14 2 0	2 3 1 4 2 5 0 2 0 19	3 3 0 1 3 2 3 1 0 0 16	0 0 1 2 0 0 0 0 0 3	BS 2 0 0 0 0 0 0 0 0 0 0 2	BA 1 1 0 0 0 0 0 0 0 0 0 2	-5 -15 -2 -15 -6 -10 -10 -10 -2 -15	1 <sup>st</sup>   2 <sup>nd</sup>   3 <sup>rd</sup>   4 <sup>th</sup>   GM	Dead E Shootin FG% 3PT% FG% FG% 3PT% FG% 3PT% FG% 3PT% FC% 3PT% FG% 3PT% FG% 3PT% FG%	Ball Rebo <b>9 By P</b> 5-16 1-9 1-3 2-11 0-1 0-0 10-17 2-5 2-4 5-14 1-6 2-3 22-58 4-21 5-10	sunds: 1, sriod 31.3% 11.1% 33.3% 18.2% 0.0% 58.8% 40.0% 50% 35.7% 16.7% 66.7% 37.9% 19.0% 50.0%
NO. Name 5 Nyamer Diev 24 Addy Brown 0 Isnelle Natab 13 Hannah Bela 23 Kelsey Joens 2 Arianna Jack 55 Audi Crooks 1 Jalynn Bristo 4 Shantavia Da Team	VAN	Min 28:26 35:46 10:42 32:04 25:17 19:38 23:31 21:20	FG M-A 4-12 5-10 2-5 1-6 2-9 1-2 6-9 1-5 0-0 22-58	3P M-A 1-4 0-4 0-4 2-7 1-2 0-0 0-0 0-0 0-0 1-2 0-0 0-0 0-0 0-0	MA 1-2 1-1 0-0 1-2 0-0 0-0 2-5 0-0 0-0 0-0 5-10	0R 0 2 0 2 0 2 1 0 2 0 2 0 2 0 2 0 2 0 2 0	DR         TO           3         3           3         5           4         6           2         2           4         4           6         8           0         0           3         3           29         38	T P 5 1 2 1 2 3 0 3 1 5 3 1 5 0 0 3 1 5 5 1 1 2 2 5 0 0 1 5 5 1 1 2 2 5 5 1 1 2 2 5 5 5 1 1 2 2 5 5 5 5	FD 2 2 1 3 0 2 5 1 0 0 5 16	10 11 4 3 6 3 14 2 0 53	2 3 1 4 2 5 0 2 0 19 19	3 3 0 1 3 2 3 1 0 0 16	0 0 1 2 0 0 0 0 0 0 0	85 2 0 0 0 0 0 0 0 0 0 0 0 0 0 0 0 0 0 0	BA 1 1 0 0 0 0 0 0 0 0 0 0 0 0 0	-5 -15 -2 -15 -6 -10 -10 -10 -2 -15	1 <sup>st</sup>   2 <sup>nd</sup>   3 <sup>rd</sup>   4 <sup>th</sup>   GM	Dead E Shootin FG% 3PT% FG% FG% 3PT% FG% 3PT% FG% 3PT% FC% 3PT% FG% 3PT% FG% 3PT% FG%	Ball Rebo <b>9 By P</b> 5-16 1-9 1-3 2-11 0-1 0-0 10-17 2-5 2-4 5-14 1-6 2-3 22-58 4-21 5-10	93.8% punds: 1, ariod 31.3% 11.1% 33.3% 18.2% 0.0% 0% 58.8% 40.0% 50% 35.7% 16.7% 66.7% 19.0% 50.0% punds: 3,
NO. Name 5 Nyamer Diev 24 Addy Brown 0 Isnelle Natab 13 Hannah Bela 2 Ketsey Joen 2 Arianna Jack 5 Audi Crocks 1 Jalynn Bristo 4 Shantavia Di Team Totals	VAN	Min 28:26 35:46 10:42 32:04 25:17 19:38 23:31 21:20 03:16	FG M-A 4-12 5-10 2-5 1-6 2-9 1-2 6-9 1-5 0-0 22-58	3P M-A 1-4 0-4 0-0 0-4 2-7 1-2 0-0 0-0 0-0 0-0	MA 1-2 1-1 0-0 1-2 0-0 0-0 2-5 0-0 0-0 0-0 5-10 from	0R 0 2 0 2 0 2 1 0 2 0 2 0 2 0 2 0 2 0 2 0	DR         TO           3         3           3         5           4         6           2         2           4         4           6         8           0         0           3         3           29         38	T PH 5 1 0 1 2 1 2 3 0 0	FD 2 2 1 3 0 2 5 1 0 0 5 16	10 11 4 3 14 2 0 53	2 3 1 4 2 5 0 2 0 19 19	3 3 0 1 3 2 3 1 0 0 16 schr	0 0 1 2 0 0 0 0 0 0 0 0 0 0 0 0 0 0 0 0	2 0 0 0 0 0 0 0 0 0 0 0 0 0 0 0 0 0 0 0	BA 1 1 0 0 0 0 0 0 0 0 0 0 0 0 0	-5 -15 -2 -15 -6 -10 -10 -10 -2 -15	1 <sup>st</sup>   2 <sup>nd</sup>   3 <sup>rd</sup>   4 <sup>th</sup>   GM	Dead E Shootin FG% 3PT% FG% FG% 3PT% FG% 3PT% FG% 3PT% FC% 3PT% FG% 3PT% FG% 3PT% FG%	Ball Rebo <b>9 By P</b> 5-16 1-9 1-3 2-11 0-1 0-0 10-17 2-5 2-4 5-14 1-6 2-3 22-58 4-21 5-10	sunds: 1, sriod 31.3% 11.1% 33.3% 18.2% 0.0% 58.8% 40.0% 50% 35.7% 16.7% 66.7% 37.9% 19.0% 50.0%
No. Name Nyamer Die Addy Brown Isnelle Natab Hannah Bela Za Kriama, Jack Shantavia D: Team Totats Biggest lead	VAN           17 (4 <sup>th</sup> 1:09)	Min 28:26 35:46 10:42 32:04 25:17 19:38 23:31 21:20 03:16 03:16	FG M-A 4-12 5-10 2-5 1-6 2-9 1-2 6-9 1-2 6-9 1-2 6-9 1-2 6-9 1-2 5-3 0-0 22-58	3P M-A 1-4 0-4 0-4 2-7 1-2 0-0 0-0 0-0 0-0 0-0 0-0 0-0 0	MA 1-2 1-1 0-0 1-2 0-0 0-0 2-5 0-0 0-0 0-0 5-10 from	0R 0 2 0 2 0 2 1 0 2 0 2 0 2 0 2 0 2 0 2 0	DR         TO           3         3           3         5           4         6           2         2           4         4           6         8           0         0           3         3           29         38           /AN         1	T PM 5 1 0 1 2 2 1 2 2 3 3 1 3 1 3 1 5 5 1 1 2 2 0 0 0 5 5 1 1 1 2 2 0 0 0 0 1 1 1 2 2 0 0 0 0 0 0	FD 2 2 1 3 0 2 5 1 0 0 5 16	10 11 4 3 6 3 14 2 0 53	2 3 1 4 2 5 0 2 0 19 19	3 3 0 1 3 2 3 1 0 0 16 schr	0 0 1 2 0 0 0 0 0 0 0 0 0 0 0 0 0 0 0 0	85 2 0 0 0 0 0 0 0 0 0 0 0 0 0 0 0 0 0 0	BA 1 1 0 0 0 0 0 0 0 0 0 0 0 0 0	-5 -15 -2 -15 -6 -10 -10 -10 -2 -15	1 <sup>st</sup>   2 <sup>nd</sup>   3 <sup>rd</sup>   4 <sup>th</sup>   GM	Dead E Shootin FG% 3PT% FG% FG% 3PT% FG% 3PT% FG% 3PT% FC% 3PT% FG% 3PT% FG% 3PT% FG%	Ball Rebo <b>9 By P</b> 5-16 1-9 1-3 2-11 0-1 0-0 10-17 2-5 2-4 5-14 1-6 2-3 22-58 4-21 5-10	sunds: 1, sriod 31.3% 11.1% 33.3% 18.2% 0.0% 58.8% 40.0% 50% 35.7% 16.7% 66.7% 37.9% 19.0% 50.0%
No, Name     S. Nyamer Diev     S. Nyamer Diev     Za Addy Brown     O Isnelle Natab     Iannah Bela     Xatesy Joen     Za Ketsey Joen     Za Ketsey Joen     Za Arianna Jask     Shardt Crocks     J Jalynn Bristo     A Shantawia D:     Team     Totals     Biggest lead     Best Scoring Rur	VAN 17 (4 <sup>th</sup> 1:09) 11(3 <sup>rd</sup> 9:41)	Min 28:26 35:46 10:42 32:04 25:17 19:38 23:31 21:20 03:16	FG M-A 4-12 5-10 2-5 1-6 2-9 1-5 0-0 22-58 53) 01)	3P M-A 1-4 0-4 0-4 2-7 1-2 0-0 0-0 0-0 0-0 0-0 0-0 0-0 0-0 0-0 0	MA 1-2 1-1 0-0 1-2 0-0 2-5 0-0 0-0 2-5 0-0 0-0 5-10 from vers	08 0 2 2 0 2 2 0 2 2 1 0 2 2 0 0 2 2 0 0 9 3	DR         TO           3         3           3         5           4         6           2         2           2         4           2         4           6         8           0         0           3         3           29         38           /AN         14           18	5 5 1 2 1 2 3 3 1 5 3 1 5 5 1 1 2 2 3 3 1 5 5 5 1 1 2 2 5 5 5 1 1 1 2 2 5 5 5 5	FD 2 2 1 3 0 2 5 1 0 0 5 16	10 11 4 3 6 3 14 2 0 0 53	2 3 1 4 2 5 0 2 0 19 19 Te	3 3 0 1 3 2 3 1 0 0 16 schr	0 0 1 2 0 0 0 0 0 0 0 0 0 0 0 0 0 0 0 0	2 0 0 0 0 0 0 0 0 0 0 0 0 0 0 0 0 0 0 0	BA 1 1 1 0 0 0 0 0 0 0 0 0 0 0 0 0	-5 -15 -2 -15 -6 -10 -10 -10 -2 -15	1 <sup>st</sup>   2 <sup>nd</sup>   3 <sup>rd</sup>   4 <sup>th</sup>   GM	Dead E Shootin FG% 3PT% FG% FG% 3PT% FG% 3PT% FG% 3PT% FG% 3PT% FG% 3PT% FG% 3PT% FG%	Ball Rebo <b>9 By P</b> 5-16 1-9 1-3 2-11 0-1 0-0 10-17 2-5 2-4 5-14 1-6 2-3 22-58 4-21 5-10	sunds: 1, sriod 31.3% 11.1% 33.3% 18.2% 0.0% 58.8% 40.0% 50% 35.7% 16.7% 66.7% 37.9% 19.0% 50.0%
5 Nyamer Dies 24 Addy Brown 0 Isnelle Natab 13 Hannah Bela 23 Kelsey Joen 2 Arianna Jack 55 Audi Crocks 1 Jalynn Bristo 4 Shantavia Da Team Totals Biggest lead	VAN           17 (4 <sup>th</sup> 1:09)	Min 28:26 35:46 10:42 32:04 25:17 19:38 23:31 21:20 03:16 03:16	FG M-A 4-12 5-10 2-5 1-6 2-9 1-5 0-0 22-58 53) 	3P M-A 1-4 0-4 0-4 2-7 1-2 0-0 0-0 0-0 0-0 0-0 0-0 0-0 0-0 0-0 0	1-2 1-1 0-0 1-2 0-0 2-5 0-0 0-0 5-10 from vers d Char	08 0 2 2 0 2 2 0 2 2 1 0 2 2 0 0 2 2 0 0 9 3	DR         TO           3         3           3         5           4         6           2         2           4         4           6         8           0         0           3         3           29         38           /AN         1	T PM 5 1 0 1 2 2 1 2 2 3 3 1 3 1 3 1 5 5 1 1 2 2 0 0 0 5 5 1 1 1 2 2 0 0 0 0 1 1 1 2 2 0 0 0 0 0 0	FD 2 2 2 1 3 3 2 2 1 3 3 2 2 2 1 1 3 3 2 2 2 1 1 3 2 2 2 2	10 11 4 3 6 3 14 2 0 0 53	2 3 1 4 2 5 0 2 0 19 19 Te	3 3 0 1 3 2 3 1 0 0 16 schr	0 0 1 2 0 0 0 0 0 0 0 0 0 0 0 0 0 0 0 0	85 2 0 0 0 0 0 0 0 0 0 0 0 0 0	BA 1 1 1 0 0 0 0 0 0 0 0 0 0 0 0 0	-5 -15 -2 -15 -6 -10 -10 -10 -2 -15	1 <sup>st</sup>   2 <sup>nd</sup>   3 <sup>rd</sup>   4 <sup>th</sup>   GM	Dead E Shootin FG% 3PT% FG% FG% 3PT% FG% 3PT% FG% 3PT% FG% 3PT% FG% 3PT% FG% 3PT% FG%	Ball Rebo <b>9 By P</b> 5-16 1-9 1-3 2-11 0-1 0-0 10-17 2-5 2-4 5-14 1-6 2-3 22-58 4-21 5-10	sunds: 1, sriod 31.3% 11.1% 33.3% 18.2% 0.0% 58.8% 40.0% 50% 35.7% 16.7% 66.7% 37.9% 19.0% 50.0%

#### 2023-24 VANDERBILT WOMEN'S BASKETBALL GAME NOTES

# **GAME RECAPS**

LAS VEGAS – The Vanderbilt women's basketball team got a career-best 28-point performance from graduate student Jordyn Cambridge on Saturday to help the Commodores collect a 68-64 victory over Northern Iowa.

The Commodores leave Las Vegas going a perfect 2-0 at the South Point Thanksgiving Shootout, with wins over Iowa State and Northern Iowa. Vanderbilt improves to 7-0 to open the 2023-24 season. It marks the first time since the 2011-12 campaign that Vanderbilt has won seven-straight games to open a season.

Cambridge set new career highs in points (28) and field goals made (11), while she matched her single-game best performance in 3-point field goals made with five against Northern Iowa. The guard also added a season-best seven steals to her ledger, six of which came during the first 20 minutes of play. Cambridge was selected to the South Point Thanksgiving Shootout All-Tournament team after she averaged a team-best 20.0 points per game in Las Vegas.

Graduate student Jordyn Oliver, sophomore Justine Pissott, and freshman Khamil Pierre each registered eight points in the win. The Commodores shot 43.8% from the field in the game and outrebounded the Panthers, 39-34. Oliver just missed a double-double, as she pulled down a season-high 11 rebounds.

The Commodore defense forced UNI into 17 turnovers, which Vandy turned into 19 points.

Vanderbilt used a 10-3 spurt to open things up in the first quarter. Cambridge scored six of the Dores' 10 points during the run, then she capped off the frame with a 3-pointer in the corner to give Vandy a 17-12 advantage. Cambridge scored a total of nine points in the opening frame.

The Commodores turned up the defensive pressure in the second quarter. Vanderbilt opened the frame on an 11-0 run to take a 28-12 advantage. Cambridge would hit her third 3-point field of the half to give Vanderbilt a 17-point lead at 31-14 with 3:48 left before halftime. The Dores forced UNI into nine turnovers in the second quarter, as Vanderbilt collected six total steals in the frame to help the Commodores take a 38-23 lead into the locker room.

Vanderbilt got back-to-back 3-pointers from Cambridge and Pissott early in the third quarter to give the Commodores a game-high 18-point lead at 46-28. Vandy maintained a double-digit lead for the remainder of the frame, as Cambridge ended the stanza by converting an old-fashioned 3-point play to give Vanderbilt a 55-42 advantage going into the fourth.

The Dores had to withstand a 13-2 run by Northern Iowa early in the fourth quarter, as the Panthers made it a one-possession game at 60-57 after a 4-point play with 5:21 remaining. Vanderbilt responded with a 5-0 run of its own to push its advantage back out to eight points at 65-57 after freshman Madison Greene scored on a putback layup. Vanderbilt was able to keep UNI at arms-length during the closing minute of the game, as the Commodores walked away with a 68-64 win.

RALEIGH, N.C. – The Vanderbilt women's basketball team was handed its first loss of the 2023-24 season Wednesday night, as the Commodores fell at No. 5/10-ranked NC State, 70-62, as part of the ACC/SEC Challenge.

Vanderbilt got a double-digit performance from graduate student Jordyn Cambridge and junior Sacha Washington in the loss at NC State. Cambridge scored a team-best 15 points against the Wolfpack to extend her double-digit streak to 11 games dating back to the 2021-22 season. Meanwhile, Washington collected 14 points against the Wolfpack to register her sixth double-digit scoring performance this season. Graduate student Jordyn Oliver nearly had a double-double, as she registered nine points and a teambest eight rebounds.

The loss snaps Vanderbilt's seven-game winning streak to open the 2023-24 season, as the Commodores now hold a 7-1 overall record.

Vanderbilt outscored NC State 21-19 in points off the bench. Freshman Khamil Pierre scored a team-best eight bench points in 16 minutes of action. Vanderbilt shot 34.3% from the field against the Wolfpack, while NC State posted a 40% shooting percentage against the Commodores.

Both teams traded blows in the first quarter, as the frame featured five ties. Cambridge hit a pair of 3-pointers in the opening stanza, as the Commodores trailed the Wolfpack 13-11 after 10 minutes of play.

Vanderbilt used a 7-3 run early in the second stanza to take a 19-18 lead after Cambridge's third 3-point field goal of the half. NC State responded to Cambridge's trifecta with 11-consecutive points to retake a 29-19 lead and force Vanderbilt to call a timeout with 2:23 left before the half. Sophomore Ryanne Allen ended the drought with a 3-pointer as the Commodores went into the locker room trailing the Wolfpack by nine points at 35-26.

NC State scored the first seven points out of the half to push Vanderbilt's deficit to 16 points at 42-26 at the 8:30 mark of the third quarter. The Commodores couldn't pull to within single digits for the remainder of the quarter, as the Wolfpack took a 54-36 lead into the fourth.

Despite falling behind 26 points in the fourth quarter, the Commodores showed no quit in Raleigh. Vanderbilt was able to cut its deficit back to 16 points after Cambridge made a pair of free throws with 4:02 left to play. Cambridge's charity tosses sparked a 14-4 run that pulled the Commodores to within single digits of NC State at 70-62, which would be the final score.

JNI - 64	14		Re	cord: 1-4																	
NO 1	Name		Min	FG M-A	3P M-A	FT M-A	Re	ebou	nds TOT	FOL	IS FD	τр	AS	то	ST	Blo	CKS BA	+/-	Shooti 1st FG%	ng By P 4-15	eriod 26.7
	Shateah Wetering	F	30.08	2-6	1-4	1-1	3	5	8	2	3	6	2	2	0	0	0	-13	3PT%	1-9	11.1
	Grace Boffeli	F	34:31	9-13	0-1	7-10	0	6	6	4	7	25	2	2	2	2	1	2	ET%	3-3	10
	Maya McDermott	G	31:19	4-11	0-4	2-2	ō	5	5	2	2	10	4	2	2	0	1	5	2nd FG%	4-8	50.
2 (	Cailyn Morgan	G	19:44	0-4	0-4	0-0	0	3	3	2	1	0	0	2	0	0	0	-7	3PT%	1-5	20.
4 E	Emerson Green	G	26:02	0-4	0-2	0-0	0	3	3	1	0	0	4	з	0	0	1	-9	FT%	2-3	66.
22 1	Taryn Wharton		08:39	0-2	0-1	0-0	0	0	0	0	1	0	0	2	0	0	1	-9	3rd FG%	7-14	50.
24 H	Kayba Laube		23:17	6-10	6-10	3-3	0	0	0	3	2	21	0	2	1	0	0	5	3PT%	3-7	42.
	Katy Reyerson		01:49	0-0	0-0	0-0	0	0	0	0	0	0	0	0	0	0	0	-1	FT%	2-2	10
	Rachael Heittola		12:09	0-2	0-2	0-0	1	1	2	1	0	0	0	0	0	0	0	4	4th FG%	7-16	43.
	Riley Wright		12:22	1-1	0-0	0-0	0	3	3	0	3	2	1	0	0	0	0	3	3PT%	2-7	28.
eam							2	2	4			0		2					FT%	6-8	7
otals	s			22-53	7-28	13-16	6	28	34	15	19	64	13	17	5	2	4	-4	GM FG%	22-53	41.
													Te	chr	nical	Fou	ls::N	IONE	3PT%	7-28	25.
																			FT%	13-16	81.
																			Deed	Ball Reb	ounds:
	rbilt - 68																		Dead		
	Diff - 00		ne	cord: 7-0		ET	Po	hou	ado	Eou		_	_			Plo	oko			an Bu D	and and
10.1			Min	FG M-A	3P M-A	FT M-A		bou	nds TOT	Fou PF F		тр	AS	то	ST	Blo	CKS BA	+/-		ng By P	
	Name Sacha Washington	F	Min	FG	3P					PFF		<b>ТР</b> 4	<b>AS</b>	<b>то</b> 3	<b>ST</b> 0			*/-	Shooti		50.
35 \$	Name		Min	FG M-A	3P M-A	M-A	OR	DR	тот	PF F	D 1					BS	BA		Shooti 1 <sup>st</sup> FG%	8-16	50. 33.
35 5	Name Sacha Washington		Min 20:03	FG M-A 2-9	3P M-A 0-0	M-A 0-0	OR 0	DR 3	тот	PF F	1 5	4	2	3	0	BS 1	BA 0	7	Shooti 1 <sup>st</sup> FG% 3PT%	8-16 1-3	50. 33.
35 S	Name Sacha Washington Jordyn Cambridge	G	Min 20:03 39:30	FG M-A 2-9 11-18	3P M-A 0-0 5-8	M-A 0-0 1-2 1-2 1-2	0R 0 2	DR 3 4	тот 3 6	PF F 4 2	1 5	4 28 8 8	2	3	0 7	BS 1 1	ва 0 0	7 4	Shooti 1 <sup>st</sup> FG% 3PT% FT%	8-16 1-3 0-1	50. 33. 50.
35 S 3 . 11 . 13 . 23 I	Name Sacha Washington Jordyn Cambridge Jordyn Oliver Justine Pissott Iyana Moore	G	Min 20:03 39:30 30:00	FG M-A 2-9 11-18 3-5	3P M-A 0-0 5-8 1-1 1-3 0-2	M-A 0-0 1-2 1-2 1-2 1-5	0R 0 2 3 3 1	DR 3 4 8 3 3	3 6 11 6 4	PF F 4 4 2 0 3	1 5 1	4 28 8 8 5	2 3 6 1 0	3 2 1 0 1	0 7 0	BS 1 1 0	BA 0 0 0 0 0	7 4 -11 11 -5	Shooti 1 <sup>st</sup> FG% 3PT% FT% 2 <sup>nd</sup> FG%	8-16 1-3 0-1 9-18	50. 33. 50. 60.
35 9 3 11 1 13 1 23 1 24 /	Name Sacha Washington Jordyn Cambridge Jordyn Oliver Justine Pissott Iyana Moore Aga Makurat	G	Min 20:03 39:30 30:00 24:42 30:48 14:58	FG M-A 2-9 11-18 3-5 3-9 2-6 1-3	3P M-A 0-0 5-8 1-1 1-3 0-2 0-0	M-A 0-0 1-2 1-2 1-2 1-5 0-0	OR 0 2 3 3 1 1	DR 3 4 8 3 3 2	TOT 3 6 11 6 4 3	PF F 4 2 0 3 2	1 5 1 1 4 0	4 28 8 8 5 2	2 3 6 1 0	3 2 1 0 1	0 7 0 1 1 0	BS 1 1 0 0 0 1	BA 0 0 0 0 0 1	7 4 -11 11 -5 -2	Shooti 1 <sup>st</sup> FG% 3PT% FT% 2 <sup>nd</sup> FG% 3PT%	8-16 1-3 0-1 9-18 3-5	50. 33. 50. 60.
35 5 3 11 1 13 1 23 1 24 7 12 1	Name Sacha Washington Jordyn Cambridge Jordyn Oliver Justine Pissott Iyana Moore Aga Makurat Khamil Pierre	G	Min 20:03 39:30 30:00 24:42 30:48 14:58 19:50	FG M-A 2-9 11-18 3-5 3-9 2-6 1-3 4-8	3P M-A 0-0 5-8 1-1 1-3 0-2 0-0 0-0 0-0	M-A 0-0 1-2 1-2 1-2 1-5 0-0 0-0	OR 0 2 3 3 1 1 1	DR 3 4 8 3 3 2 1	TOT 3 6 11 6 4 3 2	PF F 4 2 0 3 2 2	1 5 1 1 4 D	4 28 8 8 5 2 8	2 3 6 1 0 1 0	3 2 1 0 1 1 1	0 7 0 1 1 3	BS 1 1 0 0 0 1 1	BA 0 0 0 0 0 1 0	7 4 -11 11 -5 -2 5	Shooti 1 <sup>st</sup> FG% 3PT% FT% 2 <sup>nd</sup> FG% 3PT% FT%	8-16 1-3 0-1 9-18 3-5 0-0	50. 33. 50. 60. 36.
35 5 3 , 11 , 13 , 23   24 / 12   4	Name Sacha Washington Jordyn Cambridge Jordyn Oliver Justine Pissott Iyana Moore Aga Makurat Khamil Pierre Madison Greene	G	Min 20:03 39:30 30:00 24:42 30:48 14:58 19:50 19:21	FG M-A 2-9 11-18 3-5 3-9 2-6 1-3 4-8 2-6	3P M-A 0-0 5-8 1-1 1-3 0-2 0-0 0-0 0-0 0-3	M-A 0-0 1-2 1-2 1-2 1-5 0-0 0-0 0-0 1-2	OR 0 2 3 1 1 1 1	DR 3 4 8 3 3 2 1 1	TOT 3 6 11 6 4 3 2 2	PF F 4 2 0 3 2 2 3	1 5 1 1 4 0 1 2	4 28 8 5 2 8 5	2 3 6 1 0 1 0 2	3 2 1 0 1 1 1 1	0 7 0 1 1 0 3 0	BS 1 1 0 0 0 1 1 1 0	BA 0 0 0 0 0 1 0 1	7 4 -11 11 -5 -2 5 8	Shooti 1 <sup>st</sup> FG% 3PT% FT% 2 <sup>nd</sup> FG% 3PT% FT% 3 <sup>rd</sup> FG%	8-16 1-3 0-1 9-18 3-5 0-0 7-19	50. 33. 50. 60. 36. 40.
35 5 3 , 11 , 13 , 23   24 / 12   4   21   21	Name Sacha Washington Jordyn Cambridge Jordyn Oliver Justine Pissott Iyana Moore Aga Makurat Khamil Pierre Madison Greene Bella LaChance	G	Min 20:03 39:30 30:00 24:42 30:48 14:58 19:50 19:21 00:45	FG M-A 2-9 11-18 3-5 3-9 2-6 1-3 4-8 2-6 0-0	3P M-A 0-0 5-8 1-1 1-3 0-2 0-0 0-0 0-0 0-3 0-0	M-A 0-0 1-2 1-2 1-2 1-5 0-0 0-0 1-2 0-0	OR 0 2 3 3 1 1 1 1 0	DR 3 4 8 3 3 2 1 1 0	TOT 3 6 11 6 4 3 2 2 0	PF F 4 2 0 3 2 2 3 0	1 5 1 1 4 0 1 2 0	4 28 8 5 2 8 5 0	2 3 6 1 0 1 0 2 0	3 2 1 0 1 1 1 1 1 0	0 7 0 1 1 0 3 0 0	BS 1 1 0 0 0 1 1 1 0 0 0	BA 0 0 0 0 0 1 0 1 0	7 4 -11 11 -5 -2 5 8 2	Shooti 1 <sup>st</sup> FG% 3PT% FT% 2 <sup>nd</sup> FG% 3PT% 3 <sup>rd</sup> FG% 3PT%	8-16 1-3 0-1 9-18 3-5 0-0 7-19 2-5	50. 33. 50. 60. 36. 40. 5
35 5 3 , 11 , 13 , 23   24 / 12   4   21   5   5	Name Sacha Washington Jordyn Cambridge Jordyn Oliver Justine Pissott Iyana Moore Aga Makurat Khamil Pierre Madison Greene Bella LaChance Ryanne Allen	G	Min 20:03 39:30 30:00 24:42 30:48 14:58 19:50 19:21	FG M-A 2-9 11-18 3-5 3-9 2-6 1-3 4-8 2-6	3P M-A 0-0 5-8 1-1 1-3 0-2 0-0 0-0 0-0 0-3	M-A 0-0 1-2 1-2 1-2 1-5 0-0 0-0 0-0 1-2	OR 0 2 3 1 1 1 1 0 0	DR 3 4 8 3 3 2 1 1 0 0	TOT 3 6 11 6 4 3 2 2 0 0	PF F 4 4 2 0 3 2 2 3 0	1 5 1 1 4 0 1 2	4 28 8 5 2 8 5 0 0	2 3 6 1 0 1 0 2	3 2 1 0 1 1 1 1 1 0 0 0	0 7 0 1 1 0 3 0	BS 1 1 0 0 0 1 1 1 0	BA 0 0 0 0 0 1 0 1	7 4 -11 11 -5 -2 5 8	Shooti 1 <sup>st</sup> FG% 3PT% FT% 2 <sup>nd</sup> FG% 3PT% 3 <sup>rd</sup> FG% 3PT% FT%	8-16 1-3 0-1 9-18 3-5 0-0 7-19 2-5 1-2	50. 33. 50. 60. 36. 40. 5 36.
35 3 11 1 13 1 23 1 24 1 12 1 24 1 21 1 5 1 eam	Name Sacha Washington Jordyn Oliver Justine Pissott Iyana Moore Aga Makurat Khamil Pierre Madison Greene Bella LaChance Ryanne Allen	G	Min 20:03 39:30 30:00 24:42 30:48 14:58 19:50 19:21 00:45	FG M-A 2-9 11-18 3-5 3-9 2-6 1-3 4-8 2-6 0-0 0-0 0-0	3P M-A 0-0 5-8 1-1 1-3 0-2 0-0 0-0 0-0 0-3 0-0 0-0 0-0	M-A 0-0 1-2 1-2 1-2 1-2 1-5 0-0 0-0 1-2 0-0 0-0 0-0 0-0	OR 0 2 3 1 1 1 1 0 0 0	DR 3 4 8 3 2 1 1 0 0 2	TOT 3 6 11 6 4 3 2 0 0 2 2	PF F 4 4 2 0 3 2 2 3 0 0	1 5 1 1 1 1 2 0 0 0	4 28 8 5 2 8 5 0 0 0	2 3 6 1 0 1 0 2 0 0	3 2 1 0 1 1 1 1 1 0 0 0	0 7 0 1 1 0 3 0 0 0	BS 1 1 0 0 0 1 1 1 0 0 0 0	BA 0 0 0 0 0 1 0 1 0 0	7 4 -11 11 -5 -2 5 8 2 1	Shooti 1 <sup>st</sup> FG% 3PT% FT% 2 <sup>nd</sup> FG% 3PT% FT% 3 <sup>rd</sup> FG% 4 <sup>th</sup> FG%	8-16 1-3 0-1 9-18 3-5 0-0 7-19 2-5 1-2 4-11	50. 33. 50. 60. 36. 40. 5 36. 25.
35 3 11 1 13 1 23 1 24 1 12 1 24 1 21 1 5 1 eam	Name Sacha Washington Jordyn Oliver Justine Pissott Iyana Moore Aga Makurat Khamil Pierre Madison Greene Bella LaChance Ryanne Allen	G	Min 20:03 39:30 30:00 24:42 30:48 14:58 19:50 19:21 00:45	FG M-A 2-9 11-18 3-5 3-9 2-6 1-3 4-8 2-6 0-0	3P M-A 0-0 5-8 1-1 1-3 0-2 0-0 0-0 0-0 0-3 0-0	M-A 0-0 1-2 1-2 1-2 1-5 0-0 0-0 1-2 0-0	OR 0 2 3 1 1 1 1 0 0 0	DR 3 4 8 3 3 2 1 1 0 0	TOT 3 6 11 6 4 3 2 2 0 0	PF F 4 2 0 3 2 2 3 0	1 5 1 1 1 1 2 0 0 0	4 28 8 5 2 8 5 0 0	2 3 6 1 0 1 0 2 0 0	3 2 1 0 1 1 1 1 1 0 0 0	0 7 0 1 1 0 3 0 0	BS 1 1 0 0 0 1 1 1 0 0 0	BA 0 0 0 0 0 1 0 1 0	7 4 -11 11 -5 -2 5 8 2	Shooti 1 <sup>st</sup> FG% 3PT% FT% 2 <sup>nd</sup> FG% 3PT% FT% 3 <sup>rd</sup> FG% 3PT% FT% 4 <sup>th</sup> FG% 3PT% FT% GM FG%	8-16 1-3 0-1 9-18 3-5 0-0 7-19 2-5 1-2 4-11 1-4 4-10 28-64	50. 33. 50. 60. 36. 36. 25. 4 43.
35 3 11 1 13 1 23 1 24 1 12 1 24 1 21 1 5 1 eam	Name Sacha Washington Jordyn Oliver Justine Pissott Iyana Moore Aga Makurat Khamil Pierre Madison Greene Bella LaChance Ryanne Allen	G	Min 20:03 39:30 30:00 24:42 30:48 14:58 19:50 19:21 00:45	FG M-A 2-9 11-18 3-5 3-9 2-6 1-3 4-8 2-6 0-0 0-0 0-0	3P M-A 0-0 5-8 1-1 1-3 0-2 0-0 0-0 0-0 0-3 0-0 0-0 0-0	M-A 0-0 1-2 1-2 1-2 1-2 1-5 0-0 0-0 1-2 0-0 0-0 0-0 0-0	OR 0 2 3 1 1 1 1 0 0 0	DR 3 4 8 3 2 1 1 0 0 2	TOT 3 6 11 6 4 3 2 0 0 2 2	PF F 4 4 2 0 3 2 2 3 0 0	11 55 11 11 11 11 12 00 00 00	4 28 8 5 2 8 5 0 0 0 0 68	2 3 6 1 0 1 0 2 0 0 0	3 2 1 0 1 1 1 1 0 0 0 0	0 7 0 1 1 0 3 0 0 0 0	BS 1 1 0 0 1 1 1 0 0 0 0 0 4	BA 0 0 0 0 1 0 1 0 0 2	7 4 -11 11 -5 -2 5 8 2 1	Shooti 1 <sup>st</sup> FG% 3PT% FT% 2 <sup>nd</sup> FG% 3PT% FT% 3 <sup>rd</sup> FG% 3PT% FT% GM FG% 3PT%	8-16 1-3 0-1 9-18 3-5 0-0 7-19 2-5 1-2 4-11 1-4 4-10 28-64 7-17	50. 33. 50. 60. 36. 40. 5 36. 25. 4 43. 41.
35 3 11 1 13 1 23 1 24 1 12 1 24 1 21 1 5 1 eam	Name Sacha Washington Jordyn Oliver Justine Pissott Iyana Moore Aga Makurat Khamil Pierre Madison Greene Bella LaChance Ryanne Allen	G	Min 20:03 39:30 30:00 24:42 30:48 14:58 19:50 19:21 00:45	FG M-A 2-9 11-18 3-5 3-9 2-6 1-3 4-8 2-6 0-0 0-0 0-0	3P M-A 0-0 5-8 1-1 1-3 0-2 0-0 0-0 0-0 0-3 0-0 0-0 0-0	M-A 0-0 1-2 1-2 1-2 1-2 1-5 0-0 0-0 1-2 0-0 0-0 0-0 0-0	OR 0 2 3 1 1 1 1 0 0 0	DR 3 4 8 3 2 1 1 0 0 2	TOT 3 6 11 6 4 3 2 0 0 2 2	PF F 4 4 2 0 3 2 2 3 0 0	11 55 11 11 11 11 12 00 00 00	4 28 8 5 2 8 5 0 0 0 0 68	2 3 6 1 0 1 0 2 0 0 0	3 2 1 0 1 1 1 1 0 0 0 0	0 7 0 1 1 0 3 0 0 0 0	BS 1 1 0 0 1 1 1 0 0 0 0 0 4	BA 0 0 0 0 1 0 1 0 0 2	7 4 -11 11 -5 -2 5 8 2 1 4	Shooti 1 <sup>st</sup> FG% 3PT% FT% 2 <sup>nd</sup> FG% 3 <sup>rd</sup> FG% 3 <sup>rd</sup> FG% 4 <sup>th</sup> FG% 3PT% FT% GM FG% 3PT% FT%	8-16 1-3 0-1 9-18 3-5 0-0 7-19 2-5 1-2 4-11 1-4 4-10 28-64 7-17 5-13	50. 33. 50. 60. 36. 40. 5. 36. 25. 44. 38. 41. 38.
35 5 3 , 11 , 13 , 23   24 / 12   4   21   5   6am	Name Sacha Washington Jordyn Cambridge Jordyn Oliver Justine Pissott Jyana Moore Aga Makurat Khamil Pierre Madison Greene Bella LaChance Ryanne Allen	G	Min 20:03 39:30 30:00 24:42 30:48 14:58 19:50 19:21 00:45 00:03	FG M-A 2-9 11-18 3-5 3-9 2-6 1-3 4-8 2-6 0-0 0-0 28-64	3P M-A 0-0 5-8 1-1 1-3 0-2 0-0 0-0 0-0 0-3 0-0 0-0 0-0	M-A 0-0 1-2 1-2 1-2 1-2 1-5 0-0 0-0 1-2 0-0 0-0 0-0 0-0	OR 0 2 3 1 1 1 1 0 0 0	DR 3 4 8 3 2 1 1 0 0 2	TOT 3 6 11 6 4 3 2 0 0 2 2	PF F 4 4 2 0 3 2 2 3 0 0	11 55 11 11 11 11 12 00 00 00	4 28 8 5 2 8 5 0 0 0 0 68	2 3 6 1 0 1 0 2 0 0 0	3 2 1 0 1 1 1 1 0 0 0 0	0 7 0 1 1 0 3 0 0 0 0	BS 1 1 0 0 1 1 1 0 0 0 0 0 4	BA 0 0 0 0 1 0 1 0 0 2	7 4 -11 11 -5 -2 5 8 2 1 4	Shooti 1 <sup>st</sup> FG% 3PT% FT% 2 <sup>nd</sup> FG% 3 <sup>rd</sup> FG% 3 <sup>rd</sup> FG% 4 <sup>th</sup> FG% 3PT% FT% GM FG% 3PT% FT%	8-16 1-3 0-1 9-18 3-5 0-0 7-19 2-5 1-2 4-11 1-4 4-10 28-64 7-17	50. 33. 50. 60. 36. 40. 5 36. 25. 43. 41. 38.
35 5 3 4 11 4 23 1 24 7 12 1 4 1 21 1 5 1 eam	Name Sacha Washington Jordyn Cambridge Jordyn Oliver Ujastine Pissott Iyana Moore Aga Makurat Khami Pierre Bella LaChance Rela LaChance Ryanne Allen S	GGG	Min 20:03 39:30 30:00 24:42 30:48 14:58 19:50 19:21 00:45 00:03	FG M-A 2-9 11-18 3-5 3-9 2-6 1-3 4-8 2-6 0-0 0-0 28-64 28-64	3P M-A 0-0 5-8 1-1 1-3 0-2 0-0 0-0 0-3 0-0 0-0 7-17 oints	M-A 0-0 1-2 1-2 1-2 1-5 0-0 0-0 1-2 0-0 0-0 5-13	OR 0 2 3 1 1 1 1 0 0 0	DR 3 4 8 3 2 1 1 0 0 2 27 UN	TOT 3 6 11 6 4 3 2 0 0 2 39 VA	PF F 4 4 2 2 3 0 0 0 20 1	1 5 1 1 1 1 2 0 0 0	4 28 8 5 2 8 5 0 0 0 68 Tec	2 3 6 1 0 1 0 2 0 0 0	3 2 1 0 1 1 1 1 1 0 0 0 10	0 7 0 1 1 0 3 0 0 0 0 0 1 2 2 0	BS 1 1 0 0 1 1 0 0 0 1 1 0 0 0 4 Moo	BA 0 0 0 0 0 1 0 1 0 0 1 0 0 2 re 3	7 4 -11 11 -5 -2 5 8 2 1 1 4 rd0:49	Shooti 1 <sup>st</sup> FG% 3PT% FT% 2 <sup>nd</sup> FG% 3 <sup>rd</sup> FG% 3 <sup>rd</sup> FG% 4 <sup>th</sup> FG% 3PT% FT% GM FG% 3PT% FT%	8-16 1-3 0-1 9-18 3-5 0-0 7-19 2-5 1-2 4-11 1-4 4-10 28-64 7-17 5-13	50. 33. 50. 60. 36. 40. 5 36. 25. 43. 41. 38.
35 9 11 1 23 1 24 1 24 1 21 1 5 1 eam otals	Name Name Sacha Washington Jordyn Cambridge Jordyn Oliver Juatine Pissott Iyana Moore Aga Mairurat Kham IPerre Madison Greene Bela LaChance Ryanne Allen  s est lead 2 (1 <sup>41</sup> 9; 2	G G G 30) 1	Min 20:03 39:30 30:00 24:42 30:48 14:58 19:50 19:21 00:45 00:03 VAND 8 (3 <sup>rd</sup> 6:	FG M-A 2-9 11-18 3-5 3-9 2-6 1-3 4-8 2-6 0-0 0-0 28-64 Y PT T	3P M-A 0-0 5-8 1-1 1-3 0-2 0-0 0-0 0-0 0-0 0-3 0-0 0-0 0-0 7-17 0ints	M-A 0-0 1-2 1-2 1-2 1-5 0-0 0-0 1-2 0-0 0-0 5-13	OR 0 2 3 1 1 1 1 0 0 0	DR 3 4 8 3 2 1 1 0 0 2 27 UNI 12	ToT 3 6 11 6 4 3 2 2 0 0 2 39 VA	PF F 4 4 2 2 3 3 0 0 2 2 3 0 0 0 1 2 0 1 1 9	1 5 1 1 1 1 1 2 0 0 0 0	4 28 8 8 5 2 8 5 0 0 0 68 Tec	2 3 6 1 0 1 0 2 0 0 15 hnics	3 2 1 0 1 1 1 1 1 0 0 0 0 10	0 7 0 1 1 0 3 0 0 0 0 0 1 2 2 2 2 2 2 2 2 2 2 2 2 2 2	BS 1 1 0 0 1 1 0 0 0 1 1 0 0 0 4 Moo	BA 0 0 0 0 0 0 1 0 0 1 0 0 1 0 0 1 0 0 7 7 7 8 7 8 7 8 7 8 7 8 7 8 7 8 7 8	7 4 -11 11 -5 -2 5 8 2 1 1 4 rd0:49	Shooti 1 <sup>st</sup> FG% 3PT% FT% 2 <sup>nd</sup> FG% 3 <sup>rd</sup> FG% 3 <sup>rd</sup> FG% 4 <sup>th</sup> FG% 3PT% FT% GM FG% 3PT% FT%	8-16 1-3 0-1 9-18 3-5 0-0 7-19 2-5 1-2 4-11 1-4 4-10 28-64 7-17 5-13	50. 33. 50. 60. 36. 40. 5 36. 25. 43. 41. 38.
35 5 1 1 1 1 1 1 1 1 1 1 1 1 1 1 1 1 1 1	Name Sacha Washington Jordyn Cambridge Jordyn Oliver Justine Pisaott Jyana Moore Aga Makurat Khami Pierre Madison Greene Bela LaChance Fyanne Alen  s s UNI s Scoring Run   114 <sup>a</sup> 5 Scoring Run   114 <sup>a</sup> 5	G G G 30) 1/ (21) 1-	Min 20:03 39:30 30:00 24:42 30:48 14:58 19:50 19:21 00:45 00:03	FG M-A 2-9 11-18 3-9 2-6 1-3 4-8 2-6 1-3 4-8 0-0 0-0 28-64 Y PT F F P T F F F F F F F F F F F F F	3P M-A 0-0 5-8 1-1 1-3 0-2 0-0 0-0 0-0 0-0 0-0 0-0 7-17 oints urnov aint	M-A 0-0 1-2 1-2 1-2 1-2 1-5 0-0 0-0 0-0 0-0 0-0 0-0 5-13 from	0R 02 3 3 1 1 1 1 1 0 0 0 0 12	DR 3 4 8 3 2 1 1 0 0 2 27 UNI 12 26	Tor 3 6 11 6 4 3 2 2 0 0 2 39 VA	PF F 4 4 2 2 3 0 0 2 2 3 0 0 19 19 34	1 5 1 1 1 1 1 2 0 0 0 0	4 28 8 8 5 2 8 5 0 0 0 68 Tec	2 3 6 1 0 2 0 0 0 15 hnics	3 2 1 0 1 1 1 1 1 0 0 0 10 10 10 10 10 10 1	0 7 0 1 1 0 3 0 0 0 0 0 12 12 0 0 12 0 0 0 0 0 0 0 0	BS 1 1 0 0 0 1 1 0 0 0 1 1 0 0 0 4 Moo d Sc rd 4	BA 0 0 0 0 0 1 0 0 1 0 0 1 0 0 2 re 3 orin th T	7 4 -11 11 -5 -2 5 8 2 1 1 4 rd <sub>0:49</sub> <b>g</b>	Shooti 1 <sup>st</sup> FG% 3PT% FT% 2 <sup>nd</sup> FG% 3 <sup>rd</sup> FG% 3 <sup>rd</sup> FG% 4 <sup>th</sup> FG% 3PT% FT% GM FG% 3PT% FT%	8-16 1-3 0-1 9-18 3-5 0-0 7-19 2-5 1-2 4-11 1-4 4-10 28-64 7-17 5-13	50. 33. 50. 60. 36. 40. 5 36. 25. 4 43. 41. 38.
35 5 1 3 1 11 1 23 1 12 1 24 7 12 1 24 7 12 1 24 7 12 1 24 7 12 1 5 1 Feam Fotals Bigget 5 ead 1	Name Sacha Washington Jordyn Cambridge Jordyn Oliver Juarine Pisaott Jyana Moore Agal Makurat Madison Greene Bola LaChance Ryanne Allen s s Sooring Run 114 <sup>th</sup> 5 Changes	30) 11 31) 1- 3	Min 20:03 39:30 30:00 24:42 30:48 14:58 19:50 19:21 00:45 00:03 VAND 8 (3 <sup>rd</sup> 6:	FG M-A 2-9 11-18 3-5 3-9 2-6 1-3 4-8 2-6 0-0 0-0 28-64 Y F F F F F F F F F F F F F	3P M-A 0-0 5-8 1-1 1-3 0-2 0-0 0-0 0-0 0-0 0-0 0-0 7-17 0 0 0 0 0 0 0 0 0 0 0 0 0	0-0 1-2 1-2 1-2 1-2 1-2 1-2 1-2 1-2	0R 02 3 3 1 1 1 1 1 0 0 0 0 12	DR 3 4 8 3 2 1 1 0 0 2 27 UN 12 26 10	Tor 3 6 11 6 4 3 2 2 0 0 2 39 VA	PF 6 4 4 2 2 3 0 0 2 2 3 0 0 2 0 1 1 9 34 11	1 5 1 1 1 1 1 2 0 0 0 0	4 28 8 5 2 8 5 0 0 0 68 Tec	2 3 6 1 0 2 0 0 0 15 hnics	3 2 1 0 1 1 1 1 1 0 0 0 10 10 10 10 10 10 1	0 7 0 1 1 0 3 0 0 0 0 0 12 12 0 0 12 0 0 0 0 0 0 0 0	BS 1 1 0 0 0 1 1 0 0 0 1 1 0 0 0 4 Moo d Sc rd 4	BA 0 0 0 0 0 1 0 0 1 0 0 1 0 0 2 re 3 orin th T	7 4 -11 11 -5 -2 5 8 2 1 1 4 rd <sub>0:49</sub>	Shooti 1 <sup>st</sup> FG% 3PT% FT% 2 <sup>nd</sup> FG% 3 <sup>rd</sup> FG% 3 <sup>rd</sup> FG% 4 <sup>th</sup> FG% 3PT% FT% GM FG% 3PT% FT%	8-16 1-3 0-1 9-18 3-5 0-0 7-19 2-5 1-2 4-11 1-4 4-10 28-64 7-17 5-13	50. 33. 50. 60. 36. 40. 5 36. 25. 43. 41. 38.
35 5 1 3 11 1 13 23 1 12 4 7 12 1 24 7 12 1 24 7 12 1 12 1 13 5 12 1 13 5 12 1 13 5 13 5 13 5 13 5 14 7 12 1 13 5 12 1 13 5 12 1 13 5 12 1 13 5 12 1 13 5 12 1 13 5 12 1 12	Name Sacha Washington Jordyn Cambridge Jordyn Oliver Justine Pisaott Jyana Moore Aga Makurat Khami Pierre Madison Greene Bela LaChance Fyanne Alen  s s UNI s Scoring Run   114 <sup>a</sup> 5 Scoring Run   114 <sup>a</sup> 5	G G G 30) 11 (21) 1/ 3 3	Min 20:03 39:30 30:00 24:42 30:48 14:58 19:50 19:21 00:45 00:03 VAND 8 (3 <sup>rd</sup> 6:	FG M-A 2-9 11-18 3-5 3-9 2-6 1-3 4-8 2-6 0-0 0-0 28-64 Y FF FF FF FF FF FF FF FF FF	3P M-A 0-0 5-8 1-1 1-3 0-2 0-0 0-0 0-0 0-0 0-0 0-0 7-17 oints urnov aint	0-0 1-2 1-2 1-2 1-2 1-2 1-2 1-2 1-2	0R 02 3 3 1 1 1 1 1 0 0 0 0 12	DR 3 4 8 3 2 1 1 0 0 2 27 UNI 12 26	TOT 3 6 11 6 4 3 2 2 0 0 2 39 VA	PF F 4 4 2 2 3 0 0 2 2 3 0 0 19 19 34	11 5 1 1 1 1 1 1 2 0 0 0 5 1	4 28 8 5 2 8 5 0 0 0 68 Tec	2 3 6 1 0 1 0 2 0 0 1 1 5 hnics 1 1 1 1 1 1 1 1 1 1 1 1 1	3 2 1 0 1 1 1 1 0 0 0 10 10 10	0 7 0 1 1 0 0 0 0 0 0 12 0 0 0 12 0 0 0 112 0 0 0 112 0 0 0 112 0 0 0 0	BS 1 1 0 0 1 1 0 0 1 1 0 0 0 4 Moo d Sc rd 4 19 2	BA 0 0 0 0 1 0 1 0 0 1 0 0 1 0 0 1 0 0 1 0	7 4 -11 11 -5 -2 5 8 2 1 1 4 rd <sub>0:49</sub> <b>g</b>	Shooti 1 <sup>st</sup> FG% 3PT% FT% 2 <sup>nd</sup> FG% 3 <sup>rd</sup> FG% 3 <sup>rd</sup> FG% 4 <sup>th</sup> FG% 3PT% FT% GM FG% 3PT% FT%	8-16 1-3 0-1 9-18 3-5 0-0 7-19 2-5 1-2 4-11 1-4 4-10 28-64 7-17 5-13	50. 33. 50. 60. 36. 40. 5 36. 25. 4 43. 41. 38.

NO.	Name			MILLI	ND-A	M-A	M-A	On	DR	101	17	FD					BD	DA		1. FG%	4-18	22.2%
35	Sacha Washin		F	32:04	6-14	0-0	2-2	3	4	7	3	2	14	1	3	1	5	1	-2	3PT%	2-8	25.0%
3	Jordyn Cambr		G		5-16	4-10	1-1	2	1	3	2	4	15	3	1	5	0	1	-8	FT%	1-2	50%
11	Jordyn Oliver		G	29:59	4-5	0-0	1-1	з	5	8	1	1	9	1	0	1	0	0	-19	2nd FG%	6-13	46.2%
13	Justine Pissot		G	17:34	0-4	0-3	1-2	0	2	2	4	4	1	0	1	0	0	0	-17	3PT%	3-6	50.0%
23	lyana Moore		G		0-10	0-3	2-2	1	2	3	з	2	2	2	2	1	0	2	3	FT%	0-0	0%
12	Khamil Pierre			16:17	3-8	0-0	2-2	0	2	2	5	1	8	0	2	2	1	1	9	3rd FG%	5-19	26.3%
24	Aga Makurat			13:10	2-4	1-2	0-0	1	0	1	з	0	5	0	2	0	1	1	3	3PT%	0-3	0.0%
4	Madison Gree			21:18	2-4	1-1	0-0	0	4	4	2	1	5	4	1	2	0	1	-2	FT%	0-0	0%
14	Aiyana Mitche			01:40	0-0	0-0	0-0	0	0	0	0	0	0	0	0	0	0	0	-4	4 <sup>th</sup> FG%	8-17	47.1%
5	Ryanne Allen			03:52	1-2	1-2	0-0	0	0	0	0	0	3	0	0	0	0	0	-3	3PT%	2-4	50.0%
Tear	n							2	3	5			0		1					FT%	8-8	100%
Tota	ls				23-67	7-21	9-10	12	23	35	23	15	62	11	13	12	7	7	-8	GM FG%	23-67	34.3%
														Т	echn	nical	Fou	ils::N	ONE	3PT%	7-21	33.3%
																				FT%	9-10	90.0%
																				Dead	Ball Rebo	ounds: 1, 0
VC S	ate - 70			Re	cord: 8															-		
					FG	3P	FT	Re	ebou	unds		ouls	тр	AS	то	ет	Blo	ocks	+/-		ng By Pe	
	Name			Min	M-A	M-A	M-A			TOT		FD		-	-	-	BS	BA		1 <sup>st</sup> FG%	4-13	30.8%
2	Mimi Collins		F	24:55	0-6	0-2	0-2	2	5	7	2	2	0	0	3	0	0	0	-10	3PT%	0-0	0.0%
1	River Baldwin		С	28:55	5-10	0-0	2-3	5	5	10	3	3	12	0	3	0	2	3	з	FT%	5-8	62.5%
10	Aziaha James		G	23:42	6-10	2-3	0-3	з	2	5	2	5	14	2	1	0	0	1	21	2 <sup>nd</sup> FG%	8-16	50.0%
21	Madison Haye		G	22:28	0-4	0-4	3-4	2	2	4	3	2	3	3	0	0	2	0	2	3PT%	3-5	60.0%
22	Saniya Rivers		G	35:09	8-14	2-3	4-8	1	7	8	2	4	22	2	3	2	1	1	6	FT%	3-4	75%
35	Zoe Brooks			27:05	1-4	1-2	7-8	0	4	4	1	5	10	4	3	4	1	1	3	3rd FG%	7-16	43.8%
42	Mallory Collier			11:05	2-6	0-0	0-0	з	1	4	1	0	4	0	1	0	0	1	5	3PT%	1-6	16.7%
24	Laci Steele			15:15	1-4	1-4	2-2	0	0	0	1	2	5	0	1	0	1	0	-4	FT%	4-7	57.1%
11	Maddie Cox			11:26	0-1	0-0	0-0	1	0	1	0	0	0	0	0	0	0	0	14	4th FG%	4-14	28.6%
Tear								1	6	7			0		0					3PT%	2-7	28.6%
Tota	ls				23-59	6-18	18-30	18	32	50	15	23	70	11	15	6	7	7	8	FT%	6-11	54.5%
														т	echr	nical	Fou	Is::N	ONE	GM FG%	23-59	39.0%
																				3PT%	6-18	33.3%
																				FT%	18-30	60.0%
																				Dead	Ball Rebo	ounds: 7,
	Ì	VANDY		NCSU		oints f				DYN	000								_			
Bigg	est lead	1 (1 <sup>st</sup> 9:02)	26	(4 <sup>th</sup> 8:0		urnove		- 1	14		9	4	Pe					orin				
	Scoring Run					urnove aint	a s	_	30		34	-1		1	1st 2	nd	3rd 4	Ith T	OT			
0.05	ocoring Hull	9(4 2:13)	12	:(4 8.U	77) P				30			_	VAN	nv	11	15	10	26	62			

FG 3P FT Rebounds Fouls TP AS TO ST Blocks +/- Shoo

ng By F

	00		20(4 0.07)	Turnovers	14	9			1st	2nd	3rd	4th	TOT
	Best Scoring Run	9(4 <sup>th</sup> 2:13)	12(4 <sup>th</sup> 8:07)	Paint	30	34	I I.						62
L	Lead Changes		3	Second Chance	15	11	1	VANDY	11	15	10	26	62
L	Times Tied		5	Fast Breaks	9	22		NCSU	13	22	19	40	70
L	Time with Lead	01:41	34:06	Bench	21	19		NCSU	13	22	19	10	/0
L							_		_				

#### Game 9 - Louisiana Tech - W, 71-63

Game 8 - at #5/10 NC State - L, 70-62

Louia	iana Tech - 63			ord: 2-6						_	_	_	_		_							
				FG	ЗP	FT			inds	Fo		тр	AS	то	ST	Blog		a/-			ng By Pe	
	Name		Min	M-A	M-A	M-A			TOT	PF	FD						BA		1	st FG%	6-12	50.0
33	Mackenzie Wurm	F	06:15	1-3	0-0	0-0	0	0	0	2	0	2	0	4	0	1	1	-7		3PT%	3-7	42.9
44	Anna Larr Roberson	F	35:10	13-18	1-2	0-1	3	3	6	0	3	27	0	0	1	0	1	-8		FT%	1-2	50
10	Salma Bates	G		4-10	2-6	3-3	0	2	2	1	2	13	з	3	4	0	0	-4	2	nd FG%	3-11	27.3
22	Jianna Morris	G	30:06	1-5	0-3	5-6	0	2	2	0	5	7	1	2	0	0	0	-8		3PT%	0-3	0.0
23	Silvia Nativi	G	33:26	2-6	1-5	0-0	0	2	2	2	1	5	7	9	0	1	0	-8		FT%	4-6	66.7
3	Robyn Lee		14:26	3-5	0-0	2-2	1	1	2	2	3	8	2	0	1	0	0	11	3	rd FG%	6-12	50.0
32	Kate Thompson		20:35	0-2	0-0	1-2	1	7	8	3	2	1	0	1	3	2	0	-4	-	3PT%	1-3	33.3
34	Ayen Angoi		12:58	0-0	0-0	0-0	0	3	з	2	0	0	0	1	1	0	0	-3		FT%	2-2	100
0	Evie Goetz		05:43	0-0	0-0	0-0	0	0	0	0	0	0	1	0	0	0	0	-3		th EG%	9.14	64.2
45	Anja Bukvic		03:36	0-0	0-0	0-0	0	0	0	1	0	0	0	1	0	0	0	-6	-	3PT%	0.3	0.0
Tean	n						4	2	6			0		3						FT%	4-4	100
Tota	ls.			24-49	4-16	11-14	9	22	31	13	16	63	14	24	10	4	2	-8	6	M EG%	24.49	49.0
1010	5	_		24 45	4 10	11.14	10	~~	01	10	10	00		-		Fouls	-			3PT%	4-16	25.0
													re	cnn	icai	rouis	SILIN	JNE		FT%	11-14	78.6
and	erbilt - 71		Rea	ord: 8-1																Dead	Ball Rebo	ounds:
							_			_		_	_	_	_	Blor		_	_			boha
	Nama		Min	FG	3P	FT			nds	Fou		ΤР	AS	то	ST			+/-		Shooti		
NO.	Name	-	Min	M-A	M-A	M-A	OR	DR	тот	PF	FD		-		- · ·	BS	BA		1	# FG%	8-18	
NO. 35	Sacha Washington	F	35:22	M-A 15-20	M-A 0-0	M-A 3-8	OR 6	DR 0	тот	PF 2	FD 5	33	1	4	8	85 2	BA 1	10	1	FG% 3PT%	8-18 0-5	0.0
NO. 35 3	Sacha Washington Jordyn Cambridge	G	35:22 39:34	M-A 15-20 2-12	M-A 0-0 0-4	M-A 3-8 3-4	0R 6 4	DR 0 6	тот 6 10	рғ 2 1	FD 5 3	33 7	1	4	8	85 2 0	ва 1 1	10 9	ľ	# FG% 3PT% FT%	8-18 0-5 3-4	0.0
NO. 35 3 11	Sacha Washington Jordyn Cambridge Jordyn Oliver	G	35:22 39:34 25:34	M-A 15-20 2-12 2-3	M-A 0-0 0-4 0-0	M-A 3-8 3-4 0-0	0R 6 4 2	DR 0 6 2	тот 6 10 4	PF 2 1 4	5 3 0	33 7 4	1 5 6	4 1 2	8 3 2	85 2 0 0	BA 1 1 0	10 9 9	ľ	SPT% FT% FT%	8-18 0-5 3-4 5-14	0.0 75 35.7
NO. 35 3 11 13	Sacha Washington Jordyn Cambridge Jordyn Oliver Justine Pissott	G G	35:22 39:34 25:34 17:44	M-A 15-20 2-12 2-3 2-3	M-A 0-0 0-4 0-0 1-2	M-A 3-8 3-4 0-0 0-0	0R 6 4 2 0	DR 0 6 2 2	тот 6 10 4 2	PF 2 1 4 2	FD 5 3 0 1	33 7 4 5	1 5 6 3	4 1 2 1	8 3 2 0	85 2 0 0 0	BA 1 1 0 0	10 9 9 11	ľ	#1 FG% 3PT% FT% nd FG% 3PT%	8-18 0-5 3-4 5-14 1-5	0.0 75 35.7 20.0
NO. 35 3 11 13 23	Sacha Washington Jordyn Cambridge Jordyn Oliver Justine Pissott Iyana Moore	G	35:22 39:34 25:34 17:44 17:17	M-A 15-20 2-12 2-3 2-3 0-4	M-A 0-0 0-4 0-0 1-2 0-3	M-A 3-8 3-4 0-0 0-0 0-0	0R 6 4 2 0 0	DR 0 6 2 2 1	тот 6 10 4 2 1	PF 2 1 4 2 2	FD 5 3 0 1 0	33 7 4 5 0	1 5 6 3 2	4 1 2 1 2	8 3 2 0	85 2 0 0 0 0	BA 1 1 0 0	10 9 9 11 7	2	FG% 3PT% FT% d FG% 3PT% FT%	8-18 0-5 3-4 5-14 1-5 0-0	0.0 75 35.7 20.0
NO. 35 3 11 13 23 24	Sacha Washington Jordyn Cambridge Jordyn Oliver Justine Pissott Iyana Moore Aga Makurat	G G	35:22 39:34 25:34 17:44 17:17 21:32	M-A 15-20 2-12 2-3 2-3 0-4 2-6	M-A 0-0 0-4 0-0 1-2 0-3 1-5	M-A 3-8 3-4 0-0 0-0 0-0 0-0 0-0	08 6 4 2 0 0 0	DR 0 6 2 2 1 4	тот 6 10 4 2 1 4	PF 2 1 4 2 2 0	FD 5 3 0 1 0 2	33 7 4 5 0 5	1 5 6 3 2 1	4 1 2 1 2 1	8 3 2 0 0 0	85 2 0 0 0 0 0	BA 1 1 0 0 1 0	10 9 9 11 7 -3	2	FG% 3PT% FT% GPT% FT% FT%	8-18 0-5 3-4 5-14 1-5 0-0 9-17	0.0 75 35.7 20.0 0 52.9
NO. 35 3 11 13 23 24 4	Sacha Washington Jordyn Cambridge Jordyn Oliver Justine Pissott Iyana Moore Aga Makurat Madison Greene	G G	35:22 39:34 25:34 17:44 17:17 21:32 27:39	M-A 15-20 2-12 2-3 2-3 0-4 2-6 6-13	M-A 0-0 0-4 0-0 1-2 0-3 1-5 3-7	M-A 3-8 3-4 0-0 0-0 0-0 0-0 2-2	0R 6 4 2 0 0 0 1	DR 0 6 2 2 1 4 0	TOT 6 10 4 2 1 4 1	PF 2 1 4 2 2 0 3	FD 5 3 0 1 0 2 1	33 7 4 5 0 5 17	1 5 6 3 2 1 2	4 1 2 1 2 1 1	8 3 2 0 0 0	85 2 0 0 0 0 0 0 0	BA 1 1 0 0 1 0 0	10 9 9 11 7 -3 0	2	FG% 3PT% FT% d FG% 3PT% FT%	8-18 0-5 3-4 5-14 1-5 0-0	0.0 75 35.7 20.0 0 52.9
NO. 35 3 11 13 23 24 4 12	Sacha Washington Jordyn Cambridge Jordyn Oliver Justine Pissott Iyana Moore Aga Makurat Madison Greene Khamil Pierre	G G	35:22 39:34 25:34 17:44 17:17 21:32 27:39 08:34	M-A 15-20 2-12 2-3 2-3 0-4 2-6 6-13 0-3	M-A 0-0 0-4 0-0 1-2 0-3 1-5 3-7 0-0	M-A 3-8 3-4 0-0 0-0 0-0 0-0 2-2 0-0	0R 6 4 2 0 0 0 1 1	DR 0 2 2 1 4 0 2	тот 6 10 4 2 1 4 1 3	PF 2 1 4 2 2 0 3 1	FD 5 3 0 1 0 2 1 1	33 7 4 5 0 5 17 0	1 5 6 3 2 1 2 1	4 1 2 1 2 1 1 1	8 3 2 0 0 0 1	85 2 0 0 0 0 0 0 0 0 0 0	BA 1 1 0 0 1 0 0 1 0	10 9 9 11 7 -3 0 -6	2	H FG% 3PT% FT% 3PT% FT% FT% d FG% 3PT% FT%	8-18 0-5 3-4 5-14 1-5 0-0 9-17	0.0 75 35.7 20.0 52.9 50.0
NO. 35 3 11 13 23 24 4 12 5	Sacha Washington Jordyn Cambridge Jordyn Oliver Justine Pissott Iyana Moore Aga Makurat Madison Greene Khamil Pierre Ryanne Allen	G G	35:22 39:34 25:34 17:44 17:17 21:32 27:39	M-A 15-20 2-12 2-3 2-3 0-4 2-6 6-13	M-A 0-0 0-4 0-0 1-2 0-3 1-5 3-7	M-A 3-8 3-4 0-0 0-0 0-0 0-0 2-2	0R 6 4 2 0 0 0 1 1 0	DR 0 6 2 2 1 4 0	тот 6 10 4 2 1 4 1 3 0	PF 2 1 4 2 2 0 3	FD 5 3 0 1 0 2 1	33 7 4 5 0 5 17 0 0	1 5 6 3 2 1 2	4 1 2 1 2 1 1 1 1	8 3 2 0 0 0	85 2 0 0 0 0 0 0 0	BA 1 1 0 0 1 0 0	10 9 9 11 7 -3 0	2	** FG% 3PT% FT% 4 FG% 3PT% FT% 4 FG% 3PT%	8-18 0-5 3-4 5-14 1-5 0-0 9-17 4-8	0.0 75 35.7 20.0 52.9 50.0 50.0
NO. 35 3 11 13 23 24 4 12 5 Tean	Sacha Washington Jordyn Cambridge Jordyn Oliver Justine Pissott Iyana Moore Aga Makurat Madison Greene Khamil Pierre Ryanne Allen n	G G	35:22 39:34 25:34 17:44 17:17 21:32 27:39 08:34	M-A 15-20 2-12 2-3 2-3 0-4 2-6 6-13 0-3 0-1	M-A 0-0 0-4 0-0 1-2 0-3 1-5 3-7 0-0 0-1	M-A 3-8 3-4 0-0 0-0 0-0 0-0 2-2 0-0 0-0 0-0	08 6 4 2 0 0 0 1 1 0 2	DR 0 6 2 2 1 4 0 2 0 1	тот 6 10 4 2 1 4 1 3 0 3	PF 2 1 4 2 0 3 1 1	FD 5 3 0 1 0 2 1 1 0 0	33 7 4 5 0 5 17 0 0 0	1 5 6 3 2 1 2 1 1 1	4 1 2 1 2 1 1 1 1 1	8 3 2 0 0 0 1	85 2 0 0 0 0 0 0 0 0 0 0	BA 1 1 0 0 1 0 0 1 0	10 9 9 11 7 -3 0 -6 3	2	H FG% 3PT% FT% 3PT% FT% FT% d FG% 3PT% FT%	8-18 0-5 3-4 5-14 1-5 0-0 9-17 4-8 2-4	0.0 75 35.7 20.0 52.9 50.0 50.0 43.8
NO. 35 3 11 13 23 24 4 12 5	Sacha Washington Jordyn Cambridge Jordyn Oliver Justine Pissott Iyana Moore Aga Makurat Madison Greene Khamil Pierre Ryanne Allen n	G G	35:22 39:34 25:34 17:44 17:17 21:32 27:39 08:34	M-A 15-20 2-12 2-3 2-3 0-4 2-6 6-13 0-3	M-A 0-0 0-4 0-0 1-2 0-3 1-5 3-7 0-0	M-A 3-8 3-4 0-0 0-0 0-0 0-0 2-2 0-0	08 6 4 2 0 0 0 1 1 0 2	DR 0 2 2 1 4 0 2	тот 6 10 4 2 1 4 1 3 0	PF 2 1 4 2 0 3 1 1	FD 5 3 0 1 0 2 1 1	33 7 4 5 0 5 17 0 0	1 5 6 3 2 1 2 1 1 1	4 1 2 1 2 1 1 1 1	8 3 2 0 0 0 1	85 2 0 0 0 0 0 0 0 0 0 0	BA 1 1 0 0 1 0 0 1 0	10 9 9 11 7 -3 0 -6	2	H FG% 3PT% FT% 3PT% FT% FT% d FG% 3PT% FT% H FG%	8-18 0-5 3-4 5-14 1-5 0-0 9-17 4-8 2-4 7-16	0.0 75 35.7 20.0 52.9 50.0 50 43.8 0.0
NO. 35 3 11 13 23 24 4 12 5 Tean	Sacha Washington Jordyn Cambridge Jordyn Oliver Justine Pissott Iyana Moore Aga Makurat Madison Greene Khamil Pierre Ryanne Allen n	G G	35:22 39:34 25:34 17:44 17:17 21:32 27:39 08:34	M-A 15-20 2-12 2-3 2-3 0-4 2-6 6-13 0-3 0-1	M-A 0-0 0-4 0-0 1-2 0-3 1-5 3-7 0-0 0-1	M-A 3-8 3-4 0-0 0-0 0-0 0-0 2-2 0-0 0-0 0-0	08 6 4 2 0 0 0 1 1 0 2	DR 0 6 2 2 1 4 0 2 0 1	тот 6 10 4 2 1 4 1 3 0 3	PF 2 1 4 2 0 3 1 1	FD 5 3 0 1 0 2 1 1 0 0	33 7 4 5 0 5 17 0 0 0	1 5 6 3 2 1 2 1 2 1 1 2 2 2 2	4 1 2 1 2 1 1 1 1 1 1 1 1 5	8 3 2 0 0 1 0 1	85 2 0 0 0 0 0 0 0 0 0 0	BA 1 1 0 0 1 0 1 0 1 0 1 0 4	10 9 9 11 7 -3 0 -6 3 8	2 3 4	FT% 3PT% FT% 3PT% FT% FT% 3PT% FT% FT% 3PT%	8-18 0-5 3-4 5-14 1-5 0-0 9-17 4-8 2-4 7-16 0-4	44.4 0.0 75 35.7 20.0 0 52.9 50.0 50 43.8 0.0 50 44.6
NO. 35 3 11 13 23 24 4 12 5 Tean	Sacha Washington Jordyn Cambridge Jordyn Oliver Justine Pissott Iyana Moore Aga Makurat Madison Greene Khamil Pierre Ryanne Allen n	G G	35:22 39:34 25:34 17:44 17:17 21:32 27:39 08:34	M-A 15-20 2-12 2-3 2-3 0-4 2-6 6-13 0-3 0-1	M-A 0-0 0-4 0-0 1-2 0-3 1-5 3-7 0-0 0-1	M-A 3-8 3-4 0-0 0-0 0-0 0-0 2-2 0-0 0-0 0-0	08 6 4 2 0 0 0 1 1 0 2	DR 0 6 2 2 1 4 0 2 0 1	тот 6 10 4 2 1 4 1 3 0 3	PF 2 1 4 2 0 3 1 1	FD 5 3 0 1 0 2 1 1 0 0	33 7 4 5 0 5 17 0 0 0	1 5 6 3 2 1 2 1 2 1 1 2 2 2 2	4 1 2 1 2 1 1 1 1 1 1 1 1 1 1 5	8 3 2 0 0 1 0 1	BS 2 0 0 0 0 0 0 0 0 0 0 0 0 2	BA 1 1 0 0 1 0 1 0 1 0 1 0 4	10 9 9 11 7 -3 0 -6 3 8	2 3 4	H FG% 3PT% FT% 3PT% FT% FT% 4 5G% 3PT% FT% 5F% 5PT%	8-18 0-5 3-4 5-14 1-5 0-0 9-17 4-8 2-4 7-16 0-4 3-6	0.0 75 35.7 20.0 0 52.9 50.0 50 43.8 0.0 50 44.6
NO. 35 3 11 13 23 24 4 12 5 Tean	Sacha Washington Jordyn Cambridge Jordyn Oliver Justine Pissott Iyana Moore Aga Makurat Madison Greene Khamil Pierre Ryanne Allen n	G G	35:22 39:34 25:34 17:44 17:17 21:32 27:39 08:34	M-A 15-20 2-12 2-3 2-3 0-4 2-6 6-13 0-3 0-1	M-A 0-0 0-4 0-0 1-2 0-3 1-5 3-7 0-0 0-1	M-A 3-8 3-4 0-0 0-0 0-0 0-0 2-2 0-0 0-0 0-0	08 6 4 2 0 0 0 1 1 0 2	DR 0 6 2 2 1 4 0 2 0 1	тот 6 10 4 2 1 4 1 3 0 3	PF 2 1 4 2 0 3 1 1	FD 5 3 0 1 0 2 1 1 0 0	33 7 4 5 0 5 17 0 0 0	1 5 6 3 2 1 2 1 2 1 1 2 2 2 2	4 1 2 1 2 1 1 1 1 1 1 1 1 1 1 5	8 3 2 0 0 1 0 1	BS 2 0 0 0 0 0 0 0 0 0 0 0 0 2	BA 1 1 0 0 1 0 1 0 1 0 1 0 4	10 9 9 11 7 -3 0 -6 3 8	2 3 4	t FG% 3PT% FT% FT% FT% FT% FT% FT% FT% M FG%	8-18 0-5 3-4 5-14 1-5 0-0 9-17 4-8 2-4 7-16 0-4 3-6 29-65	0.0 75 35.7 20.0 0 52.9 50.0 50 43.8 0.0 50 44.6 22.7
NO. 35 3 11 13 23 24 4 12 5 Tean	Sacha Washington Jordyn Cambridge Jordyn Oliver Justine Pissott Iyana Moore Aga Makurat Madison Greene Khamil Pierre Ryanne Allen n	G G	35:22 39:34 25:34 17:44 17:17 21:32 27:39 08:34	M-A 15-20 2-12 2-3 2-3 0-4 2-6 6-13 0-3 0-1	M-A 0-0 0-4 0-0 1-2 0-3 1-5 3-7 0-0 0-1	M-A 3-8 3-4 0-0 0-0 0-0 0-0 2-2 0-0 0-0 0-0	08 6 4 2 0 0 0 1 1 0 2	DR 0 6 2 2 1 4 0 2 0 1	тот 6 10 4 2 1 4 1 3 0 3	PF 2 1 4 2 0 3 1 1	FD 5 3 0 1 0 2 1 1 0 0	33 7 4 5 0 5 17 0 0 0	1 5 6 3 2 1 2 1 2 1 1 2 2 2 2	4 1 2 1 2 1 1 1 1 1 1 1 1 1 1 5	8 3 2 0 0 1 0 1	BS 2 0 0 0 0 0 0 0 0 0 0 0 0 2	BA 1 1 0 0 1 0 1 0 1 0 1 0 4	10 9 9 11 7 -3 0 -6 3 8	2 3 4	** FG% 3PT% FT% *********************************	8-18 0-5 3-4 5-14 1-5 0-0 9-17 4-8 2-4 7-16 0-4 3-6 29-65 5-22	0.0 75 35.7 20.0 52.9 50.0 50 43.8 0.0 50 44.6 22.7 57.1
NO. 35 3 11 13 23 24 4 12 5 Tean	Sacha Washington Jordyn Cambridge Jordyn Oliver Justine Pissott Iyana Moore Aga Makurat Madison Greene Khamil Pierre Ryanne Allen n	GGGG	35:22 39:34 25:34 17:44 17:17 21:32 27:39 08:34	MA 15-20 2-12 2-3 2-3 0-4 2-6 6-13 0-3 0-1 29-65	MA 0-0 0-4 0-0 1-2 0-3 1-5 3-7 0-0 0-1 5-22	M-A 3-8 3-4 0-0 0-0 0-0 2-2 0-0 0-0 8-14	08 6 4 2 0 0 0 0 1 1 1 0 2 16	DR 0 6 2 2 1 4 0 2 0 1 1 8	TOT 6 10 4 2 1 4 1 3 0 3 3 4	PF 2 1 4 2 2 0 3 1 1 1 16	FD 5 3 0 1 0 2 1 1 0 1 3 1 3	33 7 4 5 0 5 17 0 0 71	1 5 6 3 2 1 2 1 1 1 2 2 1 1 2 2 7 <b>Te</b>	4 1 2 1 1 1 1 1 1 5 chn	8 3 2 0 0 0 1 0 1 1 5 ical	85 2 0 0 0 0 0 0 0 0 0 0 0 0 0 0 0 0 0 0	BA 1 1 0 0 1 0 1 0 1 0 4 3 ::No	10 9 11 7 -3 0 -6 3 8 0NE	2 3 4	** FG% 3PT% FT% *********************************	8-18 0-5 3-4 5-14 1-5 0-0 9-17 4-8 2-4 7-16 0-4 3-6 29-65 5-22 8-14	0.0 75 35.7 20.0 52.9 50.0 50 43.8 0.0 50 44.6 22.7 57.1
NO. 35 3 11 13 23 4 12 5 Tean Tota	Sacha Washington Jordyn Cambridge Jordyn Oliver Justine Pissott Iyana Moore Aga Makurat Madison Greene Khamil Pierre Ryanne Allen n Is	GGG	35:22 39:34 25:34 17:44 17:17 21:32 27:39 08:34 06:44	MA 15-20 2-12 2-3 2-3 0-4 2-6 6-13 0-3 0-1 29-65 Pc	M-A 0-0 0-4 0-0 1-2 0-3 1-5 3-7 0-0 0-1 5-22	M-A 3-8 3-4 0-0 0-0 0-0 2-2 0-0 0-0 8-14	08 6 4 2 0 0 0 0 1 1 1 0 2 16	DR 0 2 2 1 4 0 2 0 1 1 18 ATE	тот 6 10 4 2 1 4 1 3 0 3	PF 2 1 4 2 0 3 1 1 1 16	FD 5 3 0 1 0 2 1 1 0 1 1 3 1 3 DY	33 7 4 5 0 5 17 0 0 71	1 5 6 3 2 1 2 1 2 1 1 2 2 2 2	4 1 2 1 2 1 1 1 1 1 5 chn	8 3 2 0 0 1 0 1 15 ical	85 2 0 0 0 0 0 0 0 0 0 0 0 0 0 0 0 0 0 0	BA 1 1 0 0 1 0 1 0 1 0 1 0 1 0 1 0 1 0 1 0 1 0 5 5 5 5 5 5 5 5 5 5 5 5 5	10 9 11 7 -3 0 -6 3 8 0NE	2' 3' 4	** FG% 3PT% FT% *********************************	8-18 0-5 3-4 5-14 1-5 0-0 9-17 4-8 2-4 7-16 0-4 3-6 29-65 5-22 8-14	0.0 75 35.7 20.0 52.9 50.0 50 43.8 0.0 50 44.6 22.7 57.1
NO. 35 3 11 13 23 24 4 12 5 Tean Tota Bigg	Sacha Washington Jordyn Cambridge Jordyn Oliver Justine Pissott Iyana Moore Aga Makurat Madson Greene Khami Pierre Ryanne Allen Is	G G G 3) 17	35:22 39:34 25:34 17:44 17:17 21:32 27:39 08:34 06:44 VANDY (3 <sup>rd</sup> 4:0	MA 15-20 2-12 2-3 2-3 0-4 2-6 6-13 0-3 0-1 29-65 Pc (8)	M-A 0-0 0-4 0-0 1-2 0-3 1-5 3-7 0-0 0-1 5-22	M-A 3-8 3-4 0-0 0-0 0-0 2-2 0-0 0-0 8-14	08 6 4 2 0 0 0 0 1 1 1 0 2 16	DR 0 2 2 1 4 0 2 0 1 1 8 8 <b>ATE</b> 8	TOT 6 10 4 2 1 4 1 3 3 3 4 CH	PF 2 1 4 2 0 3 1 1 1 1 1 1 2 2 2 7 7 7 7 7 7 7 7 7 7 7	FD 5 3 0 1 0 2 1 1 0 13 13	33 7 4 5 0 5 17 0 0 71	1 5 6 3 2 1 2 1 1 1 2 2 1 1 2 2 7 <b>Te</b>	4 1 2 1 2 1 1 1 1 1 5 chn	8 3 2 0 0 1 0 1 15 ical	85 2 0 0 0 0 0 0 0 0 0 0 0 0 0 0 0 0 0 0	BA 1 1 0 0 1 0 1 0 1 0 1 0 1 0 1 0 1 0 1 0 1 0 5 5 5 5 5 5 5 5 5 5 5 5 5	10 9 11 7 -3 0 -6 3 8 0NE	2' 3' 4	** FG% 3PT% FT% *********************************	8-18 0-5 3-4 5-14 1-5 0-0 9-17 4-8 2-4 7-16 0-4 3-6 29-65 5-22 8-14	0.0 75 35.7 20.0 52.9 50.0 50 43.8 0.0 50 44.6 22.7 57.1
NO. 35 3 11 13 23 24 4 12 5 Tean Tota Bigg Best	Sacha Washington Jordyn Cambridge Jordyn Oliver Justine Pissott Jyana Moore Aga Makurat Madison Greene Khami Pierre Ryanne Allen n Is Exert lead 2 (1 <sup>43</sup> 35 Scoring Run (21 <sup>43</sup> 35	G G G G 3) 17 1) 10	35:22 39:34 25:34 17:44 17:17 21:32 27:39 08:34 06:44 VANDY (3 <sup>rd</sup> 4:0	MA 15-20 2-12 2-3 2-3 0-4 2-6 6-13 0-3 0-1 29-65 Pc B) Tu 0 Pa Pc	M-A 0-0 0-4 0-0 1-2 0-3 1-5 3-7 0-0 0-1 5-22 5-22	M-A 3-8 3-4 0-0 0-0 0-0 2-2 0-0 0-0 0-0 8-14	0R 6 4 2 0 0 0 1 1 0 2 16	DR 0 6 2 2 1 4 0 2 0 1 1 8 8 30	TOT 6 10 4 2 1 4 1 3 3 3 4 CH	PF 2 1 4 2 2 0 3 1 1 16 VAN 27 48	FD 5 3 0 1 0 2 1 1 0 13 13 DY	33 7 4 5 0 5 17 0 0 71	1 5 6 3 2 1 2 1 1 2 1 1 2 1 1 2 2 7 <b>Ter</b>	4 1 2 1 1 1 1 1 5 chn	8 3 2 0 0 1 1 5 ical	85 2 0 0 0 0 0 0 0 0 0 0 0 0 0 0 0 0 0 0	BA 1 1 0 0 1 0 1 0 1 0 4 5 Sco 4 4 4	10 9 9 11 7 -3 0 -6 3 8 0NE	2' 3' 4' G	** FG% 3PT% FT% *********************************	8-18 0-5 3-4 5-14 1-5 0-0 9-17 4-8 2-4 7-16 0-4 3-6 29-65 5-22 8-14	0.0 75 35.7 20.0 52.9 50.0 50 43.8 0.0 50 44.6 22.7 57.1
NO. 35 3 11 13 23 24 4 12 5 Tean Tota Bigg Best Lead	Sacha Washington Jordyn Cambridge Jordyn Oliver Justine Pissott Iyana Moore Aga Makurat Madison Greene Ryanne Allen Is Socing Run 6(1 <sup>43</sup> 3:55	G G G G 17 10 10 2	35:22 39:34 25:34 17:44 17:17 21:32 27:39 08:34 06:44 VANDY (3 <sup>rd</sup> 4:0	MA 15-20 2-12 2-3 0-4 2-6 6-13 0-3 0-1 29-65 29-65 PC 08) Fu 0) PS Se	MA 0-0 0-4 0-0 1-2 0-3 1-5 3-7 0-0 0-1 5-22 5-22	M-A 3-8 3-4 0-0 0-0 0-0 2-2 0-0 0-0 8-14 rom Nrs	0R 6 4 2 0 0 0 1 1 0 2 16	DR 0 6 2 2 1 4 0 2 0 1 1 8 8 30 8	TOT 6 10 4 2 1 4 1 3 3 3 4 CH	PF 2 1 4 2 2 0 3 1 1 1 1 1 1 1 1 1 1 1 1 1 1 1 1 1 1	FD 5 3 0 1 0 2 1 1 0 13 DY	33 7 4 5 0 5 17 0 0 71	1 5 6 3 2 1 2 1 1 1 2 2 1 1 2 2 7 <b>Te</b>	4 1 2 1 1 1 1 1 5 chn	8 3 2 0 0 1 0 1 15 ical	85 2 0 0 0 0 0 0 0 0 0 0 0 0 0 0 0 0 0 0	BA 1 1 0 0 1 0 1 0 1 0 4 5 Sco 4 4 4	10 9 9 11 7 -3 0 -6 3 8 0NE	2' 3' 4' G	** FG% 3PT% FT% *********************************	8-18 0-5 3-4 5-14 1-5 0-0 9-17 4-8 2-4 7-16 0-4 3-6 29-65 5-22 8-14	0.0 75 35.7 20.0 52.9 50.0 50 43.8 0.0 50 44.6 22.7 57.1
NO. 35 3 11 13 23 24 4 12 5 Tean Tota Bigg Best Lead	Sacha Washington Jordyn Cambridge Jordyn Oliver Justine Pissott Jyana Moore Aga Makurat Madison Greene Khami Pierre Ryanne Allen n Is Exert lead 2 (1 <sup>43</sup> 35 Scoring Run (21 <sup>43</sup> 35	G G G G 3) 17 1) 10	35:22 39:34 25:34 17:44 17:17 21:32 27:39 08:34 06:44 VANDY (3 <sup>rd</sup> 4:0	MA 15-20 2-12 2-3 0-4 2-6 6-13 0-3 0-1 29-65 29-65 PC 08) Fu 0) PS Se	M-A 0-0 0-4 0-0 1-2 0-3 1-5 3-7 0-0 0-1 5-22 5-22	M-A 3-8 3-4 0-0 0-0 0-0 2-2 0-0 0-0 8-14 rom Nrs	0R 6 4 2 0 0 0 1 1 0 2 16	DR 0 6 2 2 1 4 0 2 0 1 1 8 8 30	TOT 6 10 4 2 1 4 1 3 3 3 4 CH	PF 2 1 4 2 2 0 3 1 1 16 VAN 27 48	<b>PD</b> 5 3 0 1 0 2 1 1 0 2 1 1 0 1 3 0 7 5 3 0 0 2 1 1 0 2 1 1 0 2 1 1 0 2 1 1 0 2 1 1 0 2 1 1 0 1 0	33 7 4 5 0 5 17 0 0 71	1 5 6 3 2 1 2 1 1 2 1 1 2 1 1 2 2 7 <b>Ter</b>	4 1 2 1 1 1 1 1 1 1 5 chn	8 3 2 0 0 1 0 1 1 5 ical	2 0 0 0 0 0 0 0 0 0 0 0 0 0 0 0 0 0 0 0	BA 1 1 0 0 1 0 1 0 1 0 1 0 1 0 1 0 1 0 1 0 1 0 0 1 0 0 1 0 0 1 0 0 1 0 0 1 0 0 0 1 0 0 0 1 0 0 0 1 0 0 0 0 0 0 0 0 0 0 0 0 0	10 9 9 11 7 -3 0 -6 3 8 0 NE 8 0 NE 2 6	2' 3' 4' 0T 3	** FG% 3PT% FT% *********************************	8-18 0-5 3-4 5-14 1-5 0-0 9-17 4-8 2-4 7-16 0-4 3-6 29-65 5-22 8-14	0.0 75 35.7 20.0 52.9 50.0 50 43.8 0.0 50 44.6 22.7 57.1

NASHVILLE, Tenn. – The Vanderbilt women's basketball team got career-high scoring performances from junior Sacha Washington and freshman Madison Greene, as the Commodores collected a 71-63 win over Louisiana Tech at Memorial Gymnasium on Sunday.

Washington registered a career-best 33 points in the win over the Lady Techsters. The 6-2 forward shot a blistering 75% from the field, as she became the first Commodore to score 30 or more points in a game since Ciaja Harbison's 41-point performance against Texas A&M back on Jan. 29, 2023.

Greene also established a new career-high in points scored against Louisiana Tech, as the Columbus, Ohio, native tallied 17 points off the bench. Greene made a career-best three 3-point field goals in the victory, as she has now hit at least one 3-pointer in eight of her nine games played this season.

With the victory, Vanderbilt improves to 8-1 overall on the year. It is Vandy's best start to a season since the Commodores opened the 2016-17 season at 10-1. Vanderbilt shot 44.6% from the field in the victory and forced Louisiana Tech into 24 turnovers, which turned into 27 points for the Dores.

Neither team held more than a four-point lead in the first quarter, as Vanderbilt led 19-16 after 10 minutes of play. Washington scored 11 of her 33 points in the opening frame, as she went 5-of-6 from the floor in the first period.

After Vanderbilt took a 23-18 lead early in the second quarter, Louisiana Tech knotted things up at 23-all with 5:26 left to play before halftime after hitting a trio of free throws. Vanderbilt went on a 7-0 run from that point to take a 30-23 advantage after back-to-back layups from Washington. Vanderbilt would go into the locker room holding a four-point lead at 30-26.

Vandy came out of the break on an 18-5 run to take a game-high 17-point advantage at 48-31 around the 4-minute mark of the stanza. The Commodores hit four 3-pointers in the third quarter, as Vanderbilt built a 13-point lead at 54-41 going into the game's final stanza.

Vanderbilt maintained a double-digit lead for the majority of the fourth quarter. The Dores had to withstand one final rally from Louisiana Tech, as the Lady Techsters pulled to within single digits in the closing minute before Vanderbilt pulled out the 71-63 win.

# **GAME RECAPS**

anderbilt - 51		Rec	ord: 9-1																	
			FG	3P	FT		bou		For		ΤР	AS	то	ST		cks	+/-		ng By P	
NO. Name		Min 35:54	M-A 3-8	M-A 0-0	M-A	OR 5	DR 4	TOT		FD 5	7	0	-		BS	BA		1st FG%	3-18	16.7
35 Sacha Washington	F							9	2				1	3	1	0	8	3PT% FT%	0-3	0.0
3 Jordyn Cambridge	G	37:42	4-12	0-2	4-5	5	3	8	3	8	12	2	2	4	0	0	15			
11 Jordyn Oliver	G	34:03	3-4	0-0	0-0	1	з	4	0	1	6	4	4	1	1	0	12	2 <sup>nd</sup> FG%	6-15	40.0
13 Justine Pissott	G	17:27	0-6	0-2	0-0	0	0	0	1	0	0	0	0	1	0	0	4	3PT%	0-2	0.0
23 Iyana Moore 4 Madison Greene	G	34:21	3-15 5-10	0-3	2-4	3	3	6	3		8	4	1	2	0	1	8	FT%	2-3	66.
		25:28			0-0	0				0	10				0	0	14	3rd FG%	6-16	37.5
12 Khamil Pierre		10:03	3-6	0-0	0-0	5	2	7	1	0	6	0	1	1	0	0	4	3PT%	0-3	0.
24 Aga Makurat		05:02	1-3	0-1	0-0	0	1	1	0	0	2	0	1	0	0	0	-5	FT%	3-5	6
eam						2	2	4			0		0					4th FG%	7-15	46.
otals			22-64	0-9	7-12	21	20	41	12	17	51	12	12	12	2	1	12	3PT%	0-1	0.
												т	echi	nical	Fou	ls::N	ONE	FT%	2-4	5
																		GM FG%	22-64	34.
																		3PT%	0-9	0.
																		FT%	7-12	58.
tler - 39			ord: 6-3															Dead	Ball Reb	ounds
uer - 55		T IQU	FG	3P	FT	Re	bour	nds	Fou	JIS					Blo	cks		Shooti	na By P	eriod
O. Name		Min	M-A	M-A	M-A	OR	DR	тот	PF	FD	ΤР	AS	то	ST	88	RA	+/-	1st EG%	3-10	30.
	F	33:54	2-9	0-1	2-2	3	5	8	2	4	6	0	2	0	1	0	-13	3PT%	1-6	16.
32 Sydney Jaynes	F	33:54 22:26	2-9 1-3	0-1	2-2	3	5 0	8	2	4	6	0	2	0			-13 -7		1-6 0-0	
32 Sydney Jaynes 3 Ari Wiggins															1	0		3PT%		
32 Sydney Jaynes 3 Ari Wiggins 10 Rachel Kent	G	22:26	1-3	1-3	0-0	1	0	1	1	2	3	1	6	4	1 0	0	-7	3PT% FT%	0-0	16.
32 Sydney Jaynes 3 Ari Wiggins 10 Rachel Kent 21 Caroline Strande	G	22:26 39:26	1-3 1-8	1-3 0-6	0-0 0-0	1	0	1 2	1 3	2 1	3	1 4	6 1	4	1 0 0	0 0 1	-7 -10	3PT% FT% 2 <sup>nd</sup> FG%	0-0	16. 0.
32 Sydney Jaynes 3 Ari Wiggins 10 Rachel Kent 21 Caroline Strande 23 Jordan Meulemans	G G G	22:26 39:26 26:10	1-3 1-8 4-7	1-3 0-6 2-3	0-0 0-0 2-2	1 0 2	0 2 4	1 2 6	1 3 4	2 1 2	3 2 12	1 4 2	6 1 3	4 2 2	1 0 0	0 0 1 0	-7 -10 -8	3PT% FT% 2 <sup>nd</sup> FG% 3PT% FT%	0-0 1-6 0-4	16. 0. 10
32 Sydney Jaynes 3 Ari Wiggins 10 Rachel Kent 21 Caroline Strande 23 Jordan Meulemans	G G G	22:26 39:26 26:10 35:21	1-3 1-8 4-7 4-12	1-3 0-6 2-3 3-9	0-0 0-0 2-2 0-0	1 0 2 0	0 2 4 2	1 2 6 2	1 3 4 3	2 1 2 0	3 2 12 11	1 4 2 1	6 1 3 2	4 2 2 0	1 0 0 0	0 0 1 0 1	-7 -10 -8 -12	3PT% FT% 2 <sup>nd</sup> FG% 3PT% FT% 3 <sup>rd</sup> FG%	0-0 1-6 0-4 2-2 7-17	16. 0. 10 41.
32 Sydney Jaynes 3 Ari Wiggins 10 Rachel Kent 21 Caroline Strande 23 Jordan Meulemans 31 Lilly Stoddard 1 Karsyn Norman	G G G	22:26 39:26 26:10 35:21 03:27	1-3 1-8 4-7 4-12 0-0	1-3 0-6 2-3 3-9 0-0	0-0 0-0 2-2 0-0 0-0	1 2 0	0 2 4 2 2	1 2 6 2 2	1 3 4 3 2	2 1 2 0	3 2 12 11 0	1 4 2 1 0	6 1 3 2 1	4 2 2 0 0	1 0 0 0 0	0 0 1 0 1 0	-7 -10 -8 -12 -1	3PT% FT% 2 <sup>nd</sup> FG% 3PT% FT% 3 <sup>rd</sup> FG% 3PT%	0-0 1-6 0-4 2-2 7-17 4-8	16. 0. 10 41. 50.
32 Sydney Jaynes 3 Ari Wiggins 10 Rachel Kent 21 Caroline Strande 23 Jordan Meulemans 31 Lilly Stoddard 1 Karsyn Norman 2 Riley Makalusky	G G G	22:26 39:26 26:10 35:21 03:27 17:34	1-3 1-8 4-7 4-12 0-0 2-3	1-3 0-6 2-3 3-9 0-0 1-2	0-0 0-0 2-2 0-0 0-0 0-0	1 0 2 0 0 0	0 2 4 2 2 4	1 2 6 2 2 4	1 3 4 3 2 2	2 1 2 0 3	3 2 12 11 0 5	1 4 2 1 0 0	6 1 3 2 1 2	4 2 2 0 0 2	1 0 0 0 0 0 0	0 0 1 0 1 0 0 0	-7 -10 -8 -12 -1 -5	3PT% FT% 2 <sup>nd</sup> FG% 3PT% FT% 3 <sup>rd</sup> FG% 3PT% FT%	0-0 1-6 0-4 2-2 7-17 4-8 0-0	16. 0. 10 41. 50.
32 Sydney Jaynes 3 Ari Wiggins 10 Rachel Kent 21 Caroline Strande 23 Jordan Meulemans 31 Lilly Stoddard 1 Karsyn Norman 2 Riley Makalusky 24 Cristen Carter	G G G	22:26 39:26 26:10 35:21 03:27 17:34 12:58	1-3 1-8 4-7 4-12 0-0 2-3 0-2	1-3 0-6 2-3 3-9 0-0 1-2 0-1	0-0 0-0 2-2 0-0 0-0 0-0 0-0	1 2 0 0 0 0	0 2 4 2 2 4 1	1 2 6 2 2 4 1	1 3 4 3 2 2 0	2 1 2 0 3 0	3 2 12 11 0 5 0	1 4 2 1 0 0	6 1 3 2 1 2 1	4 2 2 0 0 2 0	1 0 0 0 0 0 0 0 0	0 0 1 0 1 0 0 0 0	-7 -10 -8 -12 -1 -5 2	3PT% FT% 2 <sup>nd</sup> FG% 3PT% FT% 3 <sup>rd</sup> FG% 3PT% FT% 4 <sup>th</sup> FG%	0-0 1-6 0-4 2-2 7-17 4-8 0-0 3-11	16. 0. 10 41. 50.
32 Sydney Jaynes 3 Ari Wiggins 10 Rachel Kent 21 Caroline Strande 23 Jordan Meulemans 31 Lilly Stoddard 1 Karsyn Norman 2 Riley Makalusky 24 Cristen Carter 55 Kendal Wingler	G G G	22:26 39:26 26:10 35:21 03:27 17:34 12:58 06:50	1-3 1-8 4-7 4-12 0-0 2-3 0-2 0-2 0-0	1-3 0-6 2-3 3-9 0-0 1-2 0-1 0-0	0-0 0-0 2-2 0-0 0-0 0-0 0-0 0-0	1 2 0 0 0 0 0 0	0 2 4 2 2 4 1 0	1 2 6 2 2 4 1 0	1 3 4 3 2 2 0 0	2 1 2 0 3 0 0 0	3 2 12 11 0 5 0 0	1 4 2 1 0 0 1	6 1 2 1 2 1 0	4 2 2 0 0 2 0 0 0	1 0 0 0 0 0 0 0 0 0 0 0 0	0 0 1 0 1 0 0 0 0 0	-7 -10 -8 -12 -1 -5 2 -4	3PT% FT% 2 <sup>nd</sup> FG% 3PT% FT% 3 <sup>rd</sup> FG% 3PT% 4 <sup>th</sup> FG% 3PT%	0-0 1-6 0-4 2-2 7-17 4-8 0-0 3-11 2-7	16. 0. 10 41. 50. 27. 28.
32 Sydney Jaynes 3 Arl Wiggins 10 Rachel Kent 21 Caroline Strande 23 Jordan Meulemans 31 Lilly Stoddard 1 Karsyn Norman 2 Riley Makalusky 24 Cristen Carter 55 Kendall Wingler eam	G G G	22:26 39:26 26:10 35:21 03:27 17:34 12:58 06:50	1-3 1-8 4-7 4-12 0-0 2-3 0-2 0-2 0-0	1-3 0-6 2-3 3-9 0-0 1-2 0-1 0-0 0-0	0-0 0-0 2-2 0-0 0-0 0-0 0-0 0-0 0-0	1 2 0 0 0 0 0 0 3	0 2 4 2 2 4 1 0 0	1 2 6 2 2 4 1 0 0	1 3 4 3 2 2 0 0 0	2 1 2 0 3 0 0 0 0 0	3 2 12 11 0 5 0 0 0 0 0	1 4 2 1 0 0 1 0 0	6 1 3 2 1 2 1 0 2	4 2 2 0 0 2 0 0 0	1 0 0 0 0 0 0 0 0 0 0 0 0	0 0 1 0 1 0 0 0 0 0	-7 -10 -8 -12 -1 -5 2 -4 -2	3PT% FT% 2 <sup>nd</sup> FG% 3PT% FT% 3 <sup>rd</sup> FG% 3PT% FT% 4 <sup>th</sup> FG% 3PT% FT%	0-0 1-6 0-4 2-2 7-17 4-8 0-0 3-11 2-7 2-2	16. 0. 10 41. 50. 27. 28. 10
32 Sydney Jaynes 3 Arl Wiggins 10 Rachel Kent 21 Caroline Strande 23 Jordan Meulemans 31 Lilly Stoddard 1 Karsyn Norman 2 Riley Makalusky 24 Cristen Carter 55 Kendall Wingler eam	G G G	22:26 39:26 26:10 35:21 03:27 17:34 12:58 06:50	1-3 1-8 4-7 4-12 0-0 2-3 0-2 0-0 0-0 0-0	1-3 0-6 2-3 3-9 0-0 1-2 0-1 0-0	0-0 0-0 2-2 0-0 0-0 0-0 0-0 0-0 0-0	1 2 0 0 0 0 0 0 0 0	0 2 4 2 2 4 1 0 0 2	1 2 6 2 4 1 0 0 5	1 3 4 3 2 2 0 0 0	2 1 2 0 3 0 0 0	3 2 12 11 0 5 0 0 0	1 4 2 1 0 0 1 0 0 9	6 1 2 1 2 1 0 2 4 24	4 2 0 0 2 0 0 0 0 0 10	1 0 0 0 0 0 0 0 0 0 0 0 0 0	0 0 1 0 1 0 0 0 0 0 0 0	-7 -10 -8 -12 -1 -5 2 -4 -2 -12	3PT% FT% 2 <sup>nd</sup> FG% 3PT% FT% 3 <sup>rd</sup> FG% 3PT% FT% 4 <sup>th</sup> FG% 3PT% FT% GM FG%	0-0 1-6 0-4 2-2 7-17 4-8 0-0 3-11 2-7 2-2 14-44	16. 0. 10 41. 50. 27. 28. 10 31.
32 Sydney Jaynes 3 Arl Wiggins 10 Rachel Kent 21 Caroline Strande 23 Jordan Meulemans 31 Lilly Stoddard 1 Karsyn Norman 2 Riley Makalusky 24 Cristen Carter 55 Kendall Wingler eam	G G G	22:26 39:26 26:10 35:21 03:27 17:34 12:58 06:50	1-3 1-8 4-7 4-12 0-0 2-3 0-2 0-0 0-0 0-0	1-3 0-6 2-3 3-9 0-0 1-2 0-1 0-0 0-0	0-0 0-0 2-2 0-0 0-0 0-0 0-0 0-0 0-0	1 2 0 0 0 0 0 0 3	0 2 4 2 2 4 1 0 0 2	1 2 6 2 4 1 0 0 5	1 3 4 3 2 2 0 0 0	2 1 2 0 3 0 0 0 0 0	3 2 12 11 0 5 0 0 0 0 0	1 4 2 1 0 0 1 0 0 9	6 1 2 1 2 1 0 2 4 24	4 2 0 0 2 0 0 0 0 0 10	1 0 0 0 0 0 0 0 0 0 0 0 0 0	0 0 1 0 1 0 0 0 0 0 0 0	-7 -10 -8 -12 -1 -5 2 -4 -2	3PT% FT% 2nd FG% 3PT% FT% 3rd FG% 3PT% FT% 4th FG% 3PT% FT% GM FG% 3PT%	0-0 1-6 0-4 2-2 7-17 4-8 0-0 3-11 2-7 2-2 14-44 7-25	16. 0. 10 41. 50. 27. 28. 10 31. 28.
32 Sydney Jaynes 3 Arl Wiggins 10 Rachel Kent 21 Caroline Strande 23 Jordan Meulemans 31 Lilly Stoddard 1 Karsyn Norman 2 Riley Makalusky 24 Cristen Carter 55 Kendall Wingler eam	G G G	22:26 39:26 26:10 35:21 03:27 17:34 12:58 06:50	1-3 1-8 4-7 4-12 0-0 2-3 0-2 0-0 0-0 0-0	1-3 0-6 2-3 3-9 0-0 1-2 0-1 0-0 0-0	0-0 0-0 2-2 0-0 0-0 0-0 0-0 0-0 0-0	1 2 0 0 0 0 0 0 3	0 2 4 2 2 4 1 0 0 2	1 2 6 2 4 1 0 0 5	1 3 4 3 2 2 0 0 0	2 1 2 0 3 0 0 0 0 0	3 2 12 11 0 5 0 0 0 0 0	1 4 2 1 0 0 1 0 0 9	6 1 2 1 2 1 0 2 4 24	4 2 0 0 2 0 0 0 0 0 10	1 0 0 0 0 0 0 0 0 0 0 0 0 0	0 0 1 0 1 0 0 0 0 0 0 0	-7 -10 -8 -12 -1 -5 2 -4 -2 -12	3PT% FT% 2nd FG% 3PT% FT% 3rd FG% 3PT% FT% 4 <sup>th</sup> FG% 3PT% FT% GM FG% 3PT% FT%	0.0 1.6 0.4 2.2 7.17 4.8 0.0 3.11 2.7 2.2 14.44 7.25 4.4	16. 0. 10 41. 50. 27. 28. 10 31. 28. 100.
32 Sydney Jaynes 3 Arl Wiggins 10 Rachel Kent 21 Caroline Strande 23 Jordan Meulemans 31 Lilly Stoddard 1 Karsyn Norman 2 Riley Makalusky 24 Cristen Carter 55 Kendall Wingler eam	G G G	22:26 39:26 26:10 35:21 03:27 17:34 12:58 06:50	1-3 1-8 4-7 4-12 0-0 2-3 0-2 0-0 0-0 14-44	1-3 0-6 2-3 3-9 0-0 1-2 0-1 0-0 0-0 7-25	0-0 0-0 2-2 0-0 0-0 0-0 0-0 0-0 0-0 4-4	1 2 0 0 0 0 0 0 3	0 2 4 2 2 4 1 0 0 2 22 22	1 2 6 2 4 1 0 0 5 31	1 3 4 3 2 2 0 0 0 0 17	2 1 2 0 3 0 0 0 0 12	3 2 12 11 0 5 0 0 0 0 39	1 4 2 1 0 0 1 0 0 9 7	6 1 2 1 2 1 0 2 4 24 echr	4 2 0 2 0 0 0 0 0 0	1 0 0 0 0 0 0 0 0 0 0 1 Fou	0 0 1 0 1 0 0 0 0 0 0 0	-7 -10 -8 -12 -1 -5 2 -4 -2 -12	3PT% FT% 2nd FG% 3PT% FT% 3rd FG% 3PT% FT% 4 <sup>th</sup> FG% 3PT% FT% GM FG% 3PT% FT%	0-0 1-6 0-4 2-2 7-17 4-8 0-0 3-11 2-7 2-2 14-44 7-25	16. 0. 10 41. 50. 27. 28. 10 31. 28. 100.
22 Sydney Jaynes 3 Ari Wiggins 10 Rachel Kent 21 Caroline Strarde 23 Jordan Meulemans 23 Jordan Meulemans 23 Jilly Stoddard 1 Karayn Norman 2 Ritey Makausky 24 Cristen Carter 5 Kendal Wingler earn Otals	0000	22:26 39:26 26:10 35:21 03:27 17:34 12:58 06:50 01:55 BU	1-3 1-8 4-7 4-12 0-0 2-3 0-2 0-0 0-0 14-44	1-3 0-6 2-3 3-9 0-0 1-2 0-1 0-0 0-0 7-25	0-0 2-2 0-0 0-0 0-0 0-0 0-0 0-0 0-0 0-0	1 2 0 0 0 0 0 0 3	0 2 4 2 2 4 1 0 0 2 22 22	1 2 6 2 2 4 1 0 0 5 31	1 3 4 3 2 2 0 0 0 0 17	2 1 2 0 3 0 0 0 0 12	3 2 12 11 0 5 0 0 0 0 0 39	1 4 2 1 0 1 0 0 9 7	6 1 2 1 2 1 2 4 24 24 echr	4 2 0 2 0 0 2 0 0 0 0 0 10 10	1 0 0 0 0 0 0 0 0 0 0 0 0 0 0 0 0 0 0 0	0 0 1 0 1 0 0 0 0 0 0 0	-7 -10 -8 -12 -1 -5 2 -4 -2 -12	3PT% FT% 2nd FG% 3PT% FT% 3rd FG% 3PT% FT% 4 <sup>th</sup> FG% 3PT% FT% GM FG% 3PT% FT%	0.0 1.6 0.4 2.2 7.17 4.8 0.0 3.11 2.7 2.2 14.44 7.25 4.4	16. 0. 10 41. 50. 27. 28. 10 31. 28. 100.
22 Sydney Jaynes 34 ri Wiggins 10 Rachel Kent 12 Garoline Strande 23 Jordan Meulemans 24 Jordan Meulemans 25 Jordan Meulemans 2 Rilpy Makabaky 2 Rilpy Makabaky 2 Cristen Carler 55 Kendall Wingler eam otals 12 (4 <sup>a</sup> °):	G G G 21) 3	22:26 39:26 26:10 35:21 03:27 17:34 12:58 06:50 01:55 <b>BU</b> (1 <sup>st</sup> 2:4	1-3 1-8 4-7 4-12 0-0 2-3 0-2 0-0 0-0 14-44	1-3 0-6 2-3 3-9 0-0 1-2 0-1 0-0 0-0 7-25	0-0 2-2 0-0 0-0 0-0 0-0 0-0 0-0 0-0 0-0	1 2 0 0 0 0 0 0 3	0 2 4 2 2 4 1 0 0 2 22 22 <b>VU</b> 19	1 2 6 2 4 1 0 0 5 31 8 1 5	1 3 2 2 0 0 0 0 17	2 1 2 0 3 0 0 0 0 12	3 2 12 11 0 5 0 0 0 0 0 39	1 4 2 1 0 0 1 0 0 9 7	6 1 2 1 2 1 2 4 24 24 echr	4 2 0 2 0 0 2 0 0 0 0 0 10 10	1 0 0 0 0 0 0 0 0 0 0 1 Fou	0 0 1 0 1 0 0 0 0 0 0 0	-7 -10 -8 -12 -1 -5 2 -4 -2 -12	3PT% FT% 2nd FG% 3PT% FT% 3rd FG% 3PT% FT% 4 <sup>th</sup> FG% 3PT% FT% GM FG% 3PT% FT%	0.0 1.6 0.4 2.2 7.17 4.8 0.0 3.11 2.7 2.2 14.44 7.25 4.4	16. 0. 10 41. 50. 27. 28. 10 31. 28. 100.
32         Sydney Jaynes           32         Sydney Jaynes           3         Ant Wiggins           10         Rachel Kent           12         Caroline Strande           23         Jordan Meutemans           23         Jordan Meutemans           13         Lilly Stoddard           1         Karayn Norman           2         Cristen Carter           55         Kendal Wingler           earn         Otals           Uggest lead         12 (4P 0)           12 (4P 1)         12 (4P 1)	G G G 54) 6	22:26 39:26 26:10 35:21 03:27 17:34 12:58 06:50 01:55 BU	1-3 1-8 4-7 4-12 0-0 2-3 0-2 0-0 0-0 14-44	1-3 0-6 2-3 3-9 0-0 1-2 0-1 0-0 0-0 7-25	0-0 0-0 2-2 0-0 0-0 0-0 0-0 0-0 0-0 0-0	1 0 0 0 0 0 0 3 9	0 2 4 2 2 4 1 0 0 2 22 22 <b>VU</b> 19 42	1 2 6 2 2 4 1 0 5 5 31 8 1 8 1	1 3 4 3 2 2 0 0 0 0 0 1 7	2 1 2 0 3 0 0 0 0 12 Peri	3 2 12 11 0 5 0 0 0 0 0 39 0 1 1 1	1 4 2 1 0 0 1 0 0 9 9 7 7	6 1 3 2 1 2 1 0 2 4 24 24 24 24 3rd	4 2 2 0 0 2 0 0 0 0 0 0 0 0 0 0 10 10 10 10 10 10 1	1 0 0 0 0 0 0 0 0 0 0 0 0 0 0 0 0 0 0 0	0 0 1 0 1 0 0 0 0 0 0 0	-7 -10 -8 -12 -1 -5 2 -4 -2 -12	3PT% FT% 2nd FG% 3PT% FT% 3rd FG% 3PT% FT% 4 <sup>th</sup> FG% 3PT% FT% GM FG% 3PT% FT%	0.0 1.6 0.4 2.2 7.17 4.8 0.0 3.11 2.7 2.2 14.44 7.25 4.4	16. 0. 10 41. 50. 27. 28. 10 31. 28. 100.
32         Sydney Jaynes           32         Sydney Jaynes           31         Ari Wegins           10         Rachel Kent           12         Caroline Strande           23         Jordan Meulemans           23         Jordan Meulemans           13         Lilly Stockard           14         Stockard           2         Kirzyn Nathardy           2         Cirsten Carler           55         Kendall Wingler           eam         12 (af*0)           tildgest lead         12 (af*0)           sead Changes         actoring Run actoring	G G G 54) 6 3	22:26 39:26 26:10 35:21 03:27 17:34 12:58 06:50 01:55 <b>BU</b> (1 <sup>st</sup> 2:4	1-3 1-8 4-7 4-12 0-0 2-3 0-2 0-0 0-0 14-44 1) Tu 8) Pa Se	1-3 0-6 2-3 3-9 0-0 1-2 0-1 0-0 0-0 0-0 7-25 7-25	0-0 0-0 2-2 0-0 0-0 0-0 0-0 0-0 0-0 0-0	1 0 0 0 0 0 0 3 9	0 2 4 2 2 4 1 0 0 2 22 22 <b>VU</b> 19 42 15	1 2 6 2 2 4 1 0 0 5 31 8 1 5 5 10 4	1 3 4 3 2 2 0 0 0 0 0 17	2 1 2 0 3 0 0 0 0 12	3 2 12 11 0 5 0 0 0 0 0 39	1 4 2 1 0 1 0 0 9 7	6 1 2 1 2 1 2 4 24 24 echr	4 2 0 2 0 0 2 0 0 0 0 0 10 10	1 0 0 0 0 0 0 0 0 0 0 0 0 0 0 0 0 0 0 0	0 0 1 0 1 0 0 0 0 0 0 0	-7 -10 -8 -12 -1 -5 2 -4 -2 -12	3PT% FT% 2nd FG% 3PT% FT% 3rd FG% 3PT% FT% 4 <sup>th</sup> FG% 3PT% FT% GM FG% 3PT% FT%	0.0 1.6 0.4 2.2 7.17 4.8 0.0 3.11 2.7 2.2 14.44 7.25 4.4	16. 0. 10 41. 50. 27. 28. 10 31. 28. 100.
32 Sydney Jaynes 3 Ari Wiggins 10 Rachel Kent 21 Caroline Strande 23 Jordan Meulemans 24 Link Skodardan 2 Rilley Makdadan 2 Rilley Makdadan 2 Rilley Makdadan 2 Rilley Makdadan 2 Cristen Carter 55 Kendall Wingler eam Otals	G G G G 3 54) 6 3 1	22:26 39:26 26:10 35:21 03:27 17:34 12:58 06:50 01:55 <b>BU</b> (1 <sup>st</sup> 2:4	1-3 1-8 4-7 4-2 0-0 2-3 0-2 0-0 0-0 14-44 1) <b>Po</b> 14-44 8) <b>Po</b> <b>Fa</b>	1-3 0-6 2-3 3-9 0-0 1-2 0-1 0-0 0-0 7-25	0-0 0-0 2-2 0-0 0-0 0-0 0-0 0-0 0-0 0-0	1 0 0 0 0 0 0 3 9	0 2 4 2 2 4 1 0 0 2 22 22 <b>VU</b> 19 42	1 2 6 2 2 4 1 0 5 5 31 8 1 8 1	1 3 4 3 2 2 0 0 0 0 0 17	2 1 2 0 3 0 0 0 0 12 Peri	3 2 12 11 0 5 0 0 0 0 0 39 0 1 1 1	1 4 2 1 0 0 1 0 0 9 9 7 7	6 1 3 2 1 2 1 0 2 4 24 24 24 24 3rd	4 2 2 0 0 2 0 0 0 0 0 0 0 0 0 0 10 10 10 10 10 10 1	1 0 0 0 0 0 0 0 0 0 0 0 0 0 0 0 0 0 0 0	0 0 1 0 1 0 0 0 0 0 0 0	-7 -10 -8 -12 -1 -5 2 -4 -2 -12	3PT% FT% 2nd FG% 3PT% FT% 3rd FG% 3PT% FT% 4 <sup>th</sup> FG% 3PT% FT% GM FG% 3PT% FT%	0.0 1.6 0.4 2.2 7.17 4.8 0.0 3.11 2.7 2.2 14.44 7.25 4.4	16. 16. 0. 10 41.1 50. 27. 28. 31.1 28. 100. 31.1 28. 100.

BISON VANDY

4 12 24 44 5 15 2 10 9 27

3 11

Period by Period Scor 1st 2nd 3rd 4th

VANDY 15 24 13 20

BISON 10 11 17 12 50

1 22

 I FG%
 4-17

 3PT%
 1-7

 FF%
 1-3

 FG%
 5-14

 3PT%
 1-5

 FT%
 0-0

 d FG%
 6-15

 3PT%
 3-7

 FT%
 2-2

 FT%
 2-4

 SPT%
 1-9

 FT%
 3-4

 M FG%
 1-9

 FT%
 3-4

 M FG%
 19-64

 SPT%
 6-28

 Shooting By j

 14
 FG% 7-19

 3PT% 1-5
 FT% 0-0

 7md FG% 0-17
 3PT% 3-4

 3grd FG% 6-18
 3PT% 0-2

 3grd FG% 0-12
 4th FG% 0-2

 4th FG% 0-2
 4th FG% 0-2

 3FT% 0-3
 6

 GGM FG% 0-30-71
 3PT% 0-2

 5FT% 0-3
 6

 GM FG% 0-7.11
 7-11

 5FT% 7-11
 7-11

23.5% 14.3% 33.3% 35.7% 20.0%

40.0% 42.9% 100% 22.2% 11.1% 75% 29.7% 21.4% 66.7%

36.89 20.09

52.9% 75.0% 100% 33.3% 50% 47.1% 33.3% 50% 42.3% 31.3% 63.6%

 MA
 MA
 MA

 5-10
 0-0
 0-0

 3-8
 0-3
 2-2

 4-15
 2-9
 2-5

 0-3
 0-1
 0-0

 4-12
 3-8
 0-0

 1-10
 1-6
 0-0

 0-0
 0-0
 0-0

 0-3
 0-1
 0-0

 0-3
 0-1
 0-0

 0-0
 0-0
 0-0

 0-1
 0-0
 0-0

 0-1
 0-0
 2-2

 0-1
 0-0
 0-0

 0-1
 0-0
 0-0

 0-1
 0-0
 0-0

 0-1
 0-0
 0-0

 0-1
 0-0
 0-0

3-7 4-5 0-0 0-0 0-1 0-0 0-1 0-0 0-0 0-0 0-0 2-4 0-1 0-0 0-1 0-0 0-1 0-0 0-1 0-0 0-0 0-0

30-71 5-16 7-1

oints from

Second Chance

8-19 1-1 2-9 3-10 2-3 6-9 1-4 0-2 2-3 1-1

Game 11 - Lipscomb - W, 72-50

33:16 28:33 08:09 12:18 04:14 04:14 04:14

> Min 25-0

24:23 05:47 18:03 20:54 14:28 08:55 02:20

BISON VANDY

V

ring Run 5(2<sup>nd</sup> 8:01) 9(1<sup>st</sup> 3:15)

02:00

NO. Name 5 Aleah Sorrentino 3 Molly Heard 11 Blythe Pearson 14 Ainhaa Cea 21 Belia Vinsor 1 Claira McGowar 30 Diana Saleh 32 Taylor Bowen 0 Olivia Vandergri 4 Isabella Pitta 31 Kamil Collier 2 Elena Bertrand Team

derbilt - 72

 No. Name

 35
 Sacha Washington

 3
 Jordyn Cambridge

 11
 Jordyn Oliver

 13
 Justine Pissotit

 23
 Iyana Moore

 4
 Madison Greenee

 12
 Khami Pierre

 24
 Aga Makurat

 21
 Bella LaChance

 5
 Ryanne Allen

 14
 Ayana Mitchell

 2
 Jada Brown

 Team

Lead Changes Times Tied Time with Lead INDIANAPOLIS – The Vanderbilt women's basketball team had its best defensive performance of the season Thursday at Hinkle Fieldhouse, as the Commodores collected a gritty 51-39 victory over Butler.

The Commodores allowed a season-low 39 points against the Bulldogs. Vanderbilt collected 12 steals on the night, while Vandy forced Butler into 24 turnovers. Graduate student Jordyn Cambridge collected a game-high four steals in the win, while junior Sacha Washington added three steals.

Vanderbilt got a double-digit scoring performance from Cambridge and freshman Madison Greene. Cambridge tallied a team-high 12 points, while Greene came off to bench to score 10 points. Eight of Greene's 10 points were scored during a 12-2 run late in the fourth quarter that sealed the victory for the Commodores. Additionally, six of the eight Vanderbilt players that played against Butler scored at least six points in the win.

With the victory, Vanderbilt improves to 9-1 on the year. The Commodores are off to their best start to a season since the 2016-17 campaign, in which Vanderbilt held a 10-1 overall record through 11 games.

It was a cold night shooting inside Hinkle for both teams. Vanderbilt shot 34.4% form the floor in the victory and held Butler to 31.8% from the field. The Commodores used their size advantage over the Bulldogs to post a 42-10 edge in points in the paint. Vandy pulled down a season-high 21 offensive rebounds that allowed the Commodores to outscore Butler 15-4 in second chance points.

The Commodores played elite defense in the second stanza. Vanderbilt only allowed Butler to hit one field goal from the floor in the second quarter, as the Dores held the Bulldogs to just four points in the frame. After Butler opened the quarter with a pair of free throws, Vanderbilt went on a 14-2 run to close out the frame and take a 20-11 advantage going into the locker room.

Washington opened the third quarter with a layup to give the Commodores a 22-11 advantage. The two teams traded blows from that point, as Vanderbilt held a 31-21 lead going into the quarter media break. Butter was able to pull within four points after back-to-back Bulldog 3-pointers with 1:38 left in the frame made it a 33-29 lead for the Commodores. Cambridge sank a pair of free throws at the end of the third quarter and push the Vandy lead to 35-29 going into the fourth.

The Dores' lead tightened in the opening stages of the fourth quarter, as Butler scored five-straight points to cut the Vanderbilt lead to 37-34 with 7:55 remaining. Cambridge was able to end Vandy's drought with a layup at the 6:42 mark. However, Butler would drill a 3-point field goal on the ensuing possession to make it a 2-point game at 39-37 midway through the stanza. Freshman Madison Greene would push Vanderbilt's lead back out to double-digits, as she scored eight points over three minutes in the fourth to spark a 12-2 run to end the game and give Vandy a 12-point victory.

NASHVILLE, Tenn. – Graduate student Jordyn Cambridge recorded her fourth double-double of the season on Sunday, as the Nashville, Tennessee, native registered 23 points and 14 rebounds in a 72-50 victory over Lipscomb at Memorial Gymnasium.

Cambridge was electric all afternoon against the Bisons, as she registered her second 20-point performance of the season, while she pulled down a season-best 14 rebounds. The guard added three steals to her stat line to extend her consecutive steals streak to 49-straight games. Cambridge's 23-point, 14-rebound performance against Lipscomb marks the first time that the Nashville, Tennessee, native has recorded a double-double against an NCAA Division I school from the Music City.

With the win, Vanderbilt improves to 10-1 overall this season. It matches the Commodores' best start to a season through 11 games since the 2016-17 campaign. The victory over Lipscomb also marks Vandy's eighth-straight home win over a nonconference opponent.

The Commodores used their depth to outpace the Bisons on Sunday, as all but two players who played for Vanderbilt scored against Lipscomb. The Dores outscored LU 27-9 in points off the bench, led by freshman Khamil Pierre's 14 points. Pierre's 14-point effort against the Bisons matches her career-best performance in the scoring column, while the 6-2 freshman also tied her career-high in rebounds with seven caroms. Junior Sacha Washington also flirted with a double-double against Lipscomb, as the 6-2 forward grabbed 12 rebounds and scored nine points.

The Commodores shot 42.3% as a team in the victory and made a total of five 3-pointers as a team. Defensively, Vandy limited Lipscomb to just 29.7% from the floor, while the Commodores collected eight steals and forced 12 turnovers.

Vanderbilt used an early 9-0 run to build an 11-3 advantage in the first quarter. The Bisons scored seven of the game's next nine points to make it a one-possession game at 13-10 with 38 seconds left in the opening stanza. Pierre closed the stanza with a layup to push Vandy's lead back out to five points at 15-10.

Lipscomb scored the first five points of the second quarter to knot the game up at 15-all and force Vanderbilt to call a timeout. After the timeout, the Commodores went on a 24-6 run to close out the second quarter and take an 18-point lead into the locker room at 39-21. Cambridge was huge in the second-quarter run, as she scored 15 of her team's 24 points during the spurt.

Cambridge stayed hot out of the break, as she opened the third quarter with a jumper to push Vanderbilt's advantage to 20 points at 41-21. The Commodores maintained a double-digit lead for the remainder of the second half, as Vanderbilt collected a 22-point win over the Bisons.

Dayton - 53		Re	cord: 6-	6															
		1	FG	3P	FT	Re	bounds	Fo	uls	тр	AS	то	ST	Blo		+/-	Shooti	ng By Pe	ariod
NO. Name		Min	M-A	M-A	M-A	OR		PF	FD		ма	10	31	BS	BA		1 <sup>st</sup> FG%	6-18	33.3
5 Arianna Smit			1-4	0-1	2-3	1	1 2	3	2	4	1	0	ε	0	1	-5	3PT%	3-4	75.0
23 Mariah Perez			0-5	0-0	0-0	1	1 2	2	1	0	0	1	1	0	2	-10	FT%	2-2	100
0 Denika Light			0-0	0-0	0-0	0	0 0	0	0	0	0	1	0	0	0	-2	2nd FG%	4-15	26.7
10 Ivy Wolf	G	38:12	6-13	5-11	1-1	0	0 0	3	2	18	3	1	3	0	0	-16	3PT%	1-7	14.3
53 Destiny Boha	inon G	20:44	0-9	0-4	0-0	1	2 3	2	2	0	0	2	0	0	2	-17	ET%	0-0	
3 Anyssa Jone	\$	31:52	5-11	2-2	3-4	2	1 3	1	2	15	1	1	1	0	2	-10	ard EG%	5.17	29.4
13 Shannon Wh	eeler	19:51	1-4	0-0	0-0	1	1 2	1	1	2	2	2	0	1	1	-3	3PT%	2.8	25.0
1 Navo Lear		26:28	3-7	0-1	2-2	0	3 3	2	2	8	2	5	1	0	0	-5	ET%	3.4	75
30 Riley Rismille	ar	20:19	3-6	0-2	0-0	0	3 3	1	0	6	1	3	0	0	0	-7	Ath EG%	4-11	36.4
2 Taisiya Kozlo		05:16	0-2	0-2	0-0	Ő	1 1	Ó	Ő	Ő	Ó	Ő	Ő	Ő	Ő	-9	3PT%	1.4	25.0
50 Eve Fiala		00:54	0-0	0-0	0-0	2	0 2	0	1	0	0	1	0	0	0	-1	SP1%	3.4	25.0
Team						7	2 9	-	-	0		2					GM FG%		
Totals			19-61	7-23	8-10		15 30	45	13	53	10	19	9	1	8	-17	GM FG% 3PT%	19-61	31.1
lotais			18-01	7-23	8-10	15	15 30	10	13	53						ONE	3PT% FT%	7-23 8-10	30.4
NO. Name 35 Sacha Wash	ington F	Min 33:51	M-A 5-9	M-A 0-0	M-A 1-2	OR 4	DR TOT	PF	FD 4	11	3	5	1	8S 6	<b>BA</b>	18	1 <sup>st</sup> FG% 3PT%	5-11 3-5	45.
3 Jordyn Caml			8-17	4-8	2-2	4	7 10	2	4	22	3	4	5	1	1	13	SP1%	3-5	60.0 50
11 Jordyn Olive			4-7	0-0	3-4	0	3 3	2	3	11	3	2	0	0	0	23	and EG%	10-19	52.6
13 Justine Pisso			6-10	5-6	0-0	2	4 6	1	3	17	1	1	0	o	Ő	15	3PT%	4-7	57.1
23 Ivana Moore			1-4	0-1	0-0	2	0 2	2	0	2	2	3	1	1	0	9	5P1%	1.2	57.1
21 Bella LaChar		11:25	0-1	0-0	1-2	0	1 1	2	1	1	2	0	2	o	0	5	3rd FG%	4-15	26.7
12 Khamil Pierre		12:41	1-3	0-0	2.6	1	0 1	0	3	4	1	1	1	0	0	-1	3 <sup>10</sup> FG%	4-15	26.7
		16:06	1-3	0-1	0-0	0	0 0	1	0	2	1	4	o	o	0	4	SP1% FT%	1.1	
24 Ana Makurat			0-0	0-0	0-0	0	1 1	0	0	0	0	4	0	0	0	4			100
24 Aga Makurat 5 Ryanne Aller		05.11								0	0	0	0	0	0	0	4 <sup>th</sup> FG%	7-9	77.8
5 Ryanne Aller			0-0	0-0	0-0		0 0		0								3PT%	2-3	66.7
5 Ryanne Aller 14 Aiyana Mitch		01:36	0-0	0-0	0-0	0	0 0	1	0	0		0	0	0	0	-1			
5 Ryanne Aller 14 Aiyana Mitch 2 Jada Brown				0-0 0-0	0-0 0-0	0				0	0		0	0	0	-1	FT%	3-5	
5 Ryanne Aller 14 Aiyana Mitch 2 Jada Brown Team		01:36					0 0		õ			0 20	0	8	0	-1	FT% GM FG% 3PT%	26-54	48.1
5 Ryanne Aller 14 Aiyana Mitch 2 Jada Brown		01:36	0-0	0-0	0-0	0	0 0	0	õ	0	0	0	10	8	1		GM FG%		48.1 56.3 56.3
5 Ryanne Aller 14 Aiyana Mitch 2 Jada Brown Team	ell	01:36 00:54	0-0 26-54	0-0	0-0	0	0 0	0	õ	0	0	0	10	8	1	17	GM FG% 3PT% FT%	26-54 9-16	48.1 56.3 56.3
5 Ryanne Aller 14 Aiyana Mitch 2 Jada Brown Team Totals		01:36 00:54	0-0 26-54	0-0	0-0 9-16	0 1 13	0 0	0	0	0 0 70	0 16 T	0 20 echr	10 ical	8 Fou	1 Is::N	17 ONE	GM FG% 3PT% FT% Dead	26-54 9-16 9-16	48.1 56.3 56.3
5 Ryanne Aller 14 Aiyana Mitch 2 Jada Brown Team Totals Biggest lead	ell DAYTON 0 (1 <sup>st</sup> 10:00) 1	01:36 00:54 VAND	0-0 26-54 Y :16)	0-0 9-16	0-0 9-16	0 1 13	0 0 1 2 28 41	0	0	0 0 70	0 16 T	0 20 echr	10 nical	8 Fou Perie	1 Is::N	17	GM FG% 3PT% FT% Dead	26-54 9-16 9-16	48.1 56.3 56.3
5 Ryanne Aller 14 Aiyana Mitch 2 Jada Brown Team Totals Biggest lead Best Scoring Rur	DAYTON 0 (1 <sup>st</sup> 10:00) 1 9(4 <sup>th</sup> 9:40)	01:36 00:54	0-0 26-54 <b>Y</b> (16) (16)	9-16 Points Furnov Paint	0-0 9-16 from	0 1 13	0 0 1 2 28 41 DAYTO 18 18	0	0 15 ANE 15 32	0 70	0 16 T	0 20 echr	10 nical	8 Fou Perio	1 Is::N od So 3rd	17 ONE	GM FG% 3PT% FT% Dead	26-54 9-16 9-16	48.1 56.3 56.3
5 Ryanne Aller 14 Aiyana Mitch 2 Jada Brown Team Totals Biggest lead Best Scoring Run Lead Changes	ell DAYTON 0 (1 <sup>st</sup> 10:00) 1	01:36 00:54 VAND	26-54 26-54 (Y) (16) (04)	9-16 Points Furnov Paint Second	9-16 from ters	0 1 13	0 0 1 2 28 41 DAYTO 18 18 7	0	0 15 15 15 32 17	0 70	0 16 T	0 20 echr	10 nical	8 Fou Perie	1 Is::N	17 ONE	GM FG% 3PT% FT% Dead	26-54 9-16 9-16	48.1 56.3 56.3
5 Ryanne Aller 14 Aiyana Mitch 2 Jada Brown Team Totals Biggest lead Best Scoring Rur	DAYTON 0 (1 <sup>st</sup> 10:00) 1 9(4 <sup>th</sup> 9:40)	01:36 00:54 VAND	0-0 26-54 (16) (16)	9-16 Points Furnov Paint	9-16 from ters	0 1 13	0 0 1 2 28 41 DAYTO 18 18	0	0 15 ANE 15 32	0 70	0 16 Te DAY	0 20 echr	10 nical	8 Fou Perio	1 Is::N od So 3rd	17 ONE 4th 1	GM FG% 3PT% FT% Dead	26-54 9-16 9-16	48.1 56.3 56.3

NASHVILLE, Tenn. – The Vanderbilt women's basketball team extended its winning streak to four games on Wednesday, as the Commodores collected a 70-53 victory over Dayton inside Memorial Gymnasium.

Vandy got a double-double performance from graduate student Jordyn Cambridge and junior Sacha Washington, while sophomore Justine Pissott drilled a career-best five 3-pointers in the victory over the Flyers. Vanderbilt shot a season-best 48.1% from the field and an even more impressive 56.3% from behind the arc.

With the win, Vanderbilt improves to 11-1 overall on the year. It is the Commodores' best start to a season season the 2011-12 campaign.

It is the second time this season that Cambridge and Washington have each recorded a double-double in the same game, as the last time came back on Nov. 9 in the victory at UT Martin back. Cambridge scored a team-high 22 points against the Flyers and pulled down 10 rebounds to record her second-consecutive double-double and her fifth overall this season. Cambridge's 22 points against Dayton come off the heels of her 23-point effort against Lipscomb, marking the first time in her career that she has scored 20 or more points in back-to-back games. The Nashville, Tennessee, native added five steals to her ledger, as she moved into third on Vanderbilt's all-time steals list with 287 career steals.

Meanwhile, Washington added a team-high 15 rebounds and scored 11 points to post also post her fifth double-double of the 2023-24 campaign. The 6-2 forward also added a career-best six blocks to her stat line against the Flyers.

The Commodores drained nine 3-point field goals in the victory over Dayton. Pissott led the charge from behind the arc for Vanderbilt, as she drilled a career-best five 3-point field goals en route to a career-high 17-point performance. Graduate student Jordyn Oliver rounded out Vandy's quartet of double-digit scorers on the day with an 11-point performance against the Flyers.

The two teams traded blows in the opening quarter. After Vanderbilt opened the game on an 8-2 run, Dayton was able to pull within a point of the Commodores after a 3-pointer made it an 8-7 game midway through the frame. The Dores pushed their lead back out to seven after a 3-pointer from Cambridge made it 17-10 with two minutes left in the stanza. Dayton closed out the first on a 7-0 run of its own to knot the game up at 17-17 after 10 minutes of play.

Vanderbilt broke the tie to begin the second quarter, using a 12-2 run to take a 29-19 lead. Pissott went a perfect 4-of-4 from behind the arc in the second quarter, as she scored a total of 14 points in the frame. The sophomore from Toms River, New Jersey, drilled her fourth 3-pointer of the quarter right before the halftime buzzer sounded to give Vanderbilt a 42-26 lead going into the locker room.

The Commodores continued to extend their lead in the opening stages of the third quarter. Vanderbilt took a game-high 19-point lead after graduate senior Jordyn Oliver converted an old-fashioned 3-point play with 7:16 left in the third. Freshman Khamil Pierre's layup at 4:18 would give the Dores a 51-34 point lead with 4:18 on the clock. That would be the final made field goal of the stanza for Vanderbilt, as Dayton would go n a 7-0 run to close out the third and cut the Vandy deficit to 10 points at 51-41 going into the game's final quarter.

Dayton made it a one-possession game by opening the fourth with a jumper that cut Vanderbilt's lead to 51-43. Cambridge responded with a 3-pointer on the next possession to extend the Commodores' lead back out to double-digits. Vanderbilt maintained a double-figure advantage over the Flyers for the remainder of the contest, as the Dores walked away with a 17-point victory.

#### 2023-24 VANDERBILT WOMEN'S BASKETBALL GAME NOTES

V

# **GAME RECAPS**

iod 23.1% 20.0% 50% 28.6% 33.3% 14.3% 10.0% 46.2% 25.0% 0% 29.4% 20.0% 57.1%

riod 50.0% 40.0% 83.3% 64.7% 42.9% 75% 20.0% 0.0% 85.7% 30.8% 28.6% 0% 42.6% 28.0%

FG% 3PT% FT% FG% 3PT% FT% FG% 3PT% FT% FG% 3PT% FT% FG% 3PT% FT%

FG% 3PT% FT% FG% 3PT% FT% FG% 3PT% FT% FG% 3PT% FT%

8-16 2-5 5-6 11-17 3-7 3-4 3-15 0-6 6-7 4-13 2-7 0-0 26-61 7-25

2-10 1-2 4-11 2-7 1-3 2-14 1-10 2-2 6-13 2-8 0-0 15-51 7-35

r	NASHVILLE, Tenn. – The Vanderbilt women's basketball team extended its winning streak to five games, as the Commodores
l	collected a 73-41 victory over FDU on Friday at Memorial Gymnasium.

Vanderbilt got a double-digit scoring performance from a trio of Commodores in the victory over the Knights. Juniors Sacha Wash-ington and Iyana Moore each scored 14 points in the win, while freshman Khamil Pierre added 12 points off the bench. It was a full team effort for the Commodores on Friday, as Vandy outscored the Knights 25-5 in points off the bench.

The win improves Vanderbilt's record to 12-1 overall this season. It marks the first time since the 2011-12 campaign that the Commodore's have begun a season with a 12-1 mark, which is tied for the second-best start to a season through the first 13 games in program history. The 12 victories for Vanderbilt this season also match last season's win total.

Vanderbilt locked up FDU defensively throughout the night. Vanderbilt limited the Knights to just 29.4% from the field and forced FDU into 22 turnovers, which turned into 30 points off turnovers for the Dores.

The Commodores ran away from the Knights early in the first quarter and never looked back. Vandy used a 10-0 run that turned a four-point lead into a 14-point advantage at 23-9 to close out the opening frame. Vanderbilt ended the second stanza on a 28-7 run that gave the Commodores a 35-point advantage at 51-16. The Dores would end up taking a 31-point lead into halftime, which marked the second time this season Vandy has held a 30-point advantage at the break.

Vanderbilt's lead ballooned to a game-high 40 points early in the fourth quarter, as a jumper from sophomore Ryanne Allen gave the Commodores a 67-27 lead with 8:08 left to play in the contest. Vanderbilt would maintain a 30-plus point lead for the remainder of the game, as the Commodores walked away with a 32-point victory.

Game 14 - RADFORD - W, 80-53	Sunday with an 80-53 victory over Radford at Memorial Gymnasium.
Instruction 4:30         Record 4:10         FG         Max         MA         MA <th< th=""><th>Vanderbilt got another balanced effort from the entire roster in the win over the Highlanders. A total of four Dores scored double-digit points in the victory, while every Vanderbilt player who played on Sunday scored in the victory. Graduate student Jordyn Cambridge was electric on both sides of the floor. The Nashville, Tennessee, native scored a team-high 18 points, collected a season-high eight steals, and dished out a team-best five assists. It is the first time this season that Cambridge has had 15-plus points, 5-plus assists, and 5-plus steals in a game, while it is the third time in her career she has accomplished the feat. The win over the Highlanders improves Vanderbilt's overall record to 13-1 this season, tying the Commodores with the 2006-07 squad for the most wins prior to SEC play in school history.</th></th<>	Vanderbilt got another balanced effort from the entire roster in the win over the Highlanders. A total of four Dores scored double-digit points in the victory, while every Vanderbilt player who played on Sunday scored in the victory. Graduate student Jordyn Cambridge was electric on both sides of the floor. The Nashville, Tennessee, native scored a team-high 18 points, collected a season-high eight steals, and dished out a team-best five assists. It is the first time this season that Cambridge has had 15-plus points, 5-plus assists, and 5-plus steals in a game, while it is the third time in her career she has accomplished the feat. The win over the Highlanders improves Vanderbilt's overall record to 13-1 this season, tying the Commodores with the 2006-07 squad for the most wins prior to SEC play in school history.
Becont: 13-1         Becont: 13-1           Wonderbit: +00         Recont: 13-1         FT         Rebounds         Fouls         TP         AS         TO         ST         Blocks         +/r           12         Khamil Piere         F         23.55         4.9         0.0         1.4         0         5         2.1         0         3         1         0         1         1.8         5         3.1         0         1         1.8         5         3.1         0         1         1.8         5         2.1         2.4         2.4         2.4         2.4         3.1         0         1         1.8         5         7.7	Junior Sacha Washington nearly had a double-double against the Highlanders with a 12-point, 9-rebound effort. Fellow junior Iyana Moore and sophomore Justine Pissott, each scored 10 points in Sunday's victory over Radford. Freshman Khamil Pierre tallied nine points and pulled down five rebounds in her first collegiate start, while sophomore Ryanne Allen provided eight points off the bench for the Dores.
20         Jyaras Moore         G         2427         4 10         2.3         0-0         1         3         4         0         10         4         1         2         0         0         16         PT%         0-0         0%           5         Ryanna Melm         181         2-6         2         1         3         4         0         1         0         1         0         10         1         0         10         1         0         10         1         0         10         1         0         10         1         0         10         1         0         10         1         0         10         1         0         10         1         0         10         1         0         10         1         0         10         <	The Commodores forced an opponent into 20-plus turnovers for the second-straight game, as Radford turned the ball over 24 times, which led to 30 points off turnovers for the Dores.
14         Alyana Mitchell         03:16         0-2         0-0         1         1         1         0 <td>The two teams traded blows to open the game before Vanderbilt used a 16-0 run to take a 15-point lead at 22-7 after back-to-back layups from Cambridge. A 3-pointer by sophomore Ryanne Allen gave the Commodores a 17-point lead at 28-11, though Radford matched Allen's trifecta with a 3-pointer to make it a 28-14 game at the end of the first quarter.</td>	The two teams traded blows to open the game before Vanderbilt used a 16-0 run to take a 15-point lead at 22-7 after back-to-back layups from Cambridge. A 3-pointer by sophomore Ryanne Allen gave the Commodores a 17-point lead at 28-11, though Radford matched Allen's trifecta with a 3-pointer to make it a 28-14 game at the end of the first quarter.
RAD         VAND         Points from         RAD         VANDY           Biggest lead         1 (1 <sup>45</sup> 558) (267 ±561)         Fear (267 ± 564)         Fear (267 ± 564)         Fear (267 ± 564)           Lead Change         2         Second Chance         3         42           Times Vin Lead         0         Fast Breaks         8         16           Time win Lead         0         103         38:40         Berek         10	Vanderbilt maintained a double-digit lead throughout the second quarter, leading by as many as 18 points. The Highlanders converted an old-fashioned 3-point play right before the halftime buzzer sounded, as Vanderbilt took a 45-32 lead into the locker room.
	The Commodores opened the third stanza on a 15-2 run to take a commanding 26-point lead at 60-34. Vanderbilt took a game-high 32-point lead after a Washington layup made it a 77-45 game with 5:46 left in the game. The Commodores maintained a 20-plus

# I NASHVILLE, Tenn. - The Vanderbilt women's basketball team closed out the 2023-24 nonconference portion of its schedule on

lead for the remainder of the game, as Vanderbilt collected a 27-point victory to close out nonconference play.

Game 13 - FDU - W, 73-41

IO. Name 20 Teneisia Brow

Teneisia Brown Lilly Parke Staci Williams Abby Conklin Abaigeal Babore Wilma Sorensen Bella Toomey Nickie Carter Allie McGinn Rebecca Osei-C

NO. Name 35 Sacha Washi

Jordyn Camb Jordyn Oliver Iyana Moore Aga Makurat

Khamil Pierre Bella LaChan

cca Ose Rebecca Os Mia Andrews Jada Elston

M-A 3-6

1-12 5-8 4-13 0-5 0-0 0-0 1-5 0-0 1-1

2-4 3-12 0-4 0-0 0-0 1-4

M-A 0-0 2-5 1-4 1-4 0-0 0-1 0-1

Points fro Turnovers Paint Second C

0-0 1-2 4-5 1-2 2-2 2-2 0-0 0-0 0-0

F 28:02 3 28:11 3 40:00 3 18:46 12:41 07:18 09:44 10:47 13:34 08:33

22:25 13:34 20:31 23:20 20:29 20:03 18:08 18:46 3-10 3-4 4-8 2-7 1-4 5-9 0-2 0-2

FDU VANDY

0 (1<sup>st</sup> 10:00) 40 (4<sup>th</sup> 8:08) 7(4th 0:20) 14(2nd 8:56)

26

FDU 9 11

14 41