

BASKETBALL

2023-24 VANDERBILT WOMEN'S BASKETBALL GAME NOTES - GAME 21 AT #1/1 SOUTH CAROLINA

SCHEDULE // RESULTS

E 21 VANDERBILT (--/RV) (17-3, 4-2) at #1/1 SOUTH CAROLINA (18-0, 6-0)

Sunday, Jan. 28, 2024 // 2 p.m. CT // Columbia, S.C. // Colonial Life Arena

TV/Stream: SEC Network (Tiffany Greene & Nikki Fargas)

GAME Radio: 94.9 FM (Jake Lyman)/Vanderbilt Athletics App (Jake Lyman) // Live Stats: VandyStats.com



Overall: 17-3 | SEC: 4-2 Home: 11-1 | Away: 4-2 | Neutral: 2-0 NET Ranking: 52 | Streak: L-1

<u>November</u>

6	Kennesaw State	W,98-51
9	at UT Martin	W, 70-68
12	Fairfield	W, 73-70
15	Western Kentucky	W, 77-74
20	Alabama State	W, 88-42
24	vs. Iowa State ^{\$}	W, 68-53
25	vs. Northern Iowa ^{\$}	W, 68-64
29	at #5/10 NC State ^{&}	L, 62-70
De	cember	

Louisiana Tech

7	at Butler	W, 51-39
17	Lipscomb	W, 72-50
20	Dayton	W, 70-53
29	FDU	W, 73-41
31	Radford	W, 80-53

W, 71-63

Januarv

4	at Mississippi State [^]	W, 71-6
7	Florida [^]	W, 63-5
11	at Kentucky^	W, 95-7
14	Missouri [^]	L, 63-65
18	Auburn^ (RV/)	W, 53-5
21	at Tennessee [^]	L, 73-64
28	at #1/1 South Carolina	2 p.m.

February

1	Ole Miss^	6:30 p.n
5	Alabama^	6 p.m.
8	LSU^	8 p.m.
11	at Georgia^	11 a.m
15	at Texas A&M^	8 p.m.
18	Tennessee [^]	1 p.m.
25	at Arkansas^	2 p.m.
29	at Missouri^	7 p.m.
<u>Ma</u>	arch	
3	Georgia [^]	1 p.m.
) SEC Tournament	TBA

- SEC Conference Game

- Southpoint Shootout (Las Vegas, Nev.)

\$ - SEC Tournament (Greenville, S.C.)

All home games are played at Memorial Gymnasium All times listed are Central Time & subject to change Rankings: AP Top-25 / WBCA Coaches Poll

SERIES HISTORY – vs. SOUTH CAROLINA

Games 42 Vanderbilt Series Record 21-21 Games in Nashville 11-9 Games in Columbia, SC 8-12 First Meeting March 13, 1991 in Nashville*: VU 73-64 Last Meeting Jan. 19, 2023 in Nashville: SC 96-48 Last Win Feb. 27, 2011 in Columbia: 74-60 (OT) Feb. 7, 2008: 78-48 Last Home Win Last Road Win Feb. 27, 2011: 74-60 (OT) Last Neutral Win March 2, 2000 in Chattanooga: 80-58 Jan. 19, 2023 in Nashville: 96-48 Last Loss Last Home Loss Same Last Road Loss Jan. 24, 2022: 85-30 Last Neutral Loss Never **Current Vandy Streak** L-15

*In the Midwest Region of the 1991 NCAA Tournament

LAST 5 GAMES vs. SOUTH CAROLINA

Date	Location	Vandy Result	Score
01/19/23	Nashville	L	96-48
01/24/22	Columbia	L	85-30
01/14/21	Nashville	L	106-43
02/17/20	Columbia	L	95-44
01/12/20	Nashville	L	93-57

TEAM COMPARISONS

\mathbb{V}	CATEGORY	
17-3	Overall Record	18-0
71.5	Points Per Game	89.9
58.8	Opp. Per Game	53.1
42.9	Field Goal Pct.	52.3
38.8	Opp. Field Goal Pct.	30.2
33.3	3-Point Pct.	43.5
28.0	Opp. 3-Point Pct.	26.1
72.0	Free Throw Pct.	66.8
38.9	Rebounds Per Game	48.1
+4.6	Rebounding Margin	+14.4
16.1	Assists Per Game	19.7
14.6	Turnovers Per Game	13.4
11.2	Steals Per Game	9.1
4.0	Blocks Per Game	8.7

THE STARTING 5 -

>> Vanderbilt comes into Sunday's contest holding a 17-3 overall record and a 4-2 mark in SEC play. It's been nearly a full week since the Commodores last competed, as Vandy dropped a 73-64 decision at Tennessee back on Jan. 21. Junior Iyana Moore scored a game-high 19 points on 7-of-13 shooting from the field. Graduate student Jordyn Cambridge added 12 points in the loss to the Lady Vols.

>> The Commodores' 4-2 SEC record ties for the second-best start in SEC play through the first six league games in program history. This season marks the 11th time that Vanderbilt has held a 4-2 record through five SEC games, with the most recent coming during the 2013-14 campaign.

>> At 17-3 this season, the Dores are tied for the second-best start in program history through the first 20 games. This is the fifth time in program history that Vanderbilt has held a 17-3 record, with the most recent coming during the 2006-07 season. Only Vanderbilt's 1992-93 Final Four team has had a better start to a season through the first 20 games, as that Commodore squad held a 19-1 mark.

>> Sunday's matchup between the Commodores and the Gamecocks will be the 43rd meeting all-time between the two. The schools have split the previous 42 matchups, as the series is tied up at 21-21. South Carolina has won 15-straight games against Vanderbilt.

>> Vandy is 8-12 all-time in Columbia against the Gamecocks. Vanderbilt's last win at South Carolina came back on Feb. 27, 2011, when the Commodores picked up a 74-60 overtime victory.



QUICK FACTS

The University

LOCATION: NASHVILLE, TENN. AFFILIATION: NCAA DIVISION I CONFERENCE: SOUTHEASTERN (SEC) MASCOT: COMMODORES COLORS: BLACK & GOLD CHANCELLOR: DANIEL DIERMEIER DIRECTOR OF ATHLETICS: CANDICE STOREY LEE SPORT ADMINISTRATOR: TRACE WILGUS

Vandy Women's Basketball Info

HOME ARENA: MEMORIAL GYMNASIUM (14,316) 2022-23 RECORD: 12-19 2022-23 SEC RECORD: 3-13 POSTSEASON: N/A LETTERWINNERS RETURNING/LOST: 6/4 STARTERS RETURNING/LOST: 2/3 NEWCOMERS: 7

Athletic Communications

ASSOCIATE ATHLETIC DIRECTOR: BRIAN FREMUND WBB CONTACT: CHRIS CASKEY E-MAIL: CHRIS.CASKEY@VANDERBILT.EDU PHONE: 606-207-7481 (C) ATHLETIC WEBSITE: VUCOMMODORES.COM X/TWITTER: @VANDYWBB INSTAGRAM: @VANDYWBB FACEBOOK: /VANDYWBB

Program History

ALL-TIME RECORD: 871-535 (.619) ALL-TIME SEC RECORD: 256-266 (.490) ALL-TIME SEC TOURNAMENT RECORD: 49-37 SEC TOURNAMENT TITLES: 6 ('93, '95, '02, '04, '07, '09) NCAA TOURNAMENT APPEARANCES: 27 NCAA TOURNAMENT RECORD: 39-27 LAST NCAA TOURNAMENT APPEARANCE: 2014 LAST POSTSEASON APPEARANCE: 2022 (WNIT)



THE COMMODORES



2023-24 ROSTER

No.	Name	POS	НТ	YR	EXP	Hometown (Previous School)
2	Jada Brown	G	5-8	So.	1V	Bentonville, Ark. (Bentonville HS)
3	Jordyn Cambridge	G	5-9	Gr.	4V	Nashville, Tenn. (Ensworth HS)
4	Madison Greene	G	5-6	Fr.	HS	Columbus, Ohio (Pickerington Central HS)
5	Ryanne Allen	G	6-1	So.	1V	Warminster, Pa. (Archbishop Wood)
10	Bailey Gilmore	F	6-3	Fr.	HS	Midway, Ga. (Bradwell Institute)
11	Jordyn Oliver	G	5-10	Gr.	TR	Prosper, Texas (Duke)
12	Khamil Pierre	F	6-2	Fr.	HS	Queen Creek, Ariz. (Perry HS)
13	Justine Pissott	G/F	6-4	So.	TR	Toms River, N.J. (Tennessee)
14	Aiyana Mitchell	F	6-4	Fr.	HS	Fountain, Colo. (Fountain-Fort Carson HS)
21	Bella LaChance	G	5-6	Sr.	3V	Davie, Fla. (St. Thomas Aquinas HS)
23	Iyana Moore	G	5-8	Jr.	1V	Murfreesboro, Tenn. (Blackman HS)
24	Aga Makurat	G	6-2	Fr.	HS	Sierakowice, Poland (Sopocka Akademia Tenisowa)
35	Sacha Washington	F	6-2	Jr.	2V	Lawrenceville, Ga. (Collins Hill HS)

COACHING STAFF

HEAD COACH: Shea Ralph - 3rd Season - UConn '01 ASSOCIATE HEAD COACH: Tom Garrick - 3rd Season - Rhode Island '88 ASSISTANT COACH: Ashley Earley - 3rd Season - Vanderbilt '05 ASSISTANT COACH: Kevin DeMille - 3rd Season - UConn '13

PRONUNCIATIONS

RYANNE ALLEN: (Ryan) JADA BROWN: (jay-duh) AGA MAKURAT: (Ah-guh, Mock-ew-Rah) AIYANA MITCHELL: (eye-on-uh) IYANA MOORE: (eye-on-uh) KHAMIL PIERRE: (Kah-meal) JUSTINE PISSOTT: (Pih-Sot) SACHA WASHINGTON: (Sah-shuh)

SEC STANDINGS (Through Jan, 27, 2023)

	washington state, Miani (Fta.), o	sreen			
TEAM 1/1 South Carolina	SEC Record 6-0	Record 18-0	<u>Streak</u> W-18	USA Today/WBC	
Tennessee (/RV) 9/9 LSU Vanderbilt (/RV)	5-1 5-2 4-2	12-6 18-3 17-3	W-2 L-1 L-1	Ja 1) South Carolina* (32) 2) Kansas State 3) Colorado	n. 2 14 15 10
Ole Miss Texas A&M Mississippi State	4-2 3-3 3-3	<u>14-5</u> <u>15-4</u> 16-5	W-2 W-1 W-1	4) UCLA T-5) Stanford T-5) Iowa	17 18 19
Arkansas Alabama	3-3 2-4	<u>16-5</u> <u>15-6</u> 15-6	W-1 W-1 L-3	7) NC State* 8) UConn 9) LSU*	2) 2: 2:
Auburn (/RV) Kentucky	<u>2-4</u> <u>2-4</u>	<u>13-6</u> 9-11	<u>W-1</u> <u>L-1</u>	10) Southern Cal 11) Texas 12) Ohio State	23 24 25
<u>Missouri</u> Florida Georgia	<u>2-5</u> <u>1-5</u> 1-5	<u> 11-9</u> <u> 10-8</u> 10-9	<u>L-2</u> <u>L-2</u> L-5	13) Indiana Received Votes: Marquette, Prin State, Tennessee*, VANDERBILT,	*V icetor
0				Michigan State, Richmond	

POLLS

Associated Press Top 25 Jan. 22				
1) South Carolina* (35)	14) Indiana			
2) UCLA	15) Notre Dame			
3) Colorado	16) Utah			
4) Kansas State	17) Gonzaga			
5) Iowa	18) Louisville			
6) Stanford	19) Virginia Tech			
7) NC State*	20) North Carolina			
8) UConn	21) Creighton			
9) LSU*	22) Syracuse			
10) Texas	23) Florida State			
11) Southern Cal	24) West Virginia			
12) Ohio State	25) Oregon State			
13) Baylor	*Vanderbilt Opponent			

Received Votes: Marquette, Princeton, Iowa State*, UNLV, Fairfied* Washington State, Miami (Fla.), Green Bay, Richmond, Virginia

USA Today/WBCA Coaches Top 25 Jan. 23			
1) South Carolina* (32)	14) Utah		
2) Kansas State	15) Baylor		
3) Colorado	16) Louisville		
4) UCLA	17) Gonzaga		
T-5) Stanford	18) Notre Dame		
T-5) Iowa	19) Virginia Tech		
7) NC State*	20) Creighton		
8) UConn	21) North Carolina		
9) LSU*	22) Syracuse		
10) Southern Cal	23) West Virginia		
11) Texas	24) Florida State		
12) Ohio State	25) Oregon State		
13) Indiana	*Vanderbilt Opponent		
Received Votes: Marquette, Princ			
State, Tennessee*, VANDERBILT, I	lowa State*, Auburn*, Fairfield*		
Michigan State, Richmond			

W

TELEVISION/RADIO ROSTER



2 Jada Brown

G // 5-8 // So. Bentonville, Ark. Bentonville HS



3 Jordyn Cambridge G // 5-9 // Gr. Nashville, Tenn.

Ensworth HS



4 Madison Greene

G // 5-6 // Fr. Columbus, Ohio Pickerington Central HS



5 Ryanne Allen

G // 6-1 // So. Warminster, Pa. Archbishop Wood



10 Bailey Gilmore

F // 6-3 // Fr. Midway, Ga. Bradwell Ins



11 Jordyn Oliver G // 5-10 // Gr. Prosper, Texas Duke



12 Khamil Pierre F // 6-2 // Fr.

Queen Creek, Ariz. Perry HS



13 Justine Pissott G/F // 6-4 // So. Toms River, N.J. Tennessee



14 Aiyana Mitchell F // 6-4 // Fr. Fountain, Colo. Fountain-Ft.Carson HS



21 Bella G // 5-6 // Sr. Davie, Fla. St. Thomas Aquinas HS



23 Iyana Moore G // 5-8 // Jr. Murfreesboro, Tenn. Blackman HS



24 Aga Makurat G // 6-2 // Fr. Sierakowice, Poland Sopocka Akademia Tenisowa



35 Sacha Washington

F // 6-2 // Jr. Lawrenceville, Ga. Collins Hill HS

COACHING STAFF



Shea Ralph Head Coach ^{3rd Season}



Tom Garrick Associate Head Coach 3rd Season

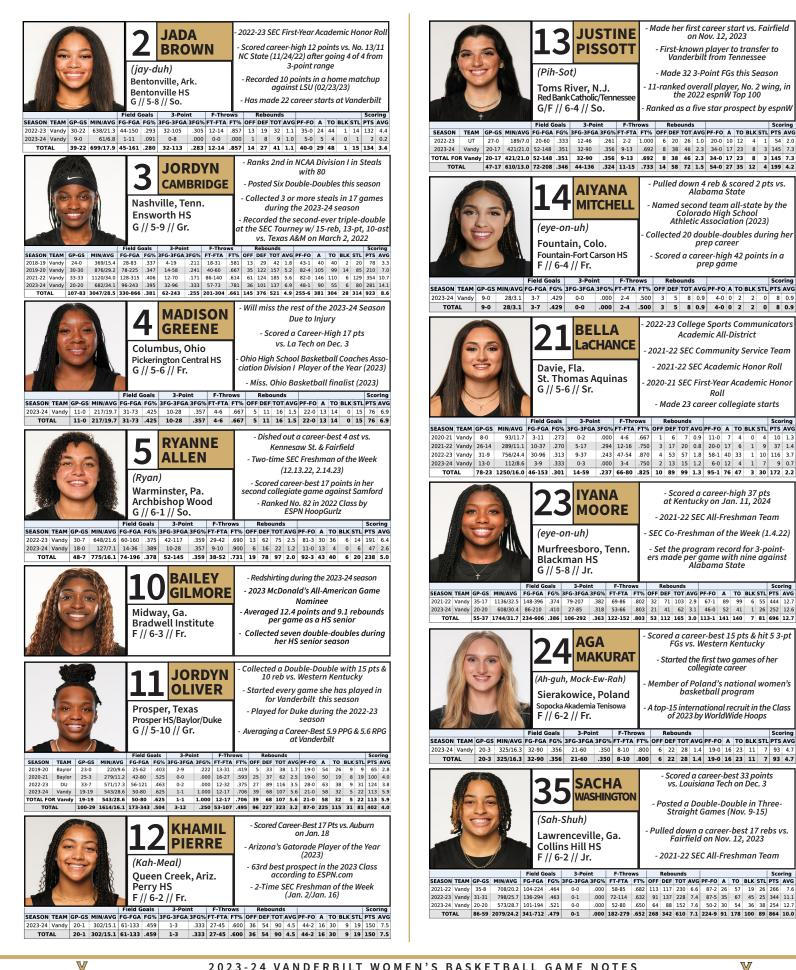


Ashley Earley Assistant Coach 3rd Season



Kevin DeMillie Assistant Coach 3rd Season

PLAYER QUICK NOTES



DORE NOTES

GAME COVERAGE

Sunday's contest will air live at 2 p.m. CT on SEC Network. Fans can listen to the game on the Vanderbilt Commodores app or on 94.9 The Fan in the Nashville area.

PICKING UP TOP 25 VOTES

Vanderbilt received votes in this week's USA Today/WBCA Coaches Poll. The Commodores picked up three votes total.

NET RANKING

Vanderbilt holds a NET ranking of 52 coming into Sunday's game. The Commodores have the seventh-best NET ranking in the SEC entering conference play. The NET is an evaluation tool used by the NCAA Tournament Selection Committee to determine seeding and at-large bids.

COLLECTING THE WINS

Vanderbilt's 17 wins this season are tied for the third-most in the nation. The Commodores are one of nine NCAA Division I schools that have won 17 games this season. Vandy's 85.0 percent winning percentage is currently tied for the 22ndbest winning percentage in NCAA Division I.

MOORE PRODUCTION IN SEC PLAY

Junior Iyana Moore's 20.3 points per game in SEC play is third-best in the conference. Moore has two of the top four scoring performances in an SEC game this season. She scored a career-high 37 points at Kentucky on Jan. 11, which is the most points scored in an SEC game this season. Her 29-point effort at Mississippi State is the fourth-most points scored in an SEC game this year. The guard has scored double-digit points in seven of her last eight games.

PICKING THEIR POCKETS

Vanderbilt is second in the SEC in steals per game at 11.4. Vandy's 11.4 steals per game average is also 22nd-best nationally. Graduate student Jordyn Cambridge paces the SEC in steals with 80. Cambridge's 80 total steals are second-most in NCAA Division I this season.

100 CAREER BLOCKS

Junior Sacha Washington recently recorded her 100th career block. Washington is 12 blocks away from breaking into the top 10 on Vanderbilt's all-time blocks list. Her 36 blocks are the seventh-most in the SEC and ranks 34th nationally.

SEC FRESHMAN OF THE WEEK (2X)

On Jan. 16, Khamil Pierre was named the SEC Freshman of the Week for the second time this season. Pierre averaged 16.0 points and 9.0 rebounds per game in a pair of SEC contests against Kentucky and Missouri. The 6-2 freshman opened this week by scoring a career-high 17 points and collecting 10 rebounds in Thursday's 53-50 win over Auburn to record her second-straight double-double.

TIGER QUEEN

Freshman Khamil Pierre posted back-to-back double-doubles against Missouri and Auburn, two of three Tiger mascots in the SEC. Pierre recorded her first collegiate double-double against the Tigers of Missouri on Jan. 14, as she scored 16 points and pulled a career-high 12 rebounds. Pierre followed that up with her second collegiate double-double just four days later, with a career-high 17 points and 10 rebounds against Auburn.

MOVING UP THE STEALS LIST

Jordyn Cambridge's 314 career steals are the second-most in program history. The guard needs 25 more steals to move past Deborah Denton (338; 1986-89) for first on the list.

PIERRE'S ON FIRE

Freshman Khamil Pierre recntly had her career-best three-game double-digit scoring streak snapped at Tennessee. The 6-2 forward scored 16 points in back-to-back games at Kentucky (Jan. 11) and vs. Missouri (Jan. 14), then scored 17 points in her most recent outing against Auburn on Jan. 18.

TOP-10 WATCH

VANDY ALL-TIME STEALS LIST

NO.	STL	PLAYER NAME	YEARS
1.	338	DEBORAH DENTON	1986-89
2.	314	JORDYN CAMBRIDGE	2019-Pres.
3.	293	KAREN BOOKER	1984-87
4.	286	DONNA ATKINSON	1983-86
5.	277	CATHY BENDER	1979-82
6.	263	JADE HUNTINGTON	1989-92
7.	241	DEE DAVIS	2004-07
8.	235	JACKIE COWAN	1983-86
9.	221	JENNIFER RISPER	2006-09
10.	218	RHONDA BLADES	1992-95

ACTIVE LEADERS

VANDY ALL-TIME POINTS

NO.	PTS	PLAYER NAME	YEARS
10.	1,618	JASMINE LISTER	2011-14
	923	JORDYN CAMBRIDGE	2019-Pres.
	864	SACHA WASHINGTON	2021-Pres.

VANDY ALL-TIME REBOUNDS

NO.	REB	PLAYER NAME	YEARS
10.	822	CHANTELLE ANDERSON	2000-03
	610	SACHA WASHINGTON	2021-Pres.

VANDY ALL-TIME ASSISTS

NO.	AST	PLAYER NAME	YEARS
10.	410	CATHY BENDER	1979-82
	381	JORDYN CAMBRIDGE	2019-Pres.

VANDY ALL-TIME BLOCKS

NO.	BLK	PLAYER NAME	YEARS
10.	112	HARRIET BRUMFIELD,	1982-85
	100	SACHA WASHINGTON	2021-Pres.

VANDY ALL-TIME FIELD GOALS MADE

NO.	FGM	PLAYER NAME	YEARS
10.	625	SHERI SAM	1992-96
	341	SACHA WASHINGTON	2021-Pres.
	330	JORDYN CAMBRIDGE	2019-Pres.

VANDY ALL-TIME 3-PT MADE

NO.	3PM	PLAYER NAME	YEARS
10.	171	RHONDA BLADES	1992-95
	106	IYANA MOORE	2021-Pres.

VANDY ALL-TIME FREE THROWS MADE

YEARS
2000-03
2019-Pres.
2021-Pres.
2(

Game #21 - at #1/1 South Carolina

Vanderbilt Women's Basketball Game Notes

Game #21 - at #1/1 South Carolina

DORE NOTES

MOORE'S CAREER NIGHT

Junior Iyana Moore scored a career-high 37 points in the 95-73 win at Kentucky on Jan. 11. The guard shot a blistering 82.4 percent, as she went 14-of-17 from the floor at Rupp Arena. Moore also added a season-high seven assists to her stat line at Kentucky, as she contributed to 54.7 percent of Vanderbilt's 95 points scored against the Wildcats. Her 37 points scored at Kentucky are the most points scored by a player in an SEC game this season.

LENDING A HAND

Vanderbilt dished out a season-best 29 assists in the win at Kentucky on Jan. 11. Graduate student Jordyn Cambridge handed out a career-best 12 assists en route to a double-double performance at Rupp Arena. It is the second time that Nashville, Tennessee, native has had double-digit assists in a game, with the first occurrence coming during Cambridge's triple-double performance against Texas A&M in the first round of the 2022 SEC Tournament.

ELITE COMPANY

Graduate student Jordyn Cambridge is one of two SEC players who lead their team in scoring (14.1 ppg), assists (4.5 apg), and steals (4.0 spg). Florida's Aliyah Matharu is the other.

<u>MS. 300</u>

Jordyn Cambridge recently became just the second Vanderbilt women's basketball player to collect 300 or more steals in their career with 314 career steals. She joins Deborah Denton (1986-89), who holds the school record with 338 career steals.

RALPH'S SUCCESS

Head coach Shea Ralph holds overall career record of Vanderbilt to 45-41 through three seasons at Vanderbilt. Overall, as a player, assistant coach, or head coach, Ralph holds a record of 760-142.

	GA	ME-BY	-GAME	STARTE	IRS	
Team	G	G	G	F	F	Result
Kennesaw State	Cambridge	Oliver	Moore	Makurat	Washington	W, 98-51
at UT Martin	Cambridge	Oliver	Moore	Makurat	Washington	W, 70-68
Fairfield	Cambridge	Oliver	Moore	Pissott	Washington	W, 73-70
Western Kentucky	<u>Cambridge</u>	Oliver	Moore	Pissott	Washington	W, 77-74
Alabama State	Cambridge	Oliver	Moore	Pissott	Washington	W, 88-42
vs. Iowa State	Cambridge	Oliver	Moore	Pissott	Washington	W, 68-53
vs. Northern Iowa	Cambridge	Oliver	Moore	Pissott	Washington	W, 68-64
at NC State	Cambridge	Oliver	Moore	Pissott	Washington	L, 62-70
Louisiana Tech	Cambridge	Oliver	Moore	Pissott	Washington	W, 71-63
at Butler	Cambridge	Oliver	Moore	Pissott	Washington	W, 51-39
Lipscomb	Cambridge	Oliver	Moore	Pissott	Washington	W, 72-50
Dayton	Cambridge	Oliver	Moore	Pissott	Washington	W, 70-53
FDU	Cambridge	Oliver	Moore	Makurat	Washington	W, 73-41
Radford	Cambridge	Moore	Pissott	Pierre	Washington	W, 80-53
at Mississippi St.	Cambridge	Oliver	Moore	Pissott	Washington	W, 71-66
Florida	Cambridge	Oliver	Moore	Pissott	Washington	W, 63-57
at Kentucky	Cambridge	Oliver	Moore	Pissott	Washington	W, 95-73
Missouri	Cambridge	Oliver	Moore	Pissott	Washington	L, 63-65
Auburn	Cambridge	Oliver	Moore	Pissott	Washington	W, 53-50
at Tennessee	Cambridge	Oliver	Moore	Pissott	Washington	L, 73-64
LINEUP RECORDS		· // A/ - :+ -	_			12.2
Cambridge/Oliver						13-3
Cambridge/Oliver						3-0
Cambridge/Moore	<u>e/Pissott/Pierre</u>	<u>e/Washingto</u>	n			1-0

STAT SUPERLATIVES

MOST GAMES PLAYED

107, JORDYN CAMBRIDGE

MOST GAMES STARTED 83, JORDYN CAMBRIDGE

MOST CONSECUTIVE GAMES PLAYED 86, SACHA WASHINGTON

MOST CONSECUTIVE GAMES STARTED 58, SACHA WASHINGTON

GAMES WITH DOUBLE-FIGURE SCORING

ON THE OWNER OF THE OWNER		
	<u>2023-24</u>	CAREER
JORDYN CAMBRIDGE	17	48
IYANA MOORE	11	33
SACHA WASHINGTON	10	40
KHAMIL PIERRE	6	6
JUSTINE PISSOTT [^]	4	5
MADISON GREENE	3	3
JORDYN OLIVER*	2	9
AGA MAKURAT	2	2
RYANNE ALLEN		6
		2

GAMES WITH DOUBLE-FIGURE REBOUNDING

	<u>2023-24</u>	CAREER
ORDYN CAMBRIDGE	6	11
ACHA WASHINGTON	5	21
ORDYN OLIVER*	2	3
HAMIL PIERRE	2	2

GAMES WITH A DOUBLE-DOUBLE

	<u>2023-24</u>	CAREER
IORDYN CAMBRIDGE	6	11
SACHA WASHINGTON	4	17
KHAMIL PIERRE	2	2
JORDYN OLIVER*	1	3

GAMES WITH A TRIPLE-DOUBLE

	<u>2023-24</u>	<u>CAREER</u>
JORDYN CAMBRIDGE		1

20-POINT SCORING GAMES

	<u>2023-24</u>	CAREER
IYANA MOORE	5	9
JORDYN CAMBRIDGE	4	6
SACHA WASHINGTON	2	5

<u>30-POINT SCORING GAMES</u> 2023-24 CAREER

	2023 21	CARLER
IYANA MOORE	1	2
SACHA WASHINGTON	1	1

CURRENT DOUBLE-DIGIT SCORING STREAK 2, IYANA MOORE

CONSECUTIVE GAMES WITH A 3-POINTER 10, JUSTINE PISSOTT

CONSECUTIVE GAMES WITH AN ASSIST 74, JORDYN CAMBRIDGE

CONSECUTIVE GAMES WITH A BLOCK 7, SACHA WASHINGTON

CONSECUTIVE GAMES WITH A STEAL 58, JORDYN CAMBRIDGE

DORE NOTES

SHOOTING EFFICIENCY

Junior Sacha Washington and graduate student Jordyn Oliver are one of two pairs of SEC teammates who are shooting over 52% from the field with 50 or more made field goals this season. With South Carolina's Kamilla Cardoso and Ashlyn Watkins being the other duo.

Washington enters the game ranked fifth in the SEC with a 52.1% shooting percentage. Washington's field goal percentage is the 63rd-best in NCAA Division I this season. Oliver is shooting 62.5% (50-of-80) from the field this season, which would be the best in the SEC if she had enough shot attempts to qualify.

CO-SEC FRESHMAN OF THE WEEK

Khamil Pierre was named the SEC Co-Freshman of the Week for the week of Jan. 2. The Queen Creek, Arizona, native averaged 10.5 points and 6.0 rebounds in a pair of Commodore wins over Fairleigh Dickinson and Radford. It is the first SEC weekly honor for Pierre, while she is the first Vanderbilt women's basketball player to earn a conference weekly accolade this season.

SUCCESS AGAINST NONCONFERENCE TEAMS

The Commodores have won 15 of their last 16 games against nonconference teams. The lone loss during this stretch is an eight-point loss at No. 5/10 NC State back on Nov. 29. Vanderbilt is 33-12 against non-SEC teams under head coach Shea Ralph.

DOUBLE-DOUBLE DUO

Graduate student Jordyn Cambridge and junior Sacha Washington each collected a double-double in the same game for the second time this season against Dayton. Cambridge scored 22 points and pulled down 10 rebounds, while Washington grabbed 15 caroms to go along with 11 points. The duo also had a double-double at UT Martin back on Nov. 9.

EXPERIENCED BACKCOURT

Vanderbilt's starting backcourt features a pair of players who have logged over 100 career games at the NCAA Division I level. Graduate student Jordyn Cambridge has played in 107 games in her Vanderbilt career, while fellow graduate student Jordyn Oliver, who is in her first year with the Dores after transferring from Duke, has logged 100 career games.

MASTER THIEF

Graduate student Jordyn Cambridge has collected at least one steal in each of her last 58 games. The Nashville, Tennessee, native leads the SEC in steals with 80, which is the second-most in NCAA Division I this season. Cambridge's 4.0 steals per game also paces the SEC and is the third-best steals per game average in the nation.

CAMBRIDGE'S 3-POINT IMPROVEMENT

Jordyn Cambridge has displayed an improved set of offensive skills since missing last season due to injury. Cambridge leads the team with 32 made 3-pointers, which is a new career-high in made 3-point field goals in a season for the Nashville, Tennessee, native. She entered this season making only 30 3-point field goals through her first 87 games of her career. Cambridge is shooting a career-high 33.3% from behind the arc, a 7.8% improvement over her career shooting average from behind the arc.

LONG RANG OPTIONS

Vanderbilt has six players that have hit 10 or more 3-pointers this season. Graduate student Jordyn Cambridge and sophomore Justine Pissott leads the team with 32 made 3-pointers. Junior Iyana Moore had made 27 3-pointers, while freshman Aga Makurat has hit 21 3-point field goals. Sophomore Ryanne Allen has drilled 10 3-pointers and freshman Madison Greene sank 10 3-pointers on the year prior to her season-ending injury vs. Lipscomb on Dec. 17.

ASSIST-TO-TURNOVER RATIO

The Commodores' assist-to-turnover ratio is 48th best in NCAA Division I at 1.10. Graduate student Jordyn Oliver is ninth in the SEC at at 1.81.

30-POINT PERFORMANCE

Junior Sacha Washington posted her first 30-point performance at any level in the win over Louisiana Tech on Dec. 3, as she scored a career-high 33 points. The 6-2 forward became the first Commodore to have a 30-plus-point performance since Ciaja Harbison's 41-point effort against Texas A&M on Jan. 29, 2023. It is Washington's sixth career game scoring 20 or more points, three of which have come this season. Washington leads Vanderbilt in scoring this season at 16.8 points per game.

SHARING THE BALL

The Commodores have been dishing out the assists this season. Vanderbilt's 16.1 assists per game ranks fifth-best in the SEC, while it is 51st nationally. Graduate student Jordyn Cambridge's 4.5 assists per game is the 76th-best average in NCAA Division I, while it is fifth-best in the SEC.

ESPN.COM TEAM OF THE WEEK

ESPN.com named the Vanderbilt women's basketball team its Team of the Week on Nov. 27 after going undefeated at the South Point Thanksgiving Shootout.

CAMBRIDGE'S PUTTING UP THE POINTS

Graduate student Jordyn Cambridge scored a career-best 28 points in the win over Northern Iowa to close out the South Point Thanksgiving Shootout. It was Cambridge's third career game with 20-plus points.

BIG THREE

Vanderbilt had three players collect a double-double in the 77-74 win over Western Kentucky. Graduate student Jordyn Cambridge had a 13-rebound, 11-point performance, while fellow graduate student Jordyn Oliver posted 15 points and 10 rebounds. Junior Sacha Washington collected her third-straight double-double in the win over the Hilltoppers with a 16-point, 10-rebound effort.

DOUBLE TROUBLE

Junior Sacha Washington and Jordyn Cambridge each recorded a double-double in the win at UT Martin. Washington had a game-high 18 points and 10 rebounds against the Skyhawks, while Cambridge collected 16 points and a game-best 12 caroms.

Washington and Cambridge were also the last two Commodores to record a double-double in the same game before Thursday's performance. The last time they accomplished the feat was March 2, 2022, against Texas A&M in the first round of the SEC Tournament. Cambridge recorded a triple-double with 15 rebounds, 12 points, and 10 assists against the Aggies, while Washington had 12 points and 10 caroms.

OFFENSIVE BARRAGE

The Commodores put up the most points in the Shea Ralph era in Monday's season opener, as Vanderbilt scored 98 points in the 47-point win over Kennesaw State. The 98 points are also the most Vandy has scored in a season-opening game since putting up 102 points against Saint Francis (Pa.) to open the 2004-05 campaign.

IMMEDIATE IMPACT

A total of six players made their Vanderbilt debut in the season-opening win against Kennesaw State. The group made an immediate impact for the Commodores, as they scored a combined 51 points. Freshman Khamil Pierre led the newcomers with 14 points, while Justine Pissott, a transfer from Tennessee, tallied 12 points. Freshman Madison Greene came off the bench and scored nine points, while freshman Aga Makurat and Duke transfer Jordyn Oliver, a transfer from Duke, each registered eight points in a starting role.

PACING THE SEC

Jordyn Cambridge enters the 2023-24 season as the SEC's active leader in steals with 290. The 5-9 guard also has the second-most assists among active SEC players with 250 career assists.



WELCOME BACK

Graduate student Jordyn Cambridge and junior Iyana Moore each had a double-digit scoring performance in their first game back from injury. Each player scored 11 points in the season-opening win against Kennesaw State, which was their first game played for Vanderbilt in 592 days.

PRESEASON SEC HONORS FOR CAMBRIDGE

The media named graduate student Jordyn Cambridge to the 2023-24 Preseason All-SEC second team. The 5-9 guard returns after missing the 2022-23 season due to injury. The last time she was on the court, Cambridge averaged a career-best 10.7 points, 4.4 assists, and 3.9 steals per game during the 2021-22 campaign. The two-time All-SEC defensive team selection holds Vanderbilt's single-season record for steals, collecting 129 steals during the 2021-22 season.

RETURNING FIRE POWER

Vanderbilt has a pair of double-digit scorers returning to the roster that missed the 2022-23 season, with graduate student Jordyn Cambridge and junior Iyana Moore being granted a new bill of health this season. The duo averaged a combined 23.4 points per game in their last healthy season on the court in 2021-22. Moore chipped in 12.7 points per game en route to an All-SEC Freshman Team selection, while Cambridge was putting up 10.7 points per contest and earned a spot on the 2021-22 All-SEC Defensive Team. Junior Sacha Washington also brings back 11.1 points and a team-best 7.4 rebounds per game from a season ago.

A TRIPLE-DOUBLE THREAT

Graduate student Jordyn Cambridge is just one of two SEC players heading into the 2023-24 season that has recorded a triple-double in their career. Cambridge's triple-double performance came in the first round of the 2022 SEC Women's Basketball Tournament, where she had 15 rebounds, 13 points, and 10 assists vs. Texas A&M. She is just the second player in SEC history to post a triple-double at the SEC Tournament, joining Georgia's Terese Edwards Georgia (1986).

INCOMING TRANSFERS

Vanderbilt landed two players out of the transfer portal this offseason, as head coach Shea Ralph and the Commodores welcome in graduate student Jordyn Oliver from Duke and sophomore Justine Pissott from Tennessee. Both are former McDonald's All-American selections, with Oliver earning the honor back in 2019 and Pissott being selected to the 2022 team. Both players bring NCAA Tournament experience to Memorial Gym, as Oliver and Pissott helped their respective programs collected a win in last season's NCAA Tournament.

SEC PROJECTIONS

Vanderbilt will be out to prove the preseason prognosticators wrong this year. The Commodores were selected to finish 13th in the SEC Preseason Coaches Poll and 14th in the SEC Media Poll.

2023-24 STATISTICAL RANKINGS

2023-24 STATISTICAL P		NG	3
		NKING	
Statistic	NCAA D-1	SEC	Value
Assist/Turnover Ratio (348 ranked)	48	5	1.10
Assists Per Game (348 ranked)	51	5	16.1
Bench Points Per Game (348 ranked)	161	7	19.3
Blocks Per Game (348 ranked)	75	8	4.0
Field Goal Percentage (348 ranked)	91	8	42.9
Field Goal Percentage Defense (348 ranked)	121	10	38.8
Fouls Per Game (348 ranked)	86	6	15.5
Free Throw Attempts Per Game (348 ranked)	189	13	16.40
Free Throw Percentage (348 ranked)	138	5	72.0
Free Throws Made Per Game (348 ranked)	169	12	11.80
Rebound Margin (348 ranked)	78	7	4.6
Rebounds (Defensive) Per Game (348 ranked	l) 152	11	25.5
Rebounds (Offensive) Per Game (348 ranked) 71	8	13.4
Rebounds Per Game (348 ranked)	100	10	38.85
Scoring Defense (348 ranked)	62	6	58.8
Scoring Margin (348 ranked)	52	6	12.8
Scoring Offense (348 ranked)	94	10	71.5
Steals Per Game (348 ranked)	22	2	11.2
Three Point Attempts Per Game (348 ranked) 149	6	20.1
Three Point Percentage (348 ranked)	89	5	33.3
Three Point Percentage Defense (348 ranked) 55	4	28.0
Three Pointers Per Game (348 ranked)	123	6	6.7
Turnover Margin (348 ranked)	45	3	4.25
Turnovers Forced Per Game (348 ranked)	69	4	18.85
Turnovers Per Game (348 ranked)	90	5	14.6
Winning Percentage (348 ranked)	22	3	85.0

		ANKING	
Individual	NCAA D-1	SEC	Value
Jordyn Cambridge			
Assist/Turnover Ratio	127	11	1.64
Assists	59	3	90
Assists Per Game	76	5	4.5
Field Goal Attempts	125	12	243
Free Throw Percentage	170	10	78.1
Free Throws Made	136	8	57
Minutes Per Game	94	2	34.10
Points Scored	156	14	281
Points Per Game	233	15	14.1
Rebounds Per Game	232	13	6.9
Steals	2	1	80
Steals Per Game	3	1	4.00
Sacha Washington			
Blocks	34	7	36
Blocks Per Game	43	7	1.80
Field Goal Percentage	63	5	52.1
Rebounds	88	9	152
Rebounds Per Game	137	11	7.6
Steals	110	12	38
Steals Per Game	160	12	1.90
Iyana Moore			
Free Throw Percentage	132	5	80.3
Jordyn Oliver			
Assist/Turnover Ratio	93	9	1.81

2023-24 SEC PLAYERS OF THE WEEK

Week	Plaver	Week	Plaver
11-14	Kamilla Cardoso, SC	01-16	Honesty Scott-Grayson, AU
11-21	Madison Scott, MISS		Jessika Carter, MSU
	Raven Johnson, SC	01-23	Angel Reese, LSU
11-28	Aneesah Morrow, LSU		-
12-05	Ajae Petty, UK		
12-11	Te-Hina PaoPao, SC		
12-26	Lauren Park-Lane, MSU		
01-02	Darrione Rogers MSU	<u> </u>	
01-09	Rickea Jackson, UT		

2023-24 SEC FRESHMEN OF THE WEEK

Week	Plaver	Week	Plaver
11-14	Savannah Scott, AU	01-16	Khamil Pierre, VU
11-21	Taliah Scott, ARK	01-23	MiLaysia Fulwiley, SC
11-28	Essence Cody, ALA		Mikavlah Williams, LSU
	Taliah Scott, ARK		
12-05	Taliah Scott, ARK		
12-11	Taliah Scott, ARK		
12-26	Taliah Scott, ARK		
01-02	Khamil Pierre, VU		
	Ouanirah Montague MSU		
01-09	Mikavlah Williams, LSU		

LEADERS & MISCELLANEOUS STATS

Leading Scorer - Season Jordyn Cambridge- 14.1 ppg <u>Leader in FG% - Season</u> Jordyn Oliver - 62.5% <u>Leader in FT% - Season</u> Iyana Moore - 80.3% Leader in 3-P FG% - Season Justine Pissott - 35.6% Leader in 3-P FG-M - Season J. Cambridge/J. Pissott - 32 3-Pt FGM Leading Rebounder - Season Sacha Washington - 7.6 rpg Leader in Assists - Season Jordyn Cambridge - 4.5 apg Leader in Blocks - Season Sacha Washington - 1.8 bpg Leader in Steals - Season Jordyn Cambridge - 4.0 spg 20-Pt Scoring Games Iyana Moore, 4 Jordyn Cambridge, 3 Sacha Washington, 3

<u>30-Pt Scoring Games</u>

Sacha Washington, 1

Ivana Moore - 37 pts

Ind. High Points - Game

(Jan. 11, 2024 - at Kentucky)

Iyana Moore, 1

Ind. High Rebounds - Game Sacha Washington - 17 reb (Nov. 12, 2023 - Fairfield)

<u>Ind. High FT-M - Game</u> Sacha Washington - 10 FTM (2x) (Last: Nov. 20, 2023 - Alabama S<u>tate)</u>

<u>Ind. High 3-Pt FG-M - Game</u> Aga Makurat - 5 3-Pt FGM (Nov. 15, 2023 - Western Kentucky)

Jordyn Cambridge 5 3-Pt FGM (Nov. 25, <u>2023 - Northern Iowa)</u>

Justine Pissott 5 3-Pt FGM (Dec. 20, 2023 - Dayton)

<u>Ind. High Assists - Game</u> Jordyn Cambridge - 12 ast (Jan. 11, 2024 - at Kentu<u>cky)</u>

Ind. High Blocks - Game Sacha Washington - 6 blk (Dec. 20, 2023 - Dayton)

Ind. High Steals - Game Sacha Washington - 8 stl (Dec. 3, 2023 - Louisiana Tech)

Jordyn Cambridge - 8 stl (Dec. 31, 2023 - Radford)

Largest Margin of Victory 47 pts - 98-51

Nov. 6, 2023 - vs. Kennesaw State

<u>Largest Halftime Lead</u> 37 pts - 66-29 Nov. 6, 2023 - vs. Kennesaw State

<u>Largest Halftime Deficit</u> 9 pts - 35-26 Nov. 29, 2023 - at NC State

Largest Vandy Lead 51 pts - 80-29 Nov. 6, 2023 - vs. Kennesaw State

Largest Vandy Decficit 26 pts - 62-36 Nov. 29, 2023 - at NC State

Longest Scoring Run 19-0

Nov. 6, 2023 - vs. Kennesaw State

Longest Opp. Scoring Run 12-0

Nov. 29, 2023 - at NC State

<u>Largest 1st Half Deficit in a Win</u> 9 pts - 9-0 Jan. 18, 2024 - vs. Auburn

Largest 2nd Half Deficit in a Win 12

Nov. 9, 2023 - at UT Martin

SCORING HIGH-LOW QUARTERS

Most 1st Quarter Points 36 - vs. Alabama State Nov. 20, 2023

Most 1st Quarter Points (SEC Games) 23 - at Kentucky Jan. 11, 2024

> Most 2nd Quarter Points 35 - vs. Kennesaw State Nov. 6, 2023

Most 2nd Quarter Points (SEC Games) 31 - at Kentucky Jan. 11, 2024

> Most 3rd Quarter Points 30 - at Kentucky Jan. 11, 2024

<u>Most 3rd Quarter Points (SEC Games)</u> 30 - at Kentucky Jan. 11, 2024

> Most 4th Quarter Points 26 - vs. NC State Nov. 29, 2023

Most 4th Quarter Points (SEC Games) 21 - Florida Jan. 7, 2024 Fewest 1st Quarter Points 6 (2x) - Last: Auburn Jan. 18, 2024

Fewest 1st Quarter Points (SEC Games) 6 - Auburn Jan. 18, 2024

> Fewest 2nd Quarter Points 8 - vs. Alabama State Nov. 20, 2023

Fewest 2Q Points (SEC Games) 15 (2x) - Florida/Missouri Jan. 7, 2024/Jan. 14, 2024

Fewest 3rd Quarter Points 9 - vs. Dayton Dec. 20, 2023

Fewest 3rd Quarter Points (SEC Games) 14 - at Tennessee Jan. 21, 2024

> Fewest 4th Quarter Points 13 - vs. Northern Iowa Nov. 25, 2023

Fewest 4th Quarter Points (SEC Games) 11 - Missouri Jan. 16, 2024

V

 \mathbb{V}

2023-24 OVERALL STATS

Game Records				Score by Periods							
Record	Overall	Home	Away	Neutral	Team	1st	2nd	3rd	4th	ОТ	тот
ALL GAMES	17-3	11-1	4-2	2-0		-				0	-
CONFERENCE	4-2	2-1	2-1	0-0	Vanderbilt	356	358		350	0	1430
NON-CONFERENCE	13-1	9-0	2-1	2-0	Opponents	267	251	341	316	0	1175

Team Box Score

No	Disver				Tota		3-Poi	nt	F-Thro	w	Rebounds											
110	Player	GP-GS	MIN	AVG	FG-FGA	FG%	3FG-3FGA	3FG%	FT-FTA	FT%	OFF	DEF	тот	AVG	PF	DQ	Α	то	BLK	STL	PTS	AVG
3	CAMBRIDGE, Jordyn	20-20	681:60	34.1	96-243	.395	32-96	.333	57-73	.781	36	101	137	6.9	48	1	90	55	6	80	281	14.1
35	WASHINGTON, Sacha	20-20	573:01	28.7	101-194	.521	0-0	.000	52-80	.650	64	88	152	7.6	50	2	30	54	36	38	254	12.7
23	MOORE, Iyana	20-20	607:49	30.4	86-210	.410	27-85	.318	53-66	.803	21	41	62	3.1	46	0	52	41	1	26	252	12.6
12	PIERRE, Khamil	20-1	302:14	15.1	61-133	.459	1-3	.333	27-45	.600	36	54	90	4.5	44	2	16	30	9	19	150	7.5
13	PISSOTT, Justine	20-17	420:44	21.0	52-148	.351	32-90	.356	9-13	.692	8	38	46	2.3	34	0	17	23	8	3	145	7.3
4	GREENE, Madison	11-0	217:11	19.7	31-73	.425	10-28	.357	4-6	.667	5	11	16	1.5	22	0	13	14	0	15	76	6.9
11	OLIVER, Jordyn	19-19	543:20	28.6	50-80	.625	1-1	1.000	12-17	.706	39	68	107	5.6	21	0	58	32	5	22	113	5.9
24	MAKURAT, Aga	20-3	325:21	16.3	32-90	.356	21-60	.350	8-10	.800	6	22	28	1.4	19	0	16	23	11	7	93	4.7
5	ALLEN, Ryanne	18-0	127:10	7.1	14-36	.389	10-28	.357	9-10	.900	6	16	22	1.2	11	0	13	4	0	6	47	2.6
14	MITCHELL, Aiyana	9-0	28:07	3.1	3-7	.429	0-0	.000	2-4	.500	3	5	8	0.9	4	0	0	2	2	0	8	0.9
21	LACHANCE, Bella	13-0	111:38	8.6	3-9	.333	0-3	.000	3-4	.750	2	13	15	1.2	6	0	12	4	1	7	9	0.7
2	BROWN, Jada	9-0	61:25	6.8	1-11	.091	0-8	.000	0-0	.000	1	8	9	1.0	5	0	5	4	0	1	2	0.2
Tea	am										40	45	85					6				
To	tal	20	4000		530-1234	.429	134-402	.333	236-328	.720	267	510	777	38.9	310	5	322	292	79	224	1430	71.5
Ор	ponents	20	4000		438-1129	.388	121-432	.280	178-257	.693	211	474	685	34.3	337	8	248	377	53	154	1175	58.8

Team Statistics

Team Results

			ream Results				
	VANDY	OPP	Date	Opponent	Score	Att.	
Scoring	1430	1175	11/06/2023	Kennesaw St.	W	98-51	2943
Points per game	71.5	58.8	11/09/2023	at UT Martin	W	70-68	1987
Scoring margin	+12.8	-	11/12/2023	Fairfield	W	73-70	1886
Field goals-att	530-1234	438-1129	11/15/2023	Western Ky.	W	77-74	1642
Field goal pct	.429	.388	11/20/2023	Alabama St.	W	88-42	1612
3 point fg-att	134-402	121-432	11/24/2023	vs Iowa St.	W	68-53	235
3-point FG pct	.333	.280	11/25/2023	vs UNI	W	68-64	228
3-pt FG made per game	6.7	6.1	11/29/2023	at NC State	L	62-70	5500
Free throws-att	236-328	178-257	12/03/2023	Louisiana Tech	W	71-63	1829
Free throw pct	.720	.693	12/07/2023	at Butler	W	51-39	873
F-Throws made per game	11.8	8.9	12/17/2023	Lipscomb	W	72-50	2258
Rebounds	777	685	12/20/2023	Dayton	W	70-53	1855
Rebounds per game	38.9	34.3	12/29/2023	FDU	W	73-41	1960
Rebounding margin	+4.6	-	12/31/2023	Radford	W	80-53	1834
Assists	322	248	01/04/2024	at Mississippi St.	W	71-66	4261
Assists per game	16.1	12.4	01/07/2024	Florida	W	63-57	4737
Turnovers	292	377	01/11/2024	at Kentucky	W	95-73	3339
Turnovers per game	14.6	18.9	01/14/2024	Missouri	L	63-65	2560
Turnover margin	+4.3	-	01/18/2024	Auburn	W	53-50	1848
Assist/turnover ratio	1.1	0.7	01/21/2024	at Tennessee	L	64-73	9088
Steals	224	154					
Steals per game	11.2	7.7					
Blocks	79	53					
Blocks per game	4.0	2.7					
Winning streak	0	-					
Home win streak	1	-					
Attendance	26964	25048					
Home games-Avg/Game	12-2247	6-4175					
	I I						

2-232

Neutral site-Avg/Game

2023-24 SEC STATS

Game Records					Score by Periods						
Record	Overall	Home	Away	Neutral	Team	1st	2nd	3rd	4th	ОТ	тот
ALL GAMES	4-2	2-1	2-1	0-0	Vanderbilt	89	101	101	98	0	409
CONFERENCE	4-2	2-1	2-1	0-0	vanderblic		-	121		0	
NON-CONFERENCE	0-0	0-0	0-0	0-0	Opponents	88	85	111	100	0	384

Team Box Score

No	Blaver	Player Total			al	3-Poir	3-Point F-Throw					Rebounds											
NO.	Player	GP-GS	MIN	AVG	FG-FGA	FG%	3FG-3FGA	3FG%	FT-FTA	FT%	OFF	DEF	тот	AVG	PF	DQ	Α	то	BLK	STL	PTS	AVG	
23	MOORE, Iyana	6-6	230:30	38.4	41-75	.547	13-31	.419	27-28	.964	3	16	19	3.2	15	0	19	16	0	9	122	20.3	
3	CAMBRIDGE, Jordyn	6-6	199:35	33.3	26-72	.361	8-29	.276	14-17	.824	2	27	29	4.8	20	1	26	25	3	16	74	12.3	
12	PIERRE, Khamil	6-0	109:55	18.3	24-47	.511	1-3	.333	12-21	.571	11	27	38	6.3	13	1	7	14	2	8	61	10.2	
35	WASHINGTON, Sacha	6-6	173:29	28.9	18-48	.375	0-0	.000	14-17	.824	12	20	32	5.3	17	2	7	15	12	7	50	8.3	
13	PISSOTT, Justine	6-6	147:38	24.6	16-43	.372	10-31	.323	0-0	.000	1	20	21	3.5	9	0	4	11	2	1	42	7.0	
11	OLIVER, Jordyn	6-6	200:09	33.4	13-21	.619	0-0	.000	4-5	.800	14	21	35	5.8	9	0	17	15	1	10	30	5.0	
14	MITCHELL, Aiyana	1-0	01:15	1.3	1-1	1.000	0-0	.000	1-2	.500	1	0	1	1.0	0	0	0	0	1	0	3	3.0	
24	MAKURAT, Aga	6-0	87:07	14.5	5-20	.250	4-16	.250	0-0	.000	1	4	5	0.8	3	0	6	8	3	2	14	2.3	
5	ALLEN, Ryanne	6-0	20:02	3.3	3-7	.429	3-7	.429	0-0	.000	0	3	3	0.5	3	0	0	1	0	0	9	1.5	
21	LACHANCE, Bella	5-0	29:05	5.8	1-1	1.000	0-0	.000	2-2	1.000	0	5	5	1.0	3	0	2	1	0	0	4	0.8	
2	BROWN, Jada	1-0	01:15	1.3	0-1	.000	0-0	.000	0-0	.000	0	0	0	0.0	0	0	0	0	0	0	0	0.0	
Теа	im										13	16	29					2					
Tot	al	6	1200		148-336	.440	39-117	.333	74-92	.804	58	159	217	36.2	92	4	88	108	24	53	409	68.2	
Ор	ponents	6	1200		147-353	.416	28-105	.267	62-85	.729	55	136	191	31.8	93	2	75	96	17	63	384	64.0	

Team Statistics

	VANDY	OPP
Scoring	409	384
Points per game	68.2	64.0
Scoring margin	+4.2	-
Field goals-att	148-336	147-353
Field goal pct	.440	.416
3 point fg-att	39-117	28-105
3-point FG pct	.333	.267
3-pt FG made per game	6.5	4.7
Free throws-att	74-92	62-85
Free throw pct	.804	.729
F-Throws made per game	12.3	10.3
Rebounds	217	191
Rebounds per game	36.2	31.8
Rebounding margin	+4.3	-
Assists	88	75
Assists per game	14.7	12.5
Turnovers	108	96
Turnovers per game	18.0	16.0
Turnover margin	-2.0	-
Assist/turnover ratio	0.8	0.8
Steals	53	63
Steals per game	8.8	10.5
Blocks	24	17
Blocks per game	4.0	2.8
Winning streak	0	-
Home win streak	1	-
Attendance	9145	16688
Home games-Avg/Game	3-3048	3-5563
Neutral site-Avg/Game	-	0-0

Team Results

	Date	Opponent		Score	Att.
Γ	01/04/2024	at Mississippi St.	W	71-66	4261
	01/07/2024	Florida	W	63-57	4737
	01/11/2024	at Kentucky	W	95-73	3339
	01/14/2024	Missouri	L	63-65	2560
	01/18/2024	Auburn	W	53-50	1848
	01/21/2024	at Tennessee	L	64-73	9088

2023-24 GAME LEADERS

 \mathbb{V}

OPPONENT	DATE	SCORE	W/L	POINTS	REBOUNDS	ASSISTS	STEALS	BLOCKS
Kennesaw State	11-06-23	98-51	W	Washington (16)	Allen/Pierre/Washington (6)	Cambridge (7)	Cambridge (5)	Makurat/Pierre (2)
at UT Martin	11-09-23	70-68	W	Washington (18)	Cambridge (12)	Cambridge (6)	Cambridge (4)	Pissott/Washington (2)
Fairfield	11-12-23	73-70	W	Moore (25)	Washington (17)	Washington (7)	Cambridge (5)	N/A
Western Kentucky	11-15-23	77-74	W	Makurat (18)	Cambridge (13)	Cambridge (8)	Washington (5)	Washington (4)
Alabama State	11-20-23	88-42	W	Washington (24)	Washington (7)	Cambridge (7)	Cambridge (5)	Pierre (2)
vs. Iowa State	11-24-23	68-53	W	Moore (21)	Cambridge (11)	Cambridge/Moore/Oliver (3)	Washington (3)	Oliver/Washington (1)
vs. Northern Iowa	11-25-23	68-64	W	Cambridge (28)	Oliver (11)	Oliver (6)	Cambridge (7)	4 Tied w/ 1
at NC State	11-29-23	70-62	L	Cambridge (15)	Oliver (8)	Greene (4)	Cambridge (5)	Washington (5)
ouisiana Tech	12-03-23	71-63	W	Washington (33)	Cambridge (10)	Oliver (6)	Washington (8)	Washington (2)
at Butler	12-07-23	51-39	W	Cambridge (12)	Washington (9)	Moore/Oliver (4)	Cambridge (4)	Oliver/Washington (1)
Lipscomb	12-17-23	72-50	W	Cambridge (23)	Cambridge (14)	Cambridge (5)	Cambridge (4)	4 Tied w/ (1)
Dayton	12-20-23	70-53	W	Cambridge (22)	Washington (15)	Cambridge/Oliver/Washington (3	B) Cambridge (5)	Washington (6)
FDU	12-29-23	73-41	W	Moore/Washington (14)	Pierre/Washington (7)	Cambridge (6)	Cambridge/Oliver (3)	Pissott (1)
Radford	12-31-23	80-53	W	Cambridge (18)	Washington (9)	Cambridge (5)	Cambridge (8)	Makurat (2)
at Mississippi State	01-04-24	71-66	W	Moore (29)	Oliver (9)	Cambridge (4)	Oliver (4)	Washington (3)
Florida	01-07-24	63-57	W	Cambridge (24)	Cambridge (8)	Cambridge (3)	4 Tied/ 3	Makurat (3)
at Kentucky	01/11/24	95-73	W	Moore (37)	Pierre/Washington (6)	Cambridge (12)	Cambridge/Moore (3)	5 Tied w/ 1
Missouri	01/14/24	65-63	L	Pierre (16)	Pierre (12)	Moore (5)	4 Tied w/ 2	Washington (2)
Auburn	01/18/24	53-50	W	Pierre (17)	Pierre (10)	Cambridge/Oliver (3)	Cambridge (3)	Washington (4)
at Tennessee	01/21/24	73-64	L	Moore (19)	Cambridge/Washington (6)	Moore/Oliver (5)	Cambridge (3)	Cambridge (2)

POINTS		REBOUNDS		ASSISTS		STEALS		BLOCKS	
Cambridge	7 (6-1)	Washington	9 (8-1)	Cambridge	13 (13-0)	Cambridge	16 (13-3)	Washington	12 (10-2)
Washington	5 (5-0)	Cambridge	7 (6-1)	Oliver	7 (6-1)	Oliver	4 (3-1)	Makurat	5 (5-0)
Moore	6 (5-1)	Pierre	5 (4-1)	Moore	4 (2-2)	Washington	3 (3-0)	Pierre	4 (4-0)
Pierre	2 (1-1)	Oliver	3 (3-1)	Washington	2 (2-0)	Moore	2 (1-1)	Cambridge	4 (3-1)
Makurat	1 (1-0)	Allen	1 (1-0)	Greene	1 (0-1)	Pierre	2 (1-1)	Oliver	3 (3-0)
						Greene	1 (0-1)	Pissott	3 (3-0)
								Mitchell	2 (2-0)

2023-24 GAME HIGHS & LOWS

		HIGHS
Points	98	Kennesaw State (11/06/23)
FG Made	38	at Kentucky (01/11/24)
FG Attempts	71	Lipscomb (12/17/23)
3-Pt FG Made	10	Kennesaw State (11/06/23)
		<u>Radford (12/31/23)</u>
3-PT FG Attempts	28	vs. Iowa State (11/24/23)
FT Made	26	Kennesaw State (11/06/23)
FT Attempts	33	Fairfield (11/12/23)
Rebounds	50	Western Kentucky (11/15/23)
Assists	29	at Kentucky (01/11/24)
Steals	17	Radford (12/31/23)
Blocks	9	Kennesaw State (11/06/23)
Turnovers	25	Florida (01/07/24)
Fouls	23	at NC State (11/29/23)

		LOWS
Points	51	at Butler (12/07/23)
FG Made	18	Florida (01/07/24)
		Auburn (01/18.24)
FG Attempts	47	Auburn (01/18/24)
<u>3-Pt FG Made</u>	0	at Butler (12/07/23)
3-PT FG Attempts	9	at Butler (12/07/23)
		<u>Dayton (12/20/23)</u>
FT Made	4	Radford (12/31/23)
FT Attempts	5	at NC State (11/29/23)
		<u>Radford (12/31/23)</u>
Rebounds	25	<u>at Tennessee (01/21/24)</u>
Assists	8	Florida (01/07/24)
Steals	6	Auburn (01/18/24)
Blocks	0	Fairfield (11/12/23)
Turnovers	7	Lipscomb (12/17/23)
Fouls	10	Lipscomb (12/17/23)

GAME COMPARISONS

Opponent	1st	2nd	3rd	4th	Final	Mar	Total FG	FG Pct	3-Pointers	3FG Pct	Free Throws	FT Pct	Rbds	Mar	Ast	TOver	Block	Steal	Fouls
Kennesaw State	31-8	35 -21	17-8	15-14	98-51	+47	31 -66/ 21 -63	.470/.333	10 -24/6-12	.417/.250	26 -31/6- 12	.839/.500	39/ 42	-3	22 /8	9/24	6/3	12/3	15/ 26
at UT Martin	13-18	13- 12	24 -25	20- 13	70-68	+2	28- 69 /28-58	.406/.483	7-21/11-28	.333/.393	7-12/1-4	.583/. 250	45/30	+15	19/ 22	12/14	7/3	9/6	11/15
Fairfield	22-17	16-13	21-15	14-25	73-70	+3	23-59/26- 52	.390/.500	5-20/10-31	.250/.323	22- 33 /8-10	.667/.800	37/31	+6	14/19	13/ 26	0/2	15 /4	16 /24
Western Kentucky	18-16	13- 12	23-25	23 -21	77-74	+3	25-66/26-57	.379/.456	9-25/ 12-32	.360/.375	18-29/ 10-12	.621/.833	50 /29	+21	17/14	19 /18	5/ 5	12/8	15/22
Alabama State	36-10	8-8	20-16	24-8	88-42	+46	35-59/13-51	.593/.255	7-17/5-11	.412/.455	11-17/11-20	.647/.550	32/38	-6	24/8	16/25	3/3	15/10	19-19
vs. Iowa State	11-12	17-4	15-24	25-13	68-53	+15	23-61/22-58	.377/.379	7-28/4-21	.250/.190	15-16/5-10	.938/.500	37/38	-1	13/19	8/16	10/3	2/2	16/15
vs. Northern Iowa	17-12	21-11	17-19	13-22	68-64	+4	28-64/22-53	.438/.415	7-17/7-28	.412/.250	5-13/13-16	.385/.813	39/34	+5	15/13	10/17	4/2	12/5	20/15
at NC State	11-13	15-22	10-19	26-16	70-62	-8	23-67/23-59	.343/.390	7-21/6-18	.333/.333	9-10/18-30	.900/.600	35/50	-15	11/11	13/15	7/7	12/6	23/15
Louisiana Tech	19-16	11-10	24-15	17-22	71-63	+8	29-65/24-49	.446/.490	5-22/4-16	.227/.250	8-14/11-14	.571/.786	34/31	+3	22/14	15/24	2/4	15/10	16/13
at Butler	6-7	14-4	15-18	16-10	51-39	+12	22-64/14-44	.344/.318	0-9/7-25	.000/.280	7-12/4-4	.538/1.000	41/31	+10	12/9	12/24	2/1	12/10	12/17
Lipscomb	15-10	24-11	13-17	20-12	72-50	+22	30-71/19/64	.423/.297	5-16/6-28	.313/.214	7-11/6-9	.636/.667	47/42	+5	10/19	7/12	4/1	8/4	10/13
Dayton	17-17	25-9	15-9	19-12	70-53	+17	26-54/19-61	.481/.311	9-16/7-23	.563/.304	9-16/8-10	.563/.800	41/30	+11	16/10	20/19	8/1	10/9	15/13
FDU	23-9	28-11	12-7	10-14	73-41	+32	26-61/15-51	.426/.294	7-25/7-35	.280/.200	14-17/4-7	.824/.571	45/30	+15	16/8	17/22	1/1	11/7	17/23
Radford	28-14	17-18	25-7	10-14	80-53	+27	33-72/19=56	.458/.339	10-24/4-19	.417/.211	4-5/11-14	.800/.786	38/38		22/8	13/24	4/1	17/6	15/12
at Mississippi State	18-14	18-19	20-17	15-16	71-66	+5	27-55/25-58	.491/.431	7-20/6-20	.350/.300	10-10/10-12	1.000/.833	35/28	+7	15/14	20/14	3/6	9/13	15/14
Florida	11-19	15-7	16-19	21-12	63-57	+6	18-51/23-59	.353/.390	4-13/3-16	.308/.188	23-30/8-10	.767/.800	39/34	+5	8/8	25/24	4/5	15/17	14/23
at Kentucky	23-13	21-21	30-19	21-20	95-73	+23	38-65/27-67	.585/.403	9-18/5-19	.500/.263	10-11/14-22	.909/.636	39/32	+7	29/11	13/14	5/3	8/7	15/14
Missouri	14-13	15-11	23-20	11-21	63-65	-2	22-58/25-55	.379/.455	6-23/9-22	.261/.409	13-18/6-11	.722/.545	44/28	+16	12/14	14/10	3/2	8/10	17/14
at Tennessee	17-20	16-13	14-18	17-22	64-73	-9	25-60/26-55	.417/.473	9-24/4-15	.375/.267	5-6/17-18	.833/.944	25/35	-10	14/16	15/19	3/0	7/7	17/10

GAME-BY-GAME STATS

				Total		3-Pointe	ers	Free th	rows		Rebo	unds	;							
Opponent	Date	Score		FG-FGA	РСТ	3FG-3FGA	РСТ	FT-FTA	PCT	OFF	DEF	тот	AVG	PF	Α	то	BLK	STL	PTS	AVG
Kennesaw St.	11/06/2023	98-51	W	31-66	.470	10-24	.417	26-31	.839	13	26	39	39.0	15	22	9	6	12	98	98.0
at UT Martin	11/09/2023	70-68	W	28-69	.406	7-21	.333	7-12	.583	22	23	45	42.0	11	19	12	7	9	70	84.0
Fairfield	11/12/2023	73-70	W	23-59	.390	5-20	.250	22-33	.667	17	20	37	40.3	16	14	13	0	15	73	80.3
Western Ky.	11/15/2023	77-74	W	25-66	.379	9-25	.360	18-29	.621	23	27	50	42.8	15	17	19	5	12	77	79.5
Alabama St.	11/20/2023	88-42	W	35-59	.593	7-17	.412	11-17	.647	8	24	32	40.6	19	25	16	3	16	88	81.2
vs Iowa St.	11/24/2023	68-53	W	23-61	.377	7-28	.250	15-16	.938	9	28	37	40.0	16	13	8	2	10	68	79.0
vs UNI	11/25/2023	68-64	W	28-64	.438	7-17	.412	5-13	.385	12	27	39	39.9	20	15	10	4	12	68	77.4
at NC State	11/29/2023	62-70	L	23-67	.343	7-21	.333	9-10	.900	12	23	35	39.3	23	11	13	7	12	62	75.5
Louisiana Tech	12/03/2023	71-63	W	29-65	.446	5-22	.227	8-14	.571	16	18	34	38.7	16	22	15	2	15	71	75.0
at Butler	12/07/2023	51-39	W	22-64	.344	0-9	.000	7-12	.583	21	20	41	38.9	12	12	12	2	12	51	72.6
Lipscomb	12/17/2023	72-50	W	30-71	.423	5-16	.313	7-11	.636	15	32	47	39.6	10	10	7	4	8	72	72.5
Dayton	12/20/2023	70-53	W	26-54	.481	9-16	.563	9-16	.563	13	28	41	39.8	13	16	20	8	10	70	72.3
FDU	12/29/2023	73-41	W	26-61	.426	7-25	.280	14-17	.824	17	28	45	40.2	17	16	17	1	11	73	72.4
Radford	12/31/2023	80-53	W	33-72	.458	10-24	.417	4-5	.800	11	27	38	40.0	15	22	13	4	17	80	72.9
at Mississippi St.	01/04/2024	71-66	W	27-55	.491	7-20	.350	10-10	1.000	9	26	35	39.7	15	15	20	3	9	71	72.8
Florida	01/07/2024	63-57	W	18-51	.353	4-13	.308	23-30	.767	11	28	39	39.6	14	8	25	5	15	63	72.2
at Kentucky	01/11/2024	95-73	W	38-65	.585	9-18	.500	10-11	.909	12	27	39	39.6	15	29	13	5	8	95	73.5
Missouri	01/14/2024	63-65	L	22-58	.379	6-23	.261	13-18	.722	13	31	44	39.8	17	12	14	3	8	63	72.9
Auburn	01/18/2024	53-50	W	18-47	.383	4-19	.211	13-17	.765	6	29	35	39.6	14	10	21	5	6	53	71.9
at Tennessee	01/21/2024	64-73	L	25-60	.417	9-24	.375	5-6	.833	7	18	25	38.9	17	14	15	3	7	64	71.5
Total		1430		530-1234	.429	134-402	.333	236-328	.720	267	510	777	38.9	310	322	292	79	224	1430	71.5
Opponents		1175		438-1129	.388	121-432	.280	178-257	.693	211	474	685	34.3	337	248	377	53	154	1175	58.8

POINTS-REBOUNDS-ASSISTS

Opponent	Date	Score		2	3	4	5	11	12	13	14	21	23	24	35
opponent	Date	50010		BROWN, JADA	CAMBRIDGE,	GREENE, MAD	ALLEN, RYAN	OLIVER, JOR	PIERRE,KHA	PISSOTT,JU	MITCHELL,A	LACHANCE,B	MOORE,IYAN	MAKURAT,A	GWASHINGTON
Kennesaw St.	11/06/2023	98-51	W	0-1-1	11-4-7	9-2-0	9-6-4	8-4-2	14-6-0	12-1-0	0-0-0	0-0-2	11-2-3	8-2-3	16-6-0
at UT Martin	11/09/2023	70-68	W	0-0-0	16-12-6	11-2-0	0-0-1	4-7-5	3-4-0	6-0-4	DNP	DNP	12-2-2	0-1-0	18-10-1
Fairfield	11/12/2023	73-70	W	DNP	12-7-1	7-2-0	1-0-4	4-3-0	1-1-0	0-0-1	DNP	DNP	25-6-1	3-0-0	20-17-7
Western Ky.	11/15/2023	77-74	W	0-0-0	11-13-8	3-1-0	0-0-0	15-10-2	0-2-0	9-2-0	0-0-0	0-2-0	5-2-3	18-2-2	16-10-2
Alabama St.	11/20/2023	88-42	W	0-0-2	13-3-7	0-0-2	2-2-1	3-6-3	8-5-3	16-1-0	2-4-0	0-0-0	9-2-5	11-0-1	24-7-1
vs Iowa St.	11/24/2023	68-53	W	DNP	12-11-3	5-0-1	2-1-0	2-8-3	2-0-1	9-0-1	DNP	DNP	21-5-3	9-3-1	6-2-0
vs UNI	11/25/2023	68-64	W	DNP	28-6-3	5-2-2	DNP	8-11-6	8-2-0	8-6-1	DNP	0-0-0	5-4-0	2-3-1	4-3-2
at NC State	11/29/2023	62-70	L	DNP	15-3-3	5-4-4	3-0-0	9-8-1	8-2-0	1-2-0	0-0-0	DNP	2-3-2	5-1-0	14-7-1
Louisiana Tech	12/03/2023	71-63	W	DNP	7-10-5	17-1-2	0-0-1	4-4-6	0-3-1	5-2-3	DNP	DNP	0-1-2	5-4-1	33-6-1
at Butler	12/07/2023	51-39	W	DNP	12-8-2	10-2-2	DNP	6-4-4	6-7-0	0-0-0	DNP	DNP	8-6-4	2-1-0	7-9-0
Lipscomb	12/17/2023	72-50	W	0-0-0	23-14-5	4-0-0	5-2-0	2-2-2	14-7-0	5-2-0	2-0-0	0-1-2	6-1-0	2-3-0	9-12-1
Dayton	12/20/2023	70-53	W	0-0-0	22-10-3	DNP	0-1-0	11-3-3	4-1-1	17-6-1	0-0-0	1-1-2	2-2-2	2-0-1	11-15-3
FDU	12/29/2023	73-41	W	0-4-2	7-4-6	DNP	8-5-1	7-2-4	12-7-0	5-1-1	0-3-0	0-2-0	14-3-2	6-1-0	14-7-0
Radford	12/31/2023	80-53	W	2-4-0	18-3-5	DNP	8-2-1	DNP	9-5-3	10-2-1	1-0-0	4-4-4	10-4-4	6-2-0	12-9-4
at Mississippi St.	01/04/2024	71-66	W	DNP	7-3-4	DNP	3-2-0	6-9-3	2-1-0	9-1-0	DNP	4-3-2	29-5-2	2-2-1	9-3-3
Florida	01/07/2024	63-57	W	DNP	24-8-3	DNP	0-0-0	5-5-1	4-5-2	2-5-1	DNP	0-0-0	20-3-0	0-1-0	8-7-1
at Kentucky	01/11/2024	95-73	W	0-0-0	12-5-12	DNP	0-0-0	4-5-2	16-6-2	9-4-2	3-1-0	0-2-0	37-4-7	6-1-3	8-6-1
Missouri	01/14/2024	63-65	L	DNP	12-4-2	DNP	6-1-0	8-8-3	16-12-1	7-4-0	DNP	0-0-0	5-3-5	0-0-1	9-7-0
Auburn	01/18/2024	53-50	W	DNP	7-3-3	DNP	0-0-0	3-7-3	17-10-1	6-4-1	DNP	DNP	12-2-0	0-1-1	8-3-1
at Tennessee	01/21/2024	64-73	L	DNP	12-6-2	DNP	0-0-0	4-1-5	6-4-1	9-3-0	DNP	0-0-0	19-2-5	6-0-0	8-6-1

V

LAST TIME VANDY BASKETBALL...

SCORING

Less than 40 points	31, at East Tennessee St., Johnson City, Tenn., 12/01/22
40-49 points	43, vs. South Carolina in Nashville, 01/14/21
90-99 points	95, vs. Kentucky in Lexington, Ky., 01/11/24
100+ points (regulation)	106, at Tennessee State in Nashville, 11/25/19
100+ points	106, at Tennessee State in Nashville, 11/25/19

OPPONENT SCORING

39, Butler in Indianapolis, 12/07/23
41, Fairleigh Dickinson in Nashville, 12/29/23
96, South Carolina in Nashville, 01/19/23
106, South Carolina in Nashville, 01/14/21
106, South Carolina in Nashville, 01/14/21

FIELD GOAL PERCENTAGE

20.0%29.9% shooting	27.9% (19-68), at Florida in Gainesville, Fla., 01/22/23
.30.0%39.9% shooting	38.3% (18-47), vs. Auburn in Nashville, 01/18/24
.30.0%39.9% shooting and won	38.3% (18-47), vs. Auburn in Nashville, 01/18/24
.50.0%59.9% shooting 5	8.5% (38-65) vs. Kentucky in Lexington, Ky., 01/11/24
.60.0% shooting or higher	69.2% (36-52) vs. Air Force in Nashville, 11/30/15

OPPONENT FIELD GOAL PERCENTAGE

20.0%29.9% shooting 29.4%	6 (15-51), Fairleigh Dickinson in Nashville, 12/29/23
20.0%-29.9% shooting and won 2	7.4% (17-62), East Tennessee St. in Johnson City, TN, 12/01/22
.30.0%39.9% shooting	35.6% (21-59), Auburn in Nashville, 01/18/24
.30.0%39.9% shooting and won	39.0% (23-59), NC State in Raleigh, NC, 11/29/23
.50.0%59.9% shooting	50.0% (26-52) Fairfield in Nashville, 11/12/23
.60.0% shooting or higher	66.7% (28-42) Georgia in Nashville, 02/05/23

FREE THROW PERCENTAGE

Less than 50.0%	38.5% (5-13) vs. Northern Iowa in Las Vegas, 11/25/23
90.0%-99.9%	90.9% (10-11) vs. Kentucky in Lexington, Ky., 01/11/24
1.000%	5-5, vs. South Carolina in Columbia, S.C., 1/28/19
1.000% with 10 or more makes	10-10, at Mississippi St. in Starkville, Miss., 01/04/24

OPPONENT FREE THROW PERCENTAGE

Less than 50.0%	25.0% (1-4) UT Martin in Martin, Tenn., 11/09/23
90.0%-99.9%	91.3% (21-23) at Kansas in Lawrence, Kan., 12/05/21
1.000%	4-4, Butler in Indianapolis, 12/07/23
1.000% with 10 or more makes	12-12, Texas A&M in College Station, Texas, 02/10/22

BASKETS MADE

46, at Tennessee State in Nashville, 11/25/19
10, vs. Radford in Nashville, 12/31/23
17, Alabama State in Nashville, 12/28/21
0-9, at Butler in Indianapolis, 12/07/23
23, vs. Florida in Nashville, 01/07/24
4, vs. Radford in Nashville, 12/31/23
5, vs. Tennessee in Knoxville, 01/21/24

OPPONENT BASKETS MADE

40+ field goals made	42, South Carolina in Nashville, 01/14/21
10-14 3-point field goals made	12, vs. Western Ky. in Nashville, 11/16/23
15+ 3-point field goals made	16, Alabama in Tuscaloosa, Ala., 02/16/23
Did not make a 3-pointer	0-8, Ole Miss in Nashville, 02/20/22
Made 20+ free throws	25, Arkansas in Fayetteville, Ark., 01/16/23
Made less than five free throws	4, Butler in Indianapolis, 12/07/23
Made 5-10 free throws	6, Missouri in Nashville, 01/14/24

REBOUNDS

10-20 rebounds	20, vs. Georgia in Nashville, 02/05/23
50+ rebounds	53, Alabama State in Nashville, 12/28/21
20+ rebound margin	+21, vs. Western Kentucky in Nashville, 11/15/23

OPPONENT REBOUNDS

50+ rebounds	50, NC State in Raleigh, NC, 11/29/23
20+ rebound margin	+10, Tennessee in Knoxville, 01/21/24

0-5 steals	2, vs. Iowa State in Las Vegas, 11/24/23
15-19 steals	15, vs. Florida in Nashville, 01/07/24
20+ steals	

OPPONENT STEALS

4, Lipscomb in Nashville, 12/17/23
17, Florida in Nashville, 01/07/24
22, UCLA in Boston, Mass., 11/26/95

ASSISTS

0-9 assists	8, Florida in Nashville, 01/07/24
15-19 assists	16, vs. Fairleigh Dickinson in Nashville, 12/29/23
20-25 assists	22, vs. Radford in Nashville, 12/31/23
25-30 assists	29, vs. Kentucky in Lexington, Ky., 01/11/24

OPPONENT ASSISTS

0-9 assists	8, Florida in Nashville, 01/07/24
15-19 assists	16, Tennessee in Knoxville, 01/21/24
20-25 assists	22, UT Martin in Martin, Tenn., 11/09/23

TURNOVERS

5-10 turnovers	7, vs. Lipscomb in Nashville, 12/17/23
25-30 turnovers	25, vs. Florida in Nashville, 01/07/24
More than 35 turnovers	37, UCLA in Boston, Mass., 11/26/95

OPPONENT TURNOVERS

5-10 turnovers	10, Missouri in Nashville, 01/14/24
25-30 turnovers	25, Alabama State in Nashville, 11/20/23

BLOCKED SHOTS

0 Blocks	vs. Fairfield in Nashville, 11/12/23
5-9 blocked shots	5, vs. Auburn in Nashville, 01/18/24

OPPONENT BLOCKED SHOTS

0 Blocks	Tennessee in Knoxville, 01/21/24
5-9 blocked shots	6, Mississippi St. in Starkville, Miss., 01/04/24
10+ blocked shots	14, South Carolina in Nashville, 01/19/23

MARGIN OF VICTORY

1 point	vs. Lipscomb (72-71) in Nashville, 12/18/22
2 points	vs. UT Martin (70-68) in Martin, Tenn., 11/09/23
20-30 points	22, vs. Kentucky in Lexington, Ky., 01/11/24
Back-to-back 20+ points	32, vs. Fairleigh Dickinson (73-41) in Nashville, 12/29/23
	27, vs. Radford (80-53) in Nashville, 12/31/23
30-39 points	32, vs. Fairleigh Dickinson (73-41) in Nashville, 12/29/23
40-49 points	46, vs. Alabama State in Nashville, 11/20/23
50+ points	52, vs. Alabama State (94-42) in Nashville, 12/28/21
Single-overtime win	vs. Lipscomb (72-71) in Nashville, 12/18/22
Double-overtime win	at Florida (106-98) in Gainesville, Fla., 02/06/11
Triple-overtime win	NEVER OCCURRED

OPPONENT MARGIN OF VICTORY

1 point	vs. Florida (53-52) in Greenville, S.C., 03/03/22
2 points	vs. Missouri (65-63) in Nashville, 01/14/24
20-30 points	27, at Tennessee (86-59) in Knoxville, Tenn., 02/12/23
Back-to-back 20+ points	25, at LSU (88-63) in Baton Rouge, La., 01/01/23
	21, at Ole Miss (74-53) in Oxford, Miss., 01/05/23
30-39 points	37, Alabama (98-61) in Tuscaloosa, Ala., 01/26/20
40-49 points	48, South Carolina (96-48) in Nashville, Tenn., 01/19/23
50+ points	55, at South Carolina in Columbia, S.C., 01/24/22
Single-overtime win	Alabama (77-71) in Nashville, 02/06/22
Double-overtime win	Auburn (96-93) in Auburn, Ala., 01/20/90
Triple-overtime win	NEVER OCCURRED

LAST TIME...

<u>A DORE SCORED 30-OR-MORE POINTS</u> Jan. 11, 2024 - Iyana Moore - 37 Pts - at Kentucky

AN OPP. SCORED 30-OR-MORE POINTS Feb. 9, 2023 - Makayla Daniels, Arkansas - 31 pts

A DORE COLLECTED 15-OR-MORE REBOUNDS Nov. 12, 2023 - Sacha Washington - 17 Reb vs. Fairfield

AN OPP. COLLECTED 15-OR-MORE REBOUNDS Jan. 11, 2024 - Ajae Petty, Kentucky - 21 Reb

<u>A DORE COLLECTED 10-OR-MORE ASSISTS</u> Jan. 11, 2024 - Jordyn Cambridge - 12 Stl - at Kentucky

AN OPP. COLLECTED 10-OR-MORE ASSISTS Jan. 1, 2023 - Alexis Morris, at LSU - 12 Ast

<u>A DORE HAD FIVE-OR-MORE STEALS</u> Dec. 31, 2023 - Jordyn Cambridge - 8 Stl vs. Radford

AN OPP. HAD FIVE-OR-MORE STEALS Jan. 7, 2024 - Leilani Correa/Jeriah Warren, Florida - 5 Stl

A DORE HAD FIVE-OR-MORE BLOCKS Dec. 20, 2023 - Sacha Washington - 6 BLK vs. Dayton

AN OPP. HAD FIVE-OR-MORE BLOCKS

<u>A DORE MADE 10-OR-MORE FIELD GOALS</u> Dec. 3, 2023 - Sacha Washington - 15 FGM vs. La Tech

AN OPP. MADE 10-OR-MORE FIELD GOALS Feb. 9, 2023 - Makayla Daniels, Arkansas - 11 FGM

A DORE ATTEMPTED 20-OR-MORE FIELD GOALS Jan. 19, 2023 - Marnelle Garraud - 21 FGA vs. South Carolina

AN OPP. ATTEMPTED 20-OR-MORE FIELD GOALS Jan. 18, 2024 - Honesty Scott-Grayson - 23 FGA - Auburn

<u>A DORE MADE 10-OR-MORE FREE THROWS</u> Nov. 12, 2023 - Sacha Washington - 10 FTM vs. Fairfield

AN OPP. MADE 10-OR-MORE FREE THROWS Feb. 5, 2023 - Diamond Battles, Georgia - 10 FTM

A DORE MADE FIVE-OR-MORE 3-PT FG Dec. 20, 2023 - Justine Pissott - 5 3PT FGM vs. Dayton

AN OPP. MADE FIVE-OR-MORE 3-PT FG Dec. 20, 2023 - Ivy Wolf, Dayton - 5 3PT FGM

VANDY HAD 5-OR-MORE PLAYERS IN DOUBLE FIGURES Nov. 6, 2023 - 5 Players, vs. Kennesaw State

AN OPP. HAD 5-OR-MORE PLAYERS IN DOUBLE FIGURES Nov. 6, 2023 - 5 Players, vs. Kennesaw St. in Nashville

VANDY PLAYER HAD A DOUBLE-DOUBLE Jan. 18, 2024 - Khamil Pierre - vs. Auburn 17 pts, 10 reb

AN OPP. HAD A DOUBLE-DOUBLE Jan. 21, 2024 - Rickea Jackson - Tennessee 16 pts, 10 reb

VANDY HAD 2 PLAYERS POST A DOUBLE-DOUBLE Dec. 20, 2023 - vs. Dayton Jordyn Cambridge (22 pts, 10 reb) Sacha Washington (11 pts, 15 reb)

VANDY HAD 3-OR-MORE PLAYERS POST A DOUBLE-DOUBLE Nov. 15, 2023 - vs. Western Kentucky Sacha Washington (18 pts, 10 reb) Jordyn Oliver (15 pts, 10 reb) Jordyn Cambridge (11 pts, 13 reb)

AN OPP. HAD 2-OR-MORE PLAYERS POST A DOUBLE-DOUBLE Jan. 19, 2023 - South Carolina Aliyah Boston (16 pts, 10 reb) & Kamilla Cardoso (10 pts, 15 reb)

> VANDY HAD A TRIPLE-DOUBLE March 2, 2023 - Jordyn Cambridge 15 reb, 13 pts, 10 ast. - vs. Texas A&M

2023-24 OVERALL	17-3
AT HOME	11-1
ON THE ROAD	4-2
NEUTRAL GAMES	2-0
IN OVERTIME	0-0
IN DOUBLE OVERTIME	0-0
AFTER A WIN	14-3
AFTER A LOSS	2-0
LEADING AT HALFTIME	13-1
TRAILING AT HALFTIME	3-1
TIED AT HALFTIME	1-1
LEADING AFTER 1ST OUARTER	11-1
TRAILING AFTER 1ST QUARTER	6-2
TIED SCORE AFTER 1ST QUARTER	1-0
OUTSCORING OPP. IN 2ND HALF	14-1
OUTSCORED BY OPP. IN 2ND HALF	3-2
SCORING SAME PTS IN 2ND HALF	1-0
LEADING WITH 5 MIN. REMAINING	13-0
TRAILING WITH 5 MIN. REMAINING	3-2
TIED WITH 5 MIN. REMAINING	<u>1-1</u>
SCORING FEWER THAN 50 POINTS	0-0
SCORING 50-59 POINTS	2-0
SCORING 50-59 POINTS	
SCORING 70-79 POINTS	3-3
	8-0
SCORING 80-89 POINTS	2-0
SCORING 90-99 POINTS	2-0
	0-0
ALLOWING 39-OR-FEWER POINTS	1-0
ALLOWING 40-49 POINTS	2-0
ALLOWING 50-59 POINTS	7-0
ALLOWING 60-69 POINTS	4-2
ALLOWING 70-79 POINTS	3-2
ALLOWING 80-89 POINTS	0-0
ALLOWING 90-OR-MORE POINTS	0-0
GAME DECIDED BY 1-POINT	0-0
GAME DECIDED BY 2-3 POINTS	4-1
GAME DECIDED BY 4-5 POINTS	1-0
GAME DECIDED BY 6-9 POINTS	3-2
GAME DECIDED BY 10-19 POINTS	3-0
GAME DECIDED BY 20+ POINTS	6-0
HIGHER FIELD GOAL PERCENTAGE	11-0
LOWER FIELD GOAL PERCENTAGE	6-3
SAME FIELD GOAL PERCENTAGE	0-0
SHOOTING LESS THAN 30%	0-0
SHOOTING 30-39%	6-2
SHOOTING 40-49%	9-1
SHOOTING 50+%	2-0
OPP. SHOOTING LESS 30%	4-0
OPP. SHOOTING 30-39%	6-1
OPP. SHOOTING 40-49%	6-2
OPP. SHOOTING 50+%	1-0
MORE MADE 3-PT THAN OPP.	11-2
FEWER MADE 3-PT THAN OPP.	4-1
SAME 3-PT MAKES AS OPP.	2-0
	20

RECORD WHEN

MAKING FEWER THAN FIVE 3-PT FG	4-0
MAKING BETWEEN 5-9 3-PT FG	10-3
MAKING 10+ 3-PT FG	2-0
ALLOWING FEWER THAN 5 3-PT FG	6-0
ALLOWING BETWEEN 5-9 3-PT FG	9-2
ALLOWING 10+ 3-PT FG	2-0
MAKING MORE FREE THROWS	10-1
MAKING FEWER FREE THROWS	4-2
MAKING SAME FREE THROWS	2-0
MAKING FEWER THAN 10 FREE THROWS	6-2
MAKING 10-19 FREE THROWS	8-1
MAKINGS 20+ FREE THROWS	3-0
OPP. MAKES 0-10 FREE THROWS	11-1
OPP. MAKES 10-19 FREE THROWS	6-2
OPP. MAKES 20+ FREE THROWS	0-0
OUTREBOUNDING OPP.	13-1
OUTREBOUNDED BY OPP.	3-2
SAME TOTAL OF REBOUNDS	1-0
FEWER THAN 10 ASSISTS	1-0
10-19 ASSISTS	11-3
20+ ASSISTS	5-0
NO BLOCKS	1-0
1-4 BLOCKS	1-0 9-2
	<u>7-1</u> 12-1
COMMITTING FEWER TURNOVERS	
COMMITTING MORE TURNOVERS	5-2
COMMITTING SAME TURNOVERS	0-0
FORCING FEWER THAN 10 TURNOVERS	0-0
FORCING 10-19 TURNOVERS	9-3
FORCING 20+ TURNOVERS	8-0
IN DAY GAMES	11-2
IN NIGHT GAMES	6-1
ON SUNDAY	6-2
ON MONDAY	2-0
ON TUESDAY	0-0
ON WEDNESDAY	2-1
ON THURSDAY	5-0
ON FRIDAY	2-0
ON SATURDAY	1-0
IN NOVEMBER	7-1
IN DECEMBER	6-0
IN JANUARY	4-2
IN FEBRUARY	0-0
IN MARCH	0-0
VS. SEC	4-1
VS. SEC AT MEMORIAL GYM	2-1
VS. SEC ON THE ROAD	2-1
VS. RANKED OPPONENTS	0-1
WINNING THE OPENING TIP	11-2
LOSING THE OPENING TIP	5-1
WEARING WHITE	5-0
WEARING GOLD	5-1
WEARING BLACK	5-1
WEARING GRAY	2-1

V



RALPH'S FILE

Head Coach Vanderbilt (2021-Current)

- 45-41 overall record through three seasons at Vanderbilt - Led Vanderbilt to its first postseason bid since the 2013-14 - campaign with an annearance in the 2022 WNIT in her deb

- campaign with an appearance in the 2022 WNIT in her debut season (2021-22) Four players have earned All-SEC honors under Ralph's first two
- Four players have earned All-SEC honors under Ralph's first two seasons

Assistant Coach UConn <u>(2008-2021)</u>

- 462-22 in 13 seasons as an assistant coach at UConn - Won Six NCAA National Championships - 12 Final Four Appearances - 16 Conference Titles - Coached 21 WNBA Draft Picks, 9 top-5 picks, three No. 1 picks

Assistant Coach <u>Pittsburgh (2003-2008)</u>

- 86-66 in five seasons as an assistant coach at Pittsburgh - 2008 Sweet 16 Appearance - Two NCAA Tournament Appearances (2007 & 08) - 2006 WNIT Final Four

Player

UConn (1996-2001) - Drafted by Utah Starzz in 2001 WNBA Draft - Scored 1,678 career points, Ranks 8th in UConn history - Won 2000 NCAA National Championship - 2000 NCAA Women's Final Four MVP - 2000 Big East Player of the Year - 2000 All-American - 2000 Sports Illustrated Women's College Player of the Year - Honda Award Winner



SHEA RALPH HEAD COACH THIRD SEASON UConn - '01



Shea Ralph was named the sixth head coach in Vanderbilt women's basketball history on April 13, 2021. The 2023-24 season marks her third leading the Commodores.

A seven-time national champion as a student-athlete or coach, Ralph arrived at Vanderbilt after spending the previous 13 seasons as an assistant coach alongside Geno Auriemma at the University of Connecticut. While serving as a coach at her alma mater, Ralph helped guide the Huskies to 12 Final Four appearances and six national championships, including a record four consecutive titles from 2013-16.

Vanderbilt was hit hard with a plethora of preseason injuries to begin the 2022-23 campaign. Coach Ralph was able to rally the Commodores and record a second-straight double-digit win season, marking the first time in six years that Vandy has posted back-to-back double-digit win campaigns.

During the 2022-23 campaign, Ralph guided Vanderbilt to a winning record inside Memorial Gymnasium for the 38th time in the last 40 seasons. The Commodores won nine games at Memorial Gym, which included victories over Texas A&M, Arkansas, and Kentucky.

Ralph was key in the development of Ciaja Harbison, who transferred into the



program for her graduate season and become one of the most prolific scorers in the SEC. Harbison earned second team All-SEC honors after averaging 19.6 points per game and shot 40.6% from the field. The only player in the SEC to score 40 points in a game this season, Harbison had three outings with 30-plus points among the 23 times she has scored in double figures while recording the highest scoring average of her collegiate career. Harbison has led the Commodores in scoring 16 times, assists on 20 occasions and steals in 15 games. Harbison tied a school record with 41 points and added five steals in a January win over Texas A&M

In her inaugural season, Ralph led Vanderbilt to its first postseason appearance since 2014. The Commodores reached the third round of the Women's National Invitation Tournament, their longest postseason run since 2013. Vanderbilt also recorded its first SEC Tournament victory in six years when it defeated Texas A&M 85-69 on March 2, 2022.

In all, Ralph accrued the third-most wins of any women's basketball coach in a debut season. That included a 63-59 victory against No. 15 Florida in Memorial Gymnasium on Feb. 24, 2022, the program's first win against a ranked opponent since 2020.

Ralph wasted no time helping individual student-athletes realize their full potential. Jordyn Cambridge, Iyana Moore and Sacha Washington earned All-SEC accolades during the 2021-22 campaign. Cambridge recorded the program's first postseason triple-double during the SEC Tournament, while she and Moore contributed to a program-record 17 3-pointers against Alabama State on Dec. 28, 2021.

Ralph was an instrumental figure in recruiting and player development with the Huskies. She mentored standouts like Paige Bueckers, who in 2020-21 became the first freshman to sweep the major national player-of-the-year

W

awards: the Naismith Trophy, Associated Press Player of the Year, USBWA National Player of the Year, Lieberman Award and Wooden Award.

In all, Ralph worked with 21 WNBA draft picks at UConn, including nine top-five picks and three No. 1 overall selections: Tina Charles, Maya Moore and Breanna Stewart.

Prior to returning to UConn as an assistant, Ralph spent five seasons at the University of Pittsburgh from 2003-08. She was instrumental in a period of unprecedented success, helping the Panthers improve from single-digit victories to at least 22 victories in each of her final three seasons. Pitt also reached the Sweet 16 for the first time in



program history in 2008.

As one of the most celebrated student-athletes in women's basketball history, Ralph ranks eighth in UConn's storied record book with 1,678 points. She also ranks among the program's all-time top 10 in career assists (456), steals (252) and field goal percentage (57.9). Ralph graduated from Connecticut in 2001 with a degree in exercise physiology.

In leading UConn to a national championship in 2000, Ralph was named an All-American and Big East Player of the Year. She was selected at the most valuable player in the 2000 NCAA Women's Final Four. She also won the Honda Award, presented to the premier female student-athlete in 12 collegiate sports, and the "Sports Illustrated for Women" Player of the Year.

Ralph was selected by the Utah Starzz in the 2001 WNBA Draft, but was unable to pursue a professional career due to a knee injury.

Ralph and her husband, Tom Garrick, have one daughter, Maysen. Currently a member of the Vanderbilt coaching staff, Garrick served as head coach of the UMass-Lowell women's basketball program from 2018-21 and previously served as a Vanderbilt assistant from 2009-15.

	<u>RAL</u>	<u>.PH'S C</u>	<u>AREE</u>	<u>R RECO</u>	<u>RD</u>
SEASON	TEAM	OVERALL	CONF.	CONF. FINISH	POSTSEASON
1996-97	UConn (Player)	33-1	18-0	1st	<u>Elite Eight</u>
<u> 1997-98</u>	<u>UConn (Player)</u>	34-3	17-1	1st	Elite Eight
1998-99	UConn (Player)	29-5	17-1	T-1st	Sweet 16
1999-00	UConn (Player)	36-1	18-0	T-1st	NCAA Champions
2000-01	UConn (Player)	32-3	17-1	1st	Final Four
2003-04	Pittsburgh (AC)	6-20	2-14	<u>13th</u>	N/A
2004-05	Pittsburgh (AC)	13-15	5-11	10th	N/A
2005-06	Pittsburgh (AC)	22-11	9-7	T-6th	WNIT Final Four
2006-07	Pittsburgh (AC)	24-9	10-6	T-5th	NCAA 2nd Rd
2007-08	Pittsburgh (AC)	24-11	10-6	T-5th	Sweet 16
2008-09	UConn (AC)	39-0	16-0	1st	NCAA Champions
2009-10	UConn (AC)	39-0	16-0	1st	NCAA Champions
2010-11	UConn (AC)	36-2	16-0	1st	Final Four
2011-12	UConn (AC)	33-5	13-3	T-2nd	Final Four
2012-13	UConn (AC)	35-4	14-2	2nd	NCAA Champions
2013-14	UConn (AC)	40-0	18-0	1st	NCAA Champions
2014-15	UConn (AC)	38-1	18-0	1st	NCAA Champions
2015-16	UConn (AC)	38-0	18-0	1st	NCAA Champions
2016-17	UConn (AC)	36-1	16-0	1st	Final Four
2017-18	UConn (AC)	36-1	16-0	1st	Final Four
2018-19	UConn (AC)	35-3	16-0	1st	Final Four
2019-20	UConn (AC)	29-3	16-0	1st	Tournament Canceled
2020-21	UConn (AC)	28-2	18-0	1st	Final Four
2021-22	Vanderbilt (HC)	16-19	4-12	T-12th	WNIT Sweet 16
2022-23	Vanderbilt (HC)	12-19	3-13	12th	N/A
2022-23	Vanderbilt (HC)	17-3	1-0		

AT VANDERBILT: 45-41 (.523) - Three Seasons TOTAL: 760-142 (.843) - 26 Seasons

7- NCAA National Titles ('00, '09, '10, '13, '14, '15, '16) 14 - NCAA Final Fours ('00, '01, '09, '10, '11, '12, '13, '14, '15, '16, '17, '18, '19) 16 - NCAA Elite Eights ('97, '98, '00, '01, '09, '10, '11, '12, '13, '14, '15, '16, '17, '18, '19) 18 - NCAA Sweet 16 Appearances 16 - Conference Regular Season Championships





W7



JADA BROWN

Game #21 - at #1/1 South Carolina



G // 5-8 // So. // Bentonville, Ark. (Bentonville High School)

Season Highs

Points // 2, Radford (12/31/23) FG Made // 1, Radford (12/31/23) FG Attempts // 4 (2x), Last: Radford (12/31/23) 3-Pt Made // --3-Pt Attempt // 4, Fairleigh Dickinson (12/29/23) FT Made // --FT Attempt // --Rebounds // 4 (2x), Last: Radford (12/31/23) Assists // 2, Fairleigh Dickinson (12/29/23) Steals // 1, vs. Alabama State (11/20/23) Blocks // --Minutes // 19, Fairleigh Dickinson (12/29/23)

Career Highs

Points // 12, vs. NC State (11/24/22) FG Made // 4, vs. NC State (11/24/22) FG Attempts // 12, Samford (11/10/22) 3-Pt Made // 4, vs. NC State (11/24/22) 3-Pt Attempt // 8, at LSU (01/01/23) FT Made // 2, vs. Texas A&M (03/01/23) FT Attempt // 2 (2x), Last: vs. Texas A&M (03/01/23) Rebounds // 4 (4x), Last Radford (12/31/23) Assists // 5, Tarleton State (11/15/22) Steals // 2 (3x), Last: Alabama A&M (12/21/22) Blocks // 1 (2x), Last: Florida (01/22/23) Minutes // 42, Lipscomb (12/18/22)

- Pulled down a season-high 4 Reb. in Back-to-Back Games vs. FDU (Dec. 29) and Radford (Dec. 31)

- Scored career-high 12 points vs. No. 13/11 NC State (11/24/22) after going 4 of 4 from 3-point range
- Recorded 10 points in a home matchup against LSU (02/23/23)
- Has made 22 career starts at Vanderbilt

W

SUPERLATIVES	2023-24	CAREER	SUPERLATIVES	2023-24	CAREER
10+ POINTS		2	2+ BLOCKS		
15+ POINTS			DOUBLE-DOUBLES		
20+ POINTS			LED VANDY IN PTS		
MADE 3+ 3-PT FG		3	LED VANDY IN REB		
10+ REBS			LED VANDY IN AST		
3+ ASSISTS		1	LED VANDY IN STL		1
3+ STEALS			LED VANDY IN BLK		
			-		

GAME-BY-GAME

DATE OPPONENT	GS	MIN	FG-FGA	V PCT 3	FG-3FC	SAPCT	FT-FTA	PCT	OFF	DEF	TOT	AVG	PF	А	TO	BLK	STL	PTS	AVG
11/06/23 KENNESAW STATE		14:53	0-1	.000	0-1	.000	0-0	.000	0	1	1	1.0	1	1	0	0	0	0	0.0
11/09/23 AT UT MARTIN		00:38	0-0	.000	0-0	.000	0-0	.000	0	0	0	0.5	0	0	0	0	0	0	0.0
11/12/23 FAIRFIELD						DID	NOT PL	AY (COA	CHES D	DECISIO	N)								
11/15/23 WESTERN KENTUCKY		02:07	0-0	.000	0-0	.000	0-0	.000	0	0	0	0.3	0	0	0	0	0	0	0.0
11/20/23 ALABAMA STATE		09:19	0-1	.000	0-1	.000	0-0	.000	0	0	0	0.3	1	2	2	0	1	0	0.0
11/24/23 VS. IOWA STATE						DID	NOT PL	AY (COA	CHES D	DECISIO	N)								
11/25/23 VS. NORTHERN IOWA							NOT PL												
11/29/23 AT NC STATE							NOT PL												
12/03/23 LOUISIANA TECH						DID	NOT PL	AY (COA	CHES D	DECISIO	N)								
<u>12/07/23 AT BUTLER</u>							NOT PL		CHES D	DECISIO	N)								
12/17/23 LIPSCOMB		02:05	0-0	.000	0-0	.000	0-0	.000	0	0	0	0.2	0	0	0	0	0	0	0.0
12/20/23 DAYTON		00:54	0-0	.000	0-0	.000	0-0	.000	0	0	0	0.2	0	0	0	0	0	0	0.0
12/29/23 FAIRLEIGH DICKINSON		18:46	0-4	.000	0-4	.000	0-0	.000	0	4	4	0.7	2	2	2	0	0	0	0.0
12/31/23 RADFORD		11:29	1-4	.250	0-2	.000	0-0	.000	1	3	4	1.1	1	0	0	0	0	2	0.3
01/04/24 AT MISSISSIPPI STATE						DID	NOT PL	AY (COA	CHES D	DECISIO	N)								
01/07/24 FLORIDA						DID	NOT PL	AY (COA	CHES D	DECISIO	N)								
01/11/24 AT KENTUCKY		01:15	0-1	.000	0-0	.000	0-0	.000	0	0	0	1.0	0	0	0	0	0	0	0.2
01/14/23 MISSOURI						DID	NOT PL	AY (COA	CHES D	DECISIO	N)								
01/18/24 AUBURN							NOT PL												
01/21/24 AT TENNESSEE						DID	NOT PL	AY (COA	CHES D	DECISIO	N)								
01/28/24 AT SOUTH CAROLINA																			
02/01/24 OLE MISS																			
02/05/24 ALABAMA																			
02/08/24 LSU																			
02/11/24 AT GEORGIA																			
02/15/24 AT TEXAS A&M																			
02/18/24 TENNESSEE																			
02/25/24 AT ARKANSAS																			
02/29/24 AT MISSOURI																			
03/03/24 GEORGIA																			
TOTAL		61:25	1-11	.091	0-8	.000	0-0	.000	1	8	9	1.0	5	5	4	0	1	2	0.2
		,_,_,									-		-	-		•			

YEAR	GP	GS	MIN	AVG	FG	FGA	РСТ	3FG	3FGA	3PCT	FT	FTA	РСТ	OFF	DEF	тот	AVG	PF	FO	AST	ΤO	BLK	STL	PTS	AVG
<u>2022-23</u>	30	22	637	21.3	44	150	.293	32	105	.305	12	14	.857	13	19	32	1.1	35	0	24	44	1	14	132	4.4
<u>2023-24</u>	9	0	61	6.8	1	11	.091	0	8	.000	0	0	.000	1	8	9	1.0	5	0	5	4	0	1	2	0.2
TOTAL	39	22	699	17.9	45	161	.280	32	113	.283	12	14	.857	14	27	41	1.1	40	0	29	48	1	15	134	3.4



V

Game #21 - at #1/1 South Carolina JORDYN CAMBRIDGE

G // 5-9 // Gr. // Nashville, Tenn. (Ensworth High School)

Season Highs

Points // 28, vs. Northern Iowa (11/25/23) **FG Made** // 11, vs. Northern Iowa (11/25/23) FG Attempts // 19, Lipscomb (12/17/23) **3-Pt Made** // 5, vs. Northern Iowa (11/25/23) 3-Pt Attempt // 10, at NC State (11/29/23) FT Made // 7, Western Kentucky (11/15/23) FT Attempt // 9 (2x), Last: Western Kentucky (11/15/23) Rebounds // 14, Lipscomb (12/17/23) Assists // 12, at Kentucky (01/11/24) Steals // 8, Radford (12/31/23) Blocks // 2, at Tennessee (01/21/24) Minutes // 40 (3x), Last: at Tennessee (01/21/24)

Career Hiahs

Points // 28, vs. Northern Iowa (11/25/23) **FG Made** // 11, vs. Northern Iowa (11/25/23) **FG Attempts** // 19 (2x), Last: Lipscomb (12/17/23) 3-Pt Made // 5 (2x), Last: vs. Northern Iowa (11/25/23) 3-Pt Attempt // 10, at NC State (11/29/23) FT Made // 7, vs. Western Kentucky (11/15/23) FT Attempt // 9 (3x), Last: vs. Western Kentucky (11/15/23) **Rebounds** // 15, vs. Texas A&M (03/02/22) Assists // 12, at Kentucky (01/11/24) Steals // 10, UAlbany (12/08/21) Blocks // 3, at Alabama (01/26/20) Minutes // 44, Alabama (02/06/22)

O

Vanderbilt Women's Basketball Game Notes

@jodyforever3

@jordyncambridge3

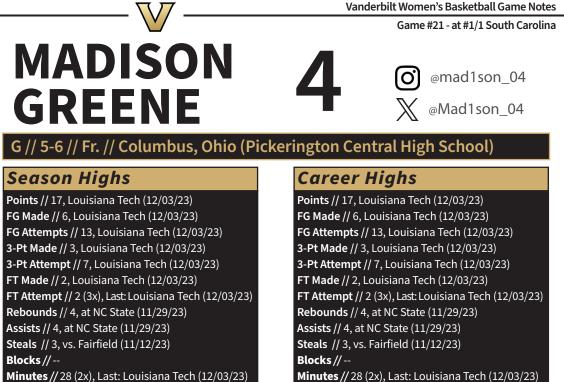
SUPERLATIVES 2023-24 CAREER **SUPERLATIVES** 2023-24 CAREER - Ranks 2nd in NCAA Division I in Steals with 80 10+ POINTS 15 47 DOUBLE-DOUBLES 11 6 - Posted Six Double-Doubles this season 15+ POINTS 7 15 **TRIPLE-DOUBLES** 1 - -7 20+ POINTS 4 6 LED VANDY IN PTS 13 - Collected 3 or more steals in 17 games this season MADE 3+ 3-PT FG 4 6 LED VANDY IN REB 7 19 - Two-time All-SEC Defensive Team (2019-20, 2021-22) 6 10 54 10+ REBS LED VANDY IN AST 13 - Recorded the second-ever triple-double at the SEC Tournament 3+ ASSISTS 16 74 LED VANDY IN STL 16 69 with a 15-reb, 13-pt, 10-ast effort vs. Texas A&M on March 2, 2022 3+ STEALS 17 60 LED VANDY IN BLK 4 16

GAME-BY-GAME

DATE	OPPONENT	GS	MIN	FGM/A	%	3FG/A	%	FTM/A	%	OFF	DEF	TOT	AVG	PF	AST	T/O	BLK	STL	PTS	AVG
11/06/23	KENNESAW STATE	*	21:29	2-7	.286	1-1	1.000	6-6	1.000	2	2	4	4.0	1	7	2	0	5	11	11.0
11/09/23	AT UT MARTIN	*	39:22	5-10	.500	2-5	.400	4-6	.667	4	8	12	8.0	2	6	2	0	4	16	13.5
11/12/23	FAIRFIELD	*	40:00	3-8	.375	0-3	.000	6- 9	.667	3	4	7	7.7	3	1	2	0	5	12	13.0
11/15/23	WESTERN KENTUCKY	*	37:30	2-12	.167	0-3	.000	7-9	.778	4	9	13	9.0	4	8	8	0	3	11	12.5
11/20/23	ALABAMA STATE	*	27:42	5-7	.714	0-1	.000	3-5	.600	1	2	3	7.8	0	7	2	0	5	13	12.6
11/24/23	VS. IOWA STATE	*	34:55	4-11	.364	2-5	.400	2-2	1.000	0	11	11	8.3	1	3	1	0	2	12	12.5
11/25/23	VS. NORTHERN IOWA	*	39:30	11 -18	.611	5-8	.625	1-2	.500	2	4	6	8.0	4	3	2	1	7	28	14.7
11/29/23	AT NC STATE	*	40:00	5-16	.313	4-10	.400	1-1	1.000	2	1	3	7.4	2	3	1	0	5	15	14.8
12/03/23	LOUISIANA TECH	*	39:34	2-12	.167	0-4	.000	3-4	.750	4	6	10	7.7	1	5	1	0	3	7	13.9
12/07/23	AT BUTLER	*	37:42	4-12	.333	0-2	.000	4-5	.800	5	3	8	7.7	3	2	2	0	4	12	13.7
12/17/23	LIPSCOMB	*	36:28	8-19	.421	3-7	.429	4-5	.800	3	11	14	8.3	3	5	2	1	4	23	14.5
12/20/23	DAYTON	*	35:15	8-17	.471	4-8	.500	2-2	1.000	3	7	10	8.4	2	3	4	1	5	22	15.2
12/29/23	FAIRLEIGH DICKINSON	*	22:25	3-10	.300	1-4	.250	0-0	.000	1	3	4	8.1	1	6	0	0	3	7	14.5
12/31/23	RADFORD	*	30:33	8-12	.667	2-6	.333	0-0	.000	0	3	3	7.7	1	5	1	0	8	18	14.8
01/04/24	AT MISSISSIPPI STATE	*	23:28	3-8	.375	0-3	.000	1-1	1.000	1	2	3	7.4	5	4	3	0	2	7	14.3
01/07/24	FLORIDA	*	39:22	8-15	.533	2-4	.500	6-8	.750	0	8	8	7.4	1	3	7	0	3	24	14.9
01/11/24	AT KENTUCKY	*	33:08	4-12	.333	2-4	.500	2-2	1.000	0	5	5	7.3	4	12	4	1	3	12	14.7
01/14/23	MISSOURI	*	31:10	3-9	.333	1-5	.200	5-6	.833	0	4	4	7.1	3	2	2	0	2	12	14.6
01/18/24	AUBURN	*	32:27	3-11	.273	1-4	.250	0-0	.000	0	3	3	6.9	4	3	6	0	3	7	14.2
01/21/24	AT TENNESSEE	*	40:00	5-17	.294	2-9	.222	0-0	.000	1	5	6	6.9	3	2	3	2	3	12	14.1
01/28/24	AT SOUTH CAROLINA																			
02/01/24	OLE MISS																			
02/05/24	ALABAMA																			
02/08/24	LSU																			
02/11/24	AT GEORGIA																			
02/15/24	AT TEXAS A&M																			
02/18/24	TENNESSEE																			
02/25/24	AT ARKANSAS																			
02/29/24	AT MISSOURI																			
03/03/24	GEORGIA																			
	-		C01.C0	00 242	205	22.00	222	F7 72	701	20	101	107	<u> </u>	40	00		<i>c</i>	00	201	14.1
TOTAL			<u>991:00</u>	96-243	.395	32-96	.333	51-13	.181	36	101	137	6.9	48	90	55	6	80	281	<u>14.1</u>

CAREER STATS YEAR GP GS MIN AVG FG FGA PCT 3FG 3FGA 3PCT FT FTA PCT OFF DEF TOT AVG PF FO AVG AST TO BLK STI PTS 2018-19 42 157 3.3 7.0 .337 0 15.4 31 .581 <u>13</u> 35 43 40 40 24 369 <u>28</u> 83 4 19 .211 18 29 <u>1.8</u> 20 78 2019-20 40 60 .667 122 30 30 876 29.2 78 225 .347 14 58 241 5.2 82 105 99 14 85 210 4 MISSED SEASON DUE TO INJURY 2020-21 124 185 2021-22 33 33 1120 34.0 128 315 .406 12 70 <u>.171 86 140 .614 61</u> 5.6 82 0 146 110 6 129 354 10.7 2022-23 MISSED SEASON DUE TO INJURY .333 57 2023-24 20 20 682 34.1 96 243 395 32 96 73 .781 101 137 6.9 48 90 55 6 80 281 14.1 107 83 3047 28.5 330 866 .381 243 .255 201 304 .661 145 376 521 4.9 255 381 304 314 923 8.6 ΤΟΤΑΙ 62 6 28





2023-24 CAREER

3

1

- -

1

- -

1

1

3

1

- -

1

- -

1

1

SUPERLATIVES

DOUBLE-DOUBLES

LED VANDY IN PTS

LED VANDY IN REB

LED VANDY IN AST

LED VANDY IN STL

LED VANDY IN BLK

2+ BLOCKS

2023-24 CAREER

- -

- -

- -

- -

1

- -

- -

- -

- -

- -

- -

1

- -

- Will miss the rest of the 2023-24 season due to injury

- Scored a career-high 17 pts vs. Louisiana Tech on Dec. 3
- Hit a Career-Best 3 3-Pt FG vs. Louisiana Tech on Dec. 3
- Rated as the No. 3 prospect in Ohio by Prep Girls Hoops Ohio
- Miss. Ohio Basketball finalist (2023)

V

3+ STEALS

SUPERLATIVES

MADE 3+ 3-PT FG

10+ POINTS

15+ POINTS

20+ POINTS

10+ REBS

3+ ASSISTS

DATE	OPPONENT	GS	MIN	FGM/A	%	3FG/A	%	FTM/A	%	OFF	DEF	TOT	AVG	PF	AST	T/O	BLK	STL	PTS	AVG
11/06/23	KENNESAW STATE		18:07	4-9	.444	1-3	.333	0-0	.000	0	2	2	2.0	1	0	1	0	2	9	9.0
11/09/23	AT UT MARTIN		27:51	4-9	.444	2-3	.667	1-2	.500	1	1	2	2.0	3	0	0	0	2	11	10.0
11/12/23	FAIRFIELD		24:43	3-9	.333	1-3	.333	0-0	.000	1	1	2	2.0	2	0	3	0	3	7	9.0
11/15/23	WESTERN KENTUCKY		16:00	1-5	.200	1-4	.250	0-0	.000	1	0	1	1.8	1	0	3	0	1	3	7.5
11/20/23	ALABAMA STATE		14:17	0-2	.000	0-1	.000	0-0	.000	0	0	0	1.4	3	2	2	0	1	0	6.0
11/24/23	VS. IOWA STATE		16:41	2-3	.667	1-2	.500	0-0	.000	0	0	0	1.2	1	1	0	0	1	5	5.8
11/25/23	VS. NORTHERN IOWA		19:21	2-6	.333	0-3	.000	1-2	.500	1	1	2	1.3	3	2	1	0	0	5	5.7
11/29/23	AT NC STATE		21:18	2-4	.500	1-1	1.000	0-0	.000	0	4	4	1.6	2	4	1	0	2	5	5.6
12/03/23	LOUISIANA TECH		27:39	6-13	.462	3-7	.429	2-2	1.000	1	0	1	1.6	3	2	1	0	1	17	6.9
12/07/23	AT BUTLER		25:28	5-10	.500	0-1	.000	0-0	.000	0	2	2	1.6	3	2	2	0	2	10	7.2
12/17/23	LIPSCOMB		05:47	2-3	.667	0-0	.000	0-0	.000	0	0	0	1.5	0	0	0	0	0	4	6.9
12/20/23	DAYTON							DID	NOT PLAY	(INJURY)									
12/29/23	FAIRLEIGH DICKINSON							DID	NOT PLAY	(INJURY)									
12/31/23	RADFORD							DID	NOT PLAY	(INJURY)									
01/04/24	AT MISSISSIPPI STATE							DID	NOT PLAY	(INJURY)									
01/07/24	FLORIDA							DID	NOT PLAY	(INJURY)									
01/11/24	AT KENTUCKY							DID	NOT PLAY	(INJURY)									
01/14/23	MISSOURI							DID	NOT PLAY	(INJURY)									
01/18/24	AUBURN							DID	NOT PLAY	(INJURY)									
01/21/24	AT TENNESSEE							DID	NOT PLAY	(INJURY)									
01/28/24	AT SOUTH CAROLINA																			
02/01/24	OLE MISS																			
02/05/24	ALABAMA																			
02/08/24	LSU																			
02/11/24	AT GEORGIA																			
02/15/24	AT TEXAS A&M																			
02/18/24	TENNESSEE																			
02/25/24	AT ARKANSAS																			
02/29/24	AT MISSOURI																			
03/03/24	GEORGIA																			
TOTAL			217:11	31-73	.425	10-28	.357	4-6	.667	5	11	16	1.5	22	13	14	0	15	76	6.9

2023-24 11 0 217 19.7 31 73 .425 10 28 .357	7 <u>4 6 .667 5 11 16 1</u>	.5 22 0 13 14 0 15 76 6.9
TOTAL 11 0 217 19.7 31 73 .425 10 28 .357	7 <u>4 6 .667 5 11 16 1</u> .	.5 22 0 13 14 0 15 76 6.9



RYANNE 5

Game #21 - at #1/1 South Carolina



G // 6-1 // So. // Warminster, Pa. (Archbishop Wood High School)

Season Highs

Points // 9, Kennesaw State (11/06/23) FG Made // 3, FDU (12/29/23) FG Attempts // 6, Radford (12/31/23) 3-Pt Made // 2 (3x), Last: Missouri (01/14/23) 3-Pt Attempt // 4, Missouri (01/14/23) FT Made // 6, vs. Kennesaw State (11/06/23) FT Attempt // 6, vs. Kennesaw State (11/06/23) Rebounds // 6, vs. Kennesaw State (11/06/23) Assists // 4 (2x), vs. Fairfield (11/12/23) Steals // 2, vs. Iowa State (11/24/23) Blocks // --Minutes // 18, Radford (12/31/23)

Career Highs

Points // 17, Samford (11/10/22)

FG Made // 5 (3x), Last: Saint Joseph's (11/20/22) FG Attempts // 10 (2x), Last: vs. NC State (11/24/22) 3-Pt Made // 4 (2x), Last: at Louisiana Tech (12/08/22) 3-Pt Attempt // 8, vs. NC State (11/24/22) FT Made // 6 (2x), Last: vs. Kennesaw State (11/06/23) FT Attempt // 6 (2x), Last: vs. Kennesaw State (11/06/23) Rebounds // 6 (2x), Last: vs. Kennesaw State (11/06/23) Assists // 4 (2x), vs. Fairfield (11/12/23) Steals // 2 (4x), Last: vs. Iowa State (11/24/23) Blocks // 1 (6x), Last: LSU (02/23/23) Minutes // 33, Arkansas (02/09/23)

- Scored a season-best 9 pts vs. Kennesaw State on Nov. 6

- Scored career-best 17 points in her second collegiate game against Samford
- Two-time SEC Freshman of the Week (12.13.22, 2.14.23)
- Ranked No. 82 in 2022 Class by ESPN HoopGurlz

SUPERLATIVES	2023-24	CAREER	SUPERLATIVES	2023-24	<u>CAREER</u>
10+ POINTS		6	2+ BLOCKS		
15+ POINTS		1	DOUBLE-DOUBLES		
20+ POINTS			LED VANDY IN PTS		1
MADE 3+ 3-PT FG		4	LED VANDY IN REB	1	1
10+ REBS			LED VANDY IN AST		1
3+ ASSISTS	2	5	LED VANDY IN STL		
3+ STEALS			LED VANDY IN BLK		2

GAME-BY-GAME

DATE	OPPONENT	GS	MIN	FGM/A	%	3FG/A	%	FTM/A	%	OFF	DEF	TOT	AVG	PF	AST	T/O	BLK	STL	PTS	AVG
11/06/23	KENNESAW STATE		14:51	1-4	.250	1-3	.333	6-6	1.000	3	3	6	6.0	1	4	0	0	0	9	9.0
11/09/23	AT UT MARTIN		03:01	0-1	.000	0-1	.000	0-0	.000	0	0	0	3.0	0	1	0	0	0	0	4.5
11/12/23	FAIRFIELD		15:09	0-3	.000	0-3	.000	1-2	.500	0	0	0	2.0	1	4	0	0	0	1	3.3
11/15/23	WESTERN KENTUCKY		01:15	0-0	.000	0-0	.000	0-0	.000	0	0	0	1.5	0	0	0	0	0	0	2.5
11/20/23	ALABAMA STATE		09:25	1-3	.333	0-2	.000	0-0	.000	0	2	2	1.6	1	1	0	0	0	2	2.4
11/24/23	VS. IOWA STATE		04:50	1-2	.500	0-1	.000	0-0	.000	0	1	1	1.5	0	0	0	0	2	2	2.3
11/25/23	VS. NORTHERN IOWA							DID	NOT PLAY	(COACH	IES DEC	ISION)								
11/29/23	AT NC STATE		03:52	1-2	.500	1-2	.500	0-0	.000	0	0	0	1.3	0	0	0	0	0	3	2.4
12/03/23	LOUISIANA TECH		06:44	0-1	.000	0-1	.000	0-0	.000	0	0	0	1.1	1	1	1	0	1	0	2.1
12/07/23	AT BUTLER							DID	IOT PLAY	(COACH	IES DEC	ISION)								
12/17/23	LIPSCOMB		08:55	2-3	.667	1-2	.500	0-0	.000	0	2	2	1.2	0	0	0	0	1	5	2.4
12/20/23	DAYTON		05:11	0-0	.000	0-0	.000	0-0	.000	0	1	1	1.2	0	0	0	0	0	0	2.2
12/29/23	FAIRLEIGH DICKINSON		15:38	3-4	.750	2 -3	.667	0-0	.000	2	3	5	1.5	4	1	2	0	1	8	2.7
12/31/23	RADFORD		18:18	2-6	.333	2 -3	.667	2-2	1.000	1	1	2	1.6	0	1	0	0	1	8	3.2
01/04/24	AT MISSISSIPPI STATE		03:56	1-2	.500	1-2	.500	0-0	.000	0	2	2	1.6	0	0	0	0	0	3	3.2
01/07/24	FLORIDA		00:38	0-0	.000	0-0	.000	0-0	.000	0	0	0	1.5	0	0	0	0	0	0	2.9
01/11/24	AT KENTUCKY		03:05	0-0	.000	0-0	.000	0-0	.000	0	0	0	1.4	0	0	0	0	0	0	2.7
01/14/23	MISSOURI		08:18	2-4	.500	2-4	.500	0-0	.000	0	1	1	1.4	2	0	1	0	0	6	2.9
01/18/24	AUBURN		02:40	0-1	.000	0-1	.000	0-0	.000	0	0	0	1.3	0	0	0	0	0	0	2.8
01/21/24	AT TENNESSEE		01:25	0-0	.000	0-0	.000	0-0	.000	0	0	0	1.2	1	0	0	0	0	0	2.6
01/28/24	AT SOUTH CAROLINA																			
02/01/24	OLE MISS																			
02/05/24	ALABAMA																			
02/08/24	LSU																			
02/11/24	AT GEORGIA																			
02/15/24	AT TEXAS A&M																			
02/18/24	TENNESSEE																			
02/25/24	AT ARKANSAS																			
02/29/24	AT MISSOURI																			
03/03/24	GEORGIA																			
TOTAL			127:10	14-36	.389	10-28	.357	9-10	.900	6	16	22	1.2	11	13	4	0	6	47	2.6

YEAR	GP	GS	MIN	AVG	FG	FGA	РСТ	3FG	3FGA	3PCT	FT	FTA	РСТ	OFF	DEF	тот	AVG	PF	FO	AST	то	BLK	STL	PTS	AVG
2022-23																									
2023-24	18	0	127	7.1	14	36	.389	10	28	.357	9	10	.900	6	16	22	1.2	11	0	13	4	0	6	47	2.6
TOTAL	48	7	775	16.1	74	196	.378	52	145	.359	38	52	.731	19	78	97	2.0	92	3	43	40	6	20	238	5.0



Vande	erbilt Women's Basketball Game Notes
	Game #21 - at #1/1 South Carolina
BAILEY GILMORE 10	 Ø @thebaileygilmore
F // 6-3 // Fr. // Midway, Ga. (Bradwell Institute)	

Sea	son Highs	Career	Highs	
Points FG Ma FG Att 3-Pt M 3-Pt Att FT Ma FT Att	// de // empts // ade // ttempt // de // empt // nds // s // s //	Points // FG Made // FG Attempts 3-Pt Made // 3-Pt Attempt FT Made // FT Attempt // Rebounds // Steals // Blocks // Minutes //	// //	
- Redshirting during the 2023-24 season - 2023 McDonald's All-American Game Nominee	<u>SUPERL</u> 10+ POI 15+ POI	ITS	SUPERLATIVES 2+ BLOCKS DOUBLE-DOUBLES	2023-24 CAREER
- Averaged 12.4 points and 9.1 rebounds per game	20+ POI	ITS	LED VANDY IN PTS LED VANDY IN REB	

- Collected seven double-doubles during her senior season
- Valedictorian at Bradwell Institute

Т	SUPERLATIVES	2023-24 (CAREER	SUPERLATIVES	2023-24	CAREEF
	10+ POINTS			2+ BLOCKS		
	15+ POINTS			DOUBLE-DOUBLES		
	20+ POINTS			LED VANDY IN PTS		
	MADE 3+ 3-PT FG			LED VANDY IN REB		
	10+ REBS			LED VANDY IN AST		
	3+ ASSISTS			LED VANDY IN STL		
	3+ STEALS			LED VANDY IN BLK		
-						

GAME-BY-GAME

DATE	ODDONENT	~~~		5014/4	~	250/4	0/		0/	0.55		TOT	11/0		ACT	T /O	DI I/	CT1	DTO	
DATE	OPPONENT	GS	MIN	FGM/A	%	3FG/A	%	FTM/A	%	OFF	DEF	TOT	AVG	PF	AST	T/0	BLK	STL	PTS	AVG
11/06/23	KENNESAW STATE									Y (REDSH										
11/09/23	AT UT MARTIN									Y (REDSH										
11/12/23	FAIRFIELD									Y (REDSH										
11/15/23	WESTERN KENTUCKY									Y (REDSH										
11/20/23	ALABAMA STATE									Y (REDSH										
11/24/23	VS. IOWA STATE									Y (REDSH										
11/25/23	VS. NORTHERN IOWA									Y (REDSH										
11/29/23	AT NC STATE									Y (REDSH										
12/03/23	LOUISIANA TECH									Y (REDSH										
12/07/23	AT BUTLER									Y (REDSH										
12/17/23	LIPSCOMB									Y (REDSH										
12/20/23	DAYTON									Y (REDSH										
12/29/23	FAIRLEIGH DICKINSON									Y (REDSH										
12/31/23	RADFORD									Y (REDSH										
01/04/24	AT MISSISSIPPI STATE									Y (REDSH										
01/07/24	FLORIDA									Y (REDSH										
01/11/24	AT KENTUCKY									Y (REDSH										
01/14/23	MISSOURI									Y (REDSH										
01/18/24	AUBURN									Y (REDSH										
01/21/24	AT TENNESSEE							DID	IOT PLA	Y (REDSH	IRT)									
01/28/24	AT SOUTH CAROLINA																			
02/01/24	OLE MISS																			
02/05/24	ALABAMA																			
02/08/24	LSU																			
02/11/24	AT GEORGIA																			
02/15/24	AT TEXAS A&M																			
02/18/24	TENNESSEE																			
02/25/24	AT ARKANSAS																			
02/29/24	AT MISSOURI																			
03/03/24	GEORGIA																			
TOTAL																				
TOTAL																				

YEAR	GP	GS	MIN	AVG	FG	FGA	PCT	3FG	3FGA	3PCT	FT	FTA	PCT	OFF	DEF	TOT	AVG	PF	FO	AST	ΤO	BLK	STL	PTS	AVG
2023-24																									
TOTAL																									



JORDYN **OLIVER**



Vanderbilt Women's Basketball Game Notes

🕅 🧕 @jordynoliver11

G // 5-10 // Gr. // Prosper, Texas (Baylor/Duke)

Season Highs

Points // 15, Western Kentucky (11/15/23) FG Made // 7, Western Kentucky (11/15/23) FG Attempts // 8, Western Kentucky (11/15/23) 3-Pt Made // 1, vs. Northern Iowa (11/25/23) **3-Pt Attempt** // 1, vs. Northern Iowa (11/25/23) **FT Made** // 3 (2x), Last: Florida (01/07/24) FT Attempt // 4 (2x), Last: Florida (01/07/24) Rebounds // 11, vs. Northern Iowa (11/25/23) Assists // 6 (2x), Last: Louisiana Tech (12/03/23) Steals // 4, at Mississippi State (01/04/24) Blocks // 1 (5x), Last: at Kentucky (01/11/24) Minutes // 37, at Kentucky (01/11/24)

Points // 15 (2x), Last: Western Kentucky (11/15/23) FG Made // 7, Western Kentucky (11/15/23) FG Attempts // 11, vs. Jackson State (03/21/21) 3-Pt Made // 1 (3x), Last: Northern Iowa (11/25/23) **3-Pt Attempt** // 2 (2x), Last: at Kansas (01/15/20) FT Made // 4, Grambling State (11/08/19) FT Attempt // 6, Grambling State (11/08/19) Rebounds // 11 (2x), Last: Northern Iowa (11/25/23) Assists // 10, Northwestern State (12/18/20) Steals // 4 (2x), Last: at Mississippi State (01/04/24) Blocks // 3, TCU (01/26/21) Minutes // 34 (2x), Last: Dayton (12/30/23)

- Collected a Double-Double with 15 pts & 10 reb vs. Western Kentucky

- Started every game she has played in this season
- Played for Duke during the 2022-23 season
- Averaging a career-best 5.9 ppg & 5.6 rpg with Vanderbilt

SUPERLATIVES	2023-24	CAREER	SUPERLATIVES	2023-24	CAREER
10+ POINTS	2	9	2+ BLOCKS		2
15+ POINTS	1	2	DOUBLE-DOUBLES	1	3
20+ POINTS			LED VANDY IN PTS		
MADE 3+ 3-PT FG			LED VANDY IN REB	3	3
10+ REBS	2	3	LED VANDY IN AST	7	7
3+ ASSISTS	12	40	LED VANDY IN STL	4	4
3+ STEALS	5	6	LED VANDY IN BLK	3	3

Career Highs

GAME-BV-GAME

GAME-DI-GAME																				
DATE	OPPONENT	GS	MIN	FGM/A	%	3FG/A	%	FTM/A	%	OFF	DEF	TOT	AVG	PF	AST	T/O	BLK	STL	PTS	AVG
11/06/23	KENNESAW STATE	*	22:44	4-5	.800	0-0	.000	0-0	.000	0	4	4	4.0	1	2	2	1	1	8	8.0
11/09/23	AT UT MARTIN	*	21:04	2-6	.333	0-0	.000	0-0	.000	4	3	7	5.5	0	5	2	1	0	4	6.0
11/12/23	FAIRFIELD	*	22:59	2-5	.400	0-0	.000	0-0	.000	1	2	3	4.7	0	0	0	0	0	4	5.3
11/15/23	WESTERN KENTUCKY	*	28:38	7-8	.875	0-0	.000	1-2	.500	5	5	10	6.0	0	2	1	0	1	15	7.8
11/20/23	ALABAMA STATE	*	21:20	1-3	.333	0-0	.000	1-1	1.000	1	5	6	6.0	0	3	1	0	2	3	6.8
11/24/23	VS. IOWA STATE	*	32:35	1-3	.333	0-0	.000	0-0	.000	3	5	8	6.3	1	3	1	1	1	2	6.0
11/25/23	VS. NORTHERN IOWA	*	30:00	3-5	.600	1-1	1.000	1-2	.500	3	8	11	7.0	2	6	1	0	0	8	6.3
11/29/23	AT NC STATE	*	29:59	4-5	.800	0-0	.000	1-1	1.000	3	5	8	7.1	1	1	0	0	1	9	6.6
12/03/23	LOUISIANA TECH	*	25:34	2-3	.667	0-0	.000	0-0	.000	2	2	4	6.8	4	6	2	0	2	4	6.3
12/07/23	AT BUTLER	*	34:03	3-4	.750	0-0	.000	0-0	.000	1	3	4	6.5	0	4	4	1	1	6	6.3
12/17/23	LIPSCOMB	*	26:51	1-1	1.000	0-0	.000	0-0	.000	1	1	2	6.1	0	2	0	0	0	2	5.9
12/20/23	DAYTON	*	33:48	4-7	.571	0-0	.000	3-4	.750	0	3	3	5.8	2	3	2	0	0	11	6.3
12/29/23	FAIRLEIGH DICKINSON	*	13:34	3-4	.750	0-0	.000	1-2	.500	1	1	2	5.5	1	4	1	0	3	7	6.4
12/31/23	RADFORD								NOT PLAY	1										
01/04/24	AT MISSISSIPPI STATE	*	33:58	3-5	.600	0-0	.000	0-0	.000	4	5	9	5.8	1	3	5	0	4	6	6.4
01/07/24	FLORIDA	*	31:14		1.000	0-0	.000	3-4	.750	2	3	5	5.7	1	1	3	0	3	5	6.3
01/11/24	AT KENTUCKY	*	36:55	2-3	.667	0-0	.000	0-0	.000	2	3	5	5.7	1	2	2	1	0	4	6.1
01/14/23	MISSOURI	*	34:50	4-7	.571	0-0	.000	0-0	.000	3	5	8	5.8	4	3	0	0	2	8	6.2
01/18/24	AUBURN	*	31:39	1-3	.333	0-0	.000	1-1	1.000	2	5	7	5.9	1	3	4	0	0	3	6.1
01/21/24	AT TENNESSEE	*	31:33	2-2	1.000	0-0	.000	0-0	.000	1	0	1	5.6	1	5	1	0	1	4	5.9
01/28/24	AT SOUTH CAROLINA																			
02/01/24	OLE MISS																			
02/05/24	ALABAMA																			
02/08/24	LSU																			
02/11/24	AT GEORGIA																			
02/15/24	AT TEXAS A&M																			
02/18/24	TENNESSEE																			
02/25/24	AT ARKANSAS																			
02/29/24	AT MISSOURI																			
03/03/24	GEORGIA																			
TOTAL			543:20	50-80	.625	1-1	1.000	12-17	.706	39	68	107	5.6	21	58	32	5	22	113	5.9
		-	-	_											_		-			

CAREER STATS FTA PCT 3FG 3FGA 3PCT FT OFF DEF TOT AVG AVG GP GS MIN AVG FG FGA PC1 PF TO STI PTS 2019-20* 23 0 220 9.6 19 65 2.8 62 .403 .419 26 2020-21* 25 279 11.2 42 80 .525 .000 16 27 .593 25 37 62 19 0 50 19 19 100 4.0 2021-22^ MISSED SEASON DUE TO INJURY <u>3.8</u> 5.9 2022-23^ 33 571 17.3 56 121 .463 .000 124 12 32 .375 63 31 27 89 543 28.6 2023-24 19 19 50 1.000 12 113 80 .625 17 .706107 TOTAL 100 29 1614 16.1 173 343 .504 12 .250 53 107 .495 96 227 323 3.2 87 225 115 31 81 402 4.0 0

* at Baylor • ^ at Duke V



Image: Wight Structure Game #21 - at #1/1 South Carolina Image: Wight Structure Image: W

Points // 17, Auburn (01/18/24) FG Made // 8, at Kentucky (01/11/24) FG Attempts // 12, Missouri (01/14/24) 3-Pt Made // 1, Missouri (01/14/24) 3-Pt Attempt // 1 (3x), Last: Auburn (01/18/24) FT Made // 5, Auburn (01/18/24) FT Attempt // 8, Auburn (01/18/24) Rebounds // 12, Missouri (01/14/24) Assists // 3 (2x), Last: Radford (12/31/23) Steals // 3 (3x), Last: Florida (01/07/24) Blocks // 2 (2x), Last: Alabama State (11/20/23) Minutes // 27, Florida (01/07/24) Points // 17, Auburn (01/18/24) FG Made // 8, at Kentucky (01/11/24) FG Attempts // 12, Missouri (01/14/24) 3-Pt Made // 1, Missouri (01/14/24) 3-Pt Attempt // 1 (3x), Last: Auburn (01/18/24) FT Made // 5, Auburn (01/18/24) FT Attempt // 8, Auburn (01/18/24) Rebounds // 12, Missouri (01/14/24) Assists // 3 (2x), Last: Radford (12/31/23) Steals // 3 (3x), Last: Florida (01/07/24) Blocks // 2 (2x), Last: Alabama State (11/20/23) Minutes // 27, Florida (01/07/24)

Vanderbilt Women's Basketball Game Notes

- Two-Time SEC Freshman of the Week (Jan. 2, Jan. 16)

- Collected her 1st Career Double-Double with 16 pts, 12 reb vs. Missouri (Jan. 14)
- Scored a career-high 17 pts vs. Auburn (Jan. 18, 2024)
- Scored 14 pts & led Vandy in Reb (6) and Blk (2) in her collegiate debut
- Arizona's Gatorade Player of the Year (2023)
- 63rd best prospect in the 2023 Class according to ESPN.com

SUPERLATIVES	2023-24	CAREER	SUPERLATIVES	2023-24	CAREER
10+ POINTS	6	6	2+ BLOCKS	2	2
15+ POINTS	3	3	DOUBLE-DOUBLES	2	2
20+ POINTS			LED VANDY IN PTS	2	2
MADE 3+ 3-PT FG			LED VANDY IN REB	4	4
10+ REBS	2	2	LED VANDY IN AST		
3+ ASSISTS	2	2	LED VANDY IN STL	2	2
3+ STEALS	3	3	LED VANDY IN BLK	4	4

GAME-BY-GAME

												-											
DATE	OPPONENT			GS M	IIN FO	GM/A	%	3FG/A	%	FTM/A	%	OFF	DEF	TOT	AVG	PF	AST	T/O	BLł	< 5	STL	PTS	AVG
11/06/23	KENNESAW STA	TE		16	5:27	5-9	.556	0-0	.000	4-5	.800	1	5	6	6.0	4	0	0	2		0	14	14.0
11/09/23	AT UT MARTIN			08	3:51	1-5	.200	0-0	.000	1-2	.500	2	2	4	5.0	2	0	1	0		0	3	8.5
11/12/23	FAIRFIELD			06	5:50	0-2	.000	0-0	.000	1-2	.500	1	0	1	3.7	3	0	0	0		1	1	6.0
11/15/23	WESTERN KENT	UCKY		04	:32	0-3	.000	0-0	.000	0-0	.000	2	0	2	3.3	2	0	2	0		0	0	4.5
11/20/23	ALABAMA STATE	E		16	5:04	4-7	.571	0-0	.000	0-0	.000	3	2	5	3.6	3	3	1	2		3	8	5.2
11/24/23	VS. IOWA STATE			10):04	1-5	.200	0-0	.000	0-0	.000	0	0	0	3.0	2	1	2	0		0	2	4.7
11/25/23	VS. NORTHERN	IOWA		19	:55	4-8	.500	0-0	.000	0-0	.000	1	1	2	2.9	2	0	1	1		3	8	5.1
11/29/23	AT NC STATE			16	5:17	3-8	.375	0-0	.000	2-2	1.000	0	2	2	2.8	5	0	2	1		2	8	5.5
12/03/23	LOUISIANA TECI	Н		08	3:34	0-3	.000	0-0	.000	0-0	.000	1	2	3	2.8	1	1	1	0		0	0	4.9
12/07/23	AT BUTLER			10):03	3-6	.500	0-0	.000	0-0	.000	5	2	7	3.2	1	0	1	0		1	6	5.0
12/17/23	LIPSCOMB			18	3:03	6-9	.667	0-0	.000	2-4	.500	4	3	7	3.5	0	0	1	0		0	14	5.8
12/20/23	DAYTON			12	2:41	1-3	.333	0-0	.000	2-6	.333	1	0	1	3.3	0	1	1	0		1	4	5.7
12/29/23	FAIRLEIGH DICK	INSON		20):03	5-9	.556	0-0	.000	2-2	1.000	4	3	7	3.6	4	0	2	0		0	12	6.2
12/31/23	RADFORD			* 23	3:55	4-9	.444	0-0	.000	1-1	1.000	0	5	5	3.7	2	3	1	1		0	9	6.4
01/04/24	AT MISSISSIPPI	STATE		03	3:02	1-1	1.000	0-0	.000	0-0	.000	0	1	1	3.5	1	0	0	0		0	2	6.1
01/07/24	FLORIDA			26	:31	0-8	.000	0-0	.000	4-6	.667	1	4	5	3.6	3	2	4	0		3	4	5.9
01/11/24	AT KENTUCKY			18	3:53	8-11	.727	0-1	.000	0-0	.000	2	4	6	3.8	1	2	1	1		0	16	6.5
01/14/23	MISSOURI			21	.:49 (6- 12	.500	1-1	1.000	3-7	.429	5	7	12	4.2	1	1	4	0		2	16	7.1
01/18/24	AUBURN			23	3:42	6-9	.667	0-1	.000	5-8	.625	2	8	10	4.5	2	1	3	1		2	17	7.6
01/21/24	AT TENNESSEE			15	:58	3-6	.500	0-0	.000	0-0	.000	1	3	4	4.5	5	1	2	0		1	6	7.5
01/28/24	AT SOUTH CARC	DLINA																					
02/01/24	OLE MISS																						
02/05/24	ALABAMA																						
02/08/24	LSU																						
02/11/24	AT GEORGIA																						
02/15/24	AT TEXAS A&M																						
02/18/24	TENNESSEE																						
02/25/24	AT ARKANSAS																						
02/29/24	AT MISSOURI																						
03/03/24	GEORGIA																						
TOTAL				302	2:14 61	-133	.459	1-3	.333	27-45	.600	36	54	90	4.5	44	16	30	9		19	150	7.5
									-														
								(CA	REE	R S	TAI	S										
EAR G	P GS MIN	AVG	FG	FGA	РСТ	3FG	3FG	A 3P	ст _	FT FT	Α ΡΟΤ	OFF	DEF	тот	AVG	PF	FO	AST	то	BLK	STL	PTS	AVG
		15.1	61	133	.459	<u>-310</u> 1	3	.3		27 45		36	54	90	4.5	44	2		30	9	19	150	7.5
		15.1 15.1	<u>61</u>	<u>133</u>	.459 .459	1_	<u> </u>			27 4: 27 4:			<u> </u>	<u> </u>			2		<u> </u>	<u> </u>	<u>19</u> 19	<u>150</u>	
	0 1 302	13.1	-01	133	.459	1	- 3		55	Z1 4:	.000	- 30	- 34	-90	4.5	44	2	10	30	9	19	120	7.5



Game #21 - at #1/1 South Carolina JUSTINE 13 0 @justinepissott PISSOTT @justinepissott

G // 6-4 // So. // Toms River, N.J. (Tennessee)

Season Highs

Points // 17, Dayton (12/20/23) FG Made // 6, Dayton (12/20/23) FG Attempts // 13, Radford (12/31/23) 3-Pt Made // 5, Dayton (12/20/23) **3-Pt Attempt** // 7 (2x), Last: Auburn (01/18/24) FT Made // 3, vs. Alabama State (11/20/23) FT Attempt // 3, vs. Alabama State (11/20/23) **Rebounds** // 6 (2x), Last: Dayton (12/20/23) Assists // 4, at UT Martin (11/09/23) Steals // 1 (3x), Last: Florida (01/07/24) Blocks // 3, at UT Martin (11/09/23) Minutes // 33, Dayton (12/20/23)

Career Highs

Points // 17, Dayton (12/20/23) FG Made // 6, Dayton (12/20/23) FG Attempts // 13, Radford (12/31/23) 3-Pt Made // 5, Dayton (12/20/23) 3-Pt Attempt // 7 (2x), Last: Auburn (01/18/24) **FT Made //** 3, vs. Alabama State (11/20/23) FT Attempt // 3, vs. Alabama State (11/20/23) **Rebounds** // 6 (2x), Last: Dayton (12/20/23) Assists // 4 (2x), Last: at UT Martin (11/09/23) Steals // 1 (4x), Last: Florida (01/07/24) Blocks // 3, at UT Martin (11/09/23) Minutes // 33, Dayton (12/20/23)

2023-24 CAREER

1

- -

- -

- -

1

1

- -

- -

- -

- -

1

Vanderbilt Women's Basketball Game Notes

SUPERLATIVES 2023-24 CAREER SUPERLATIVES - Scored a career-high 17 pts vs. Dayton 10+ POINTS 2+ BLOCKS 4 5 - Made her first career start vs. Fairfield on Nov. 12, 2023 15+ POINTS 2 DOUBLE-DOUBLES 2 20+ POINTS - -- -LED VANDY IN PTS - Sank a career-best 5 3-PT FG against Dayton on Dec. 20, 2023 MADE 3+ 3-PT FG 6 7 LED VANDY IN REB 10+ REBS LED VANDY IN AST - 11-ranked overall player, No. 2 wing, in the 2022 espnW Top 100 - -- -3+ ASSISTS 2 3 LED VANDY IN STL - Ranked as a five star prospect by espnW 3+ STEALS LED VANDY IN BLK

GAME-BY-GAME

							<u> </u>													
DATE	OPPONENT	GS	MIN	FGM/A	%	3FG/A	%	FTM/A	%	OFF	DEF	TOT	AVG	PF	AST	T/O	BLK	STL	PTS	AVG
11/06/23	KENNESAW STATE		18:15	4-10	.400	3-6	.500	1-2	.500	1	0	1	1.0	0	0	0	0	0	12	12.0
11/09/23	AT UT MARTIN		24:05	3-7	.429	0-2	.000	0-0	.000	0	0	0	0.5	1	4	1	3	0	6	9.0
11/12/23	FAIRFIELD	*	10:48	0-6	.000	0-3	.000	0-0	.000	0	0	0	0.3	3	1	1	0	0	0	6.0
11/15/23	WESTERN KENTUCKY	*	20:18	3-9	.333	2-6	.333	1-2	.500	0	2	2	0.8	2	0	1	1	0	9	6.8
11/20/23	Alabama State	*	19:20	5-8	.625	3-5	.600	3-3	1.000	0	1	1	0.8	2	0	0	0	0	16	8.6
11/24/23	VS. IOWA STATE	*	15:28	3-7	.429	3- 7	.429	0-0	.000	0	0	0	0.7	4	1	0	0	0	9	8.7
11/25/23	VS. NORTHERN IOWA	*	24:42	3-9	.333	1-3	.333	1-2	.500	3	3	6	1.4	0	1	0	0	1	8	8.6
11/29/23	AT NC STATE	*	17:34	0-4	.000	0-3	.000	1-2	.500	0	2	2	1.5	4	0	1	0	0	1	7.6
12/03/23	LOUISIANA TECH	*	17:44	2-3	.667	1-2	.500	0-0	.000	0	2	2	1.6	2	3	1	0	0	5	7.3
12/07/23	AT BUTLER	*	17:27	0-6	.000	0-2	.000	0-0	.000	0	0	0	1.4	1	0	0	0	1	0	6.6
12/17/23	LIPSCOMB	*	14:40	2-9	.222	1-4	.250	0-0	.00	0	2	2	1.5	3	0	1	1	0	5	6.5
12/20/23	DAYTON	*	33:22	6 -10	.600	5 -6	.833	0-0	.000	2	4	6	1.8	1	1	1	0	0	17	7.3
12/29/23	FAIRLEIGH DICKINSON		20:29	1-4	.250	1-4	.250	2-2	1.000	0	1	1	1.8	1	1	2	1	0	5	7.2
12/31/23	RADFORD	*	18:54	4-13	.308	2-6	.333	0-0	.000	1	1	2	1.8	1	1	3	0	0	10	7.4
01/04/24	AT MISSISSIPPI STATE	*	26:18	3-6	.500	3-5	.600	0-0	.000	0	1	1	1.7	1	0	4	0	0	9	7.5
01/07/24	FLORIDA	*	28:56	1-6	.167	0-3	.000	0-0	.000	0	5	5	1.9	2	1	2	1	1	2	7.1
01/11/24	AT KENTUCKY	*	22:56	4-7	.571	1-4	.250	0-0	.000	0	4	4	2.1	2	2	2	0	0	9	7.2
01/14/23	MISSOURI	*	30:33	3-8	.375	1-6	.167	0-0	.000	1	3	4	2.2	1	0	2	1	0	7	7.2
01/18/24	AUBURN	*	19:57	2-7	.286	2- 7	.286	0-0	.000	0	4	4	2.3	1	1	1	0	0	6	7.2
01/21/24	AT TENNESSEE	*	18:58	3-9	.333	3-6	.500	0-0	.000	0	3	3	2.3	2	0	0	0	0	9	7.3
01/28/24	AT SOUTH CAROLINA																			
02/01/24	OLE MISS																			
02/05/24	ALABAMA																			
02/08/24	LSU																			
02/11/24	AT GEORGIA																			
02/15/24	AT TEXAS A&M																			
02/18/24	TENNESSEE																			
02/25/24	AT ARKANSAS																			
02/29/24	AT MISSOURI																			
03/03/24	GEORGIA	-								-	_	_	_	_			_			
TOTAL			420:44	52-148	.351	32-90	.356	9-13	.692	8	38	46	2.3	34	17	23	8	3	145	7.3

CAREER STATS

YEAR	GP	GS	MIN	AVG	FG	FGA	PCT	3FG	3FGA	3PCT	FT	FTA	PCT	OFF	DEF	TOT	AVG	PF	FO	AST	TO	BLK	STL	PTS	AVG
2022-23*	27	0	189	7.0	20	60	.333	12	46	.261	2	2	1.000	6	20	26	1.0	20	0	10	12	4	1	54	2.0
2023-24	20	17	421	21.0	52	148	.351	32	90	.356	9	13	.692	8	38	46	2.3	34	0	17	23	8	3	145	7.3
TOTAL	47	17	610	13.0	72	208	.346	44	136	.324	11	15	.733	14	58	72	1.5	54	0	27	35	12	4	199	4.2

* at Tennessee

V



Game #21 - at #1/1 South Carolina AIYANA MITCHELL Game #21 - at #1/1 South Carolina @aiyanajm22 @AiyanaMitchell7

F // 6-4 // Fr. // Fountain, Colo. (Fountain-Fort Collins High School)

Season Highs

Points // 3, at Kentucky (01/11/24) FG Made // 1 (3x), Last: at Kentucky (01/11/24) FG Attempts // 2, (2x), Last: Radford (12/31/23) 3-Pt Made // --3-Pt Attempt // --

FT Made // 1 (2x), Last: at Kentucky (01/11/24) FT Attempt // 2 (2x), Last: at Kentucky (01/11/24) Rebounds // 4, Alabama State (11/20/23) Assists // --

Steals // --

Blocks // 1 (2x), Last: at Kentucky (01/11/24) Minutes // 8, Fairleigh Dickinson (12/29/23)

Career Highs

Points // 3, at Kentucky (01/11/24) FG Made // 1 (3x), Last: at Kentucky (01/11/24) FG Attempts // 2, (2x), Last: Radford (12/31/23) 3-Pt Made // --3-Pt Attempt // --FT Made // 1 (2x), Last: at Kentucky (01/11/24) FT Attempt // 2 (2x), Last: at Kentucky (01/11/24) Rebounds // 4, Alabama State (11/20/23) Assists // --Steals // --Blocks // 1 (2x), Last: at Kentucky (01/11/24) Minutes // 8, Fairleigh Dickinson (12/29/23)

Vanderbilt Women's Basketball Game Notes

Pulled down 4 reb & scored 2 pts vs. Alabama State
Named second team all-state by the Colorado High School Athletic Association (2023)

- Collected 20 double-doubles during her prep career
- Scored a career-high 42 points in a prep game

	SUPERLATIVES	2023-24 (CAREER	SUPERLATIVES	2023-24	CAREER
	10+ POINTS			2+ BLOCKS		
	15+ POINTS			DOUBLE-DOUBLES		
	20+ POINTS			LED VANDY IN PTS		
	MADE 3+ 3-PT FG			LED VANDY IN REB		
	10+ REBS			LED VANDY IN AST		
	3+ ASSISTS			LED VANDY IN STL		
	3+ STEALS			LED VANDY IN BLK	2	2
-						


GAME-BY-GAME

DATE	OPPONENT	GS MI	N FGM	/A %	3FG/A	%	FTM/A	%	OFF	DEF	TOT	AVG	PF	AST	T/O	BLK	STL	PTS	AVG
11/06/23	KENNESAW STATE	02:	33 0-0	.000	0-0	.000	0-0	.000	0	0	0	0.0	0	0	1	0	0	0	0.0
11/09/23	AT UT MARTIN					DID	NOT PLA	Y (COACH	IES DECI	ISION)									
11/12/23	FAIRFIELD					DID	NOT PLA	Y (COACH	IES DECI	ISION)									
11/15/23	WESTERN KENTUCKY	00:	30 0-0	.000	0-0	.000	0-0	.000	0	0	0	0.0	1	0	0	0	0	0	0.0
11/20/23	ALABAMA STATE	06:	49 1 -1	1.000	0-0	.000	0-0	.000	1	3	4	1.3	1	0	0	0	0	2	0.7
11/24/23	VS. IOWA STATE					DID	NOT PLA	Y (COACH	IES DECI	ISION)									
11/25/23	VS. NORTHERN IOWA					DID	NOT PLA	Y (COACH	IES DECI	ISION)									
11/29/23	AT NC STATE	01:	40 0-0	.000	0-0	.000	0-0	.000	0	0	0	1.0	0	0	0	0	0	0	0.5
12/03/23	LOUISIANA TECH					DID	NOT PLA	Y (COACH	IES DECI	ISION)									
12/07/23	AT BUTLER					DID	NOT PLA	Y (COACH	IES DECI	ISION)									
12/17/23	LIPSCOMB	02:	20 1 -1	1.000	0-0	.000	0-0	.000	0	0	0	0.8	0	0	0	1	0	2	0.8
12/20/23	DAYTON	01:	36 0-0	.000	0-0	.000	0-0	.000	0	0	0	0.7	1	0	0	0	0	0	0.7
12/29/23	FAIRLEIGH DICKINSON	08:	08 0-2	.000	0-0	.000	0-0	.000	1	2	3	1.0	0	0	1	0	0	0	0.6
12/31/23	RADFORD	03:	16 0- 2	.000	0-0	.000	1-2	.500	0	0	0	0.9	1	0	0	0	0	1	0.6
01/04/24	AT MISSISSIPPI STATE					DID	NOT PLA	Y (COACH	IES DECI	ISION)									
01/07/24	FLORIDA					DID	NOT PLA	Y (COACH	IES DECI	ISION)									
01/11/24	AT KENTUCKY	01:	15 1 -1	1.000	0-0	.000	1-2	.500	1	0	1	0.9	0	0	0	1	0	3	0.9
01/14/23	MISSOURI					DID	NOT PLA	Y (COACH	IES DECI	ISION)									
01/18/24	AUBURN					DID	NOT PLA	Y (COACH	IES DECI	ISION)									
01/21/24	AT TENNESSEE																		
01/28/24	AT SOUTH CAROLINA																		
02/01/24	OLE MISS																		
02/05/24	ALABAMA																		
02/08/24	LSU																		
02/11/24	AT GEORGIA																		
02/15/24	AT TEXAS A&M																		
02/18/24	TENNESSEE																		
02/25/24	AT ARKANSAS																		
02/29/24	AT MISSOURI																		
03/03/24	GEORGIA																		
TOTAL		28:	07 3-7	.429	0-0	.000	2-4	.500	3	5	8	0.9	4	0	2	2	0	8	0.9
TOTAL		20.	<u>vi J-i</u>	123	0-0		2.7				0	0.5							

YEAR	GP	GS	MIN	AVG	FG	FGA	РСТ	3FG	3FGA	3PCT	FT	FTA	РСТ	OFF	DEF	тот	AVG	PF	FO	AST	ΤO	BLK	STL	PTS	AVG
2023-24	9	0	28	3.1	3	7	.429	0	0	.000	2	4	.500	3	5	8	0.9	4	0	0	2	2	0	8	0.9
<u>TOTAL</u>	9	0	28	3.1	3	7	.429	0	0	.000	2	4	.500	3	5	8	0.9	4	0	0	2	2	0	8	0.9



V



Season Highs

Points // 4 (2x), Last: Mississippi State (01/04/24) FG Made // 2, Radford (12/31/23) FG Attempts // 2 (3x), Last: Radford (12/31/23) 3-Pt Made // --3-Pt Attempt // 1 (3x), Last: FDU (12/29/23) FT Made // 2, at Mississippi State (01/04/24) FT Attempt // 2 (2x), Last: Mississippi State (01/04/24) FT Attempt // 2 (2x), Last: Mississippi State (01/04/24) Rebounds // 4, Radford (12/31/23) Assists // 4, Radford (12/31/23) Blocks // 1, Kennesaw State (11/06/23) Minutes // 20, Radford (12/31/23)

Career Highs

Points // 7 (3x), Last: Arkansas (02/09/23) FG Made // 3, Arkansas (02/09/23) FG Attempts // 6 (5x), Last: Tennessee (02/12/23) 3-Pt Made // 2 (2x), Last: Georgia (02/05/23) 3-Pt Attempt // 5, Georgia (02/05/23) FT Made // 6, at Auburn (02/26/23) FT Attempt // 6, at Auburn (02/26/23) Rebounds // 6, USC Upstate (11/29/22) Assists // 4 (4x), Last: Radford (12/31/23) Steals // 3 (2x), Last: Radford (12/31/23) Blocks // 1 (3x), Last: Kennesaw State (11/06/23) Minutes // 40 (2x), Last: Arkansas (02/09/23)

2022 22 Collago Croute Communicators Academic All District	SUPERLATIVES	2023-24 CAREER	SUPERLATIVES	2023-24 C	AREER
- 2022-23 College Sports Communicators Academic All-District	10+ POINTS		2+ BLOCKS		
- 2021-22 SEC Community Service Team	15+ POINTS		DOUBLE-DOUBLES		
- 2021-22 SEC Academic Honor Roll	20+ POINTS		LED VANDY IN PTS		
- 2021-22 SEC ACUCEINIC HONOF ROLL	MADE 3+ 3-PT FG		LED VANDY IN REB		1
- 2020-21 SEC First-Year Academic Honor Roll	10+ REBS		LED VANDY IN AST		4
Made 22 envery starte at Vanderhilt	3+ ASSISTS	8	LED VANDY IN STL		
- Made 23 career starts at Vanderbilt	3+ STEALS	1	LED VANDY IN BLK		2

GAME-BY-GAME

						97 11			97 AI										
DATE	OPPONENT	GS MIN	FGM/A	%	3FG/A	%	FTM/A	%	OFF	DEF	TOT	AVG	PF	AST	T/O	BLK	STL	PTS	AVG
11/06/23	KENNESAW STATE	08:53	0-1	.000	0-1	.000	0-0	.000	0	0	0	0.0	0	2	0	1	1	0	0.0
11/09/23	AT UT MARTIN					DID	NOT PLA	Y (COACH	ES DECI	SION)									
11/12/23	FAIRFIELD					DID	NOT PLA	Y (COACH	ES DECI	SION)									
11/15/23	WESTERN KENTUCKY	01:37	0-0	.000	0-0	.000	0-0	.000	1	1	2	1.0	0	0	0	0	0	0	0.0
11/20/23	ALABAMA STATE	06:31	0-0	.000	0-0	.000	0-0	.000	0	0	0	0.7	0	0	1	0	0	0	0.0
11/24/23	VS. IOWA STATE					DID	NOT PLA	Y (COACH	ES DECI	SION)									
11/25/23	VS. NORTHERN IOWA	00:45	0-0	.000	0-0	.000	0-0	.000	0	0	0	0.5	0	0	0	0	0	0	0.0
11/29/23	AT NC STATE					DID	NOT PLA	Y (COACH	ES DECI	SION)									
12/03/23	LOUISIANA TECH					DID	NOT PLA	Y (COACH	ES DECI	SION)									
12/07/23	AT BUTLER							Y (COACH	ES DECI	SION)									
12/17/23	LIPSCOMB	14:28	0-2	.000	0-1	.000	0-0	.000	0	1	1	0.6	0	2	0	0	0	0	0.0
12/20/23	DAYTON	11:25	0-1	.000	0-0	.000	1-2	.500	0	1	1	0.7	2	2	0	0	2	1	0.2
12/29/23	FAIRLEIGH DICKINSON	18:08	0-2	.000	0-1	.000	0-0	.000	0	2	2	0.9	0	0	1	0	1	0	0.1
12/31/23	RADFORD	20:46	2-2	1.000	0-0	.000	0-0	.000	1	3	4	1.3	1	4	1	0	3	4	0.6
01/04/24	AT MISSISSIPPI STATE	17:48	1-1	1.000	0-0	.000	2-2	1.000	0	3	3	1.4	2	2	0	0	0	4	1.0
01/07/24	FLORIDA	00:38	0-0	.000	0-0	.000	0-0	.000	0	0	0	1.3	0	0	0	0	0	0	0.9
01/11/24	AT KENTUCKY	05:34	0-0	.000	0-0	.000	0-0	.000	0	2	2	1.4	0	0	0	0	0	0	0.8
01/14/23	MISSOURI	04:20	0-0	.000	0-0	.000	0-0	.000	0	0	0	1.3	1	0	1	0	0	0	0.8
01/18/24	AUBURN							Y (COACH	ES DECI	SION)									
01/21/24	AT TENNESSEE	00:46	0-0	.000	0-0	.000	0-0	.000	0	0	0	1.2	0	0	0	0	0	0	0.7
01/28/24	AT SOUTH CAROLINA																		
02/01/24	OLE MISS																		
02/05/24	ALABAMA																		
02/08/24	LSU																		
02/11/24	AT GEORGIA																		
02/15/24	AT TEXAS A&M																		
02/18/24	TENNESSEE																		
02/25/24	AT ARKANSAS																		
02/29/24	AT MISSOURI																		
03/03/24	GEORGIA																		
TOTAL		111:38	3-9	.333	0-3	.000	3-4	.750	2	13	15	1.2	6	12	4	1	7	9	0.7
												_							
						CAL	DEE	R S	TAT	IC									
						CAI		N J	IAI	3									

YEAR	G	<u>P (</u>	<u>3S</u>	MIN	AVG	FG	FGA	PCT	3FG	3FGA	3PCT	FT	FTA	PCT	OFF	DEF	TOT	AVG	PF	FO	AST	TO	BLK	STL	PTS	AVG
2020-2	18	3	0	93	11.7	3	11	.273	0	2	.000	4	6	.667	1	6	7	0.9	11	0	7	4	0	4	10	1.3
2021-2	2 20	6 :	14	289	11.1	10	37	.270	5	17	.294	12	16	.750	3	17	20	0.8	20	0	17	6	1	9	37	1.4
2022-2	<u>3 3</u>	1	9	756	24.4	30	96	.313	9	37	.243	47	54	.870	4	53	57	1.8	58	1	40	33	1	10	116	3.7
2023-2	4 1	3	0	112	8.6	3	9	.333	0	3	.000	3	4	.750	2	13	15	1.2	6	0	12	4	1	7	9	0.7
TOTAL	7	8 2	23	1250	16.0	46	153	.301	14	59	.237	66	80	.825	10	89	99	1.3	95	1	76	47	3	30	172	2.2



Game #21 - at #1/1 South Carolina IYANA 23 @iyanamoore MOORE @imoore 23

G // 5-8 // Jr. // Murfreesboro, Tenn. (Blackman High School)

Season Highs

Points // 37, at Kentucky (01/11/14) FG Made // 14, at Kentucky (01/11/14) **FG Attempts** // 17 (2x), Last: at Kentucky (01/11/14) 3-Pt Made // 4, at Kentucky (01/11/14) 3-Pt Attempt // 8 (2x), Last: vs. Iowa State (11/24/23) FT Made // 9, vs. Iowa State (11/24/23) FT Attempt // 10, vs. Iowa State (11/24/23) **Rebounds** // 6 (2x), Last: at Butler (12/07/23) Assists // 7, at Kentucky (01/11/14) Steals // 4, Fairfield (11/12/23) Blocks // 1, Dayton (12/20/23) Minutes // 40 (2x), Last: Auburn (01/18/24)

Career Highs

Points // 37, at Kentucky (01/11/14) FG Made // 14, at Kentucky (01/11/14) FG Attempts // 21, Alabama State (12/28/21) 3-Pt Made // 9, Alabama State (12/28/21) **3-Pt Attempt //** 12, Alabama State (12/28/21) FT Made // 9, vs. Iowa State (11/24/23) FT Attempt // 10, vs. Iowa State (11/24/23) Rebounds // 7 (2x), Last: at LSU (01/16/22) Assists // 8, at Kentucky (02/17/22) Steals // 4 (4x), Last: Fairfield (11/12/23) Blocks // 1 (7x), Last: Dayton (12/20/23) Minutes // 43, Alabama (02/06/22)

Vanderbilt Women's Basketball Game Notes

- Averaging an Team-Best 20.3 ppg in SEC games

- Scored a career-high 37 pts at Kentucky on Jan. 11, 2024
- 2021-22 SEC All-Freshman Team

V

- SEC Co-Freshman of the Week (1.4.22)
- Set the program record for 3-pointers made per game with 9 against Alabama State during the 2021-22 season

SUPERLATIVES	2023-24	CAREER	SUPERLATIVES	2023-24	CAREER
10+ POINTS	12	33	3+ STEALS	3	11
15+ POINTS	6	19	2+ BLOCKS		
20+ POINTS	5	93	LED VANDY IN PTS	6	13
30+ POINTS	1	2	LED VANDY IN REB		
MADE 3+ 3-PT FG	5	17	LED VANDY IN AST	4	9
10+ REBS			LED VANDY IN STL	2	7
3+ ASSISTS	9	23	LED VANDY IN BLK		2

GAME-BY-GAME

DATE OPPONENT GS MIN FGM/A % 3FG/A % FTM/A % OFF DEF TOT AVG PF AST T/O BLK STL PTS AVG 11/06/23 KENNESAW STATE * 19:20 4-8 500 2-4 500 1-1 1.000 1 1 2 2.0 3 3 0 1 11 11.0 11 11 11.0 11 11 11.0 11 11 11.0 11 11.0 11 2 2.0 3 3 0 1 11 11.0 11.0 11.1 11.0 11.0 11.1 11.0 11.0 1.0 3 6 3.3 2 1 0 1 5 13.3 11/12/23 KEIRIN KENTUCKY * 35:19 1-10 100 1-5 200 2.4 .500 1 1 2 3.0 1 0 1
11/06/23 KENNESAW STATE 19:20 4-8 .500 1-1 1.000 1 1 2 2.0 3 3 0 1 11 11.00 11/09/23 AT UT MARTIN * 33:27 4-12 .333 3.8 .375 1-2 .500 1 1 2 2.0 3 2 2 0 2 12 11.1 11.0 11/12/23 FAIRFIELD * 39:27 9-15 .600 3-6 .500 4-4 1.000 3 3 6 3.3 2 1 2 0 4 25 16.0 11/12/23 KENNESAW STATE * 35:19 1-10 .100 1-5 .200 2-4 .500 1 1 2 3.0 1 3 1 0 1 5 13.3 11/20/23 ALBABMA STATE * 22:11 4-6 .667 1-2 .500 1 1 2 3.0 1 0 1 21 13.3 11/26/23 VS. IOWA STATE<
11/12/23 FAIRFIELD * 39:27 9:15 .600 3-6 .500 4-4 1.000 3 3 6 3.3 2 1 2 0 4 25 16.0 11/15/23 WESTERN KENTUCKY * 35:19 1:10 100 1-5 .200 2.4 .500 1 1 2 3.0 1 3 1 0 1 5 13.3 11/20/23 ALABAMA STATE * 22:11 4-6 .667 1-2 .500 0-1 000 0 2 2 2.8 3 4 0 0 9 12.4 11/24/23 VS. IOWA STATE * 22:11 4-6 .667 1-2 .500 0-1 .000 2 2 2.8 3 4 4 0 0 9 12.4 11/24/23 VS. IOWA STATE * 30:48 2-6 .333 0-2 .000 1-5 .200 1 3 4 3.3 0 1 0 1 1.5 1.26<
11/15/23 WESTERN KENTUCKY * 35:19 1-10 .100 1-5 .200 2-4 .500 1 1 2 3.0 1 3 1 0 1 5 13.3 11/15/23 MESTERN KENTUCKY * 35:19 1-10 .100 1-5 .200 2-4 .500 1 1 2 3.0 1 3 1 0 1 5 13.3 11/20/23 ALABAMA STATE * 22:11 4-6 .667 1-2 .500 0-1 .000 0 2 2 2.8 3 4 4 0 0 9 12.4 11/26/23 VS. IOWA STATE * 35:52 6-17 .353 0-8 .000 9-10 .900 3 2 5 3.2 1 3 1 0 1 21 13.8 11/25/23 VS. NORTHERN IOWA * 30:48 2-6 .333 0-2 .000 1 2 3 3 3 1 0 1 13.1 <t< td=""></t<>
11/20/23 ALABAMA STATE * 22:11 4-6 .667 1-2 .500 0-1 .000 0 2 2 2.8 3 4 4 0 0 9 12.4 11/20/23 VS. IOWA STATE * 35:52 6-17 .353 0-8 .000 9-10 .900 3 2 5 3.2 1 3 1 0 1 21 13.8 11/25/23 VS. IOWA STATE * 30:48 2-6 .333 0-2 .000 1-5 .200 1 3 4 3.3 3 0 1 0 1 21 13.8 11/25/23 VS. NORTHERN IOWA * 30:48 2-6 .333 0-2 .000 1-5 .200 1 3 4 3.3 3 0 1 0 1 5 12.6 11/20/23 AT NC STATE * 24:06 0-10 .000 2-2 1.000 1 2 3.3.3 3 2 0 1 2 13.3
11/20/23 ALABAMA STATE 22:11 4-6 .667 1-2 .500 0-1 .000 0 2 2 2.8 3 4 4 0 0 9 12.4 11/24/23 VS. IOWA STATE * 35:52 6-17 .353 0-8 .000 9-10 .900 3 2 5 3.2 1 0 1 21 13.8 11/25/23 VS. IOWA STATE * 30:48 2-6 .333 0-2 .000 1-5 .200 1 3 4 3.3 3 0 1 0 1 51 12.6 11/25/23 XS. NORTHERN IOWA * 30:48 2-6 .333 0-2 .000 1-5 .200 1 3 4 3.3 3 0 1 0 1 5 12.6 11/29/23 AT NC STATE * 24:06 0-10 .000 0-2 1.000 1 2 3 3.3 3 2 2 0 1 2 11.3
11/25/23 VS. NORTHERN IOWA * 30:48 2-6 .333 0-2 .000 1-5 .200 1 3 4 3.3 3 0 1 0 1 5 12.6 11/25/23 AT NC STATE * 24:06 0.10 .000 0-3 .000 2-2 1.000 1 2 3 3.3 3 0 1 0 1 5 12.6 12/03/23 LOUISIANA TECH * 24:06 0.10 0.00 0-3 .000 0-0 .000 1 1 3.0 2 2 0 1 2 11.3 12/03/23 LOUISIANA TECH * 17:17 0-4 .000 0-3 .000 0-1 1 3.0 2 2 0 0 10.0 <th10.0< th=""> 10.0 10.0</th10.0<>
11/29/23 AT NC STATE * 24:06 0-10 .000 0-3 .000 2-2 1.000 1 2 3 3.3 3 2 2 0 1 2 11.3 12/03/23 LOUISIANA TECH * 17:17 0-4 .000 0-3 .000 0-0 .000 0 1 1 3.0 2 2 0 0 10.0 12/07/23 AT BUTLER * 34:21 3-15 .200 0-3 .000 2-4 .500 3 3 6 3.3 2 4 1 0 0 8 9.8 12/17/23 LIPSCOMB * 24:23 3-10 .300 0-1 .000 0 1 1 3.1 0 0 1 0 9.5
12/03/23 LOUISIANA TECH * 17:17 0-4 .000 0-3 .000 0-0 .000 0 1 1 3.0 2 2 0 0 10.0 12/07/23 AT BUTLER * 34:21 3-15 .200 0-3 .000 2-4 .500 3 3 6 3.3 2 4 1 0 0 8 9.8 12/17/23 LIPSCOMB * 24:23 3-10 .300 0-1 .000 0 1 1 3.1 0 0 1 0 9.8 9.8
12/07/23 AT BUTLER * 34:21 3-15 .200 0-3 .000 2.4 .500 3 3 6 3.3 2 4 1 0 0 8 9.8 12/17/23 LIPSCOMB * 24:23 3-10 .300 0-1 .000 0 1 1 3.1 0 0 1 6 9.5
12/01/23 Al BUTER 34:21 3-15 .200 0-3 .000 24 .300 3 6 3.3 2 4 1 0 0 8 9.8 12/17/23 LIPSCOMB * 24:23 3-10 .000 0-0 .000 0 1 1 3.1 0 0 1 0 1 6 9.5
12/20/23 DAYTON * 15:51 1-4 .250 0-1 .000 0-0 .000 2 0 2 3.0 2 2 3 1 1 2 8.8
12/29/23 FAIRLEIGH DICKINSON * 20:31 4-8 .500 2-5 .400 4-5 .800 1 2 3 3.0 2 2 1 0 2 14 9.2
12/31/23 RADFORD * 24:27 4-10 .400 2-3 .667 0-0 .000 1 3 4 3.1 4 4 1 0 2 10 9.3
01/04/24 AT MISSISSIPPI STATE * 38:45 10-16 .625 3-6 .500 6-6 1.000 1 4 5 3.2 2 2 4 0 1 29 10.6
01/07/24 FLORIDA * 40:00 6-12 .500 2-5 .400 6-6 1.000 0 3 3 3.2 2 0 4 0 3 20 11.2
01/11/24 AT KENTUCKY * 36:55 14-17 .824 4-5 .800 5-5 1.000 1 3 4 3.2 2 7 0 0 3 37 12.7
01/14/23 MISSOURI * 35:36 1-8 .125 1-4 .250 2-2 1.000 0 3 3 3.2 4 5 1 0 2 5 12.3
01/18/24 AUBURN * 40:00 3-9 .33 1-5 .200 5-5 1.000 1 1 2 3.2 1 0 4 0 0 12 12.3
01/21/24 AT TENNESSEE * 39:14 7-13 .538 2-6 .333 3-4 .750 0 2 2 3.1 4 5 3 0 0 19 12.6
01/28/24 AT SOUTH CAROLINA
02/01/24 OLE MISS
02/05/24 ALABAMA
02/08/24 LSU
02/11/24 AT GEORGIA
02/15/24 AT TEXAS A&M
02/18/24 TENNESSEE
02/25/24 AT ARKANSAS
02/29/24 AT MISSOURI
03/03/24 GEORGIA
TOTAL 607:49 86-210.410 27-85 .318 53-66 .803 21 41 62 3.1 46 52 41 1 26 252 12.6

CAREER STATS GP GS MIN AVG FG FGA PCT 3FG 3FGA 3PCT FT FTA PCT OFF DEF TOT AVG PF FO AST TO BLK STL AVG YEAR PTS 2021-22 35 17 1136 32.5 148 396 .374 79 207 .382 69 86 .802 32 71 103 2.9 67 1 55 444 12.7 89 99 6 2022-23 MISSED SEASON DUE TO INJURY .410 2023-24 20 20 608 30.4 86 210 27 85 .318 53 66 .803 62 3.1 46 0 52 41 26 252 12.6 21 41 TOTAL 55 37 1744 31.7 2<u>34 606</u> .386 106 292 .363 122 152 .803 <u>53 112 165 3.0 113 1</u> 141 140 81 696 12.7

2023-24 VANDERBILT WOMEN'S BASKETBALL GAME NOTES



W

AGA MAKURAT 24 (2 a.makurat24) (2 ame #21 - at #1/1 South Carolina @a.makurat24

G // 6-2 // Fr. // Sierakowice, Poland (Sopocka Akademia Tenisowa)

Season Highs

Points // 18, Western Kentucky (11/15/23) FG Made // 5, Western Kentucky (11/15/23) FG Attempts // 9 (2x), Last: vs. Iowa State (11/24/23) 3-Pt Made // 5, Western Kentucky (11/15/23) 3-Pt Attempt // 7, Western Kentucky (11/15/23) FT Made // 3, Western Kentucky (11/15/23) FT Attempt // 4, Western Kentucky (11/15/23) Rebounds // 4, Louisiana Tech (12/03/23) Assists // 3 (2x), Last: at Kentucky (01/11/24) Steals // 2, Kennesaw State (11/06/23) Blocks // 3, Florida (01/07/24) Minutes // 23 (3x), Last: FDU (12/29/23)

Career Highs

Points // 18, Western Kentucky (11/15/23) FG Made // 5, Western Kentucky (11/15/23) FG Attempts // 9 (2x), Last: vs. Iowa State (11/24/23) 3-Pt Made // 5, Western Kentucky (11/15/23) 3-Pt Attempt // 7, Western Kentucky (11/15/23) FT Made // 3, Western Kentucky (11/15/23) FT Attempt // 4, Western Kentucky (11/15/23) Rebounds // 4, Louisiana Tech (12/03/23) Assists // 3 (2x), Last: at Kentucky (01/11/24) Steals // 2, Kennesaw State (11/06/23) Blocks // 3, Florida (01/07/24) Minutes // 23 (3x), Last: FDU (12/29/23)

Vanderbilt Women's Basketball Game Notes

- Scored a career-best 15 pts & hit 5 3-pt FGs vs. Western Kentucky
- Vanderbilt is 3-0 in games where she starts

- Member of Poland's national women's basketball program

- A top-15 international recruit in the Class of 2023 by WorldWide Hoops

2

SUPERLATIVES	2023-24	CAREER	SUPERLATIVES	2023-24	CAREER
10+ POINTS	2	2	2+ BLOCKS	3	3
15+ POINTS	1	1	DOUBLE-DOUBLES		
20+ POINTS			LED VANDY IN PTS	1	1
MADE 3+ 3-PT FG	2	2	LED VANDY IN REB		
10+ REBS			LED VANDY IN AST		
3+ ASSISTS	2	2	LED VANDY IN STL		
3+ STEALS			LED VANDY IN BLK	5	5

GAME-BY-GAME

DATE	OPPONENT	GS	MIN	FGM/A	%	3FG/A	%	FTM/A	%	OFF	DEF	TOT	AVG	PF	AST	T/O	BLK	STL	PTS	AVG
11/06/23	KENNESAW STATE	*	22:51	2-5	.400	2-5	.400	2-2	1.000	0	2	2	2.0	3	3	0	2	2	8	8.0
11/09/23	AT UT MARTIN	*	11:03	0-2	.000	0-2	.000	0-0	.000	1	0	1	1.5	0	0	0	0	0	0	4.0
11/12/23	FAIRFIELD		08:37	1-2	.500	1-2	.500	0-0	.000	0	0	0	1.0	0	0	0	0	1	3	3.7
11/15/23	WESTERN KENTUCKY		16:10	5-9	.556	5-7	.714	3-4	.750	1	1	2	1.3	0	2	1	0	1	18	7.3
11/20/23	ALABAMA STATE		20:40	4-8	.500	3-5	.600	0-0	.000	0	0	0	1.0	2	1	2	1	0	11	8.0
11/24/23	VS. IOWA STATE		23:23	3- 9	.333	1-5	.200	2-2	1.000	0	3	3	1.3	2	1	1	0	0	9	8.2
11/25/23	VS. NORTHERN IOWA		14:58	1-3	.333	0-0	.000	0-0	.000	1	2	3	1.6	2	1	1	1	0	2	7.3
11/29/23	AT NC STATE		13:10	2-4	.500	1-2	.500	0-0	.000	1	0	1	1.5	3	0	2	1	0	5	7.0
12/03/23	LOUISIANA TECH		21:32	2-6	.333	1-5	.200	0-0	.000	0	4	4	1.8	0	1	1	0	0	5	6.8
12/07/23	AT BUTLER		05:02	1-3	.333	0-1	.000	0-0	.000	0	1	1	1.7	0	0	1	0	0	2	6.3
12/17/23	LIPSCOMB		20:54	1-4	.250	0-1	.000	0-0	.000	0	3	3	1.8	1	0	0	1	0	2	5.9
12/20/23	DAYTON		16:06	1-3	.333	0-1	.000	0-0	.000	0	0	0	1.7	1	1	4	0	0	2	5.6
12/29/23	FAIRLEIGH DICKINSON	*	23:20	2-7	.286	1-4	.250	1-2	.500	0	1	1	1.6	0	0	2	0	1	6	5.6
12/31/23	RADFORD		20:30	2-5	.400	2-4	.500	0-0	.000	1	1	2	1.6	2	0	0	2	0	6	5.6
01/04/24	AT MISSISSIPPI STATE		13:42	1-5	.200	0-4	.000	0-0	.000	1	1	2	1.7	0	1	0	0	0	2	5.4
01/07/24	FLORIDA		10:26	0-1	.000	0-1	.000	0-0	.000	0	1	1	1.6	0	0	2	3	1	0	5.1
01/11/24	AT KENTUCKY		18:57	2-5	.400	2-4	.500	0-0.	000	0	1	1	1.6	2	3	2	0	1	6	5.1
01/14/23	MISSOURI		11:39	0-4	.000	0-3	.000	0-0	.000	0	0	0	1.5	1	1	2	0	0	0	4.8
01/18/24	AUBURN		16:15	0-1	.000	0-1	.000	0-0	.000	0	1	1	1.5	0	1	1	0	0	0	4.6
01/21/24	AT TENNESSEE		16:08	2-4	.500	2-3	.667	0-0	.000	0	0	0	1.4	0	0	1	0	0	6	4.7
01/28/24	AT SOUTH CAROLINA																			
02/01/24	OLE MISS																			
02/05/24	ALABAMA																			
02/08/24	LSU																			
02/11/24	AT GEORGIA																			
02/15/24	AT TEXAS A&M																			
02/18/24	TENNESSEE																			
02/25/24	AT ARKANSAS																			
02/29/24	AT MISSOURI																			
03/03/24	GEORGIA																			
TOTAL			325.21	32-90	356	21-60	350	8-10	.800	6	22	28	1.4	19	16	23	11	7	93	4.7
TUTAL			525.21	32-30	.500	21-00	.500	0-10	.000	0	22	20	1.4	13	10	23	11	1	33	4.1

YEAR C	GP	GS	MIN	AVG	FG	FGA	PCT	3FG	3FGA	3PCT	FT	FTA	PCT	OFF	DEF	TOT	AVG	PF	FO	AST	TO	BLK	STL	PTS	AVG
2023-24 2	20	3	325	16.3	32	90	.356	21	60	.350	8	10	.800	6	22	28	1.4	19	0	16	23	11	7	93	4.7
TOTAL 2	20	3	325	16.3	32	90	.356	21	60	.350	8	10	.800	6	22	28	1.4	19	0	16	23	11	7	93	4.7

023-24	VANDERBIIT	WOMEN'S	BASKETBALL	GAME N	OTES
			DAGREIDAEE	0.000 - 0.00	



Game #21 - at #1/1 South Carolina SACHA WASHINGTON 35 **O** @sacha washington @sachaw33

F // 6-2 // Jr. // Lawrenceville, Ga. (Collins Hill High School)

Season Highs

Points // 33, Louisiana Tech (12/03/23) FG Made // 15, Louisiana Tech (12/03/23) FG Attempts // 20, Louisiana Tech (12/03/23) 3-Pt Made // --3-Pt Attempt // --FT Made // 10, Fairfield (11/12/23) FT Attempt // 16, Fairfield (11/12/23) **Rebounds** // 17, Fairfield (11/12/23) Assists // 7, Fairfield (11/12/23) **Steals** // 8, Louisiana Tech (12/03/23) Blocks // 6, Dayton (12/20/23) Minutes // 39, at Mississippi State (01/04/24)

Career Hiahs

Points // 33, Louisiana Tech (12/03/23) FG Made // 15, Louisiana Tech (12/03/23) FG Attempts // 20, Louisiana Tech (12/03/23) 3-Pt Made // - -3-Pt Attempt // 1, Lipscomb (12/18/22) FT Made // 10, Fairfield (11/12/23) FT Attempt // 16, Fairfield (11/12/23) **Rebounds** // 17, Fairfield (11/12/23) Assists // 7, Fairfield (11/12/23) **Steals** // 8, Louisiana Tech (12/03/23) Blocks // 6, Dayton (12/20/23) Minutes // 39, at Mississippi State (01/04/24)

Vanderbilt Women's Basketball Game Notes

- Scored a career-best 33 pts in the win over Louisiana Tech on Dec. 3

- Posted a Double-Double Four Games this season

- Pulled down a career-best 17 rebs vs. Fairfield on Nov. 12, 2023

- Collected a career-high 8 steals vs. Louisiana Tech on Dec. 3
- 2021-22 SEC All-Freshman Team

SUPERLATIVES	2023-24	CAREER	SUPERLATIVES	2023-24	CAREER
10+ POINTS	9	39	2+ BLOCKS	8	26
15+ POINTS	6	17	DOUBLE-DOUBLES	4	17
20+ POINTS	3	6	LED VANDY IN PTS	4	10
MADE 3+ 3-PT FG			LED VANDY IN REB	6	43
10+ REBS	5	21	LED VANDY IN AST	2	4
3+ ASSISTS	4	7	LED VANDY IN STL	2	3
3+ STEALS	6	9	LED VANDY IN BLK	12	50

GAME-BY-GAME

DATE	OPPONENT	GS	MIN	FGM/A	%	3FG/A	%	FTM/A	%	OFF	DEF	TOT	AVG	PF	AST	T/O	BLK	STL	PTS	AVG
11/06/23	KENNESAW STATE	*	19:37	5-7	.714	0-0	.000	6-9	.667	2	4	6	6.0	0	0	0	0	0	16	16.0
11/09/23	AT UT MARTIN	*	30:38	9-17	.529	0-0	.000	0-0	.000	6	4	10	8.0	0	1	3	3	1	18	17.0
11/12/23	FAIRFIELD	*	31:27	5-9	.556	0-0	.000	10-16	.625	7	10	17	11.0	2	7	5	0	1	20	18.0
11/15/23	WESTERN KENTUCKY	*	36:05	6-10	.600	0-0	.000	4-8	.500	5	5	10	10.8	4	2	2	4	5	16	17.5
11/20/23	ALABAMA STATE	*	26:22	10-13	.769	0-0	.000	4-7	.571	1	6	7	10.0	3	1	1	0	3	24	18.8
11/24/23	VS. IOWA STATE	*	26:12	2-4	.500	0-0	.000	2-2	1.000	1	1	2	8.7	4	0	2	1	3	6	16.7
11/25/23	VS. NORTHERN IOWA	*	20:03	2-9	.222	0-0	.000	0-0	.000	0	3	3	7.9	4	2	3	1	0	4	14.9
11/29/23	AT NC STATE	*	32:04	6-14	.429	0-0	.000	2-2	1.000	3	4	7	7.8	3	1	3	5	1	14	14.8
12/03/23	LOUISIANA TECH	*	35:21	15-20	.750	0-0	.000	3-8	.375	6	0	6	7.6	2	1	4	2	8	33	16.8
12/07/23	AT BUTLER	*	35:54	3-8	.375	0-0	.000	1-3	.333	5	4	9	7.7	2	0	1	1	3	7	15.8
11/17/23	LIPSCOMB	*	25:08	4-10	.400	0-0	.000	1-2	.500	5	7	12	8.1	3	1	2	0	2	9	15.2
12/20/23	DAYTON	*	33:51	5-9	.556	0-0	.000	1-2	.500	4	11	15	8.7	2	3	5	6	1	11	14.8
12/29/23	FAIRLEIGH DICKINSON	*	18:58	5-7	.714	0-0	.000	4-4	1.000	3	4	7	8.5	2	0	3	0	0	14	14.8
12/31/23	RADFORD	*	27:52	6-9	.667	0-0	.000	0-0	.000	4	5	9	8.6	2	4	5	1	3	12	14.6
01/04/24	AT MISSISSIPPI STATE	*	39:04	4-11	.364	0-0	.000	1-1	1.000	0	3	3	8.2	3	3	3	3	2	9	14.2
01/07/24	FLORIDA	*	22:15	2-8	.250	0-0	.000	4-6	.667	3	4	7	8.1	5	1	3	1	1	8	13.8
01/11/24	AT KENTUCKY	*	21:07	3-8	.375	0-0	.000	2-2	1.000	3	3	6	8.0	3	1	2	1	1	8	13.5
01/14/23	MISSOURI	*	21:45	3-6	.500	0-0	.000	3-3	1.000	2	5	7	7.9	0	0	1	2	0	9	13.2
01/18/24	AUBURN	*	33:20	3-6	.500	0-0	.000	2-3	.667	1	2	3	7.7	5	1	1	4	1	8	12.9
01/21/24	AT TENNESSEE	*	35:58	3-9	.333	0-0	.000	2-2	1.000	3	3	6	7.6	1	1	5	1	2	8	12.7
01/28/24	AT SOUTH CAROLINA																			
02/01/24	OLE MISS																			
02/05/24	ALABAMA																			
02/08/24	LSU																			
02/11/24	AT GEORGIA																			
02/15/24	AT TEXAS A&M																			
02/18/24	TENNESSEE																			
02/25/24	AT ARKANSAS																			
02/29/24	AT MISSOURI																			
03/03/24	GEORGIA																			
TOTAL		5	73:01	101-194	.521	0-0	.000	52-80	.650	64	88	152	7.6	50	30	54	36	38	254	12.7
<u> </u>				202 201				52 00			- 50	172				<u> </u>			201	

CAREER STATS 3FG 3FGA 3PCT FT FTA PCT OFF DEF TOT AVG PF FO YEAR GP GS MIN AVG FG FGA PCT AST TO BLK STL PTS AVG 2021-22 35 8 708 20.2 104 224 .464 0 0 .000 58 85 .682 113 117 230 6.6 87 2 26 57 19 26 266 7.6 2022-23 31 31 798 25.7 136 294 .463 .000 72 114 .632 45 25 344 11.1 0 1 <u>91 137</u> 228 7.4 87 5 35 67 254 2023-24 20 20 573 28.7 101 194 .521 .000 54 36 38 12.7 0 0 <u>52 80 .650</u> 64 88 152 7.6 50 2 30 TOTAL 86 59 2079 24.2 341 712 .479 0 1 .000 182 279 .652 268 342 610 7. 224 9 91 178 100 89 864 10.0

GAME RECAPS

42.93 0.03 503 29.43 33.33 503 47.49 60.03 753 42.13 28.63 503 40.63 33.33 58.33 6-14 0-3 1-2 5-17 2-6 1-2 9-19 3-5 3-4 8-19 2-7 2-4 28-65 7-21

44.4% 22.2% 0% 45.5% 50.0% 58.8% 50.0% 50.0% 50.0% 41.7% 42.9% 0% 48.3% 39.3%

FG% 3PT% FT% FG% 3PT% FG% 3PT% FG% 3PT% FT% FG% 3PT%

FG% 3PT% FT% FG% 3PT% FG% 3PT% FT% FG% 3PT% FT% AFG% 3PT% 8-18 2-9 0-0 5-11 2-4 0-2 10-17 4-8 1-2 5-12 3-7 0-0 28-58 11-28

0	ame 1 - Ke	nn	esa	aw	St	at	e -	V	٧, 9	98	-5	1							
Kenn	esaw St 51	Re	cord: 0)-1															
			FG	3P	FT		unds	Fou		AS	то	ST		cks	+/-	Г		ng By Pe	
	Name Lavia Hood F	Min 17:56	M-A 1-3	M-A 0-0	M-A	OR DE		PF 4	FD	-	3	-	BS	BA		12	st FG%	4-15	26.7%
4							4			0		1	1	0	-30		3PT% FT%	0-0	0.0%
24	Prencis Harden F		3-8	0-0	2-2	1 4	5	3	1 8	2	1	0	0	1	-4				
	Carly Hooks G	20:10	3-9						1 6		3	0		0	-13	2'	nd FG%	9-18	50.0%
3	Lee Lee Willis G	26:26	3-11	2-3	1-3	0 2	2	2	6 8	2	5	1	0	0	-38		3PT%	3-4	75.0%
21	Keyarah Berry G	28:02	6-14		1-2	3 4 2 1	3	1		0	3		0	2			FT%	0-0	0%
2	Trynce Taylor	14:12	2-3	0-0	0-1							0	0		-30	3'	rd FG%	3-14	21.4%
15	Morgan Dillard	09:39	2-2	0-0	0-0	0 0	0	0	0 4	0	1	0	0	0	-2		3PT%	0-3	0.0%
0	Kailyn Fields	08:57	0-2	0-1	0-0	0 0	0	0	0 0	0	2	0	0	1	-10		FT%	2-5	40%
11	Laura Toffali	13:40	0-3	0-1	2-4	1 0	1	0	2 2	0	3	0	0	1	-34	41	th FG%	5-16	31.3%
22	Kyndall Golden	16:49	0-1	0-0	0-0	3 2	5	3	1 0	0	0	0	1	0	-18		3PT%	0-5	0.0%
12	Sophia Rueppell	13:06	0-3	0-3	0-0	1 2	3	1	0 0	0	0	0	0	0	-4		FT%	4-5	80%
32	Kayla Massop	08:05	1-2	0-0	0-0	2 1	3	3	0 2	1	0	0	0	1	-10	G	M FG%	21-63	33.3%
45	Taylor Cullinan	05:16	0-2	0-2	0-0	0 0	0	0	0 0	0	0	0	0	0	з		3PT%	3-12	25.0%
5	Tania Allen	02:33	0-0	0-0	0-0	1 0	1	3	0 0	0	0	1	0	0	-5		FT%	6-12	50.0%
Tear						2 3	5		0		3					-	Dead I	Ball Rebo	ounds: 4, 0
Tota	ls		21-63	3-12	6-12	18 24	42	26	14 51	8	24	з	з	6	-47				
Vand	erbilt - 98	Re	cord: 1	-0															
			FG	3P	FT	Bel	ound	s Fr	ouls				BI	ocks		Г	Shootir	na By Pa	eriod
NO.	Name	Min	FG M-A	3P M-A	FT M-A		DR TO		FD T	PA	s то	ST	BI BS	OCKS BA	+/-	12	Shootir st FG%	ng By Pe 11-18	eriod 61.1%
NO. 35	Name Sacha Washington F	Min 19:37							FD	P A:		0 ST			*/- 25	1'			
			M-A	M-A	M-A	OR	DR TO	T PF	FD	6 0			BS	BA		1'	st FG%	11-18	61.1%
35	Sacha Washington F	19:37	M-A 5-7	M-A 0-0	M-A 6-9	OR 2	DR ТО 4 б	T PF	FD 6 1 4 1	6 0	0	0	BS 0	ва 0	25	ľ	st FG% 3PT%	11-18 3-4	61.1% 75.0%
35 3	Sacha Washington F Jordyn Cambridge G	19:37 21:29	M-A 5-7 2-7	M-A 0-0 1-1	M-A 6-9 6-6	0R 2 2	DR TO 4 6 2 4	т рғ 0	FD 6 1 1 1 1 1 1 1 1 1 1 1 1 1 1 1 1 1 1	6 0 1 7 3 2	0 2 2	0	вs 0	ва 0 1	25 35	ľ	st FG% 3PT% FT%	11-18 3-4 6-8	61.1% 75.0% 75%
35 3 11	Sacha Washington F Jordyn Cambridge G Jordyn Oliver G	19:37 21:29 22:44	M-A 5-7 2-7 4-5	M-A 0-0 1-1 0-0	M-A 6-9 6-6 0-0	0R 2 2 0	DR TO 4 6 2 4 4 4	т рғ 0 1	FD 6 1 1 1 1	6 0 1 7 3 2	0223	051	85 0 0 1	BA 0 1 0	25 35 28	ľ	at FG% 3PT% FT% nd FG%	11-18 3-4 6-8 11-19	61.1% 75.0% 75% 57.9%
35 3 11 23	Sacha Washington F Jordyn Cambridge G Jordyn Oliver G Iyana Moore G	19:37 21:29 22:44 19:20	M-A 5-7 2-7 4-5 4-8	M-A 0-0 1-1 0-0 2-4	M-A 6-9 6-6 0-0 1-1	0R 2 2 0 1	DR TO 4 6 2 4 4 4 1 2	т ря 0 1 1 3	FD 6 1 1 1 1 1 1 1 1 1 1 1 1 1 1 1 1 1 1	6 0 1 7 3 2 1 3	0 2 2 3 0	0 5 1	BS 0 1 0	BA 0 1 0 0	25 35 28 40	2'	at FG% 3PT% FT% nd FG% 3PT%	11-18 3-4 6-8 11-19 3-7	61.1% 75.0% 75% 57.9% 42.9% 83.3%
35 3 11 23 24	Sacha Washington F Jordyn Cambridge G Jordyn Oliver G Iyana Moore G Aga Makurat G	19:37 21:29 22:44 19:20 22:51	M-A 5-7 2-7 4-5 4-8 2-5	M-A 0-0 1-1 0-0 2-4 2-5	M-A 6-9 6-6 0-0 1-1 2-2	OR 2 2 0 1 0	DR TO 4 6 2 4 4 4 1 2 2 2	T PF 0 1 1 3 3	FD 6 1 1 1 1 1 1 1 1 1 1 1 1 1 1 1 1 1 1	6 0 1 7 3 2 1 3 3 3	0 2 3 0 0	0 5 1 1 2	85 0 1 0 2	BA 0 1 0 0 0	25 35 28 40 16	2'	et FG% 3PT% FT% d FG% 3PT% FT%	11-18 3-4 6-8 11-19 3-7 10-12 6-16	61.1% 75.0% 75% 57.9% 42.9% 83.3% 37.5%
35 3 11 23 24 13	Sacha Washington F Jordyn Cambridge G Jordyn Oliver G Iyana Moore G Aga Makurat G Justine Pissott	19:37 21:29 22:44 19:20 22:51 18:15	M-A 5-7 2-7 4-5 4-8 2-5 4-10	M-A 0-0 1-1 0-0 2-4 2-5 3-6	M-A 6-9 6-6 0-0 1-1 2-2 1-2	OR 2 2 0 1 0 1 0	DR TO 4 6 2 4 4 4 1 2 2 2 0 1	T PF 0 1 3 3 0	FD 6 1 6 1 0 1 1 1 3 1 1 1	6 0 1 7 3 2 1 3 3 3 2 0	0 2 2 3 0 0	0 5 1 1 2 0	BS 0 1 0 2 0	BA 0 1 0 0 0 0	25 35 28 40 16 29	2'	et FG% 3PT% FT% d FG% 3PT% FT%	11-18 3-4 6-8 11-19 3-7 10-12	61.1% 75.0% 75% 57.9% 42.9% 83.3%
35 3 11 23 24 13 4	Sacha Washington F Jordyn Cambridge G Jordyn Oliver G Iyana Moore G Aga Makurat G Justine Pissott Madison Greene	19:37 21:29 22:44 19:20 22:51 18:15 18:07	M-A 5-7 2-7 4-5 4-8 2-5 4-10 4-9	M-A 0-0 1-1 0-0 2-4 2-5 3-6 1-3	M-A 6-9 6-6 0-0 1-1 2-2 1-2 1-2 0-0	OR 2 2 0 1 0 1 0 1 0	DR TO 4 6 2 4 4 4 1 2 2 2 0 1 2 2	т ря 0 1 1 3 3 0 1	FD 6 1 4 1 0 1 1 1 3 1 5 1	6 0 1 7 3 2 1 3 3 3 2 0 9 0	0 2 3 0 0 1	0 5 1 1 2 0 2	BS 0 1 0 2 0 0	BA 0 1 0 0 0 0 0 2	25 35 28 40 16 29 24	2 ¹ 3 ¹	at FG% 3PT% FT% 3PT% FT% FT% 3PT% FT% FT%	11-18 3-4 6-8 11-19 3-7 10-12 6-16 1-4 4-5	61.1% 75.0% 75% 57.9% 42.9% 83.3% 37.5% 25.0% 80%
35 3 11 23 24 13 4 12	Sacha Washington F Jordyn Cambridge G Jordyn Oliver G Iyana Moore G Aga Makurat G Justine Pissott Madison Greene Khamil Pierre	19:37 21:29 22:44 19:20 22:51 18:15 18:07 16:27	M-A 5-7 2-7 4-5 4-8 2-5 4-10 4-9 5-9	M-A 0-0 1-1 0-0 2-4 2-5 3-6 1-3 0-0	M-A 6-9 6-6 0-0 1-1 2-2 1-2 1-2 0-0 4-5	OR 2 2 0 1 0 1 0 1 0 1	DR TO 4 6 2 4 4 4 1 2 2 2 0 1 2 2 0 1 2 2 5 6	T PF 0 1 3 3 0 1 4	FD 6 1 4 1 0 1 1 1 3 1 1 1 5 1 4	6 0 1 7 3 2 1 3 3 3 2 0 9 0 4 0	0 2 3 0 0 1	0 5 1 1 2 0 2 0	BS 0 1 2 0 0 0 2	BA 0 1 0 0 0 0 2 0	25 35 28 40 16 29 24 20	2 ¹ 3 ¹	at FG% 3PT% FT% 3PT% FT% FT% d FG% 3PT% FT% th FG%	11-18 3-4 6-8 11-19 3-7 10-12 6-16 1-4 4-5 3-13	61.1% 75.0% 75% 57.9% 42.9% 83.3% 37.5% 25.0% 80% 23.1%
35 3 11 23 24 13 4 12 5	Sacha Washington F Jordyn Cambridge G Jordyn Oliver G Iyana Moore G Aga Makurat G Justine Pissott Madison Greene Khamil Pierre Ryanne Allen	19:37 21:29 22:44 19:20 22:51 18:15 18:07 16:27 14:51	M-A 5-7 2-7 4-5 4-8 2-5 4-10 4-9 5-9 1-4	M-A 0-0 1-1 0-0 2-4 2-5 3-6 1-3 0-0 1-3	M-A 6-9 6-6 0-0 1-1 2-2 1-2 0-0 4-5 6-6	OR 2 2 0 1 0 1 0 1 0 1 3	DR TO 4 6 2 4 4 4 1 2 2 2 0 1 2 2 5 6 3 6	T PF 0 1 3 3 0 1 4 1	FD 6 1 4 1 0 4 1 1 1 1 3 1 1 1 5 1 4 1 9	6 0 1 7 3 2 1 3 3 3 2 0 9 0 4 0 9 4	0 2 2 3 0 0 1 0 0 0 0	0 5 1 1 2 0 2 0 0	BS 0 1 2 0 0 2 0 0 2 0	BA 0 1 0 0 0 0 2 0 0 0	25 35 28 40 16 29 24 20 15	2 ¹ 3 ¹	at FG% 3PT% FT% FT% 3PT% FT% 4 5G% 3PT% 5T% 3PT%	11-18 3-4 6-8 11-19 3-7 10-12 6-16 1-4 4-5 3-13 3-9	61.1% 75.0% 75% 57.9% 42.9% 83.3% 37.5% 25.0% 80% 23.1% 33.3%
35 3 11 23 24 13 4 12 5 2	Sacha Washington F Jordyn Cambridge G Jordyn Oliver G Iyana Moore G Aga Makurat G Justine Pissott Madison Greene Khamil Pierre Ryanne Allen Jada Brown	19:37 21:29 22:44 19:20 22:51 18:15 18:07 16:27 14:51 14:53	M-A 5-7 2-7 4-5 4-8 2-5 4-10 4-9 5-9 1-4 0-1	M-A 0-0 1-1 0-0 2-4 2-5 3-6 1-3 0-0 1-3 0-1	M-A 6-9 6-6 0-0 1-1 2-2 1-2 0-0 4-5 6-6 0-0	OR 2 2 0 1 0 1 0 1 0 1 3 0	DR TO 4 6 2 4 4 4 1 2 2 2 0 1 2 2 5 6 3 6 1 1	T PF 0 1 1 3 3 0 1 4 1 1	FD 6 1 1 1 1 1 1 1 1 1 1 1 1 1 1 1 1 1 1	6 0 1 7 3 2 1 3 3 3 2 0 9 0 4 0 9 4 0 1	0 2 2 3 0 0 1 0 0 0 0 0 0 0	0 5 1 1 2 0 2 0 0 0 0	BS 0 1 2 0 2 0 2 0 0 2 0 0 0 0 0 0 0	BA 0 1 0 0 0 2 0 0 0 0 0 0	25 35 28 40 16 29 24 20 15 1	2 ¹ 3 ¹ 4 ¹	at FG% 3PT% FT% 3PT% FT% FT% 4 5G% 3PT% FT% 5F%	11-18 3-4 6-8 11-19 3-7 10-12 6-16 1-4 4-5 3-13 3-9 6-6	61.1% 75.0% 75% 57.9% 42.9% 83.3% 37.5% 25.0% 80% 23.1% 33.3% 100%
35 3 11 23 24 13 4 12 5 2 21 14	Sacha Washington F Jordyn Oranbridge G Jordyn Oliver G Aga Makurat G Aga Makurat G Madison Greene Khamil Pierre Ryanne Allen Jada Brown Bella LaChance Aiyana Mitchell	19:37 21:29 22:44 19:20 22:51 18:15 18:07 16:27 14:51 14:53 08:53	M-A 5-7 2-7 4-5 4-8 2-5 4-10 4-9 5-9 1-4 0-1 0-1	M-A 0-0 1-1 0-0 2-4 2-5 3-6 1-3 0-0 1-3 0-0 1-3 0-1 0-1	M-A 6-9 6-6 0-0 1-1 2-2 1-2 0-0 4-5 6-6 0-0 4-5 6-6 0-0 0-0	OR 2 2 0 1 0 1 0 1 3 0 0 0 0 0	DR TO 4 6 2 4 4 4 1 2 2 2 0 1 2 2 5 6 3 6 1 1 0 0	T PF 0 1 3 3 0 1 4 1 1 0	FD 6 1 4 1 0 1 1 1 1 1 3 1 1 1 5 1 4 1 0 1 0 1 0 1 0 1 0 1	6 0 1 7 3 2 1 3 3 3 2 0 4 0 4 0 4 0 1 1 2 0 4 0 1 1 2 0 0 1 1 0 1 0 1 0 0 0 0 0 0 0 0	0 2 2 3 0 0 1 0 0 0 0 0 0 0	0 5 1 2 0 2 0 0 0 1	BS 0 1 2 0 0 2 0 0 1	BA 0 1 0 0 0 2 0 0 0 0 0 0 0 0	25 35 28 40 16 29 24 20 15 1 -3	2 ¹ 3 ¹ 4 ¹	at FG% 3PT% FT% FT% FT% FT% FT% FT% FT% FT% FT%	11-18 3-4 6-8 11-19 3-7 10-12 6-16 1-4 4-5 3-13 3-9 6-6 31-66	61.1% 75.0% 75% 57.9% 42.9% 83.3% 37.5% 25.0% 80% 23.1% 33.3% 100% 47.0%
35 3 11 23 24 13 4 12 5 2 21	Sacha Washington F Jordyn Cambridge C Jordyn Oliver G G Aga Makurat G Aga Makurat G Madison Greene Khami Pierre Ryanne Allen Jada Brown Bella LaCharce Aiyana Mitchell n	19:37 21:29 22:44 19:20 22:51 18:15 18:07 16:27 14:51 14:53 08:53	M-A 5-7 2-7 4-5 4-8 2-5 4-10 4-9 5-9 1-4 0-1 0-1	M-A 0-0 1-1 0-0 2-4 2-5 3-6 1-3 0-0 1-3 0-0 1-3 0-1 0-1 0-0	M-A 6-9 6-6 0-0 1-1 2-2 1-2 1-2 6-6 0-0 4-5 6-6 0-0 0-0 0-0 0-0 0-0	OR 2 2 0 1 0 1 0 1 0 1 3 0 0 0	DR TO 4 6 2 4 4 4 1 2 2 2 0 1 2 2 5 6 3 6 1 1 0 0 0 0 2 5	T PF 0 1 3 3 0 1 4 1 1 0 0	FD 6 1 1 1 1 1 1 1 1 1 1 1 1 1 1 1 1 1 1	6 0 1 7 3 2 1 3 3 3 2 0 4 0 4 0 4 0 1 1 2 0 4 0 1 1 2 0 4 0 1 1 2 0 4 0 1 1 2 0 1 2 1 3 3 3 2 0 0 4 0 0 4 0 0 1 1 1 1 1 1 1 1 1 1 1 1 1 1	0 2 2 3 0 0 1 0 0 0 0 0 0 1 0 0 0 0 1 0 0 0 0	0 5 1 2 0 2 0 0 0 1	BS 0 1 0 2 0 0 2 0 0 1 0 0 1 0	BA 0 1 0 0 0 2 0 0 0 0 0 0 0 0	25 35 28 40 16 29 24 20 15 1 -3	2 ¹ 3 ¹ 4 ¹	at FG% 3PT% FT% and FG% 3PT% FT% aPT% FT% SPT% SPT% MMFG% 3PT%	11-18 3-4 6-8 11-19 3-7 10-12 6-16 1-4 4-5 3-13 3-9 6-6 31-66 10-24	61.1% 75.0% 75% 57.9% 42.9% 83.3% 37.5% 25.0% 80% 23.1% 33.3% 100% 47.0% 41.7%
35 3 11 23 24 13 4 12 5 2 11 14 Tear	Sacha Washington F Jordyn Cambridge C Jordyn Oliver G G Aga Makurat G Aga Makurat G Madison Greene Khami Pierre Ryanne Allen Jada Brown Bella LaCharce Aiyana Mitchell n	19:37 21:29 22:44 19:20 22:51 18:15 18:07 16:27 14:51 14:53 08:53	M-A 5-7 2-7 4-5 4-8 2-5 4-10 4-9 5-9 1-4 0-1 0-1 0-0	M-A 0-0 1-1 0-0 2-4 2-5 3-6 1-3 0-0 1-3 0-0 1-3 0-1 0-1 0-0	M-A 6-9 6-6 0-0 1-1 2-2 1-2 1-2 6-6 0-0 4-5 6-6 0-0 0-0 0-0 0-0 0-0	OR 2 2 0 1 0 1 0 1 3 0 0 0 3 3	DR TO 4 6 2 4 4 4 1 2 2 2 0 1 2 2 5 6 3 6 1 1 0 0 0 0 2 5	T PF 0 1 3 3 0 1 4 1 1 0 0	FD 6 1 6 1 1 4 1 1 1 3 1 1 1 5 1 6 1 7	6 0 1 7 3 2 1 3 3 3 2 0 4 0 4 0 4 0 1 1 2 0 4 0 3 1 3 3 3 3 3 3 3 3 3 3 3 3 3 3	0 2 2 3 0 0 1 0 0 0 0 0 0 0 0 0 0 0 0 0 0 0 0	0 5 1 2 0 2 0 0 0 1 0 1 0 1 2	BS 0 1 0 2 0 0 2 0 0 1 0 0 1 0 0 0 0 0 0 0	BA 0 1 0 0 0 2 0 0 0 0 0 0 0 0 0 0 0 0 0 0	25 35 28 40 16 29 24 20 15 1 -3 5 47	2 ¹ 3 ¹ 4 ¹	at FG% 3PT% FT% FT% 3PT% FT% Ad FG% 3PT% FT% FT% FT% FT% FT% FT%	11-18 3-4 6-8 11-19 3-7 10-12 6-16 1-4 4-5 3-13 3-9 6-6 31-66 10-24 26-31	61.1% 75.0% 75% 57.9% 42.9% 83.3% 37.5% 25.0% 80% 23.1% 33.3% 100% 47.0%
35 3 11 23 24 13 4 12 5 2 11 14 Tear	Sacha Washington F F Jordyn Camkrige C Jordyn Oliver C Jordyn Oliver C Aga Makurat G Justine Pisoto Khamil Pierre Ryanne Alten Jada Brown Bella LaChance Alyana Mitchell n Is	19:37 21:29 22:44 19:20 22:51 18:15 18:07 16:27 14:51 14:53 08:53 02:33	M-A 5-7 2-7 4-5 4-8 2-5 4-10 4-9 5-9 1-4 0-1 0-1 0-0 31-66	M-A 0-0 1-1 0-0 2-4 2-5 3-6 1-3 0-0 1-3 0-0 1-3 0-1 0-1 0-0	M-A 6-9 6-6 0-0 1-1 2-2 1-2 1-2 6-6 0-0 4-5 6-6 0-0 0-0 0-0 0-0 0-0	OR 2 2 0 1 0 1 0 1 3 0 0 0 3 3	DR TO 4 6 2 4 4 4 1 2 2 2 0 1 2 2 5 6 3 6 1 1 0 0 0 0 2 5	T PF 0 1 3 3 0 1 4 1 1 0 0	FD 6 1 6 1 1 4 1 1 1 3 1 1 1 5 1 6 1 7	6 0 1 7 3 2 1 3 3 3 2 0 4 0 4 0 4 0 1 1 2 0 4 0 3 1 3 3 3 3 3 3 3 3 3 3 3 3 3 3	0 2 2 3 0 0 1 0 0 0 0 0 0 0 0 0 0 0 0 0 0 0 0	0 5 1 2 0 2 0 0 0 1 0 1 0 1 2	BS 0 1 0 2 0 0 2 0 0 1 0 0 1 0 0 0 0 0 0 0	BA 0 1 0 0 0 2 0 0 0 0 0 0 0 0 0	25 35 28 40 16 29 24 20 15 1 -3 5 47	2 ¹ 3 ¹ 4 ¹	at FG% 3PT% FT% FT% 3PT% FT% Ad FG% 3PT% FT% FT% FT% FT% FT% FT%	11-18 3-4 6-8 11-19 3-7 10-12 6-16 1-4 4-5 3-13 3-9 6-6 31-66 10-24 26-31	61.1% 75.0% 75% 57.9% 42.9% 83.3% 37.5% 25.0% 80% 23.1% 33.3% 100% 47.0% 83.9%
35 311 23 24 13 4 12 5 2 21 14 Tear Tota	Sacha Wushington F F Jordyn Camtridige G Jordyn Oliver G Aga Makurat G Madison Greene Khamil Pierre Ryarne Allen Jadis Brown con Alyana Mitchell n Is Kenn	19:37 21:29 22:44 19:20 22:51 18:15 18:05 18:07 14:51 14:53 08:53 02:33 Vandy	M-A 5-7 2-7 4-5 4-8 2-5 4-10 4-9 5-9 1-4 0-1 0-1 0-0 31-66	M-A 0-0 1-1 0-0 2-4 2-5 3-6 1-3 0-0 1-3 0-0 1-3 0-1 0-1 0-0	MA 6-9 6-6 0-0 1-1 2-2 1-2 1-2 1-2 0-0 4-5 6-6 0-0 0-0 0-0 26-31	OR 2 2 0 1 0 1 0 1 3 0 0 0 3 3	DR TO 4 6 2 4 4 4 1 2 2 2 0 1 2 2 5 6 3 6 1 1 0 0 2 5 26 39	T PF 0 1 3 3 0 1 4 1 1 0 0	FD 6 1 4 1 0 4 1 1 1 1 3 1 1 1 5 1 6 1 1 1 1 1 5 1 0 1 0 1 0 1 0 1 5 25 9 Te	6 0 1 7 3 2 1 3 3 3 2 0 0 0 4 0 9 4 0 1 1 0 2 0 0 0 0 0 0 0 0 0 0 0 0 0 0	0 2 2 2 2 2 2 2 3 3 0 0 1 0 0 0 1 0 0 0 1 0 0 0 1 0 0 0 1 0 0 0 1 0 0 0 1 0 0 0 1 0 0 0 1 0 0 0 1 0 0 0 1 0 0 0 1 0 0 0 0 1 0	0 5 1 1 2 0 2 0 0 0 0 1 0 0 1 1 0 0 1 2 0 0 0 1 1 0 0 1 1 1 2 0 0 0 0	BS 0 0 1 0 2 0 0 0 2 0 0 0 1 0 0 1 0 0 0 1 5 6 8 Mod	BA 0 1 0 0 0 2 0 0 0 0 0 0 0 0 0 0 0 0 0 0	25 35 28 40 16 29 24 20 15 1 -3 5 47	2 ¹ 3 ¹ 4 ¹	at FG% 3PT% FT% FT% 3PT% FT% Ad FG% 3PT% FT% FT% FT% FT% FT% FT%	11-18 3-4 6-8 11-19 3-7 10-12 6-16 1-4 4-5 3-13 3-9 6-6 31-66 10-24 26-31	61.1% 75.0% 75% 57.9% 42.9% 83.3% 37.5% 25.0% 80% 23.1% 33.3% 100% 47.0% 83.9%
35 3 11 23 24 13 4 12 5 2 14 14 Tear Tota Bigg	Sacha Washington F Jordyn Cambridge O Jordyn Oliver G Aga Makurat Juaisten Ferenen Kinami Pierren Ryanne Alten Jada Brown Bola LaChance Ajyana Michell n fis	19:37 21:29 22:44 19:20 22:51 18:15 18:07 16:27 14:51 14:53 08:53 02:33	M-A 5-7 2-7 4-5 4-8 2-5 4-10 4-9 5-9 1-4 0-1 0-1 0-0 31-66	MA 0-0 1-1 0-0 2-4 2-5 3-6 1-3 0-0 1-3 0-1 0-1 0-1 0-0 5 10-24	M-A 6-9 6-6 0-0 1-1 2-2 1-2 0-0 4-5 6-6 0-0 0-0 0-0 0-0 0-0 0-0	OR 2 2 0 1 0 1 0 1 0 1 3 0 0 0 3 13	DR TO 4 6 2 4 4 4 1 2 2 2 0 1 2 2 5 6 3 6 1 1 0 0 2 5 26 39 nn Varianti Vari	T PF 0 1 1 3 3 0 1 4 1 1 0 0 1 5 0 1 5 0 1 5	FD 6 1 4 1 0 4 1 1 1 1 3 1 1 1 5 1 6 1 1 1 1 1 5 1 0 1 0 1 0 1 0 1 5 25 9 Te	6 0 1 7 3 2 1 3 3 3 2 0 0 0 4 0 9 4 0 1 1 0 2 0 0 0 0 0 0 0 0 0 0 0 0 0 0	0 0 0 0 0 0 0 0 0 0 0 0 0 0 0 0 0 0 0	0 5 1 1 2 0 0 0 0 0 1 0 0 1 2 0 0 0 0 1 1 2 0 0 0 0	BS 0 0 1 0 2 0 0 0 2 0 0 0 1 0 0 0 1 0 0 0 0	BA 0 1 0 0 0 2 0 0 0 0 0 0 0 0 0 0 0 0 0 0	25 35 28 40 16 29 24 20 15 1 -3 5 47	2 ¹ 3 ¹ 4 ¹	at FG% 3PT% FT% FT% 3PT% FT% Ad FG% 3PT% FT% FT% FT% FT% FT% FT%	11-18 3-4 6-8 11-19 3-7 10-12 6-16 1-4 4-5 3-13 3-9 6-6 31-66 10-24 26-31	61.1% 75.0% 75% 57.9% 42.9% 83.3% 37.5% 25.0% 80% 23.1% 33.3% 100% 47.0% 83.9%
35 3 11 23 24 13 4 12 5 2 14 14 Tear Tota Bigg	Sacha Washington F Jordyn Cambridge O Jordyn Oliver Co Jordyn Oliver Co Aga Makurat Marlson Greene Khami Pierre Ryanna Allen Jada Brown Bela LaChance Alyana Michell n is Externa (2 (149201) 5	19:37 21:29 22:44 19:20 22:51 18:15 18:07 14:51 14:53 08:53 02:33 Vandy	M-A 5-7 2-7 4-5 4-8 2-5 4-8 2-5 4-10 4-9 5-9 1-4 0-1 0-1 0-1 0-1 0-0 31-66	M-A 0-0 1-1 0-0 2-4 2-5 3-6 1-3 0-0 1-3 0-1 0-1 0-1 0-0 0-0 5 10-24	M-A 6-9 6-6 0-0 1-1 2-2 1-2 0-0 4-5 6-6 0-0 0-0 0-0 0-0 0-0 0-0	08 2 2 0 1 0 1 0 1 3 0 0 0 3 13 Ke	DR TO 4 6 2 4 4 4 1 2 2 2 0 1 2 2 0 1 2 5 6 3 1 1 0 0 2 5 6 3 6 1 2 26 3 6 1 1 0 0 2 5 6 3 6 3	T PF 0 1 1 3 3 0 1 4 1 1 0 0 1 5 1 5 0 1 5 1 5 0 1 5 1 5 0 1 1 1 1	FD 6 1 4 1 0 1 1 1 1 1 3 1 1 1 5 1 4 1 0 1 0 1 0 1 0 1 0 1 0 1 0 1 0	6 0 1 7 3 2 1 3 3 3 2 0 9 0 4 0 1 1 3 3 2 0 9 0 4 0 1 1 2 0 0 0 0 1 1 3 2 0 0 0 0 0 0 0 0 0 0 0 0 0 0 0	 0 2 2 3 0 0 1 0 0 1 0 0 1 0 0 1 1 0 0 1 1 0 0 1 1 0 0 1 1 0 0 1 0 0 1 0 0 0 1 0 0	0 5 1 1 2 0 2 0 0 0 1 2 0 0 0 1 1 2 0 0 0 1 1 2 0 0 0 1 1 2 0 0 0 1 1 2 0 0 0 1 1 1 2 0 0 0 1 1 1 2 0 0 1 1 1 1	BS 0 0 1 0 2 0 0 0 1 0 0 1 0 0 1 0 0 0 1 0 0 0 1 0 0 0 1 0	BA 0 1 0 0 0 0 0 0 0 0 0 0 0 0 0 0 0 0 0	25 35 28 40 16 29 24 20 15 1 -3 5 47	2 ¹ 3 ¹ 4 ¹	at FG% 3PT% FT% FT% 3PT% FT% Ad FG% 3PT% FT% FT% FT% FT% FT% FT%	11-18 3-4 6-8 11-19 3-7 10-12 6-16 1-4 4-5 3-13 3-9 6-6 31-66 10-24 26-31	61.1% 75.0% 75% 57.9% 42.9% 83.3% 37.5% 25.0% 80% 23.1% 33.3% 100% 47.0% 83.9%
35 3 11 23 24 13 4 12 5 2 21 14 Tear Tota Bigg Best	Sacha Washington F Jordyn Cambridge O Jordyn Oliver Co Jordyn Oliver Co Aga Makurat Marlson Greene Khami Pierre Ryanna Allen Jada Brown Bela LaChance Alyana Michell n is Externa (2 (149201) 5	19:37 21:29 22:44 19:20 22:51 18:15 18:07 14:51 14:53 08:53 02:33 Vandy 1 (3 rd 3:	M-A 5-7 2-7 4-5 4-8 2-5 4-8 2-5 4-10 4-9 5-9 1-4 0-1 0-1 0-1 0-0 31-66	M-A 0-0 1-1 0-0 2-4 2-5 3-6 1-3 0-0 1-3 0-1 0-1 0-1 0-0 8 10-24	M-A 6-9 6-6 0-0 1-1 2-2 1-2 0-0 4-5 6-6 0-0 0-0 0-0 0-0 0-0 0-0 0-0	OR OR 2 2 2 0 1 0 1 0 1 0 0 0 0 0 3 3 13 Ke 5 3	DR TO 4 6 2 4 4 4 1 2 2 2 0 1 2 2 0 1 2 2 0 1 2 2 3 6 1 1 0 0 2 5 6 3 6 3 2 5 6 3 6 3 6 3 6 3 7 5 6 3 6 3 7 5 6 3 7 5 6 3 7 4	T PFF 0 0 1 1 3 3 0 1 4 1 1 0 0 15 mdy 8 8	FD 6 1 4 1 0 4 1 1 1 1 3 1 1 1 5 1 6 1 1 1 1 1 5 1 0 1 0 1 0 1 0 1 5 25 9 Te	6 0 1 7 3 2 1 3 3 3 2 0 9 0 4 0 1 1 3 3 3 3 2 0 9 0 4 0 1 1 2 0 0 0 0 1 1 3 1 3 3 3 3 3 3 3 2 0 0 0 0 0 0 0 0 0 0 0 0 0 0 0	0 0 0 2 2 2 2 2 3 3 3 0 0 0 1 1 1 0 0 0 0 1 1 1 0 0 0 0	0 5 1 1 2 0 0 0 0 0 1 0 0 1 2 0 0 0 0 1 1 2 0 0 0 0	BS 0 0 1 0 2 0 0 0 2 0 0 0 1 0 0 0 1 0 0 0 0	BA 0 1 0 0 0 0 0 0 0 0 0 0 0 0 0 0 0 0 0	25 35 28 40 16 29 24 20 15 1 -3 5 47	2 ¹ 3 ¹ 4 ¹	at FG% 3PT% FT% FT% 3PT% FT% Ad FG% 3PT% FT% FT% FT% FT% FT% FT%	11-18 3-4 6-8 11-19 3-7 10-12 6-16 1-4 4-5 3-13 3-9 6-6 31-66 10-24 26-31	61.1% 75.0% 75% 57.9% 42.9% 83.3% 37.5% 25.0% 80% 23.1% 33.3% 100% 47.0% 83.9%
35 3 11 23 24 13 4 12 5 2 1 14 Tear Tota Bigg Best	Sacha Washington F Jordyn Cambridge C Jordyn Oliver C Aga Makurat O Justine Piscott Madison Greene Mata Brown Bella LaChance Alyana Mitchell n 2 (1 ⁴¹⁹ 501) 5 Soroing Rung (2 ⁴¹⁵ 54) 1	19:37 21:29 22:44 19:20 22:51 18:15 18:07 14:51 14:53 08:53 02:33 Vandy 1 (3 rd 3:	M-A 5-7 2-7 4-5 4-8 2-5 4-10 4-9 5-9 1-4 0-1 0-1 0-0 31-66 (18)	M-A 0-0 1-1 0-0 2-4 2-5 3-6 1-3 0-0 1-3 0-1 0-1 0-1 0-0 10-24 2-5 3-6 1-3 0-1 0-1 0-1 0-0 1-3 0-1 0-0	M-A 6-9 6-6 0-0 1-1 2-2 1-2 0-0 4-5 6-6 0-0 0-0 0-0 0-0 0-0 0-0 0-0 0-0 0-0	OR OR 2 2 2 0 1 0 1 0 1 0 0 0 0 0 3 3 13 Ke 5 3	DR TO 4 6 2 4 4 4 1 2 2 2 3 6 1 1 0 0 2 5 26 39 1 1 0 0 2 5 26 39	T PFF 0 0 1 1 3 3 0 1 4 1 1 0 0 15 mdy 8 8	FD 6 1 4 1 0 4 1 1 1 1 3 1 1 1 3 1 1 1 4 1 0 4 0 4 0 4 0 4 0 4 0 4 0 4 0 4	6 0 1 7 3 2 1 3 3 3 2 0 9 0 4 0 9 4 0 1 1 0 2 0 0 0 0 0 0 0 0 0 0 0 0 0	0 2 2 3 0 0 1 0 0 0 1 0 0 0 1 0 0 0 1 0 0 0 1 0 0 0 1 0 0 0 1 0 0 0 0 1 0 0 0 0 0 1 0	0 5 1 1 2 0 0 0 0 1 2 0 0 0 1 0 0 1 1 2 0 0 0 1 0 0 1 1 2 0 0 0 0	BBS 0 0 0 2 0 0 0 0 0 0 0 0 0 0 0 0 0 0 0	BA 0 1 0 0 0 0 0 0 0 0 0 0 0 0 0 0 0 0 0	25 35 28 40 16 29 24 20 15 1 -3 5 47	2 ¹ 3 ¹ 4 ¹	at FG% 3PT% FT% FT% 3PT% FT% Ad FG% 3PT% FT% FT% FT% FT% FT% FT%	11-18 3-4 6-8 11-19 3-7 10-12 6-16 1-4 4-5 3-13 3-9 6-6 31-66 10-24 26-31	61.1% 75.0% 75% 57.9% 42.9% 83.3% 25.0% 80% 23.1% 33.3% 100% 47.0% 83.9%
35 3 11 23 24 13 4 12 5 2 21 14 Tear Tota Bigg Best Lead Time	Sacha Washington F Jordyn Cambridge O Jordyn Oliver O Jordyn Oliver O Aga Makurat Josten Prize Josten Prize O Aga Makurat Josten Prize Justine Prize Name Payanne Alten Jada Brown Bella LaChance Alyana Mitchell n Image: Second Run Science Scoring Run Sciences 1	19:37 21:29 22:44 19:20 22:51 18:15 18:07 14:51 14:53 08:53 02:33 Vandy 1 (3 rd 3:	MAA 5-7 2-7 4-5 4-8 2-5 4-10 4-9 5-9 1-4 0-1 0-1 0-1 0-1 0-1 8 18) F 18) F 18 F 18 F 18 F 19 F 1-5	MA 0-0 1-1 0-0 2-4 2-5 3-6 1-3 0-0 1-3 0-1 0-1 0-1 0-0 5 10-24 0-0 10-24 0-0 10-3 0-0 10-3 0-0 10-3 0-0 10-3 0-0 10-3 0-0 10-3 10-3 0-0 10-3	M-A 6-9 6-6 0-0 1-1 2-2 1-2 0-0 4-5 6-6 0-0 0-0 0-0 0-0 0-0 0-0 0-0 0-0 0-0	OR OR OR OR O 1 0 1 0 1 3 13 Ke 5 3 3 13	DR TO 4 6 2 4 4 4 4 1 2 2 0 1 2 2 0 1 2 2 5 6 1 1 0 0 0 0 2 5 2 5 3 6 1 1 0 0 0 0 2 5 6 3 1 3 1 3 1 3 1 1	T PFF 0 0 1 1 3 3 0 1 4 1 1 0 0 1 5 9 1 5 9	FD 6 1 4 1 0 1 1 1 1 1 3 1 1 1 5 1 4 1 0 1 0 1 0 1 0 1 0 1 0 1 0 1 0	6 0 1 7 3 2 1 3 3 3 2 0 9 0 4 0 9 4 0 1 1 0 2 0 0 0 0 0 0 0 0 0 0 0 0 0	 0 2 2 3 0 0 1 0 0 1 0 0 1 0 0 1 1 0 0 1 1 0 0 1 1 0 0 1 1 0 0 1 0 0 1 0 0 0 1 0 0	0 5 1 1 2 0 2 0 0 0 1 2 0 0 0 1 1 2 0 0 0 1 1 2 0 0 0 1 1 2 0 0 0 1 1 2 0 0 0 1 1 1 2 0 0 0 1 1 1 2 0 0 1 1 1 1	BS 0 0 1 0 2 0 0 0 1 0 0 1 0 0 1 0 0 0 1 0 0 0 1 0 0 0 1 0	BA 0 1 0 0 0 0 0 0 0 0 0 0 0 0 0 0 0 0 0	25 35 28 40 16 29 24 20 15 1 -3 5 47	2 ¹ 3 ¹ 4 ¹	at FG% 3PT% FT% FT% 3PT% FT% Ad FG% 3PT% FT% FT% FT% FT% FT% FT%	11-18 3-4 6-8 11-19 3-7 10-12 6-16 1-4 4-5 3-13 3-9 6-6 31-66 10-24 26-31	61.1% 75.0% 75% 57.9% 42.9% 83.3% 25.0% 80% 23.1% 33.3% 100% 47.0% 83.9%

10 12

2

4 0 2

6 8 4

14 13 40 24 15 18

VU 13 13 24 20

Game 2 - at UT Martin - W, 70-68

6-8 4-6 7-11 5-14 3-15 1-2 2-2 0-0

35:52 39:09 19:40 11:08

UTM

2 (1st 8:49) 12 (3rd 6:34)

st Scoring Run 7(3rd 1:00) 8(2rd 2:18)

ad Chan

0-1 1-5 4-9 3-8 0-1 2-2 0-0

Points from Turnovers Paint

39:22 21:04 5-10 2-6 4-12 0-2 1-5 3-7 4-9 0-1 2-5 0-0 3-8 0-2 0-0 0-2 2-3

33:27 11:03 08:51 24:05 27:51

NASHVILLE, Tenn. - The Vanderbilt women's basketball team set the program record for most points scored in a first half, as the Commodores cruised to a 98-51 victory over Kennesaw State at Memorial Gymnasium in the 2023-24 season opener.

Vanderbilt unleashed an offensive barrage over the first 20 minutes of play against the Owls and never looked back. The Commodores set the program record for most points scored in a first half by scoring 66 points over the first two halves en route to a 47-point victory. The 98 points scored are the most points Vanderbilt has scored in the Ralph era.

A total of nine Commodores scored in the season opener, led by junior Sacha Washington's 16-point performance. Graduate student Jordyn Cambridge and junior Iyana Moore each took the court for the first time in 592 days after missing the 2022-23 season due to injury. The guards made the most of their return, as each player scored 11 points against the Owls. Cambridge also dished out a game-high seven assists and collected a game-best five steals.

Freshman Khamil Pierre and sophomore Justine Pissott each recorded double-digit points off the bench in their Vanderbilt debut, as Pierre tallied 14 points and six rebounds, while Pissott chipped in 12 points and led the team with three 3-point field goals. Pierre and Pissott were two of six Vanderbilt players who made their program debut against Kennesaw State. Freshman Madison Greene tallied nine points off the bench in her collegiate debut, while graduate student Jordyn Oliver and fellow freshman Aga Makurat each collected eight points in their first career start for Vanderbilt.

Vanderbilt shot 47.0% from the field against Kennesaw State, while limiting the Owls to shoot 33.3% from the floor. The Commodores did not allow a 3-point field goal over the final two quarters of play, as Vandy limited KSU to just 25.0% from behind the arc.

The Commodores jumped out to a 31-8 lead after 10 minutes of play and never looked back. Vanderbilt held a 37-point advantage heading into halftime after scoring a program-record 66 points over the first two quarters. Vandy jumped out to a game-high 51-point advantage late in the third quarter, as the Dores opened the frame by scoring the first 14 points to take an 80-29 lead.

MARTIN, Tenn. - The Vanderbilt women's basketball team battled back from a double-digit deficit in the second half Thursday night at UT Martin to score a thrilling 70-68 come-from-behind victory against the Skyhawks.

Vanderbilt's defense stood tall down the stretch in the comeback. UT Martin, who led for over 32 minutes of game time, sank a 3-point field goal with 3:39 left to play to give the Skyhawks a 68-65 lead. The Dores got a layup from junior Sacha Washington to bring Vanderbilt to within a point at 68-67 with 1:55 on the clock. The two teams would trade defensive blows before graduate student Jordyn Cambridge nailed a jumper with 35 seconds left to give Vanderbilt a 69-68 advantage.

Holding onto a one-point lead, the Commodores' defense had to make one more stop, as UT Martin had the ball with 11 seconds remaining. The Skyhawks got a baseline shot off, but it rimmed out and fell into the hands of freshman Madison Greene, who immediately called a timeout. After the break, UTM put junior Iyana Moore at the free throw line, where she would seal the 70-68 victory for Vanderbilt.

Vandy held UT Martin scoreless over the final 3:38 of the game, which enabled the Commodores to mount the comeback. Overall, Vanderbilt forced 14 UTM turnovers, which turned into 14 points off turnovers for the Dores.

Cambridge and Washington each recorded a double-double in the win over the Skyhawks. Cambridge flirted with a triple-double, as she put up 16 points and 12 rebounds to go along with a game-high six assists. Meanwhile, Washington registered a game-best 18 points and grabbed 10 caroms on the night.

Moore and Greene also registered double-digit points in the victory over UT Martin. Moore tallied 12 points to give the junior her second-straight double-digit scoring performance of the season, while Greene registered a career-best 11 points off the bench.

Fairfield - 70		Re	cord: 2	-1															
			FG	3P			ounds		uls	тр	AS	то	ST	Blo		+/-		ng By P	
NO. Name		Min	M-A	M-A		DR D			FD		-			BS	BA		1 st FG%	5-14	35.
5 Meghan Ander		28:41	6-11	2-6		1 (4	2	15	2	0	0	0	0	ģ	3PT%	3-11	27.
3 Janelle Brown		29:34	2-4	1-1		0 6		5	5	8	5	3	2	0	0	-3	FT%	4-4	10
4 Kaety L'Amore		27:16	5-13	4-12		2 1		1	3	18	2	11	1	1	0	-13	2 ^{nd FG%}	5-10	50.
10 Izabela Nicole		27:31	0-2	0-1		1 4		2	0	0	8	3	1	0	0	2	3PT%	2-5	40.
21 Nicole Gallagh 1 Kendall McGru		20:06	2-4	1-3		1 2		0		5	1	0	0	0	0		FT%	1-2	5
	Jder	22:51	2-6	0-0		0 2		3	1	2	1	2	0	0	0	1	3rd FG%	6-13	46.
11 Karly Fischer 23 Emina Selimor		23:11	1-1 5-8	0-0		0 1		5	1	10	1	3	0	1	0	-1	3PT%	1-7	14.
	VIC	13:29	3-3		÷ .	1 2		2	1	7	0	2	0	0	0	9	FT%	2-2	10
15 Lauren Beach Team		13:29	3-3	1-1		1 2		2	1	0	0	2	0	0	0	g	4 th FG%	10-15	66.
				1													3PT%	4-8	50.
Totals			26-52	10-31	8-10	7 2	4 31	24	16	70	19	26	4	2	0	-3	FT%	1-2	5
											Te	chn	ical	Foul	s::N	ONE	GM FG%	26-52	50.
																	3PT%	10-31	32.
																	ETe/	0 10	90
																	FT%	8-10	
/anderbilt - 73		Re	cord: 3	-0														8-10 Ball Reb	
			cord: 3	-0 3P	FT	Reb	ounds	Fo	uls	тр	46	TO	ст	Blo	icks	./.	Dead Shooti		eriod
/anderbilt - 73 NO. Name		Be					ounds		uls FD	тр	AS	то	ST	Blo	BA	+/-	Dead	Ball Reb	eriod
NO. Name 35 Sacha Washir		Min 31:27	FG M-A 5-9	3P M-A 0-0	M-A 10-16	OR D	в то	PF	FD 11	20	AS 7	5	1	BS 0		10	Dead Shooti	Ball Reb	eriod
NO. Name 35 Sacha Washir 3 Jordyn Cambr	idge G	Min 31:27 40:00	FG M-A 5-9 3-8	3P M-A 0-0 0-3	M-A 10-16 6-9	OR D 7 1 3 4	R TO 0 17 4 7	PF 2 3	FD 11 6	20 12	7	5 2	1 5	вs 0 0	ва 0 0	10 3	Dead Shootii 1 st FG% 3PT% FT%	Ball Reb ng By P 7-17	eriod 41.: 42.1
NO. Name 35 Sacha Washin 3 Jordyn Cambr 11 Jordyn Oliver	idge G G	Min 31:27 40:00 22:59	FG M-A 5-9 3-8 2-5	3P M-A 0-0 0-3 0-0	M-A 10-16 6-9 0-0	OR 0 7 1 3 4	R TO 0 17 4 7 2 3	PF 2 3 0	FD 11 6 2	20 12 4	7 1 0	5 2 0	1 5 0	BS 0 0	ва 0 0	10 3 2	Dead Shootii 1 st FG% 3PT%	Ball Reb ng By P 7-17 3-7	eriod 41. 42. 83.
NO. Name 35 Sacha Washir 3 Jordyn Cambr 11 Jordyn Oliver 13 Justine Pissot	idge G G t G	Min 31:27 40:00 22:59 10:48	FG M-A 5-9 3-8 2-5 0-6	3P M-A 0-0 0-3 0-0 0-3	M-A 10-16 6-9 0-0 0-0	OR D 7 1 3 4 1 2 0 0	R T01 0 17 4 7 2 3 0 0	PF 2 3 0 3	FD 11 6 2 0	20 12 4 0	7 1 0 1	5 2 0 1	1 5 0	BS 0 0 0	BA 0 1 0	10 3 2 9	Dead Shootii 1 st FG% 3PT% FT% 2 nd FG% 3PT%	Ball Reb 7-17 3-7 5-6 6-12 0-2	eriod 41. 42. 83. 50. 0.
NO. Name 35 Sacha Washir 3 Jordyn Cambr 11 Jordyn Oliver 13 Justine Pissot 23 Iyana Moore	idge G G t G G	Min 31:27 40:00 22:59 10:48 39:27	FG M-A 5-9 3-8 2-5 0-6 9-15	3P M-A 0-0 0-3 0-0 0-3 3-6	M-A 10-16 6-9 0-0 0-0 4-4	OR 0 7 1 3 4 1 2 3 3	0 17 4 7 2 3 0 0 3 6	PF 2 3 0 3 2	FD 11 6 2 0 2	20 12 4 0 25	7 1 0 1	5 2 0 1 2	1 5 0 4	BS 0 0 0 0	BA 0 0 1 0 0	10 3 2 9 5	Dead Shootii 1 st FG% 3PT% FT% 2 nd FG%	Ball Reb 7-17 3-7 5-6 6-12	eriod 41.: 42.: 83.: 50.: 0.:
NO. Name 35 Sacha Washin 3 Jordyn Cambr 11 Jordyn Oliver 13 Justine Pissot 23 Iyana Moore 4 Madison Gree	idge G G t G G	Min 31:27 40:00 22:59 10:48 39:27 24:43	FG M-A 5-9 3-8 2-5 0-6 9-15 3-9	3P M-A 0-0 0-3 0-0 0-3 3-6 1-3	M-A 10-16 6-9 0-0 0-0 4-4 0-0	OR 0 7 1 3 4 1 2 0 1 3 2 1	R TOT 0 17 4 7 2 3 0 0 3 6 1 2	PF 2 3 0 3 2 2 2	FD 11 6 2 0 2 1	20 12 4 0 25 7	7 1 0 1 1 0	5 2 0 1 2 3	1 5 0 0 4 3	BS 0 0 0 0 0 0	BA 0 0 1 0 0 0	10 3 2 9 5 -7	Dead Shootii 1 st FG% 3PT% FT% 2 nd FG% 3PT%	Ball Reb 7-17 3-7 5-6 6-12 0-2	veriod 41.: 42.1 83.: 50.1 0.1 57. 35.:
NO. Name 35 Sacha Washir 3 Jordyn Cambr 11 Jordyn Oliver 13 Justine Pissot 23 Iyana Moore 4 Madison Gree 5 Ryanne Allen	idge G G t G G	Min 31:27 40:00 22:59 10:48 39:27 24:43 15:09	FG M-A 5-9 3-8 2-5 0-6 9-15 3-9 0-3	3P M-A 0-0 0-3 0-0 0-3 3-6 1-3 0-3	M-A 10-16 6-9 0-0 0-0 4-4 0-0 1-2	0R D 7 1 3 4 1 2 0 0 3 3 1 0	R TO 0 17 4 7 2 3 0 0 3 6 1 2 0 0	PF 2 3 0 3 2 2 1	FD 11 6 2 0 2 1 1	20 12 4 0 25 7 1	7 1 0 1 1 0 4	5 2 0 1 2 3 0	1 5 0 0 4 3 0	BS 0 0 0 0 0 0 0	BA 0 0 1 0 0 1 0	10 3 2 9 5 -7 -5	Dead Shootii 1 st FG% 3PT% FT% 2 nd FG% 3PT% FT%	Ball Reb 7-17 3-7 5-6 6-12 0-2 4-7 6-17 2-5	veriod 41.: 42.1 83.: 50.1 0.1 57. 35.:
NO. Name 35 Sacha Washir 3 Jordyn Cambr 11 Jordyn Oliver 13 Justine Pissot 23 Iyana Moore 4 Madison Gree 5 Ryanne Allen 12 Khamil Pierre	idge G G t G G	Min 31:27 40:00 22:59 10:48 39:27 24:43 15:09 06:50	FG M-A 5-9 3-8 2-5 0-6 9-15 3-9 0-3 0-2	3P M-A 0-0 0-3 0-0 0-3 3-6 1-3 0-3 0-3 0-0	M-A 10-16 6-9 0-0 0-0 4-4 0-0 1-2 1-2	OR D 7 1 3 4 1 2 0 0 3 3 1 7 0 0 1 1	Image: R Tot 0 17 4 7 2 3 0 0 3 6 1 2 0 0 0 1 0 0 1 2 0 0 0 1	PF 2 3 0 3 2 2 1 3	FD 11 6 2 0 2 1 1 1 1	20 12 4 0 25 7 1 1	7 1 0 1 1 0 4 0	5 2 0 1 2 3 0 0	1 5 0 4 3 0 1	BS 0 0 0 0 0 0 0 0 0 0	BA 0 0 1 0 0 1 0 0 1 0 0	10 3 2 9 5 -7 -5 -3	Dead Shootii 1 st FG% 3PT% FT% 2 nd FG% 3PT% FT% 3 rd FG%	Ball Reb 7-17 3-7 5-6 6-12 0-2 4-7 6-17	eriod 41.: 42.: 83.: 50.: 0.: 57. 35.: 40.:
NO. Name 35 Sacha Washir 3 Jordyn Cambr 11 Jordyn Oliver 13 Justine Pissot 23 Iyana Moore 4 Madison Gree 5 Ryanne Allen 12 Khamil Pierre 24 Aga Makurat	idge G G t G G	Min 31:27 40:00 22:59 10:48 39:27 24:43 15:09	FG M-A 5-9 3-8 2-5 0-6 9-15 3-9 0-3	3P M-A 0-0 0-3 0-0 0-3 3-6 1-3 0-3	M-A 10-16 6-9 0-0 0-0 4-4 0-0 1-2 1-2	OR D 7 1 3 4 1 2 0 0 3 2 1 7 0 0 1 1 0 0	R Tot 0 17 4 7 2 3 0 0 3 6 1 2 0 0 0 1 0 0 0 1 0 0 0 0	PF 2 3 0 3 2 2 1	FD 11 6 2 0 2 1 1	20 12 4 0 25 7 1 1 3	7 1 0 1 1 0 4	5 2 0 1 2 3 0 0 0 0	1 5 0 0 4 3 0	BS 0 0 0 0 0 0 0	BA 0 0 1 0 0 1 0	10 3 2 9 5 -7 -5	Dead Shootin 1 st FG% 3PT% FT% 2 nd FG% 3PT% 3 rd FG% 3PT%	Ball Reb 7-17 3-7 5-6 6-12 0-2 4-7 6-17 2-5	eriod 41.3 42.1 83.3 50.1 0.1 57. 35.3 40.1 58.3
NO. Name 35 Sacha Washir 3 Jordyn Cambr 11 Jordyn Oliver 13 Justine Pissot 23 Iyana Moore 4 Madison Gree 5 Ryanne Allen 12 Khamil Pierre 24 Aga Makurat Team	idge G G t G G	Min 31:27 40:00 22:59 10:48 39:27 24:43 15:09 06:50	FG M-A 5-9 3-8 2-5 0-6 9-15 3-9 0-3 0-2 1-2	3P M-A 0-0 0-3 0-0 0-3 3-6 1-3 0-3 0-0 1-2	M-A 10-16 6-9 0-0 0-0 4-4 0-0 1-2 1-2 1-2 0-0	OR D 7 1 3 4 1 2 0 0 3 3 1 7 0 0 1 1 0 0 1 1	R Ton 0 17 4 7 2 3 0 0 3 6 1 2 0 0 0 1 0 0 0 1 0 0 0 1 0 0 0 1	PF 2 3 0 3 2 2 1 3 0	FD 11 6 2 0 2 1 1 1 1 0	20 12 4 0 25 7 1 1 3 0	7 1 0 1 1 0 4 0 0	5 2 0 1 2 3 0 0 0 0 0	1 5 0 4 3 0 1 1	BS 0 0 0 0 0 0 0 0 0 0 0	BA 0 0 1 0 0 1 0 0 0 0 0	10 3 2 9 5 -7 -5 -3 1	Dead Shoothi 1 st FG% 3PT% FT% 2 nd FG% 3PT% FT% 3 rd FG% 3PT% FT%	Ball Reb 7-17 3-7 5-6 6-12 0-2 4-7 6-17 2-5 7-12	Period 41.: 42.1 83.: 50.1 0.1 57. 35.: 40.1 58.: 30.1
NO. Name 35 Sacha Washir 3 Jordyn Cambr 11 Jordyn Oliver 13 Justine Pissot 23 Iyana Moore 4 Madison Gree 5 Ryanne Allen 12 Khamil Pierre 24 Aga Makurat	idge G G t G G	Min 31:27 40:00 22:59 10:48 39:27 24:43 15:09 06:50	FG M-A 5-9 3-8 2-5 0-6 9-15 3-9 0-3 0-2	3P M-A 0-0 0-3 0-0 0-3 3-6 1-3 0-3 0-0 1-2	M-A 10-16 6-9 0-0 0-0 4-4 0-0 1-2 1-2 1-2 0-0	OR D 7 1 3 4 1 2 0 0 3 3 1 7 0 0 1 1 0 0 1 1	R Tot 0 17 4 7 2 3 0 0 3 6 1 2 0 0 0 1 0 0 0 1 0 0 0 0	PF 2 3 0 3 2 2 1 3 0	FD 11 6 2 0 2 1 1 1 1	20 12 4 0 25 7 1 1 3	7 1 0 1 1 0 4 0	5 2 0 1 2 3 0 0 0 0	1 5 0 4 3 0 1	BS 0 0 0 0 0 0 0 0 0 0	BA 0 0 1 0 0 1 0 0 1 0 0	10 3 2 9 5 -7 -5 -3	Dead Shootii 1 st FG% 3PT% FT% 2 nd FG% 3 rd FG% 3 rd FG% 3 rd FG% 3PT% FT% 4 th FG% 3PT% FT%	Ball Reb 7-17 3-7 5-6 6-12 0-2 4-7 6-17 2-5 7-12 4-13 0-6 6-8	eriod 41.: 42.: 83.: 50.: 57. 35.: 40.: 58.: 30.: 30.: 7.
NO. Name 35 Sacha Washir 3 Jordyn Cambr 11 Jordyn Oliver 13 Justine Pissot 23 Iyana Moore 4 Madison Gree 5 Ryanne Allen 12 Khamil Pierre 24 Aga Makurat Team	idge G G t G G	Min 31:27 40:00 22:59 10:48 39:27 24:43 15:09 06:50	FG M-A 5-9 3-8 2-5 0-6 9-15 3-9 0-3 0-2 1-2	3P M-A 0-0 0-3 0-0 0-3 3-6 1-3 0-3 0-0 1-2	M-A 10-16 6-9 0-0 0-0 4-4 0-0 1-2 1-2 1-2 0-0	OR D 7 1 3 4 1 2 0 0 3 3 1 7 0 0 1 1 0 0 1 1	R Ton 0 17 4 7 2 3 0 0 3 6 1 2 0 0 0 1 0 0 0 1 0 0 0 1 0 0 0 1	PF 2 3 0 3 2 2 1 3 0	FD 11 6 2 0 2 1 1 1 1 0	20 12 4 0 25 7 1 1 3 0	7 1 0 1 1 0 4 0 0	5 2 0 1 2 3 0 0 0 0 0 13	1 5 0 4 3 0 1 1 1 5	BS 0 0 0 0 0 0 0 0 0 0 0	BA 0 0 1 0 0 1 0 0 0 0 0	10 3 2 9 5 -7 -5 -3 1 3	Dead Shootii 1 st FG% 3PT% FT% 2 nd FG% 3PT% FT% 3 rd FG% 3PT% 4 th FG% 3PT% FT% GM FG%	Ball Reb 7-17 3-7 5-6 6-12 0-2 4-7 6-17 2-5 7-12 4-13 0-6 6-8 23-59	eriod 41.: 42.: 83.: 50.: 57. 35.: 40.: 58.: 30.: 0.: 7: 39.:
NO. Name 35 Sacha Washir 3 Jordyn Cambr 11 Jordyn Oliver 13 Justine Pissot 23 Iyana Moore 4 Madison Gree 5 Ryanne Allen 12 Khamil Pierre 24 Aga Makurat Team	idge G G t G G	Min 31:27 40:00 22:59 10:48 39:27 24:43 15:09 06:50	FG M-A 5-9 3-8 2-5 0-6 9-15 3-9 0-3 0-2 1-2	3P M-A 0-0 0-3 0-0 0-3 3-6 1-3 0-3 0-0 1-2	M-A 10-16 6-9 0-0 0-0 4-4 0-0 1-2 1-2 1-2 0-0	OR D 7 1 3 4 1 2 0 0 3 3 1 7 0 0 1 1 0 0 1 1	R Ton 0 17 4 7 2 3 0 0 3 6 1 2 0 0 0 1 0 0 0 1 0 0 0 1 0 0 0 1	PF 2 3 0 3 2 2 1 3 0	FD 11 6 2 0 2 1 1 1 1 0	20 12 4 0 25 7 1 1 3 0	7 1 0 1 1 0 4 0 0	5 2 0 1 2 3 0 0 0 0 0 13	1 5 0 4 3 0 1 1 1 5	BS 0 0 0 0 0 0 0 0 0 0 0	BA 0 0 1 0 0 1 0 0 0 0 2	10 3 2 9 5 -7 -5 -3 1 3	Dead Shootii 1 st FG% 3PT% FT% 2 nd FG% 3PT% FT% 3 rd FG% 3PT% 4 th FG% 3PT% GM FG% 3PT%	Ball Reb 7-17 3-7 5-6 6-12 0-2 4-7 6-17 2-5 7-12 4-13 0-6 6-8 23-59 5-20	Period 41.: 42.1 83.: 50.1 57. 35.: 40.1 58.: 30.3 30.3 30.4 0.1 77 39.1 25.1
NO. Name 35 Sacha Washir 3 Jordyn Cambr 11 Jordyn Oliver 13 Justine Pissot 23 Iyana Moore 4 Madison Gree 5 Ryanne Allen 12 Khamil Pierre 24 Aga Makurat Team	idge G G t G G	Min 31:27 40:00 22:59 10:48 39:27 24:43 15:09 06:50	FG M-A 5-9 3-8 2-5 0-6 9-15 3-9 0-3 0-2 1-2	3P M-A 0-0 0-3 0-0 0-3 3-6 1-3 0-3 0-0 1-2	M-A 10-16 6-9 0-0 0-0 4-4 0-0 1-2 1-2 1-2 0-0	OR D 7 1 3 4 1 2 0 0 3 3 1 7 0 0 1 1 0 0 1 1	R Ton 0 17 4 7 2 3 0 0 3 6 1 2 0 0 0 1 0 0 0 1 0 0 0 1 0 0 0 1	PF 2 3 0 3 2 2 1 3 0	FD 11 6 2 0 2 1 1 1 1 0	20 12 4 0 25 7 1 1 3 0	7 1 0 1 1 0 4 0 0	5 2 0 1 2 3 0 0 0 0 0 13	1 5 0 4 3 0 1 1 1 5	BS 0 0 0 0 0 0 0 0 0 0 0	BA 0 0 1 0 0 1 0 0 0 0 2	10 3 2 9 5 -7 -5 -3 1 3	Dead Shootii 1 st FG% 3PT% FT% 2 nd FG% 3PT% FT% 3 rd FG% 3PT% 4 th FG% 3PT% FT% GM FG%	Ball Reb 7-17 3-7 5-6 6-12 0-2 4-7 6-17 2-5 7-12 4-13 0-6 6-8 23-59	Period 41.: 42.1 83.: 50.1 57. 35.: 40.1 58.: 30.3 30.3 30.4 0.1 77 39.1 25.1
NO. Name 35 Sacha Washir 3 Jordyn Cambr 11 Jordyn Oliver 13 Justine Pissot 23 Iyana Moore 4 Madison Gree 5 Ryanne Allen 12 Khamil Pierre 24 Aga Makurat Team	idge G G t G ne	Min 31:27 40:00 22:59 10:48 39:27 24:43 15:09 06:50 08:37	FG M-A 5-9 3-8 2-5 0-6 9-15 3-9 0-3 0-2 1-2 23-59	3P M-A 0-0 0-3 0-0 0-3 3-6 1-3 0-3 0-0 1-2	M-A 10-16 6-9 0-0 0-0 4-4 0-0 1-2 1-2 1-2 0-0	OR D 7 1 3 4 1 2 0 0 3 3 1 7 0 0 1 1 0 0 1 1	R Ton 0 17 4 7 2 3 0 0 3 6 1 2 0 0 0 1 0 0 0 1 0 0 0 1 0 0 0 1	PF 2 3 0 3 2 2 1 3 0	FD 11 6 2 0 2 1 1 1 1 0	20 12 4 0 25 7 1 1 3 0	7 1 0 1 1 0 4 0 0	5 2 0 1 2 3 0 0 0 0 0 13	1 5 0 4 3 0 1 1 1 5	BS 0 0 0 0 0 0 0 0 0 0 0	BA 0 0 1 0 0 1 0 0 0 0 2	10 3 2 9 5 -7 -5 -3 1 3	Dead Shootii 1 ⁴¹ FG% 3PT% FT% 2 nd FG% 3PT% FT% 4 th FG% 3PT% FT% GM FG% 3PT%	Ball Reb 7-17 3-7 5-6 6-12 0-2 4-7 6-17 2-5 7-12 4-13 0-6 6-8 23-59 5-20	Period 41. 42. 83. 50. 0. 57. 35. 40. 58. 30. 58. 30. 7 39. 25. 66.
NO. Name 35 Sacha Washir 3 Jordyn Cambri 1 Jordyn Oliver 13 Justine Pissot 23 Iyana Moore 4 Madison Gree 5 Ryanne Allen 12 Khamil Pierre 24 Aga Makurat Team Totals	idge G G t G ne Stags	Min 31:27 40:00 22:59 10:48 39:27 24:43 15:09 06:50 08:37 Vand	FG M-A 5-9 3-8 2-5 0-6 9-15 3-9 0-3 0-3 0-2 1-2 23-59	3P M-A 0-0 0-3 0-0 0-3 3-6 1-3 0-3 0-0 1-2	M-A 10-16 6-9 0-0 0-0 4-4 0-0 1-2 1-2 1-2 0-0 22-33	0 0 0 0 0 0 0 0 0 0 0 0 0 0 0 0 0 0 0	R TO 0 17 4 7 2 3 0 0 3 6 1 2 0 0 1 2 0 0 1 2 0 0 1 2 0 0 1 2 0 1 0 0 0 1 0 37	PF 2 3 0 3 2 2 1 3 0	FD 11 6 2 0 2 1 1 1 1 0 24	20 12 4 0 25 7 1 1 3 0 73	7 1 0 1 1 0 4 0 0 0 1 4 0 0	5 2 0 1 2 3 0 0 0 0 0 13	1 5 0 4 3 0 1 1 15 ical	BS 0 0 0 0 0 0 0 0 0 0 0 0 0 0 0 0 0 0 0	BA 0 0 1 0 0 1 0 0 0 1 0 0 0 2 1 5::N	10 3 2 9 5 -7 -5 -3 1 3	Dead Shootii 1 ⁴¹ FG% 3PT% FT% 2 nd FG% 3PT% FT% 4 th FG% 3PT% FT% GM FG% 3PT%	Ball Reb ng By P 7-17 3-7 5-6 6-12 0-2 4-7 6-17 2-5 7-12 4-13 0-6 8 23-59 5-20 22-33	Period 41.: 42. 83. 50. 0. 57. 35. 30. 30. 30. 30. 30. 30. 30. 30. 30. 66.
NO. Name 35 Sacha Washir 3 Jordyn Cambri 1 Jordyn Oliver 13 Justine Pissot 23 Iyana Moore 4 Madison Gree 5 Ryanne Allen 12 Khamil Pierre 24 Aga Makurat Team Totals	idge G G t G ne Stags	Min 31:27 40:00 22:59 10:48 39:27 24:43 15:09 06:50 08:37	FG M-A 5-9 3-8 2-5 0-6 9-15 3-9 0-3 0-2 1-2 23-59	3P M-A 0-0 0-3 0-0 0-3 3-6 1-3 0-3 0-0 1-2 5-20	M-A 10-16 6-9 0-0 0-0 4-4 0-0 1-2 1-2 1-2 0-0 22-33	008 0 7 1 3 4 1 2 0 1 3 2 1 2 0 1 1 1 0 1 1 1 1 2 1 7 2 5tr	R TO 0 17 4 7 2 3 0 0 3 6 1 2 0 0 1 2 0 0 1 2 0 0 1 2 0 0 0 1 0 0 0 1	PF 2 3 0 3 2 2 2 1 3 0 16	FD 11 6 2 0 2 1 1 1 1 0 24	20 12 4 0 25 7 1 1 3 0	7 1 0 1 1 0 4 0 0 1 4 0 0 1 4 0 0 7	5 2 0 1 2 3 0 0 0 0 0 0 0 0 1 3 echn	1 5 0 4 3 0 1 1 15 ical	BS 0 0 0 0 0 0 0 0 0 0 0 0 0 0 0 0 0 0 0	BA 0 0 1 0 0 1 0 0 0 0 0 0 2 s::N	10 3 2 9 5 -7 -5 -3 1 3	Dead Shootii 1 ⁴¹ FG% 3PT% FT% 2 nd FG% 3PT% FT% 4 th FG% 3PT% FT% GM FG% 3PT%	Ball Reb ng By P 7-17 3-7 5-6 6-12 0-2 4-7 6-17 2-5 7-12 4-13 0-6 8 23-59 5-20 22-33	Period 41.: 42. 83. 50. 0. 57. 35. 30. 30. 30. 30. 30. 30. 30. 30. 30. 66.
NO. Name 35 Sacha Washin 31 Jordyn Clamb 11 Jordyn Oliver 13 Justine Pissot 23 Iyana Moore 4 Madison Gree 5 Ryanna Allen 12 Kinami Pierre 24 Aga Makurat Team Totals Biggest lead	idge G G t G ne Stags 1 (1 st 7:37) 1	Min 31:27 40:00 22:59 10:48 39:27 24:43 15:09 06:50 08:37 Vand	FG M-A 5-9 3-8 2-5 0-3 0-2 1-2 23-59 23-59 (1-2)	3P M-A 0-0 0-3 0-0 0-3 3-6 1-3 0-3 0-0 1-2 5-20	M-A 10-16 6-9 0-0 0-0 4-4 0-0 1-2 1-2 1-2 0-0 22-33	0 0 0 0 0 0 0 0 0 0 0 0 0 0 0 0 0 0 0	R TO 0 17 4 7 2 3 0 0 3 6 1 2 0 0 1 7 4 7 2 3 0 0 0 17 4 7 2 3 0 0 0 17 4 7 2 3 0 0 0 17 4 7 2 3 0 0 0 17 4 7 2 3 0 0 0 1 0 1 0 1 0 1 0 1 0 1 0 1	PF 2 3 0 3 2 2 1 3 0 1 6 16	FD 111 6 2 0 2 1 1 1 1 0 24	20 12 4 0 25 7 1 1 3 0 73 73	7 1 0 1 1 0 4 0 0 1 1 1 4 0 0 1 1 1 5 1 1 0 4 0 0 1 1 1 1 1 0 4 0 0 1 1 1 1 0 1 1 1 1	5 2 0 1 2 3 0 0 0 0 0 1 3 chn 2 2 nd	1 5 0 4 3 0 1 1 1 5 ical	BS 0 0 0 0 0 0 0 0 0 0 0 0 0 0 0 0 0 0 0	BA 0 0 1 0 0 1 0 0 0 0 2 5::N	10 3 2 9 5 -7 -5 -3 1 3	Dead Shootii 1 ⁴¹ FG% 3PT% FT% 2 nd FG% 3PT% FT% 4 th FG% 3PT% FT% GM FG% 3PT%	Ball Reb ng By P 7-17 3-7 5-6 6-12 0-2 4-7 6-17 2-5 7-12 4-13 0-6 8 23-59 5-20 22-33	Period 41.: 42. 83. 50. 0. 57. 35. 30. 30. 30. 30. 30. 30. 30. 30. 30. 66.
NO. Name 35 Sacha Washin 3 Jordyn Cambr 11 Jordyn Oliver 3 Justine Pissot 23 Iyana Moore 4 Madison Gree 5 Ryanne Alen 12 Kinami Pierre 24 Aga Makurat Team Totals Biggest lead	idge G G t G ne Stags 1 (1 st 7:37) 1	Min 31:27 40:00 22:59 10:48 39:27 24:43 15:09 06:50 08:37 Vand 4 (3 rd 0	FG M-A 5-9 3-8 2-5 0-6 9-15 3-9 0-3 0-2 1-2 23-59 23-59	3P M-A 0-0 0-3 3-6 1-3 0-3 0-3 1-2 5-20 5-20	M-A 10-16 6-9 0-0 0-0 4-4 0-0 1-2 1-2 1-2 0-0 22-33	0 0 0 0 7 1 3 4 1 2 0 1 3 3 1 2 0 1 1 1 0 1 1 1 1 2 Sta 1 2 1 2 1 2 1 2 1 2 1 2 1 2 1 2	IR TOT 0 17 4 7 2 3 0 0 3 6 1 2 0 0 0 1 0 0 0 1 0 0 0 1 10 0 0 37	PF 2 3 0 3 2 2 1 3 0 0 16 16	FD 111 6 2 0 2 1 1 1 1 0 24	20 12 4 0 25 7 1 1 3 0 73	7 1 0 1 1 0 4 0 0 1 1 1 4 0 0 1 1 1 5 1 1 0 4 0 0 1 1 1 1 1 0 4 0 0 1 1 1 1 0 1 1 1 1	5 2 0 1 2 3 0 0 0 0 0 0 0 0 1 3 echn	1 5 0 4 3 0 1 1 15 ical	BS 0 0 0 0 0 0 0 0 0 0 0 0 0 0 0 0 0 0 0	BA 0 0 1 0 0 1 0 0 0 0 0 0 0 2 s::N	10 3 2 9 5 -7 -5 -3 1 3	Dead Shootii 1 ⁴¹ FG% 3PT% FT% 2 nd FG% 3PT% FT% 4 th FG% 3PT% FT% GM FG% 3PT%	Ball Reb ng By P 7-17 3-7 5-6 6-12 0-2 4-7 6-17 2-5 7-12 4-13 0-6 8 23-59 5-20 22-33	Period 41.: 42. 83. 50. 0. 57. 35. 30. 30. 30. 30. 30. 30. 30. 30. 30. 66.
Sacha Washin Jordyn Okmer Jordyn Okmer Justine Pissot Justine Pissot Justine Pissot Justine Pissot Justine Pissot Joran Allen Khamil Pierer Z4 Aga Makurat Team Totals	idge G G G t G ne G 1 (1 ⁴⁷ 7:37) 1 10(4 th 3:10) 1	Min 31:27 40:00 22:59 10:48 39:27 24:43 15:09 06:50 08:37 Vand 4 (3 rd 0	FG M-A 5-9 3-8 2-5 9-15 3-9 0-3 0-2 1-2 1-2 23-59	3P M-A 0-0 0-3 3-6 1-3 0-3 0-3 1-2 5-20 5-20	M-A 1 10-16 6-9 0-0 0-0 4-4 0-0 1-2 1-2 1-2 0-0 22-33 rom ers	OR D 7 1 3 - 1 2 0 1 0 1 1 1 0 1 1 1 0 1 1 1 1 1 1 1 1 1 1 1 1 1 2 2	R TO 0 17 4 7 2 3 0 0 3 6 1 2 0 0 0 1 0 0 0 1 0 0 0 1 0 37	PF 2 3 0 3 2 2 2 1 3 0 0 16 16 andy 21 30	FD 111 6 2 0 2 1 1 1 1 0 24	20 12 4 0 25 7 1 1 3 0 73 73	7 1 0 1 1 0 4 0 0 1 1 4 0 0 1 1 4 0 0 1 1 5 1 4 0 0 1 1 1 1 0 4 0 0 0 1 1 1 1 1 1 0 4 0 0 0 1 1 1 1	5 2 0 1 2 3 0 0 0 0 0 1 3 chn 2 2 nd	1 5 0 4 3 0 1 1 1 5 ical	BS 0 0 0 0 0 0 0 0 0 0 0 0 0 0 0 0 0 0 0	BA 0 0 1 0 0 1 0 0 0 0 2 5::N	10 3 2 9 5 -7 -5 -3 1 3	Dead Shootii 1 ⁴¹ FG% 3PT% FT% 2 nd FG% 3PT% FT% 4 th FG% 3PT% FT% GM FG% 3PT%	Ball Reb ng By P 7-17 3-7 5-6 6-12 0-2 4-7 6-17 2-5 7-12 4-13 0-6 8 23-59 5-20 22-33	Period 41.2 83.3 50.0 57. 35.3 40.0 58.3 30.8 0.0 79 39.0 25.0 66.3

NASHVILLE, Tenn. - The Vanderbilt women's basketball team moved to 3-0 on the year, as the Commodores picked up a 73-70 victory over Fairfield on Sunday at Memorial Gymnasium.

Junior lyana Moore scored a season-high 25 points and hit three 3-pointers for the second-straight contest, while junior Sacha Washington recorded a double-double for the second-consecutive game by scoring 20 points and pulling down a career-best 17 rebounds. Washington flirted with her first career triple-double, as she dished out a career-best seven assists against the Stags. Graduate student Jordyn Cambridge also recorded double-digit points for the Dores with a 12-point effort.

Vanderbilt held a 14-point lead going into the fourth quarter at 59-45 but had to withstand a late rally from Fairfield. Washington nailed a jump shot to put the Commodores up 67-54 with 5:45 left to play. After Washington's bucket, the Stags went on a 16-4 run to pull to within a point of the Dores at 71-70 with 1:07 remaining in the contest.

The Commodore defense stood tall in the final minute of play, as Vanderbilt kept Fairfield off the scoreboard down the stretch. Washington would extend Vandy's lead to three at 73-70 after making a pair of clutch free throws with two seconds on the clock. Cambridge would seal the deal for the Dores on the ensuing possession, as she collected a steal to secure a three-point win.

The Commodores collected 15 steals in the contest and forced Fairfield into 26 turnovers, which led to 21 points for Vandy. The Dores also pulled down 17 offensive rebounds, which led to 19-5 advantage in second chance points.

GAME RECAPS

Name Caitlin Staley																				
		Min	FG M-A	3P M-A	FT M-A		bou DR	nds		uls FD	ΤР	AS	то	sт	Blo	BA	+/-	Shootir	ng By Pe 6-16	eriod 37.1
	F		M-A 3-4	M-A 0-0	M-A 2-3	0	2	2	5	2	8	0	3	0	2	ВА 1	6	1st FG% 3PT%	4-8	50
Alexis Mead		37:49	9-11	4-6	1-1	0	3	3	3	9	23	6	3	2	0	0	-1	FT%	0-0	50.
Alexis Mead Acacia Haves	G	37:49	4-14	4-0	4-4	0	1	3	2	2	23	4	3	2	0	3	-1	and EG%		30.
Feresa Faustino	G	30:07	2-10	2-9				4	2	0	6	3	3	1		1	-5		3-10	
																				14
	G																			83
																				53
																				60
																				1
Jailynn Brill		07:15	0-0	0-0	0-0				1	0		0		0	1	0	-5		9-16	56
																			1-7	14
8			26-57	12-32	10-12	4	25	29	22	15	74	14	18	8	5	5	-3	FT%	2-3	66
												Te	chn	ical	Fou	ls::N	ONE	GM FG%	26-57	45
																		3PT%	12-32	37
																		FT%	10-12	83
																		Dead I	Ball Rebo	ounds
bilt - 77		Re																		
											ΤР	AS	то	ST			+/-			
													-	-						40
																				50
																				٤
																		2 nd FG%	5-17	29
																		3PT%	1-6	16
yana Moore	G	35:19		1-5	2-4		1	2						1	0	1		FT%	2-5	4
Madison Greene		16:00	1-5	1-4	0-0	1	0	1	1	0	з	0	3	1	0	1	0	ard FG%	9-21	42
Bella LaChance		01:37	0-0	0-0	0-0	1	1	2	0	0	0	0	0	0	0	0	-3	3PT%	1-6	16
Rvanne Allen		01:15	0-0	0-0	0-0	0	0	0	0	0	0	0	0	0	0	0	-3	ET%	4-7	57
Khamil Pierre		04:32	0-3	0-0	0-0	2	0	2	2	0	0	0	2	0	0	2	0	th FCN	E 10	38
Jada Brown		02:07	0-0	0-0	0-0	0	0	0	0	0	0	0	0	0	0	0	-4			55
Aga Makurat		16.10	5-9	5-7	3-4	1	1	2	0	2	18	2	1	1	0	0	6			66
				0-0	0-0	0	0	0						0		0				
		00.00							-								1.			37 36
	_		05.00	0.05	10.00				45	00		47		40	1.5	-				- 3E 62
\$			20.00	9-25	10-29	23	21	50	15	22	11									
												16	cnn	ical	Fou	IS::IN	ONE	Dead	Ball Rebo	ounds
WKU		Vandy	P	oints	from	W	KII	Vanc	iv	D	vilo	dbv	Dork	od C	Coord	Ina				
st lead 1 (1st 8:3	3) 11	(3 rd 4:		urnov		1	10	14			2110	1st 2			4th					
		(3 rd 4:5		aint		1	24	32		+			-	-	-	-				
Scoring Run 6/2nd 9.0							2	26		w	κu	16	12	25	21	74				
Scoring Run 6(2 nd 9:0			S																	
Scoring Run 6(2 nd 9:0 Changes	8			econd				15		-		-	-		-					
Scoring Run 6(2 nd 9:0		33:05	F	econd ast Br ench			16 15	15		Vai	ndy	18	13	23	23	77				
	Carris Alen Lakyah Pitts Jodeth Betancourt Gale Gilvin alayne Brill bitt - 77 Mante Sacha Washington Grodyn Cambridge Jordyn Collwer Judatine Pilssott adadson Greene Belle LaChance Syama Menor Jada Brown Lada Brown Lada Brown Lada Brown Lada Brown	Carris Alen G G Alayah Pitts G Alayah Pitts G Alayah Pitts G Gale Gilvin G Alayah Pitts G Gale Gilvin G Alayah Pitts G Alayah Pitts G Alayah Pitts G Alayah Pitts G Alayah Carris G Alayah Carris G Alayah Carris G Alayah Carris G Alaga Makurat G Alayah Alayah Makurat G Alayah Alayah Alayah Alayah Alayah Alayah Makurat G Alayah Alaya	Carris Allen C 18:04 Malyah Pitta 23:00 24:04 Dadah Betancourt 17:25 cole Calibrin Janta 18:10 07:15 Janta 07:15 0 Janta 0 0 0	Gartis Allen G 19.04 3.7 Malyah Pitti 23.00 2.5 3.25 Jodeh Betancourt 17.35 2.4 1.13 1.2 Jodeh Betancourt 17.35 2.4 1.13 1.2 Jahrn Brill 0.7:15 6.0 3 - - s 25.67	Grafis Allen G 19.04 3.7 0.2 Maryah Pitti 22:00 2.4 0.0 Jodeh Betancourt 17:35 2.4 0.0 Gele Gilwin 18:10 1.2 1.1 Jahyrn Brill 07:15 0.0 0.0 a 20:6:07 Neecord: 4:2 1.2 bilt -77 Neecord: 4:2 1.2 3.2 bilt -77 Neecord: 4:2 1.2 3.2 socha Washington F 56:05 6:40 0.0 diamin Parkon G 37:0 3.4 3.4 Jordyn Cambridge G 3:0 5:10 1.10 1.5 Jordyn Cambridge G 3:13 9:2 5:4 3.4 Jada Brown 0:37 0:0 0:0 3.4 Jada Brown 0:207 0:0 0:0 0:0 Jada Brown 0:30 0:0 0:0 0:0 0:0	Maria Alen G 18:04 9.7 0.2 0.0 Maryah Phita 23:00 25 1.4 2.2 0.0 Jodah Betancourt 17:35 2.4 0.0 1.2 0.0 abrit Markan 18:10 1.2 1.1 0.0 1.2 0.0 abrit Markan 0:715 0.0 1.0 0.0 0.0 0.0 a 20-57 12:42 10:12 0.0 0.0 0.0 atom Markannagoon F 36:00 6:00 0.0 4.0 0.0 1.0 1.5 1.6 1.5 1.6 1.6 0.0 0.0 4.0 0.0 0.0 0.0 0.0 0.0 0.0 0.0 0.0 0.0	Karris Allen G 19.04 3.7 0.2 0.0 1.1 Jadyah Pittis 23.00 2.4 0.0 1.2 2.2 0.0 Jodeh Betancourt 17.35 2.4 0.0 1.2 2.2 0.0 Jadyah Pittis 0.715 0.0 0.0 1.2 1.1 0.0 0 Jadyah Pittis 0.715 0.0 0.0 0.0 0.0 1 Ja 2.56.7 12.32 1.0.10 0.0 1 1 Ja 2.56.7 12.32 10.10 1 1 1.0 1.0 1 Ja 2.56.67 12.32 10.10 1.5 1.4 1.0 1.5 1.4 1.0 1.5 1.4 1.0 1.5 1.4 1.0 1.5 1.4 1.0 1.5 1.4 1.0 1.5 1.4 1.0 1.5 1.4 1.0 1.5 1.4 1.0 1.5 1.4 1.0 1.1 <	Maria Allen G 18:04 3-7 0-2 0-0 1-4 2-300 5-5 1-4 0-2 0-0 1-1 2-3 0-5 1-4 0-2 0-0 1-2 2 0 5 2-4 0-0 1-2 2 0 3 0-3 2 1-4 0-0 1-2 2 2 0 3 0-3 3 3 3 3 3 1-1 1-2 2 2 0-0 1-2 2 2 1-0 1-2 2 2 3 3 3 2 1-1 2 2 3 3 3 2 1-1 2 2 3 3 3 3 2 1-1 2 2 3 3 3 3 3 1-1 1-1 2 2 3 3 3 1-1 1-1 1-1 1-1 1-1 1-1 1-1 1-1 1-1 1-1 1-1 1-1	Maria Allen G Biolel 3.7 P.2 0.0 1 3.4 Maria MPI Brit 2300 5 1.4 2.2 0.0 1 3.4 Jodeh Betancurt 17.05 2.4 0.0 1.2 2 2.4 Jodeh Betancurt 17.05 2.4 0.0 1.2 2 2.4 Jahrin Brit 0.75 0.6 0.0 1.2 2 2.4 Jahrin Brit 0.75 0.6 0.0 1.0.2 3 3 Jahrin Brit 28.57 12.32 1.0.12 4 2.5 28 Jahrin Markington 1.3.0 1.4 2.5 5 1.0 1.5 2.5 1.0 1.2	Karris Alen G 19-04 3-7 0-2 0-0 1 3 4 2 Maysh Pfits 2200 2 1-4 2-0 5 5 1 2 0 5 5 1 2 0 5 5 1 2 2 2 2 4 1 0 0 0 0 3 3 4 1 1 1 0 0 0 1 2 3 4 1 2 5 7 1 2 0 1 2 3 4 1 2 3 1 1 2 3 1 1 2 3 2	Maria Allen Ci 18:04 3:7 0:2 0:0 1 3:4 2 0 5 5 1 1 0:0 1 3:4 2 0 1 1 0:0 1 <th1< th=""> 1 1 <th1< td=""><td>Maria Alem G [18:04] 77 72 0.0 1 3 4 2 0 1 3 4 2 0 1 3 5 5 1 2 0 1 3 5 5 1 4 2 0 0 1 3 5 5 1 1 0 5 5 1 1 0 0 1 1 0 0 3 3 4 3 3 3 1 0 0 3 3 1 1 0 3 3 1 1 0 3 3 1 <th1< th=""> 1 <th1< th=""> 1</th1<></th1<></td><td>Karis Alen C 10-04 3 7 0 0 1 3 4 2 0 0 1 3 4 2 0 0 1 3 4 2 0 0 1 3 4 2 0 0 1 3 4 2 0 1 1 0 0 0 1 1 0 0 0 1 1 0 0 0 1 1 1 0 0 0 1 1 1 0 0 0 1 1 0 0 0 0 0 1 0 0 0 0 0 0 0 0 0 0 0 0 0 0 0 0 0 1 1 0 0 0 1 1 0 1 0 0 1 1 0 1 1 1 1</td><td>Garris Alen G 10-04 3-7 0-2 0-0 1 3 4 2 0 6 1 0 4 2 0 6 1 0 4 0 1 0 4 0 1 0 4 0 0 1 0 1 0 1 0</td><td>Carris Alen G 18:04 3.7 0.2 0.0 1 3.4 2.0 6 1 0 1 Staysh Pfits 23:00 5 5 1 1 2.0 6 1</td><td>Carris Alem G 10:04 9.7 0.2 0.0 1 3.4 2.0 0 1 0 1 0 1 0 1 0 1 0 1 0 1 0 1 0 1 0 1 0 1 0 1 0 1 0 1 0 1 1 0 0 0 1 1 0 0 1 1 0 0 1 1 0 0 0 1 1 0 0 1 1 0 0 1 1 0 0 0 1 1 0 0 0 1 1 0 0 0 1 1 0 0 1 1 0 0 1 1 0 0 0 1 1 1 0 0 1 1 0 0 1 1 0 1 1 1 1 1 1 1 1 1 1 <th1< th=""> 1 <th1< th=""> <th1< td="" th<=""><td>Carris Alem Cl O T S D S D D T D <thd< th=""> D D <thd< th=""> <thd< td=""><td>Garris Alem G 10-04 3-7 0-2 0-0 1 3 4 2 0 6 1 0 1 0 0 1-2 Sadayh Pfits 2200 6 1 2 0 6 1 7 1 0 1 0 0 1-2 Sadah Betancourt 1735 2-4 0 0 0 0 0 0 1 1 0 0 0 0 0 0 0 0 0 0 0 0 0 0 0 0 0 0 1 1 0 1 0 1 0 1 0 1 0 1 0 1 0 0 0 0 0 0 0 0 1 1 0 0 1 1 0 1 0 1 0 0 0 0 0 0 0 1 0 0 1 0 1 0 1 0 1 0 0 <t< td=""><td>Gardia Allen G 10:04 3-7 0.2 0.0 1 3 2 0 0 1 0 1 0 1 0 1 0 1 0 1 0 1 0 1 0 1 0 1 0 1 0 1 0 1 0 1 0 1 0 1 0 1 1 0 1 0 1 0 1 1 0 1 1 0 1 1 0 1 1 0 1 1 0 1 1 0 1 1 0 1 1 0 1 1 0 1 1 1 0 1 1 0 1 1 0 1 1 0 1 1 0 1 1 0 1 1 0 1 1 0 1 1 0 1 1 0 1 0 1 0 1 0 1 0 1 1<td>Gardia Alem G 10:04 37 0.2 0.0 1 3 4 2 0 6 1 1 0 1 0 1 0 1 0 1 0 1 0 1 0 1 0 1 0 1 0 1 0 1 0 1 0 1 0 1 0 1 0 1 1 1 0 1 1 0 1 1 1 1 1 1 1 1 1</td></td></t<></td></thd<></thd<></thd<></td></th1<></th1<></th1<></td></th1<></th1<>	Maria Alem G [18:04] 77 72 0.0 1 3 4 2 0 1 3 4 2 0 1 3 5 5 1 2 0 1 3 5 5 1 4 2 0 0 1 3 5 5 1 1 0 5 5 1 1 0 0 1 1 0 0 3 3 4 3 3 3 1 0 0 3 3 1 1 0 3 3 1 1 0 3 3 1 <th1< th=""> 1 <th1< th=""> 1</th1<></th1<>	Karis Alen C 10-04 3 7 0 0 1 3 4 2 0 0 1 3 4 2 0 0 1 3 4 2 0 0 1 3 4 2 0 0 1 3 4 2 0 1 1 0 0 0 1 1 0 0 0 1 1 0 0 0 1 1 1 0 0 0 1 1 1 0 0 0 1 1 0 0 0 0 0 1 0 0 0 0 0 0 0 0 0 0 0 0 0 0 0 0 0 1 1 0 0 0 1 1 0 1 0 0 1 1 0 1 1 1 1	Garris Alen G 10-04 3-7 0-2 0-0 1 3 4 2 0 6 1 0 4 2 0 6 1 0 4 0 1 0 4 0 1 0 4 0 0 1 0 1 0 1 0	Carris Alen G 18:04 3.7 0.2 0.0 1 3.4 2.0 6 1 0 1 Staysh Pfits 23:00 5 5 1 1 2.0 6 1	Carris Alem G 10:04 9.7 0.2 0.0 1 3.4 2.0 0 1 0 1 0 1 0 1 0 1 0 1 0 1 0 1 0 1 0 1 0 1 0 1 0 1 0 1 0 1 1 0 0 0 1 1 0 0 1 1 0 0 1 1 0 0 0 1 1 0 0 1 1 0 0 1 1 0 0 0 1 1 0 0 0 1 1 0 0 0 1 1 0 0 1 1 0 0 1 1 0 0 0 1 1 1 0 0 1 1 0 0 1 1 0 1 1 1 1 1 1 1 1 1 1 <th1< th=""> 1 <th1< th=""> <th1< td="" th<=""><td>Carris Alem Cl O T S D S D D T D <thd< th=""> D D <thd< th=""> <thd< td=""><td>Garris Alem G 10-04 3-7 0-2 0-0 1 3 4 2 0 6 1 0 1 0 0 1-2 Sadayh Pfits 2200 6 1 2 0 6 1 7 1 0 1 0 0 1-2 Sadah Betancourt 1735 2-4 0 0 0 0 0 0 1 1 0 0 0 0 0 0 0 0 0 0 0 0 0 0 0 0 0 0 1 1 0 1 0 1 0 1 0 1 0 1 0 1 0 0 0 0 0 0 0 0 1 1 0 0 1 1 0 1 0 1 0 0 0 0 0 0 0 1 0 0 1 0 1 0 1 0 1 0 0 <t< td=""><td>Gardia Allen G 10:04 3-7 0.2 0.0 1 3 2 0 0 1 0 1 0 1 0 1 0 1 0 1 0 1 0 1 0 1 0 1 0 1 0 1 0 1 0 1 0 1 0 1 0 1 1 0 1 0 1 0 1 1 0 1 1 0 1 1 0 1 1 0 1 1 0 1 1 0 1 1 0 1 1 0 1 1 0 1 1 1 0 1 1 0 1 1 0 1 1 0 1 1 0 1 1 0 1 1 0 1 1 0 1 1 0 1 1 0 1 0 1 0 1 0 1 0 1 1<td>Gardia Alem G 10:04 37 0.2 0.0 1 3 4 2 0 6 1 1 0 1 0 1 0 1 0 1 0 1 0 1 0 1 0 1 0 1 0 1 0 1 0 1 0 1 0 1 0 1 0 1 1 1 0 1 1 0 1 1 1 1 1 1 1 1 1</td></td></t<></td></thd<></thd<></thd<></td></th1<></th1<></th1<>	Carris Alem Cl O T S D S D D T D <thd< th=""> D D <thd< th=""> <thd< td=""><td>Garris Alem G 10-04 3-7 0-2 0-0 1 3 4 2 0 6 1 0 1 0 0 1-2 Sadayh Pfits 2200 6 1 2 0 6 1 7 1 0 1 0 0 1-2 Sadah Betancourt 1735 2-4 0 0 0 0 0 0 1 1 0 0 0 0 0 0 0 0 0 0 0 0 0 0 0 0 0 0 1 1 0 1 0 1 0 1 0 1 0 1 0 1 0 0 0 0 0 0 0 0 1 1 0 0 1 1 0 1 0 1 0 0 0 0 0 0 0 1 0 0 1 0 1 0 1 0 1 0 0 <t< td=""><td>Gardia Allen G 10:04 3-7 0.2 0.0 1 3 2 0 0 1 0 1 0 1 0 1 0 1 0 1 0 1 0 1 0 1 0 1 0 1 0 1 0 1 0 1 0 1 0 1 0 1 1 0 1 0 1 0 1 1 0 1 1 0 1 1 0 1 1 0 1 1 0 1 1 0 1 1 0 1 1 0 1 1 0 1 1 1 0 1 1 0 1 1 0 1 1 0 1 1 0 1 1 0 1 1 0 1 1 0 1 1 0 1 1 0 1 0 1 0 1 0 1 0 1 1<td>Gardia Alem G 10:04 37 0.2 0.0 1 3 4 2 0 6 1 1 0 1 0 1 0 1 0 1 0 1 0 1 0 1 0 1 0 1 0 1 0 1 0 1 0 1 0 1 0 1 0 1 1 1 0 1 1 0 1 1 1 1 1 1 1 1 1</td></td></t<></td></thd<></thd<></thd<>	Garris Alem G 10-04 3-7 0-2 0-0 1 3 4 2 0 6 1 0 1 0 0 1-2 Sadayh Pfits 2200 6 1 2 0 6 1 7 1 0 1 0 0 1-2 Sadah Betancourt 1735 2-4 0 0 0 0 0 0 1 1 0 0 0 0 0 0 0 0 0 0 0 0 0 0 0 0 0 0 1 1 0 1 0 1 0 1 0 1 0 1 0 1 0 0 0 0 0 0 0 0 1 1 0 0 1 1 0 1 0 1 0 0 0 0 0 0 0 1 0 0 1 0 1 0 1 0 1 0 0 <t< td=""><td>Gardia Allen G 10:04 3-7 0.2 0.0 1 3 2 0 0 1 0 1 0 1 0 1 0 1 0 1 0 1 0 1 0 1 0 1 0 1 0 1 0 1 0 1 0 1 0 1 0 1 1 0 1 0 1 0 1 1 0 1 1 0 1 1 0 1 1 0 1 1 0 1 1 0 1 1 0 1 1 0 1 1 0 1 1 1 0 1 1 0 1 1 0 1 1 0 1 1 0 1 1 0 1 1 0 1 1 0 1 1 0 1 1 0 1 0 1 0 1 0 1 0 1 1<td>Gardia Alem G 10:04 37 0.2 0.0 1 3 4 2 0 6 1 1 0 1 0 1 0 1 0 1 0 1 0 1 0 1 0 1 0 1 0 1 0 1 0 1 0 1 0 1 0 1 0 1 1 1 0 1 1 0 1 1 1 1 1 1 1 1 1</td></td></t<>	Gardia Allen G 10:04 3-7 0.2 0.0 1 3 2 0 0 1 0 1 0 1 0 1 0 1 0 1 0 1 0 1 0 1 0 1 0 1 0 1 0 1 0 1 0 1 0 1 0 1 1 0 1 0 1 0 1 1 0 1 1 0 1 1 0 1 1 0 1 1 0 1 1 0 1 1 0 1 1 0 1 1 0 1 1 1 0 1 1 0 1 1 0 1 1 0 1 1 0 1 1 0 1 1 0 1 1 0 1 1 0 1 1 0 1 0 1 0 1 0 1 0 1 1 <td>Gardia Alem G 10:04 37 0.2 0.0 1 3 4 2 0 6 1 1 0 1 0 1 0 1 0 1 0 1 0 1 0 1 0 1 0 1 0 1 0 1 0 1 0 1 0 1 0 1 0 1 1 1 0 1 1 0 1 1 1 1 1 1 1 1 1</td>	Gardia Alem G 10:04 37 0.2 0.0 1 3 4 2 0 6 1 1 0 1 0 1 0 1 0 1 0 1 0 1 0 1 0 1 0 1 0 1 0 1 0 1 0 1 0 1 0 1 0 1 1 1 0 1 1 0 1 1 1 1 1 1 1 1 1

NASHVILLE, Tenn. – A total of three Vanderbilt women's basketball players collected a double-double against Western Kentucky on Wednesday night, as the Commodores collected a thrilling 77-74 victory over the Hilltoppers at Memorial Gymnasium.

Graduate students Jordyn Cambridge and Jordyn Oliver, along with junior Sacha Washington each strung together a double-double on the stat sheet. Cambridge flirted with a triple-double against WKU, as she recorded a game-best 13 rebounds to go along with 11 points and eight assists. Oliver added 15 points and 10 rebounds to her ledger, while Washington posted her third-straight double-double with a 16-point, 10-rebound performance.

Freshman Aga Makurat provided an offensive punch off the bench for the Commodores. The 6-2 guard from Poland registered a career-high 18 points while hitting a season-best five 3-point fields in 16 minutes of action against the Hilltoppers.

With the win, Vanderbilt remains perfect to begin the 2023-24 season, as the Dores now stand at 4-0 on the year. It marks the second-straight season that Vandy has opened back-to-back campaigns perfect through four games. The last time Vanderbilt began two-consecutive seasons with four-straight wins came back during the 2008-09 and 2009-10 campaigns.

The two teams traded blows through the opening two quarters, as there were six lead changes in the first 20 minutes of play. Makurat gave the Commodores a 31-28 lead going into the half, as she sank a 3-point shot from the corner right before the halftime buzzer.

Vanderbilt saw its lead grow to as many as 11 points in the third quarter, as a layup from Washington put the Dores up 46-35 with 4:54 remaining in the stanza. Western Kentucky battled back and took a 53-52 advantage in the closing seconds of the third. Vandy once again ended a quarter with a buzzer-beating shot, this time coming from Cambridge, whose layup gave Vanderbilt a 54-53 lead going into the night's final frame.

Things were just as tight in the fourth, as the two teams were knotted up at 63-all with five minutes left to play. The Commodores got back-to-back 3-pointers from junior Iyana Moore and Makurat to go up 69-63 with 4:17 left to play.

The Hilltoppers would not go quietly, as WKU pulled to within a point of Vandy at 73-72 with 39 seconds left on the clock. Vanderbilt was clutch at the free throw line down the stretch, as the Dores went 4-for-4 at the charity stripe in the closing 15 seconds to secure the three-point victory.

Same 5 - Alabama State - W, 88-42 No. Name No. Name <th colsp<="" th=""><th></th><th>ma Sta</th></th>	<th></th> <th>ma Sta</th>		ma Sta
Nume Min 63 3P FT Rebounds Fourier of Pring TP AS TO BIOCks A 20 Condatia Harris F 27.35 49 0-0 5-10 6 0 12 2 1 2 2 1 2 2 1 2 1 1 1 0 0 0 3 0 0 1 1 0 0 0 3 0 0 1 1 0 0 0 3 0 0 1 1 0 0 0 0 1 1 1 1 0 0 0 0 1 3 0 0 0 0 1 3 0 0 0 0 1<	Game 5 - Alaba	ina Sta	
INO. Name Min is.a. is.	Alabama St 42 Bec	ord: 0-6	
HO. Name Min Max MA		FG 3P FT	
21 Shmya Ward F 1004 0-1 0-0 0-0 0 0 0 1 1 0 0 0 0 1 1 0 0 0 1 1 0 0 0 1 1 0			
4 Dat/yain Sanders G 2420 25 25 12 1 3 4 0 2 7 1 3 0 <td></td> <td></td>			
13 Ariana Simmons G 1424 +4 0.0 0.0 2 0 1 <td></td> <td></td>			
24 Whitey Durin G G2:16 4:13 3.7 0.0 0 2 0 2 0 1 1 1 1 0 1 -35 get Poix. -15 get Poix. -16 -16 get Poix. -17 get Poix. -17 get Poix. -17 get Poix. -17 get Poix. -16 get Poix.			
12 Prior Tuis 0731 0-1 0.0 0 1 1 1 0 0 1 0 0 1 0 0 1 0 0 1 0 0 1 0 0 1 1 1 0 0 1 0 0 1 1 1 0 0 1			
5 Schangele Akridge 24:07 16 0.0 0.0 1.0 1.20 <th1.20< th=""> <th1.20< th=""></th1.20<></th1.20<>			
15 Asthey Gray 12:16 00 00 02 0 1 1 1 2 0 1 1 1 2 0			
12 CheMya Carouthers 1101 0.2 0.1 0.0 0 1			
12 Kristan Jackson 16:14 0 0 0 1 1 0 2 1 5 0 0 -4 2 1 6 0 0 0 0 1 1 0			
30 Anaga Hali 1552 1.4 0.0 1.2 0 0 1 1.3 0 0 1 0 1.7 1.4 0.0 1.7 1.4 0.0 0 1 0			
0 Alysis Green-White 0828 0.2 0.0 0.2 2 1 1 0<			
7 Summer Hicks 04:54 0-3 0-0 0 1 0 1 0 1 0			
7 Summer Hicks 0454 0-3 0-4 0			
Totals 13-51 6-11 11-20 18 20 38 19 19 42 8 21 3 146 Dead Bill Precision Vanderbill Bit Record 50 T Record Park	7 Summer Hicks 04:54	0-3 0-0 0-0	
Technical Fouls: NONE Vandschilt - BI Record: 50 FT Rebounds Fouls: Total Technical Fouls: NONE Shooting By Perint 135 Sacha Washington F 84 0 no sint 77 3 5 24 1 1 3 0 3 46 97 48 70 97 78 70 97 83 70 97 97 78 70 97 84 70 97 78 70 97 83 70 97 97 78 77 2 2 0 3 49 97% 44 70 97 75 24 1 1 3 0 3 49 97% 44 1 97% 44 97% 44 97% 44 97% 44 97% 44 97% 44 97% 44 97% 44 97% 44 97% 44 97% 44 44 0 0 14 </td <td>Team</td> <td></td>	Team		
Non-trial Records t-0 FT Rebounds Fours TP AS TO ST Blockis H State State H Rebounds Fours TP AS TO ST Blockis H State H No State H No	Totals	13-51 5-11 11-20	
Name Mi FG 3P FT Rebounds Fourier Press TP AS TO ST Biocks + Finite 35 Sacha Washington F 20222 1 0 0 1 1 0 3 43 TO 3 0 3 44 main main main 1 0 3 44 main main main main 1 0 3 44 main main main 1 0 3 44 main main main 1 0 3 44 main main main main 1 0 3 44 main main main 1 0 3 44 main main<			
No. Name Min Ga 3P FT Rebounds Fourier TP AS TO ST Biocks + Finite 35 Sacha Washington F 20222 1 1 0 3 0 3 43 TO 3 0 3 44 TP 45 TO 3T 0 3 44 TP 45 1 1 3 0 3 44 TP 44 1 1 10 3 0 3 44 TP 44 1 1 1 3 0 3 44 TP 44 1 1 1 3 1 3 0 3 44 3 0 3 44 TP<	/anderbilt - 88 Ber	ord: 5.0	
ND. Name Main			
3 Jordyn Cambridge G 2742 57 0.1 3.5 1 2 3 1 7 2 0 0 42 PT% 2.4 11 Jordyn Clever G 21242 5.7 0.1 1 1 0 0 1 2 0 0 1 2 0 0 1 2 0	NO. Name Min	M-A M-A M-A	
3 Jordyn Cambridge G 2742 57 0.1 3.5 1 2 3 1 7 2 0 0 42 PT% 2.4 11 Jordyn Clever G 21242 5.7 0.1 1 1 0 0 1 2 0 0 1 2 0 0 1 2 0	35 Sacha Washington E 26:22	10-13 0-0 4-7	
11 Jordyn Oliver G 2120 1-3 0.0 1-1 1 5 6 0 1 3 1 2 0 0 10 17 24 6 3 1 1 5 6 0 1 3 1 1 0 0 0 0 0 0 17 24 6 3 0 1 0 0 0 0 0 0 0 0 13 3 17 2 0 1 1 3 1 0 1 0 <	3 Jordyn Cambridge G 27:42	5-7 0-1 3-5	
13 Justine Piesott G 19:20 68 3-5 3-3 0 1 1 2 3 16 0 0 0 0 3 14 pression 2 lyran More G 2:11 4-6 1 0 2 3 1 0 1 4 4 0 0 0 4 Pression 4 Pression 7:22 2 3 1 0 2 2 1 0 0 9 Pression 7:22 2 3 1 0 1 0			
23 Jyana Mkoore G 22:11 4 6 1 2 0 1 9 4 4 0 0 40 1 9 4 4 0 0 0 9 pres 22 4 Madison Greene 14.17 0.2 0 0 0 0 3 1 0 2 2 1 1 2 2 1 0 0 9 pres 2.2 24 Agam Makurat 20.40 48 3.5 0 0 0 2 1 1 1 0 0 0 4 4 1 1 2 1 0 0 0 4 4 1 1 1 0 0 0 4 4 1 1 1 0 0 0 4 4 1 1 0 0 0 1 4 4 1 1 0<		5-8 3-5 3-3	
4 Madison Greene 14:17 0 - 2 0 - 1 0 - 0 0 - 2 1 0 - 2 2 1 0 - 0 9 peros. r.12 4 Aga Makurati 0.04 48 36 0.0 0 2 2 1 2 0 1 0 15 peros. r.12 14 Ayama Minchell 0.649 1 0.6 0 1 3 4 1 2 0 0 0 0 0 1 0 1 0	23 Ivana Moore G 22:11	4-6 1-2 0-1	
24 Agan Makurat 2040 48 3.5 0.0 0 0 2 1 1 1 2 0 1 0 1 0 15 0 16 16 17 5.6 14 Ayana Micheli 0.644 1.7 0.0 0 0 1 1 1 0 0 16 agarts 1.3 12 Khami Pierre 16.04 4.7 0.0 0 1 0 0 0 1 2 0 31 4 76 6.0 0.0 1 0 0 0 3 4 1 1 2 1 1 0 0 1 6 3 1 2 0 3 4 6 3 1 3 2 0 1 0 0 1 6 3 1 2 1 1 0 0 1 3 7 3 4 <td></td> <td>0.2 0.1 0.0</td>		0.2 0.1 0.0	
14 Alyana Milcheil 0649 1-1 0.0 0.0 1 3 4 1 1 2 0 1 1 2 0 0 0 0 0 0 0 0 0 0 0 0 0 0 0 1 1 2 0 0 0 1 1 1 0 0 1 1 1 1 0 0 1 1 1 0 0 1 1 1 0 0 1 1 1 1 1 1 1 1 <th1< th=""> <th1< th=""> 1</th1<><td>4 Madison Greene 14:17</td><td></td></th1<>	4 Madison Greene 14:17		
12 Kinamil Pierre 16:04 4-7 0.0 0.0 3 2 5 3 1 3 1 2 0 3 1 3 1 2 0 3 1 3 1 2 0 3 1 3 1 2 0 3 1 3 1 3 2 0 3 1 3 1 2 1 3 1 2 1 3 1 3 1 3 2 1 3 3 1 3 1 <td></td> <td></td>			
2 Jada Brown 09:19 0-1 0-1 0-0 0 0 0 2 2 1 0 1 3PT% 2.4 F Ryame Allen 09:25 1.3 0-2 0.2 1 1 2 1 0 0 0 1 3PT% 2.4 21 Bella LaChance 09:25 1.3 0-2 0.2 1 1 2 1 0 0 0 1 3PT% 2.4 21 Bella LaChance 06:31 0-0 0-0 0 0 0 1 0 0 0 1 0 0 0 1 0 0 0 3 OM F0% 35:59	24 Aga Makurat 20:40	4-8 3-5 0-0	
5 Ryanne Allen 09:25 1-3 0-2 0-0 0 2 1 1 2 1 0 0 0 -1 FT% 2.3 21 Bella LaChance 06:31 0-0 0-0 0 0 0 1 0 0 0 -3 GM FG% 35:59	24 Aga Makurat 20:40 14 Aiyana Mitchell 06:49	4-8 3-5 0-0 1-1 0-0 0-0	
21 Bella LaChance 06:31 0-0 0-0 0-0 0 0 0 0 1 0 0 1 0 0 -3 GM FG% 35-59	24 Aga Makurat 20:40 14 Aiyana Mitchell 06:49 12 Khamil Pierre 16:04	4-8 3-5 0-0 1-1 0-0 0-0 4-7 0-0 0-0	
	24 Aga Makurat 20:40 14 Aiyana Mitchell 06:49 12 Khamil Pierre 16:04 2 Jada Brown 09:19	4-8 3-5 0-0 1-1 0-0 0-0 4-7 0-0 0-0 0-1 0-1 0-0	
	24 Aga Makurat 20:40 14 Aiyana Mitchell 06:49 12 Khamil Pierre 16:04 2 Jada Brown 09:19 5 Ryanne Allen 09:25	4-8 3-5 0-0 1-1 0-0 0-0 4-7 0-0 0-0 0-1 0-1 0-0 1-3 0-2 0-0	
	24 Aga Makurat 20:40 14 Alyana Mitchell 06:49 12 Khamil Pierre 16:04 12 Khamil Pierre 16:04 2 Jada Brown 09:19 5 Ryanne Allen 09:21 21 Bella LaChance 06:31	4-8 3-5 0-0 1-1 0-0 0-0 4-7 0-0 0-0 0-1 0-1 0-0 1-3 0-2 0-0	
Technical Fouls: NONE Dead Ball Rebour	24 Aga Makurat 20:40 14 Aiyana Mitchell 06:49 12 Khamil Pierre 16:04 2 Jada Brown 09:19 5 Ryane Allen 09:25 21 Bella LaChance 06:31 Team	4-8 3-5 0-0 1-1 0-0 0-0 4-7 0-0 0-0 0-1 0-1 0-0 1-3 0-2 0-0 0-0 0-0 0-0	
	24 Aga Makurat 20:40 14 Alyana Mitchell 06:49 12 Khamil Pierre 16:04 12 Khamil Pierre 16:04 2 Jada Brown 09:19 5 Ryanne Allen 09:21 21 Bella LaChance 06:31	4-8 3-5 0-0 1-1 0-0 0-0 4-7 0-0 0-0 0-1 0-1 0-0 1-3 0-2 0-0	
	24 Aga Makurat 2040 14 Ayana Mitchell 0649 12 Kitamil Pierre 1604 12 Kitamil Pierre 1604 2 Jada Brown 09:19 5 Ryanne Allen 09:25 21 Bella LaChance 06:31 Team Team	4-8 3-5 0-0 1-1 0-0 0-0 4-7 0-0 0-0 0-1 0-1 0-0 1-3 0-2 0-0 0-0 0-0 0-0 35-59 7-17 11-17	
Biggest lead 0 (1 st 10:00) 48 (4 th 1:32) Turnovers 8 35 1st 2nd 3rd 4th TOT	24 Aga Makurat 20:40 14 Ayaan Mitchell 06:49 12 Khami Pierre 16:04 12 Khami Pierre 16:04 12 Jada Brown 09:19 5 Ryanne Allen 09:23 21 Bela LaChance 06:31 Team Totals	4-8 3-5 0-0 1-1 0-0 0-0 4-7 0-0 0-0 0-1 0-1 0-0 1-3 0-2 0-0 0-0 0-0 0-0 35-59 7-17 11-17 Y Points from	
Best Scoring Run 5(2 nd 3:54) 18(4 th 6:36) Paint 14 48	24 Aga Makurat 20:40 14 Ayaan Mitchell 06:49 12 Khami Pierre 16:04 12 Khami Pierre 16:04 12 Jada Brown 09:19 5 Ryanne Allen 09:23 21 Bela LaChance 06:31 Team Totals	4-8 3-5 0-0 1-1 0-0 0-0 4-7 0-0 0-0 0-1 0-1 0-0 1-3 0-2 0-0 0-0 0-0 0-0 35-59 7-17 11-17 Y Points from	
Lead Changes 0 Second Chance 11 8 ASU 10 8 16 8 42	24 Aga Makurat 20:40 14 Ayana Mitchell 06:49 12 Khanni Pierre 10:04 12 Jada Brown 09:19 5 Ryanne Allen 09:22 21 Bela LaChance 06:31 Team Team 1 Biggest lead 0 (1 ^{et} 10:00) 48 (4 ^{et} 1:	4-8 3-5 0-0 1-1 0-0 0-0 4-7 0-0 0-0 0-1 0-1 0-0 1-3 0-2 0-0 0-0 0-0 0-0 35-59 7-17 11-17 Y Points from 32: Turnovers	
Times Tied 0 Fast Breaks 2 14 VANDY 36 8 20 24 88	24 Aga Makurat 20:40 14 Ayara Micheli 06:49 12 Khami Pierre 16:64 12 Jada Brown 08:19 5 Ryane Allen 08:25 21 Belts LaChance 06:31 Team 06:31 Team 01:11 Biggest lead 01:11 0:11 00:01 Best Scoring Run [3:27:3:53] 18:46	4-8 3-5 0-0 1-1 0-0 0-0 4-7 0-0 0-0 0-1 0-1 0-0 1-3 0-2 0-0 0-0 0-0 0-0 35-59 7-17 11-17 Y Points from Turnovers Paint	
Time with Lead 00:00 39:21 Bench 9 23 VANUT 30 8 20 24 86	24 Aga Makurat 20:40 14 Ayara Mitchell 06:49 12 Khami Pierre 16:64 12 Jada Brown 09:19 5 Ryanne Allen 02:25 21 Belta LaChance 06:31 Totals Totals Best Scoring Pur, SI2 ⁷⁰³ - 54,01 (14:00), 18;4 ⁴⁷ Lead Changes Lead Changes 0	4-8 3-5 0-0 1-1 0-0 0-0 4-7 0-0 0-0 0-1 0-1 0-0 0-1 0-1 0-0 1-3 0-2 0-0 0-0 0-0 0-0 35-59 7-17 11-17 Y Points from 32) Turnovers Paint Second Cha Fast Breaks	

NASHVILLE, Tenn. – The Vanderbilt women's basketball team pounced on Alabama State early on Monday and never looked back, as the Commodores defeated the Lady Hornets, 88-42, in Memorial Gymnasium.

Vanderbilt had a total of nine different players score a basket in the win over Alabama State. Junior Sacha Washington paced the Commodores with a season-high 24-point performance. Sophomore Justine Pissott registered a career-best 16 points, while graduate student Jordyn Cambridge tallied 13 points and seven assists. Freshman Aga Makurat scored double-digit points for the second-straight game with an 11-point effort off the bench for Vanderbilt.

With the victory, Vanderbilt improved to 5-0 on the year. Coupled with last season's 5-0 start, it marks the first time since the 2003-04 and 2004-05 campaigns that the Commodores have begun back-to-back seasons at 5-0.

Vanderbilt shot a season-best 59.3% from the field in the victory, while limiting ASU to 25.5% from the floor. The Commodores outscored the Lady Hornets 35-8 in points off turnovers, while Vandy held a 48-14 edge in points in the paint.

The Dores used an offensive barrage to separate themselves from the Lady Hornets in the opening quarter, as Vanderbilt outscored Alabama State 36-10 in the first stanza. The 36 points scored in the first were the most points the Dores have registered in any quarter this season.

Vanderbilt maintained a double-digit lead for the remainder of the contest against Alabama State. The Commodores used an 18-0 run between the third and fourth quarters to take a 46-point lead at 80-34 with 6:36 left to play. Vanderbilt led by as many as 48 points down the stretch before the Dores walked away with a 46-point victory.

LAS VEGAS - The Vanderbilt women's basketball team got a 21-point performance from junior Iyana Moore, while graduate student
Jordyn Cambridge collected a double-double, as the Commodores defeated Iowa State, 68-53, on Friday during the first game of
the South Point Thanksgiving Shootout.

Moore overcame a slow start to record her second 20-plus point performance of the season, as all 21 of her points were scored over the final three quarters of play. The junior scored nine points in the second quarter and used a personal 7-2 run in the frame to turn a 13-12 Vanderbilt lead into a 20-14 advantage. The Murfreesboro, Tennessee, native was also clutch down the stretch for Vanderbilt, as she registered eight points in the fourth quarter and went 4-of-5 from the free throw line.

Meanwhile, Cambridge recorded her third double-double of the season with a 12-point, 11-rebound performance against the Cyclones. Sophomore Justine Pissott and freshman Aga Makurat each tallied nine points in the win, while all nine players who played for Vanderbilt scored at least two points against ISU.

With the victory, Vanderbilt moves to 6-0 on the season. It is the first time since the 2011-12 campaign that the Commodores have opened a season with six-straight wins.

The two teams traded blows in the opening quarter, as Vanderbilt trailed lowa State, 12-11, after 10 minutes of play. Junior Sacha Washington scored the first points of the second quarter to give Vanderbilt a 13-12 lead, then Moore would go on to score seven of the game's next nine points to put the Commodores up by six points at 20-14. Vanderbilt allowed only four points in the second quarter to give the Dores a 28-16 advantage going into the locker room.

Vanderbilt led by as many as 15 points in the third quarter, as a pair of free throws from Moore put the Dores up 35-20 with 6:56 left to play in the frame. Iowa State would go on a 20-4 run from that point to cut the Vandy lead to a single point at 41-40 with a minute remaining in the third. Moore came up clutch again to close the third, as she sank a pair of free throws to give her team a 43-40 lead going into the final quarter.

The Commodores opened the fourth on an 11-3 run to take a double-digit lead they would never relinquish. Vanderbilt led by as many as 17 points in the fourth quarter before claiming a 15-point victory over lowa State.

Vand	erbilt - 68		Re	cord: 6-	0											-						
	Name		Min	FG M-A	3P M-A	FT M-A		bou	nds TOT	Fo	UIS	ΤР	AS	то	sт	Blo	CKS BA	+/-		Shootir	5-18	eriod 27.8%
35	Sacha Washir	naton F		M-A 2-4	M-A 0-0	M-A 2-2	1	1	2	4	2	6	0	2	3	1 1	0	20		PG% 3PT%	5-18	27.8%
35	Jordyn Camb			4-11	2-5	2-2	0	11	11	4	1	12	3	1	2	0	1	15		SP1%	1-11	9.1%
11	Jordyn Camb	nage G G		4-11	0-0	0-0	3	5	8	1	2	2	3	1	2	1	0	28		EG%	7:16	43.8%
13	Justine Pissol			3-7	3-7	0-0	0	0	0	4	0	2	1	0	0	0	0	28	2	3PT%	2.6	43.8%
23	Ivana Moore			6-17	0-8	9-10	3	2	5	1	7	21	3	1	1	0	0	19		SP1%	2.6	33.3%
24	Aga Makurat	G	23.23	3-9	1-5	2-2	0	3	3	2	1	9	1	1	o	0	0	10		FG%	5.15	
4	Madison Gree	200	16:41	2-3	1-2	0-0	0	0	0	1	0	5	1	o	1	o	õ	0	3.0	3PT%		33.3%
12	Khamil Pierre		10:05	1-5	0-0	0-0	0	0	0	2	2	2	1	2	o	Ő	Ő	-15		SP1%	1-6	16.7%
5	Ryanne Allen		04:50	1-2	0-1	0-0	ŏ	1	1	0	0	2	0	0	2	0	1	-5				
Tear			04.50	1-2	0-1	0-0	2	5	7	0	0	0	0	0	2	0	-	-0	4 th	FG%	6-12	50.0%
Tota															10					ЗРТ%	3-5	60.0%
lota	ls			23-61	7-28	15-16	9	28	37	16	15	68	13	8		2	2	15		FT%	10-11	90.9%
													Те	echr	lical	Fou	ls::N	ONE	GM	FG%	23-61	37.7%
																				ЗРТ%	7-28	25.09
																				FT%	15-16	93.8% ounds: 1.
lowa	St 53		Re	cord: 2-	2															Dead	240111000	
lowa	St 53		Re	FG	2 3P	FT		bour		Fou	JIS	тр	40	то	от	Blo	cks			Shootir	ng By Pe	
NO.	Name		Min	FG M-A	3P M-A	M-A	OR	DR '	гот	PF	FD	тр	-		ST	BS	BA	+/-		Shootir FG%		eriod
NO.	Name Nyamer Diew	F	Min 28:26	FG M-A 4-12	3P M-A 1-4	M-A 1-2	OR 0	DR 3	тот	PF 5	FD 2	10	2	3	0	85 2	ва 1	-5	Ľ	Shootir FG% 3PT%	5-16 1-9	eriod 31.3% 11.1%
NO. 5 24	Name Nyamer Diew Addy Brown	F	Min 28:26 35:46	FG M-A 4-12 5-10	3P M-A 1-4 0-4	M-A 1-2 1-1	оя 0 2	DR 3	тот 3 5	рғ 5	FD 2 2	10 11	2	3	0	85 2 0	ва 1 1	-5 -15	ľ	Shootir FG% 3PT% FT%	5-16	eriod 31.3% 11.1%
NO. 5 24 0	Name Nyamer Diew Addy Brown Isnelle Natabo	F Du C	Min 28:26 35:46 10:42	FG M-A 4-12 5-10 2-5	3P M-A 1-4 0-4 0-0	M-A 1-2 1-1 0-0	0R 0 2 2	DR 3 3 4	тот 3 5 6	PF 5 1 0	FD 2 2 1	10 11 4	2 3 1	3 3 0	0 0 0	85 2 0 0	ва 1 1	-5 -15 -2	ľ	Shootir FG% 3PT%	5-16 1-9	eriod 31.3% 11.1% 33.3%
NO. 5 24	Name Nyamer Diew Addy Brown	F Du C	Min 28:26 35:46	FG M-A 4-12 5-10	3P M-A 1-4 0-4	M-A 1-2 1-1	оя 0 2	DR 3 3 4 2	тот 3 5	PF 5 1 0 1	FD 2 2	10 11 4 3	2 3 1 4	3	0 0 0 1	85 2 0	ва 1 1	-5 -15	ľ	Shootir FG% 3PT% FT%	ng By Pe 5-16 1-9 1-3	eriod 31.3% 11.1% 33.3% 18.2%
NO. 5 24 0	Name Nyamer Diew Addy Brown Isnelle Natabo	F Du C	Min 28:26 35:46 10:42	FG M-A 4-12 5-10 2-5	3P M-A 1-4 0-4 0-0	M-A 1-2 1-1 0-0	0R 0 2 2	DR 3 3 4 2	тот 3 5 6	PF 5 1 0 1 2	FD 2 2 1 3 0	10 11 4 3 6	2 3 1 4 2	3 3 0 1 3	0 0 0 1 2	85 2 0 0	ва 1 1	-5 -15 -2	2 nd	Shootir FG% 3PT% FT% FG%	5-16 1-9 1-3 2-11	eriod 31.3% 11.1% 33.3% 18.2% 0.0%
NO. 5 24 0 13	Name Nyamer Diew Addy Brown Isnelle Natabo Hannah Belan	nger G G	Min 28:26 35:46 10:42 32:04	FG M-A 4-12 5-10 2-5 1-6	3P M-A 1-4 0-4 0-0 0-4	M-A 1-2 1-1 0-0 1-2	0R 0 2 2 0	DR 3 3 4 2	3 5 6 2	PF 5 1 0 1 2 1	FD 2 2 1 3 0 2	10 11 4 3	2 3 1 4	3 3 0 1	0 0 0 1	85 2 0 0	BA 1 1 0 0	-5 -15 -2 -15	2 nd	Shootir FG% 3PT% FT% FG% 3PT%	5-16 1-9 1-3 2-11 0-1	eriod 31.3% 11.1% 33.3% 18.2% 0.0% 0%
NO. 5 24 0 13 23	Name Nyamer Diew Addy Brown Isnelle Natabo Hannah Belan Kelsey Joens	nger G G	Min 28:26 35:46 10:42 32:04 25:17 19:38 23:31	FG M-A 4-12 5-10 2-5 1-6 2-9	3P M-A 1-4 0-4 0-0 0-4 2-7	M-A 1-2 1-1 0-0 1-2 0-0	0R 0 2 2 0 2	DR 3 3 4 2	3 5 6 2 4	PF 5 1 0 1 2 1 2	FD 2 2 1 3 0	10 11 4 3 6 3 14	2 3 1 4 2 5 0	3 3 0 1 3	0 0 0 1 2	85 2 0 0 0 0	BA 1 0 0 0	-5 -15 -2 -15 -6	2 nd	Shootir FG% 3PT% FT% FG% 3PT% FT%	ng By Pe 5-16 1-9 1-3 2-11 0-1 0-0	eriod 31.3% 11.1% 33.3% 18.2% 0.0% 58.8%
NO. 5 24 0 13 23 2 55 1	Name Nyamer Diew Addy Brown Isnelle Natabo Hannah Belan Kelsey Joens Arianna Jacks Audi Crooks Jalynn Bristov	Fou C nger G son	Min 28:26 35:46 10:42 32:04 25:17 19:38 23:31 21:20	FG M-A 4-12 5-10 2-5 1-6 2-9 1-2 6-9 1-5	3P M-A 1-4 0-4 0-4 2-7 1-2 0-0 0-0	M-A 1-2 1-1 0-0 1-2 0-0 0-0 2-5 0-0	0 2 2 0 2 1 0 2 1 0 2	DR 3 3 4 2 2 2 4 6	3 5 6 2 4 3 4 8	PF 5 1 0 1 2 1 2 3	FD 2 2 1 3 0 2 5 1	10 11 4 3 6 3 14 2	2 3 1 4 2 5 0 2	3 3 0 1 3 2 3 1	0 0 1 2 0 0 0	85 2 0 0 0 0 0 0 0 0 0	BA 1 1 0 0 0 0 0 0 0 0	-5 -15 -2 -15 -6 -10 -10 -10	2 nd	Shootir FG% 3PT% FT% FG% 3PT% FT% FG%	by By P 5-16 1-9 1-3 2-11 0-1 0-1 0-0 10-17	eriod 31.3% 11.1% 33.3% 18.2% 0.0% 0% 58.8% 40.0%
NO. 5 24 0 13 23 2 55	Name Nyamer Diew Addy Brown Isnelle Natabo Hannah Belan Kelsey Joens Arianna Jacks Audi Crooks	Fou C nger G son	Min 28:26 35:46 10:42 32:04 25:17 19:38 23:31	FG M-A 4-12 5-10 2-5 1-6 2-9 1-2 6-9	3P M-A 1-4 0-4 0-0 0-4 2-7 1-2 0-0	M-A 1-2 1-1 0-0 1-2 0-0 0-0 2-5	08 2 2 0 2 1 0	DR 3 4 2 2 2 4	3 5 6 2 4 3 4	PF 5 1 0 1 2 1 2	FD 2 2 1 3 0 2 5	10 11 4 3 6 3 14	2 3 1 4 2 5 0	3 3 0 1 3 2 3	0 0 1 2 0 0	85 2 0 0 0 0 0 0 0	BA 1 1 0 0 0 0 0 0	-5 -15 -2 -15 -6 -10 -10	2 nd 3rd	Shootir FG% 3PT% FT% FG% 3PT% FG% 3PT%	by By P 5-16 1-9 1-3 2-11 0-1 0-1 0-0 10-17 2-5	eriod 31.3% 11.1% 33.3% 18.2% 0.0% 58.8% 40.0% 50%
NO. 5 24 0 13 23 2 55 1	Name Nyamer Diew Addy Brown Isnelle Natabo Hannah Belan Kelsey Joens Arianna Jacks Audi Crooks Jalynn Bristov Shantavia Da	Fou C nger G son	Min 28:26 35:46 10:42 32:04 25:17 19:38 23:31 21:20	FG M-A 4-12 5-10 2-5 1-6 2-9 1-2 6-9 1-5	3P M-A 1-4 0-4 0-4 2-7 1-2 0-0 0-0	M-A 1-2 1-1 0-0 1-2 0-0 0-0 2-5 0-0	0 2 2 0 2 1 0 2 1 0 2	DR 3 3 4 2 2 2 4 6	3 5 6 2 4 3 4 8	PF 5 1 0 1 2 1 2 3	FD 2 2 1 3 0 2 5 1	10 11 4 3 6 3 14 2 0	2 3 1 4 2 5 0 2	3 3 0 1 3 2 3 1	0 0 1 2 0 0 0	85 2 0 0 0 0 0 0 0 0 0	BA 1 1 0 0 0 0 0 0 0 0	-5 -15 -2 -15 -6 -10 -10 -10	2 nd 3rd	Shootir FG% 3PT% FT% FG% 3PT% FG% 3PT% FT%	5-16 1-9 1-3 2-11 0-1 0-0 10-17 2-5 2-4	eriod 31.3% 11.1% 33.3% 18.2% 0.0% 58.8% 40.0% 50% 35.7%
NO. 5 24 0 13 23 2 55 1 4 Tear	Name Nyamer Diew Addy Brown Isnelle Natabo Hannah Belam Kelsey Joens Arianna Jacks Audi Crooks Jalynn Bristov Shantavia Dam	Fou C nger G son	Min 28:26 35:46 10:42 32:04 25:17 19:38 23:31 21:20	FG M-A 4-12 5-10 2-5 1-6 2-9 1-2 6-9 1-5	3P M-A 1-4 0-4 0-4 2-7 1-2 0-0 0-0	M-A 1-2 1-1 0-0 1-2 0-0 0-0 2-5 0-0	0R 0 2 2 0 2 1 0 2 0 2 0 2 0 0 0 0 0	DR 3 4 2 2 4 6 0 3	3 5 6 2 4 3 4 8 0	PMF 5 1 0 1 2 1 2 3 0	FD 2 2 1 3 0 2 5 1	10 11 4 3 6 3 14 2 0	2 3 1 4 2 5 0 2	3 3 0 1 3 2 3 1 0	0 0 1 2 0 0 0	85 2 0 0 0 0 0 0 0 0 0	BA 1 1 0 0 0 0 0 0 0 0	-5 -15 -2 -15 -6 -10 -10 -10	2 nd 3rd	Shootir FG% 3PT% FG% 3PT% FG% 3PT% FG% FG%	ng By Pe 5-16 1-9 1-3 2-11 0-1 0-0 10-17 2-5 2-4 5-14	eriod 31.3% 11.1% 33.3% 18.2% 0.0% 58.8% 40.0% 58.8% 40.0% 55.7% 16.7%
NO. 5 24 0 13 23 2 55 1 4	Name Nyamer Diew Addy Brown Isnelle Natabo Hannah Belam Kelsey Joens Arianna Jacks Audi Crooks Jalynn Bristov Shantavia Dam	Fou C nger G son	Min 28:26 35:46 10:42 32:04 25:17 19:38 23:31 21:20	FG M-A 4-12 5-10 2-5 1-6 2-9 1-2 6-9 1-5 0-0	3P M-A 1-4 0-4 0-0 0-4 2-7 1-2 0-0 0-0 0-0 0-0	M-A 1-2 1-1 0-0 1-2 0-0 0-0 2-5 0-0 0-0 0-0	0R 0 2 2 0 2 1 0 2 0 2 0 2 0 0 0 0 0	DR 3 4 2 2 4 6 0 3	3 5 6 2 4 3 4 8 0 3	PMF 5 1 0 1 2 1 2 3 0	FD 2 2 1 3 0 2 5 1 0	10 11 4 3 6 3 14 2 0	2 3 1 4 2 5 0 2 0 19	3 3 0 1 3 2 3 1 0 0 16	0 0 1 2 0 0 0 0 0 3	85 2 0 0 0 0 0 0 0 0 0 0 2	BA 1 1 0 0 0 0 0 0 0 0 0 2	-5 -15 -2 -15 -6 -10 -10 -10 -10 -2	2 nd 3rd 4th	Shootir FG% 3PT% FG% 3PT% FG% 3PT% FG% 3PT%	ng By Pi 5-16 1-9 1-3 2-11 0-1 0-0 10-17 2-5 2-4 5-14 1-6	eriod 31.3% 11.1% 33.3% 18.2% 0.0% 0% 58.8% 40.0% 50% 35.7% 16.7% 66.7%
NO. 5 24 0 13 23 2 55 1 4 Tear	Name Nyamer Diew Addy Brown Isnelle Natabo Hannah Belam Kelsey Joens Arianna Jacks Audi Crooks Jalynn Bristov Shantavia Dam	Fou C nger G son	Min 28:26 35:46 10:42 32:04 25:17 19:38 23:31 21:20	FG M-A 4-12 5-10 2-5 1-6 2-9 1-2 6-9 1-5 0-0	3P M-A 1-4 0-4 0-0 0-4 2-7 1-2 0-0 0-0 0-0 0-0	M-A 1-2 1-1 0-0 1-2 0-0 0-0 2-5 0-0 0-0 0-0	0R 0 2 2 0 2 1 0 2 0 2 0 2 0 0 0 0 0	DR 3 4 2 2 4 6 0 3	3 5 6 2 4 3 4 8 0 3	PMF 5 1 0 1 2 1 2 3 0	FD 2 2 1 3 0 2 5 1 0	10 11 4 3 6 3 14 2 0	2 3 1 4 2 5 0 2 0 19	3 3 0 1 3 2 3 1 0 0 16	0 0 1 2 0 0 0 0 0 3	85 2 0 0 0 0 0 0 0 0 0 0 2	BA 1 1 0 0 0 0 0 0 0 0 0 2	-5 -15 -2 -15 -6 -10 -10 -10 -2 -15	2 nd 3rd 4th	Shootir FG% 3PT% FG% 3PT% FG% 3PT% FG% 3PT% FG% 3PT% FT%	ng By Pi 5-16 1-9 1-3 2-11 0-1 0-0 10-17 2-5 2-4 5-14 1-6 2-3	eriod 31.3% 11.1% 33.3% 18.2% 0.0% 0% 58.8% 40.0% 55.8% 40.0% 55.% 16.7% 66.7% 37.9%
NO. 5 24 0 13 23 2 55 1 4 Tear	Name Nyamer Diew Addy Brown Isnelle Natabo Hannah Belam Kelsey Joens Arianna Jacks Audi Crooks Jalynn Bristov Shantavia Dam	Fou C nger G son	Min 28:26 35:46 10:42 32:04 25:17 19:38 23:31 21:20	FG M-A 4-12 5-10 2-5 1-6 2-9 1-2 6-9 1-5 0-0	3P M-A 1-4 0-4 0-0 0-4 2-7 1-2 0-0 0-0 0-0 0-0	M-A 1-2 1-1 0-0 1-2 0-0 0-0 2-5 0-0 0-0 0-0	0R 0 2 2 0 2 1 0 2 0 2 0 2 0 0 0 0 0	DR 3 4 2 2 4 6 0 3	3 5 6 2 4 3 4 8 0 3	PMF 5 1 0 1 2 1 2 3 0	FD 2 2 1 3 0 2 5 1 0	10 11 4 3 6 3 14 2 0	2 3 1 4 2 5 0 2 0 19	3 3 0 1 3 2 3 1 0 0 16	0 0 1 2 0 0 0 0 0 3	85 2 0 0 0 0 0 0 0 0 0 0 2	BA 1 1 0 0 0 0 0 0 0 0 0 2	-5 -15 -2 -15 -6 -10 -10 -10 -2 -15	2 nd 3rd 4th	Shootir FG% 3PT% FT% FG% 3PT% FG% 3PT% FG% 3PT% FG% 5PT% FG%	ng By Pa 5-16 1-9 1-3 2-11 0-1 0-0 10-17 2-5 2-4 5-14 1-6 2-3 22-58	
NO. 5 24 0 13 23 2 55 1 4 Tear	Name Nyamer Diew Addy Brown Isnelle Natabo Hannah Belam Kelsey Joens Arianna Jacks Audi Crooks Jalynn Bristov Shantavia Dam	F oger G son v wkins	Min 28:26 35:46 10:42 32:04 25:17 19:38 23:31 21:20 03:16	FG M-A 4-12 5-10 2-5 1-6 2-9 1-2 6-9 1-5 0-0	3P M-A 1-4 0-4 0-0 0-4 2-7 1-2 0-0 0-0 0-0 0-0	M-A 1-2 1-1 0-0 1-2 0-0 0-0 2-5 0-0 0-0 0-0	0R 0 2 2 0 2 1 0 2 0 2 0 2 0 0 0 0 0	DR 3 4 2 2 4 6 0 3	3 5 6 2 4 3 4 8 0 3	PMF 5 1 0 1 2 1 2 3 0	FD 2 2 1 3 0 2 5 1 0	10 11 4 3 6 3 14 2 0	2 3 1 4 2 5 0 2 0 19	3 3 0 1 3 2 3 1 0 0 16	0 0 1 2 0 0 0 0 0 3	85 2 0 0 0 0 0 0 0 0 0 0 2	BA 1 1 0 0 0 0 0 0 0 0 0 2	-5 -15 -2 -15 -6 -10 -10 -10 -2 -15	2 nd 3rd 4th	Shootir FG% 3PT% FG% 3PT% FG% 3PT% FG% 3PT% FG% 3PT% FG% 3PT% FT% FG% 5PT%	ng By Pe 5-16 1-9 1-3 2-11 0-1 0-0 10-17 2-5 2-4 5-14 1-6 2-3 22-58 4-21 5-10	eriod 31.3% 11.1% 33.3% 18.2% 0% 58.8% 40.0% 58.8% 40.0% 55.8% 40.0% 55.7% 16.7% 35.7% 16.7% 37.9% 19.0% 50.0%
NO. 5 24 0 13 23 2 55 1 4 Tear	Name Nyamer Diew Addy Brown Isnelle Natabo Hannah Belam Kelsey Joens Arianna Jacks Audi Crooks Jalynn Bristov Shantavia Dam	Fou C nger G son	Min 28:26 35:46 10:42 32:04 25:17 19:38 23:31 21:20	FG M-A 4-12 5-10 2-5 1-6 2-9 1-2 6-9 1-5 0-0 22-58	3P M-A 1-4 0-4 0-4 2-7 1-2 0-0 0-0 0-0 0-0 0-0 0-0 0-0	M-A 1-2 1-1 0-0 1-2 0-0 0-0 2-5 0-0 0-0 5-10	0R 0 2 2 0 2 1 0 2 0 2 0 0 9	DR 3 4 2 2 4 6 0 3 29	3 5 6 2 4 3 4 8 0 3 38	PF 5 1 0 1 2 1 2 3 0 15	FD 2 2 1 3 0 2 5 1 0 16	10 11 4 3 6 3 14 2 0 0 53	2 3 1 4 2 5 0 2 0 19	3 3 0 1 3 2 3 1 0 0 0 16	0 0 1 2 0 0 0 0 0 0 0	85 2 0 0 0 0 0 0 0 0 0 0 0 0 0 0 0 0 0 0	BA 1 1 0 0 0 0 0 0 0 0 0 0 0 0 0	-5 -15 -2 -15 -6 -10 -10 -10 -2 -15	2 nd 3rd 4th	Shootir FG% 3PT% FG% 3PT% FG% 3PT% FG% 3PT% FG% 3PT% FG% 3PT% FT% FG% 5PT%	ng By Pe 5-16 1-9 1-3 2-11 0-1 0-0 10-17 2-5 2-4 5-14 1-6 2-3 22-58 4-21 5-10	eriod 31.3% 11.1% 33.3% 18.2% 0.0% 0% 58.8% 40.0% 58.8% 40.0% 55.8% 40.0% 55.8% 40.0% 55.7% 16.7% 35.7% 16.7% 37.9% 37.9% 19.0%
NO. 5 24 0 13 23 2 55 1 4 Tear Tota	Name Nyamer Diew Addy Brown Isnelle Natabo Hannah Belam Kelsey Joens Arianna Jacks Audi Crooks Jalynn Bristov Shantavia Dam	F orger C son G wwkins	Min 28:26 35:46 10:42 32:04 25:17 19:38 23:31 21:20 03:16	FG M-A 4-12 5-10 2-5 1-6 2-9 1-2 6-9 1-5 0-0 22-58	3P M-A 1-4 0-4 0-4 2-7 1-2 0-0 0-0 0-0 0-0 4-21	M-A 1-2 1-1 0-0 1-2 0-0 0-0 2-5 0-0 0-0 0-0 5-10 from	0R 0 2 2 0 2 1 0 2 0 2 0 0 9	DR 3 4 2 2 4 6 0 3 29 VAN	ror 3 5 6 2 4 3 4 8 0 3 38 ISU	PF 5 1 0 1 2 1 2 3 0 15	FD 2 2 1 3 0 2 5 1 0 16	10 11 4 3 6 3 14 2 0 53	2 3 1 4 2 5 0 2 0 19 19	3 3 0 1 3 2 3 1 0 0 0 16 echr	0 0 1 2 0 0 0 0 0 0 0 0 0 0 0 0 0	85 2 0 0 0 0 0 0 0 0 0 0 0 0 0 0 0 0 0 0	BA 1 1 1 0 0 0 0 0 0 0 0 0 0 0 0 0	-5 -15 -2 -15 -6 -10 -10 -10 -2 -15	2 nd 3rd 4th	Shootir FG% 3PT% FG% 3PT% FG% 3PT% FG% 3PT% FG% 3PT% FG% 3PT% FT% FG% 5PT%	ng By Pe 5-16 1-9 1-3 2-11 0-1 0-0 10-17 2-5 2-4 5-14 1-6 2-3 22-58 4-21 5-10	eriod 31.3% 11.1% 33.3% 18.2% 0% 58.8% 40.0% 58.8% 40.0% 55.8% 40.0% 55.7% 16.7% 35.7% 16.7% 37.9% 19.0% 50.0%
NO. 5 24 0 13 23 2 55 1 4 Tear Tota Bigg	Name Nyamer Diew Addy Brown Isnelle Natabc Hannah Belan Kelsey Joens Arianna Jacks Audi Crooks Jalynn Bristov Shantavia Dam n Is	VAN 17 (4 ⁹ 1 1:09) :	Min 28:26 35:46 10:42 32:04 25:17 19:38 23:31 21:20 03:16 03:16 USU 3 (1 st 0:	FG M-A 4-12 5-10 2-5 1-6 2-9 1-2 6-9 1-2 6-9 1-2 6-9 1-2 6-9 1-2 5-3 0-0 22-58	3P M-A 1-4 0-4 0-4 2-7 1-2 0-0 0-0 0-0 0-0 0-0 0-0 0-0	M-A 1-2 1-1 0-0 1-2 0-0 0-0 2-5 0-0 0-0 0-0 5-10 from	0R 0 2 2 0 2 1 0 2 0 2 0 0 9	DR 3 4 2 2 4 6 0 3 29	150 150 150 150 150 150 150 150	PF 5 1 0 1 2 1 2 3 0 15	FD 2 2 2 1 3 0 2 5 1 0 16 Per	10 11 4 3 6 3 14 2 0 53	2 3 1 4 2 5 0 2 0 19 19 Te	3 3 0 1 3 2 3 1 0 0 16 echn	0 0 1 2 0 0 0 0 0 0 0 0 0 0 0 0 0 0 0 0	85 2 0 0 0 0 0 0 0 0 0 0 0 0 0 0 0 0 0 0	BA 1 1 1 0 0 0 0 0 0 0 0 0 0 0 0 0	-5 -15 -2 -15 -6 -10 -10 -10 -2 -15	2 nd 3rd 4th	Shootir FG% 3PT% FG% 3PT% FG% 3PT% FG% 3PT% FG% 3PT% FG% 3PT% FT% FG% 5PT%	ng By Pe 5-16 1-9 1-3 2-11 0-1 0-0 10-17 2-5 2-4 5-14 1-6 2-3 22-58 4-21 5-10	eriod 31.3% 11.1% 33.3% 18.2% 0% 58.8% 40.0% 58.8% 40.0% 55.8% 40.0% 55.7% 16.7% 35.7% 16.7% 37.9% 19.0% 50.0%
NO. 5 24 0 13 23 2 55 1 4 Tear Tota Bigg Best	Name Nyamer Diew Addy Brown Isnelle Natabc Hannah Belan Kelsey Joens Arianna Jacks Audi Crooks Jalynn Bristov Shantavia Dav n Is est lead Scoring Run	VAN 17 (4 th 1:09) 3 11(3 rd 9:41) 1	Min 28:26 35:46 10:42 32:04 25:17 19:38 23:31 21:20 03:16	FG M-A 4-12 5-10 2-5 1-6 2-9 1-5 0-0 22-58 53) 01)	3P M-A 1-4 0-4 0-4 2-7 1-2 0-0 0-0 0-0 0-0 0-0 0-0 0-0 0-0 0-0 0	M-A 1-2 1-1 0-0 1-2 0-0 2-5 0-0 0-0 5-10 from rers	OR 0 2 2 0 2 1 0 2 0 2 1 0 2 0 0 9	DR 3 3 4 2 2 2 4 6 0 3 29 VAN 14 18	ror 3 5 6 2 4 3 3 4 8 0 3 3 8 1 5 1 5 6 1 5 1 5 1 1 1 1 1 1 1 1 1 1 1 1 1	PF 5 1 0 1 2 1 2 3 0 15	FD 2 2 1 3 0 2 5 1 0 16	10 11 4 3 6 3 14 2 0 53	2 3 1 4 2 5 0 2 0 19 19 Te	3 3 0 1 3 2 3 1 0 0 16 echn	0 0 1 2 0 0 0 0 0 0 0 0 0 0 0 0 0 0 0 0	85 2 0 0 0 0 0 0 0 0 0 0 0 0 0 0 0 0 0 0	BA 1 1 1 0 0 0 0 0 0 0 0 0 0 0 0 0	-5 -15 -2 -15 -6 -10 -10 -10 -2 -15	2 nd 3rd 4th	Shootir FG% 3PT% FG% 3PT% FG% 3PT% FG% 3PT% FG% 3PT% FG% 3PT% FT% FG% 5PT%	ng By Pe 5-16 1-9 1-3 2-11 0-1 0-0 10-17 2-5 2-4 5-14 1-6 2-3 22-58 4-21 5-10	eriod 31.3% 11.1% 33.3% 18.2% 0% 58.8% 40.0% 58.8% 40.0% 55.8% 40.0% 55.7% 16.7% 35.7% 16.7% 37.9% 19.0% 50.0%
NO. 5 24 0 13 23 25 5 1 4 Tear Tota Bigg Best Lead	Name Nyamer Diew Addy Brown Isnelle Natabc Hannah Belar Kelsey Joens Arianna Jacks Audi Crooks Jalynn Bristov Shantavia Dav n Is	VAN 17 (4 ⁹ 1 1:09) :	Min 28:26 35:46 10:42 32:04 25:17 19:38 23:31 21:20 03:16 03:16 USU 3 (1 st 0:	FG M-A 4-12 5-10 2-5 1-6 2-9 1-5 0-0 22-58 53) 	3P M-A 1-4 0-4 0-4 2-7 1-2 0-0 0-0 0-0 0-0 0-0 0-0 0-0 0-0 0-0 0	M-A 1-2 1-1 0-0 1-2 0-0 2-5 0-0 0-0 5-10 from rers	OR 0 2 2 0 2 1 0 2 0 2 1 0 2 0 0 9	DR 3 3 4 2 2 2 4 6 0 3 2 9 VAN 14	150 150 150 150 150 150 150 150	PF 5 1 0 1 2 1 2 3 0 15	FD 2 2 2 1 3 0 2 5 1 0 16 Per	10 11 4 3 6 3 14 2 0 53 15 N 11	2 3 1 4 2 5 0 2 0 19 Te by P 19 Te 17	3 3 0 1 3 2 3 1 0 0 16 echn	0 0 1 2 0 0 0 0 0 0 0 0 0 0 0 0 0 0 0 0	85 2 0 0 0 0 0 0 0 0 0 0 0 0 0 0 0 0 0 0	BA 1 1 0 0 0 0 0 0 0 0 0 0 0 0 0	-5 -15 -2 -15 -6 -10 -10 -10 -2 -15	2 nd 3rd 4th	Shootir FG% 3PT% FG% 3PT% FG% 3PT% FG% 3PT% FG% 3PT% FG% 3PT% FT% FG% 5PT%	ng By Pe 5-16 1-9 1-3 2-11 0-1 0-0 10-17 2-5 2-4 5-14 1-6 2-3 22-58 4-21 5-10	eriod 31.3% 11.1% 33.3% 18.2% 0% 58.8% 40.0% 58.8% 40.0% 55.8% 40.0% 55.7% 16.7% 35.7% 16.7% 37.9% 19.0% 50.0%

GAME RECAPS

		Re	cord: 1- FG	4 3P	FT	Be	bou	ndo	Fo	ulo	-			1	Blo	ako	_	Shooti	ng By Pe	wind
O. Name		Min	M-A	M-A	M-A			TOT		FD	ΤР	AS	то	ST	BIO	BA	+/-	1at EG%	4-15	26.75
3 Shateah Wete	ring F	30:08	2-6	1-4	1-1	3	5	8	2	3	6	2	2	0	0	0	-13	3PT%	1-9	11.15
2 Grace Boffeli	F		9-13	0-1	7-10	0	6	6	4	7	25	2	2	2	2	1	2	ET%	3.3	1003
Maya McDen		31:19	4-11	0-4	2-2	0	5	5	2	2	10	4	2	2	0	i.	5	2 nd FG%	4-8	50.01
2 Cailyn Morga		19:44	0-4	0-4	0-0	0	3	3	2	1	0	0	2	0	0	0	-7	2*** PG %		20.03
Emerson Gre		26:02	0-4	0-4	0-0	0	3	3	1	ò	o	4	3	o	0	1	-9	SP1% FT%	1-5 2-3	66.73
2 Taryn Wharto		08:39	0-4	0-2	0-0	0	0	0	0	1	o	0	2	ŏ	0	1	-9	3rd FG%	2-3	
4 Kavba Laube		23:17	6-10	6-10	3-3	0	0	0	3	2	21	0	2	1	0	0	5			50.01
3 Katy Reverso	-	01:49	0-0	0-0	0-0	0	0	0	0	2	0	0	2	0	0	0	-1	3PT%	3-7	42.93
								2										FT%	2-2	1003
2 Rachael Heitt	ola	12:09	0-2	0-2	0-0	1	1		1	0	0	0	0	0	0	0	4	4 th FG%	7-16	43.81
4 Riley Wright		12:22	1-1	0-0	0-0	0	3	3	0	з	2	1	0	0	0	0	3	3PT%	2-7	28.63
am						2	2	4			0		2					FT%	6-8	753
tals			22-53	7-28	13-16	6	28	34	15	19	64	13	17	5	2	4	-4	GM FG%	22-53	41.53
												Te	echr	nical	Foul	s::N	ONE	3PT%	7-28	25.03
																		FT%	13-16	81.33
																		Dead	Ball Rebo	ounds: 1
derbilt - 68		Re	cord: 7-																	
			FG	3P	FT		bour		Fou		ΤР	AS	то	ST	Blo		+/-		ng By Pe	
D. Name		Min	M-A	M-A	M-A	OR		TOT		FD		-		-	BS	BA		1 st FG%	8-16	50.01
5 Sacha Washi			2-9	0-0	0-0	0	3	3	4	1	4	2	3	0	1	0	7	3PT%	1-3	33.31
Jordyn Camb		39:30	11-18	5-8	1-2	2	4	6	4	5	28	з	2	7	1	0	4	FT%	0-1	01
1 Jordyn Oliver	G	30:00	3-5	1-1	1-2	з	8	11	2	1	8	6	1	0	0	0	-11	2 nd FG%	9-18	50.01
3 Justine Pisso	tt G	24:42	3-9	1-3	1-2	3	з	6	0	1	8	1	0	1	0	0	11	3PT%	3-5	60.05
3 Iyana Moore	G	30:48	2-6	0-2	1-5	1	з	4	з	4	5	0	1	1	0	0	-5	FT%	0-0	03
4 Aga Makurat		14:58	1-3	0-0	0-0	1	2	3	2	0	2	1	1	0	1	1	-2	ard FG%	7-19	36.81
2 Khamil Pierre		19:50	4-8	0-0	0-0	1	1	2	2	1	8	0	1	з	1	0	5	3PT%	2-5	40.03
4 Madison Gree	ene	19:21	2-6	0-3	1-2	1	1	2	3	2	5	2	1	0	0	1	8	ET%	1-2	503
1 Bella LaChan	e	00:45	0-0	0-0	0-0	0	0	0	0	0	0	0	0	0	0	0	2	4th FG%	4-11	36.45
		00:03	0-0	0-0	0-0	õ	ő	Ő	õ	Ő	õ	ő	Ő	Ő	Ő	õ	1	4" FG% 3PT%		
5 Byanne Allen						0	2	2		~	0		0				-		1-4	25.03
			28-64	7-17	5-13	12	-	39	20	15	68	15	10	12	4	2	4	FT%	4-10	403
am					0-13	12	61	39	20	10				_				GM FG% 3PT%	28-64 7-17	43.83
am														ouls:	Moor	e 3ª	0:49	3PT% FT%		41.23
am											тес	nnic						FT%	5-13	38.5%
am											тес	nnic								
am	1150	VAND									тес	nnic						Dead	Ball Rebo	ounds: 4
aam otais		VAND	YP	oints			UNI		NDY	1 n		iod	by P	erio	d Sce			Dead	Ball Reb	ounds: 4
am otals ggest lead	2 (1 st 9:30) 1	8 (3 rd 6	Y 16) T	urnov			12	1	9] [iod	by P	erio	d Sco ird 41			Dead	Ball Rebo	ounds: 4
am otals ggest lead est Scoring Run	2 (1 st 9:30) 1 11(4 th 5:21) 1		Y P :16) T :58) P	urnov aint	ers		12 26	1	9 14] [iod I	by P st 2	erio		hT		Dead	Ball Rebo	ounds: 4
aam otals iggest lead est Scoring Run ead Changes	2 (1 st 9:30) 1 11(4 th 5:21) 1 3	8 (3 rd 6	Y P :16) T :58) P	urnov aint econo	ers d Chan		12 26 10	1	9 14 1		Per	iod I	by P st 2	erio	rd 41	hT	эт	Dead	Ball Rebo	ounds: 4
5 Ryanne Allen pam otals ggest lead est Scoring Run pad Changes mes Tied me with Lead	2 (1 st 9:30) 1 11(4 th 5:21) 1	8 (3 rd 6	Y P :16) T :58) P S	urnov aint	ers d Chan		12 26	1	9 14		Per	1 1	by P st 2	erio nd 3	rd 41	h ТС 2 е	эт	Dead	Ball Rebo	ounds: 4

Te Te

Te Te

Bi Bi Le Ti Ti LAS VEGAS – The Vanderbilt women's basketball team got a career-best 28-point performance from graduate student Jordyn Cambridge on Saturday to help the Commodores collect a 68-64 victory over Northern Iowa.

The Commodores leave Las Vegas going a perfect 2-0 at the South Point Thanksgiving Shootout, with wins over Iowa State and Northern Iowa. Vanderbilt improves to 7-0 to open the 2023-24 season. It marks the first time since the 2011-12 campaign that Vanderbilt has won seven-straight games to open a season.

Cambridge set new career highs in points (28) and field goals made (11), while she matched her single-game best performance in 3-point field goals made with five against Northern Iowa. The guard also added a season-best seven steals to her ledger, six of which came during the first 20 minutes of play. Cambridge was selected to the South Point Thanksgiving Shootout All-Tournament team after she averaged a team-best 20.0 points per game in Las Vegas.

Graduate student Jordyn Oliver, sophomore Justine Pissott, and freshman Khamil Pierre each registered eight points in the win. The Commodores shot 43.8% from the field in the game and outrebounded the Panthers, 39-34. Oliver just missed a double-double, as she pulled down a season-high 11 rebounds.

The Commodore defense forced UNI into 17 turnovers, which Vandy turned into 19 points.

Vanderbilt used a 10-3 spurt to open things up in the first quarter. Cambridge scored six of the Dores' 10 points during the run, then she capped off the frame with a 3-pointer in the corner to give Vandy a 17-12 advantage. Cambridge scored a total of nine points in the opening frame.

The Commodores turned up the defensive pressure in the second quarter. Vanderbilt opened the frame on an 11-0 run to take a 28-12 advantage. Cambridge would hit her third 3-point field of the half to give Vanderbilt a 17-point lead at 31-14 with 3:48 left before halftime. The Dores forced UNI into nine turnovers in the second quarter, as Vanderbilt collected six total steals in the frame to help the Commodores take a 38-23 lead into the locker room.

Vanderbilt got back-to-back 3-pointers from Cambridge and Pissott early in the third quarter to give the Commodores a game-high 18-point lead at 46-28. Vandy maintained a double-digit lead for the remainder of the frame, as Cambridge ended the stanza by converting an old-fashioned 3-point play to give Vanderbilt a 55-42 advantage going into the fourth.

The Dores had to withstand a 13-2 run by Northern Iowa early in the fourth quarter, as the Panthers made it a one-possession game at 60-57 after a 4-point play with 5:21 remaining. Vanderbilt responded with a 5-0 run of its own to push its advantage back out to eight points at 65-57 after freshman Madison Greene scored on a putback layup. Vanderbilt was able to keep UNI at arms-length during the closing minute of the game, as the Commodores walked away with a 68-64 win.

RALEIGH, N.C. – The Vanderbilt women's basketball team was handed its first loss of the 2023-24 season Wednesday night, as the Commodores fell at No. 5/10-ranked NC State, 70-62, as part of the ACC/SEC Challenge.

Vanderbilt got a double-digit performance from graduate student Jordyn Cambridge and junior Sacha Washington in the loss at NC State. Cambridge scored a team-best 15 points against the Wolfpack to extend her double-digit streak to 11 games dating back to the 2021-22 season. Meanwhile, Washington collected 14 points against the Wolfpack to register her sixth double-digit scoring performance this season. Graduate student Jordyn Oliver nearly had a double-double, as she registered nine points and a teambest eight rebounds.

The loss snaps Vanderbilt's seven-game winning streak to open the 2023-24 season, as the Commodores now hold a 7-1 overall record.

Vanderbilt outscored NC State 21-19 in points off the bench. Freshman Khamil Pierre scored a team-best eight bench points in 16 minutes of action. Vanderbilt shot 34.3% from the field against the Wolfpack, while NC State posted a 40% shooting percentage against the Commodores.

Both teams traded blows in the first quarter, as the frame featured five ties. Cambridge hit a pair of 3-pointers in the opening stanza, as the Commodores trailed the Wolfpack 13-11 after 10 minutes of play.

Vanderbilt used a 7-3 run early in the second stanza to take a 19-18 lead after Cambridge's third 3-point field goal of the half. NC State responded to Cambridge's trifecta with 11-consecutive points to retake a 29-19 lead and force Vanderbilt to call a timeout with 2:23 left before the half. Sophomore Ryanne Allen ended the drought with a 3-pointer as the Commodores went into the locker room trailing the Wolfpack by nine points at 35-26.

NC State scored the first seven points out of the half to push Vanderbilt's deficit to 16 points at 42-26 at the 8:30 mark of the third quarter. The Commodores couldn't pull to within single digits for the remainder of the quarter, as the Wolfpack took a 54-36 lead into the fourth.

Despite falling behind 26 points in the fourth quarter, the Commodores showed no quit in Raleigh. Vanderbilt was able to cut its deficit back to 16 points after Cambridge made a pair of free throws with 4:02 left to play. Cambridge's charity tosses sparked a 14-4 run that pulled the Commodores to within single digits of NC State at 70-62, which would be the final score.

35	Sacha Washir		F	32:04	6-14	0-0	2-2	3	4	7	3	2	14		3	1	5	1	-2	3PT3	6 2-8	25.
35	Jordyn Cambr			32:04	5-16	4-10	1-1	2	4	3	3	2	14	1	3	1 5	0	1	-2	3PT%	6 2-8 1-2	25.
	Jordyn Cambi Jordyn Oliver	nage	G	40:00	4-5	4-10	1-1		1	3	2	4	15	3	1	5	0	1	-8	FT%		46
11	Justine Pissot		G		4-5 0-4	0-0	1-1	3	2	2	1	1	9	1	1	1	0	0	-19			
	Justine Pissoi	it.	G	24:06	0-4	0-3	2-2	1	2	2	4	4	2			~	0	2	-17	3PT		50.
23	Khamil Pierre		G	24:06	3-8	0-3	2-2	1	2	2	3	2	2	2	2	1	1	1	3	FT%	0-0	
24	Aga Makurat			13:10	2-4	1-2	0-0	1	2	1	3	0	5	0	2	2	1	1	3	3rd FG%		26
	Madison Gree			21.18	2-4	1-2	0-0	0	4	4	2	0	5	4	2	2	0	1	-2	3PT1		0.
4	Aivana Mitche			01:40	0-0	0-0	0-0	0	4	4	2	0	0	4	0	2	0	0	-4	FT%	0-0	
5	Ryana Milen	211		03:52	1-2	1-2	0-0	0	0	0	0	0	3	0	0	0	0	0	-4	4 th FG%		47
				03:52	1-2	1-2	0-0	2	3	5	U	U	0	U	1	U	U	U	-3	3PT1		50
Fear																			-	FT%	8-8	10
Tota	lls				23-67	7-21	9-10	12	23	35	23	15	62	11	13	12	7	7	-8	GM FG%		34.
														T	echn	nical	Fou	Is::N	ONE	3PT1		33
																				FT%	9-10	90
				-																Dea	ad Ball Reb	ounds
IC S	tate - 70			Re	cord: 8								_									
					FG	3P	FT			unds		uls		AS	то	ST		ocks	+/-		oting By P	
	Name		_	Min	M-A	M-A	M-A			TOT		FD			-	-	BS	BA		1 st FG%	4-13	30
2	Mimi Collins		F	24:55	0-6	0-2	0-2	2	5	7	2	2	0	0	3	0	0	0	-10	3PT?		0
1	River Baldwin		С	28:55	5-10	0-0	2-3	5	5	10	з	3	12	0	3	0	2	3	3	FT%	5-8	62
10	Aziaha James			23:42	6-10	2-3	0-3	3	2	5	2	5	14	2	1	0	0	1	21	2 nd FG%		50
21	Madison Haye			22:28	0-4	0-4	3-4	2	2	4	3	2	3	3	0	0	2	0	2	3PT1		60
22	Saniya Rivers		G	35:09	8-14	2-3	4-8	1	7	8	2	4	22	2	3	2	1	1	6	FT%		
35	Zoe Brooks			27:05	1-4	1-2	7-8	0	4	4	1	5	10	4	3	4	1	1	3	3rd FG%	7-16	43
42	Mallory Collier			11:05	2-6	0-0	0-0	3	1	4	1	0	4	0	1	0	0	1	5	3PT1		16
24	Laci Steele			15:15	1-4	1-4	2-2	0	0	0	1	2	5	0	1	0	1	0	-4	FT%	4-7	57
11	Maddie Cox			11:26	0-1	0-0	0-0	1	0	1	0	0	0	0	0	0	0	0	14	4th FG%	4-14	28
Гear								1	6	7			0		0					3PT1	6 2-7	28
Tota	als				23-59	6-18	18-30	18	32	50	15	23	70	11	15	6	7	7	8	FT%	6-11	54
														T	echr	nical	Fou	Is::N	ONE	GM FG%	23-59	39
																				3PT1	6-18	33
																				FT%	18-30	60
																				Dea	ad Ball Reb	ounds
		VANDY		NCSU		oints f		-		DYN	001		_									
Bigg	est lead	- 1													by P							
			26	(Ath B.C						_	-	-	Fe									
Pool	t Scoring Run	1 (1 st 9:02))7) T	urnove		1	14		9		Fe					th T				

g By I

Game 9 - Louisiana Tech - W, 71-63

Game 8 - at #5/10 NC State - L, 62-70

				FG	3P	FT	Re	ebou	nds	Fo	uls					Blo	cks			Shooti	ng By Pe	boing
NO.	Name		Min	M-A	M-A	M-A	OR	DR	тот	PF	FD	TP	AS	то	ST	BS	BA	+/-	1*	FG%	6-12	50.0
33	Mackenzie Wurm	F	06:15	1-3	0-0	0-0	0	0	0	2	0	2	0	4	0	1	1	-7		3PT%	3-7	42.9
44	Anna Larr Roberson	F	35:10	13-18	1-2	0-1	3	3	6	0	3	27	0	0	1	0	1	-8		FT%	1-2	50
10	Salma Bates	G	37:45	4-10	2-6	3-3	0	2	2	1	2	13	3	3	4	0	0	-4	2 ⁿ	d FG%	3-11	27.3
22	Jianna Morris	G	30:06	1-5	0-3	5-6	0	2	2	0	5	7	1	2	0	0	0	-8	-	3PT%	0-3	0.0
23	Silvia Nativi	G	33:26	2-6	1-5	0-0	0	2	2	2	1	5	7	9	0	1	0	-8		ET%	4-6	66.7
3	Robyn Lee		14:26	3-5	0-0	2-2	1	1	2	2	3	8	2	0	1	0	0	11	20	FG%	6-12	50.0
32	Kate Thompson		20:35	0-2	0-0	1-2	1	7	8	з	2	1	0	1	3	2	0	-4	Ľ	3PT%	1.3	33.3
34	Ayen Angoi		12:58	0-0	0-0	0-0	0	3	3	2	0	0	0	1	1	0	0	-3		FT%	2.2	100
0	Evie Goetz		05:43	0-0	0-0	0-0	0	0	0	0	0	0	1	0	0	0	0	-3	ati	EG%	9.14	64.2
45	Anja Bukvic		03:36	0-0	0-0	0-0	0	0	0	1	0	0	0	1	0	0	0	-6	~	3PT%	0.3	0.0
Tean	n						4	2	6			0		3						ET%	4-4	100
Tota	s			24-49	4-16	11-14	9	22	31	13	16	63	14	24	10	4	2	-8	GI	M FG%	24-49	49.0
									-				Те	chn	leal	Foul	s: N	ONE		3PT%	4:16	25.0
															cui			0.42		FT%	11-14	78.6
																			_	Dead	Ball Reb	unds:
/ande	arbilt - 71		Re	ord: 8-1																		
				FG	3P	FT	Re	bour	nds	Fou	ils	_	AS	то	ST	Blo	cks			Shooti	ng By Pe	boing
												TP						+/-				
NO.	Name		Min	M-A	M-A	M-A	OR	DR	тот	PF	FD		~~		31	BS	BA		18	FG%	8-18	
	Name Sacha Washington	F	Min 35:22	M-A 15-20	M-A 0-0	M-A 3-8	оя 6	DR	тот	рғ 2	FD 5	33	1	4	8	8S 2	ва 1	10	18	FG% 3PT%	8-18 0-5	
		F											-						18			0.0
35	Sacha Washington		35:22	15-20	0-0	3-8	6	0	6	2	5	33	1	4	8	2	1	10	Ľ	3PT%	0-5	0.0
35 3 11	Sacha Washington Jordyn Cambridge	G	35:22 39:34	15-20 2-12	0-0 0-4	3-8 3-4	6 4	0 6	6 10	2	5 3	33 7	1 5	4	8	2	1	10 9	Ľ	3PT% FT%	0-5 3-4	0.0 75 35.7
35 3 11	Sacha Washington Jordyn Cambridge Jordyn Oliver	G	35:22 39:34 25:34	15-20 2-12 2-3	0-0 0-4 0-0	3-8 3-4 0-0	6 4 2	0 6 2	6 10 4	2 1 4	5 3 0	33 7 4	1 5 6	4 1 2	8 3 2	2 0 0	1 1 0	10 9 9	Ľ	3PT% FT% d FG%	0-5 3-4 5-14	0.0 75 35.7 20.0
35 3 11 13	Sacha Washington Jordyn Cambridge Jordyn Oliver Justine Pissott	G G	35:22 39:34 25:34 17:44	15-20 2-12 2-3 2-3	0-0 0-4 0-0 1-2	3-8 3-4 0-0 0-0	6 4 2 0	0 6 2 2	6 10 4 2	2 1 4 2	5 3 0 1	33 7 4 5	1 5 6 3	4 1 2 1	8 3 2 0	2 0 0	1 1 0	10 9 9 11	2 ⁿ	3PT% FT% d FG% 3PT% FT%	0-5 3-4 5-14 1-5	0.0 75 35.7 20.0
35 3 11 13 23	Sacha Washington Jordyn Cambridge Jordyn Oliver Justine Pissott Iyana Moore	G G	35:22 39:34 25:34 17:44 17:17	15-20 2-12 2-3 2-3 0-4	0-0 0-4 0-0 1-2 0-3	3-8 3-4 0-0 0-0 0-0	6 4 2 0	0 6 2 2 1	6 10 4 2 1	2 1 4 2 2	5 3 0 1 0	33 7 4 5 0	1 5 6 3 2	4 1 2 1 2	8 3 2 0	2 0 0 0	1 1 0 0	10 9 9 11 7	Ľ	3PT% FT% d FG% 3PT% FT%	0-5 3-4 5-14 1-5 0-0 9-17	0.0 75 35.7 20.0 0 52.9
35 3 11 13 23 24	Sacha Washington Jordyn Cambridge Jordyn Oliver Justine Pissott Iyana Moore Aga Makurat	G G	35:22 39:34 25:34 17:44 17:17 21:32	15-20 2-12 2-3 2-3 0-4 2-6	0-0 0-4 0-0 1-2 0-3 1-5	3-8 3-4 0-0 0-0 0-0 0-0	6 4 2 0 0	0 6 2 2 1 4	6 10 4 2 1 4	2 1 4 2 2 0	5 3 0 1 0 2	33 7 4 5 0 5	1 5 6 3 2 1	4 1 2 1 2	8 3 2 0 0	2 0 0 0 0 0	1 0 0 1 0	10 9 9 11 7 -3	2 ⁿ	3PT% FT% d FG% 3PT% FT% d FG%	0-5 3-4 5-14 1-5 0-0	0.0 75 35.7 20.0 52.9 50.0
35 3 11 13 23 24 4	Sacha Washington Jordyn Cambridge Jordyn Oliver Justine Pissott Iyana Moore Aga Makurat Madison Greene	G G	35:22 39:34 25:34 17:44 17:17 21:32 27:39	15-20 2-12 2-3 2-3 0-4 2-6 6-13	0-0 0-4 0-0 1-2 0-3 1-5 3-7	3-8 3-4 0-0 0-0 0-0 0-0 2-2	6 4 2 0 0 0 1	0 6 2 2 1 4 0	6 10 4 2 1 4 1	2 1 4 2 2 0 3	5 3 0 1 0 2 1	33 7 4 5 0 5 17	1 5 6 3 2 1 2	4 1 2 1 2 1	8 3 2 0 0 0	2 0 0 0 0 0 0 0	1 0 0 1 0	10 9 9 11 7 -3 0	2 ⁿ 3 ⁿ	3PT% FT% d FG% 3PT% FT% d FG% 3PT% FT%	0-5 3-4 5-14 1-5 0-0 9-17 4-8 2-4	0.0 75 35.7 20.0 52.9 50.0 50.0
35 3 11 13 23 24 4 12	Sacha Washington Jordyn Cambridge Jordyn Oliver Justine Pissott Iyana Moore Aga Makurat Madison Greene Khamil Pierre Ryanne Allen	G G	35:22 39:34 25:34 17:44 17:17 21:32 27:39 08:34	15-20 2-12 2-3 2-3 0-4 2-6 6-13 0-3	0-0 0-4 0-0 1-2 0-3 1-5 3-7 0-0	3-8 3-4 0-0 0-0 0-0 0-0 2-2 0-0	6 4 2 0 0 0 1 1	0 6 2 1 4 0 2	6 10 4 2 1 4 1 3	2 1 4 2 2 0 3 1	5 3 0 1 0 2 1	33 7 4 5 0 5 17 0	1 5 6 3 2 1 2 1 2	4 1 2 1 2 1 1 1	8 3 2 0 0 0 1	2 0 0 0 0 0 0 0 0 0	1 0 0 1 0 0	10 9 11 7 -3 0 -6	2 ⁿ 3 ⁿ	3PT% FT% d FG% 3PT% FT% d FG% 3PT% FT% r FG%	0-5 3-4 5-14 1-5 0-0 9-17 4-8 2-4 2-4 7-16	0.0 75 35.7 20.0 52.9 50.0 50 50 43.8
35 3 11 13 23 24 4 12 5	Sacha Washington Jordyn Cambridge Jordyn Oliver Justine Pissott Iyana Moore Aga Makurat Madison Greene Khamil Pierre Ryanne Allen h	G G	35:22 39:34 25:34 17:44 17:17 21:32 27:39 08:34	15-20 2-12 2-3 2-3 0-4 2-6 6-13 0-3	0-0 0-4 0-0 1-2 0-3 1-5 3-7 0-0	3-8 3-4 0-0 0-0 0-0 2-2 0-0 0-0 0-0	6 4 2 0 0 1 1 1 2	0 6 2 1 4 0 2 0	6 10 4 2 1 4 1 3 0	2 1 4 2 2 0 3 1 1	5 3 0 1 0 2 1	33 7 4 5 0 5 17 0 0	1 5 6 3 2 1 2 1 2 1 1	4 1 2 1 2 1 1 1 1 1	8 3 2 0 0 0 1	2 0 0 0 0 0 0 0 0 0	1 0 0 1 0 0	10 9 11 7 -3 0 -6	2 ⁿ 3 ⁿ	3PT% FT% d FG% 3PT% FT% d FG% 3PT% FT%	0-5 3-4 5-14 1-5 0-0 9-17 4-8 2-4 7-16 0-4	0.0 75 35.7 20.0 52.9 50.0 50.0 50 43.8 0.0
35 3 11 13 23 24 4 12 5 Tean	Sacha Washington Jordyn Cambridge Jordyn Oliver Justine Pissott Iyana Moore Aga Makurat Madison Greene Khamil Pierre Ryanne Allen h	G G	35:22 39:34 25:34 17:44 17:17 21:32 27:39 08:34	15-20 2-12 2-3 2-3 0-4 2-6 6-13 0-3 0-1	0-0 0-4 0-0 1-2 0-3 1-5 3-7 0-0 0-1	3-8 3-4 0-0 0-0 0-0 2-2 0-0 0-0 0-0	6 4 2 0 0 1 1 1 2	0 6 2 1 4 0 2 0	6 10 4 2 1 4 1 3 0 3	2 1 4 2 2 0 3 1 1	5 3 0 1 0 2 1 1 0	33 7 4 5 0 5 17 0 0 0	1 5 6 3 2 1 2 1 1 1 2 2 1 1 2 2 2 2	4 1 2 1 2 1 1 1 1 1 1 1 5	8 3 2 0 0 1 0 1 15	2 0 0 0 0 0 0 0 0 0 0 2	1 0 0 1 0 1 0 1 0	10 9 11 7 -3 0 -6 3	2 ⁿ 3 ⁿ 4 ^{tt}	3PT% FT% d FG% 3PT% FT% d FG% 3PT% FT% 3PT% FT%	0-5 3-4 5-14 1-5 0-0 9-17 4-8 2-4 7-16 0-4 3-6	0.0 75 35.7 20.0 52.9 50.0 50 50 43.8 0.0 50
35 3 11 13 23 24 4 12 5 Tean	Sacha Washington Jordyn Cambridge Jordyn Oliver Justine Pissott Iyana Moore Aga Makurat Madison Greene Khamil Pierre Ryanne Allen h	G G	35:22 39:34 25:34 17:44 17:17 21:32 27:39 08:34	15-20 2-12 2-3 2-3 0-4 2-6 6-13 0-3 0-1	0-0 0-4 0-0 1-2 0-3 1-5 3-7 0-0 0-1	3-8 3-4 0-0 0-0 0-0 2-2 0-0 0-0 0-0	6 4 2 0 0 1 1 1 2	0 6 2 1 4 0 2 0	6 10 4 2 1 4 1 3 0 3	2 1 4 2 2 0 3 1 1	5 3 0 1 0 2 1 1 0	33 7 4 5 0 5 17 0 0 0	1 5 6 3 2 1 2 1 1 1 2 2 1 1 2 2 2 2	4 1 2 1 2 1 1 1 1 1 1 1 5	8 3 2 0 0 1 0 1 15	2 0 0 0 0 0 0 0 0 0 0 2	1 0 0 1 0 0 1 0	10 9 11 7 -3 0 -6 3	2 ⁿ 3 ⁿ 4 ^{tt}	3PT% FT% FT% FT% FT% FT% FT% FT% FT% FT% F	0-5 3-4 5-14 1-5 0-0 9-17 4-8 2-4 7-16 0-4 3-6 29-65	0.0 75 35.7 20.0 0 52.9 50.0 50 43.8 0.0 50 44.6
35 3 11 13 23 24 4 12 5 Tean	Sacha Washington Jordyn Cambridge Jordyn Oliver Justine Pissott Iyana Moore Aga Makurat Madison Greene Khamil Pierre Ryanne Allen h	G G	35:22 39:34 25:34 17:44 17:17 21:32 27:39 08:34	15-20 2-12 2-3 2-3 0-4 2-6 6-13 0-3 0-1	0-0 0-4 0-0 1-2 0-3 1-5 3-7 0-0 0-1	3-8 3-4 0-0 0-0 0-0 2-2 0-0 0-0 0-0	6 4 2 0 0 1 1 1 2	0 6 2 1 4 0 2 0	6 10 4 2 1 4 1 3 0 3	2 1 4 2 2 0 3 1 1	5 3 0 1 0 2 1 1 0	33 7 4 5 0 5 17 0 0 0	1 5 6 3 2 1 2 1 1 1 2 2 1 1 2 2 2 2	4 1 2 1 2 1 1 1 1 1 1 1 5	8 3 2 0 0 1 0 1 15	2 0 0 0 0 0 0 0 0 0 0 2	1 0 0 1 0 1 0 1 0	10 9 11 7 -3 0 -6 3	2 ⁿ 3 ⁿ 4 ^{tt}	3PT% FT% G FG% 3PT% FT% G FG% 3PT% FT% M FG% 3PT%	0-5 3-4 1-5 0-0 9-17 4-8 2-4 7-16 0-4 3-6 29-65 5-22	0.0 75 35.7 20.0 0 52.9 50.0 50 43.8 0.0 50 44.6 22.7
35 3 11 13 23 24 4 12 5 Tean	Sacha Washington Jordyn Cambridge Jordyn Oliver Justine Pissott Iyana Moore Aga Makurat Madison Greene Khamil Pierre Ryanne Allen h	G G	35:22 39:34 25:34 17:44 17:17 21:32 27:39 08:34	15-20 2-12 2-3 2-3 0-4 2-6 6-13 0-3 0-1	0-0 0-4 0-0 1-2 0-3 1-5 3-7 0-0 0-1	3-8 3-4 0-0 0-0 0-0 2-2 0-0 0-0 0-0	6 4 2 0 0 1 1 1 2	0 6 2 1 4 0 2 0	6 10 4 2 1 4 1 3 0 3	2 1 4 2 2 0 3 1 1	5 3 0 1 0 2 1 1 0	33 7 4 5 0 5 17 0 0 0	1 5 6 3 2 1 2 1 1 1 2 2 1 1 2 2 2 2	4 1 2 1 2 1 1 1 1 1 1 1 5	8 3 2 0 0 1 0 1 15	2 0 0 0 0 0 0 0 0 0 0 2	1 0 0 1 0 1 0 1 0	10 9 11 7 -3 0 -6 3	2 ⁿ 3 ⁿ 4 ^{tt}	3PT% FT% d FG% 3PT% FT% d FG% 3PT% FT% M FG% 3PT% FT% FT%	0.5 3.4 5.14 1.5 0.0 9.17 4.8 2.4 7.16 0.4 3.6 29.65 5.22 8.14	0.0 75 35.7 20.0 52.9 50.0 50 43.8 0.0 50 44.6 22.7 57.1
35 3 11 13 23 24 4 12 5 Tean	Sacha Washington Jordyn Cambridge Jordyn Oliver Justine Pissott Iyana Moore Aga Makurat Madison Greene Khamil Pierre Ryanne Allen h	GGG	35:22 39:34 25:34 17:44 17:17 21:32 27:39 08:34	15-20 2-12 2-3 2-3 0-4 2-6 6-13 0-1 29-65	0-0 0-4 0-0 1-2 0-3 1-5 3-7 0-0 0-1 5-22	3-8 3-4 0-0 0-0 0-0 2-2 0-0 0-0 8-14	6 4 2 0 0 0 1 1 1 0 2 16	0 6 2 1 4 0 2 0 1 18	6 10 4 2 1 4 1 3 0 3 3 4	2 1 4 2 2 0 3 1 1 1	5 3 0 1 0 2 1 1 0 1 3	33 7 4 5 0 5 17 0 0 0	1 5 6 3 2 1 2 1 1 1 2 2 1 1 2 2 2 2	4 1 2 1 2 1 1 1 1 1 1 1 5	8 3 2 0 0 1 0 1 15	2 0 0 0 0 0 0 0 0 0 0 2	1 0 0 1 0 1 0 1 0	10 9 11 7 -3 0 -6 3	2 ⁿ 3 ⁿ 4 ^{tt}	3PT% FT% d FG% 3PT% FT% d FG% 3PT% FT% M FG% 3PT% FT% FT%	0-5 3-4 1-5 0-0 9-17 4-8 2-4 7-16 0-4 3-6 29-65 5-22	0.0 75 35.7 20.0 52.9 50.0 50 43.8 0.0 50 44.6 22.7 57.1
35 3 11 23 24 4 12 5 Tean Tota	Sacha Washington Jordyn Cambridge Jordyn Oliver Justine Pissott Iyana Moore Aga Makurat Madison Greene Khamil Pierre Ryanne Allen A Is	G G G	35:22 39:34 25:34 17:44 17:17 21:32 27:39 08:34 06:44	15-20 2-12 2-3 2-3 0-4 2-6 6-13 0-1 29-65	0-0 0-4 0-0 1-2 0-3 1-5 3-7 0-0 0-1 5-22	3-8 3-4 0-0 0-0 2-2 0-0 0-0 8-14	6 4 2 0 0 0 1 1 1 0 2 16	0 2 2 1 4 0 2 0 1 18	6 10 4 2 1 4 1 3 0 3	2 1 4 2 2 0 3 1 1 1 16	5 3 0 1 0 2 1 1 0 13	33 7 4 5 0 5 17 0 0 0 71	1 5 6 3 2 1 2 1 1 1 2 2 1 1 2 2 2 2	4 1 2 1 1 1 1 1 1 5 chn	8 3 2 0 0 0 1 0 1 1 5 ical	2 0 0 0 0 0 0 0 2 Foul	1 0 0 1 0 1 0 4 s::N	10 9 9 11 7 -3 0 -6 3 8 0 NE	2 ⁿ 3 ⁿ 4 ^{tt}	3PT% FT% d FG% 3PT% FT% d FG% 3PT% FT% M FG% 3PT% FT% FT%	0.5 3.4 5.14 1.5 0.0 9.17 4.8 2.4 7.16 0.4 3.6 29.65 5.22 8.14	0.0 75 35.7 20.0 52.9 50.0 50 43.8 0.0 50 44.6 22.7 57.1
35 3 11 13 23 24 4 12 5 Tean Tota	Sacha Washington Jordyn Cambridge Jordyn Oliver Justine Pissott Iyana Moore Aga Makurat Madison Greene Khami Pierre Ryanne Allen is	G G G 3) 17	35:22 39:34 25:34 17:44 17:17 21:32 27:39 08:34 06:44 (3 rd 4:0	15-20 2-12 2-3 2-3 0-4 2-6 6-13 0-3 0-1 29-65	0-0 0-4 0-0 1-2 0-3 1-5 3-7 0-0 0-1 5-22	3-8 3-4 0-0 0-0 2-2 0-0 0-0 8-14	6 4 2 0 0 0 1 1 1 0 2 16	0 6 2 1 4 0 2 0 1 1 18 ATE 8	6 10 4 2 1 4 1 3 3 3 4	2 1 4 2 2 0 3 1 1 1 16 7 AN	5 3 0 1 0 2 1 1 0 1 3 0 1 3	33 7 4 5 0 5 17 0 0 0 71	1 5 6 3 2 1 2 1 1 1 22 1 1 2 2 7 Te	4 1 2 1 1 1 1 1 1 5 chn	8 3 2 0 0 0 1 0 1 15 ical	2 0 0 0 0 0 0 0 0 0 0 0 0 0 0 0 0 0 0 0	1 0 0 1 0 1 0 4 s::N	10 9 11 7 -3 0 -6 3 8 0NE	2 ^m 3 ^m 4 ^{ti} GI	3PT% FT% d FG% 3PT% FT% d FG% 3PT% FT% M FG% 3PT% FT% FT%	0.5 3.4 5.14 1.5 0.0 9.17 4.8 2.4 7.16 0.4 3.6 29.65 5.22 8.14	0.0 75 35.7 20.0 52.9 50.0 50 43.8 0.0 50 44.6 22.7 57.1
35 3 11 13 23 24 4 12 5 Tean Tota Bigg Best	Sacha Washington Jordyn Cambridge Jordyn Oliver Justine Pissott Iyana Moore Aga Makurat Madison Greene Khami Pierre Ryanne Allen Is LATECC ext lead 2 (1 ⁴⁷ 3:5 Scoring Run 6(1 ⁴⁷ 3:5	G G G G 3) 17 3) 17 3) 10	35:22 39:34 25:34 17:44 17:17 21:32 27:39 08:34 06:44	15-20 2-12 2-3 2-3 0-4 2-6 6-13 0-3 0-1 29-65 8) Tu 0) Pa	0-0 0-4 0-0 1-2 0-3 1-5 3-7 0-0 0-1 5-22	3-8 3-4 0-0 0-0 0-0 2-2 0-0 0-0 0-0 8-14	6 4 2 0 0 1 1 1 0 2 16	0 6 2 2 1 4 0 2 0 1 1 18 ATE 8 30	6 10 4 2 1 4 1 3 3 3 4	2 1 4 2 2 0 3 1 1 1 16 7 48	5 3 0 1 0 2 1 1 0 2 1 1 0 1 3	33 7 4 5 0 5 17 0 0 71	1 5 6 3 2 1 2 1 2 1 2 2 1 1 2 2 2 Te	4 1 2 1 1 1 1 1 5 chn	8 3 2 0 0 0 1 1 15 ical	2 0 0 0 0 0 0 0 0 0 0 0 0 0 0 0 0 0 0 0	1 1 0 0 1 0 1 0 1 0 4 s::Ni	10 9 9 11 7 -3 0 -6 3 8 0 NE	2 ⁿ 3 ⁿ 4 ^{t1} GI	3PT% FT% d FG% 3PT% FT% d FG% 3PT% FT% M FG% 3PT% FT% FT%	0.5 3.4 5.14 1.5 0.0 9.17 4.8 2.4 7.16 0.4 3.6 29.65 5.22 8.14	0.0 75 35.7 20.0 52.9 50.0 50 43.8 0.0 50 44.6 22.7 57.1
35 3 11 13 23 24 4 12 5 Tean Tota Bigg Best Lead	Sacha Washington Jordyn Cambridge Jordyn Oliver Justine Pissott Iyana Moore Aga Makuratane Nobami Pierre Ryanne Allen Is Esteed 2 (1 ⁴³ 3.5 Sooring Run 6(1 ⁴³ 3.5)	G G G G 3) 17 3) 10 2	35:22 39:34 25:34 17:44 17:17 21:32 27:39 08:34 06:44 (3 rd 4:0	15-20 2-12 2-3 2-3 2-4 2-6 6-13 0-1 29-65 () 8) Tu 0) Pa Se	0-0 0-4 0-0 1-2 0-3 1-5 3-7 0-0 0-1 5-22 5-22	3-8 3-4 0-0 0-0 0-0 2-2 0-0 0-0 8-14 8-14	6 4 2 0 0 1 1 1 0 2 16	0 6 2 2 1 4 0 2 0 1 1 8 8 30 8	6 10 4 2 1 4 1 3 3 3 4	2 1 4 2 2 0 3 1 1 1 1 1 6 7 7 48 12 7 48	5 3 0 1 0 2 1 1 0 2 1 1 0 2 1 1 3 7 8	33 7 4 5 0 5 17 0 0 71	1 5 6 3 2 1 2 1 1 1 22 1 1 2 2 7 Te	4 1 2 1 1 1 1 1 5 chn	8 3 2 0 0 0 1 1 15 ical	2 0 0 0 0 0 0 0 0 0 0 0 0 0 0 0 0 0 0 0	1 1 0 0 1 0 1 0 4 s::N	10 9 9 11 7 -3 0 -6 3 8 0NE	2 ⁿ 3 ⁿ 4 ^{t1} GI	3PT% FT% d FG% 3PT% FT% d FG% 3PT% FT% M FG% 3PT% FT% FT%	0.5 3.4 5.14 1.5 0.0 9.17 4.8 2.4 7.16 0.4 3.6 29.65 5.22 8.14	0.0 75 35.7 20.0 52.9 50.0 50 43.8 0.0 50 44.6 22.7 57.1
35 3 11 13 23 24 4 12 5 Tean Tota Bigg Best Lead	Sacha Washington Jordyn Cambridge Jordyn Oliver Justine Pissott Iyana Moore Aga Makurat Madison Greene Khami Pierre Ryanne Allen Is LATECC ext lead 2 (1 ⁴⁷ 3:5 Scoring Run 6(1 ⁴⁷ 3:5	G G G G 3) 17 3) 17 3) 10	35:22 39:34 25:34 17:44 17:17 21:32 27:39 08:34 06:44 (3 rd 4:0	15-20 2-12 2-3 2-3 2-4 2-6 6-13 0-1 29-65 () 8) Tu 0) Pa Se	0-0 0-4 0-0 1-2 0-3 1-5 3-7 0-0 0-1 5-22	3-8 3-4 0-0 0-0 0-0 2-2 0-0 0-0 8-14 8-14	6 4 2 0 0 1 1 1 0 2 16	0 6 2 2 1 4 0 2 0 1 1 18 ATE 8 30	6 10 4 2 1 4 1 3 3 3 4	2 1 4 2 2 0 3 1 1 1 16 7 48	5 3 0 1 0 2 1 1 0 2 1 1 0 1 3 7	33 7 4 5 0 5 17 0 0 71	1 5 6 3 2 1 2 1 2 1 2 2 1 1 2 2 2 Te	4 1 2 1 1 1 1 1 1 5 chn H 1	8 3 2 0 0 0 1 1 15 ical	2 0 0 0 0 0 0 0 0 0 0 0 0 0 0 0 0 0 0 0	1 1 0 0 1 0 1 0 1 0 4 s::Ni	10 9 9 11 7 -3 0 -6 3 8 0 NE 8 0 NE 2 6	2 ^m 3 ^m 4 ^{t1} GI	3PT% FT% d FG% 3PT% FT% d FG% 3PT% FT% M FG% 3PT% FT% FT%	0.5 3.4 5.14 1.5 0.0 9.17 4.8 2.4 7.16 0.4 3.6 29.65 5.22 8.14	44.4 0.0 75 35.7 20.0 0 52.9 50.0 50 43.8 0.0 50 44.6 22.7 57.1

NASHVILLE, Tenn. – The Vanderbilt women's basketball team got career-high scoring performances from junior Sacha Washington and freshman Madison Greene, as the Commodores collected a 71-63 win over Louisiana Tech at Memorial Gymnasium on Sunday.

Washington registered a career-best 33 points in the win over the Lady Techsters. The 6-2 forward shot a blistering 75% from the field, as she became the first Commodore to score 30 or more points in a game since Ciaja Harbison's 41-point performance against Texas A&M back on Jan. 29, 2023.

Greene also established a new career-high in points scored against Louisiana Tech, as the Columbus, Ohio, native tallied 17 points off the bench. Greene made a career-best three 3-point field goals in the victory, as she has now hit at least one 3-pointer in eight of her nine games played this season.

With the victory, Vanderbilt improves to 8-1 overall on the year. It is Vandy's best start to a season since the Commodores opened the 2016-17 season at 10-1. Vanderbilt shot 44.6% from the field in the victory and forced Louisiana Tech into 24 turnovers, which turned into 27 points for the Dores.

Neither team held more than a four-point lead in the first quarter, as Vanderbilt led 19-16 after 10 minutes of play. Washington scored 11 of her 33 points in the opening frame, as she went 5-of-6 from the floor in the first period.

After Vanderbilt took a 23-18 lead early in the second quarter, Louisiana Tech knotted things up at 23-all with 5:26 left to play before halftime after hitting a trio of free throws. Vanderbilt went on a 7-0 run from that point to take a 30-23 advantage after back-to-back layups from Washington. Vanderbilt would go into the locker room holding a four-point lead at 30-26.

Vandy came out of the break on an 18-5 run to take a game-high 17-point advantage at 48-31 around the 4-minute mark of the stanza. The Commodores hit four 3-pointers in the third quarter, as Vanderbilt built a 13-point lead at 54-41 going into the game's final stanza.

Vanderbilt maintained a double-digit lead for the majority of the fourth quarter. The Dores had to withstand one final rally from Louisiana Tech, as the Lady Techsters pulled to within single digits in the closing minute before Vanderbilt pulled out the 71-63 win.

GAME RECAPS

Vanderbilt - 51		Rec	ord: 9-1																	
NO. Name		Min	FG	3P M-A	FT M-A	Re	DR	TOT	FO	FD	ΤР	AS	то	sт	Blo	RA	+/-	1at EG%	ating By F	eriod 16.75
35 Sacha Washington	F	35:54	M-A 3-8	M-A	M-A 1-3	5	4	9	2	5	7	0	1	3	1	ва 0	8	1st FG%		0.0
3 Jordyn Cambridge	G	37:42	4-12	0-2	4-5	5	3	8	3	8	12	2	2	4	0	0	15	ET%	0.0	0.0
11 Jordyn Oliver	G	34:03	3-4	0-2	0-0	1	3	4	0	1	6	4	4	1	1	0	12	and EG%		40.0
13 Justine Pissott	G	17:27	0-6	0-2	0-0	0	0	0	1	0	0	0	0	1	0	0	4	2 PG %		40.0
23 Ivana Moore	G	34:21	3-15	0-3	2-4	3	3	6	2	3	8	4	1	o	o	1	8	ET%	2-3	66.7
4 Madison Greene		25:28	5-10	0-1	0-0	Ő	2	2	3	Ő	10	2	2	2	Ő	0	14	and EG%		37.5
12 Khamil Pierre		10:03	3-6	0-0	0-0	5	2	7	1	0	6	0	1	1	0	0	4	3PT		0.0
24 Aga Makurat		05:02	1-3	0-1	0-0	0	1	1	0	0	2	0	1	0	0	0	-5	ET%	3-5	60
Team						2	2	4			0		0					ath FG%		46.7
Totals			22-64	0-9	7-12	21	20	41	12	17	51	12	12	12	2	1	12	3PT		0.0
								-		-			ech	nical	Fou	Is:'N	ONE	ET%	2-4	50
																		GM FG%	22-64	34.4
																		3PT1	6 0.9	0.0
																		FT%	7-12	58.3
																		Dea	d Ball Ret	ounds: 3
utler - 39		Rec	FG	3P	FT		bour		Fo	al a					DIE	cks			tina By F	
NO. Name		Min	M-A	JP MA	M-A	OB				FD	TP	AS	то	ST	BIO	BA	+/-	1 st EG%	3-10	eriod 30.0
32 Sydney Jaynes	F	33:54	2-9	0-1	2-2	3	5	8	2	4	6	0	2	0	1	0	-13	1** FG%		30.0
3 Ari Wiggins	G	22:26	1-3	1-3	0-0	1	0	1	2	4	3	1	6	4	0	0	-7	SP19 ET%	5 1+6 0-0	16.7
10 Bachel Kent	G	39:26	1-8	0-6	0-0	0	2	2	3	1	2	4	1	2	0	1	-10	2 nd FG%	1-6	16.7
		26:10	4-7																	
21 Caroline Strande	G			2-3	2-2	2	4	6	4	2	12	2	3	2	0	0	-8	2011	6 0.4	
21 Caroline Strande 23 Jordan Meulemans	G	26:10	4-7	2-3	2-2	2	4	6 2	4	2	12 11	2	3	2	0	0	-8 -12	3PT%	6 0-4 2-2	
																		FT%	2-2	100
23 Jordan Meulemans		35:21	4-12	3-9	0-0	0	2	2	3	0	11	1	2	0	ō	1	-12		2-2 7-17	100
23 Jordan Meulemans 31 Lilly Stoddard		35:21 03:27	4-12 0-0	3-9 0-0	0-0	0	2	2	3	0	11 0	1	2	0	0	1	-12 -1	FT% 3 rd FG%	2-2 7-17	100 41.2 50.0
23 Jordan Meulemans 31 Lilly Stoddard 1 Karsyn Norman		35:21 03:27 17:34	4-12 0-0 2-3	3-9 0-0 1-2	0-0 0-0 0-0	0 0 0	2 2 4	2 2 4	322	0 0 3	11 0 5	1 0 0	2 1 2	0 2	0	1 0 0	-12 -1 -5	FT% 3 rd FG% 3PT% FT%	2-2 7-17 6 4-8 0-0	100 41.2 50.0 0
23 Jordan Meulemans 31 Lilly Stoddard 1 Karsyn Norman 2 Riley Makalusky		35:21 03:27 17:34 12:58	4-12 0-0 2-3 0-2	3-9 0-0 1-2 0-1	0-0 0-0 0-0 0-0	0 0 0	2 2 4 1	2 2 4 1	3 2 2 0	0 0 3 0	11 0 5 0	1 0 0 1	2 1 2 1	0 2 0	0 0 0 0	1 0 0	-12 -1 -5 2	FT% 3 rd FG% 3PT FT% 4 th FG%	2-2 7-17 6 4-8 0-0 3-11	100 41.2 50.0 0 27.3
23 Jordan Meulemans 31 Lilly Stoddard 1 Karsyn Norman 2 Riley Makalusky 24 Cristen Carter		35:21 03:27 17:34 12:58 06:50	4-12 0-0 2-3 0-2 0-0	3-9 0-0 1-2 0-1 0-0	0-0 0-0 0-0 0-0 0-0	0 0 0 0 0	2 2 4 1	2 2 4 1 0	3 2 2 0 0	0 0 3 0 0	11 0 5 0 0	1 0 1 0	2 1 2 1 0	0 2 0 0 0	0 0 0 0 0 0	1 0 0 0	-12 -1 -5 2 -4	FT% 3 rd FG% 3PT% FT%	2-2 7-17 6 4-8 0-0 3-11	100 41.2 50.0 0 27.3 28.6
23 Jordan Meulemans 31 Lilly Stoddard 1 Karsyn Norman 2 Riley Makalusky 24 Cristen Carter 55 Kendall Wingler Team		35:21 03:27 17:34 12:58 06:50	4-12 0-0 2-3 0-2 0-0	3-9 0-0 1-2 0-1 0-0	0-0 0-0 0-0 0-0 0-0 0-0 0-0	000000000000000000000000000000000000000	2 2 4 1 0 0	2 2 4 1 0	3 2 2 0 0 0	0 0 3 0 0	11 0 5 0 0 0	1 0 1 0	2 1 2 1 0 2	0 2 0 0 0	0 0 0 0 0 0	1 0 0 0	-12 -1 -5 2 -4	FT% 3 rd FG% 3PT% FT% 4 th FG% 3PT% FT%	2-2 7-17 6 4-8 0-0 3-11 6 2-7 2-2	100 41.2 50.0 0 27.3 28.6 100
23 Jordan Meulemans 31 Lilly Stoddard 1 Karsyn Norman 2 Riley Makalusky 24 Cristen Carter 55 Kendall Wingler Team		35:21 03:27 17:34 12:58 06:50	4-12 0-0 2-3 0-2 0-0 0-0	3-9 0-0 1-2 0-1 0-0 0-0	0-0 0-0 0-0 0-0 0-0 0-0 0-0	0 0 0 0 0 0 3	2 2 4 1 0 0 2	2 2 4 1 0 0 5	3 2 2 0 0 0	0 0 3 0 0 0	11 0 5 0 0 0 0	1 0 1 0 0 9	2 1 2 1 0 2 4 24	0 0 2 0 0 0 0	0 0 0 0 0 0	1 0 0 0 0 0 2	-12 -1 -5 2 -4 -2 -12	FT% 3 rd FG% 3PT% FT% 4 th FG% 3PT%	2-2 7-17 6 4-8 0-0 3-11 6 2-7 2-2 14-44	100 41.2 50.0 0 27.3 28.6 100 31.8
23 Jordan Meulemans 31 Lilly Stoddard 1 Karsyn Norman 2 Riley Makalusky 24 Cristen Carter 55 Kendall Wingler Team		35:21 03:27 17:34 12:58 06:50	4-12 0-0 2-3 0-2 0-0 0-0	3-9 0-0 1-2 0-1 0-0 0-0	0-0 0-0 0-0 0-0 0-0 0-0 0-0	0 0 0 0 0 0 3	2 2 4 1 0 0 2	2 2 4 1 0 0 5	3 2 2 0 0 0	0 0 3 0 0 0	11 0 5 0 0 0 0	1 0 1 0 0 9	2 1 2 1 0 2 4 24	0 0 2 0 0 0 0	0 0 0 0 0 0	1 0 0 0 0 0 2	-12 -1 -1 -5 2 -4 -2	FT% 3 rd FG% 3PT FT% 4 th FG% 3PT FT% GM FG%	2-2 7-17 6 4-8 0-0 3-11 6 2-7 2-2 14-44	100 41.2 50.0 0 27.3 28.6 100 31.8 28.0
23 Jordan Meulemans 31 Lilly Stöddard 1 Karsyn Norman 2 Riley Makalusky 24 Cristen Carter 55 Kendall Wingler Team Totals		35:21 03:27 17:34 12:58 06:50 01:55	4-12 0-0 2-3 0-2 0-0 0-0	3-9 0-0 1-2 0-1 0-0 0-0	0-0 0-0 0-0 0-0 0-0 0-0 0-0	0 0 0 0 0 0 3	2 2 4 1 0 0 2	2 2 4 1 0 0 5	3 2 2 0 0 0	0 0 3 0 0 0	11 0 5 0 0 0 0	1 0 1 0 0 9	2 1 2 1 0 2 4 24	0 0 2 0 0 0 0	0 0 0 0 0 0	1 0 0 0 0 0 2	-12 -1 -5 2 -4 -2 -12	FT% 3rd FG% 3PT* FT% 4 th FG% 3PT* FT% GM FG% 3PT* FT%	2-2 7-17 6 4-8 0-0 3-11 6 2-7 2-2 14-44 6 7-25	100 41.2 50.0 27.3 28.6 100 31.8 28.0 100.0
23 Jordan Meulemans 31 Lilly Stoddard 1 Karsyn Norman 2 Riley Makalusky 24 Cristen Carter 55 Kendall Wingler Team		35:21 03:27 17:34 12:58 06:50	4-12 0-0 2-3 0-2 0-0 0-0 14-44	3-9 0-0 1-2 0-1 0-0 0-0 7-25	0-0 0-0 0-0 0-0 0-0 0-0 4-4	0 0 0 0 0 0 3	2 2 4 1 0 0 2 22	2 2 4 1 0 0 5 31	3 2 2 0 0 0 0	0 0 3 0 0 0 12	11 0 5 0 0 0 0 39	1 0 1 0 9 9	2 1 2 1 2 4 24	0 2 0 0 0 10	0 0 0 0 0 1 Fou	1 0 0 0 0 2 1s::N	-12 -1 -5 2 -4 -2 -12	FT% 3rd FG% 3PT* FT% 4 th FG% 3PT* FT% GM FG% 3PT* FT%	2-2 7-17 6 4-8 0-0 3-11 6 2-7 2-2 14-44 6 7-25 4-4	100 41.2 50.0 27.3 28.6 100 31.8 28.0 100.0
23 Jordan Meulemans 31 Lilly Stoddard 1 Karsyn Norman 2 Riley Makalusky 24 Crister Carter 55 Kendall Wingler Team Totals	G	35:21 03:27 17:34 12:58 06:50 01:55	4-12 0-0 2-3 0-2 0-0 0-0 14-44	3-9 0-0 1-2 0-1 0-0 0-0 7-25	0-0 0-0 0-0 0-0 0-0 0-0 0-0 0-0	0 0 0 0 0 0 3	2 2 4 1 0 0 2 22 22	2 2 4 1 0 5 31	3 2 2 0 0 0 17	0 0 3 0 0 0 12	11 0 5 0 0 0 0 39	1 0 1 0 9 7	2 1 2 1 2 4 24 echr	0 2 0 0 0 10 10	0 0 0 0 0 1 Fou	1 0 0 0 0 2 1s::N	-12 -1 -5 2 -4 -2 -12	FT% 3rd FG% 3PT* FT% 4 th FG% 3PT* FT% GM FG% 3PT* FT%	2-2 7-17 6 4-8 0-0 3-11 6 2-7 2-2 14-44 6 7-25 4-4	100 41.2 50.0 27.3 28.6 100 31.8 28.0 100.0
23 Jordan Meulemans 31 Lilly Stoddard 1 Karsyn Norman 2 Riley Makulasky 24 Cristen Carter 55 Kendall Wingler Totals UU Biggest lead 12 (4* 0	G (21) 3	35:21 03:27 17:34 12:58 06:50 01:55 BU (1 st 2:4	4-12 0-0 2-3 0-2 0-0 0-0 14-44	3-9 0-0 1-2 0-1 0-0 0-0 7-25	0-0 0-0 0-0 0-0 0-0 0-0 0-0 0-0	0 0 0 0 0 0 3	2 2 4 1 0 2 2 22 22 VU 19	2 2 4 1 0 5 31 8 5	3 2 2 0 0 0 0	0 0 3 0 0 0 12	11 0 5 0 0 0 39 iod	1 0 1 0 9 7	2 1 2 1 2 4 24 24 24 3rd	0 2 0 0 0 10 10	0 0 0 0 0 1 Fou	1 0 0 0 0 2 1s::N	-12 -1 -5 2 -4 -2 -12	FT% 3rd FG% 3PT* FT% 4 th FG% 3PT* FT% GM FG% 3PT* FT%	2-2 7-17 6 4-8 0-0 3-11 6 2-7 2-2 14-44 6 7-25 4-4	100 41.2 50.0 27.3 28.6 100 31.8 28.0 100.0
23 Jordan Meulemans 31 Lilly Stoddard 1 Karsyn Norman 2 Riley Makalusky 24 Cristen Carter 55 Kendall Wingler Team Totals Biggest lead 12 (4 th 0 Best Scoring Run 9(2rd 32) 19 (2rd 32)	G (21) 3 (54) 6	35:21 03:27 17:34 12:58 06:50 01:55 BU	4-12 0-0 2-3 0-2 0-0 0-0 14-44	3-9 0-0 1-2 0-1 0-0 0-0 7-25	0-0 0-0 0-0 0-0 0-0 0-0 0-0 0-0 0-0 4-4	0 0 0 0 0 0 3 9	2 4 1 0 2 22 22 22 VU 19 42	2 4 1 0 5 31 BI 5 10	3 2 2 0 0 0 0 17	0 0 3 0 0 0 12	11 0 5 0 0 0 0 39	1 0 1 0 9 7	2 1 2 1 2 4 24 echr	0 2 0 0 0 10 10	0 0 0 0 0 1 Fou	1 0 0 0 0 2 1s::N	-12 -1 -5 2 -4 -2 -12	FT% 3rd FG% 3PT* FT% 4 th FG% 3PT* FT% GM FG% 3PT* FT%	2-2 7-17 6 4-8 0-0 3-11 6 2-7 2-2 14-44 6 7-25 4-4	100 41.2 50.0 27.3 28.6 100 31.8 28.0 100.0
23 Jordan Meulemans 31 Lilly Stockard 1 Karsyn Norman 2 Ritey Makulaky 24 Cristen Carter 55 Kendall Winger Team Totals Biggest lead 12 (4 th 0 Best Scoring Run (9(2 ^{rda}))	(21) 3 (21) 3 (54) 6 3	35:21 03:27 17:34 12:58 06:50 01:55 BU (1 st 2:4	4-12 0-0 2-3 0-2 0-0 0-0 14-44 1) Po 1) Tu 8) Pa Se	3-9 0-0 1-2 0-1 0-0 0-0 7-25	0-0 0-0 0-0 0-0 0-0 0-0 0-0 0-0 0-0 0-0	0 0 0 0 0 0 3 9	2 2 4 1 0 2 22 22 22 VU 19 42 15	2 2 4 1 0 5 31 8 1 5 10 4	3 2 2 0 0 0 0 0 17	0 0 3 0 0 0 12	11 0 5 0 0 0 0 39 1st 6	1 0 1 0 9 9 7 7 0 9 7	2 1 2 1 0 2 4 24 24 24 echr 3rd 15	0 0 2 0 0 0 0 0 0 0 0 0 0 0 0 0 0 0 0 0	0 0 0 0 0 0 0 0 0 0 0 0 0 0 0 0 0 0 0	1 0 0 0 0 2 1s::N	-12 -1 -5 2 -4 -2 -12	FT% 3rd FG% 3PT* FT% 4 th FG% 3PT* FT% GM FG% 3PT* FT%	2-2 7-17 6 4-8 0-0 3-11 6 2-7 2-2 14-44 6 7-25 4-4	100 41.2 50.0 27.3 28.6 100 31.8 28.0 100.0
23 Jordan Meulemans 31 Lilly Stoddard 1 Karsyn Norman 2 Riley Makulasky 24 Cristen Carter 55 Kendall Wingler Totals UU Biggest lead 12 (4* 0	(21) 3 (21) 3 (54) 6 3 1	35:21 03:27 17:34 12:58 06:50 01:55 BU (1 st 2:4	4-12 0-0 2-3 0-2 0-0 0-0 14-44 1) Po 11 Tu 8) Pa Se Fa	3-9 0-0 1-2 0-1 0-0 0-0 7-25	0-0 0-0 0-0 0-0 0-0 0-0 0-0 0-0 0-0 0-0	0 0 0 0 0 0 3 9	2 4 1 0 2 22 22 22 VU 19 42	2 4 1 0 5 31 BI 5 10	3 2 2 0 0 0 0 0 17	0 0 3 0 0 0 12	11 0 5 0 0 0 39 iod	1 0 1 0 9 7 7	2 1 2 1 2 4 24 24 24 3rd	0 2 0 0 10 10 10 10 10 10 10	0 0 0 0 0 Fou	1 0 0 0 0 2 1s::N	-12 -1 -5 2 -4 -2 -12	FT% 3rd FG% 3PT* FT% 4 th FG% 3PT* FT% GM FG% 3PT* FT%	2-2 7-17 6 4-8 0-0 3-11 6 2-7 2-2 14-44 6 7-25 4-4	0.0 100 41.2 50.0 0 27.3 28.6 100 31.8 28.0 100.0 0000ds: 1

BISON VANDY

4 12 24 44 5 15 2 10 9 27

3 11

AS TO ST

Period by Period Scor 1st 2nd 3rd 4th

BISON 10 11 17 12 50

VANDY 15 24 13 20 72

1 22

4-17 1-7 1-3 5-14 1-5 0-0 6-15 3-7 2-2 4-18 1-9 3-4 19-64 6-28

 Shooting By j

 14
 FG% 7-19

 3PT% 1-5
 FF% 0-0

 7md FG% 0-17
 3PT% 3-4

 3pT% 0-4
 FF% 0-2

 3pT% 0-4
 FF% 0-2

 4h FG% 8-8-17
 3PT% 0-2

 3pT% 0-3
 FF% 0-2

 4h FG% 8-8-17
 3PT% 0-2

 5pT% 0-3
 GG

 6GM FG% 0-7
 30-71

 3pT% 5-16
 FT% 7-11

23.5% 14.3% 33.3% 35.7% 20.0%

40.09 42.99 1009 22.29 11.19 759 29.79 21.49 66.79

36.89 20.09

52.9% 75.0% 100% 33.3%

0.0% 50% 47.1% 33.3% 50% 42.3% 31.3% 63.6%

 FG% 3PT% FT%
 FG%
 3PT%
 FT%
 d FG%
 3PT%
 FT%
 M FG%
 3PT%

 3P
 FT

 M-A
 M-A

 0-0
 0-0

 0-3
 2-2

 2-9
 2-5

 0-1
 0-0

 3-8
 0-0

 3-8
 0-0

 0-0
 0-0

 0-0
 0-0

 0-0
 0-0

 0-0
 0-0

 0-0
 0-0

 0-0
 0-0

 0-0
 0-0

 0-0
 0-0

Game 11 - Lipscomb - W, 72-50

M-A 5-10 3-8 4-15 0-3 4-12 1-10 0-0 1-3 0-0 1-3 0-0 0-1 0-1

33:16 28:33 08:09 12:18 04:14 04:14 04:14

> Min 25-08

24:23 05:47 18:03 20:54 14:28 08:55 02:20

BISON VANDY

V

ead 1 (1st 6:53) 22 (3rd 7:35) ring Run 5(2nd 8:01) 9(1st 3:15)

8-19 1-1 2-9 3-10 2-3 6-9 1-4 0-2 2-3 1-1 3-7 4-5 0-0 0-0 0-1 0-0 0-1 0-0 0-0 0-0 0-0 2-4 0-1 0-0 0-1 0-0 0-1 0-0 0-1 0-0 0-0 0-0

30-71 5-16 7-11

oints from

Second Chance

NO. Name 5 Aleah Sorrentino 3 Molly Heard 11 Blythe Pearson 14 Ainhaa Cea 21 Bella Vinson 1 Claira McGowan 30 Diana Saleh 32 Taylor Bowen 0 Olivia Vandergri 4 Isabella Pitta 31 Kamil Collier 2 Elena Bertrand Team

derbilt - 72

 No. Name

 35
 Sacha Washington

 3
 Jordyn Cambridge

 11
 Jordyn Oliver

 13
 Justine Pissotit

 23
 Iyana Moore

 4
 Madison Greenee

 12
 Khami Pierre

 24
 Aga Makurat

 21
 Bella LaChance

 5
 Ryanne Allen

 14
 Ayana Mitchell

 2
 Jada Brown

 Team

Lead Changes 2 Times Tied 1 Time with Lead 02:00 INDIANAPOLIS – The Vanderbilt women's basketball team had its best defensive performance of the season Thursday at Hinkle Fieldhouse, as the Commodores collected a gritty 51-39 victory over Butler.

The Commodores allowed a season-low 39 points against the Bulldogs. Vanderbilt collected 12 steals on the night, while Vandy forced Butler into 24 turnovers. Graduate student Jordyn Cambridge collected a game-high four steals in the win, while junior Sacha Washington added three steals.

Vanderbilt got a double-digit scoring performance from Cambridge and freshman Madison Greene. Cambridge tallied a team-high 12 points, while Greene came off to bench to score 10 points. Eight of Greene's 10 points were scored during a 12-2 run late in the fourth quarter that sealed the victory for the Commodores. Additionally, six of the eight Vanderbilt players that played against Butler scored at least six points in the two.

With the victory, Vanderbilt improves to 9-1 on the year. The Commodores are off to their best start to a season since the 2016-17 campaign, in which Vanderbilt held a 10-1 overall record through 11 games.

It was a cold night shooting inside Hinkle for both teams. Vanderbilt shot 34.4% form the floor in the victory and held Butler to 31.8% from the field. The Commodores used their size advantage over the Bulldogs to post a 42-10 edge in points in the paint. Vandy pulled down a season-high 21 offensive rebounds that allowed the Commodores to outscore Butler 15-4 in second chance points.

The Commodores played elite defense in the second stanza. Vanderbilt only allowed Butler to hit one field goal from the floor in the second quarter, as the Dores held the Bulldogs to just four points in the frame. After Butler opened the quarter with a pair of free throws, Vanderbilt went on a 14-2 run to close out the frame and take a 20-11 advantage going into the locker room.

Washington opened the third quarter with a layup to give the Commodores a 22-11 advantage. The two teams traded blows from that point, as Vanderbilt held a 31-21 lead going into the quarter media break. Butter was able to pull within four points after back-to-back Bulldog 3-pointers with 1:38 left in the frame made it a 33-29 lead for the Commodores. Cambridge sank a pair of free throws at the end of the third quarter and push the Vandy lead to 35-29 going into the fourth.

The Dores' lead tightened in the opening stages of the fourth quarter, as Butler scored five-straight points to cut the Vanderbilt lead to 37-34 with 7:55 remaining. Cambridge was able to end Vandy's drought with a layup at the 6:42 mark. However, Butler would drill a 3-point field goal on the ensuing possession to make it a 2-point game at 39-37 midway through the stanza. Freshman Madison Greene would push Vanderbilt's lead back out to double-digits, as she scored eight points over three minutes in the fourth to spark a 12-2 run to end the game and give Vandy a 12-point victory.

NASHVILLE, Tenn. – Graduate student Jordyn Cambridge recorded her fourth double-double of the season on Sunday, as the Nashville, Tennessee, native registered 23 points and 14 rebounds in a 72-50 victory over Lipscomb at Memorial Gymnasium.

Cambridge was electric all afternoon against the Bisons, as she registered her second 20-point performance of the season, while she pulled down a season-best 14 rebounds. The guard added three steals to her stat line to extend her consecutive steals streak to 49-straight games. Cambridge's 23-point, 14-rebound performance against Lipscomb marks the first time that the Nashville, Tennessee, native has recorded a double-double against an NCAA Division I school from the Music City.

With the win, Vanderbilt improves to 10-1 overall this season. It matches the Commodores' best start to a season through 11 games since the 2016-17 campaign. The victory over Lipscomb also marks Vandy's eighth-straight home win over a nonconference opponent.

The Commodores used their depth to outpace the Bisons on Sunday, as all but two players who played for Vanderbilt scored against Lipscomb. The Dores outscored LU 27-9 in points off the bench, led by freshman Khamil Pierre's 14 points. Pierre's 14-point effort against the Bisons matches her career-best performance in the scoring column, while the 6-2 freshman also tied her career-high in rebounds with seven caroms. Junior Sacha Washington also flirted with a double-double against Lipscomb, as the 6-2 forward grabbed 12 rebounds and scored nine points.

The Commodores shot 42.3% as a team in the victory and made a total of five 3-pointers as a team. Defensively, Vandy limited Lipscomb to just 29.7% from the floor, while the Commodores collected eight steals and forced 12 turnovers.

Vanderbilt used an early 9-0 run to build an 11-3 advantage in the first quarter. The Bisons scored seven of the game's next nine points to make it a one-possession game at 13-10 with 38 seconds left in the opening stanza. Pierre closed the stanza with a layup to push Vandy's lead back out to five points at 15-10.

Lipscomb scored the first five points of the second quarter to knot the game up at 15-all and force Vanderbilt to call a timeout. After the timeout, the Commodores went on a 24-6 run to close out the second quarter and take an 18-point lead into the locker room at 39-21. Cambridge was huge in the second-quarter run, as she scored 15 of her team's 24 points during the spurt.

Cambridge stayed hot out of the break, as she opened the third quarter with a jumper to push Vanderbilt's advantage to 20 points at 41-21. The Commodores maintained a double-digit lead for the remainder of the second half, as Vanderbilt collected a 22-point win over the Bisons.

Dayton - 53		Re	ord: 6-	6																
			FG	3P	FT	Re	bounds	Fo	uls	тр	AS	то	ST	Blo		+/-			ng By Po	riod
NO. Name		Min	M-A	M-A	M-A	OR	DR TOT	PF	FD		A3	10	31	BS	BA	+/-	1st F	G%	6-18	33.3
5 Arianna Smith	F	23:50	1-4	0-1	2-3	1	1 2	3	2	4	1	0	3	0	1	-5	31	РТ%	3-4	75.0
23 Mariah Perez	F	10:45	0-5	0-0	0-0	1	1 2	2	1	0	0	1	1	0	2	-10	F	Т%	2-2	100
0 Denika Lightbo		01:51	0-0	0-0	0-0	0	0 0	0	0	0	0	1	0	0	0	-2	2nd F	G%	4-15	26.7
10 Ivy Wolf	G	38:12	6-13	5-11	1-1	0	0 0	3	2	18	3	1	з	0	0	-16	3	PT%	1-7	14.3
53 Destiny Bohan	ion G	20:44	0-9	0-4	0-0	1	2 3	2	2	0	0	2	0	0	2	-17	F	т%	0-0	0
3 Anyssa Jones		31:52	5-11	2-2	3-4	2	1 3	1	2	15	1	1	1	0	2	-10	ard F	G%	5-17	29.4
13 Shannon Whee	eler	19:51	1-4	0-0	0-0	1	1 2	1	1	2	2	2	0	1	1	-3	- 3	PT%	2.8	25.0
1 Nayo Lear		26:28	3-7	0-1	2-2	0	3 3	2	2	8	2	5	1	0	0	-5	Ē	T%	3-4	75
30 Riley Rismiller		20:19	3-6	0-2	0-0	0	3 3	1	0	6	1	з	0	0	0	-7	ath F	G%	4.11	36.4
2 Taisiya Kozlov	a	05:16	0-2	0-2	0-0	0	1 1	0	0	0	0	0	0	0	0	-9		PT%	1.4	25.0
50 Eve Fiala		00:54	0-0	0-0	0-0	2	0 2	0	1	0	0	1	0	0	0	-1		T%	3-4	25.0
Team						7	2 9			0		2	-		-		GME		19.61	31.1
Totals			19-61	7-23	8-10	15	15 30	15	13	53	10	19	9	1	8	-17		PT%	7-23	30.4
rotais			19-01	7-23	8-10	10	10 30	10	13	55						ONE		P1%	7-23	30.4
NO. Name 35 Sacha Washin	aton F	Min 33:51	5-9	0-0	1-2	4		_		_	-	-	-				1 st F			45.5
	dana O	05.45	0.47				11 15	2	4	11	3	5	1	6	0	18		PT%	3-5	
3 Jordyn Cambri			8-17	4-8	2-2	3	7 10	2	1	22	3	4	5	1	1	13	F	т%	4-8	50
11 Jordyn Oliver	G	33:49	4-7	4-8 0-0	2-2 3-4	3	7 10	2	1	22 11	3	4	5	1	1	13 23	2 nd F	T% G%	4-8 10-19	50 52.6
11 Jordyn Oliver 13 Justine Pissott	G I G	33:49 33:22	4-7 6-10	4-8 0-0 5-6	2-2 3-4 0-0	3 0 2	7 10 3 3 4 6	2	1 3 3	22 11 17	3 3 1	4 2 1	5 0 0	1 0 0	1 0 0	13 23 15	2 nd F 3	T% G% PT%	4-8 10-19 4-7	52.6 57.1
11 Jordyn Oliver 13 Justine Pissott 23 Iyana Moore	G G	33:49 33:22 15:51	4-7 6-10 1-4	4-8 0-0 5-6 0-1	2-2 3-4 0-0 0-0	3 0 2 2	7 10 3 3 4 6 0 2	2 2 1 2	1 3 3 0	22 11 17 2	3 3 1 2	4 2 1 3	5 0 0	1 0 0	1 0 0	13 23 15 9	2 nd F 3 F	T% G% PT% T%	4-8 10-19 4-7 1-2	52.6 57.1 50
11 Jordyn Oliver 13 Justine Pissott 23 Iyana Moore 21 Bella LaChanc	G G	33:49 33:22 15:51 11:25	4-7 6-10 1-4 0-1	4-8 0-0 5-6 0-1 0-0	2-2 3-4 0-0 0-0 1-2	3 0 2 2 0	7 10 3 3 4 6 0 2 1 1	2 2 1 2 2	1 3 3 0 1	22 11 17 2 1	3 3 1 2 2	4 2 1 3 0	5 0 1 2	1 0 1 0	1 0 0 0	13 23 15 9 5	2 nd F 3 5 3 rd F	T% G% PT% T% G%	4-8 10-19 4-7 1-2 4-15	52.6 57.1 50 26.7
11 Jordyn Oliver 13 Justine Pissott 23 Iyana Moore 21 Bella LaChanc 12 Khamil Pierre	G G	33:49 33:22 15:51 11:25 12:41	4-7 6-10 1-4 0-1 1-3	4-8 0-0 5-6 0-1 0-0 0-0	2-2 3-4 0-0 0-0 1-2 2-6	3 0 2 2 0 1	7 10 3 3 4 6 0 2 1 1 0 1	2 2 1 2 2 0	1 3 3 0 1 3	22 11 17 2 1 4	3 3 1 2 2 1	4 2 1 3 0 1	5 0 1 2 1	1 0 1 0 0	1 0 0 0 0	13 23 15 9 5 -1	2 nd F 3 5 3 rd F 3	T% G% PT% T% G% PT%	4-8 10-19 4-7 1-2 4-15 0-1	52.6 57.1 50 26.7 0.0
11 Jordyn Oliver 13 Justine Pissott 23 Iyana Moore 21 Bella LaChanc 12 Khamil Pierre 24 Aga Makurat	G G	33:49 33:22 15:51 11:25 12:41 16:06	4-7 6-10 1-4 0-1 1-3 1-3	4-8 0-0 5-6 0-1 0-0 0-0 0-0	2-2 3-4 0-0 0-0 1-2 2-6 0-0	3 0 2 2 0 1 0	7 10 3 3 4 6 0 2 1 1 0 1 0 0	2 2 1 2 2 0	1 3 0 1 3 0	22 11 17 2 1 4 2	3 3 1 2 2 1 1	4 2 1 3 0 1 4	5 0 1 2 1 0	1 0 1 0 0 0	1 0 0 0 0 0	13 23 15 9 5 -1 4	2 nd F 3 5 3 rd F 3 F	T% :G% :PT% :T% :G% :PT% :T%	4-8 10-19 4-7 1-2 4-15 0-1 1-1	52.6 57.1 50 26.7 0.0 100
11 Jordyn Oliver 13 Justine Pissott 23 Iyana Moore 21 Bella LaChanc 12 Khamil Pierre 24 Aga Makurat 5 Ryanne Allen	G G G G	33:49 33:22 15:51 11:25 12:41 16:06 05:11	4-7 6-10 1-4 0-1 1-3 1-3 0-0	4-8 0-0 5-6 0-1 0-0 0-0 0-1 0-0	2-2 3-4 0-0 1-2 2-6 0-0 0-0	3 0 2 2 0 1 0	7 10 3 3 4 6 0 2 1 1 0 1 0 0 1 1	2 2 1 2 2 0 1 0	1 3 0 1 3 0 1 3 0 0	22 11 17 2 1 4 2 0	3 3 1 2 2 1 1 0	4 2 1 3 0 1 4 0	5 0 1 2 1 0 0	1 0 1 0 0 0 0 0	1 0 0 0 0 0 0 0 0	13 23 15 9 5 -1 4 0	2 nd F 3 3 rd F 3 rd F 4 th F	T% G% PT% T% G% PT% T% G%	4-8 10-19 4-7 1-2 4-15 0-1 1-1 7-9	50 52.6 57.1 50 26.7 0.0 100 77.8
11 Jordyn Oliver 13 Justine Pissott 23 Iyana Moore 21 Bella LaChanc 12 Khamil Pierre 24 Aga Makurat 5 Ryanne Allen 14 Aiyana Mitchel	G G G G	33:49 33:22 15:51 11:25 12:41 16:06 05:11 01:36	4-7 6-10 1-4 0-1 1-3 1-3 0-0 0-0	4-8 0-0 5-6 0-1 0-0 0-0 0-1 0-0 0-0 0-0	2-2 3-4 0-0 1-2 2-6 0-0 0-0 0-0 0-0	3 0 2 2 0 1 0 0 0	7 10 3 3 4 6 0 2 1 1 0 1 0 0 1 1 0 0	2 2 1 2 2 0 1 0 1 0 1	1 3 0 1 3 0 0 0 0	22 11 17 2 1 4 2 0 0	3 3 1 2 2 1 1 0 0	4 2 1 3 0 1 4 0 0	5 0 1 2 1 0 0 0	1 0 1 0 0 0 0 0 0	1 0 0 0 0 0 0 0 0 0 0	13 23 15 9 5 -1 4 0 0	2 nd F 3 3 rd F 3 4 th F 3	T% G% PT% T% G% PT% T% G% PT%	4-8 10-19 4-7 1-2 4-15 0-1 1-1 7-9 2-3	50 52.6 57.1 50 26.7 0.0 100 77.8 66.7
11 Jordyn Oliver 13 Justine Pissott 23 Iyana Moore 24 Bella LaChano 12 Khamil Pierre 24 Aga Makurat 5 Ryanne Allen 14 Aiyana Mitchel 2 Jada Brown	G G G G	33:49 33:22 15:51 11:25 12:41 16:06 05:11	4-7 6-10 1-4 0-1 1-3 1-3 0-0	4-8 0-0 5-6 0-1 0-0 0-0 0-1 0-0	2-2 3-4 0-0 1-2 2-6 0-0 0-0	3 0 2 2 0 1 0 0 0 0 0	7 10 3 3 4 6 0 2 1 1 0 1 0 0 1 1 0 0 0 0 0 0	2 2 1 2 2 0 1 0	1 3 0 1 3 0 1 3 0 0	22 11 17 2 1 4 2 0 0 0	3 3 1 2 2 1 1 0	4 2 1 3 0 1 4 0 0 0	5 0 1 2 1 0 0	1 0 1 0 0 0 0 0	1 0 0 0 0 0 0 0 0	13 23 15 9 5 -1 4 0	2 nd F 3 3 rd F 3 4 th F 3 F	T% G% PT% T% G% PT% T% G% PT% FT%	4-8 10-19 4-7 1-2 4-15 0-1 1-1 7-9 2-3 3-5	50 52.6 57.1 50 26.7 0.0 100 77.8 66.7 60
11 Jordyn Oliver 13 Justine Pissott 23 Iyana Moore 21 Bella LaChanc 12 Khamil Pierre 24 Aga Makurat 5 Ryanne Allen 14 Aiyana Mitchel 2 Jada Brown Team	G G G G	33:49 33:22 15:51 11:25 12:41 16:06 05:11 01:36	4-7 6-10 1-4 0-1 1-3 1-3 0-0 0-0 0-0	4-8 0-0 5-6 0-1 0-0 0-0 0-0 0-0 0-0 0-0	2-2 3-4 0-0 1-2 2-6 0-0 0-0 0-0 0-0 0-0	3 0 2 2 0 1 0 0 0 0 0 0	7 10 3 3 4 6 0 2 1 1 0 1 0 0 1 1 0 0 1 1 0 0 0 0 1 2	2 2 1 2 2 0 1 0 1 0	1 3 0 1 3 0 0 0 0 0 0	22 11 17 2 1 4 2 0 0 0 0 0	3 3 1 2 2 1 1 0 0 0	4 2 1 3 0 1 4 0 0 0 0 0	5 0 1 2 1 0 0 0 0	1 0 1 0 0 0 0 0 0	1 0 0 0 0 0 0 0 0 0 0 0	13 23 15 9 5 -1 4 0 0 -1	2 nd F 3 3 rd F 3 rd F 4 th F 5 GM F	T% :G% :PT% :T% :PT% :T% :G% :PT% :T% :G%	4-8 10-19 4-7 1-2 4-15 0-1 1-1 7-9 2-3 3-5 26-54	50 52.6 57.1 50 26.7 0.0 100 77.8 66.7 60 48.1
11 Jordyn Oliver 13 Justine Pissott 23 Iyana Moore 21 Bella LaChano 12 Khamil Pierre 24 Aga Makurat 5 Ryanne Allen 14 Aiyana Mitchel	G G G G	33:49 33:22 15:51 11:25 12:41 16:06 05:11 01:36	4-7 6-10 1-4 0-1 1-3 1-3 0-0 0-0	4-8 0-0 5-6 0-1 0-0 0-0 0-0 0-0 0-0 0-0	2-2 3-4 0-0 1-2 2-6 0-0 0-0 0-0 0-0 0-0	3 0 2 2 0 1 0 0 0 0 0 0	7 10 3 3 4 6 0 2 1 1 0 1 0 0 1 1 0 0 0 0 0 0	2 2 1 2 2 0 1 0 1 0	1 3 0 1 3 0 0 0 0	22 11 17 2 1 4 2 0 0 0	3 3 1 2 2 1 1 0 0 0 0 1 6	4 2 1 3 0 1 4 0 0 0 0 0 20	5 0 1 2 1 0 0 0 0 0 10	1 0 1 0 0 0 0 0 0 0 0 8	1 0 0 0 0 0 0 0 0 0 0 0	13 23 15 9 5 -1 4 0 0 -1 17	2 nd F 3 F 3 rd F 3 F 4 th F 3 GM F 3	T% G% PT% T% G% PT% T% PT% G% PT%	4-8 10-19 4-7 1-2 4-15 0-1 1-1 7-9 2-3 3-5 26-54 9-16	60.0 50 52.6 57.1 50 26.7 0.0 100 77.8 66.7 60 48.1 56.3
11 Jordyn Oliver 13 Justine Pissott 23 Iyana Moore 21 Bella LaChanc 12 Khamil Pierre 24 Aga Makurat 5 Ryanne Allen 14 Aiyana Mitchel 2 Jada Brown Team	G G G G	33:49 33:22 15:51 11:25 12:41 16:06 05:11 01:36	4-7 6-10 1-4 0-1 1-3 1-3 0-0 0-0 0-0	4-8 0-0 5-6 0-1 0-0 0-0 0-0 0-0 0-0 0-0	2-2 3-4 0-0 1-2 2-6 0-0 0-0 0-0 0-0 0-0	3 0 2 2 0 1 0 0 0 0 0 0	7 10 3 3 4 6 0 2 1 1 0 1 0 0 1 1 0 0 1 1 0 0 0 0 1 2	2 2 1 2 2 0 1 0 1 0	1 3 0 1 3 0 0 0 0 0 0	22 11 17 2 1 4 2 0 0 0 0 0	3 3 1 2 2 1 1 0 0 0 0 1 6	4 2 1 3 0 1 4 0 0 0 0 0 20	5 0 1 2 1 0 0 0 0 0 10	1 0 1 0 0 0 0 0 0 0 0 8	1 0 0 0 0 0 0 0 0 0 0 0	13 23 15 9 5 -1 4 0 0 -1	2 nd F 2 nd F 3 rd F 3 rd F 3 F GM F 3 F	T% G% PT% T% G% PT% T% G% PT% G% PT% T%	4-8 10-19 4-7 1-2 4-15 0-1 1-1 1-1 7-9 2-3 3-5 26-54 9-16 9-16	50. 52.6 57.1 50 26.7 0.0 100 77.8 66.7 60 48.1 56.3 56.3
11 Jordyn Oliver 13 Justine Pissott 23 Iyana Moore 21 Bella LaChanc 12 Khamil Pierre 24 Aga Makurat 5 Ryanne Allen 14 Aiyana Mitchel 2 Jada Brown Team	G G G G	33:49 33:22 15:51 11:25 12:41 16:06 05:11 01:36	4-7 6-10 1-4 0-1 1-3 1-3 0-0 0-0 0-0 0-0 26-54	4-8 0-0 5-6 0-1 0-0 0-0 0-0 0-0 0-0 0-0 0-0	2-2 3-4 0-0 1-2 2-6 0-0 0-0 0-0 0-0 0-0 0-0 9-16	3 0 2 2 0 1 0 0 0 0 1 13	7 10 3 3 4 6 0 2 1 1 0 1 0 0 1 1 0 0 0 0 1 2 28 41	2 2 1 2 2 0 1 0 1 0 1 0 1 3	1 3 0 1 3 0 0 0 0 0 15	22 11 17 2 1 4 2 0 0 0 0 70	3 3 1 2 2 1 1 0 0 0 0 1 6	4 2 1 3 0 1 4 0 0 0 0 0 20	5 0 1 2 1 0 0 0 0 0 10	1 0 1 0 0 0 0 0 0 0 0 8	1 0 0 0 0 0 0 0 0 0 0 0	13 23 15 9 5 -1 4 0 0 -1 17	2 nd F 2 nd F 3 rd F 3 rd F 3 F GM F 3 F	T% G% PT% T% G% PT% T% G% PT% G% PT% T%	4-8 10-19 4-7 1-2 4-15 0-1 1-1 7-9 2-3 3-5 26-54 9-16	50 52.6 57.1 50 26.7 0.0 100 77.8 66.7 60 48.1 56.3 56.3
11 Jordyn Oliver 13 Justine Pissoti 23 Iyana Moore 21 Belia LaChano 12 Khami Pierre 24 Aga Makurat 5 Ryanne Allen 14 Aiyana Mitchel 2 Jada Brown Team Totals	G t G e II DAYTON	33:49 33:22 15:51 11:25 12:41 16:06 05:11 01:36 00:54	4-7 6-10 1-4 0-1 1-3 1-3 0-0 0-0 0-0 26-54	4-8 0-0 5-6 0-1 0-0 0-1 0-0 0-0 0-0 0-0 9-16	2-2 3-4 0-0 1-2 2-6 0-0 0-0 0-0 0-0 0-0 9-16	3 0 2 2 0 1 0 0 0 0 1 13	7 10 3 3 4 6 0 2 1 1 0 1 0 0 1 1 0 0 0 0 1 2 28 41 DAYTC	2 2 1 2 2 0 1 0 1 0 1 0 1 3	1 3 0 1 3 0 0 0 0 0 0 0 15	22 11 17 2 1 4 2 0 0 0 0 70	3 3 1 2 2 1 1 0 0 0 0 16	4 2 1 3 0 1 4 0 0 0 0 20 echr	5 0 1 2 1 0 0 0 0 0 0 0 0 0 0 0 0 0 0 0 0	1 0 1 0 0 0 0 0 0 0 0 0 8 Fou	1 0 0 0 0 0 0 0 0 0 0 1 1 1 5::N	13 23 15 9 5 -1 4 0 -1 -1 17 IONE	2 nd F 3 rd F 3 rd F 4 th F 3 GM F 3 F 3 F	T% G% PT% T% G% PT% T% G% PT% G% PT% T%	4-8 10-19 4-7 1-2 4-15 0-1 1-1 1-1 7-9 2-3 3-5 26-54 9-16 9-16	50 52.6 57.1 50 26.7 0.0 100 77.8 66.7 60 48.1 56.3 56.3
11 Jordyn Oliver 13 Justine Pissott 23 Iyana Moore 21 Bella LaChano 12 Khamil Pierre 24 Aga Makurat 5 Ryanne Allen 14 Aiyana Mitchel 2 Jada Brown Team Totals	G t G e ie II DAYTON 0 (1 st 10:00) 1	33:49 33:22 15:51 11:25 12:41 16:06 05:11 01:36 00:54 VAND 9 (3 rd 7	4-7 6-10 1-4 0-1 1-3 1-3 0-0 0-0 0-0 26-54 Y (16)	4-8 0-0 5-6 0-1 0-0 0-1 0-0 0-0 0-0 0-0 9-16	2-2 3-4 0-0 1-2 2-6 0-0 0-0 0-0 0-0 0-0 9-16	3 0 2 2 0 1 0 0 0 0 1 13	7 10 3 3 4 6 0 2 1 1 0 1 0 0 1 1 0 0 0 0 1 2 28 41 DAYTC 18	2 2 1 2 2 0 1 0 1 0 1 0 1 3	1 3 0 1 3 0 0 0 0 0 0 0 15	22 11 17 2 1 4 2 0 0 0 0 70	3 3 1 2 2 1 1 0 0 0 0 16	4 2 1 3 0 1 4 0 0 0 0 20 echr	5 0 1 2 1 0 0 0 0 0 0 10	1 0 1 0 0 0 0 0 0 0 0 0 8 Fou	1 0 0 0 0 0 0 0 0 0 0 1 1 1 5::N	13 23 15 9 5 -1 4 0 -1 -1 17 ONE	2 nd F 3 rd F 3 rd F 4 th F 3 GM F 3 F 3 F	T% G% PT% T% G% PT% T% G% PT% G% PT% T%	4-8 10-19 4-7 1-2 4-15 0-1 1-1 1-1 7-9 2-3 3-5 26-54 9-16 9-16	50 52.6 57.1 50 26.7 0.0 100 77.8 66.7 60 48.1 56.3 56.3
11 Jordyn Oliver 13 Justine Pissott 23 Iyana Moore 21 Bella LaChano 12 Khamil Pierre 24 Aga Makurat 5 Ryanne Allen 14 Aiyana Mitchel 2 Jada Brown Team Totals	G t G e ie II DAYTON 0 (1 st 10:00) 1	33:49 33:22 15:51 11:25 12:41 16:06 05:11 01:36 00:54	4-7 6-10 1-4 0-1 1-3 1-3 0-0 0-0 0-0 26-54 Y (16) 04)	4-8 0-0 5-6 0-1 0-0 0-1 0-0 0-0 0-0 0-0 9-16	2-2 3-4 0-0 1-2 2-6 0-0 0-0 0-0 0-0 0-0 9-16 from	3 0 2 2 0 1 0 0 0 0 0 0 1 1 13	7 10 3 3 4 6 0 2 1 1 0 1 0 0 1 1 0 0 0 0 1 2 28 41 DAYTC	2 2 1 2 2 0 1 0 1 0 1 0 1 3	1 3 0 1 3 0 0 0 0 0 0 0 15	22 11 17 2 1 4 2 0 0 0 0 70	3 3 1 2 2 1 1 0 0 0 1 6 T	4 2 1 3 0 1 4 0 0 0 0 20 echr	5 0 1 2 1 0 0 0 0 0 0 0 0 0 0 0 0 0 0 0 0	1 0 1 0 0 0 0 0 0 0 0 0 8 Fou	1 0 0 0 0 0 0 0 0 0 0 1 1 1 5::N	13 23 15 9 5 -1 4 0 -1 -1 17 IONE	2 nd F 3 rd F 3 rd F 4 th F 3 GM F 3 F 3 F	T% G% PT% T% G% PT% T% G% PT% G% PT% T%	4-8 10-19 4-7 1-2 4-15 0-1 1-1 1-1 7-9 2-3 3-5 26-54 9-16 9-16	50 52.6 57.1 50 26.7 0.0 100 77.8 66.7 60 48.1 56.3 56.3
11 Jordyn Oliver 13 Justne Piesott 23 Iyana Moore 21 Bella LaChano 12 Khami Pierre 24 Aga Makurat 5 Ryanne Allen 14 Alyana Mitchel 2 Jada Brown Team Totals Biggest lead (Best Scoring Run	G G G G G G G G G G G G G G G G G G G	33:49 33:22 15:51 11:25 12:41 16:06 05:11 01:36 00:54 VAND 9 (3 rd 7	4-7 6-10 1-4 0-1 1-3 1-3 0-0 0-0 0-0 26-54 Y (16) 1 1 1 26-54 Y (16) 1 1 26-54 (16) 1 1 26-54 (16) 1 1 1 1 1 1 1 1 1 1 1 1 1	4-8 0-0 5-6 0-1 0-0 0-0 0-0 0-0 0-0 0-0 0-0 0-0 0-0	2-2 3-4 0-0 1-2 2-6 0-0 0-0 0-0 0-0 0-0 9-16 from vers	3 0 2 2 0 1 0 0 0 0 0 0 1 1 13	7 10 3 3 4 6 0 2 1 1 0 0 1 1 0 0 1 2 28 41 DAYTC 18 18	2 2 1 2 2 0 1 0 1 0 1 0 1 3	1 3 3 0 1 3 0 0 0 0 0 0 0 0 0 15 15 32	22 11 17 2 1 4 2 0 0 0 0 70	3 3 1 2 2 1 1 0 0 0 0 1 16 T T	4 2 1 3 0 1 4 0 0 0 0 20 echr	5 0 1 2 1 0 0 0 0 0 0 0 0 0 0 0 0 0 0 0 0	1 0 0 1 0 0 0 0 0 0 0 0 0 0 0 0 0 0 8 Fou	1 0 0 0 0 0 0 0 0 0 0 0 0 0 0 0 0 0 0 0	13 23 15 9 5 -1 4 0 -1 17 0 NE corin	2 nd F 3 rd F 3 rd F 4 th F GM F GM F 3 F GM F 3 F 0 TOT	T% G% PT% T% G% PT% T% G% PT% G% PT% T%	4-8 10-19 4-7 1-2 4-15 0-1 1-1 1-1 7-9 2-3 3-5 26-54 9-16 9-16	50 52.6 57.1 50 26.7 0.0 100 77.8 66.7 60 48.1 56.3 56.3

NASHVILLE, Tenn. - The Vanderbilt women's basketball team extended its winning streak to four games on Wednesday, as the Commodores collected a 70-53 victory over Dayton inside Memorial Gymnasium.

Vandy got a double-double performance from graduate student Jordyn Cambridge and junior Sacha Washington, while sophomore Justine Pissott drilled a career-best five 3-pointers in the victory over the Flyers. Vanderbilt shot a season-best 48.1% from the field and an even more impressive 56.3% from behind the arc.

With the win, Vanderbilt improves to 11-1 overall on the year. It is the Commodores' best start to a season season the 2011-12 campaign.

It is the second time this season that Cambridge and Washington have each recorded a double-double in the same game, as the last time came back on Nov. 9 in the victory at UT Martin back. Cambridge scored a team-high 22 points against the Flyers and pulled down 10 rebounds to record her second-consecutive double-double and her fifth overall this season. Cambridge's 22 points against Dayton come off the heels of her 23-point effort against Lipscomb, marking the first time in her career that she has scored 20 or more points in back-to-back games. The Nashville, Tennessee, native added five steals to her ledger, as she moved into third on Vanderbilt's all-time steals list with 287 career steals.

Meanwhile, Washington added a team-high 15 rebounds and scored 11 points to post also post her fifth double-double of the 2023-24 campaign. The 6-2 forward also added a career-best six blocks to her stat line against the Flyers.

The Commodores drained nine 3-point field goals in the victory over Dayton. Pissott led the charge from behind the arc for Vanderbilt, as she drilled a career-best five 3-point field goals en route to a career-high 17-point performance. Graduate student Jordyn Oliver rounded out Vandy's quartet of double-digit scorers on the day with an 11-point performance against the Flyers.

The two teams traded blows in the opening quarter. After Vanderbilt opened the game on an 8-2 run, Dayton was able to pull within a point of the Commodores after a 3-pointer made it an 8-7 game midway through the frame. The Dores pushed their lead back out to seven after a 3-pointer from Cambridge made it 17-10 with two minutes left in the stanza. Dayton closed out the first on a 7-0 run of its own to knot the game up at 17-17 after 10 minutes of play.

Vanderbilt broke the tie to begin the second quarter, using a 12-2 run to take a 29-19 lead. Pissott went a perfect 4-of-4 from behind the arc in the second quarter, as she scored a total of 14 points in the frame. The sophomore from Toms River, New Jersey, drilled her fourth 3-pointer of the quarter right before the halftime buzzer sounded to give Vanderbilt a 42-26 lead going into the locker room.

The Commodores continued to extend their lead in the opening stages of the third quarter. Vanderbilt took a game-high 19-point lead after graduate senior Jordyn Oliver converted an old-fashioned 3-point play with 7:16 left in the third. Freshman Khamil Pierre's layup at 4:18 would give the Dores a 51-34 point lead with 4:18 on the clock. That would be the final made field goal of the stanza for Vanderbilt, as Dayton would go n a 7-0 run to close out the third and cut the Vandy deficit to 10 points at 51-41 going into the game's final quarter.

Dayton made it a one-possession game by opening the fourth with a jumper that cut Vanderbilt's lead to 51-43. Cambridge responded with a 3-pointer on the next possession to extend the Commodores' lead back out to double-digits. Vanderbilt maintained a double-figure advantage over the Flyers for the remainder of the contest, as the Dores walked away with a 17-point victory.

2023-24 VANDERBILT WOMEN'S BASKETBALL GAME NOTES

GAME RECAPS

i	NASHVILLE, Tenn The	Vanderbilt women's basketball team extended its winning streak to five games, as the Commodo	ores
I	collected a 73-41 victory	over FDU on Friday at Memorial Gymnasium.	

Vanderbilt got a double-digit scoring performance from a trio of Commodores in the victory over the Knights, Juniors Sacha Washington and Iyana Moore each scored 14 points in the win, while freshman Khamil Pierre added 12 points off the bench. It was a full team effort for the Commodores on Friday, as Vandy outscored the Knights 25-5 in points off the bench.

The win improves Vanderbilt's record to 12-1 overall this season. It marks the first time since the 2011-12 campaign that the Commodores have begun a season with a 12-1 mark, which is tied for the second-best start to a season through the first 13 games in program history. The 12 victories for Vanderbilt this season also match last season's win total.

Vanderbilt locked up FDU defensively throughout the night. Vanderbilt limited the Knights to just 29.4% from the field and forced FDU into 22 turnovers, which turned into 30 points off turnovers for the Dores

The Commodores ran away from the Knights early in the first quarter and never looked back. Vandy used a 10-0 run that turned a four-point lead into a 14-point advantage at 23-9 to close out the opening frame. Vanderbilt ended the second stanza on a 28-7 run that gave the Commodores a 35-point advantage at 51-16. The Dores would end up taking a 31-point lead into halftime, which marked the second time this season Vandy has held a 30-point advantage at the break.

Vanderbilt's lead ballooned to a game-high 40 points early in the fourth quarter, as a jumper from sophomore Ryanne Allen gave the Commodores a 67-27 lead with 8:08 left to play in the contest. Vanderbilt would maintain a 30-plus point lead for the remainder of the game, as the Commodores walked away with a 32–point victory.

Game 14 - Radford - W, 80-53	NASHVILLE, Tenn. – The Vanderbilt women's basketball team closed out the 2023-24 nonconference portion of its schedule on Sunday with an 80-53 victory over Radford at Memorial Gymnasium.
Radford - 63 Record: 4-10 FC 37 FT Rebounds Fouls TP AS TO ST Blocks +/* Shoeing By Period 15 Terrissa Lavole-Brice F 2500 0-1 0-0 0-1 0-7 7 0 5 3 1 2 2 0 2.2 10 2.2 10 2.2 10 2.4 10 7 7 0 5 3 1 <	Vanderbilt got another balanced effort from the entire roster in the win over the Highlanders. A total of four Dores scored double-digit points in the victory, while every Vanderbilt player who played on Sunday scored in the victory. Graduate student Jordyn Cambridge was electric on both sides of the floor. The Nashville, Tennessee, native scored a team-high 18 points, collected a season-high eight steals, and dished out a team-best five assists. It is the first time this season that Cambridge has had 15-plus points, 5-plus assists, and 5-plus steals in a game, while it is the third time in her career she has accomplished the feat.
22 Kithy Brown 0501 1-1 0-0 0-0 2 0 1 1 0 2 5 7 14 25.0% 12 Arshae Jackson 0346 0-0 0-0 0 0 0 1 1 0	The win over the Highlanders improves Vanderbilt's overall record to 13-1 this season, tying the Commodores with the 2006-07 squad for the most wins prior to SEC play in school history.
Technical Fouls::NONE Vanderbilt:-80 Record: 13-1 FG 3P FT Rebounds FO ST Blocks ++ Shooting By Period 100. Name Min Ma Ma on on tor pr proj TP As To ST Blocks ++ ++ 124 45.31 1 1 0 12 Stack ++ aprts 5 5 2 1 9 3 1 0 0 10 12 45.31 0 1 0 2 2 45.33 0 1 0 2 2 12 4 5.31 1 0 0 7 FF 11 10 3 3 13 15 1 3 0 0 7 FF FF FF 14 5 1 1 0 0 7 FF 11 10 1 1 1 1 1 1 1 1	Junior Sacha Washington nearly had a double-double against the Highlanders with a 12-point, 9-rebound effort. Fellow junior Iyana Moore and sophomore Justine Pissott, each scored 10 points in Sunday's victory over Radford. Freshman Khamil Pierre tallied nine points and pulled down five rebounds in her first collegiate start, while sophomore Ryanne Allen provided eight points off the bench for the Dores.
22 iyana Moore G 2427 4-10 2-3 0-0 1 3 4 0 10 4 1 2 0 0 16 97% 0.0 0% 5 Ryana Moore All 1 2 0 1 1 2 0 1 1 2 0 1 1 9 PGW 0.0 0%	The Commodores forced an opponent into 20-plus turnovers for the second-straight game, as Radford turned the ball over 24 times, which led to 30 points off turnovers for the Dores.
2 Jada Brown 11:20 1-4 0-2 0-2 0-1 1 0 2 0 <th0< th=""></th0<>	The two teams traded blows to open the game before Vanderbilt used a 16-0 run to take a 15-point lead at 22-7 after back-to-back layups from Cambridge. A 3-pointer by sophomore Ryanne Allen gave the Commodores a 17-point lead at 28-11, though Radford matched Allen's trifecta with a 3-pointer to make it a 28-14 game at the end of the first quarter.
RAD VANDY Pointe from RAD (VANDY Period by Period Scoring Biggest lead 1.11 ⁶ /5.60) 2.4 ⁶ /5.60) 1.01 ⁶ /5.60) 1.01 ⁶ /5.60) 1.01 ⁶ /5.60) Best Scoring Run 5:14 ⁶ /5.60) 1.64 ⁶ /5.60 3.0 1.64 ⁶ /5.60 1.64 ⁶ /5.60 Lead Ohanges 2 2 2 1.64 1.41 1.41 Times Tied 0 Fast Bracks 8.16 1.41 1.71 1.46 3. Times With Lead 0.133 88.40 Bench 1.21 VANDY 28 1.7 25.10 80	Vanderbilt maintained a double-digit lead throughout the second quarter, leading by as many as 18 points. The Highlanders converted an old-fashioned 3-point play right before the halftime buzzer sounded, as Vanderbilt took a 45-32 lead into the locker room.

The Commodores opened the third stanza on a 15-2 run to take a commanding 26-point lead at 60-34. Vanderbilt took a game-high 32-point lead after a Washington layup made it a 77-45 game with 5:46 left in the game. The Commodores maintained a 20-plus lead for the remainder of the game, as Vanderbilt collected a 27-point victory to close out nonconference play.

STARKVILLE, Miss. - The Vanderbilt women's basketball team opened SEC play by collecting a 71-66 victory at Mississippi State on Thursday to improve to 14-1 on the year.

he Commodores got a season-best 29-point performance from junior lyana Moore, as the Murfreesboro, Tennessee, native shot blistering 66.7% from the floor and hit a game-high three 3-pointers. For the second-straight game, every Vanderbilt player that layed scored in the victory.

he Dores open SEC play with a road win for the first time since the 2008-09 season, when Vandy collected an 85-76 victory at Nabama back on Jan. 8, 2009. The victory also pushes Vanderbilt's overall record to 14-1, which is the program's best start since ne 2006-07 campaign.

anderbilt shot 49.1% from the floor in the win, while the Commodores outrebounded the Bulldogs 35-28 on the night. The Dores vent a perfect 10-of-10 from the free throw in the victory.

anderbilt set the tone early against the Bulldogs, as Vanderbilt opened the game on an 11-4 run. Moore scored seven points for he Dores during the spurt. Mississippi State answered with a 6-0 run of its own to pull within a point of the Commodores at 11-10. anderbilt was able to push its advantage back out to six points at 18-12 after a layup from junior Sacha Washington at the 2:04 nark. Vandy concluded the first quarter with a four-point lead at 18-14.

lississippi State scored the first seven points of the second stanza to take a 21-18 lead over Vanderbilt. Sophomore Justine Mississipily State scored the first seven points of the second stanza to take a 21-18 lead over vanderbilt. Sophomore Justine "Sisott ended the MSU run, as she sank a 3-pointer from the wing to knot the game up at 21-all. Mississippil State responded with even-consecutive points after the Pissott 3-pointer to force the Commodores to call a timeout trailing 28-21. Vanderbilt caught ire out of the timeout, as the Dores went out a 15-2 run to reclaim a six-point lead at 36-30 with under a minute left to play before he half. Moore once again played a big role during Vanderbilt's second-quarter run, as she added seven more points to give her 14 irst-half points. The Bulldogs made it a one-possession game going into the half, as Vanderbilt held a 36-33 lead.

Moore hit her first shot of the third quarter to give Vandy a 38-23 lead. Mississippi State answered with four-straight points to make it a one-point game at the 7:50 mark. The Dores pushed their lead back out to five points after Moore's third 3-pointer of the game made it 44-39 with 6:31 left in the frame. Vanderbilt held the lead for the remainder of the stanza, as the Commodores took a 56-50 lead into the night's final frame.

The Bulldogs pulled even with the Commodores to open the fourth quarter, as an 8-2 run by MSU tied the game up at 58-58 with 6:28 left in the contest. Pissott sank her third 3-point field goal of the night to give Vanderbilt a 61-58 advantage going into the game's final media break. The Commodores would hold the lead for the remainder of the game to move to 1-0 in SEC play.

DU - 41		Re	cord: 2-	11																
			FG	3P	FT		bour		Fou		тр	AS	то	ST		cks	+/-		ing By Po	
NO. Name		Min	M-A	M-A	M-A	OR		тот		FD					BS	BA		1 st FG%	3-13	23.
20 Teneisia Brow			3-6	0-0	1-2	1	3	4	4	З	7	0	2	0	0	0	-5	3PT%	2-10	20.
45 Lilly Parke	F		1-12	1-10	2-2	3	2	5	5	2	5	1	2	4	0	1	-24	FT%	1.2	5
1 Staci Williams		28:11	5-8	2-4	0-0	0	1	1	3	2	12	1	4	0	0	0	-20	2 ^{nd FG%}	4-11	36.
11 Abby Conklin	G	40:00	4-13	3-12	0-0	0	2	2	1	1	11	4	2	2	0	0	-32	3PT%	2-7	28
13 Abaigeal Babo		18:46	0-5	0-4	1-2	1	5	6	2	з	1	0	з	0	0	0	-25	FT%	1-3	33.
2 Wilma Sorens	en	12:41	0-0	0-0	0-0	0	1	1	0	2	0	0	0	0	0	0	-10	3rd FG%	2-14	14
3 Bella Toomey		07:18	0-0	0-0	0-0	0	0	0	3	0	0	0	3	0	0	0	-17	3PT%	1-10	10.
14 Nickie Carter		09:44	1-5	1-4	0-0	1	1	2	0	0	з	0	0	0	0	0	-17	FT%	2-2	10
33 Allie McGinn		10:47	0-0	0-0	0-0	0	0	0	1	0	0	0	0	0	1	0	-17	ath FG%	6-13	46.
21 Rebecca Ose	i-Owusu	13:34	1-1	0-0	0-1	2	2	4	3	з	2	1	4	1	0	0	-1	3PT%	2.8	25
4 Mia Andrews		08:33	0-1	0-1	0-0	0	0	0	1	0	0	0	0	0	0	0	з	ET%	0.0	
22 Jada Elston		02:05	0-0	0-0	0-0	0	0	0	0	1	0	1	0	0	0	0	5	GM EG%	15-51	29
Team						2	3	5			0		2					3PT%	7.35	20
Totals			15-51	7-35	4.7	10	20	30	23	17	41	8	22	7	1	1	-32	ET%	4.7	57
NO. Name 35 Sacha Washir	naton F	Min 18:58	M-A 5-7	M-A 0-0	M-A 4-4	3	1 DR	тот 7	PF	FD 3	14	0	3	0	BS 0	BA	21	1 st FG% 3PT%	8-16 2-5	50 40
3 Jordyn Camb		22.25	3-10	1-4	0-0	1		4	1	4	7	6	0	3	0	0	24	5P1%	5.6	83
11 Jordyn Oliver	G	13:34	3-4	0-0	1-2	1	1	2	1	2	7	4	1	3	o	ő	30	2nd FG%	11-17	64
23 Ivana Moore	G	20:31	4-8	2-5	4-5	1		3	2	5	14	2	1	2	o	1	31	3PT%	3.7	42
24 Aga Makurat	G	23:20	2-7	1-4	1-2	0	1	1	0	2	6	0	2	1	0	0	15	ET%	3.4	-
13 Justine Pissot	1	20:29	1-4	1-4	2-2	0	1	1	1	4	5	1	2	0	1	0	14	ard FG%	3.15	20
12 Khamil Pierre		20.03	5-9	0-0	2.2	4	3	7	4	1	12	0	2	ō	0	0	22	3PT%	0.6	-0
21 Bella LaChand	e	18:08	0-2	0-1	0-0	0	2	2	0	1	0	0	1	1	ō	Ő	9	SP1%	6-7	85.
2 Jada Brown		18:46	0-4	0-4	0-0	0	4	4	2	0	0	2	2	0	0	0	5	Ath EG%	4-13	30
5 Ryanne Allen		15:38	3-4	2-3	0-0	2	3	5	4	1	8	1	2	1	0	0	2	3PT%	2.7	28
14 Aiyana Mitche	1	08:08	0-2	0-0	0-0	1	2	3	0	0	0	0	1	o	ō	Ő	-13	SPT% FT%	2-7	28
Team						4	2	6	Ť	-	0		0	-		-		GM EG%	26-61	42
Totals			26-61	7-25	14-17	7 17	28	45	17	23	73	16	17	11	1	1	32	GM FG%	26-61	42.
						1			1							ils::N		ET%	14-17	82
													ecm	ncai	FOL	15	IONE	Dead	d Ball Rebo	-
	FDU	VAND	· .	oints	from		FD			Y	Do	riod	by F	Pario	d Si	orin	0			
Biggest lead		0 (4 th 8	.08)	urnov	ers		11		30							\$th T				
Best Scoring Run	7(4 th 0:20) 1	4(2 nd 8		Paint			12		26		FD			11			41			
Lead Changes	0			Second			0		10		FD	U	9	11	1	14	41			
				ast Br			4		14											
Times Tied	0			ast DI	eaks						VAN		23	28	12	10 3	73			

					0.					1.0	0.5	TP	AS	TO	ST	0.0	una	+/-			
	Name		Min	M-A	M-A	M-A			TOT	PF	FD		-	-	-	BS	BA		1 st FG%	5-13	38.5%
15	Terissa Lavoile-Brice	F	29:04	0-1	0-0	3-4	0	7	7	0	5	3	1	2	2	0	0	-24	3PT%	2-6	33.3%
22	Taniya Hanner	F	25:20	2-8	0-2	1-1	2	з	5	1	1	5	1	4	1	0	0	-32	FT%	2-2	100%
1	Pa'Shence Traylor-Walke	r o	19:53	3-7	0-3	0-0	0	1	1	з	2	6	1	з	0	0	0	-23	2 nd FG%	6-14	42.9%
4	Joi Williams	0	31:46	4-13	2-6	1-2	1	7	8	2	1	11	2	5	1	0	0	-14	3PT%	1-4	25.0%
11	Ashlyn Traylor-Walker	G	29:42	6-15		4-4	2	2	4	1	4	18	0	5	1	0	2	-22	FT%	5-6	83.3%
2	Reniva Jones	0	04:42	0-1	0-1	0-0	0	õ	0	o	0	0	o	2	o.	o	0	-14	3rd FG%	3-13	23.1%
33	Ellie Taylor		25:14	1-6		1-2	0	2	2	3	1	3	2	1	0	0	0	-7	3PT%	0-5	0.0%
3	Maci Rhoades		07:10	0-1	0-1	0-0	0	2	2	ō	0	0	0	0	õ	Ő	Ő	0	FT%	1-1	100%
30	Bria Beverly		16:49	2-4	0-0	1-1	0	2	2	0	1	5	1	0	0	0	2	0	4th FG%	5-16	31.3%
23	Kirby Brown		05:01	1-1	0-0	0-0	2	0	2	0	0	2	0	0	1	1	0	2	3PT%	1-4	25.0%
12	Arshae Jackson		03:46	0-0	0-0	0-0	0	0	0	2	0	0	0	1	0	0	0	0	FT%	3-5	60%
52	Emma Fox		01:33	0-0	0-0	0-0	2	1	3	0	0	0	0	0	0	0	0	-1	GM FG%	19-56	33.9%
Tear	n						1	1	2	1		0		1					3PT% FT%	4-19 11-14	21.1% 78.6%
Fota	ls			19-5	6 4-19	11-14	10	28	38	12	15	53	8	24	6	1	4	-27			
		-		-					-		-		Т	echn	ical	Foul	s: N	ONE	Dead	Ball Reb	ounds: 3, 0
/and	erbilt - 80		Rec	ord:	13-1																
				FG		FT	Re	bou	nds	Fo	uls					Blo	cks		Shooti	ng By P	eriod
NO.	Name		Min	M- /	M-4	M-A	OR	DR	тот	PF	FD	TP	AS	то	ST	BS	BA	+/-	1 st FG%	11-24	45.8%
12	Khamil Pierre	F	23:55	4-9	0-0) 1-1	0	5	5	2	1	9	з	1	0	1	0	18	3PT%	5-8	62.5%
35	Sacha Washington	F	27:52	6-9	0-0	0-0	4	5	9	2	2	12	4	5	3	1	0	27	FT%	1-1	100%
з	Jordyn Cambridge	G	30:33	8-1			0	з	3	1	з	18	5	1	8	0	0	35	2 nd FG%	8-17	47.1%
13	Justine Pissott	G		4-1			1	1	2	1	0	10	1	3	0	0	0	7	3PT%	1-4	25.0%
23	lyana Moore	G		4-1			1	з	4	4	0	10	4	1	2	0	0	16	FT%	0-0	0%
5	Ryanne Allen		18:18	2-6			1	1	2	0	3	8	1	0	1	0	1	10	3rd FG%	10-13	76.9%
24	Aga Makurat		20:30	2-5			1	1	2	2	1	6	0	0	0	2	0	13	3PT%	3-4	75.0%
21	Bella LaChance		20:46	2-2			1	3	4	1	1	4	4	1	3	0	0	13	FT%	2-2	100%
2	Jada Brown		11:29	1-4			1	3	4	1	0	2	0	0	0	0	0	-4	4th FG%	4-18	22.2%
14	Aiyana Mitchell		03:16	0-2	2 0-0	1-2	0	0	0	1	1	1	0	0	0	0	0	0	3PT%	1-8	12.5%
Tear							1	2	3			0		1					FT%	1-2	50%
Tota	ls			33-7	2 10-2	24 4-5	11	27	38	15	12	80	22	13	17	4	1	27	GM FG%	33-72	45.8%
									_				T	echn	ical	Foul	s::N	ONE	3PT%	10-24	41.7%
																			FT%	4-5	80.0%
				_															Dead	Ball Reb	ounds: 1, 0
	RAD		VANDY		Points	from	F	RAD	VAN	IDY	1 🗆	Dori	od b	v Pe	riod	Coo	ring				
Bigg	est lead 1 (1 st 5:58)	32	(4 th 5:4	6)	Turnov	ers	ľ	8	3	0	1 -	ren	11			d 4t		T.			
Best	Scoring Run 5(1st 5:58)	16	6(1 st 1:3	2)	Paint			26	4	2	1 🕂				-	-					
Leac	I Changes	2		-	Second	i Chan	ce	3	8	3	1	RAC	1	4 18	3 7	14	53	3			
Time	es Tied	0			Fast Br	eaks		8	1	6	1 🗖										
Time	with Lead 01:03		38:40		Bench			10	2	1	I V	AND	9 Y 2	8 17	7 2	5 10	80				

	erbilt - 71		110	cord: 14														_	_		
				FG	3P	FT			inds		uls	ΤР	AS	то	ст	Blo	cks	+/-		ng By P	
	Name		Min	M-A	M-A	M-A	OR		тот	PF	FD		AS		31	BS	BA	+/-	1 st FG%	8-15	53.3%
35	Sacha Washington	F	39:04	4-11	0-0	1-1	0	3	3	3	5	9	3	3	2	3	3	3	3PT%	1-6	16.7%
3	Jordyn Cambridge	G	23:28	3-8	0-3	1-1	1	2	3	5	2	7	4	3	2	0	0	-2	FT%	1-1	100%
11	Jordyn Oliver	G	33:58	3-5	0-0	0-0	4	5	9	1	2	6	3	5	4	0	2	-7	2 nd FG%	7-13	53.8%
13	Justine Pissott	G	26:18	3-6	3-5	0-0	0	1	1	1	0	9	0	4	0	0	0	-5	3PT%	3-6	50.0%
23	lyana Moore	G	38:45	10-16	3-6	6-6	1	4	5	2	4	29	2	4	1	0	1	4	FT%	1-1	100%
24	Aga Makurat		13:42	1-5	0-4	0-0	1	1	2	0	0	2	1	0	0	0	0	10	3rd FG%	8-16	50.0%
12	Khamil Pierre		03:02	1-1	0-0	0-0	0	1	1	1	0	2	0	0	0	0	0	з	3PT%	2-3	66.7%
21	Bella LaChance		17:48	1-1	0-0	2-2	0	3	3	2	1	4	2	0	0	0	0	8	FT%	2-2	100%
5	Ryanne Allen		03:56	1-2	1-2	0-0	0	2	2	0	0	3	0	0	0	0	0	11	4th FG%	4-11	36.4%
Tean							2	4	6			0		1					3PT%	1-5	20.0%
Tota	ls			27-55	7-20	10-10	9	26	35	15	14	71	15	20	9	з	6	5	FT%	6-6	100%
													Те	echn	ical	Foul	ls::N	ONE	GM FG%	27-55	49.1%
																			3PT%	7-20	35.0%
Aissi:	ssippi St 66		Be	cord: 13																	100.0% ounds: 0, 0
				FG	3P	FT			nds	Fo		тр	AS	то	ST	Blo		*/-	Dead Shooti		ounds: 0, (
NO.	Name		Min	FG M-A	3P M-A	FT M-A	OR	DR	тот	PF	FD	тр		то	ST	BS	CKS BA	+/-	Dead Shooti 1 st FG%	Ball Reb	ounds: 0, 0 eriod 46.2%
NO. 5	Name Erynn Barnum	F	Min 16:39	FG M-A 0-3	3P M-A 0-0	FT M-A 2-2	0R 2	DR 1	тот 3	PF 0	FD 2	2	0	0	1	BS 0	ва 1	0	Dead Shooti 1 st FG% 3PT%	Ball Reb ng By P 6-13 1-5	eriod 46.2% 20.0%
NO. 5 4	Name Erynn Barnum Jessika Carter	С	Min 16:39 32:23	FG M-A 0-3 3-7	3P M-A 0-0 0-0	FT M-A 2-2 0-0	0R 2 4	DR 1 8	тот 3 12	рғ 0 4	FD 2 4	2	0	0	1 0	вs 0 3	ва 1 0	0 -2	Dead Shooti 1 st FG% 3PT% FT%	Ball Reb ng By P 6-13 1-5 1-2	eriod 46.2% 20.0% 50%
NO. 5 4 2	Name Erynn Barnum Jessika Carter Jerkaila Jordan	C G	Min 16:39 32:23 30:49	FG M-A 0-3 3-7 8-17	3P M-A 0-0 0-0 1-7	FT M-A 2-2 0-0 4-5	0R 2 4 0	DR 1 8 2	тот 3 12 2	рғ 0 4 3	FD 2 4 6	2 6 21	0 1 5	0 2 3	1 0 6	85 0 3 0	BA 1 0	0 -2 -1	Dead Shooti 1 st FG% 3PT% FT% 2 nd FG%	Ball Reb ng By P 6-13 1-5 1-2 6-20	eriod 46.2% 20.0% 50% 30.0%
NO. 5 4 2 3	Name Erynn Barnum Jessika Carter Jerkaila Jordan Lauren Park-Lane	C G G	Min 16:39 32:23 30:49 32:20	FG M-A 0-3 3-7 8-17 1-4	3P M-A 0-0 0-0 1-7 1-3	FT M-A 2-2 0-0 4-5 0-0	0R 2 4 0	DR 1 8 2 2	тот 3 12 2 2	PF 0 4 3 2	FD 2 4 6 0	2 6 21 3	0 1 5 6	0 2 3 3	1 0 6 0	85 0 3 0	BA 1 0 0	0 -2 -1 -5	Dead Shooti 1 st FG% 3PT% FT% 2 nd FG% 3PT%	Ball Reb 6-13 1-5 1-2 6-20 1-4	eriod 46.2% 20.0% 50% 30.0% 25.0%
NO. 5 4 2 3 21	Name Erynn Barnum Jessika Carter Jerkaila Jordan Lauren Park-Lane Debreasha Powe	C G	Min 16:39 32:23 30:49 32:20 34:16	FG M-A 0-3 3-7 8-17 1-4 7-12	3P M-A 0-0 0-0 1-7 1-3 1-5	FT M-A 2-2 0-0 4-5 0-0 0-0 0-0	0R 2 4 0 0 0	DR 1 8 2 2 2	тот 3 12 2 2 2	PF 0 4 3 2 0	FD 2 4 6 0 0	2 6 21 3 15	0 1 5 6 0	0 2 3 3 1	1 0 6 0	BS 0 3 0 0 1	BA 1 0 0 0	0 -2 -1 -5 -11	Dead Shooti 1 st FG% 3PT% FT% 2 nd FG% 3PT% FT%	Ball Reb ng By P 6-13 1-5 1-2 6-20 1-4 6-7	eriod 46.2% 20.0% 50% 30.0% 25.0% 85.7%
NO. 5 4 2 3 21 0	Name Erynn Barnum Jessika Carter Jerkaila Jordan Lauren Park-Lane Debreasha Powe Darrione Rogers	C G G	Min 16:39 32:23 30:49 32:20 34:16 20:41	FG M-A 0-3 3-7 8-17 1-4 7-12 3-6	3P M-A 0-0 1-7 1-3 1-5 3-5	FT M-A 2-2 0-0 4-5 0-0 0-0 3-3	0R 2 4 0 0 0 0	DR 1 8 2 2 2 1	тот 3 12 2 2 2 1	PF 0 4 3 2 0 1	FD 2 4 6 0 0 2	2 6 21 3 15 12	0 1 5 6 0	0 2 3 3 1 3	1 0 6 0 0 0	BS 0 3 0 0 1 0	BA 1 0 0	0 -2 -1 -5 -11 4	Dead Shooti 1 st FG% 3PT% FT% 2 nd FG% 3PT% FT% 3 rd FG%	Ball Reb ng By P 6-13 1-5 1-2 6-20 1-4 6-7 8-13	eriod 46.2% 20.0% 50% 30.0% 25.0% 85.7% 61.5%
NO. 5 4 2 3 21 0 14	Name Erynn Barnum Jessika Carter Jerkalia Jordan Lauren Park-Lane Debreasha Powe Darrione Rogers Mjracle Sheppard	C G G	Min 16:39 32:23 30:49 32:20 34:16 20:41 23:16	FG M-A 0-3 3-7 8-17 1-4 7-12 3-6 2-5	3P M-A 0-0 1-7 1-3 1-5 3-5 0-0	FT M-A 2-2 0-0 4-5 0-0 0-0 3-3 0-0	OR 2 4 0 0 0 0 0 1	DR 1 8 2 2 2 2 1 0	TOT 3 12 2 2 2 1 1	PF 0 4 3 2 0 1 4	FD 2 4 6 0 0 2 0	2 6 21 3 15 12 4	0 1 5 6 0 1 1	0 2 3 1 3 1	1 6 0 0 0 6	BS 0 3 0 0 1 0 0	BA 1 0 0 0	0 -2 -1 -5 -11 4 0	Dead Shooti 1 st FG% 3PT% 2 nd FG% 3PT% FT% 3 rd FG% 3PT%	Ball Reb ng By P 6-13 1-5 1-2 6-20 1-4 6-7 8-13 1-4	eriod 46.2% 20.0% 50% 30.0% 25.0% 85.7% 61.5% 25.0%
NO. 5 4 2 3 21 0 14 22	Name Erynn Barnum Jessika Carter Jerkalia Jordan Lauren Park-Lane Debreasha Powe Darrione Rogers Mjracle Sheppard Jasmine Brown-Hagger	C G G	Min 16:39 32:23 30:49 32:20 34:16 20:41 23:16 03:46	FG M-A 0-3 3-7 8-17 1-4 7-12 3-6 2-5 0-2	3P M-A 0-0 1-7 1-3 1-5 3-5 0-0 0-0 0-0	FT M-A 2-2 0-0 4-5 0-0 0-0 3-3 0-0 0-0 0-0	OR 2 4 0 0 0 0 1 0	DR 1 2 2 2 1 0 0	тот 3 12 2 2 2 1	PF 0 4 3 2 0 1 4 0	FD 2 4 6 0 2 0 0 0	2 21 3 15 12 4 0	0 1 5 6 0 1 1 0	0 2 3 3 1 3 1 1	1 0 6 0 0 0 6 0 6 0	BS 0 3 0 1 0 0 0 0 0	BA 1 0 0 0 0 0 1 1	0 -2 -1 -5 -11 4 0 -11	Dead Shooti 1 st FG% 3PT% FT% 2 nd FG% 3PT% 3 rd FG% 3PT% FT%	Ball Reb ng By P 6-13 1-5 1-2 6-20 1-4 6-7 8-13 1-4 0-0	eriod 46.2% 20.0% 50% 30.0% 25.0% 85.7% 61.5% 25.0% 0%
NO. 5 4 2 3 21 0 14 22 24	Name Erynn Barnum Jessika Carter Jerkaila Jordan Lauren Park-Lane Debreasha Powe Darrione Rogers Mjracle Sheppard Jasmine Brown-Hagger Quanirah Montague	C G G	Min 16:39 32:23 30:49 32:20 34:16 20:41 23:16	FG M-A 0-3 3-7 8-17 1-4 7-12 3-6 2-5	3P M-A 0-0 1-7 1-3 1-5 3-5 0-0	FT M-A 2-2 0-0 4-5 0-0 0-0 3-3 0-0	OR 2 4 0 0 0 0 1 0 1 0	DR 1 2 2 2 1 0 0 0	TOT 3 12 2 2 2 1 1 0 1	PF 0 4 3 2 0 1 4	FD 2 4 6 0 0 2 0	2 21 3 15 12 4 0 3	0 1 5 6 0 1 1	0 2 3 3 1 3 1 1 0	1 6 0 0 0 6	BS 0 3 0 0 1 0 0	BA 1 0 0 0	0 -2 -1 -5 -11 4 0	Dead Shooti 1 st FG% 3PT% FT% 2 nd FG% 3 rd FG% 3 rd FG%	Ball Reb ng By P 6-13 1-5 1-2 6-20 1-4 6-7 8-13 1-4 0-0 5-12	eriod 46.2% 20.0% 50% 30.0% 25.0% 85.7% 61.5% 25.0% 0% 41.7%
NO. 5 4 2 3 21 0 14 22 24 Tear	Name Erynn Barnum Jessika Carter Jerkalia Jordan Lauren Park-Lane Debreasha Powe Darione Rogers Mjracle Sheppard Jaamine Brown-Hagger Quanirah Montague n	C G G	Min 16:39 32:23 30:49 32:20 34:16 20:41 23:16 03:46	FG M-A 0-3 3-7 8-17 1-4 7-12 3-6 2-5 0-2 1-2	3P M-A 0-0 1-7 1-3 1-5 3-5 0-0 0-0 0-0 0-0	FT M-A 2-2 0-0 4-5 0-0 0-0 3-3 0-0 0-0 1-2	OR 2 4 0 0 0 0 1 0 1 1	DR 1 8 2 2 2 1 0 0 0 0 3	TOT 3 12 2 2 2 1 1 0 1 4	PF 0 4 3 2 0 1 4 0 0	FD 2 4 6 0 0 2 0 0 1	2 6 21 3 15 12 4 0 3 0	0 1 5 6 0 1 1 0 0	0 2 3 3 1 3 1 1 0 0	1 0 6 0 0 0 6 0 0 0	BS 0 3 0 1 0 0 0 2	BA 1 0 0 0 0 1 1 1 0	0 -2 -1 -5 -11 4 0 -11 1	Dead Shooti 1 ⁴¹ FG% 3PT% FT% 2 nd FG% 3PT% FT% 3 rd FG% 3PT% 4 th FG% 3PT%	Ball Reb ng By P 6-13 1-5 1-2 6-20 1-4 6-7 8-13 1-4 0-0 5-12 3-7	eriod 46.2% 20.0% 50% 30.0% 25.0% 61.5% 25.0% 61.5% 25.0% 41.7% 42.9%
NO. 5 4 2 3 21 0 14 22 24	Name Erynn Barnum Jessika Carter Jerkalia Jordan Lauren Park-Lane Debreasha Powe Darione Rogers Mjracle Sheppard Jaamine Brown-Hagger Quanirah Montague n	C G G	Min 16:39 32:23 30:49 32:20 34:16 20:41 23:16 03:46	FG M-A 0-3 3-7 8-17 1-4 7-12 3-6 2-5 0-2	3P M-A 0-0 1-7 1-3 1-5 3-5 0-0 0-0 0-0 0-0	FT M-A 2-2 0-0 4-5 0-0 0-0 3-3 0-0 0-0 1-2	OR 2 4 0 0 0 0 1 0 1 0	DR 1 2 2 2 1 0 0 0	TOT 3 12 2 2 2 1 1 0 1	PF 0 4 3 2 0 1 4 0	FD 2 4 6 0 0 2 0 0 1	2 21 3 15 12 4 0 3	0 1 5 6 0 1 1 0 0 1	0 2 3 3 1 3 1 1 0 0 14	1 0 6 0 0 6 0 0 0	BS 0 3 0 1 0 0 2	BA 1 0 0 0 0 1 1 1 0 3	0 -2 -1 -5 -11 4 0 -11 1 -5	Dead Shooti 1 st FG% 3PT% FT% 2 nd FG% 3 rd FG% 3 rd FG% 3 rd FG% 3 ^{pd} FT% 4 th FG% FT%	Ball Reb ng By P 6-13 1-5 1-2 6-20 1-4 6-7 8-13 1-4 0-0 5-12 3-7 3-3	eriod 46.2% 20.0% 50% 30.0% 25.0% 61.5% 25.0% 0% 41.7% 42.9% 100%
NO. 5 4 2 3 21 0 14 22 24 Tear	Name Erynn Barnum Jessika Carter Jerkalia Jordan Lauren Park-Lane Debreasha Powe Darione Rogers Mjracle Sheppard Jaamine Brown-Hagger Quanirah Montague n	C G G	Min 16:39 32:23 30:49 32:20 34:16 20:41 23:16 03:46	FG M-A 0-3 3-7 8-17 1-4 7-12 3-6 2-5 0-2 1-2	3P M-A 0-0 1-7 1-3 1-5 3-5 0-0 0-0 0-0 0-0	FT M-A 2-2 0-0 4-5 0-0 0-0 3-3 0-0 0-0 1-2	OR 2 4 0 0 0 0 1 0 1 1	DR 1 8 2 2 2 1 0 0 0 0 3	TOT 3 12 2 2 2 1 1 0 1 4	PF 0 4 3 2 0 1 4 0 0	FD 2 4 6 0 0 2 0 0 1	2 6 21 3 15 12 4 0 3 0	0 1 5 6 0 1 1 0 0 1	0233131000	1 0 6 0 0 6 0 0 0	BS 0 3 0 1 0 0 2	BA 1 0 0 0 0 1 1 1 0 3	0 -2 -1 -5 -11 4 0 -11 1 -5	Dead Shooti 1 st FG% 3PT% FT% 2 nd FG% 3PT% FT% 3PT% 4 th FG% 3PT% FT% GM FG%	Ball Reb ng By P 6-13 1-5 1-2 6-20 1-4 6-7 8-13 1-4 6-7 8-13 1-4 0-0 5-12 3-7 3-3 25-58	eriod 46.2% 20.0% 50% 30.0% 25.0% 61.5% 25.0% 0% 41.7% 42.9% 100% 43.1%
NO. 5 4 2 3 21 0 14 22 24 Tear	Name Erynn Barnum Jessika Carter Jerkalia Jordan Lauren Park-Lane Debreasha Powe Darione Rogers Mjracle Sheppard Jaamine Brown-Hagger Quanirah Montague n	C G G	Min 16:39 32:23 30:49 32:20 34:16 20:41 23:16 03:46	FG M-A 0-3 3-7 8-17 1-4 7-12 3-6 2-5 0-2 1-2	3P M-A 0-0 1-7 1-3 1-5 3-5 0-0 0-0 0-0 0-0	FT M-A 2-2 0-0 4-5 0-0 0-0 3-3 0-0 0-0 1-2	OR 2 4 0 0 0 0 1 0 1 1	DR 1 8 2 2 2 1 0 0 0 0 3	TOT 3 12 2 2 2 1 1 0 1 4	PF 0 4 3 2 0 1 4 0 0	FD 2 4 6 0 0 2 0 0 1	2 6 21 3 15 12 4 0 3 0	0 1 5 6 0 1 1 0 0 1	0 2 3 3 1 3 1 1 0 0 14	1 0 6 0 0 6 0 0 0	BS 0 3 0 1 0 0 2	BA 1 0 0 0 0 1 1 1 0 3	0 -2 -1 -5 -11 4 0 -11 1 -5	Dead Shooti 1 st FG% 3PT% FT% 2 nd FG% 3 rd FG% 3 rd FG% 3 rd FG% 3 ^{pd} FT% 4 th FG% FT%	Ball Reb ng By P 6-13 1-5 1-2 6-20 1-4 6-7 8-13 1-4 0-0 5-12 3-7 3-3	eriod 46.2% 20.0% 50% 30.0% 25.0% 85.7% 61.5% 25.0% 0% 41.7% 42.9% 100%

est lead											
			Turnovers	16	26		1st	2nd	3rd	4th	TOT
Scoring Run	9(2 nd 1:18)	9(2 nd 8:02)	Paint	26	28	VAN		18			
Changes		2	Second Chance	15	5	VAN	18	18	20	15	71
s Tied		5	Fast Breaks	6	12	MSU		40	17	40	66
with Lead	32:33	05:00	Bench	11	19	MSU	14	19	17	10	00

Game 15 - at Mississippi St. - W, 71-66

V

V

GAME RECAPS

NASHVILLE, Tenn. – The Vanderbilt women's basketball team is off to its second-best start in program history, as the Commodores move to 15-1 on the year after picking up a thrilling 63-57 victory over Florida on Sunday in SEC action.

The Dores got stellar offensive performances from graduate student Jordyn Cambridge and junior Iyana Moore in the win over the Gators. Each player recorded a 20-point performance in Sunday's victory, as Cambridge scored a game-high 24 points against UF, while Moore tallied 20 points. It's the first time the duo has scored 20 or more points in the same contest in their respective collegiate careers.

The victory puts the Commodores at 15-1 overall this season. It is the second-best start in program history through the first 16 games. Only the 1992-93 Dores have had a better start to a season than the 2023-24 team, as the 1993 NCAA Final Four finalists opened that campaign with 16-straight wins en route to a 17-0 start.

The win over Florida gives Vanderbilt its first 2-0 start in SEC play since the 2012-13 season. It is the second-straight home win over the Gators for Vandy, which marks the first time in 13 seasons that the Dores have won back-to-back home games over UF. Vanderbilt also extends its winning streak to a season-high eight games.

Sunday's game featured 13 lead changes and 10 ties. The Commodores shot 35.3% from the floor in the victory, while Vandy outrebounded the Gators, 39-34. Cambridge pulled down a game-high eight rebounds to pace the Dores, while junior Sacha Washington grabbed seven caroms.

Neither team would gain much separation in the first half, as Vanderbilt and Florida stayed within single-digit points of each other during the opening 20 minutes. The two squads went into halftime tied after sophomore Justine Pissott's running jump shot knotted the game up 26-all right before the break.

The Commodores opened the third quarter on a 10-4 run to snap the tie, as a layup from Washington gave Vandy a 36-30 lead. Vanderbilt maintained its six-point advantage over the Gators for the next two minutes of gameplay, but Florida would respond with a 12-1 run to take a 45-40 lead with 15 seconds left in the third quarter. Moore brought UF's run to an end with a pair of free throws in the closing seconds of the third to make it a one-possession game at 45-42 going into the fourth quarter.

Moore's free throws at the end of the third sparked a personal 7-2 run that ran into the fourth quarter, as she gave Vanderbilt a 49-47 advantage after hitting a 3-pointer with 8:11 left in the game. In a back-and-forth finale, Cambridge put the Commodores up for good, as she hit a clutch 3-pointer from the wing to give Vanderbilt a 56-55 lead with 2:50 left to play.

Moore collected a steal on the ensuing UF possession, and Vanderbilt made it a 3-point contest at 58-55 after Cambridge sank a pair of charity tosses. Florida pulled within a point at 58-57 with 1:56 left to play, as the two teams traded defensive blows from there. Cambridge came up with another clutch steal with 35 seconds left in the game, then she went down to the opposite end of the court and hit two more free throws to extend Vanderbilt's lead back out to three points at 60-57. The Commodores would go 4-of-5 from the free throw line over the final 15 seconds of play to secure the six-point win over the Gators.

LEXINGTON, Ky. – Junior Iyana Moore recorded a career-high 37-point performance, while graduate student Jordyn Cambridge posted a double-double as the No. 24-ranked Vanderbilt women's basketball team scored a 95-73 victory at Kentucky on Thursday to move to 3-0 in SEC action.

Moore's scored the most points in a game by a Commodore this season, with the junior shooting a blistering hot 82.4 percent from the floor, as the Murfreesboro, Tennessee, native connected on 14-of-17 attempts. It is Moore's second career game with 30 or more points.

The win pushes Vanderbilt's overall record to 16-1 on the year and 3-0 in SEC play. The Commodores' 16-1 record marks the second-best start to a season through the first 17 games in program history. Meanwhile, Vandy opens the SEC season with three-straight victories for the first time since the 2008-09 campaign. Vanderbilt also picked up back-to-back road SEC wins for the first time since Jan. 9, 2014, at Auburn (74-65) and Jan. 16, 2014, at Mississippi State (80-74).

Cambridge picked up her sixth double-double of the season with a 12-point, 12-assist performance against the Wildcats. It is Cambridge's first double-double of the season with 10-plus points and 10-plus assists. The 12 assists for Cambridge set her career high, surpassing the 10 assists she dished out in her triple-double performance against Texas A&M during the first round of the 2022 SEC Tournament. The Nashville, Tennessee, native also added three steals to her stat line, marking the 15th game this season that Cambridge has picked up three or more steals.

The Commodores shot 58.5 percent from the field in the win over the Wildcats. It is the second time this season that Vanderbilt has shot over 50 percent from the floor. That included going 9-of-18 from 3-point range, with the Dores also making 10-of-11 attempts at the free-throw line.

Vandy outrebounded the Wildcats 39-32 and was able to score 25 points off 14 Kentucky turnovers.

After the Wildcats jumped out to a 5-0 lead to open the game, Vanderbilt rolled off 10-straight points to take a 10-5 advantage after an old-fashioned 3-point play from Moore. The Commodores took a double-digit lead after back-to-back buckets from Pierre put Vandy up 12 points at 19-7 at the 2:51 mark. Moore scored 11 points in the opening frame, as the Dores held a 23-13 lead going into the second stanza.

The Dores had their lead drop to just six points after UK opened the second with back-to-back buckets. Vanderbilt used a 10-2 run to jump out to a 33-19 lead after a layup from sophomore Justine Pissott. Vanderbilt maintained its double-digit advantage heading into the locker room, as the Commodores led 44-34 at the break.

Vanderbilt used a 10-0 run midway through the third quarter that turned a 13-point Commodore lead into a 23-point lead at 67-44 with 3:34 left in the frame. Moore was once again the catalyst during the third-quarter run, as she scored eight points during the spurt. Vanderbilt led by as many as 24 points in the fourth quarter before walking out of Rupp Arena with a 22-point victory.

NASHVILLE, Tenn. – The No. 24-ranked Vanderbilt women's basketball team had its nine-game winning streak come to an end Sunday at Memorial Gymnasium, as the Commodores fell to Missouri, 65-63, in SEC action.

Freshman Khamil Pierre recorded the first double-double of her Vanderbilt career, as the 6-2 forward scored a team-high 16 points and pulled down a game-best 12 rebounds in 22 minutes of action off the bench. She is the first Vanderbilt freshman to record a double-double since Sacha Washington's 12-point, 10-rebound effort back on March 2, 2022, in the first-round win over Texas A&M at the 2022 SEC Tournament.

The loss to Missouri brings Vanderbilt's nine-game winning streak to an end, as the Commodores now stand at 16-2 overall this season and 3-1 in SEC play.

Pierre was one of two Vandy players to record double-digit points against Missouri, as graduate student Jordyn Cambridge tallied 12 points in the loss. Junior Sacha Washington scored nine points and pulled down seven rebounds against the Tigers, while graduate student Jordyn Oliver had eight points.

The Commodores shot 37.9 percent from the field on Sunday, while Missouri connected on 45.5 percent of its shots. Pierre's performance helped Vanderbilt hold a 21-11 edge in points off the bench. The Dores also outrebounded the Tigers, 44-28, as Vanderbilt only allowed one Missouri offensive board during the contest.

A layup by Pierre gave the Commodores a 12-point lead at 52-40 with a minute left to play in the third quarter. Missouri ended the third stanza with four-straight points, then went on to score 11 of the first 12 points in the fourth quarter to take a 55-53 lead with 5:32 left to play.

The Commodores pulled even with the Tigers at 58-all after a layup from Oliver at the 3:51 mark of the fourth. Missouri rolled off five-consecutive points after Oliver's layup to reclaim a 63-58 advantage. The Commodores would make it a one-possession game after junior Iyana Moore's 3-pointer pulled the Dores to within two points at 65-63 with 35 seconds left to play.

After Moore's 3-point field goal, Vanderbilt committed a pair of fouls to attempt to put Missouri into the bonus. With eight seconds left to play, the Commodores stole the Tigers' inbound pass at midcourt and headed toward their basket. Vanderbilt would miss the game-tying layup in transition and Missouri grabbed the rebound to hand the Commodores their first SEC loss of the season.

											_		_	_		_				
<u> </u>				da			~		7									1		
Ga	ime 1	0 - F	lori	ua		vv,	63	5-3	1											
Floric	la - 57		Be	cord: 9-	5 (0-2)												-			
				FG	3P	FT		unds	Fo		TP	AS	то	ST	Blo		+/-		ng By P	
	Name		Min	M-A	M-A	M-A	OR D			FD		-	-		BS	BA		1 st FG%	8-16	50.0%
25	Faith Dut		F 19:44	2-4	0-0	2-3	1 1	2	5	2	6	1	3	1	1	1	-2	3PT%	2-5	40.0%
24	Ra Shaya Kyle		0 14:44	1-3	0-0	0-0	0 5	5	1	0	2	0	2	0	1	1	1	FT%	1-1	100%
2	Aliyah Mathari		3 21:22	5-17 2-6	1-6	2-2	3 2	5	5	6	13	0	3	3	0	2	1	2 nd FG%	3-10	30.0%
	Zipporah Brou			2-6	0-2	0-0				1			2			0		3PT%	0-3	0.0%
13	Laila Reynolds Alberte Rimda		3 21:10	0-1	0-0	0-0	1 4	0	1	1	0	0	2	0	0	0	-10	FT%	1-2	50%
	Leilani Correa	u .	37:59	8-18	2-5	4-5	0 3	3	4	3	22	2	5	5	1	1	-6	3rd FG%		41.2%
20	Jeriah Warren		29:44	2-4	0-1	0-0	1 4	5	2	1	4	0	3	5	0	0	-3	3PT% FT%	1-5	20.0%
20	Eriny Kindred		15:48	3-4	0-0	0-0	2 1	3	4	0	6	0	0	2	1	0	2			
6	Kenza Salque	0	02:51	0-1	0-1	0-0	0 1	1	0	0	0	0	0	0	0	0	-1	4th FG%	5-16	31.3%
Tear		•	02.01	0-1	0-1	0-0	0 4	4	0	0	0	0	1	0	0	0	- 1	3PT% FT%	0-3	0.0%
Tota				23-59	3-16	8-10	9 2		23	14	57	8	24	17	4	5	-6	FT% GM EG%		
TOta	15			23-05	3-10	0.10	5 2	3 34	23	14	57						ONE	GM FG% 3PT%	23-59 3-16	39.0% 18.8%
												16	ecnn	icai	Fou	8::IN	ONE	SP1%	8-10	80.0%
																			0.10	80.0% punds: 1.0
Vand	erbilt - 63		Be	cord: 1																
NO	Name		Min	FG M-A	3P M-A	FT M-A		ounds		FD	ΤР	AS	то	ST	Blo	BA	+/-	1 st EG%	ng By P 3-12	eriod 25.0%
35	Sacha Washir		Min E 22:15	2-8	0-0	4-6		4 7	5	4	8	1	3	1	1	1	2	3PT%	3-12	25.0%
35	Jordyn Cambr		3 39:22	2-8	2-4	6-8		4 / 8 8	1	6	24	3	7	3	0	1	6	3P1% FT%	1-3	33.3%
11	Jordyn Oliver		3 31.14	1-1	0-0	3-4		3 5	11	3	5	1	3	3	0	0	7	2 nd FG%	6-15	40.0%
13	Justine Pissot		3 28:56	1-6	0-3	0-0		5 5	2	0	2	1	2	1	1	0	12	2*** PG %	1-4	25.0%
23	Ivana Moore		3 40:00	6-12	2-5	6-6		3 3	2	6	20	o	4	3	0	0	6	FT%	2.2	100%
12	Khamil Pierre		26:31	0-8	0-0	4-6		4 5	3	4	4	2	4	3	ŏ	2	3	ard FG%	3.14	21.4%
24	Aga Makurat		10.26	0-1	0-1	0-0		1 1	0	0	0	0	2	1	3	0	-6	3PT%	0.2	0.0%
5	Ryanne Allen		00:38	0-0	0-0	0-0	0	0 0	0	Ő	ō	ō	0	Ó	õ	Ő	0	SP1%	10-14	71.4%
21	Bella LaChanc	e	00:38	0-0	0-0	0-0	0	0 0	0	0	0	0	0	0	0	0	0	Ath EG%	6-10	60.0%
Tear	n						5	0 5			0		0					3PT%	2.4	50.0%
Tota	18			18-51	4-13	23-30	11 2	28 39	14	23	63	8	25	15	5	4	6	FT%	7-10	70%
									1		1.00		achr				ONE	GM EG%	18-51	35.3%
													ecim	icai	Fou	5	ONE	3PT%	4-13	30.8%
																		FT%	23-30	76.7%
																		Dead	Ball Reb	ounds: 4, 0
		FLA	VANDY	Po	ints fr	om	FL 4	VAN	DY		lorio	d bv	Dor	lod I	Poor	line.	7			
Bigg	est lead	8 (1 st 0:03) 6	(3rd 4:1	7) Tu	rnove	rs	21	17		-	eno		2nc			TOT				
Best	Scoring Run	9(1 st 0:03) 7	(2 nd 4:1	5) Pa	int		38	20)	H							4			
Lead	I Changes	13		Se	cond	Chance	e 11	8		F	LA	19	7	19	12	57				
Time	s Tied	10	1	Fa	st Bre	aks	19	14			ND	(11	15	16	21	63	1			
Time	with Lead	17:17	10:41	Be	nch		32	4		VA	ND	11	15	16	21	63				

Vanderbilt - 95		Re	cord: 16	-1 (3-0)															
			FG	3P	FT		bou		Fou		ΓP	AS	то	ST		cks	+/-		ng By Pe	
NO. Name		Min	M-A	M-A	M-A	OR		тот	PF			-			BS	BA		1 st FG%	10-19	52.6
35 Sacha Washington	F	21:07	3-8	0-0	2-2	3	3	6			8	1	2	1	1	1	11	3PT%	0-3	0.0
3 Jordyn Cambridge	G	33:08	4-12	2-4	2-2	0	5	5			12	12	4	3	1	1	25	FT%	3-3	10
11 Jordyn Oliver	G	36:55	2-3	0-0	0-0	2	3	5		0	4	2	2	0	1	0	18	2 nd FG%	8-17	47.
13 Justine Pissott	G	22:56	4-7	1-4	0-0	0	4	4		1	9 37	2	2	0	0	0	9 18	3PT%	3-7	42
23 Iyana Moore 12 Khamil Pierre	G	36:55	14-17									2			1			FT%	2-2	10
		18:53	8-11	0-1	0-0	2	4	6		1	16 6	2	1	0	1	0	11	3rd FG%	12-16	75
24 Aga Makurat												3	2					3PT%	4-5	80
21 Bella LaChance 5 Ryanne Allen		05:34 03:05	0-0	0-0	0-0	0	2	2		1	0	0	0	0	0	0	1	FT%	2-2	10
																		4th FG%	8-13	61
2 Jada Brown 14 Aivana Mitchell		01:15	0-1	0-0	0-0	0	0	0		0	0	0	0	0	0	1	3	3PT%	2-3	66
1 · · · · · · ·		01:15	1-1	0-0	1-2				U			U	•	U		0	3	FT%	3-4	
Team						3	2	5	_		0		0					GM FG%	38-65	58
Totals			38-65	9-18	10-11	12	27	39	15	14	95	29	13	8	5	3	22	3PT%	9-18	50
												те	chni	cal	Foul	s::N	ONE	FT%	10-11	90
Centucky - 73		Re	cord: 8-	9 (1-2)														Dead	Ball Rebo	ounds
			FG	3P	FT	D-1	DOLL	ohe	Fou	lo l			1		Blo	aka		Shooti	na By Pa	boing
NO. Name		Min	M-A	M-A	M-A	OR				ъ ъ	P	AS	то	ST	BS	BA	+/-	1 st FG%	5-13	
NO. Name 13 Ajae Petty	F	Min 35:19				OR	DR		PF	то 1	7 P 23	AS 1	то 4	2 2			+/- -11		5-13 1-4	38
			M-A	M-A	M-A	OR	DR	тот	PF I	5 2		-		-	BS	ва		1 st FG%		38 25
13 Ajae Petty 0 Brooklynn Miles 5 Cassidy Rowe	G	35:19	M-A 9-21 5-6 1-2	M-A 0-0 1-2 1-2	M-A 5-9	OR 11 1 0	DR 10	тот 21	PF 1 4 3 1	5 2 3 0	23 11 3	1 2 2	4 1 0	2 1 0	85 2	ва 4	-11 -11 -8	1 st FG% 3PT%	1-4	38 25
13 Ajae Petty 0 Brooklynn Miles	G	35:19 31:26	M-A 9-21 5-6	M-A 0-0 1-2	M-A 5-9 0-2	OR 11 1	DR 10 1	тот 21 2	PF 1 4 3 1	5 2 3 0	23 I 1	1 2	4	2	8S 2 0	ва 4 0	-11 -11	1 st FG% 3PT% FT%	1-4 2-4	38 25 58
13 Ajae Petty 0 Brooklynn Miles 5 Cassidy Rowe	G	35:19 31:26 21:49	M-A 9-21 5-6 1-2	M-A 0-0 1-2 1-2	M-A 5-9 0-2 0-0	OR 11 1 0	DR 10 1	21 2 0	PF 1 3 1 1	5 2 3 1 3 2 1	23 11 3 20 4	1 2 2 3 1	4 1 0 3 0	2 1 0 2 1	85 2 0 1	ва 4 0	-11 -11 -8	1 st FG% 3PT% FT% 2 nd FG%	1-4 2-4 10-17	38 25 58
13 Ajae Petty 0 Brooklynn Miles 5 Cassidy Rowe 22 Maddie Scherr	G	35:19 31:26 21:49 40:00	M-A 9-21 5-6 1-2 6-16	M-A 0-0 1-2 1-2 2-6	M-A 5-9 0-2 0-0 6-6	OR 11 1 0 1	DR 10 1 0 0	21 2 0 1	PF 1 3 1 1	5 2 3 1 3 2 1	23 11 3 20	1 2 2 3	4 1 0 3	2 1 0 2	8S 2 0 1 0	BA 4 0 0	-11 -11 -8 -22	1 st FG% 3PT% FT% 2 nd FG% 3PT%	1-4 2-4 10-17 1-3	38 25 58 33
13 Ajae Petty 0 Brooklynn Miles 5 Cassidy Rowe 22 Maddle Scherr 34 Emma King	G	35:19 31:26 21:49 40:00 21:30	M-A 9-21 5-6 1-2 6-16 2-5	M-A 0-0 1-2 1-2 2-6 0-1	M-A 5-9 0-2 0-0 6-6 0-0	OR 11 1 0 1 1	DR 10 1 0 0	21 2 0 1 2	PF 1 3 1 1 1 2	5 2 3 2 0 3 2 1 1	23 11 3 20 4	1 2 2 3 1	4 1 0 3 0	2 1 0 2 1	85 2 0 1 0 0	BA 4 0 0 0 1	-11 -11 -8 -22 -18	1 st FG% 3PT% FT% 2 nd FG% 3PT% FT%	1-4 2-4 10-17 1-3 0-2	38 25 58 33
13 Ajae Petty 0 Brooklynn Miles 5 Cassidy Rowe 22 Maddie Scherr 34 Emma King 2 Saniah Tyler	G	35:19 31:26 21:49 40:00 21:30 21:49	M-A 9-21 5-6 1-2 6-16 2-5 2-9	M-A 0-0 1-2 2-6 0-1 1-7	M-A 5-9 0-2 0-0 6-6 0-0 2-2	OR 11 1 0 1 1 0	DR 10 1 0 1 1 1 1	21 2 0 1 2 1	PF 1 4 3 1 1 2 1	5 2 3 2 1 1 2	23 11 3 20 4 7	1 2 3 1 0	4 1 0 3 0 2	2 1 0 2 1 1	BS 2 0 1 0 0 0 0	BA 4 0 0 0 1 0	-11 -11 -8 -22 -18 -14	1 st FG% 3PT% FT% 2 nd FG% 3PT% FT% 3 rd FG%	1-4 2-4 10-17 1-3 0-2 7-19	38 25 58 33 36 14
13 Ajae Petty 0 Brooklynn Miles 5 Cassidy Rowe 22 Maddie Scherr 34 Emma King 2 Saniah Tyler 20 Amiya Jenkins	G	35:19 31:26 21:49 40:00 21:30 21:49 19:25	M-A 9-21 5-6 1-2 6-16 2-5 2-9 2-4	M-A 0-0 1-2 1-2 2-6 0-1 1-7 0-0	M-A 5-9 0-2 0-0 6-6 0-0 2-2 1-3	OR 11 1 0 1 1 0 0 0	DR 10 1 0 1 1 1 1	21 2 0 1 2 1 1 1	PF 1 4 3 1 1 2 1 0	5 2 3 2 1 1 2 0	23 11 3 20 4 7 5	1 2 3 1 0 1	4 1 0 3 0 2 2	2 1 0 2 1 1 1 0	BS 2 0 1 0 0 0 0 0	BA 4 0 0 1 1 0	-11 -11 -8 -22 -18 -14 -14	1 st FG% 3PT% FT% 2 nd FG% 3PT% FT% 3 rd FG% 3PT% FT%	1-4 2-4 10-17 1-3 0-2 7-19 1-7	38 25 1 58 33 36 14 57
13 Ajae Petty 0 Brooklynn Miles 5 Cassidy Rowe 22 Maddie Scherr 34 Emma King 2 Saniah Tyler 20 Amiya Jenkins 4 Eniya Russell	G	35:19 31:26 21:49 40:00 21:30 21:49 19:25 04:01	M-A 9-21 5-6 1-2 6-16 2-5 2-9 2-4 0-2	M-A 0-0 1-2 2-6 0-1 1-7 0-0 0-1	M-A 5-9 0-2 0-0 6-6 0-0 2-2 1-3 0-0	OR 11 1 0 1 1 0 0 0 0	DR 10 10 1 0 1 1 1 1	TOT 21 2 0 1 2 1 2 1 1 1	PF 1 4 3 1 1 2 1 0	5 3 3 3 1 1 2 0	23 11 3 20 4 7 5 0	1 2 3 1 0 1 0	4 1 3 0 2 2 1	2 1 2 1 1 1 0 0 0	BS 2 0 1 0 0 0 0 0 0 0	BA 4 0 0 1 0 1 0 0 0	-11 -11 -8 -22 -18 -14 -7 -7 -8	1 st FG% 3PT% FT% 2 nd FG% 3PT% FT% 3 rd FG% 4 th FG%	1-4 2-4 10-17 1-3 0-2 7-19 1-7 4-7 5-18	38 25 58 33 36 14 57 27
13 Ajae Petty 0 Brooklynn Miles 5 Cassidy Rowe 22 Maddle Scherr 34 Emma King 2 Saniah Tyler 20 Amiya Jenkins 4 Eniya Russell 44 Janae Walker Team	G	35:19 31:26 21:49 40:00 21:30 21:49 19:25 04:01	M-A 9-21 5-6 1-2 6-16 2-5 2-9 2-4 0-2	M-A 0-0 1-2 2-6 0-1 1-7 0-0 0-1	M-A 5-9 0-2 0-0 6-6 0-0 2-2 1-3 0-0	OR 11 1 0 1 1 0 0 0 1 2	DR 10 1 0 1 1 1 1 1 0 0	TOT 21 2 0 1 2 1 1 1 1 1	PF 1 4 3 1 1 2 1 0	5 2 3 2 3 2 1 1 2 0 0 0	23 11 3 20 4 7 5 0 0	1 2 3 1 0 1 0	4 1 3 0 2 2 1 0	2 1 2 1 1 1 0 0 0	BS 2 0 1 0 0 0 0 0 0 0	BA 4 0 0 1 0 1 0 0 0	-11 -11 -8 -22 -18 -14 -7 -7 -8	1 st FG% 3PT% FT% 2 nd FG% 3PT% FT% 3 rd FG% 3PT% FT%	1-4 2-4 10-17 1-3 0-2 7-19 1-7 4-7	38 25 58 33 36 14 57 27 40
13 Ajae Petty 0 Brooklynn Miles 5 Cassidy Rowe 22 Maddle Scherr 34 Emma King 2 Saniah Tyler 20 Amiya Jenkins 4 Eniya Russell 44 Janae Walker Team	G	35:19 31:26 21:49 40:00 21:30 21:49 19:25 04:01	M-A 9-21 5-6 1-2 6-16 2-5 2-9 2-4 0-2 0-2	M-A 0-0 1-2 1-2 2-6 0-1 1-7 0-0 0-1 0-0	M-A 5-9 0-2 0-0 6-6 0-0 2-2 1-3 0-0 0-0	OR 11 1 0 1 1 0 0 0 1 2	DR 10 1 0 1 1 1 1 1 0 0	TOT 21 2 0 1 2 1 1 1 1 2 2	PF 1 3 1 1 2 1 0 1	5 2 3 2 3 2 1 1 2 0 0 0	23 11 3 20 4 7 5 0 0 0	1 2 3 1 0 1 0 1 1 1 1	4 1 0 3 0 2 2 1 0 1 14	2 1 2 1 1 0 0 0 7	BS 2 0 1 0 0 0 0 0 0 0 0 3	BA 4 0 0 1 0 0 0 0 0 5	-11 -11 -8 -22 -18 -14 -7 -8 -11	1 st FG% 3PT% FT% 2 nd FG% 3PT% FT% 3 rd FG% 3PT% 3PT%	1-4 2-4 10-17 1-3 0-2 7-19 1-7 4-7 5-18 2-5	38 25 58 33 36 14 57 27 40 88
13 Ajae Petty 0 Brooklynn Miles 5 Cassidy Rowe 22 Maddle Scherr 34 Emma King 2 Saniah Tyler 20 Amiya Jenkins 4 Eniya Russell 44 Janae Walker Team	G	35:19 31:26 21:49 40:00 21:30 21:49 19:25 04:01	M-A 9-21 5-6 1-2 6-16 2-5 2-9 2-4 0-2 0-2	M-A 0-0 1-2 1-2 2-6 0-1 1-7 0-0 0-1 0-0	M-A 5-9 0-2 0-0 6-6 0-0 2-2 1-3 0-0 0-0	OR 11 1 0 1 1 0 0 0 1 2	DR 10 1 0 1 1 1 1 1 0 0	TOT 21 2 0 1 2 1 1 1 1 2 2	PF 1 3 1 1 2 1 0 1	5 2 3 2 3 2 1 1 2 0 0 0	23 11 3 20 4 7 5 0 0 0	1 2 3 1 0 1 0 1 1 1 1	4 1 0 3 0 2 2 1 0 1 14	2 1 2 1 1 0 0 0 7	BS 2 0 1 0 0 0 0 0 0 0 0 3	BA 4 0 0 1 0 0 0 0 0 5	-11 -11 -8 -22 -18 -14 -7 -8 -11	1 st FG% 3PT% FT% 2 nd FG% 3PT% FT% 3 rd FG% 3PT% FT%	1-4 2-4 10-17 1-3 0-2 7-19 1-7 4-7 5-18 2-5 8-9	38 25 58 33 36 14 57 27 40 88 40
13 Ajae Petty 0 Brooklynn Miles 5 Cassidy Rowe 22 Maddle Scherr 34 Emma King 2 Saniah Tyler 20 Amiya Jenkins 4 Eniya Russell 44 Janae Walker Team	G	35:19 31:26 21:49 40:00 21:30 21:49 19:25 04:01	M-A 9-21 5-6 1-2 6-16 2-5 2-9 2-4 0-2 0-2	M-A 0-0 1-2 1-2 2-6 0-1 1-7 0-0 0-1 0-0	M-A 5-9 0-2 0-0 6-6 0-0 2-2 1-3 0-0 0-0	OR 11 1 0 1 1 0 0 0 1 2	DR 10 1 0 1 1 1 1 1 0 0	TOT 21 2 0 1 2 1 1 1 1 2 2	PF 1 3 1 1 2 1 0 1	5 2 3 2 3 2 1 1 2 0 0 0	23 11 3 20 4 7 5 0 0 0	1 2 3 1 0 1 0 1 1 1 1	4 1 0 3 0 2 2 1 0 1 14	2 1 2 1 1 0 0 0 7	BS 2 0 1 0 0 0 0 0 0 0 0 3	BA 4 0 0 1 0 0 0 0 0 5	-11 -11 -8 -22 -18 -14 -7 -8 -11	1 st FG% 3PT% FT% 2 nd FG% 3PT% FT% 3 rd FG% 3PT% FT% 4 th FG% 3PT% FT% GM FG%	1-4 2-4 10-17 1-3 0-2 7-19 1-7 4-7 5-18 2-5 8-9 27-67	38 25 58 33 36 14 57 27 40 88 40 26
13 Ajae Petty 0 Brooklynn Miles 5 Cassidy Rowe 22 Maddle Scherr 34 Emma King 2 Saniah Tyler 20 Amiya Jenkins 4 Eniya Russell 44 Janae Walker Team	G	35:19 31:26 21:49 40:00 21:30 21:49 19:25 04:01	M-A 9-21 5-6 1-2 6-16 2-5 2-9 2-4 0-2 0-2	M-A 0-0 1-2 1-2 2-6 0-1 1-7 0-0 0-1 0-0	M-A 5-9 0-2 0-0 6-6 0-0 2-2 1-3 0-0 0-0 0-0	OR 11 1 0 1 1 0 0 0 1 2	DR 10 1 0 1 1 1 1 1 0 0	TOT 21 2 0 1 2 1 1 1 1 2 2	PF 1 3 1 1 2 1 0 1	5 2 3 2 3 2 1 1 2 0 0 0	23 11 3 20 4 7 5 0 0 0	1 2 3 1 0 1 0 1 1 1 1	4 1 0 3 0 2 2 1 0 1 14	2 1 2 1 1 0 0 0 7	BS 2 0 1 0 0 0 0 0 0 0 0 3	BA 4 0 0 1 0 0 0 0 0 5	-11 -11 -8 -22 -18 -14 -7 -8 -11	1 st FG% 3PT% 2 nd FG% 3PT% FT% 3 rd FG% 3PT% FT% GM FG% 3PT% FT%	1-4 2-4 10-17 1-3 0-2 7-19 1-7 4-7 5-18 2-5 8-9 27-67 5-19	38 25 58 33 36 14 57 27 40 88 40 26 63
13 Ajae Petty 0 Brooklynn Miles 5 Cassidy Rowe 22 Maddle Scherr 34 Emma King 2 Saniah Tyler 20 Amiya Jenkins 4 Eniya Russell 44 Janae Walker Team	GGG	35:19 31:26 21:49 40:00 21:30 21:49 19:25 04:01	M-A 9-21 5-6 1-2 6-16 2-5 2-9 2-4 0-2 0-2 27-67	M-A 0-0 1-2 1-2 2-6 0-1 1-7 0-0 0-1 0-0 5-19	M-A 5-9 0-2 0-0 6-6 0-0 2-2 1-3 0-0 0-0 14-22	OR 11 1 0 1 1 0 0 0 1 2 17	DR 10 1 0 0 1 1 1 1 0 0 15	21 21 2 0 1 2 1 1 1 1 1 2 32	PF 1 4 3 1 1 1 2 1 0 1	15 1 5 2 3 2 0 3 2 1 1 2 0 0 0 15 1 1 1 1 1 1 1 1 1 1 1 1 1 1	23 11 3 20 4 7 5 0 0 0 0 73	1 2 3 1 0 1 0 1 1 11 Te	4 1 0 3 0 2 2 1 0 1 14 chni	2 1 0 2 1 1 1 0 0 0 0 7 7	BS 2 0 1 0 0 0 0 0 0 0 0 0 0 5 Foul	BA 4 0 0 1 0 0 0 0 0 5	-11 -11 -8 -22 -18 -14 -7 -8 -11	1 st FG% 3PT% 2 nd FG% 3PT% FT% 3 rd FG% 3 rd FG% 3PT% FT% GM FG% 3PT% FT%	1-4 2-4 10-17 1-3 0-2 7-19 1-7 4-7 5-18 2-5 8-9 27-67 5-19 14-22	38 25 58 33 36 14 57 27 40 88 40 26 63
13 Alae Petty O Brockym Miels 5 Cassidy Rowe 22 Madde Scherr 34 Emma King 23 Saniah Tyler 20 Annya Jenkins 20 Annya Jenkins 20 Annya Jenkins 20 Annya Jenkins 20 Annya Jenkins 21 Enya Russell 44 Janae Waker Teal	GGG	35:19 31:26 21:49 40:00 21:30 21:49 19:25 04:01 04:41	M-A 9-21 5-6 1-2 6-16 2-5 2-9 2-4 0-2 0-2 0-2 27-67	M-A 0-0 1-2 1-2 2-6 0-1 1-7 0-0 0-1 0-0 5-19 Dints 1	M-A 5-9 0-2 0-0 6-6 0-0 2-2 1-3 0-0 0-0 14-22	OR 11 1 1 0 0 1 2 17 V	DR 10 10 1 0 1 1 1 1 1 1 0 0 15	Tor Tor 21 2 0 1 2 1 1 1 2 32 UKY	PF 1 4 3 1 1 1 2 1 0 1	5 2 3 3 0 3 2 1 1 2 0 0 0 15 1 1 5 2 0 0 0 0 0	23 11 3 20 4 7 5 5 0 0 0 0 7 3 4 b	1 2 3 1 0 1 1 0 1 1 1 1 1 7 Te	4 1 0 3 0 2 2 1 0 1 14 chni	2 1 2 1 1 0 0 0 0 7 7 ical	85 2 0 1 0 0 0 0 0 0 0 0 0 0 0 0 0 0 0 0 0	BA 4 0 0 1 0 0 0 0 0 5	-11 -11 -8 -22 -18 -14 -7 -8 -11	1 st FG% 3PT% 2 nd FG% 3PT% FT% 3 rd FG% 3 rd FG% 3PT% FT% GM FG% 3PT% FT%	1-4 2-4 10-17 1-3 0-2 7-19 1-7 4-7 5-18 2-5 8-9 27-67 5-19 14-22	38 25 58 33 36 14 57 27 40 88 40 26 63
13 Ajae Petry 0 Brockym Mies 5 Cassidy Rowe 2 Madie Scherr 34 Emma King 23 Sanjah Tyler 24 Janae Walker 44 Janae Walker Totals Biggest lead 24 (4 ^h)	G G G 9:09) 5	35:19 31:26 21:49 40:00 21:30 21:49 19:25 04:01 04:41 UKY	9-21 5-6 1-2 6-16 2-5 2-9 2-4 0-2 0-2 27-67 27-67	M-A 0-0 1-2 2-6 0-1 1-7 0-0 0-1 0-0 5-19 0-11 0-0	M-A 5-9 0-2 0-0 6-6 0-0 2-2 1-3 0-0 0-0 14-22	OR 11 1 1 0 0 1 2 17 V	DR 10 1 0 1 1 1 1 1 0 0 1 1 1 1 1 0 0 1 1 1 1 2 5 5	Tor Tor 21 2 0 1 2 1 1 1 2 32 UKY 10	PF 1 4 3 1 1 1 2 1 0 1	5 2 3 3 0 3 2 1 1 2 0 0 0 15 1 1 5 2 0 0 0 0 0	23 11 3 20 4 7 5 5 0 0 0 0 7 3 4 b	1 2 3 1 0 1 0 1 1 11 Te	4 1 0 3 0 2 2 1 0 1 14 chni	2 1 2 1 1 0 0 0 0 7 7 ical	BS 2 0 1 0 0 0 0 0 0 0 0 0 0 5 Foul	BA 4 0 0 1 0 0 0 0 0 5	-11 -11 -8 -22 -18 -14 -7 -8 -11	1 st FG% 3PT% 2 nd FG% 3PT% FT% 3 rd FG% 3 rd FG% 3PT% FT% GM FG% 3PT% FT%	1-4 2-4 10-17 1-3 0-2 7-19 1-7 4-7 5-18 2-5 8-9 27-67 5-19 14-22	38 25 58 33 36 14 57 27 40 88 40 26 63
0 Brooklynn Miles 5 Cassidy, Rowe 22 Madde Scherr 34 Enma King 2 Anniya Jernika 2 Anniya Jernika 44 Janae Waker Team Team Totals Biggest lead 24 (4) Best Scoring Brun 15(1*2)	N 9:09) 5 3:44) 5	35:19 31:26 21:49 40:00 21:30 21:49 19:25 04:01 04:41	9-21 5-6 1-2 6-16 2-5 2-9 2-4 0-2 0-2 27-67 27-67	M-A 0-0 1-2 2-6 0-1 1-7 0-0 0-1 0-0 0-1 0-0 5-19 5-19	M-A 5-9 0-2 0-0 6-6 0-0 2-2 1-3 0-0 0-0 14-22 14-22	OR 11 1 1 0 0 1 1 1 0 0 1 2 17 V. 2 5 5 5 5 5 5 5 5 5 5 5 5 5	DR 10 1 0 1 1 1 1 1 1 1 1 1 1 1 1 1	UKY 10 10 11 11 11 12 11 12 11 12 10 40	PF 1 4 3 1 1 1 2 1 0 1 1 4 7	5 2 3 3 1 1 2 0 0 0 0 0 0 0 0 0 0 0 0 0 0 0 0 0	23 11 3 20 4 7 5 0 0 0 7 3 d b	1 2 2 3 1 0 1 0 1 1 1 1 1 1 1 1 1 7 2 0 1 1 0 1 1 1 7 2 3 1 1 0 1 1 0 1 1 0 1 1 1 0 1 1 1 0 1	4 1 0 2 2 1 0 1 14 chni	2 1 2 1 1 0 0 0 0 7 ical Sco	85 2 0 1 0 0 0 0 0 0 0 0 0 0 0 0 0 0 0 0 0	BA 4 0 0 1 0 0 0 0 0 5	-11 -11 -8 -22 -18 -14 -7 -8 -11	1 st FG% 3PT% 2 nd FG% 3PT% FT% 3 rd FG% 3 rd FG% 3PT% FT% GM FG% 3PT% FT%	1-4 2-4 10-17 1-3 0-2 7-19 1-7 4-7 5-18 2-5 8-9 27-67 5-19 14-22	38 25 58 33 36 14 57 27 40 88 40 26 63
13 Alise Petty 0 Brocklynn Mies 5 Cassidy Rowe 2 Madde Scherr 34 Enma King 24 Saniah Tyler 23 Amide Scherr 24 Janae King 44 Janae Waker Team Totals Biggest lead 24 (4 ^h) Best Scoring Run 15(1 ^e) Lad Changes	N 9:09) 5 3:44) 5 1	35:19 31:26 21:49 40:00 21:30 21:49 19:25 04:01 04:41 UKY	м. А 9-21 5-6 1-2 6-16 2-5 2-9 2-4 0-2 0-2 0-2 27-67 27-67	M-A 0-0 1-2 2-6 0-1 1-7 0-0 0-1 0-0 0-0 5-19 5-19	M-A 5-9 0-2 0-0 6-6 0-0 2-2 1-3 0-0 0-0 14-22 14-22	OR 11 1 1 0 0 1 1 1 0 0 1 1 2 17 V 2 5 2 5 2 17	DR 10 1 0 0 1 1 1 1 1 0 0 1 1 1 1 1 1 1 1 1 1 1 1 1	UKY 10 10 11 11 11 12 11 11 12 10 40 17	PF 1 4 3 1 1 1 2 1 0 1 1 4 7	5 2 3 3 1 1 2 0 0 0 0 0 0 0 0 0 0 0 0 0 0 0 0 0	23 11 3 20 4 7 5 5 0 0 0 0 7 3 4 b	1 2 3 1 0 1 1 0 1 1 1 1 1 7 Te	4 1 0 2 2 1 0 1 14 chni	2 1 2 1 1 0 0 0 0 7 7 ical	85 2 0 1 0 0 0 0 0 0 0 0 0 0 0 0 0 0 0 0 0	BA 4 0 0 1 0 0 0 0 0 5	-11 -11 -8 -22 -18 -14 -7 -8 -11	1 st FG% 3PT% 2 nd FG% 3PT% FT% 3 rd FG% 3 rd FG% 3PT% FT% GM FG% 3PT% FT%	1-4 2-4 10-17 1-3 0-2 7-19 1-7 4-7 5-18 2-5 8-9 27-67 5-19 14-22	38 25 58 33 36 14 57 27 40 88 40 26 63
13 Ape Petty 13 Ape Petty 0 Brock/ym Meles 5 Cassidy, Rowe 2 Madde Scherr 34 Emma King 2 Saniah Tyler 20 Andy Apenkins 4 Enya Russell 44 Janae Walker Totals Biggest lead 24 (and 15) Best Scoring Brun 15(1 ^{ar} ;	N 9:09 3:44) 0	35:19 31:26 21:49 40:00 21:30 21:49 19:25 04:01 04:41 UKY	м. А 9-21 5-6 1-2 6-16 2-5 2-9 2-4 0-2 0-2 0-2 27-67 27-67	M-A 0-0 1-2 2-6 0-1 1-7 0-0 0-1 0-0 0-1 0-0 5-19 5-19	M-A 5-9 0-2 0-0 6-6 0-0 2-2 1-3 0-0 0-0 14-22 14-22	OR 11 1 1 0 0 1 1 1 0 0 1 1 2 17 V. 2 5 5 1 1 1 0 0 0 1 1 1 0 0 0 1 1 1 0 0 0 1 1 1 0 0 0 0 1 1 1 0 0 0 0 1 1 1 0 0 0 0 1 1 1 0 0 0 0 1 1 1 0 0 0 0 1 1 1 0 0 0 0 1 1 1 0 0 0 0 1 1 1 0 0 0 0 1 1 1 0 0 0 0 1 1 1 1 0 0 0 1 1 1 1 1 1 1 1 1 1 1 1 1	DR 10 1 0 1 1 1 1 1 1 1 1 1 1 1 1 1	UKY 10 10 11 11 11 12 11 12 11 12 10 40	PF 1 4 3 1 1 2 1 0 1 1 4 7 1 0 1	erio	23 11 3 20 4 7 5 0 0 0 7 3 d b	1 2 2 3 1 0 1 0 1 1 1 1 1 1 1 1 7 7 8 9 9 9 9 9 9 9 9 9 9 9 9 9 9 9 9 9	4 1 0 2 2 1 0 1 14 chni 30 30	2 1 2 1 1 0 0 0 0 7 ical Sco	85 2 0 1 0 0 0 0 0 0 0 0 0 0 0 0 0 0 0 0 0	BA 4 0 0 1 0 0 0 0 0 5	-11 -11 -8 -22 -18 -14 -7 -8 -11	1 st FG% 3PT% 2 nd FG% 3PT% FT% 3 rd FG% 3 rd FG% 3PT% FT% GM FG% 3PT% FT%	1-4 2-4 10-17 1-3 0-2 7-19 1-7 4-7 5-18 2-5 8-9 27-67 5-19 14-22	38 25 58 33 36 14 57 27 40 88 40 26 63

Aissouri - 65		Re	cord: 10												_			
			FG	3P	FT		ounds	Foul		AS	то	ST	Bloc		L		ng By Pe	
IO. Name		Min	M-A	M-A		OR I		PF F	2		-	-		BA		1st FG%	6-15	40.0%
34 Hannah Linth		F 11:12	0-1	0-0	0-2		22	2 1	0		1	0	0	0 -		3PT%	1-7	14.3%
43 Hayley Frank			6-12	5-8	0-0		8 8	3 5			1	3	0	0 2		FT%	0-2	0%
0 Grace Slaugh			5-9	2-3	0-2		2 2	0 2			0	0	0	1 2		2 nd FG%	3-14	21.4%
4 Mama Demb			2-8	0-0	2-2		5 5	2 1	6		2	6	0	1 5		3PT%	3-6	50.0%
24 Ashton Judd	0		8-13	1-4	2-2		67	2 5			4	1	0	0 4		FT%	2-2	100%
20 Sarah Linthac	um	02:54	0-1	0-0	0-0		0 0	0 0			0	0	0	1 1		3rd FG%	7-13	53.8%
14 Abby Feit		23:05	4-8	1-4	2-3		4 4	4 3			1	0	2	0 4		3PT%	2-4	50.0%
23 Abbey Schrea		11:19	0-2	0-2	0-0		0 0	1 0			1	0	0	0 -1		FT%	4-7	57.1%
5 Hilke Feldrap	pe	07:20	0-1	0-1	0-0		0 0	0 0			0	0	0	0 2		4th FG%	9-13	69.2%
Team							0 0		0		0					3PT%	3-5	60.0%
Fotals			25-55	9-22	6-11	1 :	27 28	14 1	7 65		10	10	2	3 2		FT%	0-0	0%
										т	echn	ical	Fouls	:::NOI	١E	GM FG%	25-55	45.5%
																3PT%	9-22	40.9%
																FT%	6-11	54.5%
anderbilt - 63		Be	cord: 16	5-2 (3-1)											Dead	Ball Hebo	ounds: 3, 0
			FG	3P	FT	Re	oounds	Fou	s _	-	TO	OT	Bloc	ks	,	Shootin	ng By Pe	eriod
		Min	FG M-A	3P M-A	FT M-A	Rel OR	DR TOT		ъ	-	то	ST		ks BA +	-	Shootii 1 st FG%	ng By Pe 6-15	40.0%
35 Sacha Washi		F 21:45	M-A 3-6	M-A 0-0	M-A 3-3	OR 2	DR TOT 5 7	PF F	р Т 3 9	9 0	1	0	BS 2	BA *		1 st FG% 3PT%		40.0% 0.0%
			M-A	M-A	M-A	OR	DR TOT	PF F	р Т 3 9 5 1	0 0 2 2		0	BS	ва +		1 st FG%	6-15	40.0%
35 Sacha Washi 3 Jordyn Camb 11 Jordyn Oliver	ridge (F 21:45 3 31:10 3 34:50	M-A 3-6 3-9 4-7	M-A 0-0 1-5 0-0	M-A 3-3 5-6 0-0	0R 2 0 3	DR TOT 5 7 4 4 5 8	PF F 0 3 4	5 1 5 8	9 0 2 2 3 3	1 2 0	0 2 2	BS 2 0 0	BA *	i 2	1 st FG% 3PT%	6-15 0-4	40.0% 0.0%
 35 Sacha Washi 3 Jordyn Camb 11 Jordyn Oliver 13 Justine Pisso 	tt C	F 21:45 3 31:10 3 34:50 3 30:33	M-A 3-6 3-9 4-7 3-8	M-A 0-0 1-5 0-0 1-6	M-A 3-3 5-6 0-0 0-0	0R 2 0 3 1	DR TOT 5 7 4 4 5 8 3 4	PF F 0 3 4 1	5 1 5 2 5 3 5 3 5 5 5 5 5 5 5 5 5 5 5 5 5 5 5 5	9 0 2 2 3 3 7 0	1 2 0 2	0 2 2 0	85 2 0 0 1	BA * 0 5 1 - 0 1	i 2 D	1 st FG% 3PT% FT% 2 nd FG% 3PT%	6-15 0-4 2-2	40.0% 0.0% 100% 28.6% 37.5%
35 Sacha Washi 3 Jordyn Camb 11 Jordyn Oliver 13 Justine Pisso 23 Iyana Moore	tt C	F 21:45 3 31:10 3 34:50 3 30:33 3 35:36	M-A 3-6 3-9 4-7 3-8 1-8	M-A 0-0 1-5 0-0 1-6 1-4	M-A 3-3 5-6 0-0 0-0 2-2	0R 2 0 3 1 0	DR TOT 5 7 4 4 5 8 3 4 3 3	PF F 0 3 4 1 4	D T 3 9 5 1 0 8 1 7 1 5	9 0 2 2 3 3 7 0 5 5	1 2 0 2 1	0 2 2 0 2	88 2 0 1 0	BA * 0 5 1 - 0 1 0 1	6 2 D	1 st FG% 3PT% FT% 2 nd FG%	6-15 0-4 2-2 4-14	40.0% 0.0% 100% 28.6%
35 Sacha Washi 3 Jordyn Camb 11 Jordyn Oliver 13 Justine Pisso 23 Iyana Moore 12 Khamil Pierre	tt C	F 21:45 3 31:10 3 34:50 3 30:33 3 35:36 21:49	M-A 3-6 3-9 4-7 3-8 1-8 6-12	M-A 0-0 1-5 0-0 1-6 1-4 1-1	M-A 3-3 5-6 0-0 0-0 2-2 3-7	OR 2 0 3 1 0 5	DR TOT 5 7 4 4 5 8 3 4 3 3 7 12	PF F 0 3 4 1 4 1	T T T T T T T T T T T T T T	9 0 2 2 3 3 7 0 5 5 6 1	1 2 0 2 1 4	0 2 2 0 2 2	BS 2 0 1 0 0	BA * 0 1 1 - 0 1 0 1 0 1 1 - 1 - 1 - 1 - 1 - 1 - 1 - 1 - 1 - 1	; 2 D 2	1 st FG% 3PT% FT% 2 nd FG% 3PT%	6-15 0-4 2-2 4-14 3-8	40.0% 0.0% 100% 28.6% 37.5%
35 Sacha Washi 3 Jordyn Camb 11 Jordyn Oliver 13 Justine Pisso 23 Iyana Moore 12 Khamil Pierre 21 Bella LaChan	tt C	F 21:45 3 31:10 3 34:50 3 30:33 3 35:36 21:49 04:20	M-A 3-6 3-9 4-7 3-8 1-8 6-12 0-0	M-A 0-0 1-5 0-0 1-6 1-4 1-1 0-0	M-A 3-3 5-6 0-0 0-0 2-2 3-7 0-0	OR 2 0 3 1 0 5 0	DR TOT 5 7 4 4 5 8 3 4 3 3 7 12 0 0	PF F 0 3 4 1 4 1 1	T 3 9 5 1 0 8 1 7 1 5 3 1 0 0	9 0 2 2 3 3 7 0 5 5 6 1 0 0	1 2 0 2 1 4 1	0 2 2 0 2 2 0 2 2 0	BS 2 0 1 0 0 0 0	BA + 0 5 1 - 0 1 0 1 0 1 1 - 0 2 1 - 0 -	i 2 D 1 1	1 st FG% 3PT% FT% 2 nd FG% 3PT% FT%	6-15 0-4 2-2 4-14 3-8 4-4	40.0% 0.0% 100% 28.6% 37.5% 100%
35 Sacha Washi 3 Jordyn Camb 11 Jordyn Oliver 13 Justine Pisso 23 Iyana Moore 12 Khamil Pierre 21 Bella LaChan 24 Aga Makurat	tt C	F 21:45 31:10 34:50 30:33 35:36 21:49 04:20 11:39	M-A 3-6 3-9 4-7 3-8 1-8 6-12 0-0 0-4	M-A 0-0 1-5 0-0 1-6 1-4 1-1 0-0 0-3	M-A 3-3 5-6 0-0 0-0 2-2 3-7 0-0 0-0 0-0	OR 2 0 3 1 0 5 0 0	DR TOT 5 7 4 4 5 8 3 4 3 3 7 12 0 0 0 0	PF F 0 3 4 1 4 1 1 1 1	T 3 9 5 1 5 2 1 7 1 5 3 1 5 1 5 1 5 1 5 1 5 1 5 1 5 1 5	0 0 2 2 3 3 7 0 5 5 6 1 0 0 0 1	1 2 0 2 1 4 1 2	0 2 2 0 2 2 0 0 0	BS 2 0 1 0 0 0 0 0 0 0	BA * 0 1 1 - 0 1 0 1 1 - 0 - 0 - 2	; 2 2 1 5 0	1 st FG% 3PT% FT% 2 nd FG% 3PT% FT% 3 rd FG%	6-15 0-4 2-2 4-14 3-8 4-4 9-17	40.0% 0.0% 100% 28.6% 37.5% 100% 52.9%
35 Sacha Washi 3 Jordyn Camb 11 Jordyn Oliver 13 Justine Pisso 23 Iyana Moore 12 Khamil Pierre 21 Bella LaChan 24 Aga Makurat 5 Ryanne Allen	tt C	F 21:45 3 31:10 3 34:50 3 30:33 3 35:36 21:49 04:20	M-A 3-6 3-9 4-7 3-8 1-8 6-12 0-0	M-A 0-0 1-5 0-0 1-6 1-4 1-1 0-0	M-A 3-3 5-6 0-0 0-0 2-2 3-7 0-0	OR 2 0 3 1 0 5 0 0 0 0	DR TOT 5 7 4 4 5 8 3 4 3 3 7 12 0 0 0 0 1 1	PF F 0 3 4 1 4 1 1 1 1	T 3 9 5 1 5 2 1 7 1 5 3 1 5 1 5 1 5 1 5 1 5 1 5 1 5 1 5	0 0 2 2 3 3 7 0 5 5 6 1 0 0 1 3	1 2 0 2 1 4 1 2 1	0 2 2 0 2 2 0 2 2 0	BS 2 0 1 0 0 0 0	BA + 0 5 1 - 0 1 0 1 0 1 1 - 0 2 1 - 0 -	; 2 2 1 5 0	1 st FG% SPT% FT% 2 nd FG% 3PT% FT% 3 rd FG% 3PT%	6-15 0-4 2-2 4-14 3-8 4-4 9-17 2-6	40.0% 0.0% 100% 28.6% 37.5% 100% 52.9% 33.3%
35 Sacha Washi 3 Jordyn Camb 11 Jordyn Oliver 13 Justine Pisso 23 Iyana Moore 12 Khamil Pierre 21 Bella LaChan 24 Aga Makurat 5 Ryanne Allen	tt C	F 21:45 31:10 34:50 30:33 35:36 21:49 04:20 11:39	M-A 3-6 3-9 4-7 3-8 1-8 6-12 0-0 0-4	M-A 0-0 1-5 0-0 1-6 1-4 1-1 0-0 0-3	M-A 3-3 5-6 0-0 0-0 2-2 3-7 0-0 0-0 0-0	OR 2 0 3 1 0 5 0 0	DR TOT 5 7 4 4 5 8 3 4 3 3 7 12 0 0 0 0	PF F 0 3 4 1 4 1 1 1 1	T 3 9 5 1 5 2 1 7 1 5 3 1 5 1 5 1 5 1 5 0 6 7 6 7 7 7 7 7 7 7 7 7 7 7 7 7	0 0 2 2 3 3 7 0 5 5 6 1 0 0 1 0 0 1 0 0	1 2 0 2 1 4 1 2	0 2 2 0 2 2 0 0 0	BS 2 0 1 0 0 0 0 0 0 0	BA + 0 - 0 - 1 - 0 1 - 0 - 0 - 2	; 2 2 1 5 0	1 st FG% 3PT% FT% 2 nd FG% 3PT% FT% 3 rd FG% 3PT% FT%	6-15 0-4 2-2 4-14 3-8 4-4 9-17 2-6 3-6	40.0% 0.0% 100% 28.6% 37.5% 100% 52.9% 33.3% 50%
35 Sacha Washi 3 Jordyn Camb 11 Jordyn Oliver 13 Justine Pisso 23 Iyana Moore 12 Khamil Pierre 21 Bella LaChan 24 Aga Makurat 5 Ryanne Allen Team	tt C	F 21:45 31:10 34:50 30:33 35:36 21:49 04:20 11:39	M-A 3-6 3-9 4-7 3-8 1-8 6-12 0-0 0-4	M-A 0-0 1-5 0-0 1-6 1-4 1-1 0-0 0-3	M-A 3-3 5-6 0-0 0-0 2-2 3-7 0-0 0-0 0-0 0-0 0-0	OR 2 0 3 1 0 5 0 0 0 0	DR TOT 5 7 4 4 5 8 3 4 3 3 7 12 0 0 0 0 1 1 3 5	PF F 0 3 4 1 4 1 1 1 1	T 3 9 5 1 5 2 1 5 1 5 1 5 1 5 1 5 0 0 0 0 0 0 0 0 0 0 0 0 0 0 0	0 0 2 2 3 3 7 0 5 5 6 1 0 0 1 0 0 1 0 0	1 2 0 2 1 4 1 2 1	0 2 2 0 2 2 0 0 0	BS 2 0 1 0 0 0 0 0 0 0	BA + 0 - 0 - 1 - 0 1 - 0 - 0 - 2	i 2 D 2 1 3 5 0 1	1 st FG% 3PT% FT% 2 nd FG% 3PT% FT% 3 rd FG% 3PT% FT% 4 th FG%	6-15 0-4 2-2 4-14 3-8 4-4 9-17 2-6 3-6 3-12	40.0% 0.0% 100% 28.6% 37.5% 100% 52.9% 33.3% 50% 25.0%
35 Sacha Washi 3 Jordyn Camb 11 Jordyn Oliver 13 Justine Pisso 23 Iyana Moore 12 Khamil Pierre 21 Bella LaChan 24 Aga Makurat 5 Ryanne Allen Team	tt C	F 21:45 31:10 34:50 30:33 35:36 21:49 04:20 11:39	M-A 3-6 3-9 4-7 3-8 1-8 6-12 0-0 0-4 2-4	M-A 0-0 1-5 0-0 1-6 1-4 1-1 0-0 0-3 2-4	M-A 3-3 5-6 0-0 0-0 2-2 3-7 0-0 0-0 0-0 0-0 0-0	OR 2 0 3 1 0 5 0 0 2	DR TOT 5 7 4 4 5 8 3 4 3 3 7 12 0 0 0 0 1 1 3 5	PF F 0 3 4 1 4 1 1 1 2	T 3 9 5 1 5 2 1 7 1 5 3 1 5 1 5 1 5 1 5 0 6 7 6 7 7 7 7 7 7 7 7 7 7 7 7 7	0 0 2 2 3 3 7 0 5 5 6 1 0 1 3 0 0 1 3 0 0 1 3 12	1 2 0 2 1 4 1 2 1 2 1 0 14	0 2 2 0 2 2 0 0 0 0 0 8	BS 2 0 0 1 0 0 0 0 0 0 0 0 0	BA + 0 5 1 - 0 1 0 1 1 - 0 - 2 0 - 2 0 3	i 2 0 4 5 0 1	1 st FG% 3PT% FT% 2 nd FG% 3PT% FT% 3 rd FG% 3PT% 4 th FG% 3PT%	6-15 0-4 2-2 4-14 3-8 4-4 9-17 2-6 3-6 3-12 1-5	40.0% 0.0% 100% 28.6% 37.5% 100% 52.9% 33.3% 50% 25.0% 20.0%
35 Sacha Washi 3 Jordyn Camb 11 Jordyn Oliver 13 Justine Pisso 23 Iyana Moore 12 Khamil Pierre 21 Bella LaChan 24 Aga Makurat 5 Ryanne Allen Team	tt C	F 21:45 31:10 34:50 30:33 35:36 21:49 04:20 11:39	M-A 3-6 3-9 4-7 3-8 1-8 6-12 0-0 0-4 2-4	M-A 0-0 1-5 0-0 1-6 1-4 1-1 0-0 0-3 2-4	M-A 3-3 5-6 0-0 0-0 2-2 3-7 0-0 0-0 0-0 0-0 0-0	OR 2 0 3 1 0 5 0 0 2	DR TOT 5 7 4 4 5 8 3 4 3 3 7 12 0 0 0 0 1 1 3 5	PF F 0 3 4 1 4 1 1 1 2	T 3 9 5 1 5 2 1 7 1 5 3 1 5 1 5 1 5 1 5 0 6 7 6 7 7 7 7 7 7 7 7 7 7 7 7 7	0 0 2 2 3 3 7 0 5 5 6 1 0 1 3 0 0 1 3 0 0 1 3 12	1 2 0 2 1 4 1 2 1 2 1 0 14	0 2 2 0 2 2 0 0 0 0 0 8	BS 2 0 0 1 0 0 0 0 0 0 0 0 0	BA + 0 - 1 - 0 1 0 1 1 - 0 - 2 - 2 -	i 2 0 4 5 0 1	1 st FG% 3PT% FT% 2 nd FG% 3PT% FT% 3 rd FG% 3PT% FT%	6-15 0-4 2-2 4-14 3-8 4-4 9-17 2-6 3-6 3-12 1-5 4-6	40.0% 0.0% 100% 28.6% 37.5% 100% 52.9% 33.3% 50% 25.0% 25.0% 20.0% 66.7%
35 Sacha Washi 3 Jordyn Olamb 11 Jordyn Oliver 3 Justine Pisso 23 Iyana Moore 12 Khamil Pierre 21 Bella LaChan 24 Aga Makurat 5 Ryanne Allen Team	tt C	F 21:45 31:10 34:50 30:33 35:36 21:49 04:20 11:39	M-A 3-6 3-9 4-7 3-8 1-8 6-12 0-0 0-4 2-4	M-A 0-0 1-5 0-0 1-6 1-4 1-1 0-0 0-3 2-4	M-A 3-3 5-6 0-0 0-0 2-2 3-7 0-0 0-0 0-0 0-0 0-0	OR 2 0 3 1 0 5 0 0 2	DR TOT 5 7 4 4 5 8 3 4 3 3 7 12 0 0 0 0 1 1 3 5	PF F 0 3 4 1 4 1 1 1 2	T 3 9 5 1 5 2 1 7 1 5 3 1 5 1 5 1 5 1 5 0 6 7 6 7 7 7 7 7 7 7 7 7 7 7 7 7	0 0 2 2 3 3 7 0 5 5 6 1 0 1 3 0 0 1 3 0 0 1 3 12	1 2 0 2 1 4 1 2 1 2 1 0 14	0 2 2 0 2 2 0 0 0 0 0 8	BS 2 0 0 1 0 0 0 0 0 0 0 0 0	BA + 0 - 1 - 0 1 0 1 1 - 0 - 2 - 2 -	i 2 0 4 5 0 1	1 ⁵¹ FG% 3PT% FT% 2 nd FG% 3 rd FG% 3 rd FG% 3PT% 4 th FG% 3PT% FT% GM FG%	6-15 0-4 2-2 4-14 3-8 4-4 9-17 2-6 3-6 3-12 1-5 4-6 22-58	40.0% 0.0% 100% 28.6% 37.5% 100% 52.9% 33.3% 50% 25.0% 25.0% 26.0% 66.7% 37.9%
35 Sacha Washi 3 Jordyn Camb 11 Jordyn Oliver 13 Justine Pisso 23 Iyana Moore 12 Khamil Pierre 21 Bella LaChan 24 Aga Makurat 5 Ryanne Allen Team	ridge C	F 21:45 31:10 34:50 30:33 35:36 21:49 04:20 11:39 08:18	M-A 3-6 3-9 4-7 3-8 1-8 6-12 0-0 0-4 2-4 22-58	M-A 0-0 1-5 0-0 1-6 1-4 1-1 0-0 0-3 2-4	M-A 3-3 5-6 0-0 0-0 2-2 3-7 0-0 0-0 0-0 0-0 0-0	OR 2 0 3 1 0 5 0 0 2	DR TOT 5 7 4 4 5 8 3 4 3 3 7 12 0 0 0 0 1 1 3 5	PF F 0 3 4 1 4 1 1 1 2	T 3 9 5 1 5 2 1 7 1 5 3 1 5 1 5 1 5 1 5 0 6 7 6 7 7 7 7 7 7 7 7 7 7 7 7 7	0 0 2 2 3 3 7 0 5 5 6 1 0 1 3 0 0 1 3 0 0 1 3 12	1 2 0 2 1 4 1 2 1 2 1 0 14	0 2 2 0 2 2 0 0 0 0 0 8	BS 2 0 0 1 0 0 0 0 0 0 0 0 0	BA + 0 - 1 - 0 1 0 1 1 - 0 - 2 - 2 -	i 2 0 4 5 0 1 2	1 ^{s1} FG% 3PT% FT% 2 nd FG% 3PT% FT% 4 th FG% 3PT% FT% GM FG% 3PT% FT%	6-15 0-4 2-2 4-14 3-8 4-4 9-17 2-6 3-6 3-6 3-6 3-6 3-12 1-5 4-6 22-58 6-23 13-18	40.0% 0.0% 100% 28.6% 37.5% 100% 52.9% 33.3% 50% 25.0% 26.0% 66.7% 37.9% 26.1%
35 Sacha Washi 3 Jordyn Camb 11 Jordyn Oliver 13 Justine Pisso 23 Iyana Moore 12 Khamil Pierre 21 Bella LaChan 24 Aga Makurat 5 Ryanne Allen Team	tt C	F 21:45 31:10 34:50 30:33 35:36 21:49 04:20 11:39	M-A 3-6 3-9 4-7 3-8 1-8 6-12 0-0 0-4 2-4 22-58	M-A 0-0 1-5 0-0 1-6 1-4 1-1 0-0 0-3 2-4 6-23	M-A 3-3 5-6 0-0 0-0 2-2 3-7 0-0 0-0 0-0 0-0 13-18	OR 2 0 3 1 0 5 0 0 0 0 2 13	DR TOT 5 7 4 4 5 8 3 4 3 3 7 12 0 0 1 1 3 5 31 44	PF F 0 3 4 1 4 1 1 2 1 1 7 1 7 1 7 1 7	D T 3 5 5 1 7 7 1 5 3 1 7 7 1 5 3 1 7 7 1 5 7 7 1 5 1 <td>0 0 2 2 3 3 7 0 5 5 6 1 0 0 10 1 3 12</td> <td>1 2 1 4 1 2 1 0 14 echr</td> <td>0 2 2 0 2 2 0 0 0 0 0 0 0</td> <td>88 2 0 1 0 0 0 0 0 0 0 0 0 0 0 0 0 0 0 0 0</td> <td>BA + 0 - 1 - 0 1 0 1 1 - 0 - 2 - 2 - 2 -</td> <td>i 2 0 4 5 0 4 2 2</td> <td>1^{s1} FG% 3PT% FT% 2nd FG% 3PT% FT% 4th FG% 3PT% FT% GM FG% 3PT% FT%</td> <td>6-15 0-4 2-2 4-14 3-8 4-4 9-17 2-6 3-6 3-6 3-6 3-6 3-12 1-5 4-6 22-58 6-23 13-18</td> <td>40.0% 0.0% 100% 28.6% 37.5% 100% 52.9% 33.3% 50% 25.0% 20.0% 66.7% 37.9% 26.1% 72.2%</td>	0 0 2 2 3 3 7 0 5 5 6 1 0 0 10 1 3 12	1 2 1 4 1 2 1 0 14 echr	0 2 2 0 2 2 0 0 0 0 0 0 0	88 2 0 1 0 0 0 0 0 0 0 0 0 0 0 0 0 0 0 0 0	BA + 0 - 1 - 0 1 0 1 1 - 0 - 2 - 2 - 2 -	i 2 0 4 5 0 4 2 2	1 ^{s1} FG% 3PT% FT% 2 nd FG% 3PT% FT% 4 th FG% 3PT% FT% GM FG% 3PT% FT%	6-15 0-4 2-2 4-14 3-8 4-4 9-17 2-6 3-6 3-6 3-6 3-6 3-12 1-5 4-6 22-58 6-23 13-18	40.0% 0.0% 100% 28.6% 37.5% 100% 52.9% 33.3% 50% 25.0% 20.0% 66.7% 37.9% 26.1% 72.2%
35 Sacha Washi 3 Jordyn Camb 11 Jordyn Oliver 13 Justine Pisso 23 Iyana Moore 23 Iyana Moore 12 Khamil Pierre 21 Bella LaChan 24 Aga Makurat 5 Ryanne Allen Team Totals	ridge C	 F 21:45 31:10 34:50 30:33 35:36 21:49 04:20 11:39 08:18 	M-A 3-6 3-9 4-7 3-8 1-8 6-12 0-0 0-4 2-4 22-58 Y P	M-A 0-0 1-5 0-0 1-6 1-4 1-1 0-0 0-3 2-4 6-23	M-A 3-3 5-6 0-0 0-0 2-2 3-7 0-0 0-0 0-0 13-18 from	OR 2 0 3 1 0 5 0 0 0 0 2 13	DR TOT 5 7 4 4 5 8 3 4 3 3 7 12 0 0 0 0 1 1 3 5	PF F 0 3 4 1 4 1 1 2 1 1 7 1 7 1 7 1 7	D T 3 5 5 1 7 7 1 5 3 1 7 7 1 5 3 1 7 7 1 5 7 7 1 5 1 <td>0 0 2 2 3 3 7 0 5 5 6 1 0 0 10 1 3 12</td> <td>1 2 1 4 1 2 1 1 0 14 echr</td> <td>0 2 2 0 2 2 0 0 0 0 0 0 0 8 8</td> <td>88 2 0 1 0 0 0 0 0 0 0 0 0 0 0 0 0 0 0 0 0</td> <td>BA + 0 - 1 - 0 1 1 - 0 - 2 - 2 - 5corin</td> <td>6 2 0 1 4 5 5 0 1 5 0 1 5 0 1 5 1 5 0 1 5 1 5 0 1 5 1 5</td> <td>1^{s1} FG% 3PT% FT% 2nd FG% 3PT% FT% 4th FG% 3PT% FT% GM FG% 3PT% FT%</td> <td>6-15 0-4 2-2 4-14 3-8 4-4 9-17 2-6 3-6 3-6 3-6 3-6 3-12 1-5 4-6 22-58 6-23 13-18</td> <td>40.0% 0.0% 100% 28.6% 37.5% 100% 52.9% 33.3% 50% 25.0% 20.0% 66.7% 37.9% 26.1% 72.2%</td>	0 0 2 2 3 3 7 0 5 5 6 1 0 0 10 1 3 12	1 2 1 4 1 2 1 1 0 14 echr	0 2 2 0 2 2 0 0 0 0 0 0 0 8 8	88 2 0 1 0 0 0 0 0 0 0 0 0 0 0 0 0 0 0 0 0	BA + 0 - 1 - 0 1 1 - 0 - 2 - 2 - 5corin	6 2 0 1 4 5 5 0 1 5 0 1 5 0 1 5 1 5 0 1 5 1 5 0 1 5 1 5	1 ^{s1} FG% 3PT% FT% 2 nd FG% 3PT% FT% 4 th FG% 3PT% FT% GM FG% 3PT% FT%	6-15 0-4 2-2 4-14 3-8 4-4 9-17 2-6 3-6 3-6 3-6 3-6 3-12 1-5 4-6 22-58 6-23 13-18	40.0% 0.0% 100% 28.6% 37.5% 100% 52.9% 33.3% 50% 25.0% 20.0% 66.7% 37.9% 26.1% 72.2%
3 Jordyn Camb 11 Jordyn Oliver 13 Justine Pisso 23 Iyana Moore 12 Khamil Pierre 21 Bella LaChan 24 Aga Makurat 5 Ryanne Allen	MIZZOU 5 (4 th 2:54) 1	 21:45 31:10 34:50 35:36 21:49 04:20 11:39 08:18 	M.A 3-6 3-9 4-7 3-8 1-8 6-12 0-0 0-4 2-4 22-58 Y P 17 17 17 17 17 17 17 17 17 17	M-A 0-0 1-5 0-0 1-6 1-4 1-1 0-0 0-3 2-4 6-23	M-A 3-3 5-6 0-0 0-0 2-2 3-7 0-0 0-0 0-0 13-18 from	OR 2 0 3 1 0 5 0 0 0 0 2 13	DR TOT 5 7 4 4 5 8 3 4 3 3 3 7 12 0 0 0 1 1 3 5 31 44	PF F 0 3 4 1 4 1 1 2 1 17 1 17 1 7 17	D T 3 5 6 1 7 7 1 5 3 1 7 7 1 5 3 1 7 7 1 5 1 5 1 5 1 5 2 7 1 5 2 7 1 5 2 7 1 5 2 7 1 5 2 7 1 5 2 7 1 5 2 7 1 5 2 7 1 5 2 7 2 7 2 7 2 7 2 7 2 7 2 7 2 7 3 7 3 7 3 7 3 7 3 7 3 7 3 7 3 <td>0 0 2 2 3 3 5 5 6 1 0 0 1 5 5 6 1 0 0 1 3 12 T T</td> <td>1 2 1 4 1 2 1 1 4 1 2 1 1 4 1 2 1 1 4 1 2 1 1 4 1 2 1 1 4 1 2 1 1 4 1 1 2 1 1 4 1 1 4 1 1 4 1 1 4 1 1 4 1 1 1 1</td> <td>0 2 2 0 2 2 0 0 0 0 0 0 8 8 ical</td> <td>85 2 0 1 0 0 0 0 0 0 0 0 0 0 0 0 0 0 0 0 0</td> <td>BA * 0 3 1 - 0 1 0 2 1 - 0 2 0 -2 0 3 2 - 2 - 2 - 3 5 5 5 5 5 5 5 5 5 5 5 5 5</td> <td>6 2 2 2 3 4 4 5 5 0 6 4 2 2 4 8 9 9 0 7</td> <td>1^{s1} FG% 3PT% FT% 2nd FG% 3PT% FT% 4th FG% 3PT% FT% GM FG% 3PT% FT%</td> <td>6-15 0-4 2-2 4-14 3-8 4-4 9-17 2-6 3-6 3-6 3-6 3-6 3-12 1-5 4-6 22-58 6-23 13-18</td> <td>40.0% 0.0% 100% 28.6% 37.5% 100% 52.9% 33.3% 50% 25.0% 20.0% 66.7% 37.9% 26.1% 72.2%</td>	0 0 2 2 3 3 5 5 6 1 0 0 1 5 5 6 1 0 0 1 3 12 T T	1 2 1 4 1 2 1 1 4 1 2 1 1 4 1 2 1 1 4 1 2 1 1 4 1 2 1 1 4 1 2 1 1 4 1 1 2 1 1 4 1 1 4 1 1 4 1 1 4 1 1 4 1 1 1 1	0 2 2 0 2 2 0 0 0 0 0 0 8 8 ical	85 2 0 1 0 0 0 0 0 0 0 0 0 0 0 0 0 0 0 0 0	BA * 0 3 1 - 0 1 0 2 1 - 0 2 0 -2 0 3 2 - 2 - 2 - 3 5 5 5 5 5 5 5 5 5 5 5 5 5	6 2 2 2 3 4 4 5 5 0 6 4 2 2 4 8 9 9 0 7	1 ^{s1} FG% 3PT% FT% 2 nd FG% 3PT% FT% 4 th FG% 3PT% FT% GM FG% 3PT% FT%	6-15 0-4 2-2 4-14 3-8 4-4 9-17 2-6 3-6 3-6 3-6 3-6 3-12 1-5 4-6 22-58 6-23 13-18	40.0% 0.0% 100% 28.6% 37.5% 100% 52.9% 33.3% 50% 25.0% 20.0% 66.7% 37.9% 26.1% 72.2%
35 Sacha Washi 3 Jordyn Clamb 11 Jordyn Clamb 13 Justine Pisso 13 Justine Pisso 13 Justine Pisso 13 Justine Pisso 13 Justine Pisso 13 Justine Pisso 13 Justine Pisso 14 Justine Pisso 15 Ryanne Allen Team Totals Biggest lead Beet Scoring Run	MIZZOU 5 (4 th 2:54) 1	 F 21:45 31:10 34:50 30:33 35:36 21:49 04:20 11:39 08:18 	M-A 3-6 3-9 4-7 3-8 6-12 0-0 0-4 2-4 22-58 Y P 1 32 P	M-A 0-0 1-5 0-0 1-6 1-4 1-1 0-0 0-3 2-4 6-23 6-23	M-A 3-3 5-6 0-0 0-0 2-2 3-7 0-0 0-0 0-0 13-18 from	OR 2 0 3 1 0 5 0 0 0 2 13	DR TOT 5 7 4 4 5 8 3 4 3 3 3 3 7 12 0 0 1 1 3 5 31 44	PF F 0 3 4 1 4 1 1 2 1 1 1 1 1 1 1 7 1 7 1 7 1 7 1	D T 3 5 6 1 7 7 1 5 3 1 7 7 1 5 3 1 7 7 1 5 1 5 1 5 1 5 2 7 1 5 2 7 1 5 2 7 1 5 2 7 1 5 2 7 1 5 2 7 1 5 2 7 1 5 2 7 1 5 2 7 2 7 2 7 2 7 2 7 2 7 2 7 2 7 3 7 3 7 3 7 3 7 3 7 3 7 3 7 3 <td>0 0 2 2 3 3 7 0 5 5 6 1 0 0 10 1 3 12</td> <td>1 2 1 4 1 2 1 1 4 1 2 1 1 4 1 2 1 1 4 1 2 1 1 4 1 2 1 1 4 1 2 1 1 4 1 1 2 1 1 4 1 1 4 1 1 4 1 1 4 1 1 4 1 1 1 1</td> <td>0 2 2 0 2 2 0 0 0 0 0 0 8 8 ical</td> <td>85 2 0 1 0 0 0 0 0 0 0 0 0 0 0 0 0 0 0 0 0</td> <td>BA * 0 3 1 - 0 1 0 2 1 - 0 2 0 -2 0 3 2 - 2 - 2 - 3 5 5 5 5 5 5 5 5 5 5 5 5 5</td> <td>6 2 0 1 4 5 5 0 1 5 0 1 5 0 1 5 1 5 0 1 5 1 5 0 1 5 1 5</td> <td>1^{s1} FG% 3PT% FT% 2nd FG% 3PT% FT% 4th FG% 3PT% FT% GM FG% 3PT% FT%</td> <td>6-15 0-4 2-2 4-14 3-8 4-4 9-17 2-6 3-6 3-6 3-6 3-6 3-12 1-5 4-6 22-58 6-23 13-18</td> <td>40.0% 0.0% 100% 28.6% 37.5% 100% 52.9% 33.3% 50% 25.0% 20.0% 66.7% 37.9% 26.1% 72.2%</td>	0 0 2 2 3 3 7 0 5 5 6 1 0 0 10 1 3 12	1 2 1 4 1 2 1 1 4 1 2 1 1 4 1 2 1 1 4 1 2 1 1 4 1 2 1 1 4 1 2 1 1 4 1 1 2 1 1 4 1 1 4 1 1 4 1 1 4 1 1 4 1 1 1 1	0 2 2 0 2 2 0 0 0 0 0 0 8 8 ical	85 2 0 1 0 0 0 0 0 0 0 0 0 0 0 0 0 0 0 0 0	BA * 0 3 1 - 0 1 0 2 1 - 0 2 0 -2 0 3 2 - 2 - 2 - 3 5 5 5 5 5 5 5 5 5 5 5 5 5	6 2 0 1 4 5 5 0 1 5 0 1 5 0 1 5 1 5 0 1 5 1 5 0 1 5 1 5	1 ^{s1} FG% 3PT% FT% 2 nd FG% 3PT% FT% 4 th FG% 3PT% FT% GM FG% 3PT% FT%	6-15 0-4 2-2 4-14 3-8 4-4 9-17 2-6 3-6 3-6 3-6 3-6 3-12 1-5 4-6 22-58 6-23 13-18	40.0% 0.0% 100% 28.6% 37.5% 100% 52.9% 33.3% 50% 25.0% 20.0% 66.7% 37.9% 26.1% 72.2%
35 Sacha Washi 3 Jordyn Camb 3 Jordyn Oliver 13 Justine Pisso 23 Iyana Moore 12 Khamil Pierre 12 Khamil Pierre 12 Khamil Pierre 12 Kala Moore 12 Khamil Pierre 13 Jaga Makurat 5 Ryanne Allen Totals Biggest lead	MIZZOU 5 (4 th 2:54) 1 9 (4 th 7:35) 1	 21:45 31:10 34:50 30:33 35:36 21:49 04:20 11:39 08:18 	MA 3-6 3-9 4-7 3-8 6-12 0-0 0-4 2-4 22-58 V Pi 32) Pi 32) S	M-A 0-0 1-5 0-0 1-6 1-4 1-1 0-0 0-3 2-4 6-23 6-23	M-A 3-3 5-6 0-0 0-0 2-2 3-7 0-0 0-0 0-0 13-18 from ers	OR 2 0 3 1 0 5 0 0 0 2 13	DR TOT 5 7 4 4 5 8 3 4 3 3 7 12 0 0 1 1 3 5 31 44	PF F 0 3 4 1 4 1 1 2 1 1 1 1 1 2 1 7 1 7 1 7 1 7 1 7 1	T T 3 9 3 9 3 9 3 9 1 5	0 0 2 2 3 3 5 5 6 1 0 0 1 5 5 6 1 0 0 1 3 12 T T	1 2 1 4 1 2 1 4 1 2 1 1 4 1 2 1 1 4 1 2 1 1 4 1 2 1 1 4 1 2 1 1 4 1 2 1 1 4 1 1 2 1 1 4 1 1 4 1 1 4 1 1 4 1 1 1 1	0 2 2 0 2 2 0 0 0 0 0 0 8 8 1 2 2 0 0 0 0 0 0 8 8 1 2 2 2 0 0 0 0 0 0 0 0 0 0 0 0 0 0 0 0	BS 2 0 0 0 0 0 0 0 0 0 0 0 0 0 0 0 0 0 0 0 0 1 20	BA + 0 2 1 - 0 1 0 1 1 - 0 1 1 - 0 2 0 - 2 - :::NOI Scorin 4th 21	6 2 2 2 3 4 4 5 5 0 6 4 2 2 4 8 9 9 0 7	1 ^{s1} FG% 3PT% FT% 2 nd FG% 3PT% FT% 4 th FG% 3PT% FT% GM FG% 3PT% FT%	6-15 0-4 2-2 4-14 3-8 4-4 9-17 2-6 3-6 3-6 3-6 3-6 3-12 1-5 4-6 22-58 6-23 13-18	40.0% 0.0% 100% 28.6% 37.5% 100% 52.9% 33.3% 50% 25.0% 20.0% 66.7% 37.9% 26.1% 72.2%

V

 \mathbb{V}

GAME RECAPS

Game 19 - Auburn - W, 53-50
 FG
 3P
 FT

 M-A
 M-A
 M-A

 1-2
 0-1
 1-2

 5-8
 0-0
 0-1

 1-6
 0-3
 4

 3-9
 0-2
 0-0

 6-23
 1-9
 2-0

 1-3
 0-1
 0-0

 2-5
 0-0
 0-1

 1-2
 0-0
 1-2

 1-1
 0-0
 0-0
 iod 22.2% 25.0% 0% 41.2% 0.0% 50.0% 50.0% 57.1% 30.0% 60% 35.6% 7.7% 58.3% BS B/ тот R DR FG% 3PT% FT%
 FT%
 FG% 3PT% FT%
 FG% 3PT%
 FG% 3PT%
 FG% 3PT%
 FT% 4-18 1-4 0-0 7-17 0-4 0-4 0-4 4-7 3-10 0-1 3-5 21-59 1-13 Celia Sumbane
 Celia Sumbane
 La Taylen Collins
 JaMya Mingo-Young
 Kaitlyn Duhon
 Si Honesty Scott-Grays
 Sydney Shaw
 Sydney Shaw
 Mar'shaun Bostic
 Savannah Scott
 Vakiya Milton
 Team 9 3 4 6 5 2 1 0 0-1 3-4 0-0 2-2 0-0 0-1 1-2 5 0 3 1 0 0 1 0 0 0 0 1 2 0 1 0 0 ott-Gravso Tea 5 -3 anderbilt - 53 Shooting By I riod 23.1% NO. Name 35 Sacha Washington 3 Jordyn Cambridge FG% 3PT% FT% 0-5 0-0 6-11 2-6 2-2 6-13 2-6 4-5 3-10 0-2 7-10 18-47 4-19 0.0% 0% 54.5% 33.3% 100% 46.2% 33.3% 30.0% 30.0% 30.0% 38.3% 21.1% 76.5% 0-0 1-4 0-0 2-7 1-5 0-1 2-3 0-0 1-1 0-0 5-5 5-8 0 0 0 1 3-6 3-1 1-3 2-7 3-9 6-9 Jordyn Oliver Justine Pissott FG%
 3PT%
 FT%
 FG%
 3PT%
 FG%
 3PT%
 FT%
 FG%
 3PT%
 FT% 0 0 1 0 2 0 13 Justine Pissot 23 Iyana Moore 12 Khamil Pierre 24 Aga Makurat 5 Ryanne Allen 0 8 0-0 0 21 6 UBURN Vandy 9 (1st 4:55) 4 (3rd 9:08) 6 20 6
 1st
 2nd
 3rd
 4th
 TOT

 AUBURN
 9
 14
 18
 9
 50
 ng Run 9(1st 4:55) 6(1st 2:58)

T	NASHVILLE, Tenn. – Freshman Khamil Pierre came up big for the Vanderbilt women's basketball team down the stretch, as the reigning SEC
I	Freshman of the Week helped the Commodores secure a 53-50 win over Auburn Thursday at Memorial Gymnasium.

Pierre scored six points over the final three minutes of play, as she went 4-of-6 at the free throw line down the stretch and collected the game-sealing steal with four seconds left to help Vanderbilt mount a comeback win over the Tigers. The freshman scored a career-high 17 points, as she extended her double-digit scoring streak to three games. The forward also grabbed a game-high 10 rebounds to record her second-consecutive double-double.

Thursday's contest was a battle throughout, as the game featured 17 lead changes and eight lead changes. Neither team led by more than five points over the final three-quarters of play.

The win improves Vanderbilt's record to 17-2 overall on the year and 4-1 in SEC play.

Junior Iyana Moore also registered double-digit points, as the Murfreesboro, Tennessee, native tallied 12 points. Moore went 5-of-5 at the free throw line, as she has now hit 24 consecutive free throws over the last five games.

The Commodores shot 38.3 percent from the floor in the win, while the Dores limited Auburn to 35.6 percent field goal percentage. In total, Auburn led for over 25 minutes of game time on Thursday, while the Dores only led for nearly nine minutes of game play.

Vanderbilt got off to a cold start offensively, as the Commodores missed their first six shots of the game to allow Auburn to jump out to a 9-0 advantage. Pierre got the Dores on the board with a jumper out of the media break to make it a 9-2 game. After Pierre's jumper, Vanderbilt kept the Tigers off the scoreboard over the final 4:30 of the first quarter, as the Dores were able to make it a one-possession game at 9-6 going into the second stanza.

Pierre would knot the game up at 11-all after a layup in transition with 6:45 left to play before halftime. Junior Sacha Washington gave the Dores their first lead of the game at the 5:50 mark in the second, as she converted on an old-fashioned 3-point play that gave Vanderbilt a 14-13 advantage. The two teams traded baskets for the remainder of the second quarter, as Auburn took a slim 23-22 lead into the locker room.

The Dores came out of the halftime break on fire, as Vanderbilt scored the first five points of the third quarter to take a 27-23 lead after a 3-pointer from Cambridge. Auburn rolled off six-straight points after Cambridge's 3-point field goal to reclaim a 29-27 lead. The two teams traded buckets for the remainder of the frame, as the Tigers went into the fourth quarter holding a 41-40 advantage.

The Commodores and Tigers continued to trade the lead through the first four minutes of the fourth quarter until Auburn rolled off fourstraight points to give the Tigers a 45-42 lead with 6:08 left to play. Vanderbilt continued to battle, as Pierre tied the game up at 48-all with a free throw at the 2:47 mark. The freshman came up clutch again at the charity stripe juxts seconds later, as Pierre sank a pair of free throws to pull the Commodores even with Auburn at 50-50 with 1:21 left to play. After getting a defensive stop, Vanderbilt was able to claim the lead for good, as Pierre hit a layup with 33 seconds remaining to give the Dores a 52-50 lead. Pierre would go on to steal a pass with four seconds left on the clock, then drilled a free throw with two seconds left to secure the come-from-behind win for the Dores.

KNOXVILLE, Tenn. – The Vanderbilt women's basketball team dropped a hard-fought contest at Tennessee on Sunday, as the Commodores fell at Food City Center, 73-64.

In a game that featured seven ties and five lead changes, it was a late run by Tennessee that sealed the victory. Vanderbilt pulled to within a point of the Lady Vols after graduate student Jordyn Cambridge's jumper made it a 65-64 game with 3:16 left to play . Tennessee closed the game by scoring eightstraight points to claim a nine-point victory over the Dores.

Cambridge and junior Iyana Moore each scored double-digit points in Sunday's loss. Moore tallied a game-high 19 points, while Cambridge added 12 points. Moore also dished out a team-high five assists, while Cambridge added a team-best six rebounds and three steals to her stat line.

The loss to Tennessee brings Vanderbilt's overall record to 17-3, while the Commodores are now 4-2 in SEC play

The Dores drilled nine 3-pointers in the game and shot 41.7 percent from the field against the Lady Vols. There were only two free throws missed in Sunday's contest, as Vanderbilt went 5-of-6 at the charity line, while Tennessee made 17 of its 18 free throws.

After Vanderbilt took a 4-3 lead to open the game, the Lady Volunteers doubled up the Dores at 12-6. Vandy pulled even with Tennessee at 12-all after a pair of free throws from Moore coming out of the media timeout. The Lady Vols got back-to-back baskets after Moore's bucket to take a 16-12 advantage. Cambridge drilled a 3-pointer to pull the Dores to within a point of Tennessee at 18-17, but the Lady Volunteers closed out the frame with a bucket to push Vanderbilt's deficit to 20-17 going into the second quarter.

Tennessee pushed its advantage to seven points in the early stages of the second stanza. Vanderbilt chipped away at the Lady Vol lead and got to within two points at 29-27 after a 3-pointer from freshman Aga Makurat. The Dores pulled even once again after a layup from junior Sacha Washington knotted the game up at 31-31 with 1.20 left to play before halfitme. Tennessee took a brief lead after Washington's bucket, but Vanderbilt answered with a layup from graduate student Jordyn Oliver at the buzzer as the teams went into the locker room tied at 33-all.

Sophomore Justine Pissott sank her second 3-pointer of the contest to open the third quarter to give Vandy a 36-33 lead. Tennessee reclaimed a 39-36 advantage, but Pissott brought the Commodores even again, as her third trifecta of the game pulled Vanderbilt even at 39-39 with seven minutes left to play in the third. The two teams would trade blows from that point, but it would be Tennessee taking a four-point lead into the fourth quarter at 51-47.

Cambridge opened the fourth with a 3-pointer that pulled the Commodores within a point of the Lady Volunteers at 51-50. Tennessee extended its lead to 58-52 to force the Commodores to call a timeout at the 7:03 mark of the fourth. Vanderbilt got back-to-back baskets out of the time out to pull within a bucket of UT at 58-56. The Lady Vols reclaimed a six-point advantage, but Vanderbilt's defense would answer the call. Vandy would get back-to-back steals that led to transition layups that tied the score up at 62-62 and forced UT to call a timeout with 4:04 remaining in the game.

Tennessee answered with a 3-pointer out of the break to reclaim the lead at 65-62. Vanderbilt responded with a jumper from Cambridge to make it a onepoint game at 65-64 with 3:16 remaining. UT would go on an 8-0 run from that point to take a lead that UT would not relinquish the lead for the remainder of the game.

Vandee No. Resort 173 (4-2) For as 1	_																				
No. Name Min La La <thla< th=""> La La <</thla<>	Vand																				
MO. Name Min MA												TP	AS	то	ST			*/-			
a) doryh Cambridge G 4000 5.1 2.9 0.0 1 0.1 1 0.1															- · ·				1.10.		
11 Jording Oliver G 31.33 22 0.0 0.0 1 1 0 4 5 1 1 0<																					
13 Jusine Pescoti C 16.856 3.8 3.6 0.0 0 1 0																					
23 yana Moore G 31:14 7:13 26 9:40 0 2 2 4 2 1 6 1 1 5 3 0 0 0 1 0 0 1 0 0 1 0 0 1 0 0 1 0 0 0 1 0 0 1 0 0 1 0 <td></td>																					
12 Main Pierre 1558 3.6 0.0 0.0 1 3 4 1 2 1 0 0 1 3 4 3 3 4 1 1 1 1 0 0 1 3 4 3 3 4 0																					
24 AgM Makurat 1008 2.2 2.0 0																					
S. Paymer Allen Old O <tho< th=""> O O</tho<>																					
21 Bela LaChance 00-6 0																					
Team 1 2 3 0 0 0 0 Totals 25-60 9-24 5 7 16 23 1 0																					
Totalas 25-60 9-24 5-67 7 16 25 17 10 64 14 15 7 3 0 9 13 13 14 15 7 13 14 15 7 13 14 15 7 13 14 15 7 13 14 15 7 13 14 15 7 13 14 15 17 13 14 15 17 13 14 15 17 10 16 16 15 17 10 16 16 16 16 16 16 16 16 17 10 10 16 16 16 10			00:46	0-0	0-0	0-0				U	0		U		U	U	0	-2			
No. Marc Marc Formation					1			_				•			-	-	-				
Same Min. For all of the second 124 (5-1) Record: 124 (5-1) For all of the second 124 (5-1) For all of the second 124 (5-1) East and the second 124 (5-1) Death all Research 0.1	Tota	ls		25-60	9-24	5-6	/	18	25	17	10	64			· ·						
Processes - 73 Recent: 1-24 (B-1) Partial Partia Partia Partial													T	echr	nical	Fou	Is::N	ONE			
Tenensse - 73 Record: 124 (6.1) Tenensse - 73 Record: 124 (6.1) Dubble Dubble <thdubble< th=""></thdubble<>																					
No. No. FG B FA Resonance Foundame <																					
No. Name Inc. As. As. Or PT Rebounds Four PT Rebounds PT	Tenn	- 73	Rea	ord: 13	6 (5-1)														De	ad Ball Re	ibounds: 0, 1
NO. Name Mn Ma. Li.a Ma. Out No. Nome Mn Ma. Ma. Out No. Nome Mn Ma. Ma. No. Nome Mn Ma. Ma. No. Nome Mn Ma. Ma. No. Nome Ma. No. Nome Mn Ma. Ma. No. Nome No. Nome Ma. No. Nome Nome No. Nome Nome No. Nome No Nome Nome		- 10	1				B	aho	unde	E/	aul	0		1	1	BI	ocke		She	oting By	Pariod
2 Rickes Jackson F 28.35 7.13 0.1 2.2 1 9 10 0 2 1 1 0 0 2 1 1 10 0 0 2 1 1 0 0 0 1 1 1 0 0 1 1 0 0 1 0 1 0 0 1 0 0 1 0 0 1 0 0 1 1 0 0 1 1 0 0 1 1 0 0 1 1 0 0 1 1 0 0 1 1 0 0 1 1 0 0 1 1 0 1 1 0	NO.	Name	Min	M-A	M-A	M-A	OR	DR	1 101	PF	FI	D TP	AS	то	ST	BS	BA	+/-			
11 Karoline Strippin F1 12:00 2-4 0-1 0 1 2 0 4 0 0 0 8 3 3 1 2 0 4 0 0 0 0 1 3 1 2 0 4 0 <t< td=""><td>1</td><td>Sara Puckett F</td><td>32:41</td><td>3-7</td><td>0-1</td><td>1-2</td><td>1</td><td>2</td><td>3</td><td>1</td><td>2</td><td>2 7</td><td>2</td><td>4</td><td>0</td><td>0</td><td>0</td><td>8</td><td>3PT</td><td>% 1-4</td><td>25.0%</td></t<>	1	Sara Puckett F	32:41	3-7	0-1	1-2	1	2	3	1	2	2 7	2	4	0	0	0	8	3PT	% 1-4	25.0%
o Jevel Spaar 0, 22:18 2-6 25 6-6 0 4 4 2 3 12 2 0 0 0 0 1 7 7 5 Jasmie Powel G, 3331 5-8 0.2 6-1 4 5 0 1 6 16 8 7 5 Kajay Wynn 9934 0-4 0-1 0-0 1 1 2 0 0 0 0 1 1 0 0 0 1 7 5 Kajay Wynn 9934 0-4 0-1 0-0 1 1 2 0 0 0 0 1 1 0 0 0 1 7 5 Kajay Wynn 2015 5 0 0 0 0 0 4 4 4 2 3 12 0 0 0 0 1 1 0 0 0 1 7 5 Kajay Wynn 9934 0-4 0-1 0-0 1 4 2 0 0 0 0 1 1 0 0 0 1 7 5 Kajay Wynn 2011 2-4 2-2 0 2 2 1 2 8 0 1 0 0 0 1 0 0 0 1 7 5 Kajay Wynn 2011 2-4 2-2 0 0 2 2 1 2 8 0 1 0 0 0 0 0 0 0 0 0 0 0 0 0 0 0 0 0	2	Rickea Jackson F	28:35	7-13	0-1	2-2	1	9	10	0	2	2 16	3	1	4	0	1	0	ET?	1-1	100%
15 Jasmine Powell G 33.31 5.6 0.2 6.6 1 1.2 0 0 1 1.2 0 0 1 1.2 0 0 0 1 1.2 0	11	Karoline Striplin F	12:00	2-4	0-1	0-0	1	0	1	2	c	4	0	4	0	0	0	8	2nd FG	6 5-14	35.7%
S Kaya Wym 09,41 0-4 0-0 1 2 0 0 1 0 0 1 0 program 7.15 47.75	0	Jewel Spear G	29:18	2-6	2-5	6-6	0	4	4	2	3	3 12	2	0	0	0	1	7		% 1-4	25.0%
20 Tamar Key 2201 5-5 0-0 0-0 0 4 4 3 1 1 0 0 4 1 0 0 8 8 7 59 65 0-0 FW, 44 000, 45 1 0 0 4 1 0 0 8 8 7 59 65 0-0 FW, 44 000, 40 0 0 0 1 1 0 0 0 1 0 0 0 1 0 0 0 0 0	15	Jasmine Powell G	33:31	5-8	0-2	6-6	1	4	5	1	e	5 16	8	1	2	0	0	12	FT?	2-2	100%
21 Tests Darký 23111 2-4 2-8 0 2 2 1 2 8 0 1 0 0 1 0 0 1 0 0 0 1 0	5	Kaiya Wynn	09:41	0-4	0-1	0-0	1	1	2	0	C	0 0	0	1	0	0	1	-7	ard FG	6 7-15	46.7%
S3 Jian Holingshead 0855 04 0-0 0 0 1 1 0	20	Tamari Key	22:01	5-5	0-0	0-0	0	4	4	3			0	4			0	8	3PT	% 0-3	0.0%
13 Avery Strickland 00:07 0-0 0-0 0 <td>21</td> <td></td> <td></td> <td>2-4</td> <td>2-4</td> <td>2-2</td> <td>0</td> <td>2</td> <td>2</td> <td></td> <td>2</td> <td></td> <td>0</td> <td>1</td> <td>0</td> <td>0</td> <td>0</td> <td>13</td> <td>FT?</td> <td>4-4</td> <td>100%</td>	21			2-4	2-4	2-2	0	2	2		2		0	1	0	0	0	13	FT?	4-4	100%
Team 3 1 0 2 Prive 1011 00000 Totals 20-55 4.15 17.18 8.07 35 10 17 101 0.0000 Prive 1011																			4th FG	6 5-9	55.6%
Totals 26-55 (4-15) 17-18 6 27 35 10 17 73 16 19 7 0 3 9 04 95 45.5 55.7 Technical Fouls::NONE 04 97% 47.5 35.7 75.7 17.18 44.6% 77% 17.3 44.6% 75% 17.3 44.6% 76% 17.3 44.6% 76% 17.3 44.6% 76% 17.3 44.6% 76% 17.3 44.6% 76% 17.3 44.6% 76% 17.3 44.6% 76% 17.3 44.6% 76% 17.3 44.6% 76% 17.3 44.6% 76% 17.3 44.6% 76% 18.3 76% 17.3 44.6% 76% 76.6% </td <td></td> <td></td> <td>00:07</td> <td>0-0</td> <td>0-0</td> <td>0-0</td> <td></td> <td></td> <td></td> <td>0</td> <td>0</td> <td></td> <td>0</td> <td></td> <td>0</td> <td>0</td> <td>0</td> <td>0</td> <td>3PT</td> <td>% 2.4</td> <td>50.0%</td>			00:07	0-0	0-0	0-0				0	0		0		0	0	0	0	3PT	% 2.4	50.0%
VANDY TENN Points from VANDY TENN Period by Period Scoting Technical Fouls::NONE Operation of the state of the sta	Tear	n						1	4					2					ET?	10-11	90.9%
VANDY TENN Points from VANDY TENN Period by Period Scoring FT% 17.18 94.4% Biggest lead 3 (1 ⁴⁷ 9.22) 9 (4 th 0.42) Turnovers 17 19 1st 2nd 3rd dth TOT Dead Ball Rebounds 3.2 Best Scoring Run (c1 ⁴¹ 4.09) (3(4 th 0.42) Paint 26 36 VANDY 17 16 14 17 64 Lead Changes 5 Scoring Association (3, 12) TENN (9, 12) 10 70 70 Times Tied 7 19 14 14 17 64	Tota	ls		26-55	4-15	17-18	8	27	35	10) 1	7 73	16	19	7	0	3	9	GM FG	6 26-55	5 47.3%
VANDY TENN Points from VANDVTENN Period by Period Scoring Biggest lead 3 (1 ⁶ 9-23) (4 th 0.42) Turnovers 17 19 Best Scoring Rung [14:30] (3 th 0.42) Turnovers 17 19 Lead Changes 5 Second Rung 16 14 7 6 Lead Changes 5 Second Rung 17 6 14 7 6 Times Tied 7 9 VANDY 17 16 14 7 6													T	echr	nical	Fou	ls::N	ONE	3PT	% 4-15	26.7%
VANDY TENN Points from VANDY TENN Period by Period Scoring Biggest lead 0.11 ⁶⁹ 9.229 (e. ¹⁰ 0.42) 10.10 ¹⁰ 1.10 ¹⁰ 1																			FT?	17-18	3 94.4%
Biggest lead 3 (1 ²⁶ 9.52) 9 (4 th 0.42) Turnovers 17 1812 Pariod by Period Scoring Best Scoring Run 8(1 ⁴⁴ 4.09) 8(4 th 0.42) Paint 26 36 Lead Changes 5 Second Chance 3 10 Turnovers 17 16 14 17 64 Times Tied 7 Fast Breaks 8 13 7 FEMIL 7 64				-															De	ad Ball Re	bounds: 3, 2
Biggest lead 3 (1 ⁴⁹ -322) (4 ⁴⁰ -0.42) Turnovers 17 19 Best Scoring Flux (1 ⁴¹ -0.52) [94 ⁴⁰ -0.42] Paint 20 36 Lead Changes 15 Second Chance 3 10 VANUV 17 16 14 17 64 Times Tied 7 Fest Breacks 8 13 10 TTUN 00 17 64 17 64			TENN	Poi	nts fro	m	V/		YTF	NN	lг	Devi			-	0					
Best Scoring Run 6(1 ⁵⁴ 4.09) B(4 th 0.42) Paint 26 38 Lead Changes 5 Second Chance 3 10 17 16 14 17 64 Times Tied 7 Fast Breaks 8 13 1 17 64	Bigg	est lead 3 (1 st 9:32) 9	(4 th 0:42								i F	Peri						т			
Lead Changes 5 Second Chance 3 10 </td <td>Best</td> <td>Scoring Run 6(1st 4:09) 8</td> <td>(4th 0:42</td> <td>) Pai</td> <td>nt</td> <td>-</td> <td></td> <td>26</td> <td></td> <td>38</td> <td>i F</td> <td></td> <td>_</td> <td>-</td> <td>-</td> <td>-</td> <td></td> <td>-</td> <td></td> <td></td> <td></td>	Best	Scoring Run 6(1st 4:09) 8	(4 th 0:42) Pai	nt	-		26		38	i F		_	-	-	-		-			
	Leac	Changes 5		Sec	cond C	hanc	е			10	۱ŀ	AND	Y 13	7 10	5 14	17	64	-			
Time with Lead 02:37 32:25 Bench 12 18 LINN 20 13 10 22 73				Fas	t Brea	iks						TEMP	4 2	1 1	2 11	2 22	72				
	Time	with Lead 02:37	32:25	Ber	nch			12		18	۱L		- 121	1"	" "	12	1/3	<u> </u>			

Game 20 - at Tennessee - L, 73-64