

# BASKETBALL

2023-24 VANDERBILT WOMEN'S BASKETBALL GAME NOTES - GAME 18 vs. MISSOURI

### SCHEDULE // RESULTS

Overall: 16-1 | SEC: 3-0 Home: 10-0 | Away: 4-1 | Neutral: 2-0 NET Ranking: 45 | Streak: W-9

### November

| 6  | Kennesaw State                  | W, 98-51 |
|----|---------------------------------|----------|
| 9  | at UT Martin                    | W, 70-68 |
| 12 | Fairfield                       | W, 73-70 |
| 15 | Western Kentucky                | W, 77-74 |
| 20 | Alabama State                   | W, 88-42 |
| 24 | vs. Iowa State <sup>\$</sup>    | W, 68-53 |
| 25 | vs. Northern Iowa <sup>\$</sup> | W, 68-64 |
| 29 | at #5/10NC State&               | 1.70-62  |

### <u>December</u>

| 3  | Louisiana Tech | W, 71-63 |
|----|----------------|----------|
| 7  | at Butler      | W, 51-39 |
| 17 | Lipscomb       | W, 72-50 |
| 20 | Dayton         | W, 70-53 |
| 29 | FDU            | W, 73-41 |
| 31 | Radford        | W. 80-53 |

### January

| 4  | at Mississippi State <sup>^</sup> | W, 71-66  |
|----|-----------------------------------|-----------|
| 7  | Florida <sup>^</sup>              | W, 63-57  |
| 11 | at Kentucky <sup>^</sup>          | W, 95-73  |
| 14 | Missouri <sup>^</sup>             | 12 p.m.   |
| 18 | Auburn <sup>^</sup>               | 6:30 p.m. |
| 21 | at Tennessee <sup>^</sup>         | 2 p.m.    |
| 28 | at South Carolina <sup>^</sup>    | 2 p.m.    |

### February

|     | •                        |           |
|-----|--------------------------|-----------|
| 1   | Ole Miss <sup>^</sup>    | 6:30 p.m. |
| 5   | Alabama^                 | 6 p.m.    |
| 8   | LSU <sup>^</sup>         | 8 p.m.    |
| 11  | at Georgia^              | 11 a.m.   |
| 15  | at Texas A&M^            | 8 p.m.    |
| 18  | Tennessee <sup>^</sup>   | 1 p.m.    |
| 25  | at Arkansas^             | 2 p.m.    |
| 29  | at Missouri <sup>^</sup> | 7 p.m.    |
| MA. | arch                     |           |

#### <u>March</u>

Georgia<sup>^</sup> 1 p.m. 6-10 SEC Tournament TBA

- SEC Conference Game
- ^ Southpoint Shootout (Las Vegas, Nev.) \$ SEC Tournament (Greenville, S.C.)

All home games are played at Memorial Gymnasium All times listed are Central Time & subject to change Rankings: AP Top-25 / WBCA Coaches Poll

### **RV/24 VANDERBILT** (16-1, 3-0) vs. **MISSOURI** (9-7, 0-3)

Sunday, Jan. 14, 2024 // 12 p.m. CT // Nashville, Tenn. // Memorial Gymnasium TV/Stream: SEC Network (Sam Gore and Tamika Catchings) // Radio: SiriusXM 374 Radio: 94.9 FM (Jake Lyman)/Vanderbilt Athletics App (Jake Lyman) // Live Stats: VandyStats.com



### **SERIES HISTORY -**

#### vs. MISSOURI

| Games            |                                 | 12    |
|------------------|---------------------------------|-------|
| Vanderbilt Serie | Record                          | 3-9   |
| Games in Nashvi  | lle                             | 1-5   |
| Games in Colum   | bia, Mo.                        | 1-4   |
| First Meeting    | Feb. 14, 2013 in Nashville: VU  | 52-46 |
| Last Meeting     | Feb. 2, 2023 in Columbia: UM 8  | 36-69 |
| Last Win         | Feb. 28, 2016 in Columbia:      | 56-52 |
| Last Home Win    | Feb. 14, 2013: 0                | 52-46 |
| Last Road Win    | Feb. 28, 2016: 5                | 56-52 |
| Last Neutral Win | March 7, 2013 in Duluth, Ga.: 5 | 53-40 |
| Last Loss        | Feb. 2, 2023 in Columbia: 8     | 36-69 |
| Last Home Loss   | Jan. 20, 2022: 0                | 66-52 |
| Last Road Loss   | Feb. 2, 2023: 8                 | 36-69 |
| Last Neutral Los | s 1                             | lever |
| Current Vandy S  | treak                           | L-7   |

#### LAST 5 GAMES vs. MISSOURI

| Date     | Location         | Vandy Result | Score |
|----------|------------------|--------------|-------|
| 02/02/23 | Columbia, Mo.    | L            | 86-69 |
| 01/20/22 | Nashville, Tenn. | . L          | 66-52 |
| 02/20/20 | Nashville, Tenn  | . L          | 78-66 |
| 02/10/19 | Columbia, Mo.    | L            | 69-46 |
| 02/22/18 | Nashville, Tenn  | . L          | 83-68 |

### TEAM COMPARISONS

| $\bigvee$ | CATEGORY                 |      |
|-----------|--------------------------|------|
| 16-1      | Overall Record           | 9-7  |
| 73.5      | Points Per Game          | 76.1 |
| 58.1      | Opp. Per Game            | 69.6 |
| 43.5      | Field Goal Pct.          | 45.5 |
| 38.1      | Opp. Field Goal Pct.     | 40.2 |
| 34.2      | 3-Point Pct.             | 36.2 |
| 28.0      | Opp. 3-Point Pct.        | 29.3 |
| 71.4      | Free Throw Pct.          | 67.1 |
| 39.6      | Rebounds Per Game        | 39.9 |
| +5.0      | <b>Rebounding Margin</b> | +3.0 |
| 16.8      | Assists Per Game         | 15.6 |
| 14.2      | Turnovers Per Game       | 16.2 |
| 11.9      | Steals Per Game          | 7.3  |
| 4.0       | Blocks Per Game          | 2.3  |
|           |                          |      |

### THE STARTING 5

- >> Vanderbilt comes into Sunday's Pride Game sporting a 16-1 record overall and a perfect 3-0 mark in SEC play. The Commodores picked up a 95-73 victory at Kentucky on Thursday. Junior Iyana Moore scored a career-high 37 points in the win at Rupp Arena, while graduate student Jordyn Cambridge collected a double-double with 12 points and a career-best 12 assists against the Wildcats.
- >> The Commodores are off to their first 3-0 start in the SEC since the 2008-09 campaign. Vanderbilt opened league play at 4-0 that season. Vandy has also won nine-straight games coming into Sunday and is seeking its first 10-game winning streak since the 2015-16 season.
- >> At 16-1 overall this season, Vanderbilt is off to its second-best start in school history. Only the 1992-93 team has had a better start, as that Commodore squad opened the year at 17-0 en route to the program's only NCAA Final Four appearance.
- >> Sunday's matchup between the Commodores and Tigers will be the 13th meeting all-time between the two schools. Missouri holds a 9-3 advantage against Vanderbilt and has won seven-straight games against the Dores.
- >> Vanderbilt is 1-5 all-time at Memorial Gymnasium against Missouri. The Commodores won the first matchup against the Tigers at Memorial, 62-46 back on Feb. 14, 2013. Missouri has won fivestraight games at Memorial Gymnasium coming into this weekend's contest.

### **PROJECTED STARTERS**



Points // 14.7 FG% // 41.3% Boards // 7.3 Assists // 4.9 Steals // 4.2



Points // 6.1 FG% // 63.2% FT% // 68.8% Boards // 5.7 Assists // 2.9



Points // 7.2 FG% // 35.5% 3PT% // 36.6% Boards // 2.1 3PMPG // 1.5



Points // 12.7 FG% // 41.7% 3P% // 32.9% Boards // 3.2 Assists // 2.5



Points // 13.5 FG% // 53.2% Boards // 8.0 O-Boards // 3.4 Steals // 2.1



### **QUICK FACTS**

### The University

LOCATION: NASHVILLE, TENN. AFFILIATION: NCAA DIVISION I

CONFERENCE: SOUTHEASTERN (SEC)

MASCOT: COMMODORES COLORS: BLACK & GOLD

CHANCELLOR: DANIEL DIERMEIER

DIRECTOR OF ATHLETICS: CANDICE STOREY LEE

FACULTY ATHLETICS REP: TRACE WILGUS

### Vandy Women's Basketball Info

HOME ARENA: MEMORIAL GYMNASIUM (14,316)

2022-23 RECORD: 12-19

2022-23 SEC RECORD: 3-13

POSTSEASON: N/A

LETTERWINNERS RETURNING/LOST: 6/4

STARTERS RETURNING/LOST: 2/3

**NEWCOMERS: 7** 

### **Athletic Communications**

ASSOCIATE ATHLETIC DIRECTOR: BRIAN FREMUND

WBB CONTACT: CHRIS CASKEY

E-MAIL: CHRIS.CASKEY@VANDERBILT.EDU

PHONE: 606-207-7481 (C)

ATHLETIC WEBSITE: VUCOMMODORES.COM

X/TWITTER: @VANDYWBB

INSTAGRAM: @VANDYWBB

FACEBOOK: /VANDYWBB

### <u>Program History</u>

ALL-TIME RECORD: 871-535 (.619)

ALL-TIME SEC RECORD: 256-266 (.490)

ALL-TIME SEC TOURNAMENT RECORD: 49-37

SEC TOURNAMENT TITLES: 6 ('93, '95, '02, '04, '07, '09)

NCAA TOURNAMENT APPEARANCES: 27

NCAA TOURNAMENT RECORD: 39-27

LAST NCAA TOURNAMENT APPEARANCE: 2014

LAST POSTSEASON APPEARANCE: 2022 (WNIT)



### THE COMMODORES



### **2023-24 ROSTER**

| No. | Name             | POS | HT   | YR  | EXP | Hometown (Previous School)                      |
|-----|------------------|-----|------|-----|-----|---|
| 2   | Jada Brown       | G   | 5-8  | So. | 1V  | Bentonville, Ark. (Bentonville HS)              |
| 3   | Jordyn Cambridge | G   | 5-9  | Gr. | 4V  | Nashville, Tenn. (Ensworth HS)                  |
| 4   | Madison Greene   | G   | 5-6  | Fr. | HS  | Columbus, Ohio (Pickerington Central HS)        |
| 5   | Ryanne Allen     | G   | 6-1  | So. | 1V  | Warminster, Pa. (Archbishop Wood)               |
| 10  | Bailey Gilmore   | F   | 6-3  | Fr. | HS  | Midway, Ga. (Bradwell Institute)                |
| 11  | Jordyn Oliver    | G   | 5-10 | Gr. | TR  | Prosper, Texas (Duke)                           |
| 12  | Khamil Pierre    | F   | 6-2  | Fr. | HS  | Queen Creek, Ariz. (Perry HS)                   |
| 13  | Justine Pissott  | G/F | 6-4  | So. | TR  | Toms River, N.J. (Tennessee)                    |
| 14  | Aiyana Mitchell  | F   | 6-4  | Fr. | HS  | Fountain, Colo. (Fountain-Fort Carson HS)       |
| 21  | Bella LaChance   | G   | 5-6  | Sr. | 3V  | Davie, Fla. (St. Thomas Aquinas HS)             |
| 23  | Iyana Moore      | G   | 5-8  | Jr. | 1V  | Murfreesboro, Tenn. (Blackman HS)               |
| 24  | Aga Makurat      | G   | 6-2  | Fr. | HS  | Sierakowice, Poland (Sopocka Akademia Tenisowa) |
| 35  | Sacha Washington | F   | 6-2  | Jr. | 2V  | Lawrenceville, Ga. (Collins Hill HS)            |

### **COACHING STAFF**

HEAD COACH: Shea Ralph - 3rd Season - UConn '01

ASSISTANT COACH: Kevin DeMille - 3rd Season - UConn '13

ASSOCIATE HEAD COACH: Tom Garrick - 3rd Season - Rhode Island '88 ASSISTANT COACH: Ashley Earley - 3rd Season - Vanderbilt '05

### PRONUNCIATIONS

RYANNE ALLEN: (Ryan) JADA BROWN: (jay-duh)

AGA MAKURAT: (Ah-guh, Mock-ew-Rah)

AIYANA MITCHELL: (eye-on-uh)
IYANA MOORE: (eye-on-uh)
KHAMIL PIERRE: (Kah-meal)
JUSTINE PISSOTT: (Pih-Sot)
SACHA WASHINGTON: (Sah-shuh)

### SEC STANDINGS (Through Jan. 13, 2023)

| TEAM               | SEC Record | Record | Streak |
|--------------------|------------|--------|--------|
| 1/1 South Carolina | 3-0        | 15-0   | W-15   |
| 7/4 LSU            | 3-0        | 16-1   | W-16   |
| RV/24 Vanderbilt   | 3-0        | 16-1   | W-9    |
| Tennessee          | 3-0        | 10-5   | W-6    |
| Alabama            | 2-1        | 15-3   | W-2    |
| Ole Miss           | 2-1        | 12-4   | W-2    |
| Texas A&M (RV)     | 1-2        | 13-3   | L-1    |
| Mississippi State  | 1-2        | 14-4   | W-1    |
| Arkansas           | 1-2        | 13-5   | L-1    |
| Georgia            | 1-2        | 10-6   | L-2    |
| Kentucky           | 1-2        | 8-9    | L-2    |
| Auburn             | 0-3        | 11-5   | L-3    |
| Florida            | 0-3        | 9-6    | L-3    |
| Missouri           | 0-3        | 9-7    | L-3    |

#### **POLLS**

#### Associated Press Top 25 Jan. 8

1) South Carolina\* (34) 14) Indiana 2) UCLA (1) 15) Louisville 16) Gonzaga 3) Iowa 4) Baylor 17) Ohio State 5) Colorado 18) Notre Dame 6) NC State\* 19) Utah 7) LSU\* 20) North Carolina 8) Stanford 21) Florida State 9) Southern Cal 22) Creighton 10) Texas 23) Marquette 11) Virginia Tech 24) West Virginia 25) UNLV 12) Kansas State

13) UConn

Green Bay, Maryland

Received Votes: VANDERBILT, Michigan State, Oregon State, Syracuse, TCU, Arizona, California, Princeton, Nebraska, Davidson, Maryland, Fairfield\*, Miami (Fla.), Texas A&M\*, Washington

\*Vanderbilt Opponent

#### USA Today/WBCA Coaches Top 25 Jan. 9

1) South Carolina\* (32) 14) UConn 2) UCLA 15) Louisville 3) Iowa 16) Ohio State 17) Gonzaga 4) LSU\* 5) Colorado 18) Utah 6) Southern Cal 19) Notre Dame 7) Baylor 20) Florida State 8) Stanford 21) Creighton 9) NC State\* 22) North Carolina 10) Texas 23) Marquette 24) VANDERBILT 11) Virginia Tech 12) Kansas State 25) UNLV 13) Indiana \*Vanderbilt Opponent Received Votes: West Virginia, Syracuse, Miami (Fla.), Princeton,

Washington, Oregon State, Michigan, TCU, Michigan State, Arizona





### **TELEVISION/RADIO ROSTER**



2 Jada Brown G // 5-8 // So. Bentonville, Ark. Bentonville HS



Jordyn Cambridge G // 5-9 // Gr. Nashville, Tenn. Ensworth HS



4 Madison Greene G // 5-6 // Fr. Columbus, Ohio Pickerington Central HS



5 Ryanne Allen G // 6-1 // So. Warminster, Pa. Archbishop Wood



10 Bailey Gilmore F // 6-3 // Fr. Midway, Ga. Bradwell Ins



Jordyn Oliver G // 5-10 // Gr. Prosper, Texas Duke



12 Khamil Pierre F // 6-2 // Fr. Queen Creek, Ariz. Perry HS



Justine Pissott

G/F // 6-4 // So. Toms River, N.J. Tennessee



Aiyana Mitchell F // 6-4 // Fr. Fountain, Colo. Fountain-Ft.Carson HS



Bella LaChance G // 5-6 // Sr. Davie, Fla. St. Thomas Aquinas HS



23 Iyana Moore G // 5-8 // Jr. Murfreesboro, Tenn. Blackman HS



Aga Makurat G // 6-2 // Fr. Sierakowice, Poland Sopocka Akademia Tenisowa



Sacha Washington F // 6-2 // Jr. Lawrenceville, Ga. Collins Hill HS

### **COACHING STAFF**



Shea Ralph Head Coach 3rd Season



Tom Garrick Associate Head Coach 3rd Season



Ashley Earley Assistant Coach 3rd Season



Kevin DeMillie Assistant Coach 3rd Season



### **PLAYER QUICK NOTES**



**JADA BROWN** 

(jay-duh) Bentonville, Ark. Bentonville HS G // 5-8 // So.

2022-23 SEC First-Year Academic Honor Role

Scored career-high 12 points vs. No. 13/11 NC State (11/24/22) after going 4 of 4 from 3-point range

- Recorded 10 points in a home matchup against LSU (02/23/23)

Has made 22 career starts at Vanderbilt

| rielu doals   |       |       |          | 3-Point F-Illiows |        |      | Kebounus |      |        |      |     | Scoring |     |     |       |    |    |     |     |     |     |
|---------------|-------|-------|----------|-------------------|--------|------|----------|------|--------|------|-----|---------|-----|-----|-------|----|----|-----|-----|-----|-----|
| SEA           | ASON  | TEAM  | GP-GS    | MIN/AVG           | FG-FGA | FG%  | 3FG-3FGA | 3FG% | FT-FTA | FT%  | OFF | DEF     | TOT | AVG | PF-FO | Α  | то | BLK | STL | PTS | AVG |
| 202           | 22-23 | Vandy | 30-22    | 638/21.3          | 44-150 | .293 | 32-105   | .305 | 12-14  | .857 | 13  | 19      | 32  | 1.1 | 35-0  | 24 | 44 | 1   | 14  | 132 | 4.4 |
| 202           | 23-24 | Vandy | 9-0      | 61/6.8            | 1-11   | .091 | 0-8      | .000 | 0-0    | .000 | 1   | 8       | 9   | 1.0 | 5-0   | 5  | 4  | 0   | 1   | 2   | 0.2 |
|               | TOT   | AL    | 39-22    | 699/17.9          | 45-161 | .280 | 32-113   | .283 | 12-14  | .857 | 14  | 27      | 41  | 1.1 | 40-0  | 29 | 48 | 1   | 15  | 134 | 3.4 |
| $\overline{}$ |       |       | CHICAGO. |                   |        |      |          |      |        | _    |     |         |     |     |       |    |    |     |     |     |     |



**JORDYN CAMBRIDGE** 

Nashville, Tenn. **Ensworth HS** G // 5-9 // Gr.

- Ranks 2nd in NCAA Division I in Steals with 72

Posted Six Double-Doubles this season

Collected 3 or more steals in 15 games during the 2023-24 season

Recorded the second-ever triple-double at the SEC Tourney w/ 15-reb, 13-pt, 10-ast vs. Texas A&M on March 2, 2022

|         | Field doals |        | 3-F01     | 3-Foliic F-Tillows |      |          |      | Reboullus |      |     |     |     |     |       |     |     |     |     |     |      |
|---------|-------------|--------|-----------|--------------------|------|----------|------|-----------|------|-----|-----|-----|-----|-------|-----|-----|-----|-----|-----|------|
| SEASON  | TEAM        | GP-GS  | MIN/AVG   | FG-FGA             | FG%  | 3FG-3FGA | 3FG% | FT-FTA    | FT%  | OFF | DEF | TOT | AVG | PF-FO | Α   | то  | BLK | STL | PTS | AVG  |
| 2018-19 | Vandy       | 24-0   | 369/15.4  | 28-83              | .337 | 4-19     | .211 | 18-31     | .581 | 13  | 29  | 42  | 1.8 | 43-1  | 40  | 40  | 2   | 20  | 78  | 3.3  |
| 2019-20 | Vandy       | 30-30  | 876/29.2  | 78-225             | .347 | 14-58    | .241 | 40-60     | .667 | 35  | 122 | 157 | 5.2 | 82-4  | 105 | 99  | 14  | 85  | 210 | 7.0  |
| 2021-22 | Vandy       | 33-33  | 1120/34.0 | 128-315            | .406 | 12-70    | .171 | 86-140    | .614 | 61  | 124 | 185 | 5.6 | 82-0  | 146 | 110 | 6   | 129 | 354 | 10.7 |
| 2023-24 | Vandy       | 17-17  | 578/34.0  | 85-206             | .413 | 28-78    | .359 | 52-67     | .776 | 35  | 89  | 124 | 7.3 | 38-1  | 83  | 44  | 4   | 72  | 250 | 14.7 |
| тот     | AL          | 104-80 | 2943/28.3 | 319-829            | .385 | 58-225   | .258 | 196-298   | .658 | 144 | 364 | 508 | 4.9 | 245-6 | 374 | 293 | 26  | 306 | 892 | 8.6  |



**MADISON** GREENE

Columbus, Ohio **Pickerington Central HS** G // 5-6 // Fr.

- Will miss the rest of the 2023-24 Season Due to Injury

> - Scored a Career-High 17 pts vs. La Tech on Dec. 3

Ohio High School Basketball Coaches Asso ciation Division I Player of the Year (2023)

- Miss. Ohio Basketball finalist (2023)

|  |         |       |       | · · · · · · | Jours  | 3-10 |          |      |        |      | ·   | •   |     |     |       |    |    |     | oco.mg |     |     |  |
|--|---------|-------|-------|-------------|--------|------|----------|------|--------|------|-----|-----|-----|-----|-------|----|----|-----|--------|-----|-----|--|
|  | SEASON  | TEAM  | GP-GS | MIN/AVG     | FG-FGA | FG%  | 3FG-3FGA | 3FG% | FT-FTA | FT%  | OFF | DEF | TOT | AVG | PF-FO | Α  | то | BLK | STL    | PTS | AVG |  |
|  | 2023-24 | Vandy | 11-0  | 217/19.7    | 31-73  | .425 | 10-28    | .357 | 4-6    | .667 | 5   | 11  | 16  | 1.5 | 22-0  | 13 | 14 | 0   | 15     | 76  | 6.9 |  |
|  | тот     | AL    | 11-0  | 217/19.7    | 31-73  | .425 | 10-28    | .357 | 4-6    | .667 | 5   | 11  | 16  | 1.5 | 22-0  | 13 | 14 | 0   | 15     | 76  | 6.9 |  |



RYANNE **ALLEN** 

(Ryan) Warminster, Pa. Archbishop Wood G // 6-1 // So.

- Dished out a career-best 4 ast vs. Kennesaw St. & Fairfield Two-time SEC Freshman of the Week

(12.13.22, 2.14.23) - Scored career-best 17 points in her second collegiate game against Samford

- Ranked No. 82 in 2022 Class by

ESPN HoopGurlz

|         |       |       |          | Field 6 | ioals | 3-Poir   | nt   | F-Thr  | ows  |     | Rebo | ound | s   |       |    |    |     |     | Sco | ring |
|---------|-------|-------|----------|---------|-------|----------|------|--------|------|-----|------|------|-----|-------|----|----|-----|-----|-----|------|
| SEASON  | TEAM  | GP-GS | MIN/AVG  | FG-FGA  | FG%   | 3FG-3FGA | 3FG% | FT-FTA | FT%  | OFF | DEF  | TOT  | AVG | PF-FO | Α  | то | BLK | STL | PTS | AVC  |
| 2022-23 | Vandy | 30-7  | 648/21.6 | 60-160  | .375  | 42-117   | .359 | 29-42  | .690 | 13  | 62   | 75   | 2.5 | 81-3  | 30 | 36 | 6   | 14  | 191 | 6.4  |
| 2023-24 | Vandy | 15-0  | 115/7.7  | 12-31   | .387  | 8-23     | .348 | 9-10   | .900 | 6   | 15   | 21   | 1.4 | 8-0   | 13 | 3  | 0   | 6   | 41  | 2.7  |
| тот     | AL    | 45-7  | 763/17.0 | 72-191  | .377  | 50-140   | .357 | 38-52  | .731 | 19  | 77   | 96   | 2.1 | 89-3  | 43 | 39 | 6   | 20  | 232 | 5.2  |



BAILEY **GILMORE** 

Midway, Ga. Bradwell Institute F // 6-3 // Fr.

Inactive for the first 17 games of the 2023-24 season

- 2023 McDonald's All-American Game Nominee

Averaged 12.4 points and 9.1 rebounds per game as a HS senior

Collected seven double-doubles during her HS senior season



JORDYN **OLIVER** 

Prosper, Texas Prosper HS/Baylor/Duke G // 5-10 // Gr.

Collected a Double-Double with 15 pts & 10 reb vs. Western Kentucky

- Started every game she has played in for Vanderbilt this season

- Played for Duke during the 2022-23

Averaging a Career-Best 6.1 PPG & 5.7 RPG at Vanderbilt

|          | EASON TEAM GP-GS MIN/AV |       |           |         | oals | 3-Poi    | nt    | F-Thr  | ows  |     | Rebo | unds |     |       |     |     |     |     | Sco | ring |
|----------|-------------------------|-------|-----------|---------|------|----------|-------|--------|------|-----|------|------|-----|-------|-----|-----|-----|-----|-----|------|
| SEASON   | TEAM                    | GP-GS | MIN/AVG   | FG-FGA  | FG%  | 3FG-3FGA | 3FG%  | FT-FTA | FT%  | OFF | DEF  | TOT  | AVG | PF-FO | Α   | то  | BLK | STL | PTS | AVG  |
| 2019-20  | Baylor                  | 23-0  | 220/9.6   | 25-62   | .403 | 2-9      | .222  | 13-31  | .419 | 5   | 33   | 38   | 1.7 | 19-0  | 54  | 26  | 9   | 9   | 65  | 2.8  |
| 2020-21  | Baylor                  | 25-3  | 279/11.2  | 42-80   | .525 | 0-0      | .000  | 16-27  | .593 | 25  | 37   | 62   | 2.5 | 19-0  | 50  | 19  | 8   | 19  | 100 | 4.0  |
| 2022-23  | DU                      | 33-7  | 571/17.3  | 56-121  | .463 | 0-2      | .000  | 12-32  | .375 | 27  | 89   | 116  | 3.5 | 28-0  | 63  | 38  | 9   | 31  | 124 | 3.8  |
| 2023-24  | Vandy                   | 16-16 | 445/27.8  | 43-68   | .632 | 1-1      | 1.000 | 11-16  | .688 | 33  | 58   | 91   | 5.7 | 15-0  | 47  | 27  | 5   | 19  | 98  | 6.1  |
| TOTAL FO | R Vandy                 | 16-16 | 445/27.8  | 43-68   | .632 | 1-1      | 1.000 | 11-16  | .688 | 33  | 58   | 91   | 5.7 | 15-0  | 47  | 27  | 5   | 19  | 98  | 6.1  |
| TOT      | ΔL                      | 97-26 | 1516/15.6 | 166-331 | .502 | 3-12     | .250  | 52-106 | .491 | 90  | 217  | 307  | 3.2 | 81-0  | 214 | 110 | 31  | 78  | 387 | 4.0  |



**KHAMIL PIERRE** 

(Kah-Meal) Queen Creek, Ariz. Perry HS F // 6-2 // Fr.

- Scored Career-Best 16 Pts at UK on Jan. 11 - Arizona's Gatorade Player of the Year (2023)
- 63rd best prospect in the 2023 Class according to ESPN.com
  - SEC Co-Freshman of the Week (Jan. 2, 2024)

|        |       |       |          | Field G | oais | 3-2011   | nτ   | F-Inr  | ows  |     | Kebc | ouna | 5   |       |    |    |     |     | Sco | ring |
|--------|-------|-------|----------|---------|------|----------|------|--------|------|-----|------|------|-----|-------|----|----|-----|-----|-----|------|
| SEASO  | TEAM  | GP-GS | MIN/AVG  | FG-FGA  | FG%  | 3FG-3FGA | 3FG% | FT-FTA | FT%  | OFF | DEF  | TOT  | AVG | PF-FO | Α  | то | BLK | STL | PTS | AVG  |
| 2023-2 | Vandy | 17-1  | 241/14.2 | 46-106  | .434 | 0-1      | .000 | 19-30  | .633 | 28  | 36   | 64   | 3.8 | 36-1  | 13 | 21 | 8   | 14  | 111 | 6.5  |
| то     | TAL   | 17-1  | 241/14.2 | 46-106  | .434 | 0-1      | .000 | 19-30  | .633 | 28  | 36   | 64   | 3.8 | 36-1  | 13 | 21 | 8   | 14  | 111 | 6.5  |



**JUSTINE PISSOTT** 

(Pih-Sot) Toms River, N.J. Red Bank Catholic/Tennes G/F // 6-4 // So.

Made her first career start vs. Fairfield on Nov. 12, 2023

- First-known player to transfer to Vanderbilt from Tennessee

- Played 27 games as a freshman at Tennessee

· 11-ranked overall player, No. 2 wing, in the 2022 espnW Top 100

Ranked as a five star prospect by espnW

|         |                        |   | Field G   | ioals   | 3-Poi  | nt  | F-Thr   | ows  |  | Rebo  | und  | 5  |   |  |  |   |  | Sco   | ring  |
|---------|------------------------|---|---|---|--|---|---|--|--|---|--|--|---|--|--|---|--|---|---|
| TEAM    | GP-GS                  | MIN/AVG                                 | FG-FGA  | FG%   | 3FG-3FGA   | 3FG%  | FT-FTA  | FT%  | OFF  | DEF   | TOT  | AVG  | PF-FO   | Α  | то   | BLK   | STL  | PTS   | AVG   |
| UT      | 27-0                   | 189/7.0                                 | 20-60   | .333  | 12-46  | .261  | 2-2   | 1.000  | 6  | 20  | 26   | 1.0  | 20-0  | 10   | 12   | 4   | 1  | 54  | 2.0   |
| Vandy   | 17-14                  | 351/20.7                                | 44-124  | .355  | 26-71  | .366  | 9-13  | .692   | 7  | 28  | 35   | 2.1  | 30-0  | 16   | 20   | 7   | 3  | 123   | 7.2   |
| R Vandy | 17-14                  | 351/20.7                                | 44-124  | .355  | 26-71  | .366  | 9-13  | .692   | 7  | 28  | 35   | 2.1  | 30-0  | 16   | 20   | 7   | 3  | 123   | 7.2   |
| AL      | 44-14                  | 540/12.3                                | 64-184  | .348  | 38-117   | .325  | 11-15   | .733   | 13   | 48  | 61   | 1.4  | 50-0  | 26   | 32   | 11  | 4  | 177   | 4.0   |
|         | UT<br>Vandy<br>R Vandy | UT 27-0<br>Vandy 17-14<br>R Vandy 17-14 | UT 27-0 189/7.0<br>Vandy 17-14 351/20.7<br>R Vandy 17-14 351/20.7 | TEAM         GP-GS         MIN/AVG         FG-FGA           UT         27-0         189/7.0         20-60           Vandy         17-14         351/20.7         44-124           R Vandy         17-14         351/20.7         44-124 | TEAM         GP-GS         MIN/AVG         FG-FGA         FG%           UT         27-0         189/7.0         20-60         .333           Vandy         17-14         351/20.7         44-124         .355           R Vandy         17-14         351/20.7         44-124         .355 | TEAM         GP-GS         MIN/AVG         FG-FGA         FG%         3FG-3FGA           UT         27-0         189/7.0         20-60         .333         12-46           Vandy         17-14         351/20.7         44-124         .355         26-71           R Vandy         17-14         351/20.7         44-124         .355         26-71 | TEAM         GP-GS         MIN/AVG         FG-FGA         FG%         3FG-3FGA         3FG%           UT         27-0         18997.0         20-60         .333         12-46         .261           Vandy         17-14         351/20.7         44-124         .355         26-71         .366           R Vandy         17-14         351/20.7         44-124         .355         26-71         .366 | TEAM         GP-GS         MIN/AVG         FG-FGA         FG         3FG-3FGA         3FG         7F-FTA           UT         27-0         1897/.0         20-60         .333         12-46         .261         2-2           Vandy         17-14         351/20.7         44-124         .355         26-71         .366         9-13           R Vandy         17-14         351/20.7         44-124         .355         26-71         .366         9-13 | TEAM         GP-GS         MIN/AVG         FG-FGA         FGW         3FG-3FGA         3FG-FFTA         FT%           UT         27-0         1897.0         20-60         .333         12-46         .261         .22         1.000           vandy         17-14         351/20.7         41-124         .355         26-71         .366         9-13         .692           R Vandy         17-14         351/20.7         44-124         .355         26-71         .366         9-13         .692 | TEAM         GP-GS         MIN/AVG         FG-FGA         FG%         3FG-3FGA         3FG*         FT-FTA         F%         0FF-FTA         F%         OFF-FTA         FW         0FF-FTA         FW         OFF-FTA         FW         0FF-FTA         FW         0FF-FTA | TEAM         GP-GS         MIN/AVG         FG-FGA         FG%         3FG-3FGA         3FG-FFTA         FT%         OFF         DEF         DEF           UT         27-0         1897.0         20-60         .333         12-46         .261         2-2         .1000         6         7         28           Vandy         17-14         3512,00.7         41-124         .355         26-71         .366         9-13         .692         7         28           R Vandy         17-14         351/20.7         44-124         .355         26-71         .366         9-13         .692         7         28 | TEAM         GP-GS         MIN/AVG         FG-FGA         FG%         3FG-3FGA         3FF-FTA         TT%         OFF DEF TOT           UT         27-0         1897.0         20-60         333         12-46         261         2-2         1,000         6         20         26           Avandy         17-14         3512,007         44-124         355         26-71         366         9-13         692         7         28         35           R Vandy         17-14         3512,007         44-124         355         26-71         366         9-13         692         7         28         35 | TEAM         GP-GS         MIN/AVG         FG-FGA         FG%         3FG-3FGA         3FG         FT-FTA         FTW         OFF DEF TOT AVG           UT         27-0         1897.0         20-60         333         12-46         261         2-2         1,000         6         70         26         1.00           Avandy         17-14         3512,07         44-124         355         26-71         366         9-13         692         7         28         35         2.1           R Vandy         17-14         351/20.7         44-124         355         26-71         366         9-13         692         7         28         35         2.1 | TEAM         GP-GS         MIN/AVG         FG-FGA         FG-W         3FG-3FGA         FF-FTA         FT-FTA         FT-FTA <th>TEAM         GP-GS         MIN/AVG         F-GFGA         F-GS         F-GS         3FG-3FGA         3FG-7FGA         F-FTA         T-FTA         T-FTA         F-FTO         AV         PF-FO         A           UT         27-0         1897.0         20-60         333         12-46         261         12-2         1,000         6         20         261         1,00         10-0         1,00         1         20-0         1,00         1         20-0         1,00         1         30-0         1,00         1         30-0         &lt;</th> <th>TEAM         GP-GS         MIN/AVG         F-G-FGA         F-GS         3FG-3FGA         F-FTA         FTW         OFF         DEF TOT AVG         PFO         A         TO           UT         27-0         1897.0         20-60         333         12-46         2-61         2-2         1.000         6         20         26         1.0         20-0         10         12           Avandy         17-14         3512/07         42-124         355         26-71         366         9-13         .692         7         28         35         2.1         30-0         16         20           R Vandy         17-14         351/20.7         44-124         .355         26-71         .366         9-13         .692         7         28         35         2.1         30-0         16         20           R Vandy         17-14         351/20.7         44-124         .355         26-71         .366         9-13         .692         7         28         35         2.1         30-0         16         20</th> <th>TEAM GP-GS MIN/AVG FG-FGA FG% 3FG-3FGA 3FG% FT-FTA FT% OFF DEF TOT AVG PF-O A TO BLK UT 27-0 1897.0 26-60 333 12-46 261 2-2 1.000 6 20 26 1.0 20-0 10 12 4 Avandy 17-14 3512/07 44-124 355 26-71 366 9-13 6.092 7 28 35 2.1 30-0 16 20 7 RVandy 17-14 3512/07 44-124 355 26-71 3.66 9-13 .692 7 28 35 2.1 30-0 16 20 7</th> <th>TEAM GP-GS MIN/AVG FG-FGA FG% 3FG-3FGA 3FG% FT-FTA FT% 0FF DET TOT AVG PF-FO A TO BLK-STL UT 27-0 1897.0 20-60 333 12-46 261 2-2 1.000 6 20 26 1.0 20-0 10 12 4 1 Avandy 17-14 3512/07 44-124 355 26-71 366 9-13 669 7 28 35 2.1 30-0 16 20 7 3 RVandy 17-14 3512/07 44-124 355 26-71 366 9-13 692 7 28 35 2.1 30-0 16 20 7 3</th> <th>TEAM GP-GS MIN/AVG FG-FGA FG% 3FG-3FGA 3FG% FT-FTA FT% 0FF DET TOT AVG PF-F0 A TO 8LK/STL PTS UT 27-0 1897.0 20-60 333 12-46 261 2-2 1.000 6 20 26 1.0 20-0 10 12 4 1 5 Avandy 17-14 3512/07 44-124 355 26-71 366 9-13 669 7 28 35 2.1 30-0 16 20 7 3 123 RVandy 17-14 512/07 44-124 355 26-71 366 9-13 692 7 28 35 2.1 30-0 16 20 7 3 23</th> | TEAM         GP-GS         MIN/AVG         F-GFGA         F-GS         F-GS         3FG-3FGA         3FG-7FGA         F-FTA         T-FTA         T-FTA         F-FTO         AV         PF-FO         A           UT         27-0         1897.0         20-60         333         12-46         261         12-2         1,000         6         20         261         1,00         10-0         1,00         1         20-0         1,00         1         20-0         1,00         1         30-0         1,00         1         30-0         < | TEAM         GP-GS         MIN/AVG         F-G-FGA         F-GS         3FG-3FGA         F-FTA         FTW         OFF         DEF TOT AVG         PFO         A         TO           UT         27-0         1897.0         20-60         333         12-46         2-61         2-2         1.000         6         20         26         1.0         20-0         10         12           Avandy         17-14         3512/07         42-124         355         26-71         366         9-13         .692         7         28         35         2.1         30-0         16         20           R Vandy         17-14         351/20.7         44-124         .355         26-71         .366         9-13         .692         7         28         35         2.1         30-0         16         20           R Vandy         17-14         351/20.7         44-124         .355         26-71         .366         9-13         .692         7         28         35         2.1         30-0         16         20 | TEAM GP-GS MIN/AVG FG-FGA FG% 3FG-3FGA 3FG% FT-FTA FT% OFF DEF TOT AVG PF-O A TO BLK UT 27-0 1897.0 26-60 333 12-46 261 2-2 1.000 6 20 26 1.0 20-0 10 12 4 Avandy 17-14 3512/07 44-124 355 26-71 366 9-13 6.092 7 28 35 2.1 30-0 16 20 7 RVandy 17-14 3512/07 44-124 355 26-71 3.66 9-13 .692 7 28 35 2.1 30-0 16 20 7 | TEAM GP-GS MIN/AVG FG-FGA FG% 3FG-3FGA 3FG% FT-FTA FT% 0FF DET TOT AVG PF-FO A TO BLK-STL UT 27-0 1897.0 20-60 333 12-46 261 2-2 1.000 6 20 26 1.0 20-0 10 12 4 1 Avandy 17-14 3512/07 44-124 355 26-71 366 9-13 669 7 28 35 2.1 30-0 16 20 7 3 RVandy 17-14 3512/07 44-124 355 26-71 366 9-13 692 7 28 35 2.1 30-0 16 20 7 3 | TEAM GP-GS MIN/AVG FG-FGA FG% 3FG-3FGA 3FG% FT-FTA FT% 0FF DET TOT AVG PF-F0 A TO 8LK/STL PTS UT 27-0 1897.0 20-60 333 12-46 261 2-2 1.000 6 20 26 1.0 20-0 10 12 4 1 5 Avandy 17-14 3512/07 44-124 355 26-71 366 9-13 669 7 28 35 2.1 30-0 16 20 7 3 123 RVandy 17-14 512/07 44-124 355 26-71 366 9-13 692 7 28 35 2.1 30-0 16 20 7 3 23 |



**AIYANA MITCHELL** 

(eve-on-uh) Fountain, Colo. Fountain-Fort Carson HS F // 6-4 // Fr.

- Pulled down 4 reb & scored 2 pts vs. Alabama State

Named second team all-state by the Colorado High School Athletic Association (2023)

Collected 20 double-doubles during her prep career

- Scored a career-high 42 points in a prep găme



**BELLA LaCHANCE** 

Davie, Fla. St. Thomas Aquinas G // 5-6 // Sr.

2022-23 College Sports Communicators Academic All-District

2021-22 SEC Community Service Team

- 2021-22 SEC Academic Honor Roll

2020-21 SEC First-Year Academic Honor Roll

- Made 23 career collegiate starts

|         |       |       |           | rieia G | ioais | 3-P0II   | ıτ   | r-inr  | ows  | ١ ١ | Kebc | una | 5   |       |    |    |     |     | 200 | ing |
|---------|-------|-------|-----------|---------|-------|----------|------|--------|------|-----|------|-----|-----|-------|----|----|-----|-----|-----|-----|
| SEASON  | TEAM  | GP-GS | MIN/AVG   | FG-FGA  | FG%   | 3FG-3FGA | 3FG% | FT-FTA | FT%  | OFF | DEF  | TOT | AVG | PF-FO | Α  | то | BLK | STL | PTS | AVG |
| 2020-21 | Vandy | 8-0   | 93/11.7   | 3-11    | .273  | 0-2      | .000 | 4-6    | .667 | 1   | 6    | 7   | 0.9 | 11-0  | 7  | 4  | 0   | 4   | 10  | 1.3 |
| 2021-22 | Vandy | 26-14 | 289/11.1  | 10-37   | .270  | 5-17     | .294 | 12-16  | .750 | 3   | 17   | 20  | 0.8 | 20-0  | 17 | 6  | 1   | 9   | 37  | 1.4 |
| 2022-23 | Vandy | 31-9  | 756/24.4  | 30-96   | .313  | 9-37     | .243 | 47-54  | .870 | 4   | 53   | 57  | 1.8 | 58-1  | 40 | 33 | 1   | 10  | 116 | 3.7 |
| 2023-24 | Vandy | 11-0  | 107/9.7   | 3-9     | .333  | 0-3      | .000 | 3-4    | .750 | 2   | 13   | 15  | 1.4 | 5-0   | 12 | 3  | 1   | 7   | 9   | 0.8 |
| тот     | AL    | 76-23 | 1244/16.4 | 46-153  | .301  | 14-59    | .237 | 66-80  | .825 | 10  | 89   | 99  | 1.3 | 94-1  | 76 | 46 | 3   | 30  | 172 | 2.3 |



**IYANA MOORE** 

(eye-on-uh) Murfreesboro, Tenn. Blackman HS G // 5-8 // Jr.

- Scored a career-high 37 pts at Kentucky on Jan. 11, 2024

- 2021-22 SEC All-Freshman Team

SEC Co-Freshman of the Week (1.4.22)

- Set the program record for 3-pointers made per game with nine against Alabama State

|         |       |       |           | Field G | oals | 3-Poir   | nt   | F-Thro  | ws   | Rebounds |     |     |     |       |     |     |     |     | Sco | ring |
|---------|-------|-------|-----------|---------|------|----------|------|---------|------|----------|-----|-----|-----|-------|-----|-----|-----|-----|-----|------|
| SEASON  | TEAM  | GP-GS | MIN/AVG   | FG-FGA  | FG%  | 3FG-3FGA | 3FG% | FT-FTA  | FT%  | OFF      | DEF | TOT | AVG | PF-FO | Α   | то  | BLK | STL | PTS | AVG  |
| 2021-22 | Vandy | 35-17 | 1136/32.5 | 148-396 | .374 | 79-207   | .382 | 69-86   | .802 | 32       | 71  | 103 | 2.9 | 67-1  | 89  | 99  | 6   | 55  | 444 | 12.7 |
| 2023-24 | Vandy | 17-17 | 493/29.0  | 75-180  | .417 | 23-70    | .329 | 43-55   | .782 | 20       | 35  | 55  | 3.2 | 37-0  | 42  | 33  | 1   | 24  | 216 | 12.7 |
| тот     | AL    | 52-34 | 1629/31.3 | 223-576 | .387 | 102-277  | .368 | 112-141 | .794 | 52       | 106 | 158 | 3.0 | 104-1 | 131 | 132 | 7   | 79  | 660 | 12.7 |



**AGA MAKURAT** 

(Ah-guh, Mock-Ew-Rah) Sierakowice, Poland Sopocka Akademia Tenisowa

F // 6-2 // Fr.

Scored a career-best 15 pts & hit 5 3-pt FGs vs. Western Kentucky

- Started the first two games of her collegiate career

Member of Poland's national women's basketball program

- A top-15 international recruit in the Class of 2023 by WorldWide Hoops

|   |         |       |       |          | Field G | ioals | 3-Poii   | nt   | F-Thr  | ows  |     | Rebo | ound | S   |       |    |    |     |     | Sco | ring |
|---|---------|-------|-------|----------|---------|-------|----------|------|--------|------|-----|------|------|-----|-------|----|----|-----|-----|-----|------|
| S | EASON   | TEAM  | GP-GS | MIN/AVG  | FG-FGA  | FG%   | 3FG-3FGA | 3FG% | FT-FTA | FT%  | OFF | DEF  | TOT  | AVG | PF-FO | Α  | то | BLK | STL | PTS | AVG  |
| [ | 2023-24 | Vandy | 17-3  | 281/16.5 | 30-81   | .370  | 19-53    | .358 | 8-10   | .800 | 6   | 21   | 27   | 1.6 | 18-0  | 14 | 19 | 11  | 7   | 87  | 5.1  |
|   | тот     | AL    | 17-3  | 281/16.5 | 30-81   | .370  | 19-53    | .358 | 8-10   | .800 | 6   | 21   | 27   | 1.6 | 18-0  | 14 | 19 | 11  | 7   | 87  | 5.1  |



**SACHA** WASHINGTON

(Sah-Shuh) Lawrenceville, Ga. Collins Hill HS F // 6-2 // Jr.

Scored a career-best 33 points vs. Louisiana Tech on Dec. 3

Posted a Double-Double in Three-Straight Games (Nov. 9-15)

Pulled down a career-best 17 rebs vs. Fairfield on Nov. 12, 2023

- 2021-22 SEC All-Freshman Team

|         |       |       |           | Field G | oais | 3-Poli   | ıτ   | r-inro  | WS   |     | Kepo | unas |     |       |    |     |     |     | Sco | oring |
|---------|-------|-------|-----------|---------|------|----------|------|---------|------|-----|------|------|-----|-------|----|-----|-----|-----|-----|-------|
| SEASON  | TEAM  | GP-GS | MIN/AVG   | FG-FGA  | FG%  | 3FG-3FGA | 3FG% | FT-FTA  | FT%  | OFF | DEF  | TOT  | AVG | PF-FO | Α  | то  | BLK | STL | PTS | AVG   |
| 2021-22 | Vandy | 35-8  | 708/20.2  | 104-224 | .464 | 0-0      | .000 | 58-85   | .682 | 113 | 117  | 230  | 6.6 | 87-2  | 26 | 57  | 19  | 26  | 266 | 7.6   |
| 2022-23 | Vandy | 31-31 | 798/25.7  | 136-294 | .463 | 0-1      | .000 | 72-114  | .632 | 91  | 137  | 228  | 7.4 | 87-5  | 35 | 67  | 45  | 25  | 344 | 11.1  |
| 2023-24 | Vandy | 17-17 | 482/28.4  | 92-173  | .532 | 0-0      | .000 | 45-72   | .625 | 58  | 78   | 136  | 8.0 | 44-1  | 28 | 47  | 29  | 35  | 229 | 13.5  |
| тот     | AL    | 83-56 | 1988/24.0 | 332-691 | .480 | 0-1      | .000 | 175-271 | .646 | 262 | 332  | 594  | 7.2 | 218-8 | 89 | 171 | 93  | 86  | 839 | 10.1  |



#### **GAME COVERAGE**

Sunday's contest will stream live at noon on SEC Network. Fans can also listen to the game on the Vanderbilt Commodores app or on 94.9 The Fan in the Nashville area. The game will also be on SiriusXM channel 374.

#### **PRIDE GAME**

Vanderbilt Athletics invites all members of the LGBTQIA+ community and its allies to attend the program's annual Pride Game. Fans will receive a free limited edition Vanderbilt women's basketball Pride t-shirt while supplies last.

#### **BREAK INTO THE TOP 25**

Vanderbilt made its season debut in the USA Today/WBCA Coaches Poll this week, as the Commodores came in at No. 24. It is the first time since Feb. 18, 2014, that the Dores have been featured in the USA Today/WBCA Top 25.

#### **PICKING UP AP TOP 25 VOTES**

Vanderbilt is on the brink of being ranked in both major college women's basketball polls, as the Commodores were the top team receiving votes in this week's Associated Press Top 25 with 38 votes, 30 votes shy of No. 25-ranked UNLV.

#### **NET RANKING**

Vanderbilt holds a NET ranking of 45 coming into Thursday's game. The Commodores have the sixth-best NET ranking in the SEC entering conference play. The NET is an evaluation tool used by the NCAA Tournament Selection Committee to determine seeding and at-large bids.

#### **COLLECTING THE WINS**

Vanderbilt's 16 wins this season are tied for the most in the nation this season. The Commodores are one of five NCAA Division I schools that have won 16 games this season. Vandy's 94.1% winning percentage is currently tied for the third-best winning percentage in NCAA Division I.

#### **MOORE PRODUCTION**

Junior Iyana Moore scored a career-high 37 points in Thursday's 95-73 win at Kentucky. The guard shot a blistering 82.4 percent, as she went 14-of-17 from the floor at Rupp Arena. Moore also added a season-high seven assists to her stat line at Kentucky, as she contributed to 54.7 percent of Vanderbilt's 95 points scored against the Wildcats.

#### STEPPING UP IN SEC PLAY

Junior Iyana Moore's 28.7 points per game against SEC teams is the top-scoring average in league play this season. Moore has the top two scoring performances in an SEC game this season. Her 37 points scored at Kentucky on Thursday are the most points scored by a player in an SEC game this season, while her 29 points at Mississippi State is the second most scored in a league game.

### **LENDING A HAND**

Vanderbilt dished out a season-best 29 assists in the win at Kentucky. Graduate student Jordyn Cambridge handed out a career-best 12 assists en route to a double-double performance at Rupp Arena. It is the second time that Nashville, Tennessee, native has had double-digit assists in a game, with the first occurrence coming during Cambridge's triple-double performance against Texas A&M in the first round of the 2022 SEC Tournament.

### **WINNING STREAK**

Vanderbilt comes into Sunday on nine-game winning streak. It is the longest winning streak for the Commodores under head coach Shea Ralph, while it is Vandy's longest winning streak since rolling off nine-consecutive victories back during the 2016-17 campaign.

The last time Vanderbilt won 10-straight games came during the 2015-16 season.

#### **ELITE COMPANY**

Graduate student Jordyn Cambridge is one of two SEC players who lead their team in scoring (14.9 ppg), assists (4.9 apg), and steals (4.2 spg). Florida's Aliyah Matharu is the other.

### **TOP-10 WATCH**

#### **VANDY ALL-TIME STEALS LIST PLAYER NAME YEARS** NO. 338 **DEBORAH DENTON** 1986-89 2. 3. 4. 5. 6. 7. 8. 306 JORDYN CAMBRIDGE 2019-Pres. 1984-87 KAREN BOOKER 293 DONNA ATKINSON 286 1983-86 CATHY BENDER JADE HUNTINGTON 277 263 241 1979-82 2004-07 **DEE DAVIS** 235 JACKIE COWAN 1983-86 9. 10. 221 JENNIFER RISPER 2006-09 **RHONDA BLADES** 1992-95

### **ACTIVE LEADERS**

| <u> </u>   | . / \ | HET SHITTS       |           |
|------------|-------|------------------|-----------|
| NO.        | PTS   | PLAYER NAME      | YEARS     |
| <u>10.</u> | 1,618 | JASMINE LISTER   | 2011-14   |
|            | 202   | IODDVN CAMPDIDGE | 2019-Drac |

SACHA WASHINGTON

### **VANDY ALL-TIME REBOUNDS**

VANDY ALL-TIME POINTS

839

| NO. | REB | PLAYER NAME        | YEARS      |
|-----|-----|--------------------|------------|
| 10. | 822 | CHANTELLE ANDERSON | 2000-03    |
|     | 594 | SACHA WASHINGTON   | 2021-Pres. |

### **VANDY ALL-TIME ASSISTS**

| NO. | AST | PLAYER NAME      | YEARS     |
|-----|-----|------------------|-----------|
| 10. | 410 | CATHY BENDER     | 1979-82   |
|     | 374 | JORDYN CAMBRIDGE | 2019-Pres |

### **VANDY ALL-TIME BLOCKS**

| NO. | AST | PLAYER NAME        | YEARS     |
|-----|-----|--------------------|-----------|
| 10. | 112 | HARRIET BRUMFIELD, | 1982-85   |
|     | 93  | SACHA WASHINGTON   | 2021-Pres |

### **VANDY ALL-TIME FIELD GOALS MADE**

| NO. | FGM | PLAYER NAME      | YEARS      |
|-----|-----|------------------|------------|
| 10. | 625 | SHERI SAM        | 1992-96    |
|     | 332 | SACHA WASHINGTON | 2021-Pres. |
|     | 319 | JORDYN CAMBRIDGE | 2019-Pres. |

### **VANDY ALL-TIME 3-PT MADE**

| NO. | 3PM | PLAYER NAME   | YEARS     |
|-----|-----|---------------|-----------|
| 10. | 171 | RHONDA BLADES | 1992-95   |
|     | 102 | IYANA MOORE   | 2021-Pres |

### **VANDY ALL-TIME FREE THROWS MADE**

| NO. | FTM | PLAYER NAME      | YEARS      |
|-----|-----|------------------|------------|
| 10. | 298 | ASHLEY MCELHINEY | 2000-03    |
|     | 196 | JORDYN CAMBRIDGE | 2019-Pres. |
|     | 175 | SACHA WASHINGTON | 2021-Pres. |



#### MS. 300

Jordyn Cambridge recently became just the second Vanderbilt women's basketball player to collect 300 or more steals in their career with 306 career steals. She joins Deborah Denton (1986-89), who holds the school record with 338 career steals.

#### **SHOOTING EFFICIENCY**

Junior Sacha Washington and graduate student Jordyn Oliver are one of two pairs of SEC teammates who are shooting over 53% from the field with 40 or more made field goals this season. With South Carolina's Kamilla Cardoso and Ashlyn Watkins being the other duo.

Washington enters the game ranked fifth in the SEC with a 53.2% shooting percentage. Washington's field goal percentage is the 60th-best in NCAA Division I this season. Oliver is shooting 63.2% (43-of-68) from the field this season, which would be the best in the SEC if she had enough shot attempts to qualify.

### **CO-SEC FRESHMAN OF THE WEEK**

Khamil Pierre was named the SEC Co-Freshman of the Week for the week of Jan. 2. The Queen Creek, Arizona, native averaged 10.5 points and 6.0 rebounds in a pair of Commodore wins over Fairleigh Dickinson and Radford. It is the first SEC weekly honor for Pierre, while she is the first Vanderbilt women's basketball player to earn a conference weekly accolade this season.

#### **MOVING UP THE STEALS LIST**

Jordyn Cambridge's 306 career steals are the second-most in program history. The guard needs 33 more steals to move past Deborah Denton (338; 1986-89) for first on the list.

### SUCCESS AGAINST NONCONFERENCE TEAMS

The Commodores have won 15 of their last 16 games against nonconference teams. The lone loss during this stretch is an eight-point loss at No. 5/10 NC State back on Nov. 29. Vanderbilt is 33-12 against non-SEC teams under head coach Shea Ralph.

### **GAME-BY-GAME STARTERS**

|                    | <u> </u>      |            |         | <b></b> |            |          |
|--------------------|---------------|------------|---------|---------|------------|----------|
| Team               | G             | G          | G       | F       | F          | Result   |
| Kennesaw State     | Cambridge     | Oliver     | Moore   | Makurat | Washington | W, 98-51 |
| at UT Martin       | Cambridge     | Oliver     | Moore   | Makurat | Washington | W, 70-68 |
| Fairfield          | Cambridge     | Oliver     | Moore   | Pissott | Washington | W, 73-70 |
| Western Kentucky   | / Cambridge   | Oliver     | Moore   | Pissott | Washington | W, 77-74 |
| Alabama State      | Cambridge     | Oliver     | Moore   | Pissott | Washington | W, 88-42 |
| vs. Iowa State     | Cambridge     | Oliver     | Moore   | Pissott | Washington | W, 68-53 |
| vs. Northern Iowa  | Cambridge     | Oliver     | Moore   | Pissott | Washington | W, 68-64 |
| at NC State        | Cambridge     | Oliver     | Moore   | Pissott | Washington | L, 70-62 |
| Louisiana Tech     | Cambridge     | Oliver     | Moore   | Pissott | Washington | W, 71-63 |
| at Butler          | Cambridge     | Oliver     | Moore   | Pissott | Washington | W, 51-39 |
| Lipscomb           | Cambridge     | Oliver     | Moore   | Pissott | Washington | W, 72-50 |
| Dayton             | Cambridge     | Oliver     | Moore   | Pissott | Washington | W, 70-53 |
| FDU                | Cambridge     | Oliver     | Moore   | Makurat | Washington | W, 73-41 |
| Radford            | Cambridge     | Moore      | Pissott | Pierre  | Washington | W, 80-53 |
| at Mississippi St. | Cambridge     | Oliver     | Moore   | Pissott | Washington | W, 71-66 |
| Florida            | Cambridge     | Oliver     | Moore   | Pissott | Washington | W, 63-57 |
| at Kentucky        | Cambridge     | Oliver     | Moore   | Pissott | Washington | W, 95-73 |
| LINEUP RECORDS     |               |            |         |         | J          | ·        |
| Cambridge/Oliver   | /Moore/Pissot | /Washingto | n       |         |            | 12-1     |

| Cambridge/Olive | r/Moore/Pissott | /Washington |  |
|-----------------|-----------------|-------------|--|
| Cambridge/Olive |                 |             |  |

| Cambridge/Oliver/Moore/Makurat/Washington | 3-0 |
|---|-----|
| Cambridge/Moore/Pissott/Pierre/Washington | 1-0 |
| 0, , , ,                                  |     |

### **STAT SUPERLATIVES**

MOST GAMES PLAYED

104, JORDYN CAMBRIDGE

MOST GAMES STARTED 80, JORDYN CAMBRIDGE

MOST CONSECUTIVE GAMES PLAYED 83, SACHA WASHINGTON

MOST CONSECUTIVE GAMES STARTED 55, SACHA WASHINGTON

#### **GAMES WITH DOUBLE-FIGURE SCORING**

|                              | <u>2023-24                                   </u> | CAREEL |
|------------------------------|---|--------|
| JORDYN CAMBRIDGE             | 15  | 46     |
| SACHA WASHINGTON             | 10  | 40     |
| IYANA MOORE                  | 9   | 31     |
| JUSTINE PISSOTT <sup>^</sup> | 4   | 5      |
| KHAMIL PIERRE                | 4   | 4      |
| MADISON GREENE               | 3   | 3      |
| JORDYN OLIVER*               | 2   | 9      |
| AGA MAKURAT                  | 2   | 2      |
| RYANNE ALLEN                 |   | 6      |
| JADA BROWN                   |   | 2      |
|                              |   |        |

### **GAMES WITH DOUBLE-FIGURE REBOUNDING**

|                  | <u>2023-24</u> | CAREER |
|------------------|----------------|--------|
| JORDYN CAMBRIDGE | 6              | 11     |
| SACHA WASHINGTON | 5              | 21     |
| JORDYN OLIVER*   | 2              | 3      |
|                  |                |        |

#### **GAMES WITH A DOUBLE-DOUBLE**

|                  | <u> 2023-24</u> | CAREER |
|------------------|-----------------|--------|
| JORDYN CAMBRIDGE | 6               | 11     |
| SACHA WASHINGTON | 4               | 17     |
| JORDYN OLIVER*   | 1               | 3      |
|                  |                 |        |

#### **GAMES WITH A TRIPLE-DOUBLE**

|                  | <u> 2023-24</u> | <u>CAREER</u> |
|------------------|-----------------|---------------|
| JORDYN CAMBRIDGE |                 | 1             |

#### 20-POINT SCORING GAMES

|                  | <u> 2023-24</u> | CAREER |
|------------------|-----------------|--------|
| IYANA MOORE      | 5               | 9      |
| JORDYN CAMBRIDGE | 4               | 6      |
| SACHA WASHINGTON | 2               | 5      |

#### 30-POINT SCORING GAMES

|                  | <u> 2023-24</u> | CAREE |
|------------------|-----------------|-------|
| IYANA MOORE      | 1               | 2     |
| SACHA WASHINGTON | 1               | 1     |

CURRENT DOUBLE-DIGIT SCORING STREAK
5, IYANA MOORE

CONSECUTIVE GAMES WITH A 3-POINTER 7, JUSTINE PISSOTT

CONSECUTIVE GAMES WITH AN ASSIST 71, JORDYN CAMBRIDGE

CONSECUTIVE GAMES WITH A BLOCK 4, SACHA WASHINGTON

CONSECUTIVE GAMES WITH A STEAL 55, JORDYN CAMBRIDGE



#### **RALPH'S SUCCESS**

Head coach Shea Ralph holds overall career record of Vanderbilt to 44-39 through three seasons at Vanderbilt. Overall, as a player, assistant coach, or head coach, Ralph holds a record of 759-140.

#### **DOUBLE-DOUBLE DUO**

Graduate student Jordyn Cambridge and junior Sacha Washington each collected a double-double in the same game for the second time this season against Dayton. Cambridge scored 22 points and pulled down 10 rebounds, while Washington grabbed 15 caroms to go along with 11 points. The duo also had a double-double at UT Martin back on Nov. 9.

#### **MASTER THIEF**

Graduate student Jordyn Cambridge has collected at least one steal in each of her last 55 games. The Nashville, Tennessee, native leads the SEC in steals with 72, which is the second-most in NCAA Division I this season. Cambridge's 4.2 steals per game also paces the SEC and is the third-best steals per game average in the nation.

#### **CAMBRIDGE'S 3-POINT IMPROVEMENT**

Jordyn Cambridge has displayed an improved set of offensive skills since missing last season due to injury. Cambridge leads the team with 28 made 3-pointers, which is a new career-high in made 3-point field goals in a season for the Nashville, Tennessee, native. She entered this season making only 30 3-point field goals through her first 87 games of her career. Cambridge is shooting a career-high 35.9% from behind the arc, a 10.1% improvement over her career shooting average from behind the arc.

#### LONG RANG OPTIONS

Vanderbilt has five players that have hit 10 or more 3-pointers this season. Graduate student Jordyn Cambridge leads the team with 28 made 3-pointers, while sophomore Justine Pissott is second on the team with 26 made 3-pointers. Junior Iyana Moore had made 23 3-pointers, while freshman Aga Makurat has hit 19 3-point field goals. Freshman Madison Greene sank 10 3-pointers on the year prior to her season-ending injury.

### **ASSIST-TO-TURNOVER RATIO**

The Commodores' assist-to-turnover ratio is 38th best in NCAA Division I at 1.18. Graduate student Jordyn Cambridge is ninth in the SEC at at 1.89.

#### **30-POINT PERFORMANCE**

Junior Sacha Washington posted her first 30-point performance at any level in the win over Louisiana Tech, as she scored a career-high 33 points. The 6-2 forward became the first Commodore to have a 30-plus-point performance since Ciaja Harbison's 41-point effort against Texas A&M on Jan. 29, 2023. It is Washington's sixth career game scoring 20 or more points, three of which have come this season. Washington leads Vanderbilt in scoring this season at 16.8 points per game.

#### **SHARING THE BALL**

The Commodores have been dishing out the assists this season. Vanderbilt's 16.8 assists per game ranks fourth-best in the SEC, while it is 43rd nationally. Graduate student Jordyn Cambridge's 4.9 assists per game is the 59th-best average in NCAA Division I, while it is fourth-best in the SEC.

#### **ESPN.COM TEAM OF THE WEEK**

ESPN.com named the Vanderbilt women's basketball team its Team of the Week on Nov. 27 after going undefeated at the South Point Thanksgiving Shootout.

### **PICKING THEIR POCKETS**

Vanderbilt is second in the SEC in steals per game at 11.. Vandy's 11.9 steals per game average is also 17th-best nationally. Graduate student Jordyn Cambridge paces the SEC in steals with 72. Cambridge's 72 total steals this season are second-most in NCAA Division I.

### **CAMBRIDGE'S PUTTING UP THE POINTS**

Graduate student Jordyn Cambridge scored a career-best 28 points in the win

over Northern Iowa to close out the South Point Thanksgiving Shootout. It was Cambridge's third career game with 20-plus points.

#### **BIG THREE**

Vanderbilt had three players collect a double-double in the 77-74 win over Western Kentucky. Graduate student Jordyn Cambridge had a 13-rebound, 11-point performance, while fellow graduate student Jordyn Oliver posted 15 points and 10 rebounds. Junior Sacha Washington collected her third-straight double-double in the win over the Hilltoppers with a 16-point, 10-rebound effort.

#### **DOUBLE TROUBLE**

Junior Sacha Washington and Jordyn Cambridge each recorded a double-double in the win at UT Martin. Washington had a game-high 18 points and 10 rebounds against the Skyhawks, while Cambridge collected 16 points and a game-best 12 caroms.

Washington and Cambridge were also the last two Commodores to record a double-double in the same game before Thursday's performance. The last time they accomplished the feat was March 2, 2022, against Texas A&M in the first round of the SEC Tournament. Cambridge recorded a triple-double with 15 rebounds, 12 points, and 10 assists against the Aggies, while Washington had 12 points and 10 caroms.

#### **OFFENSIVE BARRAGE**

The Commodores put up the most points in the Shea Ralph era in Monday's season opener, as Vanderbilt scored 98 points in the 47-point win over Kennesaw State. The 98 points are also the most Vandy has scored in a season-opening game since putting up 102 points against Saint Francis (Pa.) to open the 2004-05 campaign.

#### **PACING THE SEC**

Jordyn Cambridge enters the 2023-24 season as the SEC's active leader in steals with 290. The 5-9 guard also has the second-most assists among active SEC players with 250 career assists.

#### **WELCOME BACK**

Graduate student Jordyn Cambridge and junior Iyana Moore each had a doubledigit scoring performance in their first game back from injury. Each player scored 11 points in the season-opening win against Kennesaw State, which was their first game played for Vanderbilt in 592 days.

### **IMMEDIATE IMPACT**

A total of six players made their Vanderbilt debut in Monday's win against Kennesaw State. The group made an immediate impact for the Commodores, as they scored a combined 51 points. Freshman Khamil Pierre led the newcomers with 14 points, while Justine Pissott, a transfer from Tennessee, tallied 12 points. Freshman Madison Greene came off the bench and scored nine points, while freshman Aga Makurat and Duke transfer Jordyn Oliver, a transfer from Duke, each registered eight points in a starting role.

### PRESEASON SEC HONORS FOR CAMBRIDGE

The media named graduate student Jordyn Cambridge to the 2023-24 Preseason All-SEC second team. The 5-9 guard returns after missing the 2022-23 season due to injury. The last time she was on the court, Cambridge averaged a career-best 10.7 points, 4.4 assists, and 3.9 steals per game during the 2021-22 campaign. The two-time All-SEC defensive team selection holds Vanderbilt's single-season record for steals, collecting 129 steals during the 2021-22 season.

#### **RETURNING FIRE POWER**

Vanderbilt has a pair of double-digit scorers returning to the roster that missed the 2022-23 season, with graduate student Jordyn Cambridge and junior Iyana Moore being granted a new bill of health this season. The duo averaged a combined 23.4 points per game in their last healthy season on the court in 2021-22. Moore chipped in 12.7 points per game en route to an All-SEC Freshman Team selection, while Cambridge was putting up 10.7 points per contest and earned a spot on the



2021-22 All-SEC Defensive Team. Junior Sacha Washington also brings back 11.1 points and a team-best 7.4 rebounds per game from a season ago.

#### A TRIPLE-DOUBLE THREAT

Graduate student Jordyn Cambridge is just one of two SEC players heading into the 2023-24 season that has recorded a triple-double in their career. Cambridge's triple-double performance came in the first round of the 2022 SEC Women's Basketball Tournament, where she had 15 rebounds, 13 points, and 10 assists vs. Texas A&M. She is just the second player in SEC history to post a triple-double at the SEC Tournament, joining Georgia's Terese Edwards Georgia (1986).

#### **INCOMING TRANSFERS**

Vanderbilt landed two players out of the transfer portal this offseason, as head coach Shea Ralph and the Commodores welcome in graduate student Jordyn Oliver from Duke and sophomore Justine Pissott from Tennessee. Both are former McDonald's All-American selections, with Oliver earning the honor back in 2019 and Pissott being selected to the 2022 team. Both players bring NCAA Tournament experience to Memorial Gym, as Oliver and Pissott helped their respective programs collected a win in last season's NCAA Tournament.

### **EXPERIENCED BACKCOURT**

Vanderbilt's projected starting backcourt will feature a pair of players who have logged over 80 career games at the NCAA Division I level. Graduate student Jordyn Cambridge has played in 88 games in her Vanderbilt career, while fellow graduate student Jordyn Oliver, who is in her first year with the Dores after transferring from Duke, has logged 82 career games.

#### **SHE'LL TAKE THAT**

Jordyn Cambridge enters the 2023-24 season with the eighth-most steals in Vanderbilt history with 234 career steals. The Nashville, Tennessee, native is 105 steals away from breaking the Commodore's all-time steals record of 338 steals, which is currently held by Deborah Denton (1986-89).

#### **SEC PROJECTIONS**

Vanderbilt will be out to prove the preseason prognosticators wrong this year. The Commodores were selected to finish 13th in the SEC Preseason Coaches Poll and 14th in the SEC Media Poll.



#### 2023-24 STATISTICAL RANKINGS

| ZUZU ZA DIATIDITEALT                          | WHILL    | 140   | 9     |
|---|----------|-------|-------|
|   |          | NKING |       |
| Statistic                                     | NCAA D-1 | SEC   | Value |
| Assist/Turnover Ratio (348 ranked)            | 38       | 4     | 1.18  |
| Assists Per Game (348 ranked)                 | 43       | 4     | 16.8  |
| Bench Points Per Game (348 ranked)            | 163      | 8     | 19.6  |
| Blocks Per Game (348 ranked)                  | 75       | 8     | 4.0   |
| Field Goal Percentage (348 ranked)            | 82       | 7     | 43.5  |
| Field Goal Percentage Defense (348 ranked)    | 106      | 11    | 38.1  |
| Fouls Per Game (348 ranked)                   | 91       | 7     | 15.4  |
| Free Throw Attempts Per Game (348 ranked)     | 160      | 13    | 16.88 |
| Free Throw Percentage (348 ranked)            | 143      | 5     | 71.4  |
| Free Throws Made Per Game (348 ranked)        | 156      | 12    | 12.06 |
| Rebound Margin (348 ranked)                   | 80       | 8     | 5.0   |
| Rebounds (Defensive) Per Game (348 ranked     | l) 166   | 12    | 25.4  |
| Rebounds (Offensive) Per Game (348 ranked     | 56       | 8     | 14.2  |
| Rebounds Per Game (348 ranked)                | 90       | 10    | 39.59 |
| Scoring Defense (348 ranked)                  | 66       | 6     | 58.1  |
| Scoring Margin (348 ranked)                   | 45       | 6     | 15.5  |
| Scoring Offense (348 ranked)                  | 80       | 9     | 73.5  |
| Steals Per Game (348 ranked)                  | 17       | 2     | 11.9  |
| Three Point Attempts Per Game (348 ranked)    | 160      | 7     | 19.8  |
| Three Point Percentage (348 ranked)           | 83       | 5     | 34.2  |
| Three Point Percentage Defense (348 ranked    | ) 74     | 5     | 28.0  |
| Three Pointers Per Game (348 ranked)          | 124      | 6     | 6.8   |
| Turnover Margin (348 ranked)                  | 26       | 3     | 5.35  |
| <u>Turnovers Forced Per Game (348 ranked)</u> | 48       | 4     | 19.59 |
| Turnovers Per Game (348 ranked)               | 74       | 5     | 14.2  |
| Winning Percentage (348 ranked)               | 3        | 2     | 94.1  |
|   | RANKINGS |       |       |
| Individual                                    | NCAAD 1  | CEC   | Value |

| willing r creentage to lo laintear |          |     | J 1.1 |
|------------------------------------|----------|-----|-------|
|                                    | RANKINGS |     |       |
| Individual                         | NCAA D-1 | SEC | Value |
| Jordyn Cambridge                   |          |     |       |
| Assist/Turnover Ratio              | 102      | 9   | 1.89  |
| Assists                            | 34       | 3   | 83    |
| Assists Per Game                   | 50       | 4   | 4.9   |
| Double-Doubles                     | 40       | 10  | 6     |
| Field Goal Attempts                | 92       | 9   | 206   |
| Field Goal Percentage              | 222      | 18  | 41.3  |
| Field Goals Made                   | 145      | 12  | 85    |
| Free Throw Attempts                | 144      | 14  | 67    |
| Free Throw Percentage              | 175      | 8   | 77.6  |
| Free Throws Made                   | 133      | 9   | 52    |
| Minutes Per Game                   | 92       | 2   | 34.02 |
| Points Scored                      | 105      | 11  | 250   |
| Points Per Game                    | 192      | 14  | 14.7  |
| Rebounds                           | 87       | 12  | 124   |
| Rebounds Per Game                  | 173      | 12  | 7.3   |
| Steals                             | 2        | 1   | 72    |
| Steals Per Game                    | 3        | 1   | 4.24  |
| Sacha Washington                   |          |     |       |
| Blocks                             | 36       | 7   | 29    |
| Blocks Per Game                    | 57       | 8   | 1.71  |
| Field Goal Percentage              | 60       | 5   | 53.2  |
| Field Goals Made                   | 100      | 9   | 92    |
| Free Throw Attempts                | 113      | 8   | 72    |
| Points Scored                      | 152      | 15  | 229   |
| Rebounds                           | 50       | 9   | 136   |
| Rebounds Per Game                  | 113      | 11  | 8.0   |
| Steals                             | 71       | 10  | 35    |
| Steals Per Game                    | 128      | 11  | 2.06  |
| Iyana Moore                        |          |     |       |
| Free Throw Percentage              | 167      | 7   | 78.2  |

### 2023-24 SEC PLAYERS OF THE WEEK

| Week  | Player                | Week | Playe |
|-------|-----------------------|------|-------|
| 11-14 | Kamilla Cardoso, SC   |      |       |
| 11-21 | Madison Scott, MISS   | ]    |       |
|       | Raven Johnson, SC     | ]    |       |
| 11-28 | Aneesah Morrow, LSU   |      |       |
| 12-05 | Aiae Petty, UK        |      |       |
| 12-11 | Te-Hina PaoPao, SC    | ]    |       |
| 12-26 | Lauren Park-Lane, MSU | ]    |       |
| 01-02 | Darrione Rogers MSU   |      |       |
| 01-09 | Rickea Jackson, UT    |      |       |
|       | •                     |      |       |

#### 2023-24 SEC FRESHMEN OF THE WEEK

| Week  | Plaver                 | Week | Playe |
|-------|------------------------|------|-------|
| 11-14 | Savannah Scott, AU     |      |       |
| 11-21 | Taliah Scott, ARK      |      |       |
| 11-28 | Essence Cody, ALA      |      |       |
|       | Taliah Scott, ARK      |      |       |
| 12-05 | Taliah Scott, ARK      |      |       |
| 12-11 | Taliah Scott, ARK      |      |       |
| 12-26 | Taliah Scott, ARK      |      |       |
| 01-02 | Khamil Pierre, VU      |      |       |
|       | Quanirah Montague MSU  |      |       |
| 01-09 | Mikaylah Williams, LSU |      |       |
|       |                        |      |       |

### **LEADERS & MISCELLANEOUS STATS**

<u>Leading Scorer - Season</u> Jordyn Cambridge- 14.7 ppg

<u>Leader in FG% - Season</u> Jordyn Oliver - 63.2%

<u>Leader in FT% - Season</u> Iyana Moore - 78.2%

<u>Leader in 3-P FG% - Season</u> Justine Pissott - 36.6%

<u>Leader in 3-P FG-M - Season</u> Jordyn Cambridge - 28 3-Pt FGM

<u>Leading Rebounder - Season</u> <u>Sacha Washington</u> - 8.0 rpg

<u>Leader in Assists - Season</u> Jordyn Cambridge - 4.9 apg

<u>Leader in Blocks - Season</u> Sacha Washington - 1.7 bpg

<u>Leader in Steals - Season</u> Jordyn Cambridge - 4.2 spg

20-Pt Scoring Games Iyana Moore, 4

Jordyn Cambridge, 3 Sacha Washington, 3

30-Pt Scoring Games Iyana Moore, 1 Sacha Washington, 1

Ind. High Points - Game Iyana Moore - 37 pts (Jan. 11, 2024 - at Kentucky) Ind. High Rebounds - Game Sacha Washington - 17 reb (Nov. 12, 2023 - Fairfield)

<u>Ind. High FT-M - Game</u> Sacha Washington - 10 FTM (2x) (Last: Nov. 20, 2023 - Alabama State)

Ind. High 3-Pt FG-M - Game Aga Makurat - 5 3-Pt FGM (Nov. 15, 2023 - Western Kentucky)

Jordyn Cambridge 5 3-Pt FGM (Nov. 25, 2023 - Northern Iowa)

Justine Pissott 5 3-Pt FGM (Dec. 20, 2023 - Dayton)

Ind. High Assists - Game
Jordyn Cambridge - 12 ast
(Jan. 11, 2024 - at Kentucky)

Ind. High Blocks - Game Sacha Washington - 6 blk (Dec. 20, 2023 - Dayton)

<u>Ind. High Steals - Game</u> Sacha Washington - 8 stl (Dec. 3, 2023 - Louisiana Tech)

Jordyn Cambridge - 8 stl (Dec. 31, 2023 - Radford)

Largest Margin of Victory 47 pts - 98-51 Nov. 6, 2023 - vs. Kennesaw State Largest Halftime Lead 37 pts - 66-29

Nov. 6, 2023 - vs. Kennesaw State

Largest Halftime Deficit 9 pts - 35-26 Nov. 29, 2023 - at NC State

Largest Vandy Lead

51 pts - 80-29 Nov. 6, 2023 - vs. Kennesaw State

<u>Largest Vandy Decficit</u> 26 pts - 62-36

Nov. 29, 2023 - at NC State

Longest Scoring Run

Nov. 6, 2023 - vs. Kennesaw State

Longest Opp. Scoring Run 12-0

Nov. 29, 2023 - at NC State

<u>Largest 1st Half Deficit in a Win</u>

7 pts - 18-11 Nov. 6, 2023 - vs. Kennesaw State

7 pts - 28-21 Jan. 5, 2024 - at Mississippi State

Largest 2nd Half Deficit in a Win 12

Nov. 9, 2023 - at UT Martin

### **SCORING HIGH-LOW QUARTERS**

### Most 1st Quarter Points

36 - vs. Alabama State Nov. 20, 2023

#### Most 1st Quarter Points (SEC Games)

23 - at Kentucky Jan. 11, 2024

#### 23 - at Kentucky

Most 2nd Quarter Points 35 - vs. Kennesaw State Nov. 6, 2023

### Most 2nd Quarter Points (SEC Games)

31 - at Kentucky Jan. 11, 2024

### Fewest 1st Quarter Points

6 - at Butler Dec. 7, 2023

#### Fewest 1st Quarter Points (SEC Games)

11 - Florida Jan. 7, 2024

### Fewest 2nd Quarter Points

8 - vs. Alabama State Nov. 20, 2023

#### Fewest 2Q Points (SEC Games)

15 - Florida Jan. 7, 2024

#### **Most 3rd Quarter Points**

30 - at Kentucky Jan. 11, 2024

#### Most 3rd Quarter Points (SEC Games)

30 - at Kentucky Jan. 11, 2024

### Most 4th Quarter Points

26 - vs. NC State Nov. 29, 2023

#### Most 4th Quarter Points (SEC Games)

21 - Florida Jan. 7, 2024

#### **Fewest 3rd Quarter Points**

9 - vs. Dayton Dec. 20, 2023

### Fewest 3rd Quarter Points (SEC Games)

16 - Florida Jan. 7, 2024

#### **Fewest 4th Quarter Points**

13 - vs. Northern Iowa Nov. 25, 2023

#### Fewest 4th Quarter Points (SEC Games)

15 - at Mississippi State Jan. 4, 2024



## **2023-24 OVERALL STATS**

**Game Records** 

| Record         | Overall | Home | Away | Neutral |
|----------------|---------|------|------|---------|
| ALL GAMES      | 16-1    | 10-0 | 4-1  | 2-0     |
| CONFERENCE     | 3-0     | 1-0  | 2-0  | 0-0     |
| NON-CONFERENCE | 13-1    | 9-0  | 2-1  | 2-0     |

**Score by Periods** 

| Team       | 1st | 2nd | 3rd | 4th | ОТ | тот  |
|------------|-----|-----|-----|-----|----|------|
| Vanderbilt | 319 | 311 | 311 | 309 | 0  | 1250 |
| Opponents  | 225 | 213 | 285 | 264 | 0  | 987  |

**Team Box Score** 

| Iea | m Box Score       |       |        |      |          |      |          |       |         |      |     |      |      |      |     |    |     |     |     |     |      |      |
|-----|-------------------|-------|--------|------|----------|------|----------|-------|---------|------|-----|------|------|------|-----|----|-----|-----|-----|-----|------|------|
| No  | Player            |       |        |      | Tota     |      | 3-Poi    | nt    | F-Thro  | w    |     | Rebo | unds | ;    |     |    |     |     |     |     |      |      |
| NO. | Player            | GP-GS | MIN    | AVG  | FG-FGA   | FG%  | 3FG-3FGA | 3FG%  | FT-FTA  | FT%  | OFF | DEF  | TOT  | AVG  | PF  | DQ | Α   | то  | BLK | STL | PTS  | AVG  |
| 3   | CAMBRIDGE, Jordyn | 17-17 | 578:23 | 34.0 | 85-206   | .413 | 28-78    | .359  | 52-67   | .776 | 35  | 89   | 124  | 7.3  | 38  | 1  | 83  | 44  | 4   | 72  | 250  | 14.7 |
| 35  | WASHINGTON, Sacha | 17-17 | 481:57 | 28.4 | 92-173   | .532 | 0-0      | .000  | 45-72   | .625 | 58  | 78   | 136  | 8.0  | 44  | 1  | 28  | 47  | 29  | 35  | 229  | 13.5 |
| 23  | MOORE, Iyana      | 17-17 | 492:59 | 29.0 | 75-180   | .417 | 23-70    | .329  | 43-55   | .782 | 20  | 35   | 55   | 3.2  | 37  | 0  | 42  | 33  | 1   | 24  | 216  | 12.7 |
| 13  | PISSOTT, Justine  | 17-14 | 351:16 | 20.7 | 44-124   | .355 | 26-71    | .366  | 9-13    | .692 | 7   | 28   | 35   | 2.1  | 30  | 0  | 16  | 20  | 7   | 3   | 123  | 7.2  |
| 4   | GREENE, Madison   | 11-0  | 217:11 | 19.7 | 31-73    | .425 | 10-28    | .357  | 4-6     | .667 | 5   | 11   | 16   | 1.5  | 22  | 0  | 13  | 14  | 0   | 15  | 76   | 6.9  |
| 12  | PIERRE, Khamil    | 17-1  | 240:46 | 14.2 | 46-106   | .434 | 0-1      | .000  | 19-30   | .633 | 28  | 36   | 64   | 3.8  | 36  | 1  | 13  | 21  | 8   | 14  | 111  | 6.5  |
| 11  | OLIVER, Jordyn    | 16-16 | 445:18 | 27.8 | 43-68    | .632 | 1-1      | 1.000 | 11-16   | .688 | 33  | 58   | 91   | 5.7  | 15  | 0  | 47  | 27  | 5   | 19  | 98   | 6.1  |
| 24  | MAKURAT, Aga      | 17-3  | 281:19 | 16.5 | 30-81    | .370 | 19-53    | .358  | 8-10    | .800 | 6   | 21   | 27   | 1.6  | 18  | 0  | 14  | 19  | 11  | 7   | 87   | 5.1  |
| 5   | ALLEN, Ryanne     | 15-0  | 114:47 | 7.7  | 12-31    | .387 | 8-23     | .348  | 9-10    | .900 | 6   | 15   | 21   | 1.4  | 8   | 0  | 13  | 3   | 0   | 6   | 41   | 2.7  |
| 14  | MITCHELL, Aiyana  | 9-0   | 28:07  | 3.1  | 3-7      | .429 | 0-0      | .000  | 2-4     | .500 | 3   | 5    | 8    | 0.9  | 4   | 0  | 0   | 2   | 2   | 0   | 8    | 0.9  |
| 21  | LACHANCE, Bella   | 11-0  | 106:33 | 9.7  | 3-9      | .333 | 0-3      | .000  | 3-4     | .750 | 2   | 13   | 15   | 1.4  | 5   | 0  | 12  | 3   | 1   | 7   | 9    | 0.8  |
| 2   | BROWN, Jada       | 9-0   | 61:25  | 6.8  | 1-11     | .091 | 0-8      | .000  | 0-0     | .000 | 1   | 8    | 9    | 1.0  | 5   | 0  | 5   | 4   | 0   | 1   | 2    | 0.2  |
| Tea | am                |       |        |      |          |      |          |       |         |      | 37  | 35   | 72   |      |     |    |     | 5   |     |     |      |      |
| To  | tal               | 17    | 3400   |      | 465-1069 | .435 | 115-336  | .342  | 205-287 | .714 | 241 | 432  | 673  | 39.6 | 262 | 3  | 286 | 242 | 68  | 203 | 1250 | 73.5 |
| Ор  | ponents           | 17    | 3400   |      | 366-960  | .381 | 107-382  | .280  | 148-216 | .685 | 191 | 397  | 588  | 34.6 | 295 | 8  | 206 | 333 | 49  | 128 | 987  | 58.1 |

### **Team Statistics**

|                        | VANDY    | OPP     |
|------------------------|----------|---------|
| Scoring                | 1250     | 987     |
| Points per game        | 73.5     | 58.1    |
| Scoring margin         | +15.5    | -       |
| Field goals-att        | 465-1069 | 366-960 |
| Field goal pct         | .435     | .381    |
| 3 point fg-att         | 115-336  | 107-382 |
| 3-point FG pct         | .342     | .280    |
| 3-pt FG made per game  | 6.8      | 6.3     |
| Free throws-att        | 205-287  | 148-216 |
| Free throw pct         | .714     | .685    |
| F-Throws made per game | 12.1     | 8.7     |
| Rebounds               | 673      | 588     |
| Rebounds per game      | 39.6     | 34.6    |
| Rebounding margin      | +5.0     | -       |
| Assists                | 286      | 206     |
| Assists per game       | 16.8     | 12.1    |
| Turnovers              | 242      | 333     |
| Turnovers per game     | 14.2     | 19.6    |
| Turnover margin        | +5.4     | -       |
| Assist/turnover ratio  | 1.2      | 0.6     |
| Steals                 | 203      | 128     |
| Steals per game        | 11.9     | 7.5     |
| Blocks                 | 68       | 49      |
| Blocks per game        | 4.0      | 2.9     |
| Winning streak         | 9        | -       |
| Home win streak        | 10       | -       |
| Attendance             | 22556    | 15960   |
| Home games-Avg/Game    | 10-2256  | 5-3192  |
| Neutral site-Avg/Game  | -        | 2-232   |

### **Team Results**

| Date       | Opponent           | Score | Att.  |      |
|------------|--------------------|-------|-------|------|
| 11/06/2023 | Kennesaw St.       | W     | 98-51 | 2943 |
| 11/09/2023 | at UT Martin       | W     | 70-68 | 1987 |
| 11/12/2023 | Fairfield          | W     | 73-70 | 1886 |
| 11/15/2023 | Western Ky.        | W     | 77-74 | 1642 |
| 11/20/2023 | Alabama St.        | W     | 88-42 | 1612 |
| 11/24/2023 | vs Iowa St.        | W     | 68-53 | 235  |
| 11/25/2023 | vs UNI             | W     | 68-64 | 228  |
| 11/29/2023 | at NC State        | L     | 62-70 | 5500 |
| 12/03/2023 | Louisiana Tech     | W     | 71-63 | 1829 |
| 12/07/2023 | at Butler          | W     | 51-39 | 873  |
| 12/17/2023 | Lipscomb           | W     | 72-50 | 2258 |
| 12/20/2023 | Dayton             | W     | 70-53 | 1855 |
| 12/29/2023 | FDU                | W     | 73-41 | 1960 |
| 12/31/2023 | Radford            | W     | 80-53 | 1834 |
| 01/04/2024 | at Mississippi St. | W     | 71-66 | 4261 |
| 01/07/2024 | Florida            | W     | 63-57 | 4737 |
| 01/11/2024 | at Kentucky        | W     | 95-73 | 3339 |



# **2023-24 SEC STATS**

**Game Records** 

| came necesas   |         |      |      |         |
|----------------|---------|------|------|---------|
| Record         | Overall | Home | Away | Neutral |
| ALL GAMES      | 3-0     | 1-0  | 2-0  | 0-0     |
| CONFERENCE     | 3-0     | 1-0  | 2-0  | 0-0     |
| NON-CONFERENCE | 0-0     | 0-0  | 0-0  | 0-0     |

Score by Periods

| Team       | 1st | 2nd | 3rd | 4th | ОТ | тот |
|------------|-----|-----|-----|-----|----|-----|
| Vanderbilt | 52  | 54  | 66  | 57  | 0  | 229 |
| Opponents  | 46  | 47  | 55  | 48  | 0  | 196 |

### **Team Box Score**

|      | lii box score     | 1     |        |      |        |       |          |      |        |       |     |     |      |      |    |    |    |    |     |     |     |      |
|------|-------------------|-------|--------|------|--------|-------|----------|------|--------|-------|-----|-----|------|------|----|----|----|----|-----|-----|-----|------|
| No   | Player            |       |        |      | Tota   | al    | 3-Poir   | nt   | F-Th   | row   |     | Reb | ound | S    |    |    |    |    |     |     |     |      |
| IVO. | riayei            | GP-GS | MIN    | AVG  | FG-FGA | FG%   | 3FG-3FGA | 3FG% | FT-FTA | FT%   | OFF | DEF | TOT  | AVG  | PF | DQ | Α  | TO | BLK | STL | PTS | AVG  |
| 23   | MOORE, Iyana      | 3-3   | 115:40 | 38.6 | 30-45  | .667  | 9-16     | .563 | 17-17  | 1.000 | 2   | 10  | 12   | 4.0  | 6  | 0  | 9  | 8  | 0   | 7   | 86  | 28.7 |
| 3    | CAMBRIDGE, Jordyn | 3-3   | 95:58  | 32.0 | 15-35  | .429  | 4-11     | .364 | 9-11   | .818  | 1   | 15  | 16   | 5.3  | 10 | 1  | 19 | 14 | 1   | 8   | 43  | 14.3 |
| 35   | WASHINGTON, Sacha | 3-3   | 82:26  | 27.5 | 9-27   | .333  | 0-0      | .000 | 7-9    | .778  | 6   | 10  | 16   | 5.3  | 11 | 1  | 5  | 8  | 5   | 4   | 25  | 8.3  |
| 12   | PIERRE, Khamil    | 3-0   | 48:26  | 16.1 | 9-20   | .450  | 0-1      | .000 | 4-6    | .667  | 3   | 9   | 12   | 4.0  | 5  | 0  | 4  | 5  | 1   | 3   | 22  | 7.3  |
| 13   | PISSOTT, Justine  | 3-3   | 78:10  | 26.1 | 8-19   | .421  | 4-12     | .333 | 0-0    | .000  | 0   | 10  | 10   | 3.3  | 5  | 0  | 3  | 8  | 1   | 1   | 20  | 6.7  |
| 11   | OLIVER, Jordyn    | 3-3   | 102:07 | 34.0 | 6-9    | .667  | 0-0      | .000 | 3-4    | .750  | 8   | 11  | 19   | 6.3  | 3  | 0  | 6  | 10 | 1   | 7   | 15  | 5.0  |
| 14   | MITCHELL, Aiyana  | 1-0   | 01:15  | 1.3  | 1-1    | 1.000 | 0-0      | .000 | 1-2    | .500  | 1   | 0   | 1    | 1.0  | 0  | 0  | 0  | 0  | 1   | 0   | 3   | 3.0  |
| 24   | MAKURAT, Aga      | 3-0   | 43:05  | 14.4 | 3-11   | .273  | 2-9      | .222 | 0-0    | .000  | 1   | 3   | 4    | 1.3  | 2  | 0  | 4  | 4  | 3   | 2   | 8   | 2.7  |
| 21   | LACHANCE, Bella   | 3-0   | 23:59  | 8.0  | 1-1    | 1.000 | 0-0      | .000 | 2-2    | 1.000 | 0   | 5   | 5    | 1.7  | 2  | 0  | 2  | 0  | 0   | 0   | 4   | 1.3  |
| 5    | ALLEN, Ryanne     | 3-0   | 07:39  | 2.5  | 1-2    | .500  | 1-2      | .500 | 0-0    | .000  | 0   | 2   | 2    | 0.7  | 0  | 0  | 0  | 0  | 0   | 0   | 3   | 1.0  |
| 2    | BROWN, Jada       | 1-0   | 01:15  | 1.3  | 0-1    | .000  | 0-0      | .000 | 0-0    | .000  | 0   | 0   | 0    | 0.0  | 0  | 0  | 0  | 0  | 0   | 0   | 0   | 0.0  |
| Tea  | im                |       |        |      |        |       |          |      |        |       | 10  | 6   | 16   |      |    |    |    | 1  |     |     |     |      |
| Tot  | :al               | 3     | 600    |      | 83-171 | .485  | 20-51    | .392 | 43-51  | .843  | 32  | 81  | 113  | 37.7 | 44 | 2  | 52 | 58 | 13  | 32  | 229 | 76.3 |
| Op   | ponents           | 3     | 600    |      | 75-184 | .408  | 14-55    | .255 | 32-44  | .727  | 35  | 59  | 94   | 31.3 | 51 | 2  | 33 | 52 | 13  | 37  | 196 | 65.3 |

### **Team Statistics**

|                        | VANDY  | OPF    |
|------------------------|--------|--------|
| Scoring                | 229    | 196    |
| Points per game        | 76.3   | 65.3   |
| Scoring margin         | +11.0  | -      |
| Field goals-att        | 83-171 | 75-184 |
| Field goal pct         | .485   | .408   |
| 3 point fg-att         | 20-51  | 14-55  |
| 3-point FG pct         | .392   | .255   |
| 3-pt FG made per game  | 6.7    | 4.7    |
| Free throws-att        | 43-51  | 32-44  |
| Free throw pct         | .843   | .727   |
| F-Throws made per game | 14.3   | 10.7   |
| Rebounds               | 113    | 94     |
| Rebounds per game      | 37.7   | 31.3   |
| Rebounding margin      | +6.3   | -      |
| Assists                | 52     | 33     |
| Assists per game       | 17.3   | 11.0   |
| Turnovers              | 58     | 52     |
| Turnovers per game     | 19.3   | 17.3   |
| Turnover margin        | -2.0   | -      |
| Assist/turnover ratio  | 0.9    | 0.6    |
| Steals                 | 32     | 37     |
| Steals per game        | 10.7   | 12.3   |
| Blocks                 | 13     | 13     |
| Blocks per game        | 4.3    | 4.3    |
| Winning streak         | 3      | -      |
| Home win streak        | 1      | -      |
| Attendance             | 4737   | 7600   |
| Home games-Avg/Game    | 1-4737 | 2-3800 |
| Neutral site-Avg/Game  | -      | 0-0    |

### **Team Results**

| 4261 |
|------|
|      |
| 4737 |
| 3339 |
|      |



## 2023-24 GAME LEADERS

| OPPONENT             | DATE     | SCORE | W/L | POINTS                | REBOUNDS                    | ASSISTS                         | STEALS               | BLOCKS                 |
|----------------------|----------|-------|-----|-----------------------|-----------------------------|---------------------------------|----------------------|------------------------|
| Kennesaw State       | 11-06-23 | 98-51 | W   | Washington (16)       | Allen/Pierre/Washington (6) | Cambridge (7)                   | Cambridge (5)        | Makurat/Pierre (2)     |
| at UT Martin         | 11-09-23 | 70-68 | W   | Washington (18)       | Cambridge (12)              | Cambridge (6)                   | Cambridge (4)        | Pissott/Washington (2) |
| Fairfield            | 11-12-23 | 73-70 | W   | Moore (25)            | Washington (17)             | Washington (7)                  | Cambridge (5)        | N/A                    |
| Western Kentucky     | 11-15-23 | 77-74 | W   | Makurat (18)          | Cambridge (13)              | Cambridge (8)                   | Washington (5)       | Washington (4)         |
| Alabama State        | 11-20-23 | 88-42 | W   | Washington (24)       | Washington (7)              | Cambridge (7)                   | Cambridge (5)        | Pierre (2)             |
| vs. Iowa State       | 11-24-23 | 68-53 | W   | Moore (21)            | Cambridge (11)              | Cambridge/Moore/Oliver (3)      | Washington (3)       | Oliver/Washington (1)  |
| vs. Northern Iowa    | 11-25-23 | 68-64 | W   | Cambridge (28)        | Oliver (11)                 | Oliver (6)                      | Cambridge (7)        | 4 Tied w/ 1            |
| at NC State          | 11-29-23 | 70-62 | L   | Cambridge (15)        | Oliver (8)                  | Greene (4)                      | Cambridge (5)        | Washington (5)         |
| Louisiana Tech       | 12-03-23 | 71-63 | W   | Washington (33)       | Cambridge (10)              | Oliver (6)                      | Washington (8)       | Washington (2)         |
| at Butler            | 12-07-23 | 51-39 | W   | Cambridge (12)        | Washington (9)              | Moore/Oliver (4)                | Cambridge (4)        | Oliver/Washington (1)  |
| Lipscomb             | 12-17-23 | 72-50 | W   | Cambridge (23)        | Cambridge (14)              | Cambridge (5)                   | Cambridge (4)        | 4 Tied w/ (1)          |
| Dayton               | 12-20-23 | 70-53 | W   | Cambridge (22)        | Washington (15)             | Cambridge/Oliver/Washington (3) | ) Cambridge (5)      | Washington (6)         |
| FDU                  | 12-29-23 | 73-41 | W   | Moore/Washington (14) | Pierre/Washington (7)       | Cambridge (6)                   | Cambridge/Oliver (3) | Pissott (1)            |
| Radford              | 12-31-23 | 80-53 | W   | Cambridge (18)        | Washington (9)              | Cambridge (5)                   | Cambridge (8)        | Makurat (2)            |
| at Mississippi State | 01-04-24 | 71-66 | W   | Moore (29)            | Oliver (9)                  | Cambridge (4)                   | Oliver (4)           | Washington (3)         |
| Florida              | 01-07-24 | 63-57 | W   | Cambridge (24)        | Cambridge (8)               | Cambridge (3)                   | 4 Tied/ 3            | Makurat (3)            |
| at Kentucky          | 01/11/24 | 95-73 | W   | Moore (37)            | Pierre/Washington (6)       | Cambridge (12)                  | Cambridge/Moore (3)  | 5 Tied w/ 1            |

| POINTS     |         | REBOUNDS   |         | ASSISTS    |           | STEALS     |           | BLOCKS     |          |
|------------|---------|------------|---------|------------|-----------|------------|-----------|------------|----------|
| Cambridge  | 7 (6-1) | Washington | 8 (8-0) | Cambridge  | 12 (12-0) | Cambridge  | 13 (12-1) | Washington | 10 (9-1) |
| Washington | 5 (5-0) | Cambridge  | 6 (3-0) | Oliver     | 5 (5-0)   | Washington | 3 (3-0)   | Makurat    | 5 (5-0)  |
| Moore      | 5 (5-0) | Oliver     | 3 (3-1) | Washington | 2 (2-0)   | Oliver     | 3 (3-0)   | Pierre     | 4 (4-0)  |
| Makurat    | 1 (1-0) | Pierre     | 3 (3-0) | Moore      | 2 (2-0)   | Moore      | 1 (1-0)   | Oliver     | 3 (3-0)  |
|            |         | Allen      | 1 (1-0) | Greene     | 1 (0-1)   | Pierre     | 1 (1-0)   | Pissott    | 3 (3-0)  |
|            |         |            |         |            |           | Greene     | 1 (0-1)   | Cambridge  | 3 (3-0)  |
|            |         |            |         |            |           |            |           | Mitchell   | 2 (2-0)  |

### 2023-24 GAME HIGHS & LOWS

|                  |    | HIGHS                       |
|------------------|----|-----------------------------|
| Points           | 98 | Kennesaw State (11/06/23)   |
| FG Made          | 38 | at Kentucky (01/11/24)      |
| FG Attempts      | 71 | Lipscomb (12/17/23)         |
| 3-Pt FG Made     | 10 | Kennesaw State (11/06/23)   |
|                  |    | Radford (12/31/23)          |
| 3-PT FG Attempts | 28 | vs. Iowa State (11/24/23)   |
| FT Made          | 26 | Kennesaw State (11/06/23)   |
| FT Attempts      | 33 | Fairfield (11/12/23)        |
| Rebounds         | 50 | Western Kentucky (11/15/23) |
| Assists          | 29 | at Kentucky (01/11/24)      |
| Steals           | 17 | Radford (12/31/23)          |
| Blocks           | 9  | Kennesaw State (11/06/23)   |
| Turnovers        | 25 | Florida (01/07/24)          |
| Fouls            | 23 | at NC State (11/29/23)      |

|                  |    | LOWS                     |
|------------------|----|--------------------------|
| Points           | 51 | at Butler (12/07/23)     |
| FG Made          | 18 | Florida (01/07/24)       |
| FG Attempts      | 51 | Florida (01/07/24)       |
| 3-Pt FG Made     | 0  | at Butler (12/07/23)     |
| 3-PT FG Attempts | 9  | at Butler (12/07/23)     |
|                  |    | <u>Dayton (12/20/23)</u> |
| FT Made          | 4  | Radford (12/31/23)       |
| FT Attempts      | 5  | at NC State (11/29/23)   |
|                  |    | Radford (12/31/23)       |
| Rebounds         | 32 | Alabama State (11/20/23) |
| Assists          | 8  | Florida (01/07/24)       |
| Steals           | 8  | Lipscomb (12/17/23)      |
|                  |    | at Kentucky (01/11/24)   |
| Blocks           | 0  | Fairfield (11/12/23)     |
| Turnovers        | 7  | Lipscomb (12/17/23)      |
| Fouls            | 10 | Lipscomb (12/17/23)      |
|                  |    |                          |



### **GAME COMPARISONS**

| Opponent             | 1st   | 2nd           | 3rd           | 4th           | Final | Mar | Total FG                     | FG Pct    | 3-Pointers         | 3FG Pct   | Free Throws                | FT Pct            | Rbds          | Mar | Ast          | TOver         | Block       | Steal | Fouls |
|----------------------|-------|---------------|---------------|---------------|-------|-----|------------------------------|-----------|--------------------|-----------|----------------------------|-------------------|---------------|-----|--------------|---------------|-------------|-------|-------|
| Kennesaw State       | 31-8  | <b>35</b> -21 | 17-8          | 15-14         | 98-51 | +47 | <b>31</b> -66/ <b>21</b> -63 | .470/.333 | <b>10</b> -24/6-12 | .417/.250 | <b>26</b> -31/6- <b>12</b> | .839/.500         | 39/42         | -3  | <b>22</b> /8 | 9/24          | 6/3         | 12/3  | 15/26 |
| at UT Martin         | 13-18 | 13- <b>12</b> | <b>24</b> -25 | 20-13         | 70-68 | +2  | 28- <b>69</b> /28-58         | .406/.483 | 7-21/11-28         | .333/.393 | 7-12/1-4                   | .583/. <b>250</b> | 45/30         | +15 | 19/22        | 12/14         | 7/3         | 9/6   | 11/15 |
| Fairfield            | 22-17 | 16-13         | 21-15         | 14-25         | 73-70 | +3  | 23-59/26- <b>52</b>          | .390/.500 | 5-20/10-31         | .250/.323 | 22-33/8-10                 | .667/.800         | 37/31         | +6  | 14/19        | 13/26         | 0/2         | 15/4  | 16/24 |
| Western Kentucky     | 18-16 | 13- <b>12</b> | 23-25         | <b>23</b> -21 | 77-74 | +3  | 25-66/26-57                  | .379/.456 | 9-25/12-32         | .360/.375 | 18-29/ <b>10-12</b>        | .621/.833         | <b>50</b> /29 | +21 | 17/14        | <b>19</b> /18 | 5/ <b>5</b> | 12/8  | 15/22 |
| Alabama State        | 36-10 | 8-8           | 20-16         | 24-8          | 88-42 | +46 | 35-59/13-51                  | .593/.255 | 7-17/5-11          | .412/.455 | 11-17/11-20                | .647/.550         | 32/38         | -6  | 24/8         | 16/25         | 3/3         | 15/10 | 19-19 |
| vs. Iowa State       | 11-12 | 17-4          | 15-24         | 25-13         | 68-53 | +15 | 23-61/22-58                  | .377/.379 | 7-28/4-21          | .250/.190 | 15-16/5-10                 | .938/.500         | 37/38         | -1  | 13/19        | 8/16          | 10/3        | 2/2   | 16/15 |
| vs. Northern Iowa    | 17-12 | 21-11         | 17-19         | 13-22         | 68-64 | +4  | 28-64/22-53                  | .438/.415 | 7-17/7-28          | .412/.250 | 5-13/13-16                 | .385/.813         | 39/34         | +5  | 15/13        | 10/17         | 4/2         | 12/5  | 20/15 |
| at NC State          | 11-13 | 15-22         | 10-19         | 26-16         | 70-62 | -8  | 23-67/23-59                  | .343/.390 | 7-21/6-18          | .333/.333 | 9-10/18-30                 | .900/.600         | 35/50         | -15 | 11/11        | 13/15         | 7/7         | 12/6  | 23/15 |
| Louisiana Tech       | 19-16 | 11-10         | 24-15         | 17-22         | 71-63 | +8  | 29-65/24-49                  | .446/.490 | 5-22/4-16          | .227/.250 | 8-14/11-14                 | .571/.786         | 34/31         | +3  | 22/14        | 15/24         | 2/4         | 15/10 | 16/13 |
| at Butler            | 6-7   | 14-4          | 15-18         | 16-10         | 51-39 | +12 | 22-64/14-44                  | .344/.318 | 0-9/7-25           | .000/.280 | 7-12/4-4                   | .538/1.000        | 41/31         | +10 | 12/9         | 12/24         | 2/1         | 12/10 | 12/17 |
| Lipscomb             | 15-10 | 24-11         | 13-17         | 20-12         | 72-50 | +22 | 30-71/19/64                  | .423/.297 | 5-16/6-28          | .313/.214 | 7-11/6-9                   | .636/.667         | 47/42         | +5  | 10/19        | 7/12          | 4/1         | 8/4   | 10/13 |
| Dayton               | 17-17 | 25-9          | 15-9          | 19-12         | 70-53 | +17 | 26-54/19-61                  | .481/.311 | 9-16/7-23          | .563/.304 | 9-16/8-10                  | .563/.800         | 41/30         | +11 | 16/10        | 20/19         | 8/1         | 10/9  | 15/13 |
| FDU                  | 23-9  | 28-11         | 12-7          | 10-14         | 73-41 | +32 | 26-61/15-51                  | .426/.294 | 7-25/7-35          | .280/.200 | 14-17/4-7                  | .824/.571         | 45/30         | +15 | 16/8         | 17/22         | 1/1         | 11/7  | 17/23 |
| Radford              | 28-14 | 17-18         | 25-7          | 10-14         | 80-53 | +27 | 33-72/19=56                  | .458/.339 | 10-24/4-19         | .417/.211 | 4-5/11-14                  | .800/.786         | 38/38         |     | 22/8         | 13/24         | 4/1         | 17/6  | 15/12 |
| at Mississippi State | 18-14 | 18-19         | 20-17         | 15-16         | 71-66 | +5  | 27-55/25-58                  | .491/.431 | 7-20/6-20          | .350/.300 | 10-10/10-12                | 1.000/.833        | 35/28         | +7  | 15/14        | 20/14         | 3/6         | 9/13  | 15/14 |
| Florida              | 11-19 | 15-7          | 16-19         | 21-12         | 63-57 | +6  | 18-51/23-59                  | .353/.390 | 4-13/3-16          | .308/.188 | 23-30/8-10                 | .767/.800         | 39/34         | +5  | 8/8          | 25/24         | 4/5         | 15/17 | 14/23 |
| at Kentucky          | 23-13 | 21-21         | 30-19         | 21-20         | 95-73 | +23 | 38-65/27-67                  | .585/.403 | 9-18/5-19          | .500/.263 | 10-11/14-22                | .909/.636         | 39/32         | +7  | 29/11        | 13/14         | 5/3         | 8/7   | 15/14 |

### **GAME-BY-GAME STATS**

|                    |            |       |   | Total    |      | 3-Pointe |      | Free th | rows  |     | Rebo | unds |      |     |     |     |     |     |      |      |
|--------------------|------------|-------|---|----------|------|----------|------|---------|-------|-----|------|------|------|-----|-----|-----|-----|-----|------|------|
| Opponent           | Date       | Score |   | FG-FGA   | PCT  | 3FG-3FGA | PCT  | FT-FTA  | PCT   | OFF | DEF  | TOT  | AVG  | PF  | Α   | TO  | BLK | STL | PTS  | AVG  |
| Kennesaw St.       | 11/06/2023 | 98-51 | W | 31-66    | .470 | 10-24    | .417 | 26-31   | .839  | 13  | 26   | 39   | 39.0 | 15  | 22  | 9   | 6   | 12  | 98   | 98.0 |
| at UT Martin       | 11/09/2023 | 70-68 | W | 28-69    | .406 | 7-21     | .333 | 7-12    | .583  | 22  | 23   | 45   | 42.0 | 11  | 19  | 12  | 7   | 9   | 70   | 84.0 |
| Fairfield          | 11/12/2023 | 73-70 | W | 23-59    | .390 | 5-20     | .250 | 22-33   | .667  | 17  | 20   | 37   | 40.3 | 16  | 14  | 13  | 0   | 15  | 73   | 80.3 |
| Western Ky.        | 11/15/2023 | 77-74 | W | 25-66    | .379 | 9-25     | .360 | 18-29   | .621  | 23  | 27   | 50   | 42.8 | 15  | 17  | 19  | 5   | 12  | 77   | 79.5 |
| Alabama St.        | 11/20/2023 | 88-42 | W | 35-59    | .593 | 7-17     | .412 | 11-17   | .647  | 8   | 24   | 32   | 40.6 | 19  | 25  | 16  | 3   | 16  | 88   | 81.2 |
| vs Iowa St.        | 11/24/2023 | 68-53 | W | 23-61    | .377 | 7-28     | .250 | 15-16   | .938  | 9   | 28   | 37   | 40.0 | 16  | 13  | 8   | 2   | 10  | 68   | 79.0 |
| vs UNI             | 11/25/2023 | 68-64 | W | 28-64    | .438 | 7-17     | .412 | 5-13    | .385  | 12  | 27   | 39   | 39.9 | 20  | 15  | 10  | 4   | 12  | 68   | 77.4 |
| at NC State        | 11/29/2023 | 62-70 | L | 23-67    | .343 | 7-21     | .333 | 9-10    | .900  | 12  | 23   | 35   | 39.3 | 23  | 11  | 13  | 7   | 12  | 62   | 75.5 |
| Louisiana Tech     | 12/03/2023 | 71-63 | W | 29-65    | .446 | 5-22     | .227 | 8-14    | .571  | 16  | 18   | 34   | 38.7 | 16  | 22  | 15  | 2   | 15  | 71   | 75.0 |
| at Butler          | 12/07/2023 | 51-39 | W | 22-64    | .344 | 0-9      | .000 | 7-12    | .583  | 21  | 20   | 41   | 38.9 | 12  | 12  | 12  | 2   | 12  | 51   | 72.6 |
| Lipscomb           | 12/17/2023 | 72-50 | W | 30-71    | .423 | 5-16     | .313 | 7-11    | .636  | 15  | 32   | 47   | 39.6 | 10  | 10  | 7   | 4   | 8   | 72   | 72.5 |
| Dayton             | 12/20/2023 | 70-53 | W | 26-54    | .481 | 9-16     | .563 | 9-16    | .563  | 13  | 28   | 41   | 39.8 | 13  | 16  | 20  | 8   | 10  | 70   | 72.3 |
| FDU                | 12/29/2023 | 73-41 | W | 26-61    | .426 | 7-25     | .280 | 14-17   | .824  | 17  | 28   | 45   | 40.2 | 17  | 16  | 17  | 1   | 11  | 73   | 72.4 |
| Radford            | 12/31/2023 | 80-53 | W | 33-72    | .458 | 10-24    | .417 | 4-5     | .800  | 11  | 27   | 38   | 40.0 | 15  | 22  | 13  | 4   | 17  | 80   | 72.9 |
| at Mississippi St. | 01/04/2024 | 71-66 | W | 27-55    | .491 | 7-20     | .350 | 10-10   | 1.000 | 9   | 26   | 35   | 39.7 | 15  | 15  | 20  | 3   | 9   | 71   | 72.8 |
| Florida            | 01/07/2024 | 63-57 | W | 18-51    | .353 | 4-13     | .308 | 23-30   | .767  | 11  | 28   | 39   | 39.6 | 14  | 8   | 25  | 5   | 15  | 63   | 72.2 |
| at Kentucky        | 01/11/2024 | 95-73 | W | 38-65    | .585 | 9-18     | .500 | 10-11   | .909  | 12  | 27   | 39   | 39.6 | 15  | 29  | 13  | 5   | 8   | 95   | 73.5 |
| Total              |            | 1250  |   | 465-1069 | .435 | 115-336  | .342 | 205-287 | .714  | 241 | 432  | 673  | 39.6 | 262 | 286 | 242 | 68  | 203 | 1250 | 73.5 |
| Opponents          |            | 987   |   | 366-960  | .381 | 107-382  | .280 | 148-216 | .685  | 191 | 397  | 588  | 34.6 | 295 | 206 | 333 | 49  | 128 | 987  | 58.1 |

### POINTS-REBOUNDS-ASSISTS

| 0                  | D-t-       | C     |   | 2          | 3          | 4           | 5          | 11         | 12         | 13         | 14         | 21        | 23         | 24         |
|--------------------|------------|-------|---|------------|------------|-------------|------------|------------|------------|------------|------------|-----------|------------|------------|
| Opponent           | Date       | Score |   | BROWN,JADA | CAMBRIDGE, | GREENE, MAD | ALLEN,RYAN | OLIVER,JOR | PIERRE,KHA | PISSOTT,JU | MITCHELL,A | LACHANCE, | MOORE,IYAN | MAKURAT,AG |
| Kennesaw St.       | 11/06/2023 | 98-51 | W | 0-1-1      | 11-4-7     | 9-2-0       | 9-6-4      | 8-4-2      | 14-6-0     | 12-1-0     | 0-0-0      | 0-0-2     | 11-2-3     | 8-2-3      |
| at UT Martin       | 11/09/2023 | 70-68 | W | 0-0-0      | 16-12-6    | 11-2-0      | 0-0-1      | 4-7-5      | 3-4-0      | 6-0-4      | DNP        | DNP       | 12-2-2     | 0-1-0      |
| Fairfield          | 11/12/2023 | 73-70 | W | DNP        | 12-7-1     | 7-2-0       | 1-0-4      | 4-3-0      | 1-1-0      | 0-0-1      | DNP        | DNP       | 25-6-1     | 3-0-0      |
| Western Ky.        | 11/15/2023 | 77-74 | W | 0-0-0      | 11-13-8    | 3-1-0       | 0-0-0      | 15-10-2    | 0-2-0      | 9-2-0      | 0-0-0      | 0-2-0     | 5-2-3      | 18-2-2     |
| Alabama St.        | 11/20/2023 | 88-42 | W | 0-0-2      | 13-3-7     | 0-0-2       | 2-2-1      | 3-6-3      | 8-5-3      | 16-1-0     | 2-4-0      | 0-0-0     | 9-2-5      | 11-0-1     |
| vs Iowa St.        | 11/24/2023 | 68-53 | W | DNP        | 12-11-3    | 5-0-1       | 2-1-0      | 2-8-3      | 2-0-1      | 9-0-1      | DNP        | DNP       | 21-5-3     | 9-3-1      |
| vs UNI             | 11/25/2023 | 68-64 | W | DNP        | 28-6-3     | 5-2-2       | DNP        | 8-11-6     | 8-2-0      | 8-6-1      | DNP        | 0-0-0     | 5-4-0      | 2-3-1      |
| at NC State        | 11/29/2023 | 62-70 | L | DNP        | 15-3-3     | 5-4-4       | 3-0-0      | 9-8-1      | 8-2-0      | 1-2-0      | 0-0-0      | DNP       | 2-3-2      | 5-1-0      |
| Louisiana Tech     | 12/03/2023 | 71-63 | W | DNP        | 7-10-5     | 17-1-2      | 0-0-1      | 4-4-6      | 0-3-1      | 5-2-3      | DNP        | DNP       | 0-1-2      | 5-4-1      |
| at Butler          | 12/07/2023 | 51-39 | W | DNP        | 12-8-2     | 10-2-2      | DNP        | 6-4-4      | 6-7-0      | 0-0-0      | DNP        | DNP       | 8-6-4      | 2-1-0      |
| Lipscomb           | 12/17/2023 | 72-50 | W | 0-0-0      | 23-14-5    | 4-0-0       | 5-2-0      | 2-2-2      | 14-7-0     | 5-2-0      | 2-0-0      | 0-1-2     | 6-1-0      | 2-3-0      |
| Dayton             | 12/20/2023 | 70-53 | W | 0-0-0      | 22-10-3    | DNP         | 0-1-0      | 11-3-3     | 4-1-1      | 17-6-1     | 0-0-0      | 1-1-2     | 2-2-2      | 2-0-1      |
| FDU                | 12/29/2023 | 73-41 | W | 0-4-2      | 7-4-6      | DNP         | 8-5-1      | 7-2-4      | 12-7-0     | 5-1-1      | 0-3-0      | 0-2-0     | 14-3-2     | 6-1-0      |
| Radford            | 12/31/2023 | 80-53 | W | 2-4-0      | 18-3-5     | DNP         | 8-2-1      | DNP        | 9-5-3      | 10-2-1     | 1-0-0      | 4-4-4     | 10-4-4     | 6-2-0      |
| at Mississippi St. | 01/04/2024 | 71-66 | W | DNP        | 7-3-4      | DNP         | 3-2-0      | 6-9-3      | 2-1-0      | 9-1-0      | DNP        | 4-3-2     | 29-5-2     | 2-2-1      |
| Florida            | 01/07/2024 | 63-57 | W | DNP        | 24-8-3     | DNP         | 0-0-0      | 5-5-1      | 4-5-2      | 2-5-1      | DNP        | 0-0-0     | 20-3-0     | 0-1-0      |
| at Kentucky        | 01/11/2024 | 95-73 | W | 0-0-0      | 12-5-12    | DNP         | 0-0-0      | 4-5-2      | 16-6-2     | 9-4-2      | 3-1-0      | 0-2-0     | 37-4-7     | 6-1-3      |



### LAST TIME VANDY BASKETBALL...

| SCORING  |  |
|--|--|
| Less than 40 points  | 31, at East Tennessee St., Johnson City, Tenn., 12/01/22   |
| 40-49 points   | 43, vs. South Carolina in Nashville, 01/14/21  |
| 90-99 points   | 95, vs. Kentucky in Lexington, Ky., 01/11/24   |
| 100+ points (regulation)   | 106, at Tennessee State in Nashville, 11/25/19   |
| 100+ points  | 106, at Tennessee State in Nashville, 11/25/19   |
| p  |  |
| OPPONENT SCORING   |  |
| Less than 40 points  | 39, Butler in Indianapolis, 12/07/23   |
| 40-49 points   | 41, Fairleigh Dickinson in Nashville, 12/29/23   |
| 90-99 points   | 96, South Carolina in Nashville, 01/19/23  |
| 100+ points (regulation)   | 106, South Carolina in Nashville, 01/14/21   |
| 100+ points  | 106, South Carolina in Nashville, 01/14/21   |
| FIELD GOAL PERCENTAGE  |  |
| 20.0%29.9% shooting  | 27.9% (19-68), at Florida in Gainesville, Fla., 01/22/23   |
| .30.0%39.9% shooting   | 35.4% (18-51), Florida in Nashville, 01/09/24  |
| .30.0%39.9% shooting and w   |  |
| .50.0%59.9% shooting and w   | 58.5% (38-65) vs. Kentucky in Lexington, Ky., 01/11/24   |
| .60.0% shooting or higher  | 69.2% (36-52) vs. Air Force in Nashville, 11/30/15   |
|  | · · · · · · · · · · · · · · · · · · ·  |
| OPPONENT FIELD GOAL P  |  |
|  | 29.4% (15-51), Fairleigh Dickinson in Nashville, 12/29/23  |
|  | on 27.4% (17-62), East Tennessee St. in Johnson City, TN, 12/01/22   |
| .30.0%39.9% shooting   | 39.0% (23-59), Florida in Nashville, 01/07/24  |
| .30.0%39.9% shooting and w   | . , , , , , , , , , , , , , , , , , , ,  |
| .50.0%59.9% shooting   | 50.0% (26-52) Fairfield in Nashville, 11/12/23   |
| .60.0% shooting or higher  | 66.7% (28-42) Georgia in Nashville, 02/05/23   |
| FREE THROW PERCENTAG   | E  |
| Less than 50.0%  | 38.5% (5-13) vs. Northern Iowa in Las Vegas, 11/25/23  |
| 90.0%-99.9%  | 90.9% (10-11) vs. Kentucky in Lexington, Ky., 01/11/24   |
| 1.000%   | 5-5, vs. South Carolina in Columbia, S.C., 1/28/19   |
| 1.000% with 10 or more make  |  |
| OPPONENT FREE THROW  | PERCENTAGE   |
| OPPONENT FREE THROW<br>Less than 50.0%<br>90.0%-99.9%  | PERCENTAGE  25.0% (1-4) UT Martin in Martin, Tenn., 11/09/23 91.3% (21-23) at Kansas in Lawrence, Kan., 12/05/21   |
| Less than 50.0%  | 25.0% (1-4) UT Martin in Martin, Tenn., 11/09/23<br>91.3% (21-23) at Kansas in Lawrence, Kan., 12/05/21  |
| Less than 50.0%<br>90.0%-99.9%   | 25.0% (1-4) UT Martin in Martin, Tenn., 11/09/23<br>91.3% (21-23) at Kansas in Lawrence, Kan., 12/05/21<br>4-4, Butler in Indianapolis, 12/07/23   |
| Less than 50.0%<br>90.0%-99.9%<br>1.000%<br>1.000% with 10 or more make  | 25.0% (1-4) UT Martin in Martin, Tenn., 11/09/23<br>91.3% (21-23) at Kansas in Lawrence, Kan., 12/05/21<br>4-4, Butler in Indianapolis, 12/07/23   |
| Less than 50.0%<br>90.0%-99.9%<br>1.000%<br>1.000% with 10 or more make<br>BASKETS MADE  | 25.0% (1-4) UT Martin in Martin, Tenn., 11/09/23<br>91.3% (21-23) at Kansas in Lawrence, Kan., 12/05/21<br>4-4, Butler in Indianapolis, 12/07/23<br>s 12-12, Texas A&M in College Station, Texas, 02/10/22   |
| Less than 50.0%<br>90.0%-99.9%<br>1.000%<br>1.000% with 10 or more make<br>BASKETS MADE<br>40+ field goals made  | 25.0% (1-4) UT Martin in Martin, Tenn., 11/09/23 91.3% (21-23) at Kansas in Lawrence, Kan., 12/05/21 4-4, Butler in Indianapolis, 12/07/23 s 12-12, Texas A&M in College Station, Texas, 02/10/22 46, at Tennessee State in Nashville, 11/25/19  |
| Less than 50.0% 90.0%-99.9% 1.000% 1.000% with 10 or more make  BASKETS MADE 40+ field goals made 10-14 3-point field goals made   | 25.0% (1-4) UT Martin in Martin, Tenn., 11/09/23 91.3% (21-23) at Kansas in Lawrence, Kan., 12/05/21 4-4, Butler in Indianapolis, 12/07/23 s 12-12, Texas A&M in College Station, Texas, 02/10/22 46, at Tennessee State in Nashville, 11/25/19 10, vs. Radford in Nashville, 12/31/23   |
| Less than 50.0% 90.0%-99.9% 1.000% 1.000% with 10 or more make  BASKETS MADE 40+ field goals made 10-14 3-point field goals made 15+ 3-point field goals made  | 25.0% (1-4) UT Martin in Martin, Tenn., 11/09/23 91.3% (21-23) at Kansas in Lawrence, Kan., 12/05/21 4-4, Butler in Indianapolis, 12/07/23 s 12-12, Texas A&M in College Station, Texas, 02/10/22 46, at Tennessee State in Nashville, 11/25/19 10, vs. Radford in Nashville, 12/31/23 17, Alabama State in Nashville, 12/28/21  |
| Less than 50.0% 90.0%-99.9% 1.000% 1.000% with 10 or more make  BASKETS MADE 40+ field goals made 10-14 3-point field goals made 15+ 3-point field goals made Did not make a 3-pointer   | 25.0% (1-4) UT Martin in Martin, Tenn., 11/09/23 91.3% (21-23) at Kansas in Lawrence, Kan., 12/05/21 4-4, Butler in Indianapolis, 12/07/23 s 12-12, Texas A&M in College Station, Texas, 02/10/22  46, at Tennessee State in Nashville, 11/25/19 10, vs. Radford in Nashville, 12/31/23 17, Alabama State in Nashville, 12/28/21 0-9, at Butler in Indianapolis, 12/07/23  |
| Less than 50.0% 90.0%-99.9% 1.000% 1.000% with 10 or more make  BASKETS MADE 40+ field goals made 10-14 3-point field goals made 15+ 3-point field goals made Did not make a 3-pointer  Made 20+ free throws   | 25.0% (1-4) UT Martin in Martin, Tenn., 11/09/23 91.3% (21-23) at Kansas in Lawrence, Kan., 12/05/21 4-4, Butler in Indianapolis, 12/07/23 s 12-12, Texas A&M in College Station, Texas, 02/10/22  46, at Tennessee State in Nashville, 11/25/19 10, vs. Radford in Nashville, 12/31/23 17, Alabama State in Nashville, 12/28/21 0-9, at Butler in Indianapolis, 12/07/23 23, vs. Florida in Nashville, 01/07/24   |
| Less than 50.0% 90.0%-99.9% 1.000% 1.000% with 10 or more make  BASKETS MADE 40+ field goals made 10-14 3-point field goals made 15+ 3-point field goals made Did not make a 3-pointer Made 20+ free throws Made less than five free throw   | 25.0% (1-4) UT Martin in Martin, Tenn., 11/09/23 91.3% (21-23) at Kansas in Lawrence, Kan., 12/05/21 4-4, Butler in Indianapolis, 12/07/23 s 12-12, Texas A&M in College Station, Texas, 02/10/22  46, at Tennessee State in Nashville, 11/25/19 10, vs. Radford in Nashville, 12/31/23 17, Alabama State in Nashville, 12/28/21 0-9, at Butler in Indianapolis, 12/07/23 23, vs. Florida in Nashville, 01/07/24   |
| Less than 50.0% 90.0%-99.9% 1.000% 1.000% with 10 or more make  BASKETS MADE 40+ field goals made 10-14 3-point field goals made 15+ 3-point field goals made Did not make a 3-pointer Made 20+ free throws Made less than five free throw Made 5-10 free throws   | 25.0% (1-4) UT Martin in Martin, Tenn., 11/09/23 91.3% (21-23) at Kansas in Lawrence, Kan., 12/05/21 4-4, Butler in Indianapolis, 12/07/23 s 12-12, Texas A&M in College Station, Texas, 02/10/22  46, at Tennessee State in Nashville, 11/25/19 10, vs. Radford in Nashville, 12/31/23 17, Alabama State in Nashville, 12/28/21 0-9, at Butler in Indianapolis, 12/07/23 23, vs. Florida in Nashville, 01/07/24 4, vs. Radford in Nashville, 12/31/23 10, Kentucky in Lexington, Ky., 01/11/24  |
| Less than 50.0% 90.0%-99.9% 1.000% 1.000% with 10 or more make  BASKETS MADE 40+ field goals made 10-14 3-point field goals made 15+ 3-point field goals made Did not make a 3-pointer Made 20+ free throws Made less than five free throw Made 5-10 free throws  OPPONENT BASKETS MAD   | 25.0% (1-4) UT Martin in Martin, Tenn., 11/09/23 91.3% (21-23) at Kansas in Lawrence, Kan., 12/05/21 4-4, Butler in Indianapolis, 12/07/23 s 12-12, Texas A&M in College Station, Texas, 02/10/22  46, at Tennessee State in Nashville, 11/25/19 10, vs. Radford in Nashville, 12/31/23 17, Alabama State in Nashville, 12/28/21 0-9, at Butler in Indianapolis, 12/07/23 23, vs. Florida in Nashville, 01/07/24 4, vs. Radford in Nashville, 12/31/23 10, Kentucky in Lexington, Ky., 01/11/24  |
| Less than 50.0% 90.0%-99.9% 1.000% 1.000% with 10 or more make BASKETS MADE 40+ field goals made 10-14 3-point field goals made 15+ 3-point field goals made Did not make a 3-pointer Made 20+ free throws Made less than five free throw Made 5-10 free throws OPPONENT BASKETS MAD 40+ field goals made  | 25.0% (1-4) UT Martin in Martin, Tenn., 11/09/23 91.3% (21-23) at Kansas in Lawrence, Kan., 12/05/21 4-4, Butler in Indianapolis, 12/07/23 s 12-12, Texas A&M in College Station, Texas, 02/10/22  46, at Tennessee State in Nashville, 11/25/19 10, vs. Radford in Nashville, 12/31/23 17, Alabama State in Nashville, 12/28/21 0-9, at Butler in Indianapolis, 12/07/23 23, vs. Florida in Nashville, 01/07/24 4, vs. Radford in Nashville, 12/31/23 10, Kentucky in Lexington, Ky., 01/11/24 DE   |
| Less than 50.0% 90.0%-99.9% 1.000% 1.000% with 10 or more make BASKETS MADE 40+ field goals made 10-14 3-point field goals made Did not make a 3-pointer Made 20+ free throws Made less than five free throw Made 5-10 free throws OPPONENT BASKETS MADE 40+ field goals made 10-14 3-point field goals made   | 25.0% (1-4) UT Martin in Martin, Tenn., 11/09/23 91.3% (21-23) at Kansas in Lawrence, Kan., 12/05/21 4-4, Butler in Indianapolis, 12/07/23 s 12-12, Texas A&M in College Station, Texas, 02/10/22  46, at Tennessee State in Nashville, 11/25/19 10, vs. Radford in Nashville, 12/31/23 17, Alabama State in Nashville, 12/28/21 0-9, at Butler in Indianapolis, 12/07/23 23, vs. Florida in Nashville, 01/07/24 4, vs. Radford in Nashville, 12/31/23 10, Kentucky in Lexington, Ky., 01/11/24 DE 42, South Carolina in Nashville, 01/14/21 12, vs. Western Ky. in Nashville, 11/16/23  |
| Less than 50.0% 90.0%-99.9% 1.000% 1.000% with 10 or more make  BASKETS MADE 40+ field goals made 10-14 3-point field goals made 15+ 3-point field goals made Did not make a 3-pointer Made 20+ free throws Made less than five free throw Made 5-10 free throws  OPPONENT BASKETS MAD 40+ field goals made 10-14 3-point field goals made 15+ 3-point field goals made  | 25.0% (1-4) UT Martin in Martin, Tenn., 11/09/23 91.3% (21-23) at Kansas in Lawrence, Kan., 12/05/21 4-4, Butler in Indianapolis, 12/07/23 s 12-12, Texas A&M in College Station, Texas, 02/10/22  46, at Tennessee State in Nashville, 11/25/19 10, vs. Radford in Nashville, 12/31/23 17, Alabama State in Nashville, 12/28/21 0-9, at Butler in Indianapolis, 12/07/23 23, vs. Florida in Nashville, 01/07/24 4, vs. Radford in Nashville, 12/31/23 10, Kentucky in Lexington, Ky., 01/11/24 DE 42, South Carolina in Nashville, 01/14/21 12, vs. Western Ky. in Nashville, 11/16/23 16, Alabama in Tuscaloosa, Ala., 02/16/23  |
| Less than 50.0% 90.0%-99.9% 1.000% 1.000% with 10 or more make BASKETS MADE 40+ field goals made 10-14 3-point field goals made 15+ 3-point field goals made Did not make a 3-pointer Made 20+ free throws Made less than five free throw Made 5-10 free throws  OPPONENT BASKETS MAD 40+ field goals made 10-14 3-point field goals made 15+ 3-point field goals made 15+ 3-point field goals made Did not make a 3-pointer   | 25.0% (1-4) UT Martin in Martin, Tenn., 11/09/23 91.3% (21-23) at Kansas in Lawrence, Kan., 12/05/21 4-4, Butler in Indianapolis, 12/07/23 s 12-12, Texas A&M in College Station, Texas, 02/10/22  46, at Tennessee State in Nashville, 11/25/19 10, vs. Radford in Nashville, 12/31/23 17, Alabama State in Nashville, 12/28/21 0-9, at Butler in Indianapolis, 12/07/23 23, vs. Florida in Nashville, 01/07/24 4, vs. Radford in Nashville, 12/31/23 10, Kentucky in Lexington, Ky., 01/11/24  DE 42, South Carolina in Nashville, 01/14/21 12, vs. Western Ky. in Nashville, 11/16/23 16, Alabama in Tuscaloosa, Ala., 02/16/23 0-8, Ole Miss in Nashville, 02/20/22  |
| Less than 50.0% 90.0%-99.9% 1.000% 1.000% with 10 or more make BASKETS MADE 40+ field goals made 10-14 3-point field goals made 15+ 3-point field goals made Did not make a 3-pointer Made 20+ free throws Made less than five free throw Made 5-10 free throws  OPPONENT BASKETS MAD 40+ field goals made 10-14 3-point field goals made 15+ 3-point field goals made 15+ 3-point field goals made Did not make a 3-pointer Made 20+ free throws  | 25.0% (1-4) UT Martin in Martin, Tenn., 11/09/23 91.3% (21-23) at Kansas in Lawrence, Kan., 12/05/21 4-4, Butler in Indianapolis, 12/07/23 s 12-12, Texas A&M in College Station, Texas, 02/10/22  46, at Tennessee State in Nashville, 11/25/19 10, vs. Radford in Nashville, 12/31/23 17, Alabama State in Nashville, 12/28/21 0-9, at Butler in Indianapolis, 12/07/23 23, vs. Florida in Nashville, 01/07/24 4, vs. Radford in Nashville, 01/07/24 10, Kentucky in Lexington, Ky., 01/11/24  DE  42, South Carolina in Nashville, 01/14/21 12, vs. Western Ky. in Nashville, 11/16/23 16, Alabama in Tuscaloosa, Ala., 02/16/23 0-8, Ole Miss in Nashville, 02/20/22 25, Arkansas in Fayetteville, Ark., 01/16/23  |
| Less than 50.0% 90.0%-99.9% 1.000% 1.000% with 10 or more make  BASKETS MADE 40+ field goals made 10-14 3-point field goals made Did not make a 3-pointer Made 20+ free throws Made less than five free throw Made 5-10 free throws  OPPONENT BASKETS MAD 40+ field goals made 10-14 3-point field goals made 10-14 3-point field goals made 10-14 3-point field goals made Did not make a 3-pointer Made 20+ free throws Made less than five free throws Made less than five free throws  | 25.0% (1-4) UT Martin in Martin, Tenn., 11/09/23 91.3% (21-23) at Kansas in Lawrence, Kan., 12/05/21 4-4, Butler in Indianapolis, 12/07/23 s 12-12, Texas A&M in College Station, Texas, 02/10/22  46, at Tennessee State in Nashville, 11/25/19 10, vs. Radford in Nashville, 12/31/23 17, Alabama State in Nashville, 12/28/21 0-9, at Butler in Indianapolis, 12/07/23 23, vs. Florida in Nashville, 01/07/24 4, vs. Radford in Nashville, 12/31/23 10, Kentucky in Lexington, Ky., 01/11/24  DE  42, South Carolina in Nashville, 01/14/21 21, vs. Western Ky. in Nashville, 11/16/23 16, Alabama in Tuscaloosa, Ala., 02/16/23 0-8, Ole Miss in Nashville, 02/20/22 25, Arkansas in Fayetteville, Ark., 01/16/23 4, Butler in Indianapolis, 12/07/23  |
| Less than 50.0% 90.0%-99.9% 1.000% 1.000% with 10 or more make  BASKETS MADE 40+ field goals made 10-14 3-point field goals made Did not make a 3-pointer Made 20+ free throws Made less than five free throw Made 5-10 free throws  OPPONENT BASKETS MAD 40+ field goals made 10-14 3-point field goals made 15+ 3-point field goals made 15+ 3-point field goals made 10-14 3-point field goals made Did not make a 3-pointer Made 20+ free throws   | 25.0% (1-4) UT Martin in Martin, Tenn., 11/09/23 91.3% (21-23) at Kansas in Lawrence, Kan., 12/05/21 4-4, Butler in Indianapolis, 12/07/23 s 12-12, Texas A&M in College Station, Texas, 02/10/22  46, at Tennessee State in Nashville, 11/25/19 10, vs. Radford in Nashville, 12/31/23 17, Alabama State in Nashville, 12/28/21 0-9, at Butler in Indianapolis, 12/07/23 23, vs. Florida in Nashville, 01/07/24 4, vs. Radford in Nashville, 01/07/24 10, Kentucky in Lexington, Ky., 01/11/24  DE  42, South Carolina in Nashville, 01/14/21 12, vs. Western Ky. in Nashville, 11/16/23 16, Alabama in Tuscaloosa, Ala., 02/16/23 0-8, Ole Miss in Nashville, 02/20/22 25, Arkansas in Fayetteville, Ark., 01/16/23  |
| Less than 50.0% 90.0%-99.9% 1.000% 1.000% with 10 or more make  BASKETS MADE 40+ field goals made 10-14 3-point field goals made Did not make a 3-pointer Made 20+ free throws Made less than five free throw Made 5-10 free throws  OPPONENT BASKETS MAD 40+ field goals made 10-14 3-point field goals made 10-14 3-point field goals made 10-14 3-point field goals made 15+3-point field goals made Did not make a 3-pointer Made 20+ free throws Made less than five free throw Made 5-10 free throws   | 25.0% (1-4) UT Martin in Martin, Tenn., 11/09/23 91.3% (21-23) at Kansas in Lawrence, Kan., 12/05/21 4-4, Butler in Indianapolis, 12/07/23 s 12-12, Texas A&M in College Station, Texas, 02/10/22  46, at Tennessee State in Nashville, 11/25/19 10, vs. Radford in Nashville, 12/31/23 17, Alabama State in Nashville, 12/28/21 0-9, at Butler in Indianapolis, 12/07/23 23, vs. Florida in Nashville, 01/07/24 4, vs. Radford in Nashville, 12/31/23 10, Kentucky in Lexington, Ky., 01/11/24  DE  42, South Carolina in Nashville, 01/14/21 21, vs. Western Ky. in Nashville, 11/16/23 16, Alabama in Tuscaloosa, Ala., 02/16/23 0-8, Ole Miss in Nashville, 02/20/22 25, Arkansas in Fayetteville, Ark., 01/16/23 4, Butler in Indianapolis, 12/07/23  |
| Less than 50.0% 90.0%-99.9% 1.000% 1.000% with 10 or more make  BASKETS MADE 40+ field goals made 10-14 3-point field goals made Did not make a 3-pointer Made 20+ free throws Made less than five free throw Made 5-10 free throws  OPPONENT BASKETS MAD 40+ field goals made 10-14 3-point field goals made 10-14 3-point field goals made 10-14 3-point field goals made 15+3-point field goals made Did not make a 3-pointer Made 20+ free throws Made less than five free throw Made 5-10 free throws   | 25.0% (1-4) UT Martin in Martin, Tenn., 11/09/23 91.3% (21-23) at Kansas in Lawrence, Kan., 12/05/21 4-4, Butler in Indianapolis, 12/07/23 s 12-12, Texas A&M in College Station, Texas, 02/10/22 46, at Tennessee State in Nashville, 11/25/19 10, vs. Radford in Nashville, 12/31/23 17, Alabama State in Nashville, 12/28/21 0-9, at Butler in Indianapolis, 12/07/23 23, vs. Florida in Nashville, 01/07/24 4, vs. Radford in Nashville, 12/31/23 10, Kentucky in Lexington, Ky., 01/11/24 DE 42, South Carolina in Nashville, 01/14/21 12, vs. Western Ky. in Nashville, 11/16/23 16, Alabama in Tuscaloosa, Ala., 02/16/23 0-8, Ole Miss in Nashville, 02/20/22 25, Arkansas in Fayetteville, Ark., 01/16/23 4, Butler in Indianapolis, 12/07/24   |
| Less than 50.0% 90.0%-99.9% 1.000% 1.000% with 10 or more make  BASKETS MADE 40+ field goals made 10-14 3-point field goals made 15+ 3-point field goals made Did not make a 3-pointer Made 20+ free throws Made less than five free throw Made 5-10 free throws  OPPONENT BASKETS MAD 40+ field goals made 10-14 3-point field goals made 15+ 3-point field goals made 10-14 3-point field goals made 10-14 3-point field goals made 15+ 3-point field goals made 5+ 3-point field goals made Did not make a 3-pointer Made 20+ free throws Made less than five free throw Made 5-10 free throws  REBOUNDS 10-20 rebounds   | 25.0% (1-4) UT Martin in Martin, Tenn., 11/09/23 91.3% (21-23) at Kansas in Lawrence, Kan., 12/05/21 4-4, Butler in Indianapolis, 12/07/23 s 12-12, Texas A&M in College Station, Texas, 02/10/22 46, at Tennessee State in Nashville, 11/25/19 10, vs. Radford in Nashville, 12/31/23 17, Alabama State in Nashville, 12/28/21 0-9, at Butler in Indianapolis, 12/07/23 23, vs. Florida in Nashville, 01/07/24 4, vs. Radford in Nashville, 12/31/23 10, Kentucky in Lexington, Ky., 01/11/24 DE 42, South Carolina in Nashville, 01/14/21 12, vs. Western Ky. in Nashville, 01/14/21 16, Alabama in Tuscaloosa, Ala., 02/16/23 0-8, Ole Miss in Nashville, 02/20/22 25, Arkansas in Fayetteville, Ark., 01/16/23 4, Butler in Indianapolis, 12/07/23 8, Florida in Nashville, 01/07/24   |
| Less than 50.0% 90.0%-99.9% 1.000% 1.000% with 10 or more make  BASKETS MADE 40+ field goals made 10-14 3-point field goals made 15+ 3-point field goals made Did not make a 3-pointer Made 20+ free throws Made less than five free throw Made 5-10 free throws  OPPONENT BASKETS MAD 40+ field goals made 10-14 3-point field goals made 15+ 3-point field goals made 15+ 3-point field goals made Did not make a 3-pointer Made 20+ free throws Made less than five free throws Made 15+ 3-point field goals made Did not make a 3-pointer Made 20+ free throws Made 15-10 free throws Made 15-10 free throws Made 5-10 free throws  REBOUNDS 10-20 rebounds 50+ rebounds   | 25.0% (1-4) UT Martin in Martin, Tenn., 11/09/23 91.3% (21-23) at Kansas in Lawrence, Kan., 12/05/21 4-4, Butler in Indianapolis, 12/07/23 s 12-12, Texas A&M in College Station, Texas, 02/10/22 46, at Tennessee State in Nashville, 11/25/19 10, vs. Radford in Nashville, 12/31/23 17, Alabama State in Nashville, 12/28/21 0-9, at Butler in Indianapolis, 12/07/23 23, vs. Florida in Nashville, 01/07/24 4, vs. Radford in Nashville, 12/31/23 10, Kentucky in Lexington, Ky., 01/11/24 DE 42, South Carolina in Nashville, 01/14/21 12, vs. Western Ky. in Nashville, 11/16/23 16, Alabama in Tuscaloosa, Ala., 02/16/23 0-8, Ole Miss in Nashville, 02/20/22 25, Arkansas in Fayetteville, Ark., 01/16/23 4, Butler in Indianapolis, 12/07/24   |
| Less than 50.0% 90.0%-99.9% 1.000% 1.000% with 10 or more make  BASKETS MADE 40+ field goals made 10-14 3-point field goals made 15+ 3-point field goals made Did not make a 3-pointer Made 20+ free throws Made less than five free throws  OPPONENT BASKETS MADE 40+ field goals made 10-14 3-point field goals made 15+ 3-point field goals made 15+ 3-point field goals made Did not make a 3-pointer Made 20+ free throws Made less than five free throw Made 5-10 free throws  REBOUNDS 10-20 rebounds 50+ rebounds  | 25.0% (1-4) UT Martin in Martin, Tenn., 11/09/23 91.3% (21-23) at Kansas in Lawrence, Kan., 12/05/21 4-4, Butler in Indianapolis, 12/07/23 s 12-12, Texas A&M in College Station, Texas, 02/10/22 46, at Tennessee State in Nashville, 11/25/19 10, vs. Radford in Nashville, 12/31/23 17, Alabama State in Nashville, 12/28/21 0-9, at Butler in Indianapolis, 12/07/23 23, vs. Florida in Nashville, 01/07/24 4, vs. Radford in Nashville, 12/31/23 10, Kentucky in Lexington, Ky., 01/11/24 DE 42, South Carolina in Nashville, 01/14/21 12, vs. Western Ky. in Nashville, 01/14/21 16, Alabama in Tuscaloosa, Ala., 02/16/23 0-8, Ole Miss in Nashville, 02/20/22 25, Arkansas in Fayetteville, Ark., 01/16/23 4, Butler in Indianapolis, 12/07/23 8, Florida in Nashville, 01/07/24   |
| Less than 50.0% 90.0%-99.9% 1.000% 1.000% with 10 or more make  BASKETS MADE 40+ field goals made 10-14 3-point field goals made 15+ 3-point field goals made Did not make a 3-pointer Made 20+ free throws Made less than five free throws  OPPONENT BASKETS MADE 40+ field goals made 10-14 3-point field goals made 15+ 3-point field goals made Did not make a 3-pointer Made 20+ free throws Made less than five free throw Made 5-10 free throws Made 15+ 3-point field goals made Did not make a 3-pointer Made 20+ free throws Made 15+ 10 free throws   | 25.0% (1-4) UT Martin in Martin, Tenn., 11/09/23 91.3% (21-23) at Kansas in Lawrence, Kan., 12/05/21 4-4, Butler in Indianapolis, 12/07/23 s 12-12, Texas A&M in College Station, Texas, 02/10/22  46, at Tennessee State in Nashville, 11/25/19 10, vs. Radford in Nashville, 12/31/23 17, Alabama State in Nashville, 12/28/21 0-9, at Butler in Indianapolis, 12/07/23 23, vs. Florida in Nashville, 01/07/24 4, vs. Radford in Nashville, 01/07/24 4, vs. Radford in Nashville, 01/11/24 DE  42, South Carolina in Nashville, 01/14/21 21, vs. Western Ky. in Nashville, 11/16/23 16, Alabama in Tuscaloosa, Ala., 02/16/23 0-8, Ole Miss in Nashville, 02/20/22 25, Arkansas in Fayetteville, Ark., 01/16/23 4, Butler in Indianapolis, 12/07/23 8, Florida in Nashville, 01/07/24  20, vs. Georgia in Nashville, 02/05/23 53, Alabama State in Nashville, 11/15/23 |
| Less than 50.0% 90.0%-99.9% 1.000% 1.000% with 10 or more make  BASKETS MADE 40+ field goals made 10-14 3-point field goals made 15+ 3-point field goals made Did not make a 3-pointer Made 20+ free throws Made less than five free throw Made 5-10 free throws  OPPONENT BASKETS MAD 40+ field goals made 10-14 3-point field goals made 15+ 3-point field goals made 10-14 3-point field goals made 10-14 3-point field goals made 15+ 3-point field goals made 5+ 3-point field goals made Did not make a 3-pointer Made 20+ free throws Made less than five free throw Made 5-10 free throws  REBOUNDS 10-20 rebounds 50+ rebounds  | 25.0% (1-4) UT Martin in Martin, Tenn., 11/09/23 91.3% (21-23) at Kansas in Lawrence, Kan., 12/05/21 4-4, Butler in Indianapolis, 12/07/23 s 12-12, Texas A&M in College Station, Texas, 02/10/22 46, at Tennessee State in Nashville, 11/25/19 10, vs. Radford in Nashville, 12/31/23 17, Alabama State in Nashville, 12/28/21 0-9, at Butler in Indianapolis, 12/07/23 23, vs. Florida in Nashville, 01/07/24 4, vs. Radford in Nashville, 12/31/23 10, Kentucky in Lexington, Ky., 01/11/24 DE 42, South Carolina in Nashville, 01/14/21 12, vs. Western Ky. in Nashville, 01/14/21 16, Alabama in Tuscaloosa, Ala., 02/16/23 0-8, Ole Miss in Nashville, 02/20/22 25, Arkansas in Fayetteville, Ark., 01/16/23 4, Butler in Indianapolis, 12/07/23 8, Florida in Nashville, 01/07/24   |
| Less than 50.0% 90.0%-99.9% 1.000% 1.000% with 10 or more make  BASKETS MADE 40+ field goals made 10-14 3-point field goals made 15+ 3-point field goals made Did not make a 3-pointer Made 20+ free throws  Made less than five free throws  OPPONENT BASKETS MADE 40+ field goals made 10-14 3-point field goals made 15+ 3-point field goals made Did not make a 3-pointer Made 20+ free throws  Made less than five free throw Made 5-10 free throws  Made 10-14 3-point field goals made Did not make a 3-pointer Made 20+ free throws  Made 10-14 3-point field goals made Did not make a 3-pointer Made 20+ free throws  Made 10-14 3-point field goals made Did not make a 3-pointer Made 20+ free throws  Made 10-14 3-point field goals made Did not make a 3-pointer Made 20+ free throws  Made 10-14 3-point field goals made Did not make a 3-pointer Made 20+ free throws  Made 10-14 3-point field goals made Did not make a 3-pointer Made 20+ free throws  Made 10-14 3-point field goals made Did not make a 3-pointer Made 20+ free throws  Made 10-14 3-point field goals made Did not make a 3-pointer Made 20+ free throws  Made 10-14 3-point field goals made Did not make a 3-pointer Made 20+ free throws  Made 10-14 3-point field goals made Did not make a 3-pointer Made 20+ free throws  Made 20+ free throws  Made 10-14 3-point field goals made Did not make a 3-pointer Made 20+ free throws  Made 10-14 3-point field goals made Did not make a 3-pointer Made 20+ free throws  Made 20+ free throws | 25.0% (1-4) UT Martin in Martin, Tenn., 11/09/23 91.3% (21-23) at Kansas in Lawrence, Kan., 12/05/21 4-4, Butler in Indianapolis, 12/07/23 s 12-12, Texas A&M in College Station, Texas, 02/10/22  46, at Tennessee State in Nashville, 11/25/19 10, vs. Radford in Nashville, 12/31/23 17, Alabama State in Nashville, 12/28/21 0-9, at Butler in Indianapolis, 12/07/23 23, vs. Florida in Nashville, 01/07/24 4, vs. Radford in Nashville, 01/11/24  DE  42, South Carolina in Nashville, 01/14/21 12, vs. Western Ky. in Nashville, 11/16/23 16, Alabama in Tuscaloosa, Ala., 02/16/23 0-8, Ole Miss in Nashville, 02/20/22 25, Arkansas in Fayetteville, Ark., 01/16/23 4, Butler in Indianapolis, 12/07/23 8, Florida in Nashville, 01/07/24  20, vs. Georgia in Nashville, 02/05/23 53, Alabama State in Nashville, 11/15/23                                      |

| ODDONENT CTEAL C            |  |
|-----------------------------|--|
| OPPONENT STEALS             | 4 Linearush in Nashaille 40/17/00                          |
| 0-5 steals                  | 4, Lipscomb in Nashville, 12/17/23                         |
| 15-19 steals                | 17, Florida in Nashville, 01/07/24                         |
| 20+ steals                  | 22, UCLA in Boston, Mass., 11/26/95                        |
| ASSISTS                     |  |
| 0-9 assists                 | 8, Florida in Nashville, 01/07/24                          |
| 15-19 assists               | 16, vs. Fairleigh Dickinson in Nashville, 12/29/23         |
| 20-25 assists               | 22, vs. Radford in Nashville, 12/31/23                     |
| 25-30 assists               | 29, vs. Kentucky in Lexington, Ky., 01/11/24               |
| 25-30 0331313               | 25, vs. Rentucky III Lexington, ky., 01/11/24              |
| OPPONENT ASSISTS            |  |
| 0-9 assists                 | 8, at Florida in Nashville, 01/07/24                       |
| 15-19 assists               | 19, Iowa State in Las Vegas, 11/24/23                      |
| 20-25 assists               | 22, UT Martin in Martin, Tenn., 11/09/23                   |
|                             |  |
| TURNOVERS<br>5-10 turnovers | 7, vs. Lipscomb in Nashville, 12/17/23                     |
|                             | 27, vs. Auburn in Nashville, 01/30/22                      |
| 25-30 turnovers             | ,                    |
| More than 35 turnovers      | 37, UCLA in Boston, Mass., 11/26/95                        |
| OPPONENT TURNOVER           | S  |
| 5-10 turnovers              | 8, Texas A&M in College Station, Texas, 02/10/22           |
| 25-30 turnovers             | 24, Radford in Nashville, 12/31/23                         |
| 25 50 tarriovers            | 24, Radioid III Nasiiville, 12/31/23                       |
| BLOCKED SHOTS               |  |
| 0 Blocks                    | vs. Fairfield in Nashville, 11/12/23                       |
| 5-9 blocked shots           | 5, vs. Kentucky in Lexington, Ky., 01/11/24                |
|                             |  |
| OPPONENT BLOCKED S          |  |
| 5-9 blocked shots           | 6, Mississippi St. in Starkville, Miss., 01/04/24          |
| 10+ blocked shots           | 14, South Carolina in Nashville, 01/19/23                  |
| MARGIN OF VICTORY           |  |
| 1 point                     | vs. Lipscomb (72-71) in Nashville, 12/18/22                |
| 2 points                    | vs. UT Martin (70-68) in Martin, Tenn., 11/09/23           |
| 20-30 points                | 22, vs. Kentucky in Lexington, Ky., 01/11/24               |
| Back-to-back 20+ points     | 32, vs. Fairleigh Dickinson (73-41) in Nashville, 12/29/23 |
| Dack-to-back 20+ points     | 27, vs. Radford (80-53) in Nashville, 12/31/23             |
| 20. 20 points               | 32, vs. Fairleigh Dickinson (73-41) in Nashville, 12/29/23 |
| 30-39 points                |  |
| 40-49 points                | 46, vs. Alabama State in Nashville, 11/20/23               |
| 50+ points                  | 52, vs. Alabama State (94-42) in Nashville, 12/28/21       |
| Single-overtime win         | vs. Lipscomb (72-71) in Nashville, 12/18/22                |
| Double-overtime win         | at Florida (106-98) in Gainesville, Fla., 02/06/11         |
| Triple-overtime win         | NEVER OCCURRED   |
| OPPONENT MARGIN OF          | VICTORY  |
| 1 point                     | vs. Florida (53-52) in Greenville, S.C., 03/03/22          |
| 2 points                    | at Auburn (78-76) in Auburn, Ala., 02/26/23                |
| 20-30 points                | 27, at Tennessee (86-59) in Knoxville, Tenn., 02/12/23     |
| Back-to-back 20+ points     | 25, at LSU (88-63) in Baton Rouge, La., 01/01/23           |
| back to back 201 points     | 21, at Ole Miss (74-53) in Oxford, Miss., 01/05/23         |
| 30-39 points                | 37, Alabama (98-61) in Tuscaloosa, Ala., 01/26/20          |
|                             |  |
| 40-49 points                | 48, South Carolina (96-48) in Nashville, Tenn., 01/19/23   |
| 50+ points                  | 55, at South Carolina in Columbia, S.C., 01/24/22          |
| Single-overtime win         | Alabama (77-71) in Nashville, 02/06/22                     |
| Double-overtime win         | Auburn (96-93) in Auburn, Ala., 01/20/90                   |
| Triple-overtime win         | NEVER OCCURRED   |
|                             |  |
|                             |  |
|                             |  |
|                             |  |
|                             |  |
|                             |  |

MAKING FEWED THAN FIVE 3-DT FG



### LAST TIME...

A DORE SCORED 30-OR-MORE POINTS

Jan. 11, 2024 - Iyana Moore - 37 Pts - at Kentucky

AN OPP. SCORED 30-OR-MORE POINTS
Feb. 9, 2023 - Makayla Daniels, Arkansas - 31 pts

A DORE COLLECTED 15-OR-MORE REBOUNDS Nov. 12, 2023 - Sacha Washington - 17 Reb vs. Fairfield

AN OPP. COLLECTED 15-OR-MORE REBOUNDS Jan. 11, 2024 - Ajae Petty, Kentucky - 21 Reb

A DORE COLLECTED 10-OR-MORE ASSISTS

Jan. 11, 2024 - Jordyn Cambridge - 12 Stl - at Kentucky

AN OPP. COLLECTED 10-OR-MORE ASSISTS Jan. 1, 2023 - Alexis Morris, at LSU - 12 Ast

A DORE HAD FIVE-OR-MORE STEALS

Dec. 31, 2023 - Jordyn Cambridge - 8 Stl vs. Radford

AN OPP. HAD FIVE-OR-MORE STEALS

Jan. 7, 2024 - Leilani Correa/Jeriah Warren, Florida - 5 Stl

A DORE HAD FIVE-OR-MORE BLOCKS
Dec. 20, 2023 - Sacha Washington - 6 BLK vs. Dayton

AN OPP. HAD FIVE-OR-MORE BLOCKS

A DORE MADE 10-OR-MORE FIELD GOALS

Dec. 3, 2023 - Sacha Washington - 15 FGM vs. La Tech

AN OPP. MADE 10-OR-MORE FIELD GOALS Feb. 9, 2023 - Makayla Daniels, Arkansas - 11 FGM

A DORE ATTEMPTED 20-OR-MORE FIELD GOALS
Jan. 19, 2023 - Marnelle Garraud - 21 FGA vs. South Carolina

AN OPP. ATTEMPTED 20-OR-MORE FIELD GOALS Jan. 11, 2024 - Ajae Petty - 21 FGA - Kentucky

A DORE MADE 10-OR-MORE FREE THROWS Nov. 12, 2023 - Sacha Washington - 10 FTM vs. Fairfield

AN OPP. MADE 10-OR-MORE FREE THROWS Feb. 5, 2023 - Diamond Battles, Georgia - 10 FTM

A DORE MADE FIVE-OR-MORE 3-PT FG
Dec. 20, 2023 - Justine Pissott - 5 3PT FGM vs. Dayton

AN OPP. MADE FIVE-OR-MORE 3-PT FG Dec. 20, 2023 - Ivy Wolf, Dayton - 5 3PT FGM

VANDY HAD 5-OR-MORE PLAYERS IN DOUBLE FIGURES Nov. 6, 2023 - 5 Players, vs. Kennesaw State

AN OPP. HAD 5-OR-MORE PLAYERS IN DOUBLE FIGURES Nov. 6, 2023 - 5 Players, vs. Kennesaw St. in Nashville

VANDY PLAYER HAD A DOUBLE-DOUBLE
Dec. 20, 2023 - vs. Dayton
Jordyn Cambridge (22 pts, 10 reb)
Sacha Washington (11 pts, 15 reb)

AN OPP. HAD A DOUBLE-DOUBLE

Jan. 11, 2024 - Ajae Petty - Kentucky
23 pts, 21 reb

VANDY HAD 2 PLAYERS POST A DOUBLE-DOUBLE
Dec. 20, 2023 - vs. Dayton
Jordyn Cambridge (22 pts, 10 reb)
Sacha Washington (11 pts, 15 reb)

VANDY HAD 3-OR-MORE PLAYERS POST A DOUBLE-DOUBLE

Nov. 15, 2023 - vs. Western Kentucky
Sacha Washington (18 pts, 10 reb)

Jordyn Oliver (15 pts, 10 reb)

Jordyn Cambridge (11 pts, 13 reb)

AN OPP. HAD 2-OR-MORE PLAYERS POSTA DOUBLE-DOUBLE

Jan. 19, 2023 - South Carolina

Aliyah Boston (16 pts, 10 reb) &

Kamilla Cardoso (10 pts, 15 reb)

<u>VANDY HAD A TRIPLE-DOUBLE</u> March 2, 2023 - Jordyn Cambridge 15 reb, 13 pts, 10 ast. - vs. Texas A&M

### **RECORD WHEN**

| 2023-24 OVERALL                             | 16-1       |
|---|------------|
| AT HOME                                     | 10-0       |
| ON THE ROAD                                 | 4-1        |
| NEUTRAL GAMES                               | 2-0        |
| IN OVERTIME                                 | 0-0        |
| IN DOUBLE OVERTIME                          | 0-0        |
| AFTER A WIN                                 | 14-1       |
| AFTER A LOSS                                | 1-0        |
| LEADING AT HALFTIME                         | 13-0       |
| TRAILING AT HALFTIME                        | 2-1        |
| TIED AT HALFTIME                            | 1-0        |
| LEADING AFTER 1ST QUARTER                   | 11-0       |
| TRAILING AFTER 1ST QUARTER                  | 5-1        |
| TIED SCORE AFTER 1ST QUARTER                |            |
| OUTSCORING OPP. IN 2ND HALF                 |            |
| OUTSCORED BY OPP. IN 2ND HALF               |            |
| SCORING SAME PTS IN 2ND HALF                | 1-0        |
| LEADING WITH 5 MIN. REMAINING               | 13-0       |
| TRAILING WITH 5 MIN. REMAINING              |            |
| TIED WITH 5 MIN. REMAINING                  | 1-0        |
| SCORING FEWER THAN 50 POINTS                | 0-0        |
| SCORING 50-59 POINTS                        | 1-0        |
| SCORING 60-69 POINTS                        | 3-1        |
| SCORING 70-79 POINTS                        | 8-0        |
| SCORING 80-89 POINTS                        | 2-0        |
| SCORING 90-99 POINTS                        | 2-0        |
|   | 0-0        |
| ALLOWING 39-OR-FEWER POINTS                 | 1-0        |
| ALLOWING 40-49 POINTS ALLOWING 50-59 POINTS | 2-0        |
| ALLOWING 60-69 POINTS                       | 6-0<br>4-0 |
| ALLOWING 70-79 POINTS                       | 3-1        |
| ALLOWING 80-89 POINTS                       | 0-0        |
| ALLOWING 90-OR-MORE POINTS                  |            |
| GAME DECIDED BY 1-POINT                     | 0-0        |
| GAME DECIDED BY 2-3 POINTS                  | 3-0        |
| GAME DECIDED BY 4-5 POINTS                  | 1-0        |
| GAME DECIDED BY 6-9 POINTS                  | 3-1        |
| GAME DECIDED BY 10-19 POINTS                | 3-0        |
| GAME DECIDED BY 20+ POINTS                  |            |
| HIGHER FIELD GOAL PERCENTAGE                |            |
| LOWER FIELD GOAL PERCENTAGE                 |            |
| SAME FIELD GOAL PERCENTAGE                  |            |
| SHOOTING LESS THAN 30%                      | 0-0        |
| SHOOTING 30-39%                             | 5-1        |
| SHOOTING 40-49%                             | 9-0        |
| SHOOTING 50+%                               | 2-0        |
| OPP. SHOOTING LESS 30%                      | 4-0        |
| OPP. SHOOTING 30-39%                        | 5-1        |
| OPP. SHOOTING 40-49%                        | 6-0        |
| OPP. SHOOTING 50+%                          | 1-0        |
| MORE MADE 3-PT THAN OPP.                    | 10-1       |
| FEWER MADE 3-PT THAN OPP.                   | 4-0        |
| SAME 3-PT MAKES AS OPP.                     | 2-0        |
|   |            |

| MARKINGTEWER THARTIVESTITIO     | 5 0         |
|---------------------------------|-------------|
| MAKING BETWEEN 5-9 3-PT FG      | 10-1        |
| MAKING 10+ 3-PT FG              | 2-0         |
| ALLOWING FEWER THAN 5 3-PT FG   | 5-0         |
| ALLOWING BETWEEN 5-9 3-PT FG    | 9-1         |
| ALLOWING 10+ 3-PT FG            | 2-0         |
| MAKING MORE FREE THROWS         | 9-0         |
| MAKING FEWER FREE THROWS        | 4-1         |
| MAKING SAME FREE THROWS         | 2-0         |
|                                 | 6-1         |
| MAKING 10-19 FREE THROWS        | 7-0         |
| MAKINGS 20+ FREE THROWS         | 3-0         |
| OPP. MAKES 0-10 FREE THROWS     | 10-0        |
| OPP. MAKES 10-19 FREE THROWS    | 6-1         |
| OPP. MAKES 10-19 FREE THROWS    |             |
|                                 | <u>0-0</u>  |
| OUTREBOUNDING OPP.              | 12-0        |
| OUTREBOUNDED BY OPP.            | 3-1         |
| SAME TOTAL OF REBOUNDS          | 1-0         |
| FEWER THAN 10 ASSISTS           | 1-0         |
| 10-19 ASSISTS                   | 10-1        |
| 20+ ASSISTS                     | 5-0         |
| NO BLOCKS                       | 1-0         |
| 1-4 BLOCKS                      | 8-0         |
| 5+ BLOCKS                       | 7-1         |
| COMMITTING FEWER TURNOVERS      | 12-1        |
| COMMITTING MORE TURNOVERS       | 4-0         |
| COMMITTING SAME TURNOVERS       | 0-0         |
| FORCING FEWER THAN 10 TURNOVERS | 0-0         |
| FORCING 10-19 TURNOVERS         | 8-1         |
| FORCING 20+ TURNOVERS           | 8-0         |
| IN DAY GAMES                    | 10-0        |
| IN NIGHT GAMES                  | 6-1         |
| ON SUNDAY                       | 6-0         |
| ON MONDAY                       | 2-0         |
| ON TUESDAY                      | 0-0         |
| ON WEDNESDAY                    | 2-1         |
| ON THURSDAY                     | 4-0         |
| ON FRIDAY                       | 2-0         |
| ON SATURDAY                     | 1-0         |
| IN NOVEMBER                     | 7-1         |
| IN DECEMBER                     | 6-0         |
| IN JANUARY                      | 3-0         |
| IN FEBRUARY                     | 0-0         |
| IN MARCH                        | 0-0         |
| VS. SEC                         | 3-0         |
| VS. SEC AT MEMORIAL GYM         | 0-0         |
| VS. SEC ON THE ROAD             | 2-0         |
|                                 | 0-1         |
| WINNING THE OPENING TIP         | 11-1        |
| LOSING THE OPENING TIP          |             |
| WEARING WHITE                   | 4-0         |
| WEARING GOLD                    | 5-0         |
| WEARING BLACK                   | 5-0<br>5-1  |
|                                 | 2-0         |
| WEARING GRAY                    | <b>∠-</b> U |
|                                 |             |





### RALPH'S FILE

#### **Head Coach** Vanderbilt (2021-Current)

- 44-39 overall record through three seasons at Vanderbilt
- Led Vanderbilt to its first postseason bid since the 2013-14 campaign with an appearance in the 2022 WNIT in her debut season (2021-22)
- Four players have earned All-SEC honors under Ralph's first two seasons

#### Assistant Coach UConn (2008-2021)

- 462-22 in 13 seasons as an assistant coach at UConn
- Won Six NCAA National Championships
- 12 Final Four Appearances
- 16 Conference Titles
- Coached 21 WNBA Draft Picks, 9 top-5 picks, three No. 1 picks

#### **Assistant Coach** Pittsburgh (2003-2008)

- 86-66 in five seasons as an assistant coach at Pittsburgh
- 2008 Sweet 16 Appearance
- Two NCAA Tournament Appearances (2007 & 08)
- 2006 WNIT Final Four

### Player

### UConn (1996-2001)

- Drafted by Utah Starzz in 2001 WNBA Draft
- Scored 1,678 career points, Ranks 8th in UConn history
- Won 2000 NCAA National Championship
- 2000 NCAA Women's Final Four MVP
- 2000 Big East Player of the Year
- 2000 All-American
- 2000 Sports Illustrated Women's College Player of the Year
- Honda Award Winner

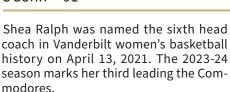


# SHEA RALPH

### **HEAD COACH**

THIRD SEASON

UConn - '01



A seven-time national champion as a student-athlete or coach, Ralph arrived at Vanderbilt after spending the previous 13 seasons as an assistant coach alongside Geno Auriemma at the University of Connecticut. While serving as a coach at her alma mater, Ralph helped guide the Huskies to 12 Final Four appearances and six national championships, including a record four consecutive titles from 2013-16.

Vanderbilt was hit hard with a plethora of preseason injuries to begin the 2022-23 campaign. Coach Ralph was able to rally the Commodores and record a second-straight double-digit win season, marking the first time in six years that Vandy has posted back-to-back double-digit win campaigns.

During the 2022-23 campaign, Ralph guided Vanderbilt to a winning record inside Memorial Gymnasium for the 38th time in the last 40 seasons. The Commodores won nine games at Memorial Gym, which included victories over Texas A&M, Arkansas, and Kentucky.

Ralph was key in the development of Ciaja Harbison, who transferred into the





program for her graduate season and become one of the most prolific scorers in the SEC. Harbison earned second team All-SEC honors after averaging 19.6 points per game and shot 40.6% from the field. The only player in the SEC to score 40 points in a game this season, Harbison had three outings with 30-plus points among the 23 times she has scored in double figures while recording the highest scoring average of her collegiate career. Harbison has led the Commodores in scoring 16 times, assists on 20 occasions and steals in 15 games. Harbison tied a school record with 41 points and added five steals in a January win over Texas A&M

In her inaugural season, Ralph led Vanderbilt to its first postseason appearance since 2014. The Commodores reached the third round of the Women's National Invitation Tournament, their longest postseason run since 2013. Vanderbilt also recorded its first SEC Tournament victory in six years when it defeated Texas A&M 85-69 on March 2, 2022.

In all, Ralph accrued the third-most wins of any women's basketball coach in a debut season. That included a 63-59 victory against No. 15 Florida in Memorial Gymnasium on Feb. 24, 2022, the program's first win against a ranked opponent since 2020.

Ralph wasted no time helping individual student-athletes realize their full potential. Jordyn Cambridge, Iyana Moore and Sacha Washington earned All-SEC accolades during the 2021-22 campaign. Cambridge recorded the program's first postseason triple-double during the SEC Tournament, while she and Moore contributed to a program-record 17 3-pointers against Alabama State on Dec. 28, 2021.

Ralph was an instrumental figure in recruiting and player development with the Huskies. She mentored standouts like Paige Bueckers, who in 2020-21 became the first freshman to sweep the major national player-of-the-year



awards: the Naismith Trophy, Associated Press Player of the Year, USBWA National Player of the Year, Lieberman Award and Wooden Award.

In all, Ralph worked with 21 WNBA draft picks at UConn, including nine top-five picks and three No. 1 overall selections: Tina Charles, Maya Moore and Breanna Stewart.

Prior to returning to UConn as an assistant, Ralph spent five seasons at the University of Pittsburgh from 2003-08. She was instrumental in a period of unprecedented success, helping the Panthers improve from single-digit victories to at least 22 victories in each of her final three seasons. Pitt also reached the Sweet 16 for the first time in



program history in 2008.

As one of the most celebrated student-athletes in women's basketball history, Ralph ranks eighth in UConn's storied record book with 1,678 points. She also ranks among the program's all-time top 10 in career assists (456), steals (252) and field goal percentage (57.9). Ralph graduated from Connecticut in 2001 with a degree in exercise physiology.

In leading UConn to a national championship in 2000, Ralph was named an All-American and Big East Player of the Year. She was selected at the most valuable player in the 2000 NCAA Women's Final Four. She also won the Honda Award, presented to the premier female student-athlete in 12 collegiate sports, and the "Sports Illustrated for Women" Player of the Year.

Ralph was selected by the Utah Starzz in the 2001 WNBA Draft, but was unable to pursue a professional career due to a knee injury.

Ralph and her husband, Tom Garrick, have one daughter, Maysen. Currently a member of the Vanderbilt coaching staff, Garrick served as head coach of the UMass-Lowell women's basketball program from 2018-21 and previously served as a Vanderbilt assistant from 2009-15.

### RALPH'S CAREER RECORD

|         |                 | <u></u> |       | IX IX I O O  | M-                  |
|---------|-----------------|---------|-------|--------------|---------------------|
| SEASON  | TEAM            | OVERALL | CONF. | CONF. FINISH | POSTSEASON          |
| 1996-97 | UConn (Player)  | 33-1    | 18-0  | 1st          | Elite Eight         |
| 1997-98 | UConn (Player)  | 34-3    | 17-1  | 1st          | Elite Eight         |
| 1998-99 | UConn (Player)  | 29-5    | 17-1  | T-1st        | Sweet 16            |
| 1999-00 | UConn (Plaver)  | 36-1    | 18-0  | T-1st        | NCAA Champions      |
| 2000-01 | UConn (Plaver)  | 32-3    | 17-1  | 1st          | Final Four          |
| 2003-04 | Pittsburgh (AC) | 6-20    | 2-14  | 13th         | N/A                 |
| 2004-05 | Pittsburgh (AC) | 13-15   | 5-11  | 10th         | N/A                 |
| 2005-06 | Pittsburgh (AC) | 22-11   | 9-7   | T-6th        | WNIT Final Four     |
| 2006-07 | Pittsburgh (AC) | 24-9    | 10-6  | T-5th        | NCAA 2nd Rd         |
| 2007-08 | Pittsburgh (AC) | 24-11   | 10-6  | T-5th        | Sweet 16            |
| 2008-09 | UConn (AC)      | 39-0    | 16-0  | 1st          | NCAA Champions      |
| 2009-10 | UConn (AC)      | 39-0    | 16-0  | 1st          | NCAA Champions      |
| 2010-11 | UConn (AC)      | 36-2    | 16-0  | 1st          | Final Four          |
| 2011-12 | UConn (AC)      | 33-5    | 13-3  | T-2nd        | Final Four          |
| 2012-13 | UConn (AC)      | 35-4    | 14-2  | 2nd          | NCAA Champions      |
| 2013-14 | UConn (AC)      | 40-0    | 18-0  | 1st          | NCAA Champions      |
| 2014-15 | UConn (AC)      | 38-1    | 18-0  | 1st          | NCAA Champions      |
| 2015-16 | UConn (AC)      | 38-0    | 18-0  | 1st          | NCAA Champions      |
| 2016-17 | UConn (AC)      | 36-1    | 16-0  | 1st          | Final Four          |
| 2017-18 | UConn (AC)      | 36-1    | 16-0  | 1st          | Final Four          |
| 2018-19 | UConn (AC)      | 35-3    | 16-0  | 1st          | Final Four          |
| 2019-20 | UConn (AC)      | 29-3    | 16-0  | 1st          | Tournament Canceled |
| 2020-21 | UConn (AC)      | 28-2    | 18-0  | 1st          | Final Four          |
| 2021-22 | Vanderbilt (HC) | 16-19   | 4-12  | T-12th       | WNIT Sweet 16       |
| 2022-23 | Vanderbilt (HC) | 12-19   | 3-13  | 12th         | N/A                 |
| 2022-23 | Vanderbilt (HC) | 15-1    | 1-0   |              |                     |

AT VANDERBILT: 44-39 (.530) - Three Seasons TOTAL: 759-140 (.844) - 26 Seasons

7- NCAA National Titles ('00, '09, '10, '13, '14, '15, '16)
14 - NCAA Final Fours ('00, '01, '09, '10, '11, '12, '13, '14, '15, '16, '17, '18, '19)
16 - NCAA Elite Eights ('97, '98, '00, '01, '09, '10, '11, '12, '13, '14, '15, '16, '17, '18, '19)
18 - NCAA Sweet 16 Appearances
16 - Conference Regular Season Championships



### WOMEN'S BASKETBALL







# JADA BROWN

2



@\_jadabrown



@jadabrown\_\_

G // 5-8 // So. // Bentonville, Ark. (Bentonville High School)

### Season Highs

**Points** // 2, Radford (12/31/23)

**FG Made** // 1, Radford (12/31/23)

**FG Attempts** // 4 (2x), Last: Radford (12/31/23)

3-Pt Made // --

**3-Pt Attempt** // 4, Fairleigh Dickinson (12/29/23)

FT Made // --

FT Attempt // --

**Rebounds** // 4 (2x), Last: Radford (12/31/23)

Assists // 2, Fairleigh Dickinson (12/29/23)

Steals // 1, vs. Alabama State (11/20/23)

Blocks // --

Minutes // 19, Fairleigh Dickinson (12/29/23)

### **Career Highs**

**Points** // 12, vs. NC State (11/24/22)

**FG Made** // 4, vs. NC State (11/24/22)

**FG Attempts** // 12, Samford (11/10/22)

**3-Pt Made // 4**, vs. NC State (11/24/22)

**3-Pt Attempt** // 8, at LSU (01/01/23)

FT Made // 2, vs. Texas A&M (03/01/23)

**FT Attempt** // 2 (2x), Last: vs. Texas A&M (03/01/23)

**Rebounds** // 4 (4x), Last Radford (12/31/23)

Assists // 5, Tarleton State (11/15/22)

**Steals** // 2 (3x), Last: Alabama A&M (12/21/22)

**Blocks** // 1 (2x), Last: Florida (01/22/23)

**Minutes** // 42, Lipscomb (12/18/22)

- Pulled down a season-high 4 Reb. in Back-to-Back Games vs. FDU (Dec. 29) and Radford (Dec. 31)
- Scored career-high 12 points vs. No. 13/11 NC State (11/24/22) after going 4 of 4 from 3-point range
- Recorded 10 points in a home matchup against LSU (02/23/23)
- Has made 22 career starts at Vanderbilt

| SUPERLATIVES   | 2023-24 | CAREER | SUPERLATIVES     | 2023-24 | <u>CAREER</u> |
|----------------|---------|--------|------------------|---------|---------------|
| 10+ POINTS     |         | 2      | 2+ BLOCKS        |         |               |
| 15+ POINTS     |         |        | DOUBLE-DOUBLES   |         |               |
| 20+ POINTS     |         |        | LED VANDY IN PTS |         |               |
| MADE 3+3-PT FG |         | 3      | LED VANDY IN REB |         |               |
| 10+ REBS       |         |        | LED VANDY IN AST |         |               |
| 3+ ASSISTS     |         | 1      | LED VANDY IN STL |         | 1             |
| 3+ STEALS      |         |        | LED VANDY IN BLK |         |               |
|                |         |        |                  |         |               |

### **GAME-BY-GAME**

| DATE     | OPPONENT             | GS | MIN   | FG-FGA | PCT 3 | FG-3FG | APCT | FT-FTA | PCT     | OFF    | DEF    | TOT | AVG | PF | Α | TO | BLK | STL | PTS | AVG |
|----------|----------------------|----|-------|--------|-------|--------|------|--------|---------|--------|--------|-----|-----|----|---|----|-----|-----|-----|-----|
| 11/06/23 | KENNESAW STATE       |    | 14:53 | 0-1    | .000  | 0-1    | .000 | 0-0    | .000    | 0      | 1      | 1   | 1.0 | 1  | 1 | 0  | 0   | 0   | 0   | 0.0 |
| 11/09/23 | AT UT MARTIN         |    | 00:38 | 0-0    | .000  | 0-0    | .000 | 0-0    | .000    | 0      | 0      | 0   | 0.5 | 0  | 0 | 0  | 0   | 0   | 0   | 0.0 |
| 11/12/23 | FAIRFIELD            |    |       |        |       |        | DID  | NOT PL | AY (COA | CHES D | ECISIO | N)  |     |    |   |    |     |     |     |     |
| 11/15/23 | WESTERN KENTUCKY     |    | 02:07 | 0-0    | .000  | 0-0    | .000 | 0-0    | .000    | 0      | 0      | 0   | 0.3 | 0  | 0 | 0  | 0   | 0   | 0   | 0.0 |
| 11/20/23 | ALABAMA STATE        |    | 09:19 | 0-1    | .000  | 0-1    | .000 | 0-0    | .000    | 0      | 0      | 0   | 0.3 | 1  | 2 | 2  | 0   | 1   | 0   | 0.0 |
| 11/24/23 | VS. IOWA STATE       |    |       |        |       |        | DID  | NOT PL | AY (COA | CHES D | ECISIO | N)  |     |    |   |    |     |     |     |     |
| 11/25/23 | VS. NORTHERN IOWA    |    |       |        |       |        | DID  | NOT PL | AY (COA | CHES D | ECISIO | N)  |     |    |   |    |     |     |     |     |
| 11/29/23 | AT NC STATE          |    |       |        |       |        |      | NOT PL |         |        |        |     |     |    |   |    |     |     |     |     |
|          | LOUISIANA TECH       |    |       |        |       |        | DID  | NOT PL | AY (COA | CHES D | ECISIO | N)  |     |    |   |    |     |     |     |     |
| 12/07/23 | AT BUTLER            |    |       |        |       |        | DID  | NOT PL | AY (COA | CHES D | ECISIO | N)  |     |    |   |    |     |     |     |     |
|          | LIPSCOMB             |    | 02:05 | 0-0    | .000  | 0-0    | .000 | 0-0    | .000    | 0      | 0      | 0   | 0.2 | 0  | 0 | 0  | 0   | 0   | 0   | 0.0 |
| 12/20/23 | DAYTON               |    | 00:54 | 0-0    | .000  | 0-0    | .000 | 0-0    | .000    | 0      | 0      | 0   | 0.2 | 0  | 0 | 0  | 0   | 0   | 0   | 0.0 |
| 12/29/23 | FAIRLEIGH DICKINSON  |    | 18:46 | 0-4    | .000  | 0-4    | .000 | 0-0    | .000    | 0      | 4      | 4   | 0.7 | 2  | 2 | 2  | 0   | 0   | 0   | 0.0 |
| 12/31/23 | RADFORD              |    | 11:29 | 1-4    | .250  | 0-2    | .000 | 0-0    | .000    | 1      | 3      | 4   | 1.1 | 1  | 0 | 0  | 0   | 0   | 2   | 0.3 |
| 01/04/24 | AT MISSISSIPPI STATE |    |       |        |       |        | DID  | NOT PL | AY (COA | CHES D | ECISIO | N)  |     |    |   |    |     |     |     |     |
| 01/07/24 | FLORIDA              |    |       |        |       |        | DID  | NOT PL | AY (COA | CHES D | ECISIO | N)  |     |    |   |    |     |     |     |     |
|          | AT KENTUCKY          |    | 01:15 | 0-1    | .000  | 0-0    | .000 | 0-0    | .000    | 0      | 0      | 0   | 1.0 | 0  | 0 | 0  | 0   | 0   | 0   | 0.2 |
| 01/14/23 | MISSOURI             |    |       |        |       |        |      |        |         |        |        |     |     |    |   |    |     |     |     |     |
|          | AUBURN               |    |       |        |       |        |      |        |         |        |        |     |     |    |   |    |     |     |     |     |
|          | AT TENNESSEE         |    |       |        |       |        |      |        |         |        |        |     |     |    |   |    |     |     |     |     |
|          | AT SOUTH CAROLINA    |    |       |        |       |        |      |        |         |        |        |     |     |    |   |    |     |     |     |     |
|          | OLE MISS             |    |       |        |       |        |      |        |         |        |        |     |     |    |   |    |     |     |     |     |
|          | ALABAMA              |    |       |        |       |        |      |        |         |        |        |     |     |    |   |    |     |     |     |     |
| 02/08/24 |                      |    |       |        |       |        |      |        |         |        |        |     |     |    |   |    |     |     |     |     |
|          | AT GEORGIA           |    |       |        |       |        |      |        |         |        |        |     |     |    |   |    |     |     |     |     |
|          | AT TEXAS A&M         |    |       |        |       |        |      |        |         |        |        |     |     |    |   |    |     |     |     |     |
|          | TENNESSEE            |    |       |        |       |        |      |        |         |        |        |     |     |    |   |    |     |     |     |     |
| 02/25/24 | AT ARKANSAS          |    |       |        |       |        |      |        |         |        |        |     |     |    |   |    |     |     |     |     |
|          | AT MISSOURI          |    |       |        |       |        |      |        |         |        |        |     |     |    |   |    |     |     |     |     |
| 03/03/24 | GEORGIA              |    |       |        |       |        |      |        |         |        |        |     |     |    |   |    |     |     |     |     |
| TOTAL    |                      |    | 61:25 | 1-11   | .091  | 0-8    | .000 | 0-0    | .000    | 1      | 8      | 9   | 1.0 | 5  | 5 | 4  | 0   | 1   | 2   | 0.2 |

| YEAR    | GP | GS | MIN | AVG  | FG | FGA | PCT  | 3FG | 3FGA | 3PCT | FT | FTA | PCT  | OFF | DEF | TOT | AVG | PF | FO | AST | ТО | BLK | STL | PTS | AVG |
|---------|----|----|-----|------|----|-----|------|-----|------|------|----|-----|------|-----|-----|-----|-----|----|----|-----|----|-----|-----|-----|-----|
| 2022-23 | 30 | 22 | 637 | 21.3 | 44 | 150 | .293 | 32  | 105  | .305 | 12 | 14  | .857 | 13  | 19  | 32  | 1.1 | 35 | 0  | 24  | 44 | 1   | 14  | 132 | 4.4 |
| 2023-24 | 9  | 0  | 61  | 6.8  | 1  | 11  | .091 | 0   | 8    | .000 | 0  | 0   | .000 | 1   | 8   | 9   | 1.0 | 5  | 0  | 5   | 4  | 0   | 1   | 2   | 0.2 |
| TOTAL   | 39 | 22 | 699 | 17.9 | 45 | 161 | .280 | 32  | 113  | .283 | 12 | 14  | .857 | 14  | 27  | 41  | 1.1 | 40 | 0  | 29  | 48 | 1   | 15  | 134 | 3.4 |

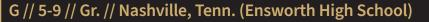


# **JORDYN CAMBRIDGE**

@jordyncambridge3



\chi @jodyforever3



### Season Highs

**Points** // 28, vs. Northern Iowa (11/25/23)

**FG Made** // 11, vs. Northern Iowa (11/25/23)

**FG Attempts** // 19, Lipscomb (12/17/23)

**3-Pt Made** // 5, vs. Northern Iowa (11/25/23)

**3-Pt Attempt** // 10, at NC State (11/29/23)

FT Made // 7, Western Kentucky (11/15/23)

FT Attempt // 9 (2x), Last: Western Kentucky (11/15/23)

Rebounds // 14, Lipscomb (12/17/23)

Assists // 12, at Kentucky (01/11/24)

Steals // 8, Radford (12/31/23)

**Blocks** // 1 (2x), Last: Lipscomb (12/17/23)

Minutes // 40 (2x), Last: at NC State (11/29/23)

### **Career Highs**

**Points** // 28, vs. Northern Iowa (11/25/23)

**FG Made** // 11, vs. Northern Iowa (11/25/23)

**FG Attempts** // 19 (2x), Last: Lipscomb (12/17/23)

**3-Pt Made** // 5 (2x), Last: vs. Northern Iowa (11/25/23)

**3-Pt Attempt** // 10, at NC State (11/29/23)

FT Made // 7, vs. Western Kentucky (11/15/23)

FT Attempt // 9 (3x), Last: vs. Western Kentucky (11/15/23)

**Rebounds** // 15, vs. Texas A&M (03/02/22)

**Assists** // 12, at Kentucky (01/11/24)

Steals // 10, UAlbany (12/08/21)

Blocks // 3, at Alabama (01/26/20)

Minutes // 44, Alabama (02/06/22)

- Ranks 2nd in NCAA Division I in Steals with 72

VANDERBILT

- Posted Six Double-Doubles this season
- Collected 3 or more steals in 15 games this season
- Two-time All-SEC Defensive Team (2019-20, 2021-22)
- Recorded the second-ever triple-double at the SEC Tournament with a 15-reb, 13-pt, 10-ast effort vs. Texas A&M on March 2, 2022

| 2023-24 | CAREER                       | SUPERLATIVES                        | 2023-24   | CAREER   |
|---------|------------------------------|-------------------------------------|---|--|
| 14      | 46                           | DOUBLE-DOUBLES                      | 6   | 11   |
| 7       | 15                           | TRIPLE-DOUBLES                      |   | 1  |
| 4       | 6                            | LED VANDY IN PTS                    | 7   | 13   |
| 4       | 6                            | LED VANDY IN REB                    | 6   | 18   |
| 6       | 10                           | LED VANDY IN AST                    | 12  | 53   |
| 15      | 73                           | LED VANDY IN STL                    | 13  | 66   |
| 15      | 58                           | LED VANDY IN BLK                    | 3   | 15   |
|         | 14<br>7<br>4<br>4<br>6<br>15 | 7 15<br>4 6<br>4 6<br>6 10<br>15 73 | 14         46         DOUBLE-DOUBLES           7         15         TRIPLE-DOUBLES           4         6         LED VANDY IN PTS           4         6         LED VANDY IN REB           6         10         LED VANDY IN AST           15         73         LED VANDY IN STL | 14         46         DOUBLE-DOUBLES         6           7         15         TRIPLE-DOUBLES            4         6         LED VANDY IN PTS         7           4         6         LED VANDY IN REB         6           6         10         LED VANDY IN AST         12           15         73         LED VANDY IN STL         13 |

### **GAME-BY-GAME**

| DATE     | OPPONENT             | GS | MIN    | FGM/A  | %    | 3FG/A | %     | FTM/A | %     | OFF | DEF | TOT | AVG | PF | AST | T/O | BLK | STL | PTS | AVG  |
|----------|----------------------|----|--------|--------|------|-------|-------|-------|-------|-----|-----|-----|-----|----|-----|-----|-----|-----|-----|------|
| 11/06/23 | KENNESAW STATE       | *  | 21:29  | 2-7    | .286 | 1-1   | 1.000 | 6-6   | 1.000 | 2   | 2   | 4   | 4.0 | 1  | 7   | 2   | 0   | 5   | 11  | 11.0 |
| 11/09/23 | AT UT MARTIN         | *  | 39:22  | 5-10   | .500 | 2-5   | .400  | 4-6   | .667  | 4   | 8   | 12  | 8.0 | 2  | 6   | 2   | 0   | 4   | 16  | 13.5 |
| 11/12/23 | FAIRFIELD            | *  | 40:00  | 3-8    | .375 | 0-3   | .000  | 6-9   | .667  | 3   | 4   | 7   | 7.7 | 3  | 1   | 2   | 0   | 5   | 12  | 13.0 |
| 11/15/23 | WESTERN KENTUCKY     | *  | 37:30  | 2-12   | .167 | 0-3   | .000  | 7-9   | .778  | 4   | 9   | 13  | 9.0 | 4  | 8   | 8   | 0   | 3   | 11  | 12.5 |
| 11/20/23 | ALABAMA STATE        | *  | 27:42  | 5-7    | .714 | 0-1   | .000  | 3-5   | .600  | 1   | 2   | 3   | 7.8 | 0  | 7   | 2   | 0   | 5   | 13  | 12.6 |
| 11/24/23 | VS. IOWA STATE       | *  | 34:55  | 4-11   | .364 | 2-5   | .400  | 2-2   | 1.000 | 0   | 11  | 11  | 8.3 | 1  | 3   | 1   | 0   | 2   | 12  | 12.5 |
| 11/25/23 | VS. NORTHERN IOWA    | *  | 39:30  | 11-18  | .611 | 5-8   | .625  | 1-2   | .500  | 2   | 4   | 6   | 8.0 | 4  | 3   | 2   | 1   | 7   | 28  | 14.7 |
| 11/29/23 | AT NC STATE          | *  | 40:00  | 5-16   | .313 | 4-10  | .400  | 1-1   | 1.000 | 2   | 1   | 3   | 7.4 | 2  | 3   | 1   | 0   | 5   | 15  | 14.8 |
| 12/03/23 | LOUISIANA TECH       | *  | 39:34  | 2-12   | .167 | 0-4   | .000  | 3-4   | .750  | 4   | 6   | 10  | 7.7 | 1  | 5   | 1   | 0   | 3   | 7   | 13.9 |
| 12/07/23 | AT BUTLER            | *  | 37:42  | 4-12   | .333 | 0-2   | .000  | 4-5   | .800  | 5   | 3   | 8   | 7.7 | 3  | 2   | 2   | 0   | 4   | 12  | 13.7 |
| 12/17/23 | LIPSCOMB             | *  | 36:28  | 8-19   | .421 | 3-7   | .429  | 4-5   | .800  | 3   | 11  | 14  | 8.3 | 3  | 5   | 2   | 1   | 4   | 23  | 14.5 |
| 12/20/23 | DAYTON               | *  | 35:15  | 8-17   | .471 | 4-8   | .500  | 2-2   | 1.000 | 3   | 7   | 10  | 8.4 | 2  | 3   | 4   | 1   | 5   | 22  | 15.2 |
| 12/29/23 | FAIRLEIGH DICKINSON  | *  | 22:25  | 3-10   | .300 | 1-4   | .250  | 0-0   | .000  | 1   | 3   | 4   | 8.1 | 1  | 6   | 0   | 0   | 3   | 7   | 14.5 |
| 12/31/23 | RADFORD              | *  | 30:33  | 8-12   | .667 | 2-6   | .333  | 0-0   | .000  | 0   | 3   | 3   | 7.7 | 1  | 5   | 1   | 0   | 8   | 18  | 14.8 |
| 01/04/24 | AT MISSISSIPPI STATE | *  | 23:28  | 3-8    | .375 | 0-3   | .000  | 1-1   | 1.000 | 1   | 2   | 3   | 7.4 | 5  | 4   | 3   | 0   | 2   | 7   | 14.3 |
| 01/07/24 | FLORIDA              | *  | 39:22  | 8-15   | .533 | 2-4   | .500  | 6-8   | .750  | 0   | 8   | 8   | 7.4 | 1  | 3   | 7   | 0   | 3   | 24  | 14.9 |
| 01/11/24 | AT KENTUCKY          | *  | 33:08  | 4-12   | .333 | 2-4   | .500  | 2-2   | 1.000 | 0   | 5   | 5   | 7.3 | 4  | 12  | 4   | 1   | 3   | 12  | 14.7 |
| 01/14/23 | MISSOURI             |    |        |        |      |       |       |       |       |     |     |     |     |    |     |     |     |     |     |      |
| 01/18/24 | AUBURN               |    |        |        |      |       |       |       |       |     |     |     |     |    |     |     |     |     |     |      |
| 01/21/24 | AT TENNESSEE         |    |        |        |      |       |       |       |       |     |     |     |     |    |     |     |     |     |     |      |
| 01/28/24 | AT SOUTH CAROLINA    |    |        |        |      |       |       |       |       |     |     |     |     |    |     |     |     |     |     |      |
| 02/01/24 | OLE MISS             |    |        |        |      |       |       |       |       |     |     |     |     |    |     |     |     |     |     |      |
| 02/05/24 | ALABAMA              |    |        |        |      |       |       |       |       |     |     |     |     |    |     |     |     |     |     |      |
| 02/08/24 | LSU                  |    |        |        |      |       |       |       |       |     |     |     |     |    |     |     |     |     |     |      |
| 02/11/24 | AT GEORGIA           |    |        |        |      |       |       |       |       |     |     |     |     |    |     |     |     |     |     |      |
| 02/15/24 | AT TEXAS A&M         |    |        |        |      |       |       |       |       |     |     |     |     |    |     |     |     |     |     |      |
| 02/18/24 | TENNESSEE            |    |        |        |      |       |       |       |       |     |     |     |     |    |     |     |     |     |     |      |
| 02/25/24 | AT ARKANSAS          |    |        |        |      |       |       |       |       |     |     |     |     |    |     |     |     |     |     |      |
| 02/29/24 | AT MISSOURI          |    |        |        |      |       |       |       |       |     |     |     |     |    |     |     |     |     |     |      |
| 03/03/24 | GEORGIA              |    |        |        |      |       |       |       |       |     |     |     |     |    |     |     |     |     |     |      |
| TOTAL    |                      |    | 578:23 | 85-206 | .413 | 28-78 | .359  | 52-67 | .776  | 35  | 89  | 124 | 7.3 | 38 | 83  | 44  | 4   | 72  | 250 | 14.7 |

| YEAR    | GP GS  | MIN  | AVG  | FG  | FGA | PCT  | 3FG | 3FGA | 3PCT | FT  | FTA  | PCT   | OFF   | DEF   | TOT | AVG | PF  | FO | AST | TO  | BLK | STL | PTS | AVG  |
|---------|--------|------|------|-----|-----|------|-----|------|------|-----|------|-------|-------|-------|-----|-----|-----|----|-----|-----|-----|-----|-----|------|
| 2018-19 | 24 0   | 369  | 15.4 | 28  | 83  | .337 | 4   | 19   | .211 | 18  | 31   | .581  | 13    | 29    | 42  | 1.8 | 43  | 1  | 40  | 40  | 2   | 20  | 78  | 3.3  |
| 2019-20 | 30 30  | 876  | 29.2 | 78  | 225 | .347 | 14  | 58   | .241 | 40  | 60   | .667  | 35    | 122   | 157 | 5.2 | 82  | 4  | 105 | 99  | 14  | 85  | 210 | 7.0  |
| 2020-21 |        |      |      |     |     |      |     |      | MIS  | SED | SEAS | ON DL | IE TO | INJUI | RY  |     |     |    |     |     |     |     |     |      |
| 2021-22 | 33 33  | 1120 | 34.0 | 128 | 315 | .406 | 12  | 70   | .171 | 86  | 140  | .614  | 61    | 124   | 185 | 5.6 | 82  | 0  | 146 | 110 | 6   | 129 | 354 | 10.7 |
| 2022-23 |        |      |      |     |     |      |     |      | MIS  | SED | SEAS | ON DL | IE TO | INJUI | RY  |     |     |    |     |     |     |     |     |      |
| 2023-24 | 17 17  | 578  | 34.0 | 85  | 206 | .413 | 28  | 78   | .359 | 52  | 67   | .776  | 35    | 89    | 124 | 7.3 | 38  | 1  | 83  | 44  | 4   | 72  | 250 | 14.7 |
| TOTAL   | 104 80 | 2943 | 28.3 | 319 | 829 | .385 | 58  | 225  | .258 | 196 | 298  | .658  | 144   | 364   | 508 | 4.9 | 245 | 6  | 374 | 293 | 26  | 306 | 892 | 8.6  |
|         |        |      |      |     |     |      |     |      |      |     |      |       |       |       |     |     |     |    |     |     |     |     |     |      |



# **MADISON** GREENE



@mad1son 04



 $\mathcal{N}$  @Mad1son\_04

G // 5-6 // Fr. // Columbus, Ohio (Pickerington Central High School)

### **Season Highs**

**Points** // 17, Louisiana Tech (12/03/23)

**FG Made** // 6, Louisiana Tech (12/03/23)

FG Attempts // 13, Louisiana Tech (12/03/23)

**3-Pt** Made // 3, Louisiana Tech (12/03/23)

**3-Pt Attempt** // 7, Louisiana Tech (12/03/23)

FT Made // 2, Louisiana Tech (12/03/23)

FT Attempt // 2 (3x), Last: Louisiana Tech (12/03/23)

**Rebounds** // 4, at NC State (11/29/23)

Assists // 4, at NC State (11/29/23)

Steals // 3, vs. Fairfield (11/12/23)

Blocks // --

**Minutes** // 28 (2x), Last: Louisiana Tech (12/03/23)

### **Career Highs**

**Points** // 17, Louisiana Tech (12/03/23)

FG Made // 6, Louisiana Tech (12/03/23)

FG Attempts // 13, Louisiana Tech (12/03/23)

3-Pt Made // 3, Louisiana Tech (12/03/23)

**3-Pt Attempt** // 7, Louisiana Tech (12/03/23)

**FT Made** // 2, Louisiana Tech (12/03/23)

FT Attempt // 2 (3x), Last: Louisiana Tech (12/03/23)

**Rebounds** // 4, at NC State (11/29/23)

Assists // 4, at NC State (11/29/23)

**Steals** // 3, vs. Fairfield (11/12/23)

Blocks // --

Minutes // 28 (2x), Last: Louisiana Tech (12/03/23)

- Will miss the rest of the 2023-24 season due to injury

VANDERBILT

- Scored a career-high 17 pts vs. Louisiana Tech on Dec. 3
- Hit a Career-Best 3 3-Pt FG vs. Louisiana Tech on Dec. 3
- Rated as the No. 3 prospect in Ohio by Prep Girls Hoops Ohio
- Miss. Ohio Basketball finalist (2023)

| SUPERLATIVES   | 2023-24 | CAREER | SUPERLATIVES     | 2023-24 | CAREER |
|----------------|---------|--------|------------------|---------|--------|
| 10+ POINTS     | 3       | 3      | 2+ BLOCKS        |         |        |
| 15+ POINTS     | 1       | 1      | DOUBLE-DOUBLES   |         |        |
| 20+ POINTS     |         |        | LED VANDY IN PTS |         |        |
| MADE 3+3-PT FG | 1       | 1      | LED VANDY IN REB |         |        |
| 10+ REBS       |         |        | LED VANDY IN AST | 1       | 1      |
| 3+ ASSISTS     | 1       | 1      | LED VANDY IN STL |         |        |
| 3+ STEALS      | 1       | 1      | LED VANDY IN BLK |         |        |
|                |         |        |                  |         |        |

2022 24 CAREER | CURERI ATIVEC

### **GAME-BY-GAME**

| DATE     | OPPONENT             | GS | MIN    | FGM/A | %    | 3FG/A | %     | FTM/A | %        | OFF       | DEF   | TOT | AVG | PF | AST | T/O | BLK | STL | PTS | AVG  |
|----------|----------------------|----|--------|-------|------|-------|-------|-------|----------|-----------|---|-----|-----|----|-----|-----|-----|-----|-----|------|
| 11/06/23 | KENNESAW STATE       |    | 18:07  | 4-9   | .444 | 1-3   | .333  | 0-0   | .000     | 0         | 2   | 2   | 2.0 | 1  | 0   | 1   | 0   | 2   | 9   | 9.0  |
| 11/09/23 | AT UT MARTIN         |    | 27:51  | 4-9   | .444 | 2-3   | .667  | 1-2   | .500     | 1         | 1   | 2   | 2.0 | 3  | 0   | 0   | 0   | 2   | 11  | 10.0 |
| 11/12/23 | FAIRFIELD            |    | 24:43  | 3-9   | .333 | 1-3   | .333  | 0-0   | .000     | 1         | 1   | 2   | 2.0 | 2  | 0   | 3   | 0   | 3   | 7   | 9.0  |
| 11/15/23 | WESTERN KENTUCKY     |    | 16:00  | 1-5   | .200 | 1-4   | .250  | 0-0   | .000     | 1         | 0   | 1   | 1.8 | 1  | 0   | 3   | 0   | 1   | 3   | 7.5  |
| 11/20/23 | ALABAMA STATE        |    | 14:17  | 0-2   | .000 | 0-1   | .000  | 0-0   | .000     | 0         | 0   | 0   | 1.4 | 3  | 2   | 2   | 0   | 1   | 0   | 6.0  |
| 11/24/23 | VS. IOWA STATE       |    | 16:41  | 2-3   | .667 | 1-2   | .500  | 0-0   | .000     | 0         | 0   | 0   | 1.2 | 1  | 1   | 0   | 0   | 1   | 5   | 5.8  |
| 11/25/23 | VS. NORTHERN IOWA    |    | 19:21  | 2-6   | .333 | 0-3   | .000  | 1-2   | .500     | 1         | 1   | 2   | 1.3 | 3  | 2   | 1   | 0   | 0   | 5   | 5.7  |
| 11/29/23 | AT NC STATE          |    | 21:18  | 2-4   | .500 | 1-1   | 1.000 | 0-0   | .000     | 0         | 4   | 4   | 1.6 | 2  | 4   | 1   | 0   | 2   | 5   | 5.6  |
| 12/03/23 | LOUISIANA TECH       |    | 27:39  | 6-13  | .462 | 3-7   | .429  | 2-2   | 1.000    | 1         | 0   | 1   | 1.6 | 3  | 2   | 1   | 0   | 1   | 17  | 6.9  |
| 12/07/23 | AT BUTLER            |    | 25:28  | 5-10  | .500 | 0-1   | .000  | 0-0   | .000     | 0         | 2   | 2   | 1.6 | 3  | 2   | 2   | 0   | 2   | 10  | 7.2  |
| 12/17/23 | LIPSCOMB             |    | 05:47  | 2-3   | .667 | 0-0   | .000  | 0-0   | .000     | 0         | 0   | 0   | 1.5 | 0  | 0   | 0   | 0   | 0   | 4   | 6.9  |
| 12/20/23 | DAYTON               |    |        |       |      |       |       | DID N | IOT PLAY | (INJURY   | ()  |     |     |    |     |     |     |     |     |      |
| 12/29/23 | FAIRLEIGH DICKINSON  |    |        |       |      |       |       | DID   | IOT PLAY | (INJURY   | /)  |     |     |    |     |     |     |     |     |      |
| 12/31/23 | RADFORD              |    |        |       |      |       |       |       | IOT PLAY |           |   |     |     |    |     |     |     |     |     |      |
| 01/04/24 | AT MISSISSIPPI STATE |    |        |       |      |       |       | DID N | IOT PLAY | ' (INJURY | <u>')                                    </u> |     |     |    |     |     |     |     |     |      |
| 01/07/24 | FLORIDA              |    |        |       |      |       |       | DID   | IOT PLAY | (INJURY   | /)  |     |     |    |     |     |     |     |     |      |
| 01/11/24 | AT KENTUCKY          |    |        |       |      |       |       | DID   | IOT PLAY | (INJURY   | ()  |     |     |    |     |     |     |     |     |      |
| 01/14/23 | MISSOURI             |    |        |       |      |       |       |       |          |           |   |     |     |    |     |     |     |     |     |      |
| 01/18/24 | AUBURN               |    |        |       |      |       |       |       |          |           |   |     |     |    |     |     |     |     |     |      |
| 01/21/24 | AT TENNESSEE         |    |        |       |      |       |       |       |          |           |   |     |     |    |     |     |     |     |     |      |
| 01/28/24 | AT SOUTH CAROLINA    |    |        |       |      |       |       |       |          |           |   |     |     |    |     |     |     |     |     |      |
| 02/01/24 | OLE MISS             |    |        |       |      |       |       |       |          |           |   |     |     |    |     |     |     |     |     |      |
| 02/05/24 | ALABAMA              |    |        |       |      |       |       |       |          |           |   |     |     |    |     |     |     |     |     |      |
| 02/08/24 | LSU                  |    |        |       |      |       |       |       |          |           |   |     |     |    |     |     |     |     |     |      |
| 02/11/24 | AT GEORGIA           |    |        |       |      |       |       |       |          |           |   |     |     |    |     |     |     |     |     |      |
| 02/15/24 | AT TEXAS A&M         |    |        |       |      |       |       |       |          |           |   |     |     |    |     |     |     |     |     |      |
| 02/18/24 | TENNESSEE            |    |        |       |      |       |       |       |          |           |   |     |     |    |     |     |     |     |     |      |
| 02/25/24 | AT ARKANSAS          |    |        |       |      |       |       |       |          |           |   |     |     |    |     |     |     |     |     |      |
| 02/29/24 | AT MISSOURI          |    |        |       |      |       |       |       |          |           |   |     |     |    |     |     |     |     |     |      |
| 03/03/24 | GEORGIA              |    |        |       |      |       |       |       |          |           |   |     |     |    |     |     |     |     |     |      |
| TOTAL    |                      | 2  | 217:11 | 31-73 | .425 | 10-28 | .357  | 4-6   | .667     | 5         | 11  | 16  | 1.5 | 22 | 13  | 14  | 0   | 15  | 76  | 6.9  |

| YEAR    | GP | GS | MIN | AVG  | FG | FGA | PCT  | 3FG | 3FGA | 3PCT | FT | FTA | PCT  | OFF | DEF | TOT | AVG | PF | FO | AST | TO | BLK | STL | PTS | AVG |
|---------|----|----|-----|------|----|-----|------|-----|------|------|----|-----|------|-----|-----|-----|-----|----|----|-----|----|-----|-----|-----|-----|
| 2023-24 | 11 | 0  | 217 | 19.7 | 31 | 73  | .425 | 10  | 28   | .357 | 4  | 6   | .667 | 5   | 11  | 16  | 1.5 | 22 | 0  | 13  | 14 | 0   | 15  | 76  | 6.9 |
| TOTAL   | 11 | 0  | 217 | 19.7 | 31 | 73  | .425 | 10  | 28   | .357 | 4  | 6   | .667 | 5   | 11  | 16  | 1.5 | 22 | 0  | 13  | 14 | 0   | 15  | 76  | 6.9 |



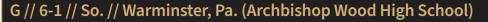
# RYANNE **ALLEN**



@ryanneallenn



@RyRyBuckets



### Season Highs

Points // 9, Kennesaw State (11/06/23)

**FG Made //** 3, FDU (12/29/23)

**FG Attempts** // 4 (2x), Last: FDU (12/29/23)

**3-Pt Made** // 2 (2x), Last: Radford (12/31/23)

**3-Pt Attempt** // 3 (4x), Last: Radford (12/31/23)

**FT Made** // 6, vs. Kennesaw State (11/06/23)

FT Attempt // 6, vs. Kennesaw State (11/06/23)

Rebounds // 6, vs. Kennesaw State (11/06/23)

**Assists** // 4 (2x), vs. Fairfield (11/12/23)

**Steals** // 2, vs. Northern Iowa (11/25/23)

Blocks // --

Minutes // 18, Radford (12/31/23)

### Career Highs

Points // 17, Samford (11/10/22)

**FG Made** // 5 (3x), Last: Saint Joseph's (11/20/22)

FG Attempts // 10 (2x), Last: vs. NC State (11/24/22)

**3-Pt Made** // 4 (2x), Last: at Louisiana Tech (12/08/22)

**3-Pt Attempt** // 8, vs. NC State (11/24/22)

FT Made // 6 (2x), Last: vs. Kennesaw State (11/06/23)

FT Attempt // 6 (2x), Last: vs. Kennesaw State (11/06/23)

Rebounds // 6 (2x), Last: vs. Kennesaw State (11/06/23)

Assists // 4 (2x), vs. Fairfield (11/12/23)

**Steals** // 2 (4x), Last: vs. Northern Iowa (11/25/23)

Blocks // 1 (6x), Last: LSU (02/23/23)

Minutes // 33, Arkansas (02/09/23)

- Scored a season-best 9 pts vs. Kennesaw State on Nov. 6
- Scored career-best 17 points in her second collegiate game against Samford
- Two-time SEC Freshman of the Week (12.13.22, 2.14.23)
- Ranked No. 82 in 2022 Class by ESPN HoopGurlz

INDERBILT

| SUPERLATIVES   | 2023-24 | <u>CAREER</u> | SUPERLATIVES     | 2023-24 | <u>CAREER</u> |
|----------------|---------|---------------|------------------|---------|---------------|
| 10+ POINTS     |         | 6             | 2+ BLOCKS        |         |               |
| 15+ POINTS     |         | 1             | DOUBLE-DOUBLES   |         |               |
| 20+ POINTS     |         |               | LED VANDY IN PTS |         | 1             |
| MADE 3+3-PT FG |         | 4             | LED VANDY IN REB | 1       | 1             |
| 10+ REBS       |         |               | LED VANDY IN AST |         | 1             |
| 3+ ASSISTS     | 2       | 5             | LED VANDY IN STL |         |               |
| 3+ STEALS      |         |               | LED VANDY IN BLK |         | 2             |

### **GAME-BY-GAME**

| DATE     | OPPONENT             | GS | MIN    | FGM/A | %    | 3FG/A | %    | FTM/A | %       | OFF    | DEF     | TOT    | AVG | PF | AST | T/O | BLK | STL | PTS | AVG |
|----------|----------------------|----|--------|-------|------|-------|------|-------|---------|--------|---------|--------|-----|----|-----|-----|-----|-----|-----|-----|
| 11/06/23 | KENNESAW STATE       |    | 14:51  | 1-4   | .250 | 1-3   | .333 | 6-6   | 1.000   | 3      | 3       | 6      | 6.0 | 1  | 4   | 0   | 0   | 0   | 9   | 9.0 |
| 11/09/23 | AT UT MARTIN         |    | 03:01  | 0-1   | .000 | 0-1   | .000 | 0-0   | .000    | 0      | 0       | 0      | 3.0 | 0  | 1   | 0   | 0   | 0   | 0   | 4.5 |
| 11/12/23 | FAIRFIELD            |    | 15:09  | 0-3   | .000 | 0-3   | .000 | 1-2   | .500    | 0      | 0       | 0      | 2.0 | 1  | 4   | 0   | 0   | 0   | 1   | 3.3 |
| 11/15/23 | WESTERN KENTUCKY     |    | 01:15  | 0-0   | .000 | 0-0   | .000 | 0-0   | .000    | 0      | 0       | 0      | 1.5 | 0  | 0   | 0   | 0   | 0   | 0   | 2.5 |
| 11/20/23 | ALABAMA STATE        |    | 09:25  | 1-3   | .333 | 0-2   | .000 | 0-0   | .000    | 0      | 2       | 2      | 1.6 | 1  | 1   | 0   | 0   | 0   | 2   | 2.4 |
| 11/24/23 | VS. IOWA STATE       |    | 04:50  | 1-2   | .500 | 0-1   | .000 | 0-0   | .000    | 0      | 1       | 1      | 1.5 | 0  | 0   | 0   | 0   | 2   | 2   | 2.3 |
| 11/25/23 | VS. NORTHERN IOWA    |    |        |       |      |       |      | DID N | OT PLAY | (COACH | ES DECI | ISION) |     |    |     |     |     |     |     |     |
| 11/29/23 | AT NC STATE          |    | 03:52  | 1-2   | .500 | 1-2   | .500 | 0-0   | .000    | 0      | 0       | 0      | 1.3 | 0  | 0   | 0   | 0   | 0   | 3   | 2.4 |
| 12/03/23 | LOUISIANA TECH       |    | 06:44  | 0-1   | .000 | 0-1   | .000 | 0-0   | .000    | 0      | 0       | 0      | 1.1 | 1  | 1   | 1   | 0   | 1   | 0   | 2.1 |
| 12/07/23 | AT BUTLER            |    |        |       |      |       |      | DID N | OT PLAY | (COACH | ES DECI | ISION) |     |    |     |     |     |     |     |     |
| 12/17/23 | LIPSCOMB             |    | 08:55  | 2-3   | .667 | 1-2   | .500 | 0-0   | .000    | 0      | 2       | 2      | 1.2 | 0  | 0   | 0   | 0   | 1   | 5   | 2.4 |
| 12/20/23 | DAYTON               |    | 05:11  | 0-0   | .000 | 0-0   | .000 | 0-0   | .000    | 0      | 1       | 1      | 1.2 | 0  | 0   | 0   | 0   | 0   | 0   | 2.2 |
| 12/29/23 | FAIRLEIGH DICKINSON  |    | 15:38  | 3-4   | .750 | 2-3   | .667 | 0-0   | .000    | 2      | 3       | 5      | 1.5 | 4  | 1   | 2   | 0   | 1   | 8   | 2.7 |
| 12/31/23 | RADFORD              |    | 18:18  | 2-6   | .333 | 2-3   | .667 | 2-2   | 1.000   | 1      | 11      | 2      | 1.6 | 0  | 1   | 0   | 0   | 1   | 8   | 3.2 |
| 01/04/24 | AT MISSISSIPPI STATE |    | 03:56  | 1-2   | .500 | 1-2   | .500 | 0-0   | .000    | 0      | 2       | 2      | 1.6 | 0  | 0   | 0   | 0   | 0   | 3   | 3.2 |
| 01/07/24 | FLORIDA              |    | 00:38  | 0-0   | .000 | 0-0   | .000 | 0-0   | .000    | 0      | 0       | 0      | 1.5 | 0  | 0   | 0   | 0   | 0   | 0   | 2.9 |
| 01/11/24 | AT KENTUCKY          |    | 03:05  | 0-0   | .000 | 0-0   | .000 | 0-0   | .000    | 0      | 0       | 0      | 1.4 | 0  | 0   | 0   | 0   | 0   | 0   | 2.7 |
| 01/14/23 | MISSOURI             |    |        |       |      |       |      |       |         |        |         |        |     |    |     |     |     |     |     |     |
| 01/18/24 | AUBURN               |    |        |       |      |       |      |       |         |        |         |        |     |    |     |     |     |     |     |     |
| 01/21/24 | AT TENNESSEE         |    |        |       |      |       |      |       |         |        |         |        |     |    |     |     |     |     |     |     |
| 01/28/24 | AT SOUTH CAROLINA    |    |        |       |      |       |      |       |         |        |         |        |     |    |     |     |     |     |     |     |
| 02/01/24 | OLE MISS             |    |        |       |      |       |      |       |         |        |         |        |     |    |     |     |     |     |     |     |
| 02/05/24 | ALABAMA              |    |        |       |      |       |      |       |         |        |         |        |     |    |     |     |     |     |     |     |
| 02/08/24 | LSU                  |    |        |       |      |       |      |       |         |        |         |        |     |    |     |     |     |     |     |     |
| 02/11/24 | AT GEORGIA           |    |        |       |      |       |      |       |         |        |         |        |     |    |     |     |     |     |     |     |
| 02/15/24 | AT TEXAS A&M         |    |        |       |      |       |      |       |         |        |         |        |     |    |     |     |     |     |     |     |
| 02/18/24 | TENNESSEE            |    |        |       |      |       |      |       |         |        |         |        |     |    |     |     |     |     |     |     |
| 02/25/24 | AT ARKANSAS          |    |        |       |      |       |      |       |         |        |         |        |     |    |     |     |     |     |     |     |
| 02/29/24 | AT MISSOURI          |    |        |       |      |       |      |       |         |        |         |        |     |    |     |     |     |     |     |     |
| 03/03/24 | GEORGIA              |    |        |       |      |       |      |       |         |        |         |        |     |    |     |     |     |     |     |     |
| TOTAL    |                      |    | 114:47 | 12-31 | .387 | 8-23  | .348 | 9-10  | .900    | 6      | 15      | 21     | 1.4 | 8  | 13  | 3   | 0   | 6   | 41  | 2.7 |

| YEAR    | GP | GS | MIN | AVG  | FG | FGA | PCT  | 3FG | 3FGA | 3PCT | FT | FTA | PCT  | OFF | DEF | TOT | AVG | PF | FO | AST | ТО | BLK | STL | PTS | AVG |
|---------|----|----|-----|------|----|-----|------|-----|------|------|----|-----|------|-----|-----|-----|-----|----|----|-----|----|-----|-----|-----|-----|
| 2022-23 | 30 | 7  | 648 | 21.6 | 60 | 160 | .375 | 42  | 117  | .359 | 29 | 42  | .690 | 13  | 62  | 75  | 2.5 | 81 | 3  | 30  | 36 | 6   | 14  | 191 | 6.4 |
| 2023-24 | 15 | 0  | 115 | 7.7  | 12 | 31  | .387 | 8   | 23   | .348 | 9  | 10  | .900 | 6   | 15  | 21  | 1.4 | 8  | 0  | 13  | 3  | 0   | 6   | 41  | 2.7 |
| TOTAL   | 45 | 7  | 763 | 17.0 | 72 | 191 | .377 | 50  | 140  | .357 | 38 | 52  | .731 | 19  | 77  | 96  | 2.1 | 89 | 3  | 43  | 39 | 6   | 20  | 232 | 5.2 |



# **BAILEY GILMORE**



@thebaileygilmore



©\_baileygilmore

F // 6-3 // Fr. // Midway, Ga. (Bradwell Institute)

### **Season Highs** Points // --FG Made // --FG Attempts // --3-Pt Made // --3-Pt Attempt // --FT Made // --FT Attempt // --Rebounds // --Assists // --Steals // --Blocks // --

Minutes // --

| Career Highs    |
|-----------------|
| Points //       |
| FG Made //      |
| FG Attempts //  |
| 3-Pt Made //    |
| 3-Pt Attempt // |
| FT Made //      |
| FT Attempt //   |
| Rebounds //     |
| Assists //      |
| Steals //       |
| Blocks //       |
| Minutes //      |

- Inactive for the first 16 games of the 2023-24 season
- 2023 McDonald's All-American Game Nominee
- Averaged 12.4 points and 9.1 rebounds per game as a senior
- Collected seven double-doubles during her senior season
- Valedictorian at Bradwell Institute

| SUPERLATIVES   | 2023-24 | CAREER | SUPERLATIVES     | 2023-24 | CAREER |
|----------------|---------|--------|------------------|---------|--------|
| 10+ POINTS     |         |        | 2+ BLOCKS        |         |        |
| 15+ POINTS     |         |        | DOUBLE-DOUBLES   |         |        |
| 20+ POINTS     |         |        | LED VANDY IN PTS |         |        |
| MADE 3+3-PT FG |         |        | LED VANDY IN REB |         |        |
| 10+ REBS       |         |        | LED VANDY IN AST |         |        |
| 3+ ASSISTS     |         |        | LED VANDY IN STL |         |        |
| 3+ STEALS      |         |        | LED VANDY IN BLK |         |        |
|                |         |        |                  |         |        |

### **GAME-BY-GAME**

| DATE     | OPPONENT             | GS | MIN    | FGM/A %   | 3FG/A | . %   | FTM/A | %        | OFF     | DEF | TOT | AVG | PF | AST | T/O | BLK | STL | PTS | AVG |
|----------|----------------------|----|--------|-----------|-------|-------|-------|----------|---------|-----|-----|-----|----|-----|-----|-----|-----|-----|-----|
| 11/06/23 | KENNESAW STATE       |    |        |           |       |       | DID   | NOT PLAY | (INACTI | VE) |     |     |    |     |     |     |     |     |     |
| 11/09/23 | AT UT MARTIN         |    |        |           |       |       | 1 DID | NOT PLAY | (INACTI | VE) |     |     |    |     |     |     |     |     |     |
| 11/12/23 | FAIRFIELD            |    |        |           |       |       | 1 DID | NOT PLAY | (INACTI | VE) |     |     |    |     |     |     |     |     |     |
| 11/15/23 | WESTERN KENTUCKY     |    |        |           |       |       | 1 DID | NOT PLAY | (INACTI | VE) |     |     |    |     |     |     |     |     |     |
| 11/20/23 | ALABAMA STATE        |    |        |           |       |       | DID I | NOT PLAY | (INACTI | VE) |     |     |    |     |     |     |     |     |     |
| 11/24/23 | VS. IOWA STATE       |    |        |           |       |       | DID I | NOT PLAY | (INACTI | VE) |     |     |    |     |     |     |     |     |     |
| 11/25/23 | VS. NORTHERN IOWA    |    |        |           |       |       | DID I | NOT PLAY | (INACTI | VE) |     |     |    |     |     |     |     |     |     |
| 11/29/23 | AT NC STATE          |    |        |           |       |       | 1 DID | NOT PLAY | (INACTI | VE) |     |     |    |     |     |     |     |     |     |
| 12/03/23 | LOUISIANA TECH       |    |        |           |       |       | 1 DID | NOT PLAY | (INACTI | VE) |     |     |    |     |     |     |     |     |     |
| 12/07/23 | AT BUTLER            |    |        |           |       |       | 1 DID | NOT PLAY | (INACTI | VE) |     |     |    |     |     |     |     |     |     |
| 12/17/23 | LIPSCOMB             |    |        |           |       |       | DID I | NOT PLAY | (INACTI | VE) |     |     |    |     |     |     |     |     |     |
| 12/20/23 | DAYTON               |    |        |           |       |       | 1 DID | NOT PLAY | (INACTI | VE) |     |     |    |     |     |     |     |     |     |
| 12/29/23 | FAIRLEIGH DICKINSON  |    |        |           |       |       | 1 DID | NOT PLAY | (INACTI | VE) |     |     |    |     |     |     |     |     |     |
| 12/31/23 | RADFORD              |    |        |           |       |       |       |          | (INACTI |     |     |     |    |     |     |     |     |     |     |
| 01/04/24 | AT MISSISSIPPI STATE |    |        |           |       |       | 1 DID | NOT PLAY | (INACTI | VE) |     |     |    |     |     |     |     |     |     |
| 01/07/24 | FLORIDA              |    |        |           |       |       | 1 DID | NOT PLAY | (INACTI | VE  |     |     |    |     |     |     |     |     |     |
| 01/11/24 | AT KENTUCKY          |    |        |           |       |       |       |          |         |     |     |     |    |     |     |     |     |     |     |
| 01/14/23 | MISSOURI             |    |        |           |       |       |       |          |         |     |     |     |    |     |     |     |     |     |     |
| 01/18/24 | AUBURN               |    |        |           |       |       |       |          |         |     |     |     |    |     |     |     |     |     |     |
| 01/21/24 | AT TENNESSEE         |    |        |           |       |       |       |          |         |     |     |     |    |     |     |     |     |     |     |
| 01/28/24 | AT SOUTH CAROLINA    |    |        |           |       |       |       |          |         |     |     |     |    |     |     |     |     |     |     |
| 02/01/24 | OLE MISS             |    |        |           |       |       |       |          |         |     |     |     |    |     |     |     |     |     |     |
| 02/05/24 | ALABAMA              |    |        |           |       |       |       |          |         |     |     |     |    |     |     |     |     |     |     |
| 02/08/24 | LSU                  |    |        |           |       |       |       |          |         |     |     |     |    |     |     |     |     |     |     |
| 02/11/24 | AT GEORGIA           |    |        |           |       |       |       |          |         |     |     |     |    |     |     |     |     |     |     |
| 02/15/24 | AT TEXAS A&M         |    |        |           |       |       |       |          |         |     |     |     |    |     |     |     |     |     |     |
| 02/18/24 | TENNESSEE            |    |        |           |       |       |       |          |         |     |     |     |    |     |     |     |     |     |     |
| 02/25/24 | AT ARKANSAS          |    |        |           |       |       |       |          |         |     |     |     |    |     |     |     |     |     |     |
| 02/29/24 | AT MISSOURI          |    |        |           |       |       |       |          |         |     |     |     |    |     |     |     |     |     |     |
| 03/03/24 | GEORGIA              |    |        |           |       |       |       |          |         |     |     |     |    |     |     |     |     |     |     |
| TOTAL    |                      |    | 329:36 | 34-55 .61 | 1-1   | 1.000 | 7-10  | .700     | 24      | 46  | 70  | 5.8 | 11 | 37  | 16  | 4   | 9   | 76  | 6.3 |

| YEAR    | GP | GS | MIN | AVG | FG | FGA | PCT | 3FG | 3FGA | 3PCT | FT | FTA | PCT | OFF | DEF | TOT | AVG | PF | FO | AST | TO | BLK | STL | PTS | AVG |
|---------|----|----|-----|-----|----|-----|-----|-----|------|------|----|-----|-----|-----|-----|-----|-----|----|----|-----|----|-----|-----|-----|-----|
| 2023-24 |    |    |     |     |    |     |     |     |      |      |    |     |     |     |     |     |     |    |    |     |    |     |     |     |     |
| TOTAL   |    |    |     |     |    |     |     |     |      |      |    |     |     |     |     |     |     |    |    |     |    |     |     |     |     |



# **JORDYN OLIVER**



@jordynoliver11



\chi @jordynoliver11

G // 5-10 // Gr. // Prosper, Texas (Baylor/Duke)

### Season Highs

Points // 15, Western Kentucky (11/15/23) FG Made // 7, Western Kentucky (11/15/23) **FG Attempts** // 8, Western Kentucky (11/15/23) **3-Pt Made** // 1, vs. Northern Iowa (11/25/23) **3-Pt Attempt** // 1, vs. Northern Iowa (11/25/23) **FT Made** // 3 (2x), Last: Florida (01/07/24) FT Attempt // 4 (2x), Last: Florida (01/07/24) Rebounds // 11, vs. Northern Iowa (11/25/23) Assists // 6 (2x), Last: Louisiana Tech (12/03/23) Steals // 4, at Mississippi State (01/04/24) **Blocks** // 1 (5x), Last: at Kentucky (01/11/24) Minutes // 37, at Kentucky (01/11/24)

### **Career Highs**

Points // 15 (2x), Last: Western Kentucky (11/15/23) FG Made // 7, Western Kentucky (11/15/23) FG Attempts // 11, vs. Jackson State (03/21/21) **3-Pt Made** // 1 (3x), Last: Northern Iowa (11/25/23) **3-Pt Attempt** // 2 (2x), Last: at Kansas (01/15/20) **FT Made // 4, Grambling State (11/08/19)** FT Attempt // 6, Grambling State (11/08/19) Rebounds // 11 (2x), Last: Northern Iowa (11/25/23) Assists // 10, Northwestern State (12/18/20) Steals // 4 (2x), Last: at Mississippi State (01/04/24) **Blocks** // 3, TCU (01/26/21) Minutes // 34 (2x), Last: Dayton (12/30/23)

- Collected a Double-Double with 15 pts & 10 reb vs. Western Kentucky
- Started every game she has played in this season
- Played for Duke during the 2022-23 season

VANDERBILT

- Averaging a career-best 6.1 ppg & 5.7 rpg with Vanderbilt

| SUPERLATIVES   | 2023-24 | CAREER | SUPERLATIVES     | 2023-24 | CAREER |
|----------------|---------|--------|------------------|---------|--------|
| 10+ POINTS     | 2       | 9      | 2+ BLOCKS        |         | 2      |
| 15+ POINTS     | 1       | 2      | DOUBLE-DOUBLES   | 1       | 3      |
| 20+ POINTS     |         |        | LED VANDY IN PTS |         |        |
| MADE 3+3-PT FG |         |        | LED VANDY IN REB | 3       | 3      |
| 10+ REBS       | 2       | 3      | LED VANDY IN AST | 5       | 5      |
| 3+ ASSISTS     | 9       | 37     | LED VANDY IN STL | 3       | 3      |
| 3+ STEALS      | 5       | 6      | LED VANDY IN BLK | 3       | 3      |
|                |         |        |                  |         |        |

|          |                      |    |        |       |       | (     | GAN   | ИE-E  | 3Y-(  | GAN      | 1E  |     |     |    |     |     |     |     |     |     |
|----------|----------------------|----|--------|-------|-------|-------|-------|-------|-------|----------|-----|-----|-----|----|-----|-----|-----|-----|-----|-----|
| DATE     | OPPONENT             | GS | MIN    | FGM/A | %     | 3FG/A | %     | FTM/A | %     | OFF      | DEF | TOT | AVG | PF | AST | T/O | BLK | STL | PTS | AVG |
| 11/06/23 | KENNESAW STATE       | *  | 22:44  | 4-5   | .800  | 0-0   | .000  | 0-0   | .000  | 0        | 4   | 4   | 4.0 | 1  | 2   | 2   | 1   | 1   | 8   | 8.0 |
| 11/09/23 | AT UT MARTIN         | *  | 21:04  | 2-6   | .333  | 0-0   | .000  | 0-0   | .000  | 4        | 3   | 7   | 5.5 | 0  | 5   | 2   | 1   | 0   | 4   | 6.0 |
| 11/12/23 | FAIRFIELD            | *  | 22:59  | 2-5   | .400  | 0-0   | .000  | 0-0   | .000  | 1        | 2   | 3   | 4.7 | 0  | 0   | 0   | 0   | 0   | 4   | 5.3 |
| 11/15/23 | WESTERN KENTUCKY     | *  | 28:38  | 7-8   | .875  | 0-0   | .000  | 1-2   | .500  | 5        | 5   | 10  | 6.0 | 0  | 2   | 1   | 0   | 11  | 15  | 7.8 |
| 11/20/23 | ALABAMA STATE        | *  | 21:20  | 1-3   | .333  | 0-0   | .000  | 1-1   | 1.000 | 11       | 5   | 6   | 6.0 | 0  | 3   | 11  | 0   | 2   | 3   | 6.8 |
| 11/24/23 | VS. IOWA STATE       | *  | 32:35  | 1-3   | .333  | 0-0   | .000  | 0-0   | .000  | 3        | 5   | 8   | 6.3 | 1  | 3   | 1   | 1   | 1   | 2   | 6.0 |
| 11/25/23 | VS. NORTHERN IOWA    | *  | 30:00  | 3-5   | .600  | 1-1   | 1.000 | 1-2   | .500  | 3        | 8   | 11  | 7.0 | 2  | 6   | 1   | 0   | 0   | 8   | 6.3 |
| 11/29/23 | AT NC STATE          | *  | 29:59  | 4-5   | .800  | 0-0   | .000  | 1-1   | 1.000 | 3        | 5   | 8   | 7.1 | 1  | 1   | 0   | 0   | 1   | 9   | 6.6 |
| 12/03/23 | LOUISIANA TECH       | *  | 25:34  | 2-3   | .667  | 0-0   | .000  | 0-0   | .000  | 2        | 2   | 4   | 6.8 | 4  | 6   | 2   | 0   | 2   | 4   | 6.3 |
| 12/07/23 | AT BUTLER            | *  | 34:03  | 3-4   | .750  | 0-0   | .000  | 0-0   | .000  | 1        | 3   | 4   | 6.5 | 0  | 4   | 4   | 1   | 1   | 6   | 6.3 |
| 12/17/23 | LIPSCOMB             | *  | 26:51  | 1-1   | 1.000 | 0-0   | .000  | 0-0   | .000  | 1        | 1   | 2   | 6.1 | 0  | 2   | 0   | 0   | 0   | 2   | 5.9 |
| 12/20/23 | DAYTON               | *  | 33:48  | 4-7   | .571  | 0-0   | .000  | 3-4   | .750  | 0        | 3   | 3   | 5.8 | 2  | 3   | 2   | 0   | 0   | 11  | 6.3 |
| 12/29/23 | FAIRLEIGH DICKINSON  | *  | 13:34  | 3-4   | .750  | 0-0   | .000  | 1-2   | .500  | 1        | 1   | 2   | 5.5 | 1  | 4   | 1   | 0   | 3   | 7   | 6.4 |
| 12/31/23 | RADFORD              |    |        |       |       |       |       |       |       | / (INJUR |     |     |     |    |     |     |     |     |     |     |
| 01/04/24 | AT MISSISSIPPI STATE | *  | 33:58  | 3-5   | .600  | 0-0   | .000  | 0-0   | .000  | 4        | 5   | 9   | 5.8 | 1  | 3   | 5   | 0   | 4   | 6   | 6.4 |
| 01/07/24 | FLORIDA              | *  | 31:14  | 1-1   | 1.000 | 0-0   | .000  | 3-4   | .750  | 2        | 3   | 5   | 5.7 | 1  | 1   | 3   | 0   | 3   | 5   | 6.3 |
| 01/11/24 | AT KENTUCKY          | *  | 36:55  | 2-3   | .667  | 0-0   | .000  | 0-0   | .000  | 2        | 3   | 5   | 5.7 | 1  | 2   | 2   | 1   | 0   | 4   | 6.1 |
| 01/14/23 | MISSOURI             |    |        |       |       |       |       |       |       |          |     |     |     |    |     |     |     |     |     |     |
| 01/18/24 | AUBURN               |    |        |       |       |       |       |       |       |          |     |     |     |    |     |     |     |     |     |     |
| 01/21/24 | AT TENNESSEE         |    |        |       |       |       |       |       |       |          |     |     |     |    |     |     |     |     |     |     |
| 01/28/24 | AT SOUTH CAROLINA    |    |        |       |       |       |       |       |       |          |     |     |     |    |     |     |     |     |     |     |
| 02/01/24 | OLE MISS             |    |        |       |       |       |       |       |       |          |     |     |     |    |     |     |     |     |     |     |
| 02/05/24 | ALABAMA              |    |        |       |       |       |       |       |       |          |     |     |     |    |     |     |     |     |     |     |
| 02/08/24 | LSU                  |    |        |       |       |       |       |       |       |          |     |     |     |    |     |     |     |     |     |     |
| 02/11/24 | AT GEORGIA           |    |        |       |       |       |       |       |       |          |     |     |     |    |     |     |     |     |     |     |
| 02/15/24 | AT TEXAS A&M         |    |        |       |       |       |       |       |       |          |     |     |     |    |     |     |     |     |     |     |
| 02/18/24 | TENNESSEE            |    |        |       |       |       |       |       |       |          |     |     |     |    |     |     |     |     |     |     |
| 02/25/24 | AT ARKANSAS          |    |        |       |       |       |       |       |       |          |     |     |     |    |     |     |     |     |     |     |
| 02/29/24 | AT MISSOURI          |    |        |       |       |       |       |       |       |          |     |     |     |    |     |     |     |     |     |     |
| 03/03/24 | GEORGIA              |    |        |       |       |       |       |       |       |          |     |     |     |    |     |     |     |     |     |     |
| TOTAL    |                      |    | 445:18 | 43-68 | .632  | 1-1   | 1.000 | 11-16 | .688  | 33       | 58  | 91  | 5.7 | 15 | 47  | 27  | 5   | 19  | 98  | 6.1 |

| YEAR     | GP | GS | MIN  | AVG  | FG  | FGA | PCT  | 3FG | 3FGA | 3PCT  | FT   | FTA   | PCT   | OFF  | DEF   | TOT | AVG | PF | FO | AST | TO  | BLK | STL | PTS | AVG |
|----------|----|----|------|------|-----|-----|------|-----|------|-------|------|-------|-------|------|-------|-----|-----|----|----|-----|-----|-----|-----|-----|-----|
| 2019-20* | 23 | 0  | 220  | 9.6  | 25  | 62  | .403 | 2   | 9    | .222  | 13   | 31    | .419  | 5    | 33    | 38  | 1.7 | 19 | 0  | 54  | 26  | 9   | 9   | 65  | 2.8 |
| 2020-21* | 25 | 3  | 279  | 11.2 | 42  | 80  | .525 | 0   | 0    | .000  | 16   | 27    | .593  | 25   | 37    | 62  | 2.5 | 19 | 0  | 50  | 19  | 8   | 19  | 100 | 4.0 |
| 2021-22^ |    |    |      |      |     |     |      |     |      | MI    | SSEI | ) SEA | SON E | UE T | о імј | URY |     |    |    |     |     |     |     |     |     |
| 2022-23^ | 33 | 7  | 571  | 17.3 | 56  | 121 | .463 | 0   | 2    | .000  | 12   | 32    | .375  | 27   | 89    | 116 | 3.5 | 28 | 0  | 63  | 38  | 9   | 31  | 124 | 3.8 |
| 2023-24  | 16 | 16 | 445  | 27.8 | 43  | 68  | .632 | 1   | 1    | 1.000 | 11   | 16    | .688  | 33   | 58    | 91  | 5.7 | 15 | 0  | 47  | 27  | 5   | 19  | 98  | 6.1 |
| TOTAL    | 97 | 26 | 1516 | 15.6 | 166 | 331 | .502 | 3   | 12   | .250  | 52   | 106   | .491  | 90   | 217   | 307 | 3.2 | 81 | 0  | 214 | 110 | 31  | 78  | 387 | 4.0 |



# KHAMIL PIERRE

12



F // 6-2 // Fr. // Queen Creek, Ariz. (Perry High School)

### **Season Highs**

Points // 16, at Kentucky (01/11/24)
FG Made // 8, at Kentucky (01/11/24)
FG Attempts // 11, at Kentucky (01/11/24)
3-Pt Made // -3-Pt Attempt // 1, at Kentucky (01/11/24)
FT Made // 4 (2x), Last: Florida (01/07/24)

FT Made // 4 (2x), Last: Florida (01/07/24)
FT Attempt // 6 (2x), Last: Florida (01/07/24)
Rebounds // 7 (3x), Last: FDU (12/29/23)
Assists // 3 (2x), Last: Radford (12/31/23)
Steals // 3 (3x), Last: Florida (01/07/24)
Blocks // 2 (2x), Last: Alabama State (11/20/23)

Minutes // 27, Florida (01/07/24)

### **Career Highs**

Points // 16, at Kentucky (01/11/24)
FG Made // 8, at Kentucky (01/11/24)
FG Attempts // 11, at Kentucky (01/11/24)
3-Pt Made // -3-Pt Attempt // 1, at Kentucky (01/11/24)
FT Made // 4 (2x), Last: Florida (01/07/24)
FT Attempt // 6 (2x), Last: Florida (01/07/24)

**Rebounds** // 7 (3x), Last: FDU (12/29/23)

Assists // 3 (2x), Last: Radford (12/31/23)

**Steals** // 3 (3x), Last: Florida (01/07/24)

**Blocks** // 2 (2x), Last: Alabama State (11/20/23)

Minutes // 27, Florida (01/07/24)

- SEC Co-Freshman of the Week (Jan. 2, 2024)
- Scored a career-high 16 pts at Kentucky (Jan. 11, 2024)
- Scored 14 pts & led Vandy in Reb (6) and Blk (2) in her collegiate debut
- Arizona's Gatorade Player of the Year (2023)
- 63rd best prospect in the 2023 Class according to ESPN.com

| SUPERLATIVES   | 2023-24 | CAREER | SUPERLATIVES     | 2023-24 | CAREER |
|----------------|---------|--------|------------------|---------|--------|
| 10+ POINTS     | 4       | 4      | 2+ BLOCKS        | 2       | 2      |
| 15+ POINTS     | 1       | 1      | DOUBLE-DOUBLES   |         |        |
| 20+ POINTS     |         |        | LED VANDY IN PTS |         |        |
| MADE 3+3-PT FG |         |        | LED VANDY IN REB | 2       | 2      |
| 10+ REBS       |         |        | LED VANDY IN AST |         |        |
| 3+ ASSISTS     | 2       | 2      | LED VANDY IN STL | 1       | 1      |
| 3+ STEALS      | 3       | 3      | LED VANDY IN BLK | 4       | 4      |

#### **GAME-BY-GAME**

| DATE     | OPPONENT             | GS | MIN            | FGM/A  | %     | 3FG/A | %    | FTM/A | %     | OFF | DEF | TOT | AVG | PF | AST | T/O | BLK | STL | PTS | AVG  |
|----------|----------------------|----|----------------|--------|-------|-------|------|-------|-------|-----|-----|-----|-----|----|-----|-----|-----|-----|-----|------|
| 11/06/23 | KENNESAW STATE       |    | 16:27          | 5-9    | .556  | 0-0   | .000 | 4-5   | .800  | 1   | 5   | 6   | 6.0 | 4  | 0   | 0   | 2   | 0   | 14  | 14.0 |
| 11/09/23 | AT UT MARTIN         |    | 08:51          | 1-5    | .200  | 0-0   | .000 | 1-2   | .500  | 2   | 2   | 4   | 5.0 | 2  | 0   | 1   | 0   | 0   | 3   | 8.5  |
| 11/12/23 | FAIRFIELD            |    | 06:50          | 0-2    | .000  | 0-0   | .000 | 1-2   | .500  | 1   | 0   | 1   | 3.7 | 3  | 0   | 0   | 0   | 1   | 1   | 6.0  |
| 11/15/23 | WESTERN KENTUCKY     |    | 04:32          | 0-3    | .000  | 0-0   | .000 | 0-0   | .000  | 2   | 0   | 2   | 3.3 | 2  | 0   | 2   | 0   | 0   | 0   | 4.5  |
| 11/20/23 | ALABAMA STATE        |    | 16:04          | 4-7    | .571  | 0-0   | .000 | 0-0   | .000  | 3   | 2   | 5   | 3.6 | 3  | 3   | 1   | 2   | 3   | 8   | 5.2  |
| 11/24/23 | VS. IOWA STATE       |    | 10:04          | 1-5    | .200  | 0-0   | .000 | 0-0   | .000  | 0   | 0   | 0   | 3.0 | 2  | 1   | 2   | 0   | 0   | 2   | 4.7  |
| 11/25/23 | VS. NORTHERN IOWA    |    | 19:55          | 4-8    | .500  | 0-0   | .000 | 0-0   | .000  | 11  | 1   | 2   | 2.9 | 2  | 0   | 1   | 11  | 3   | 8   | 5.1  |
| 11/29/23 | AT NC STATE          |    | 16:17          | 3-8    | .375  | 0-0   | .000 | 2-2   | 1.000 | 0   | 2   | 2   | 2.8 | 5  | 0   | 2   | 1   | 2   | 8   | 5.5  |
| 12/03/23 | LOUISIANA TECH       |    | 08:34          | 0-3    | .000  | 0-0   | .000 | 0-0   | .000  | 1   | 2   | 3   | 2.8 | 1  | 1   | 1   | 0   | 0   | 0   | 4.9  |
| 12/07/23 | AT BUTLER            |    | 10:03          | 3-6    | .500  | 0-0   | .000 | 0-0   | .000  | 5   | 2   | 7   | 3.2 | 1  | 0   | 1   | 0   | 1   | 6   | 5.0  |
| 12/17/23 | LIPSCOMB             |    | 18:03          | 6-9    | .667  | 0-0   | .000 | 2-4   | .500  | 4   | 3   | 7   | 3.5 | 0  | 0   | 1   | 0   | 0   | 14  | 5.8  |
| 12/20/23 | DAYTON               |    | 12:41          | 1-3    | .333  | 0-0   | .000 | 2-6   | .333  | 1   | 0   | 1   | 3.3 | 0  | 1   | 1   | 0   | 1   | 4   | 5.7  |
| 12/29/23 | FAIRLEIGH DICKINSON  |    | 20:03          | 5-9    | .556  | 0-0   | .000 | 2-2   | 1.000 | 4   | 3   | 7   | 3.6 | 4  | 0   | 2   | 0   | 0   | 12  | 6.2  |
| 12/31/23 | RADFORD              | *  | 23:55          | 4-9    | .444  | 0-0   | .000 | 1-1   | 1.000 | 0   | 5   | 5   | 3.7 | 2  | 3   | 1   | 1   | 0   | 9   | 6.4  |
| 01/04/24 | AT MISSISSIPPI STATE |    | 03:02          | 1-1    | 1.000 | 0-0   | .000 | 0-0   | .000  | 0   | 1   | 1   | 3.5 | 1  | 0   | 0   | 0   | 0   | 2   | 6.1  |
| 01/07/24 | FLORIDA              |    | 26:31          | 0-8    | .000  | 0-0   | .000 | 4-6   | .667  | 1   | 4   | 5   | 3.6 | 3  | 2   | 4   | 0   | 3   | 4   | 5.9  |
| 01/11/24 | AT KENTUCKY          |    | 18:53          | 8-11   | .727  | 0-1   | .000 | 0-0   | .000  | 2   | 4   | 6   | 3.8 | 1  | 2   | 1   | 1   | 0   | 16  | 6.5  |
| 01/14/23 | MISSOURI             |    |                |        |       |       |      |       |       |     |     |     |     |    |     |     |     |     |     |      |
| 01/18/24 | AUBURN               |    |                |        |       |       |      |       |       |     |     |     |     |    |     |     |     |     |     |      |
| 01/21/24 | AT TENNESSEE         |    |                |        |       |       |      |       |       |     |     |     |     |    |     |     |     |     |     |      |
| 01/28/24 | AT SOUTH CAROLINA    |    |                |        |       |       |      |       |       |     |     |     |     |    |     |     |     |     |     |      |
| 02/01/24 | OLE MISS             |    |                |        |       |       |      |       |       |     |     |     |     |    |     |     |     |     |     |      |
| 02/05/24 | ALABAMA              |    |                |        |       |       |      |       |       |     |     |     |     |    |     |     |     |     |     |      |
| 02/08/24 | LSU                  |    |                |        |       |       |      |       |       |     |     |     |     |    |     |     |     |     |     |      |
| 02/11/24 | AT GEORGIA           |    |                |        |       |       |      |       |       |     |     |     |     |    |     |     |     |     |     |      |
| 02/15/24 | AT TEXAS A&M         |    |                |        |       |       |      |       |       |     |     |     |     |    |     |     |     |     |     |      |
| 02/18/24 | TENNESSEE            |    |                |        |       |       |      |       |       |     |     |     |     |    |     |     |     |     |     |      |
| 02/25/24 | AT ARKANSAS          |    |                |        |       |       |      |       |       |     |     |     |     |    |     |     |     |     |     |      |
| 02/29/24 | AT MISSOURI          |    |                |        |       |       |      |       |       |     |     |     |     |    |     |     |     |     |     |      |
| 03/03/24 | GEORGIA              |    |                |        |       |       |      |       |       |     |     |     |     |    |     |     |     |     |     |      |
| TOTAL    |                      | :  | <u> 240:46</u> | 46-106 | .434  | 0-1   | .000 | 19-30 | .633  | 28  | 36  | 64  | 3.8 | 36 | 13  | 21  | 8   | 14  | 111 | 6.5  |

| YEAR    | GP | GS | MIN | AVG  | FG | FGA | PCT  | 3FG | 3FGA | 3РСТ | FT | FTA | PCT  | OFF | DEF | TOT | AVG | PF | FO | AST | ТО | BLK | STL | PTS | AVG |
|---------|----|----|-----|------|----|-----|------|-----|------|------|----|-----|------|-----|-----|-----|-----|----|----|-----|----|-----|-----|-----|-----|
| 2023-24 | 17 | 1  | 241 | 14.2 | 46 | 106 | .434 | 0   | 1    | .000 | 19 | 30  | .633 | 28  | 36  | 64  | 3.8 | 36 | 1  | 13  | 21 | 8   | 14  | 111 | 6.5 |
| TOTAL   | 17 | 1  | 241 | 14.2 | 46 | 106 | .434 | 0   | 1    | .000 | 19 | 30  | .633 | 28  | 36  | 64  | 3.8 | 36 | 1  | 13  | 21 | 8   | 14  | 111 | 6.5 |



# **JUSTINE PISSOTT**



@justinepissott@justinepissott



### **Season Highs**

Points // 17, Dayton (12/20/23)

**FG Made** // 6, Dayton (12/20/23)

**FG Attempts** // 13, Radford (12/31/23)

3-Pt Made // 5, Dayton (12/20/23)

**3-Pt Attempt** // 7, Iowa State (11/24/23)

FT Made // 3, vs. Alabama State (11/20/23)

FT Attempt // 3, vs. Alabama State (11/20/23)

**Rebounds** // 6 (2x), Last: Dayton (12/20/23)

Assists // 4, at UT Martin (11/09/23)

**Steals** // 1 (2x), Last: at Butler (12/07/23)

**Blocks** // 3, at UT Martin (11/09/23)

Minutes // 33, Dayton (12/20/23)

### **Career Highs**

**Points** // 17, Dayton (12/20/23)

**FG Made** // 6, Dayton (12/20/23)

**FG Attempts** // 13, Radford (12/31/23)

3-Pt Made // 5, Dayton (12/20/23)

**3-Pt Attempt** // 7, lowa State (11/24/23)

**FT Made // 3**, vs. Alabama State (11/20/23)

FT Attempt // 3, vs. Alabama State (11/20/23)

**Rebounds** // 6 (2x), Last: Dayton (12/20/23)

**Assists** // 4 (2x), Last: at UT Martin (11/09/23)

**Steals** // 1 (3x), Last: at Butler (12/07/23)

Blocks // 3, at UT Martin (11/09/23)

Minutes // 33, Dayton (12/20/23)

- Scored a career-high 17 pts vs. Dayton

VANDERBILT

- Made her first career start vs. Fairfield on Nov. 12, 2023
- Sank a career-best 5 3-PT FG against Dayton on Dec. 20, 2023
- 11-ranked overall player, No. 2 wing, in the 2022 espnW Top 100
- Ranked as a five star prospect by espnW

| ER |
|----|
|    |
|    |
|    |
|    |
|    |
|    |
|    |
|    |

|  | GAME | B-BY- | GAME |
|--|------|-------|------|
|--|------|-------|------|

|          |                      |    |                |        |             |               |      |       |          |          |     |     |     |    |     | _,_ |     |     |     |      |
|----------|----------------------|----|----------------|--------|-------------|---------------|------|-------|----------|----------|-----|-----|-----|----|-----|-----|-----|-----|-----|------|
| DATE     | OPPONENT             | GS | MIN            | FGM/A  | %           | 3FG/A         | %    | FTM/A | <u>%</u> | OFF      | DEF | TOT | AVG | PF | AST | T/O | BLK | STL | PTS | AVG  |
| 11/06/23 | KENNESAW STATE       |    | 18:15          | 4-10   | .400        | 3-6           | .500 | 1-2   | .500     | 1        | 0   | 11  | 1.0 | 0  | 0   | 0   | 0   | 0   | 12  | 12.0 |
| 11/09/23 | AT UT MARTIN         |    | 24:05          | 3-7    | .429        | 0-2           | .000 | 0-0   | .000     | 0        | 0   | 0   | 0.5 | 1  | 4   | 1   | 3   | 0   | 6   | 9.0  |
| 11/12/23 | FAIRFIELD            | *  | 10:48          | 0-6    | .000        | 0-3           | .000 | 0-0   | .000     | 0        | 0   | 0   | 0.3 | 3  | 1   | 1   | 0   | 0   | 0   | 6.0  |
| 11/15/23 | WESTERN KENTUCKY     | *  | 20:18          | 3-9    | .333        | 2-6           | .333 | 1-2   | .500     | 0        | 2   | 2   | 0.8 | 2  | 0   | 1   | 1   | 0   | 9   | 6.8  |
| 11/20/23 | Alabama State        | *  | 19:20          | 5-8    | .625        | 3-5           | .600 | 3-3   | 1.000    | 0        | 1   | 1   | 0.8 | 2  | 0   | 0   | 0   | 0   | 16  | 8.6  |
| 11/24/23 | VS. IOWA STATE       | *  | 15:28          | 3-7    | .429        | 3-7           | .429 | 0-0   | .000     | 0        | 0   | 0   | 0.7 | 4  | 1   | 0   | 0   | 0   | 9   | 8.7  |
| 11/25/23 | VS. NORTHERN IOWA    | *  | 24:42          | 3-9    | .333        | 1-3           | .333 | 1-2   | .500     | 3        | 3   | 6   | 1.4 | 0  | 1   | 0   | 0   | 1   | 8   | 8.6  |
| 11/29/23 | AT NC STATE          | *  | 17:34          | 0-4    | .000        | 0-3           | .000 | 1-2   | .500     | 0        | 2   | 2   | 1.5 | 4  | 0   | 1   | 0   | 0   | 1   | 7.6  |
| 12/03/23 | LOUISIANA TECH       | *  | 17:44          | 2-3    | .667        | 1-2           | .500 | 0-0   | .000     | 0        | 2   | 2   | 1.6 | 2  | 3   | 1   | 0   | 0   | 5   | 7.3  |
| 12/07/23 | AT BUTLER            | *  | 17:27          | 0-6    | .000        | 0-2           | .000 | 0-0   | .000     | 0        | 0   | 0   | 1.4 | 1  | 0   | 0   | 0   | 1   | 0   | 6.6  |
| 12/17/23 | LIPSCOMB             | *  | 14:40          | 2-9    | .222        | 1-4           | .250 | 0-0   | .00      | 0        | 2   | 2   | 1.5 | 3  | 0   | 1   | 1   | 0   | 5   | 6.5  |
| 12/20/23 | DAYTON               | *  | 33:22          | 6-10   | .600        | 5-6           | .833 | 0-0   | .000     | 2        | 4   | 6   | 1.8 | 1  | 1   | 1   | 0   | 0   | 17  | 7.3  |
| 12/29/23 | FAIRLEIGH DICKINSON  |    | 20:29          | 1-4    | .250        | 1-4           | .250 | 2-2   | 1.000    | 0        | 1   | 1   | 1.8 | 1  | 1   | 2   | 1   | 0   | 5   | 7.2  |
| 12/31/23 | RADFORD              | *  | 18:54          | 4-13   | .308        | 2-6           | .333 | 0-0   | .000     | 1        | 1   | 2   | 1.8 | 1  | 1   | 3   | 0   | 0   | 10  | 7.4  |
| 01/04/24 | AT MISSISSIPPI STATE | *  | 26:18          | 3-6    | .500        | 3-5           | .600 | 0-0   | .000     | 0        | 1   | 1   | 1.7 | 1  | 0   | 4   | 0   | 0   | 9   | 7.5  |
| 01/07/24 | FLORIDA              | *  | 28:56          | 1-6    | .167        | 0-3           | .000 | 0-0   | .000     | 0        | 5   | 5   | 1.9 | 2  | 1   | 2   | 1   | 1   | 2   | 7.1  |
| 01/11/24 | AT KENTUCKY          | *  | 22:56          | 4-7    | .571        | 1-4           | .250 | 0-0   | .000     | 0        | 4   | 4   | 2.1 | 2  | 2   | 2   | 0   | 0   | 9   | 7.2  |
| 01/14/23 | MISSOURI             |    |                |        |             |               |      |       |          |          |     |     |     |    |     |     |     |     |     |      |
| 01/18/24 | AUBURN               |    |                |        |             |               |      |       |          |          |     |     |     |    |     |     |     |     |     |      |
| 01/21/24 | AT TENNESSEE         |    |                |        |             |               |      |       |          |          |     |     |     |    |     |     |     |     |     |      |
| 01/28/24 | AT SOUTH CAROLINA    |    |                |        |             |               |      |       |          |          |     |     |     |    |     |     |     |     |     |      |
| 02/01/24 | OLE MISS             |    |                |        |             |               |      |       |          |          |     |     |     |    |     |     |     |     |     |      |
| 02/05/24 | ALABAMA              |    |                |        |             |               |      |       |          |          |     |     |     |    |     |     |     |     |     |      |
| 02/08/24 | LSU                  |    |                |        |             |               |      |       |          |          |     |     |     |    |     |     |     |     |     |      |
| 02/11/24 | AT GEORGIA           |    |                |        |             |               |      |       |          |          |     |     |     |    |     |     |     |     |     |      |
| 02/15/24 | AT TEXAS A&M         |    |                |        |             |               |      |       |          |          |     |     |     |    |     |     |     |     |     |      |
| 02/18/24 | TENNESSEE            |    |                |        |             |               |      |       |          |          |     |     |     |    |     |     |     |     |     |      |
| 02/25/24 | AT ARKANSAS          |    |                |        |             |               |      |       |          |          |     |     |     |    |     |     |     |     |     |      |
| 02/29/24 | AT MISSOURI          |    |                |        |             |               |      |       |          |          |     |     |     |    |     |     |     |     |     |      |
| 03/03/24 | GEORGIA              |    |                |        |             |               |      |       |          |          |     |     |     |    |     |     |     |     |     |      |
|          |                      |    | 251.16         | 44 104 | 255         | 26.71         | 200  | 0.10  |          | -        | 20  | 25  |     | 20 | 1.0 | 20  | -   | _   | 100 |      |
| TOTAL    |                      |    | <u> 351:16</u> | 44-124 | <u>.355</u> | <u> 26-71</u> | .366 | 9-13  | .692     | <u> </u> | 28  | 35  | 2.1 | 30 | 16  | 20  |     | 3   | 123 | 7.2  |

### **CAREER STATS**

| YEAR    | GP   | GS | MIN | AVG  | FG | FGA | PCT  | 3FG | 3FGA | 3РСТ | FT | FTA | PCT   | OFF | DEF | TOT | AVG | PF | FO | AST | то | BLK | STL | PTS | AVG |
|---------|------|----|-----|------|----|-----|------|-----|------|------|----|-----|-------|-----|-----|-----|-----|----|----|-----|----|-----|-----|-----|-----|
| 2022-23 | * 27 | 0  | 189 | 7.0  | 20 | 60  | .333 | 12  | 46   | .261 | 2  | 2   | 1.000 | 6   | 20  | 26  | 1.0 | 20 | 0  | 10  | 12 | 4   | 1   | 54  | 2.0 |
| 2023-24 | 17   | 14 | 351 | 20.7 | 44 | 124 | .355 | 26  | 71   | .366 | 9  | 13  | .692  | 7   | 28  | 35  | 2.1 | 30 | 0  | 16  | 20 | 7   | 3   | 123 | 7.2 |
| TOTAL   | 44   | 14 | 540 | 12.3 | 64 | 184 | .348 | 38  | 117  | .325 | 11 | 15  | .733  | 13  | 48  | 61  | 1.4 | 50 | 0  | 26  | 32 | 11  | 4   | 177 | 4.0 |

W



# AIYANA 14 MITCHELL



@aiyanajm22



@AiyanaMitchell7

F // 6-4 // Fr. // Fountain, Colo. (Fountain-Fort Collins High School)

### **Season Highs**

**Points** // 3, at Kentucky (01/11/24)

**FG Made** // 1 (3x), Last: at Kentucky (01/11/24)

**FG Attempts** // 2, (2x), Last: Radford (12/31/23)

3-Pt Made // --

3-Pt Attempt // --

**FT Made** // 1 (2x), Last: at Kentucky (01/11/24)

FT Attempt // 2 (2x), Last: at Kentucky (01/11/24)

Rebounds // 4, Alabama State (11/20/23)

Assists // --

Steals // --

**Blocks** // 1 (2x), Last: at Kentucky (01/11/24) **Minutes** // 8, Fairleigh Dickinson (12/29/23)

### Career Highs

**Points** // 3, at Kentucky (01/11/24)

**FG Made** // 1 (3x), Last: at Kentucky (01/11/24)

**FG Attempts** // 2, (2x), Last: Radford (12/31/23)

3-Pt Made // --

3-Pt Attempt // --

**FT Made** // 1 (2x), Last: at Kentucky (01/11/24)

**FT Attempt** // 2 (2x), Last: at Kentucky (01/11/24)

Rebounds // 4, Alabama State (11/20/23)

Assists // --

Steals // --

**Blocks** // 1 (2x), Last: at Kentucky (01/11/24)

Minutes // 8, Fairleigh Dickinson (12/29/23)

- Pulled down 4 reb & scored 2 pts vs. Alabama State
- Named second team all-state by the Colorado High School Athletic Association (2023)
- Collected 20 double-doubles during her prep career
- Scored a career-high 42 points in a prep game

| SUPERLATIVES   | 2023-24 | CAREER | SUPERLATIVES     | 2023-24 | CAREER |
|----------------|---------|--------|------------------|---------|--------|
| 10+ POINTS     |         |        | 2+ BLOCKS        |         |        |
| 15+ POINTS     |         |        | DOUBLE-DOUBLES   |         |        |
| 20+ POINTS     |         |        | LED VANDY IN PTS |         |        |
| MADE 3+3-PT FG |         |        | LED VANDY IN REB |         |        |
| 10+ REBS       |         |        | LED VANDY IN AST |         |        |
| 3+ ASSISTS     |         |        | LED VANDY IN STL |         |        |
| 3+ STEALS      |         |        | LED VANDY IN BLK | 2       | 2      |
|                |         |        |                  |         |        |

### **GAME-BY-GAME**

| DATE     | OPPONENT             | GS | MIN   | FGM/A | %     | 3FG/A | %    | FTM/A    | %      | OFF       | DEF   | TOT | AVG | PF | AST | T/O | BLK | STL | PTS | AVG |
|----------|----------------------|----|-------|-------|-------|-------|------|----------|--------|-----------|-------|-----|-----|----|-----|-----|-----|-----|-----|-----|
| 11/06/23 | KENNESAW STATE       |    | 02:33 | 0-0   | .000  | 0-0   | .000 | 0-0      | .000   | 0         | 0     | 0   | 0.0 | 0  | 0   | 1   | 0   | 0   | 0   | 0.0 |
| 11/09/23 | AT UT MARTIN         |    |       |       |       |       | DID  | NOT PLAY | (COACH | IES DECI: | SION) |     |     |    |     |     |     |     |     |     |
| 11/12/23 | FAIRFIELD            |    |       |       |       |       | DID  | NOT PLAY | (COACH | IES DECI: | SION) |     |     |    |     |     |     |     |     |     |
| 11/15/23 | WESTERN KENTUCKY     |    | 00:30 | 0-0   | .000  | 0-0   | .000 | 0-0      | .000   | 0         | 0     | 0   | 0.0 | 1  | 0   | 0   | 0   | 0   | 0   | 0.0 |
| 11/20/23 | ALABAMA STATE        |    | 06:49 | 1-1   | 1.000 | 0-0   | .000 | 0-0      | .000   | 1         | 3     | 4   | 1.3 | 1  | 0   | 0   | 0   | 0   | 2   | 0.7 |
| 11/24/23 | VS. IOWA STATE       |    |       |       |       |       | DID  | NOT PLAY | (COACH | IES DECI: | SION) |     |     |    |     |     |     |     |     |     |
| 11/25/23 | VS. NORTHERN IOWA    |    |       |       |       |       | DID  | NOT PLAY | (COACH | IES DECI: | SION) |     |     |    |     |     |     |     |     |     |
| 11/29/23 | AT NC STATE          |    | 01:40 | 0-0   | .000  | 0-0   | .000 | 0-0      | .000   | 0         | 0     | 0   | 1.0 | 0  | 0   | 0   | 0   | 0   | 0   | 0.5 |
| 12/03/23 | LOUISIANA TECH       |    |       |       |       |       | DID  | NOT PLAY | (COACH | IES DECI: | SION) |     |     |    |     |     |     |     |     |     |
| 12/07/23 | AT BUTLER            |    |       |       |       |       | DID  | NOT PLAY | (COACH | IES DECI: | SION) |     |     |    |     |     |     |     |     |     |
| 12/17/23 | LIPSCOMB             |    | 02:20 | 1-1   | 1.000 | 0-0   | .000 | 0-0      | .000   | 0         | 0     | 0   | 0.8 | 0  | 0   | 0   | 1   | 0   | 2   | 0.8 |
| 12/20/23 | DAYTON               |    | 01:36 | 0-0   | .000  | 0-0   | .000 | 0-0      | .000   | 0         | 0     | 0   | 0.7 | 1  | 0   | 0   | 0   | 0   | 0   | 0.7 |
| 12/29/23 | FAIRLEIGH DICKINSON  |    | 08:08 | 0-2   | .000  | 0-0   | .000 | 0-0      | .000   | 11        | 2     | 3   | 1.0 | 0  | 0   | 11  | 0   | 0   | 0   | 0.6 |
| 12/31/23 | RADFORD              |    | 03:16 | 0-2   | .000  | 0-0   | .000 | 1-2      | .500   | 0         | 0     | 0   | 0.9 | 1  | 0   | 0   | 0   | 0   | 1   | 0.6 |
| 01/04/24 | AT MISSISSIPPI STATE |    |       |       |       |       |      | NOT PLAY |        |           |       |     |     |    |     |     |     |     |     |     |
| 01/07/24 | FLORIDA              |    |       |       |       |       | DID  | NOT PLAY | (COACH | IES DECI: | SION) |     |     |    |     |     |     |     |     |     |
| 01/11/24 | AT KENTUCKY          |    | 01:15 | 1-1   | 1.000 | 0-0   | .000 | 1-2      | .500   | 1         | 0     | 1   | 0.9 | 0  | 0   | 0   | 1   | 0   | 3   | 0.9 |
| 01/14/23 | MISSOURI             |    |       |       |       |       |      |          |        |           |       |     |     |    |     |     |     |     |     |     |
| 01/18/24 | AUBURN               |    |       |       |       |       |      |          |        |           |       |     |     |    |     |     |     |     |     |     |
| 01/21/24 | AT TENNESSEE         |    |       |       |       |       |      |          |        |           |       |     |     |    |     |     |     |     |     |     |
| 01/28/24 | AT SOUTH CAROLINA    |    |       |       |       |       |      |          |        |           |       |     |     |    |     |     |     |     |     |     |
| 02/01/24 | OLE MISS             |    |       |       |       |       |      |          |        |           |       |     |     |    |     |     |     |     |     |     |
| 02/05/24 | ALABAMA              |    |       |       |       |       |      |          |        |           |       |     |     |    |     |     |     |     |     |     |
| 02/08/24 | LSU                  |    |       |       |       |       |      |          |        |           |       |     |     |    |     |     |     |     |     |     |
| 02/11/24 | AT GEORGIA           |    |       |       |       |       |      |          |        |           |       |     |     |    |     |     |     |     |     |     |
| 02/15/24 | AT TEXAS A&M         |    |       |       |       |       |      |          |        |           |       |     |     |    |     |     |     |     |     |     |
| 02/18/24 | TENNESSEE            |    |       |       |       |       |      |          |        |           |       |     |     |    |     |     |     |     |     |     |
| 02/25/24 | AT ARKANSAS          |    |       |       |       |       |      |          |        |           |       |     |     |    |     |     |     |     |     |     |
| 02/29/24 | AT MISSOURI          |    |       |       |       |       |      |          |        |           |       |     |     |    |     |     |     |     |     |     |
| 03/03/24 | GEORGIA              |    |       |       |       |       |      |          |        |           |       |     |     |    |     |     |     |     |     |     |
| TOTAL    |                      | ;  | 28:07 | 3-7   | .429  | 0-0   | .000 | 2-4      | .500   | 3         | 5     | 8   | 0.9 | 4  | 0   | 2   | 2   | 0   | 8   | 0.9 |

| YEAR    | GP | GS | MIN | AVG | FG | FGA | PCT  | 3FG | 3FGA | 3PCT | FT | FTA | PCT  | OFF | DEF | TOT | AVG | PF | FO | AST | TO | BLK | STL | PTS | AVG |
|---------|----|----|-----|-----|----|-----|------|-----|------|------|----|-----|------|-----|-----|-----|-----|----|----|-----|----|-----|-----|-----|-----|
| 2023-24 | 9  | 0  | 28  | 3.1 | 3  | 7   | .429 | 0   | 0    | .000 | 2  | 4   | .500 | 3   | 5   | 8   | 0.9 | 4  | 0  | 0   | 2  | 2   | 0   | 8   | 0.9 |
| TOTAL   | 9  | 0  | 28  | 3.1 | 3  | 7   | .429 | 0   | 0    | .000 | 2  | 4   | .500 | 3   | 5   | 8   | 0.9 | 4  | 0  | 0   | 2  | 2   | 0   | 8   | 0.9 |



# BELLA **LACHANCE**

@bella lachance



G // 5-8 // Sr. // Davie, Fla. (St. Thomas Aquinas)

### **Season Highs**

Points // 4 (2x), Last: Mississippi State (01/04/24)

FG Made // 2, Radford (12/31/23)

**FG Attempts** // 2 (3x), Last: Radford (12/31/23)

3-Pt Made // --

3-Pt Attempt // 1 (3x), Last: FDU (12/29/23)

FT Made // 2, at Mississippi State (01/04/24)

FT Attempt // 2 (2x), Last: Mississippi State (01/04/24)

**Rebounds** // 4, Radford (12/31/23)

**Assists** // 4, Radford (12/31/23)

**Steals** // 3, Radford (12/31/23)

Blocks // 1, Kennesaw State (11/06/23)

Minutes // 20, Radford (12/31/23)

### **Career Highs**

**Points** // 7 (3x), Last: Arkansas (02/09/23)

FG Made // 3, Arkansas (02/09/23)

FG Attempts // 6 (5x), Last: Tennessee (02/12/23)

**3-Pt Made** // 2 (2x), Last: Georgia (02/05/23)

**3-Pt Attempt** // 5, Georgia (02/05/23)

FT Made // 6, at Auburn (02/26/23)

**FT Attempt** // 6, at Auburn (02/26/23)

**Rebounds** // 6, USC Upstate (11/29/22)

Assists // 4 (4x), Last: Radford (12/31/23)

Steals // 3 (2x), Last: Radford (12/31/23)

Blocks // 1 (3x), Last: Kennesaw State (11/06/23)

Minutes // 40 (2x), Last: Arkansas (02/09/23)

- 2022-23 College Sports Communicators Academic All-District
- 2021-22 SEC Community Service Team
- 2021-22 SEC Academic Honor Roll
- 2020-21 SEC First-Year Academic Honor Roll
- Made 23 career starts at Vanderbilt

| SUPERLATIVES   | 2023-24 | <u>CAREER</u> | SUPERLATIVES     | 2023-24 | <u>CAREER</u> |
|----------------|---------|---------------|------------------|---------|---------------|
| 10+ POINTS     |         |               | 2+ BLOCKS        |         |               |
| 15+ POINTS     |         |               | DOUBLE-DOUBLES   |         |               |
| 20+ POINTS     |         |               | LED VANDY IN PTS |         |               |
| MADE 3+3-PT FG |         |               | LED VANDY IN REB |         | 1             |
| 10+ REBS       |         |               | LED VANDY IN AST |         | 4             |
| 3+ ASSISTS     |         | 8             | LED VANDY IN STL |         |               |
| 3+ STEALS      |         | 1             | LED VANDY IN BLK |         | 2             |
|                |         |               |                  |         |               |

### **GAME-BY-GAME**

| DATE     | OPPONENT             | GS | MIN    | FGM/A | %     | 3FG/A | %    | FTM/A   | %      | OFF             | DEF   | TOT | AVG | PF | AST | T/O | BLK | STL | PTS | AVG |
|----------|----------------------|----|--------|-------|-------|-------|------|---------|--------|-----------------|-------|-----|-----|----|-----|-----|-----|-----|-----|-----|
| 11/06/23 | KENNESAW STATE       |    | 08:53  | 0-1   | .000  | 0-1   | .000 | 0-0     | .000   | 0               | 0     | 0   | 0.0 | 0  | 2   | 0   | 1   | 1   | 0   | 0.0 |
| 11/09/23 | AT UT MARTIN         |    |        |       |       |       | DID  | NOT PLA | (COACH | <b>IES DECI</b> | SION) |     |     |    |     |     |     |     |     |     |
| 11/12/23 | FAIRFIELD            |    |        |       |       |       | DID  | NOT PLA | (COACH | <b>IES DECI</b> | SION) |     |     |    |     |     |     |     |     |     |
| 11/15/23 | WESTERN KENTUCKY     |    | 01:37  | 0-0   | .000  | 0-0   | .000 | 0-0     | .000   | 1               | 1     | 2   | 1.0 | 0  | 0   | 0   | 0   | 0   | 0   | 0.0 |
| 11/20/23 | ALABAMA STATE        |    | 06:31  | 0-0   | .000  | 0-0   | .000 | 0-0     | .000   | 0               | 0     | 0   | 0.7 | 0  | 0   | 1   | 0   | 0   | 0   | 0.0 |
| 11/24/23 | VS. IOWA STATE       |    |        |       |       |       |      | NOT PLA |        | <b>IES DECI</b> | SION) |     |     |    |     |     |     |     |     |     |
| 11/25/23 | VS. NORTHERN IOWA    |    | 00:45  | 0-0   | .000  | 0-0   | .000 | 0-0     | .000   | 0               | 0     | 0   | 0.5 | 0  | 0   | 0   | 0   | 0   | 0   | 0.0 |
| 11/29/23 | AT NC STATE          |    |        |       |       |       |      | NOT PLA |        |                 |       |     |     |    |     |     |     |     |     |     |
| 12/03/23 | LOUISIANA TECH       |    |        |       |       |       |      | NOT PLA |        |                 |       |     |     |    |     |     |     |     |     |     |
| 12/07/23 | AT BUTLER            |    |        |       |       |       |      | NOT PLA |        |                 | SION) |     |     |    |     |     |     |     |     |     |
| 12/17/23 | LIPSCOMB             |    | 14:28  | 0-2   | .000  | 0-1   | .000 | 0-0     | .000   | 0               | 1     | 1   | 0.6 | 0  | 2   | 0   | 0   | 0   | 0   | 0.0 |
| 12/20/23 | DAYTON               |    | 11:25  | 0-1   | .000  | 0-0   | .000 | 1-2     | .500   | 0               | 1     | 1   | 0.7 | 2  | 2   | 0   | 0   | 2   | 1   | 0.2 |
| 12/29/23 | FAIRLEIGH DICKINSON  |    | 18:08  | 0-2   | .000  | 0-1   | .000 | 0-0     | .000   | 0               | 2     | 2   | 0.9 | 0  | 0   | 1   | 0   | 1   | 0   | 0.1 |
| 12/31/23 | RADFORD              |    | 20:46  | 2-2   | 1.000 | 0-0   | .000 | 0-0     | .000   | 1               | 3     | 4   | 1.3 | 1  | 4   | 1   | 0   | 3   | 4   | 0.6 |
| 01/04/24 | AT MISSISSIPPI STATE |    | 17:48  | 1-1   | 1.000 | 0-0   | .000 | 2-2     | 1.000  | 0               | 3     | 3   | 1.4 | 2  | 2   | 0   | 0   | 0   | 4   | 1.0 |
| 01/07/24 | FLORIDA              |    | 00:38  | 0-0   | .000  | 0-0   | .000 | 0-0     | .000   | 0               | 0     | 0   | 1.3 | 0  | 0   | 0   | 0   | 0   | 0   | 0.9 |
| 01/11/24 | AT KENTUCKY          |    | 05:34  | 0-0   | .000  | 0-0   | .000 | 0-0     | .000   | 0               | 2     | 2   | 1.4 | 0  | 0   | 0   | 0   | 0   | 0   | 0.8 |
| 01/14/23 | MISSOURI             |    |        |       |       |       |      |         |        |                 |       |     |     |    |     |     |     |     |     |     |
| 01/18/24 | AUBURN               |    |        |       |       |       |      |         |        |                 |       |     |     |    |     |     |     |     |     |     |
| 01/21/24 | AT TENNESSEE         |    |        |       |       |       |      |         |        |                 |       |     |     |    |     |     |     |     |     |     |
| 01/28/24 | AT SOUTH CAROLINA    |    |        |       |       |       |      |         |        |                 |       |     |     |    |     |     |     |     |     |     |
| 02/01/24 | OLE MISS             |    |        |       |       |       |      |         |        |                 |       |     |     |    |     |     |     |     |     |     |
| 02/05/24 | ALABAMA              |    |        |       |       |       |      |         |        |                 |       |     |     |    |     |     |     |     |     |     |
| 02/08/24 | LSU                  |    |        |       |       |       |      |         |        |                 |       |     |     |    |     |     |     |     |     |     |
| 02/11/24 | AT GEORGIA           |    |        |       |       |       |      |         |        |                 |       |     |     |    |     |     |     |     |     |     |
| 02/15/24 | AT TEXAS A&M         |    |        |       |       |       |      |         |        |                 |       |     |     |    |     |     |     |     |     |     |
| 02/18/24 | TENNESSEE            |    |        |       |       |       |      |         |        |                 |       |     |     |    |     |     |     |     |     |     |
| 02/25/24 | AT ARKANSAS          |    |        |       |       |       |      |         |        |                 |       |     |     |    |     |     |     |     |     |     |
| 02/29/24 | AT MISSOURI          |    |        |       |       |       |      |         |        |                 |       |     |     |    |     |     |     |     |     |     |
| 03/03/24 | GEORGIA              |    |        |       |       |       |      |         |        |                 |       |     |     |    |     |     |     |     |     |     |
| TOTAL    |                      |    | 106:33 | 3-9   | .333  | 0-3   | .000 | 3-4     | .750   | 2               | 13    | 15  | 1.4 | 5  | 12  | 3   | 1   | 7   | 9   | 0.8 |

| YEAR    | GP | GS | MIN  | AVG  | FG | FGA | PCT  | 3FG | 3FGA | 3PCT | FT | FTA | PCT  | OFF | DEF | TOT | AVG | PF | FO | AST | TO | BLK | STL | PTS | AVG |
|---------|----|----|------|------|----|-----|------|-----|------|------|----|-----|------|-----|-----|-----|-----|----|----|-----|----|-----|-----|-----|-----|
| 2020-21 | 8  | 0  | 93   | 11.7 | 3  | 11  | .273 | 0   | 2    | .000 | 4  | 6   | .667 | 1   | 6   | 7   | 0.9 | 11 | 0  | 7   | 4  | 0   | 4   | 10  | 1.3 |
| 2021-22 | 26 | 14 | 289  | 11.1 | 10 | 37  | .270 | 5   | 17   | .294 | 12 | 16  | .750 | 3   | 17  | 20  | 0.8 | 20 | 0  | 17  | 6  | 1   | 9   | 37  | 1.4 |
| 2022-23 | 31 | 9  | 756  | 24.4 | 30 | 96  | .313 | 9   | 37   | .243 | 47 | 54  | .870 | 4   | 53  | 57  | 1.8 | 58 | 1  | 40  | 33 | 1   | 10  | 116 | 3.7 |
| 2023-24 | 11 | 0  | 107  | 9.7  | 3  | 9   | .333 | 0   | 3    | .000 | 3  | 4   | .750 | 2   | 13  | 15  | 1.4 | 5  | 0  | 12  | 3  | 1   | 7   | 9   | 0.8 |
| TOTAL   | 76 | 23 | 1244 | 16.4 | 46 | 153 | .301 | 14  | 59   | .237 | 66 | 80  | .825 | 10  | 89  | 99  | 1.3 | 94 | 1  | 76  | 46 | 3   | 30  | 172 | 2.3 |





# **IYANA MOORE**

23



@iyanamoore

@imoore 23

G // 5-8 // Jr. // Murfreesboro, Tenn. (Blackman High School)

### Season Highs

Points // 37, at Kentucky (01/11/14) **FG Made // 14**, at Kentucky (01/11/14)

FG Attempts // 17 (2x), Last: at Kentucky (01/11/14)

**3-Pt Made // 4**, at Kentucky (01/11/14)

**3-Pt Attempt** // 8 (2x), Last: vs. lowa State (11/24/23)

FT Made // 9, vs. lowa State (11/24/23)

FT Attempt // 10, vs. Iowa State (11/24/23)

**Rebounds** // 6 (2x), Last: at Butler (12/07/23)

**Assists** // 7, at Kentucky (01/11/14)

**Steals** // 4, Fairfield (11/12/23)

**Blocks** // 1, Dayton (12/20/23)

Minutes // 40, Florida (01/07/24)

### **Career Highs**

Points // 37, at Kentucky (01/11/14) **FG Made // 14**, at Kentucky (01/11/14)

FG Attempts // 21, Alabama State (12/28/21)

**3-Pt Made** // 9, Alabama State (12/28/21)

**3-Pt Attempt** // 12, Alabama State (12/28/21)

**FT Made** // 9, vs. lowa State (11/24/23)

**FT Attempt** // 10, vs. lowa State (11/24/23)

**Rebounds** // 7 (2x), Last: at LSU (01/16/22)

**Assists** // 8, at Kentucky (02/17/22)

**Steals** // 4 (4x), Last: Fairfield (11/12/23)

Blocks // 1 (7x), Last: Dayton (12/20/23)

Minutes // 43, Alabama (02/06/22)

- Averaging an SEC-Best 28.7 ppg in SEC games
- Scored a career-high 37 pts at Kentucky on Jan. 11, 2024
- 2021-22 SEC All-Freshman Team
- SEC Co-Freshman of the Week (1.4.22)
- Set the program record for 3-pointers made per game with 9 against Alabama State during the 2021-22 season

| SUPERLATIVES   | 2023-24 | CAREER | SUPERLATIVES     | 2023-24 | <u>CAREER</u> |
|----------------|---------|--------|------------------|---------|---------------|
| 10+ POINTS     | 10      | 31     | 3+ STEALS        | 3       | 11            |
| 15+ POINTS     | 5       | 18     | 2+ BLOCKS        |         |               |
| 20+ POINTS     | 5       | 93     | LED VANDY IN PTS | 5       | 12            |
| 30+ POINTS     | 1       | 2      | LED VANDY IN REB |         |               |
| MADE 3+3-PT FG | 5       | 17     | LED VANDY IN AST | 2       | 7             |
| 10+ REBS       |         |        | LED VANDY IN STL | 1       | 6             |
| 3+ ASSISTS     | 7       | 21     | LED VANDY IN BLK |         | 2             |
|                |         |        |                  |         |               |

### **GAME-BY-GAME**

| DATE     | OPPONENT             | GS | MIN    | FGM/A  | %    | 3FG/A | %    | FTM/A | %     | OFF | DEF | TOT | AVG | PF | AST | T/O | BLK | STL | PTS | AVG  |
|----------|----------------------|----|--------|--------|------|-------|------|-------|-------|-----|-----|-----|-----|----|-----|-----|-----|-----|-----|------|
| 11/06/23 | KENNESAW STATE       | *  | 19:20  | 4-8    | .500 | 2-4   | .500 | 1-1   | 1.000 | 1   | 1   | 2   | 2.0 | 3  | 3   | 3   | 0   | 1   | 11  | 11.0 |
| 11/09/23 | AT UT MARTIN         | *  | 33:27  | 4-12   | .333 | 3-8   | .375 | 1-2   | .500  | 1   | 1   | 2   | 2.0 | 3  | 2   | 2   | 0   | 2   | 12  | 11.5 |
| 11/12/23 | FAIRFIELD            | *  | 39:27  | 9-15   | .600 | 3-6   | .500 | 4-4   | 1.000 | 3   | 3   | 6   | 3.3 | 2  | 1   | 2   | 0   | 4   | 25  | 16.0 |
| 11/15/23 | WESTERN KENTUCKY     | *  | 35:19  | 1-10   | .100 | 1-5   | .200 | 2-4   | .500  | 1   | 1   | 2   | 3.0 | 1  | 3   | 1   | 0   | 1   | 5   | 13.3 |
| 11/20/23 | ALABAMA STATE        | *  | 22:11  | 4-6    | .667 | 1-2   | .500 | 0-1   | .000  | 0   | 2   | 2   | 2.8 | 3  | 4   | 4   | 0   | 0   | 9   | 12.4 |
| 11/24/23 | VS. IOWA STATE       | *  | 35:52  | 6-17   | .353 | 0-8   | .000 | 9-10  | .900  | 3   | 2   | 5   | 3.2 | 1  | 3   | 1   | 0   | 1   | 21  | 13.8 |
| 11/25/23 | VS. NORTHERN IOWA    | *  | 30:48  | 2-6    | .333 | 0-2   | .000 | 1-5   | .200  | 1   | 3   | 4   | 3.3 | 3  | 0   | 1   | 0   | 1   | 5   | 12.6 |
| 11/29/23 | AT NC STATE          | *  | 24:06  | 0-10   | .000 | 0-3   | .000 | 2-2   | 1.000 | 1   | 2   | 3   | 3.3 | 3  | 2   | 2   | 0   | 1   | 2   | 11.3 |
| 12/03/23 | LOUISIANA TECH       | *  | 17:17  | 0-4    | .000 | 0-3   | .000 | 0-0   | .000  | 0   | 1   | 1   | 3.0 | 2  | 2   | 2   | 0   | 0   | 0   | 10.0 |
| 12/07/23 | AT BUTLER            | *  | 34:21  | 3-15   | .200 | 0-3   | .000 | 2-4   | .500  | 3   | 3   | 6   | 3.3 | 2  | 4   | 1   | 0   | 0   | 8   | 9.8  |
| 12/17/23 | LIPSCOMB             | *  | 24:23  | 3-10   | .300 | 0-1   | .000 | 0-0   | .000  | 0   | 1   | 1   | 3.1 | 0  | 0   | 1   | 0   | 1   | 6   | 9.5  |
| 12/20/23 | DAYTON               | *  | 15:51  | 1-4    | .250 | 0-1   | .000 | 0-0   | .000  | 2   | 0   | 2   | 3.0 | 2  | 2   | 3   | 1   | 1   | 2   | 8.8  |
| 12/29/23 | FAIRLEIGH DICKINSON  | *  | 20:31  | 4-8    | .500 | 2-5   | .400 | 4-5   | .800  | 1   | 2   | 3   | 3.0 | 2  | 2   | 1   | 0   | 2   | 14  | 9.2  |
| 12/31/23 | RADFORD              | *  | 24:27  | 4-10   | .400 | 2-3   | .667 | 0-0   | .000  | 1   | 3   | 4   | 3.1 | 4  | 4   | 1   | 0   | 2   | 10  | 9.3  |
| 01/04/24 | AT MISSISSIPPI STATE | *  | 38:45  | 10-16  | .625 | 3-6   | .500 | 6-6   | 1.000 | 1   | 4   | 5   | 3.2 | 2  | 2   | 4   | 0   | 1   | 29  | 10.6 |
| 01/07/24 | FLORIDA              | *  | 40:00  | 6-12   | .500 | 2-5   | .400 | 6-6   | 1.000 | 0   | 3   | 3   | 3.2 | 2  | 0   | 4   | 0   | 3   | 20  | 11.2 |
| 01/11/24 | AT KENTUCKY          | *  | 36:55  | 14-17  | .824 | 4-5   | .800 | 5-5   | 1.000 | 1   | 3   | 4   | 3.2 | 2  | 7   | 0   | 0   | 3   | 37  | 12.7 |
| 01/14/23 | MISSOURI             |    |        |        |      |       |      |       |       |     |     |     |     |    |     |     |     |     |     |      |
| 01/18/24 | AUBURN               |    |        |        |      |       |      |       |       |     |     |     |     |    |     |     |     |     |     |      |
| 01/21/24 | AT TENNESSEE         |    |        |        |      |       |      |       |       |     |     |     |     |    |     |     |     |     |     |      |
| 01/28/24 | AT SOUTH CAROLINA    |    |        |        |      |       |      |       |       |     |     |     |     |    |     |     |     |     |     |      |
| 02/01/24 | OLE MISS             |    |        |        |      |       |      |       |       |     |     |     |     |    |     |     |     |     |     |      |
| 02/05/24 | ALABAMA              |    |        |        |      |       |      |       |       |     |     |     |     |    |     |     |     |     |     |      |
| 02/08/24 | LSU                  |    |        |        |      |       |      |       |       |     |     |     |     |    |     |     |     |     |     |      |
| 02/11/24 | AT GEORGIA           |    |        |        |      |       |      |       |       |     |     |     |     |    |     |     |     |     |     |      |
| 02/15/24 | AT TEXAS A&M         |    |        |        |      |       |      |       |       |     |     |     |     |    |     |     |     |     |     |      |
| 02/18/24 | TENNESSEE            |    |        |        |      |       |      |       |       |     |     |     |     |    |     |     |     |     |     |      |
| 02/25/24 | AT ARKANSAS          |    |        |        |      |       |      |       |       |     |     |     |     |    |     |     |     |     |     |      |
| 02/29/24 | AT MISSOURI          |    |        |        |      |       |      |       |       |     |     |     |     |    |     |     |     |     |     |      |
| 03/03/24 | GEORGIA              |    |        |        |      |       |      |       |       |     |     |     |     |    |     |     |     |     |     | ,    |
| TOTAL    |                      |    | 492:59 | 75-180 | .417 | 23-70 | .329 | 43-55 | .782  | 20  | 35  | 55  | 3.2 | 37 | 42  | 33  | 1   | 24  | 216 | 12.7 |

| YEAR    | GP | <u>GS</u> | MIN  | AVG  | FG  | FGA | PCT  | 3FG | 3FGA | 3PCT | <u>FT</u> | FTA | PCT   | OFF   | DEF    | TOT | AVG | PF  | FO | AST | TO  | BLK | STL | PTS | AVG  |
|---------|----|-----------|------|------|-----|-----|------|-----|------|------|-----------|-----|-------|-------|--------|-----|-----|-----|----|-----|-----|-----|-----|-----|------|
| 2021-22 | 35 | 17        | 1136 | 32.5 | 148 | 396 | .374 | 79  | 207  | .382 | 69        | 86  | .802  | 32    | 71     | 103 | 2.9 | 67  | 1  | 89  | 99  | 6   | 55  | 444 | 12.7 |
| 2022-23 |    |           |      |      |     |     |      |     |      | MIS  | SSED      | SEA | SON D | UE TO | J INJU | JRY |     |     |    |     |     |     |     |     |      |
| 2023-24 | 17 | 17        | 493  | 29.0 | 75  | 180 | .417 | 23  | 70   | .329 | 43        | 55  | .782  | 20    | 35     | 55  | 3.2 | 37  | 0  | 42  | 33  | 1   | 24  | 216 | 12.7 |
| TOTAL   | 52 | 34        | 1629 | 31.3 | 223 | 576 | .387 | 102 | 277  | .368 | 112       | 141 | .794  | 52    | 106    | 158 | 3.0 | 104 | 1  | 131 | 132 | 7   | 79  | 660 | 12.7 |



# AGA MAKURAT 2



G // 6-2 // Fr. // Sierakowice, Poland (Sopocka Akademia Tenisowa)

### **Season Highs**

Points // 18, Western Kentucky (11/15/23)
FG Made // 5, Western Kentucky (11/15/23)
FG Attempts // 9 (2x), Last: vs. Iowa State (11/24/23)
3-Pt Made // 5, Western Kentucky (11/15/23)
3-Pt Attempt // 7, Western Kentucky (11/15/23)
FT Made // 3, Western Kentucky (11/15/23)
FT Attempt // 4, Western Kentucky (11/15/23)
Rebounds // 4, Louisiana Tech (12/03/23)
Assists // 3 (2x), Last: at Kentucky (01/11/24)
Steals // 2, Kennesaw State (11/06/23)
Blocks // 3, Florida (01/07/24)

Minutes // 23 (3x), Last: FDU (12/29/23)

### **Career Highs**

Points // 18, Western Kentucky (11/15/23)
FG Made // 5, Western Kentucky (11/15/23)
FG Attempts // 9 (2x), Last: vs. Iowa State (11/24/23)
3-Pt Made // 5, Western Kentucky (11/15/23)
3-Pt Attempt // 7, Western Kentucky (11/15/23)
FT Made // 3, Western Kentucky (11/15/23)
FT Attempt // 4, Western Kentucky (11/15/23)
Rebounds // 4, Louisiana Tech (12/03/23)
Assists // 3 (2x), Last: at Kentucky (01/11/24)
Steals // 2, Kennesaw State (11/06/23)
Blocks // 3, Florida (01/07/24)
Minutes // 23 (3x), Last: FDU (12/29/23)

- Scored a career-best 15 pts & hit 5 3-pt FGs vs. Western Kentucky
- Vanderbilt is 3-0 in games where she starts
- Member of Poland's national women's basketball program
- A top-15 international recruit in the Class of 2023 by WorldWide Hoops

| SUPERLATIVES   | 2023-24 | CAREER | SUPERLATIVES      | 2023-24 | CAREER |
|----------------|---------|--------|-------------------|---------|--------|
| 10+ POINTS     | 2       | 2      | 2+ BLOCKS         | 3       | 3      |
| 15+ POINTS     | 1       | 1      | DOUBLE-DOUBLES    |         |        |
| 20+ POINTS     |         |        | LED VANDY IN PTS  | 1       | 1      |
| MADE 3+3-PT FG | 2       | 2      | LED VANDY IN REB  |         |        |
| 10+ REBS       |         |        | LED VANDY IN AST  |         |        |
| 3+ ASSISTS     | 2       | 2      | LED VANDY IN STL  |         |        |
| 3+ STFALS      |         |        | I FD VANDY IN BLK | 5       | 5      |

### **GAME-BY-GAME**

| DATE     | OPPONENT             | GS | MIN    | FGM/A | %    | 3FG/A | %    | FTM/A | %     | OFF | DEF | TOT | AVG | PF | AST | T/O | BLK | STL | PTS | AVG |
|----------|----------------------|----|--------|-------|------|-------|------|-------|-------|-----|-----|-----|-----|----|-----|-----|-----|-----|-----|-----|
| 11/06/23 | KENNESAW STATE       | *  | 22:51  | 2-5   | .400 | 2-5   | .400 | 2-2   | 1.000 | 0   | 2   | 2   | 2.0 | 3  | 3   | 0   | 2   | 2   | 8   | 8.0 |
| 11/09/23 | AT UT MARTIN         | *  | 11:03  | 0-2   | .000 | 0-2   | .000 | 0-0   | .000  | 1   | 0   | 1   | 1.5 | 0  | 0   | 0   | 0   | 0   | 0   | 4.0 |
| 11/12/23 | FAIRFIELD            |    | 08:37  | 1-2   | .500 | 1-2   | .500 | 0-0   | .000  | 0   | 0   | 0   | 1.0 | 0  | 0   | 0   | 0   | 1   | 3   | 3.7 |
| 11/15/23 | WESTERN KENTUCKY     |    | 16:10  | 5-9   | .556 | 5-7   | .714 | 3-4   | .750  | 1   | 1   | 2   | 1.3 | 0  | 2   | 1   | 0   | 1   | 18  | 7.3 |
| 11/20/23 | ALABAMA STATE        |    | 20:40  | 4-8   | .500 | 3-5   | .600 | 0-0   | .000  | 0   | 0   | 0   | 1.0 | 2  | 1   | 2   | 1   | 0   | 11  | 8.0 |
| 11/24/23 | VS. IOWA STATE       |    | 23:23  | 3-9   | .333 | 1-5   | .200 | 2-2   | 1.000 | 0   | 3   | 3   | 1.3 | 2  | 11  | 11  | 0   | 0   | 9   | 8.2 |
| 11/25/23 | VS. NORTHERN IOWA    |    | 14:58  | 1-3   | .333 | 0-0   | .000 | 0-0   | .000  | 1   | 2   | 3   | 1.6 | 2  | 1   | 1   | 1   | 0   | 2   | 7.3 |
| 11/29/23 | AT NC STATE          |    | 13:10  | 2-4   | .500 | 1-2   | .500 | 0-0   | .000  | 1   | 0   | 11  | 1.5 | 3  | 0   | 2   | 1   | 0   | 5   | 7.0 |
| 12/03/23 | LOUISIANA TECH       |    | 21:32  | 2-6   | .333 | 1-5   | .200 | 0-0   | .000  | 0   | 4   | 4   | 1.8 | 0  | 11  | 11  | 0   | 0   | 5   | 6.8 |
| 12/07/23 | AT BUTLER            |    | 05:02  | 1-3   | .333 | 0-1   | .000 | 0-0   | .000  | 0   | 1   | 1   | 1.7 | 0  | 0   | 1   | 0   | 0   | 2   | 6.3 |
| 12/17/23 | LIPSCOMB             |    | 20:54  | 1-4   | .250 | 0-1   | .000 | 0-0   | .000  | 0   | 3   | 3   | 1.8 | 1  | 0   | 0   | 1   | 0   | 2   | 5.9 |
| 12/20/23 | DAYTON               |    | 16:06  | 1-3   | .333 | 0-1   | .000 | 0-0   | .000  | 0   | 0   | 0   | 1.7 | 11 | 11  | 4   | 0   | 0   | 2   | 5.6 |
| 12/29/23 | FAIRLEIGH DICKINSON  | *  | 23:20  | 2-7   | .286 | 1-4   | .250 | 1-2   | .500  | 0   | 1   | 1   | 1.6 | 0  | 0   | 2   | 0   | 1   | 6   | 5.6 |
| 12/31/23 | RADFORD              |    | 20:30  | 2-5   | .400 | 2-4   | .500 | 0-0   | .000  | 11  | 1   | 2   | 1.6 | 2  | 0   | 0   | 2   | 0   | 6   | 5.6 |
| 01/04/24 | AT MISSISSIPPI STATE |    | 13:42  | 1-5   | .200 | 0-4   | .000 | 0-0   | .000  | 11  | 1   | 2   | 1.7 | 0  | 11  | 0   | 0   | 0   | 2   | 5.4 |
| 01/07/24 | FLORIDA              |    | 10:26  | 0-1   | .000 | 0-1   | .000 | 0-0   | .000  | 0   | 1   | 1   | 1.6 | 0  | 0   | 2   | 3   | 1   | 0   | 5.1 |
| 01/11/24 | AT KENTUCKY          |    | 18:57  | 2-5   | .400 | 2-4   | .500 | 0-0.  | 000   | 0   | 1   | 11  | 1.6 | 2  | 3   | 2   | 0   | 11  | 6   | 5.1 |
| 01/14/23 | MISSOURI             |    |        |       |      |       |      |       |       |     |     |     |     |    |     |     |     |     |     |     |
| 01/18/24 | AUBURN               |    |        |       |      |       |      |       |       |     |     |     |     |    |     |     |     |     |     |     |
| 01/21/24 | AT TENNESSEE         |    |        |       |      |       |      |       |       |     |     |     |     |    |     |     |     |     |     |     |
| 01/28/24 | AT SOUTH CAROLINA    |    |        |       |      |       |      |       |       |     |     |     |     |    |     |     |     |     |     |     |
| 02/01/24 | OLE MISS             |    |        |       |      |       |      |       |       |     |     |     |     |    |     |     |     |     |     |     |
| 02/05/24 | ALABAMA              |    |        |       |      |       |      |       |       |     |     |     |     |    |     |     |     |     |     |     |
| 02/08/24 | LSU                  |    |        |       |      |       |      |       |       |     |     |     |     |    |     |     |     |     |     |     |
| 02/11/24 | AT GEORGIA           |    |        |       |      |       |      |       |       |     |     |     |     |    |     |     |     |     |     |     |
| 02/15/24 | AT TEXAS A&M         |    |        |       |      |       |      |       |       |     |     |     |     |    |     |     |     |     |     |     |
| 02/18/24 | TENNESSEE            |    |        |       |      |       |      |       |       |     |     |     |     |    |     |     |     |     |     |     |
| 02/25/24 | AT ARKANSAS          |    |        |       |      |       |      |       |       |     |     |     |     |    |     |     |     |     |     |     |
| 02/29/24 | AT MISSOURI          |    |        |       |      |       |      |       |       |     |     |     |     |    |     |     |     |     |     |     |
| 03/03/24 | GEORGIA              |    |        |       |      |       |      |       |       |     |     |     |     |    |     |     |     |     |     |     |
| TOTAL    |                      |    | 281:19 | 30-81 | .370 | 19-53 | .358 | 8-10  | .800  | 6   | 21  | 27  | 1.6 | 18 | 14  | 19  | 11  | 7   | 87  | 5.1 |

| YEAR    | GP | GS | MIN | AVG  | FG | FGA | PCT  | 3FG | 3FGA | 3PCT | FT | FTA | PCT  | OFF | DEF | TOT | AVG | PF | FO | AST | TO | BLK | STL | PTS | AVG |
|---------|----|----|-----|------|----|-----|------|-----|------|------|----|-----|------|-----|-----|-----|-----|----|----|-----|----|-----|-----|-----|-----|
| 2023-24 | 17 | 3  | 281 | 16.5 | 30 | 81  | .370 | 19  | 53   | .358 | 8  | 10  | .800 | 6   | 21  | 27  | 1.6 | 18 | 0  | 14  | 19 | 11  | 7   | 87  | 5.1 |
| TOTAL   | 17 | 3  | 281 | 16.5 | 30 | 81  | .370 | 19  | 53   | .358 | 8  | 10  | .800 | 6   | 21  | 27  | 1.6 | 18 | 0  | 14  | 19 | 11  | 7   | 87  | 5.1 |





# WASHINGTON 35 © @sacha\_washington \text{Vector}



F // 6-2 // Jr. // Lawrenceville, Ga. (Collins Hill High School)

### **Season Highs**

**Points** // 33, Louisiana Tech (12/03/23)

**FG Made** // 15, Louisiana Tech (12/03/23)

FG Attempts // 20, Louisiana Tech (12/03/23)

3-Pt Made // --

3-Pt Attempt // --

FT Made // 10, Fairfield (11/12/23)

**FT Attempt** // 16, Fairfield (11/12/23)

**Rebounds** // 17, Fairfield (11/12/23)

**Assists** // 7, Fairfield (11/12/23)

Steals // 8, Louisiana Tech (12/03/23)

Blocks // 6, Dayton (12/20/23)

Minutes // 36, at Butler (12/07/23)

### **Career Highs**

**Points** // 33, Louisiana Tech (12/03/23)

**FG Made** // 15, Louisiana Tech (12/03/23)

FG Attempts // 20, Louisiana Tech (12/03/23)

3-Pt Made // - -

**3-Pt Attempt** // 1, Lipscomb (12/18/22)

**FT Made** // 10, Fairfield (11/12/23)

**FT Attempt** // 16, Fairfield (11/12/23)

**Rebounds** // 17, Fairfield (11/12/23)

**Assists** // 7, Fairfield (11/12/23)

Steals // 8, Louisiana Tech (12/03/23)

Blocks // 6, Dayton (12/20/23)

Minutes // 37, at Alabama (02/27/22)

- Scored a career-best 33 pts in the win over Louisiana Tech on Dec. 3
- Posted a Double-Double Four Games this season
- Pulled down a career-best 17 rebs vs. Fairfield on Nov. 12, 2023
- Collected a career-high 8 steals vs. Louisiana Tech on Dec. 3
- 2021-22 SEC All-Freshman Team

ODDONENT

| SUPERLATIVES   | 2023-24 | CAREER | SUPERLATIVES     | 2023-24 | CAREER |
|----------------|---------|--------|------------------|---------|--------|
| 10+ POINTS     | 9       | 39     | 2+ BLOCKS        | 6       | 24     |
| 15+ POINTS     | 6       | 17     | DOUBLE-DOUBLES   | 4       | 17     |
| 20+ POINTS     | 3       | 6      | LED VANDY IN PTS | 4       | 10     |
| MADE 3+3-PT FG |         |        | LED VANDY IN REB | 5       | 42     |
| 10+ REBS       | 5       | 21     | LED VANDY IN AST | 2       | 4      |
| 3+ ASSISTS     | 4       | 7      | LED VANDY IN STL | 2       | 3      |
| 3+ STEALS      | 6       | 9      | LED VANDY IN BLK | 10      | 48     |
|                |         |        |                  |         |        |

### **GAME-BY-GAME**

| DATE     | OPPONENT             | GS | MIN    | FGM/A  | %    | 3FG/A | %    | FTM/A | %     | OFF | DEF | TOT | AVG  | PF | AST | T/O | BLK | STL | PTS | AVG  |
|----------|----------------------|----|--------|--------|------|-------|------|-------|-------|-----|-----|-----|------|----|-----|-----|-----|-----|-----|------|
| 11/06/23 | KENNESAW STATE       | *  | 19:37  | 5-7    | .714 | 0-0   | .000 | 6-9   | .667  | 2   | 4   | 6   | 6.0  | 0  | 0   | 0   | 0   | 0   | 16  | 16.0 |
| 11/09/23 | AT UT MARTIN         | *  | 30:38  | 9-17   | .529 | 0-0   | .000 | 0-0   | .000  | 6   | 4   | 10  | 8.0  | 0  | 11  | 3   | 3   | 11  | 18  | 17.0 |
| 11/12/23 | FAIRFIELD            | *  | 31:27  | 5-9    | .556 | 0-0   | .000 | 10-16 | .625  | 7   | 10  | 17  | 11.0 | 2  | 7   | 5   | 0   | 1   | 20  | 18.0 |
| 11/15/23 | WESTERN KENTUCKY     | *  | 36:05  | 6-10   | .600 | 0-0   | .000 | 4-8   | .500  | 5   | 5   | 10  | 10.8 | 4  | 2   | 2   | 4   | 5   | 16  | 17.5 |
| 11/20/23 | ALABAMA STATE        | *  | 26:22  | 10-13  | .769 | 0-0   | .000 | 4-7   | .571  | 11  | 6   | 7   | 10.0 | 3  | 11  | 11  | 0   | 3   | 24  | 18.8 |
| 11/24/23 | VS. IOWA STATE       | *  | 26:12  | 2-4    | .500 | 0-0   | .000 | 2-2   | 1.000 | 1   | 11  | 2   | 8.7  | 4  | 0   | 2   | 1   | 3   | 6   | 16.7 |
| 11/25/23 | VS. NORTHERN IOWA    | *  | 20:03  | 2-9    | .222 | 0-0   | .000 | 0-0   | .000  | 0   | 3   | 3   | 7.9  | 4  | 2   | 3   | 1   | 0   | 4   | 14.9 |
| 11/29/23 | AT NC STATE          | *  | 32:04  | 6-14   | .429 | 0-0   | .000 | 2-2   | 1.000 | 3   | 4   | 7   | 7.8  | 3  | 11  | 3   | 5   | 11  | 14  | 14.8 |
| 12/03/23 | LOUISIANA TECH       | *  | 35:21  | 15-20  | .750 | 0-0   | .000 | 3-8   | .375  | 6   | 0   | 6   | 7.6  | 2  | 11  | 4   | 2   | 8   | 33  | 16.8 |
| 12/07/23 | AT BUTLER            | *  | 35:54  | 3-8    | .375 | 0-0   | .000 | 1-3   | .333  | 5   | 4   | 9   | 7.7  | 2  | 0   | 1   | 1   | 3   | 7   | 15.8 |
| 11/17/23 | LIPSCOMB             | *  | 25:08  | 4-10   | .400 | 0-0   | .000 | 1-2   | .500  | 5   | 7   | 12  | 8.1  | 3  | 11  | 2   | 0   | 2   | 9   | 15.2 |
| 12/20/23 | DAYTON               | *  | 33:51  | 5-9    | .556 | 0-0   | .000 | 1-2   | .500  | 4   | 11  | 15  | 8.7  | 2  | 3   | 5   | 6   | 11  | 11  | 14.8 |
| 12/29/23 | FAIRLEIGH DICKINSON  | *  | 18:58  | 5-7    | .714 | 0-0   | .000 | 4-4   | 1.000 | 3   | 4   | 7   | 8.5  | 2  | 0   | 3   | 0   | 0   | 14  | 14.8 |
| 12/31/23 | RADFORD              | *  | 27:52  | 6-9    | .667 | 0-0   | .000 | 0-0   | .000  | 4   | 5   | 9   | 8.6  | 2  | 4   | 5   | 11  | 3   | 12  | 14.6 |
| 01/04/24 | AT MISSISSIPPI STATE | *  | 39:04  | 4-11   | .364 | 0-0   | .000 | 1-1   | 1.000 | 0   | 3   | 3   | 8.2  | 3  | 3   | 3   | 3   | 2   | 9   | 14.2 |
| 01/07/24 | FLORIDA              | *  | 22:15  | 2-8    | .250 | 0-0   | .000 | 4-6   | .667  | 3   | 4   | 7   | 8.1  | 5  | 1   | 3   | 1   | 1   | 8   | 13.8 |
| 01/11/24 | AT KENTUCKY          | *  | 21:07  | 3-8    | .375 | 0-0   | .000 | 2-2   | 1.000 | 3   | 3   | 6   | 8.0  | 3  | 11  | 2   | 11  | 11  | 8   | 13.5 |
| 01/14/23 | MISSOURI             |    |        |        |      |       |      |       |       |     |     |     |      |    |     |     |     |     |     |      |
| 01/18/24 | AUBURN               |    |        |        |      |       |      |       |       |     |     |     |      |    |     |     |     |     |     |      |
| 01/21/24 | AT TENNESSEE         |    |        |        |      |       |      |       |       |     |     |     |      |    |     |     |     |     |     |      |
| 01/28/24 | AT SOUTH CAROLINA    |    |        |        |      |       |      |       |       |     |     |     |      |    |     |     |     |     |     |      |
| 02/01/24 | OLE MISS             |    |        |        |      |       |      |       |       |     |     |     |      |    |     |     |     |     |     |      |
| 02/05/24 | ALABAMA              |    |        |        |      |       |      |       |       |     |     |     |      |    |     |     |     |     |     |      |
| 02/08/24 | LSU                  |    |        |        |      |       |      |       |       |     |     |     |      |    |     |     |     |     |     |      |
| 02/11/24 | AT GEORGIA           |    |        |        |      |       |      |       |       |     |     |     |      |    |     |     |     |     |     |      |
| 02/15/24 | AT TEXAS A&M         |    |        |        |      |       |      |       |       |     |     |     |      |    |     |     |     |     |     |      |
| 02/18/24 | TENNESSEE            |    |        |        |      |       |      |       |       |     |     |     |      |    |     |     |     |     |     |      |
| 02/25/24 | AT ARKANSAS          |    |        |        |      |       |      |       |       |     |     |     |      |    |     |     |     |     |     |      |
| 02/29/24 | AT MISSOURI          |    |        |        |      |       |      |       |       |     |     |     |      |    |     |     |     |     |     |      |
| 03/03/24 | GEORGIA              |    |        |        |      |       |      |       |       |     |     |     |      |    |     |     |     |     |     |      |
| TOTAL    |                      |    | 481:57 | 92-173 | .532 | 0-0   | .000 | 45-72 | .62   | 58  | 78  | 136 | 8.0  | 44 | 28  | 47  | 29  | 35  | 229 | 13.5 |
|          |                      |    |        |        |      |       |      |       |       |     |     |     |      |    |     |     |     |     |     |      |

| YEAR    | GP | GS | MIN  | AVG  | FG  | FGA | PCT  | 3FG | 3FGA | 3PCT | FT  | FTA | PCT  | OFF | DEF | TOT | AVG | PF  | FO | AST | ТО  | BLK | STL | PTS | AVG  |
|---------|----|----|------|------|-----|-----|------|-----|------|------|-----|-----|------|-----|-----|-----|-----|-----|----|-----|-----|-----|-----|-----|------|
| 2021-22 | 35 | 8  | 708  | 20.2 | 104 | 224 | .464 | 0   | 0    | .000 | 58  | 85  | .682 | 113 | 117 | 230 | 6.6 | 87  | 2  | 26  | 57  | 19  | 26  | 266 | 7.6  |
| 2022-23 | 31 | 31 | 798  | 25.7 | 136 | 294 | .463 | 0   | 1    | .000 | 72  | 114 | .632 | 91  | 137 | 228 | 7.4 | 87  | 5  | 35  | 67  | 45  | 25  | 344 | 11.1 |
| 2023-24 | 17 | 17 | 482  | 28.4 | 92  | 173 | .532 | 0   | 0    | .000 | 45  | 72  | .625 | 58  | 78  | 136 | 8.0 | 44  | 1  | 28  | 47  | 29  | 35  | 229 | 13.5 |
| TOTAL   | 83 | 56 | 1988 | 24.0 | 332 | 691 | .480 | 0   | 1    | .000 | 175 | 271 | .646 | 262 | 332 | 594 | 7.2 | 218 | 8  | 89  | 171 | 93  | 86  | 839 | 10.1 |



### Game 1 - Kennesaw State - W, 98-51

| Kenn | esaw St 51      |   | Re    | ord: 0-  |      |      |    |     |     |    |     |     |      |       |      |      |                   |      |                 |        |          |            |
|------|-----------------|---|-------|----------|------|------|----|-----|-----|----|-----|-----|------|-------|------|------|-------------------|------|-----------------|--------|----------|------------|
|      |                 |   |       | FG       | 3P   | FT   | Re | bou | nds | Fo | uls | TO  | AS   | то.   | ОТ.  | Blo  | cks               | +/-  |                 | Shooti | ng By Po | eriod      |
| NO.  | Name            |   | Min   | M-A      | M-A  | M-A  | OR | DR  | TOT | PF | FD  | IP  | AS   | 10    | 51   | BS   | BA                | +/-  | 1st             | FG%    | 4-15     | 26.7%      |
| 4    | Layla Hood      | F | 17:56 | 1-3      | 0-0  | 0-0  | 2  | 2   | 4   | 4  | 0   | 2   | 0    | 3     | 1    | 1    | 0                 | -30  |                 | зрт%   | 0-0      | 0.0%       |
| 24   | Prencis Harden  | F | 15:09 | 3-8      | 0-0  | 2-2  | 1  | 4   | 5   | 3  | 1   | 8   | 2    | 1     | 0    | 0    | 1                 | -4   |                 | FT%    | 0-2      | 0%         |
| 1    | Carly Hooks     | G | 20:10 | 3-9      | 0-0  | 0-0  | 0  | 3   | 3   | 4  | 1   | 6   | 3    | 3     | 0    | 1    | 0                 | -13  | 2 <sup>nc</sup> | FG%    | 9-18     | 50.0%      |
| 3    | Lee Lee Willis  | G | 26:26 | 3-11     | 1-2  | 1-3  | 0  | 2   | 2   | 2  | 6   | 8   | 2    | 5     | 1    | 0    | 0                 | -38  |                 | 3PT%   | 3-4      | 75.0%      |
| 21   | Keyarah Berry   | G | 28:02 | 6-14     | 2-3  | 1-2  | 3  | 4   | 7   | 1  | 2   | 15  | 0    | 0     | 0    | 0    | 2                 | -40  |                 | FT%    | 0-0      | 0%         |
| 2    | Trynce Taylor   |   | 14:12 | 2-3      | 0-0  | 0-1  | 2  | 1   | 3   | 2  | 1   | 4   | 0    | 3     | 0    | 0    | 0                 | -30  | 3rd             | FG%    | 3-14     | 21.4%      |
| 15   | Morgan Dillard  |   | 09:39 | 2-2      | 0-0  | 0-0  | 0  | 0   | 0   | 0  | 0   | 4   | 0    | 1     | 0    | 0    | 0                 | -2   | Г               | 3PT%   | 0-3      | 0.0%       |
| 0    | Kailyn Fields   |   | 08:57 | 0-2      | 0-1  | 0-0  | 0  | 0   | 0   | 0  | 0   | 0   | 0    | 2     | 0    | 0    | 1                 | -10  |                 | FT%    | 2-5      | 40%        |
| 11   | Laura Toffali   |   | 13:40 | 0-3      | 0-1  | 2-4  | 1  | 0   | 1   | 0  | 2   | 2   | 0    | 3     | 0    | 0    | 1                 | -34  | ath             | FG%    | 5-16     | 31.3%      |
| 22   | Kyndall Golden  |   | 16:49 | 0-1      | 0-0  | 0-0  | 3  | 2   | 5   | 3  | 1   | 0   | 0    | 0     | 0    | 1    | 0                 | -18  | *               | 3PT%   | 0.5      | 0.0%       |
| 12   | Sophia Rueppell |   | 13:06 | 0-3      | 0-3  | 0-0  | 1  | 2   | 3   | 1  | 0   | 0   | 0    | 0     | 0    | 0    | 0                 | -4   |                 | FT%    | 4-5      | 80%        |
| 32   | Kayla Massop    |   | 08:05 | 1-2      | 0-0  | 0-0  | 2  | 1   | 3   | 3  | 0   | 2   | 1    | 0     | 0    | 0    | 1                 | -10  | GM              | FG%    | 21-63    | 33.3%      |
| 45   | Taylor Cullinan |   | 05:16 | 0-2      | 0-2  | 0-0  | 0  | 0   | 0   | 0  | 0   | 0   | 0    | 0     | 0    | 0    | 0                 | 3    |                 | 3PT%   | 3-12     | 25.0%      |
| 5    | Tania Allen     |   | 02:33 | 0-0      | 0-0  | 0-0  | 1  | 0   | 1   | 3  | 0   | 0   | 0    | 0     | 1    | 0    | 0                 | -5   |                 | FT%    | 6-12     | 50.0%      |
| Tear | n               |   |       |          |      |      | 2  | 3   | 5   |    |     | 0   |      | 3     |      |      |                   |      | _               |        |          | unds: 4. 0 |
| Tota | ls              |   |       | 21-63    | 3-12 | 6-12 | 18 | 24  | 42  | 26 | 14  | 51  | 8    | 24    | 3    | 3    | 6                 | -47  |                 | Dead   | Dan Heb. | unua. 4, 0 |
|      |                 |   |       |          |      |      |    |     |     |    |     | Tec | hnic | al Fo | ouls | Hool | ks 3 <sup>n</sup> | 6:16 |                 |        |          |            |
| /and | erbilt - 98     |   | Re    | ord: 1-0 | )    |      |    |     |     |    |     |     |      |       |      |      |                   |      |                 |        |          |            |

3PT% FT% d FG% 3PT% FT% d FG% 3PT% FT% s FG% 3PT% FT% d FG% 3PT% 3-4 6-8 11-19 3-7 10-12 6-16 1-4 4-5 3-13 3-9 6-6 31-66 10-24 75.09 759 57.99 42.99 83.39 37.59 25.09 809 23.19 33.39 1009 47.09 41.79 2-7 4-5 4-8 2-5 4-10 4-9 5-9 1-4 0-1 1-1 0-0 2-4 2-5 3-6 1-3 0-0 1-3 6-6 0-0 1-1 2-2 1-2 0-0 4-5 6-6 0-0

|                  |                         |                           |               |      |       | Tec    | hnic | al F | ouls | :Mo | ore 3 <sup>rd</sup> |
|------------------|-------------------------|---------------------------|---------------|------|-------|--------|------|------|------|-----|---------------------|
|                  | Kenn                    | Vandy                     | Points from   | Kenn | Vandy | Perio  | 46.  | . n  |      | ^   |                     |
|                  |                         | 51 (3 <sup>rd</sup> 3:18) | Turnovers     | 5    | 28    |        |      |      |      |     | TOT                 |
| Best Scoring Run | 5(2 <sup>nd</sup> 5:54) | 19(3 <sup>rd</sup> 3:18)  | Paint         | 34   | 38    |        | -    |      |      |     |                     |
| Lead Changes     |                         | 1                         | Second Chance | 7    | 15    | Kenn   | 8    | 21   | 8    | 14  | 51                  |
| Times Tied       |                         | 1                         | Fast Breaks   | 4    | 19    | Vandy  | 31   | 35   | 17   | 15  | 98                  |
| Time with Lead   | 01:41                   | 37:01                     | Bench         | 12   | 44    | varidy | 31   | 33   | .,   | .5  | ~0                  |

NASHVILLE, Tenn. - The Vanderbilt women's basketball team set the program record for most points scored in a first half, as the Commodores cruised to a 98-51 victory over Kennesaw State at Memorial Gymnasium in the 2023-24 season opener.

Vanderbilt unleashed an offensive barrage over the first 20 minutes of play against the Owls and never looked back. The Commodores set the program record for most points scored in a first half by scoring 66 points over the first two halves en route to a 47-point victory. The 98 points scored are the most points Vanderbilt has scored in the Ralph era.

A total of nine Commodores scored in the season opener, led by junior Sacha Washington's 16-point performance. Graduate student Jordyn Cambridge and junior Iyana Moore each took the court for the first time in 592 days after missing the 2022-23 season due to injury. The guards made the most of their return, as each player scored 11 points against the Owls. Cambridge also dished out a game-high seven assists and collected a game-best five steals.

Freshman Khamil Pierre and sophomore Justine Pissott each recorded double-digit points off the bench in their Vanderbilt debut, as Pierre tallied 14 points and six rebounds, while Pissott chipped in 12 points and led the team with three 3-point field goals. Pierre and Pissott were two of six Vanderbilt players who made their program debut against Kennesaw State. Freshman Madison Greene tallied nine points off the bench in her collegiate debut, while graduate student Jordyn Oliver and fellow freshman Aga Makurat each collected eight points in their first career start for Vanderbilt.

Vanderbilt shot 47.0% from the field against Kennesaw State, while limiting the Owls to shoot 33.3% from the floor. The Commodores did not allow a 3-point field goal over the final two quarters of play, as Vandy limited KSU to just 25.0% from behind the arc.

The Commodores jumped out to a 31-8 lead after 10 minutes of play and never looked back. Vanderbilt held a 37-point advantage heading into halftime after scoring a program-record 66 points over the first two quarters. Vandy jumped out to a game-high 51-point advantage late in the third quarter, as the Dores opened the frame by scoring the first 14 points to take an 80-29 lead.

MARTIN, Tenn. - The Vanderbilt women's basketball team battled back from a double-digit deficit in the second half

Vanderbilt's defense stood tall down the stretch in the comeback. UT Martin, who led for over 32 minutes of game time, sank a 3-point field goal with 3:39 left to play to give the Skyhawks a 68-65 lead. The Dores got a layup from junior Sacha Washington to bring Vanderbilt to within a point at 68-67 with 1:55 on the clock. The two teams would trade defensive blows before graduate student Jordyn Cambridge nailed a jumper with 35 seconds left to give Vanderbilt a 69-68 advan-

Holding onto a one-point lead, the Commodores' defense had to make one more stop, as UT Martin had the ball with 11 seconds remaining. The Skyhawks got a baseline shot off, but it rimmed out and fell into the hands of freshman Madison Greene, who immediately called a timeout. After the break, UTM put junior Iyana Moore at the free throw line, where she

Thursday night at UT Martin to score a thrilling 70-68 come-from-behind victory against the Skyhawks.

#### Game 2 - at UT Martin - W, 70-68

|                     |   |       | FG    | 3P   | FT   | Re | bou | nds | Fo | uls |    |    |      |      | Blo  | cks  |     | Shootii             | ng By Pe | eriod |
|---------------------|---|-------|-------|------|------|----|-----|-----|----|-----|----|----|------|------|------|------|-----|---------------------|----------|-------|
| NO. Name            |   | Min   | M-A   | M-A  | M-A  | OR | DR  | тот | PF | FD  | TP | AS | то   | ST   | BS   | ВА   | 4/- | 1st FG%             | 6-14     | 42.99 |
| 35 Sacha Washington | F | 30:38 | 9-17  | 0-0  | 0-0  | 6  | 4   | 10  | 0  | 4   | 18 | 1  | 3    | 1    | 3    | 0    | 8   | 3PT%                | 0-3      | 0.0   |
| 3 Jordyn Cambridge  | G | 39:22 | 5-10  | 2-5  | 4-6  | 4  | 8   | 12  | 2  | 5   | 16 | 6  | 2    | 4    | 0    | 1    | 5   | FT%                 | 1-2      | 509   |
| 11 Jordyn Oliver    | G | 21:04 | 2-6   | 0-0  | 0-0  | 4  | 3   | 7   | 0  | 0   | 4  | 5  | 2    | 0    | 1    | 1    | -7  | 2 <sup>nd</sup> FG% | 5-17     | 29.49 |
| 23 Iyana Moore      | G | 33:27 | 4-12  | 3-8  | 1-2  | 1  | 1   | 2   | 3  | 2   | 12 | 2  | 2    | 2    | 0    | 1    | 2   | 3PT%                | 2-6      | 33.39 |
| 24 Aga Makurat      | G | 11:03 | 0-2   | 0-2  | 0-0  | 1  | 0   | 1   | 0  | 1   | 0  | 0  | 0    | 0    | 0    | 0    | -7  | FT%                 | 1-2      | 503   |
| 12 Khamil Pierre    |   | 08:51 | 1-5   | 0-0  | 1-2  | 2  | 2   | 4   | 2  | 1   | 3  | 0  | 1    | 0    | 0    | 0    | -6  | 3rd FG%             | 9-19     | 47.49 |
| 13 Justine Pissott  |   | 24:05 | 3-7   | 0-2  | 0-0  | 0  | 0   | 0   | 1  | 1   | 6  | 4  | 1    | 0    | 3    | 0    | 10  | 3PT%                | 3-5      | 60.03 |
| 4 Madison Greene    |   | 27:51 | 4-9   | 2-3  | 1-2  | 1  | 1   | 2   | 3  | 1   | 11 | 0  | 0    | 2    | 0    | 0    | 9   | FT%                 | 3-4      | 759   |
| 5 Ryanne Allen      |   | 03:01 | 0-1   | 0-1  | 0-0  | 0  | 0   | 0   | 0  | 0   | 0  | 1  | 0    | 0    | 0    | 0    | -1  | 4th FG%             | 8-19     | 42.19 |
| 2 Jada Brown        |   | 00:38 | 0-0   | 0-0  | 0-0  | 0  | 0   | 0   | 0  | 0   | 0  | 0  | 0    | 0    | 0    | 0    | -3  | 3PT%                | 2.7      | 28.69 |
| Геат                |   |       |       |      |      | 3  | 4   | 7   |    |     | 0  |    | 1    |      |      |      |     | FT%                 | 2-4      | 509   |
| Totals              |   |       | 28-69 | 7-21 | 7-12 | 22 | 23  | 45  | 11 | 15  | 70 | 19 | 12   | 9    | 7    | 3    | 2   | GM FG%              | 28-69    | 40.69 |
|                     |   |       |       |      |      |    |     |     |    |     |    | Te | echn | ical | Foul | s::N | ONE | 3PT%                | 7-21     | 33.39 |
|                     |   |       |       |      |      |    |     |     |    |     |    |    |      |      |      |      |     | FT%                 | 7-12     | 58.31 |

|     |                   |       | FG    | 3P    | FT  | Re | bou | ınds | Fo | uls | TP | •• | то  |      | Blo  | cks   | +/- | Г  |    | s |
|-----|-------------------|-------|-------|-------|-----|----|-----|------|----|-----|----|----|-----|------|------|-------|-----|----|----|---|
| NO. | Name              | Min   | M-A   | M-A   | M-A | OR | DR  | TOT  | PF | FD  | IP | AS | 10  | 51   | BS   | BA    | +/- | 12 | st | F |
| 4   | Anaya Brown F     | 29:31 | 6-8   | 1-2   | 1-2 | 4  | 2   | 6    | 3  | 1   | 14 | 2  | 3   | 3    | 0    | 1     | 9   | ı  |    | 3 |
| 12  | Lexi Rubel F      | 28:58 | 4-6   | 0-1   | 0-0 | 1  | 7   | 8    | 1  | 1   | 8  | 3  | 0   | 0    | 0    | 0     | -5  | ıl |    | F |
| 2   | Love Mays G       | 33:19 | 7-11  | 1-5   | 0-0 | 0  | 4   | 4    | 2  | 1   | 15 | 4  | 5   | 1    | 1    | 0     | -9  | 21 | nd | F |
| 11  | Shae Littleford G | 35:52 | 5-14  | 4-9   | 0-0 | 2  | 0   | 2    | 3  | 2   | 14 | 7  | 3   | 2    | 0    | 2     | -1  | ı  |    | 3 |
| 44  | Kenley McCarn G   | 39:09 | 3-15  | 3-8   | 0-2 | 1  | 4   | 5    | 2  | 5   | 9  | 3  | 2   | 0    | 2    | 4     | -2  | ı  |    | F |
| 25  | Norah Clark       | 19:40 | 1-2   | 0-1   | 0-0 | 0  | 2   | 2    | 1  | 1   | 2  | 2  | 1   | 0    | 0    | 0     | 3   | 31 | rd | F |
| 33  | Josie Storey      | 11:08 | 2-2   | 2-2   | 0-0 | 0  | 0   | 0    | 2  | 0   | 6  | 1  | 0   | 0    | 0    | 0     | -2  | ıľ |    | 3 |
| 20  | Tori Rubel        | 02:18 | 0-0   | 0-0   | 0-0 | 0  | 0   | 0    | 0  | 0   | 0  | 0  | 0   | 0    | 0    | 0     | -3  | ıl |    | Ė |
| 5   | Mah Minthe        | 00:05 | 0-0   | 0-0   | 0-0 | 0  | 0   | 0    | 1  | 0   | 0  | 0  | 0   | 0    | 0    | 0     | 0   | 1  | th | c |
| ear | n                 |       |       |       |     | 1  | 2   | 3    |    |     | 0  |    | 0   |      |      |       |     | ıľ |    | 3 |
| ota | ls                |       | 28-58 | 11-28 | 1-4 | 9  | 21  | 30   | 15 | 11  | 68 | 22 | 14  | 6    | 3    | 7     | -2  | ı  |    | F |
|     |                   |       | •     |       |     |    |     |      |    |     |    | Te | chn | ical | Foul | s::N( | ONE | G  | м  | F |
|     |                   |       |       |       |     |    |     |      |    |     |    |    |     |      |      |       |     |    |    |   |

| 2 (1 8:49)               | 12 | (3 6:3 | (4) Tu | irnover   | s   |   | 14    | 13  | ΙГ |     | 1st | 2nd | 3rd | 4th  | TOT  | 7    |     |                 |      |           |          |
|--------------------------|----|--------|--------|-----------|-----|---|-------|-----|----|-----|-----|-----|-----|------|------|------|-----|-----------------|------|-----------|----------|
| 2 (1 <sup>st</sup> 8:49) | 40 | ord or |        |           |     | _ |       |     | 41 | Per |     |     |     |      | ring |      |     |                 |      |           |          |
| VU                       |    | UTM    |        | oints fro |     | _ | ·// · | UTN |    |     |     |     |     |      |      | ,    |     |                 |      |           |          |
|                          |    |        |        |           |     |   |       |     |    |     |     |     |     |      |      |      |     |                 | Dead | Ball Rebo | unds: 1, |
|                          |    |        |        |           |     |   |       |     |    |     |     |     |     |      |      |      |     |                 | FT%  | 1-4       | 25.0%    |
|                          |    |        |        |           |     |   |       |     |    |     |     |     |     |      |      |      |     |                 | 3PT% | 11-28     | 39.3%    |
|                          |    |        |        |           |     |   |       |     |    |     |     | Te  | chn | ical | Foul | s::N | ONE | GM              | FG%  | 28-58     | 48.3%    |
|                          |    |        | 28-58  | 11-28     | 1-4 | 9 | 21    | 30  | 15 | 11  | 68  | 22  | 14  | 6    | 3    | 7    | -2  |                 | FT%  | 0-0       | 0%       |
|                          |    |        |        |           |     | 1 | 2     | 3   |    |     | 0   |     | 0   |      |      |      |     |                 | 3PT% | 3-7       | 42.9%    |
|                          |    | 00:05  | 0-0    | 0-0       | 0-0 | 0 | 0     | 0   | 1  | 0   | 0   | 0   | 0   | 0    | 0    | 0    | 0   | 4 <sup>th</sup> | FG%  | 5-12      | 41.7%    |
|                          |    | 02:18  | 0-0    |           | 0-0 | 0 | 0     | 0   | 0  | 0   | 0   | 0   | 0   | 0    | 0    | 0    | -3  | П               | FT%  | 1-2       | 50%      |
|                          |    | 11:08  | 2-2    | 2-2       | 0-0 | 0 | 0     | 0   | 2  | 0   | 6   | 1   | 0   | 0    | 0    | 0    | -2  |                 | 3PT% | 4-8       | 50.0%    |
|                          |    | 19:40  | 1-2    |           | 0-0 | 0 | 2     | 2   | 1  | 1   | 2   | 2   | 1   | 0    | 0    | 0    | 3   | 3rd             | FG%  | 10-17     | 58.8%    |
| n                        | G  | 39:09  | 3-15   | 3-8       | 0-2 | 1 | 4     | 5   | 2  | 5   | 9   | 3   | 2   | 0    | 2    | 4    | -2  |                 | FT%  | 0-2       | 0%       |
|                          |    | 35:52  | 5-14   |           | 0-0 | 2 | 0     | 2   | 3  | 2   | 14  | 7   | 3   | 2    | 0    | 2    | -1  |                 | 3PT% | 2-4       | 50.0%    |
|                          | G  | 33:19  | 7-11   | 1-5       | 0-0 | 0 | 4     | 4   | 2  | 1   | 15  | 4   | 5   | 1    | 1    | 0    | -9  | 2 <sup>nd</sup> | FG%  | 5-11      | 45.5%    |
|                          | F  | 28:58  | 4-6    | 0-1       | 0-0 | 1 | 7     | 8   | 1  | 1   | 8   | 3   | 0   | 0    | 0    | 0    | -5  | П               | FT%  | 0-0       | 0%       |
|                          |    |        |        |           |     |   |       |     |    |     |     |     |     |      |      |      |     |                 |      |           |          |

would seal the 70-68 victory for Vanderbilt. Vandy held UT Martin scoreless over the final 3:38 of the game, which enabled the Commodores to mount the comeback. Overall, Vanderbilt forced 14 UTM turnovers, which turned into 14 points off turnovers for the Dores.

Cambridge and Washington each recorded a double-double in the win over the Skyhawks. Cambridge flirted with a triple-double, as she put up 16 points and 12 rebounds to go along with a game-high six assists. Meanwhile, Washington registered a game-best 18 points and grabbed 10 caroms on the night.

Moore and Greene also registered double-digit points in the victory over UT Martin. Moore tallied 12 points to give the junior her second-straight double-digit scoring performance of the season, while Greene registered a career-best 11 points off the bench

### Game 3 - vs. Fairfield - W, 73-70

|      | nu = 70                 |   |       | JOIU. 2* |       |      |    |     |     |    |     |    |    |      |      |     |       |     |                   |         |           |            |
|------|-------------------------|---|-------|----------|-------|------|----|-----|-----|----|-----|----|----|------|------|-----|-------|-----|-------------------|---------|-----------|------------|
|      |                         |   |       | FG       | 3P    | FT   | Re | bou | nds | Fo | uls | TD | 40 | Τ0   | C.T. | Blo | cks   | +/- |                   | Shootir | ng By Pe  | riod       |
| NO.  | Name                    |   | Min   | M-A      | M-A   | M-A  | OR | DR  | TOT | PF | FD  | IP | AS | 10   | 31   | BS  | BA    | +/- | 1 <sup>st</sup> F | FG%     | 5-14      | 35.7%      |
| 5    | Meghan Andersen         | F | 28:41 | 6-11     | 2-6   | 1-1  | 1  | 0   | 1   | 4  | 2   | 15 | 2  | 0    | 0    | 0   | 0     | -3  | 2                 | 3PT%    | 3-11      | 27.3%      |
| 3    | Janelle Brown           | G | 29:34 | 2-4      | 1-1   | 3-4  | 0  | 6   | 6   | 5  | 5   | 8  | 5  | 3    | 2    | 0   | 0     | -3  |                   | FT%     | 4-4       | 100%       |
| 4    | Kaety L'Amoreaux        | G | 27:16 | 5-13     | 4-12  | 4-4  | 2  | 1   | 3   | 1  | 3   | 18 | 2  | 11   | 1    | 1   | 0     | -13 | 2 <sup>nd</sup> l | FG%     | 5-10      | 50.0%      |
| 10   | Izabela Nicoletti-Leite | G | 27:31 | 0-2      | 0-1   | 0-0  | 1  | 4   | 5   | 2  | 0   | 0  | 8  | 3    | 1    | 0   | 0     | 2   | :                 | 3PT%    | 2-5       | 40.0%      |
| 21   | Nicole Gallagher        | G | 20:06 | 2-4      | 1-3   | 0-0  | 1  | 2   | 3   | 2  | 0   | 5  | 0  | 0    | 0    | 0   | 0     | -12 |                   | FT%     | 1-2       | 50%        |
| 1    | Kendall McGruder        |   | 22:51 | 2-6      | 1-5   | 0-0  | 0  | 2   | 2   | 0  | 1   | 5  | 1  | 2    | 0    | 0   | 0     | 1   | 3rd I             | FG%     | 6-13      | 46.2%      |
| 11   | Karly Fischer           |   | 07:21 | 1-1      | 0-0   | 0-0  | 0  | 1   | 1   | 3  | 1   | 2  | 1  | 0    | 0    | 0   | 0     | -1  | Γ.                | 3PT%    | 1-7       | 14.3%      |
| 23   | Emina Selimovic         |   | 23:11 | 5-8      | 0-2   | 0-1  | 0  | 4   | 4   | 5  | 3   | 10 | 0  | 3    | 0    | 1   | 0     | 5   |                   | FT%     | 2-2       | 100%       |
| 15   | Lauren Beach            |   | 13:29 | 3-3      | 1-1   | 0-0  | 1  | 2   | 3   | 2  | 1   | 7  | 0  | 2    | 0    | 0   | 0     | 9   | 4 <sup>th</sup> I | FG%     | 10-15     | 66.7%      |
| Tear | n                       |   |       |          |       |      | 1  | 2   | 3   |    |     | 0  |    | 2    |      |     |       |     |                   | 3PT%    | 4-8       | 50.0%      |
| Tota | ls                      |   |       | 26-52    | 10-31 | 8-10 | 7  | 24  | 31  | 24 | 16  | 70 | 19 | 26   | 4    | 2   | 0     | -3  |                   | FT%     | 1-2       | 50%        |
|      |                         |   |       |          |       |      |    |     |     |    |     |    | Te | echn | ical | Fou | ls::N | ONE | GM I              | FG%     | 26-52     | 50.0%      |
|      |                         |   |       |          |       |      |    |     |     |    |     |    |    |      |      |     |       |     |                   | 3PT%    | 10-31     | 32.3%      |
|      |                         |   |       |          |       |      |    |     |     |    |     |    |    |      |      |     |       |     |                   | FT%     | 8-10      | 80.0%      |
|      |                         |   |       |          |       |      |    |     |     |    |     |    |    |      |      |     |       |     |                   | Dead I  | Ball Rebo | unds: 1, 0 |

| and         | erbilt - 73      |   | Re    | cord: 3-  |           |           | -  |    |     | -  | _         | _  | _  | _  |    |     |           |     |
|-------------|------------------|---|-------|-----------|-----------|-----------|----|----|-----|----|-----------|----|----|----|----|-----|-----------|-----|
| NO.         | Name             |   | Min   | FG<br>M-A | 3P<br>M-A | FT<br>M-A |    |    | nds |    | uls<br>FD | TP | AS | то | ST | Blo | CKS<br>BA | +/- |
| 35          | Sacha Washington | F | 31:27 | 5-9       | 0-0       | 10-16     | 7  | 10 | 17  | 2  | 11        | 20 | 7  | 5  | 1  | 0   | 0         | 10  |
| 3           | Jordyn Cambridge | G | 40:00 | 3-8       | 0-3       | 6-9       | 3  | 4  | 7   | 3  | 6         | 12 | 1  | 2  | 5  | 0   | 0         | 3   |
| 11          | Jordyn Oliver    | G | 22:59 | 2-5       | 0-0       | 0-0       | 1  | 2  | 3   | 0  | 2         | 4  | 0  | 0  | 0  | 0   | 1         | 2   |
| 13          | Justine Pissott  | G | 10:48 | 0-6       | 0-3       | 0-0       | 0  | 0  | 0   | 3  | 0         | 0  | 1  | 1  | 0  | 0   | 0         | 9   |
| 23          | Iyana Moore      | G | 39:27 | 9-15      | 3-6       | 4-4       | 3  | 3  | 6   | 2  | 2         | 25 | 1  | 2  | 4  | 0   | 0         | 5   |
| 4           | Madison Greene   |   | 24:43 | 3-9       | 1-3       | 0-0       | 1  | 1  | 2   | 2  | 1         | 7  | 0  | 3  | 3  | 0   | 1         | -7  |
| 5           | Ryanne Allen     |   | 15:09 | 0-3       | 0-3       | 1-2       | 0  | 0  | 0   | 1  | 1         | 1  | 4  | 0  | 0  | 0   | 0         | -5  |
| 12          | Khamil Pierre    |   | 06:50 | 0-2       | 0-0       | 1-2       | 1  | 0  | 1   | 3  | 1         | 1  | 0  | 0  | 1  | 0   | 0         | -3  |
| 24          | Aga Makurat      |   | 08:37 | 1-2       | 1-2       | 0-0       | 0  | 0  | 0   | 0  | 0         | 3  | 0  | 0  | 1  | 0   | 0         | 1   |
| <b>Fear</b> | n                |   |       | •         | •         | •         | 1  | 0  | 1   |    |           | 0  |    | 0  |    |     |           |     |
| Tota        | ls               |   |       | 23-59     | 5-20      | 22-33     | 17 | 20 | 37  | 16 | 24        | 73 | 14 | 13 | 15 | 0   | 2         | 3   |

|                 | Stags                    | Vandy                     | Points from   | Stags | Vandv | Perio | d b | , Dor | iod f | 200 | rina |
|-----------------|--------------------------|---------------------------|---------------|-------|-------|-------|-----|-------|-------|-----|------|
| liggest lead    | 1 (1st 7:37)             | 14 (3 <sup>rd</sup> 0:01) | Turnovers     | 11    | 21    |       |     |       |       |     | TOT  |
| est Scoring Run | 10(4 <sup>th</sup> 3:10) | 9(1st 3:45)               | Paint         | 24    | 30    |       |     |       |       |     | 70   |
| ead Changes     |                          | 4                         | Second Chance | 5     | 19    | Stags | 17  | 13    | 15    | 25  | 70   |
| imes Tied       |                          | 1                         | Fast Breaks   | 15    | 10    | Vandy | 20  | 16    | 21    |     | 73   |
| ime with Lead   | 01:30                    | 37:58                     | Bench         | 24    | 12    | vandy | 22  | 16    | 2     | 4   | /3   |

NASHVILLE, Tenn. - The Vanderbilt women's basketball team moved to 3-0 on the year, as the Commodores picked up a 73-70 victory over Fairfield on Sunday at Memorial Gymnasium.

Junior lyana Moore scored a season-high 25 points and hit three 3-pointers for the second-straight contest, while junior Sacha Washington recorded a double-double for the second-consecutive game by scoring 20 points and pulling down a career-best 17 rebounds. Washington flirted with her first career triple-double, as she dished out a career-best seven assists against the Stags. Graduate student Jordyn Cambridge also recorded double-digit points for the Dores with a 12-point effort.

Vanderbilt held a 14-point lead going into the fourth quarter at 59-45 but had to withstand a late rally from Fairfield. Washington nailed a jump shot to put the Commodores up 67-54 with 5:45 left to play. After Washington's bucket, the Stags went on a 16-4 run to pull to within a point of the Dores at 71-70 with 1:07 remaining in the contest.

The Commodore defense stood tall in the final minute of play, as Vanderbilt kept Fairfield off the scoreboard down the stretch. Washington would extend Vandy's lead to three at 73-70 after making a pair of clutch free throws with two seconds on the clock. Cambridge would seal the deal for the Dores on the ensuing possession, as she collected a steal to secure a three-point win.

The Commodores collected 15 steals in the contest and forced Fairfield into 26 turnovers, which led to 21 points for Vandy. The Dores also pulled down 17 offensive rebounds, which led to 19-5 advantage in second chance points.



#### Game 4 - Western Kentucky - W. 77-74

| _    |                  | _ |       |          | _     | _     |    | _   |      | _  | _   | _  | _  | _    | _    | _    |       |      |                    |        |           |           |
|------|------------------|---|-------|----------|-------|-------|----|-----|------|----|-----|----|----|------|------|------|-------|------|--------------------|--------|-----------|-----------|
| West | ern Ky 74        |   | Re    | cord: 3- | 1     |       |    |     |      |    |     |    |    |      |      |      |       |      |                    |        |           |           |
|      |                  |   |       | FG       | 3P    | FT    | Re | bot | ınds | Fo | uls | тр |    |      |      | Blo  | cks   |      | Sh                 | ootin  | g By Po   | eriod     |
| NO.  | Name             |   | Min   | M-A      | M-A   | M-A   | OR | DR  | тот  | PF | FD  | TP | AS | то   | ST   | BS   | BA    | +/-  | 1st FG             | 1%     | 6-16      | 37.59     |
| 22   | Caitlin Staley   | F | 15:10 | 3-4      | 0-0   | 2-3   | 0  | 2   | 2    | 5  | 2   | 8  | 0  | 3    | 0    | 2    | 1     | 6    | 3P                 | T%     | 4-8       | 50.09     |
| 3    | Alexis Mead      | G | 37:49 | 9-11     | 4-6   | 1-1   | 0  | 3   | 3    | 3  | 9   | 23 | 6  | 3    | 2    | 0    | 0     | -1   | FT                 | %      | 0-0       | 0%        |
| 10   | Acacia Hayes     | G | 32:50 | 4-14     | 4-10  | 4-4   | 0  | 1   | - 1  | 2  | 2   | 16 | 4  | 3    | 1    | 0    | 3     | 5    | 2nd FG             | 3%     | 3-10      | 30.09     |
| 14   | Teresa Faustino  | G | 30:07 | 2-10     | 2-9   | 0-0   | 0  | 4   | 4    | 2  | 0   | 6  | 3  | 3    | 1    | 0    | 1     | -5   | 3P                 | T%     | 1-7       | 14.39     |
| 32   | Karris Allen     | G | 18:04 | 3-7      | 0-2   | 0-0   | 1  | 3   | 4    | 2  | 0   | 6  | 1  | 0    | 1    | 0    | 0     | -12  | FT                 | %      | 5-6       | 83.3%     |
| 2    | Aaliyah Pitts    |   | 23:00 | 2-5      | 1-4   | 2-2   | 0  | 5   | 5    | 1  | 1   | 7  | 0  | 4    | 1    | 1    | 0     | -10  | ard FC             | 3%     | 8-15      | 53.39     |
| 21   | Odeth Betancourt |   | 17:35 | 2-4      | 0-0   | 1-2   | 2  | 2   | 4    | 2  | 1   | 5  | 0  | 1    | 1    | 0    | 0     | -4   | 3P                 | T%     | 6-10      | 60.0%     |
| 33   | Josie Gilvin     |   | 18:10 | 1-2      | 1-1   | 0-0   | 0  | 3   | 3    | 4  | 0   | 3  | 0  | 0    | 1    | 1    | 0     | 11   | FT                 | %      | 3-3       | 100%      |
| 13   | Jailynn Brill    |   | 07:15 | 0-0      | 0-0   | 0-0   | 0  | 0   | 0    | 1  | 0   | 0  | 0  | 0    | 0    | 1    | 0     | -5   | 4th FG             | 20%    | 9-16      | 56.39     |
| Tea  | n                |   |       |          |       | •     | 1  | 2   | 3    |    |     | 0  |    | 1    |      |      |       |      |                    | T%     | 1-7       | 14.3%     |
| Tota | ils              |   |       | 26-57    | 12-32 | 10-12 | 4  | 25  | 29   | 22 | 15  | 74 | 14 | 18   | 8    | 5    | 5     | -3   | FT                 |        | 2-3       | 66.7%     |
|      |                  |   |       |          |       |       |    |     | _    | _  | _   |    | Т4 | achn | ical | Four | le··N | ONE  | GM FG              | 3%     | 26-57     | 45.6%     |
|      |                  |   |       |          |       |       |    |     |      |    |     |    | •  |      |      |      |       | 0.42 |                    | T%     | 12-32     | 37.5%     |
|      |                  |   |       |          |       |       |    |     |      |    |     |    |    |      |      |      |       |      | FT                 | %      | 10-12     | 83.3%     |
|      |                  |   |       |          |       |       |    |     |      |    |     |    |    |      |      |      |       |      |                    | Dead E | Sall Rebo | ounds: 2. |
| Vand | erbilt - 77      |   | Re    | cord: 4- | 0     |       |    |     |      |    |     |    |    |      |      |      |       |      |                    |        |           |           |
|      |                  |   |       | FG       | 3P    | FT    | Re | bou | ınds | Fo | uls | ТР | •• | то   |      | Blo  | ocks  | +/-  | Sh                 | ootin  | g By Po   | eriod     |
| NO.  | Name             |   | Min   | M-A      | M-A   | M-A   | OR | DR  | TOT  | PF | FD  | IP | AS | 10   | 51   | BS   | BA    | +/-  | 1 <sup>st</sup> FG | 1%     | 6-15      | 40.09     |
| 35   | Sacha Washington | F | 36:05 | 6-10     | 0-0   | 4-8   | 5  | 5   | 10   | 4  | 7   | 16 | 2  | 2    | 5    | 4    | 0     | 6    | 3P                 | T%     | 2-4       | 50.09     |
| 3    | Jordyn Cambridge | G | 37:30 | 2-12     | 0-3   | 7-9   | 4  | 9   | 13   | 4  | 5   | 11 | 8  | 8    | 3    | 0    | 0     | 7    | FT                 | %      | 4-5       | 80%       |
| 11   | Jordyn Oliver    | G | 28:38 | 7-8      | 0-0   | 1-2   | 5  | 5   | 10   | 0  | 1   | 15 | 2  | 1    | 1    | 0    | 1     | -5   | 2 <sup>nd</sup> FG | 3%     | 5-17      | 29.49     |
| 13   | Justine Pissott  | G | 20:18 | 3-9      | 2-6   | 1-2   | 0  | 2   | 2    | 2  | 2   | 9  | 0  | 1    | 0    | 1    | 0     | 4    | 3P                 | T%     | 1-6       | 16.79     |
| 23   | Iyana Moore      | G | 35:19 | 1-10     | 1-5   | 2-4   | 1  | 1   | 2    | 1  | 5   | 5  | 3  | 1    | 1    | 0    | 1     | 8    | FT                 | %      | 2-5       | 40%       |
| 4    | Madison Greene   |   | 16:00 | 1-5      | 1-4   | 0-0   | 1  | 0   | 1    | 1  | 0   | 3  | 0  | 3    | 1    | 0    | 1     | 0    | 3rd FG             | 3%     | 9-21      | 42.99     |
| 21   | Bella LaChance   |   | 01:37 | 0-0      | 0-0   | 0-0   | 1  | 1   | 2    | 0  | 0   | 0  | 0  | 0    | 0    | 0    | 0     | -3   | 3P                 | T%     | 1-6       | 16.7%     |

(2<sup>nd</sup> 9:02) 11(3<sup>rd</sup> 4:54

NASHVILLE, Tenn. - A total of three Vanderbilt women's basketball players collected a double-double against Western Kentucky on Wednesday night, as the Commodores collected a thrilling 77-74 victory over the Hilltoppers at Memorial Gymnasium.

Graduate students Jordyn Cambridge and Jordyn Oliver, along with junior Sacha Washington each strung together a double-double on the stat sheet. Cambridge flirted with a triple-double against WKU, as she recorded a game-best 13 rebounds to go along with 11 points and eight assists. Oliver added 15 points and 10 rebounds to her ledger, while Washington posted her third-straight double-double with a 16-point, 10-rebound performance.

Freshman Aga Makurat provided an offensive punch off the bench for the Commodores. The 6-2 guard from Poland registered a career-high 18 points while hitting a season-best five 3-point fields in 16 minutes of action against the Hilltoppers.

With the win, Vanderbilt remains perfect to begin the 2023-24 season, as the Dores now stand at 4-0 on the year. It marks the second-straight season that Vandy has opened back-to-back campaigns perfect through four games. The last time Vanderbilt began two-consecutive seasons with four-straight wins came back during the 2008-09 and 2009-10 campaigns.

The two teams traded blows through the opening two quarters, as there were six lead changes in the first 20 minutes of play. Makurat gave the Commodores a 31-28 lead going into the half, as she sank a 3-point shot from the corner right before the halftime buzzer.

Vanderbilt saw its lead grow to as many as 11 points in the third quarter, as a layup from Washington put the Dores up 46-35 with 4:54 remaining in the stanza. Western Kentucky battled back and took a 53-52 advantage in the closing seconds of the third. Vandy once again ended a quarter with a buzzer-beating shot, this time coming from Cambridge, whose layup gave Vanderbilt a 54-53 lead going into the night's final frame.

Things were just as tight in the fourth, as the two teams were knotted up at 63-all with five minutes left to play. The Commodores got back-to-back 3-pointers from junior Iyana Moore and Makurat to go up 69-63 with 4:17 left to play.

The Hilltoppers would not go quietly, as WKU pulled to within a point of Vandy at 73-72 with 39 seconds left on the clock. Vanderbilt was clutch at the free throw line down the stretch, as the Dores went 4-for-4 at the charity stripe in the closing 15 seconds to secure the three-point victory.

### Game 5 - Alahama State - W 88-42

| 220  | llaba   | ıma St 42  |                       | Re  | cord: 0-   |  |  |  |   |   |   |   |   |                                    |   |   |   |   |   | _               |  |  |   |
|--|---|--|-----------------------|---|--|--|--|--|---|---|---|---|---|------------------------------------|---|---|---|---|---|-----------------|--|--|---|
| 220  | NΟ  | Nama   |                       | Min   |  |  |  |  |   |   |   |   | TP  | AS                                 | то  | ST  |   |   | +/-   | - 81            |  |  | 30.0%   |
| 21 Shraya Ward   F   1004   0-1   0-0   0-0   0-3   3   5   0   0   1   1   0   0   0   0   14   A Dafkya Sanders   G   2462   2-5   2-3   0-2   1   3   4   0   2   7   1   3   0   0   0   0   14   31 Ariana Simmons   0   1422   1-4   0-0   0-0   2   2   1   0   2   7   0   6   0   0   0   0   14   31 Ariana Simmons   0   1422   1-4   0-0   0-0   2   2   1   0   2   0   0   0   0   0   0   14   31 Ariana Simmons   0   1422   1-4   0-0   0-0   2   0   1   0   1   0   0   0   0   0   0   | 20  | Cordacia Harrie  | E                     | 27:35   | 4.0  | 0-0  | 5-10   | 6  | 6   | 12  | 2   | 7   | 13  | 0                                  | -1  | 2   | -   | -   | -27   | Ι.              | 2DT%   | 2.4  | 50.0%   |
| ## Data Vehicles   Application   Application | 21  |  |                       |   |  |  |  |  |   |   |   |   |   |                                    |   |   |   |   |   |                 |  |  | 100%  |
| 13 Arians Simmons   G   1428   1-4   0-0   0-0   2   0   2   1   0   2   0   6   0   0   0   3   3   4   4   4   4   4   4   4   4   |   |  |                       |   |  |  |  |  |   |   |   |   |   |                                    |   |   |   |   |   | and             |  |  |   |
| 24 Whithey Dunn G   25:16   413   0.7   0.0   2   0   2   0   2   1   1   4   1   0   0   1   55    Firs.   0.0   0.1   1   1   1   0   0   0   1   55    Firs.   0.0   0.1   0.1   0.1   0.5    Solargheis Auridge   24:37   1-6   0.0   0.0   1   3   4   2   1   2   2   4   0   0   1   30    Solargheis Auridge   24:37   1-6   0.0   0.0   0   1   3   4   2   1   2   2   4   0   0   1   30    Solargheis Auridge   24:37   1-6   0.0   0.0   0   1   1   0   1   1   2   0   0    Zolargheis Auridge   24:37   1-6   0.0   0.0   0   1   1   0   1   2   0   0    Zolargheis Auridge   24:37   1-6   0.0   0.0   0   1   1   0   1   2   0   0    Zolargheis Auridge   24:37   1-6   0.0   0.0   0   0   1   1   0    Zolargheis Auridge   24:37   1-6   0.0   0.0   0   0   0   1   1   0   0   0   0    Zolargheis Auridge   24:37   1-6   0.0   0.0   0   0   0   0   0    Zolargheis Auridge   24:37   1-6   0.0   0.0   0   0   0   0   0    Zolargheis Auridge   24:37   1-6   0.0   0.0   0   0   0   0   0    Zolargheis Auridge   24:37   1-6   0.0   0.0   0   0   0   0    Zolargheis Auridge   24:37   1-6   0.0   0.0   0   0   0   0    Zolargheis Auridge   24:37   1-6   0.0   0.0    Zolargheis Auridge   24:37   1-6   0.0    Zolargheis Auridge   24:37   1-7   0.0    Zolargheis Auridge   24:37   1- | 13  |  | G                     | 14:24   | 1-4  | 0-0  | 0-0  | 2  | 0   | 2   | 1   | 0   | 2   | 0                                  | 6   | 0   | 0   | 0   | -31   | 1               |  |  | 50.09   |
| 2 Ryin Tills   | 24  | Whitney Dunn   | G                     | 25:16   | 4-13   | 3-7  | 0-0  | 2  | 0   | 2   | 0   | 2   | 11  | 1                                  | 4   | 1   | 0   | 1   | -35   |                 |  |  | 09  |
| 5 Solangelei Akridge 24407 1 e 6 0-0 0-0 1 3 4 2 1 2 2 4 0 0 0 1 20 1 Frs. 3-1 0.1 0.0 1 3 5 Ashley Granulers 119 0-0 0-0 2 0 1 1 1 2 2 0 1 0 0 0 0 1 20 1 Frs. 4-1 5-11 1 2 1 2 1 1 2 2 1 1 2 2 1 1 2 2 1 1 2 2 1 1 2 2 1 1 2 2 1 2 1 2 2 2 1 2 1 2   | 2   | Ryin Tillis  |                       | 07:31   | 0-1  | 0-0  | 0-0  | 1  | 0   | 1   | 1   | 1   | 0   | 0                                  | 1   | 0   | 0   | 0   | -13   | ord             | FG%  | 4:15   |   |
| 15 Ashbey Gray   12:19   0 0   0 0   2:2   0 1   1   1   2   2   0 1   1   0 0   0 14   14   15   2   0 0 1   14   15   2   0 0 1   14   15   2   0 0 1   14   15   2   0 0 1   14   15   2   0 0 1   15   2   15   2   15   2   2   2   2   2   2   2   2   2   | 5   | Solangelei Akridge   |                       | 24:07   | 1-6  | 0-0  | 0-0  | 1  | 3   | 4   | 2   | 1   | 2   | 2                                  | 4   | 0   | 0   | 1   | -20   | ľ               | 2DT%   | 0.1  |   |
| 23 Cheklys Carouthers  | 15  | Ashley Gray  |                       | 12:19   | 0-0  | 0-0  | 2-2  | 0  | 1   | 1   | 1   | 2   | 2   | 0                                  | 1   | 0   | 0   | 0   | -14   |                 |  |  |   |
| 12 Kristan Jackson   16:14   0-1   0-2   0-2   0   1   1   3   1   0   2   1   5   0   0   1-4   | 23  | Che'Mya Carouthers   |                       | 11:01   | 0-2  | 0-1  | 0-0  | 0  | 0   | 0   | 1   | 1   | 0   | 1                                  | 1   | 2   | 0   | 0   | -19   | ath             |  |  |   |
| 30 Anaja Hall 30 | 12  | Kristian Jackson   |                       | 16:14   | 0-1  | 0-0  | 0-2  | 0  | 1   | 1   | 3   | 1   | 0   | 2                                  | 1   | 5   | 0   | 0   | -4  | ~               |  |  |   |
| 0 Alyses Green-White   08:28   0.2   0.0   2.2   0.1   1   0.0   0.0   0.0   0.1   0.0   0 | 30  | Anaja Hall   |                       | 15:52   | 1-4  | 0-0  | 1-2  | 0  | 0   | 0   | 1   | 1   | 3   | 0                                  | 0   | 0   | 1   | 0   | -12   |                 |  |  |   |
| 7. Summer Hicks   0.454   0.3   0.0   0.0   0.1   1   0.0    | 0   | Alyssa Green-White   |                       | 08:28   | 0-2  | 0-0  | 2-2  | 0  | 2   | 2   | 1   | 1   | 2   | 0                                  | 0   | 0   | 0   | 0   | -1  |                 |  |  |   |
| Common   | 7   | Summer Hicks   |                       | 04:54   | 0-3  | 0-0  | 0-0  | 1  | 0   | 1   | 1   | 0   | 0   | 0                                  | 0   | 0   | 0   | 0   | -2  | GW              |  |  |   |
|  | Tea   | n  |                       |   |  |  |  | 4  | 1   | 5   |   |   | 0   |                                    | 2   |   |   |   |   |                 |  |  | 55.09   |
| Technical Fouls: NONE   Tech   | fots  | ile  |                       |   | 13.51  | 5.11   | 11-20  | 18   | 20  | 38  | 10  | 10  | 42  | Ω                                  | 25  | 10  | 3   | 3   | -46   | _               | Dood   |  |   |
| 35 Sacha Washington   F 2622   10 1 0 0   4-7   1 6 7   3 5 24   1 1 3 0 3 46   31 Jodryn Cambridge   G 724   5-7   0-1 35 1 2 3 0 3 3 3 3 7   2 5 0 0 0 1 7   31 Jodryn Cilver   G 2120   5-8 3 5 3 5 0 1 2 3 16   0 0 1 0 0 0 1 3   31 Justine Pissott   G 1920   5-8 3 5 3 0 1 1 1 0 0 0 1 0 0 0 0 1 0 0 0 0 0 0  | and   | erbilt - 88  |                       | Re  |  |  | FT   | Re   | bou                                       | nds   | Fo  | uls   |   |                                    |   |   |   |   |   |                 | Shootin  | na By Po   | eriod   |
| 3 Jordyn Cambridge G 2742 5 7 0-1 3-5 1 2 3 0 3 13 7 2 5 0 0 42 1 1 1 1 1 1 2 1 1 2 3 1 0 1 1 2 2 3 1 0 1 1 3 2 3 1 1 2 2 3 1 0 1 4 1 1 2 2 3 1 1 2 0 0 1 1 3 2 3 1 1 3 1 1 2 1 2 3 1 1 2 0 0 1 1 3 2 3 1 1 3 1 1 2 1 1  |   |  |                       |   | FG   | 3P   |  |  |   |   |   |   | TP  |                                    |   |   | Blo   | cks   |   | . st            |  |  |   |
| 11 Josrigo Folset   G   2120   1-3   0-0   1-1   1 5   6   0   1 3   3   1   2   0   0   17  | NO.   | Name   | E                     | Min   | FG<br>M-A  | 3P<br>M-A  | M-A  | OR   | DR  | тот   | PF  | FD  |   | AS                                 | то  | ST  | Blo   | cks<br>BA   | +/-   | 1 st            | FG%  | 15-18  | 83.39   |
| 33   Justine Present   G   19:20   5-68   3-5   3-3   0   1   1   2   3   16   0   0   0   0   0   3   1   3   3   3   4   4   4   4   4   4   4   | NO.   | Name<br>Sacha Washington   |                       | Min<br>26:22  | FG<br>M-A<br>10-13   | 3P<br>M-A<br>0-0   | M-A<br>4-7   | OR<br>1  | DR<br>6                                   | <b>тот</b>  | 9F  | FD<br>5   | 24  | AS<br>1                            | TO<br>1   | <b>ST</b>                                       | Blo<br>BS   | BA 3  | +/-<br>49                                     | 1 st            | FG%<br>3PT%  | 15-18<br>4-4   | 83.39   |
| 23 lyana Moore G 2211 4-6 1-2 0-1 0 2 2 3 1 9 4 4 0 0 0 43 4 4 0 0 0 44 5 4 Madison Greene 1417 0 2 0-1 0 0 0 0 0 3 1 0 1 2 2 1 0 0 0 9 4 5 4 6 4 Madison Greene 1417 0 2 0-1 0 0 0 0 0 0 0 2 2 111 1 2 2 0 1 0 0 1 0 1  | NO.<br>35<br>3  | Name<br>Sacha Washington<br>Jordyn Cambridge   | G                     | Min<br>26:22<br>27:42   | FG<br>M-A<br>10-13<br>5-7  | 3P<br>M-A<br>0-0<br>0-1  | M-A<br>4-7<br>3-5  | 0R<br>1<br>1   | 6<br>2                                    | 7<br>3  | 3<br>0  | 5<br>3  | 24<br>13  | <b>AS</b> 1 7                      | TO<br>1<br>2  | <b>ST</b> 3 5                                   | Blo<br>BS<br>0<br>0   | BA<br>3<br>0  | +/-<br>49<br>42                               | ľ               | FG%<br>3PT%<br>FT%   | 15-18<br>4-4<br>2-4  | 83.39<br>100.09<br>509  |
| 4 Madison Greene 4 14:17 0 2 0-1 0-0 0 0 0 3 1 0 2 2 1 1 0 0 0 9 8 9 9 9 79 7.72 8333 4 Agal Makurt 20:40 4-8 3-5 0-0 0 0 0 0 2 2 11 1 2 0 1 0 1 0 1 9 9 9 9 9 9 9 9 9 9 9 9 9 9   | NO.<br>35<br>3  | Name<br>Sacha Washington<br>Jordyn Cambridge<br>Jordyn Oliver  | G                     | Min<br>26:22<br>27:42<br>21:20  | FG<br>M-A<br>10-13<br>5-7<br>1-3   | 3P<br>M-A<br>0-0<br>0-1<br>0-0   | M-A<br>4-7<br>3-5<br>1-1   | OR<br>1<br>1   | 6<br>2<br>5                               | 7<br>3<br>6   | 3<br>0<br>0   | 5<br>3<br>1   | 24<br>13<br>3   | AS<br>1<br>7<br>3                  | 1<br>2<br>1   | <b>ST</b> 3 5 2                                 | Blo<br>BS<br>0<br>0   | BA<br>3<br>0  | +/-<br>49<br>42<br>17                         | ľ               | FG%<br>3PT%<br>FT%<br>FG%  | 15-18<br>4-4<br>2-4<br>3-13  | 83.39<br>100.09<br>509<br>23.19   |
| 24. Aga Makurat 20.40   4-8   3-5   0-0   0   0   2   2   11   1   2   0   1   0   15   H. Alyana Michelle   06.49   1-1   0-0   0-0   1   3   4   1   1   2   0   0   0   0   0   1   0   15   H. Alyana Michelle   06.49   1-1   0-0   0-0   1   3   4   1   1   2   0   0   0   0   0   0   0   H. Alyana Michelle   06.49   1-1   0-0   0-0   1   3   4   1   1   2   0   0   0   0   0   0   H. Alyana Michelle   06.49   0-1   0-1   0   0   0   0   0   0   0   0   0   H. Alyana Michelle   06.49   0-1   0-1   0   0   0   0   0   0   0   0   H. Alyana Michelle   06.49   0-1   0   0   0   0   0   0   0   0   0   | NO.<br>35<br>3  | Name Sacha Washington Jordyn Cambridge Jordyn Oliver Justine Pissott   | G                     | Min<br>26:22<br>27:42<br>21:20<br>19:20   | FG<br>M-A<br>10-13<br>5-7<br>1-3<br>5-8  | 3P<br>M-A<br>0-0<br>0-1<br>0-0<br>3-5  | M-A<br>4-7<br>3-5<br>1-1<br>3-3                                    | 1<br>1<br>1<br>0   | 6<br>2<br>5<br>1                          | 7<br>3<br>6<br>1  | 3<br>0<br>0<br>2  | 5<br>3<br>1<br>3  | 24<br>13<br>3<br>16   | 1 7 3 0                            | TO<br>1<br>2<br>1<br>0                                      | 3<br>5<br>2<br>0                                | BIO<br>88<br>0<br>0<br>0  | 3<br>0<br>0   | +/-<br>49<br>42<br>17<br>31                   | ľ               | FG%<br>3PT%<br>FT%<br>FG%<br>3PT%                                      | 15-18<br>4-4<br>2-4<br>3-13<br>0-6   | 83.39<br>100.09<br>509<br>23.19<br>0.09   |
| 14 Alyana Mischell   06:49   1-1   0-0   0-0   1   3   4   1   1   2   0   0   0   0   0   4   | NO.<br>35<br>3<br>11<br>13<br>23  | Name Sacha Washington Jordyn Cambridge Jordyn Oliver Justine Pissott Iyana Moore   | G                     | Min<br>26:22<br>27:42<br>21:20<br>19:20<br>22:11  | FG<br>M-A<br>10-13<br>5-7<br>1-3<br>5-8<br>4-6   | 3P<br>M-A<br>0-0<br>0-1<br>0-0<br>3-5<br>1-2   | M-A<br>4-7<br>3-5<br>1-1<br>3-3<br>0-1                             | 1<br>1<br>1<br>0<br>0  | 6<br>2<br>5<br>1                          | 7<br>3<br>6<br>1<br>2   | 3<br>0<br>0<br>2<br>3   | 5<br>3<br>1<br>3  | 24<br>13<br>3<br>16<br>9  | 1<br>7<br>3<br>0<br>4              | TO<br>1<br>2<br>1<br>0<br>4                                 | ST<br>3<br>5<br>2<br>0                          | Bio<br>88<br>0<br>0<br>0<br>0   | 3<br>0<br>0<br>0  | +/-<br>49<br>42<br>17<br>31<br>43             | 2 <sup>nc</sup> | FG%<br>3PT%<br>FT%<br>FG%<br>3PT%<br>FT%                               | 15-18<br>4-4<br>2-4<br>3-13<br>0-6<br>2-2  | 83.39<br>100.09<br>509<br>23.19<br>0.09<br>1009   |
| 12   Mani   Pierre   16:04   4-7   0-0   0-0   3   2   5   3   0   8   3   1   3   2   0   31   all persons   15   0-1   | NO.<br>35<br>3<br>11<br>13<br>23  | Name Sacha Washington Jordyn Cambridge Jordyn Oliver Justine Pissott Iyana Moore Madison Greene  | G                     | Min<br>26:22<br>27:42<br>21:20<br>19:20<br>22:11<br>14:17   | FG<br>M-A<br>10-13<br>5-7<br>1-3<br>5-8<br>4-6<br>0-2  | 3P<br>M-A<br>0-0<br>0-1<br>0-0<br>3-5<br>1-2<br>0-1  | M-A<br>4-7<br>3-5<br>1-1<br>3-3<br>0-1<br>0-0                      | 0R<br>1<br>1<br>1<br>0<br>0  | 6<br>2<br>5<br>1<br>2                     | 7<br>3<br>6<br>1<br>2   | 9F<br>3<br>0<br>0<br>2<br>3<br>3  | 5<br>3<br>1<br>3<br>1<br>1                                    | 24<br>13<br>3<br>16<br>9  | 1 7 3 0 4 2                        | TO<br>1<br>2<br>1<br>0<br>4<br>2                            | ST 3 5 2 0 0 1                                  | 0<br>0<br>0<br>0<br>0   | 3<br>0<br>0<br>0<br>0   | +/- 49 42 17 31 43                            | 2 <sup>nc</sup> | FG%<br>3PT%<br>FT%<br>FG%<br>3PT%<br>FT%<br>FG%                        | 15-18<br>4-4<br>2-4<br>3-13<br>0-6<br>2-2<br>7-12  | 83.39<br>100.09<br>509<br>23.19<br>0.09<br>1009<br>58.39  |
| 2 Jada Brown   09:19   0-1   0-1   0-0   0 0 0 1 1 0 0 0 2 2 1 1 0 0 0 1   S Ryarne Alen   09:51   1-3   0-2   0-0 0 2 2 1 1 0 2 1 0 0 0 0 1   S Ryarne Alen   09:51   0-0   0-0   0-0 0 2 2 1 1 0 2 1 0 0 0 0 1   S Ryarne Alen   09:51   0-0   0-0   0-0 0 2 2 2 1 0 0 0 0 1   S Ryarne Alen   09:51   0-0   0-0 0 0 0 2 2 2 1 0 0 0 0 0 1   S Ryarne Alen   09:51   0-0   0-0 0 0 0 0 0 0 0 0 0 0 0 0 0 0   | 35<br>3<br>11<br>13<br>23<br>4  | Name Sacha Washington Jordyn Cambridge Jordyn Oliver Justine Pissott Iyana Moore Madison Greene Aga Makurat  | G                     | Min<br>26:22<br>27:42<br>21:20<br>19:20<br>22:11<br>14:17<br>20:40  | FG<br>M-A<br>10-13<br>5-7<br>1-3<br>5-8<br>4-6<br>0-2<br>4-8   | 3P<br>M-A<br>0-0<br>0-1<br>0-0<br>3-5<br>1-2<br>0-1<br>3-5                                     | M-A<br>4-7<br>3-5<br>1-1<br>3-3<br>0-1<br>0-0<br>0-0               | 0R<br>1<br>1<br>1<br>0<br>0<br>0   | 6<br>2<br>5<br>1<br>2<br>0                | 7<br>3<br>6<br>1<br>2<br>0  | 9F<br>3<br>0<br>0<br>2<br>3<br>3  | 5<br>3<br>1<br>3<br>1<br>1<br>2                               | 24<br>13<br>3<br>16<br>9<br>0   | 1 7 3 0 4 2 1                      | 1 2 1 0 4 2 2   | 3<br>5<br>2<br>0<br>1                           | 0<br>0<br>0<br>0<br>0<br>0  | 3<br>0<br>0<br>0<br>0<br>0  | +/- 49 42 17 31 43 9 15                       | 2 <sup>nc</sup> | FG%<br>3PT%<br>FT%<br>FG%<br>3PT%<br>FT%<br>FG%<br>3PT%                | 15-18<br>4-4<br>2-4<br>3-13<br>0-6<br>2-2<br>7-12<br>1-3   | 83.39<br>100.09<br>509<br>23.19<br>0.09<br>1009<br>58.39<br>33.39   |
| 5 Ryanne Allen   09.25   1-3   0-2   0-0   0 2 2   1 1   2   1   0   0   0 0 -1   21 Belai LaChance   09.31   0-0   0-0   0-0   0 0   0 1   0   0   0   22 Belai LaChance   09.31   0-0   0-0   0 0   0   0   0   0   0  | 35<br>3<br>11<br>13<br>23<br>4<br>24  | Name Sacha Washington Jordyn Cambridge Jordyn Oliver Justine Pissott Iyana Moore Madison Greene Aga Makurat Ajyana Mitchell  | G                     | Min<br>26:22<br>27:42<br>21:20<br>19:20<br>22:11<br>14:17<br>20:40<br>06:49                                     | FG<br>M-A<br>10-13<br>5-7<br>1-3<br>5-8<br>4-6<br>0-2<br>4-8<br>1-1                                      | 3P<br>M-A<br>0-0<br>0-1<br>0-0<br>3-5<br>1-2<br>0-1<br>3-5<br>0-0                              | M-A<br>4-7<br>3-5<br>1-1<br>3-3<br>0-1<br>0-0<br>0-0               | 0R<br>1<br>1<br>1<br>0<br>0<br>0<br>0  | 6<br>2<br>5<br>1<br>2<br>0<br>0           | 7<br>3<br>6<br>1<br>2<br>0<br>0   | 3<br>0<br>0<br>2<br>3<br>3<br>2   | 5<br>3<br>1<br>3<br>1<br>1<br>2                               | 24<br>13<br>3<br>16<br>9<br>0<br>11<br>2                                | 1 7 3 0 4 2 1 0                    | TO<br>1<br>2<br>1<br>0<br>4<br>2<br>2                       | ST<br>3<br>5<br>2<br>0<br>0<br>1<br>0           | Blo<br>BS<br>0<br>0<br>0<br>0<br>0<br>0<br>1  | 3<br>0<br>0<br>0<br>0<br>0<br>0   | +/- 49 42 17 31 43 9 15                       | 2 <sup>nd</sup> | FG%<br>3PT%<br>FT%<br>FG%<br>3PT%<br>FG%<br>3PT%<br>FT%                | 15-18<br>4-4<br>2-4<br>3-13<br>0-6<br>2-2<br>7-12<br>1-3<br>5-8  | 83.39<br>100.09<br>509<br>23.19<br>0.09<br>1009<br>58.39<br>33.39<br>62.59  |
| 21   Bella LaChance  | NO.<br>35<br>3<br>11<br>13<br>23<br>4<br>24<br>14<br>12                         | Name Sacha Washington Jordyn Cambridge Jordyn Oliver Justine Pissott Iyana Moore Madison Greene Aga Makurat Aiyana Mitchell Khamil Pierre  | G                     | Min<br>26:22<br>27:42<br>21:20<br>19:20<br>22:11<br>14:17<br>20:40<br>06:49<br>16:04                            | FG<br>M-A<br>10-13<br>5-7<br>1-3<br>5-8<br>4-6<br>0-2<br>4-8<br>1-1<br>4-7                               | 3P<br>M-A<br>0-0<br>0-1<br>0-0<br>3-5<br>1-2<br>0-1<br>3-5<br>0-0<br>0-0                       | M-A<br>4-7<br>3-5<br>1-1<br>3-3<br>0-1<br>0-0<br>0-0<br>0-0        | 0R<br>1<br>1<br>1<br>0<br>0<br>0<br>0<br>1<br>3                                    | 6<br>2<br>5<br>1<br>2<br>0<br>0<br>3<br>2 | 7<br>3<br>6<br>1<br>2<br>0<br>0<br>4<br>5   | 3<br>0<br>0<br>2<br>3<br>3<br>2<br>1  | 5<br>3<br>1<br>3<br>1<br>1<br>2<br>1<br>0                     | 24<br>13<br>3<br>16<br>9<br>0<br>11<br>2<br>8                           | 1 7 3 0 4 2 1 0 3                  | TO 1 2 1 0 4 2 2 0 1  | ST 3 5 2 0 0 1 0 0 3                            | Blo<br>BS<br>0<br>0<br>0<br>0<br>0<br>0<br>1<br>0<br>2  | 3<br>0<br>0<br>0<br>0<br>0<br>0<br>0  | +/- 49 42 17 31 43 9 15 -4 31                 | 2 <sup>nd</sup> | FG%<br>3PT%<br>FT%<br>FG%<br>3PT%<br>FT%<br>FG%<br>3PT%<br>FT%<br>FG%  | 15-18<br>4-4<br>2-4<br>3-13<br>0-6<br>2-2<br>7-12<br>1-3<br>5-8<br>10-16   | 83.39<br>100.09<br>509<br>23.19<br>0.09<br>1009<br>58.39<br>33.39<br>62.59  |
| earn   1 1 2 0 0 0 0 0 Formation   1 1 2 0 0 0 0 0 0 0 0 0 0 0 0 0 0 0 0 0   | NO.<br>35<br>3<br>11<br>13<br>23<br>4<br>24<br>14<br>12<br>2                    | Name Sacha Washington Jordyn Cambridge Jordyn Oliver Justine Pissott Iyana Moore Madison Greene Aga Makurat Ayana Mitchell Khamil Pierre Jada Brown  | G                     | Min<br>26:22<br>27:42<br>21:20<br>19:20<br>22:11<br>14:17<br>20:40<br>06:49<br>16:04<br>09:19                   | FG<br>M-A<br>10-13<br>5-7<br>1-3<br>5-8<br>4-6<br>0-2<br>4-8<br>1-1<br>4-7<br>0-1                        | 3P<br>M-A<br>0-0<br>0-1<br>0-0<br>3-5<br>1-2<br>0-1<br>3-5<br>0-0<br>0-0<br>0-1                | M-A<br>4-7<br>3-5<br>1-1<br>3-3<br>0-1<br>0-0<br>0-0<br>0-0<br>0-0 | OR<br>1<br>1<br>1<br>0<br>0<br>0<br>0<br>1<br>3<br>0                               | 6 2 5 1 2 0 0 3 2 0 2                     | 7<br>3<br>6<br>1<br>2<br>0<br>0<br>4<br>5<br>0<br>2                               | 3<br>0<br>0<br>2<br>3<br>3<br>2<br>1<br>3   | 5<br>3<br>1<br>3<br>1<br>1<br>2<br>1<br>0                     | 24<br>13<br>3<br>16<br>9<br>0<br>11<br>2<br>8                           | 1 7 3 0 4 2 1 0 3 2                | TO 1 2 1 0 4 2 2 0 1 2                                      | ST<br>3<br>5<br>2<br>0<br>0<br>1<br>0<br>3<br>1 | Blo<br>BS<br>0<br>0<br>0<br>0<br>0<br>0<br>1<br>0<br>2<br>0   | 3<br>0<br>0<br>0<br>0<br>0<br>0<br>0  | +/- 49 42 17 31 43 9 15 -4 31 1               | 2 <sup>nd</sup> | FG%<br>3PT%<br>FG%<br>3PT%<br>FT%<br>FG%<br>3PT%<br>FT%<br>FG%<br>3PT% | 15-18<br>4-4<br>2-4<br>3-13<br>0-6<br>2-2<br>7-12<br>1-3<br>5-8<br>10-16<br>2-4                                  | 83.39<br>100.09<br>509<br>23.19<br>0.09<br>1009<br>58.39<br>33.39<br>62.59<br>62.59<br>50.09                            |
| ASU   VANDY     Points from   ASU   VANDY  | NO.<br>35<br>3<br>11<br>13<br>23<br>4<br>24<br>14<br>12<br>2                    | Name Sacha Washington Jordyn Cambridge Jordyn Oliver Justine Pissort lyana Mooren Aga Makurat Alyana Mitchell Khamil Pierre Jada Brown Ryane Allen   | G                     | Min<br>26:22<br>27:42<br>21:20<br>19:20<br>22:11<br>14:17<br>20:40<br>06:49<br>16:04<br>09:19<br>09:25          | FG<br>M-A<br>10-13<br>5-7<br>1-3<br>5-8<br>4-6<br>0-2<br>4-8<br>1-1<br>4-7<br>0-1<br>1-3                 | 3P<br>M-A<br>0-0<br>0-1<br>0-0<br>3-5<br>1-2<br>0-1<br>3-5<br>0-0<br>0-0<br>0-1<br>0-2         | M-A 4-7 3-5 1-1 3-3 0-1 0-0 0-0 0-0 0-0 0-0 0-0                    | 0R<br>1<br>1<br>1<br>0<br>0<br>0<br>0<br>1<br>3<br>0                               | 6 2 5 1 2 0 0 3 2 0 2                     | 7<br>3<br>6<br>1<br>2<br>0<br>0<br>4<br>5<br>0<br>2                               | 3<br>0<br>0<br>2<br>3<br>3<br>2<br>1<br>3   | 5<br>3<br>1<br>3<br>1<br>1<br>2<br>1<br>0<br>0                | 24<br>13<br>3<br>16<br>9<br>0<br>11<br>2<br>8<br>0<br>2                 | 1 7 3 0 4 2 1 0 3 2 1              | TO 1 2 1 0 4 2 2 0 1 2 0 1 2 0                              | ST<br>3<br>5<br>2<br>0<br>0<br>1<br>0<br>3<br>1 | Blo<br>88<br>0<br>0<br>0<br>0<br>0<br>0<br>1<br>0<br>2<br>0<br>0  | 3<br>0<br>0<br>0<br>0<br>0<br>0<br>0<br>0   | +/- 49 42 17 31 43 9 15 -4 31 1               | 2 <sup>nd</sup> | FG% 3PT% FT% FG% 3PT% FT% FG% 3PT% FG% 3PT% FF% FG% 3PT% FF%           | 15-18<br>4-4<br>2-4<br>3-13<br>0-6<br>2-2<br>7-12<br>1-3<br>5-8<br>10-16<br>2-4<br>2-3                           | 83.39<br>100.09<br>509<br>23.19<br>0.09<br>1009<br>58.39<br>33.39<br>62.59<br>62.59<br>50.09<br>66.79                   |
| ASU   VANDY     diggest lead   0 (1 <sup>rd</sup> 10-00) 48 (4 <sup>rd</sup> 1:32)   | NO.<br>35<br>3<br>11<br>13<br>23<br>4<br>24<br>14<br>12<br>2<br>5<br>21         | Name Sacha Washington Jordyn Cambridge Jordyn Oilver Justine Pissott Iyana Moore Madison Greene Aga Makurat Aiyana Mitchell Khamil Pierre Jada Brown Ryanne Allen Bella LaChance   | G                     | Min<br>26:22<br>27:42<br>21:20<br>19:20<br>22:11<br>14:17<br>20:40<br>06:49<br>16:04<br>09:19<br>09:25          | FG<br>M-A<br>10-13<br>5-7<br>1-3<br>5-8<br>4-6<br>0-2<br>4-8<br>1-1<br>4-7<br>0-1<br>1-3                 | 3P<br>M-A<br>0-0<br>0-1<br>0-0<br>3-5<br>1-2<br>0-1<br>3-5<br>0-0<br>0-0<br>0-1<br>0-2         | M-A 4-7 3-5 1-1 3-3 0-1 0-0 0-0 0-0 0-0 0-0 0-0                    | 0R<br>1<br>1<br>1<br>0<br>0<br>0<br>0<br>1<br>3<br>0                               | 6 2 5 1 2 0 0 3 2 0 2 0                   | 7<br>3<br>6<br>1<br>2<br>0<br>0<br>4<br>5<br>0<br>2                               | 3<br>0<br>0<br>2<br>3<br>3<br>2<br>1<br>3   | 5<br>3<br>1<br>3<br>1<br>1<br>2<br>1<br>0<br>0                | 24<br>13<br>3<br>16<br>9<br>0<br>11<br>2<br>8<br>0<br>2                 | 1 7 3 0 4 2 1 0 3 2 1              | TO 1 2 1 0 4 2 0 1 2 0 1 1 2 1                              | ST<br>3<br>5<br>2<br>0<br>0<br>1<br>0<br>3<br>1 | Blo<br>88<br>0<br>0<br>0<br>0<br>0<br>0<br>1<br>0<br>2<br>0<br>0  | 3<br>0<br>0<br>0<br>0<br>0<br>0<br>0<br>0   | +/- 49 42 17 31 43 9 15 -4 31 1               | 2 <sup>nd</sup> | FG% 3PT% FT% FG% 3PT% FG% 3PT% FG% 3PT% FT% FG% 3PT% FG% 3PT% FG%      | 15-18<br>4-4<br>2-4<br>3-13<br>0-6<br>2-2<br>7-12<br>1-3<br>5-8<br>10-16<br>2-4<br>2-3<br>35-59                  | 83.39<br>100.09<br>509<br>23.19<br>0.09<br>1009<br>58.39<br>33.39<br>62.59<br>62.59<br>50.09                            |
| Incompage   Inco   | 35<br>3<br>11<br>13<br>23<br>4<br>24<br>14<br>12<br>2<br>5<br>21                | Name Sacha Washington Jordyn Cambridge Jordyn Oliver Justine Pissott Justine Pissott Justine Pissott Justine Pissott Justine Pissott Ayana Michel Ayana Mitchel Khamil Piere Jada Brown Ryanne Allen Bella LaChance Th   | G                     | Min<br>26:22<br>27:42<br>21:20<br>19:20<br>22:11<br>14:17<br>20:40<br>06:49<br>16:04<br>09:19<br>09:25          | FG<br>M-A<br>10-13<br>5-7<br>1-3<br>5-8<br>4-6<br>0-2<br>4-8<br>1-1<br>4-7<br>0-1<br>1-3<br>0-0          | 3P<br>M-A<br>0-0<br>0-1<br>0-0<br>3-5<br>1-2<br>0-1<br>3-5<br>0-0<br>0-0<br>0-1<br>0-2<br>0-0  | M-A 4-7 3-5 1-1 3-3 0-1 0-0 0-0 0-0 0-0 0-0 0-0 0-0                | 0R<br>1<br>1<br>1<br>0<br>0<br>0<br>0<br>1<br>3<br>0<br>0<br>0                     | 6 2 5 1 2 0 0 3 2 0 2 0 1                 | 7<br>3<br>6<br>1<br>2<br>0<br>0<br>4<br>5<br>0<br>2                               | 3<br>0<br>0<br>2<br>3<br>3<br>2<br>1<br>3<br>1  | 5<br>3<br>1<br>3<br>1<br>1<br>2<br>1<br>0<br>0<br>1<br>1      | 24<br>13<br>3<br>16<br>9<br>0<br>11<br>2<br>8<br>0<br>2<br>0            | 1 7 3 0 4 2 1 0 3 2 1 0            | TO 1 2 1 0 4 2 2 0 1 2 0 1 0 0                              | ST 3 5 2 0 0 1 0 0 3 1 0 0 0                    | Blo<br>BS<br>0<br>0<br>0<br>0<br>0<br>1<br>0<br>2<br>0<br>0   | 0<br>0<br>0<br>0<br>0<br>0<br>0<br>0<br>0<br>0  | +/- 49 42 17 31 43 9 15 -4 31 1 -1 -3         | 2 <sup>nd</sup> | FG% 3PT%         | 15-18<br>4-4<br>2-4<br>3-13<br>0-6<br>2-2<br>7-12<br>1-3<br>5-8<br>10-16<br>2-4<br>2-3<br>35-59<br>7-17          | 83.39<br>100.09<br>509<br>23.19<br>0.09<br>1009<br>58.39<br>33.39<br>62.59<br>62.59<br>50.09<br>66.79                   |
| Incompage   Inco   | 35<br>3<br>11<br>13<br>23<br>4<br>24<br>14<br>12<br>2<br>5<br>21                | Name Sacha Washington Jordyn Cambridge Jordyn Oliver Justine Pilsott Justine Pilsott Justine Pilsott Justine Pilsott Justine Pilsott Ayana Michel Ayana Mitchel Khamil Piene Jada Brown Ryanne Allen Bella LaChance Th   | G                     | Min<br>26:22<br>27:42<br>21:20<br>19:20<br>22:11<br>14:17<br>20:40<br>06:49<br>16:04<br>09:19<br>09:25          | FG<br>M-A<br>10-13<br>5-7<br>1-3<br>5-8<br>4-6<br>0-2<br>4-8<br>1-1<br>4-7<br>0-1<br>1-3<br>0-0          | 3P<br>M-A<br>0-0<br>0-1<br>0-0<br>3-5<br>1-2<br>0-1<br>3-5<br>0-0<br>0-0<br>0-1<br>0-2<br>0-0  | M-A 4-7 3-5 1-1 3-3 0-1 0-0 0-0 0-0 0-0 0-0 0-0 0-0                | 0R<br>1<br>1<br>1<br>0<br>0<br>0<br>0<br>1<br>3<br>0<br>0<br>0                     | 6 2 5 1 2 0 0 3 2 0 2 0 1                 | 7<br>3<br>6<br>1<br>2<br>0<br>0<br>4<br>5<br>0<br>2                               | 3<br>0<br>0<br>2<br>3<br>3<br>2<br>1<br>3<br>1  | 5<br>3<br>1<br>3<br>1<br>1<br>2<br>1<br>0<br>0<br>1<br>1      | 24<br>13<br>3<br>16<br>9<br>0<br>11<br>2<br>8<br>0<br>2<br>0            | AS 1 7 3 0 4 2 1 0 3 2 1 0         | TO 1 2 1 0 4 2 2 0 1 2 0 1 0 1 6                            | ST 3 5 2 0 0 1 0 0 3 1 0 0 0                    | Bio<br>BS<br>0<br>0<br>0<br>0<br>0<br>0<br>1<br>0<br>2<br>0<br>0<br>0   | 3<br>0<br>0<br>0<br>0<br>0<br>0<br>0<br>0<br>0<br>0<br>0  | +/- 49 42 17 31 43 9 15 -4 31 1 -1 -3         | 2 <sup>nd</sup> | FG% 3PT% FG% 3PT% FG% 3PT% FG% 3PT% FT% FG% 3PT% FG% 3PT% FF% FF%      | 15-18<br>4-4<br>2-4<br>3-13<br>0-6<br>2-2<br>7-12<br>1-3<br>5-8<br>10-16<br>2-4<br>2-3<br>35-59<br>7-17<br>11-17 | 83.39<br>100.09<br>509<br>23.19<br>0.09<br>1009<br>58.39<br>33.39<br>62.59<br>62.59<br>50.09<br>59.39<br>41.29<br>64.79 |
| est Scoring Run 5(2 <sup>nd</sup> 3:54) 18(4 <sup>th</sup> 6:36) Paint 14 48   | 35<br>3<br>11<br>13<br>23<br>4<br>24<br>14<br>12<br>2<br>5<br>21                | Name Sacha Washington Jordyn Cambridge Jordyn Oliver Justine Pissott Iyana Moore Medison Greme Alyana Mitchell Alyana Mitchell Alyana Mitchell Barown Byanne Allen Bella LaChance The  | G                     | Min<br>26:22<br>27:42<br>21:20<br>19:20<br>22:11<br>14:17<br>20:40<br>06:49<br>16:04<br>09:19<br>09:25<br>06:31 | FG<br>M-A<br>10-13<br>5-7<br>1-3<br>5-8<br>4-6<br>0-2<br>4-8<br>1-1<br>4-7<br>0-1<br>1-3<br>0-0<br>35-59 | 3P<br>M-A<br>0-0<br>0-1<br>0-0<br>3-5<br>1-2<br>0-1<br>3-5<br>0-0<br>0-0<br>0-1<br>0-2<br>0-0  | M-A 4-7 3-5 1-1 3-3 0-1 0-0 0-0 0-0 0-0 0-0 0-0 0-0                | 0R<br>1<br>1<br>1<br>0<br>0<br>0<br>0<br>1<br>3<br>0<br>0<br>0<br>0<br>1<br>3<br>8 | DR 6 2 5 1 2 0 0 3 2 0 2 0 1 24           | 7<br>3<br>6<br>1<br>2<br>0<br>0<br>4<br>5<br>0<br>2<br>2<br>0<br>2<br>2<br>3<br>2 | 3<br>0<br>0<br>2<br>3<br>3<br>2<br>1<br>3<br>1  | 5<br>3<br>1<br>3<br>1<br>1<br>2<br>1<br>0<br>0<br>1<br>1      | 24<br>13<br>3<br>16<br>9<br>0<br>11<br>2<br>8<br>0<br>2<br>0            | AS 1 7 3 0 4 2 1 0 3 2 1 0         | TO 1 2 1 0 4 2 2 0 1 2 0 1 0 1 6                            | ST 3 5 2 0 0 1 0 0 3 1 0 0 0                    | Bio<br>BS<br>0<br>0<br>0<br>0<br>0<br>0<br>1<br>0<br>2<br>0<br>0<br>0   | 3<br>0<br>0<br>0<br>0<br>0<br>0<br>0<br>0<br>0<br>0<br>0  | +/- 49 42 17 31 43 9 15 -4 31 1 -1 -3         | 2 <sup>nd</sup> | FG% 3PT% FG% 3PT% FG% 3PT% FG% 3PT% FT% FG% 3PT% FG% 3PT% FF% FF% FF%  | 15-18<br>4-4<br>2-4<br>3-13<br>0-6<br>2-2<br>7-12<br>1-3<br>5-8<br>10-16<br>2-4<br>2-3<br>35-59<br>7-17<br>11-17 | 83.39<br>100.09<br>509<br>23.19<br>0.09<br>1009<br>58.39<br>33.39<br>62.59<br>62.59<br>50.09<br>59.39<br>41.29<br>64.79 |
|  | NO.<br>35<br>3<br>11<br>13<br>23<br>4<br>24<br>14<br>12<br>2<br>5<br>21<br>Tear | Name Sacha Washington Jordyn Cambridge Jordyn Oliver Justine Pissott Iyana Moore Madison Greene Aga Makurat Ayana Mitchell Khami Pierre Jada Brown Ryanne Allen Bella LaChance   | G<br>G<br>G<br>G      | Min<br>26:22<br>27:42<br>21:20<br>19:20<br>22:11<br>14:17<br>20:40<br>06:49<br>16:04<br>09:19<br>09:25<br>06:31 | FG<br>M-A<br>10-13<br>5-7<br>1-3<br>5-8<br>4-6<br>0-2<br>4-8<br>1-1<br>4-7<br>0-1<br>1-3<br>0-0          | 3P<br>M-A<br>0-0<br>0-1<br>0-0<br>3-5<br>1-2<br>0-1<br>3-5<br>0-0<br>0-0<br>0-1<br>0-2<br>0-0  | M-A 4-7 3-5 1-1 3-3 0-1 0-0 0-0 0-0 0-0 0-0 111-17                 | 0R<br>1<br>1<br>1<br>0<br>0<br>0<br>0<br>1<br>3<br>0<br>0<br>0<br>0<br>1<br>3<br>8 | DR 6 2 5 1 2 0 0 3 3 2 0 0 1 24           | 7 3 6 1 2 0 0 4 5 0 2 2 32  | 3<br>0<br>0<br>2<br>3<br>3<br>2<br>1<br>3<br>1<br>1<br>0  | 5<br>3<br>1<br>3<br>1<br>1<br>2<br>1<br>0<br>0<br>1<br>1<br>1 | 24<br>13<br>3<br>16<br>9<br>0<br>11<br>2<br>8<br>0<br>2<br>0<br>0<br>88 | AS 1 7 3 0 4 2 1 0 3 2 1 0 0 24    | 1 2 1 0 4 2 2 0 1 2 0 1 1 0 16 echn                         | ST 3 5 2 0 0 1 0 0 3 1 0 0 15 ical              | Blo<br>BS<br>0<br>0<br>0<br>0<br>0<br>0<br>0<br>0<br>0<br>0<br>0<br>0<br>0<br>0<br>0<br>0<br>0<br>0           | 8A<br>3<br>0<br>0<br>0<br>0<br>0<br>0<br>0<br>0<br>0<br>0<br>0<br>0<br>0<br>0<br>0<br>0<br>0<br>0 | +/- 49 42 17 31 43 9 15 -4 31 1 -1 -3         | 2 <sup>nd</sup> | FG% 3PT% FG% 3PT% FG% 3PT% FG% 3PT% FT% FG% 3PT% FG% 3PT% FF% FF% FF%  | 15-18<br>4-4<br>2-4<br>3-13<br>0-6<br>2-2<br>7-12<br>1-3<br>5-8<br>10-16<br>2-4<br>2-3<br>35-59<br>7-17<br>11-17 | 83.39<br>100.09<br>509<br>23.19<br>0.09<br>1009<br>58.39<br>33.39<br>62.59<br>62.59<br>50.09<br>59.39<br>41.29<br>64.79 |
| ead Changes 0 Second Chance 11 8 ASU 10 8 16 8 42  | NO.<br>35<br>3<br>11<br>13<br>23<br>4<br>24<br>14<br>12<br>2<br>5<br>21<br>Tear | Name Sacha Washington Jordyn Cambridge Jordyn Oliver Justine Pissott Iyana Moore Iyana Moore Iyana Moore Aga Makurat Aliyana Mitchell Fayanne Allen Bella LaChance In Is   | G<br>G<br>G<br>G<br>G | Min<br>26:22<br>27:42<br>21:20<br>19:20<br>22:11<br>14:17<br>20:40<br>06:49<br>16:04<br>09:19<br>09:25<br>06:31 | FG<br>M-A<br>10-13<br>5-7<br>1-3<br>5-8<br>4-6<br>0-2<br>4-8<br>1-1<br>4-7<br>0-1<br>1-3<br>0-0<br>35-59 | 3P<br>M-A<br>0-0<br>0-1<br>0-0<br>3-5<br>1-2<br>0-1<br>3-5<br>0-0<br>0-1<br>0-2<br>0-0<br>7-17 | M-A 4-7 3-5 1-1 3-3 0-1 0-0 0-0 0-0 0-0 0-0 111-17                 | 0R<br>1<br>1<br>1<br>0<br>0<br>0<br>0<br>1<br>3<br>0<br>0<br>0<br>0<br>1<br>3<br>8 | DR 6 2 5 1 2 0 0 3 3 2 0 0 1 24           | 7 3 6 1 2 0 0 4 5 0 2 2 32  | 3<br>0<br>0<br>2<br>3<br>3<br>2<br>1<br>3<br>1<br>1<br>0  | 5<br>3<br>1<br>3<br>1<br>1<br>2<br>1<br>0<br>0<br>1<br>1<br>1 | 24<br>13<br>3<br>16<br>9<br>0<br>11<br>2<br>8<br>0<br>2<br>0<br>0<br>88 | AS 1 7 3 0 4 2 1 0 3 2 1 0 Eliod I | 10<br>12<br>10<br>4<br>22<br>0<br>11<br>20<br>0<br>10<br>16 | ST 3 5 2 0 0 1 1 0 0 3 1 0 0 0 15 ical          | Bio BS 0 0 0 0 0 0 0 0 0 0 0 0 0 0 0 0 0 0  | 8A 3 0 0 0 0 0 0 0 0 0 0 0 0 0 0 0 0 0 0  | +/- 49 42 17 31 43 9 15 -4 31 1 -1 -3         | 2 <sup>nd</sup> | FG% 3PT% FG% 3PT% FG% 3PT% FG% 3PT% FT% FG% 3PT% FG% 3PT% FF% FF% FF%  | 15-18<br>4-4<br>2-4<br>3-13<br>0-6<br>2-2<br>7-12<br>1-3<br>5-8<br>10-16<br>2-4<br>2-3<br>35-59<br>7-17<br>11-17 | 83.39<br>100.09<br>509<br>23.19<br>0.09<br>1009<br>58.39<br>33.39<br>62.59<br>62.59<br>50.09<br>59.39<br>41.29<br>64.79 |
|  | NO. 35 3 11 13 23 4 24 14 12 2 5 21 Teau Tota                                   | Name Sacha Washington Jordyn Cambridge Jordyn Cilver Jordyn Cilver Hyana Moore Madison Greene Madison Madis | G<br>G<br>G<br>G<br>G | Min<br>26:22<br>27:42<br>21:20<br>19:20<br>22:11<br>14:17<br>20:40<br>06:49<br>16:04<br>09:19<br>09:25<br>06:31 | FG<br>M-A<br>10-13<br>5-8<br>4-6<br>0-2<br>4-8<br>1-1<br>4-7<br>0-1<br>1-3<br>0-0<br>35-59<br>Y          | 3P<br>M-A<br>0-0<br>0-1<br>0-0<br>3-5<br>1-2<br>0-1<br>3-5<br>0-0<br>0-1<br>0-2<br>0-0<br>7-17 | M-A 4-7 3-5 1-1 3-3 0-1 0-0 0-0 0-0 0-0 0-0 11-17                  | 0R<br>1<br>1<br>1<br>0<br>0<br>0<br>0<br>1<br>3<br>0<br>0<br>0<br>1<br>1<br>8      | DR 6 2 5 1 2 0 0 3 2 0 2 0 1 24 ASU 8 14  | 7 3 6 1 2 0 0 4 5 0 2 2 32 VAI  | 9F 3<br>0 0 0 2 3 3 2 1 1 1 0 1 1 9 1 9 1 1 9 | 5<br>3<br>1<br>3<br>1<br>1<br>2<br>1<br>0<br>0<br>1<br>1<br>1 | 24<br>13<br>3<br>16<br>9<br>0<br>11<br>2<br>8<br>0<br>2<br>0<br>0<br>88 | AS 1 7 3 0 4 2 1 0 3 2 1 0 Te      | 1 2 1 0 4 2 2 0 1 2 0 1 1 6 exchn                           | ST 3 5 2 0 0 1 0 0 3 1 0 0 0 15 ical            | 810<br>88<br>0<br>0<br>0<br>0<br>0<br>0<br>1<br>0<br>2<br>0<br>0<br>0<br>0<br>0<br>0<br>0<br>0<br>0<br>0<br>0 | 0 0 0 0 0 0 0 0 0 0 0 0 0 0 0 0 0 0 0   | 4/- 49 42 17 31 43 9 15 -4 31 1 -1 -3  46 ONE | 2 <sup>nd</sup> | FG% 3PT% FG% 3PT% FG% 3PT% FG% 3PT% FT% FG% 3PT% FG% 3PT% FF% FF% FF%  | 15-18<br>4-4<br>2-4<br>3-13<br>0-6<br>2-2<br>7-12<br>1-3<br>5-8<br>10-16<br>2-4<br>2-3<br>35-59<br>7-17<br>11-17 | 83.39<br>100.09<br>509<br>23.19<br>0.09<br>1009<br>58.39<br>33.39<br>62.59<br>62.59<br>50.09<br>59.39<br>41.29<br>64.79 |

NASHVILLE, Tenn. - The Vanderbilt women's basketball team pounced on Alabama State early on Monday and never looked back, as the Commodores defeated the Lady Hornets, 88-42, in Memorial Gymnasium.

Vanderbilt had a total of nine different players score a basket in the win over Alabama State. Junior Sacha Washington paced the Commodores with a season-high 24-point performance. Sophomore Justine Pissott registered a career-best 16 points, while graduate student Jordyn Cambridge tallied 13 points and seven assists. Freshman Aga Makurat scored double-digit points for the second-straight game with an 11-point effort off the bench for Vanderbilt.

With the victory, Vanderbilt improved to 5-0 on the year. Coupled with last season's 5-0 start, it marks the first time since the 2003-04 and 2004-05 campaigns that the Commodores have begun back-to-back seasons at 5-0

Vanderbilt shot a season-best 59.3% from the field in the victory, while limiting ASU to 25.5% from the floor. The Commodores outscored the Lady Hornets 35-8 in points off turnovers, while Vandy held a 48-14 edge in points in the paint.

The Dores used an offensive barrage to separate themselves from the Lady Hornets in the opening quarter, as Vanderbilt outscored Alabama State 36-10 in the first stanza. The 36 points scored in the first were the most points the Dores have registered in any quarter this season.

Vanderbilt maintained a double-digit lead for the remainder of the contest against Alabama State. The Commodores used an 18-0 run between the third and fourth quarters to take a 46-point lead at 80-34 with 6:36 left to play. Vanderbilt led by as many as 48 points down the stretch before the Dores walked away with a 46-point victory.

#### Game 6 - vs. Iowa State - W, 68-53

|  |   |                  |  | FG   | 3P   | FT   | Re   | ebou                                      | ınds   | Fo                        | uls                                       | тр  | AS  | то  | ST   | Blo   | cks   | +/-   |                       | Shootii   | ng By Po   | eriod   |
|--|---|------------------|--|--|--|--|--|---|--|---------------------------|---|---|---|---|--|---|---|---|-----------------------|---|--|---|
| NO.  | Name  |                  | Min  | M-A  | M-A  | M-A  | OR   | DR  | TOT  | PF                        | FD  | IP  | AS  | 10  | 51   | BS  | BA  | +/-   | 181                   | FG%   | 5-18   | 27.8%   |
| 35   | Sacha Washington  | F                | 26:12  | 2-4  | 0-0  | 2-2  | 1  | - 1                                       | 2  | 4                         | 2   | 6   | 0   | 2   | 3  | 1   | 0   | 20  |                       | 3PT%  | 1-11   | 9.1%  |
| 3  | Jordyn Cambridge  | G                | 34:55  | 4-11   | 2-5  | 2-2  | 0  | 11  | 11   | 1                         | 1   | 12  | 3   | 1   | 2  | 0   | 1   | 15  |                       | FT%   | 0-0  | 0%  |
| 11   |   |                  | 32:35  | 1-3  | 0-0  | 0-0  | 3  | 5   | 8  | 1                         | 2   | 2   | 3   | 1   | 1  | 1   | 0   | 28  | 2 <sup>n</sup>        | d FG%   | 7-16   | 43.8%   |
| 13   |   |                  | 15:28  | 3-7  | 3-7  | 0-0  | 0  | 0   | 0  | 4                         | 0   | 9   | 1   | 0   | 0  | 0   | 0   | 3   |                       | зрт%  | 2-6  | 33.3%   |
| 23   |   | G                | 35:52  | 6-17   | 0-8  | 9-10   | 3  | 2   | 5  | 1                         | 7   | 21  | 3   | 1   | 1  | 0   | 0   | 19  |                       | FT%   | 1-1  | 100%  |
| 24   | Aga Makurat   |                  | 23:23  | 3-9  | 1-5  | 2-2  | 0  | 3   | 3  | 2                         | 1   | 9   | 1   | 1   | 0  | 0   | 0   | 10  | 3rc                   | FG%   | 5-15   | 33.3%   |
| 4  | Madison Greene  |                  | 16:41  | 2-3  | 1-2  | 0-0  | 0  | 0   | 0  | 1                         | 0   | 5   | 1   | 0   | 1  | 0   | 0   | 0   |                       | 3PT%  | 1-6  | 16.7%   |
| 12   | Khamil Pierre   |                  | 10:05  | 1-5  | 0-0  | 0-0  | 0  | 0   | 0  | 2                         | 2   | 2   | 1   | 2   | 0  | 0   | 0   | -15   |                       | FT%   | 4-4  | 100%  |
| 5  | Ryanne Allen  |                  | 04:50  | 1-2  | 0-1  | 0-0  | 0  | 1   | 1  | 0                         | 0   | 2   | 0   | 0   | 2  | 0   | 1   | -5  | 4th                   | FG%   | 6-12   | 50.0%   |
| Tear   | n   |                  |  |  |  |  | 2  | 5   | 7  |                           |   | 0   |   | 0   |  |   |   |   |                       | зрт%  | 3-5  | 60.0%   |
| Tota   | ls  |                  |  | 23-61  | 7-28   | 15-16  | 9  | 28  | 37   | 16                        | 15  | 68  | 13  | 8   | 10   | 2   | 2   | 15  |                       | FT%   | 10-11  | 90.9%   |
|  |   |                  |  |  |  |  |  |   |  |                           |   |   | Т   | echn                                      | ical   | Fou   | ls::N   | ONE   | GN                    | IFG%  | 23-61  | 37.7%   |
|  |   |                  |  |  |  |  |  |   |  |                           |   |   |   |   |  |   |   |   |                       | зрт%  | 7-28   | 25.0%   |
|  |   |                  |  |  |  |  |  |   |  |                           |   |   |   |   |  |   |   |   |                       | FT%   | 15-16  | 93.8%   |
|  |   |                  |  |  |  |  |  |   |  |                           |   |   |   |   |  |   |   |   |                       | Dead  | Ball Rebo  | ounds: 1,   |
|  |   |                  |  |  |  |  |  |   |  |                           |   |   |   |   |  |   |   |   |                       |   |  |   |
| lowa   | St 53   | _                | Rec  |  |  | _  |  |   |  |                           | _   | _   |   | _   | _  |   |   | _   | _                     |   |  |   |
|  |   |                  |  | FG   | 3P   | FT   |  | bou                                       |  | Fou                       |   | TP  | AS  | то  | ST   | Blo   |   | +/-   |                       |   | ng By Po   |   |
| NO.  | Name  |                  | Min  | FG<br>M-A  | 3P<br>M-A  | M-A  | OR   | DR  | тот  | PF                        | FD  |   |   | -   | ٠.   | BS  | ВА  |   | 181                   | FG%   | 5-16   | 31.3%   |
| <b>NO</b> .  | Name<br>Nyamer Diew   |                  | Min<br>28:26   | FG<br>M-A<br>4-12  | 3P<br>M-A<br>1-4   | M-A<br>1-2   | OR<br>0  | DR<br>3                                   | тот  | PF<br>5                   | FD<br>2                                   | 10  | 2   | 3   | 0  | 2   | BA<br>1   | -5  | 181                   | FG%<br>3PT%   | 5-16<br>1-9  | 31.3%<br>11.1%  |
| NO.<br>5<br>24                                       | Name<br>Nyamer Diew<br>Addy Brown   | F                | Min<br>28:26<br>35:46  | FG<br>M-A<br>4-12<br>5-10  | 3P<br>M-A<br>1-4<br>0-4  | M-A<br>1-2<br>1-1  | 0<br>2   | 3<br>3                                    | 3<br>5   | PF 5                      | PD 2 2                                    | 10  | 2   | 3   | 0  | 2<br>0  | 1<br>1  | -5<br>-15   | ľ                     | FG%<br>3PT%<br>FT%  | 5-16<br>1-9<br>1-3   | 31.3%<br>11.1%<br>33.3%   |
| NO.<br>5<br>24<br>0                                  | Name<br>Nyamer Diew<br>Addy Brown<br>Isnelle Natabou  | F                | Min<br>28:26<br>35:46<br>10:42   | FG<br>M-A<br>4-12<br>5-10<br>2-5   | 3P<br>M-A<br>1-4<br>0-4<br>0-0   | M-A<br>1-2<br>1-1<br>0-0   | 0<br>2<br>2  | 3<br>3<br>4                               | 3<br>5<br>6                                    | 5<br>1<br>0               | 2<br>2<br>1                               | 10<br>11<br>4   | 2 3 1                                     | 3 3 0                                     | 0 0  | 2<br>0<br>0   | 1<br>1<br>0                                     | -5<br>-15<br>-2   | ľ                     | FG%<br>3PT%<br>FT%  | 5-16<br>1-9<br>1-3<br>2-11   | 31.3%<br>11.1%<br>33.3%<br>18.2%  |
| NO.<br>5<br>24<br>0<br>13                            | Name Nyamer Diew Addy Brown Isnelle Natabou Hannah Belanger   | FCG              | Min<br>28:26<br>35:46<br>10:42<br>32:04  | FG<br>M-A<br>4-12<br>5-10<br>2-5<br>1-6                                    | 3P<br>M-A<br>1-4<br>0-4<br>0-0<br>0-4                                    | M-A<br>1-2<br>1-1<br>0-0<br>1-2                                    | 0<br>2<br>2<br>0                                     | 3<br>3<br>4<br>2                          | 3<br>5<br>6<br>2                               | 5<br>1<br>0               | PD 2 2 1 3                                | 10<br>11<br>4<br>3                                      | 2 3 1 4                                   | 3<br>3<br>0<br>1                          | 0 0 0 1  | 2<br>0<br>0<br>0  | 1<br>1<br>0<br>0                                | -5<br>-15<br>-2<br>-15                                  | ľ                     | FG%<br>3PT%<br>FT%<br>d FG%<br>3PT%   | 5-16<br>1-9<br>1-3<br>2-11<br>0-1  | 31.3%<br>11.1%<br>33.3%<br>18.2%<br>0.0%  |
| NO.<br>5<br>24<br>0<br>13<br>23                      | Name Nyamer Diew Addy Brown Isnelle Natabou Hannah Belanger Kelsey Joens  | FCGG             | Min<br>28:26<br>35:46<br>10:42<br>32:04<br>25:17                                     | FG<br>M-A<br>4-12<br>5-10<br>2-5<br>1-6<br>2-9                             | 3P<br>M-A<br>1-4<br>0-4<br>0-0<br>0-4<br>2-7                             | M-A<br>1-2<br>1-1<br>0-0<br>1-2<br>0-0                             | 0<br>2<br>2<br>0<br>2                                | 3<br>3<br>4<br>2<br>2                     | 3<br>5<br>6<br>2<br>4                          | 5<br>1<br>0<br>1<br>2     | 2 2 1 3 0                                 | 10<br>11<br>4<br>3<br>6                                 | 2 3 1 4 2                                 | 3<br>3<br>0<br>1<br>3                     | 0 0 0 1 2                                      | 2<br>0<br>0<br>0<br>0   | 1<br>1<br>0<br>0                                | -5<br>-15<br>-2<br>-15<br>-6                            | 2 <sup>n</sup>        | FG%<br>3PT%<br>FT%<br>d FG%<br>3PT%<br>FT%  | 5-16<br>1-9<br>1-3<br>2-11<br>0-1<br>0-0   | 31.3%<br>11.1%<br>33.3%<br>18.2%<br>0.0%  |
| NO.<br>5<br>24<br>0<br>13<br>23<br>2                 | Name Nyamer Diew Addy Brown Isnelle Natabou Hannah Belanger Kelsey Joens Arianna Jackson  | FCGG             | Min<br>28:26<br>35:46<br>10:42<br>32:04<br>25:17<br>19:38                            | FG<br>M-A<br>4-12<br>5-10<br>2-5<br>1-6<br>2-9<br>1-2                      | 3P<br>M-A<br>1-4<br>0-4<br>0-0<br>0-4<br>2-7<br>1-2                      | M-A<br>1-2<br>1-1<br>0-0<br>1-2<br>0-0<br>0-0                      | 0<br>2<br>2<br>0<br>2                                | 3<br>3<br>4<br>2<br>2                     | 3<br>5<br>6<br>2<br>4<br>3                     | 5<br>1<br>0<br>1<br>2     | 2<br>2<br>1<br>3<br>0<br>2                | 10<br>11<br>4<br>3<br>6<br>3                            | 2 3 1 4 2 5                               | 3<br>0<br>1<br>3                          | 0 0 0 1 2 0                                    | 2<br>0<br>0<br>0<br>0<br>0  | 1<br>1<br>0<br>0<br>0                           | -5<br>-15<br>-2<br>-15<br>-6<br>-10                     | 2 <sup>n</sup>        | FG%<br>3PT%<br>FT%<br>d FG%<br>3PT%   | 5-16<br>1-9<br>1-3<br>2-11<br>0-1  | 31.3%<br>11.1%<br>33.3%<br>18.2%<br>0.0%<br>0%<br>58.8%   |
| NO.<br>5<br>24<br>0<br>13<br>23<br>2<br>55           | Name Nyamer Diew Addy Brown Isnelle Natabou Hannah Belanger Kelsey Joens Arianna Jackson Audi Crooks  | FCGG             | Min<br>28:26<br>35:46<br>10:42<br>32:04<br>25:17<br>19:38<br>23:31                   | FG<br>M-A<br>4-12<br>5-10<br>2-5<br>1-6<br>2-9<br>1-2<br>6-9               | 3P<br>M-A<br>1-4<br>0-4<br>0-0<br>0-4<br>2-7<br>1-2<br>0-0               | M-A<br>1-2<br>1-1<br>0-0<br>1-2<br>0-0<br>0-0<br>2-5               | 0<br>2<br>2<br>0<br>2<br>1                           | 3<br>3<br>4<br>2<br>2<br>2<br>4           | 3<br>5<br>6<br>2<br>4<br>3<br>4                | 5 1 0 1 2 1 2             | PD 2 2 1 3 0 2 5                          | 10<br>11<br>4<br>3<br>6<br>3                            | 2 3 1 4 2 5 0                             | 3<br>3<br>0<br>1<br>3<br>2<br>3           | 0<br>0<br>0<br>1<br>2<br>0                     | 2<br>0<br>0<br>0<br>0<br>0<br>0   | 1<br>1<br>0<br>0<br>0<br>0                      | -5<br>-15<br>-2<br>-15<br>-6<br>-10                     | 2 <sup>n</sup>        | FG%<br>3PT%<br>FT%<br>d FG%<br>3PT%<br>FT%<br>I FG%<br>3PT%                         | 5-16<br>1-9<br>1-3<br>2-11<br>0-1<br>0-0<br>10-17<br>2-5   | 31.3%<br>11.1%<br>33.3%<br>18.2%<br>0.0%<br>0%<br>58.8%<br>40.0%  |
| NO.<br>5<br>24<br>0<br>13<br>23<br>2<br>55<br>1      | Name Nyamer Diew Addy Brown Isnelle Natabou Hannah Belanger Kelsey Joens Arianna Jackson Audi Crooks Jalynn Bristow   | FCGG             | Min<br>28:26<br>35:46<br>10:42<br>32:04<br>25:17<br>19:38<br>23:31<br>21:20          | FG<br>M-A<br>4-12<br>5-10<br>2-5<br>1-6<br>2-9<br>1-2<br>6-9<br>1-5        | 3P<br>M-A<br>1-4<br>0-4<br>0-0<br>0-4<br>2-7<br>1-2<br>0-0<br>0-0        | M-A<br>1-2<br>1-1<br>0-0<br>1-2<br>0-0<br>0-0<br>2-5<br>0-0        | 0<br>2<br>2<br>0<br>2<br>1<br>0<br>2                 | 3<br>3<br>4<br>2<br>2<br>2<br>4<br>6      | 3<br>5<br>6<br>2<br>4<br>3<br>4<br>8           | 5 1 0 1 2 1 2 3           | 2<br>2<br>1<br>3<br>0<br>2<br>5           | 10<br>11<br>4<br>3<br>6<br>3<br>14<br>2                 | 2<br>3<br>1<br>4<br>2<br>5<br>0<br>2      | 3<br>3<br>0<br>1<br>3<br>2<br>3<br>1      | 0<br>0<br>0<br>1<br>2<br>0<br>0                | 2<br>0<br>0<br>0<br>0<br>0<br>0   | 1<br>1<br>0<br>0<br>0<br>0<br>0                 | -5<br>-15<br>-2<br>-15<br>-6<br>-10<br>-10              | 2 <sup>n</sup>        | FG%<br>3PT%<br>FT%<br>d FG%<br>3PT%<br>FG%<br>3PT%<br>FT%                           | 5-16<br>1-9<br>1-3<br>2-11<br>0-1<br>0-0<br>10-17<br>2-5<br>2-4  | 31.3%<br>11.1%<br>33.3%<br>18.2%<br>0.0%<br>0%<br>58.8%<br>40.0%<br>50%   |
| NO.<br>5<br>24<br>0<br>13<br>23<br>2<br>55<br>1<br>4 | Name Nyamer Diew Addy Brown Isnelle Natabou Hannah Belanger Kelsey Joens Arianna Jackson Audi Crooks Jalynn Bristow Shantavia Dawkins   | FCGG             | Min<br>28:26<br>35:46<br>10:42<br>32:04<br>25:17<br>19:38<br>23:31                   | FG<br>M-A<br>4-12<br>5-10<br>2-5<br>1-6<br>2-9<br>1-2<br>6-9               | 3P<br>M-A<br>1-4<br>0-4<br>0-0<br>0-4<br>2-7<br>1-2<br>0-0               | M-A<br>1-2<br>1-1<br>0-0<br>1-2<br>0-0<br>0-0<br>2-5               | 0<br>2<br>2<br>0<br>2<br>1<br>0<br>2                 | 3<br>3<br>4<br>2<br>2<br>2<br>4<br>6      | 3<br>5<br>6<br>2<br>4<br>3<br>4<br>8<br>0      | 5 1 0 1 2 1 2 3           | PD 2 2 1 3 0 2 5                          | 10<br>11<br>4<br>3<br>6<br>3<br>14<br>2                 | 2 3 1 4 2 5 0                             | 3<br>0<br>1<br>3<br>2<br>3<br>1           | 0<br>0<br>0<br>1<br>2<br>0                     | 2<br>0<br>0<br>0<br>0<br>0<br>0   | 1<br>1<br>0<br>0<br>0<br>0                      | -5<br>-15<br>-2<br>-15<br>-6<br>-10                     | 2 <sup>n</sup>        | FG%<br>3PT%<br>FT%<br>d FG%<br>3PT%<br>FG%<br>3PT%<br>FT%                           | 5-16<br>1-9<br>1-3<br>2-11<br>0-1<br>0-0<br>10-17<br>2-5   | 31.3%<br>11.1%<br>33.3%<br>18.2%<br>0.0%<br>0%<br>58.8%<br>40.0%<br>50%<br>35.7%  |
| NO. 5 24 0 13 23 2 55 1 4 Tear                       | Name Nyamer Diew Addy Brown Isnelle Natabou Hannah Belanger Kelsey Joens Arianna Jackson Audi Crooks Jalynn Bristow Shantavia Dawkins 1   | FCGG             | Min<br>28:26<br>35:46<br>10:42<br>32:04<br>25:17<br>19:38<br>23:31<br>21:20          | FG<br>M-A<br>4-12<br>5-10<br>2-5<br>1-6<br>2-9<br>1-2<br>6-9<br>1-5<br>0-0 | 3P<br>M-A<br>1-4<br>0-4<br>0-0<br>0-4<br>2-7<br>1-2<br>0-0<br>0-0<br>0-0 | M-A<br>1-2<br>1-1<br>0-0<br>1-2<br>0-0<br>0-0<br>2-5<br>0-0<br>0-0 | 0R<br>0<br>2<br>2<br>0<br>2<br>1<br>0<br>2<br>0<br>2 | 3<br>3<br>4<br>2<br>2<br>2<br>4<br>6<br>0 | 3<br>5<br>6<br>2<br>4<br>3<br>4<br>8<br>0      | 5 1 0 1 2 1 2 3 0         | 2<br>2<br>1<br>3<br>0<br>2<br>5<br>1<br>0 | 10<br>11<br>4<br>3<br>6<br>3<br>14<br>2<br>0            | 2<br>3<br>1<br>4<br>2<br>5<br>0<br>2<br>0 | 3<br>3<br>0<br>1<br>3<br>2<br>3<br>1<br>0 | 0<br>0<br>0<br>1<br>2<br>0<br>0<br>0           | 2<br>0<br>0<br>0<br>0<br>0<br>0<br>0  | BA 1 1 0 0 0 0 0 0 0 0 0 0 0                    | -5<br>-15<br>-2<br>-15<br>-6<br>-10<br>-10<br>-10<br>-2 | 2 <sup>n</sup>        | FG% 3PT% FT% 4 FG% 3PT% FT% 5 FG% 3PT% FT% 5 FG% 3PT%                               | 5-16<br>1-9<br>1-3<br>2-11<br>0-1<br>0-0<br>10-17<br>2-5<br>2-4<br>5-14<br>1-6                                 | 31.3%<br>11.1%<br>33.3%<br>18.2%<br>0.0%<br>58.8%<br>40.0%<br>50%<br>35.7%<br>16.7%                                       |
| NO.<br>5<br>24<br>0<br>13<br>23<br>2<br>55<br>1<br>4 | Name Nyamer Diew Addy Brown Isnelle Natabou Hannah Belanger Kelsey Joens Arianna Jackson Audi Crooks Jalynn Bristow Shantavia Dawkins 1   | FCGG             | Min<br>28:26<br>35:46<br>10:42<br>32:04<br>25:17<br>19:38<br>23:31<br>21:20          | FG<br>M-A<br>4-12<br>5-10<br>2-5<br>1-6<br>2-9<br>1-2<br>6-9<br>1-5        | 3P<br>M-A<br>1-4<br>0-4<br>0-0<br>0-4<br>2-7<br>1-2<br>0-0<br>0-0        | M-A<br>1-2<br>1-1<br>0-0<br>1-2<br>0-0<br>0-0<br>2-5<br>0-0        | 0<br>2<br>2<br>0<br>2<br>1<br>0<br>2                 | 3<br>3<br>4<br>2<br>2<br>2<br>4<br>6      | 3<br>5<br>6<br>2<br>4<br>3<br>4<br>8<br>0      | 5 1 0 1 2 1 2 3 0         | 2<br>2<br>1<br>3<br>0<br>2<br>5           | 10<br>11<br>4<br>3<br>6<br>3<br>14<br>2                 | 2<br>3<br>1<br>4<br>2<br>5<br>0<br>2<br>0 | 3<br>0<br>1<br>3<br>2<br>3<br>1<br>0<br>0 | 0<br>0<br>0<br>1<br>2<br>0<br>0<br>0           | 88<br>2<br>0<br>0<br>0<br>0<br>0<br>0<br>0  | BA<br>1<br>1<br>0<br>0<br>0<br>0<br>0<br>0<br>0 | -5<br>-15<br>-2<br>-15<br>-6<br>-10<br>-10<br>-10<br>-2 | 2 <sup>n</sup>        | FG% 3PT% FT% d FG% 3PT% FT% FG% 3PT% FT%  | 5-16<br>1-9<br>1-3<br>2-11<br>0-1<br>0-0<br>10-17<br>2-5<br>2-4<br>5-14  | 31.3%<br>11.1%<br>33.3%<br>18.2%<br>0.0%<br>0%<br>58.8%<br>40.0%<br>50%<br>35.7%<br>16.7%<br>66.7%                        |
| NO.<br>5<br>24<br>0<br>13<br>23<br>2<br>55<br>1<br>4 | Name Nyamer Diew Addy Brown Isnelle Natabou Hannah Belanger Kelsey Joens Arianna Jackson Audi Crooks Jalynn Bristow Shantavia Dawkins 1   | FCGG             | Min<br>28:26<br>35:46<br>10:42<br>32:04<br>25:17<br>19:38<br>23:31<br>21:20          | FG<br>M-A<br>4-12<br>5-10<br>2-5<br>1-6<br>2-9<br>1-2<br>6-9<br>1-5<br>0-0 | 3P<br>M-A<br>1-4<br>0-4<br>0-0<br>0-4<br>2-7<br>1-2<br>0-0<br>0-0<br>0-0 | M-A<br>1-2<br>1-1<br>0-0<br>1-2<br>0-0<br>0-0<br>2-5<br>0-0<br>0-0 | 0R<br>0<br>2<br>2<br>0<br>2<br>1<br>0<br>2<br>0<br>2 | 3<br>3<br>4<br>2<br>2<br>2<br>4<br>6<br>0 | 3<br>5<br>6<br>2<br>4<br>3<br>4<br>8<br>0      | 5 1 0 1 2 1 2 3 0         | 2<br>2<br>1<br>3<br>0<br>2<br>5<br>1<br>0 | 10<br>11<br>4<br>3<br>6<br>3<br>14<br>2<br>0            | 2<br>3<br>1<br>4<br>2<br>5<br>0<br>2<br>0 | 3<br>0<br>1<br>3<br>2<br>3<br>1<br>0<br>0 | 0<br>0<br>0<br>1<br>2<br>0<br>0<br>0           | 88<br>2<br>0<br>0<br>0<br>0<br>0<br>0<br>0  | BA<br>1<br>1<br>0<br>0<br>0<br>0<br>0<br>0<br>0 | -5<br>-15<br>-2<br>-15<br>-6<br>-10<br>-10<br>-10<br>-2 | 2 <sup>n</sup><br>3rc | FG% 3PT% FT% d FG% 3PT% FT% 3PT% FG% 3PT% FT% FG% 3PT% FG% 3PT% FG% 3PT% FG%        | 5-16<br>1-9<br>1-3<br>2-11<br>0-1<br>0-0<br>10-17<br>2-5<br>2-4<br>5-14<br>1-6<br>2-3<br>22-58                 | 31.3%<br>11.1%<br>33.3%<br>18.2%<br>0.0%<br>58.8%<br>40.0%<br>50%<br>35.7%<br>16.7%<br>66.7%<br>37.9%                     |
| NO. 5 24 0 13 23 2 55 1 4 Tear                       | Name Nyamer Diew Addy Brown Isnelle Natabou Hannah Belanger Kelsey Joens Arianna Jackson Audi Crooks Jalynn Bristow Shantavia Dawkins 1   | FCGG             | Min<br>28:26<br>35:46<br>10:42<br>32:04<br>25:17<br>19:38<br>23:31<br>21:20          | FG<br>M-A<br>4-12<br>5-10<br>2-5<br>1-6<br>2-9<br>1-2<br>6-9<br>1-5<br>0-0 | 3P<br>M-A<br>1-4<br>0-4<br>0-0<br>0-4<br>2-7<br>1-2<br>0-0<br>0-0<br>0-0 | M-A<br>1-2<br>1-1<br>0-0<br>1-2<br>0-0<br>0-0<br>2-5<br>0-0<br>0-0 | 0R<br>0<br>2<br>2<br>0<br>2<br>1<br>0<br>2<br>0<br>2 | 3<br>3<br>4<br>2<br>2<br>2<br>4<br>6<br>0 | 3<br>5<br>6<br>2<br>4<br>3<br>4<br>8<br>0      | 5 1 0 1 2 1 2 3 0         | 2<br>2<br>1<br>3<br>0<br>2<br>5<br>1<br>0 | 10<br>11<br>4<br>3<br>6<br>3<br>14<br>2<br>0            | 2<br>3<br>1<br>4<br>2<br>5<br>0<br>2<br>0 | 3<br>0<br>1<br>3<br>2<br>3<br>1<br>0<br>0 | 0<br>0<br>0<br>1<br>2<br>0<br>0<br>0           | 88<br>2<br>0<br>0<br>0<br>0<br>0<br>0<br>0  | BA<br>1<br>1<br>0<br>0<br>0<br>0<br>0<br>0<br>0 | -5<br>-15<br>-2<br>-15<br>-6<br>-10<br>-10<br>-10<br>-2 | 2 <sup>n</sup><br>3rc | FG% 3PT% FT% d FG% 3PT% FT% i FG% 3PT% FT% i FG% 3PT% FT% i FG% 3PT% FT% i FG% 3PT% | 5-16<br>1-9<br>1-3<br>2-11<br>0-1<br>0-0<br>10-17<br>2-5<br>2-4<br>5-14<br>1-6<br>2-3<br>22-58<br>4-21         | 31.3%<br>11.1%<br>33.3%<br>18.2%<br>0.0%<br>58.8%<br>40.0%<br>50%<br>35.7%<br>16.7%<br>66.7%<br>37.9%<br>19.0%            |
| NO. 5 24 0 13 23 2 55 1 4 Tear                       | Name Nyamer Diew Addy Brown Isnelle Natabou Hannah Belanger Kelsey Joens Arianna Jackson Audi Crooks Jalynn Bristow Shantavia Dawkins 1   | FCGG             | Min<br>28:26<br>35:46<br>10:42<br>32:04<br>25:17<br>19:38<br>23:31<br>21:20          | FG<br>M-A<br>4-12<br>5-10<br>2-5<br>1-6<br>2-9<br>1-2<br>6-9<br>1-5<br>0-0 | 3P<br>M-A<br>1-4<br>0-4<br>0-0<br>0-4<br>2-7<br>1-2<br>0-0<br>0-0<br>0-0 | M-A<br>1-2<br>1-1<br>0-0<br>1-2<br>0-0<br>0-0<br>2-5<br>0-0<br>0-0 | 0R<br>0<br>2<br>2<br>0<br>2<br>1<br>0<br>2<br>0<br>2 | 3<br>3<br>4<br>2<br>2<br>2<br>4<br>6<br>0 | 3<br>5<br>6<br>2<br>4<br>3<br>4<br>8<br>0      | 5 1 0 1 2 1 2 3 0         | 2<br>2<br>1<br>3<br>0<br>2<br>5<br>1<br>0 | 10<br>11<br>4<br>3<br>6<br>3<br>14<br>2<br>0            | 2<br>3<br>1<br>4<br>2<br>5<br>0<br>2<br>0 | 3<br>0<br>1<br>3<br>2<br>3<br>1<br>0<br>0 | 0<br>0<br>0<br>1<br>2<br>0<br>0<br>0           | 88<br>2<br>0<br>0<br>0<br>0<br>0<br>0<br>0  | BA<br>1<br>1<br>0<br>0<br>0<br>0<br>0<br>0<br>0 | -5<br>-15<br>-2<br>-15<br>-6<br>-10<br>-10<br>-10<br>-2 | 2 <sup>n</sup><br>3rc | FG% 3PT% FT% d FG% 3PT% FT% 3PT% FF% 3PT% FG% 3PT% FF% 3PT% FG% 3PT% FT% 5PT% FF%   | 5-16<br>1-9<br>1-3<br>2-11<br>0-1<br>0-0<br>10-17<br>2-5<br>2-4<br>5-14<br>1-6<br>2-3<br>22-58<br>4-21<br>5-10 | 31.3%<br>11.1%<br>33.3%<br>18.2%<br>0.0%<br>58.8%<br>40.0%<br>50.0%<br>35.7%<br>16.7%<br>66.7%<br>37.9%<br>19.0%<br>50.0% |
| NO. 5 24 0 13 23 2 55 1 4                            | Name Nyamer Diew Addy Brown Isnelle Natabou Isnelle Natabou Isnelle Natabou Isnelle Natabou Isnelle Natabou Isnelle Natabou Aud Crooks Aud Crooks Audrana Jakkson Aud Crooks Sharitavia Dawkins | FCGG             | Min<br>28:26<br>35:46<br>10:42<br>32:04<br>25:17<br>19:38<br>23:31<br>21:20<br>03:16 | FG<br>M-A<br>4-12<br>5-10<br>2-5<br>1-6<br>2-9<br>1-2<br>6-9<br>1-5<br>0-0 | 3P<br>M-A<br>1-4<br>0-4<br>0-0<br>0-4<br>2-7<br>1-2<br>0-0<br>0-0<br>0-0 | M-A<br>1-2<br>1-1<br>0-0<br>1-2<br>0-0<br>0-0<br>2-5<br>0-0<br>0-0 | 0R<br>0<br>2<br>2<br>0<br>2<br>1<br>0<br>2<br>0<br>2 | 3<br>3<br>4<br>2<br>2<br>2<br>4<br>6<br>0 | 3<br>5<br>6<br>2<br>4<br>3<br>4<br>8<br>0      | 5 1 0 1 2 1 2 3 0         | 2<br>2<br>1<br>3<br>0<br>2<br>5<br>1<br>0 | 10<br>11<br>4<br>3<br>6<br>3<br>14<br>2<br>0            | 2<br>3<br>1<br>4<br>2<br>5<br>0<br>2<br>0 | 3<br>0<br>1<br>3<br>2<br>3<br>1<br>0<br>0 | 0<br>0<br>0<br>1<br>2<br>0<br>0<br>0           | 88<br>2<br>0<br>0<br>0<br>0<br>0<br>0<br>0  | BA<br>1<br>1<br>0<br>0<br>0<br>0<br>0<br>0<br>0 | -5<br>-15<br>-2<br>-15<br>-6<br>-10<br>-10<br>-10<br>-2 | 2 <sup>n</sup><br>3rc | FG% 3PT% FT% d FG% 3PT% FT% 3PT% FF% 3PT% FG% 3PT% FF% 3PT% FG% 3PT% FT% 5PT% FF%   | 5-16<br>1-9<br>1-3<br>2-11<br>0-1<br>0-0<br>10-17<br>2-5<br>2-4<br>5-14<br>1-6<br>2-3<br>22-58<br>4-21<br>5-10 | 31.3%<br>11.1%<br>33.3%<br>18.2%<br>0.0%<br>58.8%<br>40.0%<br>55.7%<br>16.7%<br>37.9%<br>19.0%                            |
| NO. 5 24 0 13 23 2 55 1 4 Fear                       | Name Nyamer Diew Addy Brown Isnelle Natabou Hannah Belanger Kelsey Joens Arianna Jackson Audi Crooks Jalynn Bristow Shantavia Dawkins 1   | F<br>C<br>G<br>G | Min<br>28:26<br>35:46<br>35:42<br>32:04<br>25:17<br>19:38<br>23:31<br>21:20<br>03:16 | FG<br>M-A<br>4-12<br>5-10<br>2-5<br>1-6<br>2-9<br>1-2<br>6-9<br>1-5<br>0-0 | 3P<br>M-A<br>1-4<br>0-4<br>0-0<br>0-4<br>2-7<br>1-2<br>0-0<br>0-0<br>0-0 | M-A<br>1-2<br>1-1<br>0-0<br>1-2<br>0-0<br>0-0<br>2-5<br>0-0<br>0-0 | OR 0 2 2 0 2 1 0 2 0 0 9                             | 3<br>3<br>4<br>2<br>2<br>2<br>4<br>6<br>0 | 3<br>5<br>6<br>2<br>4<br>3<br>4<br>8<br>0<br>3 | PF 5 1 0 1 2 1 2 3 0 0 15 | 2<br>2<br>1<br>3<br>0<br>2<br>5<br>1<br>0 | 10<br>11<br>4<br>3<br>6<br>3<br>14<br>2<br>0<br>0<br>53 | 2<br>3<br>1<br>4<br>2<br>5<br>0<br>2<br>0 | 3<br>0<br>1<br>3<br>2<br>3<br>1<br>0<br>0 | 0<br>0<br>0<br>1<br>2<br>0<br>0<br>0<br>0<br>0 | 85<br>2<br>0<br>0<br>0<br>0<br>0<br>0<br>0<br>0<br>0<br>0<br>0<br>0<br>0<br>0<br>0<br>0<br>0<br>0 | BA 1 1 1 0 0 0 0 0 0 0 0 0 0 0 0 0 0 0 0        | -5<br>-15<br>-2<br>-15<br>-6<br>-10<br>-10<br>-10<br>-2 | 2 <sup>n</sup><br>3rc | FG% 3PT% FT% d FG% 3PT% FT% 3PT% FF% 3PT% FG% 3PT% FF% 3PT% FG% 3PT% FT% 5PT% FF%   | 5-16<br>1-9<br>1-3<br>2-11<br>0-1<br>0-0<br>10-17<br>2-5<br>2-4<br>5-14<br>1-6<br>2-3<br>22-58<br>4-21<br>5-10 | 31.3%<br>11.1%<br>33.3%<br>18.2%<br>0.0%<br>58.8%<br>40.0%<br>50.0%<br>35.7%<br>16.7%<br>37.9%<br>19.0%<br>50.0%          |

LAS VEGAS - The Vanderbilt women's basketball team got a 21-point performance from junior Iyana Moore, while graduate student Jordyn Cambridge collected a double-double, as the Commodores defeated Iowa State, 68-53, on Friday during the first game of the South Point Thanksgiving Shootout.

Moore overcame a slow start to record her second 20-plus point performance of the season, as all 21 of her points were scored over the final three quarters of play. The junior scored nine points in the second quarter and used a personal 7-2 run in the frame to turn a 13-12 Vanderbilt lead into a 20-14 advantage. The Murfreesboro, Tennessee, native was also clutch down the stretch for Vanderbilt, as she registered eight points in the fourth quarter and went 4-of-5 from the free throw line.

Meanwhile, Cambridge recorded her third double-double of the season with a 12-point, 11-rebound performance against the Cvclones. Sophomore Justine Pissott and freshman Aga Makurat each tallied nine points in the win, while all nine players who played for Vanderbilt scored at least two points against ISU.

With the victory, Vanderbilt moves to 6-0 on the season. It is the first time since the 2011-12 campaign that the Commodores have opened a season with six-straight wins.

The two teams traded blows in the opening quarter, as Vanderbilt trailed Iowa State, 12-11, after 10 minutes of play. Junior Sacha  $Washington \ scored \ the \ first \ points \ of \ the \ second \ quarter \ to \ give \ Vanderbill \ a \ 13-12 \ lead, \ then \ Moore \ would \ go \ on \ to \ score \ seven$ of the game's next nine points to put the Commodores up by six points at 20-14. Vanderbilt allowed only four points in the second points are considered by the points of the points ofquarter to give the Dores a 28-16 advantage going into the locker room.

Vanderbilt led by as many as 15 points in the third quarter, as a pair of free throws from Moore put the Dores up 35-20 with 6:56 left to play in the frame. Iowa State would go on a 20-4 run from that point to cut the Vandy lead to a single point at 41-40 with a minute remaining in the third. Moore came up clutch again to close the third, as she sank a pair of free throws to give her team a 43-40 lead going into the final quarter.

The Commodores opened the fourth on an 11-3 run to take a double-digit lead they would never relinquish. Vanderbilt led by as many as 17 points in the fourth quarter before claiming a 15-point victory over lowa State.



50.05 20.05 66.75 50.05 42.95 1005 43.85 28.65 755 41.55 25.05 81.35

#### Game 7 - Northern Iowa - W, 68-64

| UNI - | 64               |   | Re    | cord: 1- | 4    |       |    |     |      |    |     |    |    |      |      |     |       |     |                     |        |
|-------|------------------|---|-------|----------|------|-------|----|-----|------|----|-----|----|----|------|------|-----|-------|-----|---------------------|--------|
|       |                  |   |       | FG       | 3P   | FT    | Re | bou | ınds | Fo | uls | TP |    | то   |      | Blo | ocks  |     | Shooti              | ng By  |
| NO.   | Name             |   | Min   | M-A      | M-A  | M-A   | OR | DR  | TOT  | PF | FD  | IP | AS | 10   | SI   | BS  | BA    | +/- | 1st FG%             | 4-15   |
| 13    | Shateah Wetering | F | 30:08 | 2-6      | 1-4  | 1-1   | 3  | 5   | 8    | 2  | 3   | 6  | 2  | 2    | 0    | 0   | 0     | -13 | 3PT%                | 1-9    |
| 42    | Grace Boffeli    | F | 34:31 | 9-13     | 0-1  | 7-10  | 0  | 6   | 6    | 4  | 7   | 25 | 2  | 2    | 2    | 2   | 1     | 2   | FT%                 | 3-3    |
| 0     | Maya McDermott   | G | 31:19 | 4-11     | 0-4  | 2-2   | 0  | 5   | 5    | 2  | 2   | 10 | 4  | 2    | 2    | 0   | 1     | 5   | 2 <sup>nd</sup> FG% | 4-8    |
| 2     | Cailyn Morgan    | G | 19:44 | 0-4      | 0-4  | 0-0   | 0  | 3   | 3    | 2  | 1   | 0  | 0  | 2    | 0    | 0   | 0     | -7  | 3PT%                | 1-5    |
| 4     | Emerson Green    | G | 26:02 | 0-4      | 0-2  | 0-0   | 0  | 3   | 3    | 1  | 0   | 0  | 4  | 3    | 0    | 0   | 1     | -9  | FT%                 | 2-3    |
| 22    | Taryn Wharton    |   | 08:39 | 0-2      | 0-1  | 0-0   | 0  | 0   | 0    | 0  | 1   | 0  | 0  | 2    | 0    | 0   | - 1   | -9  | ard FG%             | 7-14   |
| 24    | Kayba Laube      |   | 23:17 | 6-10     | 6-10 | 3-3   | 0  | 0   | 0    | 3  | 2   | 21 | 0  | 2    | 1    | 0   | 0     | 5   | 3PT%                | 3-7    |
| 33    | Katy Reyerson    |   | 01:49 | 0-0      | 0-0  | 0-0   | 0  | 0   | 0    | 0  | 0   | 0  | 0  | 0    | 0    | 0   | 0     | -1  | FT%                 | 2-2    |
| 32    | Rachael Heittola |   | 12:09 | 0-2      | 0-2  | 0-0   | 1  | 1   | 2    | 1  | 0   | 0  | 0  | 0    | 0    | 0   | 0     | 4   | 4th FG%             | 7-16   |
| 14    | Riley Wright     |   | 12:22 | 1-1      | 0-0  | 0-0   | 0  | 3   | 3    | 0  | 3   | 2  | 1  | 0    | 0    | 0   | 0     | 3   | 3PT%                | 2-7    |
| Tear  | n                |   |       |          |      |       | 2  | 2   | 4    |    |     | 0  |    | 2    |      |     |       |     | FT%                 | 6-8    |
| Tota  | ls               |   |       | 22-53    | 7-28 | 13-16 | 6  | 28  | 34   | 15 | 19  | 64 | 13 | 17   | 5    | 2   | 4     | -4  | GM FG%              | 22-5   |
|       |                  |   |       |          |      |       |    |     |      |    |     |    | T  | echn | ical | Fou | ls::N | ONE | 3PT%                | 7-21   |
|       |                  |   |       |          |      |       |    |     |      |    |     |    |    |      |      |     |       |     | FT%                 | 13-1   |
|       |                  |   |       |          |      |       |    |     |      |    |     |    |    |      |      |     |       |     | Dead                | Ball R |
| Vand  | erbilt - 68      |   | Re    | cord: 7- |      |       |    |     |      |    |     |    |    |      |      |     |       |     |                     |        |
|       |                  |   |       | FG       | 3P   | FT    |    |     | nds  | Fo |     | TP | AS | то   | ST   |     | cks   | +/- | Shooti              |        |
| NO.   | Name             |   | Min   | M-A      | M-A  | M-A   | OR | DR  | TOT  | PF | FD  | •• | ~  |      | ٠.   | BS  | BA    | 47- | 1st FG%             | 8-16   |
| 35    | Sacha Washington | F | 20:03 | 2-9      | 0-0  | 0-0   | 0  | 3   | 3    | 4  | 1   | 4  | 2  | 3    | 0    | 1   | 0     | 7   | 3PT%                | 1-3    |
| 3     | Jordyn Cambridge | G | 39:30 | 11-18    | 5-8  | 1-2   | 2  | 4   | 6    | 4  | 5   | 28 | 3  | 2    | 7    | 1   | 0     | 4   | FT%                 | 0-1    |
| 11    | Jordyn Oliver    | G | 30:00 | 3-5      | 1-1  | 1-2   | 3  | 8   | 11   | 2  | 1   | 8  | 6  | 1    | 0    | 0   | 0     | -11 | 2 <sup>nd</sup> FG% | 9-1    |
|       |                  |   |       |          |      |       |    |     |      |    |     |    |    |      |      |     |       |     |                     |        |

| Vand | erbilt - 68      |   | Re    | cord: 7-0 | )    |      |    |    |     |    |    |     |      |       |      |     |                   |       |                 | Dead    | Ball He  |
|------|------------------|---|-------|-----------|------|------|----|----|-----|----|----|-----|------|-------|------|-----|-------------------|-------|-----------------|---------|----------|
|      |                  |   |       | FG        | 3P   | FT   |    |    |     | Fo |    |     | AS   | то    | ST   |     | cks               | +/-   |                 | Shootii |          |
|      | Name             |   | Min   | M-A       | M-A  | M-A  |    |    | TOT | PF | FD |     |      |       |      | BS  | BA                |       | 1 <sup>st</sup> | FG%     | 8-16     |
| 35   | Sacha Washington | F | 20:03 | 2-9       | 0-0  | 0-0  | 0  | 3  | 3   | 4  | 1  | 4   | 2    | 3     | 0    | 1   | 0                 | 7     |                 | 3PT%    | 1-3      |
| 3    | Jordyn Cambridge | G | 39:30 | 11-18     | 5-8  | 1-2  | 2  | 4  | 6   | 4  | 5  | 28  | 3    | 2     | 7    | 1   | 0                 | 4     |                 | FT%     | 0-1      |
| 11   | Jordyn Oliver    | G | 30:00 | 3-5       | 1-1  | 1-2  | 3  | 8  | 11  | 2  | 1  | 8   | 6    | 1     | 0    | 0   | 0                 | -11   | 2 <sup>no</sup> | FG%     | 9-18     |
| 13   | Justine Pissott  | G | 24:42 | 3-9       | 1-3  | 1-2  | 3  | 3  | 6   | 0  | 1  | 8   | 1    | 0     | 1    | 0   | 0                 | 11    |                 | 3PT%    | 3-5      |
| 23   | Iyana Moore      | G | 30:48 | 2-6       | 0-2  | 1-5  | 1  | 3  | 4   | 3  | 4  | 5   | 0    | 1     | 1    | 0   | 0                 | -5    |                 | FT%     | 0-0      |
| 24   | Aga Makurat      |   | 14:58 | 1-3       | 0-0  | 0-0  | 1  | 2  | 3   | 2  | 0  | 2   | 1    | 1     | 0    | 1   | 1                 | -2    | 3rd             | FG%     | 7-19     |
| 12   | Khamil Pierre    |   | 19:50 | 4-8       | 0-0  | 0-0  | 1  | 1  | 2   | 2  | 1  | 8   | 0    | 1     | 3    | 1   | 0                 | 5     | 1               | 3PT%    | 2-5      |
| 4    | Madison Greene   |   | 19:21 | 2-6       | 0-3  | 1-2  | 1  | 1  | 2   | 3  | 2  | 5   | 2    | 1     | 0    | 0   | 1                 | 8     |                 | FT%     | 1-2      |
| 21   | Bella LaChance   |   | 00:45 | 0-0       | 0-0  | 0-0  | 0  | 0  | 0   | 0  | 0  | 0   | 0    | 0     | 0    | 0   | 0                 | 2     | ath             | FG%     | 4-11     |
| 5    | Ryanne Allen     |   | 00:03 | 0-0       | 0-0  | 0-0  | 0  | 0  | 0   | 0  | 0  | 0   | 0    | 0     | 0    | 0   | 0                 | 1     | 11              | 3PT%    | 1-4      |
| Tear | n                |   |       |           |      |      | 0  | 2  | 2   |    |    | 0   |      | 0     |      |     |                   |       |                 | FT%     | 4-10     |
| Tota | ils              |   |       | 28-64     | 7-17 | 5-13 | 12 | 27 | 39  | 20 | 15 | 68  | 15   | 10    | 12   | 4   | 2                 | 4     | GN              | IFG%    | 28-64    |
|      |                  |   |       |           |      |      |    |    |     |    |    | Tec | hnic | al Fe | nuls | Mod | re 3 <sup>r</sup> | d0:49 |                 | 3PT%    | 7-17     |
|      |                  |   |       |           |      |      |    |    |     |    |    |     |      |       |      |     |                   |       |                 | FT%     | 5-13     |
|      |                  |   |       |           |      |      |    |    |     |    |    |     |      |       |      |     |                   |       |                 | Dead    | Ball Rel |

| т | urnov | ers  |    | 12 | 1  | 19 | 11  |     | - 1  | st 2  | nd 3 | 3rd 4 | th T               | TC    |         |             |                   |                   |
|---|-------|------|----|----|----|----|-----|-----|------|-------|------|-------|--------------------|-------|---------|-------------|-------------------|-------------------|
|   | oints |      |    |    | VA |    | Y   | Pe  |      |       |      |       | orin               |       |         |             |                   |                   |
|   |       |      |    |    |    |    |     |     |      |       |      |       |                    |       | <u></u> | FT%<br>Dead | 5-13<br>Ball Rebo | 38.59<br>unds: 4, |
|   |       |      |    |    |    |    |     | Tec | hnic | al Fo | ouls | Mod   | ore 3 <sup>r</sup> | d0:49 |         | 3PT%        | 7-17              | 41.29             |
| 4 | 7-17  | 5-13 | 12 | 27 | 39 | 20 | 15  | 68  | 15   | 10    | 12   | 4     | 2                  | 4     | GM      | FG%         | 28-64             | 43.89             |
|   |       |      | 0  | 2  | 2  |    |     | 0   |      | 0     |      |       |                    |       |         | FT%         | 4-10              | 409               |
|   | 0-0   | 0-0  | 0  | 0  | 0  | 0  | 0   | 0   | 0    | 0     | 0    | 0     | 0                  | 1     |         | 3PT%        | 1-4               | 25.09             |
|   | 0-0   | 0-0  | 0  | 0  | 0  | 0  | 0   | 0   | 0    | 0     | 0    | 0     | 0                  | 2     | ath     | FG%         | 4-11              | 36.49             |
|   | 0-3   | 1-2  | 1  | 1  | 2  | 3  | 2   | 5   | 2    | 1     | 0    | 0     | 1                  | 8     |         | FT%         | 1-2               | 509               |
|   | 0-0   | 0-0  | 1  | 1  | 2  | 2  | 1   | 8   | 0    | 1     | 3    | 1     | 0                  | 5     | ľ       | 3PT%        | 2-5               | 40.09             |
|   | 0-0   | 0-0  | 1  | 2  | 3  | 2  | 0   | 2   | 1    | 1     | 0    | 1     | 1                  | -2    | ard     | FG%         | 7-19              | 36.81             |
|   | 0-2   | 1-5  | 1  | 3  | 4  | 3  | 4   | 5   | 0    | 1     | 1    | 0     | 0                  | -5    |         | FT%         | 0-0               | 09                |
|   | 1-3   | 1-2  | 3  | 3  | 6  | 0  | 1   | 8   | 1    | 0     | 1    | 0     | 0                  | 11    | Г       | 3PT%        | 3-5               | 60.03             |
|   | 1-1   | 1-2  | 3  | 8  | 11 | 2  | 1   | 8   | 6    | 1     | 0    | 0     | 0                  | -11   | 2nd     | FG%         | 9-18              | 50.03             |
| В | 5-8   | 1-2  | 2  | 4  | 6  | 4  | 5   | 28  | 3    | 2     | 7    | 1     | 0                  | 4     |         | FT%         | 0-1               | 09                |
|   | 0-0   | 0-0  | 0  | 3  | 3  | 4  | - 1 | 4   | 2    | 3     | 0    | 1     | 0                  | 7     |         | 3PT%        | 1-3               | 33.3%             |

LAS VEGAS - The Vanderbilt women's basketball team got a career-best 28-point performance from graduate student Jordyn Cambridge on Saturday to help the Commodores collect a 68-64 victory over Northern Iowa

The Commodores leave Las Vegas going a perfect 2-0 at the South Point Thanksgiving Shootout, with wins over Iowa State and Northern Iowa. Vanderbilt improves to 7-0 to open the 2023-24 season. It marks the first time since the 2011-12 campaign that Vanderbilt has won seven-straight games to open a season.

Cambridge set new career highs in points (28) and field goals made (11), while she matched her single-game best performance in 3-point field goals made with five against Northern Iowa. The guard also added a season-best seven steals to her ledger, six of which came during the first 20 minutes of play. Cambridge was selected to the South Point Thanksgiving Shootout All-Tournament team after she averaged a team-best 20.0 points per game in Las Vegas.

Graduate student Jordyn Oliver, sophomore Justine Pissott, and freshman Khamil Pierre each registered eight points in the win. The Commodores shot 43.8% from the field in the game and outrebounded the Panthers, 39-34. Oliver just missed a double-double, as she pulled down a season-high 11 rebounds.

The Commodore defense forced UNI into 17 turnovers, which Vandy turned into 19 points.

Vanderbilt used a 10-3 spurt to open things up in the first quarter. Cambridge scored six of the Dores' 10 points during the run, then she capped off the frame with a 3-pointer in the corner to give Vandy a 17-12 advantage. Cambridge scored a total of nine points in the opening frame.

The Commodores turned up the defensive pressure in the second quarter. Vanderbilt opened the frame on an 11-0 run to take a 28-12 advantage. Cambridge would hit her third 3-point field of the half to give Vanderbilt a 17-point lead at 31-14 with 3:48 left before halftime. The Dores forced UNI into nine turnovers in the second quarter, as Vanderbilt collected six total steals in the frame to help the Commodores take a 38-23 lead into the locker room.

Vanderbilt got back-to-back 3-pointers from Cambridge and Pissott early in the third quarter to give the Commodores a game-high 18-point lead at 46-28. Vandy maintained a double-digit lead for the remainder of the frame, as Cambridge ended the stanza by converting an old-fashioned 3-point play to give Vanderbilt a 55-42 advantage going into the fourth.

The Dores had to withstand a 13-2 run by Northern Iowa early in the fourth quarter, as the Panthers made it a one-possession game at 60-57 after a 4-point play with 5:21 remaining. Vanderbilt responded with a 5-0 run of its own to push its advantage back out to eight points at 65-57 after freshman Madison Greene scored on a putback layup. Vanderbilt was able to keep UNI at arms-length during the closing minute of the game, as the Commodores walked away with a 68-64 win.

#### Game 8 - at #5/10 NC State - L, 70-62

| /ana | erblit - 62        | He    | cora: /- | 1    |      |    |     |     |    |     |    |    |      |       |     |       |     | _              |         |           |         |
|------|--------------------|-------|----------|------|------|----|-----|-----|----|-----|----|----|------|-------|-----|-------|-----|----------------|---------|-----------|---------|
|      |                    |       | FG       | 3P   | FT   | Re | bou | nds | Fo | uls | TD | 40 | то   | от    | Blo | cks   | +/- |                | Shootii | ng By Po  | riod    |
| NO.  | Name               | Min   | M-A      | M-A  | M-A  | OR | DR  | TOT | PF | FD  |    | АЗ |      | 31    | BS  | BA    | 4/- | 1 81           | FG%     | 4-18      | 22.2%   |
| 35   | Sacha Washington F | 32:04 | 6-14     | 0-0  | 2-2  | 3  | 4   | 7   | 3  | 2   | 14 | 1  | 3    | 1     | 5   | 1     | -2  |                | 3PT%    | 2-8       | 25.0%   |
| 3    | Jordyn Cambridge G | 40:00 | 5-16     | 4-10 | 1-1  | 2  | 1   | 3   | 2  | 4   | 15 | 3  | 1    | 5     | 0   | 1     | -8  |                | FT%     | 1-2       | 50%     |
| 11   | Jordyn Oliver G    | 29:59 | 4-5      | 0-0  | 1-1  | 3  | 5   | 8   | 1  | 1   | 9  | 1  | 0    | 1     | 0   | 0     | -19 | 2 <sup>n</sup> | fG%     | 6-13      | 46.2%   |
| 13   | Justine Pissott G  | 17:34 | 0-4      | 0-3  | 1-2  | 0  | 2   | 2   | 4  | 4   | 1  | 0  | 1    | 0     | 0   | 0     | -17 |                | 3PT%    | 3-6       | 50.0%   |
| 23   | Iyana Moore G      | 24:06 | 0-10     | 0-3  | 2-2  | 1  | 2   | 3   | 3  | 2   | 2  | 2  | 2    | 1     | 0   | 2     | 3   |                | FT%     | 0-0       | 0%      |
| 12   | Khamil Pierre      | 16:17 | 3-8      | 0-0  | 2-2  | 0  | 2   | 2   | 5  | 1   | 8  | 0  | 2    | 2     | 1   | 1     | 9   | 3rc            | FG%     | 5-19      | 26.3%   |
| 24   | Aga Makurat        | 13:10 | 2-4      | 1-2  | 0-0  | 1  | 0   | 1   | 3  | 0   | 5  | 0  | 2    | 0     | 1   | 1     | 3   | Г              | 3PT%    | 0-3       | 0.0%    |
| 4    | Madison Greene     | 21:18 | 2-4      | 1-1  | 0-0  | 0  | 4   | 4   | 2  | 1   | 5  | 4  | 1    | 2     | 0   | 1     | -2  |                | FT%     | 0-0       | 0%      |
| 14   | Aiyana Mitchell    | 01:40 | 0-0      | 0-0  | 0-0  | 0  | 0   | 0   | 0  | 0   | 0  | 0  | 0    | 0     | 0   | 0     | -4  | att            | FG%     | 8-17      | 47.1%   |
| 5    | Ryanne Allen       | 03:52 | 1-2      | 1-2  | 0-0  | 0  | 0   | 0   | 0  | 0   | 3  | 0  | 0    | 0     | 0   | 0     | -3  | 1              | 3PT%    | 2-4       | 50.0%   |
| Tea  | n                  |       |          |      |      | 2  | 3   | 5   |    |     | 0  |    | 1    |       |     |       |     |                | FT%     | 8-8       | 100%    |
| Tota | ls                 |       | 23-67    | 7-21 | 9-10 | 12 | 23  | 35  | 23 | 15  | 62 | 11 | 13   | 12    | 7   | 7     | -8  | GN             | IFG%    | 23-67     | 34.3%   |
|      |                    |       |          |      |      |    |     |     |    |     |    | т  | echr | nical | Fou | ls::N | ONE | Г              | 3PT%    | 7-21      | 33.3%   |
|      |                    |       |          |      |      |    |     |     |    |     |    |    |      |       |     |       |     |                | FT%     | 9-10      | 90.0%   |
|      |                    |       |          |      |      |    |     |     |    |     |    |    |      |       |     |       |     | _              | Dood    | Dell Deke | de. 4 O |

| NC SI | ate - 70        |   | Re    | ord: 8- | 0    |       |    |     |     |    |     |    |    |      |      |     |       |     |     |        |         | ounus. 1, 0 |
|-------|-----------------|---|-------|---------|------|-------|----|-----|-----|----|-----|----|----|------|------|-----|-------|-----|-----|--------|---------|-------------|
|       |                 |   |       | FG      | 3P   | FT    | Re | bou | nds | Fo | uls | TO | •  | то   | ОТ.  | Blo | cks   | +/- |     | Shooti | ng By P | eriod       |
| NO.   | Name            |   | Min   | M-A     | M-A  | M-A   | OR | DR  | TOT | PF | FD  | IP | AS | 10   | 51   | BS  | BA    | 4/- | 18  | t FG%  | 4-13    | 30.8%       |
| 2     | Mimi Collins    | F | 24:55 | 0-6     | 0-2  | 0-2   | 2  | 5   | 7   | 2  | 2   | 0  | 0  | 3    | 0    | 0   | 0     | -10 |     | 3PT%   | 0-0     | 0.0%        |
| 1     | River Baldwin   | С | 28:55 | 5-10    | 0-0  | 2-3   | 5  | 5   | 10  | 3  | 3   | 12 | 0  | 3    | 0    | 2   | 3     | 3   |     | FT%    | 5-8     | 62.5%       |
| 10    | Aziaha James    | G | 23:42 | 6-10    | 2-3  | 0-3   | 3  | 2   | 5   | 2  | 5   | 14 | 2  | 1    | 0    | 0   | 1     | 21  | 2"  | d FG%  | 8-16    | 50.0%       |
| 21    | Madison Hayes   | G | 22:28 | 0-4     | 0-4  | 3-4   | 2  | 2   | 4   | 3  | 2   | 3  | 3  | 0    | 0    | 2   | 0     | 2   |     | 3PT%   | 3-5     | 60.0%       |
| 22    | Saniya Rivers   | G | 35:09 | 8-14    | 2-3  | 4-8   | 1  | 7   | 8   | 2  | 4   | 22 | 2  | 3    | 2    | 1   | 1     | 6   |     | FT%    | 3-4     | 75%         |
| 35    | Zoe Brooks      |   | 27:05 | 1-4     | 1-2  | 7-8   | 0  | 4   | 4   | 1  | 5   | 10 | 4  | 3    | 4    | 1   | 1     | 3   | 3"  | fG%    | 7-16    | 43.8%       |
| 42    | Mallory Collier |   | 11:05 | 2-6     | 0-0  | 0-0   | 3  | 1   | 4   | 1  | 0   | 4  | 0  | 1    | 0    | 0   | 1     | 5   | Г   | 3PT%   | 1-6     | 16.7%       |
| 24    | Laci Steele     |   | 15:15 | 1-4     | 1-4  | 2-2   | 0  | 0   | 0   | 1  | 2   | 5  | 0  | 1    | 0    | 1   | 0     | -4  |     | FT%    | 4-7     | 57.1%       |
| 11    | Maddie Cox      |   | 11:26 | 0-1     | 0-0  | 0-0   | 1  | 0   | 1   | 0  | 0   | 0  | 0  | 0    | 0    | 0   | 0     | 14  | ati | h FG%  | 4-14    | 28.6%       |
| Tear  | n               |   |       |         |      |       | 1  | 6   | 7   |    |     | 0  |    | 0    |      |     |       |     | 1   | 3PT%   | 2-7     | 28.6%       |
| Tota  | ls              |   |       | 23-59   | 6-18 | 18-30 | 18 | 32  | 50  | 15 | 23  | 70 | 11 | 15   | 6    | 7   | 7     | 8   |     | FT%    | 6-11    | 54.5%       |
|       |                 |   |       |         |      |       |    |     |     |    |     |    | T  | echn | ical | Fou | ls::N | ONE | GI  | M FG%  | 23-59   | 39.0%       |
|       |                 |   |       |         |      |       |    |     |     |    |     |    |    |      |      |     |       |     | 1   | 3PT%   | 6-18    | 33.3%       |
|       |                 |   |       |         |      |       |    |     |     |    |     |    |    |      |      |     |       |     |     | FT%    | 18-30   | 60.0%       |

|                  | VANDY                   | NCSU                      | r             |       |      |       |      |      |      |      |     |
|------------------|-------------------------|---------------------------|---------------|-------|------|-------|------|------|------|------|-----|
|                  |                         |                           | Points from   | VANDY | NCSU | Perio | d by | Peri | od S | Scor | ina |
| Biggest lead     |                         | 26 (4 <sup>th</sup> 8:07) |               | 14    | 9    |       | 151  | 2nd  | 3rd  | 4th  | TOT |
| Best Scoring Run | 9(4 <sup>th</sup> 2:13) | 12(4 <sup>th</sup> 8:07)  | Paint         | 30    | 34   |       |      |      |      |      |     |
| Lead Changes     |                         | 3                         | Second Chance | 15    | 11   | VAND  | 111  | 15   | 10   | 26   | 62  |
| Times Tied       |                         | 5                         | Fast Breaks   | 9     | 22   | NCSL  | 40   | 22   | 40   | 16   | 70  |
| Time with Lead   | 01:41                   | 34:06                     | Bench         | 21    | 19   | NCSU  | 13   | 22   | 19   | 16   | 70  |
|                  |                         |                           |               |       |      |       |      |      |      | _    | _   |

RALEIGH, N.C. – The Vanderbilt women's basketball team was handed its first loss of the 2023-24 season Wednesday night, as the Commodores fell at No. 5/10-ranked NC State, 70-62, as part of the ACC/SEC Challenge.

Vanderbilt got a double-digit performance from graduate student Jordyn Cambridge and junior Sacha Washington in the loss at NC State. Cambridge scored a team-best 15 points against the Wolfpack to extend her double-digit streak to 11 games dating back to the 2021-22 season. Meanwhile, Washington collected 14 points against the Wolfpack to register her sixth double-digit scoring performance this season. Graduate student Jordyn Oliver nearly had a double-double, as she registered nine points and a team best eight rebounds.

The loss snaps Vanderbilt's seven-game winning streak to open the 2023-24 season, as the Commodores now hold a 7-1 overall

Vanderbilt outscored NC State 21-19 in points off the bench. Freshman Khamil Pierre scored a team-best eight bench points in 16 minutes of action. Vanderbilt shot 34.3% from the field against the Wolfpack, while NC State posted a 40% shooting percentage against the Commodores.

Both teams traded blows in the first quarter, as the frame featured five ties. Cambridge hit a pair of 3-pointers in the opening stanza, as the Commodores trailed the Wolfpack 13-11 after 10 minutes of play.

Vanderbilt used a 7-3 run early in the second stanza to take a 19-18 lead after Cambridge's third 3-point field goal of the half. NC State responded to Cambridge's trifecta with 11-consecutive points to retake a 29-19 lead and force Vanderbilt to call a timeout with 2:23 left before the half. Sophomore Ryanne Allen ended the drought with a 3-pointer as the Commodores went into the locker room trailing the Wolfpack by nine points at 35-26.

NC State scored the first seven points out of the half to push Vanderbilt's deficit to 16 points at 42-26 at the 8:30 mark of the third quarter. The Commodores couldn't pull to within single digits for the remainder of the quarter, as the Wolfpack took a 54-36 lead

Despite falling behind 26 points in the fourth quarter, the Commodores showed no quit in Raleigh. Vanderbilt was able to cut its deficit back to 16 points after Cambridge made a pair of free throws with 4:02 left to play. Cambridge's charity tosses sparked a 14-4 run that pulled the Commodores to within single digits of NC State at 70-62, which would be the final score.

### Game 9 - Louisiana Tech - W, 71-63

|      |                      |       | FG    | 3P   | FT    | Re | bou | nds | Fo | uls | Ŧ  | AS |     |      | Blo  | cks  | +/- | Shoot               | ing By Po | eriod    |
|------|----------------------|-------|-------|------|-------|----|-----|-----|----|-----|----|----|-----|------|------|------|-----|---------------------|-----------|----------|
| NO.  | Name                 | Min   | M-A   | M-A  | M-A   | OR | DR  | TOT | PF | FD  | IP | AS | 10  | 51   | BS   | BA   | +/- | 1st FG%             | 6-12      | 50.0%    |
| 33   |                      | 06:15 | 1-3   | 0-0  | 0-0   | 0  | 0   | 0   | 2  | 0   | 2  | 0  | 4   | 0    | 1    | 1    | -7  | 3PT%                | 3-7       | 42.9%    |
| 44   | Anna Larr Roberson F | 35:10 | 13-18 | 1-2  | 0-1   | 3  | 3   | 6   | 0  | 3   | 27 | 0  | 0   | 1    | 0    | 1    | -8  | FT%                 | 1-2       | 50%      |
| 10   | Salma Bates G        | 37:45 | 4-10  | 2-6  | 3-3   | 0  | 2   | 2   | 1  | 2   | 13 | 3  | 3   | 4    | 0    | 0    | -4  | 2 <sup>nd</sup> FG% | 3-11      | 27.3%    |
| 22   | Jianna Morris G      | 30:06 | 1-5   | 0-3  | 5-6   | 0  | 2   | 2   | 0  | 5   | 7  | 1  | 2   | 0    | 0    | 0    | -8  | 3PT%                | 0-3       | 0.0%     |
| 23   | Silvia Nativi G      | 33:26 | 2-6   | 1-5  | 0-0   | 0  | 2   | 2   | 2  | 1   | 5  | 7  | 9   | 0    | 1    | 0    | -8  | FT%                 | 4-6       | 66.7%    |
| 3    | Robyn Lee            | 14:26 | 3-5   | 0-0  | 2-2   | 1  | 1   | 2   | 2  | 3   | 8  | 2  | 0   | 1    | 0    | 0    | 11  | 3rd FG%             | 6-12      | 50.0%    |
| 32   | Kate Thompson        | 20:35 | 0-2   | 0-0  | 1-2   | 1  | 7   | 8   | 3  | 2   | 1  | 0  | 1   | 3    | 2    | 0    | -4  | 3PT%                | 1-3       | 33.3%    |
| 34   | Ayen Angoi           | 12:58 | 0-0   | 0-0  | 0-0   | 0  | 3   | 3   | 2  | 0   | 0  | 0  | 1   | 1    | 0    | 0    | -3  | FT%                 | 2-2       | 100%     |
| 0    | Evie Goetz           | 05:43 | 0-0   | 0-0  | 0-0   | 0  | 0   | 0   | 0  | 0   | 0  | 1  | 0   | 0    | 0    | 0    | -3  | 4th FG%             | 9-14      | 64.3%    |
| 45   | Anja Bukvic          | 03:36 | 0-0   | 0-0  | 0-0   | 0  | 0   | 0   | 1  | 0   | 0  | 0  | 1   | 0    | 0    | 0    | -6  | 3PT%                | 0-3       | 0.09     |
| Tean | n                    |       |       |      |       | 4  | 2   | 6   |    |     | 0  |    | 3   |      |      |      |     | FT%                 | 4-4       | 100%     |
| Tota | ls                   |       | 24-49 | 4-16 | 11-14 | 9  | 22  | 31  | 13 | 16  | 63 | 14 | 24  | 10   | 4    | 2    | -8  | GM FG%              | 24-49     | 49.0%    |
|      |                      |       |       |      |       |    |     |     |    |     |    | Te | chn | ical | Foul | s::N | ONE | 3PT%                | 4-16      | 25.0%    |
|      |                      |       |       |      |       |    |     |     |    |     |    |    |     |      |      |      |     | FT%                 | 11-14     | 78.6%    |
|      |                      |       |       |      |       |    |     |     |    |     |    |    |     |      |      |      |     | Dead                | Ball Rebo | unds: 1, |

| Vand | erbilt - 71      |   | Re    | ord: 8-1 |      |      |    |     |     |    |     |    |    |      |      |     |      |     |                 | Dead I  | Ball Rebo | ounds: 1. |
|------|------------------|---|-------|----------|------|------|----|-----|-----|----|-----|----|----|------|------|-----|------|-----|-----------------|---------|-----------|-----------|
|      |                  |   |       | FG       | 3P   | FT   | Re | bou | nds | Fo | uls |    | •• | то   |      | Blo | cks  | +/- |                 | Shootin | ng By Pe  | eriod     |
| NO.  | Name             |   | Min   | M-A      | M-A  | M-A  | OR | DR  | TOT | PF | FD  | IP | AS | 10   | 51   | BS  | BA   | +/- | 1 <sup>st</sup> | FG%     | 8-18      | 44.49     |
| 35   | Sacha Washington | F | 35:22 | 15-20    | 0-0  | 3-8  | 6  | 0   | 6   | 2  | 5   | 33 | 1  | 4    | 8    | 2   | 1    | 10  |                 | 3PT%    | 0-5       | 0.09      |
| 3    | Jordyn Cambridge | G | 39:34 | 2-12     | 0-4  | 3-4  | 4  | 6   | 10  | 1  | 3   | 7  | 5  | 1    | 3    | 0   | 1    | 9   |                 | FT%     | 3-4       | 75%       |
| 11   | Jordyn Oliver    | G | 25:34 | 2-3      | 0-0  | 0-0  | 2  | 2   | 4   | 4  | 0   | 4  | 6  | 2    | 2    | 0   | 0    | 9   | 2nd             | FG%     | 5-14      | 35.79     |
| 13   | Justine Pissott  | G | 17:44 | 2-3      | 1-2  | 0-0  | 0  | 2   | 2   | 2  | 1   | 5  | 3  | 1    | 0    | 0   | 0    | 11  |                 | 3PT%    | 1-5       | 20.09     |
| 23   | Iyana Moore      | G | 17:17 | 0-4      | 0-3  | 0-0  | 0  | 1   | 1   | 2  | 0   | 0  | 2  | 2    | 0    | 0   | 1    | 7   |                 | FT%     | 0-0       | 09        |
| 24   | Aga Makurat      |   | 21:32 | 2-6      | 1-5  | 0-0  | 0  | 4   | 4   | 0  | 2   | 5  | 1  | 1    | 0    | 0   | 0    | -3  | 3rd             | FG%     | 9-17      | 52.99     |
| 4    | Madison Greene   |   | 27:39 | 6-13     | 3-7  | 2-2  | 1  | 0   | 1   | 3  | 1   | 17 | 2  | 1    | 1    | 0   | 0    | 0   | 1               | 3PT%    | 4-8       | 50.09     |
| 12   | Khamil Pierre    |   | 08:34 | 0-3      | 0-0  | 0-0  | 1  | 2   | 3   | 1  | 1   | 0  | 1  | 1    | 0    | 0   | 1    | -6  |                 | FT%     | 2-4       | 509       |
| 5    | Ryanne Allen     |   | 06:44 | 0-1      | 0-1  | 0-0  | 0  | 0   | 0   | 1  | 0   | 0  | 1  | 1    | 1    | 0   | 0    | 3   | 4 <sup>th</sup> | FG%     | 7-16      | 43.89     |
| Tear | n                |   |       |          |      |      | 2  | 1   | 3   |    |     | 0  |    | 1    |      | •   |      |     |                 | 3PT%    | 0-4       | 0.09      |
| Tota | ls               |   |       | 29-65    | 5-22 | 8-14 | 16 | 18  | 34  | 16 | 13  | 71 | 22 | 15   | 15   | 2   | 4    | 8   |                 | FT%     | 3-6       | 509       |
|      |                  |   |       |          |      |      |    |     |     |    |     |    | T  | echn | ical | Fou | s::N | ONE | GM              | FG%     | 29-65     | 44.69     |
|      |                  |   |       |          |      |      |    |     |     |    |     |    |    |      |      |     |      |     |                 | 3PT%    | 5-22      | 22.79     |
|      |                  |   |       |          |      |      |    |     |     |    |     |    |    |      |      |     |      |     |                 | FT%     | 8-14      | 57.19     |

|                  | LATECH                   | VANDY                     |               |        |       |        |    |       |      |      |     |
|------------------|--------------------------|---------------------------|---------------|--------|-------|--------|----|-------|------|------|-----|
|                  |                          |                           | Points from   | LATECH | VANDY | Period | hv | Perio | nd S | cori | na  |
| Biggest lead     | 2 (1 <sup>st</sup> 3:53) | 17 (3 <sup>rd</sup> 4:08) | Turnovers     | 8      | 27    |        |    |       |      |      | TOT |
| Best Scoring Run | 5(1st 3:53)              | 10(3 <sup>rd</sup> 6:10)  | Paint         | 30     | 48    | _      |    |       |      |      |     |
| Lead Changes     |                          | 2                         | Second Chance | 8      | 12    | LATECH | 16 | 10    | 15   | 22   | 63  |
| Times Tied       |                          | 3                         | Fast Breaks   | 7      | 17    | VANDY  | 40 |       | ~ 4  |      | 74  |
| Time with Lead   | 00:28                    | 36:53                     | Bench         | 9      | 22    | VANDT  | 19 |       | 24   | 17   | 71  |
|                  |                          |                           |               |        |       |        |    |       |      |      |     |
|                  |                          |                           |               |        |       |        |    |       |      |      |     |

NASHVILLE, Tenn. - The Vanderbilt women's basketball team got career-high scoring performances from junior Sacha Washington and freshman Madison Greene, as the Commodores collected a 71-63 win over Louisiana Tech at Memorial Gymnasium on Sunday.

Washington registered a career-best 33 points in the win over the Lady Techsters. The 6-2 forward shot a blistering 75% from the field, as she became the first Commodore to score 30 or more points in a game since Ciaja Harbison's 41-point performance against Texas A&M back on Jan. 29, 2023.

Greene also established a new career-high in points scored against Louisiana Tech, as the Columbus, Ohio, native tallied 17 points off the bench. Greene made a career-best three 3-point field goals in the victory, as she has now hit at least one 3-pointer in eight of her nine games played this season.

With the victory, Vanderbilt improves to 8-1 overall on the year. It is Vandy's best start to a season since the Commodores opened the 2016-17 season at 10-1. Vanderbilt shot 44.6% from the field in the victory and forced Louisiana Tech into 24 turnovers, which turned into 27 points for the Dores.

Neither team held more than a four-point lead in the first quarter, as Vanderbilt led 19-16 after 10 minutes of play. Washington scored 11 of her 33 points in the opening frame, as she went 5-of-6 from the floor in the first period.

After Vanderbilt took a 23-18 lead early in the second quarter, Louisiana Tech knotted things up at 23-all with 5:26 left to play before halftime after hitting a trio of free throws. Vanderbilt went on a 7-0 run from that point to take a 30-23 advantage after back-to-back layups from Washington. Vanderbilt would go into the locker room holding a four-point lead at 30-26.

Vandy came out of the break on an 18-5 run to take a game-high 17-point advantage at 48-31 around the 4-minute mark of the stanza. The Commodores hit four 3-pointers in the third quarter, as Vanderbilt built a 13-point lead at 54-41 going into the game's

Vanderbilt maintained a double-digit lead for the majority of the fourth quarter. The Dores had to withstand one final rally from Louisiana Tech, as the Lady Techsters pulled to within single digits in the closing minute before Vanderbilt pulled out the 71-63 win.



# FG%
3PT%
FT%

FG% 3PT% FT%

6-15 40.09 0-2 0.09 2-3 66.79 0-16 37.59 0-3 0.09 3-5 609 7-15 46.79 0-1 0.09 2-4 509 22-64 34.49 0-9 0.09

1-6 0-0 1-6 0-4 2-2 7-17 4-8 0-0 3-11 2-7 2-2 14-44 7-25 4-4

16.7%
0.0%
100%
41.2%
50.0%
0%
27.3%
28.6%
100%
31.8%
28.0%
100.0%

### Game 10 - at Butler - W, 51-39

|      |                  |   |       | FG    | 3P  | FT   | Re | bou | ınds | Fo | uls | ΤP | 40 | то   | от    | Blo  | cks   | +/ |
|------|------------------|---|-------|-------|-----|------|----|-----|------|----|-----|----|----|------|-------|------|-------|----|
| NO.  | Name             |   | Min   | M-A   | M-A | M-A  | OR | DR  | TOT  | PF | FD  | IP | AS | 10   | 51    | BS   | BA    | +/ |
| 35   | Sacha Washington | F | 35:54 | 3-8   | 0-0 | 1-3  | 5  | 4   | 9    | 2  | 5   | 7  | 0  | 1    | 3     | 1    | 0     | 8  |
| 3    | Jordyn Cambridge | G | 37:42 | 4-12  | 0-2 | 4-5  | 5  | 3   | 8    | 3  | 8   | 12 | 2  | 2    | 4     | 0    | 0     | 15 |
| 11   | Jordyn Oliver    | G | 34:03 | 3-4   | 0-0 | 0-0  | 1  | 3   | 4    | 0  | 1   | 6  | 4  | 4    | 1     | 1    | 0     | 12 |
| 13   | Justine Pissott  | G | 17:27 | 0-6   | 0-2 | 0-0  | 0  | 0   | 0    | 1  | 0   | 0  | 0  | 0    | 1     | 0    | 0     | 4  |
| 23   | Iyana Moore      | G | 34:21 | 3-15  | 0-3 | 2-4  | 3  | 3   | 6    | 2  | 3   | 8  | 4  | 1    | 0     | 0    | 1     | 8  |
| 4    | Madison Greene   |   | 25:28 | 5-10  | 0-1 | 0-0  | 0  | 2   | 2    | 3  | 0   | 10 | 2  | 2    | 2     | 0    | 0     | 14 |
| 12   | Khamil Pierre    |   | 10:03 | 3-6   | 0-0 | 0-0  | 5  | 2   | 7    | 1  | 0   | 6  | 0  | 1    | 1     | 0    | 0     | 4  |
| 24   | Aga Makurat      |   | 05:02 | 1-3   | 0-1 | 0-0  | 0  | 1   | 1    | 0  | 0   | 2  | 0  | 1    | 0     | 0    | 0     | -5 |
| Tear | n                |   |       | •     | •   |      | 2  | 2   | 4    |    |     | 0  |    | 0    |       |      |       |    |
| Tota | ls               |   |       | 22-64 | 0-9 | 7-12 | 21 | 20  | 41   | 12 | 17  | 51 | 12 | 12   | 12    | 2    | 1     | 12 |
|      |                  |   |       |       |     |      |    |     |      |    |     |    | т  | echr | nical | Foul | ls::N | NO |
|      |                  |   |       |       |     |      |    |     |      |    |     |    |    |      |       |      |       |    |

|             | VU                        | BU                      | Points from   | VU | BU | Dor | lad | hv D | rior | 100 | orina |
|-------------|---------------------------|-------------------------|---------------|----|----|-----|-----|------|------|-----|-------|
|             | 12 (4 <sup>th</sup> 0:21) |                         | Turnovers     | 19 | 5  |     |     |      |      |     | TOT   |
| Scoring Run | 9(2 <sup>nd</sup> 3:54)   | 6(3 <sup>rd</sup> 1:38) | Paint         | 42 | 10 | VII |     | 14   | 15   | 40  | 51    |
| Changes     | 3                         |                         | Second Chance | 15 | 4  | VU  | ь   | 14   | 15   | 16  | 51    |
| s Tied      | 1                         |                         | Fast Breaks   | 3  | 0  | ВU  | 7   | 4    | 18   | 10  | 39    |
| with Lead   | 28:05                     | 07:22                   | Bench         | 18 | 5  | ВО  | ,   | †    | 0    | 10  | 35    |

INDIANAPOLIS – The Vanderbilt women's basketball team had its best defensive performance of the season Thursday at Hinkle Fieldhouse, as the Commodores collected a gritty 51-39 victory over Butler.

The Commodores allowed a season-low 39 points against the Bulldogs. Vanderbilt collected 12 steals on the night, while Vandy forced Butler into 24 turnovers. Graduate student Jordyn Cambridge collected a game-high four steals in the win, while junior Sacha Washington added three steals.

Vanderbilt got a double-digit scoring performance from Cambridge and freshman Madison Greene. Cambridge tallied a team-high 12 points, while Greene came off to bench to score 10 points. Eight of Greene's 10 points were scored during a 12-2 run late in the fourth quarter that sealed the victory for the Commodores. Additionally, six of the eight Vanderbilt players that played against Butler scored at least six points in the win.

With the victory, Vanderbilt improves to 9-1 on the year. The Commodores are off to their best start to a season since the 2016-17 campaign, in which Vanderbilt held a 10-1 overall record through 11 games.

It was a cold night shooting inside Hinkle for both teams. Vanderbilt shot 34.4% from the floor in the victory and held Butler to 31.8% from the field. The Commodores used their size advantage over the Bulldogs to post a 42-10 edge in points in the paint. Vandy pulled down a season-high 21 offensive rebounds that allowed the Commodores to outscore Butler 15-4 in second chance points.

The Commodores played elite defense in the second stanza. Vanderbilt only allowed Butler to hit one field goal from the floor in the second quarter, as the Dores held the Bulldogs to just four points in the frame. After Butler opened the quarter with a pair of free throws, Vanderbilt went on a 14-2 run to close out the frame and take a 20-11 advantage going into the locker room.

Washington opened the third quarter with a layup to give the Commodores a 22-11 advantage. The two teams traded blows from that point, as Vanderbilt held a 31-21 lead going into the quarter media break. Butler was able to pull within four points after back-to-back Bulldog 3-pointers with 1:38 left in the frame made it a 33-29 lead for the Commodores. Cambridge sank a pair of free throws at the end of the third quarter and push the Vandy lead to 35-29 going into the fourth.

The Dores' lead tightened in the opening stages of the fourth quarter, as Butler scored five-straight points to cut the Vanderbilt lead to 37-34 with 7:55 remaining. Cambridge was able to end Vandy's drought with a layup at the 6:42 mark. However, Butler would drill a 3-point field goal on the ensuing possession to make it a 2-point game at 39-37 midway through the stanza. Freshman Madison Greene would push Vanderbilt's lead back out to double-digits, as she scored eight points over three minutes in the fourth to spark a 12-2 run to end the game and give Vandy a 12-point victory.

### Game 11 - Lipscomb - W, 72-50

| Lipsc | omb - 50           |   | Red   | ord: 6-5 | 5    |     |    |     |     |    |     |    |    |      |       |     |       |      |                     |           |             |
|-------|--------------------|---|-------|----------|------|-----|----|-----|-----|----|-----|----|----|------|-------|-----|-------|------|---------------------|-----------|-------------|
|       |                    |   |       | FG       | 3P   | FT  | Re | bou | nds | Fo | uls | ΤP | AS | то   | от    | Blo | cks   | +/-  | Shooti              | ng By Pe  | eriod       |
| NO.   | Name               |   | Min   | M-A      | M-A  | M-A | OR | DR  | TOT | PF | FD  |    | АЗ |      | 31    | BS  | BA    | 4/-  | 1st FG%             | 4-17      | 23.5%       |
| 5     | Aleah Sorrentino   | Ŧ | 22:56 | 5-10     | 0-0  | 0-0 | 1  | 4   | 5   | 1  | 1   | 10 | 1  | 1    | 0     | 0   | 1     | -3   | 3PT%                | 1-7       | 14.3%       |
| 3     | Molly Heard        | G | 24:20 | 3-8      | 0-3  | 2-2 | 0  | 4   | 4   | 4  | 1   | 8  | 1  | 1    | 1     | 0   | 0     | -7   | FT%                 | 1-3       | 33.3%       |
| 11    | Blythe Pearson     | G | 32:00 | 4-15     | 2-9  | 2-5 | 3  | 10  | 13  | 3  | 4   | 12 | 3  | 2    | 1     | 0   | 0     | -14  | 2 <sup>nd</sup> FG% | 5-14      | 35.7%       |
| 14    | Ainhoa Cea         | G | 21:58 | 0-3      | 0-1  | 0-0 | 0  | 3   | 3   | 0  | 1   | 0  | 3  | 1    | 1     | 0   | 0     | -16  | 3PT%                | 1-5       | 20.0%       |
| 21    | Bella Vinson       | G | 33:16 | 4-12     | 3-8  | 0-0 | 3  | 3   | 6   | 0  | 1   | 11 | 1  | 1    | 0     | 1   | 1     | -21  | FT%                 | 0-0       | 0%          |
| 1     | Claira McGowan     |   | 28:33 | 1-10     | 1-6  | 0-0 | 2  | 1   | 3   | 2  | 1   | 3  | 1  | 3    | 0     | 0   | 0     | -11  | ard FG%             | 6-15      | 40.0%       |
| 33    | Diana Saleh        |   | 08:09 | 0-0      | 0-0  | 0-0 | 0  | 0   | 0   | 1  | 0   | 0  | 0  | 0    | 0     | 0   | 0     | -7   | 3PT%                | 3.7       | 42.9%       |
| 32    | Taylor Bowen       |   | 12:18 | 1-3      | 0-1  | 0-0 | 0  | 0   | 0   | 0  | 0   | 2  | 0  | 0    | 0     | 0   | 0     | -15  | FT%                 | 2-2       | 100%        |
| 0     | Olivia Vandergriff |   | 04:14 | 0-0      | 0-0  | 0-0 | 0  | 0   | 0   | 0  | 0   | 0  | 0  | 1    | 0     | 0   | 0     | -4   | 4th FG%             | 4-18      | 22.2%       |
| 4     | Isabella Pitta     |   | 04:14 | 0-1      | 0-0  | 2-2 | 1  | 1   | 2   | 1  | 1   | 2  | 0  | 0    | 0     | 0   | 1     | -4   | 3PT%                | 1.9       | 11.1%       |
| 13    | Kamil Collier      |   | 04:14 | 0-1      | 0-0  | 0-0 | 0  | 0   | 0   | 1  | 0   | 0  | 0  | 0    | 1     | 0   | 1     | -4   | FT%                 | 3.4       | 75%         |
| 2     | Elena Bertrand     |   | 03:50 | 1-1      | 0-0  | 0-0 | 0  | 0   | 0   | 0  | 0   | 2  | 0  | 2    | 0     | 0   | 0     | -4   | GM FG%              | 19.64     | 29.7%       |
| Tear  | n                  |   |       |          |      |     | 4  | 2   | 6   |    |     | 0  |    | 0    |       |     |       |      | 3PT%                | 6-28      | 21.4%       |
| Tota  | ls                 |   |       | 19-64    | 6-28 | 6-9 | 14 | 28  | 42  | 13 | 10  | 50 | 10 | 12   | 4     | 1   | 4     | -22  | FT%                 | 6-9       | 66.7%       |
|       |                    |   |       |          | •    | •   |    |     |     |    |     |    | Т  | echr | nical | Fou | is::N | IONE | Dead                | Ball Rebo | ounds: 2, 0 |

| Wardwith | 72 | Wardwith | 7

|                  | BISON                   | VANDY         | Points from   | DICON | VANDY |        |      | _    | _  |
|------------------|-------------------------|---------------|---------------|-------|-------|--------|------|------|----|
| Biggest lead     | 4 (49) 0.50)            | 22 (3rd 7:35) |               | BISON |       | Period | ı by | Peri | od |
|                  |                         |               | Turnovers     | 4     | 12    |        | 1st  | 2nd  | 3r |
| Best Scoring Run | 5(2 <sup>nd</sup> 8:01) | 9(1st 3:15)   | Paint         | 24    | 44    | BISON  | 40   |      | 17 |
| Lead Changes     |                         | 2             | Second Chance | 5     | 15    | BISON  | 10   |      | 17 |
| Times Tied       |                         | 1             | Fast Breaks   | 2     | 10    | VANDY  | 16   | 24   | 13 |
| Time with Lead   | 02:00                   | 36:17         | Bench         | 9     | 27    | VANDT  | 15   | 24   | 13 |
|                  |                         |               |               |       |       |        |      |      |    |

NASHVILLE, Tenn. – Graduate student Jordyn Cambridge recorded her fourth double-double of the season on Sunday, as the Nashville, Tennessee, native registered 23 points and 14 rebounds in a 72-50 victory over Lipscomb at Memorial Gymnasium.

Cambridge was electric all afternoon against the Bisons, as she registered her second 20-point performance of the season, while she pulled down a season-best 14 rebounds. The guard added three steals to her stat line to extend her consecutive steals streak to 49-straight games. Cambridge's 23-point, 14-rebound performance against Lipscomb marks the first time that the Nashville, Tennessee, native has recorded a double-double against an NCAA Division I school from the Music City.

With the win, Vanderbilt improves to 10-1 overall this season. It matches the Commodores' best start to a season through 11 games since the 2016-17 campaign. The victory over Lipscomb also marks Vandy's eighth-straight home win over a nonconference opponent.

The Commodores used their depth to outpace the Bisons on Sunday, as all but two players who played for Vanderbilt scored against Lipscomb. The Dores outscored LU 27-9 in points off the bench, led by freshman Khamil Pierre's 14 points. Pierre's 14-point effort against the Bisons matches her career-best performance in the scoring column, while the 6-2 freshman also tied her career-high in rebounds with seven caroms. Junior Sacha Washington also flirted with a double-double against Lipscomb, as the 6-2 forward grabbed 12 rebounds and scored nine points.

The Commodores shot 42.3% as a team in the victory and made a total of five 3-pointers as a team. Defensively, Vandy limited Lipscomb to just 29.7% from the floor, while the Commodores collected eight steals and forced 12 turnovers.

Vanderbilt used an early 9-0 run to build an 11-3 advantage in the first quarter. The Bisons scored seven of the game's next nine points to make it a one-possession game at 13-10 with 38 seconds left in the opening stanza. Pierre closed the stanza with a layup to push Vandy's lead back out to five points at 15-10.

Lipscomb scored the first five points of the second quarter to knot the game up at 15-all and force Vanderbilt to call a timeout. After the timeout, the Commodores went on a 24-6 run to close out the second quarter and take an 18-point lead into the locker room at 39-21. Cambridge was huge in the second-quarter run, as she scored 15 of her team's 24 points during the spurt.

Cambridge stayed hot out of the break, as she opened the third quarter with a jumper to push Vanderbilt's advantage to 20 points at 41-21. The Commodores maintained a double-digit lead for the remainder of the second half, as Vanderbilt collected a 22-point win over the Bisons.

### Game 12 - Dayton - W, 70-53

| Dayto | n - 53             |   | Re    | ord: 6- | 6    |      |    |     |      |    |     |    |     |      |       |     |       |      |                     |          |             |
|-------|--------------------|---|-------|---------|------|------|----|-----|------|----|-----|----|-----|------|-------|-----|-------|------|---------------------|----------|-------------|
|       |                    |   |       | FG      | 3P   | FT   | Re | bou | ınds | Fo | uls | Ŧ  | • • | то   |       | Blo | cks   |      | Shoot               | ing By P | eriod       |
| NO.   | Name               |   | Min   | M-A     | M-A  | M-A  | OR | DR  | TOT  | PF | FD  | IP | AS  | 10   | 51    | BS  | BA    | +/-  | 1st FG%             | 6-18     | 33.3%       |
| 5     | Arianna Smith      | F | 23:50 | 1-4     | 0-1  | 2-3  | 1  | 1   | 2    | 3  | 2   | 4  | 1   | 0    | 3     | 0   | 1     | -5   | 3PT%                | 3-4      | 75.0%       |
| 23    | Mariah Perez       | F | 10:45 | 0-5     | 0-0  | 0-0  | 1  | 1   | 2    | 2  | 1   | 0  | 0   | 1    | 1     | 0   | 2     | -10  | FT%                 | 2-2      | 100%        |
| 0     | Denika Lightbourne | G | 01:51 | 0-0     | 0-0  | 0-0  | 0  | 0   | 0    | 0  | 0   | 0  | 0   | 1    | 0     | 0   | 0     | -2   | 2 <sup>nd</sup> FG% | 4-15     | 26.7%       |
| 10    | Ivy Wolf           | G | 38:12 | 6-13    | 5-11 | 1-1  | 0  | 0   | 0    | 3  | 2   | 18 | 3   | 1    | 3     | 0   | 0     | -16  | 3PT%                | 1-7      | 14.3%       |
| 53    | Destiny Bohanon    | G | 20:44 | 0-9     | 0-4  | 0-0  | 1  | 2   | 3    | 2  | 2   | 0  | 0   | 2    | 0     | 0   | 2     | -17  | FT%                 | 0-0      | 0%          |
| 3     | Anyssa Jones       |   | 31:52 | 5-11    | 2-2  | 3-4  | 2  | 1   | 3    | 1  | 2   | 15 | 1   | 1    | 1     | 0   | 2     | -10  | ard FG%             | 5-17     | 29.4%       |
| 13    | Shannon Wheeler    |   | 19:51 | 1-4     | 0-0  | 0-0  | 1  | 1   | 2    | 1  | 1   | 2  | 2   | 2    | 0     | 1   | 1     | -3   | 3PT%                | 2-8      | 25.0%       |
| 1     | Nayo Lear          |   | 26:28 | 3-7     | 0-1  | 2-2  | 0  | 3   | 3    | 2  | 2   | 8  | 2   | 5    | 1     | 0   | 0     | -5   | FT%                 | 3-4      | 75%         |
| 30    | Riley Rismiller    |   | 20:19 | 3-6     | 0-2  | 0-0  | 0  | 3   | 3    | 1  | 0   | 6  | 1   | 3    | 0     | 0   | 0     | -7   | 4th FG%             | 4-11     | 36.4%       |
| 2     | Taisiya Kozlova    |   | 05:16 | 0-2     | 0-2  | 0-0  | 0  | 1   | 1    | 0  | 0   | 0  | 0   | 0    | 0     | 0   | 0     | -9   | 3PT%                | 1.4      | 25.0%       |
| 50    | Eve Fiala          |   | 00:54 | 0-0     | 0-0  | 0-0  | 2  | 0   | 2    | 0  | 1   | 0  | 0   | 1    | 0     | 0   | 0     | -1   | FT%                 | 3-4      | 75%         |
| Tear  | n                  |   |       |         |      |      | 7  | 2   | 9    |    |     | 0  |     | 2    |       |     |       |      | GM FG%              | 19-61    | 31.1%       |
| Tota  | ls                 |   |       | 19-61   | 7-23 | 8-10 | 15 | 15  | 30   | 15 | 13  | 53 | 10  | 19   | 9     | 1   | 8     | -17  | 3PT%                | 7-23     | 30.4%       |
|       |                    |   |       |         |      |      |    |     |      |    |     |    | Т   | echi | nical | Fou | ls::N | IONE | FT%                 | 8-10     | 80.0%       |
|       |                    |   |       |         |      |      |    |     |      |    |     |    |     |      |       |     |       |      | Dead                | Ball Reb | ounds: 1, 1 |

| Vano   | lerbilt - 70       | Be    | cord: 11 | -1   |      |    |     |     |    |     |    |    |      |      |      |       |     |   | Dead   | Ball Heb | ounds: 1 |
|--------|--------------------|-------|----------|------|------|----|-----|-----|----|-----|----|----|------|------|------|-------|-----|---|--------|----------|----------|
| - 4411 |                    | 1     | FG       | 3P   | FT   | Re | bou | nds | Fo | uls | TP | 40 | то   | от   | Blo  | cks   | +/- | Г | Shooti | ng By P  | eriod    |
| NO     | . Name             | Min   | M-A      | M-A  | M-A  | OR | DR  | TOT | PF | FD  |    | АЗ |      | 31   | BS   | BA    | 4/- | 1 | at FG% | 5-11     | 45.59    |
| 35     | Sacha Washington I | 33:51 | 5-9      | 0-0  | 1-2  | 4  | 11  | 15  | 2  | 4   | 11 | 3  | 5    | 1    | 6    | 0     | 18  |   | 3PT%   | 3-5      | 60.09    |
| 3      | Jordyn Cambridge C | 35:15 | 8-17     | 4-8  | 2-2  | 3  | 7   | 10  | 2  | 1   | 22 | 3  | 4    | 5    | 1    | 1     | 13  |   | FT%    | 4-8      | 50       |
| 11     | Jordyn Oliver      | 33:49 | 4-7      | 0-0  | 3-4  | 0  | 3   | 3   | 2  | 3   | 11 | 3  | 2    | 0    | 0    | 0     | 23  | 2 | nd FG% | 10-19    | 52.6     |
| 13     | Justine Pissott C  | 33:22 | 6-10     | 5-6  | 0-0  | 2  | 4   | 6   | 1  | 3   | 17 | 1  | 1    | 0    | 0    | 0     | 15  |   | 3PT%   | 4-7      | 57.1     |
| 23     |                    | 15:51 | 1-4      | 0-1  | 0-0  | 2  | 0   | 2   | 2  | 0   | 2  | 2  | 3    | 1    | 1    | 0     | 9   |   | FT%    | 1-2      | 50       |
| 21     | Bella LaChance     | 11:25 |          | 0-0  | 1-2  | 0  | 1   | 1   | 2  | 1   | 1  | 2  | 0    | 2    | 0    | 0     | 5   | 3 | rd FG% | 4-15     | 26.7     |
| 12     | Khamil Pierre      | 12:41 | 1-3      | 0-0  | 2-6  | 1  | 0   | 1   | 0  | 3   | 4  | 1  | 1    | 1    | 0    | 0     | -1  | ш | 3PT%   | 0-1      | 0.0      |
| 24     | Aga Makurat        | 16:06 |          | 0-1  | 0-0  | 0  | 0   | 0   | 1  | 0   | 2  | 1  | 4    | 0    | 0    | 0     | 4   |   | FT%    | 1-1      | 100      |
| 5      | Ryanne Allen       | 05:11 | 0-0      | 0-0  | 0-0  | 0  | 1   | 1   | 0  | 0   | 0  | 0  | 0    | 0    | 0    | 0     | 0   | 4 | th FG% | 7-9      | 77.8     |
| 14     | Aiyana Mitchell    | 01:36 |          | 0-0  | 0-0  | 0  | 0   | 0   | 1  | 0   | 0  | 0  | 0    | 0    | 0    | 0     | 0   | ш | 3PT%   | 2-3      | 66.7     |
| 2      | Jada Brown         | 00:54 | 0-0      | 0-0  | 0-0  | 0  | 0   | 0   | 0  | 0   | 0  | 0  | 0    | 0    | 0    | 0     | -1  |   | FT%    | 3-5      | 60       |
| Tea    | m                  |       |          |      |      | 1  | 1   | 2   |    |     | 0  |    | 0    |      |      |       |     | G | M FG%  | 26-54    | 48.1     |
| Tot    | als                |       | 26-54    | 9-16 | 9-16 | 13 | 28  | 41  | 13 | 15  | 70 | 16 | 20   | 10   | 8    | - 1   | 17  | ш | 3PT%   | 9-16     | 56.3     |
| _      |                    |       |          |      |      |    |     |     |    |     |    | Tr | echn | ical | Foul | ls::N | ONE |   | FT%    | 9-16     | 56.3     |

| •                | DAYTON                    | VANDY                     | ſ |
|------------------|---------------------------|---------------------------|---|
| Biggest lead     | 0 (1 <sup>st</sup> 10:00) | 19 (3 <sup>rd</sup> 7:16) | ł |
| Best Scoring Run | 9(4 <sup>th</sup> 9:40)   | 8(2 <sup>nd</sup> 0:04)   | Ì |
| Lead Changes     |                           | 0                         | Ì |
| Times Tied       |                           | 1                         | Ì |
| Time with Lead   | 00:00                     | 36:49                     | ſ |

| oints from   | DAYTON | VANDY | Period | by I | Perio | d S | cori | ng  |
|--------------|--------|-------|--------|------|-------|-----|------|-----|
| urnovers     | 18     | 15    |        | 1st  | 2nd   | 3rd | 4th  | TOT |
| aint         | 18     | 32    | DAYTON |      |       | 45  | 40   | -6  |
| econd Chance | 7      | 17    | DAYTON | 17   | 9     | 15  | 12   | 53  |
| ast Breaks   | 8      | 10    | VANDY  | 17   | OE.   | 0   | 19   | 70  |
| ench         | 31     | 7     | VANDI  | 17   | 23    | 9   | 15   | 70  |

NASHVILLE, Tenn. – The Vanderbilt women's basketball team extended its winning streak to four games on Wednesday, as the Commodores collected a 70-53 victory over Dayton inside Memorial Gymnasium.

Vandy got a double-double performance from graduate student Jordyn Cambridge and junior Sacha Washington, while sophomore Justine Pissott drilled a career-best five 3-pointers in the victory over the Flyers. Vanderbilt shot a season-best 48.1% from the field and an even more impressive 56.3% from behind the arc.

With the win, Vanderbilt improves to 11-1 overall on the year. It is the Commodores' best start to a season season the 2011-12 campaign.

It is the second time this season that Cambridge and Washington have each recorded a double-double in the same game, as the last time came back on Nov. 9 in the victory at UT Martin back. Cambridge scored a team-high 22 points against the Flyers and pulled down 10 rebounds to record her second-consecutive double-double and her fifth overall this season. Cambridge's 22 points against Dayton come off the heels of her 23-point effort against Lipscomb, marking the first time in her career that she has scored 20 or more points in back-to-back games. The Nashville, Tennessee, native added five steals to her ledger, as she moved into third on Vanderbilt's all-time steals list with 287 career steals.

Meanwhile, Washington added a team-high 15 rebounds and scored 11 points to post also post her fifth double-double of the 2023-24 campaign. The 6-2 forward also added a career-best six blocks to her stat line against the Flyers.

The Commodores drained nine 3-point field goals in the victory over Dayton. Pissott led the charge from behind the arc for Vanderbilt, as she drilled a career-best five 3-point field goals en route to a career-high 17-point performance. Graduate student Jordyn Oliver rounded out Vandy's quartet of double-digit scorers on the day with an 11-point performance against the Flyers.

The two teams traded blows in the opening quarter. After Vanderbilt opened the game on an 8-2 run, Dayton was able to pull within a point of the Commodores after a 3-pointer made it an 8-7 game midway through the frame. The Dores pushed their lead back out to seven after a 3-pointer from Cambridge made it 17-10 with two minutes left in the stanza. Dayton closed out the first on a 7-0 run of its own to knot the game up at 17-17 after 10 minutes of play.

Vanderbilt broke the tie to begin the second quarter, using a 12-2 run to take a 29-19 lead. Pissott went a perfect 4-of-4 from behind the arc in the second quarter, as she scored a total of 14 points in the frame. The sophomore from Toms River, New Jersey, drilled her fourth 3-pointer of the quarter right before the halftime buzzer sounded to give Vanderbilt a 42-26 lead going into the locker room.

The Commodores continued to extend their lead in the opening stages of the third quarter. Vanderbilt took a game-high 19-point lead after graduate senior Jordyn Oliver converted an old-fashioned 3-point play with 7:16 left in the third. Freshman Khamil Pierre's layup at 4:18 would give the Dores a 51-34 point lead with 4:18 on the clock. That would be the final made field goal of the stanza for Vanderbilt, as Dayton would go on a 7-0 run to close out the third and cut the Vandy deficit to 10 points at 51-41 going into the game's final quarter.

Dayton made it a one-possession game by opening the fourth with a jumper that cut Vanderbilt's lead to 51-43. Cambridge responded with a 3-pointer on the next possession to extend the Commodores' lead back out to double-digits. Vanderbilt maintained a double-figure advantage over the Flyers for the remainder of the contest, as the Dores walked away with a 17-point victory.





### Game 13 - FDU - W, 73-41

| 20 Tenesis Brown   |                    |   |   |                         |                   |                   |            |     |     |      |    |      |       |       |      |       |     |       |       | _              |                    |                    |                        |
|--|--------------------|---|---|-------------------------|-------------------|-------------------|------------|-----|-----|------|----|------|-------|-------|------|-------|-----|-------|-------|----------------|--------------------|--------------------|------------------------|
| No. Name   | DU                 | - 41  |   | Re                      |                   |                   |            |     |     |      |    |      |       |       |      |       |     |       |       | _              |                    |                    |                        |
| No. Name   |                    |   |   |                         |                   |                   |            |     |     |      |    |      | тр    | AS    | то   | ет    |     |       | 4/-   |                |                    |                    |                        |
| 45 Lip Parke   |                    |   |   |                         |                   |                   |            | OR  |     |      |    |      |       | -     | -    |       |     |       |       | 181            |                    | 3-13               | 23.1%                  |
| 1 Stack Williams   | 20                 | Teneisia Brown  | F | 20:19                   | 3-6               | 0-0               | 1-2        | 1   | 3   | 4    | 4  | 3    | 7     | 0     | 2    | 0     | 0   | 0     | -5    |                |                    |                    | 20.0%                  |
| 11 Abby Conkin   | 45                 |   |   |                         |                   |                   |            |     |     |      |    |      |       | 1     |      |       |     |       |       |                |                    |                    | 50%                    |
| 13 Absgeat Babone G   1846   0.5   0.4   1.2   1.5   6   2.3   1   0.1   0.3   0.0   0.0   0.5   2.4 Wima Soremen   1244   0.0   0.0   0.0   0.1   1.5   0.0   2.3   0.0   0.0   0.0   0.0   0.0   0.0   3.8 Bela Toomey   0.718   0.0   0.0   0.0   0.0   0.0   0.0   0.0   0.0   0.0   0.0   0.0   0.0   3.8 Bela Toomey   0.718   0.0   0.0   0.0   0.0   0.0   0.0   0.0   0.0   0.0   0.0   0.0   0.0   3.14   Mickle Carler   0.024   1.5   1.4   0.0   0.0   0.0   0.0   0.0   0.0   0.0   0.0   0.0   0.0   3.15   Mickle Carler   0.024   0.0   0.0   0.0   0.0   0.0   0.0   0.0   0.0   0.0   0.0   0.0   3.15   Mickle Carler   0.024   0.0   0.0   0.0   0.0   0.0   0.0   0.0   0.0   0.0   0.0   0.0   3.15   Mickle Carler   0.025   0.0   0.0   0.0   0.0   0.0   0.0   0.0   0.0   0.0   0.0   0.0   3.16   Mickle Carler   0.025   0.0   0.0   0.0   0.0   0.0   0.0   0.0   0.0   0.0   0.0   3.16   Mickle Carler   0.025   0.0   0.0   0.0   0.0   0.0   0.0   0.0   0.0   0.0   0.0   3.17   Mickle Carler   0.025   0.0   0.0   0.0   0.0   0.0   0.0   0.0   0.0   0.0   0.0   3.16   Mickle Carler   0.025   0.0   0.0   0.0   0.0   0.0   0.0   0.0   0.0   0.0   0.0   3.17   Mickle Carler   0.025   0.0   0.0   0.0   0.0   0.0   0.0   0.0   0.0   0.0   0.0   0.0   3.17   Mickle Carler   0.025   0.0   0.0   0.0   0.0   0.0   0.0   0.0   0.0   0.0   0.0   0.0   3.18   Mickle Carler   0.025   0.0   0.0   0.0   0.0   0.0   0.0   0.0   0.0   0.0   0.0   0.0   3.19   Mickle Carler   0.025   0.0   0.0   0.0   0.0   0.0   0.0   0.0   0.0   0.0   0.0   0.0   0.0   0.0   0.0   0.0   3.19   Mickle Carler   0.025   0.0  | 1                  |   |   |                         |                   |                   |            |     |     |      |    |      |       | 1     |      |       |     |       |       | 2 <sup>n</sup> | d FG%              | 4-11               | 36.4%                  |
| 2 Wins Sorensen  1244   0.0   0.0   0.0   0.1   1   0.2   0   0   0   0   0   0   0   0   0  | 11                 |   |   |                         |                   |                   |            |     |     |      |    |      | 11    |       |      |       |     |       |       |                | 3PT%               | 2-7                | 28.6%                  |
| 3 Bala Toomey   07:18   0-0   0-1   0-0    | 13                 |   | G | 18:46                   | 0-5               | 0-4               | 1-2        | 1   | 5   | 6    | 2  | 3    | 1     | 0     | 3    | 0     | 0   | 0     | -25   |                | FT%                | 1-3                | 33.3%                  |
| 14 Nickie Carter   0944   1-5   1-4   0-0   1   2   0   0   3   0   0   0   0   0   0   0  | 2                  | Wilma Sorensen  |   |                         | 0-0               | 0-0               |            | 0   | 1   | 1    | 0  | 2    | 0     | 0     | 0    | 0     | 0   | 0     |       | 3rc            | FG%                | 2-14               | 14.3%                  |
| 33 Alle McClim  10.47   0.0    | 3                  | Bella Toomey  |   | 07:18                   | 0-0               | 0-0               | 0-0        | 0   | 0   | 0    | 3  | 0    | 0     | 0     | 3    | 0     | 0   | 0     | -17   | -              | 3PT%               | 1-10               | 10.0%                  |
| 21 Rebocca Osel-Owusu   1334   1-1   0-0   0-1   2-2   4   3   3   2   1   4   1   0   0   1   4   7   7   7   7   7   7   7   7   7   | 14                 | Nickie Carter   |   | 09:44                   | 1-5               | 1-4               | 0-0        | 1   | 1   | 2    | 0  | 0    | 3     | 0     | 0    | 0     | 0   | 0     | -17   |                | FT%                | 2-2                | 100%                   |
| 21 Reboca Osei-Owusu   1334   1-1   0-0   0-1   2   2   4   3   3   2   1   4   1   0   0   0   1   7   7   7   7   7   7   7   7   7  | 33                 | Allie McGinn  |   | 10:47                   | 0-0               | 0-0               | 0-0        | 0   | 0   | 0    | 1  | 0    | 0     | 0     | 0    | 0     | 1   | 0     | -17   | ath            | FG%                | 6-13               | 46.2%                  |
| 4 Ma Andrews   08:33   0-1   0-1   0-0   0 0 0 0 1 0 1 0 0 0 0 0 0 3 0 0 0 0 0 0   | 21                 | Rebecca Osei-Owusu  |   | 13:34                   | 1-1               | 0-0               | 0-1        | 2   | 2   | 4    | 3  | 3    | 2     | 1     | 4    | 1     | 0   | 0     | -1    | *              |                    | 2.0                | 25.0%                  |
| 22   Jada Elsten   | 4                  | Mia Andrews   |   | 08:33                   | 0-1               | 0-1               | 0-0        | 0   | 0   | 0    | 1  | 0    | 0     | 0     | 0    | 0     | 0   | 0     | 3     |                |                    |                    | 0%                     |
| Team   | 22                 | Jada Elston   |   | 02:05                   | 0-0               | 0-0               | 0-0        | 0   | 0   | 0    | 0  | 1    | 0     | 1     | 0    | 0     | 0   | 0     | 5     | G              |                    |                    | 29 4%                  |
|  | Tea                | m   |   | •                       | •                 | •                 | •          | 2   | 3   | 5    |    |      | 0     |       | 2    |       |     |       |       | ļ.,            |                    |                    | 20.0%                  |
| No. Name   | Tota               | als   |   |                         | 15-51             | 7-35              | 4-7        | 10  | 20  | 30   | 23 | 17   | 41    | 8     | 22   | 7     | 1   | 1     | -32   | 1              |                    |                    | 57.1%                  |
| No. Name   |                    |   |   |                         |                   |                   | _          |     |     |      |    |      |       |       | achr | nical | Fou | le··N | ONE   | _              | Dood               | Dall Dab           | nunde: 1 C             |
| No. Name   |                    | terbile 72  |   | n-                      |                   |                   |            |     |     |      |    |      |       |       |      |       |     |       |       |                |                    |                    |                        |
| NO. Name   Min   MA   MA   MA   MA   MA   MA   MA   M  | unc                | erbiit - 75   |   |                         |                   |                   | ET         | I c | oho | unde | ΙE | aulo |       |       |      |       | DI  | oko   |       |                | Chart              | P D                |                        |
| 55 Sacha Washington F   1858   57   0.0   4-4   3   4   7   2   3   14   0   3   0   0   0   21   30 Jodyn Cambridge G   225   3-10   1-4   0   1   3   4   7   2   3   14   0   3   0   0   0   10   11 Jodyn Oliver G   2334   3-4   0-0   1-2   1   1   2   1   2   7   4   1   3   0   0   3   0   0   23 Jyaha Moore G   2334   3-4   0-0   1-2   1   1   2   1   2   7   4   1   3   0   0   10   23 Jyaha Moore G   2334   3-4   2-5   3-4   1   2   2   3   1   3   2   0   1   3   24 Jyaha Moore G   2344   3-4   2-3   0   1   1   1   4   5   1   2   0   1   0   1   25 Jyaha Moore G   2345   3-4   3-4   3-4   3-4   3   3   3   3   3   3   25 Jyaha Moore G   2345   3-4   3-4   3-4   3   3   3   3   3   3   3   3   25 Jyaha Moore G   2345   3-4   3-4   3   3   3   3   3   3   3   3   3  | NΟ                 | Name  |   | Min                     |                   |                   |            |     |     |      |    |      |       | AS    | то   | ST    |     |       | +/-   | . 01           |                    |                    | 50.0%                  |
| 3. Jodryn Cambridge G   2225   3-10   1-4   0-0   1   3   4   1   4   7   6   0   3   0   0   24   Frib. 5e   11. Jodryn Oliver G   134   3-4   0-0   1   2   1   1   2   7   4   1   2   7   1   3   0   0   3   0   0   24   23. Jyana Moore G   2031   4-8   2-5   4-5   1   2   3   2   5   14   2   1   2   0   1   3   0   0   1   24. Agai Makurat G   220   2-7   1-4   1   2   0   1   0   1   0   2   6   0   1   0   1   0   1   25. Jyana Moore G   2025   1-4   1-4   2-2   0   1   1   1   4   5   1   2   0   1   0   1   1   26. Jyana Moore G   2025   1-4   1-4   2-2   0   1   1   1   4   5   1   2   0   0   0   4   27. Jyana Moore G   2025   1-4   1-4   2-2   0   1   1   1   4   5   1   2   0   0   0   0   28. Jyana Moore G   2025   1-4   1-4   2-2   0   1   1   1   4   5   1   2   0   0   0   0   29. Jyana Moore G   2025 |                    |   | - |                         |                   |                   |            |     |     |      |    |      |       | 0     | 2    | 0     |     |       | 21    | 1,             |                    |                    | 40.0%                  |
| 11 Jodyn Oliver G 1334 3-4 0-0 1-2 1 1 1 2 1 2 1 2 7 4 1 3 0 0 0 0 0 0 0 0 0 0 0 0 0 0 0 0 0 0   |                    |   |   |                         |                   |                   |            |     |     |      |    |      |       |       |      |       |     |       |       | 1              |                    |                    | 83.3%                  |
| 23 yara Moore G 2031 4-8 2-5 4-5 1 2 3 2 5 14 2 1 2 0 1 31 5 7 7 8 37 2 4 Aga Makurat G 220 2-7 1-4 1-2 0 1 1 1 0 2 6 0 0 2 6 0 1 2 1 0 0 1 31 5 7 7 8 37 3 1 3 Justine Pissott 2029 1-4 1-4 2-2 0 1 1 1 1 4 5 1 2 0 1 0 1 4 1 4 5 1 6 1 2 0 1 0 1 0 1 4 5 7 8 7 8 7 8 7 8 7 8 7 8 7 8 7 8 7 8 7   |                    |   |   |                         |                   |                   |            |     |     |      |    |      |       |       |      |       |     |       |       |                |                    |                    | 64.7%                  |
| 24 Aga Makurat G 2220 2.7 1-4 1-2 0 1 1 0 2 6 0 2 1 0 0 15 Firs, 34 34 34 12 12 0 1 1 1 4 5 1 2 0 1 0 1 1 4 5 1 1 4 5 1 1 1 1 1 1 1 1 1 1 1 1  |                    |   |   |                         |                   |                   |            |     |     |      |    |      |       |       |      |       |     |       |       | 2              |                    |                    | 42.9%                  |
| 13 Justine Pissott 2020 1-4 1-4 2-2 0 1 1 1 4 5 1 2 0 1 0 14 per 12 12 khamil Piere 2020 5-9 0-0 2-2 4 3 7 4 1 12 0 2 0 2 0 0 0 2 5 10 1 1 1 1 1 1 1 1 1 1 1 1 1 1 1 1 1   |                    |   |   |                         |                   |                   |            |     |     |      |    |      |       |       |      |       |     |       |       |                |                    |                    | 42.9%<br>75%           |
| 12 Khamil Pierre 20:03 5-9 0-0 2-2 4 3 7 4 1 12 0 2 0 0 0 22 3PT% 0-6 21 Bella LaChance 18:08 0-2 0-1 0-0 0 2 2 10 0 0 1 1 1 0 0 0 0 2 2 1 1 1 0 0 0 9 1 1 1 1 1 1 1 1 1 1 1 1 1   |                    |   | G |                         |                   |                   |            |     |     |      |    |      |       |       |      |       |     |       |       |                |                    |                    |                        |
| 21 Bella LaChance 18:08 0-2 0-1 0-0 0 2 2 0 1 0 0 0 1 1 0 0 9 FT% 6-7 2 Jada Brown 18:46 0-4 0-4 0-0 0 4 4 2 0 0 2 2 0 0 0 5 4th FG% 4-13  | 40                 |   |   |                         |                   |                   |            |     |     |      |    | - 4  |       |       |      |       |     |       |       | 3rc            |                    |                    |                        |
| 2 Jada Brown 18:46 0-4 0-4 0-0 0 4 4 2 0 0 2 2 0 0 0 5 4th FG% 4-13  |                    |   |   |                         |                   |                   |            |     |     |      |    |      |       |       |      |       |     |       |       |                |                    |                    | 20.0%                  |
|  | 12                 | Khamil Pierre   |   |                         |                   |                   |            |     |     |      |    | 4    |       |       |      | 1     |     |       |       | 1              |                    |                    | 0.0%                   |
|  | 12                 | Khamil Pierre<br>Bella LaChance                               |   | 18:08                   | 0-2               | 0-1               | 0-0        | (   | ) 2 | 2    | 0  |      | 0     | 0     | 1    |       | 0   | 0     | 9     | L              | FT%                | 6-7                | 0.0%<br>85.7%          |
| 1  | 12<br>21<br>2      | Khamil Pierre<br>Bella LaChance<br>Jada Brown                 |   | 18:08<br>18:46          | 0-2<br>0-4        | 0-1<br>0-4        | 0-0        | 0   | ) 2 | 2    | 0  | 0    | 0     | 0     | 1 2  |       | 0   | 0     | 9     | 4th            | FT%<br>FG%         | 6-7<br>4-13        | 0.0%<br>85.7%<br>30.8% |
| 14 Aryana Mitchell 08:08 0-2 0-0 0-0 1 2 3 0 0 0 0 1 0 0 0 -13 FT% 0-0   | 12<br>21<br>2<br>5 | Khamil Pierre<br>Bella LaChance<br>Jada Brown<br>Ryanne Allen |   | 18:08<br>18:46<br>15:38 | 0-2<br>0-4<br>3-4 | 0-1<br>0-4<br>2-3 | 0-0<br>0-0 | 2   | 2 4 | 4 5  | 2  | 0    | 0 0 8 | 0 2 1 | 1    | 0     | 0   | 0     | 9 5 2 | 4th            | FT%<br>FG%<br>3PT% | 6-7<br>4-13<br>2-7 | 0.0%<br>85.7%          |

FDU

NASHVILLE, Tenn. – The Vanderbilt women's basketball team extended its winning streak to five games, as the Commodores collected a 73-41 victory over FDU on Friday at Memorial Gymnasium.

Vanderbilt got a double-digit scoring performance from a trio of Commodores in the victory over the Knights. Juniors Sacha Washington and Iyana Moore each scored 14 points in the win, while freshman Khamil Pierre added 12 points off the bench. It was a full team effort for the Commodores on Friday, as Vandy outscored the Knights 25-5 in points off the bench.

The win improves Vanderbilt's record to 12-1 overall this season. It marks the first time since the 2011-12 campaign that the Commodores have begun a season with a 12-1 mark, which is tied for the second-best start to a season through the first 13 games in program history. The 12 victories for Vanderbilt this season also match last season's win total.

Vanderbilt locked up FDU defensively throughout the night. Vanderbilt limited the Knights to just 29.4% from the field and forced FDU into 22 turnovers, which turned into 30 points off turnovers for the Dores.

The Commodores ran away from the Knights early in the first quarter and never looked back. Vandy used a 10-0 run that turned a four-point lead into a 14-point advantage at 23-9 to close out the opening frame. Vanderbilt ended the second stanza on a 28-7 run that gave the Commodores a 35-point advantage at 51-16. The Dores would end up taking a 31-point lead into halftime, which marked the second time this season Vandy has held a 30-point advantage at the break.

Vanderbilt's lead ballooned to a game-high 40 points early in the fourth quarter, as a jumper from sophomore Ryanne Allen gave the Commodores a 67-27 lead with 8:08 left to play in the contest. Vanderbilt would maintain a 30-plus point lead for the remainder of the game, as the Commodores walked away with a 32-point victory.

#### Game 14 - Radford - W, 80-53

| _     | unic 2 1 10                   | <b>и</b> си . | •        | <u> </u> |       | ,  | <u> </u> |      |    | _   |    |    |      |      |      |       |      |                             |           |                     |
|-------|-------------------------------|---------------|----------|----------|-------|----|----------|------|----|-----|----|----|------|------|------|-------|------|-----------------------------|-----------|---------------------|
| Radfo | ord - 53                      | Re            | cord: 4- | 10       |       |    |          |      |    |     |    |    |      |      |      |       |      |                             |           |                     |
|       |                               |               | FG       | 3P       | FT    | Re | bou      | ınds | Fo | uls | TD | 40 | то   | от   | Blo  | cks   | +/-  | Shooti                      | ng By Po  | eriod               |
| NO.   | Name                          | Min           | M-A      | M-A      | M-A   | OR | DR       | TOT  | PF | FD  |    | AS |      | 31   | BS   | BA    | 4.7- | 1st FG%                     | 5-13      | 38.5%               |
| 15    | Terissa Lavoile-Brice F       | 29:04         | 0-1      | 0-0      | 3-4   | 0  | 7        | 7    | 0  | 5   | 3  | 1  | 2    | 2    | 0    | 0     | -24  | 3PT%                        | 2-6       | 33.3%               |
| 22    | Taniya Hanner F               | 25:20         | 2-8      | 0-2      | 1-1   | 2  | 3        | 5    | 1  | 1   | 5  | 1  | 4    | 1    | 0    | 0     | -32  | FT%                         | 2-2       | 100%                |
| 1     | Pa'Shence Traylor-Walker<br>G | 19:53         | 3-7      | 0-3      | 0-0   | 0  | 1        | 1    | 3  | 2   | 6  | 1  | 3    | 0    | 0    | 0     | -23  | 2 <sup>nd</sup> FG%<br>3PT% | 6-14      | 42.9%<br>25.0%      |
| 4     | Joi Williams G                | 31:46         | 4-12     | 2-6      | 1-2   | 1  | 7        | 8    | 2  | 1   | 11 | 2  | 5    | 1    | 0    | 0     | -14  | FT%                         | 5.6       | 83.3%               |
| 11    | Ashlyn Traylor-Walker G       | 29:42         | 6-15     | 2-4      | 4-4   | 2  | 2        | 4    | 1  | 4   | 18 | 0  | 5    | 1    | 0    | 2     | -22  | ard FG%                     | 3-13      | 23.1%               |
| 2     | Reniya Jones                  | 04:42         | 0-1      | 0-1      | 0-0   | 0  | 0        | 0    | 0  | 0   | 0  | 0  | 2    | 0    | 0    | 0     | -14  | 3PT%                        | 0.5       | 0.0%                |
| 33    | Ellie Taylor                  | 25:14         | 1-6      | 0-2      | 1-2   | 0  | 2        | 2    | 3  | 1   | 3  | 2  | 1    | 0    | 0    | 0     | -7   | 3P1%<br>FT%                 | 1-1       | 100%                |
| 3     | Maci Rhoades                  | 07:10         | 0-1      | 0-1      | 0-0   | 0  | 2        | 2    | 0  | 0   | 0  | 0  | 0    | 0    | 0    | 0     | 0    | 4th FG%                     | 5-16      | 31.3%               |
| 30    | Bria Beverly                  | 16:49         | 2-4      | 0-0      | 1-1   | 0  | 2        | 2    | 0  | 1   | 5  | 1  | 0    | 0    | 0    | 2     | 0    | 4m FG%                      | 1-4       | 25.0%               |
| 23    | Kirby Brown                   | 05:01         | 1-1      | 0-0      | 0-0   | 2  | 0        | 2    | 0  | 0   | 2  | 0  | 0    | 1    | 1    | 0     | 2    | 3PT%                        | 3-5       | 25.0%               |
| 12    | Arshae Jackson                | 03:46         | 0-0      | 0-0      | 0-0   | 0  | 0        | 0    | 2  | 0   | 0  | 0  | 1    | 0    | 0    | 0     | 0    |                             |           |                     |
| 52    | Emma Fox                      | 01:33         | 0-0      | 0-0      | 0-0   | 2  | 1        | 3    | 0  | 0   | 0  | 0  | 0    | 0    | 0    | 0     | -1   | GM FG%<br>3PT%              | 19-56     | 33.9%               |
| Tear  | n                             |               |          |          |       | 1  | 1        | 2    |    |     | 0  |    | 1    |      |      |       |      | 3P1%                        | 11-14     | 78.6%               |
| Tota  | ils                           |               | 19-56    | 4-19     | 11-14 | 10 | 28       | 38   | 12 | 15  | 53 | 8  | 24   | 6    | 1    | 4     | -27  |                             |           | 78.6%<br>nunds: 3_0 |
|       |                               |               |          |          |       | _  |          |      |    |     |    | Tr | echn | ical | Fou  | ls::N | ONE  | Dead                        | Ball Hebo | ounds: 3, 0         |
| Vand  | erbilt - 80                   | Re            | cord: 13 | 1-1      |       |    |          |      |    |     |    |    |      |      | . 50 |       |      |                             |           |                     |
|       |                               |               | FG       | 3P       | FT    | Re | bou      | nds  | Fo | uls | TD |    | то   |      | Blo  | ocks  | ,    | Shooti                      | ng By Po  | eriod               |
| NO.   | Name                          | Min           | M-A      | M-A      | M-A   | OR | DR       | тот  | PF | FD  | IP | AS | 10   | SI   | BS   | BA    | +/-  | 1st FG%                     | 11-24     | 45.8%               |
| 12    | Khamil Pierre F               | 23:55         | 4-9      | 0-0      | 1-1   | 0  | 5        | 5    | 2  | 1   | 9  | 3  | 1    | 0    | 1    | 0     | 18   | 3PT%                        | 5-8       | 62.5%               |

|      |                  |   |       |         |       |     |    |     |     |    |     |    |      |      |      |      |      |      |                     |           | ounds: 3. 0 |
|------|------------------|---|-------|---------|-------|-----|----|-----|-----|----|-----|----|------|------|------|------|------|------|---------------------|-----------|-------------|
|      |                  |   |       |         |       |     |    |     |     |    |     |    | Te   | echn | ical | Foul | s::N | ONE  |                     |           |             |
| /and | erbilt - 80      |   | Red   | ord: 13 | -1    |     |    |     |     |    |     |    |      |      |      |      |      |      |                     |           |             |
|      |                  |   |       | FG      | 3P    | FT  | Re | bou | nds | Fo | uls | TD | AS   | то   | от   | Blo  | cks  | +/-  | Shoot               | ing By Po | riod        |
| NO.  | Name             |   | Min   | M-A     | M-A   | M-A | OR | DR  | TOT | PF | FD  |    | AS   |      | 31   | BS   | BA   | 4/-  | 1st FG%             | 11-24     | 45.8%       |
| 12   | Khamil Pierre    | Ŧ | 23:55 | 4-9     | 0-0   | 1-1 | 0  | 5   | 5   | 2  | 1   | 9  | 3    | 1    | 0    | 1    | 0    | 18   | 3PT%                | 5-8       | 62.5%       |
| 35   | Sacha Washington | F | 27:52 | 6-9     | 0-0   | 0-0 | 4  | 5   | 9   | 2  | 2   | 12 | 4    | 5    | 3    | 1    | 0    | 27   | FT%                 | 1-1       | 100%        |
| 3    | Jordyn Cambridge | G | 30:33 | 8-12    | 2-6   | 0-0 | 0  | 3   | 3   | 1  | 3   | 18 | 5    | 1    | 8    | 0    | 0    | 35   | 2 <sup>nd</sup> FG% | 8-17      | 47.1%       |
| 13   | Justine Pissott  | G | 18:54 | 4-13    | 2-6   | 0-0 | 1  | 1   | 2   | 1  | 0   | 10 | 1    | 3    | 0    | 0    | 0    | 7    | 3PT%                | 1-4       | 25.0%       |
| 23   | Iyana Moore      | G | 24:27 | 4-10    | 2-3   | 0-0 | 1  | 3   | 4   | 4  | 0   | 10 | 4    | 1    | 2    | 0    | 0    | 16   | FT%                 | 0-0       | 0%          |
| 5    | Ryanne Allen     |   | 18:18 | 2-6     | 2-3   | 2-2 | 1  | 1   | 2   | 0  | 3   | 8  | 1    | 0    | 1    | 0    | 1    | 10   | 3rd FG%             | 10-13     | 76.9%       |
| 24   | Aga Makurat      |   | 20:30 | 2-5     | 2-4   | 0-0 | 1  | 1   | 2   | 2  | 1   | 6  | 0    | 0    | 0    | 2    | 0    | 13   | 3PT%                | 3-4       | 75.0%       |
| 21   | Bella LaChance   |   | 20:46 | 2-2     | 0-0   | 0-0 | 1  | 3   | 4   | 1  | 1   | 4  | 4    | 1    | 3    | 0    | 0    | 13   | FT%                 | 2-2       | 100%        |
| 2    | Jada Brown       |   | 11:29 | 1-4     | 0-2   | 0-0 | 1  | 3   | 4   | 1  | 0   | 2  | 0    | 0    | 0    | 0    | 0    | -4   | 4th FG%             | 4-18      | 22.2%       |
| 14   | Aiyana Mitchell  |   | 03:16 | 0-2     | 0-0   | 1-2 | 0  | 0   | 0   | 1  | 1   | 1  | 0    | 0    | 0    | 0    | 0    | 0    | 3PT%                | 1-8       | 12.5%       |
| Tear | n                |   |       |         |       |     | 1  | 2   | 3   |    |     | 0  |      | 1    |      |      |      |      | FT%                 | 1-2       | 50%         |
| Tota | ls               |   |       | 33-72   | 10-24 | 4-5 | 11 | 27  | 38  | 15 | 12  | 80 | 22   | 13   | 17   | 4    | 1    | 27   | GM FG%              | 33-72     | 45.8%       |
|      |                  |   |       |         |       |     |    |     |     |    |     | Te | echn | ical | Foul | s::N | ONE  | 3PT% | 10-24               | 41.7%     |             |
|      |                  |   |       |         |       |     |    |     |     |    |     |    |      |      |      |      |      |      | FT%                 | 4-5       | 80.0%       |
|      |                  |   |       |         |       |     |    |     |     |    |     |    |      |      |      |      |      |      | Dear                | Rall Reho | nunds: 1 (  |

|                  | RAD         | VANDY                     |               |    | VANDY |        |      |      |      |     |     |
|------------------|-------------|---------------------------|---------------|----|-------|--------|------|------|------|-----|-----|
| Biggest lead     | st          | 32 (4 <sup>th</sup> 5:46) |               |    |       | Period | d by | Peri | od S | cor | ing |
| 35               |             |                           | Turnovers     | 8  | 30    |        | 1st  | 2nd  | 3rd  | 4th | TOT |
| Best Scoring Run | 5(1st 5:58) | 16(1st 1:32)              | Paint         | 26 | 42    | +      |      |      |      |     |     |
| Lead Changes     |             | 2                         | Second Chance | 3  | 8     | RAD    | 14   | 18   | 7    | 14  | 53  |
| Times Tied       |             | 0                         | Fast Breaks   | 8  | 16    | VANDY  | -00  | 47   | 05   | 40  | 80  |
| Time with Lead   | 01:03       | 38:40                     | Bench         | 10 | 21    | VANDY  | 28   | 17   | 25   | 10  | 80  |

NASHVILLE, Tenn. – The Vanderbilt women's basketball team closed out the 2023-24 nonconference portion of its schedule on Sunday with an 80-53 victory over Radford at Memorial Gymnasium.

Vanderbilt got another balanced effort from the entire roster in the win over the Highlanders. A total of four Dores scored double-digit points in the victory, while every Vanderbilt player who played on Sunday scored in the victory.

Graduate student Jordyn Cambridge was electric on both sides of the floor. The Nashville, Tennessee, native scored a team-high 18 points, collected a season-high eight steals, and dished out a team-best five assists. It is the first time this season that Cambridge has had 15-plus points, 5-plus assists, and 5-plus steals in a game, while it is the third time in her career she has accomplished the foot

The win over the Highlanders improves Vanderbilt's overall record to 13-1 this season, tying the Commodores with the 2006-07 squad for the most wins prior to SEC play in school history.

Junior Sacha Washington nearly had a double-double against the Highlanders with a 12-point, 9-rebound effort. Fellow junior Iyana Moore and sophomore Justine Pissott, each scored 10 points in Sunday's victory over Radford. Freshman Khamil Pierre tallied nine points and pulled down five rebounds in her first collegiate start, while sophomore Ryanne Allen provided eight points off the bench for the Dores.

The Commodores forced an opponent into 20-plus turnovers for the second-straight game, as Radford turned the ball over 24 times, which led to 30 points off turnovers for the Dores.

The two teams traded blows to open the game before Vanderbilt used a 16-0 run to take a 15-point lead at 22-7 after back-to-back layups from Cambridge. A 3-pointer by sophomore Ryanne Allen gave the Commodores a 17-point lead at 28-11, though Radford matched Allen's trifecta with a 3-pointer to make it a 28-14 game at the end of the first quarter.

Vanderbilt maintained a double-digit lead throughout the second quarter, leading by as many as 18 points. The Highlanders converted an old-fashioned 3-point play right before the halftime buzzer sounded, as Vanderbilt took a 45-32 lead into the locker room.

The Commodores opened the third stanza on a 15-2 run to take a commanding 26-point lead at 60-34. Vanderbilt took a game-high 32-point lead after a Washington layup made it a 77-45 game with 5:46 left in the game. The Commodores maintained a 20-plus lead for the remainder of the game, as Vanderbilt collected a 27-point victory to close out nonconference play.

### Game 15 - at Mississippi St. - W, 71-66

| NO.   | Name               | Min   | M-A      | M-A     | M-A   | OR | DR | TOT | PF | FD | IP | AS | то  | 51   | BS   | BA   | +/- | 15             | t FG%  | 8-15     | 53.3%     |
|-------|--------------------|-------|----------|---------|-------|----|----|-----|----|----|----|----|-----|------|------|------|-----|----------------|--------|----------|-----------|
| 35    | Sacha Washington F | 39:04 | 4-11     | 0-0     | 1-1   | 0  | 3  | 3   | 3  | 5  | 9  | 3  | 3   | 2    | 3    | 3    | 3   |                | 3PT%   | 1-6      | 16.7%     |
| 3     | Jordyn Cambridge G | 23:28 | 3-8      | 0-3     | 1-1   | 1  | 2  | 3   | 5  | 2  | 7  | 4  | 3   | 2    | 0    | 0    | -2  |                | FT%    | 1-1      | 100%      |
| 11    | Jordyn Oliver G    | 33:58 | 3-5      | 0-0     | 0-0   | 4  | 5  | 9   | 1  | 2  | 6  | 3  | 5   | 4    | 0    | 2    | -7  | 2 <sup>r</sup> | rd FG% | 7-13     | 53.8%     |
| 13    | Justine Pissott G  | 26:18 | 3-6      | 3-5     | 0-0   | 0  | 1  | 1   | 1  | 0  | 9  | 0  | 4   | 0    | 0    | 0    | -5  |                | 3PT%   | 3-6      | 50.0%     |
| 23    | Iyana Moore G      | 38:45 | 10-16    | 3-6     | 6-6   | 1  | 4  | 5   | 2  | 4  | 29 | 2  | 4   | 1    | 0    | 1    | 4   |                | FT%    | 1-1      | 100%      |
| 24    | Aga Makurat        | 13:42 | 1-5      | 0-4     | 0-0   | 1  | 1  | 2   | 0  | 0  | 2  | 1  | 0   | 0    | 0    | 0    | 10  | 31             | d FG%  | 8-16     | 50.0%     |
| 12    | Khamil Pierre      | 03:02 | 1-1      | 0-0     | 0-0   | 0  | 1  | 1   | 1  | 0  | 2  | 0  | 0   | 0    | 0    | 0    | 3   | Ш              | 3PT%   | 2-3      | 66.7%     |
| 21    | Bella LaChance     | 17:48 | 1-1      | 0-0     | 2-2   | 0  | 3  | 3   | 2  | 1  | 4  | 2  | 0   | 0    | 0    | 0    | 8   |                | FT%    | 2-2      | 100%      |
| 5     | Ryanne Allen       | 03:56 | 1-2      | 1-2     | 0-0   | 0  | 2  | 2   | 0  | 0  | 3  | 0  | 0   | 0    | 0    | 0    | 11  | at             | h FG%  | 4-11     | 36.4%     |
| Tear  | n                  |       |          |         |       | 2  | 4  | 6   |    |    | 0  |    | 1   |      |      |      |     | 11             | 3PT%   | 1-5      | 20.0%     |
| Tota  | ls                 |       | 27-55    | 7-20    | 10-10 | 9  | 26 | 35  | 15 | 14 | 71 | 15 | 20  | 9    | 3    | 6    | 5   |                | FT%    | 6-6      | 100%      |
|       |                    |       |          | •       |       |    |    |     |    |    |    | Te | chn | ical | Foul | s::N | ONE | G              | M FG%  | 27-55    | 49.1%     |
|       |                    |       |          |         |       |    |    |     |    |    |    |    |     |      |      |      |     |                | 3PT%   | 7-20     | 35.0%     |
|       |                    |       |          |         |       |    |    |     |    |    |    |    |     |      |      |      |     |                | FT%    | 10-10    | 100.0%    |
|       |                    |       |          |         |       |    |    |     |    |    |    |    |     |      |      |      |     |                | Dead   | Ball Reb | ounds: 0, |
| Missi | ssippi St 66       | Re    | cord: 13 | -3 (0-1 | )     |    |    |     |    |    |    |    |     |      |      |      |     |                |        |          |           |

| MISSI | ssippi St 66         |   | He    | cora: 13 | 5-3 (U-1 | )     |    |     |     |    |     |    |    |      |      |     |       |     |                |         |          |       |
|-------|----------------------|---|-------|----------|----------|-------|----|-----|-----|----|-----|----|----|------|------|-----|-------|-----|----------------|---------|----------|-------|
|       |                      |   |       | FG       | 3P       | FT    | Re | bou | nds | Fo | uls | TD | AS | то.  | 0.7  | Blo | cks   | 4/- |                | Shootii | ng By Pe | eriod |
| NO.   | Name                 |   | Min   | M-A      | M-A      | M-A   | OR | DR  | TOT | PF | FD  | IP | AS | 10   | 51   | BS  | BA    | 4/- | 18             | FG%     | 6-13     | 46.2  |
| 5     | Erynn Barnum         | F | 16:39 | 0-3      | 0-0      | 2-2   | 2  | 1   | 3   | 0  | 2   | 2  | 0  | 0    | 1    | 0   | 1     | 0   |                | 3PT%    | 1-5      | 20.0  |
| 4     | Jessika Carter       | С | 32:23 | 3-7      | 0-0      | 0-0   | 4  | 8   | 12  | 4  | 4   | 6  | 1  | 2    | 0    | 3   | 0     | -2  |                | FT%     | 1-2      | 50    |
| 2     | Jerkaila Jordan      | G | 30:49 | 8-17     | 1-7      | 4-5   | 0  | 2   | 2   | 3  | 6   | 21 | 5  | 3    | 6    | 0   | 0     | -1  | 2 <sup>n</sup> | d FG%   | 6-20     | 30.0  |
| 3     | Lauren Park-Lane     | G | 32:20 | 1-4      | 1-3      | 0-0   | 0  | 2   | 2   | 2  | 0   | 3  | 6  | 3    | 0    | 0   | 0     | -5  |                | 3PT%    | 1-4      | 25.0  |
| 21    | Debreasha Powe       | G | 34:16 | 7-12     | 1-5      | 0-0   | 0  | 2   | 2   | 0  | 0   | 15 | 0  | 1    | 0    | 1   | 0     | -11 |                | FT%     | 6-7      | 85.7  |
| 0     | Darrione Rogers      |   | 20:41 | 3-6      | 3-5      | 3-3   | 0  | 1   | 1   | 1  | 2   | 12 | 1  | 3    | 0    | 0   | 0     | 4   | 310            | FG%     | 8-13     | 61.5  |
| 14    | Mjracle Sheppard     |   | 23:16 | 2-5      | 0-0      | 0-0   | 1  | 0   | 1   | 4  | 0   | 4  | 1  | 1    | 6    | 0   | 1     | 0   | П              | 3PT%    | 1-4      | 25.0  |
| 22    | Jasmine Brown-Hagger |   | 03:46 | 0-2      | 0-0      | 0-0   | 0  | 0   | 0   | 0  | 0   | 0  | 0  | 1    | 0    | 0   | 1     | -11 |                | FT%     | 0-0      | 0     |
| 24    |                      |   | 05:50 | 1-2      | 0-0      | 1-2   | 1  | 0   | 1   | 0  | 1   | 3  | 0  | 0    | 0    | 2   | 0     | 1   | att            | FG%     | 5-12     | 41.7  |
| Tear  | n                    |   |       |          |          |       | 1  | 3   | 4   |    |     | 0  |    | 0    |      |     |       |     | 1              | 3PT%    | 3-7      | 42.9  |
| Tota  | ls                   |   |       | 25-58    | 6-20     | 10-12 | 9  | 19  | 28  | 14 | 15  | 66 | 14 | 14   | 13   | 6   | 3     | -5  |                | FT%     | 3-3      | 100   |
|       |                      |   |       |          |          |       |    |     |     |    |     |    | Te | echr | ical | Fou | ls::N | ONE | GI             | II FG%  | 25-58    | 43.1  |
|       |                      |   |       |          |          |       |    |     |     |    |     |    |    |      |      |     |       |     |                | 3PT%    | 6-20     | 30.0  |
|       |                      |   |       |          |          |       |    |     |     |    |     |    |    |      |      |     |       |     |                | FT%     | 10-12    | 83.3  |

|                  | VAN                     | MSU                      | Points from   | VAN | MSU |      |     | _   |     | _   |       |
|------------------|-------------------------|--------------------------|---------------|-----|-----|------|-----|-----|-----|-----|-------|
| Biggest lead     | 7 (4St p.E7)            | 7 (2 <sup>nd</sup> 5:52) |               |     |     | Peri |     |     |     |     | oring |
| 55               |                         |                          | Turnovers     | 16  | 26  |      | 1st | 2nd | 3rd | 4th | TOT   |
| Best Scoring Run | 9(2 <sup>nd</sup> 1:18) | 9(2 <sup>nd</sup> 8:02)  | Paint         | 26  | 28  | VAN  | 18  | 18  | 20  |     |       |
| Lead Changes     |                         | 2                        | Second Chance | 15  | 5   | VAN  | 18  | 18  | 20  | 15  | /1    |
| Times Tied       |                         | 5                        | Fast Breaks   | 6   | 12  | MSU  |     | 19  | 17  | 40  | 66    |
| Time with Lead   | 32:33                   | 05:00                    | Bench         | 11  | 19  | MSU  | 14  | 19  | 17  | 10  | 90    |
|                  |                         |                          |               |     |     |      |     |     |     |     |       |

STARKVILLE, Miss. – The Vanderbilt women's basketball team opened SEC play by collecting a 71-66 victory at Mississippi State on Thursday to improve to 14-1 on the year.

The Commodores got a season-best 29-point performance from junior Iyana Moore, as the Murfreesboro, Tennessee, native shot a blistering 66.7% from the floor and hit a game-high three 3-pointers. For the second-straight game, every Vanderbilt player that played scored in the victory.

The Dores open SEC play with a road win for the first time since the 2008-09 season, when Vandy collected an 85-76 victory at Alabama back on Jan. 8, 2009. The victory also pushes Vanderbilt's overall record to 14-1, which is the program's best start since the 2006-07 campaign.

Vanderbilt shot 49.1% from the floor in the win, while the Commodores outrebounded the Bulldogs 35-28 on the night. The Dores went a perfect 10-of-10 from the free throw in the victory.

Vanderbilt set the tone early against the Bulldogs, as Vanderbilt opened the game on an 11-4 run. Moore scored seven points for the Dores during the spurt. Mississippi State answered with a 6-0 run of its own to pull within a point of the Commodores at 11-10. Vanderbilt was able to push its advantage back out to six points at 18-12 after a layup from junior Sacha Washington at the 2:04 mark. Vandy concluded the first quarter with a four-point lead at 18-14.

Mississippi State scored the first seven points of the second stanza to take a 21-18 lead over Vanderbilt. Sophomore Justine Pissott ended the MSU run, as she sank a 3-pointer from the wing to knot the game up at 21-all. Mississippi State responded with seven-consecutive points after the Pissott 3-pointer to force the Commodores to call a timeout trailing 28-21. Vanderbilt caught fire out of the timeout, as the Dores went out a 15-2 run to reclaim a six-point lead at 36-30 with under a minute left to play before the half. Moore once again played a big role during Vanderbilt's second-quarter run, as she added seven more points to give her 14 first-half points. The Bulldogs made it a one-possession game going into the half, as Vanderbilt held a 36-33 lead.

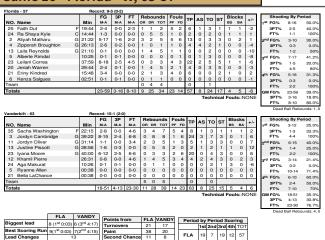
Moore hit her first shot of the third quarter to give Vandy a 38-23 lead. Mississippi State answered with four-straight points to make it a one-point game at the 7:50 mark. The Dores pushed their lead back out to five points after Moore's third 3-pointer of the game made it 44-39 with 6:31 left in the frame. Vanderbilt held the lead for the remainder of the stanza, as the Commodores took a 56-50 lead into the night's final frame.

The Bulldogs pulled even with the Commodores to open the fourth quarter, as an 8-2 run by MSU tied the game up at 58-58 with 6:28 left in the contest. Pissott sank her third 3-point field goal of the night to give Vanderbilt a 61-58 advantage going into the game's final media break. The Commodores would hold the lead for the remainder of the game to move to 1-0 in SEC play.

W



### Game 16 - Florida - W, 63-57



NASHVILLE, Tenn. – The Vanderbilt women's basketball team is off to its second-best start in program history, as the Commodores move to 15-1 on the year after picking up a thrilling 63-57 victory over Florida on Sunday in SEC action.

The Dores got stellar offensive performances from graduate student Jordyn Cambridge and junior Iyana Moore in the win over the Gators. Each player recorded a 20-point performance in Sunday's victory, as Cambridge scored a game-high 24 points against UF, while Moore tallied 20 points. It's the first time the duo has scored 20 or more points in the same contest in their respective collegiate careers.

The victory puts the Commodores at 15-1 overall this season. It is the second-best start in program history through the first 16 games. Only the 1992-93 Dores have had a better start to a season than the 2023-24 team, as the 1993 NCAA Final Four finalists opened that campaign with 16-straight wins en route to a 17-0 start.

The win over Florida gives Vanderbilt its first 2-0 start in SEC play since the 2012-13 season. It is the second-straight home win over the Gators for Vandy, which marks the first time in 13 seasons that the Dores have won back-to-back home games over UF. Vanderbilt also extends its winning streak to a season-high eight games.

Sunday's game featured 13 lead changes and 10 ties. The Commodores shot 35.3% from the floor in the victory, while Vandy outrebounded the Gators, 39-34. Cambridge pulled down a game-high eight rebounds to pace the Dores, while junior Sacha Washington grabbed seven caroms.

Neither team would gain much separation in the first half, as Vanderbilt and Florida stayed within single-digit points of each other during the opening 20 minutes. The two squads went into halftime tied after sophomore Justine Pissott's running jump shot knotted the game up 26-all right before the break.

The Commodores opened the third quarter on a 10-4 run to snap the tie, as a layup from Washington gave Vandy a 36-30 lead. Vanderbilt

maintained its six-point advantage over the Gators for the next two minutes of gameplay, but Florida would respond with a 12-1 run to take a 45-40 lead with 15 seconds left in the third quarter. Moore brought UF's run to an end with a pair of free throws in the closing seconds of the third to make it a one-possession game at 45-42 going into the fourth quarter.

Moore's free throws at the end of the third sparked a personal 7-2 run that ran into the fourth quarter, as she gave Vanderbilt a 49-47 advantage after hitting a 3-pointer with 8:11 left in the game. In a back-and-forth finale, Cambridge put the Commodores up for good, as she hit a clutch 3-pointer from the wing to give Vanderbilt a 56-55 lead with 2:50 left to play.

Moore collected a steal on the ensuing UF possession, and Vanderbilt made it a 3-point contest at 58-55 after Cambridge sank a pair of charity tosses. Florida pulled within a point at 58-57 with 1:56 left to play, as the two teams traded defensive blows from there. Cambridge came up with another clutch steal with 35 seconds left in the game, then she went down to the opposite end of the court and hit two more free throws to extend Vanderbilt's lead back out to three points at 60-57. The Commodores would go 4-of-5 from the free throw line over the final 15 seconds of play to secure the six-point win over the Gators.

#### Game 17 - at Kentucky - W, 95-73

|      |                    |       | FG    | 3P   | FT    | Re | bou | nds | Fo | uls | тр | AS | то  | от  | Blo  | cks  | +/- |                | Shootii | ng By Po | riod  |
|------|--------------------|-------|-------|------|-------|----|-----|-----|----|-----|----|----|-----|-----|------|------|-----|----------------|---------|----------|-------|
| NO.  | Name               | Min   | M-A   | M-A  | M-A   | OR | DR  | тот | PF | FD  |    | MS | .0  | 31  | BS   | ВА   | +/- | 1 51           | FG%     | 10-19    | 52.6% |
| 35   | Sacha Washington F | 21:07 | 3-8   | 0-0  | 2-2   | 3  | 3   | 6   | 3  | 4   | 8  | 1  | 2   | 1   | 1    | 1    | 11  | 1              | 3PT%    | 0-3      | 0.0%  |
| 3    | Jordyn Cambridge G | 33:08 | 4-12  | 2-4  | 2-2   | 0  | 5   | 5   | 4  | 2   | 12 | 12 | 4   | 3   | 1    | 1    | 25  |                | FT%     | 3-3      | 100%  |
| 11   | Jordyn Oliver G    | 36:55 | 2-3   | 0-0  | 0-0   | 2  | 3   | 5   | 1  | 0   | 4  | 2  | 2   | 0   | 1    | 0    | 18  | 2 <sup>n</sup> | FG%     | 8-17     | 47.1% |
| 13   | Justine Pissott G  | 22:56 | 4-7   | 1-4  | 0-0   | 0  | 4   | 4   | 2  | 1   | 9  | 2  | 2   | 0   | 0    | 0    | 9   |                | 3PT%    | 3-7      | 42.9% |
| 23   | Iyana Moore G      | 36:55 | 14-17 | 4-5  | 5-5   | 1  | 3   | 4   | 2  | 4   | 37 | 7  | 0   | 3   | 0    | 0    | 18  |                | FT%     | 2-2      | 100%  |
| 12   | Khamil Pierre      | 18:53 | 8-11  | 0-1  | 0-0   | 2  | 4   | 6   | 1  | 1   | 16 | 2  | 1   | 0   | 1    | 0    | 11  | 3rd            | FG%     | 12-16    | 75.0% |
| 24   | Aga Makurat        | 18:57 | 2-5   | 2-4  | 0-0   | 0  | 1   | 1   | 2  | 0   | 6  | 3  | 2   | 1   | 0    | 0    | 7   | ľ              | 3PT%    | 4-5      | 80.0% |
| 21   | Bella LaChance     | 05:34 | 0-0   | 0-0  | 0-0   | 0  | 2   | 2   | 0  | 1   | 0  | 0  | 0   | 0   | 0    | 0    | 1   |                | FT%     | 2-2      | 100%  |
| 5    | Ryanne Allen       | 03:05 | 0-0   | 0-0  | 0-0   | 0  | 0   | 0   | 0  | 0   | 0  | 0  | 0   | 0   | 0    | 0    | 4   | 4th            | FG%     | 8-13     | 61.5% |
| 2    | Jada Brown         | 01:15 |       | 0-0  | 0-0   | 0  | 0   | 0   | 0  | 0   | 0  | 0  | 0   | 0   | 0    | 1    | 3   | 1.             | 3PT%    | 2-3      | 66.7% |
| 14   | Aiyana Mitchell    | 01:15 | 1-1   | 0-0  | 1-2   | 1  | 0   | 1   | 0  | 1   | 3  | 0  | 0   | 0   | 1    | 0    | 3   |                | FT%     | 3-4      | 75%   |
| Tear | m                  |       |       |      |       | 3  | 2   | 5   |    |     | 0  |    | 0   |     |      |      |     | GN             | IFG%    | 38-65    | 58.5% |
| Tota | ils                |       | 38-65 | 9-18 | 10-11 | 12 | 27  | 39  | 15 | 14  | 95 | 29 | 13  | 8   | 5    | 3    | 22  | 1              | 3PT%    | 9-18     | 50.0% |
|      |                    |       |       |      |       |    |     |     |    |     |    | Te | chn | cal | Foul | s::N | ONE |                | FT%     | 10-11    | 90.9% |
|      |                    |       |       |      |       |    |     |     |    |     |    |    |     |     |      |      |     | _              |         |          |       |

| Kentu | cky - 73        |   | Re    | cord: 8- | 9 (1-2) |       |    |     |     |    |     |    |    |      |      |     |       |     |    | Dead    | Jan Hebo | Julius. 1,1 |
|-------|-----------------|---|-------|----------|---------|-------|----|-----|-----|----|-----|----|----|------|------|-----|-------|-----|----|---------|----------|-------------|
|       |                 |   |       | FG       | 3P      | FT    | Re | bou | nds | Fo | uls | ΤP | AS | то.  |      | Blo | cks   | +/- | Г  | Shootii | ng By Po | riod        |
| NO.   | Name            |   | Min   | M-A      | M-A     | M-A   | OR | DR  | TOT | PF | FD  | IP | AS | 10   | 51   | BS  | BA    | +/- | 12 | st FG%  | 5-13     | 38.5%       |
| 13    | Ajae Petty      | F | 35:19 | 9-21     | 0-0     | 5-9   | 11 | 10  | 21  | 4  | 5   | 23 | 1  | 4    | 2    | 2   | 4     | -11 |    | 3PT%    | 1-4      | 25.0%       |
| 0     | Brooklynn Miles | G | 31:26 | 5-6      | 1-2     | 0-2   | 1  | 1   | 2   | 3  | 3   | 11 | 2  | 1    | 1    | 0   | 0     | -11 |    | FT%     | 2-4      | 50%         |
| 5     | Cassidy Rowe    | G | 21:49 | 1-2      | 1-2     | 0-0   | 0  | 0   | 0   | 1  | 0   | 3  | 2  | 0    | 0    | 1   | 0     | -8  | 2  | nd FG%  | 10-17    | 58.8%       |
| 22    | Maddie Scherr   | G | 40:00 | 6-16     | 2-6     | 6-6   | 1  | 0   | 1   | 1  | 3   | 20 | 3  | 3    | 2    | 0   | 0     | -22 |    | 3PT%    | 1-3      | 33.3%       |
| 34    | Emma King       | G | 21:30 | 2-5      | 0-1     | 0-0   | 1  | 1   | 2   | 1  | 1   | 4  | 1  | 0    | 1    | 0   | 1     | -18 |    | FT%     | 0-2      | 0%          |
| 2     | Saniah Tyler    |   | 21:49 | 2-9      | 1-7     | 2-2   | 0  | 1   | 1   | 2  | 1   | 7  | 0  | 2    | 1    | 0   | 0     | -14 | 31 | rd FG%  | 7-19     | 36.8%       |
| 20    | Amiya Jenkins   |   | 19:25 | 2-4      | 0-0     | 1-3   | 0  | 1   | 1   | 1  | 2   | 5  | 1  | 2    | 0    | 0   | 0     | -7  | Г  | 3PT%    | 1-7      | 14.3%       |
| 4     | Eniya Russell   |   | 04:01 | 0-2      | 0-1     | 0-0   | 0  | 1   | 1   | 0  | 0   | 0  | 0  | 1    | 0    | 0   | 0     | -8  |    | FT%     | 4-7      | 57.1%       |
| 44    | Janae Walker    |   | 04:41 | 0-2      | 0-0     | 0-0   | 1  | 0   | 1   | 1  | 0   | 0  | 1  | 0    | 0    | 0   | 0     | -11 | 41 | th FG%  | 5-18     | 27.8%       |
| Tear  | n               |   |       |          |         |       | 2  | 0   | 2   |    |     | 0  |    | 1    |      |     |       |     | 1  | 3PT%    | 2-5      | 40.0%       |
| Tota  | ls              |   |       | 27-67    | 5-19    | 14-22 | 17 | 15  | 32  | 14 | 15  | 73 | 11 | 14   | 7    | 3   | 5     | -22 |    | FT%     | 8-9      | 88.9%       |
|       |                 |   |       |          |         |       |    |     |     |    |     |    | Te | echr | ical | Fou | ls::N | ONE | G  | M FG%   | 27-67    | 40.3%       |
|       |                 |   |       |          |         |       |    |     |     |    |     |    |    |      |      |     |       |     | Г  | 3PT%    | 5-19     | 26.3%       |

|                  | VAN                       | UKY                     | Points from   | VAN | UKY | Perio | ad b | v Do | rlod | Car | vina |
|------------------|---------------------------|-------------------------|---------------|-----|-----|-------|------|------|------|-----|------|
|                  | 24 (4 <sup>th</sup> 9:09) |                         | Turnovers     | 25  | 10  |       |      |      |      |     | TOT  |
| Best Scoring Run | 15(1st 3:44)              | 9(4 <sup>th</sup> 7:06) | Paint         | 52  | 40  | VAN   |      |      | 30   |     | 95   |
| Lead Changes     | 1                         |                         | Second Chance | 13  | 17  | VAN   | 23   | 21   | 30   | 21  | 95   |
| Times Tied       | C                         | )                       | Fast Breaks   | 12  | 7   | UKY   | 12   | 21   | 10   | 20  | 73   |
| Time with Lead   | 35:43                     | 03:16                   | Rench         | 25  | 12  | OKI   | 13   | 21   | 15   | 20  | 13   |

**LEXINGTON**, Ky. – Junior Iyana Moore recorded a career-high 37-point performance, while graduate student Jordyn Cambridge posted a double-double as the No. 24-ranked Vanderbilt women's basketball team scored a 95-73 victory at Kentucky on Thursday to move to 3-0 in SEC action.

Moore's scored the most points in a game by a Commodore this season, with the junior shooting a blistering hot 82.4 percent from the floor, as the Murfreesboro, Tennessee, native connected on 14-of-17 attempts. It is Moore's second career game with 30 or more points.

The win pushes Vanderbilt's overall record to 16-1 on the year and 3-0 in SEC play. The Commodores' 16-1 record marks the second-best start to a season through the first 17 games in program history, Meanwhile, Vandy opens the SEC season with three-straight victories for the first time since the 2008-09 campaign. Vanderbilt also picked up back-to-back road SEC wins for the first time since Jan. 9, 2014, at Auburn (74-65) and Jan. 16, 2014, at Mississippi State (80-74).

Cambridge picked up her sixth double-double of the season with a 12-point, 12-assist performance against the Wildcats. It is Cambridge's first double-double of the season with 10-plus points and 10-plus assists. The 12 assists for Cambridge set her career high, surpassing the 10 assists she dished out in her triple-double performance against Texas A&M during the first round of the 2022 SEC Tournament. The Nashville, Tennessee, native also added three steals to her stat line, marking the 15th game this season that Cambridge has picked up three or more steals.

The Commodores shot 58.5 percent from the field in the win over the Wildcats. It is the second time this season that Vanderbilt has shot over 50 percent from the floor. That included going 9-of-18 from 3-point range, with the Dores also making 10-of-11 attempts at the free-throw line.

Vandy outrebounded the Wildcats 39-32 and was able to score 25 points off 14 Kentucky turnovers

After the Wildcats jumped out to a 5-0 lead to open the game, Vanderbilt rolled off 10-straight points to take a 10-5 advantage after an old-fashioned 3-point play from Moore. The Commodores took a double-digit lead after back-to-back buckets from Pierre put Vandy up 12 points at 19-7 at the 2:51 mark. Moore scored 11 points in the opening frame, as the Dores held a 23-13 lead going into the second stanza.

The Dores had their lead drop to just six points after UK opened the second with back-to-back buckets. Vanderbilt used a 10-2 run to jump out to a 33-19 lead after a layup from sophomore Justine Pissott. Vanderbilt maintained its double-digit advantage heading into the locker room, as the Commodores led 44-34 at the break.

Vanderbilt used a 10-0 run midway through the third quarter that turned a 13-point Commodore lead into a 23-point lead at 67-44 with 3:34 left in the frame. Moore was once again the catalyst during the third-quarter run, as she scored eight points during the spurt. Vanderbilt led by as many as 24 points in the fourth quarter before walking out of Rupp Arena with a 22-point victory.