

RBILT N'S BASKETBALL

2023-24 VANDERBILT WOMEN'S BASKETBALL GAME NOTES - GAME 9 vs. LOUISIANA TECH

SCHEDULE // RESULTS

Overall: 7-1 | SEC: 0-0 Home: 4-0 | Away: 1-1 | Neutral: 2-0 2022-23 NET Ranking: 99 | Streak: L-1

November

6	Kennesaw State	W, 98-51
9	at UT Martin	W, 70-68
12	Fairfield	W, 73-70
15	Western Kentucky	W, 77-74
20	Alabama State	W, 88-42
24	vs. Iowa State ^{\$}	W, 68-53
25	vs. Northern Iowa ^{\$}	W, 68-64
29	at #5/10NC State&	L, 70-62

December

3	Louisiana Tech	1 p.m.
7	at Butler	6 p.m.
17	Lipscomb	1 p.m.
20	Dayton	1 p.m.
29	Fairleigh Dickinson	6:30 p.m.
31	Radford	1 p.m.

January

4	at Mississippi State [^]	6:30 p.m.
7	Florida [^]	1 p.m.
11	at Kentucky [^]	6 p.m.
14	Missouri [^]	12 p.m.
18	Auburn [^]	6:30 p.m.
21	at Tennessee [^]	2 p.m.
28	at South Carolina [^]	2 p.m.

<u>February</u>

1	Ole Miss [^]	6:30 p.m
5	Alabama^	6 p.m.
8	LSU [^]	8 p.m.
11	at Georgia [^]	11 a.m.
15	at Texas A&M^	8 p.m.
18	Tennessee [^]	1 p.m.
25	at Arkansas^	2 p.m.
29	at Missouri [^]	7 p.m.

March

3	Georgia [^]	1 p.m.
6-10	SEC Tournament	TRA

- SEC Conference Game
- ^ Southpoint Shootout (Las Vegas, Nev.)
- \$ SEC Tournament (Greenville, S.C.)

All home games are played at Memorial Gymnasium All times listed are Central Time & subject to change Rankings: AP Top-25 / WBCA Coaches Poll

GAME

VANDERBILT (7-1) VS. LOUISIANA TECH (2-5)

Sunday, Dec. 1, 2023 // 1 p.m. // Nashville, Tenn. // Memorial Gymnasium TV/Stream: SEC Network+ (Andrew Allegretta and Sam Kincaid) Radio: 94.9 FM (Jake Lyman)/Vanderbilt Athletics App (Jake Lyman) // Live Stats: VandyStats.com



SERIES HISTORY

vs. LOUISIANA TECH

V3. LOUISIA								
Games								
Vandy Series Re	ecord	2-1						
Games in Nash	ville	0-0						
Games in Rusto	on, La.	1-1						
First Meeting M	larch 27, 1993 in Nacodoc	hes, Tx; VU 58-53						
Last Meeting	Dec. 8, 2022 in Ruston, L	.a.; VU 75-70 (OT)						
Last Win	Dec. 8, 2022 in Ruston, L	.a.; VU 75-70 (OT)						
Last Home Win		Never						
Last Road Win	Dec. 8, 2022 in Ruston, L	.a.; VU 75-70 (OT)						
Last Neutral Wi	n March 27, 1993 in Nacodo	ches, Tx; VU 58-53						
Last Loss	March 20, 2000 in Rusto	on, La; LT 66-65						
Last Home Loss	S	Never						
Last Road Loss	March 20, 2000 in Rust	on, La; LT 66-65						
Last Neutral Lo	SS	Never						
Current Vandy	Streak	W-1						

ALL-TIME SERIES VS.LOUISIANA TECH

Date	Location	Vandy Result	Score							
03/27/93	Nacogdoches, TX	(* W	58-53							
03/20/00	Ruston, La.^	L	66-65							
12/08/22	Ruston, La.	W	75-70 (OT)							
*1993 NCAA Midwest Region Finals (Elite 8)										
^ 2000 NCAA	Midwest Regional Se	econd Round								

TEAM COMPARISONS

\bigvee	CATEGORY	T.
7-1	Overall Record	2-5
75.5	Points Per Game	64.7
61.5	Opp. Per Game	66.4
42.3	Field Goal Pct.	40.1
40.1	Opp. Field Goal Pct.	41.9
34.1	3-Point Pct.	30.9
32.0	Opp. 3-Point Pct.	33.8
70.2	Free Throw Pct.	68.5
39.3	Rebounds Per Game	35.4
+2.8	Rebounding Margin	-0.7
16.9	Assists Per Game	13.7
12.5	Turnovers Per Game	16.1
12.1	Steals Per Game	9.6
4.3	Blocks Per Game	2.3

THE STARTING 5

- >> Vanderbilt enters the weekend with a 7-1 overall record. The Dores are coming off their first loss of the 2023-24 season, as Vandy dropped a 70-62 decision at No. 5/10-ranked NC State this past Wednesday as part of the ACC/SEC Challenge.
- >> Vandy is 19-3 at home against nonconference opponents under head coach Shea Ralph. The Dores have won six-straight home games against teams from outside of the SEC. Vanderbilt has also won 10 of its last 12 home games against nonconference opponents. The Commodores are 27-12 overall against non-league foes in the Ralph era.
- >> With a 7-1 record, Vanderbilt is off to its best start to a season through eight games since the 2016-17 season. The Commodores opened the 2016-17 campaign with a 10-1 record through 11 games.
- >> Sunday will be the fourth-ever matchup between Vanderbilt and Louisiana Tech. It will be only the second regular season meeting between the two schools, as the first two games were an NCAA Tournament matchup. The Commodores defeated the Lady Techsters, 58-53, in the Elite 8 round of the 1993 NCAA Tournament to advance to the program's only Final Four to date. The first regular season matchup came last season, when the Dores went to Louisiana Tech and picked up a 75-70 victory in overtime.
- >> The Vanderbilt women's basketball team will be hosting a food drive at Sunday's game on behalf of the Second Harvest Food Bank of Middle Tennessee. Commodore fans will be able to donate canned, non-perishable items at marketing tables located at Gates 1, 3, and 6 throughout both contests.

PROJECTED STARTERS



Points // 14.8 FG% // 41.6% Boards // 7.4 Assists // 4.8 Steals // 4.5



Points // 6.6 FG% // 60.0% FT% // 66.7% Boards // 7.1 Assists // 2.8



Points // 7.6 FG% // 35.0% 3PT% // 34.3% Boards // 1.5 Assists // 0.9



Points // 11.3 FG% // 35.7% 3P% // 26.3% FT% // 69.0% Boards // 3.3



Points // 14.8 FG% // 54.2% FT% // 63.6% Boards // 7.8 Blocks // 1.8



QUICK FACTS

The University

LOCATION: NASHVILLE, TENN. AFFILIATION: NCAA DIVISION I

CONFERENCE: SOUTHEASTERN (SEC)

MASCOT: COMMODORES COLORS: BLACK & GOLD

CHANCELLOR: DANIEL DIERMEIER

DIRECTOR OF ATHLETICS: CANDICE STOREY LEE FACULTY ATHLETICS REP: TRACE WILGUS

Vandv Women's Basketball Info

HOME ARENA: MEMORIAL GYMNASIUM (14,316)

2022-23 RECORD: 12-19

2022-23 SEC RECORD: 3-13

POSTSEASON: N/A

LETTERWINNERS RETURNING/LOST: 6/4

STARTERS RETURNING/LOST: 2/3

NEWCOMERS: 7

Athletic Communications

ASSOCIATE ATHLETIC DIRECTOR: BRIAN FREMUND

WBB CONTACT: CHRIS CASKEY

E-MAIL: CHRIS.CASKEY@VANDERBILT.EDU

PHONE: 606-207-7481 (C)

ATHLETIC WEBSITE: VANDYCOUGARS.COM

X/TWITTER: @VANDYWBB

INSTAGRAM: @VANDYWBB

FACEBOOK: /VANDYWBB

Program History

ALL-TIME RECORD: 862-534 (.617)

ALL-TIME SEC RECORD: 256-266 (.490)

ALL-TIME SEC TOURNAMENT RECORD: 49-37

SEC TOURNAMENT TITLES: 6 ('93, '95, '02, '04, '07, '09) NCAA TOURNAMENT APPEARANCES: 27

NCAA TOURNAMENT RECORD: 39-27

LAST NCAA TOURNAMENT APPEARANCE: 2014

LAST POSTSEASON APPEARANCE: 2022 (WNIT)



THE COMMODORES



2023-24 ROSTER

No.	Name	POS	HT	YR	EXP	Hometown (Previous School)
2	Jada Brown	G	5-8	So.	1V	Bentonville, Ark. (Bentonville HS)
3	Jordyn Cambridge	G	5-9	Gr.	4V	Nashville, Tenn. (Ensworth HS)
4	Madison Greene	G	5-6	Fr.	HS	Columbus, Ohio (Pickerington Central HS)
5	Ryanne Allen	G	6-1	So.	1V	Warminster, Pa. (Archbishop Wood)
10	Bailey Gilmore	F	6-3	Fr.	HS	Midway, Ga. (Bradwell Institute)
11	Jordyn Oliver	G	5-10	Gr.	TR	Prosper, Texas (Duke)
12	Khamil Pierre	F	6-2	Fr.	HS	Queen Creek, Ariz. (Perry HS)
13	Justine Pissott	G/F	6-4	So.	TR	Toms River, N.J. (Tennessee)
14	Aiyana Mitchell	F	6-4	Fr.	HS	Fountain, Colo. (Fountain-Fort Carson HS)
21	Bella LaChance	G	5-6	Sr.	3V	Davie, Fla. (St. Thomas Aquinas HS)
23	Iyana Moore	G	5-8	Jr.	1V	Murfreesboro, Tenn. (Blackman HS)
24	Aga Makurat	G	6-2	Fr.	HS	Sierakowice, Poland (Sopocka Akademia Tenisowa)
35	Sacha Washington	F	6-2	Jr.	2V	Lawrenceville, Ga. (Collins Hill HS)

COACHING STAFF

HEAD COACH: Shea Ralph - 3rd Season - UConn '01

ASSOCIATE HEAD COACH: Tom Garrick - 3rd Season - Rhode Island '88 ASSISTANT COACH: Ashley Earley - 3rd Season - Vanderbilt '05

ASSISTANT COACH: Kevin DeMille - 3rd Season - UConn '13

PRONUNCIATIONS

RYANNE ALLEN: (Ryan) JADA BROWN: (jay-duh)

AGA MAKURAT: (Ah-guh, Mock-ew-Rah)

AIYANA MITCHELL: (eye-on-uh) IYANA MOORE: (eve-on-uh) KHAMIL PIERRE: (Kah-meal) JUSTINE PISSOTT: (Pih-Sot) SACHA WASHINGTON: (Sah-shuh)

SEC STANDINGS (Through Nov. 30, 2023)

TEAM	SEC Record	Record	Streak
1/1 South Carolina	0-0	6-0	W-6
7/5 LSU	0-0	8-1	W-8
21/21 Mississippi State	9 0-0	8-1	L-1
Vanderbilt	0-0	7-1	L-1
Arkansas	0-0	7-1	W-1
Florida	0-0	6-1	W-3
Texas A&M	0-0	6-1	W-4
RV/RV Alabama	0-0	7-2	L-1
19/20 Ole Miss	0-0	6-2	L-1
Auburn	0-0	5-2	W-2
Georgia	0-0	5-2	L-1
Missouri	0-0	5-3	L-2
20/22 Tennessee	0-0	4-3	L-1
Kentucky	0-0	3-5	W-1
1			

POLLS

Associated Press Top 25

1) South Carolina* (36) 14) Kansas State 2) UCLA 15) Florida State 3) Stanford 16) Ohio State 17) Indiana 4) Iowa 5) NC State* 18) Notre Dame 6) Southern Cal 19) Ole Miss* T-7) LSU* 20) Tennessee* T-7) Colorado 21) Misssissippi State* 9) Virginia Tech 22) Louisville 10) Texas 23) Marquette 11) UConn 24) North Carolina 12) Utah 25) Princeton 13) Baylor *Vanderbilt Opponent Received Votes: Washington State, Creighton, Oklahoma Penn State, FGCU, UNLV, Green Bay, Alabama*, Gonzaga, Davidso

USA Today/WBCA Coaches Top 25 Nov. 28

BYU, Miami

1) South Carolina* (32) 14) Notre Dame 2) UCLA 15) Florida State 3) Stanford 16) Baylor 4) Iowa 17) Indiana 5) LSU* 18) Kansas State 6) Utah 19) Louisville 20) Ole Miss* 7) Colorado 8) Southern Cal 21) Mississippi State* 9) Virginia Tech 22) Tennessee* 10) NC State* 23) Marquette 11) Texas 24) North Carolina 12) UConn 25) Creighton *Vanderbilt Opponent 13) Ohio State Received Votes: Princeton, Washington State, Oklahoma, Michigar Maryland, Arizona, Duke, Miami, UNLV, FGCU, Green Bay, Gonzaga Syracuse, Alabama*, Middle Tennessee

V



TELEVISION/RADIO ROSTER



2 Jada Brown G // 5-8 // So. Bentonville, Ark. Bentonville HS



Jordyn Cambridge G // 5-9 // Gr. Nashville, Tenn. Ensworth HS



4 Madison Greene G // 5-6 // Fr. Columbus, Ohio Pickerington Central HS



5 Ryanne Allen G // 6-1 // So. Warminster, Pa. Archbishop Wood



10 Bailey Gilmore F // 6-3 // Fr. Midway, Ga. Bradwell Ins



Jordyn Oliver G // 5-10 // Gr. Prosper, Texas Duke



12 Khamil Pierre F // 6-2 // Fr. Queen Creek, Ariz. Perry HS



Justine Pissott

G/F // 6-4 // So. Toms River, N.J. Tennessee



Aiyana Mitchell F // 6-4 // Fr. Fountain, Colo. Fountain-Ft.Carson HS



Bella LaChance G // 5-6 // Sr. Davie, Fla. St. Thomas Aquinas HS



23 Iyana Moore G // 5-8 // Jr. Murfreesboro, Tenn. Blackman HS



Aga Makurat G // 6-2 // Fr. Sierakowice, Poland Sopocka Akademia Tenisowa



Sacha Washington F // 6-2 // Jr. Lawrenceville, Ga. Collins Hill HS

COACHING STAFF



Shea Ralph Head Coach 3rd Season



Tom Garrick Associate Head Coach 3rd Season



Ashley Earley Assistant Coach 3rd Season



Kevin DeMillie Assistant Coach 3rd Season



PLAYER NOTES



JADA BROWN

(jay-duh) Bentonville, Ark. Bentonville HS G // 5-8 // So.

- 2022-23 SEC First-Year Academic Honor Roll

Scored career-high 12 points vs. No. 13/11 NC State (11/24/22) after going 4 of 4 from 3-point range

Recorded 10 points in a home matchup against LSU (02/23/23)

Has made 22 career starts at Vanderbilt

				Field G	ioals	3-Poi	nt	F-Thr	ows		Rebo	und	s					Scoring		
SEASON	TEAM	GP-GS	MIN/AVG	FG-FGA	FG%	3FG-3FGA	3FG%	FT-FTA	FT%	OFF	DEF	TOT	AVG	PF-FO	Α	то	BLK	STL	PTS	AVG
2022-23	Vandy	30-22	638/21.3	44-150	.293	32-105	.305	12-14	.857	13	19	32	1.1	35-0	24	44	1	14	132	4.4
2023-24	Vandy	4-0	27/6.7	0-2	.000	0-2	.000	0-0	.000	0	1	1	0.3	2-0	3	2	0	1	0	0.0
тот	AL	34-22	664/19.5	44-152	.289	32-107	.299	12-14	.857	13	20	33	1.0	37-0	27	46	1	15	132	3.9



JORDYN CAMBRIDGE

Nashville, Tenn. **Ensworth HS** G // 5-9 // Gr.

- Ranks 2nd in NCAA Division I in Steals with 36

Posted Three Double-Doubles this seasor

Collected 3 or more steals in every game during the 2023-24 season

Recorded the second-ever triple-double at the SEC Tournament with a 15-reb, 13-pt, 10-ast effort vs. Texas A&M on March 2, 2022

				Field G		3-Poi							Scoring							
SEASON	TEAM	GP-GS	MIN/AVG	FG-FGA	FG%	3FG-3FGA	3FG%	FT-FTA	FT%	OFF	DEF	TOT	AVG	PF-FO	Α	то	BLK	STL	PTS	AVG
2018-19	Vandy	24-0	369/15.4	28-83	.337	4-19	.211	18-31	.581	13	29	42	1.8	43-1	40	40	2	20	78	3.3
2019-20	Vandy	30-30	876/29.2	78-225	.347	14-58	.241	40-60	.667	35	122	157	5.2	82-4	105	99	14	85	210	7.0
2021-22	Vandy	33-33	1120/34.0	128-315	.406	12-70	.171	86-140	.614	61	124	185	5.6	82-0	146	110	6	129	354	10.7
2023-24	Vandy	8-8	280/35.1	37-89	.416	14-36	.389	30-40	.750	18	41	59	7.4	17-0	38	20	1	36	118	14.8
TO.	TAL	95-71	2645/27.8	271-712	.381	44-183	.240	174-271	.642	127	316	443	4.7	224-5	329	269	23	270	760	8.0



MADISON GREENE

Columbus, Ohio Pickerington Central HS G // 5-6 // Fr.

- Made at least one 3-point FG in 5 of 8 games this season

Rated as the No. 3 prospect in Ohio by Prep Girls Hoops Ohio

Ohio High School Basketball Coaches Association Division I Player of the Year (2023)

Miss. Ohio Basketball finalist (2023)

				Field G	ioals	3-Poi	nt	F-Thr	ows		Rebo	und	s						Sco	ring
SEASON	TEAM	GP-GS	MIN/AVG	FG-FGA	FG%	3FG-3FGA	3FG%	FT-FTA	FT%	OFF	DEF	тот	AVG	PF-FO	Α	то	BLK	STL	PTS	AVG
2023-24	Vandy	8-0	158/19.8	18-47	.383	7-20	.350	2-4	.500	4	9	13	1.6	16-0	9	11	0	12	45	5.6
тот	AL	8-0	158/19.8	18-47	.383	7-20	.350	2-4	.500	4	9	13	1.6	16-0	9	11	0	12	45	5.6



RYANNE **ALLEN**

(Ryan) Warminster, Pa. Archbishop Wood G // 6-1 // So.

- Dished out a career-best 4 ast vs. Kennesaw St. & Fairfield

- Two-time SEC Freshman of the Week (12.13.22, 2.14.23)

- Scored career-best 17 points in her second collegiate game against Samford - Ranked No. 82 in 2022 Class by ESPN

HoopGurlz

				Field G	ioals	3-Poi	nt	F-Thr	ows		Rebo	und	5						Sco	ring
SEASON	TEAM	GP-GS	MIN/AVG	FG-FGA	FG%	3FG-3FGA	3FG%	FT-FTA	FT%	OFF	DEF	TOT	AVG	PF-FO	Α	то	BLK	STL	PTS	AVG
2022-23	Vandy	30-7	648/21.6	60-160	.375	42-117	.359	29-42	.690	13	62	75	2.5	81-3	30	36	6	14	191	6.4
2023-24	Vandy	7-0	52/7.5	4-15	.267	2-12	.167	7-8	.875	3	6	9	1.3	3-0	10	0	0	2	17	2.4
тот	AL	37-7	700/18.9	64-175	.366	44-129	.341	36-50	.720	16	68	84	2.3	84-3	40	36	6	16	208	5.6



Prosper, Texas

G // 5-10 // Gr.

Prosper HS/Baylor/Duke

- Collected a Double-Double with 15 pts **JORDYN OLIVER**

& 10 reb vs. Western Kentucky

Started every game for Vanderbilt this season

Played for Duke during the 2022-23 season

> - Grabbed at least 6 Reb in 6 of the last 7 games

				Field G	oals	3-Poi	nt	F-Thr	ows		Rebo	ounds							Sco	ring
SEASON	TEAM	GP-GS	MIN/AVG	FG-FGA	FG%	3FG-3FGA	3FG%	FT-FTA	FT%	OFF	DEF	тот	AVG	PF-FO	Α	то	BLK	STL	PTS	AVG
2019-20	Baylor	23-0	220/9.6	25-62	.403	2-9	.222	13-31	.419	5	33	38	1.7	19-0	54	26	9	9	65	2.8
2020-21	Baylor	25-3	279/11.2	42-80	.525	0-0	.000	16-27	.593	25	37	62	2.5	19-0	50	19	8	19	100	4.0
2022-23	DU	33-7	571/17.3	56-121	.463	0-2	.000	12-32	.375	27	89	116	3.5	28-0	63	38	9	31	124	3.8
2023-24	Vandy	8-8	209/26.2	24-40	.600	1-1	1.000	4-6	.667	20	37	57	7.1	5-0	22	8	3	6	53	6.6
TOTAL FO	R Vandy	8-8	209/26.2	24-40	.600	1-1	1.000	4-6	.667	20	37	57	7.1	5-0	22	8	3	6	53	6.6
тот	ΔΙ	89-18	1280/14 4	147-303	485	3-12	250	45-96	469	77	196	273	3.1	71-0	189	91	29	65	342	3.8



KHAMIL PIERRE

(Kah-Meal) Queen Creek, Ariz. Perry HS F // 6-2 // Fr.

Scored 14 pts & led Vandy in Reb (6) and Blk (2) in her collegiate debut

- Arizona's Gatorade Player of the Year (2023)

- 63rd best prospect in the 2023 Class according to ESPN.com

- Ended her prep career on a 54-game double-digit scoring streak

				Field C	ioals	3-Poi	nt	F-Thr	ows		Rebo	ound	S						Sco	ring
SEASON	TEAM	GP-GS	MIN/AVG	FG-FGA	FG%	3FG-3FGA	3FG%	FT-FTA	FT%	OFF	DEF	TOT	AVG	PF-FO	Α	то	BLK	STL	PTS	AVG
2023-24	Vandy	8-0	99/12.4	18-47	.383	0-0	.000	8-11	.727	10	12	22	2.8	23-1	4	9	6	9	44	5.5
тот	AL	8-0	99/12.4	18-47	.383	0-0	.000	8-11	.727	10	12	22	2.8	23-1	4	9	6	9	44	5.5



JUSTINE PISSOTT

(Pih-Sot) Toms River, N.J. Red Bank Catholic/Tennesse G/F // 6-4 // So.

Made her first career start vs. Fairfield on Nov. 12, 2023

- First-known player to transfer to Vanderbilt from Tennessee

Played 27 games as a freshman at

11-ranked overall player, No. 2 wing, in the 2022 espnW Top 100

Ranked as a five star prospect by espnW

				Field G	ioals	3-Poi	nt	F-Thr	ows		Rebo	ound	s						Sco	ring
SEASON	TEAM	GP-GS	MIN/AVG	FG-FGA	FG%	3FG-3FGA	3FG%	FT-FTA	FT%	OFF	DEF	TOT	AVG	PF-FO	Α	то	BLK	STL	PTS	AVG
2022-23	UT	27-0	189/7.0	20-60	.333	12-46	.261	2-2	1.000	6	20	26	1.0	20-0	10	12	4	1	54	2.0
2023-24	Vandy	8-6	151/18.8	21-60	.350	12-35	.343	7-11	.636	4	8	12	1.5	16-0	7	4	4	1	61	7.6
TOTAL FO	R Vandy	8-6	151/18.8	21-60	.350	12-35	.343	7-11	.636	4	8	12	1.5	16-0	7	4	4	1	61	7.6
тот	AL	35-6	339/9.7	41-120	.342	24-81	.296	9-13	.692	10	28	38	1.1	36-0	17	16	8	2	115	3.3



AIYANA **MITCHELL**

(eve-on-uh) Fountain, Colo. Fountain-Fort Carson HS F // 6-4 // Fr.

- Pulled down 4 reb & scored 2 pts vs. Alabama State

- Named second team all-state by the Colorado High School Athletic Association (2023)

Collected 20 double-doubles during her prep caree

- Scored a career-high 42 points in a prep game

0-0 .000 0-0 .000 1 3 4 1.0 2-0 0 1 0 0 2 0.5 0-0 .000 0-0 .000 1 3 4 1.0 2-0 0 1 0 0 2 0.5



2023-24 Vandy

BELLA **LaCHANCE**

Davie, Fla. St. Thomas Aquinas G // 5-6 // Sr.

2022-23 College Sports Communicators Academic All-District

- 2021-22 SEC Community Service Team

- 2021-22 SEC Academic Honor Roll

2020-21 SEC First-Year Academic Honor Roll

- Made 23 career collegiate starts

				Field G	ioals	3-Poir	nt	F-Thr	ows		Rebo	ound	S						Sco	ring
SEASON	TEAM	GP-GS	MIN/AVG	FG-FGA	FG%	3FG-3FGA	3FG%	FT-FTA	FT%	OFF	DEF	TOT	AVG	PF-FO	Α	то	BLK	STL	PTS	AVG
2020-21	Vandy	8-0	93/11.7	3-11	.273	0-2	.000	4-6	.667	1	6	7	0.9	11-0	7	4	0	4	10	1.3
2021-22	Vandy	26-14	289/11.1	10-37	.270	5-17	.294	12-16	.750	3	17	20	0.8	20-0	17	6	1	9	37	1.4
2022-23	Vandy	31-9	756/24.4	30-96	.313	9-37	.243	47-54	.870	4	53	57	1.8	58-1	40	33	1	10	116	3.7
2023-24	Vandy	4-0	18/4.4	0-1	.000	0-1	.000	0-0	.000	1	1	2	0.5	0-0	2	1	1	1	0	0.0
тот	AL	69-23	1156/16.7	43-145	.297	14-57	.246	63-76	.829	9	77	86	1.2	89-1	66	44	3	24	163	2.4



IYANA MOORE

(eye-on-uh) Murfreesboro, Tenn. Blackman HS G // 5-8 // Jr.

- Scored a season-high 25 pts vs. Fairfield on Nov. 12, 2023

- 2021-22 SEC All-Freshman Team

SEC Co-Freshman of the Week (1.4.22)

- Set the program record for 3-point-ers made per game with nine against Alabama State

| Field Goals | 3-Point | F-Throws | Rebounds | Season Team | GP-GS | MIN/AVG | FG-FGA | FG | SFG-SFGA | SFG | SFG-SFGA 2021-22 Vandy 35-17 1136/32.5 148-396 .374 79-207 .382 69-86 .802 32 71 103 2.9 67-1 89 99 6 55 444 12.7 2023-24 Vandy 8-8 240/30.1 30-84 .357 10-38 .263 20-29 .690 11 15 26 3.3 19-0 18 16 0 11 90 11.3 43-25 1377/32.0 178-480 .371 89-245 .363 89-115 .774 43 86 129 3.0 86-1 107 115 6 66 534 12.4

AGA **MAKURAT**

(Ah-guh, Mock-Ew-Rah) Sierakowice, Poland Sopocka Akademia Tenisowa F // 6-2 // Fr.

Scored a career-best 15 pts & hit 5 3-pt FGs vs. Western Kentucky

- Started the first two games of her collegiate career

Member of Poland's national women's basketball program

A top-15 international recruit in the Class of 2023 by WorldWide Hoops

				Field G	ioals	3-Poir	nt	F-Thr	ows		Rebo	unds	5						Sco	rıng
EASON	TEAM	GP-GS	MIN/AVG	FG-FGA	FG%	3FG-3FGA	3FG%	FT-FTA	FT%	OFF	DEF	TOT	AVG	PF-FO	A	то	BLK	STL	PTS	AVG
2023-24	Vandy	8-2	131/16.4	18-42	.429	13-28	.464	7-8	.875	4	8	12	1.5	12-0	8	7	5	4	56	7.0
TOT	AL	8-2	131/16.4	18-42	.429	13-28	.464	7-8	.875	4	8	12	1.5	12-0	8	7	5	4	56	7.0



SACHA WASHINGTON

(Sah-Shuh) Lawrenceville, Ga. Collins Hill HS F // 6-2 // Jr.

Scored a season-best 24 points vs. Alabama State on Nov. 20

Posted a Double-Double in Three-Straight Games (Nov. 9-15)

Pulled down a career-best 17 rebs vs. Fairfield on Nov. 12, 2023

- 2021-22 SEC All-Freshman Team

| Field Goals | S-Point | F-Throws | Reburnt |



DORE NOTES

GAME COVERAGE

Sunday's game will stream live on SEC Network+ at 1 p.m. Fans can also listen to the game on the Vanderbilt Commodores app or on 94.9 The Fan in the Nashville area.

ESPN.COM TEAM OF THE WEEK

ESPN.com named the Vanderbilt women's basketball team its Team of the Week on Nov. 27 after going undefeated at the South Point Thanksgiving Shootout. The Commodores are off to their best start since the 2011-12 season, as Vanderbilt enters the weekend at 7-1.

IMPROVING FROM BEHIND THE ARC

Graduate student Jordyn Cambridge has been lighting it up from behind the arc of late. The guard has hit a total of 11 3-point field goals over the last three games. Cambridge is shooting 47.8% (11-of-23) on 3-point attempts over the last three games. She has hit at least four 3-pointers in each of her last two games.

Overall, Cambridge has hit a team-best 14 3-point field goals through eight games this season. The 14 3-pointers match Cambridge's career-high for most 3-point field goals made in a season, which occurred during the 2019-20 campaign. The Nashville, Tennessee, native is shooting a career-best 38.9% from behind the arc this season.

HITTING THE GLASS

Despite her 5-10 frame, graduate student Jordyn Oliver has been pulling down the rebounds for Vanderbilt. The Prosper, Texas, native has led the Commodores in rebounding in each of the last two games, grabbing 11 caroms against Northern Iowa followed by an 8-rebound performance at No. 5/10 NC State. Oliver is averaging 8.6 boards per game over the last five contests.

PICKING THEIR POCKETS

Vanderbilt enters the weekend leading the SEC in steals per game at 12.1. Vandy's 12.1 steals per game average is also 12th-best nationally. Graduate student Jordyn Cambridge also paces the SEC in steals with 36. Cambridge's 36 total steals this season are second-most in NCAA Division I.

DOUBLE-DIGIT SCORING STREAK

Graduate student Jordyn Cambridge enters Sunday's game against Louisiana Tech riding an 11-game double-digit scoring streak. The streak spans over the last three seasons, as it started in the first round of the 2020 WNIT with a 24-point performance against Murray State. After missing the 2022-23 season due to injury, Cambridge has opened the 2023-24 season by scoring double-digit points in each of the first eight games.

CAMBRIDGE'S PUTTING UP THE POINTS

Graduate student Jordyn Cambridge scored a career-best 28 points in the win over Northern Iowa to close out the South Point Thanksgiving Shootout. It was Cambridge's third career game with 20-plus points.

DOUBLE-DOUBLE THREATS

Jordyn Cambridge and Sacha Washington have each recorded three double-doubles this season. They are just one of four sets of teammates in NCAA Division I that have collected at least three double-doubles each this season. The duo recorded a double-double in the same game on two separate occasions this season, with the first coming at UT Martin, and then again vs. Western Kentucky.

MOVING UP THE STEALS LIST

Jordyn Cambridge now has 270 career steals, which is the fifth-most in program history. The guard needs eight more steals to move past Cathy Bender (277; 1979-82) for fourth on the list.

A MASTER THIEF

Graduate student Jordyn Cambridge's 36 steals are the second most collected by an NCAA Division I player this season. The guard leads the SEC in steals per game at 4.50, which is also the fourth-best steals-per-game average in the country.

TOP-10 WATCH

VANDY ALL-TIME STEALS LIST PLAYER NAME YEARS NO. 338 **DEBORAH DENTON** 1986-89 1984-87 2. 3. 4. 5. 6. 7. 8. 293 KAREN BOOKER DONNA ATKINSON CATHY BENDER JORDYN CAMBRIDGE JADE HUNTINGTON 1983-86 277 1979-82 270 2019-Pres. 263 1989-92 241 **DEE DAVIS** 2004-07 1983-86 235 **JACKIE COWAN** 9. 10. 221 JENNIFER RISPER 2006-09 1992-95 **RHONDA BLADES**

ACTIVE LEADERS

	VANDY	ALL-TIME PO	<u>DINTS</u>
--	--------------	-------------	--------------

NO.	PTS	PLAYER NAME	YEARS
10.	1,618	JASMINE LISTER	2011-14
	760	JORDYN CAMBRIDGE	2019-Pres.
	728	SACHA WASHINGTON	2021-Pres.

VANDY ALL-TIME REBOUNDS

NO.	REB	PLAYER NAME	YEARS
10.	822	CHANTELLE ANDERSON	2000-03
	520	SACHA WASHINGTON .	2021-Pres

VANDY ALL-TIME ASSISTS

NO.	AST	PLAYER NAME	YEARS
10.	410	CATHY BENDER	1979-82
	329	JORDYN CAMBRIDGE	2019-Pres

VANDY ALL-TIME BLOCKS

NO.	AST	PLAYER NAME	YEARS
10.	112	HARRIET BRUMFIELD,	1982-85
	78	SACHA WASHINGTON	2021-Pres.

VANDY ALL-TIME FIELD GOALS MADE

NO.	FGM	PLAYER NAME	YEARS
10.	625	SHERI SAM	1992-96
	285	SACHA WASHINGTON	2021-Pres.
	271	JORDYN CAMBRIDGE	2019-Pres.

VANDY ALL-TIME 3-PT MADE

NO.	3PM	PLAYER NAME	YEARS
10.	171	RHONDA BLADES	1992-95
	89	IYANA MOORF	2021-Pres.

VANDY ALL-TIME FREE THROWS MADE

NO.	FTM	PLAYER NAME	YEARS
10.	298	ASHLEY MCELHINEY	2000-03
	174	JORDYN CAMBRIDGE	2019-Pres.
	158	SACHA WASHINGTON	2021-Pres.



DORE NOTES

SHARING THE BALL

Vanderbilt's 16.9. assists per game ranks 44th in all of NCAA Division I this season. Graduate student Jordyn Cambridge leads the team with 4.8 assists per game, which is the 48th-best assist-per-game average in the country.

BIG THREE

Vanderbilt had three players collect a double-double in Wednesday's 77-74 win over Western Kentucky. Graduate student Jordyn Cambridge had a 13-rebound, 11-point performance, while fellow graduate student Jordyn Oliver posted 15 points and 10 rebounds. Junior Sacha Washington collected her third-straight double-double in the win over the Hilltoppers with a 16-point. 10-rebound effort.

MAKING THE FREE ONES

Vanderbilt has been making free throws at a high rate this season. The Commodores are averaging 14.12 free throws made per game, which ranks 85th in all of NCAA Division I.

WASHINGTON'S BEST

Sacha Washington established new career highs in assists (7), free throws made (10), and rebounds (17) against Fairfield. She also recorded her first career game with 20-plus points and 15-plus rebounds against the Stags.

DOUBLE TROUBLE

Junior Sacha Washington and Jordyn Cambridge each recorded a double-double in the win at UT Martin. Washington had a game-high 18 points and 10 rebounds against the Skyhawks, while Cambridge collected 16 points and a game-best 12 caroms.

Washington and Cambridge were also the last two Commodores to record a double-double in the same game before Thursday's performance. The last time they accomplished the feat was March 2, 2022, against Texas A&M in the first round of the SEC Tournament. Cambridge recorded a triple-double with 15 rebounds, 12 points, and 10 assists against the Aggies, while Washington had 12 points and 10 caroms.

GAME-BY-GAME STARTERS

Т						Daniella
Team	G	<u> </u>	<u> </u>	<u> </u>	F	Result
Kennesaw State	Cambridge	Oliver	Moore	Makurat	Washington	W, 98-51
at UT Martin	Cambridge	Oliver	Moore	Makurat	Washington	W, 70-68
Fairfield	Cambridge	Oliver	Moore	Pissott	Washington	W, 73-70
Western Kentucky	<u>/ Cambridge</u>	Oliver	Moore	Pissott	Washington	W, 77-74
Alabama State	Cambridge	Oliver	Moore	Pissott	Washington	W, 88-42
vs. Iowa State	Cambridge	Oliver	Moore	Pissott	Washington	W, 68-53
vs. Northern Iowa	Cambridge	Oliver	Moore	Pissott	Washington	W, 68-64
at NC State	Cambridge	Oliver	Moore	Pissott	Washington	L, 70-62

LINEUP RECORDS

Cambridge/Oliver/Moore/Pissott/Washington	5-1
Cambridge/Oliver/Moore/Makurat/Washington	2-0

STAT SUPERLATIVES

MOST GAMES PLAYED 95, JORDYN CAMBRIDGE

MOST GAMES STARTED 71, JORDYN CAMBRIDGE

MOST CONSECUTIVE GAMES PLAYED 74, SACHA WASHINGTON

MOST CONSECUTIVE GAMES STARTED 46, SACHA WASHINGTON

GAMES WITH DOUBLE-FIGURE SCORING

	<u>2023-24</u>	CAREE
JORDYN CAMBRIDGE	8	40
SACHA WASHINGTON	6	36
IYANA MOORE	4	26
JORDYN OLIVER*	1	8
JUSTINE PISSOTT [^]	2	3
AGA MAKURAT	2	2
MADISON GREENE	1	1
RYANNE ALLEN		6
JADA BROWN		2

GAMES WITH DOUBLE-FIGURE REBOUNDING

	<u> 2023-24</u>	CAREER
SACHA WASHINGTON	3	19
JORDYN CAMBRIDGE	3	8
JORDYN OLIVER*	2	3

GAMES WITH A DOUBLE-DOUBLE

	2023-24	CAREER
SACHA WASHINGTON	3	16
JORDYN CAMBRIDGE	3	7
JORDYN OLIVER*	1	3

GAMES WITH A TRIPLE-DOUBLE

	<u>2023-24 </u>	<u>CAREER</u>
JORDYN CAMBRIDGE		1

20-POINT SCORING GAMES

	<u>2023-24</u>	CAREEL
IYANA MOORE	2	6
SACHA WASHINGTON	2	5
JORDYN CAMBRIDGE	1	3

30-POINT SCORING GAMES

	<u>2023-24</u>	CAREER
IYANA MOORE		1

CURRENT DOUBLE-DIGIT SCORING STREAK
11, JORDYN CAMBRIDGE

CONSECUTIVE GAMES WITH A 3-POINTER 4. AGA MAKURAT

CONSECUTIVE GAMES WITH AN ASSIST 8, JORDYN CAMBRIDGE

CONSECUTIVE GAMES WITH A BLOCK
3, SACHA WASHINGTON

CONSECUTIVE GAMES WITH A STEAL 8, JORDYN CAMBRIDGE



DORE NOTES

OFFENSIVE BARRAGE

The Commodores put up the most points in the Shea Ralph era in Monday's season opener, as Vanderbilt scored 98 points in the 47-point win over Kennesaw State. The 98 points are also the most Vandy has scored in a season-opening game since putting up 102 points against Saint Francis (Pa.) to open the 2004-05 campaign.

WELCOME BACK

Graduate student Jordyn Cambridge and junior Iyana Moore each had a double-digit scoring performance in their first game back from injury. Each player scored 11 points in the season-opening win against Kennesaw State, which was their first game played for Vanderbilt in 592 days.

LET IT RAIN

Sophomore Justine Pissott nailed a game-best three 3-point field goals against Kennesaw State en route to a 12-point performance. It matches Pissott's collegiate-best performance for 3-point field goals made in a game, while it is her second double-digit scoring performance at the college level.

IMMEDIATE IMPACT

A total of six players made their Vanderbilt debut in Monday's win against Kennesaw State. The group made an immediate impact for the Commodores, as they scored a combined 51 points. Freshman Khamil Pierre led the newcomers with 14 points, while Justine Pissott, a transfer from Tennessee, tallied 12 points. Freshman Madison Greene came off the bench and scored nine points, while freshman Aga Makurat and Duke transfer Jordyn Oliver, a transfer from Duke, each registered eight points in a starting role.

PRESEASON SEC HONORS FOR CAMBRIDGE

The media named graduate student Jordyn Cambridge to the 2023-24 Preseason All-SEC second team. The 5-9 guard returns after missing the 2022-23 season due to injury. The last time she was on the court, Cambridge averaged a career-best 10.7 points, 4.4 assists, and 3.9 steals per game during the 2021-22 campaign. The two-time All-SEC defensive team selection holds Vanderbilt's single-season record for steals, collecting 129 steals during the 2021-22 season.

RETURNING FIRE POWER

Vanderbilt has a pair of double-digit scorers returning to the roster that missed the 2022-23 season, with graduate student Jordyn Cambridge and junior lyana Moore being granted a new bill of health this season. The duo averaged a combined 23.4 points per game in their last healthy season on the court in 2021-22. Moore chipped in 12.7 points per game en route to an All-SEC Freshman Team selection, while Cambridge was putting up 10.7 points per contest and earned a spot on the 2021-22 All-SEC Defensive Team. Junior Sacha Washington also brings back 11.1 points and a team-best 7.4 rebounds per game from a season ago.

A TRIPLE-DOUBLE THREAT

Graduate student Jordyn Cambridge is just one of two SEC players heading into the 2023-24 season that has recorded a triple-double in their career. Cambridge's triple-double performance came in the first round of the 2022 SEC Women's Basketball Tournament, where she had 15 rebounds, 13 points, and 10 assists vs. Texas A&M. She is just the second player in SEC history to post a triple-double at the SEC Tournament, joining Georgia's Terese Edwards Georgia (1986).

INCOMING TRANSFERS

Vanderbilt landed two players out of the transfer portal this offseason, as head coach Shea Ralph and the Commodores welcome in graduate student Jordyn Oliver from Duke and sophomore Justine Pissott from Tennessee. Both are former McDonald's All-American selections, with Oliver earning the honor back in 2019 and Pissott being selected to the 2022 team. Both players bring NCAA Tournament experience to Memorial Gym, as Oliver and Pissott helped their respective programs collected a win in last season's NCAA Tournament.

PACING THE SEC

Jordyn Cambridge enters the 2023-24 season as the SEC's active leader in steals with 234. The 5-9 guard also has the second-most assists among active SEC players with 291 career assists.

EXPERIENCED BACKCOURT

Vanderbilt's projected starting backcourt will feature a pair of players who have logged over 80 career games at the NCAA Division I level. Graduate student Jordyn Cambridge has played in 88 games in her Vanderbilt career, while fellow graduate student Jordyn Oliver, who is in her first year with the Dores after transferring from Duke, has logged 82 career games.

SHE'LL TAKE THAT

Jordyn Cambridge enters the 2023-24 season with the eighth-most steals in Vanderbilt history with 234 career steals. The Nashville, Tennessee, native is 105 steals away from breaking the Commodore's all-time steals record of 338 steals, which is currently held by Deborah Denton (1986-89).

SEC PROJECTIONS

Vanderbilt will be out to prove the preseason prognosticators wrong this year. The Commodores were selected to finish 13th in the SEC Preseason Coaches Poll and 14th in the SEC Media Poll.



2023-24 STATISTICAL RANKINGS

	RAI	NKING	
Statistic	NCAA D-1	SEC	Value
Assist/Turnover Ratio (348 ranked)	24	4	1.35
Assists Per Game (348 ranked)	44	5	16.9
Bench Points Per Game (348 ranked)	134	7	21.8
Blocks Per Game (348 ranked)	76	8	4.2
Field Goal Percentage (348 ranked)	132	8	42.3
Field Goal Percentage Defense (348 ranked)	194	13	40.1
Fouls Per Game (348 ranked)	150	8	16.9
Free Throw Attempts Per Game (348 ranked)	83	10	20.12
Free Throw Percentage (348 ranked)	171	6	70.2
Free Throws Made Per Game (348 ranked)	85	9	14.12
Rebound Margin (348 ranked)	138	11	2.8
Rebounds (Defensive) Per Game (348 ranked	l) 206	12	24.8
Rebounds (Offensive) Per Game (348 ranked)) 67	7	14.5
Rebounds Per Game (348 ranked)	123	12	39.25
Scoring Defense (348 ranked)	132	7	61.5
Scoring Margin (348 ranked)	70	6	14.0
Scoring Offense (348 ranked)	72	7	75.5
Steals Per Game (348 ranked)	20	1	12.1
Three Point Attempts Per Game (348 ranked)	112	4	21.6
Three Point Percentage (348 ranked)	86	3	34.1
Three Point Percentage Defense (348 ranked) 239	13	32.0
Three Pointers Per Game (348 ranked)	86	4	7.4
Turnover Margin (348 ranked)	18	3	6.88
<u>Turnovers Forced Per Game (348 ranked)</u>	78	4	19.38
Turnovers Per Game (348 ranked)	27	3	12.5
Winning Percentage (333 ranked)	26	4	87.5
	D/	NIKINI	20

		ANKIN	
Individual	NCAA D-1	SEC	Value
Jordyn Cambridge			
Assist/Turnover Ratio	116	9	1.90
Assists	35	5	38
Assists Per Game	68	5	4.8
Double-Doubles	24	4	3
Free Throw Attempts	56	6	40
Free Throw Percentage	248	10	75.0
Free Throws Made	65	5	30
Minutes Per Game	58	1	35.06
Points Scored	95	9	118
Points Per Game	203	11	14.8
Rebounds	85	15	59
Rebounds Per Game	185	16	7.4
Steals	2	1	36
Steals Per Game	4	1	4.50
Three Pointers Made	145	11	14
Sacha Washington			
Blocks	25	4	14
Blocks Per Game	54	5	1.75
Double-Doubles	24	4	3
Field Goal Percentage	67	7	54.2
Field Goals Made	74	9	45
Free Throw Attempts	35	3	44
Free Throws Made	83	8	28
Points Scored	95	9	118
Points Per Game	203	11	14.8
Rebounds	60	9	62
Rebounds Per Game	134	9	7.8
Steals	149	12	14
Jordyn Oliver			
Rebounds	104	16	57
Rebounds Per Game	221	19	7.1

2023-24 SEC PLAYERS OF THE WEEK

Week	Plaver	W	eek	Player	
11-14	Kamilla Cardoso, SC	\perp			
11-21	Madison Scott, MISS				
	Raven Johnson, SC				
11-28	Aneesah Morrow, LSU				
	•				

2023-24 SEC FRESHMEN OF THE WEEK

	2023-24 SEC FRESH	M	IEN OF	THE WEEK
Week	Plaver		Week	Player
11-14	Savannah Scott, AU			
11-21	Taliah Scott, ARK	П		
11-28	Essence Cody, ALA			
	Taliah Scott, ARK			
	•	П		
		П		
		П		
		'		

LEADERS & MISCELLANEOUS STATS

<u>Leading Scorer - Season</u> Cambridge/Washington- 14.8 ppg

<u>Leader in FG% - Season</u> Jordyn Oliver - 60.0%

<u>Leader in FT% - Season</u> Jordyn Cambridge - 75.0%

<u>Leader in 3-P FG% - Season</u> Aga Makurat - 46.4%

<u>Leader in 3-P FG-M - Season</u> Jordyn Cambridge - 14 3-Pt FGM

<u>Leading Rebounder - Season</u> Sacha Washington - 7.8 rpg

<u>Leader in Assists - Season</u> Jordyn Cambridge - 4.8 apg

<u>Leader in Blocks - Season</u> Sacha Washington - 1.8 bpg

<u>Leader in Steals - Season</u> Jordyn Cambridge - 4.5 spg

20-Pt Scoring Games Sacha Washington, 2 Iyana Moore, 2 Jordyn Cambridge, 1

30-Pt Scoring Games

40-Pt Scoring Games

Ind. High Points - Game Jordyn Cambridge - 28 pts (Nov. 25, 2023 - Northern Iowa)

Ind. High Rebounds - Game Sacha Washington - 17 reb (Nov. 12, 2023 - Fairfield)

<u>Ind. High FT-M - Game</u> Sacha Washington - 10 FTM (2x) (Last: Nov. 20, 2023 - Alabama State)

Ind. High 3-Pt FG-M - Game Aga Makurat - 5 3-Pt FGM (Nov. 15, 2023 - Western Kentucky)

Jordyn Cambridge 5 3-Pt FGM (Nov. 25, 2023 - Northern Iowa)

Ind. High Assists - Game Jordyn Cambridge - 8 ast (Nov. 15, 2023 - Western Kentucky)

<u>Ind. High Blocks - Game</u> Sacha Washington - 4 blk (Nov. 15, 2023 - Western Kentucky)

Ind. High Steals - Game Jordyn Cambridge - 7 stl (Nov. 25, 2023 - Northern Iowa) <u>Largest Margin of Victory</u> 47 pts - 98-51

Nov. 6, 2023 - vs. Kennesaw State <u>Largest Halftime Lead</u>

37 pts - 66-29 Nov. 6, 2023 - vs. Kennesaw State

Largest Halftime Deficit 4 pts - 30-26 Nov. 9, 2023 - at UT Martin

<u>Largest Vandy Lead</u> 51 pts - 80-29

Nov. 6, 2023 - vs. Kennesaw State Largest Vandy Decficit

26 pts - 62-36 Nov. 29, 2023 - at NC State

Longest Scoring Run 19-0

Nov. 6, 2023 - vs. Kennesaw State

<u>Longest Opp. Scoring Run</u> 12-0

Nov. 29, 2023 - at NC State

<u>Largest 1st Half Deficit in a Win</u> 7 pts - 18-11

Nov. 6, 2023 - vs. Kennesaw State

Largest 2nd Half Deficit in a Win 12 Nov. 9, 2023 - at UT Martin

SCORING HIGH-LOW QUARTERS

Most 1st Quarter Points	Fewest 1st Quarter Points
36 - vs. Alabama State	11 (2x) - Last: at NC State
Nov. 20, 2023	Nov. 29, 2023
Most 1st Quarter Points (SEC Games)	Fewest 1st Quarter Points (SEC Games)

Most 2nd Quarter Points 35 - vs. Kennesaw State Nov. 6, 2023

Most 2nd Quarter Points (SEC Games)

Fewest 2nd Quarter Points 8 - vs. Alabama State Nov. 20, 2023

Fewest 2Q Points (SEC Games)

Most 3rd Quarter Points 24 - at UT Martin Nov. 9, 2023

Most 3rd Quarter Points (SEC Games)

Fewest 3rd Quarter Points

10 - vs. NC State Nov. 29, 2023

Fewest 3rd Quarter Points (SEC Games)

Most 4th Quarter Points 26 - vs. NC State Nov. 29, 2023

Most 4th Quarter Points (SEC Games)

Fewest 4th Quarter Points 13 - vs. Northern Iowa Nov. 25, 2023

Fewest 4th Quarter Points (SEC Games)



2023-24 OVERALL STATS

Game Records

Neutral Away Record Overall Home ALL GAMES 4-0 1-1 2-0 CONFERENCE 0-0 0-0 0-0 0-0 NON-CONFERENCE 7-1 4-0 1-1 2-0

Score by Periods

1							
	Team	1st	2nd	3rd	4th	ОТ	TOT
	Vanderbilt	159	138	147	160	0	604
	Opponents	106	103	151	132	0	492

Team Box Score

ıea	m Box Score																					
NI.	Dlaver				Tota	ıl	3-Poi	nt	F-Thre	ow		Rebo	ounds									
NO.	Player	GP-GS	MIN	AVG	FG-FGA	FG%	3FG-3FGA	3FG%	FT-FTA	FT%	OFF	DEF	TOT	AVG	PF	DQ	Α	то	BLK	STL	PTS	AVG
3	CAMBRIDGE, Jordyn	8-8	280:27	35.1	37-89	.416	14-36	.389	30-40	.750	18	41	59	7.4	17	0	38	20	1	37	118	14.8
35	WASHINGTON, Sacha	8-8	222:28	27.8	45-83	.542	0-0	.000	28-44	.636	25	37	62	7.8	20	0	14	19	14	14	118	14.8
23	MOORE, Iyana	8-8	240:30	30.1	30-84	.357	10-38	.263	20-29	.690	11	15	26	3.3	19	0	19	16	0	11	90	11.3
13	PISSOTT, Justine	8-6	150:30	18.8	21-60	.350	12-35	.343	7-11	.636	4	8	12	1.5	16	0	7	4	4	1	61	7.6
24	MAKURAT, Aga	8-2	130:50	16.4	18-42	.429	13-28	.464	7-8	.875	4	8	12	1.5	12	0	8	7	5	4	56	7.0
11	OLIVER, Jordyn	8-8	209:19	26.2	24-40	.600	1-1	1.000	4-6	.667	20	37	57	7.1	5	0	22	8	3	6	53	6.6
4	GREENE, Madison	8-0	158:18	19.8	18-47	.383	7-20	.350	2-4	.500	4	9	13	1.6	16	0	9	11	0	12	45	5.6
12	PIERRE, Khamil	8-0	99:00	12.4	18-47	.383	0-0	.000	8-11	.727	10	12	22	2.8	23	1	4	9	6	9	44	5.5
5	ALLEN, Ryanne	7-0	52:23	7.5	4-15	.267	2-12	.167	7-8	.875	3	6	9	1.3	3	0	10	0	0	2	17	2.4
14	MITCHELL, Aiyana	4-0	11:32	2.9	1-1	1.000	0-0	.000	0-0	.000	1	3	4	1.0	2	0	0	1	0	0	2	0.5
21	LACHANCE, Bella	4-0	17:46	4.4	0-1	.000	0-1	.000	0-0	.000	1	1	2	0.5	0	0	2	1	1	1	0	0.0
2	BROWN, Jada	4-0	26:57	6.7	0-2	.000	0-2	.000	0-0	.000	0	1	1	0.3	2	0	3	2	0	1	0	0.0
Tea	am										15	20	35					2				
Tot	tal	8	1600		216-511	.423	59-173	.341	113-161	.702	116	198	314	39.3	135	1	136	100	34	98	604	75.5
Op	ponents	8	1600		181-451	.401	58-181	.320	72-114	.632	89	203	292	36.5	151	5	114	156	27	45	492	61.5

Team Statistics

	VANDY	OPI
Scoring	604	492
Points per game	75.5	61.5
Scoring margin	+14.0	
Field goals-att	216-511	181-451
Field goal pct	.423	.401
3 point fg-att	59-173	58-181
3-point FG pct	.341	.320
3-pt FG made per game	7.4	7.3
Free throws-att	113-161	72-114
Free throw pct	.702	.632
F-Throws made per game	14.1	9.0
Rebounds	314	292
Rebounds per game	39.3	36.5
Rebounding margin	+2.8	-
Assists	136	114
Assists per game	17.0	14.3
Turnovers	100	156
Turnovers per game	12.5	19.5
Turnover margin	+7.0	-
Assist/turnover ratio	1.4	0.7
Steals	98	45
Steals per game	12.3	5.6
Blocks	34	27
Blocks per game	4.3	3.4
Winning streak	0	-
Home win streak	4	-
Attendance	8083	7487
Home games-Avg/Game	4-2021	2-3744
Neutral site-Avg/Game	-	2-232

Team Results

Date	Opponent		Score	Att.
11/06/2023	Kennesaw St.	W	98-51	2943
11/09/2023	at UT Martin	W	70-68	1987
11/12/2023	Fairfield	W	73-70	1886
11/15/2023	Western Ky.	W	77-74	1642
11/20/2023	Alabama St.	W	88-42	1612
11/24/2023	vs Iowa St.	W	68-53	235
11/25/2023	vs UNI	W	68-64	228
11/29/2023	at NC State	L	62-70	5500



2022-23 CONFERENCE STATS

Game Records

Record	Overall	Home	Away	Neutral
ALL GAMES	3-13	3-5	0-8	0-0
CONFERENCE	3-13	3-5	0-8	0-0
NON-CONFERENCE	0-0	0-0	0-0	0-0

Score by Periods

Team	1st	2nd	3rd	4th	ОТ	тот
Vanderbilt	215	252	288	303	0	1058
Opponents	314	287	340	335	0	1276

Team Box Score

No	Player				Tota	ıl	3-Poir	nt	F-Thro	ow		Rebo	unds									
NO	Player	GP-GS	MIN	AVG	FG-FGA	FG%	3FG-3FGA	3FG%	FT-FTA	FT%	OFF	DEF	TOT	AVG	PF	DQ	Α	то	BLK	STL	PTS	AVG
11	HARBISON, Ciaja	16-16	597:59	37.4	110-278	.396	21-62	.339	86-109	.789	7	36	43	2.7	25	1	60	60	0	43	327	20.4
14	GARRAUD, Marnelle	16-16	602:23	37.6	82-215	.381	47-117	.402	26-34	.765	13	42	55	3.4	44	1	43	53	3	23	237	14.8
35	WASHINGTON, Sacha	16-16	434:20	27.1	72-164	.439	0-0	.000	38-61	.623	59	61	120	7.5	49	3	20	31	24	15	182	11.4
24	ALLEN, Ryanne	16-6	370:55	23.2	27-77	.351	20-57	.351	15-28	.536	7	31	38	2.4	49	3	20	19	4	6	89	5.6
21	LACHANCE, Bella	16-6	411:29	25.7	17-55	.309	6-26	.231	25-28	.893	0	26	26	1.6	35	1	14	24	0	3	65	4.1
2	BROWN, Jada	15-9	273:03	18.2	18-61	.295	15-50	.300	5-6	.833	4	4	8	0.5	16	0	7	18	1	4	56	3.7
12	WASHINGTON, Demi	16-1	233:47	14.6	19-40	.475	7-11	.636	7-9	.778	11	25	36	2.3	31	0	6	8	3	15	52	3.3
5	CHAMBERS, Yaubryon	16-10	276:05	17.3	19-38	.500	0-0	.000	12-17	.706	23	32	55	3.4	48	1	16	21	4	15	50	3.1
Tea	m										48	37	85					4				
To	al	16	3200		364-928	.392	116-323	.359	214-292	.733	172	294	466	29.1	297	10	186	238	39	124	1058	66.1
Ор	ponents	16	3208		480-958	.501	102-290	.352	214-299	.716	210	425	635	39.7	310	5	261	248	83	118	1276	79.8

Team Statistics

	VANDY	OPF
Scoring	1058	1276
Points per game	66.1	79.8
Scoring margin	-13.6	-
Field goals-att	364-928	480-958
Field goal pct	.392	.501
3 point fg-att	116-323	102-290
3-point FG pct	.359	.352
3-pt FG made per game	7.3	6.4
Free throws-att	214-292	214-299
Free throw pct	.733	.716
F-Throws made per game	13.4	13.4
Rebounds	466	635
Rebounds per game	29.1	39.7
Rebounding margin	-10.6	-
Assists	186	261
Assists per game	11.6	16.3
Turnovers	238	248
Turnovers per game	14.9	15.5
Turnover margin	+0.6	-
Assist/turnover ratio	0.8	1.1
Steals	124	118
Steals per game	7.8	7.4
Blocks	39	83
Blocks per game	2.4	5.2
Winning streak	0	
Home win streak	0	
Attendance	22808	30856
Home games-Avg/Game	8-2851	8-3857
Neutral site-Avg/Game	[-	0-0

Team Results

Date	Opponent		Score	Att.
12/29/2022	Mississippi St.	L	44-72	2456
01/01/2023	at LSU	L	63-88	7285
01/05/2023	at Ole Miss	L	53-74	2235
01/08/2023	Tennessee	L	71-84	4830
01/16/2023	at Arkansas	L	81-84	3693
01/19/2023	South Carolina	L	48-96	3028
01/22/2023	at Florida	L	55-73	1325
01/29/2023	Texas A&M	W	88-79	2376
02/02/2023	at Missouri	L	69-86	2523
02/05/2023	Georgia	L	61-79	2398
02/09/2023	Arkansas	W	78-70	1978
02/12/2023	at Tennessee	L	59-86	9224
02/16/2023	at Alabama	L	70-88	1884
02/19/2023	Kentucky	W	79-57	2468
02/23/2023	LSU	L	63-82	3274
02/26/2023	at Auburn	L	76-78	2687



2023-24 GAME LEADERS

OPPONENT	DATE	SCORE	W/L	POINTS	REBOUNDS	ASSISTS	STEALS	BLOCKED SHOTS
Kennesaw State	11-06-23	98-51	W	Washington (16)	Allen/Pierre/Washington (6)	Cambridge (7)	Cambridge (5)	Makurat/Pierre (2)
at UT Martin	11-09-23	70-68	W	Washington (18)	Cambridge (12)	Cambridge (6)	Cambridge (4)	Pissott/Washington (2)
Fairfield	11-12-23	73-70	W	Moore (25)	Washington (17)	Washington (7)	Cambridge (5)	N/A
Western Kentucky	11-15-23	77-74	W	Makurat (18)	Cambridge (13)	Cambridge (8)	Washington (5)	Washington (4)
Alabama State	11-20-23	88-42	W	Washington (24)	Washington (7)	Cambridge (7)	Cambridge (5)	Pierre (2)
vs. Iowa State	11-24-23	68-53	W	Moore (21)	Cambridge (11)	3 Tied w/ 3	Washington (3)	Oliver/Washington (1)
vs. Northern Iowa	11-25-23	68-64	W	Cambridge (28)	Oliver (11)	Oliver (6)	Cambridge (7)	4 Tied w/ 1
at NC State	11-29-23	70-62	L	Cambridge (15)	Oliver (8)	Greene (4)	Cambridge (5)	Washington (5)

2023-24 GAME HIGHS & LOWS

		HIGHS
Points	98	Kennesaw State (11/06/23)
FG Made	35	Alabama State (11/20/23)
FG Attempts	69	at UT Martin (11/09/23)
3-Pt FG Made	10	Kennesaw State (11/06/23)
3-PT FG Attempts	28	vs. Iowa State (11/24/23)
FT Made	26	Kennesaw State (11/06/23)
FT Attempts	33	Fairfield (11/12/23)
Rebounds	50	Western Kentucky (11/15/23)
Assists	24	Alabama State (11/20/23)
Steals	15	Fairfield (11/12/23)
		Alabama State (11/20/23)
Blocks	9	Kennesaw State (11/06/23)
Turnovers	22	Kennesaw State (11/06/23)
Fouls	23	at NC State (11/29/23)

		LOWS
Points	68	vs. Iowa State (11/24/23)
		<u>vs. Northern Iowa (11/25/23)</u>
FG Made	<u>23</u>	Fairfield (11/12/23)
		<u>vs. Iowa State (11/24/23)</u>
		at NC State (11/29/23)
FG Attempts	59	Fairfield (11/12/23)
		<u> Alabama State (11/20/23)</u>
3-Pt FG Made	5	Fairfield (11/12/23)
3-PT FG Attempts	17	Alabama State (11/20/23)
		<u>vs. Northern Iowa (11/25/23)</u>
FT Made	5	vs. Northern Iowa (11/25/23)
FT Attempts	10	at NC State (11/29/23)
Rebounds	32	Alabama State (11/20/23)
Assists	11	at NC State (11/29/23)
Steals	9	at UT Martin (11/09/23)
Blocks	0	Fairfield (11/12/23)
Turnovers	8	vs. Northern Iowa (11/25/23)
Fouls	11	at UT Martin (11/09/23)



GAME COMPARISONS

Opponent	1st	2nd	3rd	4th	Final	Mar	Total FG	FG Pct	3-Pointers	3FG Pct	Free Throws	FT Pct	Rbds	Mar	Ast	TOver	Block	Steal	Fouls
Kennesaw State	31-8	35 -21	17-8	15-14	98-51	+47	31 -66/ 21 -63	.470/.333	10 -24/6-12	.417/.250	26 -31/6- 12	.839 /.500	39/42	-3	22 /8	9/24	6/3	12/3	15/26
at UT Martin	13-18	13- 12	24 -25	20- 13	70-68	+2	28-69/28-58	.406/.483	7-21/11-28	.333/.393	7-12/1-4	.583/.250	45/30	+15	19/22	12/14	7/3	9/6	11/15
Fairfield	22-17	16-13	21-15	14-25	73-70	+3	23-59/26- 52	.390/.500	5-20/10-31	.250/.323	22-33/8-10	.667/.800	37/31	+6	14/19	13/26	0/2	15/4	16/24
Western Kentucky	18-16	13- 12	23-25	23 -21	77-74	+3	25-66/26-57	.379/.456	9-25/12-32	.360/.375	18-29/ 10-12	.621/.833	50 /29	+21	17/14	19 /18	5/ 5	12/8	15/22
Alabama State	36-10	8-8	20-16	24-8	88-42	+46	35-59/13-51	.593/.255	7-17/5-11	.412/.455	11-17/11-20	.647/.550	32/38	-6	24/8	16/25	3/3	15/10	19-19
vs. Iowa State	11-12	17-4	15-24	25-13	68-53	+15	23-61/22-58	.377/.379	7-28/4-21	.250/.190	15-16/5-10	.938/.500	37/38	-1	13/19	8/16	10/3	2/2	16/15
vs. Northern Iowa	17-12	21-11	17-19	13-22	68-64	+4	28-64/22-53	.438/.415	7-17/7-28	.412/.250	5-13/13-16	.385/.813	39/34	+5	15/13	10/17	4/2	12/5	20/15
at NC State	11-13	15-22	10-19	26-16	70-62	-8	23-67/23-59	.343/.390	7-21/6-18	.333/.333	9-10/18-30	.900/.600	35/50	-15	11/11	13/15	7/7	12/6	23/15

GAME-BY-GAME STATS

			Tota	I	3-Pointe	ers	Free thr	ows		Rebo	unds								
Opponent	Date	Score	FG-FGA	PCT	3FG-3FGA	PCT	FT-FTA	PCT	OFF	DEF	TOT	AVG	PF	Α	то	BLK	STL	PTS	AVG
Kennesaw St.	11/06/2023	98-51 W	31-66	.470	10-24	.417	26-31	.839	13	26	39	39.0	15	22	9	6	12	98	98.0
at UT Martin	11/09/2023	70-68 W	28-69	.406	7-21	.333	7-12	.583	22	23	45	42.0	11	19	12	7	9	70	84.0
Fairfield	11/12/2023	73-70 W	23-59	.390	5-20	.250	22-33	.667	17	20	37	40.3	16	14	13	0	15	73	80.3
Western Ky.	11/15/2023	77-74 W	25-66	.379	9-25	.360	18-29	.621	23	27	50	42.8	15	17	19	5	12	77	79.5
Alabama St.	11/20/2023	88-42 W	35-59	.593	7-17	.412	11-17	.647	8	24	32	40.6	19	24	16	3	15	88	81.2
vs Iowa St.	11/24/2023	68-53 W	23-61	.377	7-28	.250	15-16	.938	9	28	37	40.0	16	13	8	2	10	68	79.0
vs UNI	11/25/2023	68-64 W	28-64	.438	7-17	.412	5-13	.385	12	27	39	39.9	20	15	10	4	12	68	77.4
at NC State	11/29/2023	62-70 L	23-67	.343	7-21	.333	9-10	.900	12	23	35	39.3	23	11	13	7	12	62	75.5
Total		604	216-511	.423	59-173	.341	113-161	.702	116	198	314	39.3	135	135	100	34	97	604	75.5
Opponents		492	181-451	.401	58-181	.320	72-114	.632	89	203	292	36.5	151	114	155	27	45	492	61.5



LAST TIME VANDY BASKETBALL...

SCORING	
	31, at East Tennessee St., Johnson City, Tenn., 12/01/22
40-49 points	43, vs. South Carolina in Nashville, 01/14/21
90-99 points	98, vs. Kennesaw State in Nashville, 11/06/23
100+ points (regulation)	106, at Tennessee State in Nashville, 11/25/19
100+ points	106, at Tennessee State in Nashville, 11/25/19
OPPONENT SCORING	
Less than 40 points	39, East Tennessee State in Nasville, 12/05/15
40-49 points	42, Alabama State in Nashville, 11/20/23
90-99 points	96, South Carolina in Nashville, 01/19/23
100+ points (regulation)	106, South Carolina in Nashville, 01/14/21
100+ points	106, South Carolina in Nashville, 01/14/21
FIFE D COAL DEDCENTAGE	
FIELD GOAL PERCENTAGE	27.00/ /10.00\ at Flavida in Cainavilla Flav 01/22/22
20.0%29.9% shooting .30.0%39.9% shooting	27.9% (19-68), at Florida in Gainesville, Fla., 01/22/23
	34.3% (23-67), at NC State in Raleigh, NC, 11/29/23 37.7% (23-61), vs. Iowa State in Las Vegas, 11/24/23
	9.3% (35-59) vs. Alabama State in Nashville, 11/20/23
.60.0% shooting or higher	69.2% (36-52) vs. Air Force in Nashville, 11/30/15
.00.0% shooting of migner	03.2% (30-32) VS. All 1 Ofce III Nasilville, 11/30/13
OPPONENT FIELD GOAL PER	CENTAGE
20.0%29.9% shooting	25.5% (13-51), Alabama State in Nashville, 11/20/23
20.0%-29.9% shooting and won	27.4% (17-62) East Tennessee St. in Johnson City, TN, 12/01/22
.30.0%39.9% shooting	39.0% (23-59), NC State in Raleigh, NC, 11/29/23
.30.0%39.9% shooting and won	(// // // // // // // // // // // // //
.50.0%59.9% shooting	50.0% (26-52) Fairfield in Nashville, 11/12/23
.60.0% shooting or higher	66.7% (28-42) Georgia in Nashville, 02/05/23
FREE THROW PERCENTAGE	
Less than 50.0%	38.5% (5-13) vs. Northern Iowa in Las Vegas, 11/25/23
90.0%-99.9%	90.0% (9-10) vs. NC State in Raleigh, NC, 11/29/23
1.000%	5-5, vs. South Carolina in Columbia, S.C., 1/28/19
OPPONENT FREE THROW PE	
Less than 50.0%	25.0% (1-4) UT Martin in Martin, Tenn., 11/09/23
90.0%-99.9%	91.3% (21-23) at Kansas in Lawrence, Kan., 12/05/21
1.000%	4-4, UT Martin in Nashville, 12/04/22
1.000% with 10 or more makes	12-12, Texas A&M in College Station, Texas, 02/10/22
BASKETS MADE	
40+ field goals made	46, at Tennessee State in Nashville, 11/25/19
10-14 3-point field goals made	10, vs. Kennesaw State in Nashville, 11/25/19
15+ 3-point field goals made	17, Alabama State in Nashville, 12/28/21
Did not make a 3-pointer	0-2, at South Carolina in Columbia, S.C., 02/17/20
Made 20+ free throws	22, vs. Fairfield in Nashville, 11/12/23
Made less than five free throws	2, at South Carolina in Columbia, SC., 01/24/22
Made 5-10 free throws	9, at NC State in Raleigh, NC, 11/29/23
	5, 22.10 State III Ratelgii, 110, 22/23/23
OPPONENT BASKETS MADE	
40+ field goals made	42, South Carolina in Nashville, 01/14/21
10-14 3-point field goals made	12, vs. Western Ky. in Nashville, 11/16/23
15+ 3-point field goals made	16, Alabama in Tuscaloosa, Ala., 02/16/23
Did not make a 3-pointer	0-8, Ole Miss in Nashville, 02/20/22
Made 20+ free throws	25, Arkansas in Fayetteville, Ark., 01/16/23
Made less than five free throws	1, UT Martin in Martin, Tenn., 11/09/23
Made 5-10 free throws	5, Iowa State in Las Vegas, 11/24/23
REBOUNDS	
10-20 rebounds	20, vs. Georgia in Nashville, 02/05/23
50+ rebounds	53, Alabama State in Nashville, 12/28/21
20+ rebound margin	+21, vs. Western Kentucky in Nashville, 11/15/23
ODDONENT DESCRIPTO	
OPPONENT REBOUNDS	FO at New Market Sur Bull 1 I also as less ton
50+ rebounds	50, at NC State in Raleigh, NC, 11/29/23
STEALS	
STEALS 15-19 steals	15, vs. Alabama State in Nashville, 11/20/23
13-13 2(50)	13, vs. Alabania State III Nasiiville, 11/20/23

OPPONENT STEALS	
15-19 steals	16, Alabama in Tuscaloosa, Ala., 02/16/23
20+ steals	22, UCLA in Boston, Mass., 11/26/95
ACCICTC	
ASSISTS	15 North !- Loo Vone 11/05/22
15-19 assists	15, vs. Northern Iowa in Las Vegas, 11/25/23
20-25 assists	24, vs. Alabama State in Nashville, 11/20/23
OPPONENT ASSISTS	
15-19 assists	19, Iowa State in Las Vegas, 11/24/23
20-25 assists	22, UT Martin in Martin, Tenn., 11/09/23
TURNOVERS	
5-10 turnovers	10,vs. Northern Iowa in Las Vegas, 11/25/23
25-30 turnovers	27, vs. Auburn in Nashville, 01/30/22
More than 35 turnovers	37, UCLA in Boston, Mass., 11/26/95
OPPONENT TURNOVERS	
5-10 turnovers	8, Texas A&M in College Station, Texas, 02/10/22
25-30 turnovers	25, Alabama State in Nashville, 11/20/23
	.,
BLOCKED SHOTS	
5-9 blocked shots	7, at NC State in Raleigh, NC, 11/29/23
	1070
OPPONENT BLOCKED SI	
5-9 blocked shots	7, NC State in Raleigh, NC, 11/29/23
10+ blocked shots	14, South Carolina in Nashville, 01/19/23
MARGIN OF VICTORY	
1 point	vs. Lipscomb (72-71) in Nashville, 12/18/22
1 point 2 points	
2 points	vs. UT Martin (70-68) in Martin, Tenn., 11/09/23
2 points 20-30 points	vs. UT Martin (70-68) in Martin, Tenn., 11/09/23 22, vs. Kentucky (79-57) in Nashville, 02/19/23
2 points 20-30 points	vs. UT Martin (70-68) in Martin, Tenn., 11/09/23 22, vs. Kentucky (79-57) in Nashville, 02/19/23 26, vs. Murray State (71-45) in Nashville, Tenn., 03/17/22
2 points 20-30 points Back-to-back 20+ points	vs. UT Martin (70-68) in Martin, Tenn., 11/09/23 22, vs. Kentucky (79-57) in Nashville, 02/19/23 26, vs. Murray State (71-45) in Nashville, Tenn., 03/17/22 26, vs. Liberty (71-45) in Nashville, 03/21/22 30, vs. Alabama A&M (76-46) in Nashville, 12/21/22 46, vs. Alabama State in Nashville, 11/20/23
2 points 20-30 points Back-to-back 20+ points 30-39 points	vs. UT Martin (70-68) in Martin, Tenn., 11/09/23 22, vs. Kentucky (79-57) in Nashville, 02/19/23 26, vs. Murray State (71-45) in Nashville, Tenn., 03/17/22 26, vs. Liberty (71-45) in Nashville, 03/21/22 30, vs. Alabama A&M (76-46) in Nashville, 12/21/22
2 points 20-30 points Back-to-back 20+ points 30-39 points 40-49 points	vs. UT Martin (70-68) in Martin, Tenn., 11/09/23 22, vs. Kentucky (79-57) in Nashville, 02/19/23 26, vs. Murray State (71-45) in Nashville, Tenn., 03/17/22 26, vs. Liberty (71-45) in Nashville, 03/21/22 30, vs. Alabama A&M (76-46) in Nashville, 12/21/22 46, vs. Alabama State in Nashville, 11/20/23 52, vs. Alabama State (94-42) in Nashville, 12/28/21 vs. Lipscomb (72-71) in Nashville, 12/18/22
2 points 20-30 points Back-to-back 20+ points 30-39 points 40-49 points 50+ points	vs. UT Martin (70-68) in Martin, Tenn., 11/09/23 22, vs. Kentucky (79-57) in Nashville, 02/19/23 26, vs. Murray State (71-45) in Nashville, Tenn., 03/17/22 26, vs. Liberty (71-45) in Nashville, 03/21/22 30, vs. Alabama A&M (76-46) in Nashville, 12/21/22 46, vs. Alabama State in Nashville, 11/20/23 52, vs. Alabama State (94-42) in Nashville, 12/28/21
2 points 20-30 points Back-to-back 20+ points 30-39 points 40-49 points 50+ points Single-overtime win	vs. UT Martin (70-68) in Martin, Tenn., 11/09/23 22, vs. Kentucky (79-57) in Nashville, 02/19/23 26, vs. Murray State (71-45) in Nashville, Tenn., 03/17/22 26, vs. Liberty (71-45) in Nashville, 03/21/22 30, vs. Alabama A&M (76-46) in Nashville, 12/21/22 46, vs. Alabama State in Nashville, 11/20/23 52, vs. Alabama State (94-42) in Nashville, 12/28/21 vs. Lipscomb (72-71) in Nashville, 12/18/22
2 points 20-30 points Back-to-back 20+ points 30-39 points 40-49 points 50+ points Single-overtime win Double-overtime win Triple-overtime win	vs. UT Martin (70-68) in Martin, Tenn., 11/09/23 22, vs. Kentucky (79-57) in Nashville, 02/19/23 26, vs. Murray State (71-45) in Nashville, Tenn., 03/17/22 26, vs. Liberty (71-45) in Nashville, 03/21/22 30, vs. Alabama A&M (76-46) in Nashville, 12/21/22 46, vs. Alabama State in Nashville, 11/20/23 52, vs. Alabama State (94-42) in Nashville, 12/28/21 vs. Lipscomb (72-71) in Nashville, 12/18/22 at Florida (106-98) in Gainesville, Fla., 02/06/11 NEVER OCCURRED
2 points 20-30 points Back-to-back 20+ points 30-39 points 40-49 points 50+ points Single-overtime win Double-overtime win	vs. UT Martin (70-68) in Martin, Tenn., 11/09/23 22, vs. Kentucky (79-57) in Nashville, 02/19/23 26, vs. Murray State (71-45) in Nashville, Tenn., 03/17/22 26, vs. Liberty (71-45) in Nashville, 03/21/22 30, vs. Alabama A&M (76-46) in Nashville, 12/21/22 46, vs. Alabama State in Nashville, 11/20/23 52, vs. Alabama State (94-42) in Nashville, 12/28/21 vs. Lipscomb (72-71) in Nashville, 12/18/22 at Florida (106-98) in Gainesville, Fla., 02/06/11 NEVER OCCURRED
2 points 20-30 points Back-to-back 20+ points 30-39 points 40-49 points 50+ points Single-overtime win Double-overtime win Triple-overtime win OPPONENT MARGIN OF 1 point	vs. UT Martin (70-68) in Martin, Tenn., 11/09/23 22, vs. Kentucky (79-57) in Nashville, 02/19/23 26, vs. Murray State (71-45) in Nashville, Tenn., 03/17/22 26, vs. Liberty (71-45) in Nashville, 03/21/22 30, vs. Alabama A&M (76-46) in Nashville, 12/21/22 46, vs. Alabama State in Nashville, 11/20/23 52, vs. Alabama State (94-42) in Nashville, 12/28/21 vs. Lipscomb (72-71) in Nashville, 12/18/22 at Florida (106-98) in Gainesville, Fla., 02/06/11 NEVER OCCURRED
2 points 20-30 points Back-to-back 20+ points 30-39 points 40-49 points 50+ points Single-overtime win Double-overtime win Triple-overtime win OPPONENT MARGIN OF 1 points 2 points	vs. UT Martin (70-68) in Martin, Tenn., 11/09/23 22, vs. Kentucky (79-57) in Nashville, 02/19/23 26, vs. Murray State (71-45) in Nashville, Tenn., 03/17/22 26, vs. Liberty (71-45) in Nashville, 03/21/22 30, vs. Alabama A&M (76-46) in Nashville, 12/21/22 46, vs. Alabama State in Nashville, 11/20/23 52, vs. Alabama State (94-42) in Nashville, 12/28/21 vs. Lipscomb (72-71) in Nashville, 12/18/22 at Florida (106-98) in Gainesville, Fla., 02/06/11 NEVER OCCURRED VICTORY vs. Florida (53-52) in Greenville, S.C., 03/03/22 at Auburn (78-76) in Auburn, Ala., 02/26/23
2 points 20-30 points Back-to-back 20+ points 30-39 points 40-49 points 50+ points Single-overtime win Double-overtime win Triple-overtime win OPPONENT MARGIN OF 1 point	vs. UT Martin (70-68) in Martin, Tenn., 11/09/23 22, vs. Kentucky (79-57) in Nashville, 02/19/23 26, vs. Murray State (71-45) in Nashville, Tenn., 03/17/22 26, vs. Liberty (71-45) in Nashville, 03/21/22 30, vs. Alabama A&M (76-46) in Nashville, 12/21/22 46, vs. Alabama State in Nashville, 11/20/23 52, vs. Alabama State (94-42) in Nashville, 12/28/21 vs. Lipscomb (72-71) in Nashville, 12/18/22 at Florida (106-98) in Gainesville, Fla., 02/06/11 NEVER OCCURRED VICTORY vs. Florida (53-52) in Greenville, S.C., 03/03/22 at Auburn (78-76) in Auburn, Ala., 02/26/23 27, at Tennessee (86-59) in Knoxville, Tenn., 02/12/23
2 points 20-30 points Back-to-back 20+ points 30-39 points 40-49 points 50+ points Single-overtime win Double-overtime win Triple-overtime win OPPONENT MARGIN OF 1 points 2 points 20-30 points	vs. UT Martin (70-68) in Martin, Tenn., 11/09/23 22, vs. Kentucky (79-57) in Nashville, 02/19/23 26, vs. Murray State (71-45) in Nashville, Tenn., 03/17/22 26, vs. Liberty (71-45) in Nashville, 03/21/22 30, vs. Alabama A&M (76-46) in Nashville, 12/21/22 46, vs. Alabama State in Nashville, 11/20/23 52, vs. Alabama State (94-42) in Nashville, 12/28/21 vs. Lipscomb (72-71) in Nashville, 12/18/22 at Florida (106-98) in Gainesville, Fla., 02/06/11 NEVER OCCURRED VICTORY vs. Florida (53-52) in Greenville, S.C., 03/03/22 at Auburn (78-76) in Auburn, Ala., 02/26/23 27, at Tennessee (86-59) in Knoxville, Tenn., 02/12/23 25, at LSU (88-63) in Baton Rouge, La., 01/01/23
2 points 20-30 points Back-to-back 20+ points 30-39 points 40-49 points 50+ points Single-overtime win Double-overtime win Triple-overtime win OPPONENT MARGIN OF 1 points 2 points 20-30 points	vs. UT Martin (70-68) in Martin, Tenn., 11/09/23 22, vs. Kentucky (79-57) in Nashville, 02/19/23 26, vs. Murray State (71-45) in Nashville, Tenn., 03/17/22 26, vs. Liberty (71-45) in Nashville, 03/21/22 30, vs. Alabama A&M (76-46) in Nashville, 12/21/22 46, vs. Alabama State in Nashville, 11/20/23 52, vs. Alabama State (94-42) in Nashville, 12/28/21 vs. Lipscomb (72-71) in Nashville, 12/18/22 at Florida (106-98) in Gainesville, Fla., 02/06/11 NEVER OCCURRED VICTORY vs. Florida (53-52) in Greenville, S.C., 03/03/22 at Auburn (78-76) in Auburn, Ala., 02/26/23 27, at Tennessee (86-59) in Knoxville, Tenn., 02/12/23
2 points 20-30 points Back-to-back 20+ points 30-39 points 40-49 points 50+ points Single-overtime win Double-overtime win Triple-overtime win OPPONENT MARGIN OF 1 point 2 points 20-30 points Back-to-back 20+ points	vs. UT Martin (70-68) in Martin, Tenn., 11/09/23 22, vs. Kentucky (79-57) in Nashville, 02/19/23 26, vs. Murray State (71-45) in Nashville, Tenn., 03/17/22 26, vs. Liberty (71-45) in Nashville, 03/21/22 30, vs. Alabama A&M (76-46) in Nashville, 12/21/22 46, vs. Alabama State in Nashville, 11/20/23 52, vs. Alabama State (94-42) in Nashville, 12/28/21 vs. Lipscomb (72-71) in Nashville, 12/18/22 at Florida (106-98) in Gainesville, Fla., 02/06/11 NEVER OCCURRED VICTORY vs. Florida (53-52) in Greenville, S.C., 03/03/22 at Auburn (78-76) in Auburn, Ala., 02/26/23 27, at Tennessee (86-59) in Knoxville, Tenn., 02/12/23 25, at LSU (88-63) in Baton Rouge, La., 01/01/23 21, at Ole Miss (74-53) in Oxford, Miss., 01/05/23
2 points 20-30 points Back-to-back 20+ points 30-39 points 40-49 points 50+ points Single-overtime win Double-overtime win Triple-overtime win OPPONENT MARGIN OF 1 points 2 points 20-30 points Back-to-back 20+ points 30-39 points	vs. UT Martin (70-68) in Martin, Tenn., 11/09/23 22, vs. Kentucky (79-57) in Nashville, 02/19/23 26, vs. Murray State (71-45) in Nashville, Tenn., 03/17/22 26, vs. Liberty (71-45) in Nashville, 12/21/22 30, vs. Alabama A&M (76-46) in Nashville, 12/21/22 46, vs. Alabama State in Nashville, 11/20/23 52, vs. Alabama State (94-42) in Nashville, 12/28/21 vs. Lipscomb (72-71) in Nashville, 12/28/21 vs. Lipscomb (72-71) in Nashville, 12/28/22 at Florida (106-98) in Gainesville, Fla., 02/06/11 NEVER OCCURRED VICTORY vs. Florida (53-52) in Greenville, S.C., 03/03/22 at Auburn (78-76) in Auburn, Ala., 02/26/23 27, at Tennessee (86-59) in Knoxville, Tenn., 02/12/23 25, at LSU (88-63) in Baton Rouge, La., 01/01/23 21, at Ole Miss (74-53) in Oxford, Miss., 01/05/23 37, Alabama (98-61) in Tuscaloosa, Ala., 01/26/20 48, South Carolina (96-48) in Nashville, Tenn., 01/19/23 55, at South Carolina in Columbia, S.C., 01/24/22
2 points 20-30 points Back-to-back 20+ points 30-39 points 40-49 points 50+ points Single-overtime win Double-overtime win Triple-overtime win OPPONENT MARGIN OF 1 points 2 points 20-30 points Back-to-back 20+ points 30-39 points 40-49 points	vs. UT Martin (70-68) in Martin, Tenn., 11/09/23 22, vs. Kentucky (79-57) in Nashville, 02/19/23 26, vs. Murray State (71-45) in Nashville, Tenn., 03/17/22 26, vs. Liberty (71-45) in Nashville, 12/21/22 30, vs. Alabama A&M (76-46) in Nashville, 12/21/22 46, vs. Alabama State in Nashville, 11/20/23 52, vs. Alabama State (94-42) in Nashville, 12/28/21 vs. Lipscomb (72-71) in Nashville, 12/18/22 at Florida (106-98) in Gainesville, Fla., 02/06/11 NEVER OCCURRED VICTORY vs. Florida (53-52) in Greenville, S.C., 03/03/22 at Auburn (78-76) in Auburn, Ala., 02/26/23 27, at Tennessee (86-59) in Knoxville, Tenn., 02/12/23 25, at LSU (88-63) in Baton Rouge, La., 01/01/23 21, at Ole Miss (74-53) in Oxford, Miss., 01/05/23 37, Alabama (98-61) in Tuscaloosa, Ala., 01/26/20 48, South Carolina (96-48) in Nashville, Tenn., 01/19/23 55, at South Carolina in Columbia, S.C., 01/24/22 Alabama (77-71) in Nashville, 02/06/22
2 points 20-30 points Back-to-back 20+ points 30-39 points 40-49 points 50+ points Single-overtime win Double-overtime win Triple-overtime win OPPONENT MARGIN OF 1 point 2 points 20-30 points Back-to-back 20+ points 30-39 points 40-49 points 50+ points	vs. UT Martin (70-68) in Martin, Tenn., 11/09/23 22, vs. Kentucky (79-57) in Nashville, 02/19/23 26, vs. Murray State (71-45) in Nashville, Tenn., 03/17/22 26, vs. Liberty (71-45) in Nashville, 12/21/22 30, vs. Alabama A&M (76-46) in Nashville, 12/21/22 46, vs. Alabama State in Nashville, 11/20/23 52, vs. Alabama State (94-42) in Nashville, 12/28/21 vs. Lipscomb (72-71) in Nashville, 12/28/21 vs. Lipscomb (72-71) in Nashville, 12/28/22 at Florida (106-98) in Gainesville, Fla., 02/06/11 NEVER OCCURRED VICTORY vs. Florida (53-52) in Greenville, S.C., 03/03/22 at Auburn (78-76) in Auburn, Ala., 02/26/23 27, at Tennessee (86-59) in Knoxville, Tenn., 02/12/23 25, at LSU (88-63) in Baton Rouge, La., 01/01/23 21, at Ole Miss (74-53) in Oxford, Miss., 01/05/23 37, Alabama (98-61) in Tuscaloosa, Ala., 01/26/20 48, South Carolina (96-48) in Nashville, Tenn., 01/19/23 55, at South Carolina in Columbia, S.C., 01/24/22

MAKING FEWER THAN FIVE 3-PT FG

1-0



LAST TIME...

A DORE SCORED 30-OR-MORE POINTS Jan. 29, 2023 - Ciaja Harbison - 41 pts vs. Texas A&M

AN OPP. SCORED 30-OR-MORE POINTS Feb. 9, 2023 - Makayla Daniels, Arkansas - 31 pts

A DORE COLLECTED 15-OR-MORE REBOUNDS Nov. 12, 2023 - Sacha Washington - 17 Reb vs. Fairfield

AN OPP. COLLECTED 15-OR-MORE REBOUNDS Feb. 23, 2023 - Angel Reese, LSU - 18 Reb

A DORE COLLECTED 10-OR-MORE ASSISTS March 2, 2022 - Jordyn Cambridge - 10 Ast vs. Texas A&M

AN OPP. COLLECTED 10-OR-MORE ASSISTS Jan. 1, 2023 - Alexis Morris, at LSU - 12 Ast

A DORE HAD FIVE-OR-MORE STEALS

Nov. 29, 2023 - Jordyn Cambridge - 5 Stl at NC State

AN OPP. HAD FIVE-OR-MORE STEALS Nov. 20, 2023 - Kristian Jackson, Alabama St. - 5 Stl

A DORE HAD FIVE-OR-MORE BLOCKS

Nov. 29, 2023 - Sacha Washington - 5 BLK at NC State

AN OPP. HAD FIVE-OR-MORE BLOCKS

A DORE MADE 10-OR-MORE FIELD GOALS Nov. 25, 2023 - Jordyn Cambridge - 11 FGM vs. UNI

AN OPP. MADE 10-OR-MORE FIELD GOALS Feb. 9, 2023 - Makayla Daniels, Arkansas - 11 FGM

A DORE ATTEMPTED 20-OR-MORE FIELD GOALS

Jan. 19, 2023 - Marnelle Garraud - 21 FGA vs. South Carolina An Opp. Attempted 20-Or-More Field Goals

Feb. 9, 2023 - Makayla Daniels, Arkansas - 23 FGA

A DORE MADE 10-OR-MORE FREE THROWS Nov. 12, 2023 - Sacha Washington - 10 FTM vs. Fairfield

AN OPP. MADE 10-OR-MORE FREE THROWS Feb. 5, 2023 - Diamond Battles, Georgia - 10 FTM

A DORE MADE FIVE-OR-MORE 3-PT FG

Nov. 25, 2023 - Jordyn Cambridge - 5 3PT FGM vs. UNI

AN OPP. MADE FIVE-OR-MORE 3-PT FG

March 1, 2023 - Sydney Bowles, Texas A&M - 6 3-Pt FG

VANDY HAD 5-OR-MORE PLAYERS IN DOUBLE FIGURES Nov. 6, 2023 - 5 Players, vs. Kennesaw State

AN OPP. HAD 5-OR-MORE PLAYERS IN DOUBLE FIGURES Nov. 6, 2023 - 5 Players, vs. Kennesaw St. in Nashville

VANDY HAD 2 PLAYERS POST A DOUBLE-DOUBLE

Nov. 9, 2023 - at UT Martin Jordyn Cambridge (16 pts, 12 reb)

Sacha Washington (18 pts, 10 reb)

VANDY HAD 3-OR-MORE PLAYERS POST A DOUBLE-DOUBLE

Nov. 15, 2023 - vs. Western Kentucky Sacha Washington (18 pts, 10 reb) Jordyn Oliver (15 pts, 10 reb)

Jordyn Cambridge (11 pts, 13 reb)

AN OPP. HAD 2-OR-MORE PLAYERS POST A DOUBLE-DOUBLE

Jan. 19, 2023 - South Carolina Aliyah Boston (16 pts, 10 reb) & Kamilla Cardoso (10 pts, 15 reb)

VANDY HAD A TRIPLE-DOUBLE

March 2, 2023 - Jordyn Cambridge 15 reb, 13 pts, 10 ast. - vs. Texas A&M

AN OPP. HAD A TRIPLE-DOUBLE

RECORD WHEN

NEUTRAL GAMES IN OVERTIME IN DOUBLE OVERTIME AFTER A WIN AFTER A WIN AFTER A LOSS LEADING AT HALFTIME TRAILING AT HALFTIME TIED AT HALFTIME LEADING AFTER 1ST QUARTER TRAILING AFTER 1ST QUARTER TRAILING AFTER 1ST QUARTER TRAILING AFTER 1ST QUARTER OUTSCORING OPP. IN 2ND HALF OUTSCORING OPP. IN 2ND HALF SCORING SAME PTS IN 2ND HALF LEADING WITH 5 MIN. REMAINING TRAILING WITH 5 MIN. REMAINING TRAILING WITH 5 MIN. REMAINING SCORING FEWER THAN 50 POINTS SCORING 60-69 POINTS SCORING 80-89 POINTS SCORING 90-99 POINTS ALLOWING 39-OR-FEWER POINTS ALLOWING 40-49 POINTS ALLOWING 50-59 POINTS ALLOWING 50-69 POINTS ALLOWING 70-79 POINTS ALLOWING 70-79 POINTS	-1 -0 -0 -0 -1 -0 -1 -0 -1 -0 -1 -0 -0 -1 -0 -0 -1 -0 -0 -1 -0 -0 -1 -0 -0 -1 -0 -0 -0 -0 -0 -0 -0 -0 -0 -0
NEUTRAL GAMES IN OVERTIME IN DOUBLE OVERTIME AFTER A WIN AFTER A WIN AFTER A LOSS LEADING AT HALFTIME TRAILING AT HALFTIME TIED AT HALFTIME LEADING AFTER 1ST QUARTER TRAILING AFTER 1ST QUARTER TRAILING AFTER 1ST QUARTER TRAILING AFTER 1ST QUARTER OUTSCORING OPP. IN 2ND HALF OUTSCORED BY OPP. IN 2ND HALF SCORING SAME PTS IN 2ND HALF LEADING WITH 5 MIN. REMAINING TRAILING WITH 5 MIN. REMAINING TRAILING WITH 5 MIN. REMAINING SCORING FEWER THAN 50 POINTS SCORING 60-69 POINTS SCORING 70-79 POINTS ALLOWING 39-OR-FEWER POINTS ALLOWING 40-49 POINTS ALLOWING 50-59 POINTS ALLOWING 50-59 POINTS ALLOWING 50-69 POINTS ALLOWING 50-69 POINTS ALLOWING 50-59 POINTS ALLOWING 50-69 POINTS ALLOWING 50-69 POINTS ALLOWING 50-79 POINTS	-0 -0 -1 -0 -0 -1 -0 -0 -1 -0 -0 -1 -0 -0 -1 -0 -0 -0 -0 -0 -1 -0 -0 -0 -0 -0 -0 -0 -0 -0 -0 -0 -0 -0
IN OVERTIME IN DOUBLE OVERTIME AFTER A WIN AFTER A WIN AFTER A LOSS LEADING AT HALFTIME TRAILING AT HALFTIME TIED AT HALFTIME LEADING AFTER 1ST QUARTER TRAILING AFTER 1ST QUARTER TRAILING AFTER 1ST QUARTER TRAILING AFTER 1ST QUARTER OUTSCORING OPP. IN 2ND HALF OUTSCORING OPP. IN 2ND HALF SCORING SAME PTS IN 2ND HALF LEADING WITH 5 MIN. REMAINING TRAILING WITH 5 MIN. REMAINING TRAILING WITH 5 MIN. REMAINING SCORING FEWER THAN 50 POINTS SCORING 60-69 POINTS SCORING 70-79 POINTS SCORING 90-99 POINTS ALLOWING 39-OR-FEWER POINTS ALLOWING 40-49 POINTS ALLOWING 50-59 POINTS ALLOWING 70-79 POINTS ALLOWING 50-59 POINTS	-0 -0 -1 -0 -0 -1 -0 -1 -0 -0 -1 -0 -0 -1 -0 -0 -0 -0 -0 -0 -0 -0 -0 -0
IN DOUBLE OVERTIME AFTER A WIN AFTER A LOSS LEADING AT HALFTIME TRAILING AT HALFTIME TIED AT HALFTIME LEADING AFTER 1ST QUARTER TRAILING AFTER 1ST QUARTER TRAILING AFTER 1ST QUARTER TRAILING AFTER 1ST QUARTER OUTSCORING OPP. IN 2ND HALF OUTSCORED BY OPP. IN 2ND HALF SCORING SAME PTS IN 2ND HALF LEADING WITH 5 MIN. REMAINING TRAILING WITH 5 MIN. REMAINING TRAILING WITH 5 MIN. REMAINING SCORING FEWER THAN 50 POINTS SCORING 60-69 POINTS SCORING 70-79 POINTS SCORING 90-99 POINTS ALLOWING 39-OR-FEWER POINTS ALLOWING 40-49 POINTS ALLOWING 60-69 POINTS ALLOWING 70-79 POINTS ALLOWING 60-69 POINTS ALLOWING 60-69 POINTS ALLOWING 70-79 POINTS ALLOWING 70-79 POINTS ALLOWING 60-69 POINTS ALLOWING 70-79 POINTS ALLOWING 80-89 POINTS ALLOWING 70-79 POINTS ALLOWING 70-79 POINTS ALLOWING 80-89 POINTS ALLOWING 80-89 POINTS	-0 -1 -0 -0 -1 -0 -1 -0 -1 -0 -0 -1 -0 -0 -1 -0 -0 -0 -0 -0 -0 -0 -0 -0 -0 -0 -0 -0
AFTER A WIN AFTER A LOSS LEADING AT HALFTIME TRAILING AT HALFTIME TIED AT HALFTIME LEADING AFTER 1ST QUARTER TRAILING AFTER 1ST QUARTER TRAILING AFTER 1ST QUARTER TIED SCORE AFTER 1ST QUARTER OUTSCORING OPP. IN 2ND HALF OUTSCORED BY OPP. IN 2ND HALF SCORING SAME PTS IN 2ND HALF LEADING WITH 5 MIN. REMAINING TRAILING WITH 5 MIN. REMAINING TRAILING WITH 5 MIN. REMAINING SCORING FEWER THAN 50 POINTS SCORING 60-69 POINTS SCORING 70-79 POINTS SCORING 90-99 POINTS ALLOWING 40-49 POINTS ALLOWING 50-59 POINTS ALLOWING 50-59 POINTS ALLOWING 60-69 POINTS ALLOWING 60-69 POINTS ALLOWING 70-79 POINTS ALLOWING 70-79 POINTS ALLOWING 70-79 POINTS ALLOWING 50-59 POINTS ALLOWING 50-59 POINTS ALLOWING 50-59 POINTS ALLOWING 70-79 POINTS ALLOWING 50-59 POINTS ALLOWING 50-69 POINTS ALLOWING 50-69 POINTS ALLOWING 50-69 POINTS ALLOWING 50-59 POINTS ALLOWING 50-69 POINTS	-1 -0 -0 -1 -0 -1 -0 -1 -0 -0 -1 -0 -0 -0 -0 -0 -0 -0 -0 -0 -0
AFTER A LOSS LEADING AT HALFTIME TRAILING AT HALFTIME TIED AT HALFTIME LEADING AFTER 1ST QUARTER TRAILING AFTER 1ST QUARTER TRAILING AFTER 1ST QUARTER TRAILING AFTER 1ST QUARTER TIED SCORE AFTER 1ST QUARTER OUTSCORING OPP. IN 2ND HALF OUTSCORED BY OPP. IN 2ND HALF SCORING SAME PTS IN 2ND HALF LEADING WITH 5 MIN. REMAINING TRAILING WITH 5 MIN. REMAINING TRAILING WITH 5 MIN. REMAINING SCORING FEWER THAN 50 POINTS SCORING 60-69 POINTS SCORING 70-79 POINTS SCORING 90-99 POINTS ALLOWING 40-49 POINTS ALLOWING 50-59 POINTS ALLOWING 60-69 POINTS ALLOWING 60-69 POINTS ALLOWING 50-59 POINTS ALLOWING 60-69 POINTS ALLOWING 70-79 POINTS ALLOWING 70-79 POINTS ALLOWING 70-79 POINTS ALLOWING 80-89 POINTS ALLOWING 80-89 POINTS ALLOWING 80-89 POINTS ALLOWING 80-89 POINTS	-0 -0 -1 -0 -0 -1 -0 -0 -0 -1 -0 -0 -1 -0 -0 -0 -1
AFTER A LOSS LEADING AT HALFTIME TRAILING AT HALFTIME TIED AT HALFTIME LEADING AFTER 1ST QUARTER TRAILING AFTER 1ST QUARTER TRAILING AFTER 1ST QUARTER TRAILING AFTER 1ST QUARTER TIED SCORE AFTER 1ST QUARTER OUTSCORING OPP. IN 2ND HALF OUTSCORED BY OPP. IN 2ND HALF SCORING SAME PTS IN 2ND HALF LEADING WITH 5 MIN. REMAINING TRAILING WITH 5 MIN. REMAINING TRAILING WITH 5 MIN. REMAINING SCORING FEWER THAN 50 POINTS SCORING 60-69 POINTS SCORING 70-79 POINTS SCORING 90-99 POINTS ALLOWING 40-49 POINTS ALLOWING 50-59 POINTS ALLOWING 60-69 POINTS ALLOWING 60-69 POINTS ALLOWING 50-59 POINTS ALLOWING 60-69 POINTS ALLOWING 70-79 POINTS ALLOWING 70-79 POINTS ALLOWING 70-79 POINTS ALLOWING 80-89 POINTS ALLOWING 80-89 POINTS ALLOWING 80-89 POINTS ALLOWING 80-89 POINTS	-0 -0 -1 -0 -0 -1 -0 -0 -0 -1 -0 -0 -1 -0 -0 -0 -1
LEADING AT HALFTIME TRAILING AT HALFTIME TIED AT HALFTIME LEADING AFTER 1ST QUARTER TRAILING AFTER 1ST QUARTER TRAILING AFTER 1ST QUARTER TRAILING AFTER 1ST QUARTER OUTSCORE AFTER 1ST QUARTER OUTSCORED BY OPP. IN 2ND HALF SCORING SAME PTS IN 2ND HALF LEADING WITH 5 MIN. REMAINING TRAILING WITH 5 MIN. REMAINING TED WITH 5 MIN. REMAINING SCORING FEWER THAN 50 POINTS SCORING 60-69 POINTS SCORING 80-89 POINTS ALLOWING 39-OR-FEWER POINTS ALLOWING 50-59 POINTS ALLOWING 50-69 POINTS ALLOWING 50-79 POINTS	-0 -1 -0 -1 -0 -1 -0 -0 -1 -0 -0 -1 -0 -0 -1 -0 -0 -1
TRAILING AT HALFTIME TIED AT HALFTIME LEADING AFTER 1ST QUARTER TRAILING AFTER 1ST QUARTER TRAILING AFTER 1ST QUARTER TIED SCORE AFTER 1ST QUARTER OUTSCORING OPP. IN 2ND HALF OUTSCORED BY OPP. IN 2ND HALF SCORING SAME PTS IN 2ND HALF LEADING WITH 5 MIN. REMAINING TRAILING WITH 5 MIN. REMAINING TIED WITH 5 MIN. REMAINING SCORING FEWER THAN 50 POINTS SCORING 60-69 POINTS SCORING 70-79 POINTS SCORING 90-99 POINTS ALLOWING 39-OR-FEWER POINTS ALLOWING 40-49 POINTS ALLOWING 60-69 POINTS ALLOWING 50-59 POINTS ALLOWING 60-69 POINTS ALLOWING 60-69 POINTS ALLOWING 70-79 POINTS ALLOWING 60-69 POINTS ALLOWING 60-69 POINTS ALLOWING 60-69 POINTS ALLOWING 70-79 POINTS ALLOWING 60-69 POINTS ALLOWING 70-79 POINTS ALLOWING 80-89 POINTS	-1 -0 -0 -1 -0 -0 -0 -0 -0 -0 -0 -0 -0 -0
TIED AT HALFTIME LEADING AFTER 1ST QUARTER TRAILING AFTER 1ST QUARTER TIED SCORE AFTER 1ST QUARTER OUTSCORING OPP. IN 2ND HALF OUTSCORED BY OPP. IN 2ND HALF SCORING SAME PTS IN 2ND HALF LEADING WITH 5 MIN. REMAINING TRAILING WITH 5 MIN. REMAINING TED WITH 5 MIN. REMAINING SCORING FEWER THAN 50 POINTS SCORING 60-69 POINTS SCORING 70-79 POINTS SCORING 90-99 POINTS ALLOWING 40-49 POINTS ALLOWING 50-59 POINTS ALLOWING 50-69 POINTS ALLOWING 60-69 POINTS ALLOWING 50-59 POINTS ALLOWING 50-59 POINTS ALLOWING 50-69 POINTS ALLOWING 60-69 POINTS ALLOWING 70-79 POINTS ALLOWING 70-79 POINTS ALLOWING 70-79 POINTS ALLOWING 60-69 POINTS ALLOWING 50-59 POINTS ALLOWING 70-79 POINTS ALLOWING 50-59 POINTS ALLOWING 70-79 POINTS ALLOWING 80-89 POINTS ALLOWING 80-89 POINTS ALLOWING 80-89 POINTS	-0 -0 -1 -0 -1 -0 -0 -1 -0 -0 -1 -0 -0 -0 -1 -0
LEADING AFTER 1ST QUARTER TRAILING AFTER 1ST QUARTER TIED SCORE AFTER 1ST QUARTER OUTSCORING OPP. IN 2ND HALF OUTSCORED BY OPP. IN 2ND HALF SCORING SAME PTS IN 2ND HALF LEADING WITH 5 MIN. REMAINING TRAILING WITH 5 MIN. REMAINING TRAILING WITH 5 MIN. REMAINING SCORING FEWER THAN 50 POINTS SCORING 50-59 POINTS SCORING 60-69 POINTS SCORING 70-79 POINTS SCORING 90-99 POINTS ALLOWING 40-49 POINTS ALLOWING 50-59 POINTS ALLOWING 50-59 POINTS ALLOWING 60-69 POINTS ALLOWING 50-59 POINTS ALLOWING 50-69 POINTS	-0 -1 -0 -1 -0 -0 -0 -1 -0 -0 -1 -0 -0
TRAILING AFTER 1ST QUARTER TIED SCORE AFTER 1ST QUARTER OUTSCORING OPP. IN 2ND HALF OUTSCORED BY OPP. IN 2ND HALF SCORING SAME PTS IN 2ND HALF LEADING WITH 5 MIN. REMAINING TRAILING WITH 5 MIN. REMAINING TIED WITH 5 MIN. REMAINING SCORING FEWER THAN 50 POINTS SCORING 60-69 POINTS SCORING 70-79 POINTS SCORING 90-99 POINTS SCORING 90-99 POINTS ALLOWING 40-49 POINTS ALLOWING 50-59 POINTS ALLOWING 60-69 POINTS ALLOWING 70-79 POINTS ALLOWING 60-69 POINTS ALLOWING 70-79 POINTS ALLOWING 80-89 POINTS	-1 -0 -1 -0 -0 -0 -1 -0 -0 -1 -0 -0
TIED SCORE AFTER 1ST QUARTER OUTSCORING OPP. IN 2ND HALF OUTSCORED BY OPP. IN 2ND HALF SCORING SAME PTS IN 2ND HALF LEADING WITH 5 MIN. REMAINING TRAILING WITH 5 MIN. REMAINING TIED WITH 5 MIN. REMAINING SCORING FEWER THAN 50 POINTS SCORING 50-59 POINTS SCORING 60-69 POINTS SCORING 70-79 POINTS SCORING 90-99 POINTS SCORING 90-99 POINTS ALLOWING 40-49 POINTS ALLOWING 50-59 POINTS ALLOWING 60-69 POINTS ALLOWING 60-69 POINTS ALLOWING 60-69 POINTS ALLOWING 70-79 POINTS ALLOWING 70-79 POINTS ALLOWING 60-69 POINTS ALLOWING 70-79 POINTS ALLOWING 70-79 POINTS ALLOWING 70-79 POINTS ALLOWING 80-89 POINTS ALLOWING 80-89 POINTS OUTS	-0 -1 -0 -0 -1 -0 -0 -1 -0 -0 -1 -0
OUTSCORING OPP. IN 2ND HALF OUTSCORED BY OPP. IN 2ND HALF SCORING SAME PTS IN 2ND HALF LEADING WITH 5 MIN. REMAINING TRAILING WITH 5 MIN. REMAINING TIED WITH 5 MIN. REMAINING SCORING FEWER THAN 50 POINTS SCORING 50-59 POINTS SCORING 60-69 POINTS SCORING 70-79 POINTS SCORING 90-99 POINTS SCORING 90-99 POINTS SCORING 100+ POINTS ALLOWING 40-49 POINTS ALLOWING 50-59 POINTS ALLOWING 50-59 POINTS ALLOWING 60-69 POINTS ALLOWING 70-79 POINTS ALLOWING 50-59 POINTS ALLOWING 70-79 POINTS ALLOWING 70-79 POINTS ALLOWING 70-79 POINTS ALLOWING 80-89 POINTS OUTS	-1 -0 -0 -0 -1 -0 -0 -0 -1 -0 -0
OUTSCORED BY OPP. IN 2ND HALF SCORING SAME PTS IN 2ND HALF LEADING WITH 5 MIN. REMAINING TRAILING WITH 5 MIN. REMAINING TIED WITH 5 MIN. REMAINING SCORING FEWER THAN 50 POINTS SCORING 50-59 POINTS SCORING 60-69 POINTS SCORING 70-79 POINTS SCORING 90-99 POINTS SCORING 90-99 POINTS SCORING 100+ POINTS ALLOWING 39-OR-FEWER POINTS ALLOWING 50-59 POINTS ALLOWING 60-69 POINTS ALLOWING 50-59 POINTS ALLOWING 60-69 POINTS ALLOWING 70-79 POINTS ALLOWING 70-79 POINTS ALLOWING 70-79 POINTS ALLOWING 80-89 POINTS OUTS	-0 -0 -1 -0 -0 -0 -1 -0 -0 -0
SCORING SAME PTS IN 2ND HALF LEADING WITH 5 MIN. REMAINING TRAILING WITH 5 MIN. REMAINING TIED WITH 5 MIN. REMAINING SCORING FEWER THAN 50 POINTS SCORING 50-59 POINTS SCORING 60-69 POINTS SCORING 70-79 POINTS SCORING 80-89 POINTS SCORING 90-99 POINTS ALLOWING 39-OR-FEWER POINTS ALLOWING 40-49 POINTS ALLOWING 50-59 POINTS ALLOWING 50-59 POINTS ALLOWING 60-69 POINTS ALLOWING 70-79 POINTS ALLOWING 70-79 POINTS ALLOWING 80-89 POINTS	-0 -0 -1 -0 -0 -0 -1 -0 -0
LEADING WITH 5 MIN. REMAINING TRAILING WITH 5 MIN. REMAINING TIED WITH 5 MIN. REMAINING SCORING FEWER THAN 50 POINTS SCORING 50-59 POINTS SCORING 60-69 POINTS SCORING 70-79 POINTS SCORING 80-89 POINTS SCORING 90-99 POINTS SCORING 100+ POINTS ALLOWING 39-OR-FEWER POINTS ALLOWING 40-49 POINTS ALLOWING 50-59 POINTS ALLOWING 60-69 POINTS ALLOWING 70-79 POINTS ALLOWING 70-79 POINTS ALLOWING 70-79 POINTS ALLOWING 80-89 POINTS ORTHONION OF THE POINTS ORTHONION ORTH	-0 -1 -0 -0 -0 -1 -0 -0
TRAILING WITH 5 MIN. REMAINING TIED WITH 5 MIN. REMAINING SCORING FEWER THAN 50 POINTS SCORING 50-59 POINTS SCORING 60-69 POINTS SCORING 70-79 POINTS SCORING 80-89 POINTS SCORING 90-99 POINTS SCORING 100+ POINTS ALLOWING 39-OR-FEWER POINTS ALLOWING 40-49 POINTS ALLOWING 50-59 POINTS ALLOWING 60-69 POINTS ALLOWING 70-79 POINTS ALLOWING 70-79 POINTS ALLOWING 70-79 POINTS ALLOWING 80-89 POINTS ALLOWING 80-89 POINTS ORDON	-1 -0 -0 -0 -1 -0 -0
TIED WITH 5 MIN. REMAINING SCORING FEWER THAN 50 POINTS SCORING 50-59 POINTS SCORING 60-69 POINTS SCORING 70-79 POINTS SCORING 90-99 POINTS SCORING 90-99 POINTS SCORING 100+ POINTS ALLOWING 39-OR-FEWER POINTS ALLOWING 40-49 POINTS ALLOWING 50-59 POINTS ALLOWING 60-69 POINTS ALLOWING 70-79 POINTS ALLOWING 70-79 POINTS ALLOWING 80-89 POINTS ALLOWING 80-89 POINTS ALLOWING 80-89 POINTS OF THE POINT SIZE OF THE	-0 -0 -0 -1 -0 -0
SCORING FEWER THAN 50 POINTS 0.9 SCORING 50-59 POINTS 0.9 SCORING 60-69 POINTS 2.9 SCORING 70-79 POINTS 1.9 SCORING 80-89 POINTS 1.9 SCORING 90-99 POINTS 0.9 ALLOWING 39-OR-FEWER POINTS 0.9 ALLOWING 40-49 POINTS 1.9 ALLOWING 50-59 POINTS 2.9 ALLOWING 60-69 POINTS 2.9 ALLOWING 70-79 POINTS 2.9 ALLOWING 80-89 POINTS 0.9	-0 -0 -1 -0 -0
SCORING 50-59 POINTS 0.00 SCORING 60-69 POINTS 2.00 SCORING 70-79 POINTS 3.00 SCORING 80-89 POINTS 1.00 SCORING 90-99 POINTS 0.00 ALLOWING 39-OR-FEWER POINTS 0.00 ALLOWING 40-49 POINTS 1.00 ALLOWING 50-59 POINTS 2.00 ALLOWING 60-69 POINTS 2.00 ALLOWING 70-79 POINTS 2.00 ALLOWING 80-89 POINTS 0.00	-0 -1 -0 -0
SCORING 60-69 POINTS 2.5 SCORING 70-79 POINTS 3.5 SCORING 80-89 POINTS 1.5 SCORING 90-99 POINTS 1.5 SCORING 100+ POINTS 0.5 ALLOWING 39-OR-FEWER POINTS 1.5 ALLOWING 40-49 POINTS 1.5 ALLOWING 50-59 POINTS 2.5 ALLOWING 60-69 POINTS 2.5 ALLOWING 70-79 POINTS 2.5 ALLOWING 80-89 POINTS 0.5	-1 -0 -0
SCORING 70-79 POINTS 3- SCORING 80-89 POINTS 1- SCORING 90-99 POINTS 1- SCORING 100+ POINTS 0- ALLOWING 39-OR-FEWER POINTS 1- ALLOWING 40-49 POINTS 1- ALLOWING 50-59 POINTS 2- ALLOWING 60-69 POINTS 2- ALLOWING 70-79 POINTS 2- ALLOWING 80-89 POINTS 0-	-0 -0 -0
SCORING 80-89 POINTS 1. SCORING 90-99 POINTS 1. SCORING 100+ POINTS 0. ALLOWING 39-OR-FEWER POINTS 1. ALLOWING 40-49 POINTS 1. ALLOWING 50-59 POINTS 2. ALLOWING 60-69 POINTS 2. ALLOWING 70-79 POINTS 2. ALLOWING 80-89 POINTS 0.	-0 -0
SCORING 90-99 POINTS 1- SCORING 100+ POINTS 0- ALLOWING 39-OR-FEWER POINTS 0- ALLOWING 40-49 POINTS 1- ALLOWING 50-59 POINTS 2- ALLOWING 60-69 POINTS 2- ALLOWING 70-79 POINTS 2- ALLOWING 80-89 POINTS 0-	-0
SCORING 100+ POINTS 0- ALLOWING 39-OR-FEWER POINTS 0- ALLOWING 40-49 POINTS 1- ALLOWING 50-59 POINTS 2- ALLOWING 60-69 POINTS 2- ALLOWING 70-79 POINTS 2- ALLOWING 80-89 POINTS 0-	
ALLOWING 39-OR-FEWER POINTS ALLOWING 40-49 POINTS ALLOWING 50-59 POINTS ALLOWING 60-69 POINTS ALLOWING 70-79 POINTS ALLOWING 80-89 POINTS OF THE POINT	_()
ALLOWING 40-49 POINTS ALLOWING 50-59 POINTS ALLOWING 60-69 POINTS ALLOWING 70-79 POINTS ALLOWING 80-89 POINTS 0-20	
ALLOWING 50-59 POINTS 2- ALLOWING 60-69 POINTS 2- ALLOWING 70-79 POINTS 2- ALLOWING 80-89 POINTS 0-	
ALLOWING 60-69 POINTS 2- ALLOWING 70-79 POINTS 2- ALLOWING 80-89 POINTS 0-	-0
ALLOWING 70-79 POINTS 2- ALLOWING 80-89 POINTS 0-	-0
ALLOWING 80-89 POINTS 0-	-0
	-1
ALLOWING 90-OR-MORE POINTS 0-	-0
	<u>-0</u>
GAME DECIDED BY 1-POINT 0-	-0
	-0
GAME DECIDED BY 4-5 POINTS 1-	-0
GAME DECIDED BY 6-9 POINTS 0-	-1
	-0
GAME DECIDED BY 20+ POINTS 2-	<u>-0</u>
HIGHER FIELD GOAL PERCENTAGE 3-	-0
LOWER FIELD GOAL PERCENTAGE 4-	1
SAME FIELD GOAL PERCENTAGE 0-	-T
SHOOTING LESS THAN 30% 0-	
SHOOTING 30-39% 3-	
SHOOTING 40-49% 3-	-0
SHOOTING 50+%	<u>-0</u> -0
OPP. SHOOTING LESS 30% 2-	-0 -0 -1 -0
OPP. SHOOTING 30-39%	-0 -0 -1 -0
5. 1. 5110011110 50 55 /0	-0 -0 -1 -0 -0
	-0 -0 -1 -0 -0
	-0 -0 -1 -0 -0 -0 -1
OPP. SHOOTING 40-49% 3- OPP. SHOOTING 50+% 1-	-0 -0 -1 -0 -0 -0 -1
OPP. SHOOTING 40-49% 3- OPP. SHOOTING 50+% 1- MORE MADE 3-PT THAN OPP. 4-	-0 -0 -1 -0 -0 -0 -1 -0
OPP. SHOOTING 40-49% OPP. SHOOTING 50+% MORE MADE 3-PT THAN OPP. FEWER MADE 3-PT THAN OPP. 2-2-2-2-2-2-2-2-2-2-2-2-2-2-2-2-2-2-2	-0 -0 -1 -0 -0 -0 -1 -0 -1

MAKING BETWEEN 5-9 3-PT FG	5-1
MAKING 10+ 3-PT FG	1-0
ALLOWING FEWER THAN 5 3-PT FG	2-0
ALLOWING BETWEEN 5-9 3-PT FG	3-1
ALLOWING 10+ 3-PT FG	2-0
MAKING MORE FREE THROWS	5-0
MAKING FEWER FREE THROWS	1-1
MAKING SAME FREE THROWS	1-0
MAKING FEWER THAN 10 FREE THROWS	
MAKING 10-19 FREE THROWS	4-0
MAKINGS 20+ FREE THROWS	2-0
OPP. MAKES 0-10 FREE THROWS	5-0
OPP. MAKES 10-19 FREE THROWS	2-1
OPP. MAKES 10-191 KEE THROWS	
	0-0
OUTREBOUNDING OPP.	4-0
OUTREBOUNDED BY OPP.	3-1
SAME TOTAL OF REBOUNDS	0-0
FEWER THAN 10 ASSISTS	0-0
10-19 ASSISTS	5-1
20+ ASSISTS	2-0
NO BLOCKS	1-0
1-4 BLOCKS	3-0
5+ BLOCKS	3-1
COMMITTING FEWER TURNOVERS	6-1
COMMITTING MORE TURNOVERS	1-0
COMMITTING SAME TURNOVERS	0-0
FORCING FEWER THAN 10 TURNOVERS	0-0
FORCING 10-19 TURNOVERS	4-1
FORCING 20+ TURNOVERS	3-0
IN DAY GAMES	5-0
IN NIGHT GAMES	2-1
ON SUNDAY	2-0
ON MONDAY	2-0
ON TUESDAY	0-0
ON WEDNESDAY	1-1
ON THURSDAY	1-0
ON FRIDAY	1-0
ON SATURDAY	1-0
IN NOVEMBER	7-1
IN DECEMBER	0-0
IN JANUARY	0-0
IN FEBRUARY	0-0
IN MARCH	0-0
VS. SEC	0-0
VS. SEC AT MEMORIAL	0-0
VS. SEC ON THE ROAD	0-0
VS. RANKED OPPONENTS	0-0
WINNING THE OPENING TIP	4-1
LOSING THE OPENING TIP	3-0
WEARING WHITE	3-0
WEARING GOLD	1-0
WEARING BLACK	2-0
WEARING GRAY	1-1





RALPH'S FILE

Head Coach Vanderbilt (2021-Current)

- 35-39 overall record through two seasons at Vanderbilt
- Led Vanderbilt to its first postseason bid since the 2013-14 campaign with an appearance in the 2022 WNIT in her debut season (2021-22)
- Four players have earned All-SEC honors under Ralph's first two seasons

Assistant Coach UConn (2008-2021)

- 462-22 in 13 seasons as an assistant coach at UConn
- Won Six NCAA National Championships
- 12 Final Four Appearances
- 16 Conference Titles
- Coached 21 WNBA Draft Picks, 9 top-5 picks, three No. 1 picks

Assistant Coach Pittsburgh (2003-2008)

- 86-66 in five seasons as an assistant coach at Pittsburgh
- 2008 Sweet 16 Appearance
- Two NCAA Tournament Appearances (2007 & 08)
- 2006 WNIT Final Four

Player

UConn (1996-2001)

- Drafted by Utah Starzz in 2001 WNBA Draft
- Scored 1,678 career points, Ranks 8th in UConn history
- Won 2000 NCAA National Championship
- 2000 NCAA Women's Final Four MVP
- 2000 Big East Player of the Year
- 2000 All-American
- 2000 Sports Illustrated Women's College Player of the Year
- Honda Award Winner



SHEA RALPH

HEAD COACH

THIRD SEASON

UConn - '01

Shea Ralph was named the sixth head coach in Vanderbilt women's basketball history on April 13, 2021. The 2023-24 season marks her third leading the Commodores.

A seven-time national champion as a student-athlete or coach, Ralph arrived at Vanderbilt after spending the previous 13 seasons as an assistant coach alongside Geno Auriemma at the University of Connecticut. While serving as a coach at her alma mater, Ralph helped guide the Huskies to 12 Final Four appearances and six national championships, including a record four consecutive titles from 2013-16.

Vanderbilt was hit hard with a plethora of preseason injuries to begin the 2022-23 campaign. Coach Ralph was able to rally the Commodores and record a second-straight double-digit win season, marking the first time in six years that Vandy has posted back-to-back double-digit win campaigns.

During the 2022-23 campaign, Ralph guided Vanderbilt to a winning record inside Memorial Gymnasium for the 38th time in the last 40 seasons. The Commodores won nine games at Memorial Gym, which included victories over Texas A&M, Arkansas, and Kentucky.

Ralph was key in the development of Ciaja Harbison, who transferred into the





program for her graduate season and become one of the most prolific scorers in the SEC. Harbison earned second team All-SEC honors after averaging 19.6 points per game and shot 40.6% from the field. The only player in the SEC to score 40 points in a game this season, Harbison had three outings with 30-plus points among the 23 times she has scored in double figures while recording the highest scoring average of her collegiate career. Harbison has led the Commodores in scoring 16 times, assists on 20 occasions and steals in 15 games. Harbison tied a school record with 41 points and added five steals in a January win over Texas A&M

In her inaugural season, Ralph led Vanderbilt to its first postseason appearance since 2014. The Commodores reached the third round of the Women's National Invitation Tournament, their longest postseason run since 2013. Vanderbilt also recorded its first SEC Tournament victory in six years when it defeated Texas A&M 85-69 on March 2, 2022.

In all, Ralph accrued the third-most wins of any women's basketball coach in a debut season. That included a 63-59 victory against No. 15 Florida in Memorial Gymnasium on Feb. 24, 2022, the program's first win against a ranked opponent since 2020.

Ralph wasted no time helping individual student-athletes realize their full potential. Jordyn Cambridge, Iyana Moore and Sacha Washington earned All-SEC accolades during the 2021-22 campaign. Cambridge recorded the program's first postseason triple-double during the SEC Tournament, while she and Moore contributed to a program-record 17 3-pointers against Alabama State on Dec. 28, 2021.

Ralph was an instrumental figure in recruiting and player development with the Huskies. She mentored standouts like Paige Bueckers, who in 2020-21 became the first freshman to sweep the major national player-of-the-year



awards: the Naismith Trophy, Associated Press Player of the Year, USBWA National Player of the Year, Lieberman Award and Wooden Award.

In all, Ralph worked with 21 WNBA draft picks at UConn, including nine top-five picks and three No. 1 overall selections: Tina Charles, Maya Moore and Breanna Stewart.

Prior to returning to UConn as an assistant, Ralph spent five seasons at the University of Pittsburgh from 2003-08. She was instrumental in a period of unprecedented success, helping the Panthers improve from single-digit victories to at least 22 victories in each of her final three seasons. Pitt also reached the Sweet 16 for the first time in



program history in 2008.

As one of the most celebrated student-athletes in women's basketball history, Ralph ranks eighth in UConn's storied record book with 1,678 points. She also ranks among the program's all-time top 10 in career assists (456), steals (252) and field goal percentage (57.9). Ralph graduated from Connecticut in 2001 with a degree in exercise physiology.

In leading UConn to a national championship in 2000, Ralph was named an All-American and Big East Player of the Year. She was selected at the most valuable player in the 2000 NCAA Women's Final Four. She also won the Honda Award, presented to the premier female student-athlete in 12 collegiate sports, and the "Sports Illustrated for Women" Player of the Year.

Ralph was selected by the Utah Starzz in the 2001 WNBA Draft, but was unable to pursue a professional career due to a knee injury.

Ralph and her husband, Tom Garrick, have one daughter, Maysen. Currently a member of the Vanderbilt coaching staff, Garrick served as head coach of the UMass-Lowell women's basketball program from 2018-21 and previously served as a Vanderbilt assistant from 2009-15.

RALPH'S CAREER RECORD

		<u> </u>		IV IVE OO	<u>N –</u>
SEASON	TEAM	OVERALL	CONF.	CONF. FINISH	POSTSEASON
1996-97	UConn (Player)	33-1	18-0	1st	Elite Eight
1997-98	UConn (Player)	34-3	17-1	1st	Elite Eight
1998-99	UConn (Player)	29-5	17-1	T-1st	Sweet 16
1999-00	UConn (Player)	36-1	18-0	T-1st	NCAA Champions
2000-01	UConn (Player)	32-3	17-1	1st	Final Four
2003-04	Pittsburgh (AC)	6-20	2-14	13th	N/A
2004-05	Pittsburgh (AC)	13-15	5-11	10th	N/A
2005-06	Pittsburgh (AC)	22-11	9-7	T-6th	WNIT Final Four
2006-07	Pittsburgh (AC)	24-9	10-6	T-5th	NCAA 2nd Rd
2007-08	Pittsburgh (AC)	24-11	10-6	T-5th	Sweet 16
2008-09	UConn (AC)	39-0	16-0	1st	NCAA Champions
2009-10	UConn (AC)	39-0	16-0	1st	NCAA Champions
2010-11	UConn (AC)	36-2	16-0	1st	Final Four
2011-12	UConn (AC)	33-5	13-3	T-2nd	Final Four
2012-13	UConn (AC)	35-4	14-2	2nd	NCAA Champions
2013-14	UConn (AC)	40-0	18-0	1st	NCAA Champions
2014-15	UConn (AC)	38-1	18-0	1st	NCAA Champions
2015-16	UConn (AC)	38-0	18-0	1st	NCAA Champions
2016-17	UConn (AC)	36-1	16-0	1st	<u>Final Four</u>
2017-18	UConn (AC)	36-1	16-0	1st	Final Four
2018-19	UConn (AC)	35-3	16-0	1st	Final Four
2019-20	UConn (AC)	29-3	16-0	1st	Tournament Canceled
2020-21	UConn (AC)	28-2	18-0	1st	Final Four
2021-22	Vanderbilt (HC)	16-19	4-12	T-12th	WNIT Sweet 16
2022-23	Vanderbilt (HC)	12-19	3-13	12th	N/A
2022-23	Vanderbilt (HC)	7-1	0-0		<u> </u>

AT VANDERBILT: 35-39 (.473) - Three Seasons TOTAL: 750-140 (.843) - 26 Seasons

7- NCAA National Titles ('00, '09, '10, '13, '14, '15, '16) 14 - NCAA Final Fours ('00, '01, '09, '10, '11, '12, '13, '14, '15, '16, '17, '18, '19) 16 - NCAA Elite Eights ('97, '98, '00, '01, '09, '10, '11, '12, '13, '14, '15, '16, '17, '18, '19) 18 - NCAA Sweet 16 Appearances

16 - Conference Regular Season Championships







JADA BROWN



@ jadabrown



@jadabrown__

G // 5-8 // So. // Bentonville, Ark. (Bentonville High School)

Season Highs

Points // --

FG Made // --

FG Attempts // 1 (2x), Last: Alabama State (11/20/23)

3-Pt Made // --

3-Pt Attempt // 1 (2x), Last: Alabama State (11/20/23)

FT Made // --

FT Attempt // --

Rebounds // 1, vs. Kennesaw State (11/06/23)

Assists // 2, vs. Alabama State (11/20/23)

Steals // 1, vs. Alabama State (11/20/23)

Blocks // --

Minutes // 15, vs. Kennesaw State (11/06/23)

Career Highs

Points // 12, vs. NC State (11/24/22)

FG Made // 4, vs. NC State (11/24/22)

FG Attempts // 12, Samford (11/10/22)

3-Pt Made // 4, vs. NC State (11/24/22)

3-Pt Attempt // 8, at LSU (01/01/23)

FT Made // 2, vs. Texas A&M (03/01/23)

FT Attempt // 2 (2x), Last: vs. Texas A&M (03/01/23)

Rebounds // 4 (2x), Last at East Tenn. St. (12/01/22)

Assists // 5, Tarleton State (11/15/22)

Steals // 2 (3x), Last: Alabama A&M (12/21/22)

Blocks // 1 (2x), Last: Florida (01/22/23)

Minutes // 42, Lipscomb (12/18/22)

- 2022-23 SEC First-Year Academic Honor Roll

VANDERBII

- Scored career-high 12 points vs. No. 13/11 NC State (11/24/22) after going 4 of 4 from 3-point range
- Recorded 10 points in a home matchup against LSU (02/23/23)
- Has made 22 career starts at Vanderbilt

SUPERLATIVES	2023-24	<u>CAREER</u>	SUPERLATIVES	2023-24	<u>CAREER</u>	
10+ POINTS		2	2+ BLOCKS			
15+ POINTS			DOUBLE-DOUBLES			
20+ POINTS			LED VANDY IN PTS			
MADE 3+3-PT FG		3	LED VANDY IN REB			
10+ REBS			LED VANDY IN AST			
3+ ASSISTS		1	LED VANDY IN STL		1	
3+ STEALS			LED VANDY IN BLK			

GAME-BY-GAME

DATE	OPPONENT	GS	MIN	FG-FGA	PCT 3	FG-3FG	SAPCT	FT-FTA	PCT	OFF	DEF	TOT	AVG	PF	Α	TO	BLK	STL	PTS	AVG
11/06/23	KENNESAW STATE		14:53	0-1	.000	0-1	.000	0-0	.000	0	1	1	1.0	1	1	0	0	0	0	0.0
	AT UT MARTIN		00:38	0-0	.000	0-0	.000	0-0	.000	0	0	0	0.5	0	0	0	0	0	0	0.0
11/12/23	FAIRFIELD						DID	NOT PL	AY (COA	CHES D	ECISIO	N)								
11/15/23	WESTERN KENTUCKY		02:07	0-0	.000	0-0	.000	0-0	.000	0	0	0	0.3	0	0	0	0	0	0	0.0
	ALABAMA STATE		09:19	0-1	.000	0-1	.000	0-0	.000	0	0	0	0.3	1	2	2	0	1	0	0.0
	VS. IOWA STATE							NOT PL												
	VS. NORTHERN IOWA							NOT PL												
	AT NC STATE						DID	NOT PL	AY (COA	CHES D	ECISIO	N)								
	LOUISIANA TECH																			
12/07/23	AT BUTLER																			
	LIPSCOMB																			
	DAYTON																			
	FAIRLEIGH DICKINSON																			
	RADFORD																			
01/04/24	AT MISSISSIPPI STATE																			
	FLORIDA																			
01/11/24	AT KENTUCKY																			
	MISSOURI																			
	AUBURN																			
	AT TENNESSEE																			
01/28/24	AT SOUTH CAROLINA																			
	OLE MISS																			
	ALABAMA																			
02/08/24	LSU																			
	AT GEORGIA																			
	AT TEXAS A&M																			
02/18/24	TENNESSEE																			
	AT ARKANSAS																			
	AT MISSOURI																			
03/03/24	GEORGIA																			
TOTAL			26:57	0-2	.000	0-2	.000	0-0	.000	0	1	1	0.3	2	3	2	0	1	0	0.0

YEAR	GP	GS	MIN	AVG	FG	FGA	PCT	3FG	3FGA	3PCT	FT	FTA	PCT	OFF	DEF	TOT	AVG	PF	FO	AST	TO	BLK	STL	PTS	AVG
2022-23	30	22	637	21.3	44	150	.293	32	105	.305	12	14	.857	13	19	32	1.1	35	0	24	44	1	14	132	4.4
2023-24	4	0	27	6.7	0	2	.000	0	2	.000	0	0	.000	0	1	1	0.3	2	0	3	2	0	1	0	0.0
TOTAL	34	22	664	19.5	44	152	.289	32	107	.299	12	14	.857	13	20	33	1.0	37	0	27	46	1	15	132	3.9



Game #9 - vs. Louisiana Tech



JORDYN CAMBRIDGE

@jordyncambridge3

@jodyforever3

G // 5-9 // Gr. // Nashville, Tenn. (Ensworth High School)

Season Highs

Points // 28, vs. Northern Iowa (11/25/23)

FG Made // 11, vs. Northern Iowa (11/25/23)

FG Attempts // 18, vs. Northern Iowa (11/25/23)

3-Pt Made // 5, vs. Northern Iowa (11/25/23)

3-Pt Attempt // 10, at NC State (11/29/23)

FT Made // 7, vs. Western Kentucky (11/15/23)

FT Attempt // 9 (2x), Last: vs. Western Kentucky (11/15/23)

Rebounds // 13, vs. Western Kentucky (11/15/23)

Assists // 8, vs. Western Kentucky (11/15/23)

Steals // 7, vs. Northern Iowa (11/25/23)

Blocks // 1, vs. Northern Iowa (11/25/23)

Minutes // 40 (2x), Last: at NC State (11/29/23)

Career Highs

Points // 28, vs. Northern Iowa (11/25/23)

FG Made // 11, vs. Northern Iowa (11/25/23)

FG Attempts // 19, Murray State (03/17/22)

3-Pt Made // 5 (2x), Last: vs. Northern lowa (11/25/23)

3-Pt Attempt // 10, at NC State (11/29/23)

FT Made // 7, vs. Western Kentucky (11/15/23)

FT Attempt // 9 (3x), Last: vs. Western Kentucky (11/15/23)

Rebounds // 15, vs. Texas A&M (03/02/22)

Assists // 10, vs. Texas A&M (03/02/22)

Steals // 10, UAlbany (12/08/21)

Blocks // 3, at Alabama (01/26/20)

Minutes // 44, Alabama (02/06/22)

- Ranks 2nd in NCAA Division I in Steals with 36
- Posted Three Double-Doubles this season
- Collected 3 or more steals in every game during the 2023-24 season
- Two-time All-SEC Defensive Team (2019-20, 2021-22)
- Recorded the second-ever triple-double at the SEC Tournament with a 15-reb, 13-pt, 10-ast effort vs. Texas A&M on March 2, 2022

SUPERLATIVES	2023-24	CAREER	SUPERLATIVES	2023-24	CAREER	
10+ POINTS	8	40	DOUBLE-DOUBLES	3	8	
15+ POINTS	3	11	TRIPLE-DOUBLES		1	
20+ POINTS	1	3	LED VANDY IN PTS	2	8	
MADE 3+3-PT FG	1	3	LED VANDY IN REB	3	15	
10+ REBS	3	7	LED VANDY IN AST	5	46	
3+ ASSISTS	7	65	LED VANDY IN STL	7	60	
3+ STEALS	7	50	LED VANDY IN BLK	1	13	

GAME-BY-GAME

DATE		GS	MIN	FGM/A	%	3FG/A	%	FTM/A	%	OFF	DEF	TOT	AVG	PF	AST	T/O	BLK	STL	PTS	AVG
11/06/23	KENNESAW STATE	*	21:29	2-7	.286	1-1	1.000	6-6	1.000	2	2	4	4.0	1	7	2	0	5	11	11.0
11/09/23	AT UT MARTIN	*	39:22	5-10	.500	2-5	.400	4-6	.667	4	8	12	8.0	2	6	2	0	4	16	13.5
11/12/23	FAIRFIELD	*	40:00	3-8	.375	0-3	.000	6-9	.667	3	4	7	7.7	3	1	2	0	5	12	13.0
11/15/23	WESTERN KENTUCKY	*	37:30	2-12	.167	0-3	.000	7-9	.778	4	9	13	9.0	4	8	8	0	3	11	12.5
11/20/23	ALABAMA STATE	*	27:42	5-7	.714	0-1	.000	3-5	.600	11	2	3	7.8	0	7	2	0	5	13	12.6
11/24/23	VS. IOWA STATE	*	34:55	4-11	.364	2-5	.400	2-2	1.000	0	11	11	8.3	11	3	11	0	2	12	12.5
11/25/23	VS. NORTHERN IOWA	*	39:30	11-18	.611	5-8	.625	1-2	.500	2	4	6	8.0	4	3	2	11	7	28	14.7
11/29/23	AT NC STATE	*	40:00	5-16	.313	4-10	.400	1-1	1.000	2	1	3	7.4	2	3	11	0	5	15	14.8
12/03/23	LOUISIANA TECH																			
12/07/23	AT BUTLER																			
11/17/23	LIPSCOMB																			
12/20/23	DAYTON																			
12/29/23	FAIRLEIGH DICKINSON																			
12/31/23	RADFORD																			
01/04/24	AT MISSISSIPPI STATE																			
01/07/24	FLORIDA																			
01/11/24	AT KENTUCKY																			
01/14/23	MISSOURI																			
01/18/24	AUBURN																			
01/21/24	AT TENNESSEE																			
01/28/24	AT SOUTH CAROLINA																			
02/01/24	OLE MISS																			
02/05/24	ALABAMA																			
02/08/24	LSU																			
02/11/24	AT GEORGIA																			
02/15/24	AT TEXAS A&M																			
02/18/24	TENNESSEE																			
02/25/24	AT ARKANSAS																			
02/29/24	AT MISSOURI																			
03/03/24	GEORGIA																			
TOTAL			280:27	37-89	.416	14-36	.389	30-40	.750	18	41	59	7.4	17	38	20	1	36	118	14.8

YEAR	GP	GS	MIN	AVG	FG	FGA	PCT	3FG	3FGA	3PCT	FT	FTA	PCT	OFF	DEF	TOT	AVG	PF	FO	AST	TO	BLK	STL	PTS	AVG
2018-19	24	0	369	15.4	28	83	.337	4	19	.211	18	31	.581	13	29	42	1.8	43	1	40	40	2	20	78	3.3
2019-20	30	30	876	29.2	78	225	.347	14	58	.241	40	60	.667	35	122	157	5.2	82	4	105	99	14	85	210	7.0
2020-21										MIS	SED	SEAS	ON DL	JE TO	IUUI	RY									
2021-22	33	33	1120	34.0	128	315	.406	12	70	.171	86	140	.614	61	124	185	5.6	82	0	146	110	6	129	354	10.7
2022-23										MIS	SED	SEAS	ON DL	JE TO	IUUI	RY									
2023-24	8	8	280	35.1	37	89	.416	14	36	.389	30	40	.750	18	41	59	7.4	17	0	38	20	1	36	118	14.8
TOTAL	95	71	2645	27.8	271	712	.381	44	183	.240	174	271	.642	127	316	443	4.7	224	5	329	269	23	270	760	8.0



Game #9 - vs. Louisiana Tech



MADISON GREENE

@mad1son 04

 \mathcal{N} @Mad1son_04

G // 5-6 // Fr. // Columbus, Ohio (Pickerington Central High School)

Season Highs

Points // 11, at UT Martin (11/09/23) **FG Made** // 4 (2x), Last at UT Martin (11/09/23) FG Attempts // 9 (3x), Last vs. Fairfield (11/12/23) 3-Pt Made // 2, at UT Martin (11/09/23) 3-Pt Attempt // 4, Western Kentucky (11/15/23) **FT Made** // 1 (2x), Last: vs. Northern Iowa (11/25/23) **FT Attempt** // 2 (2x), Last: vs. Northern Iowa (11/25/23) **Rebounds** // 2 (4x), Last: vs. Northern Iowa (11/25/23) Assists // 4, at NC State (11/29/23)

Steals // 3, vs. Fairfield (11/12/23)

Blocks // --

Minutes // 28, at UT Martin (11/09/23)

Career Highs

Points // 11, at UT Martin (11/09/23) **FG Made** // 4 (2x), Last at UT Martin (11/09/23) FG Attempts // 9 (3x), Last vs. Fairfield (11/12/23) **3-Pt Made** // 2, at UT Martin (11/09/23) **3-Pt Attempt** // 4, Western Kentucky (11/15/23) FT Made // 1 (2x), Last: vs. Northern Iowa (11/25/23) **FT Attempt** // 2 (2x), Last: vs. Northern Iowa (11/25/23) Rebounds // 2 (4x), Last: vs. Northern Iowa (11/25/23) Assists // 4, at NC State (11/29/23)

Steals // 3, vs. Fairfield (11/12/23)

Blocks // --

Minutes // 28, at UT Martin (11/09/23)

- Made at least one 3-point FG in 5 of her 8 games played this season
- Rated as the No. 3 prospect in Ohio by Prep Girls Hoops Ohio
- Ohio High School Basketball Coaches Association Division I Player of the Year (2023)
- Miss. Ohio Basketball finalist (2023)

SUPERLATIVES	2023-24	CAREER	SUPERLATIVES	2023-24	CAREER
10+ POINTS	1	1	2+ BLOCKS		
15+ POINTS			DOUBLE-DOUBLES		
20+ POINTS			LED VANDY IN PTS		
MADE 3+3-PT FG			LED VANDY IN REB		
10+ REBS			LED VANDY IN AST	1	1
3+ ASSISTS	1	1	LED VANDY IN STL		
3+ STEALS	1	1	LED VANDY IN BLK		

GAME-BY-GAME

DATE	OPPONENT	GS	MIN	FGM/A	%	3FG/A	%	FTM/A	%	OFF	DEF	TOT	AVG	PF	AST	T/O	BLK	STL	PTS	AVG
11/06/23	KENNESAW STATE		18:07	4-9	.444	1-3	.333	0-0	.000	0	2	2	2.0	1	0	1	0	2	9	9.0
11/09/23	AT UT MARTIN		27:51	4-9	.444	2-3	.667	1-2	.500	1	1	2	2.0	3	0	0	0	2	11	10.0
11/12/23	FAIRFIELD		24:43	3-9	.333	1-3	.333	0-0	.000	1	1	2	2.0	2	0	3	0	3	7	9.0
11/15/23	WESTERN KENTUCKY		16:00	1-5	.200	1-4	.250	0-0	.000	1	0	1	1.8	1	0	3	0	1	3	7.5
11/20/23	ALABAMA STATE		14:17	0-2	.000	0-1	.000	0-0	.000	0	0	0	1.4	3	2	2	0	1	0	6.0
11/24/23	VS. IOWA STATE		16:41	2-3	.667	1-2	.500	0-0	.000	0	0	0	1.2	1	1	0	0	1	5	5.8
11/25/23	VS. NORTHERN IOWA		19:21	2-6	.333	0-3	.000	1-2	.500	1	1	2	1.3	3	2	1	0	0	5	5.7
11/29/23	AT NC STATE		21:18	2-4	.500	1-1	1.000	0-0	.000	0	4	4	1.6	2	4	1	0	2	5	5.6
12/03/23	LOUISIANA TECH																			
12/07/23	AT BUTLER																			
11/17/23	LIPSCOMB																			
12/20/23	DAYTON																			
12/29/23	FAIRLEIGH DICKINSON																			
12/31/23	RADFORD																			
01/04/24	AT MISSISSIPPI STATE																			
01/07/24	FLORIDA																			
01/11/24	AT KENTUCKY																			
01/14/23	MISSOURI																			
01/18/24	AUBURN																			
01/21/24	AT TENNESSEE																			
01/28/24	AT SOUTH CAROLINA																			
02/01/24	OLE MISS																			
02/05/24	ALABAMA																			
02/08/24	LSU																			
02/11/24	AT GEORGIA																			
02/15/24	AT TEXAS A&M																			
02/18/24	TENNESSEE																			
02/25/24	AT ARKANSAS																			
02/29/24	AT MISSOURI																			
03/03/24	GEORGIA																			
TOTAL		1	L58:18	18-47	.383	7-20	.350	2-4	.500	4	9	13	1.6	16	9	11	0	12	45	5.6

YEAR	,	GP	GS	MIN	AVG	FG	FGA	PCT	3FG	3FGA	3PCT	FT	FTA	PCT	OFF	DEF	TOT	AVG	PF	FO	AST	TO	BLK	STL	PTS	AVG
2023-	-24	8	0	158	19.8	18	47	.383	7	20	.350	2	4	.500	4	9	13	1.6	16	0	9	11	0	12	45	5.6
TOTA	L	8	0	158	19.8	18	47	.383	7	20	.350	2	4	.500	4	9	13	1.6	16	0	9	11	0	12	45	5.6

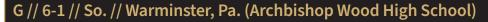


RYANNE **ALLEN**



@ryanneallenn





Season Highs

Points // 9, vs. Kennesaw State (11/06/23) FG Made // 1 (3x), Last: vs. Northern Iowa (11/25/23) FG Attempts // 4, vs. Kennesaw State (11/06/23) **3-Pt Made** // 1, vs. Kennesaw State (11/06/23) **3-Pt Attempt** // 3 (2x), Last: vs. Fairfield (11/12/23) **FT Made** // 6, vs. Kennesaw State (11/06/23) FT Attempt // 6, vs. Kennesaw State (11/06/23) **Rebounds** // 6, vs. Kennesaw State (11/06/23) **Assists** // 4 (2x), vs. Fairfield (11/12/23) Steals // 2, vs. Northern Iowa (11/25/23) Blocks // --

Minutes // 15 (2x), Last: vs. Fairfield (11/12/23)

Career Highs

Points // 17, Samford (11/10/22) **FG Made** // 5 (3x), Last: Saint Joseph's (11/20/22) FG Attempts // 10 (2x), Last: vs. NC State (11/24/22) **3-Pt Made** // 4 (2x), Last: at Louisiana Tech (12/08/22) **3-Pt Attempt** // 8, vs. NC State (11/24/22) FT Made // 6 (2x), Last: vs. Kennesaw State (11/06/23) FT Attempt // 6 (2x), Last: vs. Kennesaw State (11/06/23) Rebounds // 6 (2x), Last: vs. Kennesaw State (11/06/23) Assists // 4 (2x), vs. Fairfield (11/12/23) **Steals** // 2 (3x), Last: at Auburn (02/26/23) Blocks // 1 (6x), Last: LSU (02/23/23) Minutes // 33, Arkansas (02/09/23)

- Scored a season-best 9 pts vs. Kennesaw State on Nov. 6
- Two-time SEC Freshman of the Week (12.13.22, 2.14.23)
- Scored career-best 17 points in her second collegiate game against Samford
- Ranked No. 82 in 2022 Class by ESPN HoopGurlz

INDERBILT

SUPERLATIVES	2023-24	CAREER	SUPERLATIVES	2023-24	CAREER	
10+ POINTS		6	2+ BLOCKS			
15+ POINTS		1	DOUBLE-DOUBLES			
20+ POINTS			LED VANDY IN PTS		1	
MADE 3+3-PT FG		4	LED VANDY IN REB	1	1	
10+ REBS			LED VANDY IN AST		1	
3+ ASSISTS	2	5	LED VANDY IN STL			
3+ STEALS			LED VANDY IN BLK		2	

GAME-BY-GAME

DATE	OPPONENT	GS	MIN	FGM/A	%	3FG/A	%	FTM/A	%	OFF	DEF	TOT	AVG	PF	AST	T/O	BLK	STL	PTS	AVG
11/06/23	KENNESAW STATE		14:51	1-4	.250	1-3	.333	6-6	1.000	3	3	6	6.0	1	4	0	0	0	9	9.0
11/09/23	AT UT MARTIN		03:01	0-1	.000	0-1	.000	0-0	.000	0	0	0	3.0	0	1	0	0	0	0	4.5
11/12/23	FAIRFIELD		15:09	0-3	.000	0-3	.000	1-2	.500	0	0	0	2.0	1	4	0	0	0	1	3.3
11/15/23	WESTERN KENTUCKY		01:15	0-0	.000	0-0	.000	0-0	.000	0	0	0	1.5	0	0	0	0	0	0	2.5
11/20/23	ALABAMA STATE		09:25	1-3	.333	0-2	.000	0-0	.000	0	2	2	1.6	1	1	0	0	0	2	2.4
11/24/23	VS. IOWA STATE		04:50	1-2	.500	0-1	.000	0-0	.000	0	1	1	1.5	0	0	0	0	2	2	2.3
11/25/23	VS. NORTHERN IOWA								DID NOT	PLAY (C	OACHES	DECISION	ON)							
11/29/23	AT NC STATE		03:52	1-2	.500	1-2	.500	0-0	.000	0	0	0	1.3	0	0	0	0	0	3	2.4
12/03/23	LOUISIANA TECH																			
12/07/23	AT BUTLER																			
11/17/23	LIPSCOMB																			
12/20/23	DAYTON																			
12/29/23	FAIRLEIGH DICKINSON																			
12/31/23	RADFORD																			
01/04/24	AT MISSISSIPPI STATE																			
01/07/24	FLORIDA																			
01/11/24	AT KENTUCKY																			
01/14/23	MISSOURI																			
01/18/24	AUBURN																			
01/21/24	AT TENNESSEE																			
01/28/24	AT SOUTH CAROLINA																			
02/01/24	OLE MISS																			
02/05/24	ALABAMA																			
02/08/24	LSU																			
02/11/24	AT GEORGIA																			
02/15/24	AT TEXAS A&M																			
02/18/24	TENNESSEE																			
02/25/24	AT ARKANSAS																			
02/29/24	AT MISSOURI																			
03/03/24	GEORGIA																			
TOTAL			52:23	4-15	.267	2-12	.167	7-8	.875	3	6	9	1.3	3	10	0	0	2	17	2.4

YEAR	GP	GS	MIN	AVG	FG	FGA	PCT	3FG	3FGA	3PCT	FT	FTA	PCT	OFF	DEF	TOT	AVG	PF	FO	AST	ТО	BLK	STL	PTS	AVG
2022-23	30	7	648	21.6	60	160	.375	42	117	.359	29	42	.690	13	62	75	2.5	81	3	30	36	6	14	191	6.4
2023-24	7	0	52	7.5	4	15	.267	2	12	.167	7	8	.875	3	6	9	1.3	3	0	10	0	0	2	17	2.4
TOTAL	37	7	700	18.9	64	175	.366	44	129	.341	36	50	.720	16	68	84	2.3	84	3	40	36	6	16	208	5.6



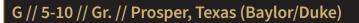
JORDYN OLIVER



@jordynoliver11



\chi @jordynoliver11



Season Highs

Points // 15, vs. Western Kentucky (11/15/23) FG Made // 7, vs. Western Kentucky (11/15/23) FG Attempts // 8, vs. Western Kentucky (11/15/23) **3-Pt Made** // 1, vs. Northern Iowa (11/25/23) **3-Pt Attempt** // 1, vs. Northern Iowa (11/25/23) FT Made // 1 (3x), Last: vs. Northern Iowa (11/25/23) FT Attempt // 2 (2x), Last: vs. Northern Iowa (11/25/23) Rebounds // 11, vs. Northern Iowa (11/25/23) Assists // 6, vs. Northern Iowa (11/25/23)

Steals // 2, vs. Alabama State (11/20/23)

Blocks // 1 (3x), Last: Iowa State (11/24/23)

Minutes // 33, vs. Iowa State (11/24/23)

Career Highs

Points // 15 (2x), Last: vs. Western Kentucky (11/15/23) FG Made // 7, vs. Western Kentucky (11/15/23) FG Attempts // 11, vs. Jackson State (03/21/21) **3-Pt Made** // 1 (3x), Last: Northern Iowa (11/25/23) **3-Pt Attempt** // 2 (2x), Last: at Kansas (01/15/20) FT Made // 4, Grambling State (11/08/19) FT Attempt // 6, Grambling State (11/08/19) Rebounds // 11 (2x), Last: Northern Iowa (11/25/23) Assists // 10, Northwestern State (12/18/20)

Steals // 4, vs. Jackson State (03/21/21)

Blocks // 3, TCU (01/26/21)

Minutes // 33, vs. Iowa State (11/24/23)

- Collected a Double-Double with 15 pts & 10 reb vs. Western Kentucky
- Started every game for Vanderbilt this season
- Played for Duke during the 2022-23 season

VANDERBILT

- Had grabbed at least 6 Reb in 6 of the last 7 games

SUPERLATIVES	2023-24	CAREER	SUPERLATIVES	2023-24	<u>CAREER</u>
10+ POINTS	1	8	2+ BLOCKS		2
15+ POINTS	1	2	DOUBLE-DOUBLES	1	3
20+ POINTS			LED VANDY IN PTS		
MADE 3+3-PT FG			LED VANDY IN REB	2	2
10+ REBS	2	3	LED VANDY IN AST	1	1
3+ ASSISTS	4	32	LED VANDY IN STL		
3+ STEALS		3	LED VANDY IN BLK		

							AN	1E-E	3Y-(GAN	1E									
DATE	OPPONENT	GS	MIN	FGM/A	%	3FG/A	%	FTM/A	%	OFF	DEF	TOT	AVG	PF	AST	T/O	BLK	STL	PTS	AVG
11/06/23	KENNESAW STATE	*	22:44	4-5	.800	0-0	.000	0-0	.000	0	4	4	4.0	1	2	2	1	1	8	8.0
11/09/23	AT UT MARTIN	*	21:04	2-6	.333	0-0	.000	0-0	.000	4	3	7	5.5	0	5	2	1	0	4	6.0
11/12/23	FAIRFIELD	*	22:59	2-5	.400	0-0	.000	0-0	.000	1	2	3	4.7	0	0	0	0	0	4	5.3
11/15/23	WESTERN KENTUCKY	*	28:38	7-8	.875	0-0	.000	1-2	.500	5	5	10	6.0	0	2	1	0	11	15	7.8
11/20/23	ALABAMA STATE	*	21:20	1-3	.333	0-0	.000	1-1	1.000	11	5	6	6.0	0	3	11	0	2	3	6.8
11/24/23	VS. IOWA STATE	*	32:35	1-3	.333	0-0	.000	0-0	.000	3	5	8	6.3	1	3	11	11	1	2	6.0
11/25/23	VS. NORTHERN IOWA	*	30:00	3-5	.600	1-1	1.000	1-2	.500	3	8	11	7.0	2	6	11	0	0	8	6.3
11/29/23	AT NC STATE	*	29:59	4-5	.800	0-0	.000	1-1	1.000	3	5	8	7.1	1	1	0	0	1	9	6.6
12/03/23	LOUISIANA TECH																			
12/07/23	AT BUTLER																			
11/17/23	LIPSCOMB																			
12/20/23	DAYTON																			
12/29/23	FAIRLEIGH DICKINSON																			
12/31/23	RADFORD																			
01/04/24	AT MISSISSIPPI STATE																			
01/07/24	FLORIDA																			
01/11/24	AT KENTUCKY																			
01/14/23	MISSOURI																			
01/18/24	AUBURN																			
01/21/24	AT TENNESSEE																			
01/28/24	AT SOUTH CAROLINA																			
02/01/24	OLE MISS																			
02/05/24	ALABAMA																			
02/08/24	LSU																			
02/11/24	AT GEORGIA																			
02/15/24	AT TEXAS A&M																			
02/18/24	TENNESSEE																			
02/25/24	AT ARKANSAS																			
02/29/24	AT MISSOURI																			
03/03/24	GEORGIA																			
TOTAL			209:19	24-40	.600	1-1	1.000	4-6	.667	20	37	57	7.1	5	22	8	3	6	53	6.6

CAREER STATS OFF DEF TOT AVG 2020-21* 25 16 .593 62 2021-22^ **MISSED SEASON DUE TO INJURY** 3.8 6.6 1.000 89 18 1280 14.4 147 303 .250 45 .469 196 189 3.8

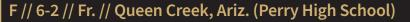
^{*} at Baylor • ^ at Duke W



KHAMIL PIERRE

12





Season Highs

Points // 14, vs. Kennesaw State (11/06/23) FG Made // 5, vs. Kennesaw State (11/06/23) **FG Attempts** // 9, vs. Kennesaw State (11/06/23) 3-Pt Made // --

3-Pt Attempt // --

FT Made // 4, vs. Kennesaw State (11/06/23) FT Attempt // 5, vs. Kennesaw State (11/06/23)

Rebounds // 6, vs. Kennesaw State (11/06/23) Assists // --

Steals // 3 (2x), Last: vs. Northern Iowa (11/25/23)

Blocks // 2 (2x), Last: Alabama State (11/20/23) Minutes // 20, vs. Northern Iowa (11/25/23)

Career Highs

Points // 14, vs. Kennesaw State (11/06/23) **FG Made // 5, vs. Kennesaw State (11/06/23)**

FG Attempts // 9, vs. Kennesaw State (11/06/23)

3-Pt Made // --

3-Pt Attempt // --

FT Made // 4, vs. Kennesaw State (11/06/23)

FT Attempt // 5, vs. Kennesaw State (11/06/23)

Rebounds // 6, vs. Kennesaw State (11/06/23)

Assists // --

Steals // 3 (2x), Last: vs. Northern Iowa (11/25/23) Blocks // 2 (2x), Last: Alabama State (11/20/23)

Minutes // 20, vs. Northern Iowa (11/25/23)

- Scored 14 pts & led Vandy in Reb (6) and Blk (2) in her collegiate debut
- Arizona's Gatorade Player of the Year (2023)
- 63rd best prospect in the 2023 Class according to ESPN.com
- Ended her prep career on a 54- game double-digit scoring streak
- 2023 McDonald's All-American Nominee

SUPERLATIVES	2023-24	<u>CAREER</u>	SUPERLATIVES	2023-24	CAREER	
10+ POINTS	1	1	2+ BLOCKS	1	1	
15+ POINTS			DOUBLE-DOUBLES			
20+ POINTS			LED VANDY IN PTS			
MADE 3+3-PT FG			LED VANDY IN REB	1	1	
10+ REBS			LED VANDY IN AST			
3+ ASSISTS			LED VANDY IN STL			
3+ STEALS	2	2	LED VANDY IN BLK	3	3	

GAME-BY-GAME

DATE	OPPONENT	GS	MIN	FGM/A	%	3FG/A	%	FTM/A	%	OFF	DEF	TOT	AVG	PF	AST	T/O	BLK	STL	PTS	AVG
11/06/23	KENNESAW STATE		16:27	5-9	.556	0-0	.000	4-5	.800	1	5	6	6.0	4	0	0	2	0	14	14.0
11/09/23	AT UT MARTIN		08:51	1-5	.200	0-0	.000	1-2	.500	2	2	4	5.0	2	0	1	0	0	3	8.5
11/12/23	FAIRFIELD		06:50	0-2	.000	0-0	.000	1-2	.500	1	0	1	3.7	3	0	0	0	1	1	6.0
11/15/23	WESTERN KENTUCKY		04:32	0-3	.000	0-0	.000	0-0	.000	2	0	2	3.3	2	0	2	0	0	0	4.5
11/20/23	ALABAMA STATE		16:04	4-7	.571	0-0	.000	0-0	.000	3	2	5	3.6	3	3	1	2	3	8	5.2
11/24/23	VS. IOWA STATE		10:04	1-5	.200	0-0	.000	0-0	.000	0	0	0	3.0	2	1	2	0	0	2	4.7
11/25/23	VS. NORTHERN IOWA		19:55	4-8	.500	0-0	.000	0-0	.000	1	1	2	2.9	2	0	1	1	3	8	5.1
11/29/23	AT NC STATE		16:17	3-8	.375	0-0	.000	2-2	1.000	0	2	2	2.8	5	0	2	1	2	8	5.5
12/03/23	LOUISIANA TECH																			
12/07/23	AT BUTLER																			
11/17/23	LIPSCOMB																			
12/20/23	DAYTON																			
12/29/23	FAIRLEIGH DICKINSON																			
12/31/23	RADFORD																			
01/04/24	AT MISSISSIPPI STATE																			
01/07/24	FLORIDA																			
01/11/24	AT KENTUCKY																			
01/14/23	MISSOURI																			
01/18/24	AUBURN																			
01/21/24	AT TENNESSEE																			
01/28/24	AT SOUTH CAROLINA																			
02/01/24	OLE MISS																			
02/05/24	ALABAMA																			
02/08/24	LSU																			
02/11/24	AT GEORGIA																			
02/15/24	AT TEXAS A&M																			
02/18/24	TENNESSEE																			
02/25/24	AT ARKANSAS																			
02/29/24	AT MISSOURI																			
03/03/24	GEORGIA																			
TOTAL			99:00	18-47	.383	0-0	.000	8-11	.727	10	12	22	2.8	23	4	9	6	9	44	5.5

CAREER STATS

YEAR	GP	GS	MIN	AVG	FG	FGA	PCT	3FG	3FGA	3РСТ	FT	FTA	PCT	OFF	DEF	TOT	AVG	PF	FO	AST	ТО	BLK	STL	PTS	AVG
2023-24	8	0	99	12.4	18	47	.383	0	0	.000	8	11	.727	10	12	22	2.8	23	1	4	9	6	9	44	5.5
TOTAL	8	0	99	12.4	18	47	.383	0	0	.000	8	11	.727	10	12	22	2.8	23	1	4	9	6	9	44	5.5

2023-24 VANDERBILT WOMEN'S BASKETBALL GAME NOTES



JUSTINE PISSOTT

13



@just in epissott

@justinepissott



Season Highs

Points // 16, vs. Alabama State (11/20/23) **FG Made** // 5, vs. Alabama State (11/20/23)

FG Attempts // 10, vs. Kennesaw State (11/06/23)

3-Pt Made // 3 (3x), Last: Iowa State (11/24/23)

3-Pt Attempt // 7, Iowa State (11/24/23)

FT Made // 3, vs. Alabama State (11/20/23)

FT Attempt // 3, vs. Alabama State (11/20/23)

Rebounds // 6, Iowa State (11/24/23)

Assists // 4, at UT Martin (11/09/23)

Steals // 1, Northern Iowa (11/25/23)

Steats // 1, Northern lowa (11/25/2

Blocks // 3, at UT Martin (11/09/23)

Minutes // 25, Northern Iowa (11/25/23)

Career Highs

Points // 16, vs. Alabama State (11/20/23)

FG Made // 5 (2x), Last: vs. Alabama State (11/20/23)

FG Attempts // 10, vs. Kennesaw State (11/06/23)

3-Pt Made // 3 (4x), Last: Iowa State (11/24/23)

3 PLAN - 1/7 | Cold (11/24/22)

3-Pt Attempt // 7, lowa State (11/24/23)

FT Made // 3, vs. Alabama State (11/20/23)

FT Attempt // 3, vs. Alabama State (11/20/23)

Rebounds // 6, Iowa State (11/24/23)

Assists // 4 (2x), Last: at UT Martin (11/09/23)

Steals // 1 (2x), Last: Northern Iowa (11/25/23)

Blocks // 3, at UT Martin (11/09/23)

Minutes // 25, Northern Iowa (11/25/23)

- Scored a career-high 16 pts vs. Alabama State
- Made her first career start vs. Fairfield on Nov. 12, 2023
- First-known player to transfer to Vanderbilt from Tennessee
- 11-ranked overall player, No. 2 wing, in the 2022 espnW Top 100
- Ranked as a five star prospect by espnW

VANDERBILT

SUPERLATIVES	2023-24 (<u>CAREER</u>	SUPERLATIVES	2023-24	CAREER	
10+ POINTS	2	3	2+ BLOCKS	1	1	
15+ POINTS	1	1	DOUBLE-DOUBLES			
20+ POINTS			LED VANDY IN PTS			
MADE 3+3-PT FG	3	4	LED VANDY IN REB			
10+ REBS			LED VANDY IN AST			
3+ ASSISTS	1	2	LED VANDY IN STL			
3+ STEALS			LED VANDY IN BLK	1	1	

GAME-BY-GAME

DATE	OPPONENT	GS	MIN	FGM/A	%	3FG/A	%	FTM/A	%	OFF	DEF	TOT	AVG	PF	AST	T/O	BLK	STL	PTS	AVG
11/06/23	KENNESAW STATE		18:15	4-10	.400	3-6	.500	1-2	.500	1	0	1	1.0	0	0	0	0	0	12	12.0
11/09/23	AT UT MARTIN		24:05	3-7	.429	0-2	.000	0-0	.000	0	0	0	0.5	1	4	1	3	0	6	9.0
11/12/23	FAIRFIELD	*	10:48	0-6	.000	0-3	.000	0-0	.000	0	0	0	0.3	3	1	1	0	0	0	6.0
11/15/23	WESTERN KENTUCKY	*	20:18	3-9	.333	2-6	.333	1-2	.500	0	2	2	0.8	2	0	11	11	0	9	6.8
11/20/23	Alabama State	*	19:20	5-8	.625	3-5	.600	3-3	1.000	0	1	11	0.8	2	0	0	0	0	16	8.6
11/24/23	VS. IOWA STATE	*	15:28	3-7	.429	3-7	.429	0-0	.000	0	0	0	0.7	4	1	0	0	0	9	8.7
11/25/23	VS. NORTHERN IOWA	*	24:42	3-9	.333	1-3	.333	1-2	.500	3	3	6	1.4	0	1	0	0	1	8	8.6
11/29/23	AT NC STATE	*	17:34	0-4	.000	0-3	.000	1-2	.500	0	2	2	1.5	4	0	1	0	0	1	7.6
12/03/23	LOUISIANA TECH																			
12/07/23	AT BUTLER																			
11/17/23	LIPSCOMB																			
12/20/23	DAYTON																			
12/29/23	FAIRLEIGH DICKINSON																			
12/31/23	RADFORD																			
01/04/24	AT MISSISSIPPI STATE																			
01/07/24	FLORIDA																			
01/11/24	AT KENTUCKY																			
01/14/23	MISSOURI																			
01/18/24	AUBURN																			
01/21/24	AT TENNESSEE																			
01/28/24	AT SOUTH CAROLINA																			
02/01/24	OLE MISS																			
02/05/24	ALABAMA																			
02/08/24	LSU																			
02/11/24	AT GEORGIA																			
02/15/24	AT TEXAS A&M																			
02/18/24	TENNESSEE																			
02/25/24	AT ARKANSAS																			
02/29/24	AT MISSOURI																			
03/03/24	GEORGIA																			
TOTAL			<u> 150:30</u>	21-60	.350	12-35	.343	7-11	.636	4	8	12	1.5	16	7	4	4	1	61	7.6

Y	EAR	GP	GS	MIN	AVG	FG	FGA	PCT	3FG	3FGA	3РСТ	FT	FTA	PCT	OFF	DEF	TOT	AVG	PF	FO	AST	ТО	BLK	STL	PTS	AVG
2	022-23*	27	0	189	7.0	20	60	.333	12	46	.261	2	2	1.000	6	20	26	1.0	20	0	10	12	4	1	54	2.0
2	023-24	8	6	151	18.8	21	60	.350	12	35	.343	7	11	.636	4	8	12	1.5	16	0	7	4	4	1	61	7.6
T	OTAL	35	6	339	9.7	41	120	.342	24	81	.296	9	13	.692	10	28	38	1.1	36	0	17	16	8	2	115	3.3







@aiyanajm22



@AiyanaMitchell7

F // 6-4 // Fr. // Fountain, Colo. (Fountain-Fort Collins High School)

Season Highs

Points // 2, vs. Alabama State (11/20/23)

FG Made // 1, vs. Alabama State (11/20/23)

FG Attempts // 1, vs. Alabama State (11/20/23)

3-Pt Made // --

3-Pt Attempt // --

FT Made // --

FT Attempt // --

Rebounds // 4, vs. Alabama State (11/20/23)

Assists // --

Steals // --

Blocks // --

Minutes // 7, vs. Alabama State (11/20/23)

Career Highs

Points // 2, vs. Alabama State (11/20/23)

FG Made // 1, vs. Alabama State (11/20/23)

FG Attempts // 1, vs. Alabama State (11/20/23)

3-Pt Made // --

3-Pt Attempt // --

FT Made // --

FT Attempt // --

Rebounds // 4, vs. Alabama State (11/20/23)

Assists // --

Steals // --

Blocks // --

Minutes // 7, vs. Alabama State (11/20/23)

- Pulled down 4 reb & scored 2 pts vs. Alabama State

VANDERBILT

- Named second team all-state by the Colorado High School Athletic Association (2023)
- Collected 20 double-doubles during her prep career
- Scored a career-high 42 points in a prep game

SUPERLATIVES	2023-24	<u>CAREER</u>	SUPERLATIVES	2023-24	<u>CAREER</u>
10+ POINTS			2+ BLOCKS		
15+ POINTS			DOUBLE-DOUBLES		
20+ POINTS			LED VANDY IN PTS		
MADE 3+3-PT FG			LED VANDY IN REB		
10+ REBS			LED VANDY IN AST		
3+ ASSISTS			LED VANDY IN STL		
3+ STEALS			LED VANDY IN BLK		

GAME-BY-GAME

DATE	OPPONENT	GS	MIN	FGM/A	%	3FG/A	%	FTM/A	%	OFF	DEF	TOT	AVG	PF	AST	T/O	BLK	STL	PTS	AVG
11/06/23	KENNESAW STATE		02:33	0-0	.000	0-0	.000	0-0	.000	0	0	0	0.0	0	0	1	0	0	0	0.0
11/09/23	AT UT MARTIN							NOT PLAY												
11/12/23	FAIRFIELD						DID	NOT PLAY	(COACH	IES DECI:	SION)									
11/15/23	WESTERN KENTUCKY		00:30	0-0	.000	0-0	.000	0-0	.000	0	0	0	0.0	11	0	0	0	0	0	0.0
11/20/23	ALABAMA STATE		06:49	1-1	1.000	0-0	.000	0-0	.000	1	3	4	1.3	1	0	0	0	0	2	0.7
11/24/23	VS. IOWA STATE							NOT PLAY												
11/25/23	VS. NORTHERN IOWA							NOT PLAY			SION)									
11/29/23	AT NC STATE		01:40	0-0	.000	0-0	.000	0-0	.000	0	0	0	1.0	0	0	0	0	0	0	0.5
12/03/23	LOUISIANA TECH																			
12/07/23	AT BUTLER																			
11/17/23	LIPSCOMB																			
12/20/23	DAYTON																			
12/29/23																				
	2/31/23 RADFORD																			
01/04/24	AT MISSISSIPPI STATE																			
01/07/24	FLORIDA																			
01/11/24	AT KENTUCKY																			
01/14/23	MISSOURI																			
01/18/24	AUBURN																			
01/21/24	AT TENNESSEE																			
01/28/24	AT SOUTH CAROLINA																			
02/01/24	OLE MISS																			
02/05/24	ALABAMA																			
02/08/24	LSU																			
02/11/24	AT GEORGIA																			
02/15/24	AT TEXAS A&M																			
02/18/24	TENNESSEE																			
02/25/24	AT ARKANSAS																			
02/29/24	AT MISSOURI																			
03/03/24	GEORGIA																			
TOTAL			11:32	1-1	1.000	0-0	.000	0-0	.000	1	3	4	1.0	2	0	_1_	0	0	2	0.5

YEAR	GP	GS	MIN	AVG	FG	FGA	PCT	3FG	3FGA	3PCT	FT	FTA	PCT	OFF	DEF	TOT	AVG	PF	FO	AST	TO	BLK	STL	PTS	AVG
2023-24	4	0	12	2.9	1	1	1.000	0	0	.000	0	0	.000	1	3	4	1.0	2	0	0	1	0	0	2	0.5
TOTAL	4	0	12	2.9	1	1	1.000	0	0	.000	0	0	.000	1	3	4	1.0	2	0	0	1	0	0	2	0.5



BELLA **LACHANCE**



@bella lachance



G // 5-8 // Sr. // Davie, Fla. (St. Thomas Aquinas)

Season Highs

Points // --

FG Made // --

FG Attempts // 1, vs. Kennesaw State (11/06/23)

3-Pt Made // --

3-Pt Attempt // --

FT Made // --

FT Attempt // --

Rebounds // 2, vs. Western Kentucky (11/15/23)

Assists // 2, vs. Kennesaw State (11/06/23)

Steals // 1, vs. Kennesaw State (11/06/23)

Blocks // 1, vs. Kennesaw State (11/06/23)

Minutes // 9, vs. Kennesaw State (11/06/23)

Career Highs

Points // 7 (3x), Last: Arkansas (02/09/23)

FG Made // 3, Arkansas (02/09/23)

FG Attempts // 6 (5x), Last: Tennessee (02/12/23)

3-Pt Made // 2 (2x), Last: Georgia (02/05/23)

3-Pt Attempt // 5, Georgia (02/05/23)

FT Made // 6, at Auburn (02/26/23)

FT Attempt // 6, at Auburn (02/26/23)

Rebounds // 6, USC Upstate (11/29/22)

Assists // 4 (3x), Last: Lipscomb (12/18/22)

Steals // 3, Liberty (03/21/22)

Blocks // 1 (3x), Last: Kennesaw State (11/06/23)

Minutes // 40 (2x), Last: Arkansas (02/09/23)

- 2022-23 College Sports Communicators Academic All-District
- 2021-22 SEC Community Service Team
- 2021-22 SEC Academic Honor Roll
- 2020-21 SEC First-Year Academic Honor Roll
- Made 23 career collegiate starts

SUPERLATIVES	2023-24	<u>CAREER</u>	SUPERLATIVES	2023-24	CAREER
10+ POINTS			2+ BLOCKS		
15+ POINTS			DOUBLE-DOUBLES		
20+ POINTS			LED VANDY IN PTS		
MADE 3+3-PT FG			LED VANDY IN REB		1
10+ REBS			LED VANDY IN AST		4
3+ ASSISTS		8	LED VANDY IN STL		
3+ STEALS		1	LED VANDY IN BLK		2

GAME-BY-GAME

DATE	OPPONENT	GS	MIN	FGM/A	%	3FG/A	%	FTM/A	%	OFF	DEF	TOT	AVG	PF	AST	T/O	BLK	STL	PTS	AVG
11/06/23	KENNESAW STATE		08:53	0-1	.000	0-1	.000	0-0	.000	0	0	0	0	0 0	2	0	1	1	0	0.0
11/09/23	AT UT MARTIN							NOT PLAY												
11/12/23	FAIRFIELD							NOT PLAY		ES DECI	SION)									
11/15/23	WESTERN KENTUCKY		01:37	0-0	.000	0-0	.000	0-0	.000	1	1	2	1.0	0	0	0	0	0	0	0.0
11/20/23	ALABAMA STATE		06:31	0-0	.000	0-0	.000	0-0	.000	0	0	0	0.7	0	0	1	0	0	0	0.0
11/24/23	VS. IOWA STATE							NOT PLAY		ES DECI	SION)									
11/25/23	VS. NORTHERN IOWA		00:45	0-0	.000	0-0	.000	0-0	.000	0	0	0	0.5	0	0	0	0	0	0	0.0
11/29/23	AT NC STATE						DID	NOT PLAY	(COACH	ES DECI	SION)									
12/03/23	LOUISIANA TECH																			
12/07/23	AT BUTLER																			
11/17/23	LIPSCOMB																			
12/20/23	DAYTON																			
12/29/23	FAIRLEIGH DICKINSON																			
12/31/23	RADFORD																			
01/04/24	AT MISSISSIPPI STATE																			
01/07/24	FLORIDA																			
01/11/24	AT KENTUCKY																			
01/14/23	MISSOURI																			
01/18/24	AUBURN																			
01/21/24	AT TENNESSEE																			
01/28/24	AT SOUTH CAROLINA																			
02/01/24	OLE MISS																			
02/05/24	ALABAMA																			
02/08/24	LSU																			
02/11/24	AT GEORGIA																			
02/15/24	AT TEXAS A&M																			
02/18/24	TENNESSEE																			
02/25/24	AT ARKANSAS																			
02/29/24	AT MISSOURI																			
03/03/24	GEORGIA																			
TOTAL			17:46	0-1	.000	0-1	.000	0-0	.000	1	1	2	0.5	0	2	1	1	1	0	0.0

YEAR	<u>GP</u>	<u>65</u>	MIIN	AVG	<u>FG</u>	FGA	PCI	<u> 3FG</u>	<u> 3FGA</u>	<u> </u>	<u> </u>	<u> </u>	PCI	<u> </u>	DEF	<u> 101</u>	AVG	<u> </u>	FU	<u> </u>	<u> 10</u>	BLK	SIL	<u> </u>	AVG
2020-21	8	0	93	11.7	3	11	.273	0	2	.000	4	6	.667	1	6	7	0.9	11	0	7	4	0	4	10	1.3
2021-22	26	14	289	11.1	10	37	.270	5	17	.294	12	16	.750	3	17	20	0.8	20	0	17	6	1	9	37	1.4
2022-23	31	9	756	24.4	30	96	.313	9	37	.243	47	54	.870	4	53	57	1.8	58	1	40	33	1	10	116	3.7
2023-24	4	0	18	4.4	0	1	.000	0	1	.000	0	0	.000	1	1	2	0.5	0	0	2	1	1	1	0	0.0
TOTAL	69	23	1156	16.7	43	145	.297	14	57	.246	63	76	.829	9	77	86	1.2	89	1	66	44	3	24	163	2.4



Game #9 - vs. Louisiana Tech



IYANA MOORE



@iyanamoore

@imoore_23

G // 5-8 // Jr. // Murfreesboro, Tenn. (Blackman High School)

Season Highs

Points // 25, vs. Fairfield (11/12/23)

FG Made // 9, vs. Fairfield (11/12/23)

FG Attempts // 17, vs. lowa State (11/24/23)

3-Pt Made // 3 (2x), Last: vs. Fairfield (11/12/23)

3-Pt Attempt // 8 (2x), Last: vs. lowa State (11/24/23)

FT Made // 9, vs. lowa State (11/24/23)

FT Attempt // 10, vs. Iowa State (11/24/23)

Rebounds // 6, vs. Fairfield (11/12/23)

Assists // 4, vs. Alabama State (11/20.23)

Steals // 4, vs. Fairfield (11/12/23)

Blocks // --

Minutes // 39, vs. Fairfield (11/12/23)

Career Highs

Points // 32, Alabama State (12/28/21)

FG Made // 11, Alabama State (12/28/21)

FG Attempts // 21, Alabama State (12/28/21)

3-Pt Made // 9, Alabama State (12/28/21)

3-Pt Attempt // 12, Alabama State (12/28/21)

FT Made // 9, vs. Iowa State (11/24/23)

FT Attempt // 10, vs. lowa State (11/24/23)

Rebounds // 7 (2x), Last: at LSU (01/16/22)

Assists // 8, at Kentucky (02/17/22)

Steals // 4 (4x), Last: vs. Fairfield (11/12/23)

Blocks // 1 (6x), Last: Murray State (03/17/22)

Minutes // 43, Alabama (02/06/22)

- Scored a season-high 25 pts vs. Fairfield on Nov. 12, 2023
- 2021-22 SEC All-Freshman Team
- SEC Co-Freshman of the Week (1.4.22)
- Set the program record for 3-pointers made per game with nine against Alabama State during the 2021-22 season

SUPERLATIVES	2023-24	CAREER	SUPERLATIVES	2023-24	CAREER
10+ POINTS	4	26	2+ BLOCKS		
15+ POINTS	2	15	DOUBLE-DOUBLES		
20+ POINTS	2	6	LED VANDY IN PTS	2	9
MADE 3+3-PT FG	2	14	LED VANDY IN REB		
10+ REBS			LED VANDY IN AST		5
3+ ASSISTS	4	18	LED VANDY IN STL		5
3+ STEALS	1	9	LED VANDY IN BLK		2

GAME-BY-GAME

DATE	OPPONENT	GS	MIN	FGM/A	%	3FG/A	%	FTM/A	%	OFF	DEF	TOT	AVG	PF	AST	T/O	BLK	STL	PTS	AVG
11/06/23	KENNESAW STATE	*	19:20	4-8	.500	2-4	.500	1-1	1.000	1	1	2	2.0	3	3	3	0	1	11	11.0
11/09/23	AT UT MARTIN	*	33:27	4-12	.333	3-8	.375	1-2	.500	1	1	2	2.0	3	2	2	0	2	12	11.5
11/12/23	FAIRFIELD	*	39:27	9-15	.600	3-6	.500	4-4	1.000	3	3	6	3.3	2	1	2	0	4	25	16.0
11/15/23	WESTERN KENTUCKY	*	35:19	1-10	.100	1-5	.200	2-4	.500	1	1	2	3.0	1	3	1	0	1	5	13.3
11/20/23	ALABAMA STATE	*	22:11	4-6	.667	1-2	.500	0-1	.000	0	2	2	2.8	3	4	4	0	0	9	12.4
11/24/23	VS. IOWA STATE	*	35:52	6-17	.353	0-8	.000	9-10	.900	3	2	5	3.2	1	3	1	0	1	21	13.8
11/25/23	VS. NORTHERN IOWA	*	30:48	2-6	.333	0-2	.000	1-5	.200	11	3	4	3.3	3	0	11	0	11	5	12.6
11/29/23	AT NC STATE	*	24:06	0-10	.000	0-3	.000	2-2	1.000	1	2	3	3.3	3	2	2	0	1	2	11.3
12/03/23	LOUISIANA TECH																			
12/07/23	AT BUTLER																			
11/17/23	LIPSCOMB																			
12/20/23	DAYTON																			
12/29/23	FAIRLEIGH DICKINSON																			
12/31/23	RADFORD																			
01/04/24	AT MISSISSIPPI STATE																			
01/07/24	FLORIDA																			
01/11/24	AT KENTUCKY																			
01/14/23	MISSOURI																			
01/18/24	AUBURN																			
01/21/24	AT TENNESSEE																			
01/28/24	AT SOUTH CAROLINA																			
02/01/24	OLE MISS																			
02/05/24	ALABAMA																			
02/08/24	LSU																			
02/11/24	AT GEORGIA																			
02/15/24	AT TEXAS A&M																			
02/18/24	TENNESSEE																			
02/25/24	AT ARKANSAS																			
02/29/24	AT MISSOURI																			
03/03/24	GEORGIA																			
TOTAL			240:30	30-84	.357	10-38	.263	20-29	.690	11	15	26	3.3	19	19	16	0	11	90	11.3

YEAR	GP	GS	MIN	AVG	FG	FGA	PCT	3FG	3FGA	3PCT	<u>FT</u>	FTA	PCT	OFF	DEF	TOT	AVG	PF	FO	AST	TO	BLK	STL	PTS	AVG
2021-22	35	17	1136	32.5	148	396	.374	79	207	.382	69	86	.802	32	71	103	2.9	67	1	89	99	6	55	444	12.7
2022-23										MIS	SSEC	SEA:	SON D	UE TC	JUJI	JRY									
2023-24	8	8	240	30.1	30	84	.357	10	38	.263	20	29	.690	11	15	26	3.3	19	0	19	16	0	11	90	11.3
TOTAL	43	25	1377	32.0	178	480	.371	89	245	.363	89	115	.774	43	86	129	3.0	86	1	108	115	6	66	534	12.4





AGA MAKURAT 24

@a.makurat24

G // 6-2 // Fr. // Sierakowice, Poland (Sopocka Akademia Tenisowa)

Season Highs

Points // 18, vs. Western Kentucky (11/15/23)
FG Made // 5, vs. Western Kentucky (11/15/23)
FG Attempts // 9 (2x), Last: lowa State (11/24/23)
3-Pt Made // 5, vs. Western Kentucky (11/15/23)
3-Pt Attempt // 7, vs. Western Kentucky (11/15/23)
FT Made // 3, vs. Western Kentucky (11/15/23)
FT Attempt // 4, vs. Western Kentucky (11/15/23)
Rebounds // 3, (2x), Last: Northern lowa (11/25/23)
Assists // 3, vs. Kennesaw State (11/06/23)
Steals // 2, vs. Kennesaw State (11/06/23)
Blocks // 2, vs. Kennesaw State (11/06/23)
Minutes // 23 (2x), Last: vs. lowa State (11/24/23)

Career Highs

Points // 18, vs. Western Kentucky (11/15/23)
FG Made // 5, vs. Western Kentucky (11/15/23)
FG Attempts // 9 (2x), Last: Iowa State (11/24/23)
3-Pt Made // 5, vs. Western Kentucky (11/15/23)
3-Pt Attempt // 7, vs. Western Kentucky (11/15/23)
FT Made // 3, vs. Western Kentucky (11/15/23)
FT Attempt // 4, vs. Western Kentucky (11/15/23)
Rebounds // 3, (2x), Last: Northern Iowa (11/25/23)
Assists // 3, vs. Kennesaw State (11/06/23)
Steals // 2, vs. Kennesaw State (11/06/23)
Blocks // 2, vs. Kennesaw State (11/06/23)
Minutes // 23 (2x), Last: vs. Iowa State (11/24/23)

- Scored a career-best 15 pts & hit 5 3-pt FGs vs. Western Kentucky
- Started the first two games of her collegiate career
- Member of Poland's national women's basketball program
- A top-15 international recruit in the Class of 2023 by WorldWide Hoops

SUPERLATIVES	2023-24	CAREER	SUPERLATIVES	2023-24	CAREER
10+ POINTS	2	2	2+ BLOCKS	1	1
15+ POINTS	1	1	DOUBLE-DOUBLES		
20+ POINTS			LED VANDY IN PTS	1	1
MADE 3+3-PT FG	2	2	LED VANDY IN REB		
10+ REBS			LED VANDY IN AST		
3+ ASSISTS	1	1	LED VANDY IN STL		
3+ STEALS			LED VANDY IN BLK	2	2

GAME-BY-GAME

DATE	OPPONENT	GS	MIN	FGM/A	%	3FG/A	%	FTM/A	%	OFF	DEF	TOT	AVG	PF	AST	T/O	BLK	STL	PTS	AVG
11/06/23	KENNESAW STATE	*	22:51	2-5	.400	2-5	.400	2-2	1.000	0	2	2	2.0	3	3	0	2	2	8	8.0
11/09/23	AT UT MARTIN	*	11:03	0-2	.000	0-2	.000	0-0	.000	1	0	1	1.5	0	0	0	0	0	0	4.0
11/12/23	FAIRFIELD		08:37	1-2	.500	1-2	.500	0-0	.000	0	0	0	1.0	0	0	0	0	1	3	3.7
11/15/23	WESTERN KENTUCKY		16:10	5-9	.556	5-7	.714	3-4	.750	1	1	2	1.3	0	2	1	0	1	18	7.3
11/20/23	ALABAMA STATE		20:40	4-8	.500	3-5	.600	0-0	.000	0	0	0	1.0	2	1	2	1	0	11	8.0
11/24/23	VS. IOWA STATE		23:23	3-9	.333	1-5	.200	2-2	1.000	0	3	3	1.3	2	1	1	0	0	9	8.2
11/25/23	VS. NORTHERN IOWA		14:58	1-3	.333	0-0	.000	0-0	.000	1	2	3	1.6	2	1	1	1	0	2	7.3
11/29/23	AT NC STATE		13:10	2-4	.500	1-2	.500	0-0	.000	1	0	1	1.5	3	0	2	1	0	5	7.0
12/03/23	LOUISIANA TECH																			
12/07/23	AT BUTLER																			
11/17/23	LIPSCOMB																			
12/20/23	DAYTON																			
12/29/23	FAIRLEIGH DICKINSON																			
12/31/23	RADFORD																			
01/04/24	AT MISSISSIPPI STATE																			
01/07/24	FLORIDA																			
01/11/24	AT KENTUCKY																			
01/14/23	MISSOURI																			
01/18/24	AUBURN																			
01/21/24	AT TENNESSEE																			
01/28/24	AT SOUTH CAROLINA																			
02/01/24	OLE MISS																			
02/05/24	ALABAMA																			
02/08/24	LSU																			
02/11/24	AT GEORGIA																			
02/15/24	AT TEXAS A&M																			
02/18/24	TENNESSEE																			
02/25/24	AT ARKANSAS																			
02/29/24	AT MISSOURI																			
03/03/24	GEORGIA																			
TOTAL			<u>130:50</u>	18-42	.429	13-28	.464	7-8	.875	4	8	12	1.5	12	8	7	5	4	56	7.0

YEAR	GP	GS	MIN	AVG	FG	FGA	PCT	3FG	3FGA	3PCT	FT	FTA	PCT	OFF	DEF	TOT	AVG	PF	FO	AST	TO	BLK	STL	PTS	AVG
2023-24	8	2	131	16.4	18	42	.429	13	28	.464	7	8	.875	4	8	12	1.5	12	0	8	7	5	4	56	7.0
TOTAL	8	2	131	16.4	18	42	.429	13	28	.464	7	8	.875	4	8	12	1.5	12	0	8	7	5	4	56	7.0



Game #9 - vs. Louisiana Tech



SACHA WASHINGTON 35



o @sacha_washington

2022 24 CADEED

F // 6-2 // Jr. // Lawrenceville, Ga. (Collins Hill High School)

CLIDEDI ATIVEC

Season Highs

Points // 24, vs. Alabama State (11/20/23)

FG Made // 10, vs. Alabama State (11/20/23)

FG Attempts // 17, at UT Martin (11/09/23)

3-Pt Made // --

3-Pt Attempt // --

FT Made // 10, vs. Fairfield (11/12/23)

FT Attempt // 16, vs. Fairfield (11/12/23)

Rebounds // 17, vs. Fairfield (11/12/23)

Assists // 7, vs. Fairfield (11/12/23)

Steals // 5, vs. Western Kentucky (11/15/23)

Blocks // 5, at NC State (11/29/23)

Minutes // 32, at NC State (11/29/23)

Career Hiahs

Points // 26, at Alabama (02/16/23)

FG Made // 11, at Alabama (02/16/23)

FG Attempts // 18, at Alabama (02/16/23)

3-Pt Made // - -

3-Pt Attempt // 1, Lipscomb (12/18/22)

FT Made // 10, vs. Fairfield (11/12/23)

FT Attempt // 16, vs. Fairfield (11/12/23)

Rebounds // 17, vs. Fairfield

Assists // 7, vs. Fairfield (11/12/23)

Steals // 5, vs. Western Kentucky (11/15/23)

Blocks // 5, at NC State (11/29/23)

Minutes // 37, at Alabama (02/27/22)

- Scored a season-best 24 pts in the win over Alabama State on Nov. 20
- Posted a Double-Double Three Games this season
- Pulled down a career-best 17 rebs vs. Fairfield on Nov. 12, 2023
- 2021-22 SEC All-Freshman Team

SUPERLATIVES	2023-24	CAREER	SUPERLATIVES	2023-24	CAREER	
10+ POINTS	6	36	2+ BLOCKS	3	21	
15+ POINTS	5	16	DOUBLE-DOUBLES	3	16	
20+ POINTS	2	5	LED VANDY IN PTS	3	9	
MADE 3+3-PT FG			LED VANDY IN REB	3	40	
10+ REBS	3	19	LED VANDY IN AST	1	3	
3+ ASSISTS	1	4	LED VANDY IN STL	1	2	
3+ STEALS	3	6	LED VANDY IN BLK	4	42	

2022 24 CAREER | CHREDI ATIVES

GAME-BY-GAME

DATE	OPPONENT	GS	MIN	FGM/A	%	3FG/A	%	FTM/A	%	OFF	DEF	TOT	AVG	PF	AST	T/O	BLK	STL	PTS	AVG
11/06/23	KENNESAW STATE	*	19:37	5-7	.714	0-0	.000	6-9	.667	2	4	6	6.0	0	0	0	0	0	16	16.0
11/09/23	AT UT MARTIN	*	30:38	9-17	.529	0-0	.000	0-0	.000	6	4	10	8.0	0	1	3	3	1	18	17.0
11/12/23	FAIRFIELD	*	31:27	5-9	.556	0-0	.000	10-16	.625	7	10	17	11.0	2	7	5	0	1	20	18.0
11/15/23	WESTERN KENTUCKY	*	36:05	6-10	.600	0-0	.000	4-8	.500	5	5	10	10.8	4	2	2	4	5	16	17.5
11/20/23	ALABAMA STATE	*	26:22	10-13	.769	0-0	.000	4-7	.571	1	6	7	10.0	3	1	1	0	3	24	18.8
11/24/23	VS. IOWA STATE	*	26:12	2-4	.500	0-0	.000	2-2	1.000	1	1	2	8.7	4	0	2	1	3	6	16.7
11/25/23	VS. NORTHERN IOWA	*	20:03	2-9	.222	0-0	.000	0-0	.000	0	3	3	7.9	4	2	3	1	0	4	14.9
11/29/23	AT NC STATE	*	32:04	6-14	.429	0-0	.000	2-2	1.000	3	4	7	7.8	3	1	3	5	1	14	14.8
12/03/23	LOUISIANA TECH																			
12/07/23	AT BUTLER																			
11/17/23	LIPSCOMB																			
12/20/23	DAYTON																			
12/29/23	FAIRLEIGH DICKINSON																			
12/31/23	RADFORD																			
01/04/24	AT MISSISSIPPI STATE																			
01/07/24	FLORIDA																			
01/11/24	AT KENTUCKY																			
01/14/23	MISSOURI																			
01/18/24	AUBURN																			
01/21/24	AT TENNESSEE																			
01/28/24	AT SOUTH CAROLINA																			
02/01/24	OLE MISS																			
02/05/24	ALABAMA																			
02/08/24	LSU																			
02/11/24	AT GEORGIA																			
02/15/24	AT TEXAS A&M																			
02/18/24	TENNESSEE																			
02/25/24	AT ARKANSAS																			
02/29/24	AT MISSOURI																			
03/03/24	GEORGIA																			
TOTAL			222:28	45-83	.542	0-0	.000	28-44	.636	25	37	62	7.8	20	14	19	14	14	118	14.8

YEAR	GP	GS	MIN	AVG	FG	FGA	PCT	3FG	3FGA	3PCT	FT	FTA	PCT	OFF	DEF	TOT	AVG	PF	FO	AST	ТО	BLK	STL	PTS	AVG
2021-22	35	8	708	20.2	104	224	.464	0	0	.000	58	85	.682	113	117	230	6.6	87	2	26	57	19	26	266	7.6
2022-23	31	31	798	25.7	136	294	.463	0	1	.000	72	114	.632	91	137	228	7.4	87	5	35	67	45	25	344	11.1
2023-24	8	8	222	27.8	45	83	.542	0	0	.000	28	44	.636	25	37	62	7.8	20	0	14	19	14	14	118	14.8
TOTAL	74	47	1728	23.4	285	601	.474	0	1	.000	158	243	.650	229	291	520	7.0	194	7	75	143	78	65	728	9.8



GAME RECAPS

Game 1 - Kennesaw State - W, 98-51

	esaw St 51			FG	3P	FT	Dal	hour	obe	Foul					Blo	oko		Shoo	tina By P	oriod
NO.	Name		Min	M-A	M-A		OR		TOT	PF FI		AS	то	ST	BS	BA	+/-	1st FG%	4-15	26.7%
4	Layla Hood	F	17:56	1-3	0-0	0-0	2	2	4	4 0	2	0	3	1	1	0	-30	3PT%	0-0	0.0%
24	Prencis Harden	F	15:09	3-8	0-0	2-2	1	4	5	3 1	8	2	1	0	0	1	-4	FT%	0-2	0%
1	Carly Hooks	G	20:10	3-9	0-0	0-0	0	3	3	4 1	6	3	3	0	1	0	-13	2 nd FG%	9-18	50.0%
3	Lee Lee Willis	G	26:26	3-11	1-2	1-3	0	2	2	2 6	8	2	5	1	0	0	-38	3PT%	3-4	75.0%
21	Keyarah Berry	G	28:02	6-14	2-3	1-2	3	4	7	1 2	15	0	0	0	0	2	-40	FT%	0-0	0%
2	Trynce Taylor		14:12	2-3	0-0	0-1	2	1	3	2 1	4	0	3	0	0	0	-30	3rd FG%	3-14	21.49
15	Morgan Dillard		09:39	2-2	0-0	0-0	0	0	0	0 0	4	0	1	0	0	0	-2	3PT%	0-3	0.09
0	Kailyn Fields		08:57	0-2	0-1	0-0	0	0	0	0 0	0	0	2	0	0	1	-10	FT%	2-5	40%
11	Laura Toffali		13:40	0-3	0-1	2-4	1	0	1	0 2	2	0	3	0	0	1	-34	4th FG%	5-16	31.39
22	Kyndall Golden		16:49	0-1	0-0	0-0	3	2	5	3 1	0	0	0	0	1	0	-18	3PT%	0.5	0.0%
12	Sophia Rueppell		13:06	0-3	0-3	0-0	1	2	3	1 0	0	0	0	0	0	0	-4	FT%	4-5	80%
32	Kayla Massop		08:05	1-2	0-0	0-0	2	1	3	3 0	2	1	0	0	0	1	-10	GM FG%	21-63	33.3%
45	Taylor Cullinan		05:16	0-2	0-2	0-0	0	0	0	0 0	0	0	0	0	0	0	3	3PT%	3-12	25.09
	Tania Allen		02:33	0-0	0-0	0-0	1	0	1	3 0	0	0	0	1	0	0	-5	FT%	6-12	50.03
5			•				2	3	5		0		3				•			
	n																	Dea	d Ball Reb	
ean			Re	21-63 cord: 1-	3-12	6-12	18			26 1	51	8 chnic	24	3 ouls:			-47 d6:16			
ean	ıls		Re			6-12 FT	18	24			Tes	chnic	24 al Fo	uls:	Hook	_	d6:16		d Ball Reb	
ota ota ando	erbilt - 98		Re	cord: 1-	0		18 R	24	42 unds	Fou	Tee	chnic	24 al Fo	uls:	Hook	ks 3 ^r	d6:16			eriod
ota ota ando	ils erbilt - 98	F		cord: 1-	0 3P	FT	18 R	24 lebo	42 unds	Fou	Ter	chnic	24 al Fo	uls:	Hook	ks 3 ^r	d6:16	Shoo	ting By P	eriod 61.15
ota ando	erbilt - 98	F	Min	cord: 1- FG M-A	0 3P M-A	FT M-A	18 R	24 lebo	42 unds	FOL	Ter	P AS	al Fo	ouls:	Hook Blo	cks 3 ^r	d6:16	Shoo 1 st FG%	ting By P	eriod 61.19 75.09
ota ndo NO. 35 3	erbilt - 98 Name Sacha Washington Jordyn Cambridge Jordyn Oliver		Min 19:37	FG M-A 5-7	3P M-A 0-0	FT M-A 6-9	18 R of 2	lebo	42 unds	FOL PF	Ter	P AS 6 0 1 7 3 2	al Fo	ST 0 5	Blc BS 0	ocks BA	+/- 25	Shoo 1 st FG% 3PT%	ting By P 11-18 3-4	reriod 61.19 75.09 759
ota ndo NO. 35 3	erbilt - 98 Name Sacha Washington Jordyn Cambridge Jordyn Oliver Iyana Moore	G	Min 19:37 21:29 22:44 19:20	FG M-A 5-7 2-7	3P M-A 0-0 1-1	FT M-A 6-9 6-6	18 R of 2	24 R DR 2 4 2 2 0 4 1	42 unds 101 6 4	FOL PF 0	Tex Is T 6 1 4 1	P AS 6 0 1 7 3 2	al Fo	ST 0 5	Blc BS 0 0	ocks BA 0	*/- 25 35	Shoo 1st FG% 3PT% FT%	ting By P 11-18 3-4 6-8 11-19	eriod 61.13 75.09 759 57.99
ota ndo 35 31 11 23 24	erbilt - 98 Name Sacha Washington Jordyn Cambridge Jordyn Oliver Iyana Moore Aga Makurat	G	Min 19:37 21:29 22:44	5-7 2-7 4-5	3P M-A 0-0 1-1 0-0	FT M-A 6-9 6-6 0-0	18 OF 2 2	24 teboo R DR 2 4 2 2 0 4 1	42 unds : To1 6 4	FOUT PF 0 1 1 3 3 3	Is Ten	P AS 6 0 1 7 3 2 1 3 3 3	24 al Fo 0 2 2 3 0	0 ST 0 5 1 1 2	Bic BS 0 0	ocks BA 0 1	+/- 25 35 28 40 16	Shoo 1st FG% 3PT% FT% 2nd FG%	ting By P 11-18 3-4 6-8 11-19	eriod 61.19 75.09 759 57.99 42.99
ndo 35 31 11 23 24	erbiit - 98 Name Sacha Washington Jordyn Cambridge Jordyn Oliver Iyana Moore Aga Makurat Justine Pissott	G G	Min 19:37 21:29 22:44 19:20	FG M-A 5-7 2-7 4-5 4-8	3P M-A 0-0 1-1 0-0 2-4	FT M-A 6-9 6-6 0-0 1-1	18 R of 2 2 0	24 R DR 2 4 2 2 0 4 1 1 0	42 unds 70 6 4 4 2	FOL PF 0 1 1 3	Is Ten	P AS 6 0 1 7 3 2 1 3	24 al Fo 0 2 2 3	0 ST 0 5 1 1 2 0	Bic BS 0 0 1	OCKS BA 0 1 0	+/- 25 35 28 40	Shoo 1st FG% 3PT% FT% 2nd FG% 3PT%	ting By P 11-18 3-4 6-8 11-19 3-7	eriod 61.19 75.09 759 57.99 42.99 83.39
ean ota ando 35 3 11 23 24 13 4	Is warbiit - 98 Name Sacha Washington Jordyn Cambridge Jordyn Oliver Iyana Moore Aga Makurat Justine Pissott Madison Greene	G G	Min 19:37 21:29 22:44 19:20 22:51 18:15 18:07	FG M-A 5-7 2-7 4-5 4-8 2-5	0 3P M-A 0-0 1-1 0-0 2-4 2-5	FT M-A 6-9 6-6 0-0 1-1 2-2	18 OF 2 0 1	24 R DR 2 4 2 2 0 4 1 1 2 0	42 unds 1 Tol 6 4 4 2 2	FOL 7 PF 0 1 1 3 3 3 0 1	Ten Is T 6 1 4 1 0 8 1 1 1 8	P AS 6 0 1 7 3 2 1 3 3 3 2 0	24 al Fo 0 2 2 3 0 0 1	0 ST 0 5 1 1 2 0 2	Bic BS 0 0 1 0 2	0 1 0 0 0	+/- 25 35 28 40 16 29 24	Shoo 1st FG% 3PT% FT% 2nd FG% 3PT% FT%	ting By P 11-18 3-4 6-8 11-19 3-7 10-12 6-16	feriod 61.19 75.09 759 57.99 42.99 83.39 37.59
no. 35 3 11 23 24 13 4	nrbilt - 98 Name Sacha Washington Jordyn Cambridge Jordyn Oliver Iyana Moore Aga Makurat Justine Pissott Madison Greene Khamil Pierre	G G	Min 19:37 21:29 22:44 19:20 22:51 18:15 18:07 16:27	FG M-A 5-7 2-7 4-5 4-8 2-5 4-10 4-9 5-9	0 3P M-A 0-0 1-1 0-0 2-4 2-5 3-6 1-3 0-0	FT M-A 6-9 6-6 0-0 1-1 2-2 1-2 0-0 4-5	18 OF 2 2 0 1 0 1 0	24 R DR 2 4 2 2 0 4 1 1 2 0 0 2	42 unds 10 6 4 4 2 2 1 2 6	FOL PF 0 1 1 3 3 0 1 4	Is Test	P AS 6 0 1 7 3 2 1 3 3 3 2 0 9 0 4 0	24 al Fo 0 2 2 3 0 0 1 0	0 ST 0 5 1 1 2 0 2 0	Bic BS 0 0 1 0 2 0 0 2	0 0 0 0 0 0 0 0 0 0 0 0 0 0 0 0 0 0 0	+/- 25 35 28 40 16 29 24 20	Shoo 1st FG% 3PT% FT% 2nd FG% 3PT% 5FT%	ting By P 11-18 3-4 6-8 11-19 3-7 10-12 6-16	61.19 75.09 759 57.99 42.99 83.39 37.59 25.09
no. 35 3 11 23 24 13 4	Is warbiit - 98 Name Sacha Washington Jordyn Cambridge Jordyn Oliver Iyana Moore Aga Makurat Justine Pissott Madison Greene	G G	Min 19:37 21:29 22:44 19:20 22:51 18:15 18:07 16:27 14:51	5-7 2-7 4-5 4-8 2-5 4-9	0 3P M-A 0-0 1-1 0-0 2-4 2-5 3-6 1-3	FT M-A 6-9 6-6 0-0 1-1 2-2 1-2	18 OF 2 0 1 0 1 0	24 R DR 2 4 2 2 0 4 1 2 0 2 5	42 unds 100 6 4 4 2 2 1 2	FOL 7 PF 0 1 1 3 3 3 0 1	Is Tes	P AS 6 0 1 7 3 2 1 3 3 3 2 0 9 0 4 0	24 al Fo 0 2 2 3 0 0 1	0 ST 0 5 1 1 2 0 2	Bic BS 0 0 1 0 2 0	0 0 0 0 0 2	+/- 25 35 28 40 16 29 24	Shoo 1st FG% 3PT% FT% 2nd FG% 3PT% FT% 3rd FG% 3PT%	ting By P 11-18 3-4 6-8 11-19 3-7 10-12 6-16 5 1-4	feriod 61.13 75.09 759 57.99 42.99 83.31 37.53 25.09
Fean Fota NO. 35 3 11 23 24 13 4 12 5	erbilt - 98 Name Sacha Washington Jordyn Cambridge Jordyn Oliwer Iyana Moore Aga Makurat Justine Pissott Madison Greene Khamil Pierre Ryanne Allen Jada Brown	G G	Min 19:37 21:29 22:44 19:20 22:51 18:15 18:07 16:27 14:51 14:53	FG M-A 5-7 2-7 4-5 4-8 2-5 4-10 4-9 5-9 1-4 0-1	0 3P M-A 0-0 1-1 0-0 2-4 2-5 3-6 1-3 0-0 1-3 0-1	FT M-A 6-9 6-6 0-0 1-1 2-2 1-2 0-0 4-5 6-6 0-0	18 R of 2 2 0 0 1 1 0 1 1 3 0	24 R DR 2 4 2 2 0 4 1 1 2 0 0 2 5 3 3 1	42 1 2 6 6 1	0 1 1 3 3 0 1 4 1 1 1	Is Ten Is T 6 1 1 8 3 1 1 8 5 1 4 9 9 0 0 0	P AS 6 0 1 7 3 2 1 3 3 3 2 0 9 0 4 0 9 4	24 al Fc 0 2 2 3 0 0 1 0 0 0 0	0 ST 0 5 1 1 2 0 0 0 0 0	Bic BS 0 0 1 0 2 0 0 2	0 0 0 0 0 0 0 0 0 0 0 0 0 0 0 0 0 0 0	+/- 25 35 28 40 16 29 24 20 15	Shoo 1st FG% 3PT% FT% 2nd FG% 3PT% FT% 3rd FG% 3PT% FT%	11-18 3-4 6-8 11-19 3-7 10-12 6-16 1-4 4-5 3-13	'eriod 61.13 75.07 759 57.99 42.99 83.31 37.53 25.07 809
rota ndo NO. 35 3 11 23 24 13 4 12 5 2	erbilt - 98 Name Sacha Washington Jordyn Cambridge Jordyn Ollwer Iyana Moore Aga Makurat Justine Pissott Madison Greene Khamil Pierre Kyanne Allen Jada Brown Bella LaChance	G G	Min 19:37 21:29 22:44 19:20 22:51 18:15 18:07 16:27 14:51 14:53 08:53	FG M-A 5-7 2-7 4-5 4-8 2-5 4-10 4-9 5-9 1-4	0 3P M-A 0-0 1-1 0-0 2-4 2-5 3-6 1-3 0-0 1-3	FT M-A 6-9 6-6 0-0 1-1 2-2 1-2 0-0 4-5 6-6	18 OF 2 2 2 0 1 1 0 1 1 0 1 1 3	24 R DR 2 4 2 2 0 4 1 1 2 0 0 2 5 3 3 1	42 unds 10 6 4 4 2 2 1 2 6 6	0 1 1 3 3 0 1 4 1 1	Is Ten Is T = 0 6 1 1 1 1 8 3 1 1 1 1 1 1 1 1 1 1 1 1 1 1	P AS 6 0 1 7 3 2 1 3 3 3 2 0 0 4 0 0 4 0 1 1 0 2	24 al Fo 0 2 2 3 0 0 1 0 0	ST 0 5 1 1 2 0 2 0 0 0 1 1	Bic Bs 0 0 1 0 2 0 0 2 0 0	0 1 0 0 0 0 0 0 0 0 0 0 0 0 0 0 0 0 0 0	+/- 25 35 28 40 16 29 24 20 15 1	Shoo 1st FG% 3PT% FT% 2nd FG% 3PT% FT% 3rd FG% 3PT% FT% 4th FG%	11-18 3-4 6-8 11-19 3-7 10-12 6-16 1-4 4-5 3-13	61.19 75.09 759 57.99 42.99 83.39 37.59 25.09 809 23.19 33.39
rota ndo NO. 35 3 11 23 24 13 4 12 5 2	erbilt - 98 Name Sacha Washington Jordyn Cambridge Jordyn Oliwer Iyana Moore Aga Makurat Justine Pissott Madison Greene Khamil Pierre Ryanne Allen Jada Brown	G G	Min 19:37 21:29 22:44 19:20 22:51 18:15 18:07 16:27 14:51 14:53	FG M-A 5-7 2-7 4-5 4-8 2-5 4-10 4-9 5-9 1-4 0-1	0 3P M-A 0-0 1-1 0-0 2-4 2-5 3-6 1-3 0-0 1-3 0-1	FT M-A 6-9 6-6 0-0 1-1 2-2 1-2 0-0 4-5 6-6 0-0	18 R or 2 2 0 0 1 1 0 0 1 1 3 0 0 0 0 0 0	24 24 24 24 24 2	42 1 1 2 6 6 1 0 0	0 1 1 3 3 0 1 4 1 1 1	Test Test Test Test Test Test Test Test	P AS 6 0 1 7 3 2 3 3 3 3 3 2 0 0 4 0 0 4 0 1 1 0 2 0 0 0	24 al Fc 0 0 2 2 3 0 0 0 1 0 0 0 0 0 1 1	0 ST 0 5 1 1 2 0 0 0 0 0	Bic BS 0 0 1 0 2 0 0 2 0 0	0 1 0 0 0 0 0 0 0 0 0 0 0 0 0 0 0 0 0 0	+/- 25 35 28 40 16 29 24 20 15	Shoo 1st FG% 3PT% FT% 2nd FG% 3PT% FT% 3rd FG% 3PT% FT% 4th FG% 3PT%	11-18 3-4 6-8 11-19 3-7 10-12 6-16 1-4 4-5 3-13	
no. 35 3 11 23 24 13 4 12 5 2 21 14	Name Sacha Washington Jordyn Cambridge Jordyn Oliver Iyana Moore Aga Makurat Justine Pissott Madison Greene Khamil Pierre Ryanne Allen Jada Brown Bella LaChance	G G	Min 19:37 21:29 22:44 19:20 22:51 18:15 18:07 16:27 14:51 14:53 08:53	FG M-A 5-7 2-7 4-5 4-8 2-5 4-10 4-9 5-9 1-4 0-1 0-1	0 3P M-A 0-0 1-1 0-0 2-4 2-5 3-6 1-3 0-0 1-3 0-1 0-1	FT M-A 6-9 6-6 0-0 1-1 2-2 1-2 0-0 4-5 6-6 0-0 0-0	18 R OFF 2 2 0 0 1 1 0 1 1 3 0 0	24 24 24 24 24 2	42 10 10 10 10 10 10 10 10 10 10	0 1 1 3 3 0 1 4 1 1	Is Ten Is T = 0 6 1 1 1 1 8 3 1 1 1 1 1 1 1 1 1 1 1 1 1 1	P AS 6 0 1 7 3 2 3 3 3 3 3 2 0 0 4 0 0 4 0 1 1 0 2 0 0 0	24 al Fc	ST 0 5 1 1 2 0 2 0 0 0 1 1	Bic Bs 0 0 1 0 2 0 0 2 0 0	0 0 0 0 0 0 0 0 0 0 0 0 0 0 0 0 0 0 0	+/- 25 35 28 40 16 29 24 20 15 1	Shoo 1st FG% 3PT% FT% 2nd FG% 3PT% FT% 3rd FG% 3PT% FT% 4th FG% 3PT% FT%	ting By P 11-18 3-4 6-8 11-19 3-7 10-12 6-16 1-4 4-5 3-13 3-9 6-6 31-66	61.19 75.09 759 57.99 42.99 83.39 37.59 25.09 809 23.19 33.39 1009
Team Tota Vande Vand	erbiit - 96 Name Sacha Washington Jordyn Cambridge Jordyn Cambridge Iyana Moore Aga Makurat Justine Pissott Madison Greene Khamil Pierre Khamil Pierre Ryanne Allen Jada Brown Bella LaChance Aiyana Mitchell	G G	Min 19:37 21:29 22:44 19:20 22:51 18:15 18:07 16:27 14:51 14:53 08:53	FG M-A 5-7 2-7 4-5 4-8 2-5 4-10 4-9 5-9 1-4 0-1 0-1	0 3P M-A 0-0 1-1 0-0 2-4 2-5 3-6 1-3 0-0 1-3 0-1 0-1	FT M-A 6-9 6-9 0-0 1-1 2-2 1-2 0-0 4-5 6-9 0-0 0-0	18 R of 2 2 0 0 1 1 0 0 1 1 3 0 0 0 0 3 3	24 R DR	42 1 1 2 6 6 1 0 0	FOL PF 0 1 1 3 3 0 1 4 1 1 0 0 0	Is Test State Stat	P AS 6 0 1 7 3 2 1 3 3 3 2 0 9 0 4 0 9 4 0 1 0 2 0 0	24 al Fc 0 0 2 2 3 0 0 0 1 0 0 0 0 1 0 0 0 0 0 0 0 0 0 0	ST 0 5 1 1 2 0 2 0 0 0 1 1	Bic Bs 0 0 1 0 2 0 0 2 0 0	0 0 0 0 0 0 0 0 0 0 0 0 0 0 0 0 0 0 0	+/- 25 35 28 40 16 29 24 20 15 1	Shoo 1st FG% 3PT% FT% 2nd FG% 3PT% FT% 3rd FG% 3PT% FT% 4th FG% 3PT% FT% GM FG%	ting By P 11-18 3-4 6-8 11-19 3-7 10-12 6-16 1-4 4-5 3-13 3-9 6-6 31-66	61.11 75.07 757 57.91 42.99 83.37 37.51 25.07 809 23.11 33.33 1000 47.09

NASHVILLE, Tenn. - The Vanderbilt women's basketball team set the program record for most points scored in a first half, as the Commodores cruised to a 98-51 victory over Kennesaw State at Memorial Gymnasium in the 2023-24 season opener.

Vanderbilt unleashed an offensive barrage over the first 20 minutes of play against the Owls and never looked back. The Commodores set the program record for most points scored in a first half by scoring 66 points over the first two halves en route to a 47-point victory. The 98 points scored are the most points Vanderbilt has scored in the Ralph era.

A total of nine Commodores scored in the season opener, led by junior Sacha Washington's 16-point performance. Graduate student Jordyn Cambridge and junior Iyana Moore each took the court for the first time in 592 days after missing the 2022-23 season due to injury. The guards made the most of their return, as each player scored 11 points against the Owls. Cambridge also dished out a game-high seven assists and collected a game-best five steals.

 $Freshman\ Khamil\ Pierre\ and\ sophomore\ Justine\ Pissott\ each\ recorded\ double-digit\ points\ off\ the\ bench\ in\ their\ Vander and\ pierre\ and\ pierre\ pierr$ derbilt debut, as Pierre tallied 14 points and six rebounds, while Pissott chipped in 12 points and led the team with three 3-point field goals. Pierre and Pissott were two of six Vanderbilt players who made their program debut against Kennesaw State. Freshman Madison Greene tallied nine points off the bench in her collegiate debut, while graduate student Jordyn Oliver and fellow freshman Aga Makurat each collected eight points in their first career start for Vanderbilt.

Vanderbilt shot 47.0% from the field against Kennesaw State, while limiting the Owls to shoot 33.3% from the floor. The Commodores did not allow a 3-point field goal over the final two quarters of play, as Vandy limited KSU to just 25.0% from behind the arc.

The Commodores jumped out to a 31-8 lead after 10 minutes of play and never looked back. Vanderbilt held a 37-point advantage heading into halftime after scoring a program-record 66 points over the first two quarters. Vandy jumped out to a game-high 51-point advantage late in the third quarter, as the Dores opened the frame by scoring the first 14 points to take an 80-29 lead.

Game 2 - at UT Martin - W, 70-68

Vanderbilt - 70		Rec	cord: 2-	,																
			FG	3P	FT	Re	bou	ınds	Fo	uls	TP		то		Blo	cks	4/-	Shoot	ting By Pe	eriod
NO. Name		Min	M-A	M-A	M-A	OR	DR	тот	PF	FD	IP	AS	10	SI	BS	BA	+/-	1st FG%	6-14	42.9%
35 Sacha Washington	F	30:38	9-17	0-0	0-0	6	4	10	0	4	18	1	3	1	3	0	8	3PT%	0-3	0.0%
3 Jordyn Cambridge	G	39:22	5-10	2-5	4-6	4	8	12	2	5	16	6	2	4	0	1	5	FT%	1-2	50%
11 Jordyn Oliver	G	21:04	2-6	0-0	0-0	4	3	7	0	0	4	5	2	0	1	1	-7	2nd FG%	5-17	29.4%
23 Iyana Moore	G	33:27	4-12	3-8	1-2	1	1	2	3	2	12	2	2	2	0	1	2	3PT%	2-6	33.3%
24 Aga Makurat	G	11:03	0-2	0-2	0-0	1	0	1	0	1	0	0	0	0	0	0	-7	FT%	1-2	50%
12 Khamil Pierre		08:51	1-5	0-0	1-2	2	2	4	2	1	3	0	1	0	0	0	-6	ard FG%	9-19	47.4%
13 Justine Pissott		24:05	3-7	0-2	0-0	0	0	0	1	1	6	4	1	0	3	0	10	3PT%	3.5	60.0%
4 Madison Greene		27:51	4-9	2-3	1-2	1	1	2	3	1	11	0	0	2	0	0	9	FT%	3.4	75%
5 Ryanne Allen		03:01	0-1	0-1	0-0	0	0	0	0	0	0	1	0	0	0	0	-1	4th FG%	8-19	42.1%
2 Jada Brown		00:38	0-0	0-0	0-0	0	0	0	0	0	0	0	0	0	0	0	-3	3PT%		28.6%
Team						3	4	7			0		1					FT%	24	50%
Totals			28-69	7-21	7-12	22	23	45	11	15	70	19	12	9	7	3	2	GM FG%	28-69	40.6%
															Foul	s::Ni		3PT%		33.3%
												•					0.42	FT%	7-12	58.3%
																		Door	1 Rall Robe	ounds: 2
UT Martin - 68		Rec	cord: 0-2	2														Dum	, Dan Heb	Junua. U,
			FG	3P	FT	Re	bou	ınds	Fo	uls	TP		то	ST	Blo	cks	æ/-	Shoot	ting By Pe	eriod
NO. Name		Min	M-A	M-A	M-A	OR	DR	тот	PF	FD	IP	AS	10	SI	BS	BA	+/-	1st FG%	8-18	44.4%
4 Anaya Brown	F	29:31	6-8	1-2	1-2	4	2	6	3	1	14	2	3	3	0	1	9	3PT%	2-9	22.2%
12 Lexi Rubel	F	28:58	4-6	0-1	0-0	1	7	8	1	1	8	3	0	0	0	0	-5	FT%	0-0	0%
2 Love Mays	G	33:19	7-11	1-5	0-0	0	4	4	2	1	15	4	5	1	1	0	-9	2 nd FG%	5-11	45.5%
11 Shae Littleford	G	35:52	5-14	4-9	0-0	2	0	2	3	2	14	7	3	2	0	2	-1	3PT%	2-4	50.0%
44 Kenley McCarn	G	39:09	3-15	3-8	0-2	1	4	5	2	5	9	3	2	0	2	4	-2	FT%	0.2	0%
25 Norsh Clark		10:40	1.2	0.1	0.0	0	2	2	1	1	2	2	1	0	0	0	3	and ECN	10.17	E0.00/

oul	s::N	ONE		3PT%	7-21	33.3%
				FT%	7-12	58.3%
				Dead	Ball Rebo	unds: 3, 0
Зlo	cks	,		Shooti	ng By Po	riod
38	BA	+/-	1 st	FG%	8-18	44.4%
0	1	9		3PT%	2-9	22.2%
0	0	-5		FT%	0-0	0%
1	0	-9	2 nd	FG%	5-11	45.5%
0	2	-1		3PT%	2-4	50.0%
2	4	-2		FT%	0-2	0%
0	0	3	3rd	FG%	10-17	58.8%
0	0	-2		3PT%	4-8	50.0%
0	0	-3		FT%	1-2	50%
0	0	0	4 th	FG%	5-12	41.7%
			11	3PT%	3-7	42.9%
3	7	-2		FT%	0-0	0%
oul	s::N	ONE	GM	FG%	28-58	48.3%
				зрт%	11-28	39.3%
				FT%	1-4	25.0%
				Dead	Ball Rebo	unds: 1, 0

MARTIN, Tenn. - The Vanderbilt women's basketball team battled back from a double-digit deficit in the second half Thursday night at UT Martin to score a thrilling 70-68 come-from-behind victory against the Skyhawks.

Vanderbilt's defense stood tall down the stretch in the comeback. UT Martin, who led for over 32 minutes of game time, sank a 3-point field goal with 3:39 left to play to give the Skyhawks a 68-65 lead. The Dores got a layup from junior Sacha Washington to bring Vanderbilt to within a point at 68-67 with 1:55 on the clock. The two teams would trade defensive blows before graduate student Jordyn Cambridge nailed a jumper with 35 seconds left to give Vanderbilt a 69-68 advan-

Holding onto a one-point lead, the Commodores' defense had to make one more stop, as UT Martin had the ball with 11 seconds remaining. The Skyhawks got a baseline shot off, but it rimmed out and fell into the hands of freshman Madison Greene, who immediately called a timeout. After the break, UTM put junior Iyana Moore at the free throw line, where she would seal the 70-68 victory for Vanderbilt.

Vandy held UT Martin scoreless over the final 3:38 of the game, which enabled the Commodores to mount the comeback. Overall, Vanderbilt forced 14 UTM turnovers, which turned into 14 points off turnovers for the Dores.

Cambridge and Washington each recorded a double-double in the win over the Skyhawks. Cambridge flirted with a triple-double, as she put up 16 points and 12 rebounds to go along with a game-high six assists. Meanwhile, Washington registered a game-best 18 points and grabbed 10 caroms on the night.

Moore and Greene also registered double-digit points in the victory over UT Martin. Moore tallied 12 points to give the junior her second-straight double-digit scoring performance of the season, while Greene registered a career-best 11 points off the bench.

Game 3 - vs. Fairfield - W, 73-70

			FG	3P	FT	Re	ebou	ınds	Fo	uls	TD	AS	то.	СТ	Blo	cks	+/-	Shooti	ng By Po	eriod
NO.	Name	Min	M-A	M-A	M-A	OR	DR	TOT	PF	FD	IP	AS	10	31	BS	BA	+/-	1st FG%	5-14	35.7%
5	Meghan Andersen	28:41	6-11	2-6	1-1	1	0	- 1	4	2	15	2	0	0	0	0	-3	3PT%	3-11	27.3%
3	Janelle Brown 0	29:34	2-4	1-1	3-4	0	6	6	5	5	8	5	3	2	0	0	-3	FT%	4-4	100%
4	Kaety L'Amoreaux C	27:16	5-13	4-12	4-4	2	1	3	1	3	18	2	11	1	1	0	-13	2 nd FG%	5-10	50.0%
10	Izabela Nicoletti-Leite C	27:31	0-2	0-1	0-0	1	4	5	2	0	0	8	3	1	0	0	2	3PT%	2-5	40.0%
21		20:06	2-4	1-3	0-0	1	2	3	2	0	5	0	0	0	0	0	-12	FT%	1-2	50%
1	Kendall McGruder	22:51	2-6	1-5	0-0	0	2	2	0	1	5	1	2	0	0	0	1	3rd FG%	6-13	46.2%
11	Karly Fischer	07:21	1-1	0-0	0-0	0	1	1	3	1	2	1	0	0	0	0	-1	3PT%	1-7	14.3%
23	Emina Selimovic	23:11	5-8	0-2	0-1	0	4	4	5	3	10	0	3	0	1	0	5	FT%	2-2	100%
15	Lauren Beach	13:29	3-3	1-1	0-0	1	2	3	2	1	7	0	2	0	0	0	9	4th FG%	10-15	66.7%
Tear	n					1	2	3			0		2					3PT%	4-8	50.0%
Tota	ls		26-52	10-31	8-10	7	24	31	24	16	70	19	26	4	2	0	-3	FT%	1-2	50%
												T	echr	ical	Fou	ls::N	IONE	GM FG%	26-52	50.0%
																		3PT%	10-31	32.3%
																		FT%	8-10	80.0%
																		Dead	Ball Rebo	ounds: 1,

anderbilt - 73		- 110	cord: 3-	3P	FT	Re	hou	nds	Fo	uls					Blo	cks	
NO. Name		Min	M-A	M-A	M-A			тот		FD	TP	AS	то	ST	BS	ВА	+/-
35 Sacha Washington	F	31:27	5-9	0-0	10-16	7	10	17	2	11	20	7	5	1	0	0	10
3 Jordyn Cambridge	G	40:00	3-8	0-3	6-9	3	4	7	3	6	12	1	2	5	0	0	3
11 Jordyn Oliver	G	22:59	2-5	0-0	0-0	1	2	3	0	2	4	0	0	0	0	1	2
13 Justine Pissott	G	10:48	0-6	0-3	0-0	0	0	0	3	0	0	1	1	0	0	0	9
23 Iyana Moore	G	39:27	9-15	3-6	4-4	3	3	6	2	2	25	1	2	4	0	0	5
4 Madison Greene		24:43	3-9	1-3	0-0	1	1	2	2	1	7	0	3	3	0	1	-7
5 Ryanne Allen		15:09	0-3	0-3	1-2	0	0	0	1	1	1	4	0	0	0	0	-5
12 Khamil Pierre		06:50	0-2	0-0	1-2	1	0	1	3	1	1	0	0	1	0	0	-3
24 Aga Makurat		08:37	1-2	1-2	0-0	0	0	0	0	0	3	0	0	1	0	0	1
Team			•	•	•	1	0	1			0		0				
l'otals			23-59	5-20	22-33	17	20	37	16	24	73	14	13	15	0	2	3

Stags	Vandy	Points from	Stags	Vandy	Porio	d by	, Dor	ind	Coo	rina
		Turnovers	11	21						
10(4 th 3:10)	9(1st 3:45)	Paint	24	30		477		-		
	4	Second Chance	5	19	Stags	17	13	15	25	70
	1	Fast Breaks	15	10	V	200	10	0.1		73
01:30	37:58	Bench	24	12	varidy	22	10	21	14	/3
	1 (1 st 7:37) 10(4 th 3:10)	1 (1 st 7:37) 14 (3 rd 0:01) 10(4 th 3:10) 9(1 st 3:45) 4	1 (1 st 7:37) 14 (3 rd 9:01) 10(4 th 3:10) 9(1 st 3:45) 4 Second Chance 1 Fast Breaks	1 (1st 7:37) 14 (3rd 0:01) 10(4rh 3:10) 9(1st 3:45) 1 1	1 (1 ⁴⁷ 7.37) 14 (3 ⁷³ 0.91) Turnovers 11 21 10(4 ⁸ 3.10) 9(1 ⁸¹ 3.45) Paint 24 30 4 Second Chance 5 19 Fast Breaks 15 10	Opinis from Stags Vandy Perio Turnovers 11 21 10(4 th 3:10) 9(1 st 3:45) A Second Chance 5 19 Fast Breaks 15 10 Vandul 1	1 (1 ⁴¹ 7-37) 14 (3 ³¹ 0.91) Points from Stags Vandy Period by 10(4 ⁵¹ 3:10) 9(1 ⁴¹ 3.45) 4	1 (1 ⁴⁷ 7-37) 14 (3 ²⁷ 0.91) 10(4 ⁶ 3:10) 9(1 ⁴³ 3.45) 4 1	Points from Stags Vandy Period by Period Period by Period Period by Period Period	1 (1 st 7:37) 14 (3 st 0:01) Points from Stags Vandy Period by Period Score 10(4 st 3:10) 9(1 st 3:45) Paint 24 30 Second Chance 5 19 Second Chance 5 Second Chance 5 Second Chance 5 Second Chance 5

NASHVILLE, Tenn. – The Vanderbilt women's basketball team moved to 3-0 on the year, as the Commodores picked up a 73-70 victory over Fairfield on Sunday at Memorial Gymnasium.

Junior lyana Moore scored a season-high 25 points and hit three 3-pointers for the second-straight contest, while junior Sacha Washington recorded a double-double for the second-consecutive game by scoring 20 points and pulling down a career-best 17 rebounds. Washington flirted with her first career triple-double, as she dished out a career-best seven assists against the Stags. Graduate student Jordyn Cambridge also recorded double-digit points for the Dores with a 12-point effort.

Vanderbilt held a 14-point lead going into the fourth quarter at 59-45 but had to withstand a late rally from Fairfield. Washington nailed a jump shot to put the Commodores up 67-54 with 5:45 left to play. After Washington's bucket, the Stags went on a 16-4 run to pull to within a point of the Dores at 71-70 with 1:07 remaining in the contest.

The Commodore defense stood tall in the final minute of play, as Vanderbilt kept Fairfield off the scoreboard down the stretch. Washington would extend Vandy's lead to three at 73-70 after making a pair of clutch free throws with two seconds on the clock. Cambridge would seal the deal for the Dores on the ensuing possession, as she collected a steal to secure a three-point win.

The Commodores collected 15 steals in the contest and forced Fairfield into 26 turnovers, which led to 21 points for Vandy. The Dores also pulled down 17 offensive rebounds, which led to 19-5 advantage in second chance points.

Bes Lea Tirr



GAME RECAPS

Game 4 - Western Kentucky - W, 77-74

_		-		-	-	_		_	_	_	_	_	_	_	=	=	=	_			
Westr	ern Ky 74	R/	ecord: 3-	-1			_														
			FG	3P	FT	Re	bot	unds	Fo	uls					Blo	ocks	, '		Shootin	ng By Pe	eriod
NO.	Name	Min	M-A	M-A	M-A	OR	DR	тот	PF	FD	TP	AS	то	511	BS	BA	+/-	1st F	G%	6-16	37.5%
22	Caitlin Staley F	F 15:10	3-4	0-0	2-3	0	2	2	5	2	8	0	3	0	2	1	6	3	3PT%	4-8	50.0%
3	Alexis Mead G		9-11	4-6	1-1	0	3	3	3	9	23		3	2	0	0	-1	F	FT%	0-0	0%
10	Acacia Hayes G			4-10	4-4	0	1	- 1	2	2	16	4	3	1	0	3	5	2 nd F	FG%	3-10	30.0%
14		30:07	2-10	2-9	0-0	0	4	4	2	0	6	3	3	1	0	1	-5	. 3	3PT%	1-7	14.3%
32	Karris Allen G			0-2	0-0	1	3	4	2	0	6	1	0	1	0	0	-12	F	FT%	5-6	83.3%
2	Aaliyah Pitts	23:00		1-4	2-2	0	5	5	1	- 1	7	0	4	1	1	0	-10	3rd F	FG%	8-15	53.3%
21	Odeth Betancourt	17:35		0-0	1-2	2	2	4	2	1	5	0	1	1	0	0	-4	2	3PT%	6-10	60.0%
	Josie Gilvin	18:10		1-1	0-0	0	3	3	4	0	3	0	0	1	1	0	11	F	FT%	3-3	100%
13	Jailynn Brill	07:15	0-0	0-0	0-0	0	0	0	1	0	0	0	0	0	1	0	-5	4th F	FG%	9-16	56.3%
Tear						1	2	3	⊏		0	Œ.	1	Œ				7 2	3PT%	1-7	14.3%
Tota	ıls		26-57	12-32	10-12	4	25	29	22	15	74	14	18	8	5	5	-3	F	FT%	2-3	66.7%
						_	_		_	_		T,	echn	nical	Foul	Is::N	ONE	GM F	FG%	26-57	45.6%
																			3PT%	12-32	37.5%
																		F	FT%	10-12	83.3%
																		_	Dead F	Sall Rebr	ounds: 2, 0
Vand	erbilt - 77	Re	ecord: 4-																		
Ī.		T -	FG	3P	FT		bou			ouls	TP	AS	то	ST		ocks	+/-			ng By Pe	
	Name	Min	M-A	M-A			DR			FD	•••				BS				FG%	6-15	40.0%
35		F 36:05		0-0	4-8	5	5	10	4	7	16		2	5	4	0	6		3PT%	2-4	50.0%
3		3 37:30		0-3	7-9	4	9	13	4	5	11	8	8	3	0	0	7		FT%	4-5	80%
11	Jordyn Oliver G			0-0	1-2	5	5	10	0	- 1	15		1	1	0	1	-5	2 nd F	FG%	5-17	29.4%
13		3 20:18		2-6	1-2	0	2	2	2	2	9	0	1	0	1	0	4	3	3PT%	1-6	16.7%
23		35:19	1-10	1-5	2-4	1	1	2	1	5	5	3	1	1	0	1	8	F	FT%	2-5	40%
4	Madison Greene	16:00		1-4	0-0	1	0	1	1	0	3	0	3	1	0	- 1	0	3rd F	FG%	9-21	42.9%
21	Bella LaChance	01:37	0-0	0-0	0-0	1	1	2	0	0	0	0	0	0	0	0	-3	. 3	3PT%	1-6	16.7%
5	Ryanne Allen	01:15		0-0	0-0	0	0	0	0	0	0	0	0	0	0	0	-3	F	FT%	4-7	57.1%
12	Khamil Pierre	04:32		0-0	0-0	2	0	2	2	0	0	0	2	0	0	2	0	4th p	FG%	5-13	38.5%
2	Iada Brown	02:07	0.0	0-0	0.0	0	0	0	0	0	0	0	0	0	0	0	-4	1 1 .			

NASHVILLE, Tenn. – A total of three Vanderbilt women's basketball players collected a double-double against Western Kentucky on Wednesday night, as the Commodores collected a thrilling 77-74 victory over the Hilltoppers at Memorial Gymnasium.

Graduate students Jordyn Cambridge and Jordyn Oliver, along with junior Sacha Washington each strung together a double-double on the stat sheet. Cambridge flirted with a triple-double against WKU, as she recorded a game-best 13 rebounds to go along with 11 points and eight assists. Oliver added 15 points and 10 rebounds to her ledger, while Washington posted her third-straight double-double with a 16-point, 10-rebound performance.

Freshman Aga Makurat provided an offensive punch off the bench for the Commodores. The 6-2 guard from Poland registered a career-high 18 points while hitting a season-best five 3-point fields in 16 minutes of action against the Hilltoppers.

With the win, Vanderbilt remains perfect to begin the 2023-24 season, as the Dores now stand at 4-0 on the year. It marks the second-straight season that Vandy has opened back-to-back campaigns perfect through four games. The last time Vanderbilt began two-consecutive seasons with four-straight wins came back during the 2008-09 and 2009-10 campaigns.

The two teams traded blows through the opening two quarters, as there were six lead changes in the first 20 minutes of play. Makurat gave the Commodores a 31-28 lead going into the half, as she sank a 3-point shot from the corner right before the halftime buzzer.

Vanderbilt saw its lead grow to as many as 11 points in the third quarter, as a layup from Washington put the Dores up 46-35 with 4:54 remaining in the stanza. Western Kentucky battled back and took a 53-52 advantage in the closing seconds of the third. Vandy once again ended a quarter with a buzzer-beating shot, this time coming from Cambridge, whose layup gave Vanderbilt a 54-53 lead going into the night's final frame.

Things were just as tight in the fourth, as the two teams were knotted up at 63-all with five minutes left to play. The Commodores got back-to-back 3-pointers from junior Iyana Moore and Makurat to go up 69-63 with 4:17 left to play.

The Hilltoppers would not go quietly, as WKU pulled to within a point of Vandy at 73-72 with 39 seconds left on the clock. Vanderbilt was clutch at the free throw line down the stretch, as the Dores went 4-for-4 at the charity stripe in the closing 15 seconds to secure the three-point victory.

Game 5 - Alabama State - W, 88-42

(2nd 9:02) 11(3rd 4:54

·····Di	ıma St 42	_	Rec	ord: 0-			_			_	_	_	_	_	_	_			. –			
		ı		FG M-A	3P M-A	FT M-A		bou DR	nds	Fo	JIS FD	тр	AS	то	ST	Ble	ocks BA	+/-			ng By Pe	
	Name	_	Min												_				1*	1 0 70	3-10	30.0%
20			27:35	4-9	0-0	5-10	6	6	12	2	7	13	0	1	2	2	1	-27	Ш	3PT%	2-4	50.0%
21			10:04 24:26	0-1 2-5	0-0	0-0	0	3	3	5	0	7	1	1	0	0	0	-14	Н.	FT%	2-2	100%
			14:24	1-4	0-0	0-0	2	0	2	1	0	2	0	6	0	0	0	-38	2 ⁿ	d FG%	3-11	27.3%
13			25:16	4-13	3-7	0-0	2	0	2	0	2	11	1	4	1	0	1	-35	Ш	3PT%	2-4	50.0%
24				0-1	0-0	0-0	1	0	1	1	1	11	0	4			0			FT%	0-0	0%
2	Ryin Tillis		07:31	1-6	0-0	0-0	1	3	1	2	1		2	4	0	0	1	-13	3"	FG%	4-15	26.7%
5	Solangelei Akridge											2						-20	Ш	3PT%	0-1	0.0%
15	Ashley Gray		12:19	0-0	0-0	2-2	0	1	1	1	2	2	0	1	0	0	0	-14	Ш	FT%	8-14	57.1%
23	Che'Mya Carouthers		11:01	0-2	0-1	0-0	0	0	0	1	1	0	1	1	2	0	0	-19	4 ^{ti}	FG%	3-15	20.0%
12	Kristian Jackson		16:14	0-1	0-0	0-2	0	1	1	3	1	0	2	1	5	0	0	-4	Ш	3PT%	1-2	50.0%
30	Anaja Hall		15:52	1-4	0-0	1-2	0	0	0	1	1	3	0	0	0	1	0	-12	Ш	FT%	1-4	25%
0	Alyssa Green-White		08:28	0-2	0-0	2-2	0	2	2	1	1	2	0	0	0	0	0	-1	GI	M FG%	13-51	25.5%
7	Summer Hicks		04:54	0-3	0-0	0-0	1	0	1	1	0	0	0	0	0	0	0	-2	Ш	3PT%	5-11	45.5%
Tear	n						4	1	5			0		2					Ш	FT%	11-20	55.0%
Fota	ils			13-51	5-11	11-20	18	20	38	19	19	42	8	25	10	3	3	-46	_	Dead	Ball Rebo	ounds: 5, I
													Te	chn	ical	For	ıls::t	NONE				
and	erbilt - 88		Res	ord: 5-	n																	
				FG	3P	FT	Re	ebou	nds	Fo	uls					BI	ocks			Shootin	ng By Pe	eriod
NO.	Name	П	Min	M-A	M-A	M-A		DR				TP	AS	TO	ST			+/-				
										PF	FD					BS	BA			FG%	15-18	83.3%
35	Sacha Washington	F		10-13	0-0	4-7	1		7				1	1	3				1*	FG%	15-18	
35			26:22	10-13	0-0	4-7		6	7	3	5	24	1 7		3	0	3	49	1-	100		83.3% 100.0% 50%
3	Jordyn Cambridge (3	26:22 27:42				1					24	7	1 2	5				ľ	3PT%	4-4	100.0% 50%
	Jordyn Cambridge O Jordyn Oliver O	3	26:22	10-13 5-7	0-0 0-1	4-7 3-5	1	6	7	3	5	24		2		0	3	49	ľ	3PT% FT% d FG%	4-4 2-4 3-13	100.0% 50% 23.1%
3	Jordyn Cambridge C Jordyn Oliver C Justine Pissott C	000	26:22 27:42 21:20	10-13 5-7 1-3	0-0 0-1 0-0	4-7 3-5 1-1	1 1 1	6 2 5	7 3 6	3 0	5 3 1	24 13 3	7	2	5	0	3 0 0	49 42 17	ľ	3PT% FT% FG% 3PT%	4-4 2-4 3-13 0-6	100.0% 50% 23.1% 0.0%
3 11 13	Jordyn Cambridge O Jordyn Oliver O Justine Pissott O	0000	26:22 27:42 21:20 19:20	10-13 5-7 1-3 5-8	0-0 0-1 0-0 3-5	4-7 3-5 1-1 3-3	1 1 1 0	6 2 5 1	7 3 6 1	3 0 0 2	5 3 1 3	24 13 3 16	7 3 0	1 0	5 2 0	0 0	3 0 0	49 42 17 31	2 ⁿ	3PT% FT% d FG% 3PT% FT%	4-4 2-4 3-13 0-6 2-2	100.0% 50% 23.1% 0.0% 100%
3 11 13 23	Jordyn Cambridge Jordyn Oliver Justine Pissott Iyana Moore	0 0 0	26:22 27:42 21:20 19:20 22:11	10-13 5-7 1-3 5-8 4-6	0-0 0-1 0-0 3-5 1-2	4-7 3-5 1-1 3-3 0-1	1 1 1 0 0	6 2 5 1 2	7 3 6 1 2	3 0 0 2 3	5 3 1 3	24 13 3 16 9	7 3 0 4	2 1 0 4	5 2 0	0 0 0	0 0 0	49 42 17 31 43	ľ	3PT% FT% d FG% 3PT% FT%	4-4 2-4 3-13 0-6 2-2 7-12	100.0% 50% 23.1% 0.0% 100% 58.3%
3 11 13 23 4	Jordyn Cambridge (Jordyn Oliver (Justine Pissott (Iyana Moore (Madison Greene	G G G	26:22 27:42 21:20 19:20 22:11 14:17	10-13 5-7 1-3 5-8 4-6 0-2	0-0 0-1 0-0 3-5 1-2 0-1	4-7 3-5 1-1 3-3 0-1 0-0	1 1 1 0 0	6 2 5 1 2	7 3 6 1 2	3 0 0 2 3 3	5 3 1 3 1	24 13 3 16 9	7 3 0 4 2	2 1 0 4 2	5 2 0 0	0 0 0 0	3 0 0 0 0	49 42 17 31 43 9	2 ⁿ	3PT% FT% d FG% 3PT% FT% d FG% 3PT%	4-4 2-4 3-13 0-6 2-2 7-12 1-3	100.0% 50% 23.1% 0.0% 100% 58.3% 33.3%
3 11 13 23 4 24	Jordyn Cambridge Jordyn Oliver Justine Pissott Iyana Moore Madison Greene Aga Makurat	0 0 0 0	26:22 27:42 21:20 19:20 22:11 14:17 20:40 06:49	10-13 5-7 1-3 5-8 4-6 0-2 4-8	0-0 0-1 0-0 3-5 1-2 0-1 3-5	4-7 3-5 1-1 3-3 0-1 0-0 0-0	1 1 1 0 0 0	6 2 5 1 2 0 0	7 3 6 1 2 0	3 0 0 2 3 3 2	5 3 1 3 1 1 2	24 13 3 16 9 0 11 2	7 3 0 4 2 1	2 1 0 4 2	5 2 0 0 1 0	0 0 0 0 0 0	3 0 0 0 0	49 42 17 31 43 9 15	2 ^m	3PT% FT% d FG% 3PT% FG% 3PT% FT%	4-4 2-4 3-13 0-6 2-2 7-12 1-3 5-8	100.0% 50% 23.1% 0.0% 100% 58.3% 33.3% 62.5%
3 11 13 23 4 24 14	Jordyn Cambridge Jordyn Oliver Justine Pissott Iyana Moore Madison Greene Aga Makurat Aiyana Mitchell Khamil Pierre	0000	26:22 27:42 21:20 19:20 22:11 14:17 20:40 06:49 16:04	10-13 5-7 1-3 5-8 4-6 0-2 4-8 1-1	0-0 0-1 0-0 3-5 1-2 0-1 3-5 0-0	4-7 3-5 1-1 3-3 0-1 0-0 0-0	1 1 1 0 0 0 0	6 2 5 1 2 0 0 3 2	7 3 6 1 2 0 0	3 0 0 2 3 3 2	5 3 1 3 1 1 2	24 13 3 16 9 0 11 2 8	7 3 0 4 2 1 0 3	2 1 0 4 2 2 0	5 2 0 0 1	0 0 0 0 0 1 0 2	3 0 0 0 0 0	49 42 17 31 43 9 15 -4 31	2 ⁿ	3PT% FT% d FG% 3PT% FT% 3PT% FT%	4-4 2-4 3-13 0-6 2-2 7-12 1-3 5-8 10-16	100.0% 50% 23.1% 0.0% 100% 58.3% 33.3% 62.5%
3 11 13 23 4 24 14 12 2	Jordyn Cambridge (Control Oliver (Control Oliv	0 0 0 0	26:22 27:42 21:20 19:20 22:11 14:17 20:40 06:49 16:04 09:19	10-13 5-7 1-3 5-8 4-6 0-2 4-8 1-1 4-7 0-1	0-0 0-1 0-0 3-5 1-2 0-1 3-5 0-0 0-0	4-7 3-5 1-1 3-3 0-1 0-0 0-0 0-0 0-0	1 1 0 0 0 0 1 3	6 2 5 1 2 0 0 3 2	7 3 6 1 2 0 0 4 5	3 0 0 2 3 3 2 1 3	5 3 1 3 1 1 2 1 0	24 13 3 16 9 0 11 2 8 0	7 3 0 4 2 1 0 3 2	2 1 0 4 2 2	5 2 0 0 1 0 0 3 1	0 0 0 0 0 0	3 0 0 0 0 0 0	49 42 17 31 43 9 15	2 ^m	3PT% FT% d FG% 3PT% FT% d FG% 3PT% FT% FF% 3PT%	4-4 2-4 3-13 0-6 2-2 7-12 1-3 5-8 10-16 2-4	100.0% 50% 23.1% 0.0% 100% 58.3% 33.3% 62.5% 50.0%
3 11 13 23 4 24 14 12 2 5	Jordyn Cambridge C Jordyn Oliver C Justine Pissott C Iyana Moore C Madison Greene Aga Makurat Aiyana Mitchell Khamil Pierre Jada Brown Ryanne Allen	0 0 0 0	26:22 27:42 21:20 19:20 22:11 14:17 20:40 06:49 16:04 09:19 09:25	10-13 5-7 1-3 5-8 4-6 0-2 4-8 1-1 4-7	0-0 0-1 0-0 3-5 1-2 0-1 3-5 0-0	4-7 3-5 1-1 3-3 0-1 0-0 0-0 0-0	1 1 0 0 0 0 1 3 0	6 2 5 1 2 0 0 3 2 0 2	7 3 6 1 2 0 0 4 5 0	3 0 0 2 3 3 2 1 3	5 3 1 3 1 1 2 1 0	24 13 3 16 9 0 11 2 8 0 2	7 3 0 4 2 1 0 3 2	2 1 0 4 2 2 0 1	5 2 0 0 1 0 0 3 1 0	0 0 0 0 0 1 0 2	3 0 0 0 0 0 0 0	49 42 17 31 43 9 15 -4 31 1	2 ^m	3PT% FT% d FG% 3PT% FT% d FG% 3PT% FT% FT% FT%	4-4 2-4 3-13 0-6 2-2 7-12 1-3 5-8 10-16 2-4 2-3	100.0% 50% 23.1% 0.0% 100% 58.3% 33.3% 62.5% 62.5% 50.0% 66.7%
3 11 13 23 4 24 14 12 2 5	Jordyn Cambridge (Justine Pissott (Justine Pis	0 0 0 0	26:22 27:42 21:20 19:20 22:11 14:17 20:40 06:49 16:04 09:19	10-13 5-7 1-3 5-8 4-6 0-2 4-8 1-1 4-7 0-1 1-3	0-0 0-1 0-0 3-5 1-2 0-1 3-5 0-0 0-0 0-1	4-7 3-5 1-1 3-3 0-1 0-0 0-0 0-0 0-0 0-0	1 1 0 0 0 0 1 3 0 0	6 2 5 1 2 0 0 3 2	7 3 6 1 2 0 0 4 5 0 2	3 0 0 2 3 3 2 1 3	5 3 1 3 1 1 2 1 0 0	24 13 3 16 9 0 11 2 8 0 2	7 3 0 4 2 1 0 3 2	2 1 0 4 2 2 0 1 2 0 1	5 2 0 0 1 0 0 3 1	0 0 0 0 0 1 0 2	3 0 0 0 0 0 0	49 42 17 31 43 9 15 -4 31	2 ^m	3PT% FT% FF% 3PT% FT% 3PT% FF% 3PT% FF% 3PT% FF%	4-4 2-4 3-13 0-6 2-2 7-12 1-3 5-8 10-16 2-4 2-3 35-59	100.0% 50% 23.1% 0.0% 100% 58.3% 33.3% 62.5% 62.5% 50.0% 66.7% 59.3%
3 11 13 23 4 24 14 12 2 5 21	Jordyn Cambridge Judryn Oliver Justine Pissott Iyana Moore Madison Greene Aga Makurat Aiyana Mitchell Khamil Pierre Jada Brown Ryanne Allen Bella LaChance	0 0 0 0	26:22 27:42 21:20 19:20 22:11 14:17 20:40 06:49 16:04 09:19 09:25	10-13 5-7 1-3 5-8 4-6 0-2 4-8 1-1 4-7 0-1 1-3 0-0	0-0 0-1 0-0 3-5 1-2 0-1 3-5 0-0 0-0 0-1 0-2 0-0	4-7 3-5 1-1 3-3 0-1 0-0 0-0 0-0 0-0 0-0 0-0	1 1 0 0 0 0 1 3 0 0 0	6 2 5 1 2 0 0 3 2 0 2 0	7 3 6 1 2 0 0 4 5 0 2 0	3 0 0 2 3 3 2 1 3 1	5 3 1 3 1 1 2 1 0 0 1 1	24 13 3 16 9 0 11 2 8 0 2 0	7 3 0 4 2 1 0 3 2 1 0	2 1 0 4 2 2 0 1 2 0 1	5 2 0 0 1 0 0 3 1 0 0	0 0 0 0 0 1 0 2 0 0	3 0 0 0 0 0 0 0 0	49 42 17 31 43 9 15 -4 31 1 -1 -3	2 ^m	3PT% FT% d FG% 3PT% FT% d FG% 3PT% FT% 3PT% FT% 4 FG% 3PT% 4 FG% 3PT%	4-4 2-4 3-13 0-6 2-2 7-12 1-3 5-8 10-16 2-4 2-3 35-59 7-17	100.0% 50% 23.1% 0.0% 100% 58.3% 62.5% 62.5% 60.7% 50.0% 41.2%
3 11 13 23 4 24 14 12 2 5 21	Jordyn Cambridge Judryn Oliver Justine Pissott Iyana Moore Madison Greene Aga Makurat Aiyana Mitchell Khamil Pierre Jada Brown Ryanne Allen Bella LaChance	0 0 0 0	26:22 27:42 21:20 19:20 22:11 14:17 20:40 06:49 16:04 09:19 09:25	10-13 5-7 1-3 5-8 4-6 0-2 4-8 1-1 4-7 0-1 1-3	0-0 0-1 0-0 3-5 1-2 0-1 3-5 0-0 0-0 0-1	4-7 3-5 1-1 3-3 0-1 0-0 0-0 0-0 0-0 0-0	1 1 0 0 0 0 1 3 0 0	6 2 5 1 2 0 0 3 2 0 2	7 3 6 1 2 0 0 4 5 0 2	3 0 0 2 3 3 2 1 3 1	5 3 1 3 1 1 2 1 0 0	24 13 3 16 9 0 11 2 8 0 2	7 3 0 4 2 1 0 3 2 1 0	2 1 0 4 2 2 0 1 2 0 1 0 1	5 2 0 0 1 0 3 1 0 0	0 0 0 0 0 0 0 1 0 2 0 0 0	3 0 0 0 0 0 0 0 0 0	49 42 17 31 43 9 15 -4 31 1 -1 -3	2 ^m 3 ^m 4 ^{tt}	3PT% FT% d FG% 3PT% FT% d FG% 3PT% FT% 3PT% FT% M FG% 3PT% FT%	4-4 2-4 3-13 0-6 2-2 7-12 1-3 5-8 10-16 2-4 2-3 35-59 7-17 11-17	100.0% 50% 23.1% 0.0% 100% 58.3% 33.3% 62.5% 62.5% 50.0% 66.7% 41.2% 64.7%
3 11 13 23 4 24 14 12 2 5	Jordyn Cambridge Judryn Oliver Justine Pissott Iyana Moore Madison Greene Aga Makurat Aiyana Mitchell Khamil Pierre Jada Brown Ryanne Allen Bella LaChance	0 0 0 0	26:22 27:42 21:20 19:20 22:11 14:17 20:40 06:49 16:04 09:19 09:25	10-13 5-7 1-3 5-8 4-6 0-2 4-8 1-1 4-7 0-1 1-3 0-0	0-0 0-1 0-0 3-5 1-2 0-1 3-5 0-0 0-0 0-1 0-2 0-0	4-7 3-5 1-1 3-3 0-1 0-0 0-0 0-0 0-0 0-0 0-0	1 1 0 0 0 0 1 3 0 0 0	6 2 5 1 2 0 0 3 2 0 2 0	7 3 6 1 2 0 0 4 5 0 2 0	3 0 0 2 3 3 2 1 3 1	5 3 1 3 1 1 2 1 0 0 1 1	24 13 3 16 9 0 11 2 8 0 2 0	7 3 0 4 2 1 0 3 2 1 0	2 1 0 4 2 2 0 1 2 0 1 0 1	5 2 0 0 1 0 3 1 0 0	0 0 0 0 0 0 0 1 0 2 0 0 0	3 0 0 0 0 0 0 0 0 0	49 42 17 31 43 9 15 -4 31 1 -1 -3	2 ^m 3 ^m 4 ^{tt}	3PT% FT% d FG% 3PT% FT% d FG% 3PT% FT% 3PT% FT% M FG% 3PT% FT%	4-4 2-4 3-13 0-6 2-2 7-12 1-3 5-8 10-16 2-4 2-3 35-59 7-17 11-17	100.0% 50% 23.1% 0.0% 100% 58.3% 62.5% 62.5% 60.7% 50.0% 41.2%
3 11 13 23 4 24 14 12 2 5 21	Jordyn Cambridge Judryn Oliver Justine Pissott Iyana Moore Madison Greene Aga Makurat Aiyana Mitchell Khamil Pierre Jada Brown Ryanne Allen Bella LaChance	3 3 3	26:22 27:42 21:20 19:20 22:11 14:17 20:40 06:49 16:04 09:19 09:25	10-13 5-7 1-3 5-8 4-6 0-2 4-8 1-1 4-7 0-1 1-3 0-0	0-0 0-1 0-0 3-5 1-2 0-1 3-5 0-0 0-1 0-2 0-0	4-7 3-5 1-1 3-3 0-1 0-0 0-0 0-0 0-0 0-0 11-17	1 1 1 0 0 0 0 1 3 0 0 0 0 1 1 3 8	6 2 5 1 2 0 0 3 2 0 2 0 1 2	7 3 6 1 2 0 0 4 5 0 2 0 2 0 2	3 0 0 2 3 3 2 1 3 1 1 0	5 3 1 3 1 1 2 1 0 0 1 1	24 13 3 16 9 0 11 2 8 0 2 0 0 88	7 3 0 4 2 1 0 3 2 1 0	2 1 0 4 2 2 0 1 2 0 1 0 1 0	5 2 0 0 1 0 3 1 0 0 1 5	0 0 0 0 0 0 1 0 2 0 0	3 0 0 0 0 0 0 0 0 0	49 42 17 31 43 9 15 -4 31 1 -1 -3	2 ^m 3 ^m 4 ^{tt}	3PT% FT% d FG% 3PT% FT% d FG% 3PT% FT% 3PT% FT% M FG% 3PT% FT%	4-4 2-4 3-13 0-6 2-2 7-12 1-3 5-8 10-16 2-4 2-3 35-59 7-17 11-17	100.0% 50% 23.1% 0.0% 100% 58.3% 33.3% 62.5% 62.5% 50.0% 66.7% 41.2% 64.7%
3 11 13 23 4 24 14 12 2 5 21 Tear	Jordyn Cambridge (Justine Pissott Justine Pissott Justine Pissott Justine Pissott Juna Moore (Madison Greene Aga Makurat Ajyana Mitichell Khamil Pierre Jada Brown Pyanne Allen Bella LaChance Is	3 3 3	26:22 27:42 21:20 19:20 22:11 14:17 20:40 06:49 16:04 09:19 09:25 06:31	10-13 5-7 1-3 5-8 4-6 0-2 4-8 1-1 4-7 0-1 1-3 0-0 35-59	0-0 0-1 0-0 3-5 1-2 0-1 3-5 0-0 0-1 0-2 0-0	4-7 3-5 1-1 3-3 0-1 0-0 0-0 0-0 0-0 0-0 11-17	1 1 1 0 0 0 0 1 3 0 0 0 0 1 1 3 8	6 2 5 1 2 0 0 3 2 0 2 0 1 2 4	7 3 6 1 2 0 0 4 5 0 2 0 2 0 2	3 0 0 2 3 3 2 1 1 1 0	5 3 1 3 1 1 2 1 0 0 1 1	24 13 3 16 9 0 11 2 8 0 2 0 0 88	7 3 0 4 2 1 0 3 2 1 0	2 1 0 4 2 2 0 1 2 0 1 2 0 1 6	5 2 0 0 1 0 0 3 1 0 0 1 5 ical	0 0 0 0 0 0 0 1 0 2 0 0 0 0 0 0 0 0 0 0	3 0 0 0 0 0 0 0 0 0 0 0 0 0 0 0 0 0 0 0	49 42 17 31 43 9 15 -4 31 1 -1 -3	2 ^m 3 ^m 4 ^{tt}	3PT% FT% d FG% 3PT% FT% d FG% 3PT% FT% 3PT% FT% M FG% 3PT% FT%	4-4 2-4 3-13 0-6 2-2 7-12 1-3 5-8 10-16 2-4 2-3 35-59 7-17 11-17	100.0% 50% 23.1% 0.0% 100% 58.3% 33.3% 62.5% 62.5% 50.0% 66.7% 41.2% 64.7%
3 11 13 23 4 24 14 12 2 5 21 Fear	Jordyn Cambridge Jordyn Oliver Justine Pissott Justine Pissott Jyana Moore Madison Greene Aga Makurat Alyana Milchell Khamil Pierre Jada Brown Plyarne Alene Belia LaChance T Is ASU jest lead O (1 st 10:000)	48	26:22 27:42 21:20 19:20 22:11 14:17 20:40 06:49 16:04 09:19 09:25 06:31	10-13 5-7 1-3 5-8 4-6 0-2 4-8 1-1 4-7 0-1 1-3 0-0 35-59	0-0 0-1 0-0 3-5 1-2 0-1 3-5 0-0 0-0 0-1 0-2 0-0	4-7 3-5 1-1 3-3 0-1 0-0 0-0 0-0 0-0 0-0 11-17	1 1 1 0 0 0 0 1 3 0 0 0 0 1 1 3 8	6 2 5 1 2 0 0 3 2 0 2 0 1 24	7 3 6 1 2 0 0 4 5 0 2 0 2 0 2 32	3 0 0 2 3 3 2 1 3 1 1 0	5 3 1 3 1 1 2 1 0 0 1 1	24 13 3 16 9 0 11 2 8 0 2 0 0 88	7 3 0 4 2 1 0 3 2 1 0	2 1 0 4 2 2 0 1 2 0 1 0 1 0	5 2 0 0 1 0 0 3 1 0 0 1 5 ical	0 0 0 0 0 0 0 1 0 2 0 0 0 0 0 0 0 0 0 0	3 0 0 0 0 0 0 0 0 0 0 0 0 0 0 0 0 0 0 0	49 42 17 31 43 9 15 -4 31 1 -1 -3	2 ^m 3 ^m 4 ^{tt}	3PT% FT% d FG% 3PT% FT% d FG% 3PT% FT% 3PT% FT% M FG% 3PT% FT%	4-4 2-4 3-13 0-6 2-2 7-12 1-3 5-8 10-16 2-4 2-3 35-59 7-17 11-17	100.0% 50% 23.1% 0.0% 100% 58.3% 33.3% 62.5% 62.5% 50.0% 66.7% 41.2% 64.7%
3 11 13 23 4 24 14 12 2 5 21 Tear Tota	Jordyn Cambridge Jordyn Oliver Justine Pissott Jyara Moore Madison Greene Madison Mad	48	26:22 27:42 21:20 19:20 22:11 14:17 20:40 06:49 16:04 09:19 09:25 06:31	10-13 5-7 1-3 5-8 4-6 0-2 4-8 1-1 4-7 0-1 1-3 0-0 35-59 Y	0-0 0-1 0-0 3-5 1-2 0-1 3-5 0-0 0-1 0-2 0-0 7-17	4-7 3-5 1-1 3-3 0-1 0-0 0-0 0-0 0-0 0-0 0-0 11-17	1 1 1 0 0 0 0 1 3 0 0 0 0 1 1 8 8	6 2 5 1 2 0 0 3 2 0 2 0 1 24	7 3 6 1 2 0 0 4 5 0 2 0 2 32	3 0 0 2 3 3 2 1 1 1 0 19 NDY	5 3 1 3 1 1 2 1 0 0 1 1	24 13 3 16 9 0 11 2 8 0 2 0 0 88	7 3 0 4 2 1 0 3 2 1 0 Te	2 1 0 4 2 2 0 1 2 0 1 0 1 0 1 0 1 6 9 9 9 9 9 9 9 9 9 9 9 9 9 9 9 9 9 9	5 2 0 0 1 0 3 1 0 0 1 5 ical	0 0 0 0 0 0 0 1 0 2 0 0 0 0 0 0 0 0 0 0	3 0 0 0 0 0 0 0 0 0 0 0 0 0 0 0 0 0 0 0	49 42 17 31 43 9 15 -4 31 1 -1 -3	2 ^m 3 ^m 4 ^{tt}	3PT% FT% d FG% 3PT% FT% d FG% 3PT% FT% 3PT% FT% M FG% 3PT% FT%	4-4 2-4 3-13 0-6 2-2 7-12 1-3 5-8 10-16 2-4 2-3 35-59 7-17 11-17	100.0% 50% 23.1% 0.0% 100% 58.3% 33.3% 62.5% 62.5% 50.0% 66.7% 41.2% 64.7%
3 11 13 23 4 24 14 12 2 5 21 Tear Tota	Jordyn Cambridge Jordyn Oliver Justine Pissott Justine Pissott Jyana Moore Madison Greene Aga Makurat Alyana Milchell Khamil Pierre Jada Brown Plyarne Alene Belia LaChance T Is ASU jest lead O (1 st 10:000)	48	26:22 27:42 21:20 19:20 22:11 14:17 20:40 06:49 16:04 09:19 09:25 06:31	10-13 5-7 1-3 5-8 4-6 0-2 4-8 1-1 4-7 0-1 1-3 0-0 35-59 Y 32) 36)	0-0 0-1 0-0 3-5 1-2 0-1 3-5 0-0 0-0 0-1 0-2 0-0 7-17	4-7 3-5 1-1 3-3 0-1 0-0 0-0 0-0 0-0 0-0 11-17	1 1 1 0 0 0 0 1 3 0 0 0 0 1 1 8 8	6 2 5 1 2 0 0 3 2 0 2 0 1 24	7 3 6 1 2 0 0 4 4 5 0 2 2 32 1 VAI	3 0 0 2 3 3 2 1 3 1 1 0	5 3 1 3 1 1 2 1 0 0 1 1	24 13 3 16 9 0 11 2 8 0 2 0 0 88	7 3 0 4 2 1 0 3 2 1 0 Te	2 1 0 4 2 2 0 1 2 0 1 0 1 0 1 0 1 6 9 9 9 9 9 9 9 9 9 9 9 9 9 9 9 9 9 9	5 2 0 0 1 0 3 1 0 0 1 5 ical	0 0 0 0 0 0 1 0 2 0 0 0 0 0 7	3 0 0 0 0 0 0 0 0 0 0 0 0 0 0 0 0 0 0 0	49 42 17 31 43 9 15 -4 31 1 -1 -3 46 NONE	2 ^m 3 ^m 4 ^{tt}	3PT% FT% d FG% 3PT% FT% d FG% 3PT% FT% 3PT% FT% M FG% 3PT% FT%	4-4 2-4 3-13 0-6 2-2 7-12 1-3 5-8 10-16 2-4 2-3 35-59 7-17 11-17	100.0% 50% 23.1% 0.0% 100% 58.3% 33.3% 62.5% 62.5% 50.0% 66.7% 41.2% 64.7%

NASHVILLE, Tenn. – The Vanderbilt women's basketball team pounced on Alabama State early on Monday and never looked back, as the Commodores defeated the Lady Hornets, 88-42, in Memorial Gymnasium.

Vanderbilt had a total of nine different players score a basket in the win over Alabama State. Junior Sacha Washington paced the Commodores with a season-high 24-point performance. Sophomore Justine Pissott registered a career-best 16 points, while graduate student Jordyn Cambridge tallied 13 points and seven assists. Freshman Aga Makurat scored double-digit points for the second-straight game with an 11-point effort off the bench for Vanderbilt.

With the victory, Vanderbilt improved to 5-0 on the year. Coupled with last season's 5-0 start, it marks the first time since the 2003-04 and 2004-05 campaigns that the Commodores have begun back-to-back seasons at 5-0.

Vanderbilt shot a season-best 59.3% from the field in the victory, while limiting ASU to 25.5% from the floor. The Commodores outscored the Lady Hornets 35-8 in points off turnovers, while Vandy held a 48-14 edge in points in the paint.

The Dores used an offensive barrage to separate themselves from the Lady Hornets in the opening quarter, as Vanderbilt outscored Alabama State 36-10 in the first stanza. The 36 points scored in the first were the most points the Dores have registered in any quarter this season.

Vanderbilt maintained a double-digit lead for the remainder of the contest against Alabama State. The Commodores used an 18-0 run between the third and fourth quarters to take a 46-point lead at 80-34 with 6:36 left to play. Vanderbilt led by as many as 48 points down the stretch before the Dores walked away with a 46-point victory.

Game 6 - vs. Iowa State - W, 68-53

23		35:52		0-8	9-10	3	2	5	1	7	21	3	1	1	0	0	19	FT%	1-1	100%
24	Aga Makurat	23:23		1-5	2-2	0	3	3	2	1	9	1	1	0	0	0	10	3rd FG%	5-15	33.3%
4	Madison Greene	16:41	2-3	1-2	0-0	0	0	0	1	0	5	1	0	1	0	0	0	3PT%	1-6	16.7%
12	Khamil Pierre	10:05	1-5	0-0	0-0	0	0	0	2	2	2	1	2	0	0	0	-15	FT%	4-4	100%
5	Ryanne Allen	04:50	1-2	0-1	0-0	0	- 1	- 1	0	0	2	0	0	2	0	1	-5	4th FG%	6-12	50.0%
Tea	m					2	5	7			0		0					3PT%	3-5	60.0%
Tota	als		23-61	7-28	15-16	9	28	37	16	15	68	13	8	10	2	2	15	FT%	10-11	90.9%
			•									т	echr	ical	Foul	le::N	ONE	GM FG%	23-61	37.7%
																		3PT%	7-28	25.0%
																		FT%	15-16	93.8%
																		Dead I	Ball Rebo	ounds: 1,
Iowa	St 53	B	ecord: 2-	2																
			FG	3P	FT	Re	bou		Fo	sit	TP	40	то	9	Blo	cks	+/-	Shootin	ng By Po	eriod
NO.	Name	Min	M-A	M-A	M-A	OR	DR	TOT	PF	FD		АЗ	.0	31	BS	BA	4/-	1 st FG%	5-16	31.3%
5	Nyamer Diew	F 28:26	4-12	1-4	1-2	0	3	3	5	2	10	2	3	0	2	1	-5	3PT%	1-9	11.1%
24		F 35:46		0-4	1-1	2	3	5	1	2	11	3	3	0	0	1	-15	FT%	1-3	33.3%
0		10:42		0-0	0-0	2	4	6	0	1	4	1	0	0	0	0	-2	2 nd FG%	2-11	18.2%
13	Hannah Belanger	32:04	1-6	0-4	1-2					3	3					0	-15	3PT%	0.1	0.0%
23						0	2	2	1			4	1	1	0					
		3 25:17	2-9	2-7	0-0	2	2	4	2	0	6	2	3	2	0	0	-6	FT%	0-0	0%
2	Arianna Jackson	19:38	2-9	2-7	0-0		2	4 3	1	0	6		3	0	0		-6 -10		0-0	0% 58.8%
2 55	Arianna Jackson Audi Crooks	19:38	2-9 1-2 6-9	2-7 1-2 0-0	0-0 0-0 2-5	1 0	2 4	4 3 4	1 2	0	6 3 14	5	3	2	0	0	-6 -10 -10	FT%		
2	Arianna Jackson Audi Crooks Jalynn Bristow	19:38 23:31 21:20	2-9 1-2 6-9 1-5	2-7 1-2 0-0 0-0	0-0 0-0 2-5 0-0	1 0 2	2 4 6	4 3 4 8	1 2 3	0 2 5 1	6 3 14 2	2 5 0 2	3 2 3 1	0 0	0 0 0	0 0 0	-6 -10 -10 -10	FT% 3rd FG%	10-17	58.8%
2	Arianna Jackson Audi Crooks	19:38	2-9 1-2 6-9 1-5	2-7 1-2 0-0	0-0 0-0 2-5	1 0	2 2 4 6 0	4 3 4 8 0	1 2	0	6 3 14 2 0	5	3 2 3 1 0	0	0	0	-6 -10 -10	FT% 3rd FG% 3PT%	10-17 2-5	58.8% 40.0%
2	Arianna Jackson Audi Crooks Jalynn Bristow Shantavia Dawkins	19:38 23:31 21:20	2-9 1-2 6-9 1-5 0-0	2-7 1-2 0-0 0-0 0-0	0-0 0-0 2-5 0-0 0-0	1 0 2 0	2 4 6	4 3 4 8	1 2 3 0	0 2 5 1 0	6 3 14 2 0	2 5 0 2	3 2 3 1	0 0	0 0 0	0 0 0	-6 -10 -10 -10	FT% 3rd FG% 3PT% FT%	10-17 2-5 2-4	58.8% 40.0% 50%
2 55 1 4	Arianna Jackson Audi Crooks Jalynn Bristow Shantavia Dawkins m	19:38 23:31 21:20	2-9 1-2 6-9 1-5 0-0	2-7 1-2 0-0 0-0 0-0	0-0 0-0 2-5 0-0 0-0	1 0 2 0	2 2 4 6 0	4 3 4 8 0	1 2 3	0 2 5 1 0	6 3 14 2 0	2 5 0 2	3 2 3 1 0	0 0	0 0 0	0 0 0	-6 -10 -10 -10	FT% 3rd FG% 3PT% FT% 4th FG%	10-17 2-5 2-4 5-14	58.8% 40.0% 50% 35.7%
2 55 1 4 Tea	Arianna Jackson Audi Crooks Jalynn Bristow Shantavia Dawkins m	19:38 23:31 21:20	2-9 1-2 6-9 1-5 0-0	2-7 1-2 0-0 0-0 0-0	0-0 0-0 2-5 0-0 0-0	1 0 2 0	2 4 6 0	4 3 4 8 0	1 2 3 0	0 2 5 1 0	6 3 14 2 0	2 5 0 2 0	3 2 3 1 0 0	2 0 0 0 0	0 0 0 0 0	0 0 0 0	-6 -10 -10 -10 -2	FT% 3rd FG% 3PT% FT% 4th FG% 3PT%	10-17 2-5 2-4 5-14 1-6	58.8% 40.0% 50% 35.7% 16.7%
2 55 1 4 Tea	Arianna Jackson Audi Crooks Jalynn Bristow Shantavia Dawkins m	19:38 23:31 21:20	2-9 1-2 6-9 1-5 0-0	2-7 1-2 0-0 0-0 0-0	0-0 0-0 2-5 0-0 0-0	1 0 2 0	2 4 6 0	4 3 4 8 0	1 2 3 0	0 2 5 1 0	6 3 14 2 0	2 5 0 2 0	3 2 3 1 0 0	2 0 0 0 0	0 0 0 0 0	0 0 0 0	-6 -10 -10 -10 -2	FT% 3rd FG% 3PT% FT% 4th FG% 3PT% FT%	10-17 2-5 2-4 5-14 1-6 2-3	58.8% 40.0% 50% 35.7% 16.7% 66.7%
2 55 1 4 Tea	Arianna Jackson Audi Crooks Jalynn Bristow Shantavia Dawkins m	19:38 23:31 21:20	2-9 1-2 6-9 1-5 0-0	2-7 1-2 0-0 0-0 0-0	0-0 0-0 2-5 0-0 0-0	1 0 2 0	2 4 6 0	4 3 4 8 0	1 2 3 0	0 2 5 1 0	6 3 14 2 0	2 5 0 2 0	3 2 3 1 0 0	2 0 0 0 0	0 0 0 0 0	0 0 0 0	-6 -10 -10 -10 -2	FT% 3rd FG% 3PT% FT% 4th FG% 3PT% FT% GM FG%	10-17 2-5 2-4 5-14 1-6 2-3 22-58	58.8% 40.0% 50% 35.7% 16.7% 66.7% 37.9%

LAS VEGAS – The Vanderbilt women's basketball team got a 21-point performance from junior lyana Moore, while graduate student Jordyn Cambridge collected a double-double, as the Commodores defeated Iowa State, 68-53, on Friday during the first game of the South Point Thanksgiving Shootout.

Moore overcame a slow start to record her second 20-plus point performance of the season, as all 21 of her points were scored over the final three quarters of play. The junior scored nine points in the second quarter and used a personal 7-2 run in the frame to turn a 13-12 Vanderbilt lead into a 20-14 advantage. The Murfreesboro, Tennessee, native was also clutch down the stretch for Vanderbilt, as she registered eight points in the fourth quarter and went 4-of-5 from the free throw line.

Meanwhile, Cambridge recorded her third double-double of the season with a 12-point, 11-rebound performance against the Cyclones. Sophomore Justine Pissott and freshman Aga Makurat each tallied nine points in the win, while all nine players who played for Vanderbilt scored at least two points against ISU.

With the victory, Vanderbilt moves to 6-0 on the season. It is the first time since the 2011-12 campaign that the Commodores have opened a season with six-straight wins.

The two teams traded blows in the opening quarter, as Vanderbilt trailed lowa State, 12-11, after 10 minutes of play. Junior Sacha Washington scored the first points of the second quarter to give Vanderbilt a 13-12 lead, then Moore would go on to score seven of the game's next nine points to put the Commodores up by six points at 20-14. Vanderbilt allowed only four points in the second quarter to give the Dores a 28-16 advantage going into the locker room.

Vanderbilt led by as many as 15 points in the third quarter, as a pair of free throws from Moore put the Dores up 35-20 with 6:56 left to play in the frame. lowa State would go on a 20-4 run from that point to cut the Vandy lead to a single point at 41-40 with a minute remaining in the third. Moore came up clutch again to close the third, as she sank a pair of free throws to give her team a 43-40 lead going into the final quarter.

The Commodores opened the fourth on an 11-3 run to take a double-digit lead they would never relinquish. Vanderbilt led by as many as 17 points in the fourth quarter before claiming a 15-point victory over lowa State.



GAME RECAPS

Game 7 - Northern Iowa - W, 68-64

NI -			cora: 1-																		
			FG	3P	FT	Re	bou	nds	Fo	uls	TP	••	то	ОТ.	Blo	cks	+/-		Shootin	ng By Pe	riod
NO.	Name	Min	M-A	M-A	M-A	OR	DR	TOT	PF	FD	IP	AS	10	51	BS	BA	4/-	1st	FG%	4-15	26.7%
13	Shateah Wetering F	30:08	2-6	1-4	1-1	3	5	8	2	3	6	2	2	0	0	0	-13		3PT%	1-9	11.1%
42	Grace Boffeli F	34:31	9-13	0-1	7-10	0	6	6	4	7	25	2	2	2	2	1	2		FT%	3-3	100%
0	Maya McDermott G	31:19	4-11	0-4	2-2	0	5	5	2	2	10	4	2	2	0	1	5	2 nd	FG%	4-8	50.0%
2	Cailyn Morgan G	19:44	0-4	0-4	0-0	0	3	3	2	1	0	0	2	0	0	0	-7		3PT%	1-5	20.0%
4	Emerson Green G	26:02	0-4	0-2	0-0	0	3	3	1	0	0	4	3	0	0	1	-9		FT%	2-3	66.7%
22	Taryn Wharton	08:39	0-2	0-1	0-0	0	0	0	0	1	0	0	2	0	0	1	-9	3rd	FG%	7-14	50.0%
24	Kayba Laube	23:17	6-10	6-10	3-3	0	0	0	3	2	21	0	2	1	0	0	5	1	3PT%	3-7	42.9%
33	Katy Reyerson	01:49	0-0	0-0	0-0	0	0	0	0	0	0	0	0	0	0	0	-1		FT%	2-2	100%
32	Rachael Heittola	12:09	0-2	0-2	0-0	1	- 1	2	1	0	0	0	0	0	0	0	4	4th	FG%	7-16	43.8%
14	Riley Wright	12:22	1-1	0-0	0-0	0	3	3	0	3	2	1	0	0	0	0	3	7	3PT%	2-7	28.6%
ear	n					2	2	4			0		2						FT%	6-8	75%
ota	ls		22-53	7-28	13-16	6	28	34	15	19	64	13	17	5	2	4	-4	GM	FG%	22-53	41.5%
												Te	echn	ical	Fou	s::N	ONE		3PT%	7-28	25.0%
																		1	FT%	13-16	81.3%
																		_			

	erbilt - 68			FG	3P	FT	Re	bou	nds	Fo	uls	тр		то		Blo	cks	
10.	Name		Min	M-A	M-A	M-A	OR	DR	тот	PF	FD	IP	AS	10	SI	BS	BA	+/-
35	Sacha Washington	F	20:03	2-9	0-0	0-0	0	3	3	4	1	4	2	3	0	1	0	7
3	Jordyn Cambridge	G	39:30	11-18	5-8	1-2	2	4	6	4	5	28	3	2	7	1	0	4
11	Jordyn Oliver	G	30:00	3-5	1-1	1-2	3	8	11	2	1	8	6	1	0	0	0	-11
13	Justine Pissott	G	24:42	3-9	1-3	1-2	3	3	6	0	1	8	1	0	1	0	0	11
23	Iyana Moore	G	30:48	2-6	0-2	1-5	1	3	4	3	4	5	0	1	1	0	0	-5
24	Aga Makurat		14:58	1-3	0-0	0-0	1	2	3	2	0	2	1	1	0	1	1	-2
12	Khamil Pierre		19:50	4-8	0-0	0-0	1	1	2	2	1	8	0	1	3	1	0	5
4	Madison Greene		19:21	2-6	0-3	1-2	1	1	2	3	2	5	2	1	0	0	1	8
21	Bella LaChance		00:45	0-0	0-0	0-0	0	0	0	0	0	0	0	0	0	0	0	2
5	Ryanne Allen		00:03	0-0	0-0	0-0	0	0	0	0	0	0	0	0	0	0	0	1
ear	n			•			0	2	2			0		0				
ota	ils			28-64	7-17	5-13	12	27	39	20	15	68	15	10	12	4	2	4

Biggest lead	UNI	VANDY	Points from	UNI	VANDY	Period	bv	Peri	od S	cor	na
55		18 (3 rd 6:16)	Turnovers	12	19		1st	2nd	3rd	4th	TOT
Best Scoring Run	11(4 th 5:21)	14(2 nd 4:58)	Paint	26	34	UNI	12	11	19	22	64
Lead Changes		3	Second Chance	10	11	UNI	12		19	22	64
Times Tied		3	Fast Breaks	3	11	VANDY	17	21	17	12	68
Time with Lead	01:53	35:35	Bench	23	15	VAIND	.,	21	"	13	00

LAS VEGAS – The Vanderbilt women's basketball team got a career-best 28-point performance from graduate student Jordyn Cambridge on Saturday to help the Commodores collect a 68-64 victory over Northern Iowa.

The Commodores leave Las Vegas going a perfect 2-0 at the South Point Thanksgiving Shootout, with wins over Iowa State and Northern Iowa. Vanderbilt improves to 7-0 to open the 2023-24 season. It marks the first time since the 2011-12 campaign that Vanderbilt has won seven-straight games to open a season.

Cambridge set new career highs in points (28) and field goals made (11), while she matched her single-game best performance in 3-point field goals made with five against Northern lowa. The guard also added a season-best seven steals to her ledger, six of which came during the first 20 minutes of play. Cambridge was selected to the South Point Thanksgiving Shootout All-Tournament team after she averaged a team-best 20.0 points per game in Las Vegas.

Graduate student Jordyn Oliver, sophomore Justine Pissott, and freshman Khamil Pierre each registered eight points in the win. The Commodores shot 43.8% from the field in the game and outrebounded the Panthers, 39-34. Oliver just missed a double-double, as she pulled down a season-high 11 rebounds.

The Commodore defense forced UNI into 17 turnovers, which Vandy turned into 19 points.

Vanderbilt used a 10-3 spurt to open things up in the first quarter. Cambridge scored six of the Dores' 10 points during the run, then she capped off the frame with a 3-pointer in the corner to give Vandy a 17-12 advantage. Cambridge scored a total of nine points in the opening frame.

The Commodores turned up the defensive pressure in the second quarter. Vanderbilt opened the frame on an 11-0 run to take a 28-12 advantage. Cambridge would hit her third 3-point field of the half to give Vanderbilt a 17-point lead at 31-14 with 3:48 left before halftime. The Dores forced UNI into nine turnovers in the second quarter, as Vanderbilt collected six total steals in the frame to help the Commodores take a 38-23 lead into the locker room.

Vanderbilt got back-to-back 3-pointers from Cambridge and Pissott early in the third quarter to give the Commodores a game-high 18-point lead at 46-28. Vandy maintained a double-digit lead for the remainder of the frame, as Cambridge ended the stanza by converting an old-fashioned 3-point play to give Vanderbilt a 55-42 advantage going into the fourth.

The Dores had to withstand a 13-2 run by Northern Iowa early in the fourth quarter, as the Panthers made it a one-possession game at 60-57 after a 4-point play with 5:21 remaining. Vanderbilt responded with a 5-0 run of its own to push its advantage back out to eight points at 65-57 after freshman Madison Greene scored on a putback layup. Vanderbilt was able to keep UNI at arms-length during the closing minute of the game, as the Commodores walked away with a 68-64 win.

Game 8 - at #5/10 NC State - L, 70-62

			FG	3P	FT	Re	bou	ınds	Fo	uls	TP	AS	-		Blo	cks	+/-	Г	Shootin	ng By Pe	eriod
NO.	Name	Min	M-A	M-A	M-A	OR	DR	TOT	PF	FD	IP	AS	10	51	BS	BA	+/-	1	st FG%	4-18	22.2%
35	Sacha Washington F	32:04	6-14	0-0	2-2	3	4	7	3	2	14	1	3	1	5	1	-2	П	3PT%	2-8	25.0%
3	Jordyn Cambridge G	40:00	5-16	4-10	1-1	2	1	3	2	4	15	3	1	5	0	1	-8	П	FT%	1-2	50%
11	Jordyn Oliver G	29:59	4-5	0-0	1-1	3	5	8	1	1	9	1	0	1	0	0	-19	2	nd FG%	6-13	46.2%
13	Justine Pissott G	17:34	0-4	0-3	1-2	0	2	2	4	4	1	0	1	0	0	0	-17	П	3PT%	3-6	50.0%
23	Iyana Moore G	24:06	0-10	0-3	2-2	1	2	3	3	2	2	2	2	1	0	2	3	П	FT%	0-0	0%
12	Khamil Pierre	16:17	3-8	0-0	2-2	0	2	2	5	1	8	0	2	2	1	1	9	2	rd FG%	5-19	26.3%
24	Aga Makurat	13:10	2-4	1-2	0-0	1	0	1	3	0	5	0	2	0	1	1	3	Т	3PT%	0-3	0.0%
4	Madison Greene	21:18	2-4	1-1	0-0	0	4	4	2	1	5	4	1	2	0	1	-2	П	FT%	0-0	0%
14	Aiyana Mitchell	01:40	0-0	0-0	0-0	0	0	0	0	0	0	0	0	0	0	0	-4		th FG%	8-17	47.1%
5	Ryanne Allen	03:52	1-2	1-2	0-0	0	0	0	0	0	3	0	0	0	0	0	-3	Г	3PT%	2-4	50.0%
Tear	n					2	3	5			0		1					П	FT%	8-8	100%
Tota	ls		23-67	7-21	9-10	12	23	35	23	15	62	11	13	12	7	7	-8	d	M FG%	23-67	34.3%
			•	•								Т	echr	nical	Fou	ls::N	IONE	П	3PT%	7-21	33.3%
																		П	FT%	9-10	90.0%

IC S	ate - 70	Re	cord: 8-0	0															Dead E	Ball Rebo	unds: 1, 0	
			-	FG	3P	FT	Rebounds		nds	Fouls				то		Blocks		+/-		Shootin	riod	
NO.	Name	/ !	Min	M-A	M-A	M-A	OR	DR	TOT	PF	FD	IP	AS	101	311	BS	BA	+/-	15	st FG%	4-13	30.8%
2	Mimi Collins	F	24:55	0-6	0-2	0-2	2	5	7	2	2	0	0	3	0	0	0	-10		3PT%	0-0	0.0%
1	River Baldwin	С	28:55	5-10	0-0	2-3	5	5	10	3	3	12	0	3	0	2	3	3		FT%	5-8	62.5%
10	Aziaha James	G	23:42	6-10	2-3	0-3	3	2	5	2	5	14	2	1	0	0	- 1	21	2	nd FG%	8-16	50.0%
21	Madison Hayes	G	22:28	0-4	0-4	3-4	2	2	4	3	2	3	3	0	0	2	0	2		3PT%	3-5	60.0%
22	Saniya Rivers	G	35:09	8-14	2-3	4-8	1	7	8	2	4	22	2	3	2	1	-1	6		FT%	3-4	75%
35	Zoe Brooks	, ,	27:05	1-4	1-2	7-8	0	4	4	1	5	10	4	3	4	1	-1	3	31	rd FG%	7-16	43.8%
42	Mallory Collier	- 1	11:05	2-6	0-0	0-0	3	1	4	1	0	4	0	1	0	0	- 1	5	Г	3PT%	1-6	16.7%
24	Laci Steele	, ,	15:15	1-4	1-4	2-2	0	0	0	1	2	5	0	1	0	1	0	-4		FT%	4-7	57.1%
11	Maddie Cox	- 1	11:26	0-1	0-0	0-0	1	0	1	0	0	0	0	0	0	0	0	14	at	th FG%	4-14	28.6%
Team					1	6	7			0	-	0					7	3PT%	2-7	28.6%		
Totals 23-59 6-18 18-30					18	32	50	15	23	70	11	15	6	7	7	8		FT%	6-11	54.5%		
_				_	_	_	_		T	echr	ical	Four	ls::N	IONE	G	M FG%	23-59	39.0%				
												1	3PT%	6-18	33.3%							

otals			23-59	6-18	18-30	18	32	50	15	23	70	11	15	5 6	7	7	- 8		FT%	6-11
							-					7	_	_	l Fo	uls:	NON	ΙE	GM FG% 3PT% FT%	23-5 6-18 18-3
			_																Dead	Ball R
	VANDY	NCSU	Po	oints 1	from	v	AND	YN	CSL	Пr	Do	lod	har	Peri	~4 C	corr	na	1		
iggest lead	1 (1st 9:02)	26 (4 th 8:0		ırnov		Ť	14	- 11-	9	11	rei						TOT	1		
est Scoring Run	9(4 th 2:13)	12(4 th 8:0)7) P 8	aint			30		34	1 F			_	ĺ	-		_	1		
ead Changes 3		Se	cond	Chanc	e	15 11 VANDY 11 15 10 26 62														

 mes Tied
 5
 Fast Breaks
 9
 22

 me with Lead
 01:41
 34:06
 Bench
 21
 19

NCSU 13 22 19 16 70

RALEIGH, N.C. – The Vanderbilt women's basketball team was handed its first loss of the 2023-24 season Wednesday night, as the Commodores fell at No. 5/10-ranked NC State, 70-62, as part of the ACC/SEC Challenge.

Vanderbilt got a double-digit performance from graduate student Jordyn Cambridge and junior Sacha Washington in the loss at NC State. Cambridge scored a team-best 15 points against the Wolfpack to extend her double-digit streak to 11 games dating back to the 2021-22 season. Meanwhile, Washington collected 14 points against the Wolfpack to register her sixth double-digit scoring performance this season. Graduate student Jordyn Oliver nearly had a double-double, as she registered nine points and a team-best eight rebounds.

The loss snaps Vanderbilt's seven-game winning streak to open the 2023-24 season, as the Commodores now hold a 7-1 overall record.

Vanderbilt outscored NC State 21-19 in points off the bench. Freshman Khamil Pierre scored a team-best eight bench points in 16 minutes of action. Vanderbilt shot 34.3% from the field against the Wolfpack, while NC State posted a 40% shooting percentage against the Commodores.

Both teams traded blows in the first quarter, as the frame featured five ties. Cambridge hit a pair of 3-pointers in the opening stanza, as the Commodores trailed the Wolfpack 13-11 after 10 minutes of play.

Vanderbilt used a 7-3 run early in the second stanza to take a 19-18 lead after Cambridge's third 3-point field goal of the half. NC State responded to Cambridge's trifecta with 11-consecutive points to retake a 29-19 lead and force Vanderbilt to call a timeout with 2:23 left before the half. Sophomore Ryanne Allen ended the drought with a 3-pointer as the Commodores went into the locker room trailing the Wolfpack by nine points at 35-26.

NC State scored the first seven points out of the half to push Vanderbilt's deficit to 16 points at 42-26 at the 8:30 mark of the third quarter. The Commodores couldn't pull to within single digits for the remainder of the quarter, as the Wolfpack took a 54-36 lead into the fourth.

Despite falling behind 26 points in the fourth quarter, the Commodores showed no quit in Raleigh. Vanderbilt was able to cut its deficit back to 16 points after Cambridge made a pair of free throws with 4:02 left to play. Cambridge's charity tosses sparked a 14-4 run that pulled the Commodores to within single digits of NC State at 70-62, which would be the final score.