

ASKETBALL

2023-24 VANDERBILT WOMEN'S BASKETBALL GAME NOTES - GAME 12 vs. DAYTON

SCHEDULE // RESULTS

Overall: 10-1 | SEC: 0-0 Home: 6-0 | Away: 2-1 | Neutral: 2-0 NET Ranking: 60 | Streak: W-3

November

6	Kennesaw State	W,98-51
9	at UT Martin	W, 70-68
12	Fairfield	W, 73-70
15	Western Kentucky	W, 77-74
20	Alabama State	W, 88-42
24	vs. Iowa State ^s	W, 68-53
25	vs. Northern Iowa ^{\$}	W, 68-64
29	at #5/10NC State ^{&}	L, 70-62
_	_	

<u>December</u>

3	Louisiana Tech	W,71-63
7	at Butler	W, 51-39
17	Lipscomb	W, 72-50
20	Dayton	1 p.m.
29	Fairleigh Dickinson	6:30 p.m.
31	Radford	1 p.m.

January

4	at Mississippi State [^]	6:30 p.m
7	Florida [^]	1 p.m.
11	at Kentucky^	6 p.m.
14	Missouri [^]	12 p.m.
18	Auburn^	6:30 p.m
21	at Tennessee [^]	2 p.m.
28	at South Carolina [^]	2 p.m.
	-	

February

1	Ole Miss^	6:30 p.r
5	Alabama^	6 p.m.
8	LSU [^]	8 p.m.
11	at Georgia^	11 a.m
15	at Texas A&M^	8 p.m.
18	Tennessee [^]	1 p.m.
25	at Arkansas^	2 p.m.
29	at Missouri^	7 p.m.
<u>Ma</u>	arch	
3	Georgia [^]	1 p.m.
6-1() SEC Tournament	TBA

- SEC Conference Game

- Southpoint Shootout (Las Vegas, Nev.)
 \$ - SEC Tournament (Greenville, S.C.)

All home games are played at Memorial Gymnasium All times listed are Central Time & subject to change Rankings: AP Top-25 / WBCA Coaches Poll

1 VANDERBILT (10-1) VS. DAYTON (6-5)

GAME Wednesday, Dec. 20, 2023 // 1 p.m. // Nashville, Tenn. // Memorial Gymnasium TV/Stream: SEC Network+ (Andrew Allegretta and Samantha Kincaid) Radio: 94.9 FM (Jake Lyman)/Vanderbilt Athletics App (Jake Lyman) // Live Stats: VandyStats.com



SERIES HISTORY —

vs. DAYTON

Games	8
Vanderbilt Series Re	cord 5-3
Games in Nashville	3-1
Games in Dayton	2-2
First Meeting De	c. 19, 1987 in Nashville, VU 82-67
Last Meeting N	lov. 18, 2015 in Dayton, UD 81-56
Last Win	Nov. 24, 2013 in Nashville, 82-52
Last Home Win	Same
Last Road Win	Jan. 19, 1999, 59-50
Last Neutral Win	Never
Last Loss	Nov. 18, 2015 in Dayton, 81-56
Last Home Loss	Dec. 21, 2014, 71-67
Last Road Loss	Nov. 18, 2015, 81-56
Last Neutral Loss	N/A
Current Vandy Strea	k L-2

LAST FIVE GAMES vs. DAYTON

Date	Location	Vandy Result	Score
11/18/15	Dayton	L	81-56
12/21/14	Nashville	L	71-67
11/24/13	Nashville	W	82-52
11/18/12	Dayton	L	71-66
12/30/99	Nashville	W	86-46

TEAM COMPARISONS

\mathbb{V}	CATEGORY	VD
10.1	Overall Record	6-5
72.5	Points Per Game	69.3
58.5	Opp. Per Game	71.0
41.8	Field Goal Pct.	42.0
39.1	Opp. Field Goal Pct.	44.4
31.4	3-Point Pct.	27.1
30.0	Opp. 3-Point Pct.	25.5
68.2	Free Throw Pct.	73.6
39.6	Rebounds Per Game	42.3
+3.6	Rebounding Margin	+10.9
16.4	Assists Per Game	13.8
12.2	Turnovers Per Game	17.2
12.1	Steals Per Game	6.6
3.8	Blocks Per Game	2.6

THE STARTING 5 -


>> Vanderbilt comes into Wednesday's matchup against Dayton sporting a 10-1 overall record. Graduate student Jordyn Cambridge collected her fourth double-double of the season in a 72-50 win over Lipscomb this past Sunday. Cambridge scored 23 points and pulled down 14 rebounds in the victory over the Bisons.

>> The Commodores' 10-1 record marks the second-best start to a season through the first 11 games in program history. Vanderbilt has held a 10-1 mark through the first 11 games 14 different times, with the most recent occurrence taking place during the 2016-17 campaign.

>> Vandy comes into its matchup against the Flyers seeking their best start to a season through 12 games since the 2011-12 campaign. The Commodores opened the 2011-12 season with a 12-1 overall record.

>> Vanderbilt and Davton will meet for the ninth time on the hardwood this Wednesday. The Commodores hold the all-time series lead at 5-3, though Vandy will be looking to snap a twogame losing streak to the Flyers. Dayton won the last meeting, 81-56, back on Nov. 18, 2015, in Dayton, Ohio.

>> > The Dores are a perfect 6-0 at home this season, with each win coming against a nonconference foe. Vanderbilt has won eight-straight home games against nonconference teams dating back to last season.



QUICK FACTS

The University

LOCATION: NASHVILLE, TENN. AFFILIATION: NCAA DIVISION I CONFERENCE: SOUTHEASTERN (SEC) MASCOT: COMMODORES COLORS: BLACK & GOLD CHANCELLOR: DANIEL DIERMEIER DIRECTOR OF ATHLETICS: CANDICE STOREY LEE FACULTY ATHLETICS REP: TRACE WILGUS

Vandy Women's Basketball Info

HOME ARENA: MEMORIAL GYMNASIUM (14,316) 2022-23 RECORD: 12-19 2022-23 SEC RECORD: 3-13 POSTSEASON: N/A LETTERWINNERS RETURNING/LOST: 6/4 STARTERS RETURNING/LOST: 2/3 NEWCOMERS: 7

Athletic Communications

ASSOCIATE ATHLETIC DIRECTOR: BRIAN FREMUND WBB CONTACT: CHRIS CASKEY E-MAIL: CHRIS.CASKEY@VANDERBILT.EDU PHONE: 606-207-7481 (C) ATHLETIC WEBSITE: VANDYCOUGARS.COM X/TWITTER: @VANDYWBB INSTAGRAM: @VANDYWBB FACEBOOK: /VANDYWBB

Program History

ALL-TIME RECORD: 871-535 (.619) ALL-TIME SEC RECORD: 256-266 (.490) ALL-TIME SEC TOURNAMENT RECORD: 49-37 SEC TOURNAMENT TITLES: 6 ('93, '95, '02, '04, '07, '09) NCAA TOURNAMENT APPEARANCES: 27 NCAA TOURNAMENT RECORD: 39-27 LAST NCAA TOURNAMENT APPEARANCE: 2014 LAST POSTSEASON APPEARANCE: 2022 (WNIT)



THE COMMODORES



2023-24 ROSTER

No.	Name	POS	HT	YR	EXP	Hometown (Previous School)
2	Jada Brown	G	5-8	So.	1V	Bentonville, Ark. (Bentonville HS)
3	Jordyn Cambridge	G	5-9	Gr.	4V	Nashville, Tenn. (Ensworth HS)
4	Madison Greene	G	5-6	Fr.	HS	Columbus, Ohio (Pickerington Central HS)
5	Ryanne Allen	G	6-1	So.	1V	Warminster, Pa. (Archbishop Wood)
10	Bailey Gilmore	F	6-3	Fr.	HS	Midway, Ga. (Bradwell Institute)
11	Jordyn Oliver	G	5-10	Gr.	TR	Prosper, Texas (Duke)
12	Khamil Pierre	F	6-2	Fr.	HS	Queen Creek, Ariz. (Perry HS)
13	Justine Pissott	G/F	6-4	So.	TR	Toms River, N.J. (Tennessee)
14	Aiyana Mitchell	F	6-4	Fr.	HS	Fountain, Colo. (Fountain-Fort Carson HS)
21	Bella LaChance	G	5-6	Sr.	3V	Davie, Fla. (St. Thomas Aquinas HS)
23	Iyana Moore	G	5-8	Jr.	1V	Murfreesboro, Tenn. (Blackman HS)
24	Aga Makurat	G	6-2	Fr.	HS	Sierakowice, Poland (Sopocka Akademia Tenisowa)
35	Sacha Washington	F	6-2	Jr.	2V	Lawrenceville, Ga. (Collins Hill HS)

COACHING STAFF

HEAD COACH: Shea Ralph - 3rd Season - UConn '01 ASSOCIATE HEAD COACH: Tom Garrick - 3rd Season - Rhode Island '88 ASSISTANT COACH: Ashley Earley - 3rd Season - Vanderbilt '05 ASSISTANT COACH: Kevin DeMille - 3rd Season - UConn '13

PRONUNCIATIONS

RYANNE ALLEN: (Ryan) JADA BROWN: (jay-duh) AGA MAKURAT: (Ah-guh, Mock-ew-Rah) AIYANA MITCHELL: (eye-on-uh) IYANA MOORE: (eye-on-uh) KHAMIL PIERRE: (Kah-meal) JUSTINE PISSOTT: (Pih-Sot) SACHA WASHINGTON: (Sah-shuh)

SEC STANDINGS (Through Dec. 17, 2023)

	(,,		Davidson, Syracuse, Nebraska,
TEAM	SEC Record	Record	Streak	
1/1 South Carolina	0-0	10-0	W-10	USA Today/WB
7/6 LSU	0-0	11-1	W-11	1) South Carolina* (32)
Vanderbilt	0-0	10-1	W-3	2) UCLA
Texas A&M (RV)	0-0	9-1	W-7	3) Iowa
Alabama	0-0	11-2	W-4	4) NC State*
Mississippi State (RV)	0-0	11-2	W-3	5) Southern Cal
Auburn	0-0	9-2	W-6	6) LSU* 7) Texas
Arkansas	0-0	9-3	W-1	8) Colorado
Florida	0-0	7-3	W-1	9) Stanford
Georgia	0-0	7-3	L-1	10) Utah
Ole Miss (RV)	0-0	7-3	W-1	11) Ohio State
Missouri	0-0	8-4	W-1	12) Notre Dame
Tennessee	0-0	5-5	W-1	13) Baylor Received Votes: Washington St
Kentucky	0-0	5-7	W-1	ton, Mississippi State*, Duke, M West Virginia, Cleveland State,
				rest virginia, cleveland state,

			-
P(• •		
-	• •		~

Associated Press Top 25 Dec. 18				
1) South Carolina* (35)	14) Notre Dame			
2) UCLA	15) Virginia Tech			
3) NC State*	16) Indiana			
4) Iowa	17) UConn			
5) Texas	18) Marquette			
6) Southern Cal	19) Louisville			
7) LSU*	20) Gonzaga			
8) Colorado	21) Florida State			
9) Stanford	22) Creighton			
10) Baylor	23) Washington			
11) Utah	24) North Carolina			
12) Kansas State	25) TCU			
13) Ohio State	*Vanderbilt Opponent			

Received Votes: West Virginia, Washington State, UNLV, Texas A&M, Texas Tech, Mississippi State*, Oregon State, Minnesota, Green Bay, Davidson, Syracuse, Nebraska, Ole Miss*, Michigan State

	USA Today/WBCA Coaches Top 25 Dec. 12				
	1) South Carolina* (32) 14) Virginia Tech			
	2) UCLA	15) Indiana			
	3) Iowa	16) Kansas State			
	4) NC State*	17) Louisville			
	5) Southern Cal	18) UConn			
	6) LSU*	19) Marquette			
	7) Texas	20) Creighton			
	8) Colorado	21) Gonzaga			
	9) Stanford	22) Florida State			
	10) Utah	23) Miami (Fla.)			
	11) Ohio State	24) UNLV			
	12) Notre Dame	25) North Carolina			
	13) Baylor	*Vanderbilt Opponent			
	Received Votes: Washingto	n State, Syracuse, Michigan, Washing-			
		e, Maryland, Green Bay, Oklahoma, TC			
1	West Virginia, Cleveland State, Princeton				

W





2 Brown G // 5-8 // So.

Bentonville, Ark. Bentonville HS



3 Jordyn Cambridge G // 5-9 // Gr. Nashville, Tenn.

Ensworth HS



4 Madison Greene

G // 5-6 // Fr. Columbus, Ohio Pickerington Central HS



5 Ryanne Allen

G // 6-1 // So. Warminster, Pa. Archbishop Wood



10 Bailey Gilmore F // 6-3 // Fr.

Midway, Ga. Bradwell Ins



11 Jordyn Oliver G // 5-10 // Gr. Prosper, Texas Duke



12 Khamil Pierre F // 6-2 // Fr.

Queen Creek, Ariz. Perry HS



13 Justine Pissott G/F // 6-4 // So. Toms River, N.J. Tennessee



14 Aiyana Mitchell F // 6-4 // Fr. Fountain, Colo. Fountain-Ft.Carson HS



21 Bella LaChance G // 5-6 // Sr. Davie, Fla. St. Thomas Aquinas HS



23 Iyana Moore G // 5-8 // Jr. Murfreesboro, Tenn. Blackman HS



24 Aga Makurat G // 6-2 // Fr. Sierakowice, Poland Sopocka Akademia Tenisowa



35 Sacha Washington

F // 6-2 // Jr. Lawrenceville, Ga. Collins Hill HS

COACHING STAFF



Shea Ralph Head Coach ^{3rd Season}



Tom Garrick Associate Head Coach 3rd Season

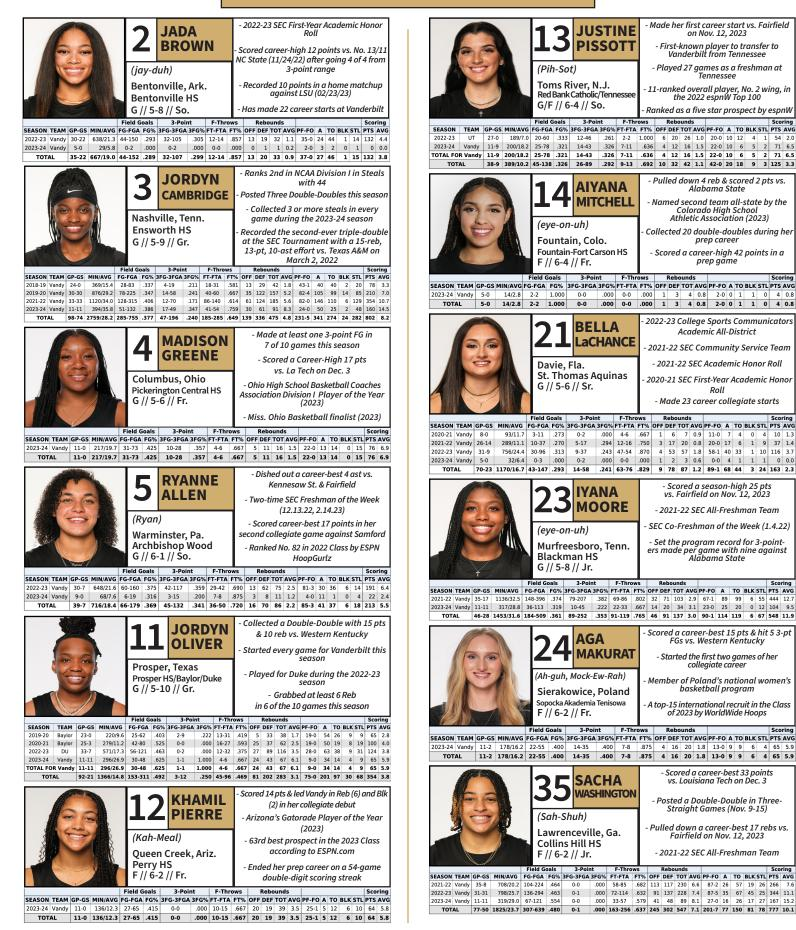


Ashley Earley Assistant Coach 3rd Season



Kevin DeMillie Assistant Coach 3rd Season

PLAYER NOTES



V

DORE NOTES

GAME COVERAGE

Wednesday's contest will stream live at 1 p.m. on SEC Network+ via the Watch ESPN app. Fans can also listen to the game on the Vanderbilt Commodores app or on 94.9 The Fan in the Nashville area.

HOLIDAY HOOPS

Wednesday's game will be the final Holiday Hoops contest of 2023 Stop by the marketing table to grab a Holiday Hoops t-shirt while supplies last.

MIDDLE TENNESSEE TORNADO RELIEF

Fans are encouraged to bring new, unwrapped toys and basic and essential hygiene items to Wednesday's game as part of Vanderbilt's support relief efforts following the tornadoes that devastated the Middle Tennessee region. Collection bins from the Community Resource Center will be located on the concourse of Memorial Gymnasium.

NET RANKING

Vanderbilt holds a NET ranking of 60 coming into the weekend, which is a 39-spot improvement from the Commodores' final NET ranking of the 2022-23 season. The NET is an evaluation tool used by the NCAA Tournament Selection Committee to determine seeding and at-large bids.

RACKING UP THE STEALS

Graduate student Jordyn Cambridge has collected at least one steal in each of her last 49 games. The Nashville, Tennessee, native leads the SEC in steals with 48, which is the second-most in NCAA Division I this season. Cambridge's 4.4 steals per game also paces the SEC and is the second-best steals per game average in the nation.

SUCCESS AGAINST NONCONFERENCE TEAMS

The Commodores have won 12 of their last 13 games against nonconference teams. The lone loss during this stretch is an eight-point loss at No. 5/10 NC State back on Nov. 29. Vanderbilt is 30-12 against non-SEC teams under head coach Shea Ralph.

SHE'S ALSO A SCORING THREAT

Jordyn Cambridge has displayed an improved set of offensive skills since missing last season due to injury. The guard has had two games this season where she has scored 20 or more points, while she has scored double-digit points in all but one contest this season. Cambridge leads the team with 17 made 3-pointers, which is a new career-high in made 3-point field goals in a season for the Nashville, Tennessee, native. She is shooting a career-high 34.7% from behind the arc, a 10.7% improvement over her career shooting average from behind the arc.

SHOOTING EFFICIENCY

Junior Sacha Washington enters the week ranked fourth in the SEC with a 55.4% shooting percentage. Washington's field goal percentage is the 48th-best in NCAA Division I this season. She isn't the only Commodore shooting with high efficiency this season, as graduate student Jordyn Oliver is shooting 62.5% (30-of-48) from the field this season, which would lead the SEC if she had enough shot attempts to qualify.

MOVING UP THE STEALS LIST

Jordyn Cambridge's 282 career steals are the fourth-most in program history. The guard needs nine more steals to move past Donna Atkinson (286; 1983-86) for third on the list.

LONG RANG OPTIONS

Vanderbilt has five players that have hit 10 or more 3-pointers this season. Graduate student Jordyn Cambridge leads the team with 17 made 3-point field goals, while sophomore Justine Pissott and freshman Aga Makurat have hit 14 shots from behind the arc each. Sophomore Iyana Moore and freshman Madison Green have each sank 10 3-pointers each on the year.

TOP-10 WATCH

VANDY ALL-TIME STEALS LIST

<u>NO.</u>	STL	PLAYER NAME	YEARS
1.	338	DEBORAH DENTON	1986-89
2.	293	KAREN BOOKER	1984-87
3.	286	DONNA ATKINSON	1983-86
4.	282	JORDYN CAMBRIDGE	2019-Pres.
5.	277	CATHY BENDER	1979-82
6.	263	JADE HUNTINGTON	1989-92
7.	241	DEE DAVIS	2004-07
8.	235	JACKIE COWAN	1983-86
9.	221	JENNIFER RISPER	2006-09
10.	218	RHONDA BLADES	1992-95

ACTIVE LEADERS

VANDY ALL-TIME POINTS

NO.	PTS	PLAYER NAME	YEARS
10.	1,618	JASMINE LISTER	2011-14
	802	JORDYN CAMBRIDGE	2019-Pres.
	768	SACHA WASHINGTON	2021-Pres.

VANDY ALL-TIME REBOUNDS

NO.	REB	PLAYER NAME	YEARS
10.	822	CHANTELLE ANDERSON	2000-03
	547	SACHA WASHINGTON	2021-Pres.

VANDY ALL-TIME ASSISTS

NO.	AST	PLAYER NAME	YEARS
10.	410	CATHY BENDER	1979-82
	341	JORDYN CAMBRIDGE	2019-Pres.

VANDY ALL-TIME BLOCKS

NO.	AST	PLAYER NAME	YEARS
10.	112	HARRIET BRUMFIELD,	1982-85
	81	SACHA WASHINGTON	2021-Pres.

VANDY ALL-TIME FIELD GOALS MADE

<u>NO.</u>	FGM	PLAYER NAME	YEARS
10.	625	SHERI SAM	1992-96
	307 285	SACHA WASHINGTON JORDYN CAMBRIDGE	

VANDY ALL-TIME 3-PT MADE

<u>NO.</u>	3PM	PLAYER NAME	YEARS
10.	171	RHONDA BLADES	1992-95
	89	IYANA MOORE	2021-Pres.

VANDY ALL-TIME FREE THROWS MADE

<u>NO.</u>	FTM	PLAYER NAME	YEARS
10.	298	ASHLEY MCELHINEY	2000-03
	185	JORDYN CAMBRIDGE	2019-Pres.
	163	SACHA WASHINGTON	2021-Pres.

DORE NOTES

30-POINT PERFORMANCE

Junior Sacha Washington posted her first 30-point performance at any level in the win over Louisiana Tech, as she scored a career-high 33 points. The 6-2 forward became the first Commodore to have a 30-plus-point performance since Ciaja Harbison's 41-point effort against Texas A&M on Jan. 29, 2023. It is Washington's sixth career game scoring 20 or more points, three of which have come this season. Washington leads Vanderbilt in scoring this season at 16.8 points per game.

ASSIST-TO-TURNOVER RATIO

The Commodores' assist-to-turnover ratio is 49th best in NCAA Division I at 1.37. Graduate student Jordyn Oliver's 2.43 assist-to-turnover ratio ranks 30th nationally, while it is fourth-best in the SEC.

SHARING THE BALL

The Commodores have been dishing out the assists this season. Vanderbilt's 16.4 assists per game ranks fourth-best in the SEC, while it is 62nd nationally. Graduate student Jordyn Cambridge's 4.5 assists per game is the 62nd-best average in NCAA Division I.

ESPN.COM TEAM OF THE WEEK

ESPN.com named the Vanderbilt women's basketball team its Team of the Week on Nov. 27 after going undefeated at the South Point Thanksgiving Shootout. The Commodores are off to their best start since the 2011-12 season, as Vanderbilt enters the weekend at 7-1.

PICKING THEIR POCKETS

Vanderbilt enters Thursday leading the SEC in steals per game at 12.2. Vandy's 12.2 steals per game average is also 16th-best nationally. Graduate student Jordyn Cambridge also paces the SEC in steals with 48. Cambridge's 48 total steals this season are second-most in NCAA Division I.

GAME-BY-GAME STARTERS

Team	G	G	G	G	F	Result
Kennesaw State	Cambridge	Oliver	Moore	Makurat	Washington	W, 98-51
at UT Martin	Cambridge	Oliver	Moore	Makurat	Washington	W, 70-68
Fairfield	Cambridge	Oliver	Moore	Pissott	Washington	W, 73-70
Western Kentucky	Cambridge	Oliver	Moore	Pissott	Washington	W, 77-74
Alabama State	Cambridge	Oliver	Moore	Pissott	Washington	W, 88-42
vs. Iowa State	Cambridge	Oliver	Moore	Pissott	Washington	W, 68-53
vs. Northern Iowa	Cambridge	Oliver	Moore	Pissott	Washington	W, 68-64
at NC State	Cambridge	Oliver	Moore	Pissott	Washington	L, 70-62
Louisiana Tech	Cambridge	Oliver	Moore	Pissott	Washington	W, 71-63
at Butler	Cambridge	Oliver	Moore	Pissott	Washington	W, 51-39
Lipscomb	Cambridge	Oliver	Moore	Pissott	Washington	W, 72-50
1	0				0	

LINEUP RECORDS

Cambridge/Oliver/Moore/Pissott/Washington	8-1
Cambridge/Oliver/Moore/Makurat/Washington	2-0

STAT SUPERLATIVES

MOST GAMES PLAYED

98, JORDYN CAMBRIDGE

MOST GAMES STARTED 74, JORDYN CAMBRIDGE

MOST CONSECUTIVE GAMES PLAYED 77, SACHA WASHINGTON

MOST CONSECUTIVE GAMES STARTED 49, SACHA WASHINGTON

GAMES WITH DOUBLE-FIGURE SCORING

0	0000	
	<u>2023-24</u>	CAREER
JORDYN CAMBRIDGE	10	42
SACHA WASHINGTON	7	37
IYANA MOORE	4	26
MADISON GREENE	3	3
JUSTINE PISSOTT [^]	2	3
KHAMIL PIERRE	2	2
AGA MAKURAT	2	2
JORDYN OLIVER*	1	8
RYANNE ALLEN		6
JADA BROWN		2

GAMES WITH DOUBLE-FIGURE REBOUNDING

	<u>2023-24</u>	CAREER
IORDYN CAMBRIDGE	5	10
SACHA WASHINGTON	4	20
JORDYN OLIVER*	2	3

GAMES WITH A DOUBLE-DOUBLE

	<u>2023-24</u>	CAREER
JORDYN CAMBRIDGE	4	9
SACHA WASHINGTON	3	16
JORDYN OLIVER*	1	3

GAMES WITH A TRIPLE-DOUBLE

<u>2023-24 CAREER</u> JORDYN CAMBRIDGE -- 1

	<u>2023-24</u>	CAREER
ANA MOORE	2	6
ACHA WASHINGTON	2	5
ORDYN CAMBRIDGE	2	4

30-POINT SCORING GAMES

SACHA WASHI IYANA MOORE

	<u>2023-24</u>	CAREER
INGTON	1	1
		1

CURRENT DOUBLE-DIGIT SCORING STREAK 2, JORDYN CAMBRIDGE

CONSECUTIVE GAMES WITH A 3-POINTER N/A

CONSECUTIVE GAMES WITH AN ASSIST 65, JORDYN CAMBRIDGE

CONSECUTIVE GAMES WITH A BLOCK 5, SACHA WASHINGTON

CONSECUTIVE GAMES WITH A STEAL 49, JORDYN CAMBRIDGE

DORE NOTES

CAMBRIDGE'S PUTTING UP THE POINTS

Graduate student Jordyn Cambridge scored a career-best 28 points in the win over Northern Iowa to close out the South Point Thanksgiving Shootout. It was Cambridge's third career game with 20-plus points.

DOUBLE-DOUBLE THREATS

Jordyn Cambridge has recorded four double-doubles and Sacha Washington has recorded three double-doubles this season. They are just one of four sets of teammates in NCAA Division I that have collected at least three doubledoubles each this season. The duo recorded a double-double in the same game on two separate occasions this season, with the first coming at UT Martin, and then again vs. Western Kentucky.

A MASTER THIEF

Graduate student Jordyn Cambridge's 48 steals are the second most collected by an NCAA Division I player this season. The guard leads the SEC in steals per game at 4.4, which is also the second-best steals-per-game average in the country.

BIG THREE

Vanderbilt had three players collect a double-double in the 77-74 win over Western Kentucky. Graduate student Jordyn Cambridge had a 13-rebound, 11-point performance, while fellow graduate student Jordyn Oliver posted 15 points and 10 rebounds. Junior Sacha Washington collected her third-straight double-double in the win over the Hilltoppers with a 16-point, 10-rebound effort.

WASHINGTON'S BEST

Sacha Washington established new career highs in assists (7), free throws made (10), and rebounds (17) against Fairfield. She also recorded her first career game with 20-plus points and 15-plus rebounds against the Stags.

DOUBLE TROUBLE

Junior Sacha Washington and Jordyn Cambridge each recorded a doubledouble in the win at UT Martin. Washington had a game-high 18 points and 10 rebounds against the Skyhawks, while Cambridge collected 16 points and a game-best 12 caroms.

Washington and Cambridge were also the last two Commodores to record a double-double in the same game before Thursday's performance. The last time they accomplished the feat was March 2, 2022, against Texas A&M in the first round of the SEC Tournament. Cambridge recorded a triple-double with 15 rebounds, 12 points, and 10 assists against the Aggies, while Washington had 12 points and 10 caroms.

OFFENSIVE BARRAGE

The Commodores put up the most points in the Shea Ralph era in Monday's season opener, as Vanderbilt scored 98 points in the 47-point win over Kennesaw State. The 98 points are also the most Vandy has scored in a season-opening game since putting up 102 points against Saint Francis (Pa.) to open the 2004-05 campaign.

WELCOME BACK

Graduate student Jordyn Cambridge and junior Iyana Moore each had a double-digit scoring performance in their first game back from injury. Each player scored 11 points in the season-opening win against Kennesaw State, which was their first game played for Vanderbilt in 592 days.

LET IT RAIN

Sophomore Justine Pissott nailed a game-best three 3-point field goals against Kennesaw State en route to a 12-point performance. It matches Pissott's collegiate-best performance for 3-point field goals made in a game, while it is her second double-digit scoring performance at the college level.

IMMEDIATE IMPACT

A total of six players made their Vanderbilt debut in Monday's win against Kennesaw State. The group made an immediate impact for the Commodores, as they scored a combined 51 points. Freshman Khamil Pierre led the newcomers with 14 points, while Justine Pissott, a transfer from Tennessee, tallied 12 points. Freshman Madison Greene came off the bench and scored nine points, while freshman Aga Makurat and Duke transfer Jordyn Oliver, a transfer from Duke, each registered eight points in a starting role.

PRESEASON SEC HONORS FOR CAMBRIDGE

The media named graduate student Jordyn Cambridge to the 2023-24 Preseason All-SEC second team. The 5-9 guard returns after missing the 2022-23 season due to injury. The last time she was on the court, Cambridge averaged a career-best 10.7 points, 4.4 assists, and 3.9 steals per game during the 2021-22 campaign. The two-time All-SEC defensive team selection holds Vanderbilt's single-season record for steals, collecting 129 steals during the 2021-22 season.

RETURNING FIRE POWER

Vanderbilt has a pair of double-digit scorers returning to the roster that missed the 2022-23 season, with graduate student Jordyn Cambridge and junior Iyana Moore being granted a new bill of health this season. The duo averaged a combined 23.4 points per game in their last healthy season on the court in 2021-22. Moore chipped in 12.7 points per game en route to an All-SEC Freshman Team selection, while Cambridge was putting up 10.7 points per contest and earned a spot on the 2021-22 All-SEC Defensive Team. Junior Sacha Washington also brings back 11.1 points and a team-best 7.4 rebounds per game from a season ago.

A TRIPLE-DOUBLE THREAT

Graduate student Jordyn Cambridge is just one of two SEC players heading into the 2023-24 season that has recorded a triple-double in their career. Cambridge's triple-double performance came in the first round of the 2022 SEC Women's Basketball Tournament, where she had 15 rebounds, 13 points, and 10 assists vs. Texas A&M. She is just the second player in SEC history to post a triple-double at the SEC Tournament, joining Georgia's Terese Edwards Georgia (1986).

INCOMING TRANSFERS

Vanderbilt landed two players out of the transfer portal this offseason, as head coach Shea Ralph and the Commodores welcome in graduate student Jordyn Oliver from Duke and sophomore Justine Pissott from Tennessee. Both are former McDonald's All-American selections, with Oliver earning the honor back in 2019 and Pissott being selected to the 2022 team. Both players bring NCAA Tournament experience to Memorial Gym, as Oliver and Pissott helped their respective programs collected a win in last season's NCAA Tournament.

PACING THE SEC

Jordyn Cambridge enters the 2023-24 season as the SEC's active leader in steals with 234. The 5-9 guard also has the second-most assists among active SEC players with 291 career assists.

EXPERIENCED BACKCOURT

Vanderbilt's projected starting backcourt will feature a pair of players who have logged over 80 career games at the NCAA Division I level. Graduate student Jordyn Cambridge has played in 88 games in her Vanderbilt career, while fellow graduate student Jordyn Oliver, who is in her first year with the Dores after transferring from Duke, has logged 82 career games.

SHE'LL TAKE THAT

Jordyn Cambridge enters the 2023-24 season with the eighth-most steals in Vanderbilt history with 234 career steals. The Nashville, Tennessee, native is 105 steals away from breaking the Commodore's all-time steals record of 338 steals, which is currently held by Deborah Denton (1986-89).

SEC PROJECTIONS

Vanderbilt will be out to prove the preseason prognosticators wrong this year. The Commodores were selected to finish 13th in the SEC Preseason Coaches Poll and 14th in the SEC Media Poll.

2023-24 STATISTICAL RANKINGS

2023-24 STATISTICAL P		NG	3
		NKING	
Statistic	NCAA D-1		Value
Assist/Turnover Ratio (348 ranked)	25	2	1.34
Assists Per Game (348 ranked)	60	5	16.4
Bench Points Per Game (348 ranked)	114	7	21.9
Blocks Per Game (348 ranked)	93	10	3.8
Field Goal Percentage (348 ranked)	146	11	41.8
Field Goal Percentage Defense (348 ranked)	159	12	39.1
Fouls Per Game (348 ranked)	101	8	15.7
Free Throw Attempts Per Game (348 ranked)	124	13	18.00
Free Throw Percentage (348 ranked)	218	7	68.2
Free Throws Made Per Game (348 ranked)	148	12	12.27
Rebound Margin (348 ranked)	118	12	3.6
Rebounds (Defensive) Per Game (348 ranked	l) 215	13	24.4
Rebounds (Offensive) Per Game (348 ranked) 34	6	15.3
Rebounds Per Game (348 ranked)	103	11	39.64
Scoring Defense (348 ranked)	77	7	58.5
Scoring Margin (348 ranked)	64	8	14.0
Scoring Offense (348 ranked)	100	10	72.5
Steals Per Game (348 ranked)	16	2	12.1
Three Point Attempts Per Game (348 ranked)) 153	6	20.0
Three Point Percentage (348 ranked)	171	5	31.4
Three Point Percentage Defense (348 ranked) 160	8	30.0
Three Pointers Per Game (348 ranked)	150	7	6.3
Turnover Margin (348 ranked)	13	2	7.45
Turnovers Forced Per Game (348 ranked)	59	4	19.64
Turnovers Per Game (348 ranked)	16	1	12.2
Winning Percentage (343 ranked)	18	3	90.9
- 0 0 0			

Individual

RANKINGS NCAA D-1 SEC Value

Jordyn Cambridge			
Assist/Turnover Ratio	88	8	2.00
Assists	62	4	50
Assists Per Game	81	6	4.5
Double-Doubles	43	9	4
Field Goal Attempts	144	12	132
Free Throw Attempts	72	6	54
Free Throw Percentage	216	9	75.9
Free Throws Made	67	5	41
Minutes Per Game	29	1	35.84
Points Scored	147	12	160
Points Per Game	201	14	14.5
Rebounds	64	9	91
Rebounds Per Game	94	10	8.3
Steals	2	1	48
Steals Per Game	4	1	4.36
Sacha Washington			
Blocks	48	8	17
Blocks Per Game	77	8	1.55
Field Goal Percentage	48	4	55.4
Field Goals Made	70	9	67
Free Throw Attempts	57	5	57
Points Scored	118	11	167
Points Per Game	172	12	15.2
Rebounds	76	12	89
Rebounds Per Game	110	11	8.1
Steals	39	9	27
Steals Per Game	63	6	2.45
Jordyn Oliver			
Assist/Turnover Ratio	49	5	2.43

	2023-24 SEC PLAY	E	RS OF	· THE WEEK	
Week	Plaver		Week	Player	
11-14	Kamilla Cardoso, SC				
11-21	Madison Scott. MISS				
	Raven Johnson, SC				
11-28	Aneesah Morrow, LSU				
12-05	Ajae Petty, UK				
12-11	Te-Hina PaoPao, SC				

2023-24 SEC FRESHMEN OF THE WEEK

Week	Plaver	٦ ۵	Neek	Plaver
11-14	Savannah Scott. AU] [
11-21	Taliah Scott, ARK			
11-28	Essence Cody, ALA			
	Taliah Scott, ARK			
12-05	Taliah Scott, ARK			
12-11	Taliah Scott, ARK			
		1		

V

LEADERS & MISCELLANEOUS STATS

Leading Scorer - Season Sacha Washington- 15.2 ppg <u>Leader in FG% - Season</u> Jordyn Oliver - 62.5% <u>Leader in FT% - Season</u> Jordyn Cambridge - 75.9% Leader in 3-P FG% - Season Aga Makurat - 40.0% Leader in 3-P FG-M - Season Jordyn Cambridge - 17 3-Pt FGM Leading Rebounder - Season Jordyn Cambridge - 8.3 rpg <u> Leader in Assists - Season</u> Jordyn Cambridge - 4.5 apg <u> Leader in Blocks - Season</u> Sacha Washington - 1.5 bpg Leader in Steals - Season Jordyn Cambridge - 4.4 spg 20-Pt Scoring Games Sacha Washington, 3 Iyana Moore, 2 Jordyn Cambridge, 2 <u> 30-Pt Scoring Games</u> Sacha Washington, 1 40-Pt Scoring Games

<u>Ind. High Points - Game</u> Sacha Washington - 33 pts (Dec. 3, 2023 - Louisiana Tech)

Ind. High Rebounds - Game Sacha Washington - 17 reb (Nov. 12, 2023 - Fairfield)

<u>Ind. High FT-M - Game</u> Sacha Washington - 10 FTM (2x) (Last: Nov. 20, 2023 - Alabama State)

<u>Ind. High 3-Pt FG-M - Game</u> Aga Makurat - 5 3-Pt FGM (Nov. 15, 2023 - Western Kentucky)

Jordyn Cambridge 5 3-Pt FGM (Nov. 25, 2023 - Northern Iowa)

<u>Ind. High Assists - Game</u> Jordyn Cambridge - 8 ast (Nov. 15, 2023 - Western Kentucky)

<u>Ind. High Blocks - Game</u> Sacha Washington - 5 blk (Nov. 29, 2023 - at NC State)

<u>Ind. High Steals - Game</u> Sacha Washington - 8 stl (Dec. 3, 2023 - Louisiana Tech) Largest Margin of Victory 47 pts - 98-51 Nov. 6, 2023 - vs. Kennesaw State Largest Halftime Lead 37 pts - 66-29 Nov. 6, 2023 - vs. Kennesaw State

Largest Halftime Deficit 9 pts - 35-26 Nov. 29, 2023 - at NC State

<u>Largest Vandy Lead</u> 51 pts - 80-29 Nov. 6, 2023 - vs. Kennesaw State

<u>Largest Vandy Decficit</u> 26 pts - 62-36 Nov. 29, 2023 - at NC State

<u>Longest Scoring Run</u> 19-0

Nov. 6, 2023 - vs. Kennesaw State

Longest Opp. Scoring Run 12-0 Nov. 29, 2023 - at NC State

Largest 1st Half Deficit in a Win 7 pts - 18-11

Nov. 6, 2023 - vs. Kennesaw State Largest 2nd Half Deficit in a Win

12 Nov. 9, 2023 - at UT Martin

SCORING HIGH-LOW QUARTERS

Most 1st Quarter Points 36 - vs. Alabama State Nov. 20, 2023

Most 1st Quarter Points (SEC Games)

Fewest 1st Quarter Points 6 - at Butler Dec. 7, 2023

Fewest 1st Quarter Points (SEC Games)

<u>Most 2nd Quarter Points</u> 35 - vs. Kennesaw State Nov. 6, 2023

Most 2nd Quarter Points (SEC Games)

<u>Most 3rd Quarter Points</u> 24 (2x) - Last: Louisiana Tech Dec. 3, 2023

Most 3rd Quarter Points (SEC Games)

Most 4th Quarter Points 26 - vs. NC State Nov. 29, 2023

Most 4th Quarter Points (SEC Games)

Fewest 2nd Quarter Points 8 - vs. Alabama State Nov. 20, 2023

Fewest 2Q Points (SEC Games)

Fewest 3rd Quarter Points 10 - vs. NC State Nov. 29, 2023

Fewest 3rd Quarter Points (SEC Games)

Fewest 4th Quarter Points 13 - vs. Northern Iowa Nov. 25, 2023

Fewest 4th Quarter Points (SEC Games)

2023-24 OVERALL STATS

Game Records					Score by Periods						
Record	Overall	Home	Away	Neutral	Team	1st	2nd	3rd	4th	ОТ	тот
ALL GAMES	10-1	6-0	2-1	2-0	Vanderbilt	199	187	199	212	0	798
CONFERENCE	0-0	0-0	0-0	0-0	vanderblic				215	0	
NON-CONFERENCE	10-1	6-0	2-1	2-0	Opponents	139	128	201	176	0	644

Team Box Score

No	No. Player				Tota	al	3-Poi	nt	F-Thre	w		Rebo	ounds	5								
NO.	Player	GP-GS	MIN	AVG	FG-FGA	FG%	3FG-3FGA	3FG%	FT-FTA	FT%	OFF	DEF	тот	AVG	PF	DQ	Α	то	BLK	STL	PTS	AVG
35	WASHINGTON, Sacha	11-11	318:51	29.0	67-121	.554	0-0	.000	33-57	.579	41	48	89	8.1	27	0	16	26	17	27	167	15.2
3	CAMBRIDGE, Jordyn	11-11	394:11	35.8	51-132	.386	17-49	.347	41-54	.759	30	61	91	8.3	24	0	50	25	2	48	160	14.5
23	MOORE, Iyana	11-11	316:30	28.8	36-113	.319	10-45	.222	22-33	.667	14	20	34	3.1	23	0	25	20	0	12	104	9.5
4	GREENE, Madison	11-0	217:11	19.7	31-73	.425	10-28	.357	4-6	.667	5	11	16	1.5	22	0	13	14	0	15	76	6.9
13	PISSOTT, Justine	11-9	200:21	18.2	25-78	.321	14-43	.326	7-11	.636	4	12	16	1.5	22	0	10	6	5	2	71	6.5
24	MAKURAT, Aga	11-2	178:18	16.2	22-55	.400	14-35	.400	7-8	.875	4	16	20	1.8	13	0	9	9	6	4	65	5.9
11	OLIVER, Jordyn	11-11	295:48	26.9	30-48	.625	1-1	1.000	4-6	.667	24	43	67	6.1	9	0	34	14	4	9	65	5.9
12	PIERRE, Khamil	11-0	135:40	12.3	27-65	.415	0-0	.000	10-15	.667	20	19	39	3.5	25	1	5	12	6	10	64	5.8
5	ALLEN, Ryanne	9-0	68:02	7.6	6-19	.316	3-15	.200	7-8	.875	3	8	11	1.2	4	0	11	1	0	4	22	2.4
14	MITCHELL, Aiyana	5-0	13:52	2.8	2-2	1.000	0-0	.000	0-0	.000	1	3	4	0.8	2	0	0	1	1	0	4	0.8
21	LACHANCE, Bella	5-0	32:14	6.4	0-3	.000	0-2	.000	0-0	.000	1	2	3	0.6	0	0	4	1	1	1	0	0.0
2	BROWN, Jada	5-0	29:02	5.8	0-2	.000	0-2	.000	0-0	.000	0	1	1	0.2	2	0	3	2	0	1	0	0.0
Теа	im										21	24	45					3				
Tot	al	11	2200		297-711	.418	69-220	.314	135-198	.682	168	268	436	39.6	173	1	180	134	42	133	798	72.5
Op	ponents	11	2200		238-608	.391	75-250	.300	93-141	.660	121	275	396	36.0	194	5	147	216	33	69	644	58.5

Team Statistics

	VANDY	OPF			
Scoring	798	644			
Points per game	72.5	58.5			
Scoring margin	+14.0	-			
Field goals-att	297-711	238-608			
Field goal pct	.418	.391			
3 point fg-att	69-220	75-250			
3-point FG pct	.314	.300			
3-pt FG made per game	6.3	6.8			
Free throws-att	135-198	93-141			
Free throw pct	.682	.660			
F-Throws made per game	12.3	8.5			
Rebounds	436	396			
Rebounds per game	39.6	36.0			
Rebounding margin	+3.6				
Assists	180	147			
Assists per game	16.4	13.4			
Turnovers	134	216			
Turnovers per game	12.2	19.6			
Turnover margin	+7.5				
Assist/turnover ratio	1.3	0.7			
Steals	133	69			
Steals per game	12.1	6.3			
Blocks	42	33			
Blocks per game	3.8	3.0			
Winning streak	3	-			
Home win streak	6	-			
Attendance	12170	8360			
Home games-Avg/Game	6-2028	3-2787			
Neutral site-Avg/Game	-	2-232			

Team Results						
Date	Opponent	Opponent				
11/06/2023	Kennesaw St.	W	98-51	2943		
11/09/2023	at UT Martin	W	70-68	1987		
11/12/2023	Fairfield	W	73-70	1886		
11/15/2023	Western Ky.	w	77-74	1642		
11/20/2023	Alabama St.	w	88-42	1612		
11/24/2023	vs Iowa St.	w	68-53	235		
11/25/2023	vs UNI	w	68-64	228		
11/29/2023	at NC State	L	62-70	5500		
12/03/2023	Louisiana Tech	w	71-63	1829		
12/07/2023	at Butler	w	51-39	873		
12/17/2023	Lipscomb	w	72-50	2258		

2022-23 CONFERENCE STATS

Game Records	_ Score by Periods										
Record	Overall	Home	Away	Neutral	Team	1st	2nd	3rd	4th	ОТ	тот
ALL GAMES	3-13	3-5	0-8	0-0	Vanderbilt	215	252	288	303	0	1058
CONFERENCE	3-13	3-5	0-8	0-0		-				0	
NON-CONFERENCE	0-0	0-0	0-0	0-0	Opponents	314	287	340	335	0	1276

Team Box Score

No	No. Player				Tota	I	3-Poir	nt	F-Thro	w		Rebo	ounds									
NO.	Player	GP-GS	MIN	AVG	FG-FGA	FG%	3FG-3FGA	3FG%	FT-FTA	FT%	OFF	DEF	тот	AVG	PF	DQ	Α	то	BLK	STL	PTS	AVG
11	HARBISON, Ciaja	16-16	597:59	37.4	110-278	.396	21-62	.339	86-109	.789	7	36	43	2.7	25	1	60	60	0	43	327	20.4
14	GARRAUD, Marnelle	16-16	602:23	37.6	82-215	.381	47-117	.402	26-34	.765	13	42	55	3.4	44	1	43	53	3	23	237	14.8
35	WASHINGTON, Sacha	16-16	434:20	27.1	72-164	.439	0-0	.000	38-61	.623	59	61	120	7.5	49	3	20	31	24	15	182	11.4
24	ALLEN, Ryanne	16-6	370:55	23.2	27-77	.351	20-57	.351	15-28	.536	7	31	38	2.4	49	3	20	19	4	6	89	5.6
21	LACHANCE, Bella	16-6	411:29	25.7	17-55	.309	6-26	.231	25-28	.893	0	26	26	1.6	35	1	14	24	0	3	65	4.1
2	BROWN, Jada	15-9	273:03	18.2	18-61	.295	15-50	.300	5-6	.833	4	4	8	0.5	16	0	7	18	1	4	56	3.7
12	WASHINGTON, Demi	16-1	233:47	14.6	19-40	.475	7-11	.636	7-9	.778	11	25	36	2.3	31	0	6	8	3	15	52	3.3
5	CHAMBERS, Yaubryon	16-10	276:05	17.3	19-38	.500	0-0	.000	12-17	.706	23	32	55	3.4	48	1	16	21	4	15	50	3.1
Tea	am										48	37	85					4				
To	tal	16	3200		364-928	.392	116-323	.359	214-292	.733	172	294	466	29.1	297	10	186	238	39	124	1058	66.1
Ор	ponents	16	3208		480-958	.501	102-290	.352	214-299	.716	210	425	635	39.7	310	5	261	248	83	118	1276	79.8

	VANDY	OPP
Scoring	1058	1276
Points per game	66.1	79.8
Scoring margin	-13.6	-
Field goals-att	364-928	480-958
Field goal pct	.392	.501
3 point fg-att	116-323	102-290
3-point FG pct	.359	.352
3-pt FG made per game	7.3	6.4
Free throws-att	214-292	214-299
Free throw pct	.733	.716
F-Throws made per game	13.4	13.4
Rebounds	466	635
Rebounds per game	29.1	39.7
Rebounding margin	-10.6	-
Assists	186	261
Assists per game	11.6	16.3
Turnovers	238	248
Turnovers per game	14.9	15.5
Turnover margin	+0.6	-
Assist/turnover ratio	0.8	1.1
Steals	124	118
Steals per game	7.8	7.4
Blocks	39	83
Blocks per game	2.4	5.2
Winning streak	0	-
Home win streak	0	-
Attendance	22808	30856
Home games-Avg/Game	8-2851	8-3857
Neutral site-Avg/Game		0-0

eam Results											
Date	Opponent		Score	Att.							
12/29/2022	Mississippi St.	L	44-72	2456							
01/01/2023	at LSU	L	63-88	7285							
01/05/2023	at Ole Miss	L	53-74	2235							
01/08/2023	Tennessee	L	71-84	4830							
01/16/2023	at Arkansas	L	81-84	3693							
01/19/2023	South Carolina	L	48-96	3028							
01/22/2023	at Florida	L	55-73	1325							
01/29/2023	Texas A&M	W	88-79	2376							
02/02/2023	at Missouri	L	69-86	2523							
02/05/2023	Georgia	L	61-79	2398							
02/09/2023	Arkansas	W	78-70	1978							
02/12/2023	at Tennessee	L	59-86	9224							
02/16/2023	at Alabama	L	70-88	1884							
02/19/2023	Kentucky	W	79-57	2468							
02/23/2023	LSU	L	63-82	3274							
02/26/2023	at Auburn	L	76-78	2687							

2023-24 GAME LEADERS

 \bigvee

OPPONENT	DATE	SCORE	W/L	POINTS	REBOUNDS	ASSISTS	STEALS	BLOCKED SHOTS
Kennesaw State	11-06-23	98-51	W	Washington (16)	Allen/Pierre/Washington (6)	Cambridge (7)	Cambridge (5)	Makurat/Pierre (2)
at UT Martin	11-09-23	70-68	W	Washington (18)	Cambridge (12)	Cambridge (6)	Cambridge (4)	Pissott/Washington (2)
Fairfield	11-12-23	73-70	W	Moore (25)	Washington (17)	Washington (7)	Cambridge (5)	N/A
Western Kentucky	11-15-23	77-74	W	Makurat (18)	Cambridge (13)	Cambridge (8)	Washington (5)	Washington (4)
Alabama State	11-20-23	88-42	W	Washington (24)	Washington (7)	Cambridge (7)	Cambridge (5)	Pierre (2)
vs. Iowa State	11-24-23	68-53	W	Moore (21)	Cambridge (11)	3 Tied w/ 3	Washington (3)	Oliver/Washington (1)
vs. Northern Iowa	11-25-23	68-64	W	Cambridge (28)	Oliver (11)	Oliver (6)	Cambridge (7)	4 Tied w/ 1
at NC State	11-29-23	70-62	L	Cambridge (15)	Oliver (8)	Greene (4)	Cambridge (5)	Washington (5)
Louisiana Tech	12-03-23	71-63	W	Washington (33)	Cambridge (10)	Oliver (6)	Washington (8)	Washington (2)
at Butler	12-07-23	51-39	W	Cambridge (12)	Washington (9)	Moore/Oliver (4)	Cambridge (4)	Oliver/Washington (1)
Lipscomb	12-17-23	72-50	W	Cambridge (23)	Cambridge (14)	Cambridge (5)	Cambridge (4)	4 Tied w/ (1)

2023-24 GAME HIGHS & LOWS

HIGHS									
Points	98	Kennesaw State (11/06/23)							
FG Made	35	Alabama State (11/20/23)							
FG Attempts	71	Lipscomb (12/17/23)							
3-Pt FG Made	10	Kennesaw State (11/06/23)							
3-PT FG Attempts	28	vs. Iowa State (11/24/23)							
FT Made	26	Kennesaw State (11/06/23)							
FT Attempts	33	Fairfield (11/12/23)							
Rebounds	50	Western Kentucky (11/15/23)							
Assists	24	Alabama State (11/20/23)							
Steals	<u>15 (3x)</u>	Fairfield (11/12/23)							
		<u> Alabama State (11/20/23)</u>							
		<u>Louisiana Tech (12/03/23)</u>							
Blocks	9	Kennesaw State (11/06/23)							
Turnovers	22	Kennesaw State (11/06/23)							
Fouls	23	at NC State (11/29/23)							

LOWS									
Points	51	at Butler (12/07/23)							
FG Made	22	at Butler (12/07/23)							
FG Attempts	<u>59 (2x)</u>	Fairfield (11/12/23)							
		<u> Alabama State (11/20/23)</u>							
3-Pt FG Made	0	<u>at Butler (12/07/23)</u>							
3-PT FG Attempts	9	at Butler (12/07/23)							
FT Made	5	<u>vs. Northern Iowa (11/25/23)</u>							
FT Attempts	10	at NC State (11/29/23)							
Rebounds	32	Alabama State (11/20/23)							
Assists	10	Lipscomb (12/17/23)							
Steals	8	Lipscomb (12/17/23)							
Blocks	0	Fairfield (11/12/23)							
Turnovers	7	Lipscomb (12/17/23)							
Fouls	10	Lipscomb (12/17/23)							

GAME COMPARISONS

- 🟹

Opponent	1st	2nd	3rd	4th	Final	Mar	Total FG	FG Pct	3-Pointers	3FG Pct	Free Throws	FT Pct	Rbds	Mar	Ast	TOver	Block	Steal	Fouls
Kennesaw State	31-8	35 -21	17-8	15-14	98-51	+47	31 -66/ 21 -63	.470/.333	10 -24/6-12	.417/.250	26 -31/6- 12	.839 /.500	39/ 42	-3	22 /8	9/24	6/3	12/3	15/ 26
at UT Martin	13-18	13- 12	24 -25	20- 13	70-68	+2	28- 69 /28-58	.406/.483	7-21/11-28	.333/.393	7-12/1-4	.583/. 250	45/30	+15	19/ 22	12/14	7 /3	9/6	11/15
Fairfield	22-17	16-13	21-15	14-25	73-70	+3	23-59/26- 52	.390/.500	5-20/10-31	.250/.323	22- 33 /8-10	.667/.800	37/31	+6	14/19	13/ 26	0/2	15 /4	16 /24
Western Kentucky	18-16	13- 12	23-25	23 -21	77-74	+3	25-66/26-57	.379/.456	9-25/ 12-32	.360/.375	18-29/ 10-12	.621/.833	50 /29	+21	17/14	19 /18	5/ 5	12/8	15/22
Alabama State	36-10	8-8	20-16	24-8	88-42	+46	35-59/13-51	.593/.255	7-17/5-11	.412/.455	11-17/11-20	.647/.550	32/38	-6	24/8	16/25	3/3	15/10	19-19
vs. Iowa State	11-12	17-4	15-24	25-13	68-53	+15	23-61/22-58	.377/.379	7-28/4-21	.250/.190	15-16/5-10	.938/.500	37/38	-1	13/19	8/16	10/3	2/2	16/15
vs. Northern Iowa	17-12	21-11	17-19	13-22	68-64	+4	28-64/22-53	.438/.415	7-17/7-28	.412/.250	5-13/13-16	.385/.813	39/34	+5	15/13	10/17	4/2	12/5	20/15
at NC State	11-13	15-22	10-19	26-16	70-62	-8	23-67/23-59	.343/.390	7-21/6-18	.333/.333	9-10/18-30	.900/.600	35/50	-15	11/11	13/15	7/7	12/6	23/15
Louisiana Tech	19-16	11-10	24-15	17-22	71-63	+8	29-65/24-49	.446/.490	5-22/4-16	.227/.250	8-14/11-14	.571/.786	34/31	+3	22/14	15/24	2/4	15/10	16/13
at Butler	6-7	14-4	15-18	16-10	51-39	+12	22-64/14-44	.344/.318	0-9/7-25	.000/.280	7-12/4-4	.538/1.000	41/31	+10	12/9	12/24	2/1	12/10	12/17
Lipscomb	15-10	24-11	13-17	20-12	72-50	+22	30-71/19/64	.423/.297	5-16/6-28	.313/.214	7-11/6-9	.636/.667	47/42	+5	10/19	7/12	4/1	8/4	10/13

			Tota	I	3-Pointe	ers	Free thr	ows		Rebo	ounds								
Opponent	Date	Score	FG-FGA	РСТ	3FG-3FGA	РСТ	FT-FTA	РСТ	OFF	DEF	тот	AVG	PF	Α	то	BLK	STL	PTS	AVG
Kennesaw St.	11/06/2023	98-51 W	31-66	.470	10-24	.417	26-31	.839	13	26	39	39.0	15	22	9	6	12	98	98.0
at UT Martin	11/09/2023	70-68 W	28-69	.406	7-21	.333	7-12	.583	22	23	45	42.0	11	19	12	7	9	70	84.0
Fairfield	11/12/2023	73-70 W	23-59	.390	5-20	.250	22-33	.667	17	20	37	40.3	16	14	13	0	15	73	80.3
Western Ky.	11/15/2023	77-74 W	25-66	.379	9-25	.360	18-29	.621	23	27	50	42.8	15	17	19	5	12	77	79.5
Alabama St.	11/20/2023	88-42 W	35-59	.593	7-17	.412	11-17	.647	8	24	32	40.6	19	25	16	3	16	88	81.2
vs lowa St.	11/24/2023	68-53 W	23-61	.377	7-28	.250	15-16	.938	9	28	37	40.0	16	13	8	2	10	68	79.0
vs UNI	11/25/2023	68-64 W	28-64	.438	7-17	.412	5-13	.385	12	27	39	39.9	20	15	10	4	12	68	77.4
at NC State	11/29/2023	62-70 L	23-67	.343	7-21	.333	9-10	.900	12	23	35	39.3	23	11	13	7	12	62	75.5
Louisiana Tech	12/03/2023	71-63 W	29-65	.446	5-22	.227	8-14	.571	16	18	34	38.7	16	22	15	2	15	71	75.0
at Butler	12/07/2023	51-39 W	22-64	.344	0-9	.000	7-12	.583	21	20	41	38.9	12	12	12	2	12	51	72.6
Lipscomb	12/17/2023	72-50 W	30-71	.423	5-16	.313	7-11	.636	15	32	47	39.6	10	10	7	4	8	72	72.5
Total		798	297-711	.418	69-220	.314	135-198	.682	168	268	436	39.6	173	180	134	42	133	798	72.5
Opponents		644	238-608	.391	75-250	.300	93-141	.660	121	275	396	36.0	194	147	216	33	69	644	58.5

LAST TIME VANDY BASKETBALL...

SCORING

Less than 40 points	31, at East Tennessee St., Johnson City, Tenn., 12/01/22
40-49 points	43, vs. South Carolina in Nashville, 01/14/21
90-99 points	98, vs. Kennesaw State in Nashville, 11/06/23
100+ points (regulation)	106, at Tennessee State in Nashville, 11/25/19
100+ points	106, at Tennessee State in Nashville, 11/25/19

OPPONENT SCORING

Less than 40 points	39, Butler in Indianapolis, 12/07/23
40-49 points	42, Alabama State in Nashville, 11/20/23
90-99 points	96, South Carolina in Nashville, 01/19/23
100+ points (regulation)	106, South Carolina in Nashville, 01/14/21
100+ points	106, South Carolina in Nashville, 01/14/21

FIELD GOAL PERCENTAGE

20.0%29.9% shooting	27.9% (19-68), at Florida in Gainesville, Fla., 01/22/23
.30.0%39.9% shooting	34.4% (22-64), at Butler in Indianapolis, 12/07/23
.30.0%39.9% shooting and won	34.4% (22-64), at Butler in Indianapolis, 12/07/23
.50.0%59.9% shooting 59	9.3% (35-59) vs. Alabama State in Nashville, 11/20/23
.60.0% shooting or higher	69.2% (36-52) vs. Air Force in Nashville, 11/30/15

OPPONENT FIELD GOAL PERCENTAGE

20.0%29.9% shooting	29.7% (19-64), vs. Lipscomb in Nashville, 12/17/23
20.0%-29.9% shooting and won	27.4% (17-62) East Tennessee St. in Johnson City, TN, 12/01/22
.30.0%39.9% shooting	31.8% (14-44), Butler in Indianapolis, 12/07/23
.30.0%39.9% shooting and won	39.0% (23-59), NC State in Raleigh, NC, 11/29/23
.50.0%59.9% shooting	50.0% (26-52) Fairfield in Nashville, 11/12/23
.60.0% shooting or higher	66.7% (28-42) Georgia in Nashville, 02/05/23

FREE THROW PERCENTAGE

Less than 50.0%	38.5% (5-13) vs. Northern Iowa in Las Vegas, 11/25/23
90.0%-99.9%	90.0% (9-10) vs. NC State in Raleigh, NC, 11/29/23
1.000%	5-5. vs. South Carolina in Columbia, S.C., 1/28/19

OPPONENT FREE THROW PERCENTAGE

Less than 50.0%	25.0% (1-4) UT Martin in Martin, Tenn., 11/09/23
90.0%-99.9%	91.3% (21-23) at Kansas in Lawrence, Kan., 12/05/21
1.000%	4-4, Butler in Indianapolis, 12/07/23
1.000% with 10 or more makes	12-12, Texas A&M in College Station, Texas, 02/10/22

BASKETS MADE

40+ field goals made	46, at Tennessee State in Nashville, 11/25/19
10-14 3-point field goals made	10, vs. Kennesaw State in Nashville, 11/06/23
15+ 3-point field goals made	17, Alabama State in Nashville, 12/28/21
Did not make a 3-pointer	0-9, at Butler in Indianapolis, 12/07/23
Made 20+ free throws	22, vs. Fairfield in Nashville, 11/12/23
Made less than five free throws	2, at South Carolina in Columbia, SC., 01/24/22
Made 5-10 free throws	7, vs. Lipscomb in Nashville, 12/17/23

OPPONENT BASKETS MADE

40+ field goals made	42, South Carolina in Nashville, 01/14/21
10-14 3-point field goals made	12, vs. Western Ky. in Nashville, 11/16/23
15+ 3-point field goals made	16, Alabama in Tuscaloosa, Ala., 02/16/23
Did not make a 3-pointer	0-8, Ole Miss in Nashville, 02/20/22
Made 20+ free throws	25, Arkansas in Fayetteville, Ark., 01/16/23
Made less than five free throws	4, Butler in Indianapolis, 12/07/23
Made 5-10 free throws	6, Lipscomb in Nashville, 12/17/23

REBOUNDS

10-20 rebounds	20, vs. Georgia in Nashville, 02/05/23
50+ rebounds	53, Alabama State in Nashville, 12/28/21
20+ rebound margin	+21, vs. Western Kentucky in Nashville, 11/15/23

OPPONENT REBOUNDS

50+ rebounds	50, at NC State in Raleigh, NC, 11/29/23
STEALS	
15-19 steals	15, vs. Louisiana Tech in Nashville, 12/03/23

OPPONENT STEALS

0-5 steals	4, Lipscomb in Nashville, 12/17/23
15-19 steals	16, Alabama in Tuscaloosa, Ala., 02/16/23
20+ steals	22, UCLA in Boston, Mass., 11/26/95

ASSISTS

15-19 assists	15, vs. Northern Iowa in Las Vegas, 11/25/23
20-25 assists	22, vs. Louisiana Tech in Nashville, 12/03/23

OPPONENT ASSISTS

15-19 assists	19, Iowa State in Las Vegas, 11/24/23
20-25 assists	22, UT Martin in Martin, Tenn., 11/09/23

TURNOVERS

1

5-10 turnovers	7, vs. Lipscomb in Nashville, 12/17/23
25-30 turnovers	27, vs. Auburn in Nashville, 01/30/22
More than 35 turnovers	37, UCLA in Boston, Mass., 11/26/95

OPPONENT TURNOVERS

5-10 turnovers	8, Texas A&M in College Station, Texas, 02/10/22
25-30 turnovers	24, Butler in Indianapolis, 12/07/23

BLOCKED SHOTS

5-9 blocked shots 7, at NC State in Raleigh, NC, 11/29/23

OPPONENT BLOCKED SHOTS

5-9 blocked shots	7, NC State in Raleigh, NC, 11/29/23
10+ blocked shots	14, South Carolina in Nashville, 01/19/23

MARGIN OF VICTORY

1 point	vs. Lipscomb (72-71) in Nashville, 12/18/22
2 points	vs. UT Martin (70-68) in Martin, Tenn., 11/09/23
20-30 points	22, vs. Lipscomb (72-50) in Nashville, 12/17/23
Back-to-back 20+ points	26, vs. Murray State (71-45) in Nashville, Tenn., 03/17/22
	26, vs. Liberty (71-45) in Nashville, 03/21/22
30-39 points	30, vs. Alabama A&M (76-46) in Nashville, 12/21/22
40-49 points	46, vs. Alabama State in Nashville, 11/20/23
50+ points	52, vs. Alabama State (94-42) in Nashville, 12/28/21
Single-overtime win	vs. Lipscomb (72-71) in Nashville, 12/18/22
Double-overtime win	at Florida (106-98) in Gainesville, Fla., 02/06/11
Triple-overtime win	NEVER OCCURRED

OPPONENT MARGIN OF VICTORY

1 point	vs. Florida (53-52) in Greenville, S.C., 03/03/22
2 points	at Auburn (78-76) in Auburn, Ala., 02/26/23
20-30 points	27, at Tennessee (86-59) in Knoxville, Tenn., 02/12/23
Back-to-back 20+ points	25, at LSU (88-63) in Baton Rouge, La., 01/01/23
	21, at Ole Miss (74-53) in Oxford, Miss., 01/05/23
30-39 points	37, Alabama (98-61) in Tuscaloosa, Ala., 01/26/20
40-49 points	48, South Carolina (96-48) in Nashville, Tenn., 01/19/23
50+ points	55, at South Carolina in Columbia, S.C., 01/24/22
Single-overtime win	Alabama (77-71) in Nashville, 02/06/22
Double-overtime win	Auburn (96-93) in Auburn, Ala., 01/20/90
Triple-overtime win	NEVER OCCURRED

LAST TIME...

<u>A DORE SCORED 30-OR-MORE POINTS</u> Dec. 3, 2023 - Sacha Washington - 33 Pts vs. La Tech

AN OPP. SCORED 30-OR-MORE POINTS Feb. 9, 2023 - Makayla Daniels, Arkansas - 31 pts

A DORE COLLECTED 15-OR-MORE REBOUNDS Nov. 12, 2023 - Sacha Washington - 17 Reb vs. Fairfield

AN OPP. COLLECTED 15-OR-MORE REBOUNDS Feb. 23, 2023 - Angel Reese, LSU - 18 Reb

A DORE COLLECTED 10-OR-MORE ASSISTS March 2, 2022 - Jordyn Cambridge - 10 Ast vs. Texas A&M

AN OPP. COLLECTED 10-OR-MORE ASSISTS Jan. 1, 2023 - Alexis Morris, at LSU - 12 Ast

<u>A DORE HAD FIVE-OR-MORE STEALS</u> Dec. 3, 2023 - Sacha Washington - 8 Stl vs. La Tech

AN OPP. HAD FIVE-OR-MORE STEALS Nov. 20, 2023 - Kristian Jackson, Alabama St. - 5 Stl

A DORE HAD FIVE-OR-MORE BLOCKS Nov. 29, 2023 - Sacha Washington - 5 BLK at NC State

AN OPP. HAD FIVE-OR-MORE BLOCKS

<u>A DORE MADE 10-OR-MORE FIELD GOALS</u> Dec. 3, 2023 - Sacha Washington - 15 FGM vs. La Tech

AN OPP. MADE 10-OR-MORE FIELD GOALS Feb. 9, 2023 - Makayla Daniels, Arkansas - 11 FGM

<u>A DORE ATTEMPTED 20-OR-MORE FIELD GOALS</u> Jan. 19, 2023 - Marnelle Garraud - 21 FGA vs. South Carolina

An Opp. Attempted 20-Or-More Field Goals Feb. 9, 2023 - Makayla Daniels, Arkansas - 23 FGA

<u>A DORE MADE 10-OR-MORE FREE THROWS</u> Nov. 12, 2023 - Sacha Washington - 10 FTM vs. Fairfield

AN OPP. MADE 10-OR-MORE FREE THROWS Feb. 5, 2023 - Diamond Battles, Georgia - 10 FTM

A DORE MADE FIVE-OR-MORE 3-PT FG Nov. 25, 2023 - Jordyn Cambridge - 5 3PT FGM vs. UNI

AN OPP. MADE FIVE-OR-MORE 3-PT FG March 1, 2023 - Sydney Bowles, Texas A&M - 6 3-Pt FG

VANDY HAD 5-OR-MORE PLAYERS IN DOUBLE FIGURES Nov. 6, 2023 - 5 Players, vs. Kennesaw State

AN OPP. HAD 5-OR-MORE PLAYERS IN DOUBLE FIGURES Nov. 6, 2023 - 5 Players, vs. Kennesaw St. in Nashville

> VANDY PLAYER HAD A DOUBLE-DOUBLE Dec. 17, 2023 - Jordyn Cambridge 23 pts, 14 reb vs. Lipscomb

AN OPP. HAD A DOUBLE-DOUBLE Dec. 17, 2023 - Blythe Pearson - Lipscomb 12 pts, 13 reb

VANDY HAD 2 PLAYERS POST A DOUBLE-DOUBLE Nov. 9, 2023 - at UT Martin Jordyn Cambridge (16 pts, 12 reb) Sacha Washington (18 pts, 10 reb)

VANDY HAD 3-OR-MORE PLAYERS POST A DOUBLE-DOUBLE Nov. 15, 2023 - vs. Western Kentucky Sacha Washington (18 pts, 10 reb) Jordyn Oliver (15 pts, 10 reb) Jordyn Cambridge (11 pts, 13 reb)

AN OPP. HAD 2-OR-MORE PLAYERS POST A DOUBLE-DOUBLE Jan. 19, 2023 - South Carolina Aliyah Boston (16 pts, 10 reb) & Kamilla Cardoso (10 pts, 15 reb)

> VANDY HAD A TRIPLE-DOUBLE March 2, 2023 - Jordyn Cambridge 15 reb, 13 pts, 10 ast. - vs. Texas A&M

2023-24 OVERALL	10-1
AT HOME	6-0
ON THE ROAD	2-1
NEUTRAL GAMES	2-0
IN OVERTIME	0-0
IN DOUBLE OVERTIME	0-0
AFTER A WIN	8-1
AFTER A LOSS	
LEADING AT HALFTIME	8-0
TRAILING AT HALFTIME	2-1
TIED AT HALFTIME	0-0
LEADING AFTER 1ST QUARTER	7-0
TRAILING AFTER 1ST QUARTER	3-1
TIED SCORE AFTER 1ST QUARTER	
OUTSCORING OPP. IN 2ND HALF	
OUTSCORED BY OPP. IN 2ND HALF	
SCORING SAME PTS IN 2ND HALF	
LEADING WITH 5 MIN. REMAINING	
TRAILING WITH 5 MIN. REMAINING	
	0-0
SCORING FEWER THAN 50 POINTS	
SCORING 50-59 POINTS	1-0
SCORING 60-69 POINTS	2-1
SCORING 70-79 POINTS	5-0
SCORING 80-89 POINTS	1-0
	1-0
	0-0
ALLOWING 39-OR-FEWER POINTS	
ALLOWING 40-49 POINTS	1-0
ALLOWING 50-59 POINTS	3-0
ALLOWING 60-69 POINTS	3-0
ALLOWING 70-79 POINTS	2-1
ALLOWING 80-89 POINTS	0-0
ALLOWING 90-OR-MORE POINTS	0-0
	0-0
GAME DECIDED BY 1-POINT GAME DECIDED BY 2-3 POINTS	3-0
GAME DECIDED BY 4-5 POINTS	1-0
GAME DECIDED BY 6-9 POINTS	1-1
GAME DECIDED BY 10-19 POINTS	2-0
GAME DECIDED BY 20+ POINTS	3-0
HIGHER FIELD GOAL PERCENTAGE	5-0
LOWER FIELD GOAL PERCENTAGE	5-1
SAME FIELD GOAL PERCENTAGE	0-0
SHOOTING LESS THAN 30%	0-0
SHOOTING 30-39%	4-1
SHOOTING 40-49%	5-0
SHOOTING 50+%	1-0
OPP. SHOOTING LESS 30%	3-0
OPP. SHOOTING 30-39%	2-1
OPP. SHOOTING 40-49%	4-0
OPP. SHOOTING 50+%	
MORE MADE 3-PT THAN OPP.	5-1
FEWER MADE 3-PT THAN OPP.	4-0
SAME 3-PT MAKES AS OPP.	1-0

RECORD WHEN

	2 0
MAKING FEWER THAN FIVE 3-PT FG	2-0
MAKING BETWEEN 5-9 3-PT FG	7-1
MAKING 10+ 3-PT FG	1-0
ALLOWING FEWER THAN 5 3-PT FG	3-0
ALLOWING BETWEEN 5-9 3-PT FG	5-1
ALLOWING 10+ 3-PT FG	2-0
MAKING MORE FREE THROWS	7-0
MAKING FEWER FREE THROWS	2-1
MAKING SAME FREE THROWS	1-0
MAKING FEWER THAN 10 FREE THROWS	4-1
MAKING 10-19 FREE THROWS	4-0
MAKINGS 20+ FREE THROWS	2-0
OPP. MAKES 0-10 FREE THROWS	7-0
OPP. MAKES 10-19 FREE THROWS	3-1
OPP. MAKES 20+ FREE THROWS	0-0
OUTREBOUNDING OPP.	7-0
OUTREBOUNDED BY OPP.	3-1
SAME TOTAL OF REBOUNDS	0-0
FEWER THAN 10 ASSISTS	0-0
10-19 ASSISTS	7-1
20+ ASSISTS	3-0
NO BLOCKS	1-0
1-4 BLOCKS	6-0
5+ BLOCKS	3-1
COMMITTING FEWER TURNOVERS	9-1
COMMITTING MORE TURNOVERS	1-0
COMMITTING MORE TURNOVERS	0-0
FORCING FEWER THAN 10 TURNOVERS	0-0
FORCING 10-19 TURNOVERS	5-1
FORCING 10-19 FORNOVERS	5-0
	7-0
	3-1
ON SUNDAY	4-0
ON MONDAY	2-0
ON TUESDAY	0-0
ON WEDNESDAY	1-1
ON THURSDAY	2-0
ON FRIDAY	1-0
ON SATURDAY	1-0
IN NOVEMBER	7-1
IN DECEMBER	3-0
IN JANUARY	0-0
IN FEBRUARY	0-0
IN MARCH	0-0
VS. SEC	0-0
VS. SEC AT MEMORIAL	0-0
VS. SEC ON THE ROAD	0-0
VS. RANKED OPPONENTS	0-1
WINNING THE OPENING TIP	7-1
LOSING THE OPENING TIP	3-0
WEARING WHITE	3-0
WEARING GOLD	3-0
WEARING BLACK	3-0
WEARING GRAY	1-1



RALPH'S FILE

Head Coach Vanderbilt (2021-Current)

- 38-39 overall record through three seasons at Vanderbilt - Led Vanderbilt to its first postseason bid since the 2013-14 campaign with an appearance in the 2022 WNIT in her debut season (2021-22)

Four players have earned All-SEC honors under Ralph's first two seasons

Assistant Coach UConn <u>(2008-2021)</u>

- 462-22 in 13 seasons as an assistant coach at UConn - Won Six NCAA National Championships - 12 Final Four Appearances - 16 Conference Titles - Coached 21 WNBA Draft Picks, 9 top-5 picks, three No. 1 picks

Assistant Coach <u>Pittsburgh (2003-2008)</u>

- 86-66 in five seasons as an assistant coach at Pittsburgh - 2008 Sweet 16 Appearance - Two NCAA Tournament Appearances (2007 & 08) - 2006 WNIT Final Four

Player

UConn (1996-2001) - Drafted by Utah Starzz in 2001 WNBA Draft - Scored 1,678 career points, Ranks 8th in UConn history - Won 2000 NCAA National Championship - 2000 NCAA Women's Final Four MVP - 2000 Big East Player of the Year - 2000 All-American - 2000 Sports Illustrated Women's College Player of the Year - Honda Award Winner



SHEA BALPH HEAD COACH THIRD SEASON UConn - '01




Shea Ralph was named the sixth head coach in Vanderbilt women's basketball history on April 13, 2021. The 2023-24 season marks her third leading the Commodores.

A seven-time national champion as a student-athlete or coach, Ralph arrived at Vanderbilt after spending the previous 13 seasons as an assistant coach alongside Geno Auriemma at the University of Connecticut. While serving as a coach at her alma mater, Ralph helped guide the Huskies to 12 Final Four appearances and six national championships, including a record four consecutive titles from 2013-16.

Vanderbilt was hit hard with a plethora of preseason injuries to begin the 2022-23 campaign. Coach Ralph was able to rally the Commodores and record a second-straight double-digit win season, marking the first time in six years that Vandy has posted back-to-back double-digit win campaigns.

During the 2022-23 campaign, Ralph guided Vanderbilt to a winning record inside Memorial Gymnasium for the 38th time in the last 40 seasons. The Commodores won nine games at Memorial Gym, which included victories over Texas A&M, Arkansas, and Kentucky.

Ralph was key in the development of Ciaja Harbison, who transferred into the



program for her graduate season and become one of the most prolific scorers in the SEC. Harbison earned second team All-SEC honors after averaging 19.6 points per game and shot 40.6% from the field. The only player in the SEC to score 40 points in a game this season, Harbison had three outings with 30-plus points among the 23 times she has scored in double figures while recording the highest scoring average of her collegiate career. Harbison has led the Commodores in scoring 16 times, assists on 20 occasions and steals in 15 games. Harbison tied a school record with 41 points and added five steals in a January win over Texas A&M

In her inaugural season, Ralph led Vanderbilt to its first postseason appearance since 2014. The Commodores reached the third round of the Women's National Invitation Tournament, their longest postseason run since 2013. Vanderbilt also recorded its first SEC Tournament victory in six years when it defeated Texas A&M 85-69 on March 2, 2022.

In all, Ralph accrued the third-most wins of any women's basketball coach in a debut season. That included a 63-59 victory against No. 15 Florida in Memorial Gymnasium on Feb. 24, 2022, the program's first win against a ranked opponent since 2020.

Ralph wasted no time helping individual student-athletes realize their full potential. Jordyn Cambridge, Iyana Moore and Sacha Washington earned All-SEC accolades during the 2021-22 campaign. Cambridge recorded the program's first postseason triple-double during the SEC Tournament, while she and Moore contributed to a program-record 17 3-pointers against Alabama State on Dec. 28, 2021.

Ralph was an instrumental figure in recruiting and player development with the Huskies. She mentored standouts like Paige Bueckers, who in 2020-21 became the first freshman to sweep the major national player-of-the-year

W

awards: the Naismith Trophy, Associated Press Player of the Year, USBWA National Player of the Year, Lieberman Award and Wooden Award.

In all, Ralph worked with 21 WNBA draft picks at UConn, including nine top-five picks and three No. 1 overall selections: Tina Charles, Maya Moore and Breanna Stewart.

Prior to returning to UConn as an assistant, Ralph spent five seasons at the University of Pittsburgh from 2003-08. She was instrumental in a period of unprecedented success, helping the Panthers improve from single-digit victories to at least 22 victories in each of her final three seasons. Pitt also reached the Sweet 16 for the first time in



program history in 2008.

As one of the most celebrated student-athletes in women's basketball history, Ralph ranks eighth in UConn's storied record book with 1,678 points. She also ranks among the program's all-time top 10 in career assists (456), steals (252) and field goal percentage (57.9). Ralph graduated from Connecticut in 2001 with a degree in exercise physiology.

In leading UConn to a national championship in 2000, Ralph was named an All-American and Big East Player of the Year. She was selected at the most valuable player in the 2000 NCAA Women's Final Four. She also won the Honda Award, presented to the premier female student-athlete in 12 collegiate sports, and the "Sports Illustrated for Women" Player of the Year.

Ralph was selected by the Utah Starzz in the 2001 WNBA Draft, but was unable to pursue a professional career due to a knee injury.

Ralph and her husband, Tom Garrick, have one daughter, Maysen. Currently a member of the Vanderbilt coaching staff, Garrick served as head coach of the UMass-Lowell women's basketball program from 2018-21 and previously served as a Vanderbilt assistant from 2009-15.

	RAL	<u>.PH'S C</u>	AREE	R RECO	<u>RD</u>
SEASON	TEAM	OVERALL	CONF.	CONF. FINISH	POSTSEASON
<u>1996-97</u>	UConn (Player)	33-1	18-0	1st	<u>Elite Eight</u>
<u>1997-98</u>	UConn (Player)	34-3	17-1	1st	Elite Eight
<u>1998-99</u>	UConn (Player)	29-5	17-1	T-1st	Sweet 16
<u>1999-00</u>	UConn (Player)	36-1	18-0	T-1st	NCAA Champions
2000-01	UConn (Plaver)	32-3	17-1	1st	Final Four
2003-04	Pittsburgh (AC)	6-20	2-14	13th	N/A
2004-05	Pittsburgh (AC)	13-15	5-11	10th	N/A
2005-06	<u>Pittsburgh (AC)</u>	22-11	9-7	T-6th	WNIT Final Four
2006-07	Pittsburgh (AC)	24-9	10-6	T-5th	NCAA 2nd Rd
2007-08	Pittsburgh (AC)	24-11	10-6	T-5th	Sweet 16
2008-09	UConn (AC)	39-0	16-0	1st	NCAA Champions
2009-10	UConn (AC)	39-0	16-0	1st	NCAA Champions
2010-11	UConn (AC)	36-2	16-0	1st	Final Four
2011-12	UConn (AC)	33-5	13-3	T-2nd	Final Four
2012-13	UConn (AC)	35-4	14-2	2nd	NCAA Champions
2013-14	UConn (AC)	40-0	18-0	1st	NCAA Champions
2014-15	UConn (AC)	38-1	18-0	1st	NCAA Champions
2015-16	UConn (AC)	38-0	18-0	1st	NCAA Champions
2016-17	UConn (AC)	36-1	16-0	1st	Final Four
2017-18	UConn (AC)	36-1	16-0	1st	Final Four
2018-19	UConn (AC)	35-3	16-0	1st	Final Four
2019-20	UConn (AC)	29-3	16-0	1st	Tournament Canceled
2020-21	UConn (AC)	28-2	18-0	1st	Final Four
2021-22	Vanderbilt (HC)	16-19	4-12	T-12th	WNIT Sweet 16
2022-23	Vanderbilt (HC)	12-19	3-13	12th	N/A
2022-23	Vanderbilt (HC)	10-1	0-0		
	ΔΤ.//Δ		20/101) Three Coop	

AT VANDERBILT: 38-39 (.494) - Three Seasons TOTAL: 753-140 (.843) - 26 Seasons


7- NCAA National Titles ('00, '09, '10, '13, '14, '15, '16) 14 - NCAA Final Fours ('00, '01, '09, '10, '11, '12, '13, '14, '15, '16, '17, '18, '19) 16 - NCAA Elite Eights ('97, '98, '00, '01, '09, '10, '11, '12, '13, '14, '15, '16, '17, '18, '19) 18 - NCAA Sweet 16 Appearances 16 - Conference Regular Season Championships







JADA BROWN



Season Highs

Points // --FG Made // --FG Attempts // 1 (2x), Last: Alabama State (11/20/23) 3-Pt Made // --3-Pt Attempt // 1 (2x), Last: Alabama State (11/20/23) FT Made // --FT Attempt // --Rebounds // 1, vs. Kennesaw State (11/06/23) Assists // 2, vs. Alabama State (11/20/23) Steals // 1, vs. Alabama State (11/20/23) Blocks // --Minutes // 15, vs. Kennesaw State (11/06/23)

Career Highs

Points // 12, vs. NC State (11/24/22) FG Made // 4, vs. NC State (11/24/22) FG Attempts // 12, Samford (11/10/22) 3-Pt Made // 4, vs. NC State (11/24/22) 3-Pt Attempt // 8, at LSU (01/01/23) FT Made // 2, vs. Texas A&M (03/01/23) FT Attempt // 2 (2x), Last: vs. Texas A&M (03/01/23) Rebounds // 4 (2x), Last: vs. Texas A&M (03/01/22) Assists // 5, Tarleton State (11/15/22) Steals // 2 (3x), Last: Alabama A&M (12/21/22) Blocks // 1 (2x), Last: Florida (01/22/23) Minutes // 42, Lipscomb (12/18/22)

Vanderbilt Women's Basketball Game Notes

@ jadabrown

@jadabrown___

Game #12 - vs. Dayton

- 2022-23 SEC First-Year Academic Honor Roll

- Scored career-high 12 points vs. No. 13/11 NC State (11/24/22) after going 4 of 4 from 3-point range
- Recorded 10 points in a home matchup against LSU (02/23/23)
- Has made 22 career starts at Vanderbilt

W

2022.24			2022.24	
2023-24	CAREER	SUPERLATIVES	2023-24	CAREER
	2	2+ BLOCKS		
		DOUBLE-DOUBLES		
		LED VANDY IN PTS		
	3	LED VANDY IN REB		
		LED VANDY IN AST		
	1	LED VANDY IN STL		1
		LED VANDY IN BLK		
	2023-24	2023-24 CAREER 2 3 1 1	2 2+ BLOCKS DOUBLE-DOUBLES LED VANDY IN PTS 3 LED VANDY IN REB LED VANDY IN AST 1 LED VANDY IN STL	2 2+ BLOCKS DOUBLE-DOUBLES LED VANDY IN PTS 3 LED VANDY IN REB LED VANDY IN AST 1 LED VANDY IN STL

GAME-BY-GAME

DATE	OPPONENT	GS	MIN	FG-FGA	A PCT 3	FG-3FG	АРСТ	FT-FTA	РСТ	OFF	DEF	тот	AVG	PF	А	то	BLK	STL	PTS	AVG
11/06/23	KENNESAW STATE		14:53	0-1	.000	0-1	.000	0-0	.000	0	1	1	1.0	1	1	0	0	0	0	0.0
11/09/23	AT UT MARTIN		00:38	0-0	.000	0-0	.000	0-0	.000	0	0	0	0.5	0	0	0	0	0	0	0.0
11/12/23	FAIRFIELD						DID	NOT PL	AY (COA	CHES D	ECISIO	N)								
11/15/23	WESTERN KENTUCKY		02:07	0-0	.000	0-0	.000	0-0	.000	0	0	0	0.3	0	0	0	0	0	0	0.0
11/20/23	ALABAMA STATE		09:19	0-1	.000	0-1	.000	0-0	.000	0	0	0	0.3	1	2	2	0	1	0	0.0
11/24/23	VS. IOWA STATE						DID	NOT PL	AY (COA	CHES D	ECISIO	N)								
11/25/23	VS. NORTHERN IOWA						DID	NOT PL	AY (COA	CHES D	ECISIO	N)								
11/29/23	AT NC STATE						DID	NOT PL	AY (COA	CHES D	ECISIO	N)								
12/03/23	LOUISIANA TECH						DID	NOT PL	AY (COA	CHES D	ECISIO	N)								
12/07/23	AT BUTLER						DID	NOT PL	AY (COA	CHES D	ECISIO	N)								
11/17/23	LIPSCOMB		02:05	0-0	.000	0-0	.000	0-0	.000	0	0	0	0.2	0	0	0	0	0	0	0.0
12/20/23	DAYTON																			
12/29/23	FAIRLEIGH DICKINSON																			
12/31/23	RADFORD																			
01/04/24	AT MISSISSIPPI STATE																			
01/07/24	FLORIDA																			
	AT KENTUCKY																			
01/14/23	MISSOURI																			
01/18/24	AUBURN																			
01/21/24	AT TENNESSEE																			
	AT SOUTH CAROLINA																			
	OLE MISS																			
	ALABAMA																			
02/08/24	LSU																			
	AT GEORGIA																			
02/15/24	AT TEXAS A&M																			
	TENNESSEE																			
	AT ARKANSAS																			
	AT MISSOURI																			
03/03/24	GEORGIA																			
TOTAL			29:02	0-	.000	0-2	.000	0-0	.000	0	1	1	0.2	2	3	2	0	1	0	0.0

YEAR	GP	GS	MIN	AVG	FG	FGA	РСТ	3FG	3FGA	3PCT	FT	FTA	РСТ	OFF	DEF	тот	AVG	PF	FO	AST	ΤO	BLK	STL	PTS	AVG
<u>2022-23</u>	30	22	637	21.3	44	150	.293	32	105	.305	12	14	.857	13	19	32	1.1	35	0	24	44	1	14	132	4.4
<u>2023-24</u>	5	0	29	5.8	0	2	.000	0	2	.000	0	0	.000	0	1	10	2	2	0	3	2	0	1	0	0.0
TOTAL	35	22	667	19.0	44	152	.289	32	107	.299	12	14	.857	13	20	33	0.9	37	0	27	46	1	15	132	3.8



V

JORDYN 0 CAMBRIDGE ✗ @jodyforever3

G // 5-9 // Gr. // Nashville, Tenn. (Ensworth High School)

Season Highs

Points // 28, vs. Northern Iowa (11/25/23) **FG Made** // 11, vs. Northern Iowa (11/25/23) FG Attempts // 19, Lipscomb (12/17/23) **3-Pt Made //** 5, vs. Northern Iowa (11/25/23) 3-Pt Attempt // 10, at NC State (11/29/23) FT Made // 7, vs. Western Kentucky (11/15/23) FT Attempt // 9 (2x), Last: vs. Western Kentucky (11/15/23) Rebounds // 14, Lipscomb (12/17/23) Assists // 8, vs. Western Kentucky (11/15/23) Steals // 7, vs. Northern Iowa (11/25/23) Blocks // 1 (2x), Last: Lipscomb (12/17/23) Minutes // 40 (2x), Last: at NC State (11/29/23)

Career Hiahs

Points // 28, vs. Northern Iowa (11/25/23) **FG Made** // 11, vs. Northern Iowa (11/25/23) FG Attempts // 19 (2x), Last: Lipscomb (12/17/23) 3-Pt Made // 5 (2x), Last: vs. Northern Iowa (11/25/23) 3-Pt Attempt // 10, at NC State (11/29/23) FT Made // 7, vs. Western Kentucky (11/15/23) FT Attempt // 9 (3x), Last: vs. Western Kentucky (11/15/23) **Rebounds** // 15, vs. Texas A&M (03/02/22) Assists // 10, vs. Texas A&M (03/02/22) Steals // 10, UAlbany (12/08/21) Blocks // 3, at Alabama (01/26/20) Minutes // 44, Alabama (02/06/22)

Vanderbilt Women's Basketball Game Notes

Game #12 - vs. Dayton

@jordyncambridge3

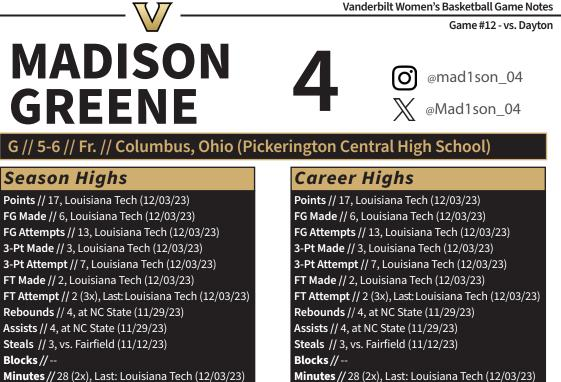
Dauka 2nd in NCAA Division Lin Stanla with 44	SUPERLATIVES	2023-24	CAREER	SUPERLATIVES	2023-24	CAREER
- Ranks 2nd in NCAA Division I in Steals with 44	10+ POINTS	10	42	DOUBLE-DOUBLES	4	9
- Posted Four Double-Doubles this season	15+ POINTS	4	12	TRIPLE-DOUBLES		1
- Collected 3 or more steals in every game during the 2023-24 season	20+ POINTS	2	4	LED VANDY IN PTS	4	10
- Two-time All-SEC Defensive Team (2019-20, 2021-22)	MADE 3+ 3-PT FG	3	5	LED VANDY IN REB	4	16
	10+ REBS	5	9	LED VANDY IN AST	6	47
- Recorded the second-ever triple-double at the SEC Tournament	3+ ASSISTS	9	67	LED VANDY IN STL	9	62
with a 15-reb, 13-pt, 10-ast effort vs. Texas A&M on March 2, 2022	3+ STEALS	10	53	LED VANDY IN BLK	2	14

GAME-BY-GAME

DATE	OPPONENT	GS	MIN	FGM/A	%	3FG/A	%	FTM/A	%	OFF	DEF	TOT	AVG	PF	AST	T/O	BLK	STL	PTS	AVG
11/06/23	KENNESAW STATE	*	21:29	2-7	.286	1-1	1.000	6-6	1.000	2	2	4	4.0	1	7	2	0	5	11	11.0
11/09/23	AT UT MARTIN	*	39:22	5-10	.500	2-5	.400	4-6	.667	4	8	12	8.0	2	6	2	0	4	16	13.5
11/12/23	FAIRFIELD	*	40:00	3-8	.375	0-3	.000	6-9	.667	3	4	7	7.7	3	1	2	0	5	12	13.0
11/15/23	WESTERN KENTUCKY	*	37:30	2-12	.167	0-3	.000	7-9	.778	4	9	13	9.0	4	8	8	0	3	11	12.5
11/20/23	ALABAMA STATE	*	27:42	5-7	.714	0-1	.000	3-5	.600	1	2	3	7.8	0	7	2	0	5	13	12.6
11/24/23	VS. IOWA STATE	*	34:55	4-11	.364	2-5	.400	2-2	1.000	0	11	11	8.3	1	3	1	0	2	12	12.5
11/25/23	VS. NORTHERN IOWA	*	39:30	11-18	.611	5-8	.625	1-2	.500	2	4	6	8.0	4	3	2	1	7	28	14.7
11/29/23	AT NC STATE	*	40:00	5-16	.313	4-10	.400	1-1	1.000	2	1	3	7.4	2	3	1	0	5	15	14.8
12/03/23	LOUISIANA TECH	*	39:34	2-12	.167	0-4	.000	3-4	.750	4	6	10	7.7	1	5	1	0	3	7	13.9
12/07/23	AT BUTLER	*	37:42	4-12	.333	0-2	.000	4-5	.800	5	3	8	7.7	3	2	2	0	4	12	13.7
11/17/23	LIPSCOMB	*	36:28	8-19	.421	3-7	.429	4-5	.800	3	11	14	8.3	3	5	2	1	4	23	14.5
12/20/23	DAYTON																			
12/29/23	FAIRLEIGH DICKINSON																			
12/31/23	RADFORD																			
01/04/24	AT MISSISSIPPI STATE																			
01/07/24	FLORIDA																			
01/11/24	AT KENTUCKY																			
01/14/23	MISSOURI																			
01/18/24	AUBURN																			
01/21/24	AT TENNESSEE																			
01/28/24	AT SOUTH CAROLINA																			
02/01/24	OLE MISS																			
02/05/24	ALABAMA																			
02/08/24	LSU																			
02/11/24	AT GEORGIA																			
02/15/24	AT TEXAS A&M																			
02/18/24	TENNESSEE																			
02/25/24	AT ARKANSAS																			
02/29/24	AT MISSOURI																			
03/03/24	GEORGIA																			
TOTAL			20/1.11	51-132	206	17 /0	247	A1 EA	750	30	61	91	8.3	24	50	25	2	48	160	14.5
TOTAL			334.11	21-132	.300	11-49	.541	41-04	.139	30	01	91	0.3	24	50	25	4	40	100	14.5

CAREER STATS AST PTS YEAR GP GS MIN AVG FG FGA PCT 3FG 3FGA 3PCT FT FTA PCT OFF DEF TOT AVG PF FO TO BLK STL AVG 2018-19 42 157 3.3 7.0 .337 18 31 .581 40 60 .667 24 0 15.4 <u>13</u> 35 43 40 369 <u>28</u> -83 4 19 29 <u>1.8</u> 40 20 78 2019-20 .347 58 122 30 30 876 29.2 78 225 14 241 5.2 82 105 99 14 85 210 4 MISSED SEASON DUE TO INJURY 2020-21 33 33 1120 34.0 128 315 124 185 82 146 110 129 354 10.7 2021-22 .406 12 70 <u>.171 86 140 .614 61</u> 5.6 0 6 2022-23 MISSED SEASON DUE TO INJURY <u>.34</u>7 41 54 .759 394 35.8 49 160 14.5 2023-24 11 11 51 132 386 17 30 91 8.3 24 0 50 25 2 48 61 TOTAL 98 74 2759 28.2 285 755 196 .240 185 285 .649 139 336 475 4.8 231 5 341 274 282 802 8.2 .377 47 24





- Scored a career-high 17 pts vs. Louisiana Tech on Dec. 3

- Hit a Career-Best 3 3-Pt FG vs. Louisiana Tech on Dec. 3
- Made at least one 3-point FG in 7 of her 10 games played this season
- Rated as the No. 3 prospect in Ohio by Prep Girls Hoops Ohio
- Miss. Ohio Basketball finalist (2023)

W

_						
	SUPERLATIVES	2023-24	CAREER	SUPERLATIVES	2023-24	CAREER
	10+ POINTS	3	3	2+ BLOCKS		
	15+ POINTS	1	1	DOUBLE-DOUBLES		
	20+ POINTS			LED VANDY IN PTS		
	MADE 3+ 3-PT FG	1	1	LED VANDY IN REB		
	10+ REBS			LED VANDY IN AST	1	1
	3+ ASSISTS	1	1	LED VANDY IN STL		
	3+ STEALS	1	1	LED VANDY IN BLK		

GAME-BY-GAME

DATE	OPPONENT	GS	MIN	FGM/A	%	3FG/A	%	FTM/A	%	OFF	DEF	TOT	AVG	PF	AST	T/O	BLK	STL	PTS	AVG
11/06/23	KENNESAW STATE		18:07	4-9	.444	1-3	.333	0-0	.000	0	2	2	2.0	1	0	1	0	2	9	9.0
11/09/23	AT UT MARTIN		27:51	4-9	.444	2-3	.667	1-2	.500	1	1	2	2.0	3	0	0	0	2	11	10.0
11/12/23	FAIRFIELD		24:43	3-9	.333	1-3	.333	0-0	.000	1	1	2	2.0	2	0	3	0	3	7	9.0
11/15/23	WESTERN KENTUCKY		16:00	1-5	.200	1-4	.250	0-0	.000	1	0	1	1.8	1	0	3	0	1	3	7.5
11/20/23	ALABAMA STATE		14:17	0-2	.000	0-1	.000	0-0	.000	0	0	0	1.4	3	2	2	0	1	0	6.0
11/24/23	VS. IOWA STATE		16:41	2-3	.667	1-2	.500	0-0	.000	0	0	0	1.2	1	1	0	0	1	5	5.8
11/25/23	VS. NORTHERN IOWA		19:21	2-6	.333	0-3	.000	1-2	.500	1	1	2	1.3	3	2	1	0	0	5	5.7
11/29/23	AT NC STATE		21:18	2-4	.500	1-1	1.000	0-0	.000	0	4	4	1.6	2	4	1	0	2	5	5.6
12/03/23	LOUISIANA TECH		27:39	6-13	.462	3-7	.429	2-2	1.000	1	0	1	1.6	3	2	1	0	1	17	6.9
12/07/23	AT BUTLER		25:28	5-10	.500	0-1	.000	0-0	.000	0	2	2	1.6	3	2	2	0	2	10	7.2
11/17/23	LIPSCOMB		05:47	2-3	.667	0-0	.000	0-0	.000	0	0	0	1.5	0	0	0	0	0	4	6.9
12/20/23	DAYTON																			
12/29/23	FAIRLEIGH DICKINSON																			
12/31/23	RADFORD																			
01/04/24	AT MISSISSIPPI STATE																			
01/07/24	FLORIDA																			
01/11/24	AT KENTUCKY																			
01/14/23	MISSOURI																			
01/18/24	AUBURN																			
01/21/24	AT TENNESSEE																			
01/28/24	AT SOUTH CAROLINA																			
02/01/24	OLE MISS																			
02/05/24	ALABAMA																			
02/08/24	LSU																			
02/11/24	AT GEORGIA																			
02/15/24	AT TEXAS A&M																			
02/18/24	TENNESSEE																			
02/25/24	AT ARKANSAS																			
02/29/24	AT MISSOURI																			
03/03/24	GEORGIA																			
			217.1	21 72	425	10.00	257	4.0	667	-	11	10	1.5	22	10	14	0	15	70	<u> </u>
TOTAL			217:1	31-13	.425	10-28	.351	4-6	.667	5	11	16	1.5	22	13	14	0	15	76	6.9

YEAR	GP	GS	MIN	AVG	FG	FGA	РСТ	3FG	3FGA	3PCT	FT	FTA	РСТ	OFF	DEF	тот	AVG	PF	FO	AST	то	BLK	STL	PTS	AVG
2023-24	11	0	217	19.7	31	73	.425	10	28	.357	4	6	.667	5	11	16	1.5	22	0	13	14	0	15	76	6.9
TOTAL	11	0	217	19.7	31	73	.425	10	28	.357	4	6	.667	5	11	16	1.5	22	0	13	14	0	15	76	6.9



Vanderbilt Women's Basketball Game Notes

Game #12 - vs. Dayton



G // 6-1 // So. // Warminster, Pa. (Archbishop Wood High School)

Season Highs

ALLEN

RYANNE

Points // 9, vs. Kennesaw State (11/06/23) FG Made // 1 (3x), Last: vs. Northern Iowa (11/25/23) FG Attempts // 4, vs. Kennesaw State (11/06/23) 3-Pt Made // 1 (3x), Last: Lipscomb (12/17/23) 3-Pt Attempt // 3 (2x), Last: vs. Fairfield (11/12/23) FT Made // 6, vs. Kennesaw State (11/06/23) FT Attempt // 6, vs. Kennesaw State (11/06/23) Rebounds // 6, vs. Kennesaw State (11/06/23) Assists // 4 (2x), vs. Fairfield (11/12/23) Steals // 2, vs. Northern Iowa (11/25/23) Blocks // --Minutes // 15 (2x), Last: vs. Fairfield (11/12/23)

Career Highs

Points // 17, Samford (11/10/22) FG Made // 5 (3x), Last: Saint Joseph's (11/20/22) FG Attempts // 10 (2x), Last: vs. NC State (11/24/22) 3-Pt Made // 4 (2x), Last: at Louisiana Tech (12/08/22) 3-Pt Attempt // 8, vs. NC State (11/24/22) FT Made // 6 (2x), Last: vs. Kennesaw State (11/06/23) FT Attempt // 6 (2x), Last: vs. Kennesaw State (11/06/23) Rebounds // 6 (2x), Last: vs. Kennesaw State (11/06/23) Assists // 4 (2x), vs. Fairfield (11/12/23) Steals // 2 (3x), Last: at Auburn (02/26/23) Blocks // 1 (6x), Last: LSU (02/23/23) Minutes // 33, Arkansas (02/09/23)

- Scored a season-best 9 pts vs. Kennesaw State on Nov. 6

- Two-time SEC Freshman of the Week (12.13.22, 2.14.23)
- Scored career-best 17 points in her second collegiate game against Samford
- Ranked No. 82 in 2022 Class by ESPN HoopGurlz

V

SUPERLATIVES	2023-24	CAREER	SUPERLATIVES	2023-24	CAREER
10+ POINTS		6	2+ BLOCKS		
15+ POINTS		1	DOUBLE-DOUBLES		
20+ POINTS			LED VANDY IN PTS		1
MADE 3+ 3-PT FG		4	LED VANDY IN REB	1	1
10+ REBS			LED VANDY IN AST		1
3+ ASSISTS	2	5	LED VANDY IN STL		
3+ STEALS			LED VANDY IN BLK		2


GAME-BY-GAME

DATE	OPPONENT	GS	MIN	FGM/A	%	3FG/A	%	FTM/A	%	OFF	DEF	TOT	AVG	PF	AST	T/0	BLK	STL	PTS	AVG
11/06/23	KENNESAW STATE		14:51	1-4	.250	1-3	.333	6-6	1.000	3	3	6	6.0	1	4	0	0	0	9	9.0
11/09/23	AT UT MARTIN		03:01	0-1	.000	0-1	.000	0-0	.000	0	0	0	3.0	0	1	0	0	0	0	4.5
11/12/23	FAIRFIELD		15:09	0-3	.000	0-3	.000	1-2	.500	0	0	0	2.0	1	4	0	0	0	1	3.3
11/15/23	WESTERN KENTUCKY		01:15	0-0	.000	0-0	.000	0-0	.000	0	0	0	1.5	0	0	0	0	0	0	2.5
11/20/23	ALABAMA STATE		09:25	1-3	.333	0-2	.000	0-0	.000	0	2	2	1.6	1	1	0	0	0	2	2.4
11/24/23	VS. IOWA STATE		04:50	1-2	.500	0-1	.000	0-0	.000	0	1	1	1.5	0	0	0	0	2	2	2.3
11/25/23	VS. NORTHERN IOWA							DID	IOT PLAY	(COACH	IES DEC	ISION)								
11/29/23	AT NC STATE		03:52	1-2	.500	1-2	.500	0-0	.000	0	0	0	1.3	0	0	0	0	0	3	2.4
12/03/23	LOUISIANA TECH		06:44	0-1	.000	0-1	.000	0-0	.000	0	0	0	1.1	1	1	1	0	1	0	2.1
12/07/23	AT BUTLER							DID	IOT PLAY	(COACH	IES DEC	ISION)								
11/17/23	LIPSCOMB		08:55	2-3	.667	1-2	.500	0-0	.000	0	2	2	1.2	0	0	0	0	1	5	2.4
12/20/23	DAYTON																			
12/29/23	FAIRLEIGH DICKINSON																			
12/31/23	RADFORD																			
01/04/24	AT MISSISSIPPI STATE																			
01/07/24	FLORIDA																			
01/11/24	AT KENTUCKY																			
01/14/23	MISSOURI																			
01/18/24	AUBURN																			
01/21/24	AT TENNESSEE																			
01/28/24	AT SOUTH CAROLINA																			
02/01/24	OLE MISS																			
02/05/24	ALABAMA																			
02/08/24	LSU																			
02/11/24	AT GEORGIA																			
02/15/24	AT TEXAS A&M																			
02/18/24	TENNESSEE																			
02/25/24	AT ARKANSAS																			
02/29/24	AT MISSOURI																			
03/03/24	GEORGIA																			
TOTAL			68:02	6-19	.316	3-15	.200	7-8	.875	3	8	11	1.2	4	11	1	0	4	22	2.4
											-									

YEAR	GP	GS	MIN	AVG	FG	FGA	РСТ	3FG	3FGA	3PCT	FT	FTA	PCT	OFF	DEF	TOT	AVG	PF	FO	AST	то	BLK	STL	PTS	AVG
2022-23	30	7	648	21.6	60	160	.375	42	117	.359	29	42	.690	13	62	75	2.5	81	3	30	36	6	14	191	6.4
2023-24	9	0	68	7.6	6	19	.316	3	15	.200	7	8	.875	3	8	11	1.2	4	0	11	1	0	4	22	2.4
<u>TOTAL</u>	39	7	716	18.4	66	179	.369	45	132	.341	36	50	.720	16	70	86	2.2	85	3	41	37	6	18	213	5.5



JORDYN 1 1 **OLIVER**



Game #12 - vs. Dayton

Vanderbilt Women's Basketball Game Notes

G // 5-10 // Gr. // Prosper, Texas (Baylor/Duke)

Season Highs

Points // 15, vs. Western Kentucky (11/15/23) FG Made // 7, vs. Western Kentucky (11/15/23) FG Attempts // 8, vs. Western Kentucky (11/15/23) 3-Pt Made // 1, vs. Northern Iowa (11/25/23) **3-Pt Attempt** // 1, vs. Northern Iowa (11/25/23) FT Made // 1 (3x), Last: vs. Northern Iowa (11/25/23) FT Attempt // 2 (2x), Last: vs. Northern Iowa (11/25/23) Rebounds // 11, vs. Northern Iowa (11/25/23) Assists // 6 (2x), Last: Louisiana Tech (12/03/23) **Steals** // 2 (2x), Last: Louisiana Tech (12/03/23) Blocks // 1 (3x), Last: Iowa State (11/24/23) Minutes // 34, at Butler (12/07/23)

Career Highs

Points // 15 (2x), Last: vs. Western Kentucky (11/15/23) FG Made // 7, vs. Western Kentucky (11/15/23) FG Attempts // 11, vs. Jackson State (03/21/21) 3-Pt Made // 1 (3x), Last: Northern Iowa (11/25/23) **3-Pt Attempt** // 2 (2x), Last: at Kansas (01/15/20) FT Made // 4, Grambling State (11/08/19) FT Attempt // 6, Grambling State (11/08/19) Rebounds // 11 (2x), Last: Northern Iowa (11/25/23) Assists // 10, Northwestern State (12/18/20) Steals // 4, vs. Jackson State (03/21/21) Blocks // 3, TCU (01/26/21) Minutes // 34, at Butler (12/07/23)

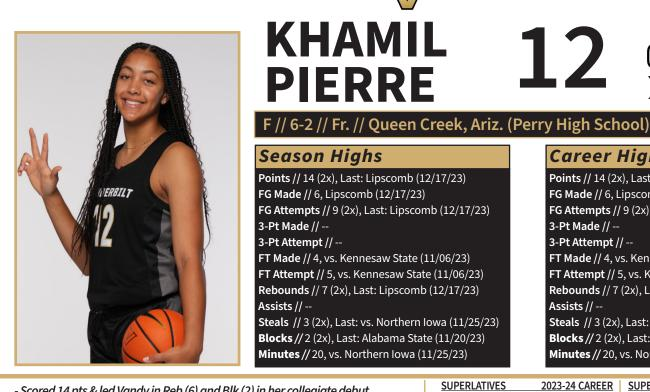
- Collected a Double-Double with 15 pts & 10 reb vs. Western Kentucky	SUPERLATIVES	2023-24	CAREER	SUPERLATIVES	2023-24	CAREER
- collected a Double-Double with 15 pts & 10 leb vs. Western Kentucky	10+ POINTS	1	8	2+ BLOCKS		2
- Started every game for Vanderbilt this season	15+ POINTS	1	2	DOUBLE-DOUBLES	1	3
	20+ POINTS			LED VANDY IN PTS		
- Played for Duke during the 2022-23 season	MADE 3+ 3-PT FG			LED VANDY IN REB	2	2
	10+ REBS	2	3	LED VANDY IN AST	3	3
- Had grabbed at least 6 Reb in 6 of 10 games this season	3+ ASSISTS	6	34	LED VANDY IN STL		
	3+ STEALS		3	LED VANDY IN BLK		

GAME-RV-GAME

							והנ		J 1- 1	JAI										
DATE	OPPONENT	GS	MIN	FGM/A	%	3FG/A	%	FTM/A	%	OFF	DEF	TOT	AVG	PF	AST	T/O	BLK	STL	PTS	AVG
11/06/23	KENNESAW STATE	*	22:44	4-5	.800	0-0	.000	0-0	.000	0	4	4	4.0	1	2	2	1	1	8	8.0
11/09/23	AT UT MARTIN	*	21:04	2-6	.333	0-0	.000	0-0	.000	4	3	7	5.5	0	5	2	1	0	4	6.0
11/12/23	FAIRFIELD	*	22:59	2-5	.400	0-0	.000	0-0	.000	1	2	3	4.7	0	0	0	0	0	4	5.3
11/15/23	WESTERN KENTUCKY	*	28:38	7-8	.875	0-0	.000	1-2	.500	5	5	10	6.0	0	2	1	0	1	15	7.8
11/20/23	ALABAMA STATE	*	21:20	1-3	.333	0-0	.000	1-1	1.000	1	5	6	6.0	0	3	1	0	2	3	6.8
11/24/23	VS. IOWA STATE	*	32:35	1-3	.333	0-0	.000	0-0	.000	3	5	8	6.3	1	3	1	1	1	2	6.0
11/25/23	VS. NORTHERN IOWA	*	30:00	3-5	.600	1-1	1.000	1-2	.500	3	8	11	7.0	2	6	1	0	0	8	6.3
11/29/23	AT NC STATE	*	29:59	4-5	.800	0-0	.000	1-1	1.000	3	5	8	7.1	1	1	0	0	1	9	6.6
12/03/23	LOUISIANA TECH	*	25:34	2-3	.667	0-0	.000	0-0	.000	2	2	4	6.8	4	6	2	0	2	4	6.3
12/07/23	AT BUTLER	*	34:03	3-4	.750	0-0	.000	0-0	.000	1	3	4	6.5	0	4	4	1	1	6	6.3
11/17/23	LIPSCOMB	*	26:51	1-1	1.000	0-0	.000	0-0	.000	1	1	2	6.1	0	2	0	0	0	2	5.9
12/20/23	DAYTON																			
12/29/23	FAIRLEIGH DICKINSON																			
12/31/23	RADFORD																			
01/04/24	AT MISSISSIPPI STATE																			
01/07/24	FLORIDA																			
01/11/24	AT KENTUCKY																			
01/14/23	MISSOURI																			
01/18/24	AUBURN																			
01/21/24	AT TENNESSEE																			
01/28/24	AT SOUTH CAROLINA																			
02/01/24	OLE MISS																			
02/05/24	ALABAMA																			
02/08/24	LSU																			
02/11/24	AT GEORGIA																			
02/15/24	AT TEXAS A&M																			
02/18/24	TENNESSEE																			
02/25/24	AT ARKANSAS																			
02/29/24	AT MISSOURI																			
03/03/24	GEORGIA																			
TOTAL			295.48	30-48	625	1.1	1.000	4-6	.667	24	43	67	6.1	9	34	14	4	9	65	5.9
TOTAL			233.40	30-40	.02J	1-1	1.000		.007	47	ъJ	01	0.1	5	JT	14		5	05	5.5

CAREER STATS GP GS MIN AVG 3FG 3FGA 3PCT FT FTA PCT OFF DEF TOT AVG AVG FG FGA PCT PF FO TO BLK STI PTS <u>2019-20* 23</u> 0 220 9.6 19 65 2.8 25 62 .403 .419 0 <u>26</u> 2020-21* 25 279 11.2 42 80 .525 .000 16 27 .593 25 37 62 2.5 19 0 50 19 8 19 100 4.0 2021-22^ **MISSED SEASON DUE TO INJURY** 2022-23^ 3<u>3</u> 3.8 5.9 571 17.3 56 121 .463 .000 32 116124 12 .375 89 63 38 27 296 26.9 2023-24 11 11 30 48 1.000 67 14 65 .625 4 66 43 6. 9 TOTAL 92 21 1366 14.8 153 311 .492 12 .250 45 96 .469 81 202 283 3.1 201 97 30 68 354 3.8 75 0

* at Baylor • ^ at Duke V



@khamil.pierre

🕅 @khamilpierre

Career Highs

Points // 14 (2x), Last: Lipscomb (12/17/23) FG Made // 6, Lipscomb (12/17/23) **FG Attempts** // 9 (2x), Last: Lipscomb (12/17/23) 3-Pt Made // --3-Pt Attempt // --**FT Made //** 4, vs. Kennesaw State (11/06/23) **FT Attempt** // 5, vs. Kennesaw State (11/06/23) **Rebounds** // 7 (2x), Last: Lipscomb (12/17/23) Assists // --**Steals** // 3 (2x), Last: vs. Northern Iowa (11/25/23) Blocks // 2 (2x), Last: Alabama State (11/20/23) Minutes // 20, vs. Northern Iowa (11/25/23)

(0

- Scored 14 pts & led Vandy in Reb (6) and Blk (2) in her collegiate debut

- Arizona's Gatorade Player of the Year (2023)

- 63rd best prospect in the 2023 Class according to ESPN.com
- Ended her prep career on a 54-game double-digit scoring streak
- 2023 McDonald's All-American Nominee

SUPERLATIVES	2023-24 (CAREER	SUPERLATIVES	2023-24	CAREER
10+ POINTS	2	2	2+ BLOCKS	1	1
15+ POINTS			DOUBLE-DOUBLES		
20+ POINTS			LED VANDY IN PTS		
MADE 3+ 3-PT FG			LED VANDY IN REB	1	1
10+ REBS			LED VANDY IN AST		
3+ ASSISTS			LED VANDY IN STL		
3+ STEALS	2	2	LED VANDY IN BLK	3	3

GAME-BY-GAME

																_/-				
DATE	OPPONENT	GS	MIN	FGM/A	%	3FG/A	%	FTM/A	%	OFF	DEF	TOT	AVG	PF	AST	T/0	BLK	STL	PTS	AVG
11/06/23	KENNESAW STATE		16:27	5-9	.556	0-0	.000	4-5	.800	1	5	6	6.0	4	0	0	2	0	14	14.0
11/09/23	AT UT MARTIN		08:51	1-5	.200	0-0	.000	1-2	.500	2	2	4	5.0	2	0	1	0	0	3	8.5
11/12/23	FAIRFIELD		06:50	0-2	.000	0-0	.000	1-2	.500	1	0	1	3.7	3	0	0	0	1	1	6.0
11/15/23	WESTERN KENTUCKY		04:32	0-3	.000	0-0	.000	0-0	.000	2	0	2	3.3	2	0	2	0	0	0	4.5
11/20/23	ALABAMA STATE		16:04	4-7	.571	0-0	.000	0-0	.000	3	2	5	3.6	3	3	1	2	3	8	5.2
11/24/23	VS. IOWA STATE		10:04	1-5	.200	0-0	.000	0-0	.000	0	0	0	3.0	2	1	2	0	0	2	4.7
11/25/23	VS. NORTHERN IOWA		19:55	4-8	.500	0-0	.000	0-0	.000	1	1	2	2.9	2	0	1	1	3	8	5.1
11/29/23	AT NC STATE		16:17	3-8	.375	0-0	.000	2-2	1.000	0	2	2	2.8	5	0	2	1	2	8	5.5
12/03/23	LOUISIANA TECH		08:34	0-3	.000	0-0	.000	0-0	.000	1	2	3	2.8	1	1	1	0	0	0	4.9
12/07/23	AT BUTLER		10:03	3-6	.500	0-0	.000	0-0	.000	5	2	7	3.2	1	0	1	0	1	6	5.0
11/17/23	LIPSCOMB		18:03	6-9	.667	0-0	.000	2-4	.500	4	3	7	3.5	0	0	1	0	0	14	5.8
12/20/23	DAYTON																			
12/29/23	FAIRLEIGH DICKINSON																			
12/31/23	RADFORD																			
01/04/24	AT MISSISSIPPI STATE																			
01/07/24	FLORIDA																			
01/11/24	AT KENTUCKY																			
01/14/23	MISSOURI																			
01/18/24	AUBURN																			
01/21/24	AT TENNESSEE																			
01/28/24	AT SOUTH CAROLINA																			
02/01/24	OLE MISS																			
02/05/24	ALABAMA																			
02/08/24	LSU																			
02/11/24	AT GEORGIA																			
02/15/24	AT TEXAS A&M																			
02/18/24	TENNESSEE																			
02/25/24	AT ARKANSAS																			
02/29/24	AT MISSOURI																			
03/03/24	GEORGIA																			
															-		~			
TOTAL			<u>135:40</u>	27-65	.415	0-0	.000	10-15	.667	20	19	39	3.5	25	5	12	6	10	64	5.8

YEAR	GP	GS	MIN	AVG	FG	FGA	РСТ	3FG	3FGA	3PCT	FT	FTA	РСТ	OFF	DEF	тот	AVG	PF	FO	AST	то	BLK	STL	PTS	AVG
2023-24	11	0	136	12.3	27	65	.415	0	0	.000	10	15	.667	20	19	39	3.5	25	1	5	12	6	10	64	5.8
TOTAL	11	0	136	12.3	27	65	.415	0	0	.000	10	15	.667	20	19	39	3.5	25	1	5	12	6	10	64	5.8



JUSTINE 13 (O) @justinepissott 🦹 @justinepissott PISSOTT

G // 6-4 // So. // Toms River, N.J. (Tennessee)

Season Highs

Points // 16, vs. Alabama State (11/20/23) FG Made // 5, vs. Alabama State (11/20/23) **FG Attempts** // 10, vs. Kennesaw State (11/06/23) **3-Pt Made //** 3 (3x), Last: Iowa State (11/24/23) 3-Pt Attempt // 7, Iowa State (11/24/23) **FT Made //** 3, vs. Alabama State (11/20/23) FT Attempt // 3, vs. Alabama State (11/20/23) **Rebounds** // 6, Iowa State (11/24/23) Assists // 4, at UT Martin (11/09/23) Steals // 1 (2x), Last: at Butler (12/07/23) Blocks // 3, at UT Martin (11/09/23) Minutes // 25, Northern Iowa (11/25/23)

Career Highs

Points // 16, vs. Alabama State (11/20/23) FG Made // 5 (2x), Last: vs. Alabama State (11/20/23) FG Attempts // 10, vs. Kennesaw State (11/06/23) **3-Pt Made //** 3 (4x), Last: Iowa State (11/24/23) 3-Pt Attempt // 7, Iowa State (11/24/23) FT Made // 3, vs. Alabama State (11/20/23) **FT Attempt** // 3, vs. Alabama State (11/20/23) Rebounds // 6, Iowa State (11/24/23) Assists // 4 (2x), Last: at UT Martin (11/09/23) Steals // 1 (3x), Last: at Butler (12/07/23) Blocks // 3, at UT Martin (11/09/23) Minutes // 25, Northern Iowa (11/25/23)

Vanderbilt Women's Basketball Game Notes

Game #12 - vs. Dayton

- Scored a career-high 16 pts vs. Alabama State - Made her first career start vs. Fairfield on Nov. 12, 2023

- First-known player to transfer to Vanderbilt from Tennessee
- 11-ranked overall player, No. 2 wing, in the 2022 espnW Top 100
- Ranked as a five star prospect by espnW

2023-24	CAREER	SUPERLATIVES	2023-24	CAREER
2	3	2+ BLOCKS	1	1
1	1	DOUBLE-DOUBLES		
		LED VANDY IN PTS		
3	4	LED VANDY IN REB		
		LED VANDY IN AST		
2	3	LED VANDY IN STL		
		LED VANDY IN BLK	1	1
	2 1	1 1 3 4 	2 3 2+ BLOCKS 1 1 DOUBLE-DOUBLES LED VANDY IN PTS 3 4 LED VANDY IN REB LED VANDY IN AST 2 3 LED VANDY IN STL	2 3 2+ BLOCKS 1 1 1 DOUBLE-DOUBLES LED VANDY IN PTS 3 4 LED VANDY IN REB LED VANDY IN AST 2 3 LED VANDY IN STL

GAME-BY-GAME

							2.11			6 /11										
DATE	OPPONENT	GS	MIN	FGM/A	%	3FG/A	%	FTM/A	%	OFF	DEF	TOT	AVG	PF	AST	T/O	BLK	STL	PTS	AVG
11/06/23	KENNESAW STATE		18:15	4-10	.400	3-6	.500	1-2	.500	1	0	1	1.0	0	0	0	0	0	12	12.0
11/09/23	AT UT MARTIN		24:05	3-7	.429	0-2	.000	0-0	.000	0	0	0	0.5	1	4	1	3	0	6	9.0
11/12/23	FAIRFIELD	*	10:48	0-6	.000	0-3	.000	0-0	.000	0	0	0	0.3	3	1	1	0	0	0	6.0
11/15/23	WESTERN KENTUCKY	*	20:18	3-9	.333	2-6	.333	1-2	.500	0	2	2	0.8	2	0	1	1	0	9	6.8
11/20/23	Alabama State	*	19:20	5-8	.625	3-5	.600	3-3	1.000	0	1	1	0.8	2	0	0	0	0	16	8.6
11/24/23	VS. IOWA STATE	*	15:28	3-7	.429	3-7	.429	0-0	.000	0	0	0	0.7	4	1	0	0	0	9	8.7
11/25/23	VS. NORTHERN IOWA	*	24:42	3-9	.333	1-3	.333	1-2	.500	3	3	6	1.4	0	1	0	0	1	8	8.6
11/29/23	AT NC STATE	*	17:34	0-4	.000	0-3	.000	1-2	.500	0	2	2	1.5	4	0	1	0	0	1	7.6
12/03/23	LOUISIANA TECH	*	17:44	2-3	.667	1-2	.500	0-0	.000	0	2	2	1.6	2	3	1	0	0	5	7.3
12/07/23	AT BUTLER	*	17:27	0-6	.000	0-2	.000	0-0	.000	0	0	0	1.4	1	0	0	0	1	0	6.6
11/17/23	LIPSCOMB	*	14:40	2-9	.222	1-4	.250	0-0	.00	0	2	2	1.5	3	0	1	1	0	5	6.5
12/20/23	DAYTON																			
12/29/23	FAIRLEIGH DICKINSON																			
12/31/23	RADFORD																			
01/04/24	AT MISSISSIPPI STATE																			
01/07/24	FLORIDA																			
01/11/24	AT KENTUCKY																			
01/14/23	MISSOURI																			
01/18/24	AUBURN																			
01/21/24	AT TENNESSEE																			
01/28/24	AT SOUTH CAROLINA																			
02/01/24	OLE MISS																			
02/05/24	ALABAMA																			
02/08/24	LSU																			
02/11/24	AT GEORGIA																			
02/15/24	AT TEXAS A&M																			
02/18/24	TENNESSEE																			
02/25/24	AT ARKANSAS																			
02/29/24	AT MISSOURI																			
03/03/24	GEORGIA																			
TOTAL			200.21	25-78	321	14-43	326	7-11	.636	4	12	16	1.5	22	10	6	5	2	71	6.5
TOTAL				20 10		21.13						±v	1.5		±v	~	~	-		

CAREER STATS

	CD	6	MIN		ГC	FC A	рст	250	2564	эрст	гт	гтл	рст		DEF	тот	AV/C	рг	ΓO	лст	то		сті	PTS	AVG
TEAR	GP	63	MIIN	AVG	FG	FGA	PUL	350	SFGA	SPUT	<u> </u>	<u>FIA</u>	PU			101	AVG	PF	<u>FU</u>	ASI	10	DLN	SIL	P15	AVG
2022-23*	27	0	189	7.0	20	60	.333	12	46	.261	2	2	1.000	6	20	26	1.0	20	0	10	12	4	1	54	2.0
2023-24	10	8	186	18.6	23	69	.333	13	39	.333	7	11	.636	4	10	14	1.4	19	0	10	5	4	2	66	6.6
TOTAL	38	9	389	10.2	45	138	.326	26	89	.292	9	13	.692	10	32	42	1.1	42	0	20	18	9	3	125	3.3

* at Tennessee

V

2023-24 VANDERBILT WOMEN'S BASKETBALL GAME NOTES





F // 6-4 // Fr. // Fountain, Colo. (Fountain-Fort Collins High School)

Season Highs

Points // 2 (2x), Last: vs. Lipscomb (12/17/23) FG Made // 1 (2x), Last: vs. Lipscomb (12/17/23) FG Attempts // 1, (2x), Last: vs. Lipscomb (12/17/23) 3-Pt Made // --3-Pt Attempt // --FT Made // --FT Attempt // --FT Attempt // --Rebounds // 4, vs. Alabama State (11/20/23) Assists // --Blocks // 1, vs. Lipscomb (12/17/23) Minutes // 7, vs. Alabama State (11/20/23)

Career Highs

Points // 2 (2x), Last: vs. Lipscomb (12/17/23)
FG Made // 1 (2x), Last: vs. Lipscomb (12/17/23)
FG Attempts // 1, (2x), Last: vs. Lipscomb (12/17/23)
3-Pt Made //
3-Pt Attempt //
FT Made //
FT Attempt //
Rebounds // 4, vs. Alabama State (11/20/23)
Assists //
Steals //
Blocks // 1, vs. Lipscomb (12/17/23)
Minutes // 7, vs. Alabama State (11/20/23)

Vanderbilt Women's Basketball Game Notes

 Pulled down 4 reb & scored 2 pts vs. Alabama State
 Named second team all-state by the Colorado High School Athletic Association (2023)

- Collected 20 double-doubles during her prep career
- Scored a career-high 42 points in a prep game

SUPERLATIVES	2023-24	CAREER	SUPERLATIVES	2023-24	CAREER
10+ POINTS			2+ BLOCKS		
15+ POINTS			DOUBLE-DOUBLES		
20+ POINTS			LED VANDY IN PTS		
MADE 3+ 3-PT FG			LED VANDY IN REB		
10+ REBS			LED VANDY IN AST		
3+ ASSISTS			LED VANDY IN STL		
3+ STEALS			LED VANDY IN BLK	1	1

GAME-BY-GAME

DATE	OPPONENT	GS	MIN	FGM/A	%	3FG/A	%	FTM/A	%	OFF	DEF	тот	AVG	PF	AST	T/O	BLK	STL	PTS	AVG
11/06/23	KENNESAW STATE		02:33	0-0	.000	0-0	.000	0-0	.000	0	0	0	0.0	0	0	1	0	0	0	0.0
11/09/23	AT UT MARTIN						DID	NOT PLAY	(COACH	ES DECI	SION)									
11/12/23	FAIRFIELD						DID	NOT PLAY	(COACH	ES DECI	SION)									
11/15/23	WESTERN KENTUCKY		00:30	0-0	.000	0-0	.000	0-0	.000	0	0	0	0.0	1	0	0	0	0	0	0.0
11/20/23	ALABAMA STATE		06:49	1-1	1.000	0-0	.000	0-0	.000	1	3	4	1.3	1	0	0	0	0	2	0.7
11/24/23	VS. IOWA STATE						DID	NOT PLAY	(COACH	ES DECI	SION)									
11/25/23	VS. NORTHERN IOWA						DID	NOT PLAY	(COACH	ES DECI	SION)									
11/29/23	AT NC STATE		01:40	0-0	.000	0-0	.000	0-0	.000	0	0	0	1.0	0	0	0	0	0	0	0.5
12/03/23	LOUISIANA TECH						DID	NOT PLAY	(COACH	ES DECI	SION)									
12/07/23	AT BUTLER						DID	NOT PLAY	(COACH	ES DECI	SION)									
11/17/23	LIPSCOMB		02:20	1-1	1.000	0-0	.000	0-0	.000	0	0	0	0.8	0	0	0	1	0	2	0.8
12/20/23	DAYTON																			
12/29/23	FAIRLEIGH DICKINSON																			
12/31/23	RADFORD																			
01/04/24	AT MISSISSIPPI STATE																			
01/07/24	FLORIDA																			
01/11/24	AT KENTUCKY																			
01/14/23	MISSOURI																			
01/18/24	AUBURN																			
01/21/24	AT TENNESSEE																			
01/28/24	AT SOUTH CAROLINA																			
02/01/24	OLE MISS																			
02/05/24	ALABAMA																			
02/08/24	LSU																			
02/11/24	AT GEORGIA																			
02/15/24	AT TEXAS A&M																			
02/18/24	TENNESSEE																			
02/25/24	AT ARKANSAS																			
02/29/24	AT MISSOURI																			
03/03/24	GEORGIA																			
TOTAL			13:52	2-2	1.000	0-0	.000	0-0	.000	1	3	4	0.8	2	0	1	1	0	4	0.8
										_				_				•	•	•••

YEAR	GP	GS	MIN	AVG	FG	FGA	РСТ	3FG	3FGA	3PCT	FT	FTA	РСТ	OFF	DEF	тот	AVG	PF	FO	AST	TO	BLK	STL	PTS	AVG
2023-24	5	0	14	2.8	2	2	1.000	0	0	.000	0	0	.000	1	3	4	0.8	2	0	0	1	1	0	4	0.8
TOTAL	5	0	14	2.8	2	2	1.000	0	0	.000	0	0	.000	1	3	4	0.8	2	0	0	1	1	0	4	0.8



Game #12-vs. Dayton BELLAACHANCE G // 5-8 // Sr. // Davie, Fla. (St. Thomas Aquinas) G // 5-8 // Sr. // Davie, Fla. (St. Thomas Aquinas)

Season Highs

Points // --FG Made // --FG Attempts // 1, vs. Kennesaw State (11/06/23) 3-Pt Made // --3-Pt Attempt // --FT Made // --FT Attempt // --Rebounds // 2, vs. Western Kentucky (11/15/23) Assists // 2 (2x), Last: vs. Lipscomb (12/17/23) Steals // 1, vs. Kennesaw State (11/06/23) Blocks // 1, vs. Kennesaw State (11/06/23) Minutes // 14, vs. Lipscomb (12/17/23)

Career Highs

Points // 7 (3x), Last: Arkansas (02/09/23) FG Made // 3, Arkansas (02/09/23) FG Attempts // 6 (5x), Last: Tennessee (02/12/23) 3-Pt Made // 2 (2x), Last: Georgia (02/05/23) 3-Pt Attempt // 5, Georgia (02/05/23) FT Made // 6, at Auburn (02/26/23) FT Attempt // 6, at Auburn (02/26/23) Rebounds // 6, USC Upstate (11/29/22) Assists // 4 (3x), Last: Lipscomb (12/18/22) Steals // 3, Liberty (03/21/22) Blocks // 1 (3x), Last: Kennesaw State (11/06/23) Minutes // 40 (2x), Last: Arkansas (02/09/23)

Vanderbilt Women's Basketball Game Notes

- 2022-23 College Sports Communicators Academic All-District

- 2021-22 SEC Community Service Team
- 2021-22 SEC Academic Honor Roll
- 2020-21 SEC First-Year Academic Honor Roll
- Made 23 career collegiate starts

V

SUPERLATIVES	2023-24	CAREER	SUPERLATIVES	2023-24	<u>CAREER</u>
10+ POINTS			2+ BLOCKS		
15+ POINTS			DOUBLE-DOUBLES		
20+ POINTS			LED VANDY IN PTS		
MADE 3+ 3-PT FG			LED VANDY IN REB		1
10+ REBS			LED VANDY IN AST		4
3+ ASSISTS		8	LED VANDY IN STL		
3+ STEALS		1	LED VANDY IN BLK		2
			•		

GAME-BY-GAME

DATE	OPPONENT	GS	MIN	FGM/A		3FG/A	%	FTM/A	%	OFF	DEF	TOT	AVG	PF	AST	T/O	BLK	STL	PTS	AVG
11/06/23	KENNESAW STATE		08:53	0-1	.000	0-1	.000	0-0	.000	0	0	0	0	00	2	0	1	1	0	0.0
11/09/23	AT UT MARTIN						DID	NOT PLA	Y (COACH	ES DECI	SION)									
11/12/23	FAIRFIELD						DID	NOT PLA	Y (COACH	ES DECI	SION)									
11/15/23	WESTERN KENTUCKY		01:37	0-0	.000	0-0	.000	0-0	.000	1	1	2	1.0	0	0	0	0	0	0	0.0
11/20/23	ALABAMA STATE		06:31	0-0	.000	0-0	.000	0-0	.000	0	0	0	0.7	0	0	1	0	0	0	0.0
11/24/23	VS. IOWA STATE						DID	NOT PLA	Y (COACH	ES DECI	SION)									
11/25/23	VS. NORTHERN IOWA		00:45	0-0	.000	0-0	.000	0-0	.000	0	0	0	0.5	0	0	0	0	0	0	0.0
11/29/23	AT NC STATE						DID	NOT PLA	Y (COACH	IES DECI	SION)									
12/03/23	LOUISIANA TECH						DID	NOT PLA	Y (COACH	ES DECI	SION)									
12/07/23	AT BUTLER						DID	NOT PLA	Y (COACH	IES DECI	SION)									
11/17/23	LIPSCOMB		14:28	0-2	.000	0-1	.000	0-0	.000	0	1	1	0.6	0	2	0	0	0	0	0.0
12/20/23	DAYTON																			
12/29/23	FAIRLEIGH DICKINSON																			
12/31/23	RADFORD																			
01/04/24	AT MISSISSIPPI STATE																			
01/07/24	FLORIDA																			
01/11/24	AT KENTUCKY																			
01/14/23	MISSOURI																			
01/18/24	AUBURN																			
01/21/24	AT TENNESSEE																			
01/28/24	AT SOUTH CAROLINA																			
02/01/24	OLE MISS																			
02/05/24	ALABAMA																			
02/08/24	LSU																			
02/11/24	AT GEORGIA																			
02/15/24	AT TEXAS A&M																			
02/18/24	TENNESSEE																			
02/25/24	AT ARKANSAS																			
02/29/24	AT MISSOURI																			
03/03/24	GEORGIA																			
TOTAL			32:14	0-3	.000	0-2	.000	0-0	.000	1	2	3	0.6	0	4	1	1	1	0	0.0
			/= .														-	_	,	

YEAR	GP	GS	MIN	AVG	FG	FGA	PCT	3FG	3FGA	3PCT	FT	FTA	PCT	OFF	DEF	TOT	AVG	PF	FO	AST	TO	BLK	STL	PTS	AVG
2020-21	8	0	93	11.7	3	11	.273	0	2	.000	4	6	.667	1	6	7	0.9	11	0	7	4	0	4	10	1.3
2021-22	26	14	289	11.1	10	37	.270	5	17	.294	12	16	.750	3	17	20	0.8	20	0	17	6	1	9	37	1.4
2022-23	31	9	756	24.4	30	96	.313	9	37	.243	47	54	.870	4	53	57	1.8	58	1	40	33	1	10	116	3.7
2023-24	5	0	32	6.4	0	3	.000	0	2	.000	0	0	.000	1	2	3	0.6	0	0	4	1	1	1	0	0.0
TOTAL	70	23	1170	16.7	43	147	.293	14	58	.241	63	76	.829	9	78	87	1.2	89	1	68	44	3	24	163	2.3



Game #12-vs. Dayton IYANAA BADACACE Contended Contended

Season Highs

Points // 25, vs. Fairfield (11/12/23) FG Made // 9, vs. Fairfield (11/12/23) FG Attempts // 17, vs. Iowa State (11/24/23) 3-Pt Made // 3 (2x), Last: vs. Fairfield (11/12/23) 3-Pt Attempt // 8 (2x), Last: vs. Iowa State (11/24/23) FT Made // 9, vs. Iowa State (11/24/23) FT Attempt // 10, vs. Iowa State (11/24/23) Rebounds // 6 (2x), Last: at Butler (12/07/23) Assists // 4 (2x), Last: at Butler (12/07/23) Steals // 4, vs. Fairfield (11/12/23) Blocks // --Minutes // 39, vs. Fairfield (11/12/23) **Career Highs**

Points // 32, Alabama State (12/28/21) FG Made // 11, Alabama State (12/28/21) FG Attempts // 21, Alabama State (12/28/21) 3-Pt Made // 9, Alabama State (12/28/21) 3-Pt Attempt // 12, Alabama State (12/28/21) FT Made // 9, vs. Iowa State (11/24/23) FT Attempt // 10, vs. Iowa State (11/24/23) Rebounds // 7 (2x), Last: at LSU (01/16/22) Assists // 8, at Kentucky (02/17/22) Steals // 4 (4x), Last: vs. Fairfield (11/12/23) Blocks // 1 (6x), Last: Murray State (03/17/22) Minutes // 43, Alabama (02/06/22)

Vanderbilt Women's Basketball Game Notes

- Scored a season-high 25 pts vs. Fairfield on Nov. 12, 2023 - 2021-22 SEC All-Freshman Team

- SEC Co-Freshman of the Week (1.4.22)

V

- Set the program record for 3-pointers made per game with nine against Alabama State during the 2021-22 season

2023-24 C	AREER	SUPERLATIVES	2023-24 (CAREER
4	26	2+ BLOCKS		
2	15	DOUBLE-DOUBLES		
2	6	LED VANDY IN PTS	2	9
2	14	LED VANDY IN REB		
		LED VANDY IN AST	1	6
5	19	LED VANDY IN STL		5
1	9	LED VANDY IN BLK		2
	4 2 2 2	2 15 2 6 2 14 5 19	4 26 2+ BLOCKS 2 15 DOUBLE-DOUBLES 2 6 LED VANDY IN PTS 2 14 LED VANDY IN REB LED VANDY IN AST 5 19 LED VANDY IN STL	4 26 2+ BLOCKS 2 15 DOUBLE-DOUBLES 2 6 LED VANDY IN PTS 2 2 14 LED VANDY IN REB LED VANDY IN AST 1 5 19 LED VANDY IN STL

GAME-BY-GAME

DATE	OPPONENT	GS	MIN	FGM/A	%	3FG/A	%	FTM/A	%	OFF	DEF	TOT	AVG	PF	AST	T/O	BLK	STL	PTS	AVG
11/06/23	KENNESAW STATE	*	19:20	4-8	.500	2-4	.500	1-1	1.000	1	1	2	2.0	3	3	3	0	1	11	11.0
11/09/23	AT UT MARTIN	*	33:27	4-12	.333	3-8	.375	1-2	.500	1	1	2	2.0	3	2	2	0	2	12	11.5
11/12/23	FAIRFIELD	*	39:27	9-15	.600	3-6	.500	4-4	1.000	3	3	6	3.3	2	1	2	0	4	25	16.0
11/15/23	WESTERN KENTUCKY	*	35:19	1-10	.100	1-5	.200	2-4	.500	1	1	2	3.0	1	3	1	0	1	5	13.3
11/20/23	ALABAMA STATE	*	22:11	4-6	.667	1-2	.500	0-1	.000	0	2	2	2.8	3	4	4	0	0	9	12.4
11/24/23	VS. IOWA STATE	*	35:52	6-17	.353	0-8	.000	9-10	.900	3	2	5	3.2	1	3	1	0	1	21	13.8
11/25/23	VS. NORTHERN IOWA	*	30:48	2-6	.333	0-2	.000	1-5	.200	1	3	4	3.3	3	0	1	0	1	5	12.6
11/29/23	AT NC STATE	*	24:06	0-10	.000	0-3	.000	2-2	1.000	1	2	3	3.3	3	2	2	0	1	2	11.3
12/03/23	LOUISIANA TECH	*	17:17	0-4	.000	0-3	.000	0-0	.000	0	1	1	3.0	2	2	2	0	0	0	10.0
12/07/23	AT BUTLER	*	34:21	3-15	.200	0-3	.000	2-4	.500	3	3	6	3.3	2	4	1	0	0	8	9.8
11/17/23	LIPSCOMB	*	24:23	3-10	.300	0-1	.000	0-0	.000	0	1	1	3.1	0	0	1	0	1	6	9.5
12/20/23	DAYTON																			
12/29/23	FAIRLEIGH DICKINSON																			
12/31/23	RADFORD																			
01/04/24	AT MISSISSIPPI STATE																			
01/07/24	FLORIDA																			
01/11/24	AT KENTUCKY																			
01/14/23	MISSOURI																			
01/18/24	AUBURN																			
01/21/24	AT TENNESSEE																			
01/28/24	AT SOUTH CAROLINA																			
02/01/24	OLE MISS																			
02/05/24	ALABAMA																			
02/08/24	LSU																			
02/11/24	AT GEORGIA																			
02/15/24	AT TEXAS A&M																			
02/18/24	TENNESSEE																			
02/25/24	AT ARKANSAS																			
02/29/24	AT MISSOURI																			
03/03/24	GEORGIA																			
					210	10.47		~~ ~~	cc=			~ 4	~ 1	~~	25	20	•	10	104	
TOTAL			316:30	36-113	.319	10-45	.222	22-33	.667	14	20	34	3.1	23	25	20	0	12	104	<u>9.5</u>

2021-22 35 17 1136 32.5 148 396 .374 79 207 .382 69 86 .802 32 71 103 2.9 67 1 89 99 6 55 444 12.																-										
	YEAR G	GP (GS	MIN	AVG	FG	FGA	PCT	3FG	3FGA	3PCT	FT	FTA	РСТ	OFF	DEF	TOT	AVG	PF	FO	AST	ΤO	BLK	STL	PTS	AVG
	2021-22 3	35 :	17	1136	32.5	148	396	.374	79	207	.382	69	86	.802	32	71	103	2.9	67	1	89	99	6	55	444	12.7
	2022-23										MIS	SSED	SEA	SON D	UE TO) INJL	JRY									
2023-24 11 11 317 28.8 36 113 .319 10 45 .222 22 33 .667 14 20 34 3.1 23 0 25 20 0 12 104 9.5	2023-24 1	11	11	317	28.8	36	113	.319	10	45	.222	22	33	.667	14	20	34	3.1	23	0	25	20	0	12	104	9.5
TOTAL 46 28 1453 31.6 184 509 .361 89 252 .353 91 119 .765 46 91 137 3.0 90 1 114 119 6 67 548 11.	TOTAL 4	46 2	28	1453	31.6	184	509	.361	89	252	.353	91	119	.765	46	91	137	3.0	90	1	114	119	6	67	548	11.9



AGA MAKURAT 24 (@ a.makurat24

G // 6-2 // Fr. // Sierakowice, Poland (Sopocka Akademia Tenisowa)

Season Highs

Points // 18, Western Kentucky (11/15/23) FG Made // 5, Western Kentucky (11/15/23) FG Attempts // 9 (2x), Last: vs. Iowa State (11/24/23) 3-Pt Made // 5, Western Kentucky (11/15/23) 3-Pt Attempt // 7, Western Kentucky (11/15/23) FT Made // 3, Western Kentucky (11/15/23) FT Attempt // 4, Western Kentucky (11/15/23) Rebounds // 4, Louisiana Tech (12/03/23) Assists // 3, Kennesaw State (11/06/23) Blocks // 2, Kennesaw State (11/06/23) Minutes // 23 (2x), Last: vs. Iowa State (11/24/23)

Career Highs

Points // 18, Western Kentucky (11/15/23) FG Made // 5, Western Kentucky (11/15/23) FG Attempts // 9 (2x), Last: vs. Iowa State (11/24/23) 3-Pt Made // 5, Western Kentucky (11/15/23) 3-Pt Attempt // 7, Western Kentucky (11/15/23) FT Made // 3, Western Kentucky (11/15/23) FT Attempt // 4, Western Kentucky (11/15/23) Rebounds // 4, Louisiana Tech (12/03/23) Assists // 3, Kennesaw State (11/06/23) Steals // 2, Kennesaw State (11/06/23) Blocks // 2, Kennesaw State (11/06/23) Minutes // 23 (2x), Last: vs. Iowa State (11/24/23)

Vanderbilt Women's Basketball Game Notes

- Scored a career-best 15 pts & hit 5 3-pt FGs vs. Western Kentucky

- Started the first two games of her collegiate career

W

- Member of Poland's national women's basketball program

- A top-15 international recruit in the Class of 2023 by WorldWide Hoops

SUPERLATIVES	2023-24	CAREER	SUPERLATIVES	2023-24	CAREER
10+ POINTS	2	2	2+ BLOCKS	1	1
15+ POINTS	1	1	DOUBLE-DOUBLES		
20+ POINTS			LED VANDY IN PTS	1	1
MADE 3+ 3-PT FG	2	2	LED VANDY IN REB		
10+ REBS			LED VANDY IN AST		
3+ ASSISTS	1	1	LED VANDY IN STL		
3+ STEALS			LED VANDY IN BLK	3	3

GAME-BY-GAME

DATE OPPONENT GS MIN FGM/A % FTM/A % OFF DEF TOT AVG PF AST T/O BLK STL PTS AVG 11/06/23 KENNESAW STATE * 22:51 2:5 4:00 2:2 10:0 0 2 2:0 3 3 0 2 2 8 8:0 11/09/23 ATRRFIELD 06:37 1:2 5:00 1:0 1 1:5 0 0 0 1 3 3.7 11/15/23 WESTERN KENTUCKY 16:10 5:9 5:55 5:00 3:2 1 1 0 1 1:8 0 1 1:8 0 1 1:8 0 1 1:8 0 1:0 1:1 2:0 0:0 0:0 0:0 0:0 0:0 0:0 1:0 1:1 0:0 0:0 0:0 0:0 0:0 0:0 0:0 0:0 0:0 0:0 </th <th></th> <th>97 11</th> <th></th>											97 11										
11/09/23 RENNESAW STATE 2/23 2/3 3/00 2/2 2/20 3/3 3/0 2/2 2/2 8 8.0 11/09/23 RENNESAW STATE 103 0.2 0.00 0 <td>DATE</td> <td>OPPONENT</td> <td>GS</td> <td>MIN</td> <td>FGM/A</td> <td>%</td> <td>3FG/A</td> <td>%</td> <td>FTM/A</td> <td>%</td> <td>OFF</td> <td>DEF</td> <td>TOT</td> <td>AVG</td> <td>PF</td> <td>AST</td> <td>T/O</td> <td>BLK</td> <td>STL</td> <td>PTS</td> <td>AVG</td>	DATE	OPPONENT	GS	MIN	FGM/A	%	3FG/A	%	FTM/A	%	OFF	DEF	TOT	AVG	PF	AST	T/O	BLK	STL	PTS	AVG
11/12/13 FAIRFIELD 08:37 1-2 500 0-0 000 0 0 0 0 0 0 1 3 3.7 11/15/23 WESTERN KENTOCKY 16:10 5-9 .556 5-7 .714 3.44 .750 1 1 2 1 0 1 1.8 7.3 11/20/23 ALABAMA STATE 20:40 4-8 .500 0-0 0.00 0 0 0 1 0 0 9 8.2 11/26/23 VS. IOWASTATE 23:33 1-5 .200 0-0 0.00 1 0 1 1.8 0 1 1 0 0 9 8.2 11/25/23 VS. IOWASTATE 13:33 0-1 .000 0-0 0.00 1 0 1 1.0 2 1.3 33 0-1 .000 0 1 1.1 0 0 2 6.3 11/17/12 1.0 0 1 0 0 1 0 0 1 0 0 0 0<	11/06/23	KENNESAW STATE	*	22:51	2-5	.400	2-5	.400	2-2	1.000	0	2	2	2.0	3	3	0	2	2	8	8.0
11/15/32 WESTERN KENTUCKY 16:10 5-9 556 5-7 7:14 3-4 750 1 1 2 1 0 1 18 7.3 11/20/23 ALABAMA STATE 20:40 4-8 .500 3-5 .600 0 0 0 1 2 1 0 1 18 7.3 11/20/23 ALABAMA STATE 20:30 4-8 .500 3-5 .600 0 0 0 1 0 1 1 0 1 18 7.3 11/26/23 VS. NORTHERN 10WA 14.58 1-3 .333 0-0 .000 0-0 .000 1 1.5 3<0	11/09/23	AT UT MARTIN	*	11:03	0-2	.000	0-2	.000	0-0	.000	1	0	1	1.5	0	0	0	0	0	0	4.0
11/20/23 ALABAMA STATE 20:40 48 .500 3.5 .600 0.0 0 0 1.0 2 1 2 1 0 11 8.0 11/24/23 VS. NORTHERNIOWA 14:58 .333 1.5 .200 2.2 1.000 0 3 3 1.3 2 1 1 0 0 9 8.2 11/25/23 VS. NORTHERNIOWA 14:58 13 .333 1.0 0.000 1 2 3 1.6 2 1 1 0 0 7.3 11/29/23 AT NC STATE 13:10 2.4 .500 1.2 .500 0.00 1 0 1 1 1 0 0 5 7.0 12/20/23 JOUISIANA TECH 23:3 1.5 200 0.0 0.00 0 1 1 1 0 0 2 6.33 12/20/23 JOUISIANA TECH 20:54 1.4 .250 0.1 .000 0 3 3 1.8 1 0 0	11/12/23	FAIRFIELD		08:37	1-2	.500	1-2	.500	0-0	.000	0	0	0	1.0	0	0	0	0	1	3	3.7
11/24/23 VS. IOWA STATE 23:23 3-9 333 1-5 200 2-2 1.000 0 3 3 1.3 2 1 1 0 0 9 8.2 11/25/23 VS. NORTHERN IOWA 14.58 1-3 333 0-0 000 1 2 3 1.6 2 1 1 0 2 7.3 11/25/23 AT NCSTATE 13:10 2-4 .500 1-0 0.000 1 1 1 0 2 7.3 11/26/23 AT NCSTATE 21:32 2-6 .333 1-5 .200 0-0 .000 4 4 1.8 0 1 1 0 0 5 6.8 12/07/23 AT BUTLER 05:02 1-3 .333 0-1 .000 0-0 .000 0 1 1 1 0 0 2 6.8 12/07/23 AT BUTLER 0:10 0 1 0 0 1 0 0 1 0 0 1 0	11/15/23	WESTERN KENTUCKY		16:10	5-9	.556	5-7	.714	3-4	.750	1	1	2	1.3	0	2	1	0	1	18	7.3
11/25/23 VS.NORTHERNIOWA 14:58 1:3 3:33 0-0 .000 1 2 3 1.6 2 1 1 1 0 2 7.3 11/25/23 AT NC STATE 13:10 2:4 .500 1-2 .500 0-0 .000 1 0 1 1.5 3 0 2 1 0 5 7.6 12/03/23 LOUISIANA TECH 21:32 2:6 .333 1.5 .200 0 0.000 0 4 4 1.8 0 1 1 0 0 5 6.8 12/07/23 ATBUTER 05:02 1:3 .333 0-1 .000 0 1 1 1 0 0 1 0 2 6.3 12/20/23 DAYTON 20:54 1:4 .200 0-1 .000 0 3 3 1.8 1 0 0 1 0 2 5.9 12/20/23 FAIREIGH DICKINSON 12 .4 .200 .1 .00 0	11/20/23	ALABAMA STATE		20:40	4-8	.500	3-5	.600	0-0	.000	0	0	0	1.0	2	1	2	1	0	11	
11/29/23 AT NC STATE 13:10 2:4 .500 1:2 .500 0:0 1 0 1 1.5 3 0 2 1 0 5 7.0 12/03/23 LOUISIANA TECH 21:32 2:6 .333 1:5 .200 0:0 0:0 0 4 4 1.8 0 1 1 0 0 5 6.8 12/07/23 AT BUTLER 0:002 1:3 .333 0:1 0:000 0 0 0 0 2 6.33 11/17/23 LIPSCOMB 20:54 1:4 .250 0:1 .000 0:0 0:0 3 3 1.8 1 0 0 1 0 2 5.9 12/29/23 DAYTON 12/29/23 FARLEIGH DICKINSON 1 1/2/2/24 AT MISSISSIPPI STATE 0 1/0 2 5.9 1/2/2/24 1/2/2/24 1/2/2/24 1/2/2/24 1/2/2/24 1/2/2/24 1/2/2/24 1/2/2/24 1/2/2/24 1/2/2/24 1/2/2/24 1/2/2/24 1/2/2/24 1/2/2/24				23:23	3-9		1-5	.200	2-2	1.000	0	3	3	1.3	2	1	1	0	0	9	
12/03/23 LOUISIANA TECH 21:32 2-6 .333 1-5 .200 0-0 .000 0 4 4 1.8 0 1 1 0 0 5 6.8 12/07/23 AT BUTLER 05:02 1-3 .333 0-1 .000 0 1 1 1.7 0 0 1 0 0 2 6.3 11/17/23 LOSCMB 20:54 1-4 .250 0-1 .000 0 3 3 1.8 1 0 0 2 5.3 12/20/23 DAYTON 20:54 1-4 .250 0-1 .000 0 3 3 1.8 1 0 0 1 0 2 5.3 12/20/23 DAYTON 20:54 1-4 .250 0-1 .000 0 3 3 1.8 1 0 0 2 5.3 12/20/23 FAIREIGH DICKINSON 20 1.4 .250 .01 .000 .000 .000 .001 .01 .01 .0 <td></td> <td></td> <td></td> <td>14:58</td> <td>1-3</td> <td>.333</td> <td></td> <td>.000</td> <td>0-0</td> <td>.000</td> <td>1</td> <td>2</td> <td>3</td> <td>1.6</td> <td>2</td> <td>1</td> <td>1</td> <td>1</td> <td>0</td> <td>2</td> <td></td>				14:58	1-3	.333		.000	0-0	.000	1	2	3	1.6	2	1	1	1	0	2	
12/07/23 AT BUTLER. 05:02 1:3 .333 0-1 .000 0-0 .000 0 1 1 1 1.7 0 0 1 0 2 6.3 11/17/23 LIPSCOMB 20:54 1:4 .250 0-1 .000 0-0 .000 0 3 3 1 .8 1 0 0 1 0 2 5.9 12/20/23 FAIRLEIGH DICKINSON 12/31/23 FAIRLEIGH DICKINSON 12/31/23 FAIRLEIGH DICKINSON 12/31/23 FAIRLEIGH DICKINSON 12/31/24 FLORIDA 01/04/24 AT MISSISSIPPI STATE 01/07/24 FLORIDA 01/14/23 MISSOURI 01/14/24 AT TENNESSEE 02/05/24 ALABAMA 02/15/24 AT EXASA&M 02/15/24 AT EXASA&M 02/15/24 AT EXASA&M 02/15/24 AT EXASA&M 02/15/24 AT EXASA&M 02/15/24 AT EXASA&M 02/15/24 AT MISSOURI 02/15/24 AT EXASA&M 02/15/24 AT EXASA&M 02/15/24 AT MISSEE 02/25/24 AT AT EXASA&M 02/26/24 AT MISSOURI 03/03/24 GEORGIA											1	0	1		3	0	2	1	0		
11/17/23 LIPSCOMB 20:54 1-4 .250 0-1 .000 0 3 3 1.8 1 0 1 0 2 5.9 12/29/23 FAIRLEIGH DICKINSON	12/03/23	LOUISIANA TECH		21:32	2-6	.333	1-5	.200	0-0	.000	0	4	4	1.8	0	1	1	0	0	5	6.8
12/20/23 DAYTON 12/20/23 FAIRLEIGH DICKINSON 12/31/23 RADFORD 12/31/24 AT MISSISSIPPI STATE 01/07/24 FLORIDA 01/07/24 FLORIDA 01/07/24 FLORIDA 01/11/24 AT KENTUCKY 01/11/24 AT KENTUCKY 01/11/24 AT KENTUCKY 01/12/24 AT UBURN 01/28/24 AT SOURI 01/28/24 AT SOUTH CAROLINA 02/05/24 ALABAMA 02/05/24 ALABAMA 02/11/24 AT ECRGIA 02/11/24 AT EXAS A&M 02/11/24 AT EXAS A&M 02/125/24 AT ARKANSAS 02/25/24 AT ARKANSAS 02/25/24 AT ARKANSAS 02/22/24 AT MISSOURI 02/22/24 AT MISSOURI		AT BUTLER		05:02	1-3	.333	0-1	.000	0-0	.000	0	1	1	1.7	0	0	1	0	0	2	
12/29/23 FAIRLEIGH DICKINSON 12/31/23 RADFORD 01/04/24 AT MISSISSIPPI STATE 01/07/24 FLORIDA 01/11/24 AT KENTUCKY 01/11/24 AT KENTUCKY 01/14/23 MISSOURI 01/21/24 AT SOUTH 01/21/24 AT SOUTH CAROLINA 02/01/24 AT SOUTH CAROLINA 02/01/24 OL MISS 02/01/24 AL BABMA 02/05/24 ALABAMA 02/05/24 AL GEORGIA 02/15/24 AT GEORGIA 02/15/24 AT MISSOURI 02/15/24 AT MISSOURI 02/12/2 AT ATRANSAS 02/15/24 AT MISSOURI 02/12/24 AT MISSOURI 02/15/24 AT MISSOURI 02/15/24 AT MISSOURI 02/15/24 AT MISSOURI 02/25/24 AT MISSOURI		LIPSCOMB		20:54	1-4	.250	0-1	.000	0-0	.000	0	3	3	1.8	1	0	0	1	0	2	5.9
12/31/23 RADFORD 01/04/24 AT MISSISSIPPI STATE 01/07/24 FLORIDA 01/11/24 AT KENTUCKY 01/14/23 MISSOURI 01/18/24 AUBURN 01/21/24 AT TENNESSEE 01/21/24 AT SOUTH CAROLINA 02/01/24 OLE MISS 02/02/24 ALABAMA 02/05/24 LSU 02/11/24 AT TEXAS & MM 02/12/24 AT SEORGIA 02/12/24 AT REXAS A&M 02/12/24 AT REXAS A&M 02/12/24 AT REXAS A&M 02/25/24 AT ARKANSAS 02/25/24 AT ARKANSAS 02/25/24 AT ARKANSAS 02/25/24 AT MISSOURI 03/03/24 GEORGIA		DAYTON																			
01/04/24 AT MISSISSIPPI STATE 01/07/24 FLORIDA 01/11/24 AT KENTUCKY 01/14/23 MISSOURI 01/14/24 AUBURN 01/18/24 AUBURN 01/21/24 AT TENNESSEE 01/21/24 AT SOUTH CARCLINA 02/05/24 ALABAMA 02/05/24 LE MISS 02/05/24 LSU 02/11/24 AT GEORGIA 02/11/24 AT GEORGIA 02/12/24 AT MISSOURI 02/08/24 LSU 02/11/24 AT GEORGIA 02/12/24 AT MESSEE 02/12/24 AT MISSOURI 02/25/24 AT ARKANSAS 02/25/24 AT MISSOURI 02/25/24 AT MISSOURI 02/25/24 AT MISSOURI 02/25/24 AT MISSOURI 03/03/24 GEORGIA																					
01/07/24 FLORIDA 01/11/24 AT KENTUCKY 01/11/24 AT KENTUCKY 01/14/23 MISSOURI 01/18/24 AUBURN 01/12/24 AT TENNESSEE 01/21/24 AT SOUTH CAROLINA 02/01/24 OLE MISS 02/05/24 ALABAMA 02/05/24 LSU 02/11/24 AT GEORGIA 02/11/24 AT EXAS A&M 02/15/24 AT AT KANSAS 02/15/24 AT AT KANSAS 02/15/24 AT ARKANSAS 02/21/24 AT MISSOURI 02/21/24 GEORGIA																					
01/11/24 AT KENTUCKY 01/11/24 AT KENTUCKY 01/18/24 AUBURN 01/18/24 AUBURN 01/21/24 AT TENNESSEE 01/28/24 AT SOUTH CAROLINA 02/01/24 OLE MISS 02/01/24 OLE MISS 02/01/24 OLE MISS 02/05/24 ALABAMA 02/05/24 ALABAMA 02/05/24 ALT FEXAS A&M 02/11/24 AT GEORGIA 02/15/24 AT TEXAS A&M 02/15/24 AT TEXAS A&M 02/15/24 AT ARKANSAS 02/215/24 AT ARKANSAS 02/215/24 AT ARKANSAS 02/21/24 AT MISSOURI 03/03/24 GEORGIA																					
01/14/23 MISSOURI 01/18/24 AUBURN 01/21/24 AT TENNESSEE 01/21/24 AT SOUTH CAROLINA 02/01/24 OLE MISS 02/01/24 ALBAMA 02/05/24 ALBAMA 02/05/24 LSU 02/05/24 LSU 02/11/24 AT GEORGIA 02/11/24 AT GEORGIA 02/11/24 AT GEORGIA 02/11/24 AT GEORGIA 02/12/24 AT ARKANSAS 02/25/24 AT ARKANSAS 02/25/24 AT ARKANSAS 02/25/24 AT MISSOURI 03/03/24 GEORGIA																					
01/18/24 AUBURN 01/21/24 AT TENNESSEE 01/28/24 AT SOUTH CAROLINA 02/01/24 OLE MISS 02/01/24 OLE MISS 02/05/24 ALABAMA 02/05/24 LSU 02/11/24 AT GEORGIA 02/15/24 AT TEXAS A&M 02/15/24 AT MISSOURI 02/25/24 AT MISSOURI 02/25/24 AT MISSOURI 02/25/24 AT MISSOURI 03/03/24 GEORGIA																					
01/21/24 AT TENNESSEE 01/28/24 AT SOUTH CAROLINA 02/01/24 OLE MISS 02/05/24 ALABAMA 02/08/24 LSU 02/11/24 AT GEORGIA 02/15/24 AT TEXAS A&M 02/15/24 AT TEXAS A&M 02/15/24 AT ARKANSAS 02/25/24 AT ARKANSAS 02/25/24 AT ARKANSAS 02/25/24 AT MISSOURI 03/03/24 GEORGIA																					
01/28/24 AT SOUTH CAROLINA 02/01/24 OLE MISS 02/05/24 ALABAMA 02/05/24 LSU 02/11/24 AT GEORGIA 02/15/24 AT TEXAS A&M 02/15/24 AT TEXAS A&M 02/15/24 AT TEXAS A&M 02/15/24 AT TEXAS A&M 02/15/24 AT MARKANSAS 02/25/24 AT MARKANSAS 02/29/24 AT MISSOURI 03/03/24 GEORGIA																					
02/01/24 OLE MISS 02/05/24 ALABAMA 02/08/24 LSU 02/11/24 AT GEORGIA 02/15/24 AT TEXAS A&M 02/15/24 AT TEXAS SA&M 02/12/24 TENNESSEE 02/25/24 AT ARKANSAS 02/29/24 AT MISSOURI 03/03/24 GEORGIA																					
02/05/24 ALABAMA 02/08/24 LSU 02/11/24 AT GEORGIA 02/15/24 AT TEXAS A&M 02/15/24 AT TEXAS S&M 02/15/24 AT ATKANSAS 02/25/24 AT ATKANSAS 02/29/24 AT MISSOURI 03/03/24 GEORGIA																					
02/08/24 LSU 02/11/24 AT GEORGIA 02/11/24 AT TEXAS A&M 02/18/24 AT TEXAS A&M 02/18/24 TENNESSEE 02/25/24 AT ARKANSAS 02/29/24 AT MISSOURI 03/03/24 GEORGIA																					
02/11/24 AT GEORGIA 02/15/24 AT TEXAS A&M 02/18/24 TENNESSEE 02/25/24 AT ARKANSAS 02/29/24 AT MISSOURI 03/03/24 GEORGIA																					
02/15/24 AT TEXAS A&M 02/18/24 TENNESSEE 02/25/24 AT ARKANSAS 02/29/24 AT MISSOURI 03/03/24 GEORGIA																					
02/18/24 TENNESSEE 02/25/24 AT ARKANSAS 02/29/24 AT MISSOURI 03/03/24 GEORGIA																					
02/25/24 AT ARKANSAS 02/29/24 AT MISSOURI 03/03/24 GEORGIA																					
02/29/24 AT MISSOURI 03/03/24 GEORGIA																					
03/03/24 GEORGIA																					
	03/03/24	GEORGIA																			
TOTAL 178:18 22-55 .400 14-35 .400 7-8 .875 4 16 20 1.8 13 9 9 6 4 65 5.9	TOTAL			178:18	22-55	.400	14-35	.400	7-8	.875	4	16	20	1.8	13	9	9	6	4	65	5.9
	<u></u>										-					-	-				

YEAR	GP	GS	MIN	AVG	FG	FGA	РСТ	3FG	3FGA	3PCT	FT	FTA	РСТ	OFF	DEF	тот	AVG	PF	FO	AST	то	BLK	STL	PTS	AVG
2023-24																									
TOTAL	11	2	178	16.2	22	55	.400	14	35	.400	7	8	.875	4	16	20	1.8	13	0	9	9	6	4	65	5.9



Game #12 - vs. Dayton SACHA WASHINGTON 35 0) @sacha washington @sachaw33

F // 6-2 // Jr. // Lawrenceville, Ga. (Collins Hill High School)

Season Highs

Points // 33, Louisiana Tech (12/03/23) FG Made // 15, Louisiana Tech (12/03/23) FG Attempts // 20, Louisiana Tech (12/03/23) 3-Pt Made // --3-Pt Attempt // --FT Made // 10, Fairfield (11/12/23) FT Attempt // 16, Fairfield (11/12/23) **Rebounds** // 17, Fairfield (11/12/23) Assists // 7, Fairfield (11/12/23) Steals // 8, Louisiana Tech (12/03/23) Blocks // 5, at NC State (11/29/23) Minutes // 36, at Butler (12/07/23)

Career Hiahs

Points // 33, Louisiana Tech (12/03/23) FG Made // 15, Louisiana Tech (12/03/23) FG Attempts // 20, Louisiana Tech (12/03/23) 3-Pt Made // - -3-Pt Attempt // 1, Lipscomb (12/18/22) FT Made // 10, Fairfield (11/12/23) FT Attempt // 16, Fairfield (11/12/23) **Rebounds** // 17, Fairfield (11/12/23) Assists // 7, Fairfield (11/12/23) **Steals** // 8, Louisiana Tech (12/03/23) Blocks // 5, at NC State (11/29/23) Minutes // 37, at Alabama (02/27/22)

Vanderbilt Women's Basketball Game Notes

- Scored a career-best 33 pts in the win over Louisiana Tech on Dec. 3

- Posted a Double-Double Three Games this season

- Pulled down a career-best 17 rebs vs. Fairfield on Nov. 12, 2023

- Collected a career-high 8 steals vs. Louisiana Tech on Dec. 3
- 2021-22 SEC All-Freshman Team

SUPERLATIVES	2023-24	CAREER	SUPERLATIVES	2023-24	CAREER
10+ POINTS	7	37	2+ BLOCKS	4	22
15+ POINTS	6	17	DOUBLE-DOUBLES	3	16
20+ POINTS	3	6	LED VANDY IN PTS	4	10
MADE 3+ 3-PT FG			LED VANDY IN REB	4	41
10+ REBS	4	20	LED VANDY IN AST	1	3
3+ ASSISTS	1	4	LED VANDY IN STL	2	3
3+ STEALS	5	8	LED VANDY IN BLK	6	44

GAME-BY-GAME

DATE	OPPONENT	GS	MIN	FGM/A		3FG/A	%	FTM/A	%	OFF	DEF	TOT	AVG	PF	AST	T/O	BLK	STL	PTS	AVG
11/06/23	KENNESAW STATE	*	19:37	5-7	.714	0-0	.000	6-9	.667	2	4	6	6.0	0	0	0	0	0	16	16.0
11/09/23	AT UT MARTIN	*	30:38	9-17	.529	0-0	.000	0-0	.000	6	4	10	8.0	0	1	3	3	1	18	17.0
11/12/23	FAIRFIELD	*	31:27	5-9	.556	0-0	.000	10-16	.625	7	10	17	11.0	2	7	5	0	1	20	18.0
11/15/23	WESTERN KENTUCKY	*	36:05	6-10	.600	0-0	.000	4-8	.500	5	5	10	10.8	4	2	2	4	5	16	17.5
11/20/23	ALABAMA STATE	*	26:22	10-13	.769	0-0	.000	4-7	.571	1	6	7	10.0	3	1	1	0	3	24	18.8
11/24/23	VS. IOWA STATE	*	26:12	2-4	.500	0-0	.000	2-2	1.000	1	1	2	8.7	4	0	2	1	3	6	16.7
11/25/23	VS. NORTHERN IOWA	*	20:03	2-9	.222	0-0	.000	0-0	.000	0	3	3	7.9	4	2	3	1	0	4	14.9
11/29/23	AT NC STATE	*	32:04	6-14	.429	0-0	.000	2-2	1.000	3	4	7	7.8	3	1	3	5	1	14	14.8
12/03/23	LOUISIANA TECH	*	35:21	15-20	.750	0-0	.000	3-8	.375	6	0	6	7.6	2	1	4	2	8	33	16.8
12/07/23	AT BUTLER	*	35:54	3-8	.375	0-0	.000	1-3	.333	5	4	9	7.7	2	0	1	1	3	7	15.8
11/17/23	LIPSCOMB	*	25:08	4-10	.400	0-0	.000	1-2	.500	5	7	12	8.1	3	1	2	0	2	9	15.2
12/20/23	DAYTON																			
12/29/23	FAIRLEIGH DICKINSON																			
12/31/23	RADFORD																			
01/04/24	AT MISSISSIPPI STATE																			
01/07/24	FLORIDA																			
01/11/24	AT KENTUCKY																			
01/14/23	MISSOURI																			
01/18/24	AUBURN																			
01/21/24	AT TENNESSEE																			
01/28/24	AT SOUTH CAROLINA																			
02/01/24	OLE MISS																			
02/05/24	ALABAMA																			
02/08/24	LSU																			
02/11/24	AT GEORGIA																			
02/15/24	AT TEXAS A&M																			
02/18/24	TENNESSEE																			
02/25/24	AT ARKANSAS																			
02/29/24	AT MISSOURI																			
03/03/24	GEORGIA																			
			210.51	67 101	FF 4	0.0	000	22.57	570	41	40	00	0.1	27	10	20	17	27	107	15.0
TOTAL			318:51	67-121	.554	0-0	.000	33-57	.579	41	48	89	8.1	27	16	26	17	27	167	15.2

CAREER STATS 3FG 3FGA 3PCT FT FTA PCT OFF DEF TOT AVG PF FO YEAR GP GS MIN AVG FG FGA PCT AST TO BLK STL PTS AVG 2021-22 35 8 708 20.2 104 224 .464 0 0 .000 58 85 .682 113 117 230 6.6 87 2 26 57 19 26 266 7.6 2022-23 31 31 798 25.7 136 294 .463 .000 45 25 344 11.1 0 1 72 114 .632 <u>91 137</u> 228 7.4 87 5 35 67 29.0 67 121 .554 .000 17 167 15.2 2023-24 11 11 319 0 0 <u>33 57 .579</u> 41 48 89 8.1 27 0 16 26 27 TOTAL 77 50 1825 23.7 307 639 .480 0 1 .000 163 256 .637 245 302 547 7.1 201 7 77 150 81 78 777 10.1

2023-24 VANDERBILT WOMEN'S BASKETBALL GAME NOTES

GAME RECAPS

42.93 0.03 503 29.43 33.33 503 47.49 60.03 753 42.13 28.63 503 40.63 33.33 58.33 6-14 0-3 1-2 5-17 2-6 1-2 9-19 3-5 3-4 8-19 2-7 2-4 28-65 7-21

44.4% 22.2% 0% 45.5% 50.0% 58.8% 50.0% 50.0% 50.0% 41.7% 42.9% 0% 48.3% 39.3%

FG% 3PT% FT% FG% 3PT% FG% 3PT% FG% 3PT% FT% FG% 3PT%

FG% 3PT% FT% FG% 3PT% FG% 3PT% FT% FG% 3PT% FT% AFG% 3PT% 8-18 2-9 0-0 5-11 2-4 0-2 10-17 4-8 1-2 5-12 3-7 0-0 28-58 11-28

G	ame 1 - Ke	nn	es	aw	St	ta	te -	V	V,	98	3-	5	1]					
Kenn	esaw St 51	в	ecord:	0-1																
			FG		FT		ounds	Fou		DA	s 1	го	ST	Blo		+/-			ng By Po	
	Name	Min	M-A		M-A	OR			FD '		-		-	BS	BA		18	t FG%	4-15	26.7%
4	Layla Hood F Prencis Harden F				0-0	2	2 4	4				3	1	1	0	-30		3PT% FT%	0-0	0.0%
24		15:09			2-2	1	4 5	3					0	0	1	-4				
1	Carly Hooks G	20:10			0-0	0	3 3					3	0	1	0	-13	2 ⁿ	d FG%	9-18	50.0%
3 21	Lee Lee Willis G Kevarah Berry G	26:26			1-3	0	2 2	2					1	0	0	-38 -40		3PT%	3-4	75.0%
21	Trynce Taylor	14:12			0-1	2	4 /	2					0	0	0	-40		FT%	0-0	0%
15	Morgan Dillard	09:39			0-0		0 0	0				1	0	0	0	-30	3"	fG%	3-14	21.4%
0	Kailyn Fields	08:57			0-0	0	0 0	0				2	0	0	1	-10		3PT%	0-3 2-5	0.0% 40%
11	Laura Toffali	13:40			2-4	1	0 1	0				3	0	0	1	-34		FT%		
22	Kyndall Golden	16:49		0-0	0-0	3	2 5	3					õ	1	0	-18	4 ⁰	FG%	5-16 0-5	31.3%
12	Sophia Rueppell	13:06			0-0	1	2 3	1					ŏ	0	0	-4		3PT% FT%	0-5 4-5	0.0%
32	Kayla Massop	08:05			0-0	2	1 3	3					0	ō	1	-10		FT%	4-5 21-63	33.3%
45	Taylor Cullinan	05:16			0-0		0 0	0				0	õ	ō	0	3	G	3PT%	3-12	25.0%
5	Tania Allen	02:33	0-0	0-0	0-0	1	0 1	3	0		5	0	1	0	0	-5		FT%	6-12	50.0%
Tear						2	3 5	-		n		3	- 1				L			50.0% unds: 4.0
Tota			21-6	3 3-12	6-12	18 :	24 42	26	14 5	1 8			3	3	6	-47		Dead	Ball Hebo	iunds: 4, 0
Vande	erbilt - 98	B	FG	1-0 3P	FT	B	ebound	Is F	ouls	TP	AS	то	ST	Blo	ocks	+/-	Г	Shootir	ng By Po	riod
	Name	Min	M-A	M-A	M-A	OF					-		-	BS	BA	+/-	18	10.70	11-18	61.1%
35	Sacha Washington F		5-7	0-0	6-9			6 0	6	16	0	0								
3	Jordyn Cambridge G	21:29	2-7	1-1	6-6	2	2 4						0	0	0	25		3PT%	3-4	75.0%
11	Jordyn Oliver G	22:44							4	11	7	2	5	0	1	35		FT%	3-4 6-8	75.0% 75%
23	Iyana Moore G		4-5	0-0	0-0	0	4 4	L 1	4	11 8	7	2	5	0	1	35 28	2 ⁿ	FT%	6-8 11-19	75.0% 75% 57.9%
24		19:20	4-8	2-4	0-0 1-1	0	4 4	1 2 3	4 0 1	11 8 11	7 2 3	2 2 3	5 1 1	0 1 0	1 0 0	35 28 40	2 ⁿ	FT% d FG% 3PT%	6-8 11-19 3-7	75.0% 75% 57.9% 42.9%
	Aga Makurat G	22:51	4-8 2-5	2-4 2-5	0-0 1-1 2-2	010	4 4 4 2 2 2	1 2 3 2 3	4 0 1	11 8 11 8	7 2 3 3	2 2 3 0	5 1 1 2	0 1 0 2	1 0 0	35 28 40 16		FT% d FG% 3PT% FT%	6-8 11-19	75.0% 75% 57.9% 42.9% 83.3%
13	Justine Pissott	22:51 18:15	4-8 2-5 4-10	2-4 2-5 3-6	0-0 1-1 2-2 1-2	0 1 0 1	4 4 1 2 2 2	1 1 2 3 2 3 1 0	4 0 1 1 3	11 8 11 8 12	7 2 3 3 0	2 2 3 0	5 1 1 2 0	0 1 0 2 0	1 0 0 0	35 28 40 16 29		FT% d FG% 3PT% FT% d FG%	6-8 11-19 3-7	75.0% 75% 57.9% 42.9% 83.3% 37.5%
4	Justine Pissott Madison Greene	22:51 18:15 18:07	4-8 2-5 4-10 4-9	2-4 2-5 3-6 1-3	0-0 1-1 2-2 1-2 0-0	0 1 0 1	4 4 1 2 2 2 0 2	1 1 2 3 2 3 1 0 2 1	4 0 1 3 1	11 8 11 8 12 9	7 2 3 3 0 0	2 2 3 0 0	5 1 1 2 0 2	0 1 0 2 0 0	1 0 0 0 2	35 28 40 16 29 24		FT% 3PT% FT% d FG% 3PT%	6-8 11-19 3-7 10-12 6-16 1-4	75.0% 75% 57.9% 42.9% 83.3% 37.5% 25.0%
4 12	Justine Pissott Madison Greene Khamil Pierre	22:51 18:15 18:07 16:27	4-8 2-5 4-10 4-9 5-9	2-4 2-5 3-6 1-3 0-0	0-0 1-1 2-2 1-2 0-0 4-5	0 1 0 1 0	4 4 1 2 2 2 2 2 5 6	1 1 2 3 2 3 1 0 2 1 6 4	4 0 1 3 1 5	11 8 11 8 12 9 14	7 2 3 3 0 0 0	2 2 3 0 1	5 1 1 2 0 2 0	0 1 0 2 0 0 2	1 0 0 0 2 0	35 28 40 16 29 24 20	3"	FT% 4 FG% 3PT% FT% 4 FG% 3PT% FT%	6-8 11-19 3-7 10-12 6-16 1-4 4-5	75.0% 75% 57.9% 42.9% 83.3% 37.5% 25.0% 80%
4 12 5	Justine Pissott Madison Greene Khamil Pierre Ryanne Allen	22:51 18:15 18:07 16:27 14:51	4-8 2-5 4-10 4-9 5-9 1-4	2-4 2-5 3-6 1-3 0-0 1-3	0-0 1-1 2-2 1-2 0-0 4-5 6-6	0 1 0 1 0 1 3	4 4 1 2 2 2 2 2 5 6 3 6	4 1 2 3 2 3 4 0 2 1 5 4 5 1	4 0 1 3 1 5 4	11 8 11 8 12 9 14 9	7 2 3 3 0 0 4	2 2 3 0 1 0	5 1 1 2 0 2 0 0	0 1 2 0 0 2 0 2 0	1 0 0 0 2 0 0	35 28 40 16 29 24 20 15	3"	FT% d FG% 3PT% FT% d FG% 3PT% FT% h FG%	6-8 11-19 3-7 10-12 6-16 1-4 4-5 3-13	75.0% 75% 57.9% 42.9% 83.3% 37.5% 25.0% 80% 23.1%
4 12 5 2	Justine Pissott Madison Greene Khamil Pierre Ryanne Allen Jada Brown	22:51 18:15 18:07 16:27 14:51 14:53	4-8 2-5 4-10 4-9 5-9 1-4 0-1	2-4 2-5 3-6 1-3 0-0 1-3 0-1	0-0 1-1 2-2 1-2 0-0 4-5 6-6 0-0	0 1 0 1 0 1 3 0	4 4 1 2 2 2 2 2 5 6 3 6 1 1	4 1 2 3 2 3 1 0 2 1 5 4 5 1 1 1	4 0 1 3 1 5 4 0	11 8 11 8 12 9 14 9 0	7 2 3 3 0 0 0 4 1	2 2 3 0 1 0 0 0	5 1 1 2 0 2 0 0 0 0	0 1 0 2 0 0 2 0 0 2 0 0	1 0 0 2 0 0 0 0	35 28 40 16 29 24 20 15 1	3"	FT% d FG% 3PT% FT% d FG% 3PT% FG% 3PT%	6-8 11-19 3-7 10-12 6-16 1-4 4-5 3-13 3-9	75.0% 75% 57.9% 42.9% 83.3% 37.5% 25.0% 80% 23.1% 33.3%
4 12 5 2 21	Justine Pissott Madison Greene Khamil Pierre Ryanne Allen Jada Brown Bella LaChance	22:51 18:15 18:07 16:27 14:51 14:53 08:53	4-8 2-5 4-10 4-9 5-9 1-4 0-1 0-1	2-4 2-5 0 3-6 1-3 0-0 1-3 0-1 0-1	0-0 1-1 2-2 1-2 0-0 4-5 6-6 0-0 0-0	0 1 0 1 0 1 3 0 0	4 4 1 2 2 2 2 2 5 6 3 6 1 7 0 0	1 2 3 2 3 2 3 2 1 2 1 3 4 3 1 1 1 0 0	4 0 1 3 1 5 4 0	11 8 11 8 12 9 14 9 0 0	7 2 3 3 0 0 4 1 2	2 2 3 0 1 0 0 0 0 0 0 0	5 1 2 0 2 0 0 0 1	0 1 0 2 0 0 2 0 0 1	1 0 0 2 0 0 0 0 0 0 0	35 28 40 16 29 24 20 15 1 -3	3 ⁿ 4 ^{ti}	FT% d FG% 3PT% FT% d FG% 3PT% FT% h FG% 3PT% FT%	6-8 11-19 3-7 10-12 6-16 1-4 4-5 3-13 3-9 6-6	75.0% 75% 57.9% 42.9% 83.3% 37.5% 25.0% 80% 23.1% 33.3% 100%
4 12 5 2 21 14	Justine Pissott Madison Greene Khamil Pierre Ryanne Allen Jada Brown Bella LaCharce Aiyana Mitchell	22:51 18:15 18:07 16:27 14:51 14:53	4-8 2-5 4-10 4-9 5-9 1-4 0-1	2-4 2-5 3-6 1-3 0-0 1-3 0-1	0-0 1-1 2-2 1-2 0-0 4-5 6-6 0-0	0 1 0 1 0 1 3 0 0 0	4 4 1 2 2 2 5 6 3 6 1 7 0 0	1 2 3 2 3 2 3 2 1 3 4 3 1 3 1 1 1 0 0 0 0	4 0 1 3 1 5 4 0	11 8 11 8 12 9 14 9 0 0 0 0	7 2 3 3 0 0 0 4 1	2 2 3 0 1 0 0 1 0 0 0 1	5 1 1 2 0 2 0 0 0 0	0 1 0 2 0 0 2 0 0 2 0 0	1 0 0 2 0 0 0 0	35 28 40 16 29 24 20 15 1	3 ⁿ 4 ^{ti}	FT% d FG% 3PT% FT% d FG% 3PT% FT% h FG% 3PT% FT% W FG%	6-8 11-19 3-7 10-12 6-16 1-4 4-5 3-13 3-9 6-6 31-66	75.0% 75% 57.9% 42.9% 83.3% 37.5% 25.0% 80% 23.1% 33.3% 100% 47.0%
4 12 5 2 21 14 Tear	Justine Pissott Madison Greene Khamil Pierre Ryanne Allen Jada Brown Bella LaChance Aiyana Mitchell T	22:51 18:15 18:07 16:27 14:51 14:53 08:53	4-8 2-5 4-10 4-9 5-9 1-4 0-1 0-1 0-0	2-4 2-5 0 3-6 1-3 0-0 1-3 0-1 0-1 0-1 0-0	0-0 1-1 2-2 1-2 0-0 4-5 6-6 0-0 0-0 0-0 0-0	0 1 0 1 3 0 0 0 0 3	4 4 2 2 2 2 5 6 3 6 1 - 0 0 0 0 2 8	1 2 3 2 3 2 3 2 1 5 4 5 1 1 1 0 0 5 4	4 0 1 3 1 5 4 0 0 0	11 8 11 8 12 9 14 9 0 0 0 0 0 0	7 2 3 3 0 0 0 4 1 2 0	2 2 3 0 0 1 0 0 0 1 0	5 1 2 0 2 0 0 1 0	0 1 2 0 2 0 2 0 0 2 0 1 0	1 0 0 2 0 0 0 0 0 0 0	35 28 40 16 29 24 20 15 1 -3 5	3 ⁿ 4 ^{ti}	FT% FT% 3PT% FT% 4 5G% 3PT% FT% 5F% 5F% 3PT% 5PT%	6-8 11-19 3-7 10-12 6-16 1-4 4-5 3-13 3-9 6-6 31-66 10-24	75.0% 75% 57.9% 42.9% 83.3% 37.5% 25.0% 80% 23.1% 33.3% 100% 47.0% 41.7%
4 12 5 2 21 14	Justine Pissott Madison Greene Khamil Pierre Ryanne Allen Jada Brown Bella LaChance Aiyana Mitchell T	22:51 18:15 18:07 16:27 14:51 14:53 08:53	4-8 2-5 4-10 4-9 5-9 1-4 0-1 0-1	2-4 2-5 0 3-6 1-3 0-0 1-3 0-1 0-1 0-1 0-0	0-0 1-1 2-2 1-2 0-0 4-5 6-6 0-0 0-0	0 1 0 1 3 0 0 0 0 3	4 4 2 2 2 2 5 6 3 6 1 - 0 0 0 0 2 8	1 2 3 2 3 2 3 2 1 5 4 5 1 1 1 0 0 5 4	4 0 1 3 1 5 4 0 0 0 0	11 8 11 8 12 9 14 9 0 0 0 0 0 0 98	7 2 3 3 0 0 0 4 1 2 0 22	2 2 3 0 0 1 0 0 0 1 0 9	5 1 2 0 2 0 0 1 0 1 0 12	0 1 2 0 2 0 2 0 1 0 1 0 6	1 0 0 2 0 0 0 0 0 0 0 0 0 0 0	35 28 40 16 29 24 20 15 1 -3 5 47	3 ⁿ 4 ^{ti}	FT% FT% FT% FT% FT% FT% FT% FT% FT% FT%	6-8 11-19 3-7 10-12 6-16 1-4 4-5 3-13 3-9 6-6 31-66 10-24 26-31	75.0% 75% 57.9% 42.9% 83.3% 37.5% 25.0% 80% 23.1% 33.3% 100% 47.0% 41.7% 83.9%
4 12 5 2 21 14 Tear	Justine Pissott Madison Greene Khamil Pierre Ryanne Allen Jada Brown Bella LaChance Alyana Mitchell m III	22:51 18:15 18:07 16:27 14:51 14:53 08:53 02:33	4-8 2-5 4-10 4-9 5-9 1-4 0-1 0-1 0-0 31-6	2-4 2-5 3-6 1-3 0-0 1-3 0-1 0-1 0-1 0-0 6 10-24	0-0 1-1 2-2 1-2 0-0 4-5 6-6 0-0 0-0 0-0 0-0 26-3	0 1 0 1 3 0 0 0 3 1 1 3	4 4 1 2 2 2 5 6 3 6 1 7 0 0 2 8 2 8 1 8 2 8 1 8 2 8 1 8 1 8 1 8 1 8 1 8 1 8 1 8 1	4 1 2 3 2 3 1 0 2 1 3 4 3 1 1 1 0 0 0 0 5 1 5 1 5 1 5 1 5 1 5 1 5 1 5 1 5 1 5 1	4 0 1 3 1 5 4 0 0 0 25	11 8 11 9 12 9 14 9 0 0 0 0 0 98 echr	7 2 3 3 0 0 0 4 1 2 0 22	2 2 3 0 0 1 0 0 0 0 0 1 0 0 1 0 9 9	5 1 2 0 0 0 0 1 0 1 0 1 2 0 0 0 1 1 0 1 2 0 0 0 1 1 1 2 0 0 0 0	0 1 0 2 0 0 2 0 1 0 1 0 0 1 0 0 0 1 0 0 0 0	1 0 0 2 0 0 0 0 0 0 0 0 0 0 0 0 0 0 0 0	35 28 40 16 29 24 20 15 1 -3 5 47	3 ⁿ 4 ^{ti}	FT% FT% FT% FT% FT% FT% FT% FT% FT% FT%	6-8 11-19 3-7 10-12 6-16 1-4 4-5 3-13 3-9 6-6 31-66 10-24 26-31	75.0% 75% 57.9% 42.9% 83.3% 37.5% 25.0% 80% 23.1% 33.3% 100% 47.0% 41.7%
4 12 5 2 21 14 Tear Tota	Justine Pissott Madison Greene Khamil Pierre Ryanne Allen Jada Brown Bella LaChance Alyana Mitchell m te Kenn	22:51 18:15 18:07 16:27 14:51 14:53 08:53 02:33 02:33	4-8 2-5 4-10 5-9 1-4 0-1 0-1 0-0 31-6	2-4 2-5 3-6 1-3 0-0 1-3 0-1 0-1 0-1 0-0 6 10-24	0-0 1-1 2-2 1-2 0-0 4-5 6-6 0-0 0-0 0-0 0-0 26-3	0 1 0 1 3 0 0 0 3 1 1 3	4 4 1 2 2 2 5 6 3 6 1 7 0 0 2 5 4 26 3 enn Va	1 1 2 3 2 3 1 0 2 1 5 4 5 1 1 1 0 0 0 0 5 1 9 15	4 0 1 3 1 5 4 0 0 0 25	11 8 11 9 14 9 14 9 0 0 0 0 0 98 echr	7 2 3 3 0 0 0 4 1 2 0 22 22 by I	2 2 3 0 0 1 0 0 0 0 0 1 0 0 0 1 0 9 9 9 Perio	5 1 2 0 0 0 1 0 1 2 0 0 1 1 0 1 1 2 0 0 0 1 1 0 1 1 2 0 0 0 1 1 1 2 0 0 0 1 1 1 2 0 0 0 1 1 1 0 0 0 0	0 1 0 2 0 0 2 0 0 1 0 0 1 0 0 0 1 0 0 0 0	1 0 0 2 0 0 0 0 0 0 0 0 0 0 0 0 0 0 0 0	35 28 40 16 29 24 20 15 1 -3 5 47	3 ⁿ 4 ^{ti}	FT% FT% FT% FT% FT% FT% FT% FT% FT% FT%	6-8 11-19 3-7 10-12 6-16 1-4 4-5 3-13 3-9 6-6 31-66 10-24 26-31	75.0% 75% 57.9% 42.9% 83.3% 37.5% 25.0% 80% 23.1% 33.3% 100% 47.0% 41.7% 83.9%
4 12 5 2 21 14 Tear Tota Bigg	Justine Pissott Madison Greene Khami Pierre Ryanne Alen Jada Brown Bela LaChance Aiyana Mitchell n Is Sest lead 2 (1 st 0.01) 5 ⁻	22:51 18:15 18:07 16:27 14:51 14:53 08:53 02:33 02:33	4-8 2-5 4-10 5-9 1-4 0-1 0-1 0-0 31-6 y :18)	2-4 2-5 3-6 1-3 0-0 1-3 0-1 0-1 0-1 0-0 6 10-24 Points I Turnove	0-0 1-1 2-2 1-2 0-0 4-5 6-6 0-0 0-0 0-0 0-0 26-3	0 1 0 1 3 0 0 0 3 1 1 3 8 K	4 4 1 2 2 2 5 6 3 6 1 0 0 0 2 5 4 26 3 enn Va 5 5	1 1 2 3 2 3 1 0 2 1 3 4 3 1 1 1 0 0 0 0 5 1 9 15 28	4 0 1 3 1 5 4 0 0 0 25	11 8 11 9 14 9 14 9 0 0 0 0 0 98 echr	7 2 3 3 0 0 0 4 1 2 0 22 22 by I	2 2 3 0 0 1 0 0 0 0 0 1 0 0 1 0 9 9	5 1 2 0 0 0 1 0 1 2 0 0 1 1 0 1 1 2 0 0 0 1 1 0 1 1 2 0 0 0 1 1 1 2 0 0 0 1 1 1 2 0 0 0 1 1 1 0 0 0 0	0 1 0 2 0 0 2 0 0 1 0 0 1 0 0 0 1 0 0 0 0	1 0 0 2 0 0 0 0 0 0 0 0 0 0 0 0 0 0 0 0	35 28 40 16 29 24 20 15 1 -3 5 47	3 ⁿ 4 ^{ti}	FT% FT% FT% FT% FT% FT% FT% FT% FT% FT%	6-8 11-19 3-7 10-12 6-16 1-4 4-5 3-13 3-9 6-6 31-66 10-24 26-31	75.0% 75% 57.9% 42.9% 83.3% 37.5% 25.0% 80% 23.1% 33.3% 100% 47.0% 41.7% 83.9%
4 12 5 21 14 Tear Tota Bigg	Justine Pissott Madison Greene Khamil Pierre Ryanne Allen Jada Brown Bella LaChance Aiyana Mitchell m Is Sectional 2 (1 st , 9,01) 5 I Scoring Run (5,C ⁴⁵ , 9,01) 5	22:51 18:15 18:07 16:27 14:51 14:53 08:53 02:33 02:33	4-8 2-5 4-10 4-9 5-9 1-4 0-1 0-1 0-0 31-6 y :18)	2-4 2-5 3-6 1-3 0-1 0-1 0-1 0-1 0-0 6 10-24 Points 1 Turnove Paint	0-0 1-1 2-2 1-2 0-0 4-5 6-6 0-0 0-0 0-0 0-0 0-0 26-3 rom	0 1 0 1 3 0 0 0 3 3 1 1 3 8	4 4 1 2 2 2 5 6 1 0 0 0 2 5 1 0 0 0 2 5 3 0 0 0 0 0 2 5 3 0 0 0 0 0 0 0 0 0 0 0 0 0 0 0	1 1 2 3 2 3 2 1 5 4 5 1 5 4 5 1 1 0 0 0 5 1 9 15 28 38	4 0 1 3 1 5 4 0 0 0 25	11 8 11 8 12 9 14 9 0 0 0 0 0 0 98 6 cechr 7 1	7 2 3 3 0 0 0 4 1 2 0 22 by I st 2	2 2 3 0 0 1 0 0 0 0 0 1 0 0 0 1 0 9 9 9 Perio	5 1 2 0 0 0 1 0 1 2 0 0 1 1 0 1 1 2 0 0 0 1 1 0 1 1 2 0 0 0 1 1 1 2 0 0 0 1 1 1 2 0 0 0 1 1 1 0 0 0 0	0 1 0 2 0 0 2 0 0 1 0 0 1 0 0 0 1 0 0 0 0	1 0 0 2 0 0 0 0 0 0 0 0 0 0 0 0 0 0 0 0	35 28 40 16 29 24 20 15 1 -3 5 47	3 ⁿ 4 ^{ti}	FT% FT% FT% FT% FT% FT% FT% FT% FT% FT%	6-8 11-19 3-7 10-12 6-16 1-4 4-5 3-13 3-9 6-6 31-66 10-24 26-31	75.0% 75% 57.9% 42.9% 83.3% 37.5% 25.0% 80% 23.1% 33.3% 100% 47.0% 41.7% 83.9%
4 12 5 2 14 Tear Tota Bigg Best Leac	Justine Pissott Madison Greene Khami Pierre Ryanne Allen Jada Brown Bella LaChance Alyana Mitchell m is Kenn jest lead 2 (1 ^{EI} 9.01) 5 ⁻ 1 Scoring Run [5(2 ^{ed} 5.64) 1] 1 Changes	22:51 18:15 18:07 16:27 14:51 14:53 08:53 02:33 02:33	4-8 2-5 4-10 4-9 5-9 1-4 0-1 0-1 0-0 31-6 y :18)	2-4 2-5 3-6 1-3 0-0 1-3 0-1 0-1 0-1 0-0 6 10-24 Points 1 Turnove Paint Second	0-0 1-1 2-2 1-2 0-0 4-5 6-6 0-0 0-0 0-0 0-0 0-0 26-3 rom ers	0 1 0 1 3 0 0 0 3 3 1 1 3 8	4 4 1 2 2 2 5 6 1 0 0 0 2 5 6 1 0 0 0 2 5 3 0 0 0 0 0 2 5 3 0 0 0 0 0 2 5 3 0 0 0 0 0 0 0 0 0 0 0 0 0 0 0	4 1 2 3 2 3 2 3 0 0 2 1 3 4 3 1 1 1 1 1 0 0	4 0 1 3 1 5 4 0 0 0 0 0 5 25 T T Pee Kee	11 8 11 8 12 9 14 9 0 0 0 0 9 9 8 1 1 1 1 1 1 1 1 1 1 1 1 1 1 1 1 1	7 2 3 3 0 0 0 4 1 2 0 22 bit 2 bit 2 8 5	2 2 3 0 0 1 0 0 0 1 0 0 0 1 0 9 9 1 For 21	5 1 2 0 2 0 0 0 1 0 1 0 1 1 2 0 0 0 1 1 0 0 1 1 2 0 0 0 0	0 1 2 0 0 2 0 0 1 0 0 1 0 0 0 0 1 0 0 0 0	1 0 0 0 0 0 0 0 0 0 0 0 0 0 0 0 0 0 0 0	35 28 40 16 29 24 20 15 1 -3 5 47	3 ⁿ 4 ^{ti}	FT% FT% FT% FT% FT% FT% FT% FT% FT% FT%	6-8 11-19 3-7 10-12 6-16 1-4 4-5 3-13 3-9 6-6 31-66 10-24 26-31	75.0% 75% 57.9% 42.9% 83.3% 37.5% 25.0% 80% 23.1% 33.3% 100% 47.0% 41.7% 83.9%
4 12 5 2 21 14 Tear Tota Bigg Best Lead	Justine Pissott Madison Greene Khamil Pierre Ryanne Allen Jada Brown Bella LaChance Aiyana Mitchell m Is Sectional 2 (1 st , 9,01) 5 I Scoring Run (5,C ⁴⁵ , 9,01) 5	22:51 18:15 18:07 16:27 14:51 14:53 08:53 02:33 02:33	4-8 2-5 4-10 4-9 5-9 1-4 0-1 0-1 0-0 31-6 y :18)	2-4 2-5 3-6 1-3 0-1 0-1 0-1 0-1 0-0 6 10-24 Points 1 Turnove Paint	0-0 1-1 2-2 1-2 0-0 4-5 6-6 0-0 0-0 0-0 0-0 0-0 26-3 rom ers	0 1 0 1 3 0 0 0 3 1 1 3 5 6 6 6 6	4 4 1 2 2 2 5 6 3 6 1 - 0 0 0 0 2 25 3 6 1 - 0 0 0 0 2 25 3 6 1 - 0 0 0 0 2 3 3 6 1 - 0 0 2 3 3 6 1 - 0 0 2 3 3 6 1 - 0 0 2 3 3 6 0 0 0 0 0 0 0 0 0 0 0 0 0 0 0	1 1 2 3 2 3 2 1 5 4 5 1 5 4 5 1 1 0 0 0 5 1 9 15 28 38	4 0 1 3 1 5 4 0 0 0 0 5 25 T Pe	11 8 11 8 12 9 14 9 0 0 0 0 9 9 8 1 1 1 1 1 1 1 1 1 1 1 1 1 1 1 1 1	7 2 3 3 0 0 0 4 1 2 0 22 bit 2 bit 2 8 5	2 2 3 0 0 1 0 0 0 1 0 0 0 1 0 9 9 1 For 21	5 1 2 0 2 0 0 0 1 0 1 0 1 2 0 0 0 1 1 0 0 1 2 0 0 0 1 1 2 0 0 0 0	0 1 0 2 0 0 2 0 0 1 0 1 0 6 Moo Scor 4th	1 0 0 0 0 0 0 0 0 0 0 0 0 0 0 0 0 0 0 0	35 28 40 16 29 24 20 15 1 -3 5 47	3 ⁿ 4 ^{ti}	FT% FT% FT% FT% FT% FT% FT% FT% FT% FT%	6-8 11-19 3-7 10-12 6-16 1-4 4-5 3-13 3-9 6-6 31-66 10-24 26-31	75.0% 75% 57.9% 42.9% 83.3% 37.5% 25.0% 80% 23.1% 33.3% 100% 47.0% 41.7% 83.9%

10 12

2

4 0 2

6 8 4

14 13 40 24 15 18

VU 13 13 24 20

Game 2 - at UT Martin - W, 70-68

6-8 4-6 7-11 5-14 3-15 1-2 2-2 0-0

35:52 39:09 19:40 11:08

UTM

2 (1st 8:49) 12 (3rd 6:34)

est Scoring Run 7(3rd 1:00) 8(2rd 2:18)

ad Chan

0-1 1-5 4-9 3-8 0-1 2-2 0-0

Points from Turnovers Paint

39:22 21:04 5-10 2-6 4-12 0-2 1-5 3-7 4-9 2-5 0-0 3-8 0-2 0-0 0-2 2-3

33:27 11:03 08:51 24:05 27:51

NASHVILLE, Tenn. - The Vanderbilt women's basketball team set the program record for most points scored in a first half, as the Commodores cruised to a 98-51 victory over Kennesaw State at Memorial Gymnasium in the 2023-24 season opener.

Vanderbilt unleashed an offensive barrage over the first 20 minutes of play against the Owls and never looked back. The Commodores set the program record for most points scored in a first half by scoring 66 points over the first two halves en route to a 47-point victory. The 98 points scored are the most points Vanderbilt has scored in the Ralph era.

A total of nine Commodores scored in the season opener, led by junior Sacha Washington's 16-point performance. Graduate student Jordyn Cambridge and junior Iyana Moore each took the court for the first time in 592 days after missing the 2022-23 season due to injury. The guards made the most of their return, as each player scored 11 points against the Owls. Cambridge also dished out a game-high seven assists and collected a game-best five steals.

Freshman Khamil Pierre and sophomore Justine Pissott each recorded double-digit points off the bench in their Vanderbilt debut, as Pierre tallied 14 points and six rebounds, while Pissott chipped in 12 points and led the team with three 3-point field goals. Pierre and Pissott were two of six Vanderbilt players who made their program debut against Kennesaw State. Freshman Madison Greene tallied nine points off the bench in her collegiate debut, while graduate student Jordyn Oliver and fellow freshman Aga Makurat each collected eight points in their first career start for Vanderbilt.

Vanderbilt shot 47.0% from the field against Kennesaw State, while limiting the Owls to shoot 33.3% from the floor. The Commodores did not allow a 3-point field goal over the final two quarters of play, as Vandy limited KSU to just 25.0% from behind the arc.

The Commodores jumped out to a 31-8 lead after 10 minutes of play and never looked back. Vanderbilt held a 37-point advantage heading into halftime after scoring a program-record 66 points over the first two quarters. Vandy jumped out to a game-high 51-point advantage late in the third quarter, as the Dores opened the frame by scoring the first 14 points to take an 80-29 lead.

MARTIN, Tenn. - The Vanderbilt women's basketball team battled back from a double-digit deficit in the second half Thursday night at UT Martin to score a thrilling 70-68 come-from-behind victory against the Skyhawks.

Vanderbilt's defense stood tall down the stretch in the comeback. UT Martin, who led for over 32 minutes of game time, sank a 3-point field goal with 3:39 left to play to give the Skyhawks a 68-65 lead. The Dores got a layup from junior Sacha Washington to bring Vanderbilt to within a point at 68-67 with 1:55 on the clock. The two teams would trade defensive blows before graduate student Jordyn Cambridge nailed a jumper with 35 seconds left to give Vanderbilt a 69-68 advantage.

Holding onto a one-point lead, the Commodores' defense had to make one more stop, as UT Martin had the ball with 11 seconds remaining. The Skyhawks got a baseline shot off, but it rimmed out and fell into the hands of freshman Madison Greene, who immediately called a timeout. After the break, UTM put junior Iyana Moore at the free throw line, where she would seal the 70-68 victory for Vanderbilt.

Vandy held UT Martin scoreless over the final 3:38 of the game, which enabled the Commodores to mount the comeback. Overall, Vanderbilt forced 14 UTM turnovers, which turned into 14 points off turnovers for the Dores.

Cambridge and Washington each recorded a double-double in the win over the Skyhawks. Cambridge flirted with a triple-double, as she put up 16 points and 12 rebounds to go along with a game-high six assists. Meanwhile, Washington registered a game-best 18 points and grabbed 10 caroms on the night.

Moore and Greene also registered double-digit points in the victory over UT Martin. Moore tallied 12 points to give the junior her second-straight double-digit scoring performance of the season, while Greene registered a career-best 11 points off the bench.

Fairfi	eld - 70		Re	cord: 2-	4														-			
				FG	3P			boun		Fou		TP	AS	то	ST	Blo		+/-			ng By Pe	
	Name		Min	M-A	M-A		OR			PF					-	BS	BA			FG%	5-14	35.7
5	Meghan Ande			6-11	2-6		1		1	4	2	15	2	0	0	0	0	-3		3PT%	3-11	27.3
3	Janelle Brown		29:34	2-4	1-1				6	5	5	8	5	3	2	0	0	-3		FT%	4-4	100
4	Kaety L'Amore		27:16 27:31	5-13	4-12		2		3	1	3	18 0	2	11	1	1	0	-13	2 nd		5-10	50.0
10	Izabela Nicole Nicole Gallad			0-2 2-4	0-1		1		3	2	0	5	8	0	1	0	0	-12		3PT%	2-5	40.0
1	Kendall McGr		22:51	2-4	1-5				2	0	1	5	1	2	0	0	0	1		FT%	1-2	505
11	Karly Fischer	Juei	07:21	1-1	0-0				1	3	1	2	1	0	0	0	0	-1		FG%	6-13	46.2
23	Emina Selimo	vic	23:11	5-8	0-0		0		4	5	3	10	0	3	0	1	0	5		3PT% FT%	1-7 2-2	14.3
15	Lauren Beach	*10	13:29	3-3	1-1		1		3	2	1	7	0	2	0	0	0	9				
Tear			13.28	3-3	1-1-1		1		3	2		0	0	2	0	0	0	9		FG%	10-15	66.7%
Tota				26 52	10-31			-		24	16	70	19	26	4	2	0	-3		3PT%	4-8 1-2	50.0 ⁴
1012	15			20-32	10-31	0-10		24 .	51	24	10	70								FT%		
													Ie	cnn	icai	Four	IS::IN	ONE		FG% 3PT%	26-52 10-31	50.0%
																				FT%	8-10	
Vand	erbilt - 73		Re	cord: 3-	0																	
Vand	lerbilt - 73		Re	cord: 3-	0 3P	FT	Rel	boun	nds	Fou	uls	TO	40	TO	CT	Blo	icks		_	Dead		80.0% ounds: 1.
	. Name		Min	FG M-A	3P M-A			DR 1	тот	PF	FD	тр	AS	то	ST	BS	ICKS BA	*/-		Dead	Ball Rebo	ounds: 1
			Min	FG M-A 5-9	3P M-A	M-A	OR	DR 1	тот 17	PF 2		TP 20	AS 7	5	1			10	1 st F	Dead Shootin	Ball Rebo	ounds: 1.
NO.	Name Sacha Washir Jordyn Cambi	ridge G	Min 31:27 40:00	FG M-A 5-9 3-8	3P M-A 0-0 0-3	M-A 10-16 6-9	0R 7 3	DR 1 10 4	тот 17 7	РF 2 3	FD 11 6	20 12	7	5	1 5	вs 0 0	ва 0 0	10 3	1 st	Dead Shootin FG%	Ball Rebo ng By Pe 7-17	eriod 41.2
NO. 35 3 11	Name Sacha Washir Jordyn Cambr Jordyn Oliver	idge G G	Min 31:27 40:00 22:59	FG M-A 5-9 3-8 2-5	3P M-A 0-0 0-3 0-0	M-A 10-16 6-9 0-0	0R 7 3 1	DR 1 10 4 2	тот 17 7 3	PF 2 3 0	FD 11 6 2	20 12 4	7 1 0	5 2 0	1 5 0	BS 0 0	ва 0 0	10 3 2	1 st 1 st 1	Dead Shootin FG% 3PT%	Ball Rebo ng By Pe 7-17 3-7	eriod 41.2% 42.9%
NO. 35 3 11 13	Name Sacha Washir Jordyn Cambr Jordyn Oliver Justine Pissot	idge G G t G	Min 31:27 40:00 22:59 10:48	FG M-A 5-9 3-8 2-5 0-6	3P M-A 0-0 0-3 0-0 0-3	M-A 10-16 6-9 0-0 0-0	0R 7 3 1 0	DR 1 10 4 2 0	17 7 3 0	PF 2 3 0 3	FD 11 6 2 0	20 12 4 0	7 1 0 1	5 2 0 1	1 5 0	BS 0 0 0	BA 0 1 0	10 3 2 9	1 st 1 st 2 nd	Dead Shootin FG% 3PT% FT%	Ball Rebo 7-17 3-7 5-6 6-12 0-2	eriod 41.2% 42.9% 83.3% 50.0%
NO. 35 3 11 13 23	Name Sacha Washir Jordyn Cambr Jordyn Oliver Justine Pissot Iyana Moore	ridge G G t G G	Min 31:27 40:00 22:59 10:48 39:27	FG M-A 5-9 3-8 2-5 0-6 9-15	3P M-A 0-0 0-3 0-0 0-3 3-6	M-A 10-16 6-9 0-0 0-0 4-4	0R 7 3 1 0 3	DR 1 10 4 2 0 3	17 7 3 0 6	PF 2 3 0 3 2	FD 11 6 2 0 2	20 12 4 0 25	7 1 0 1	5 2 0 1 2	1 5 0 0 4	BS 0 0 0 0 0	BA 0 0 1 0 0	10 3 2 9 5	1 st F 2 nd I	Dead Shootin FG% 3PT% FT% FG%	Ball Rebo 7-17 3-7 5-6 6-12	eriod 41.2% 42.9% 83.3% 50.0%
NO. 35 3 11 13 23 4	Name Sacha Washir Jordyn Cambr Jordyn Oliver Justine Pissot Iyana Moore Madison Gree	ridge G G t G G	Min 31:27 40:00 22:59 10:48 39:27 24:43	FG M-A 5-9 3-8 2-5 0-6 9-15 3-9	3P M-A 0-0 0-3 0-0 0-3 3-6 1-3	M-A 10-16 6-9 0-0 0-0 4-4 0-0	0R 7 3 1 0 3 1	DR 1 10 4 2 0 3 1	17 7 3 0 6 2	PF 2 3 0 3 2 2	FD 11 6 2 0 2 1	20 12 4 0 25 7	7 1 0 1 1 0	5 2 0 1 2 3	1 5 0 0 4 3	BS 0 0 0 0 0 0	BA 0 0 1 0 0 0	10 3 2 9 5 -7	1 st 1 st 2 nd 1	Dead Shootin FG% 3PT% FT% FG% 3PT%	Ball Rebo 7-17 3-7 5-6 6-12 0-2	eriod 41.2% 42.9% 83.3% 50.0%
NO. 35 3 11 13 23 4 5	Name Sacha Washir Jordyn Cambi Jordyn Oliver Justine Pissot Iyana Moore Madison Gree Ryanne Allen	ridge G G t G G	Min 31:27 40:00 22:59 10:48 39:27 24:43 15:09	FG M-A 5-9 3-8 2-5 0-6 9-15 3-9 0-3	3P M-A 0-0 0-3 0-0 0-3 3-6 1-3 0-3	M-A 10-16 6-9 0-0 0-0 4-4 0-0 1-2	0R 7 3 1 0 3 1 0 1 0	DR 1 10 4 2 0 3 1 0	17 7 3 0 6 2 0	PF 2 3 0 3 2 2 1	FD 11 6 2 0 2 1 1	20 12 4 0 25 7 1	7 1 0 1 1 0 4	5 2 0 1 2 3 0	1 5 0 0 4 3 0	BS 0 0 0 0 0 0 0	BA 0 0 1 0 0 1 0	10 3 2 9 5 -7 -5	1 st 2 nd 2 nd 3 rd	Dead FG% 3PT% FT% FG% 3PT% FG% 3PT%	Ball Rebo 7-17 3-7 5-6 6-12 0-2 4-7 6-17 2-5	eriod 41.29 42.99 83.39 50.09 57.19 35.39 40.09
NO. 35 3 11 13 23 4 5 12	Name Sacha Washir Jordyn Cambi Jordyn Oliver Justine Pissot Iyana Moore Madison Gree Ryanne Allen Khamil Pierre	ridge G G t G G	Min 31:27 40:00 22:59 10:48 39:27 24:43 15:09 06:50	FG M-A 5-9 3-8 2-5 0-6 9-15 3-9 0-3 0-2	3P M-A 0-0 0-3 0-0 0-3 3-6 1-3 0-3 0-3 0-0	M-A 10-16 6-9 0-0 0-0 4-4 0-0 1-2 1-2	0R 7 3 1 0 3 1 0 3 1 0 1	DR 1 10 4 2 0 3 1 0 0 0	17 7 3 0 6 2 0 1	PF 2 3 0 3 2 2 1 3	FD 11 6 2 0 2 1 1 1	20 12 4 0 25 7 1 1	7 1 0 1 1 0 4 0	5 2 0 1 2 3 0 0	1 5 0 4 3 0 1	BS 0 0 0 0 0 0 0 0 0 0	BA 0 0 1 0 0 1 0 1 0 0	10 3 2 9 5 -7 -5 -3	1 st F 2 nd F 3 rd F	Dead FG% 3PT% FT% FG% 3PT% FT% FG% 3PT% FT%	Ball Rebo 7-17 3-7 5-6 6-12 0-2 4-7 6-17	eriod 41.29 42.99 83.39 50.09 57.19 35.39
NO. 35 3 11 13 23 4 5 12 24	Name Sacha Washir Jordyn Cambu Jordyn Oliver Justine Pissot Iyana Moore Madison Gree Ryanne Allen Khamil Pierre Aga Makurat	ridge G G t G G	Min 31:27 40:00 22:59 10:48 39:27 24:43 15:09	FG M-A 5-9 3-8 2-5 0-6 9-15 3-9 0-3	3P M-A 0-0 0-3 0-0 0-3 3-6 1-3 0-3	M-A 10-16 6-9 0-0 0-0 4-4 0-0 1-2 1-2	OR 7 3 1 0 3 1 0 1 0 1 0	DR 1 10 4 2 0 3 1 0 0 0 0	TOT 17 7 3 0 6 2 0 1 0	PF 2 3 0 3 2 2 1	FD 11 6 2 0 2 1 1	20 12 4 0 25 7 1 1 3	7 1 0 1 1 0 4	5 2 0 1 2 3 0 0 0 0	1 5 0 0 4 3 0	BS 0 0 0 0 0 0 0	BA 0 0 1 0 0 1 0	10 3 2 9 5 -7 -5	1 st F 2 nd F 3 rd F	Dead FG% 3PT% FT% FG% 3PT% FG% 3PT%	Ball Rebo 7-17 3-7 5-6 6-12 0-2 4-7 6-17 2-5	eriod 41.29 42.99 83.39 50.09 57.19 35.39 40.09
NO. 35 3 11 13 23 4 5 12 24 Tear	Name Sacha Washir Jordyn Cambi Jordyn Oliver Justine Pissot Iyana Moore Madison Gree Ryanne Allen Khamil Pierre Aga Makurat m	ridge G G t G G	Min 31:27 40:00 22:59 10:48 39:27 24:43 15:09 06:50	FG M-A 5-9 3-8 2-5 0-6 9-15 3-9 0-3 0-2 1-2	3P M-A 0-0 0-3 0-0 0-3 3-6 1-3 0-3 0-0 1-2	M-A 10-16 6-9 0-0 0-0 4-4 0-0 1-2 1-2 0-0	0R 7 3 1 0 3 1 0 1 0 1 0	DR 1 10 4 2 0 3 1 0 0 0 0 0 0	TOT 17 7 3 0 6 2 0 1 0 1 0 1	PF 2 3 0 3 2 2 1 3 0	FD 11 6 2 0 2 1 1 1 1 0 0	20 12 4 0 25 7 1 1 3 0	7 1 0 1 1 0 4 0 0	5 2 0 1 2 3 0 0 0 0 0	1 5 0 4 3 0 1 1	BS 0 0 0 0 0 0 0 0 0 0 0	BA 0 0 1 0 0 1 0 0 0 0 0	10 3 2 9 5 -7 -5 -3 1	1 st 2 nd 3 rd 3 rd 4 th	Dead FG% 3PT% FT% FG% 3PT% FT% FG% 3PT% FT%	Ball Rebo 7-17 3-7 5-6 6-12 0-2 4-7 6-17 2-5 7-12 4-13 0-6	eriod 41.29 42.99 83.39 50.09 57.19 35.39 40.09 58.39 30.89 0.09
NO. 35 3 11 13 23 4 5 12 24	Name Sacha Washir Jordyn Cambi Jordyn Oliver Justine Pissot Iyana Moore Madison Gree Ryanne Allen Khamil Pierre Aga Makurat m	ridge G G t G G	Min 31:27 40:00 22:59 10:48 39:27 24:43 15:09 06:50	FG M-A 5-9 3-8 2-5 0-6 9-15 3-9 0-3 0-2	3P M-A 0-0 0-3 0-0 0-3 3-6 1-3 0-3 0-0 1-2	M-A 10-16 6-9 0-0 0-0 4-4 0-0 1-2 1-2 0-0	0R 7 3 1 0 3 1 0 1 0 1 0	DR 1 10 4 2 0 3 1 0 0 0 0 0 0	TOT 17 7 3 0 6 2 0 1 0	PF 2 3 0 3 2 2 1 3	FD 11 6 2 0 2 1 1 1 1 0 0	20 12 4 0 25 7 1 1 3	7 1 0 1 1 0 4 0 0 0	5 2 0 1 2 3 0 0 0 0 0 13	1 5 0 4 3 0 1 1 1 5	BS 0 0 0 0 0 0 0 0 0 0 0	BA 0 0 1 0 0 1 0 0 0 0 2	10 3 2 9 5 -7 -5 -3 1 3	1 st F 2 nd I 3 rd I 3 rd I	Dead 1 FG% 3PT% FT% FG% 3PT% FG% 3PT% FT% FG% 3PT% FT%	Ball Rebo 7-17 3-7 5-6 6-12 0-2 4-7 6-17 2-5 7-12 4-13 0-6 6-8	eriod 41.29 42.99 83.39 50.09 57.19 35.39 40.09 58.39 30.89 0.09 75%
NO. 35 3 11 13 23 4 5 12 24 Tear	Name Sacha Washir Jordyn Cambi Jordyn Oliver Justine Pissot Iyana Moore Madison Gree Ryanne Allen Khamil Pierre Aga Makurat m	ridge G G t G G	Min 31:27 40:00 22:59 10:48 39:27 24:43 15:09 06:50	FG M-A 5-9 3-8 2-5 0-6 9-15 3-9 0-3 0-2 1-2	3P M-A 0-0 0-3 0-0 0-3 3-6 1-3 0-3 0-0 1-2	M-A 10-16 6-9 0-0 0-0 4-4 0-0 1-2 1-2 0-0	0R 7 3 1 0 3 1 0 1 0 1 0	DR 1 10 4 2 0 3 1 0 0 0 0 0 0	TOT 17 7 3 0 6 2 0 1 0 1 0 1	PF 2 3 0 3 2 2 1 3 0	FD 11 6 2 0 2 1 1 1 1 0 0	20 12 4 0 25 7 1 1 3 0	7 1 0 1 1 0 4 0 0 0	5 2 0 1 2 3 0 0 0 0 0 13	1 5 0 4 3 0 1 1 1 5	BS 0 0 0 0 0 0 0 0 0 0 0	BA 0 0 1 0 0 1 0 0 0 0 2	10 3 2 9 5 -7 -5 -3 1	1 st F 2 nd I 3 rd I 3 rd I 4 th I	Dead 1 FG% 3PT% FT% FG% 3PT% FG% 3PT% FG% 3PT% FG% FF% FG%	Ball Rebo 7-17 3-7 5-6 6-12 0-2 4-7 6-17 2-5 7-12 4-13 0-6 6-8 23-59	eriod 41.29 42.99 83.39 50.09 0.09 57.19 35.39 40.09 58.39 40.09 30.89 0.09 759 39.09
NO. 35 3 11 13 23 4 5 12 24 Tear	Name Sacha Washir Jordyn Cambi Jordyn Oliver Justine Pissot Iyana Moore Madison Gree Ryanne Allen Khamil Pierre Aga Makurat m	ridge G G t G G	Min 31:27 40:00 22:59 10:48 39:27 24:43 15:09 06:50	FG M-A 5-9 3-8 2-5 0-6 9-15 3-9 0-3 0-2 1-2	3P M-A 0-0 0-3 0-0 0-3 3-6 1-3 0-3 0-0 1-2	M-A 10-16 6-9 0-0 0-0 4-4 0-0 1-2 1-2 0-0	0R 7 3 1 0 3 1 0 1 0 1 0	DR 1 10 4 2 0 3 1 0 0 0 0 0 0	TOT 17 7 3 0 6 2 0 1 0 1 0 1	PF 2 3 0 3 2 2 1 3 0	FD 11 6 2 0 2 1 1 1 1 0 0	20 12 4 0 25 7 1 1 3 0	7 1 0 1 1 0 4 0 0 0	5 2 0 1 2 3 0 0 0 0 0 13	1 5 0 4 3 0 1 1 1 5	BS 0 0 0 0 0 0 0 0 0 0 0	BA 0 0 1 0 0 1 0 0 0 0 2	10 3 2 9 5 -7 -5 -3 1 3	1 st F 2 nd I 3 rd I 4 th I GM I	Dead 1 FG% 3PT% FT% FG% 3PT% FG% 3PT% FG% 3PT% FG% 3PT%	Ball Rebo 7-17 3-7 5-6 6-12 0-2 4-7 6-17 2-5 7-12 4-13 0-6 6-8 23-59 5-20	eriod 41.2% 42.9% 83.3% 50.0% 0.0% 57.1% 35.3% 40.0% 58.3% 30.5% 39.0% 25.0%
NO. 35 3 11 13 23 4 5 12 24 Tear	Name Sacha Washir Jordyn Cambi Jordyn Oliver Justine Pissot Iyana Moore Madison Gree Ryanne Allen Khamil Pierre Aga Makurat m	ridge G G t G G	Min 31:27 40:00 22:59 10:48 39:27 24:43 15:09 06:50	FG M-A 5-9 3-8 2-5 0-6 9-15 3-9 0-3 0-2 1-2	3P M-A 0-0 0-3 0-0 0-3 3-6 1-3 0-3 0-0 1-2	M-A 10-16 6-9 0-0 0-0 4-4 0-0 1-2 1-2 0-0	0R 7 3 1 0 3 1 0 1 0 1 0	DR 1 10 4 2 0 3 1 0 0 0 0 0 0	TOT 17 7 3 0 6 2 0 1 0 1 0 1	PF 2 3 0 3 2 2 1 3 0	FD 11 6 2 0 2 1 1 1 1 0 0	20 12 4 0 25 7 1 1 3 0	7 1 0 1 1 0 4 0 0 0	5 2 0 1 2 3 0 0 0 0 0 13	1 5 0 4 3 0 1 1 1 5	BS 0 0 0 0 0 0 0 0 0 0 0	BA 0 0 1 0 0 1 0 0 0 0 2	10 3 2 9 5 -7 -5 -3 1 3	1 st F 2 nd I 3 rd I 4 th I GM I	Dead 1 FG% 3PT% FT% FG% 3PT% FG% 3PT% FG% 3PT% FG% FF% FG%	Ball Rebo 7-17 3-7 5-6 6-12 0-2 4-7 6-17 2-5 7-12 4-13 0-6 6-8 23-59	eriod 41.29 42.99 83.39 50.09 0.09 57.19 35.39 40.09 58.39 40.09 30.89 0.09 759 39.09
NO. 35 3 11 13 23 4 5 12 24 Tear	Name Sacha Washir Jordyn Cambi Jordyn Oliver Justine Pissot Iyana Moore Madison Gree Ryanne Allen Khamil Pierre Aga Makurat m	idge G G t G ne	Min 31:27 40:00 22:59 10:48 39:27 24:43 15:09 06:50 08:37	FG M-A 5-9 3-8 2-5 0-6 9-15 3-9 0-3 0-2 1-2 23-59	3P M-A 0-0 0-3 0-0 0-3 3-6 1-3 0-3 0-0 1-2	M-A 10-16 6-9 0-0 0-0 4-4 0-0 1-2 1-2 0-0	0R 7 3 1 0 3 1 0 1 0 1 0	DR 1 10 4 2 0 3 1 0 0 0 0 0 0	TOT 17 7 3 0 6 2 0 1 0 1 0 1	PF 2 3 0 3 2 2 1 3 0	FD 11 6 2 0 2 1 1 1 1 0 0	20 12 4 0 25 7 1 1 3 0	7 1 0 1 1 0 4 0 0 0	5 2 0 1 2 3 0 0 0 0 0 13	1 5 0 4 3 0 1 1 1 5	BS 0 0 0 0 0 0 0 0 0 0 0	BA 0 0 1 0 0 1 0 0 0 0 2	10 3 2 9 5 -7 -5 -3 1 3	1 st F 2 nd I 3 rd I 4 th I GM I	Dead 1 FG% 3PT% FT% FG% 3PT% FG% 3PT% FT% FG% 3PT% FT% FG% 3PT% FT%	Ball Rebo 7-17 3-7 5-6 6-12 0-2 4-7 6-17 2-5 7-12 4-13 0-6 8 23-59 5-20 22-33	eriod 41.2% 42.9% 83.3% 50.0% 0.0% 57.1% 35.3% 40.0% 58.3% 30.5% 39.0% 25.0%
NO. 35 3 11 13 23 4 5 12 24 Tear Tota	Name Sacha Washir Jordyn Cambu Jordyn Oliver Justine Pissot Iyana Moore Madison Gree Ryanne Allen Madison Gree Ryanne Allen Khamil Pierre Aga Makurat m als	idge G G t G ne Stags	Min 31:27 40:00 22:59 10:48 39:27 24:43 15:09 06:50 08:37 Vandy	FG M-A 5-9 3-8 2-5 0-6 9-15 3-9 0-3 0-3 0-2 1-2 23-59	3P M-A 0-0 0-3 0-0 0-3 3-6 1-3 0-3 0-0 1-2	M-A 1 10-16 6-9 0-0 0-0 4-4 0-0 1-2 1-2 0-0 22-33	OR 7 3 1 0 3 1 0 1 0 1 1 7	DR 1 10 4 2 0 3 1 0 0 0 0 0 20	rot 17 7 3 0 6 2 0 1 0 1 0 1 337	PF 2 3 0 3 2 2 1 3 0 16	FD 11 6 2 0 2 1 1 1 0 24	20 12 4 0 25 7 1 1 3 0 73	7 1 0 1 1 0 4 0 0 1 1 4 0 0	5 2 0 1 2 3 0 0 0 0 0 13	1 5 0 4 3 0 1 1 15 ical	BS 0 0 0 0 0 0 0 0 0 0 0 0 0 0 0 0 0 0 0	BA 0 0 1 0 0 1 0 0 0 1 0 0 0 2 1 5::N	10 3 2 9 5 -7 -5 -3 1 3	1 st F 2 nd I 3 rd I 4 th I GM I	Dead 1 FG% 3PT% FT% FG% 3PT% FG% 3PT% FT% FG% 3PT% FT% FG% 3PT% FT%	Ball Rebo 7-17 3-7 5-6 6-12 0-2 4-7 6-17 2-5 7-12 4-13 0-6 8 23-59 5-20 22-33	eriod 41.29 42.99 83.39 50.09 57.19 35.39 40.09 58.39 30.89 0.09 759 39.09 25.09 66.79
NO. 35 3 11 13 23 4 5 12 24 Tear Tota	Name Sacha Washir Jordyn Cambi Jordyn Oliver Justine Pissot Iyana Moore Madison Gree Ryanne Allen Khamil Pierre Aga Makurat m	idge G G t G ne Stags	Min 31:27 40:00 22:59 10:48 39:27 24:43 15:09 06:50 08:37	FG M-A 5-9 3-8 2-5 0-6 9-15 3-9 0-3 0-2 1-2 23-59	3P M-A 0-0 0-3 0-0 0-3 3-6 1-3 0-3 0-0 1-2 5-20	M-A 1 10-16 6-9 0-0 0-0 4-4 0-0 1-2 1-2 0-0 22-33 from	OR 7 3 1 0 3 1 0 1 0 1 1 7 5	DR 1 10 4 2 0 3 1 0 0 0 0 0 20	rot 17 7 3 0 6 2 0 1 0 1 0 1 337	PF 2 3 0 3 2 1 3 0 16 dy	FD 11 6 2 0 2 1 1 1 0 24	20 12 4 0 25 7 1 1 3 0 73	7 1 0 1 1 0 4 0 0 0 14 Te	5 2 0 1 2 3 0 0 0 0 0 0 0 0 1 3 echn	1 5 0 4 3 0 1 1 1 5 ical	BS 0 0 0 0 0 0 0 0 0 0 0 0 0 0 0 0 0 0 0	BA 0 0 1 0 0 1 0 0 0 0 0 0 2 s::N	10 3 2 9 5 -7 -5 -3 1 3	1 st F 2 nd I 3 rd I 4 th I GM I	Dead 1 FG% 3PT% FT% FG% 3PT% FG% 3PT% FT% FG% 3PT% FT% FG% 3PT% FT%	Ball Rebo 7-17 3-7 5-6 6-12 0-2 4-7 6-17 2-5 7-12 4-13 0-6 8 23-59 5-20 22-33	eriod 41.29 42.99 83.39 50.09 57.19 35.39 40.09 58.39 30.89 0.09 759 39.09 25.09 66.79
NO. 35 3 11 13 23 4 5 12 24 Tear Tota Bigg	Name Sacha Washir Jordyn Cambu Jordyn Oliver Justine Pissot Iyana Moore Madison Gree Ryanne Allen Madison Gree Ryanne Allen Khamil Pierre Aga Makurat m als	idge G G t G ne <u>Stags</u> 1 (1 st 7:37) 1:	Min 31:27 40:00 22:59 10:48 39:27 24:43 15:09 06:50 08:37 Vandy	FG M-A 5-9 3-8 2-5 0-6 9-15 3-9 0-3 0-2 1-2 23-59 23-59	3P M-A 0-0 0-3 0-0 0-3 3-6 1-3 0-3 0-0 1-2 5-20	M-A 1 10-16 6-9 0-0 0-0 4-4 0-0 1-2 1-2 0-0 22-33 from	OR 7 3 1 0 3 1 0 1 0 1 1 7 5	DR 1 10 4 2 0 3 1 0 0 0 0 0 20	rot 17 7 3 0 6 2 0 1 0 1 0 1 37	PF 2 3 0 3 2 1 3 0 16	FD 11 6 2 0 2 1 1 1 0 24	20 12 4 0 25 7 1 1 3 0 73	7 1 0 1 1 0 4 0 0 1 1 4 0 0 1 1 4 Te	5 2 0 1 2 3 0 0 0 0 0 1 3 echn 2 2nd	1 5 0 4 3 0 1 1 1 5 ical	BS 0 0 0 0 0 0 0 0 0 0 0 0 0 0 0 0 0 0 0	BA 0 0 1 0 0 1 0 0 0 0 2 5::N	10 3 2 9 5 -7 -5 -3 1 3	1 st F 2 nd I 3 rd I 4 th I GM I	Dead 1 FG% 3PT% FT% FG% 3PT% FG% 3PT% FT% FG% 3PT% FT% FG% 3PT% FT%	Ball Rebo 7-17 3-7 5-6 6-12 0-2 4-7 6-17 2-5 7-12 4-13 0-6 8 23-59 5-20 22-33	eriod 41.29 42.99 83.39 50.09 57.19 35.39 40.09 58.39 30.89 0.09 759 39.09 25.09 66.79
NO. 35 3 11 13 23 4 5 12 24 Tear Tota Bigg Best	Name Sacha Washir Jordyn Cambu Jordyn Oliver Justine Pissot Iyana Moore Madison Gree Ryanne Allen Madison Gree Ryanne Allen Khamil Pierre Aga Makurat m als	idge G G t G ne <u>Stags</u> 1 (1 st 7:37) 1:	Min 31:27 40:00 22:59 10:48 39:27 24:43 15:09 06:50 08:37 Vandy 4 (3 rd 0:	FG M-A 5-9 3-8 2-5 0-6 9-15 3-9 0-3 0-2 1-2 23-59 23-59	3P M-A 0-0 0-3 3-6 1-3 0-3 0-0 1-2 5-20 5-20	M-A 1 10-16 6-9 0-0 0-0 4-4 0-0 1-2 1-2 0-0 22-33 from	OR 7 3 1 0 3 1 0 1 0 1 1 7 5	DR 1 10 4 2 0 3 1 0 0 0 0 20 1 1 1 1	Tor 17 7 3 0 6 2 0 1 0 1 37 Van 2	PF 2 3 0 3 2 2 1 3 0 16 1 0	FD 11 6 2 0 2 1 1 1 0 24	20 12 4 0 25 7 1 1 3 0 73	7 1 0 1 1 0 4 0 0 1 1 4 0 0 1 1 4 Te	5 2 0 1 2 3 0 0 0 0 0 0 0 0 1 3 echn	1 5 0 4 3 0 1 1 1 5 ical	BS 0 0 0 0 0 0 0 0 0 0 0 0 0 0 0 0 0 0 0	BA 0 0 1 0 0 1 0 0 0 0 0 0 2 s::N	10 3 2 9 5 -7 -5 -3 1 3	1 st F 2 nd I 3 rd I 4 th I GM I	Dead 1 FG% 3PT% FT% FG% 3PT% FG% 3PT% FT% FG% 3PT% FT% FG% 3PT% FT%	Ball Rebo 7-17 3-7 5-6 6-12 0-2 4-7 6-17 2-5 7-12 4-13 0-6 8 23-59 5-20 22-33	eriod 41.29 42.99 83.39 50.09 57.19 35.39 40.09 58.39 30.89 0.09 759 39.09 25.09 66.79
NO. 35 3 11 13 23 4 5 12 24 Tear Tota Bigg Best	Name Sacha Washir Jordyn Cambu Jordyn Oliver Justime Pissot Iyana Moore Madison Gree Ryanne Allen Khamil Pierre Aga Makurat m als gest lead t Scoring Run	idge G G G t G ne G 1 (1 ^{s1} 7:37) 1 10(4 th 3:10) 1	Min 31:27 40:00 22:59 10:48 39:27 24:43 15:09 06:50 08:37 Vandy 4 (3 rd 0:	FG M-A 5-9 3-8 2-5 9-15 3-9 0-3 0-2 1-2 23-59 23-59	3P M-A 0-0 0-3 3-6 1-3 0-3 3-6 1-3 0-3 0-0 1-2 5-20	M-A 1 10-16 6-9 0-0 0-0 4-4 0-0 1-2 1-2 1-2 0-0 22-33 rom ers	OR 7 3 1 0 3 1 0 1 0 1 1 7 8 5 8	DR 1 10 4 2 0 3 1 0 0 0 0 20 3 1 1 2 1 2 1 2 1 2 1 2 1 2 1 2 1 1 2 1 1 1 2 1 1 1 1 1 1 1 1 1 1 1 1 1	TOT 17 7 3 0 6 2 0 1 0 1 37 Van 2 30	PF 2 3 0 3 2 2 1 3 0 16 ddy 1 0 0 0 0 0 0 0 0 0 0 0 0 0 0 0 0 0 0	FD 11 6 2 0 2 1 1 1 0 24 5 5 5	20 12 4 0 25 7 1 1 3 0 73	7 1 0 1 1 0 4 0 0 1 1 1 Te d by 1 5tt 17	5 2 0 1 2 3 0 0 0 0 0 1 3 echn 2 2nd	1 5 0 4 3 0 1 1 1 5 ical	BS 0 0 0 0 0 0 0 0 0 0 0 0 0 0 0 0 0 0 0	BA 0 0 1 0 0 1 0 0 0 0 2 5::N	10 3 2 9 5 -7 -5 -3 1 3	1 st F 2 nd I 3 rd I 4 th I GM I	Dead 1 FG% 3PT% FT% FG% 3PT% FG% 3PT% FT% FG% 3PT% FT% FG% 3PT% FT%	Ball Rebo 7-17 3-7 5-6 6-12 0-2 4-7 6-17 2-5 7-12 4-13 0-6 8 23-59 5-20 22-33	eriod 41.29 42.99 83.39 50.09 57.19 35.39 40.09 58.39 30.89 0.09 759 39.09 25.09 66.79

NASHVILLE, Tenn. - The Vanderbilt women's basketball team moved to 3-0 on the year, as the Commodores picked up a 73-70 victory over Fairfield on Sunday at Memorial Gymnasium.

Junior lyana Moore scored a season-high 25 points and hit three 3-pointers for the second-straight contest, while junior Sacha Washington recorded a double-double for the second-consecutive game by scoring 20 points and pulling down a career-best 17 rebounds. Washington flirted with her first career triple-double, as she dished out a career-best seven assists against the Stags. Graduate student Jordyn Cambridge also recorded double-digit points for the Dores with a 12-point effort.

Vanderbilt held a 14-point lead going into the fourth quarter at 59-45 but had to withstand a late rally from Fairfield. Washington nailed a jump shot to put the Commodores up 67-54 with 5:45 left to play. After Washington's bucket, the Stags went on a 16-4 run to pull to within a point of the Dores at 71-70 with 1:07 remaining in the contest.

The Commodore defense stood tall in the final minute of play, as Vanderbilt kept Fairfield off the scoreboard down the stretch. Washington would extend Vandy's lead to three at 73-70 after making a pair of clutch free throws with two seconds on the clock. Cambridge would seal the deal for the Dores on the ensuing possession, as she collected a steal to secure a three-point win.

The Commodores collected 15 steals in the contest and forced Fairfield into 26 turnovers, which led to 21 points for Vandy. The Dores also pulled down 17 offensive rebounds, which led to 19-5 advantage in second chance points.

GAME RECAPS

	rn Ky 74		Re	cord: 3-																
	Name		Min	FG M-A	3P M-A	FT M-A		DR TO		FD	ΤР	AS	то	sт	Blo	RA	*/-	Shootii 18L EG%	ng By Pe 6-16	ariod 37.
22	Caitlin Stalev	F		3-4	0-0	2-3	0	2 2		2	8	0	3	0	2	1	6	3PT%	4-8	50.
3	Alexis Mead	G	37:49	9-11	4-6	1-1	0	3 3		9	23	6	3	2	0	0	-1	ET%	0-0	50.
	Acacia Haves	G	32:50	4-14	4-10	4-4	ő	1 1	2	2	16	4	3	1	ŏ	3	5	and EG%	3-10	30
	Teresa Faustino	G	30:07	2-10	2-9	0-0	0	4 4	2	0	6	3	3	1	0	1	-5	2 FG %	1-7	14
32	Karris Allen	G	18:04	3-7	0-2	0-0	1	3 4	2	0	6	1	0	1	0	0	-12	FT%	5-6	83
2	Aalivah Pitts		23:00	2-5	1-4	2-2	o.	5 5	1	1	7	0	4	1	1	0	-10	3rd FG%	8-15	53
21	Odeth Betancourt		17:35	2-4	0-0	1-2	2	2 4	2	i.	5	0	1	1	o	0	-4	3** FG%	6-10	60
	Josie Gilvin		18:10	1-2	1-1	0-0	0	3 3	4	o	3	0	o	1	1	0	11	3P1% FT%	3-3	1
	Jailynn Brill		07:15	0-0	0-0	0-0	0	0 0	1	0	0	0	ŏ	0	1	0	-5	Ath EG%	9-16	
'ean			07.10	00	00	00	1	2 3			0	· ·	1	0		0		4 th FG% 3PT%	9-16	56
ota		_		26-57	12-32	10-12		25 2		2 15	74	14	18	8	5	5	-3	3P1% FT%	2-3	66
ota	15			20-07	12-02	10-12	4	20 2	22	. 10	74							GM FG%	2:3	
												те	echn	ical	Fou	ls::N	ONE	GM FG% 3PT%	26-57 12-32	45 37
																		SPT% FT%	12-32	83
																			Ball Rebo	
ande	arbilt - 77		Be	cord: 4	.0													Dead	Ball Hebo	iuna
				FG	3P	FT	Ret	ound	s Fo	ouls	ΤР	AS	то	ST	Blo	ocks		Shooti	ng By Po	rioc
10.	Name		Min	M-A	M-A	M-A	OR	DR TO	T PF	FD	IP	AS	10	sı	BS	BA	+/-	1 st FG%	6-15	40
35	Sacha Washington	F	36:05	6-10	0-0	4-8	5	5 10	4	7	16	2	2	5	4	0	6	3PT%	2-4	50
3	Jordyn Cambridge	G	37:30	2-12	0-3	7-9	4	9 13	4	5	11	8	8	з	0	0	7	FT%	4-5	
11	Jordyn Oliver	G	28:38	7-8	0-0	1-2	5	5 10	0	1	15	2	1	1	0	1	-5	2nd FG%	5-17	25
11 13	Jordyn Oliver Justine Pissott	G		7-8 3-9	0-0 2-6	1-2	5 0	5 10 2 2	0	1 2	15 9	2	1	1	0	1	-5 4	2 nd FG% 3PT%	5-17 1-6	
13			20:18																	16
13	Justine Pissott	G	20:18	3-9	2-6	1-2	0	2 2	2	2	9	0	1	0	1	0	4	3PT%	1-6	16
13 23 4	Justine Pissott Iyana Moore	G	20:18 35:19	3-9 1-10	2-6 1-5	1-2 2-4	0	2 2	2	2	9 5	0 3	1	0	1 0	0	4 8	3PT% FT%	1-6 2-5	1
13 23 4	Justine Pissott Iyana Moore Madison Greene	G	20:18 35:19 16:00	3-9 1-10 1-5	2-6 1-5 1-4	1-2 2-4 0-0	0 1 1	2 2 1 2 0 1	2	2 5 0	9 5 3	0 3 0	1 1 3	0 1 1	1 0 0	0 1 1	4 8 0	3PT% FT% 3 rd FG% 3PT%	1-6 2-5 9-21 1-6	16 43 16
13 23 4 21 5	Justine Pissott Iyana Moore Madison Greene Bella LaChance	G	20:18 35:19 16:00 01:37	3-9 1-10 1-5 0-0	2-6 1-5 1-4 0-0	1-2 2-4 0-0 0-0	0 1 1	2 2 1 2 0 1 1 2	2 1 1 0	2 5 0	9 5 3 0	0 3 0	1 1 3 0	0 1 1 0	1 0 0	0 1 1 0	4 8 0 -3	3PT% FT% 3 rd FG% 3PT% FT%	1-6 2-5 9-21 1-6 4-7	11 43 11 57
13 23 4 21 5	Justine Pissott Iyana Moore Madison Greene Bella LaChance Ryanne Allen	G	20:18 35:19 16:00 01:37 01:15	3-9 1-10 1-5 0-0 0-0	2-6 1-5 1-4 0-0 0-0	1-2 2-4 0-0 0-0 0-0	0 1 1 1 0	2 2 1 2 0 1 1 2 0 0	2 1 1 0 0	2 5 0 0	9 5 3 0 0	0 3 0 0	1 3 0 0	0 1 1 0 0	1 0 0 0	0 1 1 0 0 0 0	4 8 0 3 3	3PT% FT% 3 rd FG% 3PT% FT% 4 th FG%	1-6 2-5 9-21 1-6 4-7 5-13	11 43 11 53
13 23 4 21 5 12 2	Justine Pissott Iyana Moore Madison Greene Bella LaChance Ryanne Allen Khamil Pierre	G	20:18 35:19 16:00 01:37 01:15 04:32	3-9 1-10 1-5 0-0 0-0 0-3	2-6 1-5 1-4 0-0 0-0 0-0	1-2 2-4 0-0 0-0 0-0 0-0	0 1 1 1 0 2	2 2 1 2 0 1 1 2 0 1 1 2 0 0 0 2	2 1 1 0 2	2 5 0 0 0 0	9 5 3 0 0 0	0 3 0 0 0	1 3 0 0 2	0 1 1 0 0 0	1 0 0 0 0	0 1 1 0 0 2	4 8 0 ,3 ,3 0	3PT% FT% 3 rd FG% 3PT% FT% 4 th FG% 3PT%	1-6 2-5 9-21 1-6 4-7 5-13 5-9	11 43 11 57 34 58
13 23 4 21 5 12 2 24	Justine Pissott Iyana Moore Madison Greene Bella LaChance Ryanne Allen Khamil Pierre Jada Brown	G	20:18 35:19 16:00 01:37 01:15 04:32 02:07	3-9 1-10 1-5 0-0 0-0 0-3 0-0	2-6 1-5 1-4 0-0 0-0 0-0 0-0	1-2 2-4 0-0 0-0 0-0 0-0 0-0 0-0	0 1 1 1 2 0	2 2 1 2 0 1 1 2 0 0 0 0 0 2 0 0	2 1 1 0 2 0	2 5 0 0 0 0 0	9 5 3 0 0 0 0	0 3 0 0 0 0	1 3 0 2 0	0 1 1 0 0 0 0	1 0 0 0 0 0 0 0	0 1 1 0 0 2 0	4803304	3PT% FT% 3 rd FG% 3PT% FT% 4 th FG% 3PT% FT%	1-6 2-5 9-21 1-6 4-7 5-13 5-9 8-12	11 42 57 38 58 69
13 23 4 21 5 12 2 24 14	Justine Pissott Iyana Moore Madison Greene Bella LaChance Ryanne Allen Khamil Pierre Jada Brown Aga Makurat Aiyana Mitcheil	G	20:18 35:19 16:00 01:37 01:15 04:32 02:07 16:10	3-9 1-10 1-5 0-0 0-0 0-3 0-0 5-9	2-6 1-5 1-4 0-0 0-0 0-0 0-0 0-0 5-7	1-2 2-4 0-0 0-0 0-0 0-0 0-0 0-0 3-4	0 1 1 1 0 2 0 1	2 2 1 2 0 1 1 2 0 0 0 2 0 0 1 2	2 1 1 0 2 0 0	2 5 0 0 0 0 0 0 2	9 5 3 0 0 0 0 18	0 3 0 0 0 0 0 2	1 3 0 2 0 1	0 1 1 0 0 0 0 1	1 0 0 0 0 0 0 0 0 0	0 1 1 0 0 2 0 0	480,330,46	3PT% FT% 3rd FG% 3PT% FT% 4 th FG% 3PT% FT% GM FG%	1-6 2-5 9-21 1-6 4-7 5-13 5-9 8-12 25-66	11 43 51 52 53 53 53 53 53
13 23 4 21 5 12 24 14 ean	Justine Pissott Iyana Moore Madison Greene Bella LaChance Ryanne Allen Khamil Pierre Jada Brown Aga Makurat Aiyana Mitchell	G	20:18 35:19 16:00 01:37 01:15 04:32 02:07 16:10	3-9 1-10 1-5 0-0 0-0 0-3 0-0 5-9	2-6 1-5 1-4 0-0 0-0 0-0 0-0 0-0 5-7	1-2 2-4 0-0 0-0 0-0 0-0 0-0 0-0 3-4	0 1 1 1 0 2 0 1 0 3	2 2 1 2 0 1 1 2 0 0 0 2 0 0 1 2 0 0	2 1 1 0 2 0 0 1	2 5 0 0 0 0 0 0 2	9 5 3 0 0 0 0 18 0	0 3 0 0 0 0 0 2	1 3 0 2 0 1 0	0 1 1 0 0 0 0 1	1 0 0 0 0 0 0 0 0 0	0 1 1 0 0 2 0 0	480,330,46	3PT% FT% 3 rd FG% 3PT% FT% 4 th FG% 3PT% FT%	1-6 2-5 9-21 1-6 4-7 5-13 5-9 8-12	16 43 16 57 38 58 66 37 36
13 23 4 21 5 12 24 14 ean	Justine Pissott Iyana Moore Madison Greene Bella LaChance Ryanne Allen Khamil Pierre Jada Brown Aga Makurat Aiyana Mitchell	G	20:18 35:19 16:00 01:37 01:15 04:32 02:07 16:10	3-9 1-10 1-5 0-0 0-0 0-3 0-0 5-9 0-0	2-6 1-5 1-4 0-0 0-0 0-0 0-0 0-0 5-7 0-0	1-2 2-4 0-0 0-0 0-0 0-0 0-0 0-0 3-4 0-0	0 1 1 1 0 2 0 1 0 3	2 2 1 2 0 1 1 2 0 0 0 2 0 0 1 2 0 0 3 6	2 1 1 0 2 0 0 1	2 5 0 0 0 0 0 2 0	9 5 3 0 0 0 0 18 0 0	0 3 0 0 0 0 2 0 2 0	1 3 0 2 0 1 0 1 0 19	0 1 1 0 0 0 1 0 1 0	1 0 0 0 0 0 0 0 0	0 1 1 0 2 0 0 0 0	4 8 0 3 3 0 4 6 1 3	3PT% FT% 3rd FG% 3PT% FT% 4th FG% 3PT% FT% GM FG% 3PT% FT%	1-6 2-5 9-21 1-6 4-7 5-13 5-9 8-12 25-66 9-25	16 43 16 57 38 59 66 31 36 66
13 23 4 21 5 12 2 24 14 Tean	Justine Pissott Iyana Moore Madison Greene Bella LaChance Ryanne Allen Khamil Pierre Jada Brown Aga Makurat Aiyana Mitchell	G	20:18 35:19 16:00 01:37 01:15 04:32 02:07 16:10	3-9 1-10 1-5 0-0 0-3 0-0 5-9 0-0 25-66	2-6 1-5 1-4 0-0 0-0 0-0 0-0 5-7 0-0 9-25	1-2 2-4 0-0 0-0 0-0 0-0 0-0 3-4 0-0 18-29	0 1 1 1 0 2 0 1 0 3 23	2 2 1 2 0 1 1 2 0 0 0 0 1 2 0 0 1 2 0 0 3 6 27 50	2 1 1 0 2 0 2 0 1	2 5 0 0 0 2 0 2 2	9 5 3 0 0 0 18 0 18 0 77	0 3 0 0 0 2 0 17 Te	1 3 0 2 0 1 0 1 0 19 echn	0 1 1 0 0 0 1 0 1 0 1 2 ical	1 0 0 0 0 0 0 0 5 Fou	0 1 1 0 2 0 0 0 0 5 is ::N	4 8 0 3 3 0 4 6 1 3	3PT% FT% 3rd FG% 3PT% FT% 4th FG% 3PT% FT% GM FG% 3PT% FT%	1-6 2-5 9-21 1-6 4-7 5-13 5-9 8-12 25-66 9-25 18-29	16 42 16 57 38 55 66 37 36 62
13 23 4 21 5 12 24 14 Tean	Justine Pissott Iyana Moore Madison Greene Bella LaChance Ryanne Allen Khamil Pierre Jada Brown Aga Makurat Aiyana Mitchell 1 S S WKU	G	20:18 35:19 16:00 01:37 01:15 04:32 02:07 16:10 00:30 Vandy	3-9 1-10 1-5 0-0 0-0 0-3 0-0 5-9 0-0 25-66	2-6 1-5 1-4 0-0 0-0 0-0 5-7 0-0 9-25	1-2 2-4 0-0 0-0 0-0 0-0 0-0 3-4 0-0 18-29	0 1 1 1 0 2 0 1 0 3 23	2 2 1 2 0 1 1 2 0 0 0 0 0 0 0 0 1 2 0 0 1 2 0 0 3 6 27 50 KU Vs	2 1 0 2 0 1 1 1 5	2 5 0 0 0 2 0 2 2	9 5 3 0 0 0 18 0 18 0 77	0 3 0 0 0 2 0 17 Te	1 1 3 0 2 0 1 0 19 Peri	0 1 1 0 0 0 1 0 1 2 12 ical	1 0 0 0 0 0 0 0 0 0 5 Fou	0 1 1 0 2 0 0 0 0 5 1 5::N	4 8 0 3 3 0 4 6 1 3	3PT% FT% 3rd FG% 3PT% FT% 4th FG% 3PT% FT% GM FG% 3PT% FT%	1-6 2-5 9-21 1-6 4-7 5-13 5-9 8-12 25-66 9-25 18-29	16 42 16 57 38 55 66 37 36 62
13 23 4 21 5 12 2 24 14 Fean Fota	Justine Pissott Iyana Moore Madison Greene Bella LaChance Ryanne Allen Khamil Pierre Jada Brown Aga Makurat Ayana Mitchell 1 Is Estend 1 (1 rd 8:	G G 33) 11	20:18 35:19 16:00 01:37 01:15 04:32 02:07 16:10 00:30 Vandy (3 rd 4:	3-9 1-10 1-5 0-0 0-0 0-0 0-0 5-9 0-0 25-66 P T	2-6 1-5 1-4 0-0 0-0 0-0 5-7 0-0 9-25 9-25	1-2 2-4 0-0 0-0 0-0 0-0 0-0 3-4 0-0 18-29	0 1 1 1 2 0 1 0 3 23	2 2 1 2 0 1 1 2 0 0 0 0 0 0 0 0 1 2 0 0 3 6 27 50 KU Va 0	2 1 0 2 0 1 1 1 5 1 5	2 5 0 0 0 2 0 2 2	9 5 3 0 0 0 18 0 18 0 77	0 3 0 0 0 2 0 17 Te	1 1 3 0 2 0 1 0 19 Peri	0 1 1 0 0 0 1 0 1 0 1 2 ical	1 0 0 0 0 0 0 0 0 0 5 Fou	0 1 1 0 2 0 0 0 0 5 is ::N	4 8 0 3 3 0 4 6 1 3	3PT% FT% 3rd FG% 3PT% FT% 4th FG% 3PT% FT% GM FG% 3PT% FT%	1-6 2-5 9-21 1-6 4-7 5-13 5-9 8-12 25-66 9-25 18-29	25 16 42 16 57 38 55 66 37 36 62 37 36 62 30 10 10 10 10 10 10 10 10 10 10 10 10 10
13 23 4 21 5 12 2 4 14 7 0 ta 8 igg 3 est	Justine Pissott Iyana Moore Madison Greene Bella LaChance Ryanne Allen Khamil Pierre Jada Brown Aga Makurat Aiyana Mitchell n Is WKU est lead 1 (11ª 8;: Scoring Run 6(2 rd 9;	G G 33) 11 02) 1	20:18 35:19 16:00 01:37 01:15 04:32 02:07 16:10 00:30 Vandy	3-9 1-10 1-5 0-0 0-3 0-0 5-9 0-0 25-66 P TP 54)	2-6 1-5 1-4 0-0 0-0 0-0 5-7 0-0 9-25 9-25	1-2 2-4 0-0 0-0 0-0 0-0 3-4 0-0 18-29 from	0 1 1 1 0 2 0 1 0 3 23 W	2 2 1 2 0 1 1 2 0 0 0 2 0 0 1 2 0 0 3 6 27 50 KU Vs 0 24 3 24 3 24 3 24 3 24 3 25 3 26 3 27 50 27 50 27 50 28 3 29 3 20 4 20 5 20	2 1 1 0 0 2 0 0 1 1 1 5 0 0 0 1 1 1 5 1 5 1 5 1 5 1	2 5 0 0 0 0 2 0 2 0	9 5 3 0 0 0 18 0 18 0 77	0 3 0 0 0 2 0 17 Te	1 1 3 0 2 0 1 0 19 echn Peri 2nd	0 1 1 0 0 0 1 0 1 0 1 2 0 1 2 12 ical 3rd	1 0 0 0 0 0 0 0 0 0 5 Fou	0 1 1 0 2 0 0 0 0 5 1 5::N	4 8 0 3 3 0 4 6 1 3	3PT% FT% 3rd FG% 3PT% FT% 4th FG% 3PT% FT% GM FG% 3PT% FT%	1-6 2-5 9-21 1-6 4-7 5-13 5-9 8-12 25-66 9-25 18-29	16 42 16 57 38 55 66 37 36 62
13 23 4 21 5 12 2 24 14 Fean Fota Bigg Best .ead	Justine Pissott Iyana Moore Madison Greene Bella LaChance Ryanne Allen Khami Pierre Jada Brown Aga Makurat Ayana Mitchell 1 Is Socing Run 6(2 rd 9.0 Changes	G G 33) 11 02) 1 8	20:18 35:19 16:00 01:37 01:15 04:32 02:07 16:10 00:30 Vandy (3 rd 4:	3-9 1-10 1-5 0-0 0-3 0-0 5-9 0-0 25-66 P T P S 54) P T S	2-6 1-5 1-4 0-0 0-0 0-0 5-7 0-0 9-25 9-25	1-2 2-4 0-0 0-0 0-0 0-0 0-0 3-4 0-0 18-29 from ers	0 1 1 1 0 2 0 1 0 3 23 W 1 2 2 2 2 2 2 2 2 2 2 2 2 2	2 2 1 2 0 1 1 2 0 0 0 2 0 0 1 2 0 0 3 6 27 50 KU Vs 0 4 3 2 3 2 3 3 6 2 7 50 2 7 50	2 1 1 0 0 0 0 1 1 1 1 1 1 1 1 1 1 1 1 1	2 5 0 0 0 0 2 0 2 0	9 5 3 0 0 0 18 0 18 0 77	0 3 0 0 0 2 0 17 Te d by	1 1 3 0 2 0 1 0 19 echn Peri 2nd	0 1 1 0 0 0 1 0 1 0 1 2 0 1 2 12 ical 3rd	1 0 0 0 0 0 0 0 0 0 5 Fou 8 cori 4th	0 1 1 0 2 0 0 0 5 Is ::N	4 8 0 3 3 0 4 6 1 3	3PT% FT% 3rd FG% 3PT% FT% 4th FG% 3PT% FT% GM FG% 3PT% FT%	1-6 2-5 9-21 1-6 4-7 5-13 5-9 8-12 25-66 9-25 18-29	16 42 16 57 38 55 66 37 36 62
13 23 4 21 5 12 2 24 14 Tean Fota Bigg Best .ead	Justine Pissott Iyana Moore Madison Greene Bella LaChance Ryanne Allen Khamil Pierre Jada Brown Aga Makurat Aiyana Mitchell n Is WKU est lead 1 (11ª 8;: Scoring Run 6(2 rd 9;	G G 33) 11 02) 1	20:18 35:19 16:00 01:37 01:15 04:32 02:07 16:10 00:30 Vandy (3 rd 4:	3-9 1-10 1-5 0-0 0-0 0-3 0-0 5-9 0-0 25-66 P T P S S S S S S S S	2-6 1-5 1-4 0-0 0-0 0-0 5-7 0-0 9-25 9-25	1-2 2-4 0-0 0-0 0-0 0-0 0-0 3-4 0-0 18-29 from ers	0 1 1 1 1 0 2 0 1 0 1 0 3 2 3 2 3 W 1 1 2 2 3 2 2 3 2 3 2 3 2 2 3 2 2 1 1 1 1 1 1 1 1 1 1 1 1 1	2 1 2 1 2 1 2 0 1 2 0 0 2 0 0 0 2 0 2 0 2 0 2 0 2 0 2 0 2 0 3 6 2 0 2 0 3 6	2 1 1 0 0 2 0 0 1 1 1 5 0 0 0 1 1 1 5 1 5 1 5 1 5 1	2 5 0 0 0 0 2 0 0 2 2 2 2 2 2 2 2 2 2 2	9 5 3 0 0 0 18 0 18 0 77	0 3 0 0 0 2 0 17 Te d by 1st	1 1 3 0 2 0 1 0 19 echn Peri 12	0 1 1 0 0 0 1 0 1 0 1 2 25	1 0 0 0 0 0 0 0 0 0 5 Fou 8 cori 4th	0 1 1 0 2 0 0 0 5 Is ::N	4 8 0 3 3 0 4 6 1 3	3PT% FT% 3rd FG% 3PT% FT% 4th FG% 3PT% FT% GM FG% 3PT% FT%	1-6 2-5 9-21 1-6 4-7 5-13 5-9 8-12 25-66 9-25 18-29	16 42 16 57 38 55 66 37 36 62

NASHVILLE, Tenn. – A total of three Vanderbilt women's basketball players collected a double-double against Western Kentucky on Wednesday night, as the Commodores collected a thrilling 77-74 victory over the Hilltoppers at Memorial Gymnasium.

Graduate students Jordyn Cambridge and Jordyn Oliver, along with junior Sacha Washington each strung together a double-double on the stat sheet. Cambridge flirted with a triple-double against WKU, as she recorded a game-best 13 rebounds to go along with 11 points and eight assists. Oliver added 15 points and 10 rebounds to her ledger, while Washington posted her third-straight double-double with a 16-point, 10-rebound performance.

Freshman Aga Makurat provided an offensive punch off the bench for the Commodores. The 6-2 guard from Poland registered a career-high 18 points while hitting a season-best five 3-point fields in 16 minutes of action against the Hilltoppers.

With the win, Vanderbilt remains perfect to begin the 2023-24 season, as the Dores now stand at 4-0 on the year. It marks the second-straight season that Vandy has opened back-to-back campaigns perfect through four games. The last time Vanderbilt began two-consecutive seasons with four-straight wins came back during the 2008-09 and 2009-10 campaigns.

The two teams traded blows through the opening two quarters, as there were six lead changes in the first 20 minutes of play. Makurat gave the Commodores a 31-28 lead going into the half, as she sank a 3-point shot from the corner right before the halftime buzzer.

Vanderbilt saw its lead grow to as many as 11 points in the third quarter, as a layup from Washington put the Dores up 46-35 with 4:54 remaining in the stanza. Western Kentucky battled back and took a 53-52 advantage in the closing seconds of the third. Vandy once again ended a quarter with a buzzer-beating shot, this time coming from Cambridge, whose layup gave Vanderbilt a 54-53 lead going into the night's final frame.

Things were just as tight in the fourth, as the two teams were knotted up at 63-all with five minutes left to play. The Commodores got back-to-back 3-pointers from junior Iyana Moore and Makurat to go up 69-63 with 4:17 left to play.

The Hilltoppers would not go quietly, as WKU pulled to within a point of Vandy at 73-72 with 39 seconds left on the clock. Vanderbilt was clutch at the free throw line down the stretch, as the Dores went 4-for-4 at the charity stripe in the closing 15 seconds to secure the three-point victory.

Game 5 - Ala	ıba	m	a S	ita	te	<u>-</u>	N	I,	8	8-	-4	2							
Alabama St 42	Re	cord: 0-	6																
		FG	3P	FT	Re	boun	ds	Fou	ıls					Blo	ocks		Shooti	na By P	eriod
NO. Name	Min	M-A	M-A	M-A	OR	DR 1	гот	PF	FD	тр	AS	то	ST	BS	BA	+/-	1 st FG%	3-10	30.0%
20 Cordasia Harris F	27:35	4-9	0-0	5-10	6	6	12	2	7	13	0	1	2	2	1	-27	3PT%	2.4	50.0%
21 Shmya Ward F	10:04	0-1	0-0	0-0	0	3	3	5	0	0	1	1	0	0	0	-14	FT%	2-2	100%
4 DaKiyah Sanders G	24:26	2-5	2-3	1-2	1	3	4	0	2	7	1	3	0	0	0	-38	2 nd FG%	3-11	27.3%
13 Ariana Simmons G	14:24	1-4	0-0	0-0	2	0	2	1	0	2	0	6	0	0	0	-31	3PT%	2-4	50.0%
24 Whitney Dunn G	25:16	4-13	3-7	0-0	2	0	2	0	2	11	1	4	1	0	1	-35	FT%	0-0	0%
2 Ryin Tillis	07:31	0-1	0-0	0-0	1	0	1	1	1	0	0	1	0	0	0	-13	3rd FG%	4-15	26.7%
5 Solangelei Akridge	24:07	1-6	0-0	0-0	1	з	4	2	1	2	2	4	0	0	1	-20	3PT%	0-1	0.0%
15 Ashley Gray	12:19	0-0	0-0	2-2	0	1	1	1	2	2	0	1	0	0	0	-14	FT%	8-14	57.1%
23 Che'Mya Carouthers	11:01	0-2	0-1	0-0	0		0	1	1	0	1	1	2	0	0	-19	4th FG%	3-15	20.0%
12 Kristian Jackson	16:14	0-1	0-0	0-2	0	1	1	3	1	0	2	1	5	0	0	-4	3PT%	1.2	50.0%
30 Anaja Hall	15:52	1-4	0-0	1-2	0		0	1	1	з	0	0	0	1	0	-12	FT%	1-4	25%
0 Alyssa Green-White	08:28	0-2	0-0	2-2	0		2	1	1	2	0	0	0	0	0	-1	GM FG%	13-51	25.5%
7 Summer Hicks	04:54	0-3	0-0	0-0	1	0	1	1	0	0	0	0	0	0	0	-2	3PT%	5-11	45.5%
Team					4		5			0		2					FT%	11-20	55.0%
Totals		13-51	5-11	11-20	18	20	38	19	19	42	8	25	10	3	3	-46	Dead	Ball Reb	ounds: 5, 0
											т	echr	ical	Fou	Is::N	ONE			
Vanderbilt - 88	Re	cord: 5-															-		
		FG	3P	FT		bour		Fo		тр	AS	то	ST		ocks	+/-		ng By P	priod
NO. Name	Min	M-A	M-A	M-A			тот		FD		-	-	-	BS	BA		1 st FG%	15-18	83.3%
35 Sacha Washington F		10-13	0-0	4-7	1	6	7	з	5	24	1	1	з	0	3	49	3PT%	4-4	100.0%
3 Jordyn Cambridge G	27:42	5-7	0-1	3-5	1	2	3	0	з	13	7	2	5	0	0	42	FT%	2-4	50%
11 Jordyn Oliver G	21:20	1-3	0-0	1-1	1	5	6	0	1	3	3	1	2	0	0	17	2 nd FG%	3-13	23.1%
13 Justine Pissott G 23 Ivana Moore G	19:20	5-8 4-6	3-5	3-3	0	1	1	2	3	16 9	0	0	0	0	0	31 43	3PT%	0-6	0.0%
23 Iyana Moore G 4 Madison Greene	22:11	4-6	0-1	0-1	0	0	2	3	1	9	4	4	0	0	0	43	FT%	2.2	100%
24 Aga Makurat	20:40	4-8	3-5	0-0	0	0	0	2	2	11	2	2	0	1	0	15	3rd FG%	7-12	58.3%
14 Aiyana Mitchell	20:40	4-8	0-0	0-0	1	3	4	1	2	2	0	0	0	0	0	-4	3PT%	1-3	33.3%
12 Khamil Pierre	16:04	4-7	0-0	0-0	3	2	5	3	0	8	3	1	3	2	0	31	FT%	5-8	62.5%
2 Jada Brown	09:19	0-1	0-1	0-0	0	0	0	1	0	0	2	2	1	0	0	1	4 th FG%	10-16	62.5%
5 Ryanne Allen	09:25	1-3	0-2	0-0	0	2	2	1	1	2	1	0	0	0	0	-1	3PT%	2-4	50.0%
21 Bella LaChance	06:31	0-0	0-0	0-0	0	0	0	0	1	0	0	1	0	0	0	-3	FT%	2-3	66.7%
Team					1	1	2		-	0		0				1 -	GM FG% 3PT%	35-59	59.3% 41.2%
Totals		35-59	7-17	11-17	8	24	32	19	19	88	24	16	15	3	3	46	FT%	11-17	64.7%
Totals		00 00	/ 1/		0	24	02	10	10	00					uls::N				ounds: 2.0
												ecili	icai	FUL	15	ONE	Dead	Dan Heb	Junua. E. U
ASU	VAND		Points	from		ASU	VA	NDY	1 г	Der	hoi	by D	erio	4 5/	orin	a			
Biggest lead 0 (1 st 10:00) 4	18 (4 th 1	:32)	Turno	vers		8	3	35	1 F	1 01					th T				
Best Scoring Run 5(2nd 3:54)	18(4 th 6	36)	Paint			14	4	18	1 F		-	-	-	-	-	-			
Lead Changes 0		5	Secon	d Char	ce	11	-	8	11	AS	U	10	8	16	8 4	\$2			
Times Tied 0		1	Fast B	reaks		2	1	4	1 L										
Time with Lead 00:00	39:21		Bench			9	2	23	1 ľ	AN	DY	36	8	20	24 8	38			
							· · · ·								_				

NASHVILLE, Tenn. - The Vanderbilt women's basketball team pounced on Alabama State early on Monday and never looked back, as the Commodores defeated the Lady Hornets, 88-42, in Memorial Gymnasium.

Vanderbilt had a total of nine different players score a basket in the win over Alabama State. Junior Sacha Washington paced the Commodores with a season-high 24-point performance. Sophomore Justine Pissott registered a career-best 16 points, while graduate student Jordyn Cambridge tallied 13 points and seven assists. Freshman Aga Makurat scored double-digit points for the second-straight game with an 11-point effort off the bench for Vanderbilt.

With the victory, Vanderbilt improved to 5-0 on the year. Coupled with last season's 5-0 start, it marks the first time since the 2003-04 and 2004-05 campaigns that the Commodores have begun back-to-back seasons at 5-0.

Vanderbilt shot a season-best 59.3% from the field in the victory, while limiting ASU to 25.5% from the floor. The Commodores outscored the Lady Hornets 35-8 in points off turnovers, while Vandy held a 48-14 edge in points in the paint.

The Dores used an offensive barrage to separate themselves from the Lady Hornets in the opening quarter, as Vanderbilt outscored Alabama State 36-10 in the first stanza. The 36 points scored in the first were the most points the Dores have registered in any quarter this season.

Vanderbilt maintained a double-digit lead for the remainder of the contest against Alabama State. The Commodores used an 18-0 run between the third and fourth quarters to take a 46-point lead at 80-34 with 6:36 left to play. Vanderbilt led by as many as 48 points down the stretch before the Dores walked away with a 46-point victory.

LAS VEGAS - The Vanderbilt women's basketball team got a 21-point performance from junior Iyana Moore, while graduate student
Jordyn Cambridge collected a double-double, as the Commodores defeated Iowa State, 68-53, on Friday during the first game of
the South Point Thanksgiving Shootout.

Moore overcame a slow start to record her second 20-plus point performance of the season, as all 21 of her points were scored over the final three quarters of play. The junior scored nine points in the second quarter and used a personal 7-2 run in the frame to turn a 13-12 Vanderbilt lead into a 20-14 advantage. The Murfreesboro, Tennessee, native was also clutch down the stretch for Vanderbilt, as she registered eight points in the fourth quarter and went 4-of-5 from the free throw line.

Meanwhile, Cambridge recorded her third double-double of the season with a 12-point, 11-rebound performance against the Cyclones. Sophomore Justine Pissott and freshman Aga Makurat each tallied nine points in the win, while all nine players who played for Vanderbilt scored at least two points against ISU.

With the victory, Vanderbilt moves to 6-0 on the season. It is the first time since the 2011-12 campaign that the Commodores have opened a season with six-straight wins.

The two teams traded blows in the opening quarter, as Vanderbilt trailed lowa State, 12-11, after 10 minutes of play. Junior Sacha Washington scored the first points of the second quarter to give Vanderbilt a 13-12 lead, then Moore would go on to score seven of the game's next nine points to put the Commodores up by six points at 20-14. Vanderbilt allowed only four points in the second quarter to give the Dores a 28-16 advantage going into the locker room.

Vanderbilt led by as many as 15 points in the third quarter, as a pair of free throws from Moore put the Dores up 35-20 with 6:56 left to play in the frame. Iowa State would go on a 20-4 run from that point to cut the Vandy lead to a single point at 41-40 with a minute remaining in the third. Moore came up clutch again to close the third, as she sank a pair of free throws to give her team a 43-40 lead going into the final quarter.

The Commodores opened the fourth on an 11-3 run to take a double-digit lead they would never relinquish. Vanderbilt led by as many as 17 points in the fourth quarter before claiming a 15-point victory over Iowa State.

Vande	erbilt - 68		Re	cord: 6-	0																	
				FG	3P	FT		bou	nds	Fo	uls	тр	AS	то	ST		cks	+/-			ng By Pe	eriod
	Name		Min	M-A	M-A	M-A			тот	PF	FD		-		-	BS	BA		1 st	FG%	5-18	27.8%
35	Sacha Washir			2-4	0-0	2-2	1	1	2	4	2	6	0	2	3	1	0	20		3PT%	1-11	9.1%
3	Jordyn Camb		34:55	4-11	2-5	2-2	0	11	11	1	1	12	3	1	2	0	1	15		FT%	0-0	0%
11	Jordyn Oliver	G		1-3	0-0	0-0	3	5	8	1	2	2	з	1	1	1	0	28	2 nd	FG%	7-16	43.8%
13	Justine Pissol		15:28	3-7	3-7	0-0	0	0	0	4	0	9	1	0	0	0	0	3		3PT%	2-6	33.3%
23	Iyana Moore	G	35:52	6-17	0-8	9-10	3	2	5	1	7	21	з	1	1	0	0	19		FT%	1-1	100%
24	Aga Makurat		23:23	3-9	1-5	2-2	0	3	з	2	1	9	1	1	0	0	0	10	3rd	FG%	5-15	33.3%
4	Madison Gree	ene	16:41	2-3	1-2	0-0	0	0	0	1	0	5	1	0	1	0	0	0		3PT%	1-6	16.7%
12	Khamil Pierre		10:05	1-5	0-0	0-0	0	0	0	2	2	2	1	2	0	0	0	-15		FT%	4-4	100%
5	Ryanne Allen		04:50	1-2	0-1	0-0	0	1	1	0	0	2	0	0	2	0	1	-5	4 th	FG%	6-12	50.0%
Tean	n						2	5	7			0		0						3PT%	3-5	60.0%
Tota	ls			23-61	7-28	15-16	9	28	37	16	15	68	13	8	10	2	2	15		FT%	10-11	90.9%
													Tr	chr	lical	Fou	Is: N	ONE	GM	FG%	23-61	37.7%
																				3PT%	7-28	25.0%
																				FT%	15-16	93.8%
																			-	Dead I	Ball Rebo	ounds: 1,
owa	St 53		Re	cord: 2-															_			
				FG	3P	FT		boun		Fou		тр	AS	то	ST	Blo		+/-		Shootir	ng By Pe	ariod
NO.	Name		Min	FG M-A	3P M-A	M-A	OR	DR 1	тот	PF	FD				÷.,	BS	BA			Shootir FG%	ng By Pe 5-16	ariod 31.3%
NO. 5	Name Nyamer Diew		Min 28:26	FG M-A 4-12	3P M-A 1-4	M-A 1-2	OR 0	DR 1 3	тот	PF 5	FD 2	10	2	3	0	85 2	ва 1	-5		Shootir FG% 3PT%	5-16 1-9	ariod 31.3% 11.1%
NO. 5 24	Name Nyamer Diew Addy Brown	F	Min 28:26 35:46	FG M-A 4-12 5-10	3P M-A 1-4 0-4	M-A 1-2 1-1	0R 0 2	DR 1 3 3	тот 3 5	рғ 5	FD 2 2	10 11	2	3	0	85 2 0	ва 1 1	-5 -15	ľ	Shootir FG% 3PT% FT%	5-16 1-9 1-3	ariod 31.3% 11.1% 33.3%
NO. 5 24 0	Name Nyamer Diew Addy Brown Isnelle Natabo	F Du C	Min 28:26 35:46 10:42	FG M-A 4-12 5-10 2-5	3P M-A 1-4 0-4 0-0	M-A 1-2 1-1 0-0	0R 0 2 2	3 3 4	тот 3 5 6	PF 5 1 0	FD 2 2 1	10 11 4	2 3 1	3 3 0	0 0 0	85 2 0 0	BA 1 1 0	-5 -15 -2	ľ	Shootir FG% 3PT% FT% FG%	ng By Pe 5-16 1-9 1-3 2-11	ariod 31.3% 11.1% 33.3% 18.2%
NO. 5 24 0 13	Name Nyamer Diew Addy Brown Isnelle Natabo Hannah Belan	F ou C oger G	Min 28:26 35:46 10:42 32:04	FG M-A 4-12 5-10 2-5 1-6	3P M-A 1-4 0-4 0-0 0-4	M-A 1-2 1-1 0-0 1-2	0R 0 2 2 0	DR 1 3 4 2	3 5 6 2	PF 5 1 0 1	FD 2 2 1 3	10 11 4 3	2 3 1 4	3 3 0 1	0 0 0 1	85 2 0 0	BA 1 1 0 0	-5 -15 -2 -15	ľ	Shootir FG% 3PT% FT% FG% 3PT%	ng By Pe 5-16 1-9 1-3 2-11 0-1	ariod 31.3% 11.1% 33.3% 18.2% 0.0%
NO. 5 24 0 13 23	Name Nyamer Diew Addy Brown Isnelle Natabo Hannah Belan Kelsey Joens	nger G G	Min 28:26 35:46 10:42 32:04 25:17	FG M-A 4-12 5-10 2-5 1-6 2-9	3P M-A 1-4 0-4 0-0 0-4 2-7	M-A 1-2 1-1 0-0 1-2 0-0	0R 0 2 2 0 2	DR 1 3 4 2 2	3 5 6 2 4	PF 5 1 0 1 2	FD 2 2 1 3 0	10 11 4 3 6	2 3 1 4 2	3 3 0 1 3	0 0 0 1 2	85 2 0 0 0 0	BA 1 1 0 0	-5 -15 -2 -15 -6	2 nd	Shootir FG% 3PT% FT% FG% 3PT% FT%	ng By Pe 5-16 1-9 1-3 2-11 0-1 0-0	ariod 31.3% 11.1% 33.3% 18.2% 0.0% 0%
NO. 5 24 0 13 23 2	Name Nyamer Diew Addy Brown Isnelle Natabo Hannah Belan Kelsey Joens Arianna Jacks	nger G G	Min 28:26 35:46 10:42 32:04 25:17 19:38	FG M-A 4-12 5-10 2-5 1-6 2-9 1-2	3P M-A 1-4 0-4 0-0 0-4 2-7 1-2	M-A 1-2 1-1 0-0 1-2 0-0 0-0	0R 2 2 0 2 1	DR 1 3 4 2 2 2	3 5 6 2 4 3	PF 5 1 0 1 2 1	FD 2 2 1 3 0 2	10 11 4 3 6 3	2 3 1 4 2 5	3 3 0 1 3 2	0 0 0 1 2 0	85 2 0 0 0 0 0 0	BA 1 0 0 0 0	-5 -15 -2 -15 -6 -10	2 nd	Shootir FG% 3PT% FT% FG% 3PT% FT% FG%	ng By Pe 5-16 1-9 1-3 2-11 0-1 0-1 0-0 10-17	ariod 31.3% 11.1% 33.3% 18.2% 0.0% 0%
NO. 5 24 0 13 23 2 55	Name Nyamer Diew Addy Brown Isnelle Natabo Hannah Belan Kelsey Joens Arianna Jacks Audi Crooks	F nger G G son	Min 28:26 35:46 10:42 32:04 25:17 19:38 23:31	FG M-A 4-12 5-10 2-5 1-6 2-9 1-2 6-9	3P M-A 1-4 0-4 0-0 0-4 2-7 1-2 0-0	M-A 1-2 1-1 0-0 1-2 0-0 0-0 2-5	0R 0 2 2 0 2 1 0	DR 1 3 4 2 2 2 4	3 5 6 2 4 3 4	PF 5 1 0 1 2 1 2	FD 2 2 1 3 0 2 5	10 11 4 3 6 3 14	2 3 1 4 2 5 0	3 3 0 1 3 2 3	0 0 1 2 0 0	85 2 0 0 0 0 0 0 0	BA 1 1 0 0 0 0 0 0	-5 -15 -2 -15 -6 -10 -10	2 nd	Shootir FG% 3PT% FT% FG% 3PT% FG% 3PT%	ng By Pe 5-16 1-9 1-3 2-11 0-1 0-0	ariod 31.3% 11.1% 33.3% 18.2% 0.0% 0%
NO. 5 24 0 13 23 2 55 1	Name Nyamer Diew Addy Brown Isnelle Natabo Hannah Belan Kelsey Joens Arianna Jacks Audi Crooks Jalynn Bristov	Fou C nger G son	Min 28:26 35:46 10:42 32:04 25:17 19:38 23:31 21:20	FG M-A 4-12 5-10 2-5 1-6 2-9 1-2 6-9 1-5	3P M-A 1-4 0-4 0-0 0-4 2-7 1-2 0-0 0-0	M-A 1-2 1-1 0-0 1-2 0-0 0-0 2-5 0-0	0R 2 2 0 2 1 0 2 1 0 2	DR 1 3 4 2 2 2 4 6	3 5 6 2 4 3 4 8	PF 5 1 0 1 2 1 2 3	FD 2 2 1 3 0 2 5 1	10 11 4 3 6 3 14 2	2 3 1 4 2 5 0 2	3 3 0 1 3 2 3 1	0 0 1 2 0 0 0	85 2 0 0 0 0 0 0 0 0 0	BA 1 1 0 0 0 0 0 0 0 0	-5 -15 -2 -15 -6 -10 -10 -10	2 nd	Shootir FG% 3PT% FT% FG% 3PT% FT% FG%	ng By Pe 5-16 1-9 1-3 2-11 0-1 0-1 0-0 10-17	ariod 31.3% 11.1% 33.3% 18.2% 0.0% 58.8%
NO. 5 24 0 13 23 2 55 1 4	Name Nyamer Diew Addy Brown Isnelle Natabo Hannah Belan Kelsey Joens Arianna Jacks Audi Crooks Jalynn Bristov Shantavia Dar	Fou C nger G son	Min 28:26 35:46 10:42 32:04 25:17 19:38 23:31	FG M-A 4-12 5-10 2-5 1-6 2-9 1-2 6-9	3P M-A 1-4 0-4 0-0 0-4 2-7 1-2 0-0	M-A 1-2 1-1 0-0 1-2 0-0 0-0 2-5	0R 0 2 2 0 2 1 0 2 0 2 0 2 0 2 0 2 0 2 0 2	DR 1 3 4 2 2 4 6 0	3 5 6 2 4 3 4 8 0	PF 5 1 0 1 2 1 2	FD 2 2 1 3 0 2 5	10 11 4 3 6 3 14 2 0	2 3 1 4 2 5 0	3 3 0 1 3 2 3 1 0	0 0 1 2 0 0	85 2 0 0 0 0 0 0 0	BA 1 1 0 0 0 0 0 0	-5 -15 -2 -15 -6 -10 -10	2 nd	Shootir FG% 3PT% FT% FG% 3PT% FG% 3PT%	ng By Pe 5-16 1-9 1-3 2-11 0-1 0-0 10-17 2-5	ariod 31.3% 11.1% 33.3% 18.2% 0.0% 0% 58.8% 40.0%
NO. 5 24 0 13 23 2 55 1 4 Tean	Name Nyamer Diew Addy Brown Isnelle Natabo Hannah Belarn Kelsey Joens Arianna Jacks Audi Crooks Jalynn Bristov Shantavia Darn	Fou C nger G son	Min 28:26 35:46 10:42 32:04 25:17 19:38 23:31 21:20	FG M-A 4-12 5-10 2-5 1-6 2-9 1-2 6-9 1-5 0-0	3P M-A 1-4 0-4 0-0 0-4 2-7 1-2 0-0 0-0 0-0 0-0	M-A 1-2 1-1 0-0 1-2 0-0 0-0 2-5 0-0 0-0 0-0	0R 0 2 2 0 2 1 0 2 1 0 2 0 0 0 0	DR 1 3 4 2 2 4 6 0 3	TOT 3 5 6 2 4 3 4 3 4 8 0 3	PF 5 1 0 1 2 1 2 3 0	FD 2 2 1 3 0 2 5 1 0	10 11 4 3 6 3 14 2 0	2 3 1 4 2 5 0 2 0	3 3 0 1 3 2 3 1 0 0	0 0 1 2 0 0 0 0 0	85 2 0 0 0 0 0 0 0 0 0 0 0	BA 1 1 0 0 0 0 0 0 0 0 0 0	-5 -15 -2 -15 -6 -10 -10 -10 -10 -2	2 nd	Shootir FG% 3PT% FG% 3PT% FG% 3PT% FG% 3PT%	ng By Pe 5-16 1-9 1-3 2-11 0-1 0-0 10-17 2-5 2-4	ariod 31.3% 11.1% 33.3% 18.2% 0.0% 58.8% 40.0% 50%
NO. 5 24 0 13 23 2 55 1 4 Tean	Name Nyamer Diew Addy Brown Isnelle Natabo Hannah Belarn Kelsey Joens Arianna Jacks Audi Crooks Jalynn Bristov Shantavia Darn	Fou C nger G son	Min 28:26 35:46 10:42 32:04 25:17 19:38 23:31 21:20	FG M-A 4-12 5-10 2-5 1-6 2-9 1-2 6-9 1-5	3P M-A 1-4 0-4 0-0 0-4 2-7 1-2 0-0 0-0	M-A 1-2 1-1 0-0 1-2 0-0 0-0 2-5 0-0 0-0 0-0	0R 0 2 2 0 2 1 0 2 1 0 2 0 0 0	DR 1 3 4 2 2 4 6 0 3	3 5 6 2 4 3 4 8 0	PF 5 1 0 1 2 1 2 3 0	FD 2 2 1 3 0 2 5 1	10 11 4 3 6 3 14 2 0	2 3 1 4 2 5 0 2	3 3 0 1 3 2 3 1 0	0 0 1 2 0 0 0	85 2 0 0 0 0 0 0 0 0 0	BA 1 1 0 0 0 0 0 0 0 0	-5 -15 -2 -15 -6 -10 -10 -10	2 nd	Shootir FG% 3PT% FG% 3PT% FG% 3PT% FG% FG%	ng By Pe 5-16 1-9 1-3 2-11 0-1 0-0 10-17 2-5 2-4 5-14	ariod 31.3% 11.1% 33.3% 18.2% 0.0% 0% 58.8% 40.0% 50% 35.7%
NO. 5 24 0 13 23 2 55 1 4 Tean	Name Nyamer Diew Addy Brown Isnelle Natabo Hannah Belarn Kelsey Joens Arianna Jacks Audi Crooks Jalynn Bristov Shantavia Darn	Fou C nger G son	Min 28:26 35:46 10:42 32:04 25:17 19:38 23:31 21:20	FG M-A 4-12 5-10 2-5 1-6 2-9 1-2 6-9 1-5 0-0	3P M-A 1-4 0-4 0-0 0-4 2-7 1-2 0-0 0-0 0-0 0-0	M-A 1-2 1-1 0-0 1-2 0-0 0-0 2-5 0-0 0-0 0-0	0R 0 2 2 0 2 1 0 2 1 0 2 0 0 0	DR 1 3 4 2 2 4 6 0 3	TOT 3 5 6 2 4 3 4 3 4 8 0 3	PF 5 1 0 1 2 1 2 3 0	FD 2 2 1 3 0 2 5 1 0	10 11 4 3 6 3 14 2 0	2 3 1 4 2 5 0 2 0	3 3 0 1 3 2 3 1 0 0 16	0 0 1 2 0 0 0 0 0 3	85 2 0 0 0 0 0 0 0 0 0 0 2	BA 1 1 0 0 0 0 0 0 0 0 0 2	-5 -15 -2 -15 -6 -10 -10 -10 -10 -2	2 nd 3rd 4th	Shootir FG% 3PT% FG% 3PT% FG% 3PT% FG% 3PT%	ng By Pi 5-16 1-9 1-3 2-11 0-1 0-0 10-17 2-5 2-4 5-14 1-6	ariod 31.3% 11.1% 33.3% 18.2% 0.0% 58.8% 40.0% 58.8% 40.0% 55.7% 16.7%
NO. 5 24 0 13 23 2 55 1 4 Tean	Name Nyamer Diew Addy Brown Isnelle Natabo Hannah Belarn Kelsey Joens Arianna Jacks Audi Crooks Jalynn Bristov Shantavia Darn	Fou C nger G son	Min 28:26 35:46 10:42 32:04 25:17 19:38 23:31 21:20	FG M-A 4-12 5-10 2-5 1-6 2-9 1-2 6-9 1-5 0-0	3P M-A 1-4 0-4 0-0 0-4 2-7 1-2 0-0 0-0 0-0 0-0	M-A 1-2 1-1 0-0 1-2 0-0 0-0 2-5 0-0 0-0 0-0	0R 0 2 2 0 2 1 0 2 1 0 2 0 0 0	DR 1 3 4 2 2 4 6 0 3	TOT 3 5 6 2 4 3 4 3 4 8 0 3	PF 5 1 0 1 2 1 2 3 0	FD 2 2 1 3 0 2 5 1 0	10 11 4 3 6 3 14 2 0	2 3 1 4 2 5 0 2 0	3 3 0 1 3 2 3 1 0 0 16	0 0 1 2 0 0 0 0 0 3	85 2 0 0 0 0 0 0 0 0 0 0 2	BA 1 1 0 0 0 0 0 0 0 0 0 2	-5 -15 -2 -15 -6 -10 -10 -10 -2 -15	2 nd 3rd 4th	Shootir FG% 3PT% FG% 3PT% FG% 3PT% FG% 3PT% FG% 3PT% FT%	ng By Pa 5-16 1-9 1-3 2-11 0-1 0-0 10-17 2-5 2-4 5-14 1-6 2-3	ariod 31.3% 11.1% 33.3% 18.2% 0.0% 58.8% 40.0% 58.8% 40.0% 55.8% 40.0% 55.7% 16.7%
NO. 5 24 0 13 23 2 55 1 4 Tean	Name Nyamer Diew Addy Brown Isnelle Natabo Hannah Belarn Kelsey Joens Arianna Jacks Audi Crooks Jalynn Bristov Shantavia Darn	Fou C nger G son	Min 28:26 35:46 10:42 32:04 25:17 19:38 23:31 21:20	FG M-A 4-12 5-10 2-5 1-6 2-9 1-2 6-9 1-5 0-0	3P M-A 1-4 0-4 0-0 0-4 2-7 1-2 0-0 0-0 0-0 0-0	M-A 1-2 1-1 0-0 1-2 0-0 0-0 2-5 0-0 0-0 0-0	0R 0 2 2 0 2 1 0 2 1 0 2 0 0 0 0	DR 1 3 4 2 2 4 6 0 3	TOT 3 5 6 2 4 3 4 3 4 8 0 3	PF 5 1 0 1 2 1 2 3 0	FD 2 2 1 3 0 2 5 1 0	10 11 4 3 6 3 14 2 0	2 3 1 4 2 5 0 2 0	3 3 0 1 3 2 3 1 0 0 16	0 0 1 2 0 0 0 0 0 3	85 2 0 0 0 0 0 0 0 0 0 0 2	BA 1 1 0 0 0 0 0 0 0 0 0 2	-5 -15 -2 -15 -6 -10 -10 -10 -2 -15	2 nd 3rd 4th	Shootir FG% 3PT% FT% FG% 3PT% FG% 3PT% FT% FG% FG%	ng By Pe 5-16 1-9 1-3 2-11 0-1 0-0 10-17 2-5 2-4 5-14 1-6 2-3 22-58	sriod 31.3% 11.1% 33.3% 18.2% 0.0% 0% 58.8% 40.0% 558.8% 40.0% 558.8% 40.0% 558.8% 40.0% 558.6% 40.0% 558.6% 40.0% 56.7% 35.7% 16.7% 37.9% 37.9% 19.0%
NO. 5 24 0 13 23 2 55 1 4 Tean	Name Nyamer Diew Addy Brown Isnelle Natabo Hannah Belarn Kelsey Joens Arianna Jacks Audi Crooks Jalynn Bristov Shantavia Darn	F oger G son v wkins	Min 28:26 35:46 10:42 32:04 25:17 19:38 23:31 21:20 03:16	FG M-A 4-12 5-10 2-5 1-6 2-9 1-2 6-9 1-5 0-0	3P M-A 1-4 0-4 0-0 0-4 2-7 1-2 0-0 0-0 0-0 0-0	M-A 1-2 1-1 0-0 1-2 0-0 0-0 2-5 0-0 0-0 0-0	0R 0 2 2 0 2 1 0 2 1 0 2 0 0 0 0	DR 1 3 4 2 2 4 6 0 3	TOT 3 5 6 2 4 3 4 3 4 8 0 3	PF 5 1 0 1 2 1 2 3 0	FD 2 2 1 3 0 2 5 1 0	10 11 4 3 6 3 14 2 0	2 3 1 4 2 5 0 2 0	3 3 0 1 3 2 3 1 0 0 16	0 0 1 2 0 0 0 0 0 3	85 2 0 0 0 0 0 0 0 0 0 0 2	BA 1 1 0 0 0 0 0 0 0 0 0 2	-5 -15 -2 -15 -6 -10 -10 -10 -2 -15	2 nd 3rd 4th	Shootir FG% 3PT% FG% 3PT% FG% 3PT% FG% 3PT% FG% 3PT% FG% 3PT% FT% FG% 5PT%	ng By Pe 5-16 1-9 1-3 2-11 0-1 0-0 10-17 2-5 2-4 5-14 1-6 2-3 22-58 4-21 5-10	sriod 31.3% 11.1% 33.3% 18.2% 0% 58.8% 40.0% 58.8% 40.0% 558.8% 40.0% 558.8% 40.0% 56.7% 35.7% 16.7% 37.9% 19.0%
NO. 5 24 0 13 23 2 55 1 4 Tean	Name Nyamer Diew Addy Brown Isnelle Natabo Hannah Belarn Kelsey Joens Arianna Jacks Audi Crooks Jalynn Bristov Shantavia Darn	Fou C nger G son	Min 28:26 35:46 10:42 32:04 25:17 19:38 23:31 21:20	FG M-A 4-12 5-10 2-5 1-6 2-9 1-2 6-9 1-5 0-0 22-58	3P M-A 1-4 0-4 0-4 2-7 1-2 0-0 0-0 0-0 0-0 1-2 0-0 0-0 0-0 0-0	M-A 1-2 1-1 0-0 1-2 0-0 0-0 2-5 0-0 0-0 5-10	0R 0 2 2 0 2 1 0 2 1 0 2 0 2 0 2 0 2 9	DR 1 3 4 2 2 4 6 0 3 29	3 3 5 6 2 4 3 4 8 0 3 3 8 38	PF 5 1 0 1 2 1 2 3 0 15	FD 2 2 1 3 0 2 5 1 0 16	10 11 4 3 6 3 14 2 0 0 53	2 3 1 4 2 5 0 2 0 19 Te	3 3 0 1 3 2 3 1 0 0 16	0 0 1 2 0 0 0 0 0 0 0 0	85 2 0 0 0 0 0 0 0 0 0 0 0 0 0 0 0 0 0 0	BA 1 1 0 0 0 0 0 0 0 0 0 0 0 0 0	-5 -15 -2 -15 -6 -10 -10 -10 -2 -15	2 nd 3rd 4th	Shootir FG% 3PT% FG% 3PT% FG% 3PT% FG% 3PT% FG% 3PT% FG% 3PT% FT% FG% 5PT%	ng By Pe 5-16 1-9 1-3 2-11 0-1 0-0 10-17 2-5 2-4 5-14 1-6 2-3 22-58 4-21 5-10	31.3% 11.1% 33.3% 18.2% 0.0% 58.8% 40.0% 58.8% 40.0% 55.7% 16.7% 66.7% 66.7% 93.7.9% 19.0%
NO. 5 24 0 13 23 25 55 1 4 Tean Tota	Name Nyamer Diew Addy Brown Isnelle Natabo Hannah Belarn Kelsey Joens Arianna Jacks Audi Crooks Jalynn Bristov Shantavia Darn	F orger C son G wwkins	Min 28:26 35:46 10:42 32:04 25:17 19:38 23:31 21:20 03:16	FG M-A 4-12 5-10 2-5 1-6 2-9 1-2 6-9 1-5 0-0 22-58	3P M-A 1-4 0-4 0-4 2-7 1-2 0-0 0-0 0-0 0-0 0-0 0-0 0-0 0	M-A 1-2 1-1 0-0 1-2 0-0 0-0 2-5 0-0 0-0 0-0 5-10	0R 0 2 2 0 2 1 0 2 1 0 2 0 2 0 2 0 2 9	DR 1 3 3 4 2 2 2 4 6 0 3 29	or 3 5 6 2 4 3 4 8 0 3 3 8 0 3 3 8	PF 5 1 0 1 2 1 2 3 0 15	FD 2 2 1 3 0 2 5 1 0 16	10 11 4 3 6 3 14 2 0 0 53	2 3 1 4 2 5 0 2 0 19 Te	3 3 0 1 3 2 3 1 0 0 16 schr	0 0 1 2 0 0 0 0 0 0 0 0 0 0 0 0 0 0 0 0	85 2 0 0 0 0 0 0 0 0 0 0 0 0 0 0 0 0 0 0	BA 1 1 1 0 0 0 0 0 0 0 0 0 0 0 0 0	-5 -15 -2 -15 -6 -10 -10 -10 -2 -15	2 nd 3rd 4th	Shootir FG% 3PT% FG% 3PT% FG% 3PT% FG% 3PT% FG% 3PT% FG% 3PT% FT% FG% 5PT%	ng By Pe 5-16 1-9 1-3 2-11 0-1 0-0 10-17 2-5 2-4 5-14 1-6 2-3 22-58 4-21 5-10	sriod 31.3% 11.1% 33.3% 18.2% 0% 58.8% 40.0% 58.8% 40.0% 558.8% 40.0% 558.8% 40.0% 56.7% 35.7% 16.7% 37.9% 19.0%
NO. 5 24 0 13 23 2 55 1 4 Tean Tota Bigg	Name Nyamer Diew Addy Brown Isnelle Natabo Hannah Belar Kelsey Joens Arianna Jacké Audi Crooks Jalynn Bristov Shantavia Dar n Is est lead	vu C nger G son vwkins 17 (4 th 1:09) i	Min 28:26 35:46 10:42 32:04 25:17 19:38 23:31 21:20 03:16 03:16 ISU 3(1 st 0:	FG M-A 4-12 5-10 2-5 1-6 2-9 1-2 6-9 1-2 6-9 1-2 6-9 1-2 6-9 1-2 5-0 0-0 22-58 F 53)	3P M-A 1-4 0-4 0-4 2-7 1-2 0-0 0-0 0-0 0-0 0-0 0-0 0-0 0	M-A 1-2 1-1 0-0 1-2 0-0 0-0 2-5 0-0 0-0 0-0 5-10	OR 0 2 2 0 2 1 0 2 1 0 2 0 2 0 2 0 2 9	DR 1 3 3 4 2 2 2 4 6 0 3 3 2 9 VAN 14	3 5 6 2 4 3 4 8 0 3 3 8 8 0 3 8 8 8 8 8 8 8 8 8 8 8 8	PF 5 1 0 1 2 1 2 3 0 15	FD 2 2 1 3 0 2 5 1 0 16	10 11 4 3 6 3 14 2 0 0 53	2 3 1 4 2 5 0 2 0 19 Te	3 3 0 1 3 2 3 1 0 0 16	0 0 1 2 0 0 0 0 0 0 0 0 0 0 0 0 0 0 0 0	85 2 0 0 0 0 0 0 0 0 0 0 0 0 0 0 0 0 0 5 Fou	BA 1 1 1 0 0 0 0 0 0 0 0 0 0 0 0 0	-5 -15 -2 -15 -6 -10 -10 -10 -2 -15	2 nd 3rd 4th	Shootir FG% 3PT% FG% 3PT% FG% 3PT% FG% 3PT% FG% 3PT% FG% 3PT% FT% FG% 5PT%	ng By Pe 5-16 1-9 1-3 2-11 0-1 0-0 10-17 2-5 2-4 5-14 1-6 2-3 22-58 4-21 5-10	sriod 31.3% 11.1% 33.3% 18.2% 0% 58.8% 40.0% 58.8% 40.0% 558.8% 40.0% 558.8% 40.0% 56.7% 35.7% 16.7% 37.9% 19.0%
NO. 5 24 0 13 23 2 55 1 4 Tean Tota Bigg Best	Name Nyamer Diew Addy Brown Isnelle Natabc Hannah Belan Kelsey Joens Arianna Jacks Audi Crooks Jalynn Bristov Shantavia Dav n Is est lead Scoring Run	VAN 17 (4 th 1:09) 3 11(3 rd 9:41) 1	Min 28:26 35:46 10:42 32:04 25:17 19:38 23:31 21:20 03:16	FG M-A 4-12 5-10 2-5 1-6 2-9 1-5 0-0 22-58 53) 0-0	3P M-A 1-4 0-4 0-4 2-7 1-2 0-0 0-0 0-0 0-0 0-0 0-0 0-0 0-0 0-0 0	M-A 1-2 1-1 0-0 1-2 0-0 2-5 0-0 0-0 5-10 from	08 0 2 2 0 2 2 0 2 2 1 0 2 2 0 0 9	DR 1 3 3 4 2 2 2 4 6 0 3 3 2 9 VAN 14 18	or 3 5 6 2 4 3 4 8 0 3 3 8 1 5 1 1	PF 5 1 0 1 2 1 2 3 0 15 5 5 5 5 5 5 5 5 5 5 5 5 5 5 5 5 5	FD 2 2 1 3 0 2 5 1 0 16	10 11 4 3 6 3 14 2 0 0 53	2 3 1 4 2 5 0 2 0 19 19 Te	3 3 0 1 3 2 3 1 0 0 16 schr	0 0 1 2 0 0 0 0 0 0 0 0 0 0 0 0 0 0 0 0	85 2 0 0 0 0 0 0 0 0 0 0 0 0 0 0 0 0 0 0	BA 1 1 1 0 0 0 0 0 0 0 0 0 0 0 0 0	-5 -15 -2 -15 -6 -10 -10 -10 -2 -15	2 nd 3rd 4th	Shootir FG% 3PT% FG% 3PT% FG% 3PT% FG% 3PT% FG% 3PT% FG% 3PT% FT% FG% 5PT%	ng By Pe 5-16 1-9 1-3 2-11 0-1 0-0 10-17 2-5 2-4 5-14 1-6 2-3 22-58 4-21 5-10	sriod 31.3% 11.1% 33.3% 18.2% 0% 58.8% 40.0% 58.8% 40.0% 558.8% 40.0% 558.8% 40.0% 56.7% 35.7% 16.7% 37.9% 19.0%
NO. 5 24 0 13 23 2 55 1 4 Tean Tota Bigg Best Lead	Name Nyamer Diew Addy Brown Isnelle Natabo Hannah Belar Kelsey Joens Arianna Jacké Audi Crooks Jalynn Bristov Shantavia Dar n Is est lead	VAN 17 (4 th 1:09) :	Min 28:26 35:46 10:42 32:04 25:17 19:38 23:31 21:20 03:16 03:16 ISU 3(1 st 0:	FG M-A 4-12 5-10 2-5 1-6 2-9 1-5 0-0 22-58 53) 	3P M-A 1-4 0-4 0-4 2-7 1-2 0-0 0-0 0-0 0-0 0-0 0-0 0-0 0-0 0-0 0	M-A 1-2 1-1 0-0 1-2 0-0 2-5 0-0 0-0 5-10 from rers	08 0 2 2 0 2 2 0 2 2 1 0 2 2 0 0 9	DR 1 3 3 4 2 2 2 4 6 0 3 3 2 9 VAN 14	3 5 6 2 4 3 4 8 0 3 3 8 8 0 3 8 8 8 8 8 8 8 8 8 8 8 8	PF 5 1 0 1 2 3 0 15 5 5 5 5 5 5 5 5 5 5 5 5 5 5 5 5 5	PD 2 2 2 1 3 0 2 5 1 0 16 Per	10 11 4 3 6 3 14 2 0 0 53	2 3 1 4 2 5 0 2 0 19 19 Te	3 3 0 1 3 2 3 1 0 0 16 schr	0 0 1 2 0 0 0 0 0 0 0 0 0 0 0 0 0 0 0 0	85 2 0 0 0 0 0 0 0 0 0 0 0 0 0 0 0 0 0 0	BA 1 1 1 0 0 0 0 0 0 0 0 0 0 0 0 0	-5 -15 -2 -15 -6 -10 -10 -10 -2 -15	2 nd 3rd 4th	Shootir FG% 3PT% FG% 3PT% FG% 3PT% FG% 3PT% FG% 3PT% FG% 3PT% FT% FG% 5PT%	ng By Pe 5-16 1-9 1-3 2-11 0-1 0-0 10-17 2-5 2-4 5-14 1-6 2-3 22-58 4-21 5-10	sriod 31.3% 11.1% 33.3% 18.2% 0% 58.8% 40.0% 58.8% 40.0% 558.8% 40.0% 558.8% 40.0% 56.7% 35.7% 16.7% 37.9% 19.0%

GAME RECAPS

LAS VEGAS – The Vanderbilt women's basketball team got a career-best 28-point performance from graduate student Jordyn Cambridge on Saturday to help the Commodores collect a 68-64 victory over Northern Iowa.

The Commodores leave Las Vegas going a perfect 2-0 at the South Point Thanksgiving Shootout, with wins over Iowa State and Northern Iowa. Vanderbilt improves to 7-0 to open the 2023-24 season. It marks the first time since the 2011-12 campaign that Vanderbilt has won seven-straight games to open a season.

Cambridge set new career highs in points (28) and field goals made (11), while she matched her single-game best performance in 3-point field goals made with five against Northern Iowa. The guard also added a season-best seven steals to her ledger, six of which came during the first 20 minutes of play. Cambridge was selected to the South Point Thanksgiving Shootout All-Tournament team after she averaged a team-best 20.0 points per game in Las Vegas.

Graduate student Jordyn Oliver, sophomore Justine Pissott, and freshman Khamil Pierre each registered eight points in the win. The Commodores shot 43.8% from the field in the game and outrebounded the Panthers, 39-34. Oliver just missed a double-double, as she pulled down a season-high 11 rebounds.

The Commodore defense forced UNI into 17 turnovers, which Vandy turned into 19 points.

Vanderbilt used a 10-3 spurt to open things up in the first quarter. Cambridge scored six of the Dores' 10 points during the run, then she capped off the frame with a 3-pointer in the corner to give Vandy a 17-12 advantage. Cambridge scored a total of nine points in the opening frame.

The Commodores turned up the defensive pressure in the second quarter. Vanderbilt opened the frame on an 11-0 run to take a 28-12 advantage. Cambridge would hit her third 3-point field of the half to give Vanderbilt a 17-point lead at 31-14 with 3:48 left before halftime. The Dores forced UNI into nine turnovers in the second quarter, as Vanderbilt collected six total steals in the frame to help the Commodores take a 38-23 lead into the locker room.

Vanderbilt got back-to-back 3-pointers from Cambridge and Pissott early in the third quarter to give the Commodores a game-high 18-point lead at 46-28. Vandy maintained a double-digit lead for the remainder of the frame, as Cambridge ended the stanza by converting an old-fashioned 3-point play to give Vanderbilt a 55-42 advantage going into the fourth.

The Dores had to withstand a 13-2 run by Northern Iowa early in the fourth quarter, as the Panthers made it a one-possession game at 60-57 after a 4-point play with 5:21 remaining. Vanderbilt responded with a 5-0 run of its own to push its advantage back out to eight points at 65-57 after freshman Madison Greene scored on a putback layup. Vanderbilt was able to keep UNI at arms-length during the closing minute of the game, as the Commodores walked away with a 68-64 win.

RALEIGH, N.C. – The Vanderbilt women's basketball team was handed its first loss of the 2023-24 season Wednesday night, as the Commodores fell at No. 5/10-ranked NC State, 70-62, as part of the ACC/SEC Challenge.

Vanderbilt got a double-digit performance from graduate student Jordyn Cambridge and junior Sacha Washington in the loss at NC State. Cambridge scored a team-best 15 points against the Wolfpack to extend her double-digit streak to 11 games dating back to the 2021-22 season. Meanwhile, Washington collected 14 points against the Wolfpack to register her sixth double-digit scoring performance this season. Graduate student Jordyn Oliver nearly had a double-double, as she registered nine points and a teambest eight rebounds.

The loss snaps Vanderbilt's seven-game winning streak to open the 2023-24 season, as the Commodores now hold a 7-1 overall record.

Vanderbilt outscored NC State 21-19 in points off the bench. Freshman Khamil Pierre scored a team-best eight bench points in 16 minutes of action. Vanderbilt shot 34.3% from the field against the Wolfpack, while NC State posted a 40% shooting percentage against the Commodores.

Both teams traded blows in the first quarter, as the frame featured five ties. Cambridge hit a pair of 3-pointers in the opening stanza, as the Commodores trailed the Wolfpack 13-11 after 10 minutes of play.

Vanderbilt used a 7-3 run early in the second stanza to take a 19-18 lead after Cambridge's third 3-point field goal of the half. NC State responded to Cambridge's trifecta with 11-consecutive points to retake a 29-19 lead and force Vanderbilt to call a timeout with 2:23 left before the half. Sophomore Ryanne Allen ended the drought with a 3-pointer as the Commodores went into the locker room trailing the Wolfpack by nine points at 35-26.

NC State scored the first seven points out of the half to push Vanderbilt's deficit to 16 points at 42-26 at the 8:30 mark of the third quarter. The Commodores couldn't pull to within single digits for the remainder of the quarter, as the Wolfpack took a 54-36 lead into the fourth.

Despite falling behind 26 points in the fourth quarter, the Commodores showed no quit in Raleigh. Vanderbilt was able to cut its deficit back to 16 points after Cambridge made a pair of free throws with 4:02 left to play. Cambridge's charity tosses sparked a 14-4 run that pulled the Commodores to within single digits of NC State at 70-62, which would be the final score.

JNI -	64		Re	cord: 1-4																		
	Name		Min	FG M-A	3P M-A	FT M-A	Re	ebou	INds TOT	FOL		тр	AS	то	sт	Blo BS	CKS BA	*/-		Shootii # FG%	ng By P 4-15	eriod 26.7
13	Shateah Wetering	F		M-A 2-6	M-A 1-4	M-A 1-1	3	5	8	2	3	6	2	2	0	0	0	-13	12	4 FG% 3PT%	4-15	26.7
42	Grace Boffeli	F	34:31	2-0	0-1	7-10	0	6	6	4	7	25	2	2	2	2	1	2		SP1%	3-3	11.1
42	Maya McDermott	G	34:31	9-13	0-1	2-2	0	5	5	2	2	25	4	2	2	0	1	2		nd FG%	4-8	50.0
2	Cailyn Morgan	G	19:44	0-4	0-4	0-0	0	3	3	2	1	0	4	2	0	0	0	-7	2'	3PT%	4-8	20.0
4	Emerson Green	G	26:02	0-4	0-2	0-0	0	3	3	1	0	0	4	3	0	0	1	-9		SP1%	2-3	20.0
22	Tarvn Wharton	G	08:39	0-4	0-1	0-0	0	0	0	o	1	0	0	2	0	0	1	-9		d FG%	2-3 7-14	50.0
24	Kayba Laube		23:17	6-10	6-10	3-3	0	0	0	3	2	21	0	2	1	0	0	5	3.	3PT%	7-14 3-7	42.9
33	Katy Reverson		01:49	0-0	0-0	0-0	0	0	0	0	0	0	0	0	0	0	0	-1		3PT% FT%	3-7	42.9
32	Rachael Heittola		12:09	0-2	0-2	0-0	1	1	2	1	0	0	0	0	0	o	0	4				
14	Riley Wright		12:09	1-1	0-0	0-0	0	3	3	0	3	2	1	0	0	0	0	3	4 ^t	h FG%	7-16	43.8
Tear			12.22		00	00	2	2	4	v	0	0		2	0	v	0	0		3PT% FT%	2-7	28.6
Tota				22-53	7-28	13-16	-	28	34	15	19	64	13	17	5	2	4	-4			6-8	75
1018	115			22-03	7-28	13-10	0	20	34	15	19	64							G	M FG% 3PT%	22-53 7-28	41.5
													те	chn	ical	Fou	ls::N	ONE		3PT% FT%		25.0
																					13-16	81.3
																			_			
and	erbilt - 68		Be	cord: 7-0	D															Dead	Ball Reb	ounds:
and	erbilt - 68		Re	cord: 7-0 FG	3P	FT	Re	bou	nds	Fou	s	70	•0	TO	07	Blo	cks				Ball Reb	
	erbilt - 68 . Name		Re			FT M-A		bou	nds тот	Fou PF 1		тр	AS	то	ST	Blo	CKS BA	*/-	15			eriod
		n F	Min	FG	3P					PF		TP	AS	то 3	ST 0			*/-	15	Shooti	ng By P	eriod 50.0
NO.	Name	G	Min	FG M-A	3P M-A	M-A	0R 0 2	DR 3 4	тот	PF 1	D	4 28	2	3 2		BS	ва 0 0		15	Shootin FG%	ng By P 8-16	eriod 50.0 33.3
NO. 35	Name Sacha Washington	G	Min 20:03	FG M-A 2-9	3P M-A 0-0	M-A 0-0	OR 0	DR 3	тот 3	PF 1	D	4	2	3	0	BS 1	BA O	7	ľ	Shootii ^{at} FG% 3PT%	ng By P 8-16 1-3	eriod 50.0 33.3 0
NO. 35 3	Name Sacha Washington Jordyn Cambridge	G	Min 20:03 39:30	FG M-A 2-9 11-18	3P M-A 0-0 5-8 1-1 1-3	M-A 0-0 1-2 1-2 1-2	0R 0 2	DR 3 4 8 3	тот 3 6	PF 1 4 2 0	1 5 1	4 28 8 8	2 3 6 1	3 2	0 7	вs 1 1	BA 0 0 0	7 4 -11 11	ľ	Shootii ^{at} FG% 3PT% FT%	ng By P 8-16 1-3 0-1	eriod 50.0 33.3 0 50.0
NO. 35 3 11	Name Sacha Washington Jordyn Cambridge Jordyn Oliver	G	Min 20:03 39:30 30:00	FG M-A 2-9 11-18 3-5	3P M-A 0-0 5-8 1-1	M-A 0-0 1-2 1-2	0R 0 2 3 3 1	DR 3 4 8 3 3	тот 3 6 11	PF 1 4 4 2 0 3	D 1 5	4 28 8 8 5	2 3 6 1 0	3 2 1 0 1	0 7 0	BS 1 1 0	ва 0 0	7 4 -11 11 -5	ľ	Shootii # FG% 3PT% FT% Md FG%	ng By P 8-16 1-3 0-1 9-18	eriod 50.0 33.3 0 50.0 60.0
NO. 35 3 11 13	Name Sacha Washington Jordyn Cambridge Jordyn Oliver Justine Pissott Iyana Moore Aga Makurat	G	Min 20:03 39:30 30:00 24:42	FG M-A 2-9 11-18 3-5 3-9	3P M-A 0-0 5-8 1-1 1-3	M-A 0-0 1-2 1-2 1-2	0R 0 2 3 3	DR 3 4 8 3	тот 3 6 11 6	PF 4 4 2 0 3 2	1 5 1	4 28 8 8 5 2	2 3 6 1 0	3 2 1 0	0 7 0 1 1 0	BS 1 1 0 0	BA 0 0 0	7 4 -11 11 -5 -2	2"	Shootin If FG% 3PT% FT% If FG% 3PT%	ng By P 8-16 1-3 0-1 9-18 3-5	eriod 50.0 33.3 0 50.0 60.0
NO. 35 3 11 13 23	Name Sacha Washington Jordyn Cambridge Jordyn Oliver Justine Pissott Iyana Moore Aga Makurat Khamil Pierre	G	Min 20:03 39:30 30:00 24:42 30:48	FG M-A 2-9 11-18 3-5 3-9 2-6	3P M-A 0-0 5-8 1-1 1-3 0-2	M-A 0-0 1-2 1-2 1-2 1-5	0R 0 2 3 3 1	DR 3 4 8 3 3	TOT 3 6 11 6 4 3 2	PF 1 4 4 2 0 3 2 2	D 1 5 1 1 4	4 28 8 5 2 8	2 3 6 1 0 1 0	3 2 1 0 1 1 1	0 7 0 1	BS 1 1 0 0 0	BA 0 0 0 0 0 1 0	7 4 -11 11 -5	2"	Shooti FG% 3PT% FT% d FG% 3PT% FT%	ng By P 8-16 1-3 0-1 9-18 3-5 0-0	eriod 50.0 33.3 0 50.0 60.0 0 36.8
NO. 35 3 11 13 23 24	Name Sacha Washington Jordyn Cambridge Jordyn Oliver Justine Pissott Iyana Moore Aga Makurat	G	Min 20:03 39:30 30:00 24:42 30:48 14:58	FG M-A 2-9 11-18 3-5 3-9 2-6 1-3	3P M-A 0-0 5-8 1-1 1-3 0-2 0-0	M-A 0-0 1-2 1-2 1-2 1-5 0-0	OR 0 2 3 3 1 1	DR 3 4 8 3 3 2	TOT 3 6 11 6 4 3	PF 1 4 4 2 0 3 2 2	1 5 1 1 4 0	4 28 8 8 5 2	2 3 6 1 0	3 2 1 0 1	0 7 0 1 1 0	BS 1 1 0 0 0 1	BA 0 0 0 0 0 1	7 4 -11 11 -5 -2	2"	Shootii FG% 3PT% FT% dFG% 3PT% FT% dFG%	ng By P 8-16 1-3 0-1 9-18 3-5 0-0 7-19	eriod 50.0 33.3 50.0 60.0 0 36.8 40.0
NO. 35 3 11 13 23 24 12	Name Sacha Washington Jordyn Cambridge Jordyn Oliver Justine Pissott Iyana Moore Aga Makurat Khamil Pierre	G	Min 20:03 39:30 30:00 24:42 30:48 14:58 19:50	FG M-A 2-9 11-18 3-5 3-9 2-6 1-3 4-8	3P M-A 0-0 5-8 1-1 1-3 0-2 0-0 0-0 0-0	M-A 0-0 1-2 1-2 1-2 1-5 0-0 0-0	OR 0 2 3 3 1 1 1	DR 3 4 8 3 3 2 1	TOT 3 6 11 6 4 3 2	PF 1 4 4 2 0 3 2 3 0 0	1 5 1 4 D	4 28 8 5 2 8	2 3 6 1 0 1 0 2 0	3 2 1 0 1 1 1 1 1 0	0 7 0 1 1 0 3	BS 1 1 0 0 0 1 1	BA 0 0 0 0 0 1 0 1 0 1 0	7 4 -11 11 -5 -2 5 8 2	2 ^r 3 ^r	Shootii FG% 3PT% FT% dFG% 3PT% FT% dFG% 3PT%	ng By P 8-16 1-3 0-1 9-18 3-5 0-0 7-19 2-5	
NO. 35 3 11 13 23 24 12 4	Name Sacha Washington Jordyn Cambridge Jordyn Oliver Justine Pissott Iyana Moore Aga Makurat Khamil Pierre Madison Greene	G	Min 20:03 39:30 30:00 24:42 30:48 14:58 19:50 19:21	FG M-A 2-9 11-18 3-5 3-9 2-6 1-3 4-8 2-6	3P M-A 0-0 5-8 1-1 1-3 0-2 0-0 0-0 0-0 0-3	M-A 0-0 1-2 1-2 1-2 1-5 0-0 0-0 0-0 1-2	OR 0 2 3 1 1 1 1	DR 3 4 8 3 3 2 1 1	TOT 3 6 11 6 4 3 2 2 2	PF 1 4 4 2 0 3 2 2 3 0	1 5 1 4 0 1 2	4 28 8 8 5 2 8 5	2 3 6 1 0 1 0 2	3 2 1 0 1 1 1 1 1	0 7 0 1 1 0 3 0	BS 1 1 0 0 0 1 1 1 0	BA 0 0 0 0 0 1 0 1	7 4 -11 11 -5 -2 5 8	2 ^r 3 ^r	Shootin IFG% 3PT% FT% IFG% 3PT% FT% IFG% APT% FT% APT% FT%	ng By P 8-16 1-3 0-1 9-18 3-5 0-0 7-19 2-5 1-2 4-11	eriod 50.0 33.3 50.0 60.0 0 36.8 40.0 50 36.4
NO. 35 3 11 13 23 24 12 4 21	Name Sacha Washington Jordyn Cambridge Jordyn Oliver Justine Pissott Iyana Moore Aga Makurat Khami Pierre Madison Greene Bella LaChance Ryanne Allen	G	Min 20:03 39:30 30:00 24:42 30:48 14:58 19:50 19:21 00:45	FG M-A 2-9 11-18 3-5 3-9 2-6 1-3 4-8 2-6 0-0	3P M-A 0-0 5-8 1-1 1-3 0-2 0-0 0-0 0-0 0-3 0-0	M-A 0-0 1-2 1-2 1-2 1-5 0-0 0-0 1-2 0-0	OR 0 2 3 3 1 1 1 1 0	DR 3 4 8 3 3 2 1 1 0	TOT 3 6 11 6 4 3 2 2 0	PF 1 4 4 2 0 3 2 3 0 0	11 5 11 11 11 11 11 11 11 12 10 0	4 28 8 5 2 8 5 0	2 3 6 1 0 1 0 2 0	3 2 1 0 1 1 1 1 1 0	0 7 0 1 1 0 3 0 0	BS 1 1 0 0 0 1 1 1 0 0 0	BA 0 0 0 0 0 1 0 1 0 1 0	7 4 -11 11 -5 -2 5 8 2	2 ^r 3 ^r	Shootin FG% 3PT% FT% dFG% 3PT% FT% dFG% 3PT% hFG% 3PT%	ng By P 8-16 1-3 0-1 9-18 3-5 0-0 7-19 2-5 1-2 4-11 1-4	eriod 50.0 33.3 50.0 60.0 0 36.8 40.0 50 36.4 25.0
NO. 35 3 11 13 23 24 12 4 21 5 Tear	Name Sacha Washington Jordyn Cambridge Jordyn Oliver Justine Pissott Iyana Moore Aga Makurat Khamil Pierre Madison Greene Bella LaChance Ryanne Allen m	G	Min 20:03 39:30 30:00 24:42 30:48 14:58 19:50 19:21 00:45	FG M-A 2-9 11-18 3-5 3-9 2-6 1-3 4-8 2-6 0-0	3P M-A 0-0 5-8 1-1 1-3 0-2 0-0 0-0 0-0 0-3 0-0	M-A 0-0 1-2 1-2 1-2 1-5 0-0 0-0 1-2 0-0	OR 0 2 3 1 1 1 1 0 0 0	DR 3 4 8 3 2 1 1 0 0 2	TOT 3 6 11 6 4 3 2 2 0 0 0	PF 1 4 4 2 0 3 2 3 0 0	D D 11 5 11 11 11 11 11 2 D D D D	4 28 8 5 2 8 5 0 0	2 3 6 1 0 1 0 2 0	3 2 1 0 1 1 1 1 0 0	0 7 0 1 1 0 3 0 0	BS 1 1 0 0 0 1 1 1 0 0 0	BA 0 0 0 0 0 1 0 1 0 1 0	7 4 -11 11 -5 -2 5 8 2	2 ^r 3 ^r 4 ^t	Shootin IFG% 3PT% FT% IFG% 3PT% FT% IFG% APT% FT% APT% FT%	ng By P 8-16 1-3 0-1 9-18 3-5 0-0 7-19 2-5 1-2 4-11	eriod 50.0 33.3 50.0 60.0 0 36.8 40.0 50 36.4 25.0 40
NO. 35 3 11 13 23 24 12 4 21 5 Tear	Name Sacha Washington Jordyn Cambridge Jordyn Oliver Justine Pissott Iyana Moore Aga Makurat Khamil Pierre Madison Greene Bella LaChance Ryanne Allen m	G	Min 20:03 39:30 30:00 24:42 30:48 14:58 19:50 19:21 00:45	FG M-A 2-9 11-18 3-5 3-9 2-6 1-3 4-8 2-6 0-0 0-0 0-0	3P M-A 0-0 5-8 1-1 1-3 0-2 0-0 0-0 0-3 0-0 0-0 0-0 0-0	M-A 0-0 1-2 1-2 1-2 1-2 1-5 0-0 0-0 1-2 0-0 0-0 0-0	OR 0 2 3 1 1 1 1 0 0 0	DR 3 4 8 3 2 1 1 0 0 2	ToT 3 6 11 6 4 3 2 2 0 0 2	PF 4 4 2 0 3 2 2 3 0 0	5 5 5 5	4 28 8 5 2 8 5 0 0 0 68	2 3 6 1 0 1 0 2 0 0 0	3 2 1 0 1 1 1 1 1 0 0 0 0 10	0 7 0 1 1 0 3 0 0 0 0	BS 1 1 0 0 1 1 1 0 0 0 0 0	BA 0 0 0 0 1 0 1 0 1 0 0	7 4 -11 11 -5 -2 5 8 2 1 4	2 ^r 3 ^r 4 ^t	Shootii # FG% 3PT% FT% d FG% 3PT% FT% d FG% 3PT% FT% h FG% 3PT% FT%	ng By P 8-16 1-3 0-1 9-18 3-5 0-0 7-19 2-5 1-2 4-11 1-4 4-10	eriod 50.0 33.3 50.0 60.0 0 36.8 40.0 50 36.4 25.0 40 43.8
NO. 35 3 11 13 23 24 12 4 21 5 Tear	Name Sacha Washington Jordyn Cambridge Jordyn Oliver Justine Pissott Iyana Moore Aga Makurat Khamil Pierre Madison Greene Bella LaChance Ryanne Allen m	G	Min 20:03 39:30 30:00 24:42 30:48 14:58 19:50 19:21 00:45	FG M-A 2-9 11-18 3-5 3-9 2-6 1-3 4-8 2-6 0-0 0-0 0-0	3P M-A 0-0 5-8 1-1 1-3 0-2 0-0 0-0 0-3 0-0 0-0 0-0 0-0	M-A 0-0 1-2 1-2 1-2 1-2 1-5 0-0 0-0 1-2 0-0 0-0 0-0	OR 0 2 3 1 1 1 1 0 0 0	DR 3 4 8 3 2 1 1 0 0 2	ToT 3 6 11 6 4 3 2 2 0 0 2	PF 4 4 2 0 3 2 2 3 0 0	5 5 5 5	4 28 8 5 2 8 5 0 0 0 68	2 3 6 1 0 1 0 2 0 0 0	3 2 1 0 1 1 1 1 1 0 0 0 0 10	0 7 0 1 1 0 3 0 0 0 0	BS 1 1 0 0 1 1 1 0 0 0 0 0	BA 0 0 0 0 1 0 1 0 1 0 0	7 4 -11 11 -5 -2 5 8 2 1	2 ^r 3 ^r 4 ^t	Shootii # FG% 3PT% FT% df FG% 3PT% FT% df FG% 3PT% FT% hh FG% 3PT% FT% M FG%	ng By P 8-16 1-3 0-1 9-18 3-5 0-0 7-19 2-5 1-2 4-11 1-4 4-10 28-64	eriod 50.0 33.3 0 50.0 60.0 0 36.8 40.0 50 36.4 25.0 40 43.8 41.2
NO. 35 3 11 13 23 24 12 4 21 5 Tear	Name Sacha Washington Jordyn Cambridge Jordyn Oliver Justine Pissott Iyana Moore Aga Makurat Khamil Pierre Madison Greene Bella LaChance Ryanne Allen m	G	Min 20:03 39:30 30:00 24:42 30:48 14:58 19:50 19:21 00:45	FG M-A 2-9 11-18 3-5 3-9 2-6 1-3 4-8 2-6 0-0 0-0 0-0	3P M-A 0-0 5-8 1-1 1-3 0-2 0-0 0-0 0-3 0-0 0-0 0-0 0-0	M-A 0-0 1-2 1-2 1-2 1-2 1-5 0-0 0-0 1-2 0-0 0-0 0-0	OR 0 2 3 1 1 1 1 0 0 0	DR 3 4 8 3 2 1 1 0 0 2	ToT 3 6 11 6 4 3 2 2 0 0 2	PF 4 4 2 0 3 2 2 3 0 0	5 5 5 5	4 28 8 5 2 8 5 0 0 0 68	2 3 6 1 0 1 0 2 0 0 0	3 2 1 0 1 1 1 1 1 0 0 0 0 10	0 7 0 1 1 0 3 0 0 0 0	BS 1 1 0 0 1 1 1 0 0 0 0 0	BA 0 0 0 0 1 0 1 0 1 0 0	7 4 -11 11 -5 -2 5 8 2 1 4	2 ^r 3 ^r 4 ^t	Shootia # FG% 3PT% FT% d FG% 3PT% FT% d FG% 3PT% FT% M FG% 3PT% FT% FT% FT%	ng By P 8-16 1-3 0-1 9-18 3-5 0-0 7-19 2-5 1-2 4-11 1-4 4-10 28-64 7-17	eriod 50.0 33.3 0 50.0 60.0 0 36.8 40.0 50 36.4 25.0 40 43.8 41.2 38.5
NO. 35 3 11 13 23 24 12 4 21 5 Tear Tota	Name Sacha Washington Jordyn Oliver Justine Pissott Iyana Moore Aga Makurat Khamil Pierre Madison Greene Bella LaChance Ryanne Allen m	GGGG	Min 20:03 39:30 30:00 24:42 30:48 14:58 19:50 19:21 00:45	FG M-A 2-9 11-18 3-5 3-9 2-6 1-3 4-8 2-6 0-0 0-0 28-64	3P M-A 0-0 5-8 1-1 1-3 0-2 0-0 0-0 0-3 0-0 0-0 0-0 0-0	M-A 0-0 1-2 1-2 1-2 1-2 1-5 0-0 0-0 0-0 1-2 0-0 0-0 5-13	OR 0 2 3 1 1 1 1 0 0 0	DR 3 4 8 3 2 1 1 0 0 2	Tot 3 6 11 6 4 3 2 2 0 0 2 39	PF 4 4 2 0 3 2 2 3 0 0	5 5 5 5	4 28 8 5 2 8 5 0 0 0 68 Tec	2 3 6 1 0 1 0 2 0 0 15	3 2 1 0 1 1 1 1 1 1 0 0 0 0 10	0 7 0 1 1 0 3 0 0 0 0 0	BS 1 1 0 0 0 1 1 0 0 0 1 1 0 0 0 4 Moo	BA 0 0 0 0 0 0 0 1 0 0 1 0 0 1 0 0 2 re 3 ^r	7 4 -11 11 -5 -2 5 8 2 1 4 4 4	2 ^r 3 ^r 4 ^t	Shootia # FG% 3PT% FT% d FG% 3PT% FT% d FG% 3PT% FT% M FG% 3PT% FT% FT% FT%	ng By P 8-16 1-3 0-1 9-18 3-5 0-0 7-19 2-5 1-2 4-11 1-4 4-10 28-64 7-17 5-13	eriod 50.0 33.3 0 50.0 60.0 0 36.8 40.0 50 36.4 25.0 40 43.8 41.2 38.5
NO. 35 3 11 13 23 24 12 4 21 5 Tear Tota Bigg	Name Sacha Washington Jordyn Cambridge Jordyn Oliver Justine Pissott Iyana Moore Aga Makurat Khami Pierre Bella LaChance Riyanne Allen n is geat lead 2 (1)	G G G G UNI st 9:30) 1	Min 20:03 39:30 30:00 24:42 30:48 14:58 19:50 19:21 00:45 00:03	FG M-A 2-9 11-18 3-5 3-9 2-6 1-3 4-8 2-6 0-0 0-0 28-64 28-64	3P M-A 0-0 5-8 1-1 1-3 0-2 0-0 0-0 0-0 0-0 0-0 0-0 0-0 7-17	M-A 0-0 1-2 1-2 1-2 1-5 0-0 0-0 1-2 0-0 0-0 5-13	OR 0 2 3 1 1 1 1 0 0 0	DR 3 4 8 3 2 1 1 0 0 2 27	TOT 3 6 11 6 4 3 2 0 0 2 39 VA	PF 1 4 4 2 0 3 2 2 3 0 0 20	5 5 5 5	4 28 8 5 2 8 5 0 0 0 68 Tec	2 3 6 1 0 1 0 2 0 0 15 hnic	3 2 1 0 1 1 1 1 1 1 0 0 0 0 10 10 al Fo	0 7 0 1 1 0 3 0 0 0 0 12 12 erio	BS 1 1 1 0 0 0 1 1 0 0 0 1 1 0 0 0 4 Moo d Sc	BA 0 0 0 0 0 0 0 0 1 0 0 1 0 0 1 0 0 2 re 3 ^r	7 4 -11 11 -5 -2 5 8 2 1 4 d0:49	2 ^r 3 ^r 4 ^t	Shootia # FG% 3PT% FT% d FG% 3PT% FT% d FG% 3PT% FT% M FG% 3PT% FT% FT% FT%	ng By P 8-16 1-3 0-1 9-18 3-5 0-0 7-19 2-5 1-2 4-11 1-4 4-10 28-64 7-17 5-13	eriod 50.0 33.3 0 50.0 60.0 0 36.8 40.0 50 36.4 25.0 40 43.8 41.2 38.5
NO. 35 3 11 13 23 24 12 4 21 5 Tear Tota Bigg	Name Sacha Washington Jordyn Oliver Justine Pissott Iyana Moore Aga Makurat Khamil Pierre Madison Greene Bella LaChance Ryanne Allen m	G G G G UNI st 9:30) 1	Min 20:03 39:30 30:00 24:42 30:48 14:58 19:50 19:21 00:45 00:03 VAND	FG M-A 2-9 11-18 3-5 3-9 2-6 1-3 4-8 2-6 0-0 0-0 28-64 Y P T T	3P M-A 0-0 5-8 1-1 1-3 0-2 0-0 0-0 0-0 0-0 0-0 0-0 0-0 0-0 7-17	M-A 0-0 1-2 1-2 1-2 1-5 0-0 0-0 1-2 0-0 0-0 5-13	OR 0 2 3 1 1 1 1 0 0 0	DR 3 4 8 3 2 1 1 0 0 2 27 UN	TOT 3 6 11 6 4 3 2 2 0 0 2 39 I VA	PF 1 4 4 2 0 3 2 2 3 0 0 20 NDY	5 5 5 5	4 28 8 5 2 8 5 0 0 0 68 Tec	2 3 6 1 0 1 0 2 0 0 15 hnica	3 2 1 0 1 1 1 1 1 1 0 0 0 0 10 10 10 10 10	0 7 0 1 1 0 3 0 0 0 0 12 12 erio	BS 1 1 1 0 0 0 1 1 0 0 0 1 1 0 0 0 4 Moo d Sc rd 4	BA 0 0 0 0 0 0 0 0 0 1 0 0 1 0 0 1 0	7 4 -11 11 -5 -2 5 8 2 1 4 4 d0:49	2 ^r 3 ^r 4 ^t	Shootia # FG% 3PT% FT% d FG% 3PT% FT% d FG% 3PT% FT% M FG% 3PT% FT% FT% FT%	ng By P 8-16 1-3 0-1 9-18 3-5 0-0 7-19 2-5 1-2 4-11 1-4 4-10 28-64 7-17 5-13	eriod 50.0 33.3 0 50.0 60.0 0 36.8 40.0 50 36.4 25.0 40 43.8 41.2 38.5
NO. 35 3 11 13 23 24 12 4 21 5 Tear Tota Bigg Best	Name Sacha Washington Jordyn Cambridge Jordyn Oliver Justine Pissott Iyana Moore Aga Makurat Khami Pierre Bella LaChance Riyanne Allen n is geat lead 2 (1)	G G G G UNI st 9:30) 1	Min 20:03 39:30 30:00 24:42 30:48 14:58 19:50 19:21 00:45 00:03 VAND 8 (3 rd 6	FG M-A 2-9 11-18 3-5 3-9 2-6 1-3 4-8 2-6 0-0 0-0 0-0 28-64 Y P T 58) P	3P M-A 0-0 5-8 1-1 1-3 0-2 0-0 0-0 0-0 0-0 0-0 0-0 0-0 0-0 7-17	M-A 0-0 1-2 1-2 1-2 1-2 1-5 0-0 0-0 0-0 0-0 0-0 0-0 5-13 from	OR 0 2 3 3 1 1 1 1 1 1 0 0 0 12	DR 3 4 8 3 2 1 1 0 0 2 27 UN 12	TOT 3 6 11 6 4 3 2 2 0 0 2 39 1 VA	PF 1 4 4 2 0 3 2 2 3 0 0 20 1 1 9	5 5 5 5	4 28 8 5 2 8 5 0 0 0 68 Tec	2 3 6 1 0 1 0 2 0 0 15 hnica	3 2 1 0 1 1 1 1 1 1 0 0 0 0 10 10 10 10 10	0 7 0 1 1 0 3 0 0 0 0 12 12 erio	BS 1 1 1 0 0 0 1 1 0 0 0 1 1 0 0 0 4 Moo d Sc rd 4	BA 0 0 0 0 0 0 0 0 0 1 0 0 1 0 0 1 0	7 4 -11 11 -5 -2 5 8 2 1 4 d0:49	2 ^r 3 ^r 4 ^t	Shootia # FG% 3PT% FT% d FG% 3PT% FT% d FG% 3PT% FT% M FG% 3PT% FT% FT% FT%	ng By P 8-16 1-3 0-1 9-18 3-5 0-0 7-19 2-5 1-2 4-11 1-4 4-10 28-64 7-17 5-13	eriod 50.0 33.3 0 50.0 60.0 0 36.8 40.0 50 36.4 25.0 40 43.8 41.2 38.5
NO. 35 3 11 13 23 24 12 4 21 5 Tear Tota Bigg Best Lead	Name Sacha Washington Jordyn Cambridge Jordyn Oliver Justine Pissott Iyana Moore Aga Makurat Khami Pierre Madison Greene Bella LaChance Flyanne Allen m Is Isoring Run 11(4 I Scoring Run 11(4	UNI st 9:30) 1 th 5:21) 1	Min 20:03 39:30 30:00 24:42 30:48 14:58 19:50 19:21 00:45 00:03 VAND 8 (3 rd 6	FG M-A 2-9 11-18 3-5 3-9 2-6 1-3 4-8 2-6 0-0 0-0 28-64 Y F 16) F F 58) S	3P M-A 0-0 5-8 1-1 1-3 0-2 0-0 0-0 0-0 0-0 0-0 0-0 7-17 0-17 0-17	0-0 1-2 1-2 1-2 1-2 1-2 1-2 1-2 1-2	OR 0 2 3 3 1 1 1 1 1 1 0 0 0 12	DR 3 4 8 3 2 1 1 0 0 2 27 UN 12 26	TOT 3 6 11 6 4 3 2 2 0 0 2 39 VA	PF 1 4 4 2 2 3 3 2 2 3 0 0 0 20 7 19 34	5 5 5	4 28 8 5 2 8 5 0 0 0 68 Tec	2 3 6 1 0 1 0 2 0 0 1 1 5 hnic:	3 2 1 0 1 1 1 1 1 1 0 0 0 0 10 10 10 10 10	0 7 0 1 1 0 3 0 0 0 0 0 12 12 12 12 12 12 12	BS 1 1 0 0 1 1 0 0 1 1 0 0 0 4 Moo d Sc rd 4 19 2	BA 0 0 0 0 0 0 0 0 0 0 0 0 0 0 0 0 0 0 0	7 4 -11 11 -5 -2 5 8 2 1 4 4 d0:49	2 ^r 3 ^r 4 ^t	Shootia # FG% 3PT% FT% d FG% 3PT% FT% d FG% 3PT% FT% M FG% 3PT% FT% FT% FT%	ng By P 8-16 1-3 0-1 9-18 3-5 0-0 7-19 2-5 1-2 4-11 1-4 4-10 28-64 7-17 5-13	eriod 50.0 33.3 0 50.0 60.0 0 36.8 40.0 50 36.4 25.0 40 43.8 41.2 38.5

				FG	3P	FT	Rel	bour	nds	Fo		ΤР		то	ST	Blo	cks	+/-		ng By P	eriod
NO.	Name		Min	M-A	M-A	M-A		DR		PF			~S	-	31	BS	BA		1 st FG%	4-18	22.2%
35	Sacha Washir		F 32:04			2-2	3	4	7	3	2	14	1	3	1	5	1	-2	3PT%	2-8	25.0%
3	Jordyn Cambr	ridge (3 40:00	5-16	4-10	1-1	2	1	3	2	4	15	3	1	5	0	1	-8	FT%	1-2	503
11	Jordyn Oliver		3 29:59	4-5	0-0	1-1	3	5	8	1	1	9	1	0	1	0	0	-19	2 nd FG%	6-13	46.2
13	Justine Pissot	t (3 17:34		0-3	1-2	0	2	2	4	4	1	0	1	0	0	0	-17	3PT%	3-6	50.01
23	Iyana Moore	(3 24:06		0-3	2-2	1	2	3	з	2	2	2	2	1	0	2	3	FT%	0-0	01
12	Khamil Pierre		16:17		0-0	2-2	0	2	2	5	1	8	0	2	2	1	1	9	3rd FG%	5-19	26.3
24	Aga Makurat		13:10	2-4	1-2	0-0	1	0	1	з	0	5	0	2	0	1	1	з	3PT%	0-3	0.0
4	Madison Gree		21:18		1-1	0-0	0	4	4	2	1	5	4	1	2	0	1	-2	FT%	0-0	0
14	Aiyana Mitche	-11	01:40	0-0	0-0	0-0	0	0	0	0	0	0	0	0	0	0	0	-4	4th FG%	8-17	47.1
5	Ryanne Allen		03:52	1-2	1-2	0-0	0	0	0	0	0	3	0	0	0	0	0	-3	3PT%	2-4	50.0
Tear							2	3	5			0		1					FT%	8-8	100
Tota	ls			23-67	7 7-21	9-10	12	23	35	23	15	62	11	13	12	7	7	-8	GM FG%	23-67	34.3
													т	echr	nical	Fou	Is::N	ONE	3PT%	7-21	33.3
																			FT%	9-10	90.09
																			Dead	Ball Reb	ounds: 1
VC St	ate - 70		B	ecord: 8																	
				FG	3P	FT		bou			ouls	тр	AS	то	ST		cks	+/-		ng By P	
	Name		Min	M-A	M-A	M-A			тот	PF					- · ·	BS	BA		1 st FG%	4-13	30.81
2	Mimi Collins		F 24:55		0-2	0-2	2	5	7	2	2	0	0	3	0	0	0	-10	3PT%	0-0	0.0
1	River Baldwin		C 28:55		0-0	2-3	5	5	10	3	3	12	0	3	0	2	3	3	FT%	5-8	62.5
10	Aziaha James		3 23:42		2-3	0-3	3	2	5	2	5	14	2	1	0	0	1	21	2 nd FG%	8-16	50.01
21	Madison Haye		3 22:28		0-4	3-4	2	2	4	3	2	3	3	0	0	2	0	2	3PT%	3-5	60.0
22	Saniya Rivers		3 35:09		2-3	4-8	1	7	8	2	4	22	2	3	2	1	1	6	FT%	3-4	75
35	Zoe Brooks		27:05		1-2	7-8	0	4	4	1	5	10	4	3	4	1	1	3	3rd FG%	7-16	43.8
42	Mallory Collier		11:05		0-0	0-0	3	1	4	1	0	4	0	1	0	0	1	5	3PT%	1-6	16.7
24	Laci Steele		15:15		1-4	2-2	0	0	0	1	2	5	0	1	0	1	0	-4	FT%	4-7	57.1
11	Maddie Cox		11:26	0-1	0-0	0-0	1	0	1	0	0	0	0	0	0	0	0	14	4th FG%	4-14	28.6
Tear							1	6	7			0		0				_	3PT%	2-7	28.6
Tota	ls			23-59	9 6-18	18-30	18	32	50	15	23	70	11	15	6	7	7	8	FT%	6-11	54.5
													т	echr	nical	Fou	Is::N	IONE	GM FG%	23-59	39.03
																			3PT%	6-18	33.3
																			FT%	18-30	60.0
																			Dead	Ball Reb	ounds: 7
		VANDY	NCSL	J	Points f	rom	V		DY N	CS	ii) r		-1	h P		10.	orin	-			
Bigg	est lead	1 (1 st 9:02) 2	26 (4 th 8		urnove		-	14		9	۲ŀ	Pe					th T				
Best	Scoring Run	9(4 th 2:13)	12(4th 8-		Paint		-	30	-	34	┥┝			ist 2	and :	ard 4	an I	01			
	Changes	5(4 2.13)			Second	Chang	~	15	-	11	-1 I	VAN	IDY	11	15	10	26 6	52			
reac																					

Game 9 - Louisiana Tech - W, 71-63

V

 Times Tied
 5
 Fast Breaks
 9
 22

 Time with Lead
 01:41
 34:06
 Bench
 21
 19
 NCSU
 13
 22
 19
 16
 70

Game 8 - at #5/10 NC State - L, 70-62

| | | | FG | 3P | FT

 | 1 - | | inds | 1 | | |
 |
 | -
 |
 | | _
 | | |
 |
|--|------------------------------|---|--|---
--
---|---
--|--|--|--|--
--

--
--

--	---

 | | | | Fou | | TP | AS
 | то
 | ST
 | Blo
 | | +/-
 | | ing By P |
 |
| | | | | |

 | | | | | | | -
 | -
 | -
 |
 | |
 | | | 50.0
 |
| | | | | |

 | | | | | | |
 |
 |
 |
 | |
 | | | 42.9
 |
| | | | | |

 | | | | | | |
 |
 |
 |
 | |
 | | | 50
 |
| | | | | |

 | | | | | | |
 |
 |
 |
 | |
 | | 3-11 | 27.3
 |
| | | | | |

 | | | | | | |
 |
 |
 |
 | |
 | 3PT% | 0-3 | 0.0
 |
| | G | | | |

 | | | | | | |
 |
 |
 |
 | | -8
 | FT% | 4-6 | 66.7
 |
| | | | | |

 | | | | | | |
 |
 |
 |
 | | 11
 | 3rd FG% | 6-12 | 50.0
 |
| Kate Thompson | | 20:35 | 0-2 | 0-0 | 1-2

 | 1 | | 8 | | | | 0
 | 1
 | 3
 |
 | | -4
 | 3PT% | 1-3 | 33.3
 |
| Ayen Angoi | | 12:58 | 0-0 | 0-0 | 0-0

 | 0 | 3 | 3 | | 0 | 0 | 0
 | 1
 | 1
 | 0
 | 0 | -3
 | FT% | 2.2 | 100
 |
| Evie Goetz | | 05:43 | 0-0 | 0-0 | 0-0

 | 0 | 0 | 0 | 0 | 0 | 0 | 1
 | 0
 | 0
 | 0
 | 0 | -3
 | ath EG% | 9.14 | 64.3
 |
| Anja Bukvic | | 03:36 | 0-0 | 0-0 | 0-0

 | 0 | 0 | 0 | 1 | 0 | 0 | 0
 | 1
 | 0
 | 0
 | 0 | -6
 | | 0.2 | 0.0
 |
| | | | | |

 | 4 | 2 | 6 | | | 0 |
 | 3
 |
 |
 | |
 | | | 100
 |
| \$ | | | 24-49 | 4-16 | 11-14

 | 9 | 22 | 31 | 13 | 16 | 63 | 14
 | 24
 | 10
 | 4
 | 2 | -8
 | | | 49.0
 |
| • | - | | 2.40 | . 10 |

 | | | 51 | | | |
 | -
 |
 |
 | |
 | | | 25.0
 |
| | | | | |

 | | | | | | | 16
 | cnn
 | icai
 | rouis
 | \$1110 | JNE
 | | | 78.6
 |
| | | | | |

 | | | | | | |
 |
 |
 |
 | |
 | | |
 |
| rbilt - 71 | | Rea | nord: 9-1 | |

 | | | | | | |
 |
 |
 |
 | |
 | Dead | Ball Reb | ounds:
 |
| | | | FG | 3P | FT

 | De | bou | ada | Fou | de l | |
 |
 |
 | Blog
 | -ko |
 | Shoot | ina By P | orlod
 |
| | | | | |

 | | | | | | TP | AS
 | то
 | ST
 |
 | | +/-
 | | |
 |
| Nama | | B.S.im | | |

 | OB | DB | TOT | DE I | | |
 |
 |
 |
 | |
 | | |
 |
| Name | - | Min | M-A | M-A | M-A

 | OR | | тот | | FD | 00 |
 | ÷
 |
 | BS
 | BA |
 | 1 st FG% | 8-18 |
 |
| Sacha Washington | F | 35:22 | 15-20 | 0-0 | 3-8

 | 6 | 0 | 6 | 2 | 5 | 33 | 1
 | 4
 | 8
 | 2
 | 1 | 10
 | 3PT% | 0-5 | 0.0
 |
| Sacha Washington
Jordyn Cambridge | G | 35:22
39:34 | 15-20
2-12 | 0-0
0-4 | 3-8
3-4

 | 6
4 | 0 | 6
10 | 2 | 5
3 | 7 | 5
 | 1
 | 3
 | 2
 | 1 | 10
9
 | 3PT%
FT% | 0-5
3-4 | 0.0
 |
| Sacha Washington
Jordyn Cambridge
Jordyn Oliver | G | 35:22
39:34
25:34 | 15-20
2-12
2-3 | 0-0
0-4
0-0 | 3-8
3-4
0-0

 | 6
4
2 | 0
6
2 | 6
10
4 | 2
1
4 | 5
3
0 | 7 | 5
6
 | 1
2
 | 3
 | 2
0
0
 | 1
1
0 | 10
9
9
 | 3PT%
FT%
2 nd FG% | 0-5
3-4
5-14 | 0.0
75
35.7
 |
| Sacha Washington
Jordyn Cambridge
Jordyn Oliver
Justine Pissott | G
G | 35:22
39:34
25:34
17:44 | 15-20
2-12
2-3
2-3 | 0-0
0-4
0-0
1-2 | 3-8
3-4
0-0
0-0

 | 6
4
2
0 | 0
6
2
2 | 6
10
4
2 | 2
1
4
2 | 5
3
0
1 | 7
4
5 | 5
6
3
 | 1
2
1
 | 3
2
0
 | 2
0
0
 | 1
1
0
0 | 10
9
9
11
 | 3PT%
FT%
2 nd FG%
3PT% | 0-5
3-4
5-14
1-5 | 0.0
75
35.7
20.0
 |
| Sacha Washington
Jordyn Cambridge
Jordyn Oliver
Justine Pissott
Iyana Moore | G | 35:22
39:34
25:34
17:44
17:17 | 15-20
2-12
2-3
2-3
0-4 | 0-0
0-4
0-0
1-2
0-3 | 3-8
3-4
0-0
0-0
0-0

 | 6
4
2
0 | 0
6
2
2
1 | 6
10
4
2
1 | 2
1
4
2
2 | 5
3
0
1
0 | 7
4
5
0 | 5
6
3
 | 1
2
1
2
 | 3
2
0
 | 2
0
0
0
0
 | 1
1
0
0 | 10
9
9
11
7
 | 3PT%
FT%
2 nd FG%
3PT%
FT% | 0-5
3-4
5-14
1-5
0-0 | 0.0
75
35.7
20.0
 |
| Sacha Washington
Jordyn Cambridge
Jordyn Oliver
Justine Pissott
Iyana Moore
Aga Makurat | G
G | 35:22
39:34
25:34
17:44
17:17
21:32 | 15-20
2-12
2-3
2-3
0-4
2-6 | 0-0
0-4
0-0
1-2
0-3
1-5 | 3-8
3-4
0-0
0-0
0-0
0-0

 | 6
4
2
0
0 | 0
6
2
2
1
4 | 6
10
4
2
1
4 | 2
1
4
2
2
0 | 5
3
0
1
0
2 | 7
4
5
0
5 | 5
6
3
2
1
 | 1
2
1
2
1
 | 3 2 0 0 0
 | 2
0
0
0
0
0
 | 1
1
0
1
1
0 | 10
9
9
11
7
-3
 | 3PT%
FT%
2 nd FG%
3PT% | 0-5
3-4
5-14
1-5 | 0.0
75
35.7
20.0
 |
| Sacha Washington
Jordyn Cambridge
Jordyn Oliver
Justine Pissott
Iyana Moore
Aga Makurat
Madison Greene | G
G | 35:22
39:34
25:34
17:44
17:17
21:32
27:39 | 15-20
2-12
2-3
2-3
0-4
2-6
6-13 | 0-0
0-4
0-0
1-2
0-3
1-5
3-7 | 3-8
3-4
0-0
0-0
0-0
0-0
2-2

 | 6
4
2
0
0
0
1 | 0
6
2
2
1
4
0 | 6
10
4
2
1
4
1 | 2
1
4
2
2
0
3 | 5
3
0
1
0
2
1 | 7
4
5
0
5
17 | 5
6
3
2
1
2
 | 1
2
1
2
1
1
 | 3
2
0
0
1
 | 2
0
0
0
0
0
0
 | 1
1
0
0
1
0
0 | 10
9
9
11
7
-3
0
 | 3PT%
FT%
2nd FG%
3PT%
FT%
3 rd FG%
3PT% | 0-5
3-4
5-14
1-5
0-0 | 0.0
75
35.7
20.0
52.9
50.0
 |
| Sacha Washington
Jordyn Cambridge
Jordyn Oliver
Justine Pissott
Iyana Moore
Aga Makurat
Madison Greene
Khamil Pierre | G
G | 35:22
39:34
25:34
17:44
17:17
21:32
27:39
08:34 | 15-20
2-12
2-3
2-3
0-4
2-6
6-13
0-3 | 0-0
0-4
0-0
1-2
0-3
1-5
3-7
0-0 | 3-8
3-4
0-0
0-0
0-0
0-0
2-2
0-0

 | 6
4
2
0
0
0
1 | 0
6
2
2
1
4
0
2 | 6
10
4
2
1
4
1
3 | 2
1
4
2
2
0
3
1 | 5
3
0
1
0
2
1
1 | 7
4
5
0
5
17
0 | 5
6
3
2
1
2
1
 | 1
2
1
2
1
1
1
 | 3
2
0
0
0
1
 | 2
0
0
0
0
0
0
0
0
0
0
 | 1
1
0
1
0
1
0
0
1 | 10
9
9
11
7
-3
0
-6
 | 3PT%
FT%
2nd FG%
3PT%
FT%
3 rd FG% | 0-5
3-4
5-14
1-5
0-0
9-17 | 0.0
75
35.7
20.0
52.9
50.0
 |
| Sacha Washington
Jordyn Cambridge
Jordyn Oliver
Justine Pissott
Jyana Moore
Aga Makurat
Madison Greene
Khamil Pierre
Ryanne Allen | G
G | 35:22
39:34
25:34
17:44
17:17
21:32
27:39 | 15-20
2-12
2-3
2-3
0-4
2-6
6-13 | 0-0
0-4
0-0
1-2
0-3
1-5
3-7 | 3-8
3-4
0-0
0-0
0-0
0-0
2-2

 | 6
4
2
0
0
0
1
1
0 | 0
6
2
2
1
4
0
2
0 | 6
10
4
2
1
4
1
3
0 | 2
1
4
2
2
0
3 | 5
3
0
1
0
2
1 | 7
4
5
0
5
17
0
0 | 5
6
3
2
1
2
 | 1
2
1
2
1
1
1
1
1
 | 3
2
0
0
1
 | 2
0
0
0
0
0
0
 | 1
1
0
0
1
0
0 | 10
9
9
11
7
-3
0
 | 3PT%
FT%
2nd FG%
3PT%
FT%
3 rd FG%
3PT% | 0-5
3-4
5-14
1-5
0-0
9-17
4-8 | 0.0
75
35.7
20.0
52.9
50.0
50.0
 |
| Sacha Washington
Jordyn Cambridge
Jordyn Oliver
Justine Pissott
Iyana Moore
Aga Makurat
Madison Greene
Khamil Pierre | G
G | 35:22
39:34
25:34
17:44
17:17
21:32
27:39
08:34 | 15-20
2-12
2-3
2-3
0-4
2-6
6-13
0-3 | 0-0
0-4
0-0
1-2
0-3
1-5
3-7
0-0 | 3-8
3-4
0-0
0-0
0-0
0-0
2-2
0-0

 | 6
4
2
0
0
0
1 | 0
6
2
2
1
4
0
2 | 6
10
4
2
1
4
1
3 | 2
1
4
2
2
0
3
1 | 5
3
0
1
0
2
1
1 | 7
4
5
0
5
17
0 | 5
6
3
2
1
2
1
 | 1
2
1
2
1
1
1
 | 3
2
0
0
0
1
 | 2
0
0
0
0
0
0
0
0
0
0
 | 1
1
0
1
0
1
0
0
1 | 10
9
9
11
7
-3
0
-6
 | 3PT%
FT%
2nd FG%
3PT%
FT%
3 rd FG%
3PT%
FT% | 0-5
3-4
5-14
1-5
0-0
9-17
4-8
2-4 | 0.0
75
35.7
20.0
52.9
50.0
50
50
43.8
 |
| Sacha Washington
Jordyn Cambridge
Jordyn Oliver
Justine Pissott
Jyana Moore
Aga Makurat
Madison Greene
Khamil Pierre
Ryanne Allen | G
G | 35:22
39:34
25:34
17:44
17:17
21:32
27:39
08:34 | 15-20
2-12
2-3
2-3
0-4
2-6
6-13
0-3 | 0-0
0-4
0-0
1-2
0-3
1-5
3-7
0-0 | 3-8
3-4
0-0
0-0
0-0
0-0
2-2
0-0

 | 6
4
2
0
0
0
1
1
0 | 0
6
2
2
1
4
0
2
0 | 6
10
4
2
1
4
1
3
0 | 2
1
4
2
2
0
3
1 | 5
3
0
1
0
2
1
1
0 | 7
4
5
0
5
17
0
0 | 5
6
3
2
1
2
1
 | 1
2
1
2
1
1
1
1
1
 | 3
2
0
0
0
1
 | 2
0
0
0
0
0
0
0
0
0
0
 | 1
1
0
1
0
1
0
0
1 | 10
9
9
11
7
-3
0
-6
 | 3PT%
FT%
2nd FG%
3PT%
FT%
3 rd FG%
3PT%
FT%
4 th FG% | 0-5
3-4
5-14
1-5
0-0
9-17
4-8
2-4
7-16 | 44.4
0.0
75
35.7
20.0
0
52.9
50.0
50.0
50
43.8
0.0
50
 |
| Sacha Washington
Jordyn Cambridge
Jostyn Oliver
Justine Pissott
Iyana Moore
Aga Makurat
Madison Greene
Khamil Pierre
Ryanne Allen | G
G | 35:22
39:34
25:34
17:44
17:17
21:32
27:39
08:34 | 15-20
2-12
2-3
2-3
0-4
2-6
6-13
0-3
0-1 | 0-0
0-4
0-0
1-2
0-3
1-5
3-7
0-0
0-1 | 3-8
3-4
0-0
0-0
0-0
2-2
0-0
0-0
0-0

 | 6
4
2
0
0
1
1
0
2 | 0
6
2
2
1
4
0
2
0 | 6
10
4
2
1
4
1
3
0
3 | 2
1
4
2
0
3
1
1 | 5
3
0
1
0
2
1
1
0 | 7
4
5
0
5
17
0
0
0 | 5
6
3
2
1
2
1
1
1
2
2
2
2
 | 1
2
1
1
1
1
1
1
1
15
 | 3
2
0
0
1
1
1
15
 | 2
0
0
0
0
0
0
0
0
0
0
0
2
 | 1
1
0
1
0
1
0
1
0
1
0 | 10
9
11
7
-3
0
-6
3
8
 | 3PT%
FT%
2nd FG%
3PT%
FT%
3 rd FG%
3PT%
FT%
4 th FG%
3PT% | 0-5
3-4
5-14
1-5
0-0
9-17
4-8
2-4
7-16
0-4 | 0.0
75
35.7
20.0
0
52.9
50.0
50
0
43.8
0.0
50
 |
| Sacha Washington
Jordyn Cambridge
Jostyn Oliver
Justine Pissott
Iyana Moore
Aga Makurat
Madison Greene
Khamil Pierre
Ryanne Allen | G
G | 35:22
39:34
25:34
17:44
17:17
21:32
27:39
08:34 | 15-20
2-12
2-3
2-3
0-4
2-6
6-13
0-3
0-1 | 0-0
0-4
0-0
1-2
0-3
1-5
3-7
0-0
0-1 | 3-8
3-4
0-0
0-0
0-0
2-2
0-0
0-0
0-0

 | 6
4
2
0
0
1
1
0
2 | 0
6
2
2
1
4
0
2
0 | 6
10
4
2
1
4
1
3
0
3 | 2
1
4
2
0
3
1
1 | 5
3
0
1
0
2
1
1
0 | 7
4
5
0
5
17
0
0
0 | 5
6
3
2
1
2
1
1
1
2
2
2
2
 | 1
2
1
1
1
1
1
1
1
15
 | 3
2
0
0
1
1
1
15
 | 2
0
0
0
0
0
0
0
0
0
0
0
 | 1
1
0
1
0
1
0
1
0
1
0 | 10
9
11
7
-3
0
-6
3
8
 | 3PT%
FT%
2nd FG%
3PT%
FT%
3 rd FG%
3PT%
FT%
4 th FG%
3PT%
FT% | 0-5
3-4
5-14
1-5
0-0
9-17
4-8
2-4
7-16
0-4
3-6
29-65 | 0.0
75
35.7
20.0
0
52.9
50.0
50
43.8
0.0
50
44.6
 |
| Sacha Washington
Jordyn Cambridge
Jostyn Oliver
Justine Pissott
Iyana Moore
Aga Makurat
Madison Greene
Khamil Pierre
Ryanne Allen | G
G | 35:22
39:34
25:34
17:44
17:17
21:32
27:39
08:34 | 15-20
2-12
2-3
2-3
0-4
2-6
6-13
0-3
0-1 | 0-0
0-4
0-0
1-2
0-3
1-5
3-7
0-0
0-1 | 3-8
3-4
0-0
0-0
0-0
2-2
0-0
0-0
0-0

 | 6
4
2
0
0
1
1
0
2 | 0
6
2
2
1
4
0
2
0 | 6
10
4
2
1
4
1
3
0
3 | 2
1
4
2
0
3
1
1 | 5
3
0
1
0
2
1
1
0 | 7
4
5
0
5
17
0
0
0 | 5
6
3
2
1
2
1
1
1
2
2
2
2
 | 1
2
1
1
1
1
1
1
1
15
 | 3
2
0
0
1
1
1
15
 | 2
0
0
0
0
0
0
0
0
0
0
0
2
 | 1
1
0
1
0
1
0
1
0
1
0 | 10
9
11
7
-3
0
-6
3
8
 | 3PT%
FT%
2nd FG%
3PT%
FT%
3 rd FG%
3PT%
FT%
4 th FG%
3PT%
GM FG%
3PT% | 0-5
3-4
5-14
1-5
0-0
9-17
4-8
2-4
7-16
0-4
3-6
29-65
5-22 | 0.0
75
35.7
20.0
0
52.9
50.0
50
50
43.8
0.0
50
44.6
22.7
 |
| Sacha Washington
Jordyn Cambridge
Jostyn Oliver
Justine Pissott
Iyana Moore
Aga Makurat
Madison Greene
Khamil Pierre
Ryanne Allen | G
G | 35:22
39:34
25:34
17:44
17:17
21:32
27:39
08:34 | 15-20
2-12
2-3
2-3
0-4
2-6
6-13
0-3
0-1 | 0-0
0-4
0-0
1-2
0-3
1-5
3-7
0-0
0-1 | 3-8
3-4
0-0
0-0
0-0
2-2
0-0
0-0
0-0

 | 6
4
2
0
0
1
1
0
2 | 0
6
2
2
1
4
0
2
0 | 6
10
4
2
1
4
1
3
0
3 | 2
1
4
2
0
3
1
1 | 5
3
0
1
0
2
1
1
0 | 7
4
5
0
5
17
0
0
0 | 5
6
3
2
1
2
1
1
1
2
2
2
2
 | 1
2
1
1
1
1
1
1
1
15
 | 3
2
0
0
1
1
1
15
 | 2
0
0
0
0
0
0
0
0
0
0
0
2
 | 1
1
0
1
0
1
0
1
0
1
0 | 10
9
11
7
-3
0
-6
3
8
 | 3PT%
FT%
2nd FG%
3PT%
FT%
3rd FG%
3PT%
FT%
4 th FG%
3PT%
FT%
FT% | 0-5
3-4
5-14
1-5
0-0
9-17
4-8
2-4
7-16
0-4
3-6
29-65
5-22
8-14 | 0.0
75
35.7
20.0
0
52.9
50.0
50
43.8
0.0
50
44.6
22.7
57.1
 |
| Sacha Washington
Jordyn Cambridge
Jostyn Oliver
Justine Pissott
Iyana Moore
Aga Makurat
Madison Greene
Khamil Pierre
Ryanne Allen | 6666 | 35:22
39:34
25:34
17:44
17:17
21:32
27:39
08:34
06:44 | 15-20
2-12
2-3
2-3
0-4
2-6
6-13
0-3
0-1
29-65 | 0-0
0-4
0-0
1-2
0-3
1-5
3-7
0-0
0-1
5-22 | 3-8
3-4
0-0
0-0
0-0
2-2
0-0
0-0
8-14

 | 6
4
2
0
0
0
1
1
1
0
2
16 | 0
6
2
2
1
4
0
2
0
1
18 | 6
10
4
2
1
4
1
3
0
3
3
4 | 2
1
4
2
0
3
1
1
1 | 5
3
0
1
0
2
1
1
0
1
3 | 7
4
5
0
5
17
0
0
0 | 5
6
3
2
1
2
1
1
1
2
2
2
2
 | 1
2
1
1
1
1
1
1
1
15
 | 3
2
0
0
1
1
1
15
 | 2
0
0
0
0
0
0
0
0
0
0
0
2
 | 1
1
0
1
0
1
0
1
0
1
0 | 10
9
11
7
-3
0
-6
3
8
 | 3PT%
FT%
2nd FG%
3PT%
FT%
3rd FG%
3PT%
FT%
4 th FG%
3PT%
FT%
FT% | 0-5
3-4
5-14
1-5
0-0
9-17
4-8
2-4
7-16
0-4
3-6
29-65
5-22 | 0.0
75
35.7
20.0
0
52.9
50.0
50
43.8
0.0
50
44.6
22.7
57.1
 |
| Sacha Washington
Jordyn Cambridge
Jordyn Oliver
Justine Pissott
Iyana Moore
Aga Makurat
Madison Greene
Khami Pierre
Ryanne Allen
S | 0000 | 35:22
39:34
25:34
17:44
17:17
21:32
27:39
08:34
06:44 | 15-20
2-12
2-3
2-3
0-4
2-6
6-13
0-1
29-65 | 0-0
0-4
0-0
1-2
0-3
1-5
3-7
0-0
0-1
5-22 | 3-8
3-4
0-0
0-0
2-2
0-0
0-0
8-14

 | 6
4
2
0
0
0
1
1
1
0
2
16 | 0
6
2
2
1
4
0
2
0
1
18
ATE | 6
10
4
2
1
4
1
3
0
3 | 2
1
4
2
2
0
3
1
1
1
16 | 5
3
0
1
0
2
1
1
0
0
13 | 7
4
5
0
5
17
0
0
0
71 | 5
6
3
2
1
2
1
1
1
2
2
1
1
2
2
2
7
6
 | 1
2
1
2
1
1
1
1
15
chn
 | 3
2
0
0
1
1
1
15
ical
 | 2
0
0
0
0
0
0
0
0
0
0
0
2
 | 1
1
0
0
1
0
0
1
0
0 | 10
9
9
11
7
-3
0
-6
3
8
8
 | 3PT%
FT%
2nd FG%
3PT%
FT%
3rd FG%
3PT%
FT%
4 th FG%
3PT%
FT%
FT% | 0-5
3-4
5-14
1-5
0-0
9-17
4-8
2-4
7-16
0-4
3-6
29-65
5-22
8-14 | 0.0
75
35.7
20.0
0
52.9
50.0
50
43.8
0.0
50
44.6
22.7
57.1
 |
| Sacha Washington
Jordyn Cambridge
Jordyn Oliver
Justine Pissott
Iyana Moore
Aga Makurat
Madison Greene
Ryanne Allen
ster LattECH
st lead 2 (1 ⁴³ 3:53 | G
G
G
G | 35:22
39:34
25:34
17:44
17:17
21:32
27:39
08:34
06:44
(3 rd 4:0 | 15-20
2-12
2-3
2-3
0-4
2-6
6-13
0-3
0-1
29-65 | 0-0
0-4
0-0
1-2
0-3
1-5
3-7
0-0
0-1
5-22 | 3-8
3-4
0-0
0-0
2-2
0-0
0-0
8-14

 | 6
4
2
0
0
0
1
1
1
0
2
16 | 0
6
2
2
1
4
0
2
0
1
18 | 6
10
4
2
1
4
1
3
0
3
3
4 | 2
1
4
2
0
3
1
1
1 | 5
3
0
1
0
2
1
1
0
0
13 | 7
4
5
0
5
17
0
0
0
71 | 5
6
3
2
1
2
1
1
1
2
2
1
1
2
2
2
7
6
 | 1
2
1
2
1
1
1
1
5
chn
 | 3
2
0
0
1
1
15
ical
 | 2
0
0
0
0
0
0
0
0
0
0
0
0
0
0
0
0
0
0
0
 | 1
1
0
0
1
0
0
1
0
0
1
0
0
1
0
0
1
0
0
1
0
0
1
0
0
1
0
0
1
0
0
1
0
0
5
5
5
6
6
7
5
7
5
7
5
7
5
7
5
7
5
7
5
7 | 10
9
9
11
7
-3
0
-6
3
8
8
0NE
 | 3PT%
FT%
2nd FG%
3PT%
FT%
3 rd FG%
3PT%
FT%
GM FG%
3PT%
FT%
Dead | 0-5
3-4
5-14
1-5
0-0
9-17
4-8
2-4
7-16
0-4
3-6
29-65
5-22
8-14 | 0.0
75
35.7
20.0
0
52.9
50.0
50
43.8
0.0
50
44.6
22.7
57.1
 |
| Sacha Washington
Jordyn Cambridge
Jordyn Oliver
Justine Pissott
Iyana Moore
Aga Makurat
Madison Greene
Khami Pierre
Ryanne Allen
S | G
G
G
G | 35:22
39:34
25:34
17:44
17:17
21:32
27:39
08:34
06:44 | 15-20
2-12
2-3
2-3
0-4
2-6
6-13
0-3
0-1
29-65 | 0-0
0-4
0-0
1-2
0-3
1-5
3-7
0-0
0-1
5-22 | 3-8
3-4
0-0
0-0
2-2
0-0
0-0
8-14

 | 6
4
2
0
0
0
1
1
1
0
2
16 | 0
6
2
2
1
4
0
2
0
1
18
ATE | 6
10
4
2
1
4
1
3
3
34 | 2
1
4
2
2
0
3
1
1
1
16
7
48 | 5
3
0
1
0
2
1
1
0
13 | 7
4
5
0
5
17
0
0
71 | 5
6
3
2
1
2
1
1
2
1
1
2
2
7
7
6
7
7
7
8
7
8
7
7
8
7
7
8
7
7
7
7
7
 | 1
2
1
1
1
1
1
5
chn
1
1
1
5
1
1
1
1
1
1
1
1
1
1
1
1
1
1
1
 | 3
2
0
0
1
1
15
ical
 | 2
0
0
0
0
0
0
0
0
0
0
0
0
0
0
0
0
0
0
0
 | 1
1
0
0
1
0
1
0
1
0
4
s::N0
Sco
d 4t | 10
9
9
11
7
-3
0
-6
3
8
8
0
NE
 | 3PT%
FT%
2nd FG%
3PT%
FT%
3rd FG%
3PT%
FT%
4 th FG%
3PT%
FT%
GM FG%
3PT%
FT%
Dead | 0-5
3-4
5-14
1-5
0-0
9-17
4-8
2-4
7-16
0-4
3-6
29-65
5-22
8-14 | 0.0
75
35.7
20.0
0
52.9
50.0
50
43.8
0.0
50
44.6
22.7
57.1
 |
| Sacha Washington
Jordyn Cambridge
Jordyn Oliver
Justine Pissott
Iyana Moore
Aga Makurat
Madison Greene
Ryanne Allen
ster LattECH
st lead 2 (1 ⁴³ 3:53 | G
G
G
G | 35:22
39:34
25:34
17:44
17:17
21:32
27:39
08:34
06:44
(3 rd 4:0 | 15-20
2-12
2-3
2-3
0-4
2-6
6-13
0-3
0-1
29-65
8)
Tu
0)
Pa | 0-0
0-4
0-0
1-2
0-3
1-5
3-7
0-0
0-1
5-22 | 3-8
3-4
0-0
0-0
2-2
0-0
0-0
8-14

 | 6
4
2
0
0
0
1
1
0
2
16 | 0
6
2
2
1
4
0
2
0
1
1
8
8 | 6
10
4
2
1
4
1
3
3
34 | 2
1
4
2
2
0
3
1
1
1
16
7
AN
27 | 5
3
0
1
0
2
1
1
0
13 | 7
4
5
0
5
17
0
0
71 | 5
6
3
2
1
2
1
1
1
2
2
1
1
2
2
2
7
6
 | 1
2
1
1
1
1
1
5
chn
1
1
1
5
1
1
1
1
1
1
1
1
1
1
1
1
1
1
1
 | 3
2
0
0
1
1
15
ical
 | 2
0
0
0
0
0
0
0
0
0
0
0
0
0
0
0
0
0
0
0
 | 1
1
0
0
1
0
1
0
1
0
4
5
5
5
0
0
1
0
1
0
0
1
0
0
1
0
0
1
0
0
1
0
0
1
0
0
1
0
0
0
1
0
0
0
1
0
0
0
0
1
0
0
0
0
0
1
0
0
0
0
0
0
0
0
0
0
0
0
0
0
0
0
0
0
0
0 | 10
9
9
11
7
-3
0
-6
3
8
8
0
NE
 | 3PT%
FT%
2nd FG%
3PT%
FT%
3rd FG%
3PT%
FT%
4 th FG%
3PT%
FT%
GM FG%
3PT%
FT%
Dead | 0-5
3-4
5-14
1-5
0-0
9-17
4-8
2-4
7-16
0-4
3-6
29-65
5-22
8-14 | 0.0
75
35.7
20.0
0
52.9
50.0
50
43.8
0.0
50
44.6
22.7
57.1
 |
| Sacha Washington
Jordyn Cambridge
Jordyn Oliver
Justine Pissott
Iyana Moore
Aga Makurat
Madison Greene
Ryanne Allen
s
LATECH
est lead 2(1 ⁴⁷ 3:53
Scoring Bun [51 ⁴³ 3:53 | G
G
G
G
17
10 | 35:22
39:34
25:34
17:44
17:17
21:32
27:39
08:34
06:44
(3 rd 4:0 | 15-20
2-12
2-3
2-3
2-4
2-6
6-13
0-1
29-65
()
8)
10
9
10
9
10
9
10
10
10
10
10
10
10
10
10
10 | 0-0
0-4
0-0
1-2
0-3
1-5
3-7
0-0
0-1
5-22 | 3-8
3-4
0-0
0-0
2-2
0-0
0-0
8-14

 | 6
4
2
0
0
0
1
1
0
2
16 | 0
6
2
2
1
4
0
2
0
1
1
8
30 | 6
10
4
2
1
4
1
3
3
34 | 2
1
4
2
2
0
3
1
1
1
16
7
48 | 5
3
0
1
0
2
1
1
0
13 | 7
4
5
0
5
17
0
0
71 | 5
6
3
2
1
2
1
1
2
1
1
2
2
7
7
6
9
7
7
8
 | 1
2
1
1
1
1
1
5
chn
H 1
 | 3
2
0
0
1
1
15
ical
 | 2
0
0
0
0
0
0
0
0
0
0
0
0
0
0
0
0
0
0
0
 | 1
1
0
0
1
0
1
0
1
0
1
0
1
0
1
0
1
0
1
0
1
0
1
0
1
0
0
1
0
0
1
0
0
1
0
0
1
0
0
0
1
0
0
0
1
0
0
0
1
0
0
0
0
0
0
0
0
0
0
0
0
0 | 10
9
9
11
7
-3
0
-6
3
8
8
0
NE
 | 3PT%
PT%
2nd FG%
3PT%
3rd FG%
3PT%
FT%
4 th FG%
3PT%
FT%
GM FG%
3PT%
FT%
Dead | 0-5
3-4
5-14
1-5
0-0
9-17
4-8
2-4
7-16
0-4
3-6
29-65
5-22
8-14 | 0.0
75
35.7
20.0
0
52.9
50.0
50
43.8
0.0
50
44.6
22.7
57.1
 |
| | Evie Goetz
Anja Bukvic | Mackenzie Wurm F
Annia Larr Aberson F
Salma Bates G
Jilwia Nativi G
Robyn Lee
Kale Thompson
Ayen Angoi
Evie Goetz
Anja Bukvic | Mackenzie Wurm F 66:15
Mina Larr Robertson F 63:10
Sahna Bates G 37:45
Janna Morris G 37:45
Janna Morris G 33:26
Robyn Lee 14:26
Kate Thompson 20:35
Kate Stompson 20:35
Ker Goetz 00:336
Sate Stompson 20:35
Sate Stompson 20:35
Sat | Mackenzie Wurm P 06:15 1-3
Mackenzie Wurm P 06:15 1-3
Mara Larr Robers G 37-45 4-10
Jama Morris G 30-06 1-5
Silvie Malvi G 32-25 4-5
Silvie Malvi G 32-25 4-5
Ale Thompson 1 22-35 4-5
Ale Thompson 1 22-35 0-0
Ale Thompson 1 22-35 0-0
Ale Thompson 2 2-35 0-0
Majs Bukvic 03-36 0-0
s 24-49
btlt - 71 Record: 8- | Mackenuzie Wurm F 66:16 1-3 0-0 Mackenuzie Wurm F 36:10 1-2 0-0 Marea Larr Roberts F 35:10 1-2 0-3 Sahna Bates G 37:45 4-10 2-6 1-5 0-3 Janna Morris G 32:06 2-6 1-5 0-3 3-6 1-5 0-3 3-6 1-5 0-3 3-6 1-6 0-3 3-6 1-6 0-3 3-6 1-6 0-3 3-6 1-6 0-3 3-6 1-6 0-3 3-6 0-0 0-0 4-76 </td <td>Mackenuck Wurm F 66:16 1-3 0-0 0-0 Mana Larr Roberts F 35:10 31:80 12 0-0 0-0 Mana Larr Roberts F 35:10 31:80 12 0-0 0-0 Sahna Bates G 37:45 4-10 2-6 3-3 13:0 12 0-1 5 0-3 5-6 3-3 13:0 12 0-1 5 0-3 5-6 1-6 0-5 5-3 5-3 5-3 5-3 5-6 1-6 0-5 5-3 5-3 5-6 1-6 0-5 5-3 5-0 1-6 0-5 0-5 0-0</td> <td>Mackenzie Wurm F 08:15 13 00</td> <td>Mackenzie Wurm F 06:15 1-3 0-0</td> <td>Mackenote Wurm F 06:15 1-3 0.0 0,0 0,0 0 0 0 0 0 0 0 0 0 0 0 0 0 0</td> <td>Mackenuck Wurm F 06:16 1:3 0:6 0:16 0:16 0:0</td> <td>Mackenzie Wurm F 66:15 1.3 0.0</td> <td>Name Min Max Max<td>Manne Main La, A La, A La, A La, A La, B <thl< td=""><td>Name Name <th< td=""><td>Name Fill Main 4.4. 0.4. <th< td=""><td>Name Main A.a B.a B.a<!--</td--><td>Name Data A.A B.A B.A<!--</td--><td>Name Name A<!--</td--><td>Name Matrix Matrix<td>Name Main A.4.3 M.A. <!--</td--></td></td></td></td></td></th<></td></th<></td></thl<></td></td> | Mackenuck Wurm F 66:16 1-3 0-0 0-0 Mana Larr Roberts F 35:10 31:80 12 0-0 0-0 Mana Larr Roberts F 35:10 31:80 12 0-0 0-0 Sahna Bates G 37:45 4-10 2-6 3-3 13:0 12 0-1 5 0-3 5-6 3-3 13:0 12 0-1 5 0-3 5-6 1-6 0-5 5-3 5-3 5-3 5-3 5-6 1-6 0-5 5-3 5-3 5-6 1-6 0-5 5-3 5-0 1-6 0-5 0-5 0-0 | Mackenzie Wurm F 08:15 13 00 | Mackenzie Wurm F 06:15 1-3 0-0 | Mackenote Wurm F 06:15 1-3 0.0 0,0 0,0 0 0 0 0 0 0 0 0 0 0 0 0 0 0 | Mackenuck Wurm F 06:16 1:3 0:6 0:16 0:16 0:0 | Mackenzie Wurm F 66:15 1.3 0.0 | Name Min Max Max <td>Manne Main La, A La, A La, A La, A La, B <thl< td=""><td>Name Name <th< td=""><td>Name Fill Main 4.4. 0.4. <th< td=""><td>Name Main A.a B.a B.a<!--</td--><td>Name Data A.A B.A B.A<!--</td--><td>Name Name A<!--</td--><td>Name Matrix Matrix<td>Name Main A.4.3 M.A. <!--</td--></td></td></td></td></td></th<></td></th<></td></thl<></td> | Manne Main La, A La, A La, A La, A La, B La, B <thl< td=""><td>Name Name <th< td=""><td>Name Fill Main 4.4. 0.4. <th< td=""><td>Name Main A.a B.a B.a<!--</td--><td>Name Data A.A B.A B.A<!--</td--><td>Name Name A<!--</td--><td>Name Matrix Matrix<td>Name Main A.4.3 M.A. <!--</td--></td></td></td></td></td></th<></td></th<></td></thl<> | Name Name <th< td=""><td>Name Fill Main 4.4. 0.4. <th< td=""><td>Name Main A.a B.a B.a<!--</td--><td>Name Data A.A B.A B.A<!--</td--><td>Name Name A<!--</td--><td>Name Matrix Matrix<td>Name Main A.4.3 M.A. <!--</td--></td></td></td></td></td></th<></td></th<> | Name Fill Main 4.4. 0.4. <th< td=""><td>Name Main A.a B.a B.a<!--</td--><td>Name Data A.A B.A B.A<!--</td--><td>Name Name A<!--</td--><td>Name Matrix Matrix<td>Name Main A.4.3 M.A. <!--</td--></td></td></td></td></td></th<> | Name Main A.a B.a B.a </td <td>Name Data A.A B.A B.A<!--</td--><td>Name Name A<!--</td--><td>Name Matrix Matrix<td>Name Main A.4.3 M.A. <!--</td--></td></td></td></td> | Name Data A.A B.A B.A </td <td>Name Name A<!--</td--><td>Name Matrix Matrix<td>Name Main A.4.3 M.A. <!--</td--></td></td></td> | Name Name A </td <td>Name Matrix Matrix<td>Name Main A.4.3 M.A. <!--</td--></td></td> | Name Matrix Matrix <td>Name Main A.4.3 M.A. <!--</td--></td> | Name Main A.4.3 M.A. M.A. </td |

NASHVILLE, Tenn. – The Vanderbilt women's basketball team got career-high scoring performances from junior Sacha Washington and freshman Madison Greene, as the Commodores collected a 71-63 win over Louisiana Tech at Memorial Gymnasium on Sunday.

Washington registered a career-best 33 points in the win over the Lady Techsters. The 6-2 forward shot a blistering 75% from the field, as she became the first Commodore to score 30 or more points in a game since Ciaja Harbison's 41-point performance against Texas A&M back on Jan. 29, 2023.

Greene also established a new career-high in points scored against Louisiana Tech, as the Columbus, Ohio, native tallied 17 points off the bench. Greene made a career-best three 3-point field goals in the victory, as she has now hit at least one 3-pointer in eight of her nine games played this season.

With the victory, Vanderbilt improves to 8-1 overall on the year. It is Vandy's best start to a season since the Commodores opened the 2016-17 season at 10-1. Vanderbilt shot 44.6% from the field in the victory and forced Louisiana Tech into 24 turnovers, which turned into 27 points for the Dores.

Neither team held more than a four-point lead in the first quarter, as Vanderbilt led 19-16 after 10 minutes of play. Washington scored 11 of her 33 points in the opening frame, as she went 5-of-6 from the floor in the first period.

After Vanderbilt took a 23-18 lead early in the second quarter, Louisiana Tech knotted things up at 23-all with 5:26 left to play before halftime after hitting a trio of free throws. Vanderbilt went on a 7-0 run from that point to take a 30-23 advantage after back-to-back layups from Washington. Vanderbilt would go into the locker room holding a four-point lead at 30-26.

Vandy came out of the break on an 18-5 run to take a game-high 17-point advantage at 48-31 around the 4-minute mark of the stanza. The Commodores hit four 3-pointers in the third quarter, as Vanderbilt built a 13-point lead at 54-41 going into the game's final stanza.

Vanderbilt maintained a double-digit lead for the majority of the fourth quarter. The Dores had to withstand one final rally from Louisiana Tech, as the Lady Techsters pulled to within single digits in the closing minute before Vanderbilt pulled out the 71-63 win.

2023-24 VANDERBILT WOMEN'S BASKETBALL GAME NOTES

 \mathbb{V}

GAME RECAPS

	at						, -		_		_	_	_	_						
/anderbilt - 51		Rec	ord: 9-1																	
			FG	3P	FT		bour			uls	ΤР	AS	то	ST		cks	+/-		ng By P	
NO. Name 35 Sacha Washington	F	Min 35:54	M-A 3-8	M-A 0-0	M-A	OR 5	DR 4	тот 9	PF 2	FD 5	7	0	1	3	BS 1	BA	8	1 st FG% 3PT%	3-18 0-3	16.7%
3 Jordyn Cambridge	G	35:54	4-12	0-0	4-5	5	3	8	2	8	12	2	2	4	0	0	15	SP1% FT%	0-3	0.0%
11 Jordyn Oliver	G	34:03	3-4	0-2	4-5	1	3	4	0	1	6	4	4	4	1	0	12	2 nd FG%	6-15	40.0%
13 Justine Pissott	G	17:27	0-6	0-2	0-0	0	0	0	1	0	0	0	0	1	0	0	4	2 nd FG% 3PT%	0-2	
23 Iyana Moore	G	34:21	3-15	0-2	2-4	3	3	6	2	3	8	4	1	0	0	1	8	3P1% FT%	2-3	0.0%
4 Madison Greene		25:28	5-10	0-1	0-0	ŏ	2	2	3	0	10	2	2	2	õ	ò	14	3rd FG%	6-16	37.5%
12 Khamil Pierre		10:03	3-6	0-0	0-0	5	2	7	1	0	6	0	1	1	0	0	4	3 PG %	0.3	0.0%
24 Aga Makurat		05:02	1-3	0-1	0-0	õ	1	1	0	Ő	2	Ő	1	o	Ő	Ő	-5	5F1%	3.5	60%
Feam						2	2	4			0		0			-		ath EG%	7-15	46.7%
Totals			22-64	0-9	7-12	21	20	41	12	17	51	12	12	12	2	1	12	3PT%	0-1	0.0%
													achr			eN	ONE	ET%	2-4	50%
														neui			ONL	GM EG%	22-64	34.4%
																		3PT%	0-9	0.0%
																		FT%	7-12	58.3%
																		Dead	Ball Reb	ounds: 3. (
utler - 39		Rec	ord: 6-3																	
			FG	3P	FT		bour		Fo		тр	AS	то	ST	Blo		+/-		ng By P	
NO. Name		Min	M-A	M-A	M-A			тот	PF			-			BS	BA		1 st FG%	3-10	30.0%
32 Sydney Jaynes	F	33:54	2-9	0-1	2-2	з	5	8	2	4	6	0	2	0	1	0	-13	3PT%	1-6	16.7%
3 Ari Wiggins	G	22:26	1-3	1-3	0-0	1	0	1	1	2	3	1	6	4	0	0	-7	FT%	0-0	0%
10 Rachel Kent	G	39:26	1-8	0-6	0-0	0	2	2	3	1	2	4	1	2	0	1	-10	2 nd FG%	1-6	16.7%
21 Caroline Strande	G	26:10	4-/	2-3	0-0	2	4	6	4	2	12	2	3	2	0	0	-8	3PT%	0-4	0.0%
23 Jordan Meulemans 31 Lilly Stoddard	G	35:21	4-12	3-9	0-0	0	2	2	3	0	11	1	2	0	0	1	-12	FT%	2-2	100%
31 Lilly Stoddard 1 Karsyn Norman		17:34	2-3	1-2	0-0	0	4	4	2	3	5	0	2	2	0	0	-1	3rd FG%	7-17	41.2%
2 Rilev Makalusky		12:58	0-2	0-1	0-0	0	4	4	2	0	0	1	2	2	0	0	-5	3PT% FT%	4-8	50.0%
24 Cristen Carter		06:50	0-2	0-0	0-0	0	0	0	0	0	0	0	0	0	0	0	-4		0-0	0%
55 Kendall Wingler		01:55	0-0	0-0	0-0	0	0	0	0	0	0	0	2	0	0	0	-2	4 th FG%	3-11	27.3%
Team		01.00	00	00	00	3	2	5	0	0	0	•	4	v	0	0	-	3PT%	2-7	28.6%
			14-44	7.05	4-4	9	22	31	17	12	39	9	24	10	1	2	-12	FT%	2-2	100%
			. 4-44	1-20	4-4	0	44	91		14	30				- i-		ONE	GM FG% 3PT%	14-44 7-25	31.8% 28.0%
												т	ecnr	ucal	roul	IS::N	UNE	SPT% FT%	4-4	28.0%
																		-		ounds: 1
																			04011100	ounua. r,
	J	BU	٦																	
Totals	-			ints 1			VU	BL	-	Per		oy Pe				1				
Totals VU Biggest lead 12 (4 th)	0:21) 3	(1 st 2:4	1) Tu	rnove			19	5				oy Pe 2nd			ring TOT	1				
Totais VL Biggest lead 12 (4 th Best Scoring Run 9(2 nd 3	0:21) 3 3:54) 6		1) Tu 8) Pa	rnov	ers	nce	19 42			Per VU										
Totals U U Biggest lead 12 (4 th) Best Scoring Run 9(2 nd ; Lead Changes	0:21) 3	(1 st 2:4	1) Tu 8) Pa Se	rnov	ers Cha	nce	19 42 15	5 10 4	_	vu	1st 6	2nd 14	3rd 15	4th 16	TOT 51					
Totals VL Biggest lead 12 (4 th)	0:21) 3:54) 3	(1 st 2:4	1) Tu 8) Pa Se Fa	rnov int cond	ers Cha	nce	19 42	5 10	_		1st	2nd	3rd	4th	тот					
Totals VI Biggest lead 12 (4 th) Best Scoring Run 9(2 nd) Lead Changes Finnes Tied	0:21) 3:54) 3	a (1 st 2:4 8(3 rd 1:3	1) Tu 8) Pa Se Fa	rnov int cond st Br	ers Cha	nce	19 42 15 3	5 10 4 0	_	vu	1st 6	2nd 14	3rd 15	4th 16	TOT 51					
Totals VI Biggest lead 12 (4 th) Best Scoring Run 9(2 nd) Lead Changes Finnes Tied	0:21) 3:54) 3	a (1 st 2:4 8(3 rd 1:3	1) Tu 8) Pa Se Fa	rnov int cond st Br	ers Cha	nce	19 42 15 3	5 10 4 0	_	vu	1st 6	2nd 14	3rd 15	4th 16	TOT 51					

INDIANAPOLIS – The Vanderbilt women's basketball team had its best defensive performance of the season Thursday at Hinkle Fieldhouse, as the Commodores collected a gritty 51-39 victory over Butler.

The Commodores allowed a season-low 39 points against the Bulldogs. Vanderbilt collected 12 steals on the night, while Vandy forced Butler into 24 turnovers. Graduate student Jordyn Cambridge collected a game-high four steals in the win, while junior Sacha Washington added three steals.

Vanderbilt got a double-digit scoring performance from Cambridge and freshman Madison Greene. Cambridge tallied a team-high 12 points, while Greene came off to bench to score 10 points. Eight of Greene's 10 points were scored during a 12-2 run late in the fourth quarter that sealed the victory for the Commodores. Additionally, six of the eight Vanderbilt players that played against Butler scored at least six points in the two.

With the victory, Vanderbilt improves to 9-1 on the year. The Commodores are off to their best start to a season since the 2016-17 campaign, in which Vanderbilt held a 10-1 overall record through 11 games.

It was a cold night shooting inside Hinkle for both teams. Vanderbilt shot 34.4% from the floor in the victory and held Butler to 31.8% from the field. The Commodores used their size advantage over the Bulldogs to post a 42-10 edge in points in the paint. Vandy pulled down a season-high 21 offensive rebounds that allowed the Commodores to outscore Butler 15-4 in second chance points.

The Commodores played elite defense in the second stanza. Vanderbilt only allowed Butler to hit one field goal from the floor in the second quarter, as the Dores held the Bulldogs to just four points in the frame. After Butler opened the quarter with a pair of free throws, Vanderbilt went on a 14-2 run to close out the frame and take a 20-11 advantage going into the locker room.

Washington opened the third quarter with a layup to give the Commodores a 22-11 advantage. The two teams traded blows from that point, as Vanderbilt held a 31-21 lead going into the quarter media break. Butter was able to pull within four points after back-to-back Bulldog 3-pointers with 1:38 left in the frame made it a 33-29 lead for the Commodores. Cambridge sank a pair of free throws at the end of the third quarter and push the Vandy lead to 35-29 going into the fourth.

The Dores' lead tightened in the opening stages of the fourth quarter, as Butler scored five-straight points to cut the Vanderbilt lead to 37-34 with 7:55 remaining. Cambridge was able to end Vandy's drought with a layup at the 6:42 mark. However, Butler would drill a 3-point field goal on the ensuing possession to make it a 2-point game at 39-37 midway through the stanza. Freshman Madison Greene would push Vanderbilt's lead back out to double-digits, as she scored eight points over three minutes in the fourth to spark a 12-2 run to end the game and give Vandy a 12-point victory.

NASHVILLE, Tenn. – Graduate student Jordyn Cambridge recorded her fourth double-double of the season on Sunday, as the Nashville, Tennessee, native registered 23 points and 14 rebounds in a 72-50 victory over Lipscomb at Memorial Gymnasium.

Cambridge was electric all afternoon against the Bisons, as she registered her second 20-point performance of the season, while she pulled down a season-best 14 rebounds. The guard added three steals to her stat line to extend her consecutive steals streak to 49-straight games. Cambridge's 23-point, 14-rebound performance against Lipscomb marks the first time that the Nashville, Tennessee, native has recorded a double-double against an NCAA Division I school from the Music City.

With the win, Vanderbilt improves to 10-1 overall this season. It matches the Commodores' best start to a season through 11 games since the 2016-17 campaign. The victory over Lipscomb also marks Vandy's eighth-straight home win over a nonconference opponent.

The Commodores used their depth to outpace the Bisons on Sunday, as all but two players who played for Vanderbilt scored against Lipscomb. The Dores outscored LU 27-9 in points off the bench, led by freshman Khamil Pierre's 14 points. Pierre's 14-point effort against the Bisons matches her career-best performance in the scoring column, while the 6-2 freshman also tied her career-high in rebounds with seven caroms. Junior Sacha Washington also flirted with a double-double against Lipscomb, as the 6-2 forward grabbed 12 rebounds and scored nine points.

The Commodores shot 42.3% as a team in the victory and made a total of five 3-pointers as a team. Defensively, Vandy limited Lipscomb to just 29.7% from the floor, while the Commodores collected eight steals and forced 12 turnovers.

Vanderbilt used an early 9-0 run to build an 11-3 advantage in the first quarter. The Bisons scored seven of the game's next nine points to make it a one-possession game at 13-10 with 38 seconds left in the opening stanza. Pierre closed the stanza with a layup to push Vandy's lead back out to five points at 15-10.

Lipscomb scored the first five points of the second quarter to knot the game up at 15-all and force Vanderbilt to call a timeout. After the timeout, the Commodores went on a 24-6 run to close out the second quarter and take an 18-point lead into the locker room at 39-21. Cambridge was huge in the second-quarter run, as she scored 15 of her team's 24 points during the spurt.

Cambridge stayed hot out of the break, as she opened the third quarter with a jumper to push Vanderbilt's advantage to 20 points at 41-21. The Commodores maintained a double-digit lead for the remainder of the second half, as Vanderbilt collected a 22-point win over the Bisons.

lipso	omb - 50		Rei	cord: 6-5	5																	
				FG	3P	FT		oun		Fou		TP	AS	то	ST		cks	+/-			ng By Po	
	Name		Min	M-A	M-A	M-A					FD		-	-		BS	BA		1 st	FG%	4-17	23.5%
5	Aleah Sorrentino	F		5-10	0-0	0-0	1	4	5	1	1	10	1	1	0	0	1	-3		3PT%	1-7	14.3%
з	Molly Heard	G	24:20	3-8	0-3	2-2	0	4	4	4	1	8	1	1	1	0	0	-7		FT%	1-3	33.3%
11	Blythe Pearson	G	32:00	4-15	2-9	2-5			13	3	4	12	3	2	1	0	0	-14	2nd	FG%	5-14	35.7%
14	Ainhoa Cea	G	21:58	0-3	0-1	0-0	0	3	3	0	1	0	3	1	1	0	0	-16		3PT%	1-5	20.09
21	Bella Vinson	G	33:16	4-12	3-8	0-0	3	3	6	0	1	11	1	1	0	1	1	-21		FT%	0-0	09
1	Claira McGowan		28:33	1-10	1-6	0-0	2	1	3	2	1	3	1	3	0	0	0	-11	3rd	FG%	6-15	40.09
33	Diana Saleh		08:09	0-0	0-0	0-0	0	0	0	1	0	0	0	0	0	0	0	-7		3PT%	3-7	42.99
32	Taylor Bowen		12:18	1-3	0-1	0-0		0	0	0	0	2	0	0	0	0	0	-15		FT%	2.2	1009
0	Olivia Vandergriff		04:14	0-0	0-0	0-0	0	0	0	0	0	0	0	1	0	0	0	-4	4 th	FG%	4-18	22.2%
4	Isabella Pitta		04:14	0-1	0-0	2-2	1	1	2	1	1	2	0	0	0	0	1	-4		ЗРТ%	1-9	11.19
13	Kamil Collier		04:14	0-1	0-0	0-0		0	0	1	0	0	0	0	1	0	1	-4		FT%	3-4	759
2	Elena Bertrand		03:50	1-1	0-0	0-0		0	0	0	0	2	0	2	0	0	0	-4	GM	FG%	19-64	29.7%
Tean						_	4	2	6			0		0						3PT%	6-28	21.49
Tota	ls			19-64	6-28	6-9	14	28	42	13	10	50	10	12	4	1	4	-22		FT%	6-9	66.7%
				FG	3P	FT		bou		Fo		тр	AS	то	ST		ocks	+/-			ng By Po	
	Name		Min	M-A	M-A	M-A	OR	DR	тот	PF	FD	тр	AS	то	-	85	BA	+/-	1 st	FG%	7-19	36.89
35	Sacha Washington	F	25:08	M-A 4-10	M-A 0-0	M-A	оя 5	DR 7	тот 12	PF	FD 4	9	1	2	2	вs 0	ВА 0	12	1 st	FG% 3PT%	7-19 1-5	36.89
35 3	Sacha Washington Jordyn Cambridge	G	25:08 36:28	M-A 4-10 8-19	M-A 0-0 3-7	M-A 1-2 4-5	оя 5 3	DR 7 11	тот 12 14	PF 3 3	FD 4 4	9 23	1	2	2 4	вs 0 1	ва 0 0	12 16	Ľ	FG% 3PT% FT%	7-19 1-5 0-0	36.89 20.09 09
35 3 11	Sacha Washington Jordyn Cambridge Jordyn Oliver	G	25:08 36:28 26:51	M-A 4-10 8-19 1-1	M-A 0-0 3-7 0-0	M-A 1-2 4-5 0-0	оя 5 3 1	DR 7 11	тот 12 14 2	PF 3 3 0	FD 4 4	9 23 2	1 5 2	2 2 0	2 4 0	85 0 1 0	ва 0 0	12 16 5	Ľ	FG% 3PT% FT% FG%	7-19 1-5 0-0 9-17	36.89 20.09 09 52.99
35 3 11 13	Sacha Washington Jordyn Cambridge Jordyn Oliver Justine Pissott	G G	25:08 36:28 26:51 14:40	M-A 4-10 8-19 1-1 2-9	M-A 0-0 3-7 0-0 1-4	M-A 1-2 4-5 0-0 0-0	0R 5 3 1 0	DR 7 11 1 2	тот 12 14 2 2	PF 3 3 0 3	FD 4 4 1 0	9 23 2 5	1 5 2 0	2 2 0 1	2 4 0	85 0 1 0 1	ва 0 0 0	12 16 5 -3	Ľ	FG% 3PT% FT% FG% 3PT%	7-19 1-5 0-0 9-17 3-4	36.89 20.09 09 52.99 75.09
35 3 11 13 23	Sacha Washington Jordyn Cambridge Jordyn Oliver Justine Pissott Iyana Moore	G	25:08 36:28 26:51 14:40 24:23	M-A 4-10 8-19 1-1 2-9 3-10	M-A 0-0 3-7 0-0 1-4 0-1	M-A 1-2 4-5 0-0 0-0 0-0	0R 5 3 1 0 0	DR 7 11 1 2 1	тот 12 14 2 2 1	PF 3 3 0 3 0 3 0	FD 4 4 1 0 0 0	9 23 2 5 6	1 5 2 0 0	2 2 0 1	2 4 0 0	85 0 1 0 1 0	BA 0 0 0 1	12 16 5 -3 10	2 nd	FG% 3PT% FT% FG% 3PT% FT%	7-19 1-5 0-0 9-17 3-4 3-3	36.8% 20.0% 0% 52.9% 75.0% 100%
35 3 11 13 23 4	Sacha Washington Jordyn Cambridge Jordyn Oliver Justine Pissott Iyana Moore Madison Greene	G G	25:08 36:28 26:51 14:40 24:23 05:47	M-A 4-10 8-19 1-1 2-9 3-10 2-3	M-A 0-0 3-7 0-0 1-4 0-1 0-0	M-A 1-2 4-5 0-0 0-0 0-0 0-0	0R 5 3 1 0 0 0	DR 7 11 1 2 1 0	тот 12 14 2 2 1 0	PF 3 3 0 3 0 0 0 0	FD 4 4 1 0 0 0 0	9 23 2 5 6 4	1 5 2 0 0 0	2 2 0 1 1 0	2 4 0 1	85 0 1 0 1 0 0	BA 0 0 0 1 0	12 16 5 -3 10 6	2 nd	FG% 3PT% FT% FG% 3PT% FT% FG%	7-19 1-5 0-0 9-17 3-4 3-3 6-18	36.89 20.09 09 52.99 75.09 1009 33.39
35 3 11 13 23 4 12	Sacha Washington Jordyn Cambridge Jordyn Oliver Justine Pissott Iyana Moore Madison Greene Khamil Pierre	G G	25:08 36:28 26:51 14:40 24:23 05:47 18:03	M-A 4-10 8-19 1-1 2-9 3-10 2-3 6-9	M-A 0-0 3-7 0-0 1-4 0-1 0-0 0-0	M-A 1-2 4-5 0-0 0-0 0-0 0-0 2-4	0R 5 3 1 0 0 0 4	DR 7 11 1 2 1 0 3	TOT 12 14 2 2 1 0 7	PF 3 3 0 3 0 3 0	FD 4 4 1 0 0 0 2	9 23 2 5 6 4 14	1 5 2 0 0 0 0	2 2 0 1 1 0 1	2 4 0 1 0 0	85 0 1 0 1 0 0 0	BA 0 0 0 1 0 0	12 16 5 -3 10 6 16	2 nd	FG% 3PT% FT% FG% 3PT% FT% FG% 3PT%	7-19 1-5 0-0 9-17 3-4 3-3 6-18 0-4	36.8% 20.0% 0% 52.9% 75.0% 100% 33.3% 0.0%
35 3 11 13 23 4	Sacha Washington Jordyn Cambridge Jordyn Oliver Justine Pissott Iyana Moore Madison Greene	G G	25:08 36:28 26:51 14:40 24:23 05:47 18:03 20:54	M-A 4-10 8-19 1-1 2-9 3-10 2-3	M-A 0-0 3-7 0-0 1-4 0-1 0-0	M-A 1-2 4-5 0-0 0-0 0-0 0-0	0R 5 3 1 0 0 0	DR 7 11 1 2 1 0	тот 12 14 2 2 1 0	PF 3 3 0 3 0 0 0 0 0	FD 4 4 1 0 0 0 0	9 23 2 5 6 4	1 5 2 0 0 0	2 2 0 1 1 0	2 4 0 1	85 0 1 0 1 0 0	BA 0 0 0 1 0	12 16 5 -3 10 6	2 nd 3 rd	FG% 3PT% FT% FG% 3PT% FG% 3PT% FT%	7-19 1-5 0-0 9-17 3-4 3-3 6-18 0-4 1-2	36.8% 20.0% 0% 52.9% 75.0% 100% 33.3% 0.0% 50%
35 3 11 13 23 4 12 24 21	Sacha Washington Jordyn Cambridge Jordyn Oliver Justine Pissott Iyana Moore Madison Greene Khamil Pierre Aga Makurat Bella LaChance	G G	25:08 36:28 26:51 14:40 24:23 05:47 18:03 20:54 14:28	M-A 4-10 8-19 1-1 2-9 3-10 2-3 6-9 1-4	M-A 0-0 3-7 0-0 1-4 0-1 0-0 0-0 0-0 0-1	M-A 1-2 4-5 0-0 0-0 0-0 0-0 0-0 2-4 0-0	0R 5 3 1 0 0 0 4 0 0	DR 7 11 1 2 1 0 3 3 3	тот 12 14 2 2 1 0 7 3	PF 3 3 0 3 0 0 0 1 0	FD 4 4 1 0 0 2 2 0	9 23 2 5 6 4 14 2 0	1 5 2 0 0 0 0 0	2 2 0 1 1 0 1 0 0 0	2 4 0 1 0 0 0 0 0 0	85 0 1 0 1 0 0 0 1 0	BA 0 0 0 1 0 0 0 0 0 0 0	12 16 5 -3 10 6 16 16 16 17	2 nd 3 rd	FG% 3PT% FT% FG% 3PT% FG% 3PT% FT% FG%	7-19 1-5 0-0 9-17 3-4 3-3 6-18 0-4 1-2 8-17	36.89 20.09 09 52.99 75.09 1009 33.39 0.09 509 47.19
35 3 11 13 23 4 12 24	Sacha Washington Jordyn Cambridge Jordyn Oliver Justine Pissott Iyana Moore Madison Greene Khamil Pierre Aga Makurat	G G	25:08 36:28 26:51 14:40 24:23 05:47 18:03 20:54	M-A 4-10 8-19 1-1 2-9 3-10 2-3 6-9 1-4 0-2	M-A 0-0 3-7 0-0 1-4 0-1 0-0 0-0 0-0 0-1 0-1	M-A 1-2 4-5 0-0 0-0 0-0 0-0 0-0 2-4 0-0 0-0	0R 5 3 1 0 0 0 4 0	DR 7 11 1 2 1 0 3 3 3 1	тот 12 14 2 2 1 0 7 3 1	PF 3 3 0 3 0 0 0 0 1	FD 4 4 1 0 0 2 2	9 23 2 5 6 4 14 2	1 5 2 0 0 0 0 0 2	2 2 0 1 1 0 1 0	2 4 0 1 0 0 0 0 0	85 0 1 0 1 0 0 0 1	BA 0 0 0 0 1 0 0 0 0	12 16 5 -3 10 6 16 16	2 nd 3 rd	FG% 3PT% FG% 3PT% FT% FG% 3PT% FG% 3PT% FG% 3PT%	7-19 1-5 0-0 9-17 3-4 3-3 6-18 0-4 1-2 8-17 1-3	36.8% 20.0% 52.9% 75.0% 100% 33.3% 0.0% 50% 47.1% 33.3%
35 3 11 13 23 4 12 24 21 5	Sacha Washington Jordyn Cambridge Jordyn Oliver Justine Pissott Iyana Moore Madison Greene Khamil Pierre Aga Makurat Bella LaChance Ryanne Allen	G G	25:08 36:28 26:51 14:40 24:23 05:47 18:03 20:54 14:28 08:55	M-A 4-10 8-19 1-1 2-9 3-10 2-3 6-9 1-4 0-2 2-3	M-A 0-0 3-7 0-0 1-4 0-1 0-0 0-0 0-0 0-1 0-1 1-2	M-A 1-2 4-5 0-0 0-0 0-0 0-0 0-0 2-4 0-0 0-0 0-0 0-0 0-0 0-0	0R 5 3 1 0 0 0 4 0 0 0 0 0	DR 7 11 1 2 1 0 3 3 1 2	TOT 12 14 2 1 0 7 3 1 2	PF 3 3 0 3 0 0 0 0 1 0 0 0	FD 4 4 1 0 0 2 2 0 0 0	9 23 2 5 6 4 14 2 0 5	1 5 2 0 0 0 0 0 2 0	2 2 0 1 1 0 1 0 0 0 0	2 4 0 1 0 0 0 0 0 0 0 1	85 0 1 0 0 0 0 1 0 0 0 0 0 0	BA 0 0 0 1 0 0 0 0 0 0 0 0 0 0	12 16 5 -3 10 6 16 16 16 17 11	2 nd 3rd 4 th	FG% 3PT% FT% FG% 3PT% FG% 3PT% FG% 3PT% FC%	7-19 1-5 0-0 9-17 3-4 3-3 6-18 0-4 1-2 8-17 1-3 3-6	36.8% 20.0% 52.9% 75.0% 100% 33.3% 0.0% 50% 47.1% 33.3% 50%
35 3 11 13 23 4 12 24 21 5 14	Sacha Washington Jordyn Oiwer Justine Pissott Iyana Moore Madison Greene Khamil Pierre Aga Makurat Bella LaChance Ryanne Allen Aiyana Mitchell Jada Brown	G G	25:08 36:28 26:51 14:40 24:23 05:47 18:03 20:54 14:28 08:55 02:20	M-A 4-10 8-19 1-1 2-9 3-10 2-3 6-9 1-4 0-2 2-3 1-1	M-A 0-0 3-7 0-0 1-4 0-1 0-0 0-0 0-1 0-1 1-2 0-0	M-A 1-2 4-5 0-0 0-0 0-0 0-0 2-4 0-0 0-0 0-0 0-0 0-0 0-0 0-0 0	0R 5 3 1 0 0 0 4 0 0 0 0 0 0 0 0	DR 7 11 2 1 0 3 3 1 2 0	TOT 12 14 2 1 0 7 3 1 2 0 0	PF 3 3 0 3 0 0 0 0 1 0 0 0 0 0 0 0 0 0 0 0	FD 4 4 1 0 0 2 2 0 0 0 0	9 23 2 5 6 4 14 2 0 5 2	1 5 2 0 0 0 0 0 2 0 0 0	2 2 0 1 1 0 1 0 0 0 0 0	2 4 0 1 0 0 0 0 0 0 1 0	85 0 1 0 0 0 0 1 0 0 1 0 1 0 1	BA 0 0 0 0 1 0 0 0 0 0 0 0 0 0 0	12 16 5 -3 10 6 16 16 17 11 2	2 nd 3rd 4 th	FG% 3PT% FT% 3PT% FG% 3PT% FG% 3PT% FG% 5PT% FG%	7-19 1-5 0-0 9-17 3-4 3-3 6-18 0-4 1-2 8-17 1-3 3-6 30-71	36.89 20.09 09 52.99 75.09 1009 33.39 0.09 509 47.19 33.39 509 42.39
35 3 11 13 23 4 12 24 21 5 14 2	Sacha Washington Jordyn Oliver Justine Pissott Iyana Moore Madison Greene Khamil Pierre Aga Makurat Bella LaChance Ryanne Allen Aiyana Mitchell Jada Brown n	G G	25:08 36:28 26:51 14:40 24:23 05:47 18:03 20:54 14:28 08:55 02:20	M-A 4-10 8-19 1-1 2-9 3-10 2-3 6-9 1-4 0-2 2-3 1-1	M-A 0-0 3-7 0-0 1-4 0-1 0-0 0-0 0-1 0-1 1-2 0-0	M-A 1-2 4-5 0-0 0-0 0-0 0-0 2-4 0-0 0-0 0-0 0-0 0-0 0-0 0-0 0	on 5 3 1 0 0 0 4 0 0 0 4 0 0 0 0 2	DR 7 11 1 2 1 0 3 3 1 2 0 0 0	TOT 12 14 2 1 0 7 3 1 2 0 0 0 0	PF 3 3 0 3 0 0 0 0 1 0 0 0 0 0	FD 4 4 1 0 0 2 2 0 0 0 0	9 23 2 5 6 4 14 2 0 5 2 0	1 5 2 0 0 0 0 0 2 0 0 0	2 2 0 1 1 0 1 0 0 0 0 0 0	2 4 0 1 0 0 0 0 0 0 1 0	85 0 1 0 0 0 0 1 0 0 1 0 1 0 1	BA 0 0 0 0 1 0 0 0 0 0 0 0 0 0 0	12 16 5 -3 10 6 16 16 17 11 2	2 nd 3rd 4 th	FG% 3PT% FT% 3PT% FG% 3PT% FG% 3PT% FG% 3PT% FG% 3PT%	7-19 1-5 0-0 9-17 3-4 3-3 6-18 0-4 1-2 8-18 0-4 1-2 8-17 1-3 3-6 30-71 5-16	36.8% 20.0% 0% 52.9% 75.0% 100% 33.3% 0.0% 50% 47.1% 33.3% 50% 42.3% 31.3%
35 3 11 13 23 4 12 24 21 5 14 2 Tean	Sacha Washington Jordyn Oliver Justine Pissott Iyana Moore Madison Greene Khamil Pierre Aga Makurat Bella LaChance Ryanne Allen Aiyana Mitchell Jada Brown n	G G	25:08 36:28 26:51 14:40 24:23 05:47 18:03 20:54 14:28 08:55 02:20	M-A 4-10 8-19 1-1 2-9 3-10 2-3 6-9 1-4 0-2 2-3 1-1 0-0	M-A 0-0 3-7 0-0 1-4 0-1 0-0 0-0 0-1 0-1 1-2 0-0 0-0 0-0	M-A 1-2 4-5 0-0 0-0 0-0 0-0 2-4 0-0 0-0 0-0 0-0 0-0 0-0 0-0 0	on 5 3 1 0 0 0 4 0 0 0 4 0 0 0 0 2	DR 7 11 1 2 1 0 3 3 1 2 0 0 0 1	TOT 12 14 2 1 0 7 3 1 2 0 0 3 3	PF 3 3 0 3 0 0 0 0 1 0 0 0 0 0	FD 4 4 1 0 0 2 2 0 0 0 0 0 0 0 0 0 0 0 0 0	9 23 2 5 6 4 14 2 0 5 2 0 0 72	1 5 2 0 0 0 0 0 2 0 0 0 0 10	2 2 0 1 1 0 0 0 0 0 0 7	2 4 0 1 0 0 0 0 1 0 0 1 0 0 8	85 0 1 0 0 0 1 0 1 0 1 0 4	BA 0 0 0 1 0 0 0 0 0 0 0 0 0 0 0 1	12 16 5 -3 10 6 16 16 16 17 11 2 2 22	2 nd 3rd 4 th	FG% 3PT% FG% 3PT% FG% 3PT% FG% 3PT% FG% 3PT% FG% 3PT% FG%	7-19 1-5 0-0 9-17 3-4 3-3 6-18 0-4 1-2 8-17 1-3 3-6 30-71	36.89 20.09 09 52.99 75.09 1009 33.39 0.09 509 47.19 33.39 509 42.39 31.39 63.69
35 3 11 13 23 4 12 24 21 5 14 2 Tean	Sacha Washington Jordyn Cambridge Jordyn Oliver Justine Pissott Iyana Moore Madison Greene Khamil Pierre Aga Makurat Bela LaChance Ryanne Allen Aiyana Mitchell Jada Brown n	G G G	25:08 36:28 26:51 14:40 24:23 05:47 18:03 20:54 14:28 08:55 02:20	MA 4-10 8-19 1-1 2-9 3-10 2-3 6-9 1-4 0-2 2-3 1-1 0-0 30-71	M-A 0-0 3-7 0-0 1-4 0-1 0-0 0-0 0-1 0-1 1-2 0-0 0-0 5-16	M-A 1-2 4-5 0-0 0-0 0-0 0-0 0-0 0-0 0-0 0	0R 5 3 1 0 0 0 4 0 0 0 0 0 0 0 0 0 2 15	DR 7 11 1 2 1 0 3 3 1 2 0 0 0 1 32	TOT 12 14 2 1 0 7 3 1 2 0 0 3 47	PF 3 3 0 0 0 0 0 0 0 1 0 0 0 0 1 0 0 0 1 0 0 0 1 0 0 0 0 1 1 0 0 0 0 0 0 1 1 0	FD 4 4 1 0 0 2 2 0 0 0 0 0 0 13	9 23 2 5 6 4 14 2 0 5 2 0 0 72 Tec	1 5 2 0 0 0 0 0 2 0 0 0 0 0 10 hnic	2 2 0 1 1 0 1 0 0 0 0 0 0 7 al Fo	2 4 0 1 0 0 0 0 1 0 0 0 1 0 0 0 1 8 8 8	85 0 1 0 1 0 0 0 1 0 0 1 0 0 1 0 0 1 0 0	BA 0 0 0 1 0 0 0 0 0 0 0 0 0 0 0 0 0 0 0	12 16 5 -3 10 6 16 16 16 17 11 2 2 2 22 10:00	2 nd 3rd 4 th	FG% 3PT% FG% 3PT% FG% 3PT% FG% 3PT% FG% 3PT% FG% 3PT% FG%	7-19 1-5 0-0 9-17 3-4 3-3 6-18 0-4 1-2 8-18 0-4 1-2 8-17 1-3 3-6 30-71 5-16 7-11	36.8% 20.0% 0% 52.9% 75.0% 100% 33.3% 0.0% 50% 47.1% 33.3% 50% 42.3% 31.3% 63.6%
35 3 11 13 23 4 12 24 21 5 14 2 Tean Tota	Sacha Washington Jordyn Cambridge Jordyn Oliver Justine Pisott Iyana Moore Madison Greene Khamil Pierre Aga Makurat Bela LaChance Ryana Allen Aiyana Mitcheli Jada Brown n Bis Bis	G G G	25:08 36:28 26:51 14:40 24:23 05:47 18:03 20:54 14:28 08:55 02:20 02:05	MA 4-10 8-19 1-1 2-3 6-9 1-4 0-2 2-3 1-1 0-0 30-71 PC	M-A 0-0 3-7 0-0 1-4 0-1 0-0 0-0 0-1 0-1 1-2 0-0 0-0 0-0 5-16	M-A 1-2 4-5 0-0 0-0 0-0 2-4 0-0 0-0 0-0 0-0 0-0 0-0 0-0 0	0R 5 3 1 0 0 0 4 0 0 0 0 0 0 0 0 0 2 15	DR 7 11 1 2 1 0 3 3 1 2 0 0 1 2 0 0 1 32 BISC	TOT 12 14 2 1 0 7 3 1 2 0 0 3	PF 3 3 0 0 0 0 0 0 1 0 0 0 0 1 0 0 0 0 1 0 0 0 0 1 0	FD 4 4 1 0 0 2 2 0 0 0 0 0 0 13	9 23 2 5 6 4 14 2 0 5 2 0 0 72 Tec	1 5 2 0 0 0 0 0 2 0 0 0 0 0 10 hnic	2 2 0 1 1 0 1 0 0 0 0 0 0 7 7 al Fo	2 4 0 1 0 0 0 0 0 1 0 0 0 1 0 0 0 1 8 8 8 9 0 1 8 8	85 0 1 0 1 0 0 0 1 0 0 1 0 0 1 0 0 1 0 0 1 0 0 1 0 0 1 0 0 0 1 0 0 0 1 0 0 0 1 0 0 0 0 1 0 0 0 0 0 1 0	BA 0 0 0 0 1 0 0 0 0 0 0 0 0 0 0 0 0 0 0	12 16 5 -3 10 6 16 16 16 16 17 11 2 2 2 22 10:00	2 nd 3rd 4 th	FG% 3PT% FG% 3PT% FG% 3PT% FG% 3PT% FG% 3PT% FG% 3PT% FG%	7-19 1-5 0-0 9-17 3-4 3-3 6-18 0-4 1-2 8-18 0-4 1-2 8-17 1-3 3-6 30-71 5-16 7-11	36.89 20.09 09 52.99 75.09 1009 33.39 0.09 509 47.19 33.39 509 42.39 31.39 63.69
35 3 11 13 23 4 12 24 24 5 14 2 1 5 14 2 7 Tean Tota	Sacha Washington Jordyn Cambridge Jordyn Oliver Justine Pisott Iyana Moore Madison Greene Khamil Pierre Aga Makurat Bela LaChance Ryana Allen Aiyana Mitcheli Jada Brown n Bis Bis	G G G G G S ON (' ' 6:53) 22	25:08 36:28 26:51 14:40 24:23 05:47 18:03 20:54 14:28 08:55 02:20 02:05	MA 4-10 8-19 1-1 2-3 6-9 1-4 0-2 2-3 1-1 0-0 30-71 PC TL	M-A 0-0 3-7 0-0 1-4 0-1 0-0 0-0 0-1 0-1 1-2 0-0 0-0 5-16	M-A 1-2 4-5 0-0 0-0 0-0 2-4 0-0 0-0 0-0 0-0 0-0 0-0 0-0 0	0R 5 3 1 0 0 0 4 0 0 0 0 0 0 0 0 0 2 15	DR 7 11 1 2 1 0 3 3 1 2 0 0 0 1 32	TOT 12 14 2 1 0 7 3 1 2 0 0 3 47 DN V	PF 3 3 0 0 0 0 0 0 0 1 0 0 0 0 1 0 0 0 1 0 0 0 1 0 0 0 0 1 1 0 0 0 0 0 0 1 1 0	FD 4 4 1 0 0 2 2 0 0 0 0 0 0 13	9 23 2 5 6 4 14 2 0 5 2 0 0 72 Tec	1 5 2 0 0 0 0 2 0 0 0 0 0 0 0 0 0 0 0 0 0	2 2 0 1 1 0 0 0 0 0 0 0 0 0 0 7 7 al Fo	2 4 0 1 0 0 0 0 1 0 0 0 1 0 0 0 1 0 0 0 1 0 0 0 1 8 8 0 0 1 2 8 8 9 9 9 9 9 9 9 9 9 9 9 9 9 9 9 9 9	85 0 1 0 1 0 0 0 1 0 0 1 0 0 1 0 0 1 0 0 1 0 0 1 0 0 1 0 0 1 0 0 0 1 0 0 0 1 0 0 0 0 1 0 0 0 0 1 0 0 0 0 0 1 0	BA 0 0 0 0 0 0 0 0 0 0 0 0 0 0 0 0 0 0 0	12 16 5 -3 10 6 16 16 17 11 2 2 22 10:00 19 FOT	2 nd 3rd 4 th	FG% 3PT% FG% 3PT% FG% 3PT% FG% 3PT% FG% 3PT% FG% 3PT% FG%	7-19 1-5 0-0 9-17 3-4 3-3 6-18 0-4 1-2 8-18 0-4 1-2 8-17 1-3 3-6 30-71 5-16 7-11	36.89 20.09 09 52.99 75.09 1009 33.39 0.09 509 47.19 33.39 509 42.39 31.39 63.69
35 3 11 13 23 4 12 24 21 5 14 2 1 2 14 2 1 5 5 14 2 8 19 8 8 19 8 8 19 8 10 10 13 13 13 23 4 12 24 24 24 24 12 24 24 14 24 24 24 24 24 24 24 24 24 24 24 24 24	Sacha Washington Jordyn Cambridge Jordyn Oliver Justine Pissott Iyana Moore Madison Greene Khamil Pierre Aga Makurat Bella LaChance Ryanne Allen Aiyana Mitchell Jada Brown n Is Best lead 1 (1 ²²	G G G G G S ON (' ' 6:53) 22	25:08 36:28 26:51 14:40 24:23 05:47 18:03 20:54 14:28 08:55 02:20 02:05 (3 rd 7:3	MA 4-10 8-19 1-1 2-9 3-10 2-3 6-9 1-4 0-2 2-3 1-1 0-0 30-71 30-71 7 7 7 7 7 7 7 7 7 7 7 7 7	M-A 0-0 3-7 0-0 1-4 0-1 0-0 0-0 0-1 0-1 1-2 0-0 0-0 5-16	M-A 1-2 4-5 0-0 0-0 0-0 0-0 0-0 0-0 0-0 0	on 5 3 1 0 0 0 0 0 0 0 0 0 0 0 0 0 0 0 2 1 5	DR 7 11 1 2 1 0 3 3 1 2 0 0 1 1 2 0 0 1 3 2 3 2 3 2 3 2 3 2 3 2 3 2 3 2 3 2 3	TOT 12 14 2 1 0 7 3 1 2 0 0 3 47 DN V	PF 3 3 0 0 0 0 0 0 0 0 0 0 0 0 0	FD 4 4 1 0 0 2 2 0 0 0 0 0 0 13	9 23 2 5 6 4 14 2 0 5 2 0 0 72 Tec	1 5 2 0 0 0 0 0 2 0 0 0 0 0 10 hnic	2 2 0 1 1 0 1 0 0 0 0 0 0 7 7 al Fo	2 4 0 1 0 0 0 0 0 1 0 0 0 1 0 0 0 1 8 8 8 9 0 1 8 8	85 0 1 0 1 0 0 0 1 0 0 1 0 0 1 0 0 1 0 0 1 0 0 1 0 0 1 0 0 0 1 0 0 0 1 0 0 0 1 0 0 0 0 1 0 0 0 0 0 1 0	BA 0 0 0 0 1 0 0 0 0 0 0 0 0 0 0 0 0 0 0	12 16 5 -3 10 6 16 16 16 16 17 11 2 2 2 22 10:00	2 nd 3rd 4 th	FG% 3PT% FG% 3PT% FG% 3PT% FG% 3PT% FG% 3PT% FG% 3PT% FG%	7-19 1-5 0-0 9-17 3-4 3-3 6-18 0-4 1-2 8-18 0-4 1-2 8-17 1-3 3-6 30-71 5-16 7-11	36.89 20.09 09 52.99 75.09 1009 33.39 0.09 509 47.19 33.39 509 42.39 31.39 63.69

Game 11 - Linscomb - W 72-50