

BASKETBALL

2023-24 VANDERBILT WOMEN'S BASKETBALL GAME NOTES - GAME 14 vs. RADFORD

SCHEDULE // RESULTS

Overall: 12-1 | SEC: 0-0 Home: 8-0 | Away: 2-1 | Neutral: 2-0 NET Ranking: 56 | Streak: W-5

November

6	Kennesaw State	W, 98-51
9	at UT Martin	W, 70-68
12	Fairfield	W, 73-70
15	Western Kentucky	W, 77-74
20	Alabama State	W, 88-42
24	vs. Iowa State ^{\$}	W, 68-53
25	vs. Northern Iowa ^{\$}	W, 68-64
29	at #5/10NC State ^{&}	L, 70-62

December

3	Louisiana Tech	W, 71-63
7	at Butler	W, 51-39
17	Lipscomb	W, 72-50
20	Dayton	W, 70-53
29	FDU	W, 73-41
31	Radford	1 p.m.

January

4	at Mississippi State [^]	6:30 p.m
7	Florida [^]	1 p.m.
11	at Kentucky^	6 p.m.
14	Missouri [^]	12 p.m.
18	Auburn [^]	6:30 p.m
21	at Tennessee^	2 p.m.
28	at South Carolina [^]	2 p.m.
Ea		

<u>February</u>

1	Ole Miss^	6:30 p.r
5	Alabama^	6 p.m
8	LSU [^]	8 p.m
11	at Georgia^	11 a.m
15	at Texas A&M^	8 p.m
18	Tennessee [^]	1 p.m
25	at Arkansas^	2 p.m
29	at Missouri^	7 p.m
<u>Ma</u>	arch	
3	Georgia [^]	1 p.m.
6-10) SEC Tournament	TRΔ

- SEC Conference Game

- Southpoint Shootout (Las Vegas, Nev.)

\$ - SEC Tournament (Greenville, S.C.)

All home games are played at Memorial Gymnasium All times listed are Central Time & subject to change Rankings: AP Top-25 / WBCA Coaches Poll

VANDERBILT (12-1) VS. RADFORD (4-9)

GAME 14 Sunday, Dec. 31, 2023 // 1 p.m. // Nashville, Tenn. // Memorial Gymnasium TV/Stream: SEC Network (Eric Frede and Christy Thomaskutty) Radio: 94.9 FM (Jake Lyman)/Vanderbilt Athletics App (Jake Lyman) // Live Stats: VandyStats.com



SERIES HISTORY -

VS RADFORD

VS. RADFORD		_
Games	2	
Vanderbilt Series Record 2		
Games in Nashvi	lle 2-0	1
Games in Radfor	d, Va. 0-0	
First Meeting	Dec. 2, 2008 in Nashville; VU 78-41	
Last Meeting	Nov. 8, 2019 in Nashville; VU 80-46	
Last Win	Nov. 8, 2019 in Nashville; VU 80-46	
Last Home Win	Nov. 8, 2019 in Nashville; VU 80-46	
Last Road Win	N/A	1
Last Neutral Win	N/A	1
Last Loss	N/A	
Last Home Loss	N/A	
Last Road Loss	N/A	
Last Neutral Loss	N/A	
Current Vandy St	reak W-2	

ALL-TIME SERIES vs. RADFORD

Date	Location	Vandy Result	Score
12/02/08	Nashville	Ŵ	78-41
11/08/19	Nashville	W	80-46

TEAM COMPARISONS

\mathbb{V}	CATEGORY	R
12-1	Overall Record	4-9
72.4	Points Per Game	54.7
56.8	Opp. Per Game	63.9
42.3	Field Goal Pct.	36.2
37.8	Opp. Field Goal Pct.	39.6
32.6	3-Point Pct.	26.5
28.9	Opp. 3-Point Pct.	30.3
68.4	Free Throw Pct.	67.7
40.2	Rebounds Per Game	35.8
+5.1	Rebounding Margin	+0.1
16.3	Assists Per Game	10.3
13.2	Turnovers Per Game	18.6
11.8	Steals Per Game	5.8
3.9	Blocks Per Game	2.3

THE STARTING 5 -

>> Vanderbilt holds a 12-1 overall record after picking up a 73-41 victory over Fairleigh Dickinson at Memorial Gym on Friday. It was the fifth-straight win for the Commodores, while the 12 victories match Vandy's win total from a season ago. The Dores got a 14-point performance from juniors Sacha Washington and Iyana Moore, while freshman Khamil Pierre added 12 points off the bench.

>> The Commodores' 12-1 record this season is tied for the second-best start through the first 13 games in program history. Vanderbilt has held a 12-1 record or better through the first 13 games six different times prior to this season, with the most recent occurrence taking place during the 2011-12 team's 12-1 start.

>> Vandy comes into its matchup against the Highlanders seeking their best start to a season through 14 games since the 2006-07 campaign. The Commodores opened the 2006-07 season with a 14-1 overall record.

>> Sunday's contest will be the third all-time meeting between Vanderbilt and Radford. The Commodores are a perfect 2-0 against RU, with both games taking place in Nashville. The last matchup came on Nov. 8, 2019, where the Commodores picked up an 80-46 win at Memorial Gymnasium.

>> The Dores are a perfect 8-0 at home this season, with each win coming against a nonconference foe. Vanderbilt has won 10-straight games against non-SEC teams dating back to last season.



QUICK FACTS

The University

LOCATION: NASHVILLE, TENN. AFFILIATION: NCAA DIVISION I CONFERENCE: SOUTHEASTERN (SEC) MASCOT: COMMODORES COLORS: BLACK & GOLD CHANCELLOR: DANIEL DIERMEIER DIRECTOR OF ATHLETICS: CANDICE STOREY LEE FACULTY ATHLETICS REP: TRACE WILGUS

Vandy Women's Basketball Info

HOME ARENA: MEMORIAL GYMNASIUM (14,316) 2022-23 RECORD: 12-19 2022-23 SEC RECORD: 3-13 POSTSEASON: N/A LETTERWINNERS RETURNING/LOST: 6/4 STARTERS RETURNING/LOST: 2/3 NEWCOMERS: 7

Athletic Communications

ASSOCIATE ATHLETIC DIRECTOR: BRIAN FREMUND WBB CONTACT: CHRIS CASKEY E-MAIL: CHRIS.CASKEY@VANDERBILT.EDU PHONE: 606-207-7481 (C) ATHLETIC WEBSITE: VUCOMMODORES.COM X/TWITTER: @VANDYWBB INSTAGRAM: @VANDYWBB FACEBOOK: /VANDYWBB

Program History

ALL-TIME RECORD: 871-535 (.619) ALL-TIME SEC RECORD: 256-266 (.490) ALL-TIME SEC TOURNAMENT RECORD: 49-37 SEC TOURNAMENT TITLES: 6 ('93, '95, '02, '04, '07, '09) NCAA TOURNAMENT APPEARANCES: 27 NCAA TOURNAMENT RECORD: 39-27 LAST NCAA TOURNAMENT APPEARANCE: 2014 LAST POSTSEASON APPEARANCE: 2022 (WNIT)



THE COMMODORES



2023-24 ROSTER

No.	Name	POS	HT	YR	EXP	Hometown (Previous School)
2	Jada Brown	G	5-8	So.	1V	Bentonville, Ark. (Bentonville HS)
3	Jordyn Cambridge	G	5-9	Gr.	4V	Nashville, Tenn. (Ensworth HS)
4	Madison Greene	G	5-6	Fr.	HS	Columbus, Ohio (Pickerington Central HS)
5	Ryanne Allen	G	6-1	So.	1V	Warminster, Pa. (Archbishop Wood)
10	Bailey Gilmore	F	6-3	Fr.	HS	Midway, Ga. (Bradwell Institute)
11	Jordyn Oliver	G	5-10	Gr.	TR	Prosper, Texas (Duke)
12	Khamil Pierre	F	6-2	Fr.	HS	Queen Creek, Ariz. (Perry HS)
13	Justine Pissott	G/F	6-4	So.	TR	Toms River, N.J. (Tennessee)
14	Aiyana Mitchell	F	6-4	Fr.	HS	Fountain, Colo. (Fountain-Fort Carson HS)
21	Bella LaChance	G	5-6	Sr.	3V	Davie, Fla. (St. Thomas Aquinas HS)
23	Iyana Moore	G	5-8	Jr.	1V	Murfreesboro, Tenn. (Blackman HS)
24	Aga Makurat	G	6-2	Fr.	HS	Sierakowice, Poland (Sopocka Akademia Tenisowa)
35	Sacha Washington	F	6-2	Jr.	2V	Lawrenceville, Ga. (Collins Hill HS)

COACHING STAFF

HEAD COACH: Shea Ralph - 3rd Season - UConn '01 ASSOCIATE HEAD COACH: Tom Garrick - 3rd Season - Rhode Island '88 ASSISTANT COACH: Ashley Earley - 3rd Season - Vanderbilt '05 ASSISTANT COACH: Kevin DeMille - 3rd Season - UConn '13

PRONUNCIATIONS

RYANNE ALLEN: (Ryan) JADA BROWN: (jay-duh) AGA MAKURAT: (Ah-guh, Mock-ew-Rah) AIYANA MITCHELL: (eye-on-uh) IYANA MOORE: (eye-on-uh) KHAMIL PIERRE: (Kah-meal) JUSTINE PISSOTT: (Pih-Sot) SACHA WASHINGTON: (Sah-shuh)

SEC STANDINGS (Through Dec. 29, 2023)

SECOMMENTOS	(Infough Dec. 25	, 20237		State, Davidson, Washingto
TEAM	SEC Record	Record	Streak	
1/1 South Carolina	0-0	11-0	W-11	USA Today/V
7/6 LSU	0-0	12-1	W-12	1) South Carolina* (
Vanderbilt (RV)	0-0	12-1	W-5	2) UCLA
Texas A&M (RV)	0-0	11-1	W-9	3) Iowa
Alabama	0-0	12-2	W-5	4) NC State*
Mississippi State (RV)	0-0	13-2	W-5	5) Southern Cal
Auburn	0-0	10-2	W-7	6) LSU*
Arkansas	0-0	11-3	W-3	7) Texas 8) Colorado
<u>Ole Miss (RV)</u>	0-0	9-3	W-3	9) Stanford
Florida	0-0	8-3	W-2	10) Utah
Missouri	0-0	9-4	W-2	11) Baylor
Georgia	0-0	8-4	L-1	12) Notre Dame
Tennessee	0-0	6-5	W-2	13) Ohio State Received Votes: North Card
Kentucky	0-0	6-7	W-2	Duke, Princeton, Davidson,
-				State, UNLV, VCU, Michigan

POLLS

-				
Associated Press Top 25 Dec. 24				
1) South Carolina* (36)	14) Virginia Tech			
2) UCLA	15) UConn			
3) NC State*	16) Indiana			
4) Iowa	17) Ohio State			
5) Texas	18) Marquette			
6) Southern Cal	19) Louisville			
7) LSU*	20) Gonzaga			
8) Colorado	21) Florida State			
9) Stanford	22) Creighton			
10) Baylor	23) TCU			
11) Kansas	24) North Carolina			
12) Utah	25) West Virginia			
13) Notre Dame	*Vanderbilt Opponent			

Received Votes: Washington, Miami (Fla.), UNLV, Texas A&M*, Oregon State, Minnesota, Michigan State, Mississippi State*, Penn State, Davidson, Washington State, Green Bay, Ole Miss*, Syracuse

	USA Today/WBCA Coaches Top 25 Dec. 26				
	1) South Carolina* (32)	14) Virginia Tech			
L	2) UCLA	15) Indiana			
L	3) Iowa	16) Kansas State			
L	4) NC State*	17) UConn			
L	5) Southern Cal	18) Marquette			
L	6) LSU*	19) Louisville			
L	7) Texas	20) Gonzaga			
L	8) Colorado	21) Creighton			
L	9) Stanford	22) Florida State			
L	10) Utah	23) Miami (Fla.)			
L	11) Baylor	24) Washington			
L	12) Notre Dame	25) TCU			
L	13) Ohio State	*Vanderbilt Opponent			
L	Received Votes: North Carolina,				
L	Duke, Princeton, Davidson, Setor	Hall, VANDERBILT, Cleveland			
	State, UNLV, VCU, Michigan, Middle Tennessee, Oregon State				

V

TELEVISION/RADIO ROSTER



2 Jada Brown

G // 5-8 // So. Bentonville, Ark. Bentonville HS



3 Jordyn Cambridge G // 5-9 // Gr. Nashville, Tenn.

Ensworth HS



4 Madison Greene

G // 5-6 // Fr. Columbus, Ohio Pickerington Central HS



5 Ryanne Allen

G // 6-1 // So. Warminster, Pa. Archbishop Wood



10 Bailey Gilmore

F // 6-3 // Fr. Midway, Ga. Bradwell Ins



11 Jordyn Oliver G // 5-10 // Gr. Prosper, Texas Duke



12 Khamil Pierre F // 6-2 // Fr.

Queen Creek, Ariz. Perry HS



13 Justine Pissott G/F // 6-4 // So. Toms River, N.J. Tennessee



14 Aiyana Mitchell F // 6-4 // Fr. Fountain, Colo. Fountain-Ft.Carson HS



21 Bella G // 5-6 // Sr. Davie, Fla. St. Thomas Aquinas HS



23 Iyana Moore G // 5-8 // Jr. Murfreesboro, Tenn. Blackman HS



24 Aga Makurat G // 6-2 // Fr. Sierakowice, Poland Sopocka Akademia Tenisowa



35 Sacha Washington

F // 6-2 // Jr. Lawrenceville, Ga. Collins Hill HS

COACHING STAFF



Shea Ralph Head Coach ^{3rd Season}



Tom Garrick Associate Head Coach 3rd Season



Ashley Earley Assistant Coach 3rd Season

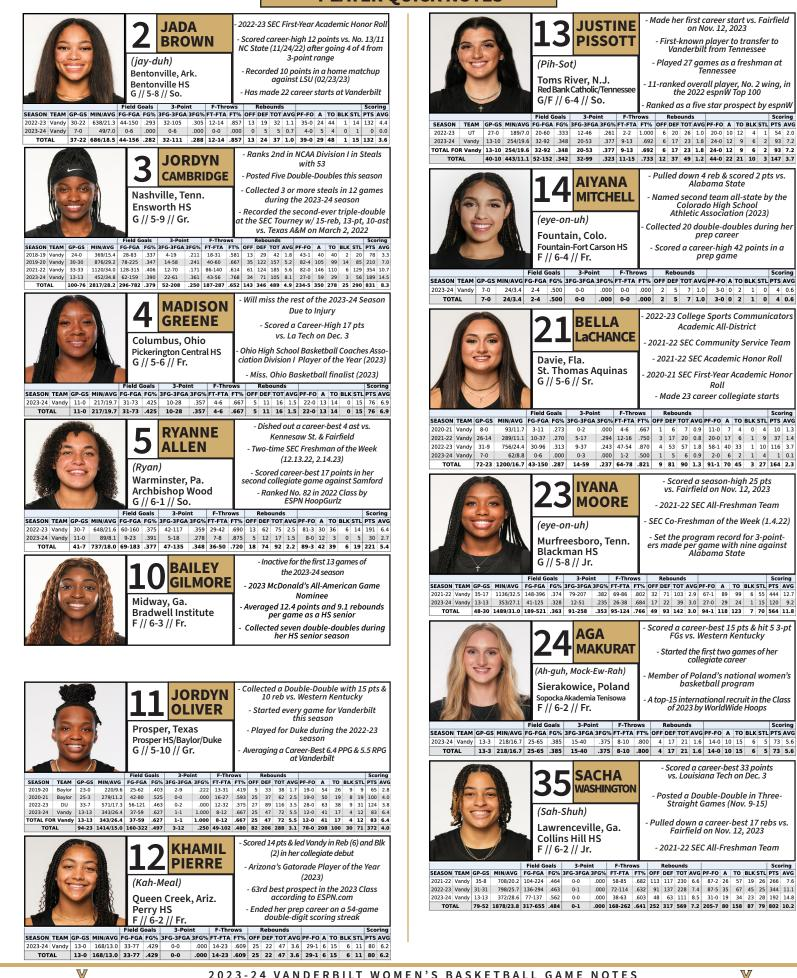


Kevin DeMillie Assistant Coach 3rd Season

Vanderbilt Women's Basketball Game Notes

Game #14 - vs. Radford





DORE NOTES

GAME COVERAGE

Sunday's contest will stream live at 1 p.m. on SEC Network. Fans can also listen to the game on the Vanderbilt Commodores app or on 94.9 The Fan in the Nashville area.

NEW YEAR'S EVE CELEBRATION

Join us at Memorial Gymnasium this Sunday as we countdown to 2024. Free New Year's Eve accessories will be available for fans while supplies last.

NET RANKING

Vanderbilt holds a NET ranking of 56 coming into the weekend, which is a 43-spot improvement from the Commodores' final NET ranking of the 2022-23 season. The NET is an evaluation tool used by the NCAA Tournament Selection Committee to determine seeding and at-large bids.

RECEIVING TOP-25 VOTES

Vanderbilt earned three votes in this week's USA Today/WBCA Coaches Poll. It is the first time this season that the Commodores have received votes in either of the major two women's college basketball polls.

LOOKING FOR A PERFECT DECEMBER

Vanderbilt is a perfect 5-0 in December games. If the Commodores pick up a win over Radford on Sunday, it gives the Dores a perfect record for the month.

THE 2023 RECORD

A win on Sunday would secure a winning record for the Commodores during the 2023 calendar year. Vanderbilt is currently 15-14 overall in 2023.

MOVING UP THE STEALS LIST

Jordyn Cambridge's 290 career steals are the third-most in program history. The guard needs four more steals to move past Karen Booker (293; 1984-87) for third on the list.

SUCCESS AGAINST NONCONFERENCE TEAMS

The Commodores have won 14 of their last 15 games against nonconference teams. The lone loss during this stretch is an eight-point loss at No. 5/10 NC State back on Nov. 29. Vanderbilt is 32-12 against non-SEC teams under head coach Shea Ralph.

WINNING STREAK

Vanderbilt comes into Sunday on a five-game winning streak. It is the second time this season that the Commodores have won five or more consecutive games, as Vandy opened the year by winning seven-straight games

BACK TO OVER .500

Friday's victory pushed head coach Shea Ralph's overall career record at Vanderbilt to 40-39 through three seasons. Overall, as a player, assistant coach, or head coach, Ralph holds a record of 755-140.

RACKING UP THE WINS

With a win on Sunday, Vanderbilt will enter SEC play with a total of 13 wins. That would tie the program record for most wins heading into SEC play, matching the 13-win total of the 2006-07 team.

SHOOTING EFFICIENCY

Junior Sacha Washington and graduate student Jordyn Oliver are one of three pairs of SEC teammates who are shooting over 56% from the field with 30 or more made field goals this season.

Washington enters the game ranked fourth in the SEC with a 56.2% shooting percentage. Washington's field goal percentage is the 46th-best in NCAA Division I this season. Oliver is shooting 62.7% (37-of-59) from the field this season, which would be the best in the SEC if she had enough shot attempts to qualify.

TOP-10 WATCH

VANDY ALL-TIME STEALS LIST

<u>NO.</u>	STL	PLAYER NAME	YEARS
1.	338	DEBORAH DENTON	1986-89
2.	293	KAREN BOOKER	1984-87
3.	290	JORDYN CAMBRIDGE	2019-Pres.
4.	286	DONNA ATKINSON	1983-86
5.	277	CATHY BENDER	1979-82
6.	263	JADE HUNTINGTON	1989-92
7.	241	DEE DAVIS	2004-07
8.	235	JACKIE COWAN	1983-86
9.	221	JENNIFER RISPER	2006-09
10.	218	RHONDA BLADES	1992-95

ACTIVE LEADERS

VANDY ALL-TIME POINTS

NO.	PTS	PLAYER NAME	YEARS
10.	1,618	JASMINE LISTER	2011-14
	831	JORDYN CAMBRIDGE	2019-Pres.
	802	SACHA WASHINGTON	2021-Pres.

VANDY ALL-TIME REBOUNDS

NO.	REB	PLAYER NAME	YEARS
10.	822	CHANTELLE ANDERSON	2000-03
	569	SACHA WASHINGTON	2021-Pres.

VANDY ALL-TIME ASSISTS

NO.	AST	PLAYER NAME	YEARS
10.	410	CATHY BENDER	1979-82
	350	JORDYN CAMBRIDGE	2019-Pres.

VANDY ALL-TIME BLOCKS

NO.	AST	PLAYER NAME	YEARS
10.	112	HARRIET BRUMFIELD,	1982-85
	87	SACHA WASHINGTON	2021-Pres.

VANDY ALL-TIME FIELD GOALS MADE

NO.	FGM	PLAYER NAME	YEARS
10.	625	SHERI SAM	1992-96
	317	SACHA WASHINGTON	2021-Pres.
	296	JORDYN CAMBRIDGE	2019-Pres.

VANDY ALL-TIME 3-PT MADE

<u>NO.</u>	3PM	PLAYER NAME	YEARS
10.	171	RHONDA BLADES	1992-95
	91	IYANA MOORE	2021-Pres.

VANDY ALL-TIME FREE THROWS MADE

NO.	FTM	PLAYER NAME	YEARS
10.	298	ASHLEY MCELHINEY	2000-03
	187	JORDYN CAMBRIDGE	
	168	SACHA WASHINGTON	2021-Pres.

W

DORE NOTES

DOUBLE-DOUBLE DUO

Graduate student Jordyn Cambridge and junior Sacha Washington each collected a double-double in the same game for the second time this season against Dayton. Cambridge scored 22 points and pulled down 10 rebounds, while Washington grabbed 15 caroms to go along with 11 points. The duo also had a double-double at UT Martin back on Nov. 9.

RACKING UP THE STEALS

Graduate student Jordyn Cambridge has collected at least one steal in each of her last 51 games. The Nashville, Tennessee, native leads the SEC in steals with 56, which is the second-most in NCAA Division I this season. Cambridge's 4.3 steals per game also paces the SEC and is the second-best steals per game average in the nation.

SHE'S ALSO A SCORING THREAT

Jordyn Cambridge has displayed an improved set of offensive skills since missing last season due to injury. The guard has had four games this season where she has scored 20 or more points, while she has scored double-digit points in all but one contest this season. Cambridge leads the team with 22 made 3-pointers, which is a new career-high in made 3-point field goals in a season for the Nashville, Tennessee, native. She is shooting a career-high 36.8% from behind the arc, a 11.8% improvement over her career shooting average from behind the arc.

LONG RANG OPTIONS

Vanderbilt has five players that have hit 10 or more 3-pointers this season. Graduate student Jordyn Cambridge leads the team with 22 made 3-point field goals, while sophomore Justine Pissott has hit 20 shots from behind the arc each. Freshman Aga Makurat has made 15, sophomore Iyana Moore has made 12 and freshman Madison Green has sank 10 3-pointers on the year.

ASSIST-TO-TURNOVER RATIO

The Commodores' assist-to-turnover ratio is 39th best in NCAA Division I at 1.24. Graduate student Jordyn Oliver's 2.41 assist-to-turnover ratio ranks 48th nationally, while it is sixth-best in the SEC.

GAME-BY-GAME STARTERS

Team	G	G	G	G	F	Result
Kennesaw State	Cambridge	Oliver	Moore	Makurat	Washington	W, 98-51
at UT Martin	Cambridge	Oliver	Moore	Makurat	Washington	W, 70-68
Fairfield	Cambridge	Oliver	Moore	Pissott	Washington	W, 73-70
Western Kentucky	<u>y Cambridge</u>	Oliver	Moore	Pissott	Washington	W, 77-74
Alabama State	Cambridge	Oliver	Moore	Pissott	Washington	W, 88-42
vs. Iowa State	Cambridge	Oliver	Moore	Pissott	Washington	W, 68-53
vs. Northern Iowa	<u>Cambridge</u>	Oliver	Moore	Pissott	Washington	W, 68-64
at NC State	Cambridge	Oliver	Moore	Pissott	Washington	L, 70-62
Louisiana Tech	Cambridge	Oliver	Moore	Pissott	Washington	W, 71-63
at Butler	Cambridge	Oliver	Moore	Pissott	Washington	W, 51-39
Lipscomb	Cambridge	Oliver	Moore	Pissott	Washington	W, 72-50
Dayton	Cambridge	Oliver	Moore	Pissott	Washington	W, 70-53
FDÚ	Cambridge	Oliver	Moore	Makurat	Washington	W, 73-41
	-				-	

LINEUP RECORDS	
Cambridge/Oliver/Moore/Pissott/Washington	9-1
Cambridge/Oliver/Moore/Makurat/Washington	3-0

STAT SUPERLATIVES

MOST GAMES PLAYED 100, JORDYN CAMBRIDGE

MOST GAMES STARTED 76, JORDYN CAMBRIDGE

MOST CONSECUTIVE GAMES PLAYED 79, SACHA WASHINGTON

MOST CONSECUTIVE GAMES STARTED 51, SACHA WASHINGTON

GAMES WITH DOUBLE-FIGURE SCORING

ONNES WITH DOODLE HOOKE	30011110	
	<u>2023-24</u>	CAREER
JORDYN CAMBRIDGE	12	43
SACHA WASHINGTON	9	39
IYANA MOORE	5	27
JUSTINE PISSOTT [^]	3	4
KHAMIL PIERRE	3	3
MADISON GREENE	3	3
JORDYN OLIVER*	2	9
AGA MAKURAT	2	2
RYANNE ALLEN		6
JADA BROWN		2

GAMES WITH DOUBLE-FIGURE REBOUNDING

	<u>2023-24</u>	CAREER
JORDYN CAMBRIDGE	6	11
SACHA WASHINGTON	5	21
JORDYN OLIVER*	2	3

GAMES WITH A DOUBLE-DOUBLE

	<u>2023-24</u>	<u>CAREER</u>
JORDYN CAMBRIDGE	5	10
SACHA WASHINGTON	4	17
JORDYN OLIVER*	1	3

GAMES WITH A TRIPLE-DOUBLE

<u>2023-24 CAREER</u> JORDYN CAMBRIDGE -- 1

20-POINT SCORING GAMES

	<u>2023-24</u>	CAREER
ORDYN CAMBRIDGE	3	5
YANA MOORE	2	6
ACHA WASHINGTON	2	5

30-POINT SCORING GAMES

SACHA WASI

	<u>2023-24</u>	CAREER
HINGTON	1	1
RE		1

CURRENT DOUBLE-DIGIT SCORING STREAK 3, SACHA WASHINGTON

CONSECUTIVE GAMES WITH A 3-POINTER 3, JORDYN CAMBRIDGE/JUSTINE PISSOTT

CONSECUTIVE GAMES WITH AN ASSIST 67, JORDYN CAMBRIDGE

CONSECUTIVE GAMES WITH A BLOCK

CONSECUTIVE GAMES WITH A STEAL 51, JORDYN CAMBRIDGE

DORE NOTES

30-POINT PERFORMANCE

Junior Sacha Washington posted her first 30-point performance at any level in the win over Louisiana Tech, as she scored a career-high 33 points. The 6-2 forward became the first Commodore to have a 30-plus-point performance since Ciaja Harbison's 41-point effort against Texas A&M on Jan. 29, 2023. It is Washington's sixth career game scoring 20 or more points, three of which have come this season. Washington leads Vanderbilt in scoring this season at 16.8 points per game.

SHARING THE BALL

The Commodores have been dishing out the assists this season. Vanderbilt's 16.3 assists per game ranks fifth-best in the SEC, while it is 55th nationally. Graduate student Jordyn Cambridge's 4.5 assists per game is the 81st-best average in NCAA Division I.

ESPN.COM TEAM OF THE WEEK

ESPN.com named the Vanderbilt women's basketball team its Team of the Week on Nov. 27 after going undefeated at the South Point Thanksgiving Shootout. The Commodores are off to their best start since the 2011-12 season, as Vanderbilt enters the weekend at 7-1.

PICKING THEIR POCKETS

Vanderbilt is second in the SEC in steals per game at 11.8. Vandy's 11.8 steals per game average is also 19th-best nationally. Graduate student Jordyn Cambridge also paces the SEC in steals with 53. Cambridge's 53 total steals this season are second-most in NCAA Division I.

CAMBRIDGE'S PUTTING UP THE POINTS

Graduate student Jordyn Cambridge scored a career-best 28 points in the win over Northern Iowa to close out the South Point Thanksgiving Shootout. It was Cambridge's third career game with 20-plus points.

DOUBLE-DOUBLE THREATS

Jordyn Cambridge has recorded four double-doubles and Sacha Washington has recorded three double-doubles this season. They are just one of four sets of teammates in NCAA Division I that have collected at least three doubledoubles each this season. The duo recorded a double-double in the same game on two separate occasions this season, with the first coming at UT Martin, and then again vs. Western Kentucky.

A MASTER THIEF

Graduate student Jordyn Cambridge's 56 steals are the second most collected by an NCAA Division I player this season. The guard leads the SEC in steals per game at 4.3, which is also the second-best steals-per-game average in the country.

BIG THREE

Vanderbilt had three players collect a double-double in the 77-74 win over Western Kentucky. Graduate student Jordyn Cambridge had a 13-rebound, 11-point performance, while fellow graduate student Jordyn Oliver posted 15 points and 10 rebounds. Junior Sacha Washington collected her third-straight double-double in the win over the Hilltoppers with a 16-point, 10-rebound effort.

DOUBLE TROUBLE

Junior Sacha Washington and Jordyn Cambridge each recorded a doubledouble in the win at UT Martin. Washington had a game-high 18 points and 10 rebounds against the Skyhawks, while Cambridge collected 16 points and a game-best 12 caroms.

Washington and Cambridge were also the last two Commodores to record a double-double in the same game before Thursday's performance. The last time they accomplished the feat was March 2, 2022, against Texas A&M in the first round of the SEC Tournament. Cambridge recorded a triple-double with 15 rebounds, 12 points, and 10 assists against the Aggies, while Washington had 12 points and 10 caroms.

OFFENSIVE BARRAGE

The Commodores put up the most points in the Shea Ralph era in Monday's season opener, as Vanderbilt scored 98 points in the 47-point win over Kennesaw State. The 98 points are also the most Vandy has scored in a season-opening game since putting up 102 points against Saint Francis (Pa.) to open the 2004-05 campaign.

PACING THE SEC

Jordyn Cambridge enters the 2023-24 season as the SEC's active leader in steals with 290. The 5-9 guard also has the second-most assists among active SEC players with 250 career assists.

WELCOME BACK

Graduate student Jordyn Cambridge and junior Iyana Moore each had a doubledigit scoring performance in their first game back from injury. Each player scored 11 points in the season-opening win against Kennesaw State, which was their first game played for Vanderbilt in 592 days.

IMMEDIATE IMPACT

A total of six players made their Vanderbilt debut in Monday's win against Kennesaw State. The group made an immediate impact for the Commodores, as they scored a combined 51 points. Freshman Khamil Pierre led the newcomers with 14 points, while Justine Pissott, a transfer from Tennessee, tallied 12 points. Freshman Madison Greene came off the bench and scored nine points, while freshman Aga Makurat and Duke transfer Jordyn Oliver, a transfer from Duke, each registered eight points in a starting role.

PRESEASON SEC HONORS FOR CAMBRIDGE

The media named graduate student Jordyn Cambridge to the 2023-24 Preseason All-SEC second team. The 5-9 guard returns after missing the 2022-23 season due to injury. The last time she was on the court, Cambridge averaged a career-best 10.7 points, 4.4 assists, and 3.9 steals per game during the 2021-22 campaign. The two-time All-SEC defensive team selection holds Vanderbilt's single-season record for steals, collecting 129 steals during the 2021-22 season.

RETURNING FIRE POWER

Vanderbilt has a pair of double-digit scorers returning to the roster that missed the 2022-23 season, with graduate student Jordyn Cambridge and junior Iyana Moore being granted a new bill of health this season. The duo averaged a combined 23.4 points per game in their last healthy season on the court in 2021-22. Moore chipped in 12.7 points per game en route to an All-SEC Freshman Team selection, while Cambridge was putting up 10.7 points per contest and earned a spot on the 2021-22 All-SEC Defensive Team. Junior Sacha Washington also brings back 11.1 points and a team-best 7.4 rebounds per game from a season ago.

A TRIPLE-DOUBLE THREAT

Graduate student Jordyn Cambridge is just one of two SEC players heading into the 2023-24 season that has recorded a triple-double in their career. Cambridge's triple-double performance came in the first round of the 2022 SEC Women's Basketball Tournament, where she had 15 rebounds, 13 points, and 10 assists vs. Texas A&M. She is just the second player in SEC history to post a triple-double at the SEC Tournament, joining Georgia's Terese Edwards Georgia (1986).

INCOMING TRANSFERS

Vanderbilt landed two players out of the transfer portal this offseason, as head coach Shea Ralph and the Commodores welcome in graduate student Jordyn Oliver from Duke and sophomore Justine Pissott from Tennessee. Both are former McDonald's All-American selections, with Oliver earning the honor back in 2019 and Pissott being selected to the 2022 team. Both players bring NCAA Tournament experience to Memorial Gym, as Oliver and Pissott helped their respective programs collected a win in last season's NCAA Tournament.

EXPERIENCED BACKCOURT

Vanderbilt's projected starting backcourt will feature a pair of players who have logged over 80 career games at the NCAA Division I level. Graduate student Jordyn Cambridge has played in 88 games in her Vanderbilt career, while fellow graduate student Jordyn Oliver, who is in her first year with the Dores after transferring from Duke, has logged 82 career games.

SHE'LL TAKE THAT

Jordyn Cambridge enters the 2023-24 season with the eighth-most steals in Vanderbilt history with 234 career steals. The Nashville, Tennessee, native is 105 steals away from breaking the Commodore's all-time steals record of 338 steals, which is currently held by Deborah Denton (1986-89).

SEC PROJECTIONS Vanderbilt will be out to prove the preseason prognosticators wrong this year. The Commodores were selected to finish 13th in the SEC Preseason Coaches Poll and 14th in the SEC Media Poll.

DORE NOTES

2023-24 STATISTICAL RANKINGS

2023 2131/(13116/121		110	9
	RA	NKING	i
Statistic	NCAA D-1	SEC	Value
Assist/Turnover Ratio (348 ranked)	39	4	1.24
Assists Per Game (348 ranked)	55	5	16.3
Bench Points Per Game (348 ranked)	138	8	21.0
Blocks Per Game (348 ranked)	82	8	3.9
Field Goal Percentage (348 ranked)	122	9	42.3
Field Goal Percentage Defense (348 ranked)	104	11	37.8
Fouls Per Game (348 ranked)	94	8	15.6
Free Throw Attempts Per Game (347 ranked)	132	13	17.77
Free Throw Percentage (348 ranked)	222	8	68.4
Free Throws Made Per Game (348 ranked)	155	13	12.15
Rebound Margin (348 ranked)	90	10	5.1
Rebounds (Defensive) Per Game (348 ranked) 189	12	24.9
Rebounds (Offensive) Per Game (348 ranked) 31	4	15.2
Rebounds Per Game (348 ranked)	87	10	40.15
Scoring Defense (348 ranked)	61	6	56.8
Scoring Margin (348 ranked)	54	7	15.6
Scoring Offense (348 ranked)	97	10	72.4
Steals Per Game (348 ranked)	19	2	11.8
Three Point Attempts Per Game (348 ranked	153	6	20.1
Three Point Percentage (348 ranked)	128	5	32.6
Three Point Percentage Defense (348 ranked) 113	6	28.9
<u>Three Pointers Per Game (348 ranked)</u>	138	7	6.5
Turnover Margin (348 ranked)	17	3	6.62
Turnovers Forced Per Game (348 ranked)	53	4	19.77
Turnovers Per Game (348 ranked)	32	4	13.2
Winning Percentage (344 ranked)	11	2	92.3

Individual	RANKINGS NCAA D-1	SEC	Value
Jordyn Cambridge	NCAA D'I	JLC	Value
Assist/Turnover Ratio	90	9	2.03
Assists	51	4	59
Assists Per Game	81	4	4.5
Double-Doubles	31	7	5
Field Goal Attempts	99	8	159
Free Throw Attempts	112	13	56
Free Throw Percentage	191	7	76.8
Free Throws Made	90	5	43
Minutes Per Game	59	2	34.76
Points Scored	116	11	189
Points Per Game	194	13	14.5
Rebounds	53	10	105
Rebounds Per Game	107	11	8.1
Steals	2	1	56
Steals Per Game	2	1	4.31
Sacha Washington			
Blocks	32	7	23
Blocks Per Game	53	8	1.77
Field Goal Percentage	40	4	56.2
Field Goals Made	64	7	77
Free Throw Attempts	61	6	63
Points Scored	105	9	192
Points Per Game	184	12	14.8
Rebounds	39	6	111
Rebounds Per Game	74	10	8.5
Steals	53	6	28
Steals Per Game	111	9	2.15
Jordyn Oliver			
Assist/Turnover Ratio	48	6	2.41

	2023-24 SEC PLAY	/ERS OF THE WEEK
Week	Plaver	Week Player
11-14	Kamilla Cardoso, SC]
11-21	Madison Scott. MISS	
	Raven Johnson, SC	
11-28	Aneesah Morrow, LSU	
12-05	Aiae Petty, UK	

2023-24 SEC FRESHMEN OF THE WEEK

Week	Plaver	Week	Plaver
11-14	Savannah Scott. AU		-
11-21	Taliah Scott, ARK]	
11-28	Essence Cody, ALA		
	Taliah Scott, ARK		
12-05	Taliah Scott, ARK		
12-11	Taliah Scott, ARK		
12-26	Taliah Scott, ARK		

LEADERS & MISCELLANEOUS STATS

Leading Scorer - Season Jordyn Cambridge- 14.8 ppg <u>Leader in FG% - Season</u> Jordyn Oliver - 62.7% <u>Leader in FT% - Season</u> Jordyn Cambridge - 76.8% <u>Leader in 3-P FG% - Season</u> Justine Pissott - 37.7% Leader in 3-P FG-M - Season Jordyn Cambridge - 22 3-Pt FGM <u> Leading Rebounder - Season</u> Sacha Washington - 8.5 rpg <u> Leader in Assists - Season</u> Jordyn Cambridge - 4.5 apg <u> Leader in Blocks - Season</u> Sacha Washington - 1.8 bpg Leader in Steals - Season Jordyn Cambridge - 4.3 spg 20-Pt Scoring Games Jordyn Cambridge, 3 Sacha Washington, 3 Iyana Moore, 2 <u>30-Pt Scoring Games</u> Sacha Washington, 1 40-Pt Scoring Games

<u>Ind. High Points - Game</u> Sacha Washington - 33 pts (Dec. 3, 2023 - Louisiana Tech)

Ind. High Rebounds - Game Sacha Washington - 17 reb (Nov. 12, 2023 - Fairfield)

<u>Ind. High FT-M - Game</u> Sacha Washington - 10 FTM (2x) (Last: Nov. 20, 2023 - Alabama State)

<u>Ind. High 3-Pt FG-M - Game</u> Aga Makurat - 5 3-Pt FGM (Nov. 15, 2023 - Western Kentucky)

Jordyn Cambridge 5 3-Pt FGM (Nov. 25, 2023 - Northern Iowa)

Justine Pissott 5 3-Pt FGM (Dec. 20, 2023 - Dayton)

<u>Ind. High Assists - Game</u> Jordyn Cambridge - 8 ast (Nov. 15, 2023 - Western Kentucky)

Ind. High Blocks - Game Sacha Washington - 6 blk (Dec. 20, 2023 - Dayton)

<u>Ind. High Steals - Game</u> Sacha Washington - 8 stl (Dec. 3, 2023 - Louisiana Tech) Largest Margin of Victory 47 pts - 98-51 Nov. 6, 2023 - vs. Kennesaw State Largest Halftime Lead 37 pts - 66-29 Nov. 6, 2023 - vs. Kennesaw State

<u>Largest Halftime Deficit</u> 9 pts - 35-26 Nov. 29, 2023 - at NC State

<u>Largest Vandy Lead</u> 51 pts - 80-29 Nov. 6, 2023 - vs. Kennesaw State

<u>Largest Vandy Decficit</u> 26 pts - 62-36 Nov. 29, 2023 - at NC State

<u>Longest Scoring Run</u> 19-0 Nov. 6, 2023 - vs. Kennesaw State

Longest Opp. Scoring Run 12-0

Nov. 29, 2023 - at NC State

<u>Largest 1st Half Deficit in a Win</u> 7 pts - 18-11 <u>Nov. 6, 2</u>023 - vs. Kennesaw State

<u>Largest 2nd Half Deficit in a Win</u> 12 Nov. 9, 2023 - at UT Martin

SCORING HIGH-LOW QUARTERS

Most 1st Quarter Points 36 - vs. Alabama State Nov. 20, 2023

Most 1st Quarter Points (SEC Games)

Fewest 1st Quarter Points 6 - at Butler Dec. 7, 2023

Fewest 1st Quarter Points (SEC Games)

<u>Most 2nd Quarter Points</u> 35 - vs. Kennesaw State Nov. 6, 2023

Most 2nd Quarter Points (SEC Games)

<u>Most 3rd Quarter Points</u> 24 (2x) - Last: Louisiana Tech Dec. 3, 2023

Most 3rd Quarter Points (SEC Games)

Most 4th Quarter Points

26 - vs. NC State

Nov. 29, 2023

Most 4th Quarter Points (SEC Games)

Fewest 2Q Points (SEC Games)

Fewest 2nd Quarter Points

8 - vs. Alabama State

Nov. 20, 2023

Fewest 3rd Quarter Points 9 - vs. Dayton Dec. 20, 2023

Fewest 3rd Quarter Points (SEC Games)

Fewest 4th Quarter Points 13 - vs. Northern Iowa Nov. 25, 2023

Fewest 4th Quarter Points (SEC Games)

Te-Hina PaoPao, SC

Lauren Park-Lane, MSU

2-11

12-26

2023-24 OVERALL STATS

 ∇

Game Records					Score by Periods						
Record	Overall	Home	Away	Neutral	Team	1st	2nd	3rd	4th	ОТ	тот
ALL GAMES	12-1	8-0	2-1	2-0	Vanderbilt	239	240	220	242	0	941
CONFERENCE	0-0	0-0	0-0	0-0						0	
NON-CONFERENCE	12-1	8-0	2-1	2-0	Opponents	165	148	223	202	0	738

Team Box Score

	Disver				Tota		3-Poi	nt	F-Thre	w		Rebo	ounds	;								
NO.	Player	GP-GS	MIN	AVG	FG-FGA	FG%	3FG-3FGA	3FG%	FT-FTA	FT%	OFF	DEF	тот	AVG	PF	DQ	Α	то	BLK	STL	PTS	AVG
35	WASHINGTON, Sacha	13-13	371:40	28.6	77-137	.562	0-0	.000	38-63	.603	48	63	111	8.5	31	0	19	34	23	28	192	14.8
3	CAMBRIDGE, Jordyn	13-13	451:52	34.8	62-159	.390	22-61	.361	43-56	.768	34	71	105	8.1	27	0	59	29	3	56	189	14.5
23	MOORE, Iyana	13-13	352:52	27.1	41-125	.328	12-51	.235	26-38	.684	17	22	39	3.0	27	0	29	24	1	15	120	9.2
13	PISSOTT, Justine	13-10	254:12	19.6	32-92	.348	20-53	.377	9-13	.692	6	17	23	1.8	24	0	12	9	6	2	93	7.2
4	GREENE, Madison	11-0	217:11	19.7	31-73	.425	10-28	.357	4-6	.667	5	11	16	1.5	22	0	13	14	0	15	76	6.9
11	OLIVER, Jordyn	13-13	343:10	26.4	37-59	.627	1-1	1.000	8-12	.667	25	47	72	5.5	12	0	41	17	4	12	83	6.4
12	PIERRE, Khamil	13-0	168:24	13.0	33-77	.429	0-0	.000	14-23	.609	25	22	47	3.6	29	1	6	15	6	11	80	6.2
24	MAKURAT, Aga	13-3	217:44	16.7	25-65	.385	15-40	.375	8-10	.800	4	17	21	1.6	14	0	10	15	6	5	73	5.6
5	ALLEN, Ryanne	11-0	88:51	8.1	9-23	.391	5-18	.278	7-8	.875	5	12	17	1.5	8	0	12	3	0	5	30	2.7
14	MITCHELL, Aiyana	7-0	23:36	3.4	2-4	.500	0-0	.000	0-0	.000	2	5	7	1.0	3	0	0	2	1	0	4	0.6
21	LACHANCE, Bella	7-0	61:47	8.8	0-6	.000	0-3	.000	1-2	.500	1	5	6	0.9	2	0	6	2	1	4	1	0.1
2	BROWN, Jada	7-0	48:42	7.0	0-6	.000	0-6	.000	0-0	.000	0	5	5	0.7	4	0	5	4	0	1	0	0.0
Теа	im										26	27	53					3				
Tot	tal	13	2600		349-826	.423	85-261	.326	158-231	.684	198	324	522	40.2	203	1	212	171	51	154	941	72.4
Op	ponents	13	2600		272-720	.378	89-308	.289	105-158	.665	146	310	456	35.1	232	6	165	257	35	85	738	56.8

Team Statistics

	VANDY	OPP
Scoring	941	738
Points per game	72.4	56.8
Scoring margin	+15.6	-
Field goals-att	349-826	272-720
Field goal pct	.423	.378
3 point fg-att	85-261	89-308
3-point FG pct	.326	.289
3-pt FG made per game	6.5	6.8
Free throws-att	158-231	105-158
Free throw pct	.684	.665
F-Throws made per game	12.2	8.1
Rebounds	522	456
Rebounds per game	40.2	35.1
Rebounding margin	+5.1	-
Assists	212	165
Assists per game	16.3	12.7
Turnovers	171	257
Turnovers per game	13.2	19.8
Turnover margin	+6.6	-
Assist/turnover ratio	1.2	0.6
Steals	154	85
Steals per game	11.8	6.5
Blocks	51	35
Blocks per game	3.9	2.7
Winning streak	5	-
Home win streak	8	-
Attendance	15985	8360
Home games-Avg/Game	8-1998	3-2787
Neutral site-Avg/Game		2-232

Team Results

eann Kesuits	_			
Date	Opponent		Score	Att.
11/06/2023	Kennesaw St.	w	98-51	2943
11/09/2023	at UT Martin	w	70-68	1987
11/12/2023	Fairfield	w	73-70	1886
11/15/2023	Western Ky.	W	77-74	1642
11/20/2023	Alabama St.	W	88-42	1612
11/24/2023	vs Iowa St.	w	68-53	235
11/25/2023	vs UNI	w	68-64	228
11/29/2023	at NC State	L	62-70	5500
12/03/2023	Louisiana Tech	w	71-63	1829
12/07/2023	at Butler	w	51-39	873
12/17/2023	Lipscomb	w	72-50	2258
12/20/2023	Dayton	w	70-53	1855
12/29/2023	FDU	w	73-41	1960

2022-23 CONFERENCE STATS

Game Records	Score by Periods										
Record	Overall	Home	Away	Neutral	Team	1st	2nd	3rd	4th	ОТ	тот
ALL GAMES	3-13	3-5	0-8	0-0	Vanderbilt	215	252	288	303	0	1058
CONFERENCE	3-13	3-5	0-8	0-0	vanuerbiit	215	-			-	
NON-CONFERENCE	0-0	0-0	0-0	0-0	Opponents	314	287	340	335	0	1276

Team Box Score

No	Player				Tota	I	3-Poir	nt	F-Thro	w		Rebo	ounds									
NO.	Player	GP-GS	MIN	AVG	FG-FGA	FG%	3FG-3FGA	3FG%	FT-FTA	FT%	OFF	DEF	тот	AVG	PF	DQ	Α	то	BLK	STL	PTS	AVG
11	HARBISON, Ciaja	16-16	597:59	37.4	110-278	.396	21-62	.339	86-109	.789	7	36	43	2.7	25	1	60	60	0	43	327	20.4
14	GARRAUD, Marnelle	16-16	602:23	37.6	82-215	.381	47-117	.402	26-34	.765	13	42	55	3.4	44	1	43	53	3	23	237	14.8
35	WASHINGTON, Sacha	16-16	434:20	27.1	72-164	.439	0-0	.000	38-61	.623	59	61	120	7.5	49	3	20	31	24	15	182	11.4
24	ALLEN, Ryanne	16-6	370:55	23.2	27-77	.351	20-57	.351	15-28	.536	7	31	38	2.4	49	3	20	19	4	6	89	5.6
21	LACHANCE, Bella	16-6	411:29	25.7	17-55	.309	6-26	.231	25-28	.893	0	26	26	1.6	35	1	14	24	0	3	65	4.1
2	BROWN, Jada	15-9	273:03	18.2	18-61	.295	15-50	.300	5-6	.833	4	4	8	0.5	16	0	7	18	1	4	56	3.7
12	WASHINGTON, Demi	16-1	233:47	14.6	19-40	.475	7-11	.636	7-9	.778	11	25	36	2.3	31	0	6	8	3	15	52	3.3
5	CHAMBERS, Yaubryon	16-10	276:05	17.3	19-38	.500	0-0	.000	12-17	.706	23	32	55	3.4	48	1	16	21	4	15	50	3.1
Tea	am										48	37	85					4				
To	tal	16	3200		364-928	.392	116-323	.359	214-292	.733	172	294	466	29.1	297	10	186	238	39	124	1058	66.1
Ор	ponents	16	3208		480-958	.501	102-290	.352	214-299	.716	210	425	635	39.7	310	5	261	248	83	118	1276	79.8

	VANDY	OPP
Scoring	1058	1276
Points per game	66.1	79.8
Scoring margin	-13.6	-
Field goals-att	364-928	480-958
Field goal pct	.392	.501
3 point fg-att	116-323	102-290
3-point FG pct	.359	.352
3-pt FG made per game	7.3	6.4
Free throws-att	214-292	214-299
Free throw pct	.733	.716
F-Throws made per game	13.4	13.4
Rebounds	466	635
Rebounds per game	29.1	39.7
Rebounding margin	-10.6	-
Assists	186	261
Assists per game	11.6	16.3
Turnovers	238	248
Turnovers per game	14.9	15.5
Turnover margin	+0.6	-
Assist/turnover ratio	0.8	1.1
Steals	124	118
Steals per game	7.8	7.4
Blocks	39	83
Blocks per game	2.4	5.2
Winning streak	0	-
Home win streak	0	-
Attendance	22808	30856
Home games-Avg/Game	8-2851	8-3857
Neutral site-Avg/Game	-	0-0

eam Results								
Date	Opponent		Score	Att.				
12/29/2022	Mississippi St.	L	44-72	2456				
01/01/2023	at LSU	L	63-88	7285				
01/05/2023	at Ole Miss	L	53-74	2235				
01/08/2023	Tennessee	L	71-84	4830				
01/16/2023	at Arkansas	L	81-84	3693				
01/19/2023	South Carolina	L	48-96	3028				
01/22/2023	at Florida	L	55-73	1325				
01/29/2023	Texas A&M	W	88-79	2376				
02/02/2023	at Missouri	L	69-86	2523				
02/05/2023	Georgia	L	61-79	2398				
02/09/2023	Arkansas	W	78-70	1978				
02/12/2023	at Tennessee	L	59-86	9224				
02/16/2023	at Alabama	L	70-88	1884				
02/19/2023	Kentucky	W	79-57	2468				
02/23/2023	LSU	L	63-82	3274				
02/26/2023	at Auburn	L	76-78	2687				

2023-24 GAME LEADERS

 \mathbb{V}

DATE	SCORE	W/L	POINTS	REBOUNDS	ASSISTS	STEALS	BLOCKED SHOTS
11-06-23	98-51	W	Washington (16)	Allen/Pierre/Washington (6) Cambridge (7)	Cambridge (5)	Makurat/Pierre (2)
11-09-23	70-68	W	Washington (18)	Cambridge (12)	Cambridge (6)	Cambridge (4)	Pissott/Washington (2)
11-12-23	73-70	W	Moore (25)	Washington (17)	Washington (7)	Cambridge (5)	N/A
11-15-23	77-74	W	Makurat (18)	Cambridge (13)	Cambridge (8)	Washington (5)	Washington (4)
11-20-23	88-42	W	Washington (24)	Washington (7)	Cambridge (7)	Cambridge (5)	Pierre (2)
11-24-23	68-53	W	Moore (21)	Cambridge (11)	3 Tied w/ 3	Washington (3)	Oliver/Washington (1)
11-25-23	68-64	W	Cambridge (28)	Oliver (11)	Oliver (6)	Cambridge (7)	4 Tied w/ 1
11-29-23	70-62	L	Cambridge (15)	Oliver (8)	Greene (4)	Cambridge (5)	Washington (5)
12-03-23	71-63	W	Washington (33)	Cambridge (10)	Oliver (6)	Washington (8)	Washington (2)
12-07-23	51-39	W	Cambridge (12)	Washington (9)	Moore/Oliver (4)	Cambridge (4)	Oliver/Washington (1)
12-17-23	72-50	W	Cambridge (23)	Cambridge (14)	Cambridge (5)	Cambridge (4)	4 Tied w/ (1)
12-20-23	70-53	W	Cambridge (22)	Washington (15)	Cambridge/Oliver/Washington (3) Cambridge (5)	Washington (6)
12-29-23	73-41	W	Moore/Washington (14)	Pierre/Washington (7)	Cambridge (6)	Cambridge/Oliver (3)	Pissott (1)
	11-06-23 11-09-23 11-12-23 11-20-23 11-24-23 11-25-23 11-29-23 12-03-23 12-07-23 12-17-23 12-20-23	11-06-23 98-51 11-09-23 70-68 11-12-23 73-70 11-15-23 77-74 11-20-23 88-42 11-22-23 68-53 11-25-23 68-64 11-29-23 70-62 12-07-23 71-63 12-07-23 51-39 12-17-23 70-53	11-06-23 98-51 W 11-09-23 70-68 W 11-12-23 73-70 W 11-15-23 77-74 W 11-20-23 88-42 W 11-22-23 68-53 W 11-25-23 68-64 W 11-29-23 70-62 L 12-07-23 51-39 W 12-17-23 72-50 W	11-06-23 98-51 W Washington (16) 11-09-23 70-68 W Washington (18) 11-12-23 73-70 W Moore (25) 11-15-23 77-74 W Makurat (18) 11-20-23 88-42 W Washington (24) 11-24-23 68-53 W Moore (21) 11-25-23 68-64 W Cambridge (28) 11-29-23 70-62 L Cambridge (15) 12-03-23 71-63 W Washington (33) 12-07-23 51-39 W Cambridge (12) 12-17-23 72-50 W Cambridge (23) 12-20-23 70-53 W Cambridge (22)	11-06-23 98-51 W Washington (16) Allen/Pierre/Washington (6) 11-09-23 70-68 W Washington (18) Cambridge (12) 11-12-23 73-70 W Moore (25) Washington (17) 11-15-23 77-74 W Makurat (18) Cambridge (13) 11-20-23 88-42 W Washington (24) Washington (7) 11-24-23 68-53 W Moore (21) Cambridge (11) 11-25-23 68-64 W Cambridge (28) Oliver (11) 11-29-23 70-62 L Cambridge (15) Oliver (8) 12-03-23 71-63 W Washington (33) Cambridge (10) 12-07-23 51-39 W Cambridge (12) Washington (9) 12-17-23 72-50 W Cambridge (23) Cambridge (14) 12-20-23 70-53 W Cambridge (22) Washington (15)	11-06-23 98-51 W Washington (16) Allen/Pierre/Washington (6) Cambridge (7) 11-09-23 70-68 W Washington (18) Cambridge (12) Cambridge (6) 11-12-23 73-70 W Moore (25) Washington (17) Washington (7) 11-15-23 77-74 W Makurat (18) Cambridge (13) Cambridge (8) 11-20-23 88-42 W Washington (24) Washington (7) Cambridge (7) 11-24-23 68-53 W Moore (21) Cambridge (11) 3 Tied w/3 11-25-23 68-64 W Cambridge (28) Oliver (11) Oliver (6) 11-29-23 70-62 L Cambridge (15) Oliver (8) Greene (4) 12-07-23 51-39 W Cambridge (12) Washington (9) Moore/Oliver (4) 12-07-23 51-39 W Cambridge (23) Cambridge (14) Cambridge (5) 12-20-23 70-53 W Cambridge (22) Washington (15) Cambridge/Oliver/Washington (3)	11-06-23 98-51 W Washington (16) Allen/Pierre/Washington (6) Cambridge (7) Cambridge (5) 11-09-23 70-68 W Washington (18) Cambridge (12) Cambridge (6) Cambridge (4) 11-12-23 73-70 W Moore (25) Washington (17) Washington (7) Cambridge (5) 11-15-23 77-74 W Makurat (18) Cambridge (13) Cambridge (8) Washington (5) 11-20-23 88-42 W Washington (24) Washington (7) Cambridge (7) Cambridge (5) 11-25-23 68-53 W Moore (21) Cambridge (11) 3 Tied w/3 Washington (3) 11-25-23 68-64 W Cambridge (28) Oliver (11) Oliver (6) Cambridge (7) 11-29-23 70-62 L Cambridge (15) Oliver (8) Greene (4) Cambridge (5) 12-03-23 71-63 W Washington (33) Cambridge (10) Oliver (6) Washington (8) 12-07-23 51-39 W Cambridge (23) Cambridge (14

2023-24 GAME HIGHS & LOWS

	п	IGHS
Points	98	Kennesaw State (11/06/23)
FG Made	35	Alabama State (11/20/23)
FG Attempts	71	Lipscomb (12/17/23)
3-Pt FG Made	10	Kennesaw State (11/06/23)
3-PT FG Attempts	28	vs. Iowa State (11/24/23)
FT Made	26	Kennesaw State (11/06/23)
FT Attempts	33	Fairfield (11/12/23)
Rebounds	50	Western Kentucky (11/15/23)
Assists	24	Alabama State (11/20/23)
Steals	<u>15 (3x)</u>	Fairfield (11/12/23)
		<u> Alabama State (11/20/23)</u>
		<u>Louisiana Tech (12/03/23)</u>
Blocks	9	Kennesaw State (11/06/23)
Turnovers	22	Kennesaw State (11/06/23)
Fouls	23	at NC State (11/29/23)

		LOWS
Points	51	at Butler (12/07/23)
FG Made	22	at Butler (12/07/23)
FG Attempts	54	Dayton (12/20/23)
<u>3-Pt FG Made</u>	0	at Butler (12/07/23)
3-PT FG Attempts	9	at Butler (12/07/23)
		<u>Dayton (12/20/23)</u>
FT Made	5	vs. Northern Iowa (11/25/23)
FT Attempts	10	at NC State (11/29/23)
Rebounds	32	Alabama State (11/20/23)
Assists	10	Lipscomb (12/17/23)
Steals	8	Lipscomb (12/17/23)
Blocks	0	Fairfield (11/12/23)
Turnovers	7	Lipscomb (12/17/23)
Fouls	10	Lipscomb (12/17/23)

GAME COMPARISONS

 ∇

Opponent	1st	2nd	3rd	4th	Final	Mar	Total FG	FG Pct	3-Pointers	3FG Pct	Free Throws	FT Pct	Rbds	Mar	Ast	TOver	Block	Steal	Fouls
Kennesaw State	31-8	35 -21	17-8	15-14	98-51	+47	31 -66/ 21 -63	.470/.333	10 -24/6-12	.417/.250	26 -31/6- 12	.839/.500	39/ 42	-3	22 /8	9/24	6/3	12/3	15/ 26
at UT Martin	13-18	13- 12	24 -25	20- 13	70-68	+2	28- 69 /28-58	.406/.483	7-21/11-28	.333/.393	7-12/1-4	.583/. 250	45/30	+15	19/ 22	12/14	7/3	9/6	11/15
Fairfield	22-17	16-13	21-15	14-25	73-70	+3	23-59/26- 52	.390/.500	5-20/10-31	.250/.323	22- 33 /8-10	.667/.800	37/31	+6	14/19	13/ 26	0/2	15 /4	16 /24
Western Kentucky	18-16	13- 12	23-25	23 -21	77-74	+3	25-66/26-57	.379/.456	9-25/ 12-32	.360/.375	18-29/ 10-12	.621/.833	50 /29	+21	17/14	19 /18	5/ 5	12/8	15/22
Alabama State	36-10	8-8	20-16	24-8	88-42	+46	35-59/13-51	.593/.255	7-17/5-11	.412/.455	11-17/11-20	.647/.550	32/38	-6	24/8	16/25	3/3	15/10	19-19
vs. Iowa State	11-12	17-4	15-24	25-13	68-53	+15	23-61/22-58	.377/.379	7-28/4-21	.250/.190	15-16/5-10	.938/.500	37/38	-1	13/19	8/16	10/3	2/2	16/15
vs. Northern Iowa	17-12	21-11	17-19	13-22	68-64	+4	28-64/22-53	.438/.415	7-17/7-28	.412/.250	5-13/13-16	.385/.813	39/34	+5	15/13	10/17	4/2	12/5	20/15
at NC State	11-13	15-22	10-19	26-16	70-62	-8	23-67/23-59	.343/.390	7-21/6-18	.333/.333	9-10/18-30	.900/.600	35/50	-15	11/11	13/15	7/7	12/6	23/15
Louisiana Tech	19-16	11-10	24-15	17-22	71-63	+8	29-65/24-49	.446/.490	5-22/4-16	.227/.250	8-14/11-14	.571/.786	34/31	+3	22/14	15/24	2/4	15/10	16/13
at Butler	6-7	14-4	15-18	16-10	51-39	+12	22-64/14-44	.344/.318	0-9/7-25	.000/.280	7-12/4-4	.538/1.000	41/31	+10	12/9	12/24	2/1	12/10	12/17
Lipscomb	15-10	24-11	13-17	20-12	72-50	+22	30-71/19/64	.423/.297	5-16/6-28	.313/.214	7-11/6-9	.636/.667	47/42	+5	10/19	7/12	4/1	8/4	10/13
Dayton	17-17	25-9	15-9	19-12	70-53	+17	26-54/19-61	.481/.311	9-16/7-23	.563/.304	9-16/8-10	.563/.800	41/30	+11	16/10	20/19	8/1	10/9	15/13
FDU	23-9	28-11	12-7	10-14	73-41	+32	26-61/15-51	.426/.294	7-25/7-35	.280/.200	14-17/4-7	.824/.571	45/30	+15	16/8	17/22	1/1	11/7	17/23

GAME-BY-GAME STATS

			Tota	I	3-Pointe	ers	Free thr	ows		Rebo	ounds								
Opponent	Date	Score	FG-FGA	РСТ	3FG-3FGA	РСТ	FT-FTA	РСТ	OFF	DEF	тот	AVG	PF	Α	то	BLK	STL	PTS	AVG
Kennesaw St.	11/06/2023	98-51 W	31-66	.470	10-24	.417	26-31	.839	13	26	39	39.0	15	22	9	6	12	98	98.0
at UT Martin	11/09/2023	70-68 W	28-69	.406	7-21	.333	7-12	.583	22	23	45	42.0	11	19	12	7	9	70	84.0
Fairfield	11/12/2023	73-70 W	23-59	.390	5-20	.250	22-33	.667	17	20	37	40.3	16	14	13	0	15	73	80.3
Western Ky.	11/15/2023	77-74 W	25-66	.379	9-25	.360	18-29	.621	23	27	50	42.8	15	17	19	5	12	77	79.5
Alabama St.	11/20/2023	88-42 W	35-59	.593	7-17	.412	11-17	.647	8	24	32	40.6	19	25	16	3	16	88	81.2
vs lowa St.	11/24/2023	68-53 W	23-61	.377	7-28	.250	15-16	.938	9	28	37	40.0	16	13	8	2	10	68	79.0
vs UNI	11/25/2023	68-64 W	28-64	.438	7-17	.412	5-13	.385	12	27	39	39.9	20	15	10	4	12	68	77.4
at NC State	11/29/2023	62-70 L	23-67	.343	7-21	.333	9-10	.900	12	23	35	39.3	23	11	13	7	12	62	75.5
Louisiana Tech	12/03/2023	71-63 W	29-65	.446	5-22	.227	8-14	.571	16	18	34	38.7	16	22	15	2	15	71	75.0
at Butler	12/07/2023	51-39 W	22-64	.344	0-9	.000	7-12	.583	21	20	41	38.9	12	12	12	2	12	51	72.6
Lipscomb	12/17/2023	72-50 W	30-71	.423	5-16	.313	7-11	.636	15	32	47	39.6	10	10	7	4	8	72	72.5
Dayton	12/20/2023	70-53 W	26-54	.481	9-16	.563	9-16	.563	13	28	41	39.8	13	16	20	8	10	70	72.3
FDU	12/29/2023	73-41 W	26-61	.426	7-25	.280	14-17	.824	17	28	45	40.2	17	16	17	1	11	73	72.4
Total		941	349-826	.423	85-261	.326	158-231	.684	198	324	522	40.2	203	212	171	51	154	941	72.4
Opponents		738	272-720	.378	89-308	.289	105-158	.665	146	310	456	35.1	232	165	257	35	85	738	56.8

Game #14 - vs. Radford

LAST TIME VANDY BASKETBALL...

SCORING

Less than 40 points	31, at East Tennessee St., Johnson City, Tenn., 12/01/22
40-49 points	43, vs. South Carolina in Nashville, 01/14/21
90-99 points	98, vs. Kennesaw State in Nashville, 11/06/23
100+ points (regulation)	106, at Tennessee State in Nashville, 11/25/19
100+ points	106, at Tennessee State in Nashville, 11/25/19

OPPONENT SCORING

Less than 40 points	39, Butler in Indianapolis, 12/07/23
40-49 points	42, Alabama State in Nashville, 11/20/23
90-99 points	96, South Carolina in Nashville, 01/19/23
100+ points (regulation)	106, South Carolina in Nashville, 01/14/21
100+ points	106, South Carolina in Nashville, 01/14/21

FIELD GOAL PERCENTAGE

20.0%29.9% shooting	27.9% (19-68), at Florida in Gainesville, Fla., 01/22/23
.30.0%39.9% shooting	34.4% (22-64), at Butler in Indianapolis, 12/07/23
.30.0%39.9% shooting and won	34.4% (22-64), at Butler in Indianapolis, 12/07/23
.50.0%59.9% shooting 59	9.3% (35-59) vs. Alabama State in Nashville, 11/20/23
.60.0% shooting or higher	69.2% (36-52) vs. Air Force in Nashville, 11/30/15

OPPONENT FIELD GOAL PERCENTAGE

20.0%29.9% shooting 29.4% (15-51), vs. Fairleigh Dickinson in Nashville, 12/29/23
20.0%-29.9% shooting and won	27.4% (17-62) East Tennessee St. in Johnson City, TN, 12/01/22
.30.0%39.9% shooting	31.1% (19-61), Dayton in Nashville, 12/20/23
.30.0%39.9% shooting and won	39.0% (23-59), NC State in Raleigh, NC, 11/29/23
.50.0%59.9% shooting	50.0% (26-52) Fairfield in Nashville, 11/12/23
.60.0% shooting or higher	66.7% (28-42) Georgia in Nashville, 02/05/23

FREE THROW PERCENTAGE

Less than 50.0%	38.5% (5-13) vs. Northern Iowa in Las Vegas, 11/25/23
90.0%-99.9%	90.0% (9-10) vs. NC State in Raleigh, NC, 11/29/23
1.000%	5-5. vs. South Carolina in Columbia, S.C., 1/28/19

OPPONENT FREE THROW PERCENTAGE

Less than 50.0%	25.0% (1-4) UT Martin in Martin, Tenn., 11/09/23
90.0%-99.9%	91.3% (21-23) at Kansas in Lawrence, Kan., 12/05/21
1.000%	4-4, Butler in Indianapolis, 12/07/23
1.000% with 10 or more makes	12-12, Texas A&M in College Station, Texas, 02/10/22

BASKETS MADE

40+ field goals made	46, at Tennessee State in Nashville, 11/25/19
10-14 3-point field goals made	10, vs. Kennesaw State in Nashville, 11/06/23
15+ 3-point field goals made	17, Alabama State in Nashville, 12/28/21
Did not make a 3-pointer	0-9, at Butler in Indianapolis, 12/07/23
Made 20+ free throws	22, vs. Fairfield in Nashville, 11/12/23
Made less than five free throws	2, at South Carolina in Columbia, SC., 01/24/22
Made 5-10 free throws	7, vs. Lipscomb in Nashville, 12/17/23

OPPONENT BASKETS MADE

40+ field goals made	42, South Carolina in Nashville, 01/14/21
10-14 3-point field goals made	12, vs. Western Ky. in Nashville, 11/16/23
15+ 3-point field goals made	16, Alabama in Tuscaloosa, Ala., 02/16/23
Did not make a 3-pointer	0-8, Ole Miss in Nashville, 02/20/22
Made 20+ free throws	25, Arkansas in Fayetteville, Ark., 01/16/23
Made less than five free throws	4, Butler in Indianapolis, 12/07/23
Made 5-10 free throws	4, Fairleigh Dickinson in Nashville, 12/29/23

REBOUNDS

10-20 rebounds	20, vs. Georgia in Nashville, 02/05/23
50+ rebounds	53, Alabama State in Nashville, 12/28/21
20+ rebound margin	+21, vs. Western Kentucky in Nashville, 11/15/23

OPPONENT REBOUNDS

50+ rebounds	50, at NC State in Raleigh, NC, 11/29/23
STEALS	
15-19 steals	15, vs. Louisiana Tech in Nashville, 12/03/23

OPPONENT STEALS

0-5 steals	4, Lipscomb in Nashville, 12/17/23
15-19 steals	16, Alabama in Tuscaloosa, Ala., 02/16/23
20+ steals	22, UCLA in Boston, Mass., 11/26/95

ASSISTS

15-19 assists	16, vs. Fairleigh Dickinson in Nashville, 12/29/23
20-25 assists	22, vs. Louisiana Tech in Nashville, 12/03/23

OPPONENT ASSISTS

15-19 assists	19, Iowa State in Las Vegas, 11/24/23
20-25 assists	22, UT Martin in Martin, Tenn., 11/09/23

TURNOVERS

5-10 turnovers	7, vs. Lipscomb in Nashville, 12/17/23
25-30 turnovers	27, vs. Auburn in Nashville, 01/30/22
More than 35 turnovers	37, UCLA in Boston, Mass., 11/26/95

OPPONENT TURNOVERS

5-10 turnovers	8, Texas A&M in College Station, Texas, 02/10/22
25-30 turnovers	22, Fairleigh Dickinson in Nashville, 12/29/23

BLOCKED SHOTS

8, vs. Dayton in Nashville, 12/20/23 5-9 blocked shots

OPPONENT BLOCKED SHOTS

5-9 blocked shots	7, NC State in Raleigh, NC, 11/29/23
10+ blocked shots	14, South Carolina in Nashville, 01/19/23

MARGIN OF VICTORY

1 point	vs. Lipscomb (72-71) in Nashville, 12/18/22
2 points	vs. UT Martin (70-68) in Martin, Tenn., 11/09/23
20-30 points	22, vs. Lipscomb (72-50) in Nashville, 12/17/23
Back-to-back 20+ points	26, vs. Murray State (71-45) in Nashville, Tenn., 03/17/22
	26, vs. Liberty (71-45) in Nashville, 03/21/22
30-39 points	32, vs. Fairleigh Dickinson (73-41) in Nashville, 12/29/23
40-49 points	46, vs. Alabama State in Nashville, 11/20/23
50+ points	52, vs. Alabama State (94-42) in Nashville, 12/28/21
Single-overtime win	vs. Lipscomb (72-71) in Nashville, 12/18/22
Double-overtime win	at Florida (106-98) in Gainesville, Fla., 02/06/11
Triple-overtime win	NEVER OCCURRED

OPPONENT MARGIN OF VICTORY

1 point	vs. Florida (53-52) in Greenville, S.C., 03/03/22
2 points	at Auburn (78-76) in Auburn, Ala., 02/26/23
20-30 points	27, at Tennessee (86-59) in Knoxville, Tenn., 02/12/23
Back-to-back 20+ points	25, at LSU (88-63) in Baton Rouge, La., 01/01/23
	21, at Ole Miss (74-53) in Oxford, Miss., 01/05/23
30-39 points	37, Alabama (98-61) in Tuscaloosa, Ala., 01/26/20
40-49 points	48, South Carolina (96-48) in Nashville, Tenn., 01/19/23
50+ points	55, at South Carolina in Columbia, S.C., 01/24/22
Single-overtime win	Alabama (77-71) in Nashville, 02/06/22
Double-overtime win	Auburn (96-93) in Auburn, Ala., 01/20/90
Triple-overtime win	NEVER OCCURRED

LAST TIME...

<u>A DORE SCORED 30-OR-MORE POINTS</u> Dec. 3, 2023 - Sacha Washington - 33 Pts vs. La Tech

AN OPP. SCORED 30-OR-MORE POINTS Feb. 9, 2023 - Makayla Daniels, Arkansas - 31 pts

A DORE COLLECTED 15-OR-MORE REBOUNDS Nov. 12, 2023 - Sacha Washington - 17 Reb vs. Fairfield

AN OPP. COLLECTED 15-OR-MORE REBOUNDS Feb. 23, 2023 - Angel Reese, LSU - 18 Reb

A DORE COLLECTED 10-OR-MORE ASSISTS March 2, 2022 - Jordyn Cambridge - 10 Ast vs. Texas A&M

AN OPP. COLLECTED 10-OR-MORE ASSISTS Jan. 1, 2023 - Alexis Morris, at LSU - 12 Ast

A DORE HAD FIVE-OR-MORE STEALS Dec. 3, 2023 - Sacha Washington - 8 Stl vs. La Tech

AN OPP. HAD FIVE-OR-MORE STEALS Nov. 20, 2023 - Kristian Jackson, Alabama St. - 5 Stl

A DORE HAD FIVE-OR-MORE BLOCKS Dec. 20, 2023 - Sacha Washington - 6 BLK vs. Dayton

AN OPP. HAD FIVE-OR-MORE BLOCKS

<u>A DORE MADE 10-OR-MORE FIELD GOALS</u> Dec. 3, 2023 - Sacha Washington - 15 FGM vs. La Tech

<u>AN OPP. MADE 10-OR-MORE FIELD GOALS</u> Feb. 9, 2023 - Makayla Daniels, Arkansas - 11 FGM

<u>A DORE ATTEMPTED 20-OR-MORE FIELD GOALS</u> Jan. 19, 2023 - Marnelle Garraud - 21 FGA vs. South Carolina

AN OPP. ATTEMPTED 20-OR-MORE FIELD GOALS Feb. 9, 2023 - Makayla Daniels, Arkansas - 23 FGA

<u>A DORE MADE 10-OR-MORE FREE THROWS</u> Nov. 12, 2023 - Sacha Washington - 10 FTM vs. Fairfield

AN OPP. MADE 10-OR-MORE FREE THROWS Feb. 5, 2023 - Diamond Battles, Georgia - 10 FTM

A DORE MADE FIVE-OR-MORE 3-PT FG Dec. 20, 2023 - Justine Pissott - 5 3PT FGM vs. Dayton

AN OPP. MADE FIVE-OR-MORE 3-PT FG Dec. 20, 2023 - Ivy Wolf, Dayton - 5 3PT FGM

VANDY HAD 5-OR-MORE PLAYERS IN DOUBLE FIGURES Nov. 6, 2023 - 5 Players, vs. Kennesaw State

AN OPP. HAD 5-OR-MORE PLAYERS IN DOUBLE FIGURES Nov. 6, 2023 - 5 Players, vs. Kennesaw St. in Nashville

> VANDY PLAYER HAD A DOUBLE-DOUBLE Dec. 20, 2023 - vs. Dayton Jordyn Cambridge (22 pts, 10 reb) Sacha Washington (11 pts, 15 reb)

AN OPP. HAD A DOUBLE-DOUBLE Dec. 17, 2023 - Blythe Pearson - Lipscomb 12 pts, 13 reb

VANDY HAD 2 PLAYERS POST A DOUBLE-DOUBLE Dec. 20, 2023 - vs. Dayton Jordyn Cambridge (22 pts, 10 reb) Sacha Washington (11 pts, 15 reb)

VANDY HAD 3-OR-MORE PLAYERS POST A DOUBLE-DOUBLE Nov. 15, 2023 - vs. Western Kentucky Sacha Washington (18 pts, 10 reb) Jordyn Oliver (15 pts, 10 reb) Jordyn Cambridge (11 pts, 13 reb)

AN OPP. HAD 2-OR-MORE PLAYERS POST A DOUBLE-DOUBLE Jan. 19, 2023 - South Carolina Aliyah Boston (16 pts, 10 reb) & Kamilla Cardoso (10 pts, 15 reb)

> VANDY HAD A TRIPLE-DOUBLE March 2, 2023 - Jordyn Cambridge 15 reb, 13 pts, 10 ast. - vs. Texas A&M

2023-24 OVERALL	12-1
AT HOME	8-0
ON THE ROAD	2-1
NEUTRAL GAMES	2-0
IN OVERTIME	0-0
IN DOUBLE OVERTIME	0-0
AFTER A WIN	10-1
AFTER A LOSS	1-0
LEADING AT HALFTIME	10-0
TRAILING AT HALFTIME	2-1
	0-0
LEADING AFTER 1ST QUARTER	8-0
TRAILING AFTER 1ST QUARTER	3-1
TIED SCORE AFTER 1ST QUARTER	1-0
OUTSCORING OPP. IN 2ND HALF	9-1
OUTSCORED BY OPP. IN 2ND HALF	3-0
SCORING SAME PTS IN 2ND HALF	1-0
LEADING WITH 5 MIN. REMAINING	11-0
TRAILING WITH 5 MIN. REMAINING	1-1
TIED WITH 5 MIN. REMAINING	0-0
SCORING FEWER THAN 50 POINTS	0-0
SCORING 50-59 POINTS	1-0
SCORING 60-69 POINTS	2-1
SCORING 70-79 POINTS	7-0
SCORING 80-89 POINTS	1-0
SCORING 90-99 POINTS	1-0
	0-0
ALLOWING 39-OR-FEWER POINTS	1-0
ALLOWING 40-49 POINTS	2-0
ALLOWING 50-59 POINTS	4-0
ALLOWING 60-69 POINTS	3-0
ALLOWING 70-79 POINTS	2-1
ALLOWING 80-89 POINTS	0-0
ALLOWING 90-OR-MORE POINTS	0-0
GAME DECIDED BY 1-POINT	0-0
GAME DECIDED BY 2-3 POINTS	3-0
GAME DECIDED BY 4-5 POINTS	1-0
GAME DECIDED BY 6-9 POINTS	1-1
GAME DECIDED BY 10-19 POINTS	3-0
GAME DECIDED BY 20+ POINTS	4-0
HIGHER FIELD GOAL PERCENTAGE	7-0
LOWER FIELD GOAL PERCENTAGE	5-1
SAME FIELD GOAL PERCENTAGE	0-0
SHOOTING LESS THAN 30%	0-0
SHOOTING 30-39%	4-1
SHOOTING 40-49%	7-0
SHOOTING 50+%	1-0
OPP. SHOOTING LESS 30%	4-0
OPP. SHOOTING 30-39%	3-1
OPP. SHOOTING 40-49%	4-0
OPP. SHOOTING 50+%	1-0
MORE MADE 3-PT THAN OPP.	6-1
FEWER MADE 3-PT THAN OPP.	4-0
SAME 3-PT MAKES AS OPP.	2-0

RECORD WHEN

MAKING FEWER THAN FIVE 3-PT FG	2-0
MAKING BETWEEN 5-9 3-PT FG	9-1
MAKING 10+ 3-PT FG	1-0
ALLOWING FEWER THAN 5 3-PT FG	3-0
ALLOWING BETWEEN 5-9 3-PT FG	7-1
ALLOWING 10+ 3-PT FG	2-0
MAKING MORE FREE THROWS	9-0
MAKING FEWER FREE THROWS	2-1
MAKING SAME FREE THROWS	1-0
MAKING FEWER THAN 10 FREE THROWS	5-1
MAKING 10-19 FREE THROWS	5-0
MAKINGS 20+ FREE THROWS	2-0
OPP. MAKES 0-10 FREE THROWS	9-0
OPP. MAKES 10-19 FREE THROWS	3-1
OPP. MAKES 20+ FREE THROWS	0-0
OUTREBOUNDING OPP.	9-0
OUTREBOUNDED BY OPP.	3-1
SAME TOTAL OF REBOUNDS	0-0
FEWER THAN 10 ASSISTS	0-0
10-19 ASSISTS	9-1
20+ ASSISTS	3-0
NO BLOCKS	1-0
1-4 BLOCKS	7-0
5+ BLOCKS	4-1
COMMITTING FEWER TURNOVERS	10-1
COMMITTING MORE TURNOVERS	2-0
COMMITTING SAME TURNOVERS	0-0
FORCING FEWER THAN 10 TURNOVERS	0-0
FORCING 10-19 TURNOVERS	6-1
FORCING 20+ TURNOVERS	6-0
IN DAY GAMES	8-0
IN NIGHT GAMES	4-1
ON SUNDAY	4-0
ON MONDAY	2-0
ON TUESDAY	0-0
ON WEDNESDAY	2-1
ON THURSDAY	2-0
ON FRIDAY	2-0
ON SATURDAY	1-0
IN NOVEMBER	7-1
IN DECEMBER	5-0
IN JANUARY	0-0
IN FEBRUARY	0-0
IN MARCH	0-0
VS. SEC	0-0
VS. SEC AT MEMORIAL	0-0
VS. SEC ON THE ROAD	0-0
VS. RANKED OPPONENTS	0-1
WINNING THE OPENING TIP	7-1
LOSING THE OPENING TIP	4-0
WEARING WHITE	4-0
WEARING GOLD	3-0
WEARING BLACK	3-0
WEARING GRAY	2-1



RALPH'S FILE

Head Coach Vanderbilt (2021-Current)

- 40-39 overall record through three seasons at Vanderbilt - Led Vanderbilt to its first postseason bid since the 2013-14 campaign with an appearance in the 2022 WNIT in her debut season (2021-22)

- Four players have earned All-SEC honors under Ralph's first two seasons

Assistant Coach UConn <u>(2008-2021)</u>

- 462-22 in 13 seasons as an assistant coach at UConn - Won Six NCAA National Championships - 12 Final Four Appearances - 16 Conference Titles - Coached 21 WNBA Draft Picks, 9 top-5 picks, three No. 1 picks

Assistant Coach <u>Pittsburgh (2003-2008)</u>

- 86-66 in five seasons as an assistant coach at Pittsburgh - 2008 Sweet 16 Appearance - Two NCAA Tournament Appearances (2007 & 08) - 2006 WNIT Final Four

Player

UConn (1996-2001) - Drafted by Utah Starzz in 2001 WNBA Draft - Scored 1,678 career points, Ranks 8th in UConn history - Won 2000 NCAA National Championship - 2000 NCAA Women's Final Four MVP - 2000 Big East Player of the Year - 2000 All-American - 2000 Sports Illustrated Women's College Player of the Year - Honda Award Winner



SHEA RALPH HEAD COACH THIRD SEASON UConn - '01




Shea Ralph was named the sixth head coach in Vanderbilt women's basketball history on April 13, 2021. The 2023-24 season marks her third leading the Commodores.

A seven-time national champion as a student-athlete or coach, Ralph arrived at Vanderbilt after spending the previous 13 seasons as an assistant coach alongside Geno Auriemma at the University of Connecticut. While serving as a coach at her alma mater, Ralph helped guide the Huskies to 12 Final Four appearances and six national championships, including a record four consecutive titles from 2013-16.

Vanderbilt was hit hard with a plethora of preseason injuries to begin the 2022-23 campaign. Coach Ralph was able to rally the Commodores and record a second-straight double-digit win season, marking the first time in six years that Vandy has posted back-to-back double-digit win campaigns.

During the 2022-23 campaign, Ralph guided Vanderbilt to a winning record inside Memorial Gymnasium for the 38th time in the last 40 seasons. The Commodores won nine games at Memorial Gym, which included victories over Texas A&M, Arkansas, and Kentucky.

Ralph was key in the development of Ciaja Harbison, who transferred into the



program for her graduate season and become one of the most prolific scorers in the SEC. Harbison earned second team All-SEC honors after averaging 19.6 points per game and shot 40.6% from the field. The only player in the SEC to score 40 points in a game this season, Harbison had three outings with 30-plus points among the 23 times she has scored in double figures while recording the highest scoring average of her collegiate career. Harbison has led the Commodores in scoring 16 times, assists on 20 occasions and steals in 15 games. Harbison tied a school record with 41 points and added five steals in a January win over Texas A&M

In her inaugural season, Ralph led Vanderbilt to its first postseason appearance since 2014. The Commodores reached the third round of the Women's National Invitation Tournament, their longest postseason run since 2013. Vanderbilt also recorded its first SEC Tournament victory in six years when it defeated Texas A&M 85-69 on March 2, 2022.

In all, Ralph accrued the third-most wins of any women's basketball coach in a debut season. That included a 63-59 victory against No. 15 Florida in Memorial Gymnasium on Feb. 24, 2022, the program's first win against a ranked opponent since 2020.

Ralph wasted no time helping individual student-athletes realize their full potential. Jordyn Cambridge, Iyana Moore and Sacha Washington earned All-SEC accolades during the 2021-22 campaign. Cambridge recorded the program's first postseason triple-double during the SEC Tournament, while she and Moore contributed to a program-record 17 3-pointers against Alabama State on Dec. 28, 2021.

Ralph was an instrumental figure in recruiting and player development with the Huskies. She mentored standouts like Paige Bueckers, who in 2020-21 became the first freshman to sweep the major national player-of-the-year

W

awards: the Naismith Trophy, Associated Press Player of the Year, USBWA National Player of the Year, Lieberman Award and Wooden Award.

In all, Ralph worked with 21 WNBA draft picks at UConn, including nine top-five picks and three No. 1 overall selections: Tina Charles, Maya Moore and Breanna Stewart.

Prior to returning to UConn as an assistant, Ralph spent five seasons at the University of Pittsburgh from 2003-08. She was instrumental in a period of unprecedented success, helping the Panthers improve from single-digit victories to at least 22 victories in each of her final three seasons. Pitt also reached the Sweet 16 for the first time in



program history in 2008.

As one of the most celebrated student-athletes in women's basketball history, Ralph ranks eighth in UConn's storied record book with 1,678 points. She also ranks among the program's all-time top 10 in career assists (456), steals (252) and field goal percentage (57.9). Ralph graduated from Connecticut in 2001 with a degree in exercise physiology.

In leading UConn to a national championship in 2000, Ralph was named an All-American and Big East Player of the Year. She was selected at the most valuable player in the 2000 NCAA Women's Final Four. She also won the Honda Award, presented to the premier female student-athlete in 12 collegiate sports, and the "Sports Illustrated for Women" Player of the Year.

Ralph was selected by the Utah Starzz in the 2001 WNBA Draft, but was unable to pursue a professional career due to a knee injury.

Ralph and her husband, Tom Garrick, have one daughter, Maysen. Currently a member of the Vanderbilt coaching staff, Garrick served as head coach of the UMass-Lowell women's basketball program from 2018-21 and previously served as a Vanderbilt assistant from 2009-15.

	<u>RAL</u>	<u>.PH'S C</u>	<u>AREE</u>	<u>R RECO</u>	<u>RD</u>
<u>SEASON</u>	TEAM	OVERALL	CONF.	CONF. FINISH	POSTSEASON
<u>1996-97</u>	UConn (Player)	33-1	18-0	1st	<u> </u>
<u>1997-98</u>	UConn (Player)	34-3	17-1	1st	<u>Elite Eight</u>
<u>1998-99</u>	UConn (Player)	29-5	17-1	T-1st	Sweet 16
<u>1999-00</u>	UConn (Player)	36-1	18-0	T-1st	NCAA Champions
2000-01	UConn (Player)	32-3	17-1	1st	Final Four
2003-04	Pittsburgh (AC)	6-20	2-14	13th	N/A
2004-05	Pittsburgh (AC)	13-15	5-11	10th	N/A
2005-06	Pittsburgh (AC)	22-11	9-7	T-6th	WNIT Final Four
2006-07	Pittsburgh (AC)	24-9	10-6	T-5th	NCAA 2nd Rd
2007-08	Pittsburgh (AC)	24-11	10-6	T-5th	Sweet 16
2008-09	UConn (AC)	39-0	16-0	1st	NCAA Champions
2009-10	UConn (AC)	39-0	16-0	1st	NCAA Champions
2010-11	UConn (AC)	36-2	16-0	1st	Final Four
2011-12	UConn (AC)	33-5	13-3	T-2nd	Final Four
2012-13	UConn (AC)	35-4	14-2	2nd	NCAA Champions
2013-14	UConn (AC)	40-0	18-0	1st	NCAA Champions
2014-15	UConn (AC)	38-1	18-0	1st	NCAA Champions
2015-16	UConn (AC)	38-0	18-0	1st	NCAA Champions
2016-17	UConn (AC)	36-1	16-0	1st	Final Four
2017-18	UConn (AC)	36-1	16-0	1st	Final Four
2018-19	UConn (AC)	35-3	16-0	1st	Final Four
2019-20	UConn (AC)	29-3	16-0	1st	Tournament Canceled
2020-21	UConn (AC)	28-2	18-0	1st	Final Four
2021-22	Vanderbilt (HC)	16-19	4-12	T-12th	WNIT Sweet 16
2022-23	Vanderbilt (HC)	12-19	3-13	12th	N/A
2022-23	Vanderbilt (HC)	12-1	0-0		
	ΔΤ.\/Δ		0 20 / 500) Three Coos	

AT VANDERBILT: 40-39 (.506) - Three Seasons TOTAL: 755-140 (.844) - 26 Seasons

7- NCAA National Titles ('00, '09, '10, '13, '14, '15, '16) 14 - NCAA Final Fours ('00, '01, '09, '10, '11, '12, '13, '14, '15, '16, '17, '18, '19) 16 - NCAA Elite Eights ('97, '98, '00, '01, '09, '10, '11, '12, '13, '14, '15, '16, '17, '18, '19) 18 - NCAA Sweet 16 Appearances 16 - Conference Regular Season Championships







JADA BROWN

Vanderbilt Women's Basketball Game Notes

Game #14 - vs. Radford



G // 5-8 // So. // Bentonville, Ark. (Bentonville High School)

Season Highs

Points // --FG Made // --FG Attempts // 4, Fairleigh Dickinson (12/29/23) 3-Pt Made // --3-Pt Attempt // 4, Fairleigh Dickinson (12/29/23) FT Made // --FT Attempt // --Rebounds // 4, Fairleigh Dickinson (12/29/23) Assists // 2, Fairleigh Dickinson (12/29/23) Steals // 1, vs. Alabama State (11/20/23) Blocks // --Minutes // 19, Fairleigh Dickinson (12/29/23)

Career Highs

Points // 12, vs. NC State (11/24/22) FG Made // 4, vs. NC State (11/24/22) FG Attempts // 12, Samford (11/10/22) 3-Pt Made // 4, vs. NC State (11/24/22) 3-Pt Attempt // 8, at LSU (01/01/23) FT Made // 2, vs. Texas A&M (03/01/23) FT Attempt // 2 (2x), Last: vs. Texas A&M (03/01/23) Rebounds // 4 (3x), Last FDU (12/29/23) Assists // 5, Tarleton State (11/15/22) Steals // 2 (3x), Last: Alabama A&M (12/21/22) Blocks // 1 (2x), Last: Florida (01/22/23) Minutes // 42, Lipscomb (12/18/22)

- 2022-23 SEC First-Year Academic Honor Roll

- Scored career-high 12 points vs. No. 13/11 NC State (11/24/22) after going 4 of 4 from 3-point range
- Recorded 10 points in a home matchup against LSU (02/23/23)
- Has made 22 career starts at Vanderbilt

W

SUPERLATIVES	2023-24	CAREER	SUPERLATIVES	2023-24	<u>CAREER</u>
10+ POINTS		2	2+ BLOCKS		
15+ POINTS			DOUBLE-DOUBLES		
20+ POINTS			LED VANDY IN PTS		
MADE 3+ 3-PT FG		3	LED VANDY IN REB		
10+ REBS			LED VANDY IN AST		
3+ ASSISTS		1	LED VANDY IN STL		1
3+ STEALS			LED VANDY IN BLK		

GAME-BY-GAME

DATE OPPONENT	GS I	MIN	FG-FGA	PCT 3	FG-3FC	GAPCT	FT-FTA	PCT	OFF	DEF	TOT	AVG	PF	А	TO	BLK	STL	PTS	AVG
11/06/23 KENNESAW STATE	1	4:53	0-1	.000	0-1	.000	0-0	.000	0	1	1	1.0	1	1	0	0	0	0	0.0
11/09/23 AT UT MARTIN	0	0:38	0-0	.000	0-0	.000	0-0	.000	0	0	0	0.5	0	0	0	0	0	0	0.0
11/12/23 FAIRFIELD						DID	NOT PL	AY (COA	CHES D	DECISIO	N)								
11/15/23 WESTERN KENTUCKY	0)2:07	0-0	.000	0-0	.000	0-0	.000	0	0	0	0.3	0	0	0	0	0	0	0.0
11/20/23 ALABAMA STATE	0	9:19	0-1	.000	0-1	.000	0-0	.000	0	0	0	0.3	1	2	2	0	1	0	0.0
11/24/23 VS. IOWA STATE						DID	NOT PL	AY (COA	CHES D	DECISIO	N)								
11/25/23 VS. NORTHERN IOWA						DID	NOT PL	AY (COA	CHES D	DECISIO	N)								
11/29/23 AT NC STATE						DID	NOT PL	AY (COA	CHES D	DECISIO	N)								
12/03/23 LOUISIANA TECH						DID	NOT PL	AY (COA	CHES D	DECISIO	N)								
<u>12/07/23 AT BUTLER</u>						DID	NOT PL	AY (COA	CHES D	DECISIO	N)								
12/17/23 LIPSCOMB	0)2:05	0-0	.000	0-0	.000	0-0	.000	0	0	0	0.2	0	0	0	0	0	0	0.0
12/20/23 DAYTON	0	0:54	0-0	.000	0-0	.000	0-0	.000	0	0	0	0.2	0	0	0	0	0	0	0.0
12/29/23 FAIRLEIGH DICKINSON	1	.8:46	0-4	.000	0-4	.000	0-0	.000	0	4	4	0.7	2	2	2	0	0	0	0.0
12/31/23 RADFORD																			
01/04/24 AT MISSISSIPPI STATE																			
01/07/24 FLORIDA																			
01/11/24 AT KENTUCKY																			
01/14/23 MISSOURI																			
01/18/24 AUBURN																			
01/21/24 AT TENNESSEE																			
01/28/24 AT SOUTH CAROLINA																			
02/01/24 OLE MISS																			
02/05/24 ALABAMA																			
02/08/24 LSU																			
02/11/24 AT GEORGIA																			
02/15/24 AT TEXAS A&M																			
02/18/24 TENNESSEE																			
02/25/24 AT ARKANSAS																			
02/29/24 AT MISSOURI																			
03/03/24 GEORGIA																			
TOTAL	4	8:42	0-6	.000	0-6	.000	0-0	.000	0	5	5	0.7	4	5	4	0	1	0	0.0
101712		0.12										0.1	•				-		

YEAR	GP	GS	MIN	AVG	FG	FGA	РСТ	3FG	3FGA	3PCT	FT	FTA	РСТ	OFF	DEF	тот	AVG	PF	FO	AST	ΤO	BLK	STL	PTS	AVG
<u>2022-23</u>	30	22	637	21.3	44	150	.293	32	105	.305	12	14	.857	13	19	32	1.1	35	0	24	44	1	14	132	4.4
<u>2023-24</u>	7	0	49	7.0	0	6	.000	0	6	.000	0	0	.000	0	5	5	0.7	4	0	5	4	0	1	0	0.0
TOTAL	37	22	686	18.5	44	156	.282	32	111	.288	12	14	.857	13	24	37	1.0	39	0	29	48	1	15	132	3.6



V

JORDYN 0 CAMBRIDGE @jodyforever3

G // 5-9 // Gr. // Nashville, Tenn. (Ensworth High School)

Season Highs

Points // 28, vs. Northern Iowa (11/25/23) **FG Made** // 11, vs. Northern Iowa (11/25/23) FG Attempts // 19, Lipscomb (12/17/23) **3-Pt Made //** 5, vs. Northern Iowa (11/25/23) 3-Pt Attempt // 10, at NC State (11/29/23) FT Made // 7, vs. Western Kentucky (11/15/23) FT Attempt // 9 (2x), Last: vs. Western Kentucky (11/15/23) Rebounds // 14, Lipscomb (12/17/23) Assists // 8, vs. Western Kentucky (11/15/23) Steals // 7, vs. Northern Iowa (11/25/23) Blocks // 1 (2x), Last: Lipscomb (12/17/23) Minutes // 40 (2x), Last: at NC State (11/29/23)

Career Hiahs

Points // 28, vs. Northern Iowa (11/25/23) **FG Made** // 11, vs. Northern Iowa (11/25/23) FG Attempts // 19 (2x), Last: Lipscomb (12/17/23) 3-Pt Made // 5 (2x), Last: vs. Northern Iowa (11/25/23) 3-Pt Attempt // 10, at NC State (11/29/23) FT Made // 7, vs. Western Kentucky (11/15/23) FT Attempt // 9 (3x), Last: vs. Western Kentucky (11/15/23) **Rebounds** // 15, vs. Texas A&M (03/02/22) Assists // 10, vs. Texas A&M (03/02/22) Steals // 10, UAlbany (12/08/21) Blocks // 3, at Alabama (01/26/20) Minutes // 44, Alabama (02/06/22)

Vanderbilt Women's Basketball Game Notes

Game #14 - vs. Radford

@jordyncambridge3

Banka and in NCAA Division Lin Stanlowith EC	SUPERLATIVES	2023-24	CAREER	SUPERLATIVES	2023-24	CAREER
- Ranks 2nd in NCAA Division I in Steals with 56	10+ POINTS	11	43	DOUBLE-DOUBLES	5	10
- Posted Five Double-Doubles this season	15+ POINTS	5	13	TRIPLE-DOUBLES		1
- Collected 3 or more steals in 12 games this season	20+ POINTS	3	5	LED VANDY IN PTS	5	11
- Two-time All-SEC Defensive Team (2019-20, 2021-22)	MADE 3+ 3-PT FG	4	6	LED VANDY IN REB	4	16
	10+ REBS	6	10	LED VANDY IN AST	8	49
- Recorded the second-ever triple-double at the SEC Tournament	3+ ASSISTS	11	69	LED VANDY IN STL	11	64
with a 15-reb, 13-pt, 10-ast effort vs. Texas A&M on March 2, 2022	3+ STEALS	12	55	LED VANDY IN BLK	2	14

GAME-BY-GAME

DATE	OPPONENT	GS	MIN	FGM/A	%	3FG/A	%	FTM/A	%	OFF	DEF	TOT	AVG	PF	AST	T/O	BLK	STL	PTS	AVG
11/06/23	KENNESAW STATE	*	21:29	2-7	.286	1-1	1.000	6-6	1.000	2	2	4	4.0	1	7	2	0	5	11	11.0
11/09/23	AT UT MARTIN	*	39:22	5-10	.500	2-5	.400	4-6	.667	4	8	12	8.0	2	6	2	0	4	16	13.5
11/12/23	FAIRFIELD	*	40:00	3-8	.375	0-3	.000	6-9	.667	3	4	7	7.7	3	1	2	0	5	12	13.0
11/15/23	WESTERN KENTUCKY	*	37:30	2-12	.167	0-3	.000	7-9	.778	4	9	13	9.0	4	8	8	0	3	11	12.5
11/20/23	ALABAMA STATE	*	27:42	5-7	.714	0-1	.000	3-5	.600	1	2	3	7.8	0	7	2	0	5	13	12.6
11/24/23	VS. IOWA STATE	*	34:55	4-11	.364	2-5	.400	2-2	1.000	0	11	11	8.3	1	3	1	0	2	12	12.5
11/25/23	VS. NORTHERN IOWA	*	39:30	11-18	.611	5-8	.625	1-2	.500	2	4	6	8.0	4	3	2	1	7	28	14.7
11/29/23	AT NC STATE	*	40:00	5-16	.313	4-10	.400	1-1	1.000	2	1	3	7.4	2	3	1	0	5	15	14.8
12/03/23	LOUISIANA TECH	*	39:34	2-12	.167	0-4	.000	3-4	.750	4	6	10	7.7	1	5	1	0	3	7	13.9
12/07/23	AT BUTLER	*	37:42	4-12	.333	0-2	.000	4-5	.800	5	3	8	7.7	3	2	2	0	4	12	13.7
12/17/23	LIPSCOMB	*	36:28	8-19	.421	3-7	.429	4-5	.800	3	11	14	8.3	3	5	2	1	4	23	14.5
12/20/23	DAYTON	*	35:15	8-17	.471	4-8	.500	2-2	1.000	3	7	10	8.4	2	3	4	1	5	22	15.2
12/29/23	FAIRLEIGH DICKINSON	*	22:25	3-10	.300	1-4	.250	0-0	.000	1	3	4	8.1	1	6	0	0	3	7	14.5
12/31/23	RADFORD																			
01/04/24	AT MISSISSIPPI STATE																			
01/07/24	FLORIDA																			
01/11/24	AT KENTUCKY																			
01/14/23	MISSOURI																			
01/18/24	AUBURN																			
01/21/24	AT TENNESSEE																			
01/28/24	AT SOUTH CAROLINA																			
02/01/24	OLE MISS																			
02/05/24	ALABAMA																			
02/08/24	LSU																			
02/11/24	AT GEORGIA																			
02/15/24	AT TEXAS A&M																			
02/18/24	TENNESSEE																			
02/25/24	AT ARKANSAS																			
02/29/24	AT MISSOURI																			
03/03/24	GEORGIA																			
TOTAL			451.50	CO 150	200	22.01	201	42.50	700	24	71	105	0.1	27	50	20	2	50	100	14 5
TOTAL			451:52	62-159	.390	22-61	.361	43-56	.768	34	71	105	8.1	27	59	29	3	56	189	14.5

CAREER STATS PTS YEAR GP GS MIN AVG FG FGA PCT 3FG 3FGA 3PCT FT FTA PCT OFF DEF TOT AVG PF FO TO BLK STI AVG AST 2018-19 42 157 .337 3.3 7.0 24 0 15.4 31 60 <u>13</u> 35 43 40 369 <u>28</u> -83 4 19 18 <u>.581</u> 29 <u>1.8</u> 40 20 78 2019-20 58 40 .667 122 30 30 876 29.2 78 225 .347 14 241 5.2 82 105 99 14 85 210 4 MISSED SEASON DUE TO INJURY 2020-21 124 185 33 33 1120 34.0 128 315 146 110 354 10.7 2021-22 .406 12 70 <u>.171 86 140 .614 61</u> 5.6 82 0 6 129 2022-23 MISSED SEASON DUE TO INJURY 13 13 452 34.8 43 56 .768 189 14.5 2023-24 62 159 .390 22 61 361 105 8.1 27 0 59 29 56 TOTAL 100 76 2817 28.2 296 782 .379 52 208 .250 187 287 .652 143 346 489 4.9 234 5 350 278 290 831 8.3 25





2023-24 CAREER

3

1

- -

1

- -

1

1

3

1

- -

1

- -

1

1

Blocks // --Minutes // 28 (2x), Last: Louisiana Tech (12/03/23)

Steals // 3, vs. Fairfield (11/12/23)

Assists // 4, at NC State (11/29/23) Steals // 3, vs. Fairfield (11/12/23) Blocks // --

Minutes // 28 (2x), Last: Louisiana Tech (12/03/23)

2023-24 CAREER

- -

- -

- -

- -

1

- -

- -

- -

- -

- -

- -

1

- -

SUPERLATIVES

DOUBLE-DOUBLES

LED VANDY IN PTS

LED VANDY IN REB

LED VANDY IN AST

LED VANDY IN STL

LED VANDY IN BLK

2+ BLOCKS

- Will miss the rest of the 2023-24 season due to injury

- Scored a career-high 17 pts vs. Louisiana Tech on Dec. 3
- Hit a Career-Best 3 3-Pt FG vs. Louisiana Tech on Dec. 3
- Rated as the No. 3 prospect in Ohio by Prep Girls Hoops Ohio
- Miss. Ohio Basketball finalist (2023)

W

GAME-BY-GAME

SUPERLATIVES

MADE 3+ 3-PT FG

10+ POINTS

15+ POINTS

20+ POINTS

10+ REBS

3+ ASSISTS

3+ STEALS

																_/-				
DATE	OPPONENT	GS	MIN	FGM/A	%	3FG/A	%	FTM/A	%	OFF	DEF	TOT	AVG	PF	AST	T/0	BLK	STL	PTS	AVG
11/06/23	KENNESAW STATE		18:07	4-9	.444	1-3	.333	0-0	.000	0	2	2	2.0	1	0	1	0	2	9	9.0
11/09/23	AT UT MARTIN		27:51	4-9	.444	2-3	.667	1-2	.500	1	1	2	2.0	3	0	0	0	2	11	10.0
11/12/23	FAIRFIELD		24:43	3-9	.333	1-3	.333	0-0	.000	1	1	2	2.0	2	0	3	0	3	7	9.0
11/15/23	WESTERN KENTUCKY		16:00	1-5	.200	1-4	.250	0-0	.000	1	0	1	1.8	1	0	3	0	1	3	7.5
11/20/23	ALABAMA STATE		14:17	0-2	.000	0-1	.000	0-0	.000	0	0	0	1.4	3	2	2	0	1	0	6.0
11/24/23	VS. IOWA STATE		16:41	2-3	.667	1-2	.500	0-0	.000	0	0	0	1.2	1	1	0	0	1	5	5.8
11/25/23	VS. NORTHERN IOWA		19:21	2-6	.333	0-3	.000	1-2	.500	1	1	2	1.3	3	2	1	0	0	5	5.7
11/29/23	AT NC STATE		21:18	2-4	.500	1-1	1.000	0-0	.000	0	4	4	1.6	2	4	1	0	2	5	5.6
12/03/23	LOUISIANA TECH		27:39	6-13	.462	3-7	.429	2-2	1.000	1	0	1	1.6	3	2	1	0	1	17	6.9
12/07/23	AT BUTLER		25:28	5-10	.500	0-1	.000	0-0	.000	0	2	2	1.6	3	2	2	0	2	10	7.2
12/17/23	LIPSCOMB		05:47	2-3	.667	0-0	.000	0-0	.000	0	0	0	1.5	0	0	0	0	0	4	6.9
12/20/23	DAYTON							DID	IOT PLAY	(INJUR)	()									
12/29/23	FAIRLEIGH DICKINSON							DID	IOT PLAY	(INJUR)	()									
12/31/23	RADFORD																			
01/04/24	AT MISSISSIPPI STATE																			
01/07/24	FLORIDA																			
01/11/24	AT KENTUCKY																			
01/14/23	MISSOURI																			
01/18/24	AUBURN																			
01/21/24	AT TENNESSEE																			
01/28/24	AT SOUTH CAROLINA																			
02/01/24	OLE MISS																			
02/05/24	ALABAMA																			
02/08/24	LSU																			
02/11/24	AT GEORGIA																			
02/15/24	AT TEXAS A&M																			
02/18/24	TENNESSEE																			
02/25/24	AT ARKANSAS																			
02/29/24	AT MISSOURI																			
03/03/24	GEORGIA																			
			217.1	21 72	425	10.00	257	4.0	667	-	11	10	1.5	22	10	14	•	15	70	<u> </u>
TOTAL			21/:1	31-73	.425	10-28	.351	4-6	.667	5	11	16	1.5	22	13	14	0	15	76	6.9

YEAR	GP	GS	MIN	AVG	FG	FGA	РСТ	3FG	3FGA	3PCT	FT	FTA	РСТ	OFF	DEF	тот	AVG	PF	FO	AST	то	BLK	STL	PTS	AVG
2023-24	11	0	217	19.7	31	73	.425	10	28	.357	4	6	.667	5	11	16	1.5	22	0	13	14	0	15	76	6.9
TOTAL	11	0	217	19.7	31	73	.425	10	28	.357	4	6	.667	5	11	16	1.5	22	0	13	14	0	15	76	6.9



RYANNE 5

Game #14 - vs. Radford



G // 6-1 // So. // Warminster, Pa. (Archbishop Wood High School)

Season Highs

Points // 9, Kennesaw State (11/06/23) FG Made // 3, FDU (12/29/23) FG Attempts // 4 (2x), Last: FDU (12/29/23) 3-Pt Made // 2, FDU (12/29/23) 3-Pt Attempt // 3 (3x), Last: FDU (12/29/23) FT Made // 6, vs. Kennesaw State (11/06/23) FT Attempt // 6, vs. Kennesaw State (11/06/23) Rebounds // 6, vs. Kennesaw State (11/06/23) Assists // 4 (2x), vs. Fairfield (11/12/23) Steals // 2, vs. Northern Iowa (11/25/23) Blocks // --Minutes // 16, FDU (12/29/23)

Career Highs

Points // 17, Samford (11/10/22) FG Made // 5 (3x), Last: Saint Joseph's (11/20/22) FG Attempts // 10 (2x), Last: vs. NC State (11/24/22) 3-Pt Made // 4 (2x), Last: at Louisiana Tech (12/08/22) 3-Pt Attempt // 8, vs. NC State (11/24/22) FT Made // 6 (2x), Last: vs. Kennesaw State (11/06/23) FT Attempt // 6 (2x), Last: vs. Kennesaw State (11/06/23) Rebounds // 6 (2x), Last: vs. Kennesaw State (11/06/23) Assists // 4 (2x), vs. Fairfield (11/12/23) Steals // 2 (4x), Last: vs. Northern Iowa (11/25/23) Blocks // 1 (6x), Last: LSU (02/23/23) Minutes // 33, Arkansas (02/09/23)

- Scored a season-best 9 pts vs. Kennesaw State on Nov. 6

- Two-time SEC Freshman of the Week (12.13.22, 2.14.23)
- Scored career-best 17 points in her second collegiate game against Samford
- Ranked No. 82 in 2022 Class by ESPN HoopGurlz

SUPERLATIVES 10+ POINTS 15+ POINTS 20+ POINTS MADE 3+ 3-PT FG 10+ REBS 3+ ASSISTS	<u>2023-24</u> 2	CAREER 6 1 4 5	SUPERLATIVES 2+ BLOCKS DOUBLE-DOUBLES LED VANDY IN PTS LED VANDY IN REB LED VANDY IN AST LED VANDY IN STI	2023-24 1 	CAREER 1 1 1 1
3+ ASSISTS 3+ STEALS	2	5	LED VANDY IN AST LED VANDY IN STL LED VANDY IN BLK		1 2

GAME-BY-GAME

DATE OPPONENT GS MIN FGM/A % STM/A % OFF DEF TOT AVG PF AST T/O BLK STL PTS AVG 11/06/23 KENNESAW STATE 14:51 1-4 .250 1-3 .333 6-6 1.000 3 3 6 6.0 1 4 0 0 9 9.0 11/06/23 KENNESAW STATE 14:51 1-4 .250 1-3 .333 6-6 1.000 3 3 6 6.0 1 4 0 0 0 9 9.0 11/12/23 AT UT MARTIN 03:01 0 1 0.00 0
11/09/23 AT UT MARTIN 03:01 0-1 .000 0-1 .000 0 0 0 0 1 0 0 0 4.5 11/12/23 FAIRFIELD 15:09 0-3 .000 0-3 .000 1-2 .500 0 0 0 0 0 0 1 3.3 11/12/23 FAIRFIELD 15:09 0-3 .000 0-0 .000 0 0 0 0 0 0 0 0 1 3.3 11/12/23 FAIRFIELD 11:15 0-0 .000 0-0 .000 0
11/12/23 FAIRFIELD 15:09 0-3 .000 0-3 .000 1-2 .500 0 0 2.0 1 4 0 0 0 1 3.3 11/12/23 WESTERN KENTUCKY 01:15 0-0 .000 0-0 .000 0 0 0 0 0 0 0 0 0 0 1 3.3 11/15/23 WESTERN KENTUCKY 01:15 0-0 .000 0-0 .000 2.2 2.6 1 1 0 0 0 0 2.2 2.4 11/26/23 VS. IOWA STATE 04:50 1-2 .500 0-0 .000 0 1 1 1 0 0 0 2.2 2.3 11/25/23 VS. NORTHERN IOWA DID NOT PLAY (COACHES DECISION) 11 1 1 0 1
11/15/23 WESTERN KENTUCKY 01:15 0-0 .000 0-0 .000 2 2 1.6 1 1 0 0 0 0 2 2 1.3 333 0-2 0.00 0
11/20/23 ALABAMA STATE 09:25 1-3 .333 0-2 .000 0 2 2 1.6 1 1 0 0 0 2 2.4 11/24/23 VS. IOWA STATE 04:50 1-2 .500 0-1 .000 0 1 1.5 0 0 0 2 2.4 11/25/23 VS. IOWA STATE 04:50 1-2 .500 0-1 .000 0-0 .000 0 1 1.5 0 0 0 2 2.3 11/25/23 VS. NORTHERN IOWA DID NOT PLAY (COACHES DECISION) DID NOT PLAY (COACHES DECISION) 0 0 0 0 0 0 0 3 2.4 12/03/23 LOUISIANA TECH 06:44 0-1 .000 0-0 .000 0 0 0 0 0 0 0 0 0 2.4 12/07/23 AT BUTLER DID NOT PLAY (COACHES DECISION) 1 1 1 0 1 0 1 0 1 0 1 0 1 0
11/24/23 VS. IOWA STATE 04:50 1-2 .500 0-1 .000 0 1 1 1.5 0 0 0 2 2 2.3 11/25/23 VS. NORTHERN IOWA DID NOT PLAY (COACHES DECISION) DID NOT PLAY (COACHES DECISION) 0 0 0 0 0 0 3 2.4 11/29/23 AT NC STATE 03:52 1-2 .500 1-2 .500 0-0 .000 0 0 1 1 1 0 0 0 3 2.4 12/07/23 LOUISIANA TECH 06:44 0-1 .000 0-0 0.000 0 0 1.1 1 1 0 1 0 1 0 1.1 0 1 0 2.1 12/07/23 LOUISIANA TECH 06:44 0-1 .000 0-0 .000 0 0 1 1 0 1 0 1 0 1 0 1 0 1 0 1 0 1 0 1 0 1 1 1 </td
11/25/23 VS. NORTHERN IOWA DID NOT PLAY (COACHES DECISION) 11/29/23 AT NC STATE 03:52 1-2 .500 1-2 .500 0-0 .000 0 0 1.3 0 0 0 0 3 2.4 12/03/23 LOUSIANA TECH 06:44 0-1 .000 0-1 .000 0 0 0 1 1 0 1 0 2.1 12/07/23 AT BUTLER DID NOT PLAY (COACHES DECISION) 12/17/23 LIPSCOMB 08:55 2-3 .667 1-2 .500 0-0 .000 0 2 1.2 0 0 0 1 5 2.4 12/20/23 DAYTON 05:11 0-0 .000 0-0 .000 0 1 1 1.2 0 0 0 0 2.2 12/20/23 FAIRLEIGH DICKINSON 15:38 3-4 .750 2-3 .667 0-0 .000 2 3 5 1.5 4 1 2 0 1 2.2 1
11/29/23 AT NC STATE 03:52 1-2 .500 1-2 .500 0-0 .000 0 0 0 0 0 0 3 2.4 12/03/23 LOUISIANA TECH 06:44 0-1 .000 0-1 .000 0 0 0 0 0 0 0 3 2.4 12/03/23 LOUISIANA TECH 06:44 0-1 .000 0-1 .000 0 0 0 0 0 0 1 0 1 0 2.1 12/07/23 AT BUTLER DID NOT PLAY (COACHES DECISION) 12/17/23 LIPSCOMB 08:55 2-3 .667 1-2 .500 0-0 .000 2 2 1.2 0 0 0 1 5 2.4 12/20/23 DAYTON 05:11 0-0 .000 0-0 .000 0 1 1 1.2 0 0 0 0 0 2.2 12/20/23 FAIRLEIGH DICKINSON 15:38 3-4 .750 2-3 .667
12/03/23 LOUISIANA TECH 06:44 0-1 .000 0-1 .000 0 0 0 1.1 1 1 1 0 1 0 2.1 12/07/23 AT BUTLER DID NOT PLAY (COACHES DECISION) DID NOT PLAY (COACHES DECISION) 0 0 0 0 1 1 1 0 1 0 2.1 12/17/23 LIPSCOMB 08:55 2-3 .667 1-2 .000 0 2 2 1.2 0 0 0 1 5 2.4 12/20/23 DAYTON 05:11 0-0 .000 0-0 .000 0 1 1 1 0 0 0 0 2.2 12/20/23 FAIRLEIGH DICKINSON 15:38 3-4 .750 2-3 .667 0-0 .000 2 3 5 1.5 4 1 2 0 1 8 2.7
12/07/23 AT BUTLER DID NOT PLAY (COACHES DECISION) 12/17/23 LIPSCOMB 08:55 2-3 .667 1-2 .500 0-0 .000 0 2 2 1.2 0 0 0 1 5 2.4 12/20/23 DAYTON 05:11 0-0 .000 0-0 .000 0 1 1 1.2 0 0 0 0 0 2.2 12/29/23 FAIRLEIGH DICKINSON 15:38 3-4 .750 2-3 .667 0-0 .000 2 3 5 1.5 4 1 2 0 1 8 2.7
12/17/23 LIPSCOMB 08:55 2-3 .667 1-2 .500 0-0 .000 0 2 2 1.2 0 0 0 1 5 2.4 12/20/23 DAYTON 05:11 0-0 .000 0-0 .000 0 1 1 1.2 0 0 0 0 2.2 12/29/23 FAIRLEIGH DICKINSON 15:38 3-4 .750 2-3 .667 0-0 .000 2 3 5 1.5 4 1 2 0 1 8 2.7
12/20/23 DAYTON 05:11 0-0 .000 0-0 .000 0 1 1 1.2 0 0 0 0 2.2 12/20/23 FAIRLEIGH DICKINSON 15:38 3-4 .750 2-3 .667 0-0 .000 2 3 5 1.5 4 1 2 0 1 8 2.7
12/29/23 FAIRLEIGH DICKINSON 15:38 3-4 .750 2-3 .667 0-0 .000 2 3 5 1.5 4 1 2 0 1 8 2.7
12/31/23 RADFORD
01/04/24 AT MISSISSIPPI STATE
01/07/24 FLORIDA
01/11/24 AT KENTUCKY
01/14/23 MISSOURI
01/18/24 AUBURN
01/21/24 AT TENNESSEE
01/28/24 AT SOUTH CAROLINA
02/01/24 OLE MISS
02/05/24 ALABAMA
02/08/24 LSU
02/11/24 AT GEORGIA
02/15/24 AT TEXAS A&M
02/18/24 TENNESSEE
02/25/24 AT ARKANSAS
02/29/24 AT MISSOURI
03/03/24 GEORGIA
TOTAL 88:51 9-23 .391 5-18 .278 7-8 .875 5 12 17 1.5 8 12 3 0 5 30 2.7

YEAR	GP	GS	MIN	AVG	FG	FGA	PCT	3FG	3FGA	3PCT	FT	FTA	PCT	OFF	DEF	тот	AVG	PF	FO	AST	то	BLK	STL	PTS	AVG
<u>2022-23</u>	30	7	648	21.6	60	160	.375	42	117	.359	29	42	.690	13	62	75	2.5	81	3	30	36	6	14	191	6.4
<u>2023-24</u>	11	0	89	8.1	9	23	.391	5	18	.278	7	8	.875	5	12	17	1.5	8	0	12	3	0	5	30	2.7
<u>TOTAL</u>	41	7	737	18.0	69	183	.377	47	135	.348	36	50	.720	18	74	92	2.2	89	3	42	39	6	19	221	5.4

VANDER	

Vande	erbilt Women's Basketball Game Notes
	Game #14 - vs. Radford
BAILEY GILMORE 10	 Ø @thebaileygilmore
F // 6-3 // Fr. // Midway, Ga. (Bradwell Institute)	

	Season Highs		Career	Highs	
	Points // FG Made // FG Attempts // 3-Pt Made // 3-Pt Attempt // FT Made // FT Attempt // Rebounds // Assists // Steals // Blocks //		Points // FG Made // FG Attempts // 3-Pt Made // 3-Pt Attempt // FT Made // FT Attempt // - Rebounds // Steals // Blocks //	/ 	
	Minutes //		Minutes //		
of the 202	3-24 season	SUPERLATIVES	2023-24 CAREER	SUPERLATIVES	2023-24 CAREER
Game No	minee	10+ POINTS 15+ POINTS		2+ BLOCKS DOUBLE-DOUBLES	
rebounds p	per game as a senior	20+ POINTS MADE 3+ 3-PT FG		LED VANDY IN PTS LED VANDY IN REB	

- Inactive for the first 13 games o - 2023 McDonald's All-American G

- Averaged 12.4 points and 9.1 re
- Collected seven double-doubles during her senior season
- Valedictorian at Bradwell Institute

V

T	SUPERLATIVES	2023-24 C	AREER	SUPERLATIVES	2023-24	CAREER
I	10+ POINTS			2+ BLOCKS		
I	15+ POINTS			DOUBLE-DOUBLES		
I	20+ POINTS			LED VANDY IN PTS		
I	MADE 3+ 3-PT FG			LED VANDY IN REB		
I	10+ REBS			LED VANDY IN AST		
I	3+ ASSISTS			LED VANDY IN STL		
	3+ STEALS			LED VANDY IN BLK		
_						

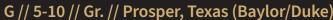
GAME-BY-GAME

		~ ~			050/0										=/0				
DATE	OPPONENT	GS	MIN	FGM/A %	3FG/A	%	FTM/A	%	OFF	DEF	TOT	AVG	PF	AST	T/0	BLK	STL	PTS	AVG
11/06/23	KENNESAW STATE							NOT PLAY											
11/09/23	AT UT MARTIN							NOT PLAY											
11/12/23	FAIRFIELD							NOT PLAY											
11/15/23	WESTERN KENTUCKY							NOT PLAY											
11/20/23	ALABAMA STATE							NOT PLAY											
11/24/23	VS. IOWA STATE							NOT PLAY											
11/25/23	VS. NORTHERN IOWA							NOT PLAY											
11/29/23	AT NC STATE							NOT PLAY											
12/03/23	LOUISIANA TECH							NOT PLAY											
12/07/23	AT BUTLER							NOT PLAY											
12/17/23	LIPSCOMB							NOT PLAY											
12/20/23	DAYTON							NOT PLAY											
12/29/23	FAIRLEIGH DICKINSON						DID	NOT PLAY	(INACTI	VE)									
12/31/23	RADFORD																		
01/04/24	AT MISSISSIPPI STATE																		
01/07/24	FLORIDA																		
01/11/24	AT KENTUCKY																		
01/14/23	MISSOURI																		
01/18/24	AUBURN																		
01/21/24	AT TENNESSEE																		
01/28/24	AT SOUTH CAROLINA																		
02/01/24	OLE MISS																		
02/05/24	ALABAMA																		
02/08/24	LSU																		
02/11/24	AT GEORGIA																		
02/15/24	AT TEXAS A&M																		
02/18/24	TENNESSEE																		
02/25/24	AT ARKANSAS																		
02/29/24	AT MISSOURI																		
03/03/24	GEORGIA																		
TOTAL			220.26	34-55 .618	1 1	1 000	7 10	.700	24	46	70	5.8	11	37	16	4	9	76	6.3
TOTAL			529:30	54-33 .018	1-1	1.000	1-10	.100	24	40	10	5.6	11	51	10	4	9	10	0.3

YEAR	GP	GS	MIN	AVG	FG	FGA	PCT	3FG	3FGA	3PCT	FT	FTA	PCT	OFF	DEF	TOT	AVG	PF	FO	AST	TO	BLK	STL	PTS	AVG
2023-24																									
TOTAL																									



Vanderbilt Women's Basketball Game Notes JORDYN 11 **OLIVER** 🕅 @jordynoliver11



Season Highs

Points // 15, vs. Western Kentucky (11/15/23) FG Made // 7, vs. Western Kentucky (11/15/23) FG Attempts // 8, vs. Western Kentucky (11/15/23) 3-Pt Made // 1, vs. Northern Iowa (11/25/23) 3-Pt Attempt // 1, vs. Northern Iowa (11/25/23) FT Made // 3, Dayton (12/20/23) FT Attempt // 2 (2x), Last: vs. Northern Iowa (11/25/23) **Rebounds** // 11, vs. Northern Iowa (11/25/23) Assists // 6 (2x), Last: Louisiana Tech (12/03/23) Steals // 3, FDU (12/29/23) Blocks // 1 (3x), Last: Iowa State (11/24/23) Minutes // 34 (2x), Last: Dayton (12/30/23)

Career Highs

Points // 15 (2x), Last: vs. Western Kentucky (11/15/23) FG Made // 7, vs. Western Kentucky (11/15/23) FG Attempts // 11, vs. Jackson State (03/21/21) **3-Pt Made //** 1 (3x), Last: Northern Iowa (11/25/23) **3-Pt Attempt** // 2 (2x), Last: at Kansas (01/15/20) **FT Made //** 4, Grambling State (11/08/19) FT Attempt // 6, Grambling State (11/08/19) Rebounds // 11 (2x), Last: Northern Iowa (11/25/23) Assists // 10, Northwestern State (12/18/20) Steals // 4, vs. Jackson State (03/21/21) Blocks // 3, TCU (01/26/21) Minutes // 34 (2x), Last: Dayton (12/30/23)

Game #14 - vs. Radford

@jordynoliver11

- Collected a Double-Double with 15 pts & 10 reb vs. Western Kentucky

- Started every game for Vanderbilt this season

- Played for Duke during the 2022-23 season

- Averaging a career-best 6.4 ppg & 5.5 rpg with Vanderbilt

SUPERLATIVES	2023-24	CAREER	SUPERLATIVES	2023-24	CAREER
10+ POINTS	2	9	2+ BLOCKS		2
15+ POINTS	1	2	DOUBLE-DOUBLES	1	3
20+ POINTS			LED VANDY IN PTS		
MADE 3+ 3-PT FG			LED VANDY IN REB	2	2
10+ REBS	2	3	LED VANDY IN AST	4	4
3+ ASSISTS	8	36	LED VANDY IN STL	1	1
3+ STEALS	3	4	LED VANDY IN BLK		

GAME-BV-GAME

	GAME-DI-GAME																			
DATE	OPPONENT	GS	MIN	FGM/A	%	3FG/A	%	FTM/A	%	OFF	DEF	тот	AVG	PF	AST	T/O	BLK	STL	PTS	AVG
11/06/23	KENNESAW STATE	*	22:44	4-5	.800	0-0	.000	0-0	.000	0	4	4	4.0	1	2	2	1	1	8	8.0
11/09/23	AT UT MARTIN	*	21:04	2-6	.333	0-0	.000	0-0	.000	4	3	7	5.5	0	5	2	1	0	4	6.0
11/12/23	FAIRFIELD	*	22:59	2-5	.400	0-0	.000	0-0	.000	1	2	3	4.7	0	0	0	0	0	4	5.3
11/15/23	WESTERN KENTUCKY	*	28:38	7-8	.875	0-0	.000	1-2	.500	5	5	10	6.0	0	2	1	0	1	15	7.8
11/20/23	ALABAMA STATE	*	21:20	1-3	.333	0-0	.000	1-1	1.000	1	5	6	6.0	0	3	1	0	2	3	6.8
11/24/23	VS. IOWA STATE	*	32:35	1-3	.333	0-0	.000	0-0	.000	3	5	8	6.3	1	3	1	1	1	2	6.0
11/25/23	VS. NORTHERN IOWA	*	30:00	3-5	.600	1-1	1.000	1-2	.500	3	8	11	7.0	2	6	1	0	0	8	6.3
11/29/23	AT NC STATE	*	29:59	4-5	.800	0-0	.000	1-1	1.000	3	5	8	7.1	1	1	0	0	1	9	6.6
12/03/23	LOUISIANA TECH	*	25:34	2-3	.667	0-0	.000	0-0	.000	2	2	4	6.8	4	6	2	0	2	4	6.3
12/07/23	AT BUTLER	*	34:03	3-4	.750	0-0	.000	0-0	.000	1	3	4	6.5	0	4	4	1	1	6	6.3
12/17/23	LIPSCOMB	*	26:51		1.000	0-0	.000	0-0	.000	1	1	2	6.1	0	2	0	0	0	2	5.9
12/20/23	DAYTON	*	33:48	4-7	.571	0-0	.000	3-4	.750	0	3	3	5.8	2	3	2	0	0	11	6.3
12/29/23	FAIRLEIGH DICKINSON	*	13:34	3-4	.750	0-0	.000	1-2	.500	1	1	2	5.5	1	4	1	0	3	7	6.4
12/31/23	RADFORD																			
01/04/24	AT MISSISSIPPI STATE																			
01/07/24	FLORIDA																			
01/11/24	AT KENTUCKY																			
01/14/23	MISSOURI																			
01/18/24	AUBURN																			
01/21/24	AT TENNESSEE																			
01/28/24	AT SOUTH CAROLINA																			
02/01/24 02/05/24	OLE MISS ALABAMA																			
02/05/24	LSU																			
02/08/24	AT GEORGIA																			
02/11/24 02/15/24	AT TEXAS A&M																			
02/13/24	TENNESSEE																			
02/16/24	AT ARKANSAS																			
02/29/24	AT MISSOURI																			
03/03/24	GEORGIA																			
	GEORGIA																			
TOTAL			343:10	37-59	.627	1-1	1.000	8-12	.667	25	47	72	5.5	12	41	17	4	12	83	6.4
													_							
							CA	RFF	RS	TAT	IS									

										C	٩R		πЭ	IA	13										
YEAR	GP	GS	MIN	AVG	FG	FGA	PCT	3FG	3FGA	3PCT	FT	FTA	РСТ	OFF	DEF	тот	AVG	PF	FO	AST	ТО	BLK	STL	PTS	AVG
2019-20*	23	0	220	9.6	25	62	.403	2	9	.222	13	31	.419	5	33	38	1.7	19	0	54	26	9	9	65	2.8
2020-21*	25	3	279	11.2	42	80	.525	0	0	.000	16	27	.593	25	37	62	2.5	19	0	50	19	8	19	100	4.0
2021-22^	.									MI	SSEI) SEA	SON [DUE T	O INJ	URY									
2022-23/	33	7	571	17.3	56	121	.463	0	2	.000	12	32	.375	27	89	116	3.5	28	0	63	38	9	31	124	3.8
2023-24	13	13	343	26.4	37	59	.627	1	1	1.000	8	12	.667	25	47	72	5.5	12	0	41	17	4	12	83	6.4
TOTAL	94	23	1414	15.0	160	322	.497	3	12	.250	49	102	.480	82	206	288	3.1	78	0	208	100	30	71	372	4.0

* at Baylor • ^ at Duke V



Figure Creak Ariz (Derry High School)

F // 6-2 // Fr. // Queen Creek, Ariz. (Perry High School)

Season Highs

Points // 14 (2x), Last: Lipscomb (12/17/23) FG Made // 6, Lipscomb (12/17/23) FG Attempts // 9 (3x), Last: FDU (12/29/23) 3-Pt Made // --3-Pt Attempt // --FT Made // 4, vs. Kennesaw State (11/06/23) FT Attempt // 5, vs. Kennesaw State (11/06/23) Rebounds // 7 (3x), Last: FDU (12/29/23) Assists // 3, Alabama State (11/20/23) Steals // 3 (2x), Last: vs. Northern Iowa (11/25/23) Blocks // 2 (2x), Last: Alabama State (11/20/23) Minutes // 20 (2x), Last: FDU (12/29/23)

Career Highs

Points // 14 (2x), Last: Lipscomb (12/17/23) FG Made // 6, Lipscomb (12/17/23) FG Attempts // 9 (3x), Last: FDU (12/29/23) 3-Pt Made // --3-Pt Attempt // --FT Made // 4, vs. Kennesaw State (11/06/23) FT Attempt // 5, vs. Kennesaw State (11/06/23) Rebounds // 7 (3x), Last: FDU (12/29/23) Assists // 3, Alabama State (11/20/23) Steals // 3 (2x), Last: vs. Northern Iowa (11/25/23) Blocks // 2 (2x), Last: Alabama State (11/20/23) Minutes // 20 (2x), Last: FDU (12/29/23)

- Scored 14 pts & led Vandy in Reb (6) and Blk (2) in her collegiate debut

- Arizona's Gatorade Player of the Year (2023)

- 63rd best prospect in the 2023 Class according to ESPN.com
- Ended her prep career on a 54-game double-digit scoring streak
- 2023 McDonald's All-American Nominee

V

I	SUPERLATIVES	2023-24	CAREER	SUPERLATIVES	2023-24	CAREER
	10+ POINTS	2	2	2+ BLOCKS	1	1
	15+ POINTS			DOUBLE-DOUBLES		
	20+ POINTS			LED VANDY IN PTS		
	MADE 3+ 3-PT FG			LED VANDY IN REB	2	2
	10+ REBS			LED VANDY IN AST		
	3+ ASSISTS			LED VANDY IN STL		
	3+ STEALS	2	2	LED VANDY IN BLK	3	3

GAME-BY-GAME

DATE	OPPONENT	GS	MIN	FGM/A	%	3FG/A	%	FTM/A	%	OFF	DEF	TOT	AVG	PF	AST	T/O	BLK	STL	PTS	AVG
11/06/23	KENNESAW STATE		16:27	5-9	.556	0-0	.000	4-5	.800	1	5	6	6.0	4	0	0	2	0	14	14.0
11/09/23	AT UT MARTIN		08:51	1-5	.200	0-0	.000	1-2	.500	2	2	4	5.0	2	0	1	0	0	3	8.5
11/12/23	FAIRFIELD		06:50	0-2	.000	0-0	.000	1-2	.500	1	0	1	3.7	3	0	0	0	1	1	6.0
11/15/23	WESTERN KENTUCKY		04:32	0-3	.000	0-0	.000	0-0	.000	2	0	2	3.3	2	0	2	0	0	0	4.5
11/20/23	ALABAMA STATE		16:04	4-7	.571	0-0	.000	0-0	.000	3	2	5	3.6	3	3	1	2	3	8	5.2
11/24/23	VS. IOWA STATE		10:04	1-5	.200	0-0	.000	0-0	.000	0	0	0	3.0	2	1	2	0	0	2	4.7
11/25/23	VS. NORTHERN IOWA		19:55	4-8	.500	0-0	.000	0-0	.000	1	1	2	2.9	2	0	1	1	3	8	5.1
11/29/23	AT NC STATE		16:17	3-8	.375	0-0	.000	2-2	1.000	0	2	2	2.8	5	0	2	1	2	8	5.5
12/03/23	LOUISIANA TECH		08:34	0-3	.000	0-0	.000	0-0	.000	1	2	3	2.8	1	1	1	0	0	0	4.9
12/07/23	AT BUTLER		10:03	3-6	.500	0-0	.000	0-0	.000	5	2	7	3.2	1	0	1	0	1	6	5.0
12/17/23	LIPSCOMB		18:03	6-9	.667	0-0	.000	2-4	.500	4	3	7	3.5	0	0	1	0	0	14	5.8
12/20/23	DAYTON		12:41	1-3	.333	0-0	.000	2-6	.333	1	0	1	3.3	0	1	1	0	1	4	5.7
12/29/23	FAIRLEIGH DICKINSON		20:03	5-9	.556	0-0	.000	2-2	1.000	4	3	7	3.6	4	0	2	0	0	12	6.2
12/31/23	RADFORD																			
01/04/24	AT MISSISSIPPI STATE																			
01/07/24	FLORIDA																			
01/11/24	AT KENTUCKY																			
01/14/23	MISSOURI																			
01/18/24	AUBURN																			
01/21/24	AT TENNESSEE																			
01/28/24	AT SOUTH CAROLINA																			
02/01/24	OLE MISS																			
02/05/24	ALABAMA																			
02/08/24	LSU																			
02/11/24	AT GEORGIA																			
02/15/24	AT TEXAS A&M																			
02/18/24	TENNESSEE																			
02/25/24	AT ARKANSAS																			
02/29/24	AT MISSOURI																			
03/03/24	GEORGIA																			
			1	22.77	400			14.00	c 0 0			47	2.6	20	~	15	~			<u> </u>
TOTAL			168:24	33-77	.429	0-0	.000	14-23	.609	25	22	47	3.6	29	6	15	6	11	80	6.2

YEAR	GP	GS	MIN	AVG	FG	FGA	РСТ	3FG	3FGA	3PCT	FT	FTA	РСТ	OFF	DEF	тот	AVG	PF	FO	AST	то	BLK	STL	PTS	AVG
2023-24	13	0	168	13.0	33	77	.429	0	0	.000	14	23	.609	25	22	47	3.6	29	1	6	15	6	11	80	6.2
TOTAL	13	0	168	13.0	33	77	.429	0	0	.000	14	23	.609	25	22	47	3.6	29	1	6	15	6	11	80	6.2



Game #14 - vs. Radford JUSTINE 13 @justinepissott @justinepissott PISSOTT

G // 6-4 // So. // Toms River, N.J. (Tennessee)

Season Highs

Points // 17, Dayton (12/20/23) FG Made // 6, Dayton (12/20/23) FG Attempts // 10 (2x), Last: Dayton (12/20/23) 3-Pt Made // 5, Dayton (12/20/23) **3-Pt Attempt //** 7, Iowa State (11/24/23) **FT Made //** 3, vs. Alabama State (11/20/23) FT Attempt // 3, vs. Alabama State (11/20/23) **Rebounds** // 6 (2x), Last: Dayton (12/20/23) Assists // 4, at UT Martin (11/09/23) Steals // 1 (2x), Last: at Butler (12/07/23) Blocks // 3, at UT Martin (11/09/23) Minutes // 33, Dayton (12/20/23)

Career Highs

Points // 17, Dayton (12/20/23) **FG Made //** 6, Dayton (12/20/23) FG Attempts // 10 (2x), Last: Dayton (12/20/23) 3-Pt Made // 5, Dayton (12/20/23) 3-Pt Attempt // 7, Iowa State (11/24/23) **FT Made** // 3, vs. Alabama State (11/20/23) **FT Attempt** // 3, vs. Alabama State (11/20/23) **Rebounds** // 6 (2x), Last: Dayton (12/20/23) Assists // 4 (2x), Last: at UT Martin (11/09/23) **Steals** // 1 (3x), Last: at Butler (12/07/23) Blocks // 3, at UT Martin (11/09/23) Minutes // 33, Dayton (12/20/23)

Vanderbilt Women's Basketball Game Notes

- Scored a career-high 17 pts vs. Dayton	SUPERLATIVES	2023-24	CAREER	SUPERLATIVES	2023-24	CAREER
- Scorea a career-nigh 17 pis vs. Dayton	10+ POINTS	3	4	2+ BLOCKS	1	1
- Made her first career start vs. Fairfield on Nov. 12, 2023	15+ POINTS	2	2	DOUBLE-DOUBLES		
- Sank a career-best 5 3-PT FG against Dayton on Dec. 20, 2023	20+ POINTS			LED VANDY IN PTS		
- Sunk a career-best 5 5-PT F6 against Dayton on Dec. 20, 2025	MADE 3+ 3-PT FG	4	5	LED VANDY IN REB		
- 11-ranked overall player, No. 2 wing, in the 2022 espnW Top 100	10+ REBS			LED VANDY IN AST		
Danked as a five stay prespect by comply	3+ ASSISTS	2	3	LED VANDY IN STL		
- Ranked as a five star prospect by espnW	3+ STEALS			LED VANDY IN BLK	1	1

GAME-BY-GAME

DATE OPPONENT GS MIN FGM /A % TTM/A % OFF DEF TOT AVG PF AST IVO BLK STL PTS AVG 11/09/23 AF UT MARTIN 24:05 3.7 429 0.2 .000 0.0											JAI										
11/09/3 AT UT MARTIN 24:05 3:7 4/29 0:2 0:00 0 0 0.5 1 4 1 3 0 6 9:0 11/12/23 FAIRFIELD * 10:48 0:6 .000 0:0 0 0 0.3 3 1 1 0	DATE	OPPONENT	GS	MIN	FGM/A	%	3FG/A	%	FTM/A	%	OFF	DEF	TOT	AVG	PF	AST	T/O	BLK	STL	PTS	AVG
11/12/23 FAIRFIELD * 10:48 0-6 000 0	11/06/23	KENNESAW STATE		18:15	4-10	.400	3-6	.500	1-2	.500	1	0	1	1.0	0	0	0	0	0	12	12.0
11/12/23 PARCHELD 104% 0-6 0.00 0-0 0<	11/09/23	AT UT MARTIN		24:05	3-7	.429	0-2	.000	0-0	.000	0	0	0	0.5	1	4	1	3	0	6	9.0
11/20/23 Alabama State * 19:20 5-8 .625 3-5 .600 3-3 1.000 0 1 1 0.8 2 0 0 0 0 16 8.6 11/24/23 VS. NORTHERNI (0WA * 24:42 3-7 .429 0-0 0	11/12/23	FAIRFIELD	*	10:48	0-6	.000	0-3	.000	0-0	.000	0	0	0	0.3	3	1	1	0	0	0	6.0
11/20/23 Alabama State 19:20 3-8 b.52 3-3 1.000 0 1 1 0.8 2 0 0 0 0 16 8.6 11/24/23 VS. IOWA STATE * 15:28 3-7 4/29 3-7 4/29 0-0 0.000 1 0 0 0 0 0 0 0 0 0 0 0 0 0 0 0 0 0 0 0 1 1 0 0 0 0 0 1 1 0 0 0 1 1 0 0 0 1 1 1 0 0 0 0 1 1 1 1	11/15/23	WESTERN KENTUCKY	*	20:18	3-9	.333	2-6	.333	1-2	.500	0	2	2	0.8	2	0	1	1	0	9	6.8
11/25/23 VS. NORTHERN IOWA * 24:42 3-9 .333 1-3 .333 1-2 .500 3 3 6 1.4 0 1 0 0 1 8 8.6 11/25/23 AT NC STATE * 17:34 0.4 .000 0-3 .000 1 2 5.0 0 2 2 1.5 4 0 1 0 0 1 7.6 12/07/23 AT BUTLER * 17:27 0-6 .000 0-2 .000 0 0 1.4 1 0 0 0 1 0 6.6 12/17/23 LIPSCOMB * 14:40 2-9 .222 1.4 .250 0-0 .000 0 1 1 0 0 1 7.5 12/20/23 DAYTON * 33:22 6.10 .60 5.6 .533 0-0 .000 2 2 1.5 3 0 1 1 0 0 17 7.3 12/20/23 DAYTON * 3232 </td <td>11/20/23</td> <td>Alabama State</td> <td>*</td> <td>19:20</td> <td>5-8</td> <td>.625</td> <td>3-5</td> <td>.600</td> <td>3-3</td> <td>1.000</td> <td>0</td> <td>1</td> <td>1</td> <td>0.8</td> <td>2</td> <td>0</td> <td>0</td> <td>0</td> <td>0</td> <td>16</td> <td>8.6</td>	11/20/23	Alabama State	*	19:20	5-8	.625	3-5	.600	3-3	1.000	0	1	1	0.8	2	0	0	0	0	16	8.6
11/22/23 VS. NORTHERNIOWA 2442 3*9 .333 1*3 .333 1*2 .500 3 3 6 1.4 0 1 0 0 1 8 8.60 11/29/23 AT NC STATE 1 1.734 0.4 0.000 1 2 1.5 4 0 1 0 0 1 7.6 12/03/23 LOUISIANA TECH 1 17:44 2.3 .667 1-2 .500 0 0 0 1 4 0 0 0 5 7.3 12/07/23 AT BUTLER 17:27 0.6 .000 0 0 0 0 1 0 0 0 1 0 6.65 12/17/23 LIPSCOMB * 14:40 2.9 .222 1.4 .250 0.0 0.00 0 1 1 1 0 0 17 7.3 12/20/23 DAITON * 33:22 6:10 .600 5-6 .833 0-0 .000 1 1 1 1 0	11/24/23	VS. IOWA STATE	*	15:28	3-7	.429	3-7	.429	0-0	.000	0	0	0	0.7	4	1	0	0	0	9	8.7
11/29/23 AI NC SIALE 17.34 0.4 .000 0.2 2 1.3 4 0 1 0 0 1 7.8 12/07/23 AT BUTLER * 17.44 2.3 .667 1.2 .500 0.00 0 2 2.1 6.2 3 1 0 0 5 7.3 12/07/23 AT BUTLER * 17.27 0.6 .000 0 0 0 1.4 1 0 0 1 0 6.6 12/17/23 LIPSCOMB * 14:40 2.9 .222 1.4 .250 0.0 0 0 1 1 0 0 17 7.3 12/20/23 DAVTON * 33.22 6.10 .600 5.6 .833 0.0 0.000 1 1 1.8 1 1 0 0 17 7.3 12/20/23 DAVTON 20:29 1.4 .250 1.4 .250 2.2 1.000 0 1 1 1.8 1 1	11/25/23	VS. NORTHERN IOWA	*	24:42	3-9	.333	1-3	.333	1-2	.500	3	3	6	1.4	0	1	0	0	1	8	8.6
12/07/23 AT BUTLER * 17:27 0-6 .000 0-2 .000 0 0 1.4 1 0 0 0 1 0 6.6 12/17/23 LIPSCOMB * 14:40 2-9 .222 1:4 .250 0.0 0.0 0 2 2 1.5 3 0 1 1 0 5 6.5 12/10/23 FAIRLEIGH DICKINSON 20:29 1.4 .250 1.4 .250 2.2 1.00 0 1 1 0 0 17 7.3 12/20/23 FAIRLEIGH DICKINSON 20:29 1.4 .250 1.4 .250 2.2 1.000 0 1 1 1 0 0 17 7.3 12/29/23 FAIRLEIGH DICKINSON 20:29 1.4 .250 2.2 1.000 1 1 1 1 0 0 17 7.3 12/29/23 FAIRLEIGH DICKINSON 20:29 1.4 .250 2.2 1.000 1 1 1 0 0	11/29/23	AT NC STATE		17:34	0-4	.000	0-3	.000	1-2	.500	0	2	2		4		1	0	0	1	
12/17/23 LIPSCOMB * 14:40 2-9 .222 1.4 .250 0.0 .00 0 2 2 1.5 3 0 1 1 0 5 6.5 12/20/23 DAYTON * 33:22 6-10 .600 5-6 .833 0-0 .000 2 4 6 1.8 1 1 1 0 0 1.7 7.3 12/29/23 FAIRLEIGH DICKINSON 20:29 1-4 .250 1-4 .250 2-2 1.000 0 1 1 1 0 0 1.7 7.3 12/29/23 FAIRLEIGH DICKINSON 20:29 1-4 .250 1-4 .250 2-2 1.000 1 1 1.8 1 1 0 5 7.2 12/31/24 AT MISSISSIPPI STATE 01/14/24 AT KNUCKY 01/14/24 AT ENNESSEE 01/21/24 AT ENNESSEE 01/28/24 AT SOUTH CAROLINA 02/05/24 ALBAMA 0 02/05/24 ALBAMA 02/05/24 ALBAMA 02/05/24 AT ENASA& 02/	12/03/23	LOUISIANA TECH	*	17:44	2-3	.667	1-2	.500	0-0	.000	0	2	2	1.6	2	3	1	0	0	5	7.3
12/10/23 LPSCOMB 14:40 2:9 .22 1.4 .20 0 .00 0 2 2 1.5 3 0 1 1 0 5 5.5 12/20/23 FAIRLEIGH DICKINSON 20:29 1.4 .250 1.4 .250 2.2 1.000 0 1 1 1 0 0 17 7.3 12/20/23 FAIRLEIGH DICKINSON 20:29 1.4 .250 1.4 .250 2.2 1.000 0 1 1 1 0 0 17 7.3 12/29/23 FAIRLEIGH DICKINSON 20:29 1.4 .250 1.4 .250 2.2 1.000 1 1 1.8 1 1 0 5 7.2 12/31/23 RADFORD 0 1.4 .250 2.2 1.000 1 1 1.8 1 1 0 5 7.2 10/07/24 AT MENTUCKY 0 1.4 .250 2.4 1.4 .250 1.4 .250 2.4 1.4 .250	12/07/23	AT BUTLER	*	17:27	0-6	.000	0-2	.000	0-0	.000	0	0	0	1.4	1	0	0	0	1	0	6.6
12/29/23 FAIRLEIGH DICKINSON 20:29 1:4 .250 1:4 .250 2:2 1:000 0 1 1 1 2 1 0 5 7.2 12/31/23 RADFORD 0 1 1 1.8 1 2 1 0 5 7.2 12/31/23 RADFORD 0 1 1 1.8 1 2 1 0 5 7.2 12/31/23 RADFORD 0 1 1 1.8 1 2 1 0 5 7.2 12/31/23 RADFORD 0 0 1 1 1.8 1 2 1 0 5 7.2 10/07/24 FLORIDA 0	12/17/23	LIPSCOMB	*	14:40	2-9	.222	1-4	.250	0-0	.00	0	2	2	1.5	3	0	1	1	0	5	
12/31/23 RADFORD 01/04/24 AT MISSISSIPPI STATE 01/07/24 FLORIDA 01/11/24 AT KENTUCKY 01/11/24 MISSOURI 01/18/24 AUBURN 01/21/24 AT TENNESSEE 01/21/24 AT SOUTH CAROLINA 02/01/24 OLE MISS 02/01/24 OLE MISS 02/02/24 ALABAMA 02/05/24 LABAMA 02/11/24 AT TEXAS A&M 02/11/24 AT EXAS A&M 02/11/24 AT EXAS A&M 02/12/24 AT MISSOURI 02/12/24 AT SOUTH CAROLINA 02/05/24 LSU 02/11/24 AT GEORGIA 02/11/24 AT GEORGIA 02/15/24 AT MISSOURI 02/15/24 AT MISSOURI 02/15/24 AT ARKANSAS 02/25/24 AT MISSOURI 03/03/24 GEORGIA			*		6-10					.000	2	4	6		1	1	1	0	0		
01/04/24 AT MISSISSIPPI STATE 01/07/24 FLORIDA 01/11/24 AT KENTUCKY 01/14/23 MISSOURI 01/14/24 AUBURN 01/18/24 AUBURN 01/21/24 AT TENNESSEE 01/21/24 AT SOUTH CARCUINA 02/05/24 ALABAMA 02/05/24 LSU 02/11/24 AT GEORGIA 02/11/24 AT EXAS A&M 02/125/24 AT SOUTH CARCUINA 02/05/24 LSU 02/05/24 LSU 02/11/24 AT GEORGIA 02/12/24 AT SOUTH CARCUINA 02/12/24 LSU 02/11/24 AT GEORGIA 02/12/24 AT MIXANSAS 02/12/24 AT RKANSAS 02/25/24 AT ARKANSAS 02/25/24 AT MISSOURI 03/03/24 GEORGIA		FAIRLEIGH DICKINSON		20:29	1-4	.250	1-4	.250	2-2	1.000	0	1	1	1.8	1	1	2	1	0	5	7.2
01/07/24 FLORIDA 01/11/24 AT KENTUCKY 01/14/23 MISSOURI 01/14/24 AUBURN 01/12/24 AT TENNESSEE 01/12/24 AT SOUTH CAROLINA 02/05/24 ALSOUTH CAROLINA 02/05/24 ALABAMA 02/05/24 LSU 02/11/24 AT GEORGIA 02/15/24 AT SOUTH CAROLINA 02/05/24 ALABAMA 02/05/24 ALABAMA 02/05/24 ALABAMA 02/15/24 AT GEORGIA 02/15/24 AT GEORGIA 02/15/24 AT REKANSAS 02/25/24 AT ARKANSAS 02/25/24 AT MISSOURI 03/03/24 GEORGIA																					
01/11/24 AT KENTUCKY 01/11/24/23 MISSOURI 01/18/24 AUBURN 01/18/24 AUBURN 01/12/24 AT TENNESSEE 01/28/24 AT SOUTH CAROLINA 02/01/24 OLE MISS 02/05/24 ALABAMA 02/05/24 ALABAMA 02/05/24 ALTEXAS A&M 02/11/24 AT EENNESSEE 02/11/24 AT EENASS 02/15/24 AT TEXAS A&M 02/15/24 AT ARKANSAS 02/15/24 AT ARKANSAS 02/215/24 AT ARKANSAS 02/21/24 AT MISSOURI 03/03/24 GEORGIA		AT MISSISSIPPI STATE																			
01/14/23 MISSOURI 01/18/24 AUBURN 01/18/24 AT TENNESSEE 01/21/24 AT SOUTH CAROLINA 02/01/24 OLE MISS 02/01/24 ALBAMA 02/05/24 ALABAMA 02/05/24 LSU 02/05/24 LSU 02/11/24 AT GEORGIA 02/15/24 AT TEXAS A&M 02/15/24 AT TEXAS A&M 02/25/24 AT ARKANSAS 02/25/24 AT ARKANSAS 02/25/24 AT MISSOURI 03/03/24 GEORGIA	01/07/24	FLORIDA																			
01/18/24 AUBURN 01/21/24 AT SOUTH CAROLINA 01/28/24 AT SOUTH CAROLINA 02/01/24 OLE MISS 02/01/24 ALABAMA 02/05/24 LABAMA 02/08/24 LSU 02/11/24 AT GEORGIA 02/15/24 AT TEXAS A&M 02/15/24 AT TEXAS A&M 02/15/24 AT MARKANSAS 02/25/24 AT MISSOURI 02/25/24 AT MISSOURI 03/03/24 GEORGIA																					
01/21/24 AT TENNESSEE 01/28/24 AT SOUTH CAROLINA 02/01/24 OLE MISS 02/05/24 ALABAMA 02/08/24 LSU 02/11/24 AT GEORGIA 02/15/24 AT TEXAS A&M 02/15/24 AT TEXAS A&M 02/15/24 AT ARKANSAS 02/25/24 AT ARKANSAS 02/25/24 AT MISSOURI 03/03/24 GEORGIA		MISSOURI																			
01/28/24 AT SOUTH CAROLINA 02/01/24 OLE MISS 02/05/24 ALABAMA 02/05/24 LSU 02/11/24 AT GEORGIA 02/15/24 AT TEXAS A&M 02/15/24 AT MARKANSAS 02/25/24 AT ARKANSAS 02/29/24 AT MISSOURI 03/03/24 GEORGIA	01/18/24	AUBURN																			
02/01/24 OLE MISS 02/05/24 ALABAMA 02/05/24 LSU 02/08/24 LSU 02/11/24 AT GEORGIA 02/15/24 AT TEXAS A&M 02/12/24 TENNESSEE 02/25/24 AT ARKANSAS 02/25/24 AT MISSOURI 03/03/24 GEORGIA																					
02/05/24 ALABAMA 02/05/24 LSU 02/11/24 AT GEORGIA 02/11/24 AT TEXAS A&M 02/15/24 AT TEXAS A&M 02/15/24 AT TEXAS SEE 02/25/24 AT ARKANSAS 02/29/24 AT MISSOURI 03/03/24 GEORGIA																					
02/08/24 LSU 02/11/24 AT GEORGIA 02/15/24 AT TEXAS A&M 02/18/24 TENNESSEE 02/25/24 AT ARKANSAS 02/25/24 AT ARKANSAS 02/29/24 AT MISSOURI 03/03/24 GEORGIA		OLE MISS																			
02/11/24 AT GEORGIA 02/15/24 AT TEXAS A&M 02/15/24 AT TEXAS A&M 02/18/24 TENNESSEE 02/25/24 AT ARKANSAS 02/29/24 AT MISSOURI 03/03/24 GEORGIA																					
02/15/24 AT TEXAS A&M 02/15/24 AT TENNESSEE 02/25/24 AT ARKANSAS 02/29/24 AT MISSOURI 03/03/24 GEORGIA																					
02/18/24 TENNESSEE 02/25/24 AT ARKANSAS 02/29/24 AT MISSOURI 03/03/24 GEORGIA																					
02/25/24 AT ARKANSAS 02/29/24 AT MISSOURI 03/03/24 GEORGIA																					
02/29/24 AT MISSOURI 03/03/24 GEORGIA																					
03/03/24 GEORGIA																					
	02/29/24	AT MISSOURI																			
TOTAL 254:12 32-92 .348 20-53 .377 9-13 .692 6 17 23 1.8 24 12 9 6 2 93 7.2	03/03/24	GEORGIA																			
	<u>TOTAL</u>			<u>254:12</u>	32-92	.348	20-53	.377	9-13	.692	6	17	23	1.8	24	12	9	6	2	93	7.2

CAREER STATS

															-										
YEAR	GP	GS	MIN	AVG	FG	FGA	РСТ	3FG	3FGA	3PCT	FT	FTA	РСТ	OFF	DEF	TOT	AVG	PF	FO	AST	то	BLK	STL	PTS	AVG
2022-23*	<u>27</u>	0	189	7.0	20	60	.333	12	46	.261	2	2	1.000	6	20	26	1.0	20	0	10	12	4	1	54	2.0
2023-24	13	10	254	19.6	32	92	.348	20	53	.377	9	13	.692	6	17	23	1.8	24	0	12	9	6	2	93	7.2
TOTAL	40	10	443	11.1	52	152	.342	32	99	.323	11	15	.733	12	37	49	1.2	44	0	22	21	10	3	147	3.7

* at Tennessee

V

2023-24 VANDERBILT WOMEN'S BASKETBALL GAME NOTES





F // 6-4 // Fr. // Fountain, Colo. (Fountain-Fort Collins High School)

Season Highs

Points // 2 (2x), Last: vs. Lipscomb (12/17/23) FG Made // 1 (2x), Last: vs. Lipscomb (12/17/23) FG Attempts // 1, (2x), Last: vs. Lipscomb (12/17/23) 3-Pt Made // --3-Pt Attempt // --FT Made // --FT Attempt // --FT Attempt // --Rebounds // 4, vs. Alabama State (11/20/23) Assists // --Blocks // 1, vs. Lipscomb (12/17/23) Minutes // 7, vs. Alabama State (11/20/23)

Career Highs

Points // 2 (2x), Last: vs. Lipscomb (12/17/23)
FG Made // 1 (2x), Last: vs. Lipscomb (12/17/23)
FG Attempts // 1, (2x), Last: vs. Lipscomb (12/17/23)
3-Pt Made //
3-Pt Attempt //
FT Made //
FT Attempt //
Rebounds // 4, vs. Alabama State (11/20/23)
Assists //
Steals //
Blocks // 1, vs. Lipscomb (12/17/23)
Minutes // 7, vs. Alabama State (11/20/23)

Vanderbilt Women's Basketball Game Notes

Pulled down 4 reb & scored 2 pts vs. Alabama State
Named second team all-state by the Colorado High School Athletic Association (2023)

- Collected 20 double-doubles during her prep career
- Scored a career-high 42 points in a prep game

V

SUPERLATIVES	2023-24	CAREER	SUPERLATIVES	2023-24	CAREER
10+ POINTS			2+ BLOCKS		
15+ POINTS			DOUBLE-DOUBLES		
20+ POINTS			LED VANDY IN PTS		
MADE 3+ 3-PT FG			LED VANDY IN REB		
10+ REBS			LED VANDY IN AST		
3+ ASSISTS			LED VANDY IN STL		
3+ STEALS			LED VANDY IN BLK	1	1

GAME-BY-GAME

DATE	OPPONENT	GS	MIN	FGM/A	%	3FG/A	%	FTM/A	%	OFF	DEF	тот	AVG	PF	AST	T/O	BLK	STL	PTS	AVG
11/06/23	KENNESAW STATE		02:33	0-0	.000	0-0	.000	0-0	.000	0	0	0	0.0	0	0	1	0	0	0	0.0
11/09/23	AT UT MARTIN						DID	NOT PLAY	(COACH	ES DECIS	SION)									
11/12/23	FAIRFIELD						DID	NOT PLAY	(COACH	ES DECIS	SION)									
11/15/23	WESTERN KENTUCKY		00:30	0-0	.000	0-0	.000	0-0	.000	0	0	0	0.0	1	0	0	0	0	0	0.0
11/20/23	ALABAMA STATE		06:49	1-1	1.000	0-0	.000	0-0	.000	1	3	4	1.3	1	0	0	0	0	2	0.7
11/24/23	VS. IOWA STATE						DID	NOT PLAY	(COACH	ES DECIS	SION)									
11/25/23	VS. NORTHERN IOWA						DID	NOT PLAY	(COACH	ES DECIS	SION)									
11/29/23	AT NC STATE		01:40	0-0	.000	0-0	.000	0-0	.000	0	0	0	1.0	0	0	0	0	0	0	0.5
12/03/23	LOUISIANA TECH						DID	NOT PLAY	(COACH	ES DECIS	SION)									
12/07/23	AT BUTLER						DID	NOT PLAY	(COACH	ES DECIS	SION)									
12/17/23	LIPSCOMB		02:20	1-1	1.000	0-0	.000	0-0	.000	0	0	0	0.8	0	0	0	1	0	2	0.8
12/20/23	DAYTON		01:36	0-0	.000	0-0	.000	0-0	.000	0	0	0	0.7	1	0	0	0	0	0	0.7
12/29/23	FAIRLEIGH DICKINSON																			
12/31/23	RADFORD																			
01/04/24	AT MISSISSIPPI STATE																			
01/07/24	FLORIDA																			
01/11/24	AT KENTUCKY																			
01/14/23	MISSOURI																			
01/18/24	AUBURN																			
01/21/24	AT TENNESSEE																			
01/28/24	AT SOUTH CAROLINA																			
02/01/24	OLE MISS																			
02/05/24	ALABAMA																			
02/08/24	LSU																			
02/11/24	AT GEORGIA																			
02/15/24	AT TEXAS A&M																			
02/18/24	TENNESSEE																			
02/25/24	AT ARKANSAS																			
02/29/24	AT MISSOURI																			
03/03/24	GEORGIA																			
TOTAL			23:36	2-4	.500	0-0	.000	0-0	.000	2	5	7	1.0	3	0	2	1	0	4	0.6

YEAR	GP	GS	MIN	AVG	FG	FGA	РСТ	3FG	3FGA	3PCT	FT	FTA	РСТ	OFF	DEF	тот	AVG	PF	FO	AST	то	BLK	STL	PTS	AVG
2023-24	7	0	24	3.4	2	4	.500	0	0	.000	0	0	.000	2	5	7	1.0	3	0	0	2	1	0	4	0.6
TOTAL	7	0	24	3.4	2	4	.500	0	0	.000	0	0	.000	2	5	7	1.0	3	0	0	2	1	0	4	0.6



V

Game #14-vs. Radford BELLA 21 @ bella_lachance @ BELLALACHANCE0 G // 5-8 // Sr. // Davie, Fla. (St. Thomas Aquinas)

Season Highs

Points // 1, Dayton (12/20/23) FG Made // --FG Attempts // 2 (2x), Last: FDU (12/29/23) 3-Pt Made // --3-Pt Attempt // 1 (2x), Last: FDU (12/29/23) FT Made // 1, Dayton (12/20/23) FT Attempt // 2, Dayton (12/20/23) Rebounds // 2 (2x), Last: FDU (12/29/23) Assists // 2 (3x), Last: Dayton (12/20/23) Steals // 2, Dayton (12/20/23) Blocks // 1, vs. Kennesaw State (11/06/23) Minutes // 14, vs. Lipscomb (12/17/23)

Career Highs

Points // 7 (3x), Last: Arkansas (02/09/23) FG Made // 3, Arkansas (02/09/23) FG Attempts // 6 (5x), Last: Tennessee (02/12/23) 3-Pt Made // 2 (2x), Last: Georgia (02/05/23) 3-Pt Attempt // 5, Georgia (02/05/23) FT Made // 6, at Auburn (02/26/23) FT Attempt // 6, at Auburn (02/26/23) Rebounds // 6, USC Upstate (11/29/22) Assists // 4 (3x), Last: Lipscomb (12/18/22) Steals // 3, Liberty (03/21/22) Blocks // 1 (3x), Last: Kennesaw State (11/06/23) Minutes // 40 (2x), Last: Arkansas (02/09/23)

Vanderbilt Women's Basketball Game Notes

2022 22 College Sports Communicators Academic All District	SUPERLATIVES	2023-24 CAREER	SUPERLATIVES	2023-24	<u>CAREER</u>
- 2022-23 College Sports Communicators Academic All-District	10+ POINTS		2+ BLOCKS		
- 2021-22 SEC Community Service Team	15+ POINTS		DOUBLE-DOUBLES		
- 2021-22 SEC Academic Honor Roll	20+ POINTS		LED VANDY IN PTS		
- 2021-22 SEC ACQUEINIC HONOI ROLL	MADE 3+ 3-PT FG		LED VANDY IN REB		1
- 2020-21 SEC First-Year Academic Honor Roll	10+ REBS		LED VANDY IN AST		4
Made 22 equeex collegiste starte	3+ ASSISTS	8	LED VANDY IN STL		
- Made 23 career collegiate starts	3+ STEALS	1	LED VANDY IN BLK		2

GAME-BY-GAME

							27.11													
DATE	OPPONENT	GS	MIN	FGM/A	%	3FG/A	%	FTM/A	%	OFF	DEF	TOT	AVG	PF	AST	T/O	BLK	STL	PTS	AVG
11/06/23	KENNESAW STATE		08:53	0-1	.000	0-1	.000	0-0	.000	0	0	0	0	00	2	0	1	1	0	0.0
11/09/23	AT UT MARTIN						DID	NOT PLA	Y (COACH	ES DECI	SION)									
11/12/23	FAIRFIELD						DID	NOT PLA	Y (COACH	ES DECI	SION)									
11/15/23	WESTERN KENTUCKY		01:37	0-0	.000	0-0	.000	0-0	.000	1	1	2	1.0	0	0	0	0	0	0	0.0
11/20/23	ALABAMA STATE		06:31	0-0	.000	0-0	.000	0-0	.000	0	0	0	0.7	0	0	1	0	0	0	0.0
11/24/23	VS. IOWA STATE						DID	NOT PLA	Y (COACH	ES DECI	SION)									
11/25/23	VS. NORTHERN IOWA		00:45	0-0	.000	0-0	.000	0-0	.000	0	0	0	0.5	0	0	0	0	0	0	0.0
11/29/23	AT NC STATE						DID	NOT PLA	Y (COACH	ES DECI	SION)									
12/03/23	LOUISIANA TECH								Y (COACH											
12/07/23	AT BUTLER						DID	NOT PLA	Y (COACH	ES DECI	SION)									
12/17/23	LIPSCOMB		14:28	0-2	.000	0-1	.000	0-0	.000	0	1	1	0.6	0	2	0	0	0	0	0.0
12/20/23	DAYTON		11:25	0-1	.000	0-0	.000	1-2	.500	0	1	1	0.7	2	2	0	0	2	1	0.2
12/29/23	FAIRLEIGH DICKINSON		18:08	0-2	.000	0-1	.000	0-0	.000	0	2	2	0.9	0	0	1	0	1	0	0.1
12/31/23	RADFORD																			
01/04/24	AT MISSISSIPPI STATE																			
01/07/24	FLORIDA																			
01/11/24	AT KENTUCKY																			
01/14/23	MISSOURI																			
01/18/24	AUBURN																			
01/21/24	AT TENNESSEE																			
01/28/24	AT SOUTH CAROLINA																			
02/01/24	OLE MISS																			
02/05/24	ALABAMA																			
02/08/24	LSU																			
02/11/24	AT GEORGIA																			
02/15/24	AT TEXAS A&M																			
02/18/24	TENNESSEE																			
02/25/24	AT ARKANSAS																			
02/29/24	AT MISSOURI																			
03/03/24	GEORGIA																			
TOTAL			61:47	0-6	.000	0-3	.000	1-2	.500	1	5	6	0.9	2	6	2	1	4	1	0.1

CAREER STATS YEAR GP GS MIN AVG FG FGA PCT 3FG 3FGA 3PCT FT FTA PCT OFF DEF TOT AVG PF FO AST TO BLK STL PTS AVG 1.3 2020-21 8 0 93 11.7 3 .273 0 .000 0.9 11 0 4 10 11 2 4 6 .667 1 6 7 4 7 0 .294 9 37 <u>2021-22 26 14 289</u> 11.1 10 .270 5 12 0 1.4 37 17 16 .750 3 17 20 0.8 20 17 6 116 2022-23 31 9 756 24.4 30 96 .313 9 37 .243 47 54 .870 4 53 57 1.8 58 1 40 33 10 3.7 2023-24 7 .000 .000 .500 0 62 8.8 0 6 0 3 1 2 5 6 0.9 2 0 6 2 4 1 0.1 1 TOTAL 72 23 1200 16.7 43 150 .287 14 59 .237 64 78 .821 81 90 70 45 27 164 2.3 9 1.3 91 1 3



Game #14-vs. Radford IYANAA BADACAE 23 (iyanamoore_ imoore_23 G // 5-8 // Jr. // Murfreesboro, Tenn. (Blackman High School)

Season Highs

Points // 25, Fairfield (11/12/23) FG Made // 9, Fairfield (11/12/23) FG Attempts // 17, vs. Iowa State (11/24/23) 3-Pt Made // 3 (2x), Last: Fairfield (11/12/23) 3-Pt Attempt // 8 (2x), Last: vs. Iowa State (11/24/23) FT Made // 9, vs. Iowa State (11/24/23) FT Attempt // 10, vs. Iowa State (11/24/23) Rebounds // 6 (2x), Last: at Butler (12/07/23) Assists // 4 (2x), Last: at Butler (12/07/23) Steals // 4, Fairfield (11/12/23) Blocks // 1, Dayton (12/20/23) Minutes // 39, vs. Fairfield (11/12/23)

Career Highs

Points // 32, Alabama State (12/28/21) FG Made // 11, Alabama State (12/28/21) FG Attempts // 21, Alabama State (12/28/21) 3-Pt Made // 9, Alabama State (12/28/21) 3-Pt Attempt // 12, Alabama State (12/28/21) FT Made // 9, vs. Iowa State (11/24/23) FT Attempt // 10, vs. Iowa State (11/24/23) Rebounds // 7 (2x), Last: at LSU (01/16/22) Assists // 8, at Kentucky (02/17/22) Steals // 4 (4x), Last: Fairfield (11/12/23) Blocks // 1 (7x), Last: Dayton (12/20/23) Minutes // 43, Alabama (02/06/22)

Vanderbilt Women's Basketball Game Notes

- Scored a season-high 25 pts vs. Fairfield on Nov. 12, 2023 - 2021-22 SEC All-Freshman Team

SEC Co Excelorary of the Mack (1.4

V

- SEC Co-Freshman of the Week (1.4.22)

- Set the program record for 3-pointers made per game with nine against Alabama State during the 2021-22 season

SUPERLATIVES	2023-24	CAREER	SUPERLATIVES	2023-24	CAREER
10+ POINTS	5	27	2+ BLOCKS		
15+ POINTS	2	15	DOUBLE-DOUBLES		
20+ POINTS	2	6	LED VANDY IN PTS	3	10
MADE 3+ 3-PT FG	3	15	LED VANDY IN REB		
10+ REBS			LED VANDY IN AST	1	6
3+ ASSISTS	5	19	LED VANDY IN STL		5
3+ STEALS	1	9	LED VANDY IN BLK		2

GAME-BY-GAME

DATE OPPONENT GS MIN FGM/A % 3FG/A % FTM/A % OFF DEF TOT AVG PF AST T/O BLK STL PTS	AVG
<u>11/06/23 KENNESAW STATE * 19:20 4-8 .500 2-4 .500 1-1 1.000 1 1 2 2.0 3 3 3 0 1 11</u>	11.0
<u>11/09/23 AT UT MARTIN</u> * <u>33:27</u> <u>4-12</u> <u>.333</u> <u>3-8</u> <u>.375</u> <u>1-2</u> <u>.500</u> <u>1</u> <u>1</u> <u>2</u> <u>2.0</u> <u>3</u> <u>2</u> <u>0</u> <u>2</u> <u>12</u>	11.5
<u>11/12/23</u> FAIRFIELD * <u>39:27</u> 9-15 .600 3-6 .500 4-4 1.000 3 3 6 3.3 2 1 2 0 4 25	16.0
11/15/23 WESTERN KENTUCKY * 35:19 1-10 .100 1-5 .200 2-4 .500 1 1 2 3.0 1 3 1 0 1 5	13.3
11/20/23 ALABAMA STATE * 22:11 4-6 .667 1-2 .500 0-1 .000 0 2 2 2.8 3 4 4 0 0 9	12.4
11/24/23 VS. IOWA STATE * 35:52 6-17 .353 0-8 .000 9-10 .900 3 2 5 3.2 1 3 1 0 1 21	13.8
11/25/23 VS. NORTHERN IOWA * 30:48 2-6 .333 0-2 .000 1-5 .200 1 3 4 3.3 3 0 1 0 1 5	12.6
11/29/23 AT NC STATE * 24:06 0-10 .000 0-3 .000 2-2 1.000 1 2 3 3.3 3 2 2 0 1 2	11.3
12/03/23 LOUISIANA TECH * 17:17 0-4 .000 0-3 .000 0-0 .000 0 1 1 3.0 2 2 2 0 0 0	10.0
12/07/23 AT BUTLER * 34:21 3-15 .200 0-3 .000 2-4 .500 3 3 6 3.3 2 4 1 0 0 8	9.8
12/17/23 LIPSCOMB * 24:23 3-10 .300 0-1 .000 0-0 .000 0 1 1 3.1 0 0 1 0 1 6	9.5
12/20/23 DAYTON * 15:51 1-4 .250 0-1 .000 0-0 .000 2 0 2 3.0 2 2 3 1 1 2	8.8
12/29/23 FAIRLEIGH DICKINSON * 20:31 4-8 .500 2-5 .400 4-5 .800 1 2 3 3.0 2 2 1 0 2 14	9.2
12/31/23 RADFORD	
01/04/24 AT MISSISSIPPI STATE	
01/07/24 FLORIDA	
01/11/24 AT KENTUCKY	
01/14/23 MISSOURI	
01/18/24 AUBURN	
01/21/24 AT TENNESSEE	
01/28/24 AT SOUTH CAROLINA	
02/01/24 OLE MISS	
02/05/24 ALABAMA	
02/08/24 LSU	
02/11/24 AT GEORGIA	
02/15/24 AT TEXAS A&M	
02/18/24 TENNESSEE	
02/25/24 AT ARKANSAS	
02/29/24 AT MISSOURI	
03/03/24 GEORGIA	
	• •
TOTAL 352:52 41-125.328 12-51 .235 26-38 .684 17 22 39 3.0 27 29 24 1 15 120	9.2

										<u> </u>	111		N S	IA	9										
YEAR	GP	GS	MIN	AVG	FG	FGA	РСТ	3FG	3FGA	3PCT	FT	FTA	PCT	OFF	DEF	TOT	AVG	PF	FO	AST	ΤO	BLK	STL	PTS	AVG
2021-22	35	17	1136	32.5	148	396	.374	79	207	.382	69	86	.802	32	71	103	2.9	67	1	89	99	6	55	444	12.7
2022-23										MIS	<u>SSED</u>	SEA	SON D	UE TO) INJL	JRY									
2023-24	13	13	353	27.1	41	125	.328	12	51	.235	26	38	.684	17	22	39	3.0	27	0	29	24	1	15	120	9.2
TOTAL	48	30	1489	31.0	189	521	.363	91	258	.353	95	124	.766	49	93	142	3.0	94	1	118	123	7	70	564	11.8



AGA MAKURAT 24 (@ a.makurat24)

G // 6-2 // Fr. // Sierakowice, Poland (Sopocka Akademia Tenisowa)

Season Highs

Points // 18, Western Kentucky (11/15/23) FG Made // 5, Western Kentucky (11/15/23) FG Attempts // 9 (2x), Last: vs. Iowa State (11/24/23) 3-Pt Made // 5, Western Kentucky (11/15/23) 3-Pt Attempt // 7, Western Kentucky (11/15/23) FT Made // 3, Western Kentucky (11/15/23) FT Attempt // 4, Western Kentucky (11/15/23) Rebounds // 4, Louisiana Tech (12/03/23) Assists // 3, Kennesaw State (11/06/23) Blocks // 2, Kennesaw State (11/06/23) Minutes // 23 (3x), Last: FDU (12/29/23)

Career Highs

Points // 18, Western Kentucky (11/15/23) FG Made // 5, Western Kentucky (11/15/23) FG Attempts // 9 (2x), Last: vs. Iowa State (11/24/23) 3-Pt Made // 5, Western Kentucky (11/15/23) 3-Pt Attempt // 7, Western Kentucky (11/15/23) FT Made // 3, Western Kentucky (11/15/23) FT Attempt // 4, Western Kentucky (11/15/23) Rebounds // 4, Louisiana Tech (12/03/23) Assists // 3, Kennesaw State (11/06/23) Steals // 2, Kennesaw State (11/06/23) Blocks // 2, Kennesaw State (11/06/23) Minutes // 23 (2x), Last: vs. Iowa State (11/24/23)

Vanderbilt Women's Basketball Game Notes

- Scored a career-best 15 pts & hit 5 3-pt FGs vs. Western Kentucky

- Vanderbilt is 3-0 in games where she starts

W

- Member of Poland's national women's basketball program

- A top-15 international recruit in the Class of 2023 by WorldWide Hoops

SUPERLATIVES	2023-24	CAREER	SUPERLATIVES	2023-24	CAREER
10+ POINTS	2	2	2+ BLOCKS	1	1
15+ POINTS	1	1	DOUBLE-DOUBLES		
20+ POINTS			LED VANDY IN PTS	1	1
MADE 3+ 3-PT FG	2	2	LED VANDY IN REB		
10+ REBS			LED VANDY IN AST		
3+ ASSISTS	1	1	LED VANDY IN STL		
3+ STEALS			LED VANDY IN BLK	3	3
3+ ASSISTS	 1 	 1 	LED VANDY IN STL	 3	 3

GAME-BY-GAME

										97 11										
DATE	OPPONENT	GS	MIN	FGM/A	%	3FG/A	%	FTM/A	%	OFF	DEF	TOT	AVG	PF	AST	T/O	BLK	STL	PTS	AVG
11/06/23	KENNESAW STATE	*	22:51	2-5	.400	2-5	.400	2-2	1.000	0	2	2	2.0	3	3	0	2	2	8	8.0
11/09/23	AT UT MARTIN	*	11:03	0-2	.000	0-2	.000	0-0	.000	1	0	1	1.5	0	0	0	0	0	0	4.0
11/12/23	FAIRFIELD		08:37	1-2	.500	1-2	.500	0-0	.000	0	0	0	1.0	0	0	0	0	1	3	3.7
11/15/23	WESTERN KENTUCKY		16:10	5-9	.556	5-7	.714	3-4	.750	1	1	2	1.3	0	2	1	0	1	18	7.3
11/20/23	ALABAMA STATE		20:40	4-8	.500	3-5	.600	0-0	.000	0	0	0	1.0	2	1	2	1	0	11	8.0
11/24/23	VS. IOWA STATE		23:23	3-9	.333	1-5	.200	2-2	1.000	0	3	3	1.3	2	1	1	0	0	9	8.2
11/25/23	VS. NORTHERN IOWA		14:58	1-3	.333	0-0	.000	0-0	.000	1	2	3	1.6	2	1	1	1	0	2	7.3
11/29/23	AT NC STATE		13:10	2-4	.500	1-2	.500	0-0	.000	1	0	1	1.5	3	0	2	1	0	5	7.0
12/03/23	LOUISIANA TECH		21:32	2-6	.333	1-5	.200	0-0	.000	0	4	4	1.8	0	1	1	0	0	5	6.8
12/07/23	AT BUTLER		05:02	1-3	.333	0-1	.000	0-0	.000	0	1	1	1.7	0	0	1	0	0	2	6.3
12/17/23	LIPSCOMB		20:54	1-4	.250	0-1	.000	0-0	.000	0	3	3	1.8	1	0	0	1	0	2	5.9
12/20/23	DAYTON		16:06	1-3	.333	0-1	.000	0-0	.000	0	0	0	1.7	1	1	4	0	0	2	5.6
12/29/23	FAIRLEIGH DICKINSON	*	23:20	2-7	.286	1-4	.250	1-2	.500	0	1	1	1.6	0	0	2	0	1	6	5.6
12/31/23	RADFORD																			
01/04/24	AT MISSISSIPPI STATE																			
01/07/24	FLORIDA																			
01/11/24	AT KENTUCKY																			
01/14/23	MISSOURI																			
01/18/24	AUBURN																			
01/21/24	AT TENNESSEE																			
01/28/24	AT SOUTH CAROLINA																			
02/01/24	OLE MISS																			
02/05/24	ALABAMA																			
02/08/24	LSU																			
02/11/24	AT GEORGIA																			
02/15/24	AT TEXAS A&M																			
02/18/24	TENNESSEE																			
02/25/24	AT ARKANSAS																			
02/29/24	AT MISSOURI																			
03/03/24	GEORGIA																			
TOTAL			217.44	25-65	385	15-40	375	8-10	.800	4	17	21	1.6	14	10	15	6	5	73	5.6
TUTAL			211.77	2J-0J		13-40		0-10	.000		11	~ 1	1.0	74	10	15	U	5	15	

YEAR	GP	GS	MIN	AVG	FG	FGA	РСТ	3FG	3FGA	3PCT	FT	FTA	РСТ	OFF	DEF	тот	AVG	PF	FO	AST	то	BLK	STL	PTS	AVG
2023-24	13	3	218	16.7	25	65	.385	15	40	.375	8	10	.800	4	17	21	1.6	14	0	10	15	6	5	73	5.6
TOTAL	13	3	218	16.7	25	65	.385	15	40	.375	8	10	.800	4	17	21	1.6	14	0	10	15	6	5	73	5.6



SACHA SACHA WASHINGTON 35 (@ @sacha_washington (@sacha_washington) (@sacha_washington) (@sacha_washington) (@sacha_washington)

F // 6-2 // Jr. // Lawrenceville, Ga. (Collins Hill High School)

Season Highs

Points // 33, Louisiana Tech (12/03/23) FG Made // 15, Louisiana Tech (12/03/23) FG Attempts // 20, Louisiana Tech (12/03/23) 3-Pt Made // --3-Pt Attempt // --FT Made // 10, Fairfield (11/12/23) FT Attempt // 16, Fairfield (11/12/23) Rebounds // 17, Fairfield (11/12/23) Assists // 7, Fairfield (11/12/23) Steals // 8, Louisiana Tech (12/03/23) Blocks // 6, Dayton (12/20/23) Minutes // 36, at Butler (12/07/23)

Career Highs

Points // 33, Louisiana Tech (12/03/23) FG Made // 15, Louisiana Tech (12/03/23) FG Attempts // 20, Louisiana Tech (12/03/23) 3-Pt Made // --3-Pt Attempt // 1, Lipscomb (12/18/22) FT Made // 10, Fairfield (11/12/23) FT Attempt // 16, Fairfield (11/12/23) Rebounds // 17, Fairfield (11/12/23) Assists // 7, Fairfield (11/12/23) Steals // 8, Louisiana Tech (12/03/23) Blocks // 6, Dayton (12/20/23) Minutes // 37, at Alabama (02/27/22)

Vanderbilt Women's Basketball Game Notes

- Scored a career-best 33 pts in the win over Louisiana Tech on Dec. 3

- Posted a Double-Double Four Games this season

- Pulled down a career-best 17 rebs vs. Fairfield on Nov. 12, 2023

- Collected a career-high 8 steals vs. Louisiana Tech on Dec. 3
- 2021-22 SEC All-Freshman Team

V

Τ	SUPERLATIVES	2023-24	CAREER	SUPERLATIVES	2023-24	CAREER
	10+ POINTS	8	38	2+ BLOCKS	5	23
	15+ POINTS	6	17	DOUBLE-DOUBLES	4	17
	20+ POINTS	3	6	LED VANDY IN PTS	4	10
	MADE 3+ 3-PT FG			LED VANDY IN REB	5	42
	10+ REBS	5	21	LED VANDY IN AST	2	4
	3+ ASSISTS	2	5	LED VANDY IN STL	2	3
	3+ STEALS	5	8	LED VANDY IN BLK	7	45

GAME-BY-GAME

DATE	OPPONENT	GS	MIN	FGM/A	%	3FG/A	%	FTM/A	%	OFF	DEF	TOT	AVG	PF	AST	T/0	BLK	STL	PTS	AVG
11/06/23	KENNESAW STATE	*	19:37	5-7	.714	0-0	.000	6-9	.667	2	4	6	6.0	0	0	0	0	0	16	16.0
11/09/23	AT UT MARTIN	*	30:38	9-17	.529	0-0	.000	0-0	.000	6	4	10	8.0	0	1	3	3	1	18	17.0
11/12/23	FAIRFIELD	*	31:27	5-9	.556	0-0	.000	10-16	.625	7	10	17	11.0	2	7	5	0	1	20	18.0
11/15/23	WESTERN KENTUCKY	*	36:05	6-10	.600	0-0	.000	4-8	.500	5	5	10	10.8	4	2	2	4	5	16	17.5
11/20/23	ALABAMA STATE	*	26:22	10-13	.769	0-0	.000	4-7	.571	1	6	7	10.0	3	1	1	0	3	24	18.8
11/24/23	VS. IOWA STATE	*	26:12	2-4	.500	0-0	.000	2-2	1.000	1	1	2	8.7	4	0	2	1	3	6	16.7
11/25/23	VS. NORTHERN IOWA	*	20:03	2-9	.222	0-0	.000	0-0	.000	0	3	3	7.9	4	2	3	1	0	4	14.9
11/29/23	AT NC STATE	*	32:04	6-14	.429	0-0	.000	2-2	1.000	3	4	7	7.8	3	1	3	5	1	14	14.8
12/03/23	LOUISIANA TECH	*	35:21	15-20	.750	0-0	.000	3-8	.375	6	0	6	7.6	2	1	4	2	8	33	16.8
12/07/23	AT BUTLER	*	35:54	3-8	.375	0-0	.000	1-3	.333	5	4	9	7.7	2	0	1	1	3	7	15.8
11/17/23	LIPSCOMB	*	25:08	4-10	.400	0-0	.000	1-2	.500	5	7	12	8.1	3	1	2	0	2	9	15.2
12/20/23	DAYTON	*	33:51	5-9	.556	0-0	.000	1-2	.500	4	11	15	8.7	2	3	5	6	1	11	14.8
12/29/23	FAIRLEIGH DICKINSON	*	18:58	5-7	.714	0-0	.000	4-4	1.000	3	4	7	8.5	2	0	3	0	0	14	14.8
12/31/23	RADFORD																			
01/04/24	AT MISSISSIPPI STATE																			
01/07/24	FLORIDA																			
01/11/24	AT KENTUCKY																			
01/14/23	MISSOURI																			
01/18/24	AUBURN																			
01/21/24	AT TENNESSEE																			
01/28/24	AT SOUTH CAROLINA																			
02/01/24	OLE MISS																			
02/05/24	ALABAMA																			
02/08/24	LSU																			
02/11/24	AT GEORGIA																			
02/15/24	AT TEXAS A&M																			
02/18/24	TENNESSEE																			
02/25/24	AT ARKANSAS																			
02/29/24	AT MISSOURI																			
03/03/24	GEORGIA																			
			271.40	77 107	500	0.0	000	20.02	602	40	62		0.5	21	10	24	22	20	100	14.0
TOTAL			3/1:40	77-137	.562	0-0	.000	38-63	.603	48	63	111	8.5	31	19	34	23	28	192	14.8

										<u> </u>															
YEAR	GP	GS	MIN	AVG	FG	FGA	РСТ	3FG	3FGA	3PCT	FT	FTA	PCT	OFF	DEF	TOT	AVG	PF	FO	AST	TO	BLK	STL	PTS	AVG
2021-22	35	8	708	20.2	104	224	.464	0	0	.000	58	85	.682	113	117	230	6.6	87	2	26	57	19	26	266	7.6
2022-23	31	31	798	25.7	136	294	.463	0	1	.000	72	114	.632	91	137	228	7.4	87	5	35	67	45	25	344	11.1
<u>2023-24</u>	13	13	372	28.6	77	137	.562	0	0	.000	38	63	.603	48	63	111	8.5	31	0	19	34	23	28	192	14.8
<u>TOTAL</u>	79	52	1878	23.8	317	655	.484	0	1	.000	168	262	.641	252	317	56	7.2	205	7	80	158	87	79	802	10.2

GAME RECAPS

42.93 0.03 503 29.43 33.33 503 47.49 60.03 753 42.13 28.63 503 40.63 33.33 58.33 6-14 0-3 1-2 5-17 2-6 1-2 9-19 3-5 3-4 8-19 2-7 2-4 28-65 7-21

44.4% 22.2% 0% 45.5% 50.0% 58.8% 50.0% 50.0% 50.0% 41.7% 42.9% 0% 48.3% 39.3%

FG% 3PT% FT% FG% 3PT% FG% 3PT% FG% 3PT% FT% FG% 3PT%

FG% 3PT% FT% FG% 3PT% FG% 3PT% FT% FG% 3PT% FT% AFG% 3PT% 8-18 2-9 0-0 5-11 2-4 0-2 10-17 4-8 1-2 5-12 3-7 0-0 28-58 11-28

G	ame 1 - K	eı	nne	esa	w	St	a	te ·	- V	۷,	9	8-	·5	T						
Kenn	iesaw St 51		Re	cord: 0-																
				FG	3P	FT		ounds			P.	AS	то	ST	Blo		+/-		ng By P	
	. Name		Min 17:56	M-A 1-3	M-A 0-0	M-A 0-0		2 4	4 PF	FD	2		3		BS 1	BA	-30	1st FG%	4-15	26.7%
4	Layla Hood	F						2 4				0		1				3PT% FT%	0-0	0.0%
24	Prencis Harden		15:09	3-8	0-0	2-2			3		8	2	1	0	0	1	-4			
	Carly Hooks Lee Lee Willis	G	20:10	3-9		0-0		3 3	4		6 8	2	3	0	1	0	-13 -38	2 nd FG%	9-18	50.0%
3	Kevarah Berry	G	26:26	3-11	1-2	1-3		22	1		8	2	0	1	0	0	-38	3PT%	3-4	75.0%
21	Trynce Taylor	G	14:12	2-3	0-0	0-1		4 /	2		4	0	3	0	0	0	-40	FT%	0-0	0%
15	Morgan Dillard		09:39	2-2	0-0	0-0		0 0	0		4	0	1	0	0	0	-30	3rd FG%	3-14	21.4%
0	Kailyn Fields		08:57	0-2	0-1	0-0		0 0	0		o I	0	2	0	0	1	-10	3PT% FT%	0-3	0.0%
11	Laura Toffali		13:40	0-2	0-1	2-4		0 1	0		2	0	3	0	0	1	-34			40%
22	Kyndall Golden		16:49	0-1	0-0	0-0		2 5	3		0	0	0	0	1	0	-18	4 th FG%	5-16	31.3%
12	Sophia Rueppell		13:06	0-3	0-3	0-0		2 3	1		ŏ	0	ŏ	ŏ	ò	0	-4	3PT% FT%	0-5 4-5	0.0%
32	Kavla Massop		08:05	1-2	0-0	0-0		1 3	3		2	1	0	0	0	1	-10	FT% GM EG%		
45	Taylor Cullinan		05:16	0-2	0-2	0-0		0 0	0		0	0	õ	ŏ	ŏ	0	3	GM FG% 3PT%	21-63	33.3% 25.0%
5	Tania Allen		02:33	0-0	0-0	0-0		0 1	3	0	o I	0	ō	1	0	0	-5	SPT% FT%	3-12 6-12	25.0%
Теа			01.00	00	00	00		3 5			0	0	3		0	0	5	_		
Tota				21-63	3-12	6-12		24 42	26		51	8	24	3	3	6	-47	Dead	Ball Reb	ounds: 4, 0
										т	ech	nica	al Fo	uls:	Hook	ks 3 ⁿ	^d 6:16			
Vand	lerbilt - 98		Re	FG	0 3P	FT	B	bound	is F	T ouls		_		1		ks 3 ⁿ		Shooti	ng By P	eriod
	Name		Min	FG M-A	3P M-A	FT M-A	OR		DT PI	ouls F FD	тр	AS	то	ST	Blo	BA	+/-	1 st FG%	ng By P 11-18	eriod 61.1%
	Name Sacha Washington	F	Min 19:37	FG M-A 5-7	3P		0R	DR T		ouls F FD		AS 0	то 0	ST 0	Blo	ocks	*/- 25	1 st FG% 3PT%	11-18 3-4	61.1% 75.0%
NO. 35 3	Name Sacha Washington Jordyn Cambridge	G	Min 19:37 21:29	FG M-A 5-7 2-7	3P M-A 0-0 1-1	M-A 6-9 6-6	08 2 2	DR T	от ри 6 0 4 1	ouls FD 6 4	TP 16 11	AS 0 7	0 2	ST 0 5	Blc BS 0 0	BA 0 1	*/- 25 35	1 st FG% 3PT% FT%	11-18	61.1%
NO. 35 3 11	Name Sacha Washington Jordyn Cambridge Jordyn Oliver	G	Min 19:37 21:29 22:44	FG M-A 5-7 2-7 4-5	3P M-A 0-0 1-1 0-0	M-A 6-9 6-6 0-0	08 2 2 0	DR T0	от ри Б О 4 1 4 1	ouls FD 6 4 0	TP 16 11 8	AS 0 7 2	0 2 2	0 5 1	Blc BS 0 0 1	0 BA 0 1 0	*/- 25 35 28	1 st FG% 3PT% FT% 2 nd FG%	11-18 3-4	61.1% 75.0%
NO 35 3 11 23	Name Sacha Washington Jordyn Cambridge Jordyn Oliver Iyana Moore	G G	Min 19:37 21:29 22:44 19:20	FG M-A 5-7 2-7 4-5 4-8	3P M-A 0-0 1-1 0-0 2-4	M-A 6-9 6-6 0-0 1-1	08 2 0 1	DR T 4 2 4 1	DT PI 5 0 4 1 4 1 2 3	ouls FD 6 4 0	TP 16 11 8 11	AS 0 7 2 3	TO 0 2 2 3	0 5 1	Blc BS 0 0 1 0	0 BA 0 1 0 0	*/- 25 35 28 40	1 st FG% 3PT% FT% 2 nd FG% 3PT%	11-18 3-4 6-8 11-19 3-7	61.1% 75.0% 75% 57.9% 42.9%
NO. 35 3 11 23 24	Name Sacha Washington Jordyn Cambridge Jordyn Oliver Iyana Moore Aga Makurat	G	Min 19:37 21:29 22:44 19:20 22:51	FG M-A 5-7 2-7 4-5 4-8 2-5	3P M-A 0-0 1-1 0-0 2-4 2-5	M-A 6-9 6-6 0-0 1-1 2-2	08 2 0 1	DR T 4 4 1 2	DT P1 6 0 4 1 4 1 2 3 2 3	ouls FD 6 4 0 1	TP 16 11 8 11 8	AS 0 7 2 3 3	0 2 2 3 0	ST 0 5 1 1 2	Blc BS 0 1 0 2	0 1 0 0 0	*/- 25 35 28 40 16	1 st FG% 3PT% FT% 2 nd FG% 3PT% FT%	11-18 3-4 6-8 11-19 3-7 10-12	61.1% 75.0% 75% 57.9% 42.9% 83.3%
NO. 35 3 11 23 24 13	Name Sacha Washington Jordyn Cambridge Jordyn Oliver Iyana Moore Aga Makurat Justine Pissott	G G	Min 19:37 21:29 22:44 19:20 22:51 18:15	FG M-A 5-7 2-7 4-5 4-8 2-5 4-10	3P M-A 0-0 1-1 0-0 2-4 2-5 3-6	M-A 6-9 6-6 0-0 1-1 2-2 1-2	08 2 0 1 0 1	DR T 4 4 1 2 0	DT P1 5 0 4 1 4 1 2 3 2 3 1 0	ouls FD 6 4 0 1 1 3	TP 16 11 8 11 8 12	AS 0 7 2 3 3 0	0 2 2 3 0 0	ST 0 5 1 1 2 0	Blc BS 0 1 0 2 0	0 8A 0 1 0 0 0 0 0	*/- 25 35 28 40 16 29	1 st FG% 3PT% FT% 2 nd FG% 3PT%	11-18 3-4 6-8 11-19 3-7	61.1% 75.0% 75% 57.9% 42.9%
NO 35 3 11 23 24 13 4	Name Sacha Washington Jordyn Cambridge Jordyn Oliver Iyana Moore Aga Makurat Justine Pissott Madison Greene	G G	Min 19:37 21:29 22:44 19:20 22:51 18:15 18:07	FG M-A 5-7 2-7 4-5 4-8 2-5 4-10 4-9	3P M-A 0-0 1-1 0-0 2-4 2-5 3-6 1-3	M-A 6-9 6-6 0-0 1-1 2-2 1-2 0-0	0R 2 2 0 1 0 1 0 1 0	DR T 4 2 4 1 2 0 2	DT PH 5 0 4 1 4 1 2 3 2 3 1 0 2 1	ouls FD 6 4 0 1 1 3 1	TP 16 11 8 11 8 12 9	AS 0 7 2 3 3 0 0	TO 2 2 3 0 0 1	ST 0 5 1 2 0 2	Blc BS 0 1 0 2 0 0 0	DCks BA 0 1 0 0 0 0 2	*/- 25 35 28 40 16 29 24	1 st FG% 3PT% FT% 2 nd FG% 3PT% FT% 3 rd FG% 3PT%	11-18 3-4 6-8 11-19 3-7 10-12 6-16 1-4	61.1% 75.0% 75% 57.9% 42.9% 83.3% 37.5% 25.0%
NO 35 3 11 23 24 13 4 12	Name Sacha Washington Jordyn Cambridge Jordyn Oliver Iyana Moore Aga Makurat Justine Pissott Madison Greene Khamil Pierre	G G	Min 19:37 21:29 22:44 19:20 22:51 18:15 18:07 16:27	FG M-A 5-7 2-7 4-5 4-8 2-5 4-10 4-9 5-9	3P M-A 0-0 1-1 0-0 2-4 2-5 3-6 1-3 0-0	M-A 6-9 6-6 0-0 1-1 2-2 1-2 0-0 4-5	0R 2 2 0 1 0 1 0 1 0 1	DR T 4 4 1 2 2 0 2 5	рт м 6 0 4 1 4 1 2 3 2 3 1 0 2 1 6 4	euls FD 6 4 0 1 1 3 1 5	TP 16 11 8 11 8 12 9 14	AS 0 7 2 3 3 0 0 0	TO 2 2 3 0 0 1 0	ST 0 5 1 1 2 0 2 0	Bic BS 0 1 0 2 0 0 2 0 2	BA 0 1 0 0 0 0 0 2 0	*/- 25 35 28 40 16 29 24 20	1 st FG% 3PT% FT% 2 nd FG% 3PT% FT% 3 rd FG% 3PT% FT%	11-18 3-4 6-8 11-19 3-7 10-12 6-16 1-4 4-5	61.1% 75.0% 75% 57.9% 42.9% 83.3% 37.5% 25.0% 80%
NO. 35 3 11 23 24 13 4 12 5	Name Sacha Washington Jordyn Cambridge Jordyn Oliver Iyana Moore Aga Makurat Justine Pissott Madison Greene Khamil Pierre Ryanne Allen	G G	Min 19:37 21:29 22:44 19:20 22:51 18:15 18:07 16:27 14:51	FG M-A 5-7 2-7 4-5 4-8 2-5 4-10 4-9 5-9 1-4	3P M-A 0-0 1-1 0-0 2-4 2-5 3-6 1-3 0-0 1-3	M-A 6-9 6-6 0-0 1-1 2-2 1-2 1-2 0-0 4-5 6-6	08 2 2 0 1 0 1 0 1 0 1 3	DR T 4 1 2 4 1 2 2 2 0 2 5 1 3 1	рт м 6 0 4 1 4 1 2 3 2 3 1 0 2 1 6 4 6 1	ouls FD 6 4 0 1 1 3 1 5 4	TP 16 11 8 11 8 12 9 14 9	AS 0 7 2 3 3 0 0 0 4	TO 2 2 3 0 0 1 0 0	ST 0 5 1 2 0 2 0 0	Blc BS 0 1 0 2 0 0 2 0 0 2 0	0 8A 0 1 0 0 0 0 2 0 0 0 0	*/- 25 35 28 40 16 29 24 20 15	1 st FG% 3PT% FT% 2 nd FG% 3PT% FT% 3 rd FG% 3PT% FT% 4 th FG%	11-18 3-4 6-8 11-19 3-7 10-12 6-16 1-4 4-5 3-13	61.1% 75.0% 75% 57.9% 42.9% 83.3% 37.5% 25.0% 80% 23.1%
NO. 35 3 11 23 24 13 4 12 5 2	Name Sacha Washington Jordyn Oiwer Iyana Moore Aga Makurat Justine Pissott Madison Greene Khamil Pierre Ryanne Allen Jada Brown	G G	Min 19:37 21:29 22:44 19:20 22:51 18:15 18:07 16:27 14:51 14:53	FG M-A 5-7 2-7 4-5 4-8 2-5 4-10 4-9 5-9 1-4 0-1	3P M-A 0-0 1-1 0-0 2-4 2-5 3-6 1-3 0-0 1-3 0-1	M-A 6-9 6-6 0-0 1-1 2-2 1-2 1-2 0-0 4-5 6-6 0-0	OR 2 2 0 1 0 1 0 1 3 0 0	DR T 4 1 2 4 1 2 2 2 0 2 3 5 1 3 1	DT PI 65 0 44 1 42 3 42 3 42 3 41 0 42 3 41 0 42 3 43 0 44 1 45 1 46 1 47 1	euls FD 6 4 0 1 1 5 4 0	TP 16 11 8 11 8 12 9 14 9 0	AS 0 7 2 3 3 0 0 0 4 1	TO 2 2 3 0 0 1 0 0 0 0	ST 0 5 1 2 0 2 0 0 0 0	Blc BS 0 1 0 2 0 0 2 0 0 2 0 0 0	0 BA 0 1 0 0 0 2 0 0 0 0 0 0 0 0 0 0 0 0 0	*/- 25 35 28 40 16 29 24 20 15 1	1 st FG% 3PT% FT% 2 nd FG% 3PT% FT% 3 rd FG% 3PT% 4 th FG% 3PT%	11-18 3-4 6-8 11-19 3-7 10-12 6-16 1-4 4-5 3-13 3-9	61.1% 75.0% 75% 57.9% 42.9% 83.3% 37.5% 25.0% 80% 23.1% 33.3%
NO 35 3 11 23 24 13 4 12 5 2 21	Name Sacha Washington Jordyn Cambridge Jordyn Oliver Iyana Moore Aga Makurat Justine Pissott Madison Greene Khamil Pierre Ryanne Allen Jada Brown Bella LaChance	G G	Min 19:37 21:29 22:44 19:20 22:51 18:15 18:07 16:27 14:51 14:53 08:53	FG M-A 5-7 2-7 4-5 4-8 2-5 4-10 4-9 5-9 1-4 0-1 0-1	3P M-A 0-0 1-1 0-0 2-4 2-5 3-6 1-3 0-0 1-3 0-0 1-3 0-1 0-1	M-A 6-9 6-6 0-0 1-1 2-2 1-2 0-0 4-5 6-6 0-0 0-0	OR 2 2 0 1 0 1 0 1 3 0 0 0 0	DR T 4 4 4 4 1 2 2 2 2 2 5 4 3 4 1 0 1 0	DT PI 65 0 44 1 42 3 22 3 11 0 25 1 65 1 165 1 17 1 10 0	ouls FD 6 4 0 1 1 5 4 0 0 0	TP 16 11 8 11 8 12 9 14 9 0 0	AS 0 7 2 3 3 0 0 4 1 2	TO 2 2 3 0 0 1 0 0 0 0 0 0 0 0	ST 0 5 1 2 0 2 0 0 0 0 1	Blc BS 0 1 0 2 0 0 2 0 0 1	0 8A 0 1 0 0 0 2 0 0 0 0 0 0 0 0 0 0 0 0 0 0	*/- 25 35 28 40 16 29 24 20 15 1 -3	1 st FG% 3PT% FT% 2 nd FG% 3PT% FT% 3 rd FG% 3PT% FT%	11-18 3-4 6-8 11-19 3-7 10-12 6-16 1-4 4-5 3-13 3-9 6-6	61.1% 75.0% 75% 57.9% 42.9% 83.3% 37.5% 25.0% 80% 23.1% 33.3% 100%
NO 35 3 11 23 24 13 4 12 5 2 21 14	Name Sacha Washington Jordyn Oiwer Iyana Moore Aga Makurat Justine Pissott Madison Greene Khamil Pierre Ryanne Allen Jada Brown Bella LaChance Aiyana Mitchell	G G	Min 19:37 21:29 22:44 19:20 22:51 18:15 18:07 16:27 14:51 14:53	FG M-A 5-7 2-7 4-5 4-8 2-5 4-10 4-9 5-9 1-4 0-1	3P M-A 0-0 1-1 0-0 2-4 2-5 3-6 1-3 0-0 1-3 0-1	M-A 6-9 6-6 0-0 1-1 2-2 1-2 1-2 0-0 4-5 6-6 0-0	08 2 2 0 1 0 1 0 1 3 0 0 0 0 0	DR T 4 4 4 4 1 2 2 2 2 2 5 4 3 4 1 0 1 0 0 0	DT PI 5 0 4 1 4 1 2 3 2 3 11 0 2 1 6 1 15 44 6 1 10 0 00 0	ouls FD 6 4 0 1 1 5 4 0 0 0	TP 16 11 8 12 9 14 9 0 0 0 0	AS 0 7 2 3 3 0 0 0 4 1	TO 2 2 3 0 1 0 1 0 0 0 1 1 0 0 1	ST 0 5 1 2 0 2 0 0 0 0	Blc BS 0 1 0 2 0 0 2 0 0 2 0 0 0	0 BA 0 1 0 0 0 2 0 0 0 0 0 0 0 0 0 0 0 0 0	*/- 25 35 28 40 16 29 24 20 15 1	1 st FG% 3PT% FT% 2 nd FG% 3PT% FT% 3 rd FG% 3PT% FT% GM FG%	11-18 3-4 6-8 11-19 3-7 10-12 6-16 1-4 4-5 3-13 3-9 6-6 31-66	61.1% 75.0% 75% 57.9% 42.9% 83.3% 37.5% 25.0% 80% 23.1% 33.3% 100% 47.0%
NO 35 3 11 23 24 13 4 12 5 2 14 14 Tea	Name Sacha Washington Jordyn Cambridge Jordyn Cliwer Iyana Moore Aga Makurat Justine Pissott Madison Greene Khamil Pierre Ryanne Allen Jada Brown Bella LaChance Aiyana Mitchell m	G G	Min 19:37 21:29 22:44 19:20 22:51 18:15 18:07 16:27 14:51 14:53 08:53	FG M-A 5-7 2-7 4-5 4-8 2-5 4-10 4-9 5-9 1-4 0-1 0-1 0-1 0-0	3P M-A 0-0 1-1 0-0 2-4 2-5 3-6 1-3 0-0 1-3 0-1 0-1 0-1 0-0	M-A 6-9 6-6 0-0 1-1 2-2 1-2 1-2 1-2 0-0 4-5 6-6 0-0 0-0 0-0 0-0	08 2 2 0 1 0 1 0 1 3 0 0 0 0 3	DR T 4 4 4 4 1 2 2 2 5 1 3 1 1 0 0 1 2 2 2 2 5 1 1 0 0 1 2 2	DT PH 6 0 4 1 4 1 2 3 22 3 31 0 22 1 6 4 6 1 1 1 0 0 00 0 5 5	ouls FD 6 4 0 1 1 5 4 0 0 0 0	TP 16 11 8 12 9 14 9 0 0 0 0 0	AS 0 7 2 3 3 0 0 0 4 1 2 0	TO 2 2 3 0 0 1 0 0 0 0 1 0 0 1 0 0	ST 0 5 1 1 2 0 2 0 0 0 0 1 0	Bic BS 0 1 0 2 0 0 2 0 0 1 0 0	0 1 0 0 0 0 0 0 0 0 0 0 0 0 0	+/- 25 35 28 40 16 29 24 20 15 1 -3 5	1 st FG% 3PT% FT% 2 nd FG% 3PT% FT% 3 rd FG% 3PT% 4 th FG% 3PT% GM FG% 3PT%	11-18 3-4 6-8 11-19 3-7 10-12 6-16 1-4 4-5 3-13 3-9 6-6 31-66 10-24	61.1% 75.0% 75% 57.9% 42.9% 83.3% 37.5% 25.0% 80% 23.1% 33.3% 100% 47.0%
NO 35 3 11 23 24 13 4 12 5 2 21 14	Name Sacha Washington Jordyn Cambridge Jordyn Cliwer Iyana Moore Aga Makurat Justine Pissott Madison Greene Khamil Pierre Ryanne Allen Jada Brown Bella LaChance Aiyana Mitchell m	G G	Min 19:37 21:29 22:44 19:20 22:51 18:15 18:07 16:27 14:51 14:53 08:53	FG M-A 5-7 2-7 4-5 4-8 2-5 4-10 4-9 5-9 1-4 0-1 0-1	3P M-A 0-0 1-1 0-0 2-4 2-5 3-6 1-3 0-0 1-3 0-0 1-3 0-1 0-1	M-A 6-9 6-6 0-0 1-1 2-2 1-2 0-0 4-5 6-6 0-0 0-0	08 2 2 0 1 0 1 0 1 3 0 0 0 0 3	DR T 4 4 4 4 1 2 2 2 5 1 3 1 1 0 0 1 2 2 2 2 5 1 1 0 0 1 2 2	DT PH 6 0 4 1 4 1 2 3 22 3 31 0 22 1 6 4 6 1 1 1 0 0 00 0 5 5	ouls FD 6 4 0 1 1 3 1 5 4 0 0 0 0 0 0	TP 16 11 8 12 9 14 9 0 0 0 0 0 98	AS 0 7 2 3 3 0 0 0 4 1 2 0 22	TO 2 2 3 0 0 1 0 0 0 0 0 1 0 0 9	ST 0 5 1 1 2 0 0 0 0 0 0 1 0 0 1 2 0 0 0 1 1 2 0 0 0 1 1 1 2 0 0 1 1 1 2 0 0 1 1 1 2 0 0 1 1 1 1	Blc BS 0 1 0 2 0 0 2 0 0 0 1 0 0 1 0 0 6	BA 0 1 0 0 0 0 2 0 0 0 0 0 0 0 0 0 0 0 0 0	+/- 25 35 28 40 16 29 24 20 15 1 -3 5 47	1 st FG% 3PT% FT% 2 nd FG% 3PT% FT% 3 rd FG% 3PT% FT% GM FG% FT%	11-18 3-4 6-8 11-19 3-7 10-12 6-16 1-4 4-5 3-13 6-6 31-66 31-66 10-24 26-31	61.1% 75.0% 75% 57.9% 42.9% 83.3% 25.0% 80% 23.1% 33.3% 100% 47.0% 41.7% 83.9%
NO. 35 3 11 23 24 13 4 12 5 2 21 14 Teal Tota	Name Sacha Washington Jordyn Cambridge Jordyn Oliver yana Moore Jordyn Cambridge Jordyn Oliver yana konore Madison Greene Khami Pierre Ryanne Allen Jada Brown Bella LaChance Ayana Machell m as Kenn gest lead 2 (1 ⁴⁹ 9:01	G G G G	Min 19:37 21:29 22:44 19:20 22:51 18:15 18:07 16:27 14:53 08:53 02:33 Vandy (3 rd 3: rd	FG M-A 5-7 2-7 4-5 4-8 2-5 4-10 4-9 5-9 1-4 0-1 0-1 0-1 0-1 0-1 0-0 31-66	3P M-A 0-0 1-1 0-0 2-4 2-5 3-6 1-3 0-0 1-3 0-1 0-1 0-1 0-1 0-1 0-1 0-1 0-1	M-A 6-9 6-6 0-0 1-1 2-2 1-2 1-2 1-2 0-0 4-5 6-6 0-0 0-0 0-0 0-0 26-3	000 2 2 0 1 1 0 1 1 0 0 1 3 3 0 0 0 3 3 1 1 3 8 K	DR T 4 4 4 1 2 3 5 1 2 3 1 0 1 2 5 1 2 5 1 2 5 1 2 5 1 2 5 1 2 5 1 5 1 2 5 1 1 1 1 1 1 1 1 1 1 1 1 1	DT PI 6 0 4 1 2 3 2 3 1 0 2 1 6 1 1 1 1 1 0 0 5 199 11 1 12 3 13 1 14 1 15 1 16 4 17 1 18 1 19 1 10 0 11 1 12 3 13 1 14 1 15 1 16 1 17 1 18 1 19 1 19 1 11 1 12 1 13 1 1	ouls FD 6 4 0 1 1 1 3 1 5 4 0 0 0 5 25 1	TP 16 11 8 12 9 14 9 0 0 0 0 98 ect	AS 0 7 2 3 3 0 0 0 4 1 2 0 22 mics	TO 2223 001 1000 0100 1000 1000 99 al Fo	ST 0 5 1 1 2 0 2 0 0 0 1 2 0 0 1 1 2 0 0 1 1 2 0 0 0 1 1 1 2 0 0 0 1 1 1 2 0 0 0 1 1 1 2 0 0 0 1 1 1 1	Blc BS 0 0 1 0 2 0 0 0 2 0 0 1 0 2 0 0 1 0 2 0 0 0 1 0 2 0 0 0 1 0 0 0 0 0 0 0 0 0 0 0 0 0	BA 0 1 0 0 0 0 0 0 0 0 0 0 0 0 0 0 0 0 0	+/- 25 35 28 40 16 29 24 20 15 1 -3 5	1 st FG% 3PT% FT% 2 nd FG% 3PT% FT% 3 rd FG% 3PT% FT% GM FG% FT%	11-18 3-4 6-8 11-19 3-7 10-12 6-16 1-4 4-5 3-13 6-6 31-66 31-66 10-24 26-31	61.1% 75.0% 75% 57.9% 42.9% 83.3% 32.5% 80% 23.1% 33.3% 100% 47.0% 83.9%
NO. 35 3 11 23 24 13 4 12 5 2 21 14 Tea Tota Bigg	Name Sacha Washington Jardyn Cambridge Jordyn Cambridge Jyana Moore Aga Makurat Justine Pissott Madison Greene Khamil Pierre Jada Brown Bella LaChance Ayana Mitchell m m als	G G G G	Min 19:37 21:29 22:41 19:20 22:51 18:15 18:07 16:27 14:51 08:53 02:33 Vandy	FG M-A 5-7 2-7 4-5 4-8 2-5 4-10 4-9 5-9 1-4 0-1 0-1 0-1 0-1 0-0 31-66 8)	3P M-A 0-0 1-1 0-0 2-4 2-5 3-6 1-3 0-0 1-3 0-0 1-3 0-1 0-1 0-1 0-1 0-1 0-1 0-1 0-1 0-1 0-1	M-A 6-9 6-6 0-0 1-1 2-2 1-2 0-0 4-5 6-6 0-0 0-0 0-0 0-0 0-0 0-0 26-3	088 2 2 0 1 0 1 0 1 3 0 0 0 0 3 3 1 1 13	DR T 4 4 4 1 2 3 0 2 5 1 0 2 3 1 0 2 5 1 0 2 5 1 0 2 5 1 0 2 5 1 5 1 1 1 1 1 1 1 1 1 1 1 1 1	DT PI 5 0 4 1 4 1 2 3 1 0 2 1 6 4 6 1 1 0 0 0 0 0 0 0 0 0 28 38	ouls FD 6 4 0 1 1 1 3 1 5 4 0 0 0 5 25 1 Pee	TP 16 11 8 12 9 14 9 14 9 0 0 0 0 98 ect rioc	AS 0 7 2 3 0 0 0 4 1 2 2 22 1 5 5 5 5 5 5 5 5 5 5 5 5 5	TO 22 3 0 0 1 0 0 0 1 0 0 0 1 0 0 0 1 2 0 0 0 1 1 0 0 0 0	ST 0 5 1 1 2 0 0 0 0 0 1 2 0 0 0 1 1 2 0 0 0 1 1 2 0 0 0 1 1 2 0 0 0 0	Bic BS 0 0 1 0 2 0 0 2 0 0 1 0 1 0 0 1 0 0 1 0 0 0 1 0 0 0 0 0 0 0 0 0 0 0 0 0	BA 0 1 0 0 0 0 0 0 0 0 0 0 0 0 0	+/- 25 35 28 40 16 29 24 20 15 1 -3 5 47	1 st FG% 3PT% FT% 2 nd FG% 3PT% FT% 3 rd FG% 3PT% FT% GM FG% FT%	11-18 3-4 6-8 11-19 3-7 10-12 6-16 1-4 4-5 3-13 6-6 31-66 31-66 10-24 26-31	61.1% 75.0% 75% 57.9% 42.9% 83.3% 32.5% 80% 23.1% 33.3% 100% 47.0% 83.9%
NO. 35 3 11 23 24 13 4 12 5 2 21 14 Tear Tota Bigg Bess Lease	Name Sacha Washington Jordyn Cambridge Jordyn Oliver yana Moore Jordyn Cambridge Jordyn Oliver yana konore Madison Greene Khami Pierre Ryanne Allen Jada Brown Bella LaChance Ayana Machell m as Kenn gest lead 2 (1 ⁴⁹ 9:01	G G G G	Min 19:37 21:29 22:44 19:20 22:51 18:15 18:07 16:27 14:53 08:53 02:33 Vandy (3 rd 3: rd	FG M-A 5-7 2-5 4-5 4-8 2-5 4-10 4-9 1-4 0-1 0-1 0-0 31-66 8 8 8 8 8	3P M-A 0-0 1-1 0-0 2-4 2-5 3-6 1-3 0-0 1-3 0-1 0-1 0-1 0-1 0-1 0-1 0-1 0-1	MAA 6-9 6-6 0-0 1-1 2-2 1-2	088 2 2 0 1 0 1 0 1 3 0 0 0 0 3 3 1 1 13	DR T 4 4 4 1 2 3 5 1 0 2 5 1 0 2 5 1 2 5 3 1 2 5 3 1 2 5 5 3 1 2 5 5 3 1 2 5 5 5 7 7 7 7 7 7 7 7 7 7 7 7 7	DT PI 6 0 4 1 2 3 22 3 1 0 22 1 0 0 0 0 0 0 0 0 5 19 11 1 12 1 13 1 14 1 15 1 16 4 17 1 18 1 19 1 10 0 11 1 12 1 13 1 14 1 15 1 16 1 17 1 18 1 19 1 19 1 11 1 12 1 13 1	ouls FD 6 4 0 1 1 1 3 1 5 4 0 0 0 5 25 1	TP 16 11 8 12 9 14 9 14 9 0 0 0 0 98 ect rioc	AS 0 7 2 3 3 0 0 0 4 1 2 2 2 2 2 2 1 5 5 5 5 5 5 5 5 5 5 5 5 5	TO 2223 001 1000 0100 1000 1000 99 al Fo	ST 0 5 1 1 2 0 2 0 0 0 1 2 0 0 1 1 2 0 0 1 1 2 0 0 0 1 1 1 2 0 0 0 1 1 1 2 0 0 0 1 1 1 2 0 0 0 1 1 1 1	Blc BS 0 0 1 0 2 0 0 0 2 0 0 1 0 2 0 0 1 0 2 0 0 0 1 0 2 0 0 0 1 0 0 0 0 0 0 0 0 0 0 0 0 0	BA 0 1 0	+/- 25 35 28 40 16 29 24 20 15 1 -3 5 47	1 st FG% 3PT% FT% 2 nd FG% 3PT% FT% 3 rd FG% 3PT% FT% GM FG% FT%	11-18 3-4 6-8 11-19 3-7 10-12 6-16 1-4 4-5 3-13 6-6 31-66 31-66 10-24 26-31	61.1% 75.0% 75% 57.9% 42.9% 83.3% 37.5% 25.0% 80% 23.1% 33.3% 100% 47.0%

10 12

2

4 0 2

6 8 4

14 13 40 24 15 18

VU 13 13 24 20

Game 2 - at UT Martin - W, 70-68

6-8 4-6 7-11 5-14 3-15 1-2 2-2 0-0

35:52 39:09 19:40 11:08

UTM

2 (1st 8:49) 12 (3rd 6:34)

est Scoring Run 7(3rd 1:00) 8(2rd 2:18)

ad Chan

0-1 1-5 4-9 3-8 0-1 2-2 0-0

Points from Turnovers Paint

39:22 21:04 5-10 2-6 4-12 0-2 1-5 3-7 4-9 2-5 0-0 3-8 0-2 0-0 0-2 2-3

33:27 11:03 08:51 24:05 27:51

NASHVILLE, Tenn. - The Vanderbilt women's basketball team set the program record for most points scored in a first half, as the Commodores cruised to a 98-51 victory over Kennesaw State at Memorial Gymnasium in the 2023-24 season opener.

Vanderbilt unleashed an offensive barrage over the first 20 minutes of play against the Owls and never looked back. The Commodores set the program record for most points scored in a first half by scoring 66 points over the first two halves en route to a 47-point victory. The 98 points scored are the most points Vanderbilt has scored in the Ralph era.

A total of nine Commodores scored in the season opener, led by junior Sacha Washington's 16-point performance. Graduate student Jordyn Cambridge and junior Iyana Moore each took the court for the first time in 592 days after missing the 2022-23 season due to injury. The guards made the most of their return, as each player scored 11 points against the Owls. Cambridge also dished out a game-high seven assists and collected a game-best five steals.

Freshman Khamil Pierre and sophomore Justine Pissott each recorded double-digit points off the bench in their Vanderbilt debut, as Pierre tallied 14 points and six rebounds, while Pissott chipped in 12 points and led the team with three 3-point field goals. Pierre and Pissott were two of six Vanderbilt players who made their program debut against Kennesaw State. Freshman Madison Greene tallied nine points off the bench in her collegiate debut, while graduate student Jordyn Oliver and fellow freshman Aga Makurat each collected eight points in their first career start for Vanderbilt.

Vanderbilt shot 47.0% from the field against Kennesaw State, while limiting the Owls to shoot 33.3% from the floor. The Commodores did not allow a 3-point field goal over the final two quarters of play, as Vandy limited KSU to just 25.0% from behind the arc.

The Commodores jumped out to a 31-8 lead after 10 minutes of play and never looked back. Vanderbilt held a 37-point advantage heading into halftime after scoring a program-record 66 points over the first two quarters. Vandy jumped out to a game-high 51-point advantage late in the third quarter, as the Dores opened the frame by scoring the first 14 points to take an 80-29 lead.

MARTIN, Tenn. - The Vanderbilt women's basketball team battled back from a double-digit deficit in the second half Thursday night at UT Martin to score a thrilling 70-68 come-from-behind victory against the Skyhawks.

Vanderbilt's defense stood tall down the stretch in the comeback. UT Martin, who led for over 32 minutes of game time, sank a 3-point field goal with 3:39 left to play to give the Skyhawks a 68-65 lead. The Dores got a layup from junior Sacha Washington to bring Vanderbilt to within a point at 68-67 with 1:55 on the clock. The two teams would trade defensive blows before graduate student Jordyn Cambridge nailed a jumper with 35 seconds left to give Vanderbilt a 69-68 advantage.

Holding onto a one-point lead, the Commodores' defense had to make one more stop, as UT Martin had the ball with 11 seconds remaining. The Skyhawks got a baseline shot off, but it rimmed out and fell into the hands of freshman Madison Greene, who immediately called a timeout. After the break, UTM put junior Iyana Moore at the free throw line, where she would seal the 70-68 victory for Vanderbilt.

Vandy held UT Martin scoreless over the final 3:38 of the game, which enabled the Commodores to mount the comeback. Overall, Vanderbilt forced 14 UTM turnovers, which turned into 14 points off turnovers for the Dores.

Cambridge and Washington each recorded a double-double in the win over the Skyhawks. Cambridge flirted with a triple-double, as she put up 16 points and 12 rebounds to go along with a game-high six assists. Meanwhile, Washington registered a game-best 18 points and grabbed 10 caroms on the night.

Moore and Greene also registered double-digit points in the victory over UT Martin. Moore tallied 12 points to give the junior her second-straight double-digit scoring performance of the season, while Greene registered a career-best 11 points off the bench.

Fairfi	eld - 70		Re	cord: 2	-1		_					_								
				FG	3P			oound		ouls	TP	AS	то	ST	Blo		+/-	Shooti	ng By P	eriod
	Name		Min	M-A	M-A		DR I			FD		-	-	-	BS	BA		1 st FG%	5-14	35.7
5	Meghan Ande			6-11	2-6			0		2	15	2	0	0	0	0	-3	3PT%	3-11	27.3
3	Janelle Brown		29:34	2-4	1-1				6 5	5	8	5	3	2	0	0	-3	FT%	4-4	100
4	Kaety L'Amore			5-13	4-12				3 1	3	18	2	11	1	1	0	-13	2 ^{nd FG%}	5-10	50.0
10	Izabela Nicole		27:31	0-2	0-1				5 2	0	0	8	3	1	0	0	2	3PT%	2-5	40.0
21	Nicole Gallagh			2-4	1-3				3 2	0	5	0	0	0	0	0	-12	FT%	1-2	50
1	Kendall McGr	uder	22:51	2-6	1-5				2 0	1	2	1	2	0	0	0	1	3rd FG%	6-13	46.2
11	Karly Fischer Emina Selimo		07:21	1-1 5-8	0-0				1 3 4 5	1	10	1	3	0	0		-1 5	3PT%	1-7	14.3
23		VIC	23:11	3-3							10	0		0	1	0		FT%	2-2	100
15	Lauren Beach		13:29	3-3	1-1				3 2	1	0	0	2	0	0	0	9	4 th FG%	10-15	66.7
Tear					1			_			•		-					3PT%	4-8	50.0
Tota	ls			26-52	10-31	8-10	7 :	24 3	1 24	16	70	19	26	4	2	0	-3	FT%	1-2	50
												Τe	chn	ical	Foul	s::N	DNE	GM FG%	26-52	50.0
																		3PT%	10-31	32.3
																		FT%	8-10	
Vand	arbilt - 73		Re	cord · 3	.0														8-10 Ball Rebi	
Vand	erbilt - 73		Re	cord: 3	-0 3P	FT	Ret	boun	ds F	ouls					Blo	cks		Dead	0.10	ounds: 1
_	erbilt - 73 Name		Re					boun		ouls		AS	то	ST	Blo	BA	*/-	Dead	Ball Reb	ounds: 1
_		ngton F	Min	FG	3P M-A	M-A	OR	DR T		FD	TP	AS 7	то 5	ST			*/- 10	Dead Shooti	Ball Reb	ounds: 1 eriod 41.2
NO.	Name		Min 31:27	FG M-A	3P M-A	M-A 0	OR 7	DR T	OT PI	FD	TP	-		- · ·	BS	BA		Dead Shooti 1 st FG%	Ball Rebi	eriod 41.2 42.9
NO. 35	Name Sacha Washir		Min 31:27 40:00	FG M-A 5-9	3P M-A 0-0	M-A (10-16 6-9	0R 7 3	DR T 10 1 4	OT PI	FD 11 6	20	7	5	1	BS 0	ВА 0	10	Dead Shootii 1 st FG% 3PT%	Ball Reb ng By P 7-17 3-7	eriod 41.2 42.9 83.3
NO. 35 3	Name Sacha Washir Jordyn Cambi	idge G G	Min 31:27 40:00 22:59	FG M-A 5-9 3-8	3P M-A 0-0 0-3	M-A 0 10-16 6-9 0-0	0R 7 3 1	DR T 10 1 4 2	от рі 17 2 7 3	FD 11 6 2	20 12	7	5	1 5	85 0 0	ва 0 0	10 3	Dead Shootii 1 st FG% 3PT% FT%	Ball Reb ng By P 7-17 3-7 5-6	eriod 41.2 42.9 83.3 50.0
NO. 35 3 11	Name Sacha Washir Jordyn Cambr Jordyn Oliver	ridge G G	Min 31:27 40:00 22:59 10:48	FG M-A 5-9 3-8 2-5	3P M-A 0-0 0-3 0-0	M-A 0 10-16 6-9 0-0 0-0	0R 7 3 1	DR T 10 1 4 2 0	от ри 17 2 7 3 3 0 0 3 6 2	FD 11 6 2 0 2	20 12 4 0 25	7 1 0	5 2 0	1 5 0	BS 0 0	ва 0 0	10 3 2 9 5	Dead Shootii 1 st FG% 3PT% FT% 2 nd FG%	Ball Rebi 7-17 3-7 5-6 6-12	eriod 41.2 42.9 83.3 50.0 0.0
NO. 35 3 11 13	Name Sacha Washir Jordyn Cambi Jordyn Oliver Justine Pissot Iyana Moore Madison Gree	ridge G G t G G	Min 31:27 40:00 22:59 10:48	FG M-A 5-9 3-8 2-5 0-6	3P M-A 0-0 0-3 0-0 0-3	M-A (10-16 6-9 0-0 0-0 4-4	0R 7 3 1 0	DR T 10 1 4 2 0 3	от ри 17 2 7 3 3 0 0 3	FD 11 6 2 0 2	20 12 4 0	7 1 0 1	5 2 0 1 2 3	1 5 0 0 4 3	BS 0 0 0	BA 0 0 1 0 0 0	10 3 2 9 5 -7	Dead Shootii 1 st FG% 3PT% FT% 2 nd FG% 3PT%	Ball Reb 7-17 3-7 5-6 6-12 0-2	eriod 41.2 42.9 83.3 50.0 0.0 57.1
NO. 35 3 11 13 23 4 5	Name Sacha Washir Jordyn Cambi Jordyn Oliver Justine Pissot Iyana Moore Madison Gree Ryanne Allen	ridge G G t G G	Min 31:27 40:00 22:59 10:48 39:27 24:43 15:09	FG M-A 5-9 3-8 2-5 0-6 9-15 3-9 0-3	3P M-A 0-0 0-3 0-0 0-3 0-0 0-3 3-6 1-3 0-3	M-A 0 10-16 6-9 0-0 0-0 4-4 0-0 1-2	0R 7 3 1 0 3 1 0	DR T 10 1 4 2 0 3 1 0	OT PI 17 2 7 3 3 0 0 3 6 2 2 2 0 1	FD 11 6 2 0 2 1 1	TP 20 12 4 0 25 7 1	7 1 0 1 1 0 4	5 2 0 1 2 3 0	1 5 0 0 4 3 0	BS 0 0 0 0 0 0 0	BA 0 0 1 0 0 1 0	10 3 2 9 5 -7 -5	Dead Shootii 1 st FG% 3PT% FT% 2 nd FG% 3PT% FT%	Ball Rebi 7-17 3-7 5-6 6-12 0-2 4-7	eriod 41.2 42.9 83.3 50.0 0.0 57.1 35.3
NO. 35 3 11 13 23 4	Name Sacha Washir Jordyn Cambo Jordyn Oliver Justine Pissot Iyana Moore Madison Gree Ryanne Allen Khamil Pierre	ridge G G t G G	Min 31:27 40:00 22:59 10:48 39:27 24:43 15:09 06:50	FG M-A 5-9 3-8 2-5 0-6 9-15 3-9 0-3 0-2	3P M-A 0-0 0-3 0-0 0-3 3-6 1-3 0-3 0-3 0-0	M-A 0 10-16 6-9 0-0 0-0 4-4 0-0 1-2	0R 7 3 1 0 3 1	DR T 10 1 4 2 0 3 1 0 0 0	ot Pi 17 2 7 3 3 0 0 3 6 2 2 2 0 1 1 3	FD 11 6 2 0 2 1 1 1	TP 20 12 4 0 25 7 1 1	7 1 0 1 1 0 4 0	5 2 0 1 2 3	1 5 0 0 4 3	BS 0 0 0 0 0 0 0 0	BA 0 0 1 0 0 0	10 3 2 9 5 -7	Dead Shootii 1 st FG% 3PT% FT% 2 nd FG% 3PT% FT% 3 rd FG%	Ball Reb 7-17 3-7 5-6 6-12 0-2 4-7 6-17	eriod 41.2 42.9 83.3 50.0 0.0 57.1 35.3 40.0
NO. 35 3 11 13 23 4 5	Name Sacha Washir Jordyn Cambi Jordyn Oliver Justine Pissot Iyana Moore Madison Gree Ryanne Allen	ridge G G t G G	Min 31:27 40:00 22:59 10:48 39:27 24:43 15:09	FG M-A 5-9 3-8 2-5 0-6 9-15 3-9 0-3	3P M-A 0-0 0-3 0-0 0-3 0-0 0-3 3-6 1-3 0-3	M-A (10-16 6-9 0-0 0-0 4-4 0-0 1-2 1-2	0R 7 3 1 0 3 1 0	DR T 10 1 4 2 0 3 1 0 0 0 0	OT PI 17 2 7 3 3 0 0 3 6 2 2 2 0 1 1 3 0 0	FD 11 6 2 0 2 1 1 1	TP 20 12 4 0 25 7 1 1 3	7 1 0 1 1 0 4	5 2 0 1 2 3 0 0 0 0	1 5 0 0 4 3 0	BS 0 0 0 0 0 0 0	BA 0 0 1 0 0 1 0	10 3 2 9 5 -7 -5	Dead Shootin 1 st FG% 3PT% FT% 2 nd FG% 3PT% 3 rd FG% 3PT%	Ball Reb 7-17 3-7 5-6 6-12 0-2 4-7 6-17 2-5	eriod 41.2 42.9 83.3 50.0 0.0 57.1 35.3 40.0 58.3
NO. 35 3 11 13 23 4 5 12	Name Sacha Washir Jordyn Cambu Jordyn Oliver Justine Pissot Iyana Moore Madison Gree Ryanne Allen Khamil Pierre Aga Makurat	ridge G G t G G	Min 31:27 40:00 22:59 10:48 39:27 24:43 15:09 06:50	FG M-A 5-9 3-8 2-5 0-6 9-15 3-9 0-3 0-2	3P M-A 0-0 0-3 0-0 0-3 3-6 1-3 0-3 0-3 0-0	M-A (10-16 6-9 0-0 0-0 4-4 0-0 1-2 1-2 0-0	0R 7 3 1 0 3 1 0 1 0 1	DR T 10 1 4 2 0 3 1 0 0 0 0	ot Pi 17 2 7 3 3 0 0 3 6 2 2 2 0 1 1 3	FD 11 6 2 0 2 1 1 1	TP 20 12 4 0 25 7 1 1	7 1 0 1 1 0 4 0	5 2 0 1 2 3 0 0	1 5 0 4 3 0 1	BS 0 0 0 0 0 0 0 0	BA 0 0 1 0 0 1 0 0 1 0 0	10 3 2 9 5 -7 -5 -3	Dead Shootii 1 st FG% 3PT% FT% 3 rd FG% 3 rd FG% 3 rd FG% 3PT% FT%	Ball Reb 7-17 3-7 5-6 6-12 0-2 4-7 6-17 2-5 7-12	eriod 41.2 42.9 83.3 50.0 0.0 57.1 35.3 40.0 58.3 30.8
NO. 35 3 11 13 23 4 5 12 24	Name Sacha Washir Jordyn Cambi Jordyn Oliver Justine Pissot Iyana Moore Madison Gree Ryanne Allen Khamil Pierre Aga Makurat T	ridge G G t G G	Min 31:27 40:00 22:59 10:48 39:27 24:43 15:09 06:50	FG M-A 5-9 3-8 2-5 0-6 9-15 3-9 0-3 0-2	3P M-A 0-0 0-3 0-0 0-3 3-6 1-3 0-3 0-3 0-0 1-2	M-A 0 10-16 6-9 0-0 0-0 4-4 0-0 1-2 1-2 0-0 0-0 1-2	OR 7 3 1 0 3 1 0 1 0 1 0	DR T 10 1 4 2 0 3 1 0 0 0 0 0	от ри 17 2 7 3 3 0 0 3 6 2 2 2 2 2 0 1 1 3 0 0 1	FD 11 6 2 0 2 1 1 1	TP 20 12 4 0 25 7 1 1 3 0	7 1 0 1 1 0 4 0	5 2 0 1 2 3 0 0 0 0	1 5 0 4 3 0 1	BS 0 0 0 0 0 0 0 0	BA 0 0 1 0 0 1 0 0 1 0 0	10 3 2 9 5 -7 -5 -3	Dead Shootii 1 st FG% 3PT% FT% 2 nd FG% 3 rd FG% 3 rd FG% 4 th FG%	Ball Reb 7-17 3-7 5-6 6-12 0-2 4-7 6-17 2-5 7-12 4-13	eriod 41.2 42.9 83.3 50.0 0.0 57.1 35.3 40.0 58.3 30.8 0.0
NO. 35 3 11 13 23 4 5 12 24 Tear	Name Sacha Washir Jordyn Cambi Jordyn Oliver Justine Pissot Iyana Moore Madison Gree Ryanne Allen Khamil Pierre Aga Makurat T	ridge G G t G G	Min 31:27 40:00 22:59 10:48 39:27 24:43 15:09 06:50	FG M-A 5-9 3-8 2-5 0-6 9-15 3-9 0-3 0-2 1-2	3P M-A 0-0 0-3 0-0 0-3 3-6 1-3 0-3 0-3 0-0 1-2	M-A 0 10-16 6-9 0-0 0-0 4-4 0-0 1-2 1-2 0-0 0-0 1-2 1-2 0-0	OR 7 3 1 0 3 1 0 1 0 1 0	DR T 10 1 4 2 0 3 1 0 0 0 0 0	от ри 17 2 7 3 3 0 0 3 6 2 2 2 2 2 0 1 1 3 0 0 1	FD 11 6 2 0 2 1 1 1 1 0	TP 20 12 4 0 25 7 1 1 3 0	7 1 0 1 1 0 4 0 0 0	5 2 0 1 2 3 0 0 0 0 0 13	1 5 0 4 3 0 1 1 1 5	BS 0 0 0 0 0 0 0 0 0 0	BA 0 0 1 0 0 1 0 0 0 0 2	10 3 2 9 5 -7 -5 -3 1 3	Dead Shootii 1 ⁴¹ FG% 3PT% FT% 2 nd FG% 3PT% 5PT% 4 th FG% 3PT%	Ball Reb 7-17 3-7 5-6 6-12 0-2 4-7 6-17 2-5 7-12 4-13 0-6	eriod 41.2 42.9 83.3 50.0 0.0 57.1 35.3 40.0 58.3 30.8 0.0 75
NO. 35 3 11 13 23 4 5 12 24 Tear	Name Sacha Washir Jordyn Cambi Jordyn Oliver Justine Pissot Iyana Moore Madison Gree Ryanne Allen Khamil Pierre Aga Makurat T	ridge G G t G G	Min 31:27 40:00 22:59 10:48 39:27 24:43 15:09 06:50	FG M-A 5-9 3-8 2-5 0-6 9-15 3-9 0-3 0-2 1-2	3P M-A 0-0 0-3 0-0 0-3 3-6 1-3 0-3 0-3 0-0 1-2	M-A 0 10-16 6-9 0-0 0-0 4-4 0-0 1-2 1-2 0-0 0-0 1-2 1-2 0-0	OR 7 3 1 0 3 1 0 1 0 1 0	DR T 10 1 4 2 0 3 1 0 0 0 0 0	от ри 17 2 7 3 3 0 0 3 6 2 2 2 2 2 0 1 1 3 0 0 1	FD 11 6 2 0 2 1 1 1 1 0	TP 20 12 4 0 25 7 1 1 3 0	7 1 0 1 1 0 4 0 0 0	5 2 0 1 2 3 0 0 0 0 0 13	1 5 0 4 3 0 1 1 1 5	BS 0 0 0 0 0 0 0 0 0 0	BA 0 0 1 0 0 1 0 0 0 0 0	10 3 2 9 5 -7 -5 -3 1 3	Doad Shootii 1 ⁴¹ FG% 3PT% FT% 2 nd FG% 3 rd FG% 3 rd FG% 3 rd FG% 3 rd FG% 3PT% FT%	Ball Reb 7-17 3-7 5-6 6-12 0-2 4-7 6-17 2-5 7-12 4-13 0-6 6-8	eriod 41.2 42.9 83.3 50.0 0.0 57.1 35.3 40.0 58.3 30.8 0.0 75 39.0
NO. 35 3 11 13 23 4 5 12 24 Tear	Name Sacha Washir Jordyn Cambi Jordyn Oliver Justine Pissot Iyana Moore Madison Gree Ryanne Allen Khamil Pierre Aga Makurat T	ridge G G t G G	Min 31:27 40:00 22:59 10:48 39:27 24:43 15:09 06:50	FG M-A 5-9 3-8 2-5 0-6 9-15 3-9 0-3 0-2 1-2	3P M-A 0-0 0-3 0-0 0-3 3-6 1-3 0-3 0-3 0-0 1-2	M-A 0 10-16 6-9 0-0 0-0 4-4 0-0 1-2 1-2 0-0 0-0 1-2 1-2 0-0	OR 7 3 1 0 3 1 0 1 0 1 0	DR T 10 1 4 2 0 3 1 0 0 0 0 0	от ри 17 2 7 3 3 0 0 3 6 2 2 2 2 2 0 1 1 3 0 0 1	FD 11 6 2 0 2 1 1 1 1 0	TP 20 12 4 0 25 7 1 1 3 0	7 1 0 1 1 0 4 0 0 0	5 2 0 1 2 3 0 0 0 0 0 13	1 5 0 4 3 0 1 1 1 5	BS 0 0 0 0 0 0 0 0 0 0	BA 0 0 1 0 0 1 0 0 0 0 2	10 3 2 9 5 -7 -5 -3 1 3	Dead Shootii 1 st FG% 3PT% FT% 2 nd FG% 3PT% FT% 3 rd FG% 3PT% FT% GM FG%	Ball Reb 7-17 3-7 5-6 6-12 0-2 4-7 6-17 2-5 7-12 4-13 0-6 6-8 23-59	eriod 41.2 42.9 83.3 50.0 0.0 57.1 35.3 40.0 58.3 30.8 0.0 75 39.0 25.0
NO. 35 3 11 13 23 4 5 12 24 Tear	Name Sacha Washir Jordyn Cambi Jordyn Oliver Justine Pissot Iyana Moore Madison Gree Ryanne Allen Khamil Pierre Aga Makurat T	idge G G t G ne	Min 31:27 40:00 22:59 10:48 39:27 24:43 15:09 06:50	FG M-A 5-9 3-8 2-5 0-6 9-15 3-9 0-3 0-2 1-2	3P M-A 0-0 0-3 0-0 0-3 3-6 1-3 0-3 0-3 0-0 1-2	M-A 0 10-16 6-9 0-0 0-0 4-4 0-0 1-2 1-2 0-0 0-0 1-2 1-2 0-0	OR 7 3 1 0 3 1 0 1 0 1 0	DR T 10 1 4 2 0 3 1 0 0 0 0 0	от ри 17 2 7 3 3 0 0 3 6 2 2 2 2 2 0 1 1 3 0 0 1	FD 11 6 2 0 2 1 1 1 1 0	TP 20 12 4 0 25 7 1 1 3 0	7 1 0 1 1 0 4 0 0 0	5 2 0 1 2 3 0 0 0 0 0 13	1 5 0 4 3 0 1 1 1 5	BS 0 0 0 0 0 0 0 0 0 0	BA 0 0 1 0 0 1 0 0 0 0 2	10 3 2 9 5 -7 -5 -3 1 3	Dead Shootii 1 ⁴¹ FG% 3PT% FT% 2 nd FG% 3PT% 5PT% 4 th FG% 3PT% FT% GM FG% 3PT% FT%	Ball Reb ng By P 7-17 3-7 5-6 6-12 0-2 4-7 6-17 2-5 7-12 4-13 0-6 6-8 23-59 5-20	eriod 41.2 42.9 83.3 50.0 0.0 57.1 35.3 40.0 58.3 30.8 0.0 75 39.0 25.0 66.7
NO. 35 3 11 13 23 4 5 12 24 Tear Tota	Name Sacha Washir Jordyn Cambr Jordyn Oliver Justine Pissot Iyana Moore Madison Gree Madison Gre	idge G G t G ne Stags	Min 31:27 40:00 22:59 10:48 39:27 24:43 15:09 06:50 08:37 Vand	FG M-A 5-9 3-8 2-5 0-6 9-15 3-9 0-3 0-2 1-2 23-59	3P M-A 0-0 0-3 0-0 0-3 3-6 1-3 0-3 0-0 1-2 5-20	M-A 0 10-16 6-9 0-0 0-0 4-4 0-0 1-2 1-2 1-2 0-0 22-33	OR 7 3 1 0 3 1 0 1 0 1 1 7	DR T 10 1 4 2 0 3 1 0 0 0 0 20 3	or Pi 17 2 7 3 3 0 0 3 6 2 2 2 0 1 1 3 0 0 1 1 3 7 10	FD 11 6 2 0 2 1 1 1 1 0 0 2 2 1 1 1 0 0 2 2 1 1 1 1	TP 20 12 4 0 25 7 1 1 3 0 73	7 1 0 1 1 0 4 0 0 0	5 2 0 1 2 3 0 0 0 0 0 0 0 13 echn	1 5 0 0 4 3 0 1 1 1 5 ical	BS 0 0 0 0 0 0 0 0 0 0 0 0 0 0 0 0 0 0 0	BA 0 0 1 0 0 1 0 0 0 1 0 0 0 2 1 5::N	10 3 2 9 5 -7 -5 -3 1 3	Dead Shootii 1 ⁴¹ FG% 3PT% FT% 2 nd FG% 3PT% 5PT% 4 th FG% 3PT% FT% GM FG% 3PT% FT%	Ball Reb ng By P 7-17 3-7 5-6 6-12 0-2 4-7 6-17 2-5 7-12 4-13 0-6 8 23-59 5-20 22-33	eriod 41.2 42.9 83.3 50.0 0.0 57.1 35.3 40.0 58.3 30.8 0.0 75 39.0 25.0 66.7
NO. 35 3 11 13 23 4 5 12 24 Tear Tota	Name Sacha Washir Jordyn Cambi Jordyn Oliver Justine Pissot Iyana Moore Madison Gree Ryanne Allen Khamil Pierre Aga Makurat T	idge G G t G ne Stags	Min 31:27 40:00 22:59 10:48 39:27 24:43 15:09 06:50 08:37	FG M-A 5-9 3-8 2-5 0-6 9-15 3-9 0-3 0-2 1-2 23-59	3P M-A 0-0 0-3 0-0 0-3 3-6 1-3 0-3 0-3 0-0 1-2	m-A 0 10-16 6-9 0-0 0-0 0-0 4-4 0-0 1-2 1-2 0-0 22-33	OR 7 3 1 0 3 1 0 1 0 1 1 7 5	DR T 10 1 4 2 0 3 1 0 0 0 0 20 3	от ри 17 2 7 3 3 0 0 3 6 2 2 2 2 2 0 1 1 3 0 0 1	FD 11 6 2 0 2 1 1 1 1 0 0 2 2 1 1 1 0 0 2 2 1 1 1 1	TP 20 12 4 0 25 7 1 1 3 0	7 1 0 1 1 0 4 0 0 1 4 0 0 1 4 Te	5 2 0 1 2 3 0 0 0 0 0 0 0 0 1 3 echn	1 5 0 4 3 0 1 1 1 5 ical	BS 0 0 0 0 0 0 0 0 0 0 0 0 0 0 0 0 0 0 0	BA 0 0 1 0 0 1 0 0 0 0 0 0 2 s::N	10 3 2 9 5 -7 -5 -3 1 3	Dead Shootii 1 ⁴¹ FG% 3PT% FT% 2 nd FG% 3PT% 5PT% 4 th FG% 3PT% FT% GM FG% 3PT% FT%	Ball Reb ng By P 7-17 3-7 5-6 6-12 0-2 4-7 6-17 2-5 7-12 4-13 0-6 8 23-59 5-20 22-33	eriod 41.2 42.9 83.3 50.0 0.0 57.1 35.3 40.0 58.3 30.8 0.0 75 39.0 25.0 66.7
NO. 35 3 11 13 23 4 5 12 24 7 Tear Tota Bigg	Name Sacha Washir Jordyn Cambu Jordyn Cliver Justine Pissot Iyana Moore Madison Gree Ryanne Allen Madison Gree Ryanne Allen Khamil Pierre Aga Makurat n Is Sest lead	idge G G t G ne <u>Stags</u> 1 (1 st 7:37) 1	Min 31:27 40:00 22:59 10:48 39:27 24:43 15:09 06:50 08:37 Vand	FG M-A 5-9 3-8 2-5 0-6 9-15 3-9 0-3 0-2 1-2 23-59 23-59 (1-2) (1-	3P M-A 0-0 0-3 0-0 0-3 3-6 1-3 0-3 0-0 1-2 5-20	m-A 0 10-16 6-9 0-0 0-0 0-0 4-4 0-0 1-2 1-2 0-0 22-33	OR 7 3 1 0 3 1 0 1 0 1 1 7 5	DR T 10 1 4 2 0 3 1 0 0 0 20 3 tags	or Pr 17 2 7 3 3 0 0 3 6 2 2 2 0 1 1 3 0 0 1 1 37 10 Vand	FD 111 6 2 0 2 1 1 1 1 0 0 2 2 1 1 1 0 0 2 2 1	TP 20 12 4 0 25 7 1 1 3 0 7 3 7 7 1 1 3 0 7 7 3 Perio	7 1 0 1 1 0 4 0 0 0 1 1 1 5 1 4 0 0 1 1 1 5 1 1 1 0 4 0 0 1 1 1 1 0 4 0 0 1 1 1 1 0 1 1 1 0 4 0 0 1 1 1 1	5 2 0 1 2 3 0 0 0 0 0 1 3 chn 2 2nd	1 5 0 4 3 0 1 1 1 15 ical	BS 0 0 0 0 0 0 0 0 0 0 0 0 0 0 0 0 0 0 0	BA 0 0 1 0 0 1 0 0 0 0 2 5::N	10 3 2 9 5 -7 -5 -3 1 3	Dead Shootii 1 ⁴¹ FG% 3PT% FT% 2 nd FG% 3PT% 5PT% 4 th FG% 3PT% FT% GM FG% 3PT% FT%	Ball Reb ng By P 7-17 3-7 5-6 6-12 0-2 4-7 6-17 2-5 7-12 4-13 0-6 8 23-59 5-20 22-33	eriod 41.2 42.9 83.3 50.0 0.0 57.1 35.3 40.0 58.3 30.8 0.0 75 39.0 25.0 66.7
NO. 35 3 11 13 23 4 5 12 24 Tear Tota Bigg Best	Name Sacha Washir Jordyn Cambu Jordyn Cliver Justine Pissot Iyana Moore Madison Gree Ryanne Allen Madison Gree Ryanne Allen Khamil Pierre Aga Makurat n Is Sest lead	idge G G t G ne <u>Stags</u> 1 (1 ^{£1} 7:37) 1	Min 31:27 40:00 22:59 10:48 39:27 24:43 15:09 06:50 08:37 Vand 4 (3 rd 0	FG M-A 5-9 3-8 2-5 0-6 9-15 3-9 0-3 0-2 1-2 23-59 V F 01) 15 F	3P M-A 0-0 0-3 0-0 0-3 3-6 1-3 0-3 0-3 1-2 5-20 5-20	m-A 0 10-16 6-9 0-0 0-0 0-0 4-4 0-0 1-2 1-2 0-0 22-33	OR 7 3 1 0 3 1 0 1 0 1 1 7 5 1 0 1 1 7 5	DR T 10 1 4 2 0 3 1 0 0 0 0 0 0 0 0 1 1 0 0 0 0 1 1 0 0 0 0 1 1 1 1 1 1 1 1 1 1 1 1 1	or Pi 17 2 7 3 0 3 6 2 2 2 0 1 3 0 1 3 0 0 1 3 37 14 Vande 21	FD 111 6 2 0 2 1 1 1 1 0 0 2 2 1 1 1 0 0 2 2 1	TP 20 12 4 0 25 7 1 1 3 0 73	7 1 0 1 1 0 4 0 0 0 1 1 1 5 1 4 0 0 1 1 1 5 1 1 1 0 4 0 0 1 1 1 1 0 4 0 0 1 1 1 1 0 1 1 1 0 4 0 0 1 1 1 1	5 2 0 1 2 3 0 0 0 0 0 0 0 0 1 3 echn	1 5 0 4 3 0 1 1 1 5 ical	BS 0 0 0 0 0 0 0 0 0 0 0 0 0 0 0 0 0 0 0	BA 0 0 1 0 0 1 0 0 0 0 0 0 2 s::N	10 3 2 9 5 -7 -5 -3 1 3	Dead Shootii 1 ⁴¹ FG% 3PT% FT% 2 nd FG% 3PT% 5PT% 4 th FG% 3PT% FT% GM FG% 3PT% FT%	Ball Reb ng By P 7-17 3-7 5-6 6-12 0-2 4-7 6-17 2-5 7-12 4-13 0-6 8 23-59 5-20 22-33	eriod 41.2 42.9 83.3 50.0 0.0 57.1 35.3 40.0 58.3 30.8 0.0 75 39.0 25.0 66.7
NO. 35 35 3 11 13 23 4 5 12 24 7 Tear Tota Bigg Best Lead	Name Sacha Washir Jordyn Cambu Jordyn Oliver Justine Pissot Iyana Moore Madison Gree Ryanne Allen Khamil Pierre Aga Makurat m Is Piest lead Scoring Run	idge G G t G ne <u>Stags</u> 1 (1 ⁴¹ 7:37) 1 10(4 th 3:10) 1	Min 31:27 40:00 22:59 10:48 39:27 24:43 15:09 06:50 08:37 Vand 4 (3 rd 0	FG M-A 5-9 3-8 2-5 0-6 9-15 3-9 0-3 0-2 1-2 23-59 V (1) 15)	3P M-A 0-0 0-3 0-0 0-3 3-6 1-3 0-3 0-3 1-2 5-20 5-20	M-A 0 10-16 6-9 0-0 0-0 1-2 1-2 1-2 0-0 22-33 rom ers	OR 7 3 1 0 3 1 0 1 0 1 1 1 5 8 9 9 9 9 9 9 9 9 9 9 9 9 9	DR T 10 1 4 2 0 3 1 0 0 0 0 0 0 0 20 3 tags 11 24	Vandd Va	FD 111 6 2 2 2 1 1 1 1 0 3 24	TP 20 12 4 0 25 7 1 1 3 0 7 3 7 7 1 1 3 0 7 7 3 Perio	7 1 0 1 1 0 4 0 0 14 Te 15t 17	5 2 0 1 2 3 0 0 0 0 0 1 3 chn 2 2nd	1 5 0 4 3 0 1 1 1 15 ical	BS 0 0 0 0 0 0 0 0 0 0 0 0 0 0 0 0 0 0 0	BA 0 0 1 0 0 1 0 0 0 0 2 5::N	10 3 2 9 5 -7 -5 -3 1 3	Dead Shootii 1 ⁴¹ FG% 3PT% FT% 2 nd FG% 3PT% 5PT% 4 th FG% 3PT% FT% GM FG% 3PT% FT%	Ball Reb ng By P 7-17 3-7 5-6 6-12 0-2 4-7 6-17 2-5 7-12 4-13 0-6 8 23-59 5-20 22-33	eriod 41.2 42.9 83.3 50.0 0.0 57.1 35.3 40.0 58.3 30.8 0.0 75 39.0 25.0 66.7

NASHVILLE, Tenn. - The Vanderbilt women's basketball team moved to 3-0 on the year, as the Commodores picked up a 73-70 victory over Fairfield on Sunday at Memorial Gymnasium.

Junior lyana Moore scored a season-high 25 points and hit three 3-pointers for the second-straight contest, while junior Sacha Washington recorded a double-double for the second-consecutive game by scoring 20 points and pulling down a career-best 17 rebounds. Washington flirted with her first career triple-double, as she dished out a career-best seven assists against the Stags. Graduate student Jordyn Cambridge also recorded double-digit points for the Dores with a 12-point effort.

Vanderbilt held a 14-point lead going into the fourth quarter at 59-45 but had to withstand a late rally from Fairfield. Washington nailed a jump shot to put the Commodores up 67-54 with 5:45 left to play. After Washington's bucket, the Stags went on a 16-4 run to pull to within a point of the Dores at 71-70 with 1:07 remaining in the contest.

The Commodore defense stood tall in the final minute of play, as Vanderbilt kept Fairfield off the scoreboard down the stretch. Washington would extend Vandy's lead to three at 73-70 after making a pair of clutch free throws with two seconds on the clock. Cambridge would seal the deal for the Dores on the ensuing possession, as she collected a steal to secure a three-point win.

The Commodores collected 15 steals in the contest and forced Fairfield into 26 turnovers, which led to 21 points for Vandy. The Dores also pulled down 17 offensive rebounds, which led to 19-5 advantage in second chance points.

GAME RECAPS

		Re	cord: 3														-		_
NO. Name		Min	FG M-A	3P M-A	FT M-A	Reb	OUNDS		FD	тр	AS	то	sт	Blo BS	CKS RA	*/-	Shootir 1at EG%	ng By Pe 6-16	ariod 37.
22 Caitlin Sta	lev	E 15:10	3.4	0-0	2-3		2 2	5	2	8	0	3	0	2	1	6	3PT%	4-8	50
3 Alexis Me		3 37:49	9-11	4-6	1-1	0	3 3	3	9	23	6	3	2	0	0	-1	FT%	0-0	
10 Acacia Ha			4-14	4-10	4-4		1 1	2	2	16	4	3	1	o	3	5	and EG%	3-10	30
14 Teresa Fa			2-10	2-9	0-0		4 4	2	0	6	3	3	1	0	1	-5	3PT%	1-7	14
32 Karris Alle			3-7	0-2	0-0		3 4	2	0	6	1	0	1	0	0	-12	ET%	5-6	83
2 Aalivah Pi	tts	23:00	2-5	1-4	2-2	0	5 5	1	1	7	0	4	1	1	Ő	-10	and EG%	8-15	53
21 Odeth Bet	ancourt	17:35	2-4	0-0	1-2	2	2 4	2	1	5	0	1	1	0	0	-4	3PT%	6-10	60
33 Josie Gilv		18:10	1-2	1-1	0-0		3 3	4	0	3	Ő	0	1	1	Ő	11	FT%	3-3	1
13 Jailynn Br	មា	07:15	0-0	0-0	0-0	0	0 0	1	0	0	0	0	0	1	0	-5	4th EG%	9-16	F.F
eam		10					2 3	1		0		1					4" FG% 3PT%	1-7	14
otals			26-57	12-32	10-12		25 29	22	15	74	14	18	8	5	5	-3	FT%	2-3	66
otars			20 07	TE OF	10 12				. 10	14		echn					GM FG%	26-57	45
											16	ecnn	cal	Foul	S::N	ONE	GM FG% 3PT%	26-57	45
																	FT%	10-12	83
																		Ball Rebo	-
anderbilt - 77		Re	cord: 4	0													Dead	Dan Trebs	
			FG	3P	FT		ounds		buls	ΤР	AS	то	ST		cks	*/-		ng By Pe	
IO. Name		Min	M-A	M-A	M-A	OR D			FD				-	BS	BA		1 st FG%	6-15	4
35 Sacha Wa		F 36:05	6-10	0-0	4-8		5 10	4	7	16	2	2	5	4	0	6	3PT%	2.4	50
3 Jordyn Ca		3 37:30	2-12	0-3	7-9		9 13	4	5	11	8	8	3	0	0	7	FT%	4-5	
11 Jordyn Ol		3 28:38	7-8	0-0	1-2		5 10	0	1	15	2	1	1	0	1	-5	2 nd FG%	5-17	29
13 Justine Pi		3 20:18	3-9	2-6	1-2		22	2	2	9	0	1	0	1	0	4	3PT%	1-6	16
23 Iyana Mor		3 35:19	1-10	1-5	2-4		12	1	5	5	3	1	1	0	1	8	FT%	2-5	
4 Madison 0		16:00	1-5	1-4	0-0		0 1	1	0	3	0	3	1	0	1	0	3rd FG%	9-21	43
21 Bella LaC		01:37	0-0	0-0	0-0		12	0	0	0	0	0	0	0	0	-3	3PT%	1-6	16
5 Ryanne A		01:15	0-0	0-0	0-0		0 0	0	0	0	0	0	0	0	0	-3	FT%	4-7	5
12 Khamil Pi		04:32	0-3	0-0	0-0		0 2	2	0	0	0	2	0	0	2	0	4 th FG%	5-13	3
2 Jada Brov		02:07	0-0	0-0	0-0		0 0	0	0	0	0	0	0	0	0	-4	3PT%	5-9	58
24 Aga Maku		16:10	5-9	5-7	3-4		1 2	0	2	18	2	1	1	0	0	6	FT%	8-12	6
	itchell	00:30	0-0	0-0	0-0		0 0	1	0	0	0	0	0	0	0	-1	GM FG%	25-66	3
							36			0		0					3PT%	9-25	3
eam			25-66	9-25	18-29	23 2	27 50	15	22	77	17	19	12	5	5	3	FT%	18-29	6
'eam			20.00														Dood	Ball Rebo	ound
eam			20.00								те	echn	cal	Foul	s::N	ONE	Dead		
eam	WKU	Vandy		ointo	kom	1 Miles		velu								ONE	Dead		
eam otals	WKU 1 (1 st 8:33) 1		/P	oints		WP			Р	erio	dby	Peri	od S	Scori	ng	ONE	Dead		
ream Fotals Biggest lead	1 (1 st 8:33) 1	1 (3 rd 4	/ P 54) T	oints urnov		WF	D 1	4	E		d by 1st	Peri 2nd	od S Brd	Scori 4th	ng IOT	ONE	Duad		
eam Totals Biggest lead Best Scoring F	1 (1 st 8:33) 1 Run 6(2 nd 9:02)	1 (3 rd 4:	/ P 54) T 54) P	urnov aint	ers	1	D 1 4 3	4	E	erio KU	dby	Peri 2nd	od S Brd	Scori	ng	ONE	Diad		
14 Aiyana Mi Team Totals Biggest lead Best Scoring F Lead Changes Times Tied	1 (1 st 8:33) 1 Run 6(2 nd 9:02)	1 (3 rd 4:	/ P 54) T 54) P	urnov aint	ers I Chanc	1	0 1 4 3 2 2	4 2 6	w	κu	d by 1st	Peri 2nd 12	od S Brd 25	ath 2	ng TOT 74	ONE	Dead		
eam Totals Biggest lead Best Scoring I Lead Changes	1 (1 st 8:33) 1 Run 6(2 nd 9:02) 8 7	1 (3 rd 4:	/ P 54) T 54) P S	urnov aint econd	ers I Chanc	1) 2) ce 2	0 1 4 3 2 2 6 1	4 2 6 5	w		d by 1st	Peri 2nd 12	od S Brd 25	ath 21	ng IOT	ONE	Duad		

NASHVILLE, Tenn. – A total of three Vanderbilt women's basketball players collected a double-double against Western Kentucky on Wednesday night, as the Commodores collected a thrilling 77-74 victory over the Hilltoppers at Memorial Gymnasium.

Graduate students Jordyn Cambridge and Jordyn Oliver, along with junior Sacha Washington each strung together a double-double on the stat sheet. Cambridge flirted with a triple-double against WKU, as she recorded a game-best 13 rebounds to go along with 11 points and eight assists. Oliver added 15 points and 10 rebounds to her ledger, while Washington posted her third-straight double-double with a 16-point, 10-rebound performance.

Freshman Aga Makurat provided an offensive punch off the bench for the Commodores. The 6-2 guard from Poland registered a career-high 18 points while hitting a season-best five 3-point fields in 16 minutes of action against the Hilltoppers.

With the win, Vanderbilt remains perfect to begin the 2023-24 season, as the Dores now stand at 4-0 on the year. It marks the second-straight season that Vandy has opened back-to-back campaigns perfect through four games. The last time Vanderbilt began two-consecutive seasons with four-straight wins came back during the 2008-09 and 2009-10 campaigns.

The two teams traded blows through the opening two quarters, as there were six lead changes in the first 20 minutes of play. Makurat gave the Commodores a 31-28 lead going into the half, as she sank a 3-point shot from the corner right before the halftime buzzer.

Vanderbilt saw its lead grow to as many as 11 points in the third quarter, as a layup from Washington put the Dores up 46-35 with 4:54 remaining in the stanza. Western Kentucky battled back and took a 53-52 advantage in the closing seconds of the third. Vandy once again ended a quarter with a buzzer-beating shot, this time coming from Cambridge, whose layup gave Vanderbilt a 54-53 lead going into the night's final frame.

Things were just as tight in the fourth, as the two teams were knotted up at 63-all with five minutes left to play. The Commodores got back-to-back 3-pointers from junior Iyana Moore and Makurat to go up 69-63 with 4:17 left to play.

The Hilltoppers would not go quietly, as WKU pulled to within a point of Vandy at 73-72 with 39 seconds left on the clock. Vanderbilt was clutch at the free throw line down the stretch, as the Dores went 4-for-4 at the charity stripe in the closing 15 seconds to secure the three-point victory.

Instruction Bisection Find Bit of the structure Find									2	4	8-	8	I,	· N	- ز	te	Sta	a S	m	ba	a	5 - Al	ame 5	G
No. Name Min ix.x																		6	cord: 0	Be			ama St 42	Alaba
No. Name Mon Max Ma	Period	ng By Pe	Shootin	11		cks	Blo					uls	Fo	unds	bou	Re	FT	3P	FG					
21 Simply Word F 1004 0 1 1 0	30.0%	3-10	1 st FG%		+/-	BA	BS	SI	10	AS	IP	FD	PF	тот	DR	OR	M-A	M-A	M-A	Min			. Name	NO.
1 0.007/yai Sandera 0.2426 2.5 2.3 1.2 1 3.4 0.2 7 1 3.4 0.0	50.0%	2-4	3PT%		-27	1	2	2	1	0	13	7	2	12	6	6	5-10	0-0	4-9	27:35	F	ris	Cordasia Harr	20
13 Attaxing Simmones C 1424 1 0 0 0 2 0 2 1 0 0 0 3 "prop. 2.d. 2 Whiteppoint C 151 413 0 0 0 1 1 1 1 1 0 0 3 "prop. 2.d. prop. 2.d.<	100%	2-2	FT%			0				1				3	3	0	0-0	0-0		10:04	F		Shmya Ward	21
24 Wintery Durn C 25:16 4:13 3-7 0-0 2 0 2 1 1 4 1 0 1 3-7 0 0 0 1 1 1 1 0 1 0 1 0 1 1 0 1 0 1 0 1 0 1 0 1 0 1 0 1 0 1 0 0 1 0 0 1 0 0 1 0 0 1 1 1 0 0 1 1 1 0 0 1 1 1 0 0 1	27.3%	3-11	2 nd FG%									2		4	3		1-2	2-3	2-5	24:26			DaKiyah Sanc	4
2 Privintilis 0731 0-1 0-0 1 0 0 1 0 0 1 0 0 1 0 0 1 0 0 1 0 0 1 0 0 1 0 0 1 0 0 1 0 0 1 0 0 1 0 0 1 1 1 1 1 1 1 1 1 0 0 1 0 0 1 0 0 1	50.0%	2-4	3PT%			0		0	6	0	2			2	0	2	0-0	0-0	1-4	14:24	G	ons	Ariana Simmo	13
5 Schungele Akridge 24 07 0 0 0 0 1 2 2 4 0 0 1 20 1 1 2 1 1 0 0 0 1 1 2 1 1 1 2 1 1 1 1 0 0 1 <td>0%</td> <td>0-0</td> <th>FT%</th> <td></td> <td>-35</td> <td>1</td> <td>0</td> <td>1</td> <td>4</td> <td>1</td> <td>11</td> <td>2</td> <td>0</td> <td>2</td> <td>0</td> <td>2</td> <td>0-0</td> <td>3-7</td> <td>4-13</td> <td>25:16</td> <td>G</td> <td>1 1</td> <td>Whitney Dunn</td> <td>24</td>	0%	0-0	FT%		-35	1	0	1	4	1	11	2	0	2	0	2	0-0	3-7	4-13	25:16	G	1 1	Whitney Dunn	24
5 Sahangalei Akridge 24.07 1.6 0.0 0.0 1 3 4 2 1 2 2 4 0 1 0.0 0.0 1 3 4 2 1 1 2 2 4 0 1 0 1 0 1 0 1 1 1 1 0 0 1 1 1 1 1 1 1 0 0 1 1 1 1 0 0 1 1 1 0 0 1 1 1 0 0 0 1 1 1 0	26.7%	4-15	and EG%		-13	0	0	0	1	0	0	1	1	1	0	1	0-0	0-0	0-1	07:31			Ryin Tillis	2
15 Anhely Gray 12:19 0 0 0 2.2 0 1 1 1 2 0 1 1 1 1 2 0 1	0.0%	0.1			-20	1	0	0	4	2	2	1	2	4	3	1	0-0	0-0	1-6	24:07		ridge	Solangelei Akr	5
12 Kristan Jackson 16:4 0-1 0-0 0 1 1 1 1 0 1 1 1 0 1 1 1 0 0 1 1 1 0 0 0 0 0 0 1 1 1 1 0 0 1 1 1 1 0 <td>57.1%</td> <td></td> <th></th> <td></td> <td>-14</td> <td>0</td> <td>0</td> <td>0</td> <td>1</td> <td>0</td> <td>2</td> <td>2</td> <td>1</td> <td>1</td> <td>1</td> <td>0</td> <td>2-2</td> <td>0-0</td> <td>0-0</td> <td>12:19</td> <td></td> <td></td> <td>Ashley Gray</td> <td>15</td>	57.1%				-14	0	0	0	1	0	2	2	1	1	1	0	2-2	0-0	0-0	12:19			Ashley Gray	15
12 Kristan Jackson 16:46 0 0 0 1 1 3 1 0 2 1 5 0 0 4 1 3 1 1 1 0 0 1 1 1 1 1 1 1 0 0 1	20.0%	2.15	ath EGM		-19	0	0	2	1	1	0	1	1	0	0	0	0-0	0-1	0-2	11:01		outhers	Che'Mya Card	23
30 Angia Hall 15.82 1.4 0.0 1.2 0 0 1 1 0 0 0 1 0 1 0 1 0 0 0 1 0 0 0 0 0 1 0	50.0%				-4	0	0	5	1	2	0	1	3	1	1	0	0-2	0-0	0-1	16:14		son	Kristian Jacks	12
0 Alysea Green-White 0628 0.2 0 2 1 1 2 0	50.0% 25%				-12	0	1	0	0	0	3	1	1	0	0	0	1-2	0-0	1-4	15:52			Anaia Hall	30
7 Summer Hicks (0.454) 0.3 0.0 0.1 1 1 0 <td>25.5%</td> <td></td> <th></th> <td></td> <td>-1</td> <td>0</td> <td>0</td> <td>0</td> <td>0</td> <td>0</td> <td>2</td> <td>1</td> <td>1</td> <td>2</td> <td>2</td> <td>0</td> <td>2-2</td> <td>0-0</td> <td>0-2</td> <td>08:28</td> <td></td> <td>-White</td> <td>Alvssa Green</td> <td>0</td>	25.5%				-1	0	0	0	0	0	2	1	1	2	2	0	2-2	0-0	0-2	08:28		-White	Alvssa Green	0
Team Totals 13-51 5-11 120 18 20 2 Totals Totals <thtotals< th=""> <thtotals< th=""> <thtotals< td=""><td>25.5% 45.5%</td><td></td><th></th><td></td><td>-2</td><td>0</td><td>0</td><td>0</td><td>0</td><td>0</td><td>0</td><td>0</td><td>1</td><td>1</td><td>0</td><td>1</td><td>0-0</td><td>0-0</td><td>0-3</td><td>04:54</td><td></td><td>s</td><td>Summer Hick</td><td>7</td></thtotals<></thtotals<></thtotals<>	25.5% 45.5%				-2	0	0	0	0	0	0	0	1	1	0	1	0-0	0-0	0-3	04:54		s	Summer Hick	7
Totale 13-51 5-11 11-20 18 20 38 19 14 21 21 21 21 23 1 2 3 3 1 2 3 3 3 1 1 3 3 1 2 1 3 3 1 2 1 3 3 1 2 1 3 3 1 2 1 3 3 1 2 1 3 3 1 2 1 3 3 1 2 1 3 3 1 2 1 3 3 1 1<	45.5%					-	-	-	2	-	0	-		5	1	4						-	m	Tear
Technical Fouls: NONE Name Min RG 3P FT Rebounds Fouls To Stocks n* 35<					-46	3	3	10	25	8	42	10	10	38	20	18	11-20	5.11	13,51		-			
35 Sacha Washington F 20:22 10:13 0.0 4.7 1 6 7 3 5 1 1 7 3 5 1 1 3 1 2 0 0 1 3 3 1 2 0 0 1 3 3 1 2 0 0 1 3 3 1 2 0 0 1 3 3 1 2 0 0 1 3 3 1 2 0 0 1 3 3 1 2 1 0 0 0 1 3 3 1 2 1 0 0 0 1 <th1< th=""> <th1<< th=""><th></th><th></th><th></th><th>11</th><th>+/</th><th></th><th></th><th>ST</th><th>то</th><th>AS</th><th></th><th></th><th></th><th></th><th></th><th></th><th></th><th>3P</th><th>FG</th><th></th><th></th><th></th><th></th><th></th></th1<<></th1<>				11	+/			ST	то	AS								3P	FG					
3 Jordyn Cambridge G 27:42 5.7 0.1 3.5 1 2 3 0 3 1 7 2 5 0 0 42 PFm 24 13 Jordyn Oldmer G 27:42 5.7 0.1 3.5 1 1 2 0 1 1 2 1 0 0 1 2 1 2 1 0 0 1 1 2 1 1 2 1 1 2 1 1 2 1 1 2 1 1 2 1 1 2 1 1 2 1 1 1 2 1 1 1 2 1 1 1 2 1	83.3%		1.10.70					-	-	-														
11 Jordyn Oliver 2 2120 1.3 0.0 1.1 5 0 1 3 3 1 2 0 0 1.7 224 F68 5:3 3 0 1 3 3 1 2 0 0 1.7 224 F68 5:3 3 0 1 2 3 1.8 0 </td <td>100.0%</td> <td></td> <th></th> <td></td>	100.0%																							
13 Justine Priseadt C 1920 5-8 3-5 3-3 0 1 1 2 3 1 6 0 0 0 0 3 3 gene 0 0 0 0 0 1 1 2 3 1 6 0 0 0 0 3 1 8 0 0 0 0 1 1 2 3 1 0 <t< td=""><td></td><td></td><th></th><td></td><td></td><td></td><td></td><td></td><td></td><td></td><td></td><td></td><td></td><td></td><td></td><td></td><td></td><td></td><td></td><td></td><td></td><td></td><td></td><td></td></t<>																								
23 yara Moore G 22:11 46 1.2 0.1 0 2 2 3 1 0 4 4 0 0 1.0 0 1.0 0 1.0 0 1.0 0 1.0 0 1.0 0 1.0 0 1.0 0 1.0 0 1.0 0 1.0 0 1.0 0 1.0 0 1.0 0 1.0 0 <t< td=""><td>23.1%</td><td></td><th></th><td></td><td></td><td></td><td></td><td></td><td></td><td></td><td></td><td></td><td></td><td></td><td></td><td></td><td></td><td></td><td></td><td></td><td></td><td></td><td></td><td></td></t<>	23.1%																							
4 Madison Greene 14:17 0 0 0 0 0 1 0 1 2 1 0 0 0 0 1 0 1 0 0 1 0 0 0 0 0 0 0 0 0 0 0 0 1 0 1 0	0.0%																							
24 Agan Makurat 20:40 4.8 3-5 0-0 0 0 2 2 11 1 2 0 1 0 15 "provision" 16 14 Ayana Michell 0.649 1 0 0 0 0 0 1 1 1 2 0	100%																				G			
14 Ayara Milchell 06349 1-1 0-0 0-0 3 4 1 1 2 0 0 0 0 4 PTN 13 12 Mann Perrer 16.04 4-7 0-0 0 0 0 1 3 0 0 1 3 0 0 1 3 2 0 0 0 0 1 2 0 0 0 0 1 2 0 0 0 0 1 2 0 0 0 0 1 2 0 0 0 0 1 2 0 0 0 0 1 1 0 0 0 0 0 0 0 0 0 1 1 1 1 1 0 0 0 1 0 </td <td>58.3%</td> <td></td> <th></th> <td></td> <td>ene</td> <td></td> <td></td>	58.3%																					ene		
12 Kimmi Pierre 16:04 4.7 0-0 0-0 3 2 5 3 0 1 1 2 1 0 1 3 2 0 3 1 3 2 0 3 1 3 2 1 0 0 3 1 3 2 1 1 2 1 1 2 1 1 1 2 1 1 1 2 1 1 2 1 1 1 2 1 1 0 0 0 1 3 0 0 0 0 0 1 1 1 1 0 0 0 1 <th1< th=""> <th1< th=""> 1 <th1< th=""></th1<></th1<></th1<>	33.3%																					-		
2 Jada Brown 09-19 0-1 0-10 0 0 1 2 2 1 0 1 4 Possible 0-16 5 Ryanne Allen 09-25 1-3 0-0 0 0 1 1 1 0 1 1 1 0	62.5%																							
5 Ryanne Allen 0925 1.3 0-2 0-0 0 2 1 1 2 1 0 0 0 1.7 87.8 23 21 Bolta Lichance 0.31 0.0 0.0 0																								
21 Bella LaChance 08:31 0-0 0-0 0 0 0 1 0	50.0%																							
Team 1 1 2 0 0 GM PC0% 39:59 Totals 35-59 7-17 11-17 8 24 32 19 19 88 24 16 15 3 3 46	66.7%																							
Totals 35-59 7-17 11-17 8 24 32 19 19 88 24 16 15 3 3 46 FT% 11-17				-	-3	0	U	U		U			U				0-0	0-0	0-0	06:31		ce		
	41.2%				_		_						_											
Technical Fouls::NONE Dead Ball Rebo	64.7%										88	19	19	32	24	8	11-17	7-17	35-59				als	Tota
	ounds: 2, 0	Ball Rebo	Dead B	E	ION	ls::N	Fou	ical	chn	т														
ASU VANDY															• • •	- 1			Y b	VAND	Т	ASU		
Biggest lead 0 (1 st 10:00) 48 (4 th 1:32) Turnovers 8 35 Intellowd 2xd attact TOT											Per	41				_				8 (4 th 1	1 45	0 (1 st 10.00)	gest lead	Biac
Best Scoring Run 5(2 nd 3:54) 18(4 th 6:36) Paint 14 48					OT	th T	rd 4	nd 3	st 2	1		41				_	vers							
Lead Changes 0 Second Change 11 8 ASU 10 8 16 8 42					42	8 4	16	8	0	u I	AS	41					1.01			0(4" 6				
Lead Changes 0 Second Change 11 8										-		41				ice								
						_	-	_	_															
11me with Lead 00:00 39:21 Bench 9 23					88	24 8	20 2	8 2	6	DY	VAN	- 1			9	_				00.0	Ÿ.	00:00		

NASHVILLE, Tenn. – The Vanderbilt women's basketball team pounced on Alabama State early on Monday and never looked back, as the Commodores defeated the Lady Hornets, 88-42, in Memorial Gymnasium.

Vanderbilt had a total of nine different players score a basket in the win over Alabama State. Junior Sacha Washington paced the Commodores with a season-high 24-point performance. Sophomore Justine Pissott registered a career-best 16 points, while graduate student Jordyn Cambridge tallied 13 points and seven assists. Freshman Aga Makurat scored double-digit points for the second-straight game with an 11-point effort off the bench for Vanderbilt.

With the victory, Vanderbilt improved to 5-0 on the year. Coupled with last season's 5-0 start, it marks the first time since the 2003-04 and 2004-05 campaigns that the Commodores have begun back-to-back seasons at 5-0.

Vanderbilt shot a season-best 59.3% from the field in the victory, while limiting ASU to 25.5% from the floor. The Commodores outscored the Lady Hornets 35-8 in points off turnovers, while Vandy held a 48-14 edge in points in the paint.

The Dores used an offensive barrage to separate themselves from the Lady Hornets in the opening quarter, as Vanderbilt outscored Alabama State 36-10 in the first stanza. The 36 points scored in the first were the most points the Dores have registered in any quarter this season.

Vanderbilt maintained a double-digit lead for the remainder of the contest against Alabama State. The Commodores used an 18-0 run between the third and fourth quarters to take a 46-point lead at 80-34 with 6:36 left to play. Vanderbilt led by as many as 48 points down the stretch before the Dores walked away with a 46-point victory.

LAS VEGAS - The Vanderbilt women's basketball team got a 21-point performance from junior Iyana Moore, while graduate student
Jordyn Cambridge collected a double-double, as the Commodores defeated Iowa State, 68-53, on Friday during the first game of
the South Point Thanksgiving Shootout.

Moore overcame a slow start to record her second 20-plus point performance of the season, as all 21 of her points were scored over the final three quarters of play. The junior scored nine points in the second quarter and used a personal 7-2 run in the frame to turn a 13-12 Vanderbilt lead into a 20-14 advantage. The Murfreesboro, Tennessee, native was also clutch down the stretch for Vanderbilt, as she registered eight points in the fourth quarter and went 4-of-5 from the free throw line.

Meanwhile, Cambridge recorded her third double-double of the season with a 12-point, 11-rebound performance against the Cyclones. Sophomore Justine Pissott and freshman Aga Makurat each tallied nine points in the win, while all nine players who played for Vanderbilt scored at least two points against ISU.

With the victory, Vanderbilt moves to 6-0 on the season. It is the first time since the 2011-12 campaign that the Commodores have opened a season with six-straight wins.

The two teams traded blows in the opening quarter, as Vanderbilt trailed lowa State, 12-11, after 10 minutes of play. Junior Sacha Washington scored the first points of the second quarter to give Vanderbilt a 13-12 lead, then Moore would go on to score seven of the game's next nine points to put the Commodores up by six points at 20-14. Vanderbilt allowed only four points in the second quarter to give the Dores a 28-16 advantage going into the locker room.

Vanderbilt led by as many as 15 points in the third quarter, as a pair of free throws from Moore put the Dores up 35-20 with 6:56 left to play in the frame. Iowa State would go on a 20-4 run from that point to cut the Vandy lead to a single point at 41-40 with a minute remaining in the third. Moore came up clutch again to close the third, as she sank a pair of free throws to give her team a 43-40 lead going into the final quarter.

The Commodores opened the fourth on an 11-3 run to take a double-digit lead they would never relinquish. Vanderbilt led by as many as 17 points in the fourth quarter before claiming a 15-point victory over lowa State.

0	ame (J V 3.	10	440					_	<i>,</i>	_	_	_	_	_	-	_					
/and	erbilt - 68		Re	cord: 6-															_			
				FG	3P	FT		bou		Fo		ΤР	AS	то	ST	Blo		+/-			ng By P	
	Name		Min	M-A	M-A	M-A	OR		тот		FD			-		BS	BA		1 st	FG%	5-18	27.89
35	Sacha Washir		26:12	2-4	0-0	2-2	1	1	2	4	2	6	0	2	3	1	0	20		3PT%	1-11	9.19
3	Jordyn Cambr		34:55	4-11	2-5	2-2	0	11	11	1	1	12	з	1	2	0	1	15		FT%	0-0	09
11	Jordyn Oliver	G	32:35	1-3	0-0	0-0	3	5	8	1	2	2	з	1	1	1	0	28	2 nd	FG%	7-16	43.89
13	Justine Pissot		15:28	3-7	3-7	0-0	0	0	0	4	0	9	1	0	0	0	0	3		ЗРТ%	2-6	33.39
23	Iyana Moore	G	35:52	6-17	0-8	9-10	3	2	5	1	7	21	3	1	1	0	0	19		FT%	1-1	100%
24	Aga Makurat		23:23	3-9	1-5	2-2	0	3	з	2	1	9	1	1	0	0	0	10	3rd	FG%	5-15	33.39
4	Madison Gree	ne	16:41	2-3	1-2	0-0	0	0	0	1	0	5	1	0	1	0	0	0		3PT%	1-6	16.79
12	Khamil Pierre		10:05	1-5	0-0	0-0	0	0	0	2	2	2	1	2	0	0	0	-15		FT%	4-4	1009
5	Ryanne Allen		04:50	1-2	0-1	0-0	0	1	1	0	0	2	0	0	2	0	1	-5	4 th	FG%	6-12	50.09
Tear	n						2	5	7			0		0						3PT%	3-5	60.09
Tota	ls			23-61	7-28	15-16	9	28	37	16	15	68	13	8	10	2	2	15		FT%	10-11	90.99
													Te	echr	ical	Fou	Is::N	ONE	GM	FG%	23-61	37.79
																				3PT%	7-28	25.0%
																				ET%	15-16	93.89
																			_	Dead	Ball Reb	ounds: 1,
lowa	St 53		Re	cord: 2-																		
				FG	3P	FT		bour		Fou		тр	AS	то	ST	Blo		#/-		Shooti	ng By P	
NO.	Name		Min	FG M-A	3P M-A	M-A	OR	DR	гот	PF	FD					BS	BA	+/-	1 st	Shootii FG%	ng By P 5-16	eriod 31.3%
NO.	Name Nyamer Diew	F	Min 28:26	FG M-A 4-12	3P M-A 1-4	M-A 1-2	OR 0	DR 3	тот 3	PF 5	FD 2	10	2	3	0	85 2	ва 1	-5	1 st	Shootii FG% 3PT%	ng By P 5-16 1-9	eriod 31.3% 11.1%
NO. 5 24	Name Nyamer Diew Addy Brown	F	Min 28:26 35:46	FG M-A 4-12 5-10	3P M-A 1-4 0-4	M-A 1-2 1-1	0R 0 2	DR 3	тот 3 5	PF 5	FD 2 2	10 11	2 3	3	0	85 2 0	ва 1 1	-5 -15	Ľ	Shootii FG% 3PT% FT%	5-16 1-9 1-3	eriod 31.3% 11.1% 33.3%
NO. 5 24 0	Name Nyamer Diew Addy Brown Isnelle Natabo	u C	Min 28:26 35:46 10:42	FG M-A 4-12 5-10 2-5	3P M-A 1-4 0-4 0-0	M-A 1-2 1-1 0-0	0R 0 2 2	DR 3 3 4	тот 3 5 6	рғ 5 1 0	FD 2 2 1	10 11 4	2 3 1	3 3 0	0 0 0	85 2 0 0	ва 1 1	-5 -15 -2	2 nd	Shootii FG% 3PT% FT% FG%	ng By P 5-16 1-9	eriod 31.3% 11.1%
NO. 5 24 0 13	Name Nyamer Diew Addy Brown Isnelle Natabo Hannah Belan	u C ger G	Min 28:26 35:46 10:42 32:04	FG M-A 4-12 5-10 2-5 1-6	3P M-A 1-4 0-4 0-0 0-4	M-A 1-2 1-1 0-0 1-2	0R 0 2 2 0	DR 3 3 4 2	3 5 6 2	PF 5 1 0 1	FD 2 2 1 3	10 11 4 3	2 3 1 4	3 3 0 1	0 0 0 1	85 2 0 0 0	BA 1 1 0	-5 -15 -2 -15	2 nd	Shootin FG% 3PT% FT% FG% 3PT%	ng By P 5-16 1-9 1-3 2-11 0-1	eriod 31.3% 11.1% 33.3% 18.2% 0.0%
NO. 5 24 0 13 23	Name Nyamer Diew Addy Brown Isnelle Natabo Hannah Belan Kelsey Joens	u C ger G G	Min 28:26 35:46 10:42 32:04 25:17	FG M-A 4-12 5-10 2-5 1-6 2-9	3P M-A 1-4 0-4 0-0 0-4 2-7	M-A 1-2 1-1 0-0 1-2 0-0	0R 2 2 0 2	DR 3 3 4 2 2	3 5 6 2 4	PF 5 1 0 1 2	FD 2 2 1 3 0	10 11 4 3 6	2 3 1 4 2	3 3 0 1 3	0 0 1 2	85 2 0 0 0 0	BA 1 0 0 0	-5 -15 -2 -15 -6	2 nd	Shootii FG% 3PT% FT% FG%	5-16 1-9 1-3 2-11	eriod 31.3% 11.1% 33.3% 18.2%
NO. 5 24 0 13 23 2	Name Nyamer Diew Addy Brown Isnelle Natabo Hannah Belan Kelsey Joens Arianna Jacks	u C ger G G	Min 28:26 35:46 10:42 32:04 25:17 19:38	FG M-A 4-12 5-10 2-5 1-6 2-9 1-2	3P M-A 1-4 0-4 0-0 0-4 2-7 1-2	M-A 1-2 1-1 0-0 1-2 0-0 0-0	0R 2 2 0 2 1	DR 3 3 4 2 2 2	3 5 6 2 4 3	PF 5 1 0 1 2 1	FD 2 2 1 3 0 2	10 11 4 3 6 3	2 3 1 4 2 5	3 3 0 1 3 2	0 0 1 2 0	85 2 0 0 0 0 0 0	BA 1 1 0 0 0 0	-5 -15 -2 -15 -6 -10	2 nd	Shootin FG% 3PT% FT% FG% 3PT%	ng By P 5-16 1-9 1-3 2-11 0-1	eriod 31.3% 11.1% 33.3% 18.2% 0.0%
NO. 5 24 0 13 23 2 55	Name Nyamer Diew Addy Brown Isnelle Natabo Hannah Belan Kelsey Joens Arianna Jacks Audi Crooks	ger G Gon	Min 28:26 35:46 10:42 32:04 25:17 19:38 23:31	FG M-A 4-12 5-10 2-5 1-6 2-9 1-2 6-9	3P M-A 1-4 0-4 0-0 0-4 2-7 1-2 0-0	M-A 1-2 1-1 0-0 1-2 0-0 0-0 2-5	08 0 2 2 0 2 1 0	DR 3 4 2 2 2 4	3 5 6 2 4 3 4	PF 5 1 0 1 2 1 2	FD 2 2 1 3 0 2 5	10 11 4 3 6 3 14	2 3 1 4 2 5 0	3 3 0 1 3 2 3	0 0 1 2 0	85 2 0 0 0 0 0 0 0	BA 1 1 0 0 0 0 0 0	-5 -15 -2 -15 -6 -10 -10	2 nd	Shootin FG% 3PT% FT% FG% 3PT% FT%	ng By P 5-16 1-9 1-3 2-11 0-1 0-0	eriod 31.3% 11.1% 33.3% 18.2% 0.0% 0%
NO. 5 24 0 13 23 2 55 1	Name Nyamer Diew Addy Brown Isnelle Natabo Hannah Belan Kelsey Joens Arianna Jacks Audi Crooks Jalynn Bristow	ger G Gon	Min 28:26 35:46 10:42 32:04 25:17 19:38 23:31 21:20	FG M-A 4-12 5-10 2-5 1-6 2-9 1-2 6-9 1-5	3P M-A 1-4 0-4 0-0 0-4 2-7 1-2 0-0 0-0 0-0	M-A 1-2 1-1 0-0 1-2 0-0 0-0 2-5 0-0	0R 2 2 0 2 1 0 2 1 0 2	DR 3 3 4 2 2 2 4 6	3 5 6 2 4 3 4 8	PF 5 1 0 1 2 1 2 3	FD 2 2 1 3 0 2 5 1	10 11 4 3 6 3 14 2	2 3 1 4 2 5 0 2	3 3 0 1 3 2 3 1	0 0 0 1 2 0 0 0	85 2 0 0 0 0 0 0 0 0 0	BA 1 1 0 0 0 0 0 0 0 0	-5 -15 -2 -15 -6 -10 -10 -10	2 nd	Shootii FG% 3PT% FT% FG% FT% FG%	ng By P 5-16 1-9 1-3 2-11 0-1 0-0 10-17	eriod 31.3% 11.1% 33.3% 18.2% 0.0% 58.8%
NO. 5 24 0 13 23 2 55 1 4	Name Nyamer Diew Addy Brown Isnelle Natabo Hannah Belan Kelsey Joens Arianna Jacks Audi Crooks Jalynn Bristow Shantavia Daw	ger G Gon	Min 28:26 35:46 10:42 32:04 25:17 19:38 23:31	FG M-A 4-12 5-10 2-5 1-6 2-9 1-2 6-9	3P M-A 1-4 0-4 0-0 0-4 2-7 1-2 0-0	M-A 1-2 1-1 0-0 1-2 0-0 0-0 2-5	0R 2 2 0 2 1 0 2 0 2 0 2 0 2 0 2 0 2 0 2 0	DR 3 3 4 2 2 2 4 6 0	3 5 6 2 4 3 4 8 0	PF 5 1 0 1 2 1 2	FD 2 2 1 3 0 2 5	10 11 4 3 6 3 14 2 0	2 3 1 4 2 5 0	3 3 0 1 3 2 3 1 0	0 0 1 2 0	85 2 0 0 0 0 0 0 0	BA 1 1 0 0 0 0 0 0	-5 -15 -2 -15 -6 -10 -10	2 nd	Shootii FG% 3PT% FT% FG% 3PT% FG% 3PT%	ng By P 5-16 1-9 1-3 2-11 0-1 0-1 10-17 2-5	eriod 31.3% 11.1% 33.3% 18.2% 0.0% 0% 58.8% 40.0%
NO. 5 24 0 13 23 2 55 1 4 Tear	Name Nyamer Diew Addy Brown Isnelle Natabo Hannah Belan Kelsey Joens Arianna Jacks Audi Crooks Jalynn Bristow Shantavia Dav n	ger G Gon	Min 28:26 35:46 10:42 32:04 25:17 19:38 23:31 21:20	FG M-A 4-12 5-10 2-5 1-6 2-9 1-2 6-9 1-5 0-0	3P M-A 1-4 0-4 0-0 0-4 2-7 1-2 0-0 0-0 0-0 0-0	M-A 1-2 1-1 0-0 1-2 0-0 0-0 2-5 0-0 0-0 0-0	0R 0 2 2 0 2 0 2 1 0 2 0 2 0 2 0 2 0 2 0 2	DR 3 4 2 2 4 6 0 3	3 5 6 2 4 3 4 8 0 3	PMF 5 1 0 1 2 1 2 3 0	FD 2 2 1 3 0 2 5 1 0	10 11 4 3 6 3 14 2 0	2 3 1 4 2 5 0 2	3 3 0 1 3 2 3 1 0 0	0 0 1 2 0 0 0 0	85 2 0 0 0 0 0 0 0 0 0 0 0	BA 1 1 0 0 0 0 0 0 0 0 0 0	-5 -15 -2 -15 -6 -10 -10 -10 -2	2 nd	Shootin FG% 3PT% FT% FG% 3PT% FG% 3PT% FT%	by By P 5-16 1-9 1-3 2-11 0-1 0-0 10-17 2-5 2-4	eriod 31.3% 11.1% 33.3% 18.2% 0.0% 58.8% 40.0% 50%
NO. 5 24 0 13 23 2 55 1 4	Name Nyamer Diew Addy Brown Isnelle Natabo Hannah Belan Kelsey Joens Arianna Jacks Audi Crooks Jalynn Bristow Shantavia Dav n	ger G Gon	Min 28:26 35:46 10:42 32:04 25:17 19:38 23:31 21:20	FG M-A 4-12 5-10 2-5 1-6 2-9 1-2 6-9 1-5	3P M-A 1-4 0-4 0-0 0-4 2-7 1-2 0-0 0-0 0-0	M-A 1-2 1-1 0-0 1-2 0-0 0-0 2-5 0-0	0R 2 2 0 2 1 0 2 0 2 0 2 0 2 0 2 0 2 0 2 0	DR 3 4 2 2 4 6 0 3	3 5 6 2 4 3 4 8 0 3	PF 5 1 0 1 2 1 2 3	FD 2 2 1 3 0 2 5 1 0	10 11 4 3 6 3 14 2 0	2 3 1 4 2 5 0 2	3 3 0 1 3 2 3 1 0	0 0 1 2 0 0 0	85 2 0 0 0 0 0 0 0 0 0	BA 1 1 0 0 0 0 0 0 0 0	-5 -15 -2 -15 -6 -10 -10 -10	2 nd	Shootin FG% 3PT% FG% 3PT% FG% 3PT% FG% FG%	ng By P 5-16 1-9 1-3 2-11 0-1 0-0 10-17 2-5 2-4 5-14	eriod 31.3% 11.1% 33.3% 18.2% 0.0% 58.8% 40.0% 50% 35.7%
NO. 5 24 0 13 23 2 55 1 4 Tear	Name Nyamer Diew Addy Brown Isnelle Natabo Hannah Belan Kelsey Joens Arianna Jacks Audi Crooks Jalynn Bristow Shantavia Dav n	ger G Gon	Min 28:26 35:46 10:42 32:04 25:17 19:38 23:31 21:20	FG M-A 4-12 5-10 2-5 1-6 2-9 1-2 6-9 1-5 0-0	3P M-A 1-4 0-4 0-0 0-4 2-7 1-2 0-0 0-0 0-0 0-0	M-A 1-2 1-1 0-0 1-2 0-0 0-0 2-5 0-0 0-0 0-0	0R 0 2 2 0 2 0 2 1 0 2 0 2 0 2 0 2 0 2 0 2	DR 3 4 2 2 4 6 0 3	3 5 6 2 4 3 4 8 0 3	PMF 5 1 0 1 2 1 2 3 0	FD 2 2 1 3 0 2 5 1 0	10 11 4 3 6 3 14 2 0	2 3 1 4 2 5 0 2 0	3 3 0 1 3 2 3 1 0 0 16	0 0 1 2 0 0 0 0 0 3	85 2 0 0 0 0 0 0 0 0 0 0 2	BA 1 1 0 0 0 0 0 0 0 0 0 2	-5 -15 -2 -15 -6 -10 -10 -10 -2	2 nd 3rd 4th	Shootin FG% 3PT% FG% 3PT% FG% 3PT% FG% 3PT% SPT%	ng By P 5-16 1-9 1-3 2-11 0-1 0-0 10-17 2-5 2-4 5-14 1-6	eriod 31.3% 11.1% 33.3% 18.2% 0.0% 58.8% 40.0% 58.8% 40.0% 55.7% 16.7%
NO. 5 24 0 13 23 2 55 1 4 Tear	Name Nyamer Diew Addy Brown Isnelle Natabo Hannah Belan Kelsey Joens Arianna Jacks Audi Crooks Jalynn Bristow Shantavia Dav n	ger G Gon	Min 28:26 35:46 10:42 32:04 25:17 19:38 23:31 21:20	FG M-A 4-12 5-10 2-5 1-6 2-9 1-2 6-9 1-5 0-0	3P M-A 1-4 0-4 0-0 0-4 2-7 1-2 0-0 0-0 0-0 0-0	M-A 1-2 1-1 0-0 1-2 0-0 0-0 2-5 0-0 0-0 0-0	0R 0 2 2 0 2 0 2 1 0 2 0 2 0 2 0 2 0 2 0 2	DR 3 4 2 2 4 6 0 3	3 5 6 2 4 3 4 8 0 3	PMF 5 1 0 1 2 1 2 3 0	FD 2 2 1 3 0 2 5 1 0	10 11 4 3 6 3 14 2 0	2 3 1 4 2 5 0 2 0	3 3 0 1 3 2 3 1 0 0 16	0 0 1 2 0 0 0 0 0 3	85 2 0 0 0 0 0 0 0 0 0 0 2	BA 1 1 0 0 0 0 0 0 0 0 0 2	-5 -15 -2 -15 -6 -10 -10 -10 -2 -15	2 nd 3rd 4th	Shootin FG% 3PT% FG% 3PT% FG% 3PT% FG% 3PT% FG% 3PT% FT%	ng By P 5-16 1-9 1-3 2-11 0-1 0-0 10-17 2-5 2-4 5-14 1-6 2-3	eriod 31.3% 11.1% 33.3% 18.2% 0.0% 0% 58.8% 40.0% 50% 35.7% 16.7% 66.7%
NO. 5 24 0 13 23 2 55 1 4 Tear	Name Nyamer Diew Addy Brown Isnelle Natabo Hannah Belan Kelsey Joens Arianna Jacks Audi Crooks Jalynn Bristow Shantavia Dav n	ger G Gon	Min 28:26 35:46 10:42 32:04 25:17 19:38 23:31 21:20	FG M-A 4-12 5-10 2-5 1-6 2-9 1-2 6-9 1-5 0-0	3P M-A 1-4 0-4 0-0 0-4 2-7 1-2 0-0 0-0 0-0 0-0	M-A 1-2 1-1 0-0 1-2 0-0 0-0 2-5 0-0 0-0 0-0	0R 0 2 2 0 2 0 2 1 0 2 0 2 0 2 0 2 0 2 0 2	DR 3 4 2 2 4 6 0 3	3 5 6 2 4 3 4 8 0 3	PMF 5 1 0 1 2 1 2 3 0	FD 2 2 1 3 0 2 5 1 0	10 11 4 3 6 3 14 2 0	2 3 1 4 2 5 0 2 0	3 3 0 1 3 2 3 1 0 0 16	0 0 1 2 0 0 0 0 0 3	85 2 0 0 0 0 0 0 0 0 0 0 2	BA 1 1 0 0 0 0 0 0 0 0 0 2	-5 -15 -2 -15 -6 -10 -10 -10 -2 -15	2 nd 3rd 4th	Shootin FG% 3PT% FG% 3PT% FG% 3PT% FG% 3PT% FG% 3PT% FG%	ng By P 5-16 1-9 1-3 2-11 0-1 0-0 10-17 2-5 2-4 5-14 1-6 2-3 22-58	eriod 31.3% 11.1% 33.3% 18.2% 0.0% 58.8% 40.0% 558.8% 40.0% 557% 16.7% 66.7% 37.9%
NO. 5 24 0 13 23 2 55 1 4 Tear	Name Nyamer Diew Addy Brown Isnelle Natabo Hannah Belan Kelsey Joens Arianna Jacks Audi Crooks Jalynn Bristow Shantavia Dav n	ger G Gon	Min 28:26 35:46 10:42 32:04 25:17 19:38 23:31 21:20	FG M-A 4-12 5-10 2-5 1-6 2-9 1-2 6-9 1-5 0-0	3P M-A 1-4 0-4 0-0 0-4 2-7 1-2 0-0 0-0 0-0 0-0	M-A 1-2 1-1 0-0 1-2 0-0 0-0 2-5 0-0 0-0 0-0	0R 0 2 2 0 2 0 2 1 0 2 0 2 0 2 0 2 0 2 0 2	DR 3 4 2 2 4 6 0 3	3 5 6 2 4 3 4 8 0 3	PMF 5 1 0 1 2 1 2 3 0	FD 2 2 1 3 0 2 5 1 0	10 11 4 3 6 3 14 2 0	2 3 1 4 2 5 0 2 0	3 3 0 1 3 2 3 1 0 0 16	0 0 1 2 0 0 0 0 0 3	85 2 0 0 0 0 0 0 0 0 0 0 2	BA 1 1 0 0 0 0 0 0 0 0 0 2	-5 -15 -2 -15 -6 -10 -10 -10 -2 -15	2 nd 3rd 4th	Shootii FG% 3PT% FG% 3PT% FG% 3PT% FG% 3PT% FG% 3PT% FG% FG% FG% FG%	ng By P 5-16 1-9 1-3 2-11 0-1 0-0 10-17 2-5 2-4 5-14 1-6 2-3 22-58 4-21 5-10	eriod 31.3% 11.1% 33.3% 18.2% 0.0% 0% 58.8% 40.0% 58.8% 40.0% 55.8% 40.0% 55.8% 40.0% 55.7% 16.7% 35.7% 16.7% 37.9% 37.9% 19.0%
NO. 5 24 0 13 23 2 55 1 4 Tear	Name Nyamer Diew Addy Brown Isnelle Natabo Hannah Belan Kelsey Joens Arianna Jacks Audi Crooks Jalynn Bristow Shantavia Dav n	ger G Gon	Min 28:26 35:46 10:42 32:04 25:17 19:38 23:31 21:20	FG M-A 4-12 5-10 2-5 1-6 2-9 1-2 6-9 1-5 0-0 22-58	3P M-A 1-4 0-4 0-0 0-4 2-7 1-2 0-0 0-0 0-0 0-0 0-0 4-21	M-A 1-2 1-1 0-0 1-2 0-0 0-0 2-5 0-0 0-0 5-10	0R 0 2 2 0 2 0 2 1 0 2 0 2 0 2 0 2 0 2 0 2	DR 3 4 2 2 4 6 0 3 29	3 5 6 2 4 3 4 8 0 3 38	PF 5 1 0 1 2 1 2 3 0 15	PD 2 2 2 1 3 0 2 5 1 0 16	10 11 4 3 6 3 14 2 0 0 53	2 3 1 4 2 5 0 2 0 19	3 3 0 1 3 2 3 1 0 0 16	0 0 1 2 0 0 0 0 0 0 0 0 0	85 2 0 0 0 0 0 0 0 0 0 0 0 0 0 0 0 0 0 0	BA 1 1 0 0 0 0 0 0 0 0 0 0 0 0 0	-5 -15 -2 -15 -6 -10 -10 -10 -2 -15	2 nd 3rd 4th	Shootii FG% 3PT% FG% 3PT% FG% 3PT% FG% 3PT% FG% 3PT% FG% FG% FG% FG%	ng By P 5-16 1-9 1-3 2-11 0-1 0-0 10-17 2-5 2-4 5-14 1-6 2-3 22-58 4-21 5-10	eriod 31.3% 11.1% 33.3% 18.2% 0% 58.8% 40.0% 58.8% 40.0% 55.8% 40.0% 55.7% 16.7% 35.7% 16.7% 37.9% 19.0% 50.0%
NO. 5 24 0 13 23 2 55 1 4 Tear Tota	Name Nyamer Diew Addy Brown Isnelle Natabo Hannah Belan Kelsey Joens Arianna Jacke Audi Crooks Jalynn Bristow Shantavia Daw n Is	van C ger G oon G wkins	Min 28:26 35:46 10:42 32:04 25:17 19:38 23:31 21:20 03:16	FG M-A 4-12 5-10 2-5 1-6 2-9 1-2 6-9 1-5 0-0 22-58	3P M-A 1-4 0-4 0-4 2-7 1-2 0-0 0-0 0-0 0-0 0-0 0-0	M-A 1-2 1-1 0-0 1-2 0-0 0-0 2-5 0-0 0-0 5-10	0R 0 2 2 0 2 0 2 1 0 2 0 2 0 2 0 2 0 2 0 2	DR 3 4 2 2 4 6 0 3 29 VAN	rot 3 5 6 2 4 3 4 8 0 3 3 8 1 SU	PF 5 1 0 1 2 1 2 3 0 15	PD 2 2 2 1 3 0 2 5 1 0 16	10 11 4 3 6 3 14 2 0 0 53	2 3 1 4 2 5 0 2 0 19 To	3 3 0 1 3 2 3 1 0 0 0 16 echr	0 0 1 2 0 0 0 0 0 0 0 0 0 0 0 0 1 3 ical	85 2 0 0 0 0 0 0 0 0 0 0 0 0 0 0 0 0 0 0	BA 1 1 1 0 0 0 0 0 0 0 0 0 0 0 0 0	-5 -15 -2 -15 -6 -10 -10 -10 -2 -15	2 nd 3rd 4th	Shootii FG% 3PT% FG% 3PT% FG% 3PT% FG% 3PT% FG% 3PT% FG% FG% FG% FG%	ng By P 5-16 1-9 1-3 2-11 0-1 0-0 10-17 2-5 2-4 5-14 1-6 2-3 22-58 4-21 5-10	eriod 31.3% 11.1% 33.3% 18.2% 0% 58.8% 40.0% 58.8% 40.0% 55.8% 40.0% 55.7% 16.7% 35.7% 16.7% 37.9% 19.0% 50.0%
NO. 5 24 0 13 23 2 55 1 4 Tear Tota Bigg	Name Nyamer Diew Addy Brown Isnelle Natabo Hannah Belan Kelsey Joens Arianna Jacks Audi Crooks Jalynn Bristow Shantavia Dav n Is	VAN 17 (4 th 1:09) :	Min 28:26 35:46 10:42 32:04 25:17 19:38 23:31 21:20 03:16 03:16 ISU 3(1 st 0:	FG M-A 4-12 5-10 2-5 1-6 2-9 1-2 6-9 1-2 6-9 1-2 0-0 22-58	3P M-A 1-4 0-0 0-4 2-7 1-2 0-0 0-0 0-0 0-0 0-0 0-0 0-0 0-0 0-0	M-A 1-2 1-1 0-0 1-2 0-0 0-0 2-5 0-0 0-0 5-10	0R 0 2 2 0 2 0 2 1 0 2 0 2 0 2 0 2 0 2 0 2	DR 3 3 4 2 2 2 4 6 0 3 2 9 VAN 14	Tor 3 5 6 2 4 3 4 4 8 0 3 3 8 1 5 1 5 6 2 2 4 3 3 8 1 5 1	PF 5 1 0 1 2 1 2 3 0 15	PD 2 2 2 1 3 0 2 5 1 0 16	10 11 4 3 6 3 14 2 0 0 53	2 3 1 4 2 5 0 2 0 19 To	3 3 0 1 3 2 3 1 0 0 16	0 0 1 2 0 0 0 0 0 0 0 0 0 0 0 0 1 3 ical	85 2 0 0 0 0 0 0 0 0 0 0 0 0 0 0 0 0 0 0	BA 1 1 1 0 0 0 0 0 0 0 0 0 0 0 0 0	-5 -15 -2 -15 -6 -10 -10 -10 -2 -15	2 nd 3rd 4th	Shootii FG% 3PT% FG% 3PT% FG% 3PT% FG% 3PT% FG% 3PT% FG% FG% FG% FG%	ng By P 5-16 1-9 1-3 2-11 0-1 0-0 10-17 2-5 2-4 5-14 1-6 2-3 22-58 4-21 5-10	eriod 31.39 11.19 33.39 18.29 0.9 9 9 58.89 40.09 58.89 40.09 50.9 35.79 16.79 66.79 37.99 19.09 50.09
NO. 5 24 0 13 23 2 55 1 4 Tear Tota Bigg Best	Name Nyamer Diew Addy Brown Isnelle Natabo Hannah Belan Kelsey Joens Arianna Jacks Audi Crooks Jalynn Bristow Shantavia Daw n Is est lead Scoring Run	VAN 17 (4 th 1.09) 3 11 (3 rd 9.41) 1	Min 28:26 35:46 10:42 32:04 25:17 19:38 23:31 21:20 03:16	FG M-A 4-12 5-10 2-5 1-6 2-9 1-2 6-9 1-2 6-9 1-2 6-9 1-2 6-9 1-2 5-3 0-0 22-58 FT 5-3 0-1 FT FT FT FT FT FT FT FT FT FT	3P M-A 1-4 0-0 0-4 2-7 1-2 0-0 0-0 0-0 0-0 0-0 0-0 0-0 0-0 0-0 0	M-A 1-2 1-1 0-0 1-2 0-0 2-5 0-0 0-0 2-5 0-0 0-0 5-10 from	0R 0 2 2 0 2 1 0 2 0 2 1 0 2 0 0 2 9	DR 3 3 4 2 2 4 6 0 3 29 VAN 14 18	ror 3 5 6 2 4 3 4 8 0 3 3 3 8 1 5 1 5 1 5 1 5 1 5 1 5 1 5 1 1 1 1 1 1 1 1 1 1 1 1 1	PF 5 1 0 1 2 1 2 3 0 15	PD 2 2 2 1 3 0 2 5 1 0 16 Per	10 11 4 3 6 3 14 2 0 0 53 iod	2 3 1 4 2 5 0 2 0 19 19 19 19	3 3 0 1 3 2 3 1 0 0 16 echn	0 0 1 2 0 0 0 0 0 0 0 0 0 0 0 0 0 0 0 0	85 2 0 0 0 0 0 0 0 0 0 0 0 0 0 0 0 0 0 0	BA 1 1 1 0 0 0 0 0 0 0 0 0 0 0 0 0	-5 -15 -2 -15 -6 -10 -10 -10 -2 -15	2 nd 3rd 4th	Shootii FG% 3PT% FG% 3PT% FG% 3PT% FG% 3PT% FG% 3PT% FG% FG% FG% FG%	ng By P 5-16 1-9 1-3 2-11 0-1 0-0 10-17 2-5 2-4 5-14 1-6 2-3 22-58 4-21 5-10	eriod 31.3% 11.1% 33.3% 18.2% 0% 58.8% 40.0% 58.8% 40.0% 55.8% 40.0% 55.7% 16.7% 35.7% 16.7% 37.9% 19.0% 50.0%
NO. 5 24 0 13 23 25 5 1 4 Tear Tota Bigg Best Lead	Name Nyamer Diew Addy Brown Isnelle Natabo Hannah Belan Kelsey Joens Arianna Jacks Audi Crooks Jalynn Bristow Shantavia Daw n Is Shantavia Daw n Is Coring Run Changes	VAN 17 (4 th 1:09) 1 11(3 rd 9:41) 1 2	Min 28:26 35:46 10:42 32:04 25:17 19:38 23:31 21:20 03:16 03:16 ISU 3(1 st 0:	FG M-A 4-12 5-10 2-5 1-6 2-9 1-2 6-9 1-5 0-0 22-58 53) ET 53)	3P M-A 1-4 0-4 0-4 2-7 1-2 0-0 0-0 0-0 0-0 0-0 0-0 0-0 0-0 0-0 0	M-A 1-2 1-1 0-0 1-2 0-0 2-5 0-0 0-0 2-5 0-0 0-0 5-10 from /ers	0R 0 2 2 0 2 1 0 2 0 2 1 0 2 0 0 2 9	DR 3 3 3 4 2 2 4 6 0 3 29 VAN 14 18 13	TOT 3 5 6 2 4 3 4 8 0 3 3 8 1 5 6 2 4 3 3 8 2 6 9 9	PF 5 1 0 1 2 1 2 3 0 15	PD 2 2 2 1 3 0 2 5 1 0 16	10 11 4 3 6 3 14 2 0 0 53 iod	2 3 1 4 2 5 0 2 0 19 19 19	3 3 0 1 3 2 3 1 0 0 16 echn	0 0 1 2 0 0 0 0 0 0 0 0 0 0 0 0 0 0 0 0	85 2 0 0 0 0 0 0 0 0 0 0 0 0 0 0 0 0 0 0	BA 1 1 1 0 0 0 0 0 0 0 0 0 0 0 0 0	-5 -15 -2 -15 -6 -10 -10 -10 -2 -15	2 nd 3rd 4th	Shootii FG% 3PT% FG% 3PT% FG% 3PT% FG% 3PT% FG% 3PT% FG% FG% FG% FG%	ng By P 5-16 1-9 1-3 2-11 0-1 0-0 10-17 2-5 2-4 5-14 1-6 2-3 22-58 4-21 5-10	eriod 31.39 11.19 33.39 18.29 0.9 9 9 58.89 40.09 58.89 40.09 50.9 35.79 16.79 66.79 37.99 19.09 50.09
NO. 5 24 0 13 23 25 5 1 4 Tear Tota Bigg Best Leac Time	Name Nyamer Diew Addy Brown Isnelle Natabo Hannah Belan Kelsey Joens Arianna Jacks Audi Crooks Jalynn Bristow Shantavia Daw n Is est lead Scoring Run	VAN 17 (4 th 1.09) 3 11 (3 rd 9.41) 1	Min 28:26 35:46 10:42 32:04 25:17 19:38 23:31 21:20 03:16 03:16 ISU 3(1 st 0:	FG M-A 4-12 5-10 2-5 1-6 2-9 1-2 6-9 1-2 6-9 1-5 0-0 22-58 53) FT F F	3P M-A 1-4 0-0 0-4 2-7 1-2 0-0 0-0 0-0 0-0 0-0 0-0 0-0 0-0 0-0 0	M-A 1-2 1-1 0-0 1-2 0-0 2-5 0-0 0-0 2-5 0-0 0-0 5-10 from /ers	0R 0 2 2 0 2 1 0 2 0 2 1 0 2 0 0 2 9	DR 3 3 4 2 2 4 6 0 3 29 VAN 14 18	ror 3 5 6 2 4 3 4 8 0 3 3 3 8 1 5 1 5 1 5 1 5 1 5 1 5 1 5 1 1 1 1 1 1 1 1 1 1 1 1 1	PF 5 1 0 1 2 3 0 15	PD 2 2 2 1 3 0 2 5 1 0 16 Per	10 11 4 3 6 3 14 2 0 0 53 iod 1s N 11	2 3 1 4 2 5 0 2 0 19 T t 2 n 19 T 1 17	3 3 0 1 3 2 3 1 0 0 16 echn	0 0 1 2 0 0 0 0 0 0 0 0 0 0 0 0 0 0 0 0	2 0 0 0 0 0 0 0 0 0 0 0 0 0 0 0 0 0 0 0	BA 1 1 0 0 0 0 0 0 0 0 0 0 0 0 0	-5 -15 -2 -15 -6 -10 -10 -10 -2 -15	2 nd 3rd 4th	Shootii FG% 3PT% FG% 3PT% FG% 3PT% FG% 3PT% FG% 3PT% FG% FG% FG% FG%	ng By P 5-16 1-9 1-3 2-11 0-1 0-0 10-17 2-5 2-4 5-14 1-6 2-3 22-58 4-21 5-10	eriod 31.39 11.19 33.39 18.29 0.9 9 9 58.89 40.09 58.89 40.09 50.9 35.79 16.79 66.79 37.99 19.09 50.09

GAME RECAPS

LAS VEGAS – The Vanderbilt women's basketball team got a career-best 28-point performance from graduate student Jordyn Cambridge on Saturday to help the Commodores collect a 68-64 victory over Northern Iowa.

The Commodores leave Las Vegas going a perfect 2-0 at the South Point Thanksgiving Shootout, with wins over Iowa State and Northern Iowa. Vanderbilt improves to 7-0 to open the 2023-24 season. It marks the first time since the 2011-12 campaign that Vanderbilt has won seven-straight games to open a season.

Cambridge set new career highs in points (28) and field goals made (11), while she matched her single-game best performance in 3-point field goals made with five against Northern lowa. The guard also added a season-best seven steals to her ledger, six of which came during the first 20 minutes of play. Cambridge was selected to the South Point Thanksgiving Shootout All-Tournament team after she averaged a team-best 20.0 points per game in Las Vegas.

Graduate student Jordyn Oliver, sophomore Justine Pissott, and freshman Khamil Pierre each registered eight points in the win. The Commodores shot 43.8% from the field in the game and outrebounded the Panthers, 39-34. Oliver just missed a double-double, as she pulled down a season-high 11 rebounds.

The Commodore defense forced UNI into 17 turnovers, which Vandy turned into 19 points.

Vanderbilt used a 10-3 spurt to open things up in the first quarter. Cambridge scored six of the Dores' 10 points during the run, then she capped off the frame with a 3-pointer in the corner to give Vandy a 17-12 advantage. Cambridge scored a total of nine points in the opening frame.

The Commodores turned up the defensive pressure in the second quarter. Vanderbilt opened the frame on an 11-0 run to take a 28-12 advantage. Cambridge would hit her third 3-point field of the half to give Vanderbilt a 17-point lead at 31-14 with 3:48 left before halftime. The Dores forced UNI into nine turnovers in the second quarter, as Vanderbilt collected six total steals in the frame to help the Commodores take a 38-23 lead into the locker room.

Vanderbilt got back-to-back 3-pointers from Cambridge and Pissott early in the third quarter to give the Commodores a game-high 18-point lead at 46-28. Vandy maintained a double-digit lead for the remainder of the frame, as Cambridge ended the stanza by converting an old-fashioned 3-point play to give Vanderbilt a 55-42 advantage going into the fourth.

The Dores had to withstand a 13-2 run by Northern lowa early in the fourth quarter, as the Panthers made it a one-possession game at 60-57 after a 4-point play with 5:21 remaining. Vanderbilt responded with a 5-0 run of its own to push its advantage back out to eight points at 65-57 after freshman Madison Greene scored on a putback layup. Vanderbilt was able to keep UNI at arms-length during the closing minute of the game, as the Commodores walked away with a 68-64 win.

RALEIGH, N.C. – The Vanderbilt women's basketball team was handed its first loss of the 2023-24 season Wednesday night, as the Commodores fell at No. 5/10-ranked NC State, 70-62, as part of the ACC/SEC Challenge.

Vanderbilt got a double-digit performance from graduate student Jordyn Cambridge and junior Sacha Washington in the loss at NC State. Cambridge scored a team-best 15 points against the Wolfpack to extend her double-digit streak to 11 games dating back to the 2021-22 season. Meanwhile, Washington collected 14 points against the Wolfpack to register her sixth double-digit scoring performance this season. Graduate student Jordyn Oliver nearly had a double-double, as she registered nine points and a team-best eight rebounds.

The loss snaps Vanderbilt's seven-game winning streak to open the 2023-24 season, as the Commodores now hold a 7-1 overall record.

Vanderbilt outscored NC State 21-19 in points off the bench. Freshman Khamil Pierre scored a team-best eight bench points in 16 minutes of action. Vanderbilt shot 34.3% from the field against the Wolfpack, while NC State posted a 40% shooting percentage against the Commodores.

Both teams traded blows in the first quarter, as the frame featured five ties. Cambridge hit a pair of 3-pointers in the opening stanza, as the Commodores trailed the Wolfpack 13-11 after 10 minutes of play.

Vanderbilt used a 7-3 run early in the second stanza to take a 19-18 lead after Cambridge's third 3-point field goal of the half. NC State responded to Cambridge's trifecta with 11-consecutive points to retake a 29-19 lead and force Vanderbilt to call a timeout with 2:23 left before the half. Sophomore Ryanne Allen ended the drought with a 3-pointer as the Commodores went into the locker room trailing the Wolfpack by nine points at 35-26.

NC State scored the first seven points out of the half to push Vanderbilt's deficit to 16 points at 42-26 at the 8:30 mark of the third quarter. The Commodores couldn't pull to within single digits for the remainder of the quarter, as the Wolfpack took a 54-36 lead into the fourth.

Despite falling behind 26 points in the fourth quarter, the Commodores showed no quit in Raleigh. Vanderbilt was able to cut its deficit back to 16 points after Cambridge made a pair of free throws with 4:02 left to play. Cambridge's charity tosses sparked a 14-4 run that pulled the Commodores to within single digits of NC State at 70-62, which would be the final score.

JNI - I	64		Re	cord: 1-															_			
	Name		Min	FG M-A	3P M-A	FT M-A	Re	DB	nds TOT	FOL	IS FD	τр	AS	то	sт	Blo	CKS BA	*/-		Shootin EG%	19 By P 4-15	26.7
13	Shateah Wetering	F	MIN 30:08	2-6	M-A 1-4	M-A 1-1	3	5	8	2	3	6	2	2	0	0	0	-13	1 51	PG% 3PT%	4-15	26.7
42	Grace Boffeli	-	34:31	9-13	0-1	7-10	0	6	6	4	7	25	2	2	2	2	1	2		SF1%	3.3	100
0	Maya McDermott	G	31:19	4-11	0-4	2.2	l õ	5	5	2	2	10	4	2	2	0	1	5	one	FG%	4-8	50.0
2	Cailyn Morgan	G	19:44	0-4	0-4	0-0	o	3	3	2	1	0	0	2	0	0	0	-7	-	3PT%	1.5	20.0
4	Emerson Green	G	26:02	0-4	0-2	0-0	ō	3	3	1	ò	õ	4	3	0	0	1	-9		ET%	2.3	66.7
22	Taryn Wharton		08:39	0-2	0-1	0-0	0	0	0	0	1	0	0	2	0	0	1	-9	ord	EG%	7-14	50.0
24	Kayba Laube		23:17	6-10	6-10	3-3	0	0	0	3	2	21	0	2	1	0	0	5	3	3PT%	3-7	42.9
33	Katy Reverson		01:49	0-0	0-0	0-0	0	0	0	0	0	0	0	0	0	0	0	-1		ET%	2.2	100
32	Rachael Heittola		12:09	0-2	0-2	0-0	1	1	2	1	0	0	0	0	0	0	0	4	ath	FG%	7:16	43.8
14	Riley Wright		12:22	1-1	0-0	0-0	0	3	3	0	3	2	1	0	0	0	0	з	*	3PT%	2-7	28.6
Tean	n						2	2	4			0		2						ET%	6.8	20.0
Tota	8			22-53	7-28	13-16	6	28	34	15	19	64	13	17	5	2	4	-4	GN	EG%	22.53	41 /
													Te	chn	ical	Foul	s::/\	IONE		3PT%	7-28	25.0
															-cui			.0.42		ET%	13-16	81.3
																			-	Dead	Ball Reb	unds:
ande	arbilt - 68		Re	cord: 7-															_			
				FG	3P	FT		DB	nds TOT	Fou		тр	AS	то	ST	Blo	RA	+/-		Shootin FG%	ng By P	
NO.	Name		Min	M-A	M-A	M-A	OR			PF F											8-16	50.0
									-		-					-			1			
35	Sacha Washington	F		2-9	0-0	0-0	0	3	3	4		4	2	3	0	1	0	7	1	ЗРТ%	1-3	
3	Jordyn Cambridge	G	39:30	11-18	5-8	1-2	2	4	6	4	5	28	3	2	7	1	0	4	Ē	3PT% FT%	1-3 0-1	C
3 11	Jordyn Cambridge Jordyn Oliver	G	39:30 30:00	11-18 3-5	5-8 1-1	1-2 1-2	2 3	4	6 11	4 2	5	28 8	3 6	2	7 0	1	0	4 -11	Ē	3PT% FT% FG%	1-3 0-1 9-18	50.0
3 11 13	Jordyn Cambridge Jordyn Oliver Justine Pissott	G	39:30 30:00 24:42	11-18 3-5 3-9	5-8 1-1 1-3	1-2 1-2 1-2	2 3 3	4 8 3	6 11 6	4 2 0	5	28 8 8	3 6 1	2 1 0	7 0 1	1 0 0	0 0 0	4 -11 11	Ē	3PT% FT% FG% 3PT%	1-3 0-1 9-18 3-5	50.0 60.0
3 11 13 23	Jordyn Cambridge Jordyn Oliver Justine Pissott Iyana Moore	G	39:30 30:00 24:42 30:48	11-18 3-5 3-9 2-6	5-8 1-1 1-3 0-2	1-2 1-2 1-5	2 3 3	4 8 3 3	6 11 6 4	4 2 0 3	5 1 1	28 8 5	3 6 1 0	2 1 0 1	7 0 1	1 0 0	0 0 0 0	4 -11 11 -5	2 ^{nc}	3PT% FT% FG% 3PT% FT%	1-3 0-1 9-18 3-5 0-0	50.0 60.0
3 11 13 23 24	Jordyn Cambridge Jordyn Oliver Justine Pissott Iyana Moore Aga Makurat	G	39:30 30:00 24:42 30:48 14:58	11-18 3-5 3-9 2-6 1-3	5-8 1-1 1-3 0-2 0-0	1-2 1-2 1-2 1-5 0-0	2 3 3 1	4 8 3 3 2	6 11 6 4 3	4 2 0 3 2	5 1 1 1 2	28 8 5 2	3 6 1 0 1	2 1 0 1 1	7 0 1 1 0	1 0 0 0	0 0 0 1	4 -11 11 -5 -2	2 ^{nc}	3PT% FT% FG% 3PT% FT% FG%	1-3 0-1 9-18 3-5 0-0 7-19	50.0 60.0 36.8
3 11 13 23 24 12	Jordyn Cambridge Jordyn Oliver Justine Pissott Iyana Moore Aga Makurat Khamil Pierre	G	39:30 30:00 24:42 30:48 14:58 19:50	11-18 3-5 3-9 2-6 1-3 4-8	5-8 1-1 1-3 0-2 0-0 0-0	1-2 1-2 1-5 0-0 0-0	2 3 1 1	4 8 3 3 2 1	6 11 6 4 3 2	4 2 0 3 2 2	5 1 1 1 1	28 8 5 2 8	3 6 1 0 1 0	2 1 0 1 1 1	7 0 1 1 0 3	1 0 0 1 1	0 0 0 1	4 -11 -5 -2 5	2 ^{nc}	3PT% FT% FG% 3PT% FG% 3PT%	1-3 0-1 9-18 3-5 0-0 7-19 2-5	50.0 60.0 36.8 40.0
3 11 13 23 24 12 4	Jordyn Cambridge Jordyn Oliver Justine Pissott Iyana Moore Aga Makurat Khamil Pierre Madison Greene	G	39:30 30:00 24:42 30:48 14:58 19:50 19:21	11-18 3-5 3-9 2-6 1-3 4-8 2-6	5-8 1-1 1-3 0-2 0-0 0-0 0-0 0-3	1-2 1-2 1-5 0-0 0-0 1-2	2 3 1 1 1	4 8 3 3 2 1 1	6 11 6 4 3 2 2	4 2 3 2 2 3	5 1 1 1 2	28 8 5 2 8 5	3 6 1 0 1 0 2	2 1 0 1 1 1 1	7 0 1 1 0 3 0	1 0 0 1 1 0	0 0 0 1 0 1	4 -11 -5 -2 5 8	2 nd	3PT% FT% FG% 3PT% FT% SPT% FT%	1-3 0-1 9-18 3-5 0-0 7-19 2-5 1-2	50.0 60.0 36.8 40.0 50
3 11 13 23 24 12 4 21	Jordyn Cambridge Jordyn Oliver Justine Pissott Iyana Moore Aga Makurat Khamil Pierre Madison Greene Bella LaChance	G	39:30 30:00 24:42 30:48 14:58 19:50 19:21 00:45	11-18 3-5 3-9 2-6 1-3 4-8 2-6 0-0	5-8 1-1 1-3 0-2 0-0 0-0 0-0 0-3 0-0	1-2 1-2 1-5 0-0 0-0 1-2 0-0	2 3 1 1 1 1 0	4 8 3 2 1 1 0	6 11 6 4 3 2 2 0	4 2 3 2 2 3 0	5 1 1 1 2 2	28 8 5 2 8 5 5 0	3 6 1 0 1 0 2 0	2 1 0 1 1 1 1 1 0	7 0 1 1 0 3 0 0	1 0 0 1 1 0 0	0 0 0 1 0 1 0	4 -11 -5 -2 5 8 2	2 nd	3PT% FT% FG% 3PT% FG% 3PT% FT% FG%	1-3 0-1 9-18 3-5 0-0 7-19 2-5 1-2 4-11	50.0 60.0 36.8 40.0 50
3 11 13 23 24 12 4 21 5	Jordyn Cambridge Jordyn Oliver Justine Pissott Iyana Moore Aga Makurat Khamil Pierre Madison Greene Bella LaChance Ryanne Allen	G	39:30 30:00 24:42 30:48 14:58 19:50 19:21	11-18 3-5 3-9 2-6 1-3 4-8 2-6	5-8 1-1 1-3 0-2 0-0 0-0 0-0 0-3	1-2 1-2 1-5 0-0 0-0 1-2	2 3 3 1 1 1 0 0	4 8 3 2 1 1 0 0	6 11 6 4 3 2 2 0 0	4 2 3 2 2 3 0	5 1 1 1 2	28 8 5 2 8 5 0 0	3 6 1 0 1 0 2	2 1 1 1 1 1 1 0 0	7 0 1 1 0 3 0	1 0 0 1 1 0	0 0 0 1 0 1	4 -11 -5 -2 5 8	2 nd	3PT% FT% FG% 3PT% FG% 3PT% FT% FG% 3PT%	1-3 0-1 9-18 3-5 0-0 7-19 2-5 1-2 4-11 1-4	50.0 60.0 36.8 40.0 50 36.4 25.0
3 11 13 23 24 12 4 21 5 Tean	Jordyn Cambridge Jordyn Oliver Justine Pissott Iyana Moore Aga Makurat Khamil Pierre Madison Greene Bella LaChance Byanne Allen h	G	39:30 30:00 24:42 30:48 14:58 19:50 19:21 00:45	11-18 3-5 3-9 2-6 1-3 4-8 2-6 0-0 0-0	5-8 1-1 1-3 0-2 0-0 0-0 0-0 0-3 0-0 0-0	1-2 1-2 1-2 1-5 0-0 0-0 1-2 0-0 0-0	2 3 1 1 1 1 0 0	4 8 3 2 1 1 0 0 2	6 11 6 4 3 2 2 0 0 2	4 2 3 2 3 0 0	5 1 4 2 2 3	28 8 5 2 8 5 0 0 0	3 6 1 0 2 0 0	2 1 1 1 1 1 0 0 0	7 0 1 1 0 3 0 0 0 0	1 0 0 1 1 0 0 0 0	0 0 0 1 0 1 0 0	4 -11 -5 -2 5 8 2 1	2 ^{nc} 3 rd 4 th	3PT% FT% FG% 3PT% FG% 3PT% FT% FG% 3PT% FT%	1-3 0-1 9-18 3-5 0-0 7-19 2-5 1-2 4-11 1-4 4-10	50.0 50.0 60.0 36.8 40.0 50 36.4 25.0 40
3 11 13 23 24 12 4 21 5 Tean	Jordyn Cambridge Jordyn Oliver Justine Pissott Iyana Moore Aga Makurat Khamil Pierre Madison Greene Bella LaChance Byanne Allen h	G	39:30 30:00 24:42 30:48 14:58 19:50 19:21 00:45	11-18 3-5 3-9 2-6 1-3 4-8 2-6 0-0	5-8 1-1 1-3 0-2 0-0 0-0 0-0 0-3 0-0	1-2 1-2 1-5 0-0 0-0 1-2 0-0	2 3 3 1 1 1 0 0	4 8 3 2 1 1 0 0	6 11 6 4 3 2 2 0 0	4 2 3 2 2 3 0	5 1 1 1 2 2 0 0	28 8 5 2 8 5 0 0 0 68	3 6 1 0 2 0 0 15	2 1 1 1 1 1 0 0 0	7 0 1 1 0 3 0 0 0 0	1 0 0 1 1 0 0 0 0	0 0 0 1 0 1 0 0 2	4 -11 11 -5 -2 5 8 2 1 4	2 ^{nc} 3 rd 4 th	3PT% FG% 3PT% FT% FG% 3PT% FT% FG% 3PT% FT%	1-3 0-1 9-18 3-5 0-0 7-19 2-5 1-2 4-11 1-4 4-10 28-64	50.0 50.0 60.0 36.8 40.0 50 36.4 25.0 40 40
3 11 13 23 24 12 4 21 5 Tean	Jordyn Cambridge Jordyn Oliver Justine Pissott Iyana Moore Aga Makurat Khamil Pierre Madison Greene Bella LaChance Byanne Allen h	G	39:30 30:00 24:42 30:48 14:58 19:50 19:21 00:45	11-18 3-5 3-9 2-6 1-3 4-8 2-6 0-0 0-0	5-8 1-1 1-3 0-2 0-0 0-0 0-0 0-3 0-0 0-0	1-2 1-2 1-2 1-5 0-0 0-0 1-2 0-0 0-0	2 3 1 1 1 1 0 0	4 8 3 2 1 1 0 0 2	6 11 6 4 3 2 2 0 0 2	4 2 3 2 3 0 0	5 1 1 1 2 2 0 0	28 8 5 2 8 5 0 0 0 68	3 6 1 0 2 0 0 15	2 1 1 1 1 1 0 0 0	7 0 1 1 0 3 0 0 0 0	1 0 0 1 1 0 0 0 0	0 0 0 1 0 1 0 0 2	4 -11 -5 -2 5 8 2 1	2 ^{nc} 3 rd 4 th	3PT% FG% 3PT% FG% 3PT% FG% 3PT% FT% FG% 3PT%	1-3 0-1 9-18 3-5 0-0 7-19 2-5 1-2 4-11 1-4 4-10 28-64 7-17	50.0 60.0 36.8 40.0 50 36.4 25.0 40 43.8 41.2
3 11 13 23 24 12 4 21 5 Tean	Jordyn Cambridge Jordyn Oliver Justine Pissott Iyana Moore Aga Makurat Khamil Pierre Madison Greene Bella LaChance Byanne Allen h	G	39:30 30:00 24:42 30:48 14:58 19:50 19:21 00:45	11-18 3-5 3-9 2-6 1-3 4-8 2-6 0-0 0-0	5-8 1-1 1-3 0-2 0-0 0-0 0-0 0-3 0-0 0-0	1-2 1-2 1-2 1-5 0-0 0-0 1-2 0-0 0-0	2 3 1 1 1 1 0 0	4 8 3 2 1 1 0 0 2	6 11 6 4 3 2 2 0 0 2	4 2 3 2 3 0 0	5 1 1 1 2 2 0 0	28 8 5 2 8 5 0 0 0 68	3 6 1 0 2 0 0 15	2 1 1 1 1 1 0 0 0	7 0 1 1 0 3 0 0 0 0	1 0 0 1 1 0 0 0 0	0 0 0 1 0 1 0 0 2	4 -11 11 -5 -2 5 8 2 1 4	2 ^{nc} 3 rd 4 th	3PT% FG% 3PT% FG% 3PT% FT% FG% 3PT% FG% 3PT% FT%	1-3 0-1 9-18 3-5 0-0 7-19 2-5 1-2 4-11 1-4 4-10 28-64 7-17 5-13	50.0 50.0 60.0 36.8 40.0 50 36.4 25.0 40 43.8 41.2 38.5
3 11 13 23 24 12 4 21 5 Tean	Jordyn Cambridge Jordyn Oliver Justine Pissott Iyana Moore Aga Makurat Khamil Pierre Madison Greene Bella LaChance Byanne Allen 1	G	39:30 30:00 24:42 30:48 14:58 19:50 19:21 00:45 00:03	11-18 3-5 3-9 2-6 1-3 4-8 2-6 0-0 0-0 0-0 28-64	5-8 1-1 1-3 0-2 0-0 0-0 0-3 0-0 0-0 0-0 7-17	1-2 1-2 1-5 0-0 0-0 1-2 0-0 0-0 0-0	2 3 1 1 1 1 0 0	4 8 3 2 1 1 0 0 2 27	6 11 6 4 3 2 2 0 0 2 39	4 2 3 2 3 0 0 201	5 1 1 1 2 2 0 0	28 8 5 2 8 5 0 0 0 68	3 6 1 0 2 0 0 15	2 1 1 1 1 1 0 0 0	7 0 1 1 0 3 0 0 0 0	1 0 0 1 1 0 0 0 0	0 0 0 1 0 1 0 0 2	4 -11 11 -5 -2 5 8 2 1 4	2 ^{nc} 3 rd 4 th	3PT% FG% 3PT% FG% 3PT% FT% FG% 3PT% FG% 3PT% FT%	1-3 0-1 9-18 3-5 0-0 7-19 2-5 1-2 4-11 1-4 4-10 28-64 7-17	50.0 50.0 60.0 36.8 40.0 50 36.4 25.0 40 43.8 41.2 38.5
3 11 13 23 24 12 4 21 5 Tean Tota	Jordyn Cambridge Jordyn Oliver Justine Pissott Iyana Moore Aga Makurat Khamil Pierre Madison Greene Bella LaChance Ryanne Allen	GGGG	39:30 30:00 24:42 30:48 14:58 19:50 19:21 00:45 00:03	11-18 3-5 3-9 2-6 1-3 4-8 2-6 0-0 0-0 28-64	5-8 1-1 1-3 0-2 0-0 0-0 0-3 0-0 0-0 0-0 7-17	1-2 1-2 1-2 1-5 0-0 0-0 1-2 0-0 0-0 5-13	2 3 1 1 1 1 0 0	4 8 3 2 1 1 0 0 2 27	6 11 6 4 3 2 2 0 0 2 39	4 2 2 2 3 0 0 20 1	5 1 1 1 2 2 0 0	28 8 5 2 8 5 0 0 0 68 Tech	3 6 1 0 2 0 0 15	2 1 0 1 1 1 0 0 0 10 10 10 10	7 0 1 1 0 3 0 0 0 0 12 12 0 12 0 0	1 0 0 1 1 0 0 0 4 Moo	0 0 0 1 0 1 0 0 2 2 re 3 ¹	4 -11 11 -5 -2 5 8 2 1 4 d0:49	2 ^{nc} 3 rd 4 th	3PT% FG% 3PT% FG% 3PT% FT% FG% 3PT% FG% 3PT% FT%	1-3 0-1 9-18 3-5 0-0 7-19 2-5 1-2 4-11 1-4 4-10 28-64 7-17 5-13	50.0 50.0 60.0 36.8 40.0 50 36.4 25.0 40 43.8 41.2 38.5
3 11 13 23 24 12 4 21 5 Tean Tota Bigg	Jordyn Cambridge Jordyn Oliver Justine Pissott Iyana Moore Aga Makurat Khamil Pierre Madison Greene Bella LaChance Ryanne Allen Is Ester UNI est lead 2 (1 ¹⁶ 9:30	G G G G G G G G G G G G G G G G G G G	39:30 30:00 24:42 30:48 14:58 19:50 19:21 00:45 00:03	11-18 3-5 3-9 2-6 1-3 4-8 2-6 0-0 0-0 28-64 Y P 16) T	5-8 1-1 1-3 0-2 0-0 0-0 0-3 0-0 0-0 0-0 7-17	1-2 1-2 1-2 1-5 0-0 0-0 1-2 0-0 0-0 5-13	2 3 1 1 1 1 0 0	4 8 3 2 1 1 0 0 2 27 UNI 12	6 11 6 4 3 2 2 0 0 2 39	4 2 2 3 0 0 20 1	5 1 1 1 2 2 0 0	28 8 5 2 8 5 0 0 0 68 Tech	3 6 1 0 2 0 0 15 15 15	2 1 0 1 1 1 0 0 0 10 10 10 10	7 0 1 1 0 3 0 0 0 0 12 12 0 12 0 0	1 0 0 1 1 0 0 0 0 4 Moo	0 0 0 1 0 1 0 0 2 2 re 3 ¹	4 -11 11 -5 -2 5 8 2 1 4 d0:49	2 ^{nc} 3 rd 4 th	3PT% FG% 3PT% FG% 3PT% FT% FG% 3PT% FG% 3PT% FT%	1-3 0-1 9-18 3-5 0-0 7-19 2-5 1-2 4-11 1-4 4-10 28-64 7-17 5-13	50.0 50.0 60.0 36.8 40.0 50 36.4 25.0 40 43.8 41.2 38.5
3 11 13 23 24 12 4 21 5 Tean Tota Bigg Best	Jordyn Cambridge Jordyn Oliver Justine Pissott Iyana Moore Aga Makurat Khamil Pierre Madison Greene Bella LaChance Ryanne Allen Is UNII est Iead 2 (1 ¹³ 9:32 Scoring Run 11(4 ¹⁶ 5:2	G G G G	39:30 30:00 24:42 30:48 14:58 19:50 19:21 00:45 00:03	11-18 3-5 3-9 2-6 1-3 4-8 2-6 0-0 0-0 28-64 Y P T 16) T 58) P	5-8 1-1 1-3 0-2 0-0 0-3 0-0 0-0 0-0 7-17	1-2 1-2 1-2 1-5 0-0 0-0 1-2 0-0 0-0 5-13	2 3 1 1 1 1 0 0 0 12	4 8 3 2 1 1 0 0 2 27 27 UNI 12 26	6 11 6 4 3 2 2 0 0 2 39 VA	4 2 3 2 2 3 0 0 0 2 2 3 0 0 0 2 2 1 1 1 1 1 1 1 1 1 1 1 1 1 1 1	5 1 1 1 2 2 0 0	28 8 5 2 8 5 0 0 0 68 Tech	3 6 1 0 1 0 2 0 0 0 15 0 15 15	2 1 0 1 1 1 1 0 0 0 10 10 10 10 10 10 10	7 0 1 1 0 3 0 0 0 0 12 12 12 12 0 0 0	1 0 0 1 1 0 0 0 4 Moo	0 0 0 1 0 1 0 0 0 2 2 0 0 0 1 0 0 0 0 1 0 0 0 0	4 -11 11 -5 -2 5 8 2 1 4 d0:49	2 ^{nc} 3 rd 4 th	3PT% FG% 3PT% FG% 3PT% FT% FG% 3PT% FG% 3PT% FT%	1-3 0-1 9-18 3-5 0-0 7-19 2-5 1-2 4-11 1-4 4-10 28-64 7-17 5-13	50.0 50.0 60.0 36.8 40.0 50 36.4 25.0 40 43.8 41.2 38.5
3 11 13 23 24 12 4 21 5 Tean Tota Bigg Best Lead	Jordyn Cambridge Jordyn Oliver Justine Pissott Vjana Moore Aga Makurat Khamil Pierre Madison Greene Bella LaChance Ryanne Allen Is Sooring Run 111(4 th 5.2 Changes	G G G G J J J J J J J J J J J J J J J J	39:30 30:00 24:42 30:48 14:58 19:50 19:21 00:45 00:03	11-18 3-5 3-9 2-6 1-3 4-8 2-6 0-0 0-0 0-0 28-64 Y PT 58) P 58 S	5-8 1-1 1-3 0-2 0-0 0-3 0-0 0-3 0-0 0-0 7-17	1-2 1-2 1-2 1-5 0-0 0-0 1-2 0-0 0-0 5-13 from	2 3 1 1 1 1 0 0 0 12	4 8 3 2 1 1 0 0 2 27 27 UNI 12 26 10	6 111 6 4 3 2 2 0 0 2 39 VA	4 2 2 3 0 0 0 20 1 1 9 34 11	5 1 1 1 2 2 0 0	28 8 5 2 8 5 0 0 0 68 Tech	3 6 1 0 1 0 2 0 0 0 15 0 15 15	2 1 0 1 1 1 1 0 0 0 10 10 10 10 10 10 10	7 0 1 1 0 3 0 0 0 0 12 12 12 12 0 0 0	1 0 0 1 1 0 0 0 4 Moo	0 0 0 1 0 1 0 0 0 2 2 0 0 0 1 0 0 0 0 1 0 0 0 0	4 -11 11 -5 -2 5 8 2 1 4 -3 0:49	2 ^{nc} 3 rd 4 th	3PT% FG% 3PT% FG% 3PT% FT% FG% 3PT% FG% 3PT% FT%	1-3 0-1 9-18 3-5 0-0 7-19 2-5 1-2 4-11 1-4 4-10 28-64 7-17 5-13	50.0 60.0 36.8 40.0 50 36.4 25.0 40 43.8 41.1 38.8
3 11 13 23 24 12 4 21 5 Tean Tota Bigg Best Lead Time	Jordyn Cambridge Jordyn Oliver Justine Pissott Iyana Moore Aga Makurat Khamil Pierre Madison Greene Bella LaChance Ryanne Allen Is UNII est Iead 2 (1 ¹³ 9:32 Scoring Run 11(4 ¹⁶ 5:2	G G G G	39:30 30:00 24:42 30:48 14:58 19:50 19:21 00:45 00:03	11-18 3-5 3-9 2-6 1-3 4-8 2-6 0-0 0-0 28-64 Y PT 58) P	5-8 1-1 1-3 0-2 0-0 0-3 0-0 0-0 0-0 7-17	1-2 1-2 1-2 1-5 0-0 0-0 1-2 0-0 0-0 5-13 from	2 3 1 1 1 1 0 0 0 12	4 8 3 2 1 1 0 0 2 27 27 UNI 12 26	6 111 6 4 3 2 2 0 0 2 39 2 39	4 2 3 2 2 3 0 0 0 2 2 3 0 0 0 2 2 1 1 1 1 1 1 1 1 1 1 1 1 1 1 1	5	28 8 5 2 8 5 0 0 0 68 Tech	3 6 1 0 2 0 0 0 15 15 15 15 11 1 1 1 1 1 1 1	2 1 0 1 1 1 1 0 0 0 0 10 10 10 10 10 10 1	7 0 1 1 0 3 0 0 0 0 0 1 1 2 0 0 0 0 0 1 1 1 1 0 0 0 0	1 0 0 1 1 0 0 0 4 Moo	0 0 0 1 0 1 0 1 0 0 2 2 0 0 1 0 0 1 0 0 1 0 0 1 0 0 1 0 0 1 0 0 1 0 0 0 0 0 1 0 0 0 0 0 1 0	4 -11 11 -5 -2 5 8 2 1 4 -3 0:49	2 ^{nc} 3 rd 4 th	3PT% FG% 3PT% FG% 3PT% FT% FG% 3PT% FG% 3PT% FT%	1-3 0-1 9-18 3-5 0-0 7-19 2-5 1-2 4-11 1-4 4-10 28-64 7-17 5-13	33.3 0 50.0 60.0 0 36.8 40.0 50 36.4 25.0 40 43.8 41.2 38.5 0unds: 4

	Name		Min	FG	3P M-A	FT	Re		nds			ΤР	AS	то	ST	Blo	RA	+/-	Shoo 1 st FG%	ing By P 4-18	eriod 22.2
35	Sacha Washing	aton E		6-14	0-0	2-2	3	4	7	3	2	14	1	3	1	5	1	-2	1** FG% 3PT%	4-18 2-8	22.2
35	Jordyn Cambri			5-14	4-10	1-1	2	4	3	2	4	14	3	3	5	0	1	-2	SPT%	2.8	25.0
11	Jordyn Oliver	uye G		4-5	0-0	1-1	3	5	8	1	1	9	1	0	1	0	0	-19	and FG%	6-13	46.2
13	Justine Pissott	G		0-4	0-0	1-2	0	2	2	4	4	9	0	1	0	0	0	-17	2 nd FG% 3PT%	3-6	46.2
23	Ivana Moore	6		0-10	0-3	2-2	1	2	3	3	2	2	2	2	1	0	2	3	3P1% FT%	3-6	50.0
12	Khamil Pierre	G	16:17	3-8	0-3	2-2	0	2	2	5	1	2	0	2	2	1	1	9			
24	Aga Makurat		13:10	2-4	1-2	0-0	1	0	1	3	0	5	0	2	0	1	1	3	3rd FG%	5-19	26.3
4	Madison Green		21.18	2-4	1-1	0-0	0	4	4	2	1	5	4	1	2	0	1	-2	3PT% FT%	0-3	0.0
14	Aivana Mitchell		01:40	0-0	0-0	0-0	0	0	0	0	0	0	0	0	0	0	0	-4	4 th EG%		C
5	Ryanne Allen		03:52	1-2	1-2	0-0	0	0	0	0	0	3	0	0	0	0	0	-3		8-17	47.1
Tear			03.02	1-2	1-2	0-0	2	3	5	0	0	0	0	1	0	0	0	-0	3PT%	2-4	50.0
Tota				23-67	7-21	9-10		23	35	23	15	62	11	13	12	7	7	-8	FT%	8-8	100
1018	115			23-07	7-21	5-10	12	23	35	20	10	02					· · ·		GM FG% 3PT%	23-67	34.3
													т	echr	nical	Fou	Is::N	IONE	3PT% FT%	9-10	33.3 90.0
																				0.10	
	tate - 70			cord: 8	~														Dea	d Ball Reb	ounds:
10 0	uite - 10		1	FG	3P	FT	B4	ahoi	inds	E/	nis			1	1	BI	ocks		Shoo	ing By P	eriod
NO.	Name		Min	M-A	M-A	M-A	OR	DR	тот	PF	FD	TP	AS	то	ST	BS	BA	*/-	1st FG%	4-13	30.8
2	Mimi Collins	F	24:55	0-6	0-2	0-2	2	5	7	2	2	0	0	3	0	0	0	-10	3PT%	0-0	0.0
1	River Baldwin	С	28:55	5-10	0-0	2-3	5	5	10	3	3	12	0	3	0	2	3	з	FT%	5-8	62.5
10	Aziaha James	G	23:42	6-10	2-3	0-3	з	2	5	2	5	14	2	1	0	0	1	21	2 nd FG%	8-16	50.0
21	Madison Hayes	s G	22:28	0-4	0-4	3-4	2	2	4	3	2	3	з	0	0	2	0	2	3PT%	3-5	60.0
22	Saniya Rivers	G	35:09	8-14	2-3	4-8	1	7	8	2	4	22	2	3	2	1	1	6	FT%	3-4	75
35	Zoe Brooks		27:05	1-4	1-2	7-8	0	4	4	1	5	10	4	3	4	1	1	3	ard FG%	7-16	43.4
42	Mallory Collier		11:05	2-6	0-0	0-0	з	1	4	1	0	4	0	1	0	0	1	5	3PT%	1-6	16.3
24	Laci Steele		15:15	1-4	1-4	2-2	0	0	0	1	2	5	0	1	0	1	0	-4	FT%	4-7	57.
11	Maddie Cox		11:26	0-1	0-0	0-0	1	0	1	0	0	0	0	0	0	0	0	14	ath FG%	4-14	28.6
Tear	n						1	6	7			0		0					3PT%	2-7	28.6
Tota	lls			23-59	6-18	18-30	18	32	50	15	23	8 70	11	15	6	7	7	8	FT%	6-11	54.5
													Т	ech	nical	Fou	Is::N	IONE	GM FG%	23-59	39.0
																			3PT%	6-18	33.3
																			FT%	18-30	60.0
																			Dea	d Ball Reb	ounds:
	Г	VANDY	NCSU		oints t				DYN	00								_			
Bigg	est lead 1	(1 st 9:02) 26	3 (4 th 8)		urnov		v	14		9	U	Pe					orin				
		9(4 th 2:13) 12			aint	ers		30		34	-			1st 2	2nd	3rd 4	Ith T	OT			
	Changes	3(4***2:13)	2(4 8:0		aint econd		_	30		34	_	VAN	IDY	11	15	10	26	62			

NCSU 13 22 19 16 70

Game 9 - Louisiana Tech - W, 71-63

Times Tied 5 Fast Breaks
Time with Lead 01:41 34:06 Bench

V

Game 8 - at #5/10 NC State - L, 70-62

ouis	iana Tech - 63	_		ord: 2-6						-		_	_	_	_							
	Name		Min	FG MA	3P	FT			IND	Fou		ΤР	AS	то	ST	Bloc	ks RA	+/-		Shooti FG%	ng By Pe	
													-	-	-		BA				6-12	50.09
	Mackenzie Wurm	E I	06:15	1-3	0-0	0-0	0	0	0		0	2	0	4	0	1	1	-7		3PT%	3-7	42.9
44	Anna Larr Roberson	F	35:10	13-18	1-2	0-1	3	3	6	0		27	0	0	1	0	1	-8		FT%	1-2	50
10	Salma Bates	G	37:45	4-10	2-6	3-3	0	2	2	1		13	3	3	4	0	0	-4		FG%	3-11	27.3
	Jianna Morris	G	30:06	1-5	0-3	5-6	0	2	2	0	5	7	1	2	0	0	0	-8		ЗРТ%	0-3	0.0
	Silvia Nativi	G	33:26	2-6	1-5	0-0	0	2	2	2	1	5	7	9	0	1	0	-8		FT%	4-6	66.7
	Robyn Lee		14:26	3-5	0-0	2-2	1	1	2	2	3	8	2	0	1	0	0	11	3rd	FG%	6-12	50.0
	Kate Thompson		20:35	0-2	0-0	1-2	1	7	8	з	2	1	0	1	3	2	0	-4		ЗРТ%	1-3	33.3
	Ayen Angoi		12:58	0-0	0-0	0-0	0	3	3	2	0	0	0	1	1	0	0	-3		FT%	2-2	100
0	Evie Goetz		05:43	0-0	0-0	0-0	0	0	0	0	0	0	1	0	0	0	0	-3	4th	FG%	9-14	64.3
45	Anja Bukvic		03:36	0-0	0-0	0-0	0	0	0	1	0	0	0	1	0	0	0	-6		3PT%	0.3	0.0
Fean	n						4	2	6			0		3						FT%	4-4	100
Fota	ls			24-49	4-16	11-14	9	22	31	13	16	63	14	24	10	4	2	-8	GM	FG%	24-49	49.0
													Te	chni	ical I	Fouls	··NC	NE		3PT%	4-16	25.0
																				FT%	11-14	78.6
																				Dearl	Ball Rebo	unde:
ande	erbilt - 71		Re	ord: 8-1																		
				FG	3P	FT	De	bou	ada	Fou	8	тр	AS	то	ST	Bloc	ks			Shooti	na By Pe	boing
NO	Name		Min	M-A	M-A	M-A	OR		TOT		D	IP	AS	10	51	BS	BA	+/-			8-18	44.4
		F	Min 35:22	M-A	M-A					PF F	D	1P 33	1	4	8	8S	BA 1	+/-	1 st	FG% 3PT%		
35	Sacha Washington	F	35:22			M-A 3-8	OR 6	DR 0	тот	PF 1	5	33	1	4	8	2	ва 1	10	1 st	FG%	8-18	0.0
35 3	Sacha Washington Jordyn Cambridge	G	35:22 39:34	15-20 2-12	0-0 0-4	M-A 3-8 3-4	оя 6 4	DR 0 6	тот 6 10	2 1	5 : 3	33 7	1 5	4	8 3	2 0	1 1	10 9	1 st	FG% 3PT% FT%	8-18 0-5 3-4	0.0
35 3 11	Sacha Washington Jordyn Cambridge Jordyn Oliver	G	35:22 39:34 25:34	15-20 2-12 2-3	0-0 0-4 0-0	M-A 3-8 3-4 0-0	0R 6 4 2	0 6 2	тот 6 10 4	PF 1 2 1 4	5 : 3 0	33 7 4	1 5 6	4 1 2	8 3 2	2 0 0	1 1 0	10 9 9	1 st 2 nd	FG% 3PT% FT% FG%	8-18 0-5 3-4 5-14	0.0 75 35.7
35 3 11 13	Sacha Washington Jordyn Cambridge Jordyn Oliver Justine Pissott	G G	35:22 39:34 25:34 17:44	15-20 2-12 2-3 2-3	0-0 0-4 0-0 1-2	M-A 3-8 3-4 0-0 0-0	0R 6 4 2 0	DR 0 6 2 2	тот 6 10 4 2	PF 1 2 1 4 2	5 : 3 : 0 :	33 7 4 5	1 5 6 3	4 1 2 1	8 3 2 0	2 0 0	1 1 0 0	10 9 9 11	1 st 2 nd	FG% 3PT% FT% FG% 3PT%	8-18 0-5 3-4 5-14 1-5	0.0 75 35.7 20.0
35 3 11 13 23	Sacha Washington Jordyn Cambridge Jordyn Oliver Justine Pissott Iyana Moore	G	35:22 39:34 25:34 17:44 17:17	15-20 2-12 2-3 2-3 0-4	0-0 0-4 0-0 1-2 0-3	M-A 3-8 3-4 0-0 0-0 0-0	0R 6 4 2 0 0	0 6 2 2 1	тот 6 10 4 2 1	PF 1 2 1 4 2 2	5 : 3 : 0 : 1 :	33 7 4 5 0	1 5 6 3 2	4 1 2 1 2	8 3 2 0	2 0 0 0 0	1 1 0 0	10 9 9 11 7	1 st 2 nd	FG% 3PT% FT% FG% 3PT% FT%	8-18 0-5 3-4 5-14 1-5 0-0	0.0 75 35.7 20.0
35 3 11 13 23 24	Sacha Washington Jordyn Cambridge Jordyn Oliver Justine Pissott Iyana Moore Aga Makurat	G G	35:22 39:34 25:34 17:44 17:17 21:32	15-20 2-12 2-3 2-3 0-4 2-6	0-0 0-4 0-0 1-2 0-3 1-5	M-A 3-8 3-4 0-0 0-0 0-0 0-0 0-0	08 6 4 2 0 0 0 0	DR 0 6 2 2 1 4	тот 6 10 4 2 1 4	2 1 4 2 2 0	5 3 0 1 2	33 7 4 5 0 5	1 5 6 3 2 1	4 1 2 1 2 1	8 3 2 0 0	2 0 0 0 0 0	1 1 0 0 1 0	10 9 9 11 7 -3	1 st 2 nd 3 rd	FG% 3PT% FT% FG% 3PT% FT% FG%	8-18 0-5 3-4 5-14 1-5 0-0 9-17	0.0 75 35.7 20.0 0 52.9
35 3 11 13 23 24 4	Sacha Washington Jordyn Cambridge Jordyn Oliver Justine Pissott Iyana Moore Aga Makurat Madison Greene	G G	35:22 39:34 25:34 17:44 17:17 21:32 27:39	15-20 2-12 2-3 2-3 0-4 2-6 6-13	0-0 0-4 0-0 1-2 0-3 1-5 3-7	M-A 3-8 3-4 0-0 0-0 0-0 0-0 2-2	оя 6 4 2 0 0 0 0 1	DR 0 6 2 2 1 4 0	TOT 6 10 4 2 1 4 1	PF 1 2 4 2 2 0 3	5 3 0 1 2 1	33 7 4 5 0 5 17	1 5 6 3 2 1 2	4 1 2 1 2 1 1	8 3 2 0 0 0 1	2 0 0 0 0 0 0	1 1 0 1 0 1 0 0	10 9 11 7 -3 0	1 st 2 nd 3 rd	FG% 3PT% FT% FG% 3PT% FT% FG% 3PT%	8-18 0-5 3-4 5-14 1-5 0-0 9-17 4-8	0.0 75 35.7 20.0 52.9 50.0
35 3 11 13 23 24 4 12	Sacha Washington Jordyn Cambridge Jordyn Oliver Justine Pissott Iyana Moore Aga Makurat Madison Greene Khamil Pierre	G G	35:22 39:34 25:34 17:44 17:17 21:32 27:39 08:34	15-20 2-12 2-3 2-3 0-4 2-6 6-13 0-3	0-0 0-4 0-0 1-2 0-3 1-5 3-7 0-0	M-A 3-8 3-4 0-0 0-0 0-0 0-0 2-2 0-0	0R 6 4 2 0 0 0 1 1	0 6 2 1 4 0 2	тот 6 10 4 2 1 4 1 3	PF 1 2 1 4 2 2 0 3 1	5 3 3 0 1 0 2 1 1 1	33 7 4 5 0 5 17 0	1 5 6 3 2 1 2 1	4 1 2 1 2 1 1 1 1	8 3 2 0 0 0 1 0	2 0 0 0 0 0 0 0 0	1 1 0 1 0 1 0 1 0	10 9 11 7 -3 0 -6	1 st 2 nd 3 rd	FG% 3PT% FT% FG% 3PT% FT% FG% 3PT% FT%	8-18 0-5 3-4 5-14 1-5 0-0 9-17 4-8 2-4	0.0 75 35.7 20.0 0 52.9 50.0 50.0
35 3 11 13 23 24 4 12 5	Sacha Washington Jordyn Cambridge Jordyn Oliver Justine Pissott Iyana Moore Aga Makurat Madison Greene Khamil Pierre Ryanne Allen	G G	35:22 39:34 25:34 17:44 17:17 21:32 27:39	15-20 2-12 2-3 2-3 0-4 2-6 6-13	0-0 0-4 0-0 1-2 0-3 1-5 3-7	M-A 3-8 3-4 0-0 0-0 0-0 0-0 2-2	0R 6 4 2 0 0 0 1 1 1 0	0 6 2 1 4 0 2 0	тот 6 10 4 2 1 4 1 3 0	PF 1 2 1 4 2 2 0 3 1	5 3 3 0 1 2 1 1 1 0 1 0	33 7 4 5 0 5 17 0 0	1 5 6 3 2 1 2	4 1 2 1 2 1 1 1 1	8 3 2 0 0 0 1	2 0 0 0 0 0 0	1 1 0 1 0 1 0 0	10 9 11 7 -3 0	1 st 2 nd 3 rd 4 th	FG% 3PT% FT% 3PT% FG% 3PT% FG% FF% FG%	8-18 0-5 3-4 5-14 1-5 0-0 9-17 4-8 2-4 7-16	0.0 75 35.7 20.0 52.9 50.0 50.0 43.8
35 3 11 13 23 24 4 12 5 Tean	Sacha Washington Jordyn Cambridge Jordyn Oliver Justine Pissott Iyana Moore Aga Makurat Madison Greene Khamil Pierre Ryanne Allen n	G G	35:22 39:34 25:34 17:44 17:17 21:32 27:39 08:34	15-20 2-12 2-3 2-3 0-4 2-6 6-13 0-3 0-1	0-0 0-4 0-0 1-2 0-3 1-5 3-7 0-0 0-1	M-A 3-8 3-4 0-0 0-0 0-0 0-0 2-2 0-0 0-0 0-0 0-0	0R 6 4 2 0 0 0 1 1 1 0 2	DR 0 6 2 2 1 4 0 2 0 1	тот 6 10 4 2 1 4 1 3 0 3	PF 1 2 1 4 2 2 0 3 1 1 1	5 3 0 1 2 1 1 0 1 0	33 7 4 5 0 5 17 0 0 0	1 5 6 3 2 1 2 1 1 1	4 1 2 1 2 1 1 1 1 1	8 3 2 0 0 0 1 0 1	2 0 0 0 0 0 0 0 0	1 1 0 1 0 1 0 1 0	10 9 9 11 7 -3 0 -6 3	1 st 2 nd 3 rd 4 th	FG% 3PT% FT% 3PT% FG% 3PT% FG% 3PT% 3PT%	8-18 0-5 3-4 5-14 1-5 0-0 9-17 4-8 2-4 7-16 0-4	0.0 75 35.7 20.0 52.9 50.0 50.0 50 43.8 0.0
35 3 11 13 23 24 4 12 5 Tean	Sacha Washington Jordyn Cambridge Jordyn Oliver Justine Pissott Iyana Moore Aga Makurat Madison Greene Khamil Pierre Ryanne Allen n	G G	35:22 39:34 25:34 17:44 17:17 21:32 27:39 08:34	15-20 2-12 2-3 2-3 0-4 2-6 6-13 0-3	0-0 0-4 0-0 1-2 0-3 1-5 3-7 0-0	M-A 3-8 3-4 0-0 0-0 0-0 0-0 2-2 0-0	0R 6 4 2 0 0 0 1 1 1 0 2	0 6 2 1 4 0 2 0	тот 6 10 4 2 1 4 1 3 0	PF 1 2 1 4 2 2 0 3 1	5 3 0 1 2 1 1 0 1 0	33 7 4 5 0 5 17 0 0	1 5 6 3 2 1 2 1 1 2 1 1 2 2	4 1 2 1 2 1 1 1 1 1 1 1 1 5	8 3 2 0 0 0 1 0 1 1 5	2 0 0 0 0 0 0 0 0 0 0 2	1 1 0 1 0 1 0 1 0 4	10 9 9 11 7 -3 0 -6 3 8	1 st 2 nd 3 rd 4 th	FG% 3PT% FT% 3PT% FG% 3PT% FG% 3PT% FG% 3PT% FT%	8-18 0-5 3-4 5-14 1-5 0-0 9-17 4-8 2-4 7-16 0-4 3-6	0.0 75 35.7 20.0 52.9 50.0 50 43.8 0.0 50
35 3 11 13 23 24 4 12 5 Tean	Sacha Washington Jordyn Cambridge Jordyn Oliver Justine Pissott Iyana Moore Aga Makurat Madison Greene Khamil Pierre Ryanne Allen n	G G	35:22 39:34 25:34 17:44 17:17 21:32 27:39 08:34	15-20 2-12 2-3 2-3 0-4 2-6 6-13 0-3 0-1	0-0 0-4 0-0 1-2 0-3 1-5 3-7 0-0 0-1	M-A 3-8 3-4 0-0 0-0 0-0 0-0 2-2 0-0 0-0 0-0 0-0	0R 6 4 2 0 0 0 1 1 1 0 2	DR 0 6 2 2 1 4 0 2 0 1	тот 6 10 4 2 1 4 1 3 0 3	PF 1 2 1 4 2 2 0 3 1 1 1	5 3 0 1 2 1 1 0 1 0	33 7 4 5 0 5 17 0 0 0	1 5 6 3 2 1 2 1 1 2 1 1 2 2	4 1 2 1 2 1 1 1 1 1 1 1 1 5	8 3 2 0 0 0 1 0 1 1 5	2 0 0 0 0 0 0 0 0	1 1 0 1 0 1 0 1 0 4	10 9 9 11 7 -3 0 -6 3 8	1 st 2 nd 3 rd 4 th GM	FG% 3PT% FG% 3PT% FG% 3PT% FG% 3PT% FG% FF% FG%	8-18 0-5 3-4 5-14 1-5 0-0 9-17 4-8 2-4 7-16 0-4 3-6 29-65	0.0 75 35.7 20.0 0 52.5 50.0 50 43.8 0.0 50 44.6
35 3 11 13 23 24 4 12 5 Fean	Sacha Washington Jordyn Cambridge Jordyn Oliver Justine Pissott Iyana Moore Aga Makurat Madison Greene Khamil Pierre Ryanne Allen n	G G	35:22 39:34 25:34 17:44 17:17 21:32 27:39 08:34	15-20 2-12 2-3 2-3 0-4 2-6 6-13 0-3 0-1	0-0 0-4 0-0 1-2 0-3 1-5 3-7 0-0 0-1	M-A 3-8 3-4 0-0 0-0 0-0 0-0 2-2 0-0 0-0 0-0 0-0	0R 6 4 2 0 0 0 1 1 1 0 2	DR 0 6 2 2 1 4 0 2 0 1	тот 6 10 4 2 1 4 1 3 0 3	PF 1 2 1 4 2 2 0 3 1 1 1	5 3 0 1 2 1 1 0 1 0	33 7 4 5 0 5 17 0 0 0	1 5 6 3 2 1 2 1 1 2 1 1 2 2	4 1 2 1 2 1 1 1 1 1 1 1 1 5	8 3 2 0 0 0 1 0 1 1 5	2 0 0 0 0 0 0 0 0 0 0 2	1 1 0 1 0 1 0 1 0 4	10 9 9 11 7 -3 0 -6 3 8	1 st 2 nd 3 rd 4 th GM	FG% 3PT% FG% 3PT% FG% 3PT% FG% 3PT% FG% 3PT% FG% 3PT%	8-18 0-5 3-4 5-14 1-5 0-0 9-17 4-8 2-4 7-16 0-4 3-6 29-65 5-22	0.0 75 35.7 20.0 0 52.9 50.0 50 43.8 0.0 50 44.6 22.7
35 3 11 13 23 24 4 12 5 Tean	Sacha Washington Jordyn Cambridge Jordyn Oliver Justine Pissott Iyana Moore Aga Makurat Madison Greene Khamil Pierre Ryanne Allen n	G G	35:22 39:34 25:34 17:44 17:17 21:32 27:39 08:34	15-20 2-12 2-3 2-3 0-4 2-6 6-13 0-3 0-1	0-0 0-4 0-0 1-2 0-3 1-5 3-7 0-0 0-1	M-A 3-8 3-4 0-0 0-0 0-0 0-0 2-2 0-0 0-0 0-0 0-0	0R 6 4 2 0 0 0 1 1 1 0 2	DR 0 6 2 2 1 4 0 2 0 1	тот 6 10 4 2 1 4 1 3 0 3	PF 1 2 1 4 2 2 0 3 1 1 1	5 3 0 1 2 1 1 0 1 0	33 7 4 5 0 5 17 0 0 0	1 5 6 3 2 1 2 1 1 2 1 1 2 2	4 1 2 1 2 1 1 1 1 1 1 1 1 5	8 3 2 0 0 0 1 0 1 1 5	2 0 0 0 0 0 0 0 0 0 0 2	1 1 0 1 0 1 0 1 0 4	10 9 9 11 7 -3 0 -6 3 8	1 st 2 nd 3 rd 4 th GM	FG% 3PT% FT% FG% 3PT% FG% 3PT% FG% 3PT% FG% 3PT% FG% 3PT% FG% 3PT%	8-18 0-5 3-4 5-14 1-5 0-0 9-17 4-8 2-4 7-16 0-4 3-6 29-65 5-22 8-14	0.0 75 35.7 20.0 52.5 50.0 50 43.8 0.0 50 44.6 22.7 57.1
35 3 11 13 23 24 4 12 5 Tean	Sacha Washington Jordyn Cambridge Jordyn Oliver Justime Pissott Lyans Macura Aga Makurat Madison Greene Khamin Pierre Ryanne Allen n Is	GGGG	35:22 39:34 25:34 17:44 17:17 21:32 27:39 08:34 06:44	15-20 2-12 2-3 2-3 0-4 2-6 6-13 0-3 0-1 29-65	0-0 0-4 0-0 1-2 0-3 1-5 3-7 0-0 0-1	M-A 3-8 3-4 0-0 0-0 0-0 0-0 2-2 0-0 0-0 0-0 0-0	0R 6 4 2 0 0 0 1 1 1 0 2	DR 0 6 2 2 1 4 0 2 0 1	тот 6 10 4 2 1 4 1 3 0 3	PF 1 2 1 4 2 2 0 3 1 1 1	5 3 0 1 2 1 1 0 1 0	33 7 4 5 0 5 17 0 0 0	1 5 6 3 2 1 2 1 1 2 1 1 2 2	4 1 2 1 2 1 1 1 1 1 1 1 1 5	8 3 2 0 0 0 1 0 1 1 5	2 0 0 0 0 0 0 0 0 0 0 2	1 1 0 1 0 1 0 1 0 4	10 9 9 11 7 -3 0 -6 3 8	1 st 2 nd 3 rd 4 th GM	FG% 3PT% FT% FG% 3PT% FG% 3PT% FG% 3PT% FG% 3PT% FG% 3PT% FG% 3PT%	8-18 0-5 3-4 5-14 1-5 0-0 9-17 4-8 2-4 7-16 0-4 3-6 29-65 5-22	0.0 75 35.7 20.0 52.5 50.0 50 43.8 0.0 50 44.6 22.7 57.1
35 3 11 13 23 24 4 12 5 Tean Tota	Sacha Washington Jordyn Cambridge Jordyn Oliver Justine Pissott Iyana Moore Aga Makurat Madison Greene Khamil Pierre Ryanne Allen n Is	GGGG	35:22 39:34 25:34 17:44 17:17 21:32 27:39 08:34 06:44	15-20 2-12 2-3 2-3 0-4 2-6 6-13 0-3 0-1 29-65	0-0 0-4 0-0 1-2 0-3 1-5 3-7 0-0 0-1 5-22	M-A 3-8 3-4 0-0 0-0 0-0 2-2 0-0 0-0 2-2 0-0 0-0 8-14	OR 6 4 2 0 0 0 1 1 0 2 16	DR 0 6 2 2 1 4 0 2 0 1 1 8	TOT 6 10 4 2 1 4 1 3 0 3 4 34	PF 1 2 1 4 2 2 0 3 1 1 1 1 6 1	5 3 3 0 1 1 0 2 1 1 1 0 2 3	333 7 4 5 0 5 5 7 17 0 0 0 7 1	1 5 6 3 2 1 2 1 1 2 1 1 2 1 1 2 2 1 2 1 2 1 2	4 1 2 1 1 1 1 1 1 1 5	8 3 2 0 0 0 1 0 1 1 1 5	2 0 0 0 0 0 0 0 0 0 7 5 0	4	10 9 9 111 7 -3 0 -6 3 8 9 NE	1 st 2 nd 3 rd 4 th GM	FG% 3PT% FT% FG% 3PT% FG% 3PT% FG% 3PT% FG% 3PT% FG% 3PT% FG% 3PT%	8-18 0-5 3-4 5-14 1-5 0-0 9-17 4-8 2-4 7-16 0-4 3-6 29-65 5-22 8-14	0.0 75 35.7 20.0 52.9 50.0 50 43.8 0.0 50 44.6 22.7 57.1
35 3 11 13 23 24 4 12 5 Fean Total	Sacha Washington Jordyn Cambridge Jordyn Oliver Justime Pissott Lyans Macuta Aga Makurat Madson Greene Khamin Pierre Ryanne Allen n Is	GGGG	35:22 39:34 25:34 17:44 17:17 21:32 27:39 08:34 06:44	15-20 2-12 2-3 2-3 0-4 2-6 6-13 0-1 29-65	0-0 0-4 0-0 1-2 0-3 1-5 3-7 0-0 0-1 5-22	M-A 3-8 3-4 0-0 0-0 0-0 2-2 0-0 0-0 0-0 8-14	OR 6 4 2 0 0 0 1 1 0 2 16	DR 0 6 2 2 1 4 0 2 0 1 1 8 8	тот 6 10 4 2 1 4 1 3 0 3	PF 1 2 1 4 2 2 0 3 1 1 1 1 1 1 1 1 1 1 1 1 1 1 1	5 3 3 0 1 1 0 2 1 1 1 0 2 3	333 7 4 5 0 5 5 7 17 0 0 0 7 1	1 5 6 3 2 1 2 1 1 2 1 1 2 1 1 2 2 1 2 1 2 1 2	4 1 2 1 1 1 1 1 1 1 5 chni d b	8 3 2 0 0 0 1 0 1 1 5 cal	2 0 0 0 0 0 0 0 0 0 0 2 Fouls	4 5 5 5 5 5 5 5 5 5 5 5 5 5	10 9 9 11 7 -3 0 -6 3 8 8 0NE	1 st 2 nd 3 rd 4 th GM	FG% 3PT% FT% FG% 3PT% FG% 3PT% FG% 3PT% FG% 3PT% FG% 3PT% FG% 3PT%	8-18 0-5 3-4 5-14 1-5 0-0 9-17 4-8 2-4 7-16 0-4 3-6 29-65 5-22 8-14	0.0 75 35.7 20.0 52.9 50.0 50 43.8 0.0 50 44.6 22.7 57.1
35 3 11 13 23 24 4 12 5 Tean Tota	Sacha Washington Jordyn Cambridge Jordyn Oliver Justine Pissott Iyana Moore Aga Makurat Madson Greene Khami Pierre Ryanne Allen n Is	G G G G 3) 17	35:22 39:34 25:34 17:44 17:17 21:32 27:39 08:34 06:44 ///////////////////////////////////	15-20 2-12 2-3 2-3 0-4 2-6 6-13 0-3 0-1 29-65	0-0 0-4 0-0 1-2 0-3 1-5 3-7 0-0 0-1 5-22	M-A 3-8 3-4 0-0 0-0 0-0 2-2 0-0 0-0 0-0 8-14	on 6 4 2 0 0 0 1 1 0 2 16	DR 0 6 2 2 1 4 0 2 0 1 1 8 8	TOT 6 10 4 2 1 4 1 3 3 3 4 CH	PF 1 2 1 4 2 2 0 3 1 1 1 1 1 1 1 1 1 1 1 1 1 1 1 1 1 1	5 3 3 0 1 1 0 2 1 1 1 0 2 3	333 7 4 5 0 5 5 7 17 0 0 0 7 1	1 5 6 3 2 1 2 1 1 2 1 1 2 1 1 2 2 1 2 1 2 1 2	4 1 2 1 1 1 1 1 1 1 5 chni d b	8 3 2 0 0 0 1 0 1 1 5 cal	2 0 0 0 0 0 0 0 0 0 7 5 0	4 5 5 5 5 5 5 5 5 5 5 5 5 5	10 9 9 11 7 -3 0 -6 3 8 8 0NE	1 st 2 nd 3 rd 4 th GM	FG% 3PT% FT% FG% 3PT% FG% 3PT% FG% 3PT% FG% 3PT% FG% 3PT% FG% 3PT%	8-18 0-5 3-4 5-14 1-5 0-0 9-17 4-8 2-4 7-16 0-4 3-6 29-65 5-22 8-14	0.0 75 35.7 20.0 52.9 50.0 50 43.8 0.0 50 44.6 22.7 57.1
35 3 11 13 23 24 4 12 5 Tean Tota Bigg Best	Sacha Washington Jordyn Cambridge Jordyn Oliver Justine Pissott Iyana Moore Aga Makurat Madison Greene Khamil Pierre Ryanne Allen n Is Scoring Run (gr. ⁴¹ 3:5: Scoring Run (gr. ⁴¹ 3:5:	G G G G 17) 10	35:22 39:34 25:34 17:44 17:17 21:32 27:39 08:34 06:44	15-20 2-12 2-3 2-3 0-4 2-6 6-13 0-3 0-1 29-65 Pc B) Tu 0	0-0 0-4 0-0 1-2 0-3 1-5 3-7 0-0 0-1 5-22	M-A 3-8 3-4 0-0 0-0 0-0 2-2 0-0 0-0 8-14	0R 6 4 2 0 0 0 1 1 0 2 16	DR 0 6 2 2 1 4 0 2 2 0 1 1 8 7 8 30	TOT 6 10 4 2 1 4 1 3 3 3 4 CH	2 1 4 2 2 0 3 1 1 1 1 6 7 48	5 3 3 0 1 1 0 2 1 1 1 0 2 3	333 7 4 5 0 5 5 7 7 0 0 0 0 7 1	1 5 6 3 2 1 2 1 1 2 1 1 2 1 1 2 2 1 2 1 2 1 2	4 1 2 1 1 1 1 1 1 5 5 5 6 1 1 1 1 1 1 1 1 1 1	8 3 2 0 0 0 1 1 1 5 cal	2 0 0 0 0 0 0 0 0 0 0 0 0 0 0 0 0 0 0 0	BA 1 1 0 0 1 0 1 0 1 0 1 0 1 1 0 1 1 0 1 1 0 1 1 0 1 1 0 1 1 0 1 1 0 1 1 0 1 0 1 1 0 0 1 1 1 1 1 1 1 1 1 1 1 1 1	10 9 9 11 7 -3 0 -6 3 8 NE	1 st 2 nd 3 rd 4 th GM	FG% 3PT% FT% FG% 3PT% FG% 3PT% FG% 3PT% FG% 3PT% FG% 3PT% FG% 3PT%	8-18 0-5 3-4 5-14 1-5 0-0 9-17 4-8 2-4 7-16 0-4 3-6 29-65 5-22 8-14	0.0 75 35.7 20.0 52.9 50.0 50 43.8 0.0 50 44.6 22.7 57.1
35 3 11 13 23 24 4 12 5 Tean Tota Bigg Best Lead	Sacha Washington Jordyn Cambridge Jordyn Oliver Justine Pissott Iyana Moore Aga Makurat Madison Greene Ryanne Allen Is Socing Run 6(1 ⁴³ 3:55	G G G G G G G G G G G G G G G G G G G	35:22 39:34 25:34 17:44 17:17 21:32 27:39 08:34 06:44 ///////////////////////////////////	15-20 2-12 2-3 2-3 2-4 2-6 6-13 0-3 0-1 29-65 () 8) Tu 0) Pa Se	0-0 0-4 0-0 1-2 0-3 1-5 3-7 0-0 0-1 5-22 5-22	M-A 3-8 3-4 0-0 0-0 0-0 2-2 0-0 0-0 2-2 0-0 0-0	0R 6 4 2 0 0 0 1 1 0 2 16	DR 0 6 2 2 1 4 0 2 0 1 1 8 8 30 8 8 30 8	TOT 6 10 4 2 1 4 1 3 3 3 4 CH	2 1 4 2 2 0 3 1 1 1 1 1 1 1 1 1 1 1 1 1 1 1 1 1 1	5 3 3 0 1 1 0 2 1 1 1 0 2 3	333 7 4 5 0 5 117 0 0 0 71	1 5 6 3 2 1 2 1 1 2 1 1 1 7 7 7 7 7 7 7 7 7 7 7	4 1 2 1 1 1 1 1 1 1 5 chni 4 1 1 1 1 1 1 1 1 1 1 1 1 1 1 1 1 1 1	8 3 2 0 0 1 0 1 1 5 cal 1 5 cal 1 6 1	2 0 0 0 0 0 0 0 0 0 0 0 0 0 0 0 0 0 0 0	BA 1 1 0 0 1 0 1 0 1 0 1 0 1 0 1 0 1 0 1 0 1 0 1 0 1 0 1 0 1 0 1 0 1 0 1 0 0 0 1 0 0 0 1 0 0 0 1 0 0 0 1 0 0 0 1 0 0 0 1 0 0 0 0 0 0 0 0 0 0 0 0 0	10 9 9 11 7 -3 0 -6 3 8 0 NE 1TO 63	1 st 2 nd 3 rd 4 th GM	FG% 3PT% FT% FG% 3PT% FG% 3PT% FG% 3PT% FG% 3PT% FG% 3PT% FG% 3PT%	8-18 0-5 3-4 5-14 1-5 0-0 9-17 4-8 2-4 7-16 0-4 3-6 29-65 5-22 8-14	0.0 75 35.7 20.0 0 52.9 50.0 50 43.8 0.0 50 44.6 22.7 57.1
35 3 11 13 23 24 4 12 5 Tean Tota Bigg Best Lead	Sacha Washington Jordyn Cambridge Jordyn Oliver Justine Pissott Iyana Moore Aga Makurat Madison Greene Khamil Pierre Ryanne Allen n Is Scoring Run (gr. ⁴¹ 3:5: Scoring Run (gr. ⁴¹ 3:5:	G G G G 17) 10	35:22 39:34 25:34 17:44 17:17 21:32 27:39 08:34 06:44 ///////////////////////////////////	15-20 2-12 2-3 2-3 0-4 2-6 6-13 0-1 29-65 29-65 29-65	0-0 0-4 0-0 1-2 0-3 1-5 3-7 0-0 0-1 5-22	M-A 3-8 3-4 0-0 0-0 0-0 2-2 0-0 0-0 2-2 0-0 0-0	0R 6 4 2 0 0 0 1 1 0 2 16	DR 0 6 2 2 1 4 0 2 0 1 1 8 7 8 30	TOT 6 10 4 2 1 4 1 3 3 3 4 CH	2 1 4 2 2 0 3 1 1 1 1 6 7 48	5 3 3 0 1 1 0 2 1 1 1 0 2 3	333 7 4 5 0 5 117 0 0 0 71	1 5 6 3 2 1 2 1 1 2 2 1 1 2 2 1 1 2 2 1 7 7 7 7	4 1 2 1 1 1 1 1 1 1 5 chni 4 1 1 1 1 1 1 1 1 1 1 1 1 1 1 1 1 1 1	8 3 2 0 0 1 0 1 1 5 cal 1 5 cal 1 6 1	2 0 0 0 0 0 0 0 0 0 0 0 0 0 0 0 0 0 0 0	BA 1 1 0 0 1 0 1 0 1 0 1 0 1 0 1 0 1 0 1 0 1 0 1 0 1 0 1 0 1 0 1 0 1 0 1 0 0 0 1 0 0 0 1 0 0 0 1 0 0 0 1 0 0 0 1 0 0 0 1 0 0 0 0 0 0 0 0 0 0 0 0 0	10 9 9 11 7 -3 0 -6 3 8 0 NE 1TO 63	1 st 2 nd 3 rd 4 th GM	FG% 3PT% FT% FG% 3PT% FG% 3PT% FG% 3PT% FG% 3PT% FG% 3PT% FG% 3PT%	8-18 0-5 3-4 5-14 1-5 0-0 9-17 4-8 2-4 7-16 0-4 3-6 29-65 5-22 8-14	44.4 0.0 75 35.7 20.0 0 52.9 50.0 50 43.8 0.0 50 43.8 0.0 50 44.6 22.7 57.1 50.0 50 44.6 22.7 50.0 50 50 50 50 50 50 50 50 50 50 50 50 50

NASHVILLE, Tenn. – The Vanderbilt women's basketball team got career-high scoring performances from junior Sacha Washington and freshman Madison Greene, as the Commodores collected a 71-63 win over Louisiana Tech at Memorial Gymnasium on Sunday.

Washington registered a career-best 33 points in the win over the Lady Techsters. The 6-2 forward shot a blistering 75% from the field, as she became the first Commodore to score 30 or more points in a game since Ciaja Harbison's 41-point performance against Texas A&M back on Jan. 29, 2023.

Greene also established a new career-high in points scored against Louisiana Tech, as the Columbus, Ohio, native tallied 17 points off the bench. Greene made a career-best three 3-point field goals in the victory, as she has now hit at least one 3-pointer in eight of her nine games played this season.

With the victory, Vanderbilt improves to 8-1 overall on the year. It is Vandy's best start to a season since the Commodores opened the 2016-17 season at 10-1. Vanderbilt shot 44.6% from the field in the victory and forced Louisiana Tech into 24 turnovers, which turned into 27 points for the Dores.

Neither team held more than a four-point lead in the first quarter, as Vanderbilt led 19-16 after 10 minutes of play. Washington scored 11 of her 33 points in the opening frame, as she went 5-of-6 from the floor in the first period.

After Vanderbilt took a 23-18 lead early in the second quarter, Louisiana Tech knotted things up at 23-all with 5:26 left to play before halftime after hitting a trio of free throws. Vanderbilt went on a 7-0 run from that point to take a 30-23 advantage after back-to-back layups from Washington. Vanderbilt would go into the locker room holding a four-point lead at 30-26.

Vandy came out of the break on an 18-5 run to take a game-high 17-point advantage at 48-31 around the 4-minute mark of the stanza. The Commodores hit four 3-pointers in the third quarter, as Vanderbilt built a 13-point lead at 54-41 going into the game's final stanza.

Vanderbilt maintained a double-digit lead for the majority of the fourth quarter. The Dores had to withstand one final rally from Louisiana Tech, as the Lady Techsters pulled to within single digits in the closing minute before Vanderbilt pulled out the 71-63 win.

2023-24 VANDERBILT WOMEN'S BASKETBALL GAME NOTES

V

GAME RECAPS

/anderbilt - 51		Rec	ord: 9-1																	
NO. Name		Min	FG	3P	FT		bou		Fou		ΤР	AS	то	sт		BA	+/-	Shoot 1 st FG%	ing By P	eriod 16.7
35 Sacha Washington	F	Min 35:54	M-A 3-8	M-A 0-0	M-A	OR 5	DR 4	тот 9	PF 2	FD 5	7	0	1	3	BS 1	BA 0	8	1 st FG% 3PT%	3-18 0-3	16.7
3 Jordyn Cambridge	G	35:54	4-12	0-0	4-5	5	4	8	2	8	12	2	2	4	0	0	15	3P1% FT%	0-3	0.0
11 Jordyn Oliver	G	34:03	3-4	0-2	4-5	1	3	4	0	1	6	4	4	4	1	0	12	2 nd FG%	6-15	40.0
13 Justine Pissott	G	17:27	0-6	0-2	0-0	0	0	0	1	0	0	0	0	1	0	0	4	2"" FG% 3PT%	0-2	40.0
23 Ivana Moore	G	34:21	3-15	0-2	2-4	3	3	6	2	3	8	4	1	o	0	1	8	3P1%	2.3	66.3
4 Madison Greene		25:28	5-10	0-1	0-0	0	2	2	3	0	10	2	2	2	o	o.	14	3rd FG%	6-16	37.
12 Khamil Pierre		10:03	3-6	0-0	0-0	5	2	7	1	õ	6	0	1	1	0	ő	4	3** PG%	0-3	0.
24 Aga Makurat		05:02	1-3	0-1	0-0	Ö	1	1	0	Ő	2	Ő	1	0	ō	Ő	-5	FT%	3.5	6
Feam		00.02				2	2	4	-		0	-	0	-			-	Ath EG%	7-15	46.
otals			22-64	0-9	7-12	21	20	41	12	17	51	12	12	12	2	1	12	3PT%	0-1	-0.
otais			LL 04	0.0	/ 12		20		14	.,	5.					Is:'N		FT%	2.4	5
													ecm	iicai	Fou	15	ONE	GM EG%	22-64	34
																		3PT%	0.9	0.
																		ET%	7-12	58.
																		Dear	d Ball Reb	ounds:
utler - 39		Rec	ord: 6-3																	
			FG	3P	FT		bour		Fou		ΤР	AS	то	ST	Blo		+/-		ing By P	
NO. Name		Min	M-A	M-A	M-A	OR		тот		FD		-	-	-	BS	BA		1 st FG%	3-10	30.
32 Sydney Jaynes	F	33:54	2-9	0-1	2-2	з	5	8		4	6	0	2	0	1	0	-13	3PT%	1-6	16.
	G	22:26	1-3	1-3	0-0	1	0			2	3	1	6	4	0				0-0	
3 Ari Wiggins								1								0	-7	FT%		
10 Rachel Kent	G	39:26	1-8	0-6	0-0	0	2	2	з	1	2	4	1	2	0	1	-10	2 nd FG%	1-6	
10 Rachel Kent 21 Caroline Strande	G	39:26 26:10	1-8 4-7	0-6 2-3	0-0 2-2	0 2	2 4	2 6	3 4	1 2	2 12	4	1 3	2 2	0	1	-10 -8	2 nd FG% 3PT%	1-6 0-4	0.
10 Rachel Kent 21 Caroline Strande 23 Jordan Meulemans	G	39:26 26:10 35:21	1-8 4-7 4-12	0-6 2-3 3-9	0-0 2-2 0-0	0 2 0	2 4 2	2 6 2	3 4 3	1 2 0	2 12 11	4 2 1	1 3 2	2 2 0	0 0 0	1 0 1	-10 -8 -12	2 nd FG% 3PT% FT%	1-6 0-4 2-2	0.
10 Rachel Kent 21 Caroline Strande 23 Jordan Meulemans 31 Lilly Stoddard	G	39:26 26:10 35:21 03:27	1-8 4-7 4-12 0-0	0-6 2-3 3-9 0-0	0-0 2-2 0-0 0-0	0 2 0	2 4 2 2	2 6 2 2	3 4 3 2	1 2 0	2 12 11 0	4 2 1 0	1 3 2 1	2 2 0	0 0 0 0	1 0 1 0	-10 -8 -12 -1	2 nd FG% 3PT% FT% 3 rd FG%	1-6 0-4 2-2 7-17	0. 10 41.
10 Rachel Kent 21 Caroline Strande 23 Jordan Meulemans 31 Lilly Stoddard 1 Karsyn Norman	G	39:26 26:10 35:21 03:27 17:34	1-8 4-7 4-12 0-0 2-3	0-6 2-3 3-9 0-0 1-2	0-0 2-2 0-0 0-0 0-0	0 2 0 0	2 4 2 2 4	2 6 2 2 4	3 4 3 2 2	1 2 0 0 3	2 12 11 0 5	4 2 1 0	1 3 2 1 2	2 2 0 2	0 0 0 0 0 0	1 0 1 0	-10 -8 -12 -1 -5	2 nd FG% 3PT% FT% 3 rd FG% 3PT%	1-6 0-4 2-2 7-17 4-8	0. 10 41. 50.
10 Rachel Kent 21 Caroline Strande 23 Jordan Meulemans 31 Lilly Stoddard 1 Karsyn Norman 2 Riley Makalusky	G	39:26 26:10 35:21 03:27 17:34 12:58	1-8 4-7 4-12 0-0 2-3 0-2	0-6 2-3 3-9 0-0 1-2 0-1	0-0 2-2 0-0 0-0 0-0 0-0	0 2 0 0 0	2 4 2 2 4 1	2 6 2 2 4 1	3 4 3 2 2 0	1 2 0 3 0	2 12 11 0 5 0	4 2 1 0 1	1 3 2 1 2 1	2 2 0 2 2 0 2	0 0 0 0 0 0 0	1 0 1 0 0	-10 -8 -12 -1 -5 2	2 nd FG% 3PT% FT% 3 rd FG% 3PT% FT%	1-6 0-4 2-2 7-17 4-8 0-0	0. 10 41. 50.
10 Rachel Kent 21 Caroline Strande 23 Jordan Meulemans 31 Lilly Stoddard 1 Karsyn Norman 2 Riley Makalusky 24 Cristen Carter	G	39:26 26:10 35:21 03:27 17:34 12:58 06:50	1-8 4-7 4-12 0-0 2-3 0-2 0-0	0-6 2-3 3-9 0-0 1-2 0-1 0-0	0-0 2-2 0-0 0-0 0-0 0-0 0-0	0 2 0 0 0 0 0	2 4 2 4 4 1 0	2 6 2 2 4 1 0	3 4 3 2 2 0 0	1 2 0 3 0 0	2 12 11 0 5 0 0	4 2 1 0 1 0	1 3 2 1 2 1 0	2 0 0 2 0 2 0		1 0 1 0 0 0	-10 -8 -12 -1 -5 2 -4	2 nd FG% 3PT% FT% 3 rd FG% 3PT% FT% 4 th FG%	1-6 0-4 2-2 7-17 4-8 0-0 3-11	0. 10 41. 50. 27.
10 Rachel Kent 21 Caroline Strande 23 Jordan Meulemans 31 Lilly Stoddard 1 Karsyn Norman 2 Riley Makalusky 24 Cristen Carter 55 Kendall Wingler	G	39:26 26:10 35:21 03:27 17:34 12:58	1-8 4-7 4-12 0-0 2-3 0-2	0-6 2-3 3-9 0-0 1-2 0-1	0-0 2-2 0-0 0-0 0-0 0-0	020000000000000000000000000000000000000	2 4 2 4 1 0 0	2 6 2 4 1 0	3 4 3 2 2 0 0	1 2 0 3 0	2 12 11 5 0 0 0	4 2 1 0 1	1 3 2 1 2 1 0 2	2 2 0 2 2 0 2	0 0 0 0 0 0 0	1 0 1 0 0	-10 -8 -12 -1 -5 2	2 nd FG% 3PT% FT% 3 rd FG% 3PT% FT% 4 th FG% 3PT%	1-6 0-4 2-2 7-17 4-8 0-0 3-11 2-7	0. 10 41 50 27 28
10 Rachel Kent 21 Garoline Strande 23 Jordan Meulemans 31 Lilly Stoddard 1 Karsyn Norman 2 Riley Makalusky 24 Cristen Carter 55 Kendall Wingler Team	G	39:26 26:10 35:21 03:27 17:34 12:58 06:50	1-8 4-7 4-12 0-0 2-3 0-2 0-0 0-0 0-0	0-6 2-3 3-9 0-0 1-2 0-1 0-0 0-0	0-0 2-2 0-0 0-0 0-0 0-0 0-0 0-0	0 2 0 0 0 0 0 0 3	2 4 2 4 1 0 0 2	2 6 2 4 1 0 5	3 4 2 2 0 0 0	1 2 0 3 0 0 0 0	2 12 11 0 5 0 0 0 0	4 2 1 0 1 0 1 0	1 3 2 1 2 1 0 2 4	2 0 2 0 2 0 0 0		1 0 1 0 0 0 0 0	-10 -8 -12 -1 -5 2 -4 -2	2 nd FG% 3PT% FT% 3 rd FG% 3PT% FT% 4 th FG% 3PT% FT%	1-6 0-4 2-2 7-17 4-8 0-0 3-11 2-7 2-2	0. 10 41. 50. 27. 28. 10
10 Rachel Kent 21 Garoline Strande 23 Jordan Meulemans 31 Lilly Stoddard 1 Karsyn Norman 2 Riley Makalusky 24 Cristen Carter 55 Kendall Wingler Team	G	39:26 26:10 35:21 03:27 17:34 12:58 06:50	1-8 4-7 4-12 0-0 2-3 0-2 0-0	0-6 2-3 3-9 0-0 1-2 0-1 0-0	0-0 2-2 0-0 0-0 0-0 0-0 0-0 0-0	020000000000000000000000000000000000000	2 4 2 4 1 0 0	2 2 2 4 1 0	3 4 2 2 0 0 0	1 2 0 3 0 0 0 0	2 12 11 5 0 0 0	4 2 1 0 1 0 1 0 9	1 3 2 1 2 1 0 2 4 24	2 0 2 0 0 0 0 0 10	0 0 0 0 0 0 0	1 0 1 0 0 0 0 0 0	-10 -8 -12 -1 -5 2 -4 -2 -12	2 nd FG% 3PT% 3 rd FG% 3PT% FT% 4 th FG% 3PT% FT% GM FG%	1-6 0-4 2-2 7-17 4-8 0-0 3-11 2-7 2-2 14-44	0. 10 41. 50. 27. 28. 10 31.
10 Rachel Kent 21 Garoline Strande 23 Jordan Meulemans 31 Lilly Stoddard 1 Karsyn Norman 2 Riley Makalusky 24 Cristen Carter 55 Kendall Wingler Team	G	39:26 26:10 35:21 03:27 17:34 12:58 06:50	1-8 4-7 4-12 0-0 2-3 0-2 0-0 0-0 0-0	0-6 2-3 3-9 0-0 1-2 0-1 0-0 0-0	0-0 2-2 0-0 0-0 0-0 0-0 0-0 0-0	0 2 0 0 0 0 0 0 3	2 4 2 4 1 0 0 2	2 6 2 4 1 0 5	3 4 2 2 0 0 0	1 2 0 3 0 0 0 0	2 12 11 0 5 0 0 0 0	4 2 1 0 1 0 1 0 9	1 3 2 1 2 1 0 2 4 24	2 0 2 0 0 0 0 0 10	0 0 0 0 0 0 0	1 0 1 0 0 0 0 0	-10 -8 -12 -1 -5 2 -4 -2 -12	2 nd FG% 3PT% FT% 3 rd FG% 3PT% 4 th FG% 3PT% GM FG% 3PT%	1-6 0-4 2-2 7-17 4-8 0-0 3-11 2-7 2-2 14-44 7-25	0.1 10 41.50. 27.2 28.1 10 31.2 28.1
10 Rachel Kent 21 Garoline Strande 23 Jordan Meulemans 31 Lilly Stoddard 1 Karsyn Norman 2 Riley Makalusky 24 Cristen Carter 55 Kendall Wingler Team	G	39:26 26:10 35:21 03:27 17:34 12:58 06:50	1-8 4-7 4-12 0-0 2-3 0-2 0-0 0-0 0-0	0-6 2-3 3-9 0-0 1-2 0-1 0-0 0-0	0-0 2-2 0-0 0-0 0-0 0-0 0-0 0-0	0 2 0 0 0 0 0 0 3	2 4 2 4 1 0 0 2	2 6 2 4 1 0 5	3 4 2 2 0 0 0	1 2 0 3 0 0 0 0	2 12 11 0 5 0 0 0 0	4 2 1 0 1 0 1 0 9	1 3 2 1 2 1 0 2 4 24	2 0 2 0 0 0 0 0 10	0 0 0 0 0 0 0	1 0 1 0 0 0 0 0 0	-10 -8 -12 -1 -5 2 -4 -2 -12	2 nd FG% 3PT% FT% 3 rd FG% 3PT% FT% 4 th FG% 3PT% GM FG% 3PT% FT%	1-6 0-4 2-2 7-17 4-8 0-0 3-11 2-7 2-2 14-44 7-25 4-4	0. 10 41. 50. 27. 28. 10 31. 28. 100.
10 Rachel Kent 21 Caroline Strande 23 Jordan Meulemans 31 Lilly Stoddard 1 Karsyn Norman 2 Riley Makalusky 24 Cristen Carter 55 Kendall Wingler eam Totals	G	39:26 26:10 35:21 03:27 17:34 12:58 06:50 01:55	1-8 4-7 4-12 0-0 2-3 0-2 0-0 0-0 14-44	0-6 2-3 3-9 0-0 1-2 0-1 0-0 0-0 7-25	0-0 2-2 0-0 0-0 0-0 0-0 0-0 0-0 0-0	0 2 0 0 0 0 0 0 3	2 4 2 4 1 0 0 2 22	2 2 4 1 0 5 31	3 4 2 2 0 0 0 0	1 2 0 3 0 0 0 0	2 12 11 0 5 0 0 0 0	4 2 1 0 1 0 1 0 9	1 3 2 1 2 1 0 2 4 24	2 0 2 0 0 0 0 0 10	0 0 0 0 0 0 0	1 0 1 0 0 0 0 0 0	-10 -8 -12 -1 -5 2 -4 -2 -12	2 nd FG% 3PT% FT% 3 rd FG% 3PT% FT% 4 th FG% 3PT% GM FG% 3PT% FT%	1-6 0-4 2-2 7-17 4-8 0-0 3-11 2-7 2-2 14-44 7-25	0. 10 41. 50. 27. 28. 10 31. 28. 100.
10 Rachel Kent 21 Caroline Strande 23 Jordan Meulemans 31 Lilly Stoddard 1 Karsyn Norman 2 Riley Makalusky 24 Cristen Carter 55 Kendall Wingler ream Totals	GGG	39:26 26:10 35:21 03:27 17:34 12:58 06:50 01:55 BU	1-8 4-7 4-12 0-0 2-3 0-2 0-0 0-0 14-44	0-6 2-3 3-9 0-0 1-2 0-1 0-0 0-0 7-25	0-0 2-2 0-0 0-0 0-0 0-0 0-0 0-0 0-0 0-0	0 2 0 0 0 0 0 0 3	2 4 2 4 1 0 0 2 22 22	2 2 4 1 0 5 31	3 4 2 2 0 0 0 0	1 2 0 3 0 0 0 12	2 12 11 0 5 0 0 0 0 39	4 2 1 0 1 0 1 0 9	1 3 2 1 2 1 0 2 4 24 echr	2 0 2 0 0 0 0 10	0 0 0 0 0 0 0 0 0	1 0 1 0 0 0 0 2 1s::N	-10 -8 -12 -1 -5 2 -4 -2 -12	2 nd FG% 3PT% FT% 3 rd FG% 3PT% FT% 4 th FG% 3PT% GM FG% 3PT% FT%	1-6 0-4 2-2 7-17 4-8 0-0 3-11 2-7 2-2 14-44 7-25 4-4	0. 10 41. 50. 27. 28. 10 31. 28. 100.
10 Rachel Kent 21 Caroline Strande 23 Jordan Meulemans 23 Jordan Meulemans 21 Lilly Stockdard 1 Karsyn Norman 24 Cristen Carter 55 Kendall Wingler eam Totals Utggest lead 12 (4 th of 12 (4 th of	G G (21) 3	39:26 26:10 35:21 03:27 17:34 12:58 06:50 01:55 BU (1 st 2:4	1-8 4-7 4-12 0-0 2-3 0-2 0-0 0-0 14-44	0-6 2-3 3-9 0-0 1-2 0-1 0-0 0-0 7-25	0-0 2-2 0-0 0-0 0-0 0-0 0-0 0-0 0-0 0-0	0 2 0 0 0 0 0 0 3	2 4 2 4 1 0 0 2 22 22 VU 19	2 2 4 1 0 5 31 8 1 5	3 2 2 0 0 0 17	1 2 0 3 0 0 0 12	2 12 11 0 5 0 0 0 0 39	4 2 1 0 1 0 0 9 7	1 3 2 1 2 1 0 2 4 24 24	2 0 2 0 0 0 0 0 10 10	0 0 0 0 0 0 0 0 0	1 0 1 0 0 0 0 2 1s::N	-10 -8 -12 -1 -5 2 -4 -2 -12	2 nd FG% 3PT% FT% 3 rd FG% 3PT% FT% 4 th FG% 3PT% GM FG% 3PT% FT%	1-6 0-4 2-2 7-17 4-8 0-0 3-11 2-7 2-2 14-44 7-25 4-4	0.1 100 41.3 50.1 28.1 100 31.1 28.1 100.1
10 Rachel Kent 23 Jordan Meulemans 23 Jordan Meulemans 31 Lilly Stockdard 1 Karsyn Norman 24 Ritsy Makalsky 24 Cristen Carter 55 Kendell Wingler Feam 25 Kendell Wingler Feam 29 30ggest lead 12 (4 th 0 312 (4 th 0 312 (4 th 0 313 (2 ^{cd} 3) 312 (4 th 0 313 (2 ^{cd} 3) 313 (2 ^{cd} 3)	(21) 3 54) 6	39:26 26:10 35:21 03:27 17:34 12:58 06:50 01:55 BU	1-8 4-7 4-12 0-0 2-3 0-2 0-0 0-0 14-44	0-6 2-3 3-9 0-0 1-2 0-1 0-0 0-0 7-25	0-0 2-2 0-0 0-0 0-0 0-0 0-0 0-0 0-0 0-0	0 2 0 0 0 0 0 3 9	2 4 2 4 1 0 0 2 22 22 VU 19 42	2 6 2 4 1 0 5 5 31 8 1 6 5 10	3 4 3 2 2 0 0 0 0	1 2 0 3 0 0 0 0 12 Peri	2 12 11 0 5 0 0 0 0 0 39 0 1 1 5	4 2 1 0 1 0 0 9 9 7	1 3 2 1 2 1 2 1 2 4 24 24 24 3rd	2 2 0 2 0 0 0 0 0 0 0 0 0 0 0 0 0 0 0 0	0 0 0 0 0 0 0 0 0 0 0 0 0 0 0 0 0 0 0	1 0 1 0 0 0 0 2 1s::N	-10 -8 -12 -1 -5 2 -4 -2 -12	2 nd FG% 3PT% FT% 3 rd FG% 3PT% FT% 4 th FG% 3PT% GM FG% 3PT% FT%	1-6 0-4 2-2 7-17 4-8 0-0 3-11 2-7 2-2 14-44 7-25 4-4	0.1 100 41.3 50.1 28.1 100 31.1 28.1 100.1
10 Rachel Kent 21 Garoline Strande 23 Jordan Meulemans 23 Jordan Meulemans 24 Lilly Stockard 1 Karsyn Norman 24 Crsyn Morman 25 Kondal Wingler Team Totals Stockard Strands Stockard Stockard Strands Stockard Stockard Strands Stockard Stockard Stockard St	G G 21) 3 54) 6 3	39:26 26:10 35:21 03:27 17:34 12:58 06:50 01:55 BU (1 st 2:4	1-8 4-7 4-12 0-0 2-3 0-2 0-0 0-0 14-44 1) Tu 8) Pa Se	0-6 2-3 3-9 0-0 1-2 0-1 0-0 0-0 7-25	0-0 2-2 0-0 0-0 0-0 0-0 0-0 0-0 0-0 0-0	0 2 0 0 0 0 0 3 9	2 4 2 2 4 1 0 0 2 22 22 VU 19 42 15	2 6 2 2 4 1 0 0 5 31 8 1 6 5 31 8 1 6 4	3 4 3 2 2 0 0 0 0	1 2 0 3 0 0 0 12	2 12 11 0 5 0 0 0 0 39	4 2 1 0 1 0 0 9 7	1 3 2 1 2 1 0 2 4 24 24	2 0 2 0 0 0 0 10 10 10	0 0 0 0 0 0 0 0 0 0 0 0 0 0 0 0 0 0 0	1 0 1 0 0 0 0 2 1s::N	-10 -8 -12 -1 -5 2 -4 -2 -12	2 nd FG% 3PT% FT% 3 rd FG% 3PT% FT% 4 th FG% 3PT% GM FG% 3PT% FT%	1-6 0-4 2-2 7-17 4-8 0-0 3-11 2-7 2-2 14-44 7-25 4-4	0.1 100 41.3 50.1 28.1 100 31.1 28.1 100.1
10 Rachel Kert 21 Caroline Strande 23 Jordam Meulemans 23 Juliy Stockdard 1 Karsyn Norman 24 Cristen Carter 25 Kardaul Wingler Feam Totals 3liggest lead 12 (4 th 0 Best Scoring Run (9 grd*3) 12 (4 th 0)	G G G 54) 6 3 1	39:26 26:10 35:21 03:27 17:34 12:58 06:50 01:55 BU (1 st 2:4	1-8 4-7 4-12 0-0 2-3 0-2 0-0 0-0 14-44 1) Po 8) Pa Se Fa	0-6 2-3 3-9 0-0 1-2 0-1 0-0 0-0 7-25	0-0 2-2 0-0 0-0 0-0 0-0 0-0 0-0 0-0 0-0	0 2 0 0 0 0 0 3 9	2 4 2 4 1 0 0 2 22 22 VU 19 42	2 6 2 4 1 0 5 5 31 8 1 6 5 10	3 4 3 2 2 0 0 0 0	1 2 0 3 0 0 0 0 12 Peri	2 12 11 0 5 0 0 0 0 0 39 0 1 1 5	4 2 1 0 1 0 0 9 9 7	1 3 2 1 2 1 2 1 2 4 24 24 24 3rd	2 2 0 2 0 0 0 0 0 0 0 0 0 0 0 0 0 0 0 0	0 0 0 0 0 0 0 0 0 0 0 0 0 0 0 0 0 0 0	1 0 1 0 0 0 0 2 1s::N	-10 -8 -12 -1 -5 2 -4 -2 -12	2 nd FG% 3PT% FT% 3 rd FG% 3PT% FT% 4 th FG% 3PT% GM FG% 3PT% FT%	1-6 0-4 2-2 7-17 4-8 0-0 3-11 2-7 2-2 14-44 7-25 4-4	16.: 0.1 100 41.: 50.0 27.: 28.0 31.0 31.0 28.0 100.0

BISON VANDY

4 12 24 44 5 15 2 10 9 27

3 11

AS TO ST

Period by Period Scor 1st 2nd 3rd 4th

BISON 10 11 17 12 50

VANDY 15 24 13 20 72

1 22

 FG
 3P
 FT

 MA
 MA
 MA

 5-10
 0-0
 0.0

 3-8
 0-3
 2-2

 4-15
 2-9
 2-5

 0-3
 0-1
 0-0

 4-12
 3-8
 0-0

 1-10
 1-6
 0-0

 0-0
 0-0
 0-0

 0-1
 0-0
 0-0

 0-1
 0-0
 0-0

 0-1
 0-0
 0-0

 0-1
 0-0
 0-0

 0-1
 0-0
 0-0

 0-1
 0-0
 0-0

 0-1
 0-0
 0-0

 0-1
 0-0
 0-0

 0-1
 0-0
 0-0

 0-1
 0-0
 0-0

Game 11 - Lipscomb - W, 72-50

33:16 28:33 08:09 12:18 04:14 04:14 04:14

> Min 25-08

24:23 05:47 18:03 20:54 14:28 08:55 02:20

BISON VANDY

V

ead 1 (1st 6:53) 22 (3rd 7:35) ring Run 5(2nd 8:01) 9(1st 3:15)

8-19 3-7 1-1 0-0 2-9 1-4 3-10 0-1 2-3 0-0 6-9 0-0 1-4 0-1 0-2 0-1 2-3 1-2 1-1 0-0

30-71 5-16 7-11

oints from

Second Chance

NO. Name 5 Aleah Sorrentino 3 Molly Heard 11 Blythe Pearson 14 Ainhaa Cea 21 Bella Vinson 1 Claira McGowan 30 Diana Saleh 32 Taylor Bowen 0 Olivia Vandergri 4 Isabella Pitta 31 Kamil Collier 2 Elena Bertrand Team

derbilt - 72

 No. Name

 35
 Sacha Washington

 3
 Jordyn Cambridge

 11
 Jordyn Oliver

 13
 Justine Pissotit

 23
 Iyana Moore

 4
 Madison Greenee

 12
 Khami Pierre

 24
 Aga Makurat

 21
 Bella LaChance

 5
 Ryanne Allen

 14
 Ayana Mitchell

 2
 Jada Brown

 Team
 Feam

Lead Changes Times Tied Time with Lead 02:00 INDIANAPOLIS – The Vanderbilt women's basketball team had its best defensive performance of the season Thursday at Hinkle Fieldhouse, as the Commodores collected a gritty 51-39 victory over Butler.

The Commodores allowed a season-low 39 points against the Bulldogs. Vanderbilt collected 12 steals on the night, while Vandy forced Butler into 24 turnovers. Graduate student Jordyn Cambridge collected a game-high four steals in the win, while junior Sacha Washington added three steals.

Vanderbilt got a double-digit scoring performance from Cambridge and freshman Madison Greene. Cambridge tallied a team-high 12 points, while Greene came off to bench to score 10 points. Eight of Greene's 10 points were scored during a 12-2 run late in the fourth quarter that sealed the victory for the Commodores. Additionally, six of the eight Vanderbilt players that played against Butler scored at least six points in the win.

With the victory, Vanderbilt improves to 9-1 on the year. The Commodores are off to their best start to a season since the 2016-17 campaign, in which Vanderbilt held a 10-1 overall record through 11 games.

It was a cold night shooting inside Hinkle for both teams. Vanderbilt shot 34.4% form the floor in the victory and held Butler to 31.8% from the field. The Commodores used their size advantage over the Bulldogs to post a 42-10 edge in points in the paint. Vandy pulled down a season-high 21 offensive rebounds that allowed the Commodores to outscore Butler 15-4 in second chance points.

The Commodores played elite defense in the second stanza. Vanderbilt only allowed Butler to hit one field goal from the floor in the second quarter, as the Dores held the Bulldogs to just four points in the frame. After Butler opened the quarter with a pair of free throws, Vanderbilt went on a 14-2 run to close out the frame and take a 20-11 advantage going into the locker room.

Washington opened the third quarter with a layup to give the Commodores a 22-11 advantage. The two teams traded blows from that point, as Vanderbilt held a 31-21 lead going into the quarter media break. Butter was able to pull within four points after back-to-back Bulldog 3-pointers with 1:38 left in the frame made it a 33-29 lead for the Commodores. Cambridge sank a pair of free throws at the end of the third quarter and push the Vandy lead to 35-29 going into the fourth.

The Dores' lead tightened in the opening stages of the fourth quarter, as Butler scored five-straight points to cut the Vanderbilt lead to 37-34 with 7:55 remaining. Cambridge was able to end Vandy's drought with a layup at the 6:42 mark. However, Butler would drill a 3-point field goal on the ensuing possession to make it a 2-point game at 39-37 midway through the stanza. Freshman Madison Greene would push Vanderbilt's lead back out to double-digits, as she scored eight points over three minutes in the fourth to spark a 12-2 run to end the game and give Vandy a 12-point victory.

NASHVILLE, Tenn. – Graduate student Jordyn Cambridge recorded her fourth double-double of the season on Sunday, as the Nashville, Tennessee, native registered 23 points and 14 rebounds in a 72-50 victory over Lipscomb at Memorial Gymnasium.

Cambridge was electric all afternoon against the Bisons, as she registered her second 20-point performance of the season, while she pulled down a season-best 14 rebounds. The guard added three steals to her stat line to extend her consecutive steals streak to 49-straight games. Cambridge's 23-point, 14-rebound performance against Lipscomb marks the first time that the Nashville, Tennessee, native has recorded a double-double against an NCAA Division I school from the Music City.

With the win, Vanderbilt improves to 10-1 overall this season. It matches the Commodores' best start to a season through 11 games since the 2016-17 campaign. The victory over Lipscomb also marks Vandy's eighth-straight home win over a nonconference opponent.

The Commodores used their depth to outpace the Bisons on Sunday, as all but two players who played for Vanderbilt scored against Lipscomb. The Dores outscored LU 27-9 in points off the bench, led by freshman Khamil Pierre's 14 points. Pierre's 14-point effort against the Bisons matches her career-best performance in the scoring column, while the 6-2 freshman also tied her career-high in rebounds with seven caroms. Junior Sacha Washington also flirted with a double-double against Lipscomb, as the 6-2 forward grabbed 12 rebounds and scored nine points.

The Commodores shot 42.3% as a team in the victory and made a total of five 3-pointers as a team. Defensively, Vandy limited Lipscomb to just 29.7% from the floor, while the Commodores collected eight steals and forced 12 turnovers.

Vanderbilt used an early 9-0 run to build an 11-3 advantage in the first quarter. The Bisons scored seven of the game's next nine points to make it a one-possession game at 13-10 with 38 seconds left in the opening stanza. Pierre closed the stanza with a layup to push Vandy's lead back out to five points at 15-10.

Lipscomb scored the first five points of the second quarter to knot the game up at 15-all and force Vanderbilt to call a timeout. After the timeout, the Commodores went on a 24-6 run to close out the second quarter and take an 18-point lead into the locker room at 39-21. Cambridge was huge in the second-quarter run, as she scored 15 of her team's 24 points during the spurt.

Cambridge stayed hot out of the break, as she opened the third quarter with a jumper to push Vanderbilt's advantage to 20 points at 41-21. The Commodores maintained a double-digit lead for the remainder of the second half, as Vanderbilt collected a 22-point win over the Bisons.

Dayton - 53		Re	cord: 6-	6														
			FG	3P	FT	Ret	oounds	Fouls	тр	AS	то	ST	Blo	cks	+/-	Shooti	ng By Pe	eriod
NO. Name		Min	M-A	M-A	M-A	OR	DR TOT	PF FC		AG	10	31	BS	BA		1 st FG%	6-18	33.3
5 Arianna Smith		23:50	1-4	0-1	2-3	1	1 2	3 2	4	1	0	3	0	1	-5	3PT%	3-4	75.0
23 Mariah Perez	F	10:45	0-5	0-0	0-0	1	1 2	2 1	0	0	1	1	0	2	-10	FT%	2-2	100
0 Denika Lightba		01:51	0-0	0-0	0-0	0	0 0	0 0	0	0	1	0	0	0	-2	2 nd FG%	4-15	26.7
10 Ivy Wolf	G	38:12	6-13	5-11	1-1	0	0 0	3 2	18	3	1	з	0	0	-16	3PT%	1-7	14.3
53 Destiny Bohar	non G	20:44	0-9	0-4	0-0	1	2 3	2 2	0	0	2	0	0	2	-17	FT%	0-0	0
3 Anyssa Jones		31:52	5-11	2-2	3-4	2	1 3	1 2	15	1	1	1	0	2	-10	ard FG%	5-17	29.4
13 Shannon Whe	eler	19:51	1-4	0-0	0-0	1	1 2	1 1	2	2	2	0	1	1	-3	3PT%	2.8	25.0
1 Nayo Lear		26:28	3-7	0-1	2-2	0	3 3	2 2	8	2	5	1	0	0	-5	ET%	3-4	75
30 Riley Rismiller	r	20:19	3-6	0-2	0-0	0	3 3	1 0	6	1	3	0	0	0	-7	ath EG%	4.11	36.4
2 Taisiya Kozlov	/a	05:16	0-2	0-2	0-0	0	1 1	0 0	0	0	0	0	0	0	-9	3PT%	1.4	25.0
50 Eve Fiala		00:54	0-0	0-0	0-0	2	0 2	0 1	0	0	1	0	0	0	-1	ET%	3-4	25.0
Team						7	2 9		0		2			-	-	GM EG%	19-61	31.1
Totals			19-61	7-23	8-10	15	15 30	15 13	3 53	10	19	9	1	8	-17	3PT%	7-23	30.4
Totals			19-01	7-23	8-10	10	15 30	10 15	00						ONE	3P1%	7-23	30.4
NO. Name		Min	M-A	M-A	M-A	OR	DR TOT	PE E	5 TF	AS	то	ST	BS	BA	+/-	1 ⁸¹ EG%	5-11	45
NO. Name		Min							5 11	-	-		BS	BA				
35 Sacha Washir		33:51	5-9	0-0	1-2	4	11 15	2 4	11	3	5	1	85 6	ВА 0	18	3PT%	3-5	60.0
35 Sacha Washir 3 Jordyn Cambr	ridge G	33:51 35:15	5-9 8-17	0-0 4-8	1-2 2-2	4	11 15 7 10	2 4	11 22	3	5 4	1 5	вs 6 1	ва 0 1	18 13	3PT% FT%	3-5 4-8	60.0 50
35 Sacha Washir 3 Jordyn Cambr 11 Jordyn Oliver	ridge G G	33:51 35:15 33:49	5-9 8-17 4-7	0-0 4-8 0-0	1-2 2-2 3-4	4 3 0	11 15 7 10 3 3	2 4 2 1 2 3	11 22 11	3 3 3	5 4 2	1 5 0	85 6 1 0	ва 0 1 0	18 13 23	3PT% FT% 2 nd FG%	3-5 4-8 10-19	60.0 50
35 Sacha Washir 3 Jordyn Cambo 11 Jordyn Oliver 13 Justine Pissol	ridge G G tt G	33:51 35:15 33:49 33:22	5-9 8-17 4-7 6-10	0-0 4-8 0-0 5-6	1-2 2-2 3-4 0-0	4 3 0 2	11 15 7 10 3 3 4 6	2 4 2 1 2 3 1 3	11 22 111 111 17	3 3 3 1	5 4 2 1	1 5 0 0	85 6 1 0 0	ва 0 1 0 0	18 13 23 15	3PT% FT% 2 nd FG% 3PT%	3-5 4-8 10-19 4-7	60.0 50 52.6 57.1
35 Sacha Washir 3 Jordyn Cambrill 11 Jordyn Oliver 13 Justine Pissol 23 Iyana Moore	ridge G G tt G G	33:51 35:15 33:49 33:22 15:51	5-9 8-17 4-7 6-10 1-4	0-0 4-8 0-0 5-6 0-1	1-2 2-2 3-4 0-0 0-0	4 3 0 2 2	11 15 7 10 3 3 4 6 0 2	2 4 2 1 2 3 1 3 2 0	11 22 11 11 17 2	3 3 3 1 2	5 4 2 1 3	1 5 0 1	85 6 1 0 0	BA 0 1 0 0	18 13 23 15 9	3PT% FT% 2nd FG% 3PT% FT%	3-5 4-8 10-19 4-7 1-2	60.0 50 52.6 57.1 50
35 Sacha Washir 3 Jordyn Cambr 11 Jordyn Oliver 13 Justine Pissol 23 Iyana Moore 21 Bella LaChand	ridge G G tt G G	33:51 35:15 33:49 33:22 15:51 11:25	5-9 8-17 4-7 6-10 1-4 0-1	0-0 4-8 0-0 5-6 0-1 0-0	1-2 2-2 3-4 0-0 0-0 1-2	4 3 0 2 2 0	11 15 7 10 3 3 4 6 0 2 1 1	2 4 2 1 2 3 1 3 2 0 2 1	111 222 111 117 12 117 12 1	3 3 3 1 2 2	5 4 2 1 3 0	1 5 0 1 2	85 6 1 0 0 1 0	BA 0 1 0 0 0 0	18 13 23 15 9 5	3PT% FT% 2nd FG% 3PT% FT% 3 rd FG%	3-5 4-8 10-19 4-7 1-2 4-15	60.0 52.6 57.1 50 26.7
35 Sacha Washir 3 Jordyn Cambo 11 Jordyn Oliver 13 Justine Pissol 23 Iyana Moore 21 Bella LaChano 12 Khamil Pierre	ridge G G tt G G	33:51 35:15 33:49 33:22 15:51 11:25 12:41	5-9 8-17 4-7 6-10 1-4 0-1 1-3	0-0 4-8 0-0 5-6 0-1 0-0 0-0	1-2 2-2 3-4 0-0 0-0 1-2 2-6	4 3 0 2 2 0 1	11 15 7 10 3 3 4 6 0 2 1 1 0 1	2 4 2 1 2 3 1 3 2 0 2 1 0 3	111 222 111 117 12 117 12 11 14 14	3 3 1 2 2 1	5 4 2 1 3 0	1 5 0 1 2 1	85 6 1 0 0 1 0 0	BA 0 1 0 0 0 0 0 0	18 13 23 15 9 5 -1	3PT% FT% 2nd FG% 3PT% FT% 3 rd FG% 3PT%	3-5 4-8 10-19 4-7 1-2 4-15 0-1	60.0 50.5 57.1 57.1 26.7 0.0
35 Sacha Washir 3 Jordyn Cambrill 11 Jordyn Oliver 13 Justine Pissol 23 Iyana Moore 21 Bella LaChand 12 Khamil Pierre 24 Aga Makurat	ridge G G tt G G	33:51 35:15 33:49 33:22 15:51 11:25 12:41 16:06	5-9 8-17 4-7 6-10 1-4 0-1 1-3 1-3	0-0 4-8 0-0 5-6 0-1 0-0 0-0 0-0 0-1	1-2 2-2 3-4 0-0 0-0 1-2 2-6 0-0	4 3 0 2 2 0 1 0	11 15 7 10 3 3 4 6 0 2 1 1 0 1 0 0	2 4 2 1 2 3 1 3 2 0 2 1 0 3 1 0	111 222 111 17 122 111 17 12 1 1 1 17 12 1 1 17 12 1 1 17 1 17 1 17 1 17 1 17 1 17 1 1 17 1	3 3 3 1 2 2 1 1	5 4 2 1 3 0 1 4	1 5 0 1 2 1 0	85 6 1 0 1 0 1 0 0 0	BA 0 1 0 0 0 0 0 0 0 0	18 13 23 15 9 5 -1 4	3PT% FT% 2nd FG% 3PT% FT% 3 rd FG% 3PT% FT%	3-5 4-8 10-19 4-7 1-2 4-15 0-1 1-1	60.0 52.6 57.1 57.1 26.7 0.0
35 Sacha Washir 3 Jordyn Cambrill 11 Jordyn Oliver 13 Justine Pisson 23 Iyana Moore 21 Bella LaChand 12 Khamil Pierre 24 Aga Makurat 5 Ryanne Allen	ridge G G tt G ce	33:51 35:15 33:49 33:22 15:51 11:25 12:41 16:06 05:11	5-9 8-17 4-7 6-10 1-4 0-1 1-3 1-3 0-0	0-0 4-8 0-0 5-6 0-1 0-0 0-0 0-0 0-1 0-0	1-2 2-2 3-4 0-0 0-0 1-2 2-6 0-0 0-0	4 3 0 2 2 0 1 0 0	11 15 7 10 3 3 4 6 0 2 1 1 0 1 0 0 1 1	2 4 2 1 2 3 1 3 2 0 2 1 0 3 1 0 0 0	111 222 111 172 172 172 172 172 172 172	3 3 1 2 2 1 1 0	5 4 2 1 3 0 1 4 0	1 5 0 1 2 1 0 0	85 6 1 0 1 0 1 0 0 0 0 0	BA 0 1 0 0 0 0 0 0 0 0 0 0 0	18 13 23 15 9 5 -1 4 0	3PT% FT% 2nd FG% 3PT% FT% 3 rd FG% 3PT% FT% 4 th FG%	3-5 4-8 10-19 4-7 1-2 4-15 0-1 1-1 7-9	60.0 52.6 57.1 50 26.7 0.0 100 77.8
35 Sacha Washir 3 Jordyn Camb 11 Jordyn Oliver 13 Justine Pissol 23 Iyana Moore 21 Bella LaChano 12 Khamil Pierre 24 Aga Makurat 5 Ryane Allen 14 Aiyana Mitche	ridge G G tt G ce	33:51 35:15 33:49 33:22 15:51 11:25 12:41 16:06 05:11 01:36	5-9 8-17 4-7 6-10 1-4 0-1 1-3 1-3 1-3 0-0 0-0	0-0 4-8 0-0 5-6 0-1 0-0 0-0 0-1 0-0 0-1 0-0 0-0	1-2 2-2 3-4 0-0 0-0 1-2 2-6 0-0 0-0 0-0 0-0	4 3 2 2 0 1 0 0 0	11 15 7 10 3 3 4 6 0 2 1 1 0 1 0 0 1 1 0 0	2 4 2 1 2 3 1 3 2 0 2 1 0 3 1 0 0 0 1 0	111 222 111 17 12 117 17 17 17 17 17 17 17 17 17 17 17 17	3 3 3 1 2 2 1 1 0 0	5 4 2 1 3 0 1 4 0 0	1 5 0 1 2 1 0 0 0	85 6 1 0 1 0 0 0 0 0 0 0 0 0	BA 0 1 0 0 0 0 0 0 0 0 0 0 0 0 0	18 13 23 15 9 5 -1 4 0 0	3PT% FT% 2nd FG% 3PT% FT% 3 rd FG% 3PT% 4 th FG% 3PT%	3-5 4-8 10-19 4-7 1-2 4-15 0-1 1-1 1-1 7-9 2-3	60.0 50.6 57.1 50 26.7 0.0 100 77.8 66.7
 35 Sacha Washir 3 Jordyn Camb 11 Jordyn Oliver 13 Justine Pissol 23 Iyana Moore 21 Bella LaChand 12 Khamil Pierre 24 Aga Makurat 5 Ryanne Allen 14 Aiyana Mitche 2 Jada Brown 	ridge G G tt G ce	33:51 35:15 33:49 33:22 15:51 11:25 12:41 16:06 05:11	5-9 8-17 4-7 6-10 1-4 0-1 1-3 1-3 0-0	0-0 4-8 0-0 5-6 0-1 0-0 0-0 0-0 0-1 0-0	1-2 2-2 3-4 0-0 0-0 1-2 2-6 0-0 0-0	4 3 0 2 2 0 1 0 0 0	11 15 7 10 3 3 4 6 0 2 1 1 0 1 0 0 1 1 0 0 1 1 0 0 0 0	2 4 2 1 2 3 1 3 2 0 2 1 0 3 1 0 0 0	111 222 111 177 2 1 1 1 2 1 1 2 1 1 2 1 1 2 1 1 2 1 1 2 1 1 1 2 2 1 1 1 2 2 1 1 1 2 2 1 1 1 2 2 1 1 1 2 2 1 1 1 2 2 1 1 1 2 2 1 1 1 1 2 2 1 1 1 1 2 2 1 1 1 1 1 1 1 2 2 1	3 3 1 2 2 1 1 0	5 4 2 1 3 0 1 4 0 0 0 0	1 5 0 1 2 1 0 0	85 6 1 0 1 0 1 0 0 0 0 0	BA 0 1 0 0 0 0 0 0 0 0 0 0 0	18 13 23 15 9 5 -1 4 0	3PT% FT% 2nd FG% 3PT% FT% 3rd FG% 3PT% FT% 4 th FG% 3PT% FT%	3-5 4-8 10-19 4-7 1-2 4-15 0-1 1-1 7-9 2-3 3-5	60.0 50 52.6 57.1 50 26.7 0.0 100 77.8 66.7 60
35 Sacha Washir 3 Jordyn Cambb 11 Jordyn Oliwer 13 Justine Pissol 23 Iyana Moore 21 Bella LaChanr 12 Khami Pierre 24 Aga Makurat 5 Ryanne Allen 14 Aiyana Mitche 2 Jada Brown Team	ridge G G tt G ce	33:51 35:15 33:49 33:22 15:51 11:25 12:41 16:06 05:11 01:36	5-9 8-17 4-7 6-10 1-4 0-1 1-3 1-3 0-0 0-0 0-0 0-0	0-0 4-8 0-0 5-6 0-1 0-0 0-0 0-0 0-0 0-0 0-0 0-0	1-2 2-2 3-4 0-0 0-0 1-2 2-6 0-0 0-0 0-0 0-0 0-0 0-0	4 3 0 2 2 0 1 0 0 0 1	11 15 7 10 3 3 4 6 0 2 1 1 0 1 0 0 1 1 0 0 1 1 0 0 1 2	2 4 2 1 2 3 1 3 2 0 2 1 0 3 1 0 3 1 0 0 0 0	111 222 111 17 17 1 1 1 1 1 2 1 1 1 2 1 1 2 1 1 2 1 1 2 1 1 1 2 2 1 1 1 2 2 1 1 1 2 2 1 1 1 2 2 1 1 1 2 2 1 1 1 1 2 2 1 1 1 1 2 2 1	3 3 1 2 2 1 1 0 0 0	5 4 2 1 3 0 1 4 0 0 0 0 0	1 5 0 1 2 1 0 0 0 0 0 0	85 6 1 0 1 0 0 0 0 0 0 0 0	BA 0 1 0 0 0 0 0 0 0 0 0 0 0 0 0 0 0	18 13 23 15 9 5 -1 4 0 0 -1	3PT% FT% 2nd FG% 3PT% FT% 3 rd FG% 3PT% FT% 4 th FG% 3PT% FT% GM FG%	3-5 4-8 10-19 4-7 1-2 4-15 0-1 1-1 1-1 7-9 2-3 3-5 26-54	60.0 52.6 57.1 50 26.7 0.0 100 77.8 66.7 60 48.1
 35 Sacha Washir 3 Jordyn Camb 11 Jordyn Oliver 13 Justine Pissol 23 Iyana Moore 21 Bella LaChano 12 Khamil Pierre 24 Aga Makurat 5 Ryanne Allen 14 Aiyana Mitche 	ridge G G tt G ce	33:51 35:15 33:49 33:22 15:51 11:25 12:41 16:06 05:11 01:36	5-9 8-17 4-7 6-10 1-4 0-1 1-3 1-3 1-3 0-0 0-0	0-0 4-8 0-0 5-6 0-1 0-0 0-0 0-1 0-0 0-1 0-0 0-0	1-2 2-2 3-4 0-0 0-0 1-2 2-6 0-0 0-0 0-0 0-0 0-0 0-0	4 3 0 2 2 0 1 0 0 0 1	11 15 7 10 3 3 4 6 0 2 1 1 0 1 0 0 1 1 0 0 1 1 0 0 0 0	2 4 2 1 2 3 1 3 2 0 2 1 0 3 1 0 0 0 1 0	111 222 111 17 17 1 1 1 1 1 2 1 1 1 2 1 1 2 1 1 2 1 1 2 1 1 1 2 2 1 1 1 2 2 1 1 1 2 2 1 1 1 2 2 1 1 1 2 2 1 1 1 1 2 2 1 1 1 1 2 2 1	3 3 3 1 2 2 1 1 0 0 0 0	5 4 2 1 3 0 1 4 0 0 0 0 0 20	1 5 0 1 2 1 0 0 0 0 0 0 0 10	85 6 1 0 1 0 0 0 0 0 0 0 0 0 0 8	BA 0 1 0 0 0 0 0 0 0 0 0 0 0 0 0 1	18 13 23 15 9 5 -1 4 0 0 -1	3PT% FT% 2nd FG% 3PT% FT% 3rd FG% 3PT% FT% 4 th FG% 3PT% GM FG% 3PT%	3-5 4-8 10-19 4-7 1-2 4-15 0-1 1-1 1-1 7-9 2-3 3-5 26-54 9-16	45.5 60.0 50 52.6 57.1 50 26.7 0.0 100 77.8 66.7 60 48.1 56.3
35 Sacha Washii 3 Jordyn Cambu 11 Jordyn Oliwer 13 Justine Pissol 23 Iyana Moore 21 Bella LaChan 12 Khamil Pierre 24 Aga Makurat 5 Ryanne Allen 14 Aiyana Mitche 2 Jada Brown Team	ridge G G tt G ce	33:51 35:15 33:49 33:22 15:51 11:25 12:41 16:06 05:11 01:36	5-9 8-17 4-7 6-10 1-4 0-1 1-3 1-3 0-0 0-0 0-0 0-0	0-0 4-8 0-0 5-6 0-1 0-0 0-0 0-0 0-0 0-0 0-0 0-0	1-2 2-2 3-4 0-0 0-0 1-2 2-6 0-0 0-0 0-0 0-0 0-0 0-0	4 3 0 2 2 0 1 0 0 0 1	11 15 7 10 3 3 4 6 0 2 1 1 0 1 0 0 1 1 0 0 1 1 0 0 1 2	2 4 2 1 2 3 1 3 2 0 2 1 0 3 1 0 3 1 0 0 0 0	111 222 111 17 2 1 1 1 2 1 1 2 1 1 2 1 1 2 1 1 2 1 1 2 2 1 1 1 2 2 1 1 1 2 2 1 1 1 2 2 1 1 1 2 2 1 1 1 2 2 1 1 1 1 2 2 1 1 1 1 2 2 1 1 1 1 1 2 2 1	3 3 3 1 2 2 1 1 0 0 0 0	5 4 2 1 3 0 1 4 0 0 0 0 0 20	1 5 0 1 2 1 0 0 0 0 0 0 0 10	85 6 1 0 1 0 0 0 0 0 0 0 0 0 0 8	BA 0 1 0 0 0 0 0 0 0 0 0 0 0 0 0 1	18 13 23 15 9 5 -1 4 0 0 -1	3PT% FT% 2nd FG% 3PT% FT% 3rd FG% 3PT% FT% GM FG% 3PT% FT%	3.5 4.8 10-19 4.7 1.2 4.15 0.1 1.1 7.9 2.3 3.5 26.54 9.16 9.16	60.0 52.6 57.1 50 26.7 0.0 100 77.8 66.7 60 48.1 56.3 56.3
35 Sacha Washii 3 Jordyn Cambu 11 Jordyn Oliwer 13 Justine Pissol 23 Iyana Moore 21 Bella LaChan 12 Khamil Pierre 24 Aga Makurat 5 Ryanne Allen 14 Aiyana Mitche 2 Jada Brown Team	ridge G G tt G ce	33:51 35:15 33:49 33:22 15:51 11:25 12:41 16:06 05:11 01:36	5-9 8-17 4-7 6-10 1-4 0-1 1-3 1-3 0-0 0-0 0-0 0-0 26-54	0-0 4-8 0-0 5-6 0-1 0-0 0-0 0-1 0-0 0-0 0-0 9-16	1-2 2-2 3-4 0-0 0-0 1-2 2-6 0-0 0-0 0-0 0-0 0-0 9-16	4 3 0 2 2 0 1 0 0 0 0 1 13	11 15 7 10 3 3 4 6 0 2 1 1 0 1 0 1 0 0 1 1 0 0 0 0 1 2 28 41	2 4 2 1 2 3 1 3 2 0 2 1 0 3 1 0 0 0 0 0 1 0 0 0 1 1 3 1	111 222 111 177 2 1 1 1 2 1 1 2 1 1 2 1 1 2 1 1 2 2 1 1 1 2 2 1 1 1 2 2 1 1 1 2 2 1 1 1 1 2 2 2 1 1 1 1 2 2 1 1 1 1 2 2 1 1 1 1 2 2 1 1 1 1 2 2 1 1 1 1 1 2 2 1 1 1 1 2 2 1 1 1 1 1 2 2 1 1 1 1 1 1 1 1 1 2 2 1 1 1 1 1 1 2 2 1	3 3 3 1 2 2 1 1 0 0 0 0	5 4 2 1 3 0 1 4 0 0 0 0 0 20	1 5 0 1 2 1 0 0 0 0 0 0 0 10	85 6 1 0 1 0 0 0 0 0 0 0 0 0 0 8	BA 0 1 0 0 0 0 0 0 0 0 0 0 0 0 0 1	18 13 23 15 9 5 -1 4 0 0 -1	3PT% FT% 2nd FG% 3PT% FT% 3rd FG% 3PT% FT% GM FG% 3PT% FT%	3-5 4-8 10-19 4-7 1-2 4-15 0-1 1-1 1-1 7-9 2-3 3-5 26-54 9-16	60.0 50 52.6 57.1 50 26.7 0.0 100 77.8 66.7 60 48.1 56.3 56.3
35 Sacha Washin 3 Jordyn Oliver 13 Jordyn Oliver 13 Justine Pizara 23 Iyana Moore 21 Bella LaChano 12 Khami Pierre 24 Aga Makurat 5 Ryanne Allen 14 Aiyana Mitche 2 Jada Brown Team Totals	ridge G G tt G Ce dl bl	33:51 35:15 33:49 33:22 15:51 11:25 12:41 16:06 05:11 01:36 00:54	5-9 8-17 4-7 6-10 1-4 0-1 1-3 1-3 1-3 0-0 0-0 0-0 0-0 26-54	0-0 4-8 0-0 5-6 0-1 0-0 0-0 0-1 0-0 0-0 0-0 0-0 9-16	1-2 2-2 3-4 0-0 1-2 2-6 0-0 0-0 0-0 0-0 0-0 9-16	4 3 0 2 2 0 1 0 0 0 0 1 13	11 15 7 10 3 3 4 6 0 2 1 1 0 1 0 0 1 1 0 0 1 2 28 41	2 4 2 1 2 3 1 3 2 0 2 1 0 3 1 0 0 0 0 0 1 0 0 0 1 1 3 1	111 222 111 17 12 11 17 12 11 17 12 11 17 17 17 17 17 17 17 17 17 17 17 17	3 3 1 2 2 1 1 0 0 0 0	5 4 2 1 3 0 1 4 0 0 0 0 20 echr	1 5 0 1 2 1 0 0 0 0 0 0 0 0 0 0 0 0 0 0 0 0	85 6 1 0 0 1 0 0 0 0 0 0 0 0 0 0 0 0 8 Fou	BA 0 1 0 0 0 0 0 0 0 0 0 0 0 0 0 0 0 0 0	18 13 23 15 9 5 -1 4 0 -1 -1 17 ONE	3PT% FT% 2nd FG% 3PT% FT% 3rd FG% 3PT% FT% GM FG% 3PT% FT% Dead	3.5 4.8 10-19 4.7 1.2 4.15 0.1 1.1 7.9 2.3 3.5 26.54 9.16 9.16	60.0 50 52.6 57.1 50 26.7 0.0 100 77.8 66.7 60 48.1 56.3 56.3
35 Sacha Washi 3 Jordyn Camb 1 Jordyn Oliver 13 Justine Pissol 23 Iyana Moore 21 Bella LaChan 12 Khami Pierre 24 Aga Makurat 5 Ryanne Allen 14 Aiyana Mitche 2 Jada Brown Team Totals Biggest lead	ridge G G tt G ce all DAYTON 0 0 (1 st 10:00) 1	33:51 35:15 33:49 33:22 15:51 11:25 12:41 16:06 05:11 01:36 00:54 VAND 9 (3 rd 7	5-9 8-17 4-7 6-10 1-4 0-1 1-3 1-3 1-3 0-0 0-0 0-0 0-0 26-54	0-0 4-8 0-0 5-6 0-1 0-0 0-0 0-0 0-0 0-0 0-0 0-0 9-16	1-2 2-2 3-4 0-0 1-2 2-6 0-0 0-0 0-0 0-0 0-0 9-16	4 3 0 2 2 0 1 0 0 0 0 1 13	11 15 7 10 3 3 4 6 0 2 1 1 0 0 1 1 0 0 1 1 0 0 1 28 41 DAYTO 18	2 4 2 1 2 3 1 2 3 1 2 3 2 0 2 1 0 3 1 0 0 0 0 0 0 0 0 0 0 0 1 0 0 0 0 0 1 0 0 0 0	IF 111 222 111 122 111 12 111 12 111 12 111 12 111 12 111 12 111 12 111 12 111 12 111 12 111 12 111 12 111 12 111 12 111 111 111 111 111 111 111 111 111 111 111 111 111 111 111 111 111 111 <t< td=""><td>3 3 1 2 2 1 1 0 0 0 0</td><td>5 4 2 1 3 0 1 4 0 0 0 0 20 echr</td><td>1 5 0 1 2 1 0 0 0 0 0 0 0 0 0 0 0 0 0 0 0 0</td><td>85 6 1 0 0 1 0 0 0 0 0 0 0 0 0 0 0 0 8 Fou</td><td>BA 0 1 0 0 0 0 0 0 0 0 0 0 0 0 0 0 0 0 0</td><td>18 13 23 15 9 5 -1 4 0 -1 -1 17 ONE</td><td>3PT% FT% 2nd FG% 3PT% FT% 3rd FG% 3PT% FT% GM FG% 3PT% FT% Dead</td><td>3.5 4.8 10-19 4.7 1.2 4.15 0.1 1.1 7.9 2.3 3.5 26.54 9.16 9.16</td><td>60.0 50 52.6 57.1 50 26.7 0.0 100 77.8 66.7 60 48.1 56.3 56.3</td></t<>	3 3 1 2 2 1 1 0 0 0 0	5 4 2 1 3 0 1 4 0 0 0 0 20 echr	1 5 0 1 2 1 0 0 0 0 0 0 0 0 0 0 0 0 0 0 0 0	85 6 1 0 0 1 0 0 0 0 0 0 0 0 0 0 0 0 8 Fou	BA 0 1 0 0 0 0 0 0 0 0 0 0 0 0 0 0 0 0 0	18 13 23 15 9 5 -1 4 0 -1 -1 17 ONE	3PT% FT% 2nd FG% 3PT% FT% 3rd FG% 3PT% FT% GM FG% 3PT% FT% Dead	3.5 4.8 10-19 4.7 1.2 4.15 0.1 1.1 7.9 2.3 3.5 26.54 9.16 9.16	60.0 50 52.6 57.1 50 26.7 0.0 100 77.8 66.7 60 48.1 56.3 56.3
35 Sacha Washin 3 Jordyn Oliver 13 Jordyn Oliver 13 Justine Pizara 23 Iyana Moore 21 Bella LaChano 12 Khami Pierre 24 Aga Makurat 5 Ryanne Allen 14 Aiyana Mitche 2 Jada Brown Team Totals	ridge G G tt G ce all DAYTON 0 0 (1 st 10:00) 1	33:51 35:15 33:49 33:22 15:51 11:25 12:41 16:06 05:11 01:36 00:54	5-9 8-17 4-7 6-10 1-4 0-1 1-3 1-3 1-3 0-0 0-0 0-0 0-0 0-0 0-0 26-54	0-0 4-8 0-0 5-6 0-1 0-0 0-0 0-1 0-0 0-0 0-0 0-0 9-16	1-2 2-2 3-4 0-0 1-2 2-6 0-0 0-0 0-0 0-0 0-0 0-0 0-0 0-0 0-0 0	4 3 0 2 2 0 1 0 0 0 0 0 0 1 1 3	11 15 7 10 3 3 4 6 0 2 1 1 0 1 0 0 1 1 0 0 1 2 28 41	2 4 2 1 2 3 1 3 2 0 2 1 0 3 1 0 0 0 0 0 1 0 0 0 1 1 3 1	IF 111 222 111 122 111 12 1 <	3 3 3 1 2 2 2 1 1 1 0 0 0 0 1 16 T	5 4 2 1 3 0 1 4 0 0 0 0 20 echr	1 5 0 1 2 1 0 0 0 0 0 0 0 0 0 0 0 0 0 0 0 0	85 6 1 0 0 1 0 0 0 0 0 0 0 0 0 0 0 0 8 Fou	BA 0 1 0 0 0 0 0 0 0 0 0 0 0 0 0 0 0 0 0	18 13 23 15 9 5 -1 4 0 -1 -1 17 ONE	3PT% FT% 2nd FG% 3PT% FT% 3rd FG% 3PT% FT% GM FG% 3PT% FT% Dead	3.5 4.8 10-19 4.7 1.2 4.15 0.1 1.1 7.9 2.3 3.5 26.54 9.16 9.16	60.0 50 52.6 57.1 50 26.7 0.0 100 77.8 66.7 60 48.1 56.3 56.3
35 Sacha Washin 3 Jordyn Camb 3 Jordyn Cliver 23 Justine Pisad 23 Iyana Maore 21 Bella LaChano 12 Khami Pierre 24 Aga Makurat 5 Ryanne Allen 14 Aiyana Mitche 2 Jada Brown Totals Biggest lead Best Scoring Run	Image G G G G G Se G MI G O (1 st 10:00) 1 9(4 th 9:40) 1	33:51 35:15 33:49 33:22 15:51 11:25 12:41 16:06 05:11 01:36 00:54 VAND 9 (3 rd 7	5-9 8-17 4-7 6-10 1-4 0-1 1-3 1-3 0-0 0-0 0-0 0-0 0-0 0-0 26-54	0-0 4-8 0-0 5-6 0-1 0-0 0-0 0-0 0-0 0-0 0-0 0-0 0-0 0-0	1-2 2-2 3-4 0-0 1-2 2-6 0-0 0-0 0-0 0-0 0-0 0-0 0-0 0-0 0-0 0	4 3 0 2 2 0 1 0 0 0 0 0 0 1 1 3	11 15 7 10 3 3 4 6 0 2 1 1 0 0 1 1 0 0 1 1 0 0 1 28 41 DAYTO 18 18	2 4 2 1 2 3 1 3 2 0 2 1 0 3 1 0 0 0 0 0 0 0 0 0 0 0 0 0 0 0 0 0 0 0	IF 111 222 111 122 111 12 1 <	3 3 3 1 2 2 1 1 1 0 0 0 0 0 1 16 T T DAY	5 4 2 1 3 0 1 4 0 0 0 0 20 echr	1 5 0 1 2 1 0 0 0 0 0 0 0 0 0 0 0 0 0 0 0 0	85 6 1 0 0 0 0 0 0 0 0 0 0 0 0 0 0 0 0 0 0	BA 0 1 0 0 0 0 0 0 0 0 0 0 0 0 0 0 0 0 0	18 13 23 15 9 5 -1 4 0 0 -1 17 0 0 17 0 0 -1	3PT% FT% 2nd FG% 3PT% FT% 3rd FG% 3PT% FT% GM FG% 3PT% FT% Dead 9 TOT	3.5 4.8 10-19 4.7 1.2 4.15 0.1 1.1 7.9 2.3 3.5 26.54 9.16 9.16	60.0 50 52.6 57.1 50 26.7 0.0 100 77.8 66.7 60 48.1 56.3 56.3

NASHVILLE, Tenn. - The Vanderbilt women's basketball team extended its winning streak to four games on Wednesday, as the Commodores collected a 70-53 victory over Dayton inside Memorial Gymnasium.

Vandy got a double-double performance from graduate student Jordyn Cambridge and junior Sacha Washington, while sophomore Justine Pissott drilled a career-best five 3-pointers in the victory over the Flyers. Vanderbilt shot a season-best 48.1% from the field and an even more impressive 56.3% from behind the arc.

With the win, Vanderbilt improves to 11-1 overall on the year. It is the Commodores' best start to a season season the 2011-12 campaign.

It is the second time this season that Cambridge and Washington have each recorded a double-double in the same game, as the last time came back on Nov. 9 in the victory at UT Martin back. Cambridge scored a team-high 22 points against the Flyers and pulled down 10 rebounds to record her second-consecutive double-double and her fifth overall this season. Cambridge's 22 points against Dayton come off the heels of her 23-point effort against Lipscomb, marking the first time in her career that she has scored 20 or more points in back-to-back games. The Nashville, Tennessee, native added five steals to her ledger, as she moved into third on Vanderbilt's all-time steals list with 287 career steals.

Meanwhile, Washington added a team-high 15 rebounds and scored 11 points to post also post her fifth double-double of the 2023-24 campaign. The 6-2 forward also added a career-best six blocks to her stat line against the Flyers.

The Commodores drained nine 3-point field goals in the victory over Dayton. Pissott led the charge from behind the arc for Vanderbilt, as she drilled a career-best five 3-point field goals en route to a career-high 17-point performance. Graduate student Jordyn Oliver rounded out Vandy's quartet of double-digit scorers on the day with an 11-point performance against the Flyers.

The two teams traded blows in the opening quarter. After Vanderbilt opened the game on an 8-2 run, Dayton was able to pull within a point of the Commodores after a 3-pointer made it an 8-7 game midway through the frame. The Dores pushed their lead back out to seven after a 3-pointer from Cambridge made it 17-10 with two minutes left in the stanza. Dayton closed out the first on a 7-0 run of its own to knot the game up at 17-17 after 10 minutes of play.

Vanderbilt broke the tie to begin the second quarter, using a 12-2 run to take a 29-19 lead. Pissott went a perfect 4-of-4 from behind the arc in the second quarter, as she scored a total of 14 points in the frame. The sophomore from Toms River, New Jersey, drilled her fourth 3-pointer of the quarter right before the halftime buzzer sounded to give Vanderbilt a 42-26 lead going into the locker room.

The Commodores continued to extend their lead in the opening stages of the third quarter. Vanderbilt took a game-high 19-point lead after graduate senior Jordyn Oliver converted an old-fashioned 3-point play with 7:16 left in the third. Freshman Khamil Pierre's layup at 4:18 would give the Dores a 51-34 point lead with 4:18 on the clock. That would be the final made field goal of the stanza for Vanderbilt, as Dayton would go na 7-0 run to close out the third and cut the Vandy deficit to 10 points at 51-41 going into the game's final quarter.

Dayton made it a one-possession game by opening the fourth with a jumper that cut Vanderbilt's lead to 51-43. Cambridge responded with a 3-pointer on the next possession to extend the Commodores' lead back out to double-digits. Vanderbilt maintained a double-figure advantage over the Flyers for the remainder of the contest, as the Dores walked away with a 17-point victory.

2023-24 VANDERBILT WOMEN'S BASKETBALL GAME NOTES

 \mathbb{V}

Ine bores lead tight with 7:55 remaining goal on the ensuing r Vanderbilt's lead bac and give Vandy a 12-1 NASHVILLE, Tenn. Nashville Topport

> 23.5% 14.3% 33.3% 35.7% 20.0%

> 40.0% 42.9% 100% 22.2% 11.1% 75% 29.7% 21.4% 66.7%

36.89 20.09

52.9% 75.0% 100% 33.3%

0.0% 50% 47.1% 33.3% 50% 42.3% 31.3% 63.6%

 Shooting By j

 14
 FG% 7-19

 3PT% 1-5
 FT% 0-0

 7md FG% 0-17
 3PT% 3-4

 3pT% 0-4
 FT% 0-2

 3pT% 0-4
 FT% 0-2

 4h FG% 8-8-17
 SPT% 0-2

 4h FG% 8-8-17
 SPT% 0-2

 5pT% 0-3
 GG

 6GM FG% 0-30-71
 SPT% 5-66

 FT% 7-11
 FT% 7-11

 I FG%
 4-17

 3PT%
 1-7

 FF%
 1-3

 FG%
 5-14

 3PT%
 1-5

 FT%
 0-0

 d FG%
 6-15

 3PT%
 3-7

 FT%
 2-2

 FT%
 1-8

 SPT%
 1-9

 FT%
 3-4

 M FG%
 1-9

 FT%
 3-4

 M FG%
 19-64

 SPT%
 6-28

GAME RECAPS

NASHVILLE, Tenn. – The Vanderbilt women's basketball team extended its winning streak to five games, as the Commodores collected a 73-41 victory over FDU on Friday at Memorial Gymnasium.

Vanderbilt got a double-digit scoring performance from a trio of Commodores in the victory over the Knights. Juniors Sacha Washington and Iyana Moore each scored 14 points in the win, while freshman Khamil Pierre added 12 points off the bench. It was a full team effort for the Commodores on Friday, as Vandy outscored the Knights 25-5 in points off the bench.

The win improves Vanderbilt's record to 12-1 overall this season. It marks the first time since the 2011-12 campaign that the Commodores have begun a season with a 12-1 mark, which is tied for the second-best start to a season through the first 13 games in program history. The 12 victories for Vanderbilt this season also match last season's win total.

Vanderbilt locked up FDU defensively throughout the night. Vanderbilt limited the Knights to just 29.4% from the field and forced FDU into 22 turnovers, which turned into 30 points off turnovers for the Dores.

The Commodores ran away from the Knights early in the first quarter and never looked back. Vandy used a 10-0 run that turned a four-point lead into a 14-point advantage at 23-9 to close out the opening frame. Vanderbilt ended the second stanza on a 28-7 run that gave the Commodores a 35-point advantage at 51-16. The Dores would end up taking a 31-point lead into halftime, which marked the second time this season Vandy has held a 30-point advantage at the break.

Vanderbilt's lead ballooned to a game-high 40 points early in the fourth quarter, as a jumper from sophomore Ryanne Allen gave the Commodores a 67-27 lead with 8:08 left to play in the contest. Vanderbilt would maintain a 30-plus point lead for the remainder of the game, as the Commodores walked away with a 32-point victory.

NO. Name 20 Teneisia Brow 45 Lilly Parke 1 Staci Williams 11 Abby Conklin	vn		cord: 2																	
20 Teneisia Brow 45 Lilly Parke 1 Staci Williams	vn		FG	3P	FT		boun		Fou		тр	AS	то	ST	Blo		+/-		ng By P	
45 Lilly Parke 1 Staci Williams	vn	Min	M-A	M-A	M-A		DR 1			FD		-		- · ·	BS	BA		1 st FG%	3-13	23.
1 Staci Williams		F 20:19	3-6	0-0	1-2	1	3	4	4	3	7	0	2	0	0	0	-5	3PT%	2-10	20.
		F 28:02			2-2	3	2	5	5	2	5	1	2	4	0	1	-24	FT%	1.2	5
		G 28:11 G 40:00	5-8	2-4	0-0	0	1	1	3 1		12	1	4	0	0	0	-20 -32	2 ^{nd FG%}	4-11	36.
13 Abaigeal Bab		G 40:00 G 18:46	4-13	0-4	0-0	0	2	2	1	1	11	4	2	2	0	0	-32	3PT% FT%	2-7	28.
2 Wilma Sorens		12:41		0-4	0-0	0	1	1	2	2	0	0	0	0	0	0	-25			
3 Bella Toomey		07:18		0-0	0-0	0	0	0	3	2	0	0	3	0	0	0	-17	3rd FG%	2-14	14.
14 Nickie Carter		07:18		1-4	0-0	1	1	2	0	0	3	0	0	0	0	0	-17	3PT%	1-10	10.
33 Allie McGinn		10:47		0-0	0-0	0	0	0	1	0	0	0	0	0	1	0	-17	FT%	2-2	10
21 Rebecca Ose	i Ourrou	13:34		0-0	0-0	2	2	4	3	3	2	1	4	1	0	0	-17	4 th FG%	6-13	46.
4 Mia Andrews	n-Owusu	08:33		0-0	0-0	0	0	0	1	0	0	0	0	0	0	0	3	3PT%	2-8	25.
22 Jada Elston		02:05		0-0	0-0	0	0	0	0	1	0	1	0	0	0	0	5	FT%	0-0	
Team		01.00	00	00	00	2	3	5	0		0		2	0		0	0	GM FG%	15-51	29.
Totals			45.54	1 7-35	4-7	10		•	23	4.7	41	8	22	7	1	1	-32	3PT% FT%	7-35	20.
Totals			15-5	1 7-35	4-7	10	20	30	23	17	41						-32 ONE		4-7 Ball Reb	57.
/anderbilt - 73			cord: 1	~ -									ecni	ncai	Fou	IS::IN	ONE	Dead	Ball Heb	ounas
anderbiit - 73			FG	3P	FT	B	ebou	nds	Fo	uls					Blo	cks		Shootin	na By P	eriod
NO. Name		Min	M-A	M-A	M-A		DR	тот		FD	TP	AS	то	ST	BS	BA	+/-	1st FG%	8-16	50.
35 Sacha Washir	naton	F 18:58	M-A 5-7	0-0	4-4	3		7	2	3	14	0	3	0	0	0	21	3PT%	2-5	40.
35 Sacha Washi 3 Jordyn Camb											14 7	0	3	0			21 24			
	ridge (F 18:58	5-7	0-0	4-4	3	4	7	2	з					0	0		3PT%	2-5	83.
3 Jordyn Camb	ridge (F 18:58	5-7 3-10	0-0 1-4	4-4 0-0	3 1	4	7	2 1	3 4	7	6	0	3	0	0	24	3PT% FT%	2-5 5-6	83.
3 Jordyn Camb 11 Jordyn Oliver	ridge i	F 18:58 3 22:25 3 13:34	5-7 3-10 3-4	0-0 1-4 0-0	4-4 0-0 1-2	3 1 1	4 3 1	7 4 2	2 1 1	3 4 2	7 7	6 4	0	3	0 0 0	0 0 0	24 30	3PT% FT% 2nd FG%	2-5 5-6 11-17	83. 64. 42.
3 Jordyn Camb 11 Jordyn Oliver 23 Iyana Moore	ridge (F 18:58 3 22:25 3 13:34 3 20:31	5-7 3-10 3-4 4-8	0-0 1-4 0-0 2-5	4-4 0-0 1-2 4-5	3 1 1	4 3 1 2 1	7 4 2 3	2 1 1 2	3 4 2 5	7 7 14	6 4 2	0 1 1	3 3 2	0 0 0	0 0 0	24 30 31	3PT% FT% 2 nd FG% 3PT%	2-5 5-6 11-17 3-7	83. 64. 42. 7
3 Jordyn Camb 11 Jordyn Oliver 23 Iyana Moore 24 Aga Makurat 13 Justine Pissol 12 Khamil Pierre	ridge o	F 18:58 3 22:25 3 13:34 3 20:31 3 23:20	5-7 3-10 3-4 4-8 2-7	0-0 1-4 0-0 2-5 1-4	4-4 0-0 1-2 4-5 1-2	3 1 1 0 0 4	4 3 1 2 1 1 3	7 4 2 3 1 1 7	2 1 2 0 1 4	3 4 2 5 2	7 7 14 6 5 12	6 4 2 0 1	0 1 1 2 2 2	3 3 2 1 0 0	0 0 0 0 1	0 0 1 0 0	24 30 31 15 14 22	3PT% FT% 2nd FG% 3PT% FT%	2-5 5-6 11-17 3-7 3-4	83. 64. 42. 7 20.
3 Jordyn Camb 11 Jordyn Oliver 23 Iyana Moore 24 Aga Makurat 13 Justine Pissol	ridge o	F 18:58 3 22:25 3 13:34 3 20:31 3 23:20 20:29	5-7 3-10 3-4 4-8 2-7 1-4	0-0 1-4 0-0 2-5 1-4 1-4	4-4 0-0 1-2 4-5 1-2 2-2	3 1 1 1 0 0	4 3 1 2 1 1	7 4 2 3 1 1	2 1 2 0 1	3 4 2 5 2 4	7 7 14 6 5	6 4 2 0	0 1 1 2 2	3 3 2 1 0	0 0 0 0 0	0 0 1 0	24 30 31 15 14	3PT% FT% 2nd FG% 3PT% FT% 3rd FG%	2-5 5-6 11-17 3-7 3-4 3-15	83. 64. 42. 7 20. 0.
3 Jordyn Camb 11 Jordyn Oliver 23 Iyana Moore 24 Aga Makurat 13 Justine Pissol 12 Khamil Pierre	ridge o	F 18:58 3 22:25 3 13:34 3 20:31 3 23:20 20:29 20:03	5-7 3-10 3-4 4-8 2-7 1-4 5-9	0-0 1-4 0-0 2-5 1-4 1-4 0-0	4-4 0-0 1-2 4-5 1-2 2-2 2-2	3 1 1 0 0 4	4 3 1 2 1 1 3 2	7 4 2 3 1 1 7	2 1 2 0 1 4	3 4 2 5 2 4 1	7 7 14 6 5 12	6 4 2 0 1	0 1 2 2 2 1 2	3 3 2 1 0 0	0 0 0 0 1	0 0 1 0 0	24 30 31 15 14 22	3PT% FT% 2nd FG% 3PT% FT% 3rd FG% 3PT%	2-5 5-6 11-17 3-7 3-4 3-15 0-6	83. 64. 42. 7 20. 0. 85.
3 Jordyn Camb 11 Jordyn Oliver 23 Iyana Moore 24 Aga Makurat 13 Justine Pissol 12 Khamil Pierre 21 Bella LaChane 2 Jada Brown 5 Ryanne Allen	tt ce	F 18:58 3 22:25 3 13:34 3 20:31 3 23:20 20:29 20:03 18:08 18:46 15:38	5-7 3-10 3-4 4-8 2-7 1-4 5-9 0-2 0-4 3-4	0-0 1-4 0-0 2-5 1-4 1-4 0-0 0-1 0-1 0-4 2-3	4-4 0-0 1-2 4-5 1-2 2-2 2-2 0-0	3 1 1 0 0 4 0	4 3 1 2 1 1 3 2 4	7 4 2 3 1 1 7 2	2 1 2 0 1 4 0 2 4	3 4 2 5 2 4 1 1 0 1	7 7 14 6 5 12 0 0 8	6 4 2 0 1 0 2 1	0 1 2 2 2 1 2 2 2	3 3 1 0 0 1 0	0 0 0 1 0 0 0 0 0 0	0 0 1 0 0 0 0 0 0 0	24 30 31 15 14 22 9	3PT% FT% 2nd FG% 3PT% FT% 3rd FG% 3PT% FT%	2-5 5-6 11-17 3-7 3-4 3-15 0-6 6-7	83. 64. 42. 7 20. 0. 85. 30.
3 Jordyn Camb 11 Jordyn Oliver 23 Iyana Moore 24 Aga Makurat 13 Justine Pissol 12 Khamil Pierre 21 Bella LaChano 2 Jada Brown	tt ce	F 18:58 3 22:25 3 13:34 3 20:31 3 23:20 20:29 20:03 18:08 18:46	5-7 3-10 3-4 4-8 2-7 1-4 5-9 0-2 0-4	0-0 1-4 0-0 2-5 1-4 1-4 0-0 0-1 0-4	4-4 0-0 1-2 4-5 1-2 2-2 2-2 2-2 0-0 0-0	3 1 1 0 0 4 0 0	4 3 1 2 1 1 3 2 4	7 4 2 3 1 1 7 2 4	2 1 2 0 1 4 0 2	3 4 2 5 2 4 1 1 0	7 7 14 6 5 12 0 8 0 8	6 4 2 0 1 0 0 2	0 1 2 2 2 1 2	3 3 2 1 0 0 1	0 0 0 1 0 0 0	0 0 1 0 0 0 0 0	24 30 31 15 14 22 9 5	3PT% FT% 2nd FG% 3PT% FT% 3rd FG% 3PT% FT% 4th FG%	2-5 5-6 11-17 3-7 3-4 3-15 0-6 6-7 4-13	83. 64. 42. 7 20. 0. 85. 30. 28.
3 Jordyn Camb 11 Jordyn Oliver 23 Iyana Moore 24 Aga Makurat 13 Justine Pissoo 12 Khamil Pierre 21 Bella LaChanx 2 Jada Brown 5 Ryanne Allen 14 Aiyana Mitche Team	tt ce	F 18:58 3 22:25 3 13:34 3 20:31 3 23:20 20:29 20:03 18:08 18:46 15:38	5-7 3-10 3-4 4-8 2-7 1-4 5-9 0-2 0-4 3-4 0-2	0-0 1-4 0-0 2-5 1-4 1-4 0-0 0-1 0-4 2-3 0-0	4-4 0-0 1-2 4-5 1-2 2-2 2-2 0-0 0-0 0-0 0-0	3 1 1 0 4 0 2 1 4	4 3 1 2 1 1 3 2 4 3 2 2	7 4 2 3 1 1 7 2 4 5 3 6	2 1 2 0 1 4 0 2 4 0	3 4 2 5 2 4 1 1 0 1 0	7 77 14 6 5 12 0 8 0 8 0	6 4 2 0 1 0 2 1 0	0 1 2 2 2 1 2 2 1 2 2 1 0	3 3 2 1 0 0 1 0 1 0	0 0 0 1 0 0 0 0 0 0	0 0 1 0 0 0 0 0 0 0	24 30 31 15 14 22 9 5 2 -13	3PT% FT% 2nd FG% 3PT% FT% 3rd FG% 3PT% 4th FG% 3PT%	2-5 5-6 11-17 3-7 3-4 3-15 0-6 6-7 4-13 2-7	83. 64. 42. 7 20. 0. 85. 30. 28.
3 Jordyn Camb 11 Jordyn Oliver 23 Iyana Moore 24 Aga Makurat 13 Justine Pissoo 12 Khamil Pierre 21 Bella LaChanx 2 Jada Brown 5 Ryanne Allen 14 Aiyana Mitche Team	tt ce	F 18:58 3 22:25 3 13:34 3 20:31 3 23:20 20:29 20:03 18:08 18:46 15:38	5-7 3-10 3-4 4-8 2-7 1-4 5-9 0-2 0-4 3-4	0-0 1-4 0-0 2-5 1-4 1-4 0-0 0-1 0-4 2-3 0-0	4-4 0-0 1-2 4-5 1-2 2-2 2-2 2-2 0-0 0-0 0-0	3 1 1 0 4 0 2 1 4	4 3 1 2 1 3 2 4 3 2 2	7 4 2 3 1 1 7 2 4 5 3	2 1 2 0 1 4 0 2 4 0	3 4 2 5 2 4 1 1 0 1	7 7 14 6 5 12 0 8 0 8	6 4 2 0 1 0 2 1 0 2 1 0	0 1 2 2 2 1 2 2 1 2 2 1 2 1 0 17	3 3 2 1 0 1 0 1 0 1 0 1 0 1 1 0	0 0 0 1 0 0 0 0 0 0	0 0 1 0 0 0 0 0 0 0 0	24 30 31 15 14 22 9 5 2 -13 32	3PT% FT% 2nd FG% 3PT% FT% 3rd FG% 3PT% 4th FG% 3PT% GM FG% 3PT%	2-5 5-6 11-17 3-7 3-4 3-15 0-6 6-7 4-13 2-7 0-0 26-61 7-25	83. 64. 42. 7 20. 0. 85. 30. 28. 42. 28.
3 Jordyn Camb 11 Jordyn Oliver 23 Iyana Moore 24 Aga Makurat 13 Justine Pissoo 12 Khamil Pierre 21 Bella LaChanx 2 Jada Brown 5 Ryanne Allen 14 Aiyana Mitche Team	tt ce	F 18:58 3 22:25 3 13:34 3 20:31 3 23:20 20:29 20:03 18:08 18:46 15:38	5-7 3-10 3-4 4-8 2-7 1-4 5-9 0-2 0-4 3-4 0-2	0-0 1-4 0-0 2-5 1-4 1-4 0-0 0-1 0-4 2-3 0-0	4-4 0-0 1-2 4-5 1-2 2-2 2-2 0-0 0-0 0-0 0-0	3 1 1 0 4 0 2 1 4	4 3 1 2 1 1 3 2 4 3 2 2	7 4 2 3 1 1 7 2 4 5 3 6	2 1 2 0 1 4 0 2 4 0	3 4 2 5 2 4 1 1 0 1 0	7 77 14 6 5 12 0 8 0 8 0	6 4 2 0 1 0 2 1 0 2 1 0	0 1 2 2 2 1 2 2 1 2 2 1 2 1 0 17	3 3 2 1 0 1 0 1 0 1 0 1 0 1 1 0	0 0 0 1 0 0 0 0 0 0	0 0 1 0 0 0 0 0 0 0 0	24 30 31 15 14 22 9 5 2 -13	3PT% FT% 2nd FG% 3PT% FT% 3rd FG% 3PT% FT% GM FG% 3PT% FT%	2-5 5-6 11-17 3-7 3-4 3-15 0-6 6-7 4-13 2-7 0-0 26-61 7-25 14-17	83: 64. 42. 7 20. 0. 85: 30. 28. 42. 28. 82.
3 Jordyn Camb 11 Jordyn Oliver 23 Iyana Moore 24 Aga Makurat 13 Justine Pissoo 12 Khamil Pierre 21 Bella LaChanx 2 Jada Brown 5 Ryanne Allen 14 Aiyana Mitche Team	ridge i i tt ce	F 18:58 3 22:25 3 13:34 3 20:31 3 23:20 20:29 20:03 18:08 18:46 15:38 08:08	5-7 3-10 3-4 4-8 2-7 1-4 5-9 0-2 0-4 3-4 0-2 26-61	0-0 1-4 0-0 2-5 1-4 1-4 0-0 0-1 0-4 2-3 0-0 7-25	4-4 0-0 1-2 4-5 1-2 2-2 2-2 0-0 0-0 0-0 0-0 0-0	3 1 1 0 4 0 2 1 4 7 17	4 3 1 2 1 3 2 4 3 2 2 2 28	7 4 2 3 1 1 7 2 4 5 3 6 45	2 1 1 2 0 1 4 0 2 4 0 1 7	3 4 2 5 2 4 1 1 0 1 0 23	7 77 14 6 5 12 0 8 0 8 0	6 4 2 0 1 0 2 1 0 2 1 0	0 1 2 2 2 1 2 2 1 2 2 1 2 1 0 17	3 3 2 1 0 1 0 1 0 1 0 1 0 1 1 0	0 0 0 1 0 0 0 0 0 0	0 0 1 0 0 0 0 0 0 0 0	24 30 31 15 14 22 9 5 2 -13 32	3PT% FT% 2nd FG% 3PT% FT% 3rd FG% 3PT% FT% GM FG% 3PT% FT%	2-5 5-6 11-17 3-7 3-4 3-15 0-6 6-7 4-13 2-7 0-0 26-61 7-25	83: 64. 42. 7 20. 0. 85: 30. 28. 42. 28. 82.
3 Jordyn Camb 11 Jordyn Oliver 23 Iyana Moore 24 Aga Makurat 13 Justine Pissol 12 Khamil Pierre 21 Bella LaChana 2 Jada Brown 5 Ryanne Allen 14 Aiyana Mitche Team Totals	ridge () () () () () () () () () ()	F 18:58 3 22:25 3 13:34 3 20:31 3 23:20 20:29 20:03 18:08 18:46 15:38 08:08	5-7 3-10 3-4 4-8 2-7 1-4 5-9 0-2 0-4 3-4 0-2 26-61	0-0 1-4 0-0 2-5 1-4 1-4 0-0 0-1 0-4 2-3 0-0 7-25	4-4 0-0 1-2 4-5 1-2 2-2 2-2 0-0 0-0 0-0 0-0 0-0 14-1	3 1 1 0 4 0 2 1 4 7 17	4 3 1 2 1 3 2 4 3 2 2 2 7 28	7 4 2 3 1 1 7 2 4 5 3 6 45 45	2 1 1 2 0 1 4 0 2 4 0 1 7 17	3 4 2 5 2 4 1 1 0 1 0 23	7 7 14 6 5 12 0 8 0 0 73	6 4 2 0 1 0 2 1 0 2 1 0	0 1 2 2 1 2 2 1 2 2 1 2 1 2 1 1 7 7 ech	3 3 2 1 0 1 0 1 0 1 1 0 1 1 0 1 1 0	0 0 0 1 0 0 0 0 0 1 Fou	0 0 1 0 0 0 0 0 0 1 1	24 30 31 15 14 22 9 5 2 -13 32 ONE	3PT% FT% 2nd FG% 3PT% FT% 3rd FG% 3PT% FT% GM FG% 3PT% FT%	2-5 5-6 11-17 3-7 3-4 3-15 0-6 6-7 4-13 2-7 0-0 26-61 7-25 14-17	40. 83. 64. 42. 7 20. 0. 85. 30. 28. 28. 82. ounds:
3 Jordyn Camb 11 Jordyn Oliver 23 Iyana Moore 24 Aga Makurat 13 Justine Pissol 12 Khami Pierer 21 Bella LaCham 21 Bella LaCham 21 Bella Brown 5 Ryanne Allen 14 Aiyana Mitche Team Totals Biggest lead	ridge ((((((((((((((F 18:58 3 22:25 3 13:34 3 20:31 3 23:20 20:29 20:03 18:08 18:46 15:38 08:08	5-7 3-10 3-4 4-8 2-7 1-4 5-9 0-4 3-4 0-2 26-61 26-61	0-0 1-4 0-0 2-5 1-4 0-0 0-1 0-4 2-3 0-0 7-25	4-4 0-0 1-2 4-5 1-2 2-2 2-2 0-0 0-0 0-0 0-0 0-0 14-1	3 1 1 0 4 0 2 1 4 7 17	4 3 1 2 1 1 3 2 4 3 2 2 2 8 FDL 11	7 4 2 3 1 1 7 2 4 5 3 6 45	2 1 1 2 0 1 4 0 2 4 0 2 4 0 17 17 30	3 4 2 5 2 4 1 1 0 1 0 23	7 7 14 6 5 12 0 8 0 0 73	6 4 2 0 1 0 2 1 0 2 1 0 16 T	0 1 1 2 2 2 1 2 2 1 2 2 1 1 2 2 1 1 7 7 echr	3 3 2 1 0 0 1 0 1 0 1 0 1 1 0 1 1 0 1 1 0 0 1 1 0 0 1 1 0 0 1 1 0 0 1 1 0 0 1 1 0 0 0 1 1 0 0 0 1 1 0 0 0 1 1 0 0 0 1 1 0 0 0 1 1 0 0 0 1 1 0 0 0 1 1 0 0 0 1 1 0 0 0 0 1 0 0 0 0 1 0	0 0 0 1 0 0 0 0 0 1 Fou	0 0 1 0 0 0 0 0 0 0 0 0 0 0 1 1 s::N	24 30 31 15 14 22 9 5 2 -13 32 0NE	3PT% FT% 2nd FG% 3PT% FT% 3rd FG% 3PT% FT% GM FG% 3PT% FT%	2-5 5-6 11-17 3-7 3-4 3-15 0-6 6-7 4-13 2-7 0-0 26-61 7-25 14-17	83: 64. 42. 7 20. 0. 85: 30. 28. 42. 28. 82.
3 Jardyn Camb 11 Jardyn Oliver 23 Iyana Moore 24 Aga Makurat 13 Justine Pisso 12 Khamil Pierer 21 Bella LaChan 2 Jada Brown 21 Bella LaChan 2 Jada Brown 24 Alyana Mitche Team Totals Biggest lead Best Scoring Run	ridge ((((((((((((((F 18:58 3 22:25 3 13:34 3 20:31 3 23:20 20:29 20:03 18:46 15:38 08:08 VANI 40 (4 th 8 14(2 nd 8	5-7 3-10 3-4 4-8 2-7 1-4 5-9 0-2 0-4 3-4 0-2 26-61 26-61 0Y 3:08) 3:56)	0-0 1-4 0-0 2-5 1-4 0-0 0-1 0-4 2-3 0-0 7-25 Points Turnov Paint	4-4 0-0 1-2 4-5 1-2 2-2 2-2 2-2 0-0 0-0 0-0 0-0 0-0 14-1	3 1 1 1 0 0 4 0 0 2 1 1 4 4 7 17	4 3 1 2 1 1 3 2 4 3 2 2 7 28 FDL 11 12	7 4 2 3 1 1 7 2 4 5 3 6 45	2 1 1 2 0 1 4 0 2 4 0 1 1 1 7 10 1 1 1 1 2 0 1 1 1 1 2 0 1 1 1 1 2 0 1 1 1 1 2 0 1 1 1 1 2 0 1 1 1 1 2 0 1 1 1 1 1 2 0 1 1 1 1 1 1 1 1 1 1 1 1 1	3 4 2 5 2 4 1 1 0 1 0 23	7 7 14 6 5 12 0 8 0 0 73	6 4 2 0 1 0 2 1 0 2 1 0 1 6 7	0 1 2 2 2 1 2 2 1 2 2 1 1 0 17 echr	3 3 2 1 0 0 1 0 1 0 1 0 1 1 0 1 1 0 1 1 0 0 1 1 0 0 1 1 0 0 1 1 0 0 1 1 0 0 1 1 0 0 0 1 1 0 0 0 1 1 0 0 0 1 1 0 0 0 1 1 0 0 0 1 1 0 0 0 1 1 0 0 0 1 1 0 0 0 1 1 0 0 0 0 1 0 0 0 0 1 0	0 0 0 1 0 0 0 0 0 0 0 0 0 0 0 0 0 0 0 0	0 0 1 0 0 0 0 0 0 0 0 0 0 0 0 0 0 0 0 0	24 30 31 15 14 22 9 5 2 -13 32 ONE g OT	3PT% FT% 2nd FG% 3PT% FT% 3rd FG% 3PT% FT% GM FG% 3PT% FT%	2-5 5-6 11-17 3-7 3-4 3-15 0-6 6-7 4-13 2-7 0-0 26-61 7-25 14-17	83: 64. 42. 7 20. 0. 85: 30. 28. 42. 28. 82.
3 Jordyn Camb 11 Jordyn Oliver 23 Iyana Moore 24 Aga Makurat 13 Justine Pissol 12 Khami Pierer 21 Bella LaCham 21 Bella LaCham 21 Bella Brown 5 Ryanne Allen 14 Aiyana Mitche Team Totals Biggest lead	ridge (tt ce FDU 0 (1 st 10:00) 7(4 th 0:20)	F 18:58 3 22:25 3 13:34 3 20:31 3 23:20 20:29 20:03 18:08 18:46 15:38 08:08	5-7 3-10 3-4 4-8 2-7 1-4 5-9 0-2 0-4 3-4 0-2 26-61 X X X X X X X X	0-0 1-4 0-0 2-5 1-4 0-0 0-1 0-4 2-3 0-0 7-25	4-4 0-0 1-2 2-2 2-2 2-2 2-2 0-0 0-0 0-0 0-0 0-0 14-1	3 1 1 1 0 0 4 0 0 2 1 1 4 7 17	4 3 1 2 1 1 3 2 4 3 2 2 2 8 FDL 11	7 4 2 3 1 1 7 2 4 5 3 6 45 45	2 1 1 2 0 1 4 0 2 4 0 2 4 0 17 17 30	3 4 2 5 2 4 1 1 0 1 0 23	7 7 14 6 5 12 0 0 8 0 0 8 0 73 73	6 4 2 0 1 0 2 1 0 2 1 0 1 6 7	0 1 2 2 2 1 2 2 1 2 2 1 1 0 17 echr	3 3 2 1 0 0 1 0 1 0 1 0 1 1 0 1 1 0 1 1 0 1 1 0 0 1 1 0 0 1 1 0 0 1 1 0 0 1 1 0 0 1 1 0 0 1 1 0 0 1 1 0 0 0 1 1 0 0 0 1 1 0 0 0 1 1 0 0 0 1 1 0 0 0 1 1 0 0 0 1 0 0 0 1 0 0 0 1 0	0 0 0 1 0 0 0 0 0 0 0 0 0 0 0 0 0 0 0 0	0 0 1 0 0 0 0 0 0 0 0 0 0 0 0 0 0 0 0 0	24 30 31 15 14 22 9 5 2 -13 32 0NE	3PT% FT% 2nd FG% 3PT% FT% 3rd FG% 3PT% FT% GM FG% 3PT% FT%	2-5 5-6 11-17 3-7 3-4 3-15 0-6 6-7 4-13 2-7 0-0 26-61 7-25 14-17	83: 64. 42. 7 20. 0. 85: 30. 28. 42. 28. 82.