

BASKETBALL

2023-24 VANDERBILT WOMEN'S BASKETBALL GAME NOTES - GAME 6/7 vs. IOWA STATE/NORTHERN IOWA

SCHEDULE // RESULTS

Overall: 5-0 | SEC: 0-0 Home: 4-0 | Away: 1-0 | Neutral: 0-0 2022-23 NET Ranking: 99 | Streak: W-5

<u>November</u>

6	Kennesaw State	W, 98-51
9	at UT Martin	W, 70-68
12	Fairfield	W, 73-70
15	Western Kentucky	W, 77-74
20	Alabama State	W, 88-42
24	vs. Iowa State ^{\$}	3:30 p.m.
25	vs. Northern Iowa ^{\$}	3:30 p.m.
29	at NC State ^{&}	6:15 p.m.

December

3	Louisiana Tech	1 p.m.
7	at Butler	6 p.m.
17	Lipscomb	1 p.m.
20	Dayton	1 p.m.
29	Fairleigh Dickinson	6:30 p.m
31	Radford	1 p.m.

Januarv

4	at Mississippi State [^]	6:30 p.m
7	Florida [^]	1 p.m.
11	at Kentucky^	6 p.m.
14	Missouri [^]	12 p.m.
18	Auburn [^]	6:30 p.m
21	at Tennessee [^]	2 p.m.
28	at South Carolina [^]	2 p.m.

<u>February</u>

1	Ole Miss [^]	6:30 p.m						
5	Alabama [^]	6 p.m.						
8	LSU [^]	8 p.m.						
11	at Georgia [^]	11 a.m.						
15	at Texas A&M^	8 p.m.						
18	Tennessee [^]	1 p.m.						
25	at Arkansas^	2 p.m.						
29	at Missouri^	7 p.m.						
M:	March							

	T. C. C.	
3	Georgia [^]	1 p.m.
6-10	SEC Tournament	TBA

- SEC Conference Game Southpoint Shootout (Las Vegas, Nev.)
- \$ SEC Tournament (Greenville, S.C.)

All home games are played at Memorial Gymnasium All times listed are Central Time & subject to change Rankings: AP Top-25 / WBCA Coaches Poll

VANDERBILT (5-0) vs. IOWA STATE (2-1)

Friday, Nov. 24, 2023 // 3:30 p.m. CT // Las Vegas, Nev. // South Point Arena TV/Stream: FloHoops.tv // Radio: 94.9 FM (Jake Lyman) Vanderbilt Athletics App (Jake Lyman) // Live Stats: VandyStats.com

ALL-TIME SERIES vs. IOWA STATE

Date	Location	Vandy Result	Score					
03/24/01	Denver, Colo.^	W	84-65					
11/25/07	Nashville	W	62-53					
01/03/09	Ames, Iowa	L	55-51					
12/02/17	Nashville	W	77-74					
^ in 2001 NCAA Tournament (Midwest Region)								

TEAM COMPARISONS

\bigvee	CATEGORY	STATE						
5-0	Overall Record	2-1						
81.2	Points Per Game	77.7						
61.0	Opp. Per Game	66.7						
44.5	Field Goal Pct.	47.0						
40.6	Opp. Field Goal Pct.	38.9						
35.5	3-Point Pct.	37.8						
36.0	Opp. 3-Point Pct.	31.6						
68.9	Free Throw Pct.	70.5						
40.6	Rebounds Per Game	42.0						
+6.6	Rebounding Margin	+14.3						
19.2	Assists Per Game	19.7						
13.8	Turnovers Per Game	15.7						
12.6	Steals Per Game	5.0						
4.2	Blocks Per Game	4.3						

VANDERBILT (5-0) vs. NORTHERN IOWA (1-2)

Saturday, Nov. 25, 2023 // 3:30 p.m. CT // Las Vegas, Nev. // South Point Arena TV/Stream: FloHoops.tv // Radio: 94.9 FM (Jake Lyman) Vanderbilt Athletics App (Jake Lyman) // Live Stats: VandyStats.com

ALL-TIME SERIES vs. NORTHERN IOWA

Date	Location	Vandy Result	Score
11/25/22	Cancun, Mexico	<u> </u>	65-62

TEAM COMPARISONS

V	CATEGORY	
5-0	Overall Record	1-2
81.2	Points Per Game	65.0
61.0	Opp. Per Game	78.7
44.5	Field Goal Pct.	38.2
40.6	Opp. Field Goal Pct.	47.0
35.5	3-Point Pct.	32.3
36.0	Opp. 3-Point Pct.	31.5
68.9	Free Throw Pct.	61.8
40.6	Rebounds Per Game	32.7
+6.6	Rebounding Margin	-7.3
19.2	Assists Per Game	13.3
13.8	Turnovers Per Game	13.3
12.6	Steals Per Game	6.7
4.2	Blocks Per Game	3.0

THE STARTING 5

>> Vanderbilt enters its weekend in Las Vegas a perfect 5-0. The Dores picked up an 88-42 victory over Alabama State at Memorial Gymnasium this past Monday. Junior Sacha Washington scored a season-high 24 points in the win over the Lady Hornets, while sophomore Justine Pissott registered a career-best 16 points.

>> The Commodores will be seeking a 6-0 start for the first time since the 2011-12 campaign. Vanderbilt won its first 10 games of the 2011-12 season.

>> Vandy is 28-14 against nonconference opponents under head coach Shea Ralph. Vanderbilt has won eightstraight games against non-SEC teams, while the Commodores are 28-14 against nonconference foes in the Ralph


>> Friday will be the fifth all-time matchup between Vanderbilt and Iowa State. The Commodores lead the series 3-1. The last contest came on Dec. 2, 2017, in Nashville, where Vandy picked up a 77-74 victory. The Dores have also won the only neutral site contest against the Cyclones, as Vanderbilt defeated ISU in Denver, Colorado, as part of the 2001 NCAA Tournament.

>> It will be the second-consecutive season that Vanderbilt and Northern Iowa will match up on the hardwood. Last season, UNI won the inaugural game between the two schools, as the Commodores fell to the Panthers, 65-62, in Cancun, Mexico.

PROJECTED STARTERS



Points // 12.6 FG% // 38.6% Boards // 7.8 Assists // 5.8 Steals // 4.4



Points // 6.8 FG% // 59.3% FT% // 66.7% Boards // 6.0 Assists // 2.4



Points // 8.6 FG% // 37.5% 3P% // 36.4% Assists // 1.0 Blocks // 0.8



Points // 12.4 FG% // 43.1% 3P% // 40.0% Boards // 2.8 Assists // 2.6



Points // 18.8 FG% // 62.5% FT% // 60.0% Boards // 10.0 Assists // 2.2



QUICK FACTS

The University

LOCATION: NASHVILLE, TENN. AFFILIATION: NCAA DIVISION I

CONFERENCE: SOUTHEASTERN (SEC)

MASCOT: COMMODORES COLORS: BLACK & GOLD

CHANCELLOR: DANIEL DIERMEIER

DIRECTOR OF ATHLETICS: CANDICE STOREY LEE

FACULTY ATHLETICS REP: TRACE WILGUS

Vandy Women's Basketball Info

HOME ARENA: MEMORIAL GYMNASIUM (14,316)

2022-23 RECORD: 12-19

2022-23 SEC RECORD: 3-13

POSTSEASON: N/A

LETTERWINNERS RETURNING/LOST: 6/4

STARTERS RETURNING/LOST: 2/3

NEWCOMERS: 7

Athletic Communications

ASSOCIATE ATHLETIC DIRECTOR: BRIAN FREMUND WBB CONTACT: CHRIS CASKEY

E-MAIL: CHRIS.CASKEY@VANDERBILT.EDU

PHONE: 606-207-7481 (C)

PHONE: 606-207-7481 (C)

ATHLETIC WEBSITE: VANDYCOUGARS.COM

X/TWITTER: @VANDYWBB

INSTAGRAM: @VANDYWBB

FACEBOOK: /VANDYWBB

Program History

ALL-TIME RECORD: 862-534 (.617)

ALL-TIME SEC RECORD: 256-266 (.490)

ALL-TIME SEC TOURNAMENT RECORD: 49-37

SEC TOURNAMENT TITLES: 6 ('93, '95, '02, '04, '07, '09)

NCAA TOURNAMENT APPEARANCES: 27

NCAA TOURNAMENT RECORD: 39-27

LAST NCAA TOURNAMENT APPEARANCE: 2014

LAST POSTSEASON APPEARANCE: 2022 (WNIT)



THE COMMODORES



2023-24 ROSTER

No.	Name	POS	HT	YR	EXP	Hometown (Previous School)
2	Jada Brown	G	5-8	So.	1V	Bentonville, Ark. (Bentonville HS)
3	Jordyn Cambridge	G	5-9	Gr.	4V	Nashville, Tenn. (Ensworth HS)
4	Madison Greene	G	5-6	Fr.	HS	Columbus, Ohio (Pickerington Central HS)
5	Ryanne Allen	G	6-1	So.	1V	Warminster, Pa. (Archbishop Wood)
10	Bailey Gilmore	F	6-3	Fr.	HS	Midway, Ga. (Bradwell Institute)
11	Jordyn Oliver	G	5-10	Gr.	TR	Prosper, Texas (Duke)
12	Khamil Pierre	F	6-2	Fr.	HS	Queen Creek, Ariz. (Perry HS)
13	Justine Pissott	G/F	6-4	So.	TR	Toms River, N.J. (Tennessee)
14	Aiyana Mitchell	F	6-4	Fr.	HS	Fountain, Colo. (Fountain-Fort Carson HS)
21	Bella LaChance	G	5-6	Sr.	3V	Davie, Fla. (St. Thomas Aquinas HS)
23	Iyana Moore	G	5-8	Jr.	1V	Murfreesboro, Tenn. (Blackman HS)
24	Aga Makurat	G	6-2	Fr.	HS	Sierakowice, Poland (Sopocka Akademia Tenisowa)
35	Sacha Washington	F	6-2	Jr.	2V	Lawrenceville, Ga. (Collins Hill HS)

COACHING STAFF

HEAD COACH: Shea Ralph - 3rd Season - UConn '01

ASSOCIATE HEAD COACH: Tom Garrick - 3rd Season - Rhode Island '88 ASSISTANT COACH: Ashley Earley - 3rd Season - Vanderbilt '05

ASSISTANT COACH: Kevin DeMille - 3rd Season - UConn '13

PRONUNCIATIONS

RYANNE ALLEN: (Ryan) JADA BROWN: (jay-duh)

AGA MAKURAT: (Ah-guh, Mock-ew-Rah)

AIYANA MITCHELL: (eye-on-uh)
IYANA MOORE: (eye-on-uh)
KHAMIL PIERRE: (Kah-meal)
JUSTINE PISSOTT: (Pih-Sot)
SACHA WASHINGTON: (Sah-shuh)

SEC STANDINGS (Through Nov. 22, 2023)

TEAM	SEC Record	Record	Streak
Vanderbilt	0-0	5-0	W-5
25/RV Mississippi State	e 0-0	5-0	W-5
Alabama	0-0	5-0	W-5
Arkansas	0-0	5-0	W-5
1/1 South Carolina	0-0	4-0	W-4
7/5 LSU	0-0	5-1	W-5
23/24 Ole Miss	0-0	5-1	W-4
Florida	0-0	5-1	W-2
Georgia	0-0	5-1	W-4
Missouri	0-0	4-1	W-2
19/21 Tennessee	0-0	3-1	W-2
Texas A&M	0-0	3-1	W-1
Auburn	0-0	3-2	L-2
Kentucky	0-0	2-2	L-2
1			

POLLS

Associated Press Top 25

1) South Carolina* (36) 14) Baylor 2) UCLA 15) Ohio State 3) Colorado 16) Kansas State 4) Stanford 17) Notre Dame 5) Iowa 18) North Carolina 6) UConn 19) Tennessee* 7) LSU* 20) Louisville 8) Southern Cal 21) Indiana 22) Oklahoma 9) Virginia Tech T-10) Utah 23) Washington State T-10) NC State* 24) Ole Miss* 12) Texas 25) Mississippi State*

Received Votes: Maryland, Creighton, Princeton, Marquette Michigan, UNLV, Davidson

13) Florida State

USA Today/WBCA Coaches Top 25 Nov. 21

*Vanderbilt Opponent

1) South Carolina* (32) 14) Notre Dame 2) UCLA 15) Louisville 16) NC State* 3) Stanford 4) Colorado 17) North Carolina 5) LSU* 18) Baylor 19) Indiana 6) Iowa 7) UConn 20) Oklahoma 8) Utah 21) Tennessee* 9) Virginia Tech 22) Kansas State 10) Southern Cal 23) Ole Miss* 11) Texas 24) Marvland 12) Ohio State 25) Washington State 13) Florida State *Vanderbilt Opponent Received Votes: Mississippi State*, Duke, Michigan, Creighton, Marquette, Arizona, Princeton, Miami, Gonzaga, UNLV



TELEVISION/RADIO ROSTER



2 Jada Brown G // 5-8 // So. Bentonville, Ark. Bentonville HS



Jordyn Cambridge G // 5-9 // Gr. Nashville, Tenn. Ensworth HS



4 Madison Greene G // 5-6 // Fr. Columbus, Ohio Pickerington Central HS



5 Ryanne Allen G // 6-1 // So. Warminster, Pa. Archbishop Wood



10 Bailey Gilmore F // 6-3 // Fr. Midway, Ga. Bradwell Ins



Jordyn Oliver G // 5-10 // Gr. Prosper, Texas Duke



12 Khamil Pierre F // 6-2 // Fr. Queen Creek, Ariz. Perry HS



Justine Pissott

G/F // 6-4 // So. Toms River, N.J. Tennessee



Aiyana Mitchell F // 6-4 // Fr. Fountain, Colo. Fountain-Ft.Carson HS



Bella LaChance G // 5-6 // Sr. Davie, Fla. St. Thomas Aquinas HS



23 Iyana Moore G // 5-8 // Jr. Murfreesboro, Tenn. Blackman HS



Aga Makurat G // 6-2 // Fr. Sierakowice, Poland Sopocka Akademia Tenisowa



Sacha Washington F // 6-2 // Jr. Lawrenceville, Ga. Collins Hill HS

COACHING STAFF



Shea Ralph Head Coach 3rd Season



Tom Garrick Associate Head Coach 3rd Season



Ashley Earley Assistant Coach 3rd Season



Kevin DeMillie Assistant Coach 3rd Season



PLAYER NOTES



JADA BROWN

(jay-duh) Bentonville, Ark. Bentonville HS G // 5-8 // So.

- 2022-23 SEC First-Year Academic Honor Roll

Scored career-high 12 points vs. No. 13/11 NC State (11/24/22) after going 4 of 4 from 3-point range

Recorded 10 points in a home matchup against LSU (02/23/23)

Has made 22 career starts at Vanderbilt

SEASON TEAM GP-GS MIN/AVG FG-FGA FG 3 FG-3FGA 3FG% FT-FTA FT OFF DEF TOT AVG FF-FO A TO BLK STL PTS AVG 2022-23 Vandy 30-22 638/21.3 44-150 .293 32-105 .305 12-14 .857 13 19 32 1.1 35-0 24 44 1 14 122 4.4 2023-24 Vandy 4-0 27/67 0-2 .000 0-2 .000 0 0 0 0 1 1 0.3 2-0 3 2 0 1 0 .0 <																					
2023-24 Vandy 4-0 27/6.7 0-2 .000 0-2 .000 0-0 .000 0 1 1 0.3 2-0 3 2 0 1 0 0.0				Field Goals		3-Point		F-Throws		Rebounds							Scoring				
	SEASON	TEAM	GP-GS	MIN/AVG	FG-FGA	FG%	3FG-3FGA	3FG%	FT-FTA	FT%	OFF	DEF	тот	AVG	PF-FO	Α	то	BLK	STL	PTS	AVG
	2022-23	Vandy	30-22	638/21.3	44-150	.293	32-105	.305	12-14	.857	13	19	32	1.1	35-0	24	44	1	14	132	4.4
TOTAL 34-22 664/19.5 44-152 .289 32-107 .299 12-14 .857 13 20 33 1.0 37-0 27 46 1 15 132 3.9	2023-24	Vandy	4-0	27/6.7	0-2	.000	0-2	.000	0-0	.000	0	1	1	0.3	2-0	3	2	0	1	0	0.0
	тот	AL	34-22	664/19.5	44-152	.289	32-107	.299	12-14	.857	13	20	33	1.0	37-0	27	46	1	15	132	3.9



JORDYN CAMBRIDGE

Nashville, Tenn. **Ensworth HS** G // 5-9 // Gr.

- Ranks 4th in NCAA Division I in Steals with 22

Posted Two Double-Doubles this season

Collected 3 or more steals in every game during the 2023-24 season

Recorded the second-ever triple-double at the SEC Tournament with a 15-reb, 13-pt, 10-ast effort vs. Texas A&M on March 2, 2022

				Field G		3-Poi		F-Thro			Rebo									ring
SEASO	N TEAM	GP-GS	MIN/AVG	FG-FGA	FG%	3FG-3FGA	3FG%	FT-FTA	FT%	OFF	DEF	TOT	AVG	PF-FO	Α	то	BLK	STL	PTS	AVG
2018-	9 Vandy	24-0	369/15.4	28-83	.337	4-19	.211	18-31	.581	13	29	42	1.8	43-1	40	40	2	20	78	3.3
2019-2	0 Vandy	30-30	876/29.2	78-225	.347	14-58	.241	40-60	.667	35	122	157	5.2	82-4	105	99	14	85	210	7.0
2021-2	2 Vandy	33-33	1120/34.0	128-315	.406	12-70	.171	86-140	.614	61	124	185	5.6	82-0	146	110	6	129	354	10.7
2023-2	4 Vandy	5-5	166/33.2	17-44	.386	3-13	.231	26-35	.743	14	25	39	7.8	10-0	29	16	0	22	63	12.6
T	TAL	92-68	2531/27.5	251-667	.376	33-160	.206	170-266	.639	123	300	423	4.6	217-5	320	265	22	256	705	7.7



MADISON GREENE

Columbus, Ohio Pickerington Central HS G // 5-6 // Fr.

Made at least one 3-point FG in four of five games this season

Rated as the No. 3 prospect in Ohio by Prep Girls Hoops Ohio

Ohio High School Basketball Coaches Association Division I Player of the Year (2023)

Miss. Ohio Basketball finalist (2023)

				Field G	ioals	3-Poir	nt	F-Thr	ows		Rebo	und	s						Sco	oring
SEASON	TEAM	GP-GS	MIN/AVG	FG-FGA	FG%	3FG-3FGA	3FG%	FT-FTA	FT%	OFF	DEF	тот	AVG	PF-FO	Α	то	BLK	STL	PTS	AVG
2023-24	Vandy	5-0	101/20.2	12-34	.353	5-14	.357	1-2	.500	3	4	7	1.4	10-0	2	9	0	9	30	6.0
тот	AL	5-0	101/20.2	12-34	.353	5-14	.357	1-2	.500	3	4	7	1.4	10-0	2	9	0	9	30	6.0



RYANNE **ALLEN**

(Ryan) Warminster, Pa. Archbishop Wood G // 6-1 // So.

- Dished out a career-best 4 ast vs. Kennesaw St. & Fairfield

- Two-time SEC Freshman of the Week (12.13.22, 2.14.23)

- Scored career-best 17 points in her second collegiate game against Samford

- Ranked No. 82 in 2022 Class by ESPN HoopGurlz

				Field G	ioals	3-Poi	nt	F-Thr	ows	1	Rebo	und	S						Sco	ring
SEASON	TEAM	GP-GS	MIN/AVG	FG-FGA	FG%	3FG-3FGA	3FG%	FT-FTA	FT%	OFF	DEF	TOT	AVG	PF-FO	Α	то	BLK	STL	PTS	AVG
2022-23	Vandy	30-7	648/21.6	60-160	.375	42-117	.359	29-42	.690	13	62	75	2.5	81-3	30	36	6	14	191	6.4
2023-24	Vandy	5-0	44/8.7	2-11	.182	1-9	.111	7-8	.875	3	5	8	1.6	3-0	10	0	0	0	12	2.4
тот	AL	35-7	692/19.8	62-171	.363	43-126	.341	36-50	.720	16	67	83	2.4	84-3	40	36	6	14	203	5.8



JORDYN OLIVER

Prosper, Texas Prosper HS/Baylor/Duke G // 5-10 // Gr.

- Collected a Double-Double with 15 pts & 10 reb vs. Western Kentucky

Started every game for Vanderbilt this season

- Played for Duke during the 2022-23 season

Chipped in 10 pts & four reb vs. Iona in the 1st round of the 2023 NCAA Tournament

				Field G	oals	3-Poi	nt	F-Thr	ows		Rebo	ounds							Sco	ring
SEASON	TEAM	GP-GS	MIN/AVG	FG-FGA	FG%	3FG-3FGA	3FG%	FT-FTA	FT%	OFF	DEF	TOT	AVG	PF-FO	Α	то	BLK	STL	PTS	AVG
2019-20	Baylor	23-0	220/9.6	25-62	.403	2-9	.222	13-31	.419	5	33	38	1.7	19-0	54	26	9	9	65	2.8
2020-21	Baylor	25-3	279/11.2	42-80	.525	0-0	.000	16-27	.593	25	37	62	2.5	19-0	50	19	8	19	100	4.0
2022-23	DU	33-7	571/17.3	56-121	.463	0-2	.000	12-32	.375	27	89	116	3.5	28-0	63	38	9	31	124	3.8
2023-24	Vandy	5-5	117/23.4	16-27	.593	0-0	.000	2-3	.667	11	19	30	6.0	1-0	12	6	2	4	34	6.8
TOTAL FO	R Vandy	5-5	117/23.4	16-27	.593	0-0	.000	2-3	.667	11	19	30	6.0	1-0	12	6	2	4	34	6.8
TOT	AL	86-15	1187/13.8	139-290	.479	2-11	.182	43-93	.462	68	178	246	2.9	67-0	179	89	28	63	323	3.8



KHAMIL PIERRE

(Kah-Meal) Queen Creek, Ariz. Perry HS F // 6-2 // Fr.

Scored 14 pts & led Vandy in Reb (6) and Blk (2) in her collegiate debut

- Arizona's Gatorade Player of the Year (2023)

- 63rd best prospect in the 2023 Class according to ESPN.com

- Ended her prep career on a 54-game double-digit scoring streak

				Field C	oals	3-Poil	nt	F-Thr	ows		lebo	und	8						Sco	ring
SEASON	TEAM	GP-GS	MIN/AVG	FG-FGA	FG%	3FG-3FGA	3FG%	FT-FTA	FT%	OFF	DEF	TOT	AVG	PF-FO	А	то	BLK	STL	PTS	AVG
2023 24	Vandy	4.0	37/9.2	6 19	.316	0.0	.000	6.9	.667	6	7	13	3.3	11.0	0	3	2	1	18	4.5
TOT	AL	4-0	37/9.2	6-19	.316	0-0	.000	6-9	.667	6	7	13	3.3	11-0	0	3	2	1	18	4.5



JUSTINE PISSOTT

(Pih-Sot) Toms River, N.J. Red Bank Catholic/Tennesse G/F // 6-4 // So.

Made her first career start vs. Fairfield on Nov. 12, 2023

- First-known player to transfer to Vanderbilt from Tennessee

Played 27 games as a freshman at

11-ranked overall player, No. 2 wing, in the 2022 espnW Top 100

Ranked as a five star prospect by espnW

				Field G	oals	3-Poir	nt	F-Thr	ows		Rebo	und	s						Sco	ring
SEASON	TEAM	GP-GS	MIN/AVG	FG-FGA	FG%	3FG-3FGA	3FG%	FT-FTA	FT%	OFF	DEF	тот	AVG	PF-FO	Α	то	BLK	STL	PTS	AVG
2022-23	UT	27-0	189/7.0	20-60	.333	12-46	.261	2-2	1.000	6	20	26	1.0	20-0	10	12	4	1	54	2.0
2023-24	Vandy	5-3	93/18.6	15-40	.375	8-22	.364	5-7	.714	1	3	4	0.8	8-0	5	3	4	0	43	8.6
TOTAL FO	R Vandy	5-3	93/18.6	15-40	.375	8-22	.364	5-7	.714	1	3	4	0.8	8-0	5	3	4	0	43	8.6
тот	AL	32-3	282/8.8	35-100	.350	20-68	.294	7-9	.778	7	23	30	0.9	28-0	15	15	8	1	97	3.0



AIYANA **MITCHELL**

(eye-on-uh) Fountain, Colo. Fountain-Fort Carson HS F // 6-4 // Fr.

- Pulled down 4 reb & scored 2 pts vs. Alabama State

- Named second team all-state by the Colorado High School Athletic Association (2023)

Collected 20 double-doubles during her prep caree

- Scored a career-high 42 points in a prep game

				rieia (Joais	3-2011	ıτ	r-inn	ows		Kebo	una	5						200	ring
SEASON	TEAM	GP-GS	MIN/AVG	FG-FGA	FG%	3FG-3FGA	3FG%	FT-FTA	FT%	OFF	DEF	тот	AVG	PF-FO	A	то	BLK	STL	PTS	AVG
2023-24	Vandy	3-0	10/3.3	1-1	1.000	0-0	.000	0-0	.000	1	3	4	1.3	2-0	0	1	0	0	2	0.7
TOT	AL	3-0	10/3.3	1-1	1.000	0-0	.000	0-0	.000	1	3	4	1.3	2-0	0	1	0	0	2	0.7



LaCHANCE

Davie, Fla. St. Thomas Aquinas G // 5-6 // Sr.

2022-23 College Sports Communicators Academic All-District

- 2021-22 SEC Community Service Team

- 2021-22 SEC Academic Honor Roll

2020-21 SEC First-Year Academic Honor Roll

- Made 23 career collegiate starts

				Field G	ioals	3-Poir	nt	F-Thr	ows		Rebo	und	S						Sco	ring
SEASON	TEAM	GP-GS	MIN/AVG	FG-FGA	FG%	3FG-3FGA	3FG%	FT-FTA	FT%	OFF	DEF	TOT	AVG	PF-FO	Α	то	BLK	STL	PTS	AVG
2020-21	Vandy	8-0	93/11.7	3-11	.273	0-2	.000	4-6	.667	1	6	7	0.9	11-0	7	4	0	4	10	1.3
2021-22	Vandy	26-14	289/11.1	10-37	.270	5-17	.294	12-16	.750	3	17	20	0.8	20-0	17	6	1	9	37	1.4
2022-23	Vandy	31-9	756/24.4	30-96	.313	9-37	.243	47-54	.870	4	53	57	1.8	58-1	40	33	1	10	116	3.7
2023-24	Vandy	3-0	17/5.7	0-1	.000	0-1	.000	0-0	.000	1	1	2	0.7	0-0	2	1	1	1	0	0.0
тот	AL	68-23	1155/17.0	43-145	.297	14-57	.246	63-76	.829	9	77	86	1.3	89-1	66	44	3	24	163	2.4



IYANA MOORE

(eye-on-uh) Murfreesboro, Tenn. Blackman HS G // 5-8 // Jr.

- Scored a season-high 25 pts vs. Fairfield on Nov. 12, 2023

- 2021-22 SEC All-Freshman Team

SEC Co-Freshman of the Week (1.4.22)

- Set the program record for 3-point-ers made per game with nine against Alabama State

SEASON	TEAM	GP-GS	MIN/AVG	FG-FGA	FG%	3FG-3FGA	3FG%	FT-FTA	FT%	OFF	DEF	TOT	AVG	PF-FO	Α	то	BLK	STL	PTS	AVG
2021-22	Vandy	35-17	1136/32.5	148-396	.374	79-207	.382	69-86	.802	32	71	103	2.9	67-1	89	99	6	55	444	12.7
2023-24	Vandy	5-5	150/29.9	22-51	.431	10-25	.400	8-12	.667	6	8	14	2.8	12-0	13	12	0	8	62	12.4
TOTA	٩L	40-22	1286/32.2	170-447	.380	89-232	.384	77-98	.786	38	79	117	2.9	79-1	102	111	6	63	506	12.7



AGA MAKURAT

(Ah-guh, Mock-Ew-Rah) Sierakowice, Poland Sopocka Akademia Tenisowa F // 6-2 // Fr.

- Scored a career-best 15 pts & hit 5 3-pt FGs vs. Western Kentucky

- Started the first two games of her collegiate career

Member of Poland's national women's basketball program

A top-15 international recruit in the Class of 2023 by WorldWide Hoops

				Field G	ioals	3-Poir	nt	F-Thr	ows		Rebo	unds	3						Sco	ring
EASON	TEAM	GP-GS	MIN/AVG	FG-FGA	FG%	3FG-3FGA	3FG%	FT-FTA	FT%	OFF	DEF	TOT	AVG	PF-FO	A	то	BLK	STL	PTS	AVG
2023-24	Vandy	5-2	79/15.9	12-26	.462	11-21	.524	5-6	.833	2	3	5	1.0	5-0	6	3	3	4	40	8.0
тот	AL	5-2	79/15.9	12-26	.462	11-21	.524	5-6	.833	2	3	5	1.0	5-0	6	3	3	4	40	8.0



SACHA WASHINGTON

(Sah-Shuh) Lawrenceville, Ga. Collins Hill HS F // 6-2 // Jr.

3rd in NCAA Division I in Double-Doubles with 3

Posted a Double-Double in Three-Straight Games (Nov. 9-15)

Pulled down a career-best 17 rebs vs. Fairfield on Nov. 12, 2023

Averaging a Double-Double at 18.8 pts & 10.0 reb per game

- 2021-22 SEC All-Freshman Team

				Field G				F-Inro			Kepc									rıng
SEASON	TEAM	GP-GS	MIN/AVG	FG-FGA	FG%	3FG-3FGA	3FG%	FT-FTA	FT%	OFF	DEF	TOT	AVG	PF-FO	Α	то	BLK	STL	PTS	AVG
2021-22	Vandy	35-8	708/20.2	104-224	.464	0-0	.000	58-85	.682	113	117	230	6.6	87-2	26	57	19	26	266	7.6
2022-23	Vandy	31-31	798/25.7	136-294	.463	0-1	.000	72-114	.632	91	137	228	7.4	87-5	35	67	45	25	344	11.1
2023-24	Vandy	5-5	144/28.8	35-56	.625	0-0	.000	24-40	.600	21	29	50	10.0	9-0	11	11	7	10	94	18.8
тот	AL	71-44	1650/23.2	275-574	.479	0-1	.000	154-239	.644	225	283	508	7.2	183-7	72	135	71	61	704	9.9



DORE NOTES

GAME COVERAGE

Both games of the South Point Thanksgiving Shootout will stream live, for a fee, on FloHoops.tv. Fans can purchase a subscription to FloHoops by clicking the link here. Fans can also listen to the game on the Vanderbilt Commodores app or on 94.9 The Fan in the Nashville area.

STILL PERFECT

Coming into the weekend, Vanderbilt is one of 47 teams that are still undefeated this season.

A MASTER THIEF

Graduate student Jordyn Cambridge's 22 steals are the fourth most collected by an NCAA Division I player this season. The guard leads the SEC in steals per game at 4.40, which is also the fourth-best steals-per-game average in the country.

SHARING THE BALL

Vanderbilt's 19.2 assists per game ranks 17th in all of NCAA Division I this season. Graduate student Jordyn Cambridge leads the team with 5.8 assists per game, which is the 27th-best assist-per-game average in the country.

GETTING TO THE LINE

Vanderbilt ranks 27th nationally in free throw attempts per game at 24.4. Junior Sacha Washington's 40 free throw attempts are the sixth-most in NCAA Division I this season. Meanwhile, graduate student Jordyn Cambridge's 35 free throw attempts rank 14th nationally.

COMING INTO HER OWN

Freshman Aga Makurat has gotten into a groove over the last week, as the forward is averaging 14.5 points per game over her last two contests. Makurat has hit eight 3-point field goals over the last two games and has shot 66.7% (8-of-12) from behind the arc. Makurat is shooting 52.4% on 3-point shots this season, which is the 46th-best 3-point field goal percentage in the nation.

BIG THREE

Vanderbilt had three players collect a double-double in Wednesday's 77-74 win over Western Kentucky. Graduate student Jordyn Cambridge had a 13-rebound, 11-point performance, while fellow graduate student Jordyn Oliver posted 15 points and 10 rebounds. Junior Sacha Washington collected her third-straight double-double in the win over the Hilltoppers with a 16-point, 10-rebound effort.

RACKING UP DOUBLE-DOUBLES

Junior Sacha Washington ranks third in the country in double-doubles with three, all of which have come in the last three of the last four games. Washington is averaging 18.8 points and 10.0 rebounds per game.

CLEANING THE GLASS

Junior Sacha Washington ranks 27th in NCAA Division I In rebounds with 50 total caroms. Washington collected a career-high 17 rebounds against Fairfield.

MAKING THE FREE ONES

Vanderbilt has been making free throws at a high rate this season. The Commodores are averaging 16.6 free throws made per game, which ranks 31st in all of NCAA Division I.

WASHINGTON'S BEST

Sacha Washington established new career highs in assists (7), free throws made (10), and rebounds (17) against Fairfield. She also recorded her first career game with 20-plus points and 15-plus rebounds against the Stags.

TOP-10 WATCH

VANDVALL TIME CTEALCH ICT

VAND	Y ALL-III	WE STEALS LIST	
NO.	STL	PLAYER NAME	YEARS
1.	338	DEBORAH DENTON	1986-89
2.	293	KAREN BOOKER	1984-87
3.	286	DONNA ATKINSON	1983-86
4.	277	CATHY BENDER	1979-82
5.	263	JADE HUNTINGTON	1989-92
6.	256	JORDYN CAMBRIDGE	2019-Pres.
7.	241	DEE DAVIS	2004-07
8.	235	JACKIE COWAN	1983-86
9.	221	JENNIFER RISPER	2006-09
10.	218	RHONDA BLADES	1992-95

ACTIVE LEADERS

VANDY ALL-TIME POINTS

NO.	PTS	PLAYER NAME	YEARS
10.	1,618	JASMINE LISTER	2011-14
	705	JORDYN CAMBRIDGE	2019-Pres.
	704	SACHA WASHINGTON	2021-Pres.

VANDY ALL-TIME REBOUNDS

NO.	REB	PLAYER NAME	YEARS
10.	822	CHANTELLE ANDERSON	2000-03
	508	SACHA WASHINGTON	2021-Pres.

VANDY ALL-TIME ASSISTS

NO.	AST	PLAYER NAME	YEARS
10.	410	CATHY BENDER	1979-82
	320	IODDVN CAMPDIDGE	2010-Drac

VANDY ALL-TIME BLOCKS

NO.	AST	PLAYER NAME	YEARS
10.	112	HARRIET BRUMFIELD,	1982-85
	71	SACHA WASHINGTON	2021-Pres.

VANDY ALL-TIME FIELD GOALS MADE

<u>NO.</u>	FGM	PLAYER NAME	YEARS
10.	625	SHERI SAM	1992-96
	275	SACHA WASHINGTON	2021-Pres.
	251	JORDYN CAMBRIDGE	2019-Pres.

VANDY ALL-TIME 3-PT MADE

NO.	3PM	PLAYER NAME	YEARS
10.	171	RHONDA BLADES	1992-95
	89	IYANA MOORE	2021-Pres.

VANDY ALL-TIME FREE THROWS MADE

NO.	FTM	PLAYER NAME	YEARS
10.	298	ASHLEY MCELHINEY	2000-03
	170	JORDYN CAMBRIDGE	2019-Pres.
	154	SACHA WASHINGTON	2021-Pres.



DORE NOTES

DOUBLE TROUBLE

Junior Sacha Washington and Jordyn Cambridge each recorded a double-double in the win at UT Martin. Washington had a game-high 18 points and 10 rebounds against the Skyhawks, while Cambridge collected 16 points and a game-best 12 caroms.

Washington and Cambridge were also the last two Commodores to record a double-double in the same game before Thursday's performance. The last time they accomplished the feat was March 2, 2022, against Texas A&M in the first round of the SEC Tournament. Cambridge recorded a triple-double with 15 rebounds, 12 points, and 10 assists against the Aggies, while Washington had 12 points and 10 caroms.

MOVING UP THE STEALS LIST

G

Kennesaw State Cambridge

Jordyn Cambridge collected five steals vs. Fairfield and now has 251 career steals. Cambridge needs 13 more to move past Jade Huntington (263; 1989-92) for fifth on the list.

G

Oliver

OFFENSIVE BARRAGE

The Commodores put up the most points in the Shea Ralph era in Monday's season opener, as Vanderbilt scored 98 points in the 47-point win over Kennesaw State. The 98 points are also the most Vandy has scored in a seasonopening game since putting up 102 points against Saint Francis (Pa.) to open the 2004-05 campaign.

WELCOME BACK

Graduate student Jordyn Cambridge and junior Iyana Moore each had a double-digit scoring performance in their first game back from injury. Each player scored 11 points in the season-opening win against Kennesaw State, which was their first game played for Vanderbilt in 592 days.

Team

Sophomore Justine Pissott nailed a game-best three 3-point field goals against Kennesaw State en route to a 12-point performance. It matches Pissott's collegiate-best performance for 3-point field goals made in a game, while it is her second double-digit scoring performance at the college level.

GAME-BY-GAME STARTERS G

Moore

G

<u>Makurat</u>

F

Washington

Result

W, 98-51

at UT Martin	<u>Cambridge</u>	Oliver	Moore	Makurat	Washington	W, 70-68
Fairfield	Cambridge	Oliver	Moore	Pissott	Washington	W, 73-70
Western Kentucky	<u>/ Cambridge</u>	Oliver	Moore	Pissott	Washington	W, 77-74
Alabama State	Cambridge	Oliver	Moore	Pissott	Washington	W, 88-42
	Ŭ				Ŭ	ŕ
LINEUP RECORDS						
6 1 1 /61	' 'D'					

LINEOT RECORDS		
Cambridge/Oliver/Moore/Pissott/Washington	3-0	
Cambridge/Oliver/Moore/Makurat/Washington	2-0	

STAT SUPERLATIVES

MOST GAMES PLAYED 92, JORDYN CAMBRIDGE

MOST GAMES STARTED 68, JORDYN CAMBRIDGE

MOST CONSECUTIVE GAMES PLAYED 71, SACHA WASHINGTON

MOST CONSECUTIVE GAMES STARTED 44, SACHA WASHINGTON

GAMES WITH DOUBLE-FIGURE SCORING

	<u>2023-24 </u>	CAREEL
JORDYN CAMBRIDGE	5	37
SACHA WASHINGTON	5	35
IYANA MOORE	3	25
JORDYN OLIVER*	1	8
JUSTINE PISSOTT [^]	2	3
AGA MAKURAT	2	2
MADISON GREENE	1	1
RYANNE ALLEN		6
JADA BROWN		2

GAMES WITH DOUBLE-FIGURE REBOUNDING

<u> 2023-24</u>	CAREEL
3	19
2	7
1	2

GAMES WITH A DOUBLE-DOUBLE

	2023-24	CAREER
SACHA WASHINGTON	3	16
JORDYN CAMBRIDGE	2	6
JORDYN OLIVER*	1	3

GAMES WITH A TRIPLE-DOUBLE

	<u> 2023-24 </u>	<u>CAREER</u>
JORDYN CAMBRIDGE		1

20-POINT SCORING GAMES

	ZUZJ-ZT	CAILL
SACHA WASHINGTON	2	5
IYANA MOORE	1	5
JORDYN CAMBRIDGE		2

30-POINT SCORING GAMES

	<u>2023-24</u>	CAREER
YANA MOORE		1

CURRENT DOUBLE-DIGIT SCORING STREAK 7, SACHA WASHINGTON

CONSECUTIVE GAMES WITH A 3-POINTER 5, IYANA MOORE

CONSECUTIVE GAMES WITH AN ASSIST 5, JORDYN CAMBRIDGE

CONSECUTIVE GAMES WITH A BLOCK

CONSECUTIVE GAMES WITH A STEAL 4, JORDYN CAMBRIDGE



DORE NOTES

IMMEDIATE IMPACT

A total of six players made their Vanderbilt debut in Monday's win against Kennesaw State. The group made an immediate impact for the Commodores, as they scored a combined 51 points. Freshman Khamil Pierre led the newcomers with 14 points, while Justine Pissott, a transfer from Tennessee, tallied 12 points. Freshman Madison Greene came off the bench and scored nine points, while freshman Aga Makurat and Duke transfer Jordyn Oliver, a transfer from Duke, each registered eight points in a starting role.

PRESEASON SEC HONORS FOR CAMBRIDGE

The media named graduate student Jordyn Cambridge to the 2023-24 Preseason All-SEC second team. The 5-9 guard returns after missing the 2022-23 season due to injury. The last time she was on the court, Cambridge averaged a career-best 10.7 points, 4.4 assists, and 3.9 steals per game during the 2021-22 campaign. The two-time All-SEC defensive team selection holds Vanderbilt's single-season record for steals, collecting 129 steals during the 2021-22 season.

RETURNING FIRE POWER

Vanderbilt has a pair of double-digit scorers returning to the roster that missed the 2022-23 season, with graduate student Jordyn Cambridge and junior Iyana Moore being granted a new bill of health this season. The duo averaged a combined 23.4 points per game in their last healthy season on the court in 2021-22. Moore chipped in 12.7 points per game en route to an All-SEC Freshman Team selection, while Cambridge was putting up 10.7 points per contest and earned a spot on the 2021-22 All-SEC Defensive Team. Junior Sacha Washington also brings back 11.1 points and a team-best 7.4 rebounds per game from a season ago.

A TRIPLE-DOUBLE THREAT

Graduate student Jordyn Cambridge is just one of two SEC players heading into the 2023-24 season that has recorded a triple-double in their career. Cambridge's triple-double performance came in the first round of the 2022 SEC Women's Basketball Tournament, where she had 15 rebounds, 13 points, and 10 assists vs. Texas A&M. She is just the second player in SEC history to post a triple-double at the SEC Tournament, joining Georgia's Terese Edwards Georgia (1986).

INCOMING TRANSFERS

Vanderbilt landed two players out of the transfer portal this offseason, as head coach Shea Ralph and the Commodores welcome in graduate student Jordyn Oliver from Duke and sophomore Justine Pissott from Tennessee. Both are former McDonald's All-American selections, with Oliver earning the honor back in 2019 and Pissott being selected to the 2022 team. Both players bring NCAA Tournament experience to Memorial Gym, as Oliver and Pissott helped their respective programs collected a win in last season's NCAA Tournament.

PACING THE SEC

Jordyn Cambridge enters the 2023-24 season as the SEC's active leader in steals with 234. The 5-9 guard also has the second-most assists among active SEC players with 291 career assists.

EXPERIENCED BACKCOURT

Vanderbilt's projected starting backcourt will feature a pair of players who have logged over 80 career games at the NCAA Division I level. Graduate student Jordyn Cambridge has played in 88 games in her Vanderbilt career, while fellow graduate student Jordyn Oliver, who is in her first year with the Dores after transferring from Duke, has logged 82 career games.

SHE'LL TAKE THAT

Jordyn Cambridge enters the 2023-24 season with the eighth-most steals in Vanderbilt history with 234 career steals. The Nashville, Tennessee, native is 105 steals away from breaking the Commodore's all-time steals record of 338 steals, which is currently held by Deborah Denton (1986-89).

SEC PROJECTIONS

Vanderbilt will be out to prove the preseason prognosticators wrong this year. The Commodores were selected to finish 13th in the SEC Preseason Coaches Poll and 14th in the SEC Media Poll.



2023-24 STATISTICAL RANKINGS

		NKING	
	NCAA D-1	SEC	Value
Assist/Turnover Ratio (348 ranked)	24	2	1.39
Assists Per Game (348 ranked)	17	2	19.2
Bench Points Per Game (348 ranked)	107	6	24.0
Blocks Per Game (347 ranked)	86	8	4.2
Field Goal Percentage (348 ranked)	79	8	44.5
Field Goal Percentage Defense (348 ranked)	214	13	40.6
Fouls Per Game (348 ranked)	62	5	15.2
Free Throw Attempts Per Game (348 ranked)	27	5	24.40
Free Throw Percentage (347 ranked)	184	6	68.9
Free Throws Made Per Game (348 ranked)	31	4	16.80
Rebound Margin (348 ranked)	78	9	6.6
Rebounds (Defensive) Per Game (348 ranked	l) 223	14	24.0
Rebounds (Offensive) Per Game (348 ranked) 29	4	16.6
Rebounds Per Game (348 ranked)	102	11	40.60
Scoring Defense (348 ranked)	137	8	61.0
Scoring Margin (348 ranked)	54	5	20.2
Scoring Offense (348 ranked)	46	5	81.2
Steals Per Game (348 ranked)	30	2	12.6
Three Point Attempts Per Game (348 ranked)	125	5	21.4
Three Point Percentage (348 ranked)	68	2	35.5
Three Point Percentage Defense (348 ranked) 299	13	36.0
Three Pointers Per Game (348 ranked)	76	4	7.6
Turnover Margin (348 ranked)	26	3	7.60
Turnovers Forced Per Game (348 ranked)	48	3	21.40
Turnovers Per Game (348 ranked)	52	4	13.8
Winning Percentage (318 ranked)	1	1	100.0
5 5	R/	NKING	GS

	RANKINGS							
Individual	NCAA D-1	SEC	Value					
Jordyn Cambridge								
Assist/Turnover Ratio	160	11	1.81					
Assists	26	3	29					
Assists Per Game	27	3	5.8					
Double-Doubles	27	6	2					
Free Throw Attempts	14	3	35					
Free Throws Made	20	2	26					
Rebounds	105	12	39					
Rebounds Per Game	163	13	7.8					
Steals	4	2	22					
Steals Per Game	4	1	4.40					
Sacha Washington								
Blocks	84	10	7					
Blocks Per Game	128	9	1.40					
Double-Doubles	8	1	3					
Field Goal Percentage	37	6	62.5					
Field Goals Made	35	8	35					
Free Throw Attempts	6	1	40					
Free Throws Made	30	3	24					
Points Scored	39	5	94					
Points Per Game	68	5	18.8					
Rebounds	27	6	50					
Rebounds Per Game	37	5	10.0					
Steals Per Game	214	14	2.00					
Iyana Moore								
Three Point Percentage	136	8	40.0					
Three Pointers Made	130	8	10					
Three Pointers Per game	173	9	2.00					
Aga Makurat								
Three Point Percentage	46	4	52.4					
Three Pointers Made	85	7	11					
Three Pointers Per game	146	8	2.20					

2023-24 SEC PLAYERS OF THE WEEK

Plaver] [Week	Player
Kamilla Cardoso, SC			
Madison Scott, MISS	П		
Raven Johnson, SC	П		
	Ш		
	Ш		
	Ш		
	Kamilla Cardoso, SC Madison Scott, MISS	Kamilla Cardoso, SC Madison Scott, MISS	Kamilla Cardoso, SC Madison Scott, MISS

2023-24 SEC FRESHMEN OF THE WEEK

	2023-24 SEC FRESH	M	IEN OF	THE WEEK	
Week	Plaver		Week	Player	
11-14	Savannah Scott, AU				
11-21	Taliah Scott, ARK				
		ľ			



LEADERS & MISCELLANEOUS STATS

<u>Leading Scorer - Season</u>
Sacha Washington- 18.8 ppg
<u>Leader in FG% - Season</u>
Sacha Washington - 62.5%

<u>Leader in FT% - Season</u> Ryanne Allen - 87.5%

<u>Leader in 3-P FG% - Season</u> Aga Makurat - 52.4% <u>Leader in 3-P FG-M - Season</u>

Aga Makurat - 11 3-Pt FGM

<u>Leading Rebounder - Season</u> Sacha Washington - 10.0 rpg

<u>Leader in Assists - Season</u> Jordyn Cambridge - 5.8 apg <u>Leader in Blocks - Season</u> Sacha Washington - 1.4 bpg

<u>Leader in Steals - Season</u> Jordyn Cambridge - 4.4 spg

<u>20-Pt Scoring Games</u> Sacha Washington, 2 Iyana Moore, 1

30-Pt Scoring Games

40-Pt Scoring Games

Ind. High Points - Game Iyana Moore - 25 pts (Nov. 12, 2023 - Fairfield)

Ind. High Rebounds - Game Jordyn Cambridge - 17 reb (Nov. 12, 2023 - Fairfield)

Ind. High FT-M - Game Sacha Washington - 10 FTM (2x) (Last: Nov. 20, 2023 - Alabama State)

Ind. High 3-Pt FG-M - Game Aga Makurat - 5 3-Pt FGM (Nov. 15, 2023 - Western Kentucky)

Ind. High Assists - Game Jordyn Cambridge - 8 ast (Nov. 15, 2023 - Western Kentucky)

Ind. High Blocks - Game Sacha Washington - 4 blks (Nov. 15, 2023 - Western Kentucky)

<u>Ind. High Steals - Game</u> Jordyn Cambridge - 5 (3x) (Last: Nov. 20, 2023 - Alabama State)

Sacha Washington - 5 stl (Nov. 15, 2023 - Western Kentucky) <u>Largest Margin of Victory</u> 47 pts - 98-51

Nov. 6, 2023 - vs. Kennesaw State

Largest Halftime Lead 37 pts - 66-29 Nov. 6, 2023 - vs. Kennesaw State

Largest Halftime Deficit 4 pts - 30-26 Nov. 9, 2023 - at UT Martin

Largest Vandy Lead

51 pts - 80-29 Nov. 6, 2023 - vs. Kennesaw State

Largest Vandy Decficit 12 pts - 43-31 & 53-41 Nov. 9, 2023 - at UT Martin

Longest Scoring Run 19-0

Nov. 6, 2023 - vs. Kennesaw State

Longest Opp. Scoring Run 10-0

Nov. 12, 2023 - Fairfield

<u>Largest 1st Half Deficit in a Win</u> 7 pts - 18-11 <u>Nov. 6, 2023 - vs. Kennesaw State</u>

<u>Largest 2nd Half Deficit in a Win</u>

12 Nov. 9, 2023 - at UT Martin

SCORING HIGH-LOW QUARTERS

Most 1st Quarter Points 36 - vs. Alabama State Nov. 20, 2023

Most 1st Quarter Points (SEC Games)

Fewest 1st Quarter Points 13 - at UT Martin Nov. 9, 2023

Fewest 1st Quarter Points (SEC Games)

Most 2nd Quarter Points 35 - vs. Kennesaw State

Nov. 6, 2023

Most 2nd Quarter Points (SEC Games)

Fewest 2nd Quarter Points 8 - vs. Alabama State Nov. 20, 2023

Fewest 2Q Points (SEC Games)

Most 3rd Quarter Points

24 - at UT Martin Nov. 9, 2023

Most 3rd Quarter Points (SEC Games)

Fewest 3rd Quarter Points

17 - vs. Kennesaw State Nov. 6, 2023

Fewest 3rd Quarter Points (SEC Games)

Most 4th Quarter Points 24 - vs. Alabama State

Nov. 20, 2023

Most 4th Quarter Points (SEC Games)

Fewest 4th Quarter Points 14 - at UT Martin

Nov. 12, 2023

Fewest 4th Quarter Points (SEC Games)



2023-24 OVERALL STATS

Game Records

Home Neutral Record Overall Away ALL GAMES 4-0 1-0 CONFERENCE 0-0 0-0 0-0 0-0 NON-CONFERENCE 5-0 4-0 1-0 0-0

Score by Periods

Team	1st	2nd	3rd	4th	ОТ	ТОТ
Vanderbilt	120	85	105	96	0	406
Opponents	69	66	89	81	0	305

Team Box Score

ıea	am Box Score																					
Na	No. Player				Total			int F-Throw			Rebounds											
NO.	Player	GP-GS	MIN	AVG	FG-FGA	FG%	3FG-3FGA	3FG%	FT-FTA	FT%	OFF	DEF	TOT	AVG	PF	DQ	Α	то	BLK	STL	PTS	AVG
35	WASHINGTON, Sacha	5-5	144:09	28.8	35-56	.625	0-0	.000	24-40	.600	21	29	50	10.0	9	0	11	11	7	10	94	18.8
3	CAMBRIDGE, Jordyn	5-5	166:02	33.2	17-44	.386	3-13	.231	26-35	.743	14	25	39	7.8	10	0	29	16	0	22	63	12.6
23	MOORE, Iyana	5-5	149:44	29.9	22-51	.431	10-25	.400	8-12	.667	6	8	14	2.8	12	0	13	12	0	8	62	12.4
13	PISSOTT, Justine	5-3	92:46	18.6	15-40	.375	8-22	.364	5-7	.714	1	3	4	0.8	8	0	5	3	4	0	43	8.6
24	MAKURAT, Aga	5-2	79:21	15.9	12-26	.462	11-21	.524	5-6	.833	2	3	5	1.0	5	0	6	3	3	4	40	8.0
11	OLIVER, Jordyn	5-5	116:45	23.4	16-27	.593	0-0	.000	2-3	.667	11	19	30	6.0	1	0	12	6	2	4	34	6.8
4	GREENE, Madison	5-0	100:58	20.2	12-34	.353	5-14	.357	1-2	.500	3	4	7	1.4	10	0	2	9	0	9	30	6.0
12	PIERRE, Khamil	5-0	52:44	10.5	10-26	.385	0-0	.000	6-9	.667	9	9	18	3.6	14	0	3	4	4	4	26	5.2
5	ALLEN, Ryanne	5-0	43:41	8.7	2-11	.182	1-9	.111	7-8	.875	3	5	8	1.6	3	0	10	0	0	0	12	2.4
14	MITCHELL, Aiyana	3-0	09:52	3.3	1-1	1.000	0-0	.000	0-0	.000	1	3	4	1.3	2	0	0	1	0	0	2	0.7
21	LACHANCE, Bella	3-0	17:01	5.7	0-1	.000	0-1	.000	0-0	.000	1	1	2	0.7	0	0	2	1	1	1	0	0.0
2	BROWN, Jada	4-0	26:57	6.7	0-2	.000	0-2	.000	0-0	.000	0	1	1	0.3	2	0	3	2	0	1	0	0.0
Tea	ım										11	10	21					1				
Tot	:al	5	1000		142-319	.445	38-107	.355	84-122	.689	83	120	203	40.6	76	0	96	69	21	63	406	81.2
Op	ponents	5	1002		114-281	.406	41-114	.360	36-58	.621	56	114	170	34.0	106	4	71	107	16	31	305	61.0

Team Statistics

	VANDY	OPP
Scoring	406	305
Points per game	81.2	61.0
Scoring margin	+20.2	-
Field goals-att	142-319	114-281
Field goal pct	.445	.406
3 point fg-att	38-107	41-114
3-point FG pct	.355	.360
3-pt FG made per game	7.6	8.2
Free throws-att	84-122	36-58
Free throw pct	.689	.621
F-Throws made per game	16.8	7.2
Rebounds	203	170
Rebounds per game	40.6	34.0
Rebounding margin	+6.6	-
Assists	96	71
Assists per game	19.2	14.2
Turnovers	69	107
Turnovers per game	13.8	21.4
Turnover margin	+7.6	-
Assist/turnover ratio	1.4	0.7
Steals	63	31
Steals per game	12.6	6.2
Blocks	21	16
Blocks per game	4.2	3.2
Winning streak	5	-
Home win streak	4	-
Attendance	8083	1987
Home games-Avg/Game	4-2021	1-1987
Neutral site-Avg/Game	-	0-0

Team Results

Date	Opponent	Score	Att.	
11/06/2023	Kennesaw St.	W	98-51	2943
11/09/2023	at UT Martin	W	70-68	1987
11/12/2023	Fairfield	W	73-70	1886
11/15/2023	Western Ky.	W	77-74	1642
11/20/2023	Alabama St.	W	88-42	1612



2022-23 CONFERENCE STATS

Game Records

Record	Overall	Home	Away	Neutral
ALL GAMES	3-13	3-5	0-8	0-0
CONFERENCE	3-13	3-5	0-8	0-0
NON-CONFERENCE	0-0	0-0	0-0	0-0

Score by Periods

Team	1st	2nd	3rd	4th	ОТ	тот
Vanderbilt	215	252	288	303	0	1058
Opponents	314	287	340	335	0	1276

Team Box Score

No	Player				Tota	I	3-Poir	nt	F-Thro	ow		Rebo	unds									
IVO.	Player	GP-GS	MIN	AVG	FG-FGA	FG%	3FG-3FGA	3FG%	FT-FTA	FT%	OFF	DEF	TOT	AVG	PF	DQ	Α	то	BLK	STL	PTS	AVG
11	HARBISON, Ciaja	16-16	597:59	37.4	110-278	.396	21-62	.339	86-109	.789	7	36	43	2.7	25	1	60	60	0	43	327	20.4
14	GARRAUD, Marnelle	16-16	602:23	37.6	82-215	.381	47-117	.402	26-34	.765	13	42	55	3.4	44	1	43	53	3	23	237	14.8
35	WASHINGTON, Sacha	16-16	434:20	27.1	72-164	.439	0-0	.000	38-61	.623	59	61	120	7.5	49	3	20	31	24	15	182	11.4
24	ALLEN, Ryanne	16-6	370:55	23.2	27-77	.351	20-57	.351	15-28	.536	7	31	38	2.4	49	3	20	19	4	6	89	5.6
21	LACHANCE, Bella	16-6	411:29	25.7	17-55	.309	6-26	.231	25-28	.893	0	26	26	1.6	35	1	14	24	0	3	65	4.1
2	BROWN, Jada	15-9	273:03	18.2	18-61	.295	15-50	.300	5-6	.833	4	4	8	0.5	16	0	7	18	1	4	56	3.7
12	WASHINGTON, Demi	16-1	233:47	14.6	19-40	.475	7-11	.636	7-9	.778	11	25	36	2.3	31	0	6	8	3	15	52	3.3
5	CHAMBERS, Yaubryon	16-10	276:05	17.3	19-38	.500	0-0	.000	12-17	.706	23	32	55	3.4	48	1	16	21	4	15	50	3.1
Tea	ım										48	37	85					4				
To	:al	16	3200		364-928	.392	116-323	.359	214-292	.733	172	294	466	29.1	297	10	186	238	39	124	1058	66.1
Op	ponents	16	3208		480-958	.501	102-290	.352	214-299	.716	210	425	635	39.7	310	5	261	248	83	118	1276	79.8

Team Statistics

	VANDY	OPF
Scoring	1058	1276
Points per game	66.1	79.8
Scoring margin	-13.6	-
Field goals-att	364-928	480-958
Field goal pct	.392	.501
3 point fg-att	116-323	102-290
3-point FG pct	.359	.352
3-pt FG made per game	7.3	6.4
Free throws-att	214-292	214-299
Free throw pct	.733	.716
F-Throws made per game	13.4	13.4
Rebounds	466	635
Rebounds per game	29.1	39.7
Rebounding margin	-10.6	-
Assists	186	261
Assists per game	11.6	16.3
Turnovers	238	248
Turnovers per game	14.9	15.5
Turnover margin	+0.6	-
Assist/turnover ratio	0.8	1.1
Steals	124	118
Steals per game	7.8	7.4
Blocks	39	83
Blocks per game	2.4	5.2
Winning streak	0	-
Home win streak	0	-
Attendance	22808	30856
Home games-Avg/Game	8-2851	8-3857
Neutral site-Avg/Game	-	0-0

Team Results

Date	Opponent		Score	Att.
12/29/2022	Mississippi St.	L	44-72	2456
01/01/2023	at LSU	L	63-88	7285
01/05/2023	at Ole Miss	L	53-74	2235
01/08/2023	Tennessee	L	71-84	4830
01/16/2023	at Arkansas	L	81-84	3693
01/19/2023	South Carolina	L	48-96	3028
01/22/2023	at Florida	L	55-73	1325
01/29/2023	Texas A&M	W	88-79	2376
02/02/2023	at Missouri	L	69-86	2523
02/05/2023	Georgia	L	61-79	2398
02/09/2023	Arkansas	W	78-70	1978
02/12/2023	at Tennessee	L	59-86	9224
02/16/2023	at Alabama	L	70-88	1884
02/19/2023	Kentucky	W	79-57	2468
02/23/2023	LSU	L	63-82	3274
02/26/2023	at Auburn	L	76-78	2687



2023-24 GAME LEADERS

OPPONENT	DATE	SCORE	W/L	POINTS	REBOUNDS	ASSISTS	STEALS	BLOCKED SHOTS
Kennesaw State	11-06-23	98-51	W	Washington (16)	Allen/Pierre/Washington (6)	Cambridge (7)	Cambridge (5)	Makurat/Pierre (2)
at UT Martin	11-09-23	70-68	W	Washington (18)	Cambridge (12)	Cambridge (6)	Cambridge (4)	Pissott/Washington (2)
Fairfield	11-12-23	73-70	W	Moore (25)	Washington (17)	Washington (7)	Cambridge (5)	N/A
Western Kentucky	11-15-23	77-74	W	Makurat (18)	Cambridge (13)	Cambridge (8)	Washington (5)	Washington (4)
Alabama State	11-20-23	88-42	W	Washington (24)	Washington (7)	Cambridge (7)	Cambridge (5)	Pierre (2)

2023-24 GAME HIGHS & LOWS

		HIGHS
Points	98	Kennesaw State (11/06/23)
FG Made	35	Alabama State (11/20/23)
FG Attempts	69	at UT Martin (11/09/23)
3-Pt FG Made	10	Kennesaw State (11/06/23)
3-PT FG Attempts	25	Western Kentucky (11/15/23)
FT Made	26	Kennesaw State (11/06/23)
FT Attempts	33	Fairfield (11/12/23)
Rebounds	50	Western Kentucky (11/15/23)
Assists	24	Alabama State (11/20/23)
Steals	15	Fairfield (11/12/23)
		Alabama State (11/20/23)
Blocks	9	Kennesaw State (11/06/23)
Turnovers	22	Kennesaw State (11/06/23)
Fouls	19	Alabama State (11/20/23)

		LOWS
Points	70	at UT Martin (11/09/23)
FG Made	23	Fairfield (11/12/23)
FG Attempts	59	Fairfield (11/12/23)
		Alabama State (11/20/23)
3-Pt FG Made	5	Fairfield (11/12/23)
3-PT FG Attempts	17	Alabama State (11/20/23)
FT Made	7	at UT Martin (11/09/23)
FT Attempts	12	at UT Martin (11/09/23)
Rebounds	32	Alabama State (11/20/23)
Assists	14	Fairfield (11/12/23)
Steals	9	at UT Martin (11/09/23)
Blocks	0	Fairfield (11/12/23)
Turnovers	12	at UT Martin (11/09/23)
Fouls	11	at UT Martin (11/09/23)



GAME COMPARISONS

Opponent	1st	2nd	3rd	4th	Final	Mar	Total FG	FG Pct	3-Pointers	3FG Pct	Free Throws	FT Pct	Rbds	Mar	Ast	TOver	Block	Steal	Fouls
Kennesaw State	31-8	35 -21	17-8	15-14	98-51	+47	31 -66/ 21 -63	.470/.333	10 -24/6-12	.417/.250	26 -31/6- 12	.839/.500	39/42	-3	22/8	9/24	6/3	12/3	15/26
at UT Martin	13-18	13-12	24 -25	20-13	70-68	+2	28-69/28-58	.406/.483	7-21/11-28	.333/.393	7-12/1-4	.583/.250	45/30	+15	19/22	12/14	7/3	9/6	11/15
Fairfield	22-17	16-13	21-15	14-25	73-70	+3	23-59/26- 52	.390/.500	5-20/10-31	.250/.323	22-33/8-10	.667/.800	37/31	+6	14/19	13/26	0/2	15/4	16/24
Western Kentucky	18-16	13- 12	23-25	23 -21	77-74	+3	25-66/26-57	.379/.456	9-25/12-32	.360/.375	18-29/ 10-12	.621/.833	50 /29	+21	17/14	19 /18	5/ 5	12/8	15/22
Alabama State	36-10	8-8	20-16	24-8	88-42	+46	35-59/13-51	.593/.255	7-17/5-11	.412/.455	11-17/11-20	.647/.550	32/38	-6	24/8	16/25	3/3	15/10	19-19

GAME-BY-GAME STATS

				Tota	I	3-Point	ers	Free th	rows		Reb	ounds	;							
Opponent	Date	Score		FG-FGA	PCT	3FG-3FGA	PCT	FT-FTA	PCT	OFF	DEF	TOT	AVG	PF	Α	то	BLK	STL	PTS	AVG
Kennesaw St.	11/06/2023	98-51	W	31-66	.470	10-24	.417	26-31	.839	13	26	39	39.0	15	22	9	6	12	98	98.0
at UT Martin	11/09/2023	70-68	W	28-69	.406	7-21	.333	7-12	.583	22	23	45	42.0	11	19	12	7	9	70	84.0
Fairfield	11/12/2023	73-70	W	23-59	.390	5-20	.250	22-33	.667	17	20	37	40.3	16	14	13	0	15	73	80.3
Western Ky.	11/15/2023	77-74	W	25-66	.379	9-25	.360	18-29	.621	23	27	50	42.8	15	17	19	5	12	77	79.5
Alabama St.	11/20/2023	88-42	W	35-59	.593	7-17	.412	11-17	.647	8	24	32	40.6	19	24	16	3	15	88	81.2
Total		406		142-319	.445	38-107	.355	84-122	.689	83	120	203	40.6	76	96	69	21	63	406	81.2
Opponents		305		114-281	.406	41-114	.360	36-58	.621	56	114	170	34.0	106	71	107	16	31	305	61.0



LAST TIME VANDY BASKETBALL...

	-
SCORING	
	31, at East Tennessee St., Johnson City, Tenn., 12/01/22
40-49 points	43, vs. South Carolina in Nashville, 01/14/21
90-99 points	98, vs. Kennesaw State in Nashville, 11/06/23
100+ points (regulation)	106, at Tennessee State in Nashville, 11/25/19
100+ points	106, at Tennessee State in Nashville, 11/25/19
ODDONENT CCODING	
OPPONENT SCORING	20 Fact Tannassas State in Nasvilla 12/05/15
Less than 40 points 40-49 points	39, East Tennessee State in Nasville, 12/05/15
90-99 points	42, Alabama State in Nashville, 11/20/23 96, South Carolina in Nashville, 01/19/23
100+ points (regulation)	106, South Carolina in Nashville, 01/14/21
100+ points (regulation)	106, South Carolina in Nashville, 01/14/21
1001 points	100, 30util Calotilla III Nasilville, 01/14/21
FIELD GOAL PERCENTAGE	
20.0%29.9% shooting	27.9% (19-68), at Florida in Gainesville, Fla., 01/22/23
.30.0%39.9% shooting	37.9% (25-66), vs. Western Ky. in Nashville, 11/16/23
.30.0%39.9% shooting and wor	n 37.9% (25-66), vs. Western Ky. in Nashville, 11/16/23
	59.3% (35-59) vs. Alabama State in Nashville, 11/20/23
.60.0% shooting or higher	69.2% (36-52) vs. Air Force in Nashville, 11/30/15
OPPONENT FIELD GOAL PER	
20.0%29.9% shooting	25.5% (13-51) Alabama State in Nashville, 11/20/23
20.0%-29.9% shooting and won	27.4% (17-62) East Tennessee St. in Johnson City, TN, 12/01/22
.30.0%39.9% shooting	33.3%, Kennesaw State in Nashville, 11/06/23
	n 38.7% (24-62) Northern Iowa in St. Thomas, USVI, 11/25/22
.50.0%59.9% shooting	50.0% (26-52) Fairfield in Nashville, 11/12/23
.60.0% shooting or higher	66.7% (28-42) Georgia in Nashville, 02/05/23
FREE THROW PERCENTAGE	
Less than 50.0%	46.2% (6-13) vs. Missouri in Nashville, 01/20/22
90.0%-99.9%	92.0% (23-25) vs. Alabama A&M in Nashville, 12/21/22
1.000%	5-5, vs. South Carolina in Columbia, S.C., 1/28/19
1.00070	3-3, vs. 30dtii Carotiila iii Cotdiiibia, 3.C., 1/26/13
OPPONENT FREE THROW PE	RCENTAGE
Less than 50.0%	25.0% (1-4) UT Martin in Martin, Tenn., 11/09/23
90.0%-99.9%	91.3% (21-23) at Kansas in Lawrence, Kan., 12/05/21
1.000%	4-4, UT Martin in Nashville, 12/04/22
1.000% with 10 or more makes	12-12, Texas A&M in College Station, Texas, 02/10/22
BASKETS MADE	
40+ field goals made	46, at Tennessee State in Nashville, 11/25/19
10-14 3-point field goals made	10, vs. Kennesaw State in Nashville, 11/06/23
15+ 3-point field goals made	17, Alabama State in Nashville, 12/28/21
Did not make a 3-pointer	0-2, at South Carolina in Columbia, S.C., 02/17/20
Made 20+ free throws	22, vs. Fairfield in Nashville, 11/12/23
Made less than five free throws	2, at South Carolina in Columbia, SC., 01/24/22
Made 5-10 free throws	10 , at East Tennessee St. in Johnson City, TN, 12/01/22
Made 20-plus free throws	26 , at Auburn in Auburn, Ala.,02/26/23
OPPONENT BASKETS MADE	
40+ field goals made	42, South Carolina in Nashville, 01/14/21
10-14 3-point field goals made	12, vs. Western Ky. in Nashville, 11/16/23
15+ 3-point field goals made	16, Alabama in Tuscaloosa, Ala., 02/16/23
Did not make a 3-pointer	0-8, Ole Miss in Nashville, 02/20/22
Made 20+ free throws	25, Arkansas in Fayetteville, Ark., 01/16/23
Made less than five free throws	1, UT Martin in Martin, Tenn., 11/09/23
Made 5-10 free throws	5, Mississippi State in Nashville, 12/29/22
Made 20-plus free throws	21, Georgia in Nashville, 02/05/23
. p	, , , , , , , , , , , , , , , , , , , ,
REBOUNDS	
10-20 rebounds	20, vs. Georgia in Nashville, 02/05/23
50+ rebounds	53, Alabama State in Nashville, 12/28/21
20+ rebound margin	+21, vs. Western Kentucky in Nashville, 11/15/23
-	
OPPONENT REBOUNDS	
50+ rebounds	51, at Tennessee in Knoxville, Tenn., 02/12/23
CTEALC	
STEALS	ar also with the time as the time
15-19 steals	15, vs. Alabama State in Nashville, 11/20/23

OPPONENT STEALS 15-19 steals	
15 15 516415	16, Alabama in Tuscaloosa, Ala., 02/16/23
20+ steals	22, UCLA in Boston, Mass., 11/26/95
201 Steats	22, OCLA III DOSIOII, Mass., 11/20/33
ASSISTS	
15-19 assists	19, vs. UT Martin in Martin, Tenn., 11/09/23
20-25 assists	24, vs. Alabama State in Nashville, 11/20/23
	,
OPPONENT ASSISTS	
15-19 assists	19, at Auburn in Auburn, Ala., 02/26/23
20-25 assists	22, UT Martin in Martin, Tenn., 11/09/23
TURNOVERS	
5-10 turnovers	9, vs. Kennesaw State in Nashville, 11/06/23
25-30 turnovers	27, vs. Auburn in Nashville, 01/30/22
More than 35 turnovers	37, UCLA in Boston, Mass., 11/26/95
OPPONENT TURNOVERS	
5-10 turnovers	8, Texas A&M in College Station, Texas, 02/10/22
25-30 turnovers	25, Alabama State in Nashville, 11/20/23
25-50 tulliove(5	23, Mahama State III Nasiiville, 11/20/23
BLOCKED SHOTS	
5-9 blocked shots	7, vs. UT Martin in Martin, Tenn., 11/09/23
	1, 101 0 1 11111 11111 1111, 11111, 11111, 11111, 11111
OPPONENT BLOCKED SH	OTS
5-9 blocked shots	5, Texas A&M in Greenville, S.C., 03/01/23
10+ blocked shots	14, South Carolina in Nashville, 01/19/23
	, , , ,
MARGIN OF VICTORY	
1 point	vs. Lipscomb (72-71) in Nashville, 12/18/22
2 points	vs. UT Martin (70-68) in Martin, Tenn., 11/09/23
20-30 points	22, vs. Kentucky (79-57) in Nashville, 02/19/23
Back-to-back 20+ points	26, vs. Murray State (71-45) in Nashville, Tenn., 03/17/22
	26, vs. Liberty (71-45) in Nashville, 03/21/22
30-39 points	30, vs. Alabama A&M (76-46) in Nashville, 12/21/22
40-49 points	46, vs. Alabama State in Nashville, 11/20/23
50+ points	52, vs. Alabama State (94-42) in Nashville, 12/28/21
Single-overtime win	vs. Lipscomb (72-71) in Nashville, 12/18/22
Double-overtime win	at Florida (106-98) in Gainesville, Fla., 02/06/11
Triple-overtime win	NEVER OCCURRED
ODDONENT MARCIN OF V	UCTORY
	vs. Florida (53-52) in Greenville, S.C., 03/03/22
OPPONENT MARGIN OF V	
1 point	
1 point 2 points	at Auburn (78-76) in Auburn, Ala., 02/26/23
1 point 2 points 20-30 points	at Auburn (78-76) in Auburn, Ala., 02/26/23 27, at Tennessee (86-59) in Knoxville, Tenn., 02/12/23
1 point 2 points	at Auburn (78-76) in Auburn, Ala., 02/26/23 27, at Tennessee (86-59) in Knoxville, Tenn., 02/12/23 25, at LSU (88-63) in Baton Rouge, La., 01/01/23
1 point 2 points 20-30 points Back-to-back 20+ points	at Auburn (78-76) in Auburn, Ala., 02/26/23 27, at Tennessee (86-59) in Knoxville, Tenn., 02/12/23 25, at LSU (88-63) in Baton Rouge, La., 01/01/23 21, at Ole Miss (74-53) in Oxford, Miss., 01/05/23
1 point 2 points 20-30 points Back-to-back 20+ points 30-39 points	at Auburn (78-76) in Auburn, Ala., 02/26/23 27, at Tennessee (86-59) in Knoxville, Tenn., 02/12/23 25, at LSU (88-63) in Baton Rouge, La., 01/01/23 21, at Ole Miss (74-53) in Oxford, Miss., 01/05/23 37, Alabama (98-61) in Tuscaloosa, Ala., 01/26/20
1 point 2 points 20-30 points Back-to-back 20+ points 30-39 points 40-49 points	at Auburn (78-76) in Auburn, Ala., 02/26/23 27, at Tennessee (86-59) in Knoxville, Tenn., 02/12/23 25, at LSU (88-63) in Baton Rouge, La., 01/01/23 21, at Ole Miss (74-53) in Oxford, Miss., 01/05/23 37, Alabama (98-61) in Tuscaloosa, Ala., 01/26/20 48, South Carolina (96-48) in Nashville, Tenn., 01/19/23
1 point 2 points 20-30 points Back-to-back 20+ points 30-39 points 40-49 points 50+ points	at Auburn (78-76) in Auburn, Ala., 02/26/23 27, at Tennessee (86-59) in Knoxville, Tenn., 02/12/23 25, at LSU (88-63) in Baton Rouge, La., 01/01/23 21, at Ole Miss (74-53) in Oxford, Miss., 01/05/23 37, Alabama (98-61) in Tuscaloosa, Ala., 01/26/20 48, South Carolina (96-48) in Nashville, Tenn., 01/19/23 55, at South Carolina in Columbia, S.C., 01/24/22
1 point 2 points 20-30 points Back-to-back 20+ points 30-39 points 40-49 points	at Auburn (78-76) in Auburn, Ala., 02/26/23 27, at Tennessee (86-59) in Knoxville, Tenn., 02/12/23 25, at LSU (88-63) in Baton Rouge, La., 01/01/23 21, at Ole Miss (74-53) in Oxford, Miss., 01/05/23 37, Alabama (98-61) in Tuscaloosa, Ala., 01/26/20 48, South Carolina (96-48) in Nashville, Tenn., 01/19/23



LAST TIME...

A DORE SCORED 30-OR-MORE POINTS

Jan. 29, 2023 - Ciaja Harbison - 41 pts vs. Texas A&M

AN OPP. SCORED 30-OR-MORE POINTS
Feb. 9, 2023 - Makayla Daniels, Arkansas - 31 pts

A DORE COLLECTED 15-OR-MORE REBOUNDS

Nov. 12, 2023 - Sacha Washington - 17 Reb vs. Fairfield

AN OPP. COLLECTED 15-OR-MORE REBOUNDS Feb. 23, 2023 - Angel Reese, LSU - 18 Reb

A DORE COLLECTED 10-OR-MORE ASSISTS

March 2, 2022 - Jordyn Cambridge - 10 Ast vs. Texas A&M

AN OPP. COLLECTED 10-OR-MORE ASSISTS

Jan. 1, 2023 - Alexis Morris, at LSU - 12 Ast

A DORE HAD FIVE-OR-MORE STEALS

Nov. 15, 2023 - Sacha Washington - 5 Stl vs. WKU

AN OPP. HAD FIVE-OR-MORE STEALS

Nov. 20, 2023 - Kristian Jackson, Alabama St. - 5 Stl

A DORE HAD FIVE-OR-MORE BLOCKS

AN OPP. HAD FIVE-OR-MORE BLOCKS

--

A DORE MADE 10-OR-MORE FIELD GOALS

Nov. 20, 2023 - Sacha Washington - 10 FGM vs. Ala St.

AN OPP. MADE 10-OR-MORE FIELD GOALS

Feb. 9, 2023 - Makayla Daniels, Arkansas - 11 FGM

A DORE ATTEMPTED 20-OR-MORE FIELD GOALS

Jan. 19, 2023 - Marnelle Garraud - 21 FGA vs. South Carolina

An Opp. Attempted 20-Or-More Field Goals

Feb. 9, 2023 - Makayla Daniels, Arkansas - 23 FGA

<u>A DORE MADE 10-OR-MORE FREE THROWS</u>

Nov. 12, 2023 - Sacha Washington - 10 FTM vs. Fairfield

AN OPP. MADE 10-OR-MORE FREE THROWS
Feb. 5, 2023 - Diamond Battles, Georgia - 10 FTM

A DORE MADE FIVE-OR-MORE 3-PT FG

Jan. 16, 2023 - Marnelle Garraud - 7 3-PT FGM at Arkansas

AN OPP. MADE FIVE-OR-MORE 3-PT FG

March 1, 2023 - Sydney Bowles, Texas A&M - 6 3-Pt FG

VANDY HAD 5-OR-MORE PLAYERS IN DOUBLE FIGURES

Nov. 6, 2023 - 5 Players, vs. Kennesaw State

AN OPP. HAD 5-OR-MORE PLAYERS IN DOUBLE FIGURES Nov. 6, 2023 - 5 Players, vs. Kennesaw St. in Nashville

VANDY HAD 2 PLAYERS POST A DOUBLE-DOUBLE

Nov. 9, 2023 - at UT Martin

Jordyn Cambridge (16 pts, 12 reb)

Sacha Washington (18 pts, 10 reb)

VANDY HAD 3-OR-MORE PLAYERS POST A DOUBLE-DOUBLE

Nov. 15, 2023 - vs. Western Kentucky
Sacha Washington (18 pts, 10 reb)

Jordyn Oliver (15 pts, 10 reb)

Jordyn Cambridge (11 pts, 13 reb)

AN OPP HAD 2-OR-MORE PLAYERS POST A DOUBLE-DOUBLE

Jan. 19, 2023 - South Carolina Aliyah Boston (16 pts, 10 reb) & Kamilla Cardoso (10 pts, 15 reb)

VANDY HAD A TRIPLE-DOUBLE March 2, 2023 - Jordyn Cambridge 15 reb, 13 pts, 10 ast. - vs. Texas A&M

AN OPP. HAD A TRIPLE-DOUBLE

RECORD WHEN

2023-24 OVERALL	<u>5-0</u>
AT HOME	4-0
ON THE ROAD	1-0
NEUTRAL GAMES	0-0
IN OVERTIME	0-0
IN DOUBLE OVERTIME	0-0
AFTER A WIN	4-0
AFTER A LOSS	0-0
LEADING AT HALFTIME	4-0
TRAILING AT HALFTIME	1-0
TIED AT HALFTIME	0-0
LEADING AFTER 1ST QUARTER	4-0
TRAILING AFTER 1ST QUARTER	1-0
TIED SCORE AFTER 1ST QUARTER	0-0
OUTSCORING OPP. IN 2ND HALF	3-0
OUTSCORED BY OPP. IN 2ND HALF	1-0
SCORING SAME PTS IN 2ND HALF	1-0
LEADING WITH 5 MIN. REMAINING	3-0
TRAILING WITH 5 MIN. REMAINING	1-0
TIED WITH 5 MIN. REMAINING	0-0
SCORING FEWER THAN 50 POINTS	0-0
SCORING 50-59 POINTS	0-0
SCORING 60-69 POINTS	0-0
SCORING 70-79 POINTS	3-0
SCORING 80-89 POINTS	1-0
SCORING 90-99 POINTS	1-0
SCORING 100+ POINTS	0-0
ALLOWING 39-OR-FEWER POINTS	0-0
ALLOWING 40-49 POINTS	1-0
ALLOWING 50-59 POINTS	1-0
ALLOWING 60-69 POINTS	1-0
ALLOWING 70-79 POINTS	2-0
ALLOWING 80-89 POINTS	0-0
ALLOWING 90-OR-MORE POINTS	
GAME DECIDED BY 1-POINT	0-0
GAME DECIDED BY 2-3 POINTS	3-0
GAME DECIDED BY 4-5 POINTS	0-0
GAME DECIDED BY 6-9 POINTS	0-0
GAME DECIDED BY 10-19 POINTS	0-0
GAME DECIDED BY 20+ POINTS	
HIGHER FIELD GOAL PERCENTAGE	2-0
LOWER FIELD GOAL PERCENTAGE	3-0
SAME FIELD GOAL PERCENTAGE	
SHOOTING LESS THAN 30%	0-0
SHOOTING 30-39%	2-0
SHOOTING 40-49%	2-0
SHOOTING 50+%	1-0
OPP. SHOOTING LESS 30%	2-0
OPP. SHOOTING 30-39%	0-0
OPP. SHOOTING 40-49%	2-0
OPP. SHOOTING 50+%	1-0
MORE MADE 3-PT THAN OPP.	3-0
FEWER MADE 3-PT THAN OPP.	2-0
SAME 3-PT MAKES AS OPP.	0-0
o, and of the area and of the	0 0

MAKING FEWER THAN FIVE 3-PT FG	1-0
MAKING BETWEEN 5-9 3-PT FG	3-0
MAKING 10+ 3-PT FG	1-0
ALLOWING FEWER THAN 5 3-PT FG	1-0
ALLOWING BETWEEN 5-9 3-PT FG	2-0
ALLOWING 10+ 3-PT FG	2-0
MAKING MORE FREE THROWS	4-0
MAKING FEWER FREE THROWS	0-0
MAKING SAME FREE THROWS	1-0
MAKING FEWER THAN 10 FREE THROWS	0-0
MAKING 10-19 FREE THROWS	3-0
MAKINGS 20+ FREE THROWS	2-0
OPP. MAKES 0-10 FREE THROWS	4-0
OPP. MAKES 10-19 FREE THROWS	1-0
OPP. MAKES 20+ FREE THROWS	0-0
OUTREBOUNDING OPP.	3-0
OUTREBOUNDED BY OPP.	2-0
SAME TOTAL OF REBOUNDS	0-0
FEWER THAN 10 ASSISTS	0-0
10-19 ASSISTS	3-0
20+ ASSISTS	2-0
NO BLOCKS	1-(
1-4 BLOCKS	1-0
5+ BLOCKS	3-0
COMMITTING FEWER TURNOVERS	4-0
COMMITTING MORE TURNOVERS	1-(
COMMITTING MORE TORNOVERS	0-0
FORCING FEWER THAN 10 TURNOVERS	0-0
FORCING 10-19 TURNOVERS	2-0
FORCING 20+ TURNOVERS	3-0
IN DAY GAMES	3-0
IN NIGHT GAMES	2-(
ON SUNDAY	2-0
ON MONDAY	2-0
ON TUESDAY	
	0-0
ON WEDNESDAY	1-(
ON THURSDAY	1-0
ON FRIDAY	0-0
ON SATURDAY	0-0
IN NOVEMBER	5-0
IN DECEMBER	0-0
IN JANUARY	0-0
IN FEBRUARY	0-0
IN MARCH	0-0
VS. SEC	0-0
VS. SEC AT MEMORIAL	0-0
VS. SEC ON THE ROAD	0-0
VS. RANKED OPPONENTS	0-0
WINNING THE OPENING TIP	2-0
LOSING THE OPENING TIP	3-0
WEARING WHITE	2-0
WEARING GOLD	1-(
WEARING BLACK	1-0
WEARING GRAY	1-0





RALPH'S FILE

Head Coach Vanderbilt (2021-Current)

- 33-38 overall record through two seasons at Vanderbilt
- Led Vanderbilt to its first postseason bid since the 2013-14 campaign with an appearance in the 2022 WNIT in her debut season (2021-22)
- Four players have earned All-SEC honors under Ralph's first two seasons

Assistant Coach UConn <u>(2008-2021)</u>

- 462-22 in 13 seasons as an assistant coach at UConn
- Won Six NCAA National Championships
- 12 Final Four Appearances
- 16 Conference Titles
- Coached 21 WNBA Draft Picks, 9 top-5 picks, three No. 1 picks

Assistant Coach Pittsburgh (2003-2008)

- 86-66 in five seasons as an assistant coach at Pittsburgh
- 2008 Sweet 16 Appearance
- Two NCAA Tournament Appearances (2007 & 08)
- 2006 WNIT Final Four

Player

UConn (1996-2001)

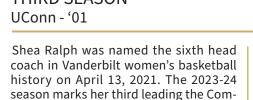
- Drafted by Utah Starzz in 2001 WNBA Draft
- Scored 1,678 career points, Ranks 8th in UConn history
- Won 2000 NCAA National Championship
- 2000 NCAA Women's Final Four MVP
- 2000 Big East Player of the Year
- 2000 All-American
- 2000 Sports Illustrated Women's College Player of the Year
- Honda Award Winner



SHEA RALPH

HEAD COACH THIRD SEASON

modores.



A seven-time national champion as a student-athlete or coach, Ralph arrived at Vanderbilt after spending the previous 13 seasons as an assistant coach alongside Geno Auriemma at the University of Connecticut. While serving as a coach at her alma mater, Ralph helped guide the Huskies to 12 Final Four appearances and six national championships, including a record four consecutive titles from 2013-16.

Vanderbilt was hit hard with a plethora of preseason injuries to begin the 2022-23 campaign. Coach Ralph was able to rally the Commodores and record a second-straight double-digit win season, marking the first time in six years that Vandy has posted back-to-back double-digit win campaigns.

During the 2022-23 campaign, Ralph guided Vanderbilt to a winning record inside Memorial Gymnasium for the 38th time in the last 40 seasons. The Commodores won nine games at Memorial Gym, which included victories over Texas A&M, Arkansas, and Kentucky.

Ralph was key in the development of Ciaja Harbison, who transferred into the





program for her graduate season and become one of the most prolific scorers in the SEC. Harbison earned second team All-SEC honors after averaging 19.6 points per game and shot 40.6% from the field. The only player in the SEC to score 40 points in a game this season, Harbison had three outings with 30-plus points among the 23 times she has scored in double figures while recording the highest scoring average of her collegiate career. Harbison has led the Commodores in scoring 16 times, assists on 20 occasions and steals in 15 games. Harbison tied a school record with 41 points and added five steals in a January win over Texas A&M

In her inaugural season, Ralph led Vanderbilt to its first postseason appearance since 2014. The Commodores reached the third round of the Women's National Invitation Tournament, their longest postseason run since 2013. Vanderbilt also recorded its first SEC Tournament victory in six years when it defeated Texas A&M 85-69 on March 2, 2022.

In all, Ralph accrued the third-most wins of any women's basketball coach in a debut season. That included a 63-59 victory against No. 15 Florida in Memorial Gymnasium on Feb. 24, 2022, the program's first win against a ranked opponent since 2020.

Ralph wasted no time helping individual student-athletes realize their full potential. Jordyn Cambridge, Iyana Moore and Sacha Washington earned All-SEC accolades during the 2021-22 campaign. Cambridge recorded the program's first postseason triple-double during the SEC Tournament, while she and Moore contributed to a program-record 17 3-pointers against Alabama State on Dec. 28, 2021.

Ralph was an instrumental figure in recruiting and player development with the Huskies. She mentored standouts like Paige Bueckers, who in 2020-21 became the first freshman to sweep the major national player-of-the-year



awards: the Naismith Trophy, Associated Press Player of the Year, USBWA National Player of the Year, Lieberman Award and Wooden Award.

In all, Ralph worked with 21 WNBA draft picks at UConn, including nine top-five picks and three No. 1 overall selections: Tina Charles, Maya Moore and Breanna Stewart.

Prior to returning to UConn as an assistant, Ralph spent five seasons at the University of Pittsburgh from 2003-08. She was instrumental in a period of unprecedented success, helping the Panthers improve from single-digit victories to at least 22 victories in each of her final three seasons. Pitt also reached the Sweet 16 for the first time in



program history in 2008.

As one of the most celebrated student-athletes in women's basketball history, Ralph ranks eighth in UConn's storied record book with 1,678 points. She also ranks among the program's all-time top 10 in career assists (456), steals (252) and field goal percentage (57.9). Ralph graduated from Connecticut in 2001 with a degree in exercise physiology.

In leading UConn to a national championship in 2000, Ralph was named an All-American and Big East Player of the Year. She was selected at the most valuable player in the 2000 NCAA Women's Final Four. She also won the Honda Award, presented to the premier female student-athlete in 12 collegiate sports, and the "Sports Illustrated for Women" Player of the Year.

Ralph was selected by the Utah Starzz in the 2001 WNBA Draft, but was unable to pursue a professional career due to a knee injury.

Ralph and her husband, Tom Garrick, have one daughter, Maysen. Currently a member of the Vanderbilt coaching staff, Garrick served as head coach of the UMass-Lowell women's basketball program from 2018-21 and previously served as a Vanderbilt assistant from 2009-15.

RALPH'S CAREER RECORD


	<u> </u>	<u></u>			
SEASON	TEAM	OVERALL	CONF.	CONF. FINISH	POSTSEASON
1996-97	UConn (Player)	33-1	18-0	1st	Elite Eight
1997-98	UConn (Player)	34-3	17-1	1st	Elite Eight
1998-99	UConn (Player)	29-5	17-1	T-1st	Sweet 16
1999-00	UConn (Player)	36-1	18-0	T-1st	NCAA Champions
2000-01	UConn (Player)	32-3	17-1	1st	<u>Final Four</u>
2003-04	Pittsburgh (AC)	6-20	2-14	13th	N/A
2004-05	Pittsburgh (AC)	13-15	5-11	10th	N/A
2005-06	Pittsburgh (AC)	22-11	9-7	T-6th	WNIT Final Four
2006-07	Pittsburgh (AC)	24-9	10-6	T-5th	NCAA 2nd Rd
2007-08	Pittsburgh (AC)	24-11	10-6	T-5th	Sweet 16
2008-09	UConn (AC)	39-0	16-0	1st	NCAA Champions
2009-10	UConn (AC)	39-0	16-0	1st	NCAA Champions
2010-11	UConn (AC)	36-2	16-0	1st	<u>Final Four</u>
2011-12	UConn (AC)	33-5	13-3	T-2nd	Final Four
2012-13	UConn (AC)	35-4	14-2	2nd	NCAA Champions
2013-14	UConn (AC)	40-0	18-0	1st	NCAA Champions
2014-15	UConn (AC)	38-1	18-0	1st	NCAA Champions
2015-16	UConn (AC)	38-0	18-0	1st	NCAA Champions
2016-17	UConn (AC)	36-1	16-0	1st	<u>Final Four</u>
2017-18	UConn (AC)	36-1	16-0	1st	Final Four
2018-19	UConn (AC)	35-3	16-0	1st	Final Four
2019-20	UConn (AC)	29-3	16-0	1st	Tournament Canceled
2020-21	UConn (AC)	28-2	18-0	1st	Final Four
2021-22	Vanderbilt (HC)	16-19	4-12	T-12th	WNIT Sweet 16
2022-23	Vanderbilt (HC)	12-19	3-13	12th	N/A
2022-23	Vanderbilt (HC)	4-0	0-0		

AT VANDERBILT: 33-38 (.465) - Three Seasons TOTAL: 748-139 (.843) - 26 Seasons

7- NCAA National Titles ('00, '09, '10, '13, '14, '15, '16)
14 - NCAA Final Fours ('00, '01, '09, '10, '11, '12, '13, '14, '15, '16, '17, '18, '19)
16 - NCAA Elite Eights ('97, '98, '00, '01, '09, '10, '11, '12, '13, '14, '15, '16, '17, '18, '19)
18 - NCAA Sweet 16 Appearances
16 - Conference Regular Season Championships



WOMEN'S BASKETBALL





JADA BROWN



@ jadabrown



@jadabrown__

G // 5-8 // So. // Bentonville, Ark. (Bentonville High School)

Season Highs

Points // --

FG Made // --

FG Attempts // 1 (2x), Last: Alabama State (11/20/23)

3-Pt Made // --

3-Pt Attempt // 1 (2x), Last: Alabama State (11/20/23)

FT Made // --

FT Attempt // --

Rebounds // 1, vs. Kennesaw State (11/06/23)

Assists // 2, vs. Alabama State (11/20/23)

Steals // 1, vs. Alabama State (11/20/23)

Blocks // --

Minutes // 15, vs. Kennesaw State (11/06/23)

Career Highs

Points // 12, vs. NC State (11/24/22)

FG Made // 4, vs. NC State (11/24/22)

FG Attempts // 12, Samford (11/10/22)

3-Pt Made // 4, vs. NC State (11/24/22)

3-Pt Attempt // 8, at LSU (01/01/23)

FT Made // 2, vs. Texas A&M (03/01/23)

FT Attempt // 2 (2x), Last: vs. Texas A&M (03/01/23)

Rebounds // 4 (2x), Last at East Tenn. St. (12/01/22)

Assists // 5, Tarleton State (11/15/22)

Steals // 2 (3x), Last: Alabama A&M (12/21/22)

Blocks // 1 (2x), Last: Florida (01/22/23)

Minutes // 42, Lipscomb (12/18/22)

- 2022-23 SEC First-Year Academic Honor Roll

VANDERBII

- Scored career-high 12 points vs. No. 13/11 NC State (11/24/22) after going 4 of 4 from 3-point range
- Recorded 10 points in a home matchup against LSU (02/23/23)
- Has made 22 career starts at Vanderbilt

SUPERLATIVES	2023-24	CAREER	SUPERLATIVES	2023-24	<u>CAREER</u>
10+ POINTS		2	2+ BLOCKS		
15+ POINTS			DOUBLE-DOUBLES		
20+ POINTS			LED VANDY IN PTS		
MADE 3+3-PT FG		3	LED VANDY IN REB		
10+ REBS			LED VANDY IN AST		
3+ ASSISTS		1	LED VANDY IN STL		1
3+ STEALS			LED VANDY IN BLK		

GAME-BY-GAME

DATE	OPPONENT	GS	MIN	FG-FG	A PCT 3	FG-3FG	APCT	FT-FTA	PCT	OFF	DEF	TOT	AVG	PF	Α	TO	BLK	STL	PTS	AVG
11/06/23	KENNESAW STATE		14:53	0-1	.000	0-1	.000	0-0	.000	0	1	1	1.0	1	1	0	0	0	0	0.0
11/09/23	AT UT MARTIN		00:38	0-0	.000	0-0	.000	0-0	.000	0	0	0	0.5	0	0	0	0	0	0	0.0
11/12/23	FAIRFIELD						DID	NOT PLA	AY (COA	CHES D	ECISIO	N)								
11/15/23	WESTERN KENTUCKY		02:07	0-0	.000	0-0	.000	0-0	.000	0	0	0	0.3	0	0	0	0	0	0	0.0
11/20/23	ALABAMA STATE		09:19	0-1	.000	0-1	.000	0-0	.000	0	0	0	0.3	1	2	2	0	1	0	0.0
11/24/23	VS. IOWA STATE																			
11/25/23	VS. NORTHERN IOWA																			
11/29/23	AT NC STATE																			
12/03/23	LOUISIANA TECH																			
12/07/23	AT BUTLER																			
11/17/23	LIPSCOMB																			
12/20/23	DAYTON																			
12/29/23	FAIRLEIGH DICKINSON																			
12/31/23	RADFORD																			
01/04/24	AT MISSISSIPPI STATE																			
01/07/24	FLORIDA																			
01/11/24	AT KENTUCKY																			
01/14/23	MISSOURI																			
01/18/24	AUBURN																			
	AT TENNESSEE																			
01/28/24	AT SOUTH CAROLINA																			
	OLE MISS																			
	ALABAMA																			
02/08/24																				
	AT GEORGIA																			
	AT TEXAS A&M																			
	TENNESSEE																			
	AT ARKANSAS																			
	AT MISSOURI																			
03/03/24	GEORGIA																			
TOTAL			26:57	0-2	.000	0-2	.000	0-0	.000	0	1	1	0.3	2	3	2	0	1	0	0.0

YEAR	GP	GS	MIN	AVG	FG	FGA	PCT	3FG	3FGA	3РСТ	FT	FTA	PCT	OFF	DEF	TOT	AVG	PF	FO	AST	TO	BLK	STL	PTS	AVG
2022-23	30	22	637	21.3	44	150	.293	32	105	.305	12	14	.857	13	19	32	1.1	35	0	24	44	1	14	132	4.4
2023-24	4	0	27	6.7	0	2	.000	0	2	.000	0	0	.000	0	1	1	0.3	2	0	3	2	0	1	0	0.0
TOTAL	34	22	664	19.5	44	152	.289	32	107	.299	12	14	.857	13	20	33	1.0	37	0	27	46	1	15	132	3.9



Game #6/7 - vs. Iowa St./UNI



JORDYN CAMBRIDGE

@jordyncambridge3

@jodyforever3

G // 5-9 // Gr. // Nashville, Tenn. (Ensworth High School)

Season Highs

Points // 16, at UT Martin (11/09/23)

FG Made // 5 (2x), Last: Alabama State (11/20/23)

FG Attempts // 12, vs. Western Kentucky (11/15/23)

3-Pt Made // 2, at UT Martin (11/09/23)

3-Pt Attempt // 5, at UT Martin (11/09/23)

FT Made // 7, vs. Western Kentucky (11/15/23)

FT Attempt // 9 (2x), Last: vs. Western Kentucky (11/15/23)

Rebounds // 13, vs. Western Kentucky (11/15/23)

Assists // 8, vs. Western Kentucky (11/15/23)

Steals // 5 (3x), Last: vs. Alabama State (11/20/23) Blocks // --

Minutes // 40, vs. Fairfield (11/12/23)

Career Highs

Points // 24, Murray State (03/17/22)

FG Made // 9, Murray State (03/17/22)

FG Attempts // 19, Murray State (03/17/22)

3-Pt Made // 5, Murray State (03/17/22)

3-Pt Attempt // 9, Murray State (03/17/22)

FT Made // 7, vs. Western Kentucky (11/15/23)

FT Attempt // 9 (3x), Last: vs. Western Kentucky (11/15/23)

Rebounds // 15, vs. Texas A&M (03/02/22)

Assists // 10, vs. Texas A&M (03/02/22)

Steals // 10, UAlbany (12/08/21)

Blocks // 3, at Alabama (01/26/20)

Minutes // 44, Alabama (02/06/22)

- Ranks 4th in NCAA Division I in Steals with 22
- Posted Two Double-Doubles this season
- Collected 3 or more steals in every game during the 2023-24 season
- Two-time All-SEC Defensive Team (2019-20, 2021-22)
- Recorded the second-ever triple-double at the SEC Tournament with a 15-reb, 13-pt, 10-ast effort vs. Texas A&M on March 2, 2022

SUPERLATIVES	2023-24	<u>CAREER</u>	SUPERLATIVES	2023-24	CAREER	
10+ POINTS	5	37	DOUBLE-DOUBLES	2	7	
15+ POINTS	1	9	TRIPLE-DOUBLES		1	
20+ POINTS		2	LED VANDY IN PTS		6	
MADE 3+3-PT FG		2	LED VANDY IN REB	2	14	
10+ REBS	2	6	LED VANDY IN AST	4	45	
3+ ASSISTS	4	62	LED VANDY IN STL	4	57	
3+ STEALS	5	48	LED VANDY IN BLK		12	

GAME-BY-GAME

DATE	OPPONENT	GS	MIN	FGM/A	%	3FG/A	%	FTM/A	%	OFF	DEF	TOT	AVG	PF	AST	T/O	BLK	STL	PTS	AVG
11/06/23	KENNESAW STATE	*	21:29	2-7	.286	1-1	1.000	6-6	1.000	2	2	4	4.0	1	7	2	0	5	11	11.0
11/09/23	AT UT MARTIN	*	39:22	5-10	.500	2-5	.400	4-6	.667	4	8	12	8.0	2	6	2	0	4	16	13.5
11/12/23	FAIRFIELD	*	40:00	3-8	.375	0-3	.000	6-9	.667	3	4	7	7.7	3	1	2	0	5	12	13.0
11/15/23	WESTERN KENTUCKY	*	37:30	2-12	.167	0-3	.000	7-9	.778	4	9	13	9.0	4	8	8	0	3	11	12.5
11/20/23	ALABAMA STATE	*	27:42	5-7	.714	0-1	.000	3-5	.600	1	2	3	7.8	0	7	2	0	5	13	12.6
11/24/23	VS. IOWA STATE																			
11/25/23	VS. NORTHERN IOWA																			
11/29/23	AT NC STATE																			
12/03/23	LOUISIANA TECH																			
12/07/23	AT BUTLER																			
11/17/23	LIPSCOMB																			
12/20/23	DAYTON																			
12/29/23	FAIRLEIGH DICKINSON																			
12/31/23	RADFORD																			
01/04/24	AT MISSISSIPPI STATE																			
01/07/24	FLORIDA																			
01/11/24	AT KENTUCKY																			
01/14/23	MISSOURI																			
01/18/24	AUBURN																			
01/21/24	AT TENNESSEE																			
01/28/24	AT SOUTH CAROLINA																			
02/01/24	OLE MISS																			
02/05/24	ALABAMA																			
02/08/24	LSU																			
02/11/24	AT GEORGIA																			
02/15/24	AT TEXAS A&M																			
02/18/24	TENNESSEE																			
02/25/24	AT ARKANSAS																			
02/29/24	AT MISSOURI																			
03/03/24	GEORGIA																			
TOTAL			166:02	17-44	.386	3-13	.231	26-35	.743	14	25	39	7.8	10	29	16	0	22	63	12.6

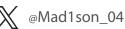
YEAR	GP	<u>GS</u>	MIN	AVG	FG	FGA	PCT	3FG	3FGA	3PCT	<u> FT</u>	FTA	PCT	OFF	DEF	TOT	AVG	PF	FO	AST	TO	BLK	STL	PTS	AVG
2018-19	24	0	369	15.4	28	83	.337	4	19	.211	18	31	.581	13	29	42	1.8	43	1	40	40	2	20	78	3.3
2019-20	30	30	876	29.2	78	225	.347	14	58	.241	40	60	.667	35	122	157	5.2	82	4	105	99	14	85	210	7.0
2020-21										MIS	SED:	SEAS	ON DL	IE TO	INJUI	RY									
2021-22	33	33	1120	34.0	128	315	.406	12	70	.171	86	140	.614	61	124	185	5.6	82	0	146	110	6	129	354	10.7
2022-23										MIS	SED:	SEAS	ON DL	IE TO	INJUI	RY									
2023-24	5	5	166	33.2	17	44	.386	3	13	.231	26	35	.743	14	25	39	7.8	10	0	29	16	0	22	63	12.6
TOTAL	92	68	2531	27.5	251	667	.376	33	160	.206	170	266	.639	123	300	423	4.6	217	5	320	265	22	256	705	7.7



MADISON GREENE

4





G // 5-6 // Fr. // Columbus, Ohio (Pickerington Central High School)

CLIDEDLATIVEC

Season Highs

Points // 11, at UT Martin (11/09/23)

FG Made // 4 (2x), Last at UT Martin (11/09/23)

FG Attempts // 9 (3x), Last vs. Fairfield (11/12/23)

3-Pt Made // 2, at UT Martin (11/09/23)

3-Pt Attempt // 4, Western Kentucky (11/15/23)

FT Made // 1, at UT Martin (11/09/23)

FT Attempt // 2, at UT Martin (11/09/23)

Rebounds // 2 (3x), Last vs. Fairfield (11/12/23)

Assists // 2, vs. Alabama State (11/20/23)

Steals // 3, vs. Fairfield (11/12/23)

Blocks // --

Minutes // 28, at UT Martin (11/09/23)

Career Highs

Points // 11, at UT Martin (11/09/23)

FG Made // 4 (2x), Last at UT Martin (11/09/23)

FG Attempts // 9 (3x), Last vs. Fairfield (11/12/23)

3-Pt Made // 2, at UT Martin (11/09/23)

3-Pt Attempt // 4, Western Kentucky (11/15/23)

FT Made // 1, at UT Martin (11/09/23)

FT Attempt // 2, at UT Martin (11/09/23)

Rebounds // 2 (3x), Last vs. Fairfield (11/12/23)

Assists // --

Steals // 3, vs. Fairfield (11/12/23)

Blocks // --

Minutes // 28, at UT Martin (11/09/23)

- Made at least one 3-point FG in 4 of her 5 games played this season
- Rated as the No. 3 prospect in Ohio by Prep Girls Hoops Ohio

VANDERBILT

- Ohio High School Basketball Coaches Association Division I Player of the Year (2023)
- Miss. Ohio Basketball finalist (2023)

SUPERLATIVES	2023-24	CAREER	SUPERLATIVES	2023-24	CAREER
10+ POINTS	1	1	2+ BLOCKS		
15+ POINTS			DOUBLE-DOUBLES		
20+ POINTS			LED VANDY IN PTS		
MADE 3+3-PT FG			LED VANDY IN REB		
10+ REBS			LED VANDY IN AST		
3+ ASSISTS			LED VANDY IN STL		
3+ STEALS	1	1	LED VANDY IN BLK		

GAME-BY-GAME

DATE	OPPONENT	GS	MIN	FGM/A	%	3FG/A	%	FTM/A	%	OFF	DEF	TOT	AVG	PF	AST	T/O	BLK	STL	PTS	AVG
11/06/23	KENNESAW STATE		18:07	4-9	.444	1-3	.333	0-0	.000	0	2	2	2.0	1	0	1	0	2	9	9.0
11/09/23	AT UT MARTIN		27:51	4-9	.444	2-3	.667	1-2	.500	1	1	2	2.0	3	0	0	0	2	11	10.0
11/12/23	FAIRFIELD		24:43	3-9	.333	1-3	.333	0-0	.000	1	1	2	2.0	2	0	3	0	3	7	9.0
11/15/23	WESTERN KENTUCKY		16:00	1-5	.200	1-4	.250	0-0	.000	1	0	1	1.8	1	0	3	0	1	3	7.5
11/20/23	ALABAMA STATE		14:17	0-2	.000	0-1	.000	0-0	.000	0	0	0	1.4	3	2	2	0	1	0	6.0
11/24/23	VS. IOWA STATE																			
11/25/23	VS. NORTHERN IOWA																			
11/29/23	AT NC STATE																			
12/03/23	LOUISIANA TECH																			
12/07/23	AT BUTLER																			
11/17/23	LIPSCOMB																			
12/20/23	DAYTON																			
12/29/23	FAIRLEIGH DICKINSON																			
12/31/23	RADFORD																			
01/04/24	AT MISSISSIPPI STATE																			
01/07/24	FLORIDA																			
01/11/24	AT KENTUCKY																			
01/14/23	MISSOURI																			
01/18/24	AUBURN																			
01/21/24	AT TENNESSEE																			
01/28/24	AT SOUTH CAROLINA																			
02/01/24	OLE MISS																			
02/05/24	ALABAMA																			
02/08/24	LSU																			
02/11/24	AT GEORGIA																			
02/15/24	AT TEXAS A&M																			
02/18/24	TENNESSEE																			
02/25/24	AT ARKANSAS																			
02/29/24	AT MISSOURI																			
03/03/24	GEORGIA																			
TOTAL		1	100:58	12-34	.353	5-14	.357	1-2	.500	3	4	7	1.4	10	2	9	0	9	30	6.0

YE.	AR	GP	GS	MIN	AVG	FG	FGA	PCT	3FG	3FGA	3PCT	FT	FTA	PCT	OFF	DEF	TOT	AVG	PF	FO	AST	TO	BLK	STL	PTS	AVG
20	23-24	5	0	101	20.2	12	34	.353	5	14	.357	1	2	.500	3	4	7	1.4	10	0	2	9	0	9	30	6.0
TO	TAL	5	0	101	20.2	12	34	.353	5	14	.357	1	2	.500	3	4	7	1.4	10	0	2	9	0	9	30	6.0

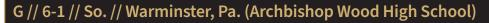


RYANNE **ALLEN**



@ryanneallenn





Season Highs

Points // 9, vs. Kennesaw State (11/06/23) FG Made // 1, vs. Kennesaw State (11/06/23) FG Attempts // 4, vs. Kennesaw State (11/06/23) **3-Pt Made** // 1, vs. Kennesaw State (11/06/23) **3-Pt Attempt** // 3 (2x), Last: vs. Fairfield (11/12/23) **FT Made** // 6, vs. Kennesaw State (11/06/23) FT Attempt // 6, vs. Kennesaw State (11/06/23) **Rebounds** // 6, vs. Kennesaw State (11/06/23) **Assists** // 4 (2x), vs. Fairfield (11/12/23)

Steals // --

Blocks // --

Minutes // 15 (2x), Last: vs. Fairfield (11/12/23)

Career Highs

Points // 17, Samford (11/10/22) **FG Made** // 5 (3x), Last: Saint Joseph's (11/20/22) FG Attempts // 10 (2x), Last: vs. NC State (11/24/22) 3-Pt Made // 4 (2x), Last: at Louisiana Tech (12/08/22) **3-Pt Attempt** // 8, vs. NC State (11/24/22) FT Made // 6 (2x), Last: vs. Kennesaw State (11/06/23) FT Attempt // 6 (2x), Last: vs. Kennesaw State (11/06/23) Rebounds // 6 (2x), Last: vs. Kennesaw State (11/06/23) Assists // 4 (2x), vs. Fairfield (11/12/23) **Steals** // 2 (3x), Last: at Auburn (02/26/23) Blocks // 1 (6x), Last: LSU (02/23/23)

- Dished out a career-best 4 ast vs. Kennesaw St. & Fairfield
- Two-time SEC Freshman of the Week (12.13.22, 2.14.23)
- Scored career-best 17 points in her second collegiate game against Samford
- Ranked No. 82 in 2022 Class by ESPN HoopGurlz

*INDERBIL*T

SUPERLATIVES	2023-24	CAREER	SUPERLATIVES	2023-24	CAREER
10+ POINTS		6	2+ BLOCKS		
15+ POINTS		1	DOUBLE-DOUBLES		
20+ POINTS			LED VANDY IN PTS		1
MADE 3+3-PT FG		4	LED VANDY IN REB	1	1
10+ REBS			LED VANDY IN AST		1
3+ ASSISTS	2	5	LED VANDY IN STL		
3+ STEALS			LED VANDY IN BLK		2

Minutes // 33, Arkansas (02/09/23)

GAME-BY-GAME

DATE	OPPONENT	GS	MIN	FGM/A	%	3FG/A	%	FTM/A	%	OFF	DEF	TOT	AVG	PF	AST	T/O	BLK	STL	PTS	AVG
11/06/23	KENNESAW STATE		14:51	1-4	.250	1-3	.333	6-6	1.000	3	3	6	6.0	1	4	0	0	0	9	9.0
11/09/23	AT UT MARTIN		03:01	0-1	.000	0-1	.000	0-0	.000	0	0	0	3.0	0	1	0	0	0	0	4.5
11/12/23	FAIRFIELD		15:09	0-3	.000	0-3	.000	1-2	.500	0	0	0	2.0	1	4	0	0	0	1	3.3
11/15/23	WESTERN KENTUCKY		01:15	0-0	.000	0-0	.000	0-0	.000	0	0	0	1.5	0	0	0	0	0	0	2.5
11/20/23	ALABAMA STATE		09:25	1-3	.333	0-2	.000	0-0	.000	0	2	2	1.6	1	1	0	0	0	2	2.4
11/24/23	VS. IOWA STATE																			
11/25/23	VS. NORTHERN IOWA																			
11/29/23	AT NC STATE																			
12/03/23	LOUISIANA TECH																			
12/07/23	AT BUTLER																			
11/17/23	LIPSCOMB																			
12/20/23	DAYTON																			
12/29/23	FAIRLEIGH DICKINSON																			
12/31/23	RADFORD																			
01/04/24	AT MISSISSIPPI STATE																			
01/07/24	FLORIDA																			
01/11/24	AT KENTUCKY																			
01/14/23	MISSOURI																			
01/18/24	AUBURN																			
01/21/24	AT TENNESSEE																			
01/28/24	AT SOUTH CAROLINA																			
02/01/24	OLE MISS																			
02/05/24	ALABAMA																			
02/08/24	LSU																			
02/11/24	AT GEORGIA																			
02/15/24	AT TEXAS A&M																			
02/18/24	TENNESSEE																			
02/25/24	AT ARKANSAS																			
02/29/24	AT MISSOURI																			
03/03/24	GEORGIA																			
TOTAL			43:41	2-11	.182	1-9	.111	7-8	.875	3	5	8	1.6	3	10	0	0	0	12	2.4

YEAR	GP	GS	MIN	AVG	FG	FGA	PCT	3FG	3FGA	3РСТ	FT	FTA	PCT	OFF	DEF	TOT	AVG	PF	FO	AST	ТО	BLK	STL	PTS	AVG
2022-23	30	7	648	21.6	60	160	.375	42	117	.359	29	42	.690	13	62	75	2.5	81	3	30	36	6	14	191	6.4
2023-24	5	0	44	8.7	2	11	.182	1	9	.111	7	8	.875	3	5	8	1.6	3	0	10	0	0	0	12	2.4
TOTAL	35	7	692	19.8	62	171	.363	43	126	.341	36	50	.720	16	67	83	2.4	84	3	40	36	6	14	203	5.8

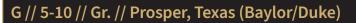


JORDYN OLIVER



@jordynoliver11





Season Highs

Points // 15, vs. Western Kentucky (11/15/23) FG Made // 7, vs. Western Kentucky (11/15/23) FG Attempts // 8, vs. Western Kentucky (11/15/23)

3-Pt Made // --3-Pt Attempt // --

FT Made // 1 (2x), Last: Alabama State (11/20/23) FT Attempt // 2, vs. Western Kentucky (11/15/23) Rebounds // 10, vs. Western Kentucky (11/15/23) Assists // 5, at UT Martin (11/09/23)

Steals // 2, vs. Alabama State (11/20/23)

Blocks // 1 (2x), at UT Martin (11/09/23)

Minutes // 29, vs. Western Kentucky (11/15/23)

Career Highs

Points // 15 (2x), Last: vs. Western Kentucky (11/15/23) FG Made // 7, vs. Western Kentucky (11/15/23)

FG Attempts // 11, vs. Jackson State (03/21/21)

3-Pt Made // 1 (2x), Last: at Kansas State (01/15/20)

3-Pt Attempt // 2 (2x), Last: at Kansas (01/15/20)

FT Made // 4, Grambling State (11/08/19)

FT Attempt // 6, Grambling State (11/08/19)

Rebounds // 11, McNeese State (12/19/20)

Assists // 10, Northwestern State (12/18/20)

Steals // 4, vs. Jackson State (03/21/21)

Blocks // 3, TCU (01/26/21)

Minutes // 29, vs. Western Kentucky (11/15/23)

- Collected a Double-Double with 15 pts & 10 reb vs. Western Kentucky
- Started every game for Vanderbilt this season
- Played for Duke during the 2022-23 season

VANDERBILT

- Chipped in 10 points and four rebounds against Iona in the first round of the 2023 NCAA Tournament

SUPERLATIVES	2023-24	<u>CAREER</u>	SUPERLATIVES	2023-24	CAREER	
10+ POINTS	1	8	2+ BLOCKS		2	
15+ POINTS	1	2	DOUBLE-DOUBLES	1	3	
20+ POINTS			LED VANDY IN PTS			
MADE 3+3-PT FG			LED VANDY IN REB			
10+ REBS	1	2	LED VANDY IN AST			
3+ ASSISTS	2	30	LED VANDY IN STL			
3+ STEALS		3	LED VANDY IN BLK			

							JAN	/IE-I	3 Y - (JAN	1E									
DATE	OPPONENT	GS	MIN	FGM/A	%	3FG/A	%	FTM/A	%	OFF	DEF	TOT	AVG	PF	AST	T/O	BLK	STL	PTS	AVG
11/06/23	KENNESAW STATE	*	22:44	4-5	.800	0-0	.000	0-0	.000	0	4	4	4.0	1	2	2	1	1	8	8.0
11/09/23	AT UT MARTIN	*	21:04	2-6	.333	0-0	.000	0-0	.000	4	3	7	5.5	0	5	2	1	0	4	6.0
11/12/23	FAIRFIELD	*	22:59	2-5	.400	0-0	.000	0-0	.000	1	2	3	4.7	0	0	0	0	0	4	5.3
11/15/23	WESTERN KENTUCKY	*	28:38	7-8	.875	0-0	.000	1-2	.500	5	5	10	6.0	0	2	1	0	1	15	7.8
11/20/23	ALABAMA STATE	*	21:20	1-3	.333	0-0	.000	1-1	1.000	1	5	6	6.0	0	3	1	0	2	3	6.8
11/24/23	VS. IOWA STATE																			
11/25/23	VS. NORTHERN IOWA																			
11/29/23	AT NC STATE																			
12/03/23	LOUISIANA TECH																			
12/07/23	AT BUTLER																			
11/17/23	LIPSCOMB																			
12/20/23	DAYTON																			
12/29/23	FAIRLEIGH DICKINSON																			
12/31/23	RADFORD																			
01/04/24	AT MISSISSIPPI STATE																			
01/07/24	FLORIDA																			
01/11/24	AT KENTUCKY																			
01/14/23	MISSOURI																			
01/18/24	AUBURN																			
01/21/24	AT TENNESSEE AT SOUTH CAROLINA																			
01/28/24 02/01/24	OLE MISS																			
02/01/24	ALABAMA																			
02/03/24	LSU																			
02/08/24	AT GEORGIA																			
02/11/24	AT TEXAS A&M																			
02/13/24	TENNESSEE																			
02/15/24	AT ARKANSAS																			
02/29/24	AT MISSOURI																			
03/03/24	GEORGIA																			
	OLONOIA																			
TOTAL			<u>116:45</u>	16-27	<u>.593</u>	0-0	.000	2-3	.667	11	19	30	6.0	1	12	6	2	4	34	6.8

CAME DV CAME

\boldsymbol{c}		440	·ATC
CA	R:	441	AIS

YEAR	GP	GS	MIN	AVG	FG	FGA	PCT	3FG	3FGA	3PCT	FT	FTA	PCT	OFF	DEF	TOT	AVG	PF	FO	AST	TO	BLK	STL	PTS	AVG
2019-20*	23	0	220	9.6	25	62	.403	2	9	.222	13	31	.419	5	33	38	1.7	19	0	54	26	9	9	65	2.8
2020-21*	25	3	279	11.2	42	80	.525	0	0	.000	16	27	.593	25	37	62	2.5	19	0	50	19	8	19	100	4.0
2021-22^										MI	SSEI) SEA	SON [DUE T	О ІИЈ	URY									
2022-23^	33	7	571	17.3	56	121	.463	0	2	.000	12	32	.375	27	89	116	3.5	28	0	63	38	9	31	124	3.8
2023-24	5	5	117	23.4	16	27	.593	0	0	.000	2	3	.667	11	19	30	6.0	1	0	12	6	2	4	34	6.8
TOTAL	86	15	1187	13.8	139	290	.479	2	11	.182	43	93	.462	68	178	246	2.9	67	0	179	89	28	63	323	3.8



KHAMIL PIERRE

12



F // 6-2 // Fr. // Queen Creek, Ariz. (Perry High School)

Season Highs

Points // 14, vs. Kennesaw State (11/06/23) FG Made // 5, vs. Kennesaw State (11/06/23) FG Attempts // 9, vs. Kennesaw State (11/06/23)

3-Pt Made // --

3-Pt Attempt // --

FT Made // 4, vs. Kennesaw State (11/06/23)

FT Attempt // 5, vs. Kennesaw State (11/06/23)

Rebounds // 6, vs. Kennesaw State (11/06/23)

Assists // --

Steals // 3, vs. Alabama State (11/20/23)

Blocks // 2 (2x), Last: Alabama State (11/20/23)

Minutes // 16 (2x), Last: Alabama State (11/20/23)

Career Highs

Points // 14, vs. Kennesaw State (11/06/23)

FG Made // 5, vs. Kennesaw State (11/06/23)

FG Attempts // 9, vs. Kennesaw State (11/06/23)

3-Pt Made // --

3-Pt Attempt // --

FT Made // 4, vs. Kennesaw State (11/06/23)

FT Attempt // 5, vs. Kennesaw State (11/06/23)

Rebounds // 6, vs. Kennesaw State (11/06/23)

Assists // --

Steals // 3, vs. Alabama State (11/20/23)

Blocks // 2 (2x), Last: Alabama State (11/20/23)

Minutes // 16 (2x), Last: Alabama State (11/20/23)

- Scored 14 pts & led Vandy in Reb (6) and Blk (2) in her collegiate debut
- Arizona's Gatorade Player of the Year (2023)
- 63rd best prospect in the 2023 Class according to ESPN.com
- Ended her prep career on a 54- game double-digit scoring streak
- 2023 McDonald's All-American Nominee

SUPERLATIVES	2023-24	CAREER	SUPERLATIVES	2023-24	CAREER
10+ POINTS	1	1	2+ BLOCKS	1	1
15+ POINTS			DOUBLE-DOUBLES		
20+ POINTS			LED VANDY IN PTS		
MADE 3+3-PT FG			LED VANDY IN REB	1	1
10+ REBS			LED VANDY IN AST		
3+ ASSISTS			LED VANDY IN STL		
3+ STEALS			LED VANDY IN BLK	2	2

GAME-BY-GAME

DATE	OPPONENT (GS N	IIN FGI	1/A %	3FG/A	%	FTM/A	%	OFF	DEF	TOT	AVG	PF	AST	T/O	BLK	STL	PTS	AVG
11/06/23	KENNESAW STATE	16	6:27 5-	9 .556	0-0	.000	4-5	.800	1	5	6	6.0	4	0	0	2	0	14	14.0
11/09/23	AT UT MARTIN	08	8:51 1-	5 .200	0-0	.000	1-2	.500	2	2	4	5.0	2	0	1	0	0	3	8.5
11/12/23	FAIRFIELD	06	6:50 0-	2 .000	0-0	.000	1-2	.500	1	0	1	3.7	3	0	0	0	1	1	6.0
11/15/23	WESTERN KENTUCKY	04	4:32 0-	3 .000	0-0	.000	0-0	.000	2	0	2	3.3	2	0	2	0	0	0	4.5
11/20/23	ALABAMA STATE	16	6:04 4-	7 .571	0-0	.000	0-0	.000	3	2	5	3.6	3	3	1	2	3	8	5.2
11/24/23	VS. IOWA STATE																		
11/25/23	VS. NORTHERN IOWA																		
11/29/23	AT NC STATE																		
12/03/23	LOUISIANA TECH																		
12/07/23	AT BUTLER																		
11/17/23	LIPSCOMB																		
12/20/23	DAYTON																		
12/29/23	FAIRLEIGH DICKINSON																		
12/31/23	RADFORD																		
01/04/24	AT MISSISSIPPI STATE																		
01/07/24	FLORIDA																		
01/11/24	AT KENTUCKY																		
01/14/23	MISSOURI																		
01/18/24	AUBURN																		
01/21/24	AT TENNESSEE																		
01/28/24	AT SOUTH CAROLINA																		
02/01/24	OLE MISS																		
02/05/24	ALABAMA																		
02/08/24	LSU																		
02/11/24	AT GEORGIA																		
02/15/24	AT TEXAS A&M																		
02/18/24	TENNESSEE																		
02/25/24	AT ARKANSAS																		
02/29/24	AT MISSOURI																		
03/03/24	GEORGIA																		
TOTAL		52	2:44 10-	26 .385	0-0	.000	6-9	.667	9	9	18	3.6	14	3	4	4	4	26	5.2

YEAR	GP	GS	MIN	AVG	FG	FGA	PCT	3FG	3FGA	3РСТ	FT	FTA	PCT	OFF	DEF	TOT	AVG	PF	FO	AST	TO	BLK	STL	PTS	AVG
2023-24	5	0	53	10.5	10	26	.385	0	0	.000	6	9	.667	9	9	18	3.6	14	0	3	4	4	4	26	5.2
TOTAL	5	0	53	10.5	10	26	.385	0	0	.000	6	9	.667	9	9	18	3.6	14	0	3	4	4	4	26	5.2



JUSTINE PISSOTT





Ø @justinepissott



Season Highs

Points // 16, vs. Alabama State (11/20/23) **FG Made** // 5, vs. Alabama State (11/20/23) FG Attempts // 10, vs. Kennesaw State (11/06/23) **3-Pt Made** // 3 (2x), Last: Alabama State (11/20/23) 3-Pt Attempt // 6 (2x), Last: vs. Western Kentucky (11/15/23) **FT Made** // 3, vs. Alabama State (11/20/23) FT Attempt // 3, vs. Alabama State (11/20/23) Rebounds // 2, vs. Western Kentucky (11/15/23) Assists // 4, at UT Martin (11/09/23)

Steals // --

Blocks // 3, at UT Martin (11/09/23) Minutes // 24, at UT Martin (11/09/23)

Career Highs

FG Made // 5 (2x), Last: vs. Alabama State (11/20/23) FG Attempts // 10, vs. Kennesaw State (11/06/23)

3-Pt Made // 3 (2x), Last: Kennesaw State (11/06/23)

3-Pt Attempt // 6 (2x), Last: vs. Western Kentucky (11/15/23)

FT Made // 3, vs. Alabama State (11/20/23)

Points // 16, vs. Alabama State (11/20/23)

FT Attempt // 3, vs. Alabama State (11/20/23)

Rebounds // 4, Chattanooga (12/06/22)

Assists // 4 (2x), Last: at UT Martin (11/09/23)

Steals // 1, at Kentucky (02/26/23)

Blocks // 3, at UT Martin (11/09/23)

Minutes // 24, at UT Martin (11/09/23)

- Scored a career-high 16 pts vs. Alabama State
- Made her first career start vs. Fairfield on Nov. 12, 2023
- First-known player to transfer to Vanderbilt from Tennessee
- 11-ranked overall player, No. 2 wing, in the 2022 espnW Top 100
- Ranked as a five star prospect by espnW

VANDERBILT

SUPERLATIVES	2023-24	CAREER	SUPERLATIVES	2023-24	<u>CAREER</u>
10+ POINTS	2	3	2+ BLOCKS	1	1
15+ POINTS	1	1	DOUBLE-DOUBLES		
20+ POINTS			LED VANDY IN PTS		
MADE 3+3-PT FG	2	3	LED VANDY IN REB		
10+ REBS			LED VANDY IN AST		
3+ ASSISTS	1	2	LED VANDY IN STL		
3+ STEALS			LED VANDY IN BLK	1	1

GAME-BY-GAME

DATE	OPPONENT	GS	MIN	FGM/A	%	3FG/A	%	FTM/A	%	OFF	DEF	TOT	AVG	PF	AST	T/O	BLK	STL	PTS	AVG
11/06/23	KENNESAW STATE		18:15	4-10	.400	3-6	.500	1-2	.500	1	0	1	1.0	0	0	0	0	0	12	12.0
11/09/23	AT UT MARTIN		24:05	3-7	.429	0-2	.000	0-0	.000	0	0	0	0.5	1	4	1	3	0	6	9.0
11/12/23	FAIRFIELD	*	10:48	0-6	.000	0-3	.000	0-0	.000	0	0	0	0.3	3	1	1	0	0	0	6.0
11/15/23	WESTERN KENTUCKY	*	20:18	3-9	.333	2-6	.333	1-2	.500	0	2	2	0.8	2	0	11	11	0	9	6.8
11/20/23	ALABAMA STATE	*	19:20	5-8	.625	3-5	.600	3-3	1.000	0	1	1	0.8	2	0	0	0	0	16	8.6
11/24/23	VS. IOWA STATE																			
11/25/23	VS. NORTHERN IOWA																			
11/29/23	AT NC STATE																			
12/03/23	LOUISIANA TECH																			
12/07/23	AT BUTLER																			
11/17/23	LIPSCOMB																			
12/20/23	DAYTON																			
12/29/23	FAIRLEIGH DICKINSON																			
12/31/23	RADFORD																			
01/04/24	AT MISSISSIPPI STATE																			
01/07/24	FLORIDA																			
01/11/24	AT KENTUCKY																			
01/14/23	MISSOURI																			
01/18/24	AUBURN																			
01/21/24	AT TENNESSEE																			
01/28/24	AT SOUTH CAROLINA																			
02/01/24	OLE MISS																			
02/05/24	ALABAMA																			
02/08/24	LSU																			
02/11/24	AT GEORGIA																			
02/15/24	AT TEXAS A&M																			
02/18/24	TENNESSEE																			
02/25/24	AT ARKANSAS																			
02/29/24	AT MISSOURI																			
03/03/24	GEORGIA																			
TOTAL			92:46	15-40	.375	8-22	.364	5-7	.714	1	3	4	0.8	8	5	3	4	0	43	8.6

CAREER STATS

YEAR	GP	GS	MIN	AVG	FG	FGA	PCT	3FG	3FGA	3РСТ	FT	FTA	PCT	OFF	DEF	TOT	AVG	PF	FO	AST	то	BLK	STL	PTS	AVG
2022-23*	27	0	189	7.0	20	60	.333	12	46	.261	2	2	1.000	6	20	26	1.0	20	0	10	12	4	1	54	2.0
2023-24	5	3	93	18.6	15	40	.375	8	22	.364	5	7	.714	1	3	4	0.8	8	0	5	3	4	0	43	8.6
TOTAL	32	3	282	8.8	35	100	.350	20	68	.294	7	9	.778	7	23	30	0.9	28	0	15	15	8	1	97	3.0

W



AIYANA 14
MITCHELL



@aiyanajm22



@AiyanaMitchell7



Season Highs

Points // 2, vs. Alabama State (11/20/23)

FG Made // 1, vs. Alabama State (11/20/23)

FG Attempts // 1, vs. Alabama State (11/20/23)

3-Pt Made // --

3-Pt Attempt // --

FT Made // --

FT Attempt // --

Rebounds // 4, vs. Alabama State (11/20/23)

Assists // --

Steals // --

Blocks // --

Minutes // 7, vs. Alabama State (11/20/23)

Career Highs

Points // 2, vs. Alabama State (11/20/23)

FG Made // 1, vs. Alabama State (11/20/23)

FG Attempts // 1, vs. Alabama State (11/20/23)

3-Pt Made // --

3-Pt Attempt // --

FT Made // --

FT Attempt // --

Rebounds // 4, vs. Alabama State (11/20/23)

Assists // --

Steals // --

Blocks // --

Minutes // 7, vs. Alabama State (11/20/23)

- Pulled down 4 reb & scored 2 pts vs. Alabama State

VANDERBILT

- Named second team all-state by the Colorado High School Athletic Association (2023)
- Collected 20 double-doubles during her prep career
- Scored a career-high 42 points in a prep game

2023-24	CAREER	SUPERLATIVES	2023-24	<u>CAREER</u>
		2+ BLOCKS		
		DOUBLE-DOUBLES		
		LED VANDY IN PTS		
		LED VANDY IN REB		
		LED VANDY IN AST		
		LED VANDY IN STL		
		LED VANDY IN BLK		
	2023-24 		2+ BLOCKS DOUBLE-DOUBLES LED VANDY IN PTS LED VANDY IN REB LED VANDY IN AST LED VANDY IN STL	2+BLOCKS DOUBLE-DOUBLES LED VANDY IN PTS LED VANDY IN REB LED VANDY IN AST LED VANDY IN STL

GAME-BY-GAME

DATE	OPPONENT	GS	MIN	FGM/A	%	3FG/A	%	FTM/A	%	OFF	DEF	TOT	AVG	PF	AST	T/O	BLK	STL	PTS	AVG
11/06/23	KENNESAW STATE		02:33	0-0	.000	0-0	.000	0-0	.000	0	0	0	0.0	0	0	1	0	0	0	0.0
11/09/23	AT UT MARTIN						DID	NOT PLAY	(COACH	IES DECI:	SION)									
11/12/23	FAIRFIELD						DID	NOT PLAY	(COACH	IES DECI:	SION)									
11/15/23	WESTERN KENTUCKY		00:30	0-0	.000	0-0	.000	0-0	.000	0	0	0	0.0	1	0	0	0	0	0	0.0
11/20/23	ALABAMA STATE		06:49	1-1	1.000	0-0	.000	0-0	.000	1	3	4	1.3	1	0	0	0	0	2	0.7
11/24/23	VS. IOWA STATE																			
11/25/23	VS. NORTHERN IOWA																			
11/29/23	AT NC STATE																			
12/03/23	LOUISIANA TECH																			
12/07/23	AT BUTLER																			
11/17/23	LIPSCOMB																			
12/20/23	DAYTON																			
12/29/23	FAIRLEIGH DICKINSON																			
12/31/23	RADFORD																			
01/04/24	AT MISSISSIPPI STATE																			
01/07/24	FLORIDA																			
01/11/24	AT KENTUCKY																			
01/14/23	MISSOURI																			
01/18/24	AUBURN																			
01/21/24	AT TENNESSEE																			
01/28/24	AT SOUTH CAROLINA																			
02/01/24	OLE MISS																			
02/05/24	ALABAMA																			
02/08/24	LSU																			
02/11/24	AT GEORGIA																			
02/15/24	AT TEXAS A&M																			
02/18/24	TENNESSEE																			
02/25/24	AT ARKANSAS																			
02/29/24	AT MISSOURI																			
03/03/24	GEORGIA																			
TOTAL			09:52	1-1	1.000	0-0	.000	0-0	.000	1	3	4	1.3	2	0	1	0	0	2	0.7

YEAR	GP	GS	MIN	AVG	FG	FGA	PCT	3FG	3FGA	3PCT	FT	FTA	PCT	OFF	DEF	TOT	AVG	PF	FO	AST	TO	BLK	STL	PTS	AVG
2023-24	3	0	10	3.3	1	1	1.000	0	0	.000	0	0	.000	1	3	4	1.3	2	0	0	1	0	0	2	0.7
TOTAL	3	0	10	3.3	1	1	1.000	0	0	.000	0	0	.000	1	3	4	1.3	2	0	0	1	0	0	2	0.7



BELLA LACHANCE



@bella lachance



G // 5-8 // Sr. // Davie, Fla. (St. Thomas Aquinas)

Season Highs

Points // --

FG Made // --

FG Attempts // 1, vs. Kennesaw State (11/06/23)

3-Pt Made // --

3-Pt Attempt // --

FT Made // --

FT Attempt // --

Rebounds // 2, vs. Western Kentucky (11/15/23)

Assists // 2, vs. Kennesaw State (11/06/23)

Steals // 1, vs. Kennesaw State (11/06/23)

Blocks // 1, vs. Kennesaw State (11/06/23)

Minutes // 9, vs. Kennesaw State (11/06/23)

Career Highs

Points // 7 (3x), Last: Arkansas (02/09/23)

FG Made // 3, Arkansas (02/09/23)

FG Attempts // 6 (5x), Last: Tennessee (02/12/23)

3-Pt Made // 2 (2x), Last: Georgia (02/05/23)

3-Pt Attempt // 5, Georgia (02/05/23)

FT Made // 6, at Auburn (02/26/23)

FT Attempt // 6, at Auburn (02/26/23)

Rebounds // 6, USC Upstate (11/29/22)

Assists // 4 (3x), Last: Lipscomb (12/18/22)

Steals // 3, Liberty (03/21/22)

Blocks // 1 (3x), Last: Kennesaw State (11/06/23)

Minutes // 40 (2x), Last: Arkansas (02/09/23)

- 2022-23 College Sports Communicators Academic All-District
- 2021-22 SEC Community Service Team
- 2021-22 SEC Academic Honor Roll
- 2020-21 SEC First-Year Academic Honor Roll
- Made 23 career collegiate starts

SUPERLATIVES	2023-24	<u>CAREER</u>	SUPERLATIVES	2023-24	<u>CAREER</u>
10+ POINTS			2+ BLOCKS		
15+ POINTS			DOUBLE-DOUBLES		
20+ POINTS			LED VANDY IN PTS		
MADE 3+3-PT FG			LED VANDY IN REB		1
10+ REBS			LED VANDY IN AST		4
3+ ASSISTS		8	LED VANDY IN STL		
3+ STEALS		1	LED VANDY IN BLK		2

GAME-BY-GAME

DATE	OPPONENT	GS	MIN	FGM/A		3FG/A	%	FTM/A	%	OFF	DEF	TOT	AVG	PF	AST	T/O	BLK	STL	PTS	AVG
11/06/23	KENNESAW STATE		08:53	0-1	.000	0-1	.000	0-0	.000	0	0	0	0	0 0	2	0	1	1	0	0.0
11/09/23	AT UT MARTIN							NOT PLAY												
11/12/23	FAIRFIELD						DID	NOT PLAY	(COACH	IES DECI:	SION)									
11/15/23	WESTERN KENTUCKY		01:37	0-0	.000	0-0	.000	0-0	.000	1	1	2	1.0	0	0	0	0	0	0	0.0
11/20/23	ALABAMA STATE		06:31	0-0	.000	0-0	.000	0-0	.000	0	0	0	0.7	0	0	1	0	0	0	0.0
11/24/23	VS. IOWA STATE																			
11/25/23	VS. NORTHERN IOWA																			
11/29/23	AT NC STATE																			
12/03/23	LOUISIANA TECH																			
12/07/23	AT BUTLER																			
11/17/23	LIPSCOMB																			
12/20/23	DAYTON																			
12/29/23	FAIRLEIGH DICKINSON																			
12/31/23	RADFORD																			
01/04/24	AT MISSISSIPPI STATE																			
01/07/24	FLORIDA																			
01/11/24	AT KENTUCKY																			
01/14/23	MISSOURI																			
01/18/24	AUBURN																			
01/21/24	AT TENNESSEE																			
01/28/24	AT SOUTH CAROLINA																			
02/01/24	OLE MISS																			
02/05/24	ALABAMA																			
02/08/24	LSU																			
02/11/24	AT GEORGIA																			
02/15/24	AT TEXAS A&M																			
02/18/24	TENNESSEE																			
02/25/24	AT ARKANSAS																			
02/29/24	AT MISSOURI																			
03/03/24	GEORGIA																			
TOTAL			17:01	0-1	.000	0-1	.000	0-0	.000	1	1	2	0.7	0	2	1	1	1	0	0.0

YEAR	GP	GS	MIN	AVG	FG	FGA	PCT	3FG	3FGA	3PCT	FT	FTA	PCT	OFF	DEF	TOT	AVG	PF	FO	AST	TO	BLK	STL	PTS	AVG
2020-21	8	0	93	11.7	3	11	.273	0	2	.000	4	6	.667	1	6	7	0.9	11	0	7	4	0	4	10	1.3
2021-22	26	14	289	11.1	10	37	.270	5	17	.294	12	16	.750	3	17	20	0.8	20	0	17	6	1	9	37	1.4
2022-23	31	9	756	24.4	30	96	.313	9	37	.243	47	54	.870	4	53	57	1.8	58	1	40	33	1	10	116	3.7
2023-24	3	0	17	5.7	0	1	.000	0	1	.000	0	0	.000	1	1	2	0.7	0	0	2	1	1	1	0	0.0
TOTAL	68	23	1155	17.0	43	145	.297	14	57	.246	63	76	.829	9	77	86	1.3	89	1	66	44	3	24	163	2.4



IYANA MOORE

23



@iyanamoore_



@imoore_23

G // 5-8 // Jr. // Murfreesboro, Tenn. (Blackman High School)

Season Highs

Points // 25, vs. Fairfield (11/12/23)

FG Made // 9, vs. Fairfield (11/12/23)

FG Attempts // 15, vs. Fairfield (11/12/23)

3-Pt Made // 3 (2x), Last: vs. Fairfield (11/12/23)

3-Pt Attempt // 8, at UT Martin (11/09/23)

FT Made // 4, vs. Fairfield (11/12/23)

FT Attempt // 4 (2x), Last:vs. Western Kentucky (11/15/23)

Rebounds // 6, vs. Fairfield (11/12/23)

Assists // 4, vs. Alabama State (11/20.23)

Steals // 4, vs. Fairfield (11/12/23)

Blocks // --

Minutes // 39, vs. Fairfield (11/12/23)

Career Highs

Points // 32, Alabama State (12/28/21)

FG Made // 11, Alabama State (12/28/21)

FG Attempts // 21, Alabama State (12/28/21)

3-Pt Made // 9, Alabama State (12/28/21)

3-Pt Attempt // 12, Alabama State (12/28/21)

FT Made // 6, Florida (02/24/22)

FT Attempt // 6 (3x), Last: Florida (02/24/22)

Rebounds // 7 (2x), Last: at LSU (01/16/22)

Assists // 8, at Kentucky (02/17/22)

Steals // 4 (4x), Last: vs. Fairfield (11/12/23)

Blocks // 1 (6x), Last: Murray State (03/17/22)

Minutes // 43, Alabama (02/06/22)

- Scored a season-high 25 pts vs. Fairfield on Nov. 12, 2023
- 2021-22 SEC All-Freshman Team
- SEC Co-Freshman of the Week (1.4.22)
- Set the program record for 3-pointers made per game with nine against Alabama State during the 2021-22 season

SUPERLATIVES	2023-24	CAREER	SUPERLATIVES	2023-24	<u>CAREER</u>
10+ POINTS	3	25	2+ BLOCKS		
15+ POINTS	1	14	DOUBLE-DOUBLES		
20+ POINTS	1	5	LED VANDY IN PTS	1	8
MADE 3+3-PT FG	2	14	LED VANDY IN REB		
10+ REBS			LED VANDY IN AST		5
3+ ASSISTS	3	17	LED VANDY IN STL		5
3+ STEALS	1	9	LED VANDY IN BLK		2

GAME-BY-GAME

DATE	OPPONENT	GS	MIN	FGM/A	%	3FG/A	%	FTM/A	%	OFF	DEF	TOT	AVG	PF	AST	T/O	BLK	STL	PTS	AVG
11/06/23	KENNESAW STATE	*	19:20	4-8	.500	2-4	.500	1-1	1.000	1	1	2	2.0	3	3	3	0	1	11	11.0
11/09/23	AT UT MARTIN	*	33:27	4-12	.333	3-8	.375	1-2	.500	1	1	2	2.0	3	2	2	0	2	12	11.5
11/12/23	FAIRFIELD	*	39:27	9-15	.600	3-6	.500	4-4	1.000	3	3	6	3.3	2	1	2	0	4	25	16.0
11/15/23	WESTERN KENTUCKY	*	35:19	1-10	.100	1-5	.200	2-4	.500	11	1	2	3.0	11	3	11	0	1	5	13.3
11/20/23	ALABAMA STATE	*	22:11	4-6	.667	1-2	.500	0-1	.000	0	2	2	2.8	3	4	4	0	0	9	12.4
11/24/23	VS. IOWA STATE																			
11/25/23	VS. NORTHERN IOWA																			
11/29/23	AT NC STATE																			
12/03/23	LOUISIANA TECH																			
12/07/23	AT BUTLER																			
11/17/23	LIPSCOMB																			
12/20/23	DAYTON																			
12/29/23	FAIRLEIGH DICKINSON																			
12/31/23	RADFORD																			
01/04/24	AT MISSISSIPPI STATE																			
01/07/24	FLORIDA																			
01/11/24	AT KENTUCKY																			
01/14/23	MISSOURI																			
01/18/24	AUBURN																			
01/21/24	AT TENNESSEE																			
01/28/24	AT SOUTH CAROLINA																			
02/01/24	OLE MISS																			
02/05/24	ALABAMA																			
02/08/24	LSU																			
02/11/24	AT GEORGIA																			
02/15/24	AT TEXAS A&M																			
02/18/24	TENNESSEE																			
02/25/24	AT ARKANSAS																			
02/29/24	AT MISSOURI																			
03/03/24	GEORGIA																			
TOTAL			<u> 149:44</u>	22-51	.431	10-25	.400	8-12	.667	6	8	14	2.8	12	13	12	0	8	62	12.4

YEAR	GP	GS	MIN	AVG	FG	FGA	PCT	3FG	3FGA	3PCT	<u>FT</u>	FTA	PCT	OFF	DEF	TOT	AVG	PF	FO	AST	TO	BLK	STL	PTS	AVG
2021-22	35	17	1136	32.5	148	396	.374	79	207	.382	69	86	.802	32	71	103	2.9	67	1	89	99	6	55	444	12.7
2022-23										MIS	SSEC	SEA	SON D	UE TO	JUNI C	JRY									
2023-24	5	5	150	29.9	22	51	.431	10	25	.400	8	12	.667	6	8	14	2.8	12	0	13	12	0	8	62	12.4
TOTAL	40	22	1286	32.2	170	447	.380	89	232	.384	77	98	.786	38	79	117	2.9	79	1	102	111	6	63	506	12.7







@a.makurat24



G // 6-2 // Fr. // Sierakowice, Poland (Sopocka Akademia Tenisowa)

Season Highs

Points // 18, vs. Western Kentucky (11/15/23)
FG Made // 5, vs. Western Kentucky (11/15/23)
FG Attempts // 9, vs. Western Kentucky (11/15/23)
3-Pt Made // 5, vs. Western Kentucky (11/15/23)
3-Pt Attempt // 7, vs. Western Kentucky (11/15/23)
FT Made // 3, vs. Western Kentucky (11/15/23)
FT Attempt // 4, vs. Western Kentucky (11/15/23)
Rebounds // 2 (2x), Last: vs. Western Kentucky (11/15/23)
Assists // 3, vs. Kennesaw State (11/06/23)
Steals // 2, vs. Kennesaw State (11/06/23)
Blocks // 2, vs. Kennesaw State (11/06/23)

Minutes // 23, vs. Kennesaw State (11/06/23)

Career Highs

Points // 18, vs. Western Kentucky (11/15/23)
FG Made // 5, vs. Western Kentucky (11/15/23)
FG Attempts // 9, vs. Western Kentucky (11/15/23)
3-Pt Made // 5, vs. Western Kentucky (11/15/23)
3-Pt Attempt // 7, vs. Western Kentucky (11/15/23)
FT Made // 3, vs. Western Kentucky (11/15/23)
FT Attempt // 4, vs. Western Kentucky (11/15/23)
FT Attempt // 4, vs. Western Kentucky (11/15/23)
Rebounds // 2 (2x), Last: vs. Western Kentucky (11/15/23)
Assists // 3, vs. Kennesaw State (11/06/23)
Steals // 2, vs. Kennesaw State (11/06/23)
Minutes // 23, vs. Kennesaw State (11/06/23)

- Scored a career-best 15 pts & hit 5 3-pt FGs vs. Western Kentucky
- Started the first two games of her collegiate career
- Member of Poland's national women's basketball program
- A top-15 international recruit in the Class of 2023 by WorldWide Hoops

SUPERLATIVES	2023-24	CAREER	SUPERLATIVES	2023-24	CAREER
10+ POINTS	2	2	2+ BLOCKS	1	1
15+ POINTS	1	1	DOUBLE-DOUBLES		
20+ POINTS			LED VANDY IN PTS	1	1
MADE 3+3-PT FG	2	2	LED VANDY IN REB		
10+ REBS			LED VANDY IN AST		
3+ ASSISTS	1	1	LED VANDY IN STL		
3+ STEALS			LED VANDY IN BLK	1	1

GAME-BY-GAME

DATE	OPPONENT	GS	MIN	FGM/A	%	3FG/A	%	FTM/A	%	OFF	DEF	TOT	AVG	PF	AST	T/O	BLK	STL	PTS	AVG
11/06/23	KENNESAW STATE	*	22:51	2-5	.400	2-5	.400	2-2	1.000	0	2	2	2.0	3	3	0	2	2	8	8.0
11/09/23	AT UT MARTIN	*	11:03	0-2	.000	0-2	.000	0-0	.000	1	0	1	1.5	0	0	0	0	0	0	4.0
11/12/23	FAIRFIELD		08:37	1-2	.500	1-2	.500	0-0	.000	0	0	0	1.0	0	0	0	0	1	3	3.7
11/15/23	WESTERN KENTUCKY		16:10	5-9	.556	5-7	.714	3-4	.750	1	1	2	1.3	0	2	1	0	1	18	7.3
11/20/23	ALABAMA STATE		20:40	4-8	.500	3-5	.600	0-0	.000	0	0	0	1.0	2	11	2	11	0	11	8.0
11/24/23	VS. IOWA STATE																			
11/25/23	VS. NORTHERN IOWA																			
11/29/23	AT NC STATE																			
12/03/23	LOUISIANA TECH																			
12/07/23	AT BUTLER																			
11/17/23	LIPSCOMB																			
12/20/23	DAYTON																			
12/29/23	FAIRLEIGH DICKINSON																			
12/31/23	RADFORD																			
01/04/24	AT MISSISSIPPI STATE																			
01/07/24	FLORIDA																			
01/11/24	AT KENTUCKY																			
01/14/23	MISSOURI																			
01/18/24	AUBURN																			
01/21/24	AT TENNESSEE																			
01/28/24	AT SOUTH CAROLINA																			
02/01/24	OLE MISS																			
02/05/24	ALABAMA																			
02/08/24	LSU																			
02/11/24	AT GEORGIA																			
02/15/24	AT TEXAS A&M																			
02/18/24	TENNESSEE																			
02/25/24	AT ARKANSAS																			
02/29/24	AT MISSOURI																			
03/03/24	GEORGIA																			
TOTAL			79:21	12-26	.462	11-21	.524	5-6	.833	2	3	5	1.0	5	6	3	3	4	40	8.0

YEAR	GP	GS	MIN	AVG	FG	FGA	PCT	3FG	3FGA	3PCT	FT	FTA	PCT	OFF	DEF	TOT	AVG	PF	FO	AST	TO	BLK	STL	PTS	AVG
2023-24	5	2	79	15.9	12	26	.462	11	21	.524	5	6	.833	2	3	5	1.0	5	0	6	3	3	4	40	8.0
TOTAL	5	2	79	15.9	12	26	.462	11	21	.524	5	6	.833	2	3	5	1.0	5	0	6	3	3	4	40	8.0





F // 6-2 // Jr. // Lawrenceville, Ga. (Collins Hill High School)

Season Highs

Points // 24, vs. Alabama State (11/20/23)

FG Made // 10, vs. Alabama State (11/20/23)

FG Attempts // 17, at UT Martin (11/09/23)

3-Pt Made // --

3-Pt Attempt // --

FT Made // 10, vs. Fairfield (11/12/23)

FT Attempt // 16, vs. Fairfield (11/12/23)

Rebounds // 17, vs. Fairfield (11/12/23)

Assists // 7, vs. Fairfield (11/12/23)

Steals // 5, vs. Western Kentucky (11/15/23)

Blocks // 4, vs. Western Kentucky (11/15/23)

Minutes // 31, vs. Fairfield (12/11/23)

Career Highs

Points // 26, at Alabama (02/16/23)

FG Made // 11, at Alabama (02/16/23)

FG Attempts // 18, at Alabama (02/16/23)

3-Pt Made // - -

3-Pt Attempt // 1, Lipscomb (12/18/22)

FT Made // 10, vs. Fairfield (11/12/23)

FT Attempt // 16, vs. Fairfield (11/12/23)

Rebounds // 17, vs. Fairfield

Assists // 7, vs. Fairfield (11/12/23)

Steals // 5, vs. Western Kentucky (11/15/23)

Blocks // 4 (2x), Last: vs. Western Kentucky (11/15/23)

Minutes // 37, at Alabama (02/27/22)

- Scored a season-best 24 pts in the win over Alabama State on Nov. 20
- Posted a Double-Double Three Games this season
- Pulled down a career-best 17 rebs vs. Fairfield on Nov. 12, 2023
- Averaging a Double-Double at 18.8 pts & 10.0 reb per game
- 2021-22 SEC All-Freshman Team

VANDERBILT

SUPERLATIVES	2023-24	CAREER	SUPERLATIVES	2023-24	CAREER
10+ POINTS	5	35	2+ BLOCKS	2	20
15+ POINTS	5	16	DOUBLE-DOUBLES	3	16
20+ POINTS	2	5	LED VANDY IN PTS	3	9
MADE 3+3-PT FG			LED VANDY IN REB	3	40
10+ REBS	3	19	LED VANDY IN AST	1	3
3+ ASSISTS	1	4	LED VANDY IN STL	1	2
3+ STEALS	2	5	LED VANDY IN BLK	2	40

GAME-BY-GAME

DATE	OPPONENT	GS	MIN	FGM/A	%	3FG/A	%	FTM/A	%	OFF	DEF	TOT	AVG	PF	AST	T/O	BLK	STL	PTS	AVG
11/06/23	KENNESAW STATE	*	19:37	5-7	.714	0-0	.000	6-9	.667	2	4	6	6.0	0	0	0	0	0	16	16.0
11/09/23	AT UT MARTIN	*	30:38	9-17	.529	0-0	.000	0-0	.000	6	4	10	8.0	0	1	3	3	1	18	17.0
11/12/23	FAIRFIELD	*	31:27	5-9	.556	0-0	.000	10-16	.625	7	10	17	11.0	2	7	5	0	1	20	18.0
11/15/23	WESTERN KENTUCKY	*	36:05	6-10	.600	0-0	.000	4-8	.500	5	5	10	10.8	4	2	2	4	5	16	17.5
11/20/23	ALABAMA STATE	*	26:22	10-13	.769	0-0	.000	4-7	.571	1	6	7	10.0	3	1	1	0	3	24	18.8
11/24/23	VS. IOWA STATE																			
11/25/23	VS. NORTHERN IOWA																			
11/29/23	AT NC STATE																			
12/03/23	LOUISIANA TECH																			
12/07/23	AT BUTLER																			
11/17/23	LIPSCOMB																			
12/20/23	DAYTON																			
12/29/23	FAIRLEIGH DICKINSON																			
12/31/23	RADFORD																			
01/04/24	AT MISSISSIPPI STATE																			
01/07/24	FLORIDA																			
01/11/24	AT KENTUCKY																			
01/14/23	MISSOURI																			
01/18/24	AUBURN																			
01/21/24	AT TENNESSEE																			
01/28/24	AT SOUTH CAROLINA																			
02/01/24	OLE MISS																			
02/05/24	ALABAMA																			
02/08/24	LSU																			
02/11/24	AT GEORGIA																			
02/15/24	AT TEXAS A&M																			
02/18/24	TENNESSEE																			
02/25/24	AT ARKANSAS																			
02/29/24	AT MISSOURI																			
03/03/24	GEORGIA																			
TOTAL			144:09	35-56	.625	0-0	.000	24-40	.600	21	29	50	10.0	9	11	11	7	10	94	18.8

YEAR	GP	GS	MIN	AVG	FG	FGA	PCT	3FG	3FGA	3PCT	FT	FTA	PCT	OFF	DEF	TOT	AVG	PF	FO	AST	TO	BLK	STL	PTS	AVG
2021-22	35	8	708	20.2	104	224	.464	0	0	.000	58	85	.682	113	117	230	6.6	87	2	26	57	19	26	266	7.6
2022-23	31	31	798	25.7	136	294	.463	0	1	.000	72	114	.632	91	137	228	7.4	87	5	35	67	45	25	344	11.1
2023-24	4	4	118	29.4	25	43	.581	0	0	.000	20	33	.606	20	23	43	10.8	6	0	10	10	7	7	70	17.5
TOTAL	71	44	1650	23.2	275	574	.479	0	1	.000	154	239	.644	225	283	508	7.2	183	7	72	135	71	61	704	9.9



GAME RECAPS

Game 1 - Kennesaw State - W, 98-51

Kenn	esaw St 51		Red	ord: 0-1																		
		Т		FG	3P	FT	Re	bou	nds	Fo	uls	TP	AS	то		Blo	cks	+/-		Shootin	ng By Po	
NO	Name		Min	M-A	M-A	M-A	OR	DR	TOT	PF	FD	IP	AS	10	51	BS	BA	+/-	1st	FG%	4-15	26.7%
4	Layla Hood	F	17:56	1-3	0-0	0-0	2	2	4	4	0	2	0	3	1	1	0	-30		3PT%	0-0	0.0%
24	Prencis Harden	F	15:09	3-8	0-0	2-2	1	4	5	3	1	8	2	1	0	0	1	-4		FT%	0-2	0%
1			20:10	3-9	0-0	0-0	0	3	3	4	1	6	3	3	0	1	0	-13	2 ^{nc}	FG%	9-18	50.0%
3			26:26	3-11	1-2	1-3	0	2	2	2	6	8	2	5	1	0	0	-38		3PT%	3-4	75.0%
21			28:02	6-14	2-3	1-2	3	4	7	1	2	15	0	0	0	0	2	-40		FT%	0-0	0%
2	Trynce Taylor		14:12	2-3	0-0	0-1	2	1	3	2	1	4	0	3	0	0	0	-30	3 rd	FG%	3-14	21.4%
15	Morgan Dillard		09:39	2-2	0-0	0-0	0	0	0	0	0	4	0	1	0	0	0	-2		3PT%	0-3	0.0%
0	Kailyn Fields		08:57	0-2	0-1	0-0	0	0	0	0	0	0	0	2	0	0	1	-10		FT%	2-5	40%
11	Laura Toffali		13:40	0-3	0-1	2-4	1	0	1	0	2	2	0	3	0	0	1	-34	ath	FG%	5-16	31.3%
22	Kyndall Golden		16:49	0-1	0-0	0-0	3	2	5	3	1	0	0	0	0	1	0	-18	ľ	3PT%	0-5	0.0%
12	Sophia Rueppell		13:06	0-3	0-3	0-0	1	2	3	1	0	0	0	0	0	0	0	-4		FT%	4-5	80%
32	Kayla Massop		08:05	1-2	0-0	0-0	2	1	3	3	0	2	1	0	0	0	1	-10	GM	FG%	21-63	33.3%
45	Taylor Cullinan		05:16	0-2	0-2	0-0	0	0	0	0	0	0	0	0	0	0	0	3	1	3PT%	3-12	25.0%
			02:33	0-0	0-0	0-0	1	0	1	3	0	0	0	0	1	Ω	Ω	-5		FT%	6-12	50.0%
5	Tania Allen		02:33	0-0	0-0	0-0																
Tea	n		02:33				2	3	5			0		3		_	_		L		Ball Rebo	
	n		02:33		3-12		2		5		14		8		3	3	6	-47	_			
Tea	n		02:33				2	3	5			0 51	8	3 24		_	_		<u> </u>			
Tea	n				3-12		2	3	5			0 51	8	3 24		_	_	-47	_			
Tea	n ils			21-63	3-12		18	3 24	5	26		0 51 Tecl	8 nnica	3 24 al Fo	uls:	Hool	_	-47 ^d 6:16	_	Dead I		unds: 4, (
Tea Fota and	n ils			21-63 ord: 1-6	3-12	6-12	2 18	3 24	5 42 unds	26	14 ouls	0 51 Tecl	8 nnica	3 24	uls:	Hool	ks 3 ⁿ	-47	1 st	Dead I	Ball Rebo	unds: 4, (
Tea Tota /and	n ils erbilt - 98 Name		Rec	21-63 cord: 1-6	3-12 3P	6-12 FT	2 18	3 24 Rebo	5 42 unds	26	14 ouls	0 51 Tecl	8 nnica	3 24 al Fo	uls:	Hool	ks 3 ⁿ	-47 ^d 6:16	1 st	Dead I	Ball Rebo	unds: 4,
Tea Tota /and	n Ils erbilt - 98 Name Sacha Washington	F	Rec	21-63 cord: 1-6 FG M-A	3-12 3P M-A	6-12 FT M-A	2 18	3 24 Rebo	5 42 unds	26	14 ouls	0 51 Tecl	8 nnica	3 24 al Fo	st	Hool Blo BS	cks 3 ⁿ	-47 d6:16	1st	Dead I	ng By Po	unds: 4,
Tea Tota /and NO 35	mils erblit - 98 Name Sacha Washington Jordyn Cambridge	F G	Min 19:37	21-63 cord: 1-6 FG M-A 5-7	3-12 3P M-A 0-0	6-12 FT M-A 6-9	2 18	3 24 Rebo	5 42 9unds 8 Tot 6	26	14 Fouls F FC	0 51 Tech 16 11 8	AS 0 7 2	3 24 al Fo	ST 0	Hool Bio BS	ocks BA	-47 d6:16 +/-		Shootin FG% 3PT%	ng By Po 11-18 3-4	riod 61.1% 75.0%
Tea Tota /and NO 35 3	m lis erblit - 98 Name Sacha Washington Jordyn Cambridge Jordyn Oliver	F G	Min 19:37 21:29	21-63 cord: 1-6 FG M-A 5-7 2-7	3-12 3P M-A 0-0 1-1	6-12 FT M-A 6-9 6-6	2 18 0	3 24 Rebo	5 42 sunds 8 TO 6 4 4	26 F	14 F FE 0 6 1 4	0 51 Tecl	8 AS	3 24 al Fo	ST 0	Blo BS 0 0	ocks BA 0	-47 6:16 +/- 25 35	Ĺ	Shootin FG% 3PT% FT%	ng By Pe 11-18 3-4 6-8	riod 61.1% 75.0% 75%
Vand NO 35 3 11	n Is erbiit - 98 Name Sacha Washington Jordyn Cambridge Jordyn Oliver Iyana Moore Aga Makurat	F G	Min 19:37 21:29 22:44	21-63 cord: 1-6 FG M-A 5-7 2-7 4-5	3-12 3P M-A 0-0 1-1 0-0 2-4 2-5	6-12 FT M-A 6-9 6-6 0-0 1-1 2-2	2 18 0	3 24 Rebo	5 42 9unds 8 To1 6 4 4 2	26 F P	14 F F0 0 6 1 4 1 0 3 1	0 51 Tecl 16 11 8 11 8	AS 0 7 2	3 24 al Fo	ST 0 5	Bid BS 0 0	ocks BA 0 1	-47 6:16 +/- 25 35 28 40 16	Ĺ	Shootin FG% 3PT% FT%	ng By Po 11-18 3-4 6-8 11-19	riod 61.1% 75.0% 75% 57.9%
Tea Tota /and NO 35 3 11 23	m lis erbilt - 98 Name Sacha Washington Jordyn Cambridge Jordyn Oliver Ilyana Moore	F G G G G G	Min 19:37 21:29 22:44 19:20	21-63 cord: 1-6 FG M-A 5-7 2-7 4-5 4-8	3-12 3P M-A 0-0 1-1 0-0 2-4	6-12 FT M-A 6-9 6-6 0-0 1-1	2 18 0	3 24 Rebo	5 42 9unds 8 To1 6 4 4 4 2 2	26 F P	14 F FE 0 6 1 4 1 0 3 1	0 51 Tecl 16 11 8 11	AS 0 7 2 3	3 24 al Fo 0 2 2 3	ST 0 5 1 1	Bio BS 0 0 1	OCKS BA 0 1 0 0	-47 d6:16 +/- 25 35 28 40	2 ^{nc}	Shootin FG% 3PT% FT% FG% 3PT%	ng By Po 11-18 3-4 6-8 11-19 3-7	riod 61.1% 75.0% 75% 57.9% 42.9%
7ea 7ota 7and 80 35 3 11 23 24	n lefbit - 98 Name Sacha Washington Jordyn Cambridge Jordyn Oliver Jyana Moore Aga Makurat Justine Pissott Madison Greene	F G G G G G G G G G G G G G G G G G G G	Min 19:37 21:29 22:44 19:20 22:51	21-63 cord: 1-6 FG M-A 5-7 2-7 4-5 4-8 2-5	3-12 3P M-A 0-0 1-1 0-0 2-4 2-5	6-12 FT M-A 6-9 6-6 0-0 1-1 2-2	2 18 0	3 24 Rebo	5 42 8 TO1 6 4 4 2 2 2	26 F P C	14 Fouls F FC 0 6 1 4 1 0 3 1 3 1 3 1 3 3	0 51 Tecl 16 11 8 11 8	8 nnics 0 7 2 3 3	3 24 al Fo 0 2 2 3 0	ST 0 5 1 1 2	Bio BS 0 0 1 0 2	0 0 0 0	-47 6:16 +/- 25 35 28 40 16	2 ^{nc}	Shootir FG% 3PT% FT% FG% 3PT% FT%	ng By Po 11-18 3-4 6-8 11-19 3-7 10-12	riod 61.1% 75.0% 75% 57.9% 42.9% 83.3%
7ea 7ota 80 35 3 11 23 24 13	n dis serbilt - 98 Name Sacha Washington Jordyn Cambridge Jordyn Oliver Ilyana Moore Aga Makurat Justine Pissott Madison Greene Khamil Pierre	F G	Min 19:37 21:29 22:44 19:20 22:51 18:15	21-63 cord: 1-6 FG M-A 5-7 2-7 4-5 4-8 2-5 4-10	3-12 3P M-A 0-0 1-1 0-0 2-4 2-5 3-6	6-12 FT M-A 6-9 6-6 0-0 1-1 2-2 1-2	2 18 0	3 24 Rebo	5 42 8 TO1 6 4 4 2 2 2	26 F P C C 1 1 3 3 3 C C	14 Fouls F FC 0 6 1 4 1 0 3 1 3 1 3 1	0 51 Tecl 16 11 8 11 8	8 O 7 2 3 3 0	3 24 al Fo 0 2 2 3 0 0	ST 0 5 1 1 2 0	Bic BS 0 0 1 0 2	0 1 0 0 0 0	-47 6:16 +/- 25 35 28 40 16 29	2 ^{nc}	Shootir FG% 3PT% FT% FG% 3PT% FT% FG%	ng By Pe 11-18 3-4 6-8 11-19 3-7 10-12 6-16	riod 61.1% 75.0% 75.9% 42.9% 83.3% 37.5%
70ts 70ts 70ts 70ts 70ts 70ts 70ts 70ts	n lefbit - 98 Name Sacha Washington Jordyn Cambridge Jordyn Oliver Jyana Moore Aga Makurat Justine Pissott Madison Greene	F G	Min 19:37 21:29 22:44 19:20 22:51 18:15 18:07	21-63 cord: 1-6 FG M-A 5-7 2-7 4-5 4-8 2-5 4-10 4-9	3-12 3P M-A 0-0 1-1 0-0 2-4 2-5 3-6 1-3	6-12 FT M-A 6-9 6-6 0-0 1-1 2-2 1-2 0-0	2 18 6 0 1 1 1 0 0	3 24 Rebo	5 42 9 9 9 9 9 9 9 9 9 9 9 9 9 9 9 9 9 9	26 Fr Pr C 11 13 3 3 6 6 1 1	14 Fouls F FCC 0 6 1 0 1 0 3 1 3 1 3 1 1 1 1 5	0 51 Tecl 16 11 8 11 8 12 9	8 0 7 2 3 3 0 0	3 24 1 FO 0 2 2 3 0 0 1	ST 0 5 1 1 2 0 2	Bic BS 0 0 1 0 2 0	0 0 0 0 2	-47 6:16 +/- 25 35 28 40 16 29 24	2 ^{nc}	Shootir FG% 3PT% FT% FG% 3PT% FG% 3PT% FT%	ng By Pe 11-18 3-4 6-8 11-19 3-7 10-12 6-16 1-4	riod 61.1% 75.0% 75.9% 42.9% 83.3% 37.5% 25.0%
7ea 7ota 7and 35 3 11 23 24 13 4 12	n Is	F G G G G G G G G G G G G G G G G G G G	Min 19:37 21:29 22:44 19:20 22:51 18:15 18:07 16:27	21-63 cord: 1-4 FG M-A 5-7 2-7 4-5 4-8 2-5 4-10 4-9 5-9	3-12 3P M-A 0-0 1-1 0-0 2-4 2-5 3-6 1-3 0-0	6-12 FT M-A 6-9 6-6 0-0 1-1 2-2 1-2 0-0 4-5	2 18 6 0 1 1 1 0 0	3 24 Rebo	5 42 9 9 9 9 9 9 9 9 9 9 9 9 9 9 9 9 9 9	26 F P C C 11 1 3 3 3 0 1 1 4	14 Foulst Foulst Foulst Foulst Found F	0 51 Tecl 16 11 8 11 8 12 9 14	8 0 7 2 3 3 0 0 0 0	3 24 TO 0 2 2 3 0 0 1 0	ST 0 5 1 1 2 0 2 0	Bic BS 0 0 1 0 2 0 0	0 0 0 0 0 0 0 0 0 0 0 0 0 0 0 0 0 0 0	-47 d6:16 +/- 25 35 28 40 16 29 24 20	2 ^{nc}	Dead Shootir FG% 3PT% FG% 3PT% FG% 3PT% FG% 3PT%	ng By Pe 11-18 3-4 6-8 11-19 3-7 10-12 6-16 1-4 4-5	riod 61.1% 75.0% 75.9% 42.9% 83.3% 37.5% 25.0% 80% 23.1%
NO 35 35 11 23 24 13 4 12 5	n lis erbit - 98 Name Sacha Washington Jordyn Cambridge Jordyn Oliver Iyana Moore Aga Makurat Justine Pissott Madison Greene Khamil Pierre Ryanne Allen	F G G G G G G G G G G G G G G G G G G G	Min 19:37 21:29 22:44 19:20 22:51 18:15 18:07 16:27 14:51	21-63 cord: 1-4 FG M-A 5-7 2-7 4-5 4-8 2-5 4-10 4-9 5-9 1-4	3-12 3P M-A 0-0 1-1 0-0 2-4 2-5 3-6 1-3 0-0 1-3	6-12 FT M-A 6-9 6-6 0-0 1-1 2-2 1-2 0-0 4-5 6-6	2 18 0 2 2 2 2 4 0 0 1 1 1 0 0 1 1 1 1 1 1 1 1 1 1 1 1	3 24 24 22 24 22 24 24 25 24 25 26 26 26 26 26 26 26 26 26 26 26 26 26	5 42 42 8 TO 6 4 4 2 2 2 1 1 2 6 6 6	26 Fr Pr CC 11 13 3 3 CC 14 4 1	14 Foulst 14 14 14 14 15 16 17 18 18 18 18 18 18 18 18 18	0 51 Tecl 16 11 8 11 8 12 9 14 9	8 0 7 2 3 3 0 0 0 4	3 24 TO 0 2 2 3 0 0 1 0 0	ST 0 5 1 1 2 0 2 0 0	Bid BS 0 0 1 0 2 0 0 2	0 1 0 0 0 0 0 0 0 0 0 0 0 0 0 0 0 0 0 0	-47 6:16 4/- 25 35 28 40 16 29 24 20 15	2 ^{nc}	Shootir FG% 3PT% FT% FG% 3PT% FT% FG% FT% FG%	ng By Po 11-18 3-4 6-8 11-19 3-7 10-12 6-16 1-4 4-5 3-13 3-9	riod 61.1% 75.0% 75.9% 42.9% 83.3% 37.5% 25.0% 80% 23.1% 33.3%
NO 35 31 123 24 13 4 12 5	n Is	F G G G G G G G G G G G G G G G G G G G	Min 19:37 21:29 22:44 19:20 22:51 18:15 18:07 16:27 14:51 14:53	21-63 cord: 1-6 FG M-A 5-7 2-7 4-5 4-8 2-5 4-10 4-9 5-9 1-4 0-1	3-12 3P M-A 0-0 1-1 0-0 2-4 2-5 3-6 1-3 0-0 1-3 0-1	6-12 FT M-A 6-9 6-6 0-0 1-1 2-2 1-2 0-0 4-5 6-6 0-0	2 18 0 2 2 2 3 4 1 1 1 1 1 1 1 1 1 1 1 1 1 1 1 1 1 1	3 24 24 22 24 24 25 24 25 25 25 25 25 25 25 25 25 25 25 25 25	5 42 42 42 4 4 4 4 4 4 4 6 6 6 6 6 1 0	26 F P C 11 13 3 3 C 11 4 4 1 1 1 1	14 Foulst From 14	0 51 Tech 16 11 8 11 8 12 9 14 9	8 0 7 2 3 3 0 0 0 4 1	3 24 TO 0 2 2 3 0 0 1 0 0 0	ST 0 5 1 1 2 0 0 0 0 0	Bio BS 0 0 1 0 2 0 0 2 0	0 1 0 0 0 0 0 0 0 0 0 0 0 0 0 0 0 0 0 0	-47 6:16 4/- 25 35 28 40 16 29 24 20 15 1	2 nd	Shootir FG% 3PT% FT% FG% 3PT% FT% FG% 3PT% FG% 3PT%	ng By Pe 11-18 3-4 6-8 11-19 3-7 10-12 6-16 1-4 4-5 3-13	riod 61.1% 75.0% 75.9% 57.9% 42.9% 83.3% 25.0% 80% 23.1%

NASHVILLE, Tenn. – The Vanderbilt women's basketball team set the program record for most points scored in a first half, as the Commodores cruised to a 98-51 victory over Kennesaw State at Memorial Gymnasium in the 2023-24 season opener.

Vanderbilt unleashed an offensive barrage over the first 20 minutes of play against the Owls and never looked back. The Commodores set the program record for most points scored in a first half by scoring 66 points over the first two halves en route to a 47-point victory. The 98 points scored are the most points Vanderbilt has scored in the Ralph era.

A total of nine Commodores scored in the season opener, led by junior Sacha Washington's 16-point performance. Graduate student Jordyn Cambridge and junior Iyana Moore each took the court for the first time in 592 days after missing the 2022-23 season due to injury. The guards made the most of their return, as each player scored 11 points against the Owls. Cambridge also dished out a game-high seven assists and collected a game-best five steals.

Freshman Khamil Pierre and sophomore Justine Pissott each recorded double-digit points off the bench in their Vanderbilt debut, as Pierre tallied 14 points and six rebounds, while Pissott chipped in 12 points and led the team with three 3-point field goals. Pierre and Pissott were two of six Vanderbilt players who made their program debut against Kennesaw State. Freshman Madison Greene tallied nine points off the bench in her collegiate debut, while graduate student Jordyn Oliver and fellow freshman Aga Makurat each collected eight points in their first career start for Vanderbilt.

Vanderbilt shot 47.0% from the field against Kennesaw State, while limiting the Owls to shoot 33.3% from the floor. The Commodores did not allow a 3-point field goal over the final two quarters of play, as Vandy limited KSU to just 25.0% from behind the arc.

The Commodores jumped out to a 31-8 lead after 10 minutes of play and never looked back. Vanderbilt held a 37-point advantage heading into halftime after scoring a program-record 66 points over the first two quarters. Vandy jumped out to a game-high 51-point advantage late in the third quarter, as the Dores opened the frame by scoring the first 14 points to take an 80-29 lead.

Game 2 - at UT Martin - W, 70-68

vano																						
				FG	3P	FT		bou		Fo		TP	AS	то	ST	Blo		+/-			ng By Po	
NO.	Name		Min	M-A	M-A	M-A		DR	TOT	PF			~~		;	BS	BA		1 st	FG%	6-14	42.9%
35	Sacha Washington	F	30:38	9-17	0-0	0-0	6	4	10	0	4	18	1	3	1	3	0	8		3PT%	0-3	0.0%
3	Jordyn Cambridge	G	39:22	5-10	2-5	4-6	4	8	12	2	5	16	6	2	4	0	1	5		FT%	1-2	50%
11	Jordyn Oliver	G	21:04	2-6	0-0	0-0	4	3	7	0	0	4	5	2	0	1	1	-7	2 ^{no}	FG%	5-17	29.4%
23	Iyana Moore	G	33:27	4-12	3-8	1-2	1	1	2	3	2	12	2	2	2	0	1	2		3PT%	2-6	33.3%
24	Aga Makurat	G	11:03	0-2	0-2	0-0	1	0	1	0	1	0	0	0	0	0	0	-7		FT%	1-2	50%
12	Khamil Pierre		08:51	1-5	0-0	1-2	2	2	4	2	1	3	0	1	0	0	0	-6	3rd	FG%	9-19	47.4%
13	Justine Pissott		24:05	3-7	0-2	0-0	0	0	0	1	1	6	4	1	0	3	0	10		3PT%	3-5	60.0%
4	Madison Greene		27:51	4-9	2-3	1-2	1	1	2	3	1	11	0	0	2	0	0	9		FT%	3-4	75%
5	Ryanne Allen		03:01	0-1	0-1	0-0	0	0	0	0	0	0	1	0	0	0	0	-1	ath	FG%	8-19	42.1%
2	Jada Brown		00:38	0-0	0-0	0-0	0	0	0	0	0	0	0	0	0	0	0	-3	11	3PT%	2-7	28.6%
Tear	m						3	4	7			0		1						FT%	2-4	50%
Fota	ils			28-69	7-21	7-12	22	23	45	11	15	70	19	12	9	7	3	2	GN	FG%	28-69	40.6%
													Te	chn	ical	Foul	s::N(ONE		3PT%	7-21	33.3%
																				FT%	7-12	58.3%
																					Dell Debe	ounds: 3.
тм	artin - 68		Rec	ord: 0-2																		
				FG	3P	FT		bou		Fo		TD	24	TO	QТ	Blo		4/-		Shootii	ng By Po	
NO.	. Name		Min	FG M-A	3P M-A	M-A	OR	DR	тот	PF	FD	TP	-	то		BS	ВА	+/-	1 st	Shootii FG%		
	Name Anaya Brown	F	Min 29:31	FG M-A 6-8	3P M-A 1-2	M-A 1-2	OR 4	DR 2	тот 6	PF 3	FD 1	14	2	3	3	BS O	BA 1	9	1 st	Shootii FG% 3PT%	8-18 2-9	44.4% 22.2%
NO. 4 12	Name Anaya Brown Lexi Rubel	F	Min 29:31 28:58	FG M-A 6-8 4-6	3P M-A 1-2 0-1	M-A 1-2 0-0	OR 4 1	DR 2 7	тот 6 8	9F 3	FD 1	14	2	3	3	0 0	1 0	9 -5	ľ	Shootii FG% 3PT% FT%	ng By Po 8-18	44.4% 22.2% 0%
NO.	Name Anaya Brown Lexi Rubel Love Mays	F G	Min 29:31 28:58 33:19	FG M-A 6-8 4-6 7-11	3P M-A 1-2 0-1 1-5	M-A 1-2 0-0 0-0	0R 4 1	DR 2 7 4	6 8 4	3 1 2	1 1 1	14 8 15	2 3 4	3 0 5	3 0 1	0 0 1	1 0 0	9 -5 -9	ľ	Shootii FG% 3PT%	8-18 2-9	44.4% 22.2%
NO. 4 12 2 11	Name Anaya Brown Lexi Rubel Love Mays Shae Littleford	F G	Min 29:31 28:58 33:19 35:52	FG M-A 6-8 4-6 7-11 5-14	3P M-A 1-2 0-1 1-5 4-9	M-A 1-2 0-0 0-0 0-0	0R 4 1 0	2 7 4 0	6 8 4 2	3 1 2 3	1 1 1 2	14 8 15 14	2 3 4 7	3 0 5 3	3 0 1 2	0 0 1 0	1 0 0 2	9 -5 -9 -1	ľ	Shootii FG% 3PT% FT% FG% 3PT%	8-18 2-9 0-0	44.4% 22.2% 0%
NO. 4 12 2	Anaya Brown Lexi Rubel Love Mays Shae Littleford Kenley McCarn	F G	Min 29:31 28:58 33:19 35:52 39:09	FG M-A 6-8 4-6 7-11 5-14 3-15	3P M-A 1-2 0-1 1-5 4-9 3-8	M-A 1-2 0-0 0-0 0-0 0-2	0R 4 1 0 2	DR 2 7 4 0 4	6 8 4 2 5	3 1 2 3 2	1 1 1 2 5	14 8 15 14 9	2 3 4 7 3	3 0 5 3 2	3 0 1 2 0	0 0 1 0 2	1 0 0 2 4	9 -5 -9 -1 -2	ľ	Shootii FG% 3PT% FT%	8-18 2-9 0-0 5-11	44.4% 22.2% 0% 45.5%
NO. 4 12 2 11 44 25	Name Anaya Brown Lexi Rubel Love Mays Shae Littleford Kenley McCarn Norah Clark	F G	Min 29:31 28:58 33:19 35:52 39:09 19:40	FG M-A 6-8 4-6 7-11 5-14 3-15 1-2	3P M-A 1-2 0-1 1-5 4-9 3-8 0-1	M-A 1-2 0-0 0-0 0-0 0-2 0-0	OR 4 1 0 2 1 0	DR 2 7 4 0 4 2	6 8 4 2 5	9F 3 1 2 3 2	1 1 1 2 5	14 8 15 14 9	2 3 4 7 3	3 0 5 3 2	3 0 1 2 0	0 0 1 0 2	1 0 0 2 4 0	9 -5 -9 -1 -2 3	2 ^{nc}	Shootii FG% 3PT% FT% FG% 3PT%	8-18 2-9 0-0 5-11 2-4	44.4% 22.2% 0% 45.5% 50.0%
NO. 4 12 2 11 44 25 33	Name Anaya Brown Lexi Rubel Love Mays Shae Littleford Kenley McCarn Norah Clark Josie Storey	F G	Min 29:31 28:58 33:19 35:52 39:09 19:40 11:08	FG M-A 6-8 4-6 7-11 5-14 3-15 1-2 2-2	3P M-A 1-2 0-1 1-5 4-9 3-8 0-1 2-2	M-A 1-2 0-0 0-0 0-0 0-2 0-0 0-0	OR 4 1 0 2 1 0 0	DR 2 7 4 0 4 2 0	6 8 4 2 5 2	3 1 2 3 2 1 2	1 1 1 2 5 1	14 8 15 14 9 2 6	2 3 4 7 3 2	3 0 5 3 2 1	3 0 1 2 0 0	0 0 1 0 2 0	1 0 0 2 4 0	9 5 9 1 2 3 2	2 ^{nc}	Shootii FG% 3PT% FT% FG% 3PT% FT%	8-18 2-9 0-0 5-11 2-4 0-2	22.2% 0% 45.5% 50.0%
NO. 4 12 2 11 44 25 33 20	Name Anaya Brown Lexi Rubel Love Mays Shae Littleford Kenley McCarn Norah Clark Josie Storey Tori Rubel	F G	Min 29:31 28:58 33:19 35:52 39:09 19:40 11:08 02:18	FG M-A 6-8 4-6 7-11 5-14 3-15 1-2 2-2 0-0	3P M-A 1-2 0-1 1-5 4-9 3-8 0-1 2-2 0-0	M-A 1-2 0-0 0-0 0-0 0-2 0-0 0-0 0-0	OR 4 1 0 2 1 0 0 0	DR 2 7 4 0 4 2 0 0	6 8 4 2 5 2 0	3 1 2 3 2 1 2 0	1 1 1 2 5 1 0	14 8 15 14 9 2 6 0	2 3 4 7 3 2 1	3 0 5 3 2 1 0	3 0 1 2 0 0 0	0 0 1 0 2 0 0	1 0 0 2 4 0 0	9 5 9 1 2 3 2 3	2 ^{nc}	Shootii FG% 3PT% FT% 3PT% 3PT% FT%	8-18 2-9 0-0 5-11 2-4 0-2 10-17	44.4% 22.2% 0% 45.5% 50.0% 58.8%
NO. 4 12 2 11 44 25 33	Name Anaya Brown Lexi Rubel Love Mays Shae Littleford Kenley McCarn Norah Clark Josie Storey	F G	Min 29:31 28:58 33:19 35:52 39:09 19:40 11:08	FG M-A 6-8 4-6 7-11 5-14 3-15 1-2 2-2	3P M-A 1-2 0-1 1-5 4-9 3-8 0-1 2-2	M-A 1-2 0-0 0-0 0-0 0-2 0-0 0-0	0R 4 1 0 2 1 0 0 0	DR 2 7 4 0 4 2 0 0 0	6 8 4 2 5 2 0 0	3 1 2 3 2 1 2	1 1 1 2 5 1	14 8 15 14 9 2 6 0	2 3 4 7 3 2	3 0 5 3 2 1 0 0	3 0 1 2 0 0	0 0 1 0 2 0	1 0 0 2 4 0	9 5 9 1 2 3 2	2 ^{ne} 3rd	Shootii FG% 3PT% FT% FG% 3PT% FG% 3PT%	8-18 2-9 0-0 5-11 2-4 0-2 10-17 4-8	44.4% 22.2% 0% 45.5% 50.0% 58.8% 50.0%
NO. 4 12 2 11 44 25 33 20 5	Name Anaya Brown Lexi Rubel Love Mays Shae Littleford Kenley McCarn Norah Clark Josie Storey Tori Rubel Mah Minthe	F G	Min 29:31 28:58 33:19 35:52 39:09 19:40 11:08 02:18	FG M-A 6-8 4-6 7-11 5-14 3-15 1-2 2-2 0-0	3P M-A 1-2 0-1 1-5 4-9 3-8 0-1 2-2 0-0 0-0	M-A 1-2 0-0 0-0 0-0 0-2 0-0 0-0 0-0	OR 4 1 0 2 1 0 0 0	DR 2 7 4 0 4 2 0 0	6 8 4 2 5 2 0	3 1 2 3 2 1 2 0 1	1 1 1 2 5 1 0 0	14 8 15 14 9 2 6 0 0	2 3 4 7 3 2 1 0	3 0 5 3 2 1 0 0 0	3 0 1 2 0 0 0	0 0 1 0 2 0 0	1 0 0 2 4 0 0	9 5 9 1 2 3 2 3 0	2 ^{ne} 3rd	Shootii FG% 3PT% FT% FG% 3PT% FG% 3PT% FT%	8-18 2-9 0-0 5-11 2-4 0-2 10-17 4-8 1-2	44.4% 22.2% 0% 45.5% 50.0% 58.8% 50.0% 50.0%
NO. 4 12 2 11 44 25 33 20 5	Name Anaya Brown Lexi Rubel Love Mays Shae Littleford Kenley McCarn Norah Clark Josie Storey Tori Rubel Mah Minthe	F G	Min 29:31 28:58 33:19 35:52 39:09 19:40 11:08 02:18	FG M-A 6-8 4-6 7-11 5-14 3-15 1-2 2-2 0-0	3P M-A 1-2 0-1 1-5 4-9 3-8 0-1 2-2 0-0	M-A 1-2 0-0 0-0 0-0 0-2 0-0 0-0 0-0	0R 4 1 0 2 1 0 0 0	DR 2 7 4 0 4 2 0 0 0	6 8 4 2 5 2 0 0	3 1 2 3 2 1 2 0	1 1 1 2 5 1 0 0	14 8 15 14 9 2 6 0	2 3 4 7 3 2 1	3 0 5 3 2 1 0 0	3 0 1 2 0 0 0	0 0 1 0 2 0 0	1 0 0 2 4 0 0	9 5 9 1 2 3 2 3	2 ^{ne} 3rd	Shootii FG% 3PT% FT% FG% 3PT% FT% FG% 3PT% FT% FF%	8-18 2-9 0-0 5-11 2-4 0-2 10-17 4-8 1-2 5-12	44.4% 22.2% 0% 45.5% 50.0% 58.8% 50.0% 50.0% 41.7% 42.9%
NO. 4 12 2 11 44 25 33 20 5	Name Anaya Brown Lexi Rubel Love Mays Shae Littleford Kenley McCarn Norah Clark Josie Storey Tori Rubel Mah Minthe	F G	Min 29:31 28:58 33:19 35:52 39:09 19:40 11:08 02:18	FG M-A 6-8 4-6 7-11 5-14 3-15 1-2 2-2 0-0 0-0	3P M-A 1-2 0-1 1-5 4-9 3-8 0-1 2-2 0-0 0-0	M-A 1-2 0-0 0-0 0-0 0-2 0-0 0-0 0-0	OR 4 1 0 2 1 0 0 0 0 1	DR 2 7 4 0 4 2 0 0 0 0 2	6 8 4 2 5 2 0 0 0	3 1 2 3 2 1 2 0 1	1 1 1 2 5 1 0 0	14 8 15 14 9 2 6 0 0	2 3 4 7 3 2 1 0 0	3 0 5 3 2 1 0 0 0	3 0 1 2 0 0 0 0	8S 0 0 1 0 2 0 0 0	BA 1 0 0 2 4 0 0 0 0 0 0	9 5 9 1 2 3 2 3 0	2 nd 3rd 4 th	Shootii FG% 3PT% FG% 3PT% FG% 3PT% FG% 3PT% FG% 3PT%	8-18 2-9 0-0 5-11 2-4 0-2 10-17 4-8 1-2 5-12 3-7	44.4% 22.2% 0% 45.5% 50.0% 58.8% 50.0% 50.0% 41.7% 42.9%
NO. 4 12 2 11 44 25 33 20 5	Name Anaya Brown Lexi Rubel Love Mays Shae Littleford Kenley McCarn Norah Clark Josie Storey Tori Rubel Mah Minthe	F G	Min 29:31 28:58 33:19 35:52 39:09 19:40 11:08 02:18	FG M-A 6-8 4-6 7-11 5-14 3-15 1-2 2-2 0-0 0-0	3P M-A 1-2 0-1 1-5 4-9 3-8 0-1 2-2 0-0 0-0	M-A 1-2 0-0 0-0 0-0 0-2 0-0 0-0 0-0	OR 4 1 0 2 1 0 0 0 0 1	DR 2 7 4 0 4 2 0 0 0 0 2	6 8 4 2 5 2 0 0 0	3 1 2 3 2 1 2 0 1	1 1 1 2 5 1 0 0	14 8 15 14 9 2 6 0 0	2 3 4 7 3 2 1 0 0	3 0 5 3 2 1 0 0 0	3 0 1 2 0 0 0 0	8S 0 0 1 0 2 0 0 0	BA 1 0 0 2 4 0 0 0 0 0 7	9 5 9 1 2 3 2 3 0	2 nd 3rd 4 th	Shootii FG% 3PT% FG% 3PT% FG% 3PT% FG% 3PT% FG% 3PT% FG%	8-18 2-9 0-0 5-11 2-4 0-2 10-17 4-8 1-2 5-12 3-7 0-0	44.4% 22.2% 0% 45.5% 50.0% 0% 58.8% 50.0% 41.7%
NO. 4 12 2 11 44 25 33 20 5	Name Anaya Brown Lexi Rubel Love Mays Shae Littleford Kenley McCarn Norah Clark Josie Storey Tori Rubel Mah Minthe	F G	Min 29:31 28:58 33:19 35:52 39:09 19:40 11:08 02:18	FG M-A 6-8 4-6 7-11 5-14 3-15 1-2 2-2 0-0 0-0	3P M-A 1-2 0-1 1-5 4-9 3-8 0-1 2-2 0-0 0-0	M-A 1-2 0-0 0-0 0-0 0-2 0-0 0-0 0-0	OR 4 1 0 2 1 0 0 0 0 1	DR 2 7 4 0 4 2 0 0 0 0 2	6 8 4 2 5 2 0 0 0	3 1 2 3 2 1 2 0 1	1 1 1 2 5 1 0 0	14 8 15 14 9 2 6 0 0	2 3 4 7 3 2 1 0 0	3 0 5 3 2 1 0 0 0	3 0 1 2 0 0 0 0	8S 0 0 1 0 2 0 0 0	BA 1 0 0 2 4 0 0 0 0 0 7	9 5 9 1 2 3 2 3 0	2 nd 3rd 4 th	Shootii FG% 3PT% FT% 3PT% FG% 3PT% FG% 3PT% FG% 3PT% FG%	8-18 2-9 0-0 5-11 2-4 0-2 10-17 4-8 1-2 5-12 3-7 0-0 28-58	sriod 44.4%, 22.2%, 0% 45.5%, 50.0%, 58.8%, 50.0%, 41.7%, 42.9%, 0%, 39.3%, 39.3%
NO. 4 12 2 11 44 25 33 20	Name Anaya Brown Lexi Rubel Love Mays Shae Littleford Kenley McCarn Norah Clark Josie Storey Tori Rubel Mah Minthe	F G	Min 29:31 28:58 33:19 35:52 39:09 19:40 11:08 02:18	FG M-A 6-8 4-6 7-11 5-14 3-15 1-2 2-2 0-0 0-0	3P M-A 1-2 0-1 1-5 4-9 3-8 0-1 2-2 0-0 0-0	M-A 1-2 0-0 0-0 0-0 0-2 0-0 0-0 0-0	OR 4 1 0 2 1 0 0 0 0 1	DR 2 7 4 0 4 2 0 0 0 0 2	6 8 4 2 5 2 0 0 0	3 1 2 3 2 1 2 0 1	1 1 1 2 5 1 0 0	14 8 15 14 9 2 6 0 0	2 3 4 7 3 2 1 0 0	3 0 5 3 2 1 0 0 0	3 0 1 2 0 0 0 0	8S 0 0 1 0 2 0 0 0	BA 1 0 0 2 4 0 0 0 0 0 7	9 5 9 1 2 3 2 3 0	2 nd 3rd 4 th	Shootii FG% 3PT% FT% FG% 3PT% FT% FG% 3PT% FT% 3PT% FT% 1FG% 3PT% FT% 1FG% 3PT% FT%	8-18 2-9 0-0 5-11 2-4 0-2 10-17 4-8 1-2 5-12 3-7 0-0 28-58 11-28 1-4	22.2% 0% 45.5% 50.0% 58.8% 50.0% 41.7% 42.9% 9%
NO. 4 12 2 11 44 25 33 20 5	Name Anaya Brown Lexi Rubel Love Mays Shae Littleford Kenley McCarn Norah Clark Josie Storey Tori Rubel Mah Minthe	F G	Min 29:31 28:58 33:19 35:52 39:09 19:40 11:08 02:18	FG M-A 6-8 4-6 7-11 5-14 3-15 1-2 2-2 0-0 0-0	3P M-A 1-2 0-1 1-5 4-9 3-8 0-1 2-2 0-0 0-0	M-A 1-2 0-0 0-0 0-0 0-2 0-0 0-0 0-0 0-0	OR 4 1 0 2 1 0 0 0 0 1 9	DR 2 7 4 0 4 2 0 0 0 2 21	6 8 4 2 5 2 0 0 0 3 30	9F 3 1 2 3 2 1 2 0 1 15	FD 1 1 1 2 5 1 0 0 0 111	14 8 15 14 9 2 6 0 0 0 68	2 3 4 7 3 2 1 0 0	3 0 5 3 2 1 0 0 0 0	3 0 1 2 0 0 0 0 0	88 0 0 1 0 2 0 0 0 0 0	BA 1 0 0 2 4 0 0 0 0 0 7	9 5 9 1 2 3 2 3 0	2 nd 3rd 4 th	Shootii FG% 3PT% FT% FG% 3PT% FT% FG% 3PT% FT% 3PT% FT% 1FG% 3PT% FT% 1FG% 3PT% FT%	8-18 2-9 0-0 5-11 2-4 0-2 10-17 4-8 1-2 5-12 3-7 0-0 28-58 11-28 1-4	sriod 44.4% 22.2% 0% 45.5% 50.0% 58.8% 50.0% 41.7% 42.9% 0% 48.3% 39.3% 25.0%
NO. 4 12 2 11 44 25 33 20 5 Team	Name Anaya Brown Lexi Rubel Love Mays Shae Littleford Kenley McCarn Norly Clark Josie Storey Tori Rubel Mah Minthe	F G G G	Min 29:31 28:58 33:19 35:52 39:09 19:40 11:08 02:18 00:05	FG M-A 6-8 4-6 7-11 5-14 3-15 1-2 2-2 0-0 0-0	3P M-A 1-2 0-1 1-5 4-9 3-8 0-1 2-2 0-0 0-0	M-A 1-2 0-0 0-0 0-0 0-2 0-0 0-0 0-0 1-4	OR 4 1 0 2 1 0 0 0 0 1 9	DR 2 7 4 0 4 2 0 0 0 2 21	6 8 4 2 5 2 0 0 0 3 30	9F 3 1 2 3 2 1 2 0 1	FD 1 1 1 2 5 1 0 0 0 111	14 8 15 14 9 2 6 0 0 0 6 8	2 3 4 7 3 2 1 0 0	3 0 5 3 2 1 0 0 0 0 14	3 0 1 2 0 0 0 0 0 0	85 0 0 1 0 2 0 0 0 0 0 0 7 7	BA 1 0 0 0 2 4 0 0 0 0 0 7 s::N0	9 5 9 1 2 3 2 3 0	2 nd 3rd 4 th	Shootii FG% 3PT% FT% FG% 3PT% FT% FG% 3PT% FT% 3PT% FT% 1FG% 3PT% FT% 1FG% 3PT% FT%	8-18 2-9 0-0 5-11 2-4 0-2 10-17 4-8 1-2 5-12 3-7 0-0 28-58 11-28 1-4	sriod 44.4% 22.2% 0% 45.5% 50.0% 58.8% 50.0% 41.7% 42.9% 0% 48.3% 39.3% 25.0%
NO. 4 12 2 11 44 25 33 20 5 Fear	Name Anaya Brown Lexi Rubel Love Maye Shae Littleford Kenley McCarn Norah Clark Josle Storey Mah Minthe The	F G G G G	Min 29:31 28:58 33:19 35:52 39:09 19:40 11:08 02:18 00:05	FG M-A 6-8 4-6 7-11 5-14 3-15 1-2 2-2 0-0 0-0 28-58	3P M-A 1-2 0-1 1-5 4-9 3-8 0-1 2-2 0-0 0-0	M-A 1-2 0-0 0-0 0-0 0-2 0-0 0-0 0-0 1-4	OR 4 1 0 2 1 0 0 0 0 1 9	DR 2 7 4 0 4 2 0 0 0 2 21 VU 14	TOT 6 8 4 4 2 5 5 2 0 0 0 3 3 30	9F 3 1 2 3 2 1 2 0 1	FD 1 1 1 2 5 1 0 0 0 111	14 8 15 14 9 2 6 0 0 0 6 8	2 3 4 7 3 2 1 0 0	3 0 5 3 2 1 0 0 0 0 14	3 0 1 2 0 0 0 0 0 0	85 0 0 1 0 2 0 0 0 0 0 0 7 7	BA 1 0 0 0 2 4 0 0 0 0 0 7 s::N0	9 5 9 1 2 3 2 3 0	2 nd 3rd 4 th	Shootii FG% 3PT% FT% FG% 3PT% FT% FG% 3PT% FT% 3PT% FT% 1FG% 3PT% FT% 1FG% 3PT% FT%	8-18 2-9 0-0 5-11 2-4 0-2 10-17 4-8 1-2 5-12 3-7 0-0 28-58 11-28 1-4	sriod 44.4% 22.2% 0% 45.5% 50.0% 58.8% 50.0% 41.7% 42.9% 0% 48.3% 39.3% 25.0%
4 12 2 11 44 25 33 20 5 ear	Name Anaya Brown Lexi Rubel Love Mays Shae Littleford Kenley McCarn Norly Clark Josie Storey Tori Rubel Mah Minthe	F G G G G	Min 29:31 28:58 33:19 35:52 39:09 19:40 11:08 02:18 00:05	FG M-A 6-8 4-6 7-11 5-14 3-15 1-2 2-2 0-0 0-0 28-58	3P M-A 1-2 0-1 1-5 4-9 3-8 0-1 2-2 0-0 0-0	M-A 1-2 0-0 0-0 0-0 0-2 0-0 0-0 0-0 1-4	OR 4 1 0 2 1 0 0 0 0 1 9	DR 2 7 4 0 4 2 0 0 0 2 21	6 8 4 2 5 2 0 0 0 3 30	9F 3 1 2 3 2 1 2 0 1	FD 1 1 1 2 5 1 0 0 0 111	14 8 15 14 9 2 6 0 0 0 6 8	2 3 4 7 3 2 1 0 0 0	3 0 5 3 2 1 0 0 0 0 14 echn	3 0 1 2 0 0 0 0 0 0	85 0 0 1 0 2 0 0 0 0 0 0 7 7	BA 1 0 0 0 2 4 0 0 0 0 0 7 s::N0	9 5 9 1 2 3 2 3 0	2 nd 3rd 4 th	Shootii FG% 3PT% FT% FG% 3PT% FT% FG% 3PT% FT% 3PT% FT% 1FG% 3PT% FT% 1FG% 3PT% FT%	8-18 2-9 0-0 5-11 2-4 0-2 10-17 4-8 1-2 5-12 3-7 0-0 28-58 11-28 1-4	sriod 44.4% 22.2% 0% 45.5% 50.0% 58.8% 50.0% 41.7% 42.9% 0% 48.3% 39.3% 25.0%

MARTIN, Tenn. – The Vanderbilt women's basketball team battled back from a double-digit deficit in the second half Thursday night at UT Martin to score a thrilling 70-68 come-from-behind victory against the Skyhawks.

Vanderbilt's defense stood tall down the stretch in the comeback. UT Martin, who led for over 32 minutes of game time, sank a 3-point field goal with 3:39 left to play to give the Skyhawks a 68-65 lead. The Dores got a layup from junior Sacha Washington to bring Vanderbilt to within a point at 68-67 with 1:55 on the clock. The two teams would trade defensive blows before graduate student Jordyn Cambridge nailed a jumper with 35 seconds left to give Vanderbilt a 69-68 advantage.

Holding onto a one-point lead, the Commodores' defense had to make one more stop, as UT Martin had the ball with 11 seconds remaining. The Skyhawks got a baseline shot off, but it rimmed out and fell into the hands of freshman Madison Greene, who immediately called a timeout. After the break, UTM put junior Iyana Moore at the free throw line, where she would seal the 70-68 victory for Vanderbilt.

Vandy held UT Martin scoreless over the final 3:38 of the game, which enabled the Commodores to mount the comeback. Overall, Vanderbilt forced 14 UTM turnovers, which turned into 14 points off turnovers for the Dores.

Cambridge and Washington each recorded a double-double in the win over the Skyhawks. Cambridge flirted with a triple-double, as she put up 16 points and 12 rebounds to go along with a game-high six assists. Meanwhile, Washington registered a game-best 18 points and grabbed 10 caroms on the night.

Moore and Greene also registered double-digit points in the victory over UT Martin. Moore tallied 12 points to give the junior her second-straight double-digit scoring performance of the season, while Greene registered a career-best 11 points off the bench.

Game 3 - vs. Fairfield - W, 73-70

Fairn	BIG - 70	HE	cora: 2-	-1																	
			FG	3P	FT	Re	bou	ınds	Fo	uls	TD	AS	т0	СТ	Blo	cks	+/-		Shootin	ng By Pe	riod
NO.	Name	Min	M-A	M-A	M-A	OR	DR	TOT	PF	FD	IP	AS	10	31	BS	BA	+/-	1 st	FG%	5-14	35.7%
5	Meghan Andersen	F 28:41	6-11	2-6	1-1	1	0	- 1	4	2	15	2	0	0	0	0	-3		3PT%	3-11	27.3%
3	Janelle Brown (29:34	2-4	1-1	3-4	0	6	6	5	5	8	5	3	2	0	0	-3		FT%	4-4	100%
4	Kaety L'Amoreaux (27:16	5-13	4-12	4-4	2	1	3	1	3	18	2	11	1	1	0	-13	2 nd	FG%	5-10	50.0%
10	Izabela Nicoletti-Leite 0	27:31	0-2	0-1	0-0	1	4	5	2	0	0	8	3	1	0	0	2		3PT%	2-5	40.0%
21	Nicole Gallagher 0	20:06	2-4	1-3	0-0	1	2	3	2	0	5	0	0	0	0	0	-12		FT%	1-2	50%
1	Kendall McGruder	22:51	2-6	1-5	0-0	0	2	2	0	1	5	1	2	0	0	0	1	3rd	FG%	6-13	46.2%
11	Karly Fischer	07:21	1-1	0-0	0-0	0	1	1	3	1	2	1	0	0	0	0	-1		3PT%	1-7	14.3%
23	Emina Selimovic	23:11	5-8	0-2	0-1	0	4	4	5	3	10	0	3	0	1	0	5		FT%	2-2	100%
15	Lauren Beach	13:29	3-3	1-1	0-0	1	2	3	2	1	7	0	2	0	0	0	9	4 th	FG%	10-15	66.7%
Tear	n					1	2	3			0		2					1	3PT%	4-8	50.0%
Tota	ls		26-52	10-31	8-10	7	24	31	24	16	70	19	26	4	2	0	-3		FT%	1-2	50%
												T	echr	ical	Fou	ls::N	ONE	GM	FG%	26-52	50.0%
																			3PT%	10-31	32.3%
																			FT%	8-10	80.0%
																			Dead	Ball Rebo	ounds: 1, 0

Vand	erbilt - 73		Re	cord: 3-	0															
				FG	3P	FT	Re	ebou	nds	Fo	uls	TD	AS	то	ет	Blo	cks	+/-	Shooti	ng B
NO.	Name		Min	M-A	M-A	M-A	OR	DR	TOT	PF	FD		AS		31	BS	BA	4,-	1st FG%	7-1
35	Sacha Washington	F	31:27	5-9	0-0	10-16	7	10	17	2	11	20	7	5	1	0	0	10	3PT%	3-7
3	Jordyn Cambridge	G	40:00	3-8	0-3	6-9	3	4	7	3	6	12	1	2	5	0	0	3	FT%	5-€
11	Jordyn Oliver	G	22:59	2-5	0-0	0-0	1	2	3	0	2	4	0	0	0	0	1	2	2 nd FG%	6-1
13	Justine Pissott	G	10:48	0-6	0-3	0-0	0	0	0	3	0	0	1	1	0	0	0	9	3PT%	0-2
23	Iyana Moore	G	39:27	9-15	3-6	4-4	3	3	6	2	2	25	1	2	4	0	0	5	FT%	4-7
4	Madison Greene		24:43	3-9	1-3	0-0	1	1	2	2	1	7	0	3	3	0	1	-7	ard FG%	6-1
5	Ryanne Allen		15:09	0-3	0-3	1-2	0	0	0	1	1	1	4	0	0	0	0	-5	3PT%	2-6
12	Khamil Pierre		06:50	0-2	0-0	1-2	1	0	1	3	1	1	0	0	1	0	0	-3	FT%	7-1
24	Aga Makurat		08:37	1-2	1-2	0-0	0	0	0	0	0	3	0	0	1	0	0	1	4th FG%	4-1
Tear	n			•	•	•	1	0	1			0		0		•			3PT%	0-6
Tota	ls			23-59	5-20	22-33	17	20	37	16	24	73	14	13	15	0	2	3	FT%	6-8
													Τe	chn	ical	Foul	s::N	ONE	GM FG%	23-6
																			3PT%	5-2
																			FT%	22-3

	Stags	Vandy	Points from	Stags	Vandv	Perio	d b	, Dor	iod f	200	rina
liggest lead	1 (1st 7:37)	14 (3 rd 0:01)	Turnovers	11	21						TOT
est Scoring Run	10(4 th 3:10)	9(1st 3:45)	Paint	24	30						70
ead Changes		4	Second Chance	5	19	Stags	17	13	15	25	70
imes Tied		1	Fast Breaks	15	10	Vandy	20	16	21		73
ime with Lead	01:30	37:58	Bench	24	12	vandy	22	16	2	4	/3

NASHVILLE, Tenn. – The Vanderbilt women's basketball team moved to 3-0 on the year, as the Commodores picked up a 73-70 victory over Fairfield on Sunday at Memorial Gymnasium.

Junior Iyana Moore scored a season-high 25 points and hit three 3-pointers for the second-straight contest, while junior Sacha Washington recorded a double-double for the second-consecutive game by scoring 20 points and pulling down a career-best 17 rebounds. Washington flirted with her first career triple-double, as she dished out a career-best seven assists against the Stags. Graduate student Jordyn Cambridge also recorded double-digit points for the Dores with a 12-point effort.

Vanderbilt held a 14-point lead going into the fourth quarter at 59-45 but had to withstand a late rally from Fairfield. Washington nailed a jump shot to put the Commodores up 67-54 with 5:45 left to play. After Washington's bucket, the Stags went on a 16-4 run to pull to within a point of the Dores at 71-70 with 1:07 remaining in the contest.

The Commodore defense stood tall in the final minute of play, as Vanderbilt kept Fairfield off the scoreboard down the stretch. Washington would extend Vandy's lead to three at 73-70 after making a pair of clutch free throws with two seconds on the clock. Cambridge would seal the deal for the Dores on the ensuing possession, as she collected a steal to secure a three-point win.

The Commodores collected 15 steals in the contest and forced Fairfield into 26 turnovers, which led to 21 points for Vandy. The Dores also pulled down 17 offensive rebounds, which led to 19-5 advantage in second chance points.



GAME RECAPS

Game 4 - Western Kentucky - W. 77-74

	_	не	cord: 3-			_		-	_		_						_	_			
			FG	3P	FT			ınds	Foi		TP	AS	то	ST	Blo		+/-			ng By Pe	
IO. Name		Min	M-A	M-A	M-A		DR	TOT		FD			_	_	BS	BA			G%	6-16	37.5%
22 Caitlin Staley		15:10	3-4	0-0	2-3	0	2	2	5	2	8	0	3	0	2	1	9		BPT%	4-8	50.09
3 Alexis Mead		37:49	9-11	4-6	1-1	0	3	3	3	9	23	6	3	2	0	0	-1		T%	0-0	09
10 Acacia Hayes		32:50	4-14	4-10	4-4	0	1	1	2	2	16	4	3	1	0	3	5	2 nd I		3-10	30.09
14 Teresa Faustino	G	30:07	2-10	2-9	0-0	0	4	4	2	0	6	3	3	1	0	1	-5		BPT%	1-7	14.39
32 Karris Allen	G	18:04	3-7	0-2	0-0	1	3	4	2	0	6	1	0	1	0	0	-12		FT%	5-6	83.39
2 Aaliyah Pitts		23:00	2-5	1-4	2-2	0	5	5	1	1	7	0	4	1	1	0	-10	3rd I		8-15	53.39
21 Odeth Betancourt		17:35	2-4	0-0	1-2	2	2	4	2	1	5	0	1	1	0	0	-4		BPT%	6-10	60.09
33 Josie Gilvin		18:10	1-2	1-1	0-0	0	3	3	4	0	3	0	0	1	1	0	11		FT%	3-3	100%
13 Jailynn Brill		07:15	0-0	0-0	0-0	0	0	0	1	0	0	0	0	0	1	0	-5	4 th I	FG%	9-16	56.39
'eam						1	2	3			0		1						BPT%	1-7	14.3%
otals			26-57	12-32	10-12	4	25	29	22	15	74	14	18	8	5	5	-3		FT%	2-3	66.79
•												Te	chn	ical	Foul	s::N	ONE	GM I	G%	26-57	45.6%
																			BPT%	12-32	37.5%
																			T%	10-12	83.3%
																			Dead B	Ball Rebo	unds: 2,
inderbilt - 77		Re	cord: 4-																		
			FG	3P	FT		bou		Fou		TP	ΔS	то	ST		cks	+/-			ng By Po	
IO. Name		Min	M-A	M-A	M-A	OR		TOT		FD					BS	BA			G%	6-15	40.09
35 Sacha Washington	F	36:05	6-10	0-0	4-8	5	5	10	4	7	16	2	2	5	4	0	6		BPT%	2.4	50.09
3 Jordyn Cambridge	G	37:30	2-12	0-3	7-9	4	9	13	4	5	11	8	8	3	0	0	7		T%	4-5	80%
11 Jordyn Oliver	G	28:38	7-8	0-0	1-2	5	5	10	0	1	15	2	1	1	0	1	-5	2 nd I		5-17	29.49
13 Justine Pissott	G	20:18	3-9	2-6	1-2	0	2	2	2	2	9	0	1	0	1	0	4		BPT%	1-6	16.79
23 Iyana Moore	G	35:19	1-10	1-5	2-4	1	1	2	1	5	5	3	1	1	0	1	8		FT%	2-5	40%
4 Madison Greene		16:00	1-5	1-4	0-0	1	0	1	1	0	3	0	3	1	0	1	0	3rd I	EG%	9-21	42.99
21 Bella LaChance		01:37	0-0	0-0	0-0	1	1	2	0	0	0	0	0	0	0	0	-3		BPT%	1-6	16.7%
21 Bella LaChance 5 Ryanne Allen		01:37 01:15	0-0	0-0	0-0	0	1	2	0	0	0	0	0	0	0	0	-3		BPT% FT%	1-6 4-7	
21 Bella LaChance 5 Ryanne Allen 12 Khamil Pierre		01:37 01:15 04:32	0-0 0-0 0-3	0-0 0-0	0-0 0-0	0	0	0 2	0	0 0	0	0	0	0	0	0	-3 0		FT%		57.1%
21 Bella LaChance 5 Ryanne Allen 12 Khamil Pierre 2 Jada Brown		01:37 01:15 04:32 02:07	0-0 0-0 0-3 0-0	0-0 0-0 0-0	0-0 0-0 0-0	0 2 0	1 0 0	0 2 0	0 0 2 0	0 0 0	0 0 0	0 0	0 2 0	0 0	0	0 2 0	-3 0 -4	4 th I	FT%	4-7	57.1% 38.5%
21 Bella LaChance 5 Ryanne Allen 12 Khamil Pierre 2 Jada Brown 24 Aga Makurat		01:37 01:15 04:32 02:07 16:10	0-0 0-0 0-3 0-0 5-9	0-0 0-0 0-0 5-7	0-0 0-0 0-0 3-4	0 2 0 1	1 0 0 0	2 0 2 0 2	0 2 0 0	0 0 0 0	0 0 0 0	0 0 0 2	0 2 0 1	0 0 0 1	0 0 0	0 2 0 0	-3 0 -4 6	4 th 1	FT% FG%	4-7 5-13	57.1% 38.5% 55.6%
21 Bella LaChance 5 Ryanne Allen 12 Khamil Pierre 2 Jada Brown 24 Aga Makurat 14 Aiyana Mitchell		01:37 01:15 04:32 02:07	0-0 0-0 0-3 0-0	0-0 0-0 0-0	0-0 0-0 0-0	0 2 0 1	1 0 0 0 1	2 0 2 0 2 0	0 0 2 0	0 0 0	0 0 0 0 18 0	0 0	0 2 0 1	0 0	0	0 2 0	-3 0 -4	4 th 1	FT% FG% SPT% FT%	4-7 5-13 5-9	57.1% 38.5% 55.6% 66.7%
21 Bella LaChance 5 Ryanne Allen 12 Khamil Pierre 2 Jada Brown 24 Aga Makurat 14 Aiyana Mitchell		01:37 01:15 04:32 02:07 16:10	0-0 0-0 0-3 0-0 5-9	0-0 0-0 0-0 5-7 0-0	0-0 0-0 0-0 3-4 0-0	0 2 0 1 0	1 0 0 0	2 0 2 0 2 0	0 0 2 0 0	0 0 0 0 2	0 0 0 0	0 0 0 2	0 2 0 1 0	0 0 0 1	0 0 0	0 2 0 0	-3 0 -4 6	4 th I	FT% FG% SPT% FT%	4-7 5-13 5-9 8-12	57.1% 38.5% 55.6% 66.7% 37.9%
21 Bella LaChance 5 Ryanne Allen 12 Khamil Pierre 2 Jada Brown 24 Aga Makurat 14 Aiyana Mitchell		01:37 01:15 04:32 02:07 16:10	0-0 0-0 0-3 0-0 5-9	0-0 0-0 0-0 5-7	0-0 0-0 0-0 3-4	0 2 0 1 0	1 0 0 0 1	2 0 2 0 2 0	0 0 2 0 0	0 0 0 0	0 0 0 0 18 0	0 0 0 2	0 2 0 1	0 0 0 1	0 0 0	0 2 0 0	-3 0 -4 6	4 th I	FT% FG% BPT% FT% FG%	4-7 5-13 5-9 8-12 25-66	16.7% 57.1% 38.5% 55.6% 66.7% 37.9% 36.0% 62.1%
21 Bella LaChance 5 Ryanne Allen 12 Khamil Pierre 2 Jada Brown 24 Aga Makurat 14 Aiyana Mitchell		01:37 01:15 04:32 02:07 16:10	0-0 0-0 0-3 0-0 5-9 0-0	0-0 0-0 0-0 5-7 0-0	0-0 0-0 0-0 3-4 0-0	0 2 0 1 0	1 0 0 0 1 0	2 0 2 0 2 0	0 0 2 0 0	0 0 0 0 2	0 0 0 0 18 0	0 0 0 2 0	0 2 0 1 0 0	0 0 0 1 0	0 0 0 0	0 2 0 0 0	-3 0 -4 6 -1	4 th I	FT% FG% BPT% FT% FG% BPT%	4-7 5-13 5-9 8-12 25-66 9-25	57.1% 38.5% 55.6% 66.7% 37.9% 36.0% 62.1%
21 Bella LaChance 5 Ryanne Allen 12 Khamil Pierre 2 Jada Brown 24 Aga Makurat 14 Alyana Mitchell Team		01:37 01:15 04:32 02:07 16:10 00:30	0-0 0-0 0-3 0-0 5-9 0-0	0-0 0-0 0-0 5-7 0-0	0-0 0-0 0-0 3-4 0-0	0 2 0 1 0 3 23	1 0 0 0 1 0 3 27	2 0 2 0 2 0 6	0 0 2 0 0 1	0 0 0 0 2	0 0 0 0 18 0	0 0 0 2 0	0 2 0 1 0 0	0 0 0 1 0	0 0 0 0	0 2 0 0 0	-3 0 -4 6 -1	4 th I	FT% FG% BPT% FT% FG% BPT%	4-7 5-13 5-9 8-12 25-66 9-25 18-29	57.1% 38.5% 55.6% 66.7% 37.9% 36.0% 62.1%
21 Bella LaChance 5 Ryame Allen 12 Khamil Pierre 2 Jada Brown 24 Aga Makurat 14 Alyana Mitchell Feam Fotals WKU	-	01:37 01:15 04:32 02:07 16:10 00:30	0-0 0-0 0-3 0-0 5-9 0-0	0-0 0-0 0-0 5-7 0-0	0-0 0-0 0-0 3-4 0-0	0 2 0 1 0 3 23	1 0 0 0 1 0	2 0 2 0 2 0	0 0 2 0 0 1	0 0 0 0 2 0	0 0 0 18 0 0	0 0 0 2 0	0 2 0 1 0 0	0 0 0 1 0	0 0 0 0	0 2 0 0 0 5	-3 0 -4 6 -1	4 th I	FT% FG% BPT% FT% FG% BPT%	4-7 5-13 5-9 8-12 25-66 9-25 18-29	57.1% 38.5% 55.6% 66.7% 37.9% 36.0% 62.1%
21 Bella LaChance 5 Ryanne Allen 12 Khamil Pierre 2 Jada Brown 24 Aga Makurat 14 Alyana Mitchell ream) 11	01:37 01:15 04:32 02:07 16:10 00:30 Vandy	0-0 0-0 0-3 0-0 5-9 0-0 25-66	0-0 0-0 0-0 5-7 0-0	0-0 0-0 0-0 3-4 0-0 18-29	0 2 0 1 0 3 23	1 0 0 0 1 0 3 27	2 0 2 0 2 0 6	0 0 2 0 0 1	0 0 0 0 2 0	0 0 0 18 0 0 77	0 0 0 2 0	0 2 0 1 0 0 19 echn	0 0 0 1 0 12 ical	0 0 0 0 0	0 2 0 0 0 5	-3 0 -4 6 -1	4 th I	FT% FG% BPT% FT% FG% BPT%	4-7 5-13 5-9 8-12 25-66 9-25 18-29	57.1% 38.5% 55.6% 66.7% 37.9% 36.0% 62.1%
21 Bella LaChance 5 Ryanne Allen 12 Khamil Pierre 2 Jada Brown 24 Aga Makurat 14 Alyana Mitchell earn) 11	01:37 01:15 04:32 02:07 16:10 00:30	0-0 0-0 0-3 0-0 5-9 0-0 25-66	0-0 0-0 0-0 5-7 0-0	0-0 0-0 0-0 3-4 0-0 18-29	0 2 0 1 0 3 23	1 0 0 0 1 0 3 27	2 0 2 0 2 0 6 50	0 0 2 0 0 1	0 0 0 0 2 0	0 0 0 18 0 77	0 0 0 2 0 17 Te	0 2 0 1 0 0 19 echn	0 0 0 1 0 12 ical od 5	0 0 0 0 0 5 Foul	0 2 0 0 0 5	-3 0 -4 6 -1	4 th I	FT% FG% BPT% FT% FG% BPT%	4-7 5-13 5-9 8-12 25-66 9-25 18-29	57.1% 38.5% 55.6% 66.7% 37.9% 36.0% 62.1%
21 Bella LaChance) 11	01:37 01:15 04:32 02:07 16:10 00:30 Vandy	0-0 0-0 0-3 0-0 5-9 0-0 25-66	0-0 0-0 0-0 5-7 0-0 9-25	0-0 0-0 0-0 3-4 0-0 18-29	0 2 0 1 0 3 23	1 0 0 0 1 0 3 27	2 0 2 0 2 0 6 50	0 0 2 0 0 1	0 0 0 0 2 0	0 0 0 18 0 77	0 0 0 2 0 17 Te	0 2 0 1 0 0 19 echn	0 0 0 1 0 12 ical	0 0 0 0 0 5 Foul	0 2 0 0 0 5	-3 0 -4 6 -1	4 th I	FT% FG% BPT% FT% FG% BPT%	4-7 5-13 5-9 8-12 25-66 9-25 18-29	57.1% 38.5% 55.6% 66.7% 37.9% 36.0% 62.1%
21 Bella LaChance 5 Ryanne Allen 12 Khamil Pierre 2 Jada Brown 24 Aga Makurat 14 Alyana Mitchell ream) 11	01:37 01:15 04:32 02:07 16:10 00:30 Vandy	0-0 0-0 0-3 0-0 5-9 0-0 25-66	0-0 0-0 0-0 5-7 0-0 9-25	0-0 0-0 0-0 3-4 0-0 18-29	0 2 0 1 0 3 23	1 0 0 0 1 0 3 27	2 0 2 0 2 0 6 50	0 0 2 0 0 1	0 0 0 0 2 0	0 0 0 0 18 0 0 77	0 0 0 2 0 Te	0 2 0 1 0 0 19 echn	0 0 0 1 0 12 ical	0 0 0 0 0 5 Foul	0 2 0 0 0 5	-3 0 -4 6 -1	4 th I	FT% FG% BPT% FT% FG% BPT%	4-7 5-13 5-9 8-12 25-66 9-25 18-29	57.1% 38.5% 55.6% 66.7% 37.9% 36.0% 62.1%

NASHVILLE, Tenn. – A total of three Vanderbilt women's basketball players collected a double-double against Western Kentucky on Wednesday night, as the Commodores collected a thrilling 77-74 victory over the Hilltoppers at Memorial Gymnasium.

Graduate students Jordyn Cambridge and Jordyn Oliver, along with junior Sacha Washington each strung together a double-double on the stat sheet. Cambridge flirted with a triple-double against WKU, as she recorded a game-best 13 rebounds to go along with 11 points and eight assists. Oliver added 15 points and 10 rebounds to her ledger, while Washington posted her third-straight double-double with a 16-point, 10-rebound performance.

Freshman Aga Makurat provided an offensive punch off the bench for the Commodores. The 6-2 guard from Poland registered a career-high 18 points while hitting a season-best five 3-point fields in 16 minutes of action against the Hilltoppers.

With the win, Vanderbilt remains perfect to begin the 2023-24 season, as the Dores now stand at 4-0 on the year. It marks the second-straight season that Vandy has opened back-to-back campaigns perfect through four games. The last time Vanderbilt began two-consecutive seasons with four-straight wins came back during the 2008-09 and 2009-10 campaigns.

The two teams traded blows through the opening two quarters, as there were six lead changes in the first 20 minutes of play. Makurat gave the Commodores a 31-28 lead going into the half, as she sank a 3-point shot from the corner right before the halftime buzzer.

Vanderbilt saw its lead grow to as many as 11 points in the third quarter, as a layup from Washington put the Dores up 46-35 with 4:54 remaining in the stanza. Western Kentucky battled back and took a 53-52 advantage in the closing seconds of the third. Vandy once again ended a quarter with a buzzer-beating shot, this time coming from Cambridge, whose layup gave Vanderbilt a 54-53 lead going into the night's final frame.

Things were just as tight in the fourth, as the two teams were knotted up at 63-all with five minutes left to play. The Commodores got back-to-back 3-pointers from junior Iyana Moore and Makurat to go up 69-63 with 4:17 left to play.

The Hilltoppers would not go quietly, as WKU pulled to within a point of Vandy at 73-72 with 39 seconds left on the clock. Vanderbilt was clutch at the free throw line down the stretch, as the Dores went 4-for-4 at the charity stripe in the closing 15 seconds to secure the three-point victory.

Game 5 - Alabama State - W, 88-42

	ma St 42			cord: 0-	3P	FT	D.	hou	nde	Eο	uls					Blo	cke			Shooti	na By Pe	orlod
NO.	Name		Min	M-A	M-A	M-A			тот	PF	FD	TP	AS	то	ST	BS	BA	+/-	185	FG%	3-10	30.0%
20	Cordasia Harris	F	27:35	4-9	0-0	5-10	6	6	12	2	7	13	0	1	2	2	1	-27		3PT%	2-4	50.0%
21	Shmya Ward	F	10:04	0-1	0-0	0-0	0	3	3	5	0	0	1	1	0	0	0	-14		FT%	2-2	100%
4	DaKiyah Sanders	G	24:26	2-5	2-3	1-2	1	3	4	0	2	7	1	3	0	0	0	-38	2 ⁿ	FG%	3-11	27.3%
13	Ariana Simmons	G	14:24	1-4	0-0	0-0	2	0	2	1	0	2	0	6	0	0	0	-31		3PT%	2-4	50.0%
24	Whitney Dunn	G	25:16	4-13	3-7	0-0	2	0	2	0	2	11	1	4	1	0	1	-35		FT%	0-0	0%
2	Ryin Tillis		07:31	0-1	0-0	0-0	1	0	1	1	1	0	0	1	0	0	0	-13	ard	FG%	4-15	26.7%
5	Solangelei Akridge		24:07	1-6	0-0	0-0	1	3	4	2	1	2	2	4	0	0	1	-20	ľ	3PT%	0.1	0.0%
15	Ashley Gray		12:19	0-0	0-0	2-2	0	1	1	1	2	2	0	1	0	0	0	-14		FT%	8-14	57.1%
23	Che'Mya Carouthers		11:01	0-2	0-1	0-0	0	0	0	1	1	0	1	1	2	0	0	-19	ath	FG%	3-15	20.0%
12	Kristian Jackson		16:14	0-1	0-0	0-2	0	1	1	3	1	0	2	1	5	0	0	-4	*	3PT%	1-2	50.0%
30	Anaja Hall		15:52	1-4	0-0	1-2	0	0	0	1	1	3	0	0	0	1	0	-12		FT%	1.4	25%
0	Alyssa Green-White		08:28	0-2	0-0	2-2	0	2	2	1	1	2	0	0	0	0	0	-1		I FG%	13-51	25.5%
7	Summer Hicks		04:54	0-3	0-0	0-0	1	0	1	1	0	0	0	0	0	0	0	-2	Gi	3PT%	5-11	25.5% 45.5%
Tea	n						4	1	5		1	0		2	Ė	_		_		FT%	11:20	55.0%
Tota				13-51	5-11	11-20	18	20	38	19	19	42	8	25	10	3	3	-46	_			nunds: 5
		_		10 01	J	11 20	10		00	10	10	72				-		ONE		Dead	Dall Nebu	ounus: 5,
	erbilt - 88		-	cord: 5-											····			0.42				
						ET	D,	ahou	nde	Eo	ule					BI	rke			Shootii	na By B	orlod
	Name		Min	FG M-A	3P M-A	FT M-A		ebou DR	nds TOT	Fo	uls FD	TP	AS	то	ST	Blo	cks BA	+/-	180	Shootii	ng By Po	eriod 83.3%
	Name Sacha Washington	F		FG	3P							TP	AS 1	TO 1	ST			+/- 49	1 81			
NO.		F	Min	FG M-A	3P M-A	M-A	OR	DR	тот	PF	FD				٠.	BS	ВА		1 51	FG%	15-18	83.3%
NO.	Sacha Washington		Min 26:22	FG M-A 10-13	3P M-A 0-0	M-A 4-7	OR 1	DR 6	TOT	PF 3	FD 5	24	1	1	3	0	ВА	49	ľ	FG% 3PT%	15-18 4-4	83.3% 100.0%
NO. 35 3	Sacha Washington Jordyn Cambridge	G	Min 26:22 27:42	FG M-A 10-13 5-7	3P M-A 0-0 0-1	M-A 4-7 3-5	OR 1	6 2 5	7 3 6 1	3 0 0 2	5 3	24 13 3 16	1 7	1 2	3	0	3 0	49 42	ľ	FG% 3PT% FT%	15-18 4-4 2-4	83.3% 100.0% 50%
35 3 11	Sacha Washington Jordyn Cambridge Jordyn Oliver	G	Min 26:22 27:42 21:20	FG M-A 10-13 5-7 1-3	3P M-A 0-0 0-1 0-0 3-5 1-2	M-A 4-7 3-5 1-1	OR 1 1	6 2 5	7 3 6	3 0 0 2 3	5 3 1	24 13 3	1 7 3 0 4	1 2 1 0 4	3 5 2	0 0 0	3 0 0	49 42 17	ľ	FG% 3PT% FT% FG%	15-18 4-4 2-4 3-13	83.3% 100.0% 50% 23.1%
35 3 11 13	Sacha Washington Jordyn Cambridge Jordyn Oliver Justine Pissott	G	Min 26:22 27:42 21:20 19:20	FG M-A 10-13 5-7 1-3 5-8	3P M-A 0-0 0-1 0-0 3-5	M-A 4-7 3-5 1-1 3-3	1 1 1 0	6 2 5	7 3 6 1	3 0 0 2	5 3 1 3 1	24 13 3 16	1 7 3 0	1 2 1 0	3 5 2 0	0 0 0 0	3 0 0 0	49 42 17 31	2 ⁿ	FG% 3PT% FT% FG% 3PT%	15-18 4-4 2-4 3-13 0-6	83.3% 100.0% 50% 23.1% 0.0%
35 3 11 13 23	Sacha Washington Jordyn Cambridge Jordyn Oliver Justine Pissott Iyana Moore	G	Min 26:22 27:42 21:20 19:20 22:11	FG M-A 10-13 5-7 1-3 5-8 4-6	3P M-A 0-0 0-1 0-0 3-5 1-2	M-A 4-7 3-5 1-1 3-3 0-1	OR 1 1 1 0 0	6 2 5 1	7 3 6 1 2	3 0 0 2 3	5 3 1 3	24 13 3 16 9 0	1 7 3 0 4	1 2 1 0 4	3 5 2 0	0 0 0 0 0	3 0 0 0	49 42 17 31 43	2 ⁿ	FG% 3PT% FT% FG% 3PT% FT%	15-18 4-4 2-4 3-13 0-6 2-2	83.3% 100.0% 50% 23.1% 0.0% 100% 58.3%
35 3 11 13 23 4	Sacha Washington Jordyn Cambridge Jordyn Oliver Justine Pissott Iyana Moore Madison Greene	G	Min 26:22 27:42 21:20 19:20 22:11 14:17	FG M-A 10-13 5-7 1-3 5-8 4-6 0-2	3P M-A 0-0 0-1 0-0 3-5 1-2 0-1	M-A 4-7 3-5 1-1 3-3 0-1 0-0	0R 1 1 1 0 0 0 0	6 2 5 1 2 0 0 3	7 3 6 1 2 0 0	3 0 0 2 3 3 2	5 3 1 3 1 1 2	24 13 3 16 9 0 11 2	1 7 3 0 4 2 1	1 2 1 0 4 2	3 5 2 0 0 1 0	0 0 0 0 0 0 1	3 0 0 0 0	49 42 17 31 43 9 15 -4	2 ⁿ	FG% 3PT% FT% FG% 3PT% FT%	15-18 4-4 2-4 3-13 0-6 2-2 7-12	83.3% 100.0% 50% 23.1% 0.0% 100%
35 3 11 13 23 4 24	Sacha Washington Jordyn Cambridge Jordyn Oliver Justine Pissott Iyana Moore Madison Greene Aga Makurat	G	Min 26:22 27:42 21:20 19:20 22:11 14:17 20:40	FG M-A 10-13 5-7 1-3 5-8 4-6 0-2 4-8	3P M-A 0-0 0-1 0-0 3-5 1-2 0-1 3-5	M-A 4-7 3-5 1-1 3-3 0-1 0-0 0-0	0R 1 1 1 0 0 0	6 2 5 1 2 0	7 3 6 1 2 0	9F 3 0 0 2 3 3	5 3 1 3 1 1 2	24 13 3 16 9 0	1 7 3 0 4 2	1 2 1 0 4 2	3 5 2 0 0 1	0 0 0 0 0 0	3 0 0 0 0 0	49 42 17 31 43 9 15	2 ⁿ	FG% 3PT% FT% 3PT% FT% FG% 3PT%	15-18 4-4 2-4 3-13 0-6 2-2 7-12 1-3	83.3% 100.0% 50% 23.1% 0.0% 100% 58.3% 33.3%
35 3 11 13 23 4 24 14	Sacha Washington Jordyn Cambridge Jordyn Oliver Justine Pissott Iyana Moore Madison Greene Aga Makurat Aiyana Mitchell	G	Min 26:22 27:42 21:20 19:20 22:11 14:17 20:40 06:49	FG M-A 10-13 5-7 1-3 5-8 4-6 0-2 4-8 1-1	3P M-A 0-0 0-1 0-0 3-5 1-2 0-1 3-5 0-0	M-A 4-7 3-5 1-1 3-3 0-1 0-0 0-0	0R 1 1 1 0 0 0 0	6 2 5 1 2 0 0 3	7 3 6 1 2 0 0	3 0 0 2 3 3 2	5 3 1 3 1 1 2	24 13 3 16 9 0 11 2	1 7 3 0 4 2 1	1 2 1 0 4 2 2	3 5 2 0 0 1 0	0 0 0 0 0 0 1	3 0 0 0 0 0 0	49 42 17 31 43 9 15 -4	2 ⁿ	FG% 3PT% FT% FG% 3PT% FG% 3PT% FG% 3PT% FT%	15-18 4-4 2-4 3-13 0-6 2-2 7-12 1-3 5-8 10-16	83.3% 100.0% 50% 23.1% 0.0% 100% 58.3% 33.3% 62.5%
NO. 35 3 11 13 23 4 24 14 12	Sacha Washington Jordyn Cambridge Jordyn Oliver Justine Pissott Iyana Moore Madison Greene Aga Makurat Aiyana Mitchell Khamil Pierre	G	Min 26:22 27:42 21:20 19:20 22:11 14:17 20:40 06:49 16:04	FG M-A 10-13 5-7 1-3 5-8 4-6 0-2 4-8 1-1 4-7	3P M-A 0-0 0-1 0-0 3-5 1-2 0-1 3-5 0-0 0-0	M-A 4-7 3-5 1-1 3-3 0-1 0-0 0-0 0-0	0R 1 1 1 0 0 0 0 1 3	6 2 5 1 2 0 0 3	7 3 6 1 2 0 0 4 5	3 0 0 2 3 3 2 1 3	5 3 1 3 1 1 2 1 0	24 13 3 16 9 0 11 2 8	1 7 3 0 4 2 1 0 3	1 2 1 0 4 2 2 0	3 5 2 0 0 1 0 3	0 0 0 0 0 0 0 1	3 0 0 0 0 0 0 0	49 42 17 31 43 9 15 -4 31	2 ⁿ	FG% 3PT% FT% FG% 3PT% FG% 3PT% FT% FG% 3PT% FG% 3PT%	15-18 4-4 2-4 3-13 0-6 2-2 7-12 1-3 5-8 10-16 2-4	83.3% 100.0% 50% 23.1% 0.0% 100% 58.3% 33.3% 62.5% 62.5%
NO. 35 3 11 13 23 4 24 14 12 2	Sacha Washington Jordyn Cambridge Jordyn Oliver Justine Pissott Iyana Moore Madison Greene Aga Makurat Aiyana Mitchell Khamil Pierre Jada Brown	G	Min 26:22 27:42 21:20 19:20 22:11 14:17 20:40 06:49 16:04 09:19	FG M-A 10-13 5-7 1-3 5-8 4-6 0-2 4-8 1-1 4-7 0-1	3P M-A 0-0 0-1 0-0 3-5 1-2 0-1 3-5 0-0 0-0 0-1	M-A 4-7 3-5 1-1 3-3 0-1 0-0 0-0 0-0 0-0	0R 1 1 1 0 0 0 0 1 3	6 2 5 1 2 0 0 3 2	7 3 6 1 2 0 0 4 5	3 0 0 2 3 3 2 1 3	5 3 1 3 1 1 2 1 0	24 13 3 16 9 0 11 2 8 0	1 7 3 0 4 2 1 0 3 2	1 2 1 0 4 2 2 0 1 2	3 5 2 0 0 1 0 3 1	0 0 0 0 0 0 1 0 2	3 0 0 0 0 0 0 0	49 42 17 31 43 9 15 -4 31 1	2 nd 3 rd	FG% 3PT% FT% 3PT% FG% 3PT% FG% 3PT% FT% FG% 3PT% FG% 3PT% FG%	15-18 4-4 2-4 3-13 0-6 2-2 7-12 1-3 5-8 10-16 2-4 2-3	83.3% 100.0% 50% 23.1% 0.0% 100% 58.3% 33.3% 62.5% 62.5% 50.0%
NO. 35 3 11 13 23 4 24 14 12 2 5	Sacha Washington Jordyn Cambridge Jordyn Oliver Justine Pissott Iyana Moore Madison Greene Aga Makurat Aiyana Mitchell Khamil Pierre Jada Brown Ryanne Allen Bella LaChance	G	Min 26:22 27:42 21:20 19:20 22:11 14:17 20:40 06:49 16:04 09:19 09:25	FG M-A 10-13 5-7 1-3 5-8 4-6 0-2 4-8 1-1 4-7 0-1 1-3	3P M-A 0-0 0-1 0-0 3-5 1-2 0-1 3-5 0-0 0-0 0-1 0-2	M-A 4-7 3-5 1-1 3-3 0-1 0-0 0-0 0-0 0-0 0-0 0-0	0R 1 1 1 0 0 0 0 1 3 0	6 2 5 1 2 0 0 3 2 0	7 3 6 1 2 0 0 4 5 0	3 0 0 2 3 3 2 1 3	5 3 1 3 1 1 2 1 0 0	24 13 3 16 9 0 11 2 8 0 2	1 7 3 0 4 2 1 0 3 2	1 2 1 0 4 2 2 0 1 2	3 5 2 0 0 1 0 3 1	0 0 0 0 0 0 0 1 0 2 0	3 0 0 0 0 0 0 0 0	49 42 17 31 43 9 15 -4 31 1	2 nd 3 rd	FG% 3PT% FT% 3PT% FG% 3PT% FG% 3PT% FG% 3PT% FG% 3PT% FG% 3PT% FG%	15-18 4-4 2-4 3-13 0-6 2-2 7-12 1-3 5-8 10-16 2-4 2-3 35-59	83.3% 100.0% 50% 23.1% 0.0% 100% 58.3% 62.5% 62.5% 60.5% 50.0% 66.7%
NO. 35 3 11 13 23 4 24 14 12 2 5 21	Sacha Washington Jordyn Cambridge Jordyn Oliver Justine Pissott Iyana Moore Madison Greene Aga Makurat Alyana Mitchell Khamil Pierre Jada Brown Ryanne Allen Bella LaChance	G	Min 26:22 27:42 21:20 19:20 22:11 14:17 20:40 06:49 16:04 09:19 09:25	FG M-A 10-13 5-7 1-3 5-8 4-6 0-2 4-8 1-1 4-7 0-1 1-3 0-0	3P M-A 0-0 0-1 0-0 3-5 1-2 0-1 3-5 0-0 0-0 0-1 0-2 0-0	M-A 4-7 3-5 1-1 3-3 0-1 0-0 0-0 0-0 0-0 0-0 0-0 0-0	0R 1 1 1 0 0 0 0 1 3 0 0 0	6 2 5 1 2 0 0 3 2 0 2 0	7 3 6 1 2 0 0 4 5 0 2	9F 3 0 2 3 3 2 1 3 1 1	5 3 1 3 1 1 2 1 0 0	24 13 3 16 9 0 11 2 8 0 2 0	1 7 3 0 4 2 1 0 3 2	1 2 1 0 4 2 2 0 1 2 0 1 0	3 5 2 0 0 1 0 3 1	0 0 0 0 0 0 0 1 0 2 0 0	3 0 0 0 0 0 0 0 0	49 42 17 31 43 9 15 -4 31 1	2 nd 3 rd	FG% 3PT% FT% 3PT% FG% 3PT% FG% 3PT% FT% FG% 3PT% FG% 3PT% FG%	15-18 4-4 2-4 3-13 0-6 2-2 7-12 1-3 5-8 10-16 2-4 2-3	83.3% 100.0% 50% 23.1% 0.0% 100% 58.3% 33.3% 62.5% 60.5% 50.6% 59.3% 41.2%
NO. 35 3 11 13 23 4 24 14 12 2 5 21 Tea	Sacha Washington Jordyn Cambridge Jordyn Oliver Justine Pissott Iyana Moore Madison Greene Aga Makurat Alyana Mitchell Khamil Pierre Jada Brown Ryanne Allen Bella LaChance	G	Min 26:22 27:42 21:20 19:20 22:11 14:17 20:40 06:49 16:04 09:19 09:25	FG M-A 10-13 5-7 1-3 5-8 4-6 0-2 4-8 1-1 4-7 0-1 1-3	3P M-A 0-0 0-1 0-0 3-5 1-2 0-1 3-5 0-0 0-0 0-1 0-2	M-A 4-7 3-5 1-1 3-3 0-1 0-0 0-0 0-0 0-0 0-0 0-0	0R 1 1 1 0 0 0 0 1 3 0 0	6 2 5 1 2 0 0 3 2 0 2	7 3 6 1 2 0 0 4 5 0 2 0	3 0 0 2 3 3 2 1 3	5 3 1 3 1 1 2 1 0 0 1 1 1	24 13 3 16 9 0 11 2 8 0 2	1 7 3 0 4 2 1 0 3 2 1 0	1 2 1 0 4 2 2 0 1 2 0 1 0 16	3 5 2 0 0 1 0 3 1 0 0	0 0 0 0 0 0 1 0 2 0 0 0	BA 3 0 0 0 0 0 0 0 0 0 0 0 0 0	49 42 17 31 43 9 15 -4 31 1 -1 -3	2 nd 3 rd	FG% 3PT% FT% 3PT% FT% 3PT% FG% 3PT% FG% 3PT% FG% 3PT% FT% 1FG% 3PT% FT% 1FG% 3PT% FT%	15-18 4-4 2-4 3-13 0-6 2-2 7-12 1-3 5-8 10-16 2-4 2-3 35-59 7-17 11-17	83.3% 100.0% 50% 23.1% 0.0% 100% 58.3% 62.5% 62.5% 50.0% 66.75% 59.3% 41.2% 64.7%
NO. 35 3 11 13 23 4 24 14 12 2 5	Sacha Washington Jordyn Cambridge Jordyn Cliver Justine Piesott Iyana Moore Madison Greene Aga Makurat Ayana Mitchell Khamil Pierre Jada Brown Ryanne Allen Bella LaChance 1 1 18	G	Min 26:22 27:42 21:20 19:20 22:11 14:17 20:40 06:49 16:04 09:19 09:25 06:31	FG M-A 10-13 5-7 1-3 5-8 4-6 0-2 4-8 1-1 4-7 0-1 1-3 0-0 35-59	3P M-A 0-0 0-1 0-0 3-5 1-2 0-1 3-5 0-0 0-0 0-1 0-2 0-0	M-A 4-7 3-5 1-1 3-3 0-1 0-0 0-0 0-0 0-0 0-0 0-0 0-0	0R 1 1 1 0 0 0 0 1 3 0 0 0	6 2 5 1 2 0 0 3 2 0 2	7 3 6 1 2 0 0 4 5 0 2 0	9F 3 0 2 3 3 2 1 3 1 1	5 3 1 3 1 1 2 1 0 0 1 1 1	24 13 3 16 9 0 11 2 8 0 2 0	1 7 3 0 4 2 1 0 3 2 1 0	1 2 1 0 4 2 2 0 1 2 0 1 0 16	3 5 2 0 0 1 0 3 1 0 0	0 0 0 0 0 0 1 0 2 0 0 0	BA 3 0 0 0 0 0 0 0 0 0 0 0 0 0	49 42 17 31 43 9 15 -4 31 1 -1 -3	2 nd 3 rd	FG% 3PT% FT% 3PT% FT% 3PT% FG% 3PT% FG% 3PT% FG% 3PT% FT% 1FG% 3PT% FT% 1FG% 3PT% FT%	15-18 4-4 2-4 3-13 0-6 2-2 7-12 1-3 5-8 10-16 2-4 2-3 35-59 7-17 11-17	83.3% 100.0% 50% 23.1% 0.0% 100% 58.3% 33.3% 62.5% 60.5% 50.6% 59.3% 41.2%
NO. 35 3 11 13 23 4 24 14 12 2 5 21 Tear	Sacha Washington Jordyn Calmbridge Jordyn Oliver Justine Pissott Iyana Moore Madison Greene Aga Makirat Ayana Michell Khamil Pierre Jada Brown Ryanne Allen Bella LaChance It Is	G G G G	Min 26:22 27:42 21:20 19:20 22:11 14:17 20:40 06:49 16:04 09:19 09:19 09:25 06:31	FG M-A 10-13 5-7 1-3 5-8 4-6 0-2 4-8 1-1 4-7 0-1 1-3 0-0 35-59	3P M-A 0-0 0-1 0-0 3-5 1-2 0-1 3-5 0-0 0-0 0-1 0-2 0-0	M-A 4-7 3-5 1-1 3-3 0-1 0-0 0-0 0-0 0-0 0-0 0-0 0-0	0R 1 1 1 0 0 0 0 1 3 0 0 0	6 2 5 1 2 0 0 3 2 0 2	7 3 6 1 2 0 0 4 5 0 2 0 2	9F 3 0 2 3 3 2 1 3 1 1	5 3 1 3 1 1 2 1 0 0 1 1 1	24 13 3 16 9 0 11 2 8 0 2 0 0 88	1 7 3 0 4 2 1 0 3 2 1 0 Te	1 2 1 0 4 2 2 0 1 2 0 1 1 0 16 echn	3 5 2 0 0 1 0 0 3 1 0 0 0	85 0 0 0 0 0 0 0 1 0 0 2 0 0 0 0 0 0 0 0 0	8A 3 0 0 0 0 0 0 0 0 0 0 0 0 0	49 42 17 31 43 9 15 -4 31 1 -1 -3	2 nd 3 rd	FG% 3PT% FT% 3PT% FT% 3PT% FG% 3PT% FG% 3PT% FG% 3PT% FT% 1FG% 3PT% FT% 1FG% 3PT% FT%	15-18 4-4 2-4 3-13 0-6 2-2 7-12 1-3 5-8 10-16 2-4 2-3 35-59 7-17 11-17	83.3% 100.0% 50% 23.1% 0.0% 100% 58.3% 33.3% 62.5% 62.5% 50.0% 66.7% 41.2% 64.7%
NO. 35 3 11 13 23 4 24 14 12 2 5 21 Tear	Sacha Washington Jordyn Cambridge Jordyn Cliver Justine Piesott Iyana Moore Madison Greene Aga Makurat Ayana Mitchell Khamil Pierre Jada Brown Ryanne Allen Bella LaChance 1 1 18	G G G G	Min 26:22 27:42 21:20 19:20 22:11 14:17 20:40 06:49 16:04 09:19 09:19 09:25 06:31	FG M-A 10-13 5-7 1-3 5-8 4-6 0-2 4-8 1-1 4-7 0-1 1-3 0-0 35-59	3P M-A 0-0 0-1 0-0 3-5 1-2 0-1 3-5 0-0 0-0 0-1 0-2 0-0	M-A 4-7 3-5 1-1 3-3 0-1 0-0 0-0 0-0 0-0 0-0 0-0 11-17	0R 1 1 1 0 0 0 0 1 3 0 0 0	6 2 5 1 2 0 0 3 2 0 2 0 1 24	7 3 6 1 2 0 0 4 5 0 2 2 32	9F 3 0 0 2 3 3 2 1 3 1 1 0	5 3 1 3 1 1 2 1 0 0 1 1 1	24 13 3 16 9 0 11 2 8 0 2 0 0 88	1 7 3 0 4 2 1 0 3 2 1 0 Eiod 1	1 2 1 0 4 2 2 0 1 2 0 1 1 6 echn	3 5 2 0 0 1 0 0 3 1 0 0 0 1 1 0 0 0	88 0 0 0 0 0 0 0 0 0 0 0 0 0 0 0 0 0 0	3 0 0 0 0 0 0 0 0 0 0 0 0 0 0 0 0 0 0 0	49 42 17 31 43 9 15 -4 31 1 -1 -3 ONE	2 nd 3 rd	FG% 3PT% FT% 3PT% FT% 3PT% FG% 3PT% FG% 3PT% FG% 3PT% FT% 1FG% 3PT% FT% 1FG% 3PT% FT%	15-18 4-4 2-4 3-13 0-6 2-2 7-12 1-3 5-8 10-16 2-4 2-3 35-59 7-17 11-17	83.3% 100.0% 50% 23.1% 0.0% 100% 58.3% 33.3% 62.5% 62.5% 50.0% 66.7% 41.2% 64.7%
NO. 35 3 11 13 23 4 24 14 12 2 5 21 Tear	Sacha Washington Jordyn Calmbridge Jordyn Oliver Justine Pissott Iyana Moore Madison Greene Aga Makirat Ayana Michell Khamil Pierre Jada Brown Ryanne Allen Bella LaChance It Is	G G G G G G G	Min 26:22 27:42 21:20 19:20 22:11 14:17 20:40 06:49 16:04 09:19 09:19 09:25 06:31	FG M-A 10-13 5-7 1-3 5-8 4-6 0-2 4-8 1-1 4-7 0-1 1-3 0-0 35-59	3P M-A 0-0 0-1 0-0 3-5 1-2 0-1 3-5 0-0 0-0 0-1 0-2 0-0	M-A 4-7 3-5 1-1 3-3 0-1 0-0 0-0 0-0 0-0 0-0 0-0 11-17	0R 1 1 1 0 0 0 0 1 3 0 0 0	6 2 5 1 2 0 0 3 2 2 0 0 1 24 ASL	7 3 6 1 2 0 0 4 5 0 2 2 32	PF 3 0 0 2 3 3 2 1 3 1 1 0 19	5 3 1 3 1 1 2 1 0 0 1 1 1	24 13 3 16 9 0 11 2 8 0 2 0 0 88	1 7 3 0 4 2 1 0 3 2 1 0 Te	1 2 1 0 4 2 2 0 1 2 0 1 1 0 16 eechnooy P	3 5 2 0 0 1 0 3 1 0 0 1 5 1 0 0 1 0 0 0 0 0 0 0 0 0 0 0	88 0 0 0 0 0 0 0 0 0 0 0 0 0 0 0 0 0 0 0	8A 3 0 0 0 0 0 0 0 0 0 0 0 0 0 0 0 0 0 0	49 42 17 31 43 9 15 -4 31 1 -1 -3 ONE	2 nd 3 rd	FG% 3PT% FT% 3PT% FT% 3PT% FG% 3PT% FG% 3PT% FG% 3PT% FT% 1FG% 3PT% FT% 1FG% 3PT% FT%	15-18 4-4 2-4 3-13 0-6 2-2 7-12 1-3 5-8 10-16 2-4 2-3 35-59 7-17 11-17	83.3% 100.0% 50% 23.1% 0.0% 100% 58.3% 33.3% 62.5% 62.5% 50.0% 66.7% 41.2% 64.7%
NO. 35 3 11 13 23 4 24 14 12 2 5 21 Teas Tota	Sacha Washington Jordyn Cambridge Jordyn Oliver Justine Pissott Iyana Moore Middison Greene Middison Greene Alyana Mitchell Khana Mitchell Khana Berown Plyanne Allen Bella LaChance To Ital Agua	G G G G G G G	Min 26:22 27:42 21:20 19:20 22:11 14:17 20:40 06:49 16:04 09:19 09:25 06:31	FG M-A 10-13 5-8 4-6 0-2 4-8 1-1 4-7 0-1 1-3 0-0 35-59 Y 33-59	3P M-A 0-0 0-1 0-0 3-5 1-2 0-1 3-5 0-0 0-1 0-2 0-0 7-17	M-A 4-7 3-5 1-1 3-3 0-1 0-0 0-0 0-0 0-0 0-0 0-0 11-17	0R 1 1 1 0 0 0 0 1 3 0 0 0 0 1 1 8 8	6 2 5 1 2 0 0 3 3 2 0 0 1 24 ASL 8	7 3 6 1 2 0 0 4 5 0 2 2 32	PF 3 0 0 0 2 3 3 2 1 3 1 1 0 19 ND) 35	5 3 1 3 1 1 2 1 0 0 1 1 1	24 13 3 16 9 0 11 2 8 0 2 0 0 88	1 7 3 0 4 2 1 0 3 2 1 0 Te	1 2 1 0 4 2 2 0 1 2 0 1 1 0 16 eechnooy P	3 5 2 0 0 1 0 3 1 0 0 1 5 1 0 0 0 1 0 0 0 0 0 0 0 0 0 0	88 0 0 0 0 0 0 0 0 0 0 0 0 0 0 0 0 0 0 0	8A 3 0 0 0 0 0 0 0 0 0 0 0 0 0 0 0 0 0 0	49 42 17 31 43 9 15 -4 31 1 -1 -3 ONE	2 nd 3 rd	FG% 3PT% FT% 3PT% FT% 3PT% FG% 3PT% FG% 3PT% FG% 3PT% FT% 1FG% 3PT% FT% 1FG% 3PT% FT%	15-18 4-4 2-4 3-13 0-6 2-2 7-12 1-3 5-8 10-16 2-4 2-3 35-59 7-17 11-17	83.3% 100.0% 50% 23.1% 0.0% 100% 58.3% 33.3% 62.5% 62.5% 50.0% 66.7% 41.2% 64.7%
NO. 35 3 11 13 23 4 24 14 12 2 5 21 Team Tota Bigg	Sacha Washington Jordyn Calver Jordyn Cliver Justine Pissott Iyana Moore Madison Greene Agyanakurat Agyanakurat Khamil Pierre Jada Brown Bela LaChance Is Is Scoring Run (1 ⁴³ 10.0 Scoring Run (5 ²⁶ 35.56 Scoring Run	G G G G G G G G G G G G G G G G G G G	Min 26:22 27:42 21:20 19:20 22:11 14:17 20:40 06:49 16:04 09:19 09:25 06:31	FG M-A 10-13 5-7 1-3 5-8 4-6 0-2 4-8 1-1 4-7 0-1 1-3 0-0 35-59	3P M-A 0-0 0-1 0-0 1-2 0-1 3-5 0-0 0-1 0-2 0-0 7-17	M-A 4-7 3-5 1-1 3-3 0-1 0-0 0-0 0-0 0-0 0-0 0-0 11-17	0R 1 1 1 0 0 0 0 1 3 0 0 0 0 1 1 8 8	6 2 5 1 2 0 0 3 2 0 2 0 1 24 ASL 8 14	7 3 6 1 2 0 0 4 5 0 2 2 32	PF 3 0 0 0 2 3 3 2 1 1 3 1 1 0 0 19 19 ND) 35 48	5 3 1 3 1 1 2 1 0 0 1 1 1	24 13 3 16 9 0 11 2 8 0 2 0 0 88	1 7 3 0 4 2 1 0 3 2 1 0 0 Eliod I	1 2 1 0 4 2 2 0 1 1 2 0 1 1 6 echn	3 5 2 0 0 1 0 0 3 1 0 0 0 1 5 ical	88 0 0 0 0 0 0 0 0 0 0 0 0 0 0 0 0 0 0	8A 3 0 0 0 0 0 0 0 0 0 0 0 0 0 0 0 0 0 0	49 42 17 31 43 9 15 -4 31 1 -1 -3 ONE	2 nd 3 rd	FG% 3PT% FT% 3PT% FT% 3PT% FG% 3PT% FG% 3PT% FG% 3PT% FT% 1FG% 3PT% FT% 1FG% 3PT% FT%	15-18 4-4 2-4 3-13 0-6 2-2 7-12 1-3 5-8 10-16 2-4 2-3 35-59 7-17 11-17	83.3% 100.0% 50% 23.1% 0.0% 100% 58.3% 62.5% 62.5% 50.0% 66.7% 41.2% 64.7%

NASHVILLE, Tenn. – The Vanderbilt women's basketball team pounced on Alabama State early on Monday and never looked back, as the Commodores defeated the Lady Hornets, 88-42, in Memorial Gymnasium.

Vanderbilt had a total of nine different players score a basket in the win over Alabama State. Junior Sacha Washington paced the Commodores with a season-high 24-point performance. Sophomore Justine Pissott registered a career-best 16 points, while graduate student Jordyn Cambridge tallied 13 points and seven assists. Freshman Aga Makurat scored double-digit points for the second-straight game with an 11-point effort off the bench for Vanderbilt.

With the victory, Vanderbilt improved to 5-0 on the year. Coupled with last season's 5-0 start, it marks the first time since the 2003-04 and 2004-05 campaigns that the Commodores have begun back-to-back seasons at 5-0.

Vanderbilt shot a season-best 59.3% from the field in the victory, while limiting ASU to 25.5% from the floor. The Commodores outscored the Lady Hornets 35-8 in points off turnovers, while Vandy held a 48-14 edge in points in the paint.

The Dores used an offensive barrage to separate themselves from the Lady Hornets in the opening quarter, as Vanderbilt outscored Alabama State 36-10 in the first stanza. The 36 points scored in the first were the most points the Dores have registered in any quarter this season.

Vanderbilt maintained a double-digit lead for the remainder of the contest against Alabama State. The Commodores used an 18-0 run between the third and fourth quarters to take a 46-point lead at 80-34 with 6:36 left to play. Vanderbilt led by as many as 48 points down the stretch before the Dores walked away with a 46-point victory.