BASKETBALL

2023-24 VANDERBILT WOMEN'S BASKETBALL GAME NOTES - GAME 4 vs. WESTERN KENTUCKY

SCHEDULE // RESULTS

GAME Overall: 2-0 | SEC: 0-0 Home: 2-0 | Away: 1-0 | Neutral: 0-0

2022-23 NET Ranking: 99 | Streak: W-3

November

| 6 | Kennesaw State | W, 98-51 |
|----|--------------------------------|-----------|
| 9 | at UT Martin | W, 70-68 |
| 12 | Fairfield | W, 73-70 |
| 15 | Western Kentucky | 6:30 p.m. |
| 20 | Alabama State | 1 p.m. |
| 24 | vs. Iowa State ^{\$} | 3:30 p.m. |
| 25 | vs. Northern Iowa ^s | 3:30 p.m. |
| 29 | at NC State ^{&} | 6:15 p.m. |

December

| | Cerriser | |
|----|---------------------|-----------|
| 3 | Louisiana Tech | 1 p.m. |
| 7 | at Butler | 6 p.m. |
| 17 | Lipscomb | 1 p.m. |
| 20 | Dayton | 1 p.m. |
| 29 | Fairleigh Dickinson | 6:30 p.m. |
| 31 | Radford | 1 p.m. |
| | | |

January

| 4 | at Mississippi State [^] | 6:30 p.m. |
|----|-----------------------------------|-----------|
| 7 | Florida [^] | 1 p.m. |
| 11 | at Kentucky^ | 6 p.m. |
| 14 | Missouri [^] | 12 p.m. |
| 18 | Auburn [^] | 6:30 p.m. |
| 21 | at Tennessee^ | 2 p.m. |
| 28 | at South Carolina [^] | 2 p.m. |
| | | |

February

| 1 | Ole Miss^ | 6:30 p.m | | | |
|--------------|------------------------|----------|--|--|--|
| 5 | Alabama^ | 6 p.m. | | | |
| 8 | LSU [^] | 8 p.m. | | | |
| 11 | at Georgia^ | 11 a.m. | | | |
| 15 | at Texas A&M^ | 8 p.m. | | | |
| 18 | Tennessee [^] | 1 p.m. | | | |
| 25 | at Arkansas^ | 2 p.m. | | | |
| 29 | at Missouri^ | 7 p.m. | | | |
| <u>March</u> | | | | | |
| 3 | Georgia [^] | 1 p.m. | | | |
| 6-10 |) SEC Tournament | TBA | | | |
| | | | | | |

- SEC Conference Game - Southpoint Shootout (Las Vegas, Nev.) \$ - SEC Tournament (Greenville, S.C.)

All home games are played at Memorial Gymnasium All times listed are Central Time & subject to change Rankings: AP Top-25 / WBCA Coaches Poll



Wednesday, Nov. 15, 2023 // 6:30 p.m. // Nashville, Tenn. // Memorial Gymnasium TV/Stream: SEC Network+ (Andrew Allegretta and Samantha Kincaid) Radio: 94.9 FM (Jake Lyman)/Vanderbilt Athletics App (Jake Lyman) // Live Stats: VandyStats.com



SERIES HISTORY -

vs. WESTERN KENTUCKY

| Games | 45 |
|-------------------|---|
| Vandy Series Reco | ord 23-12 |
| Games in Nashvil | le 13-3 |
| Games in Bowling | g Green 7-9 |
| First Meeting | Nov. 21, 1977 in Nashville ; VU 63-62 |
| Last Meeting | Nov. 7, 2022 in Bowling Green; VU 82-71 |
| Last Win Nov | . 7, 2022 in Bowling Green; VU 82-71 |
| Last Home Win | Nov. 11, 2013; VU 85-60 |
| Last Road Win | Nov. 7, 2022 ; VU 82-71 |
| Last Neutral Win | Jan. 5, 1987 in Honolulu; VU 78-75 |
| Last Loss Dec. 9 | , 2004 in Bowling Green; WKU 85-77 |
| Last Home Loss | Dec. 31, 1998; WKU 90-86 (OT) |
| Last Road Loss | Dec. 9, 2004; WKU 85-77 |
| Last Neutral Loss | N/A |
| Current Vandy St | reak W-9 |

ALL-TIME SERIES VS. WESTERN KY.

| Date | Location | Vandy Result | Score |
|----------|---------------|--------------|-------------------|
| 11/07/22 | Bowling Green | Ŵ | 82-71 |
| 11/11/13 | Nashville | W | 85-60 |
| 12/04/12 | Bowling Green | W | 77-67 |
| 12/21/10 | Nashville | W | 74-48 |
| 12/06/09 | Nashville | W | <u>79-73 (OT)</u> |
| | | | |

TEAM COMPARISONS

| \mathbb{V} | CATEGORY | WKU |
|--------------|----------------------|-------|
| 3-0 | Overall Record | 3-0 |
| 80.3 | Points Per Game | 69.3 |
| 63.0 | Opp. Per Game | 60.7 |
| 42.3 | Field Goal Pct. | 39.0 |
| 43.4 | Opp. Field Goal Pct. | 37.6 |
| 33.8 | 3-Point Pct. | 26.5 |
| 33.8 | Opp. 3-Point Pct. | 25.4 |
| 72.4 | Free Throw Pct. | 77.6 |
| 40.3 | Rebounds Per Game | 32.3 |
| +6.0 | Rebounding Margin | -10.0 |
| 18.3 | Assists Per Game | 14.0 |
| 11.3 | Turnovers Per Game | 17.3 |
| 12.0 | Steals Per Game | 17.3 |
| 4.3 | Blocks Per Game | 4.3 |

THE STARTING 5

>> Vanderbilt comes into Wednesday's matchup against Western Kentucky with a perfect 3-0 record. The Commodores picked up a 73-70 victory over Fairfield on Sunday at Memorial Gymnasium.

>> The Dores will be seeking a 4-0 start for the second-straight season this Wednesday at Memorial Gymnasium. The last time Vanderbilt started 4-0 in back-to-back seasons came during the 2008-09 and 2009-10 campaigns.

>> Vandy is 17-3 at home against nonconference opponents under head coach Shea Ralph. The Commodores are 26-14 overall against non-league foes in the Ralph era.

>> Vanderbilt and Western Kentucky will be meeting for the 46th time this Wednesday. The Commodores hold a 23-12 advantage against the Hilltoppers and are 13-3 all-time vs. WKU at Memorial Gymnasium.

>> The Commodores have won nine-straight games over the Hilltoppers. Vanderbilt picked up an 82-71 victory in Bowling Green, Kentucky, last season. The last time the two matched up in Nashville came back on Nov. 11, 2013, with the Dores collecting an 85-60 win.



QUICK FACTS

<u>The University</u>

LOCATION: NASHVILLE, TENN. AFFILIATION: NCAA DIVISION I CONFERENCE: SOUTHEASTERN (SEC) MASCOT: COMMODORES COLORS: BLACK & GOLD CHANCELLOR: DANIEL DIERMEIER DIRECTOR OF ATHLETICS: CANDICE STOREY LEE FACULTY ATHLETICS REP: TRACE WILGUS

Vandy Women's Basketball Info

HOME ARENA: MEMORIAL GYMNASIUM (14,316) 2022-23 RECORD: 12-19 2022-23 SEC RECORD: 3-13 POSTSEASON: N/A LETTERWINNERS RETURNING/LOST: 6/4 STARTERS RETURNING/LOST: 2/3 NEWCOMERS: 7

Athletic Communications

ASSOCIATE ATHLETIC DIRECTOR: BRIAN FREMUND WBB CONTACT: CHRIS CASKEY E-MAIL: CHRIS.CASKEY@VANDERBILT.EDU PHONE: 606-207-7481 (C) ATHLETIC WEBSITE: VANDYCOUGARS.COM X/TWITTER: @VANDYWBB INSTAGRAM: @VANDYWBB FACEBOOK: /VANDYWBB

Program History

ALL-TIME RECORD: 862-534 (.617) ALL-TIME SEC RECORD: 256-266 (.490) ALL-TIME SEC TOURNAMENT RECORD: 49-37 SEC TOURNAMENT TITLES: 6 ('93, '95, '02, '04, '07, '09) NCAA TOURNAMENT APPEARANCES: 27 NCAA TOURNAMENT RECORD: 39-27 LAST NCAA TOURNAMENT APPEARANCE: 2014 LAST POSTSEASON APPEARANCE: 2022 (WNIT)



THE COMMODORES



2023-24 ROSTER

| No. | Name | POS | HT | YR | EXP | Hometown (Previous School) |
|-----|------------------|-----|------|-----|-----|---|
| 2 | Jada Brown | G | 5-8 | So. | 1V | Bentonville, Ark. (Bentonville HS) |
| 3 | Jordyn Cambridge | G | 5-9 | Gr. | 4V | Nashville, Tenn. (Ensworth HS) |
| 4 | Madison Greene | G | 5-6 | Fr. | HS | Columbus, Ohio (Pickerington Central HS) |
| 5 | Ryanne Allen | G | 6-1 | So. | 1V | Warminster, Pa. (Archbishop Wood) |
| 10 | Bailey Gilmore | F | 6-3 | Fr. | HS | Midway, Ga. (Bradwell Institute) |
| 11 | Jordyn Oliver | G | 5-10 | Gr. | TR | Prosper, Texas (Duke) |
| 12 | Khamil Pierre | F | 6-2 | Fr. | HS | Queen Creek, Ariz. (Perry HS) |
| 13 | Justine Pissott | G/F | 6-4 | So. | TR | Toms River, N.J. (Tennessee) |
| 14 | Aiyana Mitchell | F | 6-4 | Fr. | HS | Fountain, Colo. (Fountain-Fort Carson HS) |
| 21 | Bella LaChance | G | 5-6 | Sr. | 3V | Davie, Fla. (St. Thomas Aquinas HS) |
| 23 | Iyana Moore | G | 5-8 | Jr. | 1V | Murfreesboro, Tenn. (Blackman HS) |
| 24 | Aga Makurat | G | 6-2 | Fr. | HS | Sierakowice, Poland (Sopocka Akademia Tenisowa) |
| 35 | Sacha Washington | F | 6-2 | Jr. | 2V | Lawrenceville, Ga. (Collins Hill HS) |

COACHING STAFF

HEAD COACH: Shea Ralph - 3rd Season - UConn '01 ASSOCIATE HEAD COACH: Tom Garrick - 3rd Season - Rhode Island '88 ASSISTANT COACH: Ashley Earley - 3rd Season - Vanderbilt '05 ASSISTANT COACH: Kevin DeMille - 3rd Season - UConn '13

PRONUNCIATIONS

RYANNE ALLEN: (Ryan) JADA BROWN: (jay-duh) AGA MAKURAT: (Ah-guh, Mock-ew-Rah) AIYANA MITCHELL: (eye-on-uh) IYANA MOORE: (eye-on-uh) KHAMIL PIERRE: (Kah-meal) JUSTINE PISSOTT: (Pih-Sot) SACHA WASHINGTON: (Sah-shuh)

SEC STANDINGS (Through Nov. 10, 2023)

| | | | | Duke, Marguette, Miami, UNI | V Illinois |
|-------------------------|------------|--------|--------|--|------------------|
| TEAM | SEC Record | Record | Streak | | |
| Vanderbilt | 0-0 | 2-0 | W-2 | USA Today/W | BCA Co eseaso |
| RV Arkansas | 0-0 | 2-0 | W-2 | 1) LSU* (29) | |
| Auburn | 0-0 | 2-0 | W-2 | 2) UConn (3) | 14) 15) |
| Florida | 0-0 | 2-0 | W-2 | 3) Iowa | 16) |
| Missouri | 0-0 | 2-0 | W-2 | 4) South Carolina* | 17) |
| 6/4 South Carolina | 0-0 | 1-0 | W-1 | 5) Virginia Tech | 18) |
| 25/RV Mississippi State | e 0-0 | 1-0 | W-1 | 6) Ohio State | 19 |
| RV Georiga | 0-0 | 1-0 | W-1 | 7) Utah | 20 |
| RV/RV Texas A&M | 0-0 | 0-0 | W-1 | 8) UCLA 9) Indiana | 21 22 |
| Alabama | 0-0 | 1-0 | W-1 | 10) Notre Dame | 23 |
| Kentucky | 0-0 | 1-0 | W-1 | 11) Maryland | 24) |
| 1/1 LSU | 0-0 | 1-1 | W-1 | 12) Tennessee* | 25) |
| 11/12 Tennessee | 0-0 | 1-1 | L-1 | 13) Stanford | *Va |
| 12/16 Ole Miss | 0-0 | 1-1 | L-1 | Received Votes: Mississippi State*, N FGCU, Iowa State*, Kansas, Kansas S Princeton, NC State*, Oregon, Illinoi Arkansas* | it., Marquett |

POLLS

| Associated Press Top 25 Nov. 13 | | | | | |
|------------------------------------|-----------------------------------|--|--|--|--|
| 1) South Carolina* (23) | 14) NC State* | | | | |
| 2) Iowa (13) | 15) Tennessee* | | | | |
| 3) UCLA | 16) Notre Dame | | | | |
| 4) Utah | 17) North Carolina | | | | |
| 5) Colorado | 18) Indiana | | | | |
| 6) Stanford | 19) Louisville | | | | |
| 7) LSU* | 20) Maryland | | | | |
| 8) UConn | 21) Baylor | | | | |
| 9) Virginia Tech | 22) Creighton | | | | |
| 10) Southern California | 23) Ole Miss* | | | | |
| 11) Texas | 24) Washington State | | | | |
| 12) Florida State | 25) Oklahoma | | | | |
| 13) Ohio State | *Vanderbilt Opponent | | | | |
| Received Votes: Mississippi State | , Kansas State, Kansas, Texas A&N | | | | |
| Duke, Marquette, Miami, UNLV, Illi | nois, Drake, Arizona | | | | |

| USA Today/WBCA Coaches Top 25 Preseason | | | | |
|--|--|--|--|--|
| 14) Texas | | | | |
| 15) Louisville | | | | |
| 16) Ole Miss* | | | | |
| 17) North Carolina | | | | |
| 18) Colorado | | | | |
| 19) Duke | | | | |
| 20) Baylor | | | | |
| 21) Southern Cal | | | | |
| 22) Florida State | | | | |
| 23) Creighton | | | | |
| 24) Miami | | | | |
| 25) Michigan | | | | |
| *Vanderbilt Opponent | | | | |
| eceived Votes: Mississippi State*, Villanova, Gonzaga, Vanderbilt, Arizona, SCU, Iowa State*, Kansas, Kansas St., Marquette, South Florida, UNLV, Nebraska rinceton, NC State*, Oregon, Illinois, MTSU, Toledo, SDSU, Texas A&M*, Georgia* rkansas* | | | | |
| | | | | |

W

TELEVISION/RADIO ROSTER



2 Jada Brown

G // 5-8 // So. Bentonville, Ark. Bentonville HS



3 Jordyn Cambridge G // 5-9 // Gr. Nashville, Tenn.

Ensworth HS



4 Madison Greene

G // 5-6 // Fr. Columbus, Ohio Pickerington Central HS



5 Ryanne Allen

G // 6-1 // So. Warminster, Pa. Archbishop Wood



10 Bailey Gilmore

F // 6-3 // Fr. Midway, Ga. Bradwell Ins



11 Jordyn Oliver G // 5-10 // Gr. Prosper, Texas Duke



12 Khamil Pierre F // 6-2 // Fr.

Queen Creek, Ariz. Perry HS



13 Justine Pissott G/F // 6-4 // So. Toms River, N.J. Tennessee



14 Aiyana Mitchell F // 6-4 // Fr. Fountain, Colo. Fountain-Ft.Carson HS



21 Bella LaChance G // 5-6 // Sr. Davie, Fla. St. Thomas Aquinas HS



23 Iyana Moore G // 5-8 // Jr. Murfreesboro, Tenn. Blackman HS



24 Aga Makurat G // 6-2 // Fr. Sierakowice, Poland Sopocka Akademia Tenisowa



35 Sacha Washington

F // 6-2 // Jr. Lawrenceville, Ga. Collins Hill HS

COACHING STAFF



Shea Ralph Head Coach ^{3rd Season}



Tom Garrick Associate Head Coach 3rd Season

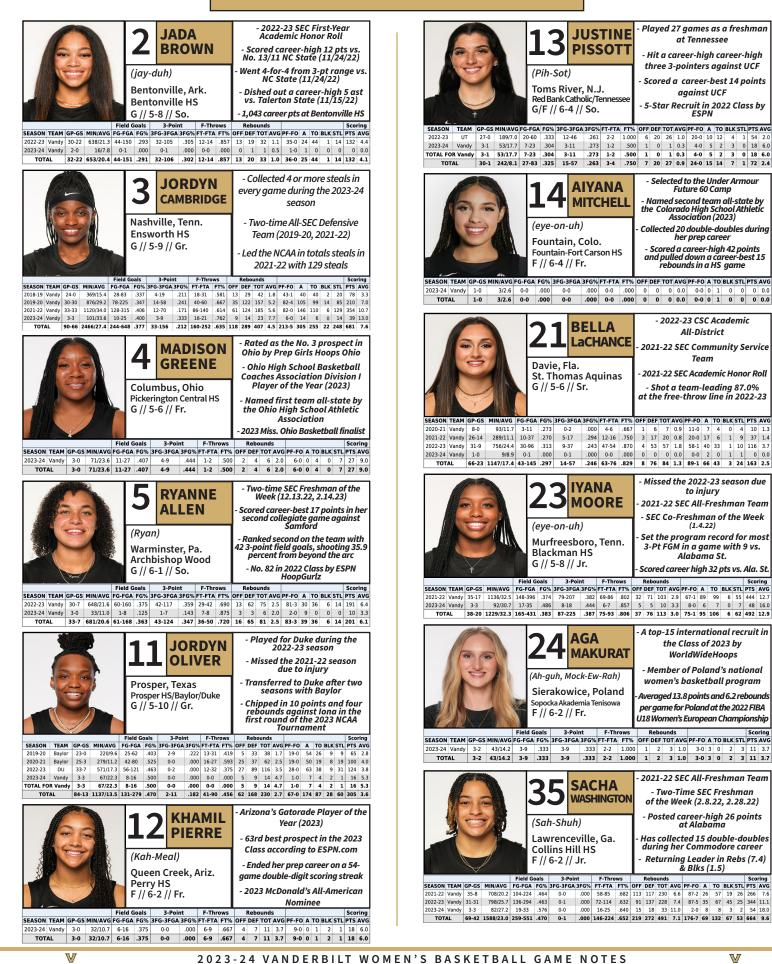


Ashley Earley Assistant Coach 3rd Season



Kevin DeMillie Assistant Coach 3rd Season





DORE NOTES

GAME COVERAGE

Sunday's contest will stream live at 6:30 p.m. on SEC Network+ via the Watch ESPN app. Fans can also listen to the game on the Vanderbilt Commodores app or on 94.9 The Fan in the Nashville area.

RACKING UP DOUBLE-DOUBLES

Junior Sacha Washington collected a double-double in the victory over Fairfield with a 20-point, 17-rebound performance against the Stags. She is one of 30 NCAA Division I players to record multiple double-doubles this season.

WASHINGTON'S BEST

Sacha Washington established new career highs in assists (7), free throws made (10), and rebounds (17) against Fairfield. She also recorded her first career game with 20-plus points and 15-plus rebounds against the Stags.

MAKING THE FREE ONES

Vanderbilt has been making free throws at a high rate this season. The Commodores are averaging 18.3 free throws made per game, which ranks 35th in all of NCAA Division I.

Graduate student Jordyn Cambridge and junior Sacha Washington are tied for the second-most made free throws in the SEC, as both players have made 16 total shots from the charity stripe this season.

A MASTER THIEF

Graduate student Jordyn Cambridge's 14 steals are the second-most collected by an NCAA Division I player this season. The guard is also averaging an SEC-best 4.67 steals per game this season.

CONTROLLING THE GLASS

Sacha Washington's 33 total rebounds are the eighth-most rebounds in NCAA Division I this season. The 6-2 forward is pulling down 11.0 caroms per contest in through the first three games of the season. She is coming off a career-high 17-rebound performance against Fairfield.

DOUBLE TROUBLE

Junior Sacha Washington and Jordyn Cambridge each recorded a double-double in the win at UT Martin. Washington had a game-high 18 points and 10 rebounds against the Skyhawks, while Cambridge collected 16 points and a game-best 12 caroms.

Washington and Cambridge were also the last two Commodores to record a double-double in the same game before Thursday's performance. The last time they accomplished the feat was March 2, 2022, against Texas A&M in the first round of the SEC Tournament. Cambridge recorded a triple-double with 15 rebounds, 12 points, and 10 assists against the Aggies, while Washington had 12 points and 10 caroms.

MOVING UP THE STEALS LIST

Jordyn Cambridge collected five steals vs. Fairfield and now has 248 career steals. Cambridge needs 15 more to move past Jade Huntington (263; 1989-92) for fifth on the list.

OFFENSIVE BARRAGE

The Commodores put up the most points in the Shea Ralph era in Monday's season opener, as Vanderbilt scored 98 points in the 47-point win over Kennesaw State. The 98 points are also the most Vandy has scored in a season-opening game since putting up 102 points against Saint Francis (Pa.) to open the 2004-05 campaign.

WELCOME BACK

Graduate student Jordyn Cambridge and junior Iyana Moore each had a doubledigit scoring performance in their first game back from injury. Each player scored 11 points in the season-opening win against Kennesaw State, which was their first game played for Vanderbilt in 592 days.

TOP-10 WATCH

VANDY ALL-TIME STEALS LIST

| <u>NO.</u> | STL | PLAYER NAME | YEARS |
|------------|-----|------------------|------------|
| 1. | 338 | DEBORAH DENTON | 1986-89 |
| 2. | 293 | KAREN BOOKER | 1984-87 |
| 3. | 286 | DONNA ATKINSON | 1983-86 |
| 4. | 277 | CATHY BENDER | 1979-82 |
| 5. | 263 | JADE HUNTINGTON | 1989-92 |
| 6. | 248 | JORDYN CAMBRIDGE | 2019-Pres. |
| 7. | 241 | DEE DAVIS | 2004-07 |
| 8. | 235 | JACKIE COWAN | 1983-86 |
| 9. | 221 | JENNIFER RISPER | 2006-09 |
| 10. | 218 | RHONDA BLADES | 1992-95 |

ACTIVE LEADERS

VANDY ALL-TIME POINTS

| NO. | PTS | PLAYER NAME | YEARS |
|-----|-------|------------------|------------|
| 10. | 1,618 | JASMINE LISTER | 2011-14 |
| | 681 | JORDYN CAMBRIDGE | 2019-Pres. |
| | 664 | SACHA WASHINGTON | 2021-Pres. |

VANDY ALL-TIME REBOUNDS

| NO. | REB | PLAYER NAME | YEARS |
|-----|-----|--------------------|------------|
| 10. | 822 | CHANTELLE ANDERSON | 2000-03 |
| | 491 | SACHA WASHINGTON | 2021-Pres. |

VANDY ALL-TIME ASSISTS

| NO. | AST | PLAYER NAME | YEARS |
|-----|-----|------------------|------------|
| 10. | 410 | CATHY BENDER | 1979-82 |
| | 305 | JORDYN CAMBRIDGE | 2019-Pres. |

VANDY ALL-TIME BLOCKS

| NO. | AST | PLAYER NAME | YEARS |
|-----|-----|--------------------|------------|
| 10. | 112 | HARRIET BRUMFIELD, | 1982-85 |
| | 67 | SACHA WASHINGTON | 2021-Pres. |

VANDY ALL-TIME FIELD GOALS MADE

| NO. | FGM | PLAYER NAME | YEARS |
|-----|-----|------------------|------------|
| 10. | 625 | SHERI SAM | 1992-96 |
| | 259 | SACHA WASHINGTON | 2021-Pres. |
| | 244 | JORDYN CAMBRIDGE | 2019-Pres. |

VANDY ALL-TIME 3-PT MADE

| NO. | 3PM | PLAYER NAME | YEARS |
|-----|-----|---------------|------------|
| 10. | 171 | RHONDA BLADES | 1992-95 |
| | 87 | IYANA MOORE | 2021-Pres. |

VANDY ALL-TIME FREE THROWS MADE

| <u>NO.</u> | FTM | PLAYER NAME | YEARS |
|------------|-----|------------------|------------|
| 10. | 298 | ASHLEY MCELHINEY | 2000-03 |
| | 160 | JORDYN CAMBRIDGE | 2019-Pres. |
| | 146 | SACHA WASHINGTON | 2021-Pres. |

Game #4 - vs. Western Kentucky

DORE NOTES

LET IT RAIN

Sophomore Justine Pissott nailed a game-best three 3-point field goals against Kennesaw State en route to a 12-point performance. It matches Pissott's collegiate-best performance for 3-point field goals made in a game, while it is her second double-digit scoring performance at the college level.

IMMEDIATE IMPACT

A total of six players made their Vanderbilt debut in Monday's win against Kennesaw State. The group made an immediate impact for the Commodores, as they scored a combined 51 points. Freshman Khamil Pierre led the newcomers with 14 points, while Justine Pissott, a transfer from Tennessee, tallied 12 points. Freshman Madison Greene came off the bench and scored nine points, while freshman Aga Makurat and Duke transfer Jordyn Oliver, a transfer from Duke, each registered eight points in a starting role.

PRESEASON SEC HONORS FOR CAMBRIDGE

The media named graduate student Jordyn Cambridge to the 2023-24 Preseason All-SEC second team. The 5-9 guard returns after missing the 2022-23 season due to injury. The last time she was on the court, Cambridge averaged a career-best 10.7 points, 4.4 assists, and 3.9 steals per game during the 2021-22 campaign. The two-time All-SEC defensive team selection holds Vanderbilt's single-season record for steals, collecting 129 steals during the 2021-22 season.

RETURNING FIRE POWER

Vanderbilt has a pair of double-digit scorers returning to the roster that missed the 2022-23 season, with graduate student Jordyn Cambridge and junior Iyana Moore being granted a new bill of health this season. The duo averaged a combined 23.4 points per game in their last healthy season on the court in 2021-22. Moore chipped in 12.7 points per game en route to an All-SEC Freshman Team selection, while Cambridge was putting up 10.7 points per contest and earned a spot on the 2021-22 All-SEC Defensive Team. Junior Sacha Washington also brings back 11.1 points and a team-best 7.4 rebounds per game from a season ago.

GAME-BY-GAME STARTERS

| Team | G | G | G | G | F | Result |
|---|---|--------|-------|---------|------------|----------|
| Kennesaw State | Cambridge | Oliver | Moore | Makurat | Washington | W, 98-51 |
| at UT Martin | Cambridge | Oliver | Moore | Makurat | Washington | W, 70-68 |
| Fairfield | Cambridge | Oliver | Moore | Pissott | Washington | W, 73-70 |
| | 0 | | | | 0 | |
| LINEUP RECORDS | 5 | | | | | |
| Cambridge/Oliver/Moore/Makurat/Washington 2-0 | | | | | 2-0 | |
| | Cambridge/Oliver/Moore/Pissott/Washington 1-0 | | | | | |

STAT SUPERLATIVES

MOST GAMES PLAYED 90, JORDYN CAMBRIDGE

MOST GAMES STARTED 66, JORDYN CAMBRIDGE

MOST CONSECUTIVE GAMES PLAYED 69, SACHA WASHINGTON

MOST CONSECUTIVE GAMES STARTED 42, SACHA WASHINGTON

GAMES WITH DOUBLE-FIGURE SCORING

| ON THE OWNER TO OTHE | 000111110 | |
|----------------------|----------------|--------|
| | <u>2023-24</u> | CAREER |
| JORDYN CAMBRIDGE | 3 | 35 |
| SACHA WASHINGTON | 3 | 33 |
| IYANA MOORE | 3 | 25 |
| JUSTINE PISSOTT | 1 | 2 |
| MADISON GREENE | 1 | 1 |
| AGA MAKURAT | 1 | 1 |
| JORDYN OLIVER* | | 7 |
| RYANNE ALLEN | | 6 |
| JADA BROWN | | 2 |

GAMES WITH DOUBLE-FIGURE REBOUNDING

| | <u>2023-24</u> | <u>CAREER</u> |
|------------------|----------------|---------------|
| SACHA WASHINGTON | 2 | 18 |
| JORDYN CAMBRIDGE | 1 | 6 |
| JORDYN OLIVER* | | 1 |

GAMES WITH A DOUBLE-DOUBLE

| | <u>2023-24</u> | CAREER |
|-----------------|----------------|--------|
| ACHA WASHINGTON | 2 | 15 |
| ORDYN CAMBRIDGE | 1 | 5 |
| ORDYN OLIVER* | | 2 |
| | | |

GAMES WITH A TRIPLE-DOUBLE

| | <u>2023-24</u> | <u>CAREER</u> |
|------------------|----------------|---------------|
| JORDYN CAMBRIDGF | | 1 |

20-POINT SCORING GAMES

| | <u>2023-24</u> | CAREE |
|------------------|----------------|-------|
| IYANA MOORE | 1 | 5 |
| SACHA WASHINGTON | 1 | 4 |
| JORDYN CAMBRIDGE | | 2 |

30-POINT SCORING GAMES

IYANA MOORE

2023-24 CAREER

CURRENT DOUBLE-DIGIT SCORING STREAK 5, SACHA WASHINGTON

CONSECUTIVE GAMES WITH A 3-POINTER 3, GREENE, MOORE

<u>CONSECUTIVE GAMES WITH AN ASSIST</u> 3, JORDYN CAMBRIDGE

CONSECUTIVE GAMES WITH A BLOCK 2, SACHA WASHINGTON

CONSECUTIVE GAMES WITH A STEAL 3, JORDYN CAMBRIDGE

DORE NOTES

A TRIPLE-DOUBLE THREAT

Graduate student Jordyn Cambridge is just one of two SEC players heading into the 2023-24 season that has recorded a triple-double in their career. Cambridge's triple-double performance came in the first round of the 2022 SEC Women's Basketball Tournament, where she had 15 rebounds, 13 points, and 10 assists vs. Texas A&M. She is just the second player in SEC history to post a triple-double at the SEC Tournament, joining Georgia's Terese Edwards Georgia (1986).

INCOMING TRANSFERS

Vanderbilt landed two players out of the transfer portal this offseason, as head coach Shea Ralph and the Commodores welcome in graduate student Jordyn Oliver from Duke and sophomore Justine Pissott from Tennessee. Both are former McDonald's All-American selections, with Oliver earning the honor back in 2019 and Pissott being selected to the 2022 team. Both players bring NCAA Tournament experience to Memorial Gym, as Oliver and Pissott helped their respective programs collected a win in last season's NCAA Tournament.

PACING THE SEC

Jordyn Cambridge enters the 2023-24 season as the SEC's active leader in steals with 234. The 5-9 guard also has the second-most assists among active SEC players with 291 career assists.

EXPERIENCED BACKCOURT

Vanderbilt's projected starting backcourt will feature a pair of players who have logged over 80 career games at the NCAA Division I level. Graduate student Jordyn Cambridge has played in 88 games in her Vanderbilt career, while fellow graduate student Jordyn Oliver, who is in her first year with the Dores after transferring from Duke, has logged 82 career games.

SHE'LL TAKE THAT

Jordyn Cambridge enters the 2023-24 season with the eighth-most steals in Vanderbilt history with 234 career steals. The Nashville, Tennessee, native is 105 steals away from breaking the Commodore's all-time steals record of 338 steals, which is currently held by Deborah Denton (1986-89).

SEC PROJECTIONS

Vanderbilt will be out to prove the preseason prognosticators wrong this year. The Commodores were selected to finish 13th in the SEC Preseason Coaches Poll and 14th in the SEC Media Poll.

2023-24 STATISTICAL RANKINGS

| | | - | - |
|--|----------|--------|-------|
| | RAI | NKING | |
| Statistic | NCAA D-1 | SEC | Value |
| Assist/Turnover Ratio (348 ranked) | 24 | 2 | 1.62 |
| Assists Per Game (348 ranked) | 50 | 3 5 | 18.3 |
| Bench Points Per Game (348 ranked) | 112 | | 25.3 |
| Blocks Per Game (345 ranked) | 86 | 9 | 4.3 |
| Field Goal Percentage (348 ranked) | 149 | 10 | 42.3 |
| Field Goal Percentage Defense (348 ranked) | 255 | 14 | 43.4 |
| Fouls Per Game (348 ranked) | 49 | 3 | 14.0 |
| Free Throw Attempts Per Game (347 ranked) | 48 | 7 | 25.33 |
| Free Throw Percentage (348 ranked) | 127 | 3 | 72.4 |
| Free Throw Percentage (348 ranked) Free Throws Made Per Game (348 ranked) | 35 | 5 | 18.33 |
| Rebound Margin (348 ranked) | 112 | 11 | 6.0 |
| Rebounds (Defensive) Per Game (348 ranked) | 244 | 14 | 23.0 |
| Rebounds (Offensive) Per Game (348 ranked) | 40 | 6 | 17.3 |
| Rebounds Per Game (348 ranked) | 137 | 13 | 40.33 |
| Scoring Defense (348 ranked) | 166 | 8 | 63.0 |
| Scoring Margin (348 ranked) Scoring Offense (346 ranked) | 99 | 10 | 17.3 |
| Scoring Offense (346 ranked) | 75 | 9 3 | 80.3 |
| Steals Per Game (348 ranked) | 51 | 3 | 12.0 |
| Three Point Attempts Per Game (347 ranked) | 132 | 5 | 21.7 |
| Three Point Percentage (348 ranked) | 111 | 4 | 33.8 |
| Three Point Percentage Defense (347 ranked) | 241 | 11 | 33.8 |
| <u>Three Point Percentage Defense (347 ranked)</u> Three Pointers Per Game (348 ranked) | 97 | 3 | 7.3 |
| Turnover Margin (348 ranked) | 24 | 2 | 10.00 |
| Turnovers Forced Per Game (348 ranked) | 78 | 4 | 21.33 |
| Turnovers Per Game (348 ranked) | 27 | 2 | 11.3 |
| Winning Percentage (278 ranked) | 1 | 1 | 100.0 |

| - di. (d) | | | |
|---------------------------------------|----------|------|-------|
| ndividual | NCAA D-1 | SEC | value |
| ordyn Cambridge | 162 | - 11 | 2.22 |
| ssist/Turnover Ratio | | | 2.33 |
| ssists | 33 | 4 | 14 |
| ssists Per Game | 117 | 7 | 4.7 |
| ouble-Doubles | 31 | 5 | 1 |
| ree Throw Attempts | 20 | 3 | 21 |
| ree Throws Made | 21 | 2 | 16 |
| oints Scored | 179 | 20 | 39 |
| ebounds | 79 | 12 | 23 |
| ebounds Per Game | 218 | 16 | 7.7 |
| teals | 2 | 1 | 14 |
| teals Per Game | 18 | 1 | 4.67 |
| acha Washington | | | |
| locks | 142 | 15 | 3 |
| locks Per Game | 227 | 19 | 1.00 |
| ouble-Doubles | 3 | 2 | 2 |
| ield Goal Attempts | 138 | 15 | 33 |
| ield Goal Percentage | 130 | 8 | 57.6 |
| ield Goals Made | 47 | 9 | 19 |
| ree Throw Attempts | 41 | 1 | 25 |
| ree Throws Made | 21 | 2 | 16 |
| oints Scored | 39 | 7 | |
| oints Scored | 124 | 8 | 18.0 |
| | | 2 | |
| ebounds ffensive Rebounds Per Game | 8 | 2 | 33 |
| | 19 | - | 5.0 |
| ebounds Per Game | 35 | 4 | 11.0 |
| /ana Moore | | | |
| ield Goal Attempts | 103 | 12 | 35 |
| ield Goals Made | 89 | 15 | 17 |
| oints Scored | 74 | 12 | 48 |
| oints Per Game | 197 | 12 | 16.0 |
| teals | 77 | 5 | 7 |
| teals Per Game | 241 | 7 | 2.33 |
| hree Point Attempts | 66 | 4 | 18 |
| hree Point Percentage | 189 | 6 | 44.4 |
| hree Pointers Made | 34 | 3 | 8 |
| hree Pointers Per game | 197 | 4 | 2.67 |
| ustine Pissott | | | |
| locks | 142 | 15 | 3 |
| locks Per Game | 227 | 19 | 1.00 |
| ladison Greene | | | |
| teals | 77 | 5 | 7 |
| teals Per Game | 241 | 7 | 2.33 |
| | | | |

In José Association and the second se

M St

| 2023-24 SEC PLAYERS OF THE WEEK |
|---------------------------------|
|---------------------------------|

| Week | Player | <u>Week Player</u> |
|-------|---------------------|--------------------|
| 11-14 | Kamilla Cardoso, SC | |
| | | |
| | | |
| | | |
| | | |
| | | |
| | | |
| | | |
| | | |
| | | |
| | 2023-24 SEC FRESH | |
| | 2023-24 SEC FRESH | |
| Week | Plaver | Week Player |
| 11-14 | Savannah Scott, AU | - |
| | | |
| | | |

LEADERS & MISCELLANEOUS STATS

Leading Scorer - Season Sacha Washington - 18.0 ppg Leader in FG% - Season Sacha Washington - 57.6% Leader in FT% - Season Ryanne Allen - 87.5% Leader in 3-P FG% - Season Greene/Moore - 44.4% Leader in 3-P FG-M - Season Iyana Moore - 8 3-Pt FGM Leading Rebounder - Season

Cambridge/Washington - 8.0 rpg Leader in Assists - Season

Jordyn Cambridge - 6.5 apg

<u>Leader in Blocks - Season</u> Pissott/Washington - 1.5 bpg

. Leader in Steals - Season

Jordyn Cambridge - 4.5 spg

<u>20-Pt Scoring Games</u> Sacha Washington, 1

Iyana Moore, 1

<u>30-Pt Scoring Games</u>

<u>40-Pt Scoring Games</u>

<u>Ind. High Points - Game</u> Iyana Moore - 25 pts (Nov. 12, 2023 - Fairfield)

Ind. High Rebounds - Game Jordyn Cambridge - 17 reb (Nov. 12, 2023 - Fairfield)

<u>Ind. High FT-M - Game</u> Sacha Washington - 10 FTM (Nov. 12, 2023 - Fairfield)

<u>Ind. High 3-Pt FG-M - Game</u> Justine Pissott - 3 3-Pt FGM (Nov. 6, 2023 - Kennesaw State)

Iyana Moore - 3 3-Pt FGM (2x) (Last: Nov. 12, 2023 - Fairfield)

<u>Ind. High Assists - Game</u> Jordyn Cambridge - 7 ast (Nov. 6, 2023 - Kennesaw State)

Sacha Washington - 7 ast (Nov. 12, 2023 - Fairfield)

<u>Ind. High Blocks - Game</u> Pissott/Washington - 3 blks (Nov. 9, 2023 - at UT Martin)

<u>Ind. High Steals - Game</u> Jordyn Cambridge - 5 (2x) (Last: Nov. 12, 2023 - Fairfield) Largest Margin of Victory 47 pts - 98-51 Nov. 6, 2023 - vs. Kennesaw State Largest Halftime Lead 37 pts - 66-29 Nov. 6, 2023 - vs. Kennesaw State

<u>Largest Halftime Deficit</u> 4 pts - 30-26 Nov. 9, 2023 - at UT Martin

<u>Largest Vandy Lead</u> 51 pts - 80-29 Nov. 6, 2023 - vs. Kennesaw State

<u>Largest Vandy Decficit</u> 12 pts - 43-31 & 53-41 Nov. 9, 2023 - at UT Martin

<u>Longest Scoring Run</u> 19-0 Nov. 6, 2023 - vs. Kennesaw State

Longest Opp. Scoring Run 10-0

Nov. 12, 2023 - Fairfield

Largest 1st Half Deficit in a Win 7 pts - 18-11 Nov. 6, 2023 - vs. Kennesaw State

<u>Largest 2nd Half Deficit in a Win</u> 12 Nov. 9, 2023 - at UT Martin

SCORING HIGH-LOW QUARTERS

<u>Most 1st Quarter Points</u> 31 vs. Kennesaw State Nov. 6, 2023

Most 1st Quarter Points (SEC Games)

Fewest 1st Quarter Points 13 at UT Martin Nov. 9, 2023

Fewest 1st Quarter Points (SEC Games)

Fewest 2nd Quarter Points

13 at UT Martin

Nov. 9, 2023

Fewest 2Q Points (SEC Games)

<u>Most 2nd Quarter Points</u> 35 vs. Kennesaw State Nov. 6, 2023

Most 2nd Quarter Points (SEC Games)

<u>Most 3rd Quarter Points</u> 24 at UT Martin Nov. 9, 2023

Most 3rd Quarter Points (SEC Games)

Most 4th Quarter Points

20 at UT Martin

Nov. 9, 2023

Most 4th Quarter Points (SEC Games)

Fewest 3rd Quarter Points

17 vs. Kennesaw State Nov. 6, 2023

Fewest 3rd Quarter Points (SEC Games)

Fewest 4th Quarter Points 14 at UT Martin Nov. 12, 2023

Fewest 4th Quarter Points (SEC Games)

V

2023-24 OVERALL STATS

 \mathbf{V}

| Game Records | | | | | Score by Periods | | | | | | |
|----------------|---------|------|------|---------|------------------|-----|-----|-----|-----|----|-----|
| Record | Overall | Home | Away | Neutral | Team | 1st | 2nd | 3rd | 4th | ОТ | тот |
| ALL GAMES | 3-0 | 2-0 | 1-0 | 0-0 | Vanderbilt | | | | | 0 | |
| CONFERENCE | 0-0 | 0-0 | 0-0 | 0-0 | vanderblit | 66 | 64 | 62 | 49 | 0 | 241 |
| NON-CONFERENCE | 3-0 | 2-0 | 1-0 | 0-0 | Opponents | 43 | 46 | 48 | 52 | 0 | 189 |

Team Box Score

| | Diavar | | | | Tota | al | 3-Poir | nt | F-Th | row | | Reb | ound | S | | | | | | | | |
|-----|-------------------|-------|--------|------|--------|------|----------|------|--------|-------|-----|-----|------|------|----|----|----|----|-----|-----|-----|------|
| NO. | Player | GP-GS | MIN | AVG | FG-FGA | FG% | 3FG-3FGA | 3FG% | FT-FTA | FT% | OFF | DEF | тот | AVG | PF | DQ | Α | то | BLK | STL | PTS | AVG |
| 35 | WASHINGTON, Sacha | 3-3 | 81:42 | 27.2 | 19-33 | .576 | 0-0 | .000 | 16-25 | .640 | 15 | 18 | 33 | 11.0 | 2 | 0 | 8 | 8 | 3 | 2 | 54 | 18.0 |
| 23 | MOORE, Iyana | 3-3 | 92:14 | 30.7 | 17-35 | .486 | 8-18 | .444 | 6-7 | .857 | 5 | 5 | 10 | 3.3 | 8 | 0 | 6 | 7 | 0 | 7 | 48 | 16.0 |
| 3 | CAMBRIDGE, Jordyn | 3-3 | 100:51 | 33.6 | 10-25 | .400 | 3-9 | .333 | 16-21 | .762 | 9 | 14 | 23 | 7.7 | 6 | 0 | 14 | 6 | 0 | 14 | 39 | 13.0 |
| 4 | GREENE, Madison | 3-0 | 70:41 | 23.6 | 11-27 | .407 | 4-9 | .444 | 1-2 | .500 | 2 | 4 | 6 | 2.0 | 6 | 0 | 0 | 4 | 0 | 7 | 27 | 9.0 |
| 13 | PISSOTT, Justine | 3-1 | 53:08 | 17.7 | 7-23 | .304 | 3-11 | .273 | 1-2 | .500 | 1 | 0 | 1 | 0.3 | 4 | 0 | 5 | 2 | 3 | 0 | 18 | 6.0 |
| 12 | PIERRE, Khamil | 3-0 | 32:08 | 10.7 | 6-16 | .375 | 0-0 | .000 | 6-9 | .667 | 4 | 7 | 11 | 3.7 | 9 | 0 | 0 | 1 | 2 | 1 | 18 | 6.0 |
| 11 | OLIVER, Jordyn | 3-3 | 66:47 | 22.3 | 8-16 | .500 | 0-0 | .000 | 0-0 | .000 | 5 | 9 | 14 | 4.7 | 1 | 0 | 7 | 4 | 2 | 1 | 16 | 5.3 |
| 24 | MAKURAT, Aga | 3-2 | 42:31 | 14.2 | 3-9 | .333 | 3-9 | .333 | 2-2 | 1.000 | 1 | 2 | 3 | 1.0 | 3 | 0 | 3 | 0 | 2 | 3 | 11 | 3.7 |
| 5 | ALLEN, Ryanne | 3-0 | 33:01 | 11.0 | 1-8 | .125 | 1-7 | .143 | 7-8 | .875 | 3 | 3 | 6 | 2.0 | 2 | 0 | 9 | 0 | 0 | 0 | 10 | 3.3 |
| 21 | LACHANCE, Bella | 1-0 | 08:53 | 8.9 | 0-1 | .000 | 0-1 | .000 | 0-0 | .000 | 0 | 0 | 0 | 0.0 | 0 | 0 | 2 | 0 | 1 | 1 | 0 | 0.0 |
| 14 | MITCHELL, Aiyana | 1-0 | 02:33 | 2.6 | 0-0 | .000 | 0-0 | .000 | 0-0 | .000 | 0 | 0 | 0 | 0.0 | 0 | 0 | 0 | 1 | 0 | 0 | 0 | 0.0 |
| 2 | BROWN, Jada | 2-0 | 15:31 | 7.8 | 0-1 | .000 | 0-1 | .000 | 0-0 | .000 | 0 | 1 | 1 | 0.5 | 1 | 0 | 1 | 0 | 0 | 0 | 0 | 0.0 |
| Теа | im | | | | | | | | | | 7 | 6 | 13 | | | | | 1 | | | | |
| Tot | tal | 3 | 600 | | 82-194 | .423 | 22-65 | .338 | 55-76 | .724 | 52 | 69 | 121 | 40.3 | 42 | 0 | 55 | 34 | 13 | 36 | 241 | 80.3 |
| Op | ponents | 3 | 600 | | 75-173 | .434 | 24-71 | .338 | 15-26 | .577 | 34 | 69 | 103 | 34.3 | 65 | 2 | 49 | 64 | 8 | 13 | 189 | 63.0 |

Team Statistics

| | VANDY | OPP |
|------------------------|--------|--------|
| Scoring | 241 | 189 |
| Points per game | 80.3 | 63.0 |
| Scoring margin | +17.3 | - |
| Field goals-att | 82-194 | 75-173 |
| Field goal pct | .423 | .434 |
| 3 point fg-att | 22-65 | 24-71 |
| 3-point FG pct | .338 | .338 |
| 3-pt FG made per game | 7.3 | 8.0 |
| Free throws-att | 55-76 | 15-26 |
| Free throw pct | .724 | .577 |
| F-Throws made per game | 18.3 | 5.0 |
| Rebounds | 121 | 103 |
| Rebounds per game | 40.3 | 34.3 |
| Rebounding margin | +6.0 | - |
| Assists | 55 | 49 |
| Assists per game | 18.3 | 16.3 |
| Turnovers | 34 | 64 |
| Turnovers per game | 11.3 | 21.3 |
| Turnover margin | +10.0 | - |
| Assist/turnover ratio | 1.6 | 0.8 |
| Steals | 36 | 13 |
| Steals per game | 12.0 | 4.3 |
| Blocks | 13 | 8 |
| Blocks per game | 4.3 | 2.7 |
| Winning streak | 3 | - |
| Home win streak | 2 | - |
| Attendance | 4829 | 1987 |
| Home games-Avg/Game | 2-2415 | 1-1987 |
| Neutral site-Avg/Game | | 0-0 |

Team Results

| Date | Opponent | | Score | Att. |
|------------|--------------|---|-------|------|
| 11/06/2023 | Kennesaw St. | W | 98-51 | 2943 |
| 11/09/2023 | at UT Martin | W | 70-68 | 1987 |
| 11/12/2023 | Fairfield | W | 73-70 | 1886 |

2022-23 CONFERENCE STATS

| Game Records | | | | | Score by Periods | | | | | | |
|----------------|---------|------|------|---------|------------------|-----|-----|-----|-----|----|------|
| Record | Overall | Home | Away | Neutral | Team | 1st | 2nd | 3rd | 4th | ОТ | тот |
| ALL GAMES | 3-13 | 3-5 | 0-8 | 0-0 | Vanderbilt | 215 | 252 | 288 | 303 | 0 | 1058 |
| CONFERENCE | 3-13 | 3-5 | 0-8 | 0-0 | vanuerblic | - | | | | 0 | |
| NON-CONFERENCE | 0-0 | 0-0 | 0-0 | 0-0 | Opponents | 314 | 287 | 340 | 335 | 0 | 1276 |

Team Box Score

| No | Blaver | | | | Tota | I | 3-Poir | nt | F-Thro | w | | Rebo | ounds | 5 | | | | | | | | |
|-----|--------------------|-------|--------|------|---------|------|----------|------|---------|------|-----|------|-------|------|-----|----|-----|-----|-----|-----|------|------|
| NO. | Player | GP-GS | MIN | AVG | FG-FGA | FG% | 3FG-3FGA | 3FG% | FT-FTA | FT% | OFF | DEF | тот | AVG | PF | DQ | Α | то | BLK | STL | PTS | AVG |
| 11 | HARBISON, Ciaja | 16-16 | 597:59 | 37.4 | 110-278 | .396 | 21-62 | .339 | 86-109 | .789 | 7 | 36 | 43 | 2.7 | 25 | 1 | 60 | 60 | 0 | 43 | 327 | 20.4 |
| 14 | GARRAUD, Marnelle | 16-16 | 602:23 | 37.6 | 82-215 | .381 | 47-117 | .402 | 26-34 | .765 | 13 | 42 | 55 | 3.4 | 44 | 1 | 43 | 53 | 3 | 23 | 237 | 14.8 |
| 35 | WASHINGTON, Sacha | 16-16 | 434:20 | 27.1 | 72-164 | .439 | 0-0 | .000 | 38-61 | .623 | 59 | 61 | 120 | 7.5 | 49 | 3 | 20 | 31 | 24 | 15 | 182 | 11.4 |
| 24 | ALLEN, Ryanne | 16-6 | 370:55 | 23.2 | 27-77 | .351 | 20-57 | .351 | 15-28 | .536 | 7 | 31 | 38 | 2.4 | 49 | 3 | 20 | 19 | 4 | 6 | 89 | 5.6 |
| 21 | LACHANCE, Bella | 16-6 | 411:29 | 25.7 | 17-55 | .309 | 6-26 | .231 | 25-28 | .893 | 0 | 26 | 26 | 1.6 | 35 | 1 | 14 | 24 | 0 | 3 | 65 | 4.1 |
| 2 | BROWN, Jada | 15-9 | 273:03 | 18.2 | 18-61 | .295 | 15-50 | .300 | 5-6 | .833 | 4 | 4 | 8 | 0.5 | 16 | 0 | 7 | 18 | 1 | 4 | 56 | 3.7 |
| 12 | WASHINGTON, Demi | 16-1 | 233:47 | 14.6 | 19-40 | .475 | 7-11 | .636 | 7-9 | .778 | 11 | 25 | 36 | 2.3 | 31 | 0 | 6 | 8 | 3 | 15 | 52 | 3.3 |
| 5 | CHAMBERS, Yaubryon | 16-10 | 276:05 | 17.3 | 19-38 | .500 | 0-0 | .000 | 12-17 | .706 | 23 | 32 | 55 | 3.4 | 48 | 1 | 16 | 21 | 4 | 15 | 50 | 3.1 |
| Теа | im | | | | | | | | | | 48 | 37 | 85 | | | | | 4 | | | | |
| Tot | al | 16 | 3200 | | 364-928 | .392 | 116-323 | .359 | 214-292 | .733 | 172 | 294 | 466 | 29.1 | 297 | 10 | 186 | 238 | 39 | 124 | 1058 | 66.1 |
| Ор | ponents | 16 | 3208 | | 480-958 | .501 | 102-290 | .352 | 214-299 | .716 | 210 | 425 | 635 | 39.7 | 310 | 5 | 261 | 248 | 83 | 118 | 1276 | 79.8 |

| | VANDY | OPP |
|------------------------|---------|---------|
| Scoring | 1058 | 1276 |
| Points per game | 66.1 | 79.8 |
| Scoring margin | -13.6 | - |
| Field goals-att | 364-928 | 480-958 |
| Field goal pct | .392 | .501 |
| 3 point fg-att | 116-323 | 102-290 |
| 3-point FG pct | .359 | .352 |
| 3-pt FG made per game | 7.3 | 6.4 |
| Free throws-att | 214-292 | 214-299 |
| Free throw pct | .733 | .716 |
| F-Throws made per game | 13.4 | 13.4 |
| Rebounds | 466 | 635 |
| Rebounds per game | 29.1 | 39.7 |
| Rebounding margin | -10.6 | - |
| Assists | 186 | 261 |
| Assists per game | 11.6 | 16.3 |
| Turnovers | 238 | 248 |
| Turnovers per game | 14.9 | 15.5 |
| Turnover margin | +0.6 | - |
| Assist/turnover ratio | 0.8 | 1.1 |
| Steals | 124 | 118 |
| Steals per game | 7.8 | 7.4 |
| Blocks | 39 | 83 |
| Blocks per game | 2.4 | 5.2 |
| Winning streak | 0 | - |
| Home win streak | 0 | - |
| Attendance | 22808 | 30856 |
| Home games-Avg/Game | 8-2851 | 8-3857 |
| Neutral site-Avg/Game | - | 0-0 |

| eam Results | | | | | | | |
|-------------|-----------------|---|-------|------|--|--|--|
| Date | Opponent | | Score | Att. | | | |
| 12/29/2022 | Mississippi St. | L | 44-72 | 2456 | | | |
| 01/01/2023 | at LSU | L | 63-88 | 7285 | | | |
| 01/05/2023 | at Ole Miss | L | 53-74 | 2235 | | | |
| 01/08/2023 | Tennessee | L | 71-84 | 4830 | | | |
| 01/16/2023 | at Arkansas | L | 81-84 | 3693 | | | |
| 01/19/2023 | South Carolina | L | 48-96 | 3028 | | | |
| 01/22/2023 | at Florida | L | 55-73 | 1325 | | | |
| 01/29/2023 | Texas A&M | W | 88-79 | 2376 | | | |
| 02/02/2023 | at Missouri | L | 69-86 | 2523 | | | |
| 02/05/2023 | Georgia | L | 61-79 | 2398 | | | |
| 02/09/2023 | Arkansas | W | 78-70 | 1978 | | | |
| 02/12/2023 | at Tennessee | L | 59-86 | 9224 | | | |
| 02/16/2023 | at Alabama | L | 70-88 | 1884 | | | |
| 02/19/2023 | Kentucky | W | 79-57 | 2468 | | | |
| 02/23/2023 | LSU | L | 63-82 | 3274 | | | |
| 02/26/2023 | at Auburn | L | 76-78 | 2687 | | | |

2023-24 GAME LEADERS

 ∇

| OPPONENT | DATE | SCORE | W/L | POINTS | REBOUNDS | ASSISTS | STEALS | BLOCKED SHOTS |
|----------------|----------|-------|-----|-----------------|-----------------------------|----------------|---------------|------------------------|
| Kennesaw State | 11-06-23 | 98-51 | W | Washington (16) | Allen/Pierre/Washington (6) | Cambridge (7) | Cambridge (5) | Makurat/Pierre (2) |
| at UT Martin | 11-09-23 | 70-68 | W | Washington (18) | Cambridge (12) | Cambridge (6) | Cambridge (4) | Pissott/Washington (2) |
| Fairfield | 11-12-23 | 73-70 | W | Moore (25) | Washington (17) | Washington (7) | Cambridge (5) | N/A |

2023-24 GAME HIGHS & LOWS

| | HIGHS |
|----|---|
| 98 | Kennesaw State (11/06/23) |
| 31 | Kennesaw State (11/06/23) |
| 69 | at UT Martin (11/09/23) |
| 10 | Kennesaw State (11/06/23) |
| 24 | Kennesaw State (11/06/23) |
| 26 | Kennesaw State (11/06/23) |
| 33 | Fairfield (11/12/23) |
| 45 | at UT Martin (11/09/23) |
| 22 | Kennesaw State (11/06/23) |
| 15 | Fairfield (11/12/23) |
| 9 | Kennesaw State (11/06/23) |
| 22 | Kennesaw State (11/06/23) |
| 16 | Fairfield (11/12/23) |
| | 31 69 24 26 33 45 22 15 9 22 |

| | | LOWS |
|------------------|----|-------------------------|
| Points | 70 | at UT Martin (11/09/23) |
| FG Made | 23 | Fairfield (11/12/23) |
| FG Attempts | 59 | Fairfield (11/12/23) |
| 3-Pt FG Made | 5 | Fairfield (11/12/23) |
| 3-PT FG Attempts | 20 | Fairfield (11/12/23) |
| FT Made | 7 | at UT Martin (11/09/23) |
| FT Attempts | 12 | at UT Martin (11/09/23) |
| Rebounds | 37 | Fairfield (11/12/23) |
| Assists | 14 | Fairfield (11/12/23) |
| Steals | 9 | at UT Martin (11/09/23) |
| Blocks | 0 | Fairfield (11/12/23) |
| Turnovers | 12 | at UT Martin (11/09/23) |
| Fouls | 11 | at UT Martin (11/09/23) |

GAME COMPARISONS

- VV

| Opponent | 1st | 2nd | 3rd | 4th | Final | Mar | Total FG | FG Pct | 3-Pointers | 3FG Pct | Free Throws | FT Pct | Rbds | Mar | Ast | TOver | Block | Steal | Fouls |
|----------------|-------|-------|-------|-------|-------|-----|-------------|-----------|------------|-----------|-------------|-----------|-------|-----|-------|-------|-------|-------|-------|
| Kennesaw State | 31-8 | 35-21 | 17-8 | 15-14 | 98-51 | +47 | 31-66/21-63 | .470/.333 | 10-24/6-12 | .417/.250 | 26-31/6-12 | .839/.500 | 39/42 | -3 | 22/8 | 9/24 | 6/3 | 12/3 | 15/26 |
| at UT Martin | 13-18 | 13-12 | 24-25 | 20-13 | 70-68 | +2 | 28-69/28-58 | .406/48.3 | 7-21/11-28 | .333/.393 | 7-12/1-4 | .583/.250 | 45/30 | +15 | 19/22 | 12/14 | 7/3 | 9/6 | 11/15 |
| Fairfield | 22-17 | 16-13 | 21-15 | 14-25 | 73-70 | +3 | 23-59/26-52 | .390/.500 | 5-20/10-31 | .250/.323 | 22-33/8-10 | .667/.800 | 37/31 | +6 | 14/19 | 13/26 | 0/2 | 15/4 | 16/24 |

| | | | | | | (| SAI | ME | -BY | -GA | ME | ST | ATS | 5 | | | | | | | | | |
|----------------|----------|-------|-----|----|-------|------|------------|--------|------|-----|--------|------|-----|------|------|------|----|-----|----|-----|-----|-----|------|
| | | | | | TOTAL | | : | 3-PT F | 3 | FRE | E THRO | ows | | REBC | UNDS | | | | | | | | |
| Opponent | Date | Score | W/L | FG | FGA | Pct | FG | FGA | Pct | FT | FTA | Pct | Off | Def | Tot | Avg | PF | AST | TO | Blk | Stl | Pts | Avg |
| Kennesaw State | 11-06-23 | 98-51 | W | 31 | 66 | .470 | 10 | 24 | .417 | 26 | 31 | .839 | 13 | 26 | 39 | 39.0 | 15 | 22 | 9 | 6 | 12 | 98 | 98.0 |
| at UT Martin | 11-09-23 | 70-68 | W | 29 | 69 | .406 | 7 | 21 | .333 | 7 | 12 | .583 | 22 | 23 | 45 | 42.0 | 11 | 19 | 12 | 7 | 9 | 70 | 84.0 |
| Fairfield | 11-12-23 | 73-70 | W | 23 | 59 | .390 | 5 | 20 | .250 | 22 | 33 | .667 | 17 | 20 | 37 | 40.3 | 16 | 14 | 13 | 0 | 15 | 73 | 80.3 |
| Vanderbilt | | | 3-0 | 83 | 194 | .428 | 22 | 65 | .338 | 55 | 76 | .724 | 52 | 69 | 121 | 40.3 | 42 | 55 | 34 | 13 | 36 | 241 | 80.3 |
| Opponents | | | 0-3 | 75 | 173 | .405 | 24 | 71 | .338 | 15 | 26 | .577 | 34 | 69 | 103 | 34.3 | 65 | 49 | 64 | 8 | 13 | 194 | 64.7 |

LAST TIME VANDY BASKETBALL...

SCORING

| Less than 40 points | 31, at East Tennessee St., Johnson City, Tenn., 12/01/22 |
|--------------------------|--|
| 40-49 points | 43, vs. South Carolina in Nashville, 01/14/21 |
| 90-99 points | 98, vs. Kennesaw State in Nashville, 11/06/23 |
| 100+ points (regulation) | 106, at Tennessee State in Nashville, 11/25/19 |
| 100+ points | 106, at Tennessee State in Nashville, 11/25/19 |

OPPONENT SCORING

| Less than 40 points | 39, East Tennessee State in Nasville, 12/05/15 |
|--------------------------|--|
| 40-49 points | 46, Alabama A&M in Nashville, 12/21/22 |
| 90-99 points | 96, South Carolina in Nashville, 01/19/23 |
| 100+ points (regulation) | 106, South Carolina in Nashville, 01/14/21 |
| 100+ points | 106, South Carolina in Nashville, 01/14/21 |

FIELD GOAL PERCENTAGE

| 20.0%29.9% shooting | 27.9% (19-68), at Florida in Gainesville, Fla., 01/22/23 |
|------------------------------|--|
| .30.0%39.9% shooting | 39.0% (23-59), vs. Fairfield in Nashville, 11/12/23 |
| .30.0%39.9% shooting and won | 39.0% (23-59), vs. Fairfield in Nashville, 11/12/23 |
| .50.0%59.9% shooting | 53.7% vs. Texas A&M in Nashville, 01/29/23 |
| .60.0% shooting or higher | 69.2% (36-52) vs. Air Force in Nashville, 11/30/15 |

OPPONENT FIELD GOAL PERCENTAGE

| 20.0%29.9% shooting 27.4% | 6 (17-62) East Tennessee St. in Johnson City, TN, 12/01/22 |
|------------------------------|--|
| 20.0%-29.9% shooting and won | 27.4% (17-62) East Tennessee St. in Johnson City, TN, 12/01/22 |
| .30.0%39.9% shooting | 33.3%, Kennesaw State in Nashville, 11/06/23 |
| .30.0%39.9% shooting and won | 38.7% (24-62) Northern Iowa in St. Thomas, USVI, 11/25/22 |
| .50.0%59.9% shooting | 50.0% (26-52) Fairfield in Nashville, 11/12/23 |
| .60.0% shooting or higher | 66.7% (28-42) Georgia in Nashville, 02/05/23 |

FREE THROW PERCENTAGE

| Less than 50.0% | 46.2% (6-13) vs. Missouri in Nashville, 01/20/22 |
|-----------------|--|
| 90.0%-99.9% | 92.0% (23-25) vs. Alabama A&M in Nashville, 12/21/22 |
| 1.000% | 5-5, vs. South Carolina in Columbia, S.C., 1/28/19 |

OPPONENT FREE THROW PERCENTAGE

| Less than 50.0% | 25.0% (1-4) UT Martin in Martin, Tenn., 11/09/23 |
|------------------------------|--|
| 90.0%-99.9% | 91.3% (21-23) at Kansas in Lawrence, Kan., 12/05/21 |
| 1.000% | 4-4, UT Martin in Nashville, 12/04/22 |
| 1.000% with 10 or more makes | 12-12, Texas A&M in College Station, Texas, 02/10/22 |

BASKETS MADE

| 40+ field goals made | 46, at Tennessee State in Nashville, 11/25/19 |
|---------------------------------|---|
| 10-14 3-point field goals made | 10, vs. Kennesaw State in Nashville, 11/06/23 |
| 15+ 3-point field goals made | 17, Alabama State in Nashville, 12/28/21 |
| Did not make a 3-pointer | 0-2, at South Carolina in Columbia, S.C., 02/17/20 |
| Made 20+ free throws | 22, vs. Fairfield in Nashville, 11/12/23 |
| Made less than five free throws | 2, at South Carolina in Columbia, SC., 01/24/22 |
| Made 5-10 free throws | 10, at East Tennessee St. in Johnson City, TN, 12/01/22 |
| Made 20-plus free throws | 26 , at Auburn in Auburn, Ala.,02/26/23 |

OPPONENT BASKETS MADE

| 40+ field goals made | 42, South Carolina in Nashville, 01/14/21 |
|---------------------------------|--|
| 10-14 3-point field goals made | 10, Fairfield in Nashville, 11/12/23 |
| 15+ 3-point field goals made | 16, Alabama in Tuscaloosa, Ala., 02/16/23 |
| Did not make a 3-pointer | 0-8, Ole Miss in Nashville, 02/20/22 |
| Made 20+ free throws | 25, Arkansas in Fayetteville, Ark., 01/16/23 |
| Made less than five free throws | 1, UT Martin in Martin, Tenn., 11/09/23 |
| Made 5-10 free throws | 5, Mississippi State in Nashville, 12/29/22 |
| Made 20-plus free throws | 21, Georgia in Nashville, 02/05/23 |
| | |

REBOUNDS

| 10-20 rebounds | 20, vs. Georgia in Nashville, 02/05/23 |
|----------------|--|
| 50+ rebounds | 53, Alabama State in Nashville, 12/28/21 |

OPPONENT REBOUNDS

| 50+ rebounds | 51, at Tennessee in Knoxville, Tenn., 02/12/23 | | | |
|--|--|--|--|--|
| STEALS | | | | |
| 15-19 steals 15, vs. Fairfield in Nashville, 2 | | | | |
| OPPONENT STEALS | | | | |
| 15-19 steals | 16, Alabama in Tuscaloosa, Ala., 02/16/23 | | | |
| 20+ steals | 22, UCLA in Boston, Mass., 11/26/95 | | | |

| ASSISTS |
|---------|
|---------|

| 15-19 assists | 19, vs. UT Martin in Martin, Tenn., 11/09/23 |
|---------------|---|
| 20-25 assists | 22, vs. Kennesaw State in Nashville, 11/06/23 |

OPPONENT ASSISTS

| 15-19 assists | 19, at Auburn in Auburn, Ala., 02/26/23 |
|---------------|--|
| 20-25 assists | 22, UT Martin in Martin, Tenn., 11/09/23 |

TURNOVERS

| 5-10 turnovers | 9, vs. Kennesaw State in Nashville, 11/06/23 |
|------------------------|--|
| 25-30 turnovers | 27, vs. Auburn in Nashville, 01/30/22 |
| More than 35 turnovers | 37, UCLA in Boston, Mass., 11/26/95 |

OPPONENT TURNOVERS

| 5-10 turnovers | 8, Texas A&M in College Station, Texas, 02/10/22 |
|-----------------|--|
| 25-30 turnovers | 26, Fairfield in Nashville, 11/12/23 |
| | |

BLOCKED SHOTS 5-9 blocked shots

| OPPONENT BLOCKED SHOTS | | | | |
|------------------------|--|--|--|--|
| | | | | |

7, vs. UT Martin in Martin, Tenn., 11/09/23

| 5-9 blocked shots | 5, Texas A&M in Greenville, S.C., 03/01/23 |
|-------------------|--|
| 10+ blocked shots | 14, South Carolina in Nashville, 01/19/23 |

MARGIN OF VICTORY

| 1 point | vs. Lipscomb (72-71) in Nashville, 12/18/22 |
|-------------------------|--|
| 2 points | vs. UT Martin (70-68) in Martin, Tenn., 11/09/23 |
| 20-30 points | 22, vs. Kentucky (79-57) in Nashville, 02/19/23 |
| Back-to-back 20+ points | 26, vs. Murray State (71-45) in Nashville, Tenn., 03/17/22 |
| | 26, vs. Liberty (71-45) in Nashville, 03/21/22 |
| 30-39 points | 30, vs. Alabama A&M (76-46) in Nashville, 12/21/22 |
| 40-49 points | 47, vs. Kennesaw State in Nashville, 11/06/23 |
| 50+ points | 52, vs. Alabama State (94-52) in Nashville, 12/28/21 |
| Single-overtime win | vs. Lipscomb (72-71) in Nashville, 12/18/22 |
| Double-overtime win | at Florida (106-98) in Gainesville, Fla., 02/06/11 |
| Triple-overtime win | NEVER OCCURRED |
| | |

OPPONENT MARGIN OF VICTORY

| 1 point | vs. Florida (53-52) in Greenville, S.C., 03/03/22 |
|-------------------------|--|
| 2 points | at Auburn (78-76) in Auburn, Ala., 02/26/23 |
| 20-30 points | 27, at Tennessee (86-59) in Knoxville, Tenn., 02/12/23 |
| Back-to-back 20+ points | 25, at LSU (88-63) in Baton Rouge, La., 01/01/23 |
| | 21, at Ole Miss (74-53) in Oxford, Miss., 01/05/23 |
| 30-39 points | 37, Alabama (98-61) in Tuscaloosa, Ala., 01/26/20 |
| 40-49 points | 48, South Carolina (96-48) in Nashville, Tenn., 01/19/23 |
| 50+ points | 55, at South Carolina in Columbia, S.C., 01/24/22 |
| Single-overtime win | Alabama (77-71) in Nashville, 02/06/22 |
| Double-overtime win | Auburn (96-93) in Auburn, Ala., 01/20/90 |
| Triple-overtime win | NEVER OCCURRED |
| | |

LAST TIME...

A DORE SCORED 30-OR-MORE POINTS Jan. 29, 2023 - Ciaja Harbison - 41 pts vs. Texas A&M

AN OPP. SCORED 30-OR-MORE POINTS Feb. 9, 2023 - Makayla Daniels, Arkansas - 31 pts

A DORE COLLECTED 15-OR-MORE REBOUNDS Nov. 12, 2023 - Sacha Washington - 17 Reb vs. Fairfield

AN OPP. COLLECTED 15-OR-MORE REBOUNDS Feb. 23, 2023 - Angel Reese, LSU - 18 Reb

A DORE COLLECTED 10-OR-MORE ASSISTS March 2, 2022 - Jordyn Cambridge - 10 Ast vs. Texas A&M

AN OPP. COLLECTED 10-OR-MORE ASSISTS Jan. 1, 2023 - Alexis Morris, at LSU - 12 Ast A DORE HAD FIVE-OR-MORE STEALS Nov. 12, 2023 - Jordyn Cambridge - 5 Stl vs. Fairfield AN OPP. HAD FIVE-OR-MORE STEALS Feb. 26, 2023 - Honesty Scott-Grayson, Auburn - 5 Stl A DORE HAD FIVE-OR-MORE BLOCKS

AN OPP. HAD FIVE-OR-MORE BLOCKS

A DORE MADE 10-OR-MORE FIELD GOALS Feb. 16, 2023 - Sacha Washington - 11 FGM at Alabama AN OPP. MADE 10-OR-MORE FIELD GOALS Feb. 9, 2023 - Makayla Daniels, Arkansas - 11 FGM A DORE ATTEMPTED 20-OR-MORE FIELD GOALS Jan. 19, 2023 - Marnelle Garraud - 21 FGA vs. South Carolina An Opp. Attempted 20-Or-More Field Goals Feb. 9, 2023 - Makayla Daniels, Arkansas - 23 FGA A DORE MADE 10-OR-MORE FREE THROWS Nov. 12, 2023 - Sacha Washington - 10 FTM vs. Fairfield

AN OPP. MADE 10-OR-MORE FREE THROWS Feb. 5, 2023 - Diamond Battles, Georgia - 10 FTM A DORE MADE FIVE-OR-MORE 3-PT FG Jan. 16, 2023 - Marnelle Garraud - 7 3-PT FGM at Arkansas AN OPP. MADE FIVE-OR-MORE 3-PT FG March 1, 2023 - Sydney Bowles, Texas A&M - 6 3-Pt FG VANDY HAD 5-OR-MORE PLAYERS IN DOUBLE FIGURES Nov. 6, 2023 - 5 Players, vs. Kennesaw State

AN OPP. HAD 5-OR-MORE PLAYERS IN DOUBLE FIGURES Nov. 6, 2023 - 5 Players, vs. Kennesaw St. in Nashville

VANDY HAD 2-OR-MORE PLAYERS POST A DOUBLE-DOUBLE Nov. 9, 2023 - at UT Martin Jordyn Cambridge (16 pts, 12 reb) & Sacha Washington (18 pts, 10 reb)

AN OPP. HAD 2-OR-MORE PLAYERS POST A DOUBLE-DOUBLE Jan. 19, 2023 - South Carolina Aliyah Boston (16 pts, 10 reb) & Kamilla Cardoso (10 pts, 15 reb)

> VANDY HAD A TRIPLE-DOUBLE March 2, 2023 - Jordyn Cambridge 15 reb, 13 pts, 10 ast. - vs. Texas A&M

AN OPP. HAD A TRIPLE-DOUBLE

| 2023-24 OVERALL | 3-0 |
|--|-------------------|
| AT HOME | 2-0 |
| ON THE ROAD | 1-0 |
| NEUTRAL GAMES | 0-0 |
| IN OVERTIME | 0-0 |
| IN DOUBLE OVERTIME | 0-0 |
| AFTER A WIN | 2-0 |
| AFTER A LOSS | 0-0 |
| LEADING AT HALFTIME | 2-0 |
| TRAILING AT HALFTIME | 1-0 |
| TIED AT HALFTIME | 0-0 |
| LEADING AFTER 1ST QUARTER | 2-0 |
| TRAILING AFTER 1ST QUARTER | 1-0 |
| TIED SCORE AFTER 1ST QUARTER | 0-0 |
| OUTSCORING OPP. IN 2ND HALF | 2-0 |
| OUTSCORED BY OPP. IN 2ND HALF | 1-0 |
| SCORING SAME PTS IN 2ND HALF | 0-0 |
| LEADING WITH 5 MIN. REMAINING | 2-0 |
| TRAILING WITH 5 MIN. REMAINING | 1-0 |
| TIED WITH 5 MIN. REMAINING | 0-0 |
| SCORING FEWER THAN 50 POINTS | 0-0 |
| SCORING 50-59 POINTS | 0-0 |
| SCORING 60-69 POINTS | 0-0 |
| SCORING 70-79 POINTS | 2-0 |
| SCORING 80-89 POINTS | 0-0 |
| SCORING 90-99 POINTS | 1-0 |
| SCORING 100+ POINTS | 0-0 |
| ALLOWING 39-OR-FEWER POINTS | 0-0 |
| ALLOWING 40-49 POINTS | 0-0 |
| ALLOWING 50-59 POINTS | 1-0 |
| ALLOWING 60-69 POINTS | 1-0 |
| ALLOWING 70-79 POINTS | 1-0 |
| ALLOWING 80-89 POINTS | 0-0 |
| ALLOWING 90-OR-MORE POINTS | 0-0 |
| GAME DECIDED BY 1-POINT | 0-0 |
| GAME DECIDED BY 1-FOINT GAME DECIDED BY 2-3 POINTS | 2-0 |
| GAME DECIDED BY 2-3 POINTS GAME DECIDED BY 4-5 POINTS | 2-0 0-0 |
| GAME DECIDED BY 4-3 POINTS GAME DECIDED BY 6-9 POINTS | |
| GAME DECIDED BY 6-9 POINTS GAME DECIDED BY 10-19 POINTS | 0-0 |
| | 0-0 |
| GAME DECIDED BY 20+ POINTS HIGHER FIELD GOAL PERCENTAGE | <u>1-0</u> 1-0 |
| | |
| LOWER FIELD GOAL PERCENTAGE | 2-0 |
| SAME FIELD GOAL PERCENTAGE | 0-0 |
| SHOOTING LESS THAN 30% | 0-0 |
| SHOOTING 30-39% | 1-0 |
| SHOOTING 40-49% | 2-0 |
| SHOOTING 50+% | 0-0 |
| OPP. SHOOTING LESS 30% | 1-0 |
| OPP. SHOOTING 30-39% | 0-0 |
| OPP. SHOOTING 40-49% | 1-0 |
| OPP. SHOOTING 50+% | 1-0 |
| MORE MADE 3-PT THAN OPP. | 2-0 |
| FEWER MADE 3-PT THAN OPP. | 1-0 |
| SAME 3-PT MAKES AS OPP. | 0-0 |

| RE | CO | RD | WH | IEN |
|----|----|----|----|-----|
| | | | | |

| MAKING FEWER THAN FIVE 3-PT FG | 1-0 |
|----------------------------------|-----|
| MAKING BETWEEN 5-9 3-PT FG | 1-0 |
| MAKING 10+ 3-PT FG | 1-0 |
| ALLOWING FEWER THAN 5 3-PT FG | 1-0 |
| ALLOWING BETWEEN 5-9 3-PT FG | 1-0 |
| ALLOWING 10+ 3-PT FG | 1-0 |
| MAKING MORE FREE THROWS | 3-0 |
| MAKING FEWER FREE THROWS | 0-0 |
| MAKING SAME FREE THROWS | 0-0 |
| MAKING FEWER THAN 10 FREE THROWS | 0-0 |
| MAKING 10-19 FREE THROWS | 1-0 |
| MAKINGS 20+ FREE THROWS | 2-0 |
| OPP. MAKES 0-10 FREE THROWS | 3-0 |
| OPP. MAKES 10-19 FREE THROWS | 0-0 |
| OPP. MAKES 20+ FREE THROWS | 0-0 |
| OUTREBOUNDING OPP. | 2-0 |
| OUTREBOUNDED BY OPP. | 1-0 |
| SAME TOTAL OF REBOUNDS | 0-0 |
| FEWER THAN 10 ASSISTS | 0-0 |
| | |
| 10-19 ASSISTS | 2-0 |
| 20+ ASSISTS | 1-0 |
| NO BLOCKS | 1-0 |
| 1-4 BLOCKS | 0-0 |
| 5+ BLOCKS | 2-0 |
| COMMITTING FEWER TURNOVERS | 3-0 |
| COMMITTING MORE TURNOVERS | 0-0 |
| COMMITTING SAME TURNOVERS | 0-0 |
| FORCING FEWER THAN 10 TURNOVERS | |
| FORCING 10-19 TURNOVERS | 1-0 |
| FORCING 20+ TURNOVERS | 2-0 |
| IN DAY GAMES | 2-0 |
| IN NIGHT GAMES | 1-0 |
| ON SUNDAY | 2-0 |
| ON MONDAY | 1-0 |
| ON TUESDAY | 0-0 |
| ON WEDNESDAY | 0-0 |
| ON THURSDAY | 1-0 |
| ON FRIDAY | 0-0 |
| ON SATURDAY | 0-0 |
| IN NOVEMBER | 3-0 |
| IN DECEMBER | 0-0 |
| IN JANUARY | 0-0 |
| IN FEBRUARY | 0-0 |
| IN MARCH | 0-0 |
| VS. SEC | 0-0 |
| VS. SEC AT MEMORIAL | 0-0 |
| VS. SEC ON THE ROAD | 0-0 |
| VS. RANKED OPPONENTS | 0-0 |
| WINNING THE OPENING TIP | 1-0 |
| LOSING THE OPENING TIP | 2-0 |
| WEARING WHITE | 1-0 |
| WEARING GOLD | 1-0 |
| WEARING BLACK | 2-0 |
| | |



RALPH'S FILE

Head Coach Vanderbilt (2021-Current)

- 31-38 overall record through two seasons at Vanderbilt - Led Vanderbilt to its first postseason bid since the 2013-14 campaign with an appearance in the 2022 WNIT in her debut season (2021-22)

-Four players have earned All-SEC honors under Ralph's first two seasons

Assistant Coach UConn <u>(2008-2021)</u>

- 462-22 in 13 seasons as an assistant coach at UConn - Won Six NCAA National Championships - 12 Final Four Appearances - 16 Conference Titles - Coached 21 WNBA Draft Picks, 9 top-5 picks, three No. 1 picks

Assistant Coach <u>Pittsburgh (2003-2008)</u>

- 86-66 in five seasons as an assistant coach at Pittsburgh - 2008 Sweet 16 Appearance - Two NCAA Tournament Appearances (2007 & 08) - 2006 WNIT Final Four

Player

UConn (1996-2001) - Drafted by Utah Starzz in 2001 WNBA Draft - Scored 1,678 career points, Ranks 8th in UConn history - Won 2000 NCAA National Championship - 2000 NCAA Women's Final Four MVP - 2000 Big East Player of the Year - 2000 All-American - 2000 Sports Illustrated Women's College Player of the Year - Honda Award Winner



SHEA RALPH HEAD COACH THIRD SEASON UConn - '01




Shea Ralph was named the sixth head coach in Vanderbilt women's basketball history on April 13, 2021. The 2023-24 season marks her third leading the Commodores.

A seven-time national champion as a student-athlete or coach, Ralph arrived at Vanderbilt after spending the previous 13 seasons as an assistant coach alongside Geno Auriemma at the University of Connecticut. While serving as a coach at her alma mater, Ralph helped guide the Huskies to 12 Final Four appearances and six national championships, including a record four consecutive titles from 2013-16.

Vanderbilt was hit hard with a plethora of preseason injuries to begin the 2022-23 campaign. Coach Ralph was able to rally the Commodores and record a second-straight double-digit win season, marking the first time in six years that Vandy has posted back-to-back double-digit win campaigns.

During the 2022-23 campaign, Ralph guided Vanderbilt to a winning record inside Memorial Gymnasium for the 38th time in the last 40 seasons. The Commodores won nine games at Memorial Gym, which included victories over Texas A&M, Arkansas, and Kentucky.

Ralph was key in the development of Ciaja Harbison, who transferred into the



program for her graduate season and become one of the most prolific scorers in the SEC. Harbison earned second team All-SEC honors after averaging 19.6 points per game and shot 40.6% from the field. The only player in the SEC to score 40 points in a game this season, Harbison had three outings with 30-plus points among the 23 times she has scored in double figures while recording the highest scoring average of her collegiate career. Harbison has led the Commodores in scoring 16 times, assists on 20 occasions and steals in 15 games. Harbison tied a school record with 41 points and added five steals in a January win over Texas A&M

In her inaugural season, Ralph led Vanderbilt to its first postseason appearance since 2014. The Commodores reached the third round of the Women's National Invitation Tournament, their longest postseason run since 2013. Vanderbilt also recorded its first SEC Tournament victory in six years when it defeated Texas A&M 85-69 on March 2, 2022.

In all, Ralph accrued the third-most wins of any women's basketball coach in a debut season. That included a 63-59 victory against No. 15 Florida in Memorial Gymnasium on Feb. 24, 2022, the program's first win against a ranked opponent since 2020.

Ralph wasted no time helping individual student-athletes realize their full potential. Jordyn Cambridge, Iyana Moore and Sacha Washington earned All-SEC accolades during the 2021-22 campaign. Cambridge recorded the program's first postseason triple-double during the SEC Tournament, while she and Moore contributed to a program-record 17 3-pointers against Alabama State on Dec. 28, 2021.

Ralph was an instrumental figure in recruiting and player development with the Huskies. She mentored standouts like Paige Bueckers, who in 2020-21 became the first freshman to sweep the major national player-of-the-year awards: the Naismith Trophy, Associated Press Player of the Year, USBWA National Player of the Year, Lieberman Award and Wooden Award.

In all, Ralph worked with 21 WNBA draft picks at UConn, including nine top-five picks and three No. 1 overall selections: Tina Charles, Maya Moore and Breanna Stewart.

Prior to returning to UConn as an assistant, Ralph spent five seasons at the University of Pittsburgh from 2003-08. She was instrumental in a period of unprecedented success, helping the Panthers improve from single-digit victories to at least 22 victories in each of her final three seasons. Pitt also reached the Sweet 16 for the first time in



program history in 2008.

As one of the most celebrated student-athletes in women's basketball history, Ralph ranks eighth in UConn's storied record book with 1,678 points. She also ranks among the program's all-time top 10 in career assists (456), steals (252) and field goal percentage (57.9). Ralph graduated from Connecticut in 2001 with a degree in exercise physiology.

In leading UConn to a national championship in 2000, Ralph was named an All-American and Big East Player of the Year. She was selected at the most valuable player in the 2000 NCAA Women's Final Four. She also won the Honda Award, presented to the premier female student-athlete in 12 collegiate sports, and the "Sports Illustrated for Women" Player of the Year.

Ralph was selected by the Utah Starzz in the 2001 WNBA Draft, but was unable to pursue a professional career due to a knee injury.

Ralph and her husband, Tom Garrick, have one daughter, Maysen. Currently a member of the Vanderbilt coaching staff, Garrick served as head coach of the UMass-Lowell women's basketball program from 2018-21 and previously served as a Vanderbilt assistant from 2009-15.

| | <u>RAL</u> | <u>.PH'S C</u> | <u>AREE</u> | R RECO | <u>RD</u> |
|-----------------|------------------------|----------------|-------------|--------------|---------------------|
| SEASON | TEAM | OVERALL | CONF. | CONF. FINISH | POSTSEASON |
| <u>1996-97</u> | UConn (Player) | 33-1 | 18-0 | 1st | <u> </u> |
| <u>1997-98</u> | UConn (Player) | 34-3 | 17-1 | <u>1st</u> | Elite Eight |
| <u>1998-99</u> | UConn (Player) | 29-5 | 17-1 | T-1st | Sweet 16 |
| <u> 1999-00</u> | UConn (Player) | 36-1 | 18-0 | T-1st | NCAA Champions |
| <u>2000-01</u> | UConn (Player) | 32-3 | 17-1 | <u>1st</u> | Final Four |
| <u>2003-04</u> | Pittsburgh (AC) | 6-20 | 2-14 | <u>13th</u> | N/A |
| <u>2004-05</u> | Pittsburgh (AC) | 13-15 | 5-11 | <u>10th</u> | N/A |
| <u>2005-06</u> | Pittsburgh (AC) | 22-11 | 9-7 | T-6th | WNIT Final Four |
| 2006-07 | Pittsburgh (AC) | 24-9 | 10-6 | T-5th | NCAA 2nd Rd |
| <u>2007-08</u> | Pittsburgh (AC) | 24-11 | 10-6 | T-5th | Sweet 16 |
| <u>2008-09</u> | UConn (AC) | 39-0 | 16-0 | 1st | NCAA Champions |
| 2009-10 | UConn (AC) | 39-0 | 16-0 | 1st | NCAA Champions |
| 2010-11 | UConn (AC) | 36-2 | 16-0 | 1st | <u>Final Four</u> |
| 2011-12 | UConn (AC) | 33-5 | 13-3 | T-2nd | Final Four |
| 2012-13 | UConn (AC) | 35-4 | 14-2 | 2nd | NCAA Champions |
| 2013-14 | UConn (AC) | 40-0 | 18-0 | 1st | NCAA Champions |
| 2014-15 | UConn (AC) | 38-1 | 18-0 | 1st | NCAA Champions |
| 2015-16 | UConn (AC) | 38-0 | 18-0 | 1st | NCAA Champions |
| <u>2016-17</u> | UConn (AC) | 36-1 | 16-0 | <u>1st</u> | Final Four |
| <u>2017-18</u> | UConn (AC) | 36-1 | 16-0 | <u>1st</u> | Final Four |
| <u>2018-19</u> | UConn (AC) | 35-3 | 16-0 | 1st | Final Four |
| <u>2019-20</u> | UConn (AC) | 29-3 | 16-0 | 1st | Tournament Canceled |
| <u>2020-21</u> | UConn (AC) | 28-2 | 18-0 | 1st | Final Four |
| 2021-22 | Vanderbilt (HC) | 16-19 | 4-12 | T-12th | WNIT Sweet 16 |
| <u>2022-23</u> | <u>Vanderbilt (HC)</u> | 12-19 | 3-13 | 12th | N/A |
| <u>2022-23</u> | <u>Vanderbilt (HC)</u> | 2-0 | 0-0 | | |
| | AT \/A | | 1 20 / 110 | Three Coos | 0.000 |

AT VANDERBILT: 31-38 (.449) - Three Seasons TOTAL: 746-139 (.843) - 26 Seasons

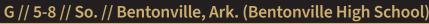
7- NCAA National Titles ('00, '09, '10, '13, '14, '15, '16) 14 - NCAA Final Fours ('00, '01, '09, '10, '11, '12, '13, '14, '15, '16, '17, '18, '19) 16 - NCAA Elite Eights ('97, '98, '00, '01, '09, '10, '11, '12, '13, '14, '15, '16, '17, '18, '19) 18 - NCAA Sweet 16 Appearances 16 - Conference Regular Season Championships







JADA BROWN



Season Highs

Points // --FG Made // --FG Attempts // 1, vs. Kennesaw State (11/06/23) 3-Pt Made // --3-Pt Attempt // 1, vs. Kennesaw State (11/06/23) FT Made // --FT Attempt // --Rebounds // 1, vs. Kennesaw State (11/06/23) Assists // 1, vs. Kennesaw State (11/06/23) Steals // --Blocks // --Minutes // 15, vs. Kennesaw State (11/06/23)

Career Highs

Points // 12, vs. NC State (11/24/22) FG Made // 4, vs. NC State (11/24/22) FG Attempts // 12, Samford (11/10/22) 3-Pt Made // 4, vs. NC State (11/24/22) 3-Pt Attempt // 8, at LSU (01/01/23) FT Made // 2, vs. Texas A&M (03/01/23) FT Attempt // 2 (2x), Last: vs. Texas A&M (03/01/23) Rebounds // 4 (2x), Last: vs. Texas A&M (03/01/23) Rebounds // 4 (2x), Last at East Tenn. St. (12/01/22) Assists // 5, Tarleton State (11/15/22) Steals // 2 (3x), Last: Alabama A&M (12/21/22) Blocks // 1 (2x), Last: Florida (01/22/23) Minutes // 42, Lipscomb (12/18/22)

Vanderbilt Women's Basketball Game Notes

Game #4 - vs. Western Kentucky

a jadabrown

@jadabrown__

- 2022-23 SEC First-Year Academic Honor Roll

- Scored career-high 12 points vs. No. 13/11 NC State (11/24/22) after going 4 of 4 from 3-point range
- Recorded 10 points in a home matchup against LSU (02/23/23)
- Has made 22 career starts at Vanderbilt

W

| SUPERLATIVES | 2023-24 | CAREER | SUPERLATIVES | 2023-24 | <u>CAREER</u> |
|-----------------|---------|--------|------------------|---------|---------------|
| 10+ POINTS | | 2 | 2+ BLOCKS | | |
| 15+ POINTS | | | DOUBLE-DOUBLES | | |
| 20+ POINTS | | | LED VANDY IN PTS | | |
| MADE 3+ 3-PT FG | | 3 | LED VANDY IN REB | | |
| 10+ REBS | | | LED VANDY IN AST | | |
| 3+ ASSISTS | | 1 | LED VANDY IN STL | | 1 |
| 3+ STEALS | | | LED VANDY IN BLK | | |
| | | | | | |

GAME-BY-GAME

| DATE | OPPONENT | GS | MIN | FG-FG/ | A PCT 3 | FG-3FC | GAPCT | FT-FTA | РСТ | OFF | DEF | тот | AVG | PF | А | TO | BLK | STL | PTS | AVG |
|----------|----------------------|----|-------|--------|---------|--------|-------|--------|---------|--------|--------|-----|-----|----|---|----|-----|-----|-----|-----|
| 11/06/23 | KENNESAW STATE | | 14:53 | 0-1 | .000 | 0-1 | .000 | 0-0 | .000 | 0 | 1 | 1 | 1.0 | 1 | 1 | 0 | 0 | 0 | 0 | 0.0 |
| 11/09/23 | AT UT MARTIN | | 00:38 | 0-0 | .000 | 0-0 | .000 | 0-0 | .000 | 0 | 0 | 0 | 0.5 | 0 | 0 | 0 | 0 | 0 | 0 | 0.0 |
| 11/12/23 | FAIRFIELD | | | | | | DID | NOT PL | AY (COA | CHES D | ECISIO | N) | | | | | | | | |
| 11/15/23 | WESTERN KENTUCKY | | | | | | | | | | | | | | | | | | | |
| 11/20/23 | ALABAMA STATE | | | | | | | | | | | | | | | | | | | |
| 11/24/23 | VS. IOWA STATE | | | | | | | | | | | | | | | | | | | |
| 11/25/23 | VS. NORTHERN IOWA | | | | | | | | | | | | | | | | | | | |
| | AT NC STATE | | | | | | | | | | | | | | | | | | | |
| | LOUISIANA TECH | | | | | | | | | | | | | | | | | | | |
| 12/07/23 | AT BUTLER | | | | | | | | | | | | | | | | | | | |
| | LIPSCOMB | | | | | | | | | | | | | | | | | | | |
| 12/20/23 | | | | | | | | | | | | | | | | | | | | |
| 12/29/23 | FAIRLEIGH DICKINSON | | | | | | | | | | | | | | | | | | | |
| 12/31/23 | RADFORD | | | | | | | | | | | | | | | | | | | |
| 01/04/24 | AT MISSISSIPPI STATE | | | | | | | | | | | | | | | | | | | |
| 01/07/24 | | | | | | | | | | | | | | | | | | | | |
| 01/11/24 | AT KENTUCKY | | | | | | | | | | | | | | | | | | | |
| 01/14/23 | MISSOURI | | | | | | | | | | | | | | | | | | | |
| 01/18/24 | AUBURN | | | | | | | | | | | | | | | | | | | |
| 01/21/24 | AT TENNESSEE | | | | | | | | | | | | | | | | | | | |
| 01/28/24 | AT SOUTH CAROLINA | | | | | | | | | | | | | | | | | | | |
| 02/01/24 | OLE MISS | | | | | | | | | | | | | | | | | | | |
| 02/05/24 | ALABAMA | | | | | | | | | | | | | | | | | | | |
| 02/08/24 | LSU | | | | | | | | | | | | | | | | | | | |
| 02/11/24 | AT GEORGIA | | | | | | | | | | | | | | | | | | | |
| 02/15/24 | AT TEXAS A&M | | | | | | | | | | | | | | | | | | | |
| 02/18/24 | TENNESSEE | | | | | | | | | | | | | | | | | | | |
| 02/25/24 | AT ARKANSAS | | | | | | | | | | | | | | | | | | | |
| 02/29/24 | AT MISSOURI | | | | | | | | | | | | | | | | | | | |
| 03/03/24 | GEORGIA | | | | | | | | | | | | | | | | | | | |
| TOTAL | | | 15:31 | 0-1 | .000 | 0-1 | .000 | 0-0 | .000 | 0 | 1 | 1 | 0.5 | 1 | 1 | 0 | 0 | 0 | 0 | 0.0 |
| | | | | | | | | | | | | | | | | | | | | |

CAREER STATS

| YEAR | GP | GS | MIN | AVG | FG | FGA | PCT | 3FG | 3FGA | 3PCT | FT | FTA | PCT | OFF | DFF | тот | AVG | PF | FO | AST | то | RI K | STI | PTS | AV/G |
|--------------|----|----|-----|------|----|-----|------|-----|------|------|----|-----|------|-----|-----|-----|-----|----|----|-----|----|------|-----|-----|------|
| 2022-23 | | | | | | | | | | | | | | | | | | | | | | | | | |
| 2023-24 | 2 | 0 | 16 | 7.8 | 0 | 1 | .000 | 0 | 1 | .000 | 0 | 0 | .000 | 0 | 1 | 1 | 0.5 | 1 | 0 | 1 | 0 | 0 | 0 | 0 | 0.0 |
| <u>TOTAL</u> | 32 | 22 | 653 | 20.4 | 44 | 151 | .291 | 32 | 106 | .302 | 12 | 14 | .857 | 13 | 20 | 33 | 1.0 | 36 | 0 | 25 | 44 | 1 | 14 | 132 | 4.1 |

2023-24 VANDERBILT WOMEN'S BASKETBALL GAME NOTES



JORDYN CAMBRIDGE 3

G // 5-9 // Gr. // Nashville, Tenn. (Ensworth High School)

Season Highs

Points // 11, vs. Kennesaw State (11/06/23) FG Made // 5, at UT Martin (11/09/23) FG Attempts // 10, at UT Martin (11/09/23) 3-Pt Made // 2, at UT Martin (11/09/23) 3-Pt Attempt // 5, at UT Martin (11/09/23) FT Made // 6 (2x), Last: vs. Fairfield (11/12/23) FT Attempt // 9, vs. Fairfield (11/12/23) Rebounds // 12, at UT Martin (11/09/23) Assists // 7, vs. Kennesaw State (11/06/23) Steals // 5 (2x), Last: vs. Fairfield (11/12/23) Blocks // --Minutes // 40, vs. Fairfield (11/12/23) Points // 24, Murray State (03/17/22) FG Made // 9, Murray State (03/17/22) FG Attempts // 19, Murray State (03/17/22) 3-Pt Made // 5, Murray State (03/17/22) 3-Pt Attempt // 9, Murray State (03/17/22) FT Made // 6 (5x), Last: vs. Fairfield (11/12/23) FT Attempt // 9 (2x), Last: vs. Fairfield (11/12/23) Rebounds // 15, vs. Texas A&M (03/02/22) Assists // 10, vs. Texas A&M (03/02/22) Steals // 10, UAlbany (12/08/21) Blocks // 3, at Alabama (01/26/20) Minutes // 44, Alabama (02/06/22)

O

Vanderbilt Women's Basketball Game Notes

@jodyforever3

Game #4 - vs. Western Kentucky

@jordyncambridge3

- Collected 4 or more steals in every game during the 2023-24 season

Two-time All-SEC Defensive Team (2019-20, 2021-22)
Led the NCAA in totals steals in 2021-22 with 129 steals

V

- Recorded the second-ever triple-double at the SEC Tournament with a 15-reb, 13-pt, 10-ast effort vs. Texas A&M on March 2, 2022

| SUPERLATIVES | 2023-24 | CAREER | SUPERLATIVES | 2023-24 | CAREER |
|-----------------|---------|--------|------------------|---------|--------|
| 10+ POINTS | 3 | 35 | DOUBLE-DOUBLES | 1 | 6 |
| 15+ POINTS | 1 | 9 | TRIPLE-DOUBLES | | 1 |
| 20+ POINTS | | 2 | LED VANDY IN PTS | | 6 |
| MADE 3+ 3-PT FG | | 2 | LED VANDY IN REB | 1 | 13 |
| 10+ REBS | | 4 | LED VANDY IN AST | 2 | 43 |
| 3+ ASSISTS | 2 | 60 | LED VANDY IN STL | 3 | 56 |
| 3+ STEALS | 3 | 46 | LED VANDY IN BLK | | 12 |
| | | | | | |

Career Hiahs

GAME-BY-GAME

| DATE | OPPONENT | GS | MIN | FGM/A | % | 3FG/A | % | FTM/A | % | OFF | DEF | тот | AVG | PF | AST | T/O | BLK | STL | PTS | AVG |
|----------|----------------------|----|--------|-------|------|-------|-------|-------|-------|-----|-----|-----|-----|----|-----|-----|-----|-----|-----|------|
| 11/06/23 | KENNESAW STATE | * | 21:29 | 2-7 | .286 | 1-1 | 1.000 | 6-6 | 1.000 | 2 | 2 | 4 | 4.0 | 1 | 7 | 2 | 0 | 5 | 11 | 11.0 |
| 11/09/23 | AT UT MARTIN | * | 39:22 | 5-10 | .500 | 2-5 | .400 | 4-6 | .667 | 4 | 8 | 12 | 8.0 | 2 | 6 | 2 | 0 | 4 | 16 | 13.5 |
| 11/12/23 | FAIRFIELD | * | 40:00 | 3-8 | .375 | 0-3 | .000 | 6-9 | .667 | 3 | 4 | 7 | 7.7 | 3 | 1 | 2 | 0 | 5 | 12 | 13.0 |
| 11/15/23 | WESTERN KENTUCKY | | | | | | | | | - | - | | | | _ | | - | - | | |
| 11/20/23 | ALABAMA STATE | | | | | | | | | | | | | | | | | | | |
| 11/24/23 | VS. IOWA STATE | | | | | | | | | | | | | | | | | | | |
| 11/25/23 | VS. NORTHERN IOWA | | | | | | | | | | | | | | | | | | | |
| 11/29/23 | AT NC STATE | | | | | | | | | | | | | | | | | | | |
| 12/03/23 | LOUISIANA TECH | | | | | | | | | | | | | | | | | | | |
| 12/07/23 | AT BUTLER | | | | | | | | | | | | | | | | | | | |
| 11/17/23 | LIPSCOMB | | | | | | | | | | | | | | | | | | | |
| 12/20/23 | DAYTON | | | | | | | | | | | | | | | | | | | |
| 12/29/23 | FAIRLEIGH DICKINSON | | | | | | | | | | | | | | | | | | | |
| 12/31/23 | RADFORD | | | | | | | | | | | | | | | | | | | |
| 01/04/24 | AT MISSISSIPPI STATE | | | | | | | | | | | | | | | | | | | |
| 01/07/24 | FLORIDA | | | | | | | | | | | | | | | | | | | |
| 01/11/24 | AT KENTUCKY | | | | | | | | | | | | | | | | | | | |
| 01/14/23 | MISSOURI | | | | | | | | | | | | | | | | | | | |
| 01/18/24 | AUBURN | | | | | | | | | | | | | | | | | | | |
| 01/21/24 | AT TENNESSEE | | | | | | | | | | | | | | | | | | | |
| 01/28/24 | AT SOUTH CAROLINA | | | | | | | | | | | | | | | | | | | |
| 02/01/24 | OLE MISS | | | | | | | | | | | | | | | | | | | |
| 02/05/24 | ALABAMA | | | | | | | | | | | | | | | | | | | |
| 02/08/24 | LSU | | | | | | | | | | | | | | | | | | | |
| 02/11/24 | AT GEORGIA | | | | | | | | | | | | | | | | | | | |
| 02/15/24 | AT TEXAS A&M | | | | | | | | | | | | | | | | | | | |
| 02/18/24 | TENNESSEE | | | | | | | | | | | | | | | | | | | |
| 02/25/24 | AT ARKANSAS | | | | | | | | | | | | | | | | | | | |
| 02/29/24 | AT MISSOURI | | | | | | | | | | | | | | | | | | | |
| 03/03/24 | GEORGIA | | | | | | | | | | | | | | | | | | | |
| TOTAL | | | 100:51 | 10-25 | .400 | 3-9 | .333 | 16-21 | .762 | 9 | 14 | 23 | 7.7 | 6 | 14 | 6 | 0 | 14 | 39 | 13.0 |
| | | | | | | | | | | | | | _ | | | | | | | |

CAREER STATS FG FGA PTS YEAR GP GS MIN AVG PCT 3FG 3FGA 3PCT FT FTA PCT OFF DEF TOT AVG PF FO AVG AST TO BLK STI 2018-19 42 157 31 .581 60 .<u>66</u>7 3.3 7.0 13 35 43 40 24 0 369 15.4<u>28</u> -83 <u>.337</u> 4 19 18 29 <u>1.8</u> 40 20 78 2019-20 40 122 30 30 876 29.2 78 225 .347 14 58 241 5.2 82 105 99 14 85 210 4 MISSED SEASON DUE TO INJURY 2020-21 33 33 1120 34.0 128 315 124 185 354 10.7 2021-22 .406 12 70 <u>.171 86 140 .614 61</u> 5.6 82 0 146 110 6 129 MISSED SEASON DUE TO INJURY 2022-23 2023-24 3 101 33.6 10 25 400 q 333 16 21 6 14 6 0 14 39 13.0 .762 7.7 0 14 TOTAL 90 66 2466 27.4 244 648 .377 156 .212 160 252 .635 118 289 407 4.5 213 5 305 255 248 681 7.6 33 22





- Rated as the No. 3 prospect in Ohio by Prep Girls Hoops Ohio
- Ohio High School Basketball Coaches Association Division I Player of the Year (2023)
- -Made at least one 3-point FG & collected at least 2 steals in each game this season
- Miss. Ohio Basketball finalist (2023)

| SUPERLATIVES | 2023-24 | CAREER | SUPERLATIVES | 2023-24 | CAREER |
|---------------------|---------|--------|------------------|---------|--------|
| 10+ POINTS | 1 | 1 | 2+ BLOCKS | | |
| 15+ POINTS | | | DOUBLE-DOUBLES | | |
| 20+ POINTS | | | LED VANDY IN PTS | | |
| MADE 3+ 3-PT FG | | | LED VANDY IN REB | | |
| 10+ REBS | | | LED VANDY IN AST | | |
| 3+ ASSISTS | | | LED VANDY IN STL | | |
| 3+ STEALS | 1 | 1 | LED VANDY IN BLK | | |
| | | | | | |

Vanderbilt Women's Basketball Game Notes

GAME-BY-GAME

| DATE | OPPONENT | GS | MIN | FGM/A | % | 3FG/A | % | FTM/A | % | OFF | DEF | TOT | AVG | PF | AST | T/O | BLK | STL | PTS | AVG |
|----------|----------------------|----|-------|-------|------|-------|------|-------|------|-----|-----|-----|-----|----|-----|-----|-----|-----|-----|------|
| 11/06/23 | KENNESAW STATE | | 18:07 | 4-9 | .444 | 1-3 | .333 | 0-0 | .000 | 0 | 2 | 2 | 2.0 | 1 | 0 | 1 | 0 | 2 | 9 | 9.0 |
| 11/09/23 | AT UT MARTIN | | 27:51 | 4-9 | .444 | 2-3 | .667 | 1-2 | .500 | 1 | 1 | 2 | 2.0 | 3 | 0 | 0 | 0 | 2 | 11 | 10.0 |
| 11/12/23 | FAIRFIELD | | 24:43 | 3-9 | .333 | 1-3 | .333 | 0-0 | .000 | 1 | 1 | 2 | 2.0 | 2 | 0 | 3 | 0 | 3 | 7 | 9.0 |
| 11/15/23 | WESTERN KENTUCKY | | | | | | | | | | | | | | | | | | | |
| 11/20/23 | ALABAMA STATE | | | | | | | | | | | | | | | | | | | |
| 11/24/23 | VS. IOWA STATE | | | | | | | | | | | | | | | | | | | |
| 11/25/23 | VS. NORTHERN IOWA | | | | | | | | | | | | | | | | | | | |
| 11/29/23 | AT NC STATE | | | | | | | | | | | | | | | | | | | |
| 12/03/23 | LOUISIANA TECH | | | | | | | | | | | | | | | | | | | |
| 12/07/23 | AT BUTLER | | | | | | | | | | | | | | | | | | | |
| 11/17/23 | LIPSCOMB | | | | | | | | | | | | | | | | | | | |
| 12/20/23 | DAYTON | | | | | | | | | | | | | | | | | | | |
| 12/29/23 | FAIRLEIGH DICKINSON | | | | | | | | | | | | | | | | | | | |
| 12/31/23 | RADFORD | | | | | | | | | | | | | | | | | | | |
| 01/04/24 | AT MISSISSIPPI STATE | | | | | | | | | | | | | | | | | | | |
| 01/07/24 | FLORIDA | | | | | | | | | | | | | | | | | | | |
| 01/11/24 | AT KENTUCKY | | | | | | | | | | | | | | | | | | | |
| 01/14/23 | MISSOURI | | | | | | | | | | | | | | | | | | | |
| 01/18/24 | AUBURN | | | | | | | | | | | | | | | | | | | |
| 01/21/24 | AT TENNESSEE | | | | | | | | | | | | | | | | | | | |
| 01/28/24 | AT SOUTH CAROLINA | | | | | | | | | | | | | | | | | | | |
| 02/01/24 | OLE MISS | | | | | | | | | | | | | | | | | | | |
| 02/05/24 | ALABAMA | | | | | | | | | | | | | | | | | | | |
| 02/08/24 | LSU | | | | | | | | | | | | | | | | | | | |
| 02/11/24 | AT GEORGIA | | | | | | | | | | | | | | | | | | | |
| 02/15/24 | AT TEXAS A&M | | | | | | | | | | | | | | | | | | | |
| 02/18/24 | TENNESSEE | | | | | | | | | | | | | | | | | | | |
| 02/25/24 | AT ARKANSAS | | | | | | | | | | | | | | | | | | | |
| 02/29/24 | AT MISSOURI | | | | | | | | | | | | | | | | | | | |
| 03/03/24 | GEORGIA | | | | | | | | | | | | | | | | | | | |
| TOTAL | | | 70:41 | 11-27 | .407 | 4-9 | .444 | 1-2 | .500 | 2 | 4 | 6 | 2.0 | 6 | 0 | 4 | 0 | 7 | 27 | 9.0 |
| | | | | | | | | | | | | | | | | | | | | |

| | | | | | | | | | | CA | R | EEI | R S' | ΓΑΤ | S | | | | | | | | | | |
|---------|----|----|-----|------|----|-----|------|-----|------|------|----|-----|------|-----|-----|-----|-----|----|----|-----|----|-----|-----|-----|-----|
| YEAR | GP | GS | MIN | AVG | FG | FGA | РСТ | 3FG | 3FGA | 3PCT | FT | FTA | PCT | OFF | DEF | TOT | AVG | PF | FO | AST | то | BLK | STL | PTS | AVG |
| 2023-24 | 3 | 0 | 71 | 23.6 | 11 | 27 | .407 | 4 | 9 | .444 | 1 | 2 | .500 | 2 | 4 | 6 | 2.0 | 6 | 0 | 0 | 4 | 0 | 7 | 27 | 9.0 |
| TOTAL | 3 | 0 | 71 | 23.6 | 11 | 27 | .407 | 4 | 9 | .444 | 1 | 2 | .500 | 2 | 4 | 6 | 2.0 | 6 | 0 | 0 | 4 | 0 | 7 | 27 | 9.0 |





Points // 9, vs. Kennesaw State (11/06/23) FG Made // 1, vs. Kennesaw State (11/06/23) FG Attempts // 4, vs. Kennesaw State (11/06/23) 3-Pt Made // 1, vs. Kennesaw State (11/06/23) 3-Pt Attempt // 3 (2x), Last: vs. Fairfield (11/12/23) FT Made // 6, vs. Kennesaw State (11/06/23) FT Attempt // 6, vs. Kennesaw State (11/06/23) Rebounds // 6, vs. Kennesaw State (11/06/23) Assists // 4 (2x), vs. Fairfield (11/12/23) Steals // --Blocks // --

Minutes // 15 (2x), Last: vs. Fairfield (11/12/23)

Points // 17, Samford (11/10/22) FG Made // 5 (3x), Last: Saint Joseph's (11/20/22) FG Attempts // 10 (2x), Last: vs. NC State (11/24/22) 3-Pt Made // 4 (2x), Last: at Louisiana Tech (12/08/22) 3-Pt Attempt // 8, vs. NC State (11/24/22) FT Made // 6 (2x), Last: vs. Kennesaw State (11/06/23) FT Attempt // 6 (2x), Last: vs. Kennesaw State (11/06/23) Rebounds // 6 (2x), Last: vs. Kennesaw State (11/06/23) Assists // 4 (2x), vs. Fairfield (11/12/23) Steals // 2 (3x), Last: at Auburn (02/26/23) Blocks // 1 (6x), Last: LSU (02/23/23) Minutes // 33, Arkansas (02/09/23)

- Dished out a career-best 4 ast vs. Kennesaw St. & Fairfield

- Two-time SEC Freshman of the Week (12.13.22, 2.14.23)

- Scored career-best 17 points in her second collegiate game against Samford
- Ranked No. 82 in 2022 Class by ESPN HoopGurlz

| SUPERLATIVES | 2023-24 | CAREER | SUPERLATIVES | 2023-24 | CAREER |
|-----------------|---------|--------|------------------|---------|--------|
| 10+ POINTS | | 6 | 2+ BLOCKS | | |
| 15+ POINTS | | 1 | DOUBLE-DOUBLES | | |
| 20+ POINTS | | | LED VANDY IN PTS | | 1 |
| MADE 3+ 3-PT FG | | 4 | LED VANDY IN REB | 1 | 1 |
| 10+ REBS | | | LED VANDY IN AST | | 1 |
| 3+ ASSISTS | 2 | 5 | LED VANDY IN STL | | |
| 3+ STEALS | | | LED VANDY IN BLK | | 2 |
| | | | | | |

GAME-BY-GAME

| DATE | OPPONENT | GS | MIN | FGM/A | % | 3FG/A | % | FTM/A | % | OFF | DEF | тот | AVG | PF | AST | T/O | BLK | STL | PTS | AVG |
|----------|----------------------|----|-------|-------|------|-------|------|-------|-------|-----|-----|-----|-----|----|-----|-----|-----|-----|-----|-----|
| 11/06/23 | KENNESAW STATE | | 14:51 | 1-4 | .250 | 1-3 | .333 | 6-6 | 1.000 | 3 | 3 | 6 | 6.0 | 1 | 4 | 0 | 0 | 0 | 9 | 9.0 |
| 11/09/23 | AT UT MARTIN | | 03:01 | 0-1 | .000 | 0-1 | .000 | 0-0 | .000 | 0 | 0 | 0 | 3.0 | 0 | 1 | 0 | 0 | 0 | 0 | 4.5 |
| 11/12/23 | FAIRFIELD | | 15:09 | 0-3 | .000 | 0-3 | .000 | 1-2 | .500 | 0 | 0 | 0 | 2.0 | 1 | 4 | 0 | 0 | 0 | 1 | 3.3 |
| 11/15/23 | WESTERN KENTUCKY | | | | | | | | | | | | | | | | | | | |
| 11/20/23 | ALABAMA STATE | | | | | | | | | | | | | | | | | | | |
| 11/24/23 | VS. IOWA STATE | | | | | | | | | | | | | | | | | | | |
| 11/25/23 | VS. NORTHERN IOWA | | | | | | | | | | | | | | | | | | | |
| 11/29/23 | AT NC STATE | | | | | | | | | | | | | | | | | | | |
| 12/03/23 | LOUISIANA TECH | | | | | | | | | | | | | | | | | | | |
| 12/07/23 | AT BUTLER | | | | | | | | | | | | | | | | | | | |
| 11/17/23 | LIPSCOMB | | | | | | | | | | | | | | | | | | | |
| 12/20/23 | DAYTON | | | | | | | | | | | | | | | | | | | |
| 12/29/23 | FAIRLEIGH DICKINSON | | | | | | | | | | | | | | | | | | | |
| 12/31/23 | RADFORD | | | | | | | | | | | | | | | | | | | |
| 01/04/24 | AT MISSISSIPPI STATE | | | | | | | | | | | | | | | | | | | |
| 01/07/24 | FLORIDA | | | | | | | | | | | | | | | | | | | |
| 01/11/24 | AT KENTUCKY | | | | | | | | | | | | | | | | | | | |
| 01/14/23 | MISSOURI | | | | | | | | | | | | | | | | | | | |
| 01/18/24 | AUBURN | | | | | | | | | | | | | | | | | | | |
| 01/21/24 | AT TENNESSEE | | | | | | | | | | | | | | | | | | | |
| 01/28/24 | AT SOUTH CAROLINA | | | | | | | | | | | | | | | | | | | |
| 02/01/24 | OLE MISS | | | | | | | | | | | | | | | | | | | |
| 02/05/24 | ALABAMA | | | | | | | | | | | | | | | | | | | |
| 02/08/24 | LSU | | | | | | | | | | | | | | | | | | | |
| 02/11/24 | AT GEORGIA | | | | | | | | | | | | | | | | | | | |
| 02/15/24 | AT TEXAS A&M | | | | | | | | | | | | | | | | | | | |
| 02/18/24 | TENNESSEE | | | | | | | | | | | | | | | | | | | |
| 02/25/24 | AT ARKANSAS | | | | | | | | | | | | | | | | | | | |
| 02/29/24 | AT MISSOURI | | | | | | | | | | | | | | | | | | | |
| 03/03/24 | GEORGIA | | | | | | | | | | | | | | | | | | | |
| TOTAL | | | 33:01 | 1-8 | .125 | 1-7 | .143 | 7-8 | .875 | 3 | 3 | 62 | 0 | 2 | 9 | 0 | 0 | 0 | 10 | 3.3 |
| | | | | | | | | | | | | | | | | | | | | |

CAREER STATS

| YEAR | GP | GS | MIN | AVG | FG | FGA | РСТ | 3FG | 3FGA | 3PCT | FT | FTA | РСТ | OFF | DEF | тот | AVG | PF | FO | AST | то | BLK | STL | PTS | AVG |
|---------|----|----|-----|------|----|-----|------|-----|------|------|----|-----|------|-----|-----|-----|-----|----|----|-----|----|-----|-----|-----|-----|
| 2022-23 | 30 | 7 | 648 | 21.6 | 60 | 160 | .375 | 42 | 117 | .359 | 29 | 42 | .690 | 13 | 62 | 75 | 2.5 | 81 | 3 | 30 | 36 | 6 | 14 | 191 | 6.4 |
| 2023-24 | 3 | 0 | 33 | 11.0 | 1 | 8 | .125 | 1 | 7 | .143 | 7 | 8 | 875 | 3 | 3 | 6 | 2.0 | 2 | 0 | 9 | 0 | 0 | 0 | 10 | 3.3 |
| TOTAL | 33 | 7 | 681 | 20.6 | 61 | 168 | .363 | 43 | 124 | .347 | 36 | 50 | .720 | 16 | 65 | 81 | 2.5 | 83 | 3 | 39 | 36 | 6 | 14 | 201 | 6.1 |



Vanderbilt Women's Basketball Game Notes Game #4 - vs. Western Kentucky JORDYN רר @jordynoliver11 0 **OLIVER** 🕅 @jordynoliver11

G // 5-10 // Gr. // Prosper, Texas (Baylor/Duke)

Season Highs

Points // 8, vs. Kennesaw State (11/06/23) **FG Made //** 4, vs. Kennesaw State (11/06/23) FG Attempts // 6, at UT Martin (11/09/23) 3-Pt Made // --3-Pt Attempt // --FT Made // --FT Attempt // --**Rebounds** // 7, at UT Martin (11/09/23) Assists // 5, at UT Martin (11/09/23) **Steals** // 1, vs. Kennesaw State (11/06/23) Blocks // 1 (2x), at UT Martin (11/09/23) Minutes // 23 (2x), Last: vs. Fairfield (11/12/23)

Career Highs

Points // 15, McNeese State (12/19/20) **FG Made** // 6 (2x), Last: vs. Jackson State (03/21/21) FG Attempts // 11, vs. Jackson State (03/21/21) 3-Pt Made // 1 (2x), Last: at Kansas State (01/15/20) **3-Pt Attempt** // 2 (2x), Last: at Kansas (01/15/20) FT Made // 4, Grambling State (11/08/19) FT Attempt // 6, Grambling State (11/08/19) Rebounds // 11, McNeese State (12/19/20) Assists // 10, Northwestern State (12/18/20) Steals // 4, vs. Jackson State (03/21/21) Blocks // 3, TCU (01/26/21) Minutes // 28, Louisville (01/01/23)

| - Played for Duke during the 2022-23 season | SUPERLATIVES | 2023-24 | CAREER | SUPERLATIVES | 2023-24 | CAREER |
|--|-----------------|---------|--------|------------------|---------|--------|
| | 10+ POINTS | | 7 | 2+ BLOCKS | | 2 |
| - Missed the 2021-22 season due to injury | 15+ POINTS | | 1 | DOUBLE-DOUBLES | | 2 |
| Transforred to Duke after two seasons with Baylor | 20+ POINTS | | | LED VANDY IN PTS | | |
| - Transferred to Duke after two seasons with Baylor | MADE 3+ 3-PT FG | | | LED VANDY IN REB | | |
| - Chipped in 10 points and four rebounds against Iona in the | 10+ REBS | | 1 | LED VANDY IN AST | | |
| | 3+ ASSISTS | 1 | 29 | LED VANDY IN STL | | |
| first round of the 2023 NCAA Tournament | 3+ STEALS | | 3 | LED VANDY IN BLK | | |

| | | | | | | C | GAN | ME-I | BY-0 | GAN | 1E | | | | | | | | | |
|----------|----------------------|----|-------|-------|------|-------|------|-------|------|-----|-----|-----|-----|----|-----|-----|-----|-----|-----|------------|
| DATE | OPPONENT | GS | MIN | FGM/A | % | 3FG/A | % | FTM/A | % | OFF | DEF | TOT | AVG | PF | AST | T/O | BLK | STL | PTS | AVG |
| 11/06/23 | KENNESAW STATE | * | 22:44 | 4-5 | .800 | 0-0 | .000 | 0-0 | .000 | 0 | 4 | 4 | 4.0 | 1 | 2 | 2 | 1 | 1 | 8 | 8.0 |
| 11/09/23 | AT UT MARTIN | * | 21:04 | 2-6 | .333 | 0-0 | .000 | 0-0 | .000 | 4 | 3 | 7 | 5.5 | 0 | 5 | 2 | 1 | 0 | 4 | 6.0 |
| 11/12/23 | FAIRFIELD | * | 22:59 | 2-5 | .400 | 0-0 | .000 | 0-0 | .000 | 1 | 2 | 3 | 4.7 | 0 | 0 | 0 | 0 | 0 | 4 | 5.3 |
| 11/15/23 | WESTERN KENTUCKY | | | | | | | | | | | | | | | | | | | |
| 11/20/23 | ALABAMA STATE | | | | | | | | | | | | | | | | | | | |
| 11/24/23 | VS. IOWA STATE | | | | | | | | | | | | | | | | | | | |
| 11/25/23 | VS. NORTHERN IOWA | | | | | | | | | | | | | | | | | | | |
| 11/29/23 | AT NC STATE | | | | | | | | | | | | | | | | | | | |
| 12/03/23 | LOUISIANA TECH | | | | | | | | | | | | | | | | | | | |
| 12/07/23 | AT BUTLER | | | | | | | | | | | | | | | | | | | |
| 11/17/23 | LIPSCOMB | | | | | | | | | | | | | | | | | | | |
| 12/20/23 | DAYTON | | | | | | | | | | | | | | | | | | | |
| 12/29/23 | FAIRLEIGH DICKINSON | | | | | | | | | | | | | | | | | | | |
| 12/31/23 | RADFORD | | | | | | | | | | | | | | | | | | | |
| 01/04/24 | AT MISSISSIPPI STATE | | | | | | | | | | | | | | | | | | | |
| 01/07/24 | FLORIDA | | | | | | | | | | | | | | | | | | | |
| 01/11/24 | AT KENTUCKY | | | | | | | | | | | | | | | | | | | |
| 01/14/23 | MISSOURI | | | | | | | | | | | | | | | | | | | |
| 01/18/24 | AUBURN | | | | | | | | | | | | | | | | | | | |
| 01/21/24 | AT TENNESSEE | | | | | | | | | | | | | | | | | | | |
| 01/28/24 | AT SOUTH CAROLINA | | | | | | | | | | | | | | | | | | | |
| 02/01/24 | OLE MISS | | | | | | | | | | | | | | | | | | | |
| 02/05/24 | ALABAMA | | | | | | | | | | | | | | | | | | | |
| 02/08/24 | LSU | | | | | | | | | | | | | | | | | | | |
| 02/11/24 | AT GEORGIA | | | | | | | | | | | | | | | | | | | |
| 02/15/24 | AT TEXAS A&M | | | | | | | | | | | | | | | | | | | |
| 02/18/24 | TENNESSEE | | | | | | | | | | | | | | | | | | | |
| 02/25/24 | AT ARKANSAS | | | | | | | | | | | | | | | | | | | |
| 02/29/24 | AT MISSOURI | | | | | | | | | | | | | | | | | | | |
| 03/03/24 | GEORGIA | | | | | | | | | | | | | | | | | | | |
| TOTAL | | | 66:47 | 8-16 | .500 | 0-0 | .000 | 0-0 | .000 | 5 | 9 | 14 | 4.7 | 1 | 7 | 4 | 2 | 1 | 16 | <u>5.3</u> |
| | | | | | | | СЛ | DEE | DC | TAT | rc | | | | | | | | | |

| | | | | | | | | | | L L | AR | EE | ĸЭ | IA | 12 | | | | | | | | | | |
|----------|----|----|------|------|-----|-----|------|-----|------|------|------|------|-------|-------|---------------|-----|-----|----|----|-----|----|-----|-----|-----|-----|
| YEAR | GP | GS | MIN | AVG | FG | FGA | PCT | 3FG | 3FGA | 3PCT | FT | FTA | РСТ | OFF | DEF | тот | AVG | PF | FO | AST | то | BLK | STL | PTS | AVG |
| 2019-20* | 23 | 0 | 220 | 9.6 | 25 | 62 | .403 | 2 | 9 | .222 | 13 | 31 | .419 | 5 | 33 | 38 | 1.7 | 19 | 0 | 54 | 26 | 9 | 9 | 65 | 2.8 |
| 2020-21* | 25 | 3 | 279 | 11.2 | 42 | 80 | .525 | 0 | 0 | .000 | 16 | 27 | .593 | 25 | 37 | 62 | 2.5 | 19 | 0 | 50 | 19 | 8 | 19 | 100 | 4.0 |
| 2021-22 | | | | | | | | | | MI | SSED | SEAS | SON D | UE TO | <u>) INJL</u> | JRY | | | | | | | | | |
| 2022-23^ | 33 | 7 | 571 | 17.3 | 56 | 121 | .463 | 0 | 2 | .000 | 12 | 32 | .375 | 27 | 89 | 116 | 3.5 | 28 | 0 | 63 | 38 | 9 | 31 | 124 | 3.8 |
| 2023-24 | 3 | 3 | 67 | 22.3 | 8 | 16 | .500 | 0 | 0 | .000 | 0 | 0 | .000 | 5 | 9 | 14 | 4.7 | 1 | 0 | 7 | 4 | 2 | 1 | 16 | 5.3 |
| TOTAL | 84 | 13 | 1137 | 13.5 | 131 | 279 | .470 | 2 | 11 | .182 | 41 | 90 | .456 | 62 | 168 | 230 | 2.7 | 67 | 0 | 174 | 87 | 28 | 60 | 305 | 3.6 |

* at Baylor • ^ at Duke V

2023-24 VANDERBILT WOMEN'S BASKETBALL GAME NOTES

| | | | | Game #4 - vs | s. Western Kentucky |
|--|---|----------------------------|---|----------------------|-------------------------|
| | KHAMI Pierre | | 12 | | mil.pierre milpierre |
| | F // 6-2 // Fr. // Queen 0 | Creek, Ariz. (Pe | erry High Schoo | l) | |
| | Season Highs | | Career Hig | ghs | |
| WERBILT | Points // 14, vs. Kennesaw State (1 FG Made // 5, vs. Kennesaw State (FG Attempts // 9, vs. Kennesaw Sta | 11/06/23) | Points // 14, vs. Kei FG Made // 5, vs. Kei FG Attempts // 9, v | ennesaw State (| 11/06/23) |
| | 3-Pt Made // | ite (11/06/23) | 3-Pt Made // | s. Kennesaw Sla | ate (11/06/23) |
| | 3-Pt Attempt // FT Made // 4, vs. Kennesaw State (2) | 11/06/23) | 3-Pt Attempt // FT Made // 4, vs. Ke | ennesaw State (I | 11/06/23) |
| | FT Attempt // 5, vs. Kennesaw Stat | | FT Attempt // 5, vs. | | |
| | Rebounds // 6, vs. Kennesaw State Assists // | (11/06/23) | Rebounds // 6, vs. Assists // | Kennesaw State | (11/06/23) |
| | Steals // 1, vs. Fairfield (11/12/23) Blocks // 2, vs. Kennesaw State (11 | (06/22) | Steals // 1, vs. Fair Blocks // 2, vs. Ken | | (06/23) |
| | Minutes // 16, vs. Kennesaw State (11 | | Minutes // 16, vs. Ker | | |
| - Scored 14 pts & led Vandy in Reb (6) and | Blk (2) in her collegiate debut | SUPERLATIVES 10+ POINTS | | PERLATIVES BLOCKS | 2023-24 CAREER 1 1 |

 ∇T

- Arizona's Gatorade Player of the Year (2023)
- 63rd best prospect in the 2023 Class according to ESPN.com
- Ended her prep career on a 54- game double-digit scoring streak
- 2023 McDonald's All-American Nominee

| SUPERLATIVES | 2023-24 | CAREER | SUPERLATIVES | 2023-24 | CAREER |
|-----------------|---------|--------|------------------|---------|--------|
| 10+ POINTS | 1 | 1 | 2+BLOCKS | 1 | 1 |
| 15+ POINTS | | | DOUBLE-DOUBLES | | |
| 20+ POINTS | | | LED VANDY IN PTS | | |
| MADE 3+ 3-PT FG | | | LED VANDY IN REB | 1 | 1 |
| 10+ REBS | | | LED VANDY IN AST | | |
| 3+ ASSISTS | | | LED VANDY IN STL | | |
| 3+ STEALS | | | LED VANDY IN BLK | 1 | 1 |

Vanderbilt Women's Basketball Game Notes

GAME-BY-GAME

| DATE | OPPONENT | GS | MIN | FGM/A | % | 3FG/A | % | FTM/A | % | OFF | DEF | тот | AVG | PF | AST | T/O | BLK | STL | PTS | AVG |
|----------|----------------------|----|-------|-------|------|-------|------|-------|------|-----|-----|-----|-----|----|-----|-----|-----|-----|-----|------|
| 11/06/23 | KENNESAW STATE | | 16:27 | 5-9 | .556 | 0-0 | .000 | 4-5 | .800 | 1 | 5 | 6 | 6.0 | 4 | 0 | 0 | 2 | 0 | 14 | 14.0 |
| 11/09/23 | AT UT MARTIN | | 08:51 | 1-5 | .200 | 0-0 | .000 | 1-2 | .500 | 2 | 2 | 4 | 5.0 | 2 | 0 | 1 | 0 | 0 | 3 | 8.5 |
| 11/12/23 | FAIRFIELD | | 06:50 | 0-2 | .000 | 0-0 | .000 | 1-2 | .500 | 1 | 0 | 1 | 3.7 | 3 | 0 | 0 | 0 | 1 | 1 | 6.0 |
| 11/15/23 | WESTERN KENTUCKY | | | | | | | | | | | | | | | | | | | |
| 11/20/23 | ALABAMA STATE | | | | | | | | | | | | | | | | | | | |
| 11/24/23 | VS. IOWA STATE | | | | | | | | | | | | | | | | | | | |
| 11/25/23 | VS. NORTHERN IOWA | | | | | | | | | | | | | | | | | | | |
| 11/29/23 | AT NC STATE | | | | | | | | | | | | | | | | | | | |
| 12/03/23 | LOUISIANA TECH | | | | | | | | | | | | | | | | | | | |
| 12/07/23 | AT BUTLER | | | | | | | | | | | | | | | | | | | |
| 11/17/23 | LIPSCOMB | | | | | | | | | | | | | | | | | | | |
| 12/20/23 | DAYTON | | | | | | | | | | | | | | | | | | | |
| 12/29/23 | FAIRLEIGH DICKINSON | | | | | | | | | | | | | | | | | | | |
| 12/31/23 | RADFORD | | | | | | | | | | | | | | | | | | | |
| 01/04/24 | AT MISSISSIPPI STATE | | | | | | | | | | | | | | | | | | | |
| 01/07/24 | FLORIDA | | | | | | | | | | | | | | | | | | | |
| 01/11/24 | AT KENTUCKY | | | | | | | | | | | | | | | | | | | |
| 01/14/23 | MISSOURI | | | | | | | | | | | | | | | | | | | |
| 01/18/24 | AUBURN | | | | | | | | | | | | | | | | | | | |
| 01/21/24 | AT TENNESSEE | | | | | | | | | | | | | | | | | | | |
| 01/28/24 | AT SOUTH CAROLINA | | | | | | | | | | | | | | | | | | | |
| 02/01/24 | OLE MISS | | | | | | | | | | | | | | | | | | | |
| 02/05/24 | ALABAMA | | | | | | | | | | | | | | | | | | | |
| 02/08/24 | LSU | | | | | | | | | | | | | | | | | | | |
| 02/11/24 | AT GEORGIA | | | | | | | | | | | | | | | | | | | |
| 02/15/24 | AT TEXAS A&M | | | | | | | | | | | | | | | | | | | |
| 02/18/24 | TENNESSEE | | | | | | | | | | | | | | | | | | | |
| 02/25/24 | AT ARKANSAS | | | | | | | | | | | | | | | | | | | |
| 02/29/24 | AT MISSOURI | | | | | | | | | | | | | | | | | | | |
| 03/03/24 | GEORGIA | | | | | | | | | | | | | | | | | | | |
| TOTAL | | | 32:08 | 6-16 | .375 | 0-0 | .000 | 6-9 | .667 | 4 | 7 | 11 | 3.7 | 9 | 0 | 1 | 2 | 1 | 18 | 6.0 |
| | | | | | | | | | | | | | | | | | | | | |

CAREER STATS

| YEAR | GP | GS | MIN | AVG | FG | FGA | РСТ | 3FG | 3FGA | 3PCT | FT | FTA | РСТ | OFF | DEF | тот | AVG | PF | FO | AST | то | BLK | STL | PTS | AVG |
|---------|----|----|-----|------|----|-----|------|-----|------|------|----|-----|------|-----|-----|-----|-----|----|----|-----|----|-----|-----|-----|-----|
| 2023-24 | 3 | 0 | 32 | 10.7 | 6 | 16 | .375 | 0 | 0 | .000 | 6 | 9 | .667 | 4 | 7 | 11 | 3.7 | 9 | 0 | 0 | 1 | 2 | 1 | 18 | 6.0 |
| TOTAL | 3 | 0 | 32 | 10.7 | 6 | 16 | .375 | 0 | 0 | .000 | 6 | 9 | .667 | 4 | 7 | 11 | 3.7 | 9 | 0 | 0 | 1 | 2 | 1 | 18 | 6.0 |





Season Highs

Points // 12, vs. Kennesaw State (11/06/23) FG Made // 4, vs. Kennesaw State (11/06/23) FG Attempts // 10, vs. Kennesaw State (11/06/23) 3-Pt Made // 3, vs. Kennesaw State (11/06/23) 3-Pt Attempt // 6, vs. Kennesaw State (11/06/23) FT Made // 1, vs. Kennesaw State (11/06/23) FT Attempt // 2, vs. Kennesaw State (11/06/23) Rebounds // 1, vs. Kennesaw State (11/06/23) Rebounds // 1, vs. Kennesaw State (11/06/23) Assists // 4, at UT Martin (11/09/23) Steals // --Blocks // 3, at UT Martin (11/09/23)

Minutes // 24, at UT Martin (11/09/23)

Career Highs

Points // 14, UCF (12/14/22) FG Made // 5, UCF (12/14/22) FG Attempts // 10, vs. Kennesaw State (11/06/23) 3-Pt Made // 3 (2x), Last: Kennesaw State (11/06/23) 3-Pt Attempt // 6, vs. Kennesaw State (11/06/23) FT Made // 2, UCF (12/14/22) FT Attempt // 2 (2x), Last: Kennesaw State (11/06/23) Rebounds // 4, Chattanooga (12/06/22) Assists // 4 (2x), Last: at UT Martin (11/09/23) Steals // 1, at Kentucky (02/26/23) Blocks // 3, at UT Martin (11/09/23) Minutes // 24, at UT Martin (11/09/23)

Vanderbilt Women's Basketball Game Notes

- Made her first career start vs. Fairfield on Nov. 12, 2023

- First-known player to transfer to Vanderbilt from Tennessee
- Played 27 games as a freshman at Tennessee
- 11-ranked overall player, No. 2 wing, in the 2022 espnW Top 100
- Ranked as a five star prospect by espnW

| I | SUPERLATIVES | 2023-24 | CAREER | SUPERLATIVES | 2023-24 | CAREER |
|---|-----------------|---------|--------|------------------|---------|--------|
| | 10+ POINTS | 1 | 2 | 2+ BLOCKS | 1 | 1 |
| | 15+ POINTS | | | DOUBLE-DOUBLES | | |
| | 20+ POINTS | | | LED VANDY IN PTS | | |
| | MADE 3+ 3-PT FG | 1 | 2 | LED VANDY IN REB | | |
| | 10+ REBS | | | LED VANDY IN AST | | |
| | 3+ ASSISTS | 1 | 2 | LED VANDY IN STL | | |
| | 3+ STEALS | | | LED VANDY IN BLK | 1 | 1 |
| | | | | | | |

GAME-BY-GAME

| | | | | | | | _ | | | - | | | | | | | | | | |
|----------|----------------------|----|-------|-------|------|-------|------|-------|------|-----|-----|-----|-----|----|-----|-----|-----|-----|-----|------|
| DATE | OPPONENT | GS | MIN | FGM/A | % | 3FG/A | % | FTM/A | % | OFF | DEF | TOT | AVG | PF | AST | T/O | BLK | STL | PTS | AVG |
| 11/06/23 | KENNESAW STATE | | 18:15 | 4-10 | .400 | 3-6 | .500 | 1-2 | .500 | 1 | 0 | 1 | 1.0 | 0 | 0 | 0 | 0 | 0 | 12 | 12.0 |
| 11/09/23 | AT UT MARTIN | | 24:05 | 3-7 | .429 | 0-2 | .000 | 0-0 | .000 | 0 | 0 | 0 | 0.5 | 1 | 4 | 1 | 3 | 0 | 6 | 9.0 |
| 11/12/23 | FAIRFIELD | * | 10:48 | 0-6 | .000 | 0-3 | .000 | 0-0 | .000 | 0 | 0 | 0 | 0.3 | 3 | 1 | 1 | 0 | 0 | 0 | 6.0 |
| 11/15/23 | WESTERN KENTUCKY | | | | | | | | | | | | | | | | | | | |
| 11/20/23 | ALABAMA STATE | | | | | | | | | | | | | | | | | | | |
| 11/24/23 | VS. IOWA STATE | | | | | | | | | | | | | | | | | | | |
| 11/25/23 | VS. NORTHERN IOWA | | | | | | | | | | | | | | | | | | | |
| 11/29/23 | AT NC STATE | | | | | | | | | | | | | | | | | | | |
| 12/03/23 | LOUISIANA TECH | | | | | | | | | | | | | | | | | | | |
| 12/07/23 | AT BUTLER | | | | | | | | | | | | | | | | | | | |
| 11/17/23 | LIPSCOMB | | | | | | | | | | | | | | | | | | | |
| 12/20/23 | DAYTON | | | | | | | | | | | | | | | | | | | |
| 12/29/23 | FAIRLEIGH DICKINSON | | | | | | | | | | | | | | | | | | | |
| 12/31/23 | RADFORD | | | | | | | | | | | | | | | | | | | |
| 01/04/24 | AT MISSISSIPPI STATE | | | | | | | | | | | | | | | | | | | |
| 01/07/24 | FLORIDA | | | | | | | | | | | | | | | | | | | |
| 01/11/24 | AT KENTUCKY | | | | | | | | | | | | | | | | | | | |
| 01/14/23 | MISSOURI | | | | | | | | | | | | | | | | | | | |
| 01/18/24 | AUBURN | | | | | | | | | | | | | | | | | | | |
| 01/21/24 | AT TENNESSEE | | | | | | | | | | | | | | | | | | | |
| 01/28/24 | AT SOUTH CAROLINA | | | | | | | | | | | | | | | | | | | |
| 02/01/24 | OLE MISS | | | | | | | | | | | | | | | | | | | |
| 02/05/24 | ALABAMA | | | | | | | | | | | | | | | | | | | |
| 02/08/24 | LSU | | | | | | | | | | | | | | | | | | | |
| 02/11/24 | AT GEORGIA | | | | | | | | | | | | | | | | | | | |
| 02/15/24 | AT TEXAS A&M | | | | | | | | | | | | | | | | | | | |
| 02/18/24 | TENNESSEE | | | | | | | | | | | | | | | | | | | |
| 02/25/24 | AT ARKANSAS | | | | | | | | | | | | | | | | | | | |
| 02/29/24 | AT MISSOURI | | | | | | | | | | | | | | | | | | | |
| 03/03/24 | GEORGIA | | | | | | | | | | | | | | | | | | | |
| TOTAL | | | 53:08 | 7-23 | .304 | 3-11 | .273 | 1-2 | .500 | 1 | 0 | 1 | 0.3 | 4 | 5 | 2 | 3 | 0 | 18 | 6.0 |
| | | | | | | | - | | | | | | | | | | | | | |

CAREER STATS

| YEAR | GP | GS | MIN | AVG | FG | FGA | РСТ | 3FG | 3FGA | 3PCT | FT | FTA | РСТ | OFF | DEF | тот | AVG | PF | FO | AST | ТО | BLK | STL | PTS | AVG |
|----------|----|----|-----|------|----|-----|------|-----|------|------|----|-----|-------|-----|-----|-----|-----|----|----|-----|----|-----|-----|-----|-----|
| 2022-23* | 27 | 0 | 189 | 7.0 | 20 | 60 | .333 | 12 | 46 | .261 | 2 | 2 | 1.000 | 6 | 20 | 26 | 1.0 | 20 | 0 | 10 | 12 | 4 | 1 | 54 | 2.0 |
| 2023-24 | 3 | 1 | 53 | 17.7 | 7 | 23 | .304 | 3 | 11 | .273 | 1 | 2 | .500 | 1 | 0 | 1 | 0.3 | 4 | 0 | 5 | 2 | 3 | 0 | 18 | 6.0 |
| TOTAL | 30 | 1 | 242 | 8.1 | 27 | 83 | .325 | 15 | 57 | .263 | 3 | 4 | .750 | 7 | 20 | 27 | 0.9 | 24 | 0 | 15 | 14 | 7 | 1 | 72 | 2.4 |

* at Tennessee

V

| VANDERBILT | |
|------------|---|
| 14 35 | 3 |

| | Vanderbilt Women's Basketball Game Notes |
|---------------------------------------|--|
| | Game #4 - vs. Western Kentucky |
| AIYANA MITCHELL | eAiyanajm22 @AiyanaMitchell7 |
| F // 6-4 // Fr. // Fountain, Colo. (I | Fountain-Fort Collins High School) |
| Season Highs | Career Highs |
| Points // | Points // |
| FG Made // | FG Made // |
| FG Attempts // | FG Attempts // |
| 3-Pt Made // | 3-Pt Made // |
| 3-Pt Attempt // | 3-Pt Attempt // |
| FT Made // | FT Made // |
| FT Attempt // | FT Attempt // |
| Rebounds // | Rebounds // |
| Assists // | Assists // |
| Steals // | Steals // |
| Blocks // | Blocks // |
| Minutes // | Minutes // |
| | |

- Selected to the Under Armour Future 60 Camp - Named second team all-state by the Colorado High School

- Athletic Association (2023)
- Collected 20 double-doubles during her prep career
- Scored a career-high 42 points in a prep game

| SUPERLATIVES | 2023-24 | CAREER | SUPERLATIVES | 2023-24 (| CAREER |
|-----------------|---------|--------|------------------|-----------|--------|
| 10+ POINTS | | | 2+ BLOCKS | | |
| 15+ POINTS | | | DOUBLE-DOUBLES | | |
| 20+ POINTS | | | LED VANDY IN PTS | | |
| MADE 3+ 3-PT FG | | | LED VANDY IN REB | | |
| 10+ REBS | | | LED VANDY IN AST | | |
| 3+ ASSISTS | | | LED VANDY IN STL | | |
| 3+ STEALS | | | LED VANDY IN BLK | | |
| | | | | | |

GAME-BY-GAME

| DATE | OPPONENT | GS | MIN | FGM/A | % | 3FG/A | % | FTM/A | % | OFF | DEF | тот | AVG | PF | AST | T/O | BLK | STL | PTS | AVG |
|----------|----------------------|----|-------|-------|------|-------|------|---------|----------|----------|-------|-----|-----|----|-----|-----|-----|-----|-----|-----|
| 11/06/23 | KENNESAW STATE | | 02:33 | 0-0 | .000 | 0-0 | .000 | 0-0 | .000 | 0 | 0 | 0 | 0.0 | 0 | 0 | 1 | 0 | 0 | 0 | 0.0 |
| 11/09/23 | AT UT MARTIN | | | | | | DID | NOT PLA | Y (COACH | IES DECI | SION) | | | | | | | | | |
| 11/12/23 | FAIRFIELD | | | | | | DID | NOT PLA | Y (COACH | IES DECI | SION) | | | | | | | | | |
| 11/15/23 | WESTERN KENTUCKY | | | | | | | | | | | | | | | | | | | |
| 11/20/23 | ALABAMA STATE | | | | | | | | | | | | | | | | | | | |
| 11/24/23 | VS. IOWA STATE | | | | | | | | | | | | | | | | | | | |
| 11/25/23 | VS. NORTHERN IOWA | | | | | | | | | | | | | | | | | | | |
| 11/29/23 | AT NC STATE | | | | | | | | | | | | | | | | | | | |
| 12/03/23 | LOUISIANA TECH | | | | | | | | | | | | | | | | | | | |
| 12/07/23 | AT BUTLER | | | | | | | | | | | | | | | | | | | |
| 11/17/23 | LIPSCOMB | | | | | | | | | | | | | | | | | | | |
| 12/20/23 | DAYTON | | | | | | | | | | | | | | | | | | | |
| 12/29/23 | FAIRLEIGH DICKINSON | | | | | | | | | | | | | | | | | | | |
| 12/31/23 | RADFORD | | | | | | | | | | | | | | | | | | | |
| 01/04/24 | AT MISSISSIPPI STATE | | | | | | | | | | | | | | | | | | | |
| 01/07/24 | FLORIDA | | | | | | | | | | | | | | | | | | | |
| 01/11/24 | AT KENTUCKY | | | | | | | | | | | | | | | | | | | |
| 01/14/23 | MISSOURI | | | | | | | | | | | | | | | | | | | |
| 01/18/24 | AUBURN | | | | | | | | | | | | | | | | | | | |
| 01/21/24 | AT TENNESSEE | | | | | | | | | | | | | | | | | | | |
| 01/28/24 | AT SOUTH CAROLINA | | | | | | | | | | | | | | | | | | | |
| 02/01/24 | OLE MISS | | | | | | | | | | | | | | | | | | | |
| 02/05/24 | ALABAMA | | | | | | | | | | | | | | | | | | | |
| 02/08/24 | LSU | | | | | | | | | | | | | | | | | | | |
| 02/11/24 | AT GEORGIA | | | | | | | | | | | | | | | | | | | |
| 02/15/24 | AT TEXAS A&M | | | | | | | | | | | | | | | | | | | |
| 02/18/24 | TENNESSEE | | | | | | | | | | | | | | | | | | | |
| 02/25/24 | AT ARKANSAS | | | | | | | | | | | | | | | | | | | |
| 02/29/24 | AT MISSOURI | | | | | | | | | | | | | | | | | | | |
| 03/03/24 | GEORGIA | | | | | | | | | | | | | | | | | | | |
| TOTAL | | | 02:33 | 0-0 | .000 | 0-0 | .000 | 0-0 | .000 | 0 | 0 | 0 | 0.0 | 0 | 0 | 1 | 0 | 0 | 0 | 0.0 |
| | | | | | | | | | | | | | | | | | | | | |

| CA | RE | ER | ST | ATS |
|----|----|----|----|-----|
|----|----|----|----|-----|

| YEAR | GP | GS | MIN | AVG | FG | FGA | РСТ | 3FG | 3FGA | 3PCT | FT | FTA | РСТ | OFF | DEF | тот | AVG | PF | FO | AST | то | BLK | STL | PTS | AVG |
|---------|----|----|-----|-----|----|-----|------|-----|------|------|----|-----|------|-----|-----|-----|-----|----|----|-----|----|-----|-----|-----|-----|
| 2023-24 | 1 | 0 | 3 | 3.0 | 0 | 0 | .000 | 0 | 0 | .000 | 0 | 0 | .000 | 0 | 0 | 0 | 0.0 | 0 | 0 | 0 | 1 | 0 | 0 | 0 | 0.0 |
| TOTAL | 1 | 0 | 3 | 3.0 | 0 | 0 | .000 | 0 | 0 | .000 | 0 | 0 | .000 | 0 | 0 | 0 | 0.0 | 0 | 0 | 0 | 1 | 0 | 0 | 0 | 0.0 |

| ANDERBILT 21 30 | 21 | |
|-----------------------|----|--|
|-----------------------|----|--|

V

Game #4 - vs. Western Kentucky BELLA 2 @bella lachance [0 LACHANCE @BELLALACHANCE0 G // 5-8 // Sr. // Davie, Fla. (St. Thomas Aquinas)

Season Highs

Points // --FG Made // --FG Attempts // 1, vs. Kennesaw State (11/06/23) 3-Pt Made // --3-Pt Attempt // --FT Made // --T Attempt // --Rebounds // --Assists // 2, vs. Kennesaw State (11/06/23) Steals // 1, vs. Kennesaw State (11/06/23) Blocks // 1, vs. Kennesaw State (11/06/23) Minutes // 9, vs. Kennesaw State (11/06/23)

Career Highs

Points // 7 (3x), Last: Arkansas (02/09/23) FG Made // 3, Arkansas (02/09/23) **FG Attempts** // 6 (5x), Last: Tennessee (02/12/23) 3-Pt Made // 2 (2x), Last: Georgia (02/05/23) 3-Pt Attempt // 5, Georgia (02/05/23) FT Made // 6, at Auburn (02/26/23) FT Attempt // 6, at Auburn (02/26/23) **Rebounds** // 6, USC Upstate (11/29/22) Assists // 4 (3x), Last: Lipscomb (12/18/22) Steals // 3, Liberty (03/21/22) Blocks // 1 (3x), Last: Kennesaw State (11/06/23) Minutes // 40 (2x), Last: Arkansas (02/09/23)

Vanderbilt Women's Basketball Game Notes

| 2022 22 Collago Crasto Communicatore Academic All District | SUPERLATIVES | 2023-24 0 | AREER | SUPERLATIVES | 2023-24 | <u>CAREER</u> |
|--|-----------------|-----------|-------|------------------|---------|---------------|
| - 2022-23 College Sports Communicators Academic All-District | 10+ POINTS | | | 2+ BLOCKS | | |
| - 2021-22 SEC Community Service Team | 15+ POINTS | | | DOUBLE-DOUBLES | | |
| - 2021-22 SEC Academic Honor Roll | 20+ POINTS | | | LED VANDY IN PTS | | |
| - 2021-22 SEC ACUDEINIC HONOF ROLL | MADE 3+ 3-PT FG | | | LED VANDY IN REB | | 1 |
| - 2020-21 SEC First-Year Academic Honor Roll | 10+ REBS | | | LED VANDY IN AST | | 4 |
| | 3+ ASSISTS | | 8 | LED VANDY IN STL | | |
| - Made 23 career collegiate starts | 3+ STEALS | | 1 | LED VANDY IN BLK | | 2 |

GAME-BY-GAME

| DATE | OPPONENT | GS | MIN | FGM/A | % | 3FG/A | % | FTM/A | % | OFF | DEF | тот | AVG | PF | AST | T/O | BLK | STL | PTS | AVG |
|----------|----------------------|----|-------|-------|------|-------|------|----------|--------|----------|-------|-----|-----|----|-----|-----|-----|-----|-----|-----|
| 11/06/23 | KENNESAW STATE | | 08:53 | 0-1 | .000 | 0-1 | .000 | 0-0 | .000 | 0 | 0 | 0 | 0 | 00 | 2 | 0 | 1 | 1 | 0 | 0.0 |
| 11/09/23 | AT UT MARTIN | | | | | | DID | NOT PLAY | (COACH | ES DECIS | SION) | | | | | | | | | |
| 11/12/23 | FAIRFIELD | | | | | | DID | NOT PLAY | (COACH | ES DECIS | SION) | | | | | | | | | |
| 11/15/23 | WESTERN KENTUCKY | | | | | | | | | | | | | | | | | | | |
| 11/20/23 | ALABAMA STATE | | | | | | | | | | | | | | | | | | | |
| 11/24/23 | VS. IOWA STATE | | | | | | | | | | | | | | | | | | | |
| 11/25/23 | VS. NORTHERN IOWA | | | | | | | | | | | | | | | | | | | |
| 11/29/23 | AT NC STATE | | | | | | | | | | | | | | | | | | | |
| 12/03/23 | LOUISIANA TECH | | | | | | | | | | | | | | | | | | | |
| 12/07/23 | AT BUTLER | | | | | | | | | | | | | | | | | | | |
| 11/17/23 | LIPSCOMB | | | | | | | | | | | | | | | | | | | |
| 12/20/23 | DAYTON | | | | | | | | | | | | | | | | | | | |
| 12/29/23 | FAIRLEIGH DICKINSON | | | | | | | | | | | | | | | | | | | |
| 12/31/23 | RADFORD | | | | | | | | | | | | | | | | | | | |
| 01/04/24 | AT MISSISSIPPI STATE | | | | | | | | | | | | | | | | | | | |
| 01/07/24 | FLORIDA | | | | | | | | | | | | | | | | | | | |
| 01/11/24 | AT KENTUCKY | | | | | | | | | | | | | | | | | | | |
| 01/14/23 | MISSOURI | | | | | | | | | | | | | | | | | | | |
| 01/18/24 | AUBURN | | | | | | | | | | | | | | | | | | | |
| 01/21/24 | AT TENNESSEE | | | | | | | | | | | | | | | | | | | |
| 01/28/24 | AT SOUTH CAROLINA | | | | | | | | | | | | | | | | | | | |
| 02/01/24 | OLE MISS | | | | | | | | | | | | | | | | | | | |
| 02/05/24 | ALABAMA | | | | | | | | | | | | | | | | | | | |
| 02/08/24 | LSU | | | | | | | | | | | | | | | | | | | |
| 02/11/24 | AT GEORGIA | | | | | | | | | | | | | | | | | | | |
| 02/15/24 | AT TEXAS A&M | | | | | | | | | | | | | | | | | | | |
| 02/18/24 | TENNESSEE | | | | | | | | | | | | | | | | | | | |
| 02/25/24 | AT ARKANSAS | | | | | | | | | | | | | | | | | | | |
| 02/29/24 | AT MISSOURI | | | | | | | | | | | | | | | | | | | |
| 03/03/24 | GEORGIA | | | | | | | | | | | | | | | | | | | |
| TOTAL | | | 08:53 | 0-1 | .000 | 0-1 | .000 | 0-0 | .000 | 0 | 0 | 0 | 0 | 00 | 2 | 0 | 1 | 1 | 0 | 0.0 |
| | | | | | | | | | | | | | | | | | | | | |

CAREER STATS

| _ | | | | | | | | | | | | | | | | | | | | | | | | | | |
|---|--------|----|----|------|------|----|-----|------|-----|------|------|----|-----|------|-----|-----|-----|-----|----|----|-----|----|-----|-----|-----|-----|
| Y | EAR | GP | GS | MIN | AVG | FG | FGA | PCT | 3FG | 3FGA | 3PCT | FT | FTA | PCT | OFF | DEF | TOT | AVG | PF | FO | AST | TO | BLK | STL | PTS | AVG |
| 2 | 020-21 | 8 | 0 | 93 | 11.7 | 3 | 11 | .273 | 0 | 2 | .000 | 4 | 6 | .667 | 1 | 6 | 7 | 0.9 | 11 | 0 | 7 | 4 | 0 | 4 | 10 | 1.3 |
| 2 | 021-22 | 26 | 14 | 289 | 11.1 | 10 | 37 | .270 | 5 | 17 | .294 | 12 | 16 | .750 | 3 | 17 | 20 | 0.8 | 20 | 0 | 17 | 6 | 1 | 9 | 37 | 1.4 |
| 2 | 022-23 | 31 | 9 | 756 | 24.4 | 30 | 96 | .313 | 9 | 37 | .243 | 47 | 54 | .870 | 4 | 53 | 57 | 1.8 | 58 | 1 | 40 | 33 | 1 | 10 | 116 | 3.7 |
| 2 | 023-24 | 1 | 0 | 9 | 8.9 | 0 | 1 | .000 | 0 | 1 | .000 | 0 | 0 | .000 | 0 | 0 | 0 | 0.0 | 0 | 0 | 2 | 0 | 1 | 1 | 0 | 0.0 |
| 1 | OTAL | 66 | 23 | 1147 | 17.4 | 43 | 145 | .297 | 14 | 57 | .246 | 63 | 76 | .829 | 8 | 76 | 84 | 1.3 | 89 | 1 | 66 | 43 | 3 | 24 | 163 | 2.5 |



V

Game #4 - vs. Western Kentucky IYANA 23 @iyanamoore MOORE @imoore 23 G // 5-8 // Jr. // Murfreesboro, Tenn. (Blackman High School)

Season Highs

Points // 25, vs. Fairfield (11/12/23) FG Made // 9, vs. Fairfield (11/12/23) FG Attempts // 15, vs. Fairfield (11/12/23) **3-Pt Made //** 3 (2x), Last: vs. Fairfield (11/12/23) **3-Pt Attempt** // 8, at UT Martin (11/09/23) FT Made // 4, vs. Fairfield (11/12/23) **FT Attempt** // 4, vs. Fairfield (11/12/23) **Rebounds** // 6, vs. Fairfield (11/12/23) Assists // 3, vs. Kennesaw State (11/06/23) Steals // 4, vs. Fairfield (11/12/23) Blocks // --Minutes // 39, vs. Fairfield (11/12/23)

Career Highs

Points // 32, Alabama State (12/28/21) **FG Made** // 11, Alabama State (12/28/21) FG Attempts // 21, Alabama State (12/28/21) 3-Pt Made // 9, Alabama State (12/28/21) **3-Pt Attempt** // 12, Alabama State (12/28/21) FT Made // 6, Florida (02/24/22) **FT Attempt** // 6 (3x), Last: Florida (02/24/22) **Rebounds** // 7 (2x), Last: at LSU (01/16/22) Assists // 8, at Kentucky (02/17/22) Steals // 4 (4x), Last: vs. Fairfield (11/12/23) Blocks // 1 (6x), Last: Murray State (03/17/22) Minutes // 43, Alabama (02/06/22)

Vanderbilt Women's Basketball Game Notes

SUPERI ATIVES 2023-24 CAREER SUPERI ATIVES - Scored a season-high 25 pts vs. Fairfield on Nov. 12, 2023 - 2021-22 SEC All-Freshman Team - SEC Co-Freshman of the Week (1.4.22) - Set the program record for 3-pointers made per game with

nine against Alabama State

| SUPERLATIVES | 2023-24 | CAREER | SUPERLATIVES | 2023-24 | CAREER |
|-----------------|---------|--------|------------------|---------|--------|
| 10+ POINTS | 3 | 25 | 2+ BLOCKS | | |
| 15+ POINTS | 1 | 14 | DOUBLE-DOUBLES | | |
| 20+ POINTS | 1 | 5 | LED VANDY IN PTS | 1 | 8 |
| MADE 3+ 3-PT FG | 2 | 14 | LED VANDY IN REB | | |
| 10+ REBS | | | LED VANDY IN AST | | 5 |
| 3+ ASSISTS | 1 | 15 | LED VANDY IN STL | | 5 |
| 3+ STEALS | 1 | 9 | LED VANDY IN BLK | | 2 |

GAME-BY-GAME

| DATE | OPPONENT | GS | MIN | FGM/A | % | 3FG/A | % | FTM/A | % | OFF | DEF | тот | AVG | PF | AST | T/O | BLK | STL | PTS | AVG |
|-----------------|----------------------|----|-------|-------|------|-------|------|-------|-------|-----|-----|-----|-----|----|-----|-----|-----|-----|-----|------|
| 11/06/23 | KENNESAW STATE | * | 19:20 | 4-8 | .500 | 2-4 | .500 | 1-1 | 1.000 | 1 | 1 | 2 | 2.0 | 3 | 3 | 3 | 0 | 1 | 11 | 11.0 |
| 11/09/23 | AT UT MARTIN | * | 33:27 | 4-12 | .333 | 3-8 | .375 | 1-2 | .500 | 1 | 1 | 2 | 2.0 | 3 | 2 | 2 | 0 | 2 | 12 | 11.5 |
| 11/12/23 | FAIRFIELD | * | 39:27 | 9-15 | .600 | 3-6 | .500 | 4-4 | 1.000 | 3 | 3 | 6 | 3.3 | 2 | 1 | 2 | 0 | 4 | 25 | 16.0 |
| 11/15/23 | WESTERN KENTUCKY | | | | | | | | | | | | | | | | | | | |
| 11/20/23 | ALABAMA STATE | | | | | | | | | | | | | | | | | | | |
| 11/24/23 | VS. IOWA STATE | | | | | | | | | | | | | | | | | | | |
| 11/25/23 | VS. NORTHERN IOWA | | | | | | | | | | | | | | | | | | | |
| 11/29/23 | AT NC STATE | | | | | | | | | | | | | | | | | | | |
| 12/03/23 | LOUISIANA TECH | | | | | | | | | | | | | | | | | | | |
| 12/07/23 | AT BUTLER | | | | | | | | | | | | | | | | | | | |
| 11/17/23 | LIPSCOMB | | | | | | | | | | | | | | | | | | | |
| 12/20/23 | DAYTON | | | | | | | | | | | | | | | | | | | |
| 12/29/23 | FAIRLEIGH DICKINSON | | | | | | | | | | | | | | | | | | | |
| <u>12/31/23</u> | RADFORD | | | | | | | | | | | | | | | | | | | |
| 01/04/24 | AT MISSISSIPPI STATE | | | | | | | | | | | | | | | | | | | |
| 01/07/24 | FLORIDA | | | | | | | | | | | | | | | | | | | |
| 01/11/24 | AT KENTUCKY | | | | | | | | | | | | | | | | | | | |
| 01/14/23 | MISSOURI | | | | | | | | | | | | | | | | | | | |
| 01/18/24 | AUBURN | | | | | | | | | | | | | | | | | | | |
| 01/21/24 | AT TENNESSEE | | | | | | | | | | | | | | | | | | | |
| 01/28/24 | AT SOUTH CAROLINA | | | | | | | | | | | | | | | | | | | |
| 02/01/24 | OLE MISS | | | | | | | | | | | | | | | | | | | |
| 02/05/24 | ALABAMA | | | | | | | | | | | | | | | | | | | |
| 02/08/24 | LSU | | | | | | | | | | | | | | | | | | | |
| 02/11/24 | AT GEORGIA | | | | | | | | | | | | | | | | | | | |
| 02/15/24 | AT TEXAS A&M | | | | | | | | | | | | | | | | | | | |
| 02/18/24 | TENNESSEE | | | | | | | | | | | | | | | | | | | |
| 02/25/24 | AT ARKANSAS | | | | | | | | | | | | | | | | | | | |
| 02/29/24 | AT MISSOURI | | | | | | | | | | | | | | | | | | | |
| 03/03/24 | GEORGIA | | | | | | | | | | | | | | | | | | | |
| TOTAL | | | 92:14 | 17-35 | .486 | 8-18 | .444 | 6-7 | .857 | 5 | 5 | 10 | 3.3 | 8 | 6 | 7 | 0 | 7 | 48 | 16.0 |
| | | | | | | | | | | | | | | | | | | | | |

CAREER STATS

| YEAR | GP | GS | MIN | AVG | FG | FGA | РСТ | 3FG | 3FGA | 3PCT | FT | FTA | PCT | OFF | DEF | TOT | AVG | PF | FO | AST | TO | BLK | STL | PTS | AVG |
|---------|----|----|------|------|-----|-----|------|-----|------|------|-----|-----|-------|-------|--------|-----|-----|----|----|-----|-----|-----|-----|-----|------|
| 2021-22 | 35 | 17 | 1136 | 32.5 | 148 | 396 | .374 | 79 | 207 | .382 | 69 | 86 | .802 | 32 | 71 | 103 | 2.9 | 67 | 1 | 89 | 99 | 6 | 55 | 444 | 12.7 |
| 2022-23 | | | | | | | | | | MIS | SED | SEA | SON D | UE TO |) INJU | JRY | | | | | | | | | |
| 2023-24 | 3 | 3 | 92 | 30.7 | 17 | 35 | .486 | 8 | 18 | .444 | 6 | 7 | .857 | 5 | 5 | 10 | 3.3 | 8 | 0 | 6 | 7 | 0 | 7 | 48 | 16.0 |
| TOTAL | 38 | 20 | 1229 | 32.3 | 165 | 431 | .383 | 87 | 225 | .387 | 75 | 93 | .806 | 37 | 76 | 113 | 3.0 | 75 | 1 | 95 | 106 | 6 | 62 | 492 | 12.9 |
| | | | | | | | | | | | | | | | | | | | | | | | | | |



AGA MAKURAT 24 (@a.makurat24) (Construction of the sector of the sector

G // 6-2 // Fr. // Sierakowice, Poland (Sopocka Akademia Tenisowa)

Season Highs

Points // 8, vs. Kennesaw State (11/06/23) FG Made // 2, vs. Kennesaw State (11/06/23) FG Attempts // 5, vs. Kennesaw State (11/06/23) 3-Pt Made // 2, vs. Kennesaw State (11/06/23) FT Made // 2, vs. Kennesaw State (11/06/23) FT Attempt // 2, vs. Kennesaw State (11/06/23) Rebounds // 2, vs. Kennesaw State (11/06/23) Assists // 3, vs. Kennesaw State (11/06/23) Steals // 2, vs. Kennesaw State (11/06/23) Blocks // 2, vs. Kennesaw State (11/06/23) Minutes // 23, vs. Kennesaw State (11/06/23)

Career Highs

 Points // 8, vs. Kennesaw State (11/06/23)

 FG Made // 2, vs. Kennesaw State (11/06/23)

 FG Attempts // 5, vs. Kennesaw State (11/06/23)

 3-Pt Made // 2, vs. Kennesaw State (11/06/23)

 3-Pt Attempt // 5, vs. Kennesaw State (11/06/23)

 FT Made // 2, vs. Kennesaw State (11/06/23)

 FT Made // 2, vs. Kennesaw State (11/06/23)

 FT Attempt // 2, vs. Kennesaw State (11/06/23)

 Rebounds // 2, vs. Kennesaw State (11/06/23)

 Steals // 3, vs. Kennesaw State (11/06/23)

 Blocks // 2, vs. Kennesaw State (11/06/23)

 Minutes // 23, vs. Kennesaw State (11/06/23)

Vanderbilt Women's Basketball Game Notes

- Started the first two games of her collegiate career

- Member of Poland's national women's basketball program

 Averaged 13.8 points and 6.2 rebounds per game for Poland at the FIBA U18 Women's European Championship in 2022
 A top-15 international recruit in the Class of 2023 by WorldWide

Hoops

| SUPERLATIVES | 2023-24 | CAREER | SUPERLATIVES | 2023-24 | <u>CAREER</u> |
|-----------------|---------|--------|------------------|---------|---------------|
| 10+ POINTS | | | 2+ BLOCKS | 1 | 1 |
| 15+ POINTS | | | DOUBLE-DOUBLES | | |
| 20+ POINTS | | | LED VANDY IN PTS | | |
| MADE 3+ 3-PT FG | | | LED VANDY IN REB | | |
| 10+ REBS | | | LED VANDY IN AST | | |
| 3+ ASSISTS | 1 | 1 | LED VANDY IN STL | | |
| 3+ STEALS | | | LED VANDY IN BLK | 1 | 1 |
| | | | | | |

| GAME-BY-GA | ME |
|-------------------|----|
|-------------------|----|

| DATE | OPPONENT | GS | MIN | FGM/A | % | 3FG/A | % | FTM/A | % | OFF | DEF | тот | AVG | PF | AST | T/O | BLK | STL | PTS | AVG |
|----------|----------------------|----|-------|-------|------|-------|------|-------|-------|-----|-----|-----|-----|----|-----|-----|-----|-----|-----|------------|
| 11/06/23 | KENNESAW STATE | * | 22:51 | 2-5 | .400 | 2-5 | .400 | 2-2 | 1.000 | 0 | 2 | 2 | 2.0 | 3 | 3 | 0 | 2 | 2 | 8 | 8.0 |
| 11/09/23 | AT UT MARTIN | * | 11:03 | 0-2 | .000 | 0-2 | .000 | 0-0 | .000 | 1 | 0 | 1 | 1.5 | 0 | 0 | 0 | 0 | 0 | 0 | 4.0 |
| 11/12/23 | FAIRFIELD | | 08:37 | 1-2 | .500 | 1-2 | .500 | 0-0 | .000 | 0 | 0 | 0 | 1.0 | 0 | 0 | 0 | 0 | 1 | 3 | 3.7 |
| 11/15/23 | WESTERN KENTUCKY | | | | | | | | | | | | | | | | | | | |
| 11/20/23 | ALABAMA STATE | | | | | | | | | | | | | | | | | | | |
| 11/24/23 | VS. IOWA STATE | | | | | | | | | | | | | | | | | | | |
| 11/25/23 | VS. NORTHERN IOWA | | | | | | | | | | | | | | | | | | | |
| 11/29/23 | AT NC STATE | | | | | | | | | | | | | | | | | | | |
| 12/03/23 | LOUISIANA TECH | | | | | | | | | | | | | | | | | | | |
| 12/07/23 | AT BUTLER | | | | | | | | | | | | | | | | | | | |
| 11/17/23 | LIPSCOMB | | | | | | | | | | | | | | | | | | | |
| 12/20/23 | DAYTON | | | | | | | | | | | | | | | | | | | |
| 12/29/23 | FAIRLEIGH DICKINSON | | | | | | | | | | | | | | | | | | | |
| 12/31/23 | RADFORD | | | | | | | | | | | | | | | | | | | |
| 01/04/24 | AT MISSISSIPPI STATE | | | | | | | | | | | | | | | | | | | |
| 01/07/24 | FLORIDA | | | | | | | | | | | | | | | | | | | |
| 01/11/24 | AT KENTUCKY | | | | | | | | | | | | | | | | | | | |
| 01/14/23 | MISSOURI | | | | | | | | | | | | | | | | | | | |
| 01/18/24 | AUBURN | | | | | | | | | | | | | | | | | | | |
| 01/21/24 | AT TENNESSEE | | | | | | | | | | | | | | | | | | | |
| 01/28/24 | AT SOUTH CAROLINA | | | | | | | | | | | | | | | | | | | |
| 02/01/24 | OLE MISS | | | | | | | | | | | | | | | | | | | |
| 02/05/24 | ALABAMA | | | | | | | | | | | | | | | | | | | |
| 02/08/24 | LSU | | | | | | | | | | | | | | | | | | | |
| 02/11/24 | AT GEORGIA | | | | | | | | | | | | | | | | | | | |
| 02/15/24 | AT TEXAS A&M | | | | | | | | | | | | | | | | | | | |
| 02/18/24 | TENNESSEE | | | | | | | | | | | | | | | | | | | |
| 02/25/24 | AT ARKANSAS | | | | | | | | | | | | | | | | | | | |
| 02/29/24 | AT MISSOURI | | | | | | | | | | | | | | | | | | | |
| 03/03/24 | GEORGIA | | | | | | | | | | | | | | | | | | | |
| TOTAL | | | 42:31 | 3-9 | .333 | 3-9 | .333 | 2-2 | 1.000 | 1 | 2 | 3 | 1.0 | 3 | 3 | 0 | 2 | 3 | 11 | <u>3.7</u> |
| | | | | | | | | | | | | | | | | | | | | |

CAREER STATS YEAR GP GS MIN AVG FG FGA PCT 3FG 3FGA 3PCT FTA PCT OFF DEF TOT AVG PF FO AST TO BLK STL PTS AVG FT 2023-24 3 2 43 14.2 3 .333 9 .333 2 1.000 31 11 3.7 9 3 2 2 0 3 0 3 0 2 3 1 TOTAL 3 2 43 14.2 3 9 .333 3 9 .333 2 2 1.000 2 31 0 3 0 3 0 3 11 3.7 1



Game #4 - vs. Western Kentucky SACHA WASHINGTON 35 0) @sacha washington @sachaw33

F // 6-2 // Jr. // Lawrenceville, Ga. (Collins Hill High School)

Season Highs

Points // 20, vs. Fairfield (11/12/23) FG Made // 9, at UT Martin (11/09/23) **FG Attempts** // 17, at UT Martin (11/09/23) 3-Pt Made // --3-Pt Attempt // --FT Made // 10, vs. Fairfield (11/12/23) **FT Attempt** // 16, vs. Fairfield (11/12/23) **Rebounds** // 17, vs. Fairfield (11/12/23) Assists // 7, vs. Fairfield (11/12/23) Steals // 1 (2x), Last: vs. Fairfield (11/12/23) Blocks // 3, at UT Martin (11/09/23) Minutes // 31, vs. Fairfield (12/11/23)

Career Hiahs

Points // 26, at Alabama (02/16/23) FG Made // 11, at Alabama (02/16/23) **FG Attempts** // 18, at Alabama (02/16/23) 3-Pt Made // - -**3-Pt Attempt //** 1, Lipscomb (12/18/22) **FT Made** // 10, vs. Fairfield (11/12/23) FT Attempt // 16, vs. Fairfield (11/12/23) Rebounds // 17, vs. Fairfield Assists // 7, vs. Fairfield (11/12/23) Steals // 3 (3x), Last: Mississippi State (12/29/22) Blocks // 4, at Columbia (11/13/22) Minutes // 37, at Alabama (02/27/22)

Vanderbilt Women's Basketball Game Notes

- Has led Vanderbilt in scoring in two games this season - Pulled down a career-best 17 rebs vs. Fairfield on Nov. 12, 2023

- Collected back-to-back Double-Doubles against UT Martin (18 pts, 10 reb) and Fairfield (20 pts, 17 reb)

- 2021-22 SEC All-Freshman Team

V

| SUPERLATIVES | 2023-24 | CAREER | SUPERLATIVES | 2023-24 | CAREER |
|-----------------|---------|--------|------------------|---------|--------|
| 10+ POINTS | 3 | 33 | 2+ BLOCKS | 1 | 19 |
| 15+ POINTS | 4 | 14 | DOUBLE-DOUBLES | 2 | 15 |
| 20+ POINTS | 1 | 4 | LED VANDY IN PTS | 2 | 8 |
| MADE 3+ 3-PT FG | | | LED VANDY IN REB | 2 | 39 |
| 10+ REBS | 2 | 18 | LED VANDY IN AST | 1 | 3 |
| 3+ ASSISTS | 1 | 4 | LED VANDY IN STL | | 1 |
| 3+ STEALS | | 3 | LED VANDY IN BLK | 1 | 39 |

GAME-BY-GAME

| DATE | OPPONENT | GS | MIN | FGM/A | % | 3FG/A | % | FTM/A | % | OFF | DEF | TOT | AVG | PF | AST | T/O | BLK | STL | PTS | AVG |
|----------|----------------------|----|-------|-------|------|-------|------|-------|------|-----|-----|-----|------|----|-----|-----|-----|-----|-----|------|
| 11/06/23 | KENNESAW STATE | * | 19:37 | 5-7 | .714 | 0-0 | .000 | 6-9 | .667 | 2 | 4 | 6 | 6.0 | 0 | 0 | 0 | 0 | 0 | 16 | 16.0 |
| 11/09/23 | AT UT MARTIN | * | 30:38 | 9-17 | .529 | 0-0 | .000 | 0-0 | .000 | 6 | 4 | 10 | 8.0 | 0 | 1 | 3 | 3 | 1 | 18 | 17.0 |
| 11/12/23 | FAIRFIELD | * | 31:27 | 5-9 | .556 | 0-0 | .000 | 10-16 | .625 | 7 | 10 | 17 | 11.0 | 2 | 7 | 5 | 0 | 1 | 20 | 18.0 |
| 11/15/23 | WESTERN KENTUCKY | | | | | | | | | | | | | | | | | | | |
| 11/20/23 | ALABAMA STATE | | | | | | | | | | | | | | | | | | | |
| 11/24/23 | VS. IOWA STATE | | | | | | | | | | | | | | | | | | | |
| 11/25/23 | VS. NORTHERN IOWA | | | | | | | | | | | | | | | | | | | |
| 11/29/23 | AT NC STATE | | | | | | | | | | | | | | | | | | | |
| 12/03/23 | LOUISIANA TECH | | | | | | | | | | | | | | | | | | | |
| 12/07/23 | AT BUTLER | | | | | | | | | | | | | | | | | | | |
| 11/17/23 | LIPSCOMB | | | | | | | | | | | | | | | | | | | |
| 12/20/23 | DAYTON | | | | | | | | | | | | | | | | | | | |
| 12/29/23 | FAIRLEIGH DICKINSON | | | | | | | | | | | | | | | | | | | |
| 12/31/23 | RADFORD | | | | | | | | | | | | | | | | | | | |
| 01/04/24 | AT MISSISSIPPI STATE | | | | | | | | | | | | | | | | | | | |
| 01/07/24 | FLORIDA | | | | | | | | | | | | | | | | | | | |
| 01/11/24 | AT KENTUCKY | | | | | | | | | | | | | | | | | | | |
| 01/14/23 | MISSOURI | | | | | | | | | | | | | | | | | | | |
| 01/18/24 | AUBURN | | | | | | | | | | | | | | | | | | | |
| 01/21/24 | AT TENNESSEE | | | | | | | | | | | | | | | | | | | |
| 01/28/24 | AT SOUTH CAROLINA | | | | | | | | | | | | | | | | | | | |
| 02/01/24 | OLE MISS | | | | | | | | | | | | | | | | | | | |
| 02/05/24 | ALABAMA | | | | | | | | | | | | | | | | | | | |
| 02/08/24 | LSU | | | | | | | | | | | | | | | | | | | |
| 02/11/24 | AT GEORGIA | | | | | | | | | | | | | | | | | | | |
| 02/15/24 | AT TEXAS A&M | | | | | | | | | | | | | | | | | | | |
| 02/18/24 | TENNESSEE | | | | | | | | | | | | | | | | | | | |
| 02/25/24 | AT ARKANSAS | | | | | | | | | | | | | | | | | | | |
| 02/29/24 | AT MISSOURI | | | | | | | | | | | | | | | | | | | |
| 03/03/24 | GEORGIA | | | | | | | | | | | | | | | | | | | |
| TOTAL | | | 81:42 | 19-33 | .576 | 0-0 | .000 | 16-25 | .640 | 15 | 18 | 33 | 11.0 | 2 | 8 | 8 | 3 | 2 | 54 | 18.0 |
| - | | | | | | | | | | | | | | | | | | | | |

CARFER STATS

| YEAR | GP | GS | MIN | AVG | FG | FGA | РСТ | 3FG | 3FGA | 3PCT | FT | FTA | PCT | OFF | DEF | TOT | AVG | PF | FO | AST | TO | BLK | STL | PTS | AVG |
|---------|----|----|------|------|-----|-----|------|-----|------|------|-----|-----|------|-----|-----|-----|------|-----|----|-----|-----|-----|-----|-----|------|
| 2021-22 | 35 | 8 | 708 | 20.2 | 104 | 224 | .464 | 0 | 0 | .000 | 58 | 85 | .682 | 113 | 117 | 230 | 6.6 | 87 | 2 | 26 | 57 | 19 | 26 | 266 | 7.6 |
| 2022-23 | 31 | 31 | 798 | 25.7 | 136 | 294 | .463 | 0 | 1 | .000 | 72 | 114 | .632 | 91 | 137 | 228 | 7.4 | 87 | 5 | 35 | 67 | 45 | 25 | 344 | 11.1 |
| 2023-24 | 3 | 3 | 82 | 27.2 | 19 | 33 | .576 | 0 | 0 | .000 | 16 | 25 | .640 | 15 | 18 | 33 | 11.0 | 2 | 0 | 8 | 8 | 3 | 2 | 54 | 18.0 |
| TOTAL | 69 | 42 | 1588 | 23.0 | 259 | 551 | .470 | 0 | 1 | .000 | 146 | 224 | .652 | 219 | 272 | 491 | 7.1 | 176 | 7 | 69 | 132 | 67 | 53 | 664 | 9.6 |

GAME RECAPS

42.93 0.03 503 29.43 33.33 503 47.49 60.03 753 42.13 28.63 503 40.63 33.33 58.33 6-14 0-3 1-2 5-17 2-6 1-2 9-19 3-5 3-4 8-19 2-7 2-4 28-65 7-21

44.4% 22.2% 0% 45.5% 50.0% 58.8% 50.0% 50.0% 50.0% 41.7% 42.9% 0% 48.3% 39.3%

FG% 3PT% FT% FG% 3PT% FG% 3PT% FT% FG% 3PT% FT% FG% 3PT%

FG% 3PT% FT% FG% 3PT% FG% 3PT% FT% FG% 3PT% FT% AFG% 3PT% 8-18 2-9 0-0 5-11 2-4 0-2 10-17 4-8 1-2 5-12 3-7 0-0 28-58 11-28

| G | ame 1 - Ke | nn | esa | aw | St | ta | te | - V | N, | 9 | 8- | -5 | 1 | |] | | | | |
|--|---|---|--|--|---|---|---|---|--|---|---|--|--|--|--|--|--|--|--|
| Kenn | esaw St 51 | Be | cord: 0 | 4 | | | | | | | | | | | | | | | |
| | | | FG | 3P | FT | | bound | | ouls | тр | AS | то | ST | Blo | | +/- | | ng By Pe | |
| | Name | Min | M-A | M-A | M-A | | DR TC | | | | | | ÷., | BS | BA | | 1st FG% | 4-15 | 26.7% |
| 4 | Layla Hood F | | 1-3 | 0-0 | 0-0 | 2 | 2 4 | | 0 | 2 | 0 | 3 | 1 | 1 | 0 | -30 | 3PT% | 0-0 | 0.0% |
| 24 | Prencis Harden F | 15:09 | 3-8 | 0-0 | 2-2 | 1 | 4 5 | 3 | 1 | 8 | 2 | 1 | 0 | 0 | 1 | -4 | FT% | 0-2 | 0% |
| 1 | Carly Hooks G | 20:10 | 3-9 | 0-0 | 0-0 | 0 | 3 3 | 4 | 1 | 6 | з | 3 | 0 | 1 | 0 | -13 | 2 nd FG% | 9-18 | 50.0% |
| 3 | Lee Lee Willis G | | 3-11 | 1-2 | 1-3 | 0 | 2 2 | 2 | 6 | 8 | 2 | 5 | 1 | 0 | 0 | -38 | 3PT% | 3-4 | 75.0% |
| 21 | Keyarah Berry G | 28:02 | 6-14 | 2-3 | 1-2 | 3 | 4 7 | 1 | 2 | 15 | 0 | 0 | 0 | 0 | 2 | -40 | FT% | 0-0 | 0% |
| 2 | Trynce Taylor | 14:12 | 2-3 | 0-0 | 0-1 | 2 | 1 3 | 2 | 1 | 4 | 0 | 3 | 0 | 0 | 0 | -30 | 3rd FG% | 3-14 | 21.4% |
| 15 | Morgan Dillard Kailyn Fields | 09:39 | 0-2 | 0-0 | 0-0 | 0 | 0 0 | 0 | 0 | 4 | 0 | 1 | 0 | 0 | 0 | -2 -10 | 3PT% | 0-3 | 0.0% |
| 11 | Laura Toffali | 13:40 | 0-2 | 0-1 | 2-4 | 1 | 0 1 | 0 | 2 | 2 | 0 | 2 | 0 | 0 | 1 | -34 | FT% | 2-5 | 40% |
| 11 22 | Kyndall Golden | 13:40 | 0-3 | 0-1 | 2-4 | 1 | 2 5 | 3 | 2 | 2 | 0 | 3 | 0 | 1 | 1 | -34 | 4 th FG% | 5-16 | 31.3% |
| 12 | Sophia Rueppell | 13:06 | 0-1 | 0-0 | 0-0 | 3 | 2 3 | 1 | 0 | 0 | 0 | 0 | 0 | 0 | 0 | -10 | 3PT% | 0-5 | 0.0% |
| 32 | Kavla Massop | 08:05 | 1-2 | 0-0 | 0-0 | 2 | 1 3 | 3 | 0 | 2 | 1 | 0 | 0 | 0 | 1 | -10 | FT% | 4-5 | 80% |
| 45 | Taylor Cullinan | 05:16 | 0-2 | 0-2 | 0-0 | 0 | 0 0 | 0 | 0 | 0 | o | 0 | 0 | 0 | 0 | 3 | GM FG% | 21-63 | 33.3% |
| 5 | Tania Allen | 02:33 | 0-2 | 0-0 | 0-0 | 1 | 0 1 | 3 | 0 | 0 | 0 | 0 | 1 | 0 | 0 | -5 | 3PT% FT% | 3-12 | 25.0% |
| Tea | | 02.00 | 0-0 | 0-0 | 0-0 | 2 | 3 5 | 3 | 0 | 0 | 0 | 3 | | 0 | 0 | -0 | | 6-12 | 50.0% |
| Tota | | | 21-63 | 3-12 | 6-12 | | 24 4 | 2 26 | 14 | 51 | 8 | 24 | 3 | 3 | 6 | -47 | Dead | Ball Rebo | ounds: 4, 0 |
| 1012 | 15 | | 21-03 | 3-12 | 0-12 | 10 | 24 4 | 20 | 14 | | | | | | | | | | |
| | | | | | | | | | | тес | hnic | al Fo | ouls: | Hool | ks 3" | ¹ 6:16 | | | |
| Vand | erbilt - 98 | Re | cord: 1 | | | | | | | | | | | | | | | | |
| | | Min | FG | 3P | FT | R | ebour | ds | ouls | | | | | Blo | ocks | | Shooti | na By Pr | |
| 35 | Name | | | | | | | | | TF | AS | S TO | ST | | | +/- | | | |
| | | | M-A | M-A | M-A | 0 | | | FFC | o | | | | BS | BA | | 1 st FG% | 11-18 | 61.1% |
| | Sacha Washington F | 19:37 | 5-7 | 0-0 | 6-9 | 2 | 4 | 6 (| 0 6 | 16 | 0 | 0 | 0 | BS 0 | BA | 25 | 3PT% | 3-4 | 61.1% 75.0% |
| 3 | Jordyn Cambridge G | 19:37 21:29 | 5-7 2-7 | 0-0 | 6-9 6-6 | 2 | 4 | 6 (4 | 0 6 | 16 | 0 | 0 | 0 | вs 0 0 | ва 0 1 | 25 35 | 3PT% FT% | 3-4 6-8 | 61.1% 75.0% 75% |
| 3 11 | Jordyn Cambridge G Jordyn Oliver G | 19:37 21:29 22:44 | 5-7 2-7 4-5 | 0-0 1-1 0-0 | 6-9 6-6 0-0 | 2 | 4 2 4 | 6 (4 · 4 | 0 6 | 16 | 0 7 2 | 0 2 2 | 051 | BS 0 0 1 | BA 0 1 0 | 25 35 28 | 3PT% FT% 2 nd FG% | 3-4 6-8 11-19 | 61.1% 75.0% 75% 57.9% |
| 3 11 23 | Jordyn Cambridge G Jordyn Oliver G Iyana Moore G | 19:37 21:29 22:44 19:20 | 5-7 2-7 4-5 4-8 | 0-0 1-1 0-0 2-4 | 6-9 6-6 0-0 1-1 | 22 | 4 2 4 1 | 6 (4 · 4 · 2 ; | 0 6 1 4 1 0 3 1 | 16 11 8 11 | 6 0 7 2 3 | 0 2 2 3 | 0 5 1 | BS 0 0 1 0 | BA 0 1 0 0 | 25 35 28 40 | 3PT% FT% 2 nd FG% 3PT% | 3-4 6-8 11-19 3-7 | 61.1% 75.0% 75% 57.9% 42.9% |
| 3 11 23 24 | Jordyn Cambridge G Jordyn Oliver G Iyana Moore G Aga Makurat G | 19:37 21:29 22:44 19:20 22:51 | 5-7 2-7 4-5 4-8 2-5 | 0-0 1-1 0-0 2-4 2-5 | 6-9 6-6 0-0 1-1 2-2 | 2 2 0 1 | 4 2 4 1 2 | 6 0 4 - 2 3 2 3 | 0 6 1 4 1 0 3 1 3 1 | 110 111 111 111 8 | 0 7 2 3 3 | 0 2 2 3 0 | 0 5 1 1 2 | BS 0 1 0 2 | BA 0 1 0 0 0 | 25 35 28 40 16 | 3PT% FT% 2 nd FG% 3PT% FT% | 3-4 6-8 11-19 3-7 10-12 | 61.1% 75.0% 75% 57.9% 42.9% 83.3% |
| 3 11 23 24 13 | Jordyn Cambridge G Jordyn Oliver G Iyana Moore G Aga Makurat G Justine Pissott | 19:37 21:29 22:44 19:20 22:51 18:15 | 5-7 2-7 4-5 4-8 2-5 4-10 | 0-0 1-1 0-0 2-4 2-5 3-6 | 6-9 6-6 0-0 1-1 2-2 1-2 | 2 2 0 1 0 | 4 2 4 1 2 0 | 6 0 4 2 2 3 1 0 | 0 6 1 4 1 0 3 1 3 1 0 3 | 16 11 8 11 8 11 8 | 6 0 7 2 3 3 9 0 | 0 2 2 3 0 0 | 0 5 1 1 2 0 | BS 0 1 2 0 | BA 0 1 0 0 0 0 | 25 35 28 40 16 29 | 3PT% FT% 2 nd FG% 3PT% FT% 3 rd FG% | 3-4 6-8 11-19 3-7 10-12 6-16 | 61.1% 75.0% 75% 57.9% 42.9% 83.3% 37.5% |
| 3 11 23 24 13 4 | Jordyn Cambridge G Jordyn Oliver G Iyana Moore G Aga Makurat G Justine Pissott Madison Greene | 19:37 21:29 22:44 19:20 22:51 18:15 18:07 | 5-7 2-7 4-5 4-8 2-5 4-10 4-9 | 0-0 1-1 0-0 2-4 2-5 3-6 1-3 | 6-9 6-6 0-0 1-1 2-2 1-2 0-0 | 2 2 0 1 0 1 0 | 4 2 4 1 2 0 2 | 6 0 4 · 2 3 2 3 1 0 2 · | 0 6 1 4 1 0 3 1 3 1 0 3 1 1 | 6 16 11 8 11 8 11 8 12 9 | 6 0 7 2 3 3 3 0 0 | 0 2 3 0 0 1 | 0 5 1 1 2 0 2 | BS 0 1 0 2 0 0 0 | BA 0 1 0 0 0 0 2 | 25 35 28 40 16 29 24 | 3PT% FT% 2 nd FG% 3PT% FT% 3 rd FG% 3PT% | 3-4 6-8 11-19 3-7 10-12 6-16 1-4 | 61.1% 75.0% 75% 57.9% 42.9% 83.3% 37.5% 25.0% |
| 3 11 23 24 13 4 12 | Jordyn Cambridge G Jordyn Oliver G Iyana Moore G Aga Makurat G Justine Pissott Madison Greene Khamil Pierre | 19:37 21:29 22:44 19:20 22:51 18:15 18:07 16:27 | 5-7 2-7 4-5 4-8 2-5 4-10 4-9 5-9 | 0-0 1-1 0-0 2-4 2-5 3-6 1-3 0-0 | 6-9 6-6 0-0 1-1 2-2 1-2 0-0 4-5 | 2 2 0 1 0 1 0 1 0 | 4 2 4 1 2 0 2 5 | 6 0 4 2 2 2 1 0 2 6 | 0 6 1 4 1 0 3 1 3 1 0 3 1 1 4 5 | b 16 111 8 111 8 111 8 112 9 14 | 5 0 7 2 3 3 3 0 0 0 | 0 2 3 0 0 1 | 0 5 1 1 2 0 2 0 | BS 0 1 0 2 0 0 2 | BA 0 1 0 0 0 0 2 0 | 25 35 28 40 16 29 24 20 | 3PT% FT% 2 nd FG% 3PT% FT% 3 rd FG% 3PT% FT% | 3-4 6-8 11-19 3-7 10-12 6-16 1-4 4-5 | 61.1% 75.0% 57.9% 42.9% 83.3% 37.5% 25.0% 80% |
| 3 11 23 24 13 4 12 5 | Jordyn Cambridge G Jordyn Oliver G Iyana Moore G Aga Makurat G Justine Pissott Madison Greene Khamil Pierre Ryanne Allen | 19:37 21:29 22:44 19:20 22:51 18:15 18:07 16:27 14:51 | 5-7 2-7 4-5 4-8 2-5 4-10 4-9 5-9 1-4 | 0-0 1-1 0-0 2-4 2-5 3-6 1-3 0-0 1-3 | 6-9 6-6 0-0 1-1 2-2 1-2 0-0 4-5 6-6 | 2 2 0 1 0 1 0 1 3 | 4 2 4 1 2 0 2 5 3 | 6 0 4 2 2 3 1 0 6 4 6 | 0 6 1 4 1 0 3 1 3 1 0 3 1 1 4 5 1 4 | 116 116 111 8 111 8 112 9 14 9 14 9 | 6 0 7 2 3 3 3 0 0 4 0 4 | 0 2 2 3 0 0 1 0 0 | 0 5 1 1 2 0 2 0 0 | BS 0 1 2 0 0 2 0 2 0 | BA 0 1 0 0 0 2 0 0 0 | 25 35 28 40 16 29 24 20 15 | 3PT% FT% 2 nd FG% 3PT% FT% 3 rd FG% 3PT% FT% 4 th FG% | 3-4 6-8 11-19 3-7 10-12 6-16 1-4 4-5 3-13 | 61.1% 75.0% 75% 57.9% 42.9% 83.3% 37.5% 25.0% 80% 23.1% |
| 3 11 23 24 13 4 12 5 2 | Jordyn Cambridge G Jordyn Oliver G Iyana Moore G Aga Makurat G Justine Pissott Madison Greene Khamil Pierre Ryanne Allen Jada Brown | 19:37 21:29 22:44 19:20 22:51 18:15 18:07 16:27 14:51 14:53 | 5-7 2-7 4-5 4-8 2-5 4-10 4-9 5-9 1-4 0-1 | 0-0 1-1 0-0 2-4 2-5 3-6 1-3 0-0 1-3 0-1 | 6-9 6-6 0-0 1-1 2-2 1-2 0-0 4-5 6-6 0-0 | 2 2 0 1 0 1 0 1 3 0 0 | 4 2 4 1 2 0 2 5 3 1 | 6 0 4 2 2 3 1 0 2 3 6 4 6 7 1 7 | 0 6 1 4 1 0 3 1 3 1 0 3 1 1 4 5 1 4 1 0 | i 16 11 8 11 8 11 8 12 9 14 9 14 9 0 | 6 0 7 2 3 3 3 0 0 4 0 4 1 | 0 2 2 3 0 0 1 0 0 0 0 | 0 5 1 1 2 0 2 0 0 0 0 | BS 0 1 2 0 0 2 0 2 0 0 2 0 0 0 | BA 0 1 0 0 0 2 0 0 0 0 0 0 | 25 35 28 40 16 29 24 20 15 1 | 2nd FG% 3PT% 2nd FG% 3PT% 5T% 3rd FG% 3PT% 5T% 4th FG% 3PT% | 3-4 6-8 11-19 3-7 10-12 6-16 1-4 4-5 3-13 3-9 | 61.1% 75.0% 75% 57.9% 42.9% 83.3% 37.5% 25.0% 80% 23.1% 33.3% |
| 3 11 23 24 13 4 12 5 2 21 | Jordyn Cambridge G Jordyn Oliver G Iyana Moore G Aga Makurat G Justine Pissott Madison Greene Khamil Pierre Ryanne Allen Jada Brown Bella LaChance | 19:37 21:29 22:44 19:20 22:51 18:15 18:07 16:27 14:51 14:53 08:53 | 5-7 2-7 4-5 4-8 2-5 4-10 4-9 5-9 1-4 0-1 0-1 | 0-0 1-1 0-0 2-4 2-5 3-6 1-3 0-0 1-3 0-0 1-3 0-1 0-1 | 6-9 6-6 0-0 1-1 2-2 1-2 0-0 4-5 6-6 0-0 0-0 | 2 2 0 1 0 1 0 1 0 1 3 0 0 0 0 0 | 4 2 4 1 2 0 2 5 3 1 0 | 6 0 4 2 2 3 1 0 6 4 6 1 1 0 | 0 6 1 4 1 0 3 1 3 1 3 1 1 1 4 5 1 4 1 0 0 0 | 5 16 111 8 111 8 112 9 14 9 14 9 0 0 0 0 | 6 0 7 2 3 3 0 0 4 0 4 1 2 | 0 2 2 3 0 0 1 0 0 0 0 0 0 0 | 0 5 1 2 0 2 0 0 0 1 | BS 0 1 2 0 0 2 0 0 0 1 | BA 0 1 0 0 0 2 0 0 0 0 0 0 0 0 | 25 35 28 40 16 29 24 20 15 1 -3 | 3PT% FT% 2nd FG% 3PT% FT% 3rd FG% 3PT% FT% 4th FG% 3PT% FT% | 3-4 6-8 11-19 3-7 10-12 6-16 1-4 4-5 3-13 3-9 6-6 | 61.1% 75.0% 75% 57.9% 42.9% 83.3% 37.5% 25.0% 80% 23.1% 33.3% 100% |
| 3 111 233 24 13 4 12 5 2 21 14 | Jordyn Cambridge G Jordyn Oliver G Iyana Moore G Aga Makurat G Justine Pissott Madison Greene Khamil Pierre Pyanne Allen Jada Brown Bella LaChance Aiyana Mitchell | 19:37 21:29 22:44 19:20 22:51 18:15 18:07 16:27 14:51 14:53 | 5-7 2-7 4-5 4-8 2-5 4-10 4-9 5-9 1-4 0-1 | 0-0 1-1 0-0 2-4 2-5 3-6 1-3 0-0 1-3 0-1 | 6-9 6-6 0-0 1-1 2-2 1-2 0-0 4-5 6-6 0-0 | 2 2 0 1 0 1 0 1 3 0 0 0 0 0 0 0 | 4 2 4 1 2 0 2 5 3 1 0 0 0 | 6 1 4 2 2 3 1 0 2 3 6 4 6 7 1 7 0 0 | 0 6 1 4 1 0 3 1 3 1 3 1 1 1 4 5 1 4 1 0 0 0 | 6 16 11 8 11 8 12 9 6 14 9 6 14 9 0 0 0 0 0 | 6 0 7 2 3 3 3 0 0 4 0 4 1 | 0 2 2 3 0 0 1 0 0 0 0 1 | 0 5 1 1 2 0 2 0 0 0 0 | BS 0 1 2 0 0 2 0 2 0 0 2 0 0 0 0 | BA 0 1 0 0 0 2 0 0 0 0 0 0 | 25 35 28 40 16 29 24 20 15 1 | 3PT% FT% 2nd FG% 3PT% FT% 3rd FG% 3PT% FT% 4th FG% 3PT% FT% GM FG% | 3-4 6-8 11-19 3-7 10-12 6-16 1-4 4-5 3-13 3-9 6-6 31-66 | 61.1% 75.0% 75% 57.9% 42.9% 83.3% 37.5% 25.0% 80% 23.1% 33.3% 100% 47.0% |
| 3 11 23 24 13 4 12 5 2 21 14 Tea | Jordyn Gambridge G Jordyn Oliver G Aga Makurat G Justine Pissott Madison Greene Khamil Piere Ryanne Allen Jada Brown Bella LaChance Alyana Mitchell n | 19:37 21:29 22:44 19:20 22:51 18:15 18:07 16:27 14:51 14:53 08:53 | 5-7 2-7 4-5 4-8 2-5 4-10 4-9 5-9 1-4 0-1 0-1 0-0 | 0-0 1-1 0-0 2-4 2-5 3-6 1-3 0-0 1-3 0-1 0-1 0-1 0-0 | 6-9 6-6 0-0 1-1 2-2 1-2 0-0 4-5 6-6 0-0 0-0 0-0 | 2 2 0 1 0 1 0 1 3 0 0 0 0 3 | 4 2 4 1 2 2 5 3 1 0 0 2 5 3 2 2 5 2 2 2 2 2 2 2 2 2 2 2 2 2 3 1 2 2 3 1 2 2 3 2 2 3 1 2 2 2 3 1 2 2 3 2 3 | 6 4 4 2 2 3 1 0 2 6 6 4 6 7 1 7 0 0 0 0 5 | 0 6 1 4 1 0 3 1 3 1 0 3 1 1 4 5 1 4 1 0 0 0 | 6 16 111 8 11 8 11 9 14 9 14 9 0 0 0 0 0 0 0 | 5 0 7 2 3 3 0 0 4 0 4 1 2 0 | 0 2 2 3 0 0 1 0 0 0 0 0 1 0 0 0 1 | 0 5 1 2 0 2 0 0 0 1 0 | BS 0 1 2 0 2 0 0 2 0 0 1 0 0 1 0 | BA 0 1 0 0 0 2 0 0 0 0 0 0 0 0 0 0 | 25 35 28 40 16 29 24 20 15 1 -3 5 | 3PT% FT% 2nd FG% 3PT% FT% 3rd FG% 3PT% FT% 4th FG% 3PT% FT% GM FG% 3PT% | 3-4 6-8 11-19 3-7 10-12 6-16 1-4 4-5 3-13 3-9 6-6 31-66 10-24 | 61.1% 75.0% 75% 57.9% 42.9% 83.3% 37.5% 80% 23.1% 33.3% 100% 47.0% 41.7% |
| 3 111 233 24 13 4 12 5 2 21 14 | Jordyn Gambridge G Jordyn Oliver G Aga Makurat G Justine Pissott Madison Greene Khamil Piere Ryanne Allen Jada Brown Bella LaChance Alyana Mitchell n | 19:37 21:29 22:44 19:20 22:51 18:15 18:07 16:27 14:51 14:53 08:53 | 5-7 2-7 4-5 4-8 2-5 4-10 4-9 5-9 1-4 0-1 0-1 | 0-0 1-1 0-0 2-4 2-5 3-6 1-3 0-0 1-3 0-0 1-3 0-1 0-1 | 6-9 6-6 0-0 1-1 2-2 1-2 0-0 4-5 6-6 0-0 0-0 0-0 | 2 2 0 1 0 1 0 1 3 0 0 0 0 3 | 4 2 4 1 2 2 5 3 1 0 0 2 5 3 2 2 5 2 2 2 2 2 2 2 2 2 2 2 2 2 3 1 2 2 3 1 2 2 3 2 2 3 1 2 2 2 3 1 2 2 3 2 3 | 6 4 4 2 2 3 1 0 2 6 6 4 6 7 1 7 0 0 0 0 5 | 0 6 1 4 1 0 3 1 3 1 3 1 1 1 4 5 1 4 1 0 0 0 | 5 16 111 8 111 8 112 9 14 9 14 9 10 10 10 10 10 10 10 10 10 10 10 10 10 | 6 0 7 2 3 3 0 0 4 0 4 1 2 0 4 1 2 0 8 22 | 0 2 2 3 0 0 1 0 0 0 0 0 0 1 0 0 0 0 1 9 | 0 5 1 2 0 2 0 0 0 1 0 1 0 1 2 | BS 0 1 0 2 0 0 2 0 0 1 0 0 1 0 0 1 6 | BA 0 1 0 0 0 2 0 0 0 0 0 0 0 0 0 0 0 0 0 0 | 25 35 28 40 16 29 24 20 15 1 -3 5 47 | 3PT% FT% 2 nd FG% 3PT% FT% 3 rd FG% 3PT% FT% 4 th FG% 3PT% FT% GM FG% 3PT% FT% | 3-4 6-8 11-19 3-7 10-12 6-16 1-4 4-5 3-13 3-9 6-6 31-66 10-24 26-31 | 61.1% 75.0% 75% 57.9% 42.9% 83.3% 25.0% 80% 23.1% 33.3% 100% 47.0% 83.9% |
| 3 11 23 24 13 4 12 5 2 21 14 Tea | Jordyn Gambridge G Jordyn Oliver G Aga Makurat G Justine Pissott Madison Greene Khamil Piere Ryanne Allen Jada Brown Bella LaChance Alyana Mitchell n | 19:37 21:29 22:44 19:20 22:51 18:15 18:07 16:27 14:51 14:53 08:53 | 5-7 2-7 4-5 4-8 2-5 4-10 4-9 5-9 1-4 0-1 0-1 0-0 | 0-0 1-1 0-0 2-4 2-5 3-6 1-3 0-0 1-3 0-1 0-1 0-1 0-0 | 6-9 6-6 0-0 1-1 2-2 1-2 0-0 4-5 6-6 0-0 0-0 0-0 | 2 2 0 1 0 1 0 1 3 0 0 0 0 3 | 4 2 4 1 2 2 5 3 1 0 0 2 5 3 2 2 5 2 2 2 2 2 2 2 2 2 2 2 2 2 3 1 2 2 3 1 2 2 3 2 2 3 1 2 2 2 3 1 2 2 3 2 3 | 6 4 4 2 2 3 1 0 2 6 6 4 6 7 1 7 0 0 0 0 5 | 0 6 1 4 1 0 3 1 3 1 0 3 1 1 4 5 1 4 1 0 0 0 | 5 16 111 8 111 8 112 9 14 9 14 9 10 10 10 10 10 10 10 10 10 10 10 10 10 | 6 0 7 2 3 3 0 0 4 0 4 1 2 0 4 1 2 0 8 22 | 0 2 2 3 0 0 1 0 0 0 0 0 0 1 0 0 0 0 1 9 | 0 5 1 2 0 2 0 0 0 1 0 1 0 12 | BS 0 1 0 2 0 0 2 0 0 1 0 0 1 0 0 1 6 | BA 0 1 0 0 0 2 0 0 0 0 0 0 0 0 0 0 0 0 0 0 | 25 35 28 40 16 29 24 20 15 1 -3 5 | 3PT% FT% 2 nd FG% 3PT% FT% 3 rd FG% 3PT% FT% 4 th FG% 3PT% FT% GM FG% 3PT% FT% | 3-4 6-8 11-19 3-7 10-12 6-16 1-4 4-5 3-13 3-9 6-6 31-66 10-24 26-31 | 61.1% 75.0% 75% 57.9% 42.9% 83.3% 37.5% 80% 23.1% 33.3% 100% 47.0% 41.7% |
| 3 11 23 24 13 4 12 5 2 21 14 Tea | Jordyn Gambridge G Jordyn Oliver G Aga Makurat G Justine Pissott Madison Greene Khamil Piere Ryanne Allen Jada Brown Bella LaChance Alyana Mitchell n | 19:37 21:29 22:44 19:20 22:51 18:15 18:07 16:27 14:51 14:53 08:53 | 5-7 2-7 4-5 4-8 2-5 4-10 4-9 5-9 1-4 0-1 0-0 31-66 | 0-0 1-1 0-0 2-4 2-5 3-6 1-3 0-0 1-3 0-1 0-1 0-1 0-0 | 6-9 6-6 0-0 1-1 2-2 1-2 0-0 4-5 6-6 0-0 0-0 0-0 0-0 26-3 | 2 2 2 0 1 1 0 0 1 1 3 0 0 0 0 0 0 0 0 0 0 0 0 | 4 2 4 1 2 5 3 1 0 0 2 5 3 1 0 0 2 3 26 | 6 0 4 2 2 3 1 0 2 6 4 6 7 6 4 6 7 1 0 0 0 5 3 9 1 | 0 6 1 4 1 0 3 1 3 1 1 3 1 1 4 5 1 4 5 25 5 25 5 25 | i 16 i 16 i 17 i 18 i 11 8 i 11 8 i 12 9 i 14 i 9 i 14 i 9 i 0 i 0 i 0 i 0 i 0 i 0 i 0 i 0 i 0 i 0 | 0 7 2 3 3 0 0 4 1 2 0 4 1 2 0 4 1 2 2 2 2 2 2 2 4 1 2 2 2 2 2 2 2 2 4 4 | 0 2 2 3 0 0 1 1 0 0 0 1 0 0 0 1 1 0 0 0 1 1 0 0 0 1 1 0 0 0 1 1 0 0 0 1 1 1 0 0 0 1 1 1 0 0 0 1 | 0 5 1 1 2 0 2 0 0 0 0 1 0 0 1 1 2 0 0 0 1 1 2 0 0 0 1 1 1 2 0 0 0 1 1 1 2 0 0 0 1 1 1 1 | BS 0 0 1 0 2 0 0 2 0 0 0 1 0 0 1 0 0 0 0 0 | BA 0 1 0 0 0 0 0 0 0 0 0 0 0 0 0 0 0 0 0 | 25 35 28 40 16 29 24 20 15 1 -3 5 47 | 3PT% FT% 2 nd FG% 3PT% FT% 3 rd FG% 3PT% FT% 4 th FG% 3PT% FT% GM FG% 3PT% FT% | 3-4 6-8 11-19 3-7 10-12 6-16 1-4 4-5 3-13 3-9 6-6 31-66 10-24 26-31 | 61.1% 75.0% 75% 57.9% 42.9% 83.3% 25.0% 80% 23.1% 33.3% 100% 47.0% 83.9% |
| 3 11 23 24 13 4 12 5 2 21 14 Tear Tota | Jordyn Cambridge G Jordyn Oliver G G Jyana Moore G Aga Makurat G Justine Pissott Madison Greene Khamil Pierre Ryanne Allen Jada Brown Bella LaChance Alyana Mitchell m Hs | 19:37 21:29 22:44 19:20 22:51 18:15 18:07 16:27 14:51 14:53 08:53 02:33 | 5-7 2-7 4-5 4-8 2-5 4-10 4-9 5-9 1-4 0-1 0-0 31-66 | 0-0 1-1 0-0 2-4 2-5 3-6 1-3 0-0 1-3 0-1 0-1 0-0 10-24 Points 1 | 6-9 6-6 0-0 1-1 2-2 1-2 0-0 4-5 6-6 0-0 0-0 0-0 0-0 0-0 | 2 2 2 0 1 1 0 0 1 1 3 0 0 0 0 0 0 0 0 0 0 0 0 | 4 2 4 1 2 5 3 1 0 0 2 5 3 1 0 0 2 3 26 | 6 0 4 2 2 3 2 3 1 0 2 6 4 6 7 6 7 6 7 6 7 6 7 6 7 6 7 7 6 7 7 7 7 | 0 6 1 4 1 0 3 1 3 1 1 3 1 1 4 5 1 4 5 25 5 25 5 25 | i 16 i 16 i 17 i 18 i 11 8 i 11 8 i 12 9 i 14 i 9 i 14 i 9 i 0 i 0 i 0 i 0 i 0 i 0 i 0 i 0 i 0 i 0 | 6 0 7 2 3 3 3 2 0 0 4 1 2 0 4 1 2 0 4 1 2 0 4 1 2 0 0 4 1 2 0 0 4 1 2 0 0 0 4 1 2 0 0 0 4 1 2 0 0 0 0 4 0 0 0 0 0 0 0 0 0 0 0 0 0 0 | 0 2 2 3 0 0 1 0 0 0 0 1 0 0 0 1 0 0 2 2 3 3 0 0 0 1 1 0 0 0 0 1 1 0 0 0 0 1 1 0 0 0 0 1 1 0 0 0 0 1 1 0 0 0 0 1 1 0 0 0 0 0 0 1 1 0 | 0 5 1 1 2 0 0 0 0 0 1 0 0 1 2 0 0 0 0 1 1 2 0 0 0 0 | BS 0 0 1 0 2 0 0 0 2 0 0 0 1 0 0 1 0 0 1 0 0 2 0 0 0 1 0 2 0 0 0 2 0 0 0 0 | BA 0 1 0 0 0 0 0 0 0 0 0 0 0 0 0 0 0 0 0 | 25 35 28 40 16 29 24 20 15 1 -3 5 47 | 3PT% FT% 2 nd FG% 3PT% FT% 3 rd FG% 3PT% FT% 4 th FG% 3PT% FT% GM FG% 3PT% FT% | 3-4 6-8 11-19 3-7 10-12 6-16 1-4 4-5 3-13 3-9 6-6 31-66 10-24 26-31 | 61.1% 75.0% 75% 57.9% 42.9% 83.3% 25.0% 80% 23.1% 33.3% 100% 47.0% 83.9% |
| 3 11 23 24 13 4 12 5 2 21 14 Teal Tota | Jordyn Cambridge G Jordyn Clawer G Iyana Moore G Aga Makurat G Justine Pissott Madison Greene Khamil Pierre Ryarine Allen Jayana Mitchell T Tis Kenn Jetter Elsott Z (1 ⁴⁹ ;07) [5 | 19:37 21:29 22:44 19:20 22:51 18:15 18:05 14:51 14:53 08:53 02:33 02:33 | 5-7 2-7 4-5 4-8 2-5 4-10 4-9 5-9 1-4 0-1 0-1 0-1 0-0 31-66 | 0-0 1-1 0-0 2-4 2-5 3-6 1-3 0-0 1-3 0-1 0-1 0-0 10-24 vints I | 6-9 6-6 0-0 1-1 2-2 1-2 0-0 4-5 6-6 0-0 0-0 0-0 0-0 0-0 | 2 2 2 0 1 1 0 0 1 1 3 0 0 0 0 0 0 0 0 0 0 0 0 | 4 2 4 1 2 5 3 1 0 0 2 5 3 1 0 0 2 3 26 | 6 1 4 2 3 2 3 1 0 2 6 4 6 1 0 6 7 5 3 39 1 39 1 | 0 6 1 4 1 0 3 1 3 1 1 3 1 1 4 5 1 4 5 25 5 25 5 25 | i 16 i 16 i 17 i 18 i 11 8 i 11 8 i 12 9 i 14 i 9 i 14 i 9 i 0 i 0 i 0 i 0 i 0 i 0 i 0 i 0 i 0 i 0 | 6 0 7 2 3 3 3 2 0 0 4 0 4 1 2 0 4 1 2 0 0 4 1 2 0 0 4 1 2 0 0 4 1 2 0 0 0 4 1 2 0 0 0 4 1 2 0 0 0 0 4 0 0 0 0 0 0 0 0 0 0 0 0 0 0 | 0 2 2 3 0 0 1 0 0 0 0 0 0 0 0 1 0 0 0 0 0 1 1 0 0 0 0 0 1 1 0 0 0 0 1 1 0 0 0 0 1 1 0 0 0 0 1 1 1 0 0 0 0 0 1 1 1 0 0 0 0 0 0 1 1 1 0 | 0 5 1 1 2 0 0 0 0 0 1 0 0 1 2 0 0 0 0 1 1 2 0 0 0 0 | BS 0 0 1 0 2 0 0 0 2 0 0 0 1 0 0 1 0 0 1 0 0 2 0 0 0 1 0 2 0 0 0 2 0 0 0 0 | BA 0 1 0 0 0 0 0 0 0 0 0 0 0 0 0 0 0 0 0 | 25 35 28 40 16 29 24 20 15 1 -3 5 47 | 3PT% FT% 2 nd FG% 3PT% FT% 3 rd FG% 3PT% FT% 4 th FG% 3PT% FT% GM FG% 3PT% FT% | 3-4 6-8 11-19 3-7 10-12 6-16 1-4 4-5 3-13 3-9 6-6 31-66 10-24 26-31 | 61.1% 75.0% 75% 57.9% 42.9% 83.3% 25.0% 80% 23.1% 33.3% 100% 47.0% 83.9% |
| 3 11 23 24 13 4 12 5 21 21 14 Tear Tota Bigg | Jordyn Cambridge G Jordyn Clawer G Iyana Moore G Aga Makurat G Jastine Prison Kimani Pierre Ryana Michell n Bolt Algana Michell n s Storring Rhug (24° 55.4) 2 (1°*9.01) Storring Rhug (2°*5.54) 1 | 19:37 21:29 22:44 19:20 22:51 18:15 18:07 16:27 14:51 14:53 08:53 02:33 | 5-7 2-7 4-5 4-8 2-5 4-10 4-9 5-9 1-4 0-1 0-1 0-1 0-0 31-66 | 0-0 1-1 0-0 2-4 2-5 3-6 1-3 0-0 1-3 0-1 0-1 0-1 0-0 10-24 vintor | 6-9 6-6 0-0 1-1 2-2 1-2 0-0 4-5 6-6 0-0 0-0 0-0 0-0 0-0 26-3 | 22 22 00 11 00 11 33 00 00 00 33 11 13 | 4 2 4 1 2 5 3 1 0 0 2 5 3 26 3 26 | 6 1 4 2 2 3 1 0 2 3 6 4 6 5 1 5 339 1 andy 28 38 | 0 6 1 4 1 0 3 1 3 1 1 1 4 5 1 4 5 25 5 25 5 25 | i 16 i 16 i 17 i 18 i 11 8 i 11 8 i 12 9 i 14 i 9 i 14 i 9 i 0 i 0 i 0 i 0 i 0 i 0 i 0 i 0 i 0 i 0 | 6 0 7 2 3 3 3 2 0 0 4 0 4 1 2 0 4 1 2 0 0 4 1 2 0 0 4 1 2 0 0 4 1 2 0 0 0 4 1 2 0 0 0 4 1 2 0 0 0 0 4 0 0 0 0 0 0 0 0 0 0 0 0 0 0 | 0 2 2 3 0 0 1 0 0 0 0 1 0 0 0 1 0 0 2 2 3 3 0 0 0 1 1 0 0 0 0 1 1 0 0 0 0 1 1 0 0 0 0 1 1 0 0 0 0 1 1 0 0 0 0 1 1 0 0 0 0 0 0 1 1 0 | 0 5 1 1 2 0 0 0 0 0 1 0 0 1 2 0 0 0 0 1 1 2 0 0 0 0 | BS 0 0 1 0 2 0 0 0 2 0 0 0 1 0 0 1 0 0 1 0 0 2 0 0 0 1 0 2 0 0 0 2 0 0 0 0 | BA 0 1 0 0 0 0 0 0 0 0 0 0 0 0 0 0 0 0 0 | 25 35 28 40 16 29 24 20 15 1 -3 5 47 | 3PT% FT% 2 nd FG% 3PT% FT% 3 rd FG% 3PT% FT% 4 th FG% 3PT% FT% GM FG% 3PT% FT% | 3-4 6-8 11-19 3-7 10-12 6-16 1-4 4-5 3-13 3-9 6-6 31-66 10-24 26-31 | 61.1% 75.0% 75% 57.9% 42.9% 83.3% 25.0% 80% 23.1% 33.3% 100% 47.0% 83.9% |
| 3 11 23 24 13 4 12 5 21 14 Tear Tota Bigg Bes | Jordyn Cambridge G Jordyn Clower G Iyana Moore G Aga Makurat G Aga Makurat G Justine Pissott Madison Greene Khamil Pierre Ryarne Alen Bella LaChance Alyana Mitchell m S State 2 (1 ⁴⁹ :01) [S Station Run [Sca ²⁰ :55:4] [S Coring Run [Sca ²⁰ :55:4] [S Changes] 1 | 19:37 21:29 22:44 19:20 22:51 18:15 18:05 14:51 14:53 08:53 02:33 02:33 | 5-7 2-7 4-5 4-8 2-5 4-10 4-9 5-9 1-4 0-1 0-1 0-0 31-66 | 0-0 1-1 0-0 2-4 2-5 3-6 1-3 0-0 1-3 0-1 0-1 0-1 0-0 10-24 0-0 10-24 0-0 10-24 | 6-9 6-6 0-0 1-1 2-2 1-2 0-0 4-5 6-6 0-0 0-0 0-0 0-0 0-0 26-3 7 rom ers | 22 22 00 11 00 11 33 00 00 00 33 11 13 | 4 2 4 1 2 5 3 1 0 0 2 5 3 2 6 3 2 6 3 4 7 | 6 1 4 2 2 3 1 0 2 6 6 6 6 6 1 0 6 6 5 1 39 1 39 1 5 5 5 38 15 | 0 6 1 4 1 0 3 1 1 0 3 1 1 1 0 3 1 1 1 1 0 3 1 1 1 1 0 3 1 1 1 1 0 3 1 1 0 3 0 3 0 3 0 3 0 3 0 3 0 3 0 3 | i 16 i 16 i 17 i 8 i 11 8 i 11 8 i 11 9 i 14 i 9 i 14 i 9 i 0 i 0 i 0 i 0 i 0 i 0 i 0 i 0 i 0 i 0 | 0 7 2 3 3 2 0 0 4 1 2 0 4 1 2 0 0 4 1 2 2 0 0 4 1 2 2 0 0 4 1 2 2 0 0 4 4 1 2 8 0 0 0 4 4 1 2 2 8 0 0 0 0 4 4 1 2 8 0 0 0 0 0 0 0 0 0 0 0 0 0 0 0 0 0 0 | 0 2 2 3 0 0 1 0 0 0 1 0 0 0 1 2 0 0 0 1 1 0 0 0 1 1 0 0 0 1 1 0 0 0 1 1 0 0 0 0 1 1 0 0 0 0 1 1 0 0 0 0 1 1 0 0 0 0 0 1 1 0 | 0 5 1 1 2 0 2 0 0 0 1 2 0 0 0 1 1 2 0 0 0 1 1 2 0 0 0 1 1 2 0 0 0 1 1 2 0 0 0 0 | BS 0 0 1 0 2 0 0 0 0 0 0 1 0 0 0 0 0 0 0 0 | BA 0 1 0 0 0 0 0 0 0 0 0 0 0 0 0 0 0 0 0 | 25 35 28 40 16 29 24 20 15 1 -3 5 47 | 3PT% FT% 2 nd FG% 3PT% FT% 3 rd FG% 3PT% FT% 4 th FG% 3PT% FT% GM FG% 3PT% FT% | 3-4 6-8 11-19 3-7 10-12 6-16 1-4 4-5 3-13 3-9 6-6 31-66 10-24 26-31 | 61.1% 75.0% 75% 57.9% 42.9% 83.3% 25.0% 80% 23.1% 33.3% 100% 47.0% 83.9% |
| 3 11 23 24 13 4 12 5 2 21 14 Tean Tota Bigg Bess Lead Time | Jordyn Cambridge G Jordyn Clower G Iyana Moore G Aga Makyurat G Jasither Presott G Kahanil Perre Ryana Michell M Belta LaChance Ayana Michell m m 2 (11*9:01) 5 Stooring Rtung (2*5:54) 1 1 Gonages Storetic 5 Storetic | 19:37 21:29 22:44 19:20 22:51 18:15 18:07 16:27 14:51 14:53 08:53 02:33 02:33 02:33 02:33 9(3 rd 3: | 5-7 2-7 4-5 4-8 2-5 4-10 4-9 5-9 1-4 0-1 0-1 0-1 0-1 0-1 0-1 0-1 0-1 0-1 0-1 | 0-0 1-1 0-0 2-4 2-5 3-6 1-3 0-0 1-3 0-1 0-1 0-0 10-24 toints l urnove aint econd ast Br | 6-9 6-6 0-0 1-1 2-2 1-2 0-0 4-5 6-6 0-0 0-0 0-0 0-0 0-0 26-3 7 rom ers | 22 22 00 11 00 11 33 00 00 00 33 11 13 | 4 2 4 1 2 5 3 1 0 2 5 3 4 0 0 2 5 3 26 | 6 1 4 2 2 2 1 0 2 3 1 0 6 4 6 4 6 4 6 4 6 4 0 0 0 0 0 0 5 3 39 1 38 38 15 19 | 0 6 1 4 1 0 3 1 1 0 3 1 1 1 0 3 1 1 1 1 0 3 1 1 1 1 0 3 1 1 1 1 0 3 1 1 0 3 0 3 0 3 0 3 0 3 0 3 0 3 0 3 | i 16 i 16 i 17 i 8 i 11 8 i 11 8 i 11 9 i 14 i 9 i 0 i 0 i 0 i 0 i 0 i 0 i 0 i 0 i 0 i 0 | 0 7 2 3 3 2 0 0 4 1 2 0 4 1 2 0 0 4 1 2 2 0 0 4 1 2 2 0 0 4 1 2 2 0 0 4 4 1 2 8 0 0 0 4 4 1 2 2 8 0 0 0 0 4 4 1 2 8 0 0 0 0 0 0 0 0 0 0 0 0 0 0 0 0 0 0 | 0 2 2 3 0 0 1 0 0 0 1 0 0 0 1 2 0 0 0 1 1 0 0 0 1 1 0 0 0 1 1 0 0 0 1 1 0 0 0 0 1 1 0 0 0 0 1 1 0 0 0 0 1 1 0 0 0 0 0 1 1 0 | 0 5 1 1 2 0 2 0 0 0 1 2 0 0 0 1 1 2 0 0 0 1 1 2 0 0 0 1 1 2 0 0 0 1 1 2 0 0 0 0 | BS 0 0 1 0 2 0 0 0 0 0 0 1 0 0 0 0 0 0 0 0 | BA 0 1 0 0 0 0 0 0 0 0 0 0 0 0 0 0 0 0 0 | 25 35 28 40 16 29 24 20 15 1 -3 5 47 | 3PT% FT% 2 nd FG% 3PT% FT% 3 rd FG% 3PT% FT% 4 th FG% 3PT% FT% GM FG% 3PT% FT% | 3-4 6-8 11-19 3-7 10-12 6-16 1-4 4-5 3-13 3-9 6-6 31-66 10-24 26-31 | 61.1% 75.0% 75% 57.9% 42.9% 83.3% 25.0% 80% 23.1% 33.3% 100% 47.0% 83.9% |
| 3 11 23 24 13 4 12 5 2 21 14 Tean Tota Bigg Bess Lead Time | Jordyn Cambridge G Jordyn Clower G Iyana Moore G Aga Makurat G Aga Makurat G Justine Pissott Madison Greene Khamil Pierre Ryarne Alen Bella LaChance Alyana Mitchell m S State 2 (1 ⁴⁹ :01) [S S Goring Run [Sc ²⁴ :55:4] [S Changes 1 | 19:37 21:29 22:44 19:20 22:51 18:15 18:05 14:51 14:53 08:53 02:33 02:33 | 5-7 2-7 4-5 4-8 2-5 4-10 4-9 5-9 1-4 0-1 0-1 0-1 0-1 0-1 0-1 0-1 0-1 0-1 0-1 | 0-0 1-1 0-0 2-4 2-5 3-6 1-3 0-0 1-3 0-1 0-1 0-1 0-0 10-24 0-0 10-24 0-0 10-24 | 6-9 6-6 0-0 1-1 2-2 1-2 0-0 4-5 6-6 0-0 0-0 0-0 0-0 0-0 26-3 7 rom ers | 22 22 00 11 00 11 33 00 00 00 33 11 13 | 4 2 4 1 2 5 3 1 0 0 2 5 3 2 6 3 2 6 3 4 7 | 6 1 4 2 2 3 1 0 2 6 6 6 6 6 1 0 6 6 5 1 39 1 39 1 5 5 5 38 15 | 0 6 1 4 1 0 3 1 1 0 3 1 1 1 0 3 1 1 1 1 0 3 1 1 1 1 0 3 1 1 1 1 0 3 1 1 0 3 0 3 0 3 0 3 0 3 0 3 0 3 0 3 | i 16 i 16 i 17 i 8 i 11 8 i 11 8 i 11 9 i 14 i 9 i 14 i 9 i 0 i 0 i 0 i 0 i 0 i 0 i 0 i 0 i 0 i 0 | 0 7 2 3 3 2 0 0 4 1 2 0 4 1 2 0 0 4 1 2 2 0 0 4 1 2 2 0 0 4 1 2 2 0 0 4 4 1 2 8 0 0 0 4 4 1 2 2 8 0 0 0 0 4 4 1 2 8 0 0 0 0 0 0 0 0 0 0 0 0 0 0 0 0 0 0 | 0 2 2 3 0 0 1 0 0 0 0 0 0 0 0 1 0 0 0 0 1 0 0 0 0 1 0 0 0 0 1 2 2 2 3 0 0 0 0 0 0 0 0 0 0 1 0 0 0 0 0 0 0 0 | 0 5 1 2 0 0 0 0 0 1 2 0 0 0 0 1 0 0 1 2 0 0 0 0 | BS 0 0 1 0 2 0 0 0 2 0 0 0 1 0 0 1 0 0 1 0 0 0 1 0 0 0 0 | BA 0 1 0 0 0 0 0 0 0 0 0 0 0 0 0 0 0 0 0 | 25 35 28 40 16 29 24 20 15 1 -3 5 47 | 3PT% FT% 2 nd FG% 3PT% FT% 3 rd FG% 3PT% FT% 4 th FG% 3PT% FT% GM FG% 3PT% FT% | 3-4 6-8 11-19 3-7 10-12 6-16 1-4 4-5 3-13 3-9 6-6 31-66 10-24 26-31 | 61.1% 75.0% 75% 57.9% 42.9% 83.3% 25.0% 80% 23.1% 33.3% 100% 47.0% 83.9% |

10 12

4 0 2

6 8 4

14 13 40 24 15 18

VU 13 13 24 20

Game 2 - at UT Martin - W, 70-68

6-8 4-6 7-11 5-14 3-15 1-2 2-2 0-0

5:52

39:09 19:40 11:08

UTM

2 (1st 8:49) 12 (3rd 6:34)

est Scoring Run 7(3rd 1:00) 8(2rd 2:18)

ad Chan

0-1 1-5 4-9 3-8 0-1 2-2 0-0

Points from Turnovers Paint

39:22 21:04 5-10 2-6 4-12 0-2 1-5 3-7 4-9 2-5 0-0 3-8 0-2 0-0 0-2 2-3

33:27 11:03 08:51 24:05 27:51

NASHVILLE, Tenn. - The Vanderbilt women's basketball team set the program record for most points scored in a first half, as the Commodores cruised to a 98-51 victory over Kennesaw State at Memorial Gymnasium in the 2023-24 season opener.

Vanderbilt unleashed an offensive barrage over the first 20 minutes of play against the Owls and never looked back. The Commodores set the program record for most points scored in a first half by scoring 66 points over the first two halves en route to a 47-point victory. The 98 points scored are the most points Vanderbilt has scored in the Ralph era.

A total of nine Commodores scored in the season opener, led by junior Sacha Washington's 16-point performance. Graduate student Jordyn Cambridge and junior Iyana Moore each took the court for the first time in 592 days after missing the 2022-23 season due to injury. The guards made the most of their return, as each player scored 11 points against the Owls. Cambridge also dished out a game-high seven assists and collected a game-best five steals.

Freshman Khamil Pierre and sophomore Justine Pissott each recorded double-digit points off the bench in their Vanderbilt debut, as Pierre tallied 14 points and six rebounds, while Pissott chipped in 12 points and led the team with three 3-point field goals. Pierre and Pissott were two of six Vanderbilt players who made their program debut against Kennesaw State. Freshman Madison Greene tallied nine points off the bench in her collegiate debut, while graduate student Jordyn Oliver and fellow freshman Aga Makurat each collected eight points in their first career start for Vanderbilt.

Vanderbilt shot 47.0% from the field against Kennesaw State, while limiting the Owls to shoot 33.3% from the floor. The Commodores did not allow a 3-point field goal over the final two quarters of play, as Vandy limited KSU to just 25.0% from behind the arc.

The Commodores jumped out to a 31-8 lead after 10 minutes of play and never looked back. Vanderbilt held a 37-point advantage heading into halftime after scoring a program-record 66 points over the first two quarters. Vandy jumped out to a game-high 51-point advantage late in the third quarter, as the Dores opened the frame by scoring the first 14 points to take an 80-29 lead.

MARTIN, Tenn. - The Vanderbilt women's basketball team battled back from a double-digit deficit in the second half Thursday night at UT Martin to score a thrilling 70-68 come-from-behind victory against the Skyhawks.

Vanderbilt's defense stood tall down the stretch in the comeback. UT Martin, who led for over 32 minutes of game time, sank a 3-point field goal with 3:39 left to play to give the Skyhawks a 68-65 lead. The Dores got a layup from junior Sacha Washington to bring Vanderbilt to within a point at 68-67 with 1:55 on the clock. The two teams would trade defensive blows before graduate student Jordyn Cambridge nailed a jumper with 35 seconds left to give Vanderbilt a 69-68 advantage.

Holding onto a one-point lead, the Commodores' defense had to make one more stop, as UT Martin had the ball with 11 seconds remaining. The Skyhawks got a baseline shot off, but it rimmed out and fell into the hands of freshman Madison Greene, who immediately called a timeout. After the break, UTM put junior Iyana Moore at the free throw line, where she would seal the 70-68 victory for Vanderbilt.

Vandy held UT Martin scoreless over the final 3:38 of the game, which enabled the Commodores to mount the comeback. Overall, Vanderbilt forced 14 UTM turnovers, which turned into 14 points off turnovers for the Dores.

Cambridge and Washington each recorded a double-double in the win over the Skyhawks. Cambridge flirted with a triple-double, as she put up 16 points and 12 rebounds to go along with a game-high six assists. Meanwhile, Washington registered a game-best 18 points and grabbed 10 caroms on the night.

Moore and Greene also registered double-digit points in the victory over UT Martin. Moore tallied 12 points to give the junior her second-straight double-digit scoring performance of the season, while Greene registered a career-best 11 points off the bench.

| Fairfield - 70 | | Ree | cord: 2- | 1 | | | | | | | | | | | | | | | | |
|---|--|--|---|--|---|--|---|--|---|-----------------------------------|---|--|--|---|---|---|---|--|--|---|
| | | | FG | 3P | FT | | bou | | Fou | | TP | AS | то | ST | Blo | | +/- | | ng By P | |
| NO. Name | | Min | M-A | M-A | M-A | | | TOT | | FD | | - | | | BS | BA | | 1 st FG% | 5-14 | 35. |
| 5 Meghan Ande | | | 6-11 | 2-6 | 1-1 | 1 | 0 | 1 | 4 | 2 | 15 | 2 | 0 | 0 | 0 | 0 | -3 | 3PT% | 3-11 | 27. |
| 3 Janelle Brown | | | 2-4 | 1-1 | 3-4 | 0 | 6 | 6 | 5 | 5 | 8 | 5 | 3 | 2 | 0 | 0 | -3 | FT% | 4-4 | 10 |
| 4 Kaety L'Amore 10 Izabela Nicole | | 27:16 27:31 | 5-13 | 4-12 0-1 | 4-4 | 2 | 4 | 3 | 1 | 3 | 18 0 | 2 | 11 3 | 1 | 1 | 0 | -13 | 2 ^{nd FG%} | 5-10 | 50. |
| 10 Izabela Nicole 21 Nicole Galladi | | 27:31 | 2-4 | 1-3 | 0-0 | 1 | 4 | 3 | 2 | 0 | 5 | 8 | 3 | 1 | 0 | 0 | 2 | 3PT% | 2-5 | 40. |
| 1 Kendall McGn | | 20:06 | 2-4 | 1-3 | 0-0 | 0 | 2 | 2 | 0 | 1 | 5 | 1 | 2 | 0 | 0 | 0 | -12 | FT% | 1-2 | 5 |
| 11 Karly Fischer | uuer | 07:21 | 2-0 | 0-0 | 0-0 | 0 | 2 | 2 | 3 | 1 | 2 | 1 | 2 | 0 | 0 | 0 | -1 | 3rd FG% | 6-13 | 46 |
| 23 Emina Selimo | vio | 23:11 | 5-8 | 0-0 | 0-0 | 0 | 4 | 4 | 5 | 3 | 10 | 0 | 3 | 0 | 1 | 0 | 5 | 3PT% | 1-7 | 14 |
| 15 Lauren Beach | | 13:29 | 3-3 | 1-1 | 0-0 | 1 | 2 | 3 | 2 | 1 | 7 | 0 | 2 | 0 | 0 | 0 | 9 | FT% | 2-2 | 10 |
| Team | | 13.29 | 3-3 | 1-1 | 0-0 | 1 | 2 | 3 | 2 | | 0 | 0 | 2 | U | 0 | 0 | 9 | 4 th FG% | 10-15 | 66 |
| Totals | | | 26-52 | 10-31 | 8-10 | | 24 | 31 | 24 | 16 | 70 | 19 | 26 | 4 | 2 | 0 | -3 | 3PT% | 4-8 | 50 |
| rotais | | | 20-52 | 10-31 | 0-10 | / | 24 | 31 | 24 | 10 | 70 | | | | - | | | FT% | 1-2 | |
| | | | | | | | | | | | | Te | chn | ical | Foul | s::N | ONE | GM FG% 3PT% | 26-52 10-31 | 50 |
| | | | | | | | | | | | | | | | | | | SPT% | 8-10 | 32 |
| | | | | | | | | | | | | | | | | | | | Ball Reb | |
| | | | | | | | | | | | | | | | | | | | | |
| anderbilt - 73 | | Ree | cord: 3- | 0 | | | | | | | | | | | | | | Dead | Dall Nebi | ounua |
| | | | FG | 0 3P | FT | Re | bou | nds | Fo | uls | тр | 46 | то | ст | Blo | cks | . /- | Shooti | ng By P | |
| NO. Name | | Min | FG M-A | 3P M-A | M-A | OR | DR | тот | PF | FD | тр | AS | то | ST | BS | BA | +/- | | | eriod |
| NO. Name 35 Sacha Washir | | Min 31:27 | FG M-A 5-9 | 3P M-A 0-0 | M-A 10-16 | OR 7 | DR 10 | тот 17 | PF 2 | FD 11 | 20 | 7 | 5 | 1 | BS 0 | ВА 0 | 10 | Shooti 1 st FG% 3PT% | ng By P 7-17 3-7 | eriod 41 42 |
| NO. Name 35 Sacha Washir 3 Jordyn Cambr | ridge G | Min 31:27 40:00 | FG M-A 5-9 3-8 | 3P M-A 0-0 0-3 | M-A 10-16 6-9 | 0R 7 3 | DR 10 4 | тот 17 7 | PF 2 3 | FD 11 6 | 20 12 | 7 | 5 | 1 5 | вs 0 0 | ва 0 0 | 10 3 | Shootii 1 st FG% 3PT% FT% | ng By P 7-17 3-7 5-6 | eriod 41 42 83 |
| NO. Name 35 Sacha Washir 3 Jordyn Cambr 11 Jordyn Oliver | ridge G G | Min 31:27 40:00 22:59 | FG M-A 5-9 3-8 2-5 | 3P M-A 0-0 0-3 0-0 | M-A 10-16 6-9 0-0 | 0R 7 3 1 | DR 10 4 2 | тот 17 7 3 | PF 2 3 0 | FD 11 6 2 | 20 12 4 | 7 1 0 | 5 2 0 | 1 5 0 | BS 0 0 | ва 0 0 | 10 3 2 | Shooti 1 st FG% 3PT% | ng By P 7-17 3-7 5-6 6-12 | eriod 41 42 83 |
| NO. Name 35 Sacha Washir 3 Jordyn Cambr 11 Jordyn Oliver 13 Justine Pissot | ridge G G t G | Min 31:27 40:00 22:59 10:48 | FG M-A 5-9 3-8 2-5 0-6 | 3P M-A 0-0 0-3 0-0 0-3 | M-A 10-16 6-9 0-0 0-0 | 0R 7 3 1 0 | DR 10 4 2 0 | тот 17 7 3 0 | PF 2 3 0 3 | FD 11 6 2 0 | 20 12 4 0 | 7 1 0 1 | 5 2 0 1 | 1 5 0 | BS 0 0 0 | BA 0 1 0 | 10 3 2 9 | Shootin 1 st FG% 3PT% FT% 2 nd FG% 3PT% | ng By P 7-17 3-7 5-6 6-12 0-2 | eriod 41 42 83 50 0 |
| NO. Name 35 Sacha Washir 3 Jordyn Cambi 11 Jordyn Oliver 13 Justine Pissot 23 Iyana Moore | ridge G G t G G | Min 31:27 40:00 22:59 10:48 39:27 | FG M-A 5-9 3-8 2-5 0-6 9-15 | 3P M-A 0-0 0-3 0-0 0-3 3-6 | M-A 10-16 6-9 0-0 0-0 4-4 | OR 7 3 1 0 3 | DR 10 4 2 0 3 | 17 7 3 0 6 | PF 2 3 0 3 2 | FD 11 6 2 0 2 | 20 12 4 0 25 | 7 1 0 1 | 5 2 0 1 2 | 1 5 0 4 | BS 0 0 0 0 0 | BA 0 0 1 0 0 | 10 3 2 9 5 | Shootii 1 st FG% 3PT% FT% 2 nd FG% 3PT% FT% | ng By P 7-17 3-7 5-6 6-12 | eriod 41 42 83 50 0 |
| NO. Name 35 Sacha Washir 3 Jordyn Cambi 11 Jordyn Oliver 13 Justine Pissot 23 Iyana Moore 4 Madison Gree | ridge G G t G G | Min 31:27 40:00 22:59 10:48 39:27 24:43 | FG M-A 5-9 3-8 2-5 0-6 9-15 3-9 | 3P M-A 0-0 0-3 0-0 0-3 3-6 1-3 | M-A 10-16 6-9 0-0 0-0 4-4 0-0 | OR 7 3 1 0 3 1 | DR 10 4 2 0 3 1 | TOT 17 7 3 0 6 2 | PF 2 3 0 3 2 2 2 | FD 11 6 2 0 2 1 | 20 12 4 0 25 7 | 7 1 0 1 1 0 | 5 2 0 1 2 3 | 1 5 0 4 3 | BS 0 0 0 0 0 0 | BA 0 0 1 0 0 0 | 10 3 2 9 5 -7 | Shootii 1 st FG% 3PT% FT% 2 nd FG% 3PT% FT% 3 rd FG% | ng By P 7-17 3-7 5-6 6-12 0-2 | eriod 41 42 83 50 0 57 |
| NO. Name 35 Sacha Washir 3 Jordyn Cambril 11 Jordyn Oliver 13 Justine Pissot 23 Iyana Moore 4 Madison Gree 5 Ryanne Allen | ridge G G t G G | Min 31:27 40:00 22:59 10:48 39:27 24:43 15:09 | FG M-A 5-9 3-8 2-5 0-6 9-15 3-9 0-3 | 3P M-A 0-0 0-3 0-0 0-3 3-6 1-3 0-3 | M-A 10-16 6-9 0-0 0-0 4-4 0-0 1-2 | 08 7 3 1 0 3 1 0 3 1 0 | DR 10 4 2 0 3 1 0 | TOT 17 7 3 0 6 2 0 | PF 2 3 0 3 2 2 1 | FD 11 6 2 0 2 1 1 1 | 20 12 4 0 25 7 1 | 7 1 0 1 1 0 4 | 5 2 0 1 2 3 0 | 1 5 0 0 4 3 0 | BS 0 0 0 0 0 0 0 | BA 0 0 1 0 0 1 0 | 10 3 2 9 5 -7 -5 | Shooti 1 st FG% 3PT% FT% 2 nd FG% 3PT% 3 rd FG% 3PT% | ng By P 7-17 3-7 5-6 6-12 0-2 4-7 6-17 2-5 | eriod 41 42 83 50 0 57 35 40 |
| NO. Name 35 Sacha Washir 3 Jordyn Cambr 11 Jordyn Oliver 13 Justine Pissot 23 Iyana Moore 4 Madison Gree 5 Ryanne Allen 12 Khamil Pierre | ridge G G t G G | Min 31:27 40:00 22:59 10:48 39:27 24:43 15:09 06:50 | FG M-A 5-9 3-8 2-5 0-6 9-15 3-9 0-3 0-2 | 3P M-A 0-0 0-3 0-0 0-3 3-6 1-3 0-3 0-3 0-0 | м-А 10-16 6-9 0-0 0-0 4-4 0-0 1-2 1-2 | 08 7 3 1 0 3 1 0 1 0 | DR 10 4 2 0 3 1 0 0 0 | TOT 17 7 3 0 6 2 0 1 | PF 2 3 0 3 2 2 1 3 | FD 11 6 2 0 2 1 1 1 1 | 20 12 4 0 25 7 1 1 | 7 1 0 1 1 0 4 0 | 5 2 0 1 2 3 0 0 | 1 5 0 4 3 0 1 | BS 0 0 0 0 0 0 0 0 | BA 0 0 1 0 0 1 0 0 | 10 3 2 9 5 -7 -5 -3 | Shootii 1 st FG% 3PT% FT% 2 nd FG% 3PT% 5T% 3 rd FG% 3PT% FT% | ng By P 7-17 3-7 5-6 6-12 0-2 4-7 6-17 | eriod 41 42 83 50 0 57 35 40 |
| NO. Name 35 Sacha Washir 3 Jordyn Cambi 11 Jordyn Oliver 13 Justine Pissot 23 Iyana Moore 4 Madison Gree 5 Ryanne Allen 12 Khamil Pierre 24 Aga Makurat | ridge G G t G G | Min 31:27 40:00 22:59 10:48 39:27 24:43 15:09 | FG M-A 5-9 3-8 2-5 0-6 9-15 3-9 0-3 | 3P M-A 0-0 0-3 0-0 0-3 3-6 1-3 0-3 | M-A 10-16 6-9 0-0 0-0 4-4 0-0 1-2 | OR 7 3 1 0 3 1 0 1 0 1 0 | DR 10 4 2 0 3 1 0 0 0 0 | TOT 17 7 3 0 6 2 0 1 0 | PF 2 3 0 3 2 2 1 | FD 11 6 2 0 2 1 1 1 | 20 12 4 0 25 7 1 1 3 | 7 1 0 1 1 0 4 | 5 2 0 1 2 3 0 0 0 0 | 1 5 0 0 4 3 0 | BS 0 0 0 0 0 0 0 | BA 0 0 1 0 0 1 0 | 10 3 2 9 5 -7 -5 | Shooti 1 st FG% 3PT% FT% 2 nd FG% 3PT% 3 rd FG% 3PT% | ng By P 7-17 3-7 5-6 6-12 0-2 4-7 6-17 2-5 | eriod 41 42 83 50 0 57 35 40 58 |
| NO. Name 35 Sacha Washir 3 Jordyn Cambi 11 Jordyn Oliver 13 Justine Pissot 23 Iyana Moore 4 Madison Gree 5 Ryanne Allen 12 Khamil Pierre 24 Aga Makurat Team | ridge G G t G G | Min 31:27 40:00 22:59 10:48 39:27 24:43 15:09 06:50 | FG M-A 5-9 3-8 2-5 0-6 9-15 3-9 0-3 0-2 1-2 | 3P M-A 0-0 0-3 0-0 0-3 3-6 1-3 0-3 0-0 1-2 | M-A 10-16 6-9 0-0 0-0 4-4 0-0 1-2 1-2 1-2 0-0 | OR 7 3 1 0 3 1 0 1 0 1 0 | DR 10 4 2 0 3 1 0 0 0 0 0 | TOT 17 7 3 0 6 2 0 1 0 1 0 | PF 2 3 0 3 2 2 1 3 0 | FD 11 6 2 0 2 1 1 1 0 | 20 12 4 0 25 7 1 1 3 0 | 7 1 0 1 1 0 4 0 0 | 5 2 0 1 2 3 0 0 0 0 0 | 1 5 0 4 3 0 1 1 | BS 0 0 0 0 0 0 0 0 0 0 | BA 0 0 1 0 0 1 0 0 0 0 0 | 10 3 2 9 5 -7 -5 -3 1 | Shootii 1 st FG% 3PT% FT% 2 nd FG% 3PT% 5T% 3 rd FG% 3PT% FT% | ng By P 7-17 3-7 5-6 6-12 0-2 4-7 6-17 2-5 7-12 | eriod 41 42 83 50 0 57 35 40 58 30 |
| NO. Name 35 Sacha Washir 3 Jordyn Cambi 11 Jordyn Oliver 13 Justine Pissot 23 Iyana Moore 4 Madison Gree 5 Ryanne Allen 12 Khamil Pierre 24 Aga Makurat Team | ridge G G t G G | Min 31:27 40:00 22:59 10:48 39:27 24:43 15:09 06:50 | FG M-A 5-9 3-8 2-5 0-6 9-15 3-9 0-3 0-2 | 3P M-A 0-0 0-3 0-0 0-3 3-6 1-3 0-3 0-0 1-2 | м-А 10-16 6-9 0-0 0-0 4-4 0-0 1-2 1-2 | OR 7 3 1 0 3 1 0 1 0 1 0 | DR 10 4 2 0 3 1 0 0 0 0 | TOT 17 7 3 0 6 2 0 1 0 | PF 2 3 0 3 2 2 1 3 | FD 11 6 2 0 2 1 1 1 0 | 20 12 4 0 25 7 1 1 3 | 7 1 0 1 1 0 4 0 | 5 2 0 1 2 3 0 0 0 0 | 1 5 0 4 3 0 1 | BS 0 0 0 0 0 0 0 0 | BA 0 0 1 0 0 1 0 0 | 10 3 2 9 5 -7 -5 -3 | Shooti 1 st FG% SPT% FT% 2 nd FG% 3 rd FG% 3 rd FG% 3 rd FG% 3 rd FG% SPT% 4 th FG% SPT% FT% | ng By P 7-17 3-7 5-6 6-12 0-2 4-7 6-17 2-5 7-12 4-13 0-6 6-8 | eriod 41 42 83 50 0 57 35 40 58 30 0 0 |
| NO. Name 35 Sacha Washir 3 Jordyn Cambi 11 Jordyn Oliver 13 Justine Pissot 23 Iyana Moore 4 Madison Gree 5 Ryanne Allen 12 Khamil Pierre 24 Aga Makurat | ridge G G t G G | Min 31:27 40:00 22:59 10:48 39:27 24:43 15:09 06:50 | FG M-A 5-9 3-8 2-5 0-6 9-15 3-9 0-3 0-2 1-2 | 3P M-A 0-0 0-3 0-0 0-3 3-6 1-3 0-3 0-0 1-2 | M-A 10-16 6-9 0-0 0-0 4-4 0-0 1-2 1-2 1-2 0-0 | OR 7 3 1 0 3 1 0 1 0 1 0 | DR 10 4 2 0 3 1 0 0 0 0 0 | TOT 17 7 3 0 6 2 0 1 0 1 0 | PF 2 3 0 3 2 2 1 3 0 | FD 11 6 2 0 2 1 1 1 0 | 20 12 4 0 25 7 1 1 3 0 | 7 1 0 1 1 0 4 0 0 | 5 2 0 1 2 3 0 0 0 0 0 13 | 1 5 0 4 3 0 1 1 15 | BS 0 0 0 0 0 0 0 0 0 0 | BA 0 0 1 0 0 1 0 0 0 0 2 | 10 3 2 9 5 -7 -5 -3 1 | Shootii 1 st FG% 3PT% FT% 2 nd FG% 3PT% FT% 3 rd FG% 3PT% FT% GM FG% | ng By P 7-17 3-7 5-6 6-12 0-2 4-7 6-17 2-5 7-12 4-13 0-6 6-8 23-59 | eriod 41 42 83 50 0 57 35 40 58 30 0 39 |
| NO. Name 35 Sacha Washir 3 Jordyn Cambri 11 Jordyn Oliver 13 Justine Pissot 23 Iyana Moore 4 Madison Gree 5 Ryanne Allen 12 Khamil Pierre 24 Aga Makurat Team | ridge G G t G G | Min 31:27 40:00 22:59 10:48 39:27 24:43 15:09 06:50 | FG M-A 5-9 3-8 2-5 0-6 9-15 3-9 0-3 0-2 1-2 | 3P M-A 0-0 0-3 0-0 0-3 3-6 1-3 0-3 0-0 1-2 | M-A 10-16 6-9 0-0 0-0 4-4 0-0 1-2 1-2 1-2 0-0 | OR 7 3 1 0 3 1 0 1 0 1 0 | DR 10 4 2 0 3 1 0 0 0 0 0 | TOT 17 7 3 0 6 2 0 1 0 1 0 | PF 2 3 0 3 2 2 1 3 0 | FD 11 6 2 0 2 1 1 1 0 | 20 12 4 0 25 7 1 1 3 0 | 7 1 0 1 1 0 4 0 0 | 5 2 0 1 2 3 0 0 0 0 0 13 | 1 5 0 4 3 0 1 1 15 | BS 0 0 0 0 0 0 0 0 0 0 | BA 0 0 1 0 0 1 0 0 0 0 2 | 10 3 2 9 5 -7 -5 -3 1 3 | Shootii 1 st FG% 3PT% FT% 2 nd FG% 3PT% 5PT% 4 th FG% 3PT% GM FG% 3PT% | ng By P 7-17 3-7 5-6 6-12 0-2 4-7 6-17 2-5 7-12 4-13 0-6 6-8 23-59 5-20 | eriod 41 42 83 50 0 57 35 40 58 30 0 58 30 0 39 25 |
| NO. Name 35 Sacha Washir 3 Jordyn Cambi 11 Jordyn Oliver 13 Justine Pissot 23 Iyana Moore 4 Madison Gree 5 Ryanne Allen 12 Khamil Pierre 24 Aga Makurat Team | ridge G G t G G | Min 31:27 40:00 22:59 10:48 39:27 24:43 15:09 06:50 | FG M-A 5-9 3-8 2-5 0-6 9-15 3-9 0-3 0-2 1-2 | 3P M-A 0-0 0-3 0-0 0-3 3-6 1-3 0-3 0-0 1-2 | M-A 10-16 6-9 0-0 0-0 4-4 0-0 1-2 1-2 1-2 0-0 | OR 7 3 1 0 3 1 0 1 0 1 0 | DR 10 4 2 0 3 1 0 0 0 0 0 | TOT 17 7 3 0 6 2 0 1 0 1 0 | PF 2 3 0 3 2 2 1 3 0 | FD 11 6 2 0 2 1 1 1 0 | 20 12 4 0 25 7 1 1 3 0 | 7 1 0 1 1 0 4 0 0 | 5 2 0 1 2 3 0 0 0 0 0 13 | 1 5 0 4 3 0 1 1 15 | BS 0 0 0 0 0 0 0 0 0 0 | BA 0 0 1 0 0 1 0 0 0 0 2 | 10 3 2 9 5 -7 -5 -3 1 3 | Shooti 1 ⁴¹ FG% 3PT% FT% 2nd FG% 3PT% FT% 3rd FG% 3PT% FT% GM FG% 3PT% FT% FT% FT% SPT% SPT% SPT% FT% | ng By P 7-17 3-7 5-6 6-12 0-2 4-7 6-17 2-5 7-12 4-13 0-6 6-8 23-59 5-20 22-33 | eriod 41 42 83 50 0 57 35 40 58 40 58 30 0 0 39 25 66 |
| NO. Name 35 Sacha Washir 3 Jordyn Cambi 11 Jordyn Oliver 13 Justine Pissot 23 Iyana Moore 4 Madison Gree 5 Ryanne Allen 12 Khamil Pierre 24 Aga Makurat Team | ridge G G tt G sne | Min 31:27 40:00 22:59 10:48 39:27 24:43 15:09 06:50 08:37 | FG M-A 5-9 3-8 2-5 0-6 9-15 3-9 0-3 0-2 1-2 23-59 | 3P M-A 0-0 0-3 0-0 0-3 3-6 1-3 0-3 0-0 1-2 | M-A 10-16 6-9 0-0 0-0 4-4 0-0 1-2 1-2 1-2 0-0 | OR 7 3 1 0 3 1 0 1 0 1 0 | DR 10 4 2 0 3 1 0 0 0 0 0 | TOT 17 7 3 0 6 2 0 1 0 1 0 | PF 2 3 0 3 2 2 1 3 0 | FD 11 6 2 0 2 1 1 1 0 | 20 12 4 0 25 7 1 1 3 0 | 7 1 0 1 1 0 4 0 0 | 5 2 0 1 2 3 0 0 0 0 0 13 | 1 5 0 4 3 0 1 1 15 | BS 0 0 0 0 0 0 0 0 0 0 | BA 0 0 1 0 0 1 0 0 0 0 2 | 10 3 2 9 5 -7 -5 -3 1 3 | Shooti 1 ⁴¹ FG% 3PT% FT% 2nd FG% 3PT% FT% 3rd FG% 3PT% FT% GM FG% 3PT% FT% FT% FT% SPT% SPT% SPT% FT% | ng By P 7-17 3-7 5-6 6-12 0-2 4-7 6-17 2-5 7-12 4-13 0-6 6-8 23-59 5-20 | eriod 41 42 83 50 0 57 35 40 58 40 58 30 0 0 39 25 66 |
| NO. Name 35 Sacha Washir 3 Jordyn Cambi 1 Jordyn Oliver 13 Justine Pisadi 23 Iyana Moore 4 Madison Gree 5 Ryanne Allen 12 Khamil Pierre 24 Aga Makurat Team Totals | ridge G G t G me Stags | Min 31:27 40:00 22:59 10:48 39:27 24:43 15:09 06:50 08:37 Vandy | FG M-A 5-9 3-8 2-5 0-6 9-15 3-9 0-3 0-2 1-2 23-59 | 3P M-A 0-0 0-3 0-0 0-3 3-6 1-3 0-3 0-0 1-2 | MA 10-16 6-9 0-0 0-0 4-4 0-0 1-2 1-2 0-0 22-33 | 08 7 3 1 0 3 1 0 1 0 1 0 1 1 7 | DR 10 4 2 0 3 1 0 0 0 0 0 | TOT 17 7 3 0 6 2 0 1 0 1 0 1 37 | PF 2 3 0 3 2 2 1 3 0 16 | FD 111 6 2 0 2 1 1 1 0 24 | 20 12 4 0 25 7 1 1 3 0 73 | 7 1 0 1 1 0 4 0 0 0 | 5 2 0 1 2 3 0 0 0 0 0 0 0 13 echn | 1 5 0 4 3 0 1 1 15 ical | BS 0 0 0 0 0 0 0 0 0 0 0 0 0 0 0 0 0 0 0 | BA 0 0 1 0 0 1 0 0 0 1 0 0 0 2 1 5::N | 10 3 2 9 5 -7 -5 -3 1 3 | Shooti 1 ⁴¹ FG% 3PT% FT% 2nd FG% 3PT% FT% 3rd FG% 3PT% FT% GM FG% 3PT% FT% FT% FT% SPT% SPT% SPT% FT% | ng By P 7-17 3-7 5-6 6-12 0-2 4-7 6-17 2-5 7-12 4-13 0-6 6-8 23-59 5-20 22-33 | eriod 41 42 83 50 0 57 35 40 58 30 0 58 30 0 58 30 0 25 66 |
| NO. Name 35 Sacha Washir 3 Jordyn Cambl 1 Jordyn Oliver 13 Justine Pissot 23 Iyana Moore 4 Madison Gree 5 Ryanne Allen 12 Khamil Pierre 24 Aga Makurat Team Totals Biggest lead | nidge G G tt G sne <u>Stags</u> 1 (1 ^{£1} 7:37) 1 | Min 31:27 40:00 22:59 10:48 39:27 24:43 15:09 06:50 08:37 | FG M-A 5-9 3-8 2-5 0-6 9-15 3-9 0-3 0-2 1-2 23-59 | 3P M-A 0-0 0-3 0-0 0-3 3-6 1-3 0-3 0-0 1-2 5-20 | M-A 10-16 6-9 0-0 0-0 4-4 0-0 1-2 1-2 0-0 22-33 from | 08 7 3 1 0 3 1 0 1 0 1 0 1 1 7 | DR 10 4 2 0 3 1 0 0 0 0 0 20 | TOT 17 7 3 0 6 2 0 1 0 1 0 1 37 | PF 2 3 0 3 2 2 1 3 0 16 | FD 111 6 2 0 2 1 1 1 0 24 | 20 12 4 0 25 7 1 1 3 0 73 | 7 1 0 1 1 0 4 0 0 14 14 Te | 5 2 0 1 2 3 0 0 0 0 0 0 0 13 echn | 1 5 0 4 3 0 1 1 15 ical | BS 0 0 0 0 0 0 0 0 0 0 0 0 0 0 0 0 0 0 0 | BA 0 0 1 0 0 1 0 0 0 0 0 0 0 2 s::N | 10 3 2 9 5 -7 -5 -3 1 3 0NE | Shooti 1 ⁴¹ FG% 3PT% FT% 2nd FG% 3PT% FT% 3rd FG% 3PT% FT% GM FG% 3PT% FT% FT% FT% SPT% SPT% SPT% FT% | ng By P 7-17 3-7 5-6 6-12 0-2 4-7 6-17 2-5 7-12 4-13 0-6 6-8 23-59 5-20 22-33 | eriod 41 42 83 50 0 57 35 40 58 30 0 58 30 0 58 30 0 25 66 |
| NO. Name 35 Sacha Washir 3 Jordyn Cambi 1 Jordyn Oliver 13 Justine Pisadi 23 Iyana Moore 4 Madison Gree 5 Ryanne Allen 12 Khamil Pierre 24 Aga Makurat Team Totals Biggest lead Beet Scoring Run | idge G G tt G sne <u>Stags</u> 1 (1 st 7:37) 1 | Min 31:27 40:00 22:59 10:48 39:27 24:43 15:09 06:50 08:37 Vandy | FG MA 5-9 3-8 2-5 0-6 9-15 3-9 0-3 0-2 1-2 23-59 / PTF F | 3P M-A 0-0 0-3 0-0 0-3 3-6 1-3 0-3 0-0 1-2 5-20 5-20 | MA 10-16 6-9 0-0 0-0 4-4 0-0 1-2 1-2 0-0 22-33 from ters | 08 7 3 1 0 3 1 0 1 0 1 1 0 1 1 7 5 | DR 10 4 2 0 3 1 0 0 0 0 0 20 Stag 11 24 | TOT 17 7 3 0 6 2 0 1 0 1 37 S Var 2 3 3 2 3 3 2 3 3 3 3 3 3 3 3 3 3 3 3 3 | PF 2 3 0 3 2 2 1 3 0 1 6 16 | FD 111 6 2 0 2 1 1 1 0 24 | 20 12 4 0 25 7 1 1 3 0 73 | 7 1 0 1 1 0 4 0 0 1 1 4 0 0 1 1 4 7 7 1 0 4 0 0 1 1 1 7 1 1 0 4 0 0 0 1 1 1 1 1 1 1 1 1 1 1 1 1 | 5 2 0 1 2 3 0 0 0 0 0 1 3 chn 2 2 nd | 1 5 0 4 3 0 1 1 1 5 0 0 4 3 0 1 1 1 5 ical | BS 0 0 0 0 0 0 0 0 0 0 0 0 0 0 0 0 0 0 0 | BA 0 0 1 0 0 1 0 0 0 0 2 5::N | 10 3 2 9 5 -7 -5 -3 1 3 0NE | Shooti 1 ⁴¹ FG% 3PT% FT% 2nd FG% 3PT% FT% 3rd FG% 3PT% FT% GM FG% 3PT% FT% FT% FT% SPT% SPT% SPT% FT% | ng By P 7-17 3-7 5-6 6-12 0-2 4-7 6-17 2-5 7-12 4-13 0-6 6-8 23-59 5-20 22-33 | eriod 41 42 83 50 0 57 35 40 58 30 0 58 30 0 58 30 0 25 66 |
| NO. Name 35 Sacha Washi 3 Jordyn Camb 11 Jordyn Oliver 13 Justine Pissol 23 Iyana Moore 4 Madison Gree 5 Ryanne Allen 12 Khami Pierre 24 Aga Makurat Team Totals Biggest lead Best Scoring Run Lead Changes | Stags 1 1 (1 ⁵¹ 7:37) 1 10(4 th 3:10) 4 | Min 31:27 40:00 22:59 10:48 39:27 24:43 15:09 06:50 08:37 06:50 08:37 Vandy 4 (3 rd 0: | FG M-A 5-9 3-8 2-5 0-6 9-15 3-9 0-3 0-2 1-2 23-59 (01) 5) | 3P M-A 0-0 0-3 0-0 0-3 0-3 0-3 0-3 0-3 0-3 0-0 1-2 5-20 5-20 | MA 10-16 6-9 0-0 0-0 4-4 0-0 1-2 1-2 0-0 22-33 from ers d Chan | 08 7 3 1 0 3 1 0 1 0 1 1 0 1 1 7 5 | DR 10 4 2 0 3 1 0 0 0 0 0 20 Stag 11 24 5 | TOT 17 7 3 0 6 2 0 1 0 1 37 S Var 2 3 1 1 2 3 1 1 3 7 1 1 7 1 7 1 7 1 7 1 7 1 7 1 1 7 1 1 7 1 1 1 1 1 1 1 1 1 1 1 1 1 | PF 2 3 0 3 2 2 1 1 3 0 16 16 16 0 9 | FD 111 6 2 0 2 1 1 1 0 24 | 20 12 4 0 25 7 1 1 3 0 73 | 7 1 0 1 1 0 4 0 0 1 1 4 0 0 1 1 4 7 7 1 0 4 0 0 1 1 1 7 1 1 0 4 0 0 0 1 1 1 1 1 1 1 1 1 1 1 1 1 | 5 2 0 1 2 3 0 0 0 0 0 0 0 0 1 3 echn | 1 5 0 4 3 0 1 1 15 ical | BS 0 0 0 0 0 0 0 0 0 0 0 0 0 0 0 0 0 0 0 | BA 0 0 1 0 0 1 0 0 0 0 0 0 2 s::N | 10 3 2 9 5 -7 -5 -3 1 3 0NE | Shooti 1 ⁴¹ FG% 3PT% FT% 2nd FG% 3PT% FT% 3rd FG% 3PT% FT% GM FG% 3PT% FT% FT% FT% SPT% SPT% SPT% FT% | ng By P 7-17 3-7 5-6 6-12 0-2 4-7 6-17 2-5 7-12 4-13 0-6 6-8 23-59 5-20 22-33 | eriod 41 42 83 50 0 57 35 40 58 30 0 58 30 0 58 30 0 58 30 0 57 58 30 0 57 58 58 50 50 57 58 50 57 58 50 50 57 50 50 50 50 57 50 50 50 50 50 50 50 50 50 50 50 50 50 |
| 35 Sacha Washi 3 Jordyn Canba 1 Jordyn Oliver 13 Justine Pissof 23 Iyana Moore 4 Madison Gree 5 Ryanne Allen 12 Khamil Pierre 24 Aga Makurat Team Totals Biggest lead Best Scoring Run | tidge G G G tt G sne G 1 (1 ⁴¹ 7:37) 1 10(4 th 3:10) 1 | Min 31:27 40:00 22:59 10:48 39:27 24:43 15:09 06:50 08:37 06:50 08:37 Vandy 4 (3 rd 0: | FG M-A 5-9 3-8 2-5 0-6 9-15 3-9 0-3 0-2 1-2 23-59 (01) 5) | 3P M-A 0-0 0-3 0-0 0-3 3-6 1-3 0-3 0-0 1-2 5-20 5-20 | MA 10-16 6-9 0-0 0-0 4-4 0-0 1-2 1-2 0-0 22-33 from ers d Chan | 08 7 3 1 0 3 1 0 1 0 1 1 0 1 1 7 5 | DR 10 4 2 0 3 1 0 0 0 0 0 20 Stag 11 24 | TOT 17 7 3 0 6 2 0 1 0 1 37 S Var 2 3 1 1 2 3 1 1 3 7 1 1 7 1 7 1 7 1 7 1 7 1 7 1 1 7 1 1 7 1 1 1 1 1 1 1 1 1 1 1 1 1 | PF 2 3 0 3 2 2 1 3 0 1 6 16 | FD 11 6 2 0 2 1 1 1 0 24 | 20 12 4 0 25 7 1 1 3 0 73 | 7 1 0 1 1 0 4 0 0 1 4 0 0 1 4 0 0 7 1 1 1 0 4 0 0 7 1 1 1 1 0 4 0 0 1 1 1 1 1 1 1 1 1 1 1 1 | 5 2 0 1 2 3 0 0 0 0 0 1 3 chn 2 2 nd | 1 5 0 4 3 0 1 1 1 5 0 0 4 3 0 1 1 1 5 ical | BS 0 0 0 0 0 0 0 0 0 0 0 0 0 0 0 0 0 0 0 | BA 0 0 1 0 0 1 0 0 0 0 2 5::N | 10 3 2 9 5 -7 -5 -3 1 3 0NE | Shooti 1 ⁴¹ FG% 3PT% FT% 2nd FG% 3PT% FT% 3rd FG% 3PT% FT% GM FG% 3PT% FT% FT% FT% SPT% SPT% SPT% FT% | ng By P 7-17 3-7 5-6 6-12 0-2 4-7 6-17 2-5 7-12 4-13 0-6 6-8 23-59 5-20 22-33 | eriod 41 42 83 50 0 57 35 40 58 30 0 58 30 0 58 30 0 58 30 0 57 58 30 0 57 58 58 50 50 57 58 50 57 58 50 50 57 50 50 50 50 57 50 50 50 50 50 50 50 50 50 50 50 50 50 |

NASHVILLE, Tenn. - The Vanderbilt women's basketball team moved to 3-0 on the year, as the Commodores picked up a 73-70 victory over Fairfield on Sunday at Memorial Gymnasium.

Junior lyana Moore scored a season-high 25 points and hit three 3-pointers for the second-straight contest, while junior Sacha Washington recorded a double-double for the second-consecutive game by scoring 20 points and pulling down a career-best 17 rebounds. Washington flirted with her first career triple-double, as she dished out a career-best seven assists against the Stags. Graduate student Jordyn Cambridge also recorded double-digit points for the Dores with a 12-point effort.

Vanderbilt held a 14-point lead going into the fourth quarter at 59-45 but had to withstand a late rally from Fairfield. Washington nailed a jump shot to put the Commodores up 67-54 with 5:45 left to play. After Washington's bucket, the Stags went on a 16-4 run to pull to within a point of the Dores at 71-70 with 1:07 remaining in the contest.

The Commodore defense stood tall in the final minute of play, as Vanderbilt kept Fairfield off the scoreboard down the stretch. Washington would extend Vandy's lead to three at 73-70 after making a pair of clutch free throws with two seconds on the clock. Cambridge would seal the deal for the Dores on the ensuing possession, as she collected a steal to secure a three-point win.

The Commodores collected 15 steals in the contest and forced Fairfield into 26 turnovers, which led to 21 points for Vandy. The Dores also pulled down 17 offensive rebounds, which led to 19-5 advantage in second chance points.