NCAA Tournament

1981, 1982, 1983, 1984, 1985 1986, 1987, 1990, 1994, 1999 2004, 2005, 2006, 2011, 2015 5055

Conference USA Champions 2004, 2011, 2015, 2016, 2022





2022-23 SCHEDIII E (27-9 14-6 C-115A)

5055-	·23 SCHEDULE (27-9, 14	4-6 C-USA)
11.1	Mississippi College (Exh.)	W, 98-47
11.7	Alabama State	W, 111-70
11.11	vs. Toledo %	L, 85-93
11.16	Presbyterian	W, 92-61
11.21	vs. South Florida!	W, 80-65
11.22	vs. Georgia !	W, 87-73
11.26	Rhodes	W, 110-53
11.30	Jacksonville	W, 80-61
<u>12.4</u>	South Alabama	W, 76-68
<u>12.10</u>	at West Virginia	L, 70-81
<u>12.14</u>	South Carolina	W, 84-70
<u>12.18</u>	Southern	W, 92-66
12.22	Charlotte*	W, 76-68
12.29	UTEP*	W, 79-73 20T
12.31	UTSA*	W, 90-67
1.5	at Florida Atlantic*	L, 86-88
1.7	at FIU*	L, 87-90 OT
1.11	WKU*	L, 78-80
<u>1.14</u>	at Louisiana Tech*	W, 81-74
1.16	at Middle Tennessee*	L, 73-74 OT
1.21	North Texas*	L, 52-63
1.26	Louisiana Tech*	W, 65-59
1.28	at Rice*	W, 70-52
2.2	No. 19/20 Florida Atlantic*	W, 86-77
<u>2.4</u>	FIU*	W, 76-72
<u>2.9</u>	at North Texas*	L, 79-82 20T
2.11	Middle Tennessee*	W, 92-69
<u>2.16</u>	at UTEP*	W, 79-66
2.18	at UTSA*	W, 83-78
<u>2.23</u>	Rice*	W, 85-57
<u>2.25</u>	at WKU*	W, 72-60
<u>3.4</u>	at Charlotte*	W, 93-91 20T
3.9	No. 6 Rice ^	W, 87-60
3.10	No. 2 North Texas ^	W, 76-69
3.11	No. 1 Florida Atlantic ^	L, 78-56
3.14	Southern Miss &	W, 88-60
3.19	Morehead State &	W, 77-59
3.22	at Vanderbilt #	6 p.m.

*Conference USA game	

[%] Barstool Invitational (Philadelphia, Pa.)

CAN	AFD!	ΛΥ ΤΝΕΩ	IRMATION	
7411	11211	AA IMEI	IRWAL IIIN	
יווחעי	ונידוו		1 1 1 1 1 1 1 1 1 1 1 1 1 1 1 1 1 1 1	

DATE		March 22, 2023
<u>LOCATION</u>		Nashville, Tenn.
VENUE (CAPAC	ITY)	Memorial Gymnasium (14,316)
RADIO		100.5 ESPN
TALENT	David	Crane (pxp) & Steve Mitchell (analyst)
TV		ESPN2
TALENT	Doug	g Sherman (pxp) & Perry Clark (analyst)
LIVE STATS		Sidearm Stats
LIVE TWITTER	UPDA	TES @UAB_MBB

TEAM RESUME

UAB		VANDERBILT	
Record	<u> 27-9</u>	Record	22-14
<u>Conference</u>	<u> 14-6</u>	<u>Conference</u>	11-7
<u>Home</u>	<u> 17-2</u>	<u>Home</u>	14-5
Road	<u>6-5</u>	Road	<u>5-6</u>
<u>Neutral</u>	<u> 4-2</u>	<u>Neutral</u>	<u>3-3</u>
Last 5	<u>4-1</u>	Last 5	4-1
<u>Streak</u>	<u>W2</u>	<u>Streak</u>	<u>W2</u>

COACHING MATCHUP

Andy Kenne	edy	Jerry Stackhouse		
Record	<u> 342-193</u>	Record	<u>58-68</u>	
at UAB	76-24	at Vandy	Same	
vs. Vandy	8-7	vs. UAB	0-0	

SERIES HISTORY

OVERALL	Vanderbilt leads 4-3
IN BIRMINGHAM	Tied 1-1
IN NASHVILLE	Vanderbilt leads 2-0
NEUTRAL	Vanderbilt leads 1-0

GAME DAY MATCHUP





81.5	PPG	72.3
+11.3	Margin	+0.7

.457	FG%	.429
5 E0	arco/	220

722	FT%	715

40.8	RPG	35.9
1/1 F	ADC	11.7

B.1	Steals	5.0

4.4	Blocks	4,4
4.4	DIOCKS	4.4

-0.8 1.1

35.9

PROBABLE STARTERS



3 Lovan	5 Buffen	10 Walker	15 T. Brewer	55 Jemison
PPG : 4.9	PPG : 10.8	PPG : 22.6	PPG : 7.5	PPG : 9.1
RPG : 2.6	RPG : 6.8	APG : 3.9	RPG : 4.0	RPG : 8.4
MIN: 17.1	MIN: 28.8	MIN: 32.8	MIN: 19.3	MIN: 24.9
GP/GS : 34/17	GP/GS : 36/35	GP/GS : 30/29	GP/GS : 35/16	GP/GS : 36/36



[!] Greenlight Sunshine Slam Presented by Discount Tire (Daytona Beach, Fla.)

[^] Conference USA Championship (Frisco, Texas)

[&]amp; National Invitation Tournament (Birmingham, Ala.)

[#] National Invitation Tournament (Nashville, Tenn.) All times are Central (CT) and dates are subject to change

GENERAL	
Location	
Founded	
Enrollment	22,563
President	Dr. Ray Watts
Athletics Director	
Faculty Athletics Representative	Dr. Frank Messina
Sport Administrator	Bryant Cartei
Nickname	
School Colors	Forest Green & Old Gold
Home Arena (Capacity)	
Affiliation	NCAA Division 1
Conference	Conference USA
HISTORY	
First Season	1978-79
All-Time Record	910-533 (44 seasons)
All-Time Conference USA Record	277-182 (26 seasons)
NCAA Tournament Appearances/Last	15/2015
COACHING STAFF	
Head Coach	
Alma Mater	
Record at UAB	
Overall Record	
Assistant Coach	
Alma Mater	
Assistant Coach	
Alma Mater	,
Assistant Coach	Terry Parker (3rd season)
Alma Mater	Louisiana Tech (2007)
SUPPORT STAFF	
Director of Basketball Operations	
Alma Mater	
Director of Basketball Administration	
Alma Mater	
Director of Player Relations	
Alma Mater	
Strength and Conditioning	
Alma Mater	
Athletic Trainer	
Alma Mater	Indiana State [1998]
	0/0
Players Returning/Lost	
Starters Returning/Lost	
Newcomers	
Breakdown (Gr./Sr./Jr./So./Fr.)	6/4/3/1
SOCIAL MEDIA	
UAB Men's Basketball Twitter	@UAB_MBE
UAB Men's Basketball Instagram	-

UAB Athletics Twitter	@UAB_Athletics
UAB Athletics Facebook	UAB.Blazers
UAB Athletics YouTube	UABathletics
UAB Athletics Instagram	uab_athletics
Coach Kennedy Twitter	@CoachAK13

ATHLETICS COMMUNICATIONS

Men's Basketball Contact	Paul McCaw
Email	prmccaw@uab.edu
Office Phone	205-934-0722
Cell Phone	254-315-1866
Mailing Address	617 13th Street South
	Birmingham, AL 35294
Website	Www.UABSports.com

WE ARE UAB

The University of Alabama at Birmingham (UAB) has been an autonomous member of the University of Alabama system since 1969 and has had an intercollegiate athletic program since 1977.

Please note that there are only two correct versions of our name: <u>UAB</u> and <u>The University of Alabama at Birmingham.</u>

WE ARE NOT:

Alabama-Birmingham Ala.-Birmingham Ala.-Birm. UA-Birmingham U.A.B.



No.	Name		CI.	ı	Pos.		Ht.	Wt.	Hometown/High School/Prep School or Transfer/Transfer
]	Javian Davis		R-Jr.		Forwar	d	6-9	265	Canton, Miss./Canton/Alabama/Mississippi State
2	Ledarrius Brewer		R-Sr		Guard	-	6-5	190	Meridian, Miss./Meridian/SEMO/ETSU
3	Tavin Lovan		Sr.	1	Guard		6-4	195	Franklin, Ky./Franklin Simpson/Hargrave Military
4	Eric Gaines		So.		Guard		6-2	165	Lithonia, Ga./Lithonia/LSU
5	KJ Buffen		Sr.		Forwar	d	6-7	230	Gainesville, Ga./Gainesville/Ole Miss
10	Jordan Walker		Sr.	1	Guard		5-11	170	Long Island, N.Y./The Patrick School/Seton Hall/Tulane
12	Tony Toney		So.	ا	Guard		6-2	190	Huntsville, Ala./Mae Jemison
15	Ty Brewer		Sr.		Forwar	d	6-7	500	Meridian, Miss./Meridian/Southeastern/ETSU
21	Jon Coleman		Jr.		Guard		5-10	165	Little Rock, Ark./Hall
22	Seth Sigmon		Jr.		Forwar	d	6-3	205	Houston, Texas/Huntsville
23	Tyler Bertram		R-Jr.		<u>Guard</u>		6-3	170	Cooperstown, N.Y./Charlotte/Binghamton
24	Efrem Johnson		Fr.		<u>Guard</u>		6-4	180	Huntsville, Ala./Grissom
25	Rongie Gordon		So.		<u>Forwar</u>	<u>d</u>	6-8	225	Montgomery, Ala./Jefferson Davis
30	Ryan Donohoo		So.	1	<u>Guard</u>		6-0	180	Birmingham, Ala./Briarwood Christian School
55	Trey Jemison		Sr.		<u>Center</u>		6-11	260	Birmingham, Ala./Hoover/Clemson
Direc Direc Grad Grad Asso Strer	stant Coach stor of Basketball Operator of Basketball Admi stor of Basketball Admi stor of Player Relations uate Assistant uate Assistant ciate Athletics Directo ngth and Conditioning I	nistration r - Sports M	ledicine	Sid No Jos Rid Ga e Br	dney Ba lah Dar sh Lane chard F lvin Roo yan Ko	all [UAB tmann e [UAB ' orbes] ot (WKL ch [Ind	'05] [ULM '2 20] Bingha I '21) iana Sta	mton '07 ate '98]	Basin '14)
ketu No.	ı rning Starters Name	Year	Pos.	Иŧ	Wt.	Pts.	Reb.	G/GS	Hometown Quick Facts
3	Tavin Lovan	Jr.	6	6-4	195	8.2	3.4	33/20	Franklin, Ky. 2020-21 Second Team All-Conference USA
5	KJ Buffen	Sr.	F	6-7	230	10.0	6.8	35/33	Gainesville, Ga. 2021-22 Conference USA Honorable Mention
10	Jordan Walker	Sr.	G	5-11	170	20.3	2.8	34/33	Long Island, N.Y. 2021-22 Conference USA Player of the Year
55	Trey Jemison	Sr.	С	6-11	260	7.0	7.4	34/34	Birmingham, Ala. Ranked 5th in C-USA in blocks per game
Othe	er Returners								
No.	Name	Year	Pos.	Ht.	Wt.	Pts.	Reb.	G/GS	Hometown
<u></u> 12	Tony Toney	So.	G	6-2	190	2.5	1.0	29/0	Huntsville, Ala.
21	Jon Coleman	Jr.	G	5-10	165	2.0	0.0	5/0	Little Rock, Ark.
<u></u>	Danaia Cardan	ρ _ο	г	0.10	10 <u>0</u>	1 N	า <i>แ</i>	<u> </u>	Mantaganary Ma



225 2.0

180 0.0

6-8

6-0

Rongie Gordon Ryan Donohoo

30

So.

So.

F

G

2.4

0.0

22/0

1/0

Montgomery, Ala. Birmingham. Ala.

Newcomers

No.	Name	Year	Pos.	Ht.	Wt.	Hometown
0	Javian Davis	R-Jr.	F	6-9	265	Canton, Miss.
2	Ledarrius Brewer	R-Sr.	G	6-5	190	Meridian, Miss.
4	Eric Gaines	So.	G	6-2	165	Lithonia, Ga.
15	Ty Brewer	Sr.	F	6-7	200	Meridian, Miss.
23	Tyler Bertram	R-Jr.	G	6-3	170	Cooperstown, N.Y.
24	Efrem Johnson	Fr.	G	6-4	180	Huntsville, Ala.

Players not returning from 2021-22

No.	Name	Year	Pos.	Ht.	Wt.	Pts.	Reb.	G/GS	Quick Facts
0	Tyreke Locure	So.	G	6-0	165	4.0	1.3	8/1	Transferred to ULM
2	Michael Ertel	Gr.	G	6-2	190	10.4	1.3	34/13	Graduated
4	Justin Brown	Gr.	G	6-6	208	3.1	1.5	31/2	Graduated
<u>11</u>	Jamal Johnson	Jr.	G	6-4	195	4.4	1.0	27/3	Transferred to Chattanooga
<u>13</u>	Quan Jackson	Gr.	G	6-4	190	11.9	5.9	35/35	Graduated
<u>22</u>	AD Diedhiou	So.	F	6-10	240	0.6	0.7	7/0	Transferred to ULM
<u>23</u>	Josh LeBlanc, Sr.	Jr.	F	6-7	230	4.6	4.9	21/1	Transferred to Nicholls State
<u>24</u>	Elijah Tate	Fr.	G	6-3	185	1.8	0.7	11/0	Transferred to South Plains College

Pronunciation Guide:

- O Javian Davis (JAY-vee-on)
- 2 Ledarrius Brewer (Le-DARE-ee-us)
- 3 Tavin Lovan (TAY-vin LOVE-in)
- 5 KJ Buffen (BUFF-in)
- 24 Efrem "Butta" Johnson (EFF-rem BUTT-ta)
- 25 Rongie Gordon (RON-jee)
- 30 Ryan Donohoo (DON-uh-who)
- 55 Trey Jemison (GEM-a-son)





ANDY KENNEDY
ALMA MATER: UAB '91
EXPERIENCE: 3rd season at UAB

Andy Kennedy was named the seventh head coach of the UAB men's basketball program, Director of Athletics Mark Ingram announced on March 20, 2020.

Kennedy, who enters his third year with the program in 2022-23, returned to his alma mater where he is the second leading scorer in program history. A two-time SEC Coach of the Year and winningest coach in the University of Mississippi history, Kennedy coached at Ole Miss from 2006-2018, before spending two years as a commentator for ESPN and the SEC Network.

On July 21, 2022, Kennedy signed a six-year contract extension which goes through the 2027-28 season.

In his second season back in Birmingham, Kennedy led UAB to a program-record 27 victories and the Blazers' 16th NCAA Tournament appearance, punching his alma mater's ticket to the Big Dance with an 82-73 victory over Louisiana Tech in the Conference USA Tournament Championship Game. UAB's 16th NCAA Tournament appearance marked Kennedy's third NCAA Tournament appearance as a head coach, taking Ole Miss to the Big Dance in both 2013 and 2015.

Kennedy's Blazers secured their sixth conference tournament title in Frisco on March 12, 2022, marking the program's second tournament championship victory outside of Birmingham. UAB also captured its fifth Conference USA Championship in program history, winning three regular season titles and two postseason titles.

With 27 wins in his second season at UAB, Kennedy surpassed 300 career victories in 2021-22, earning win No. 300 with an 87-59 victory over UTSA on Jan. 1, 2022. Kennedy not only captured his 20th win of the season on Feb. 17 against Rice, but he also became just one of six active head coaches with 20+ wins in 12 of their first 15 seasons, joining John Calipari, Mark Few, Jim Boeheim, Jamie Dixon and Bob Huggins on the distinguished list.

Kennedy's 49 wins in his first two seasons as UAB's head coach are the most in program history, surpassing Mike Anderson's previous record of 43. His 39-11 record through his first 50 games at UAB is also a UAB men's basketball coaching record.

As a team, the Blazers finished with their highest final NET Ranking (No. 46) in program history and won 17 games over conference opponents for the first time in UAB men's basketball's 44-year history. UAB finished first in Conference USA in scoring offense (80.31), scoring margin (+13.57), field-goal percentage (.468), 3-point field-goal percentage (.377), rebounding margin (+4.49), total steals (9.60), turnover margin (+4.26) and offensive rebounding percentage (.337). Nationally, the Blazers ranked fourth in total steals (336), sixth in scoring margin (13.6), sixth in scoring offense (80.3), seventh in steals per game (9.6) and 10th in turnover margin (4.3).

The Blazers led Conference USA in scoring offense for the first time in program history and averaged more than 80 points per game for the first time since 1991, which was Kennedy's senior year as a player at UAB when he led Conference USA with 21.8 points per game (UAB single-season record).

Individually, UAB had multiple all-conference honorees for the first time since 2015-16. Transfer guard Jordan Walker highlighted the group of UAB honorees, taking home C-USA Player of The Year, C-USA Newcomer of the Year, C-USA Tournament MVP, First Team All-Conference USA and First Team NABC District 11 honors in his first season as a Blazer. Walker not only became UAB's third conference Player of the Year in March 2022, but he also joined UAB legend Oliver Robinson as the only two Blazers to earn conference Player of the Year and conference tournament MVP honors in the same season.

Quan Jackson earned Third Team All-Conference USA honors and All-Defensive Team accolades, while KJ Buffen earned All-Conference USA Honorable Mention accolades. Michael Ertel was named to the Conference USA All-Academic Team, which was UAB's first honoree since 2016. Jackson, Ertel and Walker also earned spots on the Conference USA All-Tournament Team.

UAB ranked inside the Top 55 in NET the entire season, reaching its highest NET ranking in program history (No. 28) on Dec. 13. UAB was the only team



in Conference USA with two NET Quadrant I victories during the regular season. The Blazers also reached their highest KenPom ranking in program history (No. 36) on Feb. 9.

In his first season at the helm of his alma mater, Kennedy recorded 22 victories, which was the most for a coach at a new program in 2020-21. He recorded his 20th win in 26 games, the fastest in his head coaching career. The Blazers had 13 Conference USA wins, which was most in the league.

The 2020-21 Blazers were the first squad in program history to begin the season 7-0. The record-setting sixth victory came on Dec. 12 when UAB defeated ETSU 65-61 on the road. The Blazers had one of its best conference starts since the formation of C-USA in 1995-96 as they started off 9-1 for only the second time in league history. UAB received votes in AP Poll for the first time since March 7, 2016 and in the Coaches Poll since November 21, 2017.

Individually, Tavin Lovan was named to NABC District 11 Second Team as well as the Conference USA Second Team. Quan Jackson and Trey Jemison were named to the C-USA All-Defensive Team, which was the first time in program history UAB had two members of the All-Defensive Team. The Blazers' defense was one of the best in the nation. UAB was fourth in the country in scoring defense (60.3 ppg) and turnover margin (5.4).

Kennedy experienced unprecedented success with the Rebels during his tenure in Oxford, securing a school record 245 career victories. Ole Miss captured the SEC Tournament title in 2013 with a 27-9 record, and Kennedy led the Rebels to two NCAA Tournament appearances in 2013 and 2015. Kennedy's teams advanced in both tournament appearances, knocking off fifth-seeded Wisconsin 57-46 in 2013 before rallying from a 17-point halftime deficit in 2015 to defeat BYU 94-90 in the First Four in 2015.

The former Ole Miss coach won SEC Coach of the Year honors twice during his tenure (2007 and 2013). Kennedy also captured two SEC West Division titles and led the Rebels to eight postseason appearances and 11 postseason wins during his time in Oxford. He coached 16 players who earned All-SEC honors for the Rebels. In 12 seasons at Ole Miss, Kennedy guided the Rebels to 20 or more wins nine times and ranks top 20 in SEC history for career wins.

Kennedy's first head coaching duties were at Cincinnati for the 2006 season. Named interim head coach on August 26, 2005, Kennedy took over the reins from his mentor Bob Huggins who resigned two days earlier.

In a loaded Big East Conference, he led the Bearcats a 13-2 start with road wins over Vanderbilt, Marquette, Dayton and LSU, a Final Four team. While playing only eight scholarships players, Cincinnati cracked the AP Top-25, and Kennedy was named Mid-Season National Coach of the Year by CBS Sportsline.

The winning continued when Big East Conference play began. The Bearcats stunned Jim Boeheim's Syracuse Orangemen in the Carrier Dome 82-65, knocked off Rick Pitino's Louisville Cardinals 74-68 and upset 14th-ranked West Virginia 78-75 led by John Beilein.

In his only year as UC's head coach, Kennedy had led the Bearcats to a 21-13 record, defeated 12 foes ranked in the top 100 of the RPI and played a schedule rated fifth toughest in college hoops. The New York Post labeled him the Big East Coach of the Year.

Prior to Cincinnati, Kennedy was an assistant coach at UAB from 1996 to 2001.

Kennedy played at UAB from 1988-91 and holds multiple school records. In just three seasons, he scored 1,787 points - the second most in school history - and also holds the school record for career 3-point field goals made (318) and attempted (728), 3-point field goal percentage (.437), free throw percentage (.872) and highest single-season scoring average (21.8 ppg in 1990-91).

Additionally, he holds UAB's record for most points scored by a sophomore (603) and by a senior (676), most career 20+ point games (43), most career 30+ point games (7).

Kennedy was named First Team All-Sun Belt as a senior in 1990-91, as well as Second Team All-Sun Belt as a junior in 1989-90.

He was inducted into the UAB Athletics Hall of Fame as a player on Oct. 7, 2022.

Andy Kennedy File

Born: March 13, 1968

Wife: Kimber, daughters Meagan and Kaitlyn

Hometown: Louisville, Miss. Education: UAB (B.A., History, 1991)





Collegiate Coaching Experience

South Alabama (Assistant Coach, 1994-95)
UAB (Assistant Coach, 1995-01)
Cincinnati (Assistant Coach, 2001-05)
Cincinnati (Head Coach, 2005-06)
Ole Miss (Head Coach, 2006-18)
UAB (Head Coach, 2020-present)

Kennedy's Career Record

Team	Overall	Conf.	Finish	Postseason
Cincinnati	21-13	8-8	8th	NIT Quarterfinals / Big East First Round
Ole Miss	21-13	8-8	T-1st (West)	NIT Second Round / SEC Semifinals
Ole Miss	24-11	7-9	3rd (West)	NIT Semifinals / SEC First Round
Ole Miss	16-15	7-9	T-4th (West)	SEC First Round
Ole Miss	24-11	9-7	T-1st (West)	NIT Semifinals / SEC Second Round
Ole Miss	20-14	7-9	T-3rd (West)	NIT First Round / SEC Quarterfinals
Ole Miss	20-14	8-8	T-6th	NIT First Round / SEC Semifinals
Ole Miss	27-9	12-6	T-2nd	NCAA Third Round / SEC Champions
Ole Miss	19-14	9-9	T-6th	SEC Quarterfinals
Ole Miss	21-13	11-7	T-3rd	NCAA First Round / SEC Second Round
Ole Miss	20-12	10-8	T-6th	SEC Second Round
Ole Miss	22-14	10-8	T-5th	NIT Quarterfinals / SEC Quarterfinals
Ole Miss	11-16	4-10		
UAB	22-7	13-5	2nd (West)	
UAB	27-8	14-4	2nd (West)	NCAA First Round / C-USA Champions
UAB	27-9	14-6	3rd	NIT Quarterfinals / C-USA Runner Up
16 years	342-193	151-121		·
	Ole Miss Ule Miss Ole Miss	Cincinnati 21-13 Ole Miss 21-13 Ole Miss 24-11 Ole Miss 16-15 Ole Miss 24-11 Ole Miss 20-14 Ole Miss 20-14 Ole Miss 27-9 Ole Miss 19-14 Ole Miss 21-13 Ole Miss 20-12 Ole Miss 22-14 Ole Miss 11-16 UAB 22-7 UAB 27-8 UAB 27-9	Cincinnati 21-13 8-8 Ole Miss 21-13 8-8 Ole Miss 24-11 7-9 Ole Miss 16-15 7-9 Ole Miss 24-11 9-7 Ole Miss 20-14 7-9 Ole Miss 20-14 8-8 Ole Miss 27-9 12-6 Ole Miss 19-14 9-9 Ole Miss 21-13 11-7 Ole Miss 20-12 10-8 Ole Miss 20-12 10-8 Ole Miss 22-14 10-8 Ole Miss 11-16 4-10 UAB 22-7 13-5 UAB 27-8 14-4 UAB 27-9 14-6	Cincinnati 21-13 8-8 8th Ole Miss 21-13 8-8 T-1st (West) Ole Miss 24-11 7-9 3rd (West) Ole Miss 16-15 7-9 T-4th (West) Ole Miss 24-11 9-7 T-1st (West) Ole Miss 20-14 7-9 T-3rd (West) Ole Miss 20-14 8-8 T-6th Ole Miss 27-9 12-6 T-2nd Ole Miss 19-14 9-9 T-6th Ole Miss 21-13 11-7 T-3rd Ole Miss 20-12 10-8 T-6th Ole Miss 22-14 10-8 T-5th Ole Miss 11-16 4-10 4-10 UAB 22-7 13-5 2nd (West) UAB 27-8 14-4 2nd (West) UAB 27-9 14-6 3rd

Head Coaches at their Alma Mater

Casey Alexander	Belmont
Jeff Boals	Ohio
<u>Jim Boeheim</u>	<u>Syracuse</u>
Alvin Brooks	Lamar
Speedy Claxton	<u> Hofstra</u>
Matt Crenshaw	<u>IUPUI</u>
<u>Dan D'Antoni</u>	<u>Marshall</u>
<u>Hubert Davis</u>	North Carolina
<u>Travis DeCuire</u>	<u>Montana</u>
<u>Jamie Dixon</u>	<u>TCU</u>
Quinton Ferrell	<u>Presbyterian</u>
<u>Joe Gallo</u>	<u>Merrimack</u>
Anthony Grant	<u>Dayton</u>
Penny Hardaway	<u>Memphis</u>
Stan Heath	<u>Eastern Michigan</u>
Mitch Henderson	<u>Princeton</u>
<u>Juwan Howard</u>	<u>Michigan</u>
Michael Huger	Bowling Green
Bob Huggins	West Virginia
Ben Johnson	<u>Minnesota</u>
<u>Thad Matta</u>	<u>Butler</u>
Andy Kennedy	<u>uab</u>
Rob Krimmel	Saint Francis (Pa.)
Kevin Kruger	UNLV
<u>Jay Ladner</u>	Southern Miss
Carmen Maciarello	<u>Siena</u>
Mike Martin	<u>Brown</u>
Aaron McKie	<u>Temple</u>


<u>LeVelle Moton</u>	N.C. Central
Bryan Mullins	Southern Illinois
Matt Painter	Purdue
David Richman	North Dakota State
Patrick Sellers	Central Connecticut
Danny Sprinkle	Montana State
Mike Woodson	<u>Indiana</u>
Shaheen Holloway	Seton Hall
Kenny Payne	Louisville
Ed Conroy	The Citadel
Fran Dunphy	<u>La Salle</u>
George Ivory	Mississippi Valley State
Jon Scheyer	Duke
John Tauer	St. Thomas (MN)
Stan Gouard	Southern Indiana
Chris Crutchfield	Omaha
Matt McKillop	Davidson
• -	



HEAD COACH ANDY KENNEDY

11-9 3-0	Jacksonville State	1-0	Rust College	1-0
	1/ 01 1			
	Kansas State	1-2	Rutgers	2-0
<u>3-0</u>	Kennesaw State	1-0	Saint Joseph's	1-0
2-0	<u>Kentucky</u>	<u>2-12</u>	Saint Louis	2-1
1-0	<u>La Salle</u>	<u>l-1</u>	Sam Houston State	1-0
12-9	Lamar	1-0	San Francisco	1-1
<u>3-0</u>	Lipscomb	1-0	Seton Hall	0-2
1-0	<u>Little Rock</u>	<u>3-0</u>	SMU	2-0
16-7	Louisiana	3-0	South Alabama	5-0
1-0	Louisiana Tech	6-2	South Carolina	9-10
0-1	Louisiana-Monroe	<u>4-0</u>	South Dakota State	<u>0-1</u>
3-0	Louisville	1-2	Southeast Missouri State	2-0
1-0	Loyola Marymount	1-0	Southeastern Louisiana	2-0
0-1	LSU	12-9	Southern	3-0
1-0	Marquette	1-1	Southern Miss	8-2
1-0	Marshall	1-1	Syracuse	2-2
0-1	McNeese State	2-0	TCU	1-1
4-1	Memphis	3-2	Tennessee	8-8
0-1	Mercer	0-1	Tennessee Tech	2-0
1-0		1-1	Tennessee-Martin	1-0
				0-1
				2-5
		·		2-0
	•		•	1-0
				1-0
	• • • • • • • • • • • • • • • • • • • •	·		0-1
				1-0
				6-0
				1-0
				3-0
	•			1-0
	-			2-0
	•			1-0
				2-0
		·		0-5
				7-0
				5-1
		·		8-7
				0-5
				1-2
				1-5
				1-0
			•	1-0
				3-3
				0-2
				342-193
			. v 111k	0 12 100
	-			
	12-9 3-0 1-0 16-7 1-0 0-1 3-0 1-0 1-0 0-1 1-0 1-0 1-0 0-1 4-1 0-1	3-0 Lipscomb 1-0 Little Rock 16-7 Louisiana 1-0 Louisiana Tech 0-1 Louisiana-Monroe 3-0 Louisville 1-0 Loyola Marymount 0-1 LSU 1-0 Marquette 1-0 Marshall 0-1 McNeese State 4-1 Memphis 0-1 Miami Fla. 1-1 Miami (Ohio) 3-0 Middle Tennessee 0-1 Millsaps 0-2 Minnesota 1-1 Mississippi Valley State 1-6 Mississippi Valley State 3-0 Missouri 1-0 Monmouth 4-0 Montana 1-0 Morgan State 1-1 Murray State 5-11 Murray State 1-0 New Mexico 2-1 New Orleans 1-0 North Carolina A&T 0-1 North Texas 8-9 Northern Arizona 1-0 Uragon 1-0 Dral Roberts 1-0 Dregon 1-0 Penn State 1-0 Presbyterian 1-0 Providence	12-9	12-9





- UAB set a program record with 27 wins, won the program's fifth Conference USA title, and reached the NCAA Tournament for the first time since 2015.
- UAB was ranked inside the Top 55 in NET the entire season
- The Blazers reached their highest NET ranking in program history No. 28 on Dec. 13
- The Blazers reached their highest KenPom ranking in program history No. 36 on Feb. 9
- UAB was the only Conference USA team with two NET Quadrant I victories
- UAB started 12-3 or better in back-to-back seasons for the first time since 2004-05 and 2005-06, which is when the Blazers made back-to-back NCAA Tournament appearances
- The Blazers led Conference USA with 10 nonconference victories
- The Blazers recorded 27 conference wins over the past two seasons, which is the second most in program history over a two-year span
- UAB went 10-2 against Conference USA West Division opponents
- UAB posted a perfect 21-0 record when it outrebounded its opponent
- The Blazers posted their most wins in Bartow Arena over a two-year span in program history (31) with 16 wins in Bartow 2021-22
- The Blazers led its conference in scoring for the first time since the 1990-91 season, which was Andy Kennedy's senior year
- UAB posted its largest margin of victory (74 points) in program history 103-29 victory over Millsaps (Dec. 12)
- UAB had multiple all-conference honorees for the first time since 2015-16 Jordan Walker (1st), Quan Jackson (3rd) and KJ Buffen (Honorable Mention)
- The Blazers tallied double-digit steals in 16 of their 35 games
- The Blazers tied a school record with 23 steals in a game Rhodes (Nov. 14)
- Andy Kennedy surpassed 300-career victories, earning career win No. 300 with an 87-59 victory in Bartow Arena over UTSA
- Kennedy became just one of six active head coaches with 20+ wins in 12 of their first 15 seasons The five other coaches on the list comprise John Calipari, Mark Few, Jim Boeheim, Jamie Dixon and Bob Huggins
- Kennedy's 39-11 record through his first 50 games at UAB is a UAB men's basketball coaching record
- Kennedy's 49 wins in his first two seasons at UAB are the most in program history, surpassing Mike Anderson's previous record of 43
- Kennedy became the first UAB head coach to start both his first and second seasons with an 8-2 record or better
- Jordan "Jelly" Walker became just the third player in UAB men's basketball history to earn conference Player of the Year honors Second time a Blazer has been named Conference USA Player of the Year (Aaron Johnson 2010-11)
- Walker earned UAB's first First Team All-Conference USA honor since Robert Brown in 2015-16
- Walker became just the third Blazer to earn Conference USA Newcomer of the Year honors (Robert Vaden in 2007-08 and Chad Frazier in 2013-14)
- Walker broke Andy Kennedy and Robert Vaden's single-game scoring record of 41 points with 42 points in UAB's win over Middle Tennessee
- Walker became the first UAB player in program history to earn Conference USA Player of the Week honors three time in one season
- Quan Jackson became the fourth player in UAB history to earn C-USA All-Defensive honors in back-to-back seasons and the first Blazer to do it since William "HaHa" Lee in 2015-16 and 2016-17.



UAB TRAVELS TO VANDERBILT FOR NIT QUARTERFINALS

UAB men's basketball (27-9, 14-6 C-USA) travels to Nashville to take on Vanderbilt (22-14, 11-7 SEC) for the first time since 1997 in the National Invitation Tournament quarterfinals on Wednesday. Tipoff is set for 6 p.m. CT.

SERIES HISTORY

Vanderbilt leads the all-time series 4-1 and the Commodores have won each of the last four meetings. The Blazers' lone win in the series came in 1988 during Andy Kennedy's first season at UAB as a player. AK has won three-straight games at Memorial Gymnasium, and he has won six of his last seven meetings with the Commodores.

NIT HISTORY

The Blazers are returning to the NIT for the first time since the 2015-16 season. UAB's last win in the tournament came in 2010 when the Blazers reached the quarterfinals. Twice UAB has reached the NIT semifinals, winning the third place game each time.

LAST TIME OUT

The Blazers advanced to the NIT quarterfinals with a 77-59 win over Morehead State. Ty Brewer finished with 25 points and nine rebounds while Trey Jemison added 11 points and grabbed a career high 16 rebounds. The Blazers matched their program record of 27 wins last season.

ALL-CONFERENCE USA HONORS

· Jordan Walker: First Team All-C-USA

• Trey Jemison: Third Team All-C-USA, All-Defensive Team

KJ Buffen: Honorable Mention All-C-USA
 Eric Gaines: Honorable Mention All-C-USA

IN ELITE COMPANY

With the Blazers win over UTSA (2/18), Andy Kennedy became just one of seven active head coaches with 20+ wins in 13 of their first 16 seasons. The six other coaches on the list include John Calipari, Mark Few, Jim Boeheim, Jamie Dixon, Thad Matta and Bob Huggins. Kennedy has led the Blazers to 76 wins over three seasons, the most over a three-year stretch in program history. He holds the best record of any UAB coach over his first 100 games at 76-24, passing Mike Anderson's record of 66-34.

EVER FAITHFUL. EVER LOYAL

Tavin Lovan played in his 138th game as a Blazer against Charlotte, breaking his tie with Anthony Gordon for the most games played by an individual at UAB. Lovan is playing his fifth season in Birmingham.

TALL T's DOMINANCE

Trey Jemison has closed his UAB career with authority, averaging a career best 9.1 points and 8.4 rebounds per game this season. He matched his previous career high of 17 points at FIU and then set his current career best of 18 points against Middle Tennessee. His tip-in with nine seconds to

go against FIU put the game away for UAB. He has recorded double-doubles in eight of the last 20 games. Jemison set a career high with 16 rebounds in the Blazers' NIT second round win over Morehead State.

MAKING HIMSELF KNOWN

Eric Gaines had a career night when the Blazers defeated Presbyterian (Nov. 16). The LSU transfer scored 16 points while shooting 7-for-11 from the field and 2-for-2 from three. He dished out a career-best 10 assists for his first collegiate double-double. Against South Carolina, he scored 19 points while shooting 7-for-13 from the field. Gaines has recorded six or more assists in four games this season. The athletic guard has made SportsCenter's Top Ten plays twice this season with his electrifying dunks. He scored a career high 22 points in the Blazers' win over Louisiana Tech and followed that up with 21 points in UAB's victory over No. 19 Florida Atlantic.

THE RETURN

Jordan "Jelly" Walker currently sits in fourth nationally in points per game at 22.6 and third in three pointers per game at 4.33. He dropped 38 points in the season opener against Alabama State, the most scored by a UAB player in a season opener ever. Walker then captured Sunshine Slam MVP honors after scoring 31 points to go along with 6 rebounds, five assists and five steals against Georgia. He became the first UAB player to score 30+ points eight times as a Blazer, passing Andy Kennedy. Walker has scored 30 or more points in seven games this season, including a 41-point effort against Charlotte, one point shy of his career high. He is 63 points away from 2,000 for his career and 18 points away from matching the UAB single-season record.

FAST PACED, HIGH POWERED OFFENSE

The Blazers are yet again one of the highest scoring teams in the country under Andy Kennedy. After finishing the 2021-22 season ranking sixth in points per game nationally, UAB finds itself at No. 10 with 81.5 points per game. The Blazers are listed at No. 31 according to KenPom in adjusted tempo.

GETTING "BUFF"

KJ Buffen has been one of the Blazers' most consistent players this season. He is scoring 10.8 points per game while grabbing 6.8 rebounds per game. Buffen scored a career-high 25 points with eight rebounds in the Blazers' win over South Carolina, leading the team in both categories. Buffen earned C-USA Player of the Week honors after putting up back-to-back double-doubles against Louisiana Tech (1/26) and Rice (1/28). He finished with 20 points and 10 rebounds in the Blazers' win over Rice for his second-career 20-point double-double. He led UAB with 26 points and 12 rebounds in the Blazers' opening round win over Southern Miss.

"JELLY" NAMED THIRD CONFERENCE PLAYER OF THE YEAR IN UAB HISTORY

Jordan "Jelly" Walker was named UAB's third conference Player of the Year in UAB men's basketball history during the 2021-22 season, joining UAB legends Aaron Johnson (2010-11) and Oliver Robinson (1981-82) in the ex-



clusive club. Walker's Conference USA Player of the Year award is only UAB's second C-USA Player of the Year honor. The transfer guard was also named Conference USA's Newcomer of the Year, joining Robert Vaden (2007-08) and Chad Frazier (2013-14) as the three Blazers to earn C-USA Newcomer of the Year honors. The junior not only led UAB in points per game (19.3) and assists per game (5.1), but he also led the C-USA in points per game (21.6), assists per game (5.33) and 3-pointers made per game (3.83) in league play.

WELCOME TO THE 1K CLUB

KJ Buffen, Tavin Lovan and Jordan Walker each surpassed 1,000 points in their collegiate careers with the Blazers. Buffen, Lovan and Walker are joined by brothers Ty Brewer and Ledarrius Brewer to have scored more than 1,000 points in their college basketball careers.

Jordan Walker: 1,937Ledarrius Brewer: 1,894

• <u>KJ Buffen: 1,481</u>
• <u>Tavin Lovan: 1,445</u>
• Ty Brewer: 1,382

EXPECTATIONS WELCOMED

In October, the league's coaches selected UAB as the favorite to win the Conference USA regular season championship for the second consecutive year. The Blazers, who are coming off their first CUSA tournament championship since 2015, earned nine of the 11 first-place votes.

WATCHLISTS GALORE

Jordan "Jelly" Walker has picked up numerous accolades after an incredible run during the 2021-22 season that put him on the map. He has continued his impressive run, putting up big numbers yet again.

- Oscar Robertson Trophy Midseason Watchlist
- Wooden Award Midseason Top 25 Watchlist
- Naismith Trophy Preseason Watchlist
- Wooden Award Preseason Watchlist
- Bob Cousy Award Watchlist
- Lute Olson Award Watchlist
- Conference USA Preseason Player of the Year
- · Preseason All-Conference USA

AK's REVIVAL

Head coach Andy Kennedy often talks about re-establishing the "Bartow Standard" in Birmingham by competing for and winning championships year after year. AK lived up to the standard in 2022, winning his first league tournament championship during his tenure as the Blazers' head coach. A win on Wednesday, Dec. 14, 2022, made Kennedy the only UAB head coach to start each of his first three seasons with at least an 8-2 record through the first 10 games of each campaign. Kennedy added to his already impressive resume in the season opener as he defeated Alabama State, becoming the fastest coach

in UAB history to reach 50 wins.

THE LAST DANCE

After winning Conference USA player of the year and leading the Blazers to their first conference tournament title since 2015, Jordan "Jelly" Walker declared for the NBA draft back in the spring. Despite NBA franchises calling his name, Walker decided to return to school in hopes of making one last magical run with the Blazers. Jelly was named the Conference USA Preseason Player of the Year and was named to the Bob Cousy Award Watchlist, given to the nation's best point guard, during the preseason.

GAINING AN EDGE

During the offseason, UAB added former four-star LSU transfer Eric Gaines to the roster. Gaines, who averaged nine points a game and was 29th in the NCAA with 2.1 steals per contest, will look to become more of a two-way player for the Blazers in the 2022-23 slate. After starting eight games with the Tigers a year ago, Gaines will look to become a full-time starter with the Blazers in his first season on the southside. Gaines was also named to the Conference USA preseason All-conference team alongside Walker.

A TALL TASK

Opposing big men will face an uphill battle against UAB center Trey Jemison, who leads the Blazers in total rebounds (303, 5th in UAB history), rebounds per game (8.4), blocks (67, 9th in UAB history), and blocks per game (1.9) in 2021-22. The 7-foot center teams with transfers Javian Davis and Ty Brewer, along with returners Rongie Gordon and KJ Buffen, to form one of the best front courts in Conference USA.

300 IN THE RECORD BOOKS

Along with posting his 12th 20-win season in 2021-22, Andy Kennedy earned win No. 300 of his career when the Blazers opened 2022 with an 87-59 victory over UTSA in Bartow Arena. Kennedy joins UAB Athletics founder Gene Bartow as only the second Blazer head coach to notch career victory No. 300 while coaching the Green and Gold.

GET TO THE LINE

The Blazers are one of the best teams in the country at getting to the charity stripe. UAB is 16th in the nation in free throws made per game at 16.4 while ranking No. 20 nationally in free throw attempts per game with 22.4. At the line, the Blazers are knocking down their attempts at a 73.3 percent clip, ranking 112th in the country.

ATTACK THE GLASS

UAB currently ranks near the top of the NCAA leaderboards in rebounds per game and offensive rebounds per game. The Blazers currently sit at No. 2 in the NCAA in rebounds per game at 40.8 and they are No. 6 in offensive rebounds per game at 13.44. The Blazers lead Conference USA in both categories.

THE BREWER BROTHERS

In the offseason, Andy Kennedy added brothers Ty and Ledarrius Brewer from



via the transfer portal. The Brewer brothers provide valuable experience for the Blazers, having played a combined nine years of college basketball. Ledarrius, the older brother, began his career at SEMO before transferring to ETSU for the last two seasons. He averages 14.4 points and 4.6 rebounds per game during his career entering 2022-23. Ty Brewer began his collegiate career at Southeastern Louisiana before transferring to ETSU to play with his brother. He averages 9.8 points and 5.5 rebounds during his collegiate career.

SHARING IS CARING

The Blazers have shown a plethora of scoring options in 2022-23. Eleven different Blazers have finished in double figures in a game this season, including Jordan Walker, Eric Gaines, KJ Buffen, Ledarrius Brewer, Javian Davis, Tavin Lovan, Trey Jemison, Ty Brewer, Tyler Bertram, Efrem Johnson and Tony Toney.

BLOCK PARTY

UAB's 157 blocks this season are the most since 2016-2017, when the Blazers recorded 161 blocks. Trey "Tall T" Jemison leads UAB with 67 blocks this season, the ninth most in program history.

SCORING IN BUNCHES

The 2022-23 UAB men's basketball team scored 111 points in its season-opening game on Nov. 7, getting fans in Bartow on their feet for what hopes to be another successful season on the offensive end for the Blazers and third-year head coach Andy Kennedy. The 111-point total is the most points scored by a UAB team in a season-opener in program history. The Blazers, who averaged over 80 points per game a season ago (1st in CUSA, 6th nationally) and surpassed 80 points in 15 of their 35 games, will look to continue their high-scoring ways.

WELCOME TO THE 205

Once again, head coach Andy Kennedy's philosophy over the offseason was to target the transfer portal and hit it hard. He succeeded. The Blazers added six new players over the offseason, five of which were transfers. UAB added two SEC transfers to its 2022-23 roster - Eric Gaines (LSU) and Javian Davis (MSU). The Blazers also added Division I transfers Tyler Bertram (Binghamton) and brothers Ty and Ledarrius Brewer (ETSU) to round out their five Division I transfers. First-year guard Efrem "Butta" Johnson was the only player to join the roster out of high school.

SWEET HOME ALABAMA

With the addition of Efrem "Butta" Johnson and Seth Sigmon, the Blazers now have six players on their roster who played high school basketball in Alabama. Trey Jemison (Hoover High School) and Ryan Donohoo (Briarwood Christian) played in the Birmingham area. UAB also has Alabama natives Tony Toney (Huntsville) and Rongie Gordon (Montgomery) on the 2022-23 roster.

THERE'S NO PLACE LIKE HOME

Throughout its history, the UAB men's basketball program has seen incredible success in Birmingham, holding a 436-106 record in Bartow Arena since the

Blazers' on-campus home opened back in 1988. That success has continued with Andy Kennedy returning to his alma mater, as the third year UAB head coach holds a 48-6 record at home (Bartow and Legacy Arena) since taking over the program.

UAB TO THE AMERICAN ATHLETIC CONFERENCE

On Oct. 21, 2021 American Athletic Conference officials announced that Charlotte, Florida Atlantic, North Texas, Rice and UTSA will join UAB as new members in the AAC and compete against current AAC members East Carolina, Memphis, Navy, USF, SMU, Temple, Tulane, Tulsa and Wichita State.

CAREER DOUBLE-DOUBLES

<u>Jemison</u>	18
<u>Buffen</u>	14
T. Brewer	11
L. Brewer	7
Lovan	2
Walker	2
<u>Davis</u>	2
Gaines	2

CARFER 40-POINT GAMES


CAREER 30-POINT GAMES

Walker	10
L. Brewer	2
Lovan	1
T. Brewer	1

CAREER 20-POINT GAMES (INCLUDES 30-POINT GAMES)

Walker	40
L. Brewer	23
T. Brewer	11
<u>Buffen</u>	8
<u>Lovan</u>	7
Gaines	2
Toney	<u> </u>

















Tony

TONEY So. | 6-2 | 190 | G Huntsville, Ala.



KJ **BUFFEN** Sr. | 6-8 | 230 | F

Jordan WALKER Sr. | 5-11 | 170 | G Long Island, N.Y.





21 Jon

COLEMAN

Jr. | 5-10 | 165 | G Little Rock, Ark.



23 Tyler **BERTRAM** R-Jr. | 6-3 | 170 | G Cooperstown, N.Y.

24 **Efrem** JOHNSON Fr. | 6-4 | 180 | G Huntsville, Ala.



So. | 6-8 | 225 | F

Montgomery, Ala.



DONOHOO So. | 6-0 | 180 | G







JAVIAN DAVIS

Averaged 3.5 points and 2.3 assists in 32 games at Mississippi State in 2021-22. Reached double figures 17 times in his career with two double-doubles.

· Career High (at Ala.): 20 vs. South Car. (2/29/20); Season High: 19 at West Virginia (12/10/22)

LEDARRIUS BREWER

Leads the UAB roster with 1,874 career collegiate points; 23 career 20+ point games. Scored 14 points in UAB debut while going 4-for-5 from three.

Career High (at SEMO): 34 vs. E. Illinois (2/15/18); Season High: 20 at Rice (1/28/23)



TAVTN LOVAN

· 10th in UAB history with 1,435 points.

Reached double figures in scoring 13 times in 2021-22.

Career High: 32 vs. Rice (1/23/21); Season High: 14 at Western Kentucky (2/25/23)



ERIC GAINES

Averaged 9.0 points, 2.9 assists and 2.1 steals per game at LSU in 2021-22.

Has Made SportsCenter's Top Ten Plays twice this season.

Career High: 22 at Louisiana Tech (1/14/23); Season High: Same



KJ BUFFEN

Started 53 of his final 58 games at Ole Miss; Finished with 740 points as a Rebel Scored a career-high 25 points and grabbed eight rebounds in win over South Carolina (12/14)

Career High: 26 vs. Southern Miss (3/14/23); Season High: Same



JORDAN "JELLY" WALKER

·Conference USA Player of the Year, Newcomer of the Year and First Team All-C-USA in 21-22. Currently third in the nation in scoring at 23.6 ppg.

Career High: 42 (UAB Record) vs. MTSU (2/5/22); Season High: 41 at Charlotte (3/4/23)



TONY TONEY

Appeared in 29 games for UAB in his second season with the Blazers.

Scored 11 points and went 2-for-3 from beyond the arc vs. Louisiana Tech (1/26/23).

· Career High: 23 vs. Rust College (2/22/21); Season High: 16 vs. Rhodes (11/26/22)



TY BREWER

Averaged 10.7 points and 6.7 rebounds per game at ETSU in 2021-22.

Scored 24 points and grabbed 12 rebounds in win over Middle Tennessee (2/11/23)

Career High (at SELA): 30 vs. Ole Miss (12/21/19); Season High: 24 vs. MTSU (2/11/23)



JON COLEMAN

Scored 10 points over his 11 minutes during the 2021-22 season.

Has made 16 career appearances for the Green and Gold.

Career High: 5 vs. Millsaps (12/12/21); Season High: --

SETH SIGMON

Joined the roster after serving as a student manager for the last two seasons.

Made Blazers debut vs. Rhodes (11/26/22).

Career High: 2 vs. Rhodes (11/26/22); Season High: Same



TYLER BERTRAM

Transferred to UAB from Binghamton after averaging 9.0 points per game in 2021-22 Shot .391 (59-151) from three in 2021-22.

· Career High (at Binghamton): 29 at Columbia (11/17/21); Season High: 17 vs. Rhodes (11/26/22)



EFREM "BUTTA" JOHNSON

Only freshman on 2022-23 roster.

Scored 14 points and grabbed eight rebounds in 20T win over UTEP (12/29/22).

Career High: 14 (2x) last vs. UTEP (12/29/22); Season High: Same



RONGIE GORDON

Appeared in 22 games in 2021-22, averaging 2.0 points and 2.4 rebounds per contest.

Recorded 12 or more minutes in eight of UAB's final nine regular season games in 2021-22.

· Career High: 12 vs. Rust College (2/22/21); Season High: 2 at Rice (1/28/23)



RYAN DONOHOO

Made sole collegiate appearance vs. Rice (2/17/22) and recorded an assist.

Scored three points in the Blazers' exhibition win.

· Career High: --; Season High: --



TREY JEMISON

C-USA All-Defensive Team Honoree in 2020-21; UAB's leading rebounder in back-to-back seasons. Team-leading nine double-doubles.

Career High: 18 at Middle Tennessee (1/16/23); Season High: Same



F • 6-9 • 265 • Canton, Miss. • Canton HS • Alabama/Mississippi State 18 35-0 544/15.5 75-135 556 0-1 .000 69-105 .657 57 88 145 4.1 77-0 25 33 8 9 219 6.3 127-16 1751/13.8 198-380 .521 5-28 .179 192-318 .604 177 257 434 3.4 255-7 67 127 30 46 593 4.7

G • 6-5 • 190 • Meridian, Miss. • Meridian HS • SEMO/ETSU

8 31.18 677/21.8 87-723 405 35-107 336 17-24 708 21 81 102 3.3 49-0 45 29 11 30 227 7.3 88 31.18 677/21.8 67-223 408 36-107 3.36 17-24 708 22 81 102 3.3 49-0 45 29 11 30 227 7.3 167-223 47-323 681-4833 437 276-793 346 288-356 725 1314 519 833 4.3 300-7 266 120 61 166 1894 12.5

G • 6-4 • 210 • Franklin, Ky. • Hargrave Military Academy

| Control | Cont

G·6-2·165·Lithonia, Ga.·Lithonia HS·LSU

F • 6-7 • 230 • Gainesville, Ga. • Gainesville HS • Ole Miss

690/200 68-144 472 4-16 250 58-84 580 51 94 145 4.4 920/2028 122-24 504 5-21 238 74-109 579 65 131 196 6.1 590/27.7 79-159 407 7-18 390 54-81 567 47 71 118 45 946/27.0 133-256 520 4-14 286 81-105 771 89 149 238 6.8

G • 5-11 • 170 • Long Island, N.Y. • The Patrick School (N.J.) • Seton Hall • Tulane

G • 6-2 • 195 • Huntsville, Ala. • Mae Jemison HS

SEASONITEAN(OF C) MINIAVO FOFGER (FOR DE-OFFGER (FOR THE FOR TWO FOR TO TAX AND THE FOR THE FO

F • 6-7 • 200 • Meridian, Miss. • Meridian HS • SELA/ETSU

368/14.2 38-77 .404 2-6 .333 22-44 500 27 46 73 2.8 993/32.0 185-386 .479 31-89 .348 62-93 .667 58 182 240 7.7 540/21.9 80-183 .437 22-75 .307 30-41 .732 29 72 101 4.0 1021/31.9 133-298 .446 27-99 .273 50-67 .746 63 152 215 6.7

G • 5-10 • 165 • Little Rock, Ark. • Hall HS

 COLEMAN, Jon
 Field Goals
 3-Point
 F-Throws
 Rebounds
 Scoring

 SEASON TEAM GP-GS MINIAVG FG-FGA FG%
 3FG-3FGA 3FG%
 FT-FTA FT%
 0FF DEF TOT AVG PF-FO A TO BLK STL PTS AVI

G • 6-3 • 200 • Houston, Texas • Huntsville HS

7022-23 | UAB | 4-0 | 7/1.7 | 1-1 | 1.000 | 0-0 | .000 | 0-0 | .000 | 1 | 1 | 2 | 0.5 | 0-0 | 0 | 0 | 0 | 2 | 0.5 |

TOTAL | 4-0 | 7/1.7 | 1-1 | 1.000 | 0-0 | .000 | 0-0 | .000 | 1 | 1 | 2 | 0.5 | 0-0 | 0 | 0 | 0 | 0 | 2 | 0.5 |

EXERCISE:

G • 6-3 • 170 • Cooperstown, N.Y. • Cooperstown HS • Charlotte/Binghamton

G • 6-4 • 180 • Huntsville, Ala.. • Grissom HS



F • 6-8 • 225 • Montgomery, Ala. • Jefferson Davis HS

G • 6-0 • 180 • Birmingham, Ala. • Briarwood Christian Schoo

C • 6-11 • 260 • Birmingham, Ala. • Hoover HS • Clemson

72,76 2-8 333 0-0 .000 3-5 600 5 11 86 0.8 18-0 1 3 5 2 7 7 2518-8 2-4-9 .800 6-2 .000 4-11 .364 29 .30 20 2.0 48-1 4 19 7 6 52 7 151,55 82-150 553 0-0 .000 43-62 .604 7-3 128 20 16 6 92-3 30 45 60 38 207 6 53 812,644 99-158 .627 0-0 .000 43-65 .631 93 159 1297 74 150-44 30 46 52 18 429 1 80 75,74 150-45 159 30 1-1 .000 71-131 .528 8 40 20 30 38 4 10 10 20 38 57 19 19 207 79 19 207 79

STARTING LINEUPS/CONFERENCE USA STANDINGS

DATE	OPPONENT	1	2	3	4	5	OUTCOME
Nov. 7	Alabama State	Walker	Gaines	L. Brewer	Buffen	Jemison	W, 111-70
Nov. 11	Toledo	Walker	Gaines	L. Brewer	Buffen	Jemison	L, 85-93
Nov. 16	Presbyterian	Walker	Gaines	L. Brewer	Buffen	Jemison	W, 92-61
Nov. 21	South Florida	Walker	Gaines	L. Brewer	Buffen	Jemison	W, 80-65
Nov. 22	Georgia	Walker	Gaines	L. Brewer	Buffen	Jemison	W, 87-73
Nov. 26	Rhodes	Gaines	Lovan	L. Brewer	Buffen	Jemison	W, 110-53
Nov. 30	Jacksonville	Walker	Gaines	L. Brewer	Buffen	Jemison	W, 80-61
Dec. 4	South Alabama	Walker	Gaines	L. Brewer	Buffen	Jemison	W, 76-68
Dec. 10	West Virginia	Walker	Gaines	L. Brewer	Buffen	Jemison	L, 70-81
Dec. 14	South Carolina	Walker	Gaines	T. Brewer	Buffen	Jemison	W, 84-70
Dec. 18	Southern	Walker	Gaines	T. Brewer	Buffen	Jemison	W, 92-66
Dec. 22	Charlotte	Walker	Gaines	T. Brewer	Buffen	Jemison	W, 76-68
Dec. 29	UTEP	Walker	Gaines	T. Brewer	Buffen	Jemison	W, 79-73
Dec. 31	UTSA	Walker	Gaines	T. Brewer	Buffen	Jemison	W, 90-67
Jan. 5	FAU	Walker	Gaines	T. Brewer	Buffen	Jemison	L, 86-88
Jan. 7	FIU	Walker	Gaines	L. Brewer	Buffen	Jemison	L, 87-90
Jan. 11	WKU	Walker	Gaines	L. Brewer	Buffen	Jemison	L, 78-80
Jan. 14	Louisiana Tech	Gaines	Lovan	L. Brewer	Buffen	Jemison	W, 81-74
Jan. 16	Middle Tennessee	Gaines	Lovan	L. Brewer	Buffen	Jemison	L, 73-74
Jan. 21	North Texas	Gaines	Lovan	L. Brewer	Buffen	Jemison	L, 52-63
Jan. 26	Louisiana Tech	Gaines	Lovan	L. Brewer	Buffen	Jemison	W, 65-59
Jan. 28	Rice	Gaines	Lovan	L. Brewer	Buffen	Jemison	W, 70-52
Feb. 2	Florida Atlantic	Gaines	Lovan	L. Brewer	Buffen	Jemison	W, 86-77
Feb. 4	FIU	Walker	Lovan	L. Brewer	Buffen	Jemison	W, 76-72
Feb. 9	North Texas	Walker	Gaines	Lovan	Buffen	Jemison	L, 79-82
Feb. 11	Middle Tennessee	Walker	Gaines	T. Brewer	Buffen	Jemison	W, 92-69
Feb. 16	UTEP	Walker	Gaines	T. Brewer	Buffen	Jemison	W, 79-66
Feb. 18	UTSA	Walker	Gaines	T. Brewer	Buffen	Jemison	W, 83-78
Feb. 23	Rice	Walker	Lovan	T. Brewer	Buffen	Jemison	W, 85-57
Feb. 25	WKU	Walker	Lovan	T. Brewer	Buffen	Jemison	W, 72-60
Mar. 4	Charlotte	Walker	Gaines	Lovan	T. Brewer	Jemison	W, 93-91
Mar. 9	Rice	Walker	Lovan	T. Brewer	Buffen	Jemison	W, 87-60
Mar. 10	North Texas	Walker	Lovan	T. Brewer	Buffen	Jemison	W, 76-69
Mar. 11	Florida Atlantic	Walker	Lovan	T. Brewer	Buffen	Jemison	L, 56-78
Mar. 14	Southern Miss	Walker	Gaines	Lovan	Buffen	Jemison	W, 88-60
Mar. 19	Morehead State	Walker	Lovan	T. Brewer	Buffen	Jemison	W, 77-59



INDIVIDUAL GAME-BY-GAME LEADERS

DATE	OPPONENT	POINTS	REBOUNDS	ASSISTS	STEALS
Nov. 7	Alabama State	J. Walker (38)	K. Buffen (10)	E. Gaines (4)	Three Players (2)
Nov. 11	Toledo	J. Walker (25)	K. Buffen & J. Davis (10)	E. Gaines (6)	J. Walker (4)
Nov. 16	Presbyterian	E. Gaines (16)	T. Jemison (9)	E. Gaines (10)*	L. Brewer (4)
Nov. 21	South Florida	J. Walker (15)	J. Davis (8)	J. Walker (5)	L. Brewer & Buffen (2)
Nov. 22	Georgia	J. Walker (31)	T. Jemison (9)	E. Gaines (8)	J. Walker (5)
Nov. 26	Rhodes	Bertram & Jemison (17)	T. Brewer (6)	T. Toney (5)	T. Toney (3)
Nov. 30	Jacksonville	J. Walker (26)	T. Jemison (13)	E. Gaines (6)	E. Gaines (4)
Dec. 4	South Alabama	J. Walker (30)	K. Buffen (10)	J. Walker (8)	J. Walker (3)
Dec. 10	West Virginia	Walker & Davis (19)	J. Davis (9)	J. Walker (7)	E. Gaines (3)
Dec. 14	South Carolina	K. Buffen (25)	K. Buffen (8)	J. Walker (7)	L. Brewer & Buffen (2)
Dec. 18	Southern	J. Walker (25)	T. Jemison (14)	J. Walker (6)	Seven Players (1)
Dec. 22	Charlotte	J. Walker (25)	T. Jemison (12)	E. Gaines (5)	Six Players (1)
Dec. 29	UTEP	J. Walker (25)	T. Jemison (10)	J. Walker (4)	K. Buffen (7)*
Dec. 31	UTSA	J. Walker (31)	K. Buffen (9)	E. Gaines (7)	Johnson & Buffen (2)
Jan. 5	FAU	J. Walker (21)	K. Buffen & L. Brewer (7)	E. Gaines (5)	K. Buffen (3)
Jan. 7	FIU	E. Gaines (19)	T. Jemison (12)	E. Gaines (7)	E. Gaines (4)
Jan. 11	WKU	J. Walker (28)	T. Jemison (14)*	K. Buffen (5)	L. Brewer & Gaines (2)
Jan. 14	Louisiana Tech	E. Gaines (22)	T. Jemison (9)	E. Gaines (6)	E. Gaines (2)
Jan. 16	Middle Tennessee	T. Jemison (18)	T. Jemison (11)	T. Toney (3)	E. Gaines (3)
Jan. 21	North Texas	E. Gaines (18)	T. Jemison (11)	E. Gaines (4)	Johnson & Gaines (2)
Jan. 26	Louisiana Tech	E. Gaines (19)	K. Buffen (13)	E. Gaines (6)	Davis & Gaines (3)
Jan. 28	Rice	Buffen & L. Brewer (20)	T. Jemison (12)	E. Gaines (5)	Four Players (3)
Feb. 2	Florida Atlantic	E. Gaines (21)	K. Buffen (9)	J. Walker (6)	E. Gaines (2)
Feb. 4	FIU	Four Players (12)	T. Jemison (11)	E. Gaines (8)	Six Players (1)
Feb. 9	North Texas	J. Walker (20)	K. Buffen (7)	J. Walker (4)	L. Brewer (3)
Feb. 11	Middle Tennessee	J. Walker (25)	T. Brewer (12)	E. Gaines (10)*	Three Players (2)
Feb. 16	UTEP	J. Walker (22)	Jemison & Davis (8)	E. Gaines (6)	E. Gaines (4)
Feb. 18	UTSA	J. Walker (25)	T. Jemison (9)	Gaines & Walker (4)	T. Lovan (2)
Feb. 23	Rice	J. Walker (32)	T. Jemison (13)	J. Walker (8)	E. Gaines (3)
Feb. 25	WKU	E. Gaines (17)	T. Jemison (10)	T. Lovan (4)	J. Walker (3)
Mar. 4	Charlotte	J. Walker (41)*	Jemison & Buffen (8)	J. Walker (6)	T. Jemison (2)
Mar. 9	Rice	J. Walker (27)	T. Jemison (10)	E. Gaines (6)	K. Buffen (3)
Mar. 10	North Texas	J. Walker (32)	K. Buffen (7)	J. Walker (6)	Lovan & Davis (2)
Mar. 11	Florida Atlantic	J. Walker (18)	T. Jemison (8)	E. Gaines (2)	E. Gaines (5)
Mar. 14	Southern Miss	K. Buffen (26)	K. Buffen (12)	E. Gaines (6)	E. Gaines (3)
Mar. 19	Morehead State	T. Brewer (25)	T. Jemison (16)*	E. Gaines (7)	Three Players (1)



#0 Javi	ian Davis	#10	Jordan Walker	#23	Tyler Bertram
PTS:	19 at West Virginia (12/10)	PTS:_	41 at Charlotte (3/4)	PTS:_	17 vs. Rhodes (11/26) 2 vs. Alabama State (11/7) 1 (2x) vs. Jacksonville (11/30)
REB:	10 (2x) last vs. Southern (12/18)	REB:_	6 (2x) last vs. North Texas (3/10)	REB:_	2 vs. Alabama State (11/7)
AST:	3 (2x) last vs. Rice (3/9)	AST:_	8 (2x) last vs. Rice (2/23)	AST:	1 (2x) vs. Jacksonville (11/30)
SIL:	3 vs. Louisiana Tech (1/26)	151L:	5 vs. Georgia (11/22)	SIL:	1 vs. Presbyterian (11/16)
BLK:	2 vs. Middle Tennessee (2/11)	BLK:_		BLK:_	-
FGM:	7 at West Virginia (12/10)	FGM:_	15 at Charlotte (3/4)	FGM:_	6 vs. Rhodes (11/26)
3PM:	<u></u>	3PM:_	8 at Charlotte (3/4)	3PM:_	4 vs. Rhodes (11/26) 1 vs. Rhodes (11/26) 21 vs. Rhodes (11/26)
FTM:	8 vs. South Florida (11/21)	FTM:_	11 vs. Alabama State (11/7)	FTM:_	1 vs. Rhodes (11/26)
MIN:	25 at West Virginia (12/10)	MIN:_	46 at Charlotte (3/4)	MTN:	<u>2</u> 1 vs. Rhodes (11/26)
401 1	. n			40/1	D 1.1
#5 red	arrius Brewer	#T5	lony loney	#24	Butta Johnson 14 (2x) last vs. UTEP (12/29)8 vs. UTEP (12/29)4 vs. Rhodes (11/26)2 (3x) last vs. North Texas (1/21)
PTS:	20 at Rice (1/28)	PTS:_	16 vs. Rhodes (11/26)	PTS:_	14 (2x) last vs. UTEP (12/29)
REB:	7 at Florida Atlantic (1/5)	REB:_	6 vs. Rice (2/23)	REB:_	8 vs. UTEP (12/29)
AST:	6 at FIU (1/7)	AST:_	5 vs. Rhodes (11/26)	AST:_	4 vs. Rhodes (11/26)
STL:	4 vs. Presbyterian (11/16)	STL:	3 vs. Rhodes (11/26)	STL:_	2 (3x) last vs. North Texas (1/21)
BLK:	3 (2x) last vs. Rhodes (11/26)	BLK:_	1 (6x) last vs. Morehead State (3/19)	BLK:_	
FGM:	8 at Rice (1/28)	FGM:_	6 vs. Rhodes (11/26)	FGM:_	6 vs. Rhodes (11/26)
3PM:	4 (2x) last vs. South Florida (11/21)	3PM:_	2 (2x) vs. Morehead State (3/19)	3PM:_	2 (3x) last vs. Southern (12/18)
FTM:	3 (2x) last vs. Southern (12/18)	FTM:_	4 (2x) last vs. MTSU (2/11) 25 (2x) last vs. Louisiana Tech (1/26)	FTM:_	7 vs. UTEP (12/29)
MIN:	32 (2x) last at Rice (1/28)	MIN:_	25 (2x) last vs. Louisiana Tech (1/26)	MTN:	33 vs. UTEP (12/29)
40 T	5. L	47.	T. D	40 F	D! O!
#3 lav	in Lovan	#ID	ly Brewer	#25	Kongle Gordon
PTS:	14 at WKU (2/25)	PTS:_	25 vs. Morehead State (3/19)	PTS:_	2 at Rice (1/28)
REB:	8 at Middle Tennessee (1/16)	REB:_	12 vs. MTSU (2/11)	REB:_	5 vs. Southern (12/18)
AST:	4 at WKU (2/25)	AST:_	4 vs. Presbyterian (11/16)	AST:_	1 at Rice (1/28)
STL:	3 at Rice (1/28)	STL:_	3 at WKU (2/25)	STL:_	
RFK:	1 vs. loledo (11/11)	RFK:	3 vs. Presbyterian (11/16)	RFK:	1 vs. U1EP (12/29)
F6M:	6 at WKU (2/25)	FUN:_	12 vs. Morenead State (3/19)	FUN:_	Rongie Gordon 2 at Rice (1/28) 5 vs. Southern (12/18) 1 at Rice (1/28) 1 vs. UTEP (12/29) 1 at Rice (1/28)
3PW:	UTOA (19/01)	3PIVI:	3 at Louisiana lech (1/14)	3PW:_	1 Dbd (11/00)
FIN:	5 VS. U15A (12/31)	FIIVI:_	4 (2X) Vs. 50uth Alabama (12/4)	FIIVI:_	1 vs. Rhodes (11/26) 10 (2x) last vs. Southern (12/18)
INITIN:	33 at wku (2/25)	INITIN:	sz vs. Morenead State (3/19)	INITIN:	1U (2X) IBST VS. SOUTHERN (12/18)
## Frie	Gainge	#21	Ion Coloman	#30	Ryan Donohoo1 vs. Rhodes (11/26)
DTC.	22 at Louiciana Tach (1/1/1)	DTC.	Juli Gulcillali	DTC.	nyan bononoo
DER.	CE at Louisidia letti (1/14)	DER.	1 vc Phodoc (11/26)	DER.	1 ve Phodes (11/26)
ΛCD	10 (2v) lact ve MTSII (2/11)	ΛCD	1 vs. Rhodes (11/26)	AST.	1 vs. middes (11/26)
STI.	5 vs. Florida Atlantic (3/11)	STI.	1 vs. Middes (11/Lb)	STI.	
RI K	3 (3x) last at UTSA (2/18)	RI K		RI K.	
FGM:	7 (3x) last at WKII (2/25)	FGM:		FGM:	
3PM·	4 at Louisiana Tech (1/14)	3PM·		3PM:	-
FTM:	10 vs. Florida Atlantic (2/2)	FTM:		FTM:	
MIN:	45 vs. UTEP (12/29)	MIN:	3 vs. Rhodes (11/26)	MIN:	 3 vs. Rhodes (11/26)
#5 KJ E			Seth Sigmon	#55	Trey Jemison
PTS:	26 vs. Southern Miss (3/14)	PTS:_	2 vs. Rhodes (11/26)	PTS:	18 at Middle Tennessee (1/16)
REB:	13 vs. Louisiana Tech (1/26)	REB:_	2 vs. Rhodes (11/26)	REB:_	16 vs. Morehead State (3/19)
AST:	5 (3x) last vs. WKU (1/11)	AST:_	2 vs. Rhodes (11/26) 	AST:	2 (3x) last vs. Louisiana Tech (1/26)
STL:	7 vs. UTEP (12/29)	STL:		STL:	3 (2x) last at Rice (1/28)
BLK:	3 vs. FIU (2/4)	BLK:_	-	BLK:_	5 vs. UTSA (12/31)
⊦ ЫМ:	11 vs. Southern Miss (3/14)	FGM:_	<u></u>	HGM:_	8 at FIU (1/7)
3PM:	2 (2x) last vs. Rice (3/)	3PM:_		35W:	
FIM:		FIM:_	 3 vs. Rhodes (11/26)	FIM:_	7 at Louisiana Tech (1/14)
INITN:	37 at Rice (1/28)	NITN:	3 vs. Khodes (11/26)	INITN:	36 (2x) last at Charlotte (3/4)



When UAB scores		When Opponent scores		
30-39	0-0	25-39	0-0	
40-49	0-0	40-49	0-0	
50-59	0-2	50-59	5-0	
60-69	1-0	60-69	13-1	
70-79	9-4	70-79	8-5	
80-89	10-3	80-89	0-4	
90+	7-0	90+	1-2	
00.	10	<u>50·</u>	16	
When UAB shoots		When Opponent shoots		
<u>.200299</u>	0-0	<u>.150299</u>	0-0	
.300399	1-3	.300399	12-0	
.400499	19-5	.400499	15-7	
.500599	6-1	.500599	0-5	
.600699	1-0	.600699	0-0	
.700+	0-0	.700+	0-0	
	<u> </u>	1100	<u> </u>	
REBOUNDS				
When UAB out-rebounds its			<u> 24-5</u>	
When opponent out-rebound	ls UAB		3-4	
When rebounds are equal			0-0	
TURNOVERS				
When UAB has more turnove	rs		5-4	
When Opponent has more turnovers				
When Turnovers are equal			<u>5-0</u>	
LEADS				
When UAB leads after the 1s	t half		20-2	
When opponent leads after the 15		lf	5-5	
When tied after the 1st half			1-2	
<u>In Overtime</u>			<u>2-3</u>	
DECODE BY MONTH				
RECORD BY MONTH Games in November			6-1	
Games in December			6-l	
Games in January			3- <u>5</u>	
Games in February			7-1	
Games in March			<u>5-1</u>	
AGAINST CONFERENCES				
SWAC			2-0	
SEC			5-0	
MAC			<u> 0-1</u>	
Big South			<u>1-0</u>	
American			1-0	
SAA ASUN			1-0 1-0	
Sun Belt			5-0	
Big 12			0-1	
<u>C-ŬSA</u>			16-7	
<u>OVC</u>			<u>l-0</u>	

Scored 100+ points at home	110 vs. Rhodes	11/26/22
Scored 100+ points on the road	102 at Fresno State	12/11/99
Scored 100+ points at a neutral site	102 vs. Middle Tennessee	3/11/22
Scored 100+ points and lost	N/A 110 vs. Rhodes	11/26/22
Scored 110+ points Scored 50 points or less	44 at Charlotte	1/2/20
Scored 40 points or less	37 at UTEP	2/8/06
Scored 50 points or less and won	47-28 at SMU	2/15/12
Held opponent to 50 points or less	29 vs. Millsaps	12/12/2
Held opponent to 30 points or less	29 vs. Millsaps	12/12/2
Held opponent to 10 points or less in a half	9 vs. Millsaps (First Half)	12/12/2
Won an overtime game	93-91 at Charlotte	3/4/23
Lost an overtime game	79-82 at North Texas	2/9/23
Won a double overtime game	93-91 at Charlotte	3/4/23
Lost a double overtime game	79-82 at North Texas	2/9/23
Played a triple overtime game	W, 102-98 vs. Middle Tennessee	3/11/2
Played a quadruple overtime game	L, 84-92 at Nebraska	12/22/79
Made 10+ 3-pointers	11 vs. Rice	3/9/23
Made 12+ 3-pointers	13 vs. Middle Tennessee	2/11/23
Made 15+ 3-pointers	15 vs. Southern Miss	2/2/09
Allowed 10+ 3-pointers	10 by WKU	1/11/23
Allowed 15+ 3-pointers	3	2/5/2
Had 20+ rebound margin	23 vs. Southern	12/18/2
Had 25+ rebound margin	26 vs. Rust College	2/22/2
Had 50+ rebounds	50 vs. Rice	2/23/23
Had 60+ rebounds	62 vs. New Mexico	11/21/13
Had two players with 10+ rebounds	at Rice (Jemison & Buffen)	1/28/23
Had three players with 10+ rebounds	N/A	0/11/0
Had two players record a double-double		2/11/23
Attempted 30+ free throws	32 vs. North Texas	3/10/23
Attempted 40+ free throws	43 vs. Alabama State 54 vs. Charlotte	11/7/28 2/25/93
Attempted 50+ free throws Made 25+ free throws	25 vs. North Texas	3/10/23
Made 30+ free throws	34 vs. Alabama State	11/7/2
Made 35+ free throws	35 vs. Southern Miss	2/7/1
Shot 90% or better from FT line	91.7%, 11-12 vs. Georgia	11/22/2
Had 20+ assists	_	2/11/23
Had 25+ assists	27 vs. Rhodes	11/26/2
Had 30+ assists	31 vs. UTSA	1/7/16
Had 25+ turnovers	27 vs. Jackson State	11/23/14
Forced 20+ turnovers	24 vs. Southern Miss	3/14/23
Forced 25+ turnovers	25 vs. UTEP	12/29/2
Forced 30+ turnovers	31 vs. Millsaps	12/12/2
Forced more turnovers than allowed points	31 TO/29 PA vs. Millsaps	12/12/2
Had 15+ steals	15 vs. Presbyterian	11/16/28
Had 20+ steals	23 vs. Rhodes College	11/14/2
Blocked 5+ shots	6 vs. Morehead State	3/19/23
Blocked 10+ shots	10 vs. Presbyterian	11/16/22
Beat a ranked team	86-77 vs. No. 19 Florida Atlantic	2/2/23
D	67-55 at No. 17 Cincinnati	1/9/94
No opposing player in double figures	vs. Rhodes	
No opposing player in double figures All five starters in double figures	vs. Rhodes vs. Middle Tennessee	2/2/19
No opposing player in double figures All five starters in double figures Five players score in double figures	vs. Rhodes vs. Middle Tennessee at UTEP	2/2/19
No opposing player in double figures All five starters in double figures Five players score in double figures No players score in double figures	vs. Rhodes vs. Middle Tennessee at UTEP N/A	2/2/19 2/16/2 3
No opposing player in double figures All five starters in double figures Five players score in double figures No players score in double figures Four players score 15+ points	vs. Rhodes vs. Middle Tennessee at UTEP N/A vs. FIU	2/2/19 2/16/23 - 2/4/23
No opposing player in double figures All five starters in double figures Five players score in double figures No players score in double figures Four players score 15+ points Had two players combine for 50+ points	vs. Rhodes vs. Middle Tennessee at UTEP N/A vs. FIU at Charlotte [Walker (41) & Jemison (12)]	2/2/19 2/16/23 2/4/23 3/4/23
No opposing player in double figures All five starters in double figures Five players score in double figures No players score in double figures Four players score 15+ points Had two players combine for 50+ points Had two players combine for 60+ points	vs. Rhodes vs. Middle Tennessee at UTEP N/A vs. FIU at Charlotte [Walker (41) & Jemison (12)] vs. Middle TN [Walker (40) & Ertel (26)]	2/2/19 2/16/23 2/4/23 3/4/23 3/11/23
Beat a ranked team on the road No opposing player in double figures All five starters in double figures Five players score in double figures No players score in double figures Four players score 15+ points Had two players combine for 50+ points Overcame a 5 pt halftime deficit to win	vs. Rhodes vs. Middle Tennessee at UTEP N/A vs. FIU at Charlotte [Walker (41) & Jemison (12)] vs. Middle TN [Walker (40) & Ertel (26)] 5 at UTSA	2/2/19 2/16/23 2/4/23 3/4/23 3/11/23 2/18/23
No opposing player in double figures All five starters in double figures Five players score in double figures No players score in double figures Four players score 15+ points Had two players combine for 50+ points Had two players combine for 60+ points Overcame a 5 pt halftime deficit to win	vs. Rhodes vs. Middle Tennessee at UTEP N/A vs. FIU at Charlotte [Walker (41) & Jemison (12)] vs. Middle TN [Walker (40) & Ertel (26)] 5 at UTSA 12 vs. Middle Tennessee	3/11/23 2/18/23 1/3/16
No opposing player in double figures All five starters in double figures Five players score in double figures No players score in double figures Four players score 15+ points Had two players combine for 50+ points Had two players combine for 60+ points Overcame a 5 pt halftime deficit to win Overcame a 10 pt halftime deficit to win	vs. Rhodes vs. Middle Tennessee at UTEP N/A vs. FIU at Charlotte [Walker (41) & Jemison (12)] vs. Middle TN [Walker (40) & Ertel (26)] 5 at UTSA	2/2/19 2/16/23 2/4/23 3/4/23 3/11/23 2/18/23 1/3/16 2/18/23
No opposing player in double figures All five starters in double figures Five players score in double figures No players score in double figures Four players score 15+ points Had two players combine for 50+ points Had two players combine for 60+ points Overcame a 5 pt halftime deficit to win	vs. Rhodes vs. Middle Tennessee at UTEP N/A vs. FIU at Charlotte [Walker (41) & Jemison (12)] vs. Middle TN [Walker (40) & Ertel (26)] 5 at UTSA 12 vs. Middle Tennessee 11 at UTSA	2/2/19 2/16/23 2/4/23 3/4/23 3/11/23 2/18/23 1/3/16

#O JAVIAN DAVIS R-Junior | Forward | 6-9 | 265 | Canton, Miss | Canton | Alabama/Mississippi State





THE DAVIS FILE

<u>Hometown</u>	Canton, Miss.
Birthday	Sept. 9. 1999
High School	Canton
<u>Height</u>	6-9
Weight	265
Major	Interdisciplinary Graduate Studies

DAVIS, Javian

				Field G	oals	3-Poi	nt	F-Thro	ws		Rebo	unds							Scor	ring
SEASON	TEAM	GP-GS	MIN/AVG	FG-FGA	FG%	3FG-3FGA	3FG%	FT-FTA	FT%	OFF	DEF	тот	AVG	PF-FO	Α	то	BLK	STL	PTS	AVG
2019-20	Bama	31-14	494/15.9	60-101	.594	2-8	.250	64-104	.615	46	72	118	3.8	76-5	14	34	13	19	186	6.0
2020-21	MSU	29-1	340/11.7	28-67	.418	3-19	.158	17-43	.395	34	62	96	3.3	58-1	15	29	5	10	76	2.6
2021-22	MSU	32-1	374/11.7	35-77	.455	0-0	.000	42-66	.636	40	35	75	2.3	44-1	13	31	4	8	112	3.5
2022-23	UAB	35-0	544/15.5	75-135	.556	0-1	.000	69-105	.657	57	88	145	4.1	77-0	25	33	8	9	219	6.3
TOTAL FO	R UAB	35-0	544/15.5	75-135	.556	0-1	.000	69-105	.657	57	88	145	4.1	77-0	25	33	8	9	219	6.3
TOTA	AL	127-16	1751/13.8	198-380	.521	5-28	.179	192-318	.604	177	257	434	3.4	255-7	67	127	30	46	593	4.7

ingle Game riighs									
Statistic	Value								
Points	20	vs South Carolina 02/29/20							
Rebounds	10	vs South Carolina 02/29/20, vs Toledo 11/11/22, vs Southern U. 12/18/22							
Assists	3	vs South Fla. 11/21/22, vs Rice 03/09/23							
Steals	3	vs Southern Miss. 11/29/19, vs Louisiana Tech 01/26/23							
Blocks	3	vs Arkansas 02/01/20, at Vanderbilt 01/22/20							
FG Made	7	at West Virginia 12/10/22							
FG Attempts	10	vs Fla. Atlantic 11/11/19							
3FG Made	1	5 times							
3FG Attempts	3	vs South Carolina 02/29/20, vs Clemson 11/25/20							
FT Made	11	vs South Carolina 02/29/20							
FT Attempts	15	vs South Carolina 02/29/20							





#2 LEDARRIUS BREWER R-Senior | Guard | 6-5 | 190 | Meridian, Miss. | Meridian | SEMO/ETSU





THE L. BREWER FILE

THE E. DICEVER I ILE	
Hometown	Meridian, Miss.
Birthday	Sept. 24, 1998
High School	<u>Meridian</u>
Height	<u>6-5</u>
	190
Weig NC44	Interdisciplinary Graduate Studies


BREWER, Ledarrius

				Field Go	als	3-Poii	nt	F-Thro	ws		Rebo	unds							Sco	ring
SEASON	TEAM	GP-GS	MIN/AVG	FG-FGA	FG%	3FG-3FGA	3FG%	FT-FTA	FT%	OFF	DEF	TOT	AVG	PF-FO	Α	то	BLK	STL	PTS	AVG
2017-18	SEMO	31-27	912/29.4	152-362	.420	71-196	.362	74-100	.740	14	104	118	3.8	66-3	40	57	16	29	449	14.5
2018-19	SEMO	29-23	820/28.3	127-336	.378	48-159	.302	60-82	.732	20	116	136	4.7	68-2	57	83	10	34	362	12.5
2020-21	ETSU	24-23	748/31.1	142-303	.469	59-153	.386	45-64	.703	18	90	108	4.5	50-1	36	68	13	36	388	16.2
2021-22	ETSU	32-32	996/31.1	173-419	.413	60-178	.337	62-86	.721	41	128	169	5.3	67-1	68	83	11	37	468	14.6
2022-23	UAB	31-18	677/21.8	87-213	.408	36-107	.336	17-24	.708	21	81	102	3.3	49-0	45	29	11	30	227	7.3
TOTAL FO	OR UAB	31-18	677/21.8	87-213	.408	36-107	.336	17-24	.708	21	81	102	3.3	49-0	45	29	11	30	227	7.3
тот	AL	147-123	4153/28.3	681-1633	.417	274-793	.346	258-356	.725	114	519	633	4.3	300-7	246	320	61	166	1894	12.9

Statistic	Value	
Points	34	vs Eastern III. 02/15/18
Rebounds	11	vs Missouri S&T 11/27/18, at UNC Greensboro 01/02/21
Assists	6	vs Jacksonville 11/16/18, at FIU 01/07/23
Steals	7	vs Western Caro. 12/30/20
Blocks	3	4 times
FG Made	11	vs Eastern III. 02/15/18, vs Wofford 02/13/21
FG Attempts	22	at The Citadel 02/19/22
3FG Made	7	vs Eastern III. 02/15/18
3FG Attempts	12	vs Tennessee St. 12/31/17, vs VMI 01/05/22
FT Made	11	vs SIUE 02/17/18
FT Attempts	13	vs SIUE 01/24/19, vs SIUE 02/17/18



$\pmb{\#3}$ TAVIN LOVAN Senior | Guard | 6-4 | 190 | Franklin, Ky. | Franklin Simpson





THE LOVAN FILE

Hometown	Franklin, K <u>y.</u>
Birthday	June 24, 1999
High School	Franklin Simpson
Heigh	6-4
Weigh NC44	190
Major	Communication Studies

LOVAN, Tavin

				Field Go	als	3-Poi	nt	F-Thro	ws		Rebo	unds			Scor	ing				
SEASON	TEAM	GP-GS	MIN/AVG	FG-FGA	FG%	3FG-3FGA	3FG%	FT-FTA	FT%	OFF	DEF	TOT	AVG	PF-FO	Α	то	BLK	STL	PTS	AVG
2018-19	UAB	33-8	680/20.6	92-173	.532	4-12	.333	47-74	.635	54	76	130	3.9	54-0	26	40	7	27	235	7.1
2019-20	UAB	32-32	936/29.2	151-281	.537	6-22	.273	113-146	.774	42	112	154	4.8	63-0	68	59	12	41	421	13.2
2020-21	UAB	29-27	765/26.4	135-249	.542	1-1	1.000	83-119	.697	35	81	116	4.0	58-1	66	52	4	36	354	12.2
2021-22	UAB	33-20	733/22.2	112-228	.491	1-7	.143	45-74	.608	38	75	113	3.4	45-0	44	23	7	38	270	8.2
2022-23	UAB	34-17	583/17.2	64-134	.478	0-1	.000	39-61	.639	28	59	87	2.6	50-1	32	26	4	29	167	4.9
TOTA	ΔL	161-104	3697/23.0	554-1065	.520	12-43	.279	327-474	.690	197	403	600	3.7	270-2	236	200	34	171	1447	9.0

Single Game Highs		
Statistic	Value	
Points	32	vs Rice 01/23/21
Rebounds	12	at Western Ky. 02/16/19
Assists	8	at Charlotte 01/15/21
Steals	6	at Charlotte 01/15/21
Blocks	2	at Marshall 02/14/19
FG Made	13	vs Rice 01/23/21
FG Attempts	22	vs Rice 01/23/21
3FG Made	2	at Western Ky. 02/16/19, at Fla. Atlantic 02/22/20
3FG Attempts	2	12 times
FT Made	12	vs Tuskegee 12/09/20
FT Attempts	15	vs Tuskegee 12/09/20



<u>Lithonia, Ga.</u>

$\pmb{\#4} \ \textbf{ERIC GAINES} \ \ \textbf{Sophomore} \ | \ \textbf{Guard} \ | \ \textbf{6-2} \ | \ \textbf{160} \ | \ \textbf{Lithonia}, \ \textbf{Ga.} \ | \ \textbf{Lithonia} \ | \ \textbf{LSU}$





THE GAINES FILE

<u>Hometown</u>

Birthday	Jan. 19, 2001
High School	<u>Lithonia</u>
<u>Height</u>	6-2
Weight	160
<u>Major</u>	General Studies

GAINES, Eric

				Field G	oals	3-Point		F-Throws		Rebounds										ring
SEASON	TEAM	GP-GS	MIN/AVG	FG-FGA	FG%	3FG-3FGA	3FG%	FT-FTA	FT%	OFF	DEF	TOT	AVG	PF-FO	Α	то	BLK	STL	PTS	AVG
2020-21	LSU	29-1	390/13.5	18-81	.222	5-29	.172	32-44	.727	11	31	42	1.4	48-0	35	36	6	30	73	2.5
2021-22	LSU	34-8	912/26.8	95-243	.391	20-80	.250	96-121	.793	22	91	113	3.3	80-2	100	94	16	70	306	9.0
2022-23	UAB	36-29	1062/29.5	137-348	.394	36-103	.350	107-136	.787	16	107	123	3.4	86-2	165	111	23	68	417	11.6
TOTAL FO	OR UAB	36-29	1062/29.5	137-348	.394	36-103	.350	107-136	.787	16	107	123	3.4	86-2	165	111	23	68	417	11.6
тот	AL	99-38	2364/23.9	250-672	.372	61-212	.288	235-301	.781	49	229	278	2.8	214-4	300	241	45	168	796	8.0

Statistic	Value	
Points	22	at Louisiana Tech 01/14/23
Rebounds	8	at Rice 01/28/23
Assists	10	vs Presbyterian 11/16/22, vs Middle Tenn. 02/11/23
Steals	5	vs Liberty 11/15/21, vs Fla. Atlantic 03/11/23
Blocks	3	vs Presbyterian 11/16/22, vs Western Ky. 01/11/23, at UTSA 02/18/23
FG Made	7	4 times
FG Attempts	17	vs Ole Miss 02/01/22
3FG Made	4	at Louisiana Tech 01/14/23
3FG Attempts	9	at Louisiana Tech 01/14/23
FT Made	10	vs Fla. Atlantic 02/02/23
FT Attempts	12	vs Texas A&M 01/26/22



$\pmb{\#5}$ KJ BUFFEN Senior | Forward | 6-7 | 230 | Gainesville, Ga. | Gainesville | Ole Miss





THE BUFFEN FILE

<u>Hometown</u>	Gainesville, Ga.
High School	Gainesville
Birthday	May 27, 2000
Heigh	6-7
Weigh	230
Major	General Studies

BUFFEN, Kj

				Field Go	als	3-Poi	nt	F-Thro	ws	Rebounds						Sco	ing			
SEASON	TEAM	GP-GS	MIN/AVG	FG-FGA	FG%	3FG-3FGA	3FG%	FT-FTA	FT%	OFF	DEF	TOT	AVG	PF-FO	Α	то	BLK	STL	PTS	AVG
2018-19	ОМ	33-2	690/20.9	68-144	.472	4-16	.250	58-84	.690	51	94	145	4.4	82-3	38	55	16	26	198	6.0
2019-20	ОМ	32-32	920/28.8	122-242	.504	5-21	.238	74-109	.679	65	131	196	6.1	100-7	52	49	28	46	323	10.1
2020-21	ОМ	26-21	590/22.7	79-159	.497	7-18	.389	54-81	.667	47	71	118	4.5	71-4	38	40	16	23	219	8.4
2021-22	UAB	35-33	946/27.0	133-256	.520	4-14	.286	81-105	.771	89	149	238	6.8	101-4	33	57	24	39	351	10.0
2022-23	UAB	36-35	1033/28.7	142-292	.486	18-55	.327	88-120	.733	102	142	244	6.8	85-2	57	66	23	38	390	10.8
TOTAL FO	R UAB	71-68	1979/27.9	275-548	.502	22-69	.319	169-225	.751	191	291	482	6.8	186-6	90	123	47	77	741	10.4
TOTA	AL.	162-123	4180/25.8	544-1093	.498	38-124	.306	355-499	.711	354	587	941	5.8	439-20	218	267	107	172	1481	9.1

Statistic	Value	
Points	26	vs Southern Miss. 03/14/23
Rebounds	16	vs ETSU 12/01/21
Assists	6	vs Penn St. 11/27/19
Steals	7	vs UTEP 12/29/22
Blocks	4	vs North Texas 02/19/22
FG Made	11	vs Southern Miss. 03/14/23
FG Attempts	21	vs Southern Miss. 03/14/23
3FG Made	2	5 times
3FG Attempts	4	vs Tennessee Tech 12/29/19, vs Rice 02/23/23, vs Southern Miss. 03/14/23
FT Made	10	at Florida 01/14/20
FT Attempts	11	vs Auburn 01/09/19, at Florida 01/14/20



#10 JORDAN "JELLY" WALKER Senior | Guard | 5-11 | 170 | Long Island, N.Y. | The Patrick School (N.J.) | Seton Hall | Tulane





THE WALKER FILE

<u>Major</u>

Long Island, N.Y. <u>Hometown</u> The Patrick School (N.J.) **High School** Birthday Aug. 11, 1999 <u>5-11</u> Weigh 170 Master's of Communication Management

WALKER, Jordan

	,,,																			
				Field Go	als	3-Poii	nt	F-Throws Rebounds									Sco	ring		
SEASON	TEAM	GP-GS	MIN/AVG	FG-FGA	FG%	3FG-3FGA	3FG%	FT-FTA	FT%	OFF	DEF	TOT	AVG	PF-FO	Α	TO	BLK	STL	PTS	AVG
2017-18	SHU	17-0	123/7.2	10-31	.323	6-19	.316	5-12	.417	2	7	9	0.5	29-1	15	12	1	6	31	1.8
2019-20	Tulane	30-22	776/25.9	83-205	.405	36-96	.375	37-50	.740	12	54	66	2.2	68-2	61	51	1	52	239	8.0
2020-21	Tulane	23-23	770/33.5	106-266	.398	31-95	.326	57-69	.826	10	35	45	2.0	55-0	99	53	1	39	300	13.0
2021-22	UAB	34-33	1081/31.8	221-552	.400	116-293	.396	132-150	.880	4	92	96	2.8	64-1	168	121	1	50	690	20.3
2022-23	UAB	30-29	986/32.9	214-516	.415	130-333	.390	119-139	.856	10	70	80	2.7	53-0	118	82	0	36	677	22.6
TOTAL F	OR UAB	64-62	2066/32.3	435-1068	.407	246-626	.393	251-289	.869	14	162	176	2.8	117-1	286	203	1	86	1367	21.4
тот	AL	134-107	3736/27.9	634-1570	.404	319-836	.382	350-420	.833	38	258	296	2.2	269-4	461	319	4	183	1937	14.5

Statistic	Value	
Points	42	vs Middle Tenn. 02/05/22
Rebounds	6	5 times
Assists	12	vs Rice 02/17/22
Steals	6	at UCF 02/22/20, at Memphis 02/24/21
Blocks	1	4 times
FG Made	15	at Charlotte 03/04/23
FG Attempts	32	at Charlotte 03/04/23
3FG Made	9	at Louisiana Tech 01/22/22
3FG Attempts	20	at Charlotte 03/04/23
FT Made	13	vs Middle Tenn. 03/11/22
FT Attempts	13	vs Middle Tenn. 03/11/22



#12 TONY TONEY Sophomore | Guard | 6-2 | 195 | Huntsville, Ala. | Mae Jemison





THE TONEY FILE

Huntsville, Ala.
June 20, 2002
Mae Jemison
6-2
190

<u>Major</u> <u>Communication Studies</u>

TONEY, Tony

				ioals	3-Point		F-Throws		Rebounds					Scoring					
SEASON TEAM	1 GP-GS	MIN/AVG	FG-FGA	FG%	3FG-3FGA	3FG%	FT-FTA	FT%	OFF	DEF	TOT	AVG	PF-FO	Α	то	BLK	STL	PTS	AVG
2020-21 UAB	15-0	90/6.0	13-25	.520	3-7	.429	6-7	.857	2	13	15	1.0	7-0	5	3	0	5	35	2.3
2021-22 UAB	29-0	243/8.4	30-53	.566	9-17	.529	4-9	.444	6	22	28	1.0	17-0	14	7	4	14	73	2.5
2022-23 UAB	33-0	443/13.4	43-95	.453	6-26	.231	27-39	.692	19	49	68	2.1	27-0	20	12	7	18	119	3.6
TOTAL	77-0	775/10.1	86-173	.497	18-50	.360	37-55	.673	27	84	111	1.4	51-0	39	22	11	37	227	2.9

Statistic	Value	
Statistic	value	
Points	23	vs Rust 02/22/21
Rebounds	6	vs Millsaps 12/12/21, vs Rice 02/23/23
Assists	5	vs Rhodes 11/26/22
Steals	4	vs Rhodes 11/14/21
Blocks	1	11 times
FG Made	10	vs Rust 02/22/21
FG Attempts	14	vs Rust 02/22/21
3FG Made	2	4 times
3FG Attempts	4	vs Rhodes 11/14/21, vs Morehead St. 03/19/23
FT Made	4	vs Rhodes 11/26/22, vs Middle Tenn. 02/11/23
FT Attempts	6	vs Rhodes 11/14/21, at UTSA 02/18/23



#15 TY BREWER Senior | Forward | 6-7 | 200 | Meridian, Miss. | Meridian | Southeastern Louisiana | ETSU





THE T. BREWER FILE

<u>Hometown</u>

<u>Major</u>

Birthday	March 23, 2002
High Sebasia	<u>Meridian</u>
Heig NCAA	6-7
Weight	200

BREWER. Tv

<u>Interdisciplinary Graduate Studies</u>

Meridian, Miss.

	, . y																			
				Field Go	oals	3-Poi	nt	F-Thro	ws		Rebo	unds							Scor	ing
SEASON	TEAM	GP-GS	MIN/AVG	FG-FGA	FG%	3FG-3FGA	3FG%	FT-FTA	FT%	OFF	DEF	TOT	AVG	PF-FO	Α	то	BLK	STL	PTS	AVG
2018-19	SL	26-3	368/14.2	38-77	.494	2-6	.333	22-44	.500	27	46	73	2.8	34-1	2	17	13	10	100	3.8
2019-20	SL	31-28	993/32.0	185-386	.479	31-89	.348	62-93	.667	58	182	240	7.7	84-1	25	60	18	46	463	14.9
2020-21	ETSU	25-0	549/21.9	80-183	.437	23-75	.307	30-41	.732	29	72	101	4.0	34-0	19	22	8	22	213	8.5
2021-22	ETSU	32-32	1021/31.9	133-298	.446	27-99	.273	50-67	.746	63	152	215	6.7	78-2	31	54	25	45	343	10.7
2022-23	UAB	35-16	675/19.3	108-221	.489	17-47	.362	30-37	.811	60	81	141	4.0	53-0	17	27	13	26	263	7.5
TOTAL FO	OR UAB	35-16	675/19.3	108-221	.489	17-47	.362	30-37	.811	60	81	141	4.0	53-0	17	27	13	26	263	7.5
тот	AL	149-79	3605/24.2	544-1165	.467	100-316	.316	194-282	.688	237	533	770	5.2	283-4	94	180	77	149	1382	9.3

Statistic	Value	
Points	30	vs Ole Miss 12/21/19
Rebounds	14	at Tulane 11/06/19
Assists	4	vs Lenoir-Rhyne 12/04/21, vs Presbyterian 11/16/22
Steals	4	5 times
Blocks	5	at VMI 01/29/22
FG Made	13	vs Ole Miss 12/21/19
FG Attempts	22	at Vanderbilt 11/25/19, vs Southern-N.O. 12/06/19
3FG Made	5	vs Central Ark. 03/04/20
3FG Attempts	9	vs Austin Peay 11/26/20
FT Made	10	at Northwestern St. 01/25/20
FT Attempts	12	at Northwestern St. 01/25/20



#21 JON COLEMAN Junior | Guard | 5-10 | 165 | Little Rock, Ark. | Hall





THE COLEMAN FILE

Hometown	Little Rock, Ark.
Birthday	April 18, 2001
High School	Hall
<u>Heig</u>	<u>5-10</u>
Weight	165

<u>Major</u> <u>Masters of Communication Management</u>

COLEMAN, Jon

				Field G	ioals	3-Poir	nt	F-Thr	F-Throws Rebounds					Scoring						
SEASON	TEAM	GP-GS	MIN/AVG	FG-FGA	FG%	3FG-3FGA	3FG%	FT-FTA	FT%	OFF	DEF	тот	AVG	PF-FO	Α	то	BLK	STL	PTS	AVG
2019-20	UAB	2-0	5/2.5	0-1	.000	0-0	.000	0-0	.000	0	0	0	0.0	0-0	0	0	0	0	0	0.0
2020-21	UAB	5-0	10/2.0	1-2	.500	0-0	.000	2-4	.500	0	2	2	0.4	1-0	1	3	0	0	4	0.8
2021-22	UAB	5-0	10/2.0	4-6	.667	2-3	.667	0-1	.000	0	0	0	0.0	0-0	1	0	0	0	10	2.0
2022-23	UAB	5-0	7/1.5	0-2	.000	0-1	.000	0-1	.000	0	1	1	0.2	1-0	1	1	0	0	0	0.0
TOTA	۸L	17-0	33/1.9	5-11	.455	2-4	.500	2-6	.333	0	3	3	0.2	2-0	3	4	0	0	14	0.8

Statistic	Value	
Points	5	vs Millsaps 12/12/21
Rebounds	2	vs Rust 02/22/21
Assists	1	vs Rust 02/22/21, vs Millsaps 12/12/21, vs Rhodes 11/26/22
FG Made	2	vs Millsaps 12/12/21
FG Attempts	2	vs Millsaps 12/12/21, vs Mississippi Val. 12/22/21
3FG Made	1	vs Millsaps 12/12/21, vs Rice 02/17/22
3FG Attempts	1	4 times
FT Made	2	vs Rust 02/22/21
FT Attempts	2	vs Southern U. 12/16/20, vs Rust 02/22/21



ON Junior | Forward | 6-3 | 205 | Houston, Texas | Huntsville (Ala.)





THE SIGMON FILE

<u>Hometown</u>	Houston, lexas
Birthday	Nov. 22, 2000
High School	Huntsville (Ala.)
<u>Height</u>	6-3
Weight	205

Major SIGMON, Seth **Biomedical Sciences**

				Field (Goals	3-Poir	nt	F-Thr	ows	ı	Rebo	unds				Scorin			
SEASON T	EAM	GP-GS	MIN/AVG	FG-FGA	FG%	3FG-3FGA	3FG%	FT-FTA	FT%	OFF	DEF	TOT AV	G PF	-FO	Α	TO B	lK	STL	PTS AV
2022-23	UAB	4-0	7/1.7	1-1	1.000	0-0	.000	0-0	.000	1	1	2 0.	5	0-0	0	0	0	0	2 0.
TOTAL	L	4-0	7/1.7	1-1	1.000	0-0	.000	0-0	.000	1	1	2 0.	5	0-0	0	0	0	0	2 0.

Statistic	Value	
Points	2	vs Rhodes 11/26/22
Rebounds	2	vs Rhodes 11/26/22
FG Made	1	vs Rhodes 11/26/22
FG Attempts	1	vs Rhodes 11/26/22





#23 TYLER BERTRAM R-Junior | Guard | 6-3 | 170 | Cooperstown, N.Y. | Cooperstown | Charlotte | Binghamton





THE BERTRAM FILE

THE DENTINANT LIEE	
Hometown	Cooperstown, N.Y.
Birthday	June 14, 2000
High School	Cooperstown
Height	<u>6-3</u>
Weigh. WC44	170
Major	Interdisciplinary Graduate Studies

BERTRAM, Tyler

				Field G	oals	3-Poir	nt	F-Th	rows	l	Rebo	ounds	S						Sco	ring
SEASON	TEAM	GP-GS	MIN/AVG	FG-FGA	FG%	3FG-3FGA	3FG%	FT-FTA	FT%	OFF	DEF	TOT	AVG	PF-FO	Α	то	BLK	STL	PTS	AVG
2019-20	CLT	12-0	111/9.2	2-22	.091	1-20	.050	2-2	1.000	2	8	10	0.8	11-0	3	5	0	1	7	0.6
2020-21	Bingha	18-13	502/27.9	66-178	.371	40-115	.348	22-25	.880	4	37	41	2.3	22-0	37	29	1	15	194	10.8
2021-22	Bingha	29-18	737/25.4	87-229	.380	59-151	.391	28-35	.800	9	44	53	1.8	37-0	34	35	0	13	261	9.0
2022-23	UAB	13-0	58/4.5	7-18	.389	5-16	.313	1-1	1.000	0	3	3	0.2	5-0	2	0	0	2	20	1.5
TOTAL F	OR UAB	13-0	58/4.5	7-18	.389	5-16	.313	1-1	1.000	0	3	3	0.2	5-0	2	0	0	2	20	1.5
тот	AL	72-31	1408/19.6	162-447	.362	105-302	.348	53-63	.841	15	92	107	1.5	75-0	76	69	1	31	482	6.7

Statistic	Value	
Points	29	at Columbia 11/17/21
Rebounds	5	5 times
Assists	6	vs Vermont 01/09/21, vs New Hampshire 01/30/21, at NJIT 02/21/21
Steals	3	4 times
Blocks	1	at NJIT 02/20/21
FG Made	10	at Columbia 11/17/21
FG Attempts	18	at Hartford 02/27/21
3FG Made	7	at Columbia 11/17/21
3FG Attempts	14	at Hartford 02/27/21
FT Made	6	vs UAlbany 02/16/22
FT Attempts	6	vs UAlbany 02/16/22



#24 TTA" JOHNSON Freshman | Guard | 6-4 | 180 | Huntsville, Ala. | Grissom





THE JOHNSON FILE

Nickname	"Butta"
Hometown	Huntsville, Ala.
Birthday	Jun. 25, 2003
High School	Grissom
Height	6-4
Weight	180

JOHNSON, Efrem

	Field Goa				ioals	3-Poii	F-Thr	Rebounds					Scoring							
SEASON	TEAM	GP-GS	MIN/AVG	FG-FGA	FG%	3FG-3FGA	3FG%	FT-FTA	FT%	OFF	DEF	тот	AVG	PF-FO	Α	то	BLK S	STL	PTS	AVG
2022-23	UAB	28-0	372/13.3	33-78	.423	14-36	.389	22-26	.846	12	26	38	1.4	25-0	17	14	0	15	102	3.6
ТОТ	AL	28-0	372/13.3	33-78	.423	14-36	.389	22-26	.846	12	26	38	1.4	25-0	17	14	0	15	102	3.6

Statistic	Value	
Points	14	vs Rhodes 11/26/22, vs UTEP 12/29/22
Rebounds	8	vs UTEP 12/29/22
Assists	4	vs Rhodes 11/26/22
Steals	2	vs Rhodes 11/26/22, vs UTSA 12/31/22, vs North Texas 01/21/23
FG Made	6	vs Rhodes 11/26/22
FG Attempts	9	vs Rhodes 11/26/22
3FG Made	2	vs Presbyterian 11/16/22, vs Rhodes 11/26/22, vs Southern U. 12/18/22
3FG Attempts	5	vs Southern U. 12/18/22
FT Made	7	vs UTEP 12/29/22
FT Attempts	10	vs UTEP 12/29/22





#25 RONGIE GORDON Sophomore | Forward | 6-8 | 225 | Montgomery, Ala. | Jefferson Davis





THE GORDON ETLE

THE CONDON TILE	
Hometown	Montgomery, Alabama
Birthday	Oct. <u>24, 2001</u>
High School	Jefferson Davis
Height	6-8
Weight NC44	225
<u>Major</u>	General Studies

GORDON, Rongie

				Field G	oals	3-Poir	F-Thr	ows		Rebo	unds					Sco	ring			
SEASON	TEAM	GP-GS	MIN/AVG	FG-FGA	FG%	3FG-3FGA	3FG%	FT-FTA	FT%	OFF	DEF	TOT	AVG	PF-FO	Α	то	BLK	STL	PTS	AVG
2020-21	UAB	26-0	321/12.3	32-58	.552	1-2	.500	12-17	.706	28	51	79	3.0	36-0	8	16	16	9	77	3.0
2021-22	UAB	22-0	249/11.3	19-42	.452	1-7	.143	5-8	.625	21	31	52	2.4	39-0	12	8	13	8	44	2.0
2022-23	UAB	10-0	51/5.1	1-2	.500	0-1	.000	1-4	.250	1	18	19	1.9	0-0	2	0	1	0	3	0.3
тот	AL	58-0	621/10.7	52-102	.510	2-10	.200	18-29	.621	50	100	150	2.6	75-0	22	24	30	17	124	2.1

Statistic	Value	
Points	12	vs Rust 02/22/21
Rebounds	7	at Southern Miss. 03/02/22
Assists	2	at UTSA 02/24/22, vs Middle Tenn. 03/11/22
Steals	2	4 times
Blocks	4	vs Middle Tenn. 02/05/22
FG Made	6	vs Rust 02/22/21
FG Attempts	7	at ETSU 12/12/20, vs Rust 02/22/21
3FG Made	1	vs Southern Miss. 01/08/21, at UTEP 02/26/22
3FG Attempts	3	at UTEP 02/26/22
FT Made	6	vs Southern U. 12/16/20
FT Attempts	6	vs Southern U. 12/16/20



#30 RYAN DONOHOO Sophomore | Guard | 6-0 | 180 | Birmingham, Ala. | Briarwood Christian School





THE DONOHOO FILE

<u>Hometown</u>	Birmingham, Alabama
Birthday	April 9, 2001
High School	Briarwood Christian School
Heigh	6-0
Weigh	180
Maior	Communication Studies

DONOHOO, Ryan

				Field G	oals	3-Poir	nt	F-Thr	ows	I	Rebo	unds	5						Scori	ing
SEASON	TEAM	GP-GS	MIN/AVG	FG-FGA	FG%	3FG-3FGA	3FG%	FT-FTA	FT%	OFF	DEF	тот	AVG	PF-FO	Α	то	BLK	STL	PTS A	١VG
2021-22	UAB	1-0	1/1.0	0-0	.000	0-0	.000	0-0	.000	0	0	0	0.0	0-0	1	0	0	0	0	0.0
2022-23	UAB	4-0	6/1.6	0-3	.000	0-3	.000	0-0	.000	0	1	1	0.3	1-0	0	0	0	0	0	0.0
TOTA	AL	5-0	7/1.5	0-3	.000	0-3	.000	0-0	.000	0	1	1	0.2	1-0	1	0	0	0	0 (0.0

Statistic	Value	
Rebounds	1	vs Rhodes 11/26/22
Assists	1	vs Rice 02/17/22
FG Attempts	3	vs Rhodes 11/26/22
3FG Attempts	3	vs Rhodes 11/26/22



#55 TREY JEMISON Senior | Center | 6-11 | 260 | Birmingham, Ala. | Hoover | Clemson





THE JEMISON FILE

Hometown	Birmingham, Ala.
Birthday	Nov. 28, 1999
High School	<u>Hoover</u>
Heigh School Heigh	6-11
Weigh	260
Mainr	Individually Designed (Construction Management)

JEMISON, Trey

				Field G	oals	3-Poir	nt	F-Thro	ws		Rebo	unds							Sco	ring
SEASON	TEAM	GP-GS	MIN/AVG	FG-FGA	FG%	3FG-3FGA	3FG%	FT-FTA	FT%	OFF	DEF	TOT	AVG	PF-FO	Α	TO	BLK	STL	PTS	AVG
2018-19	CU	20-0	72/3.6	2-6	.333	0-0	.000	3-5	.600	5	11	16	0.8	18-0	1	3	5	2	7	0.4
2019-20	CU	30-1	251/8.4	24-49	.490	0-2	.000	4-11	.364	29	30	59	2.0	49-1	4	19	7	6	52	1.7
2020-21	UAB	29-29	751/25.9	82-160	.513	0-0	.000	43-62	.694	73	128	201	6.9	92-3	30	45	60	18	207	7.1
2021-22	UAB	34-34	831/24.4	99-158	.627	0-0	.000	41-65	.631	93	159	252	7.4	104-4	30	46	52	14	239	7.0
2022-23	UAB	36-36	897/24.9	128-216	.593	0-1	.000	71-113	.628	94	209	303	8.4	100-1	20	38	67	19	327	9.1
TOTAL FO	R UAB	99-99	2480/25.0	309-534	.579	0-1	.000	155-240	.646	260	496	756	7.6	296-8	80	129	179	51	773	7.8
тоти	AL	149-100	2802/18.8	335-589	.569	0-3	.000	162-256	.633	294	537	831	5.6	363-9	85	151	191	59	832	5.6

Siligle Gaille High	•	
Statistic	Value	
Points	18	at Middle Tenn. 01/16/23
Rebounds	16	vs Morehead St. 03/19/23
Assists	4	vs Rhodes 11/14/21
Steals	3	vs Southern Miss. 01/08/21, vs UTEP 12/29/22, at Rice 01/28/23
Blocks	6	vs Alcorn 11/25/20
FG Made	8	vs Louisiana Tech 03/05/22, at FIU 01/07/23
FG Attempts	14	at Middle Tenn. 01/16/23
3FG Attempts	1	at Virginia Tech 03/04/20, at Louisville 01/25/20, vs Rhodes 11/26/22
FT Made	7	vs Kennesaw St. 12/02/20, at Louisiana Tech 01/14/23
FT Attempts	11	at Louisiana Tech 01/14/23





Summary

,				Seaso	n Statis	tics					Career Statistics											
Player	GP-GS	MIN/G	FG%	3FG%	FT%	R/G	A/G	STL	BLK	PTS/G	GP-GS	MIN/G	FG%	3FG%	FT%	R/G	A/G	STL	BLK	PTS/G		
BERTRAM, Tyler	13-0	4.5	.389	.313	1.000	0.2	0.2	2	0	1.5	72-31	19.6	.362	.348	.841	1.5	1.1	31	1	6.7		
BREWER, Ledarrius	31-18	21.8	.408	.336	.708	3.3	1.5	30	11	7.3	147-123	28.3	.417	.346	.725	4.3	1.7	166	61	12.9		
BREWER, Ty	35-16	19.3	.489	.362	.811	4.0	0.5	26	13	7.5	149-79	24.2	.467	.316	.688	5.2	0.6	149	77	9.3		
BUFFEN, KJ	36-35	28.7	.486	.327	.733	6.8	1.6	38	23	10.8	162-123	25.8	.498	.306	.711	5.8	1.3	172	107	9.1		
COLEMAN, Jon	5-0	1.5	.000	.000	.000	0.2	0.2	0	0	0.0	17-0	1.9	.455	.500	.333	0.2	0.2	0	0	0.8		
DAVIS, Javian	35-0	15.5	.556	.000	.657	4.1	0.7	9	8	6.3	127-16	13.8	.521	.179	.604	3.4	0.5	46	30	4.7		
DONOHOO, Ryan	4-0	1.6	.000	.000	.000	0.3	0.0	0	0	0.0	5-0	1.5	.000	.000	.000	0.2	0.2	0	0	0.0		
GAINES, Eric	36-29	29.5	.394	.350	.787	3.4	4.6	68	23	11.6	99-38	23.9	.372	.288	.781	2.8	3.0	168	45	8.0		
GORDON, Rongie	10-0	5.1	.500	.000	.250	1.9	0.2	0	1	0.3	58-0	10.7	.510	.200	.621	2.6	0.4	17	30	2.1		
JEMISON, Trey	36-36	24.9	.593	.000	.628	8.4	0.6	19	67	9.1	149-100	18.8	.569	.000	.633	5.6	0.6	59	191	5.6		
JOHNSON, Efrem	28-0	13.3	.423	.389	.846	1.4	0.6	15	0	3.6	28-0	13.3	.423	.389	.846	1.4	0.6	15	0	3.6		
LOVAN, Tavin	34-17	17.2	.478	.000	.639	2.6	0.9	29	4	4.9	161-104	23.0	.520	.279	.690	3.7	1.5	171	34	9.0		
SIGMON, Seth	4-0	1.7	1.000	.000	.000	0.5	0.0	0	0	0.5	4-0	1.7	1.000	.000	.000	0.5	0.0	0	0	0.5		
TONEY, Tony	33-0	13.4	.453	.231	.692	2.1	0.6	18	7	3.6	77-0	10.1	.497	.360	.673	1.4	0.5	37	11	2.9		
WALKER, Jordan	30-29	32.9	.415	.390	.856	2.7	3.9	36	0	22.6	134-107	27.9	.404	.382	.833	2.2	3.4	183	4	14.5		

Scoring

			Seas	on Sta	tistics						Care	er Stati	istics			
Player	FG-FGA	FG%	3FG-3FGA	3FG%	FT-FTA	FT%	PTS	PTS/G	FG-FGA	FG%	3FG-3FGA	3FG%	FT-FTA	FT%	PTS	PTS/G
BERTRAM, Tyler	7-18	.389	5-16	.313	1-1	1.000	20	1.5	162-447	.362	105-302	.348	53-63	.841	482	6.7
BREWER, Ledarrius	87-213	.408	36-107	.336	17-24	.708	227	7.3	681-1633	.417	274-793	.346	258-356	.725	1894	12.9
BREWER, Ty	108-221	.489	17-47	.362	30-37	.811	263	7.5	544-1165	.467	100-316	.316	194-282	.688	1382	9.3
BUFFEN, KJ	142-292	.486	18-55	.327	88-120	.733	390	10.8	544-1093	.498	38-124	.306	355-499	.711	1481	9.1
COLEMAN, Jon	0-2	.000	0-1	.000	0-1	.000	0	0.0	5-11	.455	2-4	.500	2-6	.333	14	0.8
DAVIS, Javian	75-135	.556	0-1	.000	69-105	.657	219	6.3	198-380	.521	5-28	.179	192-318	.604	593	4.7
DONOHOO, Ryan	0-3	.000	0-3	.000	0-0	.000	0	0.0	0-3	.000	0-3	.000	0-0	.000	0	0.0
GAINES, Eric	137-348	.394	36-103	.350	107-136	.787	417	11.6	250-672	.372	61-212	.288	235-301	.781	796	8.0
GORDON, Rongie	1-2	.500	0-1	.000	1-4	.250	3	0.3	52-102	.510	2-10	.200	18-29	.621	124	2.1
JEMISON, Trey	128-216	.593	0-1	.000	71-113	.628	327	9.1	335-589	.569	0-3	.000	162-256	.633	832	5.6
JOHNSON, Efrem	33-78	.423	14-36	.389	22-26	.846	102	3.6	33-78	.423	14-36	.389	22-26	.846	102	3.6
LOVAN, Tavin	64-134	.478	0-1	.000	39-61	.639	167	4.9	554-1065	.520	12-43	.279	327-474	.690	1447	9.0
SIGMON, Seth	1-1	1.000	0-0	.000	0-0	.000	2	0.5	1-1	1.000	0-0	.000	0-0	.000	2	0.5
TONEY, Tony	43-95	.453	6-26	.231	27-39	.692	119	3.6	86-173	.497	18-50	.360	37-55	.673	227	2.9
WALKER, Jordan	214-516	.415	130-333	.390	119-139	.856	677	22.6	634-1570	.404	319-836	.382	350-420	.833	1937	14.5

Totals

			Se	eason S	tatistic	5			Career Statistics O-REB D-REB TOTAL PF FO A TO									
Player	O-REB	D-REB	TOTAL	PF	FO	Α	то	A/TO	O-REB	D-REB	TOTAL	PF	FO	Α	то	A/TO		
BERTRAM, Tyler	0	3	3	5	0	2	0	0.0	15	92	107	75	0	76	69	1.1		
BREWER, Ledarrius	21	81	102	49	0	45	29	1.6	114	519	633	300	7	246	320	0.8		
BREWER, Ty	60	81	141	53	0	17	27	0.6	237	533	770	283	4	94	180	0.5		
BUFFEN, KJ	102	142	244	85	2	57	66	0.9	354	587	941	439	20	218	267	0.8		
COLEMAN, Jon	0	1	1	1	0	1	1	1.0	0	3	3	2	0	3	4	0.8		
DAVIS, Javian	57	88	145	77	0	25	33	0.8	177	257	434	255	7	67	127	0.5		
DONOHOO, Ryan	0	1	1	1	0	0	0	0.0	0	1	1	1	0	1	0	0.0		
GAINES, Eric	16	107	123	86	2	165	111	1.5	49	229	278	214	4	300	241	1.2		
GORDON, Rongie	1	18	19	0	0	2	0	0.0	50	100	150	75	0	22	24	0.9		
JEMISON, Trey	94	209	303	100	1	20	38	0.5	294	537	831	363	9	85	151	0.6		
JOHNSON, Efrem	12	26	38	25	0	17	14	1.2	12	26	38	25	0	17	14	1.2		
LOVAN, Tavin	28	59	87	50	1	32	26	1.2	197	403	600	270	2	236	200	1.2		
SIGMON, Seth	1	1	2	0	0	0	0	0.0	1	1	2	0	0	0	0	0.0		
TONEY, Tony	19	49	68	27	0	20	12	1.7	27	84	111	51	0	39	22	1.8		
WALKER, Jordan	10	70	80	53	0	118	82	1.4	38	258	296	269	4	461	319	1.4		

