

MISSISSIPPI STATE 2022-23 BASKETBALL

11 NCAA TOURNAMENT APPEARANCES 1963 • 1991 • 1995 • 1996 • 2002 • 2003 2004 • 2005 • 2008 • 2009 • 2019

MEN'S BASKETBALL CONTACT MATT DUNAWAY • MDUNAWAY@ATHLETICS.MSSTATE.EDU CELL (727) 215-3857 • OFFICE (662) 325-8881



Mississippi State (20-10 • 8-9 SEC) vs. Vanderbilt (17-13 • 10-7 SEC)



GAME 31 • MEMORIAL GYMNASIUM • NASHVILLE, TENNESSEE • SATURDAY, MARCH 4 • 7:31 PM CT TV: SEC NETWORK • WATCH ESPN APP • RADIO: 100.9 WKBB-FM • STARKVILLE • ONLINE: HAILSTATE.COM • THE VARSITY NETWORK APP

NOV: 7-0 • DEC: 4-2 • JAN: 3-6 • FEB: 6-2 • MAR: 0-0 HOME: 12-4 • AWAY: 4-5 • NEUTRAL: 4-1 • OT: 2-1

DATE	OPPONENT • TV	SCORE • TIME					
11/07	Texas A&M-Corpus Christi • SEC	N+ W • 63-44					
Barsto	Barstool Sports Invite • Philadelphia, Pennsylvania						
11/11	11/11 vs. Akron • Barstool.TV W • 73-54						
11/13	Arkansas-Pine Bluff • SECN+	W • 80-47					
Fort M	yers Tipoff Regional Round • Sta	arkville					
11/17	South Dakota • SECN	W • 79-42					
	yers Tipoff • Fort Myers, Florida						
	vs. Marquette • FS1	W • 58-55					
,	vs. Utah • FS1	W • 52-49					
	Omaha • SECN+	W • 74-54					
12/03	Mississippi Valley State • SECN-	+ W • 82-52					
12/11	at Minnesota • BTN	W • 69-51					
	olia Madness • Jackson, Mississip	pi					
,	vs. Jackson State • SECN+	W • 69-59					
	Nicholls • SECN	W • 68-66					
	in the Vault • Lincoln, Nebraska	1					
	vs. Drake • Baller.TV	L • 58-52					
12/28		L • 78-67					
01/03	at No. 8 Tennessee • SEC • ESPN2	L • 87-53					
01/07		W • 64-54					
01/11		L • 58-50					
01/14		L • 69-63					
	No. 9 Tennessee • SEC • ESPN2	L • 70-59					
01/21	Florida • SEC • SECN	L•61-59					
01/25	at No. 2 Alabama • SEC • SECN	L • 66-63					
SEC Ch	allenge/Big 12 Challenge • Star	kville					
01/28		W • 81-74 • OT					
01/31		W • 66-51					
02/04		W • 63-52					
02/08		W • 64-53					
02/11	at Arkansas • SEC • ESPNU	W • 70-64					
02/15		L • 71-68					
02/18	at Ole Miss • SEC • SECN	W • 69-61 • 0T					
02/21	at Missouri • SEC • SECN	L • 66-64 • OT					
02/25		W • 69-62					
	South Carolina • SEC • SECN	W • 74-68					
03/04	at Vanderbilt • SEC • SECN	7:30 PM					
	urnament • Nashville, Tennesse						
03/09	vs. TBD	TBD					

Home Games in Maroon and Bolded • Rankinas reflect AP Top 25 on gameday.

WHAT'S INSIDE • TABLE OF CONTENTS

WHAT SINSIDE . TABLE OF CONTENTS	
Schedule & Results • Projected Starting Five	1
Off The Bench • Stats Comparison	2
TV/Radio Chart • 2022-23 Roster • Pronunciation Gu	ide 3
2022-23 Overall/SEC Stats	4-5
SEC Standings/Leaders • NET Rankings/Breakdown	6
Series History • Vanderbilt • Matchup Breakdown	7
Team Notebook	8-11
Game-by-Game Stats • Lineups • Lead/Trail/Tied Ha	lf 12
Speciality Stats • Scoring Breakdown	13
MSU/Coach Jans Record When • Top 25	14-15
2022-23 Box Scores	16-23
Coach Jans Records	24-26
Player Career Game-by-Game Stats	27-33
Player Season/Career Highs • Player Pages	34-47
Coach Jans	48

MISSISSIPPI STATE PROJECTED STARTING FIVE • BASED ON PREVIOUS GAME

NO. 10 · DASHAWN DAVIS · G · 6-2 · 195 · SR. · THE BRONX, NEW YORK 2022-23 • 8.4 PPG • 72-194 FG • 34-99 3-PT FG • 49-64 FT • 3.5 APG • 2.0 RPG • 1.7 SPG LAST GAME • SOUTH CAROLINA • 7 PTS • 1-4 FG • 0-4 3-PT FG • 5-6 FT • 6 ASST • 3 REB • 1 STL 2021-22 • OREGON STATE • 10.9 PPG • 123-269 FG • 9-48 3-PT FG • 38-58 FT • 5.5 APG • 3.1 RPG • 1.4 SPG

- Davis has started 46 of 54 career GMS between MSU and ORST Posted 2.1 ASST-TO Ratio (5th), 3.9 APG (8th) and 1.9 SPG (5th) in SEC GMS (03/04)
- Registered 24 career GMS of 10+ PTS 2 career GMS of 20+ PTS 27 career GMS of 5+ ASST 15 of 28 career GMS with 2+ STL in 2022-23
- Secured a SEC-best 17 PTS at Arkansas (02/11) Posted 16 PTS vs. No. 11 TCU (01/28) Season's best 6 ASST on 5X: Last vs. South Carolina (02/28)
- Season's best 3 straight GMS with 10+ PTS (02/11-02/18) MSU best 15 of 18 PTS in 2nd half where he drained a career-best 6 treys vs. Utah (11/23)
- Paced Pac-12 with 5.5 APG in 2021-22 at Oregon State Last ORST player to lead Pac-12 in assists was Gary Payton, a Naismith Hall of Famer
- Played freshman and sophomore seasons at Trinity Valley CC in Texas where he was a 2020-21 NJCAA All-America First-Team pick.

NO. 3 · SHAKEEL MOORE · G · 6-1 · 190 · JR. · GREENSBORO, NORTH CAROLINA 2022-23 • 9.6 PPG • 103-244 FG • 31-113 3-PT FG • 33-44 FT • 2.9 RPG • 2.2 APG • 1.8 SPG LAST GAME • SOUTH CAROLINA • 20 PTS • 9-15 FG • 1-5 3-PT FG • 1-2 FT • 2 ASST • 2 STL 2021-22 • 8.8 PPG • 108-271 FG • 44-140 3-PT FG • 39-51 FT • 3.0 RPG • 2.2 APG • 1.6 SPG

- Moore has played in 87 career GMS, while making 40 of 42 starts at MSU 1 of 15 on Naismith Defensive Player of the Year Watch List (01/26)
- 24 of 29 career GMS of 10+ PTS at MSU MSU and NCST are 21-8 when he scores 10+ PTS Provided 12.5 PPG over last 13 GMS (01/17-02/28)
- 10+ PTS in 5 of last 7 GMS (02/08-02/28) Career-high 22 PTS at SC (01/31) 20 PTS vs. No. 9 TENN (01/17) 105 STL in 62 GMS at MSU
- Recorded 2+ STL in 43 of 87 career GMS; 32X at MSU 2+ treys in 31 career GMS, 24X at MSU 3+ ASST in 24 GMS at MSU; 14x vs. SEC OPP
- 1.8 SPG are 8th in the SEC (03/04) 1.6 SPG were 12th in the SEC (2021-22) 1.4 SPG were 9th in the ACC (2020-21)

NO. O D.J. JEFFRIES • F • 6-7 • 215 • SR. • OLIVE BRANCH, MISSISSIPPI 2022-23: 8.8 PPG • 92-271 FG • 35-129 3-PT FG • 44-75 FT • 6.0 RPG • 1.8 APG • 1.2 SPG LAST GAME • SOUTH CAROLINA • 6 PTS • 2-7 FG • 0-3 3-PT FG • 2-2 FT • 6 REB • 2 STL 2021-22 • 8.9 PPG • 110-260 FG • 29-99 3-PT FG • 53-73 FT • 4.2 RPG • 1.9 APG • 0.7 SPG • 0.5 BPG

- Jeffries has played in 111 career GMS Started 61 of 64 GMS at MSU 10+ PTS in 57 career GMS Surpassed 1,000 career PTS vs. LSU (02/08)
- MSU is 22-9, while MSU and Memphis are 43-14 when he scores 10+ PTS 5.0 of his 6.0 RPG on defensive end 6.0 RPG are 12th in SEC (03/04)
- MEM high 23 PTS vs. Ole Miss (11/23/19) MSU high 19 vs. Winthrop (12/21/21) 2022-23 and SEC career-high 18 PTS vs. LSU (02/08)
- 49 career GMS of 5+ REB 27 career GMS with 2+ 3-PT FGs 27 career GMS with 3+ ASST 25 career GMS with 2+ STL 19 career GMS with 2+ BLK
- Teammates with Cameron Matthews at Olive Branch HS where team won the 2017-18 Class 5A state title inside Jackson's Mississippi Coliseum.

NO. 4 • CAMERON MATTHEWS • F • 6-7 • 225 • JR. • OLIVE BRANCH, MISSISSIPPI 2022-23 • 7.6 PPG • 80-160 FG • 5-32 3-PT FG • 64-86 FT • 5.4 RPG • 2.4 APG • 1.6 SPG • 0.6 BPG LAST GAME • SOUTH CAROLINA • 8 PTS • 2-3 FG • 0-1 3-PT FG • 4-4 FT • 6 REB • 5 ASST • 2 STL 2021-22 • 2.9 PPG • 36-68 FG • 4-13 3-PT FG • 21-36 FT • 3.9 RPG • 1.3 SPG • 1.3 APG • 0.5 BPG

- Matthews has played in 94 career GMS 22 of 40 career GMS with 2+ ASST; 19 of 37 career GMS of 5+ REB; 17 of 36 career GMS of 2+ STL in 2022-23
- 8 of 11 GMS with 10+ PTS in 2022-23 Career-high 19 PTS vs. Memphis (03/28/21) 2022-23 & SEC career-high 17 PTS at 0le Miss (02/18)
- 10+ PTS in season-high 3 straight GMS (02/11-02/18), 5 of last 8 GMS (02/04-02/28) and 6 of last 10 GMS (01/28-02/28) 11 career GMS of 10+ PTS
- Amassed 10.0 PPG, 6.0 RPG, 3.0 APG and 2.0 SPG in last 10 GMS (01/28-02/28) 10 PTS, 10 REB for 1st career double-double vs. No. 11 TCU (01/28)
- Teammates with D.J. Jeffries at Olive Branch HS where team won the 2017-18 Class 5A state title inside Jackson's Mississippi Coliseum

NO. 1 • TOLU SMITH • F • 6-11 • 245 • R-SR. • BAY ST. LOUIS, MISSISSIPPI 2022-23 • 15.0 PPG • 167-285 FG • 0-0 3-PT FG • 116-204 FT • 8.2 RPG • 1.8 APG • 0.7 BPG • 0.6 SPG LAST GAME • SOUTH CAROLINA • 16 PTS • 6-13 FG • 0-0 3-PT FG • 4-6 FT • 6 REB • 3 ASST • 1 STL 2021-22 • 14.2 PPG • 110-191 FG • 0-0 3-PT FG • 78-120 FT • 6.5 RPG • 1.0 SPG • 1.0 APG

- Smith has started 80 of 81 career GMS at MSU 10+ PTS in 61 of 81 GMS at MSU 20+ PTS in 16 GMS 10 of 16 GMS of 20+ PTS vs. SEC OPP • 2022-23 All-SEC Preseason First-Team • 2022-23 and non-con career-high 27 PTS vs. No. 11 TCU (01/28) • SEC career-best 27 PTS vs. Florida (01/16/21)
- Notched 16.6 PPG (232) and 8.9 RPG (125) in last 14 GMS (01/14-02/28) fueled by 7 double-doubles2022-23 Bailey Howell Trophy Finalist
- Smith & UK's Oscar Tshiebwe are only SEC players to rank top 10 in PPG (15.0 T-9th) along with top 5 in RPG (8.2 3rd) and FG % (58.6 1st) (03/04)
- Career-high 16 REB vs. Marguette (11/21) and Utah (11/23) 22 career double-doubles; 9 in 2022-23 8 career GMS of 20+ PTS & 10+ REB
- 1,000 career PTS vs. Ole Miss (01/07) and 1,000 MSU PTS vs. Missouri (02/04) 1,125 PTS is 33rd and 637 REB is 21st at MSU (03/04) • His 57.8 FG% is T-4th at MSU among players with 400+ FGs • Led MSU in REB in 52 of 81 GMS • Last 20-10 GM: 25 PTS, 12 REB vs. Missouri (02/04)

STATS COMPARISON

MISS	ISSIPPI ST CATEGORY V	ANDERBILT
66.2	Points Per Game	71.9
59.9	Opponent Points Per Game	71.7
+6.3	Scoring Margin	+0.2
42.7	Field Goal Percentage	42.1
39.0	Opponent Field Goal Percentage	e 43.2
27.4	3-Pt. Field Goal Percentage	33.6
30.3	Opponent 3-Pt. Field Goal Percent	age 31.5
5.5	3-Pts. Per Game	8.4
7.0	Opponent 3-Pts. Per Game	7.0
64.8	Free Throw Percentage	71.0
12.6	Free Throws Made Per Game	13.3
10.9	Opponent Free Throws Made Per G	ame 13.2
36.9	Rebounds Per Game	37.2
33.6	Opponent Rebounds Per Game	36.1
+3.3	Rebounding Margin	+1.1
14.6	Assists Per Game	11.9
12.5	Turnovers Per Game	10.7
14.9	Turnovers Forced Per Game	9.9
+2.4	Turnover Margin	-0.8
1.2	Assist/Turnover Ratio	1.1
9.1	Steals Per Game	4.7
3.5	Blocks Per Game	4.7

HALF TOTALS • HIGHS/LOWS

MOST FIRST HALF POINTS

MSU	42	South Carolina • 02/28/2023
OPP	46	No. 8 Tennessee • 01/03/2023

FEWEST FIRST HALF POINTS

MSU	19	at Georgia • 01/11/2023
OPP	15	South Dakota • 11/17/2022

MOST SECOND HALF POINTS

MSU	44	Mississippi Valley State • 12/03/2022
OPP	47	No. 9 Tennessee • 01/17/2023

FEWEST SECOND HALF POINTS

MSU	21	vs. Drake • 12/20/2022
OPP	14	Texas A&M Corpus Christi • 11/07/2022

LARGEST HALFTIME LEAD

MSU	23 • 38-15	South Dakota • 11/17/2022		
OPP	24 • 46-22	No. 8 Tennessee • 01/03/2023		

LARGEST MARGIN OF VICTORY

MSU	37 • 79-42	South Dakota •11/17/2022
OPP	34 • 87-53	No. 8 Tennessee • 01/03/2023

LARGEST DEFICIT ERASED TO WIN

MSU 12 • 20-8 Texas A&M Corpus Christi • 11/07/2022 OPP 11 • 20-9 at No. 2 Alabama • 01/25/2023

ON THE AIR • SOCIAL MEDIA

TELEVISION

- SEC Network ESPN App
- Ch. 611 DirecTV Ch. 220 C-Spire
- Ch. 404/408 Dish Ch. 1026 MaxxSouth Dave Neal • Play-by-Play Jon Sundvold • Analyst

RADIO

- WKBB-FM 100.9 Starkville West Point
- · Hail State Live · www.HailState.com/Watch
- Hail State App Varsity Network App Neal Price • Play-by-Play Richard Williams • Analyst

SOCIAL MEDIA

- Facebook
 - www.Facebook.com/HailStateMBK
- Twitter Instagram Coach Jans @HailStateMBK • @CoachChrisJans

MISSISSIPPI STATE OFF THE BENCH • NUMERICAL • TRANFERS • FRESHMEN

NO. 11 • ERIC REED JR. • G • 6-2 • 200 • G-SR. • BATON ROUGE, LOUISIANA

2022-23 • 4.2 PPG • 44-146 FG • 24-98 3-PT FG • 15-22 FT • 2.1 RPG • 0.9 APG

LAST GAME • SOUTH CAROLINA • 0 PTS • 0-1 FG • 0-1 3-PT FG • 0-0 FT • 1 REB • 1 STL

2021-22 • SOUTHEAST MISSOURI • 16.1 PPG • 155-367 FG • 71-196 3-PT FG • 101-124 FT • 3.2 RPG • 1.7 APG • 1.0 SPG

- Reed Jr. has started 70 of 87 career GMS between MSU and SEMO Captured 2021-22 OVC First-Team & NABC All-District 18 Second Team
- Season-high 15 PTS vs. Marquette (11/21) SEC-bests of 9 PTS vs. Ole Miss (01/07) and at Missouri (02/21) Sits 94 away from 1,000 career PTS
- 39 career GMS of 10+ PTS 14 career GMS of 20+ PTS 43 career GMS with 2+ 3-PT FGs 27 career GMS of 2+ ASST 13 career GMS with 2+ STL
- The only Ohio Valley player in 2021-22 to rank among league's top 10 in PTS (16.1 6th), FT % (81.5 3rd) and 3-PT % (36.2 10th)
- Played freshman and sophomore seasons at Howard College in Texas where he was 2019-20 NJCAA All-Regon selection.

NO. 13 • WILL MCNAIR JR. • F • 6-11 • 265 • R-SR. • PHILADELPHIA, PENNSYLVANIA

2022-23 • 3.4 PPG • 42-90 FG • 3-17 3-PT FG • 14-24 FT • 3.3 RPG

LAST GAME • SOUTH CAROLINA • 2 PTS • 1-2 FG • 0-0 3-PT FG • 0-0 FT • 1 REB • 1 ASST

2021-22 • NEW MEXICO STATE • 6.6 PPG • 101-184 FG • 4-18 3-PT FG • 19-36 FT • 5.0 RPG • 1.0 APG • 0.7 BPG

- McNair Jr. improved his stat averages during each of his first 3 seasons under Chris Jans at NMST Career-high 18 PTS at UTEP (12/03/21)
- 14 career GMS of 10+ PTS 36 career GMS of 5+ REB 13 career GMS of 2+ BLK 10 career GMS of 2+ ASST 3 career GMS of 2+ STL
- Top 3 MSU scoring outings all against SEC teams: 13 PTS vs. Ole Miss (01/07), 10 PTS vs. No. 8 Alabama (12/28) and 10 PTS vs. Florida (01/21)
- 16-of-26 shooting in last 12 GMS (01/21-02/28) 11 efforts of 5+ PTS, 10 outings of 5+ REB and 2 games of 2+ BLK in 2022-23
- 2 of top 3 rebounding efforts versus SEC teams: 7 REB vs. Ole Miss (01/07), 7 REB No. 8 Alabama (12/28) and 7 REB Arkansas-Pine Bluff (11/13)
- Played for 2019-20 and 2021-22 WAC Championship teams at NMST Connected on 53.5 percent of his field goal attempts

NO. 14 • TYLER STEVENSON • F • 6-8 • 220 • G-SR. • COLUMBUS, MISSISSIPPI

2022-23 • 4.1 PPG • 51-111 FG • 0-1 3-PT FG • 21-28 FT • 1.9 RPG

LAST GAME • SOUTH CAROLINA • 4 PTS • 2-2 FG • 0-0 3-PT FG • 0-0 FT • 1 ASST

2021-22 • SOUTHERN MISS • 14.5 PPG • 167-339 FG • 1-7 3-PT FG • 70-104 FT • 7.5 RPG • 1.1 BPG • 0.6 SPG

- Stevenson started 74 of 99 career GMS at USM Notched 2021-22 All-Conference USA Honorable Mention 2021-22 Bailey Howell Trophy Finalist
- 72 career GMS of 10+ PTS 20 career GMS of 10+ REB 18 career double-doubles 8 career GMS 20+ PTS and 10+ REB 13 career GMS of 2+ BLK
- MSU bests are 15 PTS at No. 8 Tennessee (01/03) and 7 REB vs. Omaha (11/28) Collected 9 outings of 5+ PTS and 3 efforts of 5+ REB in 2022-23
- 3 straight GMS with 10+ PTS (01/28-02/04) 19 of 32 PTS in 2nd half over 3-game span 12 PTS on 6-of-10 shooting at South Carolina (01/31)
- Fixture among 2021-22 C-USA leaders in PTS (14.5 13th), FG % (49.3 3rd), REB (7.5 5th), Double-Doubles (9 T-4th) and BLK (1.1 10th)

NO. 12 KESHAWN MURPHY • F • 6-10 • 235 • R FR. • BIRMINGHAM, ALABAMA 2022-23 • 3.3 PPG • 20-48 FG • 9-28 3-PT FG • 7-11 FT • 1.7 RPG • 0.9 APG LAST GAME • SOUTH CAROLINA • 0 PTS • 0-0 FG • 0-0 3-PT FG • 0-0 FT

- Murphy prepped for Denton Johnson at Ramsay High School in Alabama ESPN top 100 recruit and a two-time All-State First-Team pick
- Career-high 11 PTS versus No. 8 BAMA (12/28) Added 10 PTS against Jackson State (12/14) Secured 7 PTS and 3 REB versus Ole Miss (01/07)
- Registered 5+ PTS in 5 GMS and tallied 2+ ASST in 4 GMS 2+ treys in 3 GMS Season's best 5 REB versus Mississippi Valley State (12/03)

NO. 30 • SHAWN JONES JR. • G • 6-5 • 200 • FR. • HOUSTON, TEXAS 2022-23 • 3.3 PPG • 24-61 FG • 12-43 3-PT FG • 5-9 FT • 1.6 RPG • 0.7 SPG LAST GAME • SOUTH CAROLINA • 11 PTS • 3-5 FG • 2-4 3-PT FG • 3-4 FT • 4 REB

- Jones Jr. prepped for David President at Shadow Creek High School in Texas Team went 29-4 where he earned 6A All-District First-Team in 2021-22
- Ripped off a season's best 11 PTS at South Carolina (02/28) Collected 6 of his top 9 scoring efforts versus SEC opponents
- Averaged 6.8 PPG in his last 4 GMS (02/18-02/28)
 Added 6 PTS vs. LSU (02/08) and #25 A&M (02/25)
 Season-high 5 REB vs Akron (11/11)


NO. 5 • KIMANI HAMILTON • F • 6-7 • 215 • FR. • CLINTON, MISSISSIPPI 2022-23 • 2.6 PPG • 10-26 FG • 4-13 3-PT FG • 7-9 FT • 1.0 RPG • 0.6 APG LAST GAME • SOUTH CAROLINA • DNP • 0 PTS • 0-0 FG • 0-0 3-PT FG • 0-0 FT

- Hamilton prepped for Robert Green at Clinton High School in Mississippi 2021-22 Mississippi Gatorade POY and No. 80 prospect by ESPN.com
- Amassed 18.5 PPG, 9.8 RPG, 4.0 APG and 2.0 SPG as a senior 2020-21 & 2021-22 Class 6A State Champion Scored 24 PTS in 2021-22 title game
- MSU bests are 9 PTS at No. 8 Tennessee (01/03) followed by 5 REB and 4 ASST vs. South Dakota (11/17) 5+ PTS in 4 GMS
- Father, Tang Hamilton (1998-99-2000-01), sits among MSU's top 20 in PTS (1,307 20th) and REB (677 T-16th) Played for Miami Heat in 2001-02

NO. 21 MARTAVIOUS RUSSELL • G • 6-2 • 185 • FR. • COKER, ALABAMA
2022-23 • 1.7 PPG • 7-23 FG • 2-12 3-PT FG • 1-1 FT • 0.6 RPG
LAST GAME • SOUTH CAROLINA • DNP • 0 PTS • 0-0 FG • 0-0 3-PT FG • 0-0 FT

- Russell prepped for Adrian Scott at Sipsey Valley High School in Alabama
 2021-22 Class 5A POY, two-time All-State First-Team pick
- MSU bests are 7 PTS and 2 STL versus UAPB (11/13) One-handed dunk inside final minute was SportCenter Top 10 play (11/14)

2022-23 MISSISSIPPI STATE TV/RADIO ROSTER



D.J. Jeffries F•6-7•215 SR•1L Olive Branch Mississippi



Tolu Smith
F•6-11•245
R SR•2L
Bay St. Louis
Mississippi



Shakeel Moore G•6-1•190 JR•1L Greensboro North Carolina



Cameron Matthews F•6-7•225 JR•2L Olive Branch Mississippi



Kimani Hamilton F•6-7•215 FR•HS Clinton Mississippi



Dashawn Davis
G • 6-2 • 195
SR • TR
The Bronx
New York



Eric Reed Jr. G•6-2•200 G SR•TR Baton Rouge Louisiana



KeShawn Murphy
F•6-10•235
RFR•HS
Birmingham
Alabama



Will McNair Jr.
F•6-11•265
R SR•TR
Philadelphia
Pennsylvania



Tyler Stevenson
F • 6-8 • 220
G SR • TR
Columbus
Mississippi



Justin Rumph
G•6-5•225
G SR•2L
Birmingham
Alabama



Martavious Russell G•6-2•185 FR•HS Coker Alabama



Tyler Brumfield G • 6-2 • 180 SO • 1L Los Angeles California



Isaac Stansbury G • 6-1 • 180 SR • 2L Bowling Green Kentucky



Shawn Jones Jr. G•6-5•200 FR•HS Houston Texas



Chris Jans Head Coach 1st Season



James Miller Assistant Coach 1st Season



David Anwar Assistant Coach 1st Season



George Brooks Assistant Coach 13th Season



Patrice Days
Director of
Recruiting
1st Season



Scott Padgett
Assistant To The
Head Coach
1st Season



Jovan Austin
Director of
Operations
1st Season



Dillon Elder
Director of
Scouting & Anaytics
1st Season

2022-23 MISSISSIPPI STATE ROSTER

		ZUZZ-Z3 MIJ331	221 L	ri 3 i	AIE	KOSIEK
Г						
	NO.	NAME	POS	HT.	WT.	CLEXP
	0	D.J. Jeffries	F	6-7	215	Sr1L*
	1	Tolu Smith	F	6-11	245	R Sr2L*
	3	Shakeel Moore	G	6-1	190	Jr1L*
	4	Cameron Matthews	F	6-7	225	Jr2L*
	5	Kimani Hamilton	F	6-7	215	FrHS
	10	Dashawn Davis	G	6-2	195	SrTR*
	11	Eric Reed Jr.	G	6-2	200	G SrTR
	12	KeShawn Murphy	F	6-10	235	R FrHS
	13	Will McNair Jr.	F	6-11	265	R SrTR*
	14	Tyler Stevenson	F	6-8	220	G SrTR
	15	Justin Rumph	G	6-5	225	G Sr2L
	21	Martavious Russell	G	6-2	185	FrHS
	24	Tyler Brumfield	G	6-2	180	So1L
	25	Isaac Stansbury	G	6-1	180	Sr2L
	30	Shawn Jones Jr.	G	6-5	200	FrHS

PRONUNCIATON GUIDE

KESHAWN Murphy KIMANI Hamilton MARTAVIOUS Russell TOLU Smith David ANWAR KEY-shawn kuh-MAH-knee MAR-tay-VEE-us TOE-loo ANN-wahr

HOMETOWN [HIGH SCHOOL/PREVIOUS SCHOOL] Olive Branch, Mississippi [Olive Branch HS/Memphis]

Bay St. Louis, Mississippi [Kahuku HS – Hawaii/Western Kentucky]

Greensboro, North Carolina [Moravian Prep/North Carolina State]
Olive Branch, Mississippi [Olive Branch HS]
Clinton, Mississippi [Clinton HS]
The Bronx, N.Y. [Our Saviour Lutheran HS/Oregon State]
Baton Rouge, Louisiana [University Lab School/Southeast Missouri]
Birmingham, Alabama [Ramsay HS]
Philadelphia, Pennsylvania [Martin Luther King HS/New Mexico State]
Columbus, Mississippi [New Hope HS/Southern Miss]
Birmingham, Alabama [Hoover HS/Southern Union State CC]
Coker, Alabama [Sipsey Valley HS]
Los Angeles, California [Montverde Academy — State Team — Florida]
Bowling Green, Kentucky [Greenwood HS]

PATRICE Days

puh-TREECE (Like Rece Davis)

Houston, Texas [Shadow Creek HS]



Joe Rogers



Dominick Walker



Andrew Kegley

COACHES • SUPPORT STAFF

Head Coach: Chris Jans (Loras College, 1991 • 1st)
Assistant Coach: James Miller (Colorado State, 2005 • 1st)
Assistant Coach: David Anwar (Fitchburg State, 1998 • 1st)
Assistant Coach: George Brooks (Mississippi State, 1997 • 13th)

Director of Recruiting: Patrice Days (New Orleans, 2010 • 1st)
Assistant To The Head Coach: Scott Padgett (Kentucky, 1999 • 1st)
Director of Operations: Jovan Austin (Texas A&M-Commerce, 2016 • 1st)
Director of Scouting & Analytics: Dillon Elder (Texas A&M, 2019 • 1st)
Coordinator of Operations: Joe Rogers (Georgia, 2019 • 1st)
Strength & Conditioning Coach: Dominick Walker (McMurry, 2013 • 1st)
Athletic Trainer: Andrew Kegley (Bridgewater College, 2019 • 1st)
Athletic Communications: Matt Dunaway (UCF, 2005 • 5th)
Graduate Assistant: Franklin Miskelly (Mississippi State, 2021 • 2nd)
Graduate Assistant: Shunn Buchanan (New Mexico State, 2020 • 1st)
Graduate Assistant: Carl Hall (Wichita State, 2013 • 1st)



2022-23 Mississippi St. Men's Basketball Combined Team Statistics All games

Page 1/1 as of Mar 01, 2023

ame Records

Record	Overall	Home	Away	Neutral
ALL GAMES	20-10	12-4	4-5	4-1
CONFERENCE	8-9	5-4	3-5	0-0
NON-CONFERENCE	12-1	7-0	1-0	4-1

	Score by Periods				
	Team	1st	2nd	ОТ	тот
	Mississippi St.	910	1040	35	1985
	Opponents	803	971	22	1796

Team Box Score

	III BOX SCORE				Tota	1	3-Poi	nt	F-Thr	011		Dob	ounds									
No.	Player																					
	•	GP-GS	MIN	AVG	FG-FGA	FG%	3FG-3FGA	3FG%	FT-FTA	FT%	OFF	DEF	TOT	AVG	PF	DQ	Α	то	BLK	STL	PTS	AVG
1	SMITH, Tolu	30-30	818:05	27.3	167-285	.586	0-0	.000	116-204	.569	102	145	247	8.2	59	1	55	69	22	18	450	15.0
3	MOORE, Shakeel	28-11	701:45	25.1	103-244	.422	31-113	.274	33-44	.750	16	65	81	2.9	45	1	62	53	8	51	270	9.6
0	JEFFRIES, D.J.	30-30	932:08	31.1	92-271	.339	35-129	.271	44-75	.587	30	151	181	6.0	42	1	54	44	12	36	263	8.8
10	DAVIS, Dashawn	27-25	792:27	29.4	72-194	.371	34-99	.343	49-64	.766	14	40	54	2.0	56	1	95	50	1	46	227	8.4
4	MATTHEWS, Cameron	30-29	814:44	27.2	80-160	.500	5-32	.156	64-86	.744	55	108	163	5.4	85	2	71	45	19	49	229	7.6
11	REED, JR., Eric	30-19	566:18	18.9	44-146	.301	24-98	.245	15-22	.682	35	29	64	2.1	43	0	27	8	3	15	127	4.2
14	STEVENSON, Tyler	30-2	335:56	11.2	51-111	.459	0-1	.000	21-28	.750	22	34	56	1.9	31	0	10	18	7	10	123	4.1
13	MCNAIR JR., Will	30-1	386:53	12.9	42-90	.467	3-17	.176	14-24	.583	27	72	99	3.3	28	0	12	21	14	11	101	3.4
12	MURPHY, KeShawn	17-0	169:15	10.0	20-48	.417	9-28	.321	7-11	.636	11	16	27	1.6	13	0	14	12	8	10	56	3.3
30	JONES, JR., Shawn	20-0	217:48	10.9	24-61	.393	12-43	.279	5-9	.556	14	18	32	1.6	23	0	9	13	7	14	65	3.3
5	HAMILTON, Kimani	12-0	83:23	6.9	10-26	.385	4-13	.308	7-9	.778	7	5	12	1.0	6	0	7	5	1	4	31	2.6
21	RUSSELL, Martavious	10-0	66:02	6.6	7-23	.304	2-12	.167	1-1	1.000	4	2	6	0.6	5	0	1	4	1	4	17	1.7
2	HORTON JR., Jamel	14-3	173:09	12.4	7-29	.241	4-15	.267	2-5	.400	2	12	14	1.0	16	0	19	13	1	5	20	1.4
15	RUMPH, Justin	8-0	07:59	1.0	2-2	1.000	2-2	1.000	0-0	.000	0	1	1	0.1	1	0	0	0	0	0	6	0.8
25	STANSBURY, Isaac	8-0	09:08	1.1	0-0	.000	0-0	.000	0-1	.000	0	0	0	0.0	1	0	1	1	0	0	0	0.0
Tea	ım										28	41	69					18				
Tot	tal	30	6075		721-1690	.427	165-602	.274	378-583	.648	367	739	1106	36.9	454	6	437	374	104	273	1985	66.2
Op	ponents	30	6075		629-1613	.390	210-693	.303	328-451	.727	303	706	1009	33.6	520	9	368	447	86	183	1796	59.9

Team Statistics

	MSU	OPP		
Scoring	1985	1796		
Points per game	66.2	59.9		
Scoring margin	+6.3	-		
Field goals-att	721-1690	629-1613		
Field goal pct	.427	.390		
3 point fg-att	165-602	210-693		
3-point FG pct	.274	.303		
3-pt FG made per game	5.5	7.0		
Free throws-att	378-583	328-451		
Free throw pct	.648	.727		
F-Throws made per game	12.6	10.9		
Rebounds	1106	1009		
Rebounds per game	36.9	33.6		
Rebounding margin	+3.2	-		
Assists	437	368		
Assists per game	14.6	12.3		
Turnovers	374	447		
Turnovers per game	12.5	14.9		
Turnover margin	+2.4	-		
Assist/turnover ratio	1.2	0.8		
Steals	273	183		
Steals per game	9.1	6.1		
Blocks	104	86		
Blocks per game	3.5	2.9		
Winning streak	2	-		
Home win streak	2	-		
Attendance	122787	101435		
Home games-Avg/Game	16-7674	9-11271		
Neutral site-Avg/Game		5-2796		

Team Results

Date	Opponent		Score	Att.
11/07/2022	A&M-Corpus Christi	W	63-44	6254
11/11/2022	vs Akron	W	73-54	5213
11/13/2022	ArkPine Bluff	w	80-47	5664
11/17/2022	South Dakota	W	79-42	6047
11/21/2022	vs Marquette	w	58-55	1894
11/23/2022	vs Utah	W	52-49	1144
11/28/2022	Omaha	w	74-54	6090
12/03/2022	Mississippi Val.	W	82-52	6343
12/11/2022	at Minnesota	W	69-51	8664
12/14/2022	vs Jackson St.	W	69-59	3206
12/17/2022	Nicholls	w	68-66	6023
12/20/2022	vs Drake	L	52-58	2523
12/28/2022	Alabama	L	67-78	9803
01/03/2023	at Tennessee	L	53-87	16697
01/07/2023	Ole Miss	W	64-54	9295
01/11/2023	at Georgia	L	50-58	7741
01/14/2023	at Auburn	L	63-69	9121
01/17/2023	Tennessee	L	59-70	8797
01/21/2023	Florida	L	59-61	8660
01/25/2023	at Alabama	L	63-66	11681
01/28/2023	TCU	Wot	81-74	8643
01/31/2023	at South Carolina	W	66-51	9129
02/04/2023	Missouri	w	63-52	8494
02/08/2023	LSU	W	64-53	7070
02/11/2023	at Arkansas	w	70-64	19200
02/15/2023	Kentucky	L	68-71	9297
02/18/2023	at Ole Miss	Wot	69-61	7188
02/21/2023	at Missouri	Lot	64-66	12014
02/25/2023	Texas A&M	w	69-62	9027
02/28/2023	South Carolina	W	74-68	7280





2022-23 Mississippi St. Men's Basketball Combined Team Statistics In Conference games

Opponents

Page 1/1 as of Mar 01, 2023

14

TOT 1085

1091

Game Records

Record	Overall	Home	Away	Neutral
ALL GAMES	8-9	5-4	3-5	0-0
CONFERENCE	8-9	5-4	3-5	0-0
NON-CONFERENCE	0-0	0-0	0-0	0-0

Score by Periods											
Team	1st	2nd	ОТ								
Mississippi St.	499	566	20	_							

500

577

Team Box Score

	III BOX SCORE				Tota		2 Dais		F-Thre			Dobe										
No.	Player				Tota		3-Poir			-			ounds									
	.,	GP-GS	MIN	AVG	FG-FGA	FG%	3FG-3FGA	3FG%	FT-FTA	FT%	OFF	DEF	TOT	AVG	PF	DQ	Α	то	BLK	STL	PTS	AVG
1	SMITH, Tolu	17-17	464:25	27.3	87-161	.540	0-0	.000	62-117	.530	59	71	130	7.6	38	1	28	37	9	9	236	13.9
3	MOORE, Shakeel	17-10	471:22	27.7	70-160	.438	20-73	.274	28-35	.800	10	37	47	2.8	27	1	36	38	5	24	188	11.1
0	JEFFRIES, D.J.	17-17	532:18	31.3	48-142	.338	20-72	.278	26-45	.578	17	91	108	6.4	27	1	24	25	8	25	142	8.4
4	MATTHEWS, Cameron	17-16	495:19	29.1	46-90	.511	1-13	.077	43-59	.729	33	61	94	5.5	51	2	40	26	4	28	136	8.0
10	DAVIS, Dashawn	17-17	526:51	31.0	38-126	.302	14-61	.230	38-49	.776	9	28	37	2.2	43	1	66	32	0	33	128	7.5
14	STEVENSON, Tyler	17-1	160:23	9.4	28-57	.491	0-1	.000	5-9	.556	6	13	19	1.1	19	0	2	5	1	5	61	3.6
13	MCNAIR JR., Will	17-0	221:29	13.0	26-50	.520	1-8	.125	8-14	.571	10	42	52	3.1	21	0	7	10	9	3	61	3.6
30	JONES, JR., Shawn	13-0	133:43	10.3	16-36	.444	6-23	.261	3-5	.600	6	9	15	1.2	18	0	4	8	4	6	41	3.2
11	REED, JR., Eric	17-7	305:36	18.0	19-73	.260	10-48	.208	4-8	.500	21	15	36	2.1	23	0	12	5	3	9	52	3.1
12	MURPHY, KeShawn	8-0	78:47	9.8	8-19	.421	4-12	.333	4-7	.571	4	2	6	0.8	6	0	6	5	1	2	24	3.0
5	HAMILTON, Kimani	3-0	12:43	4.2	3-5	.600	2-4	.500	1-2	.500	0	0	0	0.0	0	0	0	1	0	1	9	3.0
2	HORTON JR., Jamel	3-0	26:10	8.7	2-4	.500	1-2	.500	0-2	.000	1	1	2	0.7	3	0	2	4	0	0	5	1.7
21	RUSSELL, Martavious	3-0	16:57	5.6	1-6	.167	0-2	.000	0-0	.000	1	0	1	0.3	1	0	0	1	0	0	2	0.7
15	RUMPH, Justin	2-0	00:56	0.5	0-0	.000	0-0	.000	0-0	.000	0	0	0	0.0	1	0	0	0	0	0	0	0.0
25	STANSBURY, Isaac	3-0	03:01	1.0	0-0	.000	0-0	.000	0-0	.000	0	0	0	0.0	0	0	0	1	0	0	0	0.0
Tea	ım										10	23	33					12				
To	tal	17	3450		392-929	.422	79-319	.248	222-352	.631	187	393	580	34.1	278	6	227	210	44	145	1085	63.8
Op	ponents	17	3450		369-895	.412	125-388	.322	228-307	.743	169	414	583	34.3	305	9	223	247	55	109	1091	64.2

Team Statistics

	MSU	OPP
Scoring	1085	1091
Points per game	63.8	64.2
Scoring margin	-0.4	-
Field goals-att	392-929	369-895
Field goal pct	.422	.412
3 point fg-att	79-319	125-388
3-point FG pct	.248	.322
3-pt FG made per game	4.6	7.4
Free throws-att	222-352	228-307
Free throw pct	.631	.743
F-Throws made per game	13.1	13.4
Rebounds	580	583
Rebounds per game	34.1	34.3
Rebounding margin	-0.2	-
Assists	227	223
Assists per game	13.4	13.1
Turnovers	210	247
Turnovers per game	12.4	14.5
Turnover margin	+2.2	-
Assist/turnover ratio	1.1	0.9
Steals	145	109
Steals per game	8.5	6.4
Blocks	44	55
Blocks per game	2.6	3.2
Winning streak	2	-
Home win streak	2	-
Attendance	77723	92771
Home games-Avg/Game	9-8636	8-11596
Neutral site-Avg/Game	-	0-0

Team Results

Team Results	I .		_	
Date	Opponent		Score	Att.
12/28/2022	Alabama	L	67-78	9803
01/03/2023	at Tennessee	L	53-87	16697
01/07/2023	Ole Miss	w	64-54	9295
01/11/2023	at Georgia	L	50-58	7741
01/14/2023	at Auburn	L	63-69	9121
01/17/2023	Tennessee	L	59-70	8797
01/21/2023	Florida	L	59-61	8660
01/25/2023	at Alabama	L	63-66	11681
01/31/2023	at South Carolina	w	66-51	9129
02/04/2023	Missouri	w	63-52	8494
02/08/2023	LSU	w	64-53	7070
02/11/2023	at Arkansas	w	70-64	19200
02/15/2023	Kentucky	L	68-71	9297
02/18/2023	at Ole Miss	Wot	69-61	7188
02/21/2023	at Missouri	Lot	64-66	12014
02/25/2023	Texas A&M	w	69-62	9027
02/28/2023	South Carolina	w	74-68	7280



MISSISSIPPI STATE • SEC STANDINGS/LEADERS • NET RANKINGS/BREAKDOWN

TEAM	SEC	PCT.	OVERALL	PCT
Alabama	16-1	.941	26-4	.867
Texas A&M	14-3	.824	22-8	.733
Kentucky	11-6	.647	20-10	.667
Tennessee	11-6	.647	22-8	.733
Missouri	10-7	.588	22-8	.733
Vanderbilt	10-7	.588	17-13	.567
Auburn	9-8	.529	19-11	.633
Mississippi State	8-9	.471	20-10	.667
Arkansas	8-9	.500	19-11	.633
Florida	8-9	.471	15-15	.500
Georgia	6-11	.353	16-14	.533
South Carolina	3-14	.177	10-20	.333
Ole Miss	3-14	.177	11-19	.367
LSU	2-15	.118	13-17	.433
SATURDAY • FEBRU at Mississippi State at No. 2 Alabama 86, at No. 11 Tennessee 8 Missouri 85, at Georg at Kentucky 86, Aubu	e 69, No. 2 Arkansas 8 35, South C ia 63	33	M 62	
at Ole Miss 82, LSU 6				
at Vanderbilt 88, Flor				
TUESDAY • FEBRUA at Mississippi State at No. 12 Tennessee 7 No. 24 Texas A&M 69 Florida 77, at Georgia	74, Sout 75, Arkansa , at Ole Mis	ıs 57	68	
WEDNESDAY • MAF at No. 2 Alabama 90, Vanderbilt 68, at No. Missouri 81, at LSU 7	Auburn 85 23 Kentuck			
	U			
SATURDAY • MARC No. 2 Alabama at No. Georgia at South Carr No. 12 Tennessee at A No. 23 Kentucky at Al	H 4 24 Texas A Olina [SECN Nuburn [ESI rkansas [CE	I] PN]		12 p.m 1 p.m
SATURDAY • MARC No. 2 Alabama at No. Georgia at South Caro No. 12 Tennessee at A No. 23 Kentucky at Ar Ole Miss at Missouri [H 4 24 Texas A blina [SECN Auburn [ESI rkansas [CE SECN]	I] PN]		12 p.m 1 p.m 1 p.m 2:30 p.m
SATURDAY - MARC No. 2 Alabama at No. Georgia at South Car No. 12 Tennessee at A No. 23 Kentucky at Ai Ole Miss at Missouri [LSU at Florida [SECN]	H 4 24 Texas A Olina [SECN Auburn [ESI rkansas [CE SECN]	I] PN] 3S]		12 p.m 1 p.m 1 p.m 2:30 p.m 5 p.m
SATURDAY - MARC No. 2 Alabama at No. Georgia at South Car No. 12 Tennessee at A No. 23 Kentucky at Ai Ole Miss at Missouri [LSU at Florida [SECN]	H 4 24 Texas A Olina [SECN Auburn [ESI rkansas [CE SECN]	I] PN] 3S]		12 p.m 1 p.m 1 p.m 2:30 p.m 5 p.m
SATURDAY - MARC No. 2 Alabama at No. Georgia at South Car No. 12 Tennessee at A No. 23 Kentucky at Ai Ole Miss at Missouri [LSU at Florida [SECN] Mississippi State a	H 4 24 Texas A Olina [SECN Auburn [ESI rkansas [CE SECN] t Vanderb	I] PN] 3S]		12 p.m 1 p.m 1 p.m 2:30 p.m 5 p.m
SATURDAY - MARC No. 2 Alabama at No. Georgia at South Carr No. 12 Tennessee at A No. 23 Kentucky at Ai Ole Miss at Missouri [LSU at Florida [SECN] Mississippi State a WEDNESDAY - MAF	H 4 24 Texas A 24 Texas A 26 Inna [SECN Auburn [ESI rkansas [CE SECN] t Vanderb	I] PN] SS] silt [SECN]		12 p.m 1 p.m 1 p.m 2:30 p.m 5 p.m 7:30 p.m
SATURDAY - MARC No. 2 Alabama at No. Georgia at South Carr No. 12 Tennessee at A No. 23 Kentucky at Ai Ole Miss at Missouri [LSU at Florida [SECN] Mississippi State at WEDNESDAY - MAF Game 1: No. 12 seed	H 4 24 Texas A Jolina [SECN Auburn [ESI Krkansas [CE SECN] t Vanderb RCH 8	I] PN] SS] silt [SECN]		12 p.m 1 p.m 1 p.m 2:30 p.m 5 p.m 7:30 p.m
SATURDAY - MARC No. 2 Alabama at No. Georgia at South Carr No. 12 Tennessee at A No. 23 Kentucky at Ai Ole Miss at Missouri [LSU at Florida [SECN] Mississippi State at WEDNESDAY - MAF Game 1: No. 12 seed	H 4 24 Texas A Jolina [SECN Auburn [ESI Krkansas [CE SECN] t Vanderb RCH 8	I] PN] SS] silt [SECN]		12 p.m 1 p.m 1 p.m 2:30 p.m 5 p.m 7:30 p.m
SATURDAY - MARC No. 2 Alabama at No. Georgia at South Carr No. 12 Tennessee at A No. 23 Kentucky at Ai Ole Miss at Missouri [LSU at Florida [SECN] Mississippi State a WEDNESDAY - MAF Game 1: No. 12 seed Game 2: No. 11 seed	H 4 24 Texas A blina [SECN Auburn [ESI rkansas [CE SECN] t Vanderb RCH 8 vs. No. 13: vs. No. 14:	I] PN] SS] silt [SECN]		12 p.m 1 p.m 1 p.m 2:30 p.m 5 p.m 7:30 p.m
SATURDAY - MARC No. 2 Alabama at No. Georgia at South Care No. 12 Tennessee at A No. 23 Kentucky at A Ole Miss at Missouri [LSU at Florida [SECN] Mississippi State a WEDNESDAY - MAF Game 1: No. 12 seed Game 2: No. 11 seed THURSDAY - MARC Game 3: No. 8 seed y	H 4 24 Texas A 24 Texas A 24 Texas A 24 Texas A Luburn [ESI Rekansas [CE SECN] R Vanderb RCH 8 vs. No. 13: vs. No. 14: H 9 s. No. 9 see	I] PN] SS] Silt [SECN] Seed [SECN] Seed [SECN]	^	12 p.m 1 p.m 2:30 p.m 5 p.m 7:30 p.m 6 p.m
SATURDAY - MARC No. 2 Alabama at No. Georgia at South Care No. 12 Tennessee at A No. 23 Kentucky at A Ole Miss at Missouri [LSU at Florida [SECN] Mississippi State a WEDNESDAY - MAF Game 1: No. 12 seed Game 2: No. 11 seed THURSDAY - MARC Game 3: No. 8 seed v Game 4: No. 5 seed v	H 4 24 Texas A 24 Texas A 24 Texas A 24 Texas A Luburn [ESI Rehansas [CE SECN] t Vanderb RCH 8 vs. No. 13: vs. No. 14: H 9 s. No. 9 see s. Game 1 v	I] PN] SS] silt [SECN] seed [SECN] ed [SECN] winner [SECN]	^	12 p.m 1 p.m 1 p.m 2:30 p.m 5 p.m 7:30 p.m 6 p.m -8:30 p.m
SATURDAY - MARC No. 2 Alabama at No. Georgia at South Care No. 12 Tennessee at A No. 23 Kentucky at A Ole Miss at Missouri [LSU at Florida [SECN] Mississippi State a WEDNESDAY - MAF Game 1: No. 12 seed Game 2: No. 11 seed THURSDAY - MARC Game 3: No. 8 seed v Game 4: No. 5 seed v Game 5: No. 7 seed v	H 4 24 Texas A 25 Texas A 26 Texas A 27 Texas A 28 Texas A 29 Texas A 20 Texas A 2	I] PN] SS] silt [SECN] seed [SECN] ed [SECN] winner [SECN] eed [SECN]	- I] -	12 p.m 1 p.m 2:30 p.m 5 p.m 7:30 p.m 6 p.m -8:30 p.m
SATURDAY - MARC No. 2 Alabama at No. Georgia at South Care No. 12 Tennessee at A No. 23 Kentucky at A Ole Miss at Missouri [LSU at Florida [SECN] Mississippi State a WEDNESDAY - MAF Game 1: No. 12 seed Game 2: No. 11 seed THURSDAY - MARC Game 3: No. 8 seed v Game 4: No. 5 seed v Game 5: No. 7 seed v	H 4 24 Texas A 25 Texas A 26 Texas A 27 Texas A 28 Texas A 29 Texas A 20 Texas A 2	I] PN] SS] silt [SECN] seed [SECN] ed [SECN] winner [SECN] eed [SECN]	· []	12 p.m 1 p.m 1 p.m 2:30 p.m 5 p.m 7:30 p.m 6 p.m 12 p.m -2:30 p.m 6 p.m
SATURDAY - MARC No. 2 Alabama at No. Georgia at South Care No. 12 Tennessee at A No. 23 Kentucky at Ai Ole Miss at Missouri [LSU at Florida [SECN] Mississippi State ar WEDNESDAY - MAF Game 1: No. 12 seed Game 2: No. 11 seed THURSDAY - MARC Game 3: No. 8 seed v Game 4: No. 5 seed v Game 6: No. 6 seed v	H 4 24 Texas A Jolina [SECN Auburn [ES] Rechausas [CE SECN] t Vanderb RCH 8 vs. No. 13: vs. No. 14: H 9 s. No. 9 see s. Game 1 vs. No. 10 see s. Game 2 vs. Game 2 vs. No. 10 see	I] PN] SS] silt [SECN] seed [SECN] ed [SECN] winner [SECN] eed [SECN]	· []	12 p.m 1 p.m 1 p.m 2:30 p.m 5 p.m 7:30 p.m 6 p.m 12 p.m -2:30 p.m 6 p.m
SATURDAY - MARC No. 2 Alabama at No. Georgia at South Care No. 12 Tennessee at A No. 23 Kentucky at Ai Ole Miss at Missouri [LSU at Florida [SECN] Mississippi State ar WEDNESDAY - MAF Game 1: No. 12 seed Game 2: No. 11 seed THURSDAY - MARC Game 3: No. 8 seed v Game 4: No. 5 seed v Game 6: No. 6 seed v FRIDAY - MARCH 1	H 4 24 Texas A Jolina [SECN Luburn [ESI rkansas [CE SECN] t Vanderb RCH 8 vs. No. 13: vs. No. 14: H 9 s. No. 9 see s. Game 1 vs. No. 10 se s. Game 2 vo. 0	I] PN] SS] silt [SECN] seed [SECN] seed [SECN] winner [SECN] winner [SECN]	1] ^	12 p.m 1 p.m 2:30 p.m 5 p.m 7:30 p.m 6 p.m -8:30 p.m 12 p.m -2:30 p.m 6 p.m
SATURDAY - MARC No. 2 Alabama at No. Georgia at South Care No. 12 Tennessee at A No. 23 Kentucky at Ai Ole Miss at Missouri [LSU at Florida [SECN] Mississippi State ar WEDNESDAY - MAR Game 1: No. 12 seed Game 2: No. 11 seed THURSDAY - MARC Game 3: No. 8 seed v Game 4: No. 5 seed v Game 6: No. 6 seed v FRIDAY - MARCH 1 Game 7: No. 1 seed v	H 4 24 Texas A Jolina [SECN Luburn [ESI Rech 8 Rech 8 Rys. No. 13: Vs. No. 14: H 9 S. No. 9 see Game 1 v S. No. 10 se S. Game 2 v O S. Game 3 v S. Game 3 v S. Game 3 v S. Game 3 v	I] PN] SS] silt [SECN] seed [SECN] seed [SECN] winner [SECN] winner [SECN] winner [SECN]	1] ^	12 p.m 1 p.m 2:30 p.m 5 p.m 7:30 p.m 6 p.m -8:30 p.m 12 p.m 6 p.m -2:30 p.m
SATURDAY - MARC No. 2 Alabama at No. Georgia at South Care No. 12 Tennessee at A No. 23 Kentucky at Ai Ole Miss at Missouri [LSU at Florida [SECN] Mississippi State ar WEDNESDAY - MAF Game 1: No. 12 seed Game 2: No. 11 seed THURSDAY - MARC Game 3: No. 8 seed v Game 4: No. 5 seed v Game 6: No. 6 seed v Game 6: No. 6 seed v FRIDAY - MARCH 10 Game 7: No. 1 seed v Game 7: No. 1 seed v	H 4 24 Texas A Jolina [SECN Luburn [ESI rkansas [CE SECN] t Vanderb RCH 8 vs. No. 13: vs. No. 14: H 9 s. No. 9 see s. Game 1 v s. No. 10 se s. Game 2 v 0 s. Game 2 v s. Game 4 v	I] PN] SS] seed [SECN] seed [SECN] winner [SECN winner [SECN winner [SECN winner [SECN winner [SECN	1] ^ 1] ^	12 p.m 1 p.m 2:30 p.m 5 p.m 7:30 p.m 6 p.m -2:30 p.m 12 p.m -2:30 p.m 12 p.m -2:30 p.m
SATURDAY - MARC No. 2 Alabama at No. Georgia at South Care No. 12 Tennessee at A No. 23 Kentucky at Ai Ole Miss at Missouri [LSU at Florida [SECN] Mississippi State ar WEDNESDAY - MAF Game 1: No. 12 seed Game 2: No. 11 seed THURSDAY - MARC Game 3: No. 8 seed v Game 4: No. 5 seed v Game 6: No. 6 seed v FRIDAY - MARCH 10 Game 7: No. 1 seed v Game 7: No. 1 seed v Game 8: No. 4 seed v Game 8: No. 4 seed v	H 4 24 Texas A Jolina [SECN Luburn [ESI rkansas [CE SECN] t Vanderb RCH 8 vs. No. 14: H 9 s. No. 9 see s. Game 1 v s. No. 10 ss s. Game 2 v 0 s. Game 2 v s. Game 3 v s. Game 4 v s. Game 5 v	I] PN] SS] seed [SECN] seed [SECN] winner [SECN winner [SECN winner [SECN winner [SECN winner [SECN winner [SECN	1] ^ 1] ^ 1] ^	12 p.m 1 p.m 2:30 p.m 5 p.m 7:30 p.m 6 p.m -2:30 p.m 12 p.m -2:30 p.m 12 p.m -2:30 p.m 6 p.m 12 p.m -2:30 p.m
SATURDAY - MARC No. 2 Alabama at No. Georgia at South Care No. 12 Tennessee at A No. 23 Kentucky at Ai Ole Miss at Missouri [LSU at Florida [SECN] Mississippi State ar WEDNESDAY - MAF Game 1: No. 12 seed Game 2: No. 11 seed THURSDAY - MARC Game 3: No. 8 seed v Game 4: No. 5 seed v Game 6: No. 6 seed v FRIDAY - MARCH 10 Game 7: No. 1 seed v Game 7: No. 1 seed v Game 8: No. 4 seed v Game 8: No. 4 seed v	H 4 24 Texas A Jolina [SECN Luburn [ESI rkansas [CE SECN] t Vanderb RCH 8 vs. No. 14: H 9 s. No. 9 see s. Game 1 v s. No. 10 ss s. Game 2 v 0 s. Game 2 v s. Game 3 v s. Game 4 v s. Game 5 v	I] PN] SS] seed [SECN] seed [SECN] winner [SECN winner [SECN winner [SECN winner [SECN winner [SECN winner [SECN	1] ^ 1] ^ 1] ^	12 p.m 1 p.m 2:30 p.m 5 p.m 7:30 p.m 6 p.m -2:30 p.m 12 p.m -2:30 p.m 12 p.m -2:30 p.m 6 p.m 12 p.m -2:30 p.m
SATURDAY - MARC No. 2 Alabama at No. Georgia at South Caro No. 12 Tennessee at A No. 23 Kentucky at Ai Ole Miss at Missouri [LSU at Florida [SECN] Mississippi State ar WEDNESDAY - MARC Game 1: No. 12 seed Game 2: No. 11 seed THURSDAY - MARC Game 3: No. 8 seed v Game 4: No. 5 seed v Game 5: No. 7 seed v Game 6: No. 6 seed v FRIDAY - MARCH 1 Game 7: No. 1 seed v Game 8: No. 1 seed v Game 8: No. 1 seed v Game 8: No. 1 seed v Game 9: No. 1 seed v Game 9: No. 1 seed v	H 4 24 Texas A 24 Texas A 24 Texas A 24 Texas A 26 Lex B 27 Lex B 28 Lex B 29 Lex B 20	I] PN] SS] seed [SECN] seed [SECN] winner [SECN winner [SECN winner [SECN winner [SECN winner [SECN winner [SECN	1] ^ 1] ^ 1] ^	12 p.m 1 p.m 2:30 p.m 5 p.m 7:30 p.m 6 p.m -2:30 p.m 12 p.m -2:30 p.m 12 p.m -2:30 p.m 6 p.m 12 p.m -2:30 p.m
SATURDAY - MARC No. 2 Alabama at No. Georgia at South Caro No. 12 Tennessee at A No. 23 Kentucky at Ai Ole Miss at Missouri [LSU at Florida [SECN] Mississippi State at WEDNESDAY - MAR Game 1: No. 12 seed Game 2: No. 11 seed THURSDAY - MARC Game 3: No. 8 seed v Game 4: No. 5 seed v Game 5: No. 7 seed v Game 6: No. 6 seed v FRIDAY - MARCH 1 Game 7: No. 1 seed v Game 8: No. 4 seed v Game 9: No. 2 seed v Game 9: No. 2 seed v Game 9: No. 3 seed	H 4 24 Texas A 24 Texas A 24 Texas A 24 Texas A 26 Lex B 27 Lex B 28	I] PN] SS] Silt [SECN] Seed [SECN] Seed [SECN] winner [SECN] winner [SECN] winner [SECN] winner [SECN] winner [SECN]	4] ^	12 p.m 1 p.m 2:30 p.m 5 p.m 7:30 p.m 6 p.m -2:30 p.m 6 p.m -2:30 p.m 6 p.m -2:30 p.m 6 p.m -2:30 p.m 6 p.m
SATURDAY - MARC No. 2 Alabama at No. Georgia at South Caro No. 12 Tennessee at A No. 23 Kentucky at Ai Ole Miss at Missouri LSU at Florida [SECN] Mississippi State ai WEDNESDAY - MAR Game 1: No. 12 seed Game 2: No. 11 seed THURSDAY - MARC Game 3: No. 8 seed v Game 4: No. 5 seed v Game 6: No. 6 seed v FRIDAY - MARCH 10 Game 7: No. 1 seed v Game 8: No. 4 seed v Game 9: No. 2 seed v Game 10: No. 3 seed	H 4 24 Texas A 26 Lex B 27 Lex B 28 Lex B 2	I] PN] SS] Silt [SECN] Seed [SECN] Seed [SECN] Winner [SECN	1] ^ 1] ^ 1] ^ 1] 1 1] 7	12 p.m 1 p.m 2:30 p.m 5 p.m 7:30 p.m 6 p.m 12 p.m 6 p.m 6 p.m 6 p.m 6 p.m 2:30 p.m 6 p.m 12 p.m 12 p.m
SATURDAY - MARC No. 2 Alabama at No. Georgia at South Caro No. 12 Tennessee at A No. 23 Kentucky at Ai Ole Miss at Missouri LSU at Florida [SECN] Mississippi State ai WEDNESDAY - MAR Game 1: No. 12 seed Game 2: No. 11 seed THURSDAY - MARC Game 3: No. 8 seed v Game 4: No. 5 seed v Game 6: No. 6 seed v FRIDAY - MARCH 10 Game 7: No. 1 seed v Game 8: No. 4 seed v Game 9: No. 2 seed v Game 10: No. 3 seed	H 4 24 Texas A 26 Lex B 27 Lex B 28 Lex B 2	I] PN] SS] Silt [SECN] Seed [SECN] Seed [SECN] Winner [SECN	1] ^ 1] ^ 1] ^ 1] 1 1] 7	12 p.m 1 p.m 2:30 p.m 5 p.m 7:30 p.m 6 p.m 12 p.m 6 p.m 6 p.m 6 p.m 6 p.m 2:30 p.m 6 p.m 12 p.m 12 p.m
SATURDAY - MARC No. 2 Alabama at No. Georgia at South Caro No. 12 Tennessee at A No. 23 Kentucky at A: Ole Miss at Missouri [LSU at Florida [SECN] Mississippi State a' WEDNESDAY - MAR Game 1: No. 12 seed Game 2: No. 11 seed THURSDAY - MARC Game 3: No. 8 seed v Game 4: No. 5 seed v Game 6: No. 6 seed v FRIDAY - MARCH 10 Game 8: No. 1 seed v Game 8: No. 2 seed v Game 9: No. 2 seed v Game 9: No. 2 seed v Game 9: No. 3 seed v Game 11: Game 7 wi Game 11: Game 7 wi Game 12: Game 9 wi	H 4 24 Texas A 25 Texas A 26 Texas A 27 Texas A 28 Texas A 28 Texas A 28 Texas A 28 Texas A 29 Texas A 20 Texas A 2	I] PN] SS] Silt [SECN] Seed [SECN] Seed [SECN] Winner [SECN	1] ^ 1] ^ 1] ^ 1] 1 1] 7	12 p.m 1 p.m 2:30 p.m 5 p.m 7:30 p.m 6 p.m 12 p.m 6 p.m 6 p.m 6 p.m 6 p.m 2:30 p.m 6 p.m 12 p.m 12 p.m
SATURDAY - MARC No. 2 Alabama at No. Georgia at South Caro No. 12 Tennessee at A No. 23 Kentucky at Ai Ole Miss at Missouri [LSU at Florida [SECN] Mississippi State at WEDNESDAY - MAR Game 1: No. 12 seed Game 2: No. 11 seed THURSDAY - MARC Game 3: No. 8 seed v Game 4: No. 5 seed v Game 5: No. 7 seed v Game 6: No. 6 seed v FRIDAY - MARCH 1 Game 7: No. 1 seed v Game 8: No. 4 seed v Game 9: No. 2 seed v Game 9: No. 2 seed v Game 9: No. 3 seed	H 4 24 Texas A 25 Texas A 26 Texas A 27 Texas A 28 Texas A 29 Texas A 20 Texas A 2	IJ PNI SS] Silt [SECN] Seed [SECN] Seed [SECN] Winner [SECN Winner [S	i] ^	11 a.m 12 p.m 1 p.m 2:30 p.m 5 p.m 7:30 p.m 6 p.m -2:30 p.m 6 p.m 6 p.m -2:30 p.m 6 p.m -2:30 p.m 12 p.m -2:30 p.m

[ESPN/ESPN2/ESPNU/SECN] - ESPN Family of Networks • ESPN APP

[CBS/TBS/TNT/TRU-TV] - Turner Family • Paramount Plus

2022-23 NET RANKINGS NET WIN AVG • 174 STRENGTH OF SCHEDULE • 48	43 • 03/03/2023 NET LOSS AVG • 39 NON-CONFERENCE SOS • 230
Record vs. NET 1-25	3-5
Home	1-3
Away	1-2
Neutral	1-0
Record vs. NET 26-50	2-2
Home	2-1
Away	0-1
Neutral	0-0
Record vs. NET 51-100	2-2
Home	0-1
Away	0-0
Neutral	2-1
Record vs. NET 101-200	4-1
Home	3-0
Away	1-1
Neutral	0-0
Record vs. NET 201 +	9-0
Home	6-0
Away	2-0
Neutral	1-0

DATE · OPPONENT · SITE	RANK • QUA	D SCORE
11/07 • Texas A&M-Corpus Christi • H	189 • Q4	W • 63-44
11/11 • Akron • N	102 • Q3	W • 73-54
11/13 • Arkansas-Pine Bluff • H	332 • Q4	W • 80-47
11/17 • South Dakota • H	297 • Q4	W • 79-42
11/21 • Marquette • N	13 • Q1	W • 58-55
11/23 • Utah • N	70 • Q2	W • 52-49
11/28 • Omaha • H	320 • Q4	W • 74-54
12/03 • Mississippi Valley State • H	358 • Q4	W • 82-52
12/11 • Minnesota • A	227 • Q3	W • 69-51
12/14 • Jackson State • N	306 • Q4	W • 69-59
12/17 • Nicholls • H	257 • Q4	W • 68-66
12/20 • Drake • N	71 • Q2	L • 58-52
01/28 • TCU • Texas Christian • H	20 • Q1	W • 81-74 • OT

QUA	DRANT	1 • H	(1-30) • N (1-50)	• A	(1-75)

Overall: 4-7 • Home: 2-3 • Away: 1-4 • Neutral: 1-0 Remaining Quad 1 Games: 0

QUADRANT 2 • H (31-75) • N (51-100) • A (76-135)

Overall: 3-2 • Home: 1-1 • Away: 1-0 • Neutral: 1-1 Remaining Quad 2 Games: 1 (1 Away)

QUADRANT 3 • H (76-160) • N (101-200) • A (136-240)

Overall: 5-1 • Home: 2-0 • Away: 2-1 • Neutral: 2-0

Remaining Quad 3 Games: 0

QUADRANT 4 • H (161+) • N (201+) • A (241+)

Overall: 8-0 • Home: 6-0 • Away: 0-0 • Neutral: 1-0

Remaining Quad 4 Games: 0

ADDITIONAL METRICS • 03/03

ESPN BPI • Strength of Record • Strength of Schedule	38 • 42 • 48
KenPom.com • Jeff Sagarin	43 • 44

SEC OPPONENT RANKINGS • 03/03

DATE • OPPONENT • SITE	RANK • QUAD	SCORE
12/28 • Alabama • H	2 • Q1	L•78-67
01/03 • Tennessee • A	3 • Q1	L•87-53
01/07 • Ole Miss • H	132 • Q3	W • 64-54
01/11 • Georgia • A	147 • Q3	L•58-50
01/14 • Auburn • A	36 • Q1	L•69-63
01/17 • Tennessee • H	3 • Q1	L • 70-59
01/21 • Florida • H	59 • Q2	L•61-59
01/25 • Alabama • A	2 • Q1	L • 66-63
01/31 • South Carolina • A	235 • Q3	W • 66-51
02/04 • Missouri • H	49 • Q2	W • 63-52
02/08 • LSU • H	154 • Q3	W • 64-53
02/11 • Arkansas • A	16 • Q1	W • 70-64
02/15 • Kentucky • H	21 • Q1	L•71-68
02/18 • Ole Miss • A	132 • Q2	W • 69-61 • 0T
02/21 • Missouri • A	49 • Q1	L • 66-64 • 0T
02/25 • Texas A&M • H	26 • Q1	W • 69-62
02/28 • South Carolina • H	235 • Q4	W • 74-68
03/04 • Vanderbilt • A	84 • Q2	

ALL • SEC 6th • 7th 12th • T-12th 15th • NR NR • T-12th

ALL • SEC 11th • 9th NR • T-13th 20th • T-17th

> ALL • SEC 8th • NR

ALL • SEC 1st • 2nd 2nd • 2nd $3rd \cdot T-6th$ T-8th • 15th

T-9th • 14th

MISSISSIPPI STATE	• 2022-23 SE	C RANKING	S & LEADERS • 03,
CATEGORY	ALL • SEC	ALL • SEC	D.J. JEFFRIES
Points	66.17 • 63.82	13th • 13th	CATEGORY
OPP Points	59.87 • 64.18	2nd • 3rd	Defensive Rebounds
Scoring Margin	+6.30 • -0.35	6th • 8th	Rebounds
FG Percentage	42.7 • 42.2	9th • 9th	Minutes
OPP FG Percentage	39.0 • 41.2	3rd • 5th	Steals
3-PT Percentage	27.4 • 24.8	14th • 14th	
OPP 3-PT Percentage	30.3 • 32.2	4th • 6th	CAMERON MATTHEW
3-PT FG Made	5.50 • 4.65	13th • 14th	CATEGORY
FT Percentage	64.8 • 63.1	14th • 14th	Steals
Rebounds	36.87 • 34.12	7th • 10th	Offensive Rebounds
OPP Rebounds	33.63 • 34.29	5th • 5th	Rebounds
Rebounding Margin	+3.23 • -0.18	5th • T-6th	
Offensive Rebounds	12.23 • 11.00	6th • 7th	SHAKEEL MOORE
Offensive Rebounds Percentage	34.2 • 31.1	4th • 6th	CATEGORY
Defensive Rebounds	24.63 • 23.12	9th • 11th	Steals
Defensive Rebounds Percentage	70.9 • 69.9	6th • 8th	
Assists	14.57 • 13.35	5th • T-6th	TOLU SMITH
Assist/Turnover Ratio	1.17 • 1.08	4th • 9th	CATEGORY
Turnover Margin	+2.43 • +2.18	3rd • 3rd	Field Goal Percentage
Steals	9.10 • 8.53	2nd • 2nd	Offensive Rebounds
Blocks	3.47 • 2.59	9th • 10th	Rebounds
			Defensive Rebounds
DASHAWN DAVIS			Points

13th • 13th	CATEGORY	ALL • SEC
2nd • 3rd	Defensive Rebounds	5.03 • 5.35
6th • 8th	Rebounds	6.03 • 6.35
9th • 9th	Minutes	31.07
3rd • 5th	Steals	1.47
14th • 14th		
4th • 6th	CAMERON MATTHEWS	
13th • 14th	CATEGORY	ALL • SEC
14th • 14th	Steals	1.63 • 1.65
7th • 10th	Offensive Rebounds	1.94
5th • 5th	Rebounds	5.43 • 5.53
5th • T-6th		
6th • 7th	SHAKEEL MOORE	
4th • 6th	CATEGORY	ALL • SEC
9th • 11th	Steals	1.82
6th • 8th		
5th • T-6th	TOLU SMITH	
4th • 9th	CATEGORY	ALL • SEC
3rd • 3rd	Field Goal Percentage	58.6 • 54.0
2nd • 2nd	Offensive Rebounds	3.40 • 3.47
9th • 10th	Rebounds	8.23 • 7.65
	Defensive Rebounds	4.83 • 4.18
	Points	15.00 • 13.88
ALL • SEC		
5th • 5th		

ALL • SEC

1.90 • 2.06

3.52 • 3.88

1.70 • 1.94

9th • 8th

9th • 5th

CATEGORY

Assists

Steals

Assist/Turnover Ratio

SERIES HISTORY • MISSISSIPPI STATE VS. VANDERBILT

OVERALL: VU • 80-53 LAST 10: MSU • 6-4 OT: VU • 5-2 H: MSU • 36-24 • A: VU • 48-11 • N: VU • 8-6 H: MSU • 4-1 • A: VU • 3-2 • N: 0-0 H: TIED • 1-1 • A: VU • 2-1 • N: VU • 2-0

LAST 20 SEASONS • SINCE 2003-04

OVERALL: MSU • 14-12			H: MSU	J • 8-3 • A: VU • 7	7-4 • N: TIED • 2-2
SEASON • DATE MS	U•OPP	RESULT	STREAK	RECORD	LOCATION
2003-04 • 02/28/2004	7 • NR	W • 72-69	W • 1	1-0	Nashville • A
2003-04 • 03/12/2004	1 • NR	L • 74-70 • OT	L•1	1-1	Atlanta, GA • N
2004-05 • 02/12/2005		W • 60-54	W • 1	2-1	Starkville • H
2005-06 • 01/21/2006		L • 80-52	L•1	2-2	Nashville • A
2006-07 • 02/21/2007 N	R • 17	W • 83-70	W • 1	3-2	Starkville • H
2007-08 • 03/05/2008 N	R • 16	L • 86-85 • OT	L•1	3-3	Nashville • A
2008-09 • 01/17/2009		W • 73-66	W•1	4-3	Starkville • H
2009-10 • 02/03/2010 N	R • 18	L•75-72	L•1	4-4	Nashville • A
2009-10 • 03/13/2010 N	R • 20	W • 62-52	W • 1	5-4	Nashville, TN • N
2010-11 • 01/27/2011 N	R • 19	L•81-74	L•1	5-5	Starkville • H
2010-11 • 03/11/2011		L • 87-81	L•2	5-6	Atlanta, GA • N
2011-12 • 01/21/2012 1	8 • NR	W • 78-77 • OT	W • 1	6-6	Nashville • A
2012-13 • 02/23/2013		L • 72-31	L•1	6-7	Starkville • H
2013-14 • 02/01/2014		L • 55-49	L•2	6-8	Nashville • A
2013-14 • 03/12/2014		W • 82-68	W • 1	7-8	Atlanta, GA • N
2014-15 • 01/17/2015		W • 57-54	W • 2	8-8	Starkville • H
2014-15 • 03/04/2015		L•66-56	L•1	8-9	Nashville • A
2015-16 • 02/16/2016		W • 75-74	W • 1	9-9	Starkville • H
2016-17 • 02/25/2017		L • 77-48	L•1	9-10	Nashville • A
2017-18 • 01/16/2018		W • 80-62	W • 1	10-10	Starkville • H
2017-18 • 02/14/2018		L • 81-80	L•1	10-11	Nashville • A
2018-19 • 01/19/2019 2	4 • NR	W • 71-55	W • 1	11-11	Nashville • A
2019-20 • 02/08/2020		W • 80-70	W • 2	12-11	Starkville • H
2020-21 • 01/09/2021		W • 84-81	W • 3	13-11	Nashville • A
2020-21 • 02/13/2021		L • 72-51	L•1	13-12	Starkville • H
2021-22 • 02/26/2022		W • 74-69	W • 1	14-12	Starkville • H
2022-23 • 03/04/2023					Nashville • A

UNDER CHRIS JANS

OVERALL: TIED • 0-0			H: TIED • 0-0 • A: TIED • 0-0 • N: TIED • 0-0		
SEASON • DATE	MSU • OPP	RESULT	STREAK	RECORD	LOCATION
2022-23 • 03/04/2023					Nashville • A

SERIES HISTORY DISCREPANCIES

GAME SCORES & OVERTIME

SEASON • DATE	MSU	VANDY
01/19/1927	W • 36-34	W • 35-34
02/14/1949	L • 90-43	L • 90-45
12/14/1968	L • 102-87	L • 108-87
01/05/1976	L • 71-66 • 0T	L•71-66
12/06/1979	W • 110-106 • OT	W • 110-106
01/28/1989	L • 81-70	L•80-71

GAME LOCATIONS

DATE	MSU	VANDY
01/27/1923	Starkville	Nashville
01/11/1924	Nashville	Starkville
01/20/1928	Nashville	Starkville

INSIDE THE VANDERBILT SERIES

1	Last M30 WIII • 74-03 • 02/20/2022
	Last VANDY win • 72-51 • 02/13/2020
	Current streak • MSU • 1
	Longest MSU streak • 4 • 02/21/2001-02/28/2004
	Longest VANDY streak • 9 • 03/09/1972-03/06/1976
	Most MSU points • 110 • 12/06/1979
	Most VANDY points • 120 • 03/08/1969
	Largest MSU win • +28 • 76-48 • 02/22/1995

AT NASHVILLE • VANDY LEADS 48-11

Largest VANDY win • +47 • 90-43 • 02/14/1949

Largest MSU win • +23 • 66-43 • 02/20/2002 Largest VANDY win • +47 • 90-43 • 02/14/1949

Last MSU win • 84-81 • 01/09/2021	
Last VANDY win • 81-80 • 02/14/2018	
Current streak • MSU • 2	
Longest MSU streak • 2 • 2x • 01/19/2018-01/09/2021 & 02/20/2002-02/28/2004	
Longest VANDY streak • 12 • 02/08/1943-01/11/1964	
Most MSU points • 90 • 03/05/1966	
Most VANDY points • 104 • 03/09/1972	

MSU POINTS

RANK	PTS	SCORE	SEASON • DATE	LOCATION
1	110	110-106	1979-80 • 12/06/1979	Starkville
2	102	102-77	1976-77 • 01/29/1977	Starkville
3	92	92-90	1965-66 • 03/05/1966	Nashville
4	87	102-87	1968-69 • 12/14/1968	Nashville
5	86	100-86	1961-62 • 01/13/1962	Nashville

VANDERBILT POINTS

RANK	PTS	SCORE	SEASON • DATE	LOCATION
1	120	120-83	1968-69 • 03/08/1969	Starkville
2	106	110-106	1979-80 • 12/06/1979	Starkville
3	104	104-82	1971-72 • 03/09/1972	Nashville
4	102	102-87	1968-69 • 12/14/1968	Nashville
5	100	100-86	1961-62 • 01/13/1962	Nashville

MARGIN OF VICTORY

RANK	PTS	SCORE	SEASON • DATE	LOCATION
1	28	76-48	1994-95 • 02/22/1995	Starkville
2	25	102-77	1976-77 • 01/29/1977	Starkville
3	23	66-43	2001-02 • 02/20/2002	Nashville
	23	85-62	1990-91 • 01/12/1991	Starkville
5	22	82-60	2002-03 • 02/05/2003	Starkville

MARGIN OF DEFEAT

RAI	NK PTS	SCORE	SEASON • DATE	LOCATION
1	47	90-43	1948-49 • 02/14/1949	Nashville
2	41	72-31	2012-13 • 02/23/2013	Starkville
	41	80-39	1992-93 • 02/27/1993	Starkville
4	37	120-83	1968-69 • 03/08/1969	Starkville
5	35	85-50	1949-50 • 02/13/1950	Nashville

MATCHUP BREAKDOWN

MISSISSIPPI STATE

 Record
 20-10 • 7-9 SEC

 Ranking
 NR • AP • USA Today

Last Game W • 74-68 • South Carolina • 02/28

Head Coach Chris Jans MSU Record 20-10 • 1st Season NCAA Division I Record 163-54 • 7th Season Jans vs. Vanderbilt First Meeting **Leading Scorer** Tolu Smith • 15.0 PPG **Leading Rebounder** Tolu Smith • 8.2 RPG **Leading Assists** Dashawn Davis • 3.5 APG **Leading Blocks** Tolu Smith • 0.7 BPG **Leading Steals** Shakeel Moore • 1.8 SPG

VANDERBILT

 Record
 17-13 • 10-7 SEC

 Ranking
 NR • AP • USA Today

Last Game W • 68-66 • at No. 23 Kentucky • 03/01

Head CoachJerry StackhouseSchool Record56-67 • 4th Season

NCAA Division I Record Same Stackhouse vs. MSU 1-3

Leading ScorerLiam Roberts • 15.0 PPGLeading RebounderLiam Roberts • 6.8 RPGLeading AssistsEzra Manjon • 3.8 APGLeading BlocksLiam Roberts • 3.2 BPGLeading StealsEzra Manjon • 0.9 SPG

JANSANITY

- One of the staples of a Chris Jans' coach team is all-out effort and a suffocating defense.
- As of 03/02, Mississippi State are the only team to rank inside the nation's top 15 in scoring defense (59.9 2nd SEC 7th nationally), opponent field goal percentage (39.0 3rd SEC 7th nationally) and steals (9.10 2nd SEC Tied 13th nationally).
- In 60 halves this season, State has allowed 25 points or fewer on 18 occasions (30.0 percent) and limited the opposition to under a 35 percent shooting clip 23 times (38.3 percent).
- State's defense limited its first 10 opponents to 60 points or less. The Bulldogs are joined by 2011-12 Virginia as the only teams during the 2000s to limit their season's first 10 opponents to 60 points or less.

NCAA SCORING DEFENSE - AS OF 03/03

SCH00L	OPP PPG
North Texas	56.1
Houston	56.2
Tennessee	56.7
UCLA	59.7
Mississippi State	59.9
Rutgers	60.2
	North Texas Houston Tennessee UCLA Mississippi State

NCAA FG PERCENTAGE DEFENSE • AS OF 03/03

RK	SCH00L	OPP FG%
1	Tennessee	35.9
2	Houston	36.5
3	Alabama	37.8
6	Sam Houston	38.7
7	Mississippi State	39.0
8	Dayton	39.1

• Historically at State, the 59.9 PPG allowed is the program's third-lowest average through 30 games in the modern era since 1955-56, which was Babe McCarthy's first season.

MSU SCORING DEFENSE • SINCE 1955-56 THROUGH 30 GAMES

RK	SEASON • COACH	OPP PPG
1	1981-82 • Bob Boyd	57.5 • FINAL
2	1958-59 • Babe McCarthy	59.1 • FINAL
3	2022-23 • Chris Jans	59.9
4	1983-84 • Bob Boyd	60.0 • FINAL
5	2002-03 • Rick Stansbury	60.2

• The 273 steals are the second-highest total for State through 30 games going back to the 1979-80 season.

MSU STEALS RECORD • SINCE 1979-80 THROUGH 30 GAMES

RK	SEASON • COACH	STL • SPG
1	2003-04 • Rick Stansbury	280 • 9.3 • FINAL
2	2022-23 • Chris Jans	273 • 9.1
	1991-92 • Richard Williams	255 • 9.1 • FINAL
4	2002-03 • Rick Stansbury	262 • 8.7
5	2001-02 • Rick Stansbury	260 • 8.7

NCAA STEALS PER GAME • AS OF 03/03

SCH00L	SPG
UMES • Maryland-Eastern Shore	11.0
Missouri	10.5
ACU • Abilene Christian	9.1
Mississippi State	9.1
FIU • Florida International	9.1
Marshall	9.1
	UMES • Maryland-Eastern Shore Missouri ACU • Abilene Christian Mississippi State FIU • Florida International

• As of 03/03, State also is among the top 6 SEC and top 50 NCAA in 5 additional categories.

CATEGORY RATIO • SEC • NCAA RANKING

Opponent Three-Point Percentage	30.3 • 4th • 21st
Offensive Rebounds P/G	12.23 • 6th • 29th
Turnovers Forced P/G	14.90 • 3rd • 43rd
Turnover Margin	+2.43 • 3rd • 47th
Fouls P/G	15.1 • 1st • 48th

1 OF 1 SEC • 1 OF 2 POWER 5 • 1 OF 4 NATIONALLY

• Before State suffered its first loss versus Drake (12/20), the Bulldogs were the last remaining undefeated SEC team, one of two unbeaten Power 5 schools (Purdue) and one of four unblemished programs in the nation (Connecticut, New Mexico).

11-0 FOR THE 4TH TIME IN PROGRAM HISTORY

- Chris Jans was the only men's basketball coach at State to win his opening 11 contests. The previous mark was held by E.C. Hayes, who completed the 1911-12 season at 9-0 and won the opening game of the 1912-13 campaign.
- The 11-0 start for State was the program's best since its 2003-04 SEC regular season championship campaign.

MSU'S BEST STARTS • PROGRAM HISTORY

RK	SEASON • COACH	START
1	2003-04 • Rick Stansbury	13-0
2	2022-23 • Chris Jans	11-0
	2001-02 • Rick Stansbury	11-0
	1957-58 • Babe McCarthy	11-0
5	1961-62 • Babe McCarthy	10-0

A LOOK BACK: FULLY-LOADED JANUARY SLATE

- State took on back-to-back top 25 opponents in No. 8 Alabama and No. 8 Tennessee to begin SEC action for the first time in program history.
- The Bulldogs wrapped up a loaded stretch with four of their last five opponents ranked inside the top 25: at No. 21 Auburn (01/14), No. 9 Tennessee (01/17), at No. 2 Alabama (01/25) and No. 11 TCU Texas Christian (01/28).
- In total, the five ranked opponents are the second-highest total in program history during a calendar month only behind the 1999-2000 squad, who faced six ranked foes in February that season.
- As of 03/04, 7 of State's 9 SEC losses are to NCAA NET Quad 1 squads with four of those setbacks coming on the road to Alabama (16-1), Tennessee (11-6), Missouri (10-7) and Auburn (9-8) who are among the top 7 in the SEC standings.

AMONG THE NATION'S BEST ON THE QUAD

 As of 03/03, Mississippi State is one of four programs in the nation to earn an undefeated mark with multiple wins against NCAA Quad 1 non-conference opponents.

RANK	SCH00L	Q1 NON-CON RECORD
1	Arizona	4-0
	Purdue	4-0
3	Connecticut	3-0
4	Mississippi State	2-0

FROM 0-2 IN THE SEC TO THE BIG DANCE

- The SEC has had at least one team make the NCAA Tournament field during five of the last seven seasons after an 0-2 conference start when the Big Dance has been held.
- This season, Mississippi State, Florida, Ole Miss and South Carolina will attempt to join this list of recent teams below who have started 0-2 in the SEC and earned a berth to March Madness.

TEAM(S)	2021-22 2018-19
Arkansas	
Mississippi State	
Tennessee • Texas A&M	2017-18
Vanderbilt	2015-16
Georgia	2014-15

TOP 25 IN 2022-23

- The last time Mississippi State received votes in both the Associated Press and USA Today Coaches Top 25 polls was on 01/09.
- State was ranked inside the AP Top 25 for four consecutive polls (12/05-12/26) and three straight USA Today Top 25 polls (12/12-12/26) earlier this season. The Bulldogs hold a 188-63 (.749) all-time mark as a AP Top 25 ranked team.
- The high watermark for the Bulldogs was a No. 15 ranking in both polls earlier this season on 12/19. Prior to this season, the last time State was a consensus top 15 team was when the Bulldogs carried a No. 14 ranking on 01/07/2019.

THE KEN POM REPORT

As of 03/03, State is among the nation's top 25 in 6 additional categories.

CATEGORY	RATIO • RANKING
Adjusted Defensive Efficiency	90.9 • 4th
Steal Percentage	13.8 • 5th
Effective FG Percentage Defense	45.5 • 12th
Two-Point FG Percentage Defense	45.5 • 20th
Defensive Turnover Percentage	22.7 • 21st
Offensive Rebounding Percentage	34.2 • 23rd

• As of 03/03, KenPom projects State to finish with a 20-11 overall record and an 8-10 mark in the SEC.

ADDITIONAL SEC MARKS

 \bullet As of 03/04, State has notched additional top 5 SEC marks with a 1.17 assist-to-turnover ratio (4th), garnered a +3.23 rebounding margin (5th) and dished out 14.57 assists per game (5th) .

MORE ON THE BENCH BOSS

• Chris Jans was the last first-year coach in 2022-23 to remain undefeated. He is 1 of 3 first-year coaches in SEC history to start his opening campaign with at least 11 straight victories.

SEC FIRST-YEAR COACHES STARTS • SEC HISTORY

RK	COACH • SCHOOL • SEASON	RECORD
1	John Calipari • Kentucky • 2009-10	19-0
2	Floyd Burdette • Alabama • 1946-47	14-0
3	Chris Jans • Mississippi State • 2022-23	11-0
4	Jerry Green • Tennessee • 1997-98	10-0

- Jans, a three-time WAC Coach of the Year, owns an impressive .751 winning percentage (163-54) in his seventh season as a NCAA Division I head coach.
- The .751 winning percentage is 5th among NCAA active coaches (MIN: 5 seasons as NCAA Division I head coach).

NCAA WINNING PERCENTAGE • ACTIVE COACHES NCAA DIVISION I RECORD ONLY • AS OF 03/03

RK	COACH • SCHOOL	WINNING % • RECORD
1	Mark Few • Gonzaga	.836 • 683-134
2	Bill Self • Kansas	.770 • 784-234
3	John Calipari • Kentucky	.760 • 788-249
4	Brian Dutcher • San Diego Sta	te .755 • 142-46
5	Chris Jans • Mississippi Stat	te .751 • 163-54
6	Eric Musselman • Arkansas	.735 • 202-73

- As a junior college head coach, Jans won the 1997-98 NJCAA Division II National Championship at Kirkwood Community College in Cedar Rapids, Iowa.
- Jans played a vital role as an assistant coach at Wichita State which was headed by a 2013 NCAA Final Four run, five NCAA Tournament trips and four Missouri Valley Conference regular season crowns.

THE STAFF

- Jans is assisted by James Miller, David Anwar and George Brooks.
- His New Mexico State program which Miller and Anwar were apart of became the Western Athletic Conference's (WAC) standard bearer after racking up four regular season championships, three NCAA Tournament appearances and three WAC Tournament titles.
- Brooks served as the lead recruiter for MSU's most recent NBA players which include 2021-22 NBA Champion Quinndary Weatherspoon along with Reggie Perry, Craig Sword and Robert Woodard II.
- His staff also features former Kentucky great Scott Padgett along with one of the nation's up-and-coming coaches in Patrice Days.
- Padgett piled up 1,224 of his 1,252 career points over the last three seasons of his highly decorated playing career at Kentucky for Hall of Fame coaches Rick Pitino and Tubby Smith. The Wildcats averaged 32.7 wins from 1997-99 which culminated with the 1998 National Championship.

• Jans has three of his former players on his coaching staff in Jovan Austin (Bowling Green • Player, MSU • Director of Operations), Carl Hall (Wichita State • Player, MSU • Graduate Assistant) and Shunn Buchanan (New Mexico State • Player, MSU • Graduate Assistant).

TOLU SMITH

- Tolu Smith (15.0 PPG, 8.2 RPG, 1.8 APG) was one of nine players to capture All-SEC Preseason First-Team from the league coaches.
- The Bulldogs have had a player secure preseason first-team honors during four of the last five seasons.
- Smith is joined by Quinndary Weatherspoon (2018-19), Reggie Perry (2019-20) and Iverson Molinar (2021-22), who each garnered All-SEC Preseason First-Team selections by the conference coaches.
- Smith is a finalist for the 2022-23 Bailey Howell Trophy which is awarded to the State of Mississippi's top college player.
- State has won the Howell Trophy during four of the last five seasons led by two-time recipient Weatherspoon (2018 & 2019), Perry (2020) and Molinar (2022).
- As of 03/04, Smith and UK's Oscar Tshiebwe are the only players in 2022-23 to rank inside the SEC'S top 10 in points (15.00 Tied 9th) along with top 5 in double-doubles (9 Tied 2nd), rebounds (8.23 3rd) and field goal percentage (58.6 1st).
- As of 03/03, Smith is 1 of 6 Power 5 players (Hunter Dickinson
 Michigan, Zach Edey
 Purdue, Trayce Jackson-Davis
 Indiana, Azuolas Tubelis
 Arizona, Tshiebwe
 Kentucky) to average at least 15.0 PPG, 8.0 RPG, 1.5 APG and shoot 55 percent or better from the field.
- Smith has started 80 of his 81 career appearances in the Maroon and White where he has amassed 1,109 points, 631 rebounds and connected on 58.0 percent of his shot attempts.
- For his career, Smith reached the 1,000-point barrier against Ole Miss (01/07 Scored 112 PTS at WKU). He became the 6th MSU player since 2017-18 and the 42nd player overall in program history to accomplish the feat against Missouri (02/04).

MSU CAREER POINTS • INDIVIDUAL

RK	PLAYER • SEASONS	PTS
29	Mario Austin • 2001-02-03	1,199
30	Marckell Patterson • 1999-2000-01-02	1,168
31	Gary Hooker • 1976-77-78	1,144
32	Wiley Peck • 1976-77-78-79	1,136
33	Tolu Smith • 2021-22-23	1,125
34	Greg Carter • 1988-89-90-91	1,123
35	Tyrone Washington • 1996-97-98-99	1,119

MSU CAREER REBOUNDS • INDIVIDUAL

RK	PLAYER • SEASONS	REB
18	Quinndary Weatherspoon • 2016-17-18-19	675
19	Charles Hull • 1958-59-60	661
20	Lawrence Roberts • 2004-05	654
21	Tolu Smith • 2021-22-23	637
22	Larry Fry • 1973-74-75	628
23	Greg Carter • 1988-89-90-91	611

MSU (CAREER FIELD GOAL PERCENTAG	E • INDIVIDUAL
RK	PLAYER • SEASONS	FG % • FGM-FGA
1	Abdul Ado • 2018-19-20-21	59.4 • 309-520
2	Jarvis Varnado • 2007-08-09-10	58.9 • 548-930
3	Erick Dampier • 1994-95-96	58.7 • 481-819
	Cameron Burns • 1989-90-91	58.7 • 563-959
5	Tolu Smith • 2021-22-23	57.8 • 421-729
	Wiley Peck • 1976-77-78-79	57.8 • 439-759
7	Larry Fry • 1973-74-75	56.6 • 431-761

- Smith has piled up 61 career outings in double figures, 22 double-doubles and registered 10 of his 16 outings of 20-plus points versus SEC competition.
- Smith picked up this season where he finished the 2022-23 campaign. He has racked up double figures in 13 consecutive outings (01/14-02/25) where he has averaged 16.6 PPG and 31 of his last 36 games (02/23/2022-02/25/2023) dating back to last season.
- Smith dialed up a non-conference career-best 27 points on an 11-for-13 shooting clip versus No. 11 TCU (01/28). He also amassed a career-high 27 points versus Florida (01/16/2021).
- Smith has notched 8 career 20-10 games highlighted by a pair of 20-10 outings in 2022-23 versus ranked opponents. He tallied 20 points and 10 rebounds at No. 21 Auburn (01/14) followed by 27 points and 13 rebounds against No. 11 TCU (01/28).
- Smith produced consecutive 16-rebound performances against Marquette (11/21) and Utah (11/23) en route to Fort Myers Tip-Off MVP honors (11/23).

THE RETURNING QUARTET

• In addition to Smith, State's returning group is highlighted by D.J. Jeffries, Cameron Matthews and Shakeel Moore.

D.J. JEFFRIES

- Jeffries (8.8 PPG, 6.0 RPG, 1.8 APG, 1.2 SPG) reached 1,000 career points in style with a season's best 18 points fueled by a career-high five treys against LSU (02/08).
- Jeffries has provided double figures in 4 of his 8 February outings and 15 total games this season, which is second on the squad.
- For his career, Jeffries has 57 career games of 10+ points where Mississippi State and Memphis has garnered a 43-14 combined record.
- Jeffries continues to showcase his versatility with 49 career games of 5+ rebounds, 27 outings with 2+ three-pointers made, 27 career outings with 3+ assists, 25 career games with 2+ steals and 19 career outings with 2+ blocks.
- Jeffries opened SEC action with his third career double-double fueled by a career-best 15 rebounds coupled with 11 points versus No. 8 Alabama (12/28).

CAMERON MATTHEWS

- Matthews (7.6 PPG, 5.4 RPG, 2.4 APG, 1.6 SPG) has played in 94 career games and already secured 8 of his top 11 career scoring performances in 2022-23.
- As of 03/03, Matthews is 1 of 3 SEC players (Anthony Black
 Arkansas and Kobe Brown Missouri) in addition to 1 of 7
 Power 5 players to average at least 7.5 PPG, 5.0 RPG, 2.0 APG and 1.5 SPG.
- Matthews has amassed 10.0 PPG, 6.0 RPG, 3.0 APG and 2.0 SPG over his last 10 outings (01/28-02/28).
- Matthews notched his season's best and a SEC career-high 17 points coupled with 7 rebounds and 3 assists at 0le Miss (02/18). He tucked away his first career double-double with 10 points and 10 rebounds against No. 11 TCU (01/28).
- Matthews dialed up 10+ PTS in a season-high three straight GMS (02/11-02/1 in addition to 4 of his last 6 outings (02/11-02/28) and 5 of his last 8 efforts (02/04-02/28).
- Like Jeffries, his high school teammate from Olive Branch where the duo won a state championship in 2017-18, he's a stat sheet stuffer.
- In total, Matthews has piled up 22 of his 40 outings with 2+assists, 19 of his 37 performances of 5+ rebounds and 17 of his 36 games with 2+ steals and in 2022-23.
- Matthews is the only SEC player to have at least 5 blocks, 5 steals and 5 assists in a game this season (As of 03/04).
- Matthews registered a career-best 5 blocks versus Texas A&M Corpus Christi (11/07) in the season opener. He also has notched 5+ assists on four ocassions, sparked by a career-high six dimes against Kentucky (02/15) along with 5 steals twice most recently versus LSU (02/08).

SHAKEEL MOORE

- Moore (9.6 PPG, 2.9 RPG, 2.2 APG, 1.8 SPG) has collected 24 of his 29 career games with 10-plus points in Maroon and White. Mississippi State and NC State are a combined 21-8 when Moore secures double figures.
- Moore was 1 of 3 SEC players joining Kentucky's Oscar Tshiebwe and Tennessee's Zakai Zeigler and one of 15 players nationally on the Naismith Defensive Player of the Year Watch List (01/26).
- Moore ripped off a career-best 22 points on a 9-for-11 shooting clip at South Carolina (01/31). He added 20 points against South Carolina (02/28) and No. 9 Tennessee (01/17).
- Over his last 13 games (01/17-02/25), Moore has accounted for 12.5 PPG (163 PTS). He has ripped off 10+ points in 5 of his last 7 games (02/08-02/28), 7 of his last 10 (01/28-02/28) and 9 of his last 13 outings (01/17-02/28).
- Moore has drained 2+ three-pointers in 24 of his 31 career games and handed out 3+ assists in 24 of 30 career outings while at State
- Moore has tallied multiple steals in 43 of 87 career games and his 54 steals last season were the most by a MSU player since Lamar Peters in 2018-19.

- Moore has multiple steals in 14 of his 28 appearances during the 2022-23 season highlighted by career-high equaling five versus South Dakota (11/17). He has secured 4+ steals in 5 games this season.
- Moore's 1.82 SPG are 8th in the SEC this season as of 03/04. His 1.6 SPG were 12th in the SEC (2021-22), while his 1.4 SPG were 9th in the ACC (2020-21).
- Matthews and Moore became the 28th and 29th players at State to join the 100 steals club this season.

MSU CAREER STEALS • INDIVIDUAL

	INNEER STEADS INDIVIDUAL	
RK	PLAYER • SEASONS	STL
15	Al Perry • 1975-76-77-78	127
16	Greg Lockhart • 1986-87-88-89	122
17	Fred Thomas • 2013-14-15-16	120
18	Cameron Matthews • 2020-21-22	118
	Jamont Gordon • 2006-07-08	118
•••		
24	Phil Turner • 2008-09-10	113
25	Doug Hartsfield • 1988-89-90-91	109
26	Marcus Grant • 1992-93-94-95	107
27	Shakeel Moore • 2022-23	105
28	Marckell Patterson • 1999-2000-01-02	103

THE TALENTED TRANSFERS

• The Bulldogs have four talented transfers on the roster which include Dashawn Davis (Oregon State), Will McNair Jr. (New Mexico State), Eric Reed Jr. (Southeast Missouri) and Tyler Stevenson (Southern Miss).

DASHAWN DAVIS

- Davis was the Pac-12's leader in assists with 5.5 dimes per game and a solid 2.2 assist-to-turnover ratio with Oregon State.
- The last Oregon State player to lead the Pac-12 was Gary Payton, a Naismith Hall of Famer and NBA 75th Anniversary Team member.
- Davis (8.4 PPG, 3.5 APG, 2.0 RPG, 1.7 SPG) averaged 15.0 points per contest en route to Fort Myers Tip-off All-Tournament Team honors. He drained five of his career-high six treys against Utah (11/23) during the 2nd half.
- Davis secured a SEC-best 17 points at Arkansas (02/11) and chipped in 16 points aided by four treys during State's win over No. 11 TCU (01/28).
- Davis secured 10+ PTS in three straight games (02/11-02/18) for the first time this season. He scored all 12 of his points during the 2nd half and in OT at Ole Miss (02/18).
- Davis' 2.06 ASST-TO ratio (5th), 3.88 APG (8th) and 1.94 SPG (5th) are ranked among the SEC's top 10 in league games as of 03/04.
- For his career, Davis has registered 24 games of 10+ points, 2 games of 20+ points, 28 games of 2+ steals and 26 games of 5+ assists.

ERIC REED JR.

 Reed Jr., a 2022 All-Ohio Valley First-Team and NABC All-District 18 Second-Team pick, has started 70 of his 87 career games between Mississippi State and Southeast Missouri.

- Reed Jr. was the only OVC player to rank among the league's top 10 in points (16.1 6th), free throw percentage (81.5 3rd) and three-point percentage (36.2 10th).
- Reed Jr. (4.2 PPG, 2.1 RPG) came away with a season's best 15 points during the Marquette game (11/21). His SEC-highs are 9 points against Ole Miss (01/07) and at Missouri (02/21).
- Reed Jr. has drained multiple triples in 6 games in 2022-23 and 43 career games. His 132 three's at SEMO ranked inside their program's top 10.
- For his career, Reed Jr. has 39 games of 10+ points, 14 games of 20+ points, 27 games of 2+ assists and 13 games of 2+ steals.

WILL MCNAIR JR.

- McNair Jr. improved his stat averages over his first three seasons under Coach Jans at New Mexico State. He started 27 games headlined by both NCAA Tournament outings during the 2021-22 season.
- McNair Jr. made his first career MSU start versus Omaha (11/28). His top 3 scoring efforts at MSU are against SEC opponents: 13 PTS against Ole Miss (01/07), 10 PTS versus No. 8 Alabama (12/28) and 10 PTS versus Florida (01/21).
- McNair Jr. (3.4 PPG, 3.3 RPG) has 11 efforts of 5+ points and 10 performances of 5+ rebounds in 2022-23. He grabbed 7 rebounds versus Ole Miss (01/07), No. 8 Alabama (12/28) and Arkansas-Pine Bluff (11/13).
- For his career, McNair Jr. has 14 games of 10+ points, 36 games of 5+ rebounds, 13 games of 2+ blocks and 10 games of 2+ assists.

TYLER STEVENSON

- Stevenson registered 74 starts over four seasons where he notched 2021-22 All-Conference USA Honorable Mention and was a Bailey Howell Trophy finalist at Southern Miss.
- Stevenson was one of three USM players to pile up over 1,200 career points and 600-plus rebounds during the 2000s.
- Stevenson finished 2021-22 a fixture among the C-USA leaders in points (14.5 13th), rebounds (7.5 5th) and blocks (1.1 10th).
- Stevenson (4.1 PPG, 1.9 RPG) has made two starts, most recently at No. 8 Tennessee (01/03) where he racked up 14 of his season-high 15 points during the 2nd half.
- Stevenson notched 3 straight games with 10+ points (01/28-02/04) and scored 19 of 32 points during the 2nd half over the 3-game span.
- Stevenson grabbed a season's best seven rebounds versus Omaha (11/28). He has 8 outings of 5+ points and 3 efforts of 5+ rebounds in 2022-23.
- For his career, Stevenson has 71 games of 10+ points, 20 games of 10+ rebounds, 18 double-doubles, 8 games of 20+ points/10+ rebounds and 13 games of 2+ blocks.

THE FRESHMEN

- Mississippi State freshmen class includes redshirt freshman KeShawn Murphy coupled with true freshmen Kimani Hamilton, Martavious Russell and Shawn Jones Jr.
- Hamilton and Murphy are ESPN top 100 prospects for their respective classes.
- Four times, Hamilton has notched 5+ points with a season's best 9 points at No. 8 Tennessee (01/03). His best all-around effort was 4 points, 5 rebounds and 4 assists against South Dakota (11/17).
- Hamilton's father, Tang (1998-99-2000-01), sits among MSU's top 20 in points (1,307 20th) and rebounds (677 Tied for 16th).
- Murphy' career-high is an 11-point effort against No. 8 Alabama (12/28) followed by a 10-point performance versus Jackson State (12/14).
- Murphy's additional season's bests include 5 rebounds and 3 steals versus Mississippi Valley State (12/03) followed by 3 blocks during the Omaha game (11/28).
- Jones Jr. ripped off a season's best 11 points against South Carolina (02/28) fueled by a 3-of-5 clip from the field, a 2-of-4 mark on three's and a 3-of-4 outing at the foul line.
- Jones Jr. missed 7 straight games (12/11-01/08) before he returned to action at Georgia (01/11). He has collected 6 of his top 9 scoring efforts versus SEC teams.
- Jones Jr. has notched 6.8 PPG over his last 4 GMS (02/18-02/28). He also equaled season-highs with 2 steals versus No. 25 Texas A&M (02/25) and 2 blocks at Missouri (02/21)
- Russell collected season-highs of 7 points and 2 steals against Arkansas Pine Bluff (11/13). His one-handed flush inside the contest's final minute earned the No. 5 on SportsCenter's Top 10 (11/14).

NOVEMBER SIGNING CLASS

• Gai Chol, Trey Fort, Adrian Myers and Jaquan Scott have officially inked their National Letters of Intent (NLI) during the fall signing period and are set to join the Mississippi State men's basketball in 2023-24.

"We're pleased to formally announce our fall 2023 recruiting class," Jans said. "We feel good about the quality of young men that will be joining our Bulldog basketball family next season."

GAI CHOL

Chol, a 7-footer from Atlanta, Georgia, won a 1-A Private State Championship at Greenforest Mccalep Christian Academy last season. He is originally from the South Sudan and moved to the United States five years ago.

"Gai is a very unique player due to not only his size but skill set on both ends of the floor. He plays with a high motor and has the ability to be disruptive on the defensive end while continuing to grow offensively. We look forward to working with Gai to help accomplish his goals on and off the court."

TREV FOR

Fort, a 6-4 guard from Jackson, Mississippi, has started his final junior college season with 23.8 points, 5.7 rebounds and 2.5 assists per contest over 27 games at Howard College in Texas (As of 02/26).

• Fort is coming off averaging 26.3 points per game, which was among the top three junior college scorers at Copiah-Lincoln in 2021-22.

"We're excited to welcome Trey into our Bulldog family. His skill set, work ethic and athleticism is going to allow him to be successful on and off the court. He's a great fit for what we're building in our Mississippi State program."

ADRIAN MYERS

Myers, a 6-7 wing from Stephens City, Virginia, posted 16 points, seven rebounds and three assists per contest at Massanutten Military Academy during his junior season.

"Adrian is someone we evaluated last summer and immediately zeroed in on. His ability to shoot the ball, his athleticism, and size for his position will be invaluable. We're happy to have Adrian join our program."

JAQUAN SCOTT

Scott, a 6-8 forward from Dallas, Texas, is already off to a fast start with 16.8 points, 10.0 rebounds, 1.6 assists per game in 21 games as a sophomore at Salt Lake Community College in Utah (As of 02/26).

• Scott collected 9.0 points, 5.0 rebounds, 1.5 steals and 1.5 blocks per game on a squad that went 35-2 last season.

"Jaquan is someone that we have known and recruited for many years. His competitiveness and physical toughness along with his versatility will be beneficial for our program. We're excited to welcome him to Starkville."

#STATETOTHELEAGUE • #PRODAWGS

- Quinndary Weatherspoon (Golden State Warriors 2021-22) joined Bailey Howell (Boston Celtics 1967-68 & 1968-69) and Jarvis Varnado (Miami Heat 2012-13) as State players to win an NBA Championship.
- At one point in 2021-22, Mississippi State had 5 players on NBA rosters in Aric Holman (Miami Heat), Reggie Perry (Indiana Pacers Portland Trail Blazers), Craig Sword (Washington Wizards), Quinndary Weatherspoon (Golden State Warriors) and Robert Woodard II (Sacramento Kings).
- This season, Mississippi State has 6 players on NBA G League rosters which include Garrison Brooks (Westchester Knicks New York), Iverson Molinar (Wisconsin Herd Milwaukee), Perry (Raptors 905 Toronto), D.J. Stewart Jr. (Sioux Falls Skyforce Miami), Sword (Capital City Go Gos Washington) and Woodard II (Oklahoma City Blue Oklahoma City).
- In total, State has 14 players in professional basketball which also include these 1,000-point scorers: Dee Bost (Turkey), Tyson Carter (Spain), Travis Daniels (Germany), Aric Holman (Italy), Charles Rhodes (Saudia Arabia), Fred Thomas (France), Gavin Ware (France) and Quinndary Weatherspoon (China).

HALFTIME COMEBACKS UNDER COACH JANS

- Coach Jans has registered 23 halftime comebacks wins as a head coach. The last was turning a 33-32 deficit into a 69-61 overtime win at Ole Miss (02/18).
- The Bulldogs overcame a 30-25 halftime hole to flip the script to a 63-44 victory over Texas A&M Corpus Christi (11/07) during Jans' MSU debut.
- Below are the halftime comebacks for Coach Jans, 8 of the 23 comebacks for Jans have resulted in double-digit victories.

	HALFTIM	E COMEBACKS • COACH J	ANS • 23	
	DATE	OPPONENT	HALF	FINAL
	2022-23	• 3 • MISSISSIPPI STATE		
	02/18/23	at Ole Miss	33-32 • -1	69-61 • OT
	12/17/22	Nicholls	30-27 • -3	68-66
	11/07/22	Texas A&M - CC	30-25 • -5	63-44
	2021-22	• 4 • NEW MEXICO STATE		
	02/03/22	Cal Baptist [WAC]	33-23 • -10	68-57
	12/15/21	at Washington State	35-22 • -13	64-61
	12/06/21	at New Mexico	31-27 • -4	78-76 • OT
	11/18/21	vs. Davidson	33-28 • -5	75-64
	2019-20	• 2 • NEW MEXICO STATE		
	02/09/20	at Kansas City [WAC]	30-27 • -3	67-61
	01/05/20	at Cal Baptist [WAC]	37-36 • -1	86-71
	2018-19	• 4 • NEW MEXICO STATE		
	02/16/19		29-22 • -7	59-53
	01/19/19	,	39-33 • -6	83-78
	01/12/19	CS Bakersfield [WAC]	29-22 • -7	73-62
	01/10/19	Grand Canyon [WAC]	41-38 • -3	77-75
	2017-18	• 2 • NEW MEXICO STATE		
	03/09/18	vs. Seattle U [WAC-T]	43-37 • -6	84-79
	02/10/18	Grand Canyon [WAC]	40-34 • -6	74-70
		· 8 · BOWLING GREEN		
	03/17/15	at Saint Francis [CIT]	33-30 • -3	67-64
	02/07/15	at Northern Illinois [MAC]	31-28 • -3	69-65
	02/04/15	at Central Michigan [MAC]	30-28 • -2	76-74 • OT
	01/17/15	Ball State [MAC]	27-23 • -4	58-46
	01/07/15	at Kent State [MAC]	35-26 • -9	68-64
	12/28/14	at South Florida • USF	34-31 • -3	79-70
	12/13/14	Cleveland State	31-24 • -7	67-57
ĺ	11/19/14	Wright State	28-27 • -1	70-55

ON THE HORIZON: A NEW LOOK TO THE HUMP

- Humphrey Coliseum will become one of the premier arenas in the nation as major renovation plans were announced on Oct. 30, 2018.
- Mississippi State has joined with Dale Partners Architects and AECOM Sports to design a comprehensive plan that will see the Hump revamped with modern amenities and the arena's first premium ticket options.
- One of those new options will be a new club level that offers premium ticket holders a dedicated entrance and lobby that leads down to a 6,000-square foot sideline club that offers nearly 580 club seats and 80 loge seats.
- The new-look Hump also will include nearly 160 terrace seats at the concourse level in addition to an expanded and updated concourse.
- The renovation plan includes two grand lobbies at the entrances on the east and west sides that feature direct views into the seating bowl.

GAME-BY-GAME (OMP/	ARISON •	MISSISSIPPI S	TATE/OPPON	IENT								
DATE • OPPONENT	1ST	2ND • OT	SCORE • MARGIN	FGM-FGA	FG PCT	3PT	FT	REB • MARGIN	ASST	T0	BLK	STL	FOULS
11/07 • Texas A&M-Corpus Chris	ti 25-30	38- 14	63-44 • +19	25-59 • 18-56	42.4 • 32.1	6-25 • 6-20	7-13 - 2-2	42-33 • +9	16•9	16 • 21	7•3	13 • 8	7 • 13
11/11 • vs. Akron	35-27	38-27	73-54 • +19	29-55 • 16-49	52.7 • 32.7	7-14 • 6-27	8-13 • 16-24	43-25 • +18	17 • 13	14•9	0 • 1	9 • 8	21 • 15
11/13 • Arkansas-Pine Bluff	41-19	39-28	80-47 • +33	29-62 • 18-61	46.8 • 29.5	7-26 • 6-29	15-19 • 5-7	46-34 • +12	18•9	12 • 18	6•2	14 • 6	9 • 19
11/17 • South Dakota	38- 15	41-27	79- 42 • +37	34-72 • 16-54	47.2 • 29.6	7-25 • 5-25	4-9 • 5-6	47 -32 • +15	18 • 11	6 • 17	6•3	14 · 3	13 • 13
11/21 • vs. Marquette	23-17	35-38	58-55 • +3	20-55 • 21-51	36.4 • 41.2	7-16 • 8-28	11-21 • 5-8	42-30 • +12	13 • 9	16 • 16	1•2	11 • 7	10 • 19
11/23 • vs. Utah	25-21	27-28	52-49 • +3	17-67 • 17-52	25.4 • 32.7	9-38 • 4-19	9-16 • 11-18	49-45 • -4	10•9	6 • 14	6•3	8 • 0	18 • 16
11/28 • Omaha	34-24	40-30	74-54 • +20	28-65 • 22-54	43.1 • 40.7	7-23 • 6-18	11-15 • 4-7	39-33 • +6	15 • 11	9 • 18	8 • 4	12 • 5	12 • 17
12/03 • Mississippi Valley State	38-22	44 -30	82 -52 • +30	31-65 • 19-49	47.7 • 38.8	6-19 • 8- 15	14-21 • 6-9	43- 24 · +19	19 • 12	8 • 14	2•1	12 • 5	11 • 14
12/11 • at Minnesota	32-24	37-27	69-51 • +18	25-53 • 15-52	47.2 • 28.8	6-14 • 7-22	13-17 • 14-17	36-35 • +1	16 • 12	12 • 15	6•7	8 • 3	17 • 16
12/14 • vs. Jackson State	31-26	38-33	69-59 • +10	23-49 • 23-50	46.9 • 46.0	8-26 • 7-18	15-20 • 6-11	31-24 • -7	17 • 13	16 • 20	5 • 0	12•9	12 • 15
12/17 • Nicholls	27-30	41-36	68-66 • +2	19-49 • 27-64	38.8 • 42.2	2-14 • 6-25	28 -35 • 6-9	41-31 • +10	16 • 12	18 • 15	6•1	7•7	16 • 29
12/20 • vs. Drake	31-23	21-35	58-52 • -6	20-52 • 21-58	38.5 • 36.2	7-19 • 10-32	5-9 • 6-6	36-36 • EVEN	12 • 12	17 • 13	0 • 2	2•6	15•9
12/28 • No. 8 Alabama [SEC]	30-34	37-44	78-67 • -11	20-55 • 26-57	36.4 • 45.6	9 -24 • 12-32	18- 36 • 14-18	41-38 • -3	14 • 17	15 • 19	3 • 4	9•6	17 • 25
01/03 • at No. 8 Tennessee [SEC]	22-46	31-41	87-53 • -34	21-53 • 36-52	39.6 • 69.2	4-18 • 12-21	7-17 • 3-3	34-19 • -15	12 • 28	12 • 15	1•5	7 • 8	10 • 18
01/07 • Ole Miss [SEC]	26-23	38-31	64-54 • +10	23-58 • 19-53	39.7 • 35.8	5-15 • 4-17	13-26 • 12-17	42-34 • +8	15•9	9 • 15	1•4	12 • 5	14 • 21
01/11 • at Georgia [SEC]	19-20	31-38	58-50 • -8	18-61 • 14 -47	29.5 • 29.8	7-27 • 5-23	7-22 • 25-31	47-39 • -8	11 • 7	9 • 18	2 • 2	12 • 4	24 • 20
01/14 • at No. 21 Auburn [SEC]	22-30	41-39	69-63 • -6	21-56 • 24-55	37.5 • 43.6	0-18 • 11-25	21-28 • 10-13	38-32 • +6	7 • 11	16 • 20	4•1	9 • 10	14 • 22
01/17 • No. 9 Tennessee [SEC]	23-23	36-47	70-59 • -11	19-57 • 23-51	33.3 • 45.1	7-26 • 10-24	14-22 • 14-15	39-31 • -8	9 • 10	10 • 17	3•9	10 • 4	17 • 18
01/21 • Florida [SEC]	24-33	35-28	61-59 • -2	24-61 • 23-55	39.3 • 41.8	4-17 • 10-24	7-11 • 5-10	39-35 • +4	10 • 16	10 • 8	1 • 4	4 • 4	11 • 13
01/25 • at No. 2 Alabama [SEC]	36-29	27-37	66-63 • -3	26-56 • 21-57	46.4 • 36.8	3-15 • 5-28	8-12 • 19-22	36-33 • -3	13 • 11	15 • 12	6•3	8 • 5	23 • 15
01/28 • No. 11 TCU • Texas Christia	n 31-25	35-41 • 15-8	81-74 • +7	29-58 • 27-68	50.0 • 39.7	7-24 • 6-27	16-23 • 14-20	42-33 • +9	23 · 13	14 • 10	7 • 2	6•7	15 • 20
01/31 • at South Carolina [SEC]	32-26	34-25	66-51 • +15	27-51 • 18-53	52.9 • 34.0	3-12 • 8-24	9-12 • 7-14	33-27 •+6	18 • 8	16 • 18	4 • 1	11 • 8	14 • 15
02/04 • Missouri [SEC]	33-27	30-25	63-52 • +11	21-50 • 16-50	42.0 • 32.0	3-20 • 6-21	18-25 • 14-21	36-35 • +1	15 • 10	13 • 15	2•1	9 • 4	17 • 16
02/08 • LSU [SEC]	25-22	39-31	64-53 • +11	26-50 • 20-47	52.0 • 42.6	6-16 • 7-21	6-13 • 6-9	30-24 • +6	15 • 13	11 • 15	1 • 4	9•9	10 • 15
02/11 • at Arkansas [SEC]	34-25	36-39	70-64 • +6	27-57 • 21-49	47.4 • 42.9	6-10 • 4-18	10-16 • 18-26	34-31 • +3	15 • 12	12 • 13	2•7	5 • 8	21 • 16
02/15 • Kentucky [SEC]	35-36	33-35	71-68 • -3	24-48 • 25-55	50.0 • 45.5	6-20 • 6-20	14-19 • 15-20	38-22 • -16	15 • 19	10 • 12	5 • 2	6•7	18 • 19
02/18 • at Ole Miss [SEC]	32-33	24-23 • 13-5	69-61 • +8	24-62 • 20-62	46.2 • 32.3	3-18 • 3 -22	18-21 • 18-26	46-32 • +14	15 • 13	19•8	1•1	4 • 13	20 • 16
02/21 • at Missouri [SEC]	34-31	23-26 • 7-9	66-64 • -2	22-60 • 23-57	36.7 • 40.4	7-28 • 8-24	13-18 • 12-19	41-38 • +3	12 • 16	14 • 12	3 • 4	8 • 11	15 • 13
02/25 • No. 25 Texas A&M [SEC]	30-28	39-34	69-62 • +7	23-52 • 17- 43	44.2 • 39.5	3-21 • 8-22	20-30 • 20-26	31-31 • EVEN	13 • 9	10 • 16	5•0	12 • 2	20 • 24
02/28 • South Carolina [SEC]	42 -34	32-34	74-68 • +6	26-52 • 23-52	50.0 • 44.2	3-14 • 6-20	19-24 • 16-17	29-28 • -1	18 • 14	9 • 14	0 • 2	9 • 14	13 • 19
03/04 • at Vanderbilt [SEC]													
03/09 • SEC Tournament													

BREAKDOWN • LINEUP COMBOS • MARGIN OF VICTORY • FG PERCENTAGE • LEADING/TRAILING/TIED AT HALFTIME

LINEUP COMBINATIONS

GAMES	RECORD	STARTING FIVE • G-G-F-F-F • G-F-F-F-F	GAMES	RECORD	STARTING FIVE • G-G-F-F-F
1 • 5-6 • 9-13 • 15-19	7-6	Davis • Reed Jr. • Jeffries • Matthews • Smith	2-4	3-0	Horton Jr. • Reed Jr. • Jeffries • Matthews • Smith
7	1-0	Reed Jr. • Jeffries • Matthews • McNair Jr. • Smith	8	1-0	Reed Jr. • Jeffries • Matthews • Stevenson • Smith
14	0-1	Davis • Reed Jr. • Jeffries • Stevenson • Smith	20-30	8-3	Davis • Moore • Jeffries • Matthews • Smith

WINS • 20

+2 (NICH) • +3 (2x • vs. MARQ • vs. UTAH) • +6 (2x • at ARK • SC) • +7 (2x • #11 TCU • #25 TAMU) • +8 (at OM) • +10 (vs. JSU • OM) • +11 (2x • MIZZOU • LSU) • +15 (at SC) • +18 (at MINN) • +19 (2x • TAMU-CC • vs. AKRON) • +20 (OMAHA) • +30 (MVST) • +33 (UAPB) • +37 (SD) •

LOSSES • 10

-2 (2x • UF • at MIZZOU) • -3 (2x • at #2 BAMA • UK) • -6 (2x • vs. DRAKE • at #21 AU) • -8 (at UGA) • -11 (2x • #8 BAMA • #9 TENN) • -34 (at #8 TENN) •

MISSISSIPPI STATE FROM THE FIELD

30% - FG: vs. UTAH (25.4) • at UGA (29.5) •

30-39% FG: vs. MARQ (36.4) • NICH (38.8) • vs. DRAKE (38.5) • #8 BAMA (36.4) • at #8 TENN (39.6) • OM (39.7) • at #21 AU (37.5) • #9 TENN (33.3) • UF (39.3) • at MIZZOU (36.7) •

40-49% FG: TAMU-CC (42.4) • UAPB (46.8) • SD (47.2) • OMAHA (43.1) • MVST (47.7) • at MINN (47.2) • vs. JSU (46.9) • MIZZOU (42.0) • at ARK (47.4) • at OM (46.2) • #25 TAMU (44.2) •

50-59% FG: vs. AKRON (52.7) • #11 TCU (50.0) • SC (52.9) • LSU (52.0) • UK (50.0) • SC (50.0) •

60% + FG:

OPPONENTS FROM THE FIELD

30% - FG: UAPB (29.5) • SD (29.6) • at MINN (28.8) • at UGA (29.8) • at OM (32.3) •

30-39% FG: TAMU-CC (32.1) • vs. AKRON (32.7) • vs. UTAH (32.6) • MVST (38.8) • vs. DRAKE (36.2) • OM (35.8) • #11TCU (39.7) • at SC (34.0) • MIZZOU (32.0) • #25 TAMU (39.5) •

40-49% FG: vs. MARQ (41.2) • OMAHA (40.7) • vs. JSU (46.0) • NICH (42.2) • #8 BAMA (45.6) • at #21 AU (43.6) • #9 TENN (45.1) • UF (41.8) • LSU (42.6) • at ARK (42.9) • UK (45.5) • at MIZZOU (40.4) • SC (44.2) • 50-59% FG:

60% + FG: at #8 TENN (69.2) •

LEADING AT THE BREAK • 20 • 17-3

+7 (35-27 • vs. AKRON • W) • +22 (41-19 • UAPB • W) • +23 (38-15 • SD • W) • +6 (23-17 • vs. MARQ • W) • +4 (25-21 • vs. UTAH • W) • +10 (34-24 • 0MAHA • W) • +16 (38-22 • MVST • W) • +8 (32-24 • at MINN • W) • +5 (31-26 • vs. JSU • W) • +8 (31-23 • vs. DRAKE • L) • +3 (26-23 • 0M • W) • +7 (36-29 • at #2 BAMA • L) • +6 (31-25 • #11 TCU • W) • +6 (32-26 • at SC • W) • +6 (33-27 • MIZZOU • W) • +3 (25-22 • LSU • W) • +9 (34-25 • at ARK • W) • +3 (34-31 • at MIZZOU • L) • +2 (30-28 • #25 TAMU • W) • +8 (42-34 • SC • W) •

TRAILING AT THE BREAK • 9 • 3-6

-5 (30-25 • TAMU-CC • W) • -3 (NICH • 30-27 • W) • -4 (34-30 • #8 BAMA • L) • -24 (46-22 • at #8 TENN • L) • -1 (20-19 • at UGA • L) • -8 (30-22 • at #21 AU • L) • -9 (33-24 • UF • L) • -1 (36-35 • UK • L) • -1 (33-32 • at OM • W)

TIED AT THE BREAK • 1 • 0-1

0 (23-23 • #9 TENN • L) •

PPONENT	POINTS IN THE PAINT	POINTS OFF TURNOVERS	SECOND CHANCE POINTS	FAST BREAK POINTS	BENCH POINTS
11/07 • Texas A&M-Corpus Christi	34-22	18-8	10-9	12-14	22-16
11/11 • vs. Akron	40-20	13-6	10-8	5-7	19-10
11/13 • Arkansas-Pine Bluff	38-22	20-9	13-11	13-7	47 -6
11/17 • South Dakota	46-18	30-2	22-10	17-7	35-22
11/21 • vs. Marquette	22-24	15-18	12- 0	7-7	15-10
11/23 • vs. Utah	14-22	10-5	16-13	2-8	0-15
11/28 • Omaha	40-30	18-2	17-10	17-7	31-22
2/03 • Mississippi Valley State	50 -18	23-7	26 -9	10-11	30-12
2/11 • at Minnesota	34-14	12-14	6-12	10-1	24-11
12/14 • vs. Jackson State	26-26	21-11	7-12	24 -6	19-11
12/17 • Nicholls	24-34	13-10	10-15	13-11	19-19
12/20 • vs. Drake	20- 12	14-13	9-3	0-10	14-17
2/28 • No. 8 Alabama [SEC]	18-26	17-11	11-6	11-14	32-16
01/03 • at No. 8 Tennessee [SEC]	20-42	13-20	3-9	8-6	21-36
1/07 • Ole Miss [SEC]	34-24	10-9	15-12	11-16	28-12
1/11 • at Georgia [SEC]	18-18	15-12	12-6	2-4	19-21
1/14 • at No. 21 Auburn [SEC]	40-24	17-14	17-9	3-11	11-12
11/17 • No. 9 Tennessee [SEC]	24-22	20-13	11-11	7-4	20-6
1/21 • Florida [SEC]	36-20	9-8	11-9	4-10	27-21
01/25 • at No. 2 Alabama [SEC]	40-26	9-22	9-5	0-7	14-32
11/28 • No. 11 TCU • Texas Christian	40-30	6-13	17-12	7-13	11-30
11/31 • at South Carolina [SEC]	42-16	21-11	12-19	19-2	12-9
2/04 • Missouri [SEC]	32-16	12-9	6-3	3-11	10-23
)2/08 • LSU [SEC]	34-26	20-10	6-3	6-9	15-17
2/11 • at Arkansas [SEC]	36-28	16-9	11-8	14-18	16-9
2/15 • Kentucky [SEC]	34-22	18-16	8-18	19-3	5-6
02/18 • at Ole Miss [SEC]	36-34	8-16	8-5	0-11	11- 3
2/21 • at Missouri [SEC]	28-30	9-15	12-9	6-4	15-18
2/25 • No. 25 Texas A&M [SEC]	34-18	13-12	12-10	14-7	12-14
2/28 • South Carolina [SEC]	40-26	17-8	10-12	15- 0	17-8
3/04 • at Vanderbilt [SEC]					
03/09 • SEC Tournament					
TOTALS	974-710	457-333	349-278	279-246	571-464

OPPONENT	GUARDS	FORWARDS	STARTERS	BENCH
11/07 • Texas A&M-Corpus Christi	27 • 42.9	36 • 57.1	41 • 65.1	22 • 34.9
11/11 • vs. Akron	23 • 31.5	50 • 68.5	54 • 74.0	19 • 26.0
11/13 • Arkansas-Pine Bluff	31 • 38.8	49 • 61.3	33 • 41.3	47 • 58.8
11/17 • South Dakota	19 • 24.1	60 • 75.9	44 • 55.7	35 • 44.3
11/21 • vs. Marquette	35 • 60.3	23 • 39.7	43 • 74.1	15 • 25.9
11/23 • vs. Utah	21 • 40.4	31 • 59.6	52 · 100.0	0 • 0.0
11/28 • Omaha	19 • 25.7	55 • 74.3	43 • 58.1	31 • 41.9
12/03 • Mississippi Valley State	19 • 23.2	63 • 76.8	52 • 63.4	30 • 36.6
12/11 • at Minnesota	24 • 34.8	45 • 65.2	45 • 65.2	24 • 34.8
12/14 • vs. Jackson State	29 • 42.0	40 • 58.0	50 • 72.5	19 • 27.5
12/17 • Nicholls	22 • 32.4	46 • 67.6	49 • 72.1	19 • 27.9
12/20 • vs. Drake	20 • 38.5	32 • 61.5	38 • 73.1	14 • 26.9
12/28 • No. 8 Alabama [SEC]	21 • 31.3	46 • 68.7	35 • 52.2	32 • 47.8
01/03 • at No. 8 Tennessee [SEC]	9 • 17.0	44 • 83.0	32 • 60.4	21 • 39.6
01/07 • Ole Miss [SEC]	20 • 31.3	44 • 68.8	36 • 56.3	28 • 43.8
01/11 • at Georgia [SEC]	23 • 46.0	27 • 54.0	31 • 62.0	19 • 38.0
01/14 • at No. 21 Auburn [SEC]	20 • 31.7	43 • 68.3	52 • 82.5	11 • 17.5
01/17 • No. 9 Tennessee [SEC]	36 • 61.0	23 • 39.0	39 • 66.1	20 • 33.9
01/21 • Florida [SEC]	24 • 40.7	35 • 59.3	32 • 54.2	27 • 45.8
01/25 • at No. 2 Alabama [SEC]	21 • 33.3	42 • 66.7	49 • 77.8	14 • 22.2
01/28 • No. 11 TCU • Texas Christian	27 • 33.3	54 • 66.7	70 • 86.4	11 • 13.6
01/31 • at South Carolina [SEC]	24 • 36.4	42 • 63.6	54 • 81.8	12 • 18.2
02/04 • Missouri [SEC]	8 • 12.7	55 - 87.3	53 • 84.1	10 • 15.9
02/08 • LSU [SEC]	21 • 32.8	43 • 67.2	49 • 76.6	15 • 23.4
02/11 • at Arkansas [SEC]	37 • 52.9	33 • 47.1	54 • 77.4	16 • 22.9
02/15 • Kentucky [SEC]	32 • 47.1	36 • 52.9	63 • 92.6	5 • 7.4
02/18 • at Ole Miss [SEC]	21 • 30.4	48 • 69.6	58 • 84.1	11 • 15.9
02/21 • at Missouri [SEC]	30 • 46.9	34 • 53.1	49 • 76.6	15 • 23.4
02/25 • No. 25 Texas A&M [SEC]	31 • 44.9	38 • 55.1	57 • 82.6	12 • 17.4
02/28 • South Carolina [SEC]	38 • 51.4	36 • 48.6	57 • 77.0	17 • 23.0
03/04 • at Vanderbilt [SEC]				
03/09 • SEC Tournament				
TOTALS	732 • 36.9	1253 • 63.1	1414 • 71.2	571 • 28

MISSISSIPPI STATE • RECORD WHEN • MISCELLANEOUS STATISTICS

MISSISSIPPI STATE RECORD BREAKE	OOWN		
	OVR	SEC	C.
At Home	12-4	5-4	79-15
On Road	4-5	3-5	55-25
At Neutral Sites	4-1	0-0	29-14
Day Games	7-1	3-0	44-14
Night Games (At/After 5 p.m. local time)		5-9	119-40
Overtime Games	2-1	1-1	6-2
Games Decided by 10 Pts or Less	10-7	5-6	65-35
Games Decided by 5 Pts or Less	3-4	0-4	36-22
Games Following a Loss	4-6	3-5	38-13
Games Following a Win	15-4	5-3	122-41
In November	7-0	0-0	31-8
In December	4-2	0-1	32-12
In January	3-6	2-6	36-13
In February	6-2	6-2	43-12
In March	0-0	0-0	21-9
SCORING	OVR	SEC	C
Leads at Halftime	17-3	7-2	138-12
Trails at Halftime	3-6	1-6	23-36
Tied at Halftime	0-1	0-1	23-30
Scores Less Than 60	2-5	0-1	10-20
Scores 60-69	10-5	6-5	48-21
Scores 70-79	5-0	2-0	61-10
Scores 80-89	3-0	0-0	29-1
Scores 90+	0-0	0-0	15-2
Opponent Scores Less Than 60	14-2	4-1	75-7
Opponent Scores 60-69	5-4	4-4	58-21
Opponent Scores 70-79	1-3	0-3	27-15
Opponent Scores 80-89	0-1	0-1	2-9
Opponent Scores 90+	0-0	0-0	1-2
REBOUNDING	OVR	SEC	C.
Out-Rebounds Opponent	16-3	6-3	138-24
Opponent Out-Rebounds	3-6	1-6	22-28
Equal Rebounds	1-1	1-0	3-2
Has 40+	11-1	2-1	67-8
Has Fewer Than 40	9-9	6-8	96-46
FIELD GOALS	OVR	SEC	C
Has Higher FG%	17-3	8-2	127-10
Has Lower FG%	3-7	0-7	32-43
Egual Field Goal Percentage	0-0	0-0	4-1
Shoots 40% or Higher	16-2	7-2	139-20
Shoots 40% or Lower	4-8	1-7	24-34
Opponent Shoots 40% or Higher	8-7	3-7	75-44
Opponent Shoots 40% or Lower	12-3	5-7 5-2	88-10
Shoots 50% or Higher	5-1	3-1	51-5
Opponent Shoots Shoots 50% or Higher	0-1	0-1	8-15
FREE THROWS	OVR	SEC	C
Attempts More FTs	14-6	5-5	97-23
Attempts Fewer FTs	5-4	3-4	58-31
Equal Free Throw Attempts	1-0	0-0	8-0
Makes More FTs	12-5	4-5	92-18
Makes Fewer FTs	5-4	1-3	63-30
Equal Free Throw Makes	3-1	3-1	8-6
Makes 15 or more FTs	7-2	4-2	68-11
Makes 20 or more FTs	2-1	1-1	26-6
Makes 25 or more FTs	1-0	0-0	6-3
O - 2022-23 OVERALL SEC - 2022 CJ - CHRIS JANS AS HEAD COACH ALL GAMES	2-23 SEC		
SCORE BY PERIOD 1 2	OT	0T2	TOTA
Mississippi State 910 1040	35	-	198
Opponents 803 971	22	-	179
cre caure			
	ОТ	OTO	TOTAL
SEC GAMES SCORE BY PERIOD 1 2 Mississippi State 499 566	OT 20	0T2	TOTA

MISSISSIPPI STATE P			
10+ POINTS	22-23	MSU	CAREER
Tyler Stevenson	5 • 4-1	5 • 4-1	72 • 26-46
Tolu Smith	25 • 19-6	61 • 37-24	61 • 37-24
D.J. Jeffries	15 • 11-4	31 • 22-9	57 • 43-14
Eric Reed Jr.	3 • 3 - 0	3 • 3-0	39 • 17-22
Shakeel Moore	12 • 8-4	24 • 17-7	29 • 21-8
Dashawn Davis	9 • 6-3	9 • 6-3	24 • 8-16
Will McNair Jr.	3 • 1-2	3 • 1-2	14 • 10-4
Cameron Matthews	8 • 7-1	11 • 9-2	11 • 9-2
KeShawn Murphy	2 • 1-1	2 • 1-1	2 • 1-1
Shawn Jones Jr.	1 • 1-0	1 • 1-0	1 • 1-0
10+ REBOUNDS	22-23	MSU	CAREER
Tolu Smith	10 • 6-4	25 • 15-10	25 • 15-10
Tyler Stevenson			20 • 6-14
D.J. Jeffries	1 • 0-1	2 • 1-1	5 • 3-2
Cameron Matthews	3 • 1-2	5 • 2-3	5 • 2-3
Will McNair Jr.			2 • 2-0
Shakeel Moore			1 • 0-1
DOUBLE-DOUBLES	22-23	MSU	CAREER
Tolu Smith	9 • 5 - 4	22 • 13-9	22 • 13-9
Tyler Stevenson	7-3-4	22 13 7	18 • 5-13
D.J. Jeffries	1 • 0-1	2 • 1-1	3 • 2-1
Will McNair Jr.	1 7 0 1	2 * 1 - 1	2 • 2 - 0
Dashawn Davis			1 • 0 - 1
Cameron Matthews	1 • 1-0	1 • 1-0	1 • 1 - 0
Cameron Matthews	1 • 1-0	1 • 1-0	1 • 1-0
20+ SCORING	22-23	MSU	CAREER
Tolu Smith	7 • 5-2	16 • 9-7	16 • 9-7
Tyler Stevenson			16 • 7-9
Eric Reed Jr.			14 • 10-4
Shakeel Moore	3 • 2-1	3 • 2-1	3 • 2-1
Dashawn Davis			2 • 0-2
D.J. Jeffries			2 • 2-0
30+ SCORING	22-23	MSU	CAREER
Eric Reed Jr.			2 • 1-1
Dashawn Davis			1 • 0-1
10+ ASSISTS	22-23	MSU	CAREER
Dashawn Davis			1 • 0-1
5+ ASSISTS	22-23	MSU	CAREER
Dashawn Davis	9 • 6-3	9 • 6-3	28 • 8-20
D.J. Jeffries	1 • 1-0	5 • 5-0	8 • 8-0
Shakeel Moore	3 • 3-0	6 • 6-0	7 • 7-0
Cameron Matthews	4 • 3-1	5 • 4-1	5 • 4-1
Eric Reed Jr.			4 • 3-1
Tolu Smith	2 • 2-0	3 • 3-0	3 • 3-0
Will McNair Jr.			1 • 1-0
5+ BLOCKS	22-22	MSU	CAREER
D.J. Jeffries	22-23	MOU	1 • 1 - 0
Cameron Matthews	1 • 1-0	1 • 1-0	1 • 1 - (
5+ STEALS	22-23	MSU	CAREER
Cameron Matthews	2 • 2-0	2 • 2-0	2 • 2-0
Shakeel Moore	1 • 1-0	2 • 2-0	2 • 2-0
Tolu Smith		1 • 1-0	1 • 1-0
MISSISSIPPI STATE R	ECORD BY ST	ARTING LINEU	P
1. Davis • Reed Jr. • Jeffr			13 • 7-6
2. Davis • Moore • Jeffrie			11 • 8-3
3. Horton Jr. • Reed Jr. •			3 • 3-0
4. Reed Jr. • Jeffries • Ma			1 • 1-0
5. Reed Jr. • Jeffries • Ma			1 • 1-0
C Davis David In Jaffe		C 141	1 0 1

LEADING SCORER	22-23	MSU
Tolu Smith	17 • 12-5	32 • 18-14
Shakeel Moore	5 • 2-3	8 • 3-5
D.J. Jeffries	4 • 3-1	5 • 4-1
Dashawn Davis	2 • 2-0	2 • 2-0
Cameron Matthews	1 • 1-0	2 • 1-1
Eric Reed Jr.	2 • 1-1	2 • 1-1
Will McNair Jr.	1 • 1-0	1 • 1-0
KeShawn Murphy	1 • 0-1	1 • 0-1
Tyler Stevenson	1 • 0-1	1 • 0-1

• Jeffries and Smith each scored 10 PTS versus Arkansas - Pine Bluff (11/13); Jeffries and Murphy each scored 11 PTS versus No. 8 Alabama (12/28); Smith and Moore each scored 12 PTS versus Florida (01/21); Matthews and Smith each scored 17 PTS at Ole Miss (02/18);

LEADING REBOUND	R 22-23	MSU
Tolu Smith	23 • 17-6	52 • 31-21
D.J. Jeffries	11 • 7-4	15 • 9-6
Cameron Matthews	4 • 1-3	12 • 5-7
Shakeel Moore		3 • 1-2
Will McNair Jr.	3 • 2-1	3 • 2-1
Tyler Stevenson	1 • 0-1	1 • 0-1

• Smith and McNair Jr. each had 6 REB versus Mississippi Valley State (12/03); Smith and Jeffries each had 5 REB versus Jackson State (12/14); Jeffries, McNair Jr., Smith and Stevenson each had 2 REB at No. 8 Tennessee (01/03); Jeffries and McNair Jr. each had 8 REB versus Ole Miss (01/08); Smith and Matthews each had 11 REB versus Florida (01/21); Smith and Jeffries each had 7 REB at No. 2 Alabama (01/25) and versus LSU (02/08); Smith and Jeffries each had 6 REB versus No. 25 Texas A&M (02/25); Smith, Jeffries and Matthews each had 6 REB versus South Carolina (02/28);

LARGEST LEADS • DEFICITS • RUNS

	MSU	OPP	
	LEAD	LEAD M	SU RUN
11/07 • Texas A&M CC	19 • 63-44	12 • 20-8	8-0
11/11 • vs. Akron	20 • 73-53	1 • 39-38	9-0
11/13 • Arkansas-Pine Bluff	33 • 80-47	2 • 2x • 5-3	13-0
11/17 • South Dakota	37 • 79-42	2 • 2-0	15-0
11/21 • vs. Marquette	10 • 2x • 23-13	4 • 42-38	7-0
11/23 • vs. Utah	8 • 22-14	5 • 40-35	8-0
11/28 • Omaha	27 • 62-35	4 • 15-11	17-0
12/03 • Mississippi Valley State	30 • 82-52	3 • 3-0	8-0
12/11 • at Minnesota	18 • 69-51	4 • 2x • 8-4	16-0
12/14 • vs. Jackson State	11 • 2x • 69-58	10 • 16-6	13-0
12/17 • Nicholls	12 • 50-38	8 • 20-12	8-0
12/20 • vs. Drake	10 • 35-25	9 • 15-6	12-0
12/28 • [8] Alabama	2 • 2x • 10-8	17 • 70-53	8-0
01/03 • at [8] Tennessee		36 • 3x • 79-43	8-0
01/07 • Ole Miss	13 • 59-46	7 • 38-31	9-0
01/11 • at Georgia	4 • 5x • 34-30	8 • 58-50	8-0
01/14 • at [21] Auburn	2 • 2-0	13 • 45-32	6-0 • 2x
01/17 • [9] Tennessee	9 • 19-10	12 • 68-56	7-0
01/21 • Florida	3 • 3-0	16 • 33-17	9-0
01/25 • at [2] Alabama	11 • 20-9	8 • 65-57	8-0
01/28 • [11] TCU • Texas Christia	an 12 • 23-11	4 • 2x • 60-56	8-0
01/31 • at South Carolina	20 • 66-46	4 • 2x • 13-9	6-0 • 3x
02/04 • Missouri	15 • 2x • 61-46		8-0
02/08 • LSU	15 • 2x • 57-42	6 • 2x • 22-16	12-0
02/11 • at Arkansas	16 • 2x • 47-31	5 • 5-0	9-0
02/15 • Kentucky	3 • 2x • 41-38	13 • 56-43	9-0
02/18 • at Ole Miss	10 • 14-4	3 • 5x • 53-50	7-0
02/21 • at Missouri	6 • 42-36	4 • 2x • 56-52	6-0
02/25 • [25] Texas A&M	9 • 21-12	9 • 44-35	8-0
02/28 • South Carolina	10 • 73-63	7 • 21-14	8-0
03/04 • at Vanderbilt			
SEC TOURNAMENT			

1 • 0-1

03/09 • TBD

6. Davis • Reed Jr. • Jeffries • Stevenson • Smith

MISSISSIPPI STATE • TOP 25 BREAKDOWN

ASSOCIATED PRESS TOP 25 • WEEK 17 • 02/27/2023

,,,,,,,,,,,,,,,,,,,,,,,,,,,,,,,,,,,,,,,				
RANK	TEAM	RECORD	PTS	PR
1	Houston (49)	27-2	1531	1
2	Alabama (5)	25-4	1456	2
3	Kansas (8)	24-5	1445	3
4	UCLA	25-4	1391	4
5	Purdue	24-5	1200	5
6	Marquette	23-6	1173	10
7	Baylor	21-8	1099	9
8	Arizona	24-5	1091	7
9	Texas	22-7	1077	8
10	Gonzaga	25-5	1026	12
11	Kansas State	22-7	1002	14
12	Tennessee	21-8	736	11
13	Virginia	21-6	718	6
14	UConn • Connecticut	22-7	714	18
15	Indiana	20-9	697	17
16	Miami • Florida	23-6	668	13
17	Saint Mary's	25-6	592	15
18	San Diego State	23-5	552	22
19	Xavier • Ohio	21-8	505	16
20	Providence	21-8	299	20
21	Maryland	20-9	184	RV
22	TCU • Texas Christian	19-10	173	24
23	Kentucky	20-9	162	RV
24	Texas A&M	20-7	161	25
25	Pitt • Pittsburgh	21-8	140	RV

RECEIVING VOTES

Creighton 87, Duke 78, Oral Roberts 40, Northwestern 39, FAU • Florida Atlantic 25, Iowa State 20, Nevada 17, Missouri 16, Arkansas 7, Charleston 6, North Carolina State 6, Clemson 5, Memphis 4, Boise State 3, USC • Southern Cal 3, VCU • Virginia Commonwealth 1, West Virginia 1.

DROPPED FROM RANKINGS

No. 19 Creighton • No. 21 Northwestern • No. 23 Iowa State

THE VOTERS

NR • Percy Allen • Seattle Times

NR • Bob Ballou • KEYE-TV • Austin

NR • Mark Berman • The Roanoke Times

NR • Bret Bloomquest • El Paso Times

NR • Dave Borges • New Haven Register

NR • Jeff Borzello • ESPN

NR • Rick Bozich • WDRB-TV • Louisville

NR • Kevin Brockway • Gainesville Sun

NR • C.L. Brown • Raleigh News & Observer

NR • Jeff Call • Salt Lake City Deseret News

NR • Jerry Carino • Gannett • New Jersey

NR • Matt Charboneu • The Detroit News

NR • David Cloninger • The State Columbia

NR • Adam Cole • Opelika-Auburn News

NR • Clayton Collier • WATN-TV • Memphis NR • Sam Connon • Sports Illustrated • All Bruins

NR • Jordan Crammer • WNCN-TV • Raleigh

NR • Matt Daniels • The Champaign News-Gazette

NR • Seth Davis • CBS • Sports Illustrated

NR • Jerry DiPaola • Pittsburgh Tribune Review

NR • Donna Ditota • Syracuse Post-Standard

NR • Marcus Fuller • St. Paul Pioneer Press

NR • Michelle Gardner • Arizona Republic

NR • Aria Gerson • The Nashville Tennessean

NR • Todd Golden • CNHI Sports • Terre Haute

NR • Geoff Grammer • Albuquerque Jounal NR • Steve Greenberg • Chicago Sun Times

NR • Brenna Greene • KDIN-TV • Portland

NR • Steve Hewitt • Boston Herald

NR • Kelly Hines • Tulsa World

NR • Brian Holland • WVLA-TV • Baton Rouge

NR • Bob Holt • Arkansas Democrat-Gazette

NR • David Jablonski • Davton Daily News

NR • Justin Jackson • Morgantown Dominion Post

NR • David Jones • Penn Live

THE VOTERS

NR • Andrew Kahn • Ann Arbor News

NR • Zach Klein • WSB-TV • Atlanta

NR • Stefan Krajisnik • Jackson Clarion Ledger

NR • Chad Leistikow • Des Moines Register NR • Greg Madia • Charlottesville Daily Progress

NR • Dave Matter • St. Louis Post-Dispatch

NR • Kevin McNamara • WPRO-TV • Providence

NR • Stephen Means • Cleveland.com

NR • Sheldon Mickles • Baton Rouge Advocate

NR • Chris Murray • Reno Gazette Journal

NR • Mia O'Brien • Jacksonville First Coast News

NR • Bruce Pascoe • Arizona Daily Star

NR • Dave Preston • WTOP-FM • Washington DC

NR • Mike Rodak • Birmingham AL.com

NR • Pat Rooney • Boulder Daily Camera

NR • Jon Rothstein • CBS • College Hoops Today • FanDuel

NR • Dylan Sinn • Fort Wayne Journal Gazette NR • Kevin Sjuts • KOLN-TV • Lincoln

NR • Matt Tait • Lawrence Journal World

NR • David Thompson • Asheville Observer

NR • Jay Tust • KTVB-TV • Boise

NR • Dick Vitale • ESPN-ABC

NR • Jeff Welsch • Lee Enterprises • Montana

NR • John Werner • Waco Tribune-Herald

NR • Jon Wilner • San Jose Mercury News NR • Mark Zeigler • San Diego Union-Tribune

TRACKING THE BULLDOGS • ASSOCIATED PRESS TOP 25 POLL

WEEK	DATE	RANK	POINTS
PRE	10/17	-	0
2	11/14	-	0
3	11/21	RV	1
4	11/28	RV	12
5	12/05	No. 23	187
6	12/12	No. 17	501
7	12/19	No. 15	623
8	12/26	No. 21	215
9	01/02	RV	62
10	01/09	RV	13
11	01/16	-	0
12	01/23	-	0
13	01/30	-	0
14	02/06	-	0
15	02/13	-	0
16	02/20	-	0
17	02/27	-	0
18	03/06		
FINAL	03/13		

TRACKING THE BULLDOGS • USA TODAY COACHES TOP 25 POLL

WEEK	DATE	KANK	POINTS
PRE	10/28	-	0
2	11/14	-	0
3	11/21	-	0
4	11/28	RV	11
5	12/05	RV	42
6	12/12	No. 20	155
7	12/19	No. 15	281
8	12/26	No. 20	169
9	01/02	RV	47
10	01/09	RV	4
11	01/16	-	0
12	01/23	-	0
13	01/30	-	0
14	02/06	-	0
15	02/13	-	0
16	02/20	-	0
17	02/27	-	0
18	03/06		
19	03/13		
FINAL	04/04		

USA TODAY/COACHES TOP 25 • WEEK 17 • 02/27/2023

03/11/0	Ditti, contents for Es	********	02/2//2023	
RANK	TEAM	RECORD	PTS	PR
1	Houston (27)	27-2	775	1
2	Alabama (2)	25-4	782	2
3	Kansas (3)	24-5	624	4
4	UCLA	25-4	679	3
5	Purdue	24-5	728	5
6	Marquette	23-6	455	9
7	Texas	22-7	642	8
8	Baylor	21-8	549	10
9	Arizona	24-5	554	7
10	Gonzaga	25-5	368	12
11	Kansas State	22-7	354	16
12	Virginia	21-6	634	6
13	Indiana	20-9	346	17
14	Tennessee	21-8	438	13
15	Miami • Florida	23-6	360	11
16	Saint Mary's	25-6	305	14
17	Xavier • Ohio	21-8	328	15
18	UConn • Connecticut	22-7	119	23
19	San Diego State	23-5	158	20
20	Providence	21-8	151	18
21	Texas A&M	21-8	65	25
22	TCU • Texas Christian	19-10	109	RV
23	Creighton	18-11	226	19
24	Maryland	20-9	82	RV
25	Pitt • Pittsburgh	21-8	64	RV

RECEIVING VOTES

Northwestern 52, Kentucky 49, North Carolina State 48, Iowa State 42, Duke 29, FAU • Florida Atlantic 26, Oral Roberts 11, USC • Southern Cal 9, Nevada 5, Toledo 3, Clemson 3, Kent State 2, Boise State 2.

DROPPED FROM RANKINGS

No. 21 Iowa State • No. 22 Nortwestern • No. 24 North Carolina State

THE VOTERS

Randy Bennett • Saint Mary's

Jim Boeheim • Syracuse

Glenn Braica • St. Francis Brooklyn

Kevin Broadus • Morgan State

Scott Drew • Baylor

Matt Driscoll • North Florida Baker Dunleavy • Quinnipiac

Jim Ferry • UMBC • Maryland-Baltimore County

Greg Gary • Mercer

Michael Huger • Bowling Green

Ron Hunter • Tulane

Ben Jacobson • UNI • Northern Iowa

Rob Jeter • Western Illinois

James Jones • Yale

Greg Kampe • Oakland

Brad Korn • Southeast Missouri State Grant McCasland • North Texas

Robert McCullum • FAMU • Florida A&M

Greg McDermott • Creighton

Niko Medved • Colorado State

Dan Monson • Long Beach State

Chris Mooney • Richmond

Nate Oats • Alabama

Matt Painter • Purdue

Brett Reed • Lehigh

Keith Richard • ULM • Louisiana-Monroe

Mark Slessinger • New Orleans

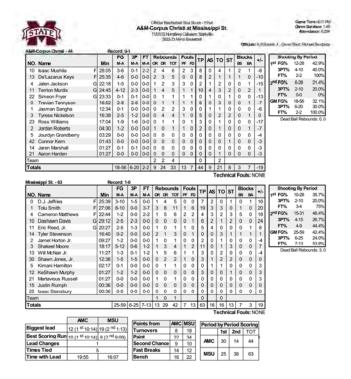
Craig Smith • Utah

G.G. Smith • High Point

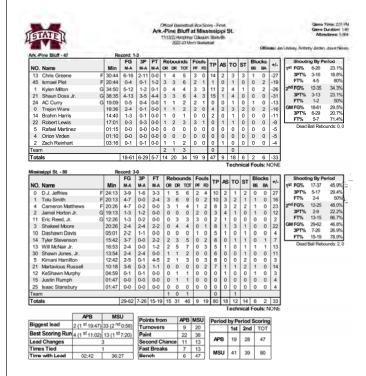
Zach Spiker • Drexel

Danny Sprinkle • Montana State Brett Tanner • ACU • Abilene Christian

Game 1 • Mississippi State 63, Texas A&M-Corpus Christi 44 11/07/2022 • Starkville, Mississippi • Humphrey Coliseum



Game 3 • Mississippi State 80, Arkansas-Pine Bluff 47 11/13/2022 • Starkville, Mississippi • Humphrey Coliseum



Game 2 • Mississippi State 73, Akron 54 11/11/2022 • Philadelphia, Pennsylvania • Wells Fargo Center

NK.	ZAA					•	Mis	SISS 2 Well	sippi s Farg	St. a St. a Cente n's Bas	t Al	kro	n				Of	ficials:	: Tim Stewart. A	Game Di Atten	ime: 7:50 Pf uration: 2:0 dance: 5,21 Brad Claus
lissi	ssippi St 73		Re	cord: 2-	0																
				FG	3P	FT	Re	bou	nds	Foul	s ,	TP	AS	то	ST	Blo	cks	+/-	Shoot	ng By P	eriod
NO.	Name		Min	M-A	M-A	M-A	OR	DR	тот	PF F	D .	•	2	10	5	BS	BA	+/-	1 st FG%	13-22	59.1%
0	D.J. Jeffries	F	26:12	6-11	2-3	1-2	0	2	2	2	2	15	1	0	0	0	0	9	3PT%	3-4	75.0%
1	Tolu Smith	F	26:21	11-13	0-0	4-6	4	4	8	1	5 2	26	1	3	0	0	0	14	FT%	6-10	60%
4	Cameron Mat	tthews F	15:59	3-3	1-1	0-0	1	3	4	3)	7	1	0	0	0	0	13	2 nd FG%	16-33	48.5%
2	Jamel Horton	Jr. G	18:11	1-4	1-1	0-0	0	4	4	2	ш	3	0	1	1	0	1	-7	3PT%	4-10	40.0%
11	Eric Reed, Jr.	. 0	17:10	1-3	1-2	0-0	0	0	0	3		3	4	0	0	0	0	1	FT%	2-3	66.7%
3	Shakeel Moor	re	23:52	3-7	0-2	0-1	0	6	6	3 :	2	6	2	3	4	0	0	22	GM FG%	29-55	52.7%
13	Will McNair Jr	r.	11:42	0-2	0-1	0-0	0	2	2	1 ()	0	1	2	1	0	0	6	3PT%	7-14	50.0%
10	Dashawn Day	vis	20:32	3-3	2-2	0-0	0	2	2	2)	8	4	2	1	0	0	25	FT%	8-13	61.5%
14	Tyler Stevens	son	22:04	0-3	0-0	2-2	1	5	6	2	2	2	3	2	1	0	0	7	Dead	Ball Reb	ounds: 1, 0
30	Shawn Jones	, Jr.	10:49	1-3	0-1	1-2	3	2	5	1 :	2	3	0	1	1	0	0	7			
5	Kimani Hamilt	ton	01:57	0-0	0-0	0-0	0	0	0	1)	0	0	0	0	0	0	-1			
12	KeShawn Mu	rphy	01:57	0-2	0-1	0-0	1	0	1	0)	0	0	0	0	0	0	-1			
21	Martavious R	ussell	01:57	0-1	0-0	0-0	0	0	0	0)	0	0	0	0	0	0	-1			
15	Justin Rumph	1	01:17	0-0	0-0	0-0	0	0	0	0		0	0	0	0	0	0	1			
ear	n						1	2	3		T	0		0							
									_		_	_	_		_	_		_			
			D.	29-55	7-14	8-13	11	32	43	21 1	5 7	73	17 Te	14 echn	9 ical	0 Foul	1 ls::N	19 ONE			
kroi	1 - 54			cord: 1-	1 3P	FT	Re	ebou	ınds	Fou	s .	73 TP		echn	-	Foul	ls::N	-		ng By P	
kroi	n - 54 . Name		Min	cord: 1- FG M-A	1 3P M-A	FT M-A	Re	bou	inds TOT	Fou PF I	s D	TP	AS	TO	ical ST	Foul Blo BS	ls::N	e-/-	1 st FG%	8-27	29.6%
NO.	Name Sammy Hunte		Min 23:40	Cord: 1- FG M-A 2-8	3P M-A 1-5	FT M-A 0-1	Re or	DR 3	inds TOT	Fou PF I	s D	TP	AS 0	TO 0	ST 0	Blo BS 0	ls::N	+/- -11	1 st FG% 3PT%	8-27 3-15	29.6% 20.0%
NO.	Name Sammy Hunte Enrique Freen	man F	Min 23:40 27:33	FG M-A 2-8 3-5	3P M-A 1-5 0-0	FT M-A 0-1 3-4	Re or 0	DR 3	nds TOT 3	Fou PF I	s 1	TP 5	AS 0 0	TO 0 2	ST 0 2	Blo BS 0 0	ls::N	+/- -11 -12	1 st FG% 3PT% FT%	8-27 3-15 8-11	29.6% 20.0% 72.7%
NO. 11 25 2	Name Sammy Hunte Enrique Freen Greg Tribble	man F	Min 23:40 27:33 32:16	cord: 1- FG M-A 2-8 3-5 2-7	3P M-A 1-5 0-0 0-2	FT M-A 0-1 3-4 1-2	0 1 0	DR 3 2 2	3 3 2	Fou PF I	s 1	TP 5 9 5	AS 0 0 3	TO 0 2 0	ST 0 2 0	Blo BS 0 0	Is::N	+/- -11 -12 -14	1 st FG% 3PT% FT% 2 nd FG%	8-27 3-15 8-11 8-22	29.6% 20.0% 72.7% 36.4%
NO. 11 25 2 4	Name Sammy Hunte Enrique Freen Greg Tribble Trendon Hank	man F G kerson G	Min 23:40 27:33 32:16 27:16	cord: 1-7 FG M-A 2-8 3-5 2-7 1-7	3P M-A 1-5 0-0 0-2 1-4	FT M-A 0-1 3-4 1-2 2-2	0 1 0 1	DR 3 2 2	3 3 2 4	Fou PF I 1 3 3	s 1	TP 5 9 5 5	0 0 0 3	TO 0 2 0 2	ST 0 2 0	Blo BS 0 0 0	Is::N	+/- -11 -12 -14 -16	1 st FG% 3PT% FT% 2 nd FG% 3PT%	8-27 3-15 8-11 8-22 3-12	29.6% 20.0% 72.7% 36.4% 25.0%
NO. 11 25 2 4 13	Name Sammy Hunte Enrique Freen Greg Tribble Trendon Hank Xavier Castar	nan F G kerson G neda G	Min 23:40 27:33 32:16 27:16 35:18	Cord: 1- FG M-A 2-8 3-5 2-7 1-7 5-14	3P M-A 1-5 0-0 0-2 1-4 3-10	FT M-A 0-1 3-4 1-2 2-2 7-10	Re 0R 0 1 0 1	DR 3 2 2 3 3 3	3 3 2 4	Fou PF 1 1 3 3 3 2	s 1 1 5 3 1 6 2	TP 5 9 5 5 20	0 0 3 0 6	TO 0 2 0 2 2 2	ST 0 2 0 1 3	Blo BS 0 0 0 1	0 0 0 0 0	+/- -11 -12 -14 -16 -19	1 st FG% 3PT% FT% 2 nd FG% 3PT% FT%	8-27 3-15 8-11 8-22	29.6% 20.0% 72.7% 36.4%
NO. 11 25 2 4 13	Name Sammy Hunte Enrique Freen Greg Tribble Trendon Hank Xavier Castar Garvin Clarke	man F G kerson G neda G	Min 23:40 27:33 32:16 27:16 35:18 22:35	cord: 1- FG M-A 2-8 3-5 2-7 1-7 5-14 2-5	3P M-A 1-5 0-0 0-2 1-4 3-10 1-4	FT M-A 0-1 3-4 1-2 2-2 7-10 3-5	Re or 0 1 0 1 1 1 2	DR 3 2 2 3 3 1	3 3 2 4 4 3	Fou PF 1 3 3 3 2 2 2	s 1 1 5 3 1 1 5 5	TP 5 9 5 5 20 8	AS 0 0 3 0 6 4	TO 0 2 0 2 2 2 2	ST 0 2 0 1 3 1	Blo BS 0 0 0 1 0 0 0	0 0 0 0 0 0 0 0 0 0 0 0 0 0 0 0 0 0 0	+/11 -12 -14 -16 -19 -15	1 st FG% 3PT% FT% 2 nd FG% 3PT% FT% GM FG%	8-27 3-15 8-11 8-22 3-12 8-13 16-49	29.6% 20.0% 72.7% 36.4% 25.0% 61.5% 32.7%
NO. 11 25 2 4 13 1 34	Name Sammy Hunte Enrique Freen Greg Tribble Trendon Hank Xavier Castar Garvin Clarke Nate Johnson	man F G kerson G neda G	Min 23:40 27:33 32:16 27:16 35:18 22:35 18:51	cord: 1- FG M-A 2-8 3-5 2-7 1-7 5-14 2-5 0-2	3P M-A 1-5 0-0 0-2 1-4 3-10 1-4 0-2	FT M-A 0-1 3-4 1-2 2-2 7-10 3-5 0-0	Re 0R 0 1 0 1 1 2	DR 3 2 2 3 3 1 1	3 3 2 4 4 3 1	Fou PF I 1 3 3 3 2 2	s 1 1 5 3 1 1 3 5 5	TP 5 9 5 5 20 8 0	AS 0 0 3 0 6 4 0	TO 0 2 0 2 2 2 0	ST 0 2 0 1 3 1 0	Blo BS 0 0 0 1 0 0 0 0 0	0 0 0 0 0 0	+/- -11 -12 -14 -16 -19 -15	1 st FG% 3PT% FT% 2 nd FG% 3PT% FT% GM FG% 3PT%	8-27 3-15 8-11 8-22 3-12 8-13 16-49 6-27	29.6% 20.0% 72.7% 36.4% 25.0% 61.5% 32.7% 22.2%
NO. 11 25 2 4 13 1 34 0	Name Sammy Hunte Enrique Freen Greg Tribble Trendon Hank Xavier Castar Garvin Clarke Nate Johnson Amani Lyles	man F G Kerson G neda G	Min 23:40 27:33 32:16 32:16 32:16 32:35 18:51 04:10	cord: 1- FG M-A 2-8 3-5 2-7 1-7 5-14 2-5 0-2 0-0	3P M-A 1-5 0-0 0-2 1-4 3-10 1-4 0-2 0-0	FT M-A 0-1 3-4 1-2 2-2 7-10 3-5 0-0 0-0	Re OR 0 1 0 1 1 1 2 0 0 0	DR 3 2 2 3 3 1 1	3 3 2 4 4 3 1	Fou PF II 1 3 3 3 2 2 1 1 0	s 1 1 5 3 1 1 6 5 0	TP 5 9 5 5 20 8 0 0	AS 0 0 3 0 6 4 0 0	TO 0 2 0 2 2 2 0 1	ST 0 2 0 1 3 1 0 0 0	Blo BS 0 0 0 1 0 0 0 0 0 0	0 0 0 0 0 0 0 0 0 0 0 0 0 0 0 0 0 0 0	+/11 -12 -14 -16 -19 -15 -8	1st FG% 3PT% FT% 2nd FG% 3PT% FT% GM FG% 3PT% FT%	8-27 3-15 8-11 8-22 3-12 8-13 16-49 6-27 16-24	29.6% 20.0% 72.7% 36.4% 25.0% 61.5% 32.7% 22.2% 66.7%
NO. 11 25 4 13 1 34 0 5	Name Sammy Hunte Enrique Freen Greg Tribble Trendon Hank Xavier Castar Garvin Clarke Nate Johnson Amani Lyles Tavari Johnsor	man F G Kerson G neda G	Min 23:40 27:33 32:16 32:16 35:18 22:35 18:51 04:10 05:43	cord: 1- FG M-A 2-8 3-5 2-7 1-7 5-14 2-5 0-2 0-0	3P M-A 1-5 0-0 0-2 1-4 3-10 1-4 0-2 0-0	FT M-A 0-1 3-4 1-2 2-2 7-10 3-5 0-0 0-0 0-0	Re OR 0 1 0 1 1 2 0 0 0 0	DR 3 2 2 3 3 1 1 0 0	3 3 2 4 4 3 1 0	Fou PF 1 3 3 3 2 2 1 0	1 1 5 3 1 1 5 5 5 5 5 5 5 5 5 5 5 5 5 5	TP 5 9 5 5 20 8 0 0 0	AS 0 0 0 3 0 6 4 0 0 0 0	TO 0 2 0 2 2 0 1 0	ST 0 2 0 1 3 1 0 0 0	Blo BS 0 0 0 0 1 0 0 0 0 0 0 0 0 0 0 0 0 0 0	0 0 0 0 0 0 0 0 0 0 0 0 0 0 0 0 0 0 0	+/11 -12 -14 -16 -19 -15 -8 0 -1	1st FG% 3PT% FT% 2nd FG% 3PT% FT% GM FG% 3PT% FT%	8-27 3-15 8-11 8-22 3-12 8-13 16-49 6-27 16-24	29.6% 20.0% 72.7% 36.4% 25.0% 61.5% 32.7% 22.2% 66.7%
NO. 11 25 2 4 13 1 34 0 5 3	Name Sammy Hunte Enrique Freen Greg Tribble Trendon Hank Xavier Castar Garvin Clarke Nate Johnson Amani Lyles Tavari Johnso Kobe Mitchell	man F G Kerson G neda G	Min 23:40 27:33 32:16 27:16 35:18 22:35 18:51 04:10 05:43 01:57	cord: 1- FG M-A 2-8 3-5 2-7 1-7 5-14 2-5 0-2 0-0 1-1	1 3P M-A 1-5 0-0 0-2 1-4 3-10 1-4 0-2 0-0 0-0	FT M-A 0-1 3-4 1-2 2-2 7-10 3-5 0-0 0-0 0-0 0-0	Re or 0 1 0 1 1 2 0 0 0 0 0	3 2 2 3 3 1 1 0 0	3 3 2 4 4 3 1 0 0	Fou PF 1 3 3 3 2 2 1 0 0 0	s 1 1 5 3 1 1 5 3 3 1 1 5 5 0 0 0 0	TP 5 9 5 5 20 8 0 0 2	AS 0 0 0 3 0 6 4 0 0 0 0 0 0	TO 0 2 0 2 2 2 0 1 0 0 0	ST 0 2 0 1 3 1 0 0 0 1	Blo BS 0 0 0 0 0 0 0 0 0 0 0 0 0 0 0 0 0 0	0 0 0 0 0 0 0 0 0 0 0 0 0 0 0 0 0 0 0	+/11 -12 -14 -16 -19 -15 -8 0 -1 1	1st FG% 3PT% FT% 2nd FG% 3PT% FT% GM FG% 3PT% FT%	8-27 3-15 8-11 8-22 3-12 8-13 16-49 6-27 16-24	29.6% 20.0% 72.7% 36.4% 25.0% 61.5% 32.7% 22.2% 66.7%
NO. 11 25 2 4 13 1 34 0 5 3 20	Name Sammy Hunte Enrique Freen Greg Tribble Gray Tribble Gavin Clarke Nate Johnson Amani Lyles Tavari Johnso Kobe Mitchell Evan Wilson	man F G Kerson G neda G	Min 23:40 27:33 32:16 32:16 35:18 22:35 18:51 04:10 05:43	cord: 1- FG M-A 2-8 3-5 2-7 1-7 5-14 2-5 0-2 0-0	3P M-A 1-5 0-0 0-2 1-4 3-10 1-4 0-2 0-0	FT M-A 0-1 3-4 1-2 2-2 7-10 3-5 0-0 0-0 0-0	Re OR 0 1 0 1 1 1 2 0 0 0 0 0 0	3 2 2 3 3 1 1 0 0 0	3 3 2 4 4 3 1 0 0 0 0 0	Fou PF 1 3 3 3 2 2 1 0 0 0	s 1 1 5 3 1 1 3 3 5 0 0 0 0	5 9 5 5 20 8 0 0 2 0	AS 0 0 0 3 0 6 4 0 0 0 0	TO 0 2 0 1 0 0 0 0	ST 0 2 0 1 3 1 0 0 0	Blo BS 0 0 0 0 1 0 0 0 0 0 0 0 0 0 0 0 0 0 0	0 0 0 0 0 0 0 0 0 0 0 0 0 0 0 0 0 0 0	+/11 -12 -14 -16 -19 -15 -8 0 -1	1st FG% 3PT% FT% 2nd FG% 3PT% FT% GM FG% 3PT% FT%	8-27 3-15 8-11 8-22 3-12 8-13 16-49 6-27 16-24	29.6% 20.0% 72.7% 36.4% 25.0% 61.5% 32.7% 22.2% 66.7%
NO. 11 25 2 4 13 1 34 0 5 3 20	Name Sammy Hunte Enrique Freen Greg Tribble Trendon Hank Xavier Castar Garvin Clarke Nate Johnson Amani Lyles Tavari Johnso Kobe Mitchell Evan Wilson	man F G Kerson G neda G	Min 23:40 27:33 32:16 27:16 35:18 22:35 18:51 04:10 05:43 01:57	Cord: 1- FG M-A 2-8 3-5 2-7 1-7 5-14 2-5 0-2 0-0 1-1 0-0	3P M-A 1-5 0-0 0-2 1-4 3-10 1-4 0-2 0-0 0-0 0-0	FT M-A 0-1 3-4 1-2 2-2 7-10 3-5 0-0 0-0 0-0 0-0	Re or 0 1 1 2 0 0 0 0 0 1 1	3 2 2 3 3 1 1 0 0 0 0	3 3 2 4 4 3 1 0 0 0 0	Fou PF 1 1 3 3 3 2 2 1 1 0 0 0 0 0	11 15 33 11 16 5 5 5 5 5 5 5 5 5 5 5 5 5 5 5 5 5	TP 5 9 5 5 20 8 0 0 2 0 0	AS 0 0 0 3 0 6 4 0 0 0 0 0 0 0	TO 0 2 0 2 2 2 0 1 0 0 0 0 0	ST 0 2 0 1 3 1 0 0 0 1 0	Blo BS 0 0 0 0 0 0 0 0 0 0 0 0 0 0 0 0 0 0	0 0 0 0 0 0 0 0 0 0 0 0 0 0 0 0 0 0 0	+/11 -12 -14 -16 -19 -15 -8 0 -1 1 0	1st FG% 3PT% FT% 2nd FG% 3PT% FT% GM FG% 3PT% FT%	8-27 3-15 8-11 8-22 3-12 8-13 16-49 6-27 16-24	29.6% 20.0% 72.7% 36.4% 25.0% 61.5% 32.7% 22.2%
NO. 11 25 2 4 13 1 34 0 5 3 20	Name Sammy Hunte Enrique Freen Greg Tribble Trendon Hank Xavier Castar Garvin Clarke Nate Johnson Amani Lyles Tavari Johnso Kobe Mitchell Evan Wilson	man F G Kerson G neda G	Min 23:40 27:33 32:16 27:16 35:18 22:35 18:51 04:10 05:43 01:57	cord: 1- FG M-A 2-8 3-5 2-7 1-7 5-14 2-5 0-2 0-0 1-1	1 3P M-A 1-5 0-0 0-2 1-4 3-10 1-4 0-2 0-0 0-0	FT M-A 0-1 3-4 1-2 2-2 7-10 3-5 0-0 0-0 0-0 0-0	Re OR 0 1 0 1 1 1 2 0 0 0 0 0 0	3 2 2 3 3 1 1 0 0 0	3 3 2 4 4 3 1 0 0 0 0 0	Fou PF 1 3 3 3 2 2 1 0 0 0	11 15 33 11 16 5 5 5 5 5 5 5 5 5 5 5 5 5 5 5 5 5	5 9 5 5 20 8 0 0 2 0	AS 0 0 0 3 0 6 4 0 0 0 0 0 0 0 0 13	TO 0 2 0 2 2 2 0 1 0 0 0 0 9	ST 0 2 0 1 3 1 0 0 0 1 0	Blo BS 0 0 0 0 0 0 0 0 0 0 0 0 0 0 0 0 0 0	0 0 0 0 0 0 0 0 0 0 0 0 0 0 0 0 0 0 0	+/11 -12 -14 -16 -19 -15 -8 0 -1 1 0	1st FG% 3PT% FT% 2nd FG% 3PT% FT% GM FG% 3PT% FT%	8-27 3-15 8-11 8-22 3-12 8-13 16-49 6-27 16-24	29.6% 20.0% 72.7% 36.4% 25.0% 61.5% 32.7% 22.2% 66.7%
NO. 11 25 2 4 13 1 34 0 5 3 20	Name Sammy Hunte Enrique Freen Greg Tribble Trendon Hank Xavier Castar Garvin Clarke Nate Johnson Amani Lyles Tavari Johnso Kobe Mitchell Evan Wilson	man F G Kerson G neda G	Min 23:40 27:33 32:16 35:18 27:16 35:18 22:35 18:51 04:10 05:43 01:57 00:41	CORD: 1-1 FG M-A 2-8 3-5 2-7 1-7 5-14 2-5 0-2 0-0 1-1 0-0	3P M-A 1-5 0-0 0-2 1-4 3-10 1-4 0-2 0-0 0-0 0-0	FT M-A 0-1 3-4 1-2 2-2 7-10 3-5 0-0 0-0 0-0 0-0	Re or 0 1 1 2 0 0 0 0 0 1 1	3 2 2 3 3 1 1 0 0 0 0	3 3 2 4 4 3 1 0 0 0 0	Fou PF 1 1 3 3 3 2 2 1 1 0 0 0 0 0	11 15 33 11 16 5 5 5 5 5 5 5 5 5 5 5 5 5 5 5 5 5	TP 5 9 5 5 20 8 0 0 2 0 0	AS 0 0 0 3 0 6 4 0 0 0 0 0 0 0 0 13	TO 0 2 0 2 2 2 0 1 0 0 0 0 9	ST 0 2 0 1 3 1 0 0 0 1 0	Blo BS 0 0 0 0 0 0 0 0 0 0 0 0 0 0 0 0 0 0	0 0 0 0 0 0 0 0 0 0 0 0 0 0 0 0 0 0 0	+/11 -12 -14 -16 -19 -15 -8 0 -1 1 0	1st FG% 3PT% FT% 2nd FG% 3PT% FT% GM FG% 3PT% FT%	8-27 3-15 8-11 8-22 3-12 8-13 16-49 6-27 16-24	29.6% 20.0% 72.7% 36.4% 25.0% 61.5% 32.7% 22.2% 66.7%
NO. 11 25 2 4 13 1 34 0 5 3 20 Fear	Name Sammy Hunte Sammy Hunte Freen Greg Tribble Trendon Hank Xavier Castar Garvin Clarke Nate Johnson Amani Lyles Tavari Johnso	man F Gerson G Heda G	Min 23:40 27:33 32:16 27:16 35:18 22:35 18:51 04:10 05:43 01:57 00:41	cord: 1- FG M-A 2-8 3-5 2-7 1-7 5-14 2-5 0-2 0-0 1-1 0-0	1 3P M-A 1-5 0-0 0-2 1-4 3-10 1-4 0-2 0-0 0-0 0-0 0-0	FT M-A 0-1 3-4 1-2 2-2 7-10 3-5 0-0 0-0 0-0 0-0	Record 0 1 0 0 0 0 0 0 0 1 6	3 2 2 3 3 1 1 0 0 0 0 4	3 3 2 4 4 3 1 0 0 0 0 5	Fou PF 1 1 3 3 3 2 2 1 1 0 0 0 0 0	s 1 1 5 3 3 1 6 4 5 0 0 0 0 0	TP 5 9 5 5 20 8 0 0 2 0 0 54	AS 0 0 0 3 0 6 4 0 0 0 0 0 0 0 13 Te	TO 0 2 0 2 2 2 0 0 1 0 0 0 9	ST 0 2 0 1 3 1 0 0 0 1 0 0 1 0 0 1 0 0 1 0 0 1 0 0 1 0 0 1 0 0 1 0 0 0 0 1 0	Blo BS 0 0 0 0 0 0 0 0 0 0 0 0 0 0 T 1 T Foul	0 0 0 0 0 0 0 0 0 0 0 0 0 0 0 0 0 0 0	+/11 -12 -14 -16 -19 -15 -8 0 -1 1 0 -19 ONE	1st FG% 3PT% FT% 2nd FG% 3PT% FT% GM FG% 3PT% FT%	8-27 3-15 8-11 8-22 3-12 8-13 16-49 6-27 16-24	29.6% 20.0% 72.7% 36.4% 25.0% 61.5% 32.7% 22.2% 66.7%
NO. 11 25 2 4 13 1 34 0 5 3 20 Tear	Name Sammy Hunte Sammy Hunte Enrique Freen Greg Tribble Trendon Hank Xavier Castan Garvin Clarke Nate Johnson Amani Lyles Tavari Johnso Kobe Mitchell Evan Wilson Isls	man F Gerson G neda G n man Mis St 20 (2 nd 2:03)	Min 23:40 27:33 32:16 32:16 32:35 18:51 04:10 05:43 01:57 00:41 Akr	COP 1-1 FG M-A 2-8 3-5 2-7 1-7 5-14 2-5 0-2 0-0 1-1 0-0	1 3P M-A 1-5 0-0 0-2 1-4 3-10 1-4 0-2 0-0 0-0 0-0 0-0	FT M-A 0-1 3-4 1-2 2-2 7-10 3-5 0-0 0-0 0-0 0-0 16-24 s from	Record 0 1 0 0 0 0 0 0 0 1 6	3 2 2 3 3 1 1 0 0 0 4 19	3 3 2 4 4 3 1 0 0 0 0 5 25	Fou PF 1 1 3 3 3 2 2 2 1 0 0 0 0 0 15 2	s 1 1 5 3 3 1 6 4 5 0 0 0 0 0	TP 5 9 5 5 20 8 0 0 2 0 0 54	AS 0 0 0 3 0 6 4 0 0 0 0 0 0 0 13 Te	TO 0 2 0 2 2 2 0 0 1 0 0 0 9	ST 0 2 0 1 3 1 0 0 0 1 0 8 ical	Blo BS 0 0 0 0 0 0 0 0 0 0 0 0 0 0 1 1 Foul i Scot	Is::N OCKS BA O O O O O O O O O O O O O	+/11 -12 -14 -16 -19 -15 -8 0 -1 1 0 -19 ONE	1st FG% 3PT% FT% 2nd FG% 3PT% FT% GM FG% 3PT% FT%	8-27 3-15 8-11 8-22 3-12 8-13 16-49 6-27 16-24	29.6% 20.0% 72.7% 36.4% 25.0% 61.5% 32.7% 22.2% 66.7%
NO. 11 25 2 4 13 1 34 0 5 3 20 Tear	Name Sammy Hunte Sammy Hunte Freen Greg Tribble Trendon Hank Xavier Castar Garvin Clarke Nate Johnson Amani Lyles Tavari Johnso	man F Gerson G Heda G	Min 23:40 27:33 32:16 27:16 35:18 22:35 18:51 04:10 05:43 01:57 00:41	COP 1-1 FG M-A 2-8 3-5 2-7 1-7 5-14 2-5 0-2 0-0 1-1 0-0	1 3P M-A 1-5 0-0 0-2 1-4 3-10 1-4 0-2 0-0 0-0 0-0 0-0 0-0	FT M-A 0-1 3-4 1-2 2-2 7-10 3-5 0-0 0-0 0-0 0-0 16-24 s from	Record 0 1 0 0 0 0 0 0 0 1 6	3 2 2 3 3 1 1 0 0 0 4 19 Mie	3 3 2 4 4 3 1 0 0 0 0 5 25	Fou pF 1 1 3 3 3 2 2 1 0 0 0 0 0 15 2 Akron	s 1 1 5 3 1 1 6 6 6 7 7 7 7 8 7 8 7 8 7 9 9 9 9 9 9 9 9 9 9	5 9 5 5 20 8 0 0 2 0 0 54	AS 0 0 0 3 0 6 4 0 0 0 0 0 0 0 13 Te	TO 0 2 0 2 2 2 0 0 1 0 0 0 9 Pechn	ST 0 2 0 1 3 1 0 0 0 1 0 8 ical	Blo BS 0 0 0 0 0 0 0 0 0 0 0 0 0 0 0 0 0 0	Is::N Icks BA	+/11 -12 -14 -16 -19 -15 -8 0 -1 1 0 -19 ONE	1st FG% 3PT% FT% 2nd FG% 3PT% FT% GM FG% 3PT% FT%	8-27 3-15 8-11 8-22 3-12 8-13 16-49 6-27 16-24	29.6% 20.0% 72.7% 36.4% 25.0% 61.5% 32.7% 22.2% 66.7%
NO. 11 25 2 4 13 1 34 0 5 3 20 Feat	Name Sammy Hunte Sammy Hunte Enrique Freen Greg Tribble Trendon Hank Xavier Castan Garvin Clarke Nate Johnson Amani Lyles Tavari Johnso Kobe Mitchell Evan Wilson Isls	man F Gerson G neda G n man Mis St 20 (2 nd 2:03)	Min 23:40 27:33 32:16 35:18 27:16 35:18 27:16 00:41 01:57 00:41 1 (2 nd 9(2 nd -	COP 1-1 FG M-A 2-8 3-5 2-7 1-7 5-14 2-5 0-2 0-0 1-1 0-0	1 3P M-A 1-5 0-0 0-2 1-4 3-10 1-4 0-2 0-0 0-0 0-0 0-0 0-0	FT M-A 0-1 3-4 1-2 2-2 7-10 3-5 0-0 0-0 0-0 0-0 16-24 s from	Re OR O 1 1 1 2 0 0 0 0 0 0 1 1 6	3 2 2 3 3 1 1 0 0 0 0 4 4 19 Mid	3 3 2 4 4 3 1 0 0 0 5 25 25	Fou PF 1 1 3 3 3 2 2 1 0 0 0 0 0 15 2 4 Akror 6	s 1 1 5 3 1 1 6 6 6 7 7 7 7 8 7 8 7 8 7 9 9 9 9 9 9 9 9 9 9	5 9 5 5 20 8 0 0 2 0 0 54	AS 0 0 0 3 0 6 4 0 0 0 0 0 0 0 13 Te	TO 0 2 0 2 2 2 0 1 0 0 0 0 9 Peechn	ST 0 2 0 1 3 1 0 0 0 1 0 8 ical	Blo BS 0 0 0 0 0 0 0 0 0 0 0 0 0 0 0 0 0 0	0 0 0 0 0 0 0 0 0 0 0 0 0 0 0 0 0 0 0	+/11 -12 -14 -16 -19 -15 -8 0 -1 1 0 -19 ONE	1st FG% 3PT% FT% 2nd FG% 3PT% FT% GM FG% 3PT% FT%	8-27 3-15 8-11 8-22 3-12 8-13 16-49 6-27 16-24	29.6% 20.0% 72.7% 36.4% 25.0% 61.5% 32.7% 22.2% 66.7%
NO. 11 25 2 4 13 1 34 0 5 3 20 Fear Fota	Name Sammy Hunter Enrique Freen Greg Tribble Trendon Hamk Xavier Castar Garvin Clarke Nate Johnson Amani Lyles Tevan Wilson Tevan Wilso	Mis St 20 (2 nd 8:29)	Min 23:40 27:33 32:16 27:33 32:16 35:18 22:35 18:51 04:10 05:43 01:57 00:41 1 (2 nd 9(2 nd)	COP 1-1 FG M-A 2-8 3-5 2-7 1-7 5-14 2-5 0-2 0-0 1-1 0-0	1 3P M-A 1-5 0-0 0-2 1-4 3-10 1-4 0-2 0-0 0-0 0-0 0-0 0-0 7	FT M-A 0-1 3-4 1-2 2-2 7-10 0-0 0-0 0-0 0-0 16-24 s from	Re OR 0 1 1 0 0 0 0 0 0 0 1 1 6	3 2 2 3 3 1 1 0 0 0 0 4 19 Min 1 4	3 3 2 4 4 3 1 0 0 0 5 25 SSt 3	Four PF I 1 3 3 3 2 2 1 0 0 0 0 0 15 2 4 Akror 6 20	s 1 1 5 3 3 1 1 6 6 2 7 7 7 7 7 7 7 7 7 7 7 7 7 7 7 7 7	TP 5 9 5 5 20 8 0 0 2 0 0 54	AS 0 0 0 3 0 6 4 0 0 0 0 0 0 0 0 0 0 0 0 0 0 0 0 0	TO 0 2 0 2 2 2 0 0 1 0 0 0 9 Pechn	ST 0 2 0 1 3 1 0 0 0 1 0 8 ical	Bio BS 0 0 0 0 0 0 0 0 0 0 0 0 0 0 0 0 0 0	Is::N Icks BA	+/11 -12 -14 -16 -19 -15 -8 0 -1 1 0 -19 ONE	1st FG% 3PT% FT% 2nd FG% 3PT% FT% GM FG% 3PT% FT%	8-27 3-15 8-11 8-22 3-12 8-13 16-49 6-27 16-24	29.6% 20.0% 72.7% 36.4% 25.0% 61.5% 32.7% 22.2% 66.7%

Game 4 • Mississippi State 79, South Dakota 42 11/17/2022 • Starkville, Mississippi • Humphrey Coliseum

51	TATE						ulh	Dal	kota Lingino 2-22 M	at N	liss	Sin	ppi S	St.			0		Tony German Pa	Atta	Himp: () Duration edimon
South	Dakota - 42		Fin	cord: 2	2												-	LIVE	estil cammerie	mox com	
				FG	3P	FT		bou		Fo		TP	AS	то	ST	Blo		+/-		ng By P	
NO.	Name		Min	M-A	M-A	M-A	OR	DR	TOT	PF	FD		~		٠.	BS	BA	*,-	1st FG%	4-26	15.4
34	Tasos Kamati	eros F	26:32	1-3	1-3	0-0	1	0	1	1	1	3	2	2	1	1	0	-30	3PT%	2-13	15.4
2	Damani Hayes	s G	22:39	1-6	0-0	1-2	4	2	6	2	2	3	0	1	0	0	4	-23	FT%	5-6	83.3
5	Kruz Perrott-H	funt G	27:34	2-10	1-7	0-0	0	3	3	2	0	5	5	3	0	0	0	-17	2nd FG%	12-28	42.9
10	AJ. Plitzuweit	G	28:52	2-10	1-5	2-2	0	3	3	1	3	7	1	3	0	0	0	-27	3PT%	3-12	25.0
11	Mason Archan	mbault G	19:28	1-3	0-2	0-0	0	1	1	2	1	2	1	1	0	0	0	-22	FT%	0-0	0
3	Max Burchill		10:16	0-2	0-0	0-0	0	2	2	1	1	0	1	1	0	0	0	-16	GM FG%	16-54	29.6
23	Paul Bruns		23:59	4-10	1-4	2-2	1	3	4	1	2	11	1	1	1	0	1	-19	3PT% FT%	5-25 5-6	20.0 83.3
33	Felix Brostrom	n	16:31	1-1	0-0	0-0	4	1	5	1	3	2	0	3	1	0	0	-10			
55	Jeremiah Cole	eman	13:22	2-3	1-2	0-0	0	0	0	1	0	5	0	1	0	0	0	-12	Dead	Ball Reb	ounds: 1
13	Mihai Carcoan	na .	10:47	2-6	0-2	0-0	0	1	1	1	0	4	0	0	0	2	1	-9			
Team	n						2	4	6			0		1							
Tota	nis			16-54	5-25	5-6	12	20	32	13	13	42	11	17	3	3	6	-37			
														Tech		Fou					
Vissis	ssippi St 79		Re	cord: 4	0																
				FG	3P	FT	Re	bou	ınds	Fo	uls		AS	то		Blo	cks		Shooti	ng By P	eriod
NO.	Name		Min	M-A	M-A	M-A	OR	DR	TOT	PF	FD	TP	AS	10	ST	BS	BA	+/-	1st FG%	18-37	
NO.	D.J. Jeffries	F	Min 26:19	M-A 4-11	M-A 4-7	M-A 0-0	OR 3	DR 6	TOT 9	PF 1	FD 2	12	2	0	1	0	BA 1	25	1st FG% 3PT%	1-9	11.1
		F											1		-				1 st FG% 3PT% FT%	1-9 1-2	11.19
0	D.J. Jeffries	F	26:19	4-11	4-7	0-0	3	6	9	1	2	12	2	0	1	0	1	25	1 st FG% 3PT% FT% 2 nd FG%	1-9 1-2 16-35	11.1 50 45.7
0	D.J. Jeffries Tolu Smith	thews F	26:19 22:09 15:01	4-11 7-12	4-7 0-0	0-0 2-4	3 5	6	9	1 2	2	12 16	2	0	1	0	1 0	25 19	1st FG% 3PT% FT% 2nd FG% 3PT%	1-9 1-2 16-35 6-16	11.15 50 45.75 37.55
0 1 4 2	D.J. Jeffries Tolu Smith Cameron Mat	thews F	26:19 22:09 15:01	4-11 7-12 6-6	4-7 0-0 0-0	0-0 2-4 2-4	3 5 3	6 1 3	9 6	1 2 1	2 2 4	12 16 14	2 1 3	0 1 0	1 1 1	1 1	1 0 0	25 19 19	1st FG% 3PT% FT% 2nd FG% 3PT% FT%	1-9 1-2 16-35 6-16 3-7	11.1° 50° 45.7° 37.5° 42.9°
0 1 4 2	D.J. Jeffries Tolu Smith Cameron Matt Jamel Horton	thews F	26:19 22:09 15:01 19:42	4-11 7-12 6-6 0-1	4-7 0-0 0-0 0-1	0-0 2-4 2-4 0-0	3 5 3 0	6 1 3 2	9 6 6 2	1 2 1 2	2 4 0	12 16 14 0	2 1 3 1	0 1 0 0	1 1 1 1	0 1 1 0	1 0 0 0	25 19 19 21	1st FG% 3PT% FT% 2nd FG% 3PT% FT% GM FG%	1-9 1-2 16-35 6-16 3-7 34-72	11.1 ¹ 50 45.7 ¹ 37.5 ¹ 42.9 ¹ 47.2 ¹
0 1 4 2 11 3	D.J. Jeffries Tolu Smith Cameron Matt Jamel Horton Eric Reed, Jr.	thews F Jr. G	26:19 22:09 15:01 19:42 14:54	4-11 7-12 6-6 0-1 1-6	4-7 0-0 0-0 0-1 0-3	0-0 2-4 2-4 0-0 0-0	3 5 3 0 1	6 1 3 2	9 6 6 2 3	1 2 1 2 0	2 4 0 0	12 16 14 0 2	2 1 3 1 1	0 1 0 0 0	1 1 1 1 0	0 1 1 0 0	1 0 0 0	25 19 19 21 22	1st FG% 3PT% FT% 2nd FG% 3PT% FT% GM FG% 3PT%	1-9 1-2 16-35 6-16 3-7 34-72 7-25	11.1 ¹ 50 ¹ 45.7 ¹ 37.5 ¹ 42.9 ¹ 47.2 ¹ 28.0 ¹
0 1 4 2 11 3	D.J. Jeffries Tolu Smith Cameron Matt Jamel Horton Eric Reed, Jr. Shakeel Moore	thews F Jr. G e	26:19 22:09 15:01 19:42 14:54 20:21	4-11 7-12 6-6 0-1 1-6 3-5	4-7 0-0 0-0 0-1 0-3 0-2	0-0 2-4 2-4 0-0 0-0 0-0	3 5 3 0 1	6 1 3 2 2	9 6 6 2 3	1 2 1 2 0 1	2 2 4 0 0	12 16 14 0 2 6	2 1 3 1 1 3	0 1 0 0 0	1 1 1 0 5	0 1 1 0 0	1 0 0 0 1 0 0	25 19 19 21 22 5	1st FG% 3PT% FT% 2nd FG% 3PT% FT% GM FG% 3PT% FT%	1-9 1-2 16-35 6-16 3-7 34-72 7-25 4-9	11.1 ¹ 50' 45.7' 37.5' 42.9' 47.2' 28.0' 44.4'
0 1 4 2 11 3 13	D.J. Jeffries Tolu Smith Cameron Matt Jamel Horton Eric Reed, Jr. Shakeel Moore Will McNair Jr.	thews F Jr. G G e	26:19 22:09 15:01 19:42 14:54 20:21 16:18	4-11 7-12 6-6 0-1 1-6 3-5 3-6	4-7 0-0 0-0 0-1 0-3 0-2 0-1	0-0 2-4 2-4 0-0 0-0 0-0	3 5 3 0 1 0 2	6 1 3 2 2 1 3	9 6 6 2 3 1 5	1 2 1 2 0 1 1	2 2 4 0 0 1	12 16 14 0 2 6 6	2 1 3 1 1 3 0	0 1 0 0 0 1 2	1 1 1 1 0 5	0 1 1 0 0 0	1 0 0 0 1 0	25 19 19 21 22 5 12	1st FG% 3PT% FT% 2nd FG% 3PT% FT% GM FG% 3PT% FT%	1-9 1-2 16-35 6-16 3-7 34-72 7-25	11.1° 50 45.7° 37.5° 42.9° 47.2° 28.0° 44.4°
0 1 4 2 11 3 13	D.J. Jeffries Tolu Smith Cameron Matt Jamel Horton. Eric Reed, Jr. Shakeel Moon Will McNair Jr. Tyler Stevensi	thews F Jr. G e e	26:19 22:09 15:01 19:42 14:54 20:21 16:18 16:37	4-11 7-12 6-6 0-1 1-6 3-5 3-6 4-7	4-7 0-0 0-0 0-1 0-3 0-2 0-1 0-0	0-0 2-4 2-4 0-0 0-0 0-0 0-0	3 5 3 0 1 0 2 0 3	6 1 3 2 2 1 3 1	9 6 6 2 3 1 5	1 2 1 2 0 1 1 0	2 4 0 0 1 0	12 16 14 0 2 6 6 8	2 1 3 1 1 3 0 0	0 1 0 0 0 1 2	1 1 1 1 0 5 2	0 1 1 0 0 0 0 0	1 0 0 0 1 0 0	25 19 19 21 22 5 12	1st FG% 3PT% FT% 2nd FG% 3PT% FT% GM FG% 3PT% FT%	1-9 1-2 16-35 6-16 3-7 34-72 7-25 4-9	11.1 ¹ 50' 45.7' 37.5' 42.9' 47.2' 28.0' 44.4'
0 1 4 2 11 3 13 14 5 30	D.J. Jeffries Tolu Smith Cameron Matt Jamel Horton. Eric Reed, Jr. Shakeel Moon Will McNair Jr. Tyler Stevensi Kimani Hamilt	thews F Jr. G e . on lon , Jr.	26:19 22:09 15:01 19:42 14:54 20:21 16:18 16:37 11:13	4-11 7-12 6-6 0-1 1-6 3-5 3-6 4-7 2-5	4-7 0-0 0-0 0-1 0-3 0-2 0-1 0-0 0-1	0-0 2-4 2-4 0-0 0-0 0-0 0-0 0-0	3 5 3 0 1 0 2	6 1 3 2 2 1 3 1 2	9 6 6 2 3 1 5	1 2 1 2 0 1 1 0 2	2 4 0 0 1 0 1	12 16 14 0 2 6 6 8 4	2 1 3 1 1 3 0 0 4	0 1 0 0 0 1 2 0	1 1 1 1 0 5 2 0	0 1 1 0 0 0 0	1 0 0 0 1 0 0 0	25 19 19 21 22 5 12 11 12	1st FG% 3PT% FT% 2nd FG% 3PT% FT% GM FG% 3PT% FT%	1-9 1-2 16-35 6-16 3-7 34-72 7-25 4-9	11.1 ¹ 50' 45.7' 37.5' 42.9' 47.2' 28.0' 44.4'
0 1 4 2 11 3 13 14 5 30 21	D.J. Jeffries Tolu Smith Cameron Matt Jamel Horton. Eric Reed, Jr. Shakeel Moor Will McNair Jr. Tyler Stevensi Kimani Hamilt Shawn Jones, Martavious Ru	thews F G G G G G G G G G G G G G G G G G G	26:19 22:09 15:01 19:42 14:54 20:21 16:18 16:37 11:13 14:28	4-11 7-12 6-6 0-1 1-6 3-5 3-6 4-7 2-5 2-5	4-7 0-0 0-0 0-1 0-3 0-2 0-1 0-0 0-1 1-3	0-0 2-4 2-4 0-0 0-0 0-0 0-0 0-0 0-0	3 5 3 0 1 0 2 0 3 2	6 1 3 2 2 1 3 1 2	9 6 6 2 3 1 5 1 5	1 2 1 2 0 1 1 0 2 1	2 4 0 0 1 0 0 1	12 16 14 0 2 6 6 8 4 5	2 1 3 1 1 3 0 0 4 1	0 1 0 0 0 1 2 0 1	1 1 1 1 0 5 2 0 1	0 1 1 0 0 0 0 0 1 2	1 0 0 0 1 0 0 0 0	25 19 19 21 22 5 12 11 12 15	1st FG% 3PT% FT% 2nd FG% 3PT% FT% GM FG% 3PT% FT%	1-9 1-2 16-35 6-16 3-7 34-72 7-25 4-9	11.1 ¹ 50' 45.7' 37.5' 42.9' 47.2' 28.0' 44.4'
0 1 4 2 11 3 13 14 5 30 21 12	D.J. Jeffries Tolu Smith Cameron Matt Jamel Horton Eric Reed, Jr. Shakeel Moorn Will McNair Jr. Tyler Stevensi Kimani Hamilt Shawn Jones,	Fithews F G G G G G G G G G G G G G G G G G G	26:19 22:09 15:01 19:42 14:54 20:21 16:18 16:37 11:13 14:28 11:30	4-11 7-12 6-6 0-1 1-6 3-5 3-6 4-7 2-5 2-5 0-4	4-7 0-0 0-0 0-1 0-3 0-2 0-1 0-0 0-1 1-3 0-3	0-0 2-4 2-4 0-0 0-0 0-0 0-0 0-0 0-0	3 5 3 0 1 0 2 0 3 2	6 1 3 2 2 1 3 1 2 2 0	9 6 6 2 3 1 5 1 5 4	1 2 1 2 0 1 1 0 2 1 1	2 4 0 0 1 0 1 0 1 1	12 16 14 0 2 6 6 8 4 5 0	2 1 3 1 1 3 0 0 4 1 0	0 1 0 0 0 1 2 0 1 0	1 1 1 1 0 5 2 0 1 1	0 1 1 0 0 0 0 0 1 2	1 0 0 0 1 0 0 0 0 0	25 19 19 21 22 5 12 11 12 15 5	1st FG% 3PT% FT% 2nd FG% 3PT% FT% GM FG% 3PT% FT%	1-9 1-2 16-35 6-16 3-7 34-72 7-25 4-9	11.1 ¹ 50' 45.7' 37.5' 42.9' 47.2' 28.0' 44.4'
0 1 4 2 11 3 13 14 5 30 21 12 15	D.J. Jeffries Tolu Smith Cameron Matt Jamel Horton. Eric Reed, Jr. Shakeel Moor Will McNair Jr. Tyler Stevensi Kimani Hamilt Shawn Jones, Martavious Ru. KeShawn Mar.	thews F Jr. G e . on on on ylr. Jr. usssell	26:19 22:09 15:01 19:42 14:54 20:21 16:18 16:37 11:13 14:28 11:30 08:22	4-11 7-12 6-6 0-1 1-6 3-5 3-6 4-7 2-5 2-5 0-4 0-2	4-7 0-0 0-0 0-1 0-3 0-2 0-1 0-0 0-1 1-3 0-3 0-2	0-0 2-4 2-4 0-0 0-0 0-0 0-0 0-0 0-0 0-0	3 5 3 0 1 0 2 0 3 2 1 0	6 1 3 2 2 1 3 1 2 2 0 2	9 6 6 2 3 1 5 1 5 4 1	1 2 1 2 0 1 1 1 0 2 1 1 1 1	2 2 4 0 0 1 0 0 1 1 0 0 1 1	12 16 14 0 2 6 6 8 4 5 0	2 1 3 1 1 3 0 0 4 1 0 2	0 1 0 0 0 1 2 0 1 0 0	1 1 1 1 0 5 2 0 1 1 1	0 1 1 0 0 0 0 0 1 2 0	1 0 0 0 1 0 0 0 0 0	25 19 19 21 22 5 12 11 12 15 5	1st FG% 3PT% FT% 2nd FG% 3PT% FT% GM FG% 3PT% FT%	1-9 1-2 16-35 6-16 3-7 34-72 7-25 4-9	11.1 ¹ 50' 45.7' 37.5' 42.9' 47.2' 28.0' 44.4'
0 1 4 2 11 3 13 14 5 30 21 12 15	D.J. Jeffries Tolu Smith Cameron Matt Jamel Horton Eric Reed, Jr. Shakeel Moor Will McNair Jr. Tyler Stevens Kimani Hamilt Shawn Jones, Martavious Ru KeShawn Mut Justin Rumph Isaac Stansbu	thews F Jr. G e . on on on ylr. Jr. usssell	26:19 22:09 15:01 19:42 14:54 20:21 16:18 16:37 11:13 14:28 11:30 08:22 01:33	4-11 7-12 6-6 0-1 1-6 3-5 3-6 4-7 2-5 2-5 0-4 0-2 2-2	4-7 0-0 0-0 0-1 0-3 0-2 0-1 1-3 0-3 0-2 2-2	0-0 2-4 2-4 0-0 0-0 0-0 0-0 0-0 0-0 0-0	3 5 3 0 1 0 2 0 3 2 1 0	6 1 3 2 2 1 3 1 2 2 0 2	9 6 6 2 3 1 5 1 5 4 1 2	1 2 1 2 0 1 1 0 2 1 1 1 0	2 2 4 0 0 1 0 0 1 1 0 1 0 1	12 16 14 0 2 6 6 8 4 5 0 6	2 1 3 1 1 3 0 0 4 1 0 2 0	0 1 0 0 0 1 2 0 1 0 0 0	1 1 1 1 0 5 2 0 1 1 1 0 0	0 1 1 0 0 0 0 0 1 2 0	1 0 0 0 1 0 0 0 0 0 0 1 0 0 0	25 19 19 21 22 5 12 11 12 15 5 7	1st FG% 3PT% FT% 2nd FG% 3PT% FT% GM FG% 3PT% FT%	1-9 1-2 16-35 6-16 3-7 34-72 7-25 4-9	11.1° 50 45.7° 37.5° 42.9° 47.2° 28.0° 44.4°
0 1 4 2 11 3 13 14 5 30 21 12 15 25	D.J. Jeffries Tolu Smith Cameron Matt Jamel Horton. Eric Reed, Jr. Shakeel Moor. Will McNair Jr. Tyler Stevens: Kimani Hamilt Shawn Jones, Martavious Ru KeShawn Mur Justin Rumph Isaac Stansbu	thews F Jr. G e . on on on ylr. Jr. usssell	26:19 22:09 15:01 19:42 14:54 20:21 16:18 16:37 11:13 14:28 11:30 08:22 01:33	4-11 7-12 6-6 0-1 1-6 3-5 3-6 4-7 2-5 2-5 0-4 0-2 2-2	4-7 0-0 0-1 0-3 0-2 0-1 1-3 0-3 0-2 2-2 0-0	0-0 2-4 2-4 0-0 0-0 0-0 0-0 0-0 0-0 0-0 0-0 0-0 0	3 5 3 0 1 0 2 0 3 2 1 0 0 0 0	6 1 3 2 2 1 3 1 2 2 0 2 0	9 6 6 2 3 1 5 1 5 4 1 2 0	1 2 1 2 0 1 1 0 2 1 1 1 0	2 2 4 0 0 1 0 0 1 1 0 0 1 1 0 1	12 16 14 0 2 6 6 6 8 4 5 0 0 6 0	2 1 3 1 1 3 0 0 4 1 0 2 0	0 1 0 0 0 1 2 0 1 0 0 0 0	1 1 1 1 0 5 2 0 1 1 1 0 0	0 1 1 0 0 0 0 0 1 2 0	1 0 0 0 1 0 0 0 0 0 0 1 0 0 0	25 19 19 21 22 5 12 11 12 15 5 7	1st FG% 3PT% FT% 2nd FG% 3PT% FT% GM FG% 3PT% FT%	1-9 1-2 16-35 6-16 3-7 34-72 7-25 4-9	11.1° 50 45.7° 37.5° 42.9° 47.2° 28.0° 44.4°
0 1 4 2 11 3 13 14 5 30 21 12 15 25 Team	D.J. Jeffries Tolu Smith Cameron Matt Jamel Horton. Eric Reed, Jr. Shakeel Moor. Will McNair Jr. Tyler Stevens: Kimani Hamilt Shawn Jones, Martavious Ru KeShawn Mur Justin Rumph Isaac Stansbu	thews F Jr. G e . on on on ylr. Jr. usssell	26:19 22:09 15:01 19:42 14:54 20:21 16:18 16:37 11:13 14:28 11:30 08:22 01:33	4-11 7-12 6-6 0-1 1-6 3-5 3-6 4-7 2-5 2-5 0-4 0-2 2-2 0-0	4-7 0-0 0-1 0-3 0-2 0-1 1-3 0-3 0-2 2-2 0-0	0-0 2-4 2-4 0-0 0-0 0-0 0-0 0-0 0-0 0-0 0-0 0-0 0	3 5 3 0 1 0 2 0 3 2 1 0 0 0 0	6 1 3 2 2 1 3 1 2 2 0 2 0 0	9 6 6 2 3 1 5 1 5 4 1 2 0 0	1 2 1 2 0 1 1 1 0 2 1 1 1 0 0	2 2 4 0 0 1 0 0 1 1 0 0 1 1 0 1	12 16 14 0 2 6 6 8 4 5 0 0 6 0 0	2 1 3 1 1 3 0 0 4 1 0 2 0 0	0 1 0 0 0 1 2 0 1 0 0 0 0 1 1 0 0 0 0	1 1 1 1 0 5 2 0 1 1 1 0 0 0 0	0 1 1 0 0 0 0 0 1 2 0 1 0 0	1 0 0 0 1 0 0 0 0 0 1 0 0 0	25 19 19 21 22 5 12 11 12 15 5 7 6 6	1st FG% 3PT% FT% 2nd FG% 3PT% FT% GM FG% 3PT% FT%	1-9 1-2 16-35 6-16 3-7 34-72 7-25 4-9	11.1° 50 45.7° 37.5° 42.9° 47.2° 28.0° 44.4°
0 1 4 2 11 3 13 14 5 30 21 12 15 25 Team	D.J. Jeffries Tolu Smith Cameron Matt Jamel Horton. Eric Reed, Jr. Shakeel Moor. Will McNair Jr. Tyler Stevens: Kimani Hamilt Shawn Jones, Martavious Ru KeShawn Mur Justin Rumph Isaac Stansbu	thews F Jr. G e . on on on ylr. Jr. usssell	26:19 22:09 15:01 19:42 14:54 20:21 16:18 16:37 11:13 14:28 11:30 08:22 01:33	4-11 7-12 6-6 0-1 1-6 3-5 3-6 4-7 2-5 2-5 0-4 0-2 2-2 0-0	4-7 0-0 0-0 0-1 0-3 0-2 0-1 1-3 0-3 0-2 2-2 0-0 7-25	0-0 2-4 2-4 0-0 0-0 0-0 0-0 0-0 0-0 0-0 0-0 0-0 0	3 5 3 0 1 0 2 0 3 2 1 0 0 0 1 0 1 0 1 0 1	6 1 3 2 2 1 3 1 2 2 0 2 0 0	9 6 6 2 3 1 5 1 5 4 1 2 0 0 2	1 2 1 2 0 1 1 1 0 2 1 1 1 1 0 0 0 1	2 2 4 0 0 1 0 0 1 1 0 1 0 1 1 0 1	12 16 14 0 2 6 6 8 4 5 0 0 6 0 79	2 1 3 1 1 3 0 0 4 1 0 2 0 0	0 1 0 0 0 1 2 0 1 0 0 0 0 0 0 0 0 0 0 0	1 1 1 1 0 5 2 0 1 1 1 1 0 0 0	0 1 1 0 0 0 0 0 1 2 0 1 0 0	1 0 0 0 0 1 0 0 0 0 0 0 0 0 0 0 0 0 0 0	25 19 19 21 22 5 12 11 12 15 5 7 6 6	1st FG% 3PT% FT% 2nd FG% 3PT% FT% GM FG% 3PT% FT%	1-9 1-2 16-35 6-16 3-7 34-72 7-25 4-9	11.1° 50 45.7° 37.5° 42.9° 47.2° 28.0° 44.4°
0 1 4 2 11 3 13 14 5 30 21 12 15 25 Team	D.J. Jeffries Tolu Smith Cameron Matt Jamel Horton. Eric Reed, Jr. Shakeel Moor Will McNair Jr. Tyler Stevens Kimani Hamilt Shawn Jones. Martavious Ru KeShawn Mur Justin Rumph Isaac Stansbu n	thews F G G G G G G G G G G G G G G G G G G	26:19 22:09 15:01 19:42 14:54 20:21 16:18 16:37 11:13 14:28 11:30 08:22 01:33 01:33	4-11 7-12 6-6 0-1 1-6 3-5 3-6 4-7 2-5 2-5 0-4 0-2 2-2 0-0	4-7 0-0 0-0 0-1 0-3 0-2 0-1 1-3 0-3 0-2 2-2 0-0 7-25	0-0 2-4 2-4 0-0 0-0 0-0 0-0 0-0 0-0 0-0 0-0 0-0 1-1	3 5 3 0 1 0 2 0 3 2 1 0 0 0 1 0 1 0 0	6 1 3 2 2 1 3 1 2 2 0 2 0 0	9 6 6 2 3 1 5 1 5 4 1 2 0 0 2 47	1 2 1 2 0 1 1 1 0 0 0 1 1 3	2 2 4 0 0 1 0 0 1 1 0 0 1 1 0 1 1 0 1	12 16 14 0 2 6 6 8 4 5 0 0 6 0 79	2 1 3 1 1 3 0 0 4 1 0 2 0 0	0 1 0 0 0 1 2 0 0 0 0 0 0 1 6 Fech	1 1 1 1 0 5 2 0 1 1 1 0 0 0 0 14 nica	0 1 1 0 0 0 0 0 1 2 0 1 0 0	1 0 0 0 0 1 0 0 0 0 0 0 0 0 0 0 0 0 0 0	25 19 19 21 22 5 12 11 12 15 5 7 6 6	1st FG% 3PT% FT% 2nd FG% 3PT% FT% GM FG% 3PT% FT%	1-9 1-2 16-35 6-16 3-7 34-72 7-25 4-9	11.1° 50 45.7° 37.5° 42.9° 47.2° 28.0° 44.4°
0 1 4 2 11 3 13 14 5 30 21 12 15 25 Team	D.J. Jeffries Tolu Smith Cameron Math Jamel Horton. Eric Reed, Jr. Shakeel Moor Will McNair Jr. Shakeel Moor Will McNair Jr. Martavious Ru. KeShawen Martavious Ru. KeShawen Martavious Ru. KeShawen Martavious Ru. Justin Rumph Isaac Stansbu als Jest lead	Fithews F G G G G G G G G G G G G G G G G G G	26:19 22:09 15:01 19:42 14:54 20:21 16:18 16:37 11:13 14:28 11:30 08:22 01:33 01:33	4-11 7-12 6-6 0-1 1-6 3-5 3-6 4-7 2-5 2-5 0-4 0-2 2-2 0-0 34-72	4-7 0-0 0-0 0-1 0-3 0-2 0-1 1-3 0-3 0-2 2-2 0-0 7-25	0-0 2-4 2-4 0-0 0-0 0-0 0-0 0-0 0-0 0-0 0-1 4-9	3 5 3 0 1 0 2 0 3 2 1 0 0 0 1 0 1 0 0	6 1 3 2 2 1 3 1 2 2 0 2 0 0	9 6 6 2 3 1 5 1 5 4 1 2 0 0 2 47	1 2 1 2 0 1 1 1 0 0 0 1 1 3	2 2 4 0 0 1 0 0 1 1 0 1 1 0 1 1 0 1	12 16 14 0 2 6 6 8 4 5 0 0 6 0 79	2 1 3 1 1 3 0 0 4 1 0 0 0 0	0 1 0 0 0 1 2 0 1 0 0 0 0 0 0 0 0 0 0 0	1 1 1 1 0 5 2 0 1 1 1 0 0 0 0 14 nica	0 1 1 0 0 0 0 0 1 2 0 1 0 0	1 0 0 0 0 1 0 0 0 0 0 0 0 0 0 0 0 0 0 0	25 19 19 21 22 5 12 11 12 15 5 7 6 6	1st FG% 3PT% FT% 2nd FG% 3PT% FT% GM FG% 3PT% FT%	1-9 1-2 16-35 6-16 3-7 34-72 7-25 4-9	11.1° 50 45.7° 37.5° 42.9° 47.2° 28.0° 44.4°
0 1 4 2 11 3 13 14 5 30 21 12 15 25 Team	D.J. Jeffries Tolu Smith Cameron Mat Jamel Horton. Eric Reed, Jr. Shakeel Moor. Will McNar Jr. Tyler Stevens Kimani Hamilt Jessen Hamilt Jesse	Fithews F Fithew	26: 19 22:09 15:01 19:42 14:54 20:21 16:18 16:37 11:13 14:28 11:30 08:22 01:33 01:33	4-11 7-12 6-6 0-1 1-6 3-5 3-6 4-7 2-5 2-5 0-4 0-2 2-2 0-0 34-72	4-7 0-0 0-0 0-1 0-3 0-2 0-1 1-3 0-3 0-2 2-2 0-0 7-25	0-0 2-4 2-4 0-0 0-0 0-0 0-0 0-0 0-0 0-0 0-1 4-9	3 5 3 0 1 0 2 0 3 2 1 0 0 0 1 1 0 0 1 0 0	6 1 3 2 2 1 3 1 2 2 0 2 0 0 1 26	9 6 6 2 3 1 5 1 5 4 1 2 0 0 2 47	1 2 1 2 0 1 1 1 0 0 2 1 1 1 1 0 0 0 1 1 3 4	2 2 4 0 0 1 0 0 1 1 0 0 1 1 0 1 0 1 0 1	12 16 14 0 2 6 6 8 4 5 0 0 6 0 79	2 1 3 1 1 3 0 0 4 1 0 2 0 0	0 1 0 0 0 1 2 0 1 0 0 0 0 0 0 0 1 1 6 6 6 6 6 6 6 7 8 9 8 9 8 9 8 9 8 9 8 9 8 9 8 9 8 9 8	1 1 1 1 0 5 2 0 1 1 1 1 0 0 0 0 1 1 4 nnica	0 1 1 0 0 0 0 0 1 2 0 1 0 0	1 0 0 0 0 1 0 0 0 0 0 0 0 0 0 0 0 0 0 0	25 19 19 21 22 5 12 11 12 15 5 7 6 6	1st FG% 3PT% FT% 2nd FG% 3PT% FT% GM FG% 3PT% FT%	1-9 1-2 16-35 6-16 3-7 34-72 7-25 4-9	11.1° 50 45.7° 37.5° 42.9° 47.2° 28.0° 44.4°
0 1 4 2 11 3 13 14 5 30 21 12 15 25 Team Total	D.J. Jeffries Tolu Smith Cameron Math Jamel Horton. Eric Reed, Jr. Shakeel Moor Will McNair Jr. Shakeel Moor Will McNair Jr. Martavious Ru. KeShawen Martavious Ru. KeShawen Martavious Ru. KeShawen Martavious Ru. Justin Rumph Isaac Stansbu als Jest lead	Figure 1	26:19 22:09 15:01 19:42 14:54 20:21 16:18 16:37 11:13 14:28 11:30 08:22 01:33 01:33	4-11 7-12 6-6 0-1 1-6 3-5 3-6 4-7 2-5 2-5 0-4 0-2 2-2 0-0 34-72	4-7 0-0 0-0 0-1 0-3 0-2 0-1 1-3 0-3 0-2 2-2 0-0 7-25	0-0 2-4 2-4 0-0 0-0 0-0 0-0 0-0 0-0 0-0 0-1 4-9	3 5 3 0 1 0 2 0 3 2 1 0 0 0 1 2 1 0 0 0 1 1 0 0 0 0 0 0 0	6 1 3 2 2 1 3 1 2 2 0 2 0 0 1 26	9 6 6 2 3 1 5 1 5 4 1 2 0 0 2 47	1 2 1 2 0 1 1 1 0 0 0 1 1 3	2 2 4 0 0 1 0 0 1 1 0 0 1 1 0 1 1 0 1 0 1 1	12 16 14 0 2 6 6 8 4 5 0 0 6 0 79	2 1 3 1 1 3 0 0 4 1 0 0 0 0	0 1 0 0 0 1 2 0 0 0 0 0 0 0 1 1 6 Fech	1 1 1 1 0 5 2 0 1 1 1 1 0 0 0 0 1 1 4 nnica	0 1 1 0 0 0 0 0 1 2 0 1 0 0 0	1 0 0 0 0 1 0 0 0 0 0 0 0 0 0 0 0 0 0 0	25 19 19 21 22 5 12 11 12 15 5 7 6 6	1st FG% 3PT% FT% 2nd FG% 3PT% FT% GM FG% 3PT% FT%	1-9 1-2 16-35 6-16 3-7 34-72 7-25 4-9	48.61 11.11 507 45.71 37.51 42.91 47.22 28.01 44.41

Game 5 • Mississippi State 58, Marquette 55 11/21/2022 • Fort Myers, Florida • Suncoast Credit Union Arena

Official Basketball Box Score - Final Marquette at Mississippi St.

Marqu	Jette - 55		He	cora: 3-2															
NO.	Name		Min	FG M-A	3P M-A	FT M-A			nds тот	Fo	uls FD	TP	AS	то	ST	Blo BS	CKS BA	+/-	15
12	Olivier-Maxence Prosper	F	33:20	1-6	1-4	2-4	2	7	9	3	3	5	0	4	4	1	0	-7	Н
13	Oso Ighodaro	F	34:25	1-4	0-0	0-0	1	3	4	4	0	2	5	2	0	1	0	4	Н
1	Kam Jones	G	31:09	6-14	2-10	0-1	0	1	1	4	2	14	2	2	1	0	0	1	2 ^r
4	Stevie Mitchell	G	23:15	3-5	1-3	1-1	0	1	1	2	1	8	0	1	1	0	0	-9	Н
11	Tyler Kolek	G	31:49	6-11	4-6	0-0	1	3	4	3	0	16	2	5	0	0	0	-7	Н
23	David Joplin		19:45	0-5	0-4	2-2	0	4	4	2	2	2	0	2	0	0	0	3	G
5	Chase Ross		11:04	0-1	0-1	0-0	0	2	2	0	1	0	0	0	1	0	0	-6	Н
22	Sean Jones		13:25	4-4	0-0	0-0	0	1	1	1	1	8	0	0	0	0	0	6	Н
21	Ben Gold		01:48	0-1	0-0	0-0	0	0	0	0	0	0	0	0	0	0	1	0	_
Tear	n		•			•	1	3	4			0		0					
Tota	le			21-51	8,28	5.8	5	25	30	19	10	55	Q	16	7	2	1	-3	l

ш	Shooti	ng By Pe	riod
	1st FG%	7-23	30.4%
Ш	3PT%	2-14	14.3%
Ш	FT%	1-1	100%
Ш	2 nd FG%	14-28	50.0%
Ш	3PT%	6-14	42.9%
Ш	FT%	4-7	57.1%
ш	GM FG%	21-51	41.2%
Ш	3PT%	8-28	28.6%
ш	FT%	5-8	62.5%
Ι.	Dead	Ball Rebo	unds: 1, 0
1			

Missi	ssippi St 58		Re	cord: 5-	0													
				FG	3P	FT	Re	bοι	ınds	Fo	uls	TP	40	то	СТ	Blo	cks	+/-
NO.	Name		Min	M-A	M-A	M-A	OR	DR	TOT	PF	FD	115	AS	10	31	BS	BA	+/-
0	D.J. Jeffries	F	27:58	1-5	0-2	0-2	0	4	4	0	1	2	0	2	0	0	0	3
1	Tolu Smith	F	29:18	3-8	0-0	1-6	4	12	16	1	6	7	6	4	1	0	0	3
4	Cameron Matthews	F	29:38	3-5	0-0	1-1	5	2	7	2	3	7	2	1	2	0	1	5
10	Dashawn Davis	G	26:33	4-6	1-2	3-4	1	0	1	1	2	12	1	3	1	0	0	7
11	Eric Reed, Jr.	G	23:34	3-5	3-5	6-7	0	2	2	2	3	15	0	0	0	0	0	5
14	Tyler Stevenson		10:22	1-4	0-0	0-0	1	2	3	1	0	2	1	0	1	0	0	-2
3	Shakeel Moore		21:56	3-12	2-3	0-1	0	2	2	2	4	8	0	2	3	0	0	3
2	Jamel Horton Jr.		13:27	0-5	0-2	0-0	0	0	0	0	0	0	3	1	1	0	1	-4
13	Will McNair Jr.		11:10	2-5	1-2	0-0	2	2	4	1	0	5	0	1	2	1	0	-2
-	140 111 10						-			-	-	-	-		-	-	-	-

	Shooti	ng By Pe	riod
st F	G%	9-27	33.3%
3	PT%	4-10	40.0%
F	T%	1-4	25%
nd p	G%	11-28	39.3%
3	BPT%	3-6	50.0%
- 1	-T%	10-17	58.8%
SM E	-G%	20-55	36.4%
3	BPT%	7-16	43.8%
- 1	-T%	11-21	52.4%

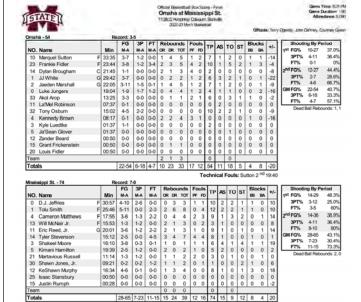
	`Marq	MSU
Biggest lead	4 (2 nd 7:29)	10 (1 st 4:10)
Best Scoring Run	9(2 nd 18:16)	7(1st 17:43)
Lead Changes		7
Times Tied	ŧ	5
Time with Lead	07:11	30:30

Jamel Horton Jr. Will McNair Jr. 5 Kimani Hamiltor

oints from	`Marq	MSU	Period b	y Pei	riod S	corin
ırnovers	18	15		1st	2nd	TO
aint	24	22	`Marq	į	38	55
econd Chance	0	12	warq	17	38	55
st Breaks	7	7	MSU	23	ne.	58
ench	10	15	MSU	23	33	30

42 10 19 58 13 16 11 1 2 3

Game 7 • Mississippi State 74, Omaha 54 11/28/2022 • Starkville, Mississippi • Humphrey Coliseum



Game 6 • Mississippi State 52, Utah 49 11/23/2022 • Fort Myers, Florida • Suncoast Credit Union Arena



Official Basketball Box Score - Fin Utah at Mississippi St. Suncoast Credit Union Arena, Fort N 2022-23 Men's Basketball

9-38 3-19 4-6 8-29 6-19 5-10 17-67 9-38 9-16

				FG	3P	FT	Re	bou	ınds	Fo	uls	ΤD	AS	то	ет	Blo	cks	+/-	Shoo	ting By F	eric
NO.	Name		Min	M-A	M-A	M-A	OR	DR	TOT	PF	FD	IP	AS	10	51	BS	BA	+/-	1 st FG%	7-20	
1	Ben Carlson	F	23:26	4-6	1-2	1-2	2	2	4	4	3	10	0	0	0	0	0	8	3PT9	1-5	
35	Branden Carlson	C	26:45	0-6	0-1	0-0	1	7	8	3	1	0	1	5	0	0	2	-11	FT%	6-10	
10	Marco Anthony	G	32:51	3-9	0-0	4-8	2	6	8	1	5	10	1	1	0	1	2	-2	2 nd FG%	10-32	
25	Rollie Worster	G	32:26	3-6	0-2	0-0	0	9	9	2	2	6	3	1	0	0	0	-2	3PT9	3-14	
55	Gabe Madsen	G	29:40	2-14	2-10	2-2	1	1	2	2	2	8	2	3	0	1	2	-5	FT%	5-8	
0	Gavin Baxter		09:44	1-1	0-0	2-2	1	0	1	0	1	4	0	0	0	0	0	-4	GM FG%	17-52	
11	Wilguens Jr. Exacte		04:23	1-1	0-0	0-0	0	1	1	0	1	2	0	1	0	0	0	1	3PT9	4-19	
20	Lazar Stefanovic		19:28	1-6	1-4	2-2	0	1	1	0	1	5	2	2	0	0	0	0	FT%	11-18	
2	Mike Saunders Jr.		03:57	0-1	0-0	0-0	0	1	1	1	0	0	0	1	0	0	0	1	Dea	d Ball Reb	ooun
13	Keba Keita		17:20	2-2	0-0	0-2	3	4	7	3	2	4	0	0	0	1	0	-1			
Tear	n						3	4	7			0		0							
Tota	ils			17-52	4-19	11-18	13	36	49	16	18	49	9	14	0	3	6	-3			

	то	ет	Blo	cks	. /		Shooti	ng By Pe	riod
5	10	51	BS	BA	+/-	1 st	FG%	7-20	35.0%
)	0	0	0	0	8		3PT%	1-5	20.0%
	5	0	0	2	-11		FT%	6-10	60%
	1	0	1	2	-2	2 nd	FG%	10-32	31.3%
1	1	0	0	0	-2		3PT%	3-14	21.4%
2	3	0	1	2	-5		FT%	5-8	62.5%
)	0	0	0	0	-4	GM	FG%	17-52	32.7%
)	1	0	0	0	1		3PT%	4-19	21.1%
2	2	0	0	0	0		FT%	11-18	61.1%
)	1	0	0	0	1		Dead	Ball Rebo	unds: 3, 0
)	0	0	1	0	-1				
	0								

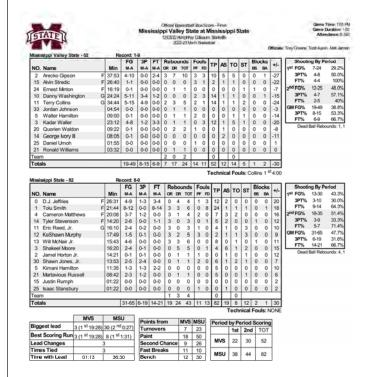
J. Jeffries du Smith ameron Matthews ashawn Davis	F F G	Min 32:29 36:01 29:23	FG M-A 4-12 5-10	3P M-A 2-5 0-0	FT M-A 0-2			nds TOT	Fo PF		TP	_	то	ST	BS	CKS BA	+/-
J. Jeffries Ilu Smith ameron Matthews	F F	32:29 36:01	4-12 5-10	2-5	0-2		DR 4	тот	PF	FD		_		31			
lu Smith ameron Matthews	F F	36:01	5-10			3	4	7	٥	,							
ameron Matthews	F			0.0					U	- 1	10	2	1	1	2	0	9
	F	20.23			6-10	7	9	16	3	8	16	0	3	1	2	1	6
shawn Davis	C		1-7	0-4	3-3	1	3	4	4	5	5	3	1	1	1	1	4
		34:38	6-11	6-9	0-1	1	2	3	2	2	18	2	0	4	1	0	9
ic Reed, Jr.	G	24:09	1-11	1-11	0-0	0	1	1	1	0	3	0	1	0	0	1	11
mel Horton Jr.		06:23	0-1	0-1	0-0	0	0	0	2	0	0	0	0	0	0	0	-5
akeel Moore		22:49	0-10	0-7	0-0	2	2	4	2	0	0	3	0	1	0	0	-9
ler Stevenson		07:13	0-3	0-0	0-0	0	0	0	1	0	0	0	0	0	0	0	-5
mani Hamilton		01:19	0-1	0-1	0-0	0	0	0	2	0	0	0	0	0	0	0	0
ill McNair Jr.		05:36	0-1	0-0	0-0	1	2	3	1	0	0	0	0	0	0	0	-5
						4	3	7			0		0				
			17-67	9-38	9-16	19	26	45	18	16	52	10	6	8	6	3	3
	mel Horton Jr. akeel Moore er Stevenson nani Hamilton	mel Horton Jr. akeel Moore ler Stevenson nani Hamilton	mel Horton Jr. 06:23 akeel Moore 22:49 ler Stevenson 07:13 nani Hamilton 01:19	mel Horton Jr. 06:23 0-1 akeel Moore 22:49 0-10 er Stevenson 07:13 0-3 nani Hamilton 01:19 0-1 li McNair Jr. 05:36 0-1	mel Horton Jr. 06:23 0-1 0-1 akeel Moore 22:49 0-10 0-7 er Stevenson 07:13 0-3 0-0 nani Hamilton 01:19 0-1 0-1 I McNair Jr. 05:36 0-1 0-0	mel Horton Jr. 06:23 0-1 0-1 0-0 0-0 0-0 0-0 0-0 0-0 0-0 0-0	mel Horton Jr. 06:23 0-1 0-1 0-0 0 0 0 0 0 0 0 0 0 0 0 0 0 0	mel Horton Jr. 06:23 0-1 0-1 0-0 0 0 0 akeel Moore 22:49 0-10 0-7 0-0 2 2 ere restevenson 07:13 0-3 0-0 0-0 0 0 nani Hamilton 01:19 0-1 0-1 0-0 0 0 IMcNair Jr. 05:36 0-1 0-0 0-0 1 2	mel Horton Jr. 0623 0.1 0.1 0.0 0 0 0 0 akeal Moore 2249 0.10 0.0 0 0 0 0 0 akeal Moore 07549 0.10 0.1 0.1 0.1 0.1 0.1 0.1 0.1 0.1 0.	mel Horton Jr. 06:23	mel Horton Jr. 06:23 0-1 0-1 0-0 0 0 0 0 0 2 0 2 0 akeel Moore 22-49 0-10 0-7 0-0 2 2 4 2 0 0 0 0 0 0 0 0 0 0 0 0 0 0 0	mel Horton Jr. 06:23 0.1 0.1 0.0 0 0 0 0 2 0 0 0 0 0 0 0 0 0 0 0 0 0	mel Horton Jr. 0623 0-1 0-1 0-0 0 0 0 0 0 0 0 0 0 0 0 0 0 0	mel Horton Jr. 0623 0-1 0-1 0-0 0 0 0 0 2 0 0 0 0 0 0 0 0 0 0 0 0 0	mel Horton Jr. 06:23 0.1 0.1 0.0 0.0 0.0 0.2 0.0 0.0 0.0 0.0 0.0 0.0	mel Horton Jr. 06:23 0-1 0-1 0-0 0 0 0 2 0 0 0 0 0	mel Horton Jr. 0623 0.1 0.1 0.0 0.0 0.0 0.2 0.0 0.0 0.0 0.0 0.0 0.0

Totals			17-67	9-38	9-16	19	26	45	18	16	52	10	6	8	6	3
												Te	echi	nical	Fouls:	::N
	UTAH	MIS		Points	from		UTA	H	MISS	1 10	erio	d by	Por	rind S	corin	a
Biggest lead	5 (2 nd 11:23)	8 (1 st 6	:48)	Turno	vers		5	\neg	10	1ŀ				2nd	TOT	
Best Scoring Run	11(2 nd 15:14)	8(1 st 17	:11)	Paint			22	2	14	11		_				┪
Lead Changes	5			Secon	d Cha	nce	13	3	16	11'	UTA	н :	21	28	49	
Times Tied	4			Fast B	reaks		8	T	2	11	MIS		25	27	52	٦
Time with Lead	11:20	24:4:	3	Bench	1		15	,	0	11	miS	9 1	23	2/	32	

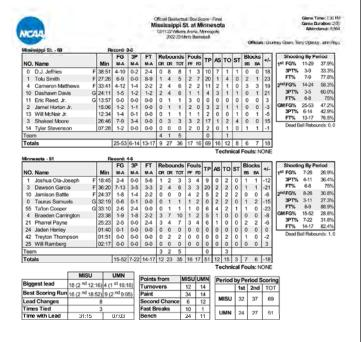
Game 8 • Mississippi State 82, Mississippi Valley State 52 12/03/2022 • Starkville, Mississippi • Humphrey Coliseum

4 (1 st 9:56) 27 (2 nd 7:12)

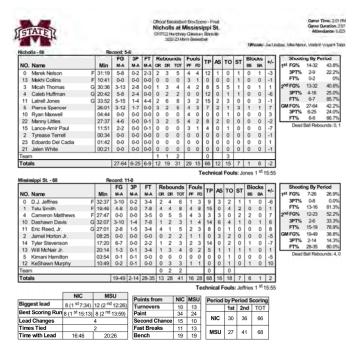
7 (1 st 10:30) 17 (2 nd 9:11)



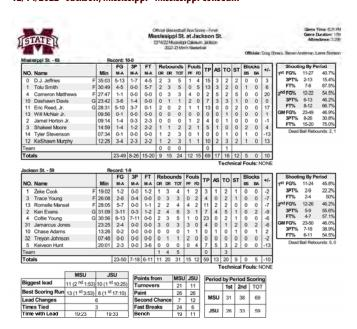
Game 9 • No. 23 Mississippi State 69, Minnesota 51 12/11/2022 • Minneapolis, Minnesota • Williams Arena



Game 11 • No. 17 Mississippi State 68, Nicholls 66 12/17/2022 • Starkville, Mississippi • Humphrey Coliseum



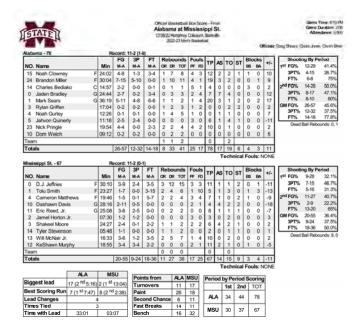
Game 10 • No. 17 Mississippi State 69, Jackson State 59 12/14/2022 • Jackson, Mississippi • Mississippi Coliseum



Game 12 • Drake 58, No. 15 Mississippi State 52 12/20/2022 • Lincoln, Nebraska • Pinnacle Bank Arena

MC.	ZAA						Mis	SISS 22 Pinr	ipp nacle	il Box i St. a Bank / ississip	nt Di rena,	ake Lincol								Game Di Atten	ime: 5:00 Pi uration: 1:4 dance: 2,52
Missi	ssippi St 52		Rei	cord: 11	-1										Of	ficials	: Kipp I	Ossinger	r, Jeb Ha	rtness, Di	arron Georg
	Jappi Ot UL		110	FG	3P	FT	Reb	ound	is	Foul	S T	Α ο	s to	ST	Blo	cks	,	- :	Shooti	ng By P	eriod
NO.	Name		Min	M-A	M-A	M-A	OR I	DR TO	тс	PF F	٠ ' '	ľ	5 10	51	BS	BA	+/-	1 st	FG%	13-32	40.6%
0	D.J. Jeffries	F	35:10	1-7	1-2	0-0	0	8 8	В	3 () 3	2	6	1	0	0	-4		3PT%	5-13	38.5%
1	Tolu Smith	F	30:41	4-6	0-0	1-3	1	5 6	6	4 2	9	1	1	0	0	2	-9		FT%	0-1	0%
4	Cameron Mat	thews F	19:03	2-8	0-2	2-2	2	4 6	6	4 2	9	. (4	0	0	0	7	2 nd	FG%	7-20	35.0%
10	Dashawn Dav	ris G	30:12	4-9	1-3	0-0	0	1 1	1	2 2	9	1 3	2	0	0	0	-7		3PT%	2-6	33.3%
11	Eric Reed, Jr.	G	35:07	4-11	3-7	0-0	1	2 3	3	1 1	1	1 1	0	0	0	0	-12		FT%	5-8	62.5%
	Jamel Horton		13:31	0-2	0-1	0-0	0	1 1		0 0			1	0	0	0	-1	GM	FG%	20-52	38.5%
	Tyler Stevens		10:51	1-2	0-0	1-2	1	1 2		0 1	3			0	0	0	-12		3PT%	7-19	36.8%
	KeShawn Mur		16:06	3-5	2-4	1-2	1	1 2	2	1 1				1	0	0	5		FT%	5-9	55.6%
13	Will McNair Jr	r.	09:19	1-2	0-0	0-0	1	2 3	3	0 0) 2	. (0 (0	0	0	3		Dead	Ball Reb	ounds: 1, 0
Tean	n						2	2 4	4		0		0								
	1-			20-52	7.10	5-9	9 :	27 3		15 9	5	2 1	2 17	2	0	2	-6				
Tota			Rei	ord: 9-3	3								Tech	_	Fou	ls::N					
Orake			Red			FT M-A	Re	boun		Fou	le l		_	nical	Fou				Shootli	ng By P 8-28	eriod 28.6%
Drake	- 58) F		ord: 9-3	3P	FT	Re	boun	ıds	Fou	ls D	P	Tech	nical	Fou	ls::N	ONE	1 st l		,	
Drake	- 58 Name	F G	Min 24:02	FG M-A	3P M-A	FT M-A	Re OR	boun DR 1	ids гот	Fou PF I	Is 1 0	P /	Tech	nical ST	Blo	ocks	ONE	1 st	FG%	8-28	28.6%
NO.	- 58 Name Darnell Brodie		Min 24:02	FG M-A 0-1	3P M-A 0-0	FT M-A	Re OR	boun DR 1	ids rot 6	Fou PF I	Is 1 0 0	P 10	Tech	o ST	Blo BS 0	ocks BA	+/- -1	1 st	FG% 3PT%	8-28 5-15	28.6% 33.3%
NO. 51	- 58 Name Darnell Brodie D.J. Wilkins	G	Min 24:02 26:51 30:18	FG M-A 0-1 2-7	3P M-A 0-0 1-6	FT M-A 0-0	Re OR 3 0 0	boun DR 1 3	ids rot 6	Fou PF I 2 0	Is 1 0 0 2	P /	Tech	ST 0 2	Blo BS 0	DCKS BA 0	+/- -1 -1	1 st	FG% 3PT% FT%	8-28 5-15 2-2	28.6% 33.3% 100%
NO. 51 0 1	- 58 Name Darnell Brodie D.J. Wilkins Roman Penn	G G	Min 24:02 26:51 30:18	FG M-A 0-1 2-7 7-12	3P M-A 0-0 1-6 1-2	FT M-A 0-0 0-0 4-4	Re OR 3 0 0 0 2	boun DR 1 3 1	6 1	Fou PF 1 2 0 0	0 0 2 1 5	P 10 5 9 2	Tech 1 3 2 1 3 1	o ST 0 2 2	Bio BS 0 0	DCKS BA 0 0	+/- -1 -1	1 st	FG% 3PT% FT% FG%	8-28 5-15 2-2 13-30	28.6% 33.3% 100% 43.3%
NO. 51 0 1 3 12	- 58 Name Darnell Brodie D.J. Wilkins Roman Penn Garrett Sturtz	G G G	Min 24:02 26:51 30:18 32:43	ord: 9-3 FG M-A 0-1 2-7 7-12 1-4	3P M-A 0-0 1-6 1-2 0-0	FT M-A 0-0 0-0 4-4 0-0	Re OR 3 0 0 2 2 2	boun DR 1 3 1 3 7	6 1 3	Fou 2 0 0 1 4	Is 1 0 0 2 1 5 7 1	P / 0 5 9 2 5	Tech 1 3 2 1 3 1 0 1	o ST 0 2 2 0	Blo BS 0 0 0	DCKS BA 0 0 0	+/- -1 -1 11 -3	1 st	FG% 3PT% FT% FG% 3PT%	8-28 5-15 2-2 13-30 5-17	28.6% 33.3% 100% 43.3% 29.4%
NO. 51 0 1 3 12 14	Name Darnell Brodie D.J. Wilkins Roman Penn Garrett Sturtz Tucker DeVrie Sardaar Calhe Eric Northwea	G G G es G bun	Min 24:02 26:51 30:18 32:43 31:57 28:05 12:39	FG M-A 0-1 2-7 7-12 1-4 5-15 6-14 0-1	3P M-A 0-0 1-6 1-2 0-0 3-10 5-11 0-0	FT M-A 0-0 0-0 4-4 0-0 2-2 0-0	Re OR 3 0 0 0 2 2 1 1 0	boun 3 1 3 7 3 2	6 1 3 9 5 3	Fou PF 1 2 0 0 1 4 1 1 1	Is 1 0 0 2 1 5 7 1 0 1	P / 0 5 9 2 5 7 0	Tech 1 3 2 1 3 1 0 1 1 2 0 4 2 1	0 ST 0 2 2 0 2 0 0 0	. Bld BS 0 0 0 1 1	0 0 0 0 0 0 0	+/1 -1 11 -3 19 5	1 st 2 nd	FG% 3PT% FT% FG% 3PT% FT%	8-28 5-15 2-2 13-30 5-17 4-4	28.6% 33.3% 100% 43.3% 29.4% 100%
NO. 51 0 1 3 12 14 35 4	Name Darnell Brodie DJ. Wilkins Roman Penn Garrett Sturtz Tucker DeVric Sarica Voltage Eric Northwee Conor Enright	G G G es G oun	Min 24:02 26:51 30:18 32:43 31:57 28:05 12:39 10:17	FG M-A 0-1 2-7 7-12 1-4 5-15 6-14 0-1 0-4	3P M-A 0-0 1-6 1-2 0-0 3-10 5-11 0-0 0-3	0-0 0-0 4-4 0-0 2-2 0-0 0-0	Re OR 3 0 0 0 2 2 1 1 0 0 1	boun 3 1 3 7 3 2 2	6 1 3 9 5 3 2 3	Fou PF 1 2 0 0 1 4 1 1 0 0	1 1 1 1 1 1 1 1 1 1 1 1 1 1 1 1 1 1 1	P / 0 0 5 9 2 5 7 0 0 0 0	Tech 1 3 2 1 3 1 0 1 1 2 0 4 2 1 3 0	0 ST 0 2 2 0 0 0 0 0	. Bic BS 0 0 0 0 1 1 0	0 0 0 0 0 0 0	+/1 -1 11 -3 19 5 -5	1 st 2 nd	FG% 3PT% FT% FG% 3PT% FT%	8-28 5-15 2-2 13-30 5-17 4-4 21-58	28.6% 33.3% 100% 43.3% 29.4% 100% 36.2%
NO. 51 0 1 3 12 14 35 4	Name Darnell Brodie D.J. Wilkins Roman Penn Garrett Sturtz Tucker DeVrie Sardaar Calhe Eric Northwea	G G G es G oun	Min 24:02 26:51 30:18 32:43 31:57 28:05 12:39	FG M-A 0-1 2-7 7-12 1-4 5-15 6-14 0-1	3P M-A 0-0 1-6 1-2 0-0 3-10 5-11 0-0	FT M-A 0-0 0-0 4-4 0-0 2-2 0-0	Re OR 3 0 0 2 2 1 1 0 1 1	boun 3 1 3 7 3 2 2 0	6 1 3 9 5 3 2 3	Fou PF 1 2 0 0 1 4 1 1 0 0	1 1 1 1 1 1 1 1 1 1 1 1 1 1 1 1 1 1 1	5 9 2 5 7 0 0 0 0 0 0 0	Tech 1 3 2 1 3 1 0 1 1 2 0 4 2 1 3 0 0 0	0 ST 0 2 2 0 2 0 0 0	. Bld BS 0 0 0 1 1	0 0 0 0 0 0	+/1 -1 11 -3 19 5	1 st 2 nd	FG% 3PT% FT% FG% 3PT% FT% FG% 3PT% FT%	8-28 5-15 2-2 13-30 5-17 4-4 21-58 10-32 6-6	28.6% 33.3% 100% 43.3% 29.4% 100% 36.2% 31.3%
NO. 51 0 1 3 12 14 35 4	Name Darnell Brodie DJ. Wilkins Roman Penn Garrett Sturtz Tucker DeVris Sardaar Calho Eric Northwea Conor Enright Nate Ferguso	G G G es G oun	Min 24:02 26:51 30:18 32:43 31:57 28:05 12:39 10:17	FG M-A 0-1 2-7 7-12 1-4 5-15 6-14 0-1 0-4	3P M-A 0-0 1-6 1-2 0-0 3-10 5-11 0-0 0-3 0-0	FT M-A 0-0 0-0 4-4 0-0 2-2 0-0 0-0 0-0	Re OR 3 0 0 0 2 2 1 1 0 0 1 1 1 0 0	boun 3 1 3 7 3 2 2	6 1 3 9 5 3 2 3	Fou PF 1 2 0 0 1 4 1 1 0 0	1 1 1 1 1 1 1 1 1 1 1 1 1 1 1 1 1 1 1	P / 0 0 5 9 2 5 7 0 0 0 0	Tech 1 3 2 1 3 1 0 1 1 2 0 4 2 1 3 0	0 ST 0 2 2 0 0 0 0 0	. Bic BS 0 0 0 0 1 1 0	0 0 0 0 0 0 0	+/1 -1 11 -3 19 5 5 -5 0	1 st 2 nd	FG% 3PT% FT% FG% 3PT% FT% FG% 3PT% FT%	8-28 5-15 2-2 13-30 5-17 4-4 21-58 10-32 6-6	28.6% 33.3% 100% 43.3% 29.4% 100% 36.2% 31.3% 100.0%
NO. 51 0 1 3 12 14 35 4 24	Name Darnell Brodie D.J. Wilkins Roman Penn Garrett Sturtz Tucker DeVris Sardaar Calho Eric Northwee Conor Enright Nate Ferguson	G G G es G oun	Min 24:02 26:51 30:18 32:43 31:57 28:05 12:39 10:17	FG M-A 0-1 2-7 7-12 1-4 5-15 6-14 0-1 0-4	3P M-A 0-0 1-6 1-2 0-0 3-10 5-11 0-0 0-3	FT M-A 0-0 0-0 4-4 0-0 2-2 0-0 0-0 0-0	Re OR 3 0 0 0 2 2 1 1 0 0 1 1 1 0 0	boun 3 1 3 7 3 2 2 2 0 3	6 1 3 9 5 3 2 3	Fou PF 1 2 0 0 1 4 1 1 0 0 0	Is 100 00 11 11 100 00 00 00 00 11 10 10 1	P / 0 0 5 9 2 5 7 0 0 0 0 0 0 0 0 0 0 0 0 0 0 0 0 0 0	Tech 1 3 2 1 3 1 0 1 1 2 0 4 2 1 3 0 0 0 0 1 12 13	0 ST 0 2 2 0 0 0 0 0 0 0 0 0 0 0 0 0 0 0 0	Bid BS 0 0 0 0 0 1 1 1 0 0 0 0 0 0 0 0 0 0 0	0 0 0 0 0 0 0	+/1 -1 11 -3 19 5 5 -5 0	1 st 2 nd	FG% 3PT% FT% FG% 3PT% FT% FG% 3PT% FT%	8-28 5-15 2-2 13-30 5-17 4-4 21-58 10-32 6-6	28.6% 33.3% 100% 43.3% 29.4% 100% 36.2% 31.3% 100.0%
NO. 51 0 1 3 12 14 35 4 24 Team	Name Darnell Brodie D.J. Wilkins Roman Penn Garrett Sturtz Tucker DeVris Sardaar Calho Eric Northwee Conor Enright Nate Ferguson	G G G G G G G G G G G G G G G G G G G	Min 24:02 26:51 30:18 32:43 31:57 28:05 12:39 10:17 03:08	PG M-A 0-1 2-7 7-12 1-4 5-15 6-14 0-1 0-4 0-0 21-58	3P M-A 0-0 1-6 1-2 0-0 3-10 5-11 0-0 0-3 0-0	FT M-A 0-0 0-0 4-4 0-0 2-2 0-0 0-0 0-0	Re OR 3 0 0 0 2 2 1 1 0 0 1 1 1 0 0	boun 3 1 3 7 3 2 2 2 0 3	6 1 3 9 5 3 2 3 1 3	Fou PF 1 2 0 0 1 4 1 1 0 0 0	Is 100 00 11 11 100 00 00 00 00 11 10 10 1	P / 0 0 5 9 2 5 7 0 0 0 0 0 0 0 0 0 0 0 0 0 0 0 0 0 0	Tech 1 3 2 1 3 1 0 1 1 2 0 4 2 1 3 0 0 0 0	0 ST 0 2 2 0 0 0 0 0 0 0 0 0 0 0 0 0 0 0 0	Bid BS 0 0 0 0 0 1 1 1 0 0 0 0 0 0 0 0 0 0 0	0 0 0 0 0 0 0	+/1 -1 11 -3 19 5 5 -5 0	1 st 2 nd	FG% 3PT% FT% FG% 3PT% FT% FG% 3PT% FT%	8-28 5-15 2-2 13-30 5-17 4-4 21-58 10-32 6-6	28.6% 33.3% 100% 43.3% 29.4% 100% 36.2% 31.3% 100.0%
NO. 51 0 1 3 12 14 35 4 24 Team	Name Darnell Brodie D.J. Wilkins Roman Penn Garrett Sturtz Tucker DeVris Sardaar Calho Eric Northwee Conor Enright Nate Ferguson	G G G G G G G G G G G G G G G G G G G	Min 24:02 26:51 30:18 32:43 31:57 28:05 12:39 10:17 03:08	PG M-A 0-1 2-7 7-12 1-4 5-15 6-14 0-1 0-4 0-0 21-58	3P M-A 0-0 1-6 1-2 0-0 3-10 5-11 0-0 0-3 0-0	FT M-A 0-0 0-0 4-4 0-0 2-2 0-0 0-0 0-0	Re or 3 0 0 0 2 2 2 1 1 0 0 1 1 1 0 0 1 1 1 0 0 1 1 1 0 0 1 1 1 0 0 1 1 1 0 0 1 1 1 0 0 1 1 1 1 0 0 1	3 1 3 7 3 2 2 2 0 3 26	6 1 3 9 5 3 2 3 1 3	Fou PF 1 2 0 0 1 1 4 1 1 0 0 0 9 9	1 1 1 1 1 1 1 1 1 1 1 1 1 1 1 1 1 1 1	0 5 9 2 5 7 0 0 0 0 0 0 0 0 0 0 0 0 0 0 0 0 0 0	Tech AS TC 1 3 2 1 3 1 1 0 1 1 2 2 1 3 0 0 0 0 0 0 0 1 1 2 13 Tech	0 ST 0 2 2 0 0 0 0 0 0 0 0 0 0 0 0 0 0 0 0	Bid BS 0 0 0 0 1 1 0 0 0 2	0 0 0 0 0 0 0 0 0 0 0 0 0 0 0 0 0 0 0	+/1 -1 11 -3 19 5 5 -5 0	1 st 2 nd	FG% 3PT% FT% FG% 3PT% FT% FG% 3PT% FT%	8-28 5-15 2-2 13-30 5-17 4-4 21-58 10-32 6-6	28.6% 33.3% 100% 43.3% 29.4% 100% 36.2% 31.3% 100.0%
NO. 51 0 1 3 12 14 35 4 24 Tean	Name Darnell Brodie D.J. Wilkins Roman Penn Garrett Sturtz Tucker DeVris Sardaar Calho Eric Northwee Conor Enright Nate Ferguson	G G G G G G G G G G G G G G G G G G G	Min 24:02 26:51 30:18 32:43 31:57 28:05 12:39 10:17 03:08	PG M-A 0-1 2-7 7-12 1-4 5-15 6-14 0-1 0-4 0-0 21-58	3P M-A 0-0 1-6 1-2 0-0 3-10 5-11 0-0 0-3 0-0	FT M-A 0-0 0-0 4-4 0-0 2-2 0-0 0-0 0-0	Re OR 3 0 0 2 2 2 1 1 0 0 1 1 1 0 m	boun 3 1 3 7 3 2 2 2 0 3	6 1 3 9 5 3 2 3 1 3 36	Fou PF 1 2 0 0 1 4 1 1 0 0 0	1 1 1 1 1 1 1 1 1 1 1 1 1 1 1 1 1 1 1	0 5 9 2 5 7 0 0 0 0 0 0 0 0 0 0 0 0 0 0 0 0 0 0	Tech AS TC 1 3 2 1 33 1 00 1 1 2 2 1 33 0 0 0 0 0 12 13 Tech	0 STT 0 2 2 0 0 0 0 0 0 0 0 0 0 0 0 0 0 0 0	Bid BS 0 0 0 0 1 1 0 0 0 2	0 0 0 0 0 0 0 0 0 0 0 0 0 0 0 0 0 0 0	+/1 -1 11 -3 19 5 5 -5 0	1 st 2 nd	FG% 3PT% FT% FG% 3PT% FT% FG% 3PT% FT%	8-28 5-15 2-2 13-30 5-17 4-4 21-58 10-32 6-6	28.6% 33.3% 100% 43.3% 29.4% 100% 36.2% 31.3% 100.0%
NO. 51 0 1 3 12 14 35 4 24 Team	Name Darnell Brodie D.J. Wilkins Roman Penn Garrett Sturtz Tucker DeVrist Sardaar Calhx Eric Northwea Conor Enright Nate Ferguson	G G G G G G G G G G G G G G G G G G G	Min 24:02 26:51 30:18 32:43 31:57 28:05 12:39 10:17 03:08	PG MA 0-1 2-7 7-12 1-4 5-15 6-14 0-1 0-4 0-0 21-58	3P M-A 0-0 1-6 1-2 0-0 3-10 5-11 0-0 0-3 0-0	FT M-A 0-0 0-0 4-4 0-0 2-2 0-0 0-0 0-0	Re OR 3 0 0 2 2 2 1 1 0 0 1 1 1 0 m	3 1 3 7 3 2 2 2 0 3 26 MS	6 1 3 9 5 3 2 3 1 3 36	Fou PF 1 2 0 0 1 4 1 1 0 0 0 PF A 13 12	Is 10 0 0 0 1 1 1 0 0 1 1 1 0 0 0 1 1 5 5 5	00 55 9 22 5 7 7 00 00 00 00	Tech AS TC 1 3 3 1 3 1 1 2 1 1 3 3 0 0 0 4 2 1 1 3 0 0 0 0 0 0 0 1 2 1 3 Tech by Pe 1st	0 STT 0 2 2 0 0 0 0 0 0 0 0 0 0 0 0 0 0 0 0	Bid BS 0 0 0 0 1 1 0 0 0 2 Four TC TC TC TC TC TC TC T	0 0 0 0 0 0 0 0 0 0 0 0 0 0 0 0 0 0 0	+/1 -1 11 -3 19 5 5 -5 0	1 st 2 nd	FG% 3PT% FT% FG% 3PT% FT% FG% 3PT% FT%	8-28 5-15 2-2 13-30 5-17 4-4 21-58 10-32 6-6	28.6% 33.3% 100% 43.3% 29.4% 100% 36.2% 31.3% 100.0%
NO. 51 0 1 3 12 14 35 4 24 Team Tota Bigg Best Lead	Name Darnell Brodle D.J. Wilkins Roman Penn Garrett Sturtz Tucker DeVris Sardaar Calib: Eric Northwea Conor Enright Nate Ferguso n lest lead	G G G G G S G S G S G S G S G S G S G S	Min 24:02 26:51 30:18 32:43 31:57 28:05 12:39 10:17 03:08 DR 9 (1st 1 8(1st 1	PG MA 0-1 2-7 7-12 1-4 5-15 6-14 0-1 0-4 0-0 21-58	3 3P M-A 0-0 1-6 1-2 0-0 3-10 5-11 0-0 0-3 0-0	FT M-A-A-A-A-A-A-A-A-A-A-A-A-A-A-A-A-A-A-A	Re or 3 0 0 0 2 2 1 1 0 0 1 1 1 0 0 mm	boun BR 1 3 1 3 7 3 2 2 2 0 3 3 2 2 1 4 4 5 6 7 8 8 9 9 9 9 9 9 9 9 9 9 9 9 9	6 1 3 9 5 3 2 3 1 3 36	Four PF 1 2 0 0 1 1 4 1 1 0 0 0 9 9 1 1 3 1 3	Is 10 0 0 0 1 1 1 0 0 1 1 1 0 0 0 1 1 5 5 5	0 5 9 2 5 7 0 0 0 0 0 0 0 0 0 0 0 0 0 0 0 0 0 0	Tech AS TC 1 3 2 1 33 1 00 1 1 2 2 1 33 0 0 0 0 0 12 13 Tech	0 STT 0 2 2 0 0 0 0 0 0 0 0 0 0 0 0 0 0 0 0	Bid BS 0 0 0 0 1 1 0 0 0 2	0 0 0 0 0 0 0 0 0 0 0 0 0 0 0 0 0 0 0	+/1 -1 11 -3 19 5 5 -5 0	1 st 2 nd	FG% 3PT% FT% FG% 3PT% FT% FG% 3PT% FT%	8-28 5-15 2-2 13-30 5-17 4-4 21-58 10-32 6-6	28.6% 33.3% 100% 43.3% 29.4% 100% 36.2% 31.3% 100.0%

Game 13 • No. 8 Alabama 78, No. 21 Mississippi State 67 12/28/2022 • Starkville, Mississippi • Humphrey Coliseum



Game 15 • Mississippi State 64, Ole Miss 54 01/07/2023 • Starkville, Mississippi • Humphrey Coliseum

SI	TATE					(Ne M	liss a	t Mis	sissi hom	ppi :	St.				0	(ious:	Danier Shown, C	Atte	Mention admos:
No N	Nun - 54		FR	cord: 4	7 (0-3															
				FG	3P	FT		boun		ouls	TP	AS	то	ST	Blo		+/-		ng By P	
	Name		Min	M-A	M-A	M-A	-	DR T	-	F FD					BS	BA		1st FG%	7-25	28.05
3	Myles Burns		37:49	1-8	0-1	3-3	3			2 2	5	2	3	2	0	0	-11	3PT% FT%	1-5 8-12	66.7
4	Jaemyn Brake		34:48	4-6	1-3	1-2	2		7 1		10	0	1	0	1	0	-9	and EGN.	12-28	42.9
10	Theo Akwuba			0-0	0-0	0-0	0		0 3		0	0	3	1	1	0	-10	3PT%	3-12	25.0
2	TJ Caldwell	G		2-8	2-4	2-2	1		3 2		8	1	0	0	0	0	3	5P1%	4-5	20.0
11	Matthew Murre		37:18	7-16	1-7	4-5	1		1 2		19	2	3	0	0	0	-11	GM FG%	19-53	35.8
24	Daeshun Ruff		13:33	1-8	0-2	0-0	0		0 6		2	3	1	1	0	1	-11	3PT%	4-17	23.5
00	Jayveous McF		21:52	2-4	0-0	0-3	1		6 3		4	0	0	0	2	0	-1	FT%	12-17	70.6
1	Amaree Abrar	n	07:52	1-1	0-0	0-0	0		2 (2	0	1	0	0	0	-1		Ball Reb	
21	Robert Allen		08:25	1-2	0-0	2-2	1		3 3	3 2	4	1	2	1	0	0	1	Dodd	DOI: 1100	Januo. o
Tear							2	0	2		0	_	1	_			_			
Tota	als			19-53	4-17	12-17	11	23	34 2	1 14	54	9	15	5	4	1	-10			
												Т	echr	ical	Fou	Is: N	ONE			
																	OIL			
dissi	ssippi St 64		R	cord: 1				_			_	_	_	_		_				
				FG	3P	FT		boun		ouls	TP	AS	то	ST		cks	+/-		ng By P	
NO.	Name		Min	FG M-A	3P M-A	FT M-A	OR	DR 1	TOT P	F FD				-	BS	BA	+/-	1st FG%	10-32	31.3
	Name D.J. Jeffries		Min 27:40	FG M-A 2-8	3P M-A 1-5	FT M-A 1-6	OR 0	DR T	OT P	F FD	6	1	0	4	BS 0	BA 0	+/-	1 st FG% 3PT%	10-32 1-5	31.35
NO. 0 1	Name D.J. Jeffries Tolu Smith	F	Min 27:40 14:47	FG M-A 2-8 5-7	3P M-A 1-5 0-0	FT M-A 1-6 2-3	0R 0 4	DR 1	8 1 5 4	F FD 4	6	1	0	4	0	0 1	+/- -3 -3	1 st FG% 3PT% FT%	10-32 1-5 5-6	31.3° 20.0° 83.3°
NO. 0 1 4	Name D.J. Jeffries Tolu Smith Cameron Mati	thews F	Min 27:40 14:47 31:23	FG M-A 2-8 5-7 2-9	3P M-A 1-5 0-0 0-1	FT M-A 1-6 2-3 1-2	0R 0 4 2	DR 1 8 1 3	8 : 5 :	F FD 4 4 2 5	6 12 5	1 1 5	0 3 2	4 1 1	0 0 0	0 1	+/- -3 -3 5	1 st FG% 3PT% FT% 2 nd FG%	10-32 1-5 5-6 13-26	31.3° 20.0° 83.3° 50.0°
NO. 0 1 4	Name D.J. Jeffries Tolu Smith Cameron Matt Dashawn Dav	thews F	Min 27:40 14:47 31:23 19:21	FG M-A 2-8 5-7 2-9 1-4	3P M-A 1-5 0-0 0-1 1-2	FT M-A 1-6 2-3 1-2 1-3	0R 0 4 2 0	8 1 3 0	8 1 5 4 5 5 1 6 0 2	F FD 4 4 2 5 2 2	6 12 5 4	1 1 5 2	0 3 2 0	4 1 1 2	0 0 0 0	0 1 1 0	+/- -3 -3 5 2	1 st FG% 3PT% FT% 2 nd FG% 3PT%	10-32 1-5 5-6 13-26 4-10	31.3° 20.0° 83.3° 50.0° 40.0°
NO. 0 1 4 10 11	Name D.J. Jeffries Tolu Smith Cameron Matt Dashawn Dav Eric Reed, Jr.	thews F	Min 27:40 14:47 31:23 19:21 28:30	FG M-A 2-8 5-7 2-9 1-4 3-9	3P M-A 1-5 0-0 0-1 1-2 2-3	FT M-A 1-6 2-3 1-2 1-3 1-2	0R 0 4 2 0 5	DR 1 8 1 3 0 3	8 5 5 5 5 5 5 6 8 3	F FD 1 4 4 2 1 5 2 2 3 1	6 12 5 4 9	1 1 5 2 1	0 3 2 0	4 1 1 2 1	0 0 0 0 0	0 1 1 0	+/- -3 -3 5 2 7	1st FG% 3PT% FT% 2nd FG% 3PT% FT%	10-32 1-5 5-6 13-26 4-10 8-20	31.3° 20.0° 83.3° 50.0° 40.0°
NO. 0 1 4 10 11 2	Name D.J. Jeffries Tolu Smith Cameron Matt Dashawn Dav Eric Reed, Jr. Jamel Horton	thews F vis G Jr.	Min 27:40 14:47 31:23 19:21 28:30 06:04	FG M-A 2-8 5-7 2-9 1-4 3-9 0-0	3P M-A 1-5 0-0 0-1 1-2 2-3 0-0	FT M-A 1-6 2-3 1-2 1-3 1-2 0-0	OR 0 4 2 0 5 1	DR 1 8 1 3 0 3 0	TOT P	F FD 4 4 2 1 5 2 2 3 1 0 0	6 12 5 4 9 0	1 1 5 2 1 0	0 3 2 0 0	4 1 1 2 1 0	0 0 0 0 0	0 1 1 0 1 0	+/- -3 -3 5 2 7 -1	1st FG% 3PT% FT% 2nd FG% 3PT% FT% GM FG%	10-32 1-5 5-6 13-26 4-10 8-20 23-58	31.3° 20.0° 83.3° 50.0° 40.0° 40° 39.7°
NO. 0 1 4 10 11 2 3	Name D.J. Jeffries Tolu Smith Cameron Matt Dashawn Dav Eric Reed, Jr. Jamel Horton Shakeel Moon	thews F vis G Jr.	Min 27:40 14:47 31:23 19:21 28:30 06:04 22:13	FG M-A 2-8 5-7 2-9 1-4 3-9 0-0 2-6	3P M-A 1-5 0-0 0-1 1-2 2-3 0-0 1-3	FT M-A 1-6 2-3 1-2 1-3 1-2 0-0 2-2	0R 0 4 2 0 5 1	DR 1 8 1 3 0 3 0 1	FOT P	F FD 4 4 2 1 5 2 2 3 1 0 0 2	6 12 5 4 9 0 7	1 1 5 2 1 0 3	0 3 2 0 0 0 3	4 1 1 2 1 0 2	0 0 0 0 0 0	0 1 1 0 1 0 0	+/- -3 -3 5 2 7 -1	1st FG% 3PT% FT% 2nd FG% 3PT% FT%	10-32 1-5 5-6 13-26 4-10 8-20	31.3° 20.0° 83.3° 50.0° 40.0° 40° 39.7° 33.3°
NO. 0 1 4 10 11 2 3 13	Name D.J. Jeffries Tolu Smith Cameron Matt Dashawn Das Eric Reed, Jr. Jamel Horton Shakeel Moon Will McNair Jr.	thews F ris G Jr.	Min 27:40 14:47 31:23 19:21 28:30 06:04 22:13 25:13	FG MA 2-8 5-7 2-9 1-4 3-9 0-0 2-6 5-7	3P M-A 1-5 0-0 0-1 1-2 2-3 0-0 1-3 0-0	FT M-A 1-6 2-3 1-2 1-3 1-2 0-0 2-2 3-4	0R 0 4 2 0 5 1 1 1 1	8 1 3 0 3 0 1 6	FOT P	F FD 1 4 4 2 1 5 2 2 3 1 0 0 0 2 1 3	6 12 5 4 9 0 7 13	1 1 5 2 1 0 3 0	0 3 2 0 0 0 3 0	4 1 1 2 1 0 2 0	0 0 0 0 0 0 0	BA 0 1 1 0 1 0 0 1 1	+/- -3 -3 5 2 7 -1 15 13	1st FG% 3PT% FT% 2nd FG% 3PT% FT% GM FG% 3PT% FT%	10-32 1-5 5-6 13-26 4-10 8-20 23-58 5-15	31.35 20.05 83.35 50.05 40.05 40.5 39.75 33.35 50.05
NO. 0 1 4 10 11 2 3 13 14	Name D.J. Jeffries Tolu Smith Cameron Mati Dashawn Dan Eric Reed, Jamel Horton Shakeel Moor Will McNair Jr Tyler Stevens	F thews F vis G G Jr. e	Min 27:40 14:47 31:23 19:21 28:30 06:04 22:13 25:13 07:29	FG MA 2-8 5-7 2-9 1-4 3-9 0-0 2-6 5-7 0-3	3P M-A 1-5 0-0 0-1 1-2 2-3 0-0 1-3 0-0 0-0	FT M-A 1-6 2-3 1-2 1-3 1-2 0-0 2-2 3-4 1-2	0R 0 4 2 0 5 1 1 1 1 1	B 1 3 0 3 0 1 6 1	FOT P	F FD 4 4 2 1 5 2 2 3 1 0 0 0 2 1 3 1 1	6 12 5 4 9 0 7 13	1 1 5 2 1 0 3 0 1	0 3 2 0 0 0 3 0	4 1 1 2 1 0 2 0 1	0 0 0 0 0 0 0 1	BA 0 1 1 0 0 0 1 0 0	+/- -3 -3 5 2 7 -1 15 13 3	1st FG% 3PT% FT% 2nd FG% 3PT% FT% GM FG% 3PT% FT%	10-32 1-5 5-6 13-26 4-10 8-20 23-58 5-15 13-26	31.3 20.0 83.3 50.0 40.0 40.0 39.7 33.3 50.0
NO. 0 1 4 10 11 2 3 13 14 12	Name D.J. Jeffries Tolu Smith Cameron Mat Dashawn Dan Eric Reed, Jr. Jamel Horton Shakeel Moon Will McNair Jr Tyler Stevens KeShawn Mur	F thews F vis G G Jr. e	Min 27:40 14:47 31:23 19:21 28:30 06:04 22:13 25:13	FG MA 2-8 5-7 2-9 1-4 3-9 0-0 2-6 5-7	3P M-A 1-5 0-0 0-1 1-2 2-3 0-0 1-3 0-0	FT M-A 1-6 2-3 1-2 1-3 1-2 0-0 2-2 3-4	OR 0 4 2 0 5 1 1 1 1 2	B 1 3 0 3 0 1 6 1 1	FOT P 8 5 5 6 5 7 6 8 3 1 0 2 0 7 1 2 1 3 1	F FD 4 4 2 1 5 2 2 3 1 0 0 0 2 1 3 1 1	6 12 5 4 9 0 7 13 1 7	1 1 5 2 1 0 3 0	0 3 2 0 0 0 3 0 0	4 1 1 2 1 0 2 0	0 0 0 0 0 0 0	BA 0 1 1 0 1 0 0 1 1	+/- -3 -3 5 2 7 -1 15 13	1st FG% 3PT% FT% 2nd FG% 3PT% FT% GM FG% 3PT% FT%	10-32 1-5 5-6 13-26 4-10 8-20 23-58 5-15 13-26	31.3 20.0 83.3 50.0 40.0 40.0 39.7 33.3 50.0
NO. 0 1 4 10 11 2 3 13 14 12 Tear	Name D.J. Jeffries Tolu Smith Cameron Mat Dashawn Dan Eric Reed, Jr. Jamel Horton Shakeel Moon Will McNair Jr. Tyler Stevens KeShawn Mur	F thews F vis G G Jr. e	Min 27:40 14:47 31:23 19:21 28:30 06:04 22:13 25:13 07:29	FG M-A 2-8 5-7 2-9 1-4 3-9 0-0 2-6 5-7 0-3 3-5	3P M-A 1-5 0-0 0-1 1-2 2-3 0-0 1-3 0-0 0-1	FT M-A 1-6 2-3 1-2 1-3 1-2 0-0 2-2 3-4 1-2 1-2	OR 0 4 2 0 5 1 1 1 1 2 0	DR 1 3 0 3 0 1 6 1 1 1	FOT P 8 1 5 4 5 6 0 2 8 3 1 0 2 0 7 1 2 1 3 1	F FD 1 4 2 1 5 2 2 3 1 0 0 2 1 3 1 1 1 1	6 12 5 4 9 0 7 13 1 7	1 1 5 2 1 0 3 0 1 1	0 3 2 0 0 0 3 0 0 1	4 1 1 2 1 0 2 0 1 0	0 0 0 0 0 0 0 1 0	0 1 1 0 1 0 0 1 0	+/3 -3 5 2 7 -1 15 13 3 12	1st FG% 3PT% FT% 2nd FG% 3PT% FT% GM FG% 3PT% FT%	10-32 1-5 5-6 13-26 4-10 8-20 23-58 5-15 13-26	31.35 20.05 83.35 50.05 40.05 40.5 39.75 33.35 50.05
NO. 1 4 10 11 2 3 13	Name D.J. Jeffries Tolu Smith Cameron Mat Dashawn Dan Eric Reed, Jr. Jamel Horton Shakeel Moon Will McNair Jr. Tyler Stevens KeShawn Mur	F thews F vis G G Jr. e	Min 27:40 14:47 31:23 19:21 28:30 06:04 22:13 25:13 07:29	FG M-A 2-8 5-7 2-9 1-4 3-9 0-0 2-6 5-7 0-3 3-5	3P M-A 1-5 0-0 0-1 1-2 2-3 0-0 1-3 0-0 0-1	FT M-A 1-6 2-3 1-2 1-3 1-2 0-0 2-2 3-4 1-2	OR 0 4 2 0 5 1 1 1 1 2 0	DR 1 3 0 3 0 1 6 1 1 1	FOT P 8 1 5 4 5 6 0 2 8 3 1 0 2 0 7 1 2 1 3 1	F FD 4 4 2 1 5 2 2 3 1 0 0 0 2 1 3 1 1	6 12 5 4 9 0 7 13 1 7	1 1 5 2 1 0 3 0 1 1	0 3 2 0 0 0 3 0 0 1	4 1 1 2 1 0 2 0 1 0	85 0 0 0 0 0 0 0 1 0 0	BA 0 1 1 0 0 1 0 0 1 0 0	+/3 -3 -5 2 7 -1 15 13 3 12	1st FG% 3PT% FT% 2nd FG% 3PT% FT% GM FG% 3PT% FT%	10-32 1-5 5-6 13-26 4-10 8-20 23-58 5-15 13-26	31.35 20.05 83.35 50.05 40.05 40.5 39.75 33.35 50.05
NO. 0 1 4 10 11 2 3 13 14 12 Tear	Name D.J. Jeffries Tolu Smith Cameron Mat Dashawn Dan Eric Reed, Jr. Jamel Horton Shakeel Moon Will McNair Jr. Tyler Stevens KeShawn Mur	thews F is G G Jr. e	Min 27:40 14:47 31:23 19:21 28:30 06:04 22:13 25:13 07:29 17:20	FG M-A 2-8 5-7 2-9 1-4 3-9 0-0 2-6 5-7 0-3 3-5	3P M-A 1-5 0-0 0-1 1-2 2-3 0-0 1-3 0-0 0-1	FT M-A 1-6 2-3 1-2 1-3 1-2 0-0 2-2 3-4 1-2 1-2	OR 0 4 2 0 5 1 1 1 1 2 0	DR 1 3 0 3 0 1 6 1 1 1	FOT P 8 1 5 4 5 6 0 2 8 3 1 0 2 0 7 1 2 1 3 1	F FD 1 4 2 1 5 2 2 3 1 0 0 2 1 3 1 1 1 1	6 12 5 4 9 0 7 13 1 7	1 1 5 2 1 0 3 0 1 1	0 3 2 0 0 0 3 0 0 1	4 1 1 2 1 0 2 0 1 0	85 0 0 0 0 0 0 0 1 0 0	BA 0 1 1 0 0 1 0 0 1 0 0	+/3 -3 -5 2 7 -1 15 13 3 12	1st FG% 3PT% FT% 2nd FG% 3PT% FT% GM FG% 3PT% FT%	10-32 1-5 5-6 13-26 4-10 8-20 23-58 5-15 13-26	31.35 20.05 83.35 50.05 40.05 40.5 39.75 33.35 50.05
NO. 0 1 4 10 11 2 3 13 14 12 Tear	Name D.J. Jeffries Tolu Smith Cameron Matt Dashawn Das Fric Reed, Jr. Jamel Horton Shakeel Moor Will McNair Jr. Tyler Stevens KeShawn Mur n	thews F is G G Jr. e	Min 27:40 14:47 31:23 19:21 28:30 06:04 22:13 07:29 17:20	FG MA 2-8 5-7 2-9 1-4 3-9 0-0 2-6 5-7 0-3 3-5 23-58	3P M-A 1-5 0-0 0-1 1-2 2-3 0-0 1-3 0-0 0-0 0-1 5-15	FT M-A 1-6 2-3 1-2 1-3 1-2 0-0 2-2 3-4 1-2 1-2	OR 0 4 2 0 5 1 1 1 1 2 0 17	DR 1 8 1 3 0 3 0 1 6 1 1 1 25	5 4 5 6 6 6 6 6 6 6 6 6 6 6 6 6 6 6 6 6	F FD 1 4 2 1 5 2 2 3 1 0 0 2 1 3 1 1 1 1	6 12 5 4 9 0 7 13 1 7 0 64	1 1 5 2 1 0 3 0 1 1 1	0 3 2 0 0 0 3 0 0 1 0 9	4 1 1 2 1 0 2 0 1 0	0 0 0 0 0 0 0 1 0 0	BA 0 1 1 0 0 1 0 0 0 0 0 4 4 (fs: N	+/3 -3 -5 2 7 -1 15 13 3 12 10 ONE	1st FG% 3PT% FT% 2nd FG% 3PT% FT% GM FG% 3PT% FT%	10-32 1-5 5-6 13-26 4-10 8-20 23-58 5-15 13-26	31.35 20.05 83.35 50.05 40.05 40.5 39.75 33.35 50.05
NO. 0 1 4 10 11 2 3 13 14 12 Tear	Name D.J. Jeffries Tolu Smith Cameron Mat Dashawn Dan Eric Reed, Jr. Jamel Horton Shakeel Moon Will McNair Jr. Tyler Stevens KeShawn Mur	thews F is G G Jr. e	Min 27:40 14:47 31:23 19:21 28:30 06:04 22:13 07:29 17:20	FG MA 2-8 5-7 2-9 1-4 3-9 0-0 2-6 5-7 0-3 3-5 23-58	3P M-A 1-5 0-0 0-1 1-2 2-3 0-0 0-1 1-3 0-0 0-1 5-15	FT M-A 1-6 2-3 1-2 1-3 1-2 0-0 2-2 3-4 1-2 1-2 13-26	OR 0 4 2 0 5 1 1 1 1 2 0 17	DR 1 8 1 3 0 3 0 1 6 1 1 1 25	TOT P 8 1 5 4 5 1 0 2 8 3 1 (0 7 1 2 1 3 1	F FD 1 4 4 2 1 5 2 2 3 1 0 0 0 2 1 3 1 1 1 1	6 12 5 4 9 0 7 13 1 7 0 64	1 1 5 2 1 0 3 0 1 1 1	0 3 2 0 0 0 3 0 0 1 0 9	4 1 1 2 1 0 2 0 1 0 1 0	0 0 0 0 0 0 0 1 0 0	BA 0 1 1 0 0 1 0 0 0 0 0 0 0 0 0 0 0 0 0	+/3 -3 -5 2 7 -1 15 13 3 12 10 ONE	1st FG% 3PT% FT% 2nd FG% 3PT% FT% GM FG% 3PT% FT%	10-32 1-5 5-6 13-26 4-10 8-20 23-58 5-15 13-26	31.3 20.0 83.3 50.0 40.0 40.0 39.7 33.3 50.0
NO. 0 1 4 10 11 2 3 13 14 12 Tear Tota	Name D.J. Jeffries Tolu Smith Cameron Matt Dashawn Das Fric Reed, Jr. Jamel Horton Shakeel Moor Will McNair Jr. Tyler Stevens KeShawn Mur n	thews F Add G G G G G G G G G G G G G G G G G G	Min 27:40 14:47 31:23 19:21 28:30 06:04 22:13 25:13 07:29 17:20	FG MA 2-8 5-7 2-9 1-4 3-9 0-0 2-6 5-7 0-3 3-5 23-58	3P M-A 1-5 0-0 0-1 1-2 2-3 0-0 0-1 1-3 0-0 0-1 5-15	FT M-A 1-6 2-3 1-2 1-3 1-2 0-0 2-2 3-4 1-2 1-2 1-2	OR 0 4 2 0 5 1 1 1 1 2 0 17	DR 1 8 1 3 0 3 0 1 6 1 1 1 25 4	TOT F F F F F F F F F F F F F F F F F F	F FD 1 4 4 2 1 5 2 2 2 3 3 1 0 0 0 2 1 3 1 1 1 1 1 1 1 1 1 1 1 1 1 1 1 1 1	6 12 5 4 9 0 7 13 1 7 0 64	1 1 5 2 1 0 3 0 1 1 1 Tiod	0 3 2 0 0 0 3 0 0 1 0 9 echr	4 1 1 2 1 0 2 0 1 0 1 0	0 0 0 0 0 0 0 0 1 0 0 0	BA 0 1 1 0 0 1 0 0 0 0 0 0 0 0 0 0 0 0 0	+/3 -3 -5 2 7 -1 15 13 3 12 10 ONE	1st FG% 3PT% FT% 2nd FG% 3PT% FT% GM FG% 3PT% FT%	10-32 1-5 5-6 13-26 4-10 8-20 23-58 5-15 13-26	31.3 20.0 83.3 50.0 40.0 40.0 39.7 33.3 50.0
NO. 0 1 4 10 11 2 3 13 14 12 Tear Tota	Name D.J. Jeffries Tolu Smith Cameron Mat Dashawn Das Eric Reed. Jr. Jamel Horton Will McNair Jr. Tyler Stevens KeShawn Mur n gest lead	Finews F Ais G G Jr. e	Min 27:40 14:47 31:23 19:21 28:30 06:04 22:13 25:13 07:29 17:20	FG MA 2-8 5-7 2-9 1-4 3-9 0-0 2-6 5-7 0-3 3-5 23-58	3P M-A 1-5 0-0 0-1 1-2 2-3 0-0 1-3 0-0 0-1 5-15	FT M-A 1-6 2-3 1-2 1-3 1-2 0-0 2-2 3-4 1-2 1-2 1-2	OR 0 4 2 0 5 1 1 1 1 2 0 17	DR 1 8 1 3 0 3 0 1 6 1 1 1 1 25 4	TOT P R R R R R R R R R R R R R	F FD 1 4 4 2 1 5 2 2 2 3 1 1 0 0 0 2 1 3 1 1 1 1 1 1 1 1 1 1 1 1 1 1 1 1 1	6 12 5 4 9 0 7 13 1 7 0 64	1 1 5 2 1 0 3 0 1 1 1 Tiod	0 3 2 0 0 0 3 0 0 1 0 9	4 1 1 2 1 0 2 0 1 0 1 0	0 0 0 0 0 0 0 0 1 0 0 0	BA 0 1 1 0 0 1 0 0 0 0 0 0 0 0 0 0 0 0 0	+/3 -3 -5 2 7 -1 15 13 3 12 10 ONE	1st FG% 3PT% FT% 2nd FG% 3PT% FT% GM FG% 3PT% FT%	10-32 1-5 5-6 13-26 4-10 8-20 23-58 5-15 13-26	31.35 20.05 83.35 50.05 40.05 40.5 39.75 33.35 50.05
NO. 0 1 4 10 11 2 3 13 14 12 Tear Tota	Name D.J. Jeffries Tolu Smith Cameron Matt Dashawn Dan Eric Reed, Jr. Jamel Horton Shakee Moon Will McNair Jr. Tyter Stevens Kn Mun als gest lead t Scoring Run	Fine File File File File File File File Fil	Min 27:40 14:47 31:23 19:21 28:30 06:04 22:13 25:13 07:29 17:20 MS	FG MA 2-8 5-7 2-9 1-4 3-9 0-0 2-6 5-7 0-3 3-5 23-58	3P M-A 1-5 0-0 0-1 1-2 2-3 0-0 1-3 0-0 0-1 5-15 Poi Tui Pai See	FT M-A 1-6 2-3 1-2 1-3 1-2 0-0 2-2 3-4 1-2 1-2 1-3	OR 0 4 2 0 5 1 1 1 1 2 0 177	DR 1 8 1 3 0 3 0 1 6 1 1 1 1 25 4 4 1 2 2 5 4 4 1 2 5 4 4 1 2 5 4 4 1 2 5 6 6 1 1 1 1 1 2 5 6 6 1 1 1 1 1 1 1 1 1 1 1 1 1 1 1 1 1	TOT P P P P P P P P P P P P P P P P P P	F FD 1 4 4 2 1 5 2 2 2 3 1 1 1 1 1 1 1 1 1 1 1 1 1 1 1 1	6 12 5 4 9 0 7 13 1 7 0 64	1 1 5 2 1 0 3 0 1 1 1 Tiod	0 3 2 0 0 0 3 0 0 1 0 9 echr	4 1 1 2 1 0 2 0 1 0 1 0	0 0 0 0 0 0 0 0 0 0 0 0 0 0 0 0 0 0 0	BA 0 1 1 0 0 1 0 0 0 0 0 0 0 0 0 0 0 0 0	+/3 -3 -5 2 7 -1 15 13 3 12 10 ONE	1st FG% 3PT% FT% 2nd FG% 3PT% FT% GM FG% 3PT% FT%	10-32 1-5 5-6 13-26 4-10 8-20 23-58 5-15 13-26	31.39 20.09 83.39 50.09 40.09 40.9 39.79 33.39 50.09

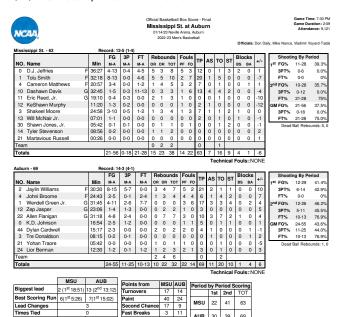
Game 14 • No. 8 Tennessee 87, Mississippi State 53 01/03/2023 • Knoxville, Tennessee • Thompson-Boling Arena

w	ZAA					0	Mis 1/03/23	Sis	sip	oi Sta	all Box ate at Arena	Ter	nne	SSE Tenn								Game D	me: 7:02 F uration: 1: unce: 16,6
	*							2022	2-23 T	ennes:	see Me	's Ba	sket	ball				Offic	ials: Pa	at Adan	ns, Joe Lin	ndsay, Co	urtney Gre
Missi	ssippi State - 5	3				-3 (0-2)		_					_										
NO	Name		Mi	11.	FG M-A	3P M-A	FT M-A		bou	TOT	Fou	S T	ſΡ	AS	то	ST	Blo	CKS BA	+/-		Shootii FG%	ng By P 7-23	eriod 30.4%
no.	D.J. Jeffries		F 231		2-8	0-5	1-3	n	2	2		-	5	0	0	2	0	0	-30	1-4	3PT%	2-11	18.2%
1	Tolu Smith				3-6	0-0	3-4	1	1	2			9	1	3	0	0	1	-28		3P1%	6-8	75%
14	Tyler Stevens				7-10	0-1	1-3	1	1	2			15	0	0	0	0	1	-14	one	FG%	14-30	46.7%
10	Dashawn Day				1-3	1-2	0-0	0	1	1			3	6	1	1	0	0	-16	2	3PT%	2-7	28.6%
11	Eric Reed, Jr.				0-2	0-1	0-0	1	0	1			0	1	0	1	0	1	-16		5P1%	1-9	11.1%
4	Cameron Mai		16:		1-2	0-0	0-0	0	1	1			2	0	3	2	1	0	-10	OM	FG%	21-53	39.6%
3	Shakeel Moor	re	16:	7	1-4	0-2	0-0	0	1	1			2	0	1	1	0	0	-16	Gir	3PT%	4-18	22 2%
13	Will McNair J		15:		0-3	0-0	0-0	2	0	2			0	0	0	0	0	0	-9		FT%	7-17	41.2%
2	Jamel Horton		12:		1-2	0-0	0-2	0	1	1			2	2	2	0	0	0	-15	_	Dead		nunds: 5
12	KeShawn Mu	rphy	18:	2	1-3	1-2	1-3	1	0	1			4	2	2	1	0	0	-10		Dette	Dun Hee	Junua. 0,
5	Kimani Hamil	ton	08:	0 :	3-4	2-3	1-2	0	0	0	0	1	9	0	0	0	0	0	0				
21	Martavious R	ussell	10:	2	1-6	0-2	0-0	1	0	1	1	1 :	2	0	0	0	0	2	-2				
25	Isaac Stansb	ury	010	9 (0-0	0-0	0-0	0	0	0	0	0	0	0	0	0	0	0	-4				
Tear	n							3	1	4			0		0	_			_				
Tota	ıls			2	1-53	4-18	7-17	10	9	19	10	8 5	53	12	12	8	1	5	-34				
								•						Te	echr	ical	Fou	ls::N	IONE				
enn	essee - 87					-2 (2-0)					_			Te	echr	ical			IONE				
					FG	3P	FT			inds	Fou		ΤP	AS	TO	ST	Blo	ocks	+/-	, st		ng By P	
NO.	Name		Mi	n	FG M-A	3P M-A	M-A	OR	DR	тот	PF	D.		AS	то	ST	Blo	ocks BA	+/-	1 st	FG%	17-27	63.0%
NO .	Name Julian Phillips		Mi F 27:	n 1	FG M-A 5-6	3P M-A 1-1	M-A 0-0	OR 2	DR 5	TOT	PF 2	1	11	AS 1	TO	ST 0	BIG BS	BA 0	+/-	1 st			63.0% 64.3%
NO. 2 13	Name Julian Phillips Olivier Nkam	houa	Mi F 27: F 18:	n 18	FG M-A 5-6 5-5	3P M-A 1-1 0-0	M-A 0-0 0-0	0R	DR 5 0	7 0	PF 2 0	1 4	11	AS 1 2	TO 2 3	ST 0 0	BIG BS 0	DCKS BA 0 0	+/- 29 20	ľ	FG% 3PT% FT%	17-27 9-14 3-3	63.0% 64.3% 100%
2 13 33	Name Julian Phillips Olivier Nkam Uros Plavsic	houa	Mi F 27: F 18: F 15:	n 18 13 13 13 13 13 13 13 13 13 13 13 13 13	FG M-A 5-6 5-5 5-5	3P M-A 1-1 0-0 0-0	M-A 0-0 0-0 0-0	0 0 0	5 0 3	7 0 3	PF 2 0 2	1 4 0	11 10 10	1 2 1	TO 2 3 1	ST 0 0	BIG BS 0 0	DCKS BA 0 0	+/- 29 20 11	ľ	FG% 3PT% FT% FG%	17-27 9-14 3-3 19-25	63.0% 64.3% 100% 76.0%
NO. 2 13 33 4	Julian Phillips Olivier Nkam Uros Plavsic Tyreke Key	houa (Mi F 27: F 18: F 15: G 20:	n 18 133 123 19 11	FG M-A 5-6 5-5	3P M-A 1-1 0-0	M-A 0-0 0-0	0R	DR 5 0	7 0	PF 2 0	1 4 0 0	11	AS 1 2	TO 2 3	ST 0 0	BIG BS 0	DCKS BA 0 0	+/- 29 20	ľ	FG% 3PT% FT% FG% 3PT%	17-27 9-14 3-3 19-25 3-7	63.0% 64.3% 100% 76.0% 42.9%
2 13 33	Name Julian Phillips Olivier Nkam Uros Plavsic	houa (Mi F 27: F 18: F 15: G 20:	n 18 13 13 13 14 15 15 15 15 15 15 15 15 15 15 15 15 15	FG M-A 5-6 5-5 5-5 2-5	3P M-A 1-1 0-0 0-0 2-5	M-A 0-0 0-0 0-0 0-0	OR 2 0 0 0	5 0 3	7 0 3 3	PF 2 0 2 3	1 4 0 0	11 10 10 6	1 2 1 2	TO 2 3 1 2	ST 0 0 0	BIG BS 0 0 1	0 0 0 0	+/- 29 20 11 6	2 ^{nc}	FG% 3PT% FT% FG% 3PT% FT%	17-27 9-14 3-3 19-25 3-7 0-0	63.09 64.39 1009 76.09 42.99
2 13 33 4 25	Julian Phillips Olivier Nkam Uros Plavsic Tyreke Key Santiago Ves	houa (Mi F 27: F 18: F 15: G 20: G 26:	n 18 133 133 149 151 1488	FG M-A 5-6 5-5 5-5 2-5 4-8	3P M-A 1-1 0-0 0-0 2-5 4-8	M-A 0-0 0-0 0-0 0-0 2-2	0R 2 0 0 0	5 0 3 3	7 0 3 3 3	PF 2 0 2 3 1	1 4 0 0 2	11 10 10 6 14	1 2 1 2 2	TO 2 3 1 2	0 0 0 0	BIG BS 0 0 1 0 0	0 0 0 0 0	+/- 29 20 11 6 31	2 ^{nc}	FG% 3PT% FT% FG% 3PT%	17-27 9-14 3-3 19-25 3-7	63.0% 64.3% 100% 76.0% 42.9% 0% 69.2%
NO. 2 13 33 4 25 0	Julian Phillips Olivier Nkam Uros Plavsic Tyreke Key Santiago Ves Jonas Aidoo	houa (Mi F 27: F 18: F 15: G 20: G 26: 13:	n 188 133 131 131 131 131 131 131 131 131	FG M-A 5-6 5-5 5-5 2-5 4-8 1-2	3P M-A 1-1 0-0 0-0 2-5 4-8 0-0	M-A 0-0 0-0 0-0 0-0 2-2 0-0	OR 2 0 0 0 0 1	5 0 3 3 3 4	7 0 3 3 3 5	PF 2 0 2 3 1 3	1 4 0 0 2 1	11 10 10 6 14 2	1 2 1 2 2 4	TO 2 3 1 2 1	0 0 0 0 2	Blo BS 0 0 1 0 0	0 0 0 0 0 1	+/- 29 20 11 6 31 7	2 ^{nc}	FG% 3PT% FT% FG% 3PT% FT%	17-27 9-14 3-3 19-25 3-7 0-0 36-52	63.0% 64.3% 100% 76.0% 42.9% 0% 69.2%
NO. 2 13 33 4 25 0 5	Julian Phillips Olivier Nkam Uros Plavsic Tyreke Key Santiago Ves Jonas Aidoo Zakai Zeigler	houa (Coovi Coovi Coovi	Mi F 27: F 18: F 15: G 20: G 26: 13: 23:	n 188 133 139 1319 1319 1319 1319 1319 13	FG M-A 5-6 5-5 5-5 2-5 4-8 1-2 4-7	3P M-A 1-1 0-0 0-0 2-5 4-8 0-0 3-5	M-A 0-0 0-0 0-0 0-0 2-2 0-0 0-0	OR 2 0 0 0 0 1 0	5 0 3 3 3 4 4	7 0 3 3 3 5 4	PF 2 0 2 3 1 3 2	1 4 0 0 2 1 1	11 10 10 6 14 2	1 2 1 2 2 4 10	TO 2 3 1 2 1 1 2	ST 0 0 0 0 2 1 3	Bio BS 0 0 1 0 0 1 0	0 0 0 0 0 1	+/- 29 20 11 6 31 7 24	2 ^{nc}	FG% 3PT% FT% FG% 3PT% FT% 1FG% 3PT% FT%	17-27 9-14 3-3 19-25 3-7 0-0 36-52 12-21 3-3	63.0% 64.3% 100% 76.0% 42.9% 69.2% 57.1% 100.0%
NO. 2 13 33 4 25 0 5 30	Julian Phillips Olivier Nkam Uros Plavsic Tyreke Key Santiago Ves Jonas Aidoo Zakai Zeigler Josiah-Jordan	houa (Coovi Coovi Coovi	Mi F 27: F 18: F 15: G 20: G 26: 13: 23: 16:	n 108 133 133 134 135 13	FG M-A 5-6 5-5 5-5 2-5 4-8 1-2 4-7 3-5	3P M-A 1-1 0-0 0-0 2-5 4-8 0-0 3-5 2-2	M-A 0-0 0-0 0-0 0-0 2-2 0-0 0-0	OR 2 0 0 0 0 1 0 0 0	5 0 3 3 4 4 0	7 0 3 3 3 5 4	PF 2 0 2 3 1 3 2 1	1 4 0 0 2 1 1 0 0	11 10 10 6 14 2 11 8	1 2 1 2 4 10 4	TO 2 3 1 2 1 1 2 0	ST 0 0 0 0 2 1 3	BIG BS 0 0 1 0 0 1 0 0	0 0 0 0 1 0 0	+/- 29 20 11 6 31 7 24 14	2 ^{nc}	FG% 3PT% FT% FG% 3PT% FT% 1FG% 3PT% FT%	17-27 9-14 3-3 19-25 3-7 0-0 36-52 12-21 3-3	63.0% 64.3% 100% 76.0% 42.9% 69.2% 57.1% 100.0%
NO. 2 13 33 4 25 0 5 30 15	Julian Phillips Olivier Nkam Uros Plavsic Tyreke Key Santiago Ves Jonas Aidoo Zakai Zeigler Josiah-Jordar Jahmai Mash	houa (Coovi (Coo	Mi F 27: F 18: F 15: G 20: G 26: 13: 23: 16: 17:	n 18 13 13 13 14 15 15 15 15 15 15 15 15 15 15 15 15 15	FG M-A 5-6 5-5 5-5 2-5 4-8 1-2 4-7 3-5 2-2	3P M-A 1-1 0-0 0-0 2-5 4-8 0-0 3-5 2-2 0-0	M-A 0-0 0-0 0-0 0-0 2-2 0-0 0-0 0-0	OR 2 0 0 0 0 1 0 0 1	5 0 3 3 3 4 4 0	7 0 3 3 3 5 4 0 2	PF 2 0 2 3 1 3 2 1 3	1 4 0 0 2 1 1 0 0	11 10 10 6 14 2 11 8 4	1 2 1 2 4 10 4 2	TO 2 3 1 2 1 1 2 0 2	0 0 0 0 2 1 3 1	Blo BS 0 0 1 0 0 1 0 0	0 0 0 0 0 1 0 0	+/- 29 20 11 6 31 7 24 14 6	2 ^{nc}	FG% 3PT% FT% FG% 3PT% FT% 1FG% 3PT% FT%	17-27 9-14 3-3 19-25 3-7 0-0 36-52 12-21 3-3	63.0% 64.3% 100% 76.0% 42.9% 69.2% 57.1% 100.0%
NO. 2 13 33 4 25 0 5 30 15	Julian Phillips Olivier Nkam Uros Plavsic Tyreke Key Santiago Ves Jonas Aidoo Zakai Zeigler Josiah-Jordat Jahmai Mash Tobe Awaka	houa (Coovi (Coo	Mi F 27: F 18: F 15: G 20: G 26: 13: 23: 16: 17: 15:	n 18 18 18 18 18 18 18 18 18 18 18 18 18	FG M-A 5-6 5-5 5-5 2-5 4-8 1-2 4-7 3-5 2-2 4-5	3P M-A 1-1 0-0 0-0 2-5 4-8 0-0 3-5 2-2 0-0 0-0	M-A 0-0 0-0 0-0 2-2 0-0 0-0 0-0 1-1	OR 2 0 0 0 0 1 0 0 1 3	5 0 3 3 3 4 4 0 1	7 0 3 3 3 5 4 0 2 6	PF 2 0 2 3 1 3 2 1 3 1 0	11 4 4 0 0 0 0 0 2 2 1 1 1 1 0 0 0 1 1 0 0 0 1	11 10 10 6 14 2 11 8 4	1 2 1 2 4 10 4 2 0	TO 2 3 1 2 1 1 2 0 2 1	ST 0 0 0 0 2 1 3 1 0 0	Blo BS 0 0 1 1 0 0 1 0 0 1 0 0	0 0 0 0 0 1 0 0 0	+/- 29 20 11 6 31 7 24 14 6 14	2 ^{nc}	FG% 3PT% FT% FG% 3PT% FT% 1FG% 3PT% FT%	17-27 9-14 3-3 19-25 3-7 0-0 36-52 12-21 3-3	63.0% 64.3% 100% 76.0% 42.9% 69.2% 57.1% 100.0%
NO. 2 13 33 4 25 0 5 30 15 11 31	Julian Phillips Olivier Nkam Uros Plavsic Tyreke Key Santiago Ves Jonas Aidoo Zakai Zeigler Josiah-Jordar Jahmai Mash Tobe Awaka Isaiah Sulack Colin Coyne	houa (Coovi (Coo	Mi F 27: F 18: F 15: G 20: G 26: 13: 23: 16: 17: 15: 01:	n 18 18 18 18 18 18 18 18 18 18 18 18 18	FG M-A 5-6 5-5 5-5 2-5 4-8 1-2 4-7 3-5 2-2 4-5 0-1	3P M-A 1-1 0-0 0-0 2-5 4-8 0-0 3-5 2-2 0-0 0-0	M-A 0-0 0-0 0-0 2-2 0-0 0-0 0-0 1-1 0-0	0R 2 0 0 0 0 1 0 0 1 3 0	5 0 3 3 3 4 4 0 1 3	7 0 3 3 3 5 4 0 2 6 0	PF 2 0 2 3 1 3 2 1 3 1 0	1 4 4 0 0 0 0 2 1 1 1 1 0 0 0 0 1 1 0 0 0 0 0	11 10 10 6 14 2 11 8 4 9	1 2 1 2 2 4 10 4 2 0 0	TO 2 3 1 2 1 1 2 0 2 1 0	ST 0 0 0 0 2 1 3 1 0 0 0 0	Bio	0 0 0 0 0 1 0 0 0 0 0	+/- 29 20 11 6 31 7 24 14 6 14 4	2 ^{nc}	FG% 3PT% FT% FG% 3PT% FT% 1FG% 3PT% FT%	17-27 9-14 3-3 19-25 3-7 0-0 36-52 12-21 3-3	63.0% 64.3% 100% 76.0% 42.9% 69.2% 57.1% 100.0%
NO. 2 13 33 4 25 0 5 30 15 11 31 35	Name Julian Phillips Olivier Nkam Uros Plavsic Tyreke Key Santiago Ves Jonas Aidoo Zakai Zeigler Josiah-Jordat Jahmai Mash Tobe Awaka Isaiah Sulack Colin Coyne	houa (Coovi (Coo	Mi F 27: F 18: F 15: G 20: G 26: 13: 23: 16: 17: 15: 01:	10 10 10 10 10 10 10 10 10 10 10 10 10 1	FG M-A 5-6 5-5 5-5 2-5 4-8 1-2 4-7 3-5 2-2 4-5 0-1	3P M-A 1-1 0-0 0-0 2-5 4-8 0-0 3-5 2-2 0-0 0-0 0-0	M-A 0-0 0-0 0-0 2-2 0-0 0-0 0-0 1-1 0-0 0-0	0R 2 0 0 0 0 1 0 0 1 3 0	5 0 3 3 3 4 4 0 1 3 0 1	7 0 3 3 3 5 4 0 2 6 0	PF 2 0 2 3 1 3 2 1 3 1 0 0	11 4 4 0 0 0 0 0 2 2 1 1 1 1 0 0 0 1 1 0 0 0 0	11 10 6 14 2 11 8 4 9 0 2	1 2 1 2 2 4 10 4 2 0 0	TO 2 3 1 2 1 1 2 0 2 1 0 0	ST 0 0 0 0 2 1 3 1 0 0 0 0	Bio	0 0 0 0 0 1 0 0 0 0 0	+/- 29 20 11 6 31 7 24 14 6 14 4	2 ^{nc}	FG% 3PT% FT% FG% 3PT% FT% 1FG% 3PT% FT%	17-27 9-14 3-3 19-25 3-7 0-0 36-52 12-21 3-3	63.0% 64.3% 100% 76.0% 42.9% 69.2% 57.1% 100.0%
NO. 2 13 33 4 25 0 5 30 15 11 31 35 Tear	Name Julian Phillips Olivier Nkam Uros Plavsic Tyreke Key Santiago Ves Jonas Aidoo Zakai Zeigler Josiah-Jordat Jahmai Mash Tobe Awaka Isaiah Sulack Colin Coyne	houa (Coovi (Coo	Mi F 27: F 18: F 15: G 20: G 26: 13: 23: 16: 17: 15: 01:	10 10 10 10 10 10 10 10 10 10 10 10 10 1	FG M-A 5-6 5-5 5-5 2-5 4-8 1-2 4-7 3-5 2-2 4-5 0-1 1-1	3P M-A 1-1 0-0 0-0 2-5 4-8 0-0 3-5 2-2 0-0 0-0 0-0	M-A 0-0 0-0 0-0 2-2 0-0 0-0 0-0 1-1 0-0 0-0	0R 2 0 0 0 0 1 0 0 1 3 0 0	5 0 3 3 3 4 4 0 1 3 0 1	7 0 3 3 3 5 4 0 2 6 0 1	PF 2 0 2 3 1 3 2 1 3 1 0 0	11 4 4 0 0 0 0 0 2 2 1 1 1 1 0 0 0 1 1 0 0 0 0	11 10 10 6 14 2 11 8 4 9 0 2	AS 1 2 1 2 2 4 10 4 2 0 0 0 0	TO 2 3 1 2 1 1 2 0 2 1 0 0 0 15	ST 0 0 0 0 2 1 3 1 0 0 0 0 0 7	Bld BS 0 0 1 1 0 0 1 1 0 0 2 2	0 0 0 0 0 1 0 0 0 0 0 0 0 0 0 0 0 0 0 0	+/- 29 20 11 6 31 7 24 14 6 14 4	2 ^{nc}	FG% 3PT% FT% FG% 3PT% FT% 1FG% 3PT% FT%	17-27 9-14 3-3 19-25 3-7 0-0 36-52 12-21 3-3	63.0% 64.3% 100% 76.0% 42.9% 69.2% 57.1% 100.0%
NO. 2 13 33 4 25 0 5 30 15 11 31 35 Tear	Name Julian Phillips Olivier Nkam Uros Plavsic Tyreke Key Santiago Ves Jonas Aidoo Zakai Zeigler Josiah-Jordat Jahmai Mash Tobe Awaka Isaiah Sulack Colin Coyne	houa (Coovi (Coo	Mi F 27: F 18: F 15: G 20: G 26: 13: 23: 16: 17: 15: 01:	10 10 10 10 10 10 10 10 10 10 10 10 10 1	FG M-A 5-6 5-5 5-5 5-5 2-5 4-8 1-2 4-7 3-5 2-2 4-5 0-1 1-1	3P M-A 1-1 0-0 0-0 2-5 4-8 0-0 3-5 2-2 0-0 0-0 0-0	M-A 0-0 0-0 0-0 0-0 0-0 0-0 0-0 0-0 0-0 0	0R 2 0 0 0 0 1 0 0 1 3 0 0 7	5 0 3 3 3 4 4 0 1 3 0 1 0 27	7 0 3 3 3 5 4 0 2 6 0 1 0 34	PF 2 0 2 3 1 3 2 1 3 1 0 0 0	11 4 0 0 0 0 0 0 1 1 0 0 0 0 0 0 0 0 0 0	11 10 10 6 14 2 11 8 4 9 0 2 0 87	1 2 1 2 2 4 110 4 2 0 0 0 0 Te	TO 2 3 1 2 1 1 2 0 2 1 0 0 15	ST 0 0 0 0 2 1 3 1 0 0 0 0 7	Blo BS 0 0 1 0 0 1 0 0 1 0 0 2	0 0 0 0 0 1 0 0 0 0 0 0 0 0 0 0 0 0 0 0	+/- 29 20 11 6 31 7 24 14 6 14 4 4	2 ^{nc}	FG% 3PT% FT% FG% 3PT% FT% 1FG% 3PT% FT%	17-27 9-14 3-3 19-25 3-7 0-0 36-52 12-21 3-3	63.0% 64.3% 100% 76.0% 42.9% 69.2% 57.1% 100.0%
NO. 2 13 33 4 25 0 5 30 15 11 31 35 Tear	Name Julian Phillips Olivier Nkam Uros Plavsic Tyreke Key Santiago Ves Jonas Aidoo Zakai Zeigler Josiah-Jordat Jahmai Mash Tobe Awaka Isaiah Sulack Colin Coyne	houa (covi (covi (management)) (covi (manageme	Mi F 27: F 18: F 15: G 20: G 26: 13: 23: 16: 17: 15: 01:	108 108 133 133 139 131 131 131 131 131 131 131	FG M-A 5-6 5-5 5-5 2-5 4-8 1-2 4-7 3-5 2-2 4-5 0-1 1-1	3P M-A 1-1 0-0 0-0 2-5 4-8 0-0 3-5 2-2 0-0 0-0 0-0 12-21	M-A 0-0 0-0 0-0 0-0 0-0 0-0 0-0 0-0 0-0 0	0R 2 0 0 0 0 1 0 0 1 3 0 0 7	5 0 3 3 3 4 4 0 1 1 3 0 27	7 0 3 3 3 5 4 0 2 6 0 1 0 34	2 0 2 3 1 3 2 1 3 1 0 0	11 4 0 0 0 0 0 0 1 1 0 0 0 0 0 0 0 0 0 0	11 10 10 6 14 2 11 8 4 9 0 2 0 87	AS 1 2 1 2 2 4 10 4 2 0 0 0 0 0 28 To cod by	TO 2 3 1 2 1 1 2 0 0 0 0 15 echn	ST 0 0 0 0 2 1 3 1 0 0 0 0 7 iical	Ble BS 0 0 1 1 0 0 1 1 0 0 1 2 5 Four Sco	0 0 0 0 0 1 0 0 0 0 0 0 0 0 0 0 0 0 0 0	+/- 29 20 11 6 31 7 24 14 6 14 4 4	2 ^{nc}	FG% 3PT% FT% FG% 3PT% FT% 1FG% 3PT% FT%	17-27 9-14 3-3 19-25 3-7 0-0 36-52 12-21 3-3	63.0% 64.3% 100% 76.0% 42.9% 69.2% 57.1% 100.0%
NO. 2 13 33 4 25 0 5 30 15 11 31 35 Tear	Name Julian Phillips Olivier Nikam Uros Plavsic Tyreke Key Sanitago Ves Jonas Aidoo Zakai Zegler Josiah-Jorda Jahmai Mash Tobe Awaka Isaiah Sulack Colin Coyne Tils	n James nack MSST 0 (1st 20:00)	Mi F 27: F 18: F 15: G 20: G 26: 13: 23: 16: 17: 15: 01:	n	FG M-A 5-6 5-5 5-5 5-5 2-5 4-8 11-2 4-7 3-5 2-2 4-5 0-1 1-1	3P M-A 1-1 0-0 0-0 2-5 4-8 0-0 3-5 2-2 0-0 0-0 0-0	M-A 0-0 0-0 0-0 0-0 0-0 0-0 0-0 0-0 0-0 0	0R 2 0 0 0 0 1 0 0 1 3 0 0 7	5 0 3 3 3 4 4 0 1 3 0 1 0 27	7 0 3 3 3 5 4 0 2 6 0 1 0 34	PF 2 0 2 3 1 3 2 1 3 1 0 0 0	1 4 0 0 0 0 22 11 1 0 0 0 1 0 0 0 0 0 0 0 0	11 10 10 6 14 2 11 8 4 9 0 2 0 87	AS 1 2 1 2 2 4 10 4 2 0 0 0 0 Te	TO 2 3 1 2 1 1 2 0 2 1 0 0 0 15 echr	ST 0 0 0 0 2 1 3 1 0 0 0 0 0 7 iical riod 2nd	Bld BS 0 0 1 0 0 1 0 0 1 0 0 2 5 Fou	0 0 0 0 0 0 0 0 0 0 0 0 0 0 0 0 0 0 0	+/- 29 20 11 6 31 7 24 14 6 14 4 4	2 ^{nc}	FG% 3PT% FT% FG% 3PT% FT% 1FG% 3PT% FT%	17-27 9-14 3-3 19-25 3-7 0-0 36-52 12-21 3-3	63.0% 64.3% 100% 76.0% 42.9% 69.2% 57.1% 100.0%
NO. 2 13 33 4 25 0 5 30 15 11 31 35 Tear	Name Julian Philips Olivier Nkam Uros Plavsic Tyreke Key Santiago Ves Jonas Aidoo Zakai Zeigler Josiah-Jordal Jahmai Mast Tobe Awaka Isaiah Sulack Colin Coyne m Iss	msst 0 (1st 20:00)	Mi F 27: F 18: F 15: G 20: G 26: 13: 23: 16: 17: 15: 01: 01:	n	FG M-A 5-6 5-5 5-5 5-5 5-5 2-5 4-8 11-2 4-7 3-5 2-2 4-5 0-1 1-1	3P M-A 1-1 0-0 0-0 2-5 4-8 0-0 3-5 2-2 0-0 0-0 0-0 12-21 Points Turnov	M-A 0-0 0-0 0-0 0-0 0-0 0-0 0-0 0-0 0-0 0	0R 2 0 0 0 1 0 0 1 3 0 0 7	5 0 3 3 3 4 4 4 0 1 3 0 1 0 27	7 0 3 3 3 5 4 0 2 6 0 1 0 34 SST 1 3	PF 2 0 2 3 1 1 3 2 1 1 3 1 0 0 0 18	1 4 0 0 0 0 22 11 1 0 0 0 1 0 0 0 0 0 0 0 0	11 10 10 6 14 2 11 8 4 9 0 2 0 87	AS 1 2 1 2 2 4 10 4 2 0 0 0 0 Te	TO 2 3 1 2 1 1 2 0 0 0 0 15 echn	ST 0 0 0 0 2 1 3 1 0 0 0 0 7 iical	Bld BS 0 0 1 0 0 1 0 0 1 0 0 2 5 Fou	0 0 0 0 0 1 0 0 0 0 0 0 0 0 0 0 0 0 0 0	+/- 29 20 11 6 31 7 24 14 6 14 4 4	2 ^{nc}	FG% 3PT% FT% FG% 3PT% FT% 1FG% 3PT% FT%	17-27 9-14 3-3 19-25 3-7 0-0 36-52 12-21 3-3	63.0% 64.3% 100% 76.0% 42.9% 69.2% 57.1% 100.0%
13 33 4 25 0 5 30 15 11 31 35 Tear Tota	Name Julian Philips Olivier Nkam Uros Plavsics Tyreke Key Sanitago Ves Jonas Aidoo Zakai Zeigler JossiA-Jodad Jahmai Mash Tobe Awaka Isain Sulack Colin Coyne Tils gest lead	MSST 0 (1st 20:00) 8(2nd 19:18)	Mi F 27: F 18: F 15: G 20: G 26: 13: 23: 16: 17: 15: 01: 01:	n 1 1 1 1 1 1 1 1 1 1 1 1 1 1 1 1 1 1 1	FG M-A 5-6 5-5 5-5 5-5 2-5 4-8 1-2 4-7 3-5 2-2 4-5 0-1 1-1 6-52	3P M-A 1-1 0-0 0-0 2-5 4-8 0-0 3-5 2-2 0-0 0-0 0-0 12-21 Points Turnov Paint	M-A 0-0 0-0 0-0 0-0 0-0 0-0 0-0 0-0 0-0 0	0R 2 0 0 0 0 1 0 0 1 3 0 0 7	5 0 3 3 3 4 4 0 1 1 3 0 1 0 27	7 0 3 3 3 3 5 4 0 2 6 0 1 0 34 SST 1 3 20	PF 2 0 2 3 1 1 3 2 1 1 3 1 0 0 0 18	1 4 4 0 0 0 2 1 1 1 0 0 0 1 1 0 0 0 1 1 0 0 0 1 1 0 0 0 1 1 0 0 0 1 1 0 0 0 1 1 0 0 0 1 1 0 0 0 1 1 0 0 0 1 1 0 0 0 0 1 1 0 0 0 0 1 1 0 0 0 0 1 1 0 0 0 0 1 1 0 0 0 0 1 1 0 0 0 0 1 1 0 0 0 0 1 1 0 0 0 0 0 1 1 0	11 10 10 6 14 2 11 8 4 9 0 2 0 87	AS 1 2 1 2 2 4 10 4 2 0 0 0 28 Te	TO 2 3 1 2 1 1 2 0 2 1 0 0 0 15 echr	ST 0 0 0 0 2 1 3 1 0 0 0 0 0 7 iical riod 2nd	Bid BS 0 0 1 0 0 1 0 0 1 0 0 2 5 Fou	0 0 0 0 0 0 0 0 0 0 0 0 0 0 0 0 0 0 0	+/- 29 20 11 6 31 7 24 14 6 14 4 4	2 ^{nc}	FG% 3PT% FT% FG% 3PT% FT% 1FG% 3PT% FT%	17-27 9-14 3-3 19-25 3-7 0-0 36-52 12-21 3-3	63.0% 64.3% 100% 76.0% 42.9% 69.2% 57.1%

Game 16 • Georgia 58, Mississippi State 50 01/11/2023 • Athens, Georgia • Stegeman Coliseum

w	CAA					- 1	Miss 01/11/	issip 23 Steg	pi S	Box Sc t. at (Colise s Basks	eor m, Ath	gia				Offic	ials: K	B Burdett Jr., Wi	Game Du Attend	me: 6:30 P gration: 2:1 dance: 7,74 Brian Dorse
Missi	issippi St 50		Re		12-4 (1-3)														
				FG	3P	FT		ounc		ouls	TP	AS	то	ST	Blo	cks	+/-		ng By P	eriod
NO.	. Name		Min	M-A	M-A	M-A	OR I	DR TO	٠	F FD	Ė		-	31	BS	BA		1 st FG%	7-32	21.9%
0	D.J. Jeffries	F		3-14		2-4				2 3	10	2	2	1	2	2	-5	3PT%	3-14	21.4%
1	Tolu Smith	F	27:38	1-4	0-0	3-11	2	3 5	5 4	4 7	5	2	0	1	0	0	-4	FT%	2-10	20%
4	Cameron Mat		24:56	4-7	0-2	0-2			10	5 3	8	0	1	1	0	0	-3	2 nd FG%	11-29	37.9%
10	Dashawn Dav			2-8	2-6	0-1			3 4	4 1	6	3	1	0	0	0	-3	3PT%	4-13	30.8%
11	Eric Reed, Jr.	G	26:55	1-4	0-2	0-2	3	2 5	5	1 1	2	1	1	2	0	0	-16	FT%	5-12	41.7%
3	Shakeel Moor	re .	30:20	5-14	3-8	2-2	1	2 3	3 :	2 3	15	2	1	4	0	0	-2	GM FG%	18-61	29.5%
14	Tyler Stevens	on	11:01	1-2	0-0	0-0	0	1 1	1 :	2 1	2	0	1	1	0	0	-3	3PT%	7-27	25.9%
13	Will McNair Jr		12:06	1-6	0-1	0-0	0	1 :	1 :	2 0	2	0	1	0	0	0	-2	FT%	7-22	31.8%
12	KeShawn Mu	rphy	03:17	0-1	0-1	0-0	1	0	1	1 1	0	0	0	1	0	0	0	Dead	Rall Reb	ounds: 7.
5	Kimani Hamilt	ton	02:19	0-0	0-0	0-0	0	0 (0 1	0 0	0	0	1	1	0	0	-3			
30	Shawn Jones	. Jr.	06:32	0-1	0-1	0-0	0	0 (0	1 0	0	1	0	0	0	0	1			
Tea	m	, .		-			1	2 :	3		0		0		-					
Tota				18-6	1 7-27	7-22		25 3	39 2	4 20	50	11	9	12	2	2	-8			
1010	113			10-0	1 /-2/	1-22	179 /		10 2	.4 20	30				Foul					
			_										eciii	licai	roui	514	ONE			
Geor	gia - 58		Re	FG	12-4 (2-1 3P		-	_									_		ng By P	
NO	. Name		Min	M-A		FT		boun		Fouls	TP	AS	то	ST	Blo	CKS	+/-	51100111	ng by Pi	
	Matthew-Alex		IVIIII								110						T/-	et FON	F 0F	00.00/
12	Moncrieffe				M-A	M-A	OR			PF FC	⊢	-	-	-	BS	BA		1 st FG%	5-25	20.0%
		ander F	27:11	3-5	M-A 0-0	M-A 4-4	2	_		3 3	10	1	2	0	BS 1	BA 1	9	3PT%	3-15	20.0%
23		F	1					5	7		⊢	1	2	0				3PT% FT%	3-15 7-12	20.0% 58.3%
23	Braelen Bridge	es C	21:16	3-5	0-0	4-4	2	5	7	3 3	10	0	2		1	1	9	3PT% FT% 2 nd FG%	3-15 7-12 9-22	20.0% 58.3% 40.9%
		es C	21:16 30:09	3-5 3-5	0-0	4-4 5-8	2	5 6	7 10 3	3 3	10	1		0	1 0	1	9	3PT% FT% 2 nd FG% 3PT%	3-15 7-12 9-22 2-8	20.0% 58.3% 40.9% 25.0%
0	Braelen Bridge Terry Roberts Kario Oquend	es C	21:16 30:09 16:36	3-5 3-5 4-11	0-0 0-0 2-6	4-4 5-8 6-6	2 4 0	5 6 3 1	7 10 3 1	3 3 3 7 2 4	10 11 16	0	2	0	1 0 0	1 0 0	9 16 9	3PT% FT% 2 nd FG% 3PT% FT%	3-15 7-12 9-22 2-8 18-19	20.0% 58.3% 40.9% 25.0% 94.7%
0	Braelen Bridge Terry Roberts Kario Oquend	es C	21:16 30:09 16:36	3-5 3-5 4-11 0-3	0-0 0-0 2-6 0-2	4-4 5-8 6-6 0-0	2 4 0 0	5 6 3 1	7 10 3 1	3 3 3 7 2 4 2 1 1 1	10 11 16 0	0 3 0 0	2 6 2	0 0 0 1	1 0 0 1	1 0 0	9 16 9 -14 -3	3PT% FT% 2 nd FG% 3PT% FT% GM FG%	3-15 7-12 9-22 2-8 18-19 14-47	20.0% 58.3% 40.9% 25.0% 94.7% 29.8%
0 3 13	Braelen Bridge Terry Roberts Kario Oquend Mardrez McB Jusaun Holt	Fes C G G lo G iride G	21:16 30:09 16:36 14:51	3-5 3-5 4-11 0-3 0-3	0-0 0-0 2-6 0-2 0-3	4-4 5-8 6-6 0-0 0-0	2 4 0 0 0	5 6 3 1 1	7 10 3 1 1 3	3 3 3 7 2 4 2 1 1 1 3 3	10 11 16 0 0 6	0 3 0	2 6 2 2	0 0	1 0 0	1 0 0 0	9 16 9 -14	3PT% FT% 2 nd FG% 3PT% FT% GM FG% 3PT%	3-15 7-12 9-22 2-8 18-19 14-47 5-23	20.0% 58.3% 40.9% 25.0% 94.7% 29.8% 21.7%
0 3 13 4 5	Braelen Bridge Terry Roberts Kario Oquend Mardrez McB Jusaun Holt Frank Anseler	Fes C G G lo G iride G	21:16 30:09 16:36 14:51 15:43 18:31	3-5 4-11 0-3 0-3 1-3 0-1	0-0 2-6 0-2 0-3 1-3 0-0	4-4 5-8 6-6 0-0 0-0 3-4 0-0	2 4 0 0 0 1 2	5 6 3 1 1 2 6	7 10 3 1 1 3 8	3 3 3 7 2 4 2 1 1 1 3 3 2 1	10 11 16 0 0 6 0	0 3 0 0 0	2 6 2 2 1 0	0 0 0 1 0	1 0 0 1 0 0	1 0 0 0 0 0	9 16 9 -14 -3 17 -9	3PT% FT% 2nd FG% 3PT% FT% GM FG% 3PT% FT%	3-15 7-12 9-22 2-8 18-19 14-47 5-23 25-31	20.0% 58.3% 40.9% 25.0% 94.7% 29.8% 21.7% 80.6%
0 3 13 4 5 15	Braelen Bridge Terry Roberts Kario Oquend Mardrez McB Jusaun Holt Frank Anseler Jailyn Ingram	Fes C G G lo G iride G	21:16 30:09 16:36 14:51 15:43 18:31 05:26	3-5 4-11 0-3 0-3 1-3 0-1 0-4	0-0 2-6 0-2 0-3 1-3 0-0 0-2	4-4 5-8 6-6 0-0 0-0 3-4 0-0	2 4 0 0 1 2	5 6 3 1 1 2 6 2	7 10 3 1 1 3 8 2	3 3 7 2 4 2 1 1 1 3 3 2 1 1 0	10 11 16 0 0 6 0	0 3 0 0 0 0 0 0	2 6 2 2 1 0	0 0 0 1 0 0	1 0 0 1 0 0 0	1 0 0 0 0 0 1	9 16 9 -14 -3 17 -9 -2	3PT% FT% 2nd FG% 3PT% FT% GM FG% 3PT% FT%	3-15 7-12 9-22 2-8 18-19 14-47 5-23 25-31	20.0% 58.3% 40.9% 25.0% 94.7% 29.8% 21.7%
0 3 13 4 5 15	Braelen Bridge Terry Roberts Kario Oquend Mardrez McB Jusaun Holt Frank Anseler Jailyn Ingram Justin Hill	Fes Ci G G lo G rride G	21:16 30:09 16:36 14:51 15:43 18:31 05:26 27:27	3-5 4-11 0-3 0-3 1-3 0-1 0-4 3-7	0-0 2-6 0-2 0-3 1-3 0-0 0-2 2-3	4-4 5-8 6-6 0-0 0-0 3-4 0-0 0-0 4-4	2 4 0 0 1 2 0	5 6 3 1 1 2 6 2	7 10 3 1 1 3 8 2	3 3 7 2 4 2 1 1 1 3 3 2 1 1 0 2 2	10 11 16 0 0 6 0 0	0 3 0 0 0 0 0	2 6 2 2 1 0 1	0 0 0 1 0 0 0	1 0 0 1 0 0 0 0	1 0 0 0 0 0 1 0	9 16 9 -14 -3 17 -9 -2 13	3PT% FT% 2nd FG% 3PT% FT% GM FG% 3PT% FT%	3-15 7-12 9-22 2-8 18-19 14-47 5-23 25-31	20.0% 58.3% 40.9% 25.0% 94.7% 29.8% 21.7% 80.6%
0 3 13 4 5 15 11	Braelen Bridge Terry Roberts Kario Oquend Mardrez McB Jusaun Holt Frank Anseler Jailyn Ingram Justin Hill Jabri Abdur-R	Fes Ci G G lo G rride G	21:16 30:09 16:36 14:51 15:43 18:31 05:26	3-5 4-11 0-3 0-3 1-3 0-1 0-4	0-0 2-6 0-2 0-3 1-3 0-0 0-2	4-4 5-8 6-6 0-0 0-0 3-4 0-0	2 4 0 0 1 2 0 0	5 6 3 1 1 2 6 2 1 3	7 10 3 1 1 3 8 2 1 4	3 3 7 2 4 2 1 1 1 3 3 2 1 1 0	10 11 16 0 0 6 0 12 3	0 3 0 0 0 0 0 0	2 6 2 2 1 0 1 1	0 0 0 1 0 0	1 0 0 1 0 0 0	1 0 0 0 0 0 1	9 16 9 -14 -3 17 -9 -2	3PT% FT% 2nd FG% 3PT% FT% GM FG% 3PT% FT%	3-15 7-12 9-22 2-8 18-19 14-47 5-23 25-31	20.0% 58.3% 40.9% 25.0% 94.7% 29.8% 21.7% 80.6%
0 3 13 4 5 15 11 1 Tea	Braelen Bridgi Terry Roberts Kario Oquend Mardrez McB Jusaun Holt Frank Anseler Jailyn Ingram Justin Hill Jabri Abdur-Rim	Fes Ci G G lo G rride G	21:16 30:09 16:36 14:51 15:43 18:31 05:26 27:27	3-5 4-11 0-3 0-3 1-3 0-1 0-4 3-7 0-5	0-0 0-0 2-6 0-2 0-3 1-3 0-0 0-2 2-3 0-4	4-4 5-8 6-6 0-0 0-0 3-4 0-0 0-0 4-4 3-5	2 4 0 0 1 2 0 0 1 1	5 6 3 1 1 2 6 2 1 3	7 10 3 1 1 3 8 2 1 4	3 3 7 2 4 2 1 1 1 3 3 2 1 1 0 2 2 1 1 2	10 11 16 0 0 6 0 12 3	0 3 0 0 0 0 0 2 1	2 6 2 2 1 0 1 1 0	0 0 0 1 0 0 0 1 2	1 0 0 1 0 0 0 0 0	1 0 0 0 0 0 1 0 0	9 16 9 -14 -3 17 -9 -2 13 4	3PT% FT% 2nd FG% 3PT% FT% GM FG% 3PT% FT%	3-15 7-12 9-22 2-8 18-19 14-47 5-23 25-31	20.0% 58.3% 40.9% 25.0% 94.7% 29.8% 21.7% 80.6%
0 3 13 4 5 15 11	Braelen Bridgi Terry Roberts Kario Oquend Mardrez McB Jusaun Holt Frank Anseler Jailyn Ingram Justin Hill Jabri Abdur-Rim	Fes Ci G G lo G rride G	21:16 30:09 16:36 14:51 15:43 18:31 05:26 27:27	3-5 4-11 0-3 0-3 1-3 0-1 0-4 3-7	0-0 0-0 2-6 0-2 0-3 1-3 0-0 0-2 2-3 0-4	4-4 5-8 6-6 0-0 0-0 3-4 0-0 0-0 4-4 3-5	2 4 0 0 1 2 0 0 1 1	5 6 3 1 1 2 6 2 1 3	7 10 3 1 1 3 8 2 1 4	3 3 7 2 4 2 1 1 1 3 3 2 1 1 0 2 2	10 11 16 0 0 6 0 12 3	0 3 0 0 0 0 0 2 1	2 6 2 1 0 1 1 0 1	0 0 0 1 0 0 0 1 2	1 0 0 1 0 0 0 0 0 0	1 0 0 0 0 0 0 1 0 0 0	9 16 9 -14 -3 17 -9 -2 13 4	3PT% FT% 2nd FG% 3PT% FT% GM FG% 3PT% FT%	3-15 7-12 9-22 2-8 18-19 14-47 5-23 25-31	20.0% 58.3% 40.9% 25.0% 94.7% 29.8% 21.7% 80.6%
0 3 13 4 5 15 11 1 Tea	Braelen Bridgi Terry Roberts Kario Oquend Mardrez McB Jusaun Holt Frank Anseler Jailyn Ingram Justin Hill Jabri Abdur-Rim	Fes Ci G G lo G rride G	21:16 30:09 16:36 14:51 15:43 18:31 05:26 27:27	3-5 4-11 0-3 0-3 1-3 0-1 0-4 3-7 0-5	0-0 0-0 2-6 0-2 0-3 1-3 0-0 0-2 2-3 0-4	4-4 5-8 6-6 0-0 0-0 3-4 0-0 0-0 4-4 3-5	2 4 0 0 1 2 0 0 1 1	5 6 3 1 1 2 6 2 1 3	7 10 3 1 1 3 8 2 1 4	3 3 7 2 4 2 1 1 1 3 3 2 1 1 0 2 2 1 1 2	10 11 16 0 0 6 0 12 3	0 3 0 0 0 0 0 2 1	2 6 2 1 0 1 1 0 1	0 0 0 1 0 0 0 1 2	1 0 0 1 0 0 0 0 0	1 0 0 0 0 0 0 1 0 0 0	9 16 9 -14 -3 17 -9 -2 13 4	3PT% FT% 2nd FG% 3PT% FT% GM FG% 3PT% FT%	3-15 7-12 9-22 2-8 18-19 14-47 5-23 25-31	20.0% 58.3% 40.9% 25.0% 94.7% 29.8% 21.7% 80.6%
0 3 13 4 5 15 11 1 Tea	Braelen Bridgi Terry Roberts Kario Oquend Mardrez McB Jusaun Holt Frank Anseler Jailyn Ingram Justin Hill Jabri Abdur-Rim	Fes Ci G G lo G rride G	21:16 30:09 16:36 14:51 15:43 18:31 05:26 27:27	3-5 3-5 4-11 0-3 0-3 1-3 0-1 0-4 3-7 0-5	0-0 0-0 2-6 0-2 0-3 1-3 0-0 0-2 2-3 0-4	4-4 5-8 6-6 0-0 0-0 3-4 0-0 0-0 4-4 3-5	2 4 0 0 1 2 0 0 1 1 1	5 6 3 1 1 2 6 2 1 3 6	7 110 3 1 1 1 3 8 2 1 4 7	3 3 7 2 4 2 1 1 1 3 3 2 1 1 0 2 2 1 2 2 2 2 2 2 2 2 2 2 2 2 2	10 11 16 0 0 6 0 12 3 0	0 3 0 0 0 0 0 2 1	2 6 2 2 1 0 1 1 0 1 1 1 8 echn	0 0 0 1 0 0 0 1 2	1 0 0 0 0 0 0 0 0 Poul	1 0 0 0 0 0 1 0 0 0 0 0 2 s::N	9 16 9 -14 -3 17 -9 -2 13 4	3PT% FT% 2nd FG% 3PT% FT% GM FG% 3PT% FT%	3-15 7-12 9-22 2-8 18-19 14-47 5-23 25-31	20.0% 58.3% 40.9% 25.0% 94.7% 29.8% 21.7% 80.6%
0 3 13 4 5 15 11 1 Tear	Braelen Bridge Terry Roberts Kario Oquend Mardrez McB Jusaun Holt Frank Anseler Jailyn Ingram Justin Hill Jabri Abdur-R m	es C i G io G ride G m	21:16 30:09 16:36 14:51 15:43 18:31 05:26 27:27 22:50	3-5 3-5 4-11 0-3 0-3 1-3 0-1 0-4 3-7 0-5	0-0 0-0 2-6 0-2 0-3 1-3 0-0 0-2 2-3 0-4 7 5-23	4-4 5-8 6-6 0-0 0-0 3-4 0-0 0-0 4-4 3-5	2 4 0 0 0 1 2 0 0 1 1 1	5 6 3 1 1 2 6 2 1 3 6	7 10 3 1 1 3 8 2 1 4 7 7 447 3	3 3 7 2 4 2 1 1 1 3 3 2 1 1 0 2 2 1 2 2 2 2 2 2 2 2 2 2 2 2 2	10 11 16 0 0 6 0 12 3 0	0 3 0 0 0 0 0 2 1	2 6 2 2 1 0 1 1 1 0 1 18	0 0 0 1 0 0 1 2	1 0 0 1 0 0 0 0 0 0 0 0 Pour Poul Poring	1 0 0 0 0 0 1 0 0 0 0 0 2 s::N	9 16 9 -14 -3 17 -9 -2 13 4	3PT% FT% 2nd FG% 3PT% FT% GM FG% 3PT% FT%	3-15 7-12 9-22 2-8 18-19 14-47 5-23 25-31	20.0% 58.3% 40.9% 25.0% 94.7% 29.8% 21.7% 80.6%
0 3 13 4 5 15 11 1 Tear	Braelen Bridg Terry Roberts Kario Oquend Mardrez McB Jusaun Holt Frank Anseler Jailyn Ingram Justin Hill Jabri Abdur-R m als	es C i G i G i G in G iride G im MSU 4 (1st 13:03) 8	21:16 30:09 16:36 14:51 15:43 18:31 05:26 27:27 22:50 UGA	3-5 4-11 0-3 0-3 1-3 0-1 0-4 3-7 0-5	0-0 0-0 2-6 0-2 0-3 1-3 0-0 0-2 2-3 0-4 7 5-23 Points Turnov	4-4 5-8 6-6 0-0 0-0 3-4 0-0 0-0 4-4 3-5	2 4 0 0 0 1 2 0 0 1 1 1 1	5 6 3 1 1 2 6 2 1 3 6 36 6	7 10 3 1 1 3 8 2 1 4 7 47 1 UGA	3 3 7 2 4 2 1 1 1 3 3 2 1 1 0 2 2 1 2 2 2 2 2 2 2 2 2 2 2 2 2	10 11 16 0 0 6 0 12 3 0	0 3 0 0 0 0 0 2 1	2 6 2 2 1 0 1 1 0 1 1 1 8 echn	0 0 0 1 0 0 1 2	1 0 0 0 0 0 0 0 0 Poul	1 0 0 0 0 0 1 0 0 0 0 2 s::N	9 16 9 -14 -3 17 -9 -2 13 4	3PT% FT% 2nd FG% 3PT% FT% GM FG% 3PT% FT%	3-15 7-12 9-22 2-8 18-19 14-47 5-23 25-31	20.0% 58.3% 40.9% 25.0% 94.7% 29.8% 21.7% 80.6%
0 3 13 4 5 15 11 1 Tear Tota	Braelen Bridg Terry Roberts Kario Oquend Mardrez McB Jusaun Holt Frank Anseler Jailyn Ingram Justin Hill Jabri Abdur-R m gest lead t Scoring Run	es C i G io G oride G m tahim MSU 4 (1st 13:03) 8 8(1st 2:03)	21:16 30:09 16:36 14:51 15:43 18:31 05:26 27:27 22:50	3-5 3-5 4-11 0-3 0-3 1-3 0-1 0-4 3-7 0-5 14-47	0-0 0-0 2-6 0-2 0-3 1-3 0-0 0-2 2-3 0-4 7 5-23 Points Turnov Paint	4-4 5-8 6-6 0-0 0-0 3-4 0-0 0-0 4-4 3-5 25-31	2 4 0 0 0 1 2 0 0 1 1 1 1	5 6 3 1 1 2 6 2 1 3 6 3 6 3 6 1 1 1 1 1 1 1 1 1 1 1 1 1	7 10 3 1 1 3 8 2 1 1 4 7 47 1 12 18	3 3 3 7 2 4 2 1 1 1 3 3 3 2 1 1 1 0 2 2 2 1 1 2	10 11 16 0 0 6 0 12 3 0 58	0 3 0 0 0 0 0 0 2 1	2 6 2 2 1 0 1 1 1 0 1 1 1 8 echn	0 0 0 1 0 0 0 1 2 4 ical	1 0 0 1 1 0 0 0 0 0 0 0 0 0 0 Foul	1 0 0 0 0 0 1 0 0 0 0 2 s::N	9 16 9 -14 -3 17 -9 -2 13 4	3PT% FT% 2nd FG% 3PT% FT% GM FG% 3PT% FT%	3-15 7-12 9-22 2-8 18-19 14-47 5-23 25-31	20.0% 58.3% 40.9% 25.0% 94.7% 29.8% 21.7% 80.6%
0 3 13 4 5 15 11 1 Tear Tota	Braelen Bridg Terry Roberts Kario Oquend Mardrez McB Jusaun Holt Frank Anseler Jailyn Ingram Justin Hill Jabri Abdur-R m als	es C G G O G M MSU 4 (1st 13:03) 8 8(1st 2:03) 1	21:16 30:09 16:36 14:51 15:43 18:31 05:26 27:27 22:50 UGA	3-5 3-5 4-11 0-3 0-3 1-3 0-1 0-4 3-7 0-5 14-47	0-0 0-0 2-6 0-2 0-3 1-3 0-0 0-2 2-3 0-4 7 5-23 Points Turnov	4-4 5-8 6-6 0-0 0-0 3-4 0-0 0-0 4-4 3-5 25-31	2 4 0 0 0 1 2 0 0 1 1 1 1	5 6 3 1 1 2 6 2 1 3 6 36 6	7 10 3 1 1 3 8 2 1 4 7 47 1 UGA	3 3 3 7 2 4 2 1 1 1 3 3 3 2 1 1 1 0 2 2 2 1 1 2	10 11 16 0 0 6 0 12 3 0	0 3 0 0 0 0 0 2 1	2 6 2 2 1 0 1 1 1 0 1 18	0 0 0 1 0 0 0 1 2 4 ical	1 0 0 1 0 0 0 0 0 0 0 0 Pour Poul Poring	1 0 0 0 0 0 1 0 0 0 0 2 s::N	9 16 9 -14 -3 17 -9 -2 13 4	3PT% FT% 2nd FG% 3PT% FT% GM FG% 3PT% FT%	3-15 7-12 9-22 2-8 18-19 14-47 5-23 25-31	20.0% 58.3% 40.9% 25.0% 94.7% 29.8% 21.7% 80.6%
0 3 13 4 5 15 11 1 Tear Tota Bigg Bes	Braelen Bridg Terry Roberts Kario Oquend Mardrez McB Jusaun Holt Frank Anseler Jailyn Ingram Justin Hill Jabri Abdur-R m gest lead t Scoring Run	es C i G io G oride G m tahim MSU 4 (1st 13:03) 8 8(1st 2:03)	21:16 30:09 16:36 14:51 15:43 18:31 05:26 27:27 22:50 UGA	3-5 3-5 4-111 0-3 0-3 1-3 0-1 0-4 3-7 0-5 14-47	0-0 0-0 2-6 0-2 0-3 1-3 0-0 0-2 2-3 0-4 7 5-23 Points Turnov Paint	4-4 5-8 6-6 0-0 0-0 3-4 0-0 0-0 4-4 3-5 25-31	2 4 0 0 0 1 2 0 0 1 1 1 1	5 6 3 1 1 2 6 2 1 3 6 3 6 3 6 1 1 1 1 1 1 1 1 1 1 1 1 1	7 10 3 1 1 3 8 2 1 1 4 7 47 1 12 18	3 3 3 7 2 4 4 2 1 1 1 1 3 3 3 3 2 1 1 1 0 2 2 2 1 1 2 2 2 1 1 2	10 11 16 0 0 6 0 12 3 0 58	0 3 0 0 0 0 0 0 2 1	2 6 2 2 1 0 1 1 1 0 1 1 1 8 echn	0 0 0 1 0 0 0 1 2 4 iical	1 0 0 1 1 0 0 0 0 0 0 0 0 0 0 Foul	1 0 0 0 0 0 1 0 0 0 0 2 s::N	9 16 9 -14 -3 17 -9 -2 13 4	3PT% FT% 2nd FG% 3PT% FT% GM FG% 3PT% FT%	3-15 7-12 9-22 2-8 18-19 14-47 5-23 25-31	20.0% 58.3% 40.9% 25.0% 94.7% 29.8% 21.7% 80.6%

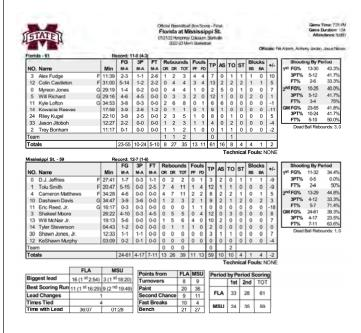
Game 17 • No. 21 Auburn 69, Mississippi State 63 01/14/2023 • Auburn, Alabama • Neville Arena



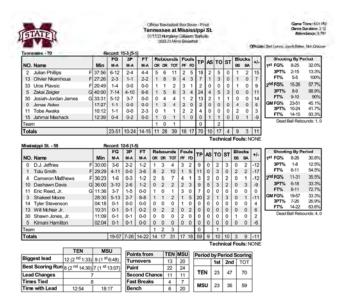
MSU 22 41 63

AUB 30

Game 19 • Florida 61, Mississippi State 59 01/21/2023 • Starkville, Mississippi • Humphrey Coliseum



Game 18 • No. 9 Tennessee 70, Mississippi State 59 01/17/2023 • Starkville, Mississippi • Humphrey Coliseum



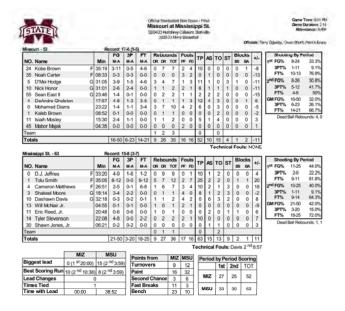
Game 20 • No. 2 Alabama 66, Mississippi State 63 01/25/2023 • Tuscaloosa, Alabama • Coleman Coliseum

NC	ZAA.					Ň	lissi: /25/23	Basket SSIPP Colema 23 Alaba	i St.	at A	laba	ima loosa				Offi	nials:	Terry	Oglesby, N	Game Du Attenda	ne: 8:00 P ration: 2:0 nce: 11,68
Aissi:	ssippi St 63		Re	cord: 12	2-8 (1-7)												,	-9		
				FG	3P	FT		ounds		sluc	TP	AS	то	ST	Blo		+/-	П		ng By Pe	
	Name		Min	M-A	M-A			R TO							BS	BA		11	t FG%	17-30	56.7%
0	D.J. Jeffries	F	34:11	4-11	1-6	0-0		6 7	3	1	9	1	4	1	2	0	1	Ш	3PT%	2-6	33.3%
	Tolu Smith Cameron Matthews	F	21:07	6-9	0-0	3-5 0-2		5 7 1 1	3	3	15 6	3	3	0	1	1	7	Н.	FT% nd FG%	0-3	0%
4	Shakeel Moore	G	35:32	2-10	1-5	0-2		4 5	2	1	5	4	3	0	1	1	2	2	3PT%	9-26	34.6%
	Dashawn Davis	G	36:06	4-10	1-3	5-5		9 4	4		14	2	3	4	0	1	2	Ш	3P1% FT%	1-9 8-9	11.1%
	Will McNair Jr	u	19:36	4-5	0-1	0-0		2 3	3	3	8	1	0	1	1	0	-12	١,	M FG%	26-56	46.4%
11	Eric Reed, Jr.		10:03	1-4	0-1	0-0		0 1	3		2	0	0	0	0	0	-12	l۱°	3PT%	3-15	20.0%
14	Tyler Stevenson		11:41	2-3	0-0	0-0	0 :	3 3	1	1	4	0	0	0	0	0	-12	Ш	FT%	8-12	66.7%
Tean	n					_	0 :	2 2	+		0		0	Ĺ				_	Dead	Rall Rebo	unds: 2. 0
Tota	ıls			26-56	3-15	8-12	8 2	5 33	23	3 15	63	13	15	8	6	3	-3				
-	-											Т	echr	nical	Foul	s::N	ONE				
Mobo	ma - 66		Do.	cord: 18	o 2 (0 n							-									
uuuu	anu - 00			FG	3P	FT	Reb	ound	s F	ouls					Blo	cks		ΙГ	Shooti	ng By Pe	riod
NO.	Name		Min	M-A	M-A	M-A	OR	DR TO	T P	F FD	TP	AS	то	ST	BS	ВА	+/-	1	t FG%	10-30	33.3%
15	Noah Clowney	F	32:22	3-10	0-6	7-8	1	7 8	3 1	6	13	0	3	0	0	0	3	Ш	3PT%	3-16	18.8%
24	Brandon Miller	F	36:40	5-9	1-4	2-3	3	3 6	3	6	13	2	1	3	1	0	6	Ш	FT%	6-7	85.7%
14	Charles Bediako	С	12:37	0-1	0-0	0-0	2	1 3	3 4	1	0	0	2	0	1	1	-11	21	nd FG%	11-27	40.7%
	Jaden Bradley	G	11:42	2-7	0-1	0-0	0	1 1			4	1	1	0	0	1	-8	Ш	3PT%	2-12	16.7%
	Mark Sears	G	35:44	1-7	0-5	2-2	0	1 1			4	3	1	2	0	1	2	Ш	FT%	13-15	86.7%
	Rylan Griffen		12:41	2-6	1-5	0-0	0	1 1			5	0	0	0	0	0	-2	G	M FG%	21-57	36.8%
3											14	4	1	0	0	2	13	Ш	3PT%	5-28	17.9%
5	Jahvon Quinerly		26:55	4-9	1-3	5-6	0	4 4							-						
5	Noah Gurley		12:01	0-1	0-1	0-0	3	1 4	1 2	0	0	1	1	0	1	0	0	L	FT%	19-22	86.4%
5 4 10	Noah Gurley Dom Welch		12:01 09:48	0-1 2-5	0-1 2-3	0-0	3	1 4	1 1	0	0	1	1	0	0	1	10	L			
5 4 10 23	Noah Gurley Dom Welch Nick Pringle		12:01 09:48 08:07	0-1 2-5 2-2	0-1 2-3 0-0	0-0 0-0 3-3	0	1 4	1 1	0 0	0 6 7	1 0 0	1 0	0 0	0	1	0 10 4	L			
5 4 10 23 25	Noah Gurley Dom Welch Nick Pringle Nimari Burnett		12:01 09:48	0-1 2-5	0-1 2-3	0-0	3 0 0	1 4 1 1 1 1 0 0	1 1 2	0 0	0 6 7 0	1	1	0	0	1	10	L			
5 4 10 23 25 Tean	Noah Gurley Dom Welch Nick Pringle Nimari Burnett		12:01 09:48 08:07	0-1 2-5 2-2 0-0	0-1 2-3 0-0 0-0	0-0 0-0 3-3 0-0	3 0 0 0 3	1 4	1 2 2 0 0	2 0 0 0 0 0 0 0 1 0 0 1	0 6 7 0	1 0 0	1 0 0	0 0 0	0 0	1 0 0	0 10 4 -2	L			86.4% unds: 2, (
5 4 10 23 25	Noah Gurley Dom Welch Nick Pringle Nimari Burnett		12:01 09:48 08:07	0-1 2-5 2-2	0-1 2-3 0-0	0-0 0-0 3-3	3 0 0 0 3	1 4 1 1 1 1 0 0	1 2 2 0 0	0 0	0 6 7 0	1 0 0 0	1 0 0 1	0 0 0 0	0	1 0 0	0 10 4 -2	L			
5 4 10 23 25 Tean	Noah Gurley Dom Welch Nick Pringle Nimari Burnett n		12:01 09:48 08:07 01:23	0-1 2-5 2-2 0-0	0-1 2-3 0-0 0-0 5-28	0-0 0-0 3-3 0-0	3 0 0 0 3	1 4 1 1 1 1 0 0 3 6 24 3	1 2 2 0 0	2 0 0 0 0 0 0 0 1 0 0 1	0 6 7 0	1 0 0 0	1 0 0 1	0 0 0 0	0 0 0	1 0 0	0 10 4 -2				
5 4 10 23 25 Tean	Noah Gurley Dom Welch Nick Pringle Nimari Burnett n Ils		12:01 09:48 08:07 01:23	0-1 2-5 2-2 0-0	0-1 2-3 0-0 0-0	0-0 0-0 3-3 0-0	3 0 0 0 3	1 4 1 1 1 1 0 0 3 6 24 3	1 2 2 0 0	2 0 1 0 2 4 0 1	0 6 7 0 0	1 0 0 0	1 0 0 1 12 echr	0 0 0 0 5	0 0 0	1 0 0 6	0 10 4 -2				
5 4 10 23 25 Tean Tota	Noah Gurley Dom Welch Nick Pringle Nimari Burnett n ils MSU gest lead 11 (1st 9:3	-	12:01 09:48 08:07 01:23	0-1 2-5 2-2 0-0 21-57	0-1 2-3 0-0 0-0 5-28	0-0 0-0 3-3 0-0 19-22	3 0 0 0 3 12	1 4 1 1 1 1 0 0 3 6 24 3	1 1 1 2 0 0 0 0 0 0 0 0 0 0 0 0 0 0 0 0	2 0 1 0 2 4 0 1	0 6 7 0 0	1 0 0 0	1 0 0 1 12 echr	0 0 0 0 5 nical	0 0 0	1 0 0 6	0 10 4 -2				
5 4 10 23 25 Tean Tota Bigg	Noah Gurley	55) 9	12:01 09:48 08:07 01:23	0-1 2-5 2-2 0-0 21-57 21-57	0-1 2-3 0-0 0-0 5-28	0-0 0-0 3-3 0-0 19-22 from	3 0 0 0 3 12	1 4 1 1 1 1 0 0 3 6 24 3 9 3	1 1 1 2 0 0 0 0 0 0 0 0 0 0 0 0 0 0 0 0	2 0 0 2 4 0 1 5 23	0 6 7 0 0 66	1 0 0 0 11 To	1 0 0 1 12 echr	0 0 0 0 5 nical	0 0 0 7 Foul	1 0 0 6	0 10 4 -2				
5 4 10 23 25 Tean Tota Bigg Best Lead	Noah Gurley Dom Welch Nick Pringle Nimari Burnett n ils MSU gest lead 11 (1st 9:3	-	12:01 09:48 08:07 01:23	0-1 2-5 2-2 0-0 21-57 21-57	0-1 2-3 0-0 0-0 5-28	0-0 0-0 3-3 0-0 19-22 from ers	3 0 0 0 3 12 M	1 4 1 1 1 1 0 0 3 6 24 3 9 :	1 1 1 2 0 0 0 0 0 0 0 0 0 0 0 0 0 0 0 0	2 0 1 0 2 4 0 1	0 6 7 0 0 66	1 0 0 0	1 0 0 1 12 echr	0 0 0 0 5 nical	0 0 0 7 Foul	1 0 0 6	0 10 4 -2				

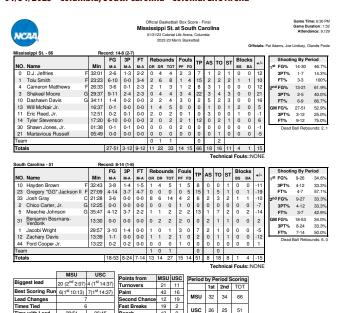
Game 21 • Mississippi State 81, No. 11 TCU • Texas Christian 74 • OT 01/28/2023 • Starkville, Mississippi • Humphrey Coliseum



Game 23 • Mississippi State 63, Missouri 52 02/04/2023 • Starkville, Mississippi • Humphrey Coliseum



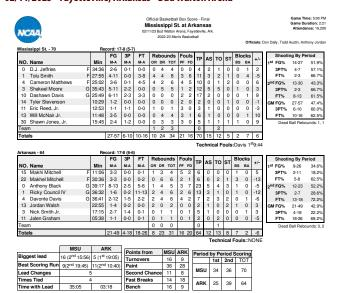
Game 22 • Mississippi State 66, South Carolina 51 01/31/2023 • Columbia, South Carolina • Colonial Life Arena



Game 24 • Mississippi State 64, LSU 53 02/08/2023 • Starkville, Mississippi • Humphrey Coliseum



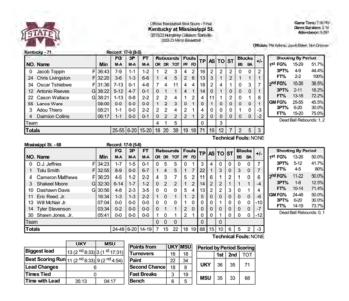
Game 25 • Mississippi State 70, Arkansas 64 02/11/2023 • Fayetteville, Arkansas • Bud Walton Arena



Game 27 • Mississippi State 69, Ole Miss 61 • OT 02/18/2023 • Oxford, Mississippi • The Sandy and John Black Pavilion at Ole Miss

w	ZAA				02/18/2		Miss ndy ar	issi nd Joh	ppi S	St. a	t OI	at Ole	iss	Oxford			Terry	Ogles	oy, Byron Jarr	Game I Atte	Time: 2:30 P Duration: 2: ndance: 7,11 r Voyard-Tac
lissi	ssippi St 69		Re	cord: 18		_	_			_											
				FG	3P	FT			nds		uls	TP	AS	то	ST	Blo		+/-		oting By I	
	Name		Min	M-A	M-A	M-A	-	DR	TOT	PF	FD					BS	BA		1 st FG%		61.9%
0	D.J. Jeffries	F	35:39	3-5	2-3	2-2	0	7	7	0	1	10	0	4	1	0	0	12	3PT ⁵		28.6%
1	Tolu Smith	F	34:48	6-10	0-0	5-7	3	9	12	5	6	17	5	3	1	0	0	6	FT%	4-6	66.7%
4	Cameron Matth Shakeel Moore		30:48 28:29	5-7	0-0	7-7 2-2	0	5	7	2	4	17	3	1	0	0	0	18 7	2 nd FG%		25.9%
3				0-2	0-2			4	0		4				2				3PT ⁹		0.0%
10	Dashawn Davis Shawn Jones		38:10 10:59	5-13 2-7		2-3 0-0	2	1	6	1 2	0	12	3	3	0	0	0	15 -6	FT%		90.9%
		Jr.		1-3	1-4	0-0		1					1	0	0			-	:OT FG%		100.0%
11	Eric Reed, Jr.	-	21:43	2-4	0-2		0	0	1	3	0	2	0	0	0	1	0	-4	3P19	6 1-1 4-4	100.0%
14	Tyler Stevensor	in				0-0	0	-	0					-							100%
13	Will McNair Jr.	ter.	10:12	0-0	0-0	0-0	0	4	4	2	0	0	0	1	0	0	0	2	GM FG%		
12	KeShawn Murp	ony	02:33	0-1	0-1	0-0	0	1	1	-	0	0	0	· ·	U	0	U	-3	3P19	6 3-18 18-21	16.7%
Fear Fota				24-52	3-18	18-21	0	37	5	_	16	0 69	15	19	4	1		8			85.7% bounds: 1.
						10-21	9	-	46	20	10		Te	chn	ical	Foul	s::N	-	500		
lle N	liss - 61		Re	cord: 10)-17 (2-	12)							Te	echn	ical		•	-			
				FG	3P	12) FT	Re	bou	nds	Fo	uls	TP	AS		ical	Blo	cks	-	Shoo	oting By I	
NO.	Name		Min	FG M-A	3P M-A	12) FT M-A	Re	DR	nds тот	Fo PF	uls FD		AS	то	ST	Blo	cks BA	+/-	Shoot 1 st FG%	oting By I	39.3%
NO.	Name Myles Burns	F	Min 39:13	FG M-A 3-10	3P M-A 0-3	12) FT M-A 4-4	Re or	DR 3	nds тот 6	Fo PF	uls FD	10	AS 1	TO 1	ST	Bloo BS	cks BA	+/- -3	Shoot 1st FG% 3PT	oting By I 11-28 6 2-9	39.3% 22.2%
NO. 3 4	Name Myles Burns Jaemyn Brakef	field F	Min 39:13 43:29	FG M-A 3-10 8-15	0-17 (2- 3P M-A 0-3 1-6	12) FT M-A 4-4 3-5	Re or 3	3 6	nds TOT 6	Fo PF 2 2	uls FD 2 5	10	AS 1 3	TO 1 1	ST 7 2	Bloo BS 0	BA 0 0	+/- -3 -8	Shoo 1 st FG% 3PT° FT%	oting By I 11-28 6 2-9 9-13	39.3% 22.2% 69.2%
NO. 3 4 21	Name Myles Burns Jaemyn Brakef Robert Allen	field F	Min 39:13 43:29 14:46	FG M-A 3-10 8-15 3-4	0-17 (2- 3P M-A 0-3 1-6 0-0	12) FT M-A 4-4 3-5 2-6	Re or 3 2	3 6 2	nds TOT 6 8	Fo PF 2 2 2	uls FD 2 5	10 20 8	1 3 0	TO 1 1 0	7 2 0	Bloo BS 0 1	0 0 0	+/- -3 -8 -11	Shoo 1 st FG% 3PT° FT% 2 nd FG%	11-28 6 2-9 9-13 8-27	39.3% 22.2% 69.2% 29.6%
NO. 3 4 21 1	Name Myles Burns Jaemyn Brakef Robert Allen Amaree Abram	field F F	Min 39:13 43:29 14:46 38:25	FG M-A 3-10 8-15 3-4 1-9	0-17 (2- 3P M-A 0-3 1-6 0-0 1-3	12) FT M-A 4-4 3-5 2-6 2-2	Re or 3 2 1	3 6 2 2	nds TOT 6 8 3 2	Fo PF 2 2 2 2	uls FD 2 5 5	10 20 8 5	1 3 0 3	TO 1 1 0 2	7 2 0 2	Bloo BS 0 1 0	0 0 0 0	+/- -3 -8 -11	Shoo 1st FG% 3PT* FT% 2nd FG% 3PT*	oting By I 11-28 % 2-9 9-13 8-27 % 1-12	39.3% 22.2% 69.2% 29.6% 8.3%
NO. 3 4 21 1	Myles Burns Jaemyn Brakef Robert Allen Amaree Abram Matthew Murrel	field F F	Min 39:13 43:29 14:46 38:25 45:00	FG M-A 3-10 8-15 3-4 1-9 4-17	0-17 (2- 3P M-A 0-3 1-6 0-0 1-3 1-9	12) FT M-A 4-4 3-5 2-6 2-2 6-6	Re or 3 2 1 0	3 6 2 2 2	nds TOT 6 8 3 2 3	Fo pF 2 2 2 2 1	uls FD 2 5 5 2 4	10 20 8 5	1 3 0 3 6	1 1 0 2 1	7 2 0 2	Bloo BS 0 1 0 0	0 0 0 0 1	+/- -3 -8 -11 -6 -8	Shoo 1st FG% 3PT% FT% 2nd FG% 3PT%	oting By I 11-28 6 2-9 9-13 8-27 6-8	39.3% 22.2% 69.2% 29.6% 8.3% 75%
NO. 3 4 21 1 11	Myles Burns Jaemyn Brakef Robert Allen Amaree Abram Matthew Murrel Tye Fagan	field F F n G	Min 39:13 43:29 14:46 38:25 45:00 06:41	FG M-A 3-10 8-15 3-4 1-9 4-17 0-2	0-17 (2- 3P M-A 0-3 1-6 0-0 1-3 1-9 0-1	12) FT M-A 4-4 3-5 2-6 2-2 6-6 0-0	Re or 3 2 1 0 1	DR 3 6 2 2 2 0	nds TOT 6 8 3 2 3 0	Fo pF 2 2 2 2 1 0	uls FD 2 5 5 2 4 0	10 20 8 5 15	1 3 0 3 6 0	TO 1 1 0 2 1 0	7 2 0 2 1	Blo BS 0 1 0 0 0	0 0 0 0 0 1	+/- -3 -8 -11 -6 -8 -3	Shoo 1st FG% 3PT% FT% 2nd FG% 3PT% FT%	9-13 8-27 6-8 1-7	39.3% 22.2% 69.2% 29.6% 8.3% 75% 14.3%
NO. 3 4 21 1 11 14 00	Mame Myles Burns Jaemyn Brakef Robert Allen Amaree Abram Matthew Murrel Tye Fagan Jayveous McKi	field F F n G	Min 39:13 43:29 14:46 38:25 45:00 06:41 24:29	FG M-A 3-10 8-15 3-4 1-9 4-17 0-2 0-3	0-17 (2- 3P M-A 0-3 1-6 0-0 1-3 1-9 0-1 0-0	12) FT M-A 4-4 3-5 2-6 2-2 6-6 0-0 1-2	Re or 3 2 1 0 1 0	3 6 2 2 2 0 3	nds TOT 6 8 3 2 3 0 4	Fo pr 2 2 2 2 1 0 4	uls 2 5 5 2 4 0 2	10 20 8 5 15 0	1 3 0 3 6 0 0	1 1 0 2 1 0	7 2 0 2 1 0	Blo BS 0 1 0 0 0 0	0 0 0 0 1 0 0 0	+/- -3 -8 -11 -6 -8 -3 6	Shoot 1st FG% 3PT* FT% 2nd FG% 3PT* FT% :OT FG% 3PT*	bting By I 11-28 16 2-9 9-13 8-27 16 1-12 6-8 1-7 16 0-1	39.3% 22.2% 69.2% 29.6% 8.3% 75% 14.3% 0.0%
NO. 3 4 21 1 11 14 00 5	Mame Myles Burns Jaemyn Brakef Robert Allen Amaree Abram Matthew Murrel Tye Fagan Jayveous McKi James White	field F F n G	Min 39:13 43:29 14:46 38:25 45:00 06:41 24:29 05:41	FG M-A 3-10 8-15 3-4 1-9 4-17 0-2 0-3 0-0	0-17 (2- 3P M-A 0-3 1-6 0-0 1-3 1-9 0-1 0-0 0-0	12) FT M-A 4-4 3-5 2-6 2-2 6-6 0-0 1-2 0-0	Re or 3 2 1 0 1 0 1 0 1 0	3 6 2 2 2 0 3	nds TOT 6 8 3 2 3 0 4	Fo PF 2 2 2 2 1 0 4 0	uls FD 2 5 5 2 4 0 2	10 20 8 5 15 0	1 3 0 3 6 0 0 0	TO 1 1 0 2 1 0 0 1	7 2 0 2 1 0 1	Bloo BS 0 1 0 0 0 0 0 0 0	0 0 0 0 1 0 0	+/- -3 -8 -11 -6 -8 -3 6 -4	Shoot 1st FG% 3PT's FT% 2nd FG% 3PT's FT% :OT FG% 3PT's FT%	5 11-28 11-28 16 2-9 9-13 18-27 1-12 6-8 1-7 16 0-1 3-5	39.3% 22.2% 69.2% 29.6% 8.3% 75% 14.3% 0.0%
NO. 3 4 21 1 11 14 00 5 10	Name Myles Burns Jaemyn Brakef Robert Allen Amaree Abram Matthew Murrel Tye Fagan Jayveous McKi James White Theo Akwuba	field F F n G	Min 39:13 43:29 14:46 38:25 45:00 06:41 24:29	FG M-A 3-10 8-15 3-4 1-9 4-17 0-2 0-3	0-17 (2- 3P M-A 0-3 1-6 0-0 1-3 1-9 0-1 0-0	12) FT M-A 4-4 3-5 2-6 2-2 6-6 0-0 1-2	Re or 3 2 1 0 1 0 1 0 1	3 6 2 2 2 0 3	nds TOT 6 8 3 2 3 0 4 0 3	Fo pr 2 2 2 2 1 0 4	uls 2 5 5 2 4 0 2	10 20 8 5 15 0 1	1 3 0 3 6 0 0	TO 1 1 0 2 1 0 0 1 0	7 2 0 2 1 0	Blo BS 0 1 0 0 0 0	0 0 0 0 1 0 0 0	+/- -3 -8 -11 -6 -8 -3 6	Shoot 1st FG% 3PT* FT% 2nd FG% 3PT* FT% :OT FG% 3PT* FT% GM FG%	5ting By I 11-28 16 2-9 9-13 18-27 16 1-12 6-8 1-7 16 0-1 3-5 20-62	39.3% 22.2% 69.2% 29.6% 8.3% 75% 14.3% 0.0% 60%
NO. 3 4 21 1 11 14 00 5 10	Name Myles Burns Jaemyn Brakef Robert Allen Amaree Abram Matthew Murrel Tye Fagan Jayveous McKi James White Theo Akwuba	field F F n G	Min 39:13 43:29 14:46 38:25 45:00 06:41 24:29 05:41	FG M-A 3-10 8-15 3-4 1-9 4-17 0-2 0-3 0-0 1-2	0-17 (2- 3P M-A 0-3 1-6 0-0 1-3 1-9 0-1 0-0 0-0	12) FT M-A 4-4 3-5 2-6 2-2 6-6 0-0 1-2 0-0 0-1	Re or 3 2 1 0 1 0 1 0 1 2	DR 3 6 2 2 2 0 3 0 2	nds TOT 6 8 3 2 3 0 4 0 3 3	F0 PF 2 2 2 2 1 0 4 0 3	uls FD 2 5 5 2 4 0 2 0 0	10 20 8 5 15 0 1 0 2	1 3 0 3 6 0 0 0 0	TO 1 1 0 2 1 0 0 1 0 2 1 2	7 2 0 2 1 0 1 0 0 0	Bloc 88 0 1 0 0 0 0 0 0 0 0 0 0 0 0 0 0 0 0	0 0 0 0 1 0 0 0	*/3 -8 -11 -6 -8 -3 -6 -4 -3	Shoot 1st FG% 3PT's FT% 2nd FG% 3PT's FT% :OT FG% 3PT's FT%	biting By i 11-28 % 2-9 9-13 8-27 % 1-12 6-8 1-7 % 0-1 3-5 20-62 6-3-22	39.3% 22.2% 69.2% 29.6% 8.3% 75% 14.3% 0.0% 60% 32.3% 13.6%
NO. 3 4 21 1 11 14 00 5 10 Tear	Name Myles Burns Jaemyn Brakef Robert Allen Amaree Abram Matthew Murrel Tye Fagan Jayveous McKi James White Theo Akwuba	field F F n G	Min 39:13 43:29 14:46 38:25 45:00 06:41 24:29 05:41	FG M-A 3-10 8-15 3-4 1-9 4-17 0-2 0-3 0-0	0-17 (2- 3P M-A 0-3 1-6 0-0 1-3 1-9 0-1 0-0 0-0	12) FT M-A 4-4 3-5 2-6 2-2 6-6 0-0 1-2 0-0	Re or 3 2 1 0 1 0 1 0 1	3 6 2 2 2 0 3	nds TOT 6 8 3 2 3 0 4 0 3	F0 PF 2 2 2 2 1 0 4 0 3	uls FD 2 5 5 2 4 0 2	10 20 8 5 15 0 1	1 3 0 3 6 0 0 0 0 0 0 13	TO 1 1 0 2 1 0 0 1 0 2 8	7 2 0 2 1 0 1 0 0 0	Bloo BS 0 1 0 0 0 0 0 0 0	0 0 0 0 0 1 0 0 0	*/3 -8 -11 -6 -8 -3 -6 -4 -3 -8	Shoot 1st FG% 3PT* FT% 2nd FG% 3PT* FT% :OT FG% 3PT* FT% GM FG% 3PT* FT%	biting By I 11-28 % 2-9 9-13 8-27 % 1-12 6-8 1-7 % 0-1 3-5 20-62 8-26 3-22 18-26	39.3% 22.2% 69.2% 29.6% 8.3% 75% 14.3% 0.0% 60% 32.3% 13.6%
NO. 3 4 21 1 11 14 00 5	Name Myles Burns Jaemyn Brakef Robert Allen Amaree Abram Matthew Murrel Tye Fagan Jayveous McKi James White Theo Akwuba	field F F n G HI G	Min 39:13 43:29 14:46 38:25 45:00 06:41 24:29 05:41 07:16	FG M-A 3-10 8-15 3-4 1-9 4-17 0-2 0-3 0-0 1-2	0-17 (2- 3P M-A 0-3 1-6 0-0 1-3 1-9 0-1 0-0 0-0	12) FT M-A 4-4 3-5 2-6 2-2 6-6 0-0 1-2 0-0 0-1	Re or 3 2 1 0 1 0 1 0 1 2	DR 3 6 2 2 2 0 3 0 2	nds TOT 6 8 3 2 3 0 4 0 3 3	F0 PF 2 2 2 2 1 0 4 0 3	uls FD 2 5 5 2 4 0 2 0 0	10 20 8 5 15 0 1 0 2	1 3 0 3 6 0 0 0 0 0 0 13	TO 1 1 0 2 1 0 0 1 0 2 1 2	7 2 0 2 1 0 1 0 0 0	Bloo BS 0 1 0 0 0 0 0 0 0	0 0 0 0 0 1 0 0 0	*/3 -8 -11 -6 -8 -3 -6 -4 -3 -8	Shoot 1st FG% 3PT* FT% 2nd FG% 3PT* FT% :OT FG% 3PT* FT% GM FG% 3PT* FT%	biting By I 11-28 % 2-9 9-13 8-27 % 1-12 6-8 1-7 % 0-1 3-5 20-62 8-26 3-22 18-26	39.3% 22.2% 69.2% 29.6% 8.3% 75% 14.3% 0.0% 60% 32.3% 13.6%
NO. 3 4 21 1 11 14 00 5 10 Tear	Name Myles Burns Jaemyn Brakef Robert Allen Amaree Abram Matthew Murrel Tye Fagan Jayveous McKi James White Theo Akwuba n als	field F F n G dill G	Min 39:13 43:29 14:46 38:25 45:00 06:41 24:29 05:41 07:16	FG M-A 3-10 8-15 3-4 1-9 4-17 0-2 0-3 0-0 1-2 20-62	0-17 (2- 3P M-A 0-3 1-6 0-0 1-3 1-9 0-1 0-0 0-0 0-0	12) FT M-A 4-4 3-5 2-6 2-2 6-6 0-0 1-2 0-0 0-1	Re or 3 2 1 0 1 0 1 0 1 2 11	DR 3 6 2 2 2 0 3 0 2	nds TOT 6 8 3 2 3 0 4 0 3 3 3 3 3 3	F0 PF 2 2 2 2 1 0 4 0 3	2 5 5 2 4 0 2 0 0 20	10 20 8 5 15 0 1 0 2 0 61	AS 1 3 0 3 6 0 0 0 0 0 T6	TO 1 1 0 2 1 0 0 1 0 2 8	7 2 0 2 1 0 1 0 0 0 ical	Bloc BS 0 1 0 0 0 0 0 0 0 0 1 1 Foul	0 0 0 0 0 1 0 0 0 0	*/3 -8 -11 -6 -8 -3 -6 -4 -3 -8	Shoot 1st FG% 3PT* FT% 2nd FG% 3PT* FT% :OT FG% 3PT* FT% GM FG% 3PT* FT%	biting By I 11-28 % 2-9 9-13 8-27 % 1-12 6-8 1-7 % 0-1 3-5 20-62 8-26 3-22 18-26	39.3% 22.2% 69.2% 29.6% 8.3% 75% 14.3% 0.0% 60% 32.3% 13.6%
NO. 3 4 21 1 11 14 00 5 10 Tear	Mame Myles Burns Jaemyn Brakef Robert Allen Amaree Abram Matthew Murrel Tye Fagan Jayveous McKi James White Theo Akwuba n als	field F G G H G G III G	Min 39:13 43:29 14:46 38:25 45:00 06:41 24:29 05:41 07:16	FG M-A 3-10 8-15 3-4 1-9 4-17 0-2 0-3 0-0 1-2 20-62 M	0-17 (2- 3P M-A 0-3 1-6 0-0 1-3 1-9 0-1 0-0 0-0 0-0 3-22	12) FT M-A 4-4 3-5 2-6 6-6 0-0 1-2 0-0 0-1 18-26 ts from overs	Re or 3 2 1 0 1 0 1 0 1 2 11	DR 3 6 2 2 2 2 0 3 0 2 1 21	nds TOT 6 8 3 2 3 0 4 0 3 3 3 3 6 8 8 8 9 9 9 9 9 9 9 9 9 9 9 9 9	Fo pr 2 2 2 2 2 1 0 4 0 3	2 5 5 2 4 0 2 0 0 20	10 20 8 5 15 0 1 0 2 0 61	AS 1 3 0 3 6 0 0 0 0 Table 13 Te	1 1 0 2 1 0 0 1 0 2 8 Period	7 2 0 2 1 0 1 0 0 0 ical	8 0 1 0 0 0 0 0 0 0 0 1 Foul	0 0 0 0 0 0 0 0 0 0 0 0 0 0 0 0 0 0 0	*/3 -8 -11 -6 -8 -3 -6 -4 -3 -8	Shoot 1st FG% 3PT* FT% 2nd FG% 3PT* FT% :OT FG% 3PT* FT% GM FG% 3PT* FT%	biting By I 11-28 % 2-9 9-13 8-27 % 1-12 6-8 1-7 % 0-1 3-5 20-62 8-26 3-22 18-26	39.3% 22.2% 69.2% 29.6% 8.3% 75% 14.3% 0.0% 60% 32.3% 13.6%
NO. 3 4 21 1 11 14 00 5 10 Tear	Mame Myles Burns Jaemyn Brakef Robert Allen Amaree Abram Matthew Murrei Tye Fagan Jayveous McKi James White Theo Akwuba Theo Akwuba Theo Akwuba Theo Akwuba Theo Akwuba Theo Akwuba	MSU	Min 39:13 43:29 14:46 38:25 45:00 06:41 24:29 05:41 07:16	FG M-A 3-10 8-15 3-4 1-9 4-17 0-2 0-3 0-0 1-2 20-62 M	0-17 (2- 3P M-A 0-3 1-6 0-0 0-0 1-3 1-9 0-1 0-0 0-0 0-0 3-22	12) FT M-A 4-4 3-5 2-6 6-6 0-0 1-2 0-0 0-1 18-26	Re or 3 2 1 0 1 0 1 2 11	DR 3 6 2 2 2 0 3 0 2 1 21	nds TOT 6 8 3 2 3 0 4 0 3 3 3 3 3 6 6 8 8 3 6 6 8 8 8 9 9 9 9 9 9 9 9 9 9 9 9 9	FO PF 2 2 2 2 1 0 4 0 3 16 16 34	uls FD 2 5 5 2 4 0 2 0 0	10 20 8 5 15 0 1 0 2 0 61	AS 1 3 0 3 6 0 0 0 0 13 Te	TO 1 1 0 2 1 0 0 1 0 2 8 echn Perid	7 2 0 2 1 0 1 0 0 ical	Bloom BS 0 1 0 0 0 0 0 0 0 0 0 0 0 0 0 0 0 0 0	0 0 0 0 0 0 0 0 0 0 0 0 0 0 0 0 0 0 0	*/3 -8 -11 -6 -8 -3 -6 -4 -3 -8	Shoot 1st FG% 3PT* FT% 2nd FG% 3PT* FT% :OT FG% 3PT* FT% GM FG% 3PT* FT%	biting By I 11-28 % 2-9 9-13 8-27 % 1-12 6-8 1-7 % 0-1 3-5 20-62 8-26 3-22 18-26	39.3% 22.2% 69.2% 29.6% 8.3% 75% 14.3% 0.0% 60% 32.3% 13.6%
NO. 3 4 21 1 11 14 00 5 10 Tear Tota	Name Myles Burns Jaemyn Brakef Robert Allen Amaree Abram Matthew Murrel Tye Fagan Jayveous McKi James White Theo Akwuba m alls gest lead 1 R Scoring Run T G Changes	MSU	Min 39:13 43:29 14:46 38:25 45:00 06:41 24:29 05:41 07:16	FG M-A 3-10 8-15 3-4 1-9 4-17 0-2 0-3 0-0 1-2 20-62 M	D-17 (2- 3P M-A 0-3 1-6 0-0 1-3 1-9 0-1 0-0 0-0 0-0 3-22 Poin Turn Pain Seco	12) FT M-A 4-4 3-5 2-6 6-6 6-0 0 1-2 0-0 0-1 18-26 ts from overs t	Re or 3 2 1 0 1 0 1 1 0 1 2 111	DR 3 6 2 2 2 0 3 0 2 1 21 MS	nds	FO PF 2 2 2 2 1 0 4 0 3 3 16 34 5	uls FD 2 5 5 2 4 0 2 0 0	10 20 8 5 15 0 1 0 2 0 61	AS 1 3 0 3 6 0 0 0 0 Table 13 Te	1 1 0 2 1 0 0 1 0 2 8 Period	7 2 0 2 1 0 1 0 0 13 ical	8 0 1 0 0 0 0 0 0 0 0 1 Foul	0 0 0 0 0 0 0 0 0 0 0 0 0 0 0 0 0 0 0	*/3 -8 -11 -6 -8 -3 -6 -4 -3 -8	Shoot 1st FG% 3PT* FT% 2nd FG% 3PT* FT% :OT FG% 3PT* FT% GM FG% 3PT* FT%	biting By I 11-28 % 2-9 9-13 8-27 % 1-12 6-8 1-7 % 0-1 3-5 20-62 8-26 3-22 18-26	39.3% 22.2% 69.2% 29.6% 8.3% 75% 14.3% 0.0% 60% 32.3% 13.6%
NO. 3 4 21 1 11 14 00 5 10 Tear Tota Bigg	Mame Myles Burns Jaemyn Brakef Robert Allen Amaree Abram Matthew Murrei Tye Fagan Jayveous McKi James White Theo Akwuba Theo Akwuba Theo Akwuba Theo Akwuba Theo Akwuba Theo Akwuba	MSU	Min 39:13 43:29 14:46 38:25 45:00 06:41 24:29 05:41 07:16	FG M-A 3-10 8-15 3-4 1-9 4-17 0-2 0-3 0-0 1-2 20-62 4 1-9 9:29) 2:51)	D-17 (2- 3P M-A 0-3 1-6 0-0 1-3 1-9 0-1 0-0 0-0 0-0 3-22 Poin Turn Pain Seco	12) FT M-A 4-4 3-5 6-6 0-0 1-2 0-0 0-1 18-26 ts from overs t Breaks	Re or 3 2 1 0 1 0 1 1 0 1 2 111	DR 3 6 2 2 2 0 3 0 2 1 21	nds	FO PF 2 2 2 2 1 0 4 0 3 16 16 34	uls FD 2 5 5 2 4 0 2 0 0	10 20 8 5 15 0 1 0 2 0 61	AS 1 3 0 3 6 0 0 0 0 13 Te	TO 1 1 0 2 1 0 0 1 0 2 8 echn Perid	7 2 0 2 1 0 1 0 0 ical	Bloom BS 0 1 0 0 0 0 0 0 0 0 0 0 0 0 0 0 0 0 0	0 0 0 0 1 0 0 0 0 1 1 0 0 0 0 0 0 1 1 0	*/3 -8 -11 -6 -8 -3 -6 -4 -3 -8	Shoot 1st FG% 3PT* FT% 2nd FG% 3PT* FT% :OT FG% 3PT* FT% GM FG% 3PT* FT%	biting By I 11-28 % 2-9 9-13 8-27 % 1-12 6-8 1-7 % 0-1 3-5 20-62 8-26 3-22 18-26	39.3% 22.2% 69.2% 29.6% 8.3% 75% 14.3% 0.0% 60% 32.3% 13.6%

Game 26 • Kentucky 71, Mississippi State 68 02/15/2023 • Starkville, Mississippi • Humphrey Coliseum



Game 28 • Missouri 66, Mississippi State 64 • OT 02/21/2023 • Columbia, Missouri • Mizzou Arena

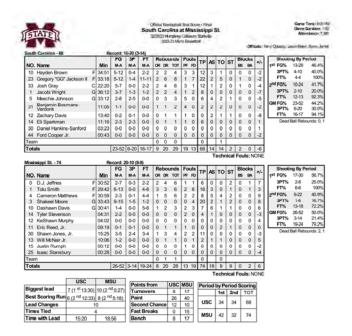
						i	Miss	issi 23 N	sketu ippi tzou 123 M	St. Iven	at N	lisse	ouri			ow	icials	Sleve	n Anderson, Do	Game D Attend	lime: 6:00 F uration: 2: lance: 12,0 s, Lee Cass
Vissi	ssippi St 64		R	ecord:			_					_	_	_				_		_	
NO.	Name		Min	FG M-A	3P M-A	FT M-A			nds TOT		ruls FD	TP	AS	то	ST	Blo 88	cks BA	+/-	Shootin 1st FG%	12-25	eriod 48.0%
0	D.J. Jeffries	F	29:18	4-8	2-5	0.0	2	5	7	3	0	10	2	2	2	0	0	-1	3PT%	6-15	40.0%
1	Tolu Smith	F	36:27	5-8	0-0	4-5	3	7	10	3	4	14	0	1	0	0	1	-1	FT%	4-5	80%
4	Cameron Matthe	ews F	39:04	3-5	0-0	3-4	0	5	5	3	2	9	3	3	1	0	0	2	2nd FG%	7-27	25.9%
3	Shakeel Moore	G	21:22	3-7	2-6	1-2	2	1	3	1	1	9	1	2	1	0	0	2	3PT%	0-10	0.0%
10	Dashawn Davis	G	36:15	2-11	0-6	3-3	0	0	0	3	1	7	5	2	2	0	1	-2	FT%	9-13	69.2%
30	Shawn Jones, Jr	r.	15:19	2-4	1-3	0-0	1	0	1	0	1	5	0	1	1	2	0	-3	OT FG%	3-8	37.5%
11	Eric Reed, Jr.		30:22	3-13	2-7	1-2	3	3	6	1	2	9	1	0	0	0	2	-4	3PT%	1-3	33.3%
13	Will McNair Jr.		08:33	0-1	0-1	1-2	0	5	5	0	2	1	0	1	1	1	0	-1	FT%	0.0	0%
14	Tyler Stevenson	1	08:20	0-3	0-0	0-0	0	1	1	1	0	0	0	0	0	0	0	-2	GMFG% 3PT%	22-60 7-28	36.7% 25.0%
Tea	m						2	1	3			0		2					SP1% FT%	13.18	72.2%
Tot				22-60	7-28	13-18		28	41	15	13	64	12		8	3	4	-2			72.276 unds: 3.0
										10	- 10				_	_	s: N	_	Dead 6	all Pelco	urius: 3, 0
Wiss	ouri - 66		B	ecord:			De	hou	nde			_	Te	chni	ical I	Foul	s: N	ONE			
				FG	3P	FT			inds	Fo	vuls	TP	Te		ical I	Blo	s: N	_	Shootin	ng By Po	eriod
NO.	. Name	a E	Min	FG M-A	3P M-A	FT M-A	OR	DR	TOT	Fo	xuls FD		Te AS	TO	ST	Blo	s: N cks	+/-			
NO.	Name Mohamed Diarra		Min 17:05	FG M-A 2-4	3P M-A 0-1	FT M-A 1-4	OR 2	DR 2	TOT 4	Fo PF	ruls FD	5	AS 2	TO 0	ST 0	Blo es	s: No	+/- -1	Shootin	ng By Po 12-29	eriod 41.4%
NO.	Name Mohamed Diarra Kobe Brown	F	Min 17:05 41:31	FG M-A 2-4 6-17	3P M-A 0-1 1-4	FT M-A 1-4 4-5	2 2	2 4	4 6	Fo PF	ruls FD 2 5	5	AS 2 2	TO 0 2	ST 0 5	Blo BS 1 0	s: N cks BA 0 1	+/- -1 2	Shootin 1st FG% 3PT%	12-29 4-13	eriod 41.4% 30.8%
NO. 0 24 4	Name Mohamed Diarra Kobe Brown DeAndre Gholsto	on G	Min 17:05 41:31 15:59	FG M-A 2-4 6-17 0-3	3P M-A 0-1 1-4 0-2	FT M-A 1-4 4-5 0-0	2 2 0	2 4 2	4 6 2	F0 PF 5 3	PD 2 5 0	5 17 0	AS 2 2 2	TO 0 2 3	ST 0 5 0	Blo BS 1 0 0	cks BA 0 1	+/- -1 2 6	Shootir 1st FG% 3PT% FT%	12-29 4-13 3-6	eriod 41.4% 30.8% 50%
NO. 0 24 4 5	Name Mohamed Diarra Kobe Brown DeAndre Gholsto D'Moi Hodge	on G	Min 17:05 41:31 15:59 36:59	FG M-A 2-4 6-17 0-3 5-13	3P M-A 0-1 1-4 0-2 3-9	FT M-A 1-4 4-5 0-0 3-5	2 2	2 4 2 4	4 6 2 4	F0 PF 5 3 1	70 2 5 0 5	5 17 0 16	AS 2 2 2 2 2	TO 0 2 3	ST 0 5 0 3	Blo BS 1 0 0 3	s: No eks BA 0 1 0	+/- -1 2 6 -8	Shootir 1st FG% 3PT% FT% 2nd FG%	12-29 4-13 3-6 8-22	eriod 41.4% 30.8% 50% 36.4%
NO. 0 24 4	Name Mohamed Diarra Kobe Brown DeAndre Gholsto D'Moi Hodge Nick Honor	on G	Min 17:05 41:31 15:59 36:59 37:13	FG M-A 2-4 6-17 0-3 5-13 3-6	3P M-A 0-1 1-4 0-2 3-9 2-3	FT M-A 1-4 4-5 0-0 3-5 2-2	OR 2 2 0 0	2 4 2 4 3	4 6 2	5 3 1 1	5 0 5	5 17 0 16	AS 2 2 2 5	TO 0 2 3 1 2	ST 0 5 0 3 0	Blo BS 1 0 0 3 0	s: No eks BA 0 1 0	+/- -1 2 6 -8 -2	Shootin 1st FG% 3PT% FT% 2nd FG% 3PT% FT% OT FG%	12-29 4-13 3-6 8-22 1-8 9-13 3-6	41.4% 30.8% 50% 36.4% 12.5% 69.2% 50.0%
NO. 24 4 5 10 2	Name Mohamed Diarra Kobe Brown DeAndre Gholstr D'Moi Hodge Nick Honor Tre Gomillion	on G	Min 17:05 41:31 15:59 36:59 37:13 28:11	FG M-A 2-4 6-17 0-3 5-13 3-6 3-5	3P M-A 0-1 1-4 0-2 3-9 2-3 0-0	FT M-A 1-4 4-5 0-0 3-5 2-2 2-3	OR 2 2 0 0 1 3	2 4 2 4 3 7	4 6 2 4 4 10	Fo PF 5 3 1 1 0 1	5 0 5 1 2	5 17 0 16 10 8	AS 2 2 2 5 2	TO 0 2 3 1 2 2	ST 0 5 0 3	Blo 85 1 0 0 3 0 0	0 1 0 1 0	+/1 2 6 -8 -2 3	Shootin 1st FG% 3PT% FT% 2nd FG% 3PT% FT% OT FG% 3PT%	12-29 4-13 3-6 8-22 1-8 9-13 3-6 3-3	41,4% 30,8% 50% 36,4% 12,5% 69,2% 50,0% 100,0%
0 24 4 5 10 2 35	Name Mohamed Diarra Kobe Brown DeAndre Gholsto D'Moi Hodge Nick Honor Tre Gomillion Noah Carter	on G	Min 17:05 41:31 15:59 36:59 37:13 28:11 25:07	FG M-A 2-4 6-17 0-3 5-13 3-6 3-5 4-7	3P M-A 0-1 1-4 0-2 3-9 2-3 0-0 2-4	FT MA 1-4 4-5 0-0 3-5 2-2 2-3 0-0	OR 2 2 0 0 1 3 0	2 4 2 4 3 7 3	4 6 2 4 4 10 3	F0 PF 5 3 1 1 0 1 2	2 5 0 5 1 2	5 17 0 16 10 8	AS 2 2 2 2 5 2 1	TO 0 2 3 1 2 2 1	ST 0 5 0 3 0 2 1	Blo 85 1 0 0 3 0 0 0	0 1 0 0 1 1 0 1 1	+/- -1 2 6 -8 -2 3 7	Shootir 1st FG% 3PT% FT% 2nd FG% 3PT% OT FG% 3PT% FT%	9 By Pr 12-29 4-13 3-6 8-22 1-8 9-13 3-6 3-3 0-0	97.00 41.4% 30.8% 50% 36.4% 12.5% 69.2% 50.0% 100.0%
NO. 0 24 4 5 10 2 35 55	Name Mohamed Diarra Kobe Brown DeAndre Gholsto D'Moi Hodge Nick Honor Tre Gomilion Noah Carter Sean East II	on G	Min 17:05 41:31 15:59 36:59 37:13 28:11	FG M-A 2-4 6-17 0-3 5-13 3-6 3-5 4-7 0-2	3P M-A 0-1 1-4 0-2 3-9 2-3 0-0	FT M-A 1-4 4-5 0-0 3-5 2-2 2-3	OR 2 2 0 0 1 3	2 4 2 4 3 7	4 6 2 4 4 10	Fo PF 5 3 1 1 0 1	5 0 5 1 2	5 17 0 16 10 8 10 0	AS 2 2 2 5 2	TO 0 2 3 1 2 2	ST 0 5 0 3 0 2	Blo 85 1 0 0 3 0 0	0 1 0 1 0	+/- -1 2 6 -8 -2 3 7	Shootin 1st FG% 3PT% FT% 2nd FG% 3PT% FT% OT FG% 3PT% FT% GMFG%	9 By Po 12-29 4-13 3-6 8-22 1-8 9-13 3-6 3-3 0-0 23-57	eriod 41.4% 30.8% 50% 36.4% 12.5% 69.2% 50.0% 100.0% 0% 40.4%
NO. 24 4 5 10 2 35 55 45	Name Mohamed Diarra Kobe Brown DeAndre Gholsto D'Moi Hodge Nick Honor Tre Gomillion Noeh Carter Sean East II Mabor Majak	on G	Min 17:05 41:31 15:59 36:59 37:13 28:11 25:07 16:48	FG M-A 2-4 6-17 0-3 5-13 3-6 3-5 4-7	3P M-A 0-1 1-4 0-2 3-9 2-3 0-0 2-4 0-1	FT MA 1-4 4-5 0-0 3-5 2-2 2-3 0-0 0-0	OR 2 2 0 0 1 3 0 0 2	2 4 2 4 3 7 3	4 6 2 4 4 10 3 1	Fo PF 5 3 1 1 0 1 2 0	5 0 5 1 2 0 0	5 17 0 16 10 8 10 0	AS 2 2 2 5 5 2 1 0	TO 0 2 3 1 2 2 1 0 1	ST 0 5 0 3 0 2 1 0	Blo 85 1 0 0 3 0 0 0 0 0	0 1 0 0 1 0 0 1 0 0 1 0 0 0 1 0 0 0 0 0	+/- -1 2 6 -8 -2 3 7	Shootir 1st FG% 3PT% FT% 2nd FG% 3PT% FT% OT FG% 3PT% GM FG% 3PT%	9 By Pr 12-29 4-13 3-6 8-22 1-8 9-13 3-6 3-3 0-0 23-57 8-24	eriod 41.4% 30.8% 50% 36.4% 12.5% 69.2% 50.0% 100.0% 0% 40.4% 33.3%
NO. 0 24 4 5 10 2 35 55 45 Tea	Name Mohamed Diarra Kobe Brown DeAndre Gholste D'Moi Hodge Nick Honor Tre Gomillion Noah Carter Sean East II Mabor Majak	on G	Min 17:05 41:31 15:59 36:59 37:13 28:11 25:07 16:48	FG M-A 2-4 6-17 0-3 5-13 3-6 3-5 4-7 0-2 0-0	3P M-A 0-1 1-4 0-2 3-9 2-3 0-0 2-4 0-1 0-0	FT M-A 1-4 4-5 0-0 3-5 2-2 2-3 0-0 0-0 0-0	0R 2 2 0 0 1 3 0 0 2 1	2 4 2 4 3 7 3 1 0	# 6 2 4 4 10 3 1 2 2	Fo pr 5 3 1 1 0 1 2 0 0	2 5 0 5 1 2 0 0	5 17 0 16 10 8 10 0	AS 2 2 2 2 5 2 1 0 0	TO 0 2 3 1 2 2 1 0 1 0	ST 0 5 0 3 0 2 1 0 0	Blo 85 1 0 0 0 0 0 0 0 0	0 1 0 0 1 0 0 0 0 0 0 0 0 0 0 0 0 0 0 0	+/1 2 6 -8 -2 3 7 11 -8	Shootir 1st FG% 3PT% FT% 2nd FG% 3PT% FT% OT FG% 3PT% FT% GMFG% 3PT% FT%	12-29 4-13 3-6 8-22 1-8 9-13 3-6 3-3 0-0 23-57 8-24 12-19	41.4% 30.8% 50% 36.4% 12.5% 69.2% 50.0% 100.0% 40.4% 33.3% 63.2%
NO. 24 4 5 10 2 35 55 45	Name Mohamed Diarra Kobe Brown DeAndre Gholste D'Moi Hodge Nick Honor Tre Gomillion Noah Carter Sean East II Mabor Majak	on G	Min 17:05 41:31 15:59 36:59 37:13 28:11 25:07 16:48	FG M-A 2-4 6-17 0-3 5-13 3-6 3-5 4-7 0-2 0-0	3P M-A 0-1 1-4 0-2 3-9 2-3 0-0 2-4 0-1 0-0	FT MA 1-4 4-5 0-0 3-5 2-2 2-3 0-0 0-0	0R 2 2 0 0 1 3 0 0 2 1	2 4 2 4 3 7 3 1 0	# 6 2 4 4 10 3 1 2 2	Fo pr 5 3 1 1 0 1 2 0 0	2 5 0 5 1 2 0 0	5 17 0 16 10 8 10 0	AS 2 2 2 2 5 2 1 0 0 0	TO 0 2 3 1 2 2 1 0 1 0 12	ST 0 5 0 3 0 2 1 0 0 0	Blo 85 1 0 0 0 0 0 0 0 0 0	s: No cks BA 0 1 0 0 1 0 0 0 1 0 0	+/1 2 6 -8 -2 3 7 11 -8	Shootir 1st FG% 3PT% FT% 2nd FG% 3PT% FT% OT FG% 3PT% FT% GMFG% 3PT% FT%	12-29 4-13 3-6 8-22 1-8 9-13 3-6 3-3 0-0 23-57 8-24 12-19	eriod 41.4% 30.8% 50% 36.4% 12.5% 69.2% 50.0% 100.0% 0% 40.4% 33.3%
NO. 0 24 4 5 10 2 35 55 45 Tea	Name Mohamed Diarra Kobe Brown DeAndre Gholste D'Moi Hodge Nick Honor Tre Gomillion Noah Carter Sean East II Mabor Majak	Foon G	Min 17:05 41:31 15:59 36:59 37:13 28:11 25:07 16:48 06:07	FG M-A 2-4 6-17 0-3 5-13 3-6 3-5 4-7 0-2 0-0	3P M-A 0-1 1-4 0-2 3-9 2-3 0-0 2-4 0-1 0-0	FT MA 1-4 4-5 0-0 3-5 2-2 2-3 0-0 0-0 0-0	OR 2 2 0 0 1 3 0 0 2 1 11	2 4 2 4 3 7 3 1 0 1 27	10T 4 6 2 4 4 10 3 1 2 2 38	Fo pr 5 3 1 1 0 1 2 0 0 0 13	5 0 5 1 2 0 0 0	5 17 0 16 10 8 10 0 0 0	AS 2 2 2 2 5 2 1 0 0 0	TO 0 2 3 1 2 2 1 0 1 0 12	ST 0 5 0 3 0 2 1 0 0 0	Blo 85 1 0 0 0 0 0 0 0 0 0	0 1 0 0 1 0 0 0 0 0 0 0 0 0 0 0 0 0 0 0	+/1 2 6 -8 -2 3 7 11 -8	Shootir 1st FG% 3PT% FT% 2nd FG% 3PT% FT% OT FG% 3PT% FT% GMFG% 3PT% FT%	12-29 4-13 3-6 8-22 1-8 9-13 3-6 3-3 0-0 23-57 8-24 12-19	41.4% 30.8% 50% 36.4% 12.5% 69.2% 50.0% 100.0% 40.4% 33.3% 63.2%
NO. 0 24 4 5 10 2 35 55 45 Tea	Manne Mohamed Diarra Kobe Brown DeAndre Gholste D'Noi Hodge Nick Honor Tre Gomillion Noah Carter Sean East II Mabor Majak m	F G G G G	Min 17:05 41:31 15:59 36:59 37:13 28:11 25:07 16:48 06:07	FG M-A 2-4 6-17 0-3 5-13 3-6 3-5 4-7 0-2 0-0 23-57	3P M-A 0-1 1-4 0-2 3-9 2-3 0-0 2-4 0-1 0-0	FT M-A 1-4 4-5 0-0 3-5 2-2 2-3 0-0 0-0 12-19	0R 2 2 0 0 1 3 0 0 2 1 11	2 4 2 4 3 7 3 1 0 1 27	10T 4 6 2 4 4 10 3 1 2 2 38	5 3 1 1 0 1 2 0 0 0 13	5 0 5 1 2 0 0 0 Miz	5 17 0 16 10 8 10 0 0 0 66	AS 2 2 2 2 5 2 1 0 0 Te	TO 0 2 3 1 2 2 1 0 1 1 0 12 chni	ST 0 5 0 3 0 2 1 0 0 0 lical I	Bio 85 1 0 0 0 0 0 0 0 0 0 0 0 0 0 0 0 0 0 0	s: No eks BA 0 1 0 0 1 0 0 0 1 0 0 0 1 0 0 0 1 0	+/1 2 6 -8 -2 3 7 11 -8	Shootin 181 FG% 3PT% FT% 2**d FG% 3PT% FT% 3PT% FT% GM FG% 3PT% FT% Dead B	12-29 4-13 3-6 8-22 1-8 9-13 3-6 3-3 0-0 23-57 8-24 12-19	41.4% 30.8% 50% 36.4% 12.5% 69.2% 50.0% 100.0% 40.4% 33.3% 63.2%
NO. 0 24 4 5 10 2 35 55 45 Tea Tot	Name Mohamed Diarra Kobe Brown DeAndre Gholsts DeAndre Gholsts DeAndre Gholsts DeAndre Gholsts Noge Nick Honor Tre Gomillion Nogh Carter Sean East II Mabor Majak m als	MSU	Min 17:05 41:31 15:59 36:59 37:13 28:11 25:07 16:48 06:07	FG M-A 2-4 6-17 0-3 5-13 3-6 3-5 4-7 0-2 0-0 23-57	3P M-A 0-1 1-4 0-2 3-9 2-3 0-0 2-4 0-1 0-0	FT M-A 1-4 4-5 0-0 3-5 2-2 2-3 0-0 0-0 12-19	0R 2 2 0 0 1 3 0 0 2 1 11	2 4 2 4 3 7 3 1 0 1 27	100 4 6 2 4 4 10 3 1 2 2 38	Fo PF 5 3 1 1 0 0 1 2 0 0 0 13	2 5 0 5 1 2 0 0 0 0 0 0	5 17 0 16 10 8 10 0 0 0 66	AS 2 2 2 2 5 2 1 0 0 Te	TO 0 2 3 1 2 2 1 0 1 1 0 12 chni	ST 0 5 0 3 0 2 1 0 0 0 lical I	Bio 85 1 0 0 0 0 0 0 0 0 0 0 0 0 0 0 0 0 0 0	s: No eks BA 0 1 0 0 1 0 0 0 1 0 0 0 1 0 0 0 1 0	+/1 2 6 -8 -2 3 7 11 -8	Shootin 181 FG% 3PT% FT% 2**d FG% 3PT% FT% 3PT% FT% GM FG% 3PT% FT% Dead B	12-29 4-13 3-6 8-22 1-8 9-13 3-6 3-3 0-0 23-57 8-24 12-19	41.4% 30.8% 50% 36.4% 12.5% 69.2% 50.0% 100.0% 40.4% 33.3% 63.2%
NO. 0 24 4 5 10 2 35 55 45 Teal Tot	Name Mohamed Diarra Kobe Brown Delvrdre Gholstr D'Moi Hodge Nick Honor Tre Gomillion Noah Carter Sean East II Mabor Majak m als gest lead 6 at Scoring Run 6	MSU (2 nd 15:10	Min 17:05 41:31 15:59 36:59 37:13 28:11 25:07 16:48 06:07 M	FG M-A 2-4 6-17 0-3 5-13 3-6 3-5 4-7 0-2 0-0 23-57	3P M-A 0-1 1-4 0-2 3-9 2-3 0-0 2-4 0-1 0-0	FT M-A 1-4 4-5 0-0 3-5 2-2 2-3 0-0 0-0 12-19	0R 2 2 0 0 1 3 0 0 2 1 11	2 4 2 4 3 7 3 1 0 1 27	TOT 4 6 2 4 4 10 3 1 2 2 38 MS	Fo PF 5 3 1 1 0 1 2 0 0 1 13	5 0 5 1 2 0 0 0 15 15 Mizz	5 17 0 16 10 8 10 0 0 0 66	AS 2 2 2 2 5 2 1 0 0 Te	TO 0 2 3 1 2 2 1 0 1 1 0 12 chni	ST 0 5 0 3 0 2 1 0 0 0 local l	Blo es 1 0 0 3 0 0 0 0 0 0 Per tt 2n	s: No cks BA 0 1 0 0 1 0 0 0 3 s: No iod S	+/1 2 6 -8 -2 3 7 11 -8	Shootin 181 FG% 3PT% FT% 2**d FG% 3PT% FT% 3PT% FT% GM FG% 3PT% FT% Dead B	12-29 4-13 3-6 8-22 1-8 9-13 3-6 3-3 0-0 23-57 8-24 12-19	41.4% 30.8% 50% 36.4% 12.5% 69.2% 50.0% 100.0% 40.4% 33.3% 63.2%
NO. 0 24 4 5 10 2 35 55 45 Tea Tot	Name Mohamed Diarra Kobe Brown DeVndre Gholstz DeVndre Gholstz Drivol Hodge Nick Honor Tre Gomillion Noah Carter Sean East II Mator Majak m als gest lead 6 d Changes	MSU (2 nd 15:10	Min 17:05 41:31 15:59 36:59 37:13 28:11 25:07 16:48 06:07 MM	FG M-A 2-4 6-17 0-3 5-13 3-6 3-5 4-7 0-2 0-0 23-57	3P M-A 0-1 1-4 0-2 3-9 2-3 0-0 2-4 0-1 0-0 8-24 0-1 7) F	FT M-A 1-4 4-5 0-0 3-5 2-2 2-3 0-0 0-0 12-19 Points 1 urnov	0R 2 2 0 0 1 3 0 0 2 1 111	0R 2 4 2 4 3 7 3 1 0 1 27	TOT 4 6 2 4 4 10 3 1 2 2 38 MS 5 2 2 2 6 1:	Fo PF 5 3 1 1 0 1 2 0 0 0 13	5 0 5 1 2 0 0 0 15 15 Mizz	5 17 0 16 10 8 10 0 0 0 66	AS 2 2 2 2 5 2 1 0 0 Te	TO 0 2 3 1 2 2 1 0 1 2 chni	ST 0 5 0 3 0 2 1 0 0 0 local l	Blo es 1 0 0 3 0 0 0 0 0 0 Per tt 2n	s: No cks BA 0 1 0 0 1 0 0 0 3 s: No iod S	+/1 2 6 -8 -2 3 7 11 -8	Shootir 1st FG% 3PT% FT% 2sd FG% 3PT% FT% OT FG% 3PT% FT% GMFG% 3PT% Dead B	12-29 4-13 3-6 8-22 1-8 9-13 3-6 3-3 0-0 23-57 8-24 12-19	41.4% 30.8% 50% 36.4% 12.5% 69.2% 50.0% 100.0% 40.4% 33.3% 63.2%
NO. 0 24 4 5 10 2 35 55 45 Teal Total Biggings	Name Mohamed Diarra Kobe Brown Delvrdre Gholstr D'Moi Hodge Nick Honor Tre Gomillion Noah Carter Sean East II Mabor Majak m als gest lead 6 at Scoring Run 6	MSU (2 nd 15:10	Min 17:05 41:31 15:59 36:59 37:13 28:11 25:07 16:48 06:07 M M M M 19:06 (1 19) 12	FG M-A 2-4 6-17 0-3 5-13 3-6 3-5 4-7 0-2 0-0 23-57	3P M-A 0-1 1-4 0-2 3-9 2-3 0-0 2-4 0-1 0-0 8-24 F	FT M-A 1-4 4-5 0-0 3-5 2-2 2-3 0-0 0-0 12-19	0R 2 2 0 0 1 3 0 0 2 1 111	0R 2 4 2 4 3 7 3 1 0 1 27	TOT 4 6 2 4 4 10 3 1 2 2 38 MS	Fo PF 5 3 1 1 0 0 1 2 0 0 0 1 1 3 B 2 1 1	5 0 5 1 2 0 0 0 15 15 Mizz	5 17 0 16 10 8 10 0 0 0 66	AS 2 2 2 2 5 2 1 0 0 Te	TO 0 2 3 1 2 2 1 0 1 2 chni	ST 0 5 0 3 0 2 1 0 0 0 11 dd by 1s	Blo 85 1 0 0 0 0 0 0 0 0 0 Per t 2n	s: No cks BA 0 1 0 0 1 0 0 0 3 s: No iod S	+/1 2 6 -8 -2 3 7 11 -8 2 ONE	Shootir 1st FG% 3PT% FT% 2sd FG% 3PT% FT% OT FG% 3PT% FT% GMFG% 3PT% Dead B	12-29 4-13 3-6 8-22 1-8 9-13 3-6 3-3 0-0 23-57 8-24 12-19	41.4% 30.8% 50% 36.4% 12.5% 69.2% 50.0% 100.0% 40.4% 33.3% 63.2%

Game 29 • Mississippi State 69, No. 25 Texas A&M 62 02/25/2023 • Starkville, Mississippi • Humphrey Coliseum



Game 31 • Mississippi State at Vanderbilt 03/04/2023 • Nashville, Tennessee • Memorial Gymnasium

Game 30 • Mississippi State 74, South Carolina 68 02/28/2023 • Starkville, Mississippi • Humphrey Coliseum



Game 32 • Mississippi State vs. TBD • SEC Tournament • 2nd Round 03/09/2023 • Nashville, Tennessee • Bridgestone Arena

CHRIS JANS RECORDS • TEAM • ALL GAMES

POINT	S SCOR	ED • ALL GAMES	
RANK	PTS	OPPONENT	DATE • SCHOOL
1	104	Northern New Mexico	12/29/2019 • NMST
2	100	New Mexico	12/04/2018 • NMST
3	98	at New Mexico	11/17/2018 • NMST
4	97	vs. Cal Baptist	02/06/2021 • NMST
	97	vs. Chicago State	03/08/2018 • NMST
	97	at Chicago State	01/06/2018 • NMST
7	96	Texas-El Paso • UTEP	11/09/2018 • NMST
8	94	New Mexico	11/30/2021 • NMST
	94	New Mexico Highlands	11/24/2021 • NMST
10	93	Northern New Mexico	12/18/2021 • NMST
	93	Chicago State	01/09/2020 • NMST

RANK	PTS	OPPONENT	DATE • SCHOOL
1	30	Northern New Mexico	12/29/2019 • NMST
2	35	Chicago State	01/03/2015 • BG
3	39	Chicago State	02/02/2019 • NMST
4	40	Arkansas-Pine Bluff	12/18/2019 • NMST
5	41	vs. Western New Mexico	01/25/2021 • NMST
6	42	South Dakota	11/17/2022 • MSU
	42	Texas A&M International	02/19/2019 • NMST
8	43	Cal State Bakersfield	02/08/2018 • NMST
9	44	Texas A&M-Corpus Christi	11/07/2022 • MSU
10	45	vs South Florida • USF	11/26/2019 • NMST
	45	Northern New Mexico	01/30/2018 • NMST

RA	NK MOV	OPPONENT	DATE • SCHOOL
1	+74 • 104-30	Northern New Mexico	12/29/2019 • NMST
2	+46 • 92-46	Western New Mexico	11/05/2019 • NMST
3	+44 • 83-39	Chicago State	02/02/2019 • NMST
4	+39 • 93-54	Chicago State	01/09/2020 • NMST
5	+38 • 92-54	Benedictine Mesa • Arizona	12/01/2020 • NMST
	+38 • 80-42	Texas A&M International	02/19/2019 • NMST
7	+37 • 79-42	South Dakota	11/17/2022 • MSU
	+37 • 86-49	vs. Chicago State	03/14/2019 • NMST
	+37 • 97-60	at Chicago State	01/06/2018 • NMST
10	+35 • 92-57	Cal State Northridge	12/19/2018 • NMST
	+35 • 100-65	New Mexico	12/04/2018 • NMST

RANK	PTS	OPPONENT	DATE • SCHOOL
1	46	at Sam Houston State	01/20/2022 • NMST
2	48	vs. [17] Arkansas	03/19/2022 • NMST
3	50	at Georgia	01/11/2023 • MSU
	50	at Texas-El Paso • UTEP	11/12/2019 • NMST
	50	at Akron	01/14/2015 • BG

POINT	S ALLO	WED HIGH • ALL GAMES	
RANK	PTS	OPPONENT	DATE • SCHOOL
1	101	New Mexico	11/30/2021 • NMST
2	94	at New Mexico	11/17/2018 • NMST
3	92	at [21] Saint Mary's	11/13/2017 • NMST
4	87	at [8] Tennessee	01/03/2023 • MSU
5	86	at Utah Valley	02/15/2018 • NMST
6	85	vs. Utah State	11/19/2021 • NMST

M	ARGIN OF DEF	EAT • ALL GAMES	
RA	NK MOD	OPPONENT	DATE • SCHOOL
1	-34 • 87-53	at [8] Tennessee	01/03/2023 • MSU
2	-30 • 83-53	at [19] Arizona	11/17/2019 • NMST
3	-27 • 85-58	vs. Utah State	11/19/2021 • NMST
4	-25 • 71-46	at Sam Houston State	01/20/2022 • NMST
5	-23 • 82-59	Canisius	03/21/2015 • BG

RANK	PTS	OPPONENT	DATE • SCHOOL
1	60	Northern New Mexico	12/29/2019 • NMST
2	52	Western New Mexico	11/05/2019 • NMST
3	51	Benedictine Mesa • Arizona	12/01/2020 • NMST
	51	Eastern New Mexico	11/21/2018 • NMST
5	50	vs. Cal Baptist [EP]	02/06/2021 • NMST
	50	at Seattle U	01/17/2019 • NMST
	50	New Mexico	12/04/2018 • NMST
	50	Ball State [Bowling Green]	03/09/2015 • BG
9	48	Cal Baptist	03/09/2019 • NMST
	48	at Texas-Rio Grande Valley	03/03/2018 • NMST

RANK	PTS	OPPONENT	DATE • SCHOOL
1	12	Northern New Mexico	12/29/2019 • NMST
2	14	Chicago State	01/03/2015 • BG
3	15	South Dakota	11/17/2022 • MSU
	15	Arkansas - Pine Bluff	12/18/2019 • NMST
	15	at Chicago State	03/02/2019 • NMST
6	16	Western New Mexico	11/05/2019 • NMST
7	17	vs. Marquette	11/21/2022 • MSU
	17	at Chicago State	02/06/2020 • NMST
9	18	Cal State Bakersfield	02/08/2018 • NMST
	18	Alabama A&M	12/06/2014 • BG
11	19	Arkansas - Pine Bluff	11/13/2022 • MSU
	19	vs. Texas-Rio Grande Valley [EP]	03/02/2021 • NMST

IK HL	OPPONENT	DATE • SCHOOL
+48 • 60-12	Northern New Mexico	12/29/2019 • NMST
+32 • 52-16	Western New Mexico	11/05/2019 • NMST
+28 • 43-15	Chicago State	03/02/2019 • NMST
+28 • 50-22	New Mexico	12/04/2018 • NMST
+26 • 46-20	Cal Baptist	03/05/2020 • NMST
+26 • 48-22	Cal Baptist	03/09/2019 • NMST
+26 • 50-24	at Seattle U	01/17/2019 • NMST
+25 • 46-21	Chicago State	02/02/2019 • NMST
+25 • 39-14	Chicago State	01/03/2015 • BG
+23 • 38-15	South Dakota	11/17/2022 • MSU
+23 • 51-28	Benedictine Mesa • Arizona	12/01/2020 • NMST
	+48 · 60-12 +32 · 52-16 +28 · 43-15 +28 · 50-22 +26 · 46-20 +26 · 48-22 +26 · 50-24 +25 · 46-21 +25 · 39-14 +23 · 38-15	+48 · 60-12 Northern New Mexico +32 · 52-16 Western New Mexico +28 · 43-15 Chicago State +28 · 50-22 New Mexico +26 · 46-20 Cal Baptist +26 · 48-22 Cal Baptist +26 · 50-24 at Seattle U +25 · 46-21 Chicago State +25 · 39-14 Chicago State +23 · 38-15 South Dakota

POINT	POINTS SCORED LOW • 1ST HALF • ALL GAMES				
RANK	PTS	OPPONENT	DATE • SCHOOL		
1	16	vs. Utah State	11/19/2021 • NMST		
2	17	vs. [17] Arkansas	03/19/2022 • NMST		
3	18	at Sam Houston State	01/20/2022 • NMST		
4	19	at Georgia	01/11/2023 • MSU		
5	21	vs. Washington State	12/07/2019 • NMST		
	21	at [19] Arizona	11/17/2019 • NMST		
	21	Northern Illinois	01/27/2015 • BG		

POINT	POINTS ALLOWED HIGH • 1ST HALF • ALL GAMES				
RANK	PTS	OPPONENT	DATE • SCHOOL		
1	49	New Mexico	11/30/2021 • NMST		
2	48	at Seattle U	02/12/2021 • NMST		
3	47	at [21] Saint Mary's	11/13/2017 • NMST		
4	46	at [8] Tennessee	01/03/2023 • MSU		
5	44	vs. Clemson	03/16/2018 • NMST		

RA	NK HD	OPPONENT	DATE • SCHOOL
1	-25 • 41-16	vs. Utah State	11/19/2021 • NMST
2	-24 • 46-22	at [8] Tennessee	01/03/2023 • MSU
3	-22 • 43-21	at [19] Arizona	11/17/2019 • NMST
4	-20 • 38-18	at Sam Houston State	01/20/2022 • NMST
5	-16 • 38-22	at Akron	01/14/2015 • BG
6	-15 • 41-26	vs. Grand Canyon	03/13/2021 • NMST

POINT	POINTS SCORED • 2ND HALF • ALL GAMES				
RANK	PTS	OPPONENT	DATE • SCHOOL		
1	57	New Mexico Highlands	11/24/2021 • NMST		
2	55	at Chicago State	01/06/2018 • NMST		
3	54	at New Mexico	11/17/2018 • NMST		
4	53	Texas-El Paso • UTEP	11/09/2018 • NMST		
5	52	New Mexico	11/30/2021 • NMST		
	52	vs. Chicago State	03/08/2018 • NMST		
7	51	vs. Chicago State	03/14/2019 • NMST		
	51	Cal State Bakersfield	01/12/2019 • NMST		
9	50	at Cal Baptist	01/04/2020 • NMST		
	50	at Utah Valley	01/19/2019 • NMST		
	50	New Mexico	12/04/2018 • NMST		
	50	East Central	11/10/2017 • NMST		

POINT	POINTS ALLOWED LOW • 2ND HALF • ALL GAMES				
RANK	PTS	OPPONENT	DATE • SCHOOL		
1	14	Texas A&M - Corpus Christi	11/07/2022 • MSU		
2	18	vs. Western New Mexico [EP]	01/25/2021 • NMST		
	18	Northern New Mexico	12/29/2019 • NMST		
	18	Chicago State	02/02/2019 • NMST		
5	19	Ball State	01/17/2015 • BG		
6	21	Chicago State	01/03/2015 • BG		
7	22	at Utah Tech	03/06/2021 • NMST		
	22	Texas A&M International	02/19/2019 • NMST		
	22	at Grand Canyon	01/11/2018 • NMST		
10	23	at Ole Miss	02/18/2023 • MSU		

2N	2ND HALF MARGIN OF VICTORY • ALL GAMES				
RA	NK MOV	OPPONENT	DATE • SCHOOL		
1	+29 • 55-26	at Chicago State	01/06/2018 • NMST		
2	+26 • 44-18	Northern New Mexico	12/29/2019 • NMST		
3	+25 • 51-26	vs. Chicago State	03/14/2019 • NMST		
4	+24 • 57-33	New Mexico Highlands	11/24/2021 • NMST		
5	+23 • 53-30	Texas-El Paso • UTEP	11/09/2018 • NMST		
6	+21 • 45-24	Cal Baptist	02/03/2022 • NMST		
	+21 • 39-18	vs. Western New Mexico	01/25/2021 • NMST		
	+21 • 48-27	vs. Grand Canyon	03/16/2019 • NMST		
9	+20 • 50-30	East Central	11/10/2017 • NMST		
10	+19 • 37-18	Chicago State	02/02/2019 • NMST		

POINT:	POINTS SCORED LOW • 2ND HALF • ALL GAMES				
RANK	PTS	OPPONENT	DATE • SCHOOL		
1	19	Chicago State	01/03/2015 • BG		
2	20	at Dayton	12/09/2014 • BG		
3	21	vs. Drake	12/20/2022 • MSU		
4	23	Miami • Ohio	02/18/2015 • BG		
5	24	at Ole Miss	02/18/2023 • MSU		

POINT	POINTS ALLOWED HIGH • 2ND HALF • ALL GAMES				
RANK	PTS	OPPONENT	DATE • SCHOOL		
1	56	at New Mexico	11/17/2018 • NMST		
2	52	New Mexico	11/30/2021 • NMST		
3	50	at Cal Baptist	01/03/2019 • NMST		
4	48	Utah Valley	02/15/2020 • NMST		
5	47	No. 9 Tennessee	01/17/2023 • MSU		
	47	at Arizona Christian	11/29/2020 • NMST		
	47	Texas-Rio Grande Valley	02/23/2019 • NMST		

2N	2ND HALF MARGIN OF DEFEAT • ALL GAMES				
RA	NK MOD	OPPONENT	DATE • SCHOOL		
1	-16 • 45-29	vs. George Mason	11/27/2019 • NMST		
2	-14 • 35-21	vs. Drake	12/20/2022 • MSU		
3	-13 • 45-32	at [21] Saint Mary's	11/13/2017 • NMST		
	-13 • 36-23	Miami • Ohio	02/18/2015 • BG		
	-13 • 45-32	Ferris State	12/21/2014 • BG		
6	-12 • 37-25	at Texas-El Paso • UTEP	11/12/2019 • NMST		
	-12 • 32-20	at Dayton	12/09/2014 • BG		

CHRIS JANS RECORDS • TEAM • ALL GAMES

FIELD	FIELD GOALS MADE • ALL GAMES			
RANK	FGM	OPPONENT	DATE • SCHOOL	
1	41	Northern New Mexico	12/29/2019 • NMST	
2	40	at Chicago State	01/06/2018 • NMST	
3	37	at New Mexico	12/06/2021 • NMST	
	37	vs. Cal Baptist [EP]	02/06/2021 • NMST	
5	36	Benedictine Mesa • Arizona	12/01/2020 • NMST	
	36	Texas-El Paso • UTEP	11/09/2018 • NMST	
	36	vs. Chicago State	03/08/2018 • NMST	
	36	Kansas City • UMKC	02/24/2018 • NMST	
9	35	New Mexico Highlands	11/24/2021 • NMST	
	35	at Colorado State	12/30/2018 • NMST	
	35	Cal State Northridge	12/19/2018 • NMST	
	35	New Mexico	12/04/2018 • NMST	

FIELD GOALS ATTEMPTS • ALL GAMES

RANK	FGA	OPPONENT	DATE • SCHOOL
1	77	Eastern New Mexico	11/21/2018 • NMST
2	76	Northern New Mexico	12/18/2021 • NMST
	76	East Central	11/10/2017 • NMST
4	74	at New Mexico	12/06/2021 • NMST
	74	at Cal Baptist	01/03/2019 • NMST
6	73	Texas-El Paso • UTEP	11/09/2018 • NMST
	73	at Chicago State	01/06/2018 • NMST
8	72	South Dakota	11/17/2022 • MSU
	72	at Kansas City • UMKC	01/27/2018 • NMST
9	71	at Grand Canyon	02/27/2020 • NMST
	71	Cal State Northridge	12/19/2018 • NMST
	71	New Mexico	12/04/2018 • NMST

FIELD GOAL PERCENTAGE • ALL GAMES

RA	NK FG%	OPPONENT	DATE • SCHOOL
1	61.7 • 29-47	Kansas City • UMKC	01/11/2020 • NMST
2	59.7 • 37-62	vs. Cal Baptist	02/06/2021 • NMST
3	59.3 • 32-54	Eastern New Mexico	12/12/2017 • NMST
4	58.6 • 41-70	Northern New Mexico	12/29/2019 • NMST
	58.6 • 34-58	Colorado State	11/22/2017 • NMST
6	58.0 • 29-50	at Tarleton State	02/26/2021 • NMST
7	57.7 • 30-52	Utah Valley	02/15/2020 • NMST
8	56.6 • 30-53	at Texas-El Paso • UTEP	12/03/2021 • NMST
	56.6 • 30-53	at New Mexico	11/17/2018 • NMST
10	56.3 • 36-64	Kansas City • UMKC	02/24/2018 • NMST

FIELD GOALS MADE • 1ST HALF • ALL GAMES

RANK	FGM	OPPONENT	DATE • SCHOOL
1	23	Northern New Mexico	12/29/2019 • NMST
2	21	Benedictine Mesa • Arizona	12/01/2020 • NMST
3	19	vs. Cal Baptist	02/06/2021 • NMST
	19	at Texas-Rio Grande Valley	03/03/2018 • NMST
	19	at Chicago State	01/06/2018 • NMST
	19	at Drake	11/15/2014 • BG
7	18	South Dakota	11/17/2022 • MSU
	18	Cal Baptist	03/09/2019 • NMST
	18	at Seattle U	01/17/2019 • NMST
	18	Northern Colorado	12/17/2018 • NMST
	18	Texas-El Paso • UTEP	11/09/2018 • NMST
	18	vs. Chicago State	03/08/2018 • NMST

FIELD GOAL PERCENTAGE • 1ST HALF • ALL GAMES

IK FG%	OPPONENT	DATE • SCHOOL
77.3 • 17-22	Kansas City • UMKC	01/11/2020
69.6 • 16-23	at Tarleton State	02/26/2021
67.9 • 19-28	vs. Cal Baptist	02/06/2021
64.0 • 16-25	at New Mexico	11/17/2018
63.3 • 14-22	at Texas-Rio Grande Valley	01/25/2020
63.3 • 19-30	at Drake [Bowling Green]	11/15/2014 • BG
62.2 • 23-37	Northern New Mexico	12/29/2019
62.1 • 18-29	at Seattle U	01/17/2019
62.1 • 18-29	Northern Colorado	12/17/2018
61.9 • 13-21	at Ole Miss	02/18/2023 • MSU
60.7 • 17-28	Kansas City • UMKC	02/24/2018
	77.3 • 17-22 69.6 • 16-23 67.9 • 19-28 64.0 • 16-25 63.3 • 14-22 63.3 • 19-30 62.2 • 23-37 62.1 • 18-29 62.1 • 18-29 61.9 • 13-21	77.3 • 17-22 Kansas City • UMKC 69.6 • 16-23 at Tarleton State 67.9 • 19-28 vs. Cal Baptist 64.0 • 16-25 at New Mexico 63.3 • 14-22 at Texas-Rio Grande Valley 63.3 • 19-30 at Drake [Bowling Green] 62.2 • 23-37 Northern New Mexico 62.1 • 18-29 at Seattle U 62.1 • 18-29 Northern Colorado 61.9 • 13-21 at Ole Miss

FIELD GOALS MADE • 2ND HALF • ALL GAMES

RANK	FGM	OPPONENT	DATE • SCHOOL
1	21	at Chicago State	01/06/2018 • NMST
2	20	at Utah Valley	02/12/2022 • NMST
	20	at New Mexico	12/06/2021 • NMST
	20	New Mexico Highlands	11/24/2021 • NMST
	20	New Mexico	12/04/2018 • NMST
	20	East Central	11/10/2017 • NMST
7	19	at Cal Baptist	01/04/2020 • NMST
	19	Cal State Northridge	12/19/2018 • NMST
	19	Kansas City • UMKC	02/24/2018 • NMST
10	18 • 11x	Last: Mississippi Valley St	12/03/2022 • MSU

FIELD GOAL PERCENTAGE • 2ND HALF • ALL GAMES

RA	NK FG%	OPPONENT	DATE • SCHOOL
1	68.0 • 17-25	at Texas-El Paso	12/03/2021 • NMST
2	65.4 • 17-26	Eastern New Mexico	12/12/2017 • NMST
3	65.2 • 15-23	LSU	02/08/2023 • MSU
4	65.2 • 15-23	at Ball State	02/14/2015 • BG
5	63.6 • 14-22	Abilene Christian	01/15/2022 • NMST
	63.6 • 21-33	at Chicago State	01/06/2018 • NMST
7	61.9 • 13-21	at South Carolina	01/31/2023 • MSU
8	60.9 • 14-23	Utah Valley	02/15/2020 • NMST
	60.9 • 14-23	Cal State Bakersfield	01/12/2019 • NMST
10	60.7 • 17-28	Texas-Rio Grande Valley	01/20/2018 • NMST
11	60.6 • 20-33	at Utah Valley	02/12/2022 • NMST
12	60.0 • 18-30	Utah Valley	01/20/2018 • NMST

3-POINT FIELD GOALS MADE • ALL GAMES

RAN	K 3FGM	OPPONENT	DATE • SCHOOL
1	20	Northern New Mexico	12/29/2019 • NMST
2	17	vs. Grand Canyon	03/16/2019 • NMST
3	16	Chicago State	01/09/2020 • NMST
4	15	New Mexico Highlands	11/24/2021 • NMST
	15	Chicago State	02/02/2019 • NMST
	15	Cal State Northridge	12/19/2018 • NMST
	15	Utah Valley	01/20/2018 • NMST
8	14	at Stephen F. Austin • SFA	01/22/2022 • NMST
	14	vs. Chicago State	03/08/2018 • NMST
10	13 • 5x	Last: at Grand Canyon	02/19/2022 • NMST

3-POINT FIELD GOAL ATTEMPTS • ALL GAMES

RANK	3FGA	OPPONENT	DATE • SCHOOL
1	40	New Mexico Highlands	11/24/2021 • NMST
2	39	Northern New Mexico	12/29/2019 • NMST
	39	vs. Grand Canyon	03/16/2019 • NMST
	39	Cal State Bakersfield	02/08/2018 • NMST
5	38	vs. Utah	11/23/2022 • MSU
6	37	vs. Chicago State	03/14/2019 • NMST
	37	Chicago State	02/02/2019 • NMST
	37	Cal State Northridge	12/19/2018 • NMST
9	36	Northern New Mexico	12/18/2021 • NMST
	36	Texas A&M International	02/19/2019 • NMST

3-POINT FIELD GOAL PERCENTAGE • ALL GAMES MIN • 10 3-PT FIELD GOAL ATTEMPTS

RAI	NK 3FG%	OPPONENT	DATE • SCHOOL
1	64.7 • 11-17	vs. [21] Connecticut • UConn	03/17/2022 • NMST
2	59.1 • 13-22	at Tarleton State	02/26/2021 • NMST
3	53.8 • 14-26	vs. Chicago State	03/08/2018 • NMST
4	53.6 • 15-28	Utah Valley	01/20/2018 • NMST
5	52.4 • 11-21	vs. South Florida • USF	11/26/2019 • NMST
6	52.2 • 12-23	at New Mexico	11/17/2018 • NMST
	52.2 • 12-23	vs. Seattle U	03/09/2018 • NMST
8	52.0 • 13-25	at Grand Canyon	02/19/2022 • NMST
9	51.3 • 20-39	Northern New Mexico	12/29/2019 • NMST
10	50.0 • 14-28	at Stephen F. Austin • SFA	01/22/2022 • NMST
	50.0 • 12-24	vs. Texas-Rio Grande Valley	03/11/2021 • NMST
	50.0 • 10-20	Utah Valley	02/15/2020 • NMST

3-POINT FIELD GOALS MADE • 1ST HALF • ALL GAMES			
RANK	3FGM	OPPONENT	DATE • SCHOOL
1	12	Northern New Mexico	12/29/2019 • NMST
2	10	Chicago State	02/02/2019 • NMST
3	9	Benedictine Mesa • Arizona	12/01/2020 • NMST
	9	Cal Baptist	03/05/2020 • NMST
5	8 • 9v	Last: at Grand Canyon	02/19/2022 • NMST

3-POINT FIELD GOAL PERCENTAGE • 1ST HALF • ALL GAMES MIN • 5 3-PT FIELD GOAL MADE

RA	NK 3FG%	OPPONENT	DATE • SCHOOL
1	88.9 • 8-9	at Tarleton State	02/26/2021 • NMST
2	63.6 • 7-11	vs. Seattle U	03/09/2018 • NMST
3	62.5 • 5-8	vs. [21] Connecticut • UConn	03/17/2022 • NMST
	62.5 • 5-8	at Utah Tech	02/10/2022 • NMST
5	60.0 • 6-10	Ball State	03/09/2015 • BG

3-POINT FIELD GOALS MADE • 2ND HALF • ALL GAMES

RANK 3FGM		OPPONENT	DATE • SCHOOL	
1	12	New Mexico Highlands	11/24/2021 • NMST	
2	11	vs. Grand Canyon	03/16/2019 • NMST	
	11	Utah Valley	01/20/2018 • NMST	
4	10	at Chicago State	01/06/2018 • NMST	
5	9	Chicago State	01/09/2020 • NMST	

3-POINT FIELD GOAL PERCENTAGE • 2ND HALF • ALL GAMES MIN • 5 3-PT FIELD GOAL MADE

RANK 3FG%		OPPONENT	DATE • SCHOOL	
1	75.0 • 6-8	at Kent State	01/07/2015 • BG	
2	71.4 • 5-7	Utah Valley	02/15/2020 • NMST	
3	66.7 • 10-15	at Chicago State	01/06/2018 • NMST	
	66.7 • 6-9	vs. [21] Connecticut • UConn	03/17/2022 • NMST	
	66.7 • 6-9	Abilene Christian • ACU	01/15/2022 • NMST	

FREE THROWS MADE • ALL GAMES

RANK	FTM	OPPONENT	DATE • SCHOOL
1	29	at Utah Valley	01/19/2019 • NMST
2	28	Nicholls	12/17/2022 • MSU
3	27	New Mexico	11/30/2021 • NMST
	27	Southern	11/14/2019 • NMST
5	26	at Seattle U	01/18/2020 • NMST
	26	at New Mexico	11/17/2018 • NMST
7	25	at Grand Canyon	01/29/2021 • NMST
8	24	Seattle U	02/05/2022 • NMST
	24	vs. Seattle U	03/09/2018 • NMST
	24	Cleveland State	12/13/2014 • BG

FREE THROW ATTEMPTS • ALL GAMES

RANK	FTA	OPPONENT	DATE • SCHOOL
1	41	Grand Canyon	01/29/2022 • NMST
2	39	Southern	11/14/2019 • NMST
	39	at New Mexico	11/17/2018 • NMST
4	37	vs. Seattle U	03/09/2018 • NMST
5	36	[8] Alabama	12/28/2022 • MSU
	36	Seattle U	02/05/2022 • NMST
7	35	Nicholls	12/17/2022 • MSU
	35	New Mexico	11/30/2021 • NMST
	35	at Utah Valley	01/19/2019 • NMST
10	33	Grand Canyon	01/29/2021 • NMST
	33	at Cal State Bakersfield	02/07/2019 • NMST
	33	Grand Canyon	02/10/2018 • NMST

CHRIS JANS RECORDS • TEAM • ALL GAMES

FREE THROW PERCENTAGE • ALL GAMES MIN • 10 FT MADE

RA	NK	FT%	OPPONENT	DATE • SCHOOL
1	100	.0 • 13-13	vs. [21] Connecticut • UConn	03/17/2022 • NMST
	100	.0 • 10-10	at Grand Canyon	02/27/2020 • NMST
3	93.	8 • 15-16	UC Irvine	11/09/2021 • NMST
4	90.	9 • 10-11	at Kent State	01/07/2015 • BG
5	88.	2 • 15-17	at Utah Valley	01/16/2020 • NMST
6	87.	5 • 14-16	vs. Colorado State	11/25/2019 • NMST
7	86.	7 • 13-15	Cal State Bakersfield	02/08/2018 • NMST
8	85.	7 • 18-21	at Ole Miss	02/18/2023 • MSU
	85.	7 • 18-21	Northern New Mexico	12/18/2021 • NMST
	85.	7 • 12-14	at Tarleton State	02/27/2021 • NMST
11	85.	2 • 23-27	Ball State	03/09/2015 • BG

FREE THROWS MADE • 1ST HALF • ALL GAMES

RANK	FTM	OPPONENT	DATE • SCHOOL
1	16	Western New Mexico	11/05/2019 • NMST
2	15	New Mexico	12/04/2018 • NMST
3	13	Nicholls	12/17/2022 • MSU
	13	Texas-Rio Grande Valley	02/22/2020 • NMST
	13	Southern	11/14/2019 • NMST

FREE THROW PERCENTAGE • 1ST HALF • ALL GAMES MIN • 10 FREE THROWS MADE

R/	NK FT%	OPPONENT	DATE • SCHOOL
1	100.0 • 11-11	Cal State Bakersfield	02/08/2018 • NMST
2	90.9 • 10-11	Chicago State	01/01/2022 • NMST
	90.9 • 10-11	at Utah Valley	01/19/2019 • NMST
	90.9 • 10-11	Ball State [Bowling Green]	03/09/2015 • BG
5	84.2 • 16-19	Western New Mexico	11/05/2019 • NMST

FREE THROWS MADE • 2ND HALF • ALL GAMES

RANI	K FTM	OPPONENT	DATE • SCHOOL
1	21	at [21] Auburn	01/14/2023 • MSU
	21	at Grand Canyon	01/29/2021 • NMST
3	20	at Loyola Marymount	12/11/2021 • NMST
4	19	at Utah Valley	01/19/2019 • NMST
	19	at New Mexico	11/17/2018 • NMST

FREE THROW PERCENTAGE • 2ND HALF • ALL GAMES MIN • 10 FREE THROWS MADE

RA	NK FT%	OPPONENT	DATE • SCHOOL
1	100.0 • 10-10	vs. [21] Connecticut • UConn	03/17/2022 • NMST
2	93.3 • 14-15	at Seattle U	01/18/2020 • NMST
3	91.7 • 11-12	Saint Mary's	11/14/2018 • NMST
	91.7 • 11-12	at Northern Illinois	02/07/2015 • BG
5	90.9 • 10-11	at Ole Miss	02/18/2023 • MSU

REBOUNDS • ALL GAMES

RANK	REB	OPPONENT	DATE • SCHOOL
1	59	East Central	11/10/2017 • NMST
2	57	Grand Canyon	02/10/2018 • NMST
3	53	Cal State Bakersfield	02/08/2018 • NMST
4	52	New Mexico	12/04/2018 • NMST
5	51	Northern New Mexico	12/18/2021 • NMST
	51	vs. Chicago State	03/08/2018 • NMST
7	50	at Seattle U	02/21/2022 • NMST
	50	at Grand Canyon	01/11/2018 • NMST
	50	New Mexico	11/17/2017 • NMST
10	49	at Texas-Rio Grande Valley	01/08/2022 • NMST
7	51 50 50 50	vs. Chicago State at Seattle U at Grand Canyon New Mexico	03/08/2018 • N 02/21/2022 • N 01/11/2018 • N 11/17/2017 • N

OFFENSIVE REBOUNDS • ALL GAMES

RAN	K O-REB	OPPONENT	DATE • SCHOOL
1	26	at Cal Baptist	01/03/2019 • NMST
2	25	at Grand Canyon	02/27/2020 • NMST
	25	New Mexico	11/17/2017 • NMST
4	24	at Utah Tech	03/05/2021 • NMST
5	23	vs. Drake	12/22/2018 • NMST
6	22	Grand Canyon	02/10/2018 • NMST
7	21	South Dakota	11/17/2022 • MSU
	21	Northern New Mexico	12/18/2021 • NMST
	21	Eastern New Mexico	11/21/2018 • NMST
	21	at Kansas City • UMKC	01/27/2018 • NMST
	21	East Central	11/20/2017 • NMST

$\textbf{REBOUNDING MARGIN} \bullet \textbf{ALL GAMES}$

RA	NK RM	OPPONENT	DATE • SCHOOL
1	+29 • 59-30	East Central	11/10/2017 • NMST
2	+26 • 43-17	Kansas City • UMKC	01/31/2019 • NMST
3	+25 • 50-25	at Grand Canyon	01/11/2018 • NMST
	+25 • 50-25	New Mexico	11/17/2017 • NMST
5	+24 • 51-27	vs. Chicago State	03/08/2018 • NMST
6	+23 • 49-26	at Texas-Rio Grande Valley	01/08/2022 • NMST
7	+22 • 48-26	at Grand Canyon	02/27/2020 • NMST
	+22 • 40-18	Western New Mexico	11/05/2019 • NMST
	+22 • 45-23	vs. Chicago State	03/14/2019 • NMST
10	+21 • 45-24	at Seattle U	02/13/2021 • NMST
	+21 • 52-31	New Mexico	12/04/2018 • NMST

REBOUNDING DEFICIT • ALL GAMES

RA	NK RD	OPPONENT	DATE • SCHOOL
1	-16 • 38-22	Kentucky	02/15/2023 • MSU
2	-15 • 34-19	at [8] Tennessee	01/03/2023 • MSU
3	-14 • 39-25	vs. Grand Canyon	03/13/2021 • NMST
4	-12 • 43-31	Buffalo	02/21/2015 • BG
5	-10 • 44-34	at UC Irvine	12/28/2017 • NMST

ASSISTS • ALL GAMES

RANK	ASST	OPPONENT	DATE • SCHOOL
1	30	Northern New Mexico	12/29/2019 • NMST
2	27	at Texas-Rio Grande Valley	03/03/2018 • NMST
3	26	at Chicago State	01/06/2018 • NMST
4	24	Chicago State	01/09/2020 • NMST
5	23	No. 11 TCU • Texas Christian	01/28/2023 • MSU
	23	at Texas-Rio Grande Valley	01/08/2022 • NMST
	23	Texas A&M International	02/19/2019 • NMST
	23	at Utah Valley	01/06/2018 • NMST
9	21	at New Mexico	12/06/2021 • NMST
	21	Cal State Northridge	12/19/2018 • NMST
	21	New Mexico	12/04/2018 • NMST
	21	Eastern New Mexico	12/12/2017 • NMST

STEALS • ALL GAMES

RANK	STL	OPPONENT	DATE • SCHOOL
1	15	Northern New Mexico	12/29/2019 • NMST
2	14	South Dakota	11/17/2022 • MSU
	14	Arkansas-Pine Bluff	11/13/2022 • MSU
4	13	Texas A&M-Corpus Christi	11/07/2022 • MSU
5	12	No. 25 Texas A&M	02/25/2023 • MSU
	12	at Georgia	01/11/2023 • MSU
	12	Ole Miss	01/07/2023 • MSU
	12	vs. Jackson State	12/14/2022 • MSU
	12	Mississippi Valley State	12/03/2022 • MSU
	12	Omaha	11/28/2022 • MSU
	12	Utah Tech	02/16/2022 • NMST
	12	Chicago State	01/09/2020 • NMST
	12	at Cal State Bakersfield	02/07/2019 • NMST
	12	at Utah Valley	02/15/2018 • NMST

BLOCKS • ALL GAMES

RANK	BLK	OPPONENT	DATE • SCHOOL
1	11	at Drake	11/15/2014 • BG
2	8	Omaha	11/28/2022 • MSU
	8	Northern New Mexico	01/30/2018 • NMST
	8	vs. Illinois	12/16/2017 • NMST
4	7	No. 11 TCU • Texas Christian	01/28/2023 • MSU
	7	Texas A&M-Corpus Christi	11/07/2022 • MSU
	7	Stephen F. Austin • SFA	03/02/2022 • NMST
	7	Tarleton State	01/13/2022 • NMST
	7	at Loyola Marymount	12/11/2021 • NMST
	7	vs. Washington State	12/07/2019 • NMST
	7	Wright State	11/19/2014 • BG

TURNOVERS COMMITTED • ALL GAMES

RANK	TO	OPPONENT	DATE • SCHOOL
1	26	at Loyola Marymount	12/11/2021 • NMST
2	24	Northern New Mexico	01/30/2018 • NMST
	24	at Central Michigan	02/04/2015 • BG
4	22	at New Mexico	12/14/2019 • NMST
5	21	at Texas-El Paso • UTEP	11/30/2017 • NMST
6	20	at [19] Arizona	11/17/2019 • NMST
	20	vs. Chicago State	03/08/2018 • NMST
	20	Cleveland State	12/13/2014 • BG
9	19	at Ole Miss	02/18/2023 • MSU
	19	vs. [17] Arkansas	03/19/2022 • NMST
	19	at Stephen F. Austin • SFA	01/22/2022 • NMST
	19	at Denver	12/10/2019 • NMST
	19	Northern Colorado	12/17/2018 • NMST

TURNOVERS FORCED • ALL GAMES

RANK	TO	OPPONENT	DATE • SCHOOL
1	24	Prairie View A&M	12/03/2017 • NMST
2	22	Northern New Mexico	12/29/2019 • NMST
	22	at Texas-El Paso • UTEP	11/28/2018 • NMST
4	21	Texas A&M-Corpus Christi	11/07/2022 • MSU
	21	Northern New Mexico	12/18/2021 • NMST
	21	Chicago State	02/02/2019 • NMST
7	20	at [21] Auburn	01/14/2023 • MSU
	20	vs. Jackson State	12/14/2022 • MSU
	20	vs. Colorado State	11/25/2019 • NMST
	20	Eastern New Mexico	11/21/2018 • NMST
	20	Northern New Mexico	01/30/2018 • NMST

OPPONENT	GS	PTS	REB	ASST	BLK	STL
South Carolina State		5	4	4	4	1
Illinois-Chicago • UIC		14	4	0	0	2
vs. No. 14 Oregon		12	4	1	1	1
Alcorn State		15	4	3	0	3
Little Rock • UALR		15	3	0	2	0
Ole Miss		23	4	1	2	0
vs. North Carolina State	•	4	4	0	0	0
Bradley	•	10	9	0	2	0
at UAB	•	10	4	2	1	2
at No. 19 Tennessee	•	11	4	1	1	0
Jackson State	•	13	7	1	0	3
New Orleans	•	10	3	0	1	0
Tulane	•	14	7	8	3	0
Georgia	DNP					
at No. 23 Wichita State	•	3	4	0	1	0
at South Florida • USF	•	3	2	3	1	0
Cincinnati	•	18	4	1	1	0
at Tulsa	•	8	3	3	0	2
Southern Methodist • SM	U ·	18	4	0	1	0
at Central Florida • UCF	•	0	4	0	0	0
Connecticut • UConn	DNP					
Temple	DNP					
South Florida • USF	DNP					
at Cincinnati	DNP					
at Connecticut • UConn	DNP					
East Carolina	DNP					
No. 22 Houston	DNP					
at Southern Methodist • SMI	J DNP					
at Tulane	DNP					
Wichita State	DNP					
at No. 21 Houston	DNP					
TOTALS	13	206	82	28	21	14
NO. 0 D.J. JEFFRIES • 20						
OPPONENT	GS	PTS	REB	ASST	BLK	STL
vs. Saint Mary's	•	4	9	1	1	1
us Mostorn Kontucky		6	10	2	Λ	^

OPPONENT	GS	PTS	REB	ASST	BLK	STL
vs. Saint Mary's	•	4	9	1	1	1
vs. Western Kentucky	•	6	10	2	0	0
vs. Va. Commonwealth • VCU		17	5	1	1	0
Arkansas State	•	8	1	1	2	0
Central Arkansas	•	15	4	4	0	3
Mississippi Valley State	•	21	9	2	2	3 3 3
vs. Auburn	•	16	7	2	1	3
at Tulane	•	18	11	3	0	3
Tulsa	•	6	7	1	1	1
South Florida • USF	•	6	3	4	2	1
at Tulsa	•	5	2	0	0	1
Wichita State		5	10	2	0	(
at East Carolina		8	3	0	0	2
Southern Methodist • SMU		12	2	0	1	1
at Southern Methodist • SMU		1	2	2	1	(
Central Florida • UCF		9	7	0	0	1
Central Florida • UCF		11	4	2	0	1
East Carolina		12	4	1	0	(
Tulane		6	4	0	1	1
at Cincinnati		3	5	3	1	(
at South Florida • USF		9	4	4	1	(
at No. 9 Houston		6	3	1	0	1
vs. Central Florida • UCF		17	3	2	0	1
vs. No. 7 Houston		10	2	0	1	(
vs. Dayton		10	5	5	1	(
vs. Boise State		11	4	3	2	1
vs. Colorado State		9	7	6	0	(
vs. Mississippi State		15	5	2	5	1
TOTALS	11	276	142	54	24	26

NO. 13 D.J. JEFFRIES • OPPONENT	GS	PTS	REB	ASST	BLK	STL
North Alabama	•	7	4	1	2	2
Montana		15	2	0	0	1
Detroit • Mercy		10	5	0	0	1
Morehead State		13	10	2	0	0
vs. Louisville	•	4	3	1	2	1
vs. Richmond	•	13	4	1	2	0
Lamar		5	7	5	1	0
Minnesota	•	9	9	2	2	0
vs. Colorado State	•	7	6	3	0	0
Georgia State	•	15	4	1	1	0
Furman	•	14	4	2	0	0
vs. Winthrop	•	19	6	4	0	0
Arkansas	•	10	3	2	1	0
at Ole Miss	•	13	4	0	0	0
Georgia	•	7	5	5	3	0
No. 24 Alabama	•	5	2	1	1	1
at Florida	•	4	3	1	0	0
Ole Miss	•	11	4	2	1	3
at No. 12 Kentucky	•	5	4	1	0	0
at No. 13 Texas Tech	•	11	3	2	0	2
South Carolina	•	10	7	5	0	0
at Arkansas	•	5	6	3	0	1
No. 19 Tennessee	•	13	3	2	0	3
at LSU	•	8	6	2	0	0
at No. 25 Alabama	•	15	6	2	0	1
Missouri	•	12	2	5	0	2
at Missouri	•	6	2	0	1	1
at South Carolina	•	4	3	3	0	2
Vanderbilt	•	7	4	1	0	1
No. 5 Auburn	•	6	1	1	0	1
at Texas A&M	•	7	3	1	1	1
vs. South Carolina		0	2	2	0	0
vs. No. 9 Tennessee		12	6	1	0	0
at Virginia		0	1	0	0	0
TOTALS	31	302	144	63	18	24

OPPONENT	GS	PTS	REB	ASST	BLK	STL
Texas A&M-Corpus Christi	•	7	5	2	0	1
vs. Akron	•	15	2	1	0	0
Arkansas-Pine Bluff	•	10	6	2	0	2
South Dakota	•	12	9	2	0	1
vs. Marquette	•	2	4	0	0	0
vs. Utah	•	10	7	2	2	1
Omaha	•	10	3	2	1	1
Mississippi Valley State	•	12	4	2	0	0
at Minnesota	•	10	8	7	0	1
vs. Jackson State	•	15	5	3	0	2
Nicholls	•	9	6	3	1	1
vs. Drake	•	3	8	2	0	1
No. 8 Alabama	•	11	15	1	0	2
at No. 8 Tennessee	•	5	2	0	0	2
Ole Miss	•	6	8	1	0	4
at Georgia	•	10	7	2	2	1
at No. 21 Auburn	•	12	8	0	2	3
No. 9 Tennessee	•	9	4	0	0	3
Florida	•	3	2	2	1	1
at No. 2 Alabama	•	9	7	1	2	1
No. 11 TCU • Texas Christian	•	6	6	2	0	0
at South Carolina	•	7	4	1	0	1
Missouri	•	10	9	1	0	0
LSU	•	18	7	4	0	1
at Arkansas	•	4	4	2	0	0
Kentucky	•	3	5	4	0	0
at Ole Miss	•	10	7	0	0	1
at Missouri	•	10	7	2	0	2
No. 25 Texas A&M	•	9	6	3	1	1
South Carolina	•	6	6	0	0	2
at Vanderbilt						
vs. TBD						
TOTALS	30	263	181	54	12	36

NO. 35 TOLU SMITH • 2018						
OPPONENT	GS	PTS	REB	ASST	BLK	STL
at No. 25 Washington		3	0	0	0	0
UT Martin		6	7	0	0	0
vs. Valparaiso • Valpo		4	2	0	0	0
vs. West Virginia		9	2	1	0	0
vs. Central Florida • UCF		0	2	0	0	0
at Indiana State		0	1	0	0	0
Tennessee State		6	2	1	1	0
at Missouri State		2	0	0	0	0
at Arkansas		6	4	0	0	0
Troy		0	2	0	0	0
at Belmont		6	3	1	0	0
Saint Mary's		4	2	0	2	0
No. 15 Wisconsin		0	0	0	1	0
at Charlotte		4	3	0	2	0
at Old Dominion • ODU		2	1	0	0	0
at Marshall		6	3	0	1	0
Florida International • FIU		6	3	1	0	0
Florida Atlantic • FAU		1	1	1	0	0
Marshall [C-USA]		0	1	0	0	0
at Southern Miss • USM		0	1	0	0	0
at Louisiana Tech		5	9	1	2	0
Texas-San Antonio • UTSA		5	5	0	0	1
Texas-El Paso • UTEP		4	2	0	0	0
at Rice		4	3	0	0	0
at North Texas		4	3	0	0	0
Middle Tennessee		2	1	0	0	0
Alabama-Birmingham • UA	В	4	5	0	0	1
at Old Dominion • ODU		4	1	0	0	0
at Alabama-Birmingham • l	JAB	4	2	0	0	0
Southern Miss • USM		4	3	0	0	0
Texas-San Antonio • UTSA		2	1	1	0	0
vs. North Texas		5	5	1	1	0
vs. Southern Miss • USM		0	4	0	0	1
vs. Old Dominion • ODU		0	0	0	0	0
TOTALS	0	112	89	8	10	3

OPPONENT	GS	PTS	REB	ASST	BLK	STL
vs. Clemson	•	12	10	1	2	0
vs. Liberty	•	20	7	1	2	0
Texas State	•	12	5	1	1	0
North Texas	•	12	8	0	1	0
Jackson State	•	19	12	1	0	0
vs. Dayton	•	13	7	0	0	0
Central Arkansas	•	10	10	0	1	0
Mississippi Valley State	•	13	12	2	0	0
at Georgia	•	7	6	3	1	2
Kentucky	•	7	12	2	3	0
No. 13 Missouri	•	15	9	1	1	1
at Vanderbilt	•	18	8	0	1	0
Texas A&M	•	8	6	1	1	0
Florida	•	27	14	0	3	0
Ole Miss	•	10	6	2	0	0
at No. 18 Alabama	•	8	9	2	0	3
at No. 18 Tennessee	•	5	6	0	0	1
Iowa State	•	16	7	2	0	2
at Arkansas	•	10	5	1	0	1
at South Carolina	•	9	8	1	0	0
LSU	•	24	11	2	1	0
Vanderbilt	•	7	6	0	1	0
at Ole Miss	•	12	6	2	0	1
South Carolina	•	9	13	2	0	0
No. 6 Alabama	•	12	13	0	0	1
at Texas A&M	•	8	6	5	1	1
at Auburn	•	20	9	0	0	2
vs. Kentucky	•	13	11	1	0	0
vs. No. 5 Alabama	•	13	6	1	0	0
vs. Saint Louis	•	8	6	1	0	2
vs. Richmond	DNP					
vs. Louisiana Tech	DNP					
vs. Memphis	DNP					
TOTALS	30	377	254	35	20	17

NO. 35 TOLU SMITH • 20						
OPPONENT	GS	PTS	REB	ASST	BLK	STL
North Alabama	DNP					
Montana	DNP					
Detroit • Mercy	DNP					
Morehead State vs. Louisville	DNP	10	7	0	0	
vs. Richmond	•	22	11	0	0	0 1
Lamar	÷	14	11	1	0	2
Minnesota	·	7	4	1	0	0
vs. Colorado State	DNP					- 0
Georgia State	DNP					
Furman	DNP					
vs. Winthrop	DNP					
Arkansas	•	18	6	0	0	5
at Ole Miss	DNP					
Georgia	DNP					
No. 24 Alabama	•	6	4	0	0	0
at Florida	•	17	6	0	0	2
Ole Miss	•	11	4	4	1	1
at No. 12 Kentucky	DNP					
at No. 13 Texas Tech	DNP					
South Carolina	DNP					
at Arkansas	•	11	6	3	1	0
No. 19 Tennessee	•	8	3	1	0	0
at LSU	•	15	7	0	1	1
at No. 25 Alabama	•	4	3	0	1	0
Missouri	•	16	3	1	0	0
at Missouri	•	6	8	1	1	1
at South Carolina	•	21	2	0	1	0
Vanderbilt No. 5 Auburn		22	8 12	2	2	2
at Texas A&M	•	18	6	2	0	0
vs. South Carolina	•	20	12	0	0	2
vs. No. 9 Tennessee	·	14	2	2	0	0
V3. 140. 7 Tellifessee						0
at Virginia				2	0	1
TOTALS No. 1 Tolu Smith • 202	20 22-23 •	16 298 RS SEI	11 136 NIOR • N		0 8	1 20 STI
at Virginia TOTALS NO. 1 TOLU SMITH • 202 OPPONENT Texas A&M-Corpus Christ	20 22-23 (GS	16 298	11 136	22		
TOTALS NO. 1 TOLU SMITH • 202 OPPONENT	20 22-23 (GS	16 298 RS SEI PTS	11 136 NIOR • N REB	22 ISU ASST	8 BLK	20 STL
TOTALS NO. 1 TOLU SMITH • 202 OPPONENT Texas A&M-Corpus Christ vs. Akron Arkansas-Pine Bluff	20 22-23 · GS i ·	16 298 • RS SEI PTS 19	11 136 NIOR • N REB 11	22 ISU ASST	BLK	20 STL
TOTALS NO. 1 TOLU SMITH • 202 OPPONENT Texas A&M-Corpus Christ vs. Akron Arkansas-Pine Bluff South Dakota	20 22-23 · GS i ·	16 298 • RS SEI PTS 19 26 10	11 136 NIOR • N REB 11 8 9 6	22 ASST 3 1 3 1	BLK 1 0 1 1	STL 0 0 1 1 1
TOTALS NO. 1 TOLU SMITH • 202 OPPONENT Texas A&M-Corpus Christ vs. Akron Arkansas-Pine Bluff South Dakota vs. Marquette	20 22-23 · GS i ·	16 298 • RS SEI PTS 19 26 10 16 7	11 136 NIOR • N REB 11 8 9 6 16	22 ASST 3 1 3 1 6	BLK 1 0 1 1 0	STL 0 0 1 1 1
TOTALS NO. 1 TOLU SMITH • 202 OPPONENT Texas A&M-Corpus Christ vs. Akron Arkansas-Pine Bluff South Dakota vs. Marquette vs. Utah	20 22-23 · GS i ·	16 298 • RS SEI PTS 19 26 10 16 7	11 136 NIOR • N REB 11 8 9 6 16	22 ASST 3 1 3 1 6 0	BLK 1 0 1 1 0 2	STL 0 0 1 1 1
TOTALS NO. 1 TOLU SMITH • 202 OPPONENT Texas A&M-Corpus Christ vs. Akron Arkansas-Pine Bluff South Dakota vs. Marquette vs. Utah Omaha	20 22-23 · GS i · ·	16 298 • RS SEI PTS 19 26 10 16 7 16 12	11 136 NIOR • N REB 11 8 9 6 16 16	22 ASST 3 1 3 1 6 0 2	8 BLK 1 0 1 1 0 2	20 STL 0 0 1 1 1 1
TOTALS NO. 1 TOLU SMITH • 202 OPPONENT Texas A&M-Corpus Christ vs. Akron Arkansas-Pine Bluff South Dakota vs. Marquette vs. Utah Omaha Mississippi Valley State	20 GS i ·	16 298 • RS SEI PTS 19 26 10 16 7 16 12 24	11 136 NIOR • M REB 11 8 9 6 16 16 8 6	22 ASST 3 1 3 1 6 0 2 1	8 BLK 1 0 1 1 0 2 1 0	20 STL 0 0 1 1 1 1 1
TOTALS NO. 1 TOLU SMITH • 202 OPPONENT Texas A&M-Corpus Christ vs. Akron Arkansas-Pine Bluff South Dakota vs. Marquette vs. Utah Omaha Mississippi Valley State at Minnesota	20 GS i · · · · · · · · · · · · · · · · · · ·	16 298 • RS SEI PTS 19 26 10 16 7 16 12 24 20	11 136 NIOR • N REB 11 8 9 6 16 16 8 6 5	22 ASST 3 1 3 1 6 0 2 1 1	8 BLK 1 0 1 1 0 2 1 0 2	STL 0 0 0 1 1 1 1 1 1 1 1 1 1 0 0
TOTALS NO. 1 TOLU SMITH • 202 OPPONENT Texas A&M-Corpus Christ vs. Akron Arkansas-Pine Bluff South Dakota vs. Marquette vs. Utah Omaha Mississippi Valley State at Minnesota vs. Jackson State	20 22-23 · 6S · · ·	16 298 • RS SEI PTS 19 26 10 16 7 16 12 24 20 13	11 136 NIOR • N REB 11 8 9 6 16 16 8 6 5 5	22 ASST 3 1 3 1 6 0 2 1 1 3 3	8 BLK 1 0 1 1 0 2 1 0 2 1	STL 0 0 0 1 1 1 1 1 1 1 1 1 1 1 0 0 0 0 0
TOTALS NO. 1 TOLU SMITH - 202 OPPONENT Texas A&M-Corpus Christ vs. Akron Arkansas-Pine Bluff South Dakota vs. Marquette vs. Utah Omaha Mississippi Valley State at Minnesota vs. Jackson State Nicholls	20 GS GS	16 298 • RS SEI PTS 19 26 10 16 7 16 12 24 20 13 15	11 136 NIOR • N REB 11 8 9 6 16 16 8 6 5 5	22 ASST 3 1 3 1 6 0 2 1 1 3 0	8 BLK 1 0 1 1 0 2 1 0 2 1 0 2	200 STL 0 0 1 1 1 1 1 1 1 0 0 0 0 0 0 0 0 0 0
TOTALS NO. 1 TOLU SMITH - 202 OPPONENT Texas A&M-Corpus Christ vs. Akron Arkansas-Pine Bluff South Dakota vs. Marquette vs. Utah Omaha Mississippi Valley State at Minnesota vs. Jackson State Nicholls vs. Drake	20 22-23 · GS · · · · · · · · · · · · · · · · ·	16 298 PRS SEI PTS 19 26 10 16 7 16 12 24 20 13 15 9	11 136 NIOR • N REB 11 8 9 6 16 16 16 8 6 5 5 8	22 ASST 3 1 3 1 6 0 2 1 1 3 0 1	8 BLK 1 0 1 1 0 2 1 0 2 1 0 0	\$\frac{\text{STL}}{0}\$
TOTALS NO. 1 TOLU SMITH - 202 OPPONENT Texas A&M-Corpus Christ vs. Akron Arkansas-Pine Bluff South Dakota vs. Marquette vs. Utah Omaha Mississippi Valley State at Minnesota vs. Jackson State Nicholls vs. Drake No. 8 Alabama	20 GS GS	16 298 RS SEI PTS 19 26 10 16 7 16 12 24 20 13 15 9 5	11 136 NIOR • N REB 11 8 9 6 16 16 8 6 5 5 8 6	22 ISU ASST 3 1 3 1 6 0 2 1 1 3 0 1 1	8 BLK 1 0 1 1 0 2 1 0 2 1 0 0 1 1 1 1 1 1 1 1	200 STL 00 00 11 11 11 11 00 00 00 00 00 00 00
TOTALS NO. 1 TOLU SMITH - 202 OPPONENT Texas A&M-Corpus Christ vs. Akron Arkansas-Pine Bluff South Dakota vs. Marquette vs. Utah Omaha Mississippi Valley State at Minnesota vs. Jackson State Nicholls vs. Drake No. 8 Alabama at No. 8 Tennessee	20 22-23 · GS · · · · · · · · · · · · · · · · ·	16 298 RS SEI PTS 19 26 10 16 7 16 12 24 20 13 15 9 5	11 136 NIOR - N REB 11 8 9 6 16 16 8 6 5 5 8 6 6 2	22 ASST 3 1 3 1 6 0 2 1 1 3 0 1 1 1 1	8 BLK 1 0 1 1 0 2 1 0 2 1 0 0 1 0 0 0 0 0 0 0	200 STL 00 00 11 11 11 11 10 00 00 00 00 00 00
NO. 1 TOLU SMITH - 202 OPPONENT Texas A&M-Corpus Christ vs. Akron Arkansas-Pine Bluff South Dakota vs. Marquette vs. Utah Omaha Mississippi Valley State at Minnesota vs. Jackson State Nicholls vs. Drake No. 8 Alabama at No. 8 Tennessee Ole Miss	20 22-23 · GS · · · · · · · · · · · · · · · · ·	16 298 RS SEI PTS 19 26 10 16 7 16 12 24 20 13 15 9 5	11 136 NIOR • N REB 11 8 9 6 16 16 16 5 5 5 8 6 6 6 2 5 5	22 ASST 3 1 3 1 6 0 2 1 1 3 0 1 1 1 1 1	8 BLK 1 0 1 1 0 2 1 0 2 1 0 0 0 1 0 0 0 1 0 0 0 0	200 STL 00 00 11 11 11 11 00 00 00 00 00 00 01 11 1
TOTALS NO. 1 TOLU SMITH - 202 OPPONENT Texas A&M-Corpus Christ vs. Akron Arkansas-Pine Bluff South Dakota vs. Marquette vs. Utah Omaha Mississippi Valley State at Minnesota vs. Jackson State Nicholls vs. Drake No. 8 Alabama at No. 8 Tennessee Ole Miss at Georgia	20 22-23 · GS · · · · · · · · · · · · · · · · ·	16 298 RS SEI PTS 19 26 10 16 7 16 12 24 20 13 15 9 5 9 12 5	11 136 NIOR • N REB 11 8 9 6 16 16 16 5 5 5 8 6 6 6 2 5 5 5	22 ASST 3 1 3 1 6 0 2 1 1 3 0 1 1 1 1	8 BLK 1 0 1 1 0 2 1 0 2 1 0 0 1 0 0 0 0 0 0 0	200 STL 00 00 11 11 11 11 00 00 00 00 11 11 11
NO. 1 TOLU SMITH - 202 OPPONENT Texas A&M-Corpus Christ vs. Akron Arkansas-Pine Bluff South Dakota vs. Marquette vs. Utah Omaha Mississippi Valley State at Minnesota vs. Jackson State Nicholls vs. Drake No. 8 Alabama at No. 8 Tennessee Ole Miss	20 22-23 · · · · · · · · · · · · · · · · · · ·	16 298 RS SEI PTS 19 26 10 16 7 16 12 24 20 13 15 9 5	11 136 NIOR • N REB 11 8 9 6 16 16 16 5 5 5 8 6 6 6 2 5 5	22 ASSU ASST 3 1 3 1 6 0 2 1 1 1 3 0 1 1 1 1 2	8 BLK 1 0 0 1 1 1 0 0 2 1 1 0 0 0 0 0 0 0 0	STL 0 0 0 1 1 1 1 1 1 1 1 1 1 1 0 0 0 0 2 2
TOTALS NO. 1 TOLU SMITH - 202 OPPONENT Texas A&M-Corpus Christ vs. Akron Arkansas-Pine Bluff South Dakota vs. Marquette vs. Utah Omaha Mississippi Valley State at Minnesota vs. Jackson State Nicholls vs. Drake No. 8 Alabama at No. 8 Tennessee Ole Miss at Georgia at No. 21 Auburn	20 22-23 · · · · · · · · · · · · · · · · · · ·	16 298 PRS SEI 19 26 10 16 7 16 12 24 20 13 15 9 5 9 12 5 20	11 136 NIOR • N REB 11 8 9 6 16 16 16 8 6 5 5 5 8 6 6 6 2 2 5 5 10	22 ASSU ASST 3 1 3 1 6 0 2 1 1 1 3 0 1 1 1 1 2 1	8 BLK 1 0 1 1 0 0 2 1 0 0 0 1 1 0 0 0 0 0 0	200 STL 00 00 11 11 11 11 10 00 00 00 00 00 00
TOTALS NO. 1 TOLU SMITH - 202 OPPONENT Texas A&M-Corpus Christ vs. Akron Arkansas-Pine Bluff South Dakota vs. Marquette vs. Utah Omaha Mississippi Valley State at Minnesota vs. Jackson State Nicholls vs. Drake No. 8 Alabama at No. 8 Tennessee Ole Miss at Georgia at No. 21 Auburn No. 9 Tennessee	20 22-23 · · · · · · · · · · · · · · · · · · ·	16 298 PRS SEI 19 26 10 16 7 16 12 24 20 13 15 9 5 9 12 5 20 11	11 136 NIOR • N REB 11 8 9 6 16 16 16 8 6 5 5 5 8 6 6 6 2 2 5 5 10 10 10	22 ASSU ASST 3 1 3 1 6 0 2 1 1 1 1 1 2 1 0	8 BLK 1 0 0 1 1 0 0 2 1 1 0 0 0 0 0 0 2 2	200 STL 00 00 11 11 11 11 11 11 11 11 11 11 11
TOTALS NO. 1 TOLU SMITH - 202 OPPONENT Texas A&M-Corpus Christ vs. Akron Arkansas-Pine Bluff South Dakota vs. Marquette vs. Utah Omaha Mississippi Valley State at Minnesota vs. Jackson State Nicholls vs. Drake No. 8 Alabama at No. 8 Tennessee Ole Miss at Georgia at No. 21 Auburn No. 9 Tennessee Florida	20 22-23 · GS · · · · · · · · · · · · · · · · ·	16 298 PRS SEI 19 26 10 16 7 16 12 24 20 13 15 9 15 9 12 5 20 11 12	11 136 NIOR • N REB 11 8 9 6 16 16 16 8 6 6 5 5 5 8 6 6 6 2 2 5 5 10 10 11 11	22 ASSU ASST 3 1 3 1 6 0 2 1 1 1 1 1 2 1 0 1	8 BLK 1 0 0 1 1 1 0 0 2 1 1 0 0 0 0 0 0 0 2 2 0 0	200 STL 00 00 11 11 11 11 00 00 00 00 11 11 00 00
TOTALS NO. 1 TOLU SMITH - 202 OPPONENT Texas A&M-Corpus Christ vs. Akron Arkansas-Pine Bluff South Dakota vs. Marquette vs. Utah Omaha Mississippi Valley State at Minnesota vs. Jackson State Nicholls vs. Drake No. 8 Alabama at No. 8 Tennessee Ole Miss at Georgia at No. 21 Auburn No. 9 Tennessee Florida at No. 2 Alabama	20 22-23 · GS · · · · · · · · · · · · · · · · ·	16 298 PRS SEI 19 26 10 16 7 16 12 24 20 13 15 9 12 5 9 12 12 13 15 15 15 16 17 16 17 18 19 19 10 10 10 10 10 10 10 10 10 10	11 136 NIOR • N REB 11 8 9 6 16 16 16 8 6 6 5 5 5 8 6 6 6 2 2 5 5 10 10 11 7	22 ASSU ASST 3 1 3 1 6 0 2 1 1 1 1 1 1 2 1 0 1 3	8 BLK 1 0 0 1 1 1 0 0 2 1 1 0 0 0 0 0 0 0 0 1 1 0 0 0 1 1 1 0 0 0 0 0 1 1 1 0 0 0 0 0 0 1 1 1 0	200 STL 00 00 11 11 11 11 11 10 00 00 00 00 00
NO. 1 TOLU SMITH - 202 OPPONENT Texas A&M-Corpus Christ vs. Akron Arkansas-Pine Bluff South Dakota vs. Marquette vs. Utah Omaha Mississippi Valley State at Minnesota vs. Jackson State Nicholls vs. Drake No. 8 Alabama at No. 8 Tennessee Ole Miss at Georgia at No. 21 Auburn No. 9 Tennessee Florida at No. 2 Alabama No. 11 TCU • Texas Christia	20 22-23 c GS	16 298 PRS SEI 19 26 10 16 7 16 12 24 20 13 15 9 12 5 9 12 13 15 15 16 17 18 19 19 10 10 10 10 10 10 10 10 10 10	11 136 NIOR • N REB 11 8 9 6 16 16 16 8 6 6 2 5 5 5 10 10 11 7 13	22 ASSU ASST 3 1 3 1 6 0 2 1 1 1 1 1 2 1 0 1 3 5	8 BLK 1 0 1 1 0 2 1 0 0 0 0 0 0 0 1 1 4	\$\frac{\sqrt{\text{STL}}}{0}\$
TOTALS NO. 1 TOLU SMITH - 202 OPPONENT Texas A&M-Corpus Christ vs. Akron Arkansas-Pine Bluff South Dakota vs. Marquette vs. Utah Omaha Mississippi Valley State at Minnesota vs. Jackson State Nicholls vs. Drake No. 8 Alabama at No. 8 Tennessee Ole Miss at Georgia at No. 21 Auburn No. 9 Tennessee Florida at No. 2 Alabama No. 11 TCU • Texas Christia at South Carolina Missouri LSU	20 22-23 cGS	16 298 PRS SEI 19 26 10 16 7 16 12 24 20 13 15 5 9 12 5 20 11 12 21 15 15 15 15 15 15 16 17 17 18 18 18 18 18 18 18 18 18 18	11 136 NIOR • N REB 11 8 9 6 16 16 16 8 6 6 5 5 5 10 10 11 7 13 8	22 ASSU ASST 3 1 3 1 6 0 2 1 1 1 1 1 2 1 0 1 3 5 2	8 BLK 1 0 1 1 0 2 1 0 0 0 0 0 0 0 1 1 1 1 1 1	200 STL 00 01 11 11 11 11 11 00 00 00 00 00 00
TOTALS NO. 1 TOLU SMITH - 202 OPPONENT Texas A&M-Corpus Christ vs. Akron Arkansas-Pine Bluff South Dakota vs. Marquette vs. Utah Omaha Mississippi Valley State at Minnesota vs. Jackson State Nicholls vs. Drake No. 8 Alabama at No. 8 Tennessee Ole Miss at Georgia at No. 21 Auburn No. 9 Tennessee Florida at No. 2 Alabama No. 11 TCU - Texas Christia at South Carolina Missouri LSU at Arkansas	20 22-23 cGS	16 298 RS SEI PTS 19 26 10 16 7 16 12 24 20 13 15 9 5 9 12 5 20 11 12 24 20 13 15 9 15 10 10 10 10 10 10 10 10 10 10	11 136 NIOR • N REB 11 8 9 6 6 16 16 5 5 5 8 6 6 6 2 5 5 10 10 11 7 7 13 8 12 7 8	22 ASST 3 1 3 1 6 0 2 1 1 1 1 1 2 1 0 1 1 3 5 2 2 1 3	8 BLK 1 0 1 1 0 2 1 0 0 2 1 0 0 0 0 0 1 1 1 1	200 STL 0 0 0 1 1 1 1 1 1 1 1 0 0 0 0 0 0 0 0
TOTALS NO. 1 TOLU SMITH • 202 OPPONENT Texas A&M-Corpus Christ vs. Akron Arkansas-Pine Bluff South Dakota vs. Marquette vs. Utah Omaha Mississippi Valley State at Minnesota vs. Jackson State Nicholls vs. Drake No. 8 Alabama at No. 8 Tennessee Ole Miss at Georgia at No. 21 Auburn No. 9 Tennessee Florida at No. 2 Alabama No. 11 TCU • Texas Christia at South Carolina Missouri LSU at Arkansas Kentucky	20 22-23 · GS · · · · · · · · · · · · · · · · ·	16 298 RS SEI PTS 19 26 10 16 7 16 12 24 20 13 15 9 12 5 9 12 5 20 11 12 24 20 13 15 9 15 15 15 15 15 16 17 17 18 18 18 18 18 18 18 18 18 18	11 136 NIOR • N REB 11 8 9 6 6 16 16 8 6 6 5 5 5 10 10 11 7 13 8 12 7	22 ASSU ASST 3 1 3 1 6 0 2 1 1 1 1 2 1 0 1 1 3 5 2 2 1	8 BLK 1 0 1 1 0 0 2 1 1 0 0 0 0 0 0 0 1 1 4 1 1 1 0 0 0 0 0	200 STL 00 00 11 11 11 11 11 10 00 00 00 00 00
TOTALS NO. 1 TOLU SMITH - 202 OPPONENT Texas A&M-Corpus Christ vs. Akron Arkansas-Pine Bluff South Dakota vs. Marquette vs. Utah Omaha Mississippi Valley State at Minnesota vs. Jackson State Nicholls vs. Drake No. 8 Alabama at No. 8 Tennessee Ole Miss at Georgia at No. 21 Auburn No. 9 Tennessee Florida at No. 2 Alabama at No. 11 TCU - Texas Christia at South Carolina Missouri LSU at Arkansas Kentucky at Ole Miss	20 22-23 · GS · · · · · · · · · · · · · · · · ·	16 298 RS SEI 19 26 10 16 7 16 12 24 20 13 15 9 12 5 20 11 12 21 15 15 16 17 16 17 18 19 10 10 10 10 10 10 10 10 10 10	11 136 NIOR • N REB 11 8 9 6 16 16 16 5 5 5 8 6 6 6 2 5 5 5 10 10 11 7 7 13 8 12 7 8 8 5 12	22 ASSU ASST 3 1 3 1 6 0 2 1 1 1 1 1 2 1 0 1 1 3 5 2 2 1 3 1 5	8 BLK 1 0 1 1 0 0 0 0 0 0 0 0 0 0 0 0 0 0 0 0	200 STL 00 00 11 11 11 11 11 10 00 00 00 00 00
TOTALS NO. 1 TOLU SMITH - 202 OPPONENT Texas A&M-Corpus Christ vs. Akron Arkansas-Pine Bluff South Dakota vs. Marquette vs. Utah Omaha Mississippi Valley State at Minnesota vs. Jackson State Nicholls vs. Drake No. 8 Alabama at No. 8 Tennessee Ole Miss at Georgia at No. 21 Auburn No. 9 Tennessee Florida at No. 2 Alabama No. 11 TCU - Texas Christia at South Carolina Missouri LSU at Arkansas Kentucky at Ole Miss at Missouri	20 22-23 c GS i · · · · · · · · · · · · · · · · · ·	16 298 RS SEI 19 26 10 16 7 16 12 24 20 13 15 9 5 9 12 5 20 11 12 24 20 11 15 9 10 10 11 10 10 10 10 10 10 10	11 136 NIOR • N REB 11 8 9 6 16 16 16 8 6 5 5 5 8 6 6 6 2 5 5 10 10 11 7 13 8 12 7 8 5 12 10 10	22 ASSU ASST 3 1 3 1 6 0 2 1 1 1 1 1 2 1 0 1 3 5 2 2 1 3 1 5 0	8 BLK 1 0 1 1 1 0 0 0 0 0 0 0 0 0 0 0 0 0 0 0	200 STL 00 00 11 11 11 11 11 11 10 00 00 00 00
TOTALS NO. 1 TOLU SMITH - 202 OPPONENT Texas A&M-Corpus Christ vs. Akron Arkansas-Pine Bluff South Dakota vs. Marquette vs. Utah Omaha Mississippi Valley State at Minnesota vs. Jackson State Nicholls vs. Drake No. 8 Alabama at No. 8 Tennessee Ole Miss at Georgia at No. 21 Auburn No. 9 Tennessee Florida at No. 2 Alabama Missouri LSU at Arkansas Kentucky at Ole Miss at Missouri No. 25 Texas A&M	20 22-23 c GS i · · · · · · · · · · · · · · · · · ·	16 298 PRS SEI 19 26 10 16 7 16 12 24 20 13 15 9 5 20 11 12 25 10 11 12 24 20 11 15 9 10 10 11 10 10 10 10 10 10 10	11 136 NIOR • N REB 11 8 9 6 16 16 16 16 5 5 5 8 6 6 6 2 5 5 10 10 11 7 13 8 12 7 8 8 5 12 10 6	22 ASSU ASST 3 1 3 1 6 0 2 1 1 1 1 1 2 1 0 1 3 5 2 2 1 1 3 1 5 0 1 1 1 1 1 1 1 1 1 1 1 1 1 1 1 1 1	8 BLK 1 0 1 1 1 0 0 2 1 1 0 0 0 0 1 1 1 0 0 0 0	200 STL 00 00 11 11 11 11 11 11 10 00 00 00 00
TOTALS NO. 1 TOLU SMITH - 202 OPPONENT Texas A&M-Corpus Christ vs. Akron Arkansas-Pine Bluff South Dakota vs. Marquette vs. Utah Omaha Mississippi Valley State at Minnesota vs. Jackson State Nicholls vs. Drake No. 8 Alabama at No. 8 Tennessee Ole Miss at Georgia at No. 21 Auburn No. 9 Tennessee Florida at No. 2 Alabama No. 11 TCU - Texas Christia at South Carolina Missouri LSU at Arkansas Kentucky at Ole Miss at Missouri No. 25 Texas A&M South Carolina	20 22-23 c GS i · · · · · · · · · · · · · · · · · ·	16 298 RS SEI 19 26 10 16 7 16 12 24 20 13 15 9 5 9 12 5 20 11 12 24 20 11 15 9 10 10 11 10 10 10 10 10 10 10	11 136 NIOR • N REB 11 8 9 6 16 16 16 8 6 5 5 5 8 6 6 6 2 5 5 10 10 11 7 13 8 12 7 8 5 12 10 10	22 ASSU ASST 3 1 3 1 6 0 2 1 1 1 1 1 2 1 0 1 3 5 2 2 1 3 1 5 0	8 BLK 1 0 1 1 1 0 0 0 0 0 0 0 0 0 0 0 0 0 0 0	200 STL 00 00 11 11 11 11 11 11 10 00 00 00 00
TOTALS NO. 1 TOLU SMITH - 202 OPPONENT Texas A&M-Corpus Christ vs. Akron Arkansas-Pine Bluff South Dakota vs. Marquette vs. Utah Omaha Mississippi Valley State at Minnesota vs. Jackson State Nicholls vs. Drake No. 8 Alabama at No. 8 Tennessee Ole Miss at Georgia at No. 21 Auburn No. 9 Tennessee Florida at No. 2 Alabama Missouri LSU at Arkansas Kentucky at Ole Miss at Missouri No. 25 Texas A&M	20 22-23 c GS i · · · · · · · · · · · · · · · · · ·	16 298 PRS SEI 19 26 10 16 7 16 12 24 20 13 15 9 5 20 11 12 25 10 11 12 24 20 11 15 9 10 10 11 10 10 10 10 10 10 10	11 136 NIOR • N REB 11 8 9 6 16 16 16 16 5 5 5 8 6 6 6 2 5 5 10 10 11 7 13 8 12 7 8 8 5 12 10 6	22 ASSU ASST 3 1 3 1 6 0 2 1 1 1 1 1 2 1 0 1 3 5 2 2 1 1 3 1 5 0 1 1 1 1 1 1 1 1 1 1 1 1 1 1 1 1 1	8 BLK 1 0 1 1 1 0 0 2 1 1 0 0 0 0 1 1 1 0 0 0 0	200 STL 00 00 11 11 11 11 11 11 10 00 00 00 00

Charleston Southern	GS	PTS 9	REB 4	ASST 0	BLK 0	ST
North Florida		2	1	0	0	
vs. UMass Lowell		2	1	2	0	
at Saint Louis		5	1	3	0	
Campbell		8	5	2	0	
No. 17 North Carolina • U	NC	17	1	0	0	
Boston College		12	2	2	0	-
at No. 19 Clemson		7	10	3	2	
Miami • Florida		2	1	3	0	
at Florida State • FSU	•	6	1	1	0	
at North Carolina • UNC		0	0	1	0	
Wake Forest		9	3	2	2	
at Syracuse		5	0	1	0	
No. 14 Virginia • UVA		2	2	0	0	
at Boston College		19	6	2	1	
Syracuse		4	2	2	0	
Duke	•	13	2	1	1	
at Pittsburgh • Pitt		2	5	6	0	
at Wake Forest		8	2	0	0	
at No. 15 Virginia • UVA		12	4	1	1	
Pittsburgh • Pitt		2	5	3	0	
at Notre Dame		8	2	3	1	
vs. Syracuse		6	2	2	0	
vs. Davidson		2	0	1	0	
vs. Colorado State	_	8	1	2	0	_
TOTALS	2	170	63	43	8	3
NO. 3 SHAKEEL MOORE	• 202 ⁻	1-22 • \$	орном	ORE • N	ISU	
OPPONENT	GS	PTS	REB	ASST	BLK	ST
North Alabama	•	8	3	1	0	
Montana	•	15	4	2	1	
Detroit • Mercy	•	19	2	2	1	
Morehead State	•	13	0	0	1	
vs. Louisville	•	9	5	1	0	
vs. Richmond	•	8	5	4	0	
Lamar	•	7	1	2	3	
	•	7 5	1	2	3	
Lamar Minnesota vs. Colorado State						
Minnesota vs. Colorado State	•	5	2	2	1	
Minnesota vs. Colorado State Georgia State	•	5	2	2	1 0	
Minnesota	•	5 13 9	6	2 2 4	1 0 1	
Minnesota vs. Colorado State Georgia State Furman vs. Winthrop	•	5 13 9 12	2 6 6	2 2 4 4	1 0 1 0	
Minnesota vs. Colorado State Georgia State Furman vs. Winthrop Arkansas at Ole Miss	•	5 13 9 12 10 15 7	2 6 6 6 1 2	2 2 4 4 0 5	1 0 1 0 1 0	
Minnesota vs. Colorado State Georgia State Furman vs. Winthrop Arkansas at Ole Miss	•	5 13 9 12 10 15	2 6 6 6 1 2	2 2 4 4 0 5	1 0 1 0 1 0	
Minnesota vs. Colorado State Georgia State Furman vs. Winthrop Arkansas at Ole Miss Georgia No. 24 Alabama	•	5 13 9 12 10 15 7 8 15	2 6 6 6 1 2 1 2 5	2 2 4 4 0 5 1 2	1 0 1 0 1 0 0 0	
Minnesota vs. Colorado State Georgia State Furman vs. Winthrop Arkansas at Ole Miss Georgia No. 24 Alabama at Florida	•	5 13 9 12 10 15 7 8 15	2 6 6 6 1 2 1 2 5	2 2 4 4 0 5 1 2	1 0 1 0 1 0 0 0 0	
Minnesota vs. Colorado State Georgia State Furman vs. Winthrop Arkansas at Ole Miss Georgia No. 24 Alabama at Florida Dle Miss	•	5 13 9 12 10 15 7 8 15 18	2 6 6 6 1 2 1 2 5 0	2 2 4 4 0 5 1 2 1	1 0 1 0 1 0 0 0 0 0	
Minnesota vs. Colorado State Georgia State Furman vs. Winthrop Arkansas at Ole Miss Georgia No. 24 Alabama at Florida Dle Miss at No. 12 Kentucky		5 13 9 12 10 15 7 8 15 18 10 9	2 6 6 6 1 2 1 2 5 0 3	2 2 4 4 0 5 1 2 1 1	1 0 1 0 1 0 0 0 0 0 0	
Minnesota vs. Colorado State Georgia State Furman vs. Winthrop Arkansas at Ole Miss Georgia No. 24 Alabama at Florida Dle Miss at No. 12 Kentucky at No. 13 Texas Tech		5 13 9 12 10 15 7 8 15 18 10 9	2 6 6 6 1 2 1 2 5 0 3 3	2 2 4 4 0 5 1 2 1 1 7	1 0 1 0 1 0 0 0 0 0 0 0	
Minnesota vs. Colorado State Georgia State Furman vs. Winthrop Arkansas at Ole Miss Georgia No. 24 Alabama at Florida Ole Miss at No. 12 Kentucky at No. 13 Texas Tech South Carolina		5 13 9 12 10 15 7 8 15 18 10 9 2	2 6 6 6 1 2 1 2 5 0 3 3 1 2	2 2 4 4 0 5 1 2 1 1 7 4 0 3	1 0 1 0 1 0 0 0 0 0 0 0	
Minnesota vs. Colorado State Georgia State Furman vs. Winthrop Arkansas at Ole Miss Georgia No. 24 Alabama at Florida Ole Miss at No. 12 Kentucky at No. 13 Texas Tech South Carolina at Arkansas		5 13 9 12 10 15 7 8 15 18 10 9 2 4 2	2 6 6 6 1 2 1 2 5 0 3 3 1 2 2 2 2 2 2	2 2 4 4 0 5 1 2 1 1 7 4 0 3	1 0 1 0 1 0 0 0 0 0 0 0 0	
Minnesota vs. Colorado State Georgia State Furman vs. Winthrop Arkansas at Ole Miss Georgia No. 24 Alabama at Florida Dle Miss at No. 12 Kentucky at No. 13 Texas Tech South Carolina at Arkansas No. 19 Tennessee		5 13 9 12 10 15 7 8 15 18 10 9 2 4 2 5	2 6 6 6 1 2 1 2 5 0 3 3 1 2 2 2 3	2 2 4 4 0 5 1 2 1 1 7 4 0 3 0 2	1 0 1 0 1 0 0 0 0 0 0 0 0 0 0 0 0 0 0	
Minnesota Jrs. Colorado State Georgia State Furman Jrs. Winthrop Arkansas at Ole Miss Georgia No. 24 Alabama at Florida Die Miss at No. 12 Kentucky at No. 13 Texas Tech South Carolina at Arkansas No. 19 Tennessee at LSU		5 13 9 12 10 15 7 8 15 18 10 9 2 4 2 5 3	2 6 6 6 1 2 1 2 5 0 3 3 1 2 2 2 3 4	2 2 4 4 0 5 1 2 1 7 4 0 3 0 2	1 0 0 1 0 0 0 0 0 0 0 0 0 0 0 0 0 0 0 0	
Minnesota Jrs. Colorado State Georgia State Furman Jrs. Winthrop Arkansas at Ole Miss Georgia No. 24 Alabama at Florida Die Miss at No. 12 Kentucky at No. 13 Texas Tech South Carolina at Arkansas No. 19 Tennessee at LSU at No. 25 Alabama		5 5 13 9 12 10 15 7 8 15 18 10 9 2 4 2 5 3 3 3	2 6 6 6 1 2 1 2 5 0 3 3 3 1 2 2 2 3 4 1 1	2 2 4 4 0 5 5 1 1 7 4 0 0 3 0 0 2 1 1 1 1 1 1 1 1 1 1 1 1 1 1 1 1 1	1 1 0 0 1 1 1 0 0 0 0 0 0 0 0 0 0 0 0 0	
Minnesota Jrs. Colorado State Georgia State Furman Jrs. Winthrop Arkansas at Ole Miss Georgia No. 24 Alabama at Florida Die Miss at No. 12 Kentucky at No. 13 Texas Tech South Carolina at Arkansas No. 19 Tennessee at LSU at No. 25 Alabama Missouri		5 5 13 9 12 10 15 7 8 15 18 10 9 2 4 4 2 5 3 3 3 2	2 6 6 6 1 2 1 2 5 0 3 3 3 1 2 2 2 3 4 1	2 2 4 4 0 5 1 1 2 1 7 4 0 0 3 0 0 2 1 1 1 1 1 1 1 1 1 1 1 1 1 1 1 1 1	1 1 0 0 1 1 1 0 0 0 0 0 0 0 0 0 0 0 0 0	
Minnesota vs. Colorado State Georgia State Furman vs. Winthrop Arkansas at Ole Miss Georgia No. 24 Alabama at Florida Die Miss at No. 12 Kentucky at No. 13 Texas Tech South Carolina at Arkansas No. 19 Tennessee at LSU at No. 25 Alabama Missouri at Missouri		5 5 13 9 12 10 15 7 8 15 18 10 9 2 4 4 2 5 3 3 3 2	2 6 6 6 1 2 1 2 5 0 3 3 3 1 2 2 2 3 4 1	2 2 4 4 0 5 1 1 2 1 1 7 4 0 0 3 0 0 2 1 1 1 1 1 1 1 1 1 1 1 1 1 1 1 1 1	1 0 0 0 0 0 0 0 0 0 0 0 0 0 0 0 0 0 0 0	
Minnesota vs. Colorado State Georgia State Furman vs. Winthrop Arkansas at Ole Miss Georgia No. 24 Alabama at Florida Dle Miss at No. 12 Kentucky at No. 12 Kentucky at No. 17 Evans Tech South Carolina at Arkansas No. 19 Tennessee at LSU at No. 25 Alabama Missouri at Missouri at Missouri at Missouri		5 13 9 12 10 15 7 8 15 18 10 9 2 4 4 2 5 3 3 3 2	2 6 6 6 1 2 1 2 5 0 3 3 1 1 2 2 5 4 1 7	2 2 4 4 0 5 5 1 2 1 1 7 7 4 0 0 0 0 0 0 0 0 1 1 1 1 1 1 1 1 1 1 1	1 0 1 0 0 1 1 0 0 0 0 0 0 0 0 0 0 0 0 0	
Minnesota vs. Colorado State Georgia State Furman vs. Winthrop Arkansas at Ole Miss Georgia No. 24 Alabama at Florida Ole Miss at No. 12 Kentucky at No. 13 Texas Tech South Carolina at Arkansas No. 19 Tennessee at LSU at No. 25 Alabama Missouri at Missouri at South Carolina vanderbilt		5 13 9 12 10 15 7 8 15 18 10 9 2 4 2 5 3 3 3 2 9	2 6 6 6 1 2 1 2 5 0 3 3 1 1 2 2 5 4 1 7	2 2 4 4 0 5 5 1 1 2 1 7 7 4 0 0 0 0 0 0 0 0 0 0 0 1 1 1 1 1 1 1 1	1 0 1 0 0 1 1 0 0 0 0 0 0 0 0 0 0 0 0 0	
Minnesota vs. Colorado State Georgia State Furman vs. Winthrop Arkansas at Ole Miss Georgia No. 24 Alabama at Florida Ole Miss at No. 12 Kentucky at No. 13 Texas Tech South Carolina at Arkansas No. 19 Tennessee at LSU at No. 25 Alabama Missouri at Missouri at South Carolina vanderbilt No. 5 Auburn		5 13 9 12 10 15 7 8 15 15 18 10 9 2 4 4 2 5 3 3 3 2 9	2 6 6 6 1 2 1 2 5 0 3 3 1 1 2 2 5 4 1 7 7	2 2 4 4 0 5 5 1 1 2 1 7 7 4 0 0 3 3 0 0 2 1 1 1 1 1 1 1 1 1 1 1 1 1 1 1 1 1	1 0 1 0 0 1 1 0 0 0 0 0 0 0 0 0 0 0 0 0	
Minnesota vs. Colorado State Georgia State Furman vs. Winthrop Arkansas at Ole Miss Georgia No. 24 Alabama at Florida Die Miss at No. 12 Kentucky at No. 13 Texas Tech South Carolina at Arkansas No. 19 Tennessee at LSU at No. 25 Alabama Missouri at Missouri at South Carolina vanderbilt No. 5 Auburn at Texas A&M		5 5 13 9 12 10 15 7 8 15 15 18 10 9 2 4 4 2 5 5 3 3 3 2 9 9	2 6 6 6 1 2 1 2 5 0 3 3 1 1 2 2 5 4 1 7 2 1 4 7 7 7 7 7 7 7 7 7 7 7 7 7 7 7 7 7 7	2 2 4 4 0 5 5 1 1 2 1 7 4 0 0 3 3 0 2 1 1 1 1 1 1 1 1 1 1 1 1 1 1 1 1 1 1	1 0 1 0 0 1 1 0 0 0 0 0 0 0 0 0 0 0 0 0	
Minnesota vs. Colorado State Georgia State Furman vs. Winthrop Arkansas at Ole Miss Georgia No. 24 Alabama at Florida Dle Miss at No. 12 Kentucky at No. 13 Texas Tech South Carolina at Arkansas No. 19 Tennessee at LSU at No. 25 Alabama Missouri at Missouri at South Carolina vanderbilt No. 5 Auburn at Texas A&M vs. South Carolina		5 5 13 9 12 10 15 7 8 15 15 18 10 9 2 4 4 2 5 5 3 3 2 9 9 6 9 9	2 6 6 6 1 2 1 2 5 0 3 3 3 1 2 2 2 5 4 4 7 7 2 1 1 2 2 2 5 1 1 2 2 2 2 2 2 2 2 2 2 2	2 2 4 4 0 5 1 1 2 1 1 7 4 0 0 3 0 0 2 1 1 1 1 1 1 1 1 1 1 1 1 1 1 1 1 1	1 0 1 0 0 1 1 0 0 0 0 0 0 0 0 0 0 0 0 0	
Minnesota vs. Colorado State Georgia State Furman		5 5 13 9 12 10 15 7 8 15 15 18 10 9 2 4 4 2 5 5 3 3 3 2 9 9	2 6 6 6 1 2 1 2 5 0 3 3 1 1 2 2 5 4 1 7 2 1 4 7 7 7 7 7 7 7 7 7 7 7 7 7 7 7 7 7 7	2 2 4 4 0 5 5 1 1 2 1 7 4 0 0 3 3 0 2 1 1 1 1 1 1 1 1 1 1 1 1 1 1 1 1 1 1	1 0 1 0 0 1 1 0 0 0 0 0 0 0 0 0 0 0 0 0	

NO. 3 SHAKEEL MOORE	• 2022	2-23 • JI	JNIOR •	MSU		
OPPONENT	GS	PTS	REB	ASST	BLK	STL
Texas A&M-Corpus Christ	i	11	4	0	0	3
vs. Akron		6	6	2	0	4
Arkansas-Pine Bluff		8	4	1	0	1
South Dakota		6	1	3	0	5
vs. Marquette		8	2	0	0	3
vs. Utah		0	4	3	0	1
0maha		6	1	4	1	4
Mississippi Valley State		4	5	6	0	2
at Minnesota		17	3	1	0	4
vs. Jackson State		5	2	5	2	0
Nicholls	DNP					
vs. Drake	DNP					
No. 8 Alabama		6	2	4	0	1
at No. 8 Tennessee		2	1	0	0	1
Ole Miss		7	2	3	0	2
at Georgia		15	3	2	0	4
at No. 21 Auburn		7	4	1	1	2
No. 9 Tennessee		20	2	2	0	3
Florida		12	5	0	0	0
at No. 2 Alabama	•	5	5	4	1	0
No. 11 TCU • Texas Christia	n•	11	2	5	0	0
at South Carolina	•	22	4	3	0	3
Missouri	•	8	1	1	0	3
LSU	•	13	4	1	0	0
at Arkansas	•	12	5	5	1	0
Kentucky	•	14	2	2	1	1
at Ole Miss	•	2	0	3	0	0
at Missouri	•	9	3	1	0	1
No. 25 Texas A&M	•	14	4	2	1	1
South Carolina	•	20	0	2	0	2
at Vanderbilt						
vs. TBD	11	270	01	-		
TOTALS	11	270	81	62	8	51
NO 4 CAMERON MATTE	IFWS .	2020-)1 . FRF	CHMAN		
NO. 4 CAMERON MATTH						STI
OPPONENT	GS	PTS	REB	ASST	BLK	STL 3
opponent vs. Clemson		PTS 8	REB 5	ASST 0	BLK 0	3
opponent vs. Clemson vs. Liberty	GS •	PTS	REB 5 2	0 2	BLK	3
opponent vs. Clemson vs. Liberty Texas State	GS ·	PTS 8 2	5 2 3	0 2 5	BLK 0 0	3 1 2
opponent vs. Clemson vs. Liberty Texas State North Texas	GS ·	8 2 0	REB 5 2	0 2	0 0 0	3
opponent vs. Clemson vs. Liberty Texas State North Texas Jackson State	• • • • • • • • • • • • • • • • • • •	8 2 0 0	5 2 3 2	0 2 5 3	0 0 0 0	3 1 2 0 1
opponent vs. Clemson vs. Liberty Texas State North Texas	• • • • • • • • • • • • • • • • • • •	8 2 0 0 2	5 2 3 2 4	0 2 5 3 2	0 0 0 0 0	1 2 0
opponent vs. Clemson vs. Liberty Texas State North Texas Jackson State vs. Dayton Central Arkansas	• • • • • • • • • • • • • • • • • • •	PTS 8 2 0 0 2 5 5	5 2 3 2 4 2	ASST 0 2 5 3 2 1 2	0 0 0 0 1	1 2 0 1 2 0
vs. Clemson vs. Liberty Texas State North Texas Jackson State vs. Dayton Central Arkansas Mississippi Valley State	• • • • • • • • • • • • • • • • • • •	8 2 0 0 2 5	5 2 3 2 4 2	0 2 5 3 2 1	0 0 0 0 1 1 1	3 1 2 0 1 2 0
opponent vs. Clemson vs. Liberty Texas State North Texas Jackson State vs. Dayton Central Arkansas	• • • • • • • • • • • • • • • • • • •	PTS 8 2 0 0 0 2 5 5 5 2	8 FEB 5 2 3 2 4 4 2 2 3 3	ASST 0 2 5 3 2 1 2 3	0 0 0 0 1 1 1 0	1 2 0 1 2 0
vs. Clemson vs. Liberty Texas State North Texas Jackson State vs. Dayton Central Arkansas Mississippi Valley State at Georgia	• • • • • • • • • • • • • • • • • • •	PTS 8 2 0 0 0 2 5 5 5 2 2 2	REB 5 2 3 2 4 2 2 3 2 2	ASST 0 2 5 3 2 1 2 3 3 1	0 0 0 0 1 1 1 0	3 1 2 0 1 2 0 1 2 0
vs. Clemson vs. Liberty Texas State North Texas Jackson State vs. Dayton Central Arkansas Mississippi Valley State at Georgia Kentucky	• • • • • • • • • • • • • • • • • • •	PTS 8 2 0 0 0 2 5 5 5 2 2 2 2	REB 5 2 3 2 4 2 2 3 2 4	ASST 0 2 5 3 2 1 1 2 3 1 1 1	BLK 0 0 0 0 1 1 1 0 0	3 1 2 0 1 2 0 1 2 0 1 2
opponent vs. Clemson vs. Liberty Texas State North Texas Jackson State vs. Dayton Central Arkansas Mississippi Valley State at Georgia Kentucky No. 13 Missouri	• • • • • • • • • • • • • • • • • • •	PTS 8 2 0 0 2 5 5 2 2 4	REB 5 2 3 2 4 2 2 3 2 4 3	ASST 0 2 5 3 2 1 2 3 1 1 0 0	BLK 0 0 0 1 1 1 0 0 0 1 1 1 1 1 1 1 1 1 1	3 1 2 0 1 2 0 1 2 0 1 2 0
opponent vs. Clemson vs. Liberty Texas State North Texas Jackson State vs. Dayton Central Arkansas Mississippi Valley State at Georgia Kentucky No. 13 Missouri at Vanderbilt	• • • • • • • • • • • • • • • • • • •	PTS 8 2 0 0 2 5 5 2 2 4 1	REB 5 2 3 2 4 2 2 3 2 4 3 0	ASST 0 2 5 3 2 1 2 3 1 1 0 0	BLK 0 0 0 1 1 1 0 0 0 1 1 0 0 0 0 0 0 0 0	3 1 2 0 1 2 0 1 2 0 1 2 2 0 1
opponent vs. Clemson vs. Liberty Texas State North Texas Jackson State vs. Dayton Central Arkansas Mississippi Valley State at Georgia Kentucky No. 13 Missouri at Vanderbilt Texas A&M	• • • • • • • • • • • • • • • • • • •	PTS 8 2 0 0 2 5 5 2 2 4 1 5	REB 5 2 3 2 4 2 2 3 2 4 3 0 3	ASST 0 2 5 3 2 1 2 3 1 0 0 1	BLK 0 0 0 1 1 1 0 0 0 1 1 1 1 0 1 0 1	3 1 2 0 1 2 0 1 2 2 2 0 1 2
opponent vs. Clemson vs. Liberty Texas State North Texas Jackson State vs. Dayton Central Arkansas Mississippi Valley State at Georgia Kentucky No. 13 Missouri at Vanderbilt Texas A&M Florida	• • • • • • • • • • • • • • • • • • •	PTS 8 2 0 0 2 5 5 2 2 4 1 5 2	REB 5 2 3 2 4 2 2 3 2 4 3 0 3 4	ASST 0 2 5 3 2 1 2 3 1 1 0 0 1 1	BLK 0 0 0 1 1 1 0 0 0 1 1 1 0 0 0 0 1 0	3 1 2 0 1 2 0 1 2 2 2 0 1 2 0 1 0
opponent vs. Clemson vs. Liberty Texas State North Texas Jackson State vs. Dayton Central Arkansas Mississippi Valley State at Georgia Kentucky No. 13 Missouri at Vanderbilt Texas A&M Florida Ole Miss	• • • • • • • • • • • • • • • • • • •	PTS 8 2 0 0 2 5 5 2 2 4 1 5 2 0	REB 5 2 3 2 4 2 2 3 2 4 3 0 3 4 0	ASST 0 2 5 3 2 1 2 3 1 1 0 0 1 1 2	BLK 0 0 0 1 1 1 0 0 0 1 1 0 0 0 0 0 0 0 0	3 1 2 0 1 2 0 1 2 2 2 0 1 0 1 2 0 1 0 0 1 0 0 0 0
opponent vs. Clemson vs. Liberty Texas State North Texas Jackson State vs. Dayton Central Arkansas Mississippi Valley State at Georgia Kentucky No. 13 Missouri at Vanderbilt Texas A&M Florida Ole Miss at No. 18 Alabama	GS	PTS 8 2 0 0 2 5 5 2 2 4 1 5 2 0 6	REB 5 2 3 2 4 2 2 3 2 4 3 0 3 4 0 7	ASST 0 2 5 3 2 1 2 3 1 1 0 0 1 1 2 0	BLK 0 0 0 1 1 1 0 0 0 1 1 1 0 0 0 0 0 0 0	3 1 2 0 1 2 0 1 2 2 2 0 1 0 1 0 1 2 0 0 1 0 0 0 0
opponent vs. Clemson vs. Liberty Texas State North Texas Jackson State vs. Dayton Central Arkansas Mississippi Valley State at Georgia Kentucky No. 13 Missouri at Vanderbilt Texas A&M Florida Ole Miss at No. 18 Alabama at No. 18 Tennessee	GS	8 2 0 0 0 2 2 5 5 5 2 2 2 2 4 4 1 5 5 2 0 6 6 4	8 REB 5 2 3 3 2 4 4 2 2 2 3 3 0 0 3 3 4 0 0 7 2 2	855T 0 0 2 5 5 3 2 2 1 1 2 2 3 3 1 1 1 0 0 0 1 1 2 2 0 0 0	BLK 0 0 0 0 0 1 1 1 1 1 0 0 0 0 1 1 0 0 0 0 1	3 1 2 0 1 2 0 1 2 2 2 2 0 0 1 1 2 0 0 1 0 0 0 0
vs. Clemson vs. Liberty Texas State North Texas Jackson State vs. Dayton Central Arkansas Mississippi Valley State at Georgia Kentucky No. 13 Missouri at Vanderbilt Texas A&M Florida Ole Miss at No. 18 Alabama at No. 18 Tennessee lowa State	GS	8 2 0 0 0 2 5 5 5 2 2 2 2 4 4 1 5 5 2 0 0 6 6 4 2 2	\$\frac{\text{REB}}{5}\$ \$\frac{2}{2}\$ \$\frac{3}{4}\$ \$\frac{2}{2}\$ \$\frac{2}{3}\$ \$\frac{2}{4}\$ \$\frac{4}{4}\$ \$\frac{3}{3}\$ \$\frac{0}{7}\$ \$\frac{7}{2}\$ \$\frac{2}{2}\$	855T 0 2 2 5 3 2 2 1 1 2 2 3 3 1 1 1 0 0 0 1 1 2 2 0 0 0 1 1	8LK 0 0 0 0 0 1 1 1 0 0 0 0 0 0 1 1 1 1 1	3 1 2 0 1 2 0 1 2 2 2 0 1 1 2 2 0 0 1 1 0 0 0 0
vs. Clemson vs. Liberty Texas State North Texas Jackson State vs. Dayton Central Arkansas Mississippi Valley State at Georgia Kentucky No. 13 Missouri at Vanderbilt Texas A&M Florida Ole Miss at No. 18 Alabama at No. 18 Tennessee lowa State at Arkansas	GS	8 2 0 0 0 2 2 5 5 5 2 2 2 2 4 4 1 1 5 5 2 0 0 6 6 4 2 0 0 0 0	\$\frac{\text{FEB}}{5}\$ \$\frac{2}{2}\$ \$\frac{3}{4}\$ \$\frac{2}{2}\$ \$\frac{2}{3}\$ \$\frac{2}{4}\$ \$\frac{4}{3}\$ \$\frac{3}{3}\$ \$\frac{4}{9}\$ \$\frac{7}{7}\$ \$\frac{7}{2}\$ \$\frac{2}{2}\$ \$\frac{2}{2}\$	855T 0 2 2 5 5 3 2 2 1 1 2 2 3 3 1 1 1 0 0 0 1 1 1 2 2 0 0 0 1 1 0 0 0 1 1 0 0 0 1 1 0 0 0 0	8LK 0 0 0 0 0 1 1 1 0 0 0 0 0 1 1 1 0 0 0 0 0 1 1 1 0 0 0 0 0 0 0 1 1 1 0	3 1 2 0 1 2 0 1 2 2 0 1 0 0 1 2 2 0 0 1 0 0 0 0
vs. Clemson vs. Liberty Texas State North Texas Jackson State vs. Dayton Central Arkansas Mississippi Valley State at Georgia Kentucky No. 13 Missouri at Vanderbilt Texas A&M Florida Ole Miss at No. 18 Alabama at No. 18 Tennessee lowa State at Arkansas at South Carolina	GS	8 2 0 0 0 2 2 5 5 5 2 2 2 2 4 4 1 1 5 5 2 0 0 6 6 4 2 0 0 0 0	\$\frac{\text{FEB}}{5}\$ \$\frac{2}{2}\$ \$\frac{3}{4}\$ \$\frac{2}{2}\$ \$\frac{2}{3}\$ \$\frac{2}{4}\$ \$\frac{4}{3}\$ \$\frac{3}{3}\$ \$\frac{4}{9}\$ \$\frac{7}{7}\$ \$\frac{7}{2}\$ \$\frac{2}{2}\$ \$\frac{2}{2}\$	855T 0 2 2 5 5 3 2 2 1 1 2 2 3 3 1 1 1 0 0 0 1 1 1 2 2 0 0 0 1 1 0 0 0 1 1 0 0 0 1 1 0 0 0 0	8LK 0 0 0 0 0 1 1 1 0 0 0 0 0 1 1 1 0 0 0 0 0 1 1 1 0 0 0 0 0 0 0 1 1 1 0	3 1 2 0 1 2 0 1 2 2 0 1 0 0 1 2 2 0 0 1 0 0 0 0
opponent vs. Clemson vs. Liberty Texas State North Texas Jackson State vs. Dayton Central Arkansas Mississippi Valley State at Georgia Kentucky No. 13 Missouri at Vanderbilt Texas A&M Florida Ole Miss at No. 18 Alabama at No. 18 Tennessee lowa State at Arkansas at South Carolina LSU	GS	8 2 0 0 0 2 5 5 5 2 2 2 2 4 4 1 1 5 5 2 0 6 6 4 2 2 0 0 0	\$\frac{\text{FEB}}{5}\$ \$\frac{2}{2}\$ \$\frac{3}{4}\$ \$\frac{2}{2}\$ \$\frac{2}{4}\$ \$\frac{3}{3}\$ \$\frac{2}{4}\$ \$\frac{4}{3}\$ \$\frac{7}{7}\$ \$\frac{7}{2}\$ \$\frac{2}{2}\$ \$\frac{2}{2}\$ \$\frac{2}{2}\$	855T 0 2 5 3 2 1 2 3 1 1 0 0 1 1 1 2 0 0 1 0 0 0	8LK 0 0 0 0 1 1 1 0 0 0 0 1 1 1 0 0 0 0 1 1 1 0 0 0 0 0 0 0 0 0 0 0 0 0	3 1 2 0 1 2 0 1 2 2 2 0 0 1 1 2 2 0 0 0 1 1 0 0 0 0
vs. Clemson vs. Liberty Texas State North Texas Jackson State vs. Dayton Central Arkansas Mississippi Valley State at Georgia Kentucky No. 13 Missouri at Vanderbilt Texas A&M Florida Ole Miss at No. 18 Alabama at No. 18 Tennessee lowa State at Arkansas at South Carolina LSU Vanderbilt	GS	8 2 0 0 0 2 2 5 5 5 2 2 2 2 4 4 1 1 5 5 2 0 0 6 6 4 4 2 2 0 0 0 0 0 0 0	5 2 3 2 4 2 2 2 3 3 2 4 3 0 0 7 7 2 2 2 2 4 4 2 2 2 2 2 2 0 0 0 0 0 0 0 0	855T 0 2 5 3 2 1 2 3 1 1 0 0 1 1 1 2 0 0 1 0 0 0 2	8LK 0 0 0 0 1 1 1 0 0 0 0 1 1 1 0 0 0 0 1 1 1 0 0 0 0 0 0 0 0 0 0 0 0 0	3 1 2 0 1 2 0 1 1 2 2 0 1 1 2 0 0 1 1 2 0 0 1 0 0 1 0 0 0 0
opponent vs. Clemson vs. Liberty Texas State North Texas Jackson State vs. Dayton Central Arkansas Mississippi Valley State at Georgia Kentucky No. 13 Missouri at Vanderbilt Texas A&M Florida Ole Miss at No. 18 Alabama at No. 18 Tennessee lowa State at Arkansas at South Carolina LSU Vanderbilt at Ole Miss	GS	8 2 0 0 0 2 2 5 5 5 2 2 2 2 4 4 1 1 5 5 2 0 0 6 6 4 4 2 2 0 0 0 0 0 0 0 0 0 0	5 2 3 2 4 2 2 2 3 3 2 4 3 0 0 7 7 2 2 2 2 4 3 3 3 2 0 0 0 0 0 0 0 0 0 0 0 0 0 0 0 0	855T 0 2 5 3 2 1 2 3 1 1 0 0 1 1 1 2 0 0 1 0 0 0 0 0	8LK 0 0 0 0 1 1 1 0 0 0 0 1 1 1 0 0 0 0 1 1 1 0 0 0 0 0 0 0 0 0 0 0 0 0	3 1 2 0 1 2 0 1 1 2 2 0 1 1 0 0 1 2 0 0 1 1 2 0 0 0 1 1 0 0 0 0
opponent vs. Clemson vs. Liberty Texas State North Texas Jackson State vs. Dayton Central Arkansas Mississippi Valley State at Georgia Kentucky No. 13 Missouri at Vanderbilt Texas A&M Florida Ole Miss at No. 18 Tennessee lowa State at Arkansas at South Carolina LSU Vanderbilt at Ole Miss South Carolina	GS	8 2 0 0 0 2 2 5 5 5 2 2 2 2 4 4 1 1 5 5 2 0 0 6 6 4 2 2 0 0 0 0 0 0 0 0 0 0 0 0	\$\frac{\text{REB}}{5}\$ \$\frac{2}{2}\$ \$\frac{3}{4}\$ \$\frac{2}{2}\$ \$\frac{2}{3}\$ \$\frac{2}{4}\$ \$\frac{4}{3}\$ \$\frac{3}{6}\$ \$\frac{4}{6}\$ \$\frac{7}{7}\$ \$\frac{2}{2}\$ \$\frac{2}{2}\$ \$\frac{2}{3}\$ \$\frac{3}{3}\$ \$	855T 0 2 5 3 2 1 2 3 1 1 0 0 1 1 1 2 0 0 1 0 0 0 0 0 0	8LK 0 0 0 1 1 1 0 0 0 0 1 1 0 0 0 0 1 1 0 0 0 0 0 0 0 0 0 0 0 0 0	3 1 2 0 1 2 0 1 2 2 2 0 1 0 1 2 2 0 0 1 1 2 0 0 0 1 1 0 0 0 0
opponent vs. Clemson vs. Liberty Texas State North Texas Jackson State vs. Dayton Central Arkansas Mississippi Valley State at Georgia Kentucky No. 13 Missouri at Vanderbilt Texas A&M Florida Ole Miss at No. 18 Tennessee lowa State at Arkansas at South Carolina LSU Vanderbilt at Ole Miss South Carolina No. 6 Alabama	GS · · · · · DNP	8 2 0 0 0 2 2 5 5 5 2 2 2 2 4 4 1 1 5 5 2 0 0 6 6 4 2 2 0 0 0 0 0 0 0 0 0 0 0 0 0 0 0 0 0	\$\frac{\text{REB}}{5}\$ \$\frac{2}{2}\$ \$\frac{3}{4}\$ \$\frac{2}{2}\$ \$\frac{2}{3}\$ \$\frac{2}{4}\$ \$\frac{4}{3}\$ \$\frac{3}{6}\$ \$\frac{4}{6}\$ \$\frac{7}{7}\$ \$\frac{2}{2}\$ \$\frac{2}{2}\$ \$\frac{2}{3}\$ \$\frac{3}{3}\$ \$	855T 0 2 5 3 2 1 2 3 1 1 0 0 1 1 1 2 0 0 1 0 0 0 0 0 0	8LK 0 0 0 1 1 1 0 0 0 0 1 1 0 0 0 0 1 1 0 0 0 0 0 0 0 0 0 0 0 0 0	3 1 2 0 1 2 0 1 2 2 2 0 1 0 1 2 2 0 0 1 1 2 0 0 0 1 1 0 0 0 0
opponent vs. Clemson vs. Liberty Texas State North Texas Jackson State vs. Dayton Central Arkansas Mississippi Valley State at Georgia Kentucky No. 13 Missouri at Vanderbilt Texas A&M Florida Ole Miss at No. 18 Alabama at No. 18 Tennessee lowa State at Arkansas at South Carolina LSU Vanderbilt at Ole Miss South Carolina No. 6 Alabama at Texas A&M at Auburn vs. Kentucky	GS · · · · · DNP	8 2 0 0 0 2 5 5 5 2 2 2 4 4 1 1 5 5 2 0 0 6 6 4 4 2 2 0 0 0 0 0 0 0 0 0 0 0 0 0 0 0 0	\$\frac{\text{REB}}{5}\$ \$\frac{2}{2}\$ \$\frac{3}{4}\$ \$\frac{2}{2}\$ \$\frac{2}{3}\$ \$\frac{2}{4}\$ \$\frac{4}{3}\$ \$\frac{3}{6}\$ \$\frac{7}{7}\$ \$\frac{2}{2}\$ \$\frac{2}{2}\$ \$\frac{2}{3}\$ \$\frac{3}{3}\$	855T 0 2 5 3 2 1 2 3 1 1 0 0 1 1 2 0 0 0 0 0 0 0 0 0	8LK 0 0 0 1 1 1 0 0 0 1 1 0 0 0 0 1 1 0 0 0 0 1 1 0 0 0 0 0 0 0 0 0 0 0 0 0	3 1 2 0 1 2 0 1 2 2 2 0 1 0 1 2 2 2 0 0 1 0 0 0 0
opponent vs. Clemson vs. Liberty Texas State North Texas Jackson State vs. Dayton Central Arkansas Mississippi Valley State at Georgia Kentucky No. 13 Missouri at Vanderbilt Texas A&M Florida Ole Miss at No. 18 Tennessee lowa State at Arkansas at South Carolina LSU Vanderbilt at Ole Miss South Carolina LSU Vanderbilt at Ole Miss South Carolina No. 6 Alabama at Texas A&M at Auburn	GS · · · · · DNP	8 2 0 0 0 2 2 5 5 5 2 2 2 2 4 4 1 1 5 5 2 0 0 0 0 0 0 0 0 0 0 0 0 0 0 0 0 0	\$\frac{\text{REB}}{5}\$ \$\frac{2}{3}\$ \$\frac{2}{4}\$ \$\frac{2}{2}\$ \$\frac{2}{3}\$ \$\frac{2}{4}\$ \$\frac{4}{3}\$ \$\frac{3}{6}\$ \$\frac{4}{9}\$ \$\frac{3}{3}\$ \$\frac{4}{9}\$ \$\frac{3}{3}\$ \$\frac{2}{9}\$ \$\frac{2}{2}\$ \$\frac{2}{2}\$ \$\frac{2}{3}\$ \$\frac{3}{3}\$ \$\frac{3}{6}\$ \$\frac{3}{3}\$ \$\frac{3}{6}\$ \$	855T 0 2 5 3 2 1 2 2 3 1 1 0 0 1 1 1 2 0 0 0 0 0 0 0 0 1 1 1 2 1 0 0 0 0	BLK 0 0 0 0 1 1 1 1 0 0 0 0 1 1 0 0 0 1 1 0	3 1 2 0 1 2 0 1 2 2 2 0 1 0 1 2 2 2 0 0 1 0 0 0 0
opponent vs. Clemson vs. Liberty Texas State North Texas Jackson State vs. Dayton Central Arkansas Mississippi Valley State at Georgia Kentucky No. 13 Missouri at Vanderbilt Texas A&M Florida Ole Miss at No. 18 Alabama at No. 18 Tennessee lowa State at Arkansas at South Carolina LSU Vanderbilt at Ole Miss South Carolina No. 6 Alabama at Texas A&M at Auburn vs. Kentucky	GS · · · · · DNP	8 2 0 0 0 2 5 5 5 2 2 2 2 4 4 1 1 5 5 2 0 0 6 6 4 4 2 2 0 0 0 0 0 0 0 0 0 0 0 0 0 0 0 0	\$\frac{\text{REB}}{5}\$ \$\frac{2}{3}\$ \$\frac{2}{4}\$ \$\frac{2}{2}\$ \$\frac{2}{3}\$ \$\frac{2}{4}\$ \$\frac{3}{3}\$ \$\frac{0}{5}\$ \$\frac{7}{2}\$ \$\frac{2}{2}\$ \$	855T 0 2 5 3 2 1 1 2 2 3 1 1 0 0 1 1 1 2 0 0 0 0 0 0 2 0 0 0 0	BLK 0 0 0 0 1 1 1 1 0 0 0 0 1 1 0 0 0 0 1 1 0	3 1 2 0 1 2 0 1 2 2 2 0 0 1 1 0 0 0 1 1 2 0 0 0 0
opponent vs. Clemson vs. Liberty Texas State North Texas Jackson State vs. Dayton Central Arkansas Mississippi Valley State at Georgia Kentucky No. 13 Missouri at Vanderbilt Texas A&M Florida Ole Miss at No. 18 Alabama at No. 18 Tennessee lowa State at Arkansas at South Carolina LSU Vanderbilt at Ole Miss South Carolina LSU Vanderbilt at Ole Miss South Carolina LSU Vanderbilt at Ole Miss South Carolina No. 6 Alabama at Texas A&M at Auburn vs. Kentucky vs. No. 5 Alabama vs. Saint Louis vs. Richmond	GS · · · · · DNP	8 2 0 0 0 2 2 5 5 5 2 2 2 2 4 4 1 5 5 2 2 0 0 6 6 4 2 2 0 0 0 0 0 0 0 0 0 0 0 0 0 0 0 0 0	\$\frac{\text{REB}}{5}\$ \$\frac{2}{2}\$ \$\frac{3}{4}\$ \$\frac{2}{2}\$ \$\frac{2}{4}\$ \$\frac{4}{3}\$ \$\frac{3}{6}\$ \$\frac{2}{6}\$ \$\frac{2}{2}\$ \$\frac{2}{6}\$ \$	855T 0 2 5 3 2 1 2 2 3 1 1 0 0 1 1 2 0 0 0 1 2 2 0 0 1 2 0 0 0 1 2 0 0 0 0	BLK 0 0 0 0 1 1 1 1 0 0 0 0 1 1 0 0 0 0 1 1 0 0 0 0 0 0 0 0 0 0 0 0 0 0 0 0 0	3 1 2 0 1 2 0 1 2 2 0 0 1 2 2 0 0 1 2 0 0 0 0
vs. Clemson vs. Liberty Texas State North Texas Jackson State vs. Dayton Central Arkansas Mississippi Valley State at Georgia Kentucky No. 13 Missouri at Vanderbilt Texas A&M Florida Ole Miss at No. 18 Alabama at No. 18 Tennessee lowa State at Arkansas at South Carolina LSU Vanderbilt at Ole Miss South Carolina Vanderbilt at Ole Miss South Carolina Vanderbilt vs. Kentucky vs. No. 5 Alabama vs. Saint Louis vs. Richmond vs. Louisiana Tech	GS · · · · · DNP	8 2 0 0 0 2 5 5 5 2 2 2 2 4 4 1 5 5 2 0 0 0 0 0 0 0 0 0 0 0 0 0 0 0 0 0	\$\frac{\text{REB}}{5}\$ \$\frac{2}{3}\$ \$\frac{2}{4}\$ \$\frac{2}{2}\$ \$\frac{2}{3}\$ \$\frac{2}{4}\$ \$\frac{4}{3}\$ \$\frac{3}{3}\$ \$\frac{4}{4}\$ \$\frac{3}{3}\$ \$\frac{2}{2}\$ \$\frac{2}{2}\$ \$\frac{2}{2}\$ \$\frac{2}{2}\$ \$\frac{2}{1}\$ \$\frac{2}{6}\$ \$\frac{2}{6}\$ \$\frac{2}{6}\$	855T 0 2 5 3 2 1 1 2 3 1 1 0 0 1 1 1 2 0 0 0 1 1 2 0 0 0 1 1 2 0 0 0 0	BLK 0 0 0 0 1 1 1 1 0 0 0 0 1 1 1 0 0 0 0	3 1 2 0 1 2 0 1 2 2 0 0 1 2 2 0 0 1 2 0 0 0 1 0 0 0 0
vs. Clemson vs. Liberty Texas State North Texas Jackson State vs. Dayton Central Arkansas Mississippi Valley State at Georgia Kentucky No. 13 Missouri at Vanderbilt Texas A&M Florida Ole Miss at No. 18 Alabama at No. 18 Tennessee lowa State at Arkansas at South Carolina LSU Vanderbilt at Ole Miss South Carolina LSU Vanderbilt at Ole Miss South Carolina Vanderbilt vs. Kentucky vs. No. 5 Alabama vs. Saint Louis vs. Richmond vs. Louisiana Tech vs. Memphis	GS · · · · · DNP DNP	8 2 0 0 0 2 5 5 5 2 2 2 2 4 4 1 1 5 5 2 0 0 6 6 4 2 2 0 0 0 0 0 0 0 0 0 0 0 0 0 0 0 0 0	\$\frac{\text{REB}}{5}\$ \$\frac{2}{2}\$ \$\frac{3}{4}\$ \$\frac{2}{2}\$ \$\frac{2}{4}\$ \$\frac{3}{3}\$ \$\frac{2}{4}\$ \$\frac{4}{3}\$ \$\frac{3}{6}\$ \$\frac{2}{2}\$ \$\frac{2}{2}\$ \$\frac{2}{2}\$ \$\frac{2}{6}\$ \$\frac{2}{7}\$ \$\frac{6}{6}\$	855T 0 2 5 3 2 1 2 2 3 1 1 0 0 0 1 1 2 0 0 0 1 2 2 0 0 1 2 0 0 0 1 2 3 3 3 3	BLK 0 0 0 0 1 1 1 0 0 0 0 1 1 1 0 0 0 0 0	3 1 2 0 1 2 0 1 2 2 0 0 1 2 2 0 0 1 2 0 0 0 0
vs. Clemson vs. Liberty Texas State North Texas Jackson State vs. Dayton Central Arkansas Mississippi Valley State at Georgia Kentucky No. 13 Missouri at Vanderbilt Texas A&M Florida Ole Miss at No. 18 Alabama at No. 18 Tennessee lowa State at Arkansas at South Carolina LSU Vanderbilt at Ole Miss South Carolina Vanderbilt at Ole Miss South Carolina Vanderbilt vs. Kentucky vs. No. 5 Alabama vs. Saint Louis vs. Richmond vs. Louisiana Tech	GS · · · · DNP	8 2 0 0 0 2 5 5 5 2 2 2 2 4 4 1 1 5 5 2 2 0 0 6 6 4 2 2 0 0 0 0 0 0 0 0 0 0 0 0 0 0 0 0 0	\$\frac{\text{REB}}{5}\$ \$\frac{2}{2}\$ \$\frac{3}{4}\$ \$\frac{2}{2}\$ \$\frac{2}{4}\$ \$\frac{4}{3}\$ \$\frac{3}{6}\$ \$\frac{2}{2}\$ \$	855T 0 2 5 3 2 1 1 2 3 1 1 0 0 1 1 1 2 0 0 0 1 1 2 0 0 0 1 1 2 0 0 0 0	BLK 0 0 0 0 1 1 1 0 0 0 0 1 1 1 0 0 0 0 0	3 1 2 0 1 2 0 1 2 2 0 0 1 2 2 0 0 1 2 0 0 0 0

OPPONENT	GS	PTS	REB	ASST	BLK	STI
North Alabama	•	7	14	4	2	- 2
Montana	•	11	2	1	0	
Detroit • Mercy	•	7	5	4	0	4
Morehead State	•	0	5	2	0	
vs. Louisville		4	7	1	1	(
vs. Richmond		7	5	1	1	- :
Lamar		1	3	1	0	
Minnesota		2	1	1	0	
vs. Colorado State	•	2	3	0	0	(
Georgia State	DNP					
Furman		2	2	1	1	- :
vs. Winthrop		0	6	1	1	
Arkansas		0	1	1	0	(
at Ole Miss		9	10	4	0	
Georgia	•	10	4	4	2	
No. 24 Alabama		4	5	1	0	
at Florida		5	5	1	0	
Ole Miss		3	6	0	0	(
at No. 12 Kentucky		4	8	1	0	-
at No. 13 Texas Tech	•	0	2	1	0	
South Carolina	•	2	7	0	3	
at Arkansas		0	2	2	0	
No. 19 Tennessee		2	2	1	0	(
at LSU		0	2	0	0	(
at No. 25 Alabama		4	7	1	2	
Missouri		0	1	0	0	(
at Missouri		2	2	1	0	
at South Carolina		2	0	0	0	(
Vanderbilt		1	1	0	1	(
No. 5 Auburn		2	3	1	1	(
at Texas A&M		2	4	2	2	
vs. South Carolina		0	1	1	0	
va. No. 9 Tennessee		0	1	1	0	(
at Virginia		2	1	0	0	(
TOTALS	10	97	128	40	17	44

OPPONENT	GS	PTS	REB	ASST	BLK	STL
Texas A&M-Corpus Christi		4	6	3	5	3
vs. Akron	•	7	4	1	0	(
Arkansas-Pine Bluff	•	8	4	3	1	2
South Dakota		14	6	3	1	1
vs. Marquette	•	7	7	2	0	2
vs. Utah	•	5	4	3	1	1
Omaha		9	4	1	0	7
Mississippi Valley State	•	7	4	3	0	(
at Minnesota		11	6	2	3	(
vs. Jackson State	•	2	3	5	0	5
Nicholls		3	5	3	2	2
vs. Drake		6	6	0	0	(
No. 8 Alabama	•	7	4	1	1	2
at No. 8 Tennessee		2	1	0	1	- 2
Ole Miss	•	5	5	5	0	
at Georgia	•	8	10	0	0	1
at No. 21 Auburn	•	7	5	0	0	(
No. 9 Tennessee	•	3	7	2	0	2
Florida	•	8	11	2	0	1
at No. 2 Alabama	•	6	1	2	1	2
No. 11 TCU • Texas Christian	١ •	10	10	2	2	3
at South Carolina	•	8	3	3	0	(
Missouri	•	10	7	2	0	3
LSU	•	6	4	2	0	5
at Arkansas	•	10	6	0	0	- 2
Kentucky	•	11	7	6	1	2
at Ole Miss	•	17	7	3	0	(
at Missouri	•	9	5	3	0	
No. 25 Texas A&M	•	11	5	4	0	- 2
South Carolina	•	8	6	5	0	- 2
at Vanderbilt						
vs. TBD						
TOTALC	20	220	463			

29 229 163 71 19 49

TOTALS

NO. 5 KIMANI HAMILTO OPPONENT	GS	PTS	REB	ASST	BLK	STL
Texas A&M-Corpus Christi		0	ned 1	A331	O DLK	31L
vs. Akron		0	0	0	0	0
Arkansas-Pine Bluff		8	3	0	0	2
South Dakota		4	5	4	1	1
vs. Marquette		0	1	0	0	0
vs. Utah		0	0	0	0	0
Omaha		5	2	2	0	0
Mississippi Valley State		5	0	0	0	0
at Minnesota	DNP)	U	U	U	U
vs. Jackson State						
Vs. Jackson State Nicholls	DNP				_	
	DND	0	0	0	0	0
vs. Drake	DNP					
No. 8 Alabama	DNP					
at No. 8 Tennessee		9	0	0	0	0
Ole Miss	DNP					
at Georgia		0	0	0	0	1
at No. 21 Auburn	DNP					
No. 9 Tennessee		0	0	0	0	0
Florida	DNP					
at No. 2 Alabama	DNP					
No. 11 TCU • Texas Christian	DNP					
at South Carolina	DNP					
Missouri	DNP					
LSU	DNP					
at Arkansas	DNP					
Kentucky	DNP					
at Ole Miss	DNP					
at Missouri	DNP					
No. 25 Texas A&M	DNP					
South Carolina	DNP					
at Vanderbilt						
vs. TBD						
TOTALS	0	31	12	7	1	4

OPPONENT	GS	PTS	REB	ASST	BLK	STL
Portland State		5	5	4	0	2
at Iowa State		3	1	1	0	1
at Tulsa	DNP					
Samford		11	6	9	0	1
Princeton	•	16	4	5	0	2
vs. Wake Forest	•	2	4	0	1	0
vs. Penn State	•	2	5	1	0	0
at California • Cal		14	4	4	0	0
No. 11 Arizona	•	9	3	8	0	2
UC Davis		13	7	6	0	1
Texas A&M	•	6	2	7	0	2
Nicholls	•	12	5	6	0	4
Utah	•	13	5	8	0	2
Oregon	•	14	3	5	0	0
at No. 5 Southern Cal		11	3	7	0	3
at No. 3 UCLA	•	12	4	5	0	1
Washington	•	17	0	8	0	2
at Oregon		0	3	4	0	2
at Utah	•	5	4	5	0	0
at Colorado	DNP					
California • Cal	DNP					
Stanford		9	1	9	0	2
Colorado		22	3	6	0	1
at No. 3 Arizona	•	9	1	7	0	0
at Arizona State		13	2	1	0	3
No. 16 Southern Cal	•	31	1	7	0	3
No. 12 UCLA	•	6	1	3	0	1
Washington State		13	2	11	0	0
at Washington State	DNP					
at Washington		17	2	6	0	2
vs. Oregon		8	3	5	1	1
TOTALS	21	293	84	148	2	38

OPPONENT	GS	PTS	REB	ASST	BLK	STL
Texas A&M-Corpus Christi	•	6	0	2	0	2
vs. Akron		8	2	4	0	1
Arkansas-Pine Bluff		5	0	1	0	1
South Dakota	DNP					
vs. Marquette	•	12	1	1	0	1
vs. Utah	•	18	3	2	1	4
Omaha	DNP					
Mississippi Valley State	DNP					
at Minnesota		4	6	3	0	1
vs. Jackson State	•	7	1	3	0	1
Nicholls	•	14	3	6	0	1
vs. Drake		9	1	3	0	0
No. 8 Alabama	•	4	0	4	0	2
at No. 8 Tennessee		3	1	6	0	1
Ole Miss	•	4	0	2	0	2
at Georgia	•	6	3	3	0	0
at No. 21 Auburn	•	13	3	4	0	2
No. 9 Tennessee	•	9	2	5	0	2
Florida	•	9	3	2	0	2
at No. 2 Alabama	•	14	4	2	0	4
No. 11 TCU • Texas Christia	n •	16	0	4	0	1
at South Carolina	•	2	4	5	0	3
Missouri	•	0	2	6	0	2
LSU	•	2	2	6	0	2
at Arkansas	•	17	0	2	0	0
Kentucky	•	13	0	2	0	3
at Ole Miss	•	12	6	3	0	2
at Missouri	•	7	0	5	0	2
No. 25 Texas A&M		6	4	3	0	3
South Carolina	•	7	3	6	0	1
at Vanderbilt						
vs. TBD						
TOTALS	25	227	54	95	1	46

OPPONENT	GS	PTS	REB	ASST	BLK	STL
vs. Kansas City	•	0	0	0	0	0
Southern Illinois • C	•	17	5	0	1	1
Lipscomb		19	2	1	0	1
at Lipscomb		5	3	0	0	0
at Evansville		16	4	1	0	1
UT Martin		10	1	1	1	0
at Indiana State		6	3	0	0	1
at Tennessee Tech	•	14	2	1	0	0
Tennessee State		13	1	1	0	3
at Belmont	•	8	0	0	0	1
Morehead State	•	6	1	3	0	0
at Tennessee State	•	8	1	0	0	0
at Morehead State	•	6	0	3	0	0
at UT Martin	•	0	1	3	0	1
Southern Illinois • E	•	9	2	1	0	0
Eastern Illinois	•	3	3	0	0	0
Murray State	•	12	3	1	0	0
Tennessee Tech	•	5	2	3	0	3
Jacksonville State	•	12	3	0	0	0
at Murray State	•	8	3	0	0	0
at Austin Peay	•	21	5	2	0	0
Austin Peay	•	22	4	3	0	1
Eastern Kentucky	•	16	6	6	0	1
Eastern Kentucky	•	8	2	1	0	0
at Eastern Illinois	•	27	3	2	0	2
at Southern Illinois • E	•	9	5	1	0	0
vs. Morehead State	•	17	5	1	0	0
TOTALS	22	297	70	35	2	16

OPPONENT	GS	PTS	REB	ASST	BLK	STL
at Missouri State	GS				O DLK	311
	•	21	2	0		
Youngstown State	•	17		2	0	(
Arkansas State	•	15	2	3	0	
Missouri Baptist	•	6	2	0	0	
at Incarnate Word	•	23	4	1	0	
vs. Portland	•	17	2	0	0	(
vs. Montana State	•	5	2	0	0	
Webster	•	26	3	4	1	(
Evansville	DNP					
at Purdue Fort Wayne	•	14	2	2	0	
at Southern Illinois • C	•	10	2	0	0	
at Pepperdine	•	6	1	1	0	(
at Cal Baptist	•	11	4	3	0	
at Murray State	•	20	2	0	0	(
Austin Peay	•	34	8	5	0	
at Belmont	•	22	3	0	1	(
at Tennessee State	•	9	2	1	0	(
Tennessee State	•	14	5	2	0	
at Eastern Illnois	•	9	6	5	0	
Morehead State	•	11	6	3	0	4
Southern Illinois • E	•	18	2	0	0	(
at UT Martin	•	12	3	2	1	
Eastern Illinois	•	21	4	1	0	(
at Austin Peay		2	4	3	0	
Belmont	•	12	3	0	1	(
at Tennessee Tech	•	35	4	5	1	
at Morehead State	•	28	2	3	0	
UT Martin	•	21	5	3	1	
Murray State	•	9	2	1	0	
vs. Tennessee State	•	22	4	1	0	
vs. Murray State	•	12	1	1	0	
TOTALS	29	482	95	52	4	3(

OPPONENT	GS	PTS	REB	ASST	BLK	STL
Texas A&M-Corpus Christi	•	5	1	4	0	(
vs. Akron	•	3	0	4	0	0
Arkansas-Pine Bluff	•	2	3	1	0	(
South Dakota	•	2	3	1	0	(
vs. Marquette	•	15	2	0	0	(
vs. Utah	•	3	1	0	0	(
0maha	•	9	3	1	0	1
Mississippi Valley State	•	4	3	1	0	3
at Minnesota	•	0	1	0	0	(
vs. Jackson State	•	13	2	0	0	2
Nicholls	•	8	5	0	0	(
vs. Drake		11	3	1	0	(
No. 8 Alabama	•	8	2	1	0	1
at No. 8 Tennessee	•	0	1	1	0	1
Ole Miss	•	9	8	1	0	1
at Georgia	•	2	5	1	0	2
at No. 21 Auburn	•	0	3	0	0	(
No. 9 Tennessee	•	7	1	0	0	(
Florida	•	0	0	0	0	(
at No. 2 Alabama		2	1	0	0	(
No. 11 TCU • Texas Christiar	1	0	1	2	0	(
at South Carolina		0	2	3	1	(
Missouri		0	1	2	1	1
LSU		0	1	0	0	1
at Arkansas		3	1	1	0	(
Kentucky		5	1	0	0	(
at Ole Miss		2	1	1	1	(
at Missouri		9	6	1	0	(
No. 25 Texas A&M		5	1	0	0	1
South Carolina		0	1	0	0	1
at Vanderbilt						
vs. TBD						
TOTALS	19	127	64	27	3	15

OPPONENT	GS	PTS	REB	ASST	BLK	ST
North Alabama	DNP					
Montana	DNP					
Detroit • Mercy	DNP					
Morehead State	DNP					
vs. Louisville	DNP					
vs. Richmond	DNP					
Lamar	DNP					
Minnesota	DNP					
vs. Colorado State	DNP					
Georgia State	DNP					
Furman	DNP					
vs. Winthrop	DNP					
Arkansas	DNP					
at Ole Miss	DNP					
Georgia	DNP					
No. 24 Alabama	DNP					
at Florida	DNP					
Ole Miss	DNP					
at No. 12 Kentucky	DNP					
at No. 13 Texas Tech	DNP					
South Carolina	DNP					
at Arkansas	DNP					
No. 19 Tennessee	DNP					
at LSU	DNP					
at No. 25 Alabama	DNP					
Missouri	DNP					
at Missouri	DNP					
at South Carolina	DNP					
Vanderbilt	DNP					
No. 5 Auburn	DNP					
at Texas A&M	DNP					
vs. South Carolina	DNP					
vs. No. 9 Tennessee	DNP					
at Virginia	DNP					
TOTALS	0	0	0	0	0	(

OPPONENT	GS	PTS	REB	ASST	BLK	STL
Texas A&M-Corpus Christi		3	0	0	0	1
vs. Akron		0	1	0	0	0
Arkansas-Pine Bluff		0	1	1	1	0
South Dakota		0	2	2	1	0
vs. Marquette	DNP					
vs. Utah	DNP					
Omaha		8	4	1	3	1
Mississippi Valley State		2	5	1	0	3
at Minnesota	DNP					
vs. Jackson State		10	3	2	1	2
Nicholls		0	3	0	1	0
vs. Drake		9	2	1	0	1
No. 8 Alabama		11	0	2	1	0
at No. 8 Tennessee		4	1	2	0	1
Ole Miss		7	3	1	0	0
at Georgia		0	1	0	0	1
at No. 21 Auburn		2	0	1	0	0
No. 9 Tennessee	DNP					
Florida		0	0	0	0	0
at No. 2 Alabama	DNP					
No. 11 TCU • Texas Christian	DNP					
at South Carolina	DNP					
Missouri	DNP					
LSU	DNP					
at Arkansas	DNP					
Kentucky	DNP					
at Ole Miss		0	1	0	0	0
at Missouri	DNP					
No. 25 Texas A&M	DNP					
South Carolina		0	0	0	0	0
at Vanderbilt						
vs. TBD						
TOTALS	0	56	27	14	8	10

NO. 24 WILL MCNAIR JR	. • 20	19-20 •	RS FRE	SHMAN	• NMS	г
OPPONENT	GS	PTS	REB	ASST	BLK	STL
Western New Mexico		11	7	0	0	0
at Texas-El Paso • UTEP		0	3	0	0	1
Southern		1	1	0	1	0
at No. 19 Arizona		2	2	0	0	0
New Mexico		0	0	0	0	0
vs. Colorado State		2	2	0	0	0
vs. South Florida		2	1	0	0	0
vs. George Mason		2	1	0	0	0
Texas El Paso • UTEP		2	2	0	2	0
at Washington State		0	3	0	2	0
at Denver		2	0	0	0	0
at New Mexico		2	0	0	0	0
Arkansas-Pine Bluff		0	5	0	2	0
vs. Mississippi State		0	0	0	0	0
Northern New Mexico		8	3	1	0	0
at Cal Baptist		0	0	0	0	0
Chicago State		0	4	1	1	1
Kansas City		0	1	0	1	0
at Utah Valley		0	1	1	1	0
at Seattle U	DNP					
at Texas-Rio Grande Valley	DNP					
Cal State Bakersfield	DNP					
Grand Canyon		2	1	0	0	0
at Chicago State		4	2	0	0	0
at Kansas City		2	1	0	0	0
Seattle U		0	1	0	1	0
Utah Valley		3	0	0	0	0
Texas-Rio Grande Valley		0	0	0	0	0
at Grand Canyon		2	2	0	1	0
at CSU Bakersfield		2	0	0	0	0
Cal Baptist		0	2	0	1	0
TOTALS	0	49	45	3	12	2

OPPONENT	GS	PTS	REB	ASST	BLK	STL
at Arizona Christian		4	0	1	1	1
vs. Benedictine Mesa		8	3	0	1	0
at Cal State Northridge	•	3	6	0	0	0
vs. Western New Mexico		5	8	0	0	1
at Grand Canyon		4	6	0	0	1
at Grand Canyon		2	2	0	0	0
vs. Cal Baptist		6	4	0	1	0
vs. Cal Baptist		12	1	0	1	0
at Seattle U		3	3	1	0	0
at Seattle U		0	8	0	0	0
vs. Utah Valley		0	0	0	1	0
vs. Utah Valley		0	2	1	0	0
at Tarleton State		2	4	0	1	1
at Tarleton State		2	0	0	0	0
vs. Texas-Rio Grande Valley		4	1	0	1	0
at Utah Tech		2	0	1	0	0
at Utah Tech		2	6	0	1	0
vs. UTRGV		0	4	0	0	0
vs. Utah Valley		3	5	0	1	0
vs. Grand Canyon		0	1	1	0	0
TOTALS	1	62	64	5	9	4

NO. 13 WILL MCNAIR JR						
OPPONENT	GS	PTS	REB	ASST	BLK	STL
UC Irvine	•	10	8	2	2	0
Texas El-Paso • UTEP	٠	3	5	1	0	0
vs. Davidson	٠	6	7	1	2	1
vs. Utah State	•	2	5	1	0	0
vs. Indiana State	•	12	15	5	0	0
New Mexico Highlands	•	8	2	2	0	1
New Mexico	•	14	8	0	3	0
at Texas-El Paso • UTEP	•	18	0	0	0	0
at New Mexico	•	4	4	0	2	1
at Loyola Marymount		4	5	1	0	2
at Washington State	•	10	8	0	1	0
Northern New Mexico	•	10	5	1	0	0
Texas Permian Basin	•	4	5	3	0	0
Chicago State		2	2	3	1	1
at Lamar	DNP					
at Texas-Rio Grande Valley	•	17	6	2	0	0
Tarleton State		6	6	2	3	0
Abilene Christian		2	5	0	0	0
at Sam Houston State		2	4	1	0	0
at Stephen F. Austin • SFA		2	5	1	0	0
Grand Canyon	•	4	3	0	0	1
Cal Baptist		2	7	0	2	1
Seattle U		0	0	0	0	0
at Utah Tech		7	3	0	0	0
at Utah Valley		9	2	0	0	0
Utah Tech		6	4	1	1	1
at Grand Canyon		2	1	0	1	0
at Seattle U	•	14	14	2	3	1
at Chicago State		8	2	0	0	0
Stephen F. Austin • SFA	•	11	3	1	1	0
Utah Valley		2	3	1	0	1
vs. Grand Canyon		6	3	0	0	0
vs. Abilene Christian		8	9	2	2	1
vs. No. 21 Connecticut		4	3	0	1	0
vs. No. 17 Arkansas		6	7	0	0	0
TOTALS	27	225	169	33	25	12

OPPONENT	GS	PTS	REB	ASST	BLK	STL
Texas A&M-Corpus Christi		3	6	0	0	0
vs. Akron		0	2	1	0	1
Arkansas-Pine Bluff		5	7	1	1	1
South Dakota		6	5	0	0	2
vs. Marquette		5	4	0	1	2
vs. Utah		0	3	0	0	0
Omaha	•	3	3	1	0	0
Mississippi Valley State		8	6	0	1	0
at Minnesota		2	1	0	0	1
vs. Jackson State		0	0	0	0	0
Nicholls		5	4	1	1	1
vs. Drake		2	3	0	0	0
No. 8 Alabama		10	7	0	0	0
at No. 8 Tennessee		0	2	0	0	0
Ole Miss		13	7	0	1	0
at Georgia		2	1	0	0	0
at No. 21 Auburn		2	0	0	1	0
No. 9 Tennessee		0	2	0	0	0
Florida		10	6	2	1	0
at No. 2 Alabama		8	3	1	1	1
No. 11 TCU • Texas Christian		1	3	1	1	0
at South Carolina		0	5	1	2	1
Missouri		0	1	0	0	0
LSU		7	2	1	1	0
at Arkansas		6	4	1	0	0
Kentucky		0	0	0	0	0
at Ole Miss		0	4	0	0	0
at Missouri		1	5	0	1	1
No. 25 Texas A&M		0	2	0	2	0
South Carolina		2	1	1	0	0
at Vanderbilt						
vs. TBD						
TOTALS	1	101	99	12	14	11

NO. 14 TYLER STEVENSO	N • 20	018-19	• FRESI	- NAM	USM	
OPPONENT	GS	PTS	REB	ASST	BLK	STL
Southeastern Baptist		15	7	1	0	0
at Troy	DNP					
vs. North Florida		3	1	0	0	0
vs. Western Carolina		1	1	1	0	0
William Carey		4	2	0	0	0
South Alabama	DNP					
Rust		12	7	0	0	0
Millsaps		0	2	1	0	1
at Kansas State	DNP					
at South Dakota	DNP					
at Louisiana Tech		2	2	0	0	0
at Rice		0	1	0	0	1
at North Texas		2	1	0	0	0
Middle Tennessee	DNP					
Alabama-Birmingham • UAB		0	0	0	0	
at Charlotte	DNP					
at Old Dominion • ODU	DNP					
Western Kentucky	DNP					
Marshall		4	3	0	1	0
at Florida International • FIL	J	2	2	0	0	0
at Florida Atlantic • FAU		DNP				
Louisiana Tech		DNP				
Texas-San Antonio • UTSA	1	DNP				
Texas-El Paso • UTEP		2	1	0	0	0
Alabama-Birmingham • UAB		DNP				
at Western Kentucky		DNP				
at Old Dominion • ODU		DPP				
Texas-San Antonio • UTSA		2	3	0	0	1
vs. Marshall		DNP				
vs. Western Kentucky		DNP				
at Longwood		0	1	0	0	0
TOTALS	0	49	34	3	1	3

OPPONENT	GS	PTS	REB	ASST	BLK	STL
Delta State		18	4	1	0	1
at South Alabama		0	3	2	0	1
at North Florida		13	5	0	0	1
at Iowa State		2	6	2	0	0
William Carey		15	6	1	1	0
vs. Gonzaga	•	4	2	0	0	0
vs. Seton Hall		11	3	1	0	0
vs. Alabama		10	7	3	1	2
Tulane	•	10	9	1	0	1
Southern Illinois • C	•	15	1	0	0	0
North Florida	•	27	6	2	0	2
at Texas tech	•	9	4	0	2	0
Tougaloo	•	19	9	0	1	0
Louisiana Tech	•	12	6	3	0	0
at Louisiana Tech	•	14	11	0	0	0
at Texas-El Paso • UTEP	•	0	7	0	0	0
at Texas-San Antonio • UTSA	•	11	9	0	1	0
North Texas	•	10	10	1	0	0
Rice	•	24	8	1	1	0
at Alabama-Birmingham • UAE		12	9	3	0	0
at Middle Tennessee	•	17	5	0	0	1
Old Dominion • ODU	•	18	10	0	2	0
Charlotte	•	14	10	3	1	2
at Marshall	•	10	6	1	1	1
at Western Kentucky	•	14	6	1	0	0
Florida Atlantic • FAU	•	16	7	2	1	0
Florida International • FIU	•	22	11	2	0	2
Middle Tennesssee	•	16	6	3	1	0
at Texas-El Paso • UTEP	•	13	7	2	0	0
Rice		12	4	0	0	0
at Middle Tennesssee		9	7	0	1	1
TOTALS	23	397	204	32	14	15

NO. 14 TYLER STEVENSO	N • 2	020-21	·JUNIO	R • USA	1	
OPPONENT	GS	PTS	REB	ASST	BLK	STL
at Jacksonville	•	7	8	3	0	0
William Carey	•	27	7	0	0	1
at Tulane	•	4	9	1	0	1
South Alabama	•	10	7	1	0	0
at Lamar	•	7	12	2	2	0
Louisiana-Monroe • ULM	•	6	3	0	0	0
Loyola • New Orleans	•	9	8	1	0	0
Texas-El Paso • UTEP	•	26	10	0	0	1
Texas-El Paso • UTEP	•	10	4	2	0	0
at Alabama-Birmingham • UAE	•	15	3	1	1	1
at Alabama-Birmingham • UAE		18	7	2	2	1
Middle Tennessee	•	12	7	2	0	1
Middle Tennessee	•	18	8	0	1	1
at Texas-San Antonio • UTSA		23	10	0	0	0
at Texas-San Antonio • UTSA		15	10	1	0	1
Louisiana Tech	•	15	5	4	0	1
at Louisiana Tech	•	20	7	4	1	0
at Rice	•	9	5	2	0	0
at Rice	•	29	10	0	1	2
North Texas	•	9	4	1	0	1
North Texas	•	12	7	0	0	3
at Florida International • FIU	•	26	9	2	0	0
Florida Atlantic • FAU	•	11	8	3	1	0
Florida Atlantic • FAU	•	2	6	1	3	0
vs. Rice	•	12	3	2	1	0
TOTALS	25	352	177	35	13	13

OPPONENT	GS	PTS	REB	ASST	BLK	STL
William Carey	•	7	6	0	1	(
Louisiana-Lafayette • ULL	•	2	7	0	1	2
Lamar	•	11	12	2	0	1
vs. North Carolina Wilmingto	n•	15	5	2	1	(
vs. UC San Diego	•	13	11	0	0	(
at Montana	•	21	11	1	2	(
at South Alabama	•	18	6	0	0	1
at Southern Illinois • C	•	9	14	1	3	1
Jacksonville	•	10	8	0	3	1
at Louisiana-Monroe • ULN	۸.	11	4	0	0	(
at East Carolina	•	16	8	1	2	(
at Texas-San Antonio • UTSA	٠ ا	11	6	0	1	(
at Texas-El Paso • UTEP	•	11	12	1	0	1
at Louisiana Tech	•	17	6	0	1	(
Louisiana Tech	•	21	10	0	1	(
Southeastern Baptist	•	29	6	2	2	(
at Middle Tennessee	•	20	11	2	0	(
North Texas	•	17	3	1	3	3
Rice	•	14	7	0	1	(
at Florida International • FIU		21	10	0	1	(
at Florida Atlantic • FAU	•	8	4	0	2	1
at Alabama-Birmingham • UAE	3 •	24	4	0	1	(
Western Kentucky	•	15	3	1	0	3
Texas-San Antonio • UTSA	•	19	12	1	1	1
Texas-El Paso • UTEP	•	0	4	2	0	1
Marshall	•	13	10	0	0	1
vs. Texas-San Antonio • UTS	Α•	22	7	0	2	1
vs. Florida Atlantic • FAU	•	10	3	1	1	(

OPPONENT	GS	PTS	REB	ASST	BLK	STL
Texas A&M-Corpus Christi		0	3	0	1	1
vs. Akron		2	6	3	0	1
Arkansas-Pine Bluff		8	5	0	0	1
South Dakota		8	1	0	0	(
vs. Marquette		2	3	1	0	1
vs. Utah		0	0	0	0	(
0maha		8	7	1	1	(
Mississippi Valley State	•	5	3	2	1	(
at Minnesota		2	0	0	1	(
vs. Jackson State		0	3	0	1	(
Nicholls		14	3	0	1	(
vs. Drake		3	2	1	0	(
No. 8 Alabama		2	2	0	0	1
at No. 8 Tennessee	•	15	2	0	0	(
Ole Miss		1	2	1	0	1
at Georgia		2	1	0	0	1
at No. 21 Auburn		0	2	0	0	(
No. 9 Tennessee		0	0	0	0	(
Florida		2	1	0	0	(
at No. 2 Alabama		4	3	0	0	(
No. 11 TCU • Texas Christian	1	10	1	0	0	1
at South Carolina		12	2	0	0	1
Missouri		10	2	0	0	(
LSU		2	0	0	0	(
at Arkansas		2	0	0	0	1
Kentucky		0	1	0	0	(
at Ole Miss		4	0	0	0	(
at Missouri		0	1	0	0	(
No. 25 Texas A&M		1	0	0	1	(
South Carolina		4	0	1	0	(
at Vanderbilt						
vs. TBD						
TOTALS	2	123	56	10	7	10

OPPONENT	GS	PTS	REB	ASST	BLK	STL
Texas A&M-Corpus Chris	ti	0	1	0	0	0
vs. Akron		0	0	0	0	0
Arkansas-Pine Bluff		7	0	1	1	2
South Dakota		0	1	0	0	1
vs. Marquette	DNP					
vs. Utah	DNP					
Omaha		3	2	0	0	0
Mississippi Valley State		5	1	0	0	1
at Minnesota	DNP					
vs. Jackson State	DNP					
Nicholls	DNP					
vs. Drake	DNP					
No. 8 Alabama	DNP					
at No. 8 Tennessee		2	1	0	0	0
Ole Miss	DNP					
at Georgia	DNP					
at No. 21 Auburn		0	0	0	0	0
No. 9 Tennessee	DNP					
Florida	DNP					
at No. 2 Alabama	DNP					
No. 11 TCU • Texas Christi	an	0	0	0	0	0
at South Carolina		0	0	0	0	0
Missouri	DNP					
LSU	DNP					
at Arkansas	DNP					
Kentucky	DNP					
at Ole Miss	DNP					
at Missouri	DNP					
No. 25 Texas A&M	DNP					
South Carolina	DNP					
at Vanderbilt						
vs. TBD						
TOTALS	0	17	6	1	1	4

NO. 30 SHAWN JONES J	GS	PTS	REB	ASST		C.
• • • • • • • • • • • • • • • • • • • •					BLK	ST
Texas A&M-Corpus Christ	[]	3	2	1	0	
vs. Akron		3	5	0	0	
Arkansas-Pine Bluff		6	2	0	0	
South Dakota		5	4	1	2	
vs. Marquette	DNP					
vs. Utah	DNP					
0maha		1	2	0	1	
Mississippi Valley State		6	1	1	0	
at Minnesota	DNP					
vs. Jackson State	DNP					
Nicholls	DNP					
vs. Drake	DNP					
No. 8 Alabama	DNP					
at No. 8 Tennessee	DNP					
Ole Miss	DNP					
at Georgia		0	0	1	0	
at No. 21 Auburn		0	1	0	0	
No. 9 Tennessee		0	0	0	1	
Florida		3	0	1	0	
at No. 2 Alabama	DNP					
No. 11 TCU • Texas Christi	an	0	1	2	0	
at South Carolina		0	0	0	0	
Missouri		0	0	1	0	
LSU		6	2	0	0	
at Arkansas		5	3	1	1	
Kentucky		0	1	0	0	
at Ole Miss		5	3	0	0	
at Missouri		5	1	0	2	
No. 25 Texas A&M		6	0	0	0	
South Carolina		11	4	0	0	
at Vanderbilt						
vs. TBD						
TOTALS	0	65	32	9	7	1

OPPONENT	GS	PTS	REB	ASST	BLK	STL
Florida International • FIU	DNP					
Sam Houston State	DNP					
Louisiana-Monroe • ULM	DNP					
New Orleans	DNP					
vs. Tulane	DNP					
vs. No. 17 Villanova	DNP					
at Coastal Carolina	DNP					
Louisiana Tech	DNP					
vs. Kansas State	DNP					
Radford	DNP					
vs. New Mexico State	DNP					
Kent State	DNP					
No. 8 Auburn	DNP					
at Alabama	DNP					
at LSU	DNP					
Missouri	DNP					
Georgia	DNP					
Arkansas	DNP					
at Oklahoma • OU [OKC]	DNP					
at Florida	DNP					
Tennessee	DNP					
at No. 15 Kentucky	DNP					
Vanderbilt	DNP					
at Ole Miss	DNP					
at Arkansas	DNP					
South Carolina	DNP					
at Texas A&M	DNP					
Alabama	DNP					
at Missouri	DNP					
at South Carolina	DNP					
Ole Miss	DNP					
TOTALS	0	0	0	0	0	0

NO. 21 JUSTIN RUMPH OPPONENT	• RS JU	INIOR PTS	REB	ASST	BLK	STL
vs. Clemson	DNP	rıs	KLD	MJJI	DLK	JIL
vs. Liberty	DNP					
Texas State	DNP					
North Texas	DNP					
Jackson State	DNP					
	DNP					
vs. Dayton Central Arkansas						
Mississippi Valley State	DNP	3	1	0	0	0
	DNP		_ '	U	U	U
at Georgia						
Kentucky No. 13 Missouri	DNP					
at Vanderbilt						
	DNP					
Texas A&M	DNP					
Florida	DNP					
Ole Miss	DNP					
at No. 18 Alabama	DNP					
at No. 18 Tennessee	DNP					
lowa State	DNP					
at Arkansas	DNP					
at South Carolina	DNP					
LSU	DNP					
Vanderbilt	DNP					
at Ole Miss	DNP					
South Carolina	DNP					
No. 6 Alabama	DNP					
at Texas A&M	DNP					
at Auburn	DNP					
vs. Kentucky	DNP					
vs. No. 5 Alabama	DNP					
vs. Saint Louis	DNP					
vs. Richmond	DNP					
vs. Louisiana Tech	DNP					
vs. Memphis	DNP					
TOTALS	0	3	1	0	0	0

vs. Memphis	DNP					
TOTALS	0	3	1	0	0	0
NO. 21 JUSTIN RUMP	H • 2021	-22 • R	S SENIC	OR		
OPPONENT	GS	PTS	REB	ASST	BLK	STL
North Alabama		3	0	0	0	0
Montana		0	0	0	0	0
Detroit • Mercy	DNP					
Morehead State	DNP					
vs. Louisville	DNP					
vs. Richmond	DNP					
Lamar	DNP					
Minnesota	DNP					
vs. Colorado State	DNP					
Georgia State		0	0	0	0	0
Furman	DNP					
vs. Winthrop		0	0	0	0	0
Arkansas	DNP					
at Ole Miss	DNP					
Georgia	DNP					
No. 24 Alabama	DNP					
at Florida	DNP					
Ole Miss	DNP					
at No. 12 Kentucky	DNP					
at No. 13 Texas Tech	DNP					
South Carolina	DNP					
at Arkansas	DNP					
No. 19 Tennessee	DNP					
at LSU	DNP					
at No. 25 Alabama	DNP					
Missouri	DNP					
at Missouri	DNP					
at South Carolina	DNP					
Vanderbilt	DNP					
No. 5 Auburn	DNP					
at Texas A&M	DNP					
vs. South Carolina		0	1	0	0	0
vs. No. 9 Tennessee	DNP					
at Virginia	DNP					
TOTALS	0	3	1	0	0	0

NO. 15 JUSTIN RUMPH							NO. 24 TYLER BRUMFI							NO. 25 ISAAC STANSBU						
OPPONENT	GS		REB	ASST	BLK	STL	OPPONENT		PTS	REB	ASST	BLK	STL	OPPONENT	GS	PTS	REB	ASST	BLK	STL
Texas A&M-Corpus Chris	ti	0	0	0	0	0	Texas A&M-Corpus Chris							North Alabama		0	0	0	0	0
vs. Akron		0	0	0	0	0	vs. Akron	DNP						Montana	DND	0	0	0	0	0
Arkansas-Pine Bluff		0 6	1	0	0	0	Arkansas-Pine Bluff	DNP						Detroit • Mercy	DNP					
South Dakota	DND	0	0	0	0	0	South Dakota	DNP DNP						Morehead State	DNP					
vs. Marquette vs. Utah	DNP DNP						vs. Marquette vs. Utah	DNP						vs. Louisville vs. Richmond	DNP DNP					
Omaha	DINP	0	0	0	0	0	Omaha	DNP						Lamar	DNP					
Mississippi Valley State		0	0	0	0	0	Mississippi Valley State	DNP						Minnesota	DNP					
at Minnesota	DNP	U	U	U	U	- 0	at Minnesota	DNP						vs. Colorado State	DNP					
vs. Jackson State	DNP						vs. Jackson State	DNP						Georgia State	DINE	2	0	0	0	0
Nicholls	DNP						Nicholls	DNP						Furman	DNP		U	U	U	
vs. Drake	DNP						vs. Drake	DNP						vs. Winthrop	DIVI	3	1	0	0	0
No. 8 Alabama	DNP						No. 8 Alabama	DNP						Arkansas	DNP					
at No. 8 Tennessee	DNP						at No. 8 Tennessee	DNP						at Ole Miss	DNP					
Ole Miss	DNP						Ole Miss	DNP						Georgia		0	0	0	0	0
at Georgia	DNP						at Georgia	DNP						No. 24 Alabama	DNP					
at No. 21 Auburn	DNP						at No. 21 Auburn	DNP						at Florida	DNP					
No. 9 Tennessee	DNP						No. 9 Tennessee	DNP						Ole Miss	DNP					
Florida	DNP						Florida	DNP						at No. 12 Kentucky	DNP					
at No. 2 Alabama	DNP						at No. 2 Alabama	DNP						at No. 13 Texas Tech	DNP					
No. 11 TCU • Texas Christia	n DNP						No. 11 TCU • Texas Christia	an DNP						South Carolina	DNP					
at South Carolina	DNP						at South Carolina	DNP						at Arkansas	DNP					
Missouri	DNP						Missouri	DNP						No. 19 Tennessee	DNP					
LSU		0	0	0	0	0	LSU	DNP						at LSU	DNP					
at Arkansas	DNP						at Arkansas	DNP						at No. 25 Alabama	DNP					
Kentucky	DNP						Kentucky	DNP						Missouri	DNP					
at Ole Miss	DNP						at Ole Miss	DNP						at Missouri	DNP					
at Missouri	DNP						at Missouri	DNP						at South Carolina	DNP					
No. 25 Texas A&M	DNP						No. 25 Texas A&M	DNP						Vanderbilt	DNP					
South Carolina		0	0	0	0	0	South Carolina	DNP						No. 5 Auburn	DNP					
at Vanderbilt							at Vanderbilt							at Texas A&M	DNP					
vs. TBD							vs. TBD							vs. South Carolina	`	0	0	0	0	0
TOTALS	0	6	1	0	0	0	TOTALS	0	0	0	0	0	0	vs. No. 9 Tennessee	DNP					
														at Virginia	DNP					
NO. 24 TYLER BRUMFI					DIV	CTI	NO. 25 ISAAC STANSBU					DIV	CTI	TOTALS	0 0	5	1	0	0	0
OPPONENT	GS GS	PTS	REB	ASST	BLK	STL	OPPONENT	GS			MORE ASST	BLK	STL	TOTALS	0			_	0	0
OPPONENT North Alabama		PTS 0	REB 0	ASST 0	0	0	opponent vs. Clemson	GS DNP				BLK	STL	TOTALS NO. 25 ISAAC STANSBU	0 RY • 20	22-23	• SENIC)R		
OPPONENT North Alabama Montana	GS	PTS	REB	ASST			opponent vs. Clemson vs. Liberty	GS DNP DNP				BLK	STL	TOTALS NO. 25 ISAAC STANSBU OPPONENT	0 RY • 20 GS	22-23 PTS	• SENIO	OR ASST	BLK	STL
OPPONENT North Alabama Montana Detroit • Mercy	DNP	PTS 0	REB 0	ASST 0	0	0	vs. Clemson vs. Liberty Texas State	DNP DNP DNP				BLK	STL	TOTALS NO. 25 ISAAC STANSBU OPPONENT Texas A&M-Corpus Chris	0 IRY • 20 GS ti	22-23	• SENIC)R		
OPPONENT North Alabama Montana Detroit • Mercy Morehead State	DNP DNP	PTS 0	REB 0	ASST 0	0	0	vs. Clemson vs. Liberty Texas State North Texas	DNP DNP DNP DNP				BLK	STL	NO. 25 ISAAC STANSBU OPPONENT Texas A&M-Corpus Chris vs. Akron	0 RY • 20 GS	22-23 PTS 0	• SENIO REB 0	OR ASST 0	BLK 0	STL 0
OPPONENT North Alabama Montana Detroit • Mercy Morehead State vs. Louisville	DNP DNP DNP	PTS 0	REB 0	ASST 0	0	0	opponent vs. Clemson vs. Liberty Texas State North Texas Jackson State	DNP DNP DNP DNP DNP DNP				BLK	STL	NO. 25 ISAAC STANSBU OPPONENT Texas A&M-Corpus Chris vs. Akron Arkansas-Pine Bluff	0 IRY • 20 GS ti	22-23 PTS 0	• SENIO REB 0	OR ASST 0	BLK 0	STL 0
OPPONENT North Alabama Montana Detroit • Mercy Morehead State vs. Louisville vs. Richmond	DNP DNP DNP DNP	PTS 0	REB 0	ASST 0	0	0	opponent vs. Clemson vs. Liberty Texas State North Texas Jackson State vs. Dayton	DNP DNP DNP DNP DNP DNP DNP DNP				BLK	STL	NO. 25 ISAAC STANSBU OPPONENT Texas A&M-Corpus Chris vs. Akron Arkansas-Pine Bluff South Dakota	O IRY • 20 GS ti DNP	22-23 PTS 0	• SENIO REB 0	OR ASST 0	BLK 0	STL 0
OPPONENT North Alabama Montana Detroit • Mercy Morehead State vs. Louisville vs. Richmond Lamar	DNP DNP DNP DNP DNP	PTS 0	REB 0	ASST 0	0	0	vs. Clemson vs. Liberty Texas State North Texas Jackson State vs. Dayton Central Arkansas	DNP DNP DNP DNP DNP DNP DNP DNP DNP	PTS	REB				NO. 25 ISAAC STANSBU OPPONENT Texas A&M-Corpus Chris vs. Akron Arkansas-Pine Bluff South Dakota vs. Marquette	O RRY • 20 GS ti DNP	22-23 PTS 0	• SENIO REB 0	OR ASST 0	BLK 0	STL 0
OPPONENT North Alabama Montana Detroit • Mercy Morehead State vs. Louisville vs. Richmond Lamar Minnesota	DNP DNP DNP DNP DNP DNP DNP	PTS 0	REB 0	ASST 0	0	0	vs. Clemson vs. Liberty Texas State North Texas Jackson State vs. Dayton Central Arkansas Mississippi Valley State	DNP DNP DNP DNP DNP DNP DNP DNP DNP				0	STL	NO. 25 ISAAC STANSBU OPPONENT Texas A&M-Corpus Chris vs. Akron Arkansas-Pine Bluff South Dakota vs. Marquette vs. Utah	O IRY • 20 GS ti DNP	22-23 PTS 0 0	• SENIO REB 0 0	0 0 0	0 0 0	0 0 0
OPPONENT North Alabama Montana Detroit • Mercy Morehead State vs. Louisville vs. Richmond Lamar Minnesota vs. Colorado State	DNP DNP DNP DNP DNP	0 0	0 0	0 0	0 0	0 0	vs. Clemson vs. Liberty Texas State North Texas Jackson State vs. Dayton Central Arkansas Mississippi Valley State at Georgia	DNP	PTS	REB				NO. 25 ISAAC STANSBU OPPONENT Texas A&M-Corpus Chris vs. Akron Arkansas-Pine Bluff South Dakota vs. Marquette vs. Utah Omaha	O RRY • 20 GS ti DNP	22-23 PTS 0 0 0	• SENIO REB 0 0 0	0 0 0	BLK 0 0 0 0	0 0 0
OPPONENT North Alabama Montana Detroit • Mercy Morehead State vs. Louisville vs. Richmond Lamar Minnesota vs. Colorado State Georgia State	DNP DNP DNP DNP DNP DNP DNP	PTS 0	REB 0	ASST 0	0	0	vs. Clemson vs. Liberty Texas State North Texas Jackson State vs. Dayton Central Arkansas Mississippi Valley State at Georgia Kentucky	DNP	PTS	REB				NO. 25 ISAAC STANSBU OPPONENT Texas A&M-Corpus Chris vs. Akron Arkansas-Pine Bluff South Dakota vs. Marquette vs. Utah Omaha Mississippi Valley State	O RY • 20 GS ti DNP DNP DNP	22-23 PTS 0 0	• SENIO REB 0 0	0 0 0	0 0 0	STL 0 0 0
OPPONENT North Alabama Montana Detroit • Mercy Morehead State vs. Louisville vs. Richmond Lamar Minnesota vs. Colorado State Georgia State Furman	DNP DNP DNP DNP DNP DNP DNP	0 0	0 0	0 0	0 0	0 0	vs. Clemson vs. Liberty Texas State North Texas Jackson State vs. Dayton Central Arkansas Mississippi Valley State at Georgia Kentucky No. 13 Missouri	DNP	PTS	REB				NO. 25 ISAAC STANSBU OPPONENT Texas A&M-Corpus Chris vs. Akron Arkansas-Pine Bluff South Dakota vs. Marquette vs. Utah Omaha Mississippi Valley State at Minnesota	O RRY • 20 GS ti DNP DNP DNP	22-23 PTS 0 0 0	• SENIO REB 0 0 0	0 0 0	BLK 0 0 0 0	0 0 0
OPPONENT North Alabama Montana Detroit • Mercy Morehead State vs. Louisville vs. Richmond Lamar Minnesota vs. Colorado State Georgia State Furman vs. Winthrop	DNP DNP DNP DNP DNP DNP DNP DNP DNP	PTS 0 0 0 2	0 0 0	0 0	0 0	0 0	vs. Clemson vs. Liberty Texas State North Texas Jackson State vs. Dayton Central Arkansas Mississippi Valley State at Georgia Kentucky No. 13 Missouri at Vanderbilt	DNP	PTS	REB				NO. 25 ISAAC STANSBU OPPONENT Texas A&M-Corpus Chris vs. Akron Arkansas-Pine Bluff South Dakota vs. Marquette vs. Utah Omaha Mississippi Valley State at Minnesota vs. Jackson State	O RRY • 20 GS ti DNP DNP DNP DNP	22-23 PTS 0 0 0	• SENIO REB 0 0 0	0 0 0	BLK 0 0 0 0	0 0 0
OPPONENT North Alabama Montana Detroit • Mercy Morehead State vs. Louisville vs. Richmond Lamar Minnesota vs. Colorado State Georgia State Furman vs. Winthrop Arkansas	DNP	PTS 0 0 0 2	0 0 0	0 0	0 0	0 0	opponent vs. Clemson vs. Liberty Texas State North Texas Jackson State vs. Dayton Central Arkansas Mississippi Valley State at Georgia Kentucky No. 13 Missouri at Vanderbilt Texas A&M	DNP	PTS	REB				TOTALS NO. 25 ISAAC STANSBU OPPONENT Texas A&M-Corpus Chris vs. Akron Arkansas-Pine Bluff South Dakota vs. Marquette vs. Utah Omaha Mississippi Valley State at Minnesota vs. Jackson State Nicholls	O GS ti DNP DNP DNP DNP DNP DNP	22-23 PTS 0 0 0	• SENIO REB 0 0 0	0 0 0	BLK 0 0 0 0	0 0 0
OPPONENT North Alabama Montana Detroit • Mercy Morehead State vs. Louisville vs. Richmond Lamar Minnesota vs. Colorado State Georgia State Furman vs. Winthrop Arkansas at Ole Miss	DNP DNP DNP DNP DNP DNP DNP DNP DNP	PTS 0 0 0 2	0 0 0	0 0	0 0	0 0	vs. Clemson vs. Liberty Texas State North Texas Jackson State vs. Dayton Central Arkansas Mississippi Valley State at Georgia Kentucky No. 13 Missouri at Vanderbilt	DNP	PTS	REB				NO. 25 ISAAC STANSBU OPPONENT Texas A&M-Corpus Chris vs. Akron Arkansas-Pine Bluff South Dakota vs. Marquette vs. Utah Omaha Mississippi Valley State at Minnesota vs. Jackson State	O RRY • 20 GS ti DNP DNP DNP DNP	22-23 PTS 0 0 0	• SENIO REB 0 0 0	0 0 0	BLK 0 0 0 0	0 0 0
OPPONENT North Alabama Montana Detroit • Mercy Morehead State vs. Louisville vs. Richmond Lamar Minnesota vs. Colorado State Georgia State Furman vs. Winthrop Arkansas	DNP	PTS 0 0 0 2	0 0 0	0 0	0 0	0 0	vs. Clemson vs. Liberty Texas State North Texas Jackson State vs. Dayton Central Arkansas Mississippi Valley State at Georgia Kentucky No. 13 Missouri at Vanderbilt Texas A&M Florida	DNP	PTS	REB				TOTALS NO. 25 ISAAC STANSBU OPPONENT Texas A&M-Corpus Chris vs. Akron Arkansas-Pine Bluff South Dakota vs. Marquette vs. Utah Omaha Mississippi Valley State at Minnesota vs. Jackson State Nicholls vs. Drake	O GS ti DNP	22-23 PTS 0 0 0	• SENIO REB 0 0 0	0 0 0	BLK 0 0 0 0	0 0 0
OPPONENT North Alabama Montana Detroit • Mercy Morehead State vs. Louisville vs. Richmond Lamar Minnesota vs. Colorado State Georgia State Furman vs. Winthrop Arkansas at Ole Miss Georgia	DNP	PTS 0 0 0 2	0 0 0	0 0	0 0	0 0	vs. Clemson vs. Liberty Texas State North Texas Jackson State vs. Dayton Central Arkansas Mississippi Valley State at Georgia Kentucky No. 13 Missouri at Vanderbilt Texas A&M Florida Ole Miss	DNP	PTS	REB				NO. 25 ISAAC STANSBU OPPONENT Texas A&M-Corpus Chris vs. Akron Arkansas-Pine Bluff South Dakota vs. Marquette vs. Utah Omaha Mississippi Valley State at Minnesota vs. Jackson State Nicholls vs. Drake No. 8 Alabama	O GS ti DNP	22-23 PTS 0 0 0	• SENIO REB 0 0 0 0	OR ASST 0 0 0 0 1	0 0 0 0	STL 0 0 0 0 0 0 0 0 0 0 0 0 0 0 0 0 0 0 0
OPPONENT North Alabama Montana Detroit • Mercy Morehead State vs. Louisville vs. Richmond Lamar Minnesota vs. Colorado State Georgia State Furman vs. Winthrop Arkansas at Ole Miss Georgia No. 24 Alabama	DNP	PTS 0 0 0 2	0 0 0	0 0	0 0	0 0	vs. Clemson vs. Liberty Texas State North Texas Jackson State vs. Dayton Central Arkansas Mississippi Valley State at Georgia Kentucky No. 13 Missouri at Vanderbilt Texas A&M Florida Ole Miss at No. 18 Alabama	DNP	PTS	REB				NO. 25 ISAAC STANSBU OPPONENT Texas A&M-Corpus Chris vs. Akron Arkansas-Pine Bluff South Dakota vs. Marquette vs. Utah Omaha Mississippi Valley State at Minnesota vs. Jackson State Nicholls vs. Drake No. 8 Alabama at No. 8 Tennessee	O GS GS DNP	22-23 PTS 0 0 0	• SENIO REB 0 0 0 0	OR ASST 0 0 0 0 1	0 0 0 0	STL 0 0 0 0 0 0 0 0 0 0 0 0 0 0 0 0 0 0 0
OPPONENT North Alabama Montana Detroit • Mercy Morehead State vs. Louisville vs. Richmond Lamar Minnesota vs. Colorado State Georgia State Furman vs. Winthrop Arkansas at Ole Miss Georgia No. 24 Alabama at Florida	DNP	PTS 0 0 0 2	0 0 0	0 0	0 0	0 0	vs. Clemson vs. Liberty Texas State North Texas Jackson State vs. Dayton Central Arkansas Mississippi Valley State at Georgia Kentucky No. 13 Missouri at Vanderbilt Texas A&M Florida Ole Miss at No. 18 Alabama at No. 18 Tennessee	DNP	0	0	1	0	1	NO. 25 ISAAC STANSBUOPPONENT Texas A&M-Corpus Chrisvs. Akron Arkansas-Pine Bluff South Dakotavs. Marquettevs. Utah Omaha Mississippi Valley Stateat Minnesotavs. Jackson State Nichollsvs. Drake No. 8 Alabamaat No. 8 Tennessee Ole Miss	DNP	22-23 PTS 0 0 0	• SENIO REB 0 0 0 0	OR ASST 0 0 0 0 1	0 0 0 0	STL 0 0 0 0 0 0 0 0 0 0 0 0 0 0 0 0 0 0 0
OPPONENT North Alabama Montana Detroit • Mercy Morehead State vs. Louisville vs. Richmond Lamar Minnesota vs. Colorado State Georgia State Furman vs. Winthrop Arkansas at Ole Miss Georgia No. 24 Alabama at Florida Ole Miss	DNP	PTS 0 0 0 2	0 0 0	0 0	0 0	0 0	vs. Clemson vs. Liberty Texas State North Texas Jackson State vs. Dayton Central Arkansas Mississippi Valley State at Georgia Kentucky No. 13 Missouri at Vanderbilt Texas A&M Florida Ole Miss at No. 18 Alabama at No. 18 Tennessee lowa State	DNP	0	0	1	0	1	NO. 25 ISAAC STANSBU OPPONENT Texas A&M-Corpus Chris vs. Akron Arkansas-Pine Bluff South Dakota vs. Marquette vs. Utah Omaha Mississippi Valley State at Minnesota vs. Jackson State Nicholls vs. Drake No. 8 Alabama at No. 8 Tennessee Ole Miss at Georgia	DNP	22-23 PTS 0 0 0	• SENIO REB 0 0 0 0	OR ASST 0 0 0 0 1	0 0 0 0	STL 0 0 0 0 0 0 0 0 0 0 0 0 0 0 0 0 0 0 0
OPPONENT North Alabama Montana Detroit • Mercy Morehead State vs. Louisville vs. Richmond Lamar Minnesota vs. Colorado State Georgia State Furman vs. Winthrop Arkansas at Ole Miss Georgia No. 24 Alabama at Florida Ole Miss at No. 12 Kentucky	DNP	PTS 0 0 0 2	0 0 0	0 0	0 0	0 0	vs. Clemson vs. Liberty Texas State North Texas Jackson State vs. Dayton Central Arkansas Mississippi Valley State at Georgia Kentucky No. 13 Missouri at Vanderbilt Texas A&M Florida Ole Miss at No. 18 Alabama at No. 18 Tennessee lowa State at Arkansas	DNP	0	0	1	0	1	NO. 25 ISAAC STANSBUOPPONENT Texas A&M-Corpus Chrisvs. Akron Arkansas-Pine Bluff South Dakotavs. Marquettevs. Utah Omaha Mississippi Valley State at Minnesotavs. Jackson State Nichollsvs. Drake No. 8 Alabama at No. 8 Tennessee Ole Miss at Georgia at No. 21 Auburn	DNP	22-23 PTS 0 0 0	• SENIO REB 0 0 0 0	OR ASST 0 0 0 0 1	0 0 0 0	STL 0 0 0 0 0 0 0 0 0 0 0 0 0 0 0 0 0 0 0
OPPONENT North Alabama Montana Detroit • Mercy Morehead State vs. Louisville vs. Richmond Lamar Minnesota vs. Colorado State Georgia State Furman vs. Winthrop Arkansas at Ole Miss Georgia No. 24 Alabama at Florida Ole Miss at No. 12 Kentucky at No. 13 Texas Tech	DNP	PTS 0 0 0 2	0 0 0	0 0 0	0 0	0 0	vs. Clemson vs. Liberty Texas State North Texas Jackson State vs. Dayton Central Arkansas Mississippi Valley State at Georgia Kentucky No. 13 Missouri at Vanderbilt Texas A&M Florida Ole Miss at No. 18 Alabama at No. 18 Tennessee lowa State at Arkansas at South Carolina	DNP	0	0	1	0	1	NO. 25 ISAAC STANSBUOPPONENT Texas A&M-Corpus Chrisvs. Akron Arkansas-Pine Bluff South Dakotavs. Marquettevs. Utah Omaha Mississippi Valley State at Minnesotavs. Jackson State Nichollsvs. Drake No. 8 Alabama at No. 8 Tennessee Ole Miss at Georgia at No. 21 Auburn No. 9 Tennessee	DNP	22-23 PTS 0 0 0	• SENIO REB 0 0 0 0	OR ASST 0 0 0 0 1	0 0 0 0	STL 0 0 0 0 0 0 0 0 0 0 0 0 0 0 0 0 0 0 0
OPPONENT North Alabama Montana Detroit • Mercy Morehead State vs. Louisville vs. Richmond Lamar Minnesota vs. Colorado State Georgia State Furman vs. Winthrop Arkansas at Ole Miss Georgia No. 24 Alabama at Florida Ole Miss at No. 12 Kentucky at No. 13 Texas Tech South Carolina	DNP	PTS 0 0 0 2	0 0 0	0 0 0	0 0	0 0	vs. Clemson vs. Liberty Texas State North Texas Jackson State vs. Dayton Central Arkansas Mississippi Valley State at Georgia Kentucky No. 13 Missouri at Vanderbilt Texas A&M Florida Ole Miss at No. 18 Alabama at No. 18 Tennessee lowa State at Arkansas at South Carolina LSU	DNP	0	0	1	0	1	NO. 25 ISAAC STANSBUOPPONENT Texas A&M-Corpus Chrisvs. Akron Arkansas-Pine Bluff South Dakotavs. Marquettevs. Utah Omaha Mississippi Valley Stateat Minnesotavs. Jackson State Nichollsvs. Drake No. 8 Alabamaat No. 8 Tennessee Ole Missat Georgiaat No. 21 Auburn No. 9 Tennessee Florida	DNP	22-23 PTS 0 0 0	• SENIO REB 0 0 0 0	OR ASST 0 0 0 0 1	0 0 0 0	STL 0 0 0 0 0 0 0 0 0 0 0 0 0 0 0 0 0 0 0
OPPONENT North Alabama Montana Detroit • Mercy Morehead State vs. Louisville vs. Richmond Lamar Minnesota vs. Colorado State Georgia State Furman vs. Winthrop Arkansas at Ole Miss Georgia No. 24 Alabama at Florida Ole Miss at No. 12 Kentucky at No. 13 Texas Tech South Carolina at Arkansas	DNP	PTS 0 0 0 2	0 0 0	0 0 0	0 0	0 0	opponent vs. Clemson vs. Liberty Texas State North Texas Jackson State vs. Dayton Central Arkansas Mississippi Valley State at Georgia Kentucky No. 13 Missouri at Vanderbilt Texas A&M Florida Ole Miss at No. 18 Alabama at No. 18 Tennessee lowa State at Arkansas at South Carolina LSU Vanderbilt	DNP	0	0	1	0	1	NO. 25 ISAAC STANSBUOPPONENT Texas A&M-Corpus Chrisvs. Akron Arkansas-Pine Bluff South Dakotavs. Marquettevs. Utah Omaha Mississippi Valley State at Minnesotavs. Jackson State Nicholls vs. Drake No. 8 Alabama at No. 8 Tennessee Ole Miss at Georgia at No. 21 Auburn No. 9 Tennessee Florida at No. 2 Alabama	DNP	22-23 PTS 0 0 0	• SENIO REB 0 0 0 0	OR ASST 0 0 0 0 1	0 0 0 0	STL 0 0 0 0 0 0 0 0 0 0 0 0 0 0 0 0 0 0 0
OPPONENT North Alabama Montana Detroit • Mercy Morehead State vs. Louisville vs. Richmond Lamar Minnesota vs. Colorado State Georgia State Furman vs. Winthrop Arkansas at Ole Miss Georgia No. 24 Alabama at Florida Ole Miss at No. 12 Kentucky at No. 13 Texas Tech South Carolina at Arkansas No. 19 Tennessee	DNP	PTS 0 0 0 2	0 0 0	0 0 0	0 0	0 0	opponent vs. Clemson vs. Liberty Texas State North Texas Jackson State vs. Dayton Central Arkansas Mississippi Valley State at Georgia Kentucky No. 13 Missouri at Vanderbilt Texas A&M Florida Ole Miss at No. 18 Alabama at No. 18 Tennessee lowa State at Arkansas at South Carolina LSU Vanderbilt at Ole Miss	DNP	0	0	1	0	1	NO. 25 ISAAC STANSBUOPPONENT Texas A&M-Corpus Chrisvs. Akron Arkansas-Pine Bluff South Dakotavs. Marquettevs. Utah Omaha Mississippi Valley State at Minnesotavs. Jackson State Nichollsvs. Drake No. 8 Alabama at No. 8 Tennessee Ole Miss at Georgia at No. 21 Auburn No. 9 Tennessee Florida at No. 2 Alabama No. 11 TCU • Texas Christia	DNP	22-23 PTS 0 0 0	• SENIO REB 0 0 0 0	OR ASST 0 0 0 0 1	0 0 0 0	STL 0 0 0 0 0 0 0 0 0 0 0 0 0 0 0 0 0 0 0
OPPONENT North Alabama Montana Detroit • Mercy Morehead State vs. Louisville vs. Richmond Lamar Minnesota vs. Colorado State Georgia State Furman vs. Winthrop Arkansas at Ole Miss Georgia No. 24 Alabama at Florida Ole Miss at No. 12 Kentucky at No. 13 Texas Tech South Carolina at Arkansas No. 19 Tennessee at LSU	DNP	PTS 0 0 0 2	0 0 0	0 0 0	0 0	0 0	opponent vs. Clemson vs. Liberty Texas State North Texas Jackson State vs. Dayton Central Arkansas Mississippi Valley State at Georgia Kentucky No. 13 Missouri at Vanderbilt Texas A&M Florida Ole Miss at No. 18 Alabama at No. 18 Tennessee lowa State at Arkansas at South Carolina LSU Vanderbilt at Ole Miss South Carolina	DNP	0	0	1	0	1	NO. 25 ISAAC STANSBUOPPONENT Texas A&M-Corpus Chrisvs. Akron Arkansas-Pine Bluff South Dakota vs. Marquette vs. Utah Omaha Mississippi Valley State at Minnesota vs. Jackson State Nicholls vs. Drake No. 8 Alabama at No. 8 Tennessee Ole Miss at Georgia at No. 21 Auburn No. 9 Tennessee Florida at No. 2 Alabama No. 11 TCU • Texas Christia at South Carolina	DNP	22-23 PTS 0 0 0	• SENIO REB 0 0 0 0	OR ASST 0 0 0 0 1	0 0 0 0	STL 0 0 0 0 0 0 0 0 0 0 0 0 0 0 0 0 0 0 0
OPPONENT North Alabama Montana Detroit • Mercy Morehead State vs. Louisville vs. Richmond Lamar Minnesota vs. Colorado State Georgia State Furman vs. Winthrop Arkansas at Ole Miss Georgia No. 24 Alabama at Florida Ole Miss at No. 12 Kentucky at No. 13 Texas Tech South Carolina at Arkansas No. 19 Tennessee at LSU at No. 25 Alabama	DNP	PTS 0 0 0 2	0 0 0	0 0 0	0 0	0 0	vs. Clemson vs. Liberty Texas State North Texas Jackson State vs. Dayton Central Arkansas Mississippi Valley State at Georgia Kentucky No. 13 Missouri at Vanderbilt Texas A&M Florida Ole Miss at No. 18 Alabama at No. 18 Tennessee lowa State at Arkansas at South Carolina LSU Vanderbilt at Ole Miss South Carolina No. 6 Alabama	DNP	0	0	1	0	1	NO. 25 ISAAC STANSBUOPPONENT Texas A&M-Corpus Chris vs. Akron Arkansas-Pine Bluff South Dakota vs. Marquette vs. Utah Omaha Mississippi Valley State at Minnesota vs. Jackson State Nicholls vs. Drake No. 8 Alabama at No. 8 Tennessee Ole Miss at Georgia at No. 21 Auburn No. 9 Tennessee Florida at No. 2 Alabama No. 11 TCU • Texas Christia at South Carolina Missouri	DNP	22-23 PTS 0 0 0 0	• SENICO REB 0 0 0 0 0 0 0 0 0 0 0 0 0 0 0 0 0 0 0	0 0 0 0 1	0 0 0 0	STL 0 0 0 0 0 0
OPPONENT North Alabama Montana Detroit • Mercy Morehead State vs. Louisville vs. Richmond Lamar Minnesota vs. Colorado State Georgia State Furman vs. Winthrop Arkansas at Ole Miss Georgia No. 24 Alabama at Florida Ole Miss at No. 12 Kentucky at No. 13 Texas Tech South Carolina at Arkansas No. 19 Tennessee at LSU at No. 25 Alabama Missouri	DNP	PTS 0 0 0 2	0 0 0	0 0 0	0 0	0 0	vs. Clemson vs. Liberty Texas State North Texas Jackson State vs. Dayton Central Arkansas Mississippi Valley State at Georgia Kentucky No. 13 Missouri at Vanderbilt Texas A&M Florida Ole Miss at No. 18 Alabama at No. 18 Tennessee lowa State at Arkansas at South Carolina LSU Vanderbilt at Ole Miss South Carolina LSU Vanderbilt at Ole Miss	DNP	0	0	1	0	1	NO. 25 ISAAC STANSBUOPPONENT Texas A&M-Corpus Chris vs. Akron Arkansas-Pine Bluff South Dakota vs. Marquette vs. Utah Omaha Mississippi Valley State at Minnesota vs. Jackson State Nicholls vs. Drake No. 8 Alabama at No. 8 Tennessee Ole Miss at Georgia at No. 21 Auburn No. 9 Tennessee Florida at No. 2 Alabama No. 11 TCU - Texas Christia at South Carolina Missouri LSU	DNP	22-23 PTS 0 0 0 0	• SENICO REB 0 0 0 0 0 0 0 0 0 0 0 0 0 0 0 0 0 0 0	0 0 0 0 1	0 0 0 0	STL 0 0 0 0 0 0
OPPONENT North Alabama Montana Detroit • Mercy Morehead State vs. Louisville vs. Richmond Lamar Minnesota vs. Colorado State Georgia State Furman vs. Winthrop Arkansas at Ole Miss Georgia No. 24 Alabama at Florida Ole Miss at No. 12 Kentucky at No. 12 Kentucky at No. 13 Texas Tech South Carolina at Arkansas No. 19 Tennessee at LSU at No. 25 Alabama Missouri at Missouri	DNP	PTS 0 0 0 2	0 0 0	0 0 0	0 0	0 0	vs. Clemson vs. Liberty Texas State North Texas Jackson State vs. Dayton Central Arkansas Mississippi Valley State at Georgia Kentucky No. 13 Missouri at Vanderbilt Texas A&M Florida Ole Miss at No. 18 Alabama at No. 18 Tennessee lowa State at Arkansas at South Carolina LSU Vanderbilt at Ole Miss South Carolina LSU Vanderbilt at Ole Miss South Carolina No. 6 Alabama at Texas A&M at Auburn	DNP	0	0	1	0	1	NO. 25 ISAAC STANSBUOPPONENT Texas A&M-Corpus Chris vs. Akron Arkansas-Pine Bluff South Dakota vs. Marquette vs. Utah Omaha Mississippi Valley State at Minnesota vs. Jackson State Nicholls vs. Drake No. 8 Alabama at No. 8 Tennessee Ole Miss at Georgia at No. 21 Auburn No. 9 Tennessee Florida at No. 2 Alabama No. 11 TCU - Texas Christia at South Carolina Missouri LSU at Arkansas	DNP	22-23 PTS 0 0 0 0	• SENICO REB 0 0 0 0 0 0 0 0 0 0 0 0 0 0 0 0 0 0 0	0 0 0 0 1	0 0 0 0	STL 0 0 0 0 0 0
OPPONENT North Alabama Montana Detroit • Mercy Morehead State vs. Louisville vs. Richmond Lamar Minnesota vs. Colorado State Georgia State Furman vs. Winthrop Arkansas at Ole Miss Georgia No. 24 Alabama at Florida Ole Miss at No. 12 Kentucky at No. 12 Kentucky at No. 13 Texas Tech South Carolina at Arkansas No. 19 Tennessee at LSU at No. 25 Alabama Missouri at Missouri at Missouri at South Carolina	DNP	PTS 0 0 0 2	0 0 0	0 0 0	0 0	0 0	vs. Clemson vs. Liberty Texas State North Texas Jackson State vs. Dayton Central Arkansas Mississippi Valley State at Georgia Kentucky No. 13 Missouri at Vanderbilt Texas A&M Florida Ole Miss at No. 18 Alabama at No. 18 Tennessee lowa State at Arkansas at South Carolina LSU Vanderbilt at Ole Miss South Carolina LSU Vanderbilt at Ole Miss South Carolina LSU Vanderbilt at Ole Miss South Carolina No. 6 Alabama at Texas A&M at Auburn vs. Kentucky	DNP	0	0	1	0	1	NO. 25 ISAAC STANSBUOPPONENT Texas A&M-Corpus Chris vs. Akron Arkansas-Pine Bluff South Dakota vs. Marquette vs. Utah Omaha Mississippi Valley State at Minnesota vs. Jackson State Nicholls vs. Drake No. 8 Alabama at No. 8 Tennessee Ole Miss at Georgia at No. 21 Auburn No. 9 Tennessee Florida at No. 2 Alabama No. 11 TCU • Texas Christia at South Carolina Missouri LSU at Arkansas Kentucky	DNP	22-23 PTS 0 0 0 0	• SENICO REB 0 0 0 0 0 0 0 0 0 0 0 0 0 0 0 0 0 0 0	0 0 0 0 1	0 0 0 0	STL 0 0 0 0 0 0
OPPONENT North Alabama Montana Detroit • Mercy Morehead State vs. Louisville vs. Richmond Lamar Minnesota vs. Colorado State Georgia State Furman vs. Winthrop Arkansas at Ole Miss Georgia No. 24 Alabama at Florida Ole Miss at No. 12 Kentucky at No. 13 Texas Tech South Carolina at Arkansas No. 19 Tennessee at LSU at No. 25 Alabama Missouri at Missouri at Missouri at South Carolina Vanderbilt	DNP	PTS 0 0 0 2	0 0 0	0 0 0	0 0	0 0	vs. Clemson vs. Liberty Texas State North Texas Jackson State vs. Dayton Central Arkansas Mississippi Valley State at Georgia Kentucky No. 13 Missouri at Vanderbilt Texas A&M Florida Ole Miss at No. 18 Alabama at No. 18 Tennessee lowa State at Arkansas at South Carolina LSU Vanderbilt at Ole Miss South Carolina LSU Vanderbilt at Ole Miss	DNP	0	0	1	0	1	NO. 25 ISAAC STANSBUOPPONENT Texas A&M-Corpus Chris vs. Akron Arkansas-Pine Bluff South Dakota vs. Marquette vs. Utah Omaha Mississippi Valley State at Minnesota vs. Jackson State Nicholls vs. Drake No. 8 Alabama at No. 8 Tennessee Ole Miss at Georgia at No. 21 Auburn No. 9 Tennessee Florida at No. 2 Alabama No. 11 TCU • Texas Christia at South Carolina Missouri LSU at Arkansas Kentucky at Ole Miss at Missouri No. 25 Texas A&M	DNP	22-23 PTS 0 0 0 0	• SENICO REB 0 0 0 0 0 0 0 0 0 0 0 0 0 0 0 0 0 0 0	0 0 0 0 1	0 0 0 0	STL 0 0 0 0 0 0
OPPONENT North Alabama Montana Detroit • Mercy Morehead State vs. Louisville vs. Richmond Lamar Minnesota vs. Colorado State Georgia State Furman vs. Winthrop Arkansas at Ole Miss Georgia No. 24 Alabama at Florida Ole Miss at No. 12 Kentucky at No. 13 Texas Tech South Carolina at Arkansas No. 19 Tennessee at LSU at No. 25 Alabama Missouri at Missouri at South Carolina Vanderbilt No. 5 Auburn	DNP	PTS 0 0 0 2	0 0 0	0 0 0	0 0	0 0	vs. Clemson vs. Liberty Texas State North Texas Jackson State vs. Dayton Central Arkansas Mississippi Valley State at Georgia Kentucky No. 13 Missouri at Vanderbilt Texas A&M Florida Ole Miss at No. 18 Alabama at No. 18 Tennessee lowa State at Arkansas at South Carolina LSU Vanderbilt at Ole Miss South Carolina No. 6 Alabama at Texas A&M at Auburm vs. Kentucky vs. No. 5 Alabama vs. Saint Louis vs. Richmond vs. Louisiana Tech	DNP	0	0	1	0	1	NO. 25 ISAAC STANSBUOPPONENT Texas A&M-Corpus Chris vs. Akron Arkansas-Pine Bluff South Dakota vs. Marquette vs. Utah Omaha Mississippi Valley State at Minnesota vs. Jackson State Nicholls vs. Drake No. 8 Alabama at No. 8 Tennessee Ole Miss at Georgia at No. 21 Auburn No. 9 Tennessee Florida at No. 2 Alabama No. 11 TCU • Texas Christia at South Carolina Missouri LSU at Arkansas Kentucky at Ole Miss at Missouri No. 25 Texas A&M South Carolina	DNP	22-23 PTS 0 0 0 0	• SENICO REB 0 0 0 0 0 0 0 0 0 0 0 0 0 0 0 0 0 0 0	0 0 0 0 1	0 0 0 0	STL 0 0 0 0 0 0
OPPONENT North Alabama Montana Detroit • Mercy Morehead State vs. Louisville vs. Richmond Lamar Minnesota vs. Colorado State Georgia State Furman vs. Winthrop Arkansas at Ole Miss Georgia No. 24 Alabama at Florida Ole Miss at No. 12 Kentucky at No. 13 Texas Tech South Carolina at Arkansas No. 19 Tennessee at LSU at No. 25 Alabama Missouri at Missouri at South Carolina Vanderbilt No. 5 Auburn at Texas A&M vs. South Carolina vs. No. 9 Tennessee	DNP	2 0	0	0 0 0	1 0	0 0	opponent vs. Clemson vs. Liberty Texas State North Texas Jackson State vs. Dayton Central Arkansas Mississippi Valley State at Georgia Kentucky No. 13 Missouri at Vanderbilt Texas A&M Florida Ole Miss at No. 18 Alabama at No. 18 Tennessee lowa State at Arkansas at South Carolina LSU Vanderbilt at Ole Miss South Carolina LSU Vanderbilt at Ole Miss South Carolina LSU Vanderbilt vs. Kentucky vs. No. 5 Alabama at Texas A&M at Auburn vs. Kentucky vs. No. 5 Alabama vs. Saint Louis vs. Richmond vs. Louisiana Tech vs. Memphis	DNP	0	0	1	0	1	NO. 25 ISAAC STANSBUOPPONENT Texas A&M-Corpus Chris vs. Akron Arkansas-Pine Bluff South Dakota vs. Marquette vs. Utah Omaha Mississippi Valley State at Minnesota vs. Jackson State Nicholls vs. Drake No. 8 Alabama at No. 8 Tennessee Ole Miss at Georgia at No. 21 Auburn No. 9 Tennessee Florida at No. 2 Alabama No. 11 TCU • Texas Christia at South Carolina Missouri LSU at Arkansas Kentucky at Ole Miss at Missouri No. 25 Texas A&M South Carolina at Vanderbilt	DNP	22-23 PTS 0 0 0 0	• SENIC REB 0 0 0 0 0 0 0 0 0 0 0 0 0 0 0 0 0 0 0	0 0 0 0 1	0 0 0 0 0	STL 0 0 0 0 0 0 0 0 0 0 0 0 0 0 0 0 0 0 0
OPPONENT North Alabama Montana Detroit • Mercy Morehead State vs. Louisville vs. Richmond Lamar Minnesota vs. Colorado State Georgia State Furman vs. Winthrop Arkansas at Ole Miss Georgia No. 24 Alabama at Florida Ole Miss at No. 12 Kentucky at No. 13 Texas Tech South Carolina at Arkansas No. 19 Tennessee at LSU at No. 25 Alabama Missouri at Missouri at South Carolina Vanderbilt No. 5 Auburn at Texas A&M vs. South Carolina	DNP	2 0	0	0 0 0	1 0	0 0	vs. Clemson vs. Liberty Texas State North Texas Jackson State vs. Dayton Central Arkansas Mississippi Valley State at Georgia Kentucky No. 13 Missouri at Vanderbilt Texas A&M Florida Ole Miss at No. 18 Alabama at No. 18 Tennessee lowa State at Arkansas at South Carolina LSU Vanderbilt at Ole Miss South Carolina No. 6 Alabama at Texas A&M at Auburm vs. Kentucky vs. No. 5 Alabama vs. Saint Louis vs. Richmond vs. Louisiana Tech	DNP	0	0	1	0	1	NO. 25 ISAAC STANSBUOPPONENT Texas A&M-Corpus Chris vs. Akron Arkansas-Pine Bluff South Dakota vs. Marquette vs. Utah Omaha Mississippi Valley State at Minnesota vs. Jackson State Nicholls vs. Drake No. 8 Alabama at No. 8 Tennessee Ole Miss at Georgia at No. 21 Auburn No. 9 Tennessee Florida at No. 2 Alabama No. 11 TCU • Texas Christia at South Carolina Missouri LSU at Arkansas Kentucky at Ole Miss at Missouri No. 25 Texas A&M South Carolina	DNP	22-23 PTS 0 0 0 0	• SENIC REB 0 0 0 0 0 0 0 0 0 0 0 0 0 0 0 0 0 0 0	0 0 0 0 1	0 0 0 0 0	STL 0 0 0 0 0 0 0 0 0 0 0 0 0 0 0 0 0 0 0

NO. 0 D.J. JEFFRIES • SEAS	ON HIGHS
CATEGORY	SEASON HIGH • OPPONENT • DATE
POINTS	18 • LSU • 02/08/2023
REBOUNDS	15 • No. 8 Alabama • 12/28/2022
FIELD GOALS MADE	6 • vs. Akron • 11/11/2022
3-POINT FIELD GOALS MADE	5 • LSU • 02/08/2023
FREE THROWS MADE	4 • 2x • Last: No. 21 Auburn • 01/14/2023
ASSISTS	7 • at Minnesota • 12/11/2022
BLOCKS	2 • 4x • Last: at No. 2 Alabama • 01/25/2023
STEALS	4 • Ole Miss • 01/07/2023
MINUTES	39 • at Minnesota • 12/11/2022

NO. 1 TOLU SMITH • SEASON HIGHS

CATEGORY	SEASON HIGH • OPPONENT • DATE
POINTS	27 • No. 11 TCU • Texas Christian • 01/28/2023
REBOUNDS	16 • 2x • Last: vs. Utah • 11/23/2022
FIELD GOALS MADE	11 • 2x • Last: No. 11 TCU • Texas Christian • 01/28/2023
3-POINT FIELD GOALS MADE	
FREE THROWS MADE	9 • Missouri • 02/04/2023
ASSISTS	6 • vs. Marquette • 11/21/2022
BLOCKS	4 • No. 11 TCU • Texas Christian • 01/28/2023
STEALS	2 • 3x • Last: No. 25 Texas A&M • 02/25/2023
MINUTES	36 • 3x • Last: at Missouri • 02/21/2023

NO. 3 SHAKEEL MOORE • SEASON HIGHS

CATEGORY	SEASON HIGH • OPPONENT • DATE
POINTS	22 • at South Carolina • 01/31/2023
REBOUNDS	6 • vs. Akron • 11/11/2022
FIELD GOALS MADE	9 • 2x • Last: South Carolina • 02/28/2023
3-POINT FIELD GOALS MADE	3 • 3x • Last: No. 11 TCU • Texas Christian • 01/28/2023
FREE THROWS MADE	8 • No. 9 Tennessee • 01/17/2023
ASSISTS	6 • Mississippi Valley State • 12/03/2022
BLOCKS	2 • vs Jackson State • 12/14/2022
STEALS	5 • South Dakota • 11/17/2022
MINUTES	36 • 3x • Last: at Arkansas • 02/11/2023

NO. 4 CAMERON MATTHEWS • SEASON HIGHS

CATEGORY	SEASON HIGH • OPPONENT • DATE
POINTS	17 • at Ole Miss • 02/18/2023
REBOUNDS	11 • Florida • 01/21/2023
FIELD GOALS MADE	6 • South Dakota • 11/17/2022
3-POINT FIELD GOALS MADE	1 • 5x • Last: Kentucky • 02/15/2023
FREE THROWS MADE	7 • 2x • Last: No. 25 Texas A&M • 02/25/2023
ASSISTS	6 • Kentucky • 02/15/2023
BLOCKS	5 • Texas A&M - Corpus Christi • 11/07/2022
STEALS	5 • 2x • Last: LSU • 02/08/2023
MINUTES	40 • No. 11 TCU • Texas Christian • 01/28/2023

NO. 10 DASHAWN DAVIS • SEASON HIGHS

CATEGORY	SEASON HIGH • OPPONENT • DATE
POINTS	18 • vs. Utah • 11/23/2022
REBOUNDS	6 • 2x • Last: at Ole Miss • 02/18/2023
FIELD GOALS MADE	6 • 3x • Last: at Arkansas • 02/11/2023
3-POINT FIELD GOALS MADE	6 • vs. Utah • 11/23/2022
FREE THROWS MADE	11 • at No. 21 Auburn • 01/14/2023
ASSISTS	6 • 5x • Last: South Carolina • 02/28/2023
BLOCKS	1 • vs. Utah • 11/23/2022
STEALS	4 • 2x • Last: at No. 2 Alabama • 01/25/2023
MINUTES	39 • No. 11 TCU • Texas Christian • 01/28/2023

NO. 0 D.J. JEFFRIES • CAREER HIGHS

CATEGORY	CAREER HIGH • OPPONENT • DATE • SCHOOL
POINTS	23 • Ole Miss • 11/23/2019 • Memphis
REBOUNDS	15 • No. 8 Alabama • 12/28/2022 • Mississippi State
FIELD GOALS MADE	10 • Ole Miss • 11/23/2019 • Memphis
3-POINT FIELD GOALS MADE	5 • LSU • 02/08/2023 • Mississippi State
FREE THROWS MADE	5 • 4x • Last: at Texas A&M • 03/05/2022 • Mississippi State
ASSISTS	8 • Tulane • 12/31/2019 • Memphis
BLOCKS	5 • vs. Mississippi State • 03/28/2021 • Memphis
STEALS	4 • Ole Miss • 01/07/2023 • Mississippi State
MINUTES	39 • at Minnesota • 12/11/2022 • Mississippi State

NO. 1 TOLU SMITH • CAREER HIGHS

CATEGORY	CAREER HIGH • OPPONENT • DATE • SCHOOL
POINTS	27 • 2x • Last: No. 11 TCU • Texas Christian • 01/28/2023 • Mississippi State
REBOUNDS	16 • 2x • Last: vs. Utah • 11/23/2022 • Mississippi State
FIELD GOALS MADE	11 • 3x • Last: No. 11 TCU • Texas Christian • 01/28/2023 • Mississippi State
3-POINT FIELD GOALS M	ADE
FREE THROWS MADE	9 • Missouri • 02/04/2023 • Mississippi State
ASSISTS	6 • vs. Marquette • 11/21/2022 • Mississippi State
BLOCKS	4 • No. 11 TCU • Texas Christian • 01/28/2023 • Mississippi State
STEALS	5 • Arkansas • 12/29/2021 • Mississippi State
MINUTES	39 • No. 5 Auburn • 03/02/2022 • Mississippi State

NO. 3 SHAKEEL MOORE • CAREER HIGHS

CATEGORY	CAREER HIGH • OPPONENT • DATE • SCHOOL
POINTS	22 • at South Carolina • 01/31/2023 • Mississippi State
REBOUNDS	10 • at No. 19 Clemson • 01/05/2021 • North Carolina State
FIELD GOALS MADE	9 • 2x • Last: South Carolina • 02/28/2023 • Mississippi State
3-POINT FIELD GOALS MADE	4 • Detroit • Mercy • 11/17/2021 • Mississippi State
FREE THROWS MADE	9 • No. 24 Alabama • 01/15/2021 • Mississippi State
ASSISTS	7 • Ole Miss • 01/22/2022 • Mississippi State
BLOCKS	3 • Lamar • 12/02/2021 • Mississippi State
STEALS	5 • 2x • Last: South Dakota • 11/17/2022 • Mississippi State
MINUTES	38 • at No. 12 Kentucky • 01/25/2022 • Mississippi State

NO. 4 CAMERON MATTHEWS • CAREER HIGHS

CATEGORY	CAREER HIGH • OPPONENT • DATE • SCHOOL
POINTS	19 • vs. Memphis • 03/28/2021 • Mississippi State
REBOUNDS	14 • North Alabama • 11/10/2021 • Mississippi State
FIELD GOALS MADE	6 • 2x • Last: South Dakota • 11/17/2022 • Mississippi State
3-POINT FIELD GOALS MADE	3 • 2x • Last: Montana • 11/13/2021 • Mississippi State
FREE THROWS MADE	7 • 2x • Last: No. 25 Texas A&M • 02/25/2023 • Mississippi State
ASSISTS	6 • Kentucky • 02/15/2023 • Mississippi State
BLOCKS	5 • Texas A&M - Corpus Christi • 11/07/2022 • Mississippi State
STEALS	5 • 2x • Last: LSU • 02/08/2023 • Mississippi State
MINUTES	40 • No. 11 TCU • Texas Christian • 01/28/2023 • Mississippi State

NO. 10 DASHAWN DAVIS - CAREER HIGHS

CATEGORY	CAREER HIGH • OPPONENT • DATE • SCHOOL
POINTS	31 • USC • No. 16 Southern Cal • 02/24/2022 • Oregon State
REBOUNDS	7 • UC Davis • 12/14/2021 • Oregon State
FIELD GOALS MADE	14 • USC • No. 16 Southern Cal • 02/24/2022 • Oregon State
3-POINT FIELD GOALS MADE	6 • vs. Utah • 11/23/2022 • Mississippi State
FREE THROWS MADE	11 • at No. 21 Auburn • 01/14/2023 • Mississippi State
ASSISTS	11 • Washington State • 02/28/2022 • Oregon State
BLOCKS	1 • 3x • Last: vs. Utah • 11/23/2022 • Mississippi State
STEALS	4 • 3x • Last: at No. 2 Alabama • 01/25/2023 • Mississippi State
MINUTES	45 • No. 16 USC • Southern Cal • 02/24/2022 • Oregon State

NO. 11 ERIC REED JR. • SEASOI	N HIGHS
CATEGORY	SEASON HIGH • OPPONENT • DATE
POINTS	15 • vs. Marquette • 11/21/2022
REBOUNDS	8 • Ole Miss • 01/07/2023
FIELD GOALS MADE	5 • vs. Jackson State • 12/14/2022
3-POINT FIELD GOALS MADE	3 • 3x • Last: vs. Drake • 12/20/2022
FREE THROWS MADE	6 • vs. Marquette • 11/21/2022
ASSISTS	4 • 2x • Last: vs. Akron • 11/11/2022
BLOCKS	1 • 3x • Last: at Ole Miss • 02/18/2023
STEALS	3 • Mississippi Valley State • 12/03/2022
MINUTES	35 • vs. Drake • 12/20/2022

CATEGORY	SEASON HIGH • OPPONENT • DATE
POINTS	15 • vs. Marquette • 11/21/2022
REBOUNDS	8 • Ole Miss • 01/07/2023
FIELD GOALS MADE	5 • vs. Jackson State • 12/14/2022
3-POINT FIELD GOALS MADE	3 • 3x • Last: vs. Drake • 12/20/2022
FREE THROWS MADE	6 • vs. Marquette • 11/21/2022
ASSISTS	4 • 2x • Last: vs. Akron • 11/11/2022
BLOCKS	1 • 3x • Last: at Ole Miss • 02/18/2023
STEALS	3 • Mississippi Valley State • 12/03/2022
MINUTES	35 • vs. Drake • 12/20/2022

NO. 13 WILL MCNAIR JR. • SEASON HIGHS

CATEGORY	SEASON HIGH • OPPONENT • DATE
POINTS	13 • Ole Miss • 01/07/2023
REBOUNDS	7 • 3x • Last: Ole Miss • 01/07/2023
FIELD GOALS MADE	5 • 2x • Last: Florida • 01/21/2023
3-POINT FIELD GOALS MADE	1 • 3x • Last: No. 8 Alabama • 12/28/2022
FREE THROWS MADE	3 • 3x • Last: Ole Miss • 01/07/2023
ASSISTS	2 • Florida • 01/21/2023
BLOCKS	2 • 2x • Last: No. 25 Texas A&M • 02/25/2023
STEALS	2 • 2x • Last: vs. Marquette • 11/21/2022
MINUTES	25 • Ole Miss • 01/07/2023

NO. 14 TYLER STEVENSON • SEASON HIGHS

CATEGORY	SEASON HIGH • OPPONENT • DATE
POINTS	15 • at No. 8 Tennessee • 01/03/2023
REBOUNDS	7 • Omaha • 11/28/2022
FIELD GOALS MADE	7 • at No. 8 Tennessee • 01/03/2023
3-POINT FIELD GOALS MADE	
FREE THROWS MADE	4 • 2x • Last: No. 11 TCU • Texas Christian • 01/28/2023
ASSISTS	3 • vs. Akron • 11/11/2022
BLOCKS	1 • 7x • Last: No. 25 Texas A&M • 02/25/2023
STEALS	1 • 10x • Last: at Arkansas • 02/11/2023
MINUTES	22 • 2x • Last: Missouri • 02/04/2023

NO. 5 KIMANI HAMILTON • SEASON & CAREER HIGHS

CATEGORY	SEASON/CAREER HIGH • OPPONENT • DATE
POINTS	9 • at No. 8 Tennessee • 01/03/2023
REBOUNDS	5 • South Dakota • 11/17/2022
FIELD GOALS MADE	3 • at No. 8 Tennessee • 01/03/2023
3-POINT FIELD GOALS MADE	2 • at No. 8 Tennessee • 01/03/2023
FREE THROWS MADE	4 • Arkansas - Pine Bluff • 11/13/2022
ASSISTS	4 • South Dakota • 11/17/2022
BLOCKS	1 • South Dakota • 11/17/2022
STEALS	2 • Arkansas - Pine Bluff • 11/13/2022
MINUTES	20 • Omaha • 11/28/2022

NO. 12 KESHAWN MURPHY • SEASON & CAREER HIGHS

CATEGORY	SEASON/CAREER HIGH • OPPONENT • DATE
POINTS	11 • No. 8 Alabama • 12/28/2022
REBOUNDS	5 • Mississippi Valley State • 12/03/2022
FIELD GOALS MADE	4 • Omaha • 11/28/2022
3-POINT FIELD GOALS MADE	3 • No. 8 Alabama • 12/28/2022
FREE THROWS MADE	2 • 2x • Last: No. 8 Alabama • 12/28/2022
ASSISTS	2 • 4x • Last: at No. 8 Tennessee • 01/03/2023
BLOCKS	3 • Omaha • 11/28/2022
STEALS	3 • Mississippi Valley State • 12/03/2022
MINUTES	19 • No. 8 Alabama • 12/28/2022

NO. 11 ERIC REED JR. • CAREER HIGHS

CAREER HIGH • OPPONENT • DATE • SCHOOL
35 • at Tennessee Tech • 02/17/22 • Southeast Missouri
8 • 2x • Last: Ole Miss • 01/07/2023 • Mississippi State
11 • at Tennessee Tech • 02/17/22 • Southeast Missouri
7 • 2x • Last: Austin Peay • 01/01/22 • Southeast Missouri
10 • 3x • Last: at Morehead State • 02/19/22 • Southeast Missouri
6 • Eastern Kentucky • 02/20/21 • Southeast Missouri
1 • 9x • Last: at Ole Miss • 02/18/23 • Mississippi State
4 • Morehead State • 01/27/22 • Southeast Missouri
42 • Tennessee State • 01/02/21 • Southeast Missouri

NO. 13 WILL MCNAIR JR. • CAREER HIGHS

CATEGORY	CAREER HIGH • OPPONENT • DATE • SCHOOL
POINTS	18 • UTEP • Texas-El Paso • 12/03/2021 • New Mexico State
REBOUNDS	15 • vs. Indiana State • 11/21/2021 • New Mexico State
FIELD GOALS MADE	9 • UTEP • Texas-El Paso • 12/03/2021 • New Mexico State
3-POINT FIELD GOALS MADE	1 • 8x • Last: No. 8 Alabama • 12/28/2022 • Mississippi State
FREE THROWS MADE	3 • 4x • Last: Ole Miss • 01/07/2023 • Mississippi State
ASSISTS	5 • vs. Indiana State • 11/21/2021 • New Mexico State
BLOCKS	3 • 3x • Last: at Seattle U • 02/21/2022 • New Mexico State
STEALS	2 • 3x • Last: vs. Marquette • 11/21/2022 • Mississippi State
MINUTES	35 • New Mexico • 11/30/2021 • New Mexico State

NO. 14 TYLER STEVENSON • CAREER HIGHS

CATEGORY	CAREER HIGH • OPPONENT • DATE • SCHOOL
POINTS	29 • 2x • Last: Southeastern Baptist • 01/19/2022 • Southern Miss
REBOUNDS	14 • at Southern Illinois • Carbondale • 12/04/2021 • Southern Miss
FIELD GOALS MADE	13 • Southeastern Baptist • 01/19/2022 • Southern Miss
3-POINT FIELD GOALS MADE	1 • UAB • at Alabama-Birmingham • 02/10/2022 • Southern Miss
FREE THROWS MADE	10 • UTEP • Texas-El Paso • 01/01/2021 • Southern Miss
ASSISTS	4 • 2x • Last: at Louisiana Tech • 01/30/2021 • Southern Miss
BLOCKS	3 • 4x • Last: North Texas • 01/27/2022 • Southern Miss
STEALS	3 • 3x • Last: Western Kentucky • 02/14/2022 • Southern Miss
MINUTES	42 • 2x • Last: UTSA • Texas-San Antonio • 02/17/2022 • Southern Miss

NO. 21 MARTAVIOIUS RUSSELL • SEASON & CAREER HIGHS

CATEGORY	SEASON/CAREER HIGH • OPPONENT • DATE
POINTS	7 • Arkansas - Pine Bluff • 11/13/2022
REBOUNDS	2 • Omaha • 11/28/2022
FIELD GOALS MADE	3 • Arkansas - Pine Bluff • 11/13/2022
3-POINT FIELD GOALS MADE	1 • 2x • Last: Mississippi Valley State • 12/03/2022
FREE THROWS MADE	1 • Arkansas - Pine Bluff • 11/13/2022
ASSISTS	1 • Arkansas - Pine Bluff • 11/13/2022
BLOCKS	1 • Arkansas - Pine Bluff • 11/13/2022
STEALS	2 • Arkansas - Pine Bluff • 11/13/2022
MINUTES	12 • South Dakota • 11/17/2022

NO. 30 SHAWN JONES JR. • SEASON & CAREER HIGHS

CATEGORY	SEASON/CAREER HIGH • OPPONENT • DATE
POINTS	11 • South Carolina • 02/28/2023
REBOUNDS	5 • vs. Akron • 11/11/2022
FIELD GOALS MADE	3 • 3x • Last: South Carolina • 02/28/2023
3-POINT FIELD GOALS MADE	2 • 3x • Last: South Carolina • 02/28/2023
FREE THROWS MADE	3 • South Carolina • 02/28/2023
ASSISTS	2 • No. 11 TCU • Texas Christian • 01/28/2023
BLOCKS	2 • 2x • Last: at Missouri • 02/21/2023
STEALS	2 • 4x • Last: No. 25 Texas A&M • 02/25/2023
MINUTES	16 • at Arkansas • 02/11/2023



#0 D.J. Jeffries



BPG

0.5

Forward • 6-7 • 225 • SR • 1L • Olive Branch, Mississippi • Olive Branch HS • Memphis

2022-23 OVERALL

2021-22 OVERALL

RPG

4.2

PPG 8.8 RPG APG 6.0 1.8

BPG 0.4

SPG

1.2

PPG 8.9 APG 1.9 SPG 0.7

D I	IFFFI	RIES' SEASON • CAREER HIGHS	
	NTS		
	son	18 • LSU • 02/08/2023	
Car		23 • Ole Miss • 11/23/2019	MEM
REE	BOUNE	os	
Sea	son	15 • No. 8 Alabama • 12/28/2022	
Car	eer	15 • No. 8 Alabama • 12/28/2022	MSU
FIE	LD GO	ALS MADE	
Sea	son	6 • vs. Akron • 11/11/2022	
Car	eer	10 • Ole Miss • 11/23/2019	MEM
3-P	OINT	FIELD GOALS MADE	
Sea	son	5 • LSU • 02/08/2023	
Car	eer	5 • LSU • 02/08/2023	MSU
FRE	E THR	OWS MADE	
Sea	son	4 • at No. 21 Auburn • 01/14/2023	
		4 • vs. Jackson State • 12/14/2022	
Car	eer	5 • Texas A&M • 03/05/2022	MSU
		5 • South Carolina • 02/02/2022	MSU
		5 • Furman • 12/17/2021	MSU
		5 • ECU • East Carolina • 02/06/202	1 MEM
ASS	ISTS		
Sea	son	7 • at Minnesota • 12/11/2022	
Car	eer	8 • Tulane • 12/31/2019	MEM
BLO	OCKS		
	son	2 • 4x • Last: at No. 2 Alabama • 01	/25/2023
Car		5 • vs. Mississippi State • NIT • 03/2	
STE	ALS		
Sea	son	4 • Ole Miss • 01/07/2023	
Car	eer	4 • Ole Miss • 01/07/2023	MSU
MII	NUTES		
Sea	son	39 • at Minnesota • 12/11/2022	
Car	eer	39 • at Minnesota • 12/11/2022	MSU
		RIES' TOP SCORING PERFORMAN	CES
RK		OPPONENT	DATE • SCHOOL
1	23	Ole Miss	11/23/2019 • MEM
2	21	Mississippi Valley State	12/08/2020 • MEM
3	19	vs. Winthrop	12/21/2021 • MSU
4	18	LSU	02/08/2023 • MSU

18

18

18

17

10 16 vs. Auburn

SMU • Southern Methodist

vs. UCF • Central Florida

17 vs. VCU • Virginia Commonwealth 11/27/2020 • MEM

Cincinatti

at Tulane

01/25/2020 • MEM 01/16/2020 • MEM

12/16/2020 • MEM

03/12/2021 • MEM

12/12/2020 • MEM

D. L. IPPEDIPEL CAMP DV CAMP CATTERIES 2022 22												
D.J. JEFFRIES' GAME-BY-GAME STATIS' DATE • OPPONENT	GS - 202	2-23 MIN	FG	3FG	FT	REB • O-D-T	PF/D	AST	то	BLK	STL	PTS
11/07 • Texas A&M-Corpus Christi		26	3-10	1-5	0-0	1 • 4 • 5	0	2	0	0	1	7
11/11 • vs. Akron		26	6 -11	2-3	1-2	0 • 2 • 2	2	1	0	0	0	15
11/13 • Arkansas - Pine Bluff		24	3-9	1-6	3-3	1.5.6	2	2	1	0	2	10
11/17 • South Dakota		26	4-11	4-7	0-0	3 • 6 • 9	1	2	0	0	1	12
11/21 • vs. Marquette		28	1-5	0-2	0-2	0 • 4 • 4	0	0	2	0	0	2
11/23 • vs. Utah		32	4-12	2-5	0-2	3 • 4 • 7	0	2	1	2	1	10
11/28 • Omaha		31	4-10	2-6	0-0	0 • 3 • 3	1	2	2	1	1	10
12/03 • Mississippi Valley State	•	27	4-9	1-3	3-4	0 • 4 • 4	1	2	0	0	0	12
12/11 • at Minnesota	•	39	4-10	0-2	2-4	0 • 8 • 8	1	7	1	0	1	10
12/14 • vs. Jackson State	•	35	5-13	1-7	4 -5	2 • 3 • 5	1	3	2	0	2	15
12/17 • Nicholls		33	3-10	0-2	3-4	2 • 4 • 6	1	3	2	1	1	9
12/20 • vs. Drake	•	35	1-7	1-2	0-0	0 • 8 • 8	3	2	6	0	1	3
12/28 • No. 8 Alabama [SEC]	•	30	3-9	2-4	3-5	3 • 12 • 15	3	1	1	0	2	11
01/03 • at No. 8 Tennessee [SEC]	•	23	2-8	0-5	1-3	0 • 2 • 2	0	0	0	0	2	5
01/07 • Ole Miss [SEC]	•	28	2-8	1-5	1-6	0 • 8 • 8	1	1	0	0	4	6
01/11 • at Georgia [SEC]		27	3-14	2-6	2-4	1 • 6 • 7	2	2	2	2	1	10
01/14 • at No. 21 Auburn [SEC]	•	36	4-13	0-4	4 -5	5 • 3 • 8	5/D	0	1	2	3	12
01/17 • No. 9 Tennessee [SEC]	•	30	3-6	2-2	1-2	1 • 3 • 4	3	0	2	0	3	9
01/21 • Florida [SEC]	•	28	1-7	0-3	1-1	0 • 2 • 2	0	2	0	1	1	3
01/25 • at No. 2 Alabama [SEC]	•	34	4-11	1-6	0-0	1 • 6 • 7	3	1	4	2	1	9
01/28 • No. 11 TCU • Texas Christian	•	38	2-12	0-7	2-4	1.5.6	2	2	2	0	0	6
01/31 • at South Carolina [SEC]	•	32	2-6	1-3	2-2	0 • 4 • 4	2	1	2	0	1	7
02/04 • Missouri [SEC]	•	33	4-9	1-6	1-2	0.9.9	0	1	2	0	0	10
02/08 • LSU [SEC]	•	34	5-9	5 -6	3-4	0 • 7 • 7	0	4	0	0	1	18
02/11 • at Arkansas [SEC]	•	35	2-6	0-1	0-0	0 • 4 • 4	0	2	1	0	0	4
02/15 • Kentucky [SEC]	•	34	1-7	1-5	0-1	0 • 5 • 5	0	4	0	0	0	3
02/18 • at Ole Miss [SEC]	•	36	3-5	2-3	2-2	0 • 7 • 7	0	0	4	0	1	10
02/21 • at Missouri [SEC]	•	29	4-8	2-5	0-0	2 • 5 • 7	3	2	2	0	2	10
02/25 • No. 25 Texas A&M [SEC]	•	32	3-9	0-5	3-6	2 • 4 • 6	4	3	4	1	1	9
02/28 • South Carolina [SEC]	•	31	2-7	0-3	2-2	2 • 4 • 6	1	0	0	0	2	6
03/04 • at Vanderbilt [SEC]												

D.J. JEFFRIES' STANDOUT PERFORMANCES	19-20 • FR • MEM	20-21 • SO • MEM	21-22 • JR • MISS ST	22-23 • SR • MISS ST	CAREER
10+ Points	13	13	16	15	57
20+ Points	1	1	-	-	2
Led MSU in Scoring	-	-	-	4	4
5+ Rebounds	3	13	12	21	49
10+ Rebounds	-	3	1	1	5
Double-Doubles	-	1	1	1	3
20+PTS • 10+ REB	-	-	-	-	-
Led MSU in Rebounding	-	-	4	10	15
5+ Field Goals Made	10	9	7	3	29
10+ Field Goals Made	1	-	-	-	1
2+ 3-Point Field Goals Made	4	7	6	10	27
5+ 3-Point Field Goals Made	-	-	-	1	1
5+ Free Throws Made	-	1	3	-	4
10+ Free Throws Made	-	-	-	-	-
2+ Assists	6	16	17	17	56
5+ Assists	1	2	4	1	8
2+ Blocks	5	5	5	4	19
5+ Blocks	-	1	-	-	1
2+ Steals	5	5	6	9	25
5+ Steals	-	-	-	-	0

D.J. JEFFRIES' CAREER STATISTICS THREE-POINT REBOUND YEAR GP-GS MIN • AVG FG-FGA PCT FG-FGA PCT FT-FTA PCT OFF • DEF • TOT AVG PF-F0 **AST** T0 BLK STL PTS • AVG SCH00L 2019-20 19-13 512 • 27.0 82-160 51.3 16-41 39.0 26-35 74.3 19 • 63 • 82 4.3 50-1 28 33 21 14 206 • 10.8 MEMPHIS 2020-21 28-11 718 • 25.6 105-237 25-71 35.2 41-73 56.2 37 • 105 • 142 73-3 54 24 276 • 9.9 MEMPHIS 44.3 5.1 60 26 2021-22 34-31 954 • 28.0 42.3 29-99 29.3 53-73 72.6 27 • 117 • 144 302 • 8.9 MSU 110-260 52-1 63 59 18 24 30-30 932 • 31.1 92-271 35-129 27.1 44-75 58.7 30 • 151 • 181 263 • 8.8 MSU 2022-23 33.9 6.0 42-1 54 44 12 36 TOTALS 111-85 3116 • 28.1 389-928 41.9 105-340 30.9 164-256 64.1 113 • 436 • 549 4.9 217-6 199 196 75 100 1047 • 9.4



#1 Tolu Smith

APG

1.8



Forward • 6-11 • 245 • R SR • 2L • Bay St. Louis, Mississippi • Kahuku HS - Hawaii • Western Kentucky

2022-23 OVERALL

2021-22 OVERALL

PPG RPG 15.0 8.2

SPG **BPG** 0.6 0.7

PPG RPG 14.2 6.5

APG SPG 1.0 1.0

BPG 0.4

T. SMITH'S SEASON • CAREER HIGHS

POINTS

Season 27 • No. 11 TCU • Texas Christian • 01/28/2023 27 • No. 11 TCU • Texas Christian • 01/28/2023 27 • Florida • 01/16/2021

REBOUNDS

16 • vs. Utah • 11/23/2022 Season 16 • vs. Marquette • 11/21/2022 16 • 2x • Last: vs. Utah • 11/23/2022 Career

FIELD GOALS MADE

Season 11 • 2x • Last: No. 11 TCU • Texas Christian • 01/28/2023

11 • No. 11 TCU • Texas Christian • 01/28/2023 11 • vs. Akron • 11/11/2022

11 • Florida • 01/16/2021

3-POINT FIELD GOALS MADE

Season Career

FREE THROWS MADE

Season 9 • Missouri • 02/04/2023 9 • Missouri • 02/04/2023

ASSISTS

Season 6 • vs. Marquette • 11/21/2022 6 • vs. Marquette • 11/21/2022

Season 4 • No. 11 TCU • Texas Christian • 01/28/2023 4 • No. 11 TCU • Texas Christian • 01/28/2023

Season 2 • 3x • Last: No. 25 Texas A&M • 02/25/2023 5 • Arkansas • 12/29/2021 Career

MINUTES

Season 36 • at Missouri • 02/21/2023 36 • No. 11 TCU • Texas Christian • 01/28/2023

36 • vs. Utah • 11/23/2022 39 • No. 5 Auburn • 03/02/2022

T. SMITH'S TOP SCORING PERFORMANCES

nn	ГIЭ	OFFUNENT	DATE
1	27	No. 11 TCU • Texas Christian	01/28/2023
	27	Florida	01/16/2021
3	26	vs. Akron	11/11/2022
4	25	Missouri	02/04/2023
5	24	Mississippi Valley State	12/03/2022
	24	LSU	02/10/2021
7	22	Kentucky	02/15/2023
	22	No. 5 Auburn	03/02/2022
	22	Vanderbilt	02/26/2022
	22	vs. Richmond	11/27/2021

T. SMITH'S GAME-BY-GAME STATIST	CS • 2022-23
DATE - OPPONENT	GS
11/07 - Toyac A&M Corpus Christi	

DATE • OPPONENT	GS	MIN	FG	3FG	FT	REB • O-D-T	PF/D	AST	TO	BLK	STL	PTS
11/07 • Texas A&M-Corpus Christi	•	27	8-10	0-0	3-7	3 • 8 • 11	1	3	3	1	0	19
11/11 • vs. Akron	•	26	11 -13	0-0	4-6	4 • 4 • 8	1	1	3	0	0	26
11/13 • Arkansas - Pine Bluff	•	20	4-7	0-0	2-4	3 • 6 • 9	0	3	2	1	1	10
11/17 • South Dakota	•	22	7-12	0-0	2-4	5 • 1 • 6	2	1	1	1	1	16
11/21 • vs. Marquette	•	29	3-8	0-0	1-6	4 • 12 • 16	1	6	4	0	1	7
11/23 • vs. Utah	•	36	5-10	0-0	6-10	7 • 9 • 16	3	0	3	2	1	16
11/28 • Omaha	•	26	5-11	0-0	2-3	2 • 6 • 8	0	2	2	1	1	12
12/03 • Mississippi Valley State	•	22	8-12	0-0	8-14	3 • 3 • 6	0	1	1	0	1	24
12/11 • at Minnesota	•	27	6-9	0-0	8-9	1 • 4 • 5	2	1	4	2	0	20
12/14 • vs. Jackson State	•	31	4-5	0-0	5-7	2 • 3 • 5	0	3	2	1	0	13
12/17 • Nicholls	•	20	4-8	0-0	7-8	4 • 4 • 8	4	0	4	0	2	15
12/20 • vs. Drake	•	31	4-6	0-0	1-3	1 • 5 • 6	4	1	1	0	0	9
12/28 • No. 8 Alabama [SEC]	•	23	1-7	0-0	3-15	2 • 4 • 6	1	1	3	1	0	5
01/03 • at No. 8 Tennessee [SEC]	•	22	3-6	0-0	3-4	1 • 1 • 2	1	1	3	0	0	9
01/07 • Ole Miss [SEC]	•	15	5-7	0-0	2-3	4 • 1 • 5	4	1	3	0	1	12
01/11 • at Georgia [SEC]	•	28	1-4	0-0	3-11	2 • 3 • 5	4	2	0	0	1	5
01/14 • at No. 21 Auburn [SEC]	•	32	8-13	0-0	4-6	5 • 5 • 10	2	1	5	0	0	20
01/17 • No. 9 Tennessee [SEC]	•	29	4-11	0-0	3-6	8 • 2 • 10	1	0	3	2	0	11
01/21 • Florida [SEC]	•	21	5-15	0-0	2-5	7 • 4 • 11	1	1	1	0	0	12
01/25 • at No. 2 Alabama [SEC]	•	21	6-9	0-0	3-5	2 • 5 • 7	3	3	3	1	0	15
01/28 • No. 11 TCU • Texas Christian	•	36	11 -13	0-0	5-6	4 • 9 • 13	3	5	2	4	1	27
01/31 • at South Carolina [SEC]	•	23	6-10	0-0	3-4	2 • 6 • 8	1	2	2	1	2	15
02/04 • Missouri [SEC]	•	35	8-12	0-0	9 -12	5 • 7 • 12	2	2	2	1	0	25
02/08 • LSU [SEC]	•	25	5-8	0-0	0-5	4 • 3 • 7	1	1	1	0	0	10
02/11 • at Arkansas [SEC]	•	28	4-11	0-0	3-8	4 • 4 • 8	3	3	2	0	1	11
02/15 • Kentucky [SEC]	•	33	8-9	0-0	6-7	1 • 4 • 5	1	1	3	3	0	22
02/18 • at Ole Miss [SEC]	•	35	6-10	0-0	5-7	3 • 9 • 12	5/D	5	3	0	1	17
02/21 • at Missouri [SEC]	•	36	5-8	0-0	4-5	3 • 7 • 10	3	0	1	0	0	14
02/25 • No. 25 Texas A&M [SEC]	•	28	6-8	0-0	5-8	3 • 3 • 6	3	1	2	0	2	17
02/28 • South Carolina [SEC]	•	30	6-13	0-0	4-6	3 • 3 • 6	2	3	0	0	1	16
03/04 • at Vanderbilt [SEC]												

T. SMITH'S STANDOUT PERFORMANCES	18-19 • FR • WKU	20-21 • SO • MISS ST	21-22 • MISS ST	22-23 • MISS ST	CAREER
10+ Points	-	20	16	25	61
20+ Points	-	4	5	7	16
Led MSU in Scoring	-	6	8	17	31
5+ Rebounds	6	31	13	29	79
10+ Rebounds	-	10	5	10	25
Double-Doubles	-	8	5	9	22
20+PTS • 10+ REB	-	2	3	3	8
Led MSU in Rebounding	-	21	8	23	52
5+ Field Goals Made	-	13	10	20	43
10+ Field Goals Made	-	2	1	2	5
2+ 3-Point Field Goals Made	-	-	-	-	0
5+ 3-Point Field Goals Made	-	-	-	-	0
5+ Free Throws Made	-	8	7	10	25
10+ Free Throws Made	-	-	-	-	0
2+ Assists	-	10	7	13	30
5+ Assists	-	1	-	3	4
2+ Blocks	3	4	1	5	13
5+ Blocks	-	-	-	-	0
2+ Steals	-	5	6	3	14
5+ Steals	-	-	1	-	1

T. SMITH'S CAREER STATISTICS

					THREE-P	OINT			REBOUND								
YEAR	GP-GS	MIN - AVG	FG-FGA	PCT	FG-FGA	PCT	FT-FTA	PCT	OFF • DEF • TOT	AVG	PF-FO	AST	TO	BLK	STL	PTS • AVG	SCH00L
2018-19	34-0	343 • 10.1	42-72	58.3	0-0	0.0	28-49	57.1	30 • 59 • 89	2.6	52-0	8	35	10	3	112 • 3.3	WESTERN KENTUCKY
2020-21	30-30	924 • 30.8	144-253	56.9	0-0	0.0	89-151	58.9	100 • 154 • 254	8.5	78-2	35	68	20	17	377 • 12.6	MSU
2021-22	21-20	595 • 28.3	110-191	57.6	0-0	0.0	78-120	65.0	51 • 85 • 136	6.5	56-2	22	40	8	20	298 • 14.2	MSU
2022-23	30-30	818 • 27.3	167-285	58.6	0-0	0.0	116-204	56.9	102 • 145 • 247	8.2	59-1	55	69	22	18	450 • 15.0	MSU
TOTALS	115-80	2680 • 23.3	463-801	57.8	0-0	0.0	311-524	59.4	283 • 443 • 726	6.3	245-5	120	212	60	58	1237 • 10.8	



#3 Shakeel Moore

Guard • 6-1 • 190 • JR • 1L • Greensboro, North Carolina • Moravian Prep • North Carolina State

PPG	RPG	APG	SPG	BPG	PPG	RPG	APG	SPG	BPG					
9.6	2.9	2.2	1.8	0.3	8.8	3.0	2.2	1.6	0.3					

			C MAADELS CAME DV CAME STATISTICS		_										
	E'S SEASON • CAREER HIGHS		S. MOORE'S GAME-BY-GAME STATISTICS				256		DED 0 D T	DE/D	ACT	то.	DLV	CTI	DTC
POINTS	22 -+ C+h Cli 01/21/20	22	DATE • OPPONENT	GS	MIN	FG 5-12	3FG 0-6		1•3•4	PF/D 1	AST 0	T0	BLK 0	STL 3	PTS
Season Career	22 • at South Carolina • 01/31/20 22 • at South Carolina • 01/31/20		11/07 • Texas A&M-Corpus Christi 11/11 • vs. Akron		18 24	3-12	0-0	1-2 0-1	0.6. 6	3	2	3	0	4	11 6
Career	22 • at 30util Calollila • 01/31/20.	23 10130	11/13 • Arkansas - Pine Bluff		20	2-4	2-4	2 -2	0.4.4	0	1	3	0	1	8
REBOUN	nc		11/17 • South Dakota		20	3-5	0-2	0-0	0.1.1	1	3	1	0	5	6
Season	6 • vs. Akron • 11/11/2022		11/21 • vs. Marquette		22	3-12	2-3	0-0	0 • 2 • 2	2	0	2	0	3	8
Career	10 • at No. 19 Clemson • 01/05/20	021 NC ST	11/21 • vs. Marquette 11/23 • vs. Utah		23	0-10	0-7	0-0	2 • 2 • 4	2	3	0	0	1	0
Career	10 • at No. 19 Clellisoli • 01/05/20	JZ1 NC31	11/23 • Vs. Otali 11/28 • Omaha		16	3-8	0-7	0-0	1.0.1	1	4	1	1	4	6
EIEI D G	OALS MADE		12/03 • Mississippi Valley State		16	2-4	0-3	0-0	0.5.5	0	6	1	0	2	4
Season	9 • South Carolina • 02/28/2023		12/11 • at Minnesota		27	7-9	3-4	0-0	0.3.3	3	1	2	0	4	17
Season	9 • at South Carolina • 01/31/202	,	12/11 • at Willinesota 12/14 • vs. Jackson State		15	1-4	1-2	2-2	1.1.2	2	1	0	2	0	5
Carnor	9 • 2x • Last: South Carolina • 02/2		12/17 • Nicholls	DNP	13	1-4	1-2	Z-Z	1•1•2		- 1	U		U	
Career	9 • 2X • Last. South Carollia • 02/	20/2023 1930	12/17 • NICHORS 12/20 • vs. Drake	DNP											
2 DOINT	FIELD GOALS MADE		12/20 • Vs. Diake 12/28 • No. 8 Alabama [SEC]	DINP	24	2-4	0-1	2-2	1.1.2	2	4	2	0	1	6
Season	3 • No. 11 TCU • Texas Christian •	01/20/2022	01/03 • at No. 8 Tennessee [SEC]		17	1-4	0-1	0-0	0 • 1 • 1	0	0	1	0	1	2
3642011	3 • at Georgia • 01/11/2023	01/20/2023	01/07 • Ole Miss [SEC]		22	2-6	1-3	2-2	1.1.2	0	3	3	0	2	7
	•		01/07 • OIE MISS [SEC]		30	5-14	3-8	2-2	1 • 2 • 3	2	2	1	0	4	15
Career	3 • at Minnesota • 12/11/2022 4 • Detroit Mercy • 11/17/2021	MSU	01/11 • at Georgia [SEC] 01/14 • at No. 21 Auburn [SEC]		25	3-14	0-5	1-2	1.3.4	1	1	1	1	2	7
Career	4 • Detroit Mercy • 11/1//2021	MOU	01/17 • No. 9 Tennessee [SEC]		29	5-10	2-7	8-8	1.1.2	1	2	1	0	3	20
EDEE TU	ROWS MADE		01/21 • Florida [SEC]		26	4-10	0-3	4-5	0 • 5 • 5	0	0	3	0	0	12
Season			01/21 • riorida [SEC] 01/25 • at No. 2 Alabama [SEC]	•	36	2-10	1-5	0-0	1.4.5	2	4	2	1	0	5
	8 • No. 9 Tennessee • 01/17/2023			•											
Career	9 • No. 24 Alabama • 01/15/2022	MSU	01/28 • No. 11 TCU • Texas Christian	·	28	4-9	3 -6	0-0	1 • 1 • 2	3	5	1	0	0	11
ACCICTO			01/31 • at South Carolina [SEC]	•	30	9 -11	2-4	2-3 0-0	0 • 4 • 4	3	3	2	0	3	8
ASSISTS	C Mississius : Valley Chaha 13/0	2/2022	02/04 • Missouri [SEC] 02/08 • LSU [SEC]	·	18	6-13	1-5	0-0		1	1	2	0	0	
Season	6 • Mississippi Valley State • 12/0			•	36			0-0	0 • 4 • 4				1	0	13
Career	7 • Ole Miss • 01/22/2022	MSU	02/11 • at Arkansas [SEC]		36	5-11	2-2 1-7		0 • 5 • 5	1	5	5	1	-	12
BLOCKS			02/15 • Kentucky [SEC]	•	33 29	6-14 0-2	0-2	1-2 2-2	0 • 2 • 2	3	2	4	0	0	14
	2 Indiana State 12/14/2022	,	02/18 • at Ole Miss [SEC] 02/21 • at Missouri [SEC]								1	2	0	1	9
Season	2 • vs. Jackson State • 12/14/2022			•	21	3-7	2-6	1-2	2 • 1 • 3	1					_
Career	3 • Lamar • 12/02/2021	MSU	02/25 • No. 25 Texas A&M [SEC]	•	27 34	5-12 9 -15	2-6 1-5	2-3 1-2	2 · 2 · 4 0 · 0 · 0	5/D 0	2	1	0	2	20
CTEALC			02/28 • South Carolina [SEC]	•	34	9-15	1-5	1-2	0.0.0	U	2	- 1	U	2	20
STEALS	C Court Delicate 11/17/2022		03/04 • at Vanderbilt [SEC]												
Season	5 • South Dakota • 11/17/2022	MSU	C MOODELS STANDOUT DEDEODMANSES	- 20.2	11 FD	NCCT	21.22.6	0 MICC CT	22.22 ID 4	HCC CT				,	ADEED
Career	5 • South Dakota • 11/17/2022	MSU	S. MOORE'S STANDOUT PERFORMANCES 10+ Points	20-2	21 • FR • 5	NC3I		O • MISS ST		1155 51					AREER
	5 • Morehead State • 11/21/2021	MSU			5			12	12 3						28 3
			20+ Points		-			-	3						
MINUTE			15+PTS • 5+ ASST		0			1	5						0 8
Season	36 • at Arkansas • 02/11/2023		Led MSU in Scoring		- 5			9	5						
	36 • LSU • 02/08/2023	22	5+ Rebounds					9	5						19
C	36 • at No. 2 Alabama • 01/25/20		10+ Rebounds		1			-	-						1 0
Career	38 • at No. 12 Kentucky • 01/25/2	.022 MSU	Double-Doubles		-			-	-						
	FIG TOD 66001116 DEDECORIA		Led MSU in Rebounding					3	-						3
	E'S TOP SCORING PERFORMANC		5+ Field Goals Made		4			7	11						22
RK PTS		DATE • SCHOOL	10+ Field Goals Made		7			-	-						0
1 22		01/31/2023 • MSU	2+ 3-Point Field Goals Made		/			13	11						31
2 20		02/28/2023 • MSU	5+ 3-Point Field Goals Made					-	-						0
20		01/17/2023 • MSU	5+ Free Throws Made		-			3	1						4
4 19	,	11/17/2021 • MSU	10+ Free Throws Made		- 14			-	- 47						0
19	at Boston College	02/06/2021 • NC ST	2+ Assists		14			20	17						51
6 18	at Florida	01/19/2021 • MSU	5+ Assists		1			3	3						7
7 17		12/11/2022 • MSU	2+ Blocks		2			1	1						4
17	No. 17 North Carolina	12/22/2020 • NC ST	5+ Blocks		- 11			-	- 14						0
9 15	at Georgia	01/11/2023 • MSU	2+ Steals		11			18	14						43
15	vs. No. 9 Tennessee • SEC-T	03/11/2022 • MSU	5+ Steals		-			1	1						2

S. MOORE'S CAREER STATISTICS

15 15

15 Montana

Arkansas

No. 24 Alabama

01/15/2022 • MSU 12/29/2021 • MSU

11/13/2021 • MSU

					THREE-P	OINT			REBOUND								
YEAR	GP-GS	MIN • AVG	FG-FGA	PCT	FG-FGA	PCT	FT-FTA	PCT	OFF • DEF • TOT	AVG	PF-FO	AST	TO	BLK	STL	PTS • AVG	SCH00L
2020-21	25-2	466 • 18.6	67-153	43.8	21-61	34.4	15-29	51.7	9 • 54 • 63	2.5	48-0	43	43	8	35	170 • 6.8	NC STATE
2021-22	34-29	954 • 28.1	108-271	39.9	44-140	31.4	39-51	76.5	16 • 87 • 103	3.0	67-2	75	56	10	54	299 • 8.8	MSU
2022-23	28-11	702 • 25.1	103-244	42.2	31-113	27.4	33-44	75.0	16 • 65 • 81	2.9	45-1	62	53	8	51	270 • 9.6	MSU
TOTALS	87-42	2121 • 24.4	278-668	41.6	96-314	30.6	87-124	70.2	41 • 206 • 247	2.8	160-3	180	152	26	140	739 • 8.5	



#4 Cameron Matthews



Forward • 6-7 • 225 • JR • 2L • Olive Branch, Mississippi • Olive Branch HS

2022-23 OVERALL 2021-22 OVERALL

SPG **PPG RPG APG BPG PPG RPG APG** SPG **BPG** 7.6 5.4 2.4 1.6 0.6 2.9 3.9 1.2 1.3 0.5

C. MATTHEWS' SEASON/CAREER HIGHS POINTS

Season 17 • at Ole Miss • 02/18/2023 Career 19 • vs. Memphis • NIT • 03/28/2021

REBOUNDS

Season 11 • Florida • 01/21/2023 Career 14 • North Alabama • 11/10/2021

FIELD GOALS MADE

Season 6 • South Dakota • 11/17/2022 Career 6 • South Dakota • 11/17/2022 6 • vs. Memphis • NIT • 03/28/2021

3-POINT FIELD GOALS MADE

 Season
 1 • 5x • Last: Kentucky • 02/15/2023

 Career
 3 • Montana • 11/13/2021

 3 • vs. Memphis • NIT • 03/28/2021

FREE THROWS MADE

Season 7 • No. 25 Texas A&M • 02/25/2023 7 • at Ole Miss • 02/18/2023

Career 7 • 2x • Last: No. 25 Texas A&M • 02/25/2023

ASSISTS

Season 6 • Kentucky • 02/15/2023 Career 6 • Kentucky • 02/15/2023

BLOCKS

Season 5 • Texas A&M-Corpus Christi • 11/07/2022 Career 5 • Texas A&M-Corpus Christi • 11/07/2022

STEALS

Season 5 • LSU • 02/08/2023 5 • vs. Jackson State • 12/14/2022 Career 5 • 2x • Last: LSU • 02/08/2023

MINUTES

 Season
 40 ⋅ No. 11 TCU ⋅ Texas Christian ⋅ 01/28/2023

 Career
 40 ⋅ No. 11 TCU ⋅ Texas Christian ⋅ 01/28/2023

C. MATTHEWS' TOP SCORING PERFORMANCES

nn	113	OFFORENT	DAIL
1	19	vs. Memphis • NIT	03/28/2021
2	17	at Ole Miss	02/18/2023
3	14	South Dakota	11/17/2022
4	11	No. 25 Texas A&M	02/25/2023
	11	Kentucky	02/15/2023
	11	at Minnesota	12/11/2022
	11	Montana	11/13/2021
8	10	at Arkansas	02/11/2023
	10	Missouri	02/04/2023
	10	No. 11 TCU • Texas Christian	01/28/2023
	10	Georgia	01/12/2022

DATE • OPPONENT	GS	MIN	FG	3FG	FT	REB • O • D • T	PF/D	AST	TO	BLK	STL	PTS
11/07 • Texas A&M-Corpus Christi	•	23	1-2	0-0	2-2	1 • 5 • 6	2	3	2	5	3	4
11/11 • vs. Akron	•	16	3-3	1 -1	0-0	1 • 3 • 4	3	1	0	0	0	7
11/13 • Arkansas - Pine Bluff	•	20	4-7	0-2	0-0	3 • 1 • 4	1	3	2	1	2	8
11/17 • South Dakota	•	15	6 -6	0-0	2-4	3 • 3 • 6	1	3	0	1	1	14
11/21 • vs. Marquette	•	30	3-5	0-0	1-1	5 • 2 • 7	2	2	1	0	2	7
11/23 • vs. Utah	•	29	1-7	0-4	3-3	1 • 3 • 4	4	3	1	1	1	5
11/28 • Omaha	•	18	3-6	1 -3	2-2	0 • 4 • 4	2	1	3	0	2	9
12/03 • Mississippi Valley State	•	20	3-7	1 -2	0-0	3 • 1 • 4	2	3	2	0	0	7
12/11 • at Minnesota	•	34	4-12	1-4	2-2	2 • 4 • 6	2	2	1	3	0	11
12/14 • vs. Jackson State	•	28	1-1	0-0	0-0	0 • 3 • 3	4	5	2	0	5	2
12/17 • Nicholls	•	28	0-0	0-0	3-5	0 • 5 • 5	4	3	0	2	2	3
12/20 • vs. Drake	•	19	2-8	0-2	2-2	2 • 4 • 6	4	0	4	0	0	6
12/28 • No. 8 Alabama [SEC]	•	20	1-5	0-1	5-7	2 • 2 • 4	3	1	0	1	2	7
01/03 • at No. 8 Tennessee [SEC]		16	1-2	0-0	0-0	0 • 1 • 1	3	0	3	1	2	2
01/07 • Ole Miss [SEC]	•	31	2-9	0-1	1-2	2 • 3 • 5	1	5	2	0	1	5
01/11 • at Georgia [SEC]	•	25	4-7	0-2	0-2	5 • 5 • 10	5/D	0	1	0	1	8
01/14 • at No. 21 Auburn [SEC]	•	21	3-4	0-0	1-2	1 • 4 • 5	3	0	1	0	0	7
01/17 • No. 9 Tennessee [SEC]	•	36	1-6	0-3	1-2	2 • 5 • 7	4	2	0	0	2	3
01/21 • Florida [SEC]	•	34	4-6	0-0	0-0	4 • 7 • 11	2	2	2	0	1	8
01/25 • at No. 2 Alabama [SEC]	•	32	3-4	0-0	0-2	0 • 1 • 1	4	2	3	1	2	6
01/28 • No. 11 TCU • Texas Christian	•	40	3-6	0-1	4-6	1 • 9 • 10	3	2	1	2	3	10
01/31 • at South Carolina [SEC]	•	27	3-6	0-1	2-3	2 • 1 • 3	1	3	1	0	0	8
02/04 • Missouri [SEC]	•	27	2-5	0-1	6-8	1 • 6 • 7	3	2	1	0	3	10
02/08 • LSU [SEC]	•	29	3-6	0-0	0-0	1 • 3 • 4	3	2	1	0	5	6
02/11 • at Arkansas [SEC]	•	25	3-6	0-1	4-5	4 • 2 • 6	4	0	1	0	2	10
02/15 • Kentucky [SEC]		36	4-5	1 -2	2-2	4 • 3 • 7	5/D	6	1	1	2	11
02/18 • at Ole Miss [SEC]	•	31	5-7	0-0	7 -7	2 • 5 • 7	2	3	1	0	0	17
02/21 • at Missouri [SEC]	•	39	3-5	0-0	3-4	0 • 5 • 5	3	3	3	0	1	9
02/25 • No. 25 Texas A&M [SEC]		35	2-4	0-0	7 -9	2 • 3 • 5	3	4	1	0	2	11
02/28 • South Carolina [SEC]	•	31	2-3	0-1	4-4	1.5.6	2	5	4	0	2	8

C. MATTHEWS' STANDOUT PERFORMANCES	20-21 • FR	21-22 • SO	22-23 • JR	CAREER
10+ Points	1	2	8	11
20+ Points	-	-	-	0
15+PTS • 5+ REB	-	-	1	1
Led MSU in Scoring	1	-	1	2
5+ Rebounds	5	13	19	37
10+ Rebounds	-	2	3	5
Double-Doubles	-	-	1	1
Led MSU in Rebounding	1	7	4	12
5+ Field Goals Made	1	1	2	4
10+ Field Goals Made	-	-	-	0
2+ 3-Point Field Goals Made	2	1	-	3
5+ 3-Point Field Goals Made	-	-	-	0
5+ Free Throws Made	-	1	4	5
10+ Free Throws Made	-	-	-	0
2+ Assists	11	7	22	40
5+ Assists	1	-	4	5
2+ Blocks	-	5	4	9
5+ Blocks	-	-	1	1
2+ Steals	7	12	17	36
5+ Steals	-	-	2	2

C. MATTHEWS' CAREER STATISTICS

					THREE-P	OINT			REBOUND							
YEAR	GP-GS	MIN - AVG	FG-FGA	PCT	FG-FGA	PCT	FT-FTA	PCT	OFF • DEF • TOT	AVG	PF-FO	AST	TO	BLK	STL	PTS • AVG
2020-21	31-10	518 • 16.7	33-75	44.0	7-26	26.9	10-32	31.3	37 • 49 • 86	2.8	53-2	38	35	8	25	83 • 2.7
2021-22	33-10	602 • 18.2	36-68	52.9	4-13	30.8	21-36	58.3	40 • 88 • 128	3.9	82-3	40	30	17	44	97 • 2.9
2022-23	30-29	815 • 27.2	80-160	50.0	5-32	15.6	64-86	74.4	55 • 108 • 163	5.4	85-2	71	45	19	49	229 • 7.6
TOTALS	94-49	1934 • 20.6	149-303	49.2	16-71	22.5	95-154	61.7	132 • 245 • 377	4.0	220-7	149	110	44	118	409 • 4.4

03/04 • at Vanderbilt [SEC]



#5 Kimani Hamilton



BPG

Forward • 6-7 • 215 • FR • HS • Clinton, Mississippi • Clinton HS

SPG

0.3

2022-23 OVERALL

RPG

1.0

2021-22 OVERALL • HIGH SCHOOL

PPG 2.6 APG 0.6 BPG 0.1 RPG APG

PPG

G SPG

K. HAMILTON'S SEASON • CAREER HIGHS

POINTS

Season 9 • at No. 8 Tennessee • 01/03/2023 Career 9 • at No. 8 Tennessee • 01/03/2023

REBOUNDS

Season 5 • South Dakota • 11/17/2022 Career 5 • South Dakota • 11/17/2022

FIELD GOALS MADE

Season 3 • at No. 8 Tennessee • 01/03/2023 Career 3 • at No. 8 Tennessee • 01/03/2023

3-POINT FIELD GOALS MADE

Season 2 • at No. 8 Tennessee • 01/03/2023 Career 2 • at No. 8 Tennessee • 01/03/2023

FREE THROWS MADE

Season 4 • Arkansas - Pine Bluff • 11/13/2022 Career 4 • Arkansas - Pine Bluff • 11/13/2022

ASSISTS

Season 4 • South Dakota • 11/17/2022 Career 4 • South Dakota • 11/17/2022

BLOCKS

Season 1 • South Dakota • 11/17/2022 Career 1 • South Dakota • 11/17/2022

STEALS

Season 2 • Arkansas - Pine Bluff • 11/13/2022 Career 2 • Arkansas - Pine Bluff • 11/13/2022

MINUTES

Season 20 • Omaha • 11/28/2022 Career 20 • Omaha • 11/28/2022

K. HAMILTON'S TOP SCORING PERFORMANCES

KK	PIS	OPPONENT	DATE
1	9	at No. 8 Tennessee	01/03/2023
2	8	Arkansas - Pine Bluff	11/13/2022
3	5	Mississippi Valley State	12/03/2022
	5	Omaha	11/28/2022

K. HAMILTON'S GAME-BY-GAME STAT	ISTICS - 20	22-23										
DATE • OPPONENT	GS	MIN	FG	3FG	FT	REB • O • D • T	PF/D	AST	TO	BLK	STL	PTS
11/07 • Texas A&M-Corpus Christi		2	0-1	0-0	0-0	0 • 1 • 1	0	1	1	0	0	0
11/11 • vs. Akron		2	0-0	0-0	0-0	0 • 0 • 0	1	0	0	0	0	0
11/13 • Arkansas - Pine Bluff		13	2-5	0-1	4 -5	2 • 1 • 3	0	0	0	0	2	8
11/17 • South Dakota		11	2-5	0-1	0-0	3 • 2 • 5	2	4	1	1	1	4
11/21 • vs. Marquette		6	0-0	0-0	0-0	0 • 1 • 1	0	0	1	0	0	0
11/23 • vs. Utah		1	0-1	0-1	0-0	0 • 0 • 0	2	0	0	0	0	0
11/28 • Omaha		20	2-5	1-2	0-0	2 • 0 • 2	1	2	0	0	0	5
12/03 • Mississippi Valley State		12	1-3	1-3	2-2	0 • 0 • 0	0	0	0	0	0	5
12/11 • at Minnesota	DNP											
12/14 • vs. Jackson State	DNP											
12/17 • Nicholls		4	0-1	0-1	0-0	0 • 0 • 0	0	0	1	0	0	0
12/20 • vs. Drake	DNP											
12/28 • No. 8 Alabama [SEC]	DNP											
01/03 • at No. 8 Tennessee [SEC]		8	3-4	2 -3	1-2	0 • 0 • 0	0	0	0	0	0	9
01/07 • Ole Miss [SEC]	DNP											
01/11 • at Georgia [SEC]		2	0-0	0-0	0-0	0 • 0 • 0	0	0	1	0	1	0
01/14 • at No. 21 Auburn [SEC]	DNP											
01/17 • No. 9 Tennessee [SEC]		2	0-1	0-1	0-0	0 • 0 • 0	0	0	0	0	0	0
01/21 • Florida [SEC]	DNP											
01/25 • at No. 2 Alabama [SEC]	DNP											
01/28 • No. 11 TCU • Texas Christian	DNP											
01/31 • at South Carolina [SEC]	DNP											
02/04 • Missouri [SEC]	DNP											
02/08 • LSU [SEC]	DNP											
02/11 • at Arkansas [SEC]	DNP											
02/15 • Kentucky [SEC]	DNP											
02/18 • at Ole Miss [SEC]	DNP											
02/21 • at Missouri [SEC]	DNP											
02/25 • No. 25 Texas A&M [SEC]	DNP											
02/28 • South Carolina [SEC]	DNP											
03/04 • at Vanderbilt [SEC]												

K. HAMILTON'S STANDOUT PERFORMANCES	22-23 • FR	CAREER
10+ Points	-	0
20+ Points	-	0
15+PTS • 5+ REB		0
Led MSU in Scoring	-	0
5+ Rebounds	1	1
10+ Rebounds	-	0
Double-Doubles	-	0
20+PTS • 10+ REB	-	0
Led MSU in Rebounding	-	0
5+ Field Goals Made	-	0
10+ Field Goals Made	-	0
2+ 3-Point Field Goals Made	1	1
5+ 3-Point Field Goals Made	-	0
5+ Free Throws Made	-	0
10+ Free Throws Made	-	0
2+ Assists	2	2
5+ Assists	-	0
2+ Blocks	-	0
5+ Blocks	-	0
2+ Steals	1	1
5+ Steals	-	0

K. HAMILTON'S CAREER STATISTICS

					THREE-P	OINT			REBOUND							
YEAR	GP-GS	MIN • AVG	FG-FGA	PCT	FG-FGA	PCT	FT-FTA	PCT	OFF • DEF • TOT	AVG	PF-FO	AST	TO	BLK	STL	PTS • AVG
2022-23	12-0	83 • 6.9	10-26	38.5	4-13	30.8	7-9	77.8	7 • 5 • 12	1.0	6-0	7	5	1	4	31 • 2.6
TOTALS	12-0	83 • 6.9	10-26	38.5	4-13	30.8	7-9	77.8	7 • 5 • 12	1.0	6-0	7	5	1	4	31 • 2.6



#10 Dashawn Davis



Guard • 6-2 • 195 • SR • TR • The Bronx, New York • Our Saviour Lutheran HS • Oregon State

2022-2	3 OVERALL				2021-2	2 OVERALL	• OREGON	STATE	
PPG	RPG	APG	SPG	BPG	PPG	RPG	APG	SPG	BPG
8.4	2.0	3.5	1.7	0.0	10.9	3.1	5.5	1.4	0.1

POINTS	' SEASON • CAREER HIGHS		
eason	18 • vs. Utah • 11/23/2022		
areer	31 • No. 16 USC • Southern Cal	• 02/24/2022	OSU
REBOUN			
eason	6 • at Ole Miss • 02/18/2023		
	6 • at Minnesota • 12/11/2022		
areer	7 • UC Davis • 12/14/2021		OSU
IELD GO	OALS MADE		
eason	6 • at Arkansas • 02/11/2023		
	6 • No. 11 TCU • Texas Christian	• 01/28/2023	
	6 • vs. Utah • 11/23/2022		
areer	14 • No. 16 USC • Southern Cal	• 02/24/2022	OSU
-POINT	FIELD GOALS MADE		
eason	6 • vs. Utah • 11/23/2022		
areer	6 • vs. Utah • 11/23/2022		MSU
REE TH	ROWS MADE		
	11 • at No. 21 Auburn • 01/14/.		
areer	11 • at No. 21 Auburn • 01/14/	2023	MSU
SSISTS		2/20/2022	
eason	6 • 5x • Last: South Carolina • 0		OCII
areer	11 • Washington State • 02/28	/2022	OSU
BLOCKS			
eason	1 • vs. Utah • 11/23/2022		
areer	1 • vs. Utah • 11/23/2022		MSU
urcci	1 • vs Oregon • 03/09/2022		OSU
	1 • vs Wake Forest • 11/26/202		OSU
TEALS			
eason	4 • 2x • Last: at No. 2 Alabama		
areer	4 • at No. 2 Alabama • 01/25/2		MSU
	4 • vs. Utah • 11/23/2022		MSU
	4 • Nicholls • 12/21/2021		OSU
AINUTE:			
eason	39 • No. 11 TCU • Texas Christia	in • 01/28/2023	
areer	45 • No. 16 USC • Southern Cal		OSU
	is not to ose southern car	02/2 1/2022	050
DAVIS	TOP SCORING PERFORMANC	ŒS	
RK PTS	OPPONENT	DATE • SCH	00L
31	No. 16 Southern Cal • USC	02/24/2022 •	OSU
. 22	Colorado	02/15/2022 •	
18	vs. Utah	11/23/2022 • /	
17	at Arkansas	02/11/2023 • /	
17	at Washington	03/05/2022 •	
	Washington	01/20/2022 •	
17	No. 44 TOUR TOWN OF THE		M/NII
17 ' 16			
17 16 16	Princeton	11/21/2021 •	OSU
17 16 16 14	Princeton at No. 2 Alabama	11/21/2021 • 01/25/2023 • I	OSU MSU
17 16 16	Princeton at No. 2 Alabama	11/21/2021 •	OSU MSU MSU

D. DAVIS' GAME-BY-GAME STATISTICS	S • 2022-23 GS	MIN	FG	3FG	FT	REB • O • D • T	PF/D	AST	то	BLK	STI	PTS
11/07 • Texas A&M-Corpus Christi	43	29	2-5	2-3	0-0	0.0.0	0	7	1	0)	6
11/11 • vs. Akron		21	3-3	2-3	0-0	0.2.2	2	4	2	0	1	8
11/13 • Arkansas - Pine Bluff		5	2-2	1-1	0-0	0 • 0 • 0	1	1	0	0	1	5
11/17 • South Dakota	DNP				0.0	0 0 0	•	•				
11/21 • vs. Marquette	•	27	4-6	1-2	3-4	1.0.1	1	1	3	0	1	12
11/23 • vs. Utah		35	6 -11	6 -9	0-1	1.2.3	2	2	0	1	4	18
11/28 • Omaha	DNP	- 55		• •							•	
12/03 • Mississippi Valley State	DNP											
12/11 • at Minnesota		24	1-5	1-2	1-2	2 • 4 • 6	1	3	1	0	1	4
12/14 • vs. Jackson State	•	24	3-6	1-4	0-0	0 • 1 • 1	2	3	3	0	1	7
12/17 • Nicholls		32	3-10	1-4	7-8	1 • 2 • 3	1	6	4	0	1	14
12/20 • vs. Drake		30	4-9	1-3	0-0	0 • 1 • 1	2	3	2	0	0	9
12/28 • No. 8 Alabama [SEC]	•	28	2-11	0-5	0-0	0 • 0 • 0	2	4	2	0	2	4
01/03 • at No. 8 Tennessee [SEC]	•	26	1-3	1-2	0-0	0 • 1 • 1	3	6	1	0	1	3
01/07 • Ole Miss [SEC]	•	19	1-4	1-2	1-3	0 • 0 • 0	2	2	0	0	2	4
01/11 • at Georgia [SEC]	•	28	2-8	2-6	0-1	0 • 3 • 3	4	3	1	0	0	6
01/14 • at No. 21 Auburn [SEC]	•	33	1-5	0-3	11 -13	0 • 3 • 3	1	4	4	0	2	13
01/17 • No. 9 Tennessee [SEC]	•	36	3-10	2-6	1-2	0 • 2 • 2	2	5	3	0	2	9
01/21 • Florida [SEC]	•	35	3-9	3-6	0-0	1 • 2 • 3	2	2	1	0	2	9
01/25 • at No. 2 Alabama [SEC]	•	36	4-10	1-2	5-5	2 • 2 • 4	4	2	3	0	4	14
01/28 • No. 11 TCU • Texas Christian	•	39	6 -11	4-8	0-0	0 • 0 • 0	1	4	2	0	1	16
01/31 • at South Carolina [SEC]	•	34	1-4	0-2	0-0	2 • 2 • 4	3	5	2	0	3	2
02/04 • Missouri [SEC]	•	32	0-3	0-2	0-1	1 • 1 • 2	4	6	3	0	2	0
02/08 • LSU [SEC]	•	28	0-4	0-3	2-2	0 • 2 • 2	2	6	3	0	2	2
02/11 • at Arkansas [SEC]	•	26	6 -11	2-3	3-3	0 • 0 • 0	2	2	0	0	0	17
02/15 • Kentucky [SEC]	•	31	4-8	2-3	3-5	0 • 0 • 0	5/D	2	2	0	3	13
02/18 • at Ole Miss [SEC]	•	38	5-13	0-6	2-3	2 • 4 • 6	1	3	3	0	2	12
02/21 • at Missouri [SEC]	•	36	2-11	0-6	3-3	0 • 0 • 0	3	5	2	0	2	7
02/25 • No. 25 Texas A&M [SEC]	•	30	2-8	0-4	2-2	0 • 4 • 4	1	3	1	0	3	6
02/28 • South Carolina [SEC]	•	31	1-4	0-0	5-6	1 • 2 • 3	2	6	1	0	1	7
03/04 • at Vanderbilt [SEC]												

D. DAVIS' STANDOUT PERFORMANCES	21-22 • JR • OSU	22-23 • SR • MSU	CAREER
10+ Points	15	9	24
20+ Points	2	-	2
15+PTS • 5+ ASST	5	-	5
Led MSU in Scoring	-	2	2
5+ Rebounds	6	2	8
10+ Rebounds	0	-	0
Led MSU in Rebounding	-	-	0
5+ Field Goals Made	16	3	19
10+ Field Goals Made	1	-	1
2+ 3-Point Field Goals Made	1	9	10
5+ 3-Point Field Goals Made	0	1	1
5+ Free Throws Made	1	4	5
10+ Free Throws Made	0	1	1
2+ Assists	23	25	48
5+ Assists	19	8	27
10+ Assists	1	-	1
Double-Doubles	1	-	1
2+ Blocks	0	-	0
5+ Blocks	0	-	0
2+ Steals	13	15	28
5+ Steals	0	-	0

D. DAVI	S' CAREE	R STATISTICS	5														
					THREE-P	OINT			REBOUND								
YEAR	GP-GS	MIN - AVG	FG-FGA	PCT	FG-FGA	PCT	FT-FTA	PCT	OFF • DEF • TOT	AVG	PF-FO	AST	TO	BLK	STL	PTS • AVG	SCH00L
2021-22	27-21	875 • 32.4	123-269	45.7	9-48	18.8	38-58	65.5	17 • 67 • 84	3.1	49 -0	148	66	2	38	293 • 10.9	OREGON ST
2022-23	27-25	792 • 29.4	72-194	37.1	34-99	34.3	49-64	76.6	14 • 40 • 54	2.0	56-1	95	50	1	46	227 • 8.4	MSU
TOTALS	54-46	1667 • 30.9	195-463	42.1	43-147	29.3	87-122	71.3	31 • 107 • 138	2.6	105-1	243	116	3	84	520 • 9.6	



#11 Eric Reed Jr.

Sur leas at the

Guard • 6-2 • 200 • G SR • TR • Baton Rouge, Louisiana • University Lab School • Southeast Missouri

2022-23	OVERALL				2021-2	2 OVERALL	• SOUTHE	ST MISSOL	JRI
PPG	RPG	APG	SPG	BPG	PPG	RPG	APG	SPG	BPG
4.2	2.1	0.9	0.5	0.1	16.1	3.2	1.7	1.0	0.1

POINTS	IR'S SEASON • CAREER HIGHS		E. REED JR'S GAME-BY-G DATE • OPPONENT
Season	15 • vs. Marquette • 11/21/2022		11/07 • Texas A&M-Corpus
Career	35 • at Tennessee Tech • 02/17/2022	SEMO	11/11 • vs. Akron
			11/13 • Arkansas - Pine Bl
REBOUN	DS		11/17 • South Dakota
Season	8 • Ole Miss • 01/07/2023		11/21 • vs. Marquette
Career	8 • Ole Miss • 01/07/2023	MSU	11/23 • vs. Utah
	8 • Austin Peay • 01/01/2022	SEM0	11/28 • Omaha
			12/03 • Mississippi Valley
	ALS MADE		12/11 • at Minnesota
Season	5 • vs. Jackson State • 12/14/2022		12/14 • vs. Jackson State
Career	11 • at Tennessee Tech • 02/17/2022	SEMO	12/17 • Nicholls
			12/20 • vs. Drake
	FIELD GOALS MADE		12/28 • No. 8 Alabama [SE
Season	3 • vs. Drake • 12/20/2022		01/03 • at No. 8 Tennessee
	3 • vs. Jackson State • 12/14/2022		01/07 • Ole Miss [SEC]
	3 • vs. Marquette • 11/21/2022		01/11 • at Georgia [SEC]
Career	7 • Austin Peay • 01/01/2022	SEMO	01/14 • at No. 21 Auburn
	7 • at Eastern Illinois • 02/25/2021	SEMO	01/17 • No. 9 Tennessee [S
			01/21 • Florida [SEC]
	ROWS MADE		01/25 • at No. 2 Alabama
Season	6 • vs. Marquette • 11/21/2022		01/28 • No. 11 TCU • Texas
Career	10 • at Morehead State • 02/19/2022		01/31 • at South Carolina
	10 • SIU Edwardsville • 01/29/2022	SEMO	02/04 • Missouri [SEC]
	10 • Youngstown State • 11/13/2021	I SEMO	02/08 • LSU [SEC]
			02/11 • at Arkansas [SEC]
ASSISTS			02/15 • Kentucky [SEC]
Season	4 • vs. Akron • 11/11/2022		02/18 • at Ole Miss [SEC]
	4 • Texas A&M-Corpus Christi • 11/07		02/21 • at Missouri [SEC]
Career	6 • Eastern Kentucky • 02/20/2021	SEMO	02/25 • No. 25 Texas A&M
DI OGUG			02/28 • South Carolina [SE
BLOCKS	4 . 01 . 11: 02/40/2022		03/04 • at Vanderbilt [SEC
Season	1 • at Ole Miss • 02/18/2023		
	1 • Missouri • 02/04/2023		E. REED JR'S STANDOUT
Career	1 • at South Carolina • 01/31/2023	3 MSU	10+ Points
Career	1 • 9x • Last: at Ole Miss • 02/18/202	.3 MSU	20+ Points
CTEALC			15+PTS • 5+ ASST
STEALS	2 Missississis Valley Charles 12/02/2	1022	Led MSU in Scoring
Season	3 • Mississippi Valley State • 12/03/2		5+ Rebounds
Career	4 • Morehead State • 01/27/2022	SEM0	10+ Rebounds
AAINIITE			Double-Doubles
MINUTES Season	35 • vs. Drake • 12/20/2022		Led MSU in Rebounding
		CEMO	5+ Field Goals Made
Career	42 • Tennessee State • 01/02/2021	SEMO	10+ Field Goals Made
r nrrn i	IDIC TOD CCODING DEDECOMANCE		2+ 3-Point Field Goals Ma
RK PTS	IR'S TOP SCORING PERFORMANCES OPPONENT	DATE • SCHOOL	5+ 3-Point Field Goals Ma
KK PIS 1 35		02/10/2022 • SEMO	5+ Free Throws Made
2 34		01/01/2022 • SEMO 01/01/2022 • SEMO	10+ Free Throws Made
3 28			2+ Assists
3 28 4 27		02/19/2022 • SEMO	5+ Assists
4 27 5 26		02/25/2021 • SEMO	2+ Blocks
		12/04/2021 • SEMO	5+ Blocks
	at iiicaffiate word	11/26/2021 • SEMO	
6 23	us Tonnossoo To-b	12 /02 /2022 CEMA	2 L Stools
6 23 7 22		03/03/2022 • SEMO	2+ Steals
6 23 7 22 22	at Belmont C	01/06/2022 • SEMO	2+ Steals 5+ Steals
6 23 7 22	at Belmont C Austin Peay C		

11/09/2021 • SEMO

02/13/2021 • SEMO

DATE • OPPONENT	GS	MIN	FG	3FG	FT	REB • O • D • T	PF/D	AST	TO	BLK	STL	PTS
11/07 • Texas A&M-Corpus Christi	•	20	2-5	1-3	0-0	1 • 0 • 1	1	4	0	0	0	5
11/11 • vs. Akron	•	17	1-3	1-2	0-0	0 • 0 • 0	3	4	0	0	0	3
11/13 • Arkansas - Pine Bluff	•	12	1-3	0-2	0-0	0 • 3 • 3	3	1	0	0	0	2
11/17 • South Dakota		15	1-6	0-3	0-0	1 • 2 • 3	0	1	0	0	0	2
11/21 • vs. Marquette	•	24	3-5	3 -5	6 -7	0 • 2 • 2	2	0	0	0	0	15
11/23 • vs. Utah		24	1-11	1-11	0-0	0 • 1 • 1	1	0	1	0	0	3
11/28 • Omaha	•	20	3-6	1-2	2-2	2 • 1 • 3	1	1	0	0	1	9
12/03 • Mississippi Valley State	•	16	2-4	0-2	0-0	3 • 0 • 3	1	1	0	0	3	4
12/11 • at Minnesota	•	14	0-0	0-0	0-0	0 • 1 • 1	3	0	0	0	0	0
12/14 • vs. Jackson State	•	29	5 -10	3 -7	0-1	2 • 0 • 2	1	0	0	0	2	13
12/17 • Nicholls	•	27	2-8	1-5	3-4	4 • 1 • 5	2	0	1	0	0	8
12/20 • vs. Drake	•	35	4-11	3 -7	0-0	1 • 2 • 3	1	1	0	0	0	11
12/28 • No. 8 Alabama [SEC]	•	25	3-6	2-5	0-0	0 • 2 • 2	0	1	1	0	1	8
01/03 • at No. 8 Tennessee [SEC]		13	0-2	0-1	0-0	1 • 0 • 1	0	1	0	0	1	0
01/07 • Ole Miss [SEC]	•	29	3-9	2-3	1-2	5 • 3 • 8	3	1	0	0	1	9
01/11 • at Georgia [SEC]	•	27	1-4	0-2	0-2	3 • 2 • 5	1	1	1	0	2	2
01/14 • at No. 21 Auburn [SEC]	•	19	0-4	0-3	0-0	2 • 1 • 3	1	0	1	0	0	0
01/17 • No. 9 Tennessee [SEC]	•	12	3-7	1-5	0-0	1 • 0 • 1	3	0	0	0	0	7
01/21 • Florida [SEC]	•	16	0-3	0-3	0-0	0 • 0 • 0	1	0	0	0	0	0
01/25 • at No. 2 Alabama [SEC]		10	1-4	0-1	0-0	1 • 0 • 1	3	0	0	0	0	2
01/28 • No. 11 TCU • Texas Christian		7	0-1	0-1	0-0	0 • 1 • 1	1	2	1	0	0	0
01/31 • at South Carolina [SEC]		13	0-2	0-1	0-0	2 • 0 • 2	0	3	0	1	0	0
02/04 • Missouri [SEC]		21	0-6	0-6	0-0	1 • 0 • 1	0	2	0	1	1	0
02/08 • LSU [SEC]		12	0-0	0-0	0-0	0 • 1 • 1	0	0	0	0	1	0
02/11 • at Arkansas [SEC]		13	1-1	1-1	0-0	1 • 0 • 1	3	1	0	0	0	3
02/15 • Kentucky [SEC]		17	1-3	1-3	2-2	1 • 0 • 1	1	0	0	0	0	5
02/18 • at Ole Miss [SEC]		22	1-3	0-2	0-0	0 • 1 • 1	3	1	0	1	0	2
02/21 • at Missouri [SEC]		30	3-13	2-7	1-2	3 • 3 • 6	1	1	0	0	0	9
02/25 • No. 25 Texas A&M [SEC]		19	2-5	1-4	0-0	0 • 1 • 1	2	0	0	0	1	5
02/28 • South Carolina [SEC]		9	0-1	0-1	0-0	0 • 1 • 1	1	0	2	0	1	0
03/04 • at Vanderbilt [SEC]												
E. REED JR'S STANDOUT PERFORMANC	ES 2	0-21 • JR •	SEMO	21-22•	SR • SEMO	22-23 • G SR •	MISS ST					CAREER

E. REED JR'S STANDOUT PERFORMANCES	20-21 • JR • SEMO	21-22 • SR • SEMO	22-23 • G SR • MISS ST	CAREER
10+ Points	13	23	3	39
20+ Points	3	11	-	14
15+PTS • 5+ ASST	1	2	-	3
Led MSU in Scoring	-	-	2	2
5+ Rebounds	5	5	4	14
10+ Rebounds	0	0	-	0
Double-Doubles	0	0	-	0
Led MSU in Rebounding	-	-	1	1
5+ Field Goals Made	10	15	1	26
10+ Field Goals Made	1	1	-	2
2+ 3-Point Field Goals Made	18	19	6	43
5+ 3-Point Field Goals Made	3	5	-	8
5+ Free Throws Made	1	9	1	11
10+ Free Throws Made	0	3	-	3
2+ Assists	8	14	5	27
5+ Assists	1	3	-	4
2+ Blocks	0	0	-	0
5+ Blocks	0	0	-	0
2+ Steals	3	7	3	13
5+ Steals	0	0	-	0

E.	REED	JR'S	CAREER	STATI	STICS

21 at Missouri State21 at Austin Peay

					THREE-PO	DINT			REBOUND								
YEAR	GP-GS	MIN - AVG	FG-FGA	PCT	FG-FGA	PCT	FT-FTA	PCT	OFF • DEF • TOT	AVG	PF-FO	AST	TO	BLK	STL	PTS • AVG	SCH00L
2020-21	27-22	796 • 29.6	106-224	47.3	61-133	45.9	24-39	61.5	25 • 45 • 70	2.6	48-0	35	33	2	16	297 • 11.0	SOUTHEAST MISSOURI
2021-22	30-29	962 • 32.1	155-370	41.9	71-199	35.7	101-124	81.5	26 • 71 • 97	3.2	61-0	51	50	4	29	482 • 16.1	SOUTHEAST MISSOURI
2022-23	30-19	566 • 18.9	44-146	30.1	24-98	24.5	15-22	68.2	35 • 29 • 64	2.1	43-0	27	8	3	15	127 • 4.2	MSU
TOTALS	87-70	2325 • 26.7	305-740	41.2	156-430	36.3	140-185	75.7	86 • 145 • 231	2.7	152-0	113	91	9	60	906 • 10.4	



#12 KeShawn Murphy

BPG

0.5

Forward • 6-10 • 235 • R FR • HS • Birmingham, Alabama • Ramsay HS

2022-23 OVERALL

2021-22 OVERALL • REDSHIRT

PPG RPG 3.3 1.6

APG SPG 8.0 0.6

PPG RPG 0.0 0.0

APG SPG 0.0 0.0

BPG 0.0

K. MURPHY'S SEASON • CAREER HIGHS

POINTS

Season 11 • No. 8 Alabama • 12/28/2022 11 • No. 8 Alabama • 12/28/2022 Career

REBOUNDS

Season 5 • Mississippi Valley State • 12/03/2022

5 • Mississippi Valley State • 12/03/2022

FIELD GOALS MADE

Season 4 • 0maha • 11/28/2022 Career 4 • Omaha • 11/28/2022

3-POINT FIELD GOALS MADE

Season 3 • No. 8 Alabama • 12/28/2022 Career 3 • No. 8 Alabama • 12/28/2022

FREE THROWS MADE

Season 2 • No. 8 Alabama • 12/28/2022 2 • Jackson State • 12/14/2022

2 • 2x • Last: No. 8 Alabama • 12/28/2022 Career

ASSISTS

Season 2 • at No. 8 Tennessee • 01/03/2023

2 • No. 8 Alabama • 12/28/2022 2 • Jackson State • 12/14/2022 2 • South Dakota • 11/17/2022

2 • 4x • Last: at No. 8 Tennessee • 01/03/2023

Season 3 • Omaha • 11/28/2022 3 • Omaha • 11/28/2022 Career

Season 3 • Mississippi Valley State • 12/03/2022 3 • Mississippi Valley State • 12/03/2022 Career

MINUTES

Season 19 • No. 8 Alabama • 12/28/2022 19 • No. 8 Alabama • 12/28/2022

K. MURPHY'S TOP SCORING PERFORMANCES

RK	PTS	OPPONENT	DATE
1	11	No 8 Alabama	12/28/2022
2	10	vs. Jackson State	12/14/2022
3	9	vs. Drake	12/20/2022
4	8	0maha	11/28/2022
5	7	Ole Miss	01/07/2023

DATE - OPPONENT	GS	MIN	FG	3FG	FT	REB • O • D • T	PF/D	AST	TO	BLK	STL	PTS
11/07 • Texas A&M-Corpus Christi		1	1-2	1-2	0-0	0 • 0 • 0	0	0	0	0	1	3
11/11 • vs. Akron		2	0-2	0-1	0-0	1 • 0 • 1	0	0	0	0	0	0
11/13 • Arkansas - Pine Bluff		5	0-1	0-1	0-0	0 • 1 • 1	0	1	0	1	0	0
11/17 • South Dakota		8	0-2	0-2	0-0	0 • 2 • 2	1	2	0	1	0	0
11/21 • vs. Marquette	DNP											
11/23 • vs. Utah	DNP											
11/28 • Omaha		17	4 -6	0-1	0-0	1 • 3 • 4	0	1	0	3	1	8
12/03 • Mississippi Valley State		18	1-5	0-1	0-0	3 • 2 • 5	3	1	1	0	3	2
12/11 • at Minnesota	DNP											
12/14 • vs. Jackson State		12	3-4	2-3	2 -2	1 • 2 • 3	1	2	3	1	2	10
12/17 • Nicholls		11	0-2	0-1	0-0	0 • 3 • 3	1	0	1	1	0	0
12/20 • vs. Drake		16	3-5	2-4	1-2	1 • 1 • 2	1	1	2	0	1	9
12/28 • No. 8 Alabama [SEC]		19	3-4	3-4	2 -2	0 • 0 • 0	2	2	1	1	0	11
01/03 • at No. 8 Tennessee [SEC]		18	1-3	1-2	1-3	1 • 0 • 1	0	2	2	0	1	4
01/07 • Ole Miss [SEC]		17	3-5	0-1	1-2	2 • 1 • 3	1	1	1	0	0	7
01/11 • at Georgia [SEC]		3	0-1	0-1	0-0	1 • 0 • 1	1	0	0	0	1	0
01/14 • at No. 21 Auburn [SEC]		11	1-3	0-2	0-0	0 • 0 • 0	1	1	0	0	0	2
01/17 • No. 9 Tennessee [SEC]	DNP											
01/21 • Florida [SEC]		3	0-2	0-1	0-0	0 • 0 • 0	0	0	0	0	0	0
01/25 • at No. 2 Alabama [SEC]	DNP											
01/28 • No. 11 TCU • Texas Christian	DNP											
01/31 • at South Carolina [SEC]	DNP											
02/04 • Missouri [SEC]	DNP											
02/08 • LSU [SEC]	DNP											
02/11 • at Arkansas [SEC]	DNP											
02/15 • Kentucky [SEC]	DNP											
02/18 • at Ole Miss [SEC]		3	0-1	0-1	0-0	0 • 1 • 1	1	0	1	0	0	0
02/21 • at Missouri [SEC]	DNP											
02/25 • No. 25 Texas A&M [SEC]	DNP											
02/28 • South Carolina [SEC]		4	0-0	0-0	0-0	0 • 0 • 0	0	0	0	0	0	0
03/04 • at Vanderbilt [SEC]												

K. MURPHY'S STANDOUT PERFORMANCES	22-23 • R FR	CAREER
10+ Points	2	2
20+ Points	-	0
Led MSU in Scoring	1	1
5+ Rebounds	1	1
10+ Rebounds	-	0
Double-Doubles	-	0
20+PTS • 10+ REB	-	0
Led MSU in Rebounding	-	0
5+ Field Goals Made	-	0
10+ Field Goals Made	-	0
2+ 3-Point Field Goals Made	3	3
5+ 3-Point Field Goals Made	-	0
5+ Free Throws Made	-	0
10+ Free Throws Made	-	0
2+ Assists	4	4
5+ Assists	-	0
2+ Blocks	1	1
5+ Blocks	-	0
2+ Steals	2	2
5+ Steals	-	0

K. MURPHY'S CAREER STATISTICS

					THREE-P	OINT			REBOUND							
YEAR	GP-GS	MIN • AVG	FG-FGA	PCT	FG-FGA	PCT	FT-FTA	PCT	OFF • DEF • TOT	AVG	PF-FO	AST	TO	BLK	STL	PTS • AVG
2022-23	17-0	169 • 10.0	20-48	41.7	9-28	32.1	7-11	63.6	11 • 16 • 27	1.6	13-0	14	12	8	10	56 • 3.3
TOTALS	17-0	169 • 10.0	20-48	41.7	9-28	32.1	7-11	63.6	11 • 16 • 27	1.6	13-0	14	12	8	10	56 • 3.3



UCI • UC Irvine

11/09/2021 • NMST

#13 Will McNair Jr.



Forward • 6-11 • 265 • R SR • TR • Philadelphia, Pennsylvania • Martin Luther King HS • New Mexico State

2022-2	3 OVERALL	i			2021-2	2 OVERALL	• NEW MEX	XICO STATE	
PPG	RPG	APG	SPG	BPG	PPG	RPG	APG	SPG	BPG
3.4	3.3	0.4	0.4	0.5	6.6	5.0	1.0	0.4	0.7

W. MCNA	IIR JR'S SEASON • CAREER HIGHS		W. MCNAIR JR'S GAME-BY-GAME STATISTI	ICS • 2022-23										
POINTS			l .	GS MIN	FG	3FG	FT	REB • O • D • T	PF/D	AST	TO	BLK	STL	P
Season	13 • Ole Miss • 01/07/2023		11/07 • Texas A&M-Corpus Christi	11	1-3	0-1	1-2	1.5.6	1	0	2	0	0	
Career	18 • at Texas-El Paso • UTEP • 12/03	/2021 NMST	11/11 • vs. Akron	12	0-2	0-1	0-0	0 • 2 • 2	1	1	2	0	1	
			11/13 • Arkansas - Pine Bluff	17	2-4	0-0	1-2	2 • 5 • 7	0	1	0	1	1	
REBOUN	DS		11/17 • South Dakota	16	3-6	0-1	0-0	2 • 3 • 5	1	0	2	0	2	
eason	7 • 3x • Last: Ole Miss • 01/07/2023		11/21 • vs. Marguette	11	2-5	1 -2	0-0	2 • 2 • 4	1	0	1	1	2	
Career	15 • vs. Indiana State • 11/21/2021	NMST	11/23 • vs. Utah	6	0-1	0-0	0-0	1 • 2 • 3	1	0	0	0	0	
			11/28 • Omaha	• 16	1-3	1 -2	0-0	2 • 1 • 3	0	1	0	0	0	
FIELD GO	ALS MADE		12/03 • Mississippi Valley State	16	4-6	0-0	0-0	3 • 3 • 6	0	0	1	1	0	
Season	5 • Florida • 01/21/2023		12/11 • at Minnesota	13	1-4	0-1	0-0	0 • 1 • 1	1	0	0	0	1	
	5 • Ole Miss • 01/07/2023		12/14 • vs. Jackson State	10	0-1	0-0	0-0	0 • 0 • 0	0	0	1	0	0	
Career	9 • at Texas-El Paso • UTEP • 12/03/2	2021 NMST	12/17 • Nicholls	20	1-3	0-1	3-4	1 • 3 • 4	0	1	1	1	1	
			12/20 • vs. Drake	9	1-2	0-0	0-0	1 • 2 • 3	0	0	0	0	0	
3-POINT	FIELD GOALS MADE		12/28 • No. 8 Alabama [SEC]	17	3-6	1-2	3 -5	2 • 5 • 7	1	0	2	0	0	
Season	1 • 3x • Last: No. 8 Alabama • 12/28	/2022	01/03 • at No. 8 Tennessee [SEC]	15	0-3	0-0	0-0	2 • 0 • 2	2	0	0	0	0	
Career	1 • 8x • Last: No. 8 Alabama • 12/28	/2022 MSU	01/07 • Ole Miss [SEC]	25	5-7	0-0	3-4	1.6.7	1	0	0	1	0	
			01/11 • at Georgia [SEC]	12	1-6	0-1	0-0	0 • 1 • 1	2	0	1	0	0	_
REE TH	ROWS MADE		01/14 • at No. 21 Auburn [SEC]	7	1-1	0-0	0-0	0.0.0	0	0	<u></u>	1	0	
eason	3 • 3x • Last: Ole Miss • 01/07/2022		01/17 • No. 9 Tennessee [SEC]	11	0-1	0-1	0-2	0 • 2 • 2	0	0	0	0	0	
Career	3 • Ole Miss • 01/07/2023	MSU	01/21 • Florida [SEC]	19	5-6	0-0	0-0	1.5.6	4	2	0	0	0	
	3 • No. 8 Alabama • 12/28/2022	MSU	01/25 • at No. 2 Alabama [SEC]	20	4-5	0-1	0-0	1.2.3	3	1	0	1	1	
	3 • Nicholls • 12/17/2022	MSU	01/28 • No. 11 TCU • Texas Christian	9	0-0	0-0	1-2	2 • 1 • 3	1	1	1	1	0	_
	3 • Western New Mexico • 11/05/20	19 NMST	01/31 • at South Carolina [SEC]	17	0-1	0-0	0-0	1 • 4 • 5	0	1	0	2	1	_
			02/04 • Missouri [SEC]	5	0-1	0-1	0-0	1.0.1	2	0	0	0	0	_
SSISTS			02/08 • LSU [SEC]	14	3-4	0-1	1-1	0 • 2 • 2	0	1	2	1	0	_
eason	2 • Florida • 01/21/2023		02/11 • at Arkansas [SEC]	12	3-5	0-0	0-0	0 • 4 • 4	3	1	0	0	0	_
areer	5 • vs. Indiana State • 11/21/2021	NMST	02/11 • Kentucky [SEC]	7	0-0	0-0	0-0	0.0.0	1	0	1	0	0	_
			02/18 • at Ole Miss [SEC]	10	0-0	0-0	0-0	0 • 4 • 4	2	0	1	0	0	
BLOCKS			02/21 • at Missouri [SEC]	9	0-0	0-0	1-2	0.5.5	0	0	1	1	1	_
eason	2 • 2x • Last: No. 25 Texas A&M • 02		02/25 • No. 25 Texas A&M [SEC]	12	0-1	0-0	0-0	1.1.2	0	0	0	2	0	_
Career	3 • 3x • Last: at Seattle U • 02/21/20	22 NMST	02/23 • No. 23 Texas Adm [SEC]	10	1-2	0-0	0-0	0 • 1 • 1	0	1	1	0	0	_
			03/04 • at Vanderbilt [SEC]	10	1-2	0-0	0-0	0.1.1	U			0	U	_
STEALS			05/04 • at validerblit [SEC]											
Season	2 • 2x • Last: vs. Marquette • 11/21/		W. MCNAIR JR'S STANDOUT PERFORMANCES	10 20 . ED . N	MCT 20	21.50.1	MMCT 2	1 22 . ID . NMCT	22-23 • 9	D . MCII			,	CARE
Career	2 • vs. Marquette •11/21/2022	MSU	10+ Points	1 13-20 • FR • N	WI31 20	1	NIVISI Z	9		טכואו • חס				LANE
	2 • South Dakota • 11/17/2022	MSU	20+ Points	0		0		0						
	2 • at Loyola Marymount • 12/11/20	21 NMST		U		U		U	1					
			Led MSU in Scoring 5+ Rebounds	2		- 6		18	1					
MINUTES			5+ Rebounds 10+ Rebounds	0		0		18 2	I I	U				
eason	25 • Ole Miss • 01/07/2023			0		0		2						
Career	35 • New Mexico • 11/30/2021	NMST	Double-Doubles 20+PTS • 10+ REB	U		U		Z						
				-		-		-	-					
	IIR JR'S TOP SCORING PERFORMA		Led MSU in Rebounding	-		- 1		7						
	OPPONENT	DATE • SCHOOL	5+ Field Goals Made	0		1			4	2				
1 18		12/03/2021 • NMST	10+ Field Goals Made	0		0		0		•				
2 17	at UTRGV • Texas-Rio Grande Valley		2+ 3-Point Field Goals Made	0		0		0						
3 14		02/21/2022 • NMST	5+ 3-Point Field Goals Made	0		0		-		•				
14		11/30/2021 • NMST	5+ Free Throws Made	0		0		0						
13		01/07/2023 • MSU	10+ Free Throws Made	0		0		9	-					
5 12		11/21/2021 • NMST	2+ Assists	0		0		-	1	ı				
12		02/06/2021 • NMST	5+ Assists	0		0		1						
8 11		03/02/2022 • NMST	2+ Blocks	3		0		8	2					
11		11/05/2019 • NMST	5+ Blocks	0		0		0						
10 10		01/21/2023 • MSU	2+ Steals	0		0		1		2				
10		12/22/2022 • MSU	5+ Steals	0		0		0	-					
10	•	12/15/2021 • NMST												
	Northern New Mexico	12/18/2021 • NMST	1											
10		11/00/2021 NIMST												

W. MCNAIR JR'S CAREER STATISTICS THREE-POINT REBOUND YEAR GP-GS MIN • AVG FG-FGA PCT FG-FGA PCT FT-FTA PCT OFF • DEF • TOT AVG PF-F0 T0 BLK STL PTS • AVG SCH00L 2019-20 28-0 232 • 8.3 58.3 0-0 7-11 63.6 13 • 32 • 45 1.6 12 49 • 1.8 **NEW MEXICO ST** 2020-21 258 • 12.9 57.4 100 7-14 50.0 21 • 43 • 64 32-0 62 • 3.1 **NEW MEXICO ST** 20-1 1-1 3.2 16 2021-22 34-27 777 • 22 9 101-184 54 9 4-18 22.2 19-36 52.8 56 • 113 • 169 5.0 66-0 33 31 25 12 225 • 6.6 **NEW MEXICO ST** 2022-23 387 • 12.9 MISSISSIPPI ST 30-1 42-90 46.7 3-17 17.6 14-24 58.3 27 • 72 • 99 3.3 28-0 12 21 14 11 101 • 3.4 TOTALS 112-29 1654 • 14.8 191-357 8-36 22.2 47-85 117 • 260 • 377 151-0 29 437 • 3.9



#14 Tyler Stevenson

Jyl S#19

Forward • 6-8 • 220 • G SR • TR • Columbus, Mississippi • New Hope HS • Southern Miss

2022-23	OVERALL
2022 23	OVEIGHE

2021-22 OVERALL • SOUTHERN MISS

PPG SPG **BPG** SPG **RPG APG PPG RPG APG BPG** 4.1 1.9 0.3 0.3 0.2 14.5 7.5 0.6 0.6 1.1

POINTS	15 - 1 N - 0 T 01/02/2022	
Season	15 • at No. 8 Tennessee • 01/03/2023	HCN
Career	29 • Southeastern Baptist • 01/19/2022	USN
	29 • at Rice • 02/06/2021	USN
REBOUN	DS	
Season	7 • Omaha • 11/28/2022	
Career	14 • at Southern Illinois • Carbondale • 12/04/2021	USN
FIELD GO	ALS MADE	
Season	7 • at No. 8 Tennessee • 01/03/2023	
Career	13 • Southeastern Baptist • 01/19/2022	USN
3-POINT	FIELD GOALS MADE	
Season		
Career	1 • at UAB • Alabama-Birmingham • 02/10/2022	USN
FREE THI	ROWS MADE	
Season	4 • No. 11 TCU • Texas Christian • 01/28/2023	
	4 • Omaha • 11/28/2022	
Career	10 • UTEP • Texas-El Paso • 01/01/2021	USN
ASSISTS		
Season	3 • vs. Akron • 11/11/2022	
Career	4 • at Louisiana Tech • 01/30/2021	USN
	4 • Louisiana Tech • 01/28/2021	USN
BLOCKS		
Season	1 • 7x • Last: No. 25 Texas A&M • 02/25/2023	
Career	3 • North Texas • 01/27/2022	USN
	3 • Jacksonville • 12/14/2021	USN
	3 • at Southern Illinois • Carbondale • 12/04/2021	USN
	3 • FAU • Florida Atlantic 02/27/2021	USN

1 • 10x • Last: at Arkansas • 02/11/2023

42 • 2x • Last: UTSA • Texas-San Antonio • 02/17/2022 USM

USM

USM

USM

DATE - SCHOOL

01/19/2022 • USM 02/06/2021 • USM

12/02/2020 • USM

12/14/2019 • USM

02/19/2021 • USM

01/01/2020 • USM

02/10/2022 • USM

01/18/2020 • USM

01/22/2021 • USM

03/08/2022 • USM

02/15/2020 • USM

3 • Western Kentucky • 02/14/2022

3 • North Texas • 01/27/2022

3 • North Texas • 02/13/2021

Season 22 • 2x • Last: Missouri • 02/04/2023

Southeastern Baptist

UTEP • Texas-El Paso

William Carey UNF • North Florida

T. STEVENSON'S TOP SCORING PERFORMANCES

at FIU • Florida International

at UAB • Alabama-Birmingham

at • UTSA Texas-San Antonio

vs. • UTSA Texas-San Antonio

Season

MINUTES

RK PTS OPPONENT

29

29 at Rice 27 William

26

24 at U/ 24 Rice

23

T. STEVENSON'S GAME-BY-GAME STATISTICS • 2022-23													
DATE • OPPONENT	GS	MIN	FG	3FG	FT	REB • O • D • T	PF/D	AST	TO	BLK	STL	PTS	
11/07 • Texas A&M-Corpus Christi		17	0-2	0-0	0-0	2 • 1 • 3	0	0	3	1	1	0	
11/11 • vs. Akron		22	0-3	0-0	2-2	1 • 5 • 6	2	3	2	0	1	2	
11/13 • Arkansas - Pine Bluff		16	3-7	0-0	2-2	2 • 3 • 5	0	0	1	0	1	8	
11/17 • South Dakota		17	4-7	0-0	0-0	0 • 1 • 1	0	0	0	0	0	8	
11/21 • vs. Marquette		10	1-4	0-0	0-0	1 • 2 • 3	1	1	0	0	1	2	
11/23 • vs. Utah		7	0-3	0-0	0-0	0 • 0 • 0	1	0	0	0	0	0	
11/28 • Omaha		15	2-5	0-0	4 -5	3 • 4 • 7	4	1	0	1	0	8	
12/03 • Mississippi Valley State	•	14	2-6	0-0	1-1	3 • 0 • 3	0	2	0	1	0	5	
12/11 • at Minnesota		7	1-2	0-0	0-0	0 • 0 • 0	2	0	1	1	0	2	
12/14 • vs. Jackson State		8	0-1	0-0	0-0	1 • 2 • 3	0	0	1	1	0	0	
12/17 • Nicholls		17	6-7	0-0	2-2	1 • 2 • 3	2	0	2	1	0	14	
12/20 • vs. Drake		11	1-2	0-0	1-2	1 • 1 • 2	0	1	1	0	0	3	
12/28 • No. 8 Alabama [SEC]		6	1-1	0-0	0-0	1 • 1 • 2	0	0	1	0	1	2	
01/03 • at No. 8 Tennessee [SEC]	•	17	7 -10	0-1	1-3	1 • 1 • 2	0	0	0	0	0	15	
01/07 • Ole Miss [SEC]		7	0-3	0-0	1-2	1 • 1 • 2	1	1	0	0	1	1	
01/11 • at Georgia [SEC]		11	1-2	0-0	0-0	0 • 1 • 1	2	0	1	0	1	2	
01/14 • at No. 21 Auburn [SEC]		9	0-2	0-0	0-0	1 • 1 • 2	0	0	0	0	0	0	
01/17 • No. 9 Tennessee [SEC]		4	0-1	0-0	0-0	0 • 0 • 0	1	0	0	0	0	0	
01/21 • Florida [SEC]		5	1-2	0-0	0-0	0 • 1 • 1	1	0	0	0	0	2	
01/25 • at No. 2 Alabama [SEC]		12	2-3	0-0	0-0	0 • 3 • 3	1	0	0	0	0	4	
01/28 • No. 11 TCU • Texas Christian		14	3-5	0-0	4 -5	1 • 0 • 1	0	0	2	0	1	10	
01/31 • at South Carolina [SEC]		17	6-10	0-0	0-0	2 • 0 • 2	2	0	2	0	1	12	
02/04 • Missouri [SEC]		22	4-8	0-0	2-2	0 • 2 • 2	2	0	0	0	0	10	
02/08 • LSU [SEC]		8	1-2	0-0	0-0	0 • 0 • 0	1	0	1	0	0	2	
02/11 • at Arkansas [SEC]		10	1-2	0-0	0-0	0 • 0 • 0	2	0	0	0	1	2	
02/15 • Kentucky [SEC]		4	0-2	0-0	0-0	0 • 1 • 1	2	0	0	0	0	0	
02/18 • at Ole Miss [SEC]		12	2-4	0-0	0-0	0 • 0 • 0	1	0	0	0	0	4	
02/21 • at Missouri [SEC]		8	0-3	0-0	0-0	0 • 1 • 1	1	0	0	0	0	0	
02/25 • No. 25 Texas A&M [SEC]		4	0-0	0-0	1-2	0 • 0 • 0	0	0	0	1	0	1	
02/28 • South Carolina [SEC]		5	2-2	0-0	0-0	0 • 0 • 0	2	1	0	0	0	4	
03/04 • at Vanderbilt [SEC]													

	19-20 • SO • USM	20-21 • JR • USM	21-22 • SR • USM	22-23 • GR • MISS ST	CAREER
2	25	17	23	5	72
0	3	6	7	-	16
-	-	-	-	1	1
2	24	20	22	3	71
0	5	5	10	-	20
-	5	4	9	-	18
-	1	3	4	-	8
-	-	-	-	1	1
2	22	13	20	3	58
0	3	3	1	-	7
0	0	0	0	-	0
0	0	0	0	-	0
1	7	7	4	-	19
0	0	1	0	-	1
0	10	11	6	2	29
0	0	0	0	-	0
0	2	3	8	-	13
0	0	0	0	-	0
0	4	2	3	-	9
0	0	0	0	-	0
	2 0 - 2 0 - - - 2 0 0 0 0 0 1 0 0 0 0 0 0 0 0 0 0 0 0 0	0 3	0 3 6	0 3 6 7	0 3 6 7 1 2 24 20 22 3 0 5 5 10 5 4 9 1 3 4 1 3 4 1 2 22 13 20 3 0 3 3 3 1 - 0 0 0 0 0 0 - 1 7 7 7 4 - 0 0 0 1 0 -

T. STEVENSON'S CAREER STATISTICS

22 FIU • Florida International

					THREE-PO	DINT			REBOUND								
YEAR	GP-GS	MIN - AVG	FG-FGA	PCT	FG-FGA	PCT	FT-FTA	PCT	OFF • DEF • TOT	AVG	PF-FO	AST	TO	BLK	STL	PTS • AVG	SCH00L
2018-19	15-0	115 • 7.6	20-41	48.8	0-0	0.0	9-19	47.4	11 • 23 • 34	2.3	11-0	3	7	1	3	49 • 3.3	SOUTHERN MISS
2019-20	31-23	855 • 27.6	161-289	55.7	0-0	0.0	75-110	68.2	52 • 152 • 204	6.6	75-2	32	49	14	15	397 • 12.8	SOUTHERN MISS
2020-21	25-25	838 • 33.5	138-264	52.3	0-0	0.0	76-113	67.3	45 • 133 • 178	7.1	47-0	36	46	13	14	352 • 14.1	SOUTHERN MISS
2021-22	28-26	896 • 32.0	167-339	49.3	1-7	14.3	70-104	67.3	45 • 165 • 210	7.5	60-0	18	50	30	18	405 • 14.5	SOUTHERN MISS
2022-23	30-2	336 • 11.2	51-111	45.9	0-1	0.0	21-28	75.0	22 • 34 • 56	1.9	31-0	10	18	7	10	123 • 4.1	MISSISSIPPI ST
TOTALS	129-76	3039 • 23.6	537-1044	51.4	1-8	12.5	251-374	67.1	175 • 507 • 682	5.3	224-2	99	170	65	60	1326 • 10.3	



#21 Martavious Russell Winner



Guard • 6-2 • 185 • FR • HS • Coker, Alabama • Sipsey Valley HS

2022-23 OVERALL

2021-22 OVERALL • HIGH SCHOOL

PPG 1.7

RPG APG 0.6 0.1

SPG **BPG** 0.4 0.1

PPG RPG

BPG

M. RUSSELL'S SEASON • CAREER HIGHS

POINTS

Season 7 • Arkansas - Pine Bluff • 11/13/2022 7 • Arkansas - Pine Bluff • 11/13/2022 Career

REBOUNDS

Season 2 • Omaha • 11/28/2022 2 • Omaha • 11/28/2022

FIELD GOALS MADE

Season 3 • Arkansas - Pine Bluff • 11/13/2022 3 • Arkansas - Pine Bluff • 11/13/2022

3-POINT FIELD GOALS MADE

1 • Mississippi Valley State • 12/03/2022 Season

1 • Omaha • 11/28/2022

1 • 2x • Last: Mississippi Valley State • 12/03/2022

FREE THROWS MADE

Season 1 • Arkansas - Pine Bluff • 11/13/2022 1 • Arkansas - Pine Bluff • 11/13/2022 Career

ASSISTS

1 • Arkansas - Pine Bluff • 11/13/2022 Career 1 • Arkansas - Pine Bluff • 11/13/2022

BLOCKS

Season 1 • Arkansas - Pine Bluff • 11/13/2022 Career 1 • Arkansas - Pine Bluff • 11/13/2022

2 • Arkansas - Pine Bluff • 11/13/2022

STEALS Season

2 • Arkansas - Pine Bluff • 11/13/2022

MINUTES

Season 12 • South Dakota • 11/17/2022 Career 12 • South Dakota • 11/17/2022

M. RUSSELL'S TOP SCORING PERFORMANCES

2	5	Mississippi Valley State	12/03/2022
1	7	Arkansas - Pine Bluff	11/13/2022
m	113	OFFORENT	DAIL

M. RUSSELL'S GAME-BY-GAME STATIS	TICS • 202	2-23										
DATE • OPPONENT	GS	MIN	FG	3FG	FT	REB • O • D • T	PF/D	AST	TO	BLK	STL	PTS
11/07 • Texas A&M-Corpus Christi		1	0-0	0-0	0-0	1 • 0 • 1	0	0	0	0	0	0
11/11 • vs. Akron		2	0-1	0-0	0-0	0 • 0 • 0	0	0	0	0	0	0
11/13 • Arkansas - Pine Bluff		10	3 -6	0-3	1 -1	0 • 0 • 0	0	1	1	1	2	7
11/17 • South Dakota		12	0-4	0-3	0-0	1 • 0 • 1	1	0	0	0	1	0
11/21 • vs. Marquette	DNP											
11/23 • vs. Utah	DNP											
11/28 • Omaha		11	1-3	1 -2	0-0	1 • 1 • 2	2	0	1	0	0	3
12/03 • Mississippi Valley State		9	2-3	1 -2	0-0	0 • 1 • 1	0	0	0	0	1	5
12/11 • at Minnesota	DNP											
12/14 • vs. Jackson State	DNP											
12/17 • Nicholls	DNP											
12/20 • vs. Drake	DNP											
12/28 • No. 8 Alabama [SEC]	DNP											
01/03 • at No. 8 Tennessee [SEC]		11	1-6	0-2	0-0	1 • 0 • 1	1	0	0	0	0	2
01/07 • Ole Miss [SEC]	DNP											
01/11 • at Georgia [SEC]	DNP											
01/14 • at No. 21 Auburn [SEC]		0+	0-0	0-0	0-0	0 • 0 • 0	0	0	0	0	0	0
01/17 • No. 9 Tennessee [SEC]	DNP											
01/21 • Florida [SEC]	DNP											
01/25 • at No. 2 Alabama [SEC]	DNP											
01/28 • No. 11 TCU • Texas Christian		4	0-0	0-0	0-0	0 • 0 • 0	1	0	1	0	0	0
01/31 • at South Carolina [SEC]		6	0-0	0-0	0-0	0 • 0 • 0	0	0	1	0	0	0
02/04 • Missouri [SEC]	DNP											
02/08 • LSU [SEC]	DNP											
02/11 • at Arkansas [SEC]	DNP											
02/15 • Kentucky [SEC]	DNP											
02/18 • at Ole Miss [SEC]	DNP											
02/21 • at Missouri [SEC]	DNP											
02/25 • No. 25 Texas A&M [SEC]	DNP											
02/28 • South Carolina [SEC]	DNP											
03/04 • at Vanderbilt [SEC]												

M. RUSSELL'S STANDOUT PERFORMANCES	22-23 • FR	CAREER
10+ Points	-	0
20+ Points	-	0
15+ PTS • 5+ ASST	-	0
Led MSU in Scoring	-	0
5+ Rebounds	-	0
10+ Rebounds	-	0
Double-Doubles	-	0
20+PTS • 10+ REB	-	0
Led MSU in Rebounding	-	0
5+ Field Goals Made	-	0
10+ Field Goals Made	-	0
2+ 3-Point Field Goals Made	-	0
5+ 3-Point Field Goals Made	-	0
5+ Free Throws Made	-	0
10+ Free Throws Made	-	0
2+ Assists	-	0
5+ Assists	-	0
2+ Blocks	-	0
5+ Blocks	-	0
2+ Steals	1	1
5+ Steals	-	0

M. RUSSELL'S CAREER STATISTICS

					THREE-P	OINT			REBOUND							
YEAR	GP-GS	MIN - AVG	FG-FGA	PCT	FG-FGA	PCT	FT-FTA	PCT	OFF • DEF • TOT	AVG	PF-FO	AST	TO	BLK	STL	PTS • AVG
2022-23	10-0	66 • 6.6	7-23	30.4	2-12	16.7	1-1	100.0	4 • 2 • 6	0.6	5-0	1	4	1	4	17 • 1.7
TOTALS	10-0	66 • 6.6	7-23	30.4	2-12	16.7	1-1	100.0	4.2.6	0.6	5-0	1	4	1	4	17 • 1.7



#30 Shawn Jones Jr.

thun four fr.

Guard • 6-5 • 200 • FR • HS • Houston, Texas • Shadow Creek HS

2022-23 OVERALL

RPG

1.6

2021-22 OVERALL • HIGH SCHOOL

PPG 3.3 APG 0.5 SPG BPG 0.7 0.4

PPG RPG APG

SPG BPG

S. JONES JR.'S SEASON • CAREER HIGHS

POINTS

Season 11 • South Carolina • 02/28/2023 Career 11 • South Carolina • 02/28/2023

REBOUNDS

Season 5 • vs. Akron • 11/11/2022 Career 5 • vs. Akron • 11/11/2022

FIELD GOALS MADE

Season 3 • South Carolina • 02/28/2023 3 • No. 25 Texas A&M • 02/25/2023 3 • LSU • 02/08/2023

Career 3 • 3x • Last: South Carolina • 02/28/2023

3-POINT FIELD GOALS MADE

Season 2 • South Carolina • 02/28/2023 2 • Mississippi Valley State • 12/03/2022 2 • Arkansas - Pine Bluff • 11/13/2022 Career 2 • 3x • Last: South Carolina • 02/28/2023

FREE THROWS MADE

Season 3 • South Carolina • 02/28/2023 Career 3 • South Carolina • 02/28/2023

ASSISTS

 Season
 2 ⋅ No. 11 TCU ⋅ Texas Christian ⋅ 01/28/2023

 Career
 2 ⋅ No. 11 TCU ⋅ Texas Christian ⋅ 01/28/2023

BLOCKS

Season 2 • at Missouri • 02/21/2023 2 • South Dakota • 11/17/2022

Career 2 • 2x • Last: at Missouri • 02/21/2023

STEALS

Season 2 • No. 25 Texas A&M • 02/25/2023 2 • at No. 21 Auburn • 01/14/2023 2 • 0maha • 11/28/2022 2 • Texas A&M - Corpus Christi • 11/07/2022

Career 2 • 4x • Last: No. 25 Texas A&M • 02/25/2023

MINUTES

 Season
 16 • at Arkansas • 02/11/2023

 Career
 16 • at Arkansas • 02/11/2023

S. JONES JR'S TOP SCORING PERFORMANCES

ΚK	ris	UPPUNENT	DATE
1	11	South Carolina	02/28/2023
2	6	No. 25 Texas A&M	02/25/2023
	6	LSU	02/08/2023
	6	Mississippi Valley State	12/03/2022
	6	Arkansas - Pine Bluff	11/13/2022
6	5	at Missouri	02/21/2023
	5	at Ole Miss	02/18/2023
	5	at Arkansas	02/12/2023
	5	South Dakota	11/17/2022

DATE

DATE - OPPONENT	GS	MIN	FG	3FG	FT	REB • O • D • T	PF/D	AST	TO	BLK	STL	PTS
11/07 • Texas A&M-Corpus Christi		13	1-5	1-5	0-0	0 • 2 • 2	1	1	2	0	2	3
11/11 • vs. Akron		11	1-3	0-1	1-2	3 • 2 • 5	1	0	1	0	1	3
11/13 • Arkansas - Pine Bluff		14	2-4	2 -4	0-0	1 • 1 • 2	0	0	0	0	1	6
11/17 • South Dakota		14	2-5	1-3	0-0	2 • 2 • 4	1	1	0	2	1	5
11/21 • vs. Marquette	DNP											
11/23 • vs. Utah	DNP											
11/28 • Omaha		9	0-2	0-2	1-2	1 • 1 • 2	0	0	0	1	2	1
12/03 • Mississippi Valley State		14	2-5	2-4	0-0	0 • 1 • 1	2	1	2	0	1	6
12/11 • at Minnesota	DNP											
12/14 • vs. Jackson State	DNP											
12/17 • Nicholls	DNP											
12/20 • vs. Drake	DNP											
12/28 • No. 8 Alabama [SEC]	DNP											
01/03 • at No. 8 Tennessee [SEC]	DNP											
01/07 • Ole Miss [SEC]	DNP											
01/11 • at Georgia [SEC]		7	0-1	0-1	0-0	0 • 0 • 0	1	1	0	0	0	0
01/14 • at No. 21 Auburn [SEC]		6	0-1	0-1	0-0	0 • 1 • 1	0	0	1	0	2	0
01/17 • No. 9 Tennessee [SEC]		11	0-1	0-1	0-0	0 • 0 • 0	2	0	0	1	0	0
01/21 • Florida [SEC]		13	1-1	1-1	0-0	0 • 0 • 0	0	1	1	0	0	3
01/25 • at No. 2 Alabama [SEC]	DNP											
01/28 • No. 11 TCU • Texas Christian		9	0-1	0-1	0-0	1 • 0 • 1	0	2	0	0	0	0
01/31 • at South Carolina [SEC]		2	0-1	0-1	0-0	0 • 0 • 0	2	0	0	0	0	0
02/04 • Missouri [SEC]		6	0-2	0-2	0-0	0 • 0 • 0	0	1	1	0	0	0
02/08 • LSU [SEC]		13	3-4	0-1	0-1	1 • 1 • 2	2	0	0	0	0	6
02/11 • at Arkansas [SEC]		16	2-4	1-2	0-0	0 • 3 • 3	3	1	1	1	1	5
02/15 • Kentucky [SEC]		6	0-0	0-0	0-0	1 • 0 • 1	2	0	1	0	0	0
02/18 • at Ole Miss [SEC]		11	2-7	1-4	0-0	2 • 1 • 3	2	0	2	0	0	5
02/21 • at Missouri [SEC]		15	2-4	1-3	0-0	1 • 0 • 1	0	0	1	2	1	5
02/25 • No. 25 Texas A&M [SEC]		13	3 -5	0-2	0-0	0 • 0 • 0	2	0	0	0	2	6
02/28 • South Carolina [SEC]		15	3 -5	2-4	3-4	1 • 3 • 4	2	0	0	0	0	11
03/04 • at Vanderbilt [SEC]												

S. JONES JR'S STANDOUT PERFORMANCES	22-23 • FR	CAREER
10+ Points	1	1
20+ Points	-	0
15+ PTS • 5+ ASST	-	0
Led MSU in Scoring	-	0
5+ Rebounds	1	1
10+ Rebounds	-	0
Double-Doubles	-	0
20+PTS • 10+ REB	-	0
Led MSU in Rebounding	-	0
5+ Field Goals Made	-	0
10+ Field Goals Made	-	0
2+ 3-Point Field Goals Made	3	3
5+ 3-Point Field Goals Made	-	0
5+ Free Throws Made	-	0
10+ Free Throws Made	-	0
2+ Assists	1	1
5+ Assists	-	0
2+ Blocks	2	2
5+ Blocks	-	0
2+ Steals	4	4
5+ Steals	-	0

S. JONES JR'S CAREER STATISTICS

					THREE-P	OINT			REBOUND								
YEAR	GP-GS	MIN • AVG	FG-FGA	PCT	FG-FGA	PCT	FT-FTA	PCT	OFF • DEF • TOT	AVG	PF-FO	AST	TO	BLK	STL	PTS • AVG	
2022-23	20-0	218 • 10.9	24-61	39.3	12-43	27.9	5-9	55.6	14 • 18 • 32	1.6	23-0	9	13	7	14	65 • 3.3	
TOTALS	20-0	218 • 10.9	24-61	39.3	12-43	27.9	5-9	55.6	14 • 18 • 32	1.6	23-0	9	13	7	14	65 • 3.3	



Chris Jans

ali fa

Loras College • 1991
1st Season • Mississippi State
NCAA Record • 163-54 • 7th Season
MSU Record • 20-10 • 1st Season

COACH JANS FILE • HEAD COACHING EXPERIENCE Seasons • School • Position • Years at School

2023-Present - Mississippi State - Head Coach - 1 Season 2018-22 - New Mexico State - Head Coach - 5 Seasons 2015 - Bowling Green - Head Coach - 1 Season 2004 - Chipola College - 1 Season 2002-03 - Howard CC - 2 Seasons 1999 - Independence CC - 1 Season 1997-98 - Kirkwood CC - 2 Seasons

COACH JANS • NCAA YEAR-BY-YEAR RECORD MISSISSIPPI STATE • 2023-PRESENT • 20-10

	OVK	CONF	CONF	
SEASON	W-L	W-L	FINISH	POSTSEASON
2022-23	20-10	8-9		

NEW MEXICO STATE • 2018-22 • 122-32

	OVR	CONF	CONF	
SEASON	W-L	W-L	FINISH	POSTSEASON
2017-18	28-6	12-2	1st	NCAA • Round of 64
2018-19	30-5	15-1	1st	NCAA • Round of 64
2019-20	25-6	16-0	1st	COVID-19
2020-21	12-8	7-6	3rd	
2021-22	27-7	14-4	T-1st	NCAA • Round of 32

BOWLING GREEN • 2015 • 21-12

	OVR	CONF	CONF	
SEASON	W-L	W-L	FINISH	POSTSEASON
2014-15	21-12	11-7	T-4th	CIT • Round of 16

NCAA DIVISION I RECORD • 163-54 • 7 SEASONS

NJCAA RECORD • 159-45 • 6 SEASONS 1998 NJCAA DIVISION II NATIONAL CHAMPIONSHIP

COACH JANS FILE • NCAA DIVISION I ASSISTANT Seasons • School • Position • Years at School

2000-01 • Idaho • Assistant Coach • 2 Seasons

2016-17 - Wichita State - Special Assistant - 2 Seasons 2008-14 - Wichita State - Assistant Coach - 7 Seasons 2005-07 - Illinois State - Assistant Coach - 3 Seasons

NCAA TOURNAMENTS

2022 • New Mexico State • Round of 32 • Head Coach	1
2018 • 2019 • New Mexico State • Round of 64 • Head Coach	2
2013 • Wichita State • Final Four • Assistant	1
2014 • 2016 • 2017 • Wichita State • Round of 32 • Assistant	3
2012 • Wichita State • Round of 64 • Assistant	1
CONFERENCE REGULAR SEASON TITLES	8
2018 • 2019 • 2020 • 2022 • WAC • Head Coach	4
2012 • 2014 • 2016 • 2017 • Missouri Valley • Assistant	4
CONFERENCE TOURNAMENT TITLES	5
2018 • 2019 • 2022 • WAC • Head Coach	3
2014 • 2017 • Missouri Valley • Assistant	2
CONFERENCE COACH OF THE YEAR	6
2018 • 2019 • 2020 • WAC • Head Coach	3
2012 • 2013 • 2014 • Missouri Valley • Assistant	3
NIT	2
2011 • Wichita State • Champions • Assistant	1
2010 • Wichita State • Round of 32 • Assistant	1
CIT • CBI	2
2015 • Bowling Green • CIT Round of 16 • Head Coach	1
2009 • Wichita State • CBI Quarterfinals • Assistant	1

NCAA HEAD COACH

Chris Jans, one of the nation's premier bench bosses, has been chosen to lead the Mississippi State men's basketball program. The announcement came Sunday, March 20 from then MSU Director of Athletics John Cohen.

Jans ushered in an unprecedented run of success over the last five seasons at New Mexico State where "The Man" guided the Aggies to a 122-32 record fueled by three NCAA Tournament trips.

Most recently, New Mexico State pulled a patented 12-5 upset over Connecticut during the 2022 Big Dance in Buffalo, New York. Jans led the Aggies to the program's first win in the NCAA Tournament since 1993. In the Round of 32, the Aggies held No. 4 seed Arkansas to season lows in both points (53) and field-goal percentage (.275).

Jans owned an impressive .765 winning percentage (143-44) through his six seasons as an NCAA Division I head men's basketball coach. The .765 clip entered the 2022-23 season third nationally among active head coaches only behind Gonzaga's Mark Few (.837) and Kansas' Bill Self (.768). Jans' 143 career wins is one of the highest totals for a head coach over his first six seasons in NCAA history.

Jans' program has been the WAC's standard bearer racking up four regular season championships and three WAC Tournament titles. The Aggies have been nearly unbeatable in the WAC since his arrival and amassed a 64-13 record in conference games. The .831 clip is the second-highest conference winning percentage in the nation since 2017-18.

Jans, a three-time WAC Coach of the Year, hit the 25-plus wins plateau during each of his first three seasons at New Mexico State. He is one of eight active NCAA Division I head coaches to accomplish the feat. The prestigious list is headed by Few, Self and Kentucky's John Calipari.

Protecting its home floor has been a staple of Jans' success. New Mexico State defended the Pan American Center with a 61-7 record (.897) sparked by 32-game winning streak over WAC opponents.

The Aggies have been showered with numerous awards and accolades. Jemerrio Jones was tabbed the 2017-18 WAC Player of the Year and Teddy Allen captured the 2021-22 WAC Player of the Year. Allen had a performance for the ages with a 37-point performance during New Mexico State's 70-63 victory over the Huskies in the 2022 NCAA Tournament.

Jans coordinated one of the nation's best turnarounds in 2014-15 as the head man at Bowling Green. He took the Falcons program that lost 20 games in 2013-14 and guided it to a record-setting 21-12 overall mark in 2014-15.

With the 21 wins, Jans became the first head coach in Falcons history to lead the team to 20 wins or more in his first year at the helm. The 2014-15 campaign also saw Jans lead BGSU to its first national postseason tournament victory since 1975 when the Falcons defeated Saint Francis (Pa.) in the 2015 Collegeinsider.com Tournament (CIT).

The historic season was capped by Jans being chosen by his peers as the National Association of Basketball Coaches' (NABC) top first-year head coach with the 2015 Joe B. Hall National Coach of the Year award.

NJCAA

8

Jans started his coaching career as an assistant coach at NCAA Division III Elmhurst College and NAIA Grande View College from 1991-96. He earned his first head coaching opportunity when he took the reigns at NJCAA Division II Kirkwood Community College in 1996-97.

Jans was named the Region XI Coach of the Year after guiding the Eagles to a 25-10 season, which included a conference title and the program's first-ever national tournament appearance. He followed up his rookie season with a 31-6 campaign highlighted by Kirkwood capturing the NJCAA Division II National Championship and Jans being named the National Coach of the Year.

Sandwiched in between his time at Independence Community College (1998-99) and Howard College (2001-03), Jans got his first taste of the Division I level as an assistant coach at Idaho (1999-2001) under David Farrar.

After Howard, he took over at Chipola Junior College and joined forces with Greg Heiar — who played for Jans in his first season as a head coach at Kirkwood CC and was a fellow assistant coach at Wichita State. Success continued to follow Jans as he led Chipola JC to its first conference title in a decade while finishing sixth at the NJCAA Division I National Tournament and finished 32-5 overall.

NCAA ASSISTANT/SPECIAL ASSISTANT

Jans returned to the Division I level, this time as an assistant coach at Illinois State (2004-07) on Porter Moser's staff before joining Gregg Marshall at Wichita State (2007-14).

The Shockers built the foundation of seven consecutive NCAA Tournament appearances with a 2010-11 NIT Championship which featured wins over Nebraska, Virginia Tech, Charleston, Washington State and Alabama.

Jans was instrumental in landing Ron Baker, a future All-American and NBA player, who helped guide WSU to its deep run to the NCAA Tournament Final Four in 2013.

The Shockers broke a lot of brackets that season, taking down Pittsburgh and the overall No. 1 seed Gonzaga to reach the Sweet 16 before taking down a hot La Salle and Ohio State team to earn Wichita State its first NCAA Final Four appearance since 1965.

In the final season of his first stint with the Shockers, Jans helped Wichita State set an NCAA record with a 35-0 start to the 2013-14 season. During that stretch, WSU ran through the Missouri Valley and became the first program to go undefeated in nearly 30 years.

The magical season also saw Fred VanVleet, Cleanthony Early and Baker earn first-team all-conference selections while Early and VanVleet notched All-America honors on top of VanVleet adding MVC Player of the Year to his mantle of awards.

PERSONE

Jans was a three-year starter at Loras College (1987-91) and was named a captain as a senior. During his time in Dubuque, Iowa, he helped the Duhawks break 16 scoring records and two NCAA Division III records for three-point shooting.

A graduate of Loras College in 1991, Jans earned his bachelor's degrees in marketing and in finance. He and his wife Sheri have two kids, Nick and Maddie Gazda.