<< 2022-23 GAMECOCK BASKETBALL >>

2022-23 SCHEDULE

OVERALL: 9-16 | SEC: 2-10

HOME: 6-6 | AWAY: 3-6 | NEUTRAL: 0-4 | NET: 253

NOVEMBER

2	-/-	Mars Hill (exhibition)	W, 80-41
7	-/-	SC State	W, 80-77
11	-/-	Clemson	W, 60-58
17	-/-	vs. Colorado State ^	L, 53-80
18	-/-	vs. Davidson ^	L, 60-69
20	-/-	vs. Furman ^	L, 60-79
25	-/-	USC Upstate	W, 68-53
30	-/-	at George Washington	L, 55-79
l			

DECEMBER

3	-/-	at Georgetown	W, 74-71 (OT)
11	-/-	Presbyterian	W, 68-57
14	-/-	at UAB	L, 70-84
17	-/-	vs. East Carolina %	L, 56-64
22	-/-	Western Kentucky	W, 65-58
30	-/-	Eastern Michigan	W, 64-54

JAN	IUARY		
3	-/-	at Vanderbilt*	L, 79-84 (OT)
7	-/-	#8/9 Tennessee*	L, 42-85
10	-/-	at Kentucky	W, 71-68
14	-/-	Texas A&M*	L, 53-94
17	-/-	Ole Miss*	L, 58-70
21	-/-	#16/17 Auburn*	L, 66-81
25	-/-	at Florida*	L, 60-81
28	-/-	at Georgia*	L, 78-81 (OT)
31	-/-	vs. Mississippi State*	L, 51-66

FEBRUARY

7	-/-	at Missouri*	L, 74-83
11	-/-	at Ole Miss*	1 p.m. • SECN
14	-/-	Vanderbilt*	6:30 p.m. • SECN
18	-/-	at LSU*	1 p.m. • SECN
22	-/-	#1/1 Alabama*	9 p.m. • ESPN/2/U
25	-/-	at #10/11 Tennessee*	6 p.m. • SECN
28	-/-	at Mississippi State*	9 p.m. • SECN

Arkansas*

MARCH

1-3 -/-

4	-/-	Georgia* 1 p.	m. • SECN
8-12	-/-	vs. SEC Tournament &	TBA
16-17	-/-	NCAA Tournament First Round =	TBA
18-19	-/-	NCAA Tournament Second Round	= TBA
23-24	-/-	Sweet 16 #	TBA
25-26	-/-	Elite 8 #	TBA
APR	II		

Final Four /

All home games in **bold** | All times listed Eastern | SECN+ - SEC Network + | SECN - SEC Network | CBSSN - CBS Sports Network * indicates SEC contest | ^ - Charleston Classic (Charleston, S.C.) | % - Greenville Winter Inv. (Greenville, S.C.) | & - SEC Tournament (Nashville, Tenn.) | = - NCAA Tournament First and Second Rounds (various sites) | # - NCAA Regionals (various sites) | / - Final Four (Houston, Texas) | ** rankings listed are at time of game

GAMECOCK.

ASSOCIATE DIRECTOR

COMMUNICATIONS & PUBLIC RELATIONS:

MICHAEL DeBATES // MDEBATES@MAILBOX.SC.EDU

CELL: 712-348-5863 // **TWITTER**: @MDEBATES

CAROLINA MEN'S BASKETBALL ON SOCIAL MEDIA:

#GAMECOCKS // #FOREVERTOTHEE

TWITTER AND INSTAGRAM: @GAMECOCKMBB

FACEBOOK: /GAMECOCKMBB

ON THE WEB: GAMECOCKSONLINE.COM



9-16. 2-10 SEC **SOUTH CAROLINA**

HEAD COACH: Lamont Paris (Wooster, '96;

Indiana State, '00) AT CAROLINA: 9-16 (1st season)

CAREER: 96-88 (6th season)

VS. VANDERBILT: 0-1

TOP SCORER: Jackson II (15.7 ppg) TOP REBOUNDER: Jackson II (6.2 rpg) **TOP ASSIST MAKER:** Johnson (3.4 apg) TOP SHOT BLOCKER: Gray (0.9 bpg) TOP STEALS LEADER: Brown (1.1 spg)

COMMUNICATIONS/PR: Michael DeBates

TWITTER UPDATES: @GamecockMBB

L, 63-65

13-12, 6-6 SEC **VANDERBILT**

HEAD COACH: Jerry Stackhouse (UNC, '99) **AT VANDY:** 52-66 (4th season)

CAREER: same VS. CAROLINA: 3-3

TOP SCORER: Robbins (14.2 ppg) **TOP REBOUNDER:** Robbins (6.6 rpg) TOP ASSIST MAKER: Manjon (3.5 apg) TOP SHOT BLOCKER: Robbins (3.0 bpg)

TOP STEALS LEADER: Manjon (1.0 spg) COMMUNICATIONS/PR: Gavin Nevill TWITTER UPDATES: @VandyMBB

TIPOFF NOTABLES

- > A New Chapter of Gamecock Men's Basketball is underway with first-year head coach Lamont Paris this season.
- > Paris, who has been a part of nine NCAA Division I Tournaments and 17 twenty-win seasons as a college head and assistant coach, was named the University of South Carolina's 33rd head coach by Director of Athletics Ray Tanner on Thursday, March 24, 2022.
- > This new-look Gamecock squad features eight new players (four transfers and four freshman) headlined by standout freshman forward Gregory "GG" Jackson II, the highest rated recruit in program history (recruit rankings started in early 2000s). He joined former Carolina standout PJ Dozier (2015-17) as the only five-star signees in program history.

GAME 26

VENUE: Colonial Life Arena (18,000) **BROADCAST:** SEC Network (on-site) PLAY-BY-PLAY: Mike Morgan

ANALYST: Joe Kleine

RADIO: Gamecock Radio Network **IN COLUMBIA:** 107.5 The Game PLAY-BY-PLAY: Derek Scott

ANALYST: Casey Manning **SIRIUSXM:** 133 or 190 | **SXM APP:** 961

WATCH: ESPN.com/watch LIVE STATS: GamecocksOnline.com

SERIES: Vandy leads, 33-31

IN COLUMBIA: Carolina leads, 18-12

NEUTRAL: SC leads, 2-1

SERIES TREND: Carolina has won fivestraight at CLA dating back to a 65-59 win on Feb. 13, 2014.

LAST MEETING: 84-79, Vanderbilt win in OT at Memorial Gym on Jan. 3, 2023.

NUMBERS OF NOTE

.691 - New head coach Lamont Paris spent the past five seasons as head coach at Chattanooga. He led the team to a 65-29 record the last three seasons and a berth in the 2022 NCAA Tournament after winning the SoCon Tournament Championship.

- 12 Paris was an assistant for 17 seasons prior to becoming a head coach in 2017-18. He was a part of 12 NCAA Tournament appearances (Division I and II) as an assistant, including a pair of Final Fours at Wisconsin in 2014 and 2015.
- 17 In 22 seasons as a head or assistant coach in college, Paris has been a part of 17 teams that have won 20-or-more games in a season.

14.9% - South Carolina returns just 14.9 percent of its scoring from the 2021-22 season (327 of 2,200 total points).

18.4% - The Gamecocks bring back just 18.4 percent of the team's minutes from the 2021-22 season (1,447 of 6,225 total minutes played).

COMING UP NEXT

> Carolina hits the road again for a trip to the Red Stick against LSU (12-13, 1-11 SEC). Tipoff is set for 1 p.m. (ET) at the Pete Maravich Assembly Center on Saturday. Courtney Lyle (pxp) and Carolyn Peck (analyst) will be on the call for the SEC Network braodcast.

PROBABLE GAMECOCK STARTERS (BASED ON TREND FROM PAST SEVERAL GAMES)

#	Name	Ht.	Wt.	Cl.	Hometown	PPG	RPG	Misc.
5	Meechie Johnson	6-2	180	So.	Cleveland, Ohio	12.2	3.9	Career-high 26 pts at UK (Jan. 10) ; made 6 3s in game
2	Chico Carter Jr.	6-3	192	Sr.	Columbia, S.C.	9.5	1.8	46-of-98 from 3 (46.9 %); hit game-winner vs. Clemson
1	Jacobi Wright	6-2	188	So.	Fort Mill, S.C.	6.2	1.8	Career-high 17 points in 64-61 win at Ole Miss (Feb. 11)
10	Hayden Brown	6-5	234	Gr.	Greer, S.C.	11.2	4.9	14 games scoring 10+; averaging 14.4 ppg over last five
33	Josh Gray	7-0	255	Jr.	Brooklyn, N.Y.	4.3	5.6	20 points, 14 rebounds (both career highs) vs. Arkansas (Feb. 4)
* in	dicates team leader							

2022-23 SOUTH CAROLINA BASKETBALL BROADCAST SPOT CHART

Ebrima Dibba Ee-BRIME-uh DEEB-ah CAROLINA MIN **PTS REB** AST FG% 3FG% FT% Career Highs: 19 points, 10 rebounds, 12 assists, 6 steals

AST

1.8

BLK

0.2

0.4

FG%

36.9

34.7

<u>3FG%</u>

34.4

30.8

ACADEMY I ATIN AMERICA

0.0

0.0

FG% 3FG%

0.0

67.6

FT%

75.8

73.8

FT%

33.3

23.1

T MILL **REB**

2.2

1.8

REB

0.4

1.8

Jacobi Wright

27.9

21.1

2.8

7.1

6.2

4.7

PTS

0.2

1.8

22-23

• Suffered season-ending Achilles injury in summer workouts; had successful surgey and will miss the entire 2022-23 season

• Played in 90 career games at Coastal Carolina (2018-22)

- Averaged 8.2 points, 5.2 assists and 4.8 rebounds per game over his four seasons as a Chant
- Standout student and was named to President's List (4.0 GPA) while at Coastal in 2021
- Has started eight games this season ; career-best six games in double figures this season (3 in SEC play)
- Scored career-high 7 in 64-61 win at Ole Miss (Feb. 11); 11 points at Missouri (Feb. 6)
 Had 13 points and made four 3s (career high) at Georgia (Jan. 28) first career SEC game in double-figures
- Came off the bench vs. Clemson (Nov. 11) and had 10 points, knocking down pair of 3s
 Started in the opener vs. SC State (Nov. 8) and had 14 points, five rebounds and four assists
 Played in 31 games (9 starts) in 2021-22; 4 games in SEC play with 4 assists (team 4-0 in those games)
- Shooting 46.9 percent (46-of-98) from behind the arc, the best mark in the SEC Chico Carter Jr.

10 double-figure outings; 2 20-point games; has seven games this season with 3 or more made 3s
Had 24 points in SEC opener at Vandy (Jan. 3); went 4-of-6 from 3, had 6 rebounds & 4 assists
Was 1-point shy of tying career-high with 26 points vs. Davidson (Nov. 18); was 6-of-8 from 3 FG% 3FG% FT% **AST** 1.8 46.9 (both career highs) and went 9-for-14 from the field in the game

• 16 points in 60-58 win vs. Clemson (Nov. 11); was 4-of-6 from 3 & hit game-winner with 0.9 seconds left

Tre-Vaughn Minott MY-not Career Career Highs: 8 points, 6 rebounds, 3 blocks, 2 steals

SR. - G - 6-3 22-23 47.5 47.3 56.5 78.7 1.6 8.3 Career 20.7 1.4 43.8 Career Highs: 27 points, 6 rebounds*, 9 assists, 3 steals

Career Highs: 17 points*, 6 rebounds*, 6 assists, 2 steals*, 1 block*

• Played in 14 games in 2021-22 with a pair of starts, averaging 2.0 points and 1.9 rebounds per game • Shot 81.3 percent from the floor (13-of-16) last season

Made six appearances in SEC play scoring four points at Miss. State (Feb. 1, 2022) and four points vs. No. 22/20 Tennessee (Feb. 5, 2022)
Had a career-high eight points in blowout win vs. Army (Dec. 22, 2021); Had six rebounds (tied

career high) and three blocks (career high) at Clemson (Dec. 18, 2021)

Meechie Johnson FT% 12.2 6.3 3.9 2.1 22-23 33.0 3.4 351 32.1 34.0 33.0 69.6 Career Career Highs: 26 points*, 8 assists*, 7 rebounds*, 4 steals

Has scored in double figures 15 of last 18 games; leads team in assists at 3.4 per game (10th in SEC)
 29-for-32 (90.6 percent) at the line in SEC play; his 54 3s made are 7th in SEC; team 3-0 when he scores 20+
 Scored career-high 26 points (6 3s) with 6 rebounds and 6 assists at UK (Jan. 10) to lead team to first win at Rupp Arena since 2009; first Gamecock since Sindarius Thornwell (2017) with 25, 5 & 5
 Hit 6 3s and had 25 points in 65-58 win over WKU (Dec. 22)
 Scored 17 points with 8 assists and 7 rebounds (both career highs) in OT win at Georgetown (Dec. 3)
 Played in 43 games in two seasons at Ohio State (2020-22) making five starts

• Led team with 18 points and two steals in 64-61 comeback road win at Ole Miss (Feb. 11)

Hayden Brown // THE CITADEL **PTS REB** AST FG% 3FG% FT% 22-23 Career 24 9 12 4 64 16 488 279 66.7 Career Highs: 37 points, 21 rebounds, 7 assists, 4 steals, 3 blocks*

Lett team with 18 points and two steats in 64-61 comerack road win at Ote Miss (reb. 11)
 Logged 19 points, six rebounds, three assists and a steal at Missouri (Feb. 7)
 Had 17 points and 10 rebounds at Georgia (Jan. 28) for first double-double in Garnet & Black
 In 111 career games at The Citadel (2017-2022), averaged 12.6 points, 6.7 rebounds and 1.7 assists while shooting 50.1 percent (516-of-1030) from the floor
 Became the second player in The Citadel's program history to score 1,400 points and collect 700 rebounds
 Two-time, First Team All-SoCon selection (2021, 2022); averaged 18.8 pts and 9.5 reb in 2021-22

Zachary Davis // DENMARK-OLAR REB **AST** FG% 3FG% 22-23 12.7 2.2 2.0 0.7 39.2 12.0

Season Highs: 13 points*, 6 rebounds*, 2 assists*, 2 blocks*, 2 steals*

• Led team with career-high 13 points vs. Texas A&M (Jan. 14); first career game in double figures Pulled down career-high six rebounds and had his first career block vs. EMU (Dec. 30)

• Made first career start vs. Upstate (Nov. 25); had seven points and four rebounds in 25 minutes • As a senior in HS, led Denmark-Olar to an 18-7 record after averaging 24.2 points, 9.3 rebounds, 8.2

assists, 3.1 steals and 2.6 blocks per game ; dad, Hercules, was high school coach ; two-time all-state pick Named 2022 1A Boys South Carolina Basketball Coaches Association Player of the Year

Ja'Von Benson JUH-Von 22-23 3.2 6.9 0.6 8.0 0.2 12.5 32.4 0.0 25.0 18.2 21 2.5 30.0 Career Career Highs: 8 points, 8 rebounds, 2 blocks, 1 steal

• Played in six games, averaging 3.3 points and 4.2 rebounds per contest in 2021-22 • Had six points and five rebounds in season-high 17 minutes at Clemson (Dec. 18, 2021) • Scored career-high eight points vs. Allen (Dec. 14, 2021); went 3-for-6 from the floor

• Pulled down a career-high eight rebounds in season-opening win vs. USC Upstate (Nov. 9, 2021) • Led Ridge View to back-to-back state titles his junior and senior year of high school

23

Gregory "GG" Jackson II FR. - F - 6-9 - 215 - COLUMBIA, S.C. // RIDGE VIEW PTS REB BLK FG% 3FG%

Has scored in double-figures in 21 of 25 games as Gamecock; team's leading scorer/rebounder; 8 20-point games
Had career-high 30 points vs. No. 16/17 Auburn (Jan. 21); missed first eight shots and finished game 10-06-13 (76.9%)
First 30-point game by a freshman in program history since Bruce Ellington (31) on Dec. 22, 2010 at Furman
Pulled down career-high 16 rebounds vs. WKU (Dec. 22); most rebounds in game since Chris Silva (17 - 3/5/19 at A&M)
Had 22 points (all in second half) in comeback road win at Georgetown (Dec. 3)
Scored 18 points and pulled down 10 rebounds for double-double in his collegiate debut against SC State (Nov. 8)
Highest ranked incoming freshman in program history and joined former standour PJ Dozier as the only five-star signees
Was named MVP of the 2022 National Basketball Players Association (NBPA) Top 100 Camp in early July
Avg. 22.1 points, 10.9 rebounds & 2.3 blocks per game in helping lead Ridge View to second-straight 5A title

Season Highs: 30 points*, 16 rebounds*, 4 steals*, 3 blocks*, 3 assists*

• Came off the bench and scored a career-high eight points in 74-64 win over EMU (Dec. 30) Daniel Hankins-Sanford Had career-high eight rebounds (three offensive) in just 12 minutes of action vs. WKU (Dec. 22)

// JULIUS L. CHAMBERS FR. - F - 6-8 - 233 - CHARLOTTE, N.C. REB FG% 3FG% FT% BLK 2.5 2.4 0.1 33.3 28.6 Season Highs: 8 points*, 8 rebounds*, 3 assists*, 1 block*, 1 steal*

• Three-star prospect, rated in the top-200 nationally and fifth in the state of the North Carolina via 247Sports Played varsity all four years at Julius L. Chambers High School (2018-22) • As a senior, led the Cougars to a 22-7 overall record after averaging 16.5 points, 7.9 rebounds, 1.9 steals and 1.8 assists per game; averaged 21.4 points, 9.9 rebounds, 2.4 assists and 2.0 blocks as a junior

31

Benjamin Bosmans-Verdonk BOSE-mans-ver-DONK 6-9 - 250 - LOMMEL, BELGIUM // ILLINOIS BLK FG% 3FG% FT% 22-23 38.8 2.3 3.3 0.3 0.0 59.3 1.6 2.2 Career 9.9 0.1 41.4 0.0 50.0 Career Highs: 8 points*, 10 rebounds, 6 assists, 2 steals*, 2 blocks

• Matched career-high with eight points vs. Upstate (Nov. 25); added seven rebounds, eight assists, pair of steals and a block; team was +22 in his 30 minutes on the floor
• Graduated in three years from Illinois and is currently enrolled in South Carolina School of Law
• Saw limited action in 41 games with two starts in three seasons at Illinois (2019-22)
• Played in a career-high 24 games for the Illini in 2021-22, averaging 1.6 points and 2.1 rebounds in 7.8 minutes

per contest • Shot 47.2 percent (17-for-36) from the floor in redshirt sophomore season at Illinois • Was on pair of NCAA Tournament teams (2021, 2022) Big Ten Champion squads (2021, 2022) • Has made career-high eight starts this season; five games (four in SEC play) with 10+ rebounds

JOSH GRAY JR. - F - 7-0 - 255 - BROOKLYN, N.Y. // LSU **REB BLK** MIN PTS FG% 3FG% FT% 0.0 0.9 53.0 5.6 3.1 4.0 0.7 52.4 0.0 42.0 Career Highs: 20 points*, 14 rebounds*, 3 blocks*, 2 steals*, 2 assists*

• Pulled down career-high 14 rebounds vs. Miss. State (Jan. 31); eight of them were offensive boards • Notched first career double-double with 11 points and 13 rebounds at Florida (Jan. 25) • Had game-high 10 rebounds in just 19 minutes vs. Clemson (Nov. 11) • Saw action in 25 games (three starts) during first season in Garnet and Black in 2021-22; 2.9 ppg & 3.5 rpg

• Had 20 points, 14 rebounds (both career highs) vs. Arkansas (Feb. 4); went 9-of-14 (64.2%) with 5 dunks

FORD COOPER JR. N.C. // MISSOURI STATE **REB** FG% 3FG% FT% 22-23 8.0 1.0 0.8 0.2 21.7 21.1 100 Career 10.2 1.5 0.9 0.8 27.8 Career Highs: 7 points, 7 rebounds, 5 assists, 3 steals, 1 block

- Has played in a career high 16 games so far this season for the Gamecocks
- Scored six points (most as Gamecock) and hit two 3s vs. Texas A&M (Jan. 14)
- Played 16 minutes off the bench in 74-71 overtime road win at Georgetown (Dec. 3)
- Had four points and a pair of rebounds vs. USC Upstate (Nov. 25) in 28 minutes
- Played one season at Missouri State (2019-20) and saw action in 27 games, making five starts

ELI SPARKMAN FR. - G - 6-0 - 153 CLEVELAND, TENN. Joined team as walkon prior to academic year

- projected starters shaded in gray
- projected starters based on previous game
- * career high reached this season

STAT COMPARISON NCAA CAROLINA VANDY Rank Record 9-16 13-12 281/180 Conference Record 2-10 Current Streak Scoring Avg. 64.1 71.2 330/179 Opponent Scoring Avg. 72.7 72.0 258/239 Scoring Margin 334/237 -8.6 -0.8 40.0 42.1 339/296 Field Goal % Opponent Field Goal % 47.1 43.9 333/204 3-Point Field Goal % 32.6 33.2 260/235 254/89 Opponent 3-Point Field Goal % 34.9 32.0 3-Point Field Goals Made PG 7.8 8.2 131/88 84/46 3-Point Field Goal Attempts PG 24.8 Free Throw % 63.6 71.6 338/175 Opponent Free Throw % 67.3 71.0 Rebounding Avg. 34.6 36.6 Opponent Rebounding Avg. 34.8 35.8 Rebounding Margin -0.2 +0.8 Turnovers Avg. 13.4 11.1 253/43 Opponent Turnover Avg. 10.8 10.3 322/334 10.9 11.8 324/281 Assists Avg. 2.7 Blocks Avg. 4.5 249/39 5.2 4.9 307/326

NCAA stats games through Sunday, Feb. 12

INTERVIEW POLICIES

Steals Avg.

All interview requests must be made in advance to Associate Director. Michael DeBates in the South Carolina Athletics Communications and Public Relations Office.

Post-Game Interview Policy: After each home game, the South Carolina student-athletes will address the media first, then head coach Lamont Paris. Visiting team press conferences may be conducted via Zoom. Each team will provide a link to its own press conference. There may be exceptions in which the visiting head coach will come to the media room for an in-person press conference. (Depending on deadline, this may be altered on a game-by-game basis).

Road Interview Policy: Interviews with coach Paris and Gamecock student-athletes while on the road will be scheduled according to the home/event post-game media procedure (non-conference play).

All interviews are to be coordinated through the Communications and Public Relations Office. This allows the staff to arrange the interview when it best suits the student-athlete's and the reporter's schedules. Please contact the Communications and Public Relations Office in advance to make your interview requests. Media are not permitted to contact student-athletes on their own at any time.

All interviews will take place at the designated media interview site for that day as listed in the weekly availability schedule.

Dormitory, apartment and cell phone numbers for student-athletes will not be provided to the media. Should you need to conduct a telephone interview with a student-athlete, a call will be placed to you from the student-athlete at a mutually agreeable time.

SOUTH CAROLINA MEDIA RELATIONS

Michael DeBates, primary contact Associate Director

cell: 712-348-5863

e-mail: mdebates@mailbox.sc.edu Twitter: @mdebates

SOUTH CAROLINA MEN'S BASKETBALL ONLINE

Website: www.GamecocksOnline.com/sports/mens-basketball Facebook: www.Facebook.com/GamecockMBB Twitter: @GamecockMBB Instagram: @GamecockMBB

NOTABLE NUMBERS

> Carolina recently shot a season-best 52.0 percent (26-50) at Mizzou (Feb. 7). Five of the six games Carolina has shot above 40.0 percent in SEC play have been on the road. The team is 2-3 in those games.

> Paris was a part of the Wisconsin coaching staff that made seven straight appearances in the NCAA Tournament. Included in that stretch was a National Championship Game appearance (2015), Final Four (2014) and four Sweet 16s (2011-12,

> Josh Gray is averaging 10.7 rebounds per game over his last seven outings. He leads the team with 10+ rebounds in five

games (four in

SEC play).

> Hayden Brown is averaging 14.4 points per game over the team's last five dating back to a 17-point, 10-rebound double-double at Georgia (Jan. 28).

A SOUTH CAROLINA WIN WOULD ...

2016-17).

- Be Lamont Paris' first career SEC home victory
- Be the team's sixth-straight win at home over Vanderbilt dating back to a 65-59 win on Feb. 13, 2014.
- Mark back-to-back SEC wins for the first time under Paris

MR. WRIGHT

> Jacobi Wright led south Carolina to a 64-61 comeback road victory at Ole Miss (Feb. 11). He started and scored a career-high 17 points on 6-of-9 shooting (3-of-5 from behind the arc.). Wright made a clutch 3-pointer with 44 seconds to go to put Carolina ahead for good, 61-59. Hayden Brown added a team-high 18 points and Meechie Johnson scored six of the team's final nine points in the last 1:19 of the game. The victory snapped an eight-game losing skid in league action. It was just Carolina's fourth win all-time in Oxford.

BIG MOVES FOR BIG JOSH

> Josh Gray has recently put the best stretch of his career together over the past seven games dating back to No. 16/17 Auburn (Jan. 21). Over the stretch he's averaging 8.4 points and 10.7 rebounds per game. Gray has 35 offensive rebounds (5.0 per game) and 40 defensive rebounds (5.7 per game) in the stretch. He's 24-of-45 from the field, good for 53.3 percent. Gray has done all this while averaging 23.0 minutes per game for an extremely high rate of efficiency. He had his first career double-double at Florida (Jan. 25) with 11 points and 13 rebounds. He pulled down a career-high 14 rebounds (eight offensive) vs. Miss. State (Jan. 31). He followed that performance up with 14 more rebounds and a career-high 20 points for his second double-double in the last five four games. Against the Razorbacks, Gray was 9-for-14 (64.3 percent) with five dunks.

TOUGH ONE IN OT IN ATHENS

> South Carolina's 12-game win streak against Georgia (dated back to Jan. 4, 2017) was recently snapped at Stegeman Coliseum on Jan. 28. The Gamecocks fell in OT, 81-78, in a game they led for 33 minutes and led by double digits with 6:31 to go in regulation. The Bulldgos took advantage of a favorable whistle late, going 19-for-25 (76.0 percent) at the line in the second half and OT period. Fouls were in Georgia's favor 17-8 the final 35 minutes of

the game. Six of the Bulldogs eight points in OT came at the free throw line. The Gamecocks fell to 0-2 in OT games in league play with the loss. Five players scored in double figures for Carolina and the team knocked down a season-high 13 3s. Chico Carter Ir. (4-for-5) and Jacobi Wright (4-for-5) were a combined 8-for-10 from behind the arc.

TWO DOUBLE-DOUBLES PLEASE

> GG Jackson (20 points, 10 rebounds) and Josh Gray (11 points, 13 rebounds) each posted double-doubles in Carolina's recent trip to Gainesville to face Florida (Jan. 25). Gray's 11 points were the first time he's scored in double figures and his 13 boards were a career-high. It marked his first double-double in college. Jackson's double-double was his team-leading third of the season and first in SEC action. The last time two players had double-doubles for Carolina was Maik Kotsar and Keyshawn Bryant on Feb. 26, 2020 in a 94-90 win over Georgia at CLA.

3EECHIE JOHNSON EN FUEGO

> Transfer point guard Meechie Johnson went on a tear after a breakout game in a road win at Georgetown back on Dec. 3. He scored in double-figures in 10-straight games (best mark of his career and was snapped vs. Ole Miss on Jan. 17) and averaged 16.8 points, 4.7 rebounds and 3.9 assists per game in the stretch. He went 58-of-137 (42.3%) from the field, 30-of-83 (36.1%) from 3 and 22-of-29 (75.9%) at the free throw line (has made 18-straight FTs to start league play which leads the SEC). The Cleveland, Ohio, native scored a career-high 26 points on Jan. 10 in helping lead the Gamecocks to their first win at Rupp Arena over Kentucky since 2009. He also led the team with six rebounds and six assists. Johnson became the first South Carolina player with 25 points, five rebounds and five assists in a game since Gamecock great Sindarius Thornwell (25 points, eight rebounds and six assists) on March 4, 2017 at Ole Miss. He had

CAROLINA BENCH PRODUCTION

GAME	SC-OPP	DIFE.	SC HIGH BENCH SCORER
SC State	13-40	-27	Hankins-Sanford, 5
Clemson	18-17	+1	Wright, 10
vs. Colorado State	15-27	-12	Wright, 8
vs. Davidson	4-15		ay, Hankins-Sanford, 2
vs. Furman	12-31	-19	Wright, 7
USC Upstate	6-18	-12	Cooper Jr., 4
at George Washingto		+11	Johnson, 6
at Georgetown	8-6	+2	Wright, 6
Presbyterian	10-21	-11	Wright, 6
at UAB	6-11	-5	Wright, 6
vs. East Carolina	4-8	-4	Gray, Wright, 2
Western Kentucky	5-8	-3	Wright, 3
Eastern Michigan	17-7	+10	Hankins-Sanford, 8
at Vanderbilt	10-64	-54	Gray, 5
Tennessee	12-35	-23	Wright, 7
at Kentucky	11-31	-20	Hankins-Sanford, 5
Texas A&M	14-31	-17	Cooper Jr., 6
Ole Miss	13-10	+3	Davis, 6
Auburn	10-14	-4	Gray, 6
at Florida	21-20	+1	Gray, 11
at Georiga	16-27	-11	Wright, 13
Miss. State	9-12	-3	Wright, 7
Arkansas	4-20	-16	Wright, 4
at Missouri	23-25	-2	Jackson II, 23
at Ole Miss	7-26	-19	Jackson II, 5
Vanderbilt			
at LSU			
Alabama			
at Tennessee			
at Miss. State			
Georgia			

CAROLINA SPECIALTY STATS

(PP) points in paint; (OT) points off turnovers; (2nd) second chance points; (FB) fast break points

(South Carolina-Opponent)

GAME	PP	OT	2ND	FB
SC State	34-22	16-15	24-6	17-18
Clemson	20-30	16-25	8-6	4-12
vs. Colorado State	14-54	11-19	11-5	0-7
vs. Davidson	30-28	14-14	10-8	11-2
vs. Furman	32-24	4-23	10-10	3-18
USC Upstate	40-36	13-4	10-12	5-2
at George Washington	22-34	10-11	6-23	11-16
at Georgetown	34-36	4-23	21-11	4-10
Presbyterian	36-36	14-10	12-3	8-4
at UAB	26-40	19-14	12-19	10-6
vs. East Carolina	26-22	6-16	16-4	0-10
Western Kentucky	20-26	7-10	11-7	7-11
Eastern Michigan	34-10	14-7	12-4	12-6
at Vanderbilt	32-36	14-11	8-6	4-20
Tennessee	16-36	4-20	2-20	6-8
at Kentucky	26-32	9-20	21-12	6-12
Texas A&M	16-38	21-18	7-27	7-10
Ole Miss	30-20	9-10	6-8	13-15
Auburn	20-46	5-22	7-12	9-27
at Florida	26-40	4-16	21-7	3-21
at Georgia	28-40	10-17	20-8	2-10
Miss. State	16-42	11-21	19-12	2-19
Arkansas	34-38	14-8	12-10	8-8
at Missouri	28-22	7-18	11-12	10-11
at Ole Miss	18-24	14-16	9-10	6-12
Vanderbilt				
at LSU				
Alabama				
at Tennessee				
at Miss. State				
Georgia				
SC Total	658	277	317	166
SC Average	26.3	11.1	12.7	6.6
Opp Total	772	388	254	285
Opp Average	30.9	15.5	10.2	11.4



SOUTHEASTERN **CONFERENCE STANDINGS**

As of Sunday, Feb. 12, 2023

Team	Conference	Overall
Alabama	12-0	22-3
Texas A&M	10-2	18-7
Tennessee	8-4	19-6
Missouri	7-5	19-6
Auburn	7-5	17-8
Kentucky	7-5	16-9
Arkansas	6-6	17-8
Vanderbilt	6-6	13-12
Florida	6-6	13-12
Mississippi State	5-7	17-8
Georgia	5-7	15-10
Ole Miss	2-10	10-15
South Carolina	2-10	9-16
LSU	1-11	12-13

SCORES AND SCHEDULE IN THE SEC

Saturday, February 11

- *at Georgia 75, Kentucky 68
- *South Carolina 64, at Ole Miss 61
- *#3 Alabama 77, at Auburn 69
- *Vanderbilt 88, at Florida 80
- *Mississippi State 70, at Arkansas 64
- *Missouri 86, at #6 Tennessee 85
- *Texas A&M 74, at LSU 62

Tuesday, February 14

- *Vanderbilt at South Carolina SECN 6:30 pm
- *Missouri at Auburn ESPN/2/U 7:00 pm
- *LSU at Georgia SECN 8:30 pm

Wednesday, February 15

- *Ole Miss at Florida SECN 6:30 pm
- *Alabama at Tennessee ESPN2/U 7:00 pm
- *Kentucky at Mississippi State SECN 8:30 pm
- *Arkansas at Texas A&M ESPN2/U 9:00 pm

Saturday, February 18

- *Tennessee at Kentucky CBS 1:00 pm
- *South Carolina at LSU SECN 1:00 pm
- *Florida at Arkansas ESPN2 2:00 pm
- *Mississippi State at Ole Miss SEĈN 3:30 pm
- *Georgia at Alabama SECN 6:00 pm
- *Texas A&M at Missouri ESPN2 6:00 pm
- *Auburn at Vanderbilt SECN 8:30 pm

- Tuesday, February 21
 *Tennessee at Texas A&M ESPN/2/U 7:00 pm
- *Mississippi State at Missouri SECN 7:00 pm
- *Georgia at Arkansas SECN 9:00 pm

Wednesday, February 22

- *Kentucky at Florida ESPN/2 7:00 pm
- *Vanderbilt at LSU SECN 7:00 pm
- *Alabama at South Carolina ESPN/2/U 9:00 pm *Ole Miss at Auburn SECN 9:00 pm

ASSOCIATED PRESS TOP 25

Week 15 (Feb. 13, 2023)

RK	TEA	М	REC	PTS	TREND
1	A	Alabama (38)	22-3	1523	12
2	囁	Houston (22)	23-2	1503	-
3	20	Purdue (2)	23-3	1408	4 2
4	Media	UCLA	21-4	1302	13
5	8	Kansas	20-5	1283	14
6	¥	Texas	20-5	1214	¥1
7	¥	Virginia	19-4	1212	1
8	A.	Arizona	22-4	1139	₩4
9	탕	Baylor	19-6	1072	Λ5
10	T	Tennessee	19-6	896	↓4
11	THE	Marquette	20-6	815	± 1
12	7	Kansas State	19-6	790	1-1
13	(%	Gonzaga	21-5	761	13
14	Ψ	Indiana	18-7	717	↑4
15	U	Miami	20-5	693	14
16	X	Xavier	19-6	642	√ 3
17	sign	Saint Mary's	22-5	567	√ 2
18	8	Creighton	17-8	517	Λ5
19	4	Iowa State	16-8	396	√ 8
20	8	UConn	19-7	358	11
21	49-	San Diego State	20-5	271	14
22	TOU	TCU	17-8	204	¥ 5
23	1	NC State	20-6	140	¥1
24	4	Providence	18-7	136	↓4
25	-	Florida Atlantic	24-2	117	Φ1

Others receiving votes: Missouri 114, Northwestern 96, Illinois 84, Pittsburgh 82, Nevada 36, Oklahoma State 23, Texas A&M 16, Oral Roberts 9, Iowa 5, Arkansas 4, Rutgers 2, Charleston 1, Maryland 1,

Dropped from rankings: Rutgers 24

COACHES POLL TOP 25

Week 15 (Feb. 13, 2023)

RK	TEA	М	REC	PTS	TREND
1	A	Alabama (15)	22-3	782	^2
2	Ч	Houston (15)	23-2	775	-
3	200	Purdue (1)	23-3	728	4 2
4	Mela	UCLA	21-4	679	1 ↑3
5	\forall	Texas	20-5	642	11
6	<u>y</u>	Virginia (1)	19-4	634	13
7	8	Kansas	20-5	624	11
8	A	Arizona	22-4	554	ψ_4
9	₽,	Baylor	19-6	549	13
10	To	Marquette	20-6	455	_
11	T	Tennessee	19-6	438	√ 6
12	(%)	Gonzaga	21-5	368	14
13	u	Miami	20-5	360	↑ 7
14	7	Kansas State	19-6	354	√ 3
15	Ψ	Indiana	18-7	346	1€3
16	X	Xavier	19-6	328	↓ 1
17	ogo	Saint Mary's	22-5	305	√ 3
18	4	Iowa State	16-8	238	√ 5
19	8	Creighton	17-8	226	↑ 7
20	4	San Diego State	20-5	158	13
21	4	Providence	18-7	151	4 4
22	-	NC State	20-6	128	2.1
23	0	UConn	19-7	119	√ 2
24	ten	TCU	17-8	78	√ 5
25	δp	Texas A&M	18-7	65	11

Others receiving votes: Northwestern 54, Florida Atlantic 49, Illinois 41, Pittsburgh 35, Clemson 21, Rutgers 21, Maryland 20, Oklahoma State 15, Missouri 15, Nevada 13, Auburn 13, Duke 12, Iowa 4, Charleston 2, Oral Roberts 1

Dropped from rankings: Duke 24, Clemson 24

SERIES BREAKDOWN

> Teams have split the last six outings. All three of Vanderbilt's wins have come on their home floor at Memorial Gym.

> The Gamecocks have won by double-digits in two of the last three gmaes at CLA.

> Carolina has won five of the last eight matchups dating back to Jan. 6, 2018, including five-straight at CLA dating back to a 65-59 win on Feb. 13, 2014.

LAST 10 VS. VANDERBILT (33-31, COMMODORES LEAD ALL-TIME)

H: 18-12 ; A: 11-20 ; N: 2-1						
J. 9, 2016	Н	69-65	W			
F. 18, 2017	Α	62-71		L		
J. 6, 2018	Н	71-60	W			
J. 16, 2019	Α	74-71	W			
J. 25, 2020	Η	90-64	W			
M. 7, 2020	A	74-83		L		
J. 30, 2021	Α	81-93		L		
J. 8, 2022	Α	72-70	W			

70-61

79-84 (OT)

W

L

TRACKING GG

J. 26, 2022 H


J. 3, 2023 A

> Highly touted freshman Gregory "GG" Jackson II is currently one of two freshmen in the country averaging at least 15.0 points and 6.0 rebounds per game. Alabama's Brandon Miller (18.8 points, 8.2 rebounds) is the only other player on the list. Jackon's 15.7 points per game average is fifth nationally amongst freshmen. Jackson has had a team-high, eight 20-point games this season. His eight 20-point games are the most by a Gamecock freshman since Carolina joined the SEC in 1991-92.

NATIONAL FRESHMEN SCORING LEADERS

1. Brandon Miller (Alabama) - 19.2 ppg
2. Keyonte George (Baylor) - 16.8 ppg
3. Nate Calmese (Lamar) - 16.8 ppg
4. Brice Sensabaugh (Dhio State) - 16.4 ppg
5. Gregory "GG" Jackson II (South Carolina) - 16.1 ppg
6. Judah Mintz (Syracuse) - 15.4 ppg
7. Aidan Mahaney (St. Mary's) - 15.1 ppg
78. Kyle Filipawski (Duke) - 14.8 ppg
78. Jett Howard (Michigan) - 14.8 ppg
78. Taylor Hendricks (UCF) - 14.8 ppg
78. Jackson Paveletzke (Wofford) - 14.8 ppg

Through games played Sunday, Feb. 12*



NOTABLE NUMBERS

54 3s

Meechie Johnson has made 54 3s so far this season through 25 games played (2.2 per game), which is 7th most right behind UT's Santiago Vescovi (56). Johnson's made four or more 3s four times and the team is 4-0 in those games.



Jackson scored a career-high 30 points vs. No. 16/17 Auburn (Jan. 21). He beame the first freshman in program history with a 30-point game since Bruce Ellington (31 points on 12/22/10 at Furman).

14

Josh Gray pulled down a career-high 14 rebounds in back-to-back games vs. Miss. State (Jan. 31) and Arkansas (Feb. 4). 15 of those 28 boards were on the offensive end. He leads the team in SEC action, averaging 7.4 rebounds per game. Gray has had five 10+ rebound games this season.

two games in the 10-game scoring stretch where he made six 3s: vs. Western Kentucky (Dec. 22) and at Kentucky (Jan. 10).

SHOWING UP AT RUPP

> The Gamecocks shocked Big Blue Nation with a 71-68, wire-to-wire victory on Jan. 10 thanks to a career-high 26 points from Meechie Johnson (6-of-10 from 3). It was Carolina's first win at Rupp Arena since 2009 and just its third all-time since joining the SEC in 1992. Lamont Paris joined Eddie Fogler (1997) and Darrin Horn (2009) as the only Gamecock head coaches all-time to win in the historic building. The Gamecocks out-rebounded the Wildcats 32-28 and held a 21-12 advantage in second chance points. Carolina made a season-high 11 3s and shot 55.0 percent (11-of-20) from behind the arc.

FREE THROWS FREE THROWS FREE THROWS FREE THROWS

> Vanderbilt took a hard-fought game over the Gamecocks on SEC opening night (Jan. 3), 84-79 in overtime at Memorial Gym. Hayden Brown forced OT with a made alley-op with .03 seconds remaining. In OT, the Commodores went 13-of-14 at the free throw line, nearly shooting as many free throws as Carolina did the entire game (15). Chico Carter Jr. led the Gamecocks with 24 points, six rebounds and four assists. It was Carter's first career 20-point game in SEC play.

REAL RECOGNIZE REAL

> GG Jackson was named the CBS Sports/USB-WA Freshman of the Week for the second time this season on Tuesday, Jan. 3, fresh off a game in which he scored a career-high 24 points in the non-conference finale vs. Eastern Michigan (Dec. 30), squaring off against the Eagles' Emoni Bates. Jackson had a game-high nine rebounds and also made a career-best four 3s in the contest.

GG WAS HITTIN' FROM THREE

> GG Jackson scored 24 points in the team's 74-64 win over Emoni Bates and Eastern Michigan in the non-conference finale. He made a career-high four 3s and also pulled down a game-high nine rebounds. Carolina had its best first half of the season, scoring 40 points while shooting 54.8 percent (17-of-31) in building a double-digit advantage over the Eagles. The Gamecocks were dominate on the glass again with a 46-30 advantage. Chico Carter Jr. has 15 points and was an efficient 6-of-7 from the floor. Meechie Johnson had 10 to extend his double-figure scoring streak to six games. Carloina finished the non-conference slate a perfect 6-0 at CLA.

MEECHIE ON THE NICE LIST

> Meechie Johnson scored a career-high 25 points, going 6-of-11 from downtown, in a 65-58 victory over Western Kentucky (Dec. 22) right before Christmas. He had 15 points in the first half after going 5-of-8 from behind the arc. GG Jackson pulled down a career-high 16 rebounds (most by a Gamecock since Chris Silva had 17 at A&M on 3/5/19) and added 12 points for his second double-double of the season. The Gamecocks pulled down a season-high 51 rebounds and also limited the Hilltoppers to just 36.4 percent shooting and 20 made field goals, both season lows for opponents. WKU came into the game fourth in the nation in 3-point shooting at 42.1 percent. The Gamecocks limited the Hilltoppers to just 13.6 percent (3-of-22) from distance.

ROAD DAWGS

> Carolina bounced back from a tough road loss to start its two-game D.C. road swing with a 74-71 overtime victory at Georgetown (Dec. 3). Meechie Johnson made the go-ahead, 3-point basket with 25 seconds to go. He had a career day with 17 points, eight assists and seven rebounds - all career highs. GG Jackson scored a team-high 22 points (9-for-19 FGs), all coming in the second half after going 0-for-5 the first 20 minutes. The Gamecocks trailed by 11 at the half. In the second half and overtime, South Carolina combined to shoot 20of-37 (54.1 percent) from the field. The Gamecocks were 15-for-21 (71.4 percent) on 2-point shots in the second half and overtime combined. It was the team's first true road win and first win away from Colonial Life Arena this season.

HOME SWEET HOME

> The Gamecocks snapped a three-game skid with a big comeback victory at home, 68-53, over USC Upstate on Black Friday (Nov. 25). Trailing by three at halftime, Carolina dominated the final 20 minutes, outscoring the Spartans 40-22 in the second half. The Gamecocks shot 58.1 percent (18for-31) in half two. Freshman sensation Gregory "GG" Jackson II scored a career-high 22 points with an efficient 8-for-14 shooting day, including 3-of-6 shooting from behind the arc. Carolina was shorthanded, missing two starters in Chico Carter Jr. and Meechie Johnson. Sophomore Jacobi Wright and freshman Zachary Davis started in their place. Wright had 10 points and Davis had seven points and four rebounds. Davis and Jackson in the starting five marked the first time since Nov. 30, 2018 two freshmen cracked the starting lineup (Keyshawn Bryant and AJ Lawson) for Car-

EXTRA! EXTRA! READ ALL ABOUT HIM -JACKSON II EARNS SEC FRESHMAN OF THE WEEK

> Forward Gregory "GG" Jackson II was named SEC Freshman of the Week on Monday, Nov. 14, after leading the Gamecocks to a pair of wins the first week of the season. He averaged 15.0 points and 9.0 rebounds.

CASH MONEY CARTER CLOSES OUT TI-GERS IN RIVALRY MATCHUP AT CLA

> Chico Carter Jr. went the length of the floor and made a contested jumper with 0.9 seconds left to lead South Carolina to victory over in-state rival Clemson, 60-58. The Columbia, S.C., native scored a game-high 16 points and went 4-of-6 from deep. Gregory "GG" Jackson II had 12 points and eight rebounds. Jacobi Wright added 10 points off the bench and Josh Gray contributed with a game-high 10 rebounds and three blocks. It marked the team's first win at home vs. the Tigers since a 68-45 victory on Dec. 19, 2014. New head coach Lamont Paris became the first Gamecock coach since Dave Odom (won 81-59 on 12/8/01 at Clemson) to defeat Clemson in his first season.

NEWCOMERS SHINE NIGHT ONE

> The team opened the season with an 80-77 victory over SC State on Tuesday night led by the oldest player on the team, graduate transfer Hayden Brown, and the youngest player on the team, freshman Gregory "GG" Jackson II; Brown had 21 to lead all scorers and Jackson had 18 points and a game-high 10 rebounds for his first career double-double; sophomore Jacobi Wright had a career-high 14 points after going 3-for-5 behind the arc in the first victory of the Lamont Paris era.

PARIS WELCOMES TWO PALMETTO PRODUCTS ON SIGNING DAY

> Arden Conyers and Collin Murray-Boyles, both Palmetto State products, each signed National Letters of Intent to continue their athletic careers as Gamecocks in the fall of 2023 on Nov. 9 as a part of the early signing period. They're the first high school signees in Garnet & Black under Paris' watch at Carolina. Convers, a 6-6, 180-pound guard from Blythewood, S.C., is the third ranked player in the state per 247Sports and No. 4 by On3. com. He ranks just outside the top-200 nationally. An all-region pick last season at Westwood High School, he averaged 18.5 points, 5.8 rebounds and 1.5 assists per game for the Redhawks. He will hit the 1,000-career point mark in his senior season. He was recently named one of five to the South Carolina Basketball Coaches Association (SCBA) Elite Boys Preseason Team. Murray-Boyles, a 6-7, 200-pound forward from Columbia, S.C. is the third-ranked player in the state and No. 117 in his class via On3.com. He is set to finish his high school career this winter at Wasatch Academy in Mount Pleasant, Utah after prepping at AC Flora the past three seasons. He helped lead the Falcons to a 24-7 record as a junior and appearance in the state title game. Murray-Boyles averaged 18.3 points, 11.4 rebounds, 5.3 blocks and 2.5 assists per game last season at Flora. His older brother played collegiately at UNC Pembroke.

ORDER ON THE COURT

> The Honorable L. Casey Manning enters his 30th season as an analyst for men's basketball games on the Gamecock Radio Network. He joined the broadcast team for the 1993-94 season and worked alongside legendary South Carolina play-by-play man Bob Fulton. Manning has worked alongside current play-by-play man Derek Scott since 2016-17. The Gamecocks advanced to the school's first ever Final Four their first year working together. Manning, a Dillon, S.C. native, played for the Gamecocks from 1970-73 and made history as the first African-American scholarship player in program history. He graduated from the South Carolina School of Law in 1977 and has served as Circuit Court Judge for the Fifth Judicial Court since 1994. Manning retired on Dec. 31, 2022.

> On Dec. 8, 2022, at a retirement function at the USC Alumni Center, Manning received the Order of the Plametto from Gov. Henry McMaster, the highest civilian honor granted in the state of South Carolina.

> Two streets were also named after him, one in downtwon Columbia near the courthouse he worked in and the other in his hometown of Dillon, S.C.

> On May 7, 2022, Manning received an honorary doctor of laws degree from the Board of Trustees at commencement. It is the highest degree you can receive from the university.

> He joins Dave Kellum (33rd season as Ole Miss pxp) as the only members of the 30-year club on radio broadcast in the SEC.

WATCH LIST SZN

> GG Jackson was one of 20 players in the country to be named to the Karl Malone Power Forward of the Year Award Watch List on Oct. 27, 2022. He joined former Gamecock Chris Silva (2015-19) as the only Carolina players on the watch list in the nine-year history of the award.

BY THE NUMBERS

3-0 - Carolina is 3-0 in games where Meechie Johnson scores 20 or more points this season. **20 & 14** - It was another career day for Josh Gray with 20 points and 14 rebounds (both career highs) vs. Arkansas (Feb. 4) for his second double-double of the season (and his career).

11 & 13 - Gray had his first double-double in college with then career-highs in points (11) and rebounds (13) at Florida (Jan. 25).

30 - GG Jackson posted his first career 30-burger with a career-high 30 points vs. No. 16/17 Auburn (Jan. 21). After missing his first eight shots, he finished the game 10-of-13 (76.9 percent). It was the first 30-point game by a Gamecock freshman since Bruce Ellington (31 points on 12/22/10 at Furman).

28 - South Carolina snapped Kentucky's 28-game home win streak (second longest in nation) with a 71-68 win at Rupp Arena on Jan. 10.

6-0 - Carolina finished the non-conference slate a perfect 6-0 at CLA.

46.9% - Chico Carter Jr. is 46-of-98 from behind the arc, good for an SEC-leading 46.9 percent field goal percentage from distance

51 - The Gamecocks had a season-high 51 rebounds vs. WKU (Dec. 22). It's the second time the team has had 50-plus rebounds this season.

16 - GG Jackson pulled down a career-high 16 rebounds in a win over WKU (Dec. 22). It was the most rebounds in a game by a Gamecock since Chris Silva had 17 boards on March 5, 2019 in a victory at Texas A&M. Jackson added 12 points in the game for his team leading second double-double.

4-1 - South Carolina is 4-1 this season in games with single digit turnovers.

20 - Gregory "GG" Jackson II has eight 20-point performances on his resume so far this season. He's scored in double-figures in 21 of 24 games this season and has led the team in scoring 13 times. His eight 20-point games are the most by a Gamecock freshman since Carolina joined the SEC in 1991-92.

3.4 - Meechie Johnson is currently averaging 3.4 assists per game (11th in the SEC). The last Gamecock to average 4.0 or more assists per game was Devan Downey (4.5) during the 2008-09 season.

50 - South Carolina had 50 rebounds vs. Clemson (Nov. 11), the first 50+ rebound game for the Gamecocks vs. a Power Five opponent since pulling down 52 vs. Alabama (Feb. 7, 2017), a game that went four overtime periods.

18 & 10 - Jackson got his career going in emphatic fashion with 18 points and 10 rebounds in his debut as a Gamecock, an 80-77 win over SC State (Nov. 8) in the opener at CLA.

1,402 - Graduate transfer Hayden Brown scored 1,402 career points for The Citadel over five seasons, which is the seventh-most in program history.

2 - Brown is one of two players in The Citadel's history to score 1,400 points and collect 700 rebounds in his career. A 6-5, 234-pound forward, he averaged 18.8 points and 9.5 rebounds per game in 2021-22.

.691 - New head coach Lamont Paris spent the past five seasons as head coach at Chattanooga. He led the team to a 65-29 record the last three seasons and a berth in the 2022 NCAA Tournament after winning the SoCon Tournament Championship.

12 - Paris was an assistant for 17 seasons prior to becoming a head coach in 2017-18. He was a part of 12 NCAA Tournament appearances as an assistant (NCAA Division I and II), including a pair of Final Fours at Wisconsin in 2014 and 2015.

17 - In 22 seasons as a head or assistant coach in college, Paris has been a part of 17 teams that have won 20-or-more games in a season.

KEY STAT

South Carolina is 0-7 this season when scoring 59 points or less. The team is also 3-14 when trailing at the half as opposed to 6-2 when leading at the break.

ROSTER BREAKDOWN

Returning Letterwinners (6)

Ja'Von Benson

Chico Carter Jr.

Ford Cooper Jr.

Josh Gray

Tre-Vaughn Minott

Jacobi Wright

Guards (7)

Chico Carter Jr.

Ford Cooper Jr.

Zachary Davis

Ebrima Dibba

Meechie Johnson

Eli Sparkman

Jacobi Wright

Forwards (7)

Ja'Von Benson

Benjamin Bosmans-Verdonk

Hayden Brown

Josh Gray

Daniel Hankins-Sanford

Gregory "GG" Jackson

Tre-Vaughn Minott

By Height

Eli Sparkman (6-0)

Chico Carter Jr. (6-2)

Meechie Johnson (6-2)

Jacobi Wright (6-2)

Ford Cooper Jr. (6-3)

Ebrima Dibba (6-5)

Hayden Brown (6-5)

Ja'Von Benson (6-7)

Zachary Davis (6-7)

Daniel Hankins-Sanford (6-7)

Tre-Vaughn Minott (6-8)

Benjamin Bosmans-Verdonk (6-9)

Gregory "GG" Jackson (6-9)

Josh Gray (7-0)

2022-23 SOUTH CAROLINA MEN'S BASKETBALL ROSTER

Alphabetical Roster

No.	Name	Pos.	Ht.	Wt.	Cl.	Exp.	Hometown // Last School
21	Ja'Von Benson	F	6-7	253	JR	2L	Columbia, S.C. // Ridge View
31	Benjamin Bosmans-Verdonl	κF	6-9	250	RJR	3L	Lommel, Belgium // Illinois
10	Hayden Brown	F	6-5	234	GR	4L	Greer, S.C. // The Citadel
2	Chico Carter Jr.	G	6-2	192	SR	3L	Columbia, S.C. // Murray State
44	Ford Cooper Jr.	G	6-3	193	SR	1L	Charlotte, N.C. // Missouri State
12	Zachary Davis	G	6-8	192	FR	HS	Denmark, S.C. // Denmark-Olar
0	Ebrima Dibba	G	6-5	214	RSR	4L	Bredäng, Sweden // Coastal Carolina
33	Josh Gray	F	7-0	255	JR	2L	Brooklyn, N.Y. // LSU
30	Daniel-Hankins Sanford	F	6-7	233	FR	HS	Charlotte, N.C. // Julius L. Chambers (Charlotte, N.C.)
23	Gregory "GG" Jackson II	F	6-9	215	FR	HS	Columbia, S.C. // Ridge View
5	Meechie Johnson	G	6-2	180	SO	2L	Cleveland, Ohio // Ohio State
4	Tre-Vaughn Minott	F	6-8	258	JR	2L	Montreal, Quebec // NBA Academy Latin America (Mexico City)
14	Eli Sparkman	G	6-0	153	FR	HS	Cleveland, Tenn. // Baylor School (Chattanooga, Tenn.)
1	Jacobi Wright	G	6-2	188	SO	1L	Fort Mill, S.C. // Legacy Early Colleg

Numerical Roster

11411	iciicai icostci						
No.	Name	Pos.	Ht.	Wt.	Cl.	Exp.	Hometown // Last School
0	Ebrima Dibba	G	6-5	214	RSR	4L	Bredäng, Sweden // Coastal Carolina
1	Jacobi Wright	G	6-2	188	SO	1L	Fort Mill, S.C. // Legacy Early College
2	Chico Carter Jr.	G	6-2	192	SR	3L	Columbia, S.C. // Murray State
4	Tre-Vaughn Minott	F	6-8	258	JR	2L	Montreal, Quebec // NBA Academy Latin America (Mexico City)
5	Meechie Johnson	G	6-2	180	SO	2L	Cleveland, Ohio // Ohio State
10	Hayden Brown	F	6-5	234	GR	4L	Greer, S.C. // The Citadel
12	Zachary Davis	G	6-8	192	FR	HS	Denmark, S.C. // Denmark-Olar
14	Eli Sparkman	G	6-0	153	FR	HS	Cleveland, Tenn. // Baylor School (Chattanooga, Tenn.)
21	Ja'Von Benson	F	6-7	253	JR	2L	Columbia, S.C. // Ridge View
23	Gregory "GG" Jackson II	F	6-9	215	FR	HS	Columbia, S.C. // Ridge View
30	Daniel-Hankins Sanford	F	6-7	233	FR	HS	Charlotte, N.C. // Julius L. Chambers (Charlotte, N.C.)
31	Benjamin Bosmans-Verdonk	κF	6-9	250	RJR	3L	Lommel, Belgium // Illinois
33	Josh Gray	F	7-0	255	JR	2L	Brooklyn, N.Y. // LSU
44	Ford Cooper Jr.	G	6-3	193	SR	1L	Charlotte, N.C. // Missouri State

Head Coach: Lamont Paris (Wooster, '96; Indiana State '00)

Assistant Coach: Tim Buckley (Bemidji State, '88)

Assistant Coach: Tanner Bronson (Wisconsin, '08)

Assistant Coach: Eddie Shannon (Florida, '99)

Strength & Conditioning Coach: Scott Greenawalt (Muskingum College, '98)

Director of Basketball Operations: Colby Arendale (Chattanooga, '18)

Director of Player Development: David McKinley (Ohio, '13)

Director of Video Services: Roman DiPasquale (Wisconsin, '11)

Athletic Trainer: Mark Rodger (Buffalo, '01)

Special Assistant to the Head Coach: Carey Rich (South Carolina, '95)

Associate Director of Athletics Communications and Public Relations: Michael DeBates (Iowa State, '14)

TOP RETURNING ...

Scorer	Carter Jr., 4.2 ppg
Rebounder	Benson, 4.2 rpg
Assist Maker	Wright, 1.8 apg
FG Shooter *	Carter Jr., 40.7%
3-Point FG Shooter \$	Carter Jr, 37.9%
FT Shooter \$	Carter Jr., 82.6%
Shot Blocker	Gray, 0.7 bpg
Steal Maker	Wright, 0.5 spg

^{*} at least 75 attempts \$ at least 20 attempts

PRONUNCIATION GUIDE

- JUH-Von Benson
- Ee-BRIME-uh DEEB-ah
- Tre-Vaughn MY-not
- Benjamin BOSE-mans-ver-DONK



HEAD COACH LAMONT PARIS

HEAD COACH | SIXTH SEASON OVERALL | 96-88 (.522) | FIRST SEASON AT SOUTH CAROLINA | 9-16 (.360)

THE PARIS FILE

COACHING

Experience 26th year

<u>College Head Coach Experience</u> 6th season

Hire Date At Carolina
Thursday, March 24, 2022

PERSONAL

<u>Hometown</u>

Findlay, Ohio

Alma Mater

Wooster, 1996 (Bachelors - Economics) Indiana State, 2000 (Masters - Rec. & Sport Mgmt.)

COACHING RESUME

College Assistant Coach Wooster, 1997-98 DePauw, 1998-99 IUP, 2000-04 Akron, 2004-10 Wisconsin, 2010-17

<u>College Head Coach</u> Chattanooga, 2017-22 South Carolina, 2022-present Lamont Paris, who has been a part of nine NCAA Division I Tournaments and 17 twenty-win seasons as a college head and assistant coach, was named the University of South Carolina's 33rd head coach by Director of Athletics Ray Tanner on Thursday, March 24, 2022

Paris, 47, is the first African-American head coach in the history of the Gamecock men's basketball program.

Paris comes to Carolina after five seasons as the head coach at University of Tennessee at Chattanooga, coaching the Mocs to an 87-72 overall record (.547), including a 65-29 mark the last three seasons.

This past season, he led the Mocs to their first Southern Conference title and NCAA berth since 2016. Chattanooga finished the season with a 27-8 mark. He was one of 20 finalists for the Hugh Durham Award, given by CollegeInsider.com to the top Division I mid-major coach in college basketball. The Mocs' NCAA NET ranking improved in each of his seasons at Chattanooga, finishing with a 63 ranking this season.

In his 17 seasons as a collegiate assistant coach prior to becomming head coach at Chattanooga, teams associated with Paris were 497-217 (.696) with five conference titles and 12 NCAA Tournament appearances (Division I and II), reaching two Final Fours.

Paris spent seven seasons as an assistant at Wisconsin from 2010-17 working for Bo Ryan and Greg Gard. The Badgers went to the NCAA Tournament every year with four Sweet 16 appearances and back-to-back trips to the Final Four in 2014 and 2015. Wisconsin played for the National Championship in 2015 after going 36-4 and winning both the Big Ten regular season and tournament titles. The Badgers took down No. 1 overall seed Kentucky in the National Semifinal, ending the Wildcats' previously undefeated season.

Prior to joining the Wisconsin staff, he was an assistant coach at Akron for five seasons (2005-10) under head coach Keith Drambrot (coached LeBron James at St. Vincent-St. Mary High School for two seasons).

Paris was on the Zips staff in 2005-06 season when the squad achieved its first 20-win season since 1974-75, going 23-10. Akron won 20-or-more games in each of Paris' years on the staff. The Zips were 2009 Mid-American Conference Champions and earned NIT bids in 2006 and 2008 and went to the CBI in 2010.



PARIS' CAR	EER RECOR	D, YEAR-BY-YEAR		
SEASON	RECORD	CONFERENCE (FINISH)	POSTSEASON	
2017-18 (CHATT)	10-23	3-15 (10th)	-	
2018-19 (CHATT)	12-20	7-11 (5th)	-	
2019-20 (CHATT)	20-13	10-8 (T-5th)	-	
2020-21 (CHATT)	18-7	9-7 (4th)	-	
2021-22 (CHATT)	27-8	14-4 (1st)	0-1; NCAA First Round	
2022-23 (SC)	8-15	2-10	-	
Totals	96-88 (.522)	45-55 (.450)	0-1 (.000) • 1 NCAA	

GAMECOCK SUPERLATIVES UNDER PARIS

Most Field Goals Made

1. 30, at Vanderbilt, Jan. 5, 2023 T2. 28, at Georgia, Jan. 28, 2023 T2. 28, vs. Eastern Michigan, Dec. 30, 2022 T2. 28, vs. Eastern Michigan, Dec. 30, 2022 T2. 28, vs. USC Upstate, Nov. 25, 2022

Most Field Goals Attempted

1. 72, at Vanderbilt, Jan. 5, 2023 2. 68, at Georgia, Jan. 28, 2023 3. 65, at George Washington, Nov. 30, 2022 T4. 64, vs. WKU, Dec. 22, 2022 T4. 64, vs. Clemson, Nov. 11, 2022

Highest Field Goal Percent

1. 52.0 percent (26-50), at Missouri, Feb. 7, 2023 2. 49.1 percent (27-55), vs. Presbyterian, Dec. 11, 2022 3. 48.2 percent (27-56), at Kentucky, Jan. 10, 2023 4. 47.5 percent (28-59), vs. USC Upstate, Nov. 25, 2022 5. 45.2 percent (28-62), at Georgetown, Dec. 3, 2022

Lowest Field Goal Percent

1. 25.0 percent (12-48), vs. #8/9 Tennessee, Jan. 7, 2023 2. 31.1 perecent (19-61), vs. Colorado State, Nov. 17, 2022 3. 32.3 percent (21-65), at George Washington, Nov. 30, 2022 4. 34.0 percent (18-53), vs. Miss. State, Jan. 31, 2023 T5. 34.4 percent (22-64), vs. WKU, Dec. 22, 2022 T5. 34.4 percent (22-64) vs. Clemson, Nov. 11, 2022

Most 3-Point Field Goals Made

1. 13, at Georgia, Jan. 28, 2023 2. 11, at Kentucky, Jan. 10, 2023 T3. 10, at UAB, Dec. 14, 2022 T3. 10, at Georgetown, Dec. 3, 2022 T3. 10, vs. Clemson, Nov. 11, 2022

Most 3-Point Field Goals Attempted

T1. 31, at Georgia, Jan. 28, 2023 T1. 31, at Georgetown, Dec. 3, 2022 3. 29, at Vanderbilt, Jan. 5, 2023 T4. 28, vs. #16/17 Auburn, Jan. 21, 2023 T4. 28, vs. WKU, Dec. 22, 2022

Highest 3-Point Field Goal Percentage (min. 10 attempts)

1. 55.0 (11-20), at Kentucky, Jan. 10, 2023 2. 41.9 (13-31), at Georgia, Jan. 28, 2023 3. 40.0 (10-25), at UAB, Dec. 14, 2022 4. 38.5 (10-26), vs. Clemson, Nov. 11, 2022 5. 36.8 (7-19), vs. Arkansas, Feb. 4, 2023

Most Free Throws Made

1. 21, vs. SC State, Nov. 8, 2022 2. 19, vs. #16/17 Auburn, Jan. 21, 2023 3. 14, vs. #8/9 Tennessee, Jan. 7, 2023 T4. 13, at Ole Miss, Feb. 11, 2023 T4. 13, at Missouri, Feb. 7, 2023

Most Free Throws Attempted

1. 30, vs. SC State, Nov. 8, 2022 2. 25, vs. WKU, Dec. 22, 2022 3. 24, vs. #16/17 Auburn, Jan. 21, 2023 4. 21, at Missouri, Feb. 7, 2023 5. 19, at Florida, Jan. 25, 2023

Highest Free Throw Percentage (min. 10 attempts)1. 93.3 percent (14-15), vs. #8/9 Tennessee, Jan. 7, 2023
2. 79.2 percent (19-24), vs. #16/17 Auburn, Jan. 21, 2023 2. 79.2 percent (19-24), vs. TSC Upstate, Nov. 25, 2022 4. 69.2 percent (9-13), vs. TSC Upstate, Nov. 25, 2022 T5. 66.7 percent (10-15), at Vanderbilt, Jan. 5, 2023 T5. 66.7 percent (10-15), vs. Davidson, Nov. 18, 2022

Most Offensive Rebounds

1. 19, vs. Clemson, Nov. 11, 2022 2. 18, vs. Eastern Michigan, Dec. 30, 2022 T3. 17, at Georgia, Jan. 28, 2023 T3. 17, vs. WKU, Dec. 22, 2022 T5. 15, at Kentucky, Jan. 10, 2023 T5. 15, vs. ECU, Dec. 17, 2022 T5. 15, at Georgetown, Dec. 3, 2022 T5. 15, at George Washington, Nov. 30, 2022

Most Defensive Rebounds

1. 38, at Vanderbilt, Jan. 5, 2023 2. 34, vs. WKU, Dec. 22, 2022 3. 33, at Florida, Jan. 25, 2023 4. 31, vs. Clemson, Nov. 11, 2022 5. 28, vs. Eastern Michigan, Dec. 30, 2022

Most Total Rebounds

1. 51, vs. WKU, Dec. 22, 2022 2. 50, vs. Clemson, Nov. 11, 2022 3. 46, vs. Eastern Michigan, Dec. 30, 2022 4. 45, at Florida, Jan. 25, 2023 5. 42, at Georgia, Jan. 28, 2023

Most Personal Fouls

1. 25, at Vanderbilt, Jan. 5, 2023 2. 23, vs. #16/17 Auburn, Jan. 21, 2023 3. 22, vs. WKU, Dec. 22, 2022 4. 21, at Georgia, Jan. 28, 2023 5. 20, vs. Ole Miss, Jan. 17, 2023

Most Points

1. 80, vs. SC State, Nov. 8, 2022 2. 79, at Vanderbilt, Jan. 5, 2023 2. 7/3 at Vaniculini, Jan. 28, 2023 74. 74, at Missouri, Feb. 7, 2023 74. 74, vs. Eastern Michigan, Dec. 30, 2022 T4. 74, at Georgetown, Dec. 3, 2022

Fewest Points

1. 42, vs. #8/9 Tennessee, Jan. 7, 2023 2. 51, vs. Miss. State, Jan. 31, 2023 T3. 53, vs. Texas A&M, Jan. 14, 2023 T3. 53, vs. Colorado State, Nov. 17, 2022 5. 55, at George Washington, Nov. 30, 2022

Most Assists

T1. 18, at Missouri, Feb. 7, 2023 T1. 18, at Georgetown, Dec. 3, 2022 3. 15, at UAB, Dec. 14, 2022 T4. 13, at Georgia, Jan. 28, 2023 T4. 13, at George Washington, Nov. 30, 2022 T4. 13, vs. Clemson, Nov. 11, 2022 T4. 13, vs. Furman, Nov. 20, 2022

Fewest Turnovers

1. 6, vs. Presbyterian, Dec. 11, 2022 2. 8, vs. USC Upstate, Nov. 25, 2022 T3. 9, vs. Ole Miss, Jan. 17, 2023 T3. 9, vs. Eastern Michigan, Dec. 30, 2022 T5. 10, vs. Arkansas, Feb. 4, 2023 T5. 10, vs. WKU, Dec. 22, 2022

Most Turnovers

1. 19, vs. Clemson, Nov. 11, 2022 T2. 18, vs. Miss. State, Jan. 31, 2023 T2. 18, at Georgia, Jan. 28, 2023 T2. 18, vs. #8/9 Tennessee, Jan. 7, 2023 5. 17, vs. Furman, Nov. 20, 2022

Most Blocks

1. 7, vs. Davidson, Nov. 18, 2022 2. 5, vs. #8/9 Tennessee, Jan. 7, 2023 2. 5, vs. SC State, Nov. 8, 2022 T3. 4, at UAB, Dec. 14, 2022 T3. 4, at George Washington, Nov. 30, 2022 T3. 4, vs. USC Upstate, Nov. 25, 2022 T3. 4, vs. Clemson, Nov. 11, 2022

Most Steals

1. 10, vs. #8/9 Tennessee, Jan. 7, 2023 2. 9, vs. ECU, Dec. 17, 2022 T3. 8, vs. Miss. State, Jan. 31, 2023 T3. 8, vs. Davidson, Nov. 18, 2022 T5. 7, at Georgia, Jan. 28, 2023 T5. 7, vs. Texas A&M, Jan. 14, 2023

Most Points By Opponent

1. 94, Texas A&M, Jan. 14, 2023 T2. 85, #8/9 Tennessee, Jan. 7, 2023 T2. 85, Colorado State, Nov. 17, 2022 T4. 84, at Vanderbilt, Jan. 5, 2023 T4. 84, at UAB, Dec. 14, 2022

Fewest Points By Opponent

1. 53, USC Upstate, Nov. 25, 2022 2. 57, Presbyterian, Dec. 11, 2022 3. 58, WKU, Dec. 22, 2022 4. 60, Clemson, Nov. 11, 2022 5. 61, at Ole Miss, Feb. 11, 2023

Most Field Goals Made By Opponent T1. 35, #8/9 Tennessee, Jan. 7, 2023 T1. 35, Colorado State, Nov. 17, 2022 3. 34, Texas A&M, Jan. 14, 2023 4. 31, at Florida, Jan. 25, 2023 T5. 30, #16/17 Auburn, Jan. 21, 2023 T5. 30, at UAB, Dec. 14, 2022 T5. 30, at George Washington, Nov. 30, 2022 T5. 30, Furman, Nov. 20, 2022

Fewest Field Goals Made By Opponent T1. 20, at Ole Miss, Feb. 11, 2023 T1. 20, WKU, Dec. 22, 2022 3. 22, ECU, Dec. 17, 2022 T4. 23, Ole Miss, Jan. 17, 2023 T4. 23, Clemson, Nov. 11, 2022 T4. 24, Presbyterian, Dec. 11, 2022 T4. 24, USC Upstate, Nov. 25, 2022

Highest Opponent Field Goal Percent

1. 58.3 (35-60), Colorado State, Nov. 17, 2022 2. 54.8 (34-62), Texas A&M, Jan. 14, 2023 3. 52.9 (27-51), Miss. State, Jan. 31, 2023 4. 52.2 (24-46), Presbyterian, Dec. 11, 2022 5. 51.5 (35-68), #8/9 Tennessee, Jan. 7, 2023

Lowest Opponent Field Goal Percent

1. 36.4 percent (20-55), WKU, Dec. 22, 2022 2. 37.0 percent (20-54), at Ole Miss, Feb. 11, 2023 3. 37.3 percent (23-61), Clemson, Nov. 11, 2022 4. 39.7 percent (25-63), Eastern Michigan, Dec. 30, 2022 5. 43.1 percent (28-65), at Georgetown, Dec. 3, 2022

Most Rebounds By Opponent

T1. 48, Texas A&M, Jan. 14, 2023 T1. 48, #8/9 Tennessee, Jan. 7, 2023 3. 44, at Vanderbilt, Jan. 5, 2023 4. 43, Ole Miss, Jan. 17, 2023 5. 41, at UAB, Dec. 14, 2022

Fewest Rebounds By Opponent

1. 25, Presbyterian, Dec. 11, 2022 T2. 28, at Missouri, Feb. 7, 2023 T2. 28, at Kentucky, Jan. 10, 2023 T2. 28, ECU, Dec. 17, 2022 T2. 28, USC Upstate, Nov. 25, 2022

Most Turnovers By Opponent 1. 16, vs. Miss. State, Jan. 31, 2023 T2. 14, #8/9 Tennessee, Jan. 7, 2023 T2. 14, at Vanderbilt, Jan. 5, 2023 T4. 13, USC Upstate, Nov. 25, 2022 T4. 13, Davidson, Nov. 18, 2022 T4. 13, Clemson, Nov. 11, 2022

GAMECOCK BASKETBALL ASSISTANT COACHES & SUPPORT STAFF



> Tanner Bronson, Assistant Coach (Wisconsin, '08)

- Served in same capacity at Chattanooga the past five seasons (2017-22) under Paris
- Was assistant at St. Louis (2012-16) prior to joining the Mocs; team won 103 games in his five seasons there and made three NCAA appearances, winning a game each time
- Went from manager, to walk-on to scholarship player at Wisconsin under Bo Ryan ; was on four NCAA teams (Elite Eight in 05' and Sweet Sixteen in 08')



> Tim Buckley, Assistant Coach (Bemidji State, '88)

- Most recently was at UNLV (2019-22); was a scout for two seasons with the Minnesota Timberwolves (2017-19)
- Was on staff for the entire Tom Crean tenure at Indiana where he was a part of two Big Ten titles (2013, 2016), four NCAA Appearances, including three trips to the Sweet Sixteen; the Hooisers went 138-69 (.667) the last six seasons he was there
- Has had two stints as a head coach at Ball State (2000-06) and Rockford (1989-93)



> Eddie Shannon, Assistant Coach (Florida, '99)

- Served in same capacity at Chattanooga the past three seasons (2019-22) under Paris; also was assistant at Canisius (2017-19)
- Played professionally overseas for 10 seasons with stops in Italy, France, Russia, Sweden, Croatia, Latvia, Greece, Australia, and Cyprus
- Four-year starter at Florida (1995-99), helping usher in the Billy Donovan era in Gainesville; scored 1,168 career points and left as the career leader in steals (204); only player in school history with 200+ steals and he was also second in assists (493)



> Colby Arendale, Director of Operations (Chattanooga, '18)

- Served in the same capacity at Chattanooga under Paris for the past three seasons (2019-22)
- Was a student manager in 2017-18 and then a graduate manager for the Mocs from 2018-19
- Recently completed his MBA



> David McKinley, Director of Player Development (Ohio, '13)

- Was on Paris' staff at Chattanooga for five seasons (2017-22) in variety of roles
 Served as an assistant coach for the Mocs the last three seasons (2019-22)
- Played collegiately at Ohio University where he was a four-year letterwinner from 2010-13; team captain his last two years and member of Bobcat team that won school record 29 games and advanced to the Sweet Sixteen



> Carey Rich, Special Assistant to the Head Coach (South Carolina, '95)

- First official hire of the Paris era at South Carolina
- Served the past seven years as rec superintendent with the City of Columbia's Parks and Recreation Department;
- Played one season at Western Carolina before returning home to finish his career with the Gamecocks (1993-95); scored 784 career points in Garnet & Black and dished out 340 assists in 79 games; his 4.30 assists per game average is sixth all-time at Carolina



> Roman DiPasquale, Director of Video Services (Wisconsin, '11)

- Was on the Chattanooga staff the last five seasons (2017-22) in a variety of roles
- Worked as the video coordinator at Stanford (2014-16)
- Also has stints in the NBA with Portland (2013-14) and Philadelphia (2011-12); was a student manager at Wiscon-



> Scott Greenawalt, Strength & Conditioning Coach (Muskingum College, '98)

- Enters his 11th season with men's basketball program in 2022-23; worked with men's and women's basketball at Kansas State from 2006-12 before coming to South Carolina with head coach Frank Martin
- Was a part of the staff for the best season in school history which culminated with a trip to the 2017 Final Four



Rodger Athletic Trainer



Jack Samonsky Graduate Assistant



Michael DeBates Associate Director Communications & Public Relations



Joe O'Clair Assistant AD Marketing & Fan Experience



Daniel Carter Creative Media Producer



Ford Sports Dietician



Charles Waddell Special Assistant to the AD // Sport Admin



COLONIAL LIFE ARENA (CELEBRATING 20 YEARS THIS SEASON)

HOME OF GAMECOCK BASKETBALL [COLONIAL LIFE ARENA RECORD: 229-112 (.672)]

FUN FACTS ABOUT COLONIAL LIFE ARENA

- > 16,880 cubic yards of earth moved, which is enough to fill 222 swimming pools
- > 3,848 tons of steel, which would weigh equal to 96,200 quarters, which would equal \$24,050
- > 125 miles of cable, which would stretch between Columbia and Folly Beach
- > **1,872** tons of cooling, which would cool an average of 12 grocery stores
- > 205,384 bricks and 60,137 concrete blocks, which would stretch the entire length of Lake Murray (41 miles)
- > 8,750 gallons of paint, which would paint approximately 115 average Columbia 2-story houses
- > 4,781 square yards of carpet, which would carpet approximately the field at Williams-Brice Stadium
- > 443 people working on building the arena at a given time, which would staff 44 fast food restaurants
- > 1,158,000 man-hours to complete Colonial Life Arena, which would equal two working hours from each person living in the Columbia Metro area



CHRIS SILVA THROWS IN A SILVA SLAM FOR TWO OF HIS 27 POINTS THAT LED THE GAMECOCKS TO VICTORY VS. NO. 18 KENTUCKY, 76-68, ON JAN. 16, 2018. CAROLINA TRAILED BY AS MANY AS 14 POINTS IN THE SECOND HALF.

KEY ARENA DATES/ MEMORABLE MOMENTS

- > April 2001 Construction begins
- > **Nov. 24, 2002 -** Carolina defeates ETSU, 71-66, in its first contest in the building
- > Jan. 8, 2003 The Gamecocks post a 55-49 win in the first SEC contest at the building over Ole Miss.
- > March 15, 2006 Carolina defeats Western Kentucky, 74-55, in the first round of the Postseason NIT. The Gamecocks would go on to win their second straight NIT Championship later that month.
- > **Jan. 21, 2009** Zam Fredrick scores on a last second lay-in to propel the Gamecocks past Florida, 70-69, at the buzzer. Carolina would go on to capture the 2009 SEC Eastern Division Co-Championship.
- > **Jan. 26, 2010** Led by heralded senior Devan Downey, Carolina posted its first win over a No. 1 ranked opponent (AP poll) in school history when it defeated top-ranked Kentucky, 68-62.
- > **Feb. 7, 2017** The Gamecocks would battle Alabama into a four-overtime contest, with the Crimson Tide eventually closing the 90-86 win. Senior guard Sindarius Thornwell scored 44 points and pulled down 21 rebounds in the game. Carolina would go on to its first Final Four in program history later that season.
- > **Nov. 15, 2019** Carolina captures its 200th victory at Colonial Life Arena with a 90-63 win over Cleveland State.





DEVAN DOWNEY VS. KENTUCKY, JAN. 26, 2010 - HE SCORED 30 POINTS AS CAROLINA BEAT THE TOP-RANKED WILDCATS, 68-62.



SINDARIUS THORNWELL HIGH FIVES FANS AFTER SOUTH CAROLINA'S 61-46 WIN VS. NO. 25/24 MICHIGAN ON NOV. 23, 2016

2022-23 GAMECOCK SUPERLATIVES

GAMECOCKS' RECORD WHEN	
At home	6-6
On the road	3-6
At neutral sites	0-4
In overtime	0-0
vs. Top 25 team	0-2
vs. Top 10 team	0-1
vs. Top 3 team Leading at half	6-2
Trailing at half	3-14
Tied at half	0-0
Shooting 50% or better	0-1
Shooting between 39-49.9%	7-6
Shooting less than 39%	2-9
Opp. shooting 50% or better Opp. shooting between 39-49.9%	2-9 4-7
Opp. shooting less than 39%	3-0
Shooting better than opp.	5-1
Shooting worse then/equal to opp.	4-15
Starters out-score opp. starter	8-4
Opp. starters score/equal more	1-12
Bench out-scores opp. bench	3-3
Opp. bench scores/equals more Having more FTs than opp.	6-13 5-4
Having more F1s than opp. Having equal/less FTs than opp.	4-12
Have more TOs than opp.	7-13
Having equal/less TOs than opp.	2-3
Having more rebounds than opp.	7-5
Having equal/less rebounds than opp.	2-11
Making 6 or more 3FGs	8-14
Having 15 or more assists Score more points in paint than opp.	1-2 3-4
Scoring equal/less points in paint than opp.	6-12
Scoring more points off TOs than opp.	4-4
Scoring equal/less points off TOs than opp.	5-12
Scoring more 2nd-chance points than opp.	6-8
Scoring equal/less 2nd-chance points than opp.	3-8
Scoring more fast break points than opp.	3-2
Scoring equal/less fast break points than opp. Wearing White uniforms	6-14
Wearing Garnet uniforms	3-3
Wearing Black uniforms	0-4
Wearing Throwback White uniforms	1-4
Wearing Throwback Garnet uniforms	0-1
Playing on live TV/live broadcast	9-16
Playing in November Playing in December	3-4 4-2
Playing in December Playing in January	1-8
Playing in February	1-2
Playing in March	0-0
Playing a day-game	3-5
Playing a night-game	5-11
Playing on Sunday	1-0
Playing on a Monday	0-0 1-4
Playing on a Tuesday Playing on a Wednesday	0-3
Playing on a Thursday	1-1
Playing on a Friday	3-1
Playing on a Saturday	2-6
Playing on a Sunday	0-1
Scoring margin is 5 points or less	5-3
Margin is between 6-10 Margin is between 11-20	2-3 2-5
Margin is more than 20	0-5
Scoring 59 points or less	0-7
Scoring 60-69 points	5-5
Scoring 70-79 points	3-3
Scoring 80-89 points	1-0
Scoring 90-99 points	0-0
Scoring 100+ points	0-0
MISCELLANEOUS	*****
Current streak	W1
Home court streak Away streak	L5 W1
	Wí
Neutral court streak	L4

22-23 GAMECOCK	SUPERI	LATIVE
Scoring Leaders	'22-23	Career
Chico Carter	4	16
Gregory "GG" Jackson II	13	13 4*
Meechie Johnson Hayden Brown	4 3	3*
Josh Gray	1	1*
Zachary Davis	1	1
Rebounding Leaders	'22-23	Career
Gregory "GG" Jackson II	12	12
Josh Gray Hayden Brown	10 3	13* 3*
Meechie Johnson	1	1*
Benjamin Bosmans-Verdonk	1	1*
Daniel Hankins-Sanford Ja'Von Benson	1	1 1
Assists Leaders	'22-23	Career
Jacobi Wright	8	16
Meechie Johnson	13	13*
Chico Carter	5	7*
Benjamin Bosmans-Verdonk	3	3*
Gregory "GG" Jackson II Zachary Davis	2 2	2 2
Ja'Von Benson	2	1
Josh Gray	1	1*
Blocks Leaders	'22-23	Career
Josh Gray	14	18*
Gregory "GG" Jackson II	10	10
Tre-Vaughn Minott	_	4
Hayden Brown	5 5	5* 5*
Benjamin Bosmans-Verdonk	2	5* 2
Zachary Davis Ja'Von Benson	1	2
Jacobi Wright	1	1
Steals Leaders	'22-23	Career
Chico Carter	6	11*
Hayden Brown	11	11*
Gregory "GG" Jackson II Meechie Johnson	9 7	9 7*
Jacobi Wright	5	6
Zachary Davis	5	5
Josh Gray	5 2	4*
Benjamin Bosmans-Verdonk	3	3*
Ford Cooper Jr.	1	1
Daniel Hankins-Sanford	1	1 1
Tre-Vaughn Minott Ja'Von Benson		1
Double-Figure Scoring	'22-23	Career
Hayden Brown	14	79
Chico Carter	10	38
Gregory "GG" Jackson II Meechie Johnson	21 15	21 17
Jacobi Wright	6	8
Josh Gray	2	2
Zachary Davis	1	1
20+ points	'22-23	Career
Hayden Brown	1 2	24 10
Chico Carter Gregory "GG" Jackson II	8	8
Meechie Johnson	3	3
Josh Gray	1	1
30+ points	'22-23	Career
Hayden Brown Gregory "GG" Jackson II	1	4 1
Double-Figure Rebounding	'22-23	Career
Hayden Brown	1	30
Josh Gray Gregory "GG" Jackson II	5 3	6 3
5+ assists	'22-23	Career
Hayden Brown		8
Meechie Johnson	7	7
Chico Carter Jr.		4
Jacobi Wright		1

3.6: 11								
Miscellane								
Largest Hal								
SC	10 - vs. Eastern Michigan, Dec. 30, 2022							
	at Kentucky, Jan. 10, 2023							
Орр	32 - vs. Texas A&M, Jan. 14, 2023							
	alftime Lead							
SC	2 - vs. WKU (12/22) & at UGA (1/28)							
Орр	2 - at Vanderbilt, Jan. 3, 2023							
Fewest Poin	its In First Half							
SC	18 - vs. Texas A&M, Jan. 14, 2023							
	vs. ECU, Dec. 17, 2022							
Opp 25 - vs. Davidson, Nov. 18, 2022								
Most Points	s In First Half							
SC	42 - at Kentucky, Jan. 10, 2023							
Орр	50 - vs. Texas A&M, Jan. 14, 2023							
Fewest Points In Second Half								
SC	21 - vs. No. 8/9 Tennessee, Jan. 7, 2023							
Орр	22 - vs. USC Upstate, Nov. 25, 2022							
Most Points	s In Second Half							
SC	44 - vs. No. 16/17 Auburn, Jan. 21, 2023							
	vs. SC State, Nov. 8, 2022							
Орр	47 - at Florida, Jan. 25, 2023							
Most Points	s in Overtime							
SC	12 - at Vanderbilt, Jan. 3, 2023							
Орр	17 - at Vanderbilt, Jan. 3, 2023							
Largest Mar	rgin of Victory							
SČ	15 - vs. USC Upstate, Nov. 25, 2022							
Орр	43 - vs. No. 8/9 Tennessee, Jan. 7, 2023							
Smallest Ma	argin of Victory							
SC	2 - vs. Clemson, Nov. 11, 2022							
Opp	2 - vs. Arkansas, Feb. 4, 2023							

3+ steals	'22-23	Career
Hayden Brown	2	11
Chico Carer		4
Meechie Johnson	1	2
Gregory "GG" Jackson II	2	2

2+ blocks	'22-23	Career
Josh Gray	4	7
Hayden Brown	1	5
Gregory "GG" Jackson II	6	6
Zachary Davis	1	1
Tre-Vaughn Minott		1
Ja'Von Benson		1

Double-Doubles	'22-23	Career
Hayden Brown	1	29
Gregory "GG" Jackson II	3	3
Josh Gray	2	2
J		

Dunks	'22-23	Career
Josh Gray	17	21*
Gregory "GG" Jackson II	13	13
Hayden Brown	11	11*
Tre-Vaughn Minott		11
Zachary Davis	3	3
Daniel Hankins-Sanford	3	3
JaVon Benson		2
Benjamin-Bosmans Verdonk	1	1*

tied for team lead also included * indicates at Carolina

2022-23 GAME-BY-GAME																	
	Date	Result	FG-A	Pct	3FG-A	Pct	FT-A	Pct	O-D-Total	PF	Pts	A	то	Blk	Stl	Min	Half
SC State			28-64	.438	11-26	.423	10-16	.625	10-23-33	24	77	17	10	6	5	200	33
South Carolina	Nov. 8, 2022	W, 80-77	26-59	.441	7-20	.350	21-32	.656	14-26-40	17	80	12	11	5	3	200	36
Clemson			23-61	.377	7-18	.389	5-9	.556	9-23-32	17	58	13	13	4	9	200	26
South Carolina	Nov. 11, 2022	W, 60-58	22-64	.344	10-26	.385	6-13	.462	19-31-50	15	60	12	19	4	6	200	35
Colorado State 🕏	} -		35-60	.583	6-20	.300	9-15	.600	5-35-40	16	85	18	8	2	7	200	40
South Carolina	Nov. 17, 2022	L, 53-85	19-61	.311	8-26	.308	7-9	.778	9-25-34	19	53	11	16	2	3	200	19
Davidson &			26-58	.448	9-25	.360	8-9	.889	8-24-32	14	69	17	13	1	7	200	25
	Nov. 18, 2022	L, 60-69	22-56	.393	6-18	.333	10-15	.667	12-24-36	18	60	7	16	7	8	200	29
Furman &		Y (0.770	30-59	.508	12-27	.444	7-9	.778	10-24-34	15	79	22	12	3	9	200	38
South Carolina	Nov. 20, 2022	L, 60-79	22-49	.449	7-22	.318	9-16	.563	5-19-24	10	60	13	17	3	3	200	3:
USC Upstate	N 25 2022	W/ (0.52	24-52	.462	2-12	.167	3-9	.333	10-18-28	13	53	8	13	2 4	3	200	31
	Nov. 25, 2022	w, 08-33	28-59 30-59	.475 .508	4-18 12-27	.222 .444	8-11 7-10	.727 .700	13-21-34 11-29-40	15 11	68 79	10 21	8 12	3	5	200 200	28 40
it George Washii South Carolina	Nov. 30, 2022	I 55.70	21-65	.323	8-25	.320	7-10 5-9	.556	15-20-35	11	79 55	13	11	3 4	5	200	20
t Georgetown	100v. 30, 2022	L, 33-/9	28-65	.431	3-18	.167	12-19	.632	15-20-35	14	71	10	9	2	13	205	37
South Carolina	Dec. 3, 2022	W 74-71 (OT)	28-62	.452	10-31	.323	8-13	.615	15-24-39	19	74	18	16	0	3	205	20
Presbyterian	Dec. 3, 2022	w, /4-/1 (O1)	24-46	.522	5-13	.385	4-7	.571	5-20-25	13	57	11	11	2	3	200	33
	Dec. 11, 2022	W, 68-57	27-55	.491	8-22	.364	6-10	.600	9-16-25	9	68	10	6	2	5	200	37
it UAB	,	.,,,,,,,,,,,,,,,,,,,,,,,,,,,,,,,,,,,,,,	30-67	.448	8-20	.400	16-17	.941	17-24-41	13	84	16	12	4	6	200	42
	Dec. 14, 2022	L, 70-84	26-61	.426	10-25	.400	8-13	.615	12-20-32	17	70	15	14	4	4	200	2
East Carolina ^			22-44	.500	9-22	.409	11-20	.550	5-23-28	16	64	14	11	1	9	200	3
South Carolina	Dec. 17, 2022	L, 56-64	21-55	.382	6-24	.250	8-13	.615	15-20-35	15	56	6	12	1	5	200	1
Western Kentuc	ky		20-55	.364	3-22	.136	15-25	.600	5-26-31	18	58	4	8	6	5	200	3
South Carolina	Dec. 22, 2022	W, 65-58	22-64	.344	9-28	.321	12-25	.480	17-34-51	22	65	10	10	2	2	200	3
Eastern Michiga	n		25-63	.397	10-28	.357	4-9	.444	10-20-30	15	64	9	8	3	6	200	30
South Carolina	Dec. 30, 2022	W, 74-64	28-63	.444	8-26	.308	10-17	.588	18-28-46	10	74	12	9	3	5	200	4
at Vanderbilt			27-60	.450	7-19	.368	23-35	.657	14-30-44	15	84	13	13	7	3	200	3
South Carolina	Jan. 3, 2023 I	., 79-84 (OT)	30-72	.417	9-29	.310	10-15	.667	14-24-38	25	79	11	11	1	4	200	3.
No. 8/9 Tennes			35-68	.515	10-22	.455	5-7	.714	18-30-48	18	85	19	14	3	13	200	43
South Carolina	Jan. 7, 2023	L, 42-85	12-48	.250	4-26	.154	14-15	.933	7-14-21	11	42	5	18	5	10	200	21
at Kentucky	1 10 2022	W/ 71 60	29-57	.509	3-10	.300	7-14	.500	14-14-28	11	68	9	6	6	6	200	32
South Carolina	Jan. 10, 2023	W, 71-68	27-56	.482	11-20	.550	6-7	.857	15-17-32	15	71	11	15	1	2	200	42
Texas A&M	I 14 2022	1 52 04	34-62	.548	9-20 6-22	.450 .273	17-21 9-13	.810 .692	20-28-48	16 17	94	16 9	11 12	4 2	4 7	200 200	50
Ole Miss	Jan. 14, 2023	L, 53-94	19-50 23-50	.380	10-24	.417	14-26	.538	5-11-16 7-36-43	16	53 70	18	12	3	3	200	30
	Jan. 17, 2023	I 58-70	22-60	.367	6-24	.250	8-13	.615	5-26-31	20	58	9	9	1	6	200	20
No. 16/17 Aub		L, 30-70	30-60	.500	3-17	.176	18-25	.720	10-25-35	16	81	20	9	4	8	200	39
	Jan. 21, 2023	L. 66-81	20-56	.357	7-28	.250	19-24	.792	12-23-35	23	66	8	14	2	6	200	2:
at Florida	J ==, ====	_,	31-66	.470	7-27	.259	12-17	.706	6-30-36	16	81	21	5	9	10	200	3
South Carolina	Jan. 25, 2023	L, 60-81	22-60	.367	5-14	.357	11-19	.579	12-33-45	16	60	8	15	4	5	200	20
at Georgia	,	,	28-56	.464	6-15	.400	23-29	.793	6-25-31	12	81	14	11	3	15	205	3
South Carolina	Jan. 28, 2023 I	., 78-81 (OT)	28-68	.412	13-31	.419	9-14	.643	17-25-42	21	78	13	18	2	7	205	37
Mississippi Sta	te		27-51	.529	3-12	.250	9-12	.750	11-22-33	14	66	18	16	4	11	200	32
South Carolina	Jan. 31, 2023	L, 51-66	18-53	.340	8-24	.333	7-14	.500	13-14-27	15	51	8	18	1	8	200	2
Arkansas			26-55	.473	4-15	.267	9-13	.692	10-22-32	14	65	11	11	5	3	200	3
outh Carolina	Feb. 4, 2023	L, 63-65	24-58	.414	7-19	.358	8-14	.571	13-21-34	13	63	12	10	3	6	200	2
at Missouri			27-53	.509	12-25	.480	17-21	.810	10-18-28	15	83	17	10	1	9	200	4
	Feb. 7, 2023	L, 74-83	26-50	.520	9-25	.360	13-21	.619	12-16-28	17	74	18	14	2	5	200	3
at Ole Miss			20-54	.370	6-23	.261	15-22	.682	10-24-34	16	61	14	11	2	11	200	3
South Carolina	Feb. 11, 2023	W, 64-61	21-50	.420	9-25	.360	13-20	.650	9-25-34	15	64	12	15	2	6	200	3
Vanderbilt																	
South Carolina	Feb. 14, 2023																
at LSU	E.I. 10 2022																
outh Carolina	reb. 18, 2023																



2022-23 SOUTH CAROLINA BASKETBALL

OVERALL: 9-16 // SEC: 2-10 // HOME: 6-6 // AWAY: 3-6 // NEUTRAL: 0-4

DATE OPP.	W/L	SCORE	RECORD (SEC)	POINTS	REBOUNDS	ASSISTS	BLOCKS	STEALS	ATTENDANCE
11/8/22 SC State	w	80-77	1-0	Brown (21)	Jackson II (10)	Wright (4)	Gray (2)	Three tied (1)	12,012
11/11/22 Clemson	W	60-58	2-0	Carter Jr. (16)	Gray (10)	Carter Jr. (3)	Gray (3)	Carter Jr. // Jackson II (2)	13,380
11/17/22 & Colorado State	L	53-85	2-1	Jackson II (20)	Jackson II (7)	Johnson (4)	Brown // Gray (2)	Johnson (2)	5,017
11/18/22 &Davidson	L	60-69	2-2	Carter Jr. (26)	Jackson II (9)	Three tied (2)	Brown (3)	Jackson II (3)	3,459
11/20/22 &Furman	L	60-79	2-3	Jackson II (19)	Jackson II (6)	Johnson (5)	Three tied (1)	Three tied (1)	1,621
11/25/22 USC Upstate	W	68-53	3-3	Jackson II (22)	Brown (9)	BBV (4)	Jackson II (2)	BBV // Brown (2)	9,347
11/30/22 at George Washington	L	55-79	3-4	Carter Jr. (13)	Jackson II // BBV (6)	Wright (4)	Jackson II (3)	Five tied (1)	2,216
12/3/22 at Georgetown	W	74-71 (OT)	4-4	Jackson II (22)	Brown Jackson II (8)	Johnson (8)	-	Three tied (1)	5,391
12/11/22 vs. Presbyterian	W	68-57	5-4	Jackson II (18)	Gray (7)	Johnson (4)	Gray // BBV(1)	Carter Jr. (2)	9,276
12/14/22 at UAB	L	70-84	5-5	Jackson II (20)	Gray (7)	Johnson (7)	Gray // Jackson II (2)	Johnson (3)	5,126
12/17/22 ^ECU	L	56-64	5-6	Brown (15)	Gray (7)	Johnson (3)	Gray (1)	Jackson II (2)	4,117
12/22/22 vs. Western Kentucky	W	65-58	6-6	Johnson (25)	Jackson II (16)	Wright // Carter (3)	Jackson II (2)	Brown // Davis (1)	9,163
12/30/22 vs. Eastern Michigan	W	74-64	7-6	Jackson II (24)	Jackson II (9)	Johnson // Wright (3)	Three tied (1)	Carter Jr. (2)	9,023
1/3/23 at Vanderbilt	L	79-84 (OT)	7-7 (0-1)	Carter Jr. (24)	Jackson II (7)	Carter Jr. (4)	Brown (1)	Jackson II (2)	6,344
1/7/23 vs. No. 8/9 Tennessee	L	42-85	7-8 (0-2)	Johnson (19)	Gray (5)	Davis (2)	Davis (2)	Four tied (2)	10,704
1/10/23 at Kentucky	W	71-68	8-8 (1-2)	Johnson (26)	Johnson (6)	Johnson (6)	Gray (1)	Brown // Wright (1)	19,393
1/14/23 vs. Texas A&M	L	53-94	8-9 (1-3)	Davis (13)	Jackson II // DHS (3)	Johnson (3)	Jackson II // Gray (1)	Davis // Wright (2)	10,883
1/17/23 vs. Ole Miss	L	58-70	8-10 (1-4)	Jackson II (15)	Jackson II (7)	Jackson II (3)	Gray (1)	Six tied (1)	9,171
1/21/23 vs. No. 16/17 Auburn	L	66-81	8-11 (1-5)	Jackson II (30)	Jackson II (8)	Johnson (5)	Jackson II (2)	Brown (3)	13,048
1/25/23 at Florida	L	60-81	8-12 (1-6)	Jackson II (20)	Gray (13)	Three tied (2)	Four tied (1)	Wright (2)	7,831
1/28/23 at Georgia	L	78-81 (OT)	8-13 (1-7)	Jackson II (18)	Brown (10)	Johnson (5)	Gray (2)	Jackson II (4)	10,523
1/31/23 vs. Miss. State	L	51-66	8-14 (1-8)	Jackson II (15)	Gray (14)	Three tied (2)	Gray (1)	Gray // Johnson (2)	9,129
2/4/23 vs. Arkansas	L	63-65	8-15 (1-9)	Gray // Johnson (20)	Gray (14)	Johnson // Wright (4)	Three tied (1)	Brown (4)	11,558
2/7/23 at Missouri	L	83-74	8-16 (1-10)	Jackson II (23)	Grsy (7)	Johnson (5)	Brown // Bosmans-Verdonk (1)	Wright (2)	8,830
2/11/23 at Ole Miss	W	64-61	9-16 (2-10)	Brown (18)	Gray (13)	Wright (4)	Gray // Jackson II (1)	Brown // Davis (2)	5,928
2/14/23 vs. Vanderbilt									
2/18/23 at LSU									
l l		T		I	1	1			

 $[\]dot{\mathscr{C}} \text{-} \textit{Charleston Classic (Charleston, S.C.)} \mid \land \text{-} \textit{Greenville Winter Inv. (Greenville, S.C.)} \mid \ \ast \text{-} \textit{indicates SEC conteset} \quad \mid \ \textit{home games in bold}$



80



GAME 1

Columbia, S.C. Colonial Life Arena Nov. 8, 2022 Brown, Jackson II Power Gamecocks to First Win of Paris Era

COLUMBIA, S.C. (AP) — Hayden Brown scored 21 points, freshman Gregory Jackson II had 18 points and 10 rebounds in his debut and South Carolina beat South Carolina State 80-77 on Tuesday night for the first victory for coach Lamont Paris.

S.C. State's Davion Everett tipped in a miss with 4.5 seconds left to pull within 79-77, and the Bulldogs fouled Jacobi Wright, who made 1 of 2 free throws. South Carolina elected to foul Rakeim Gary in the backcourt and it paid off as he missed the first free throw and the second was waived off after a lane violation.

Wright added 14 points and Meechie Johnson, a transfer from Ohio State, scored nine points for South Carolina. Jackson, who was rated the country's sixth-best college prospect by ESPN.com, was 7 of 15 from the field.

Lesown Hallums led South Carolina State with 20 points. Rahsaan Edwards added 13 points, Gary had 12 and Everett scored 11.

Paris, who spent the past five seasons coaching Chattanooga, leads a relatively new roster as eight players, including all five starters, departed.

South Carolina faces state rival Clemson on Nov. 11, then plays in the Charleston Classic, an in-state, eightteam tournament that also features ACC Tournament champion Virginia Tech and Penn State of the Big Ten.







GAME 2

Columbia, S.C.
Colonial Life Arena
Nov. 11, 2022
Carter Jr.'s Late Bucket Lifts South
Carolina over Clemson

COLUMBIA, S.C. (**AP**) — Chico Carter Jr. had 16 points, including a turn-around basket with 0.9 seconds left to lift South Carolina to a 60-58 win over rival Clemson on Friday night.

The Tigers (1-1) were down nine points at the half and trailed 58-51 with less than three minutes to play. But they tied the game on Brevin Galloway's two foul shots with 7.8 to play. That's when Carter dribbled the ball down the left side into a defender, then turned to loft a soft shot that sent the crowd into hysterics.

Clemson didn't get off a final shot in time.

Carter, among the few holdovers from last year's team for new coach Lamont Paris, had four of the Gamecocks (2-0) 10 3-pointers. Carter's last one followed a three from Hayden Brown to put South Carolina ahead 55-49 with 5:04 remaining.

The Tigers fell to the Gamecocks for the first time in three meetings — and on Paris' 48th birthday.

Paris became South Carolina's first first-year head coach to win the rivalry game since Dave Odom did it in 2001.

Freshman Gregory "GG" Jackson II had 12 points and eight rebounds while Josh Gray led the team with 10 rebounds and three of its four blocks.

Clemson, picked 11th in the Atlantic Coast Conference this season, was down 35-26 at the half and trailed throughout the second half. The Tigers got within two points twice, the last at 58-56 on PJ Hall's basket with 1:19 to play.





25

Charleston S

Charleston, S.C.
TD Arena
Nov. 17, 2022
Rams shot nearly 60 percent against
the Gamecocks at TD Arena

CHARLESTON, S.C. (AP) — James Moors scored a career-high 24 points and grabbed nine rebounds, and Colorado State beat South Carolina 85-53 on Thursday in the Charleston Classic.

Colorado State (4-0) scored 54 points in the paint — one more than South Carolina's point total. The Gamecocks turned it over 16 times and made 19 field goals.

Colorado State made nine straight shots in the first half and led 40-19 at halftime as South Carolina went the final five minutes, 20 seconds without scoring. The Gamecocks had seven field goals and 10 turnovers in the half.

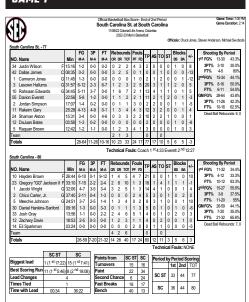
Meechie Johnson made South Carolina's fourth 3-pointer in the opening four minutes of the second half to cap a 9-0 run to get within 48-34. But the Rams stayed hot, making 11 of their first 18 field goals to build a 66-38 lead.

John Tonje added 14 points and Isaiah Rivera and Chico Carter Jr. each scored 12 for Colorado State. The Rams led by as many as 34 points.

G.G. Jackson II, a highly regarded freshman forward from Columbia, had 20 points and seven rebounds for South Carolina (2-1). He was the only player for the Gamecocks in double figures.

GAME 1

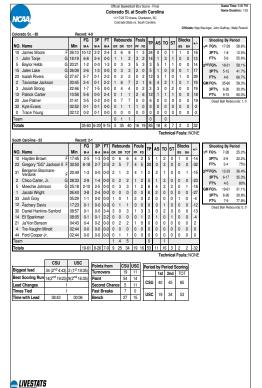
GAMECOCK





<u> </u>								skeb n at						_							Time: 7:00 P Ouration: 20
111								in at Ionial Li													dance: 13,38
117							202	2-23 N	len's	Bask	lede										
		_												Off	icials	Terry	Ogles	by, Viz	dimir Vo	yard-Tada	il, Jerry Heate
lemson - 58		ME	cord: 1	-1 3P	FT	D.	bou	nda.	For	da	_		_		Blo	alia			Chaoth	na By P	orlad
NO. Name		Min	M-A	M-A	M-A		DOUI			FD.	TP	AS	TΟ	ST	RS	BA	+/-		FG%	10-28	35.7%
5 Hunter Tyson	F		4-11	2-5	0-1	0	4	4	4	3	10	2	3	1	0	1	10		3PT%	4-9	44.4%
10 Ben Middlebro			1-3	0-0	0-1	1	1	2	0	1	2	0	0	2	1	1	-9		FT%	2-3	66.7%
Chase Hunter			5-12	0-0	3-4	1	4	5	1	5	13	5	1	1	0	1	4	2nc	FG%	13-33	39.4%
11 Brevin Gallow			4-9	3-6	2-2	1	2	3	4		13	2	2	2	1	0	6	П	3PT%	3-9	33.3%
12 Alex Hemenw			1-2	1-1	0-0	0	3	3	2	2	3	2	2	0	1	0	6		FT%	3-6	50%
22 RJ Godfrev	., .	08:24	0-2	0-1	0-0	0	1	1	1	0	0	0	0	0	0	0	-7	GM	FG%	23-61	37.7%
24 P.I Hall		22-12	7-12	1-4	0-0	1	4	5	3	2	15	0	2	1	1	0	8		3PT%	7-18	38.9%
2 Dillon Hunter		07:26	0-1	0-0	0-0	0	0	0	1	0	0	1	0	0	0	0	-11	ш	FT%	5-9	55.6%
Josh Readle		14:29	0-4	0-0	0-0	1	1	2	0	1	0	0	1	2	0	0	-5		Dead E	lall Rebo	unds: 2, 2
4 Ian Schieffelin		11:31	0-4	0-0	0-0	1	1	2	0	0	0	1	1	0	0	1	-9				
21 Chauncey Wi	agins	02:37	1-1	0-0	0-0	0	0	0	1	0	2	0	1	0	0	0	-3				
eam	00	1				3	2	5	÷	-	0	•	0	_	÷	_					
otals			23-61	7-18	5-9	9	23	32	17	15	58	13	13	9	4	4	-2				
- Culio			2001	, 10	0.0	Ü	20	OL.		10	ω,		chn								
outh Carolina - 60		D.	cond: 2										-Calli	iicai	· ou	10. IV	OIVE				
odui Carollia - oo		I No	FG.	3P	FI	I R	oho	unds	F	ouls		П			Ric	ocks			Shooti	ng By P	eriod
IO. Name																					
		Min	M-A	M-A	M-I	١a	R DB	TOT			TP	AS	TO	ST			+/-	1st	FG%	12-32	37.5%
	n F	Min 27:22	M-A 3-12	M-A	M-J			TOT	PF	FD				-	BS	BA	+/-	1 st	FG% 3PT%	12-32 6-14	37.5% 42.9%
10 Hayden Brow		27:22	3-12	2-6	1-2	2 3	3	6	РF 4	3 3	9	1	3	1	BS 0	BA 1	5	1 st			
10 Hayden Brown 23 Gregory "GG"	Jackson II F	27:22 33:55	3-12 4-13	2-6 1-3	1-2 3-4	3	3	8	9F 4	3 4	9	1	3	1 2	0 0	1 1	-1		3PT%	6-14	42.9%
10 Hayden Brown 23 Gregory "GG" 31 Benjamin Bos Verdonk	Jackson II F mans-	27:22 33:55 15:28	3-12 4-13 1-1	2-6 1-3 0-0	1-2 3-4 0-0	3 1 3	3 5	6 8 4	4 1 4	3 4 1	9 12 2	1 0 2	3 1 7	1 2 0	0 0 0	1 1 0	-1 -5		3PT% FT% FG% 3PT%	6-14 5-11 10-32 4-12	42.9% 45.5% 31.3% 33.3%
10 Hayden Brown 23 Gregory "GG" 31 Benjamin Bos Verdonk 2 Chico Carter,	Jackson II F mans- Jr. G	27:22 33:55 15:28 30:57	3-12 4-13 1-1 6-9	2-6 1-3 0-0 4-6	1-2 3-4 0-0	2 3 3 3 1 1 1 1 1 1 1 1 1 1 1 1 1 1 1 1	3 5 3	6 8 4	4 1 4 0	3 4 1	9 12 2 16	1 0 2	3 1 7 3	1 2 0 2	0 0 0 0	1 1 0	-1 -5 2	200	3PT% FT% FG% 3PT% FT%	6-14 5-11 10-32 4-12 1-2	42.9% 45.5% 31.3% 33.3% 50%
10 Hayden Brown 23 Gregory "GG" 31 Benjamin Bos Verdonk 2 Chico Carter, 5 Meechie John	Jackson II F mans- F Jr. G son G	27:22 33:55 15:28 30:57 31:15	3-12 4-13 1-1 6-9 1-8	2-6 1-3 0-0 4-6 1-6	1-2 3-4 0-0 0-1	2 3 4 3 0 1 0 0 1 1	3 5 3 1 3 1 4	6 8 4 1 5	4 1 4 0 3	3 4 1 1 3	9 12 2 16 3	1 0 2 3 2	3 1 7 3 4	1 2 0 2	0 0 0 0	1 1 0 1 0	-1 -5 2	200	3PT% FT% FG% 3PT% FT%	6-14 5-11 10-32 4-12 1-2 22-64	42.9% 45.5% 31.3% 33.3% 50% 34.4%
10 Hayden Brow 23 Gregory "GG" 31 Benjamin Bos Verdonk 2 Chico Carter, 5 Meechie John 1 Jacobi Wright	Jackson II F mans- F Jr. G son G	27:22 33:55 15:28 30:57 31:15 22:32	3-12 4-13 1-1 6-9 1-8 4-8	2-6 1-3 0-0 4-6 1-6 2-2	1-2 3-4 0-0 0-1 0-1	2 3 3 3 0 1 0 0 1 1	3 3 5 3 3 3 1 3 1 3 1 4 1 3 3 1 3 3 3 3 3 3 3	6 8 4 1 5 4	4 1 4 0 3	3 4 1 1 3 0	9 12 2 16 3	1 0 2 3 2 2	3 1 7 3 4 1	1 2 0 2 0	0 0 0 0 1	1 1 0 1 0	-1 -5 2 0 8	200	3PT% FG% 3PT% FT% FG% 3PT%	6-14 5-11 10-32 4-12 1-2 22-64 10-26	42.9% 45.5% 31.3% 33.3% 50% 34.4% 38.5%
10 Hayden Brow 23 Gregory "GG" 31 Benjamin Bos Verdonk 2 Chico Carter, 5 Meechie John 1 Jacobi Wright 12 Zachary Davis	Jackson II F mans- F Jr. G son G	27:22 33:55 15:28 30:57 31:15 22:32 12:28	3-12 4-13 1-1 6-9 1-8 4-8 0-2	2-6 1-3 0-0 4-6 1-6 2-2 0-2	1-2 3-4 0-0 0-1 0-0 0-1	2 3 3 3 0 1 0 0 1 1 1 1	3 3 5 3 3 1 3 1 4 1 3 1 2	6 8 4 1 5 4 3	96 4 1 4 0 3 1 0	3 4 1 1 3 0	9 12 2 16 3 10 0	1 0 2 3 2 2	3 1 7 3 4 1 0	1 2 0 2 0 1	0 0 0 0 1 0	1 1 0 1 0 0 0 0	-1 -5 2 0 8 -3	200	3PT% FG% 3PT% FT% FG% 3PT% FF%	6-14 5-11 10-32 4-12 1-2 22-64 10-26 6-13	42.9% 45.5% 31.3% 33.3% 50% 34.4% 38.5% 46.2%
10 Hayden Brow 23 Gregory "GG" 31 Benjamin Bos Verdonk 2 Chico Carter, 5 Meechie John 1 Jacobi Wright 12 Zachary Davis 33 Josh Gray	Jackson II F mans- F Jr. G son G	27:22 33:55 15:28 30:57 31:15 22:32 12:28 19:03	3-12 4-13 1-1 6-9 1-8 4-8 0-2 2-6	2-6 1-3 0-0 4-6 1-6 2-2 0-2	1-2 3-4 0-0 0-1 0-0 0-1 2-5	2 3 4 3 0 1 0 0 1 1 1 1 5 5	3 3 5 3 3 1 3 1 4 1 3 1 2 5 5	6 8 4 1 5 4 3	9F 4 1 4 0 3 1 0 1	3 4 1 1 3 0 1 4	9 12 2 16 3 10 0 6	1 0 2 3 2 2 1 1	3 1 7 3 4 1 0	1 2 0 2 0 1	0 0 0 1 0 0 3	1 1 0 1 0 0 0	-1 -5 2 0 8 -3 7	200	3PT% FG% 3PT% FT% FG% 3PT% FF%	6-14 5-11 10-32 4-12 1-2 22-64 10-26 6-13	42.9% 45.5% 31.3% 33.3% 50% 34.4% 38.5%
10 Hayden Brow 23 Gregory "GG" 31 Benjamin Bos Verdonk 2 Chico Carler, 5 Meechie John 1 Jacobi Wright 12 Zachary Davis 33 Josh Gray 30 Daniel Hankin	Jackson II F mans- F Jr. G son G	27:22 33:55 15:28 30:57 31:15 22:32 12:28	3-12 4-13 1-1 6-9 1-8 4-8 0-2	2-6 1-3 0-0 4-6 1-6 2-2 0-2	1-2 3-4 0-0 0-1 0-0 0-1	2 3 3 3 1 3 1 3 1 3 1 3 1 3 1 3 1 3 1 3 1	3 3 5 3 1 3 1 4 1 3 1 2 5 5 4	6 8 4 1 5 4 3 10 5	96 4 1 4 0 3 1 0	3 4 1 1 3 0	9 12 2 16 3 10 0 6 2	1 0 2 3 2 2	3 1 7 3 4 1 0 0	1 2 0 2 0 1	0 0 0 0 1 0	1 1 0 1 0 0 0 0	-1 -5 2 0 8 -3	200	3PT% FG% 3PT% FT% FG% 3PT% FF%	6-14 5-11 10-32 4-12 1-2 22-64 10-26 6-13	42.9% 45.5% 31.3% 33.3% 50% 34.4% 38.5% 46.2%
10 Hayden Brow 23 Gregory "GG" 31 Benjamin Bos Verdonk 2 Chico Carter, 5 Meechie John 1 Jacobi Wright 12 Zachary Davis 33 Josh Gray 30 Daniel Hankin	Jackson II F mans- F Jr. G son G	27:22 33:55 15:28 30:57 31:15 22:32 12:28 19:03	3-12 4-13 1-1 6-9 1-8 4-8 0-2 2-6 1-5	2-6 1-3 0-0 4-6 1-6 2-2 0-2 0-0 0-1	1-2 3-4 0-0 0-1 0-0 0-1 2-5 0-0	2 3 3 3 3 3 3 3 3 3 3 3	3 3 5 3 1 4 1 3 1 2 5 5 1 4 1 3 1	6 8 4 1 5 4 3 10 5	PF 4 1 4 0 3 1 1 0 1 1 1	3 4 1 1 3 0 1 4 0	9 12 2 16 3 10 0 6 2	1 0 2 3 2 2 1 1	3 1 7 3 4 1 0 0 0	1 2 0 2 0 1 0 0	0 0 0 1 0 0 3 0	BA 1 1 0 0 0 0 0 1 1	-1 -5 2 0 8 -3 7 -3	200	3PT% FG% 3PT% FT% FG% 3PT% FF%	6-14 5-11 10-32 4-12 1-2 22-64 10-26 6-13	42.9% 45.5% 31.3% 33.3% 50% 34.4% 38.5% 46.2%
10 Hayden Brow 23 Gregory "GG" 31 Benjamin Bos Verdonk 2 Chico Carter, 5 Meechie John 1 Jacobi Wright 12 Zachary Davis 33 Josh Gray 30 Daniel Hankin	Jackson II F mans- F Jr. G son G	27:22 33:55 15:28 30:57 31:15 22:32 12:28 19:03	3-12 4-13 1-1 6-9 1-8 4-8 0-2 2-6	2-6 1-3 0-0 4-6 1-6 2-2 0-2	1-2 3-4 0-0 0-1 0-0 0-1 2-5 0-0	2 3 3 3 3 3 3 3 3 3 3 3	3 3 5 3 1 3 1 4 1 3 1 2 5 5 4	6 8 4 1 5 4 3 10 5	PF 4 1 4 0 3 1 1 0 1 1 1	3 4 1 1 3 0 1 4	9 12 2 16 3 10 0 6 2	1 0 2 3 2 2 1 1 0	3 1 7 3 4 1 0 0 0 0	1 2 0 2 0 0 1 0 0	0 0 0 0 1 0 0 3 0	BA 1 1 0 0 0 0 0 1 1 4	-1 -5 2 0 8 -3 7 -3	200	3PT% FG% 3PT% FT% FG% 3PT% FF%	6-14 5-11 10-32 4-12 1-2 22-64 10-26 6-13	42.9% 45.5% 31.3% 33.3% 50% 34.4% 38.5% 46.2%
10 Hayden Brow 23 Gregory "GG" 31 Benjamin Bos Verdonk 2 Chico Carter, 5 Meechie John 1 Jacobi Wright 12 Zachary Davis 33 Josh Gray 30 Daniel Hankin	Jackson II F mans- F Jr. G son G	27:22 33:55 15:28 30:57 31:15 22:32 12:28 19:03	3-12 4-13 1-1 6-9 1-8 4-8 0-2 2-6 1-5	2-6 1-3 0-0 4-6 1-6 2-2 0-2 0-0 0-1	1-2 3-4 0-0 0-1 0-0 0-1 2-5 0-0	2 3 3 3 3 3 3 3 3 3 3 3	3 3 5 3 1 4 1 3 1 2 5 5 1 4 1 3 1	6 8 4 1 5 4 3 10 5	PF 4 1 4 0 3 1 1 0 1 1 1	3 4 1 1 3 0 1 4 0	9 12 2 16 3 10 0 6 2	1 0 2 3 2 2 1 1 0	3 1 7 3 4 1 0 0 0	1 2 0 2 0 0 1 0 0	0 0 0 0 1 0 0 3 0	BA 1 1 0 0 0 0 0 1 1 4	-1 -5 2 0 8 -3 7 -3	200	3PT% FG% 3PT% FT% FG% 3PT% FF%	6-14 5-11 10-32 4-12 1-2 22-64 10-26 6-13	42.9% 45.5% 31.3% 33.3% 50% 34.4% 38.5% 46.2%
10 Hayden Brow 23 Gregory "GG" 31 Benjamin Bos Verdonk 2 Chico Carter, 5 Meechie John 1 Jacobi Wright 12 Zachary Davis 33 Josh Gray 30 Daniel Hankin	Jackson II F mans- F Jr. G son G	27:22 33:55 15:28 30:57 31:15 22:32 12:28 19:03	3-12 4-13 1-1 6-9 1-8 4-8 0-2 2-6 1-5	2-6 1-3 0-0 4-6 1-6 2-2 0-2 0-0 0-1	1-2-3-4 0-0 0-1 0-1 0-1 2-5 0-0	2 3 3 3 1 3 1 1 1 1 1 1 1 1 1 1 1 1 1 1 1	3 3 5 5 1 3 1 4 1 4 1 3 1 2 1 2 1 4 3 1 1 3 1 9 31	6 8 4 1 5 4 3 10 5 4 5	98 4 1 4 0 3 1 0 1 1 1	3 4 1 1 3 0 1 4 0	9 12 2 16 3 10 0 6 2 0	1 0 2 3 2 2 1 1 0	3 1 7 3 4 1 0 0 0	1 2 0 2 0 1 1 0 0 6 ical	0 0 0 1 0 0 3 0	BA 1 1 0 1 0 0 0 0 1 1 4 4 Is: N	-1 -5 2 0 8 -3 7 -3	2 ^{nc} GM	3PT% FG% 3PT% FT% FG% 3PT% FF%	6-14 5-11 10-32 4-12 1-2 22-64 10-26 6-13	42.9% 45.5% 31.3% 33.3% 50% 34.4% 38.5% 46.2%
10 Hayden Brow 23 Gregory "GG" 31 Benjamin Bos Verdonk 2 Chico Carter, 5 Meschie John 1 Jacobi Wright 12 Zachary Davis 33 Josh Gray 30 Daniel Hankin Feam	Jackson II F mans- F Jr. G son G s s-Sanford	27:22 33:55 15:28 30:57 31:15 22:32 12:28 19:03 07:00	3-12 4-13 1-1 6-9 1-8 4-8 0-2 2-6 1-5	2-6 1-3 0-0 4-6 1-6 2-2 0-2 0-0 0-1	1-2 3-4 0-0 0-1 0-0 0-1 2-5 0-0	2 3 3 3 1 3 1 1 1 1 1 1 1 1 1 1 1 1 1 1 1	3 3 5 5 1 3 1 4 1 4 1 3 1 2 1 2 1 4 3 1 1 3 1 9 31	6 8 4 1 5 4 3 10 5	4 0 3 1 0 1 1 1 1 1 5 EM	3 4 1 1 3 0 1 4 0	9 12 2 16 3 10 0 6 2 0	1 0 2 3 2 2 1 1 0	3 1 7 3 4 1 0 0 0 0	1 2 0 2 0 0 1 0 0 6 ical	0 0 0 1 0 0 3 0	BA 1 1 0 0 0 0 0 1 1 4 Is: N	-1 -5 2 0 8 -3 7 -3	2 ^{nc} GM	3PT% FG% 3PT% FT% FG% 3PT% FF%	6-14 5-11 10-32 4-12 1-2 22-64 10-26 6-13	42.9% 45.5% 31.3% 33.3% 50% 34.4% 38.5% 46.2%
10 Hayden Brow 23 Gregory "GG" 31 Benjamin Bos Verdonk 2 Chico Carter 5 Meechie John 1 Jacobi Wright 12 Zachary Davis 33 Josh Gray 30 Daniel Hankin Totals	Jackson II F mans- F Jr. G sson G s- s-Sanford CLEM 6 (1 st 14:18	27:22 33:55 15:28 30:57 31:15 22:32 12:28 19:03 07:00	3-12 4-13 1-1 6-9 1-8 4-8 0-2 2-6 1-5 22-64	2-6 1-3 0-0 4-6 1-6 2-2 0-2 0-0 0-1	1-2 3-4 0-0 0-1 0-1 0-1 2-5 0-0	2 3 3 3 1 3 1 1 1 1 1 1 1 1 1 1 1 1 1 1 1	3 3 5 5 1 3 1 4 1 4 1 3 1 2 1 2 1 4 3 1 1 3 1 9 31	6 8 4 1 5 4 3 10 5 4 10 5 0	4 0 3 1 0 1 1 1 1 5 EM	3 4 1 1 3 0 1 4 0 5 17	9 12 2 16 3 10 0 6 2 0	1 0 2 3 2 2 1 1 0 Te	3 1 7 3 4 1 0 0 0 0 19	1 2 0 2 0 0 1 0 0 0 6 ical	0 0 0 1 0 0 3 0 Four erioc	BA 1 1 0 0 0 0 0 1 1 Scored I	-1 -5 2 0 8 -3 7 -3	2 ^{nc} GM	3PT% FG% 3PT% FT% FG% 3PT% FF%	6-14 5-11 10-32 4-12 1-2 22-64 10-26 6-13	42.9% 45.5% 31.3% 33.3% 50% 34.4% 38.5% 46.2%
10 Hayden Brow 23 Gregory "GG" 31 Benjamin Bos Verdonk 2 Chico Carter 5 Meechie John 1 Jacobi Wright 12 Zachary Davis 33 Josh Gray 30 Daniel Hankin Feam Totals Biggest lead Best Scoring Rur	Jackson II F mans- F Jr. G sson G s s-Sanford CLEM 6 (1 st 14:18 7 (2 nd 0:07	27:22 33:55 15:28 30:57 31:15 22:32 12:28 19:03 07:00 S	3-12 4-13 1-1 6-9 1-8 4-8 0-2 2-6 1-5 22-64	2-6 1-3 0-0 4-6 1-6 2-2 0-2 0-0 0-1 10-26	1-2 3-4 0-0 0-1 0-1 0-1 2-5 0-0	2 3 3 3 1 3 0 1 1 1 1 1 1 1 1 3 3 19 7 7 8 8 8 8 8 8 8 8 8 8 8 8 8 8 8 8 8 8	3 3 5 5 1 3 1 4 1 3 1 3 1 3 1 4 4 1 4 1 4 1 4 1	6 8 4 1 5 4 3 10 5 4 1 50 CLE	4 0 3 1 0 1 1 1 1 5 EM	3 4 1 1 3 0 1 4 0 5 17	9 12 2 16 3 10 0 6 2 0	1 0 2 3 2 2 1 1 0 Te	3 1 7 3 4 1 0 0 0	1 2 0 2 0 0 1 0 0 6 ical	0 0 0 1 0 0 3 0	BA 1 1 0 0 0 0 0 1 1 Scored I	-1 -5 2 0 8 -3 7 -3	2 ^{nc} GM	3PT% FG% 3PT% FT% FG% 3PT% FF%	6-14 5-11 10-32 4-12 1-2 22-64 10-26 6-13	42.9% 45.5% 31.3% 33.3% 50% 34.4% 38.5% 46.2%
10 Hayden Brow 23 Gregory '16G' 31 Verdonk 25 Chico Carter, 5 Meechie John 1 Jacobi Wright 1 Zacobi Wright 27 Zachary Davis 33 Josh Gray 30 Daniel Hankin Feath Totals Biggest lead Best Scoring Rur Lead Changes	Jackson II F mans- Jr. G son G s- s-Sanford CLEM 6 (1 st 14:18 7 (2 nd 0:07	27:22 33:55 15:28 30:57 31:15 22:32 12:28 19:03 07:00	3-12 4-13 1-1 6-9 1-8 4-8 0-2 2-6 1-5 22-64	2-6 1-3 0-0 4-6 1-6 2-2 0-2 0-0 0-1 10-26 Poir Tur Pair Sec	1-2 3-4 0-0 0-1 0-0 0-1 2-8 0-0 1 1-1 1-1 1-1 1-1 1-1 1-1 1-1 1-1 1	2 3 4 3 0 1 1 1 1 1 1 1 1 3 3 3 19 Cha	3 3 5 5 1 3 1 1 4 1 3 1 2 2 5 5 5 5 1 4 1 9 31	6 8 4 1 5 4 3 100 5 4 50 CLE	PF 4 1 4 0 3 3 1 0 1 1 1 1 5 5 1 5 1 5 1 5 1 5 1 5 1 5	3 4 1 1 3 0 1 4 0 5 17 5 5 6 20	9 12 2 16 3 10 0 6 2 0	1 0 2 3 2 2 1 1 1 0 Te	3 1 7 3 4 1 0 0 0 0 19 echn	1 2 0 2 0 0 1 0 0 0 6 ical 26	0 0 0 1 0 0 3 0 0 Four serior	BA 1 1 0 0 0 0 0 1 1 Scc add 1 2	-1 -5 2 0 8 -3 7 -3 2 ONE	2 ^{nc} GM	3PT% FG% 3PT% FT% FG% 3PT% FF%	6-14 5-11 10-32 4-12 1-2 22-64 10-26 6-13	42.9% 45.5% 31.3% 33.3% 50% 34.4% 38.5% 46.2%
10 Hayden Brow 23 Gregory "GG" 31 Benjamin Bos Verdonk 2 Chico Carter, 5 Meechie John 1 Jacobi Wright 12 Zachary Davis 33 Josh Gray	Jackson II F mans- Jr. G son G s- s-Sanford CLEM 6 (1 st 14:18 7 (2 nd 0:07	27:22 33:55 15:28 30:57 31:15 22:32 12:28 19:03 07:00 8) 9 (1 street) 9 (1 street)	3-12 4-13 1-1 6-9 1-8 4-8 0-2 2-6 1-5 22-64 (-0:01) 3:59)	2-6 1-3 0-0 4-6 1-6 2-2 0-2 0-0 0-1 10-26 Poir Tur Pair Sec	1-2 3-4 0-0 0-1 0-0 0-1 2-5 0-0 0-1 2-5 0-0 0-1 1-1 1-1 1-1 1-1 1-1 1-1 1-1 1-1	2 3 4 3 0 1 1 1 1 1 1 1 1 3 3 3 19 Cha	3 3 5 5 1 3 1 1 4 1 3 1 2 5 5 5 5 1 4 1 9 31	6 8 4 1 5 4 3 10 5 4 4 1 50 CLE 25 30 6	PF 4 1 4 0 3 3 1 0 1 1 1 1 5 5 0 0 0 0 0 0 0 0 0 0 0 0	3 4 1 1 3 0 1 4 0 SC 16 20 8	9 12 2 16 3 10 0 6 2 0	1 0 2 3 2 2 1 1 0 Te	3 1 7 3 4 1 0 0 0 0 19 echn	1 2 0 2 0 0 1 0 0 0 6 ical	0 0 0 1 0 0 3 0 0 Four serior	BA 1 1 0 0 0 0 0 1 1 Scc add 1 2	-1 -5 2 0 8 -3 7 -3	2 ^{nc} GM	3PT% FG% 3PT% FT% FG% 3PT% FF%	6-14 5-11 10-32 4-12 1-2 22-64 10-26 6-13	42.9% 45.5% 31.3% 33.3% 50% 34.4% 38.5% 46.2%

GAME 3



GAMECOCK







GAME 4 Charleston, S.C.

TD Arena Nov. 18, 2022 Wildcats outscored Gamecocks 44-31 in final 20 minutes of the game

CHARLESTON, S.C. (AP) — Foster Loyer scored 18 points and Sam Mennenga scored 15 and Davidson used a 10-2 run in the second half to beat South Carolina 69-60 on Friday night.

The Gamecocks led 29-25 halftime, but after the break Connor Kochera made a layup and followed with a 3-pointer to give Davidson (4-1) a 42-38 lead and the Wildcats stayed ahead the rest of the game.

Kochera scored 12 points on 4-for-8 shooting.

Davidson sank mid-range baskets and 3s against the Gamecocks' zone defense and continued their strong shooting when South Carolina (2-2) went to man-to-man. The Wildcats moved the ball effectively distributing 17 assists on 26-made baskets.

The Wildcats held off South Carolina's Chico Carter Jr. who missed tying his career high with 26 points on 9-for-14 shooting including 6 of 8 from 3-point range.

Gregory "GG" Jackson II scored 12 points and Hayden Brown 10 for South Carolina.







GAME 5

Charleston, S.C. TD Arena Nov. 20, 2022

Rams shot nearly 60 percent against the Gamecocks at TD Arena

CHARLESTON, S.C. (AP) – Garrett Hien came off the bench and scored 13 of his career-high 20 points in the second half and Furman pulled away from South Carolina in the seventh-place game of the Charleston

Hien made 8-of-12 shots, including 3-of-4 3-pointers and had five rebounds and three assists.

Both teams entered the Charleston Classic with 2-0 records. The Gamecocks lost to Colorado State 85-53 and Davidson 69-60. The Paladins fell to Penn State 73-68 and Old Dominion 82-77.

Jalen Slawson had 14 points, seven rebounds, five assists and two blocks for the Paladins. Tyrese Hughey added 12 points and Mike Bothwell had 11 points, five rebounds, eight assists and two steals.

GG Jackson II scored 19 points and grabbed six rebounds for the Gamecocks and Chico Carter Jr., added 17 points.

Hughey hit a 3-pointer with 12 1/2 minutes to play to put Furman ahead 56-45 and the Paladins were up by double figures the rest of the way.

Marcus Foster scored all eight of his points and three players had seven as the Paladins took a 38-31 halftime lead. Carter and Jackson both had 12 points for the Gamecocks on 5-of-7 shooting but their teammates were a combined 2 of 11.

Furman took the lead when Foster's 3-pointer started a 15-0 run for a 30-18 lead. Six different players scored in that five-minute stretch that saw South Carolina miss three shots of commit three turnovers.

South Carolina shot 42% in the second half while Furman shot 58%, going 7-of-13 from 3-point range. The Paladins finished at 51%, including 12-of-27 behind





GAME 6

Columbia, S.C. Colonial Life Arena Nov. 25, 2022 Jackson scores career-high 22 points and

was an efficient 8-of-14 from the floor

COLUMBIA, S.C. (AP) - Freshman Gregory "GG" Jackson II scored 22 points, Hayden Brown added 15 points, and South Carolina snapped a three-game losing streak with a 68-53 victory over USC Upstate on Friday.

Jackson, averaging 16.5 ppg coming in, bettered his previous high of 20 set in a 32-point loss to Colorado State last week.

Jacobi Wright scored 10 points for South Carolina (3-3) and Brown had a team-high nine rebounds.

There were 11 lead changes in the first half and Upstate led 31-28 at the break. The Gamecocks took the lead for good with a 10-2 run to open the second half. The Spartans were unable to string together consecutive baskets at any point in the second half while the Gamecocks gradually increased their lead. The largest margin was 17 points with about 1 1/2 minutes to go.

Ahmir Langlais had 14 points and seven rebounds off the bench for the Spartans (2-4) and Jordan Gainey added 13 points.

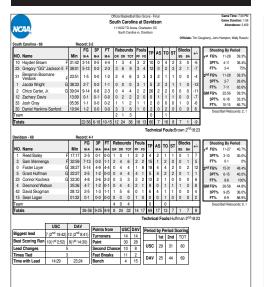
South Carolina committed only eight turnovers.

South Carolina was coming off consecutive losses to Colorado State, Davidson and Furman at the Charleston Classic.

South Carolina will play out of state for the first time this season when the Gamecocks travel to Washington, D.C., to play George Washington on Wednesday.

GAME 4

<u>a Livestats</u>



GAME 5

<u> LIVESTATS</u>

								Box So										uration: 12
				F				uth C									Game Di	aration: 1>
VCAA								Charle		SC.								
<u> </u>						y	12. 04	un us						Officia	ls: Ant	inio Petty, Bro	ks Wells, J	ohn Hampto
urman - 79	Re	cord: 3-	2															
		FG	3P	FT	Re	boun	ds I	ouls	TP	AS	TO	ST	Blo	cks		Shoo	ting By P	eriod
NO. Name	Min	M-A	M-A	M-A	OR	DR T	от	F FD		AS	10	31	BS	ВА	+/-	1st FG%	15-33	45.5%
4 Ben VanderWal F		0-2	0-1	2-2	1			0 1	2	1	0	1	0	1	-5	3PT%	5-14	35.7%
15 Tyrese Hughey F		5-8	2-4	0-0	1			3 0	12	0	0	1	0	0	8	FT%	3-4	75%
20 Jalen Slawson F		6-11	1-4	1-2	2			3 3	14	5	4	1	2	0	18	2 nd FG%	15-26	57.7%
1 JP Pegues G		3-7	1-3	2-2	0			2 2	9	1	1	1	1	0	9	3PT%	7-13	53.8%
3 Mike Bothwell G		4-10	2-5	1-1	2			1 2	11	8	3	2	0	0	11	FT%	4-5	80%
5 Marcus Foster	28:51	3-6	2-4	0-0	0			1 0	8	0	0	1	0	1	23	GM FG%		50.8%
13 Garrett Hien	26:07	8-12	3-4	1-2	3			3 1	20	3	4	1	0	1	13		12-27	44.4%
11 Carter Whitt	09:44	0-2	0-1	0-0	0			0 0	0	2	0	0	0	0	9	FT%	7-9	77.8%
22 Joe Anderson	11:57	1-1	1-1	0-0	0			2 0	3	2	0	1	0	0	9	Dea	d Ball Reb	ounds: 2,
Team					1	-	4		0		0							
Totals		30-59	12-27	7-9	10	24 3	34 1	15 9	79	22	12	9	3	3	19			
								Te	hni	al F	ouls	:Slav	vson	2nd	0.00			
outh Carolina - 60	n.																	
		cord: 2-	3												3.29			
obiii da diiia - do	ne	FG		FT	Rel	ooung	is F	ouls					Blo	ks		Shoo	ting By P	eriod
	Min		3P	FT MA		oound DR TI		ouls	TP	AS	то	ST		ks BA	+/-	Shoo 1st FG%	ting By P	eriod 48.0%
	Min	FG	3P M-A			DR T	DT F		TP	AS 1	TO 4	ST 1		BA			12-25	
NO. Name 10 Hayden Brown 23 Grenory "GG", Jackson III F	Min 34:04	FG M-A	3P M-A 1-4	M-A 0-2	OR	DR T	DT F	F FD		-		•	BS	BA 0	+/-	1 st FG%	12-25	48.0%
NO. Name 10 Hayden Brown F 23 Gregory "GG" Jackson III F	Min 34:04 34:36	FG M-A 2-5 8-15	3P M-A 1-4 2-5	M-A 0-2 1-2	0R 1	0R T	5 : 6 !	F FD 3 3 0 2	5	1	4 5	1	BS 1	BA 0 0	+/- -17 -13	1 st FG% 3PT% FT%	12-25 5-13 2-5	48.0% 38.5% 40%
NO. Name 10 Hayden Brown F 23 Gregory 'GG" Jackson III F 31 Benjamin Bosmans- Verdorik F	Min 34:04 34:36 19:24	FG M-A 2-5 8-15 0-0	3P M-A 1-4 2-5 0-0	0-2 1-2 4-5	0R 1 1	0R T	5 : 6 !	F FD 3 3 0 2	5 19 4	1 1 1	4 5 1	1 1 0	1 1 0	0 0 0	+/- -17 -13 -8	1 st FG% 3PT%	12-25 5-13 2-5 10-24	48.0% 38.5%
NO. Name 10 Hayden Brown F 23 Gregory "GG" Jackson II F 31 Benjamin Bosmans- Verdorik 2 Chico Carter, Jr. G	Min 34:04 34:36 19:24 32:28	FG M-A 2-5 8-15 0-0 7-11	3P 8-A 1-4 2-5 0-0 3-4	MA 0-2 1-2 4-5 0-0	0R 1 1 2	0R T	5 : 6 : 4 :	F FD 3 3 0 2 0 3	5 19 4	1 1 1 2	4 5 1 2	1 1 0 0	1 1 0 0	0 0 0 2	+/- -17 -13 -8	1 st FG% 3PT% FT% 2 nd FG%	12-25 5-13 2-5 10-24	48.0% 38.5% 40% 41.7%
NO. Name 10 Hayden Brown F 23 Gregory "GG" Jackson III F 31 Benjamin Bosmans- Verdorik F 2 Chico Carter, Jr. G 5 Meechie Johnson G	Min 34:04 34:36 19:24 32:28 25:36	FG M-A 2-5 8-15 0-0 7-11 1-7	3P M-A 1-4 2-5 0-0 3-4 1-6	0-2 1-2 4-5 0-0 0-0	0R 1 1 2 0 0	0R T	5 : 6 ! 4 ! 1 : 2 : 1	F FD 3 3 3 0 2 0 3 1 1 1 2 1	5 19 4 17 3	1 1 2 5	4 5 1 2	1 1 0 0 0	1 1 0 0	BA 0 0 0 0 2 0	+/- -17 -13 -8 -9 -20	1 st FG% 3PT% FT% 2 nd FG% 3PT%	12-25 5-13 2-5 10-24 2-9 7-11	48.0% 38.5% 40% 41.7% 22.2%
NO. Name 10 Hayden Brown 13 Gregory "GG" Jackson II F 31 Benjamin Bosmans- Verdonk 2 Chioo Carter, Jr. 5 Meechie Johnson 1 Jacobi Wright	Min 34:04 34:36 19:24 32:28 25:36 24:44	FG M-A 2-5 8-15 0-0 7-11 1-7 2-4	3P M-A 1-4 2-5 0-0 3-4 1-6 0-1	MA 0-2 1-2 4-5 0-0 0-0 3-4	0R 1 1 2 0 0	0R Tr	DT F	F FD 3 3 3 0 2 0 3 1 1 1 2 1 2 2	5 19 4 17 3 7	1 1 2 5 0	4 5 1 2 2	1 1 0 0 0 0	1 1 0 0 0 0 0 0 0	BA 0 0 0 0 2 0 0 0 0	+/- -17 -13 -8 -9 -20 -12	1 st FG% 3PT% FT% 2 nd FG% 3PT% FT%	12-25 5-13 2-5 10-24 2-9 7-11 22-49	48.0% 38.5% 40% 41.7% 22.2% 63.6%
NO. Name 10 Hayden Brown F 23 Gregory 'GG' Jackson II F 23 Benjismin Bosmans- Verdork F 2 Chico Carter, Jr. C 5 Meechie Johnson G 1 Jacobi Wright 30 Daniel Hankins-Sanford	Min 34:04 34:36 19:24 32:28 25:36 24:44 14:20	FG M-A 2-5 8-15 0-0 7-11 1-7 2-4 1-5	3P M-A 1-4 2-5 0-0 3-4 1-6 0-1 0-2	MA 0-2 1-2 4-5 0-0 0-0 3-4 0-1	0R 1 1 2 0 0 0	0R T	DT F	F FD 3 3 3 0 2 0 3 1 1 1 2 1 2 2 2 0 1	5 19 4 17 3 7	1 1 2 5 0 3	4 5 1 2 2 1 0	1 1 0 0 0 0 0 0	1 1 0 0 0 0	BA 0 0 0 0 2 0 0 0 0 0	+/- -17 -13 -8 -9 -20 -12 -9	1 ⁸¹ FG% 3PT% FT% 2 nd FG% 3PT% FT% GM FG%	12-25 5-13 2-5 10-24 2-9 7-11 22-49	48.0% 38.5% 40% 41.7% 22.2% 63.6% 44.9%
NO. Name 10 Hayden Brown F 23 Gregory "GG" Jackson III F 31 Benjamin Bosmans- Verdom's 2 Chico Carter, IT. C 5 Meechie Johnson C 1 Jacobi Wright 33 Josh Gray 33 Josh Gray	Min 34:04 34:36 19:24 32:28 25:36 24:44 14:20 09:11	FG M-A 2-5 8-15 0-0 7-11 1-7 2-4 1-5 1-1	3P MA 1-4 2-5 0-0 3-4 1-6 0-1 0-2 0-0	MA 0-2 1-2 4-5 0-0 0-0 3-4 0-1 1-2	0R 1 1 2 0 0 0 1	DR T	DT F 5 : 6 1 1 2 2 2 1 1 1 1 1	F FD 3 3 3 0 2 0 3 1 1 1 2 1 2 2 0 1 1 1 1	5 19 4 17 3 7 2	1 1 2 5 0 3 0	4 5 1 2 2 1 0 2	1 1 0 0 0 0 0 0 0	1 1 0 0 0 0 0 1	BA 0 0 0 0 0 0 0 0 0 0 0	+/17 -13 -8 -9 -20 -12 -9 -9	1st FG% 3PT% FT% 2nd FG% 3PT% FT% GM FG% 3PT% FT%	12-25 5-13 2-5 10-24 2-9 7-11 22-49 7-22	48.0% 38.5% 40% 41.7% 22.2% 63.8% 44.9% 31.8% 56.3%
NO. Name 10 Hayden Brown F 23 Gregory "GG" Jackson III F 31 Benjamin Bosmans- Verdonk F 2 Chico Carter, Jr. C 5 Meechie Johnson C 1 Jacobi Wright 30 Daniel Hankins-Sanford 33 Josh Gray 12 Zachary Davis	Min 34:04 34:36 19:24 32:28 25:36 24:44 14:20 09:11 04:13	FG M-A 2-5 8-15 0-0 7-11 1-7 2-4 1-5 1-1 0-1	3P M-A 1-4 2-5 0-0 3-4 1-6 0-1 0-2 0-0 0-0	MA 0-2 1-2 4-5 0-0 0-0 3-4 0-1 1-2 0-0	OR 1 1 1 2 0 0 0 1 0 0 0 0 0 0 0 0 0 0 0 0	DR T	DT F 5 : 6 ! 4 ! 1 : 2 : 2 : 1 : 1 : 1	F FD 3 3 3 0 2 0 3 1 1 1 2 1 2 2 0 1 1 1 1 0	5 19 4 17 3 7 2 3	1 1 1 2 5 0 3 0	4 5 1 2 2 1 0 2	1 1 0 0 0 0 0 0 1	1 1 0 0 0 0 0 0 1 0 0	BA 0 0 0 2 0 0 0 0 1	+/17 -13 -8 -9 -20 -12 -9 -9	1st FG% 3PT% FT% 2nd FG% 3PT% FT% GM FG% 3PT% FT%	12-25 5-13 2-5 10-24 2-9 7-11 22-49 7-22 9-16	48.0% 38.5% 40% 41.7% 22.2% 63.8% 44.9% 31.8% 56.3%
NO. Name 10 Hayden Brown 23 Gregory "GG" Jackson II F 23 Gregory "GG" Jackson II F 23 Gregory "GG" Jackson II F 25 Chico Carter, Jr. 5 Meechie Johnson C 5 Meechie Johnson C 1 Jacobi Wright 30 Daniel Hankins-Sanford 33 Josh Gray Davis 44 Ford Cooper Jr.	Min 34:04 34:36 19:24 32:28 25:36 24:44 14:20 09:11	FG M-A 2-5 8-15 0-0 7-11 1-7 2-4 1-5 1-1	3P M-A 1-4 2-5 0-0 3-4 1-6 0-1 0-2 0-0 0-0	MA 0-2 1-2 4-5 0-0 0-0 3-4 0-1 1-2	OR 1 1 2 0 0 0 1 0 0 0 0 0	DR T	DT F F F F F F F F F F F F F F F F F F F	F FD 3 3 3 0 2 0 3 1 1 1 2 1 2 2 0 1 1 1 1	5 19 4 17 3 7 2 3 0 0	1 1 2 5 0 3 0	4 5 1 2 2 1 0 2 0	1 1 0 0 0 0 0 0 0	1 1 0 0 0 0 0 1	BA 0 0 0 0 0 0 0 0 0 0 0	+/17 -13 -8 -9 -20 -12 -9 -9	1st FG% 3PT% FT% 2nd FG% 3PT% FT% GM FG% 3PT% FT%	12-25 5-13 2-5 10-24 2-9 7-11 22-49 7-22 9-16	48.0% 38.5% 40% 41.7% 22.2% 63.8% 44.9% 31.8% 56.3%
NO. Name 10 Hayden Brown 15 Hayden Brown 16 Hayden Brown 18 Gregory 'GG' Jackson II II 28 Gregory 'GG' Jackson II 38 Benjamin Boamane 1 Verdorik 18 Chisio Carler, Jr. 19 Chisio Carler, Jr. 19 Meeche Johnson 10 Jacobi Wings	Min 34:04 34:36 19:24 32:28 25:36 24:44 14:20 09:11 04:13	FG M-A 2-5 8-15 0-0 7-11 1-7 2-4 1-5 1-1 0-1	3P M-A 1-4 2-5 0-0 3-4 1-6 0-1 0-2 0-0 0-0 0-0	M-A 0-2 1-2 4-5 0-0 3-4 0-1 1-2 0-0 0-0	OR 1 1 2 0 0 0 1 0 0 0 0 0 0 0 0 0 0 0 0 0	0R T	DT F55 : 55 : 55 : 55 : 55 : 55 : 55 : 55	F FD 3 3 3 0 2 0 3 1 1 1 2 1 2 2 0 1 1 1 1 0 0 0	5 19 4 17 3 7 2 3 0 0	1 1 1 2 5 0 3 0 0	4 5 1 2 2 1 0 2	1 1 0 0 0 0 0 0	0 0 0 0 0 1 0 0	BA 0 0 0 0 0 0 0 0 0 1 0 0	+/17 -13 -8 -9 -20 -12 -9 -9 1	1st FG% 3PT% FT% 2nd FG% 3PT% FT% GM FG% 3PT% FT%	12-25 5-13 2-5 10-24 2-9 7-11 22-49 7-22 9-16	48.0% 38.5% 40% 41.7% 22.2% 63.8% 44.9% 31.8% 56.3%
NO. Name 10 Hayden Brown 15 Hayden Brown 16 Hayden Brown 18 Gregory 'GG' Jackson II II 28 Gregory 'GG' Jackson II 38 Benjamin Boamane 1 Verdorik 18 Chisio Carler, Jr. 19 Chisio Carler, Jr. 19 Meeche Johnson 10 Jacobi Wings	Min 34:04 34:36 19:24 32:28 25:36 24:44 14:20 09:11 04:13	FG M-A 2-5 8-15 0-0 7-11 1-7 2-4 1-5 1-1 0-1	3P M-A 1-4 2-5 0-0 3-4 1-6 0-1 0-2 0-0 0-0	M-A 0-2 1-2 4-5 0-0 3-4 0-1 1-2 0-0 0-0	OR 1 1 2 0 0 0 1 0 0 0 0 0 0 0 0 0 0 0 0 0	0R T	DT F55 : 55 : 55 : 55 : 55 : 55 : 55 : 55	F FD 3 3 3 0 2 0 3 1 1 1 2 1 2 2 0 1 1 1 1 0	5 19 4 17 3 7 2 3 0 0	1 1 1 2 5 0 3 0	4 5 1 2 2 1 0 2 0	1 1 0 0 0 0 0 0 1	1 1 0 0 0 0 0 0 1 0 0	BA 0 0 0 2 0 0 0 0 1	+/17 -13 -8 -9 -20 -12 -9 -9	1st FG% 3PT% FT% 2nd FG% 3PT% FT% GM FG% 3PT% FT%	12-25 5-13 2-5 10-24 2-9 7-11 22-49 7-22 9-16	48.0% 38.5% 40% 41.7% 22.2% 63.8% 44.9% 31.8% 56.3%
NO. Name 10 Hayden Brown F 23 Gregory "GG" Jackson III F 31 Benjamin Bosmans- Verdonk F 2 Chico Carter, Jr. C 5 Meechie Johnson C 1 Jacobi Wright 30 Daniel Hankins-Sanford 33 Josh Gray 12 Zachary Davis	Min 34:04 34:36 19:24 32:28 25:36 24:44 14:20 09:11 04:13	FG M-A 2-5 8-15 0-0 7-11 1-7 2-4 1-5 1-1 0-1	3P M-A 1-4 2-5 0-0 3-4 1-6 0-1 0-2 0-0 0-0 0-0	M-A 0-2 1-2 4-5 0-0 3-4 0-1 1-2 0-0 0-0	OR 1 1 2 0 0 0 1 0 0 0 0 0 0 0 0 0 0 0 0 0	0R T	DT F55 : 55 : 55 : 55 : 55 : 55 : 55 : 55	F FD 3 3 3 0 2 0 3 1 1 1 2 1 2 2 0 1 1 1 1 0 0 0	5 19 4 17 3 7 2 3 0 0	1 1 1 2 5 0 3 0 0	4 5 1 2 2 1 0 0 0 0	1 1 0 0 0 0 0 0	0 0 0 0 0 1 0 0 0 0 0 0 0 0 0 0 0 0 0 0	BA 0 0 0 0 0 0 0 0 0 1 0 0 0 1 0 0 0 0 0	+/17 -13 -8 -9 -20 -12 -9 -1 1	1st FG% 3PT% FT% 2nd FG% 3PT% FT% GM FG% 3PT% FT%	12-25 5-13 2-5 10-24 2-9 7-11 22-49 7-22 9-16	48.0% 38.5% 40% 41.7% 22.2% 63.8% 44.9% 31.8% 56.3%
NO. Name f 10 Hayden Brown f 23 Gregory "GG" Jackson II F 23 Gregory "GG" Jackson II F 24 Critico Carter, Jr. Critico Carter, Jr. C Mecche Johnson G Jacob Wings 30 Daniel Harkins-Sanford 33 Daniel Harkins-Sanford 33 Josh Gray 12 Zacksy Davie 44 Ford Cooper Jr. Feam	Min 34:04 34:36 19:24 32:28 25:36 24:44 14:20 09:11 04:13 01:24	FG M-A 2-5 8-15 0-0 7-11 1-7 2-4 1-5 1-1 0-1 0-0	3P M-A 1-4 2-5 0-0 3-4 1-6 0-1 0-2 0-0 0-0 0-0	M-A 0-2 1-2 4-5 0-0 3-4 0-1 1-2 0-0 0-0	OR 1 1 2 0 0 0 1 0 0 0 0 0 0 0 0 0 0 0 0 0	0R T	DT F55 : 55 : 55 : 55 : 55 : 55 : 55 : 55	F FD 3 3 3 0 2 0 3 1 1 1 2 1 2 2 0 1 1 1 1 0 0 0	5 19 4 17 3 7 2 3 0 0	1 1 1 2 5 0 3 0 0	4 5 1 2 2 1 0 0 0 0	1 1 0 0 0 0 0 0	0 0 0 0 0 1 0 0 0 0 0 0 0 0 0 0 0 0 0 0	BA 0 0 0 0 0 0 0 0 0 1 0 0	+/17 -13 -8 -9 -20 -12 -9 -1 1	1st FG% 3PT% FT% 2nd FG% 3PT% FT% GM FG% 3PT% FT%	12-25 5-13 2-5 10-24 2-9 7-11 22-49 7-22 9-16	48.0% 38.5% 40% 41.7% 22.2% 63.8% 44.9% 31.8% 56.3%
NO. Name 10 Hayden Brown 15 Hayden Brown 15 Heighen Brown 18 Beiginnin Bosmans 18 Beiginnin Bosmans 19 Verdonk 19 College Brown 19 College Brown 19 College Brown 10 Jacobi Wight 10 Daniel Hardine-Sanford 13 Josh Gray 12 Zachay Davis 44 Ford Cooper Jr. Fean Totals	Min 34:04 34:36 19:24 32:28 25:36 24:44 14:20 09:11 04:13 01:24	FG M-A 2-5 8-15 0-0 7-11 1-7 2-4 1-5 1-1 0-1 0-0	3P M-A 1-4 2-5 0-0 3-4 1-6 0-1 0-2 0-0 0-0 0-0	0-2 1-2 4-5 0-0 0-0 3-4 0-1 1-2 0-0 0-0 9-16	OR 1 1 2 0 0 0 1 0 0 0 0 0 0 0 0 0 0 0 0 0	0R T 4 : 5 : 2 : 2 : 1 : 1 : 1 : 1 : 0 : 0 : 0 : 0 : 0 : 0 :	DT F55 : 55 : 55 : 55 : 55 : 55 : 55 : 55	F FD 3 3 3 3 3 0 2 2 1 1 1 1 1 1 1 1 0 0 1 1 4	5 19 4 17 3 7 2 3 0 0 0 60	1 1 1 2 5 0 3 0 0	4 5 1 2 2 1 0 2 0 0 0	1 1 0 0 0 0 0 0 1 0	8S 1 1 0 0 0 0 0 1 0 0 0 3 Gray	BA 0 0 0 0 2 0 0 0 0 1 0 0 3 2 nd 1	+/17 -13 -8 -9 -20 -12 -9 -1 1	1st FG% 3PT% FT% 2nd FG% 3PT% FT% GM FG% 3PT% FT%	12-25 5-13 2-5 10-24 2-9 7-11 22-49 7-22 9-16	48.0% 38.5% 40% 41.7% 22.2% 63.8% 44.9% 31.8% 56.3%
NO. Name 10 Hayden Brown 10 Hayden Brown 11 Hayden Brown 13 Benjamin Bosmana- Verdook 12 Chiese Carter, Jr. 2 Chiese Carter, Jr. 30 Banel Handrin-Sanford 30 Banel Handrin-Sanford 30 Janel Handrin-Sanford 33 Janel Handrin-Sanford 12 Zachany Davis 14 Ford Cooper Jr. Feat	Min 34:04 34:36 34:36 19:24 32:28 25:36 24:44 14:20 09:11 04:13 01:24	FG M-A 2-5 8-15 0-0 7-11 1-7 2-4 1-5 1-1 0-0 22-49	3P M-A 1-4 2-5 0-0 3-4 1-6 0-1 0-2 0-0 0-0 0-0 7-22	0-2 1-2 4-5 0-0 0-0 3-4 0-1 1-2 0-0 0-0 9-16	OR 1 1 2 0 0 0 1 0 0 0 0 0 0 0 0 0 0 0 0 0	00 T	DT F 5 :: 66 !! 4 !! 22 :: 11 :: 11 :: 10 !!	F FD 3 3 3 3 3 0 2 2 1 1 1 1 1 1 1 1 0 0 1 1 4	5 19 4 17 3 7 2 3 0 0 0 60	1 1 1 2 5 0 3 0 0 0	4 5 1 2 2 1 0 0 0 0 17	1 1 0 0 0 0 0 0 1 0	8S 1 1 0 0 0 0 0 1 0 0 0 3 Gray	BA 0 0 0 0 2 0 0 0 1 0 0 3 2 nd 1	+/17 -13 -8 -9 -20 -12 -9 -1 1	1st FG% 3PT% FT% 2nd FG% 3PT% FT% GM FG% 3PT% FT%	12-25 5-13 2-5 10-24 2-9 7-11 22-49 7-22 9-16	48.0% 38.5% 40% 41.7% 22.2% 63.8% 44.9% 31.8% 56.3%
NO. Name 10 Hayden Brown 10 Hayden Brown 11 Hayden Brown 13 Benjamin Bosmana- Verdook 12 Chiese Carter, Jr. 2 Chiese Carter, Jr. 3 Daniel Harbins-Sanford 30 Daniel Harbins-Sanford 30 Daniel Harbins-Sanford 30 Junel Harbins-Sanford 31 Junel Harbins-Sanford 12 Zachany Davis 14 Ford Cooper Jr. Feath Totals FUR Biggest lead 21 (2 rd -0.31)	Min 34:04 34:36 19:24 32:28 25:36 24:44 14:20 09:11 04:13 01:24	FG M-A 2-5 8-15 0-0 7-11 1-7 2-4 1-5 1-1 0-0 22-49	3P MA 1-4 2-5 0-0 3-4 1-6 0-1 0-2 0-0 0-0 0-0	0-2 1-2 4-5 0-0 0-0 3-4 0-1 1-2 0-0 0-0 9-16	OR 1 1 2 0 0 0 1 0 0 0 0 0 0 0 0 0 0 0 0 0	0R T 4 : 5 : 2 : 2 : 1 : 1 : 1 : 1 : 0 : 0 : 0 : 0 : 0 : 0 :	DT F F F F F F F F F F F F F F F F F F F	F FD 3 3 3 3 3 3 3 3 3 3 3 3 3 3 3 3 3 3	5 19 4 17 3 7 2 3 0 0 0 0 0 Teci	1 1 1 2 5 0 3 0 0 0 0 13 by F 1st	4 5 1 2 2 1 0 0 0 0 17 Perio	1 1 0 0 0 0 0 0 1 0	85 1 1 0 0 0 0 0 0 1 0 0 0 0 0 0 0 0 0 0	BA 0 0 0 0 2 0 0 0 1 0 0 3 2 nd 1	+/17 -13 -8 -9 -20 -12 -9 -1 1	1st FG% 3PT% FT% 2nd FG% 3PT% FT% GM FG% 3PT% FT%	12-25 5-13 2-5 10-24 2-9 7-11 22-49 7-22 9-16	48.0% 38.5% 40% 41.7% 22.2% 63.8% 44.9% 31.8% 56.3%
NO. Name 10 Hayden Brown 10 Hayden Brown 11 Hayden Brown 13 Benjamin Bosmana- Verdook 12 Chiese Carter, Jr. 2 Chiese Carter, Jr. 30 Banel Handrin-Sanford 30 Banel Handrin-Sanford 30 Janel Handrin-Sanford 33 Janel Handrin-Sanford 12 Zachany Davis 14 Ford Cooper Jr. Feat	Min 34:04 34:36 34:36 19:24 32:28 25:36 24:44 14:20 09:11 04:13 01:24	FG N-A 2-5 8-15 0-0 7-11 1-7 2-4 1-5 1-1 0-1 0-0 22-49	3P MA 1-4 2-5 0-0 3-4 1-6 0-1 0-2 0-0 0-0 7-22 1	M-A 0-2 1-2 4-5 0-0 0-0 3-4 0-1 1-2 0-0 0-0 9-16	OR 1 1 2 0 0 0 0 1 0 0 5	0R T 4 : 5 : 2 : 2 : 1 : 1 : 1 : 1 : 0 : 19 : 2 :	DT F F F F F F F F F F F F F F F F F F F	F FD 3 3 3 3 3 3 3 3 3 3 3 3 3 3 3 3 3 3	5 19 4 17 3 7 2 3 0 0 0 60	1 1 1 2 5 0 3 0 0 0 0 13 hnics	4 5 1 2 2 1 0 0 0 0 17	1 1 0 0 0 0 0 0 1 0	83 1 1 0 0 0 0 0 0 0 0 0 0 0 0 0 0 0 0 0	BA 0 0 0 0 2 0 0 0 1 0 0 3 2 nd 1	+/17 -13 -8 -9 -20 -12 -9 -1 1	1st FG% 3PT% FT% 2nd FG% 3PT% FT% GM FG% 3PT% FT%	12-25 5-13 2-5 10-24 2-9 7-11 22-49 7-22 9-16	48.0% 38.5% 40% 41.7% 22.2% 63.8% 44.9% 31.8% 56.3%
NO. Name 10 Haydre Brown 11 Haydre Brown 12 Haydre Brown 13 Berlinn Bonnare 14 Chock Call Arter 15 Chock Call Arter 15 Chock Call Arter 15 Jacob Wight 15 Jacob Wight 15 Jacob Wight 16 Jacob Wight 17 Jacob Wight 16 Ja	Min 34:04 34:36 34:36 19:24 32:28 25:36 24:44 14:20 09:11 04:13 01:24	FG M-A 2-5 8-15 0-0 7-11 1-7 2-4 1-5 1-1 0-0 0-22-49	3P MA 1-4 2-5 0-0 3-4 1-6 0-1 0-2 0-0 0-0 7-22 1	M-A 0-2 1-2 4-5 0-0 0-0 3-4 0-1 1-2 0-0 0-0 9-16 from	OR 1 1 2 0 0 0 0 1 0 0 5	5 2 2 2 1 1 2 1 1 1 1 1 1 1 1 1 1 1 1 1	DT F 55 : 66 14 14 14 15 15 15 15 15	F FD 3 3 3 3 3 0 2 2 3 3 3 1 1 1 1 2 2 1 2 2 2 2 2 1 1 1 1	5 19 4 17 3 7 2 3 0 0 0 0 0 Teci	1 1 1 2 5 0 3 0 0 0 0 13 by F 1st	4 5 1 2 2 1 0 0 0 0 17 Perio	1 1 0 0 0 0 0 0 1 0 0 0 0 0 0 0 0 0 0 0	85 1 1 0 0 0 0 0 0 1 0 0 0 0 0 0 0 0 0 0	BA 0 0 0 0 2 0 0 0 1 0 0 3 2 nd 1	+/17 -13 -8 -9 -20 -12 -9 -1 1	1st FG% 3PT% FT% 2nd FG% 3PT% FT% GM FG% 3PT% FT%	12-25 5-13 2-5 10-24 2-9 7-11 22-49 7-22 9-16	48.0% 38.5% 40% 41.7% 22.2% 63.8% 44.9% 31.8% 56.3%

GAME 6

Ţ	7					US			ate	at S	ou	th C	aro	lina							Durat endan
1	ש						11/2					efal					~		ony Greene.	40 Lieuw	
USC	Upstate - 53		R	ecord: 2	14												Oili	uas. I	uly Geale,	riii ruwa	iu, ruus
				FG	3P	FT		bour		For		TP	AS	то	ST		ocks	+/-		ting By	
	. Name		Min	M-A	M-A	M-A	OR	DR 1		PF						BS			1st FG%		5 52
0	Khydarius Sm		15:30	2-3	0-0	0-0	1	1	2	0	2	4	0	1	0	2	1	-10	3PT FT%		33
1			28:42	3-7	1-3	0-1		2	2	3	1	7	0	2	0	0	- 1	-11	and FG%		
	Jordan Gainey		24:08		1-2	0-0		0	0	3	0	13	1	2	1	0	0	-13	2 SPT		4
	Trae Broadna		32:07	3-10	0-3	1-4		5	9	2	3	7	3	6	0	0	0	-19	SP1		
	Floyd Rideau .	Jr. G	36:34	2-7	0-2	0-0		1	3	1	2	4	3	1	2	0	2	-11	GMFG%		2 46
	Justin Bailey		25:00	1-3	0-1	2-3		1	1	1	1	4	0	0	0	0	0	-8	3PT		
	Jordyn Surratt		07:33	0-0	0-0	0-0		0	1	2	2	0	0	1	0	0	0	2	FT%		33
	Ahmir Langlais		24:30	7-9	0-0	0-1		5	7	1	4	14	0	0	0	0	0	-5		Rall Re	
22	Thomas Sheic	da	05:56	0-1	0-1	0-0	0	1	1	0	0	0	1	0	0	0	0	0	Deal	Dali No	DOUING
Tear							0	2	2			0		0							
Tota	als			24-52	2-12	3-9	10	18	28	13	15	53	8	13	3	2	4	-15			
													T	echn	iical	Fo	uls: N	IONE			
Souti	h Carolina - 68		R	FG :	-3 3P	FT	I D .	bou		le.	- 1				_	l n	l L -	_			
	Name		Min	M-A	M-A	M-A		DOU DR			uls	TF	AS	то	ST	B	locks	+/-	1st FG9	ting By	
			MIN 30:20	6-9	0-1	3-3	3	6	9	5	2	15	2	1	2	(3PT		
	Havden Brown	1 F																12			
																		1.0	ETW	67	0.5
	Gregory "GG"	Jackson II F	33:04	8-14	3-6	3-4	1	5	6	2	3	22		3	0	2		18	FT%		
	Benjamin Bos	Jackson II F															0	18	2 nd FG%	18-3	1 58
23 31	Benjamin Bos Verdonk	Jackson II F mans- F	33:04	8-14	3-6	3-4	1	5	6	2	3	22	4	3	0	2	1			18-3	1 58
23 31 1	Benjamin Bos Verdonk Jacobi Wright	Jackson II F mans- F G	33:04 29:52 37:47	8-14 4-7 5-12	3-6 0-0 0-3	3-4 0-0 0-1	1 3 0	5 4 2	6 7 2	2 2	3	8 10	4 2	3 2 0	0 2 1	1	1 1	22 17	2 nd FG% 3PT FT%	18-3 6 2-8 2-4	1 58
23 31 1 12	Benjamin Bos Verdonk Jacobi Wright Zachary Davis	Jackson II F mans- F G	33:04 29:52 37:47 24:32	8-14 4-7 5-12 3-8	3-6 0-0 0-3 1-5	3-4 0-0 0-1 0-0	1 3 0 2	5 4 2 2	6 7 2 4	2 2 1	2 2 1	8 10 7	1 4 2 1	3 2 0 0	0 2 1 0	1	1 1 0 0	22 17 7	2 nd FG% 3PT	18-3 6 2-8 2-4 28-5	1 58
23 31 1 12 33	Benjamin Bosi Verdonk Jacobi Wright Zachary Davis Josh Gray	Jackson II F mans- F G	33:04 29:52 37:47 24:32 08:36	8-14 4-7 5-12 3-8 1-2	3-6 0-0 0-3 1-5 0-0	3-4 0-0 0-1 0-0 0-1	1 3 0 2	5 4 2 2 1	6 7 2 4 2	2 2 1 1	3 2 2 1	8 10 7 2	1 4 2 1 0	3 2 0 0	0 2 1 0	1 0	1 1 0 0 0 0	22 17 7 -6	2 nd FG% 3PT' FT% GMFG%	18-3 6 2-8 2-4 28-5 6 4-18	1 58 25 3 47 1 22
23 31 1 12 33 44	Benjamin Bosi Verdonk Jacobi Wright Zachary Davis Josh Gray Ford Cooper J	Jackson II F mans- F G G	33:04 29:52 37:47 24:32 08:36 28:20	8-14 4-7 5-12 3-8 1-2 1-5	3-6 0-0 0-3 1-5 0-0 0-3	3-4 0-0 0-1 0-0 0-1 2-2	1 3 0 2 1	5 4 2 2 1	6 7 2 4 2	2 2 1 1 1	2 1 1 1	8 10 7 2 4	1 4 2 1 0 0	3 2 0 0 0	0 2 1 0 0	1 0	1 0 1 0 0 0	22 17 7 -6 4	2 nd FG ⁵ / ₃ PT ⁶ FT ⁵ / ₆ GM FG ⁵ / ₃ PT ⁶ / ₇ FT ⁵ / ₆	18-3 6 2-8 2-4 28-5 6 4-18	25 9 47 1 22 72
23 31 1 12 33 44	Benjamin Bos Verdonk Jacobi Wright Zachary Davis Josh Gray Ford Cooper J Daniel Hankins	Jackson II F mans- F G G Ir. s-Sanford	33:04 29:52 37:47 24:32 08:36 28:20 05:00	8-14 4-7 5-12 3-8 1-2 1-5 0-2	3-6 0-0 0-3 1-5 0-0 0-3 0-0	3-4 0-0 0-1 0-0 0-1 2-2 0-0	1 3 0 2 1 1 2	5 4 2 2 1 1 0	6 7 2 4 2 2 2	2 2 1 1 1 0	3 2 1 1 1	8 10 7 2 4 0	1 4 2 1 0 0	3 2 0 0 0 0	0 2 1 0 0 0	1 0 0	1 0 1 0 0 0 0 0	22 17 7 -6 4 0	2 nd FG ⁵ / ₃ PT ⁶ FT ⁵ / ₆ GM FG ⁵ / ₃ PT ⁶ / ₇ FT ⁵ / ₆	18-3 6 2-8 2-4 28-5 6 4-18 8-11	1 58 25 3 47 4 22 72
23 31 1 12 33 44 30 4	Benjamin Bos Verdonk Jacobi Wright Zachary Davis Josh Gray Ford Cooper J Daniel Hankins Tre-Vaughn M	Jackson II F mans- F G G Ir. s-Sanford	33:04 29:52 37:47 24:32 08:36 28:20 05:00 00:41	8-14 4-7 5-12 3-8 1-2 1-5 0-2 0-0	3-6 0-0 0-3 1-5 0-0 0-3 0-0 0-0	3-4 0-0 0-1 0-0 0-1 2-2 0-0	1 3 0 2 1 1 2 0	5 4 2 2 1 1 0 0	6 7 2 4 2 2 2 0	2 2 1 1 1 0 1	3 2 2 1 1 1 0	8 10 7 2 4 0	1 4 2 1 0 0 0	3 2 0 0 0 1	0 2 1 0 0 0 0	1 0 0 0 0	1 0 1 0 0 0 0 0 0 0	22 17 7 -6 4 0	2 nd FG ⁵ / ₃ PT ⁶ FT ⁵ / ₆ GM FG ⁵ / ₃ PT ⁶ / ₇ FT ⁵ / ₆	18-3 6 2-8 2-4 28-5 6 4-18 8-11	1 58 25 3 47 4 22 72
23 31 1 12 33 44 30 4 14	Benjamin Bos Verdonk Jacobi Wright Zachary Davis Josh Gray Ford Cooper J Daniel Hankins Tre-Vaughn M Eli Sparkman	Jackson II F mans- F G G Ir. s-Sanford	33:04 29:52 37:47 24:32 08:36 28:20 05:00	8-14 4-7 5-12 3-8 1-2 1-5 0-2	3-6 0-0 0-3 1-5 0-0 0-3 0-0	3-4 0-0 0-1 0-0 0-1 2-2 0-0	1 3 0 2 1 1 2 0 0	5 4 2 2 1 1 0 0	6 7 2 4 2 2 2 0 0	2 2 1 1 1 0	3 2 1 1 1	22 8 10 7 2 4 0 0	1 4 2 1 0 0	3 2 0 0 0 0	0 2 1 0 0 0	1 0 0	1 0 1 0 0 0 0 0 0 0	22 17 7 -6 4 0	2 nd FG ⁵ / ₃ PT ⁶ FT ⁵ / ₆ GM FG ⁵ / ₃ PT ⁶ / ₇ FT ⁵ / ₆	18-3 6 2-8 2-4 28-5 6 4-18 8-11	1 58 25 3 47 4 22 72
23 31 1 12 33 44 30 4 14 Tear	Benjamin Bos Verdonk Jacobi Wright Zachary Davis Josh Gray Ford Cooper J Daniel Hankins Tre-Vaughn M Eli Sparkman	Jackson II F mans- F G G Ir. s-Sanford	33:04 29:52 37:47 24:32 08:36 28:20 05:00 00:41	8-14 4-7 5-12 3-8 1-2 1-5 0-2 0-0	3-6 0-0 0-3 1-5 0-0 0-3 0-0 0-0	3-4 0-0 0-1 0-0 0-1 2-2 0-0 0-0	1 3 0 2 1 1 2 0 0	5 4 2 2 1 1 0 0 0	6 7 2 4 2 2 2 0	2 2 1 1 1 0 1 0	3 2 2 1 1 1 0	22 8 10 7 2 4 0 0 0	1 4 2 1 0 0 0 0	3 2 0 0 0 1 0 0	0 2 1 0 0 0 0	1 0 0 0 0	1 0 1 0 0 0 0 0 0 0 0 0 0 0 0 0 0 0 0 0	22 17 7 -6 4 0	2 nd FG ⁵ / ₃ PT ⁶ FT ⁵ / ₆ GM FG ⁵ / ₃ PT ⁶ / ₇ FT ⁵ / ₆	18-3 6 2-8 2-4 28-5 6 4-18 8-11	1 58 25 25 3 47 4 27
23 31 1 12 33 44 30 4 14	Benjamin Bos Verdonk Jacobi Wright Zachary Davis Josh Gray Ford Cooper J Daniel Hankins Tre-Vaughn M Eli Sparkman	Jackson II F mans- F G G Ir. s-Sanford	33:04 29:52 37:47 24:32 08:36 28:20 05:00 00:41	8-14 4-7 5-12 3-8 1-2 1-5 0-2 0-0 0-0	3-6 0-0 0-3 1-5 0-0 0-3 0-0 0-0	3-4 0-0 0-1 0-0 0-1 2-2 0-0 0-0	1 3 0 2 1 1 2 0 0	5 4 2 2 1 1 0 0 0	6 7 2 4 2 2 2 2 0 0	2 2 1 1 1 0 1 0 0	3 2 2 1 1 1 1 0 0	22 8 10 7 2 4 0 0 0	1 4 2 1 0 0 0 0	3 2 0 0 0 0 1 0 0 1 8	0 2 1 0 0 0 0 0	11 00 00 00 00 00 00 00 00 00 00 00 00 0	0 1 0 0 0 0 0 0 0 0 0 0 0 0 0 0 0 0 0 0	22 17 7 -6 4 0 -1 2	2 nd FG ⁵ / ₃ PT ⁶ FT ⁵ / ₆ GM FG ⁵ / ₃ PT ⁶ / ₇ FT ⁵ / ₆	18-3 6 2-8 2-4 28-5 6 4-18 8-11	1 58 25 25 3 47 4 27
23 31 1 12 33 44 30 4 14 Tear	Benjamin Bos Verdonk Jacobi Wright Zachary Davis Josh Gray Ford Cooper J Daniel Hankins Tre-Vaughn M Eli Sparkman	Jackson II F mans- F G G Ir. s-Sanford	33:04 29:52 37:47 24:32 08:36 28:20 05:00 00:41 01:48	8-14 4-7 5-12 3-8 1-2 1-5 0-2 0-0 0-0	3-6 0-0 0-3 1-5 0-0 0-3 0-0 0-0	3-4 0-0 0-1 0-0 0-1 2-2 0-0 0-0 0-0	1 3 0 2 1 1 1 2 0 0 0	5 4 2 2 1 1 0 0 0 0	6 7 2 4 2 2 2 2 0 0	2 2 2 1 1 1 0 1 0	3 2 2 1 1 1 1 0 0	222 8 10 7 2 4 0 0 0 0 0	1 4 2 1 0 0 0 0 0	3 2 0 0 0 0 1 0 0 1 8	0 2 1 0 0 0 0 0 0	2 1 0 0 0 0 0 0	1 0 1 0 0 0 0 0 0 0 0 0 0 0 0 0 0 0 0 0	22 17 7 -6 4 0 -1 2	2 nd FG ⁹) 3PT ⁹ FT ⁹ GM FG ⁹ 3PT FT ⁹ Dead	18-3 6 2-8 2-4 28-5 6 4-18 8-11	1 58 25 25 3 47 4 27
23 31 1 12 33 44 30 4 14 Tear	Benjamin Bos Verdork Jacobi Wright Zachary Davis Josh Gray Ford Cooper J Daniel Hankins Tre-Vaughn M Eli Sparkman m	Jackson II F mans- F G G Ir. s-Sanford inott	33:04 29:52 37:47 24:32 08:36 28:20 05:00 00:41 01:48	8-14 4-7 5-12 3-8 1-2 1-5 0-2 0-0 0-0 28-59	3-6 0-0 0-3 1-5 0-0 0-3 0-0 0-0 0-0	3-4 0-0 0-1 0-0 0-1 2-2 0-0 0-0 0-0 8-11	1 3 0 2 1 1 2 0 0 0 0 1 13	5 4 2 2 1 1 0 0 0 0 21	6 7 2 4 2 2 2 2 0 0	2 2 2 1 1 1 0 1 0	3 2 2 1 1 1 1 0 0	22 8 10 7 2 4 0 0 0 0 0	1 4 2 1 0 0 0 0 0	3 2 0 0 0 0 1 0 0 1 8	0 2 1 0 0 0 0 0 0	2 1 0 0 0 0 0 0	1 0 1 0 0 0 0 0 0 0 0 0 0 0	22 17 7 -6 4 0 -1 2	2 nd FG ⁹) 3PT ⁹ FT ⁹ GM FG ⁹ 3PT FT ⁹ Dead	18-3 6 2-8 2-4 28-5 6 4-18 8-11	1 58 25 25 3 47 4 27
23 31 1 12 33 44 30 4 14 Tear Tota	Benjamin Bos Verdork Jacobi Wright Zachary Davis Josh Gray Ford Cooper J Daniel Hankins Tre-Vaughn M Eli Sparkman m als	Jackson II F mans- F G G Ir. s-Sanford Inott UPS 5 (2 nd 19:48	33:04 29:52 37:47 24:32 08:36 28:20 05:00 00:41 01:48	8-14 4-7 5-12 3-8 1-2 1-5 0-2 0-0 0-0 28-59 USC	3-6 0-0 0-3 1-5 0-0 0-3 0-0 0-0 0-0	3-4 0-0 0-1 0-0 0-1 2-2 0-0 0-0 0-0 Turr	1 3 0 2 1 1 2 0 0 0 1 13 tts fr	5 4 2 2 1 1 0 0 0 0 21	6 7 2 4 2 2 2 2 0 0	2 2 2 1 1 1 0 1 0 1 0	3 2 2 1 1 1 1 0 0	22 8 10 7 2 4 0 0 0 0 68	1 4 2 1 0 0 0 0 0	3 2 0 0 0 0 1 0 0 1 8	0 2 1 0 0 0 0 0 0	2 1 0 0 0 0 0 0	1 0 1 0 0 0 0 0 0 0 0 0 0 0 0 0 0 0 0 0	22 17 7 -6 4 0 -1 2	2 nd FG ⁹ 3PT ¹ FT ⁹ GM FG ⁹ 3PT ¹ FT ⁹ Desc	18-3 6 2-8 2-4 28-5 6 4-18 8-11	1 58 25 25 3 47 4 27
23 31 1 12 33 44 30 4 14 Tear Tota Bigg	Benjamin Bos Verdorik Jacobi Wright Zachary Davis Josh Gray Ford Cooper J Daniel Hankins Tre-Vaughn M Eli Sparkman m als	Jackson II F mans- F G G Ir. s-Sanford Inott UPS 5 (2 nd 19:48	33:04 29:52 37:47 24:32 08:36 28:20 05:00 00:41 01:48	8-14 4-7 5-12 3-8 1-2 1-5 0-2 0-0 0-0 28-59 USC	3-6 0-0 0-3 1-5 0-0 0-3 0-0 0-0 0-0	3-4 0-0 0-1 0-0 0-1 2-2 0-0 0-0 0-0 8-11 Poin	1 3 0 2 1 1 2 0 0 0 0 1 13 tts fr	5 4 2 2 1 1 0 0 0 0 21	6 7 2 4 2 2 2 0 0 0 34	2 2 2 1 1 1 1 0 1 0 1 0 1 0	3 2 2 1 1 1 1 0 0	22 8 10 7 2 4 0 0 0 0 0 68	1 4 2 1 0 0 0 0 0 T	3 2 0 0 0 0 1 0 0 1 8 echr	0 2 1 0 0 0 0 0 0 0 0 5 iical	2 1 0 0 0 0 0 0 0 0 0 0 0 0 0 0 0 0 0 0	0 1 1 0 0 0 0 0 0 0 0 0 0 0 0 0 0 0 0 0	22 17 7 -6 4 0 -1 2 15 IONE	2nd FG9; 3PT* FT% GM FG9; 3PT* Dead	18-3 6 2-8 2-4 28-5 6 4-18 8-11	1 58 25 25 3 47 4 27
23 31 1 12 33 44 30 4 14 Tear Tota Bigg Bess	Benjamin Bos Verdork Jacobi Wright Zachary Davis Josh Gray Ford Cooper J Daniel Hankins Tre-Vaughn M Eli Sparkman m als gest lead t Scoring Run d Changes	Jackson II F mans- F G G Ir. s-Sanford Inott UPS 5 (2 nd 19:48	33:04 29:52 37:47 24:32 08:36 28:20 05:00 00:41 01:48	8-14 4-7 5-12 3-8 1-2 1-5 0-2 0-0 0-0 28-59 USC	3-6 0-0 0-3 1-5 0-0 0-3 0-0 0-0 0-0	3-4 0-0 0-1 0-0 0-1 2-2 0-0 0-0 0-0 Turr Pain Seco	1 3 0 2 1 1 1 2 0 0 0 1 13 tts frove	5 4 2 2 1 1 0 0 0 0 21	6 7 2 4 2 2 2 0 0 0 34	2 2 2 1 1 1 1 0 1 0 1 0 1 0 1 0 1 1 0 1	3 2 2 1 1 1 1 0 0	22 8 10 7 2 4 0 0 0 0 0 68 13 40 10	1 4 2 1 0 0 0 0 0 T	3 2 0 0 0 0 1 0 0 1 8	0 2 1 0 0 0 0 0 0	2 1 0 0 0 0 0 0 0 0 0 0 0 0 0 0 0 0 0 0	1 0 1 1 0 0 0 0 0 0 0 0 0 0 0 0 0 0 0 0	22 17 7 -6 4 0 -1 2	2nd FG9; 3PT* FT% GM FG9; 3PT* Dead	18-3 6 2-8 2-4 28-5 6 4-18 8-11	1 58 25 25 3 47 4 27
23 31 1 12 33 44 30 4 14 Tear Tota Bigg Best	Benjamin Bos Verdorik Jacobi Wright Zachary Davis Josh Gray Ford Cooper J Daniel Hankins Tre-Vaughn M Eli Sparkman m als	Jackson II F mans- F G G Ir. s-Sanford Inott UPS 5 (2 nd 19:48	33:04 29:52 37:47 24:32 08:36 05:00 00:41 01:48 5) 17 (2 12 3	8-14 4-7 5-12 3-8 1-2 1-5 0-2 0-0 0-0 28-59 USC	3-6 0-0 0-3 1-5 0-0 0-3 0-0 0-0 0-0	3-4 0-0 0-1 0-0 0-1 2-2 0-0 0-0 0-0 8-11 Poin	1 3 0 2 1 1 1 2 0 0 0 0 1 13 tts from to ve t ond (Bre:	5 4 2 2 1 1 0 0 0 0 21	6 7 2 4 2 2 2 0 0 0 34	2 2 2 1 1 1 1 0 1 0 1 0 1 0	3 2 2 1 1 1 1 0 0	22 8 10 7 2 4 0 0 0 0 0 68	1 4 2 1 0 0 0 0 0 T	3 2 0 0 0 0 1 0 0 1 8 echr	0 2 1 0 0 0 0 0 0 0 5 iical d by	2 1 0 0 0 0 0 0 0 0 0 0 0 0 0 0 0 0 0 0	0 1 1 0 0 0 0 0 0 0 0 0 0 0 0 0 0 0 0 0	22 17 7 -6 4 0 -1 2 15 IONE	2nd FG9 3PT* FT96 GM FG9 3PT* FT96 Desc	18-3 6 2-8 2-4 28-5 6 4-18 8-11	1 58 25 3 47 4 22 72

GAMECOCK



55



GAME 7

Washington, D.C. Charles E. Smith Center Nov. 30, 2022

Gamecocks shot just 32.3 percent compared to 50.8 percent for the Colonials

WASHINGTON (AP) — James Bishop IV scored 15 of his 24 points in the first half when George Washington took a 20-point lead and didn't look back, beating South Carolina 79-55 on Wednesday night.

Bishop was 8-of-19 shooting, made 5 of 8 3-point attempts, and had eight assists for the Colonials (5-2), who shot 51%. Brendan Adams added four more 3-pointers and finished with 18 points while Ricky Lindo Jr. had 15.

Chico Carter Jr., who missed the Gamecocks' previous game, scored 13 points with three 3-pointers. Freshman Gregory "GG" Jackson II, who came in averaging over 17 points per game, finished with 11 on 4-of-17 shooting and had just two points in the first half when South Carolina (3-4) fell behind 40-20. The Gamecocks shot just 32%.

George Washington never trailed in the game and led by as many 35 in the second half.

The Colonials took their first win over a Power 5 team since beating Florida in the 2016 NIT quarterfinals.







GAME 8

Washington, D.C. Capital One Arena Dec. 3, 2022

Gamecocks trailed by 11 at halftime and shot over 70 percent from 2-point range the final 25 minutes

WASHINGTON (AP) — Meechie Johnson hit a long 3-pointer with 25.9 seconds to go and Georgetown missed two 3s in the closing seconds and South Carolina rallied to defeat the Hoyas 74-71 in overtime on Saturday.

After Jay Heath made two free throws for Georgetown to tie the game at 71 with 52.7 seconds left, South Carolina put up a 3 from the left corner but Benjamin Bosmans-Verdonk snagged the rebound and found Johnson on the right wing.

South Carolina (4-4) rallied from an 11-point second-half deficit behind Gregory "GG" Jackson II, who scored all 22 of his points after halftime. Johnson had 17 points, eight assists and seven rebounds. Hayden Brown added 16 points and matched Jackson's eight rebounds.

Heath had 23 points to lead the Hoyas (4-5), who have been outscored by 67 points in the second half of their five losses. Primo Spears added 18 points and Brandon Murray 13.

It was a wild finish at regulation. After South Carolina missed the front end of a one-and-one with 24 seconds left, Spears had a mean cross-over outside the left elbow that led to a pull-up jumper at the foul line to give Georgetown a 65-64 lead at 5.6 seconds

South Carolina threw the ball away on a long pass. However, after lengthy review, it was determined that Heath pulled Brown's jersey, keeping him from reaching the throw. A flagrant-two foul call led to free throws for Brown at 3.8 seconds and he made 1 of 2 to tie it.

On the ensuing possession, Jackson missed a 10-foot turn-around jumper as time expired.

South Carolina shot 32% and had 10 turnovers to trail 37-26 at the half. Jackson came to life with two quick buckets and at one point scored 11-straight before Johnson hit a 3-pointer to make it a one-point game with 5:25 to play.

After a Georgetown turnover, Jackson fed Brown for a layup to put the Gamecocks up 62-61, their first lead since 10-7. Another turnover led to a Jacobi Wright basket for a 64-61 lead. But Murray scored with 1:02 to play and the then Spears gave the Hovas the lead.

Georgetown is home against Siena on Wednesday, South Carolina has a week off before hosting Presbyterian on Dec. 11.





GAME 9

Columbia, S.C. Colonial Life Arena Dec. 11, 2022

Trio of Jackson (18), Johnson (16) and Brown (14) combine for 48 of the team's 68 points

COLUMBIA, S.C. (AP) — Freshman Gregory "GG" Jackson II scored 18 points, Meechie Johnson added 16 and South Carolina used a 14-0 run midway through the second half to pull away for a 68-57 win over Presbyterian on Sunday night.

Jackson has scored in double figures in each game as a member of the Gamecocks and went into the game leading the team in scoring (17.0 per game) and rebounding (7.5).

Jackson threw down a dunk with about 12 minutes remaining to spark the big run — including seven points by Hayden Brown — over the next 6 minutes that gave South Carolina a 55-44 lead. Marquis Barnett hit a 3-pointer that trimmed Presbyterian's deficit to 63-55 with 2:41 left, but the Blue Hose got no closer.

Brown, a graduate transfer who scored 1,402 career points for The Citadel over five seasons, finished with 14 points — 11 in the second half — for South Carolina (5-4).

Winston Hill made 8 of 10 from the field and led Presbyterian (2-9) with 18 points and five assists. Terrell Ard Jr. added 13 points on 6-of-13 shooting.

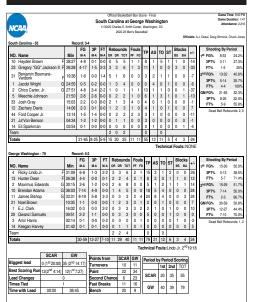
South Carolina committed a season-low six turnovers.

Benjamin Bosmans-Verdonk made back-to-back baskets before he blocked a shot by Ard that led to a fast-break dunk by Jackson to give South Carolina a 6-0 lead less than 90 seconds into the game.

Jackson and Johnson scored five points apiece — and each hit a 3-pointer — in a 10-3 spurt that made it 16-5 with 14 minutes left in the first half. Jackson made another 3 to give the Gamecocks a 13-point lead with 5 minutes before halftime but Presbyterian scored 11 straight points before a Jackson layup made it 37-33 at the break.

Owen McCormack hit a 3 and Trevon Reddish-Rhone followed with four consecutive points to open the second half — while South Carolina missed its first six shots — to give the Blue Hose their first lead of the game at 40-37 with 17 minutes to play.

GAME 7



GAME 8

<u>a Livestats</u>

						C	fficia	l Bask	efball	Вак	Score	2 - FI	nal	-	_	_					ne: 12:00 PM
						Sou	ıth	Caro	lina	at C	Geor	raei	towr	1							aration: 2:21 dance: 5:391
M	244							2 Capit												Attend	sance: 5,391
4								2022-2	3 Mer	's Ba	ketta	a.									
			_													Off	ficials:	Mike I	Roberts, John G	iaffney, Lar	mar Simpson
Sout	h Carolina - 74		He	cord: 4						_						-					
	Name		Min	FG M-A	3P M-A	FT M-A		bour		Fou		TP	AS	то	ST	Blo	cks RA	+/-		ng By Po	
			Min 36:23	6-10	3-5	1-2	2	6	8	5						0			1 st FG%	8-25	32.0%
10	Hayden Brow								-			16	1	1	0		1	18	3PT%	5-15 5-6	83.3%
	Gregory "GG"			9-19	2-5	2-3	3	5	8	2	3	22	2	3	1	0	0	4			00.0.0
31	Benjamin Bos Verdonk	mans-	19:20	2-4	0-0	0-1	5	1	6	4	1	4	2	2	0	0	0	-4	2 nd FG% 3PT%	16-31 4-13	51.6%
2	Chico Carter,	Jr.	32:36	3-10	1-8	0-0	1	2	3	1	2	7	3	3	0	0	0	0	FT%	3-7	42.9%
5	Meechie John	ison i	40:36	5-13	4-10	3-5	2	5	7	1		17	8	3	1	0	1	7	OTFG%	46	66.7%
33	Josh Gray		06:14	1-1	0-0	0-0	1	0	1	1		2	1	1	0	0	0	-8	3PT%	1.3	33.3%
1	Jacobi Wright		31:25	2-3	0-1	2-2	0	3	3	4	1	6	1	1	0	0	0	1	FT%	0-0	0%
12	Zachary Davi	S	03:45	0-1	0-1	0-0	0	0	0	0	0	0	0	0	0	0	0	-6	GM FG%	28-62	45.2%
44	Ford Cooper	lr.	16:05	0-1	0-1	0-0	0	1	1	1	0	0	0	0	1	0	0	3	3PT%	10-31	32.3%
Tear	n						1	1	2			0		2					FT%	8-13	61.5%
Tota	ıls			28-62	10-31	8-13	15	24	39	19	14	74	18	16	3	0	2	3	Dead	Rall Rebo	nunds: 3.1
													Te	chn	ical	Foul	ls::N	ONE			
Geor	getown - 71		Re	cord: 4	-5																
				FG	3P	FT	Re	bour	ıds	Fou	ıls .	TP	AS	то	~=	Blo	icks		Shooti	ng By Pe	eriod
NO	Name		Min	M-A		M-A									SI	RS.		+/-			45.2%
	. Name		MID	M-A	M-A	M-A	OR	DR '	TOT	PF	FD					83	BA		1st FG%	14-31	45.2%
11	Akok Akok		Min 40:40	3-5	M-A 0-1	0-1	OR 3	DR 1	7	PF 2	PD 2	6	2	3	2	1	DA 0	-9	1 ³⁴ FG% 3PT%	14-31	12.5%
11							•				2	6	2	3	2	1		-9 3			
11	Akok Akok)	F 40:40	3-5	0-1	0-1	3	4	7	2	2		0		2	1 0 1	0	3	3PT%	1-8	12.5%
11 34	Akok Akok Qudus Wahab	ay i	40:40 24:37	3-5 2-6	0-1 0-0	0-1 1-3	3	4	7	2	2 3 6	5	0	1	2	1	0	3	3PT% FT%	1-8 8-12	12.5% 66.7%
11 34 0	Akok Akok Qudus Wahat Brandon Murr	ay .	40:40 24:37 41:48	3-5 2-6 5-14	0-1 0-0 0-5	0-1 1-3 3-5	3 1	4 6 0	7 9 1	2 2 1	2 3 6 2 3	5 13 18 23	0 5 3 0	1	2	1 0 1 0 0	0 0 0 0 0	3 .7 .3 .3	3PT% FT% 2 nd FG%	1-8 8-12 12-26	12.5% 66.7% 46.2%
11 34 0 1 5	Akok Akok Qudus Wahat Brandon Murr Primo Spears Jay Heath Bryson Mozoi	ay i	F 40:40 24:37 3 41:48 41:07 3 42:30 08:27	3-5 2-6 5-14 8-18 7-14 0-1	0-1 0-0 0-5 0-2 3-9 0-1	0-1 1-3 3-5 2-2 6-6 0-0	3 1 2 0	4 6 0 2	7 9 1 4 6	2 1 3 4 0	2 3 6 2 3	5 13 18 23 0	0 5 3 0 0	1 3 0 1 0	2 3	1 0 1 0 0 0	0 0 0 0 0 0	3 7 3 3 6	3PT% FT% 2 nd FG% 3PT%	1-8 8-12 12-26 2-7	12.5% 66.7% 46.2% 28.6%
11 34 0 1 5 15	Akok Akok Qudus Wahat Brandon Murr Primo Spears Jay Heath Bryson Mozo Bradley Ezew	ay ne	40:40 24:37 3 41:48 3 41:07 3 42:30 08:27 09:55	3-5 2-6 5-14 8-18 7-14 0-1 3-5	0-1 0-0 0-5 0-2 3-9 0-1 0-0	0-1 1-3 3-5 2-2 6-6 0-0 0-2	3 1 2 0 0 2	4 6 0 2 6 1	7 9 1 4 6 1 3	2 1 3 4 0 0	2 3 6 2 3 1	5 13 18 23 0 6	0 5 3 0 0 0	1 3 0 1 0 0	2 3 1 0 1	1 0 1 0 0 0 0	0 0 0 0 0 0 0	3 7 3 3 6 3	3PT% FT% 2 nd FG% 3PT% FT%	1-8 8-12 12-26 2-7 2-4	12.5% 66.7% 46.2% 28.6% 50% 25.0% 0.0%
11 34 0 1 5 15	Akok Akok Qudus Wahab Brandon Murr Primo Spears Jay Heath Bryson Mozoi Bradley Ezew Wayne Bristol	ne iro I, Jr.	40:40 24:37 3 41:48 3 41:07 3 42:30 08:27 09:55 15:30	3-5 2-6 5-14 8-18 7-14 0-1 3-5 0-2	0-1 0-0 0-5 0-2 3-9 0-1 0-0	0-1 1-3 3-5 2-2 6-6 0-0 0-2 0-0	3 1 2 0 0 2 3	4 6 0 2 6 1 1	7 9 1 4 6 1 3 4	2 1 3 4 0 2	2 3 6 2 3 1 1	5 13 18 23 0 6	0 5 3 0 0 0	1 3 0 1 0 0 0	2 3 1 0 1 1	1 0 1 0 0 0 0 0 0	0 0 0 0 0 0 0	3 7 3 3 6	3PT% FT% 2 nd FG% 3PT% FT% :OT FG%	1-8 8-12 12-26 2-7 2-4 2-8	12.5% 66.7% 46.2% 28.6% 50% 25.0%
11 34 0 1 5 15	Akok Akok Qudus Wahat Brandon Murr Primo Spears Jay Heath Bryson Mozo Bradley Ezew	ne iro I, Jr.	40:40 24:37 3 41:48 3 41:07 3 42:30 08:27 09:55	3-5 2-6 5-14 8-18 7-14 0-1 3-5	0-1 0-0 0-5 0-2 3-9 0-1 0-0	0-1 1-3 3-5 2-2 6-6 0-0 0-2	3 1 2 0 0 2	4 6 0 2 6 1	7 9 1 4 6 1 3	2 1 3 4 0 0	2 3 6 2 3 1 1	5 13 18 23 0 6 0	0 5 3 0 0 0	1 3 0 1 0 0	2 3 1 0 1	1 0 1 0 0 0 0	0 0 0 0 0 0 0	3 7 3 3 6 3	3PT% FT% 2nd FG% 3PT% FT% :OT FG% 3PT% FT% GM FG%	1-8 8-12 12-26 2-7 2-4 2-8 0-3 2-3 28-65	12.5% 66.7% 46.2% 28.6% 50% 25.0% 0.0% 66.7% 43.1%
11 34 0 1 5 15 22 31	Akok Akok Qudus Wahab Brandon Murr Primo Spears Jay Heath Bryson Mozor Bradley Ezew Wayne Bristol Denver Anglin	ne iro I, Jr.	40:40 24:37 3 41:48 3 41:07 3 42:30 08:27 09:55 15:30	3-5 2-6 5-14 8-18 7-14 0-1 3-5 0-2 0-0	0-1 0-0 0-5 0-2 3-9 0-1 0-0 0-0	0-1 1-3 3-5 2-2 6-6 0-0 0-2 0-0 0-0	3 3 1 2 0 0 2 3 0	4 6 0 2 6 1 1 1 0	7 9 1 4 6 1 3 4 0	2 2 1 3 4 0 0 2 0	2 3 6 2 3 1 1 0	5 13 18 23 0 6	0 5 3 0 0 0	1 3 0 1 0 0 0	2 3 1 0 1 1	1 0 1 0 0 0 0 0 0	0 0 0 0 0 0 0	3 7 3 3 6 3 2	3PT% FT% 2 nd FG% 3PT% FT% :OT FG% 3PT% FT% GM FG% 3PT%	1-8 8-12 12-26 2-7 2-4 2-8 0-3 2-3 28-65 3-18	12.5% 66.7% 46.2% 28.6% 50% 25.0% 0.0% 66.7% 43.1% 16.7%
11 34 0 1 5 15 22 31 4	Akok Akok Qudus Wahal Brandon Murr Primo Spears Jay Heath Bryson Mozor Bradley Ezew Wayne Bristol Denver Anglin	ne iro I, Jr.	40:40 24:37 3 41:48 3 41:07 3 42:30 08:27 09:55 15:30	3-5 2-6 5-14 8-18 7-14 0-1 3-5 0-2	0-1 0-0 0-5 0-2 3-9 0-1 0-0 0-0	0-1 1-3 3-5 2-2 6-6 0-0 0-2 0-0	3 1 2 0 2 3 0	4 6 0 2 6 1 1 1 0	7 9 1 4 6 1 3 4 0	2 2 1 3 4 0 0 2 0	2 3 6 2 3 1 1 0	5 13 18 23 0 6 0	0 5 3 0 0 0	1 3 0 1 0 0 0	2 3 1 0 1 1	1 0 1 0 0 0 0 0 0	0 0 0 0 0 0 0	3 7 3 3 6 3 2	3PT% FT% 2 nd FG% 3PT% FT% :OT FG% 3PT% FT% GM FG% 3PT% FT%	1-8 8-12 12-26 2-7 2-4 2-8 0-3 2-3 28-65 3-18 12-19	12.5% 66.7% 46.2% 28.6% 50% 25.0% 0.0% 66.7% 43.1% 16.7% 63.2%
11 34 0 1 5 15 22 31 4	Akok Akok Qudus Wahal Brandon Murr Primo Spears Jay Heath Bryson Mozor Bradley Ezew Wayne Bristol Denver Anglin	ne iro I, Jr.	40:40 24:37 3 41:48 3 41:07 3 42:30 08:27 09:55 15:30	3-5 2-6 5-14 8-18 7-14 0-1 3-5 0-2 0-0	0-1 0-0 0-5 0-2 3-9 0-1 0-0 0-0	0-1 1-3 3-5 2-2 6-6 0-0 0-2 0-0 0-0	3 3 1 2 0 0 2 3 0	4 6 0 2 6 1 1 1 0	7 9 1 4 6 1 3 4 0	2 2 1 3 4 0 0 2 0	2 3 6 2 3 1 1 0	5 13 18 23 0 6 0 0	0 5 3 0 0 0 0	1 3 0 1 0 0 0 0	2 3 3 1 0 1 1 0	1 0 1 0 0 0 0 0 0 0 0	0 0 0 0 0 0 0	3 7 3 3 6 3 2 1	3PT% FT% 2 nd FG% 3PT% FT% :OT FG% 3PT% FT% GM FG% 3PT% FT%	1-8 8-12 12-26 2-7 2-4 2-8 0-3 2-3 28-65 3-18 12-19	12.5% 66.7% 46.2% 28.6% 50% 25.0% 0.0% 66.7% 43.1% 16.7%
11 34 0 1 5 15 22 31 4	Akok Akok Qudus Wahal Brandon Murr Primo Spears Jay Heath Bryson Mozor Bradley Ezew Wayne Bristol Denver Anglin	ne iro I, Jr.	40:40 24:37 3 41:48 3 41:07 3 42:30 08:27 09:55 15:30	3-5 2-6 5-14 8-18 7-14 0-1 3-5 0-2 0-0	0-1 0-0 0-5 0-2 3-9 0-1 0-0 0-0 0-0	0-1 1-3 3-5 2-2 6-6 0-0 0-2 0-0 0-0	3 3 1 2 0 0 2 3 0	4 6 0 2 6 1 1 1 0 0	7 9 1 4 6 1 3 4 0 1	2 2 1 3 4 0 0 2 0	2 3 6 2 3 1 1 1 0	5 13 18 23 0 6 0 0 71	0 5 3 0 0 0 0 0	1 3 0 1 0 0 0 0 1	2 3 3 1 0 1 1 0	1 0 1 0 0 0 0 0 0 0 0 Foul	0 0 0 0 0 0 0 0	3 7 3 3 6 3 2 1	3PT% FT% 2 nd FG% 3PT% FT% :OT FG% 3PT% FT% GM FG% 3PT% FT%	1-8 8-12 12-26 2-7 2-4 2-8 0-3 2-3 28-65 3-18 12-19	12.5% 66.7% 46.2% 28.6% 50% 25.0% 0.0% 66.7% 43.1% 16.7% 63.2%
11 34 0 1 5 15 22 31 4 Tear	Akok Akok Qudus Wahal Brandon Murr Primo Spears Jay Heath Bryson Mozor Bradley Ezew Wayne Bristol Denver Anglin	ne iro , Jr.	F 40:40 2 24:37 3 41:48 3 41:07 3 42:30 08:27 09:55 15:30 00:26	3-5 2-6 5-14 8-18 7-14 0-1 3-5 0-2 0-0	0-1 0-0 0-5 0-2 3-9 0-1 0-0 0-0	0-1 1-3 3-5 2-2 6-6 0-0 0-2 0-0 0-0 12-19	3 3 1 2 0 0 2 3 0	4 6 0 2 6 1 1 1 0	7 9 1 4 6 1 3 4 0 1	2 2 1 3 4 0 0 2 0	2 3 6 2 3 1 1 1 0	5 13 18 23 0 6 0 0 71	0 5 3 0 0 0 0 0	1 3 0 1 0 0 0 0 1 9 echn	2 3 3 1 0 1 1 0 13 ical	1 0 1 0 0 0 0 0 0 0 0 0 Foul	0 0 0 0 0 0 0 0 0	3 7 3 3 6 3 2 1	3PT% FT% 2 nd FG% 3PT% FT% :OT FG% 3PT% FT% GM FG% 3PT% FT%	1-8 8-12 12-26 2-7 2-4 2-8 0-3 2-3 28-65 3-18 12-19	12.5% 66.7% 46.2% 28.6% 50% 25.0% 0.0% 66.7% 43.1% 16.7% 63.2%
111 344 0 0 1 5 155 222 31 4 Team	Akok Akok Qudus Wahab Brandon Murr Primo Spears Jay Heath Bryson Mozor Bradley Ezew Wayne Bristol Denver Anglin m	ne iro I, Jr.	F 40:40 2 24:37 3 41:48 3 41:07 6 42:30 08:27 09:55 15:30 00:26	3-5 2-6 5-14 8-18 7-14 0-1 3-5 0-2 0-0 28-65	0-1 0-0 0-5 0-2 3-9 0-1 0-0 0-0 0-0 3-18	0-1 1-3 3-5 2-2 6-6 0-0 0-2 0-0 0-0 12-19	3 3 1 2 0 0 2 3 0	4 6 0 2 6 1 1 1 0 0 2 1	7 9 1 4 6 1 3 4 0 1	2 2 1 3 4 0 0 2 0	2 3 6 2 3 1 1 1 0	5 13 18 23 0 6 0 0 71	0 5 3 0 0 0 0 0 0 Te	1 3 0 1 0 0 0 0 1 9 echn	2 3 3 1 0 1 1 0 13 ical	1 0 1 0 0 0 0 0 0 0 0 0 TO	0 0 0 0 0 0 0 0 0 0	3 7 3 3 6 3 2 1	3PT% FT% 2 nd FG% 3PT% FT% :OT FG% 3PT% FT% GM FG% 3PT% FT%	1-8 8-12 12-26 2-7 2-4 2-8 0-3 2-3 28-65 3-18 12-19	12.5% 66.7% 46.2% 28.6% 50% 25.0% 0.0% 66.7% 43.1% 16.7% 63.2%
11 34 0 1 5 15 22 31 4 Teal Tota	Akok Akok Qudus Wahab Brandon Murr Primo Spears Jay Heath Bryson Mozor Bradley Ezew Wayne Bristol Denver Anglin m	usc 3 (1st 15:24) 6(2 rd 18:08)	F 40:40 2 24:37 6 41:48 6 41:07 6 42:30 08:27 09:55 15:30 00:26	3-5 2-6 5-14 8-18 7-14 0-1 3-5 0-2 0-0 28-65	0-1 0-0 0-5 0-2 3-9 0-1 0-0 0-0 0-0 Turnor	0-1 1-3 3-5 2-2 6-6 0-0 0-2 0-0 12-19 from	3 3 1 2 0 0 2 3 0 1 1 15	4 6 0 2 6 1 1 1 0 0 2 1 4	7 9 1 4 6 1 3 4 0 1 36	2 2 1 3 4 0 0 2 0	2 3 6 2 3 1 1 1 0	5 13 18 23 0 6 0 0 71	0 5 3 0 0 0 0 0 0 Te	1 3 0 1 0 0 0 0 1 9 echn	2 3 3 1 0 1 1 0 13 ical	1 0 1 0 0 0 0 0 0 0 0 0 Foul	0 0 0 0 0 0 0 0 0 0	3 7 3 3 6 3 2 1	3PT% FT% 2 nd FG% 3PT% FT% :OT FG% 3PT% FT% GM FG% 3PT% FT%	1-8 8-12 12-26 2-7 2-4 2-8 0-3 2-3 28-65 3-18 12-19	12.5% 66.7% 46.2% 28.6% 50% 25.0% 0.0% 66.7% 43.1% 16.7% 63.2%
111 344 0 1 1 5 15 222 31 4 Teat Total	Akok Akok Qudus Wahak Brandon Murr Primo Spears Jay Heath Bryson Mozo Bradley Ezew Wayne Bristol Denver Anglir m als gest lead s Scoring Run	usc 3 (1 st 15:24)	F 40:40 C 24:37 G 41:48 G 41:07 G 42:30 08:27 09:55 15:30 00:26	3-5 2-6 5-14 8-18 7-14 0-1 3-5 0-2 0-0 28-65	0-1 0-0 0-5 0-2 3-9 0-1 0-0 0-0 0-0 Turnor Paint	0-1 1-3 3-5 2-2 6-6 0-0 0-2 0-0 12-19 from vers	3 3 1 2 0 0 2 3 0 1 1 15	4 6 0 2 6 1 1 1 0 0 2 1 2 4 34	7 9 1 4 6 1 3 4 0 1 36	2 2 1 3 4 0 0 2 0	2 3 6 2 3 1 1 1 0 Peri	5 13 18 23 0 6 0 0 71	0 5 3 0 0 0 0 0 Te	1 3 0 1 0 0 0 0 1 9 echni	2 3 3 1 0 1 1 0 13 ical 9	1 0 1 0 0 0 0 0 0 0 0 0 0 0 0 0 0 0 0 0	0 0 0 0 0 0 0 0 0 0	3 7 3 3 6 3 2 1	3PT% FT% 2 nd FG% 3PT% FT% :OT FG% 3PT% FT% GM FG% 3PT% FT%	1-8 8-12 12-26 2-7 2-4 2-8 0-3 2-3 28-65 3-18 12-19	12.5% 66.7% 46.2% 28.6% 50% 25.0% 0.0% 66.7% 43.1% 16.7% 63.2%
111 344 0 1 1 5 15 22 31 4 Teat Total Bigg	Akok Akok Qudus Wahak Brandon Murr Primo Spears Jay Heath Bryson Mozo Bradley Ezew Wayne Bristol Denver Anglir n gest lead Scoring Run I Changes	usc 3 (1 st 15:24)	F 40:40 24:37 6 41:48 6 41:07 6 42:30 08:27 09:55 15:30 00:26	3-5 2-6 5-14 8-18 7-14 0-1 3-5 0-2 0-0 [28-65	0-1 0-0 0-5 0-2 3-9 0-1 0-0 0-0 0-0 3-18 Points Turnor Paint Secon	0-1 1-3 3-5 2-2 6-6 0-0 0-2 0-0 12-19 from vers	3 3 1 2 0 0 2 3 0 1 1 15	4 6 0 2 6 1 1 1 0 0 21 USC 4 34 21	7 9 1 4 6 1 3 4 0 1 36 SE 23 36	2 2 1 3 4 0 0 2 0	2 3 6 2 3 1 1 1 0	5 13 18 23 0 6 0 0 71	0 5 3 0 0 0 0 0 Te	1 3 0 1 0 0 0 0 1 9 echn	2 3 3 1 0 1 1 0 13 ical	1 0 1 0 0 0 0 0 0 0 0 0 TO	0 0 0 0 0 0 0 0 0 0	3 7 3 3 6 3 2 1	3PT% FT% 2 nd FG% 3PT% FT% :OT FG% 3PT% FT% GM FG% 3PT% FT%	1-8 8-12 12-26 2-7 2-4 2-8 0-3 2-3 28-65 3-18 12-19	12.5% 66.7% 46.2% 28.6% 50% 25.0% 0.0% 66.7% 43.1% 16.7% 63.2%
111 344 0 1 1 5 15 22 31 4 Teat Total Bigg	Akok Akok Qudus Wahak Brandon Murr Primo Spears Jay Heath Bryson Mozo Bradley Exe Wayne Bristol Denver Anglin als gest lead at Scoring Run d Changes es Tied	usc 3 (1st 15:24) 6(2nd 18:08)	GE6 11 (1st 1 11 (1st 1 5 7	3-5 2-6 5-14 8-18 7-14 0-1 3-5 0-2 0-0 [28-65	0-1 0-0 0-5 0-2 3-9 0-1 0-0 0-0 0-0 3-18 Points Turnor Paint Secon Fast B	0-1 1-3 3-5 2-2 6-6 0-0 0-2 0-0 12-19 from vers	3 3 1 2 0 0 2 3 0 1 1 15	4 6 0 2 6 1 1 1 0 0 21	7 9 1 4 6 1 3 4 0 1 36 GE 23 36 11 10	2 2 1 3 4 0 0 2 0	2 3 6 2 3 1 1 1 0 Peri	5 13 18 23 0 6 0 0 71	0 5 3 0 0 0 0 0 Te	1 3 0 1 0 0 0 0 1 9 echni	2 3 3 1 0 1 1 0 13 ical 9	1 0 1 0 0 0 0 0 0 0 0 0 0 0 0 0 0 0 0 0	0 0 0 0 0 0 0 0 0 0	3 7 3 3 6 3 2 1	3PT% FT% 2 nd FG% 3PT% FT% :OT FG% 3PT% FT% GM FG% 3PT% FT%	1-8 8-12 12-26 2-7 2-4 2-8 0-3 2-3 28-65 3-18 12-19	12.5% 66.7% 46.2% 28.6% 50% 25.0% 0.0% 66.7% 43.1% 16.7% 63.2%
111 344 0 1 1 5 15 22 31 4 Teat Total Bigg	Akok Akok Qudus Wahak Brandon Murr Primo Spears Jay Heath Bryson Mozo Bradley Exe Wayne Bristol Denver Anglin als gest lead at Scoring Run d Changes es Tied	usc 3 (1st 15:24) 6(2nd 18:08)	GE6 11 (1st 1 11 (1st 1 5 7	3-5 2-6 5-14 8-18 7-14 0-1 3-5 0-2 0-0 [28-65	0-1 0-0 0-5 0-2 3-9 0-1 0-0 0-0 0-0 3-18 Points Turnor Paint Secon Fast B	0-1 1-3 3-5 2-2 6-6 0-0 0-2 0-0 12-19 from vers	3 3 1 2 0 0 2 3 0 1 1 15	4 6 0 2 6 1 1 1 0 0 21	7 9 1 4 6 1 3 4 0 1 36 GE 23 36 11 10	2 2 1 3 4 0 0 2 0	2 3 6 2 3 1 1 1 0 Peri	5 13 18 23 0 6 0 0 71	0 5 3 0 0 0 0 0 Te	1 3 0 1 0 0 0 0 1 9 echni	2 3 3 1 0 1 1 0 13 ical 9	1 0 1 0 0 0 0 0 0 0 0 0 0 0 0 0 0 0 0 0	0 0 0 0 0 0 0 0 0 0	3 7 3 3 6 3 2 1	3PT% FT% 2 nd FG% 3PT% FT% :OT FG% 3PT% FT% GM FG% 3PT% FT%	1-8 8-12 12-26 2-7 2-4 2-8 0-3 2-3 28-65 3-18 12-19	12.5% 66.7% 46.2% 28.6% 50% 25.0% 0.0% 66.7% 43.1% 16.7% 63.2%

GAME 9

						esb	yteri	an a	at S	outi	h C	arol	ina							Game I Game E Atten	
Presbyterian - 57			ecord: 2				202			,,,,,,	JAMES .				0	fficial	s: Jaso	n Baker, F	an Gr	cover, M	Ichael V
rresbytenan - 5/		PG	FG.	3P	FT	Rol	bour	rle	Fou	le					Blo	rke		Shr	odir	na By P	eriod
NO. Name		Min	M-A	M-A			DR 1		PF		TΡ	AS	TO	ST	BS	BA	+/-	1st FG		14-27	51.9
13 Terrell Ard.	Jr. F	31:25	6-13	1-2	0-0	2	4	6	1	0	13	0	3	1	0	1	-12		T%	3-7	42.9
15 Owen McC	ormack F	12:33	1-1	1-1	0-0	0	0	0	3	0	3	0	0	1	0	0	-11	FT		2-4	5
0 Crosby Jan	nes G	34:32	3-9	1-4	1-2	0	1	1	1	1	8	1	1	1	0	1	-17	2 nd FG		10-19	52
1 Marquis Ba	rnett G	32:18	2-7	1-4	0-0	0	6	6	3	1	5	0	1	0	1	0	5		T%	2-6	33.
23 Trevon Rei	ddish-Rhone G	38:57	2-4	0-0	3-5	1	3	4	3	4	7	3	3	0	0	0	-9	FT		2-3	66.
4 Winston H	4	27:02	8-10	0-1	0-0	1	3	4	0	3	16	5	2	0	0	0	2	GMFG		24-46	52
3 Kobe Stew	art	23:13	2-2	1-1	0-0	0	2	2	2	0	5	2	1	0	1	0	-13	3P FT	T%	5-13 4-7	38.
Team						1	1	2		T	0		0						,,,	4-/ all Rehn	57.
Totals			24-46	5-13	4-7	5	20	25	13	9 !	57	11	11	3	2	2	-11	De	3d B	all Rebo	unds:
										_	_	Te	chn	ical	Fou	ls: N	ONE				
South Carolina -	68	Re	ecord: 5	4																	
			FG	3P	FT	Re	bou	nds	Fo	uls	_				Blo	cks		Shr	ootin	ng By P	eriod
NO. Name		Min	M-A	M-A	M-A	-			PF	-	TP	AS	TO	ST	RS	PΔ	+/-	1st FG	4/	15-27	55.
						uk	DR	TOT													
10 Hayden Bri	wn F	35:18	6-11	2-4	0-0	0	3	3	1	4	14	3	1	0	0	0	13	3P	T%	5-10	50.
10 Hayden Bri	own F IG" Jackson II F	35:18	6-11						1		14 18	3	1	0	-		13	3P FT	T% %	5-10 2-6	50. 33.
10 Hayden Bri	G" Jackson II F	35:18	6-11	2-4	0-0	0	3	3	1	4					0	0		3P FT 2nd FG	T% %	5-10	50. 33.
10 Hayden Bri 23 Gregory "G Beniamin E	G" Jackson II F Bosmans- F	35:18	6-11 6-12	2-4 2-6	0-0 4-6	0 1 2	3	3 5	1	4	18	0	0	0	0	0	-3	3P FT 2nd FG	T% % 7% T%	5-10 2-6 12-28	50. 33. 42. 25.
10 Hayden Bro 23 Gregory "G 31 Benjamin E Verdonk	G" Jackson II F Bosmans- er, Jr. G	35:18 33:55 08:52	6-11 6-12 2-4 2-4	2-4 2-6 0-0	0-0 4-6 0-0	0 1 2	3 4 0	3 5 2	1 0 3	4 1	18 4	0	0	0	0 0	0	-3 -6	3P FT 2 nd FG 3P	T% % 1% T% %	5-10 2-6 12-28 3-12	50. 33. 42. 25. 10
10 Hayden Bri 23 Gregory "G 31 Benjamin E Verdonk 2 Chico Cart	G" Jackson II F Bosmans- er, Jr. G	35:18 33:55 08:52 36:28	6-11 6-12 2-4 2-4	2-4 2-6 0-0 2-4	0-0 4-6 0-0 0-0	0 1 2 2	3 4 0	3 5 2 4	1 0 3	4 1 1	18 4 6	0 0	0 3	1 2	0 0 1 0	0 0 0 1	3 6 9	3P FT 2 nd FG 3P FT GM FG 3P	T% % 1% T% % 1%	5-10 2-6 12-28 3-12 4-4 27-55 8-22	50. 33. 42. 25. 10 49. 36.
10 Hayden Bri 23 Gregory G 31 Benjamin E Verdonk 2 Chico Cart 5 Meechie Jo	G" Jackson II F Bosmans- er, Jr. G shnson G	35:18 33:55 08:52 36:28 37:56	6-11 6-12 2-4 2-4 7-17	2-4 2-6 0-0 2-4 2-8	0-0 4-6 0-0 0-0 0-1	0 1 2 2	3 4 0 2 2	3 5 2 4 3	1 0 3 1 0	4 1 1	18 4 6 16	0 0 0 4	0 3 1 1	0 1 2 1	0 0 1 0 0	0 0 0 1 1	-3 -6 9	3P FT 2 nd FG 3P FT GM FG 3P FT	T% % 7% T% % T% 7%	5-10 2-6 12-28 3-12 4-4 27-55 8-22 6-10	50. 33. 42. 25. 10 49. 36. 60.
10 Hayden Bri 23 Gregory "G 31 Benjamin E Verdonk 2 Chico Cart 5 Meechie Jo 33 Josh Gray	G" Jackson II F Bosmans- F er, Jr. G shnson G	35:18 33:55 08:52 36:28 37:56 20:56	6-11 6-12 2-4 2-4 7-17 1-2	2-4 2-6 0-0 2-4 2-8 0-0	0-0 4-6 0-0 0-0 0-1 2-2	0 1 2 2 1 3	3 4 0 2 2 4	3 5 2 4 3 7	1 0 3 1 0 3	4 1 1 1 1	18 4 6 16 4	0 0 4 0	0 3 1 1 0	0 1 2 1 1	0 0 1 0 0	0 0 1 1 0	-3 -6 9 11	3P FT 2 nd FG 3P FT GM FG 3P FT	T% % 7% T% % T% 7%	5-10 2-6 12-28 3-12 4-4 27-55 8-22	50. 33. 42. 25. 10 49. 36. 60.
10 Hayden Bri 23 Gregory "G 31 Benjamin E Verdonk 2 Chico Cart 5 Meechie Jo 33 Josh Gray 1 Jacobi Wri 44 Ford Coop	G" Jackson II F Bosmans- F er, Jr. G shnson G	35:18 33:55 08:52 36:28 37:56 20:56 23:56	6-11 6-12 2-4 2-4 7-17 1-2 3-5	2-4 2-6 0-0 2-4 2-8 0-0 0-0	0-0 4-6 0-0 0-0 0-1 2-2 0-1	0 1 2 2 1 3	3 4 0 2 2 4 0	3 5 2 4 3 7	1 0 3 1 0 3 0	4 1 1 1 1 1	18 4 6 16 4 6	0 0 4 0 3	0 3 1 1 0 0	0 1 2 1 1 0	0 0 1 0 0 1	0 0 0 1 1 0 0	-3 -6 9 11 16	3P FT 2 nd FG 3P FT GM FG 3P FT	T% % 7% T% % T% 7%	5-10 2-6 12-28 3-12 4-4 27-55 8-22 6-10	50. 33. 42. 25. 10 49. 36. 60.
10 Hayden Bri 23 Gregory "G 31 Benjamin E Verdonk 2 Chico Cart 5 Meechie Jo 33 Josh Gray 1 Jacobi Wri 44 Ford Coop	G" Jackson II F Bosmans- F er, Jr. G shnson G	35:18 33:55 08:52 36:28 37:56 20:56 23:56	6-11 6-12 2-4 2-4 7-17 1-2 3-5	2-4 2-6 0-0 2-4 2-8 0-0 0-0	0-0 4-6 0-0 0-0 0-1 2-2 0-1 0-0	0 1 2 2 1 3 0 0	3 4 0 2 2 4 0	3 5 2 4 3 7 0	1 0 3 1 0 3 0	4 4 1 1 1 1 1 0	18 4 6 16 4 6 0	0 0 4 0 3	0 3 1 1 0 0	0 1 2 1 1 0	0 0 1 0 0 1	0 0 0 1 1 0 0	-3 -6 9 11 16	3P FT 2 nd FG 3P FT GM FG 3P FT	T% % 7% T% % T% 7%	5-10 2-6 12-28 3-12 4-4 27-55 8-22 6-10	50.0 33.1 42.5 100 49.1 36.4 60.0
10 Hayden Bri 23 Gregory "G 31 Benjamin E Verdonk 2 Chico Cart 5 Meechie Jo 33 Josh Gray 1 Jacobi Wri 44 Ford Coop	G" Jackson II F Bosmans- F er, Jr. G shnson G	35:18 33:55 08:52 36:28 37:56 20:56 23:56	6-11 6-12 2-4 2-4 7-17 1-2 3-5 0-0	2-4 2-6 0-0 2-4 2-8 0-0 0-0	0-0 4-6 0-0 0-0 0-1 2-2 0-1 0-0	0 1 2 2 1 3 0 0	3 4 0 2 2 4 0 0	3 5 2 4 3 7 0 0	1 0 3 1 0 3 0 1	4 4 1 1 1 1 1 0	18 4 6 16 4 6 0	0 0 4 0 3 0	0 3 1 1 0 0 0	0 1 2 1 1 0 0	0 0 1 0 0 1 0 0	0 0 0 1 1 0 0 0	-3 -6 9 11 16 15 0	3P FT 2 nd FG 3P FT GM FG 3P FT	T% % 7% T% % T% 7%	5-10 2-6 12-28 3-12 4-4 27-55 8-22 6-10	50.0 33.1 42.5 100 49.1 36.4 60.0
10 Hayden Bri 23 Gregory "G 31 Benjamin E Verdonk 2 Chico Cart 5 Meechie Jo 33 Josh Gray 1 Jacobi Wri 44 Ford Coop	G" Jackson II F Bosmans- F er, Jr. G shnson G	35:18 33:55 08:52 36:28 37:56 20:56 23:56 02:39	6-11 6-12 2-4 2-4 7-17 1-2 3-5 0-0	2-4 2-6 0-0 2-4 2-8 0-0 0-0 0-0 8-22	0-0 4-6 0-0 0-1 2-2 0-1 0-0	0 1 2 2 1 3 0 0 0	3 4 0 2 2 4 0 0 1	3 5 2 4 3 7 0 0 1 25	1 0 3 1 0 3 0 1	4 4 1 1 1 1 1 0	18 4 6 16 4 6 0 0 68	0 0 4 0 3 0	0 3 1 1 0 0 0 0	0 1 2 1 1 0 0	0 0 1 0 0 1 0 0	0 0 0 1 1 0 0 0	-3 -6 9 11 16 15 0	3P FT 2nd FG 3P FT GM FG 3P FT	T% % 7% T% % T% 7%	5-10 2-6 12-28 3-12 4-4 27-55 8-22 6-10	50.0 33.1 42.5 100 49.1 36.4 60.0
10 Hayden Bri 23 Gregory "G 31 Benjamin E Verdonk 2 Chico Cart 5 Meechie Jo 33 Josh Gray 1 Jacobi Wri 44 Ford Coop Team	G" Jackson II F Bosmans- Fer, Jr. G shhnson G ght er Jr.	35:18 33:55 08:52 36:28 37:56 20:56 23:56 02:39	6-11 6-12 2-4 2-4 7-17 1-2 3-5 0-0 27-55	2-4 2-6 0-0 2-4 2-8 0-0 0-0 0-0 8-22	0-0 4-6 0-0 0-1 2-2 0-1 0-0	0 1 2 2 1 3 0 0 0	3 4 0 2 2 4 0 0 1 16	3 5 2 4 3 7 0 0 1 25	1 0 3 1 0 3 0 1	4 4 1 1 1 1 1 0	18 4 6 16 4 6 0 0 68	0 0 4 0 3 0	0 3 1 1 0 0 0 0	0 1 2 1 1 0 0	0 0 1 0 0 1 0 0	0 0 0 1 1 0 0 0	-3 -6 9 11 16 15 0	3P FT 2nd FG 3P FT GM FG 3P FT	T% % 7% T% % T% 7%	5-10 2-6 12-28 3-12 4-4 27-55 8-22 6-10	50. 33. 42. 25. 10 49. 36. 60.
10 Hayden Bri 23 Gregory "G 31 Benjamin E Verdonk 2 Chico Cart 5 Meechie Jo 33 Josh Gray 1 Jacobi Wri 14 Ford Coop Team Totals	G' Jackson II F Rosmans- er, Jr. G shnson G ght er Jr. PRE 3 (2 nd 17:10	35:18 33:55 08:52 36:28 37:56 20:56 23:56 02:39	6-11 6-12 2-4 2-4 7-17 1-2 3-5 0-0 27-55 USC	2-4 2-6 0-0 2-4 2-8 0-0 0-0 0-0	0-0 4-6 0-0 0-1 2-2 0-1 0-0 6-10	0 1 2 2 1 3 0 0 0	3 4 0 2 2 4 0 0 1 16	3 5 2 4 3 7 0 0 1 25	1 0 3 1 0 3 0 1	4 4 1 1 1 1 1 0 US	18 4 6 16 4 6 0 0 68	0 0 4 0 3 0	0 3 1 1 0 0 0 0	0 1 2 1 1 0 0	0 0 1 0 0 1 0 0	0 0 0 1 1 0 0 0	-3 -6 9 11 16 15 0	3P FT 2 nd FG 3P FT GM FG 3P FT De	T% % 7% T% % T% 7%	5-10 2-6 12-28 3-12 4-4 27-55 8-22 6-10	50.0 33.1 42.5 100 49.1 36.4 60.0
10 Hayden Bri 23 Gregory G 31 Benjamin E Verdonk 2 Chico Cart 5 Meechie Jc 33 Josh Gray 1 Jacobi Wri 44 Ford Coop Team Totals Biggest lead Best Scoring R	G' Jackson II F Rosmans- er, Jr. G shnson G ght er Jr. PRE 3 (2 nd 17:10	35:18 33:55 08:52 36:28 37:56 20:56 23:56 02:39	6-11 6-12 2-4 2-4 7-17 1-2 3-5 0-0 27-55 USC	2-4 2-6 0-0 2-4 2-8 0-0 0-0 0-0 8-22	0-0 4-6 0-0 0-1 2-2 0-1 0-0 6-10	0 1 2 2 1 3 0 0 0 9	3 4 0 2 2 4 0 0 1 16	3 5 2 4 3 7 0 0 1 25	1 0 3 1 0 3 0 1 1 9	4 4 1 1 1 1 1 0 13	18 4 6 16 4 6 0 0 68	0 0 4 0 3 0 10 Te	0 3 1 1 0 0 0 6 echn	0 1 2 1 1 0 0 5 ical	0 0 1 0 0 1 0 0 1 0 0	0 0 0 1 1 0 0 0	-3 -6 9 11 16 15 0	3P FT 2 nd FG 3P FT GM FG 3P FT De	T% % 7% T% % T% 7%	5-10 2-6 12-28 3-12 4-4 27-55 8-22 6-10	50.0 33.1 42.5 100 49.1 36.4 60.0
10 Hayden Bn 23 Gregory 'G 31 Benjamin E Verdonk 2 Chico Cart 5 Mecchie Jc 33 Josh Gray 1 Jacobi Wri 44 Ford Coop Team Totals Biggest lead Best Scoring R Lead Changes	G' Jackson II F Rosmans- er, Jr. G shnson G ght er Jr. PRE 3 (2 nd 17:10	35:18 33:55 08:52 36:28 37:56 20:56 23:56 02:39 0) 15 (1	6-11 6-12 2-4 2-4 7-17 1-2 3-5 0-0 27-55 USC	2-4 2-6 0-0 2-4 2-8 0-0 0-0 0-0 0-0 8-22	0-0 4-6 0-0 0-1 2-2 0-1 0-0 6-10 Points Furno	0 1 2 2 1 3 0 0 0 9	3 4 0 2 2 4 0 0 1 16	3 5 2 4 3 7 0 0 1 25	1 0 3 1 0 3 0 1 1 9	4 4 1 1 1 1 1 0 13 13	18 4 6 16 4 6 0 0 68	0 0 4 0 3 0 10 Te	0 3 1 1 0 0 0 0	0 1 2 1 1 0 0	0 0 1 0 0 1 0 0	0 0 0 1 1 0 0 0	-3 -6 9 11 16 15 0	3P FT 2 nd FG 3P FT GM FG 3P FT De	T% % 7% T% % T% 7%	5-10 2-6 12-28 3-12 4-4 27-55 8-22 6-10	50.0 33.1 42.5 100 49.1 36.4 60.0
10 Hayden Bri 23 Gregory G 31 Benjamin E Verdonk 2 Chico Cart 5 Meechie Jo 33 Josh Gray 1 Jacobi Wri	G" Jackson II F oosmans- F er, Jr. G ohnson G ght er Jr. PRE 3 (2 nd 17:1) I (1 st 0.46	35:18 33:55 08:52 36:28 37:56 20:56 20:56 02:39 00) 15 (1 4 0	6-11 6-12 2-4 2-4 7-17 1-2 3-5 0-0 27-55 USC	2-4 2-6 0-0 2-4 2-8 0-0 0-0 0-0 0-0 8-22	0-0 4-6 0-0 0-1 2-2 0-1 0-0 6-10	0 1 2 2 1 3 0 0 0 9	3 4 0 2 2 4 0 0 1 16	3 5 2 4 3 7 0 0 1 25	1 0 3 1 0 3 0 1 1 9	4 4 1 1 1 1 1 0 13	18 4 6 16 4 6 0 0 68	0 0 4 0 3 0 10 Te	0 3 1 1 0 0 0 6 echn	0 1 2 1 1 0 0 5 ical	0 0 1 0 0 1 0 0 1 0 0	0 0 0 1 1 0 0 0 2	-3 -6 9 11 16 15 0	3P FT 2 nd FG 3P FT GM FG 3P FT De	T% % 7% T% % T% 7%	5-10 2-6 12-28 3-12 4-4 27-55 8-22 6-10	50.0 33.1 42.5 100 49.1 36.4 60.0

GAMECOCK.





GAME 10

Birmingham, Ala. Bartow Arena Dec. 14, 2022

Gregory "GG" Jackson II led South Carolina with 20 points, 15 coming in the second half

BIRMINGHAM, Ala. - UAB's sixth ranked scoring offense (87.9 ppg) held suit as the Blazers (8-2) defeated South Carolina (5-5), 84-70, Wednesday night at Bartow Arena.

The Blazers led 24-20 at the 8:21 mark in the opening half and closed the half on an 18-8 run to take a 14-point lead at the break, 42-28. The Gamecocks would pull within 11 early in the half but could not get over the hump and get it to single digits.

UAB out-rebounded Carolina 22-11 in the second half and held a 19-12 advantage in second chance points and 40-26 edge in points in the paint for the game.

The Gamecocks shot it well in the second half at 51.6 percent (16-for-31), but couldn't get the stops the team needed on the defensive end of the floor.

Carolina's game in Birmingham tonight was the team's first since Feb. 8, 1986.







GAME 11

Greenville, S.C. Bon Secours Wellness Arena Dec. 17, 2022

Hayden Brown led South Carolina with 15 points in tough shooting day for the team

GREENVILLE, S.C. - South Carolina (5-6) fell 64-56 to East Carolina (8-4) on Saturday in the inaugural Greenville Winter Invitational. The Pirates started the game on a 12-0 run and led by 19 at the half.

The Gamecocks battled back in the second half however, going on a 15-2 run to pull within seven, 44-37, at the 11:07 mark. Carolina would cut it to seven again, 53-46, with 4:01 to go but could not get the deficit trimmed beyond that as ECU had a quick 5-0 spurt thanks to RJ Felton that pushed its lead to 12 with 1:50 on the clock.

Carolina shot 48.3 percent (14-for-29) in the second half but was plagued by a poor shooting performance in half one (26.9 percent, 7-for-26). The Gamecocks were just 6-for-24 (25.0 percent) from behind the arc.

Graduate transfer Hayden Brown (15), sophomore Meechie Johnson (13) and freshman Gregory "GG" Jackson II (13) scored in double figures for the Gamecocks. The rest of the team scored just four points and went 6-for-19 (31.6 percent) from the field.

Felton scored a game-high 21 points on 8-of-13 shooting. Javon Small was the only other player in double figures for the Pirates with 12 points.





GAME 12

Columbia, S.C. Colonial Life Arena Dec. 22, 2022

Sophomore guard had 15 points in the first half, going 6-of-11 from downtown

COLUMBIA, S.C. (AP) — Meechie Johnson hit six 3-pointers and finished with 25 points - both career bests - and freshman Gregory Jackson II added 12 points and a season-high 16 rebounds to help South Carolina beat Western Kentucky 65-58 Thursday night.

Hayden Brown scored 11 points but shot just 3 of 11 from the field and 0 for 6 from 3-point range for South Carolina (6-6). The Gamecocks shot 34% (22 of 64) from the field and made just 12 of 25 (48%) from the free-throw line but hit nine 3-pointers and outrebounded Western Kentucky 51-31.

Emmanuel Akot hit a 3-pointer that capped an 9-0 run and gave Western Kentucky a 49-44 lead midway through the second half but the Hilltoppers went without a made field goal for the next 7-plus minutes. Jacobi Wright answered with a 3 and Johnson hit another in a 15-2 spurt that culminated when Johnson converted a traditional three-point play that gave South Carolina a 10-point lead with 2:15 remaining.

Dayvion McKnight scored 28 points with eight rebounds and three steals for Western Kentucky (8-3). The 6-foot-1 junior was 10-of-16 shooting — 0 for 5 from 3-point range — and is averaging 28.3 points on 61.8% shooting over the last three games.

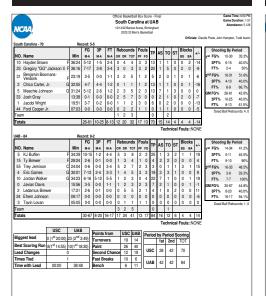
The Hilltoppers shot 36% (20 of 55), made just 3 of 22 (14%) behind the arc and hit 15 of 25 from the foul line.

Jamarion Sharp scored six points before Luke Frampton hit a 3-pointer to cap Western Kentucky's 11-2 opening run as the Gamecocks made just one of their first 10 field-goal attempts. Johnson hit two 3-pointers and Chico Carter Jr. added another 3 as South Carolina responded with a 12-2 spurt to take a 14-13 lead with 12 minutes left in the first half.

The Hilltoppers, who had their five-game win streak snapped with a 93-84 loss at Louisville on Dec. 14, have lost back-toback games for the first time this season

GAME 10

<u>a Livestats</u>



GAME 11

			_				Eas	st Ca	arol	sketsa ina a	t Sc	outh	Ca	rolin									me: 2:00 PM tration: 1:55
NC	44						12/17/22			urs Wel					, S.C.								
4	•							202	2 Gn	eenvee	wree	er inw	szon	20			om	rials	Jorom	v Mnsi	or Jama	Barker D	avis Maxwell
Fast C	arolina - 64			Re	cord: 8-	4																	
					FG	3P	FT	Re	ebo	unds	Fo	uls	ΤP	AS	то	ST	Blo	icks			Shoot	ing By P	eriod
NO.	Name			Min	M-A	M-A	M-A	OR	DA	TOT	PF	FD	IP	AS	10	51	BS	ВА	+/-	1 st	FG%	14-26	53.8%
2	Ezra Ausar		F	22:20	3-3	0-0	2-6	1	3	4	3	3	8	0	1	4	1	0	11		3PT%	7-13	53.8%
23	Brandon John			38:17	2-6	2-6	0-1	1	4	5	3	2	6	1	2	0	0	0	10	Ш	FT%	2-4	50%
	RJ Felton		G	32:38	8-13	3-6	2-2	0	1	- 1	2	1	21	3	1	3	0	0	7	2 nd	FG%	8-18	44.4%
	Benjamin Bay				2-5	1-4	4-5	0	0	0	0	2	9	0	0	2	0	0	7		3PT%	2-9	22.2%
	Javon Small		G	36:51	5-11	2-5	0-0	0	4	4	4	1	12	6	4	0	0	0	7		FT%	9-16	56.3%
	Jaden Walker			31:46	2-6	1-1	1-2	2		7	2	2	6	3	0	0	0	1	4	GM	FG%	22-44	50.0%
	Ludgy Debaut			08:35	0-0	0-0	1-2	0	3	3	2	3	1	1	3	0	0	0	2			9-22	40.9%
	Valentino Pine			07:23	0-0	0-0	1-2	0	0	0	0	1	1	0	0	0	0	0	-8	_	FT%	11-20	55.0%
	Kalib LaCount			04:07	0-0	0-0	0-0	0	0	0	0	0	0	0	0	0	0	0	0		Dead	Ball Rebo	ounds: 6, 0
Team					_	_		1	3	4	_		0	_	0		_		_				
Total	S				22-44	9-22	11-20	5	23	28	16		64	14	11	9	1	1	8				
												Te	chni	ical I	ouls	:Joh	nso	n 1 st 1	10:39				
South	Carolina - 56			Re	cord: 5-	6																	
					FG	3P	FT				Fou		TP	AS	то		Blo					ing By P	eriod
	Name			Min	M-A	M-A	M-A			TOT	PF			-		•	BS	BA	Ψ)*	1 st	FG%	7-26	26.9%
	Hayden Brown		т	38:52	6-11	0-3	3-3	2	3	c,		4	15	0	3	0	0	0	άo		3PT%		15.4%
	Gregory "GG"		F	31:42	5-14	2-6	1-3	1	4	5	4	5	13	0	2	2	0	0	-4	Ш	FT%	2-3	66.7%
31	Benjamin Bos Verdonk	mans-	_	15:53	2-3	0-0	2-3	2	1	3	1	2	6	0	1	1	0	0	-5	2 nd	FG%		48.3%
	Chico Carter,		G	21:51	2-7	1-4	0-1	0	1	1	2	2	5	1	1	1	0	1	-14		3PT%		36.4%
	Meechie John			36:18	4-11	3-9	2-2	0	5	5	2	1	13	3	2	0	0	0	-7		FT%	6-10	60%
	Jacobi Wright	SUII	ď	30:23	1-5	0-2	0-0	1	0	1	1	1	2	2	1	1	0	0	2	GM		21-55	38.2%
	Josh Grav			17:21	1-3	0-0	0-1	4	3	7	3	1	2	0	1	0	1	0	2	Ш	3PT%		25.0%
	Zachary Davis			02:47	0-0	0-0	0-0	0	1	1		0	0	0	1	0	0	0	-1	ш	FT%	8-13	61.5%
	Daniel Hankin			03:44	0-1	0-0	0-0	1	1	2		0	0	0	0	0	0	0	0		Dead	Ball Rebo	ounds: 1, 0
	Ford Cooper J			01:09	0-0	0-0	0-0	0	0	0	0	0	0	0	0	0	0	0	-5				
Team	1							4	1	5			0		0								
Total	s				21-55	6-24	8-13	15	20	35	15	16	56	6	12	5	1	1	-8				
						_								T	echn	ical	Foul	s::N	ONE				
	1	FCU	_	SI	^																		
	est lead		_	_	-	Poin	ts fro	n	E	CU	SC	P	'erio	d by	Peri	iod S	cor	ing					
		21 (2 nd 17:					overs			16	6	J٢		1:	st 2	2nd	TC	T					
	Scoring Run	12(1 st 14:5		8(2 nd 1	15:00)	Pain					26	J٢	FCU	1 3	2	27	6						
	Changes		0				nd Ch				16	Ш	EUU	' 3	4	21		٠					
	s Tied		0	!			Break	S		10	0	16	sc	1		38	58						
Time	with Lead	38:38		00:	00	Beno	:h			8	4	JL	30		٥	30	5	,					
⊕ L	IVESTATS	;																					

GAME 12

WC	7 B B					We	ste	m K	ketba y. at iai Life	So	uth	Car	olin								Game Ti Game Du Attend	ration
	ALI.					2	122-2	3 Sou	h Car	eina I	Men's	Bask	etball				Minin	las Dor		ams, James E	anoden D	
Weste	em Ky 58		Re	cord: 8-															-	una, ummaa L	areasing, o	oug o
ш	Name		Min	FG	3P M-A	FT		bou DR			uls FD	TP	AS	то	ST	Blo	cks BA	+/-	Ш	Shooti	ing By Pi 11-26	eriod
	Jairus Hamilti	20	F 25:14	2-6	0-2	0-2	UH	A.	4	5	2	4	1	1	0	U	1 1	-1	H	1 ³¹ PG%	2-10	20
	Jamarion Sha		28:21	3-4	0-0	4-9	2	3	5	3	9	10	0	1	0	3	0	-4	Ш	FT%	8-14	57
	Emmanuel Ak			2-11	1-5	0-0	2	1	3	2	1	5	1	1	0	1	1	-10	Ш	2 nd FG%	9-29	31
14	Luke Frampto	n (30:18	1-5	1-2	0-0	0	4	4	2	2	3	0	0	0	1	0	-2	П	3PT%	1-12	8
20	Dayvion McK	night (35:03	10-16	0-5	8-10	1	7	8	3	6	28	1	3	3	0	0	-5	Ш	FT%	7-11	63
4	Khristian Land	ier	18:40	1-8	1-6	0-0	0	2	2	1	0	3	0	0	1	0	0	-7	Ш	GM FG%	20-55	36
24	Tyrone Marsh	all	07:26	0-0	0-0	0-0	0	2	2	0	0	0	0	0	1	1	0	-1	Ш	3PT%	3-22	13
2	Jordan Rawls		09:55	1-3	0-0	3-4	0	1	1	0	2	5	1	2	0	0	0	-5	Ш	FT%	15-25	60
	Dontaie Allen		07:59	0-2	0-2	0-0	0	0	0	1	0	0	0	0	0	0	0	-1	ı.	Dead	Ball Rebo	und
1	Fallou Diagne		02:10	0-0	0-0	0-0	0	0	0	1	0	0	0	0	0	0	0	1	ı			
Tean	n						0	2	2			0		0					1			
Total	ıls			20-55	3-22	15-25	5	26	31	18	22	58	4	8	5	6	2	-7	1			
				•		•							Te	echr	ical	Fou	ls::N	ONE				
South	Carolina - 65		Re	cord: 6-	6																	
				FG	3P	FT		ebou			uls	TP	AS	то	ST		icks	+/-	Ш		ing By Pr	
	Name	_	Min F 33:08	M-A 3-14	M-A 0-6	M-A 5-9	OR 4	DR 1		A.	FD 7		1			BS n	BA		H	1 st FG%	12-36	33
	Hayden Brow Gregory "GG"			4-14		3-5		14	5	2		11	1	3	1	2	3	11	Ш	3PT% FT%	7-20 3-5	35
					1-3		-		16		3	-		-	-	-	-	4	Ш	and FG%	10-28	35
31	Benjamin Bos Verdonk	mans-	12:13	2-3	0-0	0-0	4	1	5	4	0	4	0	1	0	0	1	0	Н	2 nd FG% 3PT%	2-8	
2	Chico Carter.	Jr. (3 25:14	3-5	1-2	1-2	0	1	1	4	1	8	3	0	0	0	0	6	Ш		2-8 9-20	25
5	Meechie John	ison (35:01	8-16	6-11	3-5	1	5	6	4	4	25	1	0	0	0	0	8	Ш	FT% GM FG%	9-20	34
1	Jacobi Wright		31:38	1-6	1-5	0-0	0	5	5	0	0	3	3	1	0	0	0	9	Ш	GM FG%	9-28	34
33	Josh Gray		06:22	0-0	0-0	0-0	1	1	2	1	0	0	1	0	0	0	0	4	Ш	5P1%	12-25	48
30	Daniel Hankin	is-Sanford	12:27	1-4	0-0	0-4	3	5	8	1	3	2	0	1	0	0	0	-10	ŀ		Rall Rebr	
44	Ford Cooper	Jr.	04:58	0-1	0-1	0-0	0	0	0	1	0	0	0	0	0	0	0	3	L	Dead	Dall NEU	iuiu:
	Zachary Davi	S	06:46	0-1	0-0	0-0	1	1	2	1	0	0	0	1	1	0	0	0	1			
Tean							1	0	1			0		1					1			
Tota	ils			22-64	9-28	12-25	17	34	51	22	18	65	10	10	2	2	6	7	1			
													Te	echr	ical	Fou	ls::N	ONE	Ε			
		WKU	USC)	Doint	s from		wĸ	ulu	20						_	_					
			10 (2 nd :		Turno		_	10		7	PE	riod	by F		nd S	TO						
Bigg	jest lead	9 (1st 16:26)	10 (2"								\perp		18	1 2	na	10	4					
					Paint																	
Best	Scoring Run	9(2 nd 9:43)	10(2 nd 7	7:00)	Paint Secor	nd Cha	nce	26		1	W	ΚU	32	2 2	6	58						
Best Lead		9(2 nd 9:43)		7:00)	Secor	nd Cha	nce		1		F	KU	32	+	16	58 65	4					



GAME 13

Columbia, S.C. Colonial Life Arena Dec. 30, 2022

Freshman sensation scored a career-high 24 points, his fifth 20-point game of the season

COLUMBIA, S.C. (AP) — Gregory Jackson II threw down three dunks in the first half and knocked down four 3-pointers in the second to score a career-high 24 points and help South Carolina power its way past Eastern Michigan, 74-64 on Friday night.

The game featured a pair of highly rated recruits. Jackson, originally the top-rated recruit in the Class of 2023 before reclassifying himself and committing to South Carolina for the 2022-23 season, finished with a career-high 24 points. Sophomore Emoni Bates, the No. 3 recruit from the Class of 2021 who played at Memphis as a freshman, hit 8 of 15 from 3-point range and posted a career-high 36 points to lead Eastern Michigan.

Jackson, who turned 18 years old December 17 and is the highest-rated recruit in program history, was 9 of 19 from the field and hit 4 of 9 from beyond the arc while pulling down nine rebounds.

South Carolina built a 10-point lead in the first half and held a 40-30 advantage at intermission.

Chico Carter Jr. had 15 points for the Gamecocks (7-6). Meechie Johnson added 10 points, six rebounds and three assists.

Eastern Michigan had trouble finding offense outside of Bates, who shot 13 of 25 from the field, including 8 of 15 from distance, and was the only player to reach double-figure scoring. As a team the Eagles were 25 of 63 from the field (39.7%).





79

84

Nashville, Tenn. Memorial Gym Jan. 3, 2023

Chico Carter Jr. led South Carolina with 24 points

GAME 14

NASHVILLE, Tenn. (AP) — Reserve Ezra Manjon scored 24 points and fellow backup Liam Robbins scored 22 points and Vanderbilt used overtime to create safe space for an 84-79 win over South Carolina on Tuesday night.

In an SEC opener for both teams, Vanderbilt (8-6, 1-0) built its largest lead of the game at 82-75 with 21 seconds left in the extra session.

Despite their 22-for-35 effort from the free-throw line, the Commodores went 12 for 15 from the line in over-time to seal it with Manjon and Robbins the only Vandy players going to the line.

Reserve Jordan Wright scored 13 points for Vanderbilt, which saw its bench account for 64 points. Tyrin Lawrence was the only starter to score in double figures with 10 points.

South Carolina tied it at the end of regulation on its frantic final possession when Meechie Johnson found a wide-open Hayden Brown who laid it in underneath the basket without landing on the ground upon the receiving the pass with .3 seconds left.

Johnson recovered the loose ball after Robbins blocked Chico Carter Jr.'s 3-point attempts with a second left. Carter recovered the long rebound after Johnson missed a deep 3 with four seconds left.

Robbins' put-back basket following Manjon's miss on a reverse-layup attempt put Vanderbilt ahead 63-61 with 3:20 left, its first lead in more than 13 minutes.

Carter scored 24 points, Johnson 18, Gregory Jackson II 13 and Brown 12 for the Gamecocks (7-7, 0-1).

South Carolina coach Lamont Paris was seeking to become the first coach in program history to win his first SEC road opener. The Gamecocks joined the league in 1991-92.

South Carolina host No. 8 Tennessee on Saturday.



GAME 15 Columbia, S.C.

Colonial Life Arena Jan. 7, 2023 Meechie Johnson scored 19 points to lead the Gamecocks

COLUMBIA, S.C. (AP) - Olivier Nkamhoua scored a season-high 21 points on 10-of-10 shooting and No. 8 Tennessee dominated from the start for an 85-42 victory over South Carolina on Saturday.

The Vols (13-2) started 3-0 in the Southeastern Conference for the first time in four seasons and showed the depth and talent to think that streak in the rugged league could continue.

Nkamhoua, a 6-foot-9 senior forward, led Tennessee with 10 rebounds for his second double-double this season.

Nkamhoua, who went 5 for 5 for 10 points in an 83-57 win over Mississippi State on Tuesday, continued his run of perfection against the Gamecocks

He was a major part in the Vols' quick start, scoring seven points the first 10 minutes as Tennessee built a 24-7 lead on the way to its ninth victory in the past 10 games with South Carolina (7-8, 0-2).

The Vols broke out to a 15-3 lead and never looked back.

South Carolina missed 10 of 11 shots during one stretch and settled for outside shots, which the Gamecocks struggled to connect on as they were 1 of 13 on 3s the first 20 minutes.

Tennessee took advantage of South Carolina's defensive lapses to build a 43-21 lead at the break.

Nkamhoua hit all five of his shots and the Vols shot 60.7% (17 of 28) in the opening half.

Tennessee was in such command that coach Rick Barnes called a timeout — the Vols led 40-21 — with 15.5 seconds before halftime to practice a late-game situation. It worked perfectly as the Vols worked the ball around to Santiago Vescovi, who drained an uncontested 3-pointer as the clock ran out.

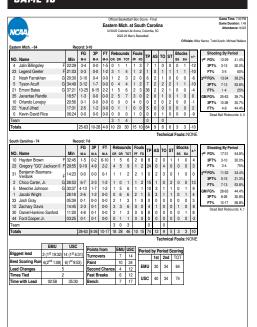
Jonas Aidoo had 15 points, while Vescovi and Josiah-Jordan James added 12 apiece for the Vols, who shot better than 50% for the third time in the past four games.

Tennessee at South Carol
01/07/23 Colonial Life Arena Colonia

Meechie Johnson had 19 points for South Carolina.

GAME 13

<u>a Livestats</u>



GAME 14

													ore - Fi									Time: 6:00 PM
													ande									ndance: 6,344
NC	24						01	1.03/2		norial C			n, Nasi	hvile								
`									2022	-23 100	III S D	io Au	Del				onsi	rials: I	Zhirk	Jones Stove	Anderson	Eddle Shanon
South	Carolina - 79			Re	cord: 7-	7 (0-1)																
				-	FG	3P	FT	Re	hou	ınds	Fo	uls					Blo	cks		Sho	otina By	Period
NO.	Name			Min	M-A	M-A	M-A	OR	DR	TOT	PF	FD	TP	AS	то	ST		BA	+/-	st FGt	13-36	36.1%
10	Hayden Brow	n	F	32:36	5-14	2-6	0-0	0	4	4	5	0	12	1	1	1	1	0	6	3PT	6 6-14	42.9%
	Gregory "GG"		F	40:26	6-16	0-7	1-3	2	5	7	3	6	13	1	2	2	0	0	-4	FT%	0.0	0%
31	Benjamin Bos				0-2	0-0	2.2								2			1	-4	and FG1	14-31	45.2%
31	Verdonk		F	20:33			2-2	4	0	4	5	2	2	1		0	0			3PT		21.4%
	Chico Carter,			36:13	9-14	4-6	2-4	3	3	6	2	2	24	4	0	0	0	3	4	FT%		57.1%
	Meechie John	ison	G	40:55	7-15	2-6	2-2	1	4	5	3	3	18	3	4	0	0	1	4	OTEGS		60.0%
1	Jacobi Wright			30:21	0-5	0-3	2-2	0	3	3	3	1	2	1	0	1	0	1	-12	3PT		0.0%
33	Josh Gray			06:10	2-2	0-0	1-2	1	2	3	3	1	5	0	1	0	0	0	-5	FT%		75%
12	Zachary Davi	S		09:34	1-1	1-1	0-0	0	1	1	0	0	3	0	0	0	0	0	-7	GM FG%		
21	Ja'Von Benso	n		00:17	0-0	0-0	0-0	0	0	0	0	0	0	0	0	0	0	0	-3	3PT		31.0%
30	Daniel Hankin	s-Sanford		07:55	0-3	0-0	0-0	1	0	1	1	0	0	0	0	0	0	1	-4	FT%	10-15	
Tear	n							2	2	4	t		0		1	г						bounds: 3. 1
Tota	lo				30-72	9-29	10-15	14	24	38	25	15	79	11	11	4	1	7	-5	De	ad Ball He	bounds: 3, 1
TOLO					00 12	U LU	10 10	1.4	-	-	LU	10	7.0				-	-	ONE			
														16	ecnn	licai	rou	IS:.IV	UNE			
Vand	erbilt - 84		_	Re	cord: 8-		_	_			_			_	_	_	_		_	_		
					FG	3P	FT			ınds		ouls		AS	то	ST		ocks	4/-		oting By	
	Name			Min	M-A	M-A	M-A	•	DR			FD					BS	BA		1 st FG ⁹		
1	Colin Smith		F	15:56	1-6	1-5	0-0	3	1	4	1	1	3	2	0	2	0	0	ċ,	3PT		50.0%
	Myles Stute		F	30:18	2-7	1-5	0-0	1	7	8	3	0	5	1	1	0	0	0	3	FT%	3-8	37.5%
	Quentin Millor		F	16:16	1-1	0-0	0-0	4	3	7	2	2	2	0	3	0	0	0	-5	2nd FG9	12-30	40.0%
0	Tyrin Lawrence	e	G	33:04	3-11	1-3	3-7	0	3	3	1	4	10	0	0	0	0	1	-3	3PT	6 2-9	22.2%
12	Trey Thomas		G	18:54	0-2	0-1	0-0	1	1	2	0	0	0	0	0	0	0	0	-5	FT%	7-13	53.8%
4	Jordan Wright			29:45	4-9	3-4	2-4	0	3	3	4	2	13	3	3	0	0	0	6	:OTFG9	2-3	66.7%
5	Ezra Manjon			32:21	8-13	0-0	8-9	0	4	4	3	6	24	3	3	0	0	0	11	3PT	6 0-0	0.0%
21	Liam Robbins			28:44	6-8	0-0	10-15	3	4	7	1	10	22	4	0	1	6	0	10	FT%	13-14	92.9%
2	Noah Shelby			08:12	1-1	1-1	0-0	0	0	0	0	0	3	0	0	0	0	0	10	GM FG%	27-60	45.0%
20	Emmanuel Ar	song		11:30	1-2	0-0	0-0	1	2	3	0	0	2	0	1	0	1	0	3	3PT	6 7-19	36.8%
Tear	n							1	2	3	Т		0		2	Т				FT%	23-35	65.7%
Tota	ls				27-60	7-19	23-35	14	30	44	15	25	84	13	13	3	7	1	5	De	ad Ball Ro	bounds: 6, 0
. 510			-		00			, ,,,,		- /4	, 10						Eaul	la : N	ONE			
			_											16	-CIII	ııcdı	Jul	15TV	ONE			
		USC		VA		Poir	nts from	n	lu	SC	VAN	n a	Perio	d bu	. Dos	ind	2001	rina				
Bigg	est lead	8 (1 st 15:1	0)	7 (1 ^{st O}	^{(T} 0:21)		novers	-		14	11	Ήľ	re/IU		2nd			OT				
Best	Scoring Run	10/2 nd 14-5	531	8(1 st)	8:27)	Pair		_		30	36	11		1st	∠no	II OI	111	υI				
		10(2 " 143	2)		0.27)			_	_	8	6	41)	USC	32	35	12	:1:	79				
	Ob													1	1							
	I Changes		5				ond Ch					41		_		-	-	_				
Time	s Tied		8			Fast	t Break			4	20	t,	VAN	34	33	17		84				
Time		22:36			36		t Break					1	VAN	34	33	17		84				

GAME 15

<u>LIVESTATS</u>

					FG	3P	FT	Re	ebou	nds	Fo	uls	ΤP	AS	то	ST	Blo	ocks		IF	Shoot	ing By P	eriod
NO.	Name			Min	M-A	M-A	M-A	OR	DR	TOT	PF	FD	IP	AS	10	SI	BS	BA	+/-	15	4 FG%	17-28	60.7
2	Julian Phillips		F	24:39	3-4	1-1	1-2	0	1	1	2	1	8	1	0	1	0	0	27	Ш	3PT%	5-8	62.
13	Olivier Nkamh	noua	F	22:35	10-10	1-1	0-0	4	6	10	0	0	21	0	2	1	0	0	29	Ш	FT%	4-5	8
33	Uros Plavsic		F	14:50	3-5	0-0	0-0	4	4	8	2	2	6	0	1	0	0	1	4	2	d FG%	18-40	45.
4	Tyreke Key		G	25:21	1-7	1-4	0-0	1	3	4	3	2	3	2	2	0	0	0	23	Ш	3PT%	5-14	35.
25	Santiago Vesc	covi	G	23:05	5-9	2-4	0-0	0	4	4	3	2	12	4	0	2	0	1	26	Ш	FT%	1-2	5
0	Jonas Aidoo			19:41	6-9	2-3	1-2	1	2	3	1	1	15	1	2	1	2	0	23	G	M FG%	35-68	51.
	Zakai Zeigler			19:10	1-5	1-2	0-0	0	3	3	3	1	3	8	2	4	0	1	24	Ш	3PT%	10-22	45.
15	Jahmai Mashi	ack		16:17	0-6	0-2	0-0	1	2	3	2	0	0	0	2	4	1	2	12	Ш	FT%	5-7	71.
30	.losiahlordan	.lames		17:31	4-9	2-5	2.2	1	2	3	0	1	12	2	1	0	0	0	27	-	Dear	Ball Reb	unde
11	Tobe Awaka			10:55	2-4	0-0	1-1	4	2	6	2	1	5	1	1	0	0	0	20		Dear	L Digit I had	Jurus
1	B.I. Edwards			03:34	0-0	0-0	0-0	0	1	1	0	0	0	0	0	0	0	0	3				
31	Isaiah Sulack			01:11	0-0	0-0		1	0	1	0	0	0	0	1	0	0	0	-2				
	Colin Covne			01:11	0-0	0-0		0	0	0	0	0	0	0	0	0	0	0	-1				
Gean			_	01.11	0-0	0.0	10-0	1	0	1	۰	٥	0	۰	0	٥	0	0	1.1				
Tota			_		35-68	10.0	ole z	18	-	48	18		85	19	14	13	3	5	43				
่อเล	is		_		30-00	10-2	2 5-7	10	JU	40	10	11	8					_					
														Te	echn	ical	Fou	ls::N	ONE				
outh	Carolina - 42			Rec	ord: 7-															_			
					FG	3P	FT		ebou			uls	TP	AS	то	ST		cks	+/-	ш		ing By P	
	Name			Min	M-A	M-A	M-A		DR			FD			!	ï	82	BA		15	4 FG%	7-27	25
10	Hayden Brown	n	H	19:53	2-3	0-1	2-2	0	2	2	4	3	6	1	1	2	1	0	-22	Ш	3PT%	1-13	7
23	Gregory "GG"	Jackson II	F	21:40	0-8	0-4	0-0	0	1	1	1	1	0	0	4	0	0	0	-33	Ш	FT%	6-6	10
31	Benjamin Bos	mans-		14:37	0-1	0-0	0-0	1	1	2	3	0	0	0	0	0	n	0	-18	2	d FG%	5-21	23
	Verdonk		F					1.		-	1		-	-	-	_	-	-		Ш	3PT%	3-13	23.
2	Chico Carter,	.lr i	G	31:20	1-5	1-5	2-2	0	3	3	1	3	5	1	4	2	1	0	-29	ш		8.9	88.
5	Meechie John			31:42	6-16	1-9	6-6	0	2	2	0	5	19	1	5	2	0	0	-37	G	FT%	12-48	
5 33	Meechie John Josh Gray	son		16:07	1-3	0-0	0-0	5	0	2	0	5	19	1	5	2	0		-37 -23	G	M FG%	12-48	25.
5 33	Meechie John	son				0-0 0-1			2	2	0 1 0	5	19	1	5	2	0	0	-37	G	M FG% 3PT%		25. 15.
5 33 12	Meechie John Josh Gray	son		16:07	1-3	0-0	0-0	5	0	2	0	5	19	1	5	2	0	0	-37 -23	G	M FG% 3PT% FT%	12-48 4-26 14-15	25. 15. 93.
5 33 12 1	Meechie John Josh Gray Zachary Davis	son (16:07 13:25	1-3	0-0 0-1	0-0	5	0 2	2 5 2	0 1 0	5 1 0	19	1 0 2	5 1 0	2 1	0 0 2	0 0	-37 -23 -12	G	M FG% 3PT% FT%	12-48 4-26	25. 15. 93.
5 33 12 1 4	Meechie John Josh Gray Zachary Davis Jacobi Wright	son I		16:07 13:25 25:51	1-3 0-2 1-4	0-0 0-1 1-3	0-0 0-0 4-4	5 0	0 2 0	2 5 2 0	0 1 0	5 1 0 3	19 2 0 7	1 0 2 0	5 1 0 1	2 1 0	0 0 2	0 0 1 0	-37 -23 -12 -28	G	M FG% 3PT% FT%	12-48 4-26 14-15	25. 15. 93.
5 33 12 1 4 30	Meechie John Josh Gray Zachary Davis Jacobi Wright Tre-Vaughn M	son Inott s-Sanford		16:07 13:25 25:51 05:00	1-3 0-2 1-4 0-0	0-0 0-1 1-3 0-0	0-0 0-0 4-4 0-1	5 0 0	2 0 2 0	2 5 2 0 1	0 1 0 0	5 1 0 3 1	19 2 0 7	1 0 2 0	5 1 0 1 0	2 1 0	0 0 2 0	0 1 0 0	-37 -23 -12 -28 2	G	M FG% 3PT% FT%	12-48 4-26 14-15	25. 15. 93.
5 33 12 1 4 30 44	Meechie John Josh Gray Zachary Davis Jacobi Wright Tre-Vaughn M Daniel Hankin	son inott s-Sanford ir.		16:07 13:25 25:51 05:00 08:50	1-3 0-2 1-4 0-0 1-3	0-0 0-1 1-3 0-0 1-1	0-0 0-0 4-4 0-1 0-0	5 0 0 0	2 0 2 0 1	2 5 2 0 1	0 1 0 0 0	5 1 0 3 1	19 2 0 7 0 3	1 0 2 0 0	5 1 0 1 0	2 1 0 0	0 0 2 0 1	0 0 1 0 0	-37 -23 -12 -28 -2 -3	G	M FG% 3PT% FT%	12-48 4-26 14-15	25. 15. 93.
5 33 12 1 4 30 44	Meechie John Josh Gray Zachary Davis Jacobi Wright Tre-Vaughn M Daniel Hankin Ford Cooper J Ja'Von Bensor	son inott s-Sanford ir.		16:07 13:25 25:51 05:00 08:50 09:29	1-3 0-2 1-4 0-0 1-3 0-3	0-0 0-1 1-3 0-0 1-1 0-2	0-0 0-0 4-4 0-1 0-0 0-0	5 0 0 0 0	2 0 2 0 1 1	2 5 2 0 1 1 0	0 1 0 0 1	5 1 0 3 1 1	19 2 0 7 0 3	1 0 2 0 0 0	5 1 0 1 0 0	2 1 0 0 1	0 2 0 1 0	0 0 1 0 0 2	-37 -23 -12 -28 -2 -3 -12	G	M FG% 3PT% FT%	12-48 4-26 14-15	25 15 93
5 33 12 1 4 30 44 21	Meechie John Josh Gray Zachary Davis Jacobi Wright Tre-Vaughn M Daniel Hankin Ford Cooper J Ja'Von Bensor	son inott s-Sanford ir.		16:07 13:25 25:51 05:00 08:50 09:29	1-3 0-2 1-4 0-0 1-3 0-3 0-0	0-0 0-1 1-3 0-0 1-1 0-2 0-0	0-0 0-0 4-4 0-1 0-0 0-0	5 0 0 0 0 0	2 0 2 0 1 1 0 0	2 5 2 0 1 1 0 0	0 0 0 1 0	5 1 0 3 1 1 0 0	19 2 0 7 0 3 0	1 0 2 0 0 0 0	5 1 0 1 0 0 1 0	2 1 0 0 1	0 2 0 1 0	0 0 1 0 0 2	-37 -23 -12 -28 -2 -3 -12	G	M FG% 3PT% FT%	12-48 4-26 14-15	25 15 93
5 33 12 1 4 30 44 21	Meechie John Josh Gray Zachary Davis Jacobi Wright Tre-Vaughn M Daniel Hankin Ford Cooper J Ja'Von Bensor	son inott s-Sanford ir.		16:07 13:25 25:51 05:00 08:50 09:29	1-3 0-2 1-4 0-0 1-3 0-3 0-0	0-0 0-1 1-3 0-0 1-1 0-2	0-0 0-0 4-4 0-1 0-0 0-0	5 0 0 0 0 0	2 0 2 0 1 1 0 0	2 5 2 0 1 1 0 0	0 1 0 0 1	5 1 0 3 1 1 0 0	19 2 0 7 0 3 0 0	1 0 2 0 0 0 0	5 1 0 1 0 0 1 0	2 1 0 0 1 0 0	0 0 2 0 1 0 0	0 0 1 0 0 2 0	-37 -23 -12 -28 2 -3 -12 0	G	M FG% 3PT% FT%	12-48 4-26 14-15	25 15 93
5 33 12 1 4 30 44 21	Meechie John Josh Gray Zachary Davis Jacobi Wright Tre-Vaughn M Daniel Hankin Ford Cooper J Ja'Von Bensor	son i inott s-Sanford Ir.		16:07 13:25 25:51 05:00 08:50 09:29 02:06	1-3 0-2 1-4 0-0 1-3 0-3 0-0	0-0 0-1 1-3 0-0 1-1 0-2 0-0	0-0 0-0 4-4 0-1 0-0 0-0	5 0 0 0 0 0	2 0 2 0 1 1 0 0	2 5 2 0 1 1 0 0	0 0 0 1 0	5 1 0 3 1 1 0 0	19 2 0 7 0 3 0 0	1 0 2 0 0 0 0	5 1 0 1 0 0 1 0	2 1 0 0 1 0 0	0 0 2 0 1 0 0	0 0 1 0 0 2 0	-37 -23 -12 -28 2 -3 -12 0	G	M FG% 3PT% FT%	12-48 4-26 14-15	25 15 93
5 33 12 1 4 30 44 21	Meechie John Josh Gray Zachary Davis Jacobi Wright Tre-Vaughn M Daniel Hankin Ford Cooper J Ja'Von Bensor	son inott s-Sanford ir.		16:07 13:25 25:51 05:00 08:50 09:29	1-3 0-2 1-4 0-0 1-3 0-3 0-0	0-0 0-1 1-3 0-0 1-1 0-2 0-0 4-26	0-0 0-0 4-4 0-1 0-0 0-0 0-0	5 0 0 0 0 0 0 1 7	2 0 2 0 1 1 0 0 1	2 5 2 0 1 1 0 0 2 21	0 1 0 0 1 0 0	5 1 0 3 1 1 0 0	19 2 0 7 0 3 0 0 0	1 0 2 0 0 0 0	5 1 0 1 0 1 0 1 1 1 8 8 8 8 8 8 8 8 8 8 8	2 2 1 0 0 1 0 0	0 0 2 0 1 0 0 0	0 0 1 0 0 2 0 0	-37 -23 -12 -28 2 -3 -12 0	G	M FG% 3PT% FT%	12-48 4-26 14-15	25 15 93
5 33 12 1 4 30 44 21 Tean	Meechie John Josh Gray Zachary Davis Jacobi Wright Tre-Vaughn M Daniel Hankin Ford Cooper J Ja'Von Bensor	son i inott s-Sanford Ir.	G	16:07 13:25 25:51 05:00 08:50 09:29 02:06	1-3 0-2 1-4 0-0 1-3 0-3 0-0	0-0 0-1 1-3 0-0 1-1 0-2 0-0 4-26	0-0 0-0 4-4 0-1 0-0 0-0 14-15	5 0 0 0 0 0 0 1 7	2 0 2 0 1 1 0 0 1 14	2 5 2 0 1 1 0 0 2 21	0 1 0 0 0 1 0 0	5 1 0 3 1 1 0 0	19 2 0 7 0 3 0 0	1 0 2 0 0 0 0 0 Te	5 1 0 1 0 1 0 1 1 8 echn	2 1 0 0 1 0 0 1 0 0	0 0 2 0 1 0 0 0 5 Fou	0 0 1 0 0 0 2 0 0	-37 -23 -12 -28 2 -3 -12 0	G	M FG% 3PT% FT%	12-48 4-26 14-15	25. 15. 93.
5 33 12 1 4 30 44 21 Tean	Meechie John Josh Gray Zachary Davis Jacobi Wright Tre-Vaughn M Daniel Hankin Ford Cooper J Ja'Von Benson I Is	son I Ilinott s-Sanford fr. n TEN 45 (2 nd 1:24)	G	16:07 13:25 25:51 05:00 08:50 09:29 02:06	1-3 0-2 1-4 0-0 1-3 0-3 0-0 12-48	0-0 0-1 1-3 0-0 1-1 0-2 0-0 4-26	0-0 0-0 4-4 0-1 0-0 0-0 14-15	5 0 0 0 0 0 0 1 7	2 0 2 0 1 1 0 0 1 14	2 5 2 0 1 1 0 0 2 21	0 1 0 0 0 1 0 0	5 1 0 3 1 1 0 0	19 2 0 7 0 3 0 0	1 0 2 0 0 0 0	5 1 0 1 0 1 0 1 1 8 echn	2 1 0 0 1 0 0 1 0 0	0 0 2 0 1 0 0 0	0 0 1 0 0 0 2 0 0	-37 -23 -12 -28 2 -3 -12 0	G	M FG% 3PT% FT%	12-48 4-26 14-15	25. 15. 93.
5 33 12 1 4 30 44 21 Tean Tota	Meechie John Josh Gray Zachary Davis Zachary Davis Jacobi Wright Tre-Vaughn M Daniel Hankin Ford Cooper J JaVon Benson Is est lead Scoring Run	son Inott s-Sanford Ir. n TEN 45 (2 nd 1:24 15)(2 nd 9:33)	G	16:07 13:25 25:51 05:00 08:50 09:29 02:06	1-3 0-2 1-4 0-0 1-3 0-3 0-0 12-48	0-0 0-1 1-3 0-0 1-1 0-2 0-0 4-26	0-0 0-0 4-4 0-1 0-0 0-0 0-0 14-15	5 0 0 0 0 0 0 1 7	2 0 2 0 1 1 0 0 1 14	2 5 2 0 1 1 0 0 2 21	0 1 0 0 0 1 0 0 0	5 1 0 3 1 1 0 0	19 2 0 7 0 3 0 0	1 0 2 0 0 0 0 0 Te	5 1 0 1 0 1 0 1 1 8 echn	2 2 1 0 0 1 0 0 ical	0 0 2 0 1 0 0 0 5 Fou	0 0 1 0 0 0 2 0 0	-37 -23 -12 -28 2 -3 -12 0	G	M FG% 3PT% FT%	12-48 4-26 14-15	25. 15. 93.
5 33 12 1 4 30 44 21 Tean Tota Bigg	Meechie John Josh Gray Zachary Davis Jacobi Wright Tre-Vaughn M Daniel Hankin Ford Cooper J Ja'Von Benson Is s est lead Scoring Run Changes	sson Inott s-Sanford Ir. In Italy 120 In Ita	G (16:07 13:25 25:51 05:00 08:50 09:29 02:06	1-3 0-2 1-4 0-0 1-3 0-3 0-0 12-48	0-0 0-1 1-3 0-0 1-1 0-2 0-0 4-26 Points Turno	0-0 0-0 4-4 0-1 0-0 0-0 0-0 14-15	5 0 0 0 0 0 1 7	2 0 2 0 1 1 1 0 0 1 14 TEI 20 38	2 5 2 0 1 1 0 0 2 21	0 1 0 0 0 1 0 0 1 1 1 1 1 1 1	5 1 0 3 1 1 0 0	19 2 0 7 0 3 0 0 0	1 0 2 0 0 0 0 0 0 5 Te	5 1 0 1 0 1 0 1 1 8 echn	2 2 1 0 0 1 0 0 ical	0 0 2 0 1 0 0 0 0 Four	0 0 1 0 0 0 2 0 0	-37 -23 -12 -28 2 -3 -12 0	G	M FG% 3PT% FT%	12-48 4-26 14-15	25. 15. 93.
5 33 12 1 4 30 44 21 Team Tota Bigg	Meechie John Josh Gray Zachary Davis Zachary Davis Jacobi Wright Tre-Vaughn M Daniel Hankin Ford Cooper J JaVon Benson Is est lead Scoring Run	sson Inott s-Sanford Ir. In Italy 120 In Ita	G	16:07 13:25 25:51 05:00 08:50 09:29 02:06	1-3 0-2 1-4 0-0 1-3 0-3 0-0 12-48	0-0 0-1 1-3 0-0 1-1 0-2 0-0 4-26 Points Turno	0-0 0-0 4-4 0-1 0-0 0-0 0-0 14-15 14-15	5 0 0 0 0 0 1 7	2 0 2 0 1 1 0 0 1 14	2 5 2 0 1 1 0 0 2 21	0 1 0 0 0 1 0 0 1 1 1 1 1 1 1	5 1 0 3 1 1 0 0	19 2 0 7 0 3 0 0 0	1 0 2 0 0 0 0 0 0 5 Te	5 1 0 1 0 1 0 1 1 8 echn	2 1 0 0 1 0 0 ical	0 0 2 0 1 0 0 0 0 Four	0 0 1 0 0 0 2 0 0 0 3 Is::N	-37 -23 -12 -28 2 -3 -12 0	G	M FG% 3PT% FT%	12-48 4-26 14-15	25 15 93

<u> LIVEST</u>ATS







GAME 16 Columbia, S.C.

Colonial Life Arena Jan. 14, 2023 Gamecocks win at Rupp for first time

since 2009 ; Johnson scores career-high 26

LEXINGTON, Ky. – Meechie Johnson hit six 3-pointers and scored a career-high 26 points to lead South Carolina over Kentucky 71-68, winning at Rupp Arena for the first time in 14 years and giving coach Lamont Paris his first SEC victory.

The win was just the third for the Gamecocks (8-8, 1-2) in 31 games at Kentucky (10-6, 1-3) and the first at Rupp Arena since January 2009.

Kentucky had its SEC-leading 28-game home win streak snapped in what has been a decidedly disappointing start to the season with its worst start in SEC play since 1986-87.

Gregory "GG" Jackson II added 16 points for the Gamecocks, who shot 48%, making 11 of 20 3-point attempts, outscoring the Wildcats 21-12 on second-chance points and surviving 15 turnovers.

Oscar Tshiebwe scored 19 points and grabbed 12 rebounds, his ninth double this season for Kentucky, CJ Fredrick added 14 points and Antonio Reeves 13, both off the bench. The Wildcats shot 51% but made just 3 of 10 from the arc and 7 of 14 from the line.

Kentucky was missing forward Jacob Toppin with a right shoulder injury and guard Cason Wallace left midway through the first half with a lower back issue. Both are double-figure scorers. Toppins status is day-to-day to-day.

South Carolina led throughout and was up by 12 with 13 minutes remaining. Kentucky made a couple of runs at the Gamecocks and got within a point with 51 seconds to go after a 10-0 surge with Reeves and Fredrick hitting 3-pointers. Johnson then lost an inbounds pass out of bounds with 20.2 left, the fourth turnover during the Wildcats' run. But Kentucky missed a pair of 3-point attempts to end the game.

Both teams were coming off lopsided losses to top-10 teams, Kentucky falling to Alabama 78-52 and South Carolina losing to Tennessee 85-42. But only the Gamecocks responded at the start, taking a 21-6 lead in the first seven minutes and a 42-32 halftime edge after shooting 57% with Johnson scoring 16 points.





94

GAME 17

Columbia, S.C. Colonial Life Arena Jan. 14, 2023 Aggies dominated on the glass, key to their victory Saturday at CLA

COLUMBIA, S.C. - Wade Taylor IV knocked down 8 of his 10 shots from the field, with his only misses coming from behind the 3-point arc where he was 4 of 6, and Texas A&M led wire-to-wire in a 94-53 rout of South Carolina on Saturday.

The Aggies exploded out of the gate, racing to a 32-9 lead with 7:30 left in the first half before the Gamecocks could reach double digits and led, 50-18 by intermission. Texas A&M shot 34 of 62 from the field (54.8%) including 9 of 20 from distance and converted 17 of 21 from the line en route to its sixth straight win.

Taylor finished with 20 points to lead Texas A&M. Julius Marble and Dexter Dennis added 14 and 13 points, respectively. Henry Coleman III posted a double-double with 12 points and 11 rebounds and Khalen Robinson chipped in 12 points off the bench. In all, a dozen players figured in the scoring for the Aggies.

Zachary Davis had 13 points to lead South Carolina (8-9, 1-3 Southeastern Conference), which shot 19 of 50 from the field (38%), including 6 of 22 from long range. Meechie Johnson had 11 points and three assists.

Texas A&M snapped a six-game losing streak to South Carolina. The last five losses to the Gamecocks have been by double-digits.

Texas A&M knocked off Florida 66-63 on the road on Jan. 4 for the program's first-ever win at Gainesville and plays host for the rematch Wednesday in College Station. South Carolina plays host to Ole Miss Tuesday.





GAME 18

Columbia, S.C. Colonial Life Arena Jan. 17, 2023 Ole Miss out-rebounded South Carolina 43-31 and made 10 3s

COLUMBIA, S.C. (AP) - Matthew Murrell made five 3-pointers and scored 23 points, Jayveous McKinnis had 14 points and 10 rebounds and Mississippi beat South Carolina 70-58 on Tuesday night for the Rebels' first SEC victory this season.

It was the first SEC win for Ole Miss (9-9, 1-5) since beating Georgia on Feb. 19 before losing its final four conference games last season.

Murrell scored 16 of his points in the second half, including 3-pointers on back-to-back possessions to extend the Ole Miss lead to 55-42 with 4:16 left. He finished two points shy of his season high.

Freshman Amaree Abram added eight points and James White, making his second career start, had seven points for Ole Miss, which plays No. 25 Arkansas on Saturday.

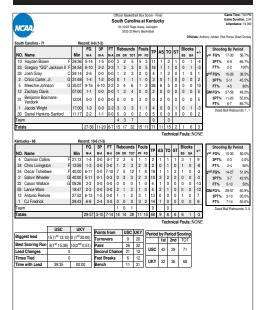
Ole Miss led 30-20 at the break after holding South Carolina to 30% shooting. The Gamecocks went seven-plus minutes without making a field goal and closed the half making just two of their final 14 shots.

Ole Miss went on a 10-0 run in the second half, with five straight points from TJ Caldwell, to take a 45-31 lead with 11 minutes left.

Star freshman Gregory Jackson II scored 15 points on 5-of-20 shooting and Chico Carter Jr. added 12 points for South Carolina (8-10, 1-4). The Gamecocks shot 37% from the field and were out-rebounded 43-31.

GAME 16

<u>LIVESTATS</u>



GAME 17

A COLOR								Box S									Game Tir	ne: 6:00 PS ration: 1:4
								Souti			3							nce: 10,88
NCAA								ile Aren ris Bask		rbia								
						2022	23 104	13 Desk	e Diel					om	cials:	Tony Greene, Ov	wen Short	. Wi Howar
Texas A&M - 94	Re	cord: 1	2-5 (4-0													,		
		FG	3P	FT	R	ebou	nds	Foul	s				Blo	cks		Shootin	ng By Po	riod
NO. Name	Min	M-A	M-A	M-A	OF	DR	TOT	PF F	TP	AS	то	ST	BS	BA	+/-	1st FG%	18-35	51.4%
15 Henry Coleman III F	24:33	6-9	0-0	0-0	5	6	11	1 (12	3	1	2	0	1	38	3PT%	6-13	46.2%
34 Julius Marble F	17:10	4-8	0-1	6-7	0	0	0	3 5	14	0	1	1	2	0	20	FT%	8-8	100%
0 Dexter Dennis G	24:47	5-7	2-4	1-1	3	5	8	0 1	13	0	1	1	0	0	34	2 nd FG%	16-27	59.3%
4 Wade Taylor IV G	22:54	8-10	4-6	0-0	2	3	5	1 1	20	3	2	0	0	0	41	3PT%	3-7	42.9%
23 Tyrece Radford G	23:45	2-9	0-1	0-0	3	3	6	2 2	4	3	1	1	0	0	31	FT%	9-13	69.2%
11 Andersson Garcia	16:50	0-0	0-0	2-2	2	1	3	2 1	2	2	0	0	0	0	23	GM FG%	34-62	54.8%
20 Andre Gordon	17:48	2-4	1-1	0-0	0	1	1	2 (5	1	0	1	0	1	13	3PT%	9-20	45.0%
2 Hayden Hefner	14:28	2-4	2-4	0-0	0	1	1	1 0	6	3	1	1	0	0	10	FT%	17-21	81.0%
13 Solomon Washington	17:31	1-2	0-0	1-2	2	4	6	2 '	3	0	1	0	2	0	5	Dead I	Ball Rebo	unds: 1, 0
1 Khalen Robinson	10:24	3-4	0-1	6-7	1		3	2 5		1	2	0	0	0	-2			
3 Erik Pratt	03:57	0-2	0-2	0-0	0	0	0	0 0		0	0	0	0	0	-4			
31 Javonte Brown	03:56	1-3	0-0	0-0	2	0	2	0 0		0	0	0	0	0	-4			
22 Davin Watkins	01:57	0-0	0-0	1-2	0	0	0	0 1	1	0	0	1	0	0	0			
Team					0	2	2		0		1							
Totals		34-62	9-20	17-21	20	28	48	16 1	7 94	16	11	8	4	2	41			
										Te	echn	ical	Foul	s::N	ONE			
South Carolina - 53	Re	cord: 8	-9 (1-3)															
		FG	3P	FT	Re	bour	ds	Fouls	TP				Blo	ks		Shootin	na By Po	riod
NO. Name	Min	M-A	M-A	M-A	OR	DR 1	тот	PF FD	TP	AS	TO	ST	BS	ВА	+/-	1st FG%	7-24	29.2%
23 Gregory "GG" Jackson II F	32:19	2-13	0-6	1-2	1	2	3	2 2	5	1	1	1	1	1	-40	3PT%	2-11	18.2%
33 Josh Gray C		1-2	0-0	0-0	0	1	1	3 1	2	0	0	0	1	0	-20	FT%	2-4	50%
2 Chico Carter, Jr. G	30:49	4-9	0-2	0-0	0	0	0	2 1	8	2	2	1	0	0	-46	2 nd FG%	12-26	46.2%
5 Meechie Johnson G	32:13	3-8	3-7	2-2	0	2	2	0 2	11	3	3	0	0	1	-45	3PT%	4-11	36.4%
12 Zachary Davis G	21:42	4-6	1-2	4-5	0	2	2	3 5	13	1	2	2	0	1	-26	FT%	7-9	77.8%
						2												
1 Jacobi Wright	24:38	1-4	0-1	2-4	0	1	1	1 2	4	1	0	2	0	0	-8	GM FG%	19-50	38.0%
Benjamin Bosmans-	24:38				0		1	1 2	4	1	0	2	0	0				38.0% 27.3%
31 Benjamin Bosmans- Verdonk	24:38 13:44	0-1	0-0	0-0	0	1	1	1 2	0	1	0	0	0	0	-8 -17	GM FG%	19-50	
31 Benjamin Bosmans- Verdonk 30 Daniel Hankins-Sanford	24:38 13:44 15:54	0-1 2-4	0-0	0-0	0 0 2	1 1 1	1 1 3	1 2 2 1 1	0 4	1 1 0	0 2	0	0	0 1 0	-8 -17 -20	GM FG% 3PT% FT%	19-50 6-22 9-13	27.3%
31 Benjamin Bosmans- Verdonk 30 Daniel Hankins-Sanford 44 Ford Cooper Jr.	24:38 13:44 15:54 09:52	0-1 2-4 2-3	0-0 0-1 2-3	0-0 0-0 0-0	0 0 2 1	1 1 0	1 1 3 1	1 2 2 2 1 1 2 0	4 0 4 6	1 0 0	0 2 1 1	0 0 0	0 0 0 0	0 1 0 0	-8 -17 -20 9	GM FG% 3PT% FT%	19-50 6-22 9-13	27.3% 69.2%
31 Benjamin Bosmans- Verdonk 30 Daniel Hankins-Sanford 44 Ford Cooper Jr. 4 Tre-Vaughn Minott	24:38 13:44 15:54 09:52 02:00	0-1 2-4 2-3 0-0	0-0 0-1 2-3 0-0	0-0 0-0 0-0 0-0	0 2 1 0	1 1 0 0	1 1 3 1 0	1 2 2 2 1 1 2 0 0 0	4 0 4 6 0	1 0 0 0	0 2 1 1 0	0 0 0 0	0 0 0 0 0	0 1 0 0 0	-8 -17 -20 9 6	GM FG% 3PT% FT%	19-50 6-22 9-13	27.3% 69.2%
31 Benjamin Bosmans- Verdorik 30 Daniel Hankins-Sanford 44 Ford Cooper Jr. 4 Tre-Vaughn Minott 14 Eli Sparkman	24:38 13:44 15:54 09:52 02:00 03:57	0-1 2-4 2-3 0-0 0-0	0-0 0-1 2-3 0-0 0-0	0-0 0-0 0-0 0-0 0-0	0 2 1 0 1	1 1 0 0 1	1 1 3 1 0 2	1 2 2 2 1 1 2 0 0 0 1 0	4 0 4 6 0	1 0 0 0 0	0 2 1 1 0 0	0 0 0 0 1	0 0 0 0 0 0	0 1 0 0 0 0	-8 -17 -20 9 6 4	GM FG% 3PT% FT%	19-50 6-22 9-13	27.3% 69.2%
31 Benjamin Bosmans- Verdorik 30 Daniel Hankins-Senford 44 Ford Cooper Jr. 4 Tre-Vaughin Minott 14 Eli Sparkman 21 Ja'Von Benson	24:38 13:44 15:54 09:52 02:00	0-1 2-4 2-3 0-0	0-0 0-1 2-3 0-0	0-0 0-0 0-0 0-0	0 2 1 0 1	1 1 0 0 1	1 1 3 1 0 2	1 2 2 2 1 1 2 0 0 0	4 0 4 6 0 0	1 0 0 0	0 2 1 1 0 0	0 0 0 0	0 0 0 0 0	0 1 0 0 0	-8 -17 -20 9 6	GM FG% 3PT% FT%	19-50 6-22 9-13	27.3% 69.2%
31 Benjamin Bosmans- Verdork 30 Daniel Hankins-Sanford 44 Ford Cooper Jr. 4 Ter-Vaughn Minott 11 Ja'Von Benson Team	24:38 13:44 15:54 09:52 02:00 03:57	0-1 2-4 2-3 0-0 0-0 0-0	0-0 0-1 2-3 0-0 0-0 0-0	0-0 0-0 0-0 0-0 0-0 0-0	0 2 1 0 1 0	1 1 0 0 1 0	1 1 3 1 0 2 0	1 2 2 2 1 1 2 0 0 0 1 0 0 0	4 0 4 6 0 0 0	1 0 0 0 0 0	0 2 1 1 0 0 0	0 0 0 0 1	0 0 0 0 0 0 0	0 1 0 0 0 0 0	-8 -17 -20 9 6 4 -2	GM FG% 3PT% FT%	19-50 6-22 9-13	27.3% 69.2%
31 Benjamin Bosmans- Verdorik 30 Daniel Hankins-Senford 44 Ford Cooper Jr. 4 Tre-Vaughin Minott 14 Eli Sparkman 21 Ja'Von Benson	24:38 13:44 15:54 09:52 02:00 03:57	0-1 2-4 2-3 0-0 0-0 0-0	0-0 0-1 2-3 0-0 0-0	0-0 0-0 0-0 0-0 0-0 0-0	0 2 1 0 1	1 1 0 0 1 0	1 1 3 1 0 2 0	1 2 2 2 1 1 2 0 0 0 1 0	4 0 4 6 0 0 0	1 0 0 0 0 0	0 2 1 1 0 0 0 0	2 0 0 0 1 0	0 0 0 0 0 0 0 0	0 1 0 0 0 0 0	-8 -17 -20 9 6 4 -2	GM FG% 3PT% FT%	19-50 6-22 9-13	27.3% 69.2%
31 Benjamin Bosmans- Verdork 30 Daniel Hankins-Sanford 44 Ford Cooper Jr. 4 Ter-Vaughn Minott 11 Ja'Von Benson Team	24:38 13:44 15:54 09:52 02:00 03:57	0-1 2-4 2-3 0-0 0-0 0-0	0-0 0-1 2-3 0-0 0-0 0-0	0-0 0-0 0-0 0-0 0-0 0-0	0 2 1 0 1 0	1 1 0 0 1 0	1 1 3 1 0 2 0	1 2 2 2 1 1 2 0 0 0 1 0 0 0	4 0 4 6 0 0 0	1 0 0 0 0 0	0 2 1 1 0 0 0	2 0 0 0 1 0	0 0 0 0 0 0 0 0	0 1 0 0 0 0 0	-8 -17 -20 9 6 4 -2	GM FG% 3PT% FT%	19-50 6-22 9-13	27.3% 69.2%
31 Benjamin Bosmans- Verdork 30 Daniel Hankins-Sanford 44 Ford Cooper Jr. 4 Ter-Vaughn Minott 11 Ja'Von Benson Team	24:38 13:44 15:54 09:52 02:00 03:57	0-1 2-4 2-3 0-0 0-0 0-0	0-0 0-1 2-3 0-0 0-0 0-0 0-0	0-0 0-0 0-0 0-0 0-0 0-0	0 2 1 0 1 0	1 1 0 0 1 0 0	1 1 3 1 0 2 0	1 2 2 2 1 1 2 0 0 0 1 0 0 0	4 0 4 6 0 0 0 0 53	1 0 0 0 0 0	0 2 1 1 0 0 0 0	0 0 0 0 1 0	0 0 0 0 0 0	0 1 0 0 0 0 0	-8 -17 -20 9 6 4 -2	GM FG% 3PT% FT%	19-50 6-22 9-13	27.3% 69.2%
31 Benjamin Bosmans- Verdonk 30 Daniel Hankins-Sanford 44 Ford Cooper Jr. 4 Tre-Vaugin Minott 14 Et Sparkman 21 JafVon Benson Team Totals	24:38 13:44 15:54 09:52 02:00 03:57 01:57	0-1 2-4 2-3 0-0 0-0 0-0	0-0 0-1 2-3 0-0 0-0 0-0 0-0	0-0 0-0 0-0 0-0 0-0 0-0 9-13	0 2 1 0 1 0	1 1 1 0 0 1 0 0	1 1 3 1 0 2 0 0	1 2 2 2 1 1 2 0 0 0 1 0 0 0	4 0 4 6 0 0 0	1 1 0 0 0 0 0	0 2 1 1 0 0 0 0 12 echn	2 0 0 0 0 1 0	0 0 0 0 0 0 0	0 1 0 0 0 0 0	-8 -17 -20 9 6 4 -2	GM FG% 3PT% FT%	19-50 6-22 9-13	27.3% 69.2%
31 Benjamin Bosmans- Vendonk 30 Daniel Hankins-Sanford 44 Ford Cooper Jr. 4 Tre-Vaugin Minott 14 El Sparkman 21 Jal Von Benson Totals A&M Biggest lead 46 [2 rd 3.38]	24:38 13:44 15:54 09:52 02:00 03:57 01:57	0-1 2-4 2-3 0-0 0-0 0-0 19-50	0-0 0-1 2-3 0-0 0-0 0-0 6-22	0-0 0-0 0-0 0-0 0-0 0-0 9-13	0 2 1 0 1 0	1 1 1 0 0 1 0 0 1 1 0	1 1 3 1 0 2 0 0 116 US	1 2 2 2 1 1 2 0 0 0 0 1 0 0 0 1 17 16 SC F	4 0 4 6 0 0 0 0 53	1 0 0 0 0 0	0 2 1 1 0 0 0 0 12 echn	2 0 0 0 0 1 0	0 0 0 0 0 0	0 1 0 0 0 0 0	-8 -17 -20 9 6 4 -2	GM FG% 3PT% FT%	19-50 6-22 9-13	27.3% 69.2%
3	24:38 13:44 15:54 09:52 02:00 03:57 01:57 US0 0 (1#2)	0-1 2-4 2-3 0-0 0-0 0-0 19-50	0-0 0-1 2-3 0-0 0-0 0-0 0-0 Foints	0-0 0-0 0-0 0-0 0-0 9-13	0 0 2 1 0 1 0 5	1 1 1 0 0 1 0 0 11 0 0 11	1 1 3 1 0 2 0 0 116 12 1	1 2 2 2 1 1 1 2 0 0 0 0 1 1 0 0 0 0 1 1 1 1	4 0 4 6 0 0 0 0 53	1 1 0 0 0 0 0	0 2 1 1 0 0 0 0 12 echnol 1 2 1	2 0 0 0 0 1 0	0 0 0 0 0 0 0	0 1 0 0 0 0 0	-8 -17 -20 9 6 4 -2	GM FG% 3PT% FT%	19-50 6-22 9-13	27.3% 69.2%
3 Benjamin Bosmans- Ventorik 30 Danel Harkins-Sanfort 44 Ford Cooper 44 Ford Cooper 44 4 Ford Vooper Mindott 14 El Sparkman 21 Jafvon Benson Totals Biggest lead 46 (2°* 338) Best Scoring Run (g(** 1248) 848 (28* 348) 848 (28* 348) 849 (9* 1488) 849 (9*	24:38 13:44 15:54 09:52 02:00 03:57 01:57 US0 0 (1#2)	0-1 2-4 2-3 0-0 0-0 0-0 19-50	0-0 0-1 2-3 0-0 0-0 0-0 0-0 Foints Turno Paint Secon	0-0 0-0 0-0 0-0 0-0 0-0 9-13	0 0 2 1 0 1 0 5	1 1 0 0 1 0 0 1 0 0 1 1 0 0 1 1 0 0 1 1 1 0 0 1	1 1 3 1 0 2 0 0 0 116 2 1 1 1 1 1 1 1 1 1 1 1 1 1 1 1 1 1	1 2 2 2 1 1 1 2 0 0 0 0 1 0 0 0 0 1 7 16 6 F	4 0 4 6 0 0 0 0 53	1 1 0 0 0 0 0 0	0 2 1 1 0 0 0 0 12 echnol 1 2 1	2 0 0 0 0 1 0 7 ical	0 0 0 0 0 0 0 0	0 1 0 0 0 0 0	-8 -17 -20 9 6 4 -2	GM FG% 3PT% FT%	19-50 6-22 9-13	27.3% 69.2%
3	24:38 13:44 15:54 09:52 02:00 03:57 01:57 US0 0 (1#2)	0-1 2-4 2-3 0-0 0-0 0-0 19-50	0-0 0-1 2-3 0-0 0-0 0-0 0-0 Foints	0-0 0-0 0-0 0-0 0-0 0-0 0-0 9-13 s from Reaks	0 0 2 1 0 1 0 5	1 1 1 0 0 1 0 0 11 0 0 11	1 1 3 1 0 2 0 0 116 12 1	1 2 2 2 1 1 1 2 0 0 0 0 1 0 0 0 0 17 16 6 F	4 0 4 6 0 0 0 0 53	1 1 0 0 0 0 0 0	0 2 1 1 0 0 0 0 12 echnology 4 4	2 0 0 0 0 1 0 7 ical	0 0 0 0 0 0 0 0	0 1 0 0 0 0 0	-8 -17 -20 9 6 4 -2	GM FG% 3PT% FT%	19-50 6-22 9-13	27.3% 69.2%

GAME 18

$\overline{\mathbb{D}}$					Ċ	Ole	Miss 7/23 C	s at \$ blonial 2-23 N	Life /	h C	Carc	lina									Ouration:
Die Miss - 70			ecord:	00/16	n										Offi	cials:	Terry (Oglesby, O	andis	Phole, H	(B. Burd
Ne miss - 10		- 1	FG.	3P	FT	IR	ebo	unds	Fo	uls					Bk	cks		Sho	otine	g By P	eriod
NO. Name		Min	M-A	M-A	M-A	α	R DR	TOT	PF	FD	TP	AS	TO	SI	BS	BA	+/-	1st FG	%	11-26	42.3
00 Jayveous McK	linnis F	25:03	5-7	0-0	4-4	3	7	10	1	4	14	0	0	0	1	0	11	3P		5-13	38.5
4 Jaemyn Brake	field F	32:22	2-6	0-2	4-6	2	4	6	4	3	8	4	1	0	0	0	13	FT		3-4	75
1 Amaree Abran		27:46	2-5	2-3	2-4	0	5	5	4	4	8	3	3	0	0	0	3	2 nd FG		12-24	50.0
5 James White	G	27:37	3-6	1-2	0-2	0	4	4	2	1	7	3	1	1	1	0	6	3P'		5-11	45.5
11 Matthew Murre	ell G	35:52	8-15	5-11	2-6	1		9	0	5	23	3	3	0	0	0	8	FT		11-22	50
3 Myles Burns		14:55	0-2	0-2	0-2	1		5	0	1	0	1	0	2	0	0	6	GMFG		23-50	46.0
21 Robert Allen		12:39	0-1	0-0	2-2			3	3	2	2	2	1	0	1	1	-1	SP FT		14-26	53.8
14 Tye Fagan		01:23	0-0	0-0	0-0			0	0	0	0	1	0	0	0	0	-3			II Rebo	
33 Josh Mballa		02:47	0-0	0-0	0-0	0		0	1	0	0	0	0	0	0	0	2	Des	tu Da	iii rvebbo	unus: c
2 TJ Caldwell		14:31	3-7	2-4	0-0	0		-1	1	0	8	1	3	0	0	0	12				
10 Theo Akwuba		05:05	0-1	0-0	0-0	0	_	0	0	0	0	0	0	0	0	0	3				
Team						0		0			0		0								
Totals			23-50	10-24	14-26	6 7	36	43	16	20	70	18	12	3	3	1	12				
South Carolina - 58		R	ecord:	8-10 (1								le	chni	cal I	Foul	ls: N	ONE				
			FG	3P	FT		bou		Fou		TP				Blo	cks	ONE			g By P	
NO. Name		Min	FG M-A	3P M-A	FT M-A	OR	DR	TOT	PF	PD		AS	то	ST	Blo	cks BA	+/-	Sho 1st FG	%	g By P 8-27 2-11	29.6
NO. Name 10 Hayden Brown		Min 20:50	FG M-A 4-7	3P M-A 0-2	FT M-A 1-2	OR 0	DR 2	TOT	PF 5	FD	9	AS 1	TO 1	ST 1	Blo BS	cks BA	+/-	1st FG	% 1%	8-27	29.6 18.2
NO. Name 10 Hayden Brown 23 Gregory "GG"	Jackson II F	Min 20:50 35:56	FG M-A 4-7	3P M-A	FT M-A	OR	DR	TOT	PF 5 0	FD		AS	то	ST	Blo	cks BA	+/- -10 -7	1 st FG 3P	% 1% 6	8-27 2-11	29.6 18.2 50
NO. Name 10 Hayden Brown 23 Gregory "GG" 33 Josh Gray	Jackson II F C	Min 20:50 35:56	FG M-A 4-7 5-20 2-3	3P M-A 0-2 2-8 0-0	FT M-A 1-2 3-5	0 0	DR 2 7	TOT 2 7	9F 5 0 2	3 4 0	9	1 3 1	1 1 1 0	ST 1 1	Blo BS 0 0	cks BA 0	+/- -10 -7 0	1 st FG 3P' FT' 2 nd FG	56 156 6	8-27 2-11 2-4 14-33 4-13	29.6 18.2 50 42.4 30.8
NO. Name 10 Hayden Brown 23 Gregory "GG" 33 Josh Gray 2 Chico Carter, 5 Meechie John	Jackson II F C Jr. G son G	Min 20:50 35:56 12:49	FG M-A 4-7 5-20 2-3	3P M-A 0-2 2-8	FT M-A 1-2 3-5 0-0	0 0 0	DR 2 7 2	7 2 2	5 0 2 5	3 4 0	9 15 4	AS 1 3	1 1 1 0	ST 1	Blo BS 0	0 1 0	+/- -10 -7	1 st FG 3P' FT' 2 nd FG 3P' FT'	% 176 % 176 %	8-27 2-11 2-4 14-33 4-13 6-9	29.6 18.2 50 42.4 30.8 66.7
NO. Name 10 Hayden Brown 23 Gregory "GG" 33 Josh Gray 2 Chico Carter,	Jackson II F C Jr. G son G	Min 20:50 35:56 12:49 37:06 34:15 13:06	FG M-A 4-7 5-20 2-3 5-10 2-10 0-0	3P M-A 0-2 2-8 0-0 2-4 1-7 0-0	FT M-A 1-2 3-5 0-0 0-0 0-0 4-6	0 0 0 1 1	DR 2 7 2 3	7 2 7 2 4	5 0 2 5 2	3 4 0 2 2	9 15 4 12 5	1 3 1 2 1 1 1	1 1 0 2 2	1 1 0 1 1	Blo BS 0 0 1	0 1 0 1 0 0	+/- -10 -7 0 -9 -19	1st FG 3P' FT' 2nd FG 3P' FT' GM FG 3P'	% 156 156 156 156 156 156 156	8-27 2-11 2-4 14-33 4-13 6-9 22-60 6-24	29.6° 18.2° 50° 42.4° 30.8° 66.7° 25.0°
NO. Name 10 Hayden Brown 23 Gregory "GG" 33 Josh Gray 2 Chico Carter, 5 Meechier John 31 Bernin Bos Verdonk 1 Jacobi Wright	Jackson II F C Jr. G son G mans-	Min 20:50 35:56 12:49 37:06 34:15 13:06 24:31	FG M-A 4-7 5-20 2-3 5-10 2-10 0-0 1-4	3P M-A 0-2 2-8 0-0 2-4 1-7 0-0 1-3	FT M-A 1-2 3-5 0-0 0-0 0-0 4-6 0-0	0 0 0 1 1 0	DR 2 7 2 3 3 1 1	7 2 4 4 1 1 1	5 0 2 5 2 1	3 3 4 0 2 2 3	9 15 4 12 5 4 3	AS 1 3 1 2 1 1 0	1 1 0 2 2 3	ST 1 1 0 1 1 1 0 0	Blo BS 0 0 1 0 0 0	0 1 0 1 0 1 1	+/- -10 -7 0 -9 -19 -6 -16	1st FG 3P' FT' 2nd FG 3P' FT' GM FG 3P'	% 196 % 196 % 196 %	8-27 2-11 2-4 14-33 4-13 6-9 22-60 6-24 8-13	29.6 18.2 50 42.4 30.8 66.7 25.0 61.5
NO. Name 10 Hayden Brown 23 Gregory "GG" 33 Josh Gray 2 Chico Carter, 5 Meechie John Benjamin Bos Verdonk 1 Jacobi Wright 12 Zachary Davis	Jackson II F C Jr. G son G mans-	Min 20:50 35:56 12:49 37:06 34:15 13:06 24:31 17:09	FG M-A 4-7 5-20 2-3 5-10 2-10 0-0 1-4 3-4	3P M-A 0-2 2-8 0-0 2-4 1-7 0-0 1-3 0-0	FT M-A 1-2 3-5 0-0 0-0 4-6 0-0 0-0	0 0 0 1 1 0 0	2 7 2 3 3 1 1 3	TOT 2 7 2 4 4 1 1 1 4	5 0 2 5 2 1 2 3	3 3 4 0 2 2 2 3 2	9 15 4 12 5 4 3 6	AS 1 3 1 2 1 1 0 0	1 1 0 2 2 3 0	ST 1 1 0 1 1 1 0 0 0	Blo BS 0 0 1 0 0 0 0	0 1 0 0 1 0 0 1 0 0 1 0 0 0 1 0 0 0 0 0	+/10 -7 0 -9 -19 -6 -16 5	1st FG 3P' FT' 2nd FG 3P' FT' GM FG 3P'	% 196 % 196 % 196 %	8-27 2-11 2-4 14-33 4-13 6-9 22-60 6-24 8-13	29.6° 18.2° 50° 42.4° 30.8° 66.7° 25.0° 61.5°
NO. Name 10 Hayden Brown 23 Gregony "GG" 33 Josh Gray 2 Chico Carter, 5 Meechie John 31 Benjamin Bos Verdonik 11 Jacobi Wright 12 Zachary Davis 30 Daniel Hankin	Jackson II F C Jr. G son G mans- i s-Sanford	Min 20:50 35:56 12:49 37:06 34:15 13:06 24:31 17:09 04:05	FG M-A 4-7 5-20 2-3 5-10 2-10 0-0 1-4 3-4 0-2	3P M-A 0-2 2-8 0-0 2-4 1-7 0-0 1-3 0-0 0-0	FT M-A 1-2 3-5 0-0 0-0 0-0 4-6 0-0 0-0 0-0	0R 0 0 0 1 1 0 0 1 0	DR 2 7 2 3 3 1 1 1 3 1	TOT 2 7 2 4 4 1 1 4 1	5 0 2 5 2 1 2 3 0	3 3 4 0 2 2 2 3 3 0 0 0	9 15 4 12 5 4 3 6 0	AS 1 3 1 2 1 1 0 0 0 0	1 1 0 2 2 3 0 0	1 1 0 1 1 1 0 0	Blo BS 0 0 1 0 0 0 0 0 0 0 0	0 1 0 0 1 0 0 0 0 0 0 0 0 0 0 0 0 0 0 0	+/10 -7 0 -9 -19 -6 -16 5	1st FG 3P' FT' 2nd FG 3P' FT' GM FG 3P'	% 196 % 196 % 196 %	8-27 2-11 2-4 14-33 4-13 6-9 22-60 6-24 8-13	29.6° 18.2° 50° 42.4° 30.8° 66.7° 25.0° 61.5°
NO. Name 10 Hayden Brown 23 Gregory "GG" 33 Josh Gray 2 Chico Carter, 5 Meechie John 31 Benjamin Bro 31 Sarobi Wright 1 Jacobi Wright 1 Zachary Davis 30 Daniel Hankin 44 Ford Cooper J	Jackson II F C Jr. G son G mans- i s-Sanford	Min 20:50 35:56 12:49 37:06 34:15 13:06 24:31 17:09	FG M-A 4-7 5-20 2-3 5-10 2-10 0-0 1-4 3-4	3P M-A 0-2 2-8 0-0 2-4 1-7 0-0 1-3 0-0	FT M-A 1-2 3-5 0-0 0-0 4-6 0-0 0-0	0R 0 0 0 1 1 0 0 1 0 0	DR 2 7 2 3 3 1 1 3 1 0	TOT 2 7 2 4 4 1 1 4 1 0	5 0 2 5 2 1 2 3 0	3 3 4 0 2 2 2 3 2	9 15 4 12 5 4 3 6 0	AS 1 3 1 2 1 1 0 0	1 1 0 2 2 3 0 0 0	ST 1 1 0 1 1 1 0 0 0	Blo BS 0 0 1 0 0 0 0	0 1 0 0 1 0 0 1 0 0 1 0 0 0 1 0 0 0 0 0	+/10 -7 0 -9 -19 -6 -16 5	1st FG 3P' FT' 2nd FG 3P' FT' GM FG 3P'	% 196 % 196 % 196 %	8-27 2-11 2-4 14-33 4-13 6-9 22-60 6-24 8-13	29.6° 18.2° 50° 42.4° 30.8° 66.7° 25.0° 61.5°
NO. Name 10 Hayden Brown 23 Gregory 'GG'' 33 Josh Gray 2 Chico Carter, 5 Meechie John 31 Benjamin Bos Verdonik 1 Jacobi Wright 12 Zachary Davis 30 Daniel Hankin 44 Ford Cooper J	Jackson II F C Jr. G son G mans- i s-Sanford	Min 20:50 35:56 12:49 37:06 34:15 13:06 24:31 17:09 04:05	FG M-A 4-7 5-20 2-3 5-10 2-10 0-0 1-4 3-4 0-2 0-0	3P M-A 0-2 2-8 0-0 2-4 1-7 0-0 1-3 0-0 0-0 0-0	FT M-A 1-2 3-5 0-0 0-0 4-6 0-0 0-0 0-0 0-0	0R 0 0 0 1 1 0 0 1 0 0 2	DR 2 7 2 3 3 1 1 1 3 1 0 3	TOT 2 7 2 4 4 1 1 1 4 1 0 5	5 0 2 5 2 1 2 3 0 0	3 4 0 2 2 3 2 0 0 0	9 15 4 12 5 4 3 6 0 0	AS 1 3 1 2 1 1 0 0 0 0 0	1 1 0 2 2 3 0 0 0 0 0 0	ST 1 1 0 1 1 1 0 0 1 1 0 0 1 0	Blo 88 0 0 1 0 0 0 0 0 0	0 1 0 1 0 1 0 0 0 0	+/10 -7 0 -9 -19 -6 -16 5 3 -1	1st FG 3P' FT' 2nd FG 3P' FT' GM FG 3P'	% 196 % 196 % % 196 %	8-27 2-11 2-4 14-33 4-13 6-9 22-60 6-24 8-13	29.6° 18.2° 50° 42.4° 30.8° 66.7° 25.0° 61.5°
NO. Name 10 Hayden Brown 23 Gregory 'GG'' 33 Josh Gray 2 Chico Carter, 5 Meechie John 31 Benjamin Bos Verdonik 1 Jacobi Wright 12 Zachary Davis 30 Daniel Hankin 44 Ford Cooper J	Jackson II F C Jr. G son G mans- i s-Sanford	Min 20:50 35:56 12:49 37:06 34:15 13:06 24:31 17:09 04:05	FG M-A 4-7 5-20 2-3 5-10 2-10 0-0 1-4 3-4 0-2	3P M-A 0-2 2-8 0-0 2-4 1-7 0-0 1-3 0-0 0-0 0-0	FT M-A 1-2 3-5 0-0 0-0 4-6 0-0 0-0 0-0 0-0	0R 0 0 0 1 1 1 0 0 1 0 0 2	DR 2 7 2 3 3 1 1 1 3 1 0 3	TOT 2 7 2 4 4 1 1 4 1 0	5 0 2 5 2 1 2 3 0	3 4 0 2 2 3 2 0 0 0	9 15 4 12 5 4 3 6 0	1 3 1 2 1 1 0 0 0 0 9	1 1 0 2 2 3 0 0 0 0 0 0 9	ST 1 1 0 1 1 1 0 0 1 1 0 0 6	Blo BS 0 0 1 0 0 0 0 0 0 0 0 1	0 1 0 0 0 0 0 3	+/10 -7 0 -9 -19 -6 -16 5 3 -1	1st FG 3P' FT' 2nd FG 3P' FT' GM FG 3P'	% 196 % 196 % % 196 %	8-27 2-11 2-4 14-33 4-13 6-9 22-60 6-24 8-13	29.6° 18.2° 50° 42.4° 30.8° 66.7° 25.0° 61.5°
NO. Name 10 Hayden Brown 23 Gregory 'GG'' 33 Josh Gray 2 Chico Carter, 5 Meechie John 31 Benjamin Bos Verdonik 1 Jacobi Wright 12 Zachary Davis 30 Daniel Hankin 44 Ford Cooper J	Jackson II F C Jr. G son G mans- is- s-Sanford lr.	Min 20:50 35:56 12:49 37:06 34:15 13:06 24:31 17:09 04:05	FG M-A 4-7 5-20 2-3 5-10 0-0 1-4 3-4 0-2 0-0 22-60	3P M-A 0-2 2-8 0-0 2-4 1-7 0-0 1-3 0-0 0-0 0-0	FT M-A 1-2 3-5 0-0 0-0 4-6 0-0 0-0 0-0 0-0	0R 0 0 0 1 1 1 0 0 1 0 0 2	DR 2 7 2 3 3 1 1 1 3 1 0 3	TOT 2 7 2 4 4 1 1 1 4 1 0 5	5 0 2 5 2 1 2 3 0 0	3 4 0 2 2 3 2 0 0 0	9 15 4 12 5 4 3 6 0 0	1 3 1 2 1 1 0 0 0 0 9	1 1 0 2 2 3 0 0 0 0 0 0 9	ST 1 1 0 1 1 1 0 0 1 1 0 0 6	Blo BS 0 0 1 0 0 0 0 0 0 0 0 1	0 1 0 0 0 0 0 3	+/10 -7 0 -9 -19 -6 -16 5 3 -1	1st FG 3P' FT' 2nd FG 3P' FT' GM FG 3P'	% 196 % 196 % % 196 %	8-27 2-11 2-4 14-33 4-13 6-9 22-60 6-24 8-13	29.6° 18.2° 50° 42.4° 30.8° 66.7° 25.0° 61.5°
NO. Name 10 Hayden Brown 23 Gregory "GG" 33 Josh Gray 2 Chico Carter, 5 Meechie John 31 Benjamin Bos Verdonk 1 Jacobi Wright 12 Zachary Davis 30 Daniel Hankin 44 Ford Cooper J Team	Jackson II F C Jr. G son G mans- is-Sanford ir.	Min 20:50 35:56 12:49 37:06 34:15 13:06 24:31 17:09 04:05 00:13	FG M-A 4-7 5-20 2-3 5-10 2-10 0-0 1-4 3-4 0-2 0-0 22-60	3P M-A 0-2 2-8 0-0 2-4 1-7 0-0 1-3 0-0 0-0 0-0	FT M-A 1-2 3-5 0-0 0-0 0-0 4-6 0-0 0-0 0-0 0-0 0-0 0-0	0R 0 0 0 1 1 0 0 0 2 5	DR 2 7 2 3 3 1 1 3 1 0 3 26 om	TOT 2 7 2 4 4 1 1 4 1 0 5 31	5 0 2 5 2 1 2 3 0 0	3 4 0 2 2 3 2 0 0 0	9 15 4 12 5 4 3 6 0 0 0	AS 1 3 1 2 1 1 0 0 0 0 0 Te	1 1 0 2 2 3 0 0 0 0 0 9 chni	ST 1 1 0 1 1 1 0 0 1 1 0 Call	Blo BS 0 0 1 0 0 0 0 0 0 0 1 Foul	0 1 0 0 0 0 0 ss: N	+/10 -7 0 -9 -19 -6 -16 5 3 -1	1st FG 3P' FT' 2nd FG 3P' FT' GM FG 3P' FT'	% 196 % 196 % % 196 %	8-27 2-11 2-4 14-33 4-13 6-9 22-60 6-24 8-13	29.6° 18.2° 50° 42.4° 30.8° 66.7° 25.0° 61.5°
NO. Name 10 Hayden Brown 23 Gregory "GG" 33 Josh Gray 33 Josh Gray 5 Meechie John 31 Benjamin Saoobi Wirdonk 1 Jacobi Wirght 1 Jacobi Wirght 2 Zachary Davis 30 Daniel Hankin 44 Ford Cooper J Team Totals	Jackson II F C Jr. G son G son G mans- is-Sanford ir.	Min 20:50 35:56 12:49 37:06 34:15 13:06 24:31 17:09 04:05 00:13	FG MA 4-7 5-20 2-3 5-10 2-10 0-0 1-4 0-2 0-0 USC USC	3P M-A 0-2 2-8 0-0 2-4 1-7 0-0 1-3 0-0 0-0 0-0 0-0	FT M-A 1-2 3-5 0-0 0-0 0-0 0-0 0-0 0-0 0-0 0-0 8-13	0 0 0 1 1 0 0 1 0 0 2 5	DR 2 7 2 3 3 1 1 3 1 0 3 26 om	TOT 2 7 2 4 4 1 1 4 1 0 5 31	5 0 2 5 2 1 2 3 0 0 0 SIP 10	FD 3 4 0 2 2 2 3 2 2 0 0 0 0 0 16 9	9 15 4 12 5 4 3 6 0 0 0 58	AS 1 3 1 2 1 1 0 0 0 0 0 Te	1 1 0 2 2 3 0 0 0 0 0 9 chni	ST 1 1 0 1 1 1 0 0 1 1 0 Call	8 0 0 0 1 0 0 0 0 0 0 0 1 Foul	0 1 0 0 0 0 0 ss: N	+/10 -7 0 -9 -19 -6 -16 5 3 -1 -12 ONE	1st FG 3P' FT' 2nd FG 3P' FT' GM FG 3P' FT'	% 196 % 196 % % 196 %	8-27 2-11 2-4 14-33 4-13 6-9 22-60 6-24 8-13	29.6° 18.2° 50° 42.4° 30.8° 66.7° 25.0° 61.5°
NO. Name 10 Hayden Brown 23 Gregory 'GG' 25 Chico Carter, 5 Mechte John 27 Lyerdonk 1 Jacobi Wright 12 Zachary Davis 30 Daniel Hand 44 Ford Cooper J Team Totals Biggest lead Best Scoring Run	Jackson II F C Jr. G son G mans- is- s-Sanford ir. SIP 16 (2 nd 2:3	Min 20:50 35:56 12:49 37:06 34:15 13:06 24:31 17:09 04:05 00:13	FG MA 4-7 5-20 2-3 5-10 2-10 0-0 1-4 0-2 0-0 USC USC	3P M-A 0-2 2-8 0-0 2-4 1-7 0-0 1-3 0-0 0-0 0-0 0-0	FT M-A 1-2 3-5 0-0 0-0 0-0 0-0 0-0 0-0 0-0 0-0 8-13 Point Turno Paint	0R 0 0 0 1 1 1 0 0 1 0 2 5 5	DR 2 7 2 3 3 1 1 3 1 0 3 26 orm	7 2 4 4 1 1 4 1 0 5 31	5 0 2 5 2 1 2 3 0 0 0 20 SIP 10 20	3 4 0 0 2 2 2 3 3 2 0 0 0 0 0 0 0 0 0 0 0 0	9 15 4 12 5 4 3 6 0 0 0 0 58	1 3 1 2 1 1 0 0 0 0 Pe	1 1 0 2 2 3 0 0 0 0 0 9 chni	ST 1 1 0 1 1 1 0 0 1 0 1 0 1 0 1 0 1 0 1	0 0 0 0 0 0 0 Peri	0 1 0 0 1 0 0 0 0 0 0 0 0 0 0 0 0 0 0 0	+/10 -7 0 -9 -19 -6 -16 5 3 -1 -12 ONE	1st FG 3P' FT' 2nd FG 3P' FT' GMFG 3P' FT' Dec	% 196 % 196 % % 196 %	8-27 2-11 2-4 14-33 4-13 6-9 22-60 6-24 8-13	29.6° 18.2° 50° 42.4° 30.8° 66.7° 25.0° 61.5°
NO. Name 10 Hayden Brown 22 Gregory "GG" 33 Josh Gray 2 Chico Carter, 5 Meeche John 31 Josh Gray 2 Chico Carter, 5 Meeche John 31 Verdonk 11 Jacob Wingl 12 Zachary Davis 30 Daniel Harkint 12 Zachary Davis Totals Biggest lead Best Scoring Run Lead Changes	Jackson II F C Jr. G son G son G mans- is-Sanford ir.	Min 20:50 35:56 12:49 37:06 34:15 13:06 24:31 17:09 04:05 00:13	FG MA 4-7 5-20 2-3 5-10 2-10 0-0 1-4 0-2 0-0 USC USC	3P M-A 0-2 2-8 0-0 2-4 1-7 0-0 1-3 0-0 0-0 0-0 0-0	FT M-A 1-2 3-5 0-0 0-0 0-0 0-0 0-0 0-0 0-0 0-0 8-13 Point Turno Paint Secon	0R 0 0 0 1 1 1 0 0 1 0 2 5	DR 2 7 2 3 3 1 1 3 1 0 3 26 Char	7 2 4 4 1 1 4 1 0 5 31	5 0 2 5 2 1 2 3 0 0 0 20 SIP 10 20 8	3 4 0 0 2 2 3 3 2 0 0 0 0 0 0 0 0 0 0 0 0 0	9 15 4 12 5 4 3 6 0 0 0 58	1 3 1 2 1 1 0 0 0 0 Pe	1 1 0 2 2 3 0 0 0 0 0 9 chni	ST 1 1 0 1 1 1 0 0 1 1 0 1 0 1 1 0 1 1 1 1 0 1	0 0 0 0 0 0 0 Peri	0 1 0 0 1 0 0 0 0 1 1 0 0 0 1 1 0 0 0 1 1 0 0 0 1 1 0 0 0 1 1 0 0 0 1 1 0 0 0 1 1 0 0 0 1 1 0 0 0 1 1 0 0 1	+/10 -7 0 -9 -19 -6 -16 5 3 -1 ONE	1st FG 3P' FT' 2nd FG 3P' FT' GMFG 3P' FT' Dec	% 196 % 196 % % 196 %	8-27 2-11 2-4 14-33 4-13 6-9 22-60 6-24 8-13	29.6° 18.2° 50° 42.4° 30.8° 66.7° 25.0° 61.5°
23 Gregory "GG" 33 Josh Gray 2 Chico Carter, 5 Meechie Johns 31 Benjamin Bos Verdonk 1 Jacobi Wright 12 Zachary Davis 30 Daniel Hankins	Jackson II F C Jr. G son G son G mans- is-Sanford ir.	Min 20:50 35:56 12:49 37:06 34:15 13:06 24:31 17:09 04:05 00:13	FG MA 4-7 5-20 2-3 5-10 2-10 0-0 1-4 0-2 0-0 USC USC	3P M-A 0-2 2-8 0-0 2-4 1-7 0-0 1-3 0-0 0-0 0-0 0-0	FT M-A 1-2 3-5 0-0 0-0 0-0 0-0 0-0 0-0 0-0 0-0 8-13 Point Turno Paint	0R 0 0 0 1 1 1 0 0 1 0 0 2 5 5 s fr	DR 2 7 2 3 3 1 1 3 1 0 3 26 Char	7 2 4 4 1 1 4 1 0 5 31	5 0 2 5 2 1 2 3 0 0 0 20 SIP 10 20	3 4 0 0 2 2 2 3 3 2 0 0 0 0 0 0 0 0 0 0 0 0	9 15 4 12 5 4 3 6 0 0 0 0 58	AS 1 3 1 2 1 1 0 0 0 0 Pe	1 1 0 2 2 3 0 0 0 0 0 9 chni	ST 1 1 0 1 1 1 0 0 1 1 0 1 0 1 1 0 1 1 1 1 0 1	Blo BS 0 0 1 0 0 0 0 0 0 0 0 0 0 0 0 0 0 0 0	0 1 0 0 1 0 0 0 0 1 1 0 0 0 1 1 0 0 0 1 1 0 0 0 1 1 0 0 0 1 1 0 0 0 1 1 0 0 0 1 1 0 0 0 1 1 0 0 0 1 1 0 0 1	+/10 -7 0 -9 -19 -6 -16 5 3 -1 ONE	1st FG 3P FT 2nd FG 3P FT Dec	% 196 % 196 % % 196 %	8-27 2-11 2-4 14-33 4-13 6-9 22-60 6-24 8-13	eriod 29.6° 18.2° 42.4° 42.6° 66.7° 36.7° 25.0° 61.5°

GAMECOCK





GAME 19 Columbia, S.C. Colonial Life Arena Jan. 21, 2023 Jackson scores career-high 30 ; first 30-point game for a Gamecock freshman since 2010

COLUMBIA, S.C. (AP) — Johni Broome had a season-high 27 points and 11 rebounds as No. 16 Auburn took control late in the opening half to run past struggling South Carolina 81-66 on Saturday.

Broome's performance helped the Tigers to their fifth straight win and offset a career-best 30 points from Gamecocks' freshman Gregory "GG" Jackson II.

The 6-foot-10 Broome took full advantage of South Carolina's undersized interior for the Tigers (16-3, 6-1 Southeastern Conference).

He hit 12 of his 17 shots in 30 minutes for his sixth double-double this season and fifth against an SEC opponent.

Auburn got out in front early, but the Gamecocks (8-11, 1-5) were still in the game despite shooting less than 20% from the floor and not hitting a field goal for more than five minutes in the first half. That's when the Tigers closed the half with a 12-3 run and eventually led by as many as 26 points in the final 20 minutes.

The Gamecocks finished a three-game homestand with three double-digit losses, all after a stunning win over Kentucky at Rupp Arena on Jan. 10. South Carolina has not led any SEC home game at any point this season.

Wendell Green Jr. had 16 points and Jaylin Williams had 12 for Auburn.

Meechie Johnson was South Carolina's only other player in double figures with 11 points.

60



81

GAME 20

Gainesville, Fla. Exactech Arena Jan. 25, 2023 Gray, Jackson II both have double-doubles to lead Carolina

GAINESVILLE, Fla. - Florida won for the fifth time in its last six SEC games Wednesday night, defeating South Carolina, 81-60. The Gators star big man, Colin Castleton, led the team with 18 points thanks to an efficient 7-of-10 shooting night on the team's home floor. Florida shot 47.0 percent (31-for-66) for the game.

The Gamecocks shot just 36.7 percent (22-of-60). It marked the team's fifth time shooting below 40 percent in seven conference games played this season.

Carolina trailed by just eight at the break, 34-26, as the team's exchanged buckets on both ends of the floor for portions of the opening 20 minutes. Junior forward Josh Gray was effective for the Gamecocks with seven points and five rebounds in the first half.

Florida used a 12-2 run to open up the second half that pushed its lead to 16, 46-30, with 16:30 to go. Carolina would cut it to 11 but 2 minutes later but the Gators used another big run to extend the lead to 25, 62-37, with just over 10 minutes to go.

Florida turned 15 Gamecock turnovers into 16 points and also scored 21 fastbreak points to Carolina's three.

Four of the Gators' starters scored in double figures alongside Castleton. They also got 15 points off the bench from Kowacie Reeves, who knocked down a trio

Gray (11 points and 13 rebounds) and freshman forward Gregory "GG" Jackson II (20 points and 10 rebounds) each finished with a double-double for South Carolina. It marks the first time two Gamecocks had a double-double in the same game since Maik Kotsar and Keyshawn Bryant on Feb. 26, 2020 vs. Georgia in Columbia.





ing streak to the Gamecocks.

Athens, Ga. Stegeman Coliseum Jan. 28, 2023 Bulldogs snapped a 12-game losing streak to

GAME 21

the Gamecocks that dated back to Jan. 4, 2017 **ATHENS, Ga.** — Kario Oquendo scored all eight of Georgia's overtime points and the Bulldogs beat South Carolina 81-78 on Saturday, snapping a 12-game los-

Jacobi Wright hit a 3-pointer to give the Gamecocks (8-13, 1-7 SEC) a two-point lead in overtime before Oquendo answered with a transition layup and four free throws for a four-point lead, Georgia's largest, with 2:25 remaining.

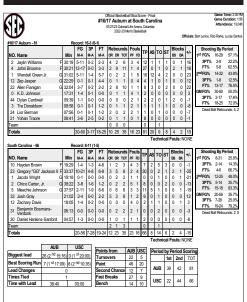
Trailing by two, South Carolina's Gregory "GG" Jackson missed the second of two free throws, Oquendo was fouled grabbing the rebound and he made 1 of 2 at the line. Jackson then missed a desperation turnaround 3-pointer that bounced off the back of the rim.

Oquendo made 10 of 15 from the line and finished with 16 points. Mardrez McBride made five 3-pointers and scored 17 points to lead Georgia (14-7, 4-4). Frank Anselem had 12 points and Terry Roberts 10.

Jackson scored 18 points with nine rebounds for the Gamecocks and Hayden Brown had 17 points and 10 rebounds before fouling out late in regulation. Wright made four 3-pointers and scored 13 points, Chico Carter Jr. hit four 3-pointers for his 12 points and Meechie Johnson added 11.

Georgia had not beaten South Carolina since March 11, 2016 in the SEC tournament and it didn't look like they would Saturday after trailing by 10 with 6 1/2 minutes left in regulation. But the Bulldogs tied it with a 10-0 run and a game with 13 lead changes and 10 ties remained tight.

GAME 19





<u>a Livestats</u>

										aroli												Game Di	me: 7:00 P wation: 21
NC	744					01/250	23 Exacte	ch A	ena at		in C.	000	nnel		, Gair	esvil	0					Attens	dance: 7,8
outh	Carolina - 60			De-	ord: 8	.19 /1.6	a											Offi	cials:	Tany Gree	ne, Ov	en Shortt,	Keith Kimi
			Т		FG	3P	FT	Re	bou	nds	For	uls	~ 0				Blo	cks		SI	nooti	ng By P	eriod
NO.	Name		ı	Min	M-A	M-A	M-A	OR	DR	TOT	PF	FD	IP	AS	то	ST	BS	ВА	+/-	1 st Fi	3%	10-29	34.5%
10	Hayden Brow	n	F (08:59	1-3	0-1	0-0	0	1	1	5	0	2	0	3	1	0	1	-12	38	νт%	3-10	30.0%
23	Gregory "GG"	Jackson II	F 3	31:42	7-18	1-3	5-8	2	8	10	1	7	20	2	2	1	1	1	-21	F	ľ%	3-3	100%
1	Jacobi Wright		G a	25:31	1-7	0-1	0-0	0	1	1	0	0	2	2	0	2	0	1	-10	2 nd Fi	3%	12-31	38.79
2	Chico Carter,	Jr.		31:08	5-8	2-3	0-0	0	2	2	0	0	12	0	1	0	0	1	-19	38	νт%	2-4	50.0%
5	Meechie John	son	G 2	29:56	1-7	1-4	0-0	0	1	1	2	0	3	0	3	1	0	3	-25	F	r%	8-16	50%
33	Josh Gray		12	20:39	4-8	0-0	3-7	5	8	13	3	6	11	0	0	0	1	0	-12	GM F	3%	22-60	36.79
12	Zachary Davis		1	15:50	0-2	0-1	2-2	2	1	3	2	1	2	2	0	0	0	1	-8	36	т%	5-14	35.7%
31	Benjamin Bos Verdonk	mans-	0	09:38	0-1	0-0	0-0	0	1	1	1	0	0	0	3	0	1	1	-9		P%	11-19 Rall Reb	57.9%
30	Daniel Hankin	s-Sanford	- 10	09:14	2-3	0-0	0-0	1	1	2	1	0	4	1	1	0	0	0	-5		Jean	Digit I vigor	JU103. 4,
44	Ford Cooper	lr.	-	08:11	1-1	1-1	0-0	0	2	2	1	0	3	1	1	0	0	0	9				
4	Tre-Vaughn N	linott	0	03:38	0-0	0-0	1-2	0	1	1	0	1	1	0	0	0	0	0	5				
14	Eli Sparkman		0	02:47	0-0	0-0	0-0	0	2	2	0	0	0	0	0	0	0	0	1				
	Ja'Von Benso	n	-	02:47	0-2	0-0	0-0	0	1	1	0	0	0	0	1	0	1	0	1				
Tean	n				_			2	3	5	_		0	Ė	0	Ė			_				
Tota					22-60	5-14	11-19	12	33	45	16	15	60	8	15	5	4	9	-21				
						_						Т	ech	nical	For		lavis	ond	10-14				
lorid	ia - 81			Rec	ord: 1	2-8 (5-3	0																
					FG	3P	FT	R	ebou	nds	Fo	uls	ΤP	AS	то	ST	Blo	cks	. 1	SI	nooti	ng By P	eriod
NO.	Name		П	Min	M-A	M-A	M-A	OR	DR	TOT	PF	FD	IP	МЭ	10	31	BS	ВА	+1-	1 st Fi	3%	14-31	45.2%
12	Colin Castleto	n	F 2	21:55	7-10	0-1	4-5	1	2	3	3	4	18	3	2	0	4	0	27	38	νт%	3-13	23.1%
0	Myreon Jones		G S	33:10	3-10	0-3	3-3	3	7	10	1	2	9	8	0	1	0	1	13	F	r%	3-5	60%
5	Will Richard		G a	27:08	2-9	2-7	4-4	1	6	7	0	5	10	2	1	1	1	1	29	2nd Fo	3%	17-35	48.69
11	Kyle Lofton		G S	30:13	5-7	0-2	0-0	0	3	3	1	0	10	3	0	3	0	0	30	38	т%	4-14	28.61
24	Riley Kugel		G 2	26:32	6-9	2-4	0-2	0	1	1	1	2	14	0	0	3	0	0	3	F	r%	9-12	75%
14	Kowacie Reev	/es	2	21:19	6-12	3-7	0-1	0	4	4	0	1	15	0	0	1	2	1	7	GM F	3%	31-66	47.0%
33	Jason Jitoboh		ŀ	14:48	2-4	0-0	1-2	0	2	2	5	1	5	0	1	0	2	0	-3		27%	7-27	25.9%
2	Trev Bonham			12:31	0-3	0-2	0-0	0	3	3	0	0	0	4	0	1	0	1	3	F	1%	12-17	70.6%
4	Niels Lane		- 1	05:30	0-0	0-0	0-0	0	0	0	5	0	n	1	0	0	0	0	6	_	Dead.	Ball Reb	nunder t
	Aleks Szymc	zvk	1	03:12	0-1	0-1	0-0	0	0	0	0	0	0	0	0	0	0	0	-3			Light Frague	Junua. 1,
	Denzel Aberd		- 10	01:58	0-1	0-0	0-0	0	0	0	0	0	0	0	1	0	0	0	-1				
20	Jack May		10	00:52	0-0	0-0	0-0	0	0	0	0	0	0	0	0	0	0	0	-3				
	Alex Klatsky		1	00:52	0-0	0-0	0-0	0	0	0	0	0	0	0	0	0	0	0	-3				
Tean	n					-		1	2	3	Ė	Ė	0	Ė	0		_	Ė					
Tota	ls				31-66	7-27	12-17	6	30	36	16	15	81	21	5	10	9	4	21				
							•						Ted	hnica	l Fo	uls:	Lane	2 nd	10:14				
		SC	Г	UF			s from				-	_						_					
Bigg	est lead	0 (1 st 20:00)	30	(2 nd 5	:35)	Turno			SC 4	16		Per		by F	erio 2n:		TOT	9					
Best	Scoring Run	8(2 nd 2:47)	10	(2 nd 6	(34)	Paint	iveis		26	40		-	+			+		+					
Lead	Changes	,	0	_		Secor	nd Cha	nce	21	7	٦	SI	С	26	34	1	60						
Time	s Tied		2		7	Fast E	Breaks		3	21	П	ш	-	34	47	,	81	1					
Time	with Lead	00:00		38:30)	Benci	1		21	20)	U	_	34	4/		01	1					

GAME 21

y Period y Period 32 43.8% 15 40.0% 4 75% 52.0% 10 66.0% 11 9.1% 6 16.7% 4 50% 6 4 50% 14 64.3% 14 64.3%
32 43.8% 15 40.0% 4 75% 225 52.0% 10 60.0% 6 66.7% 11 9.1% 6 16.7% 6 16.7% 6 41.2% 11.2%
15 40.0% 4 75% 25 52.0% 10 60.0% 6 66.7% 11 9.1% 6 16.7% 4 50% 68 41.2% 31 41.9% 14 64.3%
4 75% 25 52.0% 10 60.0% 6 66.7% 11 9.1% 6 16.7% 4 50% 68 41.2% 31 41.9%
25 52.0% 10 60.0% 6 66.7% 11 9.1% 6 16.7% 4 50% 68 41.2% 31 41.9% 14 64.3%
6 60.0% 6 66.7% 11 9.1% 6 16.7% 4 50% 68 41.2% 31 41.9%
6 66.7% 11 9.1% 6 16.7% 4 50% 68 41.2% 31 41.9% 14 64.3%
6 16.7% 4 50% 68 41.2% 31 41.9% 14 64.3%
4 50% 68 41.2% 31 41.9% 14 64.3%
68 41.2% 31 41.9% 14 64.3%
31 41.9% 14 64.3%
4 64.3%
y Period
y Perioo 26 50.0%
26 50.0% 7 71.4%
26 46.2%
17 76.5%
4 25.0%
56 46.4%
29 79.3% Rebounds: 4.
sebounds: 4,
日本 日本 日本 日本 日本



51



GAME 22

Columbia, S.C.
Colonial Life Arena
Jan. 31, 2023
Carolina has lost six-straight
games in conference play

COLUMBIA, S.C. – Shakeel Moore scored a career-high 22 points, Tolu Smith had 15 points and eight rebounds and Mississippi State beat South Carolina 66-51 on Tuesday night for its second SEC victory of the season.

Mississippi State (14-8, 2-7), which was coming off an 81-74 victory over No. 11 TCU behind Smith's career-high 27 points and 13 rebounds, posted back-to-back victories for the first time since opening the season 11-0.

Mississippi State closed the first half on an 11-4 run and opened the second by scoring six straight points for a 38-26 lead. The Bulldogs extended it to 66-46 after making seven straight shots and holding South Carolina without a field goal for four-plus minutes.

Gregory "GG" Jackson II led South Carolina with 15 points. Meechie Johnson also scored in double figures with 13.

Carolina shot just 34.0 percent (18-53) for the game. MSU shot 52.9 percent (27-51), including 61.9 percent (13-21) in the second half.

GAME 23





Columbia, S.C. Colonial Life Arena Feb. 4, 2023

Gray scores 20 points and pulls down 14 rebounds (both career highs)

COLUMBIA, S.C. — Jalen Graham came off the bench to score 16 points and Arkansas held off South Carolina 65-63 on Saturday.

Graham sank 8 of 10 shots from the floor for the Razorbacks (16-7, 5-5 Southeastern Conference), who earned their first true road win of the season. Davonte Davis hit four 3-pointers and scored 15. Anthony Black totaled 13 points six rebounds, four assists and two blocks. Ricky Council IV scored 10.

Josh Gray scored a career-high 20 points — 11 more than his previous best — for the Gamecocks (8-15, 1-9), who have lost seven straight. Gray matched his career best with 14 rebounds — set last time out in a loss to Mississippi State. Meechie Johnson also scored 20, sinking 5 of 8 shots from 3-point range. Hayden Brown added 10 points. Five players did all the scoring for the Gamecocks.

Graham had 12 points on 6-of-7 shooting and Davis buried a 3-pointer with 18 seconds left to send the Razorbacks into halftime with a 36-27 lead. Arkansas shot 57.7% from the floor before intermission (15 of 26).

The Razorbacks took their biggest lead at 47-35 on a jumper by Council with 14:05 left to play. Johnson sandwiched two 3-pointers around a Jacobi Wright layup — off a steal by Johnson — to pull the Gamecocks within 58-57 at the 5:09 mark. Gray followed with two free throws and South Carolina went ahead for the first time since leading 10-9.

Arkansas regained the lead with 2:53 remaining on two free throws from Black after he grabbed an offensive rebound and was fouled by Gray. Gray scored twice on dunks, but Council and Black answered with layups and the Razorbacks led 64-63 with 1:21 to go.

74 GAME 24



83

Columbia, Mo. Mizzou Arena Feb. 7, 2023 Jackson II scores game high 23 off bench; Mizzou sinks 12 3s

COLUMBIA, Mo. (AP) — Kobe Brown scored 19 points to lead four in double figures as Missouri rolled past South Carolina 83-74 on Tuesday night.

Missouri (18-6, 6-5 SEC), which rebounded from a 63-52 loss at Mississippi State, has won four of its last five games while South Carolina (8-16, 1-10) has lost eight straight.

Brown also made two 3-pointers to go with eight rebounds and six assists for the Tigers, who shot 51% overall, made 12 of 25 from long range and 17 of 21 free throws. Sean East II added 15 points, Nick Honor had 14 and D'Moi Hodge 12 on four 3-pointers.

Gregory Jackson II scored 23 points on 8-of-12 shooting for South Carolina. Hayden Brown added 19 points and Jacobi Wright had 11. The Gamecocks shot 52% from the floor but 13 of 21 (62%) from the free-throw line.

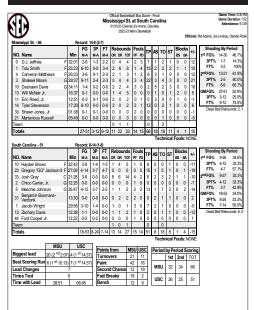
Missouri took the lead for good early in the second half and pulled away with a 12-3 run for a 78-66 lead with 2:43 to play. East and Honor each made a 3-pointer during the stretch.

Missouri is 17-0 when scoring at least 70 points.

South Carolina plays at Mississippi and Missouri is at Tennessee in Saturday games.

GAME 22

GAMECOCK



GAME 23

rkansas - 65 NO. Name 15 Makhi Mitchell 22 Makhel Mitchell 0 Anthony Black 1 Ricky County 4 Davorte Davis 13 Jordan Walsh 11 Jalen Graham 10 Kamani Johnson		Re	cord: 1	6-7 (5- 3P			V23 C	is at Colonial 2-23 M	Life	Van	a, Cok		ci.						Attend	turation: 1 lance: 11, Lucas Sar		
IO. Name 15 Makhi Mtchell 22 Makhel Mtchell 0 Anthony Black 1 Ricky Council IV 4 Davonte Davis 13 Jordan Walsh 11 Jalen Graham																				ucas Sar		
IO. Name 15 Makhi Mtchell 22 Makhel Mtchell 0 Anthony Black 1 Ricky Council IV 4 Devonte Davis 13 Jordan Walsh 11 Jalen Graham					5)																	
IO. Name 15 Makhi Mtchell 22 Makhel Mtchell 0 Anthony Black 1 Ricky Council IV 4 Devonte Davis 13 Jordan Walsh 11 Jalen Graham					٥)											Umi	326:1	Ake Nance, Wil	Howard, I			
15 Makhi Mitchell 22 Makhel Mitchell 0 Anthony Black 1 Ricky Council IV 4 Davonte Davis 13 Jordan Walsh 11 Jalen Graham		Min	ru		FT	D.	ha	ınds	For	de					Blo	alea	_	Chaoth	ng By Pe	orlad		
15 Makhi Mitchell 22 Makhel Mitchell 0 Anthony Black 1 Ricky Council IV 4 Davonte Davis 13 Jordan Walsh 11 Jalen Graham			M-A	M-A	M-A			TOT	PF		TP	AS	TO	ST	PS.		+/-	1st FG%		57.79		
22 Makhel Mtchell 0 Anthony Black 1 Ricky Council IV 4 Davonte Davis 13 Jordan Walsh 11 Jalen Graham		05:01	1-2	0-0	0-0	1	1	2	0	0	2	0	0	0	0	0	2	3PT%	2-5	40.09		
0 Anthony Black 1 Ricky Council IV 4 Davonte Davis 13 Jordan Walsh 11 Jalen Graham		19:31	2-5	0-0	1-2	1	3	4	2	2	5	0	0	0	1	0	-2	FT%	4-5	809		
1 Ricky Council IV 4 Davonte Davis 13 Jordan Walsh 11 Jalen Graham	G	40:00	4-10	0-1	5-7	1	5	6	3	4	13	4	2	1	2	1	2	2 nd FG%	11-29	37.99		
13 Jordan Walsh 11 Jalen Graham	G	40:00	4-10	0-3	2-2	0	3	3	2	3	10	3	2	0	0	1	2	3PT%		20.09		
11 Jalen Graham	G	40:00	5-12	4-10	1-2	0	4	4	3	3	15	2	3	2	0	0	2	FT%	5-8	62.59		
		32:52	2-6	0-1	0-0	6	4	10	2	1	4	1	1	0	1	1	3	GMFG% 3PT%		47.3% 26.7%		
		21:30	8-10	0-0	0-0	1	1	2	2	0	16	1	3	0	0	0	3	5P1%	9-13	69.2%		
		01:07	0-0	0-0	0-0	0	0	0	0	0	0	0	0	0	1	0	-2		all Rebo			
eam						0	1	1			0		0		_	_	Ų.					
otals			26-55	4-15	9-13	10	22	32	14	13	65	11	11	3	5	3	2					
outh Carolina - 63		_	cord: 8		_							le	chni	cal	Foul	5: NO	JNE					
outri Carolina - 63		PO	FG.	3P	FT	Ro	hou	ınds	For	ıle					Blo	rke		Shootis	ng By Pe	hoire		
NO. Name		Min	M-A	M-A	M-A			TOT	PF		TP	AS	TO	ST	BS		+/-	1st FG%		33.39		
10 Hayden Brown	F	33:58	4-13	0-3	2-4	3	1	4	3	4	10	1	2	4	0	1	-1	3PT%	2-8	25.09		
23 Gregory "GG" Jac		33:01	3-8	2-3	1-2	0		7	2	3	9	0	3	0	1	0	4	FT%	5-8	62.5%		
33 Josh Gray		26:37	9-14	0-1	2-4	7	7	14	2	3	20	1	0	0	1	2	-2	2 nd FG%		50.09		
2 Chico Carter, Jr.	G	18:19	0-3	0-1	0-0	0	0	0	0	1	0	4	3	0	0	0	-7	3PT%		45.59		
5 Meechie Johnson		33:07	6-13	5-8	3-4	0	3	3	3	2	20	4	0	1	0	1	7	FT% GMFG%	3-6 24-58	41.4%		
31 Benjamin Bosma Verdonk	ins-	12:38	0-0	0-0	0-0	2	2	4	0	0	0	0	1	0	1	0	1	3PT%		36.8%		
1 Jacobi Wright		27:33	2-5	0-1	0-0	0	1	1	2	1	4	0	0	0	0	0	-2	FT%	8-14	57.1%		
12 Zachary Davis		13:14	0-2	0-2	0-0	0	0	0	1	0	0	2	1	1	0	1	-6	Dead E	all Rebo	unds: 5,		
30 Daniel Hankins-S		01:34	0-0	0-0	0-0	0	0	0	0	0	0	0	0	0	0	0	-4					
Feam						1	0	1			0		0									
Fotals .				7-19	8-14	13	21	34	13	14	63	12	10	6	3	5	-2					
												Te	chni	cal	Foul	s: N0	ONE					
	ARK		USC] r	Points from			- 14	ARK USC			Perio		riod by Per		oriod Scori						
Biggest lead 13	(2 nd 17:42	2) 1 (1	st 16:5	5)	Turno			ť	8			re	eriod by F				TO					
Best Scoring Run 8	(1 st 10:05	10.0	2 nd 4:0		Paint		_	_	38 34			\vdash		+						-		
ead Changes		12			Seco	nd (Char	nce	10			A	ARK 3		16 29		65					
Times Tied		3		٦l	Fast E	3rea	aks		8		8	١.	USC 2		7 36			-				
Time with Lead	34:27	Т	03:45	71	Benc	h			20		4	ľ	ISC	27	1	36	63					

GAME 24

No. Name
10 Halyden Bown F 5500 546 0.3 5.5 0.3 6.2 0.3 0.1 1 1 1 1 1 1 3 3 3
33 John Grory C 2227 33 0 0 34 5 2 7 1 2 9 0 1 1 0 0 9 4 FPN 436 2 Chico Charr, Jr. 6 255 3 5 4 4 5 0 1 1 2 2 1 1 4 5 5 6 6 5 7 1 1 1 1 1 1 1 1 1 1 1 1 1 1 1 1 1 1
Jacob Wingf G 255 3 e 24 34 0 1 1 2 11 4 5 2 0 0 5 2 5 2 0 0 5 5 2 5 2 5 5 2 5 5
2 Chick Chair, Jr. C 2835 1-3 1-3 0-0 0 4 4 2 0 3 4 6 0 0 0 3 3 9775 412 5 5 5 5 5 5 5 5 5
5 Metche Johnson G 53.77 38 38 0-1 14 5 2 2 9 5 2 0 0 1-2 FPN, 515 Sergian Boarnam 14.46 0-1 0-6 0-2 2 3 0-1 1 0 0 0 0 0 0 0 Sergian Golf-action 22.00 12 36 6.7 0-2 2 6 20 0 1 1 0 0 0 3 Sergian Golf-action 22.00 12 36 6.7 0-2 2 6 20 0 1 1 0 0 0 3 Sergian Golf-action 22.00 12 36 6.7 0-2 2 6 20 0 1 1 0 0 0 3 Sergian Golf-action 22.00 12 36 6.7 0-2 2 2 6 20 0 1 1 0 0 0 0 Sergian Golf-action 22.00 22.00 23.00 0 0 0 0 0 0 0 Sergian Golf-action 22.00 22.00 23.00 0 0 0 0 0 0 Sergian Golf-action 22.00 22.00 23.00 0 0 0 0 0 0 Sergian Golf-action 22.00 23.00 23.00 0 0 0 0 0 0 Sergian Golf-action 22.00 23.00 23.00 0 0 0 0 0 0 Sergian Golf-action 22.00 23.00 0 0 0 0 0 0 0 Sergian Golf-action 22.00 23.00 0 0 0 0 0 0 0 0 Sergian Golf-action 22.00 23.00 23.00 0 0 0 0 0 0 0 Sergian Golf-action 23.00 23.00 23.00 0 0 0 0 0 0 0 Sergian Golf-action 23.00 23.00 23.00 0 0 0 0 0 0 Sergian Golf-action 23.00 23.00 23.00 0 0 0 0 0 0 0 0 Sergian Golf-action 23.00 23.00 23.00 0 0 0 0 0 0 0 0 0
3. Berginn Examination 14.46 0 1 0 0 0 0 2 0 2 3 0 0 1 1 0 0 1 0 0 0 0 0
22 Gregory 'GG' saleson II 230 512 36 47 9 2 2 2 6 20 9 1 1 0 0 8 70 102
12 Zachary Davis 04.23 C+1 01 00 0 0 0 0 0 0 0 0 0 0 0 0 0 0 0 0
Team
Technical Fouls::NONE
Technical Fouls::NONE
Missouri - 83 Record: 18-6 (6-5)
FG 3P FT Rebounds Fouls F A Blocks Shooting By Per
NO. Name Min MA MA MA OR DR TOT PF FD 1 AS 10 S1 BS BA ** 1st FG% 1531
24 Kobe Brown F 31:29 6-10 2-3 5-5 4 4 8 4 5 19 6 1 3 0 0 3 3PT% 7-17
35 Noah Carter F 20:36 3-7 1-4 1-2 2 2 4 2 2 8 2 1 0 0 0 10 FT% 5-7
4 DeAndre Gholston G 24:55 2-5 0-2 1-2 0 3 3 3 2 5 3 2 0 0 0 0 14 2nd FG% 12:22
5 D'Moi Hodge G 34:44 4-9 4-7 0-0 1 3 4 2 0 12 1 2 5 0 1 2 3PT% 5-8
10 Nick Honor G 30:56 4-9 2-4 4-4 0 1 1 0 1 14 2 0 0 0 1 3 FT% 12:14
0 Mohamed Diarra 18:27 1-1 1-1 2-4 1 1 2 1 2 5 1 0 0 1 0 2 GM FG% 27-53
55 Sean East II 29:32 5-9 1-3 4-4 0 2 2 2 4 15 2 2 1 0 0 9 3PT% 12:25
55 Sean East II 29:32 5-9 1-3 4-4 0 2 2 2 4 15 2 2 1 0 0 9 3PT% 12:25 23 Aldan Shaw 09:21 2-3 1-1 0-0 1 0 1 1 1 5 0 0 0 0 0 0 2 FT% 17:21
23 Aldan Shaw 0921 2-3 1-1 0-0 1 0 1 1 1 5 0 0 0 0 0 0 2 PTs 1721 Team 1 2 3 0 0 0 2 2 PTs 1721 Team 2 2 5 1 1 2 3 0 0 0 2 1 2 PTs 1721 Team 2 2 5 1 1 2 3 1 0 0 0 0 0 0 0 0 0 0 0 0 0 0 0 0 0 0
23 Aldan Shaw
23 Adam Shaw 092 2-3 5-1 0.0 0.0 1.0 1.1 5 0.0 0.0 0.0 2 FPx. 1721 Team 1 2-3 0.25 1721 10.1 2.3 15.17 20.1 10.1 2.3 1.2 2.3 Totals 27-53 27-55 1721 10.1 2.3 15.17 20.1 10.1 2.3 1.1 2.3 USC Mizzou Papiris from USC Mizzou Death Shaw Care Car
23 Adam Shaw 092 2-3 5-1 0-0 1 0-1 1 5 0 0 0 0 2 7 75 75 75 75 75 75
28 Adam 59aw 99.21 2.3 1-1 0.0 1 0.1 1 1 5 0.0 0 0 0 2 1 7 Px. 1721 Totals 27.50 12.52 1721 10 10 20 15 17 10 9 1 2 1 9 1 2 1 9 1 1 1 1
22 Aldas Shaw 092 2-3 1-1 0-0 1 0-1 1 1 5 0 0 0 0 0 2 PPs 1721 Totals 27-53 12-25 1721 10 18 15 17 10 18 12 5 USC Mizzou
28 Adam Shaw 092 2-3 5-1 0-0 1 0-1 1 5 0 0 0 0 2 7 7 7 7 7 7 7 7 7

LIVESTATS







GAME 25

<u> LIVESTATS</u>

GAME 25

Oxford, Miss. Colonial Life Arena Feb. 11, 2023

Wright scores career-high 17 in just fourth win all-time for program in Oxford

OXFORD, Miss. (AP) — Meechie Johnson made a lina past Ole Miss, 64-61 on Saturday.

Hayden Brown scored 18 points to lead South Carolina (9-16, 2-10 Southeastern Conference). Wright hit 3 of 5 from distance and scored 17 points with five boards and

Fagan led Ole Miss (10-15, 2-10) with 17 points. Rob-

travels to face Vanderbilt Tuesday.







GAME 26

Columbia, S.C. Colonial Life Arena Feb. 14, 2023 6:30 p.m. (ET) - SEC Network





81



GAME 27 Athens, Ga. Pete Maravich Assembly Center Feb. 18, 2023

1 p.m. (ET) - SEC Network

three-point play and Jacobi Wright drilled a 3-pointer from the corner with 44 seconds left to lift South Caro-

Ole Miss hit 6 of 14 shots from behind the 3-point arc in the first half but went 0-9 over the final 20 minutes and missed opportunities to close out a win. With a two-point lead and 2:24 to play the Rebels worked for an open look and found Myles Burns with an open lane to the basket. He could not get his open look to fall and, after Chico Carter Jr. was whistled for an intentional foul, Burns missed both free throws.

Tye Fagan hit two free throws with 1:31 left to give Ole Miss a four-point lead, 59-55, Johnson drove the lane for a layup and added a free throw to get the Gamecocks within one, and after Fagan turned it over, Wright buried a wide-open 3-pointer to take the lead. Johnson added 3 of 4 from the line to put the game out of reach and Fagan added a layup with a second left for the final margin.

four assists. Johnson contributed 13 points.

ert Allen finished with 10 points and seven rebounds.

Mississippi plays at Florida Wednesday. South Carolina

GAME 26

Game Time: 12:00 PM Game Duration: 2:02

GAME 27

South Corollan-64 Record - 54 (6) 49 File Fi	02/11/23 The Sandy and John Black Pavilion at Ole Miss, Oxford, Miss. 2022-23 Ole Miss Meris Blacketball														ance. 5,525							
No. Name							2022	-23 C	Die Miss	Mer	i's Ba	sketb	all									
No. Name																	Offic	cials: B	Bart L	enox, Patrio	k Evans, E	Brian Dorsey
No. Name	South Carolina - 64		Re				_			_		_	_	_	_	_	_		_			
No. Name												тр	ΔS	TΩ	ST			46	ш			
33 Jan Gray 552 55 50 16 51 52 52 53 50 54 54 17 74 51 10 54 57 57 57 57 57 57 57													~~						15			
3 3 2 2 2 2 3 3 2 3 3	10 Hayden Brown	F	33:52	6-13	2-5	4-5	2	2	4	2	6	18	1	1	2	0	0	11	Ш	3PT%	6-15	40.0%
Check Control Contro																			Ш			
Second Continue																			2	nd FG%	10-22	45.5%
20 Groppy YGC Jackson II 2028 2.5 52 0.0 0 0 1 1 1 0 1 0 5 0 1 4 0 1 0 0 1 5 0 1 5 0 0 4 0 1 5 0 1 5 0 0 4 0 1 5 0 1 5 0 0 4 0 1 5 0 0 4 0 1 5 0 0 4 0 1 5 0 0 4 0 1 5 0 0 4 0 1 5 0 0 4 0 1 5 0 0 4 0 1 5 0 0 4 0 1 5 0 0 4 0 1 5 0 0 4 0 1 5 0 0 4 0 1 5 0 0 4 0 1 5 0 0 4 0 0 0 0 0 0 0 0 0 0 0 0 0 0 0 0					2-6		0							2	0				Ш	3PT%	3-10	30.0%
31 Berjum Bomans- 1337 0-1 0-0 0-0 0-2 2 1 1 0 0 1 0 0 0 0 0 0 0 0 1 1 2 2 5 1 2 2 0 0 0 0 1 1 1 2 2 1 1 2 2 0 0 0 0			34:50			4-5			2										Ш	FT%	6-10	60%
1			12:08	2-5	1-2	0-0	0	1	1	1	0	5	0	4	0	1	0	-15	G			
12 Zachary Davis 304 0-1 0-1 22 0 0 0 1 1 2 1 2 2 0 0 0 Tetris	31 Benjamin Bosman	s-	13:37	0-1	0-0	0-0	0	2	2	1	1	0	1	0	0	0	0	0	Ш			
Teach			10.01	0.1	0.4	0.0	^	^	^			•		•	•			•	L			
			13:04	0-1	0-1	2-2				1	1		1		2	0	U	0		Dead I	Ball Rebo	unds: 3, 1
No. Name									_			٠	_		_			_				
No. Name	Totals			21-50	9-25	13-20	9	25	34	15	16	64										
No. Name													Te	echn	ical	Fou	ls::N	ONE				
No. Name	Ole Miss - 61		Re	cord: 10	1-15 (2-	10)																
March Marc				FG	3P	FT	Re	bou	ınds	Fo	uls	TD	40	70	CT	Blo	ocks		ΙГ	Shootin	ng By Pe	riod
3 3 3 4 5 6 5 6 6 6 6 7 2 0 4 0 0 6 6 7 7 2 0 4 0 0 6 6 7 7 0 0 6 7 7 0 0 6 7 7 0 0 6 7 7 0 0 6 7 7 0 0 7 0 0 6 7 7 0 0 7 0 0 6 7 7 0 0 7 0 0 7 0 0	NO. Name		Min	M-A	M-A	M-A	OR	DR	TOT	PF	FD	IP	A3	10	31	BS	BA	+/-	15	# FG%	12-29	41.4%
21 Robort Alen	3 Myles Burns	F	25:17	3-6	1-3	0-2	3	2	5	2	3	7	1	2	3	0	0	-7	Ш	3PT%	6-14	42.9%
2 T L Calabeel 0 30.04 5.6 0.3 1.2 2 3 0 1 3 3 0 0 1 1 5 5 5 0 0 0 14 T Syr Engan 2850 47 1.2 810 0 1 1 2 5 1 8 1 1 0 1 0 0 3 0 0 1 14 T Syr Engan 2850 47 1.2 810 0 1 1 2 5 1 8 1 0 0 1 0 0 3 0 0 1 15 T Syr Engan 2850 47 1.2 810 0 0 1 1 2 5 1 7 2 2 1 0 0 0 1 0 0 0 0 0	4 Jaemyn Brakefield	i F	36:28	3-7	1-5	0-0	0	6	6	4	0	7	2	0	4	0	0	-6	Ш	FT%	8-10	80%
Matthew Murrel	21 Robert Allen			4-11	0-0	2-2	4	3	7		3		1	1	1	0	0	7	2	nd FG%	8-25	32.0%
14 Type Figure 2850 47 12 310 0 1 1 2 5 7 2 2 1 0 0 0 3 Carron. 2054 3704.	2 TJ Caldwell	G	13:04	1-5	0-3	1-2	1	2	3	0	1	3	3	0	0	1	1	-1	Ш	3PT%	0.9	0.0%
00 Jayrocco Medimie 0558 1-3 0-0 0-2 1-1 2 0-1 0-0 1-1 0-0 1-2 2 2 2 2 2 2 2 2 2	11 Matthew Murrell	G	35:23	2-9	2-6	2-2	0	2	2		1	8			0	1	0	6	Ш	FT%	7-12	58.3%
A muse Anzem 1823 2.6 1.4 2.2 0.0 0.1 1 7 4 3 2 0.0 0 5 FPs 15/2 62.7	14 Tye Fagan		28:50	4-7	1-2	8-10	0	1	1	2	5		2	2	1	0	0		G	M FG%	20-54	37.0%
10 The Alvadea		is			0-0		1	1			1								Ш	3PT%	6-23	26.1%
Totals						2-2		0	0									-5	Ш	FT%	15-22	68.2%
20.54 6.29 15.22 10.24 34 16.15 61 14 11 11 2	10 Theo Akwuba		04:52	0-0	0-0	0-0	0	1	1	0	0	0	0	0	0	0	0	-4	_	Dead I	Ball Rebo	unds: 5, 0
SC OM Points from SC OM Period by Period Scoring Unrivower 14 16	Team						1	6	7			0		0								
SC OM Points from SC OM	Totals			20-54	6-23	15-22	10	24	34	16	15	61	14	11	11	2	2	-3				
Biggest lead 5 (20° 0.05) 0 11° 11.20 Points from SC OM Period by Period Socring Turnovers 1.4 Furnovers 1.4 Fur													Te	chn	ical	Fou	ls:N	ONE				
Biggest lead 5 (20° 0.05) 0 11° 11.20 Points from SC OM Period by Period Socring Turnovers 1.4 Furnovers 1.4 Fur	_	00	ОИ	_																		
august west 5 (2** 0.05) B) [1**11.23] Tumovers 14 16 1st 2nd Total 2nd <				Points 1								iod I	d by Period			Scoring						
Best Scoring Run g(2 rd 0.05) [6](1 rd 14.56) Paint 18. 24 24 24 25 64 Lead Changes 3 Second Chance 9 10 10 SC 35 29 64 Times Tied 7 Fast Breaks 6 12 CM 30 22 61			(1º 11:	23) T	urnov	ers	Т	14	16	11	i ciiou i						1					
Lead Changes 3 Second Chance 9 10 10 10 10 1	Best Scoring Run 9(2 ^r	nd 0:05) 6	(1 st 145	56) P	aint		Т	18	24	٦.		_			_	-	1					
	Lead Changes	3		s	econo	Chan	œ	9	10	1	SC	1	35	29		64						
Time with Lead 02-46 31:20 Bench 7 26 OM 38 23 61	Times Tied	7		F	ast Br	eaks	Т	6	12	٦.					t		1					
	Time with Lead 0	2:46	31:20	В	ench		7	7	26	1	ON	1	38	23		61						
					_			_			_						_					

THE LAST TIME IN SOUTH CAROLINA BASKETBALL...

AN INDIVIDUAL ...

Scored 20 or more points:	South Carolina: Gregory "GG" Jackson II, at Missouri (Feb. 7, 2023), in Columbia, Mo.
	Opponent: Shakeel Moore (22), Miss. State (Jan. 31, 2023) in Columbia, S.C.
Scored 30 or more points:	South Carolina: Gregory "GG" Jackson II (30) vs. No. 16/17 Auburn (Jan. 21, 2023) in Columbia, S.C.
6 125	Opponent: Devontae Shuler (31), vs. Ole Miss (Feb. 13, 2021), in Columbia, S.C.
Scored 35 or more points:	South Carolina: Sindarius Thornwell (44) vs. Alabama (Feb. 7, 2017) in Columbia, S.C.
6140	Opponent: Emoni Bates (36), Eastern Michigan (Dec. 30, 2022), in Columbia, S.C.
Scored 40 or more points:	South Carolina: Sindarius Thornwell (44), vs. Alabama (Feb. 7, 2017) in Columbia, S.C.
Collected 20 or more rebounds:	Opponent: Austin Carr (43), Notre Dame (Dec. 30, 1969) in New Orleans, La. South Carolina: Sindarius Thornwell (21), vs. Alabama (Feb. 7, 2017) in Columbia, S.C.
Conceted 20 of more rebounds.	Opponent: Ekpe Udoh (20), Baylor, (Jan. 2, 2010) in Columbia, S.C.
Collected 15 or more rebounds:	South Carolina: Gregory "GG" Jackson II (16), vs. Western Kentucky (Dec. 22, 2022), in Columbia, S.C.
Concetted 1) of more resounds.	Opponent: Henry Coleman III (15), Texas A&M (Jan. 29, 2022) in College Station, Texas
Made 12 or more field goals:	South Carolina: Jermaine Couisnard (12) vs. LSU (Feb. 19, 2022) in Columbia, S.C.
8	Opponent: Johni Broome (12), No. 16/17 Auburn (Jan. 21, 2023) in Columbia, S.C.
Made 10 or more field goals:	South Carolina: Gregory "GG" Jackson II (10), vs. No. 16/17 Auburn (Jan. 21, 2023) in Columbia, S.C.
C	Opponent: Olivier Nkamhoua (10), No. 8/9 Tennessee (Jan. 7, 2023), in Columbia, S.C.
Attempted 20 or more field goals:	South Carolina: Gregory "GG" Jackson II (21), vs. No. 16/17 Auburn (Jan. 21, 2023) in Columbia, S.C.
	Opponent: Iverson Molinar (20), Mississippi State (March 10, 2022) in Tampa, Fla.
Attempted 25 or more field goals:	South Carolina: Sindarius Thornwell (25), vs. Alabama (Feb. 7, 2017) in Columbia, S.C.
	Opponent: Emoni Bates (25), Eastern Michigan (Dec. 30, 2022), in Columbia, S.C.
Dished 10 or more assists:	South Carolina: Jermaine Couisnard (10), vs. Miss. State (March 3, 2020) in Columbia, S.C.
	Opponent: Wendell Green Jr. (12), No. 16/17 Auburn (Jan. 21, 2023) in Columbia, S.C.
Swiped 5 or more steals:	South Carolina: Erik Stevenson (6), vs. Princeton (Nov. 12, 2021) in Asheville, N.C.
	Opponent: D'Moi Hodge (5), Missouri (Feb. 7, 2023), in Columbia, Mo.
Blocked 5 or more shots:	South Carolina: Maik Kotsar (6), vs. North Greenville (Dec. 31, 2018) in Columbia, S.C.
	Opponent: Liam Robbins (6), Vanderbilt (Jan. 3, 2023), in Nashville, Tenn.
Made 5 or more 3-point field goals:	South Carolina: Meechie Johnson (5), vs. Arkansas (Feb. 4, 2023), in Columbia, S.C.
	Opponent: Mardrez McBride (5), Georgia (Jan. 28, 2023) in Athens, Ga.
Attempted 8 or more 3-point field goals:	South Carolina: Meechie Johnson (8), at Missouri (Feb. 7, 2023), in Columbia, Mo.
	Opponent: Davonte Davis (10), Arkansas (Feb. 4, 2023), in Columbia, S.C.
Made 10 or more free throws:	South Carolina: AJ Lawson (12), vs. Cleveland State (Nov. 15, 2019) in Columbia, S.C.
	Opponent: Kario Oquendo (10), Georgia (Jan. 28, 2023) in Athens, Ga.
Attempted 15 or more free throws:	South Carolina: Chris Silva (16), vs. Georgia (March 9, 2019) in Columbia, S.C.
NI 1 - 11 40 1 1	Opponent: Kario Oquendo (10), Georgia (Jan. 28, 2023) in Athens, Ga.
Played all 40 minutes of regulation:	South Carolina: AJ Lawson, at LSU (Jan. 16, 2021) in Baton Rouge, La.
	Opponent: Anthony Black, Ricky Council IV & Davonte Davis, Arkansas (Feb. 4, 2023), in Columbia, S.C.
A player hit a last-second shot (within 3 seconds) to win a gam	ne: South Carolina: Chico Carter Jr. (10-foot transition jumper), vs. Clemson, (Nov. 11, 2022), in Columbia, S.C. Opponent: JJ Frazier (Free Throws), Georgia (March 11, 2016) in Nashville, Tenn.
A player had a double-double:	South Carolina: Josh Gray (20 pts, 14 reb), vs. Arkansas (Feb. 4, 2023), in Columbia, S.C.
A player had a double-double.	Opponent: Johni Broome (27 pts, 11 reb), No. 16/17 Auburn (Jan. 21, 2023) in Columbia, S.C.
Two or more players had a double-double: South Carolina: Gregory	"GG" Jackson II (20 pts, 10 reb) & Josh Gray (11 pts, 13 reb), at Florida (Jan. 25, 2023), in Gainesville, Fla.
	as Claxton (13 pts, 10 reb) & Derek Ogbeide (11 pts, 10 reb), Georgia (March 9, 2019) in Columbia, S.C
**	Carolina: Sam Muldrow (16 points, 14 rebounds, 10 blocks) vs. Vanderbilt (Jan. 8, 2011) in Columbia, S.C.
	Daniel Hackett (Southern California - 22 points, 10 rebounds, 10 assists) (Nov. 17, 2007) in Columbia, S.C.
• • • • • • • • • • • • • • • • • • • •	olina history (Chuck Eidson (25 points, 10 rebounds, 10 assists) vs. SC State (Nov. 29, 2002) in Columbia, S.C
Scored 30 or more points in back-to-back games:	South Carolina: Devan Downey, 30 vs. Kentucky (Jan. 26, 2010) in Columbia, S.C.
- ~	33 vs. Georgia (Jan. 30, 2010) in Columbia, S.C.
Scored 25 or more points in back-to-back games:	South Carolina: AJ Lawson, 25 vs. Florida A&M (Jan. 2, 2021)
	30 vs. Texas A&M (Jan. 6, 2021)

A TEAM ...

Scored 100 or more points:	South Carolina: 105 vs. Army (Dec. 22, 2021) in Columbia, S.C.
	Opponent: 101, Arkansas (March 2, 2021) in Columbia, S.C.
Scored 50 points or less:	South Carolina: 42, vs. No. 8/9 Tennessee (Jan. 7, 2023), in Columbia, S.C.
	Opponent: 32, Wyoming (Nov. 10, 2019) in Columbia, S.C.
Scored 50 points in a half:	South Carolina: 61 (1st half), vs. Army (Dec. 22, 2021) in Columbia, S.C.
	Opponent: 50 (1st half), Texas A&M (Jan. 14, 2023), in Columbia, S.C.
Failed to score 25 points in a half:	South Carolina: 22 (1st half), vs. No. 16/17 Auburn (Jan. 21, 2023) in Columbia, S.C.
	Opponent: 23 (2nd half), Ole Miss (Feb. 11, 2023), in Oxford, Miss.

Collected 50 or more rebounds:	South Carolina: 51, vs. Western Kentucky (Dec. 22, 2022), in Columbia, S.C.
Shot 60% or better from the field:	Opponent: 51, Clemson (Dec. 18, 2021) in Clemson, S.C. South Carolina: 60.0% (39-65), vs. High Point (March 15, 2016) in Columbia, S.C.
Shot 50% or better from the field:	Opponent: 69.6% (32-46) Missouri (Feb. 28, 2013) in Columbia, S.C. South Carolina: 52.0% (26-50), at Missouri (Feb. 7, 2023), in Columbia, Mo.
Shot less than 30% from the field:	Opponent: 50.9% (27-53), Missouri (Feb. 7, 2023), in Columbia, Mo. South Carolina: 25.0% (12-48), vs. No. 8/9 Tennessee (Jan. 7, 2023), in Columbia, S.C.
	Opponent: 27.3% (15-55), Texas A&M (Feb. 8, 2020) in Columbia, S.C.
Shot 50% or better from 3-point range (at least 10 attempts):	South Carolina: 55.0% (11-20), at Kentucky (Jan. 10, 2023), in Lexington, Ky. Opponent: 51.9% (14-27), No. 22/20 Tennessee, (Feb. 5, 2022), in Columbia, S.C.
Shot 20% or less from 3-point range (at least 10 attempts):	South Carolina: 15.4% (4-26), No. 8/9 Tennessee (Jan. 7, 2023), in Columbia, S.C. Opponent: 17.6% (3-17), No. 16/17 Auburn (Jan. 21, 2023) in Columbia, S.C.
Dished 20 or more assists:	South Carolina: 21, at Georgia (Feb. 14, 2022) in Athens, Ga.
Made 35 or more shots:	Opponent: 21, Florida (Jan. 25, 2023), in Gainesville, Fla. South Carolina: 45, vs. Allen (Dec. 14, 2021) in Columbia, S.C.
Attempted 80 or more shots:	Opponent: 35, No. 8/9 Tennessee (Jan. 7, 2023), in Columbia, S.C. South Carolina: 82, vs. No. 5/4 Kentucky, (Feb. 8, 2022) in Columbia, S.C.
	Opponent: 83, LSU (Feb. 10, 1996) in Columbia, S.C.
Attempted 70 or more shots:	South Carolina: 72, at Vanderbilt (Jan. 3, 2023), in Nashville, Tenn. Opponent: 72, Army (Dec. 22, 2021) in Columbia, S.C.
Made 10 or more 3-pointers:	South Carolina: 13, at Georgia (Jan. 28, 2023) in Athens, Ga. Opponent: 10, Ole Miss (Jan. 17, 2023), in Columbia, S.C.
Did not make a 3-pointer:	South Carolina: vs. USC Upstate (Nov. 6, 2018) in Columbia
Attempted 30 or more 3-pointers:	Opponent: Mississippi State (Feb. 23, 2022) in Columbia, S.C. South Carolina: 31, at Georgia (Jan. 28, 2023) in Athens, Ga.
Attempted 25 or more 3-pointers:	Opponent: 35, Wofford (Nov. 23, 2021) in Columbia, S.C. South Carolina: 25, at Ole Miss (Feb. 11, 2023), in Oxford, Miss.
	Opponent: 25, Missouri (Feb. 7, 2023), in Columbia, Mo.
Made 30 or more free throws:	South Carolina: 35, vs. Alabama (Feb. 7, 2017) in Columbia, S.C. Opponent: 34, Ole Miss (Feb. 13, 2021) in Columbia, S.C.
Attempted 40 or more free throws:	South Carolina: 50, vs. Alabama (Feb. 7, 2017) in Columbia, S.C.
Swiped 15 or more steals:	Opponent: 44, Ole Miss (Feb. 13, 2021) in Columbia, S.C. South Carolina: 15, at Georgia (Feb. 27, 2021) in Athens, Ga.
Blocked 12 or more shots:	Opponent: 15, Georgia (Jan. 28, 2023) in Athens, Ga. South Carolina: 12, vs. Coastal Carolina (Nov. 30, 2018) in Coulmbia, S.C.
	Opponent: 12, Florida (Feb. 3, 2021) in Gainesvlle, Fla.
Blocked 8 or more shots:	South Carolina: 8, vs. Army (Dec. 22, 2021) in Columbia, S.C. Opponent: 9, Florida (Jan. 25, 2023), in Gainesville, Fla.
Won by 30 or more points:	South Carolina: 30, vs. Army (Dec. 22, 2021) in Columbia, S.C. Opponent: 41, Texas A&M (Jan. 14, 2023), in Columbia, S.C.
Won by 20 or more points:	South Carolina: 30, vs. Army (Dec. 22, 2021) in Columbia, S.C.
Played a single overtime game:	Opponent: 21, Florida (Jan. 25, 2023), in Gainesville, Fla. Win: 74-71, at Georgetown (Dec. 3, 2022), in Washington, D.C.
Played a double overtime game:	Loss: 81-78, at Georgia (Jan. 28, 2023) in Athens, Ga. Win: 87-85 vs. WKU (Nov. 27, 2010) in Bowling Green, Ky.
	Loss: 98-88 vs. Louisville (Feb. 20, 1988) in Columbia, S.C.
South Carolina played a No. 1 Team in the country:	Win: 68-62 vs. No. 1/1 Kentucky (Jan. 26, 2010) in Columbia, S.C. Loss: 85-73 loss to No. 1/1 Tennessee (Feb. 13, 2019) in Knoxville, Tenn.
South Carolina played a top-5 opponent:	Win: 68-62 vs. No. 1/1 Kentucky, (Jan. 26, 2010) in Columbia, S.C. Loss: 86-76 loss to No. 5/4 Kentucky, (Feb. 8, 2022) in Columbia, S.C.
South Carolina played a top-10 opponent:	Win: 81-78 win vs. No. 10/12 Kentucky (Jan. 15, 2020) in Columbia, S.C.
South Carolina played a top-25 opponent:	Loss: 85-42 loss vs. No. 8/9 Tennessee (Jan. 7, 2023), in Columbia, S.C. Win: 77-62 win at No. 22/23 Florida (Feb. 3, 2021) in Gainesvlle, Fla.
South Carolina defeated a reglad agreement	Loss: 81-66 loss vs. vs. No. 16/17 Auburn (Jan. 21, 2023) in Columbia, S.C. Home: 81-78 win vs. No. 10/12 Kentucky (Jan. 15, 2020) in Columbia, S.C.
South Carolina defeated a ranked opponent:	Away: 77-62 win at Florida (Feb. 3, 2021) in Gainesvlle, Fla.
	Neutral: 77-70 vs. No. 20/17 Florida (March 26, 2017) in New York City SEC Home: 81-78 win vs. No. 10/12 Kentucky (Jan. 15, 2020) in Columbia, S.C.
	SEC Away: 77-72 win at No. 20/22 Florida (Jan. 24, 2018) in Gainesville, Fla.
South Carolina defeated a top-10 opponent:	Non-conference away: 70-59 win at No. 9/7 Virginia (Dec. 22, 2019) in Charlottesville, Va. Home: 81-78 win vs. No. 10/12 Kentucky (Jan. 15, 2020) in Columbia, S.C.
	Away: 70-59 win at No. 9/7 Virginia (Dec. 22, 2019) in Charlottesville, Va. Neutral: 88-81 win vs. No. 7/7 Duke (March 19, 2017) in Greenville, S.C.
A South Carolina win opened the season:	Home: 80-77 win vs. SC State (Nov. 8, 2022), in Columbia, S.C.
	Away: 73-52 win at Wofford (Nov. 10, 2017) in Spartanburg, S.C. Neutral: 74-61 win vs. Chaminade (Nov. 19, 2001) in Maui, Hawaii (Maui Invite)
South Carolina opened SEC play:	Home: 85-42 loss vs. No. 8/9 Tennessee (Jan. 7, 2023), in Columbia, S.C.
	Away: 84-79 OT loss at Vanderbilt (Jan. 3, 2023), in Nashville, Tenn.

21 JA'VON BENSON JUH-Von

Jr. • Forward • 6-7 • 253 • Columbia, S.C. // Ridge View

CAREER HIGHS		
Single Game Highs		
Statistic	Value	
Points	8	vs Allen 12/14/21
Rebounds	8	vs USC Upstate 11/09/21
Assists	2	vs Florida A&M 01/02/21
Steals	1	at Clemson 12/18/21, vs Tennessee 02/05/22
Blocks	2	vs Army West Point 12/22/21
FG Made	3	vs Allen 12/14/21, at Clemson 12/18/21
FG Attempts	6	vs Allen 12/14/21, at Clemson 12/18/21
3FG Made	1	vs Florida A&M 01/02/21, at George Washington 11/30/22
3FG Attempts	2	4 times
FT Made	2	vs Allen 12/14/21
FT Attempts	4	vs Florida A&M 01/02/21, vs Allen 12/14/21

	'22-23	Career
- 11.0		
Double-figure scoring	-	-
Double-figure rebounding	-	-
Double-double	-	-
2+ blocks	-	1
Team high scoring	-	-
Team high rebounding	-	1
Team high blocks	1	2
Team high assists	-	1
Team high steals	-	1



INSTAGRAM: jbreeezzy
TWITTER: @jbrezzzzy

includes led, or shared team high

2022-23 GAME-BY-GAME

				Tota	al	3-Pointe	ers	Free th	rows		Rebo	und	S							
Opponent	Date	GS	MIN	FG-FGA	PCT	3FG-3FGA	PCT	FT-FTA	PCT	OFF	DEF	тот	AVG	PF	Α.	то	BLK	STL	PTS	AVG
vs Colorado St.	11/17/2022		04:43	0-4	.000	0-2	.000	0-0	.000	0	2	2	2.0	1	0	0	0	0	0	0.0
at George Washington	11/30/2022		04:34	1-2	.500	1-2	.500	0-0	.000	0	1	1	1.5	0	0	0	0	0	3	1.5
Tennessee	01/07/2023		02:06	0-0	.000	0-0	.000	0-0	.000	0	0	0	1.0	0	0	0	0	0	0	1.0
Texas A&M	01/14/2023		01:57	0-0	.000	0-0	.000	0-0	.000	0	0	0	0.8	0	0	0	0	0	0	0.8
at Florida	01/25/2023		02:47	0-2	.000	0-0	.000	0-0	.000	0	1	1	0.8	0	0	1	1	0	0	0.6
Totals		0	16:07	1-8	.125	1-4	.250	0-0	.000	0	4	4	0.8	1	0	1	1	0	3	0.6

Player Averages

Games Played	Minutes/ game	Points/ game	FG Pct	3FG Pct	FT Pct	Rebounds/ game	Assists/ game	Turnovers/ game	Assist/Turnover ratio	Steals/ game	Blocks/ game
5	3.2	0.6	12.5	25.0	0.0	0.8	0.0	0.2	0.0	0.0	0.2

PLAYER BIO

2022-23

• Saw first action of the season vs. Colorado State (Nov. 17)

2021-2

- Played in six games, averaging 3.3 points and 4.2 rebounds per contest
- Had six points and five rebounds in season-high 17 minutes at Clemson (Dec. 18)
- \bullet Scored career-high eight points vs. Allen (Dec. 14) ; went 3-for-6 from the floor
- \bullet Pulled down a career-high eight rebounds in season-opening win vs. USC Upstate (Nov. 9)

CAREER HIGHLIGHTS

- > Saw action in three games during rookie season (2020-21)
- > Helped high school team post back-to-back state championships during junior and senior seasons
- > Averaged 17.5 points and 11.2 rebounds per game as a senior en route to Class 4A Player of the Year honors

PERSONAL

- > Son of James Benson and Rennè Outen-Pinckney
- > Has four brothers, Kwali, Michael, Miles and Mali, and a sister, La'La
- > Credits Lebron James as his inspiration in his basketball career
- > His advice to young people is to "be yourself and be you!"
- > After basketball, would like to be a coach
- > Began playing basketball at the age of five
- > Chose South Carolina because "they believed in my academic and athletic abilities"
- > Major is undecided

				Field G	ioals	3-Poir	F-Thr	ows	F	Rebo	unds	5						Sco	ring	
SEASON	TEAM	GP-GS	MIN/AVG	FG-FGA	FG%	3FG-3FGA	3FG%	FT-FTA	FT%	OFF	DEF	тот	AVG	PF-FO	Α	то	BLK	STL	PTS	AVG
2020-21	USC	3-0	23/7.7	2-7	.286	1-3	.333	1-4	.250	3	3	6	2.0	1-0	2	0	1	0	6	2.0
2021-22	USC	6-0	57/9.6	9-22	.409	0-4	.000	2-6	.333	7	18	25	4.2	10-0	2	8	5	2	20	3.3
2022-23	USC	5-0	16/3.2	1-8	.125	1-4	.250	0-0	.000	0	4	4	0.8	1-0	0	1	1	0	3	0.6
TOTA	AL.	14-0	97/6.9	12-37	.324	2-11	.182	3-10	.300	10	25	35	2.5	12-0	4	9	7	2	29	2.1

BENJAMIN BOSMANS-VERDONK BOSE-mans-ver-DONK

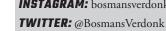
RJr. • Forward • 6-9 • 250 • Lommel, Belgium // Illinois // KA Pegasus

CAREER HIG	HS	
Single Game Hig	jhs	
Statistic	Value	
Points	8	vs Arkansas St. 11/12/21, vs Michigan St. 01/25/22, vs USC Upstate 11/25/22
Rebounds	10	vs Jackson St. 11/09/21, vs Arkansas St. 11/12/21
Assists	6	vs UTRGV 11/26/21
Steals	2	vs Hampton 11/23/19, vs Purdue 01/17/22, vs USC Upstate 11/25/22
Blocks	2	vs The Citadel 11/20/19
FG Made	4	vs Michigan St. 01/25/22, vs USC Upstate 11/25/22
FG Attempts	7	vs Michigan St. 01/25/22, vs USC Upstate 11/25/22
3FG Attempts	1	vs Nicholls 11/05/19, vs The Citadel 11/20/19
FT Made	4	vs Ole Miss 01/17/23, vs Furman 11/20/22
FT Attemnts	6	vs Ole Miss 01/17/23

SUPERLATIVES		
	'22-23	Career
Double-figure scoring	-	-
Double-figure rebounding	-	2
Double-double	-	-
5+ assists	-	1
2+ blocks	-	1
Team high scoring	-	-
Team high rebounding	1	1*
Team high blocks	4	4*
Team high assists	2	2*

includes led, or shared team high

*at Carolina only



INSTAGRAM: bosmansverdonk

2022-23 GAME-BY-GAME

			-			2.0.1.1		F				1 .								
				Tot		3-Pointe		Free ti		1 3		unds		l						
Opponent	Date	GS		FG-FGA		3FG-3FGA		FT-FTA		OFF		_		PF	_	то	BLK	STL	PTS	
Clemson	11/11/2022	*	15:28	1-1	1.000	0-0	.000	0-0	.000	1	3	4	4.0	4	2	7	0	0	2	2.0
vs Colorado St.	11/17/2022	*	20:49	1-3	.333	0-0	.000	0-0	.000	2	1	3	3.5	4	2	1	0	0	2	2.0
vs Davidson	11/18/2022	*	23:51	1-5	.200	0-0	.000	1-2	.500	2	4	6	4.3	3	2	1	0	1	3	2.3
vs Furman	11/20/2022	*	19:24	0-0	.000	0-0	.000	4-5	.800	2	2	4	4.3	0	1	1	0	0	4	2.8
USC Upstate	11/25/2022	*	29:52	4-7	.571	0-0	.000	0-0	.000	3	4	7	4.8	2	4	2	1	2	8	3.8
at George Washington	11/30/2022	*	19:38	1-6	.167	0-0	.000	1-4	.250	5	1	6	5.0	0	2	1	0	1	3	3.7
at Georgetown	12/03/2022	*	19:20	2-4	.500	0-0	.000	0-1	.000	5	1	6	5.1	4	2	2	0	0	4	3.7
Presbyterian	12/11/2022	*	08:52	2-4	.500	0-0	.000	0-0	.000	2	0	2	4.8	3	0	3	1	1	4	3.8
at UAB	12/14/2022	*	23:19	2-5	.400	0-0	.000	1-1	1.000	3	2	5	4.8	1	2	0	0	1	5	3.9
vs East Carolina	12/17/2022	*	15:53	2-3	.667	0-0	.000	2-3	.667	2	1	3	4.6	1	0	1	0	1	6	4.1
Western Ky.	12/22/2022	*	12:13	2-3	.667	0-0	.000	0-0	.000	4	1	5	4.6	4	0	1	0	0	4	4.1
Eastern Mich.	12/30/2022	*	14:23	0-0	.000	0-0	.000	0-1	.000	1	1	2	4.4	2	2	3	1	0	0	3.8
at Vanderbilt	01/03/2023	*	20:33	0-2	.000	0-0	.000	2-2	1.000	4	0	4	4.4	5	1	2	0	0	2	3.6
Tennessee	01/07/2023	*	14:37	0-1	.000	0-0	.000	0-0	.000	1	1	2	4.2	3	0	0	0	0	0	3.4
at Kentucky	01/10/2023		12:04	0-0	.000	0-0	.000	0-0	.000	0	0	0	3.9	3	2	0	0	0	0	3.1
Texas A&M	01/14/2023		13:44	0-1	.000	0-0	.000	0-0	.000	0	1	1	3.8	2	1	2	0	0	0	2.9
Ole Miss	01/17/2023		13:06	0-0	.000	0-0	.000	4-6	.667	0	1	1	3.6	1	1	3	0	1	4	3.0
Auburn	01/21/2023		06:13	0-0	.000	0-0	.000	0-0	.000	0	2	2	3.5	2	0	2	0	0	0	2.8
at Florida	01/25/2023		09:38	0-1	.000	0-0	.000	0-0	.000	0	1	1	3.4	1	0	3	1	0	0	2.7
at Georgia	01/28/2023		16:37	1-1	1.000	0-0	.000	1-2	.500	2	2	4	3.4	2	0	0	0	1	3	2.7
Mississippi St.	01/31/2023		13:30	0-0	.000	0-0	.000	0-0	.000	0	2	2	3.3	2	2	1	0	1	0	2.6
Arkansas	02/04/2023		12:38	0-0	.000	0-0	.000	0-0	.000	2	2	4	3.4	0	0	1	1	0	0	2.5
at Missouri	02/07/2023		14:47	0-1	.000	0-0	.000	0-0	.000	2	0	2	3.3	3	1	0	1	0	0	2.3
at Ole Miss	02/11/2023		13:37	0-1	.000	0-0	.000	0-0	.000	0	2	2	3.3	1	1	0	0	0	0	2.3
Totals		14	384:07	19-49	.388	0-0	.000	16-27	.593	43	35	78	3.3	53	28	37	6	10	54	2.3

P	la	ye	r A	٩v	er	a	g	e	5

Games Played	Minutes/ game	Points/ game	FG Pct	3FG Pct	FT Pct	Rebounds/ game	Assists/ game	Turnovers/ game	Assist/Turnover ratio	Steals/ game	Blocks/ game
24	16.0	2.3	38.8	0.0	59.3	3.3	1.2	1.5	0.8	0.4	0.3

PLAYER BIO

2022-23

- Had four points, six rebounds and two assists in just 19 minutes of action in a comeback, road win at Georgetown (Dec. 3)
- Matched career high with eight points, adding seven rebounds and a team-high four assists in victory over USC Upstate (Nov. 25); also had pair of steals and a block; led the team with a +/- of 22 in his 30 minutes on the floor
- Pulled down season-high six rebounds vs. Davidson (Nov. 18)
- Made Gamecock debut in 60-58 win vs. Clemson (Nov. 11)

PRE-SOUTH CAROLINA

- Saw limited action in 41 games with two starts in three seasons at Illinois (2019-22)
- Played in a career-high 24 games for the Illini in 2021-22, averaging 1.6 points and 2.1 rebounds in 7.8 minutes per contest
- Shot 47.2 percent (17-for-36) from the floor in redshirt sophomore season at Illinois
- \bullet Was on pair of NCAA Tournament teams (2021, 2022) and a member of the 2021 Big Ten Tournament Champions and 2022 Big Ten Regular Season Co-Champions
- Scored career high eight points twice: vs. Arkansas State (11/12/21) and vs. Michigan State (1/25/22)
- Pulled down career-high 10 rebounds in back-to-back games to open the 2021-22 season vs. Jackson State (11/9/21) and Arkansas State (11/12/21)
- Dished out a career-high six assists vs. Texas-Rio Grande Valley (11/26/21)

PERSONAL

- Son of Rony Verdonk and Luana Bosmans
- Has a younger brother, Mauro
- Played handball, soccer and swam competitively growing up
- · List playing the piano as one of his hobbies
- Graduated from Illinois in three years with a degree in psychology
- · Currently enrolled in the University of South Carolina School of Law

				Field G	ioals	3-Point		F-Thr	ows		Rebo	ounds	;						Sco	ring
SEASON	TEAM	GP-GS	MIN/AVG	FG-FGA	FG%	3FG-3FGA	3FG%	FT-FTA	FT%	OFF	DEF	TOT	AVG	PF-FO	Α	то	BLK	STL	PTS	AVG
2019-20	Illini	9-0	57/6.3	4-11	.364	0-2	.000	3-4	.750	6	4	10	1.1	6-0	6	5	2	3	11	1.2
2020-21	Illini	8-0	18/2.2	1-3	.333	0-0	.000	0-0	.000	1	2	3	0.4	0-0	0	1	0	0	2	0.3
2021-22	Illini	24-2	186/7.8	17-36	.472	0-0	.000	5-17	.294	25	26	51	2.1	33-0	15	5	0	7	39	1.6
2022-23	USC	24-14	384/16.0	19-49	.388	0-0	.000	16-27	.593	43	35	78	3.3	53-1	28	37	6	10	54	2.3
TOTAL FO	R USC	24-14	384/16.0	19-49	.388	0-0	.000	16-27	.593	43	35	78	3.3	53-1	28	37	6	10	54	2.3
TOTA	۱L	65-16	645/9.9	41-99	.414	0-2	.000	24-48	.500	75	67	142	2.2	92-1	49	48	8	20	106	1.6

HAYDEN BROWN 10

Gr. • Forward • 6-5 • 234 • Greer, S.C. // The Citadel // Byrnes HS (Duncan, S.C.)

CAREER HIGHS

Single Came Highs

Siligle Galile Highs		
Statistic	Value	
Points	37	vs Chattanooga 01/09/21
Rebounds	21	vs Columbia Int'l 12/07/20
Assists	7	vs Columbia Int'l 12/07/20
Steals	4	5 times
Blocks	3	vs Davidson 11/18/22
FG Made	13	vs Columbia Int'l 12/07/20, vs Samford 02/05/22
FG Attempts	26	vs South Carolina St. 12/20/21
3FG Made	7	vs Chattanooga 01/09/21
3FG Attempts	10	vs Chattanooga 01/09/21
FT Made	11	at Longwood 12/19/20, vs Mercer 01/17/22
FT Attempts	14	vs Mercer 01/17/22

SUPERLATIVES		
	'22-23	Career
Double-figure scoring	14	79
Double-figure rebounding	1	30
Double-double	1	29
2+ blocks	1	5
2+ steals	6	6*
Team high scoring	3	3*
Team high rebounding	3	3
Team high blocks	3	3
Team high steals	11	11*

includes led, or shared team high; *at Carolina only



INSTAGRAM: haybrochill TWITTER: @haybrochill

2022-23 GAME-BY-GAME

				Tota	al	3-Pointe	ers	Free th	irows		Rebo	unds	5							
Opponent	Date	GS	MIN	FG-FGA	PCT	3FG-3FGA	PCT	FT-FTA	PCT	OFF	DEF	TOT	AVG	PF	Α	то	BLK	STL	PTS	AVG
South Carolina St.	11/08/2022	*	26:44	6-10	.600	0-1	.000	9-12	.750	1	4	5	5.0	4	0	0	1	1	21	21.0
Clemson	11/11/2022	*	27:22	3-12	.250	2-6	.333	1-2	.500	3	3	6	5.5	4	1	3	0	1	9	15.0
vs Colorado St.	11/17/2022	*	17:45	2-5	.400	1-3	.333	0-0	.000	0	6	6	5.7	4	1	2	1	0	5	11.7
vs Davidson	11/18/2022	*	31:42	3-14	.214	0-5	.000	4-4	1.000	1	3	4	5.3	3	0	4	3	2	10	11.3
vs Furman	11/20/2022	*	34:04	2-5	.400	1-4	.250	0-2	.000	1	4	5	5.2	3	1	4	1	1	5	10.0
USC Upstate	11/25/2022	*	30:20	6-9	.667	0-1	.000	3-3	1.000	3	6	9	5.8	5	2	1	0	2	15	10.8
at George Washington	11/30/2022	*	28:27	4-8	.500	0-1	.000	0-0	.000	0	5	5	5.7	1	1	5	1	1	8	10.4
at Georgetown	12/03/2022	*	36:23	6-10	.600	3-5	.600	1-2	.500	2	6	8	6.0	5	1	1	0	0	16	11.1
Presbyterian	12/11/2022	*	35:18	6-11	.545	2-4	.500	0-0	.000	0	3	3	5.7	1	3	1	0	0	14	11.4
at UAB	12/14/2022	*	36:24	5-12	.417	1-5	.200	2-4	.500	0	4	4	5.5	3	1	1	0	0	13	11.6
vs East Carolina	12/17/2022	*	38:52	6-11	.545	0-3	.000	3-3	1.000	2	3	5	5.5	2	0	3	0	0	15	11.9
Western Ky.	12/22/2022	*	33:08	3-14	.214	0-6	.000	5-9	.556	4	1	5	5.4	4	1	3	0	1	11	11.8
Eastern Mich.	12/30/2022	*	32:45	1-5	.200	0-2	.000	6-10	.600	1	5	6	5.5	2	2	0	1	1	8	11.5
at Vanderbilt	01/03/2023	*	32:36	5-14	.357	2-6	.333	0-0	.000	0	4	4	5.4	5	1	1	1	1	12	11.6
Tennessee	01/07/2023	*	19:53	2-3	.667	0-1	.000	2-2	1.000	0	2	2	5.1	4	1	1	1	2	6	11.2
at Kentucky	01/10/2023	*	26:36	5-14	.357	1-5	.200	0-0	.000	3	2	5	5.1	5	1	2	0	1	11	11.2
Ole Miss	01/17/2023	*	20:50	4-7	.571	0-2	.000	1-2	.500	0	2	2	4.9	5	1	1	0	1	9	11.1
Auburn	01/21/2023	*	19:29	1-4	.250	1-3	.333	4-6	.667	1	2	3	4.8	4	2	5	0	3	7	10.8
at Florida	01/25/2023	*	08:59	1-3	.333	0-1	.000	0-0	.000	0	1	1	4.6	5	0	3	0	1	2	10.4
at Georgia	01/28/2023	*	31:10	7-10	.700	2-5	.400	1-2	.500	6	4	10	4.9	5	2	0	0	0	17	10.7
Mississippi St.	01/31/2023	*	32:43	3-8	.375	1-4	.250	1-5	.200	1	4	5	4.9	1	0	0	0	1	8	10.6
Arkansas	02/04/2023	*	33:57	4-13	.308	0-3	.000	2-4	.500	3	1	4	4.9	3	1	2	0	4	10	10.5
at Missouri	02/07/2023	*	35:03	8-16	.500	0-3	.000	3-5	.600	3	3	6	4.9	2	3	1	1	1	19	10.9
at Ole Miss	02/11/2023	*	33:52	6-13	.462	2-5	.400	4-5	.800	2	2	4	4.9	2	1	1	0	2	18	11.2
Totals		24	704:23	99-231	.429	19-84	.226	52-82	.634	37	80	117	4.9	82	27	45	11	27	269	11.2

Player Averages

Games Played	Minutes/ game	Points/ game	FG Pct	3FG Pct	FT Pct	Rebounds/ game	Assists/ game	Turnovers/ game	Assist/Turnover ratio	Steals/ game	game
24	29.3	11.2	42.9	22.6	63.4	4.9	1.1	1.9	0.6	1.1	0.5

PLAYER BIO

2022-23

- Led team with 18 points and two steals in 64-61 win at Ole Miss (Feb. 11), his third-straight game in double figures
- 19 points, six rebounds, three assists and a steal at Missouri (Feb. 7) • Had 17 points and 10 rebounds at Georgia (Jan. 28) for first
- double-double in Garnet & Black
- Missed first game of season with deep thigh bruise vs. A&M (Jan. 14)
 Had 16 points and pulled down eight rebounds in comeback road win at Georgetown (Dec. 3)
- Scored 15 points and led team with nine rebounds in victory vs. USC Upstate (Nov. 25)
- Had 10 points, four rebounds and a career-high three blocks vs. Davidson (Nov. 18)
- Shined in Gamecock debut with game-high 21 points in an 80-77 win over SC State (Nov. 8)

PRE-SOUTH CAROLINA

- In 111 career games at The Citadel (2017-2022), averaged 12.6 points, 6.7 rebounds and 1.7 assists while shooting 50.1 percent (516-of-1030) from the floor
- Scored 1,402 career points for The Citadel over five seasons, which is the seventh-most in program history

 • Became the second player in The Citadel's program history to
- score 1,400 points and collect 700 rebounds Two-time First Team All-Southern Conference selection (2021,
- 2022)
- Nearly averaged a double-double during the 2021-22 season, averaging 18.8 points and 9.5 rebounds per game

 • Averaged a double-double in 2020-21 with 18.8 points and 10.5
- rebounds per game • Scored 20 or more points in 24 career games, including 30 points
- or more on four different occasions • Notched 28 career double-doubles for The Citadel, which is a
- Grabbed 10 or more rebounds 29 times over the course of five
- Scored 20 points or more and grabbed 10 or more rebounds 13 times at The Citadel
- · A standout off the court in the classroom, Brown made the Dean's List five times at The Citadel and was a three-time SoCon Honor Roll selection

PERSONAL.

- · Son of Jeff and Jackie
- Has a brother, Janson, who played lacrosse at Lincoln Memorial University
- · Earned a degree in business administration from The Citadel

				Field Go	als	3-Poi	nt	F-Thro	ws		Rebo	unds							Sco	ring
SEASON	TEAM	GP-GS	MIN/AVG	FG-FGA	FG%	3FG-3FGA	3FG%	FT-FTA	FT%	OFF	DEF	TOT	AVG	PF-FO	Α	то	BLK	STL	PTS	AVG
2017-18	Cit	29-9	390/13.4	56-130	.431	12-43	.279	26-37	.703	22	57	79	2.7	55-3	26	31	6	23	150	5.2
2018-19	Cit	22-13	437/19.9	63-128	.492	15-52	.288	17-22	.773	46	65	111	5.0	68-4	19	28	8	23	158	7.2
2019-20	Cit	6-5	112/18.7	31-57	.544	8-19	.421	10-14	.714	4	16	20	3.3	13-0	7	16	2	8	80	13.3
2020-21	Cit	24-24	755/31.5	159-313	.508	26-91	.286	107-152	.704	55	197	252	10.5	67-3	67	60	9	27	451	18.8
2021-22	Cit	30-30	964/32.1	207-402	.515	33-116	.284	116-185	.627	67	219	286	9.5	74-3	68	68	5	33	563	18.8
2022-23	USC	24-24	704/29.3	99-231	.429	19-84	.226	52-82	.634	37	80	117	4.9	82-7	27	45	11	27	269	11.2
TOTAL FO	OR USC	24-24	704/29.3	99-231	.429	19-84	.226	52-82	.634	37	80	117	4.9	82-7	27	45	11	27	269	11.2
TOT	ΔL	135-105	3363/24.9	615-1261	.488	113-405	.279	328-492	.667	231	634	865	6.4	359-20	214	248	41	141	1671	12.4

2 CHICO CARTER JR.

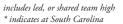
Sr. • Guard • 6-3 • 192 • Columbia, S.C. // Murray State // Cardinal Newman School (Columbia, S.C.)

CAREER HIGHS											
Single Game Highs											
Statistic	Value										
Points	27	at Tennessee Tech 02/27/21									
Rebounds	6	at Vanderbilt 01/03/23									
Assists	9	vs Brescia 11/16/19									
Steals	3	4 times									
Blocks	1	9 times									
FG Made	9	5 times									
FG Attempts	18	at Tennessee Tech 02/27/21									
3FG Made	6	vs Davidson 11/18/22									
3FG Attempts	8	at Georgetown 12/03/22, vs Davidson 11/18/22									

9 at Clemson 12/18/21

10 at Clemson 12/18/21

	'22-23	Career
Double-figure scoring	10	38
Double-figure rebounding	-	-
Double-double	-	-
3+ assists	7	26
2+ steals	4	22
Team high scoring	4	16
Team high rebounding	-	-
Team high assists	3	3
Team high steals	8	8*





INSTAGRAM: chicocarterjr **TWITTER:** @ccarterjr3

2022-23 GAME-BY-GAME

FT Made

FT Attempts

				Tota	ıl	3-Point	ers	Free th	nrows		Rebo	und	5							
Opponent	Date	GS	MIN	FG-FGA	PCT	3FG-3FGA	PCT	FT-FTA	PCT	OFF	DEF	тот	AVG	PF	Α	то	BLK	STL	PTS	AVG
South Carolina St.	11/08/2022	*	37:40	2-11	.182	0-4	.000	1-3	.333	0	0	0	0.0	2	3	0	0	1	5	5.0
Clemson	11/11/2022	*	30:57	6-9	.667	4-6	.667	0-0	.000	0	1	1	0.5	0	3	3	0	2	16	10.5
vs Colorado St.	11/17/2022	*	28:33	2-9	.222	1-4	.250	0-0	.000	0	2	2	1.0	1	1	3	0	0	5	8.7
vs Davidson	11/18/2022	*	39:04	9-14	.643	6-8	.750	2-3	.667	0	4	4	1.8	2	2	2	0	0	26	13.0
vs Furman	11/20/2022	*	32:28	7-11	.636	3-4	.750	0-0	.000	0	2	2	1.8	1	2	2	0	0	17	13.8
at George Washington	11/30/2022	*	27:51	4-8	.500	3-4	.750	2-2	1.000	1	0	1	1.7	1	1	1	0	0	13	13.7
at Georgetown	12/03/2022	*	32:36	3-10	.300	1-8	.125	0-0	.000	1	2	3	1.9	1	3	3	0	0	7	12.7
Presbyterian	12/11/2022	*	36:28	2-4	.500	2-4	.500	0-0	.000	2	2	4	2.1	1	0	1	0	2	6	11.9
at UAB	12/14/2022	*	32:05	4-7	.571	4-4	1.000	1-2	.500	0	1	1	2.0	1	1	1	0	0	13	12.0
vs East Carolina	12/17/2022	*	21:51	2-7	.286	1-4	.250	0-1	.000	0	1	1	1.9	2	1	1	0	1	5	11.3
Western Ky.	12/22/2022	*	25:14	3-5	.600	1-2	.500	1-2	.500	0	1	1	1.8	4	3	0	0	0	8	11.0
Eastern Mich.	12/30/2022	*	28:53	6-7	.857	2-3	.667	1-2	.500	1	0	1	1.8	1	1	0	0	2	15	11.3
at Vanderbilt	01/03/2023	*	36:13	9-14	.643	4-6	.667	2-4	.500	3	3	6	2.1	2	4	0	0	0	24	12.3
Tennessee	01/07/2023	*	31:20	1-5	.200	1-5	.200	2-2	1.000	0	3	3	2.1	1	1	4	1	2	5	11.8
at Kentucky	01/10/2023	*	31:48	1-4	.250	1-2	.500	0-0	.000	0	1	1	2.1	1	0	1	0	0	3	11.2
Texas A&M	01/14/2023	*	30:49	4-9	.444	0-2	.000	0-0	.000	0	0	0	1.9	2	2	2	0	1	8	11.0
Ole Miss	01/17/2023	*	37:06	5-10	.500	2-4	.500	0-0	.000	1	3	4	2.1	5	2	2	0	1	12	11.1
Auburn	01/21/2023	*	38:22	3-8	.375	1-6	.167	1-2	.500	0	2	2	2.1	5	0	0	0	2	8	10.9
at Florida	01/25/2023	*	31:08	5-8	.625	2-3	.667	0-0	.000	0	2	2	2.1	0	0	1	0	0	12	10.9
at Georgia	01/28/2023	*	33:05	4-7	.571	4-5	.800	0-0	.000	0	0	0	2.0	1	1	2	0	1	12	11.0
Mississippi St.	01/31/2023	*	12:25	0-0	.000	0-0	.000	0-0	.000	0	0	0	1.9	1	0	0	0	0	0	10.5
Arkansas	02/04/2023	*	18:19	0-3	.000	0-1	.000	0-0	.000	0	0	0	1.8	0	4	3	0	0	0	10.0
at Missouri	02/07/2023	*	28:33	1-3	.333	1-3	.333	0-0	.000	0	4	4	1.9	2	4	4	0	0	3	9.7
at Ole Miss	02/11/2023	*	31:55	2-6	.333	2-6	.333	0-0	.000	0	0	0	1.8	3	1	2	0	0	6	9.5
Totals		24	734:43	85-179	.475	46-98	.469	13-23	.565	9	34	43	1.8	40	40	38	1	15	229	9.5

Player Averages

Games Played	Minutes/ game	Points/ game	FG Pct	3FG Pct	FT Pct	Rebounds/ game	Assists/ game	Turnovers/ game	Assist/Turnover ratio	Steals/ game	Blocks/ game
24	30.6	9.5	47.5	46.9	56.5	1.8	1.7	1.6	1.1	0.6	0.0

PLAYER BIO

2022-23

- The best 3-point shooter in the SEC, making 46.9 percent (46-of-98) of his shots from behind the arc
- Has scored in double-figures four times in league action
- 24 points in the SEC opener at Vanderbilt (Jan. 3); went 4-for-6 from behind the arc and 9-of-14 overall from the field
- Missed Upstate game (Nov. 25) with ankle injury
- \bullet Went 7-of-11 and 3-for-4 from distance, scoring 17 points vs.
- Furman (Nov. 20) in the team's final game of the Charleston Classic
- Had season-high 26 points vs. Davidson (Nov. 18), with six makes on eight attempts from behind the arc (both career highs)
- Hit game-winning bucket with 0.9 seconds left to knockoff in-state rival Clemson (Nov. 11), 60-58; had game-high 16 points and was 4-of-6 from 3

2021-22

- Saw action in 24 games, making his lone start in a 105-75 rout of Army (Dec. 22); was 7-of-13 from the field and had 20 points
- Averaged 4.2 points per game in limited minutes
- Scored season-high 21 points at Clemson (Dec. 18); went 9-of-10 at the free throw line (both career highs) in the game
- Had one double figure outing in SEC play, scoring 12 points vs. Florida (Jan. 15) on 5-of-9 shooting

PRE-SOUTH CAROLINA

- Earned two letters at Murray State, averaging 9.7 points, 1.6 rebounds and 2.1 assists in 21.3 minutes per game (48 games played)
- As a sophomore for the Racers, started the final nine games of the season, averaging 16.9 points during the stretch, hitting 51.8 percent (57-110) of his attempts from the field
- As a freshman, saw action in 22 games, averaging 6.3 points
- Played high school basketball at Cardinal Newman School where he left the school's all-time leading scorer (1,868 points)
- Averaged 24.5 points, 5.6 rebounds and 4.0 assists per game as a senior when he helped Cardinal Newman to the state title

PERSONAL

- Son of Chico Sr. and Kitty Carter
- Has a sister, Cierra
- Both parents played basketball at Morris College, and his sister played basketball at Furman University
- Cierra had a standout career on the court for Furman (2015-18), earning several postseason accolades
- A sociology major


				Field G	oals	3-Poi	nt	F-Thro	ws		Rebo	unds							Sco	ring
SEASON	TEAM	GP-GS	MIN/AVG	FG-FGA	FG%	3FG-3FGA	3FG%	FT-FTA	FT%	OFF	DEF	TOT	AVG	PF-FO	Α	то	BLK	STL	PTS	AVG
2019-20	MUR	22-2	396/18.0	48-108	.444	13-34	.382	29-33	.879	3	31	34	1.5	39-0	51	34	3	13	138	6.3
2020-21	MUR	26-9	626/24.1	122-240	.508	46-104	.442	39-48	.813	3	41	44	1.7	36-0	50	52	3	29	329	12.7
2021-22	USC	24-1	228/9.5	35-86	.407	11-29	.379	19-23	.826	1	12	13	0.5	13-0	14	19	2	10	100	4.2
2022-23	USC	24-24	735/30.6	85-179	.475	46-98	.469	13-23	.565	9	34	43	1.8	40-2	40	38	1	15	229	9.5
TOTAL FO	OR USC	48-25	962/20.0	120-265	.453	57-127	.449	32-46	.696	10	46	56	1.2	53-2	54	57	3	25	329	6.9
TOT	AL	96-36	1985/20.7	290-613	.473	116-265	.438	100-127	.787	16	118	134	1.4	128-2	155	143	9	67	796	8.3

44 FORD COOPER JR.

Sr. • Guard • 6-3 • 193 • Charlotte, N.C. // Missouri State // United Faith Christian Academy (Charlotte, N.C.)

CAREER HIGHS													
Single Game Hig	Single Game Highs												
Statistic	Value												
Points	7	at Evansville 01/18/20											
Rebounds	7	vs Valparaiso 01/23/20											
Assists	5	at Drake 01/26/20											
Steals	3	vs Bradley 01/15/20											
Blocks	1	vs Murray St. 12/03/19											
FG Made	2	vs Bradley 01/15/20, vs Saint Joseph's 11/22/19, vs Texas A&M 01/14/23											
FG Attempts	5	5 times											
3FG Made	2	vs Bradley 01/15/20, vs Saint Joseph's 11/22/19, vs Texas A&M 01/14/23											
3FG Attempts	4	at UNI 01/29/20, vs Bradley 01/15/20, at George Washington 11/30/22											
FT Made	5	at Evansville 01/18/20											
FT Attempts	5	at Evansville 01/18/20											

	'22-23	Career
Double-figure scoring	-	-
Double-figure rebounding	-	-
Double-double	-	-
2+ assists	1	11
Team high scoring*	-	-
Team high rebounding*	-	-
Team high assists*	-	-
Team high steals*	1	1





INSTAGRAM: fordcooper1_
TWITTER: -

2022-23 GAME-BY-GAME

						3-Pointers		Free t	hrows	1	Rebo	unds	5							
Opponent	Date	GS	MIN	FG-FGA	PCT	3FG-3FGA	PCT	FT-FTA	PCT	OFF	DEF	тот	AVG	PF	Α	то	BLK	STL	PTS	AVG
vs Colorado St.	11/17/2022		02:44	0-0	.000	0-0	.000	0-0	.000	0	1	1	1.0	0	0	0	0	0	0	0.0
vs Furman	11/20/2022		01:24	0-0	.000	0-0	.000	0-0	.000	0	0	0	0.5	0	0	0	0	0	0	0.0
USC Upstate	11/25/2022		28:20	1-5	.200	0-3	.000	2-2	1.000	1	1	2	1.0	1	0	0	0	0	4	1.3
at George Washington	11/30/2022		13:14	1-5	.200	1-4	.250	0-0	.000	0	2	2	1.3	2	1	0	0	0	3	1.8
at Georgetown	12/03/2022		16:04	0-1	.000	0-1	.000	0-0	.000	0	1	1	1.2	1	0	0	0	1	0	1.4
Presbyterian	12/11/2022		02:39	0-0	.000	0-0	.000	0-0	.000	0	0	0	1.0	1	0	0	0	0	0	1.2
at UAB	12/14/2022		07:03	0-0	.000	0-0	.000	0-0	.000	0	2	2	1.1	1	1	1	0	0	0	1.0
vs East Carolina	12/17/2022		01:09	0-0	.000	0-0	.000	0-0	.000	0	0	0	1.0	0	0	0	0	0	0	0.9
Western Ky.	12/22/2022		04:58	0-1	.000	0-1	.000	0-0	.000	0	0	0	0.9	1	0	0	0	0	0	0.8
Eastern Mich.	12/30/2022		03:25	0-1	.000	0-1	.000	0-0	.000	0	1	1	0.9	0	0	0	0	0	0	0.7
Tennessee	01/07/2023		09:29	0-3	.000	0-2	.000	0-0	.000	0	0	0	0.8	0	0	1	0	0	0	0.6
Texas A&M	01/14/2023		09:52	2-3	.667	2-3	.667	0-0	.000	1	0	1	0.8	2	0	1	0	0	6	1.1
Ole Miss	01/17/2023		00:13	0-0	.000	0-0	.000	0-0	.000	0	0	0	0.8	0	0	0	0	0	0	1.0
at Florida	01/25/2023		08:11	1-1	1.000	1-1	1.000	0-0	.000	0	2	2	0.9	1	1	1	0	0	3	1.1
at Georgia	01/28/2023		05:14	0-1	.000	0-1	.000	0-0	.000	0	1	1	0.9	0	0	0	0	0	0	1.1
Mississippi St.	01/31/2023		13:22	0-2	.000	0-2	.000	0-0	.000	0	0	0	0.8	1	0	0	0	0	0	1.0
Totals		0	127:22	5-23	.217	4-19	.211	2-2	1.000	2	11	13	0.8	11	3	4	0	1	16	1.0

Player Averages

Games Played	Minutes/ game	Points/ game	FG Pct	3FG Pct	FT Pct	Rebounds/ game	Assists/ game	Turnovers/ game	Assist/Turnover ratio	Steals/ game	Blocks/ game
16	8.0	1.0	21.7	21.1	100.0	0.8	0.2	0.3	0.8	0.1	0.0

PLAYER BIO

2022-23

- Hit two 3s and scored six points, his most as a Gamecock, vs. Texas A&M (Jan. 14)
- Had first career steal as a Gamecock at Georgetown (Dec. 3)
- Played career-high 28 minutes in a Gamecock uniform in comeback victory over USC Upstate (Nov. 25); had four points and pair of rebounds
- Made his first two appearnces of the season at the Charleston Classic vs. Colorado State (Nov. 18) and Furman (Nov. 20)
- Has not played yet this season

2021-22

• Made season debut in blowout win vs. Allen (Dec. 14); scored first career points as a Gamecock knocking down a corner three; also had two assists in seven minutes of action

2020-21

 \bullet Saw first action career action in Garnet & Black vs. Texas A&M (Jan. 6)

PRE-SOUTH CAROLINA

- $\bullet\,$ Spent freshman season at Missouri State where he played in 27 games with five starts
- His 2.9 assist-to-turnover ratio in MVC games ranked third in the league (20 assists, 7 turnovers) in 2019-20

PERSONAL

- Son of Ruby and Ford Cooper Sr.
- Has two sisters, Riley and Elle
- \bullet His advice to young people is "never stop imagining"
- Credits Mexico as his favorite vacation destination, and his favorite dessert is cake
- An African American Studies major

				Field C	Goals	3-Poi	nt	F-Th	rows		Rebo	und	s						Sco	ring
SEASON	TEAM	GP-GS	MIN/AVG	FG-FGA	FG%	3FG-3FGA	3FG%	FT-FTA	FT%	OFF	DEF	тот	AVG	PF-FO	Α	то	BLK	STL	PTS	AVG
2019-20	MOST	27-5	323/12.0	14-48	.292	13-35	.371	9-11	.818	2	24	26	1.0	38-1	31	21	1	14	50	1.9
2020-21	USC	1-0	2/1.6	0-0	.000	0-0	.000	0-0	.000	0	0	0	0.0	0-0	0	0	0	0	0	0.0
2021-22	USC	1-0	7/7.4	1-1	1.000	1-1	1.000	0-0	.000	0	0	0	0.0	0-0	2	1	0	0	3	3.0
2022-23	USC	16-0	127/8.0	5-23	.217	4-19	.211	2-2	1.000	2	11	13	0.8	11-0	3	4	0	1	16	1.0
TOTAL FO	OR USC	18-0	136/7.6	6-24	.250	5-20	.250	2-2	1.000	2	11	13	0.7	11-0	5	5	0	1	19	1.1
TOT	AL	45-5	460/10.2	20-72	.278	18-55	.327	11-13	.846	4	35	39	0.9	49-1	36	26	1	15	69	1.5

12 ZACHARY DAVIS

Fr. • 6-8 • 192 • Orangeburg, S.C. // Denmark-Olar (Denmark, S.C.)

CAREER HIGHS

Single Game High	ıs	
Statistic	Value	
Points	13	vs Texas A&M 01/14/23
Rebounds	6	vs Eastern Mich. 12/30/22
Assists	2	vs Tennessee 01/07/23, at Florida 01/25/23, vs Arkansas 02/04/23
Steals	2	vs Texas A&M 01/14/23, at Ole Miss 02/11/23
Blocks	2	vs Tennessee 01/07/23
FG Made	4	vs Texas A&M 01/14/23
FG Attempts	8	vs USC Upstate 11/25/22
3FG Made	1	vs USC Upstate 11/25/22, at Vanderbilt 01/03/23, vs Texas A&M 01/14/23
3FG Attempts	5	vs USC Upstate 11/25/22
FT Made	4	vs Texas A&M 01/14/23
FT Attempts	5	vs Texas A&M 01/14/23

SUPERLATIVES

	'22-2
Double-figure scoring	1
Double-figure rebounding	-
Double-double	-
3+ assists	-
2+ steals	2
Team high scoring	1
Team high rebounding	-
Team high assists	2
Team high steals	5

includes led, or shared team high



INSTAGRAM: therealzloo **TWITTER:** @ ZachDavis12

2022-23 GAME-BY-GAME

					al	3-Point	ers	Free t	hrows	F	Rebo	unds	5							
Opponent	Date	GS	MIN	FG-FGA	PCT	3FG-3FGA	PCT	FT-FTA	PCT	OFF	DEF	тот	AVG	PF	Α	то	BLK	STL	PTS	AVG
South Carolina St.	11/08/2022		18:53	2-5	.400	0-3	.000	0-0	.000	1	2	3	3.0	1	0	2	0	0	4	4.0
Clemson	11/11/2022		12:28	0-2	.000	0-2	.000	0-1	.000	1	2	3	3.0	0	1	0	0	1	0	2.0
vs Colorado St.	11/17/2022		17:23	0-1	.000	0-0	.000	0-0	.000	0	1	1	2.3	0	0	1	0	0	0	1.3
vs Davidson	11/18/2022		13:09	0-1	.000	0-1	.000	0-0	.000	0	2	2	2.3	2	1	1	0	1	0	1.0
vs Furman	11/20/2022		04:13	0-1	.000	0-0	.000	0-0	.000	0	1	1	2.0	1	0	0	0	1	0	0.8
USC Upstate	11/25/2022	*	24:32	3-8	.375	1-5	.200	0-0	.000	2	2	4	2.3	1	1	0	0	0	7	1.8
at George Washington	11/30/2022		14:06	2-3	.667	0-1	.000	0-0	.000	1	2	3	2.4	1	1	0	0	1	4	2.1
at Georgetown	12/03/2022		03:45	0-1	.000	0-1	.000	0-0	.000	0	0	0	2.1	0	0	0	0	0	0	1.9
vs East Carolina	12/17/2022		02:47	0-0	.000	0-0	.000	0-0	.000	0	1	1	2.0	0	0	1	0	0	0	1.7
Western Ky.	12/22/2022		06:46	0-1	.000	0-0	.000	0-0	.000	1	1	2	2.0	1	0	1	0	1	0	1.5
Eastern Mich.	12/30/2022		14:45	2-3	.667	0-1	.000	0-0	.000	3	3	6	2.4	0	1	0	1	0	4	1.7
at Vanderbilt	01/03/2023		09:51	1-1	1.000	1-1	1.000	0-0	.000	0	1	1	2.3	0	0	0	0	0	3	1.8
Tennessee	01/07/2023		13:25	0-2	.000	0-1	.000	0-0	.000	0	2	2	2.2	0	2	0	2	1	0	1.7
at Kentucky	01/10/2023		06:60	1-1	1.000	0-0	.000	0-0	.000	1	3	4	2.4	0	0	0	0	0	2	1.7
Texas A&M	01/14/2023	*	21:42	4-6	.667	1-2	.500	4-5	.800	0	2	2	2.3	3	1	2	0	2	13	2.5
Ole Miss	01/17/2023		17:09	3-4	.750	0-0	.000	0-0	.000	1	3	4	2.4	3	0	0	0	0	6	2.7
Auburn	01/21/2023		19:05	1-4	.250	0-2	.000	0-0	.000	0	0	0	2.3	4	1	1	0	0	2	2.6
at Florida	01/25/2023		15:50	0-2	.000	0-1	.000	2-2	1.000	2	1	3	2.3	2	2	0	0	0	2	2.6
at Georgia	01/28/2023		10:59	0-0	.000	0-0	.000	0-0	.000	0	3	3	2.4	1	0	2	0	0	0	2.5
Mississippi St.	01/31/2023		13:38	1-1	1.000	0-0	.000	0-0	.000	1	1	2	2.4	1	0	1	0	1	2	2.5
Arkansas	02/04/2023		13:14	0-2	.000	0-2	.000	0-0	.000	0	0	0	2.2	1	2	1	0	1	0	2.3
at Missouri	02/07/2023		04:33	0-1	.000	0-1	.000	0-0	.000	0	0	0	2.1	3	1	0	0	0	0	2.2
at Ole Miss	02/11/2023		13:03	0-1	.000	0-1	.000	2-2	1.000	0	0	0	2.0	1	1	2	0	2	2	2.2
Totals		2	292:15	20-51	.392	3-25	.120	8-10	.800	14	33	47	2.0	26	15	15	3	12	51	2.2

Player Averages

mes yed	Minutes/ game	Points/ game	FG Pct	3FG Pct	FT Pct	Rebounds/ game	Assists/ game	Turnovers/ game	Assist/Turnover ratio	Steals/ game	Blocks/ game
23	12.7	2.2	39.2	12.0	80.0	2.0	0.7	0.7	1.0	0.5	0.1

PLAYER BIO

2022-23

- Scored in double-figures for the first time as a Gamecock vs. Texas A&M (Jan. 14); led team with 13 points and pair of steals
- \bullet Logged first career start vs. USC Upstate (Nov. 25) ; had seven points and four rebounds
- Made Gamecock debut in 80-77 win vs. SC State (Nov. 8); had four points and three rebounds in 19 minutes of action

PRE-SOUTH CAROLINA

- \bullet Three-star prospect, rated fourth-best player in the state via 247Sports and On3
- As a senior, led Denmark-Olar to an 18-7 record after averaging 24.2 points, 9.3 rebounds, 8.2 assists, 3.1 steals and 2.6 blocks per game
- Named 2022 1A Boys South Carolina Basketball Coaches Association Player of the Year
- Two-time all-state selection and three-time all-region pick
- Averaged 16.9 points per game as a junior and 16.6 points per game as a sophomore for the Vikings

Personal

- \bullet Son of Hercules and Karla Davis has an older sister, Danielle
- Dad was his high school coach at Denmark-Olar
- Earned a spot on the A-B honor roll every year of high school
- Born on July 28
- Mass communication major

				Field G	ioals	3-Poi	nt	F-Thr	ows	F	Rebo	unds	5						Sco	ring
SEASON	TEAM	GP-GS	MIN/AVG	FG-FGA	FG%	3FG-3FGA	3FG%	FT-FTA	FT%	OFF	DEF	тот	AVG	PF-FO	Α	то	BLK	STL	PTS	AVG
2022-23	USC	23-2	292/12.7	20-51	.392	3-25	.120	8-10	.800	14	33	47	2.0	26-0	15	15	3	12	51	2.2
TOTA	AL	23-2	292/12.7	20-51	.392	3-25	.120	8-10	.800	14	33	47	2.0	26-0	15	15	3	12	51	2.2

JOSH GRAY

Jr. • Forward • 7-0 • 255 • Brooklyn, N.Y. // LSU // Putnam Science Academy (Putnam, Conn.)

CAREER HIGHS	;	
Single Game Highs		
Statistic	Value	
Points	2.0	vs Arkansas 02/04/23
Rebounds	14	vs Mississippi St. 01/31/23, vs Arkansas 02/04/23
Assists	2	4 times
Steals	2	4 times
Blocks	3	4 times
FG Made	9	vs Arkansas 02/04/23
FG Attempts	14	vs Arkansas 02/04/23
3FG Attempts	1	vs Western Ky. 11/14/21, vs Arkansas 02/04/23
FT Made	3	vs Georgetown 12/05/21 at Florida 01/25/23 at Missouri 02/07/23

7 at Florida 01/25/23

SUPERLATIVES		
	'22-23	Career
Double-figure scoring	2	2
Double-figure rebounding	5	6
Double-double	2	2
2+ blocks	4	7
Team high scoring	1	1
Team high rebounding	9	12*
Team high blocks	13	17*

includes led, or shared team high * at South Carolina



INSTAGRAM: joshgrayofficial TWITTER: @NWNBJosh

2022-23 GAME-BY-GAME

FT Attempts

				Tot	al	3-Pointers Fi		Free throws			Rebo	ounds	5							
Opponent	Date	GS	MIN	FG-FGA	PCT	3FG-3FGA	PCT	FT-FTA	PCT	OFF	DEF	TOT	AVG	PF	Α	то	BLK S	STL	PTS	AVC
South Carolina St.	11/08/2022		13:56	1-1	1.000	0-0	.000	2-2	1.000	2	4	6	6.0	5	0	1	2	0	4	4.0
Clemson	11/11/2022		19:03	2-6	.333	0-0	.000	2-5	.400	5	5	10	8.0	1	1	0	3	0	6	5.0
vs Colorado St.	11/17/2022		05:29	1-1	1.000	0-0	.000	0-0	.000	1	0	1	5.7	3	0	0	1	0	2	4.0
vs Davidson	11/18/2022		05:36	1-1	1.000	0-0	.000	0-2	.000	1	1	2	4.8	1	0	0	1	0	2	3.5
vs Furman	11/20/2022		09:11	1-1	1.000	0-0	.000	1-2	.500	0	1	1	4.0	1	0	2	1	0	3	3.4
USC Upstate	11/25/2022		08:36	1-2	.500	0-0	.000	0-1	.000	1	1	2	3.7	1	0	0	1	0	2	3.2
at George Washington	11/30/2022		15:03	2-2	1.000	0-0	.000	0-0	.000	2	1	3	3.6	4	0	1	0	0	4	3.3
at Georgetown	12/03/2022		06:14	1-1	1.000	0-0	.000	0-0	.000	1	0	1	3.3	1	1	1	0	0	2	3.1
Presbyterian	12/11/2022		20:56	1-2	.500	0-0	.000	2-2	1.000	3	4	7	3.7	3	0	0	1	1	4	3.2
at UAB	12/14/2022		13:38	0-1	.000	0-0	.000	0-0	.000	2	5	7	4.0	3	2	1	2	0	0	2.9
vs East Carolina	12/17/2022		17:21	1-3	.333	0-0	.000	0-1	.000	4	3	7	4.3	3	0	1	1	0	2	2.8
Western Ky.	12/22/2022		06:22	0-0	.000	0-0	.000	0-0	.000	1	1	2	4.1	1	1	0	0	0	0	2.6
Eastern Mich.	12/30/2022		05:39	0-1	.000	0-0	.000	0-0	.000	2	1	3	4.0	1	0	0	0	0	0	2.4
at Vanderbilt	01/03/2023		06:10	2-2	1.000	0-0	.000	1-2	.500	1	2	3	3.9	3	0	1	0	0	5	2.6
Tennessee	01/07/2023		16:07	1-3	.333	0-0	.000	0-0	.000	5	0	5	4.0	1	0	1	0	2	2	2.5
at Kentucky	01/10/2023	*	24:14	2-6	.333	0-0	.000	0-0	.000	1	2	3	3.9	2	1	3	1	0	4	2.6
Texas A&M	01/14/2023	*	10:55	1-2	.500	0-0	.000	0-0	.000	0	1	1	3.8	3	0	0	1	0	2	2.6
Ole Miss	01/17/2023	*	12:49	2-3	.667	0-0	.000	0-0	.000	0	2	2	3.7	2	1	0	1	0	4	2.7
Auburn	01/21/2023		21:02	2-4	.500	0-0	.000	2-2	1.000	5	3	8	3.9	1	0	1	0	0	6	2.8
at Florida	01/25/2023		20:39	4-8	.500	0-0	.000	3-7	.429	5	8	13	4.4	3	0	0	1	0	11	3.3
at Georgia	01/28/2023	*	23:14	2-5	.400	0-0	.000	0-0	.000	2	4	6	4.4	4	0	2	2	0	4	3.3
Mississippi St.	01/31/2023	*	21:28	3-6	.500	0-0	.000	0-0	.000	8	6	14	4.9	4	2	3	1	2	6	3.4
Arkansas	02/04/2023	*	26:36	9-14	.643	0-1	.000	2-4	.500	7	7	14	5.3	2	1	0	1	0	20	4.1
at Missouri	02/07/2023	*	22:27	3-3	1.000	0-0	.000	3-4	.750	5	2	7	5.3	1	0	1	0	1	9	4.3
at Ole Miss	02/11/2023	*	25:13	1-5	.200	0-0	.000	1-6	.167	3	10	13	5.6	2	1	2	1	1	3	4.3
Totals		8	377:59	44-83	.530	0-1	.000	19-40	.475	67	74	141	5.6	56	11	21	22	7	107	4.3

Player Averages

Games Played	Minutes/ game	Points/ game	FG Pct	3FG Pct	FT Pct	Rebounds/ game	Assists/ game	Turnovers/ game	Assist/Turnover ratio	Steals/ game	Blocks/ game
25	15.1	43	53.0	0.0	47.5	5.6	0.4	0.8	0.5	0.3	0.9

PLAYER BIO

2022-23

- Had best game in college with 20 points and 14 rebounds (both career highs) vs. Arkansas (Feb. 4); was 9-of-14 with five dunks
- Pulled down career-high 14 rebounds vs. Miss. State (Jan. 31); eight of them came on the offensive end
- Had career day at Florida (Jan. 25) with first double-double and first game in double figures scoring in college; finished with 11 points (first double figure scoring game in college) and 13 rebounds
- Gave the team big minutes off the bench in 60-58 rivalry game win vs. Clemson (Nov. 11); had six points, 10 rebounds (second career double figure rebounding performance) and matched his career high with three blocks

- Saw action in 25 games during first season in Garnet and Black; started the first three games then came off the bench the remainder of the season, averaging 11.3 minutes per contest
- Averaged 2.9 points and 3.5 rebounds per game ; was 30-for-58 from the field (51.7 percent)
- Had a career-high three blocks on three separate occasions: vs. Rider (Nov. 28), vs. Vanderbilt (Jan. 26) and at No. 5/5 Auburn (March 5)
- Pulled down 11 rebounds at Arkansas (Jan. 18); also had eight points and was 4-of-6 from the field
- Had nine points in 80-67 win vs. Georgetown (Dec. 5)

PRE-SOUTH CAROLINA

- Played freshman season at LSU where he averaged 0.8 points and 1.2 rebounds in 10 games
- Prior to college career, spent a season at Putnam Science Academy (Connecticut) helping his team capture the co-National Prep Championship and a 36-4 overall record
- At Putnam, averaged 9.8 points, 8.9 rebounds and 2.1 blocks per game
 • Also participated in track and soccer in high school

PERSONAL

- Son of Mr. and Mrs. Gray
- Is the youngest of three siblings
- Lists Giannis Antetokounmpo as his favorite professional basket-
- His favorite dessert is cheesecake, and his favorite vacation spot
- A mass communications major

				Field G	ioals	3-Poi	nt	F-Thr	ows		Rebo	unds							Scor	ring
SEASON	TEAM	GP-GS	MIN/AVG	FG-FGA	FG%	3FG-3FGA	3FG%	FT-FTA	FT%	OFF	DEF	TOT	AVG	PF-FO	Α	то	BLK	STL	PTS	AVG
2020-21	LSU	10-0	33/3.3	3-6	.500	0-0	.000	2-7	.286	5	7	12	1.2	7-0	0	2	1	0	8	0.8
2021-22	USC	25-3	284/11.3	30-58	.517	0-1	.000	13-34	.382	36	51	87	3.5	37-0	9	12	17	11	73	2.9
2022-23	USC	25-8	378/15.1	44-83	.530	0-1	.000	19-40	.475	67	74	141	5.6	56-1	11	21	22	7	107	4.3
TOTAL FO	R USC	50-11	662/13.2	74-141	.525	0-2	.000	32-74	.432	103	125	228	4.6	93-1	20	33	39	18	180	3.6
TOTA	\L	60-11	695/11.6	77-147	.524	0-2	.000	34-81	.420	108	132	240	4.0	100-1	20	35	40	18	188	3.1

30 DANIEL HANKINS-SANFORD

Fr. • Forward • 6-8 • 233 • Charlotte, N.C. // Julius L. Chambers (Charlotte, N.C.)

CAREER HIGHS

Single Game Highs		
Statistic	Value	
Points	8	vs Eastern Mich. 12/30/22
Rebounds	8	vs Western Ky. 12/22/22
Assists	3	vs Furman 11/20/22
Steals	1	vs Tennessee 01/07/23, vs Ole Miss 01/17/23
Blocks	1	vs South Carolina St. 11/08/22
FG Made	4	vs Eastern Mich. 12/30/22
FG Attempts	8	vs Eastern Mich. 12/30/22
3FG Made	1	vs Tennessee 01/07/23, at Kentucky 01/10/23
3FG Attempts	2	vs Furman 11/20/22

SUPERLATIVES

	'22-23
Double-figure scoring	-
Double-figure rebounding	-
Double-double	-
2+ blocks	-
2+ steals	-
Team high scoring	-
Team high rebounding	1
Team high blocks	-
Team high steals	1

includes led, or shared team high

INSTAGRAM: danwitthestackzz **TWITTER:** @danielsanford30

2022-23 GAME-BY-GAME

				Tot	al	3-Point	ers Free throws			Rebo	und	5								
Opponent	Date	GS	MIN	FG-FGA	PCT	3FG-3FGA	PCT	FT-FTA	PCT	OFF	DEF	тот	AVG	PF	Α	то	BLK	STL	PTS	AVG
South Carolina St.	11/08/2022		09:15	1-3	.333	0-0	.000	3-3	1.000	0	1	1	1.0	1	0	1	1	0	5	5.0
Clemson	11/11/2022		07:00	1-5	.200	0-1	.000	0-0	.000	1	4	5	3.0	1	0	0	0	0	2	3.5
vs Colorado St.	11/17/2022		08:57	0-1	.000	0-0	.000	3-4	.750	3	0	3	3.0	1	0	2	0	0	3	3.3
vs Davidson	11/18/2022		10:04	1-2	.500	0-0	.000	0-0	.000	3	3	6	3.8	1	0	2	0	0	2	3.0
vs Furman	11/20/2022		14:20	1-5	.200	0-2	.000	0-1	.000	1	1	2	3.4	0	3	0	0	0	2	2.8
USC Upstate	11/25/2022		05:00	0-2	.000	0-0	.000	0-0	.000	2	0	2	3.2	0	0	1	0	0	0	2.3
vs East Carolina	12/17/2022		03:44	0-1	.000	0-0	.000	0-0	.000	1	1	2	3.0	0	0	0	0	0	0	2.0
Western Ky.	12/22/2022		12:27	1-4	.250	0-0	.000	0-4	.000	3	5	8	3.6	1	0	1	0	0	2	2.0
Eastern Mich.	12/30/2022		11:20	4-8	.500	0-1	.000	0-0	.000	2	1	3	3.6	0	0	0	0	0	8	2.7
at Vanderbilt	01/03/2023		07:55	0-3	.000	0-0	.000	0-0	.000	1	0	1	3.3	1	0	0	0	0	0	2.4
Tennessee	01/07/2023		08:50	1-3	.333	1-1	1.000	0-0	.000	0	1	1	3.1	1	0	0	0	1	3	2.5
at Kentucky	01/10/2023		11:18	2-2	1.000	1-1	1.000	0-0	.000	0	0	0	2.8	2	0	0	0	0	5	2.7
Texas A&M	01/14/2023		15:54	2-4	.500	0-1	.000	0-0	.000	2	1	3	2.8	1	0	1	0	0	4	2.8
Ole Miss	01/17/2023		04:05	0-2	.000	0-0	.000	0-0	.000	0	1	1	2.7	0	0	0	0	1	0	2.6
Auburn	01/21/2023		04:57	1-3	.333	0-0	.000	0-0	.000	1	0	1	2.6	1	0	0	0	0	2	2.5
at Florida	01/25/2023		09:14	2-3	.667	0-0	.000	0-0	.000	1	1	2	2.6	1	1	1	0	0	4	2.6
Arkansas	02/04/2023		01:34	0-0	.000	0-0	.000	0-0	.000	0	0	0	2.4	0	0	0	0	0	0	2.5
Totals		0	145:54	17-51	.333	2-7	.286	6-12	.500	21	20	41	2.4	12	4	9	1	2	42	2.5

Player Averages

Games Played	Minutes/ game	Points/ game	FG Pct	3FG Pct	FT Pct	Rebounds/ game	Assists/ game	Turnovers/ game	Assist/Turnover ratio	Steals/ game	Blocks/ game
17	8.6	2.5	33.3	28.6	50.0	2.4	0.2	0.5	0.4	0.1	0.1

PLAYER BIO

2022-23

- Grabbed a career-high eight rebounds in 65-58 win over WKU (Dec. 22) in just 12 minutes of action
- Did not travel due to illness and missed both of team's games on D.C. roadtrip: at George Washington (Nov. 30) and at Georgetown (Dec. 3)
- \bullet Had season-high six rebounds in just 10 minutes of action vs. Davidson (Nov. 18)
- Pulled down five rebounds in just 7 minutes of game time in a 60-58 win vs. in-state rival Clemson (Nov. 11)
- Made Gamecock debut in 80-77 win vs. SC State (Nov. 8); had five points, a rebound and a block in 9 minutes of action

PRE-SOUTH CAROLINA

- Three-star prospect, rated in the top-200 nationally and fifth in the state of the North Carolina via 247Sports
- Played varsity all four years at Julius L. Chambers High School (2018-22)
- As a senior, led the Cougars to a 22-7 overall record after averaging 16.5 points, 7.9 rebounds, 1.9 steals and 1.8 assists per game
- As a junior, averaged 21.4 points, 9.9 rebounds, 2.4 assists and 2.0 blocks per game

Personal

• Sport and entertainment management major

				Field G	ioals	3-Poii	nt	F-Thr	ows	F	Rebo	unds						Sco	ring
SEASON	TEAM	GP-GS	MIN/AVG	FG-FGA	FG%	3FG-3FGA	3FG%	FT-FTA	FT%	OFF	DEF	TOT AV	PF-FO	Α	TO I	BLK	STL	PTS	AVG
2022-23	USC	17-0	146/8.6	17-51	.333	2-7	.286	6-12	.500	21	20	41 2.4	12-0	4	9	1	2	42	2.5
TOTA	AL	17-0	146/8.6	17-51	.333	2-7	.286	6-12	.500	21	20	41 2.4	12-0	4	9	1	2	42	2.5

GREGORY "GG" JACKSON II 23

Jr. • Forward • 6-9 • 215 • Columbia, S.C. // Ridge View (Columbia, S.C.)

CAREER HIGHS

Single	Game	Highs

Statistic	Value	
Points	30	vs Auburn 01/21/23
Rebounds	16	vs Western Ky. 12/22/22
Assists	3	vs Ole Miss 01/17/23, at Georgia 01/28/23
Steals	4	at Georgia 01/28/23
Blocks	3	at George Washington 11/30/22
FG Made	10	vs Auburn 01/21/23
FG Attempts	21	vs Auburn 01/21/23
3FG Made	4	vs Eastern Mich. 12/30/22, vs Auburn 01/21/23
3FG Attempts	9	vs Eastern Mich. 12/30/22
FT Made	6	vs Auburn 01/21/23
FT Attempts	8	vs Auburn 01/21/23, at Florida 01/25/23

SUPERLATIVES

	'22-23
Double-figure scoring	21
Double-figure rebounding	3
Double-double	3
2+ blocks	6
2+ steals	5
Team high scoring	13
Team high rebounding	12
Team high blocks	9
Team high steals	9

includes led, or shared team high



INSTAGRAM: gregupnxt TWITTER: @_ggjackson

2022-23 GAME-BY-GAME

				Tota	ı	3-Point	ers	Free th	rows		Rebo	unds	;							
Opponent	Date	GS	MIN	FG-FGA	PCT	3FG-3FGA	PCT	FT-FTA	PCT	OFF	DEF	TOT	AVG	PF	Α	то	BLK	STL	PTS	AVG
South Carolina St.	11/08/2022	*	33:10	7-15	.467	2-2	1.000	2-4	.500	2	8	10	10.0	1	1	4	1	1	18	18.0
Clemson	11/11/2022	*	33:55	4-13	.308	1-3	.333	3-4	.750	3	5	8	9.0	1	0	1	0	2	12	15.0
vs Colorado St.	11/17/2022	*	30:50	8-18	.444	2-7	.286	2-3	.667	2	5	7	8.3	4	0	3	0	0	20	16.
vs Davidson	11/18/2022	*	38:01	5-12	.417	0-2	.000	2-3	.667	3	6	9	8.5	3	0	2	2	3	12	15.5
vs Furman	11/20/2022	*	34:36	8-15	.533	2-5	.400	1-2	.500	1	5	6	8.0	0	1	5	1	1	19	16.2
USC Upstate	11/25/2022	*	33:04	8-14	.571	3-6	.500	3-4	.750	1	5	6	7.7	2	1	3	2	0	22	17.2
at George Washington	11/30/2022	*	26:28	4-17	.235	1-5	.200	2-3	.667	3	3	6	7.4	1	1	0	3	0	11	16.3
at Georgetown	12/03/2022	*	38:36	9-19	.474	2-5	.400	2-3	.667	3	5	8	7.5	2	2	3	0	1	22	17.0
Presbyterian	12/11/2022	*	33:55	6-12	.500	2-6	.333	4-6	.667	1	4	5	7.2	0	0	0	0	0	18	17.:
at UAB	12/14/2022	*	36:16	7-17	.412	3-8	.375	3-4	.750	3	0	3	6.8	3	1	5	2	0	20	17.
vs East Carolina	12/17/2022	*	31:42	5-14	.357	2-6	.333	1-3	.333	1	4	5	6.6	4	0	2	0	2	13	17.
Western Ky.	12/22/2022	*	32:13	4-14	.286	1-3	.333	3-5	.600	2	14	16	7.4	2	1	2	2	0	12	16.
Eastern Mich.	12/30/2022	*	29:55	9-19	.474	4-9	.444	2-2	1.000	4	5	9	7.5	1	0	4	0	0	24	17.2
at Vanderbilt	01/03/2023	*	40:26	6-16	.375	0-7	.000	1-3	.333	2	5	7	7.5	3	1	2	0	2	13	16.
Tennessee	01/07/2023	*	21:40	0-8	.000	0-4	.000	0-0	.000	0	1	1	7.1	1	0	4	0	0	0	15.
at Kentucky	01/10/2023	*	34:54	6-10	.600	2-2	1.000	2-3	.667	1	2	3	6.8	0	1	1	0	0	16	15.
Texas A&M	01/14/2023	*	32:19	2-13	.154	0-6	.000	1-2	.500	1	2	3	6.6	2	1	1	1	1	5	15.3
Ole Miss	01/17/2023	*	35:56	5-20	.250	2-8	.250	3-5	.600	0	7	7	6.6	0	3	1	0	1	15	15.3
Auburn	01/21/2023	*	33:37	10-21	.476	4-8	.500	6-8	.750	3	5	8	6.7	2	0	2	2	1	30	15.9
at Florida	01/25/2023	*	31:42	7-18	.389	1-3	.333	5-8	.625	2	8	10	6.9	1	2	2	1	1	20	16.
at Georgia	01/28/2023	*	35:13	6-19	.316	2-7	.286	4-6	.667	5	4	9	7.0	3	3	7	0	4	18	16.
Mississippi St.	01/31/2023	*	27:09	4-14	.286	3-7	.429	4-7	.571	0	0	0	6.6	0	1	5	0	1	15	16.
Arkansas	02/04/2023	*	33:01	3-8	.375	2-3	.667	1-2	.500	0	7	7	6.7	2	0	3	1	0	9	15.8
at Missouri	02/07/2023		26:30	8-12	.667	3-6	.500	4-7	.571	0	2	2	6.5	2	0	1	0	1	23	16.3
at Ole Miss	02/11/2023		12:08	2-5	.400	1-2	.500	0-0	.000	0	1	1	6.2	1	0	4	1	0	5	15.
Totals		23	797:16	143-363	.394	45-130	.346	61-97	.629	43	113	156	6.2	41	20	67	19	22	392	15.7

Player Averages

Games Played	Minutes/ game	Points/ game	FG Pct	3FG Pct	FT Pct	Rebounds/ game	Assists/ game	Turnovers/ game	Assist/Turnover ratio	Steals/ game	Blocks/ game
25	31.9	15.7	39.4	34.6	62.9	6.2	0.8	2.7	0.3	0.9	0.8

PLAYER BIO

2022-23

- Came off bench and scored 23 points on an efficent 8-of-12
- shooting (career-best 66.7 percent) at Missouri (Feb. 7)
 Had third double-double of season with 20 points and 10
- Had third double-double of season with 20 points and 10 rebounds at Florida (Jan. 25)
 Had career-high 30 points vs. No. 16/17 Auburn (Jan. 21); missed his first eight shots and finished the game 10-of-13 (76.9 percent); first freshman since Bruce Ellington (12/22/10) to score 30 or more points in a game
 Scored 24 points and had nine rebounds in win vs. EMU (Dec. 30)
 Had 22 points (all in the second half) in a comeback road win at Georgetown (Dec. 3); went 9-fo-19 from the floor (both career highs) and led team with eight rebounds
 Poured in 22 points in win over USC Upstate (Nov. 25); went

- highs) and led team with eight rebounds

 Poured in 22 points in win over USC Upstate (Nov. 25); went
 8-of-14 and 3-of-6 from 3 in the game

 Has scored in double figures in every game as a Gamecock

 Went 8-for-15 (53.3 percent) and scored 19 points vs. Furman
 (Nov. 20) in the team's final game of Charleston Classic

 Recorded 12 points, nine rebounds, three steals and a pair of blocks vs. Davidson (Nov. 18)
- Had first career 20 point game vs. Colorado State (Nov. 17)
 Named SEC Freshman of the Week (Nov. 14)
- Ivamed SEC Freshman of the Week (Nov. 14)
 Had 12 points, eight rebounds and a pair of steals in a 60-58 win vs. in-state rival Clemson (Nov. 11); had 10 points in the first half and helped Gamecocks jump out to 9-point lead at halftime
 Had 18 points and 10 rebounds in Gamecock debut, a 80-77 victory vs. SC State (Nov. 8)

PRE-SOUTH CAROLINA

- PRE-SOUTH CAROLINA

 * The consensus top player in the 2023 class, reclassified in late July to become a part of the 2022 class

 * A five-star prospect, ranked No. 6 in the final 247Sports and No. 7 in the final On3 player rankings for the 2022 class

 * Highest ranked incoming freshman in program history and joined former standout PJ Dozier as the only five-star signees all-time for the Gamecocks (recruit rankings started in early 2000s)

 * Played in the Nike Elite Youth Basketball League for Team CP3; in 20 games, averaged 12.8 points, 10.6 rebounds (led the league) and 1.9 blocks per game while shooting 49.5 percent from the field and 35.1 percent from behind the arc

 * Was named MVP of the 2022 National Basketball Players Association (NBPA) Top 100 Camp in early July; over 300 alums have gone on to successful careers in the NBA since 1994

 * Part of Team USA squad that brought home the Gold Medal at the 2022 FIBA U18 Americas Championship in Tijuana, Mexico

 * As a junior, averaged 22.1 points, 10.9 rebounds and 2.3 blocks per game in helping lead the Blazers to the 2022 South Carolina Class 5A State Championship

 * 2021-22 South Carolina Boys Basketball Gatorade Player of the Year; 2022 5A Boys South Carolina Basketball Coaches Association Player of the Year
- tion Player of the Year

Personal

- Son of Gregory Jackson and LaKeysha Alston
 Has an older sister, Nyla, also a student with him at USC
 Born on Dec. 17, 2004
- Sport and entertainment management major

			Field G	oals	3-Poi	nt	F-Thr	ows		Rebo	unds							Sco	ring
SEASON TEAM	GP-GS	MIN/AVG	FG-FGA	FG%	3FG-3FGA	3FG%	FT-FTA	FT%	OFF	DEF	TOT	AVG	PF-FO	Α	то	BLK	STL	PTS	AVG
2022-23 USC	25-23	797/31.9	143-363	.394	45-130	.346	61-97	.629	43	113	156	6.2	41-0	20	67	19	22	392	15.7
TOTAL	25-23	797/31.9	143-363	.394	45-130	.346	61-97	.629	43	113	156	6.2	41-0	20	67	19	22	392	15.7

MEECHIE JOHNSON

So. • Guard • 6-2 • 180 • Cleveland, Ohio // Ohio State // Garfield Heights (Cleveland, Ohio)

CAREER HIGHS		
Single Game Highs		
Statistic	Value	
Points	26	at Kentucky 01/10/23
Rebounds	7	at Georgetown 12/03/22
Assists	8	at Georgetown 12/03/22
Steals	4	vs Bowling Green 11/15/21
Blocks	1	5 times
FG Made	9	at Kentucky 01/10/23
FG Attempts	17	vs Presbyterian 12/11/22, at Georgia 01/28/23
3FG Made	6	vs Western Ky. 12/22/22, at Kentucky 01/10/23

6 vs Tennessee 01/07/23, vs Auburn 01/21/23

6 vs Tennessee 01/07/23, vs Auburn 01/21/23

	'22-23	Career
Double-figure scoring	15	17
Double-figure rebounding	-	-
Double-double	-	-
3+ assists	16	16
2+ steals	4	5
Team high scoring	4	4
Team high assists	13	13*
Team high steals	7	7*

* at South Carolina





INSTAGRAM: meechie.1 TWITTER: @MeechieJohnson0

2022-23 GAME-BY-GAME

3FG Attempts

FT Made FT Attempts

				Tota	ıl	3-Pointe	ers	Free t	hrows	- 1	Rebo	unds	5							
Opponent	Date	GS	MIN	FG-FGA	PCT	3FG-3FGA	PCT	FT-FTA	PCT	OFF	DEF	тот	AVG	PF	Α	то	BLK	STL	PTS	AVG
South Carolina St.	11/08/2022	*	24:51	3-7	.429	2-5	.400	1-4	.250	1	3	4	4.0	0	3	1	0	0	9	9.0
Clemson	11/11/2022	*	31:15	1-8	.125	1-6	.167	0-1	.000	1	4	5	4.5	3	2	4	1	0	3	6.0
vs Colorado St.	11/17/2022	*	25:18	2-10	.200	2-5	.400	0-0	.000	0	3	3	4.0	1	4	3	0	2	6	6.0
vs Furman	11/20/2022	*	25:36	1-7	.143	1-6	.167	0-0	.000	0	1	1	3.3	2	5	2	0	0	3	5.3
at George Washington	11/30/2022		21:50	2-8	.250	2-6	.333	0-0	.000	0	2	2	3.0	1	1	3	0	1	6	5.4
at Georgetown	12/03/2022	*	40:36	5-13	.385	4-10	.400	3-5	.600	2	5	7	3.7	1	8	3	0	1	17	7.3
Presbyterian	12/11/2022	*	37:56	7-17	.412	2-8	.250	0-1	.000	1	2	3	3.6	0	4	1	0	1	16	8.6
at UAB	12/14/2022	*	31:24	5-12	.417	2-6	.333	1-2	.500	2	3	5	3.8	2	7	1	0	3	13	9.1
vs East Carolina	12/17/2022	*	36:18	4-11	.364	3-9	.333	2-2	1.000	0	5	5	3.9	2	3	2	0	0	13	9.6
Western Ky.	12/22/2022	*	35:01	8-16	.500	6-11	.545	3-5	.600	1	5	6	4.1	4	1	0	0	0	25	11.1
Eastern Mich.	12/30/2022	*	30:37	4-13	.308	1-7	.143	1-2	.500	1	5	6	4.3	1	3	1	0	1	10	11.0
at Vanderbilt	01/03/2023	*	40:55	7-15	.467	2-6	.333	2-2	1.000	1	4	5	4.3	3	3	4	0	0	18	11.6
Tennessee	01/07/2023	*	31:42	6-16	.375	1-9	.111	6-6	1.000	0	2	2	4.2	0	1	5	0	2	19	12.2
at Kentucky	01/10/2023	*	35:07	9-16	.563	6-10	.600	2-2	1.000	2	4	6	4.3	1	6	5	0	0	26	13.1
Texas A&M	01/14/2023	*	32:13	3-8	.375	3-7	.429	2-2	1.000	0	2	2	4.1	0	3	3	0	0	11	13.0
Ole Miss	01/17/2023	*	34:15	2-10	.200	1-7	.143	0-0	.000	1	3	4	4.1	2	1	2	0	1	5	12.5
Auburn	01/21/2023	*	37:57	2-11	.182	1-9	.111	6-6	1.000	0	6	6	4.2	3	5	1	0	0	11	12.4
at Florida	01/25/2023	*	29:56	1-7	.143	1-4	.250	0-0	.000	0	1	1	4.1	2	0	3	0	1	3	11.9
at Georgia	01/28/2023	*	37:09	4-17	.235	1-8	.125	2-2	1.000	2	3	5	4.1	1	5	3	0	1	11	11.8
Mississippi St.	01/31/2023	*	35:47	4-12	.333	3-7	.429	2-2	1.000	1	1	2	4.0	2	1	7	0	2	13	11.9
Arkansas	02/04/2023	*	33:07	6-13	.462	5-8	.625	3-4	.750	0	3	3	4.0	3	4	0	0	1	20	12.3
at Missouri	02/07/2023	*	35:17	3-8	.375	3-8	.375	0-1	.000	1	4	5	4.0	2	5	2	0	0	9	12.1
at Ole Miss	02/11/2023	*	34:50	4-10	.400	1-6	.167	4-5	.800	0	2	2	3.9	1	3	1	0	0	13	12.2
Totals		22	758:58	93-265	.351	54-168	.321	40-54	.741	17	73	90	3.9	37	78	57	1	17	280	12.2

Player Averages

Games Played	Minutes/ game	Points/ game	FG Pct	3FG Pct	FT Pct	Rebounds/ game	Assists/ game	Turnovers/ game	Assist/Turnover ratio	Steals/ game	Blocks/ game
23	33.0	12.2	35.1	32.1	74.1	3.9	3.4	2.5	1.4	0.7	0.0

PLAYER BIO

- 2022-23
- Scored 20 points and went 5-of-8 from 3 vs. Arkansas (Feb. 4)
- Had career-high 26 points in helping team to first win at Rupp Arena over Kentucky (Jan. 10) since 2009; made six 3s and also led team with six rebounds and six assists
- Led team with 19 points (6-for-6 FT line) vs. No. 8/9 Tennessee (Jan. 7); marked his eighth-straight game in double-figures
- Had career-high 25 points and made 6 3s in a 65-58 win over Western Kentucky (Jan. 9)
- Played best game in college to date with career highs in points (17), assists (8) and rebounds (7) in a comeback road win at Georgetown (Dec. 3); went 4-of-10 from 3 and played 41 minutes of OT contest
- Missed Davidson (Nov. 18) and Upstate games (Nov. 25) with ankle injury
- Dished out career-high five assists vs. Furman (Nov. 20)
- Matched career high with five rebounds in 60-58 win vs. Clemson
- Made Gamecock debut vs. SC State (Nov. 8) and had nine points, four rebounds and three assists in a 80-77 win over the Bulldogs

PRE-SOUTH CAROLINA

- Played in 43 games in two seasons at Ohio State (2020-22) making five starts; saw action off the bench in both of the team's NCAA Tournament games in 2022
- Finished high school early and joined the Buckeyes for the start of Big Ten play in January of 2020
- Scored 10 or more points twice in a OSU uniform
- Scored a career-high 14 points against Xavier on Nov. 18, 2021
 Also scored in double figures on Nov. 15, 2021, against Bowling
- Green when he put up 13 points Shot 34.4 percent (33-of-96) from 3-point range as a Buckeye
 Collected five or more rebounds twice and swiped multiple steals
- in five games, including a career-high four steals against Bowling Green (11/15/21) Averaged 23 points per game as a sophomore at Garfield Heights
- before suffering a knee injury; did not compete as a junior while recovering from the injury · Elected to forgo his senior season of high school to enroll early
- at Ohio State
- \bullet As a freshman in just his second high school game, scored 50points vs. Benedictine

PERSONAL

- Son of Meechie Johnson Sr. and Mannuella Cooper
- Full name is Demterius Johnson but goes by Meechie
- · Enjoys spending time with family and attending church

			Field Goals		3-Point		F-Throws		Rebounds									Scoring		
SEASON	TEAM	GP-GS	MIN/AVG	FG-FGA	FG%	3FG-3FGA	3FG%	FT-FTA	FT%	OFF	DEF	TOT	AVG	PF-FO	Α	то	BLK	STL	PTS	AVG
2020-21	OSU	17-0	100/5.9	7-18	.389	6-12	.500	1-6	.167	1	6	7	0.4	6-0	3	5	1	3	21	1.2
2021-22	OSU	26-5	461/17.7	37-120	.308	27-84	.321	14-19	.737	8	32	40	1.5	40-0	31	35	3	17	115	4.4
2022-23	USC	23-22	759/33.0	93-265	.351	54-168	.321	40-54	.741	17	73	90	3.9	37-0	78	57	1	17	280	12.2
TOTAL FO	R USC	23-22	759/33.0	93-265	.351	54-168	.321	40-54	.741	17	73	90	3.9	37-0	78	57	1	17	280	12.2
TOTA	AL .	66-27	1320/20.0	137-403	.340	87-264	.330	55-79	.696	26	111	137	2.1	83-0	112	97	5	37	416	6.3

TRE-VAUGHN MINOTT MY-not

Jr. • Forward • 6-9 • 258 • Montreal, Quebec, Canada // NBA Academy Latin America

CAREER HIGHS		
Single Game Highs		
Statistic	Value	
Points	8	vs Army West Point 12/22/21
Rebounds	6	vs Arkansas 03/02/21, at Clemson 12/18/21
Assists	1	at Mississippi St. 02/01/22, vs Tennessee 02/05/22
Steals	2	at Mississippi St. 02/01/22
Blocks	3	at Clemson 12/18/21
FG Made	4	vs Army West Point 12/22/21
FG Attempts	4	4 times
FT Made	2	vs Allen 12/14/21

2 5 times

SUPERLATIVES		
	'22-23	Career
Double-figure scoring	_	
Double-figure rebounding	-	_
Double-double	-	-
2+ blocks	-	1
Team high scoring	-	-
Team high rebounding	-	-
Team high blocks	-	2

includes led, or shared team high



INSTAGRAM: 4_realtv TWITTER: @4_realtv

2022-23 GAME-BY-GAME

FT Attempts

	Total		3-Pointers		Free throws		Rebounds													
Opponent	Date	GS	MIN	FG-FGA	PCT	3FG-3FGA	PCT	FT-FTA	PCT	OFF	DEF 1	гот	AVG	PF	Α	то	BLK	STL	PTS	AVG
vs Colorado St.	11/17/2022		02:44	0-0	.000	0-0	.000	0-0	.000	0	0	0	0.0	0	0	0	0	0	0	0.0
USC Upstate	11/25/2022		00:41	0-0	.000	0-0	.000	0-0	.000	0	0	0	0.0	1	0	0	0	0	0	0.0
Tennessee	01/07/2023		05:00	0-0	.000	0-0	.000	0-1	.000	0	1	1	0.3	0	0	0	1	0	0	0.0
Texas A&M	01/14/2023		02:00	0-0	.000	0-0	.000	0-0	.000	0	0	0	0.3	0	0	0	0	0	0	0.0
at Florida	01/25/2023		03:38	0-0	.000	0-0	.000	1-2	.500	0	1	1	0.4	0	0	0	0	0	1	0.2
Totals		0	14:03	0-0	.000	0-0	.000	1-3	.333	0	2	2	0.4	1	0	0	1	0	1	0.2

Player Averages

Games Played	Minutes/ game	Points/ game	FG Pct	3FG Pct	FT Pct	Rebounds/ game	Assists/ game	Turnovers/ game	Assist/Turnover ratio	Steals/ game	Blocks/ game			
5	2.8	0.2	0.0	0.0	33.3	0.4	0.0	0.0	0.0	0.0	0.2			

PLAYER BIO

2022-23

• Made first appearance of the season vs. Colorado State (Nov. 17)

- Played in 14 games with a pair of starts, averaging 2.0 points and 1.9 rebounds per game
- Shot 81.3 percent from the floor (13-of-16)
- Made six appearances in SEC play scoring four points at Miss. State (Feb. 1) and four points vs. No. 22/20 Tennessee (Feb. 5)
- Had a career-high eight points in blowout win vs. Army (Dec.
- Had six rebounds (tied career high) and three blocks (career high) at Clemson (Dec. 18)

PERSONAL

- Son of Michelle Minott
- Has one sister, Ann-Marie Wright
 His advice to young people is: "Keep working. Your time will come and neveral feel discouraged. Someone is out there watching you and they'll find you in time, just keep working and keep a positive spirit."
- Can play seven instruments: piano, drums, bass guitar, acoustic guitar, trumpet, tenor saxophone and the flute
- Wears jersey number four because it is the number of his birth month of April
- His favorite professional basketball player is LeBron James
- Began playing basketball at age seven
- Chose South Carolina because "I felt it was the perfect fit for the way I play."
- A sport and entertainment management major

			Field G	ioals	3-Point		F-Throws		Rebounds									Scoring		
SEASON	TEAM	GP-GS	MIN/AVG	FG-FGA	FG%	3FG-3FGA	3FG%	FT-FTA	FT%	OFF	DEF	тот	AVG	PF-FO	Α	то	BLK	STL	PTS	AVG
2020-21	USC	8-3	73/9.1	10-18	.556	0-0	.000	0-2	.000	8	11	19	2.4	9-0	0	3	4	0	20	2.5
2021-22	USC	14-2	106/7.5	13-16	.813	0-0	.000	2-8	.250	10	17	27	1.9	21-0	2	9	6	4	28	2.0
2022-23	USC	5-0	14/2.8	0-0	.000	0-0	.000	1-3	.333	0	2	2	0.4	1-0	0	0	1	0	1	0.2
TOT	AL	27-5	192/7.1	23-34	.676	0-0	.000	3-13	.231	18	30	48	1.8	31-0	2	12	11	4	49	1.8

14 ELI SPARKMAN

Fr. • Guard • 6-0 • 153 • Cleveland, Tenn. // Baylor School (Chattanooga, Tenn.)

CAREER HIGHS

SUPERLATIVES

Double-figure scoring Double-figure rebounding Double-double 3+ assists 2+ steals Team high assists Team high stelas Team high stelas -

includes led, or shared team high

INSTAGRAM: elisparkmann **TWITTER:** @SparkmanEli

2022-23 GAME-BY-GAME

				Tota	al	3-Point	ers	Free t	hrows	ı	Rebo	unds	5							
Opponent	Date	GS	MIN	FG-FGA	PCT	3FG-3FGA	PCT	FT-FTA	PCT	OFF	DEF	тот	AVG	PF	Α	то	BLK	STL	PTS	AVG
South Carolina St.	11/08/2022		03:24	0-0	.000	0-0	.000	0-0	.000	0	0	0	0.0	2	1	1	0	0	0	0.0
vs Colorado St.	11/17/2022		08:05	0-1	.000	0-1	.000	2-2	1.000	0	0	0	0.0	0	1	0	0	1	2	1.0
USC Upstate	11/25/2022		01:48	0-0	.000	0-0	.000	0-0	.000	0	0	0	0.0	0	0	0	0	0	0	0.7
at George Washington	11/30/2022		03:54	0-1	.000	0-0	.000	0-0	.000	0	0	0	0.0	0	1	0	0	0	0	0.5
Texas A&M	01/14/2023		03:57	0-0	.000	0-0	.000	0-0	.000	1	1	2	0.4	1	0	0	0	1	0	0.4
at Florida	01/25/2023		02:47	0-0	.000	0-0	.000	0-0	.000	0	2	2	0.7	0	0	0	0	0	0	0.3
Totals		0	23:55	0-2	.000	0-1	.000	2-2	1.000	1	3	4	0.7	3	3	1	0	2	2	0.3

Player Averages

Games Played	Minutes/ game	Points/ game	FG Pct	3FG Pct	FT Pct	Rebounds/ game	Assists/ game	Turnovers/ game	Assist/Turnover ratio	Steals/ game	Blocks/ game
6	4.0	0.3	0.0	0.0	100.0	0.7	0.5	0.2	3.0	0.3	0.0

PLAYER BIO

2022-23

- Made Gamecock debut in 80-77 win vs. SC State (Nov. 8); had his first career assist in 3 minutes of action
- Joined the Gamecocks as a walk-on prior to the start of the academic year

PRE-SOUTH CAROLINA

- •Was a three-year starter for the Baylor School
- Member of the D2-AA East All-Region Team
- Led the Red Raiders to a state semifinal appearance and a pair of quarterfinal appearances
- Member of the National Honor Society

Personal

- Son of Jon and Libby Sparkman
- Has an older brother, Ben, who was his high school teammate at the Baylor School
- Born on Jan. 23, 2004
- International business major

CAREER STATS

				Field G	ioals	3-Poir	nt	F-Th	rows		Rebo	unds	5						Scor	ing
SEASON	TEAM	GP-GS	MIN/AVG	FG-FGA	FG%	3FG-3FGA	3FG%	FT-FTA	FT%	OFF	DEF	TOT	AVG	PF-FO	Α	то	BLK	STL	PTS A	٩VG
2022-23	USC	6-0	24/4.0	0-2	.000	0-1	.000	2-2	1.000	1	3	4	0.7	3-0	3	1	0	2	2	0.3
TOT	AL	6-0	24/4.0	0-2	.000	0-1	.000	2-2	1.000	1	3	4	0.7	3-0	3	1	0	2	2	0.3

JACOBI WRIGHT

So. • Guard • 6-2 • 188 • Fort Mill, S.C. // Legacy Early College (Greenville, S.C.)

CAREER HIGHS

Single Game Highs		
Statistic	Value	
Points	17	at Ole Miss 02/11/23
Rebounds	6	vs Georgetown 12/05/21, vs Eastern Mich. 12/30/22
Assists	6	vs Georgetown 12/05/21
Steals	2	6 times
Blocks	1	vs Florida 01/15/22, vs Davidson 11/18/22
FG Made	6	at Ole Miss 02/11/23
FG Attempts	12	vs USC Upstate 11/25/22
3FG Made	4	at Georgia 01/28/23
3FG Attempts	5	5 times
FT Made	4	vs Georgia 01/22/22, vs Tennessee 02/05/22, vs Tennessee 01/07/23
FT Attempts	5	vs Georgetown 12/05/21

SUPERLATIVES		
	'22-23	Career
Double-figure scoring	6	8
Double-figure rebounding	-	_
Double-double	-	-
3+ assists	7	17
2+ steals	3	6
Team high scoring	1	1
Team high rebounding	-	-
Team high assists	7	15
Team high steals	5	6
includes led, or shared team h	igh	



INSTAGRAM: _jacobi TWITTER: @JacobiWright

2020-21 GAME-BY-GAME

				Tota	al	3-Point	ers	Free ti	nrows		Rebo	und	5							
Opponent	Date	GS	MIN	FG-FGA	PCT	3FG-3FGA	PCT	FT-FTA	PCT	OFF	DEF	тот	AVG	PF	Α	то	BLK	STL	PTS	AVG
South Carolina St.	11/08/2022	*	32:06	4-7	.571	3-5	.600	3-4	.750	3	2	5	5.0	1	4	1	0	0	14	14.0
Clemson	11/11/2022		22:32	4-8	.500	2-2	1.000	0-0	.000	1	3	4	4.5	1	2	1	0	0	10	12.0
vs Colorado St.	11/17/2022		26:40	3-8	.375	2-4	.500	0-0	.000	0	0	0	3.0	0	2	0	0	0	8	10.7
vs Davidson	11/18/2022	*	38:33	2-7	.286	0-2	.000	1-1	1.000	0	0	0	2.3	3	2	3	1	1	5	9.3
vs Furman	11/20/2022		24:44	2-4	.500	0-1	.000	3-4	.750	0	2	2	2.2	2	0	1	0	0	7	8.8
USC Upstate	11/25/2022	*	37:47	5-12	.417	0-3	.000	0-1	.000	0	2	2	2.2	2	2	0	0	1	10	9.0
at George Washington	11/30/2022	*	24:55	0-5	.000	0-2	.000	0-0	.000	1	3	4	2.4	0	4	0	0	1	0	7.7
at Georgetown	12/03/2022		31:25	2-3	.667	0-1	.000	2-2	1.000	0	3	3	2.5	4	1	1	0	0	6	7.5
Presbyterian	12/11/2022		23:56	3-5	.600	0-0	.000	0-1	.000	0	0	0	2.2	0	3	0	0	0	6	7.3
at UAB	12/14/2022		19:51	3-7	.429	0-2	.000	0-0	.000	1	1	2	2.2	3	0	2	0	0	6	7.2
vs East Carolina	12/17/2022		30:23	1-5	.200	0-2	.000	0-0	.000	1	0	1	2.1	1	2	1	0	1	2	6.7
Western Ky.	12/22/2022		31:38	1-6	.167	1-5	.200	0-0	.000	0	5	5	2.3	0	3	1	0	0	3	6.4
Eastern Mich.	12/30/2022		28:18	2-6	.333	1-2	.500	0-0	.000	0	6	6	2.6	2	3	1	0	1	5	6.3
at Vanderbilt	01/03/2023		30:21	0-5	.000	0-3	.000	2-2	1.000	0	3	3	2.6	3	1	0	0	1	2	6.0
Tennessee	01/07/2023		25:51	1-4	.250	1-3	.333	4-4	1.000	0	0	0	2.5	0	0	1	0	0	7	6.1
at Kentucky	01/10/2023		17:00	1-3	.333	0-0	.000	2-2	1.000	3	0	3	2.5	1	0	0	0	1	4	5.9
Texas A&M	01/14/2023		24:38	1-4	.250	0-1	.000	2-4	.500	0	1	1	2.4	1	1	0	0	2	4	5.8
Ole Miss	01/17/2023		24:31	1-4	.250	1-3	.333	0-0	.000	0	1	1	2.3	2	0	0	0	0	3	5.7
Auburn	01/21/2023	*	19:18	0-1	.000	0-0	.000	0-0	.000	0	2	2	2.3	1	0	1	0	0	0	5.4
at Florida	01/25/2023	*	25:31	1-7	.143	0-1	.000	0-0	.000	0	1	1	2.3	0	2	0	0	2	2	5.2
at Georgia	01/28/2023		32:19	4-8	.500	4-5	.800	1-2	.500	0	1	1	2.2	4	2	1	0	0	13	5.6
Mississippi St.	01/31/2023		29:56	3-10	.300	1-4	.250	0-0	.000	1	0	1	2.1	3	2	1	0	0	7	5.6
Arkansas	02/04/2023		27:33	2-5	.400	0-1	.000	0-0	.000	0	1	1	2.1	2	0	0	0	0	4	5.6
at Missouri	02/07/2023	*	32:51	3-6	.500	2-4	.500	3-4	.750	0	1	1	2.0	2	4	5	0	2	11	5.8
at Ole Miss	02/11/2023	*	35:22	6-9	.667	3-5	.600	2-2	1.000	1	4	5	2.2	4	4	3	0	1	17	6.2
Totals		8	697:59	55-149	.369	21-61	.344	25-33	.758	12	42	54	2.2	42	44	24	1	14	156	6.2

Player Averages

Games Played	Minutes/ game	Points/ game	FG Pct	3FG Pct	FT Pct	Rebounds/ game	Assists/ game	Turnovers/ game	Assist/Turnover ratio	Steals/ game	Blocks/ game
25	27.9	6.2	36.9	34.4	75.8	2.2	1.8	1.0	1.8	0.6	0.0

PLAYER BIO

2022-23

- Had best game in college, scoring career-high 17 points in 64-61 road win at Ole Miss (Feb. 11); went 6-of-9 from the field and 3-of-5 from downtown; also led the team with four assists
- Started at Missouri (Feb. 7) and had 11 points, four assists and pair of steals
- Had 13 points off bench at Georgia, knocking down a career-high four 3s; first double-figure outing in SEC play of career
 Started and scored 10 points in 38 minutes in victory over USC Upstate (Nov .25)
- Played career high 39 minutes vs. Davidson (Nov. 18)
- Had 10 points and four rebounds off the bench in a 60-58
- rivalry game win vs. Clemson (Nov. 11)
 Tallied career-high 14 points in a 80-77 win vs. SC State (Nov. 8); led the team with four assists and also had five rebounds

- Appeared in 31 games making nine starts in first season on
- Averaged 3.4 points, 1.8 assists and 1.6 rebounds per game Scored season-high 11 points at Coastal Carolina (Dec. 1) and vs. Army (Dec. 22)
- Had eight points, six rebounds and six assists (both season highs)
- in a 80-67 win vs. Georgetown (Dec. 5)

 Logged four games in SEC play with four assists; team was 4-0
- in those games
 Named to the SEC Community Service Team

PRE-SOUTH CAROLINA

- > A four star prospect according to ESPN.com and the No. 4 prospect in the state
- > Spent junior and senior seasons at Legacy Early College High School
- > Averaged 16.4 points, 3.6 rebounds, 3.7 assists and 1.2 steals per game as a senior; team captain as a senior
- > As a junior, averaged 17.4 points, 3.7 rebounds, 5.3 assists and 1.7 steals per game
- > Spent sophomore season at Fort Mill High School, averaging 25.3 points per game

Personal

- > Son of Chris and Mikisha Wright
- > Has a sister, Kiana
- His advice to young people is "believe in yourself, or nobody else will, everyone's journey is different."
 Chose South Carolina because "it feels like home, the family envi-
- ronment. I felt like I fit the system, and I felt like the coaching staff and style fit me. I wanted to play at the highest level in the SEC." > Began playing basketball at the age of five
- > Lists Devin Booker as his favorite professional basketball player
- > A sport and entertainment management major

CAREER STATS

				Field G	ioals	3-Poir	nt	F-Thr	ows		Rebo	ounds	5						Sco	ring
SEASON	TEAM	GP-GS	MIN/AVG	FG-FGA	FG%	3FG-3FGA	3FG%	FT-FTA	FT%	OFF	DEF	TOT	AVG	PF-FO	Α	то	BLK	STL	PTS	AVG
2021-22	USC	30-9	465/15.5	36-113	.319	11-43	.256	20-28	.714	7	40	47	1.6	36-0	55	38	1	15	103	3.4
2022-23	USC	25-8	698/27.9	55-149	.369	21-61	.344	25-33	.758	12	42	54	2.2	42-0	44	24	1	14	156	6.2
тот	AL	55-17	1162/21.1	91-262	.347	32-104	.308	45-61	.738	19	82	101	1.8	78-0	99	62	2	29	259	4.7



2022-23 South Carolina Men's Basketball Combined Team Statistics All games

Page 1/1 as of Feb 11, 2023

Game Records

Record	Overall	Home	Away	Neutral
ALL GAMES	9-16	6-6	3-6	0-4
CONFERENCE	2-10	0-6	2-4	0-0
NON-CONFERENCE	7-6	6-0	1-2	0-4

Score by Periods

4	Team	1st	2nd	ОТ	тот
l	South Carolina	724	852	26	1602
ı	Opponents	889	897	31	1817

Team Box Score

	Blasses				Tota	I	3-Poir	nt	F-Thr	ow		Rebo	ounds	i								
NO.	Player	GP-GS	MIN	AVG	FG-FGA	FG%	3FG-3FGA	3FG%	FT-FTA	FT%	OFF	DEF	TOT	AVG	PF	DQ	Α	то	BLK	STL	PTS	AVG
23	JACKSON II, Gregory "GG"	25-23	797:16	31.9	143-363	.394	45-130	.346	61-97	.629	43	113	156	6.2	41	0	20	67	19	22	392	15.7
5	JOHNSON, Meechie	23-22	758:58	33.0	93-265	.351	54-168	.321	40-54	.741	17	73	90	3.9	37	0	78	57	1	17	280	12.2
10	BROWN, Hayden	24-24	704:23	29.3	99-231	.429	19-84	.226	52-82	.634	37	80	117	4.9	82	7	27	45	11	27	269	11.2
2	CARTER, JR., Chico	24-24	734:43	30.6	85-179	.475	46-98	.469	13-23	.565	9	34	43	1.8	40	2	40	38	1	15	229	9.5
1	WRIGHT, Jacobi	25-8	697:59	27.9	55-149	.369	21-61	.344	25-33	.758	12	42	54	2.2	42	0	44	24	1	14	156	6.2
33	GRAY, Josh	25-8	377:59	15.1	44-83	.530	0-1	.000	19-40	.475	67	74	141	5.6	56	1	11	21	22	7	107	4.3
30	HANKINS-SANFORD, Daniel	17-0	145:54	8.6	17-51	.333	2-7	.286	6-12	.500	21	20	41	2.4	12	0	4	9	1	2	42	2.5
31	BOSMANS-VERDONK, Benjamin	24-14	384:07	16.0	19-49	.388	0-0	.000	16-27	.593	43	35	78	3.3	53	1	28	37	6	10	54	2.3
12	DAVIS, Zachary	23-2	292:15	12.7	20-51	.392	3-25	.120	8-10	.800	14	33	47	2.0	26	0	15	15	3	12	51	2.2
44	COOPER JR., Ford	16-0	127:22	8.0	5-23	.217	4-19	.211	2-2	1.000	2	11	13	0.8	11	0	3	4	0	1	16	1.0
21	BENSON, Ja'Von	5-0	16:07	3.2	1-8	.125	1-4	.250	0-0	.000	0	4	4	0.8	1	0	0	1	1	0	3	0.6
14	SPARKMAN, Eli	6-0	23:55	4.0	0-2	.000	0-1	.000	2-2	1.000	1	3	4	0.7	3	0	3	1	0	2	2	0.3
4	MINOTT, Tre-Vaughn	5-0	14:03	2.8	0-0	.000	0-0	.000	1-3	.333	0	2	2	0.4	1	0	0	0	1	0	1	0.2
Tea	am										41	33	74					15				
Tot	tal	25	5075		581-1454	.400	195-598	.326	245-385	.636	307	557	864	34.6	405	11	273	334	67	129	1602	64.1
Op	ponents	25	5075		680-1445	.471	177-507	.349	280-416	.673	256	614	870	34.8	378	5	370	269	90	188	1817	72.7

Team Statistics

	USC	OPI
Scoring	1602	1817
Points per game	64.1	72.7
Scoring margin	-8.6	-
Field goals-att	581-1454	680-1445
Field goal pct	.400	.471
3 point fg-att	195-598	177-507
3-point FG pct	.326	.349
3-pt FG made per game	7.8	7.1
Free throws-att	245-385	280-416
Free throw pct	.636	.673
F-Throws made per game	9.8	11.2
Rebounds	864	870
Rebounds per game	34.6	34.8
Rebounding margin	-0.2	-
Assists	273	370
Assists per game	10.9	14.8
Turnovers	334	269
Turnovers per game	13.4	10.8
Turnover margin	-2.6	-
Assist/turnover ratio	0.8	1.4
Steals	129	188
Steals per game	5.2	7.5
Blocks	67	90
Blocks per game	2.7	3.6
Winning streak	1	-
Home win streak	0	-
Attendance	126694	71582
Home games-Avg/Game	12-10558	9-7954
Neutral site-Avg/Game	-	4-3554

Team Results

Date	Opponent		Score	Att.
11/08/2022	South Carolina St.	W	80-77	12012
11/11/2022	Clemson	W	60-58	13380
11/17/2022	vs Colorado St.	L	53-85	5017
11/18/2022	vs Davidson	L	60-69	3459
11/20/2022	vs Furman	L	60-79	1621
11/25/2022	USC Upstate	w	68-53	9347
11/30/2022	at George Washington	L	55-79	2216
12/03/2022	at Georgetown	Wot	74-71	5391
12/11/2022	Presbyterian	W	68-57	9276
12/14/2022	at UAB	L	70-84	5126
12/17/2022	vs East Carolina	L	56-64	4117
12/22/2022	Western Ky.	W	65-58	9163
12/30/2022	Eastern Mich.	w	74-64	9023
01/03/2023	at Vanderbilt	Lot	79-84	6344
01/07/2023	Tennessee	L	42-85	10704
01/10/2023	at Kentucky	W	71-68	19393
01/14/2023	Texas A&M	L	53-94	10883
01/17/2023	Ole Miss	L	58-70	9171
01/21/2023	Auburn	L	66-81	13048
01/25/2023	at Florida	L	60-81	7831
01/28/2023	at Georgia	Lot	78-81	10523
01/31/2023	Mississippi St.	L	51-66	9129
02/04/2023	Arkansas	L	63-65	11558
02/07/2023	at Missouri	L	74-83	8830
02/11/2023	at Ole Miss	w	64-61	5928





2022-23 South Carolina Men's Basketball Combined Team Statistics In Conference games

Page 1/1 as of Feb 11, 2023

Game Records

Record	Overall	Home	Away	Neutral
ALL GAMES	2-10	0-6	2-4	0-0
CONFERENCE	2-10	0-6	2-4	0-0
NON-CONFERENCE	0-0	0-0	0-0	0-0

Score by Periods

Team	1st	2nd	ОТ	тот
South Carolina	343	399	17	759
Opponents	445	449	25	919

Team Box Score

No	Player				Tota	ıl	3-Poir	nt	F-Thre	ow		Rebounds										
NO.	Flayer	GP-GS	MIN	AVG	FG-FGA	FG%	3FG-3FGA	3FG%	FT-FTA	FT%	OFF	DEF	TOT	AVG	PF	DQ	Α	то	BLK	STL	PTS	AVG
23	JACKSON II, Gregory "GG"	12-10	364:34	30.4	59-164	.360	20-63	.317	31-51	.608	14	44	58	4.8	17	0	12	33	6	12	169	14.1
5	JOHNSON, Meechie	12-12	418:15	34.9	51-143	.357	28-89	.315	29-32	.906	8	35	43	3.6	20	0	37	36	0	8	159	13.3
10	BROWN, Hayden	11-11	295:09	26.8	46-105	.438	9-38	.237	18-31	.581	19	27	46	4.2	41	5	13	17	3	17	119	10.8
2	CARTER, JR., Chico	12-12	361:03	30.1	35-77	.455	18-43	.419	5-8	.625	4	18	22	1.8	23	2	19	21	1	7	93	7.8
33	GRAY, Josh	12-8	230:55	19.2	32-61	.525	0-1	.000	12-25	.480	42	47	89	7.4	28	0	6	14	9	6	76	6.3
1	WRIGHT, Jacobi	12-4	325:11	27.1	23-66	.348	12-30	.400	16-20	.800	5	15	20	1.7	23	0	16	12	0	9	74	6.2
12	DAVIS, Zachary	12-1	159:28	13.3	11-25	.440	2-11	.182	8-9	.889	5	16	21	1.8	19	0	10	9	2	7	32	2.7
30	HANKINS-SANFORD, Daniel	8-0	63:47	8.0	8-20	.400	2-3	.667	0-0	.000	5	4	9	1.1	7	0	1	2	0	2	18	2.3
44	COOPER JR., Ford	6-0	46:21	7.7	3-10	.300	3-9	.333	0-0	.000	1	3	4	0.7	4	0	1	3	0	0	9	1.5
31	BOSMANS-VERDONK, Benjamin	12-2	161:04	13.4	1-8	.125	0-0	.000	7-10	.700	11	14	25	2.1	25	1	9	14	3	3	9	0.8
4	MINOTT, Tre-Vaughn	3-0	10:38	3.5	0-0	.000	0-0	.000	1-3	.333	0	2	2	0.7	0	0	0	0	1	0	1	0.3
21	BENSON, Ja'Von	3-0	06:50	2.3	0-2	.000	0-0	.000	0-0	.000	0	1	1	0.3	0	0	0	1	1	0	0	0.0
14	SPARKMAN, Eli	2-0	06:44	3.4	0-0	.000	0-0	.000	0-0	.000	1	3	4	2.0	1	0	0	0	0	1	0	0.0
Tea	m										19	20	39					7				
Tot	al	12	2450		269-681	.395	94-287	.328	127-189	.672	134	249	383	31.9	208	8	124	169	26	72	759	63.3
Op	ponents	12	2450		335-692	.484	80-229	.349	169-242	.698	136	304	440	36.7	179	3	190	129	51	100	919	76.6

Team Statistics

	USC	OPF
Scoring	759	919
Points per game	63.3	76.6
Scoring margin	-13.3	-
Field goals-att	269-681	335-692
Field goal pct	.395	.484
3 point fg-att	94-287	80-229
3-point FG pct	.328	.349
3-pt FG made per game	7.8	6.7
Free throws-att	127-189	169-242
Free throw pct	.672	.698
F-Throws made per game	10.6	14.1
Rebounds	383	440
Rebounds per game	31.9	36.7
Rebounding margin	-4.8	-
Assists	124	190
Assists per game	10.3	15.8
Turnovers	169	129
Turnovers per game	14.1	10.8
Turnover margin	-3.3	-
Assist/turnover ratio	0.7	1.5
Steals	72	100
Steals per game	6.0	8.3
Blocks	26	51
Blocks per game	2.2	4.3
Winning streak	1	
Home win streak	0	-
Attendance	64493	58849
Home games-Avg/Game	6-10749	6-9808
Neutral site-Avg/Game	-	0-0

Team Results

Date	Opponent		Score	Att.
01/03/2023	at Vanderbilt	Lot	79-84	6344
01/07/2023	Tennessee	L	42-85	10704
01/10/2023	at Kentucky	W	71-68	19393
01/14/2023	Texas A&M	L	53-94	10883
01/17/2023	Ole Miss	L	58-70	9171
01/21/2023	Auburn	L	66-81	13048
01/25/2023	at Florida	L	60-81	7831
01/28/2023	at Georgia	Lot	78-81	10523
01/31/2023	Mississippi St.	L	51-66	9129
02/04/2023	Arkansas	L	63-65	11558
02/07/2023	at Missouri	L	74-83	8830
02/11/2023	at Ole Miss	W	64-61	5928





2022-23 South Carolina Men's Basketball Category Leaders All games

Page 1/3 as of Feb 11, 2023

P	O	i	n	t	c
	v				-

##	Player	G	Pts	Pts/G
23	Jackson II, Gregory "GG"	25	392	15.7
5	Johnson, Meechie	23	280	12.2
10	Brown, Hayden	24	269	11.2
2	Carter, Jr., Chico	24	229	9.5
1	Wright, Jacobi	25	156	6.2
33	Gray, Josh	25	107	4.3
31	Bosmans-Verdonk, Benjamin	24	54	2.3
12	Davis, Zachary	23	51	2.2
30	Hankins-Sanford, Daniel	17	42	2.5
44	Cooper Jr., Ford	16	16	1.0
21	Benson, Ja'Von	5	3	0.6
14	Sparkman, Eli	6	2	0.3
4	Minott, Tre-Vaughn	5	1	0.2

Field Goal Percentage

	a doar i creciitage			
##	Player	FG	Att	Pct
33	Gray, Josh	44	83	.530
2	Carter, Jr., Chico	85	179	.475
10	Brown, Hayden	99	231	.429
23	Jackson II, Gregory "GG"	143	363	.394
12	Davis, Zachary	20	51	.392
31	Bosmans-Verdonk, Benjamin	19	49	.388
1	Wright, Jacobi	55	149	.369
5	Johnson, Meechie	93	265	.351
30	Hankins-Sanford, Daniel	17	51	.333
44	Cooper Jr., Ford	5	23	.217
21	Benson, Ja'Von	1	8	.125

3-Point FG Percentage

##	Player	3FG	Att	Pct
2	Carter, Jr., Chico	46	98	.469
23	Jackson II, Gregory "GG"	45	130	.346
1	Wright, Jacobi	21	61	.344
5	Johnson, Meechie	54	168	.321
30	Hankins-Sanford, Daniel	2	7	.286
21	Benson, Ja'Von	1	4	.250
10	Brown, Hayden	19	84	.226
44	Cooper Jr., Ford	4	19	.211
12	Davis, Zachary	3	25	.120

Scoring Average

##	Player	G	Pts	Pts/G
23	Jackson II, Gregory "GG"	25	392	15.7
5	Johnson, Meechie	23	280	12.2
10	Brown, Hayden	24	269	11.2
2	Carter, Jr., Chico	24	229	9.5
1	Wright, Jacobi	25	156	6.2
33	Gray, Josh	25	107	4.3
30	Hankins-Sanford, Daniel	17	42	2.5
31	Bosmans-Verdonk, Benjamin	24	54	2.3
12	Davis, Zachary	23	51	2.2
44	Cooper Jr., Ford	16	16	1.0
21	Benson, Ja'Von	5	3	0.6
14	Sparkman, Eli	6	2	0.3
4	Minott, Tre-Vaughn	5	1	0.2

Field Goal Attempts

##	Player	G	Att	Att/G
23	Jackson II, Gregory "GG"	25	363	14.5
5	Johnson, Meechie	23	265	11.5
10	Brown, Hayden	24	231	9.6
2	Carter, Jr., Chico	24	179	7.5
1	Wright, Jacobi	25	149	6.0

Field Goals Made

##	Player	G	Made	Made/G
23	Jackson II, Gregory "GG"	25	143	5.7
10	Brown, Hayden	24	99	4.1
5	Johnson, Meechie	23	93	4.0
2	Carter, Jr., Chico	24	85	3.5
1	Wright, Jacobi	25	55	2.2

3-Point FG Attempts

_				
##	Player	G	Att	Att/G
5	Johnson, Meechie	23	168	7.3
23	Jackson II, Gregory "GG"	25	130	5.2
2	Carter, Jr., Chico	24	98	4.1
10	Brown, Hayden	24	84	3.5
1	Wright, Jacobi	25	61	2.4

3-Point FG Made

J-1 (5-1 Office of Made			
##	Player	G	Made	Made/G
5	Johnson, Meechie	23	54	2.3
2	Carter, Jr., Chico	24	46	1.9
23	Jackson II, Gregory "GG"	25	45	1.8
1	Wright, Jacobi	25	21	0.8
10	Brown, Hayden	24	19	0.8





2022-23 South Carolina Men's Basketball **Category Leaders** All games

Page 2/3 as of Feb 11, 2023

Eroo	Throw	Percentage
rree	Inrow	Percentage

##	Player	Made	Att	Pct
14	Sparkman, Eli	2	2	1.000
44	Cooper Jr., Ford	2	2	1.000
12	Davis, Zachary	8	10	.800
1	Wright, Jacobi	25	33	.758
5	Johnson, Meechie	40	54	.741
10	Brown, Hayden	52	82	.634
23	Jackson II, Gregory "GG"	61	97	.629
31	Bosmans-Verdonk, Benjamin	16	27	.593
2	Carter, Jr., Chico	13	23	.565
30	Hankins-Sanford, Daniel	6	12	.500
33	Gray, Josh	19	40	.475
4	Minott, Tre-Vaughn	1	3	.333

Free Throws Made

Free Throw Attempts

##	Player	G	Att	Att/G
23	Jackson II, Gregory "GG"	25	97	3.9
10	Brown, Hayden	24	82	3.4
5	Johnson, Meechie	23	54	2.3
33	Gray, Josh	25	40	1.6
1	Wright, Jacobi	25	33	1.3

##	Player	G	Made	Made/G
23	Jackson II, Gregory "GG"	25	61	2.4
10	Brown, Hayden	24	52	2.2
5	Johnson, Meechie	23	40	1.7
1	Wright, Jacobi	25	25	1.0
33	Gray, Josh	25	19	0.8

Rebounds

##	Player	G	Reb	Reb/G
23	Jackson II, Gregory "GG"	25	156	6.2
33	Gray, Josh	25	141	5.6
10	Brown, Hayden	24	117	4.9
5	Johnson, Meechie	23	90	3.9
31	Bosmans-Verdonk, Benjamin	24	78	3.3

Assists

##	Player	G	Ast	Ast/G
5	Johnson, Meechie	23	78	3.4
1	Wright, Jacobi	25	44	1.8
2	Carter, Jr., Chico	24	40	1.7
31	Bosmans-Verdonk, Benjamin	24	28	1.2
10	Brown, Hayden	24	27	1.1

Rebounds Average

##	Player	G	Reb	Reb/G
23	Jackson II, Gregory "GG"	25	156	6.2
33	Gray, Josh	25	141	5.6
10	Brown, Hayden	24	117	4.9
5	Johnson, Meechie	23	90	3.9
31	Bosmans-Verdonk, Benjamin	24	78	3.3

Steals

##	Player	G	Stl	StI/G
10	Brown, Hayden	24	27	1.1
23	Jackson II, Gregory "GG"	25	22	0.9
5	Johnson, Meechie	23	17	0.7
2	Carter, Jr., Chico	24	15	0.6
1	Wright, Jacobi	25	14	0.6

Offensive Rebounds

•	Jii Cii Si Ce Remourius				
##	Player	G	OReb	OReb/G	
33	Gray, Josh	25	67	2.7	
23	Jackson II, Gregory "GG"	25	43	1.7	
31	Bosmans-Verdonk, Benjamin	24	43	1.8	
10	Brown, Hayden	24	37	1.5	
30	Hankins-Sanford, Daniel	17	21	1.2	

Blocked Shots

0.00	Siocked Silots			
##	Player	G	Blk	Blk/G
33	Gray, Josh	25	22	0.9
23	Jackson II, Gregory "GG"	25	19	0.8
10	Brown, Hayden	24	11	0.5
31	Bosmans-Verdonk, Benjamin	24	6	0.3
12	Davis, Zachary	23	3	0.1

Defensive Rebounds

##	Player	G	DReb	DReb/G
23	Jackson II, Gregory "GG"	25	113	4.5
10	Brown, Hayden	24	80	3.3
33	Gray, Josh	25	74	3.0
5	Johnson, Meechie	23	73	3.2
1	Wright, Jacobi	25	42	1.7

Minutes

##	Player	G	Min	Min/G
23	Jackson II, Gregory "GG"	25	797	31:53
5	Johnson, Meechie	23	759	32:60
2	Carter, Jr., Chico	24	735	30:37
10	Brown, Hayden	24	704	29:21
1	Wright, Jacobi	25	698	27:55

Fouls

##	Player	G	PF	PF/G
10	Brown, Hayden	24	82	3.4
33	Gray, Josh	25	56	2.2
31	Bosmans-Verdonk, Benjamin	24	53	2.2
1	Wright, Jacobi	25	42	1.7
23	Jackson II. Gregory "GG"	25	41	1.6

Turnovers

IuII	Turriovers				
##	Player	G	TO	TO/G	
23	Jackson II, Gregory "GG"	25	67	2.7	
5	Johnson, Meechie	23	57	2.5	
10	Brown, Hayden	24	45	1.9	
2	Carter, Jr., Chico	24	38	1.6	
31	Bosmans-Verdonk, Benjamin	24	37	1.5	





2022-23 South Carolina Men's Basketball Category Leaders All games

Page 3/3 as of Feb 11, 2023

Foul Outs

##	Player	G	FO
10	Brown, Hayden	24	7
2	Carter, Jr., Chico	24	2
33	Gray, Josh	25	1
31	Bosmans-Verdonk, Benjamin	24	1





Page 1/4 as of Feb 11, 2023

South Carolina - Individual Game Highs

South Carolina - Individual Game Highs			
POINTS	30		Gregory "GG" Jackson II vs Auburn (01/21/2023)
	26		Meechie Johnson at Kentucky (01/10/2023)
	26		Chico Carter, Jr. vs Davidson (N) (11/18/2022)
	25		Meechie Johnson vs Western Ky. (12/22/2022)
	24		Chico Carter, Jr. at Vanderbilt (01/03/2023)
	24		Gregory "GG" Jackson II vs Eastern Mich. (12/30/2022)
FIELD GOALS MADE	10		Gregory "GG" Jackson II vs Auburn (01/21/2023)
	9		Josh Gray vs Arkansas (02/04/2023)
	9		Meechie Johnson at Kentucky (01/10/2023)
	9		Chico Carter, Jr. at Vanderbilt (01/03/2023)
	9		Gregory "GG" Jackson II vs Eastern Mich. (12/30/2022)
	9		Gregory "GG" Jackson II at Georgetown (12/03/2022)
	9		Chico Carter, Jr. vs Davidson (N) (11/18/2022)
FIELD GOAL ATTEMPTS	21		Gregory "GG" Jackson II vs Auburn (01/21/2023)
FIELD GOAL ATTEMPTS	1 :		
TITLD COAL DEDCENTAGE (: E . I)	20	(6.7)	Gregory "GG" Jackson II vs Ole Miss (01/17/2023)
FIELD GOAL PERCENTAGE (min 5 made)	.857	(6-7)	Chico Carter, Jr. vs Eastern Mich. (12/30/2022)
	.700	(7-10)	Hayden Brown at Georgia (01/28/2023)
3 PT FG MADE	6		Meechie Johnson at Kentucky (01/10/2023)
	6		Meechie Johnson vs Western Ky. (12/22/2022)
	6		Chico Carter, Jr. vs Davidson (N) (11/18/2022)
3 PT FG ATTEMPTS	11		Meechie Johnson vs Western Ky. (12/22/2022)
	10		Meechie Johnson at Kentucky (01/10/2023)
	10		Meechie Johnson at Georgetown (12/03/2022)
3 PT FG PERCENTAGE (min 2 made)	1.000	(4-4)	Chico Carter, Jr. at UAB (12/14/2022)
	1.000	(2-2)	Gregory "GG" Jackson II at Kentucky (01/10/2023)
	1.000	(2-2)	Jacobi Wright vs Clemson (11/11/2022)
	1.000	(2-2)	Gregory "GG" Jackson II vs South Carolina St. (11/08/2022)
FREE THROWS MADE	9	, ,	Hayden Brown vs South Carolina St. (11/08/2022)
	6		Meechie Johnson vs Auburn (01/21/2023)
	6		Gregory "GG" Jackson II vs Auburn (01/21/2023)
	6		Meechie Johnson vs Tennessee (01/07/2023)
	6		Hayden Brown vs Eastern Mich. (12/30/2022)
FREE THROW ATTEMPTS	12		Hayden Brown vs South Carolina St. (11/08/2022)
TREE TIMOW ATTEM 13	10		Hayden Brown vs Eastern Mich. (12/30/2022)
FREE THROW PERCENTAGE (min 3 made)	1.000	(6-6)	Meechie Johnson vs Auburn (01/21/2023)
FREE THROW PERCENTAGE (IIIIII 3 IIIaue)	1.000	(6-6)	Meechie Johnson vs Tennessee (01/07/2023)
	- 1 :		
	1.000	(4-4)	Jacobi Wright vs Tennessee (01/07/2023) Hayden Brown vs Davidson (N) (11/18/2022)
	1.000	(4-4)	
	1.000	(3-3)	Hayden Brown vs East Carolina (N) (12/17/2022)
	1.000	(3-3)	Hayden Brown vs USC Upstate (11/25/2022)
PEDGUNDS	1.000	(3-3)	Daniel Hankins-Sanford vs South Carolina St. (11/08/2022)
REBOUNDS	16		Gregory "GG" Jackson II vs Western Ky. (12/22/2022)
	14		Josh Gray vs Arkansas (02/04/2023)
	14		Josh Gray vs Mississippi St. (01/31/2023)
ASSISTS	8		Meechie Johnson at Georgetown (12/03/2022)
	7		Meechie Johnson at UAB (12/14/2022)
STEALS	4		Hayden Brown vs Arkansas (02/04/2023)
	4		Gregory "GG" Jackson II at Georgia (01/28/2023)
BLOCKED SHOTS	3		Gregory "GG" Jackson II at George Washington
			(11/30/2022)
	3		Hayden Brown vs Davidson (N) (11/18/2022)
	3		Josh Gray vs Clemson (11/11/2022)
TURNOVERS	7		Meechie Johnson vs Mississippi St. (01/31/2023)
	7		Gregory "GG" Jackson II at Georgia (01/28/2023)
	7		Benjamin Bosmans-Verdonk vs Clemson (11/11/2022)
			•





Page 2/4 as of Feb 11, 2023

South Carolina - Individual Game Highs

FOULS	5	Hayden Brown at Georgia (01/28/2023)
	5	Hayden Brown at Florida (01/25/2023)
	5	Chico Carter, Jr. vs Auburn (01/21/2023)
	5	Hayden Brown vs Ole Miss (01/17/2023)
	5	Chico Carter, Jr. vs Ole Miss (01/17/2023)
	5	Hayden Brown at Kentucky (01/10/2023)
	5	Hayden Brown at Vanderbilt (01/03/2023)
	5	Benjamin Bosmans-Verdonk at Vanderbilt (01/03/2023)
	5	Hayden Brown at Georgetown (12/03/2022)
	5	Hayden Brown vs USC Upstate (11/25/2022)
	5	Josh Gray vs South Carolina St. (11/08/2022)





Page 3/4 as of Feb 11, 2023

Opponent - Individual Game Highs			
POINTS	36		Emoni Bates vs Eastern Mich. (12/30/2022)
	28		Dayvion McKnight vs Western Ky. (12/22/2022)
	27		Johni Broome vs Auburn (01/21/2023)
	25		KJ Buffen at UAB (12/14/2022)
	24		Ezra Manjon at Vanderbilt (01/03/2023)
	24		James Bishop at George Washington (11/30/2022)
	24		James Moors vs Colorado St. (N) (11/17/2022)
FIELD GOALS MADE	13		Emoni Bates vs Eastern Mich. (12/30/2022)
	12		Johni Broome vs Auburn (01/21/2023)
FIELD GOAL ATTEMPTS	25		Emoni Bates vs Eastern Mich. (12/30/2022)
	19		James Bishop at George Washington (11/30/2022)
FIELD GOAL PERCENTAGE (min 5 made)	1.000	(10-10)	·
TIELD COAL I ENCENTAGE (IIIII 5 IIIdae)	.833	(10-12)	
	.833	(5-6)	Patrick Cartier vs Colorado St. (N) (11/17/2022)
3 PT FG MADE	8	(5 0)	Emoni Bates vs Eastern Mich. (12/30/2022)
3111G PIADE	5		Mardrez McBride at Georgia (01/28/2023)
	5		Matthew Murrell vs Ole Miss (01/17/2023)
	5		Jordan Walker at UAB (12/14/2022)
	5		James Bishop at George Washington (11/30/2022)
3 PT FG ATTEMPTS	15		Emoni Bates vs Eastern Mich. (12/30/2022)
31116 ATTEM 13	12		Jordan Walker at UAB (12/14/2022)
3 PT FG PERCENTAGE (min 2 made)	1.000	(2-2)	James Moors vs Colorado St. (N) (11/17/2022)
SFITGFERGERIAGE (IIIII 2 IIIaue)	.750	(3-4)	Jordan Wright at Vanderbilt (01/03/2023)
	.750	(3-4)	Garrett Hien vs Furman (N) (11/20/2022)
FREE THROWS MADE	10	(3 4)	Kario Oquendo at Georgia (01/28/2023)
TREE TIROWS MADE	10		Liam Robbins at Vanderbilt (01/03/2023)
FREE THROW ATTEMPTS	15		Kario Oquendo at Georgia (01/28/2023)
TREE THROW ATTEMPTS	15		Liam Robbins at Vanderbilt (01/03/2023)
FREE THROW PERCENTAGE (min 3 made)	1.000	(6-6)	Jusaun Holt at Georgia (01/28/2023)
THEE TIMOW I ENCENTAGE (IIIII 5 IIIdae)	1.000	(6-6)	Jay Heath at Georgetown (12/03/2022)
	1.000	(5-5)	Kobe Brown at Missouri (02/07/2023)
	1.000	(5-5)	Jordan Walker at UAB (12/14/2022)
	1.000	(4-4)	Nick Honor at Missouri (02/07/2023)
	1.000	(4-4)	Sean East II at Missouri (02/07/2023)
	1.000	(4-4)	Will Richard at Florida (01/25/2023)
	1.000	(4-4)	Zep Jasper vs Auburn (01/21/2023)
	1.000	(4-4)	Jayveous McKinnis vs Ole Miss (01/17/2023)
	1.000	(4-4)	KJ Buffen at UAB (12/14/2022)
	1.000	(4-4)	Foster Loyer vs Davidson (N) (11/18/2022)
	1.000	(3-3)	Myreon Jones at Florida (01/25/2023)
	1.000	(3-3)	Johni Broome vs Auburn (01/21/2023)
	1.000	(3-3)	Eric Gaines at UAB (12/14/2022)
	1.000	(3-3)	James Bishop at George Washington (11/30/2022)
REBOUNDS	12	(/	Oscar Tshiebwe at Kentucky (01/10/2023)
	11		Johni Broome vs Auburn (01/21/2023)
	11		Henry Coleman III vs Texas A&M (01/14/2023)
ASSISTS	12		Wendell Green Jr. vs Auburn (01/21/2023)
	9		Terry Roberts at Georgia (01/28/2023)
STEALS	5		D'Moi Hodge at Missouri (02/07/2023)
<u> </u>	5		Jusaun Holt at Georgia (01/28/2023)
BLOCKED SHOTS	6		Liam Robbins at Vanderbilt (01/03/2023)
	4		Colin Castleton at Florida (01/25/2023)
			: Some Subdectiff at Florida (O1/25/2025)





Page 4/4 as of Feb 11, 2023

Opponent - Individual Game Highs

opponent marriada camo mgne		
TURNOVERS	6	Trae Broadnax vs USC Upstate (11/25/2022)
	4	Shakeel Moore vs Mississippi St. (01/31/2023)
	4	Terry Roberts at Georgia (01/28/2023)
	4	Wendell Green Jr. vs Auburn (01/21/2023)
	4	Javon Small vs East Carolina (N) (12/17/2022)
	4	Brendan Adams at George Washington (11/30/2022)
	4	James Bishop at George Washington (11/30/2022)
	4	Jalen Slawson vs Furman (N) (11/20/2022)
	4	Garrett Hien vs Furman (N) (11/20/2022)
	4	Foster Loyer vs Davidson (N) (11/18/2022)
FOULS	5	Matthew Murrell at Ole Miss (02/11/2023)
	5	Jason Jitoboh at Florida (01/25/2023)
	5	Niels Lane at Florida (01/25/2023)
	5	Jairus Hamilton vs Western Ky. (12/22/2022)
	5	Baylor Hebb vs Colorado St. (N) (11/17/2022)





Page 1/4 as of Feb 11, 2023

South Carolina - Game Highs

South Carolina - Game Highs			
POINTS	80		South Carolina St. (11/08/2022)
	79		at Vanderbilt (01/03/2023)
	78		at Georgia (01/28/2023)
	74		at Missouri (02/07/2023)
	74		Eastern Mich. (12/30/2022)
	74		at Georgetown (12/03/2022)
FIELD GOALS MADE	30		at Vanderbilt (01/03/2023)
	28		at Georgia (01/28/2023)
	28		Eastern Mich. (12/30/2022)
	28		at Georgetown (12/03/2022)
	28		USC Upstate (11/25/2022)
FIELD GOAL ATTEMPTS	72		at Vanderbilt (01/03/2023)
	68		at Georgia (01/28/2023)
FIELD GOAL PERCENTAGE	.520	(26-50)	at Missouri (02/07/2023)
	.491	(27-55)	Presbyterian (12/11/2022)
3 PT FG MADE	13		at Georgia (01/28/2023)
	11		at Kentucky (01/10/2023)
3 PT FG ATTEMPTS	31		at Georgia (01/28/2023)
	31		at Georgetown (12/03/2022)
3 PT FG PERCENTAGE	.550	(11-20)	at Kentucky (01/10/2023)
	.419	(13-31)	at Georgia (01/28/2023)
FREE THROWS MADE	21		South Carolina St. (11/08/2022)
	19		Auburn (01/21/2023)
FREE THROW ATTEMPTS	32		South Carolina St. (11/08/2022)
	25		Western Ky. (12/22/2022)
FREE THROW PERCENTAGE	.933	(14-15)	Tennessee (01/07/2023)
	.857	(6-7)	at Kentucky (01/10/2023)
REBOUNDS	51		Western Ky. (12/22/2022)
	50		Clemson (11/11/2022)
ASSISTS	18		at Missouri (02/07/2023)
	18		at Georgetown (12/03/2022)
STEALS	10		Tennessee (01/07/2023)
	8		Mississippi St. (01/31/2023)
	8		vs Davidson (N) (11/18/2022)
BLOCKED SHOTS	7		vs Davidson (N) (11/18/2022)
	5		Tennessee (01/07/2023)
	5		South Carolina St. (11/08/2022)
TURNOVERS	19		Clemson (11/11/2022)
	18		Mississippi St. (01/31/2023)
	18		at Georgia (01/28/2023)
	18		Tennessee (01/07/2023)
FOULS	25		at Vanderbilt (01/03/2023)
	23		Auburn (01/21/2023)





Page 2/4 as of Feb 11, 2023

Opponent - Game Highs

Opponent - Game Highs			
POINTS	94		Texas A&M (01/14/2023)
	85		Tennessee (01/07/2023)
	85		vs Colorado St. (N) (11/17/2022)
	84		at Vanderbilt (01/03/2023)
	84		at UAB (12/14/2022)
FIELD GOALS MADE	35		Tennessee (01/07/2023)
	35		vs Colorado St. (N) (11/17/2022)
FIELD GOAL ATTEMPTS	68		Tennessee (01/07/2023)
	67		at UAB (12/14/2022)
FIELD GOAL PERCENTAGE	.583	(35-60)	vs Colorado St. (N) (11/17/2022)
	.548	(34-62)	Texas A&M (01/14/2023)
3 PT FG MADE	12		at Missouri (02/07/2023)
	12		at George Washington (11/30/2022)
	12		vs Furman (N) (11/20/2022)
3 PT FG ATTEMPTS	28		Eastern Mich. (12/30/2022)
	27		at Florida (01/25/2023)
	27		at George Washington (11/30/2022)
	27		vs Furman (N) (11/20/2022)
3 PT FG PERCENTAGE	.480	(12-25)	at Missouri (02/07/2023)
	.455	(10-22)	Tennessee (01/07/2023)
FREE THROWS MADE	23		at Georgia (01/28/2023)
	23		at Vanderbilt (01/03/2023)
FREE THROW ATTEMPTS	35		at Vanderbilt (01/03/2023)
	29		at Georgia (01/28/2023)
FREE THROW PERCENTAGE	.941	(16-17)	at UAB (12/14/2022)
	.889	(8-9)	vs Davidson (N) (11/18/2022)
REBOUNDS	48		Texas A&M (01/14/2023)
	48		Tennessee (01/07/2023)
ASSISTS	22		vs Furman (N) (11/20/2022)
	21		at Florida (01/25/2023)
	21		at George Washington (11/30/2022)
STEALS	15		at Georgia (01/28/2023)
	13		Tennessee (01/07/2023)
	13		at Georgetown (12/03/2022)
BLOCKED SHOTS	9		at Florida (01/25/2023)
	7		at Vanderbilt (01/03/2023)
TURNOVERS	16		Mississippi St. (01/31/2023)
	14		Tennessee (01/07/2023)
FOULS	24		South Carolina St. (11/08/2022)
	18		Tennessee (01/07/2023)
	18		Western Ky. (12/22/2022)





Page 3/4 as of Feb 11, 2023

South Carolina - Game Lows

South Carolina - Game Lows			
POINTS	42		Tennessee (01/07/2023)
	51		Mississippi St. (01/31/2023)
	53		Texas A&M (01/14/2023)
	53		vs Colorado St. (N) (11/17/2022)
	55		at George Washington (11/30/2022)
FIELD GOALS MADE	12		Tennessee (01/07/2023)
	18		Mississippi St. (01/31/2023)
FIELD GOAL ATTEMPTS	48		Tennessee (01/07/2023)
	49		vs Furman (N) (11/20/2022)
FIELD GOAL PERCENTAGE	.250	(12-48)	Tennessee (01/07/2023)
	.311	(19-61)	vs Colorado St. (N) (11/17/2022)
3 PT FG MADE	4		Tennessee (01/07/2023)
	4		USC Upstate (11/25/2022)
3 PT FG ATTEMPTS	14		at Florida (01/25/2023)
	18		USC Upstate (11/25/2022)
	18		vs Davidson (N) (11/18/2022)
3 PT FG PERCENTAGE	.154	(4-26)	Tennessee (01/07/2023)
	.222	(4-18)	USC Upstate (11/25/2022)
FREE THROWS MADE	5		at George Washington (11/30/2022)
	6		at Kentucky (01/10/2023)
	6		Presbyterian (12/11/2022)
	6		Clemson (11/11/2022)
FREE THROW ATTEMPTS	7		at Kentucky (01/10/2023)
	9		at George Washington (11/30/2022)
	9		vs Colorado St. (N) (11/17/2022)
FREE THROW PERCENTAGE	.462	(6-13)	Clemson (11/11/2022)
	.480	(12-25)	Western Ky. (12/22/2022)
REBOUNDS	16		Texas A&M (01/14/2023)
	21		Tennessee (01/07/2023)
ASSISTS	5		Tennessee (01/07/2023)
	6		vs East Carolina (N) (12/17/2022)
STEALS	2		at Kentucky (01/10/2023)
	2		Western Ky. (12/22/2022)
BLOCKED SHOTS	0		at Georgetown (12/03/2022)
	1		Mississippi St. (01/31/2023)
	1		Ole Miss (01/17/2023)
	1		at Kentucky (01/10/2023)
	1		at Vanderbilt (01/03/2023)
	1		vs East Carolina (N) (12/17/2022)
TURNOVERS	6		Presbyterian (12/11/2022)
	8		USC Upstate (11/25/2022)
FOULS	9		Presbyterian (12/11/2022)
	10		Eastern Mich. (12/30/2022)
	10		vs Furman (N) (11/20/2022)





Page 4/4 as of Feb 11, 2023

57	Opponent - Game Lows			
S8	POINTS	53		USC Upstate (11/25/2022)
S8		57		Presbyterian (12/11/2022)
61		58		Western Ky. (12/22/2022)
A Cole Miss (02/11/2023)		58		Clemson (11/11/2022)
FIELD GOAL ATTEMPTS		61		at Ole Miss (02/11/2023)
FIELD GOAL ATTEMPTS	FIELD GOALS MADE	20		at Ole Miss (02/11/2023)
FIELD GOAL PERCENTAGE		20		Western Ky. (12/22/2022)
Section Sect	FIELD GOAL ATTEMPTS	44		vs East Carolina (N) (12/17/2022)
3 PT FG MADE 2 USC Upstate (11/25/2022) 3 Auburn (01/21/2023) 4 Auburn (01/21/2022) 3 Auburn (01/21/2023) 4 Auburn (01/21/2023) 4 Auburn (01/21/2023) 4 Auburn (01/21/2022) 5 Auburn		46		Presbyterian (12/11/2022)
3 PT FG MADE 2 USC Upstate (11/25/2022) 3 Mississippi St. (01/31/2023) 3 Auburn (01/21/2023) 3 at kentucky (01/10/2023) 4 description (12/10/2023) 4 description (12/10/2023) 4 description (12/10/2022) 4 description (12/10/2022) 4 description (12/10/2022) 4 description (12/10/2022) 5 description (12/10/2023) 6 description (12/10/2023) 7	FIELD GOAL PERCENTAGE	.364	(20-55)	Western Ky. (12/22/2022)
3		.370	(20-54)	at Ole Miss (02/11/2023)
3	3 PT FG MADE	2		USC Upstate (11/25/2022)
at Kentucky (01/10/2023) 3 at Kentucky (01/10/2023) 3 at Georgetown (12/03/2022) 3 pt FG ATTEMPTS 10 at Kentucky (01/10/2023) 112 uSC Upstate (11/15/2022) 12 uSC Upstate (11/15/2022) 13 pt FG PERCENTAGE 136 (3-22) Mestern Ky. (12/22/2022) 167 (3-18) at Georgetown (12/03/2022) 167 (2-12) uSC Upstate (11/15/2022) 168 use the present of		3		Mississippi St. (01/31/2023)
3 Western Ky. (12/22/2022) at Georgetown (12/03/2022) at Georgetown (12/03/2023) at Georgetown (12/03/2023) steep term (12/03/2022) steep term (12/03/2023) st		3		Auburn (01/21/2023)
3 at Georgetown (12/03/2022) 3 PT FG ATTEMPTS 10 at Kentucky (01/10/2023) 12 Mississippi St. (01/31/2023) 12 USC Upstate (11/25/2022) 3 PT FG PERCENTAGE 136 (3-22) Western Ky. (12/22/2022) 167 (3-18) at Georgetown (12/03/2022) 167 (2-12) USC Upstate (11/25/2022) 168 4 Presbyterian (12/11/2022) 169 Presbyterian (12/11/2022) 160 Presbyterian (12/11/2022) 160 Presbyterian (12/11/2022) 160 Presbyterian (12/11/2022) 160 Presbyterian (12/11/2022) 161 Presbyterian (12/11/2022) 162 Presbyterian (12/11/2022) 163 Presbyterian (12/11/2022) 164 Presbyterian (12/11/2022) 165 Presbyterian (12/11/2022) 165 Presbyterian (12/11/2022) 166 Presbyterian (12/11/2022) 167 Presbyterian (12/11/2022) 167 Presbyterian (12/11/2022) 168 Presbyterian (12/11/2022) 169 Presbyterian (12/11/2022) 170		3		at Kentucky (01/10/2023)
3 PT FG ATTEMPTS		3		Western Ky. (12/22/2022)
12		3		at Georgetown (12/03/2022)
12	3 PT FG ATTEMPTS	10		at Kentucky (01/10/2023)
12		12		Mississippi St. (01/31/2023)
3 PT FG PERCENTAGE		12		
1.67 (3-18) at Georgetown (12/03/2022) USC Upstate (11/25/2022) USC Upstate (11/25/2023) USC Upstate (11/25/2022) USC	3 PT FG PERCENTAGE	.136	(3-22)	Western Ky. (12/22/2022)
1.67 (2-12) USC Upstate (11/25/2022)		.167	(3-18)	
STEALS S		.167	(2-12)	:
## Fastern Mich. (12/30/2022) ## Presbyterian (12/11/2022) ## FREE THROW ATTEMPTS ## Tennessee (01/07/2023) ## Presbyterian (12/11/2022) ## Tennessee (01/07/2023) ## Presbyterian (12/11/2022) ## USC Upstate (11/25/2022) ## (4-9) ## Eastern Mich. (12/30/2022) ## Eastern Mich. (12/30/2023) ## Eastern Mich. (12/30/2023) ## Eastern Mich. (12/30/2024) ## USC Upstate (11/25/2022) ## USC Upsta	FREE THROWS MADE			
A Presbyterian (12/11/2022) FREE THROW ATTEMPTS 7 Tennessee (01/07/2023) Presbyterian (12/11/2022) FREE THROW PERCENTAGE .333 (3-9) USC Upstate (11/25/2022) USC Upstate (11/25/2022) REBOUNDS 25 Presbyterian (12/11/2022) at Missouri (02/07/2023) at Kentucky (01/10/2023) (02/07/2023) (03/07/2023)		1		to the state of th
Tennessee (01/07/2023) Presbyterian (12/11/2022) Presbyterian (12/11/2022) Presbyterian (12/11/2022) Eastern Mich. (12/30/2022) Eastern Mich. (12/30/2023) at Missouri (02/07/2023) use East Carolina (N) (12/17/2022) Use Upstate (11/25/2022) Use Upstate (11/25/2022) Use Upstate (11/25/2022) Use Upstate (11/25/2023) at Vanderbilt (01/03/2023) Presbyterian (12/11/2022) Use Upstate (11/25/2022) Use Upstate (11/25/2023) at Vanderbilt (01/07/2023) use East Carolina (N) (12/17/2022) use Davidson (N) (11/18/2022) Use Upstate (11/25/2023) at Kentucky (01/10/2023) At Kentucky (01/10/2023) Eastern Mich. (12/30/2023) Eastern Mich. (12/30/2023) at Kentucky (01/10/2023) Eastern Mich. (12/30/2023) Eastern Mich. (12/30/2023) Eastern Mich. (12/30/2023) At Kentucky (01/10/2023) Eastern Mich. (12/30/2023) Eastern Mich. (12/30/2		4		Presbyterian (12/11/2022)
Add	FREE THROW ATTEMPTS	7		
Add		7		Presbyterian (12/11/2022)
REBOUNDS 25 Presbyterian (12/11/2022) 28 at Missouri (02/07/2023) 28 at Kentucky (01/10/2023) 28 vs East Carolina (N) (12/17/2022) USC Upstate (11/25/2022) USC Upstate (11/25/2022) ASSISTS 4 Western Ky. (12/22/2022) USC Upstate (11/25/2022) USC Upstate (11/25/2022) STEALS 3 Arkansas (02/04/2023) 3 Ole Miss (00/17/2023) 4 Vanderbilt (01/03/2023) 3 Presbyterian (12/11/2022) 4 USC Upstate (11/25/2022) 3 Arkansas (02/04/2023) 4 Vanderbilt (01/03/2023) 3 Arkansas (02/04/2023) 4 Vanderbilt (01/102/2023) 5 Arkansas (02/04/2023) 6 Arkansas (02/04/2023) 7 Value (02/07/2023) 8 Value (02/07/2023) 9 Value (02/07/2023) 1 Value (02/07/2023) 1 Value (02/07/2023) 2 Value (02/07/2023) 3 Value (02/07/2023) 4 Value (02/07/2023) </th <th>FREE THROW PERCENTAGE</th> <th>.333</th> <th>(3-9)</th> <th></th>	FREE THROW PERCENTAGE	.333	(3-9)	
at Missouri (02/07/2023) at Kentucky (01/10/2023) at Kentucky (01/10/2023) ys East Carolina (N) (12/17/2022) USC Upstate (11/25/2022) USC Upstate (11/25/2023) at Vanderbilt (01/03/2023) Presbyterian (12/11/2022) USC Upstate (11/25/2022) USC Upstate (11/25/2023) USC Upstate (11/25/2022) USC Upsta		.444	(4-9)	Eastern Mich. (12/30/2022)
at Missouri (02/07/2023) at Kentucky (01/10/2023) 28 at Kentucky (01/10/2023) 28 vs East Carolina (N) (12/17/2022) 28 USC Upstate (11/25/2022) ASSISTS 4 Western Ky. (12/22/2022) USC Upstate (11/25/2022) STEALS 3 Arkansas (02/04/2023) Ole Miss (01/17/2023) 3 at Vanderbilt (01/03/2023) Presbyterian (12/11/2022) 3 USC Upstate (11/25/2022) BLOCKED SHOTS 1 at Missouri (02/07/2023) vs East Carolina (N) (12/17/2022) vs Davidson (N) (11/18/2022) TURNOVERS 5 at Florida (01/25/2023) at Kentucky (01/10/2023) FOULS	REBOUNDS	25		Presbyterian (12/11/2022)
28		28		at Missouri (02/07/2023)
28		28		at Kentucky (01/10/2023)
ASSISTS 4		28		vs East Carolina (N) (12/17/2022)
STEALS 3 USC Upstate (11/25/2022) 3 Arkansas (02/04/2023) 0 Ole Miss (01/17/2023) Ole Miss (01/17/2023) 3 at Vanderbilt (01/03/2023) 4 Presbyterian (12/11/2022) 5 USC Upstate (11/25/2022) 8 USC Upstate (11/25/2022) 9 USC Upstate (11/25/2022) 1 at Missouri (02/07/2023) 1 vs East Carolina (N) (12/17/2022) 1 vs Davidson (N) (11/18/2022) 2 at Florida (01/25/2023) 3 at Kentucky (01/10/2023) 4 Turkovers 5 at Kentucky (01/10/2023)		28		USC Upstate (11/25/2022)
3	ASSISTS	4		Western Ky. (12/22/2022)
3		8		USC Upstate (11/25/2022)
3	STEALS	3		Arkansas (02/04/2023)
3		3		Ole Miss (01/17/2023)
3		3		at Vanderbilt (01/03/2023)
3		3		Presbyterian (12/11/2022)
1 vs East Carolina (N) (12/17/2022) vs Davidson (N) (11/18/2022) TURNOVERS 5 at Florida (01/25/2023) 6 at Kentucky (01/10/2023) FOULS 11 at Kentucky (01/10/2023)		1		USC Upstate (11/25/2022)
TURNOVERS 1 vs Davidson (N) (11/18/2022) 5 at Florida (01/25/2023) 6 at Kentucky (01/10/2023) FOULS 11 at Kentucky (01/10/2023)	BLOCKED SHOTS	1		at Missouri (02/07/2023)
TURNOVERS 5 at Florida (01/25/2023) 6 at Kentucky (01/10/2023) FOULS 11 at Kentucky (01/10/2023)		1		vs East Carolina (N) (12/17/2022)
TURNOVERS 5 at Florida (01/25/2023) 6 at Kentucky (01/10/2023) FOULS 11 at Kentucky (01/10/2023)		1		vs Davidson (N) (11/18/2022)
6 at Kentucky (01/10/2023) FOULS 11 at Kentucky (01/10/2023)	TURNOVERS	5		at Florida (01/25/2023)
FOULS 11 at Kentucky (01/10/2023)		1		:
	FOULS	11		+
		11		at George Washington (11/30/2022)

