TENNESSEE



MEN'S BASKETBALL

12 SEC CHAMPIONSHIPS | 26 ALL-AMERICANS | 13 SEC PLAYERS OF THE YEAR | 52 NBA DRAFT PICKS

GAME 24

THE MATCHUP

#6/#5 TENNESSEE VOLUNTEERS

19-4, 8-2 SEC

Head Coach: Rick Barnes (Lenoir-Rhyne, 1977)
Record at Tennessee: 169-85 (665) / 8th year

Record at Tennessee: 169-85 (.665) / 8th year Career Record: 773-399 (.660) / 36th year vs. Auburn: 14-3 / 13-3 with Tennessee



VANDERBILT COMMODORES

11-12, 4-6 SEC

Head Coach: Jerry Stackhouse (North Carolina, 1999) **Record at Vanderbilt:** 50-66 (.431) / 4th year

Career Record: Same vs. Tennessee: 0-7

GAME 24 | TENNESSEE at VANDERBILT - Wednesday, Feb. 8, 2023 | 7:01 p.m. ET | Nashville, Tenn. | Memorial Gymnasium (14,326)



BROADGAST INFORMATION

TV | SEC Network

Roy Philpott, PxP Pat Bradley, analyst Doug Stanton, producer

VIDEO STREAM

ESPN.com and ESPN app

RADIO | Vol Network

Bob Kesling, PxP Bert Bertelkamp, analyst Tim Berry, engineer

SATELLITE RADIO | SiriusXM

SiriusXM: 84 | SXM App: 84



VUCOMMODORES.COM

PROBABLE STARTERS

Te	nness	ee	Ht.	Wt.	Yr.	Hometown	PPG	RPG	Other
G	5	Zakai Zeigler	5-9	171	So.	Long Island, N.Y.	11.0	3.1	5.1 apg
G	25	Santiago Vescovi	6-3	192	Sr.	Montevideo, Uruguay	11.9	4.5	.338 3FG%
F	2	Julian Phillips	6-8	198	Fr.	Blythewood, S.C.	9.2	5.0	1.9 orpg
F	30	Josiah-Jordan James	6-6	224	Sr.	Charleston, S.C.	10.0	5.3	.313 3FG%
F	13	Olivier Nkamhoua	6-9	236	Sr.	Helsinki, Finland	11.0	5.1	.548 FG%
Va	nderb	ilt	Ht.	Wt.	Yr.	Hometown	PPG	RPG	Other
G	12	Trey Thomas	6-0	160	Jr.	Durham, Ontario, Canada	6.4	1.8	.308 3FG%
G	5	Ezra Manjon	6-0	170	Sr.	Antioch, Calif.	8.5	2.7	3.3 apg
G	0	Tyrin Lawrence	6-4	200	Jr.	Monticello, Ga.	11.0	3.8	1.8 apg
F	42	Quentin Millora-Brown	6-10	245	Sr.	Lorton, Va.	3.7	4.0	.516 FG%
F	21	Liam Robbins	7-0	250	Sr.	Davenport, Iowa	13.3	6.3	3.0 bpg

ONE FLY, WE ALL FLY

THE SERIES

- Tennessee leads its all-time series with Vanderbilt, 129-75, dating to 1922. This is the 205th meeting.
- Only 181 miles separate UT's Thompson-Boling Arena and Vanderbilt's Memorial Gym.
- Tennessee has won 13 of the last 14 meetings in this series, including each of the last 11. The 11 straight triumphs match UT's longest win streak in the history of the series (also 1943-49).
- The Volunteers are riding a sixgame win streak at Vanderbilt's Memorial Gym.
- The Vols have out-rebounded the Dores in each of the last eight meetings.
- During the Rick Barnes era, Tennessee has held Vanderbilt to an average of 67.1 points per game (1,073 points in 16 games).
- The Vols are riding a 12-game win streak against in-state opponents.
- Tennessee will return to Nashville next month for the 2023 SEC Tournament at Bridgestone Arena.

SCOUTING REPORT

- The Vols have held the No. 2 spot in the NCAA's NET ratings since Jan. 3.
- Tennessee has two wins over teams with a current top-10 NET rating— No. 8 Texas and No. 10 Kansas. UT is one of only seven teams in the country that can claim that.
- During SEC play, Tennessee leads the league in scoring defense (55.1 ppg), free-throw percentage (.765) and assists (15.9).
- Zakai Zeigler averages a leaguebest 6.7 assists during SEC play while ranking among the league leaders in both steals (2.0, 3rd) and assist/turnover ratio (2.91, 4th).
- Only twice in program history has Tennessee reached the 20-win mark on Feb. 8 or sooner—2018-19 (Feb. 2) and 2007-08 (Feb. 5).
- In its last 26 games against SEC opponents, the Vols are 23-3 with wins over every league opponent except Alabama (no meetings).
- The Vols are riding a 21-game win streak on the linear SEC Network.

THE NATION'S BEST DEFENSE

- For the 11th straight week, the Volunteers own the best adjusted defensive efficiency in the country per KenPom, allowing only 84.0 points per 100 possessions. For more on UT's defense, see Page 3.
- Tennessee owns the nation's best scoring defense (54.6 ppg), fieldgoal percentage defense (.343) and 3-point defense (.219).
- 11 times this season, the Vols have held their opponents to 50 points or less
- Only three teams have reached the 70-point mark against these Vols.
- Only <u>five</u> opposing players have scored 20 or more points against the Vols this season.
- In 23 games, Tennessee opponents have managed to make only 113 3-pointers—just 4.9 per game.
- Tennessee has trailed at the break only four times this season and is outscoring its opponents 34.3 ppg to 24.8 ppg in first-half action (+9.5 ppg).

2022-23 SCHEDULE

RECORD	19-4
SEC	
NON-CONFERENCE	11-2
HOME	11-1
AWAY	4-2
NEUTRAL	4-1

DATE	OPPONENT (TV) TIM	E/RESUL
028	vs. Gonzaga (Exh.)	W, 99-80
N7	Tennessee Tech (SEC Network+)	W, 75-43
N13	vs. Colorado (ESPN)	L, 78-60
N16	Florida Gulf Coast (SEC Network+)	
N23	1-vs. Butler (ESPN2)	W, 71-4
N24		, 73-66 O
N25	1-vs. #3 Kansas (ESPN)	W, 64-50
N30	McNeese State (SEC Network)	W, 76-40
D4	Alcorn State (SEC Network+)	W, 94-40
D7	Eastern Kentucky (SEC Network)	W, 84-4
D11	2-vs. #13 Maryland (FOX Sports 1)	W, 56-5
D17	at #9 Arizona (ESPN2)	L, 75-7
D21	Austin Peay (SEC Network+)	W, 86-4
D28	at Ole Miss* (SEC Network)	W, 63-5
J3	Mississippi State* (ESPNU)	W, 87-5
J7	at South Carolina* (SEC Network)	W, 85-4
J10	Vanderbilt* (SEC Network)	W, 77-6
J14	Kentucky* (ESPN)	L, 63-5
J17	at Mississippi State* (ESPN2)	W, 70-5
J21	at LSU* (ESPN)	W, 77-5
J25	Georgia* (SEC Network)	W, 70-4
J28	3-vs. #10 Texas (ESPN)	W, 82-7
F1	at Florida* (ESPN2)	L, 67-5
F4	#25 Auburn* (ESPN)	W, 46-4
F8	at Vanderbilt* (SEC Network)	7 p.n
F11	Missouri* (SEC Network)	6 p.n
F15	Alabama* (ESPN2/ESPNU)	7 p.n
F18	at Kentucky* (CBS)	1 p.n
F21	at Texas A&M* (TBD)	7 p.n
F25	South Carolina* (SEC Network)	6 p.n
F28	Arkansas* (TBD)	9 p.n
M4		2 or 4 p.m
M8-12	4-SEC Tournament	

Schedule Key

1-Battle 4 Atlantis (Paradise Island, Bahamas.) 2-Hall of Fame Invitational (New York, N.Y.) 3-SEC/Big 12 Challenge 4-SEC Tournament (Nashville, Tenn..)

All Times Eastern; Opponent Rankings are AP



Are you viewing these game notes on a wifi-enabled device? If so, click on any game's score above to view the video highlights from that contest.

WINNING IS A HABIT

The Volunteers have finished with single-digit losses in four of the previous five seasons. Tennessee is the **only** program in the SEC that can make that claim. The Vols boast a .734 win percentage dating to the start of the 2017-18 campaign (138-50).

OUICK FACTS

THE BASICS

Location: Knoxville, Tenn. Founded: 1794 Conference: Southeastern Enrollment: 33,805 Colors: Orange & White Nickname: Volunteers Mascot: Smokey Band: Pride of the Southland

University President: Randy Boyd Knoxville Chancellor: Dr. Donde Plowman Faculty Athletics Rep: Dr. Matt Harris Director of Athletics: Dr. Danny White Athletic Department Phone: 865-974-1220 Ticket Office Phone: 1-800-332-VOLS (8657)

COURT FACTS

THOMPSON-BOLING ARENA

Normal Capacity: 21,678 Record in Arena: 437-139 (.759), 36th season Record on Current Court: 105-21 (.833), 8th season Largest Crowd: 25,610 vs. Kentucky (1/21/89) Largest Crowd at Current Capacity: 22,326 vs. Gonzaga (1/7/09)

MEDIA INFORMATION

CREDENTIALS

Outlets interested in obtaining credentials to cover Tennessee basketball home games must apply for credentials via Sports Systems:

www.sportssystems.com/clients/seccredentials/

Applications for single-game credentials should be submitted at least five days in advance of the game(s) one plans to cover.

COVERING PRACTICE

Only select Tennessee basketball practices are open to the media. Contact Associate AD Tom Satkowiak (tomsid@tennessee.edu) for dates and times. See Page 289 of the Tennessee Media Guide for specific coverage guidelines.

WEEKLY PRESS CONFERENCES

Rick Barnes and select Tennessee players are typically available for interviews twice weekly during the season (in addition to postgame availabilities). For a particular week's schedule, please email Tom Satkowiak (tomsid@ tennessee.edu).

MEDIA RELATIONS STAFF



TOM SATKOWIAK Associate AD for Communications Rick Barnes Requests Cell: 865-696-2897 Email: TomSID@tennessee.edu Twitter: @TomSatkowiak



WYETH WILSON Media Relations Graduate Assistant Student-Athlete Requests Cell: 865-308-1466 Email: wyethwilson@tennessee.edu Twitter: @WyethWilson



TENNESSEE ROSTER

No.	Name	Pos.	Ht.	Wt.	CI.	Hometown (Previous School)
0	Jonas Aidoo	F	6-11	241	So.	Durham, N.C. (Liberty Heights Athletic Institute)
11	Tobe Awaka	F	6-8	250	Fr.	Hyde Park, N.Y. (Cardinal Hayes High School)
35^	Colin Coyne	F	6-9	239	Jr.	Fredericksburg, Va. (University of Mary Washington [Va.])
10	Freddie Dilione V	G	6-5	180	Fr.	Fayetteville, N.C. (Word of God Christian Academy)
1	B.J. Edwards	G	6-3	188	Fr.	Knoxville, Tenn. (Knoxville Catholic HS)
21^	Kent Gilbert	G	6-1	178	Jr.	Greenville, N.C. (D.H. Conley HS)
30	Josiah-Jordan James	G	6-6	224	Sr.	Charleston, S.C. (Porter-Gaud School)
44	D.J. Jefferson	G	6-5	207	Fr.	Richardson, Texas (Minnesota Prep Academy)
24^	Alec Kegler	F	6-4	212	So.	Clarksville, Tenn. (Roane State Community College)
4	Tyreke Key	G	6-2	211	Gr.	Celina, Tenn. (Indiana State University)
15	Jahmai Mashack	G	6-4	201	So.	Fontana, Calif. (Etiwanda HS)
13	Olivier Nkamhoua	F	6-9	236	Sr.	Helsinki, Finland (Bishop Walsh School [Md.])
2	Julian Phillips	F	6-8	198	Fr.	Blythewood, S.C. (Link Academy [Mo.])
33	Uroš Plavšić	F	7-1	265	Sr.	Ivanjica, Serbia (Arizona State University)
3^	Evan Shiflet	G	6-2	197	Fr.	Nashville, Tenn. (Christ Presbyterian Academy)
31^	Isaiah Sulack	G	6-5	192	Jr.	Knoxville, Tenn. (Bossier Parish [La.] CC)
25	Santiago Vescovi	G	6-3	192	Sr.	Montevideo, Uruguay (NBA Global Academy)
5	Zakai Zeigler	G	5-9	171	So.	Long Island, N.Y. (Our Saviour Lutheran School)

[^]walk-on

STAFF

Head Coach: Rick Barnes

Record at Tennessee: 169-85 (8th Year) Overall Record: 773-399 (36th Year) Associate Head Coach: Justin Gainey Assistant Coach: Rod Clark Assistant Coach: Gregg Polinsky

Sports Performance Coach: Garrett Medenwald

Athletic Trainer: Chad Newman

Director of Basketball Operations: Mary-Carter Eggert Director of Player Development: Bryan Lentz Director of Video and Analytics: Luke Schapker **Director of Recruiting:** Lucas Campbell

Graduate Assistants: Keith Clemons and Riley Collins

PRONUNCIATION GUIDE

Jonas Aidoo	AY-doo
Tobe Awaka	toe-BAY uh-WAH-kuh
Freddie Dilione	dill-ee-ON
Jahmai Mashack	juh-MY MAY-shack
Garrett Medenwald	MAY-dihn-wald
Olivier Nkamhoua	oh-LIV-ee-AY KAHM-wuh
Uroš Plavšić	Ü-rōsh PLÄV-chich
Santiago Vescovi	sahn-tee-AH-go VESS-co-vee
Zakai Zeigler	zuh-KY ZEE-glur

SOCIAL















BY THE NUMBERS



Tennessee this season has won 11 games by a margin of 20 points or more. That ties for the most such wins in a season in program history.

15.9

The leading scorer for Tennessee's opponents is averaging 15.9 points so far this season. The high is 23 by Colorado's KJ Simpson.

28.2

Combining his points and assists, sophomore guard **Zakai Zeigler** is responsible for 28.2 of Tennessee's points per game during SEC play.

NOTEWORTHY

BARNES, STACKHOUSE NOW HOF CLASSMATES

- Last month, the North Carolina Sports Hall of Fame announced that Rick Barnes and Jerry Stackhouse both are members of its 2023 induction class.
- The pair will be formally honored at the hall's induction celebration on April 21 in Raleigh.

VOLS' DEFENSE FEROCIOUS

- The Vols in January achieved the <u>best</u> defensive efficiency rating in the 22-year history of analytics guru **Ken Pomeroy's** website, KenPom.com, at 80.6.
- Tennessee still leads the nation in KenPom's defensive efficiency at 84.0 points per 100 possessions.
- Tennessee's scoring defense of 54.6 ppg is the best in the country.
- The Vols lead the country in 3-point percentage defense (.219) by a wide margin. Alabama is second with a percentage of .261. Since at least 1999-2000, no Division I team has held its opponents under 25 percent shooting from 3-point range over the course of an entire season.
- Tennessee has held 13 of 23 opponents to 33 percent shooting or worse.
- The Vols average 31.9 deflections and 18.6 points off turnovers per game.

FG% DEFENSE: HISTORICAL CONTEXT

- Tennessee's field-goal defense and 3-point defense are both on pace to be the best on record in Division I dating to at least 1978.
- Starting with the 2019-20 season, the 3-point line moved from 20'9" to 22'13/4". That change has led to lower 3FG% defenses for the annual NCAA leader.

FG% DEF.	TEAM, SEASON	NOTE
.343	Tennessee, 2022-23	3 19-4 thru 23 games
.352	Stanford, 1999-2000	Pac-10 champs NCAA 2nd
.354	Kentucky, 2014-15	SEC champs; Final Four
.358	Marquette, 1993-94	Midwest Conf champs; Sweet 16
.3607	Memphis, 2019-20	21-10 record
.361	Kansas, 2012-13	Big 12 champs; Sweet 16

3FG% DEF	TEAM, SEASON	NOTE
.219	Tennessee, 2022-23	19-4 thru 23 games
.253	Norfolk State, 2004-05	13-14 record
.262	UC Irvine, 2021-22	15-10 record
.264	Colgate, 2020-21	Patriot Tourney champs
.265	Rhode Island, 2014-15	23-10 record; NIT
.269	VCU, 2007-08	CAA champs

WHO TO ATTACK?

 Running offense vs. these Vols is a tough task. Below are the stats when each player is the primary defender on an opponent field-goal attempt.

PLAYER	FG% vs.	2FGs	3FGs
Uroš Plavšić, F	.167 (7-42)	5-30	2-12
Zakai Zeigler, G	.232 (35-151)	14-55	21-96
Josiah-Jordan James, G	.254 (15-59)	7-24	8-35
Julian Phillips, F	.262 (28-107)	17-53	11-54
Olivier Nkamhoua, F	.301 (41-136)	26-64	15-72
Tobe Awaka, F	.321 (9-28)	6-13	3-15
Tyreke Key, G	.330 (30-91)	17-50	13-41
Santiago Vescovi, G	.331 (39-118)	24-50	15-68
Jahmai Mashack, G	.333 (21-63)	14-37	7-26
Jonas Aidoo, F	.362 (21-58)	18-45	3-13

TENNESSEE OPPONENTS

FACING 40-MINUTE FIGHT FOR 50

- 11 times this season, Tennessee's opponent has failed to score more than 50 points.
- No team in Division I has held its opponent to 50 or fewer more times than Tennessee this season (11).
 Houston and Rutgers each have nine such outings.
- Even defending national champion Kansas topped out at an even 50 points when the Vols defeated the thirdranked Jayhawks in the Battle 4 Atlantis title game.

WORKING ON THE RÉSUMÉ

- Tennessee's postseason résumé thus far is highlighted by a decisive win over Kansas in the Battle 4 Atlantis championship game and a home triumph over Texas
- UT boasts five total Quad 1 wins.
- The four teams that have beaten Tennessee are all ranked in the top 65 of the NET ratings: No. 9 Arizona, No. 31 Kentucky, No. 43 Florida and No. 65 Colorado.
- In a Dec. 17 true road game at Arizona, UT held what was then the nation's highest-scoring offense 17 points below its average in a five-point loss without senior standout **Josiah-Jordan James** (knee).

VOLS' ASSIST RATE FIFTH IN NCAA

- Tennessee has assisted on 65.9 percent of its made baskets this season. That assist rate ranks fifth-best among all Division I teams.
- Zakai Zeigler and Santiago Vescovi lead the way with 117 (5.1 apq) and 57 (2.9 apq) assists, respectively.
- During SEC play, the Vols are assisting on 61.9 percent of their made field goals.

ZEIGLER ELEVATED TO STARTER'S ROLE, SHINING

- After coming off the bench for Tennessee's first 17 games, sophomore guard Zakai Zeigler has started each of the last six.
- Between his points (22) and assists (10) in the Jan. 28 win over No. 10 Texas, he was responsible for 45 of UT's 82 points.
- Despite having a backup role for more than half of the regular season, he still averages the second-most minutes among this year's Vols (29.7 mpg).
- Zeigler brings an invaluable element of fire and toughness when he enters the game. Rick Barnes often says Zeigler has a knack for impacting the game outside of just scoring.
- During SEC play, Zeigler leads the league in assists (6.7 apg) and ranks tied for third in steals (2.0 spg) and fourth in assist/turnover ratio (2.91).
- The last Vol to average more than 5.0 assists per game in SEC play was **Jordan Bone** in 2019 (5.9 apg).
- In eight career games against top-10 opponents, he averages 13.1 points per game.

NO DROPOFF POST-KC

 Kennedy Chandler starred for the Vols as a stellar one-and-done point guard last season before being selected 38th overall in the NBA Draft. Check out how Zakai Zeigler's sophomore stats this season stack up against Chandler's stats from last year through the same number of games played.

PLAYER	GP	PPG	RPG	APG TOTAL	A/T
Chandler	23	13.1	3.1	4.83 111	1.73
Zeigler	23	11.0	3.1	5.09 117	2.21



SPECIALTY STAT TRACKER

Opponent	Off TOs	Paint	2nd Chance	FB	Bench
Tennessee Tech	28	20	22	16	38
vs. Colorado	14	10	11	3	34
Florida Gulf Coas	t 20	28	16	8	20
vs. Butler	18	36	12	7	22
vs. USC	25	30	8	7	19
vs. #3 Kansas	18	20	16	1	21
McNeese State	30	22	14	16	23
Alcorn State	36	50	20	20	20
Eastern Kentucky	/ 18	38	25	16	20
vs. #13 Maryland	15	24	13	6	24
at #9 Arizona	12	34	2	10	29
Austin Peay	22	56	14	20	25
at Ole Miss	15	30	16	8	26
Mississippi State	20	42	9	6	36
at South Carolina	20	36	20	8	35
Vanderbilt	10	34	8	6	22
Kentucky	18	36	4	2	13
at Mississippi St.	13	22	11	4	6
at LSU	33	30	20	10	25
Georgia	25	36	6	4	32
#10 Texas	11	40	15	2	3
at Florida	5	22	16	0	7
Auburn	6	20	10	0	10
at Vanderbilt	-	-	-	-	
Missouri	-	-	-	-	
Alabama	-	-	-	-	
at Kentucky	-	-	-	-	
at Texas A&M	-	-	-	-	
South Carolina	-	-	-	-	
Arkansas	-	-	-	-	
at Auburn	-	-	-	-	
Total +/-	+171	+150	+103	-3	+44
Season Highs	36	56	25	20	38

FAST BREAK

The Volunteers under head coach **Rick Barnes** are 5-3 at home against border-rival Kentucky, defeating the Wildcats in Thompson-Boling Arena in 2016, 2017, 2018, 2019 and 2022.

THE OPPONENT

NOTING THE COMMODORES



STAT LEADERS

SCORING	G-GS	Pts.	PPG
Liam Robbins	19-8	253	13.3
Tyrin Lawrence	22-20	243	11.0

REBOUNDING	G-GS	Rebs.	RPG
Liam Robbins	19-8	119	6.3
Myles Stute	23-21	123	5.3

ASSISTS	G-GS	Asts.	APG
Ezra Manjon	23-11	75	3.3
Jordan Wright	20-10	42	2.1

BLOCKS	G-GS	Blks.	BPG
Liam Robbins	19-8	57	3.0
Lee Dort	12-0	12	1.0

STEALS	G-GS	Stls.	SPG
Ezra Manjon	23-11	23	1.0
Tyrin Lawrence	22-20	20	0.9

ABOUT VANDERBILT

- Vanderbilt (11-12, 4-6 SEC) has lost three of its last four games but is coming off a 74-71 home win over Ole Miss on Saturday.
- Currently ranked No. 107 in the NET. Vanderbilt has played eight Quadrant 1 games this season with the lone win coming over Arkansas at home on Jan. 14.
- The Commodores are 8-5 at home at Memorial Gymnasium this season, including 3-2 in SEC play with losses only to Alabama and Kentucky.
- · Vanderbilt head coach Jerry Stackhouse is in his fourth season at the helm of the program, having posted a 50-66 record so far in his tenure. The Commodores entered this season coming off their most successful campaign yet under Stackhouse, having gone 19-17 (7-11 SEC) last season.
- Fifth-year senior forward **Liam Robbins**, who is in his second season at Vanderbilt after transferring from Minnesota, is leading the Commodores in scoring (13.3 ppg), rebounding (6.3 rpg) and blocked shots (3.0 bpg). His 3.0 blocked shots per game rank fifth in all of Division I.
- During Tennessee's 77-68 win over Vanderbilt on Jan. 10, Robbins led the way for the Commodores with 18 points, seven rebounds and three blocked shots. He was 10-for-12 at the free-throw line.
- Junior guard Tyrin Lawrence, the team's secondleading scorer (11.0 ppg) has also emerged as a key contributor for Vanderbilt-averaging 14.8 ppg over his last six games.
- In Rick Barnes' first season as the head coach at Clemson (1994-95), his Tigers faced North Carolina—led by the first-team All-American Stackhouse—three times. Stackhouse and the Tar Heels won all three meetings on their way to the Final Four.

LAST CLASH WITH VANDERBILT

- Fifth-ranked Tennessee defeated in-state foe Vanderbilt, 77-68, on Jan. 10, 2023, at Thompson-Boling Arena.
- UT dominated in the second half to secure the win. The offensive charge was led by Santiago Vescovi, who finished tied for the team-high and recorded 12 points after halftime.
- The offense was largely facilitated by Zakai Zeigler, who dished out nine assists.
- · Vols freshman Julian Phillips also scored 15 points, while Uros Plavsic added 11.
- · Vanderbilt was led by Liam Robbins, who finished with 18 points and seven rebounds, both teamhighs. He was 10 for 12 at the free-throw line.
- · The Dores held a 39-37 lead going into halftime, just the second time this year the Vols trailed at the break.
- The Vols responded out of the half with urgency. Tennessee broke off a quick nine-point run, capped by a Tyreke Key 3-pointer, and never looked back.

SECOND TIME'S A CHARM

· Since 2018, Rick Barnes and his staff have guided the Volunteers to a 20-5 (.800) record in regularseason rematch games (SEC Tournament games not included).

THE SERIES, RECENTLY

- No player on UT's roster has ever lost to Vanderbilt.
- · Over the last four seasons (seven meetings), Tennessee has outscored the Commodores by 11.8 points per game (71.4 ppg to 59.6 ppg).
- In three career games vs. Vanderbilt, Zakai Zeigler averages 11.3 points, 5.3 assists and 2.0 steals while also impacting winning at the foul line (16 for 18).
- Spanning the last three meetings in this series, Santiago Vescovi averaged 13.0 points while shooting .529 from 3-point range (9 for 17).

VOLS SUCCESSFUL ON THE IN-STATE CIRCUIT

- Tennessee has won its last 12 games against in-state opponents and is 28-5 vs. in-state foes under coach Rick Barnes
- Those 28 wins came against Vanderbilt (13x), Tennessee Tech (5x), ETSU (3x), Lipscomb (twice), Austin Peay, Chattanooga, Memphis, Tennessee State and UT Martin.

WIN/LOSS COMPARISON

· Several statistical differences stand out in a comparison of Tennessee's wins vs. its losses.

WINS	STATISTIC	LOSSES
74.6	Points Per Game	61.5
51.1	Points Allowed Per Game	70.8
.451	Field-Goal Percentage	.339
.345	3-Point Percentage	.236
41.6	Rebounds Per Game	33.5
30.4	Rebounding Defense	41.0
+11.2	Rebound Margin	-7.5
.446	Santiago Vescovi FG%	.200
.592	Olivier Nkamhoua FG%	.361
10.4	Julian Phillips PPG	3.8
5.6	Julian Phillips RPG	2.3
7.4	Julian Phillips FG Attempts Per Game	4.3

SOPHOMORES SHINING

- As freshmen, Jonas Aidoo and Jahmai Mashack combined for 1.7 points and 1.8 rebounds per game.
- · This season, that duo's production has increased to 8.2 points and 7.3 rebounds per game.
- Adding in the contributions of All-America candidate Zakai Zeigler, UT's sophomore trio accounts for 19.2 points per game.

ROCKY TOP HONORS WATCH

Josiah-Jordan James

SEC Head Coaches

- Preseason All-SEC Second Team
- SEC & National Media
- Preseason All-SEC Second Team Naismith Memorial Basketball Hall of Fame
- Julius Erving Award Watch List (1 of 20) USA TODAY Network
- Preseason All-SEC Second Team The Almanac | Field of 68
- 100 Players to Watch (No. 72 nationally)

Julian Phillips

• SEC Freshman of the Week (Jan. 23, 2023)

Battle 4 Atlantis

· All-Tournament Team

Santiago Vescovi

Atlanta Tipoff Club

- Naismith Trophy Watch List (1 of 50) SEC
- SEC Player of the Week (Nov. 28, 2022)
- Preseason All-SEC First Team (Coaches)
- Preseason All-SEC Second Team (Media)

Battle 4 Atlantis

- MVP
- All-Tournament Team

Naismith Memorial Basketball Hall of Fame • Jerry West Award Watch List (1 of 20)

- USA TODAY Network
- Preseason All-SEC First Team

CBS Sports

• 100 Best Players in College Basketball (No. 55)

The Almanac | Field of 68

- 100 Players to Watch (No. 37 nationally)
- Preseason All-SEC First Team

Zakai Zeigler

Naismith Memorial Basketball Hall of Fame

- 2022 Basketball Hall of Fame Invitational MVP Atlanta Tipoff Club
- Naismith Trophy Watch List (1 of 50)
- Naismith Defensive Player of the Year Watch List
- SEC Player of the Week (Jan. 30, 2023) SEC Head Coaches
- Preseason All-SEC First Team
- SEC & National Media
- Preseason All-SEC Second Team CBS Sports
- 100 Best Players in College Basketball (No. 91)
- Jon Rothstein | CBS Sports
- Breakout Players (1 of 20 nationally) • Preseason SEC Defensive Player of the Year
- Preseason All-SEC First Team
- "No-Brainer" Breakout Players (1 of 5 nationally)



303 WEEKS IN THE TOP 25 RANKINGS

 During his 36 seasons as a head coach, Rick Barnes has guided his teams to a total of 303 weeks (releases) in the Associated Press Top 25 rankings. That includes 135 total weeks in the top 10.

SCHOOL	WEEKS IN TOP 25	WEEKS IN TOP 10	HIGH
George Masor	n 0	0	NR
Providence	2	0	20
Clemson	34	14	2
Texas	180	84	1
Tennessee	87	37	1
TOTAL	303	135	

UNPRECEDENTED RUN IN THE POLLS

- Per research by Knoxville News Sentinel writer Mike Wilson, Tennesssee has been ranked in the top five of the AP poll 18 times in the past five seasons.
- Tennessee was ranked in the top five of the AP poll just 17 times in the prior **70** seasons.

UT OWNS MULTIPLE TOP-10 NET WINS

 Tennessee joins Arizona, Baylor, Illinois, Iowa State, Kansas State and Xavier as the only schools with multiple wins over current NET top-10 teams.

MEDIA PICKED VOLS THIRD IN SEC

- A preseason poll of SEC and national media projected Tennessee to finish third in the SEC race this season, behind Kentucky and Arkansas.
- The Vols went 14-4 in SEC play last season to finish second in the league standings before proceeding to earn the SEC's automatic NCAA Tournament bid by winning the SEC Tournament in Tampa.

DEFENSE TO OFFENSE: KILL SHOTS

- Analytics expert Evan Miyakawa (EvanMiya.com)
 coined and tracks college hoops "Kill Shots," a very
 fun stat unless you're on the business end. A Kill Shot
 is a run of 10 or more consecutive points by one team.
- Tennessee this season has reeled off 21 kill shots.
 Across all of Division I, only eight teams have logged more kill shots this season.
- The Vols have surrendered just five kill shots all season.

REBOUNDING PROVING KEY TO TENNESSEE'S SUCCESS THIS SEASON

- Tennessee owns a +11.2 rebound margin in its wins this season, but it has a -7.5 rebound margin in its three losses.
- UT's rebounding margin of +8.0 rpg leads the SEC and ranks eighth nationally. Even in SEC play, UT's rebounding margin is a healthy +6.7.
- Tennessee ranks eighth in the nation in offensive rebounding, pulling down 13.6 per game. The Vols are converting those offensive boards into 13.4 secondchance points per game.
- Rebounding for these Vols has been a balanced, team effort. No Vol averages more than 5.3 rpg, but there are six averaging 4.0 rpg or more.

VOLS ENJOYED IMPRESSIVE JANUARY

- Tennessee went 7-1 in the month of January and entered February just two wins shy of the 20-win mark.
- The Vols owned a +18.9 scoring margin, a +7.5 rebound margin and a +2.5 turnover margin in January while shooting .493 from the field and .365 from deep.

OLIVIER DELIVERING BIG OUTINGS

- Senior **Olivier Nkamhoua** has shot 50 percent or better from the field in 16 of 23 games this season.
- He is one of only six players in Division I to have three or more games this season in which he scored 20 or more points while shooting 80 percent or better.
- On Jan. 7 at South Carolina, he tied a Tennessee program record by shooting 10-for-10 from the field during a 21 and 10 double-double performance.
- He also starred in the Vols' big win over Texas on Jan.
 28, dropping a career-high 27 on 12-of-15 shooting.
- One of only two Vols to start every game this season, Nkamhoua is UT's second-leading rebounder (5.1 rpg) and third-leading scorer (11.0 ppg). His career-best 47 assists also are third-most on the team.

SANTI MORE THAN JUST A SNIPER

- Santiago Vescovi last season developed into a much more balanced scorer. During his first two seasons as a Vol, he made just 45 total 2-point field goals. Last season alone, made 43 2-point field goals many of them layups.
- This season, 37 percent of Vescovi's makes have been 2-point field goals (28 of 76).

VESCOVI CLUTCH AT THE FREE-THROW LINE IN CRUNCH TIME

- Junior **Santiago Vescovi** has proven to deliver at the free-throw line in crunch time for the Vols.
- For his career, Vescovi is 76 of 86 from the foul line in the final four minutes of regulation and all of overtime. That's a reliable percentage of .884.

NATIONAL POLLS

ASSOCIATED PRESS POLL

Updat	ted: Feb. 6		
Rank	School	Record	Points
1	Purdue (38)	22-2	1508
2 3 4	Houston (22)	22-2	1483
3	Alabama (1)	20-3	1436
4	Arizona (1)	21-3	1375
<u>5</u>	Texas	19-4	1267
6	Tennessee	19-4	1254
7 8 9	UCLA	19-4	1159
8	Virginia	17-4	1034
	Kansas	18-5	1013
10	Marquette	19-5	909
11	Iowa State	16-6	869
12	Kansas State	18-5	855
13	Xavier	19-5	843
14	Baylor	17-6	832
15	Saint Mary's	21-4	742
16	Gonzaga	19-5	602
17	TCU	17-6	517
18	Indiana	16-7	431
19	Miami (Fla.)	18-5	425
20	Providence	17-6	369
21	UConn	18-6	275
22	NC State	19-5	156
23	Creighton	15-8	154
24	Rutgers	16-7	125
25	San Diego State	18-5	96

Receiving Votes: FAU 93, Duke 87, Auburn 65, Clemson 31, Pittsburgh 26, Illinois 25, Nevada 16, New Mexico 16, Maryland 12, Arkansas 11, Iowa 8, Missouri 6, West Virginia 5, Oral Roberts 5, Northwestern 3, College of Charleston 3, VCU 2, Utah State 2, Kentucky 1

Dropped from Rankings: FAU 19, Clemson 20, Auburn 25

USA TODAY COACHES' POLL

Updated: Feb. 6

School	Record	Points
Purdue (15)	22-2	780
Houston (13)	22-2	765
Alabama (1)	20-3	728
Arizona	21-3	670
Tennessee (2)	19-4	647
Texas (1)	19-4	645
UCLA	19-4	594
Kansas	18-5	518
Virginia	17-4	505
Marquette	19-5	477
Kansas State	18-5	459
Baylor	17-6	453
Iowa State	16-6	451
Saint Mary's	21-4	419
Xavier	19-5	396
Gonzaga	19-5	286
Providence	17-6	248
Indiana	16-7	207
TCU	17-6	206
Miami (Fla.)	18-5	192
UConn	18-6	125
NC State	19-5	83
San Diego State	18-5	68
Duke	17-6	67
Clemson	18-6	67
	Houston (13) Alabama (1) Arizona Tennessee (2) Texas (1) UCLA Kansas Virginia Marquette Kansas State Baylor lowa State Saint Mary's Xavier Gonzaga Providence Indiana TCU Miami (Fla.) UConn NC State San Diego State Duke	Houston (13) 22-2 Alabama (1) 20-3 Arizona 21-3 Tennessee (2) 19-4 Texas (1) 19-4 UCLA 19-4 Kansas 18-5 Virginia 17-4 Marquette 19-5 Kansas State 18-5 Baylor 17-6 Iowa State 16-6 Saint Mary's 21-4 Xavier 19-5 Gonzaga 19-5 Providence 17-6 Indiana 16-7 TCU 17-6 Miami (Fla.) 18-5 UConn 18-6 NC State 19-5 San Diego State 18-5 Duke 17-6

Receiving Votes: San Diego State 51, College of Charleston 45, Duke 38, NC State 33, Creighton 26, Rutgers 24, Texas A&M 21, North Carolina 16, Missouri 16, New Mexico 12, USC 11, Northwestern 9, Boise State 6, Michigan State 3, Pittsburgh 2, Saint Louis 2, UC Santa Barbara 1, Temple 1

Dropped from Rankings: College of Charleston 18, Duke 25

TRACKING TENNESSEE

	AP	Coaches
Pre	11	11
11/14	22	17
11/21	22	21
11/28	13	13
12/5	7	7
12/12	6	7
12/19	8	11
12/26	7	10
1/2	8	9
1/9	5	5
1/16	9	9
1/23	4	4
1/30	2	2
2/6	6	5
2/13	-	-
2/20	-	-
2/27-	-	
3/13	-	-

Ratings Tracker (through Feb. 5) BartTorvik.com 1

ESPN.com BPI 2
EvanMiya.com 2
Haslametrics.com 2
KenPom.com 2
NCAA NET Rankings 2
Sagarin 2

Tennessee's Quad 1 Games: 5-2 Quad 1 Wins: 8 Texas, 10 Kansas, 28 Maryland, 30 Auburn, 46 Mississippi State

Tennessee's Quad 2 Games: 3-2 Tennessee's Quad 3 Games: 4-0 Tennessee's Quad 4 Games: 7-0

2022 SEC STANDINGS (thru Feb. 6)

	SEC	Pct.	Н	Α	ALL	Pct.	Н	Α	N	Streak
Alabama	10-0	1.000	5-0	5-0	20-3	.870	11-0	7-1	2-2	W2
Tennessee	8-2	.800	4-1	4-1	19-4	.826	11-1	4-2	4-1	W1
Texas A&M	8-2	.800	5-0	3-2	16-7	.696	11-1	4-3	1-3	W1
Auburn	7-3	.700	4-1	3-2	17-6	.739	11-1	4-4	2-1	L1
Kentucky	7-3	.700	4-1	3-2	16-7	.696	12-2	3-3	1-2	W2
Florida	6-4	.600	4-1	2-3	13-10	.565	8-3	3-4	2-3	L1
Arkansas	5-5	.500	4-1	1-4	16-7	.696	12-1	1-5	3-1	W2
Missouri	5-5	.500	4-1	1-4	17-6	.739	13-2	2-4	2-0	L1
Georgia	4-6	.400	3-1	1-5	14-9	.609	11-1	1-7	2-1	L2
Vanderbilt	4-6	.400	3-2	1-4	11-12	.478	8-5	2-5	1-2	W1
Mississippi State	3-7	.300	2-3	1-4	15-8	.652	9-3	2-4	4-1	W3
LSU	1-9	.100	1-4	0-5	12-11	.522	9-5	0-5	3-1	L10
Ole Miss	1-9	.100	0-5	1-4	9-14	.391	6-7	1-6	2-1	L5
South Carolina	1-9	.100	0-6	1-3	8-15	.348	6-6	2-5	0-4	L7

Olivier Nkamhoua tied the program record for field goal makes in a game without a miss when he went 10-for-10 at South Carolina on Jan. 7.

#INAM | "IT'S NOT ABOUT ME."

WINDICATORS

- Dating to the start of last season, Tennessee is 20-2 when it makes at least 10 3-pointers.
- The Vols are 9-1 during **Olivier Nkamhoua's** career when he records three or more assists.
- The Vols are 6-0 when freshman Julian Phillips grabs three or more offensive rebounds
- Tennessee under **Rick Barnes** is 92-11 when holding its opponent below a .390 field-goal percentage.
- Tennessee under Rick Barnes is 77-3 when it takes a double-digit lead into halftime.

INTERNATIONAL FLAVOR

- •Tennessee head coach **Rick Barnes** has vastly expanded the program's recruiting pipelines since arriving on Rocky Top, including internationally. The 2022-23 roster includes three international student-athletes.
- Since his hiring in 2015, Barnes has signed eight international players for the Vols.
- The Vols' three international team members this season are Olivier Nkamhoua, from Helsinki, Finland, Uroš Plavšic, from Ivanjica, Serbia and Santiago Vescovi, from Montevideo, Uruguay.

VOLS AD WHITE HAS HOOPS DNA

- Tennessee's director of athletics, **Danny White**, played college basketball at both Towson (1998-2000) and Notre Dame (2000-02).
- White's father, Kevin White, is a legendary career AD who recently retired following a long career at Duke. Danny's older brother, Mike White, played basketball at Ole Miss and is now the head coach at Georgia.

ZEIGLER FAMILY RELOCATES TO ROCKY TOP FOLLOWING TRAGEDY

- On Feb. 26, 2022, Zakai Zeigler's mother's apartment complex in Queens, New York was destroyed by fire. His mother, Charmane Zeigler, and Zakai's specialneeds nephew, Nori—who Charmane is raising—lost everything.
- On March 2, with the assistance of Tennessee Athletics' compliance office and administration, Zeigler launched a <u>GoFundMe</u> fundraiser. Tennessee fans responded in extraordinary fashion, collectively donating more than \$363,000 in less than 24 hours before the fundraiser was closed.
- Over the summer, thanks to the generosity of Vol Nation, Charmane and Nori permanently relocated to Knoxville.

STATISTICAL SAY-WHATS?

- The Tennessee backcourt trio of Santiago Vescovi (48), Zakai Zeigler (39) and Tyreke Key (32) have combined to make 119 3-pointers this season. Tennessee's opponents to date have made a total of only 113 3-pointers vs. the Vols.
- During its dominant 85-42 victory at South Carolina on Jan. 7, Tennessee took a 43-21 lead into the halftime break. The Vols could have gone scoreless in the second half and still won the game.
- In SEC road games, Tennessee is 4-1 and has not allowed the home team to reach the 70-point mark.
- With UT's win over Texas on Jan. 28, Rick Barnes has now beaten 197 Division I programs during his career.

"QUOTABLES"

COMMENTS THAT TELL A STORY

"They're a handful to deal with. You have to match their physicality... We've got a really good team. We really haven't gotten out-toughed this year or outphysicaled. Today we did."

- Rodney Terry, Texas Interim Coach

"What I think that they do so good defensively is they blow up every screen with their physical presence and size. So, even if you set a down screen and you try to curl it, they do a good job riding guys off screen so the screen never really materializes. They are good at that. Really good."

- Bill Self, Kansas Head Coach

"They are just so much more physical than what we are. We don't have the bodies to throw at them in a way that they can throw at us. I like (Rick Barnes') team. I think if they shoot the ball consistently behind the arc, they are going to be a hard team to deal with, because they rebound and they can certainly defend."

- Bill Self, Kansas Head Coach

"Forget about pro potential. Forget about recruiting rankings. How many point guards in America would you take over Zakai Zeigler to run your team? There aren't many."

- Jon Rothstein, CBS Sports (after watching UT's exhibition win over Gonzaga)

"There's no sense of entitlement on his part at all. He's come in, he just wanted to work hard... be accepted. I think he's earned his teammates' respect, because, in his own way, he's just gone about working hard, and he certainly wants to be coached. He wants to get better."

- Rick Barnes (on five-star freshman Julian Phillips)

"Everybody (on this team) hates to lose. Everybody has a will to win. It doesn't matter if it's a four-on-four drill, a three-on-three drill, one-on-one or just live scrimmages. Everybody hates to lose. Everybody's upset. That's always something good to see out of a team."

- Josiah-Jordan James (on the competitiveness of this UT team)



SANTIAGO VESCOVI... TENNESSEE CAREER RECORDS

	PLAYER, YEARS	GAMES	3FGS
1	Chris Lofton, 2004-08	128	431
2	Allan Houston, 1989-93	128	346
3	JaJuan Smith, 2004-08	126	253
4	Tony Harris, 1997-2001	121	240
5	Santiago Vescovi, 2019-pres.	101	239
6	Brandon Wharton, 1995-99	115	231
	DIAVED VEADS TECH	VEC DED	CAME

	PLAYER, YEARS 3	FG MAKES PER GAMI
1	Chris Lofton, 2004-08	3.37
2	Allan Houston, 1989-93	2.70
	Santiago Vescovi, 2019	-pres. 2.37
3	Brandon Wharton, 1995	-99 2.009
4	JaJuan Smith, 2004-08	2.008

2022 A YEAR TO REMEMBER

- Tennessee posted a 29-7 overall record during the calendar year 2022. That win total was tied for seventh-best in Division I.
- In 2022, the Vols were 4-0 against teams ranked in the AP top five.
- Among Division I programs, only Kansas (21) and Baylor (13) had more Quad 1 wins during the 2022 calendar year than Tennessee (12).
- The Associated Press issued 19 top-25 polls during the 2022 calendar year, and Tennessee appeared in each of them. The Vols reached an AP poll high of No. 5 in 2022.
- The Volunteers posted a perfect 15-0 record at Thompson-Boling Arena in 2022 as well.

PERFECT ATTENDANCE: 2022 AP POLL

- The Associated Press issued 19 college basketball top-25 polls during the 2022 calendar year, and Rick Barnes' Tennessee Vols were included in all 19.
- UT was ranked in the top 10 five times in 2022.
- Tennessee's best 2022 ranking was No. 5 in last season's year-end poll. This season, the Vols have been ranked as high as No. 6, the week of Dec. 12.

DYNAMIC QUARTET SIGNS WITH UT

- The Vols signed four dynamic prospects on Nov.
 9, giving Tennessee a signing class ranked No. 8 nationally according to 247Sports and Rivals.
- Those signees, set to enroll this summer, are guard Cameron Carr (Eden Prairie, Minnesota), point guard Freddie Dilione V (Fayetteville, North Carolina), forward J.P. Estrella (Scarborough, Maine) and forward Cade Phillips (Jacksonville, Alabama).
- Dilione on Nov. 16 was named to the 2023 Jersey Mike's Naismith Boys High School Player of the Year watch list.
- Dilione enrolled at UT in January and is practicing with the Vols the rest of this season.

BARNES' VOLS HAVE PINNED MANY BLUE-BLOOD PELTS TO THE WALL

- Tennessee under head coach Rick Barnes has logged several wins over college basketball "blue bloods."
- The list of highly successful programs that have suffered losses to the Vols dating to 2015-16 includes Kentucky (nine times), Kansas (twice), Gonzaga, Purdue, North Carolina, Maryland and Arizona.

TENNESSEE LED SEC IN TOTAL CONFERENCE WINS LAST FIVE YEARS

- Tennessee captured 69 total wins over SEC opponents (regular season and SEC Tournament) over the last five seasons—more than any other program.
- Kentucky ranked second during that span with 67 total SEC wins, while Auburn ranked third with 62.
- During that same time frame, the Vols also were the most successful league school in the SEC Tournament, recording a conference-best eight SEC Tournament wins
- Only Auburn (122) had more *overall* victories than Tennessee (119) in the last five seasons.

HEAD COACH ROSTER PROVING UT IS AN #EVERYTHINGSCHOOL

- Rick Barnes is one of six (!!) active UT head coaches who have guided their Tennessee program to a No. 1 national ranking.
- Five of those coaches, including Barnes, led their team to a No. 1 ranking within the last five years.

Coach	Poll Years
Josh Heupel, Football	CFP 2022
Tony Vitello, Baseball	Six Polls 2022
Chris Woodruff, Men's Tennis	ITA 2022
Rick Barnes, Men's Basketball	AP, Coaches 2019
Brennan Webb, Men's Golf	Golfweek 2018
Karen Weekly, Softball	NFCA 2014, 2007

PHILLIPS' FIELD-GOAL PERCENTAGE IMPROVED DURING SEC PLAY

- Prior to SEC play, freshman forward Julian Phillips was shooting .347 from the field. But in conference games, he has boosted that shooting percentage to an efficient .483.
- Overall this season, Phillips is giving the Vols 9.2 points, 5.0 rebounds and 1.6 assists per game. He has attempted a team-high 94 free throws—making them at an .809 clip.

SIXTH-LEADING SCORER, KEY ADDS SAVVY VET TO VOLS' BACKCOURT

- Indiana State graduate transfer and Tennessee native Tyreke Key. has been an immediate-impact addition for the Vols this season.
- Key logs minutes at both point guard and shooting guard. He is shooting .344 from 3-point range and is the team's sixth-leading scorer with 7.9 ppg.
- Hailing from Celina, Tennessee—a two-hour drive northwest of Knoxville—Key ascended to sixth on Indiana State's all-time scoring list while averaging 14.5 points per game over four full seasons. Key departed Indiana State as the school's sixth all-time leading scorer with 1,650 career points.
- During his senior season at Clay County, Key scored 1,380 points, breaking the 25-year-old TSSAA state record for most points in a single season that was held by former Kentucky star Tony Delk.

COMPREHENSIVE EXCELLENCE

- Tennessee's men's hoops squad isn't the only team enjoying routine success on Rocky Top.
- During the 2021-22 academic year, Tennessee won the SEC Men's All-Sports Trophy and finished second in the SEC Women's All-Sports standings. The Vols and Lady Vols captured five SEC team titles in 2021-22.
- Tennessee teams currently ranked in their respective national top 25 polls include:
 - **★** Baseball | Preseason No. 2
- **★** Men's Indoor Track & Field | No. 4
- **★** Men's Basketball | No. 5
- ★ Football | No. 6 (Final)
- **★** Men's Golf | No. 7
- **★** Men's Swimming & Diving | No. 8
- **★** Women's Indoor Track & Field | No. 8
- **★** Men's Tennis | No. 10
- **★** Softball | Preseason No. 12
- **★** Women's Swimming & Diving | No. 12
- **★** Men's Cross Country | No. 20 (Final)
- **★** Women's Tennis | No. 22

TOP-10 TAKEDOWNS

- Tennessee has won six of its last seven games against AP top-10 opponents. The lone loss was this season's 75-70 setback at No. 9 Arizona on Dec. 17.
- The Vols toppled No. 10 Texas on Jan. 28 and No. 3 Kansas in November. Last season, UT beat teams ranked Nos. 3, 4, 5 and 6.
- At Thompson-Boling Arena, the Vols have won five straight games against AP top-10 teams, with another possible top-10 home showdown looming on Feb. 15 vs. Alabama.

VOLS CAPTURED TITLE IN ATLANTIS

- Twice during the 2022 calendar year, the Vols won three games in three days to capture tournament titles. In March, Tennessee won the SEC Tournament in Tampa. And in November, the Big Orange earned the trophy at the Battle 4 Atlantis in the Bahamas.
- In its victories over Butler, USC and No. 3 Kansas, Tennessee posted a +15.7 ppg scoring margin and a +9.0 rpg rebounding margin.
- Senior guard Santiago Vescovi won the Battle 4
 Atlantis MVP award and was joined on the five-man All-Tournament Team by true freshman wing
 Julian Phillips, who scored a season-high 25 in the
 semifinal triumph over USC.

TEAM STAT RANKINGS (SEC & NCAA)

Category Stat	SEC	NCAA	SEC*
Scoring Offense 72.3	6	157	68.5 8
Scoring Defense 54.6	1	1	55.1 1
Scoring Margin +17.7	1	2	+13.4 2
FG Pct. .430	8	260	.433 5
FG Pct. Defense .343	1	1	.350 2
3FG Pct. .323	8	270	.314 6
3FG Pct. Defense .219	1	1	.233 2
Free Throw Pct. .730	4	124	.765 1
Rebounds Per Game 40.2	2	8	38.5 3
Rebound Defense 32.2	3	-	31.8 3
Rebound Margin +8.0	1	8	+6.7 3
Off. Rebs Per Game 13.6	1	8	12.0 6
Def. Rebs Per Game 26.6	3	62	26.5 3
Assists Per Game 16.8	2	14	15.9 1
Assist/Turnover 1.3	3	42	1.3 2
Turnovers Per Game 12.8	9	193	11.8 8
Turnover Margin +3.4	2	25	+2.5 3
Blocks Per Game 4.0	8	78	4.1 6
Steals Per Game 9.1	3	20	7.4 4
Fouls Per Game 16.8	9	180	17.4 -
SEC thru Feb. 6 NCAA thru Feb. 5		* Conferen	nce games <u>only</u>

GAMES STARTED

	Streak	2022-23	Career	SEC
Jonas Aidoo	-	-	-	-
Tobe Awaka	-	-	-	-
B.J. Edwards	-	-	-	-
Josiah-Jordan James	6	7	79	50
D.J. Jefferson	-	-	-	-
Tyreke Key	-	15	112	5
Jahmai Mashack	-	2	2	-
Olivier Nkamhoua	23	23	45	21
Julian Phillips	23	23	23	10
Uroš Plavšić	-	17	41	27
Santiago Vescovi	5	19	95	63
Zakai Zeigler	6	8	9	5

NON-CONFERENCE BREAKDOWN

Team	Current Record	Date/Result
Tennessee Tech	11-14	W, 75-43
vs. Colorado	14-11	L, 78-66
Florida Gulf Coas	t 14-11	W, 81-50
vs. Butler	11-13	W, 71-45
vs. USC	17-6	W, 73-66 OT
vs. #3 Kansas	18-5	W, 64-50
McNeese State	5-19	W, 76-40
Alcorn State	11-11	W, 94-40
Eastern Kentucky	/ 16-9	W, 84-49
vs. #13 Maryland	16-7	W, 56-53
at #9 Arizona	21-3	L, 75-70
Austin Peay	8-17	W, 86-44
#10 Texas	19-4	W, 82-71



THOMPSON-BOLING ARENA



CAPACITY: 21,678 | OVERALL RECORD IN 36 SEASONS AT THOMPSON-BOLING ARENA: 437-139

FACILITIES NOTES

HOME HOOPS DURING THE BARNES ERA

- The Volunteers own a 105-21 record at Thompson-Boling Arena under the direction of head coach Rick Barnes.
- With Barnes on the bench, Tennessee is 51-17 at home against SEC opposition.
- Barnes has led the Vols to a 12-7 home record against AP top-25 opponents.

AVG. HOME ATTENDANCE DURING THE BARNES ERA

Season	Average	NCAA Rank
2015-16	14,233	17th
2016-17	13,637	20th
2017-18	16,210	8th
2018-19	19,034	4th
2019-20	18,990	4th
2020-21	4,191 (COVID)	N/A
2021-22	18,202	5th
2022-23	18,212	4th

SEASON TICKETS EXCEED 13K AGAIN

 For the fourth straight full-capacity season, Tennessee has sold more than 13,000 season tickets (14,387).

20.000 STRONG

- Since Rick Barnes was named head coach prior to the 2015-16 campaign, Tennessee has played in front of 25 home crowds of 20,000 or larger.
- The Vols have already hosted three sellout crowds of 21,678 this season vs. Kentucky (Jan. 14), vs. Texas (Jan. 28) and vs. Auburn (Feb. 4), with the upcoming home game against Alabama also sold out.

ELITE ATTENDANCE

- For each of the last three non-COVID-impacted seasons, Tennessee finished in the top five nationally in average home attendance. The Vols have drawn an average of 17,265 fans for nine games at Thompson-Boling Arena this season.
- The Vols have ranked among the top 20 in men's college basketball attendance for 17 consecutive years, including 10 seasons ranked in the top five nationally.
- Tennessee's total number of season tickets sold this year (14,387) exceeded last year's average home attendance of all but 13 Division I programs. In other words, before selling any single-game tickets, the Vols were likely assured of finishing near the top 15 nationally in average home attendance for 2022-23.

2022-23 AVERAGE HOME ATTENDANCE LEADERS

1. Kentucky	19,775	Creighton	17,010
2. North Carolina	19,381	7. Kansas	16,300
Arkansas	19,006	8. Indiana	15,756
4. Tennessee	18,212	9. Illinois	14,951
5. Syracuse	17,907	10. Purdue	14,876

VOLS, LADY VOLS BOAST NCAA'S SECOND HIGHEST **COMBINED** ATTENDANCE

• The Vols and Lady Vols combined for a total attendance of 414,891 last season—second-most of any school in the country.

2021-22 COMBINED BASKETBALL ATTENDANCE

Rank	School	iotal Attendance
1.	Arkansas	421,152
2.	Tennessee	414,891
3.	Kentucky	409,951
4.	Iowa State	404,828
5.	Nebraska	366,688
6.	Indiana	344,803

NUMBERS PROVE TENNESSEE HAS NATION'S MOST PASSIONATE FANS

- Tennessee in 2021-22 was yet again the only school in America to rank in the top 10 in average home attendance for football, men's basketball and women's basketball.
- In football, the Vols ranked ninth with an average home attendance of 86,386 in 2021.
- In hoops, the Vols and Lady Vols finished the season ranked fifth (18,202) and sixth (7,728), in the NCAA, respectively.

ONE FLY, WE ALL FLY: 15:00 PREGAME APPOINTMENT VIEWING

- Tennessee basketball's newest tradition only dates to the 2018-19 season, but it has become appointment viewing during pregame warmups.
- At approximately the 15:00 mark on the pregame clock, the Vols execute their "One Fly, We All Fly" unified slam dunk.
- Each game's "dunker" is determined by feel—the Vol who is feeling especially bouncy that day is identified.
 His teammates then begin circling the paint before the dunker explodes toward the rim.
- When the dunker takes flight, so too do each of his teammates. As the ball is slammed and the Vols land in unison, Tennessee fans in attendance let out a roar. The Vols then briefly return to the locker room for final pregame preparations.
- Teams across all levels of basketball across the globe—including multiple NBA teams (even **LeBron** weighed in on Instagram)—have replicated OFWAF, which is believed to have been named by VFL **Admiral Schofield**.

LARGEST VENUES & LEGENDS IN THE RAFTERS

LARGEST COLLEGE ARENAS

35,446
23,000
22,090
21,750
21,678
20,600
20,500
19,700
19,368
18,987

LEGENDS IN THE RAFTERS

RETIRED NUMBERS			
Name	No.	Retired on	
Ray Mears (coach)	*	March 1, 2006	
John Ward (broadcaster)	*	March 1, 2006	
Bernard King	53	Feb. 13, 2007	
Ernie Grunfeld	22	March 2, 2008	
Allan Houston	20	March 6, 2011	
RETIRED JERSEYS			
Dale Ellis	14	March 1, 2014	
Chris Lofton	5	Jan. 14. 2022	



Tennessee retired Chris Lofton's jersey on Jan. 14, 2023.

PRO HOOPS NOTES

SIX VOLS DRAFTED SINCE 2019

- · Over the last four NBA Drafts, six Tennessee Vols have been selected. That includes three first-round selections.
- · Three Vols (Grant Williams, Admiral Schofield and Jordan Bone) were drafted in 2019. A pair of one-anddone phenoms were selected in 2021 (Keon Johnson and Jaden Springer). And last July, point guard **Kennedy Chandler** was drafted in the second round.
- To add context to the "Rick Barnes effect" on Tennessee's talent influx, only six Vols were drafted in the 20 years preceding Barnes' arrival on Rocky Top.

MEDENWALD HAS VOLS WOWING **GMs AT NBA DRAFT COMBINE**

- After training under Tennessee's jacked genius sports performance coach Garrett "G" Medenwald, Vols have been going off annually at the NBA Draft Combine.
- Point guard Jordan Bone turned heads at the 2019 NBA Draft Combine, besting all participants in the 3/4 court sprint with a time of 3.03. For historical context, that time was better than Derrick Rose (3.05) and Russell Westbrook (3.08). Bone also finished first in the standing vertical, shuttle and lane agility drills.
- · Also at the 2019 Combine, forward Grant Williams topped all participants by bench-pressing 185 pounds 20 times. He ended up as a first-round pick (Boston).
- At the 2021 Draft Combine, UT wing Keon Johnson shattered the event's all-time record with a max vertical leap of 48 inches (not a typo).
- At last summer's NBA Draft Combine 6-0 point guard Kennedy Chandler posted the best max vertical leap among all participants at 41.5 inches. And Chandler's 2.89-second shuttle run was the second-best.

NBA DRAFT EXPLORATION LED TO VESCOVI MEETING HIS IDOL, MANU

- Santiago Vescovi tested the NBA Draft waters this past summer, communicating with several teams and conducting workouts with the Cleveland Cavaliers and the San Antonio Spurs.
- · During Vescovi's workout with the Spurs, he met Naismith Memorial Basketball Hall of Famer Manu Ginóbili, who now serves as a special advisor for basketball operations with the organization he won four NBA titles with.
- · Growing up in Uruguay, Vescovi idolized and modeled his game after Ginóbili, who hailed from neighboring Argentina.

VOLS WELL REPRESENTED IN THE NBA

- Seven Tennessee alums are active in the NBA, including five who were recruited and coached by Rick Barnes.
- Forward **Tobias Harris** (2010-11) is a regular starter for the Philadelphia 76ers and is one of the team's top scorers. This is his 12th NBA season.
- San Antonio Spurs guard Josh Richardson (2011-15) is in his eighth year in the NBA. Richardson averaged 10.2 points and shot .415 from 3-point range in 65 games last season.
- Now in his fourth NBA season, forward Grant Williams (2016-19) comes off a 2021-22 campaign that saw him average a career-best 7.8 points per game while helping fuel the Boston Celtics to the NBA Finals.
- Admiral Schofield (2015-19) is also a fourth-year pro in his second season with the Orlando Magic.
- · After being drafted in the first round in 2021, one-anddone guards Keon Johnson (2020-21) and Jaden Springer (2020-21), are in their second NBA seasons with the Portland Trail Blazers and Philadelphia 76ers, respectively.
- · Kennedy Chandler, coming off a standout one-year stint with the Vols, was drafted 38th overall in this past summer's NBA Draft by his hometown Memphis Grizzlies and is in his rookie campaign in 2022-23.
- New York Knicks Vice President for Player Leadership & Development Allan Houston (1989-93) continues to play a key insider's role with the franchise he once starred for. He also serves as GM of the NBA G-League's Westchester Knicks.

HARRIS EARNS NBA LONGEVITY

- VFL Tobias Harris, who starred with the Vols as a oneand-done phenom in 2010-11, has built one of the most successful NBA careers among Tennessee alums.
- Entering this season, Harris's 797 NBA games played ranked fourth among former Vols. And his 13.084 NBA points also ranked fourth behind only Bernard King, Dale Ellis and Allan Houston.

BARNES' KD CONNECTION PUTS HIM IN RARE MVP COMPANY

- · Rick Barnes is one of only three active college head coaches who has developed an NBA MVP, as Kevin **Durant** was honored as the NBA MVP in 2014.
- The other active head coaches who have produced an NBA MVP are Kentucky's John Calipari (Derrick Rose [Memphis], 2011) and Santa Clara's Herb Sendek (James Harden [Arizona State], 2018).





LAST THREE GAMES

			Tota	I	3-Po	int	F-Thr	ow	F	Rebou	ınds									
Player	gp-gs	min avg	fg-fga	fg%	3fg-fga	3fg%	ft-fta	ft%	off	def	tot	avg	pf	dq	а	to	blk	stl	pts	avg
Olivier Nkamhoua	3-3	88 29.3	20-44	.45	1-3	.33	6-8	.75	6	13	19	6.3	7	0	6	6	2	2	47	15.7
Zakai Zeigler	3-3	108 36.0	13-39	.33	6-22	.27	8-8	1.000	2	8	10	3.3	4	0	19	9	1	3	40	13.3
Josiah-Jordan Jam	3-3	9030.0	12-34	.35	2-16	.12	7-8	.87	7	21	28	9.3	6	0	4	3	0	1	33	11.0
Santiago Vescovi	3-3	103 34.3	7-26	.26	4-17	.23	12-13	.92	5	14	19	6.3	8	1	2	3	0	3	30	10.0
Julian Phillips	3-3	76 25.3	5-11	.45	0-1	.00	2-3	.66	2	7	9	3.0	4	0	2	2	2	2	12	4.0
Uros Plavsic	3-0	27 9.0	2-6	.33	0-0	.00	1-8	.12	4	4	8	2.7	7	0	0	0	0	0	5	1.7
Jahmai Mashack	3-0	17 5.7	2-5	.40	0-0	.00	0-0	.00	4	1	5	1.7	3	0	0	2	0	2	4	1.3
Tobe Awaka	3-0	19 6.3	2-4	.50	0-0	.00	0-2	.00	3	3	6	2.0	3	0	0	1	1	0	4	1.3
Jonas Aidoo	3-0	35 11.7	2-8	.25	0-1	.00	0-0	.00	3	7	10	3.3	5	0	3	1	0	0	4	1.3
Tyreke Key	3-0	37 12.3	1-8	.12	0-5	.00	1-2	.50	0	3	3	1.0	3	0	1	1	0	2	3	1.0
Team									8	3	11					1				
Total	3	600	66-185	.35	13-65	.20	37-52	.71	44	84	128	42.7	50	1	37	29	6	15	182	60.7
Opponents	3	600	60-162	.37	17-71	.23	44-60	.73	21	80	101	33.7	51	-	34	31	12	19	181	60.3



CAREER RECORDS

Overall Record: 773-399
Conference Games (regular season): 353-242
Non-Conference Games (regular season): 349-94
Conference Tournament: 41-32
NCAA Tournament: 25-26
Overtime Games: 34-40
One-Point Games: 19-25
vs. AP Top 25: 121-190

VS. CURRENT SEC HEAD COACHES

COACH	All	Tenn	Tex	Clem	Prov	GMU
Calipari, John	12-10	10-8	2-2	-	-	-
Davis, Kermit	4-1	4-1	-	-	-	-
Gates, Dennis	-	-	-	-	-	-
Golden, Todd	0-1	0-1	-	-	-	-
Jans, Chris	2-0	2-0	-	-	-	-
McMahon, Matt	2-0	2-0	-	-	-	-
Musselman, Eric	3-2	3-2	-	-	-	-
Oats, Nate	1-3	1-3	-	-	-	-
Paris, Lamont	2-0	2-0	-	-	-	-
Pearl, Bruce	6-9	5-7	1-2	-	-	-
Stackhouse, Jerry	7-0	7-0	-	-	-	-
White, Mike	8-2	8-2	-	-	-	-
Williams, Buzz	4-1	4-1	-	-	-	-
TOTAL	50-28	47-24	3-4			

vs. BARNES...

V3. DARINES	
Calipari, John	was 1-2 at Memphis; 8-10 at Kentucky
Davis, Kermit	is 1-4 at Ole Miss
Gates, Dennis	no meetings
Golden, Todd	is 1-0 at Florida
Jans, Chris	is 0-2 at Mississippi State
McMahon, Matt	is 0-1 at LSU; 0-1 at Murray State
Musselman, Eric	is 2-3 at Arkansas
Oats, Nate	is 3-1 at Alabama
Paris, Lamont	is 0-1 at South Carolina; 0-1 at UTC
Pearl, Bruce	was 2-1 at Tennessee; 7-5 at Auburn
Stackhouse, Jerry	is 0-7 at Vanderbilt
White, Mike	is 0-1 at Georgia; was 2-8 at Florida
Williams, Buzz	is 1-3 at Texas A&M

► COACH BARNES: CAREER BREAKDOWN

Year School

1987-88	George Mason	20-10	.667	9-5	.643	T-2nd		-/-	103
Totals	One Season	20-10	.667	9-5	.643				
1988-89	Providence	18-11	.621	7-9	.438	T-6th	NCAA Tournament First Round	-/-	29
1989-90	Providence	17-12	.586	8-8	.500	T-6th	NCAA Tournament First Round	-/-	36
1990-91	Providence	19-13	.594	7-9	.438	T-7th	NIT Quarterfinals	-/-	53
1991-92	Providence	14-17	.452	6-12	.333	9th		-/-	119
1992-93	Providence	20-13	.606	9-9	.500	T-4th	NIT Semifinals	-/-	41
1993-94	Providence	20-10	.667	10-8	.556	T-4th	NCAA Tournament First Round	-/-	23
Totals	Six Seasons	108-76	.587	47-55	.461				50.2
								,	
1994-95	Clemson	15-13	.536	5-11	.313	T-6th	NIT First Round	-/-	33
1995-96	Clemson	18-11	.621	7-9	.438	6th	NCAA Tournament First Round	-/-	44
1996-97	Clemson	23-10	.697	9-7	.563	4th	NCAA Tournament Sweet Sixteen	14/8	39
1997-98 Tatala	Clemson	18-14	.563	7-9	.438	T-4th	NCAA Tournament First Round	-/-	25
Totals	Four Seasons	74-48	.607	28-36	.438				35.3
1998-99	Texas	19-13	.594	13-3	.813	1st	NCAA Tournament First Round	-/-	45
1999-00	Texas	24-9	.727	13-3	.813	2nd	NCAA Tournament Second Round	15/21	8
2000-01	Texas	25-9	.735	12-4	.750	T-2nd	NCAA Tournament First Round	18/-	13
2001-02	Texas	22-12	.647	10-6	.625	T-3rd	NCAA Tournament Sweet Sixteen	-/T18	15
2002-03	Texas	26-7	.788	13-3	.813	2nd	NCAA Tournament Final Four	5/3	5
2003-04	Texas	25-8	.758	12-4	.750	T-2nd	NCAA Tournament Sweet Sixteen	12/10	9
2004-05	Texas	20-11	.645	9-7	.563	T-5th	NCAA Tournament First Round	-/-	38
2005-06	Texas	30-7	.811	13-3	.813	T-1st	NCAA Tournament Elite Eight	9/9	10
2006-07	Texas	25-10	.714	12-4	.750	3rd	NCAA Tournament Second Round	11/16	26
2007-08	Texas	31-7	.816	13-3	.813	T-1st	NCAA Tournament Elite Eight	7/5	6
2008-09	Texas	23-12	.657	9-7	.563	T-4th	NCAA Tournament Second Round	-/23	38
2009-10	Texas	24-10	.706	9-7	.563	T-6th	NCAA Tournament First Round	-/-	35
2010-11	Texas	28-8	.778	13-3	.813	2nd	NCAA Tournament Third Round	8/16	11
2011-12	Texas	20-14	.588	9-9	.500	6th	NCAA Tournament Second Round	-/-	57
2012-13	Texas	16-18	.471	7-11	.389	7th	CBI Opening Round	-/-	121
2013-14	Texas	24-11	.686	11-7	.611	T-3rd	NCAA Tournament Third Round	-/-	41
2014-15	Texas	20-14	.588	8-10	.444	T-6th	NCAA Tournament Second Round	-/-	51
Totals	17 Seasons	402-180	.691	186-95	.662				31.1
0015.40	_	45.40				4011		,	
2015-16	Tennessee	15-19	.441	6-12	.333	12th		-/-	142
2016-17	Tennessee	16-16		8-10	.444	9th	NCAA T	-/-	80
2017-18	Tennessee	26-9	.743	13-5	.722	T-1st	NCAA Tournament Second Round	13/16	10
2018-19	Tennessee	31-6	.838	15-3	.833	T-2nd	NCAA Tournament Sweet Sixteen	6/5	9
2019-20	Tennessee	17-14	.548	9-9	.500	8th	Postseason cancelled due to COVID-1.		63
2020-21 2021-22	Tennessee Tennessee	18-9 27-8	.667 .771	10-7	.588	4th T-2nd	NCAA Tournament First Round NCAA Tournament Second Round	-/- 5/15	<u>13</u>
2021-22	Tennessee	19-4	.826	8-2	.800	1-2110	NCAA Tournament Second Round	3/13	
Totals	8 Seasons	169-85	.665	83-52	.615				47.1
Totals	- Judgolia	103-03	.003	03-32	.013				47.1
OVERALL	36th Season	773-399	.660	353-242	.593				40.1
, ,									

Overall Conference Finish Postseason

Ranking RPI/NET

■ DIVISION I WINS - ACTIVE HEAD COACHES				
RANK	COACH	SCHOOL	WINS	
1	Jim Boeheim	Syracuse	1,012	
2	Bob Huggins	West Virginia	859	
3	Cliff Ellis	Coastal Carolina	826	
4	John Calipari	Kentucky	784	
<u>4</u> 5	Bill Self	Kansas	781	
6	Rick Barnes	Tennessee	773	
7	Dana Altman	Oregon	724	
8	Rick Pitino	Iona	700	
9	Jim Larrañaga	Miami (Fla.)	687	
10	Tom Izzo	Michigan State	680	
11	Mark Few	Gonzaga	677	
12	Kelvin Sampson	Houston	646	
13	Leonard Hamilton	Florida State	604	
14	Fran Dunphy	LaSalle	590	
15	Steve Alford	Nevada	575	

through Feb. 5

■ NCAA TOURNAMENTS - ACTIVE SEC COACHES

RANK	COACH	SCHOOL	BERTHS
1	Rick Barnes	Tennessee	26
2	John Calipari	Kentucky	19
3	Bruce Pearl	Auburn	11_
4	Buzz Williams	Texas A&M	8
5	Kermit Davis	Ole Miss	6
T-6	Eric Musselman	Arkansas	5
T-6	Nate Oats	Alabama	5
8	Michael White	Georgia	4
T-9	Chris Jans	Mississippi State	3
T-9	Matt McMahon	LSU	3
T-11	Todd Golden	Florida	1
T-11	Dennis Gates	Missouri	1
T-11	Lamont Paris	South Carolina	1
14	Jerry Stackhouse	Vanderbilt	0
through	2021-22 season		

■ NCAA TOURNAMENT WINS - ACTIVE SEC COACHES

RANK	COACH	SCHOOL	WINS
1	John Calipari	Kentucky	46
2	Rick Barnes	Tennessee	25
3	Bruce Pearl	Auburn	16
4	Buzz Williams	Texas A&M	10
5	Eric Musselman	Arkansas	9
6	Michael White	Georgia	7
7	Nate Oats	Alabama	5
T-8	Kermit Davis	Ole Miss	2
T-8	Matt McMahon	LSU	2
10	Chris Jans	Mississippi State	1
T-11	Dennis Gates	Missouri	0
T-11	Todd Golden	Florida	0
T-11	Lamont Paris	South Carolina	0
T-11	Jerry Stackhouse	Vanderbilt	0

through 2021-22 season

■ 20-WIN SEASONS - ACTIVE HEAD COACHES				
RANK	COACH	20-WIN SEASONS		
1	Jim Boeheim	34		
2	Bob Huggins	28		
3	John Calipari	26		
4	Bill Self	25		
5	Dana Altman	24		
6	Mark Few	23		
T-7	Rick Barnes	22		
T-7	Rick Pitino	22		

through 2021-22 season

BARNES 16th ON DIVISION I WINS LIST

- In December of 2019, **Rick Barnes** became the 22nd alltime men's head coach to log 700 Division I victories.
- Barnes currently ranks 16th on the all-time Division I list with 773 wins.
- Barnes ranks sixth among *active* coaches (see chart on the left).

RACKING UP TOP-FIVE WINS

 Tennessee has defeated nine AP top-five foes during the Rick Barnes era.

DATE	OPPONENT	SITE	SCORE
Jan. 24, 2017	#4 Kentucky	Knoxville	W, 82-80
Dec. 9, 2018	#1 Gonzaga	Phoenix	W, 76-73
March 2, 2019	#4 Kentucky	Knoxville	W, 71-52
March 16, 2019	#4 Kentucky	Nashville	W, 82-78
Feb. 15, 2022	#4 Kentucky	Knoxville	W, 76-63
Feb. 26, 2022	#3 Auburn	Knoxville	W, 67-62
March 12, 2022	#5 Kentucky	Tampa	W, 69-62
Oct. 28, 2022	#2 Gonzaga (Exh.)	Frisco	W, 99-80
Nov. 25, 2022	#3 Kansas	Bahamas	W, 64-50

CONTEXTUALIZING TENNESSEE'S SUCCESS VS. UK UNDER BARNES

- From 1995-2015—a period that spanned the tenures of six UT head coaches—Tennessee's record against Kentucky was a combined 9-33, including a 7-26 mark against ranked UK squads.
- The Vols under Rick Barnes are 10-8 vs. Kentucky over eight seasons, with a 9-5 record against ranked UK teams.
- For <u>five</u> of UT's Barnes-era wins over the Wildcats, Kentucky was ranked in the top five of the AP Top 25.

BARNES' COACHING TREE EXPANSIVE

 Rick Barnes has seen 13 of his assistant coaches move on to become head coaches in the Division I or professional ranks.

COACH	HEAD COACHING JOBS
Kim English	George Mason*
Dennis Felton	Western Kentucky, Georgia, Cleveland State
Fran Fraschilla	Manhattan, St. John's, New Mexico
Frank Haith	Miami (Fla.), Missouri, Tulsa
Rob Lanier	Siena, Georgia State, SMU*
Ken McDonald	Western Kentucky, Austin Toros (NBGL)
Chris Ogden	Texas-Arlington
Desmond Oliver	ETSU*
Michael Schwartz	East Carolina*
Herb Sendek	Miami (Ohio), NC State, Arizona State
Larry Shyatt	Clemson, Wyoming
Ricky Stokes	Virginia Tech, East Carolina
Rodney Terry	Fresno State, UTEP, Texas*

orange = former Tennessee assistants

* current





Keep up with the Vols on Twitter:

@JOnasAidOO - Jonas Aidoo, Forward

@BJ_Edwards5- B.J. Edwards, Guard

@kgilbert799 - Kent Gilbert, Guard

@jjjames3O - Josiah-Jordan James, Guard

@4buck4t_ - D.J. Jefferson, Guard

@TyrekeKey - Tyreke Key, Guard

@JahmaiM - Jahmai Mashack, Guard

@olivier_rn - Olivier Nkamhoua, Forward

@julianphillips - Julian Phillips, Forward

@urosp33 - Uroš Plavšic, Forward

@evan_shiflet - Evan Shiflet, Guard

@isaiahsulack - Isaiah Sulack, Guard

@Realzakaiz - Zakai Zeigler - Guard

See player bio pages for Instagram handles.

FOLLOW THE BEAT

Here is a list of reporters who regularly cover the Tennessee basketball beat and tweet about the Vols:

@FrankDeLucaTV - Frank DeLuca. WBIR-TV @cdortch - Chris Dortch, Blue Ribbon @vincesports - Vince Ferrara, The Sports Animal @jimmyhyams - Jimmy Hyams, Sports Animal WNML @volquest_rob - Rob Lewis, Volquest.com @benmckee14 - Ben McKee, GoVols247.com @troy_provost - Troy Provost-Heron, Maryville Daily Times @TimOwensTV - Tim Owens, WATE-TV @AndrewD_Peters - Andrew Peters, The Daily Beacon @grantramey - Grant Ramey, GoVols247.com @ZackRickensTV - Zack Rickens, WVLT-TV @wesrucker247 - Wes Rucker, GoVols247.com @wvltrick - Rick Russo, WVLT-TV @rschump00 - Ryan Schumpert, RockyTopInsider.com @Reece_VH - Reece Van Haaften, WATE-TV @KarthikV_ - Karthik Venkataraman, WBIR-TV @teresamwalker - Teresa Walker, Associated Press @treywallace_ - Trey Wallace, Outkick.com @josh_ward - Josh Ward, Sports Animal WNML @bymikewilson - Mike Wilson, Knoxville News Sentinel

BARNES vs. THE SEC

vs. Southeastern Conference: 145-82

OPPONENT	All	Tenn	Tex	Clem	Prov	GMU
Alabama	3-6	3-5	-	-	0-1	-
Arkansas	8-7	5-6	3-1	-	-	-
Auburn	4-7	4-7	-	-	-	-
Florida	8-3	8-3	-	-	-	-
Georgia	6-7	5-5	1-1	0-1	-	-
Kentucky	11-10	10-8	0-1	1-1	-	-
LSU	5-9	4-6	1-3	-	-	-
Ole Miss	7-3	7-3	-	-	-	-
Mississippi State	14-2	11-2	3-0	-	-	-
Missouri	17-10	6-3	10-7	1-0	-	-
South Carolina	15-4	10-4	-	4-0	1-0	-
Tennessee	2-2	-	2-2	-	-	-
Texas A&M	31-9	6-2	23-7	2-0	-	-
Vanderbilt	14-3	13-3	1-0	-	-	-

ON THE BENCH



JUSTIN GAINEY

Associate Head Coach • NC State, 2000

- Gainey, who boasts 16 years of Division I coaching and administrative experience, is in second season on the Tennessee staff after joining the program in April 2021.
- Immediately prior to coming to Tennessee, Gainey spent the 2020-21 season as the associate head coach at Marquette; he also coached at Marquette from 2014-17.
- In between his stints in Milwaukee, Gainey was an assistant coach at Santa Clara in 2017-18 and Arizona from 2018-20.
- · A native of High Point, North Carolina, was a standout point guard at NC State from 1996-2000 (giving some of Rick Barnes' Clemson squads fits).



ROD CLARK

Assistant Coach • Lindsey Wilson College (Ky.), 2015

- Clark, a young and energetic rising star in the profession at age 29, is in just his fourth season as a collegiate assistant in 2022-23 and his second at Tennessee. • A native of Kansas City, Missouri, Clark spent the 2020-21 season as an assistant coach at Austin Peay State University in Clarksville, Tennessee.
- His first stop as a collegiate coach came in the Horizon League as an assistant coach at the University of Illinois at Chicago in 2019-20.
- From 2017-19, Clark honed his coaching skills as the top assistant coach at Sunrise Christian Academy in Kansas—a national prep basketball powerhouse.



GREGG POLINSKY

Assistant Coach • Northern Arizona, 1981

- In his second year on the Tennessee staff after serving as a volunteer analyst during the 2021-22 campaign.
- A native of St. Louis, Missouri, Polinsky was a Division I head coach at Georgia Southern from 1995-99.
- Spent more than 20 years in NBA scouting and front-office roles with the New Jersey/Brooklyn Nets and the Detroit Pistons.
- Had tenures at Texas and Alabama early in his collegiate coaching career during the 1980s.



GARRETT MEDENWALD

Director of Sports Performance • Wisconsin-Whitewater, 2013

- Eighth season at Tennessee; he had three previous years of experience working alongside head coach Rick Barnes at Texas from 2012-15.
- As a football running back at UW-Whitewater, he helped lead the Warhawks to back-to-back national championships in 2010 and 2011.
 An elite powerlifter, Medenwald was a national qualifier in Olympic weightlifting and was a coach and co-founder of the UW-Whitewater Olympic Lifting Club.
- Native of Green Bay, Wisconsin (lifelong Green Bay Packers fan).



CHAD NEWMAN

Athletic Trainer • Tennessee, 1994

- 27th season with the Tennessee basketball program.
- Under his care, the Vols have advanced to postseason play 19 times, including 15 NCAA Tournament berths and six Sweet Sixteen appearances.
- 2009 Tennessee Athletic Trainer's Society (TATS) Athletic Trainer of the Year.
- Native of Chattanooga, Tennessee



BRYAN LENTZ

Director of Player Development • Lenoir-Rhyne, 2000

- Fifth season at Tennessee; is a North Carolina native.
- Had four previous years of experience as a member of Rick Barnes' basketball staff at Texas.
- His father, John Lentz, was a legendary head coach at Lenoir-Rhyne College in Hickory, N.C., and was Barnes' roommate during college.
- Spent the 2014-18 seasons as an assistant coach at Appalachian State University in Boone, N.C.



MARY-CARTER EGGERT

Director of Basketball Operations • Tennessee, 2011

- A two-time Tennessee graduate, Eggert is in her eighth season working in the lead basketball operations role.
- One of very few women currently holding the role of director of basketball operations with a men's program at a major-conference school.
- Spent three years on UT's media relations staff, working closely with the Tennessee football program from 2012 to 2014.
- Native of Richmond, Virginia



LUKE SCHAPKER

Director of Video and Analytics • Bowling Green, 2018

- Schapker is in his fifth year with the Tennessee basketball program in 2021-22 after first joining the program as a graduate manager in 2018.
- Viewed by Rick Barnes as an indispensable member of the Tennessee staff, he is among Barnes' most trusted analytical minds.
- He earned a master's degree in Sport Management from Tennessee in 2020.
- He spent four years as a men's basketball student manager at Bowling Green State University in Ohio.



LUCAS CAMPBELL

Director of Recruiting • Tennessee, 2019

- Returned to Tennessee in June of 2022 to serve his alma mater in the role Director of Recruiting on Rick Barnes' staff.
- A former four-year guard for the Volunteers (2015-19), Campbell coordinates all aspects of the program's recruiting efforts.
- Spent the 2021-22 season as ETSU's director of basketball operations under head coach Desmond Oliver (a former Barnes assistant at Tennessee).
- · Was a member of Tennessee's 2018 SEC Championship team and played on back-to-back NCAA Tournament teams as an upperclassman.



U JONAS AIDOO

SO Forward | 6-11 | 241 | Journalism & Electronic Media Durham, North Carolina | Liberty Heights Athletic Institute



			~	
SE	MΟ	ПΝ	пυ	О
- 515	111.5	шΝ	 п	

Points:	15 // at South Carolina, 1/7/23
Rebounds:	13 // at Ole Miss, 12/28/22
Assists:	4 // vs. Mississippi State, 1/3/23
Steals:	3 // vs. Kansas, 11/25/22
Blocks:	5 // vs. McNeese State, 11/30/22
Field Goals:	6 // at South Carolina, 1/7/23
3-Pointers:	2 // at South Carolina, 1/7/23
Free Throws:	3 // vs. McNeese State, 11/30/22
Minutes:	28:50 // at Ole Miss, 12/28/22

CAREER HIGHS

Points:	15 // at South Carolina, 1/7/23
Rebounds:	13 // at Ole Miss, 12/28/22
Assists:	4 // vs. Mississippi State, 1/3/23
Steals:	3 // vs. Kansas, 11/25/22
Blocks:	5 // vs. McNeese State, 11/30/22
Field Goals:	6 // at South Carolina, 1/7/23
3-Pointers:	2 // at South Carolina, 1/7/23
Free Throws:	3 (3x) // last vs. McNeese St., 11/30/22
Minutes:	28:50 // at Ole Miss, 12/28/22

SEC HIGHS

Points:	15 // at South Carolina, 1/7/23
Rebounds:	13 // at Ole Miss, 12/28/22
Assists:	4 // vs. Mississippi State, 1/3/23
Steals:	1(3x) // last at South Carolina, 1/7/23
Blocks:	4 // at Mississippi State, 1/17/23
Field Goals:	6 // at South Carolina, 1/7/23
3-Pointers:	2 // at South Carolina, 1/7/23
Free Throws:	3 (2x) // last vs. Arkansas, 3/5/22
Minutes:	28:50 // at Ole Miss, 12/28/22

PRODUCTION TRACKER

2022-23	Career
11	14
2	2
10	15
1	1
6	6
8	13
6	9
10	14
o 7	9
	2 10 1 6 8 6

OOODOO @JONASAIDOOO

Last name pronounced: AY-doo

2022-23 SEASON

- Ranks fifth in the SEC with 1.3 blocks per game in conference play.
- Averaging 16.8 mpg this season compared to just 7.8 mpg last season as a freshman.
- Had an eight-point, seven-rebound performance at LSU (1/21/23) in which he grabbed five offensive boards.
- Scored a career-high 15 points at South Carolina (1/7/23) on 6-of-9 shooting, including 2-for-3 from beyond the arc—making multiple threes in a game for the first time in his collegiate career.
- Pulled down a career-high 13 rebounds—six of which were offensive—in a career-high 29 minutes in the SEC opener at Ole Miss (12/28/22). Also scored eight points and blocked three shots.
- Blocked five shots—a career-high and tied for the 10th-most single-game blocks in program history—scored a career-high seven points and grabbed six rebounds against McNeese State (11/30/22).
- Filled the stat sheet in the win over #3 Kansas (11/25/22), totaling team-highs in rebounds (9) and blocks (2), as well as recording five points and three steals.

OTHER NOTABLES

- Worked diligently in the offseason to extend his shooting range.
- Saw an increase in minutes last season after Olivier Nkamhoua's season-ending ankle injury on Feb. 5, 2022.
- Boasts the longest wingspan on the team at 7'5.5", and his standing reach extends to 9'4", second-highest on the squad. Alters a lot of shots around the rim and is one of the team's best rim protectors.
- Was rated as high as No. 21 nationally in the Class of 2021 by Rivals.com, and he was tabbed as the top prospect in the state of North Carolina by the 247sports.com composite.

St. MIN. EG-EGA. DCT. 3EG-EGA. DCT. ET-ETA. DCT. OFF. DEF. TOT. DE. A. T/O. RI.K. STI. DTS.

- A growth spurt prior to his sophomore year of high school added five inches to his frame.
- Has more than 420,000 followers and nine million "likes" on TikTok (@jonasaidoo).

2022-23 GAME-BY-GAME STATS

ODDONENT

OPPONENT	DATE	St	MIN	FG-FGA	PCI	3FG-FGA	PCI	FI-FIA	PCI	OFF	DEF	101	PF	Α	1/0	BLK	SIL	PIS
vs. Gonzaga (exh.)	10/28/22	-	16	4-6	.667	1-3	.333	0-0	.000	0	2	2	1	3	0	1	0	9
Tennessee Tech	11/7/22	-	10	1-4	.250	1-2	.500	0-0	.000	2	0	2	0	0	0	0	1	3
vs. Colorado	11/13/22	-	7	0-0	.000	0-0	.000	2-2	1.000	0	1	1	2	0	2	0	0	2
Florida Gulf Coast	11/16/22	-	11	0-2	.000	0-1	.000	0-0	.000	2	1	3	2	2	0	0	0	0
vs. Butler	11/23/22	-	24	2-2	1.000	0-0	.000	0-0	.000	1	2	3	3	0	1	2	2	4
vs. USC	11/24/22	-	25	2-10	.200	0-1	.000	2-2	1.000	5	4	9	0	1	2	0	2	6
vs. Kansas	11/25/22	-	24	2-3	.667	1-2	.500	0-0	.000	4	5	9	2	1	0	2	3	5
McNeese State	11/30/22	-	16	2-5	.400	0-0	.000	3-4	.750	2	4	6	3	1	0	5	0	7
Alcorn State	12/4/22	-	21	3-5	.600	0-1	.000	0-0	.000	3	4	7	3	1	1	1	0	6
Eastern Kentucky	12/7/22	-	13	2-5	.400	1-1	1.000	1-2	.500	1	3	4	1	1	2	0	0	6
vs. Maryland	12/11/22							ILLNES	S									
at Arizona	12/17/22	-	12	1-5	.200	0-1	.000	0-0	.000	1	3	4	3	1	0	0	0	2
Austin Peay	12/21/22	-	18	5-7	.714	0-0	.000	0-1	.000	4	5	9	1	0	0	1	1	10
at Ole Miss	12/28/22	-	29	4-8	.500	0-1	.000	0-0	.000	6	7	13	1	2	2	3	0	8
Mississippi State	1/3/23	-	13	1-2	.500	0-0	.000	0-0	.000	1	4	5	3	4	1	1	1	2
at South Carolina	1/7/23	-	20	6-9	.667	2-3	.667	1-2	.500	1	2	3	1	1	2	2	1	15
Vanderbilt	1/10/23	-	22	3-5	.600	0-1	.000	2-2	1.000	0	2	2	3	1	1	1	0	8
Kentucky	1/14/23	-	14	0-1	.000	0-1	.000	0-0	.000	0	4	4	0	1	1	1	0	0
at Mississippi State	1/17/23	-	17	1-1	1.000	0-0	.000	0-0	.000	1	3	4	2	0	0	4	0	2
at LSU	1/21/23	-	20	3-5	.600	0-1	.000	2-2	1.000	5	2	7	2	0	1	1	0	8
Georgia	1/25/23	-	18	3-7	.429	0-0	.000	0-2	.000	3	3	6	1	0	1	0	0	6
Texas	1/28/23	-	6	0-2	.000	0-1	.000	0-0	.000	0	0	0	1	2	0	0	0	0
at Florida	2/1/23	-	11	2-3	.667	0-0	.000	0-0	.000	3	0	3	3	1	0	0	0	4
Auburn	2/4/23	-	18	0-3	.000	0-0	.000	0-0	.000	0	7	7	1	0	1	0	0	0
at Vanderbilt	2/8/23																	
Missouri	2/11/23																	
Alabama	2/15/23																	
at Kentucky	2/18/23																	
at Texas A&M	2/21/23																	
South Carolina	2/25/23																	
Arkansas	2/28/23																	
at Auburn	3/4/23																	

	GP-GS	Min	Avg	FG-A	Pct	3FG-A	Pct	FT-A	Pct	Off-Def-Rebs	Avg	PF-FO	Ast	TO	Blk	Stl	Pts	Avg
2021-22	19-0	148	7.8	13-40	.325	0-0	.000	14-17	.824	19-23-42	2.2	19-0	3	5	10	4	40	2.1
2022-23	22-0	369	16.8	43-94	.457	5-17	.294	13-19	.684	45-66-111	5.0	38-0	20	18	24	11	104	4.7
TOTAL	41-0	517	12.6	56-134	.418	5-17	.294	27-36	.750	64-89-153	3.7	57-0	23	23	34	15	144	3.5

11 Tobe awaka

FR Forward | 6-8 | 250 | Kinesiology





Name pronounced: toe-BAY uh-WAH-kuh

2022-23 SEASON

- Ranks third among all Division I players in offensive rebounding percentage (21.0%) and 14th in total rebounding percentage (21.4%).
- In games where he plays 15 or more minutes (four games), is averaging 7.3 rebounds per contest.
- Tennessee's current leader in field goal percentage (.622) among rotation players.
- Had a career-high 10 points during the win over Georgia (1/25/23) on 3-for-3 shooting from the field and 4-for-4 at the free-throw line in just 13 minutes.
- Grabbed six rebounds—four offensive—in just 11 minutes at South Carolina (1/7/23), also scoring five points.
- · Scored a career-high nine points on 4-of-5 shooting and grabbed six rebounds in just 16 minutes against Mississippi State (1/3/23).
- Pulled down 11 rebounds in just 17 minutes against Austin Peay (12/21/22), also scoring six points on 3-of-5 shooting.
- Had a breakout performance in Brooklyn against #13 Maryland (12/11/22) in his first extended action of the season, posting season-highs with seven points and eight rebounds in 17 minutes. Was a team-leading +17 in the win.
- Scored his first collegiate points against Florida Gulf Coast (11/16/22), tallying four points and five boards in just seven minutes.

OTHER NOTABLES

- Was quick to impress coach Rick Barnes with a fierce work ethic upon enrollment in July.
- Arguably the most physical player on this Tennessee roster and has gained more than 15 pounds since he
- Increased the "peak force" on his isometric pull by 135 pounds between July and November.
- Named the 2022 New York Gatorade Player of the Year—an award that former Vol and current Philadelphia 76ers swingman Tobias Harris won in 2010.
- Was a teammate for one summer with current Tennessee point guard Zakai Zeigler with the New York Lightning AAU program in the EYBL.
- Other notable alums of Cardinal Hayes High School in the Bronx include filmmaker Martin Scorsese, TV host Regis Philbin, NBA player Jamal Mashburn, rapper Jim Jones and comedian George Carlin.

SEASON HIGHS

Points:	10 // vs. Georgia, 1/25/23
Rebounds:	11 // vs. Austin Peay, 12/21/22
Assists:	1 (6x) // last at South Carolina, 1/7/23
Steals:	1 (3x) // last vs. Maryland, 12/11/22
Blocks:	2 // at Mississippi State, 1/17/23
Field Goals:	4 // vs. Mississippi State, 1/3/23
3-Pointers:	//
Free Throws:	4 // vs. Georgia, 1/25/23
Minutes:	17:14 // vs. Maryland, 12/11/22

CAREER HIGHS

Points:	//
Rebounds:	//
Assists:	//
Steals:	//
Blocks:	//
Field Goals:	//
3-Pointers:	//
Free Throws:	//
Minutes:	//

SEC HIGHS

Points:	10 // vs. Georgia, 1/25/23
Rebounds:	6 (2x) // last at South Carolina, 1/7/23
Assists:	1 (2x) // last at South Carolina, 1/7/23
Steals:	//
Blocks:	2 // at Mississippi State, 1/17/23
Field Goals:	4 // vs. Mississippi State, 1/3/23
3-Pointers:	//
Free Throws:	4 // vs. Georgia, 1/25/23
Minutes:	15:52 // vs. Mississippi State, 1/3/23

PRODUCTION TRACKER

2022-23
5
1
6
1
1
1

2022-23 GAME-BY-GAME STATS

OPPONENT	DATE	St	MIN	FG-FG/	A PCT	3FG-FGA	PCT	FT-FT/	A PCT	OFF	DEF	TOT	PF	Α	T/O	BLK	STL	PTS
vs. Gonzaga (exh.)	10/28/22	-	9	1-1	1.000	0-0	.000	2-2	1.000	0	3	3	2	0	0	0	0	4
Tennessee Tech	11/7/22	-	6	0-1	.000	0-0	.000	0-0	.000	2	1	3	1	0	0	0	1	0
vs. Colorado	11/13/22	-	3	0-0	.000	0-0	.000	0-0	.000	0	0	0	1	0	0	1	0	0
Florida Gulf Coast	11/16/22	-	7	2-4	.500	0-0	.000	0-0	.000	3	2	5	3	1	1	0	0	4
vs. Butler	11/23/22	-	2	0-0	.000	0-0	.000	0-0	.000	0	0	0	0	0	0	1	0	0
vs. USC	11/24/22							DNP										
vs. Kansas	11/25/22							DNP										
McNeese State	11/30/22	-	5	1-1	1.000	0-0	.000	0-2	.000	2	1	3	0	0	0	0	0	2
Alcorn State	12/4/22	-	9	1-3	.333	0-0	.000	0-0	.000	3	2	5	1	1	1	0	0	2
Eastern Kentucky	12/7/22	-	4	0-0	.000	0-0	.000	0-2	.000	1	3	4	0	0	1	0	1	0
vs. Maryland	12/11/22	-	17	3-6	.500	0-0	.000	1-2	.500	5	3	8	1	1	0	1	1	7
at Arizona	12/17/22	-	7	2-2	1.000	0-0	.000	0-0	.000	1	1	2	4	0	0	0	0	4
Austin Peay	12/21/22	-	17	3-5	.600	0-0	.000	0-0	.000	4	7	11	0	1	1	0	0	6
at Ole Miss	12/28/22	-	6	1-2	.500	0-0	.000	2-2	1.000	1	1	2	3	1	1	0	0	4
Mississippi State	1/3/23	-	16	4-5	.800	0-0	.000	1-1	1.000	3	3	6	1	0	1	0	0	9
at South Carolina	1/7/23	-	11	2-4	.500	0-0	.000	1-1	1.000	4	2	6	2	1	1	0	0	5
Vanderbilt	1/10/23	-	2	0-0	.000	0-0	.000	0-0	.000	0	0	0	0	0	0	0	0	
Kentucky	1/14/23	-	6	1-1	1.000	0-0	.000	0-0	.000	0	1	1	0	0	0	0	0	2
at Mississippi State	1/17/23	-	10	1-1	1.000	0-0	.000	2-3	.667	0	1	1	2	0	0	2	0	4
at LSU	1/21/23	-	12	2-3	.667	0-0	.000	0-0	.000	0	0	0	3	0	0	0	0	4
Georgia	1/25/23	-	13	3-3	1.000	0-0	.000	4-4	1.000	0	3	3	1	0	0	0	0	10
Texas	1/28/23	-	3	1-1	1.000	0-0	.000	0-0	.000	1	1	2	0	0	0	0	0	2
at Florida	2/1/23	-	1	0-0	.000	0-0	.000	0-0	.000	0	0	0	2	0	0	0	0	0
Auburn	2/4/23	-	15	1-3	.333	0-0	.000	0-2	.000	2	2	4	1	0	1	1	0	2
at Vanderbilt	2/8/23																	
Missouri	2/11/23																	
Alabama	2/15/23																	
at Kentucky	2/18/23																	
at Texas A&M	2/21/23																	
South Carolina	2/25/23																	
Arkansas	2/28/23																	
at Auburn	3/4/23																	

	GP-GS	Min	Avg	FG-A	Pct	3FG-A	Pct	FT-A	Pct	Off-Def-Rebs	Avg	PF-FO	Ast	TO	Blk	Stl	Pts	Avg
2022-23	21-0	172	8.2	28-45	.622	0-0	.000	11-19	.579	32-34-66	3.1	26-0	6	8	6	3	67	3.2
TOTAL	21-0	172	8.2	28-45	.622	0-0	.000	11-19	.579	32-34-66	3.1	26-0	6	8	6	3	67	3.2

35 COLIN GOYNE

JR Forward | 6-9 | 239 | Business Analytics Fredericksburg, Va. | University of Mary Washington (Va.)



2 // vs. Mississippi State, 1/3/23
1 // vs. Mississippi State, 1/3/23
//
//
2 // vs. Mississippi State, 1/3/23
1 // vs. Mississippi State, 1/3/23
//
//
1:49 // vs. Mississippi State, 1/3/23

CAREER HIGHS

Points:	//
Rebounds:	//
Assists:	//
Steals:	//
Blocks:	//
Field Goals:	//
3-Pointers:	//
Free Throws:	//
Minutes:	//

SEC HIGHS

Points:	2 // vs. Mississippi State, 1/3/23
Rebounds:	1 // vs. Mississippi State, 1/3/23
Assists:	//
Steals:	//
Blocks:	2 // vs. Mississippi State, 1/3/23
Field Goals:	1 // vs. Mississippi State, 1/3/23
3-Pointers:	//
Free Throws:	//
Minutes:	1:49 // vs. Mississippi State, 1/3/23



• Appeared in the final minute of the win at South Carolina (1/7/23).

- Scored his first career points in the closing minutes of the win over Mississippi State (1/3/23), also pulling down a rebound and blocking two shots.
- Made his Tennessee debut in the final minute of the win over McNeese State (11/30/22).
- Walk-on forward was the last addition to this season's roster, joining the program in August.
- · Played two seasons at Division III University of Mary Washington in his hometown of Fredericksburg, Virginia.
- His father, Kevin Coyne, played basketball at the United States Naval Academy from 1983-85.
- Associate Head Coach Justin Gainey: "Colin is an ideal walk-on. His responsibility is to help the bigs, bang
 with them, be physical with them, and also to make them guard him. He's been great. He's abeen a great late
 addition to this team. He's as selfless as they come. He's all about the team, all about winning, and I am excited
 and glad to have him a part of our program."

2022-23 GAME-BY-GAME STATS

OPPONENT	DATE	St	MIN	FG-FGA	PCT	3FG-FGA	PCT	FT-FTA	PCT	OFF	DEF	тот	PF	Α	T/O	BLK	STL	PTS
vs. Gonzaga (exh.)	10/28/22							DNP										
Tennessee Tech	11/7/22							DNP										
vs. Colorado	11/13/22							DNP										
Florida Gulf Coast	11/16/22							DNP										
vs. Butler	11/23/22							DNP										
vs. USC	11/24/22							DNP										
vs. Kansas	11/25/22							DNP										
McNeese State	11/30/22	-	1	0-0	.000	0-0	.000	0-0	.000	0	0	0	0	0	0	0	0	0
Alcorn State	12/4/22							DNP										
Eastern Kentucky	12/7/22							DNP										
vs. Maryland	12/11/22							DNP										
at Arizona	12/17/22							DNP										
Austin Peay	12/21/22							DNP										
at Ole Miss	12/28/22							DNP										
Mississippi State	1/3/23	-	2	1-1	1.000	0-0	.000	0-0	.000	0	1	1	0	0	0	2	0	2
at South Carolina	1/7/23	-	1	0-0	.000	0-0	.000	0-0	.000	0	0	0	0	0	0	0	0	0
Vanderbilt	1/10/23							DNP										
Kentucky	1/14/23							DNP										
at Mississippi State	1/17/23							DNP										
at LSU	1/21/23							DNP										
Georgia	1/25/23							DNP										
Texas	1/28/23							DNP										
at Florida	2/1/23							DNP										
Auburn	2/4/23							DNP										
at Vanderbilt	2/8/23																	
Missouri	2/11/23																	
Alabama	2/15/23																	
at Kentucky	2/18/23																	
at Texas A&M	2/21/23																	
South Carolina	2/25/23																	
Arkansas	2/28/23																	
at Auburn	3/4/23																	

	GP-GS	Min	Avg	FG-A	Pct	3FG-A	Pct	FT-A	Pct	Off-Def-Rebs	Avg	PF-FO	Ast	TO	Blk	Stl	Pts	Avg
2022-23	3-0	4	1.3	1-1	1.000	0-0	.000	0-0	.000	0-1-1	0.3	0-0	0	0	2	0	2	0.7
TOTAL	3-0	4	1.3	1-1	1.000	0-0	.000	0-0	.000	0-1-1	0.3	0-0	0	0	2	0	2	0.7

1 B.J. EDWARDS

FR Guard | 6-3 | 188 | Exploratory Knoxville, Tenn. | Knoxville Catholic High School



SEASON HIGHS

Points:	5 // vs. Tennessee Tech, 11/7/22
Rebounds:	2 (2x) // last vs. McNeese State, 11/30/22
Assists:	3 // vs. Alcorn State, 12/4/22
Steals:	1 // vs. McNeese State, 11/30/22
Blocks:	1 // vs. Tennessee Tech, 11/7/22
Field Goals:	2 // vs. Tennessee Tech, 11/7/22
3-Pointers:	1 (2x) // last vs. McNeese State, 11/30/22
Free Throws:	1 // vs. McNeese State, 11/30/22
Minutes:	9:27 // vs. Alcorn State, 12/4/22

Points:	//
Rebounds:	//
Assists:	//
Steals:	//
Blocks:	//
Field Goals:	//
3-Pointers:	//
Free Throws:	//
Minutes:	//

SEC HIGHS

Points:	//
Rebounds:	1 // at South Carolina, 1/7/23
Assists:	//
Steals:	//
Blocks:	//
Field Goals:	//
3-Pointers:	//
Free Throws:	//
Minutes:	3:34 // at South Carolina, 1/7/23

PRODUCTION TRACKER

	2022-23
Scored 5+ Points	1
Scored 10+ Points	
Led the Vols in Scoring	
Made Multiple 3-Pointers	
Had 5+ Rebounds	
Had 5+ Assists	
Led the Vols in Assists	
Had Multiple Steals	
Led the Vols in Steals	
Had a Positive Assist/TO Ratio	2

© @SWAGGYB.5

2022-23 SEASON

- Appeared in the closing minutes of the win at South Carolina (1/7/23) and against Georgia (1/25/23).
- In his first extended action of the season, played 10 minutes against Alcorn State (12/4/22) and dished out a season-high three assists.
- In four minutes against McNeese State (11/30/22), scored four points—including his second career 3-pointer grabbed two rebounds and had one steal and one assist.
- Scored two points and grabbed two rebounds in the closing minutes of the Battle 4 Atlantis win over Butler (11/23/22).
- Made his Tennessee debut in the season-opener against Tennessee Tech (11/7/22), scoring five points on 2-for-2 shooting and blocking one shot in just over three minutes.
- Recorded a rebound and a steal in two minutes of action during the exhibition win over #2 Gonzaga (10/28/22).

OTHER NOTABLES

- A 2022 Mr. Basketball finalist for the state of Tennessee, he scored 2,240 total points in high school.
- As a sophomore in 2019-20, he helped lead the Knoxville Catholic to the Division II-AA state championship—the school's first-ever state title.
- In that 2020 state championship game, his Fighting Irish squad defeated a Briarcrest Christian team led by former Vol and 2022 NBA Draft pick Kennedy Chandler.
- His father, Brian Edwards Sr., played college football at ETSU.
- Played his AAU ball with the BMaze Elite program, founded by former Tennessee point guard Bobby Maze (2008-10).

2022-23 GAME-BY-GAME STATS

OPPONENT	DATE	St	MIN	FG-FGA	PCT	3FG-FGA	PCT	FT-FTA	PCT	OFF	DEF	тот	PF	Α	T/O	BLK	STL	PTS
vs. Gonzaga (exh.)	10/28/22	-	2	0-0	.000	0-0	.000	0-0	.000	0	1	1	0	0	0	0	1	0
Tennessee Tech	11/7/22	-	3	2-2	1.000	1-1	1.000	0-0	.000	0	0	0	0	0	0	1	0	5
vs. Colorado	11/13/22							DNP										
Florida Gulf Coast	11/16/22	-	4	0-1	.000	0-0	.000	0-0	.000	0	0	0	0	0	0	0	0	0
vs. Butler	11/23/22	-	2	1-1	1.000	0-0	.000	0-0	.000	1	1	2	0	0	1	0	0	2
vs. USC	11/24/22							DNP										
vs. Kansas	11/25/22							DNP										
McNeese State	11/30/22	-	4	1-2	.500	1-1	1.000	1-2	.500	1	1	2	0	1	0	0	1	4
Alcorn State	12/4/22	-	10	0-0	.000	0-0	.000	0-0	.000	0	1	1	0	3	1	0	0	0
Eastern Kentucky	12/7/22	-	3	0-0	.000	0-0	.000	0-0	.000	0	0	0	0	0	0	0	0	0
vs. Maryland	12/11/22							DNP										
at Arizona	12/17/22							DNP										
Austin Peay	12/21/22	-	7	0-1	.000	0-1	.000	0-0	.000	0	1	1	0	0	1	0	0	0
at Ole Miss	12/28/22							DNP										
Mississippi State	1/3/23							DNP										
at South Carolina	1/7/23	-	4	0-0	.000	0-0	.000	0-0	.000	0	1	1	0	0	0	0	0	0
Vanderbilt	1/10/23							DNP										
Kentucky	1/14/23							DNP										
at Mississippi State	1/17/23							DNP										
at LSU	1/21/23							DNP										
Georgia	1/25/23	-	2	0-0	.000	0-0	.000	0-0	.000	0	0	0	0	0	0	0	0	0
Texas	1/28/23							DNP										
at Florida	2/1/23							DNP										
Auburn	2/4/23							DNP										
at Vanderbilt	2/8/23																	
Missouri	2/11/23																	
Alabama	2/15/23																	
at Kentucky	2/18/23																	
at Texas A&M	2/21/23																	
South Carolina	2/25/23																	
Arkansas	2/28/23																	
at Auburn	3/4/23																	

	GP-GS	Min	Avg	FG-A	Pct	3FG-A	Pct	FT-A	Pct	Off-Def-Rebs	Avg	PF-FO	Ast	TO	Blk	Stl	Pts	Avg
2022-23	9-0	39	4.3	4-7	.571	2-3	.667	1-2	.500	2-5-7	8.0	0-0	4	3	1	1	11	1.2
TOTAL	9-0	39	4.3	4-7	.571	2-3	.667	1-2	.500	2-5-7	0.8	0-0	4	3	1	1	11	1.2

21 KENT GILBERT



JR Guard | 6-1 | 178 | Recreation & Sport Management Greenville, North Carolina | D.H. Conley High School



SEASON HIGHS

Points:	//
Rebounds:	1 (2x) // last vs. Austin Peay, 12/21/22
Assists:	//
Steals:	//
Blocks:	//
Field Goals:	//
3-Pointers:	//
Free Throws:	//
Minutes:	3:43 // vs. Austin Peay, 12/21/22

CAREER HIGHS

Points:	3 // vs. USC Upstate, 12/14/21
Rebounds:	1 (3x) // last vs. Austin Peay, 12/21/22
Assists:	//
Steals:	1 // vs. USC Upstate, 12/14/21
Blocks:	//
Field Goals:	1 // vs. USC Upstate, 12/14/21
3-Pointers:	1 // vs. USC Upstate, 12/14/21
Free Throws:	//
Minutes:	3:43 // vs. Austin Peay, 12/21/22

SEC HIGHS

Points:	//
Rebounds:	//
Assists:	//
Steals:	//
Blocks:	//
Field Goals:	//
3-Pointers:	//
Free Throws:	//
Minutes:	//



© @KGILBERT799

- Junior walk-on has seen action in nine career games, including four this season.
- Scored his first career points on a deep 3-pointer against USC Upstate (12/14/21) last season.
- Was no stranger to the Tennessee basketball program, as his father, current East Carolina AD Jon Gilbert, was the
 executive senior associate AD and the men's basketball administrator at Tennessee when Rick Barnes was hired.
- Graduated from D.H. Conley High School in Greenville, North Carolina.
- Attended Christian Academy of Knoxville (CAK) as a high school freshman before moving to Hattiesburg, Mississippi.
- Associate Head Coach Justin Gainey: "Kent is our oldest scout team member. He's been through it and knows what it takes. This year, we expect him to be the leader on that team and keep those guys mentally in check because it can be tough. It can be monotonous on that scout team, just running defenses over and over and running other teams' plays. We expect for him to compete on both sides of the ball and to play like a veteran and really take ownership of that scout team."

2022-23 GAME-BY-GAME STATS

OPPONENT	DATE	St	MIN	FG-FGA	PCT	3FG-FGA	PCT	FT-FTA	PCT	OFF	DEF	тот	PF	Α	T/O	BLK	STL	PTS
vs. Gonzaga (exh.)	10/28/22							DNP										
Tennessee Tech	11/7/22	-	2	0-0	.000	0-0	.000	0-0	.000	0	0	0	0	0	0	0	0	0
vs. Colorado	11/13/22							DNP										
Florida Gulf Coas	t 11/16/22							DNP										
vs. Butler	11/23/22							DNP										
vs. USC	11/24/22							DNP										
vs. Kansas	11/25/22							DNP										
McNeese State	11/30/22	-	1	0-1	.000	0-1	.000	0-0	.000	0	0	0	0	0	0	0	0	0
Alcorn State	12/4/22	-	3	0-3	.000	0-2	.000	0-0	.000	1	0	1	0	0	0	0	0	0
Eastern Kentucky	12/7/22							DNP										
vs. Maryland	12/11/22							DNP										
at Arizona	12/17/22							DNP										
Austin Peay	12/21/22	-	4	0-0	.000	0-0	.000	0-0	.000	0	1	1	1	0	2	0	0	0
at Ole Miss	12/28/22							DNP										
Mississippi State	1/3/23							DNP										
at South Carolina	1/7/23							DNP										
Vanderbilt	1/10/23							DNP										
Kentucky	1/14/23							DNP										
at Mississippi State	1/17/23							DNP										
at LSU	1/21/23							DNP										
Georgia	1/25/23							DNP										
Texas	1/28/23							DNP										
at Florida	2/1/23							DNP										
Auburn	2/4/23							DNP										
at Vanderbilt	2/8/23																	
Missouri	2/11/23																	
Alabama	2/15/23																	
at Kentucky	2/18/23																	
at Texas A&M	2/21/23																	
South Carolina	2/25/23																	
Arkansas	2/28/23																	
at Auburn	3/4/23																	

	GP-GS	Min	Avg	FG-A	Pct	3FG-A	Pct	FT-A	Pct	Off-Def-Rebs	Avg	PF-FO	Ast	TO	Blk	Stl	Pts	Avg
2020-21	1-0	3	3.0	0-0	.000	0-0	.000	0-0	.000	0-0-0	0.0	0-0	0	0	0	0	0	0.0
2021-22	4-0	7	1.8	1-2	.500	1-2	.500	0-0	.000	0-1-1	0.3	1-0	0	1	0	1	3	0.8
2022-23	4-0	10	2.5	0-4	.000	0-3	.000	0-0	.000	1-1-2	0.5	1-0	0	2	0	0	0	0.0
TOTAL	9-0	20	2.2	1-6	.167	1-5	.200	0-0	.000	1-2-3	0.3	2-0	0	3	0	1	3	0.3

30 JOSIAH-JORDAN JAMES



SR Guard | 6-6 | 224 | Communication Studies Charleston, South Carolina | Porter-Gaud School





Points:	22 // at LSU, 1/21/23
Rebounds:	14 // vs. Auburn, 2/4/23
Assists:	4 (2x) // last vs. Kentucky, 1/14/23
Steals:	3 (2x) // last at LSU, 1/21/23
Blocks:	2 // vs. Colorado, 11/13/22
Field Goals:	9 // at LSU, 1/21/23
3-Pointers:	4 (3x) // last at LSU, 1/21/23
Free Throws:	4 (2x) // last vs. Auburn, 2/4/23
Minutes:	33:31 // at Mississippi State, 1/17/23

CAREER HIGHS

Points:	23 // at Georgia, 3/1/22
Rebounds:	14 // vs. Auburn, 2/4/23
Assists:	6 (3x) // last vs. Florida, 2/29/20
Steals:	5 (2x) // last vs. Texas A&M, 2/1/22
Blocks:	4 (2x) // last at Colorado, 12/4/21
Field Goals:	9 // at LSU, 1/21/23
3-Pointers:	4 (6x) // last at LSU, 1/21/23
Free Throws:	9 // vs. Vanderbilt, 2/12/22
Minutes:	39:53 // vs. Florida, 2/29/20

SEC HIGHS

Points:	23 // at Georgia, 3/1/22
Rebounds:	14 // vs. Auburn, 2/4/23
Assists:	6 (2x) // last vs. Florida, 2/29/20
Steals:	5 // vs. Texas A&M, 2/1/22
Blocks:	3 (3x) // last vs. Texas A&M, 3/13/22
Field Goals:	9 // at LSU, 1/21/23
3-Pointers:	4 (3x) // last at LSU, 1/21/23
Free Throws:	9 // vs. Vanderbilt, 2/12/22
Minutes:	39:53 // vs. Florida, 2/29/20

PRODUCTION TRACKER

	2022-23	Career
Scored 10+ Points	7	43
Scored 15+ Points	4	15
Led the Vols in Scoring	4	11
Led the Vols in Rebounding	5	29
Led the Vols in Assists		13
Had a Double-Double	1	5
Had 3+ Steals	2	14
Led the Vols in Steals	1	25
Made Multiple 3-Pointers	7	41
Had a Positive Assist/TO Rati	0 8	48

O @JOSIAH.J.JAMES

2022-23 SEASON

- After missing eight of the season's first 13 games due to knee soreness, has now played in 10 straight games with six straight starts.
- In six games since being reinserted into the starting lineup, is averaging 12.3 ppg and 7.7 rpg.
- · According to Synergy, opponents this season are shooting 15-for-59 (.254) when he is the primary defender.
- Recorded his first double-double of the season with a monster 15-point, 14-rebound effort in the win over #25 Auburn (2/4/23). His 14 rebounds stood as a career high.
- Scored 14 points and had seven rebounds in the win over #10 Texas (1/28/23)—his third double-figure scoring outing in four games.
- · Posted a season-high 22 points with four made 3-pointers and a team-high-tying seven rebounds at LSU (1/21/23), earning a start and playing 30+ minutes for the second straight game.
- Making his first start since Nov. 16 and playing a season-high 34 minutes, hit three 3-pointers and scored 13 points at Mississippi State (1/17/23).
- Scored 12 points at South Carolina (1/7/23) and connected on a pair of threes for the second straight game.
- After missing four straight games due to knee soreness, returned against Mississippi State (1/3/23) to play 17 minutes and put up eight points on 3-of-5 shooting along with four assists.

OTHER NOTABLES

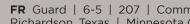
- Completed his degree in Communication Studies in December.
- Preseason All-SEC pick is simply one of the most versatile players in college basketball.
- Has increased his 185-pound bench press reps from nine a year ago to 16 reps this preseason.
- Played 32 total games last season—averaged 6.8 ppg over his first 16 games and 13.7 ppg in his final 16 games.
- Averaged 14.0 points, 6.3 rebounds, 3.0 assists and 1.3 blocks per game while shooting 9-for-17 (.529) from 3-point range to propel UT to last year's SEC Tournament title and make the All-Tournament Team.
- At 6'6" tall, he boasts a wingspan of 6'11.75".
- Sparked a streak of McDonald's All-Americans who signed with Tennessee that now extends to four straight years.
- Attended the same high school as current NBA players Khris Middleton (Bucks) and Aaron Nesmith (Pacers).

2022-23 GAME-BY-GAME STATS

OPPONENT vs. Gonzaga (exh.)		St	MIN	FG-FGA	PCT	3FG-FGA	PCT	FT-FTA	PCT	OFF	DEF	тот	PF	Α	T/O	BLK	STL	PTS
Tennessee Tech	11/7/22	-	18	3-6	.500	2-5	.400	0-0	.000	1	3	4	1	1	1	0	2	8
vs. Colorado	11/13/22	-	28	5-11	.455	4-8	.500	1-1	1.000	2	6	8	1	2	1	2	3	15
Florida Gulf Coast	11/16/22	g	25	5-8	.625	4-6	.667	4-4	1.000	1	5	6	4	2	1	0	0	18
vs. Butler	11/23/22							INJ										
vs. USC	11/24/22							INJ										
vs. Kansas	11/25/22							INJ										
McNeese State	11/30/22							INJ										
Alcorn State	12/4/22	-	14	1-5	.200	0-4	.000	0-0	.000	0	2	2	0	3	0	0	1	2
Eastern Kentucky	12/7/22	-	16	0-7	.000	0-4	.000	1-2	.500	2	2	4	3	0	2	0	2	1
vs. Maryland	12/11/22							INJ										
at Arizona	12/17/22							INJ										
Austin Peay	12/21/22							INJ										
at Ole Miss	12/28/22							INJ										
Mississippi State	1/3/23	-	17	3-5	.600	2-2	1.000	0-0	.000	0	0	0	1	4	0	0	1	8
at South Carolina	1/7/23	-	17	4-9	.444	2-5	.400	2-2	1.000	1	2	3	0	2	1	0	0	12
Vanderbilt	1/10/23	-	16	2-7	.286	1-6	.167	2-2	1.000	0	1	1	1	0	0	0	0	7
Kentucky	1/14/23	-	28	2-8	.250	1-6	.167	0-0	.000	0	5	5	2	4	1	0	0	5
at Mississippi State	1/17/23	g	34	5-12	.417	3-7	.429	0-0	.000	0	4	4	1	2	1	0	1	13
at LSU	1/21/23	g	31	9-16	.563	4-6	.667	0-0	.000	2	5	7	3	1	2	0	3	22
Georgia	1/25/23	g	20	2-9	.222	0-5	.000	2-2	1.000	2	5	7	0	0	1	0	0	6
Texas	1/28/23	g	29	5-11	.455	1-4	.250	3-4	.750	2	5	7	2	2	2	0	1	14
at Florida	2/1/23	g	29	2-11	.182	0-5	.000	0-0	.000	3	4	7	3	1	0	0	0	4
Auburn	2/4/23	g	32	5-12	.417	1-7	.143	4-4	1.000	2	12	14	1	1	1	0	0	15
at Vanderbilt	2/8/23																	
Missouri	2/11/23																	
Alabama	2/15/23																	
at Kentucky	2/18/23																	
at Texas A&M	2/21/23																	
South Carolina	2/25/23																	
Arkansas	2/28/23																	
at Auburn	3/4/23																	

	GP-GS	Min	Avg	FG-A	Pct	3FG-A	Pct	FT-A	Pct	Off-Def-Rebs	Avg	PF-FO	Ast	TO	Blk	Stl	Pts	Avg
2019-20	27-26	806	29.9	68-184	.370	29-79	.367	35-45	.778	28-121-149	5.5	68-3	79	68	23	23	200	7.4
2020-21	25-17	674	27.0	69-177	.390	28-91	.308	35-45	.778	51-111-162	6.5	55-2	51	30	25	36	201	8.0
2021-22	32-30	932	29.1	112-289	.388	56-173	.324	48-60	.800	42-149-191	6.0	93-5	55	37	34	46	328	10.3
2022-23	15-7	354	23.6	53-137	.387	25-80	.313	19-21	.905	18-61-79	5.3	23-0	25	14	2	14	150	10.0
TOTAL	99-80	2766	27.9	302-787	7 .384	138-423	.326	137-171	.801	139-442-581	5.9	239-10	210	149	84	119	879	8.9

44 D.J. JEFFERSON



FR Guard | 6-5 | 207 | Communication Studies Richardson, Texas | Minnesota (Minn.) Preparatory Academy



Rebounds:	//
Assists:	//
Steals:	//
Blocks:	//
Field Goals:	//
3-Pointers:	//
Free Throws:	//
Minutes:	//

Points:	//
Rebounds:	//
Assists:	//
Steals:	//
Blocks:	//
Field Goals:	//
3-Pointers:	//
Free Throws:	//
Minutes:	//

SEC HIGHS

Points:	//
Rebounds:	//
Assists:	//
Steals:	//
Blocks:	//
Field Goals:	//
3-Pointers:	//
Free Throws:	//
Minutes:	//

PRODUCTION TRACKER

	2022-23	Career
Scored 5+ Points		
Scored 10+ Points		
Made Multiple 3-Pointers		
Had 5+ Rebounds		
Had 3+ Assists		
Led the Vols in Assists		
Had Multiple Steals		
Led the Vols in Steals		
Had Multiple Blocks		
Had a Positive Assist/TO Rati	io	

© @4BUCK3T_

- Rick Barnes announced in early November plans for Jefferson to redshirt the 2022-23 season.
- One of Tennessee's most gifted players from a pure athleticism standpoint.
- A four-star prospect in the Class of 2022, he was rated as the nation's No. 45 prospect and the No. 1 prospect in the state of Minnesota by On3.
- Initially signed with Tulsa in November of 2021 but was released and reopened his recruitment following coach Frank Haith's dismissal following the 2021-22 season.
- Tennessee's first-ever men's basketball player from the Dallas-Fort Worth metroplex area.

2022-23 GAME-BY-GAME STATS

OPPONENT

•	22 0
vs. Gonzaga (exh.)	10/28/22
Tennessee Tech	11/7/22
vs. Colorado	11/13/22
Florida Gulf Coas	: 11/16/22
vs. Butler	11/23/22
vs. USC	11/24/22
vs. Kansas	11/25/22
McNeese State	11/30/22
Alcorn State	12/4/22
Eastern Kentucky	12/7/22
vs. Maryland	12/11/22
at Arizona	12/17/22
Austin Peay	12/21/22
at Ole Miss	12/28/22
Mississippi State	1/3/23
at South Carolina	1/7/23
Vanderbilt	1/10/23
Kentucky	1/14/23
at Mississippi State	1/17/23
at LSU	1/21/23
Georgia	1/25/23
Texas	1/28/23
at Florida	2/1/23
Auburn	2/4/23
at Vanderbilt	2/8/23
Missouri	2/11/23
Alabama	2/15/23
at Kentucky	2/18/23
at Texas A&M	2/21/23
South Carolina	2/25/23
Arkansas	2/28/23
at Auburn	3/4/23
	·

DATE St MIN FG-FGA PCT 3FG-FGA PCT FT-FTA PCT OFF DEF TOT PF A T/O BLK STL PTS

CAREER STATS

GP-GS Min Avg FG-A Pct 3FG-A Pct FT-A Pct Off-Def-Rebs Avg PF-FO Ast Blk Stl Pts Avg

2022-23

TOTAL

24 ALEC KEGLER



SO Forward | 6-4 | 212 | Communication Studies Clarksville, Tenn. | Roane State (Tenn.) Community College



Points:	//
Rebounds:	//
Assists:	//
Steals:	//
Blocks:	//
Field Goals:	//
3-Pointers:	//
Free Throws:	//

1:57 // vs. Austin Peay, 12/21/22

CAREER HIGHS

Minutes:

	- //
Assists: -	11
	- //
Steals: -	- //
Blocks: -	- //
Field Goals: -	- //
3-Pointers: -	- //
Free Throws: -	- //
Minutes: -	- //

SEC HIGHS

Points:	//
Rebounds:	//
Assists:	//
Steals:	//
Blocks:	//
Field Goals:	//
3-Pointers:	//
Free Throws:	//
Minutes:	//



O @AK24._

- Made his Tennessee debut in the final minute against Alcorn State (12/4/22) and also appeared late in the win over Austin Peay (12/21/22).
- Walk-on forward joined the program in the summer of 2022.
- Earned his degree from Roane State Community College in Harriman, Tennessee, in 2022.
- With Kegler leading the way, Roane State in 2022 made its first-ever trip to the NJCAA DI National Tournament in Hutchinson, Kansas, where it fell to Shelton State.
- Born in Layton, Utah, but grew up in Clarksville, Tennessee, where he attended Northeast High School.
- Associate Head Coach Justin Gainey: "Alec is a new, versatile scout team member. He can play inside and outside and is a guy we need to be able to guard multiple positions on scout team and be that tough matchup offensively for our guys when we start getting into scouts."

2022-23 GAME-BY-GAME STATS


OPPONENT

vs. Gonzaga (exh.)	10/28/22							DNP										
Tennessee Tech	11/7/22							DNP										
vs. Colorado	11/13/22							DNP										
Florida Gulf Coas	t 11/16/22							DNP										
vs. Butler	11/23/22							DNP										
vs. USC	11/24/22							DNP										
vs. Kansas	11/25/22							DNP										
McNeese State	11/30/22							DNP										
Alcorn State	12/4/22	-	1	0-0	.000	0-0	.000	0-0	.000	0	0	0	0	0	0	0	0	0
Eastern Kentucky	12/7/22							DNP										
vs. Maryland	12/11/22							DNP										
at Arizona	12/17/22							DNP										
Austin Peay	,,	-	2	0-1	.000	0-0	.000	0-0	.000	0	0	0	1	0	0	0	0	0
at Ole Miss	12/28/22							DNP										
Mississippi State	1/3/23							DNP										
at South Carolina								DNP										
Vanderbilt	1/10/23							DNP										
Kentucky	1/14/23							DNP										
at Mississippi State								DNP										
at LSU	1/21/23							DNP										
Georgia	1/25/23							DNP										
Texas	1/28/23							DNP										
at Florida	2/1/23							DNP										
Auburn	2/4/23							DNP										
at Vanderbilt	2/8/23																	
Missouri	2/11/23																	
Alabama	2/15/23																	
at Kentucky	2/18/23																	
at Texas A&M	2/21/23																	
South Carolina	2/25/23																	
Arkansas	2/28/23																	
at Auburn	3/4/23																	

DATE St MIN FG-FGA PCT 3FG-FGA PCT FT-FTA PCT OFF DEF TOT PF A T/O BLK STL PTS

	GP-GS	Min	Avg	FG-A	Pct	3FG-A	Pct	FT-A	Pct	Off-Def-Rebs	Avg	PF-FO	Ast	TO	Blk	Stl	Pts	Avg
2022-23	2-0	3	1.5	0-1	.000	0-0	.000	0-0	.000	0-0-0	0.0	1-0	0	0	0	0	0	0.0
TOTAL	2-0	3	1.5	0-1	.000	0-0	.000	0-0	.000	0-0-0	0.0	1-0	0	0	0	0	0	0.0

4 TYREKE KEY







// at LSU, 1/21/23 // vs. Austin Peay, 12/21/22
// vs. Austin Peay, 12/21/22
// vs. Tennessee Tech, 11/7/22
// vs. Vanderbilt, 1/10/23
// vs. Tennessee Tech, 11/7/22
// vs. Tennessee Tech, 11/7/22
// vs. Colorado, 11/13/22
5:04 // vs. Maryland, 12/11/22

CARFER HIGHS

Points:	34 // vs. Evansville, 2/17/21
Rebounds:	10 (2x) // last vs. Loyola-Chicago, 1/10/21
Assists:	5 (2x) // last vs. Austin Peay, 12/21/22
Steals:	6 // at Valparaiso, 2/13/19
Blocks:	2 (5x) // last at Illinois State, 1/16/21
Field Goals:	14 // vs. Evansville, 2/17/21
3-Pointers:	5 (2x) // vs. Evansville, 2/17/21
Free Throws:	18 // vs. Tennessee State, 12/18/19
Minutes:	42 // at Valparaiso, 2/13/19

SEC HIGHS

Points:	11 // vs. Auburn, 11/16/17
Rebounds:	7 // at LSU, 1/21/23
Assists:	3 // vs. Auburn, 11/16/17
Steals:	1 (3x) // last at Florida, 2/1/23
Blocks:	1 // vs. Vanderbilt, 1/10/23
Field Goals:	4 (2x) // last at LSU, 1/21/23
3-Pointers:	2 (3x) // last at LSU, 1/21/23
Free Throws:	3 (2x) // last at Ole Miss, 12/29/22
Minutes:	28:22 // vs. Georgia, 1/25/23

PRODUCTION TRACKER

	2022-23	Career
Scored 10+ Points	7	87
Scored 20+ Points		28
Scored 30+ Points		5
Made 10+ Free Throws		7
Led the Vols in Scoring	3	3
Made Multiple 3-Pointers	12	52
Had 5+ Rebounds	2	51
Had a Double-Double		2
Had 3+ Steals	1	13
Had a Positive Assist/TO Rati	io 5	51
Had a Double-Double Had 3+ Steals	 1	2 13

CAREER STATS

	GP-GS	Min	Avg	FG-A	Pct	3FG-A	Pct	FT-A	Pct	Off-Def-Rebs	Avg	PF-FO	Ast	то	Blk	Stl	Pts	Avg
2017-18	30-13	843	28.1	82-228	.360	23-71	.324	63-88	.716	25-102-127	4.2	61-1	45	43	8	29	250	8.3
2018-19	31-31	1064	34.3	181-345	.525	43-96	.448	133-169	.787	26-84-110	3.5	61-1	53	49	1	33	538	17.4
2019-20	30-30	999	33.3	145-323	.449	56-144	.389	121-143	.846	12-126-138	4.6	63-3	51	55	7	21	467	15.6
2020-21	23-23	780	33.9	133-282	.472	31-98	.316	98-117	.838	22-101-123	5.3	35-0	47	41	8	25	395	17.2
2021-22								INACTIVE										
2022-23	22-15	523	23.8	49-144	.340	32-93	.344	43-60	.717	16-42-58	2.6	35-0	30	28	1	16	173	7.9
TOTAL	136-112	4209	30.9	590-132	2.446	185-502	.369	458-577	.794	101-455-556	4.1	255-5	226	216	25	124	1823	13.4

O OTYREKEKEY

2022-23 SEASON

- One of Tennessee's most consistent deep threats—leads the team in 3-point percentage (.344) and ranks third
 in 3-point makes (32). Has made multiple 3-pointers in 12 games this season.
- Reached double figures scoring for the first time in conference play at LSU (1/21/23), producing 10 points and a season-high seven rebounds while coming off the bench for the first time since November.
- Was Tennessee's second-leading scorer with nine points against #13 Maryland (12/11/22) and hit a free throw
 to extend the Vols lead to three points in the closing seconds.
- Was one of three Vols in double figures during the win over #3 Kansas (11/25/22), scoring 10 points.
- Scored a game-high 17 points off the bench against Tennessee Tech (11/7/22) in his Tennessee debut on 4-for-8 shooting from 3-point range while also recording three steals in 25 minutes.
- Making his first appearance in a Tennessee uniform, scored a game-high 26 points on 8-for-12 shooting, including 4-for-7 from 3-point range, in the exhibition win over #2 Gonzaga (10/28/22).

OTHER NOTABLES

- One of the strongest players on the team, he trap-bar deadlifted 2.7 times his bodyweight in August (575 pounds).
- Uses his strength to effectively isolate and score over defending guards.
- In each of his last two active seasons, he was a first-team All-Missouri Valley Conference performer.
- Sat out last season following shoulder surgery in November of 2021.
- When he entered the NCAA Transfer Portal on March 16, 2022, he ranked sixth on Indiana State's all-time scoring list with 1,650 career points and was riding a streak of 86 consecutive starts dating to Feb. 24, 2018.
- Named Tennessee's Class A "Mr. Basketball" as a senior in 2016-17 after leading the state with a 37.4-point scoring average and setting the Tennessee high school record for points scored in a season (1,383), breaking a 25-year-old record held previously by Tony Delk (1,312).
- Finished his high school career—at Clay County High School in his hometown of Celina, Tennessee—with 3,237 points scored, which was 10th-most in Tennessee high school basketball recorded history.
- Has already completed one master's degree, in Sport Management, from Indiana State.

2022-23 GAME-BY-GAME STATS

OPPONENT	DATE	St	MIN	FG-FGA	PCT	3FG-FGA	PCT	FT-FTA	PCT	OFF	DEF	тот	PF	Α	T/O	BLK	STL	PTS
vs. Gonzaga (exh.)	10/28/22		27	8-12	.667	4-7	.571	6-7	.857	2	2	4	1	2	4	0	1	26
Tennessee Tech	11/7/22		25	5-10	.500	4-8	.500	3-3	1.000	1	3	4	1	1	2	0	3	17
vs. Colorado	11/13/22		30	2-9	.222	2-5	.400	9-11	.818	1	5	6	2	2	1	0	2	15
Florida Gulf Coast	11/16/22	g	21	2-5	.400	0-3	.000	2-3	.667	0	3	3	3	1	2	0	1	6
vs. Butler	11/23/22	g	25	3-6	.500	1-2	.500	2-4	.500	0	2	2	3	2	2	0	1	9
vs. USC	11/24/22	g	25	2-7	.286	1-5	.200	3-4	.750	0	1	1	1	0	0	0	0	8
vs. Kansas	11/25/22	g	23	3-6	.500	2-3	.667	2-2	1.000	0	1	1	1	2	2	0	0	10
McNeese State	11/30/22	g	27	2-7	.286	2-6	.333	4-7	.571	2	1	3	1	2	2	0	1	10
Alcorn State	12/4/22	g	29	3-7	.429	3-7	.429	2-4	.500	0	1	1	4	2	2	0	1	11
Eastern Kentucky	12/7/22	g	28	4-10	.400	2-7	.286	7-7	1.000	0	3	3	2	2	1	0	0	17
vs. Maryland	12/11/22	g	35	2-6	.333	2-4	.500	3-6	.500	0	3	3	2	0	1	0	1	9
at Arizona	12/17/22	g	34	3-10	.300	2-7	.286	0-0	.000	3	0	3	1	1	3	0	1	8
Austin Peay	12/21/22	g	19	3-8	.375	2-5	.400	0-0	.000	1	2	3	2	5	2	0	1	8 3 6 3
at Ole Miss	12/28/22	g	18	0-2	.000	0-2	.000	3-5	.600	0	3	3	1	1	2	0	0	3
Mississippi State	1/3/23	g	21	2-5	.400	2-5	.400	0-0	.000	0	3	3	3	2	2	0	0	6
at South Carolina	1/7/23	g	25	1-7	.143	1-4	.250	0-0	.000	1	3	4	3	2	2	0	0	3
Vanderbilt	1/10/23	g	24	3-8	.375	2-4	.500	0-0	.000	2	0	2	0	2	1	1	0	8
Kentucky	1/14/23	g	31	2-6	.333	1-4	.250	2-2	1.000	0	1	1	2	2	0	0	1	7
at Mississippi State	1/17/23							ILLNES:	S									
at LSU	1/21/23	-	18	4-10	.400	2-5	.400	0-0	.000	4	3	7	0	0	0	0	1	10
Georgia	1/25/23	-	28	2-7	.286	1-2	.500	0-0	.000	1	1	2	0	0	0	0	0	5
Texas	1/28/23	-	17	0-3	.000	0-2	.000	1-2	.500	0	1	1	1	0	1	0	0	1
at Florida	2/1/23	-	12	0-3	.000	0-2	.000	0-0	.000	0	2	2	1	0	0	0	1	0
Auburn	2/4/23	-	8	1-2	.500	0-1	.000	0-0	.000	0	0	0	1	1	0	0	1	2
at Vanderbilt	2/8/23																	
Missouri	2/11/23																	
Alabama	2/15/23																	
at Kentucky	2/18/23																	
at Texas A&M	2/21/23																	
South Carolina	2/25/23																	
Arkansas	2/28/23																	
at Auburn	3/4/23					·												

15 Jahmai Mashack

SO Guard | 6-4 | 201 | Psychology Fontana, California | Etiwanda High School



SEASON HIGHS

Points:	13 // vs. Alcorn State, 12/4/22
Rebounds:	7 // vs. Alcorn State, 12/4/22
Assists:	5 // vs. Austin Peay, 12/21/22
Steals:	4 (2x) // last at South Carolina, 1/7/23
Blocks:	2 // vs. Eastern Kentucky, 12/7/22
Field Goals:	5 // vs. Alcorn State, 12/4/22
3-Pointers:	1 (5x) // last vs. Austin Peay, 12/21/22
Free Throws:	4 // vs. Eastern Kentucky, 12/7/22
Minutes:	27:56 // vs. Eastern Kentucky, 12/7/22

CAREER HIGHS

Points:	13 // vs. Alcorn State, 12/4/22
Rebounds:	7 // vs. Alcorn State, 12/4/22
Assists:	5 // vs. Austin Peay, 12/21/22
Steals:	4 (2x) // last at South Carolina, 1/7/23
Blocks:	2 // vs. Eastern Kentucky, 12/7/22
Field Goals:	5 // vs. Alcorn State, 12/4/22
3-Pointers:	1 (6x) // last vs. Austin Peay, 12/21/22
Free Throws:	4 // vs. Eastern Kentucky, 12/7/22
Minutes:	27:56 // vs. Eastern Kentucky, 12/7/22

SEC HIGHS

4 (3x) // last vs. Auburn, 2/4/23
3 (4x) // last vs. Auburn, 2/4/23
3 // at Ole Miss, 12/28/22
4 // at South Carolina, 1/7/23
1 (3x) // last at South Carolina, 1/7/23
2 (3x) // last vs. Auburn, 2/4/23
//
1 (4x) // last at LSU, 1/21/23
22:06 // at Ole Miss, 12/28/22

PRODUCTION TRACKER

	2022-23	Career
Scored 5+ Points	8	8
Scored 10+ Points	2	2
Led the Vols in Scoring		
Made Multiple 3-Pointers		
Had 5+ Rebounds	4	5
Had Multiple Offensive Rebound	ds 8	11
Had Multiple Assists	6	8
Had Multiple Steals	8	11
Led the Vols in Steals	4	4
Had a Positive Assist/TO Rati	o 4	7

O @JMASH.21

Name pronounced: juh-MY MAY-shack

2022-23 SEASON

- According to KenPom, logs a steal on 5.5 percent of opponents' possessions during which he was on the court; has six games this season with three or more steals.
- According to Synergy, opponents this season are shooting 21-for-63 (.333) when he is the primary defender.
- Playing 15.1 mpg this season compared to 4.4 mpg last season as a freshman.
- Provided a spark in seven minutes off the bench against Auburn (2/4/23) with four points and three offensive rebounds.
- Was the primary defender on Ole Miss leading scorer Matthew Murrell, holding Murrell to just five points on 1-for-11 shooting during the Vols' SEC-opening road win (12/28/22). Was a team-high +12 in the win.
- Made an all-around impact against Austin Peay (12/21/22) with five points, a career-high five assists, five rebounds and a team-high three steals.
- Hit a clutch 3-pointer just before the shot clock expired with 4:42 remaining to extend Tennessee's lead back to five points against #13 Maryland (12/11/22).
- Making his first career start, had a career-best outing against Alcorn State (12/4/22)—posting career-high totals in points (13), rebounds (7), steals (4) and minutes (27).
- Scored seven points—including three on an and-one dunk in transition—and had three steals against USC (11/24/22).
- Had a breakout performance against Florida Gulf Coast (11/16/22), scoring a career-high 10 points along with recording four rebounds, two assists and two steals in a career-high 23 minutes.
- Rick Barnes said after Tennessee's exhibition win vs. Gonzaga (10/28/22) that Mashack was the team's most improved player from last season.

OTHER NOTABLES

- Appointed to serve on the 2022-23 SEC Men's Basketball Leadership Council.
- Also selected for UT's prestigious VOLeaders Academy in 2022-23, a year-long student-athlete leadership curriculum.
- Rated as high as No. 50 among nationwide prospects in the Class of 2021 by Rivals.com.
- His mother ran track at UNLV before graduating from Cal; she serves as the CEO of Coaching Without Walls.
- His older brother, Kwesi Mashack, played cornerback on the University of Arizona football team from 2014-17.

2022-23 GAME-BY-GAME STATS

OPPONENT	DATE	St	MIN	FG-FGA	PCT	3FG-FGA	PCT	FT-FT/	\ PCT	OFF	DEF	TOT	PF	Α	T/O	BLK	STL	PTS
vs. Gonzaga (exh.)	10/28/22	-	15	1-3	.333	0-1	.000	0-2	.000	0	2	2	5	1	0	0	0	2
Tennessee Tech	11/7/22	-	19	2-4	.500	1-3	.333	0-0	.000	1	1	2	1	3	3	0	3	5
vs. Colorado	11/13/22	-	14	1-4	.250	0-0	.000	0-0	.000	3	2	5	4	0	1	0	0	2
Florida Gulf Coast	11/16/22	-	23	4-7	.571	0-1	.000	2-2	1.000	0	4	4	2	2	1	0	2	10
vs. Butler	11/23/22	-	23	3-6	.500	0-1	.000	0-0	.000	0	1	1	1	1	1	0	2	6
vs. USC	11/24/22	-	14	3-4	.750	0-0	.000	1-1	1.000	1	0	1	1	1	1	0	3	7
vs. Kansas	11/25/22	-	20	1-3	.333	0-0	.000	0-0	.000	2	0	2	1	1	4	1	1	2
McNeese State	11/30/22	-	21	1-3	.333	1-2	.500	1-2	.500	2	1	3	1	3	2	0	1	4
Alcorn State	12/4/22	g	27	5-10	.500	1-3	.333	2-4	.500	3	4	7	2	2	1	0	4	13
Eastern Kentucky	12/7/22	g	28	2-8	.250	0-2	.000	4-4	1.000	3	2	5	2	1	1	2	3	8
vs. Maryland	12/11/22	-	10	2-5	.400	1-1	1.000	0-3	.000	1	0	1	1	0	0	0	0	5
at Arizona	12/17/22	-	11	1-1	1.000	0-0	.000	0-0	.000	0	0	0	2	0	2	0	1	2
Austin Peay	12/21/22	-	22	2-7	.286	1-2	.500	0-1	.000	3	2	5	0	5	0	0	3	5
at Ole Miss	12/28/22	-	22	0-0	.000	0-0	.000	1-2	.500	1	2	3	0	3	1	0	2	1
Mississippi State	1/3/23	-	17	2-2	1.000	0-0	.000	0-0	.000	1	1	2	3	2	2	1	0	4
at South Carolina	1/7/23	-	16	0-6	.000	0-2	.000	0-0	.000	1	2	3	2	0	2	1	4	0
Vanderbilt	1/10/23	-	6	0-1	.000	0-0	.000	0-0	.000	2	0	2	1	0	1	0	0	0
Kentucky	1/14/23	-	5	0-0	.000	0-0	.000	0-0	.000	0	1	1	1	0	0	0	0	0
at Mississippi State		-	13	0-4	.000	0-2	.000	0-0	.000	1	0	1	1	1	1	0	0	0
at LSU	1/21/23	-	10	1-2	.500	0-1	.000	1-2	.500	1	1	2	1	0	0	0	0	3
Georgia	1/25/23	-	9	2-5	.400	0-0	.000	0-0	.000	1	1	2	1	0	0	0	1	4
Texas	1/28/23	-	7	0-0	.000	0-0	.000	0-0	.000	0	1	1	1	0	1	0	1	0
at Florida	2/1/23	-	3	0-0	.000	0-0	.000	0-0	.000	1	0	1	0	0	1	0	1	0
Auburn	2/4/23	-	7	2-5	.400	0-0	.000	0-0	.000	3	0	3	2	0	0	0	0	4
at Vanderbilt	2/8/23																	
Missouri	2/11/23																	
Alabama	2/15/23																	
at Kentucky	2/18/23																	
at Texas A&M	2/21/23																	
South Carolina	2/25/23																	
Arkansas	2/28/23																	
at Auburn	3/4/23																	

	GP-GS	Min	Avg	FG-A	Pct	3FG-A	Pct	FT-A	Pct	Off-Def-Rebs	Avg	PF-FO	Ast	TO	Blk	Stl	Pts	Avg
2021-22	27-0	120	4.4	7-17	.412	1-3	.333	4-9	.444	11-9-20	0.7	21-0	8	9	2	11	19	0.7
2022-23	23-2	347	15.1	34-87	.391	5-20	.250	12-21	.571	31-26-57	2.5	31-0	25	26	5	32	85	3.7
TOTAL	50-2	467	9.3	41-104	.394	6-23	.261	16-30	.533	42-35-77	1.5	52-0	33	35	7	43	104	2.1

13 OLIVIER NKAMHOUA



SR Forward | 6-9 | 236 | Public Relations Helsinki, Finland | Bishop Walsh School (Md.)



Name pronounced: oh-LIV-ee-AY KAHM-wuh

2022-23 SEASON

- Over his last three games, is averaging 15.7 points and 6.3 rebounds per game.
- Is one of just six players in Division I this season to have three or more games in which he scored 20 or more points while shooting 80 percent or better from the field.
- One of two players to start every game this season, is the Vols' second-leading rebounder (5.1 rpg), third-leading scorer (11.0 ppg) and third on the team in assists (2.0 apg).
- Has recorded 47 assists this season (2.0 apg); had 41 total in his first three seasons (76 games).
- Posted a career-high 27-point effort on 12-of-15 shooting to lead all scorers in the win over #10 Texas (1/28/23), also pulling down a team-high-tying eight rebounds. His 12 made field goals were also a career-high.
- Tied the program record for field goal makes without a miss in a single game at South Carolina (1/7/23), shooting 10-for-10 and scoring a season-high 21 points. Also pulled down 10 rebounds, giving him his third-career double-double.
- Scored a season-high-tying 20 points on 9-of-11 shooting against Austin Peay (12/21/22), also posting five assists.
- Provided a major offensive boost for the Vols at #9 Arizona (12/17/22), scoring 16 points on 7-for-12 shooting—including two made 3-pointers—and dishing five assists.

OTHER NOTABLES

- After starting UT's first 22 games last season, suffered a season-ending left ankle injury at South Carolina (2/5/22).
- Spent much summer with the Finnish National Team for FIBA World Cup qualifying, seeing action against Lithuania, Israel, Belgium and Estonia.
- Spent the 2021-22 academic year enrolled in Tennessee Athletics' VOLeaders Academy leadership curriculum, which culminated in a summer trip to Rwanda.
- His mother is Scottish/Finnish, and his father hails from Cameroon.
- Owns an impressive (for his height) 7'1.25" wingspan.

SEASUN HIGH

Points:	27 // vs. Texas, 1/28/23
Rebounds:	10 (2x) // last at South Carolina, 1/7/23
Assists:	6 // vs. Alcorn State, 12/4/22
Steals:	2 (2x) // last vs. Auburn, 2/4/23
Blocks:	3 // vs. Eastern Kentucky, 12/7/22
Field Goals:	12 // vs. Texas, 1/28/23
3-Pointers:	2 // at Arizona, 12/17/22
Free Throws:	7 (2x) // last vs. Alcorn State, 12/4/22
Minutes:	37:25 // vs. USC, 11/24/22

CARFER HIGH

Points:	27 // vs. Texas, 1/28/23
Rebounds:	14 // vs. UT Martin, 11/9/21
Assists:	6 // vs. Alcorn State, 12/4/22
Steals:	3 // vs. Tennessee Tech, 12/18/20
Blocks:	3 (4x) // last vs. Eastern Ky., 12/7/22
Field Goals:	12 // vs. Texas, 1/28/23
3-Pointers:	2 (4x) // last at Arizona, 12/17/22
Free Throws:	7 (2x) // last vs. Alcorn State, 12/4/22
Minutes:	37:25 // vs. USC, 11/24/22

SEC HIGHS

Points:	21 // at South Carolina, 1/7/23
Rebounds:	10 // at South Carolina, 1/7/23
Assists:	3 (2x) // last vs. Florida, 1/26/22
Steals:	2 // vs. Auburn, 2/4/23
Blocks:	3 (2x) // last vs. Texas A&M, 2/1/22
Field Goals:	10 // at South Carolina, 1/7/23
3-Pointers:	1 (7x) // last at Florida, 2/1/23
Free Throws:	6 // vs. Arkansas, 2/11/20
Minutes:	32:39 // at Alabama, 12/29/21

PRODUCTION TRACKER

	2022-23	Career
Scored 10+ Points	11	21
Scored 20+ Points	4	6
Led the Vols in Scoring	4	9
Had 5+ Rebounds	13	33
Had 10+ Rebounds	2	5
Led the Vols in Rebounding	5	14
Had a Double-Double	1	3
Had Multiple Assists	13	19
Had Multiple Blocks	3	15
Had Multiple Dunks	5	9

2022-23 GAME-BY-GAME STATS

OPPONENT	DATE	St	MIN	FG-FGA	PCT	3FG-FGA	PCT	FT-FTA	PCT	OFF	DEF	TOT	PF	Α	T/O	BLK	STL	PTS
vs. Gonzaga (exh.)	10/28/22	f	27	4-7	.571	0-1	.000	3-4	.750	1	13	14	2	2	3	0	0	11
Tennessee Tech	11/7/22	f	24	2-4	.500	0-1	.000	2-2	1.000	1	1	2	1	3	2	2	1	6
vs. Colorado	11/13/22	f	31	1-8	.125	0-4	.000	2-4	.500	3	7	10	3	2	4	1	0	4
Florida Gulf Coast	11/16/22	f	26	5-7	.714	1-1	1.000	7-12	.583	1	0	1	3	2	1	1	1	18
vs. Butler	11/23/22	f	21	3-6	.500	0-0	.000	3-5	.600	0	1	1	3	3	1	1	1	9
vs. USC	11/24/22	f	38	5-8	.625	0-0	.000	2-2	1.000	2	4	6	2	1	1	1	1	12
vs. Kansas	11/25/22	f	26	3-5	.600	1-1	1.000	0-0	.000	2	5	7	3	1	5	1	0	7
McNeese State	, 00, 22	f	22	5-8	.625	0-1	.000	1-2	.500	1	5	6	2	1	3	0	0	11
Alcorn State	12/4/22	f	25	6-9	.667	1-1	1.000	7-7	1.000	1	3	4	1	6	2	1	0	20
Eastern Kentucky	12/7/22	f	30	5-6	.833	0-1	.000	0-0	.000	1	7	8	1	1	3	3	0	10
vs. Maryland	12/11/22	f	35	3-13	.231	1-2	.500	1-2	.500	5	4	9	4	3	1	1	0	8
at Arizona	12/17/22	f	29	7-12	.583	2-4	.500	0-0	.000	0	4	4	3	5	1	0	1	16
Austin Peay	12/21/22	f	23	9-11	.818	0-0	.000	2-3	.667	1	4	5	0	5	2	0	2	20
at Ole Miss	12/28/22	f	21	4-8	.500	0-0	.000	0-0	.000	0	1	1	5	2	1	0	0	8
Mississippi State	1/3/23	f	19	5-5	1.000	0-0	.000	0-0	.000	0	0	0	0	2	3	0	0	10
at South Carolina	1/7/23	f	22	10-10	1.000	1-1	1.000	0-0	.000	4	6	10	0	0	2	0	1	21
Vanderbilt	1/10/23	f	29	2-7	.286	0-1	.000	2-2	1.000	2	3	5	1	2	1	1	0	6
Kentucky	1/14/23	f	13	1-3	.333	0-1	.000	0-1	.000	0	2	2	3	1	2	0	1	2
at Mississippi State		f	28	2-3	.667	1-1	1.000	2-2	1.000	1	8	9	4	1	3	1	0	7
at LSU	1/21/23	f	17	1-4	.250	0-1	.000	0-0	.000	1	2	3	4	0	1	1	0	2
Georgia	1/25/23	f	22	4-7	.571	0-2	.000	0-0	.000	1	5	6	3	0	1	2	1	8
Texas	1/28/23	f	34	12-15	.800	0-0	.000	3-4	.750	2	6	8	2	3	1	1	0	27
at Florida	2/1/23	f	31	4-13	.308	1-3	.333	2-2	1.000	3	6	9	4	1	3	1	0	11
Auburn	2/4/23	f	23	4-16	.250	0-0	.000	1-2	.500	1	1	2	1	2	2	0	2	9
at Vanderbilt	2/8/23																	
Missouri	2/11/23																	
Alabama	2/15/23																	
at Kentucky	2/18/23																	
at Texas A&M	2/21/23																	
South Carolina	2/25/23																	
Arkansas	2/28/23																	
at Auburn	3/4/23																	

	GP-GS	Min	Avg	FG-A	Pct	3FG-A	Pct	FT-A	Pct	Off-Def-Rebs	Avg	PF-FO	Ast	TO	Blk	Stl	Pts	Avg
2019-20	30-0	343	11.4	39-70	.557	1-5	.200	19-31	.613	33-58-91	3.0	47-0	10	31	15	4	98	3.3
2020-21	24-0	172	7.2	26-46	.565	0-0	.000	4-9	.444	12-20-32	1.3	25-0	4	6	6	6	56	2.3
2021-22	22-22	473	21.5	75-151	.497	13-29	.448	26-36	.722	40-84-124	5.6	44-2	27	33	25	10	189	8.6
2022-23	23-23	589	25.6	103-188	.548	9-26	.346	37-52	.712	33-85-118	5.1	53-1	47	46	19	12	252	11.0
TOTAL	99-45	1577	15.9	243-45	5 .534	23-60	.383	86-128	.672	118-247-365	3.7	169-3	88	116	65	32	595	6.0

2 JULIAN PHILLIPS

FR Forward | 6-8 | 198 | Communication Studies Blythewood, S.C. | Link Academy (Mo.)



- SEC Freshman of the Week (Jan. 23)
- Battle 4 Atlantis All-Tournament Team

2022-23 SEASON

- · According to Synergy, opponents this season are shooting 28-for-107 (.262) when he is the primary defender.
- · Averaging 1.9 orpg overall this season, which ranks seventh-most among major-conference freshmen.
- Ranks 13th among SEC players in free-throw attempts (94) and 12th in the conference in free-throw makes (76).
- Was named SEC Freshman of the Week after averaging 14.0 ppg and 7.5 rpg in a pair of SEC road games against Mississippi State (1/17/23) and LSU (1/21/23), shooting 4-for-7 (.571) from 3-point range.
- Scored in double figures in back-to-back SEC games for the first time in his career—compiling 10 points, four rebounds and two steals at LSU (1/21/23).
- Authored his highest-scoring SEC game as a Vol and second-career double-double with 18 points and 11 rebounds at Mississippi State (1/17/23), coming on strong after halftime with 13 second-half points.
- Recorded his highest scoring total in over a month against Vanderbilt (1/10/23), scoring 15 points on 6-of-9 shooting as well as posting six rebounds and three assists.
- Made the Battle 4 Atlantis All-Tournament Team after leading the Vols with 13.3 ppg in UT's three wins.

OTHER NOTABLES

- The fourth McDonald's All-American to sign with Tennessee in as many years, following Josiah-Jordan James
- Rated as the nation's No. 13 overall prospect in the Class of 2022 by ESPN and Rivals and No. 18 overall by 247 Sports.
- Led Link Academy (Mo.) to a 33-2 record and the championship game of the GEICO National Championships.

- Worked relentlessly in the weight room over the summer with Garrett Medenwald to add strength.
- (2019), Jaden Springer (2020) and Kennedy Chandler (2021).
- His parents, Kim and Chamberlain, both served with and retired from the U.S. Army.

Points:	25 // vs. USC, 11/24/22
Rebounds:	11 // at Mississippi State, 1/17/23
Assists:	6 // vs. Georgia, 1/25/23
Steals:	2 (5x) // last at Florida, 2/1/23
Blocks:	2 (3x) // last vs. Auburn, 2/4/23
Field Goals:	7 // vs. USC, 11/24/22
3-Pointers:	2 (2x) // last at LSU, 1/21/23
Free Throws:	10 // vs. USC, 11/24/22
Minutes:	37:56 // at Mississippi State, 1/17/23

Points:	//
Rebounds:	//
Assists:	//
Steals:	//
Blocks:	//
Field Goals:	//
3-Pointers:	//
Free Throws:	//
Minutes:	//

SEC HIGHS

Points:	18 // at Mississippi State, 1/17/23
Rebounds:	11 // at Mississippi State, 1/17/23
Assists:	6 // vs. Georgia, 1/25/23
Steals:	2 (3x) // last at Florida, 2/1/23
Blocks:	2 // vs. Auburn, 2/4/23
Field Goals:	6 (2x) // last at Miss. State, 1/17/23
3-Pointers:	2 (2x) // last at LSU, 1/21/23
Free Throws:	5 // vs. Georgia, 1/25/23
Minutes:	37:56 // at Mississippi State, 1/17/23

PRODUCTION TRACKER

	2022-23
Scored 10+ Points	10
Scored 20+ Points	1
Led the Vols in Scoring	2
Made Multiple 3-Pointers	2
Had 5+ Rebounds	13
Had a Double-Double	2
Had 5+ Assists	1
Had Multiple Steals	5
Had Multiple Blocks	3
Had a Positive Assist/TO Ratio	7

2022-23 GAME-BY-GAME STATS

OPPONENT	DATE	St	MIN	FG-FGA	PCT	3FG-FGA	PCT	FT-FTA	PCT	OFF	DEF	тот	PF	Α	T/O	BLK	STL	PTS
vs. Gonzaga (exh.)	10/28/22	f	20	4-5	.800	3-3	1.000	1-2	.500	1	1	2	3	1	0	1	0	12
Tennessee Tech	11/7/22	f	24	3-9	.333	0-4	.000	2-2	1.000	3	3	6	1	3	0	1	0	8
vs. Colorado	11/13/22	f	15	1-6	.167	0-3	.000	3-4	.750	1	0	1	3	0	0	0	0	5
Florida Gulf Coast	11/16/22	f	27	1-3	.333	0-0	.000	9-12	.750	1	4	5	1	2	2	1	1	11
vs. Butler	11/23/22	f	27	3-8	.375	0-1	.000	5-6	.833	2	4	6	3	2	2	1	1	11
vs. USC	11/24/22	f	38	7-13	.538	1-1	1.000	10-12	.833	4	4	8	2	2	1	1	2	25
vs. Kansas	11/25/22	f	29	2-7	.286	0-2	.000	0-0	.000	2	4	6	3	1	1	0	0	4
McNeese State	11/30/22	f	30	3-9	.333	1-2	.500	5-8	.625	3	2	5	0	4	1	2	2	12
Alcorn State	12/4/22	f	22	5-10	.500	1-3	.333	7-7	1.000	2	2	4	2	3	0	1	1	18
Eastern Kentucky	12/7/22	f	25	4-10	.400	1-3	.333	7-10	.700	5	5	10	4	2	3	2	0	16
vs. Maryland	12/11/22	f	27	1-10	.100	0-0	.000	4-4	1.000	5	5	10	4	1	3	0	0	6
at Arizona	12/17/22	f	23	0-5	.000	0-2	.000	2-2	1.000	0	1	1	2	1	2	1	1	2
Austin Peay	12/21/22	f	18	3-5	.600	0-1	.000	3-3	1.000	1	4	5	3	0	1	1	0	9
at Ole Miss	12/28/22	f	26	2-5	.400	0-1	.000	0-0	.000	2	4	6	2	0	0	0	2	4
Mississippi State	1/3/23	f	27	5-6	.833	1-1	1.000	0-0	.000	2	5	7	2	1	2	0	0	11
at South Carolina	1/7/23	f	25	3-4	.750	1-1	1.000	1-2	.500	0	1	1	2	1	0	0	1	8
Vanderbilt	1/10/23	f	28	6-9	.667	0-1	.000	3-4	.750	2	4	6	2	3	1	1	1	15
Kentucky	1/14/23	f	18	1-2	.500	0-0	.000	0-0	.000	1	2	3	4	0	2	1	0	2
at Mississippi State	1/17/23	f	37	6-12	.500	2-4	.500	4-4	1.000	5	6	11	2	2	5	1	0	18
at LSU	1/21/23	f	24	2-6	.333	2-3	.667	4-4	1.000	1	3	4	4	1	1	0	2	10
Georgia	1/25/23	f	22	0-7	.000	0-2	.000	5-7	.714	0	1	1	0	6	2	0	1	5
Texas	1/28/23	f	26	2-4	.500	0-1	.000	0-0	.000	1	1	2	3	1	1	0	0	4
at Florida	2/1/23	f	31	2-4	.500	0-0	.000	2-3	.667	0	4	4	1	1	1	0	2	6
Auburn	2/4/23	f	19	1-3	.333	0-0	.000	0-0	.000	1	2	3	0	0	0	2	0	2
at Vanderbilt	2/8/23																	
Missouri	2/11/23																	
Alabama	2/15/23																	
at Kentucky	2/18/23																	
at Texas A&M	2/21/23																	
South Carolina	2/25/23																	
Arkansas	2/28/23																	
at Auburn	3/4/23																	

	GP-GS	Min	Avg	FG-A	Pct	3FG-A	Pct	FT-A	Pct	Off-Def-Rebs	Avg	PF-FO	Ast	TO	Blk	Stl	Pts	Avg
2022-23	23-23	588	25.6	63-157	.401	10-36	.278	76-94	.809	44-71-115	5.0	50-0	37	31	16	17	212	9.2
TOTAL	23-23	588	25.6	63-157	.401	10-36	.278	76-94	.809	44-71-115	5.0	50-0	37	31	16	17	212	9.2

33 UROŠ PLAVŠIĆ

SR Forward | 7-1 | 265 | Agricultural Leadership (Graduate Level) Ivanjica, Serbia | Arizona State University





Points:	19 // vs. Kentucky, 1/14/23
Rebounds:	8 // at South Carolina, 1/7/23
Assists:	3 (3x) // last vs. Austin Peay, 12/21/22
Steals:	3 // vs. Vanderbilt, 1/10/23
Blocks:	1 (8x) // last vs. Georgia, 1/25/23
Field Goals:	9 // vs. Kentucky, 1/14/23
3-Pointers:	//
Free Throws:	3 (2x) // last vs. Vanderbilt, 1/10/23
Minutes:	25:23 // vs. Kentucky 1/14/23

CAREER HIGHS

Points:	19 // vs. Kentucky, 1/14/23
Rebounds:	10 // at Georgia, 3/1/22
Assists:	3 (3x) // last vs. Austin Peay, 12/21/22
Steals:	3 // vs. Vanderbilt, 1/10/23
Blocks:	1 (18x) // last vs. Georgia, 1/25/23
Field Goals:	9 // vs. Kentucky, 1/14/23
3-Pointers:	//
Free Throws:	6 // at Alabama, 12/29/21
Minutes:	27:38 // vs. LSU, 1/22/22

SEC HIGHS

Points:	19 // vs. Kentucky, 1/14/23
Rebounds:	10 // at Georgia, 3/1/22
Assists:	2 (4x) // last vs. Georgia, 1/25/23
Steals:	3 // vs. Vanderbilt, 1/10/23
Blocks:	1 (11x) // last vs. Georgia, 1/25/23
Field Goals:	9 // vs. Kentucky, 1/14/23
3-Pointers:	//
Free Throws:	6 // at Alabama, 12/29/21
Minutes:	27:38 // vs. LSU, 1/22/22

PRODUCTION TRACKER

	2022-23	Career
Scored 5+ Points	10	24
Scored 10+ Points	5	9
Led the Vols in Scoring	1	2
Had 10+ Rebounds		1
Led the Vols in Rebounding	3	12
Had a Double-Double		
Led the Vols in Blocks	4	6
Had Multiple Dunks		3
Had a Positive Assist/TO Rati	0 4	15

© @UROSP33

Name pronounced: Ü-rōsh PLÄV-chich

2022-23 SEASON

- Second among rotation players in field goal percentage (.619).
- According to Synergy, opponents this season are shooting 7-for-42 (.167) when he is the primary defender.
- · Coming off the bench for the first time in more than a year, scored seven points and had six rebounds against Georgia (1/25/23) in 14 minutes.
- Was Tennessee's go-to offensive threat against Kentucky (1/14/23), scoring a career-high 19 points on 9-for-11 shooting in a season-high 26 minutes of action.
- Put up an 11-point, six-rebound effort against Vanderbilt (1/10/23) while gathering a career-high three steals.
- Grabbed a season-high eight rebounds at South Carolina (1/7/23) and also chipped in six points in 15 minutes.
- Was perfect from the field against Mississippi State (1/3/23), shooting 5-for-5 and scoring 10 points in 15 minutes of action.
- Posted season-high totals with 13 points and seven rebounds against Eastern Kentucky (12/7/22), also dishing out a career-high-tying three assists.
- Returned from injury to start against Butler (11/23/22), posting a seven-point, six-rebound effort in just 16 minutes.
- Was 6-for-6 from the field and scored 13 points in the exhibition against #2 Gonzaga—also dishing out four assists and blocking three shots, both of which would have stood as career highs.

OTHER NOTABLES

- Completed his degree in Recreation & Sport Management over the summer.
- Finished last season as the team leader in field-goal percentage, shooting a career-best (.573).
- Capped off last season with a nine-point, nine-rebound effort vs. Michigan (3/19/22) in the NCAA Tournament.
- Has good feel as a passer; keeps the offense flowing and creates opportunities for the guards.
- His standing reach of 9'4.75" is the highest on the team; his 7'4" wingspan is second-longest on the squad.
- Has competed with fellow Serbian and NBA MVP Nikola Jokić, as well as against Croatian NBA center Ivica Zubac.


2022-23 GAME-BY-GAME STATS

OPPONENT	DATE	St	MIN	FG-FGA	PCT	3FG-FGA	PCT	FT-FTA	PCT	OFF	DEF	TOT	PF	Α	T/O	BLK	STL	PTS
vs. Gonzaga (exh.)	10/28/22	f	20	6-6	1.000	0-0	.000	1-2	.500	1	2	3	4	4	1	3	0	13
Tennessee Tech	11/7/22	f	11	1-3	.333	0-0	.000	0-0	.000	2	0	2	2	0	2	0	1	2
vs. Colorado	11/13/22	f	3	0-0	.000	0-0	.000	0-0	.000	0	0	0	0	0	0	0	0	0
Florida Gulf Coast	11/16/22							INJ										
vs. Butler	11/23/22	f	16	3-6	.500	0-0	.000	1-2	.500	2	4	6	2	0	2	0	0	7
vs. USC	11/24/22	f	15	1-3	.333	0-0	.000	0-1	.000	0	3	3	1	1	1	0	1	2
vs. Kansas	11/25/22	f	15	1-3	.333	0-0	.000	0-0	.000	2	4	6	2	2	3	0	1	2
McNeese State	11/30/22	f	13	1-1	1.000	0-0	.000	2-5	.400	2	3	5	2	3	0	0	1	4
Alcorn State	12/4/22	f	16	6-6	1.000	0-0	.000	0-0	.000	1	3	4	0	2	0	1	1	12
Eastern Kentucky	12/7/22	f	22	5-6	.833	0-0	.000	3-4	.750	3	4	7	1	3	0	1	1	13
vs. Maryland	12/11/22	f	14	1-2	.500	0-0	.000	0-0	.000	3	2	5	4	1	1	1	0	2
at Arizona	12/17/22	f	19	3-5	.600	0-0	.000	0-2	.000	2	4	6	3	0	1	0	2	6
Austin Peay	12/21/22	f	16	3-5	.600	0-0	.000	0-2	.000	1	2	3	2	3	2	0	0	6
at Ole Miss	12/28/22	f	12	0-1	.000	0-0	.000	0-0	.000	0	3	3	1	0	2	0	0	0
Mississippi State	1/3/23	f	15	5-5	1.000	0-0	.000	0-0	.000	0	3	3	2	1	1	1	0	10
at South Carolina	1/7/23	f	15	3-5	.600	0-0	.000	0-0	.000	4	4	8	2	0	1	0	0	6
Vanderbilt	1/10/23	f	15	4-7	.571	0-0	.000	3-3	1.000	4	2	6	1	0	0	1	3	11
Kentucky	1/14/23	f	26	9-11	.818	0-0	.000	1-2	.500	2	1	3	5	1	1	1	0	19
at Mississippi State	1/17/23	f	21	1-4	.250	0-0	.000	0-0	.000	1	1	2	3	0	0	1	0	2
at LSU	1/21/23							ILLNES:	S									
Georgia	1/25/23	-	14	3-5	.600	0-0	.000	1-4	.250	2	4	6	2	2	2	1	0	7
Texas	1/28/23	-	6	0-1	.000	0-0	.000	0-4	.000	3	0	3	1	0	0	0	0	0
at Florida	2/1/23	-	9	1-3	.333	0-0	.000	1-1	1.000	0	2	2	3	0	0	0	0	3
Auburn	2/4/23	-	12	1-2	.500	0-0	.000	0-3	.000	1	2	3	3	0	0	0	0	2
at Vanderbilt	2/8/23																	
Missouri	2/11/23																	
Alabama	2/15/23																	
at Kentucky	2/18/23																	
at Texas A&M	2/21/23																	
South Carolina	2/25/23																	
Arkansas	2/28/23																	
at Auburn	3/4/23																	

	GP-GS	Min	Avg	FG-A	Pct	3FG-A	Pct	FT-A	Pct	Off-Def-Rebs	Avg	PF-FO	Ast	TO	Blk	Stl	Pts	Avg
2019-20	16-3	117	7.3	16-38	.421	0-0	.000	10-15	.667	8-7-15	0.9	25-0	3	9	0	3	42	2.6
2020-21	16-1	71	4.4	7-15	.467	0-0	.000	4-10	.400	10-7-17	1.1	5-0	5	2	3	1	18	1.1
2021-22	35-21	494	14.1	59-103	.573	0-1	.000	30-54	.556	56-84-140	4.0	61-0	17	29	7	14	148	4.2
2022-23	21-17	305	14.5	52-84	.619	0-0	.000	12-33	.364	35-51-86	4.1	42-1	19	19	8	11	116	5.5
TOTAL	88-42	987	11.2	134-240	.558	0-1	.000	56-112	.500	109-149-258	2.9	133-1	44	59	18	29	324	3.7

3 EVAN SHIFLET

FR Guard | 6-2 | 197 | Kinesiology Nashville, Tenn. | Christ Presbyterian Academy



Points:	//
Rebounds:	//
Assists:	//
Steals:	//
Blocks:	//
Field Goals:	//
3-Pointers:	//
Free Throws:	//
Minutes:	//

CAREER HIGHS

Points:	//
Rebounds:	//
Assists:	//
Steals:	//
Blocks:	//
Field Goals:	//
3-Pointers:	//
Free Throws:	//
Minutes:	//

SEC HIGHS

Points:	//
Rebounds:	//
Assists:	//
Steals:	//
Blocks:	//
Field Goals:	//
3-Pointers:	//
Free Throws:	//
Minutes:	//



@EVAN.SHIFLET

Last name pronounced: SHIFF-lett

- Walk-on guard joined the program in the summer of 2022.
- Bench pressed 1.87x his body weight during the preseason.
- Scored 1,025 career points at Nashville's Christ Presbyterian Academy.
- His father, Jason Shiflet, played college football at Tennessee Wesleyan in Athens, Tennessee.
- · His older brother, Aaron, is a right-handed pitcher on the baseball team at Western Kentucky.
- Associate Head Coach Justin Gainey: "Evan is another guy who has been limited with injury. He is working his way back, and we expect for him to kind of watch what Kent and Isaiah are doing and try to learn from them as much as possible. He's a guard, and we need him to compete every day and help make guys like Santi, Tyreke, B.J. and Zakai better."

2022-23 GAME-BY-GAME STATS

OPPONENT

vs. Gonzaga (exh.)	10/28/22	DNP
Tennessee Tech	11/7/22	DNP
vs. Colorado	11/13/22	DNP
Florida Gulf Coast	: 11/16/22	DNP
vs. Butler	11/23/22	DNP
vs. USC	11/24/22	DNP
vs. Kansas	11/25/22	DNP
McNeese State	11/30/22	DNP
Alcorn State	12/4/22	DNP
Eastern Kentucky	12/7/22	DNP
vs. Maryland	12/11/22	DNP
at Arizona	12/17/22	DNP
Austin Peay	12/21/22	DNP
at Ole Miss	12/28/22	DNP
Mississippi State	1/3/23	DNP
at South Carolina	1/7/23	DNP
Vanderbilt	1/10/23	DNP
Kentucky	1/14/23	DNP
at Mississippi State	1/17/23	DNP
at LSU	1/21/23	DNP
Georgia	1/25/23	DNP
Texas	1/28/23	DNP
at Florida	2/1/23	DNP
Auburn	2/4/23	DNP
at Vanderbilt	2/8/23	
Missouri	2/11/23	
Alabama	2/15/23	
at Kentucky	2/18/23	
at Texas A&M	2/21/23	
South Carolina	2/25/23	
Arkansas	2/28/23	
at Auburn	3/4/23	

DATE St MIN FG-FGA PCT 3FG-FGA PCT FT-FTA PCT OFF DEF TOT PF A T/O BLK STL PTS

CAREER STATS

GP-GS Min Avg FG-A Pct 3FG-A Pct FT-A Pct Off-Def-Rebs Avg PF-FO Ast TO Blk Stl Pts Avg

2022-23

TOTAL

31 ISAIAH SULACK

JR Guard | 6-5 | 192 | Supply Chain Management Knoxville, Tennessee | Bossier Parish (La.) Community College



SEASON HIGHS

Points:	//
Rebounds:	1 // at South Carolina, 1/7/23
Assists:	//
Steals:	//
Blocks:	//
Field Goals:	//
3-Pointers:	//
Free Throws:	//
Minutes:	1:49 // vs. Mississippi State, 1/3/23

CAREER HIGHS

Points:	//
Rebounds:	1 // at South Carolina, 1/7/23
Assists:	//
Steals:	//
Blocks:	//
Field Goals:	//
3-Pointers:	//
Free Throws:	//
Minutes:	2:17 // vs. Presbyterian, 11/30/21

SEC HIGHS

Points:	//
Rebounds:	1 // at South Carolina, 1/7/23
Assists:	//
Steals:	//
Blocks:	//
Field Goals:	//
3-Pointers:	//
Free Throws:	//
Minutes:	1:49 // vs. Mississippi State, 1/3/23



O DISAIAHSULACK

- Has made five career appearances for the Vols.
- Made his season debut in the closing minutes against Mississippi State (1/3/23), also appeared at South Carolina and grabbed one rebound (1/7/23).
- · Was sidelined for most of last season with an injury suffered in practice and was granted a medical redshirt.
- This is the walk-on guard's third year at Tennessee after transferring from junior college.
- Earned his associate's degree from Bossier Parish Community College in Louisiana in the spring of 2020.
- Knoxville native graduated from Christian Academy of Knoxville (CAK) in 2017.
- Associate Head Coach Justin Gainey: "Isaiah is another veteran member of the scout team. He has been limited from a physical standpoint, but we expect him to be engaged and help coach guys up from the sideline and assist Kent in in taking control of that team."

2022-23 GAME-BY-GAME STATS

OPPONENT	DATE	St	MIN	FG-FGA	PCT	3FG-FGA	PCT	FT-FTA	PCT	OFF	DEF	тот	PF	Α	T/O	BLK	STL	PTS
vs. Gonzaga (exh.)	10/28/22							DNP										
Tennessee Tech	11/7/22							DNP										
vs. Colorado	11/13/22							DNP										
Florida Gulf Coast	11/16/22							DNP										
vs. Butler	11/23/22							DNP										
vs. USC	11/24/22							DNP										
vs. Kansas	11/25/22							DNP										
McNeese State	11/30/22							DNP										
Alcorn State	12/4/22							DNP										
Eastern Kentucky	12/7/22							DNP										
vs. Maryland	12/11/22							DNP										
at Arizona	12/17/22							DNP										
Austin Peay	12/21/22							DNP										
at Ole Miss	12/28/22							DNP										
Mississippi State	1/3/23	-	2	0-1	.000	0-0	.000	0-0	.000	0	0	0	0	0	0	0	0	0
at South Carolina	1/7/23	-	1	0-0	.000	0-0	.000	0-0	.000	1	0	1	0	0	1	0	0	0
Vanderbilt	1/10/23							DNP										
Kentucky	1/14/23							DNP										
at Mississippi State	1/17/23							DNP										
at LSU	1/21/23							DNP										
Georgia	1/25/23							DNP										
Texas	1/28/23							DNP										
at Florida	2/1/23							DNP										
Auburn	2/4/23							DNP										
at Vanderbilt	2/8/23																	
Missouri	2/11/23																	
Alabama	2/15/23																	
at Kentucky	2/18/23																	
at Texas A&M	2/21/23																	
South Carolina	2/25/23																	
Arkansas	2/28/23																	
at Auburn	3/4/23																	

	GP-GS	Min	Avg	FG-A	Pct	3FG-A	Pct	FT-A	Pct	Off-Def-Rebs	Avg	PF-FO	Ast	TO	Blk	Stl	Pts	Avg
2020-21	-	-	-	-	-	-	-	-	-	-	-	-	-	-	-	-	-	-
2021-22	3-0	5	1.7	0-1	.000	0-0	.000	0-0	.000	0-0-0	0.0	0-0	0	0	0	0	0	0.0
2022-23	2-0	3	1.5	0-1	.000	0-0	.000	0-0	.000	1-0-1	0.5	0-0	0	1	0	0	0	0.0
TOTAL	5-0	8	1.6	0-2	.000	0-0	.000	0-0	.000	1-0-1	0.2	0-0	0	1	0	0	0	0.0

25 SANTIAGO VESCOVI

SR Guard | 6-3 | 192 | Management

Montevideo, Uruguay | NBA Global Academy (Canberra, Australia)

© @SANTIVESCOVI

Name pronounced: sahn-tee-AH-go VESS-co-vee

2022-23 HONORS

- Battle 4 Atlantis Tournament MVP / SEC Player of the Week (Nov. 28)
- Watch Lists: Naismith Award and Jerry West Award (top shooting guard)

2022-23 SEASON

- Shooting 35.8 percent from 3-point range and is third in the conference in 3-point makes per game (2.1) during SEC play.
- Ranks fifth in Tennessee history in career made 3-pointers (239; one shy of tying for fourth).
- Team leader in scoring (11.9 ppg), minutes (31.9 mpg) and 3-point makes (48).
- Ranks 29th among all Division I players and third among SEC players with 2.2 steals per game.
- Converted a clutch 4-point play with 2:33 remaining to propel Tennessee to the win over #25 Auburn (2/4/23).
- Nearly recorded a double-double for the second straight game while tying for the team lead in rebounding for a second straight outing, scoring 12 points and pulling down eight rebounds in the win over #10 Texas (1/28/23).
- Despite attempting a season-low four shots—making three—made an all-around impact against Georgia (1/25/23) with eight points, seven rebounds, a career-high-tying five steals and four assists.
- Named Battle 4 Atlantis Tournament MVP and SEC Player of the Week after averaging 13.3 ppg, 4.3 rpg and 3.3 apg at the event—highlighted by a 20-point, six-rebound performance in the title game vs. #3 Kansas (11/25/22).

OTHER NOTABLES

- Preseason All-SEC selection has 239 made 3-pointers in 101 career games (2.37 pg); the only all-time Vols with more made threes per game are All-Americans Chris Lofton (3.37) and Allan Houston (2.70).
- Currently ranks 44th in program history with 1,142 career points.
- A 2022 first-team All-SEC selection, his 102 3-point makes last year were the fourth-most ever by a Vol in a single season; he joined Chris Lofton (2004-08) as the only Vols ever to make at least 100 triples in a season.
- Competed with the Uruguayan National Team during 2023 FIBA World Cup Americas qualifying rounds last summer.

SEASON HIGHS

Points:	22 // at Ole Miss, 12/28/22
Rebounds:	8 (3x) // last at Florida, 2/1/23
Assists:	5 (4x) // last vs. Austin Peay, 12/21/22
Steals:	5 (2x) // last vs. Georgia, 1/25/23
Blocks:	1 (2x) // last vs. McNeese State, 11/30/22
Field Goals:	8 // at Ole Miss, 12/28/22
3-Pointers:	5 (2x) // last vs. Austin Peay, 12/21/22
Free Throws:	6 // at Florida, 2/1/23
Minutes:	37:13 // at Florida, 2/1/23

CAREER HIGHS

Points:	23 (3x) // last vs. Florida, 1/26/22
Rebounds:	11 // at Arkansas, 2/19/22
Assists:	8 (3x) // last vs. UNCG, 12/11/21
Steals:	5 (2x) // last vs. Georgia, 1/25/23
Blocks:	2 (2x) // last vs. Auburn, 2/26/22
Field Goals:	8 (2x) // last at Ole Miss, 12/28/22
3-Pointers:	6 (4x) // last vs. Longwood, 3/17/22
Free Throws:	8 // vs. Georgia, 2/10/21
Minutes:	41:39 // vs. Ole Miss, 1/5/22

SEC HIGHS

Points:	23 (2x) // last vs. Florida, 1/26/22
Rebounds:	11 // at Arkansas, 2/19/22
Assists:	8 // vs. Arkansas, 2/11/20
Steals:	5 // vs. Georgia, 1/25/23
Blocks:	2 (2x) // last vs. Auburn, 2/26/22
Field Goals:	8 (2x) // last at Ole Miss, 12/28/22
3-Pointers:	6 (2x) // last at Texas A&M, 1/9/21
Free Throws:	6 (3x) // last at Florida, 2/1/23
Minutes:	41:39 // vs. Ole Miss, 1/5/22

PRODUCTION TRACKER

	2022-23	Career
Scored 10+ Points	12	61
Scored 20+ Points	2	8
Led the Vols in Scoring	6	27
Made Multiple 3-Pointers	14	67
Had 5+ Rebounds	9	39
Had 5+ Assists	4	25
Led the Vols in Assists	6	32
Had Multiple Steals	13	43
Led the Vols in Steals	11	37
Had a Positive Assist/TO Rati	io 13	65

2022-23 GAME-BY-GAME STATS

ss. Gonzaga (exh.) JO/28/22 g 33 3-12 250 3-7 A429 0-0 0.00 0 2 2 2 7 2 1 0 9 Tennessee Tech II/I7/22 g 30 3-8 3.755 3-8 3.755 3-8 3.755 3-0 0 0 0 2 2 2 7 2 1 0 3 3 3 3 4 1 5 II Florida Gulf Coast II/I6/22 g 24 3-5 .600 2-3 .667 0-1 .000 3 3 0 3 2 0 3 18 vs. USC II/I/24/22 g 37 3-13 .231 1-8 125 0-0 .000 0 4 4 2 5 1 0 1 2 2 4 0 1 2 2 1 0 1 2 2 2 <th>OPPONENT</th> <th>DATE</th> <th>St</th> <th>MIN</th> <th>FG-FGA</th> <th>PCT</th> <th>3FG-FGA</th> <th>PCT</th> <th>FT-FTA</th> <th>PCT</th> <th>OFF</th> <th>DEF</th> <th>TOT</th> <th>PF</th> <th>Α</th> <th>T/O</th> <th>BLK</th> <th>STL</th> <th>PTS</th>	OPPONENT	DATE	St	MIN	FG-FGA	PCT	3FG-FGA	PCT	FT-FTA	PCT	OFF	DEF	TOT	PF	Α	T/O	BLK	STL	PTS
vs. Colorado 11/13/22 g 35 2-13 .154 2-11 .182 5-5 1.000 0 3 3 3 3 4 1 5 11 Florida Gulf Coast 11/16/22 g 24 3-5 .600 2-3 .667 0-1 .000 3 3 3 6 3 3 1 0 3 8 vs. Butler 11/23/22 g 31 5-9 .556 3-7 .429 0-0 .000 0 0 3 3 0 3 2 0 3 13 vs. Butler 11/23/22 g 37 3-13 .231 1-8 .125 0-0 .000 0 4 4 2 5 1 0 1 7 vs. Kansas 11/25/22 g 36 6-16 .375 5-14 .357 3-4 .750 0 6 6 2 2 4 0 1 20 McNeese State 11/30/22 g 33 5-13 .385 4-12 .333 2-2 1.000 1 4 5 2 3 2 1 2 16 Alcorn State 12/4/22 Eastern Kentucky 12/7/22 vs. Maryland 12/11/22 g 37 2-11 .182 1-9 .111 2-3 .667 1 6 7 2 3 1 0 3 7 at Arizona 12/17/22 g 36 6-12 .167 1-7 .143 4-4 1.000 0 2 2 2 5 5 1 0 1 9 Austin Peav 12/21/22 g 29 6-8 .750 5-5 1.000 1-2 .500 1 1 2 0 5 1 0 3 18 at Ole Miss 12/28/22 g 37 8-14 .571 3-7 .429 3-7 .429 0 1 1 1 1 1 1 0 2 2 2 Wississippi State 1/3/23 g 27 4-8 .500 4-8 .500 2-2 1.000 0 3 3 3 1 2 1 0 2 14 at South Carolina 17/1/23 g 37 2-12 .667 3-6 .500 0-0 .000 0 4 4 3 3 4 0 0 2 12 Vanderbilt 1/10/23 g 37 2-13 .308 1-6 .167 3-6 .500 0-0 .000 0 4 4 3 3 4 0 0 2 12 Vanderbilt 1/10/23 g 37 2-7 .286 2-7 .286 0-0 .000 0 7 7 7 3 4 2 0 5 8 Texas 1/28/23 g 37 2-12 .167 1-6 .167 3-6 .500 0-0 .000 0 7 7 7 3 4 2 0 5 8 Texas 1/28/23 g 37 2-12 .167 1-6 .167 3-6 .500 0-0 .000 0 7 7 7 3 4 2 0 5 8 Texas 1/28/23 g 37 2-12 .167 1-6 .167 3-6 .500 0-0 .000 0 7 7 7 3 4 2 0 5 8 Texas 1/28/23 g 37 2-12 .167 1-6 .167 3-6 .500 0-0 .000 0 7 7 7 3 4 2 0 5 8 Texas 1/28/23 g 37 2-12 .167 1-6 .167 3-6 .500 0-0 .000 0 7 7 7 3 4 2 0 5 8 Texas 1/28/23 g 37 2-12 .167 1-6 .167 3-6 .500 0-0 .000 0 7 7 7 3 4 2 0 5 8 Texas 1/28/23 g 37 2-12 .167 1-6 .167 3-6 .500 0-0 .000 0 7 7 7 3 4 2 0 5 7 Texas 1/28/23 g 37 2-12 .167 1-6 .167 3-6 .500 0-0 .000 0 7 7 7 3 4 2 0 5 8 Texas 1/28/23 g 37 2-12 .167 1-6 .167 3-6 .500 0-0 .000 0 7 7 7 3 4 2 0 5 8 Texas 1/28/23 g 37 2-12 .167 1-6 .167 3-6 .500 0-0 .000 0 7 7 7 3 4 2 0 5 8 Texas 1/28/23 g 37 2-12 .167 1-6 .167 3-6 .500 0-0 .000 0 7 7 7 3 4 2 0 5 8 Texas 1/28/23 g 37 2-12 .167 1-6 .167 3-6 .100 0 4 4 8 1 0 1 0 1 0 1 1 Texat Vanderbilt 2/8/23 Texas 2/18/	vs. Gonzaga (exh.)	10/28/22	g	33	3-12	.250	3-7	.429	0-0	.000	0	2	2	2	7		1	0	
Florida Gulf Coast 11/16/22 g 24 3-5 .600 2-3 .667 0-1 .000 3 3 3 6 3 3 1 0 3 8 8	Tennessee Tech	11/7/22	g	30	3-8	.375	3-8	.375	0-0	.000	2			_		3	0	-	
vs. Butler 11/23/22 g 31 5-9 .556 3-7 .429 0-0 .000 0 3 3 0 3 2 0 3 13 vs. USC 11/24/22 g 37 3-13 .231 1-8 .125 0-0 .000 0 4 4 4 2 5 1 0 1 0 1 7 vs. Kansas 11/25/22 g 36 6-16 .375 5-14 .357 3-4 .750 0 6 6 2 2 4 0 0 1 20 McNeese State 11/30/22 g 33 5-13 .385 4-12 .333 2-2 1.000 1 4 5 2 3 2 1 2 16 Alcorn State 12/4/22 Eastern Kentucky 12/7/22 vs. Maryland 12/11/22 g 37 2-11 .182 1-9 .111 2-3 .667 1 6 7 2 3 1 0 3 7 at Arizona 12/17/22 g 36 2-12 .167 1-7 .143 4-4 1.000 0 2 2 2 2 5 1 0 1 9 Austin Peay 12/17/22 g 29 6-8 .750 5-5 1.000 1-2 .500 1 1 2 0 5 1 0 3 18 at Ole Miss 12/28/22 g 37 8-14 .571 3-7 429 3-7 429 3-7 429 0 1 1 1 1 1 1 0 2 2 22 Mississippi State 1/3/23 g 27 4-8 .500 4-8 .500 2-2 1.000 0 3 3 1 1 2 1 0 2 14 at South Carolina 17/23 g 27 6-9 .667 3-6 .500 0-0 .000 0 4 4 3 3 4 0 0 2 2 12 Vanderbilt V10/23 g 37 2-1 .386 2-7 .286 2-7 .286 0-0 .000 0 7 7 7 3 4 2 2 0 5 8 Texas 1/28/23 g 37 2-12 .167 1-6 .167 6-6 .1000 4 4 8 1 0 1 0 1 1 Auburn 2/4/23 g 37 2-12 .167 1-6 .167 6-6 .1000 4 4 8 1 0 1 0 1 2 at Vanderbilt 2/8/23 Missouri 2/11/23 Alabama 2/15/23 Alabama 2/15/23 Texas 8-8M 2/21/23 South Carolina 2/25/23	vs. Colorado	11/13/22	g	35	2-13	.154	2-11	.182	5-5	1.000	0		3	-		4	1	-	
vs. USC 11/24/22 g 37 3-13 .231 1-8 .125 0-0 .000 0 4 4 2 5 1 0 1 7 vs. Kansas 11/25/22 g 36 6-16 .375 5-14 .357 3-4 .750 0 6 6 2 2 4 0 1 20 McNeese State 11/30/22 g 33 5-13 .385 4-12 .333 2-2 1.000 1 4 5 2 3 2 1 2 Alcorn State 11/30/22 g 37 2-11 .182 1-9 .111 2-3 .667 1 6 7 2 3 1 0 3 7 at Arizona 12/17/22 g 36 2-12 .167 1-7 .143 4-4 1.000 0 2 2 2 5 1 0 3 18	Florida Gulf Coast	11/16/22	g	24	3-5	.600	2-3	.667	0-1	.000	3	_		3	-	1	0	-	8
vs. Kansas 11/25/22 g 36 6-16 .375 5-14 .357 3-4 .750 0 6 6 2 2 4 4 0 1 20 McNeese State 11/30/22 g 33 5-13 .385 4-12 .333 2-2 1.000 1 4 5 2 3 2 1 2 16 Alcorn State 12/4/22	vs. Butler	11/23/22	g	31	5-9	.556	3-7	.429	0-0	.000	0	3	3	0		2	0	3	
McNeese State 11/30/22 g 33 5-13 .385 4-12 .333 2-2 1.000 1 4 5 2 3 2 1 2 16 Alcorn State 12/4/22	vs. USC	, ,	g	37	3-13		1-8	.125	0-0	.000	0	4	4			1	0	1	
Alcorn State 12/4/22	vs. Kansas	11/25/22	g	36	6-16	.375	5-14	.357	3-4	.750	0	6		2			0	1	20
Eastern Kentucky 12/7/22	McNeese State	11/30/22	g	33	5-13	.385	4-12	.333	2-2	1.000	1	4	5	2	3	2	1	2	16
vs. Maryland 12/11/22 g 37 2-11 .182 1-9 .111 2-3 .667 1 6 7 2 3 1 0 3 7 at Arizona 12/17/22 g 36 2-12 .167 1-7 .143 4-4 1.000 0 2 2 2 2 5 1 0 1 9 Austin Peay 12/21/22 g 29 6-8 .750 5-5 1.000 1-2 .500 1 1 2 0 5 1 0 3 18 at Ole Miss 12/28/22 g 37 8-14 .571 3-7 .429 3-7 .429 0 1 1 1 2 1 0 2 2 22 Mississipipi State 1/3/23 g 27 4-8 .500 4-8 .500 2-2 1.000 0 3 3 1 2 1 0 2 14 at South Carolina 17/1/23 g 24 5-9 .556 2-4 .500 0-0 .000 0 4 4 3 4 0 0 2 12 Vanderbilt 1/10/23 g 32 4-13 .308 1-6 .167 4-5 .800 0 1 1 3 1 1 0 4 13 at Mississipipi State 1/17/23 at LSU 1/21/23 g 31 2-7 .286 2-7 .286 0-0 .000 0 2 2 0 0 3 0 0 0 6 Georgia 1/25/23 g 37 2-12 .167 1-6 .167 6-6 .1000 4 4 8 1 0 1 0 1 0 1 11 Auburn 2/4/23 g 31 2-7 .286 1-6 .167 6-6 .1000 4 4 8 8 1 0 1 0 1 0 1 11 Auburn 2/4/23 g 31 2-7 .286 1-6 .167 6-6 .1000 4 4 8 8 1 0 1 0 1 0 1 11 Auburn 2/4/23 g 31 2-7 .286 1-6 .167 6-6 .1000 4 4 8 8 1 0 1 0 1 0 1 11 Auburn 2/4/23 g 31 2-7 .286 1-6 .167 6-6 .1000 4 4 4 8 1 0 1 0 1 0 1 11 Auburn 2/4/23 g 31 2-7 .286 1-6 .167 2-3 .667 0 3 3 2 1 1 0 0 2 7 at Vanderbilt 2/8/23 at Texas A&M 2/21/23 South Carolina 2/25/23	Alcorn State	12/4/22							INJ										
at Arizona 12/17/22 g 36 2-12 .167 1-7 .143 4-4 1.000 0 2 2 2 2 5 1 0 1 9 Austin Peay 12/21/22 g 29 6-8 .750 5-5 1.000 1-2 .500 1 1 2 0 5 1 0 3 18 at Ole Miss 12/28/22 g 37 8-14 .571 3-7 .429 3-7 .429 0 1 1 1 2 1 1 1 0 2 2 22 Mississippi State 1/3/23 g 27 4-8 .500 4-8 .500 2-2 1.000 0 3 3 1 2 1 0 2 14 at South Carolina 1/7/23 g 24 5-9 .556 2-4 .500 0-0 .000 0 4 4 3 4 0 0 2 12 Vanderbilt 1/10/23 g 37 6-9 .667 3-6 .500 0-0 .000 0 4 4 3 3 1 0 0 15 Kentucky 1/14/23 g 32 4-13 .308 1-6 .167 4-5 .800 0 1 1 3 1 1 0 4 13 at LSU 1/21/23 g 31 2-7 .286 2-7 .286 0-0 .000 0 2 2 0 3 0 0 0 6 Georgia 1/25/23 g 39 3-4 .750 2-3 .667 0-0 .000 0 7 7 3 4 2 0 5 8 Texas 1/28/23 g 37 2-12 .167 1-6 .167 6-6 1.000 4 4 8 1 0 1 0 1 0 1 11 Auburn 2/4/23 g 31 2-7 .286 1-6 .167 6-6 1.000 4 4 8 1 0 1 0 1 0 1 11 Auburn 2/4/23 g 31 2-7 .286 1-6 .167 2-3 .667 0 3 3 2 1 1 0 0 2 7 at Vanderbilt 2/8/23 Missouri 2/11/23 Alshama 2/15/23 at Kentucky 2/18/23 at Exas A&M 2/21/23 South Carolina 2/25/23	Eastern Kentucky	12/7/22							INJ										
Austin Peay 12/21/22 g 29 6-8 .750 5-5 1.000 1-2 .500 1 1 2 0 5 1 0 3 18 at Ole Miss 12/28/22 g 37 8-14 .571 3-7 .429 3-7 .429 0 1 1 1 1 1 1 1 0 2 222 Mississippi State 1/3/23 g 27 4-8 .500 4-8 .500 2-2 1.000 0 3 3 1 1 2 1 0 2 14 at South Carolina 1/7/23 g 24 5-9 .556 2-4 .500 0-0 .000 0 4 4 3 3 4 0 0 2 2 12 Vanderbilt 1/10/23 g 27 6-9 .667 3-6 .500 0-0 .000 0 6 6 3 3 1 0 0 0 15 Kentucky 1/14/23 g 32 4-13 .308 1-6 .167 4-5 .800 0 1 1 3 3 1 1 0 4 13 at LSU 1/21/23 g 31 2-7 .286 2-7 .286 0-0 .000 0 2 2 0 3 0 0 0 6 6 Georgia 1/25/23 g 29 3-4 .750 2-3 .667 0-0 .000 0 7 7 3 4 2 0 5 8 Texas 1/28/23 g 37 2-12 .167 1-6 .167 6-6 1.000 4 4 8 1 0 1 0 1 0 1 1 1 Auburn 2/4/23 g 31 2-7 .286 1-6 .167 6-6 1.000 4 4 8 1 0 1 0 1 0 1 1 1 Auburn 2/4/23 g 31 2-7 .286 1-6 .167 6-6 1.000 4 4 8 1 0 1 0 1 0 1 1 1 Auburn 2/15/23 Missouri 2/11/23 Alabama 2/15/23 at Texas A&M 2/21/23 South Carolina 2/25/23	vs. Maryland	12/11/22	g	37	2-11	.182	1-9	.111	2-3	.667	1	6	7	2		1	0	_	
at Ole Miss 12/28/22 g 37 8-14 .571 3-7 .429 3-7 .429 0 1 1 1 1 1 1 0 2 222 Mississippi State 1/3/23 g 27 4-8 .500 4-8 .500 2-2 1.000 0 3 3 1 2 1 0 2 14 at South Carolina 1/7/23 g 24 5-9 .556 2-4 .500 0-0 .000 0 4 4 3 3 4 0 0 2 2 12 Vanderbilt 1/10/23 g 27 6-9 .667 3-6 .500 0-0 .000 0 6 6 3 3 1 0 0 0 15 Kentucky 1/14/23 g 32 4-13 .308 1-6 .167 4-5 .800 0 1 1 3 1 1 0 4 13 at Mississippi State 1/17/23 at Mississippi State 1/17/23 g 31 2-7 .286 2-7 .286 0-0 .000 0 2 2 0 3 0 0 0 6 6 G Georgia 1/25/23 g 29 3-4 .750 2-3 .667 0-0 .000 0 7 7 3 4 2 0 5 8 Texas 1/28/23 g 37 2-12 .167 1-6 .167 6-6 1.000 1 7 8 5 1 1 0 0 1 0 1 1 1 Auburn 2/4/23 g 31 2-7 .286 1-6 .167 6-6 1.000 4 4 8 1 0 1 0 1 0 1 1 1 Auburn 2/4/23 g 31 2-7 .286 1-6 .167 2-3 .667 0 3 3 2 1 1 0 0 2 7 at Vanderbilt 2/8/23 Missouri 2/11/23 Alabama 2/15/23 at Kentucky 2/18/23 at Kentucky 2/18/23 at Kentucky 2/18/23 at Kentucky 2/18/23 at Texas A&M 2/21/23 South Carolina 2/25/23	at Arizona	12/17/22	g	36	2-12	.167	1-7	.143	4-4	1.000	0	2	2	2	5	1	0	1	
Mississippi State 1/3/23 g 27 4-8 .500 4-8 .500 2-2 1.000 0 3 3 1 2 1 0 2 14 at South Carolina 1/7/23 g 24 5-9 .556 2-4 .500 0-0 .000 0 4 4 3 3 4 0 0 2 12 Vanderbilt 1/10/23 g 27 6-9 .667 3-6 .500 0-0 .000 0 6 6 3 3 1 0 0 0 15 Kentucky 1/14/23 g 32 4-13 .308 1-6 .167 4-5 .800 0 1 1 3 1 1 0 4 13 at Mississippi State 1/17/23	Austin Peay	12/21/22	g	29	6-8	.750	5-5	1.000	1-2	.500	1	1	2	0	5	1	0	_	18
at South Carolina 1/7/23 g 24 5-9 .556 2-4 .500 0-0 .000 0 4 4 4 3 4 0 0 0 2 12 Vanderbilt 1/10/23 g 27 6-9 .667 3-6 .500 0-0 .000 0 6 6 3 3 1 0 0 0 15 Kentucky 1/14/23 g 32 4-13 .308 1-6 .167 4-5 .800 0 1 1 3 3 1 1 0 4 13 at Mississippi State 1/17/23	at Ole Miss	12/28/22	g	37	8-14	.571	3-7	.429	3-7	.429	0	1	1	1	1	1	0	2	22
Vanderbilt 1/10/23 g 27 6-9 .667 3-6 .500 0-0 .000 0 6 6 3 3 3 1 0 0 0 15 Kentucky 1/14/23 g 32 4-13 .308 1-6 .167 4-5 .800 0 1 1 3 3 1 1 0 4 13 at Mississippi State 1/17/23 at LSU 1/21/23 g 31 2-7 .286 2-7 .286 0-0 .000 0 2 2 0 3 0 0 0 6 Georgia 1/25/23 g 29 3-4 .750 2-3 .667 0-0 .000 0 7 7 3 4 2 0 5 8 Texas 1/28/23 g 35 3-7 .429 2-5 .400 4-4 1.000 1 7 8 5 1 1 0 0 12 at Florida 2/1/23 g 31 2-7 .286 1-6 .167 6-6 1.000 4 4 8 1 0 1 0 1 0 1 11 Auburn 2/4/23 g 31 2-7 .286 1-6 .167 2-3 .667 0 3 3 2 1 1 0 2 7 at Vanderbilt 2/8/23 Alabama 2/15/23 at Kentucky 2/18/23 at Kentucky 2/18/23 South Carolina 2/25/23	Mississippi State	1/3/23	g	27	4-8	.500	4-8	.500	2-2	1.000	0	3	3		2	1	0		
Kentucky 1/14/23 g 32 4-13 .308 1-6 .167 4-5 .800 0 1 1 3 1 1 0 4 13 at LSU 1/21/23 g 31 2-7 .286 2-7 .286 0-0 .000 0 2 2 0 3 0 0 0 6 Georgia 1/25/23 g 29 3-4 .750 2-3 .667 0-0 .000 0 7 7 3 4 2 0 5 8 Texas 1/28/23 g 35 3-7 .429 2-5 .400 4-4 1.000 1 7 8 5 1 1 0 0 12 at Florida 2/1/23 g 37 2-12 .167 1-6 .167 6-6 1.000 4 4 8 1 0 1 1 A 1	at South Carolina	1/7/23	g	24	5-9	.556	2-4	.500	0-0	.000	0	4	4	_	4	0	0	2	
at Mississippi State 1/17/23 g 31 2-7 .286 2-7 .286 0-0 .000 0 2 2 0 0 3 0 0 0 6 Georgia 1/25/23 g 29 3-4 .750 2-3 .667 0-0 .000 0 7 7 3 4 2 0 5 8 Texas 1/28/23 g 37 2-12 .167 1-6 .167 6-6 1.000 4 4 8 1 0 1 0 1 0 1 11 Auburn 2/4/23 g 31 2-7 .286 1-6 .167 2-3 .667 0 3 3 2 1 1 0 2 7 at Vanderbilt 2/8/23 Missouri 2/11/23 Alabama 2/15/23 at Kentucky 2/18/23 at Texas A&M 2/21/23 South Carolina 2/25/23	Vanderbilt	1/10/23	g	27	6-9	.667	3-6	.500	0-0	.000	0	6	6	_	3	1	0	0	
at LSU 1/21/23 g 31 2-7 .286 2-7 .286 0-0 .000 0 2 2 0 3 0 0 0 6 Georgia 1/25/23 g 29 3-4 .750 2-3 .667 0-0 .000 0 7 7 3 4 2 0 5 8 Texas 1/28/23 g 35 3-7 .429 2-5 .400 4-4 1.000 1 7 8 5 1 1 0 0 12 at Florida 2/1/23 g 37 2-12 .167 1-6 .167 6-6 1.000 4 4 8 1 0 1 0 1 1 Auburn 2/4/23 g 31 2-7 .286 1-6 .167 2-3 .667 0 3 3 2 1 1 0 2 7	Kentucky	1/14/23	g	32	4-13	.308	1-6	.167	4-5	.800	0	1	1	3	1	1	0	4	13
Georgia 1/25/23 g 29 3-4 .750 2-3 .667 0-0 .000 0 7 7 3 4 2 0 5 8 Texas 1/28/23 g 35 3-7 .429 2-5 .400 4-4 1.000 1 7 8 5 1 1 0 0 1 12 at Florida 2/1/23 g 37 2-12 .167 1-6 .167 6-6 1.000 4 4 8 1 0 1 0 1 0 1 11 Auburn 2/4/23 g 31 2-7 .286 1-6 .167 2-3 .667 0 3 3 2 1 1 0 2 7 at Vanderbilt 2/8/23 Missouri 2/11/23 Alabama 2/15/23 at Kentucky 2/18/23 at Texas A&M 2/21/23 South Carolina 2/25/23	at Mississippi State	1/17/23							INJ										
Texas 1/28/23 g 35 3-7 .429 2-5 .400 4-4 1.000 1 7 8 5 1 1 0 0 12 at Florida 2/1/23 g 37 2-12 .167 1-6 .167 6-6 1.000 4 4 8 1 0 1 0 1 11 Auburn 2/4/23 g 31 2-7 .286 1-6 .167 2-3 .667 0 3 3 2 1 1 0 2 7 at Vanderbilt 2/8/23 8 8 1 0 1 0 2 7 Alabama 2/15/23 8 8 8 1 0 2 1 1 0 2 7 Al Kentucky 2/18/23 8 8 8 1 0 1 0 2 1 1 0 2 7	at LSU	1/21/23	g	31	2-7	.286	2-7	.286	0-0	.000	0	2	2	0	3	0	0	0	
at Florida 2/1/23 g 37 2-12 .167 1-6 .167 6-6 1.000 4 4 8 1 0 1 0 1 1 1 Auburn 2/4/23 g 31 2-7 .286 1-6 .167 2-3 .667 0 3 3 2 1 1 0 2 7 at Vanderbilt 2/8/23	Georgia	1/25/23	g	29	3-4	.750	2-3	.667	0-0	.000	0		7	_	4	2	0	5	
Auburn 2/4/23 g 31 2-7 .286 1-6 .167 2-3 .667 0 3 3 2 1 1 0 2 7 at Vanderbilt 2/8/23 Missouri 2/11/23 Alabama 2/15/23 at Kentucky 2/18/23 at Texas A&M 2/21/23 South Carolina 2/25/23	Texas	1/28/23	g	35	3-7	.429	2-5	.400	4-4	1.000	1	7	8	5	1	1	0	0	12
at Vanderbilt 2/8/23 Missouri 2/11/23 Alabama 2/15/23 at Kentucky 2/18/23 at Texas A&M 2/21/23 South Carolina 2/25/23	at Florida	2/1/23	g	37	2-12	.167	1-6	.167	6-6	1.000	4	4	8	1	0	1	0	1	
Missouri 2/11/23 Alabama 2/15/23 at Kentucky 2/18/23 at Texas A&M 2/21/23 South Carolina 2/25/23	Auburn	2/4/23	g	31	2-7	.286	1-6	.167	2-3	.667	0	3	3	2	1	1	0	2	7
Alabama 2/15/23 at Kentucky 2/18/23 at Texas A&M 2/21/23 South Carolina 2/25/23	at Vanderbilt	2/8/23																	
at Kentucky 2/18/23 at Texas A&M 2/21/23 South Carolina 2/25/23	Missouri	2/11/23																	
at Texas A&M 2/21/23 South Carolina 2/25/23	Alabama	2/15/23																	
South Carolina 2/25/23	at Kentucky	2/18/23																	
	at Texas A&M	2/21/23																	
Arkansas 2/28/23	South Carolina	2/25/23																	
	Arkansas	2/28/23																	
at Auburn 3/4/23	at Auburn	3/4/23																	

	GP-GS	Min	Avg	FG-A	Pct	3FG-A	Pct	FT-A	Pct	Off-Def-Rebs	Avg	PF-FO	Ast	TO	Blk	Stl	Pts	Avg
2019-20	19-19	575	30.3	63-169	.373	36-100	.360	42-51	.824	10-52-62	3.3	61-2	70	67	3	23	204	10.7
2020-21	27-23	790	29.3	71-183	.388	53-142	.373	40-49	.816	8-93-101	3.7	62-0	84	51	1	32	235	8.7
2021-22	35-35	1093	31.2	145-351	.413	102-253	.403	73-92	.793	25-129-154	4.4	87-1	111	56	8	59	465	13.3
2022-23	20-20	638	31.9	76-198	.384	48-142	.338	38-48	.792	13-76-89	4.5	38-1	57	29	2	43	238	11.9
TOTAL	101-97	3096	30.7	355-901	.394	239-637	.375	193-240	.804	56-350-406	4.0	248-4	322	203	14	157	1142	11.3

5 ZAKAI ZEIGLER

SO Guard | 5-9 | 171 | Mathematics Long Island, New York | Our Saviour Lutheran School



SEASON HIGHS

Points:	24 // at Mississippi State, 1/17/23
Rebounds:	6 (4x) // last at Miss. State, 1/17/23
Assists:	10 (3x) // last vs. Texas, 1/28/23
Steals:	5 // vs. Alcorn State, 12/4/22
Blocks:	2 // at LSU, 1/21/23
Field Goals:	8 // at Arizona, 12/17/22
3-Pointers:	4 // at Mississippi State, 1/17/23
Free Throws:	9 // at Ole Miss, 12/28/22
Minutes:	40:00 // at Mississippi State, 1/17/23

CAREER HIGHS

Points:	24 // at Mississippi State, 1/17/23
Rebounds:	6 (5x) // last at Miss. State, 1/17/23
Assists:	10 (3x) // last vs. Texas, 1/28/23
Steals:	5 (3x) // last vs. Alcorn State, 12/4/22
Blocks:	2 // at LSU, 1/21/23
Field Goals:	8 // at Arizona, 12/17/22
3-Pointers:	4 (2x) // last at Miss. State, 1/17/23
Free Throws:	11 // at Vanderbilt, 1/18/22
Minutes:	40:00 // at Mississippi State, 1/17/23

SEC HIGHS

Points:	24 // at Mississippi State, 1/17/23
Rebounds:	6 (2x) // last at Miss. State, 1/17/23
Assists:	10 (2x) // last at LSU, 1/21/23
Steals:	5 (2x) // last at Miss. State, 2/9/22
Blocks:	2 // at LSU, 1/21/23
Field Goals:	7 // at Mississippi State, 1/17/23
3-Pointers:	4 (2x) // last at Miss. State, 1/17/23
Free Throws:	11 // at Vanderbilt, 1/18/22
Minutes:	40:00 // at Mississippi State, 1/17/23

PRODUCTION TRACKER

	2022-23	Career
Scored 10+ Points	15	32
Scored 20+ Points	3	3
Led the Vols in Scoring	5	9
Made Multiple 3-Pointers	13	26
Had 5+ Rebounds	3	6
Had 5+ Assists	11	17
Led the Vols in Assists	17	23
Had Multiple Steals	14	32
Led the Vols in Steals	10	23
Had a Positive Assist/TO Rati	io 15	36

© @REALZAKAIZ

Name pronounced: zuh-KY ZEE-glur

2022-23 HONORS

- Watch Lists: Naismith Trophy, Naismith Defensive Player of the Year
- SEC Player of the Week (Jan. 30)
- Basketball Hall of Fame Invitational Game MVP (Dec. 11)

2022-23 SEASON

- Averaging a league-leading 6.7 apg in SEC play.
- In six games since returning to the starting lineup: 14.5 ppg and 6.7 apg in 34.7 mpg.
- Since the start of SEC play (11 games), he is responsible for 28.2 ppg (11.7 ppg scoring, 16.5 ppg via assists).
- In his last six games against top-10 teams, is averaging 15.8 ppg. In five games this season against ranked teams, is averaging 14.4 ppg.
- One of just four Vols to ever record three or more *career* points/assists double-doubles, has done so three times in last 10 games.
- Ranks fourth in the SEC and 30th in Division I with 2.1 steals per game this season.
- According to Synergy, opponents this season are shooting 35-for-151 (.232) when he is the primary defender.
- Recorded a third-career double-double with a 22-point, 10-assist effort against #10 Texas (1/28/23)—just the seventh game in program history in which a player had 20 or more points and 10 or more assists.
- Accounted for 38 total points via scoring and assists at LSU (1/21/23) and recorded his second-career double-double with 12 points and 10 assists. Also recorded a pair of blocks and steals.
- Made his first start since November at Mississippi State (1/17/23), became the first Vol in more than three years to play 40 minutes in a regulation game—scoring a career-high 24 points, including 16 in the second half.

OTHER NOTABLES

After his family's New York City apartment was destroyed in a fire last winter, Tennessee fans pledged
more than \$363,000 in fewer than 48 hours through a GoFundMe effort. The funds enabled his family to
permanently relocate to Knoxville later in the spring.

2022-23 GAME-BY-GAME STATS

OPPONENT	DATE	St	MIN	FG-FGA	PCT	3FG-FGA	PCT	FT-FTA	\ PCT	OFF	DEF	TOT	PF	Α	T/O	BLK	STL	PTS
vs. Gonzaga (exh.)	10/28/22	g	31	5-11	.455	2-6	.333	1-2	.500	1	3	4	4	8	1	0	3	13
Tennessee Tech	11/7/22	g	28	4-14	.286	2-12	.167	2-2	1.000	0	2	2	3	5	2	0	2	12
vs. Colorado	11/13/22	g	34	4-12	.333	2-6	.333	2-3	.667	0	2	2	2	4	2	0	1	12
Florida Gulf Coast	11/16/22	-	32	2-7	.286	1-4	.250	1-3	.333	0	6	6	2	1	2	0	1	6
vs. Butler	11/23/22	-	29	3-10	.300	1-4	.250	3-4	.750	1	3	4	0	5	4	0	3	10
vs. USC	11/24/22	-	33	1-6	.167	0-3	.000	4-4	1.000	0	3	3	1	3	3	0	2	6
vs. Kansas	11/25/22	-	27	4-10	.400	3-5	.600	3-4	.750	0	3	3	2	3	3	0	4	14
McNeese State	11/30/22	-	27	2-4	.500	2-4	.500	0-0	.000	0	0	0	1	3	1	0	2	6
Alcorn State	12/4/22	-	23	3-5	.600	2-3	.667	2-2	1.000	1	2	3	3	4	3	1	5	10
Eastern Kentucky	12/7/22	-	31	2-8	.250	1-3	.333	8-10	.800	1	5	6	2	5	3	0	4	13
vs. Maryland	12/11/22	-	25	5-13	.385	2-5	.400	0-1	.000	0	3	3	3	3	1	0	1	12
at Arizona	12/17/22	-	29	8-11	.727	3-6	.500	2-2	1.000	1	5	6	4	1	2	0	1	21
Austin Peay	12/21/22	-	25	2-6	.333	0-4	.000	0-0	.000	0	1	1	2	3	1	1	1	4
at Ole Miss	12/28/22	-	29	2-9	.222	0-4	.000	9-10	.900	1	0	1	2	3	2	1	2	13
Mississippi State	1/3/23	-	24	4-7	.571	3-5	.600	0-0	.000	0	4	4	2	10	2	0	3	11
at South Carolina		-	19	1-5	.200	1-2	.500	0-0	.000	0	3	3	3	8	2	0	4	3
Vanderbilt	1/10/23	-	31	2-5	.400	1-2	.500	2-2	1.000	0	4	4	3	9	3	0	0	7
Kentucky	1/14/23	-	27	3-12	.250	0-3	.000	0-0	.000	0	0	0	4	7	2	0	1	6
at Mississippi State	1/17/23	g	40	7-14	.500	4-10	.400	6-6	1.000	1	5	6	3	4	5	0	3	24
at LSU	1/21/23	g	37	5-12	.417	2-8	.250	0-0	.000	0	2	2	0	10	1	2	2	12
Georgia	1/25/23	g	23	4-8	.500	3-7	.429	0-0	.000	0	2	2	3	7	0	0	4	11
Texas	1/28/23	g	37	7-10	.700	3-6	.500	5-5	1.000	0	3	3	0	10	3	0	2	22
at Florida	2/1/23	g	36	6-19	.316	3-9	.333	0-0	.000	0	3	3	2	3	3	1	1	15
Auburn	2/4/23	g	35	0-10	.000	0-7	.000	3-3	1.000	2	2	4	2	6	3	0	0	3
at Vanderbilt	2/8/23																	
Missouri	2/11/23																	
Alabama	2/15/23																	
at Kentucky	2/18/23																	
at Texas A&M	2/21/23																	
South Carolina	2/25/23																	
Arkansas	2/28/23																	
at Auburn	3/4/23																	

	GP-GS	Min	Avg	FG-A	Pct	3FG-A	Pct	FT-A	Pct	Off-Def-Rebs	Avg	PF-FO	Ast	TO	Blk	Stl	Pts	Avg
2021-22	35-1	774	22.1	94-247	.381	44-125	.352	75-89	.843	5-61-66	1.9	61-0	93	60	3	60	307	8.8
2022-23	23-8	681	29.6	81-217	.373	39-122	.320	52-61	.852	8-63-71	3.1	49-0	117	53	6	49	253	11.0
TOTAL	58-9	1455	25.1	175-464	1 377	83-247	336	127-150	847	13-124-137	2.4	110-0	210	113	9	109	560	9.7

THE LAST TIME...

LAST TIME A TENNESSEE PLAYER...

- **Scored 40 Points:** 43 by Grant Williams at Vanderbilt (1/23/19)
- Scored 35 Points: 43 by Grant Williams at Vanderbilt (1/23/19)
- **Scored 30 Points:** 30 by Jaden Springer vs. Georgia (2/10/21)
- Scored 25 Points: 27 by Olivier Nkamhoua vs. Texas (1/28/23)
- Scored 30 Or More Points In Back-To-Back Games: Chris Lofton with 34 vs. Memphis (12/6/06) and 32 vs. Western Kentucky (12/16/06)
- Scored 25 or More Points in Back-To-Back Games:
 Admiral Schofield with 30 vs. #1 Gonzaga (12/9/18) and 29 at Memphis (12/15/18)
- Scored 20 or More Points in Five Consecutive Games:
 Seven Games: Kevin Punter Jr. with 24 vs. Gardner-Webb (11/22/15), 26 vs. Army West Point (11/24/15), 24 vs. George Washington (12/27/15), 23 vs. Nebraska (11/28/15), 27 at Butler (12/12/15), 24 vs. Florida Atlantic (12/16/15) and 23 vs. Gonzaga (12/19/15)
- **Grabbed 20 Rebounds:** 20 by Jeronne Maymon vs. Memphis (11/22/11)
- **Grabbed 15 Rebounds:** 17 by Kyle Alexander at Missouri (1/8/19)
- **Grabbed 10 Offensive Rebounds:** 10 by Jeronne Maymon vs. NC State (12/18/13)
- **Made 15 Field Goals:** 15 (15-19) by Dyron Nix vs. Tennessee Tech (11/25/88)
- Made 10 Field Goals: 12 (12-15) by Olivier Nkamhoua vs. Texas (1/28/23)
- Attempted 25 Field Goals: 27 (14-27) by Allan Houston vs. LSU (2/10/90)
- **Attempted 20 Field Goals:** 20 (13-20) by Kennedy Chandler at Colorado (12/4/21)
- **Made 8 3-pointers:** 8 (8-11) by Jordan McRae at Georgia (3/2/13)
- Made 7 3-pointers: 7 (7-10) by Victor Bailey Jr. vs. South Carolina (2/17/21)
- **Made 6 3-pointers:** 6 (6-8) by Santiago Vescovi vs. Longwood (3/17/22)
- **Attempted 15 3-pointers:** 15 (6-15) by Chris Lofton at Vanderbilt (2/26/08)
- **Attempted 10 3-pointers:** 10 (4-10) by Zakai Zeigler at Mississippi State (1/17/23)
- Made 15 Free Throws: 23 (23-23) by Grant Williams at Vanderbilt (1/23/19)
- Made 10 Free Throws: 10 (10-12) by Julian Phillips vs. USC (11/24/22)
- Attempted 20 Free Throws: 23 (23-23) by Grant Williams at Vanderbilt (1/23/19)
- Attempted 15 Free Throws: 23 (23-23) by Grant Williams at Vanderbilt (1/23/19)
- **Had 15 Assists:** 15 by Fred Jenkins vs. Georgia (2/28/87) **Had 10 Assists:** 10 by Zakai Zeigler vs. Texas (1/28/23)
- **Had 6 Steals:** 7 by Kennedy Chandler vs. Presbyterian (11/30/21)
- Had 5 Steals: by Santiago Vescovi vs. Georgia (1/25/23)
- **Had 5 Blocks:** 5 by Jonas Aidoo vs. McNeese State (11/30/22)
- **Played Every Second Of A Game:** 40 minutes by Zakai Zeigler at Mississippi State (1/14/23)
- **Converted A 4-Point Play:** Santiago Vescovi vs. Auburn (2/4/23)

- Hit A Shot At The Buzzer To Send A Game To Overtime:
 - Robert Hubbs III hit a driving layup as time expired to tie the game 67-67. Tennessee won 76-73 in overtime at Vanderbilt (2/11/15).
- Hit A Shot In The Closing Seconds To Send A Game To Overtime: Josiah-Jordan James made a transition 3-pointer with 31 seconds left in regulation, tying the game at 44. Tennessee went on to lose, 57-52, in overtime, to Texas Tech (12/7/21).
- Hit A Shot At The Buzzer To Win A Game: With 1.7 seconds to play, Josiah-Jordan James inbounded the ball to Lamonté Turner, who hit a game-winning 3-pointer from the corner after coming off a John Fulkerson screen; the Vols beat VCU, 72-69 at the Emerald Coast Classic (11/30/19)
- **Hit A Closing-Seconds Shot To Win A Game:** Grant Williams made a go-ahead driving layup with 3 seconds left to play in UT's 73-71 victory at Ole Miss (2/27/19)
- Scored 20 or more points in a first half: Jordan McRae (20 of his 24) vs. South Carolina (2/8/14)
- Scored 20 or more points in a second half: Grant Williams (25 of his 43) at Vanderbilt (1/23/19)
- Had A Triple-Double: Tyler Smith (12 points, 10 rebounds, 10 assists) vs. UNC Asheville (12/3/08)

 The only triple-double in Tennessee basketball history

LAST TIME TENNESSEE...

- Scored 110 Points: 124 vs. UNC Asheville (11/17/09) Scored 105 Points: 106 vs. Arkansas (1/15/19) Scored 100 Points: 102 vs. Saint Joseph's (12/21/20)
- Allowed 100 Points: 107 at Kentucky (1/15/22)
- Scored 60 Points in a Half: 62 (2nd half) vs. East Carolina (11/20/09)
- **Did Not Score 20+ Points in a Half:** 19 (1st half) vs. Ole Miss (1/5/22)
- Grabbed 55 Rebounds: 58 vs. UT Martin (11/18/08) Grabbed 50 Rebounds: 56 vs. Eastern Kentucky (12/7/22)
- Made 40 Field Goals: 42 (42-72) vs. Tennessee Tech (12/18/20)
- Attempted 90 Field Goals: 91 (38-91) vs. LSU (2/10/90) Attempted 80 Field Goals: 80 (29-80) vs. Purdue (11/22/17) Attempted 70 Field Goals: 71 (19-71) vs. Texas Tech (12/7/21)
- **Made 15 3-pointers:** 17 (17-40) vs. UT Martin (11/9/21) **Made 10 3-pointers:** 12 (12-32) at LSU (1/21/23)
- **Attempted 35 3-pointers:** 37 (10-37) vs. Colorado (11/13/22)
- Attempted 30 3-pointers: 32 (12-32) at LSU (1/21/23)
- Made 45 Free Throws: 45 (45-60) vs. George Washington (12/28/00)
- Made 40 Free Throws: 45 (45-60) vs. George Washington (12/28/00)
- **Did Not Miss a Free Throw:** 3-3 vs. Mississippi State (1/3/23)
- **Attempted 55 Free Throws:** 60 (45-60) vs. George Washington (12/28/00)
- Had 30 Assists: 30 vs. Tusculum (1/4/14) Had 25 Assists: 28 vs. Mississippi State (1/3/23) Had 20 Steals: 21 vs. North Carolina A&T (12/23/09) Had 15 Steals: 17 vs. Tennessee Tech (11/7/22) Had 12 Blocks: 12 vs. Tennessee Tech (12/29/18)

- **Never trailed in a game:** vs. South Carolina (1/7/23)
- Faced a 25-Point Deficit: Final score at Kentucky (1/15/22); lost 107-79
- **Faced a 20-Point Deficit:** Final score at Kentucky (1/15/22); lost 107-79
- Faced a 15-Point Deficit: Trailed 51-35 in the second half at Texas (1/29/22); lost 52-51
- Overcame a 20-Point Deficit To Win: Trailed 13-34 in first half, won 84-77 vs. Kentucky (2/2/16)
- Overcame a 15-Point Deficit To Win: Trailed 48-31 in second half at Kentucky (3/2/20); won 81-73
- **Overcame a 10-Point Deficit To Win:** Trailed 27-17 in first half at Ole Miss (12/28/22); won 63-59
- Overcame a 15-Point Halftime Deficit To Win: Trailed 35-50 at halftime, won 111-105 in overtime vs. Texas (12/73/06)
- Overcame a 10-Point Halftime Deficit To Win: Trailed 42-31 at halftime, won 81-73 at Kentucky (3/3/20)
- **Did Not Make A 3-Pointer:** 0 (0-8) vs. Duke (11/21/11) Active 3-point streak: 387 games
- Played a Half Without a Committing a Turnover: Second half vs. George Washington (11/27/15)
- Had Six Players Score In Double Figures in Same Game: Olivier Nkamhoua (20), Julian Phillips (18), Jahmai Mashack (13), Uros Plavsic (12), Tyreke Key (11) and Zakai Zeigler (10) vs. Alcorn State (12/4/22)
- Had Seven Players Score In Double Figures in Same Game: Vincent Yarbrough (18), Charles Hathaway (12), Harris Walker (12), Marcus Haislip (12), Isiah Victor (11), Tony Harris (11), Terrence Woods (11) vs. ETSU (11/19/00)
- Had Two Players Record Double-Doubles in Same Game: Jordan Bowden (13 pts, 12 rebs) and Lamonté Turner (17 pts, 12 assts) vs. Chattanooga (11/25/19)
- Tennessee Did Not Have A Player Score in Double Figures: vs. Wisconsin (12/28/19)
- Opponent Did Not Have A Player Score in Double Figures: vs. McNeese State (11/30/22)
- Had Three Players Score 20+ Points in Same Game: Jordan McRae (21), Josh Richardson (20) and Jarnell Stokes (20) vs. Virginia (12/30/13)
- Had Two Players Score 25+ Points in Same Game: Armani Moore (29) and Kevin Punter Jr. (26) vs. Army West Point (11/24/15)
- **Tennessee Player was Called for a Technical Foul:** Uros Playsic vs. Auburn (2/4/23)
- **Tennessee Player was Ejected:** Yemi Makanjuola (type-2 flagrant foul) at Vanderbilt (1/24/12)
- Tennessee Head Coach was Called for a Technical Foul: Rick Barnes vs. Alabama (1/2/21)
- **Tennessee Head Coach was Ejected:** Bruce Pearl vs. College of Charleston (12/31/10)
- **Opposing Player was Ejected:** Omar Payne of Florida (3/12/21)
- **Opposing Head Coach was Ejected:** Mark Fox of Georgia (2/4/12)

RECORD & RESULTS

Record:	Overall	Home	Away	Neutral
All Games	19-4	11-1	4-2	4-1
Conference	8-2	4-1	4-1	0-0
Non-Conference	11-2	7-0	0-1	4-1

Date Time		Opponent	Score	Attendance		gh Points	High Rebounds	High Assists
Oct. 28	9 p.m.	vs. #2 Gonzaga Exh. (PPV.COM)		2,738		Tyreke Key	14 Olivier Nkamhoua	8 Zakai Zeigler
lov. 7	7 p.m.	Tennessee Tech (SEC Network+)	W, 75-43	17,957	17	Tyreke Key	8 Santiago Vescovi	5 Santiago Vescovi
				40.400			40.011.1.11	5 Zakai Zeigler
lov. 13	2 p.m.	vs. Colorado (ESPN)	L, 78-66	12,482		Josiah-Jordan James	10 Olivier Nkamhoua	4 Zakai Zeigler
						Tyreke Key		
lov. 16	7 p.m.	Florida Gulf Coast (SEC Network+)	W, 81-50	16,524		Josiah-Jordan James	6 Josiah-Jordan James	3 Santiago Vescovi
					18	Olivier Nkamhoua	6 Santiago Vescovi	
			=4 45				6 Zakai Zeigler	
Nov. 23	7:30 p.m.	1-vs. Butler (ESPN2)	W, 71-45	890	13	Santiago Vescovi	6 Julian Phillips	5 Zakai Zeigler
1 01	170	1 1100	111 77 66	OT 470	0.5	L P DI III	6 Uros Plavsic	
Nov. 24	1:30 p.m.	1-vs. USC (ESPN2)	W, 73-66			Julian Phillips	9 Jonas Aidoo	5 Santiago Vescovi
Nov. 25	7:30 p.m.	1-vs. #3 Kansas (ESPN)	W, 64-50	2,018		Santiago Vescovi	9 Jonas Aidoo	3 Zakai Zeigler
Nov. 30	7:15 p.m.	McNeese State (SEC Network)	W, 76-40	15,927	16	Santiago Vescovi	6 Jonas Aidoo	4 Julian Phillips
			111 0 4 40	16 401		Oli i Nii I	6 Olivier Nkamhoua	C OI' ' NII I
Dec. 4	6 p.m.	Alcorn State (SEC Network+)	W, 94-40	16,481	20	Olivier Nkamhoua	7 Jonas Aidoo	6 Olivier Nkamhoua
			111 0 4 40	15.7.46	17	T 1 1/	7 Jahmai Mashack	· - · · ·
Dec. 7	7 p.m.	Eastern Kentucky (SEC Network)	W, 84-49	15,746		Tyreke Key	10 Julian Phillips	5 Zakai Zeigler
Dec. 11	4:30 p.m.	2-vs. #13 Maryland (FOX Sports 1)	W, 56-53	8,028	12	Zakai Zeigler	10 Julian Phillips	3 Olivier Nkamhoua
								3 Santiago Vescovi
	40.70			44.000			0.11 51 1	3 Zakai Zeigler
Dec. 17	10:30 p.m.	at #9 Arizona (ESPN2)	L, 75-70	14,688	21	Zakai Zeigler	6 Uros Plavsic	5 Olivier Nkamhoua
				40.400			6 Zakai Zeigler	5 Santiago Vescovi
ec. 21	6 p.m.	Austin Peay (SEC Network+)	W, 86-44	18,120	20	Olivier Nkamhoua	11 Tobe Awaka	5 Tyreke Key
								5 Jahmai Mashack
								5 Olivier Nkamhoua
								5 Santiago Vescovi
ec. 28	5 p.m.	at Ole Miss* (SEC Network)	W, 63-59	7,013		Santiago Vescovi	13 Jonas Aidoo	3 Jahmai Mashack
an. 3	7 p.m.	Mississippi State* (ESPNU)	W, 87-53	16,697		Santiago Vescovi	7 Julian Phillips	10 Zakai Zeigler
an. 7	3:30 p.m.	at South Carolina* (SEC Network)	W, 85-42	10,704		Olivier Nkamhoua	10 Olivier Nkamhoua	8 Zakai Zeigler
an. 10	9 p.m.	Vanderbilt* (SEC Network)	W, 77-68	16,255		Julian Phillips	6 Julian Phillips	9 Zakai Zeigler
					15	Santiago Vescovi	6 Uros Plavsic	
				24.072			6 Santiago Vescovi	
an. 14	Noon	Kentucky* (ESPN)	L, 63-56	21,678		Uros Plavsic	5 Josiah-Jordan James	7 Zakai Zeigler
an. 17	7 p.m.	at Mississippi State* (ESPN2)	W, 70-59	8,797		Zakai Zeigler	11 Julian Phillips	4 Zakai Zeigler
an. 21	4 p.m.	at LSU* (ESPN)	W, 77-59	10,462	22	Josiah-Jordan James	7 Jonas Aidoo	10 Zakai Zeigler
			==				7 Josiah-Jordan James	
an. 25	7 p.m.	Georgia* (SEC Network)	W, 70-41	19,802	11	Zakai Zeigler	7 Josiah-Jordan James	7 Zakai Zeigler
							7 Santiago Vescovi	
an. 28	6 p.m.	3-#10 Texas* (ESPN)	W, 82-71	21,678	27	Olivier Nkamhoua	8 Olivier Nkamhoua	10 Zakai Zeigler
							8 Santiago Vescovi	
eb. 1	7 p.m.	at Florida* (ESPN2)	L, 67-54	10,160		Zakai Zeigler	9 Olivier Nkamhoua	3 Zakai Zeigler
eb. 4	2 p.m.	#25 Auburn* (ESPN)	W, 46-43	21,678	15	Josiah-Jordan James	14 Josiah-Jordan James	6 Zakai Zeigler
eb. 8	7 p.m.	at Vanderbilt* (SEC Network)						
eb. 11	6 p.m.	Missouri* (SEC Network)						
eb. 15	7 p.m.	Alabama* (ESPN2/ESPNU)						
eb. 18	1 p.m.	at Kentucky* (CBS)						
eb. 21	7 p.m.	at Texas A&M* (TBD)						
eb. 25	6 p.m.	South Carolina* (SEC Network)						
eb. 28	9 p.m.	Arkansas* (TBD) at Auburn* (TBD)						
1arch 4	TBD							

¹⁻Battle 4 Atlantis (Paradise Island, Bahamas)
2-Hall of Fame Invitational (New York, N.Y., Barclays Center)
3-SEC/Big 12 Challenge
4-SEC Tournament (Nashville, Tenn.)
*-Southeastern Conference Game
Rankings listed are Associated Press; All Times Eastern

TENNESSEE BASKETBALL

GAME-BY-GAME COMPARISON

									Rebounds								Pts. at
	Date	Result	FG-A	Pct	3FG-A		FT-A	Pct	O-D-Total	PF	Pts	Α	TO	Blk	Stl	Min	Half
vs. #2 Gonzaga			29-67	.433	7-24	.292	15-26	.577	12-23-35	19	80	17	8	3	9	200	54
#11 Tennessee	Oct. 28	W, 99-80	36-63	.571	13-28	.464	14-21	.667	7-33-40	24	99	28	11	6	5	200	50
Tennessee Tech			13-40	.325	5-17	.294	12-19	.632	6-22-28	10	43	5	22	0	8	200	16
at #11 Tennessee	Nov. 7	W, 75-43	26-65	.400	14-44	.318	9-9	1.000	16-21-37	11	75	21	15	4	17	200	27
vs. Colorado			27-62	.435	8-26	.308	16-21	.762	11-36-47	21	78	12	19	6	12	200	32
#11 Tennessee	Nov. 13	L, 78-66	16-63	.254	10-37	.270	24-30	.800	12-26-38	21	66	13	15	5	11	200	34
Florida Gulf Coast			14-46	.304	5-24	.208	17-22	.773	8-19-27	26	50	8	17	3	5	200	20
at #22 Tennessee	Nov. 16	W, 81-50	24-49	.490	8-19	.421	25-37	.676	13-28-41	23	81	16	11	2	9	200	37
vs. Butler			15-47	.319	5-23	.217	10-15	.667	9-20-29	20	45	7	23	5	10	200	23
#22 Tennessee	Nov. 23	W, 71-45	26-54	.481	5-15	.333	14-21	.667	11-26-37	15	71	16	16	5	13	200	28
vs. USC			27-60	.450	5-15	.333	7-8	.875	9-28-37	23	66	11	20	8	7	200	34
#22 Tennessee	Nov. 24	W, 73-66 OT		.375	3-18	.167	22-26	.846	14-24-38	10	73	14	11	2	12	200	37
vs. #3 Kansas	N. 05	144 6 4 50	17-53	.321	5-21	.238	11-17	.647	10-17-27	14	50	11	16	1	11	200	25
#22 Tennessee	Nov. 25	W, 64-50	22-53	.415	12-27	.444	8-10	.800	15-30-45	16	64	13	24	4	10	200	33
McNeese State	70	144 76 40	16-56	.286	2-17	.118	6-11	.545	18-20-38	29	40	4	24	4	8	200	14
at #13 Tennessee	Nov. 30	W, 76-40	23-54	.426	11-29	.379	19-34	.559	17-23-40	12	76	21	11	8	10	200	30
Alcorn State	D 1	W 04 40	13-48	.271	1-16	.063	13-16	.813	8-15-23	20	40	3	22	1	7	200	22
at #13 Tennessee	Dec. 4	W, 94-40	33-63	.524	8-24	.333	20-24		17-27-44	16	94	27	11	5	13	200	49
Eastern Kentucky	D 7	W 04 40	15-68	.221	6-35	.171	13-18	.722	18-22-40	30	49	6	16	3	9	200	21
at #7 Tennessee	Dec. 7	W, 84-49	24-60	.400	5-21	.238	31-41	.756	20-36-56	16	84	15	16	8	11	200	32
vs. #13 Maryland	Da. 11	\A/ FC F7	17-52	.327	2-24	.083	17-22	.773	8-32-40	20	53	9	12	5	3	200	17
#7 Tennessee	Dec. 11	W, 56-53	19-66	.288	7-21	.333	11-21	.524	21-27-48	21	56	12 15	11 15	3	6	200	34
at #9 Arizona	Dag 17	1 75 70	23-54	.426	5-24	.208	24-27	.889	10-28-38	15	75 70			3 1	4	200	35 35
#6 Tennessee	Dec. 17	L, 75-70	27-63	.429	8-27	.296	8-10	.800	9-21-30	24	70	14	12	•	8	200	
Austin Peay	Dag 21	W 06 44	14-55	.255	5-26	.192	11-14	.786	11-15-26	16	44	10	15	2	6	200	22
at #8 Tennessee at Ole Miss	Dec. 21	W, 86-44	36-64 19-51	.563	8-18 8-25	.444	6-12 13-18	.500 .722	17-30-47 7-21-28	12 21	86 59	27 7	13 15	3	11 4	200	52 34
	Dag 20	W 67 FO											14				
#7 Tennessee	Dec. 28	W, 63-59	21-49 21-53	.429 .396	3-15 4-18	.200	18-26 7-17	.692 .412	11-27-38 10-9-19	16 10	63 53	13 12	12	4	8	200	28 22
Mississippi State at #8 Tennessee	Jan. 3	W, 87-53	36-52	.692	12-21	.571	3-3	1.000	7-27-34	18	55 87	28	15	5	7	200	46
	JdH. 3	VV, 07-33	12-48	.250	4-26	.154	14-15	.933	7-14-21	11	42	5	18	5	13	200	21
at South Carolina #8 Tennessee	Jan. 7	W, 85-42	35-68	.515	10-22	.455	5-7	.933 .714	18-30-48	18	42 85	5 19	14	3	13	200	43
Vanderbilt	Jan. /	VV, 03-42	22-58	.379	6-27	.222	18-20	.900	12-18-30	15	68	7	8	4	7	200	39
at #5 Tennessee	Jan. 10	W, 77-68	28-58	.483	7-21	.333	14-15	.933	12-16-30	15	77	20	11	5	4	200	37
Kentucky	Jan. 10	VV, 77-00	18-51	.353	5-16	.313	22-25	.880	13-30-43	18	63	14	19	1	6	200	33
at #5 Tennessee	Jan. 14	L, 63-56	23-57	.404	3-10	.143	7-10	.700	4-19-23	24	56	17	11	3	7	200	26
at Mississippi State	Juli. 14	L, 05 50	19-57	.333	7-26	.269	14-22	.636	14-17-31	17	59	9	10	3	10	200	23
#9 Tennessee	Jan. 17	W. 70-59	23-51	.451	10-24	.417	14-15	.933	11-28-39	18	70	10	17	9	4	200	23
at LSU	Juli. 17	11,70 33	21-44	.477	4-16	.250	10-17	.588	7-22-29	16	56	8	19	0	2	200	22
#9 Tennessee	Jan. 21	W, 77-59	29-65	.446	12-32	.375	7-8	.875	14-20-34	17	77	15	8	4	8	200	39
Georgia	3011. Z1	11,77 33	16-55	.291	4-22	.182	5-12	.417	11-28-39	16	41	6	20	2	5	200	22
at #4 Tennessee	Jan. 25	W, 70-41	26-62	.419	6-21	.286	12-19	.632	10-33-43	14	70	19	9	3	12	200	35
#10 Texas		.,,	26-59	.441	7-24	.292	12-17	.706	8-15-23	22	71	17	9	1	6	200	28
at #4 Tennessee	Jan. 28	W, 82-71	30-54		6-19	.316	16-23	.696	11-27-38	16	82	19	10	1	4	200	40
at Florida		, -	21-48	.438	7-20	.350	18-24	.750	5-31-36	11	67	12	10	7	4	200	27
#2 Tennessee	Feb. 1	L, 67-54	19-68	.279	5-25	.200	11-12	.917	18-25-43	20	54	7	10	2	6	200	21
#25 Auburn			13-55	.236	3-27	.111	14-19	.737	8-34-42	18	43	5	12	4	9	200	19
at #2 Tennessee	Feb. 4	W, 46-43	17-63	.270	2-21	.095	10-17	.588	15-32-47	14	46	11	9	3	5	200	23
at Vanderbilt																	
#6 Tennessee	Feb. 8																
Missouri																	
at #6 Tennessee	Feb. 11																
Alabama																	
at Tennessee	Feb. 15																
at Kentucky																	
Tennessee	Feb. 18																
at Texas A&M																	
Tennessee	Feb. 21																
South Carolina																	
at Tennessee	Feb. 25																
Arkansas																	
at Tennessee	Feb. 28																
at Auburn																	
Tennessee	March 4																

Rankings listed are Associated Press

GAME-BY-GAME POINTS, REBOUNDS & ASSISTS

	Jonas Aidoo	Tobe Awaka	B.J. Edwards	Kent Gilbert	Josiah-J. James	Tyreke Key	Jahmai Mashack	Olivier Nkamhoua	Julian Phillips	Uroš Plavšić	Santiago Vescovi	Zakai Zeigler
#2 Gonzaga (Exh.)	9-2-3	4-3-0	0-1-0	DNP	INJ	26-4-2	2-2-1	11-14-2	12-2-1	13-3-4	9-2-7	13-4-8
Tennessee Tech	3-2-0	0-3-0	5-0-0	0-0-0	8-4-1	17-4-1	5-2-3	6-2-3	8-6-3	2-2-0	9-8-5	12-2-5
vs. Colorado	2-1-0	0-0-0	DNP	DNP	15-8-2	15-6-2	2-5-0	4-10-2	5-1-0	0-0-0	11-3-3	12-2-4
Florida Gulf Coast	0-3-2	4-5-1	0-0-0	DNP	18-6-2	6-3-1	10-4-2	18-1-2	11-5-2	INJ	8-6-3	6-6-1
vs. Butler	4-3-0	0-0-0	2-2-0	DNP	INJ	9-2-2	6-1-1	9-1-3	11-6-2	7-6-0	13-3-3	10-4-5
vs. USC	6-9-1	DNP	DNP	DNP	INJ	8-1-0	7-1-1	12-6-1	25-8-2	2-3-1	7-4-5	6-3-3
vs. #3 Kansas	5-9-1	DNP	DNP	DNP	INJ	10-1-2	2-2-1	7-7-1	4-6-1	2-6-2	20-6-2	14-3-3
McNeese State	7-6-1	2-3-0	4-2-1	0-0-0	INJ	10-3-2	4-3-3	11-6-1	12-5-4	4-5-3	16-5-3	6-0-3
Alcorn State	6-7-1	2-5-1	0-1-3	0-1-0	2-2-3	11-1-2	13-7-2	20-4-6	18-4-3	12-4-2	INJ	10-3-4
Eastern Kentucky	6-4-1	0-4-0	0-0-0	DNP	1-4-0	17-3-2	8-5-1	10-8-1	16-10-2	13-7-3	INJ	13-6-5
vs. #13 Maryland	ILL	7-8-1	DNP	DNP	INJ	9-3-0	5-1-0	8-9-3	6-10-1	2-5-1	7-7-3	12-3-3
at #9 Arizona	2-4-1	4-2-0	DNP	DNP	INJ	8-3-1	2-0-0	16-4-5	2-1-1	6-6-0	9-2-5	21-6-1
Austin Peay	10-9-0	6-11-1	0-1-0	0-1-0	INJ	8-3-5	5-5-5	20-5-5	9-5-0	6-3-3	18-2-5	4-1-3
at Ole Miss	8-13-2	4-2-1	DNP	DNP	INJ	3-3-1	1-3-3	8-1-2	4-6-0	0-3-0	22-1-1	13-1-3
Mississippi State	2-5-4	9-6-0	DNP	DNP	8-0-4	6-3-2	4-2-2	10-0-2	11-7-1	10-3-1	14-3-2	11-4-10
at South Carolina	15-3-1	5-6-1	0-1-0	DNP	12-3-2	3-4-2	0-3-0	21-10-0	8-1-1	6-8-0	12-4-4	3-3-8
Vanderbilt	8-2-1	0-0-0	DNP	DNP	7-1-0	8-2-2	0-2-0	6-5-2	15-6-3	11-6-0	15-6-3	7-4-9
Kentucky	0-4-1	2-1-0	DNP	DNP	5-5-4	7-1-2	0-1-0	2-2-1	2-3-0	19-3-1	13-1-1	6-0-7
at Mississippi State	2-4-0	4-1-0	DNP	DNP	13-4-2	ILL	0-1-1	7-9-1	18-11-2	2-2-0	INJ	24-6-4
at LSU	8-7-0	4-0-0	DNP	ILL	22-7-1	10-7-0	3-2-0	2-3-0	10-4-1	ILL	6-2-3	12-2-10
Georgia	6-6-0	10-3-0	0-0-0	DNP	6-7-0	5-2-0	4-2-0	8-6-0	5-1-6	7-6-2	8-7-4	11-2-7
#10 Texas	0-0-2	2-2-0	DNP	DNP	14-7-2	1-1-0	0-1-0	27-8-3	4-2-1	0-3-0	12-8-1	22-3-10
at Florida	4-3-1	0-0-0	DNP	DNP	4-7-1	0-2-0	0-1-0	11-9-1	6-4-1	3-2-0	11-8-0	15-3-3
#25 Auburn	0-7-0	2-4-0	DNP	DNP	15-14-1	2-0-1	4-3-0	9-2-2	2-3-0	2-3-0	7-3-1	3-4-6

at Vanderbilt

Missouri

Alabama

at Kentucky

at Texas A&M

South Carolina

Arkansas

at Auburn

Rankings listed are Associated Press

OAME DV OA	LLEF OT	ADTEDO									
GAME-BY-GA	IMF 21	AKIFKS									
OPPONENT	1	2	3	4	5	OPPONENT	1	2	3	4	5
#2 Gonzaga Exh.	Zeigler	Vescovi	Phillips	Nkamhoua	Plavsic	Georgia	Zeigler	Vescovi	Phillips	James	Nkamhoua
Tennessee Tech	Zeigler	Vescovi	Phillips	Nkamhoua	Plavsic	#10 Texas	Zeigler	Vescovi	Phillips	James	Nkamhoua
vs. Colorado	Zeigler	Vescovi	Phillips	Nkamhoua	Plavsic	at Florida	Zeigler	Vescovi	Phillips	James	Nkamhoua
Florida Gulf Coast	Key	Vescovi	Phillips	James	Nkamhoua	#25 Auburn	Zeigler	Vescovi	Phillips	James	Nkamhoua
vs. Butler	Key	Vescovi	Phillips	Nkamhoua	Plavsic	at Vanderbilt					
vs. USC	Key	Vescovi	Phillips	Nkamhoua	Plavsic	Missouri					
vs. #3 Kansas	Key	Vescovi	Phillips	Nkamhoua	Plavsic	Alabama					
McNeese State	Key	Vescovi	Phillips	Nkamhoua	Plavsic	at Kentucky					
Alcorn State	Key	Mashack	Phillips	Nkamhoua	Plavsic	at Texas A&M					
Eastern Kentucky	Key	Mashack	Phillips	Nkamhoua	Plavsic	South Carolina					
vs. #13 Maryland	Key	Vescovi	Phillips	Nkamhoua	Plavsic	Arkansas					
at #9 Arizona	Key	Vescovi	Phillips	Nkamhoua	Plavsic	at Auburn					
Austin Peay	Key	Vescovi	Phillips	Nkamhoua	Plavsic						
at Ole Miss	Key	Vescovi	Phillips	Nkamhoua	Plavsic						
Mississippi State	Key	Vescovi	Phillips	Nkamhoua	Plavsic						
at South Carolina	Key	Vescovi	Phillips	Nkamhoua	Plavsic						
Vanderbilt	Key	Vescovi	Phillips	Nkamhoua	Plavsic						
Kentucky	Key	Vescovi	Phillips	Nkamhoua	Plavsic						
at Mississippi State	Zeigler	James	Phillips	Nkamhoua	Plavsic						
at LSU	Zeigler	Vescovi	Phillips	James	Nkamhoua						

TENNESSEE BASKETBALL

HIGHS & LOWS

Individual Category	Tennessee	Opponent
Points	27 by Olivier Nkamhoua vs. Texas (1/28/23)	23 by KJ Simpson, Colorado (11/13/22)
Points (Half)	16 by Zakai Zeigler (2nd Half) at Mississippi State (1/17/23)	16 by Colin Castleton (2nd Half), Florida (2/1/23)
Field Goals Made	12 by Olivier Nkamhoua vs. Texas (1/28/23)	8 by Sir'Jabari Rice, Texas (1/28/23)
Field Goals Attempted	19 by Zakai Zeigler at Florida (2/1/23)	18 by Jahmir Young, Maryland (12/11/22)
Field Goal Percentage (min. 5 made)	1.000 (10-10) by Olivier Nkamhoua at South Carolina (1/7/23)	.833 (5-6) by Trae Hannibal, LSU (12/21/23)
3-Pointers Made	5 by Santiago Vescovi vs. Kansas (11/25/22) and vs. Austin Peay (12/21/22)	4 by three opposing players
3-Pointers Plade 3-Pointers Attempted	14 by Santiago Vescovi vs. Kansas (11/25/22)	9 by six players, last by Wendell Green Jr., Auburn (2/4/23)
· · · · · · · · · · · · · · · · · · ·		
3-Point Percentage (min. 2 made)	1.000 (5-5) by Santiago Vescovi vs. Austin Peay (12/21/22)	1.000 (4-4) by Jaemyn Brakefield, Ole Miss (12/28/22)
Free Throws Made	10 by Julian Phillips vs. USC (11/24/22)	10 by Liam Robbins, Vanderbilt (1/10/23)
Free Throws Attempted	12 by Olivier Nkamhoua vs. FGCU and Julian Phillips (2x)	12 by Liam Robbins, Vanderbilt (1/10/23)
Free Throw Percentage (min. 3 made)	1.000 (7-7), by multiple Vols, last by Tyreke Key vs. EKU (12/7/22)	1.000 (9-9) by Pelle Larsson, Arizona (12/17/22)
Offensive Rebounds	6 by Jonas Aidoo at Ole Miss (12/28/22)	8 by Tolu Smith, Mississippi State (1/17/23)
Defensive Rebounds	12 by Josiah-Jordan James vs. Auburn (2/4/23)	9 by KJ Simpson, Colorado (11/13/22) and O. Tshiebwe, UK (1/14/23)
Total Rebounds	14 by Josiah-Jordan James vs. Auburn (2/4/23)	13 by Oscar Tshiebwe, Kentucky (1/14/23)
Assists	10 by Zakai Zeigler three times, last vs. Texas (1/28/23)	7 by Jahmir Young, Maryland (12/11/22)
Blocks	5 by Jonas Aidoo vs. McNeese State (11/30/22)	4 by Joshua Morgan, USC (11/24/22)
Steals	5 by S. Vescovi, twice, and Z. Zeigler vs. Alcorn State (12/4/22)	4 by J. Taylor, Butler (11/23/22) and W. Green, Auburn (2/4/23)
Minutes Played	40:00 by Zakai Zeigler at Mississippi State (1/17/23)	43:20 by Drew Peterson, USC (11/24/22)
- Indices Flayed	40.00 by Zukui Zeigiei at i ii331331ppi State (i/ 1// 23/	45.20 by brew receisors, 65c (1724/22)
Team Category	Tennessee	Opponent
Points	94 vs. Alcorn State (12/4/22)	78 by Colorado (11/13/22)
Low	46 vs. Auburn (2/4/23)	40 by McNeese State (11/30/22) and Alcorn State (12/4/22)
Points (Half)	52 (2nd Half) vs. EKU (12/7/22) and (1st Half) vs. Austin Peay (12/21/22)	46 (2nd Half) by Colorado (11/13/22)
Low	21 (1st Half) at Florida (2/1/23)	14 (1st Half) by McNeese State (11/30/22)
Field Goals Made	36 vs. Austin Peay (12/21/22) and vs. Mississippi State (1/3/23)	28 by Vanderbilt (1/10/23)
Low	16 vs. Colorado (11/13/22)	12 by South Carolina (1/7/23)
Field Goals Attempted	68 at South Carolina (1/7/23) and at Florida (2/1/23)	68 by Eastern Kentucky (12/7/22)
Low	49 vs. Florida Gulf Coast (11/16/22) and at Ole Miss (12/28/22)	40 by Tennessee Tech (11/7/22)
Field Goal Percentage	.692 (36-52) vs. vs. Mississippi State (1/3/23)	.477 (21-44) by LSU (1/21/23)
Low	.254 (16-63) vs. Colorado (11/13/22)	.221 (15-68) by by Eastern Kentucky (12/7/22)
3-Pointers Made	14 vs. Tennessee Tech (11/7/22)	8 by Colorado (11/13/22) and by Ole Miss (12/28/22)
Low	2 vs. Auburn (2/4/23)	1 by Alcorn State (12/4/22)
3-Pointers Attempted	44 vs. Tennessee Tech (11/7/22)	35 by Eastern Kentucky (12/7/22)
Low 3-Point Percentage	15 vs. Butler (11/23/22) and at Ole Miss (12/28/22) .571 (12-21) vs. Mississippi State (1/3/23)	15 by USC (11/24/22) .350 (7-20) by Florida (2/1/23)
•	.571 (12-21) vs. Mississippi state (1/5/25) .095 (2-21) vs. Auburn (2/4/23)	
Low Free Throws Made	31 vs. Eastern Kentucky (12/7/22)	.063 (1-16) by Alcorn State (12/4/22) 24 by Arizona (12/17/22)
Low	3 vs. Mississippi State (1/3/23)	5 by Georgia (1/25/23)
Free Throws Attempted	41 vs. Eastern Kentucky (12/7/22)	27 by Arizona (12/17/22)
Low	3 vs. Mississippi State (1/3/23)	8 by USC (11/24/22)
Free Throw Percentage	1.000 (9-9) vs. Tennessee Tech (11/7/22)	.933 (14-15) by South Carolina (1/7/23)
Low	.500 (6-12) vs. Austin Peay (12/21/22)	.412 (7-17) by Mississippi State (1/3/23)
Personal Fouls	24 at Arizona (12/17/22) and vs. Kentucky (1/14/23)	30 by Eastern Kentucky (12/7/22)
Low	10 vs. USC (11/24/22)	10 by Tennessee Tech (11/7/22) and by by Mississippi State (1/3/23)
Total Rebounds	56 vs. Eastern Kentucky (12/7/22)	47 by Colorado (11/13/22)
Low	23 vs. Kentucky (1/14/23)	19 by Mississippi State (1/3/23)
Offensive Rebounds	21 vs. Maryland (12/11/22)	18 by McNeese State (11/30/22) and by Eastern Kentucky (12/7/22)
Low	4 vs. Kentucky (1/14/23)	5 by Florida (2/1/23)
Assists	28 vs. Mississippi State (1/3/23)	15 by Eastern Kentucky (12/7/22) and by Arizona (12/17/22)
Low	7 at Florida (2/1/23)	3 by Alcorn State (12/4/22)
Turnovers	24 vs. Kansas (11/25/22)	24 by McNeese State (11/30/22)
Low	8 at LSU (1/21/23)	8 by Vanderbilt (1/10/23)
Blocks	9 at Mississippi State (1/17/23)	8 by USC (11/24/22)
Low	1 at Arizona (12/17/22) and vs. Texas (1/28/23)	0 by Tennessee Tech (11/7/22) and by LSU (1/21/23)
Steals	17 vs. Tennessee Tech (11/7/22)	12 by Colorado (11/13/22)
Low	4 three times, last vs. Texas (1/28/23)	2 by LSU (1/21/23)
Dunks	7 vs. Alcorn State (12/4/22)	Not tracked
Low	0 2x	

Starting Lineups (listed in order of positions, 1-5)

SUPERLATIVES

ATTENDANCE	SUMMARY		
	Games	Totals	Average
Home	12	218,543	18,212
Away	6	63,824	10,637
Neutral	5	23,850	4,770
Total	23	304,217	13,227

TENNESSEE'S RECORD WHEN
Leading at halftime
Leading with 10:00 remaining
Leading with 5:00 remaining
In Overtime1-0
Tennessee out-rebounds opponent
Tennessee commits more turnovers5-0 Opponent commits more turnovers13-3 Same amount of turnovers1-1
Tennessee shoots 50 percent or better5-0 Opponent shoots 50 percent or better0-0
Tennessee shoots less than 50 percent14-4 Opponent shoots less than 50 percent19-4
Tennessee shoots better than opponent
Tennessee has more free-throw attempts9-1 Opponent has more free-throw attempts10-3 Same amount of free-throw attempts0-0
Tennessee bench outscores opponent bench14-1 Opponent bench outscores Tennessee bench4-3 Benches score the same1-0
Tennessee scores less than 50
Opponent scores less than 50
In November 6-1 In December 5-1 In January 7-1 In February 1-1 In March 0-0
On Monday 1-0 On Tuesday 3-0 On Wednesday 7-1 On Thursday 1-0 On Friday 1-0 On Saturday 4-2 On Sunday 2-1

W-L	ps (IIS	stea i	n order of	positio	ons, I-5)							
10-2 Key,	Vesco	vi, Pl	hillips, Nk	amhou	ıa, Pla	vsic							
4-1 Zeig	ler, Ve	scov	i, Phillips,	James	, Nkar	nhoua	Э						
_			Phillips, N		-								
1-1 Zeig	ler, Ve	scov	i, Phillips,	Nkam	houa,	Plavsi	С						
			hillips, Jai										
			Phillips, N										
_					•								
Margin of Victo	ry/De 2	reat 3	4 5	6	7	8	9	10	11-15	16-1	9	20-24	25+
Wins -	-	2	1 -	-	1	-	1	-	3	-		1	9
Losses -	-	-	- 1	-	1	-	-	-	2	-		-	-
Most First Half I	Onints						М	nst Saco	nd Half Po	nints			
Tennessee 5		ve /	Austin Pea	v (12/2	01/221			nnessee			actori	n Kantuck	/ (12/7/22)
Opponents 3			derbilt (1/					oponents				(11/13/22)	/ (12/ // 22)
Opponents 3	9	vaii	uerblit (i/	10/23)			O)	Jponent:	5 40	COIO	iauu	(11/13/22)	
Fewest First Ha	lf Poin	ts					Fe	west Se	cond Half	Points			
Tennessee 2	1	at F	lorida (2/	1/23)			Te	nnessee	22	vs. N	1aryla	nd (12/11/2	22)
Opponents 14	1	McN	leese Stat	e (11/3	0/22)		0	ponents	s 18	vs. A	lcorn	State (12/4	4/22)
Largest Halftim								-	argin of V	-			
Tennessee 3			Austin Pea		21/22)			nnessee				State (12/	4/22)
Opponents 7		Ken	tucky (1/1	4/23)			O	oponents	s 13	Flori	da (2	/1/23)	
Jump Balls Cont	trolled		Points	_eader	* Sea	Car	Ble	ocks Lea	der* Sea	Car	Dou	ble-Double	s Sea Car
Tennessee		13	Santiag	o Vesc	ovi 6	27	Jo	nas Aido	0 10	14	Zak	ai Zeigler	3 3
Opponents		10	Olivier I			9			mhoua 10	23		an Phillips	2 2
			Zakai Z	eigler	5	9	Ju	lian Phill	ips 8	8		ah James	1 5
How Scored Fire	t Poin		Josiah .		4		_	os Plavsi		-	Oliv	ier Nkamh	
3-Pointer		5	Tyreke I		3			kai Zeigl			Tyre	ke Key	- 2
Lay-up		5	Julian P		2			be Awak		•			_
Jump Shot		5	Uros Pla	avsic	1	2		lin Coyn		1		rges Draw	
Hook/Over Shou	ılder	3	L		•	6 -		siah Jam				ke Key	7 7
Free Throw		3	Reb. Le		Sea			reke Key				ah James	7 17
Dunk		1	Julian P		6	6		ntiago V		2		an Phillips	5 5
Tip-in		1	Jonas A		5	5	Ja	hmai Ma	snack -	1		ai Zeigler	5 11
Scored UT's Firs	t Dain	te	Josiah . Olivier I			29 14	10	+ Points	Sea	Car		tiago Vesc ier Nkamho	
Julian Phillips	r POIII	τ s 6	Santiag					+ Points kai Zeigl		Car 32	UIIV	ici inkallilla	ua Z IV
Julian Phillips Josiah James		4	Uros Pla		3			_	er 15 escovi 12	-	Flor	or Burns	
Tyreke Key		4	Zakai Z		2				mhoua 11			ing Efforts)	Sea Car
Olivier Nkamhou	ıa	3	Jonas A	_	1			lian Phill			'	an Phillips	12 12
Uros Plavsic	-	3	Tobe Av		1			siah Jam	1	-		ke Key	11 11
Santiago Vescov	νi	2	Jahmai			1		reke Key				tiago Vesc	
Zakai Zeigler		1					_	os Plavsi		9	Jona	as Aidoo	8 8
-			Assists	Leader	r* Sea	Car	Ja	hmai Ma				ai Zeigler	8 19
First Off UT Ben	ch^		Zakai Z	eigler	16	21	Jo	nas Aido		_		mai Masha	
Jonas Aidoo		16	Santiag			33	То	be Awak	:a 1	1		ier Nkamho	
Tyreke Key		6	Olivier I			4			_	_		e Awaka	3 3
Josiah James		4	Jahmai			2		+ Points		Car		ah James	3 31
Zakai Zeigler		4	Tyreke I		1	1			mhoua 4			s Plavsic	3 9
Jahmai Mashack		3	Julian P		1	•		kai Zeigl				Edwards t Gilbert	1 1
Uros Plavsic Tobe Awaka		2	Josiah .	iaiiies	-	ΙÖ		ntiago v siah Jam	escovi 2 les 1		ven	LGIIDEIT	- 1
^ includes multiple	suhe	1	Steals L	eader*	Sea	Car		Sian Jan lian Phill			Fro	Throws in	n
merades manipie	JUNS		Santiag					reke Key		28		l Four Min	
Dunks	Sea C	ar	Zakai Z		10	22	, ,	. one recy		20		ai Zeigler	18-20
Olivier Nkamhoua		49	Jahmai	-		5	10	+ Rebou	nds Sea	Car		tiago Vesc	
Jonas Aidoo		17	Julian P		3			lian Phill		3		an Phillips	6-9
Julian Phillips	9	9	Uros Pla		2				mhoua 2			ier Nkamh	
Uros Plavsic	9 2	20	Josiah .		1	29		nas Aido			Uros	s Plavsic	2-3
Jahmai Mashack		4	Tyreke I		1	1	То	be Awak	(a 1	1	Tyre	ke Key	4-7
Tobe Awaka	3	3	Olivier I		oua 1	1	Jo	siah Jam	ies 1	10		Edwards	1-2
Josiah James	2 2	23					-	reke Key		2		ah James	1-2
								os Plavsi		1	Tob	e Awaka	2-8
							Sa	ntiago V	escovi -	1	^ als	o includes ai	ll of OT
										c .			
								+ Assists		Car	* Inc	ludes all ties	;
							Za	kai Zeigl	er 3	3			
							1						

BOX SCORES



Tennessee Tech at Tennessee

Γenn	essee Tech - 43		Re	cord: 0-	1																	
				FG	3P	FT	Re	bou	nds	Fo	uls	TD	۸.	то	ет	Blo	cks	+/-		Shootii	ng By Pe	riod
NO.	Name		Min	M-A	M-A	M-A	OR	DR	TOT	PF	FD	11-	AS	10	31	BS	BA	+/-	1 st	FG%	4-22	18.2%
3	Daniel Ramsey	F	16:01	0-3	0-0	1-2	1	2	3	2	2	1	1	0	0	0	1	-9		3PT%	1-9	11.1%
0	Ty Perry	G	24:54	3-7	2-5	0-0	0	0	0	2	0	8	1	1	1	0	0	-29		FT%	7-9	77.8%
1	Diante Wood	G	16:52	0-2	0-0	1-2	0	3	3	0	2	1	1	4	0	0	0	-14	2 ^{nc}	FG%	9-18	50.0%
5	Brett Thompson	G	27:36	3-7	1-3	8-10	0	6	6	0	5	15	1	3	3	0	1	-15		3PT%	4-8	50.0%
13	Jayvis Harvey	G	20:36	1-3	0-1	0-0	0	0	0	2	0	2	0	1	0	0	1	-27		FT%	5-10	50%
4	Nolan Causwell		10:33	0-1	0-0	0-0	0	2	2	0	0	0	0	2	1	0	0	-13	GN	IFG%	13-40	32.5%
2	Jaylen Sebree		20:33	0-6	0-4	1-2	0	4	4	1	1	1	0	3	0	0	0	-7		3PT%	5-17	29.4%
12	Erik Oliver		23:33	3-4	1-2	0-0	0	1	1	1	0	7	0	1	1	0	0	-8		FT%	12-19	63.2%
10	Grant Slatten		19:45	2-3	1-1	1-3	0	1	1	1	1	6	1	2	2	0	0	-9		Dead	Ball Rebo	unds: 7, 0
11	Grant Strong		10:16	0-3	0-1	0-0	0	2	2	0	0	0	0	1	0	0	1	-14				
35	Jerome Beya		05:18	1-1	0-0	0-0	1	0	1	1	0	2	0	0	0	0	0	-6				
30	Bogdan Zimonjic		02:40	0-0	0-0	0-0	0	0	0	0	0	0	0	1	0	0	0	-4				
51	Marcus Lee Jr.		01:23	0-0	0-0	0-0	0	0	0	0	0	0	0	2	0	0	0	-5				
Tear	n						4	1	5			0		1								
Tota	ıls			13-40	5-17	12-19	6	22	28	10	11	43	5	22	8	0	4	-32				
													T	chn	ical	Fou	leN	ONF				

													•					0			
Tenne	essee - 75		Re	cord: 1-0	0																
				FG	3P	FT	Re	bou	ınds	Fo	uls	TP	AS			Blo	cks	,	Shooti	ng By P	eriod
NO.	Name		Min	M-A	M-A	M-A	OR	DR	TOT	PF	FD	IP	AS	10	31	BS	BA	+/-	1st FG%	9-29	31.0%
2	Julian Phillips	F	24:02	3-9	0-4	2-2	3	3	6	1	3	8	3	0	0	1	0	22	3PT%	4-21	19.0%
13	Olivier Nkamhoua	F	23:23	2-4	0-1	2-2	1	1	2	1	1	6	3	2	1	2	0	24	FT%	5-5	100%
33	Uros Plavsic	F	10:23	1-3	0-0	0-0	2	0	2	2	0	2	0	2	1	0	0	9	2 nd FG%	17-36	47.2%
5	Zakai Zeigler	G	28:01	4-14	2-12	2-2	0	2	2	3	1	12	5	2	2	0	0	11	3PT%	10-23	43.5%
25	Santiago Vescovi	G	30:35	3-8	3-8	0-0	2	6	8	0	1	9	5	3	3	0	0	24	FT%	4-4	100%
0	Jonas Aidoo		10:29	1-4	1-2	0-0	2	0	2	0	0	3	0	0	1	0	0	2	GM FG%	26-65	40.0%
4	Tyreke Key		24:59	5-10	4-8	3-3	1	3	4	1	3	17	1	2	3	0	0	30	3PT%	14-44	31.8%
15	Jahmai Mashack		19:03	2-4	1-3	0-0	1	1	2	1	1	5	3	3	3	0	0	13	FT%	9-9	100.0%
30	Josiah-Jordan James		17:43	3-6	2-5	0-0	1	3	4	1	0	8	1	1	2	0	0	10	Dead	Ball Reb	ounds: 1, 0
11	Tobe Awaka		06:08	0-1	0-0	0-0	2	1	3	1	0	0	0	0	1	0	0	6			
1	B.J. Edwards		03:23	2-2	1-1	0-0	0	0	0	0	0	5	0	0	0	1	0	4			
21	Kent Gilbert		01:51	0-0	0-0	0-0	0	0	0	0	0	0	0	0	0	0	0	5			
Tear	n						1	1	2			n		n							

26-65 14-44 9-9 16 21 37 11 10 75 21 15 17 4 0 32

	TECH	TENN	Points from	TECH	TENN	Period b	D.	-ii C	
Biggest lead	0 (1st 20:00)	32 (2 nd 0:08)	Turnovers	10	28	Period L	_		-
	,	. ,	Turriovers	-	_		1st	2nd	TOT
Best Scoring Run	8(1 st 1:43)	10(1 st 11:43)	Paint	12	20	TEOU	40	07	40
Lead Changes		0	Second Chance	2	22	TECH	16	27	43
Times Tied		0	Fast Breaks	2	16	TENN	27	48	75
Time with Lead	00:00	39:07	Bench	16	38	IEMN	21	40	75

- The Volunteers made it happen on both ends of the floor, and Tyreke Key shined in his Rocky Top debut, leading the team in scoring with 17 points and shooting 4-of-8 from beyond the arc.
- UT chucked up the second-most 3-point tries in program history, attempting 44 on the night. 14 of those shots found the net after the Vols had 13 games with double-digit made 3-pointers a year ago.
- The lockdown defense was a team effort, as the Vols logged 17 steals in the game, tying a Barnes-era high. Nine different Vols had a steal in the game, and the staunch defense was led by Key, Santiago Vescovi and Jahmai Mashack, who each recorded three. For Mashack, it set a new career high.

						11/13/	Со	lora idgest	sketba Ido a tone A 2-23 Ma	nt To	enr Nasi	iess hvile,	ee				Offic	cials: 1	Ferry Oglesby,	Game D Attend	Time: 1:02 F Auration: 2: Jance: 12,4 Patrick Eva
Colo	ado - 78		Record: 2-1 FG 3P FT Rebounds Fouls TD AS TO ST Blocks L Shooting By Peri															orted			
NO.	Name		Min	M-A	M-A	M-A						ITP	AS	то	ST	BS	BA	+/-	1st FG%	12-34	35.3%
34	Lawson Lovering	С	19:28	1-2	0-0	1-1	1	4	5	3	1	3	2	4	2	1	0	7	3PT%	3-13	23.1%
0	Luke O'Brien	G	17:58	1-5	0-3	0-0	0	1	1	1	1	2	0	1	1	0	0	0	FT%	5-8	62.5%
3	Jalen Gabbidon	G	25:26	2-9	1-4	3-5	1	2	3	2	4	8	1	1	2	1	1	7	2nd FG%	15-28	53.6%
11	Javon Ruffin	G	11:57	2-5	0-2	1-1	1	2	3	3	1	5	0	3	1	0	0	-4	3PT%	5-13	38.5%
14	Ethan Wright	G	18:10	3-5	2-4	0-0	0	1	1	0	1	8	1	2	2	1	0	14	FT%	11-13	84.6%
1	Julian Hammond III		25:44	4-6	1-2	0-0	1	2	3	1	3	9	3	1	0	0	1	10	GM FG%	27-62	43.5%
2	KJ Simpson		28:56	7-16	2-7	7-9	1	9	10	2	5	23	3	2	1	0	1	5	3PT%	8-26	30.8%

													Te	chni	cal I	Foul	s: No	ONE			
Tota	als			27-62	8-26	16-21	11	36	47	21	21	78			12		5	12			
Tea	n						3	2	5			0		0	_			_			
32	Nique Clifford		12:36	0-2	0-1	1-2	0	4	4	3	1	1	1	2	0	0	1	3			
23	Tristan da Silva		20:23	5-7	2-3	2-2	0	2	2	3	1	14	1	2	1	0	0	9	Dead B	all Rebol	unds: 2, 1
13	J'Vonne Hadley		19:22	2-5	0-0	1-1	3	7	10	3	3	5	0	1	2	3	1	9			
2	KJ Simpson		28:56	7-16	2-7	7-9	1	9	10	2	5	23	3	2	1	0	1	5	3PT% FT%	8-26 16-21	30.8% 76.2%
1	Julian Hammond III		25:44	4-6	1-2	0-0	1	2	3	1	3	9	3	1	0	0	1	10	GM FG%	27-62	43.5%
14	Ethan Wright	G	18:10	3-5	2-4	0-0	0	1	1	0	1	8	1	2	2	1	0	14	FT%	11-13	84.6%
11	Javon Ruffin	G	11:57	2-5	0-2	1-1	1	2	3	3	1	5	0	3	1	0	0	-4	3PT%	5-13	38.5%
3	Jalen Gabbidon	G	25:26	2-9	1-4	3-5	1	2	3	2	4	8	1	1	2	1	1	7	2 nd FG%	15-28	53.6%
0	Luke O'Brien	G	17:58	1-5	0-3	0-0	0	1	1	1	1	2	0	1	1	0	0	0	FT%	5-8	62.5%
34	Lawson Lovering	С	19:28	1-2	0-0	1-1	1	4	5	3	1	3	2	4	2	1	0	7	3PT%	3-13	23.1%

													~							
Tenr	essee - 66	F	Record:	1-1																
			FG	3P	FT	Re	boı	ınds	Fo	uls	тп	AC.	то	ет	Blo	cks	+/-	Shootin	ng By Pe	eriod
NO.	Name	Min	M-A	M-A	M-A	OR	DR	TOT	PF	FD		Α3	10	31	BS	BA	+/-	1st FG%	6-26	23.1%
2	Julian Phillips	F 14:39	1-6	0-3	3-4	1	0	1	3	3	5	0	0	0	0	1	-9	3PT%	5-17	29.4%
13	Olivier Nkamhoua	F 31:10	1-8	0-4	2-4	3	7	10	3	4	4	2	4	0	1	1	-11	FT%	17-21	81%
33	Uros Plavsic	F 02:53	0-0	0-0	0-0	0	0	0	0	0	0	0	0	0	0	0	-3	2 nd FG%	10-37	27.09
5	Zakai Zeigler	G 34:32	4-12	2-6	2-3	0	2	2	2	4	12	4	2	1	0	1	-19	3PT%	5-20	25.0%
25	Santiago Vescovi	G 35:12	2-13	2-11	5-5	0	3	3	3	3	11	3	4	5	1	1	-9	FT%	7-9	77.8%
0	Jonas Aidoo	07:43	0-0	0-0	2-2	0	1	1	2	1	2	0	2	0	0	0	1	GM FG%	16-63	25.4%
4	Tyreke Key	29:59	2-9	2-5	9-11	1	5	6	2	5	15	2	1	2	0	1	-8	3PT%	10-37	27.0%
30	Josiah-Jordan James	27:26	5-11	4-8	1-1	2	6	8	1	1	15	2	1	3	2	1	0	FT%	24-30	80.09
15	Jahmai Mashack	13:48	1-4	0-0	0-0	3	2	5	4	0	2	0	1	0	0	0	-1	Dead B	all Rebo	unds: 4,
11	Tobe Awaka	02:38	0-0	0-0	0-0	0	0	0	1	0	0	0	0	0	1	0	-1			
Tea	m				•	2	0	2			0		0				\exists			
Tot	ale		16.63	10_37	24_30	12	26	38	21	21	66	13	15	11	5	6	-12			

	BUFFS	TENN	Points from	BUFFS	TENN	Period by	. D	110	
Biggest lead	14 (2 nd 5:01)	a et a		DOLLO	I LIAIA	Period by	/ Per	10a 5	coring
				16	14		1st	2nd	тот
Best Scoring Run	9 (2 nd 5:01)	8 (1 st 6:44)	Paint	34	10	DUEEG		1	
Lead Changes	6		Second Chance	11	11	BUFFS	32	46	78
Times Tied	4		Fast Breaks	12	3	TENN	34	32	66
Time with Lead	19:39	18:04	Bench	52	34	IENN	34	32	00

- The neutral-site affair took place at Bridgestone Arena in downtown Nashville.
- Buffs KJ Simpson and Tristan da Silva combined for 24 second-half points as Colorado shot 15-of-28 (53.6 percent) from the floor and converted 10-of-11 (90.9) tries from the free-throw line in a half that saw CU overtake the Vols and never look back
- Tennessee starting big man **Uros Plavsic** went down with an ankle injury three minute into the game and did not return.
- Simpson finished with 23 points and 10 rebounds for the Buffs, securing his first career double-double.



FGCU at Tennessee 11/16/22 Thompson-Boling Arena, Kno: 2022-23 Tennessee Men's Ba

FGCL	J - 30	ne	cora: 2-	2														
			FG	3P	FT	Re	bou	nds	Fo	uls	ΤP	AS	то	ст	Blo	cks	+/-	
NO.	Name	Min	M-A	M-A	M-A	OR	DR	TOT	PF	FD	ır	АЗ	10	31	BS	BA	+/-	18
10	Zach Anderson F	31:04	3-6	2-4	3-4	1	4	5	2	4	11	1	4	1	2	0	-28	ıllı
43	Andre Weir C	14:19	1-4	0-1	4-4	0	5	5	4	4	6	0	2	0	0	1	-9	ıllı
1	Dahmir Bishop G	20:14	2-4	1-2	4-4	1	0	1	2	4	9	1	1	1	0	0	-13	2 ⁿ
2	Caleb Catto G	25:13	1-4	1-4	2-3	0	1	1	2	5	5	3	5	0	0	0	-15	
11	Isaiah Thompson G	24:18	2-6	0-2	0-0	0	1	1	4	2	4	1	1	0	0	0	-23	
0	Dakota Rivers	19:41	3-8	1-5	0-0	2	2	4	3	0	7	0	0	1	0	0	-17	GI
4	Cyrus Largie	21:08	1-3	0-1	3-4	0	1	1	1	2	5	0	1	0	1	1	-17	ıllı
5	Chase Johnston	18:31	0-5	0-3	0-0	0	1	1	4	0	0	1	0	1	0	0	-15	ıl
12	Franco Miller Jr.	13:43	0-5	0-2	0-0	0	0	0	2	0	0	1	2	1	0	0	-11	_
23	Sam Onu	09:29	0-0	0-0	0-1	1	2	3	2	1	0	0	1	0	0	0	-12	ı
15	Blaise Vespe	02:20	1-1	0-0	1-2	1	0	1	0	1	3	0	0	0	0	0	5	ı
Tear	n		•			2	2	4			0		0					ì
Tota	ls		14-46	5-24	17-22	8	19	27	26	23	50	8	17	5	3	2	-31	ı

/-	Shootii	ng By Pe	eriod
	1st FG%	6-24	25.0%
8	3PT%	2-15	13.3%
9	FT%	6-7	85.7%
3	2 nd FG%	8-22	36.4%
5	3PT%	3-9	33.3%
3	FT%	11-15	73.3%
7	GM FG%	14-46	30.4%
7	3PT%	5-24	20.8%
5	FT%	17-22	77.3%
1	Dead	Ball Rebo	unds: 1, 0

Technical Fouls:Miller Jr. 2nd6:47

enne	9SS66 - 81		ne	cora: 2-														
				FG	3P	FT	Re	bou	ınds	Fo	uls	TP	۸.	то	ст	Blo	cks	+/
NO.	Name		Min	M-A	M-A	M-A	OR	DR	TOT	PF	FD	IP	AS	10	31	BS	BA	+/-
2	Julian Phillips	F	26:58	1-3	0-0	9-12	1	4	5	1	8	11	2	2	1	1	1	27
13	Olivier Nkamhoua	F	25:56	5-7	1-1	7-12	1	0	1	3	6	18	2	1	1	1	1	29
4	Tyreke Key	G	21:29	2-5	0-3	2-3	0	3	3	3	3	6	1	2	1	0	0	12
25	Santiago Vescovi	G	24:22	3-5	2-3	0-1	3	3	6	3	1	8	3	1	3	0	0	26
30	Josiah-Jordan James	G	24:38	5-8	4-6	4-4	1	5	6	4	2	18	2	1	0	0	0	35
5	Zakai Zeigler		32:14	2-7	1-4	1-3	0	6	6	2	3	6	1	2	1	0	0	18
0	Jonas Aidoo		10:59	0-2	0-1	0-0	2	1	3	2	0	0	2	0	0	0	0	-2
15	Jahmai Mashack		22:33	4-7	0-1	2-2	0	4	4	2	3	10	2	1	2	0	0	19
11	Tobe Awaka		06:58	2-4	0-0	0-0	3	2	5	3	0	4	1	1	0	0	1	-5
1	B.J. Edwards		03:53	0-1	0-0	0-0	0	0	0	0	0	0	0	0	0	0	0	-4
Tear	n						2	0	2			0		0				
Tota	ls	24-49	8-19	25-37	13	28	41	23	26	81	16	11	9	2	3	31		
										•			Te	chni	ical	Foul	s::N	ONI

Shooti	ng By Pe	riod
1 st FG%	9-22	40.9%
3PT%	6-12	50.0%
FT%	13-20	65%
2 nd FG%	15-27	55.6%
3PT%	2-7	28.6%
FT%	12-17	70.6%
GM FG%	24-49	49.0%
3PT%	8-19	42.1%
FT%	25-37	67.6%

	FGCU	TENN	Points from	EGCII	TENN				
Biggest lead	2 (1st 15:49)	37 (2 nd 2:20)	Turnovers		20	Period b			
	,	,	Turnovers	13	20		1st	2nd	TOT
Best Scoring Run	5(1 st 6:30)	14(1 st 8:32)	Paint	14	28	F0011	-00	-00	-0
Lead Changes		4	Second Chance	4	16	FGCU	20	30	50
Times Tied		2	Fast Breaks	7	8	TENN	37	44	81
Time with Lead	00:46	35:29	Bench	15	20	IENN	3/	44	61

- Tennessee limited Florida Gulf Coast to 14-of-46 shooting (30.4 percent).
- FGCU entered the game off a program-record 17 made 3-pointers on three days prior against NAIA Ave Maria, but the Volunteers defense refused to let the Eagles beat them from deep. The Eagles made just 5-of-24 shots from beyond the arc (20.8 percent).
- Tennessee held the Eagles to just 20 points in the first half, the fourth time in the last two seasons a Vols' opponent has had 20 points or fewer in a first half. The Vols led 37-20 at the break.
- · The Vols finished with four players in double-digit scoring. Complementing James and Nkamhoua's nights were freshman Julian Phillips, who sank 9-of-12 free throws, and Jahmai Mashack, who posted a career-high 10 points on 4-of-7 shooting while draining a pair of free tosses.



Butler at Tennessee

Butler - 45 TP AS TO ST Blocks NO. Name M-A OR DR TOT 41 Simas Lukosiu 15 Manny Bates C 20:48 G 36:10 2 4 2 2 3 1 3 3 2 1 2 2 2 1 1 1 2 0 4 1 1 0 2 0 0 0 0 3 4 1 1 1 0 1 2 4 3 0 2 1 1 0 0 0 0 0 0 2 2 0 1 1 0 2 2 3 3 6 3 1 4 0 0 0 Eric Hunter Jr. 0-5 0-2 4-6 0-0 0-1 0-3 0-2 0-0 0-0 4-5 0-0 1-2 2-2 0-0 3 Chuck Harris G 26:11 2-7 5-8 0-3 2-5 0-4 0-2 3 1 0 0 0 13 Jayden Taylor
0 D.J. Hughes
14 Pierce Thomas
12 Myles Tate
22 Connor Turnbull G 32:40 19:12

۸0	то	ст	Blo	cks	+/-		Shooti	ng By Pe	riod
но	10	31	BS	BA	+/-	1 st	FG%	7-22	31.8%
1	6	0	0	0	-21		3PT%	4-13	30.8%
1	1	1	2	0	-11		FT%	5-6	83.3%
1	4	1	1	0	-21	2 ^{nc}	FG%	8-25	32.0%
3	2	0	0	0	-9		3PT%	1-10	10.0%
1	3	4	1	1	-10		FT%	5-9	55.6%
0	1	0	1	2	-15	GM	FG%	15-47	31.9%
0	4	3	0	2	-24		3PT%	5-23	21.7%
0	1	1	0	0	-14		FT%	10-15	66.7%
0	0	0	0	0	-5		Dead	Ball Rebo	unds: 2, 1
	1								
7	23	10	5	5	-26				
Te	echn	ical	Fou	ls::N	ONE				

Tenn	essee - 71	Re	cord: 3-	1													
			FG	3P	FT	Re	bou	nds	Fo	uls	TP	AS	Τ0	СТ	Blo	cks	+/-
NO.	Name	Min	M-A	M-A	M-A	OR	DR	тот	PF	FD	IP	AS	10	31	BS	ВА	+/-
2	Julian Phillips F	27:21	3-8	0-1	5-6	2	4	6	3	3	11	2	2	1	1	1	17
13	Olivier Nkamhoua F	21:06	3-6	0-0	3-5	0	1	1	3	3	9	3	1	1	1	0	8
33	Uros Plavsic F	15:43	3-6	0-0	1-2	2	4	6	2	2	7	0	2	0	0	1	-1
4	Tyreke Key G	24:26	3-6	1-2	2-4	0	2	2	3	4	9	2	2	1	0	1	11
25	Santiago Vescovi G	31:40	5-9	3-7	0-0	0	3	3	0	2	13	3	2	3	0	0	16
5	Zakai Zeigler	28:56	3-10	1-4	3-4	1	3	4	0	6	10	5	4	3	0	1	27
15	Jahmai Mashack	23:38	3-6	0-1	0-0	0	1	1	1	0	6	1	1	2	0	1	32
0	Jonas Aidoo	24:12	2-2	0-0	0-0	1	2	3	3	0	4	0	1	2	2	0	18
1	B.J. Edwards	01:29	1-1	0-0	0-0	1	1	2	0	0	2	0	1	0	0	0	1
11	Tobe Awaka	01:29	0-0	0-0	0-0	0	0	0	0	0	0	0	0	0	1	0	1
Tear	n					4	5	9			0		0				•
Tota	ls		26-54	5-15	14-21	11	26	37	15	20	71	16	16	13	5	5	26

Shooti	ng By Pe	riod
1st FG%	9-22	40.9%
3PT%	1-7	14.3%
FT%	9-13	69.2%
2 nd FG%	17-32	53.1%
3PT%	4-8	50.0%
FT%	5-8	62.5%
GM FG%	26-54	48.1%
3PT%	5-15	33.3%
FT%	14-21	66.7%

Technical Fouls::NONE

	BUT	TEN							
			Points from	BUT	TEN	Period	by D	oriod C	ooring
Biggest lead	6 (1St 14-04)	28 (2 nd 1:05)				renou	Dyr	silou c	
	, ,	, ,	Turriovers	13	18		1st	2nd	TOT
Best Scoring Run	5(1st 17:22)	14(2 nd 19:18)	Paint	14	36				
_ead Changes		1	Second Chance	5	12	BUT	23	22	45
Times Tied		0	Fast Breaks	8	7	TEN	28	43	71
Time with Lead	17:09	21:22	Bench	7	22	IEN	20	+3	/ 1

- Defensively, the Vols held Butler to 31.9 percent shooting—their season-low shooting percentage.
- Despite missing 11 of its first 16 shots, Tennessee finished the night shooting 48.1 percent (26-for-54) from the field.
- After Tennessee closed the first half on a 10-0 run, the teams played back and forth to open the second half until a quick spurt by Butler cut Tennessee's lead to just two points at 36-34 with 14:47 remaining.
- The Vols then responded to the Bulldog threat with a 17-1 run to extend their lead to 18 points and take control of the game. Tennessee never led by fewer than 14 and led by as many as 28 points late in the second half.

NO. Name

Min

BOX SCORES



Official Basketball Box Score - Fina Tennessee at Southern California 11/24/22 Atlantis Resort - Imperial Arena, Paradise 2022 Bad Boy Mowers Battle 4 Atlantis

88.99

32.19

10.0% 75%

33.39 50.09 88 9

Official Basketball Box Score -McNeese State at Tenn 0/22 Thompson-Boling Arena, Knoxvi 2022-23 Tennessee Men's Bask

als: K.B. Burdett Jr., Vladimir Voyard-Tadal, Mc

FG% 6-26 3PT% 0-7 FT% 2-2

Tenn	essee - 73		Re	cord: 4-	1																
				FG	3P	FT	Re	bou	nds	Fo	uls	TP	AS	Τ0	СТ	Blo	cks	. 1	Shooti	ng By Pe	ric
NO.	Name		Min	M-A	M-A	M-A	OR	DR	TOT	PF	FD	IP	AS	10	31	BS	BA	+/-	1 st FG%	14-33	
2	Julian Phillips	F	37:44	7-13	1-1	10-12	4	4	8	2	6	25	2	1	2	1	3	7	3PT%	1-6	
13	Olivier Nkamhoua	F	37:25	5-8	0-0	2-2	2	4	6	2	1	12	1	1	1	1	1	5	FT%	8-9	
33	Uros Plavsic	F	14:28	1-3	0-0	0-1	0	3	3	1	3	2	1	1	1	0	0	-12	2 nd FG%	9-28	:
4	Tyreke Key	G	25:17	2-7	1-5	3-4	0	1	1	1	3	8	0	0	0	0	1	-4	3PT%	1-10	
25	Santiago Vescovi	G	36:52	3-13	1-8	0-0	0	4	4	2	1	7	5	1	1	0	1	7	FT%	6-8	
0	Jonas Aidoo		25:28	2-10	0-1	2-2	5	4	9	0	2	6	1	2	2	0	2	17	:OT FG%	1-3	- ;
5	Zakai Zeigler		33:24	1-6	0-3	4-4	0	3	3	1	6	6	3	3	2	0	0	13	3PT%	1-2	
15	Jahmai Mashack		14:22	3-4	0-0	1-1	1	0	1	1	1	7	1	1	3	0	0	2	FT%	8-9	- 1
Tear	n						2	1	3			0		1					GM FG%	24-64	
Tota	ıls			24-64	3-18	22-26	14	24	38	10	23	73	14	11	12	2	8	7	3PT%	3-18	
													T	achr	ical	Fou	le ··N	ONE	FT%	22-26	- 1

South	ern California - 66		Rec	ord: 4-2																	
				FG	3P	FT	Re	bou	nds	Fo	uls	ΤD	AS	Τ0	СТ	Blo	cks	+/-	Shooti	ng By Pe	riod
NO.	Name		Min	M-A	M-A	M-A	OR	DR	тот	PF	FD	IP	AS	10	31	BS	BA	+/-	1st FG%	14-28	50.0%
24	Joshua Morgan	F	25:58	3-5	0-0	0-0	2	3	5	4	0	6	1	1	1	4	0	-2	3PT%	4-9	44.49
2	Reese Dixon-Waters	G	39:52	2-8	0-2	2-2	0	5	5	4	2	6	0	5	1	2	0	-4	FT%	2-3	66.7%
5	Boogie Ellis	G	35:12	7-14	3-6	4-5	0	3	3	3	2	21	4	3	0	0	0	-1	2 nd FG%	11-28	39.3%
13	Drew Peterson	G	43:20	4-10	0-2	1-1	1	5	6	4	5	9	5	7	1	0	0	-7	3PT%	1-5	20.0%
22	Tre White	G	33:21	5-11	1-3	0-0	0	4	4	1	1	11	0	2	0	1	1	-6	FT%	5-5	1009
0	Kobe Johnson		22:16	4-8	1-2	0-0	3	2	5	1	0	9	1	0	3	1	1	-7	:OT FG%	2-4	50.0%
1	Malik Thomas		05:59	0-0	0-0	0-0	0	1	1	2	0	0	0	1	1	0	0	-3	3PT%	0-1	0.09
33	Kijani Wright		19:02	2-4	0-0	0-0	2	3	5	4	0	4	0	0	0	0	0	-5	FT%	0-0	09
Tear	n						1	2	3			0		1					GM FG%	27-60	45.0%
Tota	ls			27-60	5-15	7-8	9	28	37	23	10	66	11	20	7	8	2	-7	3PT%	5-15	33.3%
													Т	echr	ical	Fou	s::N	ONE	FT%	7-8	87.5%

	TEN	USC								
Biggest lead	= (.ct=)	. (end .e. ee)	Points from	IEN	USC	Perio	d by	Peri	od Sc	oring
		4 (2 nd 16:55)	Turriovers	25	7		1st	2nd	OT1	TOT
Best Scoring Run	10(2 nd 10:48)	9(2 nd 16:55)	Paint	30	36					
Lead Changes	1	1	Second Chance	8	8	TEN	37	25	11	73
Times Tied	8	3	Fast Breaks	7	6	USC	34	28		66
Time with Lead	28:08	08:47	Bench	19	13	USC	34	20	4	00
							•	•		•

- With Tennessee trailing 62-60 with just over a minute to play in regulation, Julian Phillips (game-high 25 points) found Olivier Nkamhoua on the block for a contested layup that tied the game.
- On the subsequent possession, the Vols forced a missed USC 3-pointer and Phillips gathered the rebound with 34 seconds remaining. Tennessee had a shot to win the game in the closing seconds, but Santiago Vescovi's 3-point attempt was off the mark.
- Tennessee and USC played back and forth for the first three minutes of the overtime period, as Trojan guard Boogie Ellis' baseline jumper knotted the score at 66 with 2:09 remaining in OT.
- On the ensuing trip down the court, Vescovi drained a 3-pointer from the wing as the shot clock wound down to give the Vols a 69-66 lead.
- From there, Tennessee forced three straight USC turnovers and Zakai Zeigler was 4-for-4 at the line to seal the win.
- Ellis finished with 21 points to lead the Trojans, who committed 20 turnovers in the game. The Vols

conv	verted those miscues	into	25 p	oints.																	
NC	ZAA _e			2022	-	Te:	nne 2 Atla	ketball SSEE ntis Re Battle 4	at sort,	Kai Parai	nsas dise Is	land	iip Gan	ne	01	ficials	:: Mke	Robe	rts, Jamie	Game Du Attend	ne: 7:30 PM ration: 1:54 ance: 2,018 ymie Styons
Tenne	Tennessee - 64 Record: 5-1 Officials: Mike Roberts, Jamie Lucke, Raymie Styons Tennessee - 64 Record: 5-1 Rehounde Foute Riches Shooting By Redord																				
	FG 3P FT Rebounds Fouls TP AS TO ST Blocks +/- Shooting By Period																				
NO.	Name	Min	M-A	M-A	M-A	OR	DR	TOT	PF	FD				ï	BS	BA		18	FG%	12-27	44.4%
2	Julian Phillips F	29:32	2-7	0-2	0-0	2	4	6	3	3	4	1	1	0	0	0	13		3PT%	7-13	53.8%
13	Olivier Nkamhoua F	25:20	3-5	1-1	0-0	2	5	7	3	2	7	1	5	0	1	0	2		FT%	2-2	100%
33	Uros Plavsic F	15:03	1-3	0-0	0-0	2	4	6	2	0	2	2	3	1	0	0	7	2 ⁿ	d FG%	10-26	38.5%
4	Tyreke Key G	22:47	3-6	2-3	2-2	0	1	1	1	3	10	2	2	0	0	0	1		3PT%	5-14	35.7%
25	Santiago Vescovi G	36:08	6-16	5-14	3-4	0	6	6	2	3	20	2	4	1	0	0	15		FT%	6-8	75%
0	Jonas Aidoo	23:26	2-3	1-2	0-0	4	5	9	2	0	5	1	0	3	2	0	13	GI	I FG%	22-53	41.5%
5	Zakai Zeigler	27:38	4-10	3-5	3-4	0	3	3	2	3	14	3	3	4	0	1	10		3PT%	12-27	44.4%
15	Jahmai Mashack	20:06	1-3	0-0	0-0	2	0	2	1	0	2	1	4	1	1	0	9		FT%	8-10	80.0%
Tear	n					3	2	5			0		2					_	Dead	Ball Rebo	unds: 1, 0
Tota	ils		22-53	12-27	8-10	15	30	45	16	14	64	13	24	10	4	1	14				

			•									Te	echn	ical	Fou	ls::N	ONE			
Kans	as - 50	Re	cord: 6-	1																
			FG	3P	FT	Re	bou	nds	Fo	uls	ΤP	40	то	ет	Blo	cks	+/-	Shooti	ng By Pe	eriod
NO.	Name	Min	M-A	M-A	M-A	OR	DR	тот	PF	FD	IP	AS	10	31	BS	BA	+/-	1st FG%	8-28	28.6%
10	Jalen Wilson F	39:16	3-15	1-5	7-8	2	2	4	2	6	14	3	1	1	0	2	-14	3PT%	3-11	27.3%
24	KJ Adams, Jr. F	22:26	2-7	0-0	0-3	6	1	7	1	2	4	3	2	2	0	2	-10	FT%	6-8	75%
3	Dajuan Harris G	17:38	1-2	0-0	0-0	0	1	1	5	2	2	2	4	2	0	0	-2	2 nd FG%	9-25	36.0%
4	Gradey Dick G	32:24	2-8	2-5	1-2	1	3	4	1	2	7	2	0	1	0	0	-9	3PT%	2-10	20.0%
15	Kevin McCullar G	30:15	2-5	0-3	3-4	0	7	7	0	4	7	0	3	2	0	0	-15	FT%	5-9	55.6%
23	Ernest Udeh Jr.	07:14	0-0	0-0	0-0	0	2	2	0	0	0	0	1	1	0	0	1	GM FG%	17-53	32.1%
0	Bobby Pettiford	02:40	0-0	0-0	0-0	0	0	0	0	0	0	1	2	0	0	0	0	3PT%	5-21	23.8%
1	Joseph Yesufu	27:19	6-11	2-6	0-0	0	0	0	3	0	14	0	2	1	0	0	-6	FT%	11-17	64.7%
11	MJ Rice	13:14	1-5	0-2	0-0	0	0	0	1	0	2	0	0	1	0	0	-10	Dead	Ball Rebo	ounds: 2, 0
21	Zach Clemence	02:59	0-0	0-0	0-0	1	0	1	0	0	0	0	0	0	0	0	-5			
20	Michael Jankovich	03:07	0-0	0-0	0-0	0	0	0	1	0	0	0	0	0	0	0	0			
35	Zuby Ejiofor	01:28	0-0	0-0	0-0	0	0	0	0	0	0	0	0	0	1	0	0			
Tear	n					0	1	1			0		1							
Tota	ls		17-53	5-21	11-17	10	17	27	14	16	50	11	16	11	1	4	-14			

							ie	chnica	i Fouis:
	TEN	KAN	Points from	TFN	KAN	D	n		
Biggest lead	18 (2 nd 7:01)	0 (1 st 20:00)		18	21	Period	1st	2nd	TOT
Best Scoring Run	11(2 nd 7:01)	7(2 nd 5:27)	Paint	20	18	TEN.			
Lead Changes	0)	Second Chance	16	8	TEN	33	31	64
Times Tied			Fast Breaks	1	8	KAN	25	25	50
Time with Lead	38:37	00:00	Bench	21	16	KAN	25	25	50

- In it's third all-time appearance at the Battle 4 Atlantis, Tennessee dominated Kansas to win its first championship at the event.
- Santiago Vescovi, who was named Tournament MVP, scored a game-high 20 points with five made 3-pointers. Zakai Zeigler added 14 with three made 3-pointers, while Tyreke Key was Tennessee's third double-figure scorer with 10 points.
- The win marked the Vols' fifth straight win over an AP top-10 team and fourth over a top-five team. It also snapped a 17-game win streak dating to last season for the defending national champion Jayhawks and gave Tennessee its first holiday tournament title since 2010.
- Tennessee held Kansas to 32 percent shooting as a team

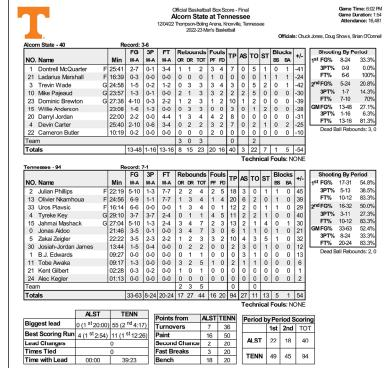
Name		Min	M-A	M-A	M-A	OR	DR	TOT	PF	FD					BS	BA				6-26	23.1%
Dionjahe Thom	nas F	13:40	2-4	0-1	2-2	3	0	3	5	2	6	0	1	0	2	0	-10			0-7	0.0%
Trae English	G	27:56	4-11	0-2	0-1	0	1	1	3	3	8	1	3	3	0	1	-24				100%
Johnathan Mas	ssie G	27:38	0-8	0-2	2-2	4	3	7	3	1	2	1	5	0	0	3	-30				33.3%
Harwin Franco	is G	26:44	0-2	0-2	0-0	0	3	3	3	0	0	0	0	2	0	0	-36				20.0%
Christian Shun	nate G	34:09	4-12	0-3	0-4	6	6	12	5	3	8	1	4	0	1	1	-29				44.4%
Donovan Oday	,	19:16	1-7	0-2	0-0	2	3	5	2	1	2	0	3	2	0	2	-12				28.6%
Malachi Rhode	es	19:41	2-5	0-1	2-2	0	1	1	5	1	6	1	2	0	1	0	-17				11.8% 54.5%
Rhyjon Blackw	/ell	13:30	1-2	1-1	0-0	1	0	1	2	0	3	0	1	0	0	0	-10		_		
Roberts Berze		16:52	2-5	1-3	0-0	0	1	1	1	1	5	0	1	1	0	1	-12	Dea	ав	all Rebol	unas: 3, 1
Tyron McMillan	1	00:34	0-0	0-0	0-0	0	0	0	0	0	0	0	0	0	0	0	0				
n						2	2	4			0		4								
als			16-56	2-17	6-11	18	20	38	29	12	40	4	24	8	4	8	-36				
												Te	chni	ical	Foul	s: No	ONE				
essee - 76		R	ecord: (6-1																	
			FG	3P	FT	R	ebo	unds	Fo	uls	ть	۸6	τn	ет	Blo	cks	. ,			ng By Pe	eriod
Name		Min	M-A	M-A	M-A	OF	DR	TOT	PF	FD	'-	~	1.0	31	BS	BA	-/-	1st FG	%	9-26	34.6%
Julian Phillips	F	31:03	3-9	1-2	5-8	3	2	5	0	6	12	4	1	2	2	1	30			3-12	25.0%
Olivier Nkamho	oua F	22:16	5-8	0-1	1-2	1	5	6	2	2	11	1	3	0	0	2	29				50%
Uros Plavsic	F	12:40	1-1	0-0	2-5	2	3	5	2	6	4	3	0	1	0	0	18				50.0%
Tyreke Key	G	27:02	2-7	2-6	4-7	2	-1	3	1	5	10	2	2	1	0	0	23				47.1%
	ovi G		5-13	4-12	2-2	1	4	5	2	1	16	3	2	2	1	0	37				62.5%
		15:57	2-5	0-0	3-4	2	4	6	3	3	7	1	0	0	5	1	9				42.6% 37.9%
Zakai Zeigler		26:57	2-4	2-4	0-0	0	0	0	1	0	6	3	1	2	0	0	22				55.9%
Jahmai Masha	ck	20:41	1-3	1-2	1-2	2	1	3	1	3	4	3	2	1	0	0	9		_		
Tobe Awaka		05:06	1-1	0-0		2	1	3	0	1	2	0	0	0	0	0	0	Dea	ав	all Rebol	unas: 6, 1
						1	1		0		4	1	0	1	0	0	4				
		00:51	0-1		0-0	0	0	0	0	0	0	0	0	0	0	0	0				
		00:51	0-0	0-0	0-0	0	0	_	0	0	0	0	0	0	0	0	-1				
						-	÷	_	╙		-	╙	<u> </u>	_	_						
als			23-54	11-29	19-34	17	23	40	12	29	76	21	11	10	8	4	36				
												Te	chni	ical	Foul	s: NO	ONE				
	MCNS	T	ENN		D-!4-	£			ICN	CIT	TAIL	a .			_		_				
est lead	0 (1 st 20:00	37 /3	nd 0.5	I F				IV		3 I		4	Peri	od k	-	_	_				
						ver	5	+	_	+		┨ ┡			1st	2n	d T	ОТ			
d Changes	7 (1 0.30)	0	10.4			-1.0	l		14	+	14	4 I	MC	NS	14	26	3	40			
	Dionjahe Thon Trae English Johnathan Ma Harvin France Christian Shur Donovan Oda, Malachi Rhode Rhyjon Blackw Roberts Berze Tyron McMilar Malachi Rhode Rhyjon Blackw Goden Berze Tyron McMilar Malachi Rhode Rhyjon Blackw Goden Mame Julian Phillips Julian Phillips Julian Phillips Julian Phillips Julian Phillips Julian Phillips Jahmai Masha Tyreke Key Santiago Vesc Jonas Addor Zakal Zeigler Jahmai Masha B.J. Edwards Kedilin Cipye Tobe Awaka B.J. Edwards Kedilin Cipye Toba Sakal Jahmai Masha	Dionjahe Thomas F Trae English G Trae English G Johnathan Massie G Harvin Francois G Christian Shumate G Donovan Odey Malachi Rhodes Rhyjon Blackwell Roberts Berze Tyron McMillan m Malachi Rhodes Rhyjon Blackwell Roberts Berze Tyron McMillan m Malachi Rhodes Name Julian Phillips Name Julian Phillips F Varian Sessee - 76 Name Julian Phillips G Santiago Vescovi G Santia	Trace English	Dionjahe Thomas	Dinijahe Thomas	Dinijahe Thomas	Dionjahe Thomas	Dionjahe Thomas	Dinijahe Thomas	Dinjahe Thomas	Dinjahe Thomas	Dinighe Thomas	Dinjahe Thomas	September Part Pa	September Part Part September Part September Part September Part September Part September Part Par	Dinijahe Thomas					

Lead Changes Times Tied Fast Breaks 30 46 Time with Lead 38:00 16 23 · Defense highlighted the game for the Big Orange, while the offensive side of the floor showcased balance and the ability to capitalize on opportunities. The Vols forced McNeese into 24 turnovers on the night, 10 coming by way of the steal, and also swatted away 10 shots. Then, on the other end of the floor, UT outscored the Cowboys 30-4 in points-off-turnovers.

Second Chance 14 14

• Four different Vols scored in double-figures, and an unselfish offensive attack saw Tennessee record an assist on 21-of-23 made baskets in the game, with the two non-assisted buckets being put-backs.

• Tennessee turned up the heat after halftime. The Vols opened the second half on a 10-0 run and steadily increased that margin, topping out at a 37-point lead.



- The Volunteers outscored Alcorn State 50-16 in the paint on the evening, throwing down a seasonhigh seven dunks and almost doubling the Braves in rebounds, 44-23. That domination down low led to a 54-point margin of victory, tying for the eighth-best in program history.
- The Vols opened the second half on a 14-2 run and added to its advantage the entire half. Tennessee utterly dominated in the paint in the final 20 minutes, outscoring Alcorn 26-4 down low.
- For the first time since March 7, 2015, Tennessee wore orange uniforms at home, as Alcorn's dark (road) uniforms were unavailable.

NC44

BOX SCORES

Totals

Official Basketball Box Score - Final **Eastern Kentucky at Tennessee** 207/22 Thompscn-Boling Arena, Kroxville, Tenness 2022-23 Tennessee Men's Basketball

Official Basketball Box Score - Fir Tennessee at Arizona

-							LULL	2010	of III Roots	300 11	16113	DEADIN	,,,,,,,,,,,,,,,,,,,,,,,,,,,,,,,,,,,,,,,				Offic	iale · V	Vill Howard, Cou	rtney Gre	en A.I De
Easte	rn Kentucky - 49		Re	cord: 4	1-5												JIII	AU . V		uny Gre	or, 7 1.0. De
				FG	3P	FT	Re	bou	nds	Fo	uls	тп	AC.	то	ет	Blo	cks	+/-	Shootin	g By P	eriod
NO.	Name		Min	M-A	M-A	M-A	OR	DR	TOT	PF	FD	IP.	AS	10	31	BS	BA	-/-	1st FG%	6-29	20.7%
10	Devontae Blanton	F	25:10	2-13	0-4	0-0	3	4	7	2	2	4	2	3	3	1	1	-16	3PT%	2-17	11.8%
24	Michael Moreno	F	26:14	2-11	2-7	0-0	4	4	8	2	0	6	1	4	1	0	1	-27	FT%	7-11	63.6%
50	Isaiah Cozart	F	25:33	2-4	0-0	1-2	3	2	5	2	3	5	0	0	0	2	1	-24	2 nd FG%	9-39	23.1%
1	Tayshawn Comer	G	24:08	2-9	0-3	2-3	0	0	0	5	2	6	0	3	2	0	2	-19	3PT%	4-18	22.2%
5	Cooper Robb	G	11:03	1-6	0-5	0-0	0	2	2	5	1	2	2	0	1	0	1	-10	FT%	6-7	85.7%
12	Michael Wardy		11:33	0-3	0-1	0-0	0	2	2	0	0	0	0	1	1	0	0	-7	GMFG%	15-68	22.1%
14	John Ukomadu		13:46	1-5	0-2	0-0	5	1	6	4	0	2	0	0	0	0	1	-8	3PT% FT%	6-35 13-18	17.1% 72.2%
2	Leland Walker		21:33	3-9	2-6	5-7	0	1	1	1	5	13	0	3	0	0	0	-22			
3	DaShawn Jackson		22:31	1-4	1-4	2-3	1	2	3	3	2	5	1	0	0	0	1	-20	Dead B	all Kebo	unds: 3, 0
0	Turner Buttry		08:20	1-3	1-2	0-0	0	0	0	3	0	3	0	0	0	0	0	-6			
11	Jackson Holt		07:15	0-1	0-1	3-3	0	0	0	2	1	3	0	1	0	0	0	-12			
15	Dardan Kapiti		02:54	0-0	0-0	0-0	0	0	0	1	0	0	0	0	1	0	0	-4			
Tea	m						2	4	6			0		1							

											Гес	hnic	al F	ouls	: Ro	bb 2	110 1	6:52			
Tenr	iessee - 84		R	ecord: 8	3-1																
				FG	3P	FT	Re	bou	nds	Fo	uls	T.	40	то	СТ	Blo	cks	+/-	Shootin	g By P	eriod
NO.	. Name		Min	M-A	M-A	M-A	OR	DR	TOT	PF	FD	IP	AS	10	31	BS	BA	-/-	1st FG%	8-34	23.5%
2	Julian Phillips	F	25:33	4-10	1-3	7-10	5	5	10	4	5	16	2	3	0	2	1	27	3PT%	2-15	13.3%
13	Olivier Nkamhoua	F	29:28	5-6	0-1	0-0	1	7	8	1	1	10	1	3	0	3	0	28	FT%	14-17	82.4%
33	Uros Plavsic	F	21:50	5-6	0-0	3-4	3	4	7	1	3	13	3	0	1	1	0	23	2 nd FG%	16-26	61.5%
4	Tyreke Key	G	28:12	4-10	2-7	7-7	0	3	3	2	4	17	2	1	0	0	0	22	3PT%	3-6	50.0%
15	Jahmai Mashack	G	27:56	2-8	0-2	4-4	3	2	5	2	3	8	1	1	3	2	2	20	FT%	17-24	70.8%
30	Josiah-Jordan James		16:38	0-7	0-4	1-2	2	2	4	3	1	1	0	2	2	0	0	11	GMFG%	24-60	40.0%
5	Zakai Zeigler		30:40	2-8	1-3	8-10	1	5	6	2	10	13	5	3	4	0	0	26	3PT%	5-21	23.8%
0	Jonas Aidoo		13:01	2-5	1-1	1-2	1	3	4	1	1	6	1	2	0	0	0	12	FT%	31-41	75.6%
11	Tobe Awaka		03:48	0-0	0-0	0-2	1	3	4	0	1	0	0	1	1	0	0	2	Dead B	all Rebo	unds: 4, 1
1	B.J. Edwards		02:54	0-0	0-0	0-0	0	0	0	0	0	0	0	0	0	0	0	4			
Tea	m						3	2	5			0		0							
Tot	als			24-60	5-21	31-41	20	36	56	16	29	84	15	16	11	8	3	35			

15-68 6-35 13-18 18 22 40 30 16 49 6 16 9 3 8 -35

						recrimica	II FOL	115. 140	/INC
	EKU	TENN	Points from	FKU	TENN	Period b	n, Do	riad C	corina
Biggest lead	5 (1 st 18:29)	38 (2 nd 0:52)		5	18	renout	1st	_	TOT
Best Scoring Run	5 (1 st 18:29)	15 (2 nd 17:34)	Paint	18	38				
Lead Changes		3	Second Chance	13	25	EKU	21	28	49
Times Tied		2	Fast Breaks	7	16	TENN	32	52	84
Time with Lead	05:53	32:24	Bench	26	20	IENN	32	52	04

- The Vols dominated in the second half and owned the glass throughout the game, out-rebounding EKU 56-40, marking Tennessee's highest rebound total of the Barnes era and UT's highest tally since Nov. 8, 2008, when it logged 58 against UT Martin. Most impressively, 20 came on the offensive side, which the Big Orange turned into 25 second-chance points.
- In the first half, Tennessee crashed the glass on both ends, but specifically the offensive side. The Vols keyed in on their height advantage to pull down 13 offensive boards and turned that into 14 secondchance points, compared to EKU's one. Each of UT's eight players to take the floor scored in the period, led by Phillips, who contributed eight points in the half. Tennessee led 32-21 at the break.

	744					# 7]	Ten 2/11/2	nes 2 Bar	ketbali see a clays (ball Hal	at #	13 I	Mary oklyn,	land	i		Offic	ials: J	oe Lind	say, Clarence A	Game Du Attend	ne: 4:30 PM ration: 2:10 ance: 8,028 Owen Short
#7 Te	nnessee - 56		Re	FG	1 3P	FT	Do	hou	nds	E	ulo					Die	cks		Shootii	ng By Pe	riod
NO.	. Name		Min	M-A	M-A	M-A			TOT	-		TP	AS	то	ST	BS	BA	+/-	1 st FG%	11-39	28.2%
2	Julian Phillips	F	27:12	1-10	0-0	4-4	5	5	10	4	3	6	1	3	0	0	1	2	3PT%	3-10	30.0%
13	Olivier Nkamhoua	F	35:17	3-13	1-2	1-2	5	4	9	4	2	8	3	1	0	1	1	5	FT%	9-15	60%
33	Uros Plavsic	F	13:22	1-2	0-0	0-0	3	2	5	4	1	2	1	1	0	1	0	-6	2 nd FG%	8-27	29.6%
4	Tyreke Key	G	35:04	2-6	2-4	3-6	0	3	3	2	3	9	0	1	1	0	0	5	3PT%	4-11	36.4%
25	Santiago Vescovi	G	37:07	2-11	1-9	2-3	1	6	7	2	4	7	3	1	3	0	0	-4	FT%	2-6	33.3%
11	Tobe Awaka		17:14	3-6	0-0	1-2	5	3	8	1	1	7	1	0	1	1	2	17	GM FG%	19-66	28.8%
5	Zakai Zeigler		25:20	5-13	2-5	0-1	0	3	3	3	4	12	3	1	1	0	1	-4	3PT%	7-21	33.3%
15	Jahmai Mashack		09:24	2-5	1-1	0-3	1	0	1	1	2	5	0	0	0	0	0	0	FT%	11-21	52.4%
Tear	m						1	1	2			0		3					Dead	Ball Rebo	unds: 4, 1
Tota	als			19-66	7-21	11-21	21	27	48	21	20	56	12	11	6	3	5	3			
													Τe	chni	ical	Foul	s::N	ONE			

										- 11	ecnn	iicai	rou	IS:.N	ONE					
#13 N	aryland - 53	Re	cord: 8-	2 3P	FT	Re	hou	nds	Fo	ule					Blo	cks		Shooti	ng By Pe	eriod
NO.	Name	Min	M-A	M-A	M-A			TOT	-	FD	TP	AS	то	ST	BS	BA	+/-	1 st FG%	3-24	12.5%
10	Julian Reese F	23:29	4-6	0-0	0-0	1	7	8	4	1	8	0	3	2	0	1	7	3PT%	2-16	12.5%
24	Donta Scott F	37:06	4-11	0-6	1-2	1	7	8	3	2	9	1	3	0	2	0	1	FT%	9-11	81.8%
0	Donald Carey G	26:15	0-5	0-4	3-3	1	1	2	4	5	3	1	1	0	0	0	7	2 nd FG%	14-28	50.0%
1	Jahmir Young G	35:42	6-18	1-7	5-6	1	3	4	3	7	18	7	3	1	2	2	4	3PT%	0-8	0.0%
13	Hakim Hart G	33:58	3-8	1-6	2-3	0	5	5	0	1	9	0	1	0	0	0	-8	FT%	8-11	72.7%
15	Patrick Emilien	15:40	0-2	0-0	0-0	2	3	5	1	1	0	0	0	0	1	0	-8	GM FG%	17-52	32.7%
23	Ian Martinez	13:48	0-1	0-0	4-6	0	3	3	3	3	4	0	0	0	0	0	-10	3PT%	2-24	8.3%
2	Jahari Long	05:04	0-0	0-0	0-0	1	0	1	0	0	0	0	0	0	0	0	-10	FT%	17-22	77.3%
35	Caelum Swanton-Rodger	03:42	0-0	0-0	0-0	0	0	0	1	0	0	0	0	0	0	0	-6	Dead	Ball Rebo	ounds: 4,
11	Noah Batchelor	05:16	0-1	0-1	2-2	0	1	1	1	1	2	0	0	0	0	0	8			
Tear	n					1	2	3			0		1							
Tota	ls		17-52	2-24	17-22	8	32	40	20	21	53	9	12	3	5	3	-3			
				•								To	echn	ical	Fou	ls::N	ONE			

	Tenn.	Mary.							
Dinnest lead	_			Tenn.	Mary.	Period I	y Pe	riod S	coring
	, ,	1 (1st 17:38)	Turriovers	15	8		1st	2nd	TOT
Best Scoring Run	8(1st 13:44)	12(2 nd 7:59)	Paint	24	30	1_			
Lead Changes		2	Second Chance	13	9	Tenn.	34	22	56
Times Tied		1	Fast Breaks	6	4	Mani	17	00	
Time with Lead	38:13	00:33	Bench	24	6	Mary.	17	36	53
C N-4 0000 D1		I	0.10(D) 4. 7-1-1 7-1-1 (T					

- Two New York natives played massive roles in the win for the Vols. Sophomore Zakai Zeigler (Long Island) had a team-high 12 points and was named the Basketball Hall of Fame Invitational Game MVP, while true freshman Tobe Awaka (Hyde Park) scored seven points and had eight rebounds in 17 minutes—his first extended action of the season.
- Defensively, Tennessee held Maryland to 33 percent shooting for the game, including 13 percent in the first half. The Terrapins also shot just eight percent from 3-point range for the game (2-for-24).
- The Vols were stifling on the defensive end to open the game—forcing Maryland to miss 18 of its first 20 field-goal attempts. The Terrapins made just three field goals during the first half as a whole, shooting just 13 percent (3-for-24).

Tenne	essee - 70	Re	cord: 9-	2													
			FG	3P	FT	Re	bοι	ınds	Fo	uls	TP	40	то	СТ	Blo	cks	+/-
NO.	Name	Min	M-A	M-A	M-A	OR	DR	TOT	PF	FD	IP	AS	10	31	BS	BA	+/-
2	Julian Phillips	22:41	0-5	0-2	2-2	0	1	1	2	3	2	1	2	1	1	1	-6
13	Olivier Nkamhoua	29:31	7-12	2-4	0-0	0	4	4	3	1	16	5	1	1	0	0	0
33	Uros Plavsic	19:00	3-5	0-0	0-2	2	4	6	3	3	6	0	1	2	0	0	5
4	Tyreke Key (34:21	3-10	2-7	0-0	3	0	3	1	1	8	1	3	1	0	0	-10
25	Santiago Vescovi	35:40	2-12	1-7	4-4	0	2	2	2	4	9	5	1	1	0	2	-6
0	Jonas Aidoo	11:49	1-5	0-1	0-0	1	3	4	3	0	2	1	0	0	0	0	-7
5	Zakai Zeigler	29:00	8-11	3-6	2-2	1	5	6	4	2	21	1	2	1	0	0	1
15	Jahmai Mashack	11:10	1-1	0-0	0-0	0	0	0	2	0	2	0	2	1	0	0	4
11	Tobe Awaka	06:48	2-2	0-0	0-0	1	1	2	4	0	4	0	0	0	0	0	-6
Tear	n		•	•		1	1	2			0		0				
Tota	ls		27-63	8-27	8-10	9	21	30	24	14	70	14	12	8	1	3	-5

Shootii	ng By Pe	riod
1 st FG%	15-34	44.1%
3PT%	5-13	38.5%
FT%	0-0	0%
2 nd FG%	12-29	41.4%
3PT%	3-14	21.4%
FT%	8-10	80%
GM FG%	27-63	42.9%
3PT%	8-27	29.6%
FT%	8-10	80.0%
Dead	Ball Rebo	unds: 1, 0

						Т	ech	nical	Fou	ıls:F	Plavs	sic 1 ^s	^t 17:1	8Ph	illips	2 nd 1	18:24				
na - 75		Re	cord: 10	l-1																	
			FG	3P	FT	Re	bou	ınds	Fo	uls	TD	46	Τ0	СТ	Blo	cks		- :	Shootir	ng By Pe	eriod
Name		Min	M-A	M-A	M-A	OR	DR	TOT	PF	FD	IP	AS	10	31	BS	ВА	+/-	1 st	FG%	11-27	40.79
Azuolas Tubelis	F	34:57	7-11	0-1	5-6	4	5	9	2	4	19	1	2	1	1	1	8	;	3PT%	2-10	20.09
Oumar Ballo	С	30:06	6-10	0-0	6-7	2	6	8	2	5	18	0	3	1	2	0	10		FT%	11-12	91.79
Courtney Ramey	G	31:14	4-10	4-9	1-2	0	5	5	3	3	13	1	3	0	0	0	7	2 nd	FG%	12-27	44.49
Pelle Larsson	G	36:26	4-10	0-3	9-9	2	6	8	1	10	17	4	4	0	0	0	9	:	3PT%	3-14	21.49
Kerr Kriisa	G	32:34	2-9	1-7	3-3	0	2	2	3	1	8	5	2	0	0	0	8	1	FT%	13-15	86.79
Cedric Henderson Jr.		13:32	0-2	0-2	0-0	1	2	3	3	0	0	0	1	0	0	0	1	GM	FG%	23-54	42.69
Henri Veesaar		08:08	0-0	0-0	0-0	0	1	1	0	0	0	2	0	1	0	0	-4	11 :	3PT%	5-24	20.89
Kylan Boswell		07:44	0-1	0-1	0-0	0	0	0	0	0	0	2	0	1	0	0	-7		FT%	24-27	88.99
Adama Bal		05:19	0-1	0-1	0-0	0	0	0	1	0	0	0	0	0	0	0	-7	_	Dead I	Ball Rebo	unds: 3,
n				•		1	1	2			0		0								
ls			23-54	5-24	24-27	10	28	38	15	23	75	15	15	4	3	1	5				
	Oumar Ballo Courtney Ramey Pelle Larsson Kerr Kriisa Cedric Henderson Jr. Henri Veesaar Kylan Boswell	. Name Azuolas Tubelis F Oumar Ballo C Courtney Ramey G Pelle Larsson G Kerr Krilsa G Cedric Henderson Jr. Henri Vessaar Kylan Boswell Adama Bal	Name	Name Min FAA	Name Min F4A MA MA MA MA MA MA MA	Name Min Fd Min Min	Name	Name	Name	Name Name	Name	Name	Name	Name	Name Name	Name	Name Name Min Feb September Sep	Name	Name Min FG MA MA MA MA MA MA MA M	Name	Name

	TENN	ARIZ	Points from	TENN	A DIZ				
Biggest lead	7 (48] 0.00)	10 (2 nd 7:22)				Period b	y Pe	riod S	coring
	,	. ,	Turnovers	12	15	1	1st	2nd	TOT
Best Scoring Run	6(2 nd 6:00)	7(1st 4:46)	Paint	34	30				
ead Changes		8	Second Chance	2	15	TENN	35	35	70
Times Tied		7	Fast Breaks	10	14	ARIZ	35	40	75
Time with Lead	10:49	23:41	Bench	29	0	ANIZ	33	40	/5

- Tennessee held the nation's highest-scoring offense 17 points below its average in the five-point loss.
- Playing without preseason All-SEC wing Josiah-Jordan James, the Vols trailed by as many as 10 points late in the second half but fought back to cut Arizona's lead all the way down to just one point.
- Tennessee and Arizona went into the halftime break tied at 35 after a first half that saw the two teams trade blows the duration of the period.
- Tennessee shot 57.9 percent (11-for-19) from the field during the opening 12 minutes of the game, but ended the half at 44.1 percent after making just four of its final 15 shot attempts of the half. The Vols limited Arizona to 40.7 percent shooting in the first half-more than 13 percent lower than their nation-leading mark of 54.7 percent.
- With a nine-point outing, Santiago Vescovi reached the 1,000-point mark for his career.

							Aus	tin F	sketba Peay Boling enness	at Are	Ter na, K	noxvi	ssee le, Te	9	9e		Offi	dale: 1	loe Lindsay, Chu	Game I	Corn F
Austi	n Peav - 44		R	ecord: 6	5-7												Omic	aais: J	oe Linosay, Chi.	JCK JONES	, Gerry F
				FG	3P	FT	1		ınds			ТР	ΔS	то	ST		ocks	+/-		ng By P	
NO.	Name		Min	M-A	M-A				TOT	PF	FD					BS	BA		1st FG%	9-28	32.1
0	Sean Durugord		30:37	4-16	1-8	2-2	3	3	6	1	1	11	1	0	0	0	1	-28	3PT%	2-14	14.3
24	Jalen Ware	F	29:01	2-4	0-1	0-2	2	4	6	2	1	4	1	1	1	2	1	-22	FT%	2-2	100
4	Elijah Hutchins		33:58	4-11	1-4	2-2	3	0	3	2	4	11	0	4	1	0	0	-40	2 nd FG%	5-27	18.5
1	Carlos Paez		14:47	1-2	0-1	0-0	0	0	0	2	0	2	2	2	0	0	0	-27	3PT%	3-12	25.0
41	Cameron Cope		24:05	1-8	1-4	2-2	1	1	2	2	1	5	1	3	0	0	0	-34	FT%	9-12	75
3	Caleb Stone-C	arrawell	22:57	1-7	1-4	2-2	1	1	2	1	2	5	2	2	1	0	0	-15	GM FG% 3PT%	14-55 5-26	25.5 19.2
14	Nathan Moore		16:59	0-2	0-1	0-0	0	4	4	2	0	0	0	0	1	0	0	-28	FT%	11-14	78.6
10	Guy Fauntleroy	1	23:51	1-5	1-3	3-4	0	0	0	2	3	6	3	1	2	0	1	-17		all Rebo	
23	Kelechi Okwor	ogwo	03:45	0-0	0-0	0-0	0	0	0	2	0	0	0	1	0	0	0	1	Deau B	ali Rebo	unus.
Tear	n						1	2	3			0		1							
Tota	als			14-55	5-26	11-14	11	15	26	16	12	44	10	15	6	2	3	-42			
NO.	Name		Min	FG M-A	3Р м-А	1		bou DR		Fo PF	FD	TP	AS	то	ST	BS	ocks Ba	+/-	1 st FG%	ng By P 22-35	62.
2	Julian Phillips	F	17:38	3-5	0-1	3-3	1	4	5	3	4	9	0	1	0	1	0	12	3PT%	6-11	54.
13	Olivier Nkamho	oua F	23:45	9-11	0-0	2-3	1	4	5	0	2	20	5	2	2	0	1	37	FT%	2-5	4
33	Uros Plavsic	F	16:13	3-5	0-0	0-2	1	2	3	2	1	6	3	2	0	0	0	11	2 nd FG%	14-29	48.
4	Tyreke Key	G	19:12	3-8	2-5	0-0	1	2	3	2	2	8	5	2	1	0	0	15	3PT%	2-7	28.
25	Santiago Vesci	ovi G	29:01	6-8	5-5	1-2	1	1	2	0	3	18	5	1	3	0	0	38	FT%	4-7	57.
5	Zakai Zeigler		25:28	2-6	0-4	0-0	0	1	1	2	1	4	3	1	1	1	0	44	GM FG%	36-64	56.
0	Jonas Aidoo		18:33	5-7	0-0	0-1	4	5	9	1	2	10	0	0	1	1	0	36	3PT% FT%	8-18 6-12	44.4 50.0
11	Tobe Awaka		16:06	3-5	0-0	0-0	4	7	11	0	0	6	1	1	0	0	0	5			
15	Jahmai Masha	ck	21:23	2-7	1-2	0-1	3	2	5	0	1	5	5	0	3	0	0	26	Dead B	all Rebo	unas:
1	B.J. Edwards		07:01	0-1	0-1	0-0	0	1	1	0	0	0	0	1	0	0	0	-6			
21	Kent Gilbert		03:43	0-0	0-0	0-0	0	1	1	1	0	0	0	2	0	0	0	-3			
24	Alec Kegler		01:57	0-1	0-0	0-0	0	0	0	1	0	0	0	0	0	0	1	-5			
Tear	n						1	0	1			0		0		_		.—			
Tota	als			36-64	8-18	6-12	17	30	47	12	16	86	27	13	11	3	2	42			
	г	APSU		ENIN	_								Ге	cnn	ical	Fou	ıls: N	ONE			
Diac	est lead		-	ENN		Points			_	_	+	NN	Р	erio	d by	Pe	riod	Scor	ing		
		0 (1 st 20:00			41	Turno	vers	3	$\overline{}$	15	-	22			Ť	1st	2nd	TC	TC		
		6 (1 st 4:28)		st 11:4:		Paint				12		56		ΔPS		22	22	4	4		
Lead	d Changes		0		- 1	Secon	u Cl	hand	æ	11	1 1	14	1 1 '	- 0	-		1 22	1 **	- 1		

· The victory marked a historic one for coach Rick Barnes, who logged his 100th home win at Thompson-Boling Arena, in his eighth season, while Tennessee (10-2) polished off an undefeated 2022 calendar year at home, going 12-0 on Rocky Top between last season and the current one.

TENN 52

34

Fast Breaks

- The Vols forced 15 APSU turnovers and poked away 11 steals.
- Tennessee took a 52-22 lead into halftime

Times Tied

NC44

BOX SCORES



Official Basketball Box Score - Final Tennessee at Ole Miss

Official Basketball Box Score - Fin Tennessee at South Carolina

NC44	
T	•

Tenn	essee - 63		Re	cord: 11	-2 (1-0)															
				FG	3P	FT	Re	bou	nds	Fo	uls	Ŧ	AS	Τ0	СТ	Blo	cks	+/-	Shooti	ng By Pe	eriod
NO.	Name		Min	M-A	M-A	M-A	OR	DR	тот	PF	FD	IP	AS	10	31	BS	BA	+/-	1st FG%	9-24	37.59
2	Julian Phillips	T	25:55	2-5	0-1	0-0	2	4	6	2	0	4	0	0	2	0	0	0	3PT%	2-8	25.09
13	Olivier Nkamhoua	F	21:24	4-8	0-0	0-0	0	1	1	5	1	8	2	1	0	0	1	0	FT%	8-11	72.79
33	Uros Plavsic	F	11:12	0-1	0-0	0-0	0	3	3	1	0	0	0	2	0	0	0	6	2 nd FG%	12-25	48.09
4	Tyreke Key	G	18:31	0-2	0-2	3-5	0	3	3	1	4	3	1	2	0	0	0	-3	3PT%	1-7	14.39
25	Santiago Vescovi	G	37:09	8-14	3-7	3-7	0	1	1	1	6	22	1	1	2	0	0	7	FT%	10-15	66.79
0	Jonas Aidoo		28:50	4-8	0-1	0-0	6	7	13	1	2	8	2	2	0	3	2	-5	GM FG%	21-49	42.99
5	Zakai Zeigler		28:35	2-9	0-4	9-10	1	0	1	2	5	13	3	2	2	1	1	2	3PT%	3-15	20.09
11	Tobe Awaka		06:18	1-2	0-0	2-2	1	1	2	3	1	4	1	1	0	0	0	1	FT%	18-26	69.29
15	Jahmai Mashack		22:06	0-0	0-0	1-2	1	2	3	0	2	1	3	1	2	0	0	12	Dead	Ball Rebo	ounds: 4
Tear	n				•		0	5	5			0		2							
Tota	ls			21-49	3-15	18-26	11	27	38	16	21	63	13	14	8	4	4	4			

													Te	echn	ical	Foul	s::N	ONE			
Ole N	liss - 59		Re	cord: 8-	5 (0-1)																
				FG	3P	FT	Re	bou	ınds	Fo	uls	ΤD	AS	Τ0	СТ	Blo	cks	+/-	Shooti	ing By Pe	riod
NO.	Name		Min	M-A	M-A	M-A	OR	DR	TOT	PF	FD	IP	AS	10	31	BS	BA	+/-	1st FG%	12-26	46.2%
00	Jayveous McKinnis	F	14:08	2-2	0-0	1-2	2	2	4	1	1	5	0	0	1	1	0	-1	3PT%	4-12	33.3%
3	Myles Burns	F	31:36	1-4	0-1	3-4	0	6	6	4	3	5	1	0	0	0	0	-4	FT%	6-8	75%
4	Jaemyn Brakefield	F	31:21	5-9	4-4	4-6	1	3	4	2	5	18	0	4	0	1	2	-2	2 nd FG%	7-25	28.0%
2	TJ Caldwell	G	16:07	0-2	0-1	1-2	0	2	2	3	1	1	1	1	0	0	0	1	3PT%	4-13	30.8%
11	Matthew Murrell	G	33:43	1-11	1-9	2-2	0	0	0	5	1	5	3	4	1	0	0	-5	FT%	7-10	70%
24	Daeshun Ruffin		14:23	4-9	1-4	0-0	0	2	2	3	2	9	2	1	0	0	1	-4	GM FG%	19-51	37.3%
10	Theo Akwuba		25:33	2-4	0-0	2-2	1	4	5	0	2	6	0	0	2	1	1	-4	3PT%	8-25	32.0%
1	Amaree Abram		16:52	4-9	2-5	0-0	1	0	1	3	1	10	0	2	0	1	0	-1	FT%	13-18	72.2%
12	Malique Ewin		06:42	0-0	0-0	0-0	0	1	1	0	0	0	0	2	0	0	0	3	Dead	Ball Rebo	ounds: 3,
14	Tye Fagan		07:38	0-1	0-1	0-0	0	0	0	0	0	0	0	1	0	0	0	2			
21	Robert Allen		01:57	0-0	0-0	0-0	0	0	0	0	0	0	0	0	0	0	0	-5			
Tear	n						2	1	3			0		0							
Tota	ls			19-51	8-25	13-18	7	21	28	21	16	59	7	15	4	4	4	-4			

Technical Fouls::NONE

	VOLS	OM	Points from	VOLS	OM				
Biggest lead	7 (2 nd 7:52)	10 (1 st 8:24)		15	13	Period b	_	_	,
D		- (- /	Turriovers				1st	2nd	TOT
Best Scoring Run	7(2110 9:12)	7(1 st 8:24)	Paint	30	20	VOLS		0.5	-00
Lead Changes		2	Second Chance	16	8	VOLS	28	35	63
Times Tied		7	Fast Breaks	8	5	ОМ	34	25	59
Time with Lead	12:57	21:59	Bench	26	25	OW	34	23	35

- The Volunteers fell behind by as many as 10 points in the first half and trailed for nearly 22 minutes of game time but were able to secure their first true road win of the season and begin conference play in the win column.
- It marked the second straight season in which Tennessee has erased a double-figure deficit to come from behind and defeat the Rebels. Last season in Knoxville, the Vols came back from down 12 to defeat Ole Miss in overtime, 66-60.
- After the Vols trailed by six points at halftime and had played from behind for almost the entirety of the first half, Tennessee's defense put on the clamps coming out of the break-forcing Ole Miss to misfire on seven of its first eight field goal attempts of the period.
- As a team, Ole Miss shot just 28 percent in the second half, compared to 46 percent in the first half.

Official Basketball Box Score - Final Mississippi State at Tennessee 01/03/23 Thompson-Boling Arena, Knoxville, Tenness 2022-23 Tennessee Men's Basketball Officials: Pat Adams, Joe Lindsay, Courtney Green sissippi State - 53 3P FT Rebounds Fouls
M-A M-A OR DR TOT PF FD FG M-A TP AS TO ST Blocks * FG% 7-23 3PT% 2-11 FT% 6-8 Min NO. Name D.J. Jeffries Tolu Smith F 23:06 F 22:04 2-8 3-6 1-3 3-4 1-3 -30 -28 -14 18.2% 1 4 9 0 2 15 3 1 3 0 0 0 0 3 2 2 0 2 2 2 0 0 0 2 2 0 1 4 0 1 9 1 1 2 0 0 0 dFG% 14-30 46.7% 3PT% 2-7 28.6% FT% 1-9 11.1% 14 Tyler Stevensor F 16:39 7-10 10 Dashawn Davis G 25:32 1-3 -16 -16 -10 -16 Eric Reed, Jr.
Cameron Matthew
Shakeel Moore G 12:31 16:25 16:47 0-2 1-2 1-4 MFG% 21-53 3PT% 4-18 FT% 7-17 13 Will McNair Jr. 15:17 0-3 -9 -15 -10 0 -2 -4 1-2 1-3 3-4 0-0 1-2 2-3 0-2 0-2 1-3 1-2 2 Jamel Horton Jr.12 KeShawn Murphy 0 Kimani Hamilton 08:20 0 0 0 Kimani Hamilton
 Martavious Russell 1-6 10:42 0-0 Isaac Stansbury 0-0 0-0 21-53 4-18 7-17 10 9 19 10 18 53 12 12 8 1 5 -34 Totals

													16	cnn	icai	rou	S: 1V	OINE			
Tenn	essee - 87		Re	cord: 1	2-2 (2-0)															
				FG	3P	FT	Re	bou	ınds	Fo	uls	тп	۸0	то	ОТ	Blo	cks	+/-	Shootin	ng By P	eriod
NO.	Name		Min	M-A	M-A	M-A	OR	DR	TOT	PF	FD	115	~	10	31	BS	BA	-/-	1st FG%	17-27	63.0%
2	Julian Phillips	F	27:08	5-6	1-1	0-0	2	5	7	2	1	11	1	2	0	0	0	29	3PT%	9-14	64.3%
13	Olivier Nkamhoua	F	18:33	5-5	0-0	0-0	0	0	0	0	4	10	2	3	0	0	0	20	FT%	3-3	100%
33	Uros Plavsic	F	15:23	5-5	0-0	0-0	0	3	3	2	0	10	1	1	0	1	0	11	2 nd FG%	19-25	76.0%
4	Tyreke Key	G	20:49	2-5	2-5	0-0	0	3	3	3	0	6	2	2	0	0	0	6	3PT%	3-7	42.9%
25	Santiago Vescovi	G	26:51	4-8	4-8	2-2	0	3	3	1	2	14	2	1	2	0	1	31	FT%	0-0	0%
0	Jonas Aidoo		13:38	1-2	0-0	0-0	1	4	5	3	1	2	4	1	1	1	0	7	GMFG%	36-52	69.2%
5	Zakai Zeigler		23:57	4-7	3-5	0-0	0	4	4	2	1	11	10	2	3	0	0	24	3PT%	12-21	57.1%
30	Josiah-Jordan James		16:51	3-5	2-2	0-0	0	0	0	1	0	8	4	0	1	0	0	14	FT%	3-3	100.0%
15	Jahmai Mashack		17:20	2-2	0-0	0-0	1	1	2	3	0	4	2	2	0	1	0	6	Dead B	all Rebo	unds: 0,
11	Tobe Awaka		15:52	4-5	0-0	1-1	3	3	6	1	1	9	0	1	0	0	0	14			
31	Isaiah Sulack		01:49	0-1	0-0	0-0	0	0	0	0	0	0	0	0	0	0	0	4			
35	Colin Coyne		01:49	1-1	0-0	0-0	0	1	1	0	0	2	0	0	0	2	0	4			
Toor						_	_	^	^	-		_		_		_		\neg			

36-52 12-21 3-3 7 27 34 18 10 87 28 15 7 5 1 34

	MSST	TENN			
			Points from	MSST	TEN
		36 (2 nd 8:38)	Turnovers	13	20
Best Scoring Run	8 (2 nd 19:18)	16 (1 st 15:34)	Paint	20	42
Lead Changes		0	Second Chance	3	9
Times Tied		0	Fast Breaks	8	6
Time with Lead	00:00	39:38	Bench	21	36

Points from	MSST	TENN		Period b	y Pe	riod S	coring
Turnovers	13	20			1st	2nd	TOT
Paint	20	42					
Second Chance	3	9		MSST	22	31	53
Fast Breaks	8	6		TENIN	46	41	87
Bench	21	36	TENN	IENN	46	41	87
				•			

Technical Fouls: NONE

- Tennessee recorded the fourth-highest field-goal percentage in program history, shooting 69.2 percent in the 34-point triumph—the largest margin of victory in the history of the 133-game series. The Vols connected on 76 percent of their field-goal attempts in the second half.
- Vols sophomore Zakai Zeigler recorded his first career double-double (11 points, 10 assists).

Tenn	essee - 85		Re	cord: 13	-2 (3-0)													
				FG	3P	FT	Re	bou	nds	Fo	uls	TP	۸.	то	ет	Blo	cks	+/-
NO.	Name		Min	M-A	M-A	M-A	OR	DR	TOT	PF	FD	IP	AS	10	31	BS	BA	+/-
2	Julian Phillips	F	24:39	3-4	1-1	1-2	0	1	1	2	1	8	1	0	1	0	0	27
13	Olivier Nkamhoua	F	22:35	10-10	1-1	0-0	4	6	10	0	0	21	0	2	1	0	0	29
33	Uros Plavsic	F	14:50	3-5	0-0	0-0	4	4	8	2	2	6	0	1	0	0	1	4
4	Tyreke Key	G	25:21	1-7	1-4	0-0	1	3	4	3	2	3	2	2	0	0	0	23
25	Santiago Vescovi	G	23:05	5-9	2-4	0-0	0	4	4	3	2	12	4	0	2	0	1	26
0	Jonas Aidoo		19:41	6-9	2-3	1-2	1	2	3	1	1	15	1	2	1	2	0	23
5	Zakai Zeigler		19:10	1-5	1-2	0-0	0	3	3	3	1	3	8	2	4	0	1	24
15	Jahmai Mashack		16:17	0-6	0-2	0-0	1	2	3	2	0	0	0	2	4	1	2	12
30	Josiah-Jordan James		17:31	4-9	2-5	2-2	1	2	3	0	1	12	2	1	0	0	0	27
11	Tobe Awaka		10:55	2-4	0-0	1-1	4	2	6	2	1	5	1	1	0	0	0	20
1	B.J. Edwards		03:34	0-0	0-0	0-0	0	1	1	0	0	0	0	0	0	0	0	3
31	Isaiah Sulack		01:11	0-0	0-0	0-0	1	0	1	0	0	0	0	1	0	0	0	-2
35	Colin Coyne		01:11	0-0	0-0	0-0	0	0	0	0	0	0	0	0	0	0	0	-1
Tear	n						1	0	1			0		0				
Tota	le			35-68	10-22	5.7	18	30	48	18	11	85	10	1/	13	3	5	43

/_		Shooti	ng By Pe	riod
-	1 st	FG%	17-28	60.7%
7	il	3PT%	5-8	62.5%
9		FT%	4-5	80%
ŀ	2 nd	FG%	18-40	45.0%
3		3PT%	5-14	35.7%
6		FT%	1-2	50%
3	GN	IFG%	35-68	51.5%
4		3PT%	10-22	45.5%
2		FT%	5-7	71.4%
7		Dead	Ball Rebo	unds: 0, 0
_				

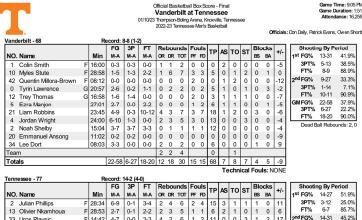
													Te	echn	ical	Foul	s::N	ONE
South	Carolina - 42		Re	cord: 7-	8 (0-2)													
				FG	3P	FT	Re	bou	ınds	Fo	uls	ΤP	AS	то	ет	Blo	cks	+/-
NO.	Name		Min	M-A	M-A	M-A	OR	DR	TOT	PF	FD	11	АЗ	10	31	BS	BA	+/-
10	Hayden Brown	F	19:53	2-3	0-1	2-2	0	2	2	4	3	6	1	1	2	1	0	-22
23	Gregory "GG" Jackson II	F	21:40	0-8	0-4	0-0	0	1	1	1	1	0	0	4	0	0	0	-33
31	Benjamin Bosmans- Verdonk	F	14:37	0-1	0-0	0-0	1	1	2	3	0	0	0	0	0	0	0	-18
2	Chico Carter, Jr.	G	31:20	1-5	1-5	2-2	0	3	3	1	3	5	1	4	2	1	0	-29
5	Meechie Johnson	G	31:42	6-16	1-9	6-6	0	2	2	0	5	19	1	5	2	0	0	-37
33	Josh Gray		16:07	1-3	0-0	0-0	5	0	5	1	1	2	0	1	2	0	0	-23
12	Zachary Davis		13:25	0-2	0-1	0-0	0	2	2	0	0	0	2	0	1	2	1	-12
1	Jacobi Wright		25:51	1-4	1-3	4-4	0	0	0	0	3	7	0	1	0	0	0	-28
4	Tre-Vaughn Minott		05:00	0-0	0-0	0-1	0	1	1	0	1	0	0	0	0	1	0	2
30	Daniel Hankins-Sanford		08:50	1-3	1-1	0-0	0	1	1	1	1	3	0	0	1	0	2	-3
44	Ford Cooper Jr.		09:29	0-3	0-2	0-0	0	0	0	0	0	0	0	1	0	0	0	-12
21	Ja'Von Benson		02:06	0-0	0-0	0-0	0	0	0	0	0	0	0	0	0	0	0	0
Tear	n						1	1	2			0		1				
Tota	ls			12-48	4-26	14-15	7	14	21	11	18	42	5	18	10	5	3	-43
										_			T		:1	F	NI	ONE

Shooti	ng By Pe	riod
1st FG%	7-27	25.9%
3PT%	1-13	7.7%
FT%	6-6	100%
2 nd FG%	5-21	23.8%
3PT%	3-13	23.1%
FT%	8-9	88.9%
GM FG%	12-48	25.0%
3PT%	4-26	15.4%
FT%	14-15	93.3%

Dead	Ball	Reb	ound	s:	0,

	TEN	USC							
			Points from	TEN	USC	Period	by P	eriod S	corina
Biggest lead	45 (2 nd 1:24)	0 (1 st 20:00)	Turnovers	20	4		1st	2nd	TOT
Best Scoring Run	15(2 nd 9:33)	5(2 nd 4:47)	Paint	36	16				
Lead Changes	C)	Second Chance	20	2	TEN	43	42	85
Times Tied	C		Fast Breaks	8	6	usc	21	21	42
Time with Lead	39:14	00:00	Bench	35	12	USC	21	21	42

- The Vols' 43-point margin of victory marked the third-largest margin of victory in a road game in program history and largest since Feb. 8, 1965. It's also tied for the fourth-largest win over an SEC team in program history.
- Olivier Nkamhoua led the Vols in scoring and rebounding and tallied his third career double-double, posting a 21-point, 10-rebound effort. Nkamhoua's 21 points came by way of 10-for-10 shooting from the field, which tied a program record for field goal makes without a miss in a single game.



Tenr	iessee - //		ĸ	ecord: '	14-2 (4	HO)													
				FG	3P	FT	Re	bou	ınds	Fo	uls	TD	40	то	ет	Blo	cks	+/-	ΙГ
NO.	. Name		Min	M-A	M-A	M-A	OR	DR	TOT	PF	FD	115	AS	10	31	BS	ВА	T/-	1
2	Julian Phillips	F	28:34	6-9	0-1	3-4	2	4	6	2	4	15	3	1	1	1	0	11	П
13	Olivier Nkamhoua	F	28:53	2-7	0-1	2-2	2	3	5	1	1	6	2	1	0	1	0	6	ıL
33	Uros Plavsic	F	14:42	4-7	0-0	3-3	4	2	6	1	2	11	0	0	3	1	2	17	2
4	Tyreke Key	G	24:28	3-8	2-4	0-0	2	0	2	0	2	8	2	1	0	1	0	13	П
25	Santiago Vescovi	G	26:28	6-9	3-6	0-0	0	6	6	3	2	15	3	1	0	0	0	12	П
0	Jonas Aidoo		21:37	3-5	0-1	2-2	0	2	2	3	1	8	1	1	0	1	1	0	ľ
11	Tobe Awaka		01:56	0-0	0-0	0-0	0	0	0	0	0	0	0	0	0	0	0	5	П
5	Zakai Zeigler		31:46	2-5	1-2	2-2	0	4	4	3	2	7	9	3	0	0	1	-1	L
15	Jahmai Mashack		05:28	0-1	0-0	0-0	2	0	2	1	0	0	0	1	0	0	0	-10	
30	Josiah-Jordan James		16:08	2-7	1-6	2-2	0	1	1	1	1	7	0	0	0	0	0	-8	
Tea	m						0	2	2			0		2					
Tot	als			28-58	7-21	14-15	12	24	36	15	15	77	20	11	4	5	4	9	
_							_			_		_	Ta	alan	inal	Eard	la. N	ONIE	

l ⊏ः	Shootir	ng By Po	eriod
1 st	FG%	14-27	51.9%
11	3PT%	3-12	25.0%
Ш	FT%	6-7	85.7%
2 nd	FG%	14-31	45.2%
	3PT%	4-9	44.4%
	FT%	8-8	100%
GM	FG%	28-58	48.3%
Ш	3PT%	7-21	33.3%
Ⅱ	FT%	14-15	93.3%
_	Dead B	all Rebo	unds: 1, 0
l			

						recillica	rou	15. 140	INE
	VANDY	TENN	Points from	VANDY	TENN	Dealer die	. D	110	
Biggest lead	2 (1 st 0:00)	17 (2 nd 4:29)	Turnovers	15	10	Period b	_	2nd	
Best Scoring Run	7 (1 st 0:00)	9 (1 st 9:11)		30	34		100		
Lead Changes		2	Second Chance	19	8	VANDY	39	29	68
Times Tied		3	Fast Breaks	4	6	TENN	37	40	77
Time with Lead	00:51	37:28	Bench	55	22	IENN	3/	40	//

- Tennessee has now won 11 consecutive games against Vanderbilt, matching UT's longest win-streak in series history (1943-49)
- The Dores held a 39-37 lead going into halftime, just the second time this year the Vols trailed at
- The Vols responded out of the half with urgency, rattling off a quick nine-point run.

BOX SCORES

Official Basketball Box Score - Fina **Kentucky at Tennessee** 01/14/23 Thompson-Boling Arena, Knoxville, Te 2022-23 Tennessee Men's Basketbal

Game Time: 12:04 PM Game Duration: 2:22

Tennessee at LSU 01/21/23 Ma

						2022	23 11	al II Rasa	900 IV	CIIO	Dasne	ALUGIII				Offic	ials: T	erry Oglesby, P	at Adams,	Chuck Jor
Kentı	ucky - 63	R	ecord:	11-6 (2	2-3)															
			FG	3P	FT	Re	bou	ınds	Fo	uls	ΤD	100	то	ет	Blo	cks	+/-	Shootin	ıg By Pe	eriod
NO.	Name	Min	M-A	M-A	M-A	OR	DR	TOT	PF	FD	IIP	۳۵	10	31	BS	BA	-/-	1st FG%	11-30	36.7%
0	Jacob Toppin	F 32:45	1-5	0-0	3-5	2	6	8	1	5	5	5	3	0	0	0	10	3PT%	3-10	30.0%
24	Chris Livingston	F 17:53	2-5	0-0	2-2	1	3	4	2	1	6	0	1	1	1	1	-5	FT%	8-9	88.9%
34	Oscar Tshiebwe	F 39:05	6-12	0-0	3-4	4	9	13	3	4	15	1	0	1	0	1	7	2 nd FG%	7-21	33.3%
1	CJ Fredrick	36:51	4-11	3-9	2-2	0	2	2	1	3	13	1	2	0	0	0	8	3PT%	2-6	33.3%
22	Cason Wallace	3 22:27	0-3	0-1	0-0	0	3	3	4	1	0	6	5	2	0	0	6	FT%	14-16	87.5%
12	Antonio Reeves	30:12	4-10	2-6	8-8	0	4	4	3	7	18	1	4	0	0	0	13	GM FG%	18-51	35.3%
3	Adou Thiero	12:37	0-3	0-0	4-4	0	0	0	3	3	4	0	2	2	0	1	-1	3PT% FT%	5-16	31.3% 88.0%
55	Lance Ware	07:15	1-1	0-0	0-0	1	2	3	1	0	2	0	1	0	0	0	-3		22-25	
33	Ugonna Onyenso	00:55	0-1	0-0	0-0	2	0	2	0	0	0	0	0	0	0	0	0	Dead B	all Rebo	unds: 0, 2
Tear	m					3	1	4			0		1							
Tota	als		18-51	5-16	22-25	13	30	43	18	24	63	14	19	6	1	3	7			

															loai	. 00	13. 1	OIVE			
Tenr	essee - 56		R	cord:	14-3 (4	-1)															
				FG	3P	FT	Re	bou	ınds	Fo	uls	ΤD	40	то	СТ	Blo	cks	+/-	Shootii	ng By Pe	eriod
NO.	Name		Min	M-A	M-A	M-A	OR	DR	TOT	PF	FD	1	^3	ייון	31	BS	BA	+/-	1st FG%	11-25	44.0%
2	Julian Phillips	F	17:58	1-2	0-0	0-0	1	2	3	4	1	2	0	2	0	1	0	8	3PT%	2-9	22.2%
13	Olivier Nkamhoua	F	13:31	1-3	0-1	0-1	0	2	2	3	1	2	1	2	1	0	0	-9	FT%	2-3	66.7%
33	Uros Plavsic	F	25:23	9-11	0-0	1-2	2	1	3	5	2	19	1	1	0	1	0	13	2nd FG%	12-32	37.5%
4	Tyreke Key	G	31:27	2-6	1-4	2-2	0	1	1	2	4	7	2	0	1	0	0	-10	3PT%	1-12	8.3%
25	Santiago Vescovi	G	32:19	4-13	1-6	4-5	0	1	1	3	7	13	1	1	4	0	1	-1	FT%	5-7	71.4%
0	Jonas Aidoo		13:58	0-1	0-1	0-0	0	4	4	0	0	0	1	1	0	1	0	-15	GM FG%	23-57	40.4%
5	Zakai Zeigler		27:07	3-12	0-3	0-0	0	0	0	4	1	6	7	2	1	0	0	-8	3PT%	3-21	14.3%
30	Josiah-Jordan James		27:33	2-8	1-6	0-0	0	5	5	2	2	5	4	1	0	0	0	-5	FT%	7-10	70.0%
15	Jahmai Mashack		04:45	0-0	0-0	0-0	0	1	1	1	0	0	0	0	0	0	0	-8	Dead B	all Rebou	unds: 1, 4
11	Tobe Awaka		05:59	1-1	0-0	0-0	0	1	1	0	0	2	0	0	0	0	0	0			
Tea	m						1	1	2			0		1				\Box			
Tota	als			23-57	3-21	7-10	4	19	23	24	18	56	17	11	7	3	1	-7			
							_			_			Te	echn	ical	Fou	ls: N	ONE			

						i commo		13.140	140
	CATS	TENN	Points from	CATS	TENN	Period b	D.	-110	
Biggest lead	9 (2 nd 18:04)	0 (4 St 47 05)				Period I	y Pe	rioa S	coring
				11	18		1st	2nd	тот І
Best Scoring Run	10 (1 st 12:23)	8 (1 st 17:25)	Paint	18	36				
Lead Changes	10	3	Second Chance	12	4	CATS	33	30	63
Times Tied	8	3	Fast Breaks	7	2	TENN	26	30	56
Time with Lead	25:37	11:38	Bench	24	13	IENN	Zn.	30	ac

- UK capitalized on strong rebounding, besting the Vols 43-23 on the boards. Despite being outrebounded, Tennessee found its offensive stride in the paint, doubling up the Wildcats, 36-18, in that category.
- Tennessee senior Uros Plavsic answered the bell in the post, dropping a career-high 19 points on 9-of-11 shooting. He did so largely battling Kentucky big Oscar Tshiebwe, a physical matchup on both ends of the floor that lasted the duration of the game.
- During a halftime ceremony, Tennessee legend Chris Lofton (2004-08) became the fifth Vol ever to have his jersey retired.

	NC	ДД
	Tenne	essee - 77
	NO.	Name
	2	Julian Phil
l	13	Olivier Nka
ı	5	Zakai Zeig

Tenne	essee - 77		Re	cord: 16	-3 (6-1)													
				FG	3P	FT	Re	bou	nds	Fo	uls	TP	۸.	то	ст	Blo	cks	+/-
NO.	Name		Min	M-A	M-A	M-A	OR	DR	TOT	PF	FD	IP	AS	10	31	BS	BA	+/-
2	Julian Phillips	F	23:10	2-6	2-3	4-4	1	3	4	4	3	10	1	1	2	0	0	15
13	Olivier Nkamhoua	F	16:47	1-4	0-1	0-0	1	2	3	4	1	2	0	1	0	1	0	-10
5	Zakai Zeigler	G	37:15	5-12	2-8	0-0	0	2	2	0	2	12	10	1	2	2	0	27
25	Santiago Vescovi	G	30:58	2-7	2-7	0-0	0	2	2	0	1	6	3	0	0	0	0	22
30	Josiah-Jordan James	G	30:45	9-16	4-6	0-0	2	5	7	3	3	22	1	2	3	0	0	22
0	Jonas Aidoo		20:07	3-5	0-1	2-2	5	2	7	2	2	8	0	1	0	1	0	26
4	Tyreke Key		17:44	4-10	2-5	0-0	4	3	7	0	2	10	0	0	1	0	0	4
11	Tobe Awaka		12:21	2-3	0-0	0-0	0	0	0	3	0	4	0	0	0	0	0	4
15	Jahmai Mashack		10:53	1-2	0-1	1-2	1	1	2	1	2	3	0	0	0	0	0	-5
Tear	n						0	0	0			0		2				
Tota	ls			29-65	12-32	7-8	14	20	34	17	16	77	15	8	8	4	0	21
													T	echr	ical	Fou	ls::N	ONE

	Shooti	ng By Pe	riod
	1st FG%	13-33	39.4%
	3PT%	8-19	42.1%
)	FT%	5-6	83.3%
	2 nd FG%	16-32	50.0%
	3PT%	4-13	30.8%
:	FT%	2-2	100%
	GM FG%	29-65	44.6%
	3PT%	12-32	37.5%
	FT%	7-8	87.5%
	Dead	Ball Rebo	unds: 1, 0
П			

													- 10	ecnn	icai	rou	IS:.IV	OINE			
LSU -	56		Re	cord: 12	-7 (1-6	i)															
				FG	3P	FT	Re	ebou	ınds	Fo	uls	TD	46	то	СТ	Blo	cks		Shooti	ng By P	eri
NO.	Name		Min	M-A	M-A	M-A	OR	DR	TOT	PF	FD	IP	AS	10	31	BS	ВА	+/-	1 st FG%	8-22	
12	KJ Williams	F	28:58	7-16	2-6	0-1	1	3	4	2	3	16	0	1	0	0	0	-21	3PT%	2-14	
20	Derek Fountain	F	20:22	2-3	0-0	2-2	2	1	3	3	3	6	0	3	0	0	1	-8	FT%	4-5	
1	Cam Hayes	G	26:14	1-5	1-5	0-0	0	3	3	2	2	3	4	0	0	0	0	-9	2 nd FG%	13-22	
11	Justice Williams	G	35:06	1-3	1-1	2-2	0	2	2	0	1	5	4	2	1	0	1	-14	3PT%	2-2	1
44	Adam Miller	G	28:53	1-5	0-3	1-1	0	2	2	3	1	3	0	6	0	0	1	-18	FT%	6-12	
0	Trae Hannibal		24:52	5-6	0-0	0-0	0	3	3	4	0	10	0	4	1	0	1	-15	GM FG%	21-44	
13	Jalen Reed		22:01	3-5	0-1	3-7	2	3	5	1	4	9	0	3	0	0	0	-19	3PT%	4-16	
4	Kendal Coleman		09:42	1-1	0-0	2-4	1	1	2	1	3	4	0	0	0	0	0	0	FT%	10-17	
34	Shawn Phillips Jr.		03:52	0-0	0-0	0-0	0	0	0	0	0	0	0	0	0	0	0	-1	Dead	Ball Reb	our
Tear	n			•	•	•	1	4	5			0		0							
Tota	ls			21-44	4-16	10-17	7	22	29	16	17	56	8	19	2	0	4	-21			
													т.	aahn	iool	Eau	InN	ONE			

							Tec	hnical	Fouls::	NOI
1	TEN	LSU		TEN	LSU	Period	hy P	erind S	Scoring	ſ
Biggest lead	27 (2 nd 11:38)	2 (1 st 19:20)	Turnovers	33	7		1st	2nd	TOT	Í
Best Scoring Run	10(1st 1:20)	6(2 nd 9:32)	Paint	30	32	TEA.	-00			ı
Lead Changes	5		Second Chance	20	12	TEN	39	38	77	ı
Times Tied	0		Fast Breaks	10	1	LSU	22	34	56	1
Time with Lead	36:59	02:21	Bench	25	23	LSU	22	34	36	ı

- Tennessee scored 33 points off of turnovers, while LSU had just seven.
- Tennessee made a total of 13 shots in the first half—eight of which were 3-point baskets.
- The win at LSU's Pete Maravich Assembly Center marked Tennessee's first win in Baton Rouge since 2015. The Vols had previously lost four straight games at LSU.
- · For the first time all season, Tennessee trotted out a small-ball starting lineup of Zakai Zeigler, Santiago Vescovi, Julian Phillips, Josiah-Jordan James and Olivier Nkamhoua.
- Zeigler, the SEC's assists leader in conference play, compiled a 12-point, 10-assist performance while making his second consecutive start.

VC44

NO. Name

 Julian Phillips
 Olivier Nkamhoua 33 Uros Playsic

5 Zakai Zeigler 30 Josiah-Jordan James 0 Jonas Aidoo 11 Tobe Awaka

15 Jahmai Mashack

Tennessee at Mississippi St.

Rebounds Fouls
OR DR TOT PF FD

TP AS TO ST

Technical Fouls: NONE

Shoo	oting By Pe	eriod
1 st FG%	8-25	32.0%
3PT9	6 2-15	13.3%
FT%	5-5	100%
2 nd FG%	15-26	57.7%
3PT9	6 8-9	88.9%
FT%	9-10	90%
GM FG%	23-51	45.1%
3PT%	6 10-24	41.7%
FT%	14-15	93.3%
-	14-15 ad Ball Rebo	

													Te	echn	ical	Fou	ls::N	ONE			
Missi	ssippi St 59		Re	cord: 12	-6 (1-5)															
				FG	3P	FT	Re	bou	nds	Fo	uls	ΤP	40	то	СТ	Blo	cks	+/-	Shooti	ng By Pe	eriod
NO.	Name		Min	M-A	M-A	M-A	OR	DR	тот	PF	FD	IP	AS	10	31	BS	BA	+/-	1st FG%	8-26	30.8%
0	D.J. Jeffries	F	30:00	3-6	2-2	1-2	1	3	4	3	2	9	0	2	3	0	2	-12	3PT%	1-8	12.5%
1	Tolu Smith	F	29:29	4-11	0-0	3-6	8	2	10	1	5	11	0	3	0	2	2	-17	FT%	6-11	54.5%
4	Cameron Matthews	F	36:23	1-6	0-3	1-2	2	5	7	4	1	3	2	0	2	0	1	-12	2 nd FG%	11-31	35.5%
10	Dashawn Davis	G	36:00	3-10	2-6	1-2	0	2	2	2	3	9	5	3	2	0	3	-9	3PT%	6-18	33.3%
11	Eric Reed, Jr.	G	11:36	3-7	1-5	0-0	1	0	1	3	0	7	0	0	0	0	0	0	FT%	8-11	72.7%
3	Shakeel Moore		28:30	5-13	2-7	8-8	1	1	2	1	5	20	2	1	3	0	1	-11	GM FG%	19-57	33.3%
14	Tyler Stevenson		04:18	0-1	0-0	0-0	0	0	0	1	0	0	0	0	0	0	0	4	3PT%	7-26	26.9%
13	Will McNair Jr.		10:31	0-1	0-1	0-2	0	2	2	0	2	0	0	0	0	0	0	6	FT%	14-22	63.6%
30	Shawn Jones, Jr.		11:09	0-1	0-1	0-0	0	0	0	2	0	0	0	0	0	1	0	2	Dead	Ball Rebo	ounds: 4, 0
5	Kimani Hamilton		02:04	0-1	0-1	0-0	0	0	0	0	0	0	0	0	0	0	0	-6			
Tear	n						1	2	3			0		1							
Tota	ls			19-57	7-26	14-22	14	17	31	17	18	59	9	10	10	3	9	-11			

	TEN	MSU							
Biggest lead	in conditions		Points from	TEN	MSU	Period	by Pe	eriod S	coring
biggest lead	12 (2 nd 1:33)	9 (15 6:48)	Turnovers	13	20		1st	2nd	TOT
Best Scoring Run	8(2 nd 14:30)	7(1st 13:07)	Paint	22	24				
Lead Changes	7		Second Chance	11	11	TEN	23	47	70
Times Tied	8		Fast Breaks	4	7	MSU	23	36	59
Time with Lead	12:54	18:17	Bench	6	20	WISU	23	30	59
	•						•	•	

M-A 6-12 2-3 1-4 M-A 2-4 1-1

0-0

4-10 3-7 0-0 0-0 6-6 0-0 0-0 2-3 1 5 6 0 4 4 1 3 4 0 1 1

0-2 0-0

4-4 2-2 0-0 5 6 11 1 8 9 1 1 2

Min

37:56 27:26 20:49

G 40:00 7-14 G 33:31 5-12 17:27 1-1 10:12 1-1

12:39

- Tennessee was playing without two starters—Santiago Vescovi (injury) and Tyreke Key (illness).
- Making his first start since November, Zakai Zeigler posted a career-high 24 points—16 of which came in the second half—along with a career-high-tying six rebounds and four assists in a career-high 40 minutes.
- Despite making just five of its first 20 shot attempts to start the game and not holding a lead in the first half, Tennessee was able to knot the game up at 23 at halftime thanks to a 13-4 run to end the half.
- As a team, Tennessee was 8-for-9 from 3-point range in the second half.
- Zeigler became the first Vol to play 40 minutes in a regulation game since Jordan Bowden did so in a win at Missouri on Jan. 7, 2020.
- Shakeel Moore led MSU with 20 points.

NC44

Official Basketball Box Score - Final Georgia at Tennessee 01/25/23 Thompson-Boling Arena, Knoxville, Ter 2022-23 Tennessee Basketball

Game Time: 7:01 PM Game Duration: 1:52 Attendance: 19,802

Georg	ia - 41		Rei	cord: 13	-7 (3-4	,												Offici
	,			FG	3P	FT	Re	bou	nds	Fo	uls	ΤP	AS	τ0	0 T	Blo	cks	,
NO.	Name		Min	M-A	M-A	M-A	OR	DR	тот	PF	FD	IP	AS	10	51	BS	BA	+/-
12	Matthew-Alexander Moncrieffe	F	22:16	3-6	0-0	0-0	2	6	8	3	1	6	1	2	0	0	0	-14
5	Frank Anselem	С	15:57	1-5	0-0	0-0	3	4	7	2	1	2	0	0	1	0	1	-7
0	Terry Roberts	G	31:55	5-15	1-5	0-0	1	4	5	0	3	11	2	5	1	0	0	-19
3	Kario Oquendo	G	22:49	1-6	0-2	2-4	0	0	0	1	2	4	0	3	1	0	1	-25
11	Justin Hill	G	26:27	2-7	1-3	3-4	2	1	3	2	2	8	3	5	2	0	1	-21
4	Jusaun Holt		20:32	0-2	0-2	0-0	1	4	5	4	0	0	0	2	0	0	0	-19
23	Braelen Bridges		15:54	1-2	0-0	0-1	1	2	3	1	2	2	0	0	0	0	0	-21
1	Jabri Abdur-Rahim		26:27	3-9	2-7	0-2	0	4	4	3	2	8	0	1	0	2	0	-7
10	Jaxon Etter		09:01	0-2	0-2	0-0	0	1	1	0	0	0	0	1	0	0	0	-4
15	Jailyn Ingram		01:48	0-1	0-1	0-0	0	0	0	0	0	0	0	0	0	0	0	-5
13	Mardrez McBride		06:54	0-0	0-0	0-1	0	0	0	0	1	0	0	0	0	0	0	-3
Tear	n				•	•	1	2	3			0		1				
Tota	ls			16-55	4-22	5-12	11	28	39	16	14	41	6	20	5	2	3	-29
										•			Т	echr	ical	Fou	ls::N	ONE

Н		Shooti	ng By Pe	eriod
Н	1 st	FG%	9-28	32.1%
1		3PT%	3-11	27.3%
Т		FT%	1-2	50%
Н	2 nd	FG%	7-27	25.9%
		3PT%	1-11	9.1%
4		FT%	4-10	40%
	GM	FG%	16-55	29.1%
4		3PT%	4-22	18.2%
L		FT%	5-12	41.7%
Ł		Dead	Ball Rebo	unds: 2, 1
ш				

enne	essee - 70	Re	cord: 17	-3 (7-1)													
			FG	3P	FT	Re	bou	ınds	Fo	uls	TP	۸0	то	ст	Blo	cks	+/-	
١٥.	Name	Min	M-A	M-A	M-A	OR	DR	TOT	PF	FD	11-	АЗ	10	31	BS	BA	+/-	
2	Julian Phillips F	22:05	0-7	0-2	5-7	0	1	1	0	4	5	6	2	1	0	1	6	
13	Olivier Nkamhoua F	22:39	4-7	0-2	0-0	1	5	6	3	0	8	0	1	1	2	0	16	
5	Zakai Zeigler G	23:05	4-8	3-7	0-0	0	2	2	3	0	11	7	0	4	0	0	18	
25	Santiago Vescovi G	29:05	3-4	2-3	0-0	0	7	7	3	2	8	4	2	5	0	0	29	
30	Josiah-Jordan James G	20:10	2-9	0-5	2-2	2	5	7	0	2	6	0	1	0	0	0	14	
0	Jonas Aidoo	17:46	3-7	0-0	0-2	3	3	6	1	1	6	0	1	0	0	0	17	
4	Tyreke Key	28:22	2-7	1-2	0-0	1	1	2	0	1	5	0	0	0	0	1	23	
33	Uros Plavsic	13:09	3-5	0-0	1-4	2	4	6	2	3	7	2	2	0	1	0	18	
11	Tobe Awaka	12:28	3-3	0-0	4-4	0	3	3	1	3	10	0	0	0	0	0	1	
15	Jahmai Mashack	09:14	2-5	0-0	0-0	1	1	2	1	0	4	0	0	1	0	0	2	
1	B I Edwards	01:57	0-0	0-0	0-0	n	Λ	Λ	n	Λ	0	0	0	Λ	0	Λ	1	

311	oou	ilg by P	eriou
1 st FG	%	13-30	43.3%
3P	T%	4-15	26.7%
FT	%	5-6	83.3%
2 nd FG	%	13-32	40.6%
3P	T%	2-6	33.3%
FT	%	7-13	53.8%
GM FG	%	26-62	41.9%
3P	T%	6-21	28.6%
FT	%	12-19	63.2%
D	ead	Ball Rebo	ounds: 4, 0

26-62 6-21 12-19 10 33 43 14 16 70 19 9 12 3 2 29

	UGA	TENN							
			Points from	UGA	TENN	Period b	w Da	rind S	coring
Biggest lead	T(1 10:00) 01 (E 1:E0)		Turnovers	4	25	i criou L	1st	2nd	TOT
Best Scoring Run	4(1st 19:05)	12(2 nd 8:40)	Paint	18	36				
Lead Changes		1	Second Chance	5	6	UGA	22	19	41
Times Tied		1	Fast Breaks	10	4	TENN	35	35	70
Time with Lead	03:37	35:35	Bench	10	32	IEMM	35	35	70

- Tennessee ramped up its defensive intensity as the game progressed, with Georgia scoring 17 points in the first 9:10 of play and only 13 points in next 22:55.
- UT tallied 25 points off Georgia's 20 total turnovers.
- Tennessee held an opponent to less than 50 points for the 10th time on the season, forcing Georgia to miss 20 of its 27 field goal attempts in the second half.
- Terry Roberts was the only Bulldog to score in double figures, tallying 11 points.

BOX SCORES

Official Basketball Box Score - Final **Texas at Tennessee** 01/28/23 Thompson-Boling Arena, Kroxville, Ten 2022-23 Tennessee Men's Basketball

Game Time: 6:10 PM Game Duration: 2:06 Attendance: 21 678

Officials: Joe Lindsay, Tony Greene, Patrick Evan FG 3P M-A M-A FT Rebounds Fouls M-A OR DR TOT PF FD 3hooting By P FG% 11-28 3PT% 2-10 FT% 4-6 TP AS TO ST Min NO. Name Min M-A M-A F 19:19 3-6 0-1 F 28:20 1-3 0-1 F 10:45 0-0 0-0 G 31:25 2-6 1-3 G 32:41 4-12 1-6 19:00 3-8 0-0 15:57 3-4 1-1 31:15 8-16 3-9 11:18 2-4 1-3 M-A OR DR TOT
0-0 0 2 2
0-0 0 4 4
1-2 0 0 0
2-2 2 2 4
2-2 1 3 4
1-2 3 2 5
4-5 1 0 1
2-4 0 0 0 0 Timmy Allen 1 Dylan Disu 23 Dillon Mitchell F 19:19 F 28:20 F 10:45 4 0 3 2 0 1 1 2 4 3 1 1 4 2 4 4 1 0 20.0% 66.7% 48.4% 35.7% 72.7% dFG% 15-31 4 Tyrese Hunter
5 Marcus Carr
32 Christian Bishop
30 Brock Cunningham
10 Sir'Jabari Rice 3PT% 5-14 FT% 8-11 G 31:25 G 32:41 19:00 15:57 GMFG% 26-59 3PT% 7-24 FT% 12-17 44.1% 29.2% 70.6% 2 Arterio Morris Team 1 Totals 26-59 7-24 12-17 8 15 23 22 15 71 17 9 6 1 1 -11

													ıе	cnn	cai	Foul	s: N	JNE			
Tenr	essee - 82		Re	cord: 1	18-3																
		Т		FG	3P	FT	Re	bou	ınds	Fo	uls	TD	40	то	ет	Blo	cks	+/-	Shootii	ng By Pe	eriod
NO.	Name	1	Min	M-A	M-A	M-A	OR	DR	TOT	PF	FD	112	^3	١٠٠	31	BS	BA	-/-	1st FG%	15-30	50.0%
2	Julian Phillips	F2	6:10	2-4	0-1	0-0	1	1	2	3	0	4	1	1	0	0	1	14	3PT%	3-8	37.5%
13	Olivier Nkamhoua	F3	3:03	12-15	0-0	3-4	2	6	8	2	5	27	3	1	0	1	0	16	FT%	7-11	63.6%
5	Zakai Zeigler	G 3	7:05	7-10	3-6	5-5	0	3	3	0	4	22	10	3	2	0	0	7	2nd FG%	15-24	62.5%
25	Santiago Vescovi	G 3	5:27	3-7	2-5	4-4	1	7	8	5	5	12	1	1	0	0	0	18	3PT%		27.3%
30	Josiah-Jordan James	G 2	9:00	5-11	1-4	3-4	2	5	7	2	4	14	2	2	1	0	0	2	FT%	9-12	75%
4	Tyreke Key	1	6:59	0-3	0-2	1-2	0	1	1	1	2	1	0	1	0	0	0	-4	GM FG%	30-54	55.6%
33	Uros Plavsic	0	5:56	0-1	0-0	0-4	3	0	3	1	2	0	0	0	0	0	0	4	3PT%		31.6%
0	Jonas Aidoo	0	6:50	0-2	0-1	0-0	0	0	0	1	0	0	2	0	0	0	0	-3	FT%	16-23	69.6%
11	Tobe Awaka	0.	2:55	1-1	0-0	0-0	1	1	2	0	0	2	0	0	0	0	0	4	Dead B	Ball Rebo	unds: 4,
15	Jahmai Mashack	0	6:35	0-0	0-0	0-0	0	1	1	1	0	0	0	1	1	0	0	-3			
Tea	m						1	2	3			0		0							
Tot	als			30-54	6-19	16-23	11	27	38	16	22	82	19	10	4	1	1	11			

Technical	Foul	s: Ve	escovi	2 nd	12:28

	TEXAS	TENN	Points from	TEXAS	TENNI		_		-
Biggest lead	a et	an in pd in max		IEAAS	I CIVIN	Period by	y Per	iod S	coring
		22 (2 nd 13:50)	Turnovers	14	11		1st	2nd	TOT
Best Scoring Run	6 (2 nd 11:28)	9 (1 st 7:15)	Paint	28	40				
Lead Changes		5	Second Chance	8	15	TEXAS	28	43	71
Times Tied		1	Fast Breaks	16	2	TENN	40	42	82
Time with Lead	02:40	34:41	Bench	44	3	IENN	40	42	82

- The win was Tennessee's fifth straight home victory in games against team ranked in the top 10 of the AP Top 25 poll.
- With 22 points and 10 assists, sophomore Zakai Zeigler became one of only four Vols ever to record at least three points/assists double-doubles.
- Olivier Nkamhoua logged a career-high 27 points on 12-for-15 shooting to go along with eight rebounds, three assists and a block.
- The Vols limited fifth-year Texas guard Marcus Carr, who entered the game averaging 17.6 points per game with a 3-point accuracy rate of 41.5 percent, to 11 points on 1-for-6 (.167) shooting from behind the arc.
- The Longhorns were led by Sir'Jabari Rice, who scored 21 off the bench.

NC44

Official Basketball Box Score - Fir Tennessee at Florida 02/01/23 Exactech Arena at Stephen C. O'Conr 2022-23 Men's Basketbal

AS TO ST Blocks NO. Name

2 Julian Phillips
13 Olivier Nkamh Min F 30:25 F 30:55 M-A 2-4 4-13 M-A 0-0 1-3 2-3 2-2 G 35:46 6-19 G 37:13 2-12 G 29:00 2-11 08:53 1-3 12:29 0-3 5 Zakai Zeigler 25 Santiago Vescovi 30 Josiah-Jordan James 0-0 6-6 0-0 1-1 0-0 -10 -17 -21 -5 4 -3 2 1 3 0 2 0 0 0 0 0 0 0 0 1-6 0-5 8 33 Uros Plavsic 4 Tyreke Key 15 Jahmai Mashack 1-3 0-3 0-0 0-0 0-2 0-0 02:56 1 0 Jonas Aidoo 10:54 0-0 0-0 11 Tobe Awaka 0-0 0-0 0-0 | 4 0 4 | 0 1 | 1 | 19-68 | 5-25 | 11-12 | 18 25 43 | 20 11 | 54 7 10 6 2

Shooti	ng By Pe	eriod
1 st FG%	9-31	29.0%
3PT%	2-10	20.0%
FT%	1-2	50%
2 nd FG%	10-37	27.0%
3PT%	3-15	20.0%
FT%	10-10	100%
GM FG%	19-68	27.9%
3PT%	5-25	20.0%
FT%	11-12	91.7%

								Te	echn	ical	Fouls::N	ON
orida - 67	Re	cord: 13										
		FG	3P	FT	Rebounds OR DR TOT	Fouls	Ŧ	46	Τ0	СТ	Blocks	
O. Name	Min	M-A	M-A	M-A	OR DR TOT	PF FD	IP	AS	10	31	BS BA	+/

Florid	la - 67	. Re	cord: 13	3-9 (6-3	3)												
			FG	3P	FT	Re	eboι	ınds	Fo	uls	TP	46	то	СТ	Blo	cks	. /
NO.	Name	Min	M-A	M-A	M-A	OR	DR	TOT	PF	FD	IP	AS	10	51	BS	BA	+/-
12	Colin Castleton F	37:23	6-13	0-0	8-8	2	7	9	1	5	20	3	2	0	1	0	12
0	Myreon Jones G	32:45	3-6	2-4	1-2	0	3	3	1	3	9	4	1	0	2	0	5
5	Will Richard G	31:48	3-5	2-3	1-2	0	7	7	2	2	9	1	0	0	2	0	26
11	Kyle Lofton G	32:59	4-6	2-3	4-6	0	4	4	2	4	14	4	2	2	0	0	26
24	Riley Kugel G	24:06	1-4	0-2	2-4	1	5	6	2	3	4	0	3	0	0	0	13
3	Alex Fudge	15:37	2-6	0-2	0-0	0	2	2	1	2	4	0	0	1	1	1	0
2	Trey Bonham	14:16	1-5	1-4	2-2	1	1	2	0	1	5	0	2	1	0	1	-5
33	Jason Jitoboh	02:37	0-0	0-0	0-0	0	0	0	0	0	0	0	0	0	1	0	1
14	Kowacie Reeves	08:29	1-3	0-2	0-0	0	1	1	2	0	2	0	0	0	0	0	-13
Tear	n					1	1	2			0		0				
Tota	le		21-48	7-20	18-24	5	31	36	11	20	67	12	10	4	7	2	13

Shootii	ng By Pe	riod
1 st FG%	10-24	41.7%
3PT%	4-13	30.8%
FT%	3-4	75%
2 nd FG%	11-24	45.8%
3PT%	3-7	42.9%
FT%	15-20	75%
GM FG%	21-48	43.8%
3PT%	7-20	35.0%
FT%	18-24	75.0%

Technical Fouls::NONE

	TEN	UF	Points from	TEN	UF	D	n		Scorina
Biggest lead	c (and 10.40)	13 (1st 12:54)			_	Period	by P	erioa S	coring
		, ,	Turnovers	5	9		1st	2nd	TOT
Best Scoring Run	8(2 nd 10:40)	15(1st 12:54)	Paint	22	28	TEN	~		
Lead Changes		5	Second Chance	16	10	TEN	21	33	54
Times Tied		1	Fast Breaks	0	10	UF	27	40	67
Time with Lead	05:23	34:09	Bench	7	11	UF	21	40	6/

- Tennessee shot just 28 percent from the field as a team-its lowest percentage thus far during conference play this season.
- After Florida opened the game on a 17-4 run, the Gators took a 27-21 lead into halftime.
- \bullet The Vols took a 44-38 lead with 10:40 to play in the second half, but Florida quickly reclaimed its lead and outscored UT 29-10 over the game's final 10:40.
- Tennessee's 68 field-goal attempts tied a season-high.

Biggest lead

Lead Changes Times Tied Time with Lead

Game Time: 2:05 PM Game Duration: 2:10 Attendance: 21,678

Officials: Don Daily, Steven Anderson, Bart Leno

Aubu	ırn - 43		Re	ecord:	17-6 (7	-3)															
				FG	3P	FT	Re	bou	inds	Fυ	uls	ть	۸e	Τ0	ет	Blo	cks	+/-	Shootii	ıg By Pı	eriod
NO.	Name		Min	M-A	M-A	M-A	OR	DR	TOT	PF	FD	IP.	۳۵	10	31	BS	BA	+/-	1st FG%	6-26	23.1%
2	Jaylin Williams	F	32:12	1-10	0-4	2-2	1	8	9	3	1	4	1	1	1	1	0	3	3PT%	1-11	9.1%
4	Johni Broome	F	31:38	5-13	0-1	1-2	3	6	9	4	3	11	0	0	2	3	1	-4	FT%	6-10	60%
1	Wendell Green Jr.	G	33:43	2-10	2-9	3-5	0	7	7	1	3	9	3	3	4	0	1	7	2 nd FG%	7-29	24.1%
12	Zep Jasper	G	16:14	0-1	0-1	0-0	0	0	0	2	0	0	0	0	0	0	0	4	3PT%	2-16	12.5%
22	Allen Flanigan	G	28:38	3-11	1-6	2-2	1	7	8	2	1	9	1	3	1	0	1	7	FT%	8-9	88.9%
0	K.D. Johnson		23:46	2-6	0-3	6-8	0	2	2	2	4	10	0	2	0	0	0	-7	GM FG%	13-55	23.6%
5	Chris Moore		11:09	0-1	0-1	0-0	0	1	1	2	0	0	0	1	1	0	0	-6	3PT%	3-27	11.1%
21	Yohan Traore		08:22	0-1	0-1	0-0	0	1	1	1	1	0	0	0	0	0	0	1	FT%	14-19	73.7%
3	Tre Donaldson		06:17	0-1	0-1	0-0	0	1	1	0	0	0	0	0	0	0	0	-10	Dead B	all Rebo	unds: 5, 1
24	Lior Berman		08:01	0-1	0-0	0-0	2	0	2	1	0	0	0	0	0	0	0	-10			
Tea	m						1	1	2			0		2							
Tot	als			13-55	3-27	14-19	8	34	42	18	13	43	5	12	9	4	3	-3			

Technical Fouls: Green Jr. 2 nd 16:40

Tenn	essee - 46		R	ecord:	19-4 (8	1-2)													
				FG	3P	FT	Re	bοι	ınds	Fo	uls	Τ.	40	то	СТ	Blo	cks	+/-	Shoo
NO.	Name		Min	M-A	M-A	M-A	OR	DR	TOT	PF	FD	115	A3	١٠٠	31	BS	BA	+/-	1st FG%
2	Julian Phillips	F	18:52	1-3	0-0	0-0	1	2	3	0	1	2	0	0	0	2	0	-2	3PT
13	Olivier Nkamhoua	F	23:05	4-16	0-0	1-2	1	1	2	1	1	9	2	2	2	0	4	-1	FT%
5	Zakai Zeigler	G	34:33	0-10	0-7	3-3	2	2	4	2	2	3	6	3	0	0	0	-4	2nd FG%
25	Santiago Vescovi	G	31:47	2-7	1-6	2-3	0	3	3	2	3	7	1	1	2	0	0	2	3PT
30	Josiah-Jordan James	G	31:10	5-12	1-7	4-4	2	12	14	1	4	15	1	1	0	0	0	3	FT%
0	Jonas Aidoo		17:15	0-3	0-0	0-0	0	7	7	1	0	0	0	1	0	0	0	-1	GM FG%
4	Tyreke Key		08:58	1-2	0-1	0-0	0	0	0	1	0	2	1	0	1	0	0	3	3PT
15	Jahmai Mashack		07:28	2-5	0-0	0-0	3	0	3	2	1	4	0	0	0	0	0	2	FT%
11	Tobe Awaka		15:06	1-3	0-0	0-2	2	2	4	1	3	2	0	1	0	1	0	4	Dead
33	Uros Plavsic		11:46	1-2	0-0	0-3	1	2	3	3	3	2	0	0	0	0	0	9	
Tea	m						3	1	4	П		0	Г	0					
Tota	als			17-63	2-21	10-17	15	32	47	14	18	46	11	9	5	3	4	3	
										_	т.,	hnie	ol E	- Jule	. DI	a so i o	₁ st	0.16	

AUB TENN

27:14

8 (1 st 16:27) 8 (2 nd 9:09)

Best Scoring Run 8 (1 st 16:27) 8 (2 nd 9:09)

Shootin		
1st FG%	10-34	29.4%
3PT%	1-9	11.1%
FT%	2-4	50%
2 nd FG%	7-29	24.1%
3PT%	1-12	8.3%
FT%	8-13	61.5%
GM FG%	17-63	27.0%
3PT%	2-21	9.5%
FT%	10-17	58.8%
Dead B	all Rebo	unds: 3,

ints from	AUB	TENN	Period by Period Scoring										
rnovers	8	6		1st	2nd	TOT							
int	20	20		- 40									
cond Chance	2	10	AUB	19	24	43							
st Breaks	13	0	TENN	23	23	46							
nch	10	10	IENN	23	23	46							

- Josiah-Jordan James recorded the fifth double-double of his career with 15 points and a career-high 14 rebounds.
- Santiago Vescovi delivered a clutch 4-point play with 2:33 left in the game to give the Vols a 44-38 advantage.
- The teams combined for the fourth-fewest points between ranked teams since 1985-86, and it was the lowest-scoring game between SEC teams since 1948-49.
- It was the first Division I game since 2017 in which both teams shot below 30 percent from the floor and below 15 from 3-point range.



2022-23 Tennessee Men's Basketball Combined Team Statistics All games

Page 1/1 as of Feb 04, 2023

Game Records

Record	Overall	Home	Away	Neutral
ALL GAMES	19-4	11-1	4-2	4-1
CONFERENCE	8-2	4-1	4-1	0-0
NON-CONFERENCE	11-2	7-0	0-1	4-1

Score by Periods				
Team	1st	2nd	ОТ	тот
Tennessee	789	863	11	1663
Onnononto	E 71	600	1	1255

Team Box Score

Na	Diavor				Tota	I	3-Poi	nt	F-Thro	ow		Rebo	ounds									
NO.	Player	GP-GS	MIN	AVG	FG-FGA	FG%	3FG-3FGA	3FG%	FT-FTA	FT%	OFF	DEF	TOT	AVG	PF	DQ	Α	то	BLK	STL	PTS	AVG
25	VESCOVI, Santiago	20-20	639:48	32.0	76-198	.384	48-142	.338	38-48	.792	13	76	89	4.5	38	1	57	29	2	43	238	11.9
5	ZEIGLER, Zakai	23-8	682:50	29.7	81-217	.373	39-122	.320	52-61	.852	8	63	71	3.1	49	0	117	53	6	49	253	11.0
13	NKAMHOUA, Olivier	23-23	588:24	25.6	103-188	.548	9-26	.346	37-52	.712	33	85	118	5.1	53	1	47	46	19	12	252	11.0
30	JAMES, Josiah-Jordan	15-7	351:48	23.5	53-137	.387	25-80	.313	19-21	.905	18	61	79	5.3	23	0	25	14	2	14	150	10.0
2	PHILLIPS, Julian	23-23	589:33	25.6	63-157	.401	10-36	.278	76-94	.809	44	71	115	5.0	50	0	37	31	16	17	212	9.2
4	KEY, Tyreke	22-15	527:07	24.0	49-144	.340	32-93	.344	43-60	.717	16	42	58	2.6	35	0	30	28	1	16	173	7.9
33	PLAVSIC, Uros	21-17	299:52	14.3	52-84	.619	0-0	.000	12-33	.364	35	51	86	4.1	42	1	19	19	8	11	116	5.5
0	AIDOO, Jonas	22-0	371:26	16.9	43-94	.457	5-17	.294	13-19	.684	45	66	111	5.0	38	0	20	18	24	11	104	4.7
15	MASHACK, Jahmai	23-2	346:49	15.1	34-87	.391	5-20	.250	12-21	.571	31	26	57	2.5	31	0	25	26	5	32	85	3.7
11	AWAKA, Tobe	21-0	171:03	8.1	28-45	.622	0-0	.000	11-19	.579	32	34	66	3.1	26	0	6	8	6	3	67	3.2
1	EDWARDS, B.J.	9-0	37:25	4.2	4-7	.571	2-3	.667	1-2	.500	2	5	7	0.8	0	0	4	3	1	1	11	1.2
35	COYNE, Colin	3-0	03:51	1.3	1-1	1.000	0-0	.000	0-0	.000	0	1	1	0.3	0	0	0	0	2	0	2	0.7
31	SULACK, Isaiah	2-0	03:00	1.5	0-1	.000	0-0	.000	0-0	.000	1	0	1	0.5	0	0	0	1	0	0	0	0.0
24	KEGLER, Alec	2-0	03:10	1.6	0-1	.000	0-0	.000	0-0	.000	0	0	0	0.0	1	0	0	0	0	0	0	0.0
21	GILBERT, Kent	4-0	08:53	2.2	0-4	.000	0-3	.000	0-0	.000	1	1	2	0.5	1	0	0	2	0	0	0	0.0
Tea	m										34	29	63					16				
Tot	al	23	4625		587-1365	.430	175-542	.323	314-430	.730	313	611	924	40.2	387	3	387	294	92	209	1663	72.3
Opp	oonents	23	4625		419-1220	.343	113-515	.219	304-416	.731	228	513	741	32.2	419	7	203	373	73	161	1255	54.6

Team Statistics

	UT	OPP
Scoring	1663	1255
Points per game	72.3	54.6
Scoring margin	+17.7	-
Field goals-att	587-1365	419-1220
Field goal pct	.430	.343
3 point fg-att	175-542	113-515
3-point FG pct	.323	.219
3-pt FG made per game	7.6	4.9
Free throws-att	314-430	304-416
Free throw pct	.730	.731
F-Throws made per game	13.7	13.2
Rebounds	924	741
Rebounds per game	40.2	32.2
Rebounding margin	+8.0	-
Assists	387	203
Assists per game	16.8	8.8
Turnovers	294	373
Turnovers per game	12.8	16.2
Turnover margin	+3.4	-
Assist/turnover ratio	1.3	0.5
Steals	209	161
Steals per game	9.1	7.0
Blocks	92	73
Blocks per game	4.0	3.2
Winning streak	1	-
Home win streak	3	-
Attendance	218543	61824
Home games-Avg/Game	12-18212	6-10304
Neutral site-Avg/Game	-	5-4770

Team Results

Date	Opponent		Score	Att.
11/07/2022	Tennessee Tech	W	75-43	17957
11/13/2022	vs Colorado	L	66-78	12482
11/16/2022	FGCU	w	81-50	16524
11/23/2022	vs Butler	w	71-45	890
11/24/2022	vs Southern California	Wot	73-66	432
11/25/2022	vs Kansas	W	64-50	2018
11/30/2022	McNeese	w	76-40	15927
12/04/2022	Alcorn	w	94-40	16481
12/07/2022	Eastern Ky.	w	84-49	15746
12/11/2022	vs Maryland	w	56-53	8028
12/17/2022	at Arizona	L	70-75	14688
12/21/2022	Austin Peay	w	86-44	18120
12/28/2022	at Ole Miss	w	63-59	7013
01/03/2023	Mississippi St.	w	87-53	16697
01/07/2023	at South Carolina	w	85-42	10704
01/10/2023	Vanderbilt	w	77-68	16255
01/14/2023	Kentucky	L	56-63	21678
01/17/2023	at Mississippi St.	W	70-59	8797
01/21/2023	at LSU	w	77-56	10462
01/25/2023	Georgia	W	70-41	19802
01/28/2023	Texas	w	82-71	21678
02/01/2023	at Florida	L	54-67	10160
02/04/2023	Auburn	w	46-43	21678





2022-23 Tennessee Men's Basketball Combined Team Statistics In Conference games

Opponents

Page 1/1 as of Feb 04, 2023

0

TOT 685

551

Game Records

Record	Overall	Home	Away	Neutral
ALL GAMES	8-2	4-1	4-1	0-0
CONFERENCE	8-2	4-1	4-1	0-0
NON-CONFERENCE	0-0	0-0	0-0	0-0

Score by Periods			
Team	1st	2nd	ОТ
Tennessee	321	364	0

262

289

Team Box Score

NI.	Diamar				Tota	al	3-Poir	nt	F-Thr	ow		Rebo	ounds	1								
NO.	Player	GP-GS	MIN	AVG	FG-FGA	FG%	3FG-3FGA	3FG%	FT-FTA	FT%	OFF	DEF	TOT	AVG	PF	DQ	Α	то	BLK	STL	PTS	AVG
25	VESCOVI, Santiago	9-9	274:55	30.5	36-83	.434	19-53	.358	17-23	.739	4	31	35	3.9	17	0	19	8	0	18	108	12.0
5	ZEIGLER, Zakai	10-5	301:14	30.1	34-101	.337	17-57	.298	20-21	.952	4	25	29	2.9	24	0	67	23	4	20	105	10.5
30	JAMES, Josiah-Jordan	9-5	222:39	24.7	34-89	.382	14-49	.286	10-10	1.000	10	38	48	5.3	12	0	15	7	0	5	92	10.2
13	NKAMHOUA, Olivier	10-10	225:48	22.6	37-76	.487	3-10	.300	7-9	.778	13	34	47	4.7	25	1	11	19	6	5	84	8.4
2	PHILLIPS, Julian	10-10	256:42	25.7	28-58	.483	6-13	.462	19-24	.792	14	32	46	4.6	19	0	15	14	5	9	81	8.1
33	PLAVSIC, Uros	9-6	136:07	15.1	27-43	.628	0-0	.000	6-13	.462	14	22	36	4.0	22	1	4	7	5	3	60	6.7
0	AIDOO, Jonas	10-0	181:13	18.1	23-44	.523	2-7	.286	5-8	.625	20	34	54	5.4	17	0	10	10	13	2	53	5.3
4	KEY, Tyreke	9-5	188:10	20.9	15-50	.300	9-29	.310	5-7	.714	8	16	24	2.7	11	0	10	7	1	4	44	4.9
11	AWAKA, Tobe	10-0	92:36	9.3	15-22	.682	0-0	.000	10-13	.769	10	13	23	2.3	15	0	2	4	3	0	40	4.0
15	MASHACK, Jahmai	10-0	109:06	10.9	7-25	.280	0-5	.000	2-4	.500	12	8	20	2.0	12	0	6	8	2	8	16	1.6
35	COYNE, Colin	2-0	03:00	1.5	1-1	1.000	0-0	.000	0-0	.000	0	1	1	0.5	0	0	0	0	2	0	2	1.0
1	EDWARDS, B.J.	2-0	05:31	2.8	0-0	.000	0-0	.000	0-0	.000	0	1	1	0.5	0	0	0	0	0	0	0	0.0
31	SULACK, Isaiah	2-0	03:00	1.5	0-1	.000	0-0	.000	0-0	.000	1	0	1	0.5	0	0	0	1	0	0	0	0.0
Tea	ım										10	10	20					10				
Tot	:al	10	2000		257-593	.433	70-223	.314	101-132	.765	120	265	385	38.5	174	2	159	118	41	74	685	68.5
Op	ponents	10	2000		182-520	.350	52-223	.233	135-189	.714	94	224	318	31.8	153	1	85	143	31	65	551	55.1

Team Statistics

	UT	OPF
Scoring	685	551
Points per game	68.5	55.1
Scoring margin	+13.4	-
Field goals-att	257-593	182-520
Field goal pct	.433	.350
3 point fg-att	70-223	52-223
3-point FG pct	.314	.233
3-pt FG made per game	7.0	5.2
Free throws-att	101-132	135-189
Free throw pct	.765	.714
F-Throws made per game	10.1	13.5
Rebounds	385	318
Rebounds per game	38.5	31.8
Rebounding margin	+6.7	-
Assists	159	85
Assists per game	15.9	8.5
Turnovers	118	143
Turnovers per game	11.8	14.3
Turnover margin	+2.5	-
Assist/turnover ratio	1.3	0.6
Steals	74	65
Steals per game	7.4	6.5
Blocks	41	31
Blocks per game	4.1	3.1
Winning streak	1	
Home win streak	2	-
Attendance	96110	47136
Home games-Avg/Game	5-19222	5-9427
Neutral site-Avg/Game	- 1	0-0

Team Results

i caiii itcsuits				
Date	Opponent		Score	Att.
12/28/2022	at Ole Miss	W	63-59	7013
01/03/2023	Mississippi St.	W	87-53	16697
01/07/2023	at South Carolina	w	85-42	10704
01/10/2023	Vanderbilt	W	77-68	16255
01/14/2023	Kentucky	L	56-63	21678
01/17/2023	at Mississippi St.	W	70-59	8797
01/21/2023	at LSU	w	77-56	10462
01/25/2023	Georgia	W	70-41	19802
02/01/2023	at Florida	L	54-67	10160
02/04/2023	Auburn	W	46-43	21678



GP/GS PPG RPG

3.5 3.7 0.8





JONAS AIDOO

FT%

.750

• Third on team in overall rebounding (5.0 rpg), pulls down 2.0 offensive rebounds per game

- Shooting 28-for-53 (.528) from the field in last 11 games; shot just 15-for-41 (.366) in first 10 games
- · Ranks fifth in the SEC with 1.3 bpg in conference play
- Averaging 16.8 mpg this season compared to just 7.8 mpg last season as a freshman
- His wingspan of 7'5.5" is the longest on the team, and he has a standing reach of 9'4"
- Was rated by Rivals.com as a five-star prospect—one of three five-star signees on this UT roster





B.J. EDWARDS

Career 41/0

Fr. • G • 6-3 • 188 • Knoxville, Tenn./Knoxville Catholic High School GP/GS PPG APG SPG FG% 3FG% FT% 571 500 667

So. • F • 6-11 • 241 • Durham, N.C./Liberty Heights Athletic Institute

Career Highs Pts: 15 Reb: 13 Blk: 5 Stl: 3 Min: 29

BPG FG% 3FG%

.418 .294

Career Highs Pts: 5 Ast: 3 StI: 1



- Saw his first extended action of the season against Alcorn State (12/4), recording three assists in 10 minutes
- · A consensus four-star prospect in the Class of 2022, was rated nation's No. 71 overall prospect by Rivals
- Local product scored 2,240 career points at Knoxville Catholic High School
- Helped lead Knox Catholic to a Tennessee state championship as a sophomore in 2020
- His father, Brian Edwards Sr., played football at ETSU





JULIAN PHILLIPS

Fr. • F • 6-8 • 198 • Blythewood, S.C./Link Academy (Mo.)

	GP/GS	PPG	RPG	APG	FG%	3FG%	FT%
22-23	23/23	9.2	5.0	1.6	.401	.278	.809
Career	23/23	9.2	5.0	1.6	.401	.278	.809
_		D. 05					70

Career Highs Pts: 25 Ast: 6 Stl: 2 Reb: 11 Min: 38

0505 1 60 00 1 440 1 175 1 1 1 1 1 1 1 1	/4-75	110110	. /0.0
 SEC Freshman of the Week after averaging 14.0 ppg and 7.5 rpg in wins at Miss. State (1) 	/1/)	and LSU (1/21)

- One of four Vols to average 5.0+ rpg; has three games with 10+ rebounds this season
- Ranks 13th among SEC players in free-throw attempts (94) and 12th in free-throw makes (76)
- Pulling down 1.9 offensive rebounds per game this season—seventh-most among major-conf. freshmen
- Was rated by both Rivals.com and ESPN as the 13th-best prospect in the Class of 2022
- Became the fourth McDonald's All-American to sign with Vols in as many years







Gr. • G • 6-2 • 211 • Celina, Tenn./Indiana State University

(GP/GS	PPG	APG	RPG	FG%	3FG%	FT%
22-23	22/15	7.9	1.4	2.6	.340	.344	.717
Career 1	36/112	13.4	1.7	4.1	.446	.369	.794

Career Highs Pts: 34 Ast: 5 Reb: 10 Stl: 6 Min: 42

- Leads the team in 3-point percentage (.344) and third on the team in 3-point makes (32)
- Had a 10-point, seven-rebound game at LSU (1/21); came off the bench for first time since November • One of the strongest players on the team, he can use that strength to body-up and score over defenders
- Sat out last season with a shoulder injury but was a first-team All-MVC performer the two previous years
- After playing four years at Indiana State, he left as the program's sixth all-time leading scorer (1.650 pts)
- Scored an incredible 3,237 career points at Clay County High School in Celina, Tennessee





ZAKAI ZEIGLER

zuh-KY ZEE-alur So. • G • 5-9 • 171 • Long Island, N.Y./Our Saviour Lutheran School

	GP/GS	PPG	APG	SPG	FG%	3FG%	FT%
22-23	23/8	11.0	5.1	2.1	.373	.320	.852
Carpor	58/9	9.7	3.6	10	377	336	9.47

Career Highs Pts: 24 Ast: 10 Stl: 5 Reb: 6 Min: 40

- Averaging a league-best 6.7 apg in SEC play; responsible for 28.2 ppg since start of SEC play (16.5 via assists)
- In six games since returning to the starting lineup: 14.5 ppg and 6.7 apg in 34.7 mpg
- In five games this season against ranked teams, is averaging 14.4 ppg
- One of just four Vols ever to record three or more points/assists double-doubles, has three in last 10 games
- · According to Synergy, opponents this season are shooting 35-for-151 (.232) when he is the primary defender
- Is the smallest scholarship Vol since Ralph Parton in 1979-80, who was 5-7





TOBE AWAKA

toe-BAY uh-WAH-kuh Fr. • F • 6-8 • 250 • Hyde Park, N.Y./Cardinal Hayes High School

	GP/GS	PPG	RPG	BPG	FG%	3FG%	FT%
22-23	21/0	3.2	3.1	0.3	.622	-	.579
Career	21/0	3.2	3.1	0.3	.622	-	.579

- Career Highs Pts: 10 Reb: 11 Blk: 2 Stl: 1
- Ranks third among all D-I players in offensive rebounding percentage (21.0%)
- In games where he plays 15+ minutes, averages 7.3 rebounds per game (four games)
- Tennessee's current leader in field goal percentage (.622) among rotation players
- Named the 2022 Gatorade Player of the Year for the state of New York at Cardinal Hayes High School
- Was an AAU teammate of Zakai Zeigler for one summer with the New York Lightning EYBL program
- · Other alums of Cardinal Hayes HS in the Bronx include Martin Scorsese, Jamal Mashburn and Regis Philbin





OLIVIER NKAMHOUA oh-LIV-ee-AY KAHM-wuh Sr. • F • 6-9 • 236 • Helsinki, Finland/Bishop Walsh School (Md.)

	GP/GS	PPG	RPG	BPG	FG%	3FG%	FT%
2-23	23/23	11.0	5.1	0.8	.548	.346	.712
areer	99/45	6.0	3.7	0.7	.534	.383	.672

Career Highs Pts: 27 Reb: 14 Blk: 3 Stl: 3 Min: 38

- Over his last three games, is averaging 15.7 points and 6.3 rebounds per game
- Is one of just six players in Division I this season to have three or more games in which he scored 20 or more points while shooting 80 percent or better from the field
- Tied the program record for makes without a miss in a single game at South Carolina (1/7), shooting 10for-10 and scoring a season-high 21 points—also had 10 rebounds for his third-career double-double
- Spent several weeks over the summer competing with the Finnish National Team in World Cup qualifying





JAHMAI MASHACK iuh-MY MAY-shack

So. • G • 6-4 • 201 • Fontana, Calif./Etiwanda High School								
	GP/GS	PPG	RPG	APG	FG%	3FG%	FT%	
22-23	23/2	3.7	2.5	1.1	.391	.250	.571	
Career	50/2	21	15	0.7	394	261	.533	

Career Highs Pts: 13 Reb: 7 Ast: 5 Stl: 4 Min: 28

- According to KenPom, logs a steal on 5.5% of opponents' possessions when on court
- · According to Synergy, opponents this season are shooting 21-for-63 (.333) when he is the primary defender
- Recorded four steals in 16 minutes at South Carolina (1/7); has six games this season with 3+ steals
- Playing 15.1 mpg this season compared to 4.4 mpg last season as a freshman · Worked to revamp his shooting form during the offseason
- Appointed to serve on the 2022-23 SEC Men's Basketball Leadership Council





KENT GILBERT

Ir • G • 6-1 • 178 • Greenville N.C. /D.H. Conley High School

JI. U	0 1 1/0	Ordonamo, mon para domon man domon					
	GP/GS	PPG	RPG	APG	FG%	3FG%	FT%
22-23	4/0	0.0	0.5	0.0	.000	.000	-
Career	9/0	0.3	0.3	0.0	.167	.200	-

Career Highs Pts: 3 Reb: 1 Blk: -Stl: 1

- · Junior walk-on has seen action in nine career games, including four this season
- Scored his first career points on a deep 3-pointer against USC Upstate (12/14/21) last season
- Graduated from D.H. Conley High School in Greenville, North Carolina
- Was no stranger to the Tennessee basketball program, as his father, current East Carolina AD Jon Gilbert, was the executive senior associate AD and the men's basketball administrator at Tennessee when Rick Barnes was hired





SANTIAGO VESCOVI sahn-tee-AH-go VESS-co-vee Sr. • G • 6-3 • 192 • Montevideo, Uruguay/NBA Global Academy

	GP/GS	PPG	RPG	APG	FG%	3FG%	FT%	
2-23	20/20	11.9	4.5	2.9	.384	.338	.792	
aroor	101/97	11 7	4.0	7.2	701	375	804	

Career Highs Pts: 23 Reb: 11 Ast: 8 Stl: 5 Min: 42

- · Shooting .358 from 3-point range and is third in the conference in makes per game (2.1) during SEC play
- Team leader in scoring (11.9 ppg), minutes (31.9 mpg) and 3-point makes (48)
- Ranks fifth in program history for career made 3-pointers (239; one makes shy of tying for fourth)
- · Has made 239 3-pointers in 101 career games; his 2.37 3FG per game are third-most in program history
- Currently ranks 44th in program history with 1,142 career points
- Named Battle 4 Atlantis MVP and SEC POW after averaging 13.3 ppg, 4.3 rpg and 3.3 apg at the event





- JOSIAH-JORDAN JAMES
- Sr. G 6-6 224 Charleston, S.C./Porter-Gaud School GP/GS PPG RPG APG FG% 3FG%
- 5.9 Career 99/80 8.9 .384 .326 .801 Career Highs Pts: 23 Reb: 13 Ast: 6 Stl: 5 Min: 40
- In six games since returning to the starting lineup, is averaging 12.3 ppg and 7.7 rpg
- After missing eight of the season's first 13 games due to knee soreness, has now played in 10 straight games with six straight starts
- · According to Synergy, opponents this season are shooting 15-for-56 (.268) when he is the primary defender
- Harrasses opponents defensively with a 7'0.5" wingspan and incredibly active hands
- Graduated last month with a degree in Communication Studies



- UROŠ PLAVŠIĆ
 - Sr. F 7-1 265 Ivanjica, Serbia/Arizona State University GP/GS PPG RPG APG FG% 3FG% FT% .000 .500 Career 88/42 3.7 2.9 0.5 .558
 - Career Highs Pts: 19 Reb: 10 Blk: 1 Stl: 3 Min: 28
- Second among rotation players in field-goal percentage (.619)
- According to Synergy, opponents this season are shooting 7-for-42 (.167) when he is the primary defender
- Coming off the bench for the first time in over a year, had seven pts and six rebs vs. Georgia (1/25) in 14 mins
- Had a career-high 19-point performance against Kentucky (1/14) on 9-for-11 shooting • His standing reach of 9'4.75" is the highest on the team; also boasts a 7'4" wingspan
- · Completed his degree in Recreation & Sport Management over the summer