

## 2022-23 TEXAS A&M BASKETBALL

**Game 21 vs. VANDERBILT** Saturday, Jan. 28, 2023 | 7:30 p.m. (SEC Network) Reed Arena, Bryan-College Station, Texas (12,989 cap.)

Game 22 at ARKANSAS Tuesday, Jan. 31, 2023 | 6 p.m. (ESPN2) Bud Walton Arena, Fayetteville, Ark. (19,200)

TWITTER: @AGGIEMBK /// INSTAGRAM: @AGGIEMBK /// FACEBOOK: /AGGIEMBK /// #GIGEM /// #getBETTER

Jerry Stackhouse (4th season)

## 2022-23 SCHEDULE

## **November**

7		ULM (SECN+)	W, 87-54
11		ABILENE CHRISTIAN (SECN+)	W, 77-58
17	!	Murray State (ESPN2)	L, 88-79
18	Į.	vs. Colorado (ESPNU)	L, 103-75
20	!	vs. Loyola Chicago (ESPN+)	W, 67-51
25		at DePaul (FS1)	W, 82-66
30		SMU (SECN+)	W, 83-64

#### December

DCCCIIIDCI						
3	#	vs. Boise State (ESPNU)	L, 86-71			
11		OREGON STATE (ESPN2)	W, 72-54			
17		at Memphis (ESPNU)	L, 83-79			
20		WOFFORD (SECN+)	L, 67-62			
27		NORTHWESTERN STATE (SECN)	W, 64-52			
30		PRAIRIE VIEW ASM (SECN+)	W 86-66			

January						
4	*	at Florida (ESPNU)	W, 66-63			
7	*	LSU (SECN)	W, 69-56			
11	*	#20/#20 MISSOURI (SECN)	W, 82-64			
14	*	at South Carolina (SECN)	W, 94-53			
18	*	FLORIDA (SECN)	W, 54-52			
21	*	at Kentucky (ESPN)	L, 76-67			
25	*	at #15/#16 Auburn (ESPN2)	W, 79-63			

## **BTHO Breast Cancer Game**

\* VANDERBILT (SECN) 7:30 p.m TV: Richard Cross (PxP) + Mark Wise (Analyst) o: Andrew Monaco (PxP) + Dr. John Thornton (Analyst)

\* at Arkansas (ESPN2) 6 p.m.

#### **February**

		•	
4	*	GEORGIA (SECN)	7:30 p.m.
7	*	AUBURN (ESPN2/ESPNU)	6 p.m.
11	*	at LSU (SECN)	7:30 p.m.
15	*	ARKANSAS (ESPN2/ESPNU)	8 p.m.
18	*	at Missouri (ESPN2/ESPNU)	5 p.m.
21	*	TENNESSEE (ESPN/ESPN2/ESPNU)	6 p.m.
25	*	at Mississippi State (SECN)	2:30 p.m.
28	*	OLE MISS (ESPN/ESPN2/ESPNU)	8 p.m.

#### March

4	*	ALABAMA (CBS)	11 a.m.
8-12		SEC Tournament (Nashville, Tenn.)	
16-19		NCAA 1st & 2nd Rounds	
23-26		NCAA Regionals	
Amril			

## April

NCAA Final Four (Houston, Texas) 1-3

\* - SEC Game ! - Myrtle Beach Invitational (HTC Center, Conway, S.C.) # - Dickies Arena (Fort Worth, Texas)

## **NEXT UP:**



TEAM RECORD: 10	-10
SEC RECORD: 3-4	
STREAK: L1	
RANKING: Not Ran	nked
LAST GAME:	Jan. 24, 2023
	Kentucky 69, at Vanderbilt 53

# TEXAS A&M





TEAM RECORD: 14	-6
SEC RECORD: 6-1	
STREAK: W1	
RANKING: Receiving	ng Votes (Coaches)
LAST GAME:	Jan. 24, 2023
	Texas A&M 79, at Auburn 63
HEAD COACH:	Buzz Williams (4th season)

ĀĪM	NET	RPI	KenPom 38	KPI	Torvik	Sagarin	BPI	SOR	Q1	Q2	Q3	Q4
(As of 1/27)	42	61	38	45	29	37	26	53	2-3	2-1	2-1	8-1

### **BTHO BREAST CANCER:**

**HEAD COACH:** 

The Texas A&M men's basketball team hosts the Vanderbilt Commodores in the annual BTHO Breast Cancer game at 7:30 p.m. on Saturday at Reed Arena.

- Fans can visit 12thMan.com/BTHOBC for more info and to purchase their 2023 BTHO Breast Cancer t-shirt with proceeds benefitting the Pink Alliance and Kay Yow Foundation.
- The Aggies will wear special uniforms featuring pink highlights and fans are encouraged to wear pink to bring awareness to the cause.
- Vanderbilt leads the all-time series with the Aggies, 10-6, and has won the past two meetings. The Commodores handed the Aggies a 72-67 defeat in Nashville last year.

## **TRENDS & STREAKS:**

While Wade Taylor IV and Henry Coleman III are the team's overall scoring and rebounds leaders, respectively, Tyrece Radford and Dexter Dennis have taken over as those stat leaders in SEC play. Boosted by a 30-point night in the upset of Auburn, Radford paces the Aggies with 15.9 points/g while Dennis leads the way with 8.3 boards/g.

- Since the holiday break, Radford has scored 14 or more points in seven of nine games, including 20+ efforts in the past two - 22 vs. Kentucky, 30 vs. Auburn.
- Texas A&M is the only team that hasn't allowed more than 30 FIRST HALF points in SEC play.
- The Aggies are allowing an average of 22.9 first-half points in SEC play, while limiting opponents to 29.9% FG-FGA / 22.7% 3FG-3FGA in the first stanza.
- Texas A&M ranks No. 2 in scoring defense in SEC play, allowing an average of 61.0 points/g. The Aggies have lopped nearly 10 full points off their average vs. nonconference opponents (70.4) to SEC foes.
- The Aggies have won five straight SEC games at Reed Arena dating back to last season.
- The Aggies have taken their charity stripe success to the next level over the past four games with an 88.2 success rate (60-of-68), including perfect efforts against Florida (7-of-7) and Kentucky (16-of-16).
- The Aggies are connecting on a league-best 78.2% free throw percentage in SEC play.
- Taylor IV, who ranks among the SEC leader in FTA, hasn't gone to the line in three of the past four games.

## STARTING 5 (MOST RECENT GAME):













RADFORD





## **TEXAS A&M QUICK FACTS**

Location Brya	an-College Station, Texas 77842
Founded	1872 (opened 1876)
Enrollment	74,829 (Fall 2021)
Nickname	Aggies
Colors	Maroon and White
Conference	Southeastern
Home Court	Reed Arena (12,989)
Chancellor	John Sharp (Texas A&M '72)
President N	M. Katherine Banks (Florida '82)
Dir. of Athletics	Ross Bjork (Emporia State '95)
Faculty Athletics Rep	presentative Dr. Paul Batista
Head Coach But	zz Williams (Oklahoma City '94)
Assoc. Head Coach	Devin Johnson (UNO '08)
<b>Assistant Coaches</b>	Steve Roccaforte (Lamar '89)
	Lyle Wolf (Transylvania '10)
Special Asst to HC	Dale Layer (Eckerd College '80)
Director of Ops	Vince Walden (Longwood '01)
Chief of Staff	Luke Hillin (Texas A&M '15)
Dir. of Sport Perf. S	Steve Gephardt (Arizona St. '04)
Dir. of Scouting	TJ Ryan (Franklin College '18)
Dir. of Player Relation	ns Antonio McKenzie (UNT '04)
Sr. Assoc. AT	Eddie Benion (Missouri '95)
Admin. Coor.	Landry Moffett (Texas A&M '22)
<b>Graduate Assistant</b>	Cal Furgal (Texas A&M '22)
Program Aide W	/abissa Bede (Virginia Tech '20)
2021-22 Record	27-13, 9-9 SEC (t5th)
Home: 16-4   Awa	ny: 5-5   Neutral: 6-4
Lettermen Retur	ning/Lost 8/3
Starters Returnin	ng/Lost 4/1
2022 Postseason	NIT Championship Game

## **POSTSEASON HISTORY**

NCAA Appearances14
(1951, 64, 69, 75, 80, 87, 2006, 07, 08, 09, 10, 11, 16, 18)
All-Time NCAA Tourney Record13-145
Sweet 16 Appearances 1951*, 69†, 80, 07, 16, 18
* 16-team field † 25-team field
NIT Appearances8 (1979, 82, 85, 86, 94, 05, 15, 22)
All-Time NIT Record11-8
CBI Appearances1 (2014)
All-Time CBI Record1-1

#### **FIRST HALF CLAMPS:**

Texas A&M is the only team that hasn't allowed an opponent to surpass the 30-point plateau in first half scoring in SEC play in 2022-23.

- SEC opponents are averaging 22.9 first-half points against the Aggies, who are limiting opponents to 29.9% FG-FGA / 22.7% 3FG-3FGA in the first stanza.
- The 12 first-half points allowed against Florida were the fewest by a conference opponent against the Aggies dating back to at least 1971. The previous low by a SEC foe was 13 by LSU on 3/12/2016.

## First Half Defense vs. SEC Opponents

Team	FG/FGA (Pct.)	3FG/3FGA (Pct.)	Pts.
at Florida (1/4)	9-24 (.375)	2-10 (.200)	23
LSU (1/7)	8-28 (.286)	4-14 (.286)	23
Missouri (1/11)	7-23 (.304)	1-10 (.100)	25
at S. Carolina (1/14)	7-24 (.292)	2-11 (.182)	18
Florida (1/18)	2-26 (.077)	1-11 (.091)	12
at Kentucky (1/21)	11-36 (.306)	7-21 (.333)	29
at Auburn (1/24)	11-23 (.478)	3-11 (.273)	30
Total	55-184 (.299)	20-88 (.227)	160

#### **GETTING TO THE LINE:**

The Aggies rank No. 2 nationally (tie) in free throws made per game and No. 7 in FTs attempted. Texas A&M has shot 100+ more free throws than eight SEC teams.

- The Aggies average 18.4 24.5 FTM-FTA per game, which is well ahead of the pace set by ALL Texas A&M squads after 1970.
- Texas A&M has been to the line 25 or more times in 13 of 19 games and has hit 20 or more FTs eight times
- Tyrece Radford and Wade Taylor IV are in the SEC top 10 in free throw makes with 93 and 73, respectively.

## NCAA Team Free Throw Leaders (Sorted by FT Made)

Rk	School	FT	FTA
1.	UTRGV	19.2	27.5
2.	Texas A&M	18.4	24.5
	Alabama	18.4	25.4
4.	UAB	18.4	25.2
5.	North Carolina	18.4	24.8

## **WHAT'S UNIQUE ABOUT AGGIE HOOPS?**

- During gameday shoot-arounds, the Aggies traditionally vibe to The Commodores Pandora station on the team Turtlebox bluetooth speaker. This may have changed Bruno Mars.
- "Shooting with Buzz" is a staple of the Aggies' practice regimen. As described by the Bryan-College Station Eagle: "Each player must move their way through 18 shooting spots some straight catch and shoot and some off of movement and make 7 of 10 shots. The clock starts after the player's first make and stops once the whole circuit is done. Managers rebound the shots and pass a ball to Williams, who stands near the player, handing the ball off for each shot. On the sideline, a manager stands in front of a giant white board, keeping tallies of the players score at each position. On the other side, a record book of times it took to complete the course are logged."

Williams told the Eagle the impetus for "Shooting with Buzz" was, "I wanted to try to figure out a way, coming off of COVID and all the protocols and having, in essence, a completely revamped roster — how could I find some time working, while at the same time not screaming, while, in an unspoken way, they know I'm trying to invest in their life and in their game."

Buzz Williams is a voracious reader, generally completing 4-5 books every month. On Jan. 2, 2023, he tweeted from @TeamCoachBuzz his "2022 Reads" which listed the 53 books he consumed throughout the year. For the last 11 years, Williams has selected and gifted a book to every player, staff member and their family on the initial road trip of the season. Describing his commitment to reading, Williams said, "Who you are today and who you will be five years from today are the people you meet and the books that you read. Regardless of the genre of book that you read, they say it's worth five years of experience." (Source: @AggieMBK/Dec. 16)

- Last fall, Williams presented four lectures to Texas A&M students for SOMS 380 (School of Military Science), in collaboration with the Corps of Cadets and the Hollingsworth Center for Ethical Leadership.
- Williams' coaching/support staff has been together for a combined 80 seasons of experience.
- On the occasion of a player or staff member's birthday, Williams honors the occasion with an emoji-filled tweet that always includes a wrong number of birthdays for the celebrator.
- #getBETTER is the long-time mantra for Buzz Williams and his teams. It refers to "the continual improvement in all facets of life. Always finding something to work on, to make progress on. Never being satisfied. Always looking for ways to grow."
- A staple of every road trip are the Aggies' Thank
  You letters. Each coach/player/staff member on
  the trip writes a Thank You letter to someone in
  their life at the first team meal of the roadie.
- "Buzz's Bunch" was implemented by Williams as a way to bring together children with special needs and allow them to fall in love with basketball through an annual free camp and free tickets to a game.
- Quote Shirts have been a pillar in the culture of Buzz Williams' programs throughout his career as a head coach. So far in 2022-23, seven Quote Shirts have made their debuts:
- 'We Are Always Choosing'
- 'Be Allergic to the Big Meal'
- 'Never Let That Influence This'
- ' Airtime Equals Our Time'
- 'In Order To Climb the Ladder, You Must Go One Step At a Time'
- 'HUNT'
- 'Where there's love, there's magic'



## **WHAT A SURPRISE:**

The Aggies are 12-1 when posting six or more "turkeys" in a game. In Aggie Hoops venacular, a "turkey" is when an opponent is held scoreless on three straight possessions.

(See Turkey chart on page 5)

#### **SUCCEEDING IN THE TREES**

There are 10 total players in the SEC averaging 13.0+ points and 5.0+ rebounds per game. Texas A&M's 6-foot-2 Tyrece Radford is the SEC's only 13.0/5.0 player under 6-foot-7.



 According to StatsPASS, Radford and Maryland's Jahmir Young (6-1) are the ONLY players under 6-foot-2 in a "major conference" to average 13.0/5.0.

## SEC's 13.0 Pts./G + 5.0 Rebs/G Players (Sorted by Pts./G)

Rk	Player, School	Ht.	Pts	Reb
1.	Brandon Miller, Alabama	6-9	19.5	8.2
2.	KJ Williams, LSU	6-10	17.4	7.3
3.	Oscar Tshiebwe, Kentucky	6-9	16.6	13.9
4.	Gregory Jackson, S. Carolina	6-9	16.1	6.9
5.	Kobe Brown, Missouri	6-8	15.8	5.6
6.	Colin Castleton, Florida	6-11	15.0	7.6
7.	Tolu Smith, Mississippi State	6-11	13.8	8.0
8.	Tyrece Radford , Texas A&M	6-2	13.6	5.4
9.	Johni Broome, Auburn	6-10	13.3	8.5
10.	Liam Robbins, Vanderbilt	7-0	13.2	5.9

### **STRAW STIRS DRINK:**

Sophomore guard Wade Taylor IV, the 6-foot do-it-all dynamo from Dallas, Texas, ranks in the top 10 in the SEC in a wide array of statistical categories:



Statistic	Average	SEC Rank	
Points	14.8	No. 10	
Assists	3.8	No. 6	
Steals	1.8	No. 8	
Free Throws	73 total	No. 8	
FT%	82.0%	No. 6	
3-pointers	2.2	No. 8	
3-point attempts	119 total	No. 7	

### **ONE OF A KIND:**

Tyrece Radford is the NCAA's ONLY active 6-2 or shorter player hitting more than 50.0% of his field goal attempts for his career (minimum 500 attempts).

## Active 6' 2" or Shorter Shooting Pct. Leaders (Minimum 500 FGA)

Rk	Player, School	FGM-FGA	FG%
1.	Tyrece Radford, Texas A&M	462-900	.513
2.	Jayden Saddler, Saint Peter's	419-844	.496
3.	Brandon Whitney, Montana	288-585	.492
4.	Demarius Jacobs, Ball State	267-548	.487
5.	Dwayne Cohill, Youngstown St.	363-751	.483

#### **SEC ONLY NOTABLES:**

- Tyrece Radford ranks No. 5 in scoring at 15.9/g.
- Julius Marble ranks No. 3 in FG% at 54.2%, while Radford is No. 6 at 46.2%.
- Dennis Dennis ranks No. 3 in rebounding at 8.3/g and No. 5 in defensive rebounds at 6.0/g.
- Wade Taylor IV ranks No. 4 in assists at 4.4/g and ranks No. 9 in assist/turnover ratio at 1.35.
- Henry Coleman III is tied for No. 7 in offensive rebounds at 2.3/g.
- The Aggies are hitting a SEC-best 78.2% of their free throws.
- Boosted by a 48-16 rebounding advantage vs.
   South Carolina, the Aggies rank No. 2 with an 8.8 rebounding margin.
- The Aggies rank No. 2 in field goal % (.461) and No. 3 in field goal % defense (.372)

### **LITTLE BIG MAN:**

Despite generally being one of the shorter players on the court, the 6-foot-2 Tyrece Radford makes a huge impact in the paint.

## NCAA "Major Conferences" Rebounds Leaders (6' 2" or shorter)

Rk	Player, School	Ht.	Rebs
	Deivon Smith, Georgia Tech	6-1	5.9
2.	Tyrece Radford, Texas A&M	6-2	5.4
3.	Jahmir Young, Maryland	6-1	5.1
1	RJ Davis, North Carolina	6-0	4.8
5.	Braden Smith, Purdue	6-0	4.7
).	Braden Smith, Purdue	6-0	

## SEC Rebounds Leaders (6' 2" or shorter)

Rk	Player, School	Ht.	Rebs
1.	Tyrece Radford , Texas A&M	6-2	5.4
2.	Trae Hannibal, LSU	6-2	4.5
3.	Meechie Johnson Jr., South Carolina	6-2	4.1
4.	Mark Sears, Alabama	6-1	4.1
5.	Wendell Green Jr., Auburn	5-11	3.4

### **MARKED IMPROVEMENT:**

Tyrece Radford is getting to the line and hitting the freebies at a significantly higher rate in his fourth season as a collegian.

- After averaging only 2.5 free throw attempts per game for the first three years of his career, Radford is making 5.6 trips to the charity stripe per game in 2022-23.
- Radford has already hit 93 free throws in just 20 games. His previous high season total was 56 from his freshman season at Virginia Tech (56-of-81) when he played 32 games.
- Radford's 83.0 FT% is markedly improved from last year when he hit 67.1% from the line. Radford's three-year FT% entering 2022-23 was 70.6%.

## **SEC Free Throw Leaders**

Rk	Player, School	FTM/G
1.	Wendell Green Jr., Auburn	5.0
2.	Tyrece Radford, Texas A&M	4.7
3.	Mark Sears, Alabama	3.8
4.	Wade Taylor, Texas A&M	3.7
5.	Justin Hill, Georgia	2.5

#### **TRANSLATING BUZZ:**

Buzz Williams generally refers to his players by a nickname. Here's a handy guide:

Javonte Brown = 'JB'

Henry Coleman = 'Hank' or 'Hen'

Dexter Dennis = 'Dex'

Andre Gordon = 'Dre'

Hayden Hefner = 'H'

Ethan Henderson = 'E'

Andersson Garcia = 'Andy'

Jaelyn Lee = 'J Lee'

Julius Marble = 'Bug' or 'Ju'

Manny Obaseki = 'Mo'

Erik Pratt = 'EP'

Tyrece Radford = 'Boots'

Khalen "KK" Robinson = 'K'

Ashton Smith = 'Ash'

Wade Taylor = '4'

Solomon Washington = 'Solo'

Davin Watkins = 'D Baby'

Jordan Williams = 'Jordan'

## **ATHLETICS COMMUNICATIONS**



BRAD MARQUARDT ASST. AD/ATHCOMM (MBKB)



MARISSA AVANZATO COMMS COOR. (MBKR #2)

bmarquardt@athletics.tamu.edu | 979.229.8651 cell mavanzato@athletics.tamu.edu | 979.845-5725 office

MID-WEEK MEDIA AVAILABILITY: Texas A&M conducts regular mid-week media availabilities for Coach Williams + selected players in conjunction with upcoming games. An email alert will be sent in advance of availabilities. Occasional short interviews with players outside the regular media opportunities may be granted, depending on availability.

**Tentative** media availabilities for January are: 1/24 - 3:30, 1/27 - TBD, 1/30 - 3:30

POSTGAME INTERVIEWS: At home games, players will be brought to the interview room. Buzz Williams will meet the media after completing his Texas A&M Radio Network responsibilities. For road games, Texas A&M's media policy will be determined on a game-by-game basis. The locker room is always closed to media.

**CREDENTIALS:** Request credentials for home games at least five days prior to the game via **www.sportssystems. com/seccredentials.** Granted credentials will be available at the loading dock entrance of Reed Arena.



## **BASKETBALL RADIO CREW:**

Veteran radio broadcasters Andrew Monaco (right) and Dr. John Thornton describe the action for the 25-station Texas A&M Radio Network.

- The "Voice of the Aggies," Andrew Monaco is entering his fifth season as the play-by-play voice for the Texas A&M men's basketball, football and baseball teams, as well as the host of the coach's radio show for those teams. Prior to Texas A&M, Monaco spent 16 seasons with the San Antonio Spurs and was a part of the broadcast crew covering two NBA titles.
- A team captain on the Aggies' SWC Championship team in 1974-75, Dr. John Thornton has served as the color analyst for the men's basketball team for many years. Also the SEC Newcomer of the Year in 1973-74, Thornton was an assistant coach from 1981-90 and served as interim head coach in 1990 before embarking on a long career as an administrator for Texas A&M Athletics.

### **TEXAS A&M RADIO NETWORK:**

Fans can listen to all Aggie Basketball games, as well as the Buzz Williams Radio Show, across the state of Texas on the Texas A&M Radio Network or worldwide inside the 12th Man Mobile and.

Coverage Area	Station	Freq #	Game	Coach's Show
Abilene/Stamford	KLGD	106.9 FM	Х	Х
Atlanta	KPYN	103.9 FM	Χ	Χ
Atlanta	KPYN	900 AM	Х	Х
Austin	KJCE	1370 AM	Х	Х
Austin	KKMJ	95.5-2 HD2	2 X	Χ
Brenham	KWHI	101.7 FM	Χ	Χ
Brenham	KWHI	1280 AM	Χ	Х
Carthage	KGAS	104.3 FM	Χ	Χ
College Station	WTAW	94.5 FM	Х	Χ
College Station	WTAW	1620 AM	Χ	Χ
Dallas	KXEZ	92.1 FM	Χ	Χ
El Campo	KULP	106.7 FM	Х	Х
El Campo	KULP	1390 AM	Х	Χ
Granbury	KPIR	1420 AM	Х	Χ
Hamilton	KCLW	900 AM	Х	Χ
Henderson	KWRD	98.5 FM	Χ	Χ
Henderson	KWRD	1470 AM	Х	Χ
Houston	KFNC	92.5 FM		Χ
Houston	KFNC	97.5 FM	Χ	Χ
Levelland	KLVT	1230 AM		Χ
Marshall	KMHT	103.9 FM	Х	Χ
San Antonio	KZDC	94.5 FM	Х	Χ
San Antonio	KZDC	1250 AM	Х	Χ
Texarkana	KTRG	94.1 FM	Х	Χ
Victoria	KVNN	1340 AM	Χ	

### **HCIII LEADING THE WAY:**

Junior F Henry Coleman III, along with women's basketball player Jada Malone, represent Texas A&M as members of the SEC Basketball Leadership Council. The council serves as a conduit of communication from student-ath-



letes to the conference office on issues related to student-athlete experience and wellness and to provide feedback on proposed rules governing the SEC and NCAA.

- Coleman is an avid fisher and hunter. "Fishing and hunting teach you to be calm under pressure,"
   Coleman said. "When you set that hook on that fish, you can't just start reeling it in. You've got to be a little bit calm and kind of work it in. When you're hunting and you see a buck right in front of you, you have to wait a little bit. I know you want to pull the trigger as soon as you see it, but you have to wait for the right time. It teaches you to be calm in the moment and stay in the moment." (Source: 12thMan.com)
- Coleman's father, Hank, was a standout defensive end for Virginia Tech and started for the Hokies' 1995 Sugar Bowl Champion team. HCIII told the Bryan-College Station Eagle (Jan., 7, 2022), "Enter Sandman' is one of my favorite traditions. A&M football is fun, but Virginia Tech football is deep in my heart."
- Coleman transferred to Texas A&M from Duke prior to the 2021-22. Former Duke head coach Mike Krzyzewski said of HCIII: "I hope I'm around when he's stopped playing to see who he becomes, not just as a player. I just think he's going to be a very special guy in our country. He's that good." (Source: USA Today Network, Nov. 18, 2020)
- In SEC play, HCIII is averaging 2.7 offensive rebounds per game.

## SEC Offensive Rebounds Leaders (SEC games only)

Rk	Player, School	ORebs/G	
1.	Oscar Tshiebwe, Kentucky	6.1	
2.	Tolu Smith, Mississippi State	3.9	
3.	Johni Broome, Auburn	2.63	
4.	Matthew Moncrief, Georgia	2.57	
5.	Derek Fountain, LSU	2.5	
6.	Josh Gray, South Carolina	2.4	
7.	Henry Coleman III, Texas A&M	2.3	
	Dexter Dennis, Texas A&M	2.3	
	Quentin Millora-Brown, Vanderbilt	2.3	

## **CRASHING THE BOARDS:**

Texas A&M's tandem of Dexter Dennis and Tyrece "Boots" Radford is the ONLY 6-foot-5 or shorter pair nationally with 600-plus career rebounds.

#### 6-5 and Under Tandems With 600+ Rebounds

School	Player (Height)	Rebounds	
Texas A&M	Tyrece Radford (6-2)	663	
	Dexter Dennis (6-5)	670	
Close			
Penn State	Jalen Pickett (6-4)	665	
	Camren Wynter (6-2)	549	
Towson	Nygal Russell (6-4)	571	
	Cameron Holden (6-5)	563	
UAB	Ledarrius Brewer (6-5)	602	
	Tavin Lovan (6-4)	564	



## **EARLY SIGNEE LINDSAY:**

Texas A&M announced the addition of standout guard prospect Bryce Lindsay (Baltimore, Md.), who will join the Aggies for the 2023-24 season.

- Associate Head Coach Devin Johnson said, "We are thrilled to add Bryce Lindsay to our program. His toughness, shot-making ability and high IQ are going to fit well here in Aggieland. Bryce will continue to help Coach Buzz (Williams) build something special here at Texas A&M!"
- The 6-foot-4 Lindsay, who is playing a post-graduate season at IMG Academy in Bradenton, Fla., averaged 19.6 points, 3.0 rebounds and 3.0 assists for St. Frances Academy (Md.) in 2021-22 while leading the Panthers to a 35-6 record. He was coached by Nick Myles at St. Frances. Rated a four-star prospect by Rivals.com, Lindsay chose Texas A&M over Villanova, West Virginia and South Carolina.

### **RANDOM NOTABLES:**

Dexter Dennis' 16 rebounds vs. Florida on 1/18 was the most by an Aggie vs. a SEC opponent since Robert Williams had 16 vs. Missouri on 2/8/2017. Interestingly, Texas A&M Radio Network analyst John Thornton had 17 rebounds against Baylor on 2/14/1974.



- Easily the Aggies' most prolific shooter from deep,
   Wade Taylor IV has improved his 3-point % by nearly
   10 from last year. Taylor is hitting 36.1% in 2022-23 after making 27.8% as a freshman.
- The Aggies' starting lineup has a definite Pelican State flavor with at least two Louisiana natives in it for every game so far this season - Tyrece Radford (Baton Rouge) and Dexter Dennis (Baker).
- The Aggies have used the same starting lineup (Coleman III, Dennis, Marble, Radford and Taylor IV) for the last nine games. For the season, the fivesome is 9-2 with losses to Boise State and Kentucky.
- The defensive-minded duo of Andersson Garcia and Andre Gordon have been the first players off the bench either individually or as a pair for the last eight games.
- The Aggies' 2022-23 roster was bolstered by the addition of six newcomers in the offseason -- five transfers and one scholarship freshman. Headlining the group was Dexter Dennis, who was the American Athletic Conference Defensive Player of the Year at Wichita State in 2021-22, and Julius Marble, who helped Michigan State advance to the second round of the NCAA tournament. Both have earned spots in the starting five.



## **SOCK LEADERBOARD:**

Aggie Basketball rewards each 'Charge Taken' with a pair of socks. Here's the leaderboard: わわわわわわわわわ Henry Coleman III

Andersson Garcia	13 13 13 13 13 13 13
Dexter Dennis	25 25 25 25
Julius Marble	わわわわ
Andre Gordon	83 B3
Wade Taylor IV	13 13
Tyrece Radford	J.
Manny Obaseki	J.
KK Robinson	<i>1</i> 3

## **TALKING TURKEY:**

In Aggie Basketball venacular, a "turkey" is three defensive stops in a row:

#### **November**

	•.
ULM	****
ACU	****
vs. MSU	0000
vs. CU	• •
vs. LCU	000000
at DePaul	****
SMU	

#### Docombor

Decelling	December			
vs. Boise St.	**			
Oregon St.	0000000			
at Memphis	00000			
Wofford	000			
NW State	00000000			
PVA&M	****			

## **January**

at Florida	****
LSU	****
Missouri	0000000
at SC	****
Florida	00000
Kentucky	****
at Auburn	
Vanderbilt	

## at Arkansas **February**

Georgia	
Auburn	
at LSU	
Arkansas	
at Missouri	
Tennessee	
at Mississippi State	
Ole Miss	

## March

Alabama

## - SEC -**STANDINGS**

	Confer	ence			Overall					
As of Jan. 25, 2023	W-L	Pct.	Н	Α	W-L	Pct.	Н	Α	N	Strk
Alabama	8-0	1.000	4-0	4-0	18-2	.900	10-0	6-0	2-2	W9
Tennessee	7-1	.875	3-1	4-0	17-3	.850	9-1	4-1	4-1	W3
Texas A&M	6-1	.857	3-0	3-1	14-6	.700	9-1	4-2	1-3	W1
Auburn	6-2	.750	3-1	3-1	16-4	.800	10-1	4-2	2-1	L1
Florida	5-3	.625	3-1	2-2	12-8	.600	7-3	3-2	2-3	W2
Kentucky	5-3	.625	3-1	2-2	14-6	.700	11-1	2-3	1-2	W4
Missouri	4-4	.500	3-1	1-3	15-5	.750	11-2	2-3	2-0	W1
Georgia	3-4	.429	2-1	1-3	13-7	.650	10-1	1-5	2-1	L3
Vanderbilt	3-4	.429	2-2	1-2	10-10	.500	7-5	2-3	1-2	L1
Arkansas	3-5	.375	3-1	0-4	14-6	.700	11-1	0-4	3-1	W2
South Carolina	1-6	.143	0-4	1-2	8-12	.400	6-4	2-4	0-4	L4
LSU	1-7	.125	1-3	0-4	12-8	.600	9-3	0-4	3-1	L7
Ole Miss	1-7	.125	0-4	1-3	9-11	.450	6-6	1-4	2-1	L2
Mississippi State	1-7	.125	1-3	0-4	12-8	.600	7-3	1-4	4-1	L5

## **ABOUT THOSE QUOTE SHIRTS**

Quote Shirts have been a pillar in the culture of Buzz Williams' programs throughout his career as a

- Coach Williams gives Quote Shirts to the players and staff throughout the season to show them that he loves them, and also the shirts serve a bigger purpose with stories and seminars within its context.
- Twelve Quote Shirts are given out annually. So far in 2022-23, nine Quote Shirts have made their debuts:

'We Are Always Choosing'

'Be Allergic to the Big Meal'

'Never Let That Influence This'

Airtime Equals Our Time'

'In Order To Climb the Ladder, You Must Go One Step At a Time'

'HUNT'

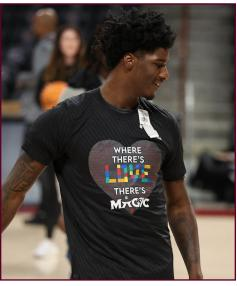
'Where's there's love, there's magic'

'All Success Is A Lagging Indicator'

'Embrace the Metamorphosis'

- Each individual Quote Shirt carries a life lesson or story behind its design for which the people within the men's basketball family can relate.
- Whether the shirt reminds the players of a moment, value or just a simple sentence or phrase designed to help them #getBETTER, it carries a deeper meaning.
- These shirts forever serve as a reminder for all involved with the program to do right for the rest of their lives.







## - NUMERICAL / ALPHABETICAL ROSTER -

# **TEXAS A&M BASKETBALL**

### **NUMERICAL**

#	Player	Pos.	Ht.	Wt.	ClExp.	Hometown / High School / Previous School
0	Dexter Dennis	G	6-5	210	GrTR	Baker, La. / Believe Academy (S.C.) / Wichita State
1	Khalen Robinson	G	6-0	180	JrTR	Little Rock, Ark. / Oak Hill Academy (Va.) / Arkansas
2	Hayden Hefner	G	6-6	185	Jr2L	Nederland, Texas / Nederland
3	Erik Pratt	G	6-5	185	JrTR	Lake Worth, Fla. / Park Vista / Seward County CC
4	Wade Taylor IV	G	6-0	185	So1L	Dallas, Texas / Lancaster
5	Jordan Williams	G	6-3	215	FrHS	Houston, Texas / Second Baptist
10	Ethan Henderson	F	6-8	205	5th-1L	Little Rock, Ark. / Parkview Magnet / Arkansas
11	Andersson Garcia	F	6-7	210	JrTR	Moca, Dominican Republic / Hamilton Heights (Tenn.) / Mississippi State
13	Solomon Washington	F	6-7	225	FrHS	New Orleans, La. / Carver
15	Henry Coleman III	F	6-8	245	Jr1L	Richmond, Va. / Trinity Episcopal School / Duke
20	Andre Gordon	G	6-2	185	Sr3L	Sidney, Ohio / Sidney
22	Davin Watkins	G	6-1	193	So1L	Nolensville, Tenn. / Nolensville
23	Tyrece Radford	G	6-2	195	Sr1L	Baton Rouge, La. / McKinley / Virginia Tech
24	Jaelyn Lee	G	6-6	195	FrHS	Paris, Texas / Paris
31	Javonte Brown	F	7-0	255	So1L	Toronto, Ontario / Thornlea Secondary School / UConn
32	Ashton Smith	F	6-9	270	R-FrSQ	Spring, Texas / Legacy The School of Sport Sciences
34	Julius Marble	F	6-9	245	JrTR	Dallas, Texas / Dallas Jesuit / Michigan State
35	Manny Obaseki	G	6-4	189	So1L	Allen, Texas / John Paul II

### **ALPHABETICAL**

#	Player	Pos.	Ht.	Wt.	ClExp.	Hometown / High School / Previous School
31	Javonte Brown	F	7-0	255	So1L	Toronto, Ontario / Thornlea Secondary School / UConn
15	Henry Coleman III	F	6-8	245	Jr1L	Richmond, Va. / Trinity Episcopal School / Duke
0	Dexter Dennis	G	6-5	210	GrTR	Baker, La. / Believe Academy (S.C.) / Wichita State
11	Andersson Garcia	F	6-7	210	JrTR	Moca, Dominican Republic / Hamilton Heights (Tenn.) / Mississippi State
20	Andre Gordon	G	6-2	185	Sr3L	Sidney, Ohio / Sidney
10	Ethan Henderson	F	6-8	205	5th-1L	Little Rock, Ark. / Parkview Magnet / Arkansas
2	Hayden Hefner	G	6-6	185	Jr2L	Nederland, Texas / Nederland
24	Jaelyn Lee	G	6-6	195	FrHS	Paris, Texas / Paris
34	Julius Marble	F	6-9	245	JrTR	Dallas, Texas / Dallas Jesuit / Michigan State
35	Manny Obaseki	G	6-4	189	So1L	Allen, Texas / John Paul II
3	Erik Pratt	G	6-5	185	JrTR	Lake Worth, Fla. / Park Vista / Seward County CC
23	Tyrece Radford	G	6-2	195	Sr1L	Baton Rouge, La. / McKinley / Virginia Tech
1	Khalen Robinson	G	6-0	180	JrTR	Little Rock, Ark. / Oak Hill Academy (Va.) / Arkansas
32	Ashton Smith	F	6-9	270	R-FrSQ	Spring, Texas / Legacy The School of Sport Sciences
4	Wade Taylor IV	G	6-0	185	So1L	Dallas, Texas / Lancaster
13	Solomon Washington	F	6-7	225	FrHS	New Orleans, La. / Carver
22	Davin Watkins	G	6-1	193	So1L	Nolensville, Tenn. / Nolensville
5	Jordan Williams	G	6-3	215	FrHS	Houston, Texas / Second Baptist

## **COACHING STAFF**

Head Coach: Buzz Williams (4th season)

Associate Head Coach: Devin Johnson (4th season) Assistant Coach: Steve Roccaforte (2nd season)

Assistant Coach: Lyle Wolf (4th season)

Special Assistant to the Head Coach: Dale Layer (4th season)

Chief of Staff: Luke Hillin (6th season)

Director of Basketball Operations: Vince Walden (4th season)

Director of Creative Design and Branding: Josh Chambers (4th season)

Director of Scouting: TJ Ryan (4th season)

Senior Associate Athletic Trainer: Eddie Benion (4th season)
Director of Sports Performance: Steve Gephardt (3rd season)

## **PRONUNCIATION GUIDE**

Manny Obaseki oh-bass-uh-key Khalen Robinson KAH-lin (but use KK)

Tyrece Radford tie-reese

Davin Watkins DAH-vin (rhymes with Gavin)

Wabissa Bede (staff) wa-BEE-sah BEE-dee

Director of Player Relations: Antonio McKenzie (2nd season)

Administrative Coordinator: Landry Moffett Program Aide: Wabissa Bede (2nd Season)

Graduate Assistant: Cal Furgal



## - HEAD COACH -

# **BUZZ WILLIAMS**



## **THE WILLIAMS FILE**

NEW ORLEANS (1 year)

14-17

17-15

2006-07

2013-14

HOMETOWN	Van Alstyne, Texas
WIFE	the former Corey Norman
CHILDREN	Zera, Calvin, Mason and Addyson
COLLEGE	Oklahoma City University
	(Bachelor's degree in kinesiology, 1994)

## **HEAD COACHING RECORD**

MARQUET	TE (6 yea	rs) 139-69
2008-09	25-10	NCAA (2 <sup>nd</sup> Rd)
2009-10	22-12	NCAA (1st Rd)
2010-11	22-15	NCAA (Sweet 16)
2011-12	27-8	Big East Champs/NCAA (Sweet 16)
2012-13	26-9	Big East Co-Champs/NCAA (Elite 8)

VIRGINIA	TECH (5 years)	100-69
2014-15	11-22	
2015-16	20-15	NIT (2 <sup>nd</sup> Rd)
2016-17	22-11	NCAA (1st Rd)
2017-18	21-12	NCAA (1st Rd)
2018-19	26-9	NCAA (Sweet 16)

TEXAS A&	M (4th year)	64-42
2019-20	16-14	No postseason due to COVID-19
2020-21	8-10	
2021-22	27-13	NIT (Finalist)
2022-23	14-6	
TOTAL (16 <sup>tl</sup>	vear)	316-198

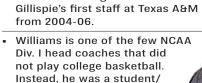
\*The first two games of the 2021-22 season are not reflected in Williams' record

## **BUZZ WILLIAMS AT A GLANCE**

- Buzz Williams is in his fourth season as the head coach at Texas A&M and his 16th year as a collegiate head coach.
- Prior to being named head coach of the Aggies on April 3, 2019, Williams served as head coach at Virginia Tech (5 years, 2014-19), Marquette (6 years, 2008-14) and New Orleans (1 year, 2006-07).
- He received the nickname "Buzz" while working as an energetic student assistant for longtime Navarro Junior College coach and mentor Lewis Orr. Brent Langdon Williams or "Buzz" was inducted into the Navarro College Bulldog Hall of Fame in

north of the Cotton Bowl in Dallas, Texas. Van Alstyne is pronounced Van ALLsteen. This is Williams' second stint at Texas A&M - he also served as assistant coach/recruiting coordinator on Billy

Williams was born in Greenville, Texas and grew up in the small Texas town of Van Alstyne



graduate assistant at Navarro JC. Oklahoma City University and TAMU-Kingsville.

While at Marquette, Williams created "Buzz's Bunch" as a way to bring together children with special needs and allow them to fall in love with the game of basketball through an annual free camp and free tickets to a game.

As part of "Buzz's Bunch," the Williams family endowed a scholarship at Virginia Tech, which is awarded annually to a Virginia Tech student with a disability. Additionally, Williams' wife, Corey, helped endow a scholarship -- The Buzz and Corev Williams Family Student-Athlete Scholarship -which is awarded to a female student-athlete.


Williams was named the Associated Press SEC Coach of the Year in 2019-20

He guided the Aggies to first-ever appearance in the NIT championship game in 2021-22

He has eight NCAA Tournament appearances in 14 postseason opportunities as a head coach, including four career Sweet 16 appearances (3 at Marquette, 1 at Virginia Tech) and one Elite Eight appearance (2013 Marquette)

Williams guided Virginia Tech to the NCAA Tournament three straight seasons from 2017-19

He has won 20-or-more games in 10 of his 15 seasons as a head coach.





## **MOLDING YOUNG MINDS:**

Buzz Williams presented a trio of lectures to the SOMS (School of Military Science) 380: Workshop in Leadership Education class this fall semester in a collaboration with Texas A&M's Corps of Cadets and the Hollingsworth Center for Ethical Leadership.

- Dr. Dave Keller, Director of the Hollingsworth Center, said, "The
  Hollingsworth Center works primarily with students who are not
  going into the military upon graduation, although we certainly have
  several that do. Our SOMS [School of Military Science] program of
  study begins during the spring semester of their sophomore year,
  where we focus on helping cadets find their strengths and lead from
  a perspective of authenticity.
- Keller added, "SOMS 380 is the second course for our students. It
  focuses heavily on finding their leadership constraints and blind
  spots, and then developing an action plan to intentionally improve
  in these critical areas. In later semesters, students learn more
  about the science of leadership, along with how to lead teams and
  organizations more effectively."
- Dr. Darin Paine, Associate Director for the Hollingsworth Center, said, "Whenever cadets can learn from a presenter such as Coach Buzz Williams, there are many opportunities for personal and professional gain. It could reinforce what they are already learning in SOMS, or present a new concept, or allow them to hear something that applies to their life right now. There are countless opportunities to benefit from an experience like this. Coach Williams is a high achiever, lifelong learner, and very enthusiastic about teaching. He has so much to offer and we are thrilled with this partnership."
- One of the class attendees, sophomore Luke White, told the Bryan-College Station Eagle: "I think it's really cool that he's doing this. He's going beyond being just a coach. He's really trying to connect with us as students."
- For more information about SOMS 380 and the Hollingsworth Center for Ethical Leadership, go to: corps.tamu.edu.



## - COACHING / SUPPORT STAFF -

# **TEXAS A&M BASKETBALL**





BUZZ WILLIAMS HEAD COACH 4TH SEASON



DEVIN JOHNSON ASSOCIATE HEAD COACH 4TH SEASON



STEVE ROCCAFORTE ASSISTANT COACH 2ND SEASON



LYLE WOLF ASSISTANT COACH 4TH SEASON



DALE LAYER SPECIAL ASST. TO THE HEAD COACH 4TH SEASON



LUKE HILLIN CHIEF OF STAFF 6TH SEASON



VINCE
WALDEN
DIR. OF BASKETBALL OPERATIONS
4TH SEASON



JOSH CHAMBERS DIR. OF CREATIVE DESIGN & BRANDING 4TH SEASON



TJ RYAN DIR. OF SCOUTING 4TH SEASON



EDDIE BENION SENIOR ASSOC. ATHLETIC TRAINER 4TH SEASON



STEVE GEPHARDT DIR. OF SPORTS PERFORMANCE 3RD SEASON



ANTONIO
MCKENZIE
DIR. OF PLAYER RELATIONS
2ND SEASON



MOFFETT
ADMINISTRATIVE COORDINATOR
1ST SEASON



**STUDENT MANAGERS**(L-R) MASON FULLER, JELANI SPAIN, HEAD COACH BUZZ WILLIAMS, PAYTON WRINKLE, JACK LEVIS



WABISSA BEDE PROGRAM AIDE 2ND SEASON



CAL FURGAL GRADUATE ASSISTANT 1ST SEASON

## **SEASON STATS**

## **Game Records**

Record	Overall	Home	Away	Neutral
ALL GAMES	14-6	9-1	4-2	1-3
CONFERENCE	6-1	3-0	3-1	0-0
NON-CONFERENCE	8-5	6-1	1-1	1-3

## Score by Periods

Team	1st	2nd	ОТ	тот
Texas A&M	717	778	0	1495
Opponents	597	722	0	1319

### **Team Box Score**

NI a	Diamen			Total		3-Poir	nt	F-Thre	ow	Rebounds												
NO.	Player	GP-GS	MIN	AVG	FG-FGA	FG%	3FG-3FGA	3FG%	FT-FTA	FT%	OFF	DEF	TOT	AVG	PF	DQ	Α	то	BLK	STL	PTS	AVG
4	TAYLOR IV, Wade	20-18	530:02	26.5	90-209	.431	43-119	.361	73-89	.820	9	47	56	2.8	56	1	77	50	1	36	296	14.8
23	RADFORD, Tyrece	20-20	594:28	29.7	78-184	.424	22-67	.328	93-112	.830	39	69	108	5.4	31	0	41	34	6	16	271	13.6
34	MARBLE, Julius	20-15	430:07	21.5	82-144	.569	0-7	.000	35-61	.574	26	54	80	4.0	49	1	8	24	7	11	199	10.0
15	COLEMAN III, Henry	20-16	520:35	26.0	76-140	.543	0-1	.000	41-61	.672	40	75	115	5.8	39	1	23	30	4	19	193	9.7
0	DENNIS, Dexter	20-20	545:46	27.3	54-144	.375	22-84	.262	36-44	.818	28	85	113	5.7	43	1	23	21	10	18	166	8.3
35	OBASEKI, Manny	14-0	236:55	16.9	33-72	.458	5-12	.417	25-32	.781	3	21	24	1.7	27	1	18	26	2	7	96	6.9
2	HEFNER, Hayden	17-1	215:41	12.7	25-59	.424	14-40	.350	17-20	.850	1	11	12	0.7	25	0	11	16	4	5	81	4.8
13	WASHINGTON, Solomon	17-4	224:03	13.2	18-37	.486	4-11	.364	17-24	.708	24	31	55	3.2	36	0	8	10	10	8	57	3.4
1	ROBINSON, Khalen	13-0	87:58	6.8	9-17	.529	2-8	.250	11-17	.647	2	8	10	8.0	11	0	7	9	0	6	31	2.4
11	GARCIA, Andersson	19-1	262:51	13.8	14-30	.467	0-3	.000	17-23	.739	29	40	69	3.6	43	2	17	14	4	11	45	2.4
20	GORDON, Andre	20-5	303:15	15.2	15-49	.306	10-30	.333	3-5	.600	3	25	28	1.4	19	0	31	12	0	11	43	2.2
31	BROWN, Javonte	5-0	17:60	3.6	5-9	.556	0-0	.000	0-0	.000	5	5	10	2.0	1	0	1	1	2	0	10	2.0
22	WATKINS, Davin	1-0	01:57	2.0	0-0	.000	0-0	.000	1-2	.500	0	0	0	0.0	0	0	0	0	0	1	1	1.0
3	PRATT, Erik	7-0	28:21	4.1	2-13	.154	2-9	.222	0-0	.000	0	1	1	0.1	2	0	2	1	0	1	6	0.9
Tea	am										30	26	56					7				
Tot	tal	20	4000		501-1107	.453	124-391	.317	369-490	.753	239	498	737	36.9	382	7	267	255	50	150	1495	74.8
Оp	ponents	20	4000		428-1077	.397	164-487	.337	299-413	.724	202	421	623	31.2	400	10	255	294	68	141	1319	66.0

	TA&M	OPP
Scoring	1495	1319
Points per game	74.8	66.0
Scoring margin	+8.8	-
Field goals-att	501-1107	428-1077
Field goal pct	.453	.397
3 point fg-att	124-391	164-487
3-point FG pct	.317	.337
3-pt FG made per game	6.2	8.2
Free throws-att	369-490	299-413
Free throw pct	.753	.724
F-Throws made per game	18.5	15.0
Rebounds	737	623
Rebounds per game	36.9	31.2
Rebounding margin	+5.7	-
Assists	267	255
Assists per game	13.4	12.8
Turnovers	255	294
Turnovers per game	12.8	14.7
Turnover margin	+2.0	-
Assist/turnover ratio	1.0	0.9
Steals	150	141
Steals per game	7.5	7.1
Blocks	50	68
Blocks per game	2.5	3.4
Winning streak	1	-
Home win streak	5	-
Attendance	75648	61291
Home games-Avg/Game	10-7565	6-10215
Neutral site-Avg/Game	-	4-980

## **Team Results**

ream Results				
Date	Opponent		Score	Att.
11/07/2022	ULM	W	87-54	6262
11/11/2022	Abilene Christian	W	77-58	6782
11/17/2022	vs Murray St.	L	79-88	1321
11/18/2022	vs Colorado	L	75-103	1332
11/20/2022	vs Loyola Chicago	W	67-51	1267
11/25/2022	at DePaul	W	82-66	2703
11/30/2022	SMU	w	83-64	6956
12/03/2022	vs Boise St.	L	71-86	0
12/11/2022	Oregon St.	W	72-54	7044
12/17/2022	at Memphis	L	79-83	11544
12/20/2022	Wofford	L	62-67	6518
12/27/2022	Northwestern St.	W	64-52	6551
12/30/2022	Prairie View	W	86-66	7174
01/04/2023	at Florida	W	66-63	7023
01/07/2023	LSU	W	69-56	9319
01/11/2023	Missouri	W	82-64	6916
01/14/2023	at South Carolina	W	94-53	10883
01/18/2023	Florida	W	54-52	12126
01/21/2023	at Kentucky	L	67-76	20017
01/25/2023	at Auburn	W	79-63	9121

## **DOUBLE TROUBLE**

## **DOUBLE-DOUBLES (6)**

Henry Coleman III	vs ACU (13 points, 11 rebounds)
Tyrece Radford	vs Northwestern State (21 Points, 10 rebounds)
	vs Missouri (10, points, 10 rebounds)
Dexter Dennis	vs Missouri (13 points, 12 rebounds)
	at South Carolina (12 points, 11 rebounds)
Dexter Dennis	vs Florida (11 points, 16 rebounds)

## **THREE PLAYERS FINISHED IN DOUBLES FIGURES (5)**

Murray State	Hefner (13), Marble (12), Washington (12)
Loyola Chicago	
DePaul	
	Marble (17), Radford (17), Taylor IV (17)

### **FOUR PLAYERS FINISHED IN DOUBLE FIGURES (7)**

ACU	Taylor IV (21), Coleman III (13), Radford (13), Dennis (13)
Murray State	Radford (19), Taylor IV (16), Obaseki (12), Marble (11)
Oregon State	
	Taylor IV (25), Marble (16), Obaseki (14), Coleman III (12)
Prairie View A&M	Radford (20), Taylor IV (17), Obaseki (13), Coleman III (12)
LSU	
Kentucky	Radford (22), Marble (12), Coleman III (10), Dennis (10)

## SIX PLAYERS FINISHED IN DOUBLE FIGURES (1)

Missouri .... Radford (16), Taylor IV (14), Dennis (13), Hefner (12), Marble (11), Coleman III (10)

## **OVERTIME GAMES**

l	Overall Overtime Record	42-57 (0-0 This Season)
l	Home Overtime Record	14-19
l	Reed Arena Overtime Record	6-9
l	Road Overtime Record	21-31
l	Double Overtime Record	8-12
l	Triple Overtime Record	0-2
l	Quadruple Overtime Record	0-1
l	Five-Overtime Record	
l	Postseason Overtime Record	1-3
l	Last OT Played	vs Florida (W, 83-80, 3/10/22)
I	Last Double OT (2 OT)	vs Abilene Christian (W, 81-80, 11/12/21)
l	Last Triple OT (4 OT)	vs Tennessee (L, 85-93, 2/23/13)

PLAYER	1+1	3-PT. (OR 4-PT.)	CRUNCH
Brown	0-0	0-0	0-0
Coleman III	0-3	1-3	2-0
Dennis	1-0	1-0	1-1
Garcia	2-0	1-0	0-0
Gordon	0-1	0-0	1-1
Hefner	1-1	1-0	0-0
Henderson	0-0	0-0	0-0
Marble	1-1	4-3	0-0
Obaseki	1-0	2-1	0-0
Pratt	0-0	0-0	0-0
Radford	3-1	5-1	4-2
Robinson	1-0	0-1	0-0
Taylor IV	6-0	1-1	8-0
Washington	2-0	0-0	0-0
TEAM	18-7 (.720)	16-10 (.615)	16-4 (.800)

KEY: 1+1, first free throw of one-and-one; 3-Pt., free throw to complete 3-point (or 4-point) play; Crunch, free throws in final two minutes of games within 10 points and in overtime.

## TEXAS A&M MISCELLANEOUS STATISTICS (SEASON / CAREER)

									NDI\	IDUAL GAME LEA	DERS
PLAYER	10+ POINTS	20+ POINTS	30+ POINTS	10+ REB.	15+ REB.	10+ ASSISTS	DUNKS	DOUBLE-DOUBLES	POINTS	REBOUNDS	ASSISTS
BROWN	- /-	- /-	- /-	- /-	- / -	- /-	1 / 5	- / -	- /-	- /-	- /-
COLEMAN III	10 / 29	2 / 5	- /-	3 / 9	- /-	- /-	13 / 43	3/8	3 / 9	6 / 24	4 / 4
DENNIS	9 / 56	- /3	- /-	1/9	1/1	- /-	4 / 33	2/7	2 / 13	7 / 32	3 / 9
GARCIA	- /2	- /-	- / -	- / 2	- / -	- / -	2 / 11	- / -	- /-	2 / 8	3/3
GORDON	- / 19	- /-	- / -	- / -	- / -	- / -	1 / 15	- / -	- /6	- /1	3 / 18
HEFNER	3 / 5	- /-	- / -	- / -	- / -	- / -	1 / 4	- / -	1 / 2	- /1	- /1
HENDERSON	- /1	- /-	- /-	- /-	- / -	- /-	- / 15	- / -	- /-	- /1	- / -
LEE	- /-	- /-	- / -	- / -	- / -	- / -	- /-	- / -	- / -	- /-	- /-
MARBLE	12 / 20	- /-	- /-	- /1	- /-	- /-	11 / 30	- /-	3 / 3	6 / 6	- /-
OBASEKI	5 / 9	- /-	- /-	- /-	- /-	- /-	6 / 12	- /-	- /1	- /1	3/3
PRATT	- /-	- /-	- /-	- /-	- / -	- / -	- / -	- / -	- / -	- /-	- /-
RADFORD	7 / 58	3 / 10	2/2	2 / 13	- / -	- / -	2/7	1/6	7 / 23	7 / 39	3 / 12
ROBINSON	1/2	- /-	- / -	- / -	- / -	- / -	- /-	- / -	- /-	- /-	1 / 2
SMITH	- /-	- /-	- / -	- / -	- / -	- / -	- /-	- /-	- / -	- /-	- /-
TAYLOR IV	10 / 24	5 / 6	- /-	- /-	- / -	- /-	- /-	- / -	7 / 11	1/1	13 / 25
WASHINGTON	2/2	- /-	- /-	- /-	- / -	- /-	4 / 4	- / -	- /-	1/1	- /-
WATKINS	- /-	- /-	- /-	- /-	- / -	- / -	- /-	- / -	- / -	- /-	- /-
WILLIAMS	- /-	- /-	- /-	- /-	- / -	- /-	- /-	- /-	- /-	- /-	- /-

## THE LAST TIME...

TEXAS A&M	
Scored 100 Points	
Shot 60 Percent From the Field	
Shot 50 Percent From 3-Point Range (more than 10 attempts)	53.3% vs Arkansas. 3/12/22
Did Not Make a 3-Pointer	0-for-13 vs Hartford. 1/3/15
Had 40 Free Throw Attempts	
Made 30 Free Throws	
Had 50 Rebounds	
Had 30 Assists	
Had 15 Steals	
Had 10 Blocked Shots	
Had Four Players Score in Double Figures	
Had Five Players Score in Double Figures	at South Carolina 1/14/23
Had Two Players Score 20 PointsHenry Coleman III	L (24) & Tyrece Radford (21) vs Northwestern State 12/27/22
Had 30 Fouls	33 vs Missouri 3/13/14
Had 30 Turnovers	
Won on a Buzzer Beater	81-80 on a running three by TT Starks at Alahama 1/12/19
	or oo on a running times by to otalike at Alabama, 1712/18
A TEXAS A&M PLAYER	Doytor Donnio (11 nt /16 rob ) vo Florido 1/10/00
Had a Double-Double	
Had a Triple-Double	
Scored 40 Points	40, EISTON TUTNET AT KENTUCKY, 1/12/13
Scored 30 Points	
Scored 20 Points with 20 Rebounds	2/ points & 21 rebounds, Rynn Wright vs UNLV, 12/15/78
Made 5 Three-Pointers	5, Tyrece Radford vs Auburn, 3/11/22
Had 20 Rebounds	
Had 15 Rebounds	
Had 10 Assists	
Had 5 Steals	
Had 5 Blocks	8, Josh Nedo Vs Uregon State, 12/21/19
Made 10 Field Goals	
Had 20 Field Goal Attempts	20, Jay Jay Changler VS LSU, 1/26/21
Made 10 Free Throws	II, Tyrece Radford at Auburn, 1/25/23
Had 15 Free Throw Attempts	16, Emmanuel Miller VS Tarieton State, 12/2/20
AN OPPOSING TEAM	100 (100 77)   0   1   1   1   10   10
Scored 100 Points	103 (103-/5) by Colorado, 11/18/22
Shot 60 Percent From the Field	
Shot Under 30 Percent From the Field	
Had 40 Free Throw Attempts	
Made 30 Free Throws	
Had 50 Rebounds	
Had 30 Assists	
Had 15 Steals	
Had 10 Blocked Shots	
Had 30 Fouls	
Had 30 Turnovers	33 by Dalias Christian, 12/2//21
AN OPPOSING PLAYER	
Had a Triple-Double	Walker Kessler of Auburn (12 pts./11 reb./12 blk.), 2/12/22
Scored 40 Points	43, Mike Singletary of Texas Tech, 3/11/09
Scored 30 Points	
Made 5 Three-Pointers	b, Antonio Reeves of Kentucky, 1/21/23
Had 20 Rebounds	
Had 15 Rebounds	
Had 10 Assists	
Had 5 Steals	
Had 5 Blocks	/, Johni Broome of Auburn, 1/25/23

## **2022-23 SEASON SUPERLATIVES**

## **TEXAS A&M**

## **TEAM GAME HIGHS**

Points	94	at South Carolina (1/14/23)
		at South Carolina (1/14/23)
Field Goal Attempts	71	vs Murray State (11/17/22)
Field Goal Percentage	548 (34-62)	at South Carolina (1/14/23)
3 Pt Field Goals Made	12	vs ULM (11/7/22)
3 Pt Fg Attempts	27	vs Murray State (11/17/22)
3 Pt Fg Percentage	462 (12-26)	vs ULM (11/7/22)
Free Throws Made	27	at Memphis (12/17/22)
Free Throw Attempts	35	vs ACU (11/11/22)
Free Throw Percentage	1.000 (16-16)	at Kentucky (1/21/23)
	1.000 (7-7)	vs Florida (1/18/23)
Rebounds	48	at South Carolina (1/14/23)
Assists	21	vs ULM (11/7/22)
Steals	16	vs Loyola Chicago (11/20/22)
Blocked Shots	6	vs Wofford (12/20/22)
Turnovers	19	vs ACU (11/11/22)
Fouls	26	2x, last vs Boise State (12/3/22)

## **TEAM GAME LOWS**

Points	54	vs Florida (1/18/23)
Field Goals Made	21	vs Northwestern State (12/27/22)
Field Goal Attempts	44	ACU (11/11/22)
		vs Florida (1/18/23)
3 Pt Field Goals Made	ii	vs Northwestern State (12/27/22)
3 Pt Fg Attempts	12	vs Northwestern State (12/27/22)
3 Pt Fg Percentage	083 (1-12)	vs Northwestern State (12/27/22)
		vs Florida (1/18/23)
Free Throw Attempts	7	vs Florida (1/18/23)
Free Throw Percentage	.600 (9-15)	vs Wofford (12/20/22)
		2x, last vs Boise State (12/3/22)
Assists	7	ACU (11/11/22)
		vs Florida (1/18/23)
Blocked Shots	0	2x, last at Kentucky (1/21/23)
Turnovers	9	3x, last at Auburn (1/25/23)
Fouls	9	vs Oregon State (12/11/22)

## **PLAYER GAME HIGHS**

31
10
1.000 (6-6)Julius Marble at Memphis (12/17/22)
5 Wade Taylor IV vs Wofford (12/20/22)
at Memphis (12/17/22)
1.000 (4-4) Tyrece Radford vs PVAMU (12/30/22)
1.000 (3-3) Hayden Hefner vs Missouri (1/11/23)
1.000 (3-3) Wade Taylor IV vs ACU (11/11/22)
1.000 (2-2)Andre Gordon vs Colorado (11/18/22)
1.000 (2-2) Solomon Washington vs Murray State (11/17/22)
13
1.000 (10-10). Tyrece Radford vs Murray State (11/17/22)
16
9
6
25x, last by Julius Marble at South Carolina (1/14/23)

## **OPPONENTS**

## **TEAM GAME HIGHS**

Points	103	Colorado (11/18/22)
		Kentucky (1/21/23)
Field Goal Percentage	. 576 (34-59)	Colorado (11/18/22)
		Northwestern State (12/27/22)
		Colorado (11/18/22)
		Boise State (12/3/22)
Free Throw Attempts	36	2x, last by Boise State (12/3/22)
Free Throw Percentage	.833 (10-12)	ACU (11/11/22)
Rebounds	41	Florida (1/18/23)
		vs Colorado (11/18/22)
Steals	11	3x, last by LSÙ (1/7/23)
Blocked Shots	10	Auburn (1/25/23)
Turnovers	27	Loyola Chicago (11/20/22)
Fouls	29	Missouri (1/11/23)

## **TEAM GAME LOWS**

Points	51	Loyola Chicago (11/20/22)
Field Goals Made	15	Loyola Chicago (11/20/22)
		Loyola Chicago (11/20/22)
		Florida (1/18/23)
		ULM (11/7/22)
3 Pt Fg Attempts	14	Memphis (12/17/22)
		ULM (11/7/22)
Free Throws Made	3	
Free Throw Attempts	11	Oregon State (12/11/22)
Free Throw Percentage	333 (3-9)	
Rebounds	16`	South Carolina (1/14/23)
Assists	6	ULM (11/7/22)
Steals	2	SMU (11/30/22)
		ACU (11/11/22)
Turnovers	8	Wofford (12/20/22)
		Kentucký (1/21/23)
		, ( ,

## PLAYER GAME HIGHS

Points	30	KJ Simpson of Colorado (11/18/22)
Field Goals Made	11	KJ Simpson of Colorado (11/18/22)
Field Goal Att	21	Ja'Monta Black of NWST (12/27/22)
Fg Pct (MIN 5 MADE)	857 (6-	7) DeAndre Williams of Memphis (12/17/22)
3-Point Fg Made	55	players, last by Antonio Reeves of Kentucky (1/21/23)
3-Point Fg Att	18	Ja'Monta Black of NWST (12/27/22)
3-Pt Fg Pct (MIN 2 MADE)	1.000 (3-	3) .Jonathan Lawson at Memphis (12/17/22)
Free Throws Made	14	Kendric Davis of Memphis (12/17/22)
Free Throw Att	16	Kendric Davis of Memphis (12/17/22)
Ft Pct (MIN 9 MADE)	1.000 (9-	9) JaCobi Wood of Murray State (11/17/22)
Rebounds	17	Oscar Tshiebwe of Kentucky (1/21/23)
Assists	10	Umoja Gibson at DePaul (11/25/22)
Steals	6	Umoja Gibson at DePaul (11/25/22)
	6	KJ Simpson of Colorado (11/18/22)
Blocked Shots	7	Johni Broome of Auburn (1/25/23)

## **RESULTS AND LEADERS**

RECORD	<b>OVERALL</b>	<b>HOME</b>	<u>AWAY</u>	<b>NEUTRAL</b>
ALL GAMES	14-6	9-1	4-2	1-3
CONFERENCE	6-1	3-0	3-1	0-0
NON-CONFERENCE	8-5	6-1	1-1	1-3

DATE	<u>OPPONENT</u>	RESULT	SCORE	ATT.	HIGH POINTS	HIGH REBOUNDS	HIGH ASSISTS
Nov. 7	ULM	W	87-54	6,262	Taylor IV (18)	Coleman III (7)	Coleman III (4)
Nov. 11	ACU	W	77-58	6,782	Taylor IV (21)	Coleman III (11)	Taylor IV (2)
Nov. 17 !	vs Murray State	L	79-88	1,321	Radford (19)	Four Players	Radford (6)
Nov. 18 !	vs Colorado	L	75-103	1,332	Hefner (13)	Washington/Marble (5)	Dennis/Taylor IV (3)
Nov. 20!	vs Loyola (Chicago)	W	67-51	1,267	Coleman III (13)	Garcia (6)	Dennis/Gordon/Garcia (2)
Nov. 25	at DePaul	W	82-66	2,703	Radford (31)	Dennis/Garcia (7)	Coleman III (6)
Nov. 30	SMU	W	83-64	6,956	Coleman III (23)	Radford (6)	Taylor IV (9)
Dec. 3 ^	vs Boise State	L	71-86		Taylor IV (16)	Marble/Radford (5)	Taylor IV (6)
Dec. 11	Oregon State	W	72-54	7,044	Dennis (16)	Marble/Radford (7)	Taylor IV (6)
Dec. 17	at Memphis	L	79-83	11,544	Taylor IV (25)	Radford (10)	Dennis/Obaseki (3)
Dec. 20	Wofford	L	62-67	6,518	Taylor IV (20)	Dennis (6)	Gordon/Taylor IV (3)
Dec. 27	Northwestern State	W	64-52	6,551	Coleman III (24)	Radford (10)	Garcia/Gordon/Taylor IV (3)
Dec. 30	Prairie View A&M	W	86-66	7,174	Radford (20)	Coleman III (6)	Coleman III/Obaseki (3)
Jan. 4 *	at Florida	W	66-63	7,023	Marble/Radford/Taylor IV (17)	Dennis/Marble (6)	Garcia/Obaseki/Taylor IV (2)
Jan. 7 *	LSU	W	69-56	9,319	Dennis/Marble (17)	Marble (9)	Taylor IV (6)
Jan. 11 *	Missouri	W	82-64	6,916	Radford (16)	Dennis (12)	Radford (6)
Jan. 14 *	at South Carolina	W	94-53	10,883	Taylor IV (20)	Coleman III (11)	Coleman III/Radford/Robinson/Taylor IV (3)
Jan. 18 *	Florida	W	54-52	12,126	Marble (19)	Marble (16)	Taylor IV (5)
Jan. 21 *	at Kentucky	L	67-76	20,017	Radford (22)	Coleman III/Dennis/Taylor IV (6)	Taylor IV (7)
Jan. 25 *	at Auburn	W	79-63	9,121	Radford (30)	Radford (9)	Taylor IV (4)
Jan. 28 *	Vanderbilt						
Jan. 31 *	at Arkansas						
Feb. 4 *	Georgia						
Feb. 7 *	Auburn						
Feb. 11 *	at LSU						
Feb. 15 *	Arkansas						
Feb. 18 *	at Missouri						
Feb. 21 *	Tennessee						

Feb. 28 \* at Ole Miss Mar. 4 \* Alabama

Feb. 25 \* at Mississippi State

! - Myrtle Beach Invitational (Conway, S.C.); ^ - Game held at Dickies Arena (Fort Worth); \* - SEC Game;

ATTENDA	NCE					GAM	IES		T	OTALS	3	A	VG/	GAME														
HOME						10	)		7	76,011.			7,6	01														
SEC HOME						3			2	28,361			9,4	154														
AWAY						6			6	61,291			10,	215														
NEUTRAL						4			3	3,920			1,3	06														
OVERALL.						20	)		14	10,859	)		7,0	43														
MARGIN	1	2	3	4	5	6	7	8	9	10	11	12	13	14	15	16	17	18	19	20	21	22	23	24	25	25+	30+	35+
Victory	_	1	1	_	_	_	_	_	_	_	_	1	1	_	_	3	_	2	2	1	_	_	_	_	_	_	1	1
Defeat	_	_	_	1	1	_	_	_	2	_	_	_	_	_	1	_	_	_	_	_	_	_	_	_	_	1	_	_
Largest Ho	ome W	/in:						est H		Loss: A&M (					_				l Win: arolin				_	•		Neutra	al Loss M 75)	

## **STARTING LINEUPS**

Nov. 7	DATE	OPPONENT						W-L FIRST OF	F BENCH
Nov. 17	Nov. 7	ULM	Coleman III	Dennis	Radford	Taylor IV	Washington	1-0 5 players (1	<sup>st</sup> - 15:52)
Nov. 18         vs Colorado         Coleman III         Dennis         Radford         Taylor IV         Washington         2.2 Garcia/Marble (1"-15:56)           Nov. 20         vs Loyola (Chicago)         Dennis         Gordon         Hefner         Marble         Radford         1-0 Taylor IV/Garcia (1"-16:56)           Nov. 25         at DePaul         Coleman III         Dennis         Garcia         Gordon         Radford         1-0 Washington/Taylor IV/t**-16:28           Nov. 30         SMU         Coleman III         Dennis         Marble         Radford         Taylor IV         1-1         Garcia (1"-15:11)           Dec. 11         Oregon State         Dennis         Gordon         Marble         Radford         Taylor IV         1-0         Coleman III (1"-16:23)           Dec. 27         at Memphis         Dennis         Gordon         Marble         Radford         Taylor IV         1-2         Coleman III (1"-15:20)           Dec. 27         Northwestern State         Coleman III         Dennis         Marble         Radford         Taylor IV         1-2         Coleman III (1"-15:53)           Dec. 20         Prairie View A9M         Coleman III         Dennis         Marble         Radford         Taylor IV         3-1 Gordon/Garcia (1"-15:50)	Nov. 11	ACU	Coleman III	Dennis	Radford	Taylor IV	Washington	2-0 Garcia (1	st - 16:24)
Nov. 20	Nov. 17	vs Murray State	Coleman III	Dennis	Radford	Taylor IV	Washington	2-1 5 players (1	I <sup>st</sup> - 15:14)
Nov. 25         at DePaul         Coleman IIII Dennis         Garcia         Gordon         Radford         1-0Washington/Taylor IV (№ -16:28)           Nov. 30         SMU         Coleman IIII Dennis         Marble         Radford         Taylor IV         1-0         Garcia (1** - 15:11)           Dec. 3         vs Boise State         Coleman IIII Dennis         Marble         Radford         Taylor IV         1-1         Garcia (1** - 14:40)           Dec. 11         Oregon State         Dennis         Gordon         Marble         Radford         Taylor IV         1-0         Coleman III II (1* - 16:23)           Dec. 17         at Memphis         Dennis         Gordon         Marble         Radford         Taylor IV         1-0         Coleman III II (1* - 15:00)           Dec. 20         Wofford         Dennis         Gordon         Marble         Radford         Taylor IV         1-2         Coleman III (1* - 15:00)           Dec. 27         Northwestern State         Coleman IIII Dennis         Marble         Radford         Taylor IV         2-1         Washington (1* - 15:31)           Dec. 30         Prairie View A6M         Coleman III Dennis         Marble         Radford         Taylor IV         4-1 Gordon/Garcia (1* - 15:01)           Jan. 7         LSU <td><u>Nov. 18</u></td> <td>vs Colorado</td> <td>Coleman III</td> <td>Dennis</td> <td>Radford</td> <td>Taylor IV</td> <td>Washington</td> <td>2-2 Garcia/Marble (</td> <td>1<sup>st</sup> - 15:56)</td>	<u>Nov. 18</u>	vs Colorado	Coleman III	Dennis	Radford	Taylor IV	Washington	2-2 Garcia/Marble (	1 <sup>st</sup> - 15:56)
Nov. 30 SMU Coleman III Dennis Marble Radford Taylor IV 1-0 Garcia (1 <sup>61</sup> - 15:11)  Dec. 3 vs Boise State Coleman III Dennis Marble Radford Taylor IV 1-1 Garcia (1 <sup>61</sup> - 14:40)  Dec. 11 Oregon State Dennis Gordon Marble Radford Taylor IV 1-0 Coleman III (1 <sup>61</sup> - 16:23)  Dec. 17 at Memphis Dennis Gordon Marble Radford Taylor IV 1-10baseki/Washington (1 <sup>61</sup> - 15:00)  Dec. 20 Wofford Dennis Gordon Marble Radford Taylor IV 1-12 Coleman III (1 <sup>61</sup> - 17:59)  Dec. 27 Northwestern State Coleman III Dennis Marble Radford Taylor IV 2-1 Washington (1 <sup>61</sup> - 15:31)  Dec. 30 Prairie View AbM Coleman III Dennis Marble Radford Taylor IV 3-1 Gordon/Garcia (1 <sup>61</sup> - 15:03)  Jan. 4 at Florida Coleman III Dennis Marble Radford Taylor IV 5-1 Gordon/Garcia (1 <sup>61</sup> - 15:03)  Jan. 7 LSU Coleman III Dennis Marble Radford Taylor IV 5-1 Gordon/Garcia (1 <sup>61</sup> - 15:01)  Jan. 11 Missouri Coleman III Dennis Marble Radford Taylor IV 6-1 Gordon/Garcia (1 <sup>61</sup> - 13:25)  Jan. 14 at South Carolina Coleman III Dennis Marble Radford Taylor IV 7-1 Gordon/Garcia (1 <sup>61</sup> - 13:25)  Jan. 18 Florida Coleman III Dennis Marble Radford Taylor IV 8-1 Garcia (1 <sup>61</sup> - 13:25)  Jan. 18 Florida Coleman III Dennis Marble Radford Taylor IV 9-2 Gordon/Garcia (1 <sup>61</sup> - 15:36)  Jan. 21 at Kentucky Coleman III Dennis Marble Radford Taylor IV 9-2 Gordon/Garcia (1 <sup>61</sup> - 14:50)  Jan. 28 Vanderbilt  Jan. 31 at Arkansas  Feb. 4 Georgia  Feb. 7 Auburn  Feb. 11 at LSU  Feb. 15 Arkansas  Feb. 18 at Mississippi State	Nov. 20	vs Loyola (Chicago)	Dennis	Gordon	Hefner	Marble	Radford	1-0 Taylor IV/Garcia	(1 <sup>st</sup> - 16:56)
Dec. 3	Nov. 25	at DePaul	Coleman III	Dennis	Garcia	Gordon	Radford	1-0Washington/Taylor I	V (1 <sup>st</sup> - 16:29)
Dec. 11   Oregon State   Dennis   Gordon   Marble   Radford   Taylor IV   1-0   Coleman III (1st - 16:23)	Nov. 30	SMU	Coleman III	Dennis	Marble	Radford	Taylor IV	1-0 Garcia (	1 <sup>st</sup> - 15:11)
Dec. 17 at Memphis   Dennis   Gordon   Marble   Radford   Taylor IV   1-10baseki/Washington (1st - 15:00)	Dec. 3	vs Boise State	Coleman III	Dennis	Marble	Radford	Taylor IV	1-1 Garcia (1	st - 14:40)
Dec. 20 Wofford Dennis Gordon Marble Radford Taylor IV 1-2 Coleman III (1st - 17:59) Dec. 27 Northwestern State Coleman III Dennis Marble Radford Taylor IV 2-1 Washington (1st - 15:31) Dec. 30 Prairie View A&M Coleman III Dennis Marble Radford Taylor IV 3-1 Gordon/Garcia (1st - 14:59) Jan. 4 at Florida Coleman III Dennis Marble Radford Taylor IV 4-1 Gordon/Garcia (1st - 15:01) Jan. 7 LSU Coleman III Dennis Marble Radford Taylor IV 5-1 Gordon/Garcia (1st - 15:01) Jan. 11 Missouri Coleman III Dennis Marble Radford Taylor IV 6-1 Gordon/Garcia (1st - 15:01) Jan. 14 at South Carolina Coleman III Dennis Marble Radford Taylor IV 7-1 Gordon/Garcia (1st - 13:07) Jan. 18 Florida Coleman III Dennis Marble Radford Taylor IV 7-1 Gordon/Garcia (1st - 16:36) Jan. 21 at Kentucky Coleman III Dennis Marble Radford Taylor IV 8-2 Gordon (1st - 15:56) Jan. 25 at Auburn Coleman III Dennis Marble Radford Taylor IV 8-2 Gordon/Garcia (1st - 14:50) Jan. 28 Vanderbilt Jan. 31 at Arkansas Feb. 4 Georgia Feb. 7 Auburn Feb. 11 at LSU Feb. 15 Arkansas Feb. 18 at Missouri Feb. 21 Tennessee Feb. 25 at Mississippi State	Dec. 11	Oregon State	Dennis	Gordon	Marble	Radford	Taylor IV	1-0 Coleman III (1	<sup>st</sup> - 16:23)
Dec. 27 Northwestern State Coleman III Dennis Marble Radford Taylor IV 2-1 Washington (1st - 15:31)  Dec. 30 Prairie View A&M Coleman III Dennis Marble Radford Taylor IV 3-1 Gordon/Garcia (1st - 14:59)  Jan. 4 at Florida Coleman III Dennis Marble Radford Taylor IV 4-1 Gordon/Garcia (1st - 15:01)  Jan. 7 LSU Coleman III Dennis Marble Radford Taylor IV 5-1 Gordon/Garcia (1st - 15:01)  Jan. 11 Missouri Coleman III Dennis Marble Radford Taylor IV 6-1 Gordon/Garcia (1st - 13:07)  Jan. 14 at South Carolina Coleman III Dennis Marble Radford Taylor IV 7-1 Gordon/Garcia (1st - 13:07)  Jan. 18 Florida Coleman III Dennis Marble Radford Taylor IV 8-1 Garcia (1st - 16:36)  Jan. 21 at Kentucky Coleman III Dennis Marble Radford Taylor IV 8-2 Gordon/Garcia (1st - 15:56)  Jan. 25 at Auburn Coleman III Dennis Marble Radford Taylor IV 9-2 Gordon/Garcia (1st - 14:50)  Jan. 31 at Arkansas  Feb. 4 Georgia  Feb. 7 Auburn  Feb. 11 at LSU  Feb. 15 Arkansas  Feb. 18 at Missouri  Feb. 21 Tennessee  Feb. 25 at Mississippi State	<u>Dec. 17</u>	at Memphis	Dennis	Gordon	Marble	Radford	Taylor IV	1-10baseki/Washington	n (1 <sup>st</sup> - 15:00)
Dec. 30 Prairie View A&M Coleman III Dennis Marble Radford Taylor IV 3-1 Gordon/Garcia (1st - 14:59) Jan. 4 at Florida Coleman III Dennis Marble Radford Taylor IV 4-1 Gordon/Garcia (1st - 15:03) Jan. 7 LSU Coleman III Dennis Marble Radford Taylor IV 5-1 Gordon/Garcia (1st - 15:01) Jan. 11 Missouri Coleman III Dennis Marble Radford Taylor IV 6-1 Gordon/Garcia (1st - 13:25) Jan. 14 at South Carolina Coleman III Dennis Marble Radford Taylor IV 7-1 Gordon/Garcia (1st - 13:07) Jan. 18 Florida Coleman III Dennis Marble Radford Taylor IV 8-1 Garcia (1st - 16:36) Jan. 21 at Kentucky Coleman III Dennis Marble Radford Taylor IV 8-2 Gordon (1st - 15:56) Jan. 25 at Auburn Coleman III Dennis Marble Radford Taylor IV 9-2 Gordon/Garcia (1st - 14:50) Jan. 31 at Arkansas Feb. 4 Georgia Feb. 7 Auburn Feb. 11 at LSU Feb. 15 Arkansas Feb. 16 at Missouri Feb. 21 Tennessee Feb. 25 at Mississippi State	Dec. 20	Wofford	Dennis	Gordon	Marble	Radford	Taylor IV	1-2 Coleman III (1	<sup>st</sup> - 17:59)
Jan. 4 at Florida Coleman III Dennis Marble Radford Taylor IV 4-1 Gordon/Garcia (1st - 15:01) Jan. 7 LSU Coleman III Dennis Marble Radford Taylor IV 5-1 Gordon/Garcia (1st - 15:01) Jan. 11 Missouri Coleman III Dennis Marble Radford Taylor IV 6-1 Gordon/Garcia (1st - 13:25) Jan. 14 at South Carolina Coleman III Dennis Marble Radford Taylor IV 7-1 Gordon/Garcia (1st - 13:07) Jan. 18 Florida Coleman III Dennis Marble Radford Taylor IV 8-1 Garcia (1st - 16:36) Jan. 21 at Kentucky Coleman III Dennis Marble Radford Taylor IV 8-2 Gordon (1st - 15:56) Jan. 25 at Auburn Coleman III Dennis Marble Radford Taylor IV 9-2Gordon/Garcia (1st - 14:50) Jan. 31 at Arkansas Feb. 4 Georgia Feb. 7 Auburn Feb. 11 at LSU Feb. 15 Arkansas Feb. 18 at Missouri Feb. 21 Tennessee Feb. 25 at Mississippi State	Dec. 27	Northwestern State	Coleman III	Dennis	Marble	Radford	Taylor IV	2-1 Washington (	I <sup>st</sup> - 15:31)
Jan. 7 LSU Coleman III Dennis Marble Radford Taylor IV 5-1 Gordon/Garcia (1st - 15:01)  Jan. 11 Missouri Coleman III Dennis Marble Radford Taylor IV 6-1 Gordon/Garcia (1st - 13:02)  Jan. 14 at South Carolina Coleman III Dennis Marble Radford Taylor IV 7-1 Gordon/Garcia (1st - 13:07)  Jan. 18 Florida Coleman III Dennis Marble Radford Taylor IV 8-1 Garcia (1st - 16:36)  Jan. 21 at Kentucky Coleman III Dennis Marble Radford Taylor IV 8-2 Gordon (1st - 15:56)  Jan. 25 at Auburn Coleman III Dennis Marble Radford Taylor IV 9-2 Gordon/Garcia (1st - 14:50)  Jan. 31 at Arkansas  Feb. 4 Georgia  Feb. 7 Auburn  Feb. 11 at LSU  Feb. 15 Arkansas  Feb. 21 Tennessee  Feb. 25 at Mississippi State	Dec. 30	Prairie View A&M	Coleman III	Dennis	Marble	Radford	Taylor IV	3-1 Gordon/Garcia (1	<sup>st</sup> - 14:59)
Jan. 11 Missouri Coleman III Dennis Marble Radford Taylor IV 6-1 Gordon/Garcia (1st - 13:25)  Jan. 14 at South Carolina Coleman III Dennis Marble Radford Taylor IV 7-1 Gordon/Garcia (1st - 13:07)  Jan. 18 Florida Coleman III Dennis Marble Radford Taylor IV 8-1 Garcia (1st - 16:36)  Jan. 21 at Kentucky Coleman III Dennis Marble Radford Taylor IV 8-2 Gordon (1st - 15:56)  Jan. 25 at Auburn Coleman III Dennis Marble Radford Taylor IV 9-2Gordon/Garcia (1st - 14:50)  Jan. 31 at Arkansas  Feb. 4 Georgia  Feb. 7 Auburn  Feb. 11 at LSU  Feb. 15 Arkansas  Feb. 18 at Missouri  Feb. 21 Tennessee  Feb. 25 at Mississippi State	Jan. 4	at Florida	Coleman III	Dennis	Marble	Radford	Taylor IV	4-1 Gordon/Garcia (1	st - 15:03)
Jan. 14 at South Carolina Coleman III Dennis Marble Radford Taylor IV 7-1 Gordon/Garcia (1st - 13:07)  Jan. 18 Florida Coleman III Dennis Marble Radford Taylor IV 8-1 Garcia (1st - 16:36)  Jan. 21 at Kentucky Coleman III Dennis Marble Radford Taylor IV 8-2 Gordon (1st - 15:56)  Jan. 25 at Auburn Coleman III Dennis Marble Radford Taylor IV 9-2Gordon/Garcia (1st - 14:50)  Jan. 28 Vanderbilt  Jan. 31 at Arkansas  Feb. 4 Georgia  Feb. 7 Auburn  Feb. 11 at LSU  Feb. 15 Arkansas  Feb. 18 at Missouri  Feb. 21 Tennessee  Feb. 25 at Mississippi State	<u>Jan. 7</u>	LSU	Coleman III	Dennis	Marble	Radford	Taylor IV	5-1 Gordon/Garcia (	1 <sup>st</sup> - 15:01)
Jan. 18 Florida Coleman III Dennis Marble Radford Taylor IV 8-1 Garcia (1st - 16:36)  Jan. 21 at Kentucky Coleman III Dennis Marble Radford Taylor IV 8-2 Gordon (1st - 15:56)  Jan. 25 at Auburn Coleman III Dennis Marble Radford Taylor IV 9-2Gordon/Garcia (1st - 14:50)  Jan. 28 Vanderbilt  Jan. 31 at Arkansas  Feb. 4 Georgia  Feb. 7 Auburn  Feb. 11 at LSU  Feb. 15 Arkansas  Feb. 18 at Missouri  Feb. 21 Tennessee  Feb. 25 at Mississippi State	<u>Jan. 11</u>	Missouri	Coleman III	Dennis	Marble	Radford	Taylor IV	6-1 Gordon/Garcia (1	l <sup>st</sup> - 13:25)
Jan. 21 at Kentucky  Coleman III Dennis  Marble  Radford  Taylor IV  8-2 Gordon (1st - 15:56)  Jan. 25 at Auburn  Coleman III Dennis  Marble  Radford  Taylor IV  9-2Gordon/Garcia (1st - 14:50)  Jan. 28 Vanderbilt  Jan. 31 at Arkansas  Feb. 4 Georgia  Feb. 7 Auburn  Feb. 11 at LSU  Feb. 15 Arkansas  Feb. 18 at Missouri  Feb. 21 Tennessee  Feb. 25 at Mississippi State	Jan. 14	at South Carolina	Coleman III	Dennis	Marble	Radford	Taylor IV	7-1 Gordon/Garcia (1	l <sup>st</sup> - 13:07)
Jan. 25 at Auburn Coleman III Dennis Marble Radford Taylor IV 9-2Gordon/Garcia (1st - 14:50)  Jan. 28 Vanderbilt  Jan. 31 at Arkansas  Feb. 4 Georgia  Feb. 7 Auburn  Feb. 11 at LSU  Feb. 15 Arkansas  Feb. 18 at Missouri  Feb. 21 Tennessee  Feb. 25 at Mississippi State	<u>Jan. 18</u>	Florida	Coleman III	Dennis	Marble	Radford	Taylor IV	8-1 Garcia (1	st - 16:36)
Jan. 28 Vanderbilt  Jan. 31 at Arkansas  Feb. 4 Georgia  Feb. 7 Auburn  Feb. 11 at LSU  Feb. 15 Arkansas  Feb. 18 at Missouri  Feb. 21 Tennessee  Feb. 25 at Mississippi State	<u>Jan. 21</u>	at Kentucky	Coleman III	Dennis	Marble	Radford	Taylor IV	8-2 Gordon (1	st - 15:56)
Jan. 31 at Arkansas  Feb. 4 Georgia  Feb. 7 Auburn  Feb. 11 at LSU  Feb. 15 Arkansas  Feb. 18 at Missouri  Feb. 21 Tennessee  Feb. 25 at Mississippi State	Jan. 25	at Auburn	Coleman III	Dennis	Marble	Radford	Taylor IV	9-2Gordon/Garcia (1	st - 14:50)
Feb. 4 Georgia  Feb. 7 Auburn  Feb. 11 at LSU  Feb. 15 Arkansas  Feb. 18 at Missouri  Feb. 21 Tennessee  Feb. 25 at Mississippi State	<u>Jan. 28</u>	Vanderbilt							
Feb. 7 Auburn  Feb. 11 at LSU  Feb. 15 Arkansas  Feb. 18 at Missouri  Feb. 21 Tennessee  Feb. 25 at Mississippi State	<u>Jan. 31</u>	at Arkansas							
Feb. 11 at LSU  Feb. 15 Arkansas  Feb. 18 at Missouri  Feb. 21 Tennessee  Feb. 25 at Mississippi State	Feb. 4	Georgia							
Feb. 15 Arkansas  Feb. 18 at Missouri  Feb. 21 Tennessee  Feb. 25 at Mississippi State	<u>Feb. 7</u>	Auburn							
Feb. 18 at Missouri Feb. 21 Tennessee Feb. 25 at Mississippi State	<u>Feb. 11</u>	at LSU							
Feb. 21 Tennessee Feb. 25 at Mississippi State	<u>Feb. 15</u>	Arkansas							
Feb. 25 at Mississippi State	<u>Feb. 18</u>	at Missouri							
	<u>Feb. 21</u>	Tennessee							
Ech 29 at Ole Mice	<u>Feb. 25</u>	at Mississippi State							
rep. 20 at the Milss	<u>Feb. 28</u>	at Ole Miss							
Mar. 4 Alabama	Mar. 4	Alabama							

Starting Combinations: 5

1st Off Bench Leader: Garcia (14), Gordon (7), Obaseki (3), Washington (3), Robinson (2), Hefner (2), Marble (2), Coleman III (2), Taylor IV (1)

## **TEXAS A&M / OPPONENT GAME-BY-GAME STATS**

<b>5</b> .	T 46.14/0			3-F			_	REBOUNDS					5//	0.1	5.	
Date	Texas A&M/Opponent			3FG-FGA		FT-FTA	Pct	Off-Def-Tot	Avg	PF	<u>A</u>	TO	Blk	Stl	Pts	Avg
N 7	Texas A&M ULM	32-63 16-59	.508 .271	12-26 2-20	.462 .100	11-18 20-28	.611 .714	10-37-47 10-26-36	47.0 36.0	25 18	21 6	14 16	3 4	3 10	87 54	87.0 54.0
N 11	Texas A&M	23-44	.523	6-16	.375	25-35	.714	12-23-35	41.0	17	7	19	3	11	77	82.0
IN II	ACU	20-52	.385	8-18	.444	10-12	.833	9-15-24	30.0	22	12	21	0	11	58	56.0
N 17	Texas A&M	27-71	.380	6-27	.222	19-28	.679	20-22-42	41.3	26	12	11	3	10	79	81.0
14 17	Murray State	25-50	.500	10-22	.455	28-36	.778	9-28-37	32.2	22	15	17	4	8	88	66.7
N 18	Texas A&M	24-60	.400	7-20	.350	20-25	.800	13-15-28	38.0	24	13	11	0	9	75	79.5
	Colorado	34-59	.576	16-32	.500	19-24	79.2	10-25-35	33.0	22	22	13	2	7	103	75.8
N 20	Texas A&M	22-9	.449	4-17	.235	19-27	.704	11-18-29	36.2	21	11	12	3	16	67	77.0
	Loyola (Chicago)	15-36	.417	8-21	.389	13-24	.542	11-22-33	33.0	2	8	27	3	7	51	70.8
N 25	Texas A&M	25-55	.455	7-21	.333	25-31	.806	10-25-35	36.0	24	18	12	4	9	82	77.8
	DePaul	19-56	.339	7-25	.280	21-27	.778	13-21-34	33.2	23	13	16	3	8	66	70.0
N 30	Texas A&M	30-61	.492	6-17	.353	17-25	.680	12-23-35	35.9	24	17	9	4	11	83	78.6
D 3	SMU Texas A&M	19-55 24-58	.345 .414	8-24 5-21	.333	18-25 18-26	.720 .692	15-22-37 11-17-28	33.7 34.9	20 26	10 13	19 9	2	2 8	64 71	69.1 77.6
υs	Boise State	23-44	.523	11-25	.440	29-36	.806	9-24-33	33.6	20	19	15	1	o 4	86	71.3
D 11	Texas A&M	22-50	.440	9-23	.391	19-25	.760	11-28-39	35.3	9	16	12	<del>-                                    </del>	7	72	77.0
D 11	Oregon State	19-52	.365	9-28	.321	7-11	.626	6-19-25	32.7	18	12	12	3	7	54	69.3
D 17	Texas A&M	22-58	.379	8-24	.333	27-33	.818	15-22-37	35.5	22	15	17	2	6	79	77.2
	Memphis	29-52	.558	5-14	.357	20-30	.667	6-20-26	32.0	27	21	15	7	11	83	70.7
D 20	Texas A&M	23-50	.460	7-23	.304	9-15	.600	7-24-31	35.1	13	11	13	6	6	62	75.8
	Wofford	25-63	.397	10-31	.323	7-7	1.00	11-25-36	32.4	14	13	8	2	7	67	70.4
D 27	Texas A&M	21-50	.420	1-12	.083	21-27	.778	15-30-45	35.9	11	14	11	2	6	64	74.8
	Northwestern State	18-60	.300	13-40	.325	3-9	.333	14-16-30	32.2	18	12	9	1	4	52	68.8
D 30	Texas A&M	27-50	.540	8-18	.444	24-28	.857	9-26-35	35.8	15	12	17	3	6	86	75.7
J 4	Prairie View A&M Texas A&M	25-60 23-61	.417 .377	8-19 2-16	.421 .125	8-10 18-28	.800	10-17-27 13-21-34	31.8 35.7	21 19	15 9	16 10	<u>4</u> 1	9	66 66	68.6 75.0
J 4	Florida	20-44	.455	7-19	.368	16-28	.727	6-29-35	32.0	24	10	20	4	4	63	68.2
J 7	Texas A&M	26-54	.481	4-16	.250	13-19	.684	12-26-38	35.9	17	12	13	1	6	69	74.6
0 /	LSU	17-49	.347	9-22	.409	13-18	.722	8-19-27	31.7	16	11	15	3	11	56	67.4
J 11	Texas A&M	24-45	.533	10-23	.435	24-32	.750	10-32-42	36.3	18	17	18	4	3	82	75.1
	Missouri	21-59	.356	7-31	.226	15-21	.714	9-16-25	31.3	29	11	9	1	9	64	67.2
J 14	Texas A&M	34-62	.548	9-20	.450	17-21	.810	20-28-48	36.9	16	16	11	4	8	94	76.2
	South Carolina	19-50	.380	6-22	.273	9-13	.692	5-11-16	30.4	17	9	12	2	7	53	66.4
J 18	Texas A&M	22-62	.355	3-16	.188		1.000	15-30-45	37.4	19	12	11	3	1	54	74.9
1.04	Florida	16-61	.262	6-26	.231	14-19	.737	17-24-41	30.9	14	8	9	7	6	52	65.6
J 21	Texas A&M	24-49 27-67	.490 .403	3-16 11-32	.188 .344	16-16 11-17	1.000	4-27-31 17-21-38	37.1 31.3	18 13	10 14	16 12	0 4	6 6	67 76	74.5 66.1
J 25	Kentucky Texas A&M	26-55	.473	7-19	.368	20-24	.833	9-24-33	36.9	18	11	9	1	8	79	74.8
0 20	Auburn	21-49	.429	3-16	.188	18-24	.750	7-21-28	31.2	18	14	13	10	3	63	66.0
J 28	Texas A&M	21 10	. 120	0 10	.100	10 21	.,,,,,	7 21 20	01.2	-10		-10	-10			
	Vanderbilt															
J 31	Texas A&M															
	Arkansas															
F 4	Texas A&M															
F 7	Georgia															
F/	Texas A&M Auburn															
F 11	Texas A&M															
	LSU															
F 15	Texas A&M															
	Arkansas															
F 18	Texas A&M															
	Missouri															
F 21	Texas A&M															
F 0F	Tennessee															
F 25	Texas A&M															
F 28	Mississippi State Texas A&M															
1 20	Ole Miss															
M 4	Texas A&M															
	Alabama															
TEXAS	S A&M	501-1107	.453	124-391	.317	269-490	.753	239-498-737	36.9	382	267	255	50	150	1495	74.8
OPPO	NENTS	428-1077	.397	164-487	.337	299-413	.724	202-421-623	31.2	400	255	294	68	141	1319	66.0



## DEXTER DENNIS

0

GRADUATE (TR) • GUARD • 6-5 • 210

BAKER, LA. • BELIEVE ACADEMY (S.C.) • WICHITA STATE

MAJOR: RECREATION & YOUTH DEVELOPMENT

	s	EASON HIGHS		CAREER HIGHS							
PTS	17	vs LSU (1/7/23)	PTS	25	at SMU (3/1/20)						
RBS	16	vs Florida (1/18/23)	RBS	16	vs Florida (1/18/23)						
AST	3	3x, last at Memphis (12/17/22)	AST	5	at UCF (2/13/20)						
STL	3	vs LSU (1/7/23)	STL	3	5x, last vs LSU (1/7/23)						
BLK	2	3x, last vs Wofford (12/20/22)	BLK	6	at Indiana (3/26/19)						
3РМ	4	vs Oregon State (12/11/22)	3РМ	7	at SMU (3/1/20)						
MIN	38	at Kentucky (1/21/23)	MIN	39	3x, last at SMU (3/1/20)						

	GA	ME	-BY-	GAMI	E ST/	ATIS	<b>3</b> T	'IC	S			
		Min	FG-A-Pct	3FG-A-Pct	FT-A-Pct	O-D-Tot	PF	Α	T0	Blk	Stl	Pts
11/7	ULM	20	4-6667	3-4750	0-0000	1-4-5	1	3	0	1	0	11
11/11	ACU	26	5-7714	2-4500	1-2500	1-1-2	0	0	1	0	1	13
11/17	vs Murray State	27	2-7286	1-5200	0-0000	2-4-6	3	1	0	0	0	5
11/18	vs Colorado	20	4-6667	1-3333	0-0000	1-1-2	3	3	2	0	1	9
11/20	vs Loyola (Chicago)	28	1-6167	0-2000	3-4750	0-3-3	1	2	1	2	1	5
11/25	at DePaul	30	3-11273	0-6000	0-0000	1-6-7	4	1	3	0	0	6
11/30	SMU	25	0-4000	0-3000	2-2-1.000	0-4-4	1	0	1	0	2	2
12/3	vs Boise State	28	2-6333	1-5200	5-7714	1-2-3	4	2	0	2	1	10
12/11	Oregon State	28	5-9556	4-7571	2-2-1.000	1-3-4	1	2	2	0	0	16
12/17	at Memphis	22	1-4250	1-2500	0-0000	2-2-4	5	3	0	1	1	3
12/20	Wofford	26	1-6167	0-4000	1-2500	1-5-6	2	1	1	2	1	3
12/27	Northwestern State	34	1-9111	0-4000	4-6667	1-6-7	3	1	0	0	2	6
12/30	Prairie View A&M	20	1-2500	0-1000	2-2-1.000	1-2-3	1	0	0	0	0	4
1/4	at Florida	25	0-8000	0-5000	4-4-1.000	2-4-6	2	1	1	0	1	4
1/7	LSU	28	6-8750	2-4500	3-4750	2-4-6	3	1	2	0	3	17
1/11	Missouri	36	4-11364	3-9333	2-2-1.000	1-11-12	1	1	4	1	0	13
1/14	at South Carolina	25	5-7714	2-4500	1-1-1.000	3-5-8	0	0	1	0	1	13
1/18	Florida	34	5-11455	1-2500	0-0000	5-11-16	2	0	1	1	0	11
1/21	at Kentucky	38	2-9222	0-6000	6-6-1.000	1-5-6	2	0	1	0	2	10
1/25	at Auburn	26	2-7286	1-4250	0-0000	2-2-4	4	1	0	0	1	5
1/28	Vanderbilt											
1/31	at Arkansas											
2/4	Georgia											
2/7	Auburn											
2/11	at LSU											
2/15	Arkansas											
2/18	at Missouri											
2/21	Tennessee											
2/25	at Mississippi State											
2/28	at Ole Miss											
3/4	Alabama											

			jΑ	1613	<u> 35</u>	<u> </u>	A	115	ш	<u> </u>	A		G	A	M	<u>=</u> =			
	GP-GS	Min	Avg	FG-A	Pct	3FG-A	Pct	FT-A	Pct	O-D-Tot	Avg	PF	FO	Α	TO	Blk	Stl	Pts	Avg
2018-19	35-25	909	26.0	101-253	.399	54-135	.400	39-59	.661	51-135-186	5.3	83	1	30	40	19	12	295	8.4
2019-20	28-20	721	25.8	87-250	.348	51-152	.336	33-39	.846	42-98-140	5.0	63	1	30	29	10	15	258	9.2
2020-21	22-22	631	28.7	66-180	.367	36-107	.336	43-54	.796	29-68-97	4.4	47	2	18	30	17	16	211	9.6
2021-22	27-27	841	31.1	72-204	.353	35-118	.297	48-61	.787	40-94-134	5.0	58	0	42	38	24	24	227	8.4
2022-23	20-20	546	27.3	54-144	.375	22-84	.262	36-44	.818	29-85-114	5.7	43	1	23	21	10	18	166	8.3
TOTAL	132-114	3646	276	380-1031	369	198-596	337	199-257	774	190-480-670	1 51	294	5	143	158	8N	85	1157	8.8

\*Spent the 2018-22 seasons at Wichita State

## 2022-23 SEASON NOTES

Has started in all 20 games ... Logged double-digit points in back-to-back games against ULM (11/7) and ACU (11/11) ... Drained four 3-pointers en route to 16 points against Oregon State (12/11) ... Registered a season-high 17 points and six rebounds against LSU (1/7) ... Recorded a double-double against No. 20 Missouri after finishing with 13 points and 12 rebounds ... Tallied 12 points and five rebounds at South Carolina (1/14) ... Recorded his second double-double of the season after finishing with 11 points and a career-high 16 rebounds against Florida (1/18) ... Scored 10 points and hauled in six rebounds at Kentucky (1/21).

## **2021-22 SEASON NOTES AT WICHITA STATE**

AAC Defensive Player of the Year ... Started all 27 games in which he appeared and averaged 8.4 points and 5.0 rebounds in 31.2 minutes ... Blocked 24 shots and tallied 24 steals.

## 2020-21 SEASON NOTES AT WICHITA STATE

Started all 22 games and averaged 9.6 points and 4.4 rebounds in 28.6 minutes ... Collected 16 blocks and 17 steals ... Made 36 threes on 33.6 percent accuracy and converted 43-of-54 free throw tries (.796) ... Voted Defensive Player of the Year by the WSU staff ... Scored in double-figures 10 times and recorded two double-doubles.

## **2019-20 SEASON NOTES AT WICHITA STATE**

Averaged 9.2 points ... Appeared in 28 games with 20 starts ... Ranked second on the team in minutes-pergame (25.8) ... Made 84.6 percent of his free throws (33-of-39).

### **2018-19 SEASON NOTES AT WICHITA STATE**

Voted to the American Athletic Conference All-Freshman Team ... Team's fourth-leading scorer (8.4) and most-accurate volume 3-point shooter (.400) ... Scored 10 points in 28 minutes off the bench in his collegiate debut vs. LA Tech (Nov. 6).



## **KHALEN ROBINSON**

1

JUNIOR • GUARD • 6-0 • 180
LITTLE ROCK, ARK. • OAK HILL ACADEMY (VA.) • ARKANSAS
MAJOR: RECREATION, PARK & TOURISM SCIENCE

♥ onekrob2 🖸 khal2n

	SE	EASON HIGHS		(	CAREER HIGHS
PTS	12	at South Carolina (1/14/23)	PTS	15	vs Mississippi Valley (11/25/20)
RBS	3	at South Carolina (1/14/23)	RBS	3	at South Carolina (1/14/23)
AST	2	vs ULM (11/7/22)	AST	4	2x, last vs Hofstra (12/18/21)
STL	3	vs Colorado (11/18/22)	STL	3	vs Colorado (11/18/22)
BLK	-	-	BLK	1	vs Oral Roberts (12/20/20)
3РМ	1	2x, last vs Loyola (11/20/22)	3РМ	3	vs Mississippi Valley (11/25/20)
MIN	18	vs ULM (11/7/22)	MIN	20	vs Lipscomb (12/5/20)

Min   FG-A-Pct   3FG-A-Pct   FT-A-Pct O-D-Tot   PF   A   TO   Blk   St	
11/11 ACU 9 0-0000 0-0000 2-4500 0-2-2 1 0 1 0 1 1 1/17 vs Murray State 5 0-1000 0-1000 0-0000 0-1-1 0 0 1 0 1 1/18 vs Colorado 16 2-3667 0-1000 0-0000 0-1-1 2 1 1 0 3 1 1/20 vs Loyola (Chicago) 10 1-1-1.000 1-1-1.00 1-2500 0-1-1 3 1 0 0 1 1/1/25 at DePaul 4 0-1000 0-0000 0-0000 1-0-1 0 0 2 0 0 1/1/30 SMU DNP 12/3 vs Boise State DNP 12/3 vs Boise State DNP 12/11 Oregon State 4 1-2500 0-1000 0-0000 0-1-1 0 0 0 0 0 0 1/2/17 at Memphis 4 0-0000 0-0000 1-2500 0-0-0 0 1 1 0 0 0 1/2/20 Wofford 4 0-1000 0-1000 0-0000 0-0-0 0 0 0 0 0 1/2/27 Northwestern State DNP 12/30 Prairie View A&M 3 0-1000 0-1000 0-0000 0-0-0 1 1 0 0 0 0 1/4 at Florida DNP 1/7 LSU DNP 1/11 Missouri DNP	Pts
11/17         vs Murray State         5         0-1000         0-1000         0-0000         0-1-1         0         0         1         0         1           11/18         vs Colorado         16         2-3667         0-1000         0-0000         0-1-1         2         1         1         0         3           11/20         vs Loyola (Chicago)         10         1-1-1.000         1-2500         0-1-1         3         1         0         0         1           11/25         at DePaul         4         0-1000         0-0000         1-0-1         0         0         2         0         0           11/30         SMU         DNP         0 <t< td=""><td>6</td></t<>	6
11/18         vs Colorado         16         2·3·.667         0·1·.000         0·0·.000         0·1·1         2         1         1         0         3           11/20         vs Loyola (Chicago)         10         1·1·1·000         1·1·1·00         1·2·.500         0·1·1         3         1         0         0         1           11/25         at DePaul         4         0·1·.000         0·0·.000         0·0·.000         1·0·1         0         0         2         0         0           11/30         SMU         DNP         DNP         12/3         vs Boise State         DNP         DNP         12/11         Oregon State         4         1·2·.500         0·1·.000         0·0·.000         0·1·1         0 </td <td>2</td>	2
11/20         vs Loyola (Chicago)         10         1-1-1.000         1-1-1.00         1-2500         0-1-1         3         1         0         0         1           11/25         at DePaul         4         0-1.000         0-0000         0-0000         1-0-1         0         0         2         0         0           11/30         SMU         DNP         0	0
11/25       at DePaul       4       0-1000       0-0000       1-0-1       0       0       2       0       0         11/30       SMU       DNP	4
11/30         SMU         DNP           12/3         vs Boise State         DNP           12/11         Oregon State         4         1-2500         0-1000         0-0000         0-1-1         0         0         0         0         0           12/17         at Memphis         4         0-0000         0-0000         1-2500         0-0-0         0         1         1         0         0           12/20         Wofford         4         0-1000         0-1000         0-0000         0-0-0         0 </td <td>4</td>	4
12/3         vs Boise State         DNP           12/11         Oregon State         4         1-2500         0-1000         0-0000         0-11         0         0         0         0         0           12/17         at Memphis         4         0-0000         0-0000         1-2500         0-0-0         0         1         1         0         0           12/20         Wofford         4         0-1000         0-1000         0-0000         0-0-0         0	0
12/11         Oregon State         4         1-2500         0-1000         0-0000         0-1-1         0         0         0         0         0           12/17         at Memphis         4         0-0000         0-0000         1-2500         0-0-0         0         1         1         0         0           12/20         Wofford         4         0-1000         0-1000         0-0000         0-0-0         0         0         0         0         0           12/27         Northwestern State         DNP         DNP         1/4         at Florida         DNP         0         0-0000         0-0-0         1         1         0         0         0         0           1/4         at Florida         DNP         DNP         0 </td <td></td>	
12/17     at Memphis     4     0-0000     0-0000     1-2500     0-0-0     0     1     1     0     0       12/20     Wofford     4     0-1000     0-1000     0-0000     0-0-0     0     0     0     0     0       12/27     Northwestern State     DNP       12/30     Prairie View A&M     3     0-1000     0-1000     0-0000     0-0-0     1     1     0     0     0       1/4     at Florida     DNP       1/7     LSU     DNP       1/11     Missouri     DNP	
12/20         Wofford         4         0-1000         0-1000         0-0000         0-0-0         0	2
12/27 Northwestern State DNP 12/30 Prairie View A&M 3 0-1000 0-1000 0-0-0 1 1 0 0 0 1/4 at Florida DNP 1/7 LSU DNP 1/11 Missouri DNP	1
12/30         Prairie View A&M         3         0-1000         0-1000         0-0000         0-0-0         1         1         0         0         0           1/4         at Florida         DNP         1/7         LSU         DNP         1/11         Missouri         DNP	0
1/4         at Florida         DNP           1/7         LSU         DNP           1/11         Missouri         DNP	
1/7         LSU         DNP           1/11         Missouri         DNP	0
1/11 Missouri DNP	
1/14 at South Carolina 10 3-4-750 0-1-000 6-7-857 1-2-3 2 1 2 0 0	
,, at 35atti 5at5iiia 10 0 1 1/00 0 1 1000 0 7 1007 1 L 0 L 1 L 0 0	12
1/18 Florida DNP	
1/21 at Kentucky DNP	
1/25 at Auburn DNP	
1/28 Vanderbilt	
1/31 at Arkansas	
2/4 Georgia	
2/7 Auburn	
2/11 at LSU	
2/15 Arkansas	
2/18 at Missouri	
2/21 Tennessee	
2/25 at Mississippi State	
2/28 at Ole Miss	
3/4 Alabama	

		C	<b>A</b> S	RE	EF	ST	ΑΊ	ris:	TIC	<u> </u>	A	<u> </u>	G	A	M	ES	;		
	GP-GS	Min	Avg	FG-A	Pct	3FG-A	Pct	FT-A	Pct	O-D-Tot	Avg	PF	FO	Α	TO	Blk	Stl	Pts	Avg
2020-21	11-0	91	8.3	9-21	.429	5-12	.417	6-8	.750	0-10-10	0.9	16	1	11	6	1	3	29	2.6
2021-22	19-2	94	4.9	9-28	.321	6-17	.353	4-7	.571	2-6-8	0.4	22	0	12	11	0	6	28	1.5
2022-23	12-0	88	7.3	9-17	.529	2-8	.250	11-17	.647	2-8-10	0.8	11	0	7	9	0	6	31	2.6
TOTAL	47-7	272	6.5	27-66	.409	13-37	.351	21-32	.656	4-24-28	0.7	49	1	31	26	1	15	88	2.1

\*Spent the 2020-22 seasons at Arkansas

## **2022-23 SEASON NOTES**

Has played in 12 games ... Scored six points in the season opener against ULM (11/7) ... Collected a pair of rebounds against ACU (11/11) ... Recorded a careerhigh three steals against Colorado (11/18) ... Registered a season-high 12 points and a career-high three rebounds in 10 minutes at South Carolina (1/14).

### **2021-22 SEASON NOTES AT ARKANSAS**

Played in 18 games with two starts ... Averaged 1.9 points with 24 assists ... Dished out a season-high three assists against Gardner-Webb (11/13) ... Scored a season-high six points against Central Arkansas (12/1) ... Recorded a career-high four steals in 4:04 against Missouri (1/12).

## **2020-21 SEASON NOTES AT ARKANSAS**

Played in the first 11 games of the season before having season-ending foot surgery ... Scored 15 points in his collegiate debut with three assists, three rebounds and a steal against Mississippi Valley State (11/25) ... Tallied four assists and five points with zero turnovers in a season-high 21 minutes against Lipscomb (12/5).



## **HAYDEN HEFNER**

JUNIOR • GUARD • 6-6 • 185

NEDERLAND, TEXAS • NEDERLAND HIGH SCHOOL

**MAJOR: MARKETING** 

	•	SEASON HIGHS		ı	CAREER HIGHS
PTS	13	vs Colorado (11/18/22)	PTS	17	vs Missouri (2/5/22)
RBS	2	vs ULM (11/7/22)	RBS	5	at South Carolina (1/6/21)
AST	3	at South Carolina (1/14/23)	AST	3	3x, last at South Carolina (1/14/23)
STL	2	vs Loyola (11/20/22)	STL	3	vs Mississippi State (3/5/22)
BLK	1	4x, last vs Missouri (1/11/23)	BLK	1	6x, last vs Missouri (1/11/23)
3РМ	3	vs Missouri (1/11/23)	3РМ	5	vs Missouri (2/5/22)
MIN	20	vs Colorado (11/18/22)	MIN	24	vs New Orleans (11/29/20)

	G <i>A</i>	ME	-BY-	GAMI	E STA	ATIS	<b>ST</b>	IC	S			
		Min	FG-A-Pct	3FG-A-Pct	FT-A-Pct	0-D-Tot	PF	Α	TO	Blk	Stl	Pts
11/7	ULM	19	4-8500	2-5400	2-2-1.000	0-2-2	1	0	3	1	0	12
11/11	ACU	17	2-5400	1-2500	0-0000	0-0-0	3	0	0	1	0	5
11/17	vs Murray State	13	1-3333	0-2000	2-2-1.00	0-1-1	1	1	2	0	1	4
11/18	vs Colorado	20	4-8500	1-3333	4-4-1.000	0-1-1	3	1	1	0	0	13
11/20	vs Loyola (Chicago)	12	2-3667	2-3667	2-2-1.000	0-1-1	2	1	2	0	2	8
11/25	at DePaul	DNP										
11/30	SMU	DNP										
12/3	vs Boise State	DNP										
12/11	Oregon State	13	0-3000	0-3000	2-2-1.00	0-1-1	3	0	1	0	0	2
12/17	at Memphis	10	0-3000	0-2000	0-0000	1-0-1	1	0	0	0	0	0
12/20	Wofford	18	3-6500	1-3333	0-0000	0-0-0	4	0	2	0	0	7
12/27	Northwestern State	9	0-1000	0-1000	0-1000	0-0-0	0	1	0	0	0	0
12/30	Prairie View A&M	10	1-2500	0-1000	1-1-1.000	0-0-0	1	0	0	1	1	3
1/4	at Florida	0	0-0000	0-0000	0-0000	0-0-0	0	0	0	0	0	0
1/7	LSU	9	0-3000	0-3000	1-2500	0-0-0	1	0	0	0	0	1
1/11	Missouri	17	3-3-1.000	3-3-1.000	3-4750	0-1-1	3	2	1	1	0	12
1/14	at South Carolina	15	2-4500	2-4500	0-0000	0-1-1	1	3	1	0	1	6
1/18	Florida	13	2-4.500	2-3667	0-0000	0-1-1	1	1	1	0	0	6
1/21	at Kentucky	8	0-0000	0-0000	0-0000	0-1-1	0	0	1	0	0	0
1/25	at Auburn	14	1-3333	0-2000	0-0000	0-1-1	0	1	1	0	0	2
1/28	Vanderbilt											
1/31	at Arkansas											
2/4	Georgia											
2/7	Auburn											
2/11	at LSU											
2/15	Arkansas											
2/18	at Missouri											
2/21	Tennessee											
2/25	at Mississippi State											
2/28	at Ole Miss											
3/4	Alabama											

CAREER STATISTICS • ALL GAMES
-------------------------------

	GP-GS	Min	Avg	FG-A	Pct	3FG-A	Pct	FT-A	Pct	O-D-Tot	Avg	PF	FO	Α	TO	Blk	Stl	Pts	Avg
2020-21	15-4	176	11.7	10-31	.323	8-26	.308	3-4	.750	0-15-15	1.0	18	1	8	5	0	3	31	2.1
2021-22	29-0	322	11.1	36-93	.387	17-56	.304	12-19	.632	15-16-31	1.1	27	1	17	21	3	18	101	3.5
2022-23	17-1	217	12.8	25-59	.424	14-40	.350	17-20	.850	1-11-12	0.7	25	0	11	16	4	5	81	4.8
TOTAL	61-5	715	11.7	71-183	.388	39-122	.320	32-43	.744	16-42-58	1.0	70	2	36	42	7	26	213	3.5

### **2022-23 SEASON NOTES**

Has appeared in 17 games with one start ... Logged a season-high 13 points in 30 minutes of action against Colorado (11/18) ... Made three 3-pointers, recorded a block and two assists against No. 20 Missouri (1/11) ... Dished out a career-high three assists at South Carolina and drained two triples (1/14).

## **2021-22 SEASON NOTES**

Appeared in 29 games ... Averaged 3.5 points and 1.1 rebounds per game in 11.0 minutes of action ... Scored a career-high 17 points against Missouri (2/5) while hitting five 3-pointers ... Registered 10 points against Dallas Christian (12/27) ... Poured in nine points in the win over Arkansas at the SEC Tournament.

## **2020-21 SEASON NOTES**

Buried three 3-pointers to account for all nine of his points in his collegiate debut in the season-opening win over New Orleans ... Returned to the court for the first time since Dec. 12 and put up six points in the win over Auburn ... Hauled in a season-high five rebounds at South Carolina ... Dished out a pair of assists at Ole Miss ... Hit a three at Ole Miss and LSU.





## **ERIK PRATT**

**JUNIOR • GUARD • 6-5 • 185** 

LAKE WORTH, FLA. • PARK VISTA • SEWARD COUNTY CC MAJOR: RECREATION, PARK & TOURISM SCIENCE

♥ erikpratt\_1 🖸 ep3.\_\_

		SEASON HIGHS			CAREER HIGHS
PTS	3	2x, last vs SMU (11/30/22)	PTS	34	vs Pratt CC (3/31/22)
RBS	1	vs PVAMU (12/30/22)	RBS	11	at Allen County CC (1/27/22)
AST	2	vs ULM (11/7/22)	AST	4	at Garden City CC (3/27/22)
STL	1	vs ULM (11/7/22)	STL	2	vs Dodge City CC (3/17/22)
BLK	-	-	BLK	2	vs Dodge City CC (3/17/22)
3РМ	1	2x, last vs SMU (11/30/22)	3РМ	10	vs Pratt CC (3/31/22)
MIN	8	vs Colorado (11/18/22)	MIN	46	vs Dodge City CC (3/17/22)

	GA	ME	-BY-	GAMI	E ST	ATI:	ST	'IC	S			
		Min	FG-A-Pct	3FG-A-Pct	FT-A-Pct	O-D-Tot	PF	Α	TO	Blk	Stl	Pts
11/7	ULM	3	0-2000	0-2000	0-0000	0-0-0	1	2	0	0	1	0
11/11	ACU	DNP										
11/17	vs Murray State	DNP										
11/18	vs Colorado	8	1-3333	1-2500	0-0000	0-0-0	1	0	1	0	0	3
11/20	vs Loyola (Chicago)	1	0-0000	0-0000	0-0000	0-0-0	0	0	0	0	0	0
11/25	at DePaul	DNP										
11/30	SMU	3	1-3333	1-2500	0-0-000	0-0-0	0	0	0	0	0	3
12/3	vs Boise State	5	0-1000	0-0000	0-0000	0-0-0	0	0	0	0	0	0
12/11	Oregon State	DNP										
12/17	at Memphis	DNP										
12/20	Wofford	DNP										
12/27	Northwestern State	DNP										
12/30	Prairie View A&M	4	0-2000	0-1000	0-0000	0-1-1	0	0	0	0	0	0
1/4	at Florida	DNP										
1/7	LSU	DNP										
1/11	Missouri	DNP										
1/14	at South Carolina	4	0-2000	0-2000	0-0000	0-0-0	0	0	0	0	0	0
1/18	Florida	DNP										
1/21	at Kentucky	DNP										
1/25	at Auburn	DNP										
1/28	Vanderbilt											
1/31	at Arkansas											
2/4	Georgia											
2/7	Auburn											
2/11	at LSU											
2/15	Arkansas											
2/18	at Missouri											
2/21	Tennessee											
2/25	at Mississippi State											
2/28	at Ole Miss											
3/4	Alabama											

## **CAREER STATISTICS • ALL GAMES**

	GP-GS	Min	Avg	FG-A	Pct	3FG-A	Pct	FT-A	Pct	0-D-Tot	Avg	PF	FO	Α	TO	Blk	Stl	Pts	Avg	
2022-23	7-0	28	4.0	2-13	.154	2-9	.222	0-0	.000	0-1-1	0.1	2	0	2	1	0	1	6	0.9	
TOTAL	7-0	28	4.0	2-13	.154	2-9	.222	0-0	.000	0-1-1	0.1	2	0	2	1	0	1	6	0.9	

### **2022-23 SEASON NOTES**

Has seen action in seven games ... Drained a three against Colorado (11/18) and SMU (11/30) ... Played a season-high eight minutes against Colorado (11/18) ... Collected a rebound against Prairie View A&M (12/30).

### **NOTES AT SEWARD COUNTY CC**

Ranked as the No. 7 JUCO recruit and No. 2 shooting guard by 247Sports ... Appeared in 33 games in two seasons with 23 starts and averaged 15.8 points in 27.2 minutes per game ... In 2019-20, averaged 13.9 points and connected on 46.5% shooting from 3-point range ... Scored a career-high 34 points against Pratt Community College (3/31) and buried 10 3-pointers ... Added 28 points on 9-of-16 shooting in the win over Barton Community College (3/15) ... Poured in 25 points against Dodge City Community College (3/17) ... In 2021-22, averaged 18.1 points per game in 15 games played ... Scored a season-high 30 points against Polk State College \*12/29) ... Added 29 points at Barton Community College (1/5) ... Drained five 3-pointers and scored 26 points against Western Nebraska Community College (11/13).



## WADE TAYLOR IV

OR IV 4

SOPHOMORE • GUARD • 6-0 • 185

DALLAS, TEXAS • LANCASTER HIGH SCHOOL

MAJOR: COMMUNICATION

**y** wadetaylorIV **□** thewadetayloriv

	SE	ASON HIGHS			CAREER HIGHS
PTS	25	at Memphis (12/17/22)	PTS	25	2x, last at Memphis (12/17/22)
RBS	6	at Kentucky (1/21/23)	RBS	6	at Kentucky (1/21/23)
AST	9	vs SMU (11/30/22)	AST	9	vs SMU (11/30/22)
STL	6	at DePaul (11/25/22)	STL	6	at DePaul (11/25/22)
BLK	1	at DePaul (11/25/22)	BLK	1	3x, last at DePaul (11/25/22)
3РМ	5	vs Wofford (12/20/22)	3РМ	5	3x, last vs Wofford (12/20/22)
MIN	35	vs LSU (1/7/23)	MIN	35	vs LSU (1/7/23)

	GA	ME	-BY-	GAMI	E STA	ATIS	ST	IC	S			
		Min	FG-A-Pct	3FG-A-Pct	FT-A-Pct	0-D-Tot	PF	Α	T0	Blk	Stl	Pts
11/7	ULM	21	5-7714	4-6667	4-5800	0-5-5	3	2	2	0	0	18
11/11	ACU	23	5-7714	3-3-1.00	8-8-1.000	0-1-1	3	2	2	0	2	21
11/17	vs Murray State	20	5-15333	1-8125	5-7714	1-0-1	5	2	1	0	3	16
11/18	vs Colorado	21	1-8125	1-4250	3-4750	2-2-4	3	3	2	0	2	6
11/20	vs Loyola (Chicago)	27	4-9444	0-4000	2-4500	0-2-2	2	1	3	0	4	10
11/25	at DePaul	27	7-14500	3-7429	4-4-1.000	0-1-1	3	5	3	1	6	21
11/30	SMU	31	3-9333	2-6333	5-7714	0-4-4	3	9	0	0	3	13
12/3	vs Boise State	28	4-13308	3-8375	5-7714	0-1-1	4	6	2	0	1	16
12/11	Oregon State	26	2-5400	1-4250	4-4-1.000	1-2-3	3	6	3	0	1	9
12/17	at Memphis	33	6-16375	4-11364	9-10900	2-2-4	4	2	2	0	2	25
12/20	Wofford	25	7-11636	5-9556	1-2500	0-1-1	1	3	3	0	3	20
12/27	Northwestern State	25	2-9222	1-5200	4-5800	0-2-2	1	3	2	0	1	9
12/30	Prairie View A&M	21	5-7714	3-5600	4-6667	0-4-4	1	2	2	0	2	17
1/4	at Florida	28	6-15400	1-6167	4-4-1.000	0-1-1	4	2	2	0	2	17
1/7	LSU	35	4-10400	1-4250	4-4-1.000	0-2-2	4	6	4	0	0	13
1/11	Missouri	29	4-9444	3-8375	3-4750	1-2-3	3	4	5	0	0	14
1/14	at South Carolina	23	8-10800	4-6667	0-0000	2-3-5	1	3	2	0	0	20
1/18	Florida	33	2-15133	0-5000	4-4-1.000	0-4-4	2	5	2	0	0	8
1/21	at Kentucky	34	4-11364	0-5000	0-0000	0-6-6	2	7	4	0	3	8
1/25	at Auburn	20	6-9667	3-5600	0-0000	0-2-2	4	4	4	0	1	15
1/28	Vanderbilt											
1/31	at Arkansas											
2/4	Georgia											
2/7	Auburn											
2/11	at LSU											
2/15	Arkansas											
2/18	at Missouri											
2/21	Tennessee											
2/25	at Mississippi State											
2/28	at Ole Miss											
3/4	Alabama											

		C	A	RE	<b>∃</b> E	ST	Α	ris <sup>-</sup>	ГІС	cs •	A	LL	G	Α	M	ES	;		
	GP-GS	Min	Avg	FG-A	Pct	3FG-A	Pct	FT-A	Pct	O-D-Tot	Avg	PF	FO	Α	TO	Blk	Stl	Pts	Avg
2021-22	40-14	699	17.5	106-311	.341	44-158	.278	73-94	.777	13-59-72	1.8	80	0	87	70	3	47	329	8.2
2022-23	20-18	530	26.5	90-209	.431	43-119	.361	73-89	.820	9-47-56	2.8	56	1	77	50	1	36	296	14.8
TOTAL	60-33	1990	2015	196-520	377	97_977	31/	1/16_193	700	22-106-128	91	136	1	16/	190	Λ	β3	625	10./

### **2022-23 SEASON NOTES**

Has appeared in all 20 games, making 18 starts ... Drained four 3-pointers and finished 5-of-7 from the field to finish with 18 points against ULM (11/7) ... Logged 21 points going a perfect 8-of-8 at the charity stripe against ACU (11/11) ... Swiped a career-high six steals and scored 21 points at DePaul (11/25) ... Dished out a career-high nine assists against SMU (11/30) ... Registered a career-high five 3-pointers against Wofford (12/20) ... Hauled in a career-high five rebounds with 20 points at South Carolina (1/14) ... Registered 15 points and dished out two assists at Auburn (1/25).

### **2021-22 SEASON NOTES**

Appeared in all 40 games with 14 starts, including the last 13 games ... Averaged 8.2 points, 2.2 assists and 1.8 rebounds per game ... Was named SEC Freshman of the Week after scoring 19 points with five 3-pointers in the win at Oregon State (12/18) Scored a season-high 25 points at Arkansas (1/22) ... Scored in double figures in 15 games ... Dished out a season-high six assists against Dallas Christian (12/27).

## **BEFORE TEXAS A&M**

Ranked as a four-star prospect in the 247Sports Composite ... Tabbed as the No. 119 player nationally and No. 18 point guard in the country ... Ranked as the No. 7 player in the state of Texas ... Scored over 2,000 points in his high school career ... Helped lead Lancaster High School to a No. 1 ranking in 5A in 2020 ... Averaged 15.7 points, 4.3 assists and 3.3 steals per game as a junior.



## **ANDERSSON GARCIA**

JUNIOR • FORWARD • 6-7 • 210

MOCA, DOMINICAN REBPUBLIC • HAMILTON HEIGHTS (TN) • MISS. STATE MAJOR: RECREATION, PARK & TOURISM SCIENCE

	S	EASON HIGHS		1	CAREER HIGHS
PTS	7	at Auburn (1/25/23)	PTS	14	at Texas A&M (3/5/22)
RBS	7	at DePaul (11/25/22)	RBS	14	vs South Carolina (3/10/22)
AST	3	vs Northwestern St (12/27/22)	AST	4	3x, last vs South Carolina (3/10/22)
STL	2	3x, last at Florida (1/4/23)	STL	4	vs Furman (12/17/21)
BLK	1	4x, last at Auburn (1/25/23)	BLK	2	2x, last vs South Carolina (3/10/22)
3РМ	-	-	3РМ	1	7x, last vs Virginia (3/16/22)
MIN	26	at Auburn (1/25/23)	MIN	29	vs Auburn (3/2/22)

	GA	ME	-BY-	GAMI	E STA	ATIS	ST	'IC	S			
		Min	FG-A-Pct	3FG-A-Pct	FT-A-Pct	0-D-Tot	PF	Α	T0	Blk	Stl	Pts
11/7	ULM	14	1-4250	0-1000	1-2500	2-4-6	4	0	0	0	0	3
11/11	ACU	17	1-2500	0-1000	0-0000	0-4-4	2	0	1	0	1	2
11/17	vs Murray State	9	0-1000	0-0000	0-0000	0-3-3	2	0	0	0	0	0
11/18	vs Colorado	11	1-1-1.000	0-0000	0-0000	2-0-2	5	1	0	0	1	2
11/20	vs Loyola (Chicago)	18	3-4750	0-0000	0-0000	5-1-6	3	2	1	0	2	6
11/25	at DePaul	19	0-0000	0-0000	3-4750	1-6-7	3	1	0	0	0	3
11/30	SMU	15	2-3667	0-0000	2-2-1.000	1-3-4	4	1	1	0	1	6
12/3	vs Boise State	14	0-1000	0-0000	1-2500	3-1-4	1	0	1	0	0	1
12/11	Oregon State	DNP										
12/17	at Memphis	2	0-0000	0-0000	0-0000	0-0-0	0	0	0	0	0	0
12/20	Wofford	12	1-1-1.000	0-0000	2-4500	1-3-4	0	1	0	1	0	4
12/27	Northwestern State	16	0-2000	0-0000	0-0000	2-4-6	0	3	0	1	1	0
12/30	Prairie View A&M	19	1-2500	0-0000	2-2-1.000	2-0-2	1	1	1	0	2	4
1/4	at Florida	17	1-2500	0-0000	1-2500	2-1-3	5	2	0	0	2	3
1/7	LSU	11	0-0000	0-0000	0-0000	0-2-2	1	1	2	0	0	0
1/11	Missouri	6	0-0000	0-0000	0-0000	2-0-2	2	0	3	0	0	0
1/14	at South Carolina	16	0-0000	0-0000	2-2-1.000	2-1-3	2	2	0	0	0	2
1/18	Florida	9	0-1000	0-1000	0-0000	1-1-2	3	2	3	1	0	0
1/21	at Kentucky	13	1-3333	0-0000	0-0000	1-2-3	3	0	1	0	0	2
1/25	at Auburn	26	2-3667	0-0000	3-3-1.000	2-4-6	2	0	0	1	1	7
1/28	Vanderbilt											
1/31	at Arkansas											
2/4	Georgia											
2/7	Auburn											
2/11	at LSU											
2/15	Arkansas											
2/18	at Missouri											
2/21	Tennessee											
2/25	at Mississippi State											
2/28	at Ole Miss											
3/4	Alabama											

#### **CAREER STATISTICS • ALL GAMES** GP-GS Min Avg FG-A Pct 3FG-A Pct FT-A Pct O-D-Tot Avg PF FO Α TO Blk Stl Pts Avg 11-18 35 3.2 2-4 .250 8-4-12 .611 .500 1-4 1.1 4 4

2020-21 11-0 33-3 486 14.7 49-90 .544 .313 40-69 .580 47-93-140 4.2 54 143 2021-22 5-16 46 41 264 13.9 14-30 0-3 .000 17-23 29-40-69 3.6 17 14 786 12.5 74-138 63-4 7-23 58-96 .604 84-137-221 3.5 67 58 12 52 213 3.4

\*Spent the 2020-22 seasons at Mississippi State

### **2022-23 SEASON NOTES**

Has earned one start in 19 appearances ... Scored six points in a pair of games against Loyola (11/20) and SMU (11/30) ... Hauled in a season-high seven rebounds at DePaul (11/25) ... Swiped a pair of steals in back-to-back games against Prairie View A&M (12/30) and at Florida (1/4) ... Recorded a season-high seven points and hauled in six rebounds at Auburn (1/25).

### **2021-22 SEASON NOTES AT MISS. STATE**

Garcia saw action in 33 games where he broke into the starting lineup during State's three postseason contests (March 10-16) ... Improved his season averages to 4.3 points, 4.2 rebounds, 1.4 assists and 1.1 steals per game ... Eight of his top nine scoring efforts came against SEC opponents ... State won 10 of 13 games when Garcia scored at least six points ... Grabbed five or more rebounds 14 times, handed out multiple assists on 13 occasions and collected multiple steals 12 times ... Amassed 6.9 points, 7.3 rebounds, 2.3 assists and 1.7 steals per game over his last nine appearances (Feb. 18-March 16).

## **2020-21 SEASON NOTES AT MISS. STATE**

Garcia made 11 appearances off the bench where he averaged 2.3 points, 1.1 rebounds, 0.4 assists and 0.4 steals per game ... Scored points in seven of his 11 outings, highlighted by seven of his last eight efforts (Dec. 8-March 28) and five-plus points on two occasions ... Connected on 11-of-18 from the field (61.1 percent), 2-of-4 from three-point territory (50.0 percent) and 1-of-4 at the foul line (25.0 percent) ... First career basket was a layup with 2:04 left during MSU's 82-59 win over Jackson State (Dec. 8).





## **SOLOMON WASHINGTON**

FRESHMAN • FORWARD • 6-7 • 225
NEW ORLEANS, LA. • CARVER HIGH SCHOOL

MAJOR: BUSINESS ADMINISTRATION

♥nolimitssa\_1 onolimit\_sa

	;	SEASON HIGHS		ı	CAREER HIGHS
PTS	12	vs Colorado (11/18/22)	PTS	12	vs Colorado (11/18/22)
RBS	6	at South Carolina (1/14/23)	RBS	6	at South Carolina (1/14/23)
AST	2	vs ULM (11/7/22)	AST	2	vs ULM (11/7/22)
STL	2	2x, last vs SMU (11/30/22)	STL	2	2x, last vs SMU (11/30/22)
BLK	2	2x, last at South Carolina (1/14/23)	BLK	2	2x, last at South Carolina (1/14/23)
3РМ	2	vs Murray State (11/17/22)	3РМ	2	vs Murray State (11/17/22)
MIN	19	2x, last vs Oregon State (12/11/22)	MIN	19	2x, last vs Oregon State (12/11/22)

GAIVIL		CIAIVIL	- SIAIISI	10	$\sim$
Min	FG-A-Pct	3FG-A-Pct	FT-A-Pct O-D-Tot PF	Α	T0

		Min	FG-A-Pct	3FG-A-Pct	FT-A-Pct	O-D-Tot	PF	Α	T0	Blk	Stl	Pts
11/7	ULM	17	0-1000	0-0000	0-0000	2-2-4	3	2	1	0	0	0
11/11	ACU	15	0-1000	0-1000	0-2000	1-1-2	3	1	1	0	2	0
11/17	vs Murray State	16	3-4750	2-2-1.00	0-0000	2-1-3	2	0	1	2	0	88
11/18	vs Colorado	14	2-7286	1-2500	7-8875	2-3-5	1	1	0	0	1	12
11/20	vs Loyola (Chicago)	DNP										
11/25	at DePaul	5	0-1000	0-1000	0-0000	2-0-2	2	0	0	0	0	0
11/30	SMU	18	1-3333	0-0000	2-2-1.000	1-2-3	4	0	0	1	2	4
12/3	vs Boise State	19	5-7714	0-1000	0-0000	1-1-2	2	1	0	0	1	10
12/11	Oregon State	19	2-2-1.00	1-1-1.000	2-2-1.000	2-3-5	1	1	0	0	1	7
12/17	at Memphis	7	0-1000	0-0000	0-0000	0-1-1	3	0	1	1	0	0
12/20	Wofford	13	3-4750	0-0000	1-2500	2-1-3	0	1	1	1	0	7
12/27	Northwestern State	10	1-2500	0-1000	0-0000	2-1-3	2	0	1	1	0	2
12/30	Prairie View A&M	14	0-1000	0-1000	2-2-1.00	0-4-4	3	0	3	1	0	2
1/4	at Florida	10	0-0000	0-0000	1-2500	2-2-4	2	0	0	0	0	1
1/7	LSU	6	0-0000	0-0000	0-0000	0-1-1	1	0	0	0	1	0
1/11	Missouri	9	0-0000	0-0000	1-2500	1-1-2	3	1	0	1	0	1
1/14	at South Carolina	18	1-2500	0-0000	1-2500	2-4-6	2	0	1	2	0	3
1/18	Florida	14	0-1000	0-1000	0-0000	2-3-5	2	0	0	0	0	0
1/21	at Kentucky	DNP										
1/25	at Auburn	DNP										
1/28	Vanderbilt											
1/31	at Arkansas											
2/4	Georgia											
2/7	Auburn											
2/11	at LSU											
2/15	Arkansas											
2/18	at Missouri											
2/21	Tennessee											
2/25	at Mississippi State											
2/28	at Ole Miss											
3/4	Alabama											

## **CAREER STATISTICS • ALL GAMES**

	GP-GS	Min	Avg	FG-A	Pct	3FG-A	Pct	FT-A	Pct	0-D-Tot	Avg	PF	FO	Α	TO	Blk	Stl	Pts	Avg	
2022-23	17-4	224	13.2	18-37	.486	4-11	.364	17-24	.708	24-31-55	3.2	36	0	8	10	10	8	57	3.4	
TOTAL	17-4	224	13.2	18-37	.486	4-11	.364	17-24	.708	24-31-55	3.2	36	0	8	10	10	8	57	3.4	

### **2022-23 SEASON NOTES**

Has appeared in 17 games with four starts ... Drained two triples against Murray State (11/17) ... Recorded a career-high 12 points against Colorado (11/18) ... Swatted a pair of blocks against Murray State (11/17) and at South Carolina (1/14) ... Hauled in a career-high six rebounds at South Carolina (1/14).

## **BEFORE TEXAS A&M**

Was named the 2022 Gatorade Louisiana Boys Basketball Player of the Year ... Rated as a three-start prospect and the No. 1 ranked recruit from Louisiana in the 247Sports Composite ... Led the George Washington Carver Collegiate Academy to a 33-5 record and a Class 4A state championship after averaging 14.9 points, 11.1 rebounds, 3.0 assists, 2.6 blocks and 2.4 steals per game in 2021-22 ... Recorded 23 double-doubles, including a 14-point, 20-rebound performance in the state championship game in which he also had nine assists and six blocks ... Was a two-time first team all-state selection and amassed 1,642 points and 1,435 rebounds in his career ... Maintained a 3.05 GPA in the classroom, and volunteered locally with Thrive New Orleans and as a youth camp counselor.



## HENRY COLEMAN III

JUNIOR • FORWARD • 6-8 • 245

RICHMOND, VA. • TRINITY EPISCOPAL SCHOOL • DUKE

**MAJOR: POLITICAL SCIENCE** 

**y**hencoleman3

henrycolemann3

		SEASON HIGHS			CAREER HIGHS
PTS	24	vs Northwestern St (12/27/22)	PTS	27	vs North Florida (11/10/21)
RBS	11	2x, last at South Carolina (1/14/23)	RBS	15	vs South Carolina (1/29/22)
AST	6	at DePaul (11/25/22)	AST	6	at DePaul (11/25/22)
STL	4	vs ACU (11/11/22)	STL	5	vs Florida (3/10/22)
BLK	1	4x, last at Florida (1/4/23)	BLK	2	3x, last at LSU (1/26/22)
3РМ	-	-	3РМ	-	-
MIN	37	at Kentucky (1/21/23)	MIN	41	vs Florida (3/10/22)

GAME-BY-GAME STATISTICS													
		Min	FG-A-Pct	3FG-A-Pct	FT-A-Pct	O-D-Tot	PF	Α	TO	Blk	Stl	Pts	
11/7	ULM	22	6-11545	0-1000	2-5400	1-6-7	2	4	2	0	1	14	
11/11	ACU	30	5-7714	0-0000	3-6500	6-5-11	0	1	4	1	4	13	
11/17	vs Murray State	21	1-6167	0-0000	0-2000	1-5-6	3	0	3	0	1	2	
11/18	vs Colorado	14	1-2500	0-0000	0-0000	0-1-1	0	0	1	0	0	2	
11/20	vs Loyola (Chicago)	21	4-7571	0-0000	5-6833	2-3-5	2	0	0	0	2	13	
11/25	at DePaul	30	5-8625	0-0000	2-4500	1-2-3	3	6	0	1	0	12	
11/30	SMU	31	10-18556	0-0000	3-6500	3-2-5	0	0	0	0	0	23	
12/3	vs Boise State	32	5-9556	0-0000	2-2-1.000	0-4-4	3	0	2	0	1	12	
12/11	Oregon State	19	0-3000	0-0000	2-4500	1-4-5	0	0	0	0	1	2	
12/17	at Memphis	26	3-6500	0-0000	6-7857	3-2-5	3	1	3	0	1	12	
12/20	Wofford	24	1-2500	0-0000	0-0000	1-3-4	3	1	1	1	0	2	
12/27	Northwestern State	33	8-13615	0-0000	8-8-1.000	2-5-7	1	1	3	0	1	24	
12/30	Prairie View A&M	22	5-7714	0-0000	2-3667	3-3-6	0	3	1	0	0	12	
1/4	at Florida	22	1-4250	0-0000	0-0000	2-1-3	0	0	0	1	1	2	
1/7	LSU	31	3-9333	0-0000	1-2500	2-4-6	2	0	2	0	2	7	
1/11	Missouri	35	4-5800	0-0000	2-2-1.000	3-7-10	3	2	1	0	0	10	
1/14	at South Carolina	25	6-9667	0-0000	0-0000	5-6-11	1	3	1	0	2	12	
1/18	Florida	14	1-2500	0-0000	0-0000	3-2-5	5	0	0	0	0	2	
1/21	at Kentucky	37	5-7714	0-0000	0-0000	1-5-6	4	0	5	0	0	10	
1/25	at Auburn	31	2-5400	0-0000	3-4750	0-5-5	4	1	1	0	2	7	
1/28	Vanderbilt												
1/31	at Arkansas												
2/4	Georgia												
2/7	Auburn												
2/11	at LSU												
2/15	Arkansas												
2/18	at Missouri												
2/21	Tennessee												
2/25	at Mississippi State												
2/28	at Ole Miss												
3/4	Alabama												

## CAREER STATISTICS - ALL GAMES

		GP-GS	Min	Avg	FG-A	Pct	3FG-A	Pct	FI-A	Pct	U-U-lot	Avg	PΗ	ŀU	Α	10	RIK	Stl	Pts	Avg
1	2020-21	19-0	95	5.0	10-20	.500	0-1	.000	1-5	.200	13-13-26	1.4	5	0	3	5	6	3	21	1.1
-	2021-22	39-36	1043	26.7	160-285	.561	0-3	.000	109-159	.686	102-140-242	6.2	90	3	24	40	16	50	429	11.0
1	2022-23	20-16	520	26.0	76-140	.543	0-1	.000	41-61	.672	40-75-115	5.8	39	1	23	30	4	19	193	9.7
	TOTAL	78-52	1660	21.3	246-445	.553	0-5	.000	151-225	.671	155-229-384	4.9	134	4	50	75	26	72	643	8.2

\*Spent the 2020-21 season at Duke

## **2022-23 SEASON NOTES**

Has appeared in all 20 games with 16 starts ... Registered a double-double after finishing with 13 points and 11 rebounds against ACU (11/11) ... Dished out a career-high six assists at DePaul (11/25) ... Poured in 23 points and five rebounds against SMU (11/30) ... Recorded a career-high 24 points against Northwestern State (12/27) ... Logged his second double-double of the season after tallying 10 points and 10 rebounds against Missouri (1/11) ... Registered his second consecutive double-double and third of the season after pouring in 12 points and 11 rebounds at South Carolina (1/14) ... Scored 12 points and collected six rebounds at Kentucky (1/21).

## **2021-22 SEASON NOTES**

Appeared in 39 games making 26 starts ... Ranked second on the team in scoring at 11.0 points per game and tied for the team lead with 6.2 rebounds per game ... Scored a career-high 27 points in the season-opening win over North Florida (11/10) ... Registered five double-doubles, all of which came against SEC teams ... Poured in 22 points to go along with eight rebounds against Florida (3/10) in the SEC Tournament ... Helped the Aggies upset No. 5 Auburn in the SEC Tournament (3/11) with 16 points and 10 rebounds ... Hauled in a career-high 15 rebounds against South Carolina (1/29).

## **2020-21 SEASON NOTES AT DUKE**

Appeared in 19 games as a freshman, including each of the final 11 contests of the season ... Shot 10-of-20 (.500) from the field and averaged 1.1 points with 1.4 rebounds per contest ... Provided a spark off the bench against North Carolina (2/6), scoring four points, dishing out two assists, grabbing two boards and blocking a shot in 13 minutes ... Scored four points on 2-of-2 from the field, collected two rebounds and had a blocked shot in five minutes in the win over No. 7 Virginia (2/20) ... Brought down a career-high five rebounds and added another blocked shot versus Syracuse (2/22) ... Contributed four points, five rebounds and two blocks off the bench in the ACC Tournament win over Boston College (3/9) ... Matched career highs of four points and five boards, while setting a career high in minutes (15) in the Boston College victory.





## **ANDRE GORDON**

20

	:	SEASON HIGHS			CAREER HIGHS
PTS	6	2x, last vs SMU (11/30/22)	PTS	19	vs Missouri (1/16/21)
RBS	3	4x, last at Florida (1/4/23)	RBS	7	vs Florida (2/15/22)
AST	3	5x, last vs LSU (1/7/23)	AST	5	4x, last vs Dallas Christian (12/27/21)
STL	2	vs Boise State (12/3/22)	STL	4	3x, last vs Florida (2/15/21)
BLK	-	-	BLK	2	vs Arkansas (1/8/22)
3РМ	2	2x, last vs SMU (11/30/22)	3РМ	4	2x, last at LSU (1/26/22)
MIN	23	vs Colorado (11/18/22)	MIN	42	vs ACU (11/12/21)

	GA	ME	-BY-	GAMI	E ST	ATIS	ST	'IC	S			
		Min	FG-A-Pct	3FG-A-Pct	FT-A-Pct	O-D-Tot	PF	Α	TO	Blk	Stl	Pts
11/7	ULM	12	1-4250	1-4250	0-0000	0-0-0	0	1	0	0	0	3
11/11	ACU	10	0-2000	0-1000	0-0000	0-2-2	2	1	2	0	0	0
11/17	vs Murray State	8	1-2500	0-1000	0-0000	0-0-0	2	0	0	0	0	2
11/18	vs Colorado	23	2-3667	2-2-1.000	0-0000	1-1-2	1	1	2	0	0	6
11/20	vs Loyola (Chicago)	20	1-3333	1-2500	0-0000	1-1-2	0	2	0	0	1	3
11/25	at DePaul	10	0-3000	0-2000	0-0000	0-1-1	1	2	0	0	1	0
11/30	SMU	16	2-4500	2-4500	0-0000	0-0-0	3	3	1	0	0	6
12/3	vs Boise State	11	0-0000	0-0000	0-0000	1-0-1	3	0	0	0	2	0
12/11	Oregon State	12	0-1000	0-1000	0-0000	0-3-3	0	3	0	0	1	0
12/17	at Memphis	14	0-0000	0-0000	0-0000	0-0-0	0	2	0	0	0	0
12/20	Wofford	17	2-6333	1-4250	0-0000	0-3-3	1	3	1	0	0	5
12/27	Northwestern State	16	0-0000	0-0000	0-0000	0-2-2	1	3	0	0	0	0
12/30	Prairie View A&M	21	0-5000	0-1000	0-0000	0-3-3	1	1	2	0	1	0
1/4	at Florida	20	0-2000	0-2000	1-2500	0-3-3	1	0	3	0	1	1
1/7	LSU	17	0-2000	0-1000	0-0000	0-2-2	0	3	0	0	0	0
1/11	Missouri	7	2-2-1.00	1-1-1.000	0-0000	0-0-0	0	1	1	0	0	5
1/14	at South Carolina	17	2-4500	1-1-1.000	0-0000	0-1-1	2	1	0	0	1	5
1/18	Florida	10	0-1000	0-1000	0-0000	0-0-0	1	1	0	0	1	0
1/21	at Kentucky	19	1-1-1.000	1-1-1.000	0-0000	0-2-2	0	1	0	0	1	3
1/25	at Auburn	22	1-4250	0-1000	2-3667	0-1-1	0	2	0	0	1	4
1/28	Vanderbilt											
1/31	at Arkansas											
2/4	Georgia											
2/7	Auburn											
2/11	at LSU											
2/15	Arkansas											
2/18	at Missouri											
2/21	Tennessee											
2/25	at Mississippi State											
2/28	at Ole Miss											
3/4	Alabama											

		C	<u> </u>	RE	<u> </u>	ST	Α٦	ris:	TIC	<u> </u>	Α	<u> </u>	G	A	М	ES	<u> </u>		
	GP-GS	Min	Avg	FG-A	Pct	3FG-A	Pct	FT-A	Pct	O-D-Tot	Avg	PF	FO	Α	TO	Blk	Stl	Pts	Avg
2019-20	28-18	674	24.1	68-198	.343	22-81	.272	19-26	.731	6-52-58	2.1	25	0	44	53	1	24	177	6.3
2020-21	18-18	501	27.8	55-153	.359	19-62	.306	21-30	.700	8-36-44	2.4	17	0	49	38	2	18	150	8.3
2021-22	39-23	797	20.4	77-182	.423	39-104	.375	18-25	.720	10-76-86	2.2	44	0	60	33	5	45	211	5.4
2022-23	20-5	302	15.1	15-49	.306	10-30	.333	3-5	.600	3-25-28	1.4	19	0	31	12	0	11	43	2.2
TOTAL	105-64	2274	21.7	215-582	.369	90-277	.325	61-86	.709	27-189-216	2.1	105	0	184	136	8	98	581	5.5

## **2022-23 SEASON NOTES**

Has played in all 20 games with five starts ... Drained a pair of 3-pointers vs Colorado (11/18) and vs SMU (11/30) ... Swiped two steals against Boise State (12/3) ... Hauled in three rebounds four times ... Scored four points and handed out two assists at Auburn (1/25).

### **2021-22 SEASON NOTES**

Appeared in 39 games with 23 starts ... Averaged 5.4 points and 2.2 rebounds in 20.5 minutes per game ... Scored a season-high 18 points at LSU (1/26) ... Added 17 points and four assists in the win over Abilene Christian (11/12) ... Scored seven points and hauled in six rebounds in the win at Missouri (1/15).

### **2020-21 SEASON NOTES**

Was the only Aggie to start in all 18 games  $\dots$  Led the team in assists (49) and ranked fourth in scoring (8.3 ppg) ... Put up 15 points, shooting 3-of-5 from beyond the arc in the season-opening win over New Orleans ... Recorded career-highs in points (18) and assists (5) in the win over UTRGV ... Scored eight points and matched his season-high in steals with two at LSU ... Put up 10 points, including the game-winning jumper with 1.6 seconds remaining, and matched his season high with four rebounds in the win over Auburn ... Scored a career-high 19 points, shooting 3-of-3 from beyond the arc against Missouri ... Registered 10 points and dished out a team-high three assists in the win at Kansas State ... Grabbed a season-high five rebounds and matched his career high in assists with five against Mississippi State.

## 2019-20 SEASON NOTES

Played in 28 games, making 18 starts ... Registered nine points and three rebounds in his collegiate debut against Northwestern State ... Dropped 17 points against ULM as he earned his first career start ... Led the Aggies in scoring with 15 points while dishing out a season-high three assists against Arkansas.



# TYRECE RADFORD 2

**SENIOR • GUARD • 6-2 • 195** 

BATON ROUGE, LA. • McKINLEY • VIRGINIA TECH

**MAJOR: RECREATION & YOUTH DEVELOPMENT** 

**y**tyreceradford23 **0** 23oots

		SEASON HIGHS		ı	CAREER HIGHS
PTS	31	at DePaul (11/25/22)	PTS	31	at DePaul (11/25/22)
RBS	10	2x, last vs Northwestern St (12/27/22)	RBS	14	vs Alcorn (3/15/22)
AST	6	2x, last vs Missouri (1/11/23)	AST	6	2x, last vs Missouri (1/11/23)
STL	3	2x, last vs Loyola (11/20/22)	STL	4	at Wake Forest (1/14/20)
BLK	1	6x, last vs Wofford (12/20/22)	BLK	2	6x, last vs South Carolina (1/19/22)
3РМ	4	2x, last vs PVAMU (12/30/22)	3РМ	5	vs Auburn (3/11/22)
MIN	38	vs Missouri (1/11/23)	MIN	50	vs Miami (2/19/20)

**GAME-BY-GAME STATISTICS** 

		Min	FG-A-Pct	3FG-A-Pct	FT-A-Pct	0-D-Tot	PF	Α	T0	Blk	Stl	Pts
11/7	ULM	15	0-1000	0-1000	0-0000	1-3-4	3	1	1	0	0	0
11/11	ACU	28	2-6333	0-2000	9-11818	2-6-8	0	1	3	0	0	13
11/17	vs Murray State	31	4-13308	1-6167	10-10-1.000	4-2-6	1	6	1	1	3	19
11/18	vs Colorado	20	0-5000	0-2000	4-4-1.000	0-1-1	0	2	1	0	0	4
11/20	vs Loyola (Chicago)	28	1-6167	0-4000	5-6833	1-0-1	3	1	2	1	3	7
11/25	at DePaul	33	8-11727	4-5800	11-13846	2-3-5	3	0	2	1	1	31
11/30	SMU	24	4-6667	1-2500	0-2000	3-3-6	2	1	2	1	0	9
12/3	vs Boise State	33	3-13231	1-6167	4-6667	3-2-5	3	3	2	0	2	11
12/11	Oregon State	34	3-11273	3-5600	3-4750	2-5-7	1	3	1	1	1	12
12/17	at Memphis	33	1-13077	1-5200	5-6833	3-7-10	3	2	3	0	0	8
12/20	Wofford	32	2-4500	0-2000	1-1-1.000	1-3-4	0	1	2	1	0	5
12/27	Northwestern State	36	8-10800	0-1000	5-5-1.000	4-6-10	2	2	3	0	0	21
12/30	Prairie View A&M	23	6-7857	4-4-1.000	4-4-1.000	1-0-1	1	1	0	0	0	20
1/4	at Florida	34	6-13462	1-2500	4-6667	0-3-3	2	1	3	0	2	17
1/7	LSU	32	6-10600	1-3333	1-2500	3-2-5	1	1	2	0	0	14
1/11	Missouri	38	4-9444	0-2000	8-12667	1-5-6	1	6	1	0	2	16
1/14	at South Carolina	24	2-9222	0-1000	0-0000	3-3-6	2	3	1	0	1	4
1/18	Florida	36	3-9333	0-3000	2-2-1.000	1-6-7	0	3	1	0	0	8
1/21	at Kentucky	24	7-11636	2-4500	6-6-1.000	1-3-4	2	1	2	0	0	22
1/25	at Auburn	37	8-17471	3-7429	11-12917	3-6-9	1	2	1	0	1	30
1/28	Vanderbilt											
1/31	at Arkansas											
2/4	Georgia											
2/7	Auburn											
2/11	at LSU											
2/15	Arkansas											
2/18	at Missouri											
2/21	Tennessee											

## CAREER STATISTICS • ALL GAMES

at Mississippi State at Ole Miss Alabama

	GP-GS	Min	Avg	FG-A	Pct	3FG-A	Pct	FT-A	Pct	O-D-Tot	Avg	PF	FO	A	TO	Blk	Stl	Pts	Avg
2019-20	32-29	847	26.5	134-222	.604	1-12	.083	56-81	.691	70-129-199	6.2	47	0	55	25	10	31	325	10.2
2020-21	18-18	583	32.4	82-149	.550	7-24	.292	49-64	.766	35-72-107	5.9	28	0	37	18	7	10	220	12.2
2021-22	40-40	1203	30.1	168-345	.487	47-117	.402	51-76	.671	91-158-249	6.2	54	1	57	52	12	46	434	10.9
2022-23	20-20	595	29.8	78-184	.424	22-67	.328	93-112	.830	39-69-108	5.4	31	0	41	34	6	16	271	13.6
TOTAL	110-107	3227	293	462-900	513	77-220	350	249-333	748	235-428-663	3 60	160	1	190	129	35	103	1250	11 4

\*Spent the 2019-21 seasons at Virginia Tech

## **2022-23 SEASON NOTES**

Has started in all 20 games ... Poured in a career-high 31 points at DePaul (11/25) ... Collected 10 rebounds to go along with eight points at Memphis (12/17) ... Registered a double-double against Northwestern State after finishing with 21 points and 10 rebounds (12/27) ... Drained a season-high four 3-pointers against Prairie View A&M (12/30) ... Dished out a career-high six assists and finished with 16 points against Missouri (1/11) ... Poured in a team-high 22 points at Kentucky (1/21) ... Recorded a team-high 30 points and hauled in nine rebounds at Auburn (1/25).

### **2021-22 SEASON NOTES**

Started in all 40 games and tied for the team lead in rebounding at 6.2 per game ... Averaged 10.9 points per game, which ranked third on the team ... Scored in double figures in 26 games ... Registered a double-double in the win over Alcorn (3/15) in the first round of the NIT with 14 points and 14 rebounds ... Scored a season-high 22 points to go along with eight rebounds in the upset-victory at No. 25 Alabama (3/2) ... Hauled in 11 rebounds and scored eight points in the win over Oregon (3/19) ... Added 11 rebounds and nine points at Arkansas (1/22).

## 2020-21 SEASON NOTES AT VIRGINIA TECH

Played in 18 games, drawing 18 starts ... Dropped 18 points against seventh-seeded Florida (3/19) in the first round of the NCAA Tournament, while posting four rebounds and two assists.

## **2019-20 SEASON NOTES AT VIRGINIA TECH**

Played in all 32 games, drawing 29 starts ... Finished with the 17th-best offensive efficiency rating (no minimum usage rate) in the nation at 126.1, according to KenPom ... Was one of only two ACC players and one of seven high-majors to finish the season averaging more than 10 points, six rebounds and shooting over 60 percent.

**2018-19 SEASON NOTES AT VIRGINIA TECH** Redshirted.





# **JAVONTE BROWN 31**

SOPHOMORE • FORWARD • 7-0 • 255

TORONTO, ONTARIO • THORNLEA SECONDARY SCHOOL • UCONN

**MAJOR: UNIVERSITY STUDIES** 

DIL C+I

Dtc

**y**lanxxjay **□** javontebrxwn

		SEASON HIGHS			CAREER HIGHS
PTS	4	2x, last vs PVAMU (12/30/22)	PTS	6	2x, last vs Florida (2/15/22)
RBS	6	vs ULM (11/7/22)	RBS	7	vs Florida (2/15/22)
AST	1	vs ULM (11/7/22)	AST	2	3x, last vs Dallas Christian (12/27/21)
STL	-	-	STL	2	vs Notre Dame (11/24/21)
BLK	1	2x, last vs SMU (11/30/2022)	BLK	2	2x, last vs Wisconsin (11/22/21)
3РМ	-	-	3РМ	-	-
MIN	7	vs ULM (11/7/22)	MIN	20	vs Florida (2/15/22)

MAIVIL			<u>- 3 1                                  </u>	ш	
Min	FG-A-Pct	3FG-A-Pct	FT-A-Pct O-D-Tot PF	Α	T0

		Min	FG-A-Pct	3FG-A-Pct	FT-A-Pct	O-D-Tot	i PF	Α	TO	Blk	StI	Pts
11/7	ULM	7	2-4500	0-0000	0-0000	2-4-6	0	1	1	1	0	4
11/11	ACU	DNP										
11/17	vs Murray State	DNP										
11/18	vs Colorado	3	0-0000	0-0000	0-0000	0-0-0	1	0	0	0	0	0
11/20	vs Loyola (Chicago)	DNP										
11/25	at DePaul	DNP										
11/30	SMU	1	0-0000	0-0000	0-0000	0-0-0	0	0	0	1	0	0
12/3	vs Boise State	DNP										
12/11	Oregon State	DNP										
12/17	at Memphis	DNP										
12/20	Wofford	DNP										
12/27	Northwestern State	DNP										
12/30	Prairie View A&M	3	2-2-1.00	0-0000	0-0000	1-1-2	0	0	0	0	0	4
1/4	at Florida	DNP										
1/7	LSU	DNP										
1/11	Missouri	DNP										
1/14	at South Carolina	4	1-30333	0-00000	0-00000	2-0-2	0	0	0	0	0	2
1/18	Florida	DNP										
1/21	at Kentucky	DNP										
1/25	at Auburn	DNP										
1/28	Vanderbilt											
1/31	at Arkansas											
2/4	Georgia											
2/7	Auburn											
2/11	at LSU											
2/15	Arkansas											
2/18	at Missouri											
2/21	Tennessee											
2/25	at Mississippi State											
2/28	at Ole Miss											
3/4	Alabama											

## CAREER STATISTICS • ALL GAMES

	GP-GS	Min	Avg	FG-A	Pct	3FG-A	Pct	FT-A	Pct	O-D-Tot	Avg	PF	FO	Α	TO	Blk	Stl	Pts	Avg	
2020-21	2-0	5	2.3	2-2	1.00	0-0	.000	0-0	.000	1-1-2	1.0	1	0	0	0	0	0	4	2.0	
2021-22	31-11	223	7.2	17-32	.531	0-0	.000	13-31	.419	22-29-51	1.6	31	1	11	9	9	5	47	1.5	
2022-23	5-0	18	3.6	5-9	.556	0-0	.000	0-0	.000	5-5-10	2.0	1	0	1	1	2	0	10	2.0	
TOTAL	38-11	246	6.5	24-43	.558	0-0	.000	13-31	.419	29-35-63	1.7	33	1	12	10	11	5	61	1.6	

\*Spent the 2020-21 at UConn

### **2022-23 SEASON NOTES**

Has seen action in five games ... Hauled in six rebounds and had an assist against ULM (11/7) ... Scored four points against ULM (11/7) and Prairie View A&M (12/30).

## **2021-22 SEASON NOTES**

Appeared in 31 games making 11 starts ... Averaged 1.5 points and 1.6 rebounds per game ... Had a career game in the win over Florida (2/15) with six points and seven rebounds ... Added six points and six rebounds against New Orleans (11/30).

### **2020-21 SEASON NOTES AT UCONN**

Appeared in two games for the Huskies, recording four points and two rebounds in five minutes of action ... Transferred to Texas A&M in January of 2021 and had to sit out the rest of the season.



## **JULIUS MARBLE**

34

JUNIOR • FORWARD • 6-9 • 245

DALLAS, TEXAS • DALLAS JESUIT • MICHIGAN STATE

MAJOR: GEOLOGY **y**julius\_marble **□** jujizu\_

	S	EASON HIGHS			CAREER HIGHS
PTS	19	vs Florida (1/18/23)	PTS	19	vs Florida (1/18/23)
RBS	9	vs LSU (1/7/23)	RBS	10	vs Illinois (2/19/22)
AST	2	vs ULM (11/7/22)	AST	2	2x, last vs ULM (11/7/22)
STL	2	vs SMU (11/30/22)	STL	2	2x, last vs SMU (11/30/22)
BLK	2	at South Carolina (1/24/23)	BLK	2	4x, last at South Carolina (1/14/23)
3РМ	-	-	3РМ	1	at Rutgers (1/28/21)
MIN	37	vs Florida (1/18/23)	MIN	37	vs Florida (1/18/23)

	GA	ME	-BY-	GAMI	E STA	ATIS	ST	'IC	S			
		Min	FG-A-Pct	3FG-A-Pct	FT-A-Pct	O-D-Tot	PF	Α	T0	Blk	Stl	Pts
11/7	ULM	17	3-6500	0-0000	0-0000	0-2-2	4	2	2	0	0	6
11/11	ACU	13	2-4500	0-1000	0-0000	0-1-1	0	0	1	1	0	4
11/17	vs Murray State	22	5-10500	0-0000	1-5200	5-1-6	4	1	0	0	1	11
11/18	vs Colorado	21	6-9667	0-1000	0-3000	2-3-5	4	0	0	0	1	12
11/20	vs Loyola (Chicago)	21	5-7714	0-0000	1-3333	2-3-5	3	0	1	0	0	11
11/25	at DePaul	16	1-2500	0-0000	1-2500	0-3-3	3	0	0	0	0	3
11/30	SMU	18	5-7714	0-0000	0-0000	1-3-4	2	0	2	1	2	10
12/3	vs Boise State	13	1-2500	0-1000	1-2500	2-3-5	2	1	0	0	0	3
12/11	Oregon State	21	4-6667	0-1000	3-5600	2-5-7	0	1	2	0	0	11
12/17	at Memphis	24	6-6-1.000	0-0000	4-6667	1-4-5	1	1	3	0	1	16
12/20	Wofford	19	1-3333	0-0000	2-2-1.000	0-3-3	2	0	1	0	1	4
12/27	Northwestern State	18	1-4250	0-0000	0-2000	0-3-3	1	0	0	0	1	2
12/30	Prairie View A&M	18	3-6500	0-0000	1-2500	1-4-5	1	0	2	0	0	7
1/4	at Florida	30	8-14571	0-1000	1-4250	3-3-6	3	1	1	0	1	17
1/7	LSU	30	7-12583	0-1000	3-5600	3-6-9	3	0	1	1	0	17
1/11	Missouri	23	3-6500	0-0000	5-6833	1-4-5	2	0	2	1	1	11
1/14	at South Carolina	17	4-8500	0-1000	6-7857	0-0-0	3	0	1	2	1	14
1/18	Florida	37	9-18500	0-0000	1-1-1.000	1-0-1	3	0	2	1	0	19
1/21	at Kentucky	27	4-7571	0-0000	4-4-1.000	0-1-1	5	1	1	0	0	12
1/25	at Auburn	23	4-7571	0-0000	1-2500	1-2-3	3	0	2	0	1	9
1/28	Vanderbilt											
1/31	at Arkansas											
2/4	Georgia											
2/7	Auburn											
2/11	at LSU											
2/15	Arkansas											
2/18	at Missouri											
2/21	Tennessee											
2/25	at Mississippi State											
2/28	at Ole Miss											
3/4	Alabama											

			<i>7</i> A	KE	<u> </u>	<u> </u>	A	112	<u> </u>	<i>-</i> 5	A		G	A	IVI	<u> </u>	)		
	GP-GS	Min	Avg	FG-A	Pct	3FG-A	Pct	FT-A	Pct	O-D-Tot	Avg	PF	FO	A	TO	Blk	Stl	Pts	Avg
2019-20	27-0	150	5.6	18-32	.563	0-1	.000	11-18	.611	12-29-41	1.5	20	0	3	7	2	1	47	1.7
2020-21	27-9	252	9.3	41-71	.577	1-1	1.00	26-38	.684	19-38-57	2.1	60	1	2	19	4	3	109	4.0
2022-23	36-4	520	14.4	90-152	.592	0-1	.000	49-64	.766	30-90-120	3.3	85	3	9	41	19	12	229	6.4
2022-23	20-15	428	21.4	82-144	.569	0-7	.000	35-61	.574	25-54-79	4.0	49	1	8	24	7	11	199	10.0
TOTAL	110-28	1352	12.3	231-399	.579	1-10	.100	121-181	.669	87-211-298	2.7	214	5	22	91	32	27	584	5.3

\*Spent the 2019-22 seasons at Michigan State

## 2022-23 SEASON NOTES

Has appeared in all 20 games with 15 starts ... Scored in double figures in each game at the Myrtle Beach Invitational (11/17-20) ... Swatted two steals and added in 10 points against SMU (11/30) ... Poured in 16 points at Memphis (12/17) ... Recorded 17 points and six rebounds at Florida (1/4) ... Tallied his second straight 17-point performance and collected a season-high nine rebounds against LSU (1/7) ... Logged 11 points and five rebounds against Missouri (1/11) ... Swatted a careerhigh two blocks and scored 14 points at South Carolina (1/14) ... Registered a career-high 19 points against Florida (1/18) ... Finished with 12 points at Kentucky (1/21).

## **2021-22 SEASON NOTES AT MICHIGAN STATE**

Appeared in all 36 games making four starts ... Averaged 6.4 points and 3.4 rebounds ... Accumulated 19 blocks and 12 steals ... Scored a career-high 18 points on 7-of-7 shooting from floor ... Poured in 13 points and added seven rebounds against Kansas (11/9) ... Hauled in a career-high eight rebounds and scored eight points versus Illinois (2/19) ... Was 6-of-7 from the field and scored 14 points and grabbed eight rebounds at Penn State (2/15).

## **2020-21 SEASON NOTES AT MICHIGAN STATE**

Appeared in 27 games, starting the final nine games of the season ... Finished the season averaging 4.0 points and 2.1 rebounds per game ... Shot 57.7 percent from the floor (41-of-71) ... Connected on 68.4 percent of his free throws (26-of-38) ... Averaged 9.3 minutes per game ... Had a career-high 12 points, connecting on all five of his shots from the floor and a pair of free throws, in a win at Duke (12/1) ... Scored a Big Ten career-high 10 points and had three rebounds at Purdue (2/16) ... Grabbed a career-high five rebounds three times, against Detroit Mercy (12/4), at Ohio State (1/31) and versus Penn State (2/9).

## 2019-20 SEASON NOTES AT MICHIGAN STATE

Appeared in 27 games ... Finished the season averaging 1.7 points and 1.5 rebounds in 5.6 minutes per game ... In Big Ten games, averaged 0.9 points and 1.4 rebounds in 5.1 minutes ... Played a career-high 11 minutes against Charleston Southern (11/18) ... Scored a career-high nine points twice, first against Charleston Southern (11/18) and matched that against Eastern Michigan (12/21) ... Grabbed a career-high four rebounds against Minnesota (1/9).





## **MANNY OBASEKI**

35

SOPHOMORE • GUARD • 6-4 • 189 ALLEN, TEXAS • JOHN PAUL II MAJOR: BUSINESS ADMINISTRATION

**y**mannyyobaseki **o** aisoxsa

	s	EASON HIGHS			CAREER HIGHS
PTS	14	at Memphis (12/17/22)	PTS	19	vs Northwestern State (12/21/21)
RBS	5	vs Murray State (11/17/22)	RBS	9	vs Northwestern State (12/21/21)
AST	3	4x, last vs PVAMU (12/30/22)	AST	4	vs Georgia (2/22/22)
STL	2	vs Oregon State (12/11/22)	STL	2	4x, last vs Oregon State (12/11/22)
BLK	1	2x, last vs PVAMU (12/30/22)	BLK	2	vs Auburn (3/11/22)
3РМ	2	at Memphis (12/17/22)	3РМ	2	3x, last at Memphis (12/17/22)
MIN	28	vs Murray State (11/17/22)	MIN	30	vs Washington State (3/29/22)

#### **GAME-BY-GAME STATISTICS** Min FG-A-Pct 3FG-A-Pct FT-A-Pct O-D-Tot PF TO Blk Stl Pts 11/7 ULM 4-6-.667 1-1-1.000 1-2-.500 0-3-3 10 11/11 ACU 12 1-3-.333 0-1-.000 2-2-1.000 0-0-0 3 3 0 0 4 12 \_ 5-9-.556 28 1-2-.500 1-2-.500 0 0 11/17 vs Murray State 1-4-5 2 11/18 vs Colorado 9 0-5-.000 0-0-.000 2-2-1.000 1-0-1 0 0 0 0 2 0 11/20 vs Loyola (Chicago) 14 0-3-.000 0-1-.000 0-0-.000 0-1-1 0 0 0 11/25 at DePaul 26 1-4-.250 0-0-.000 4-4-1.000 0-1-1 3 11/30 SMU 18 2-4-.500 0-0-.000 3-4-.750 0-1-1 3 0 7 0-0-.000 0-2-2 12/3 vs Boise State 17 4-6-.667 0-0-.000 n 8 12/11 5-8-.625 0-0-.000 1-2-.500 1-0-1 0 2 Oregon State 11 2-4-.500 at Memphis 5-9-.556 2-2-1.000 0-3-3 14 12/20 Wofford 2-6-.333 0-0-.000 1-2-.500 0-1-1 0 5 0\_\_ 12/27 Northwestern State 0-0-.000 0-0-.000 0 3 0-0-.000 0-0-0 0 0 0 0 12/30 Prairie View A&M 22 3-6-.500 1-3-.333 0 6-6-1.000 0-2-2 3 6 13 1/4 at Florida 14 1-3-.333 0-0-.000 2-4-.500 0-3-3 1/7 LSU DNP 1/11 Missouri $\mathsf{DNP}$ at South Carolina 1/14 DNP 1/18 DNP Florida 1/21 at Kentucky DNP at Auburn 1/28 Vanderbilt 1/31 at Arkansas 2/4 Georgia Auburn 2/11 at LSU 2/15 Arkansas 2/18 at Missouri 2/21 Tennessee at Mississippi State 2/28 at Ole Miss 3/4 Alabama

	GP-GS	Min	Avg	FG-A	Pct	3FG-A	Pct	FT-A	Pct	O-D-Tot	Avg	PF	FO	A	TO	Blk	Stl	Pts	Avg
2021-22	38-17	497	13.1	48-136	.353	7-29	.241	32-54	.593	21-48-69	1.8	43	1	28	24	11	18	135	3.6
2022-23	14-0	237	16.9	33-72	.458	5-12	.417	25-32	.781	3-21-24	1.7	27	1	18	26	2	7	96	6.9
TOTAL	52-17	732	14.1	81-208	.389	12-41	.293	57-86	.663	24-69-93	1.8	70	2	46	50	13	25	231	4.4

**CAREER STATISTICS • ALL GAMES** 

## **2022-23 SEASON NOTES**

Has played in 14 games ... Averages 6.9 points off the bench ... Collected a season-high five rebounds against Murray State (11/17) ... Scored a season-high 14 points at Memphis, while draining a career-high two 3-pointers (12/17) ... Recorded two steals against Oregon State (12/11).

### **2021-22 SEASON NOTES**

Played in 38 games with 17 starts ... Averaged 3.6 points and 1.8 rebounds ... Registered season highs in points (19) and rebounds (9) in the win over Northwestern State (12/21) ... Tallied 19 points in the win over Georgia (2/22) ... Poured in 14 points against Washington State (3/29) in the NIT semifinal ... Added 11 points and seven rebounds against Oregon (3/19) in the second round of the NIT.

## - RADIO-TV ROSTER -

# **TEXAS A&M BASKETBALL**



