

2022 SCHEDULE/RESULTS

	Overall • 0	DULE/RESULTS -0-0 SEC	
	(4-0-0)		
Mon.	8	UAB	Exh.
Sat.	13	at Alabama	Exh.
Thurs.	18	at Evansville	W, 3-0
Sun.	21	at Purdue	W, 1-0
Thurs.	25	Western Kentucky	W, 2-0
Sun.	28	Providence	W, 4-0
<u>Septer</u>	nber (0-0-	0)	
Fri.	2	East Tennessee State	7 p.m.
Thurs.	8	Lipscomb	7 p.m.
Sun.	11	at Middle Tennessee	5 p.m.
Sun.	18	LSU*	12 p.m.
Thurs.	22	Kentucky*	7 p.m.
Sun.	25	at Missouri*	1 p.m.
Fri.	30	at Auburn*	6:30 p.m.
<u>Octobe</u>	er (0-0-0)		
Thurs.	6	Georgia*	7 p.m.
Sun.	9	at Arkansas*	2 p.m.
Fri.	14	South Carolina*	7 p.m.
Thurs.	20	at Florida*	5 p.m.
Sun.	23	Mississippi State*	3 p.m.
Thurs.	27	at Tennessee*	5:30 p.m.
Sun-Mor	1.30-31	SEC Tournament^	TBA
Novem	ber (0-0-0		
Tues-Mo	n1-7	SEC Tournament^	TBA
Thus-Wea	10-30	NCAA Tournament**	TBA
Decem	ber (0-0-0))	
Fri.	2	NCAA College Cup^^	TBA
Sun.	4	NCAA College Cup^^	TBA
5011		iter in concyc cup. "	
*SEC co			
		nt in Pensacola, Fla.	
		ment at Campus Sites	

^^ College Cup in Cary, N.C. All times CT

FOLLOW THE COMMODORES

Twitter/Instagram: @VandySoccer Facebook: Vanderbilt Women's Soccer Web: VUCommodores.com

COMMUNICATIONS CONTACT

Rep: Katherine Harvath Phone: 248-496-9820 Email: katherine.harvath@vanderbilt.edu Address: 2601 Jess Nealy Dr., Nashville, TN, 37212



Vanderbilt Commodores (4-0-0, 0-0-0 SEC) vs. East Tennessee State Buccaneers (1-1-2, 0-0-0 SoCon) Sept. 2, 2022 • Vanderbilt Soccer Complex • Nashville, Tenn. • SECN+

The Matchup

• The Commodores and Buccaneers have met once previously, in 2008, with Vanderbilt defeating East Tennessee State 3-0 on the road.

• ETSU is 1-1-2 this season, most recently coming off a 1-0 win at USC Upstate.

Last Time Out

• The Commodores continued their hot start to the season with a 4-0 win over Providence, improving their overall record to 4-0-0 while still not conceding a goal to their opposition.

• Outscoring their opponents 10-0 thus far in 2022, nine of the Commodores' 10 goals have come in the second half of play.

• Rachel Deresky's first goal of the season against Evansville was Vanderbilt's lone first half goal.

• Vanderbilt's defense has been untouchable this season with four shutouts in as many games to open the year. The team is outshooting their opponents 72-19 through four games played.

• Ella Shamburger's second career goal came on the penalty kick against Providence to open the scoring floodgates Sunday. Her goal in the 55th minute gave the team the victory but three others followed suit to make it a 4-0 final.

Addie Porter, Hannah McLaughlin and Brooke VanDyck all scored their first goals for the black and gold in the team's win over Providence Sunday night.

• Kate Devine recorded her third consecutive shutout to earn the weekend sweep over Western Kentucky and Providence last weekend.

Head Coach Darren Ambrose

• In his eighth season leading Vanderbilt soccer, Darren Ambrose has guided one of the best runs in program history.

• The Dores have amassed a 82-47-14 record and 38-24-8 SEC mark during his tenure. Fifteen of those wins are over ranked opponents, meaning Ambrose has guided the program to 15 of its 23 wins over ranked teams.

• To date, Vanderbilt has four appearances in the NCAA Tournament, an SEC regular season championship

(2018), a tournament championship (2020) and an SEC East Division championship (2019) under his leadership. • Ambrose was the first Vanderbilt head coach in 21 years to have three consecutive double-digit win seasons (2017-19) and will make it four years in a row with one more win during the spring season.

Veteran Leadership

• The Commodores return two-thirds of their 2021 team, looking to improve upon their second-place finish in the SEC East last year. With a strong upperclassmen corp of nine seniors and graduate students, the team brings vast experience to the 2022 season.

• Peyton Cutshall, Raegan Kelley and Ella Shamburger all return for their fifth season with the Commodores in 2022.

• Last year, Kelley was named First-Team All-SEC and led the team in both points (19) and goals (eight). Against Southern Illinois, Kelley recorded a career-best five points behind two goals and an assist. She was also named to the United Soccer Coaches All-Southeast Region Third Team at the conclusion of the season.

• With the recent change to regular-season scoring, Peyton Cutshall scored the final golden-goal in program history when she net the overtime winner over Tennessee in last season's regular season home finale. With two game winners on the season, Cutshall led the team.

• Shamburger played a key role in the Commodores' success last season, starting all 19 games at defense. She recorded her first collegiate goal in 2021 against Pepperdine en route to three points on the season.

• The team also adds a trio of graduate student transfers for 2022 in Abena Aidoo (Cal), Olivia Stone (Northwestern) and Brooke VanDyck (Notre Dame).

New Faces

• Six rookies join the Commodores for 2022, including a forward, two midfielders, two defenders and a goalkeeper.

Caroline Betts joins her hometown team as the freshman forward joins the Commodores while staying in her native Nashville.

· Freshman defender Ella Zimmerman and fellow newcomer Hannah McLaughlin in the midfield both come to





2022-23 Vanderbilt Soccer Game Notes

2022-23 ROSTER

20.	ZZ-ZJ NOJILN					NOJILI DILAN
No.	Name	Pos.	Yr.	Hometown	High School / Previous School	CLASS YEAR
00	Kate Devine	GK	Jr.	Brentwood, Tenn.	Brentwood	Freshmen: 6
0	Sara Wojdelko	GK	So.	Northville, Mich.	Northville	Sophomores: 8
1	Alexa Gianoplus	GK	Fr.	Great Falls, Va.	Langley	Juniors: 7
2	Peyton Cutshall	M/F	Gr.	Humble, Texas	Atascocita	Seniors: 3
3	Maya Antoine	D	Sr.	Vaughan, Ontario	Vaughan	Fifth Year: 6
4	Raegan Kelley	М	Gr.	Atlanta, Ga.	Westminster	STATE/COUNTRY
5	Hillary Schroeder	F	So.	Elfin Forest, Calif.	La Costa Canyon	California (6): Aidoo,
6	Addie Porter	F	So.	Asheville, N.C.	A.C. Reynolds	Georgia (6): Kelley, M
7	Vida Raietparvar	М	So.	Denton, Texas	Denton	Zimmerman
8	Olivia Stone	F	Gr.	Austin, Texas	Regents School of Austin/Northwestern	Indiana (1): VanDyck
9	Alex Kerr	M/F	Sr.	Chapel Hill, N.C.	Chapel Hill	Maryland (1): Deresky
10	Kimya Raietparvar	М	Sr.	Denton, Texas	Denton	Massachusetts (1): Ya
11	Amber Nguyen	М	Jr.	Snellville, Ga.	Shiloh	Michigan (1): Wojdelk
12	Brooke VanDyck	М	Gr.	South Bend, Ind.	Penn/Notre Dame	Missouri (1): Mueller
13	Abena Aidoo	D	Gr.	Modesto, Calif.	James C. Enoch/Cal	North Carolina (2): Ke
14	Mia Castillo	М	So.	Moraga, Calif.	Campolindo/San Diego	Ohio (1): Gorski
15	Ava Hetzel	D	Jr.	Cardiff by the Sea, Calif.	San Dieguito Academy/Arizona	South Carolina (2): Bo
16	Francesca Yanchuk	F	So.	North Attleboro, Mass.	Bishop Freehan/Villanova	Tennessee (2): Betts,
17	Rachel Duresky	F	So.	Dunkirk, Md.	Northern	Texas (4): Cutshall, K.
19	Hannah McLaughlin	М	Fr.	Cumming, Ga.	Denmark	Virginia (1): Gianoplu
20	Emma Mueller	D	So.	St. Louis, Mo.	St. Joseph's Academy	
21	Sophia Gorski	F	Jr.	Hinckley, Ohio	Walsh Jesuit	Canada (1): Antoine
22	Ella Shamburger	D	Gr.	Atlanta, Ga.	Westminster	
23	Maddie Baker	D	Fr.	Mission Viejo, Calif.	Santa Margarita Catholic	
26	Tina Bruni	F	Jr.	Palos Verdes Estates, Calif.	Chadwick	VANDERBILT Q
27	Alex Wagner	D	Jr.	Atlanta, Ga.	The Westminster Schools	Name
28	Ally Bollig	М	Fr.	Aiken, S.C.	South Aiken	Nickname
29	Ella Zimmerman	D	Fr.	Cumming, Ga.	Lambert	Location
33	Abi Brighton	М	Jr.	Hilton Head Island, S.C.	Heritage	Founded
35	Caroline Betts	F	Fr.	Nashville, Tenn.	Christ Presbyterian Academy	Enrollmont

COACHING STAFF

Head Coach – Darren Ambrose (USC-Spartanburg), 8th season Associate Head Coach – Ken Masuhr (Richard Stockton), 8th season Interim Assistant Coach – Kyle Roelke (Belmont), 1st season Director of Operations – Ashley Taylor (Austin Peay), 1st season

ROSTER BREAKDOWN ...

CLASS YEAR
Freshmen: 6
Sophomores: 8
Juniors: 7
Seniors: 3
Fifth Year: 6
STATE/COUNTRY
California (6): Aidoo, Baker, Bruni, Castillo, Hetzel, Schroeder
Georgia (6): Kelley, McLaughlin, Nguyen, Shamburger, Wagner,
Zimmerman
Indiana (1): VanDyck
Maryland (1): Deresky
Massachusetts (1): Yanchuk
Michigan (1): Wojdelko
Missouri (1): Mueller
North Carolina (2): Kerr, Porter
Ohio (1): Gorski
South Carolina (2): Bollig, Brighton
Tennessee (2): Betts, Devine
Texas (4): Cutshall, K. Raietparvar, V. Raietparvar, Stone
Virginia (1): Gianoplus

VANDERBILT QUICK FACTS ...

Name	Vanderbilt University
Nickname	Commodores
Location	Nashville, Tenn.
Founded	1873
Enrollment	7,052
School Colors	Black and Gold
Chancellor	Daniel Diermeier
Faculty Representative	Dr. Ann Price
Athletics Director	Candice Storey Lee
Conference	Southeastern (SEC)
Home Stadium (Capacity)	Vanderbilt Soccer Complex (2,400)
2021 Record	8-8-3
2021 SEC Record/Finish	5-4-1 / T-2nd SEC East
First Year of Soccer	1978
Overall All-Time Record	350-265-59 (.566)
NCAA Tournaments (Last)	11 (2020)
Overall NCAA Tournament Recor	rd 6-8-3 (.469)
SEC Tournaments (Last)	22 (2021)
Overall SEC Tournament Record	19-14-5 (.568)



RECORD AS HEAD COACH 24th Season Overall: 230-118-49 Vandy: 82-47-14 (8+ years) SEC: 38-24-8 Penn: 148-71-35 (15 years) Ivy: 54-34-17

HEAD COACH DARREN AMBROSE

PERSONAL College: USC-Spartanburg (1995)

Spouse: Sherry • Two daughters: Madison, Ainsley

NOTABLES

- First Vanderbilt coach in over two decades to have three consecutive double-digit win seasons
- Four consecutive trips to the NCAA Tournament for the first time since Vanderbilt's 1994-98 seasons
- 17-game winning streak at home, which spanned the 2017 and 2018
 seasons
- 13-game winning streak in 2018
- 16-game unbeaten streak in 2018
- Seven-game winning streak in 2019
- 15 wins over ranked opponents in his seven-plus seasons, which is the most in program history
- Five wins over top-10 ranked teams

AMBROSE'S MILESTONE WINS

- First win at Vandy: Aug. 28, 2015 at Gonzaga, 3-2
- 50th win at Vandy: Sept. 1, 2019 at No. 22 Pepperdine, 1-0
- 200th career win: Sept. 4, 2019 vs. Colgate, 2-0
- First SEC Win: Sept. 11, 2015 vs. Mississippi State, 2-1

ACCOLADES

- · 2018 SEC Coach of the Year
- Winningest coach in Penn soccer history
- Never had a losing season as head coach at Penn





2022-23 Vanderbilt Soccer Game Notes 🏼

BY THE NUMBERS ...

In May

	2022 / 4 / 5
	2022 / Ambrose Era
Overall	
vs. SEC Teams	
vs. Nonconference	
At Home	2-0-0 / 44-20-6
Home vs. SEC Teams	
On Road	
Road vs. SEC Teams	
Neutral Sites	
Neutral vs. SEC Teams	0-0-0/11-4-1
	0.0.0/15.01.4
vs. Ranked Opp.	
vs. Top 10 Opp.	
vs. Ranked SEC Opp.	
vs. Top 10 SEC Opp.	0-0-0/5-/-2
One-Goal Games	0-0-0/41-31-0
Scoring Zero Goals	
Scoring 1 Goal	
Scoring 2 Goals	
Scoring 3 Goals	
Scoring 4 Goals	
Scoring 5 Goals	
Scoring 6 Goals	
Scoring 7 Goals	
Scoring 8 or More	
In August	
In September	
In October	
In November	
In December	
In March	
In April	0-0-0/0-0-1

Nashville from Cumming, Ga.

Winning In Bunches

• In all, the Dores have defeated 23 ranked opponents with 15 of those coming since Ambrose took over ahead of the 2015 season.

Transfer Talent

• In the offseason, the Commodores added five individuals from the transfer portal to elevate the team in 2022. Providing a new depth are two forwards (Castillo, Yanchuk), two midfielders (Stone, VanDyck) and a defender (Aidoo).

· Abena Aidoo comes to Nashville as a graduate transfer from Cal. She and sophomore Francesca Yanchuk (Villanova) joined the team at the start of the 2022 winter semester and are eligible to begin play for the Commodores this fall.

 Oliva Stone (Northwestern) and Brooke VanDyck (Notre Dame) join the team as graduate transfers at the midfield position and will provide an attacking but physical presence on the pitch.

 Mia Castillo will make her debut for the Commodores this fall, having transferred from San Diego following her freshman season.

Our State

• In their last 18 games against Tennessee schools (Chattanooga, Lipscomb, Memphis, Middle Tennessee, Tennessee and Tennessee Tech), the Dores are 13-4-1. This season's slate includes bouts with East Tennessee and Lipscomb at home and road matches at Middle Tennessee and Tennessee.

There's No Place Like Home

 Two Commodores hail from Tennessee as junior goalkeeper Kate Devine is from nearby Brentwood and rookie Caroline Betts hails from Nashville.

Next Level

• In January 2021, Myra Konte became the first Commodore every taken in an NWSL Draft by going 30th overall to the North Carolina Courage.

 Konte's selection marks the first Commodore taken in a draft since 2000 when Asta Helgadottir was selected by the Carolina Courage in the inaugural WUSA Draft after returning to her native Iceland for one season prior to being selected.

• Maddie Elwell was selected 30th overall by the Washington Spirit in the December 2021 NWSL Draft and made her professional debut on May 18, 2022. The All-SEC honoree scored her first goal with the Spirit less than a month later (June 17, 2022).

 Former Vanderbilt standout Simone Charley has also continued her soccer career at the professional level as a member of Angel City FC.



0-0-0/0-1-0

2022-23 Vanderbilt Soccer Game Notes

vs. RANKED PROGRAMS

VS. KANKED PROGRA	IMIS	
Overall: 23-52-12 Home: 8-		
Under Ambrose: 15-21-4 He	-	
SEC Overall: 13-30-9 Home: SEC Under Ambrose: 8-11-3		
SEC Tourney: 4-7-1 SEC Tourney Under Ambrose		
•		
Nonconference: 6-14-2 Hor Nonconference Under Ambro		id: 5-6-2 Neutral: 1-2-0 me: 0-4-0 Road: 2-3-1 Neutral: 0-1-0
10.04.98 vs. #10 Virginia^	W, 4-0	09.22.16 vs. #14 Texas A&M* W, 2-0
08.27.00 vs. #19 Kentucky*	L, 2-3 (2OT)	10.06.16 at #11 Arkansas* L, 0-4
09.08.00 at #8 UCLA	L, 0-2	10.08.17 vs. #9 Florida* L, 0-3
09.10.00 vs. #25 Southern Cal		10.15.17 at #3 S. Carolina* L, 0-3
09.24.00 at #17 SMU	W, 2-1	10.19.17 vs. #11 Tennessee* W, 2-1
10.28.00 at #23 Duke 09.21.01 vs. #24 Texas	W, 2-1 L, 2-3	10.22.17 at #14 Texas A&M* L, 1-2 10.31.17 vs. #19 Tennessee^ W, 1-0
10.05.01 at #13 Florida*	L, 2-3 L, 0-4	11.10.17 at #14 Ohio State W, 2-1
11.08.01 vs. #10 Florida^	L, 0-4	08.16.18 vs. #10 Florida State L, 0-1
09.20.02 at #4 Texas	L, 0-1	10.04.18 vs. #25 Mississippi St.* W, 1-0
10.11.02 at #21 Tennessee*	W, 1-0	10.07.18 at #9 Tennessee* W, 3-1
10.19.03 at #9 Florida*	L, 1-3	10.12.18 vs. #9 S. Carolina* T, 0-0 (2OT)
10.24.03 vs. #16 Tennessee*	T, 2-2 (2OT)	11.16.18 at #11 Baylor L, 1-3
11.06.03 vs. #8 Florida^	L, 1-3	09.01.19 at #22 Pepperdine W, 1-0
10.01.04 vs. #20 Auburn*	T, 1-1 (20T)	09.15.19 at #20 Louisville L, 0-1 (OT)
10.10.04 vs. #14 Florida*	T, 1-1 (2OT)	09.22.19 vs. #14 Tennessee* W, 1-0 (20T)
10.15.04 at #12 Tennessee* 11.05.04 vs. #8 Tennessee^	L, 0-1 L, 0-1	09.25.19 at #13 Arkansas* L, 0-1 10.13.19 at #7 S. Carolina* T, 0-0 (20T)
10.09.05 at #20 Florida*	L, 0-1 L, 0-3	10.24.19 vs. #20 Texas A&M* L, 1-2 (20T)
10.14.05 vs. #13 Tennessee*	W, 2-1	11.07.19 vs. #7 S. Carolina^ L, +2 (201)
11.04.05 vs. #15 Tennessee^	T, 1-1 (20T)	10.25.20 vs. #15 Georgia* W, 1-0
09.09.06 at #16 California	T, 0-0 (2OT)	11.17.20 vs. #13 Tennessee^ W, 4-2
10.07.07 at #20 S. Carolina*	W, 1-0 (2OT)	11.19.20 vs. #8 Texas A&M^ W, 3-1
09.25.09 at #11 S. Carolina*	L, 1-2	11.22.20 vs. #6 Arkansas^ W, 3-1
09.27.09 at #10 Florida*	L, 1-5	03.28.21 vs. #17 Memphis L, 2-3 (OT)
10.11.09 vs. #10 LSU*	L, 1-2 (OT)	04.11.21 at #7 Duke T, 0-0 (2OT)
10.25.09 at #17 Ole Miss* 11.04.09 vs. #16 LSU^	W, 1-0 L, 2-4	05.01.21 vs. #9 Penn State L, 0-2 08.29.21 vs. #5 Duke L, 0-2
09.10.10 vs. #16 Wake Forest	L, 2-4 L, 1-4	09.5.21 vs. #23 Pepperdine L, 1-4
09.24.10 vs. #23 S. Carolina*	T, 0-0 (20T)	10.10.21 at #19 South Carolina* L, 0-1
09.26.10 vs. #7 Florida*	L, 0-2	10.17.21 at #18 Ole Miss* L, 0-1
10.03.10 at #17 Georgia*	L, 0-1	10.21.21 vs. #10 Tennessee* W, 2-1 (OT)
11.04.10 vs. #8 Florida^	L, 3-5	
09.11.11 vs. #11 Memphis	L, 0-2	*SEC game
09.23.11 at #22 Auburn*	L, 0-3	^Neutral site
09.25.11 at #12 Florida*	L, 0-2	
08.24.12 at #4 Oklahoma St. 09.16.12 at #23 Tennessee*	L, 1-3 T, 1-1 (2OT)	
09.23.12 at #15 Missouri*	L, 0-2	
10.14.12 vs. #9 Texas A&M*	L, 0-2 L, 0-4	
10.21.12 vs. #11 Florida*	L, 0-4	
09.06.13 at #23 Wisconsin	W, 4-3	
10.25.13 at #13 S. Carolina*	L, 1-4	
09.21.14 at #24 Georgia*	L, 1-3	
10.10.14 vs. #10 Texas A&M*	L, 2-6	
10.24.14 vs. #21 S. Carolina*	T, 1-1 (20T)	
10.30.14 at #8 Florida*	L, 1-6	
09.18.15 at #5 Texas A&M* 09.25.15 vs. #9 Florida*	L, 0-1 L, 2-3	
10.09.15 at #20 Kentucky*	L, 2-3 T, 0-0 (2OT)	
10.16.15 at #8 S. Carolina*	W, 2-1 (OT)	
10.29.15 vs. #12 Ole Miss*	W, 1-0	
11.04.15 vs. #5 Florida^	L, 1-2	
08.25.16 at #1 Florida State	L, 0-3	

HONORS & AWARDS

Preseason SEC Watch List Maya Antoine Abi Brighton Kate Devine Raegan Kelley Ella Shamburger

LAST TIME IT HAPPENED ...

LAST HIME IT HAPPEI	
Won at Home	08.28.22 vs. Providence (4-0)
Won on Road	08.21.22 at Purdue (1-0)
Won a Neutral Game	11.22.20 vs. #6 Arkansas (3-1) [SEC Tournament]
Beat a Ranked Opponent	
Lost to Ranked Opponent	
Tied Ranked Opponent	04.11.21 at #7 Duke (0-0, 2OT)
Shutout an Opponent	08.28.22 vs. Providenece (4-0)
Did Not Score	10.17.21 at #18 Ole Miss (0-1)
Scored One Goal	8.21.22 at Purdue (1-0)
Scored Two Goals	08.25.22 vs. Western Kentucky (2-0)
Scored Three Goals	08.18.22 at Evansville (3-0)
Scored Four Goals	08.28.22 vs. Providence (4-0)
Scored Five Goals	10.1.21 vs. Missouri (5-0)
Scored Six+ Goals	08.22.19 vs. Georgia State (7-0)
Tied at Home	09.17.21 vs. Florida (0-0, 20T)
Tied on Road	04.11.21 at #7 Duke (0-0, 2OT)
Tied a Neutral Game	10.31.21 vs. Florida (0-0) [SEC Tournament]
Lost at Home	10.10.21 vs. #7 Arkansas (0-1, OT)
Lost on Road	10.24.21 at Texas A&M (1-2)
Lost a Neutral Game	05.01.21 vs. #9 Penn State (0-2) [NCAA Tournament]
Recorded a Home Shutout	08.28.22 vs. Providence (4-0)
Recorded an Away Shutout	08.21.22 at Purdue (1-0)
Neutral Site Shutout	
Allowed One Goal	10.28.21 at Georgia (2-1)
Allowed Two Goals	10.24.21 at Texas A&M (1-2)
Allowed Three Goals	03.28.21 vs. #17 Memphis (2-3, OT)
Allowed Four Goals	09.5.21 vs. #23 Pepperdine (1-4)
Allowed Five Goals	09.19.99 at Texas A&M (5-1)
Allowed Six+ Goals	10.10.14 vs. #10 Texas A&M (6-2)
Single Overtime	10.21.21 vs. #10 Tennessee (2-1, OT)
Double Overtime	10.31.21 vs. Florida (1-1, 2OT) [SEC Tournament]
Penalty Kicks	10.31.121 vs. Florida (1-1, 2OT) [SEC Tournament]
Scored First Goal	08.28.22 vs. Providence (4-0)
Conceded First Goal	10.28.21 at Georgia (2-1)
	.22.20 vs. #6 Arkansas (3-1) [SEC Tournament] (Trailed 1-0)
Led Possession	08.28.22 vs. Providence (4-0)
Trailed Possession	10.24.21 at Texas A&M (1-2)
Equal Possession	11.17.20 vs. #13 Tennessee (4-2) [SEC Tournament]
Took More Shots	08.28.22 vs. Providence (4-0)
Allowed More Shots	10.28.21 at Georgia (2-1)
Took Equal Shots	10.11.20 vs. South Carolina (1-2, 2 OT)
Won a NCAA Tournament Ho	
Won a NCAA Tournament Aw	
Won a NCAA Tournament Net	-
Lost a NCAA Tournament Hon	
Lost a NCAA Tournament Awa	
Lost a NCAA Tournament Awa	· · ·
LUN A INCAA TOURIAMENT NEU	
Tied a NCAA Tournament Hor	e Game
Tied a NCAA Tournament Hor Tied a NCAA Tournament Awa Tied a NCAA Tournament Neu	ie Game y Game 11.15.19 at Clemson (0-0, 20T)

NCAA TOURNAMENT HISTORY 1994

Nov. 9: Vanderbilt 3, Cincinnati 2 (OT) (Nashville, Tenn) Nov. 12: Duke 2, Vanderbilt 1 (Durham, N.C.)

<u>1995</u>

Nov. 12: Vanderbilt 2, Kentucky 0 (Lexington, Ky.) Nov. 18: North Carolina 4, Vanderbilt 0 (Chapel Hill, N.C.)

<u>1996</u>

Nov. 17: Vanderbilt 2, Kentucky 1 (OT) (Lexington, Ky.) Nov. 23: Portland 3, Vanderbilt 1 (OT) (Portland, Ore.)

1997

Nov. 15: Florida 3, Vanderbilt 2 (Gainesville, Fla.)

1998

Nov. 11: Vanderbilt 5, UNC Greensboro 1 (Greensboro, N.C.) Nov. 15: Clemson 2, Vanderbilt 0 (Clemson, S.C.)

2005

Nov. 11: Samford 1, Vanderbilt 1 (Homewood, Ala.) (Samford advances on PKs, 5-4)

2006

Nov. 10: Clemson 1, Vanderbilt 1 (Clemson, S.C.) (Clemson advances on PKs, 4-3)

2017

Nov. 10: Vanderbilt 2, No. 14 [4] Ohio State 1 (Columbus, Ohio) Nov. 17: Santa Clara 3, Vanderbilt 1 (Columbia, S.C.)

2018

Nov. 10: Vanderbilt 4, Murray State 0 (Nashville, Tenn.) Nov. 16: No. 11 [2] Baylor 3, Vanderbilt 1 (Waco, Texas)

2019

Nov. 15: Clemson 0, Vanderbilt 0 (Clemson, S.C.) (Clemson advances of PKs, 5-4)

2020

May 1, 2021: No. 9 Penn State 2, No. 16 Vanderbilt 0 (Cary, N.C.) *Tournament played in April/May 2021 due to COVID-19 pandemic

VANDERBIJ T IN THE NCAA TOURNAMENT

VANDERBILT IN THE NCAA TOU	
Appearances	11
Games	17
Overall Record	6-8-3
Home	2-0-0
Away	4-6-3
Neutral	0-2-0
Overtime Games	
Penalty Kicks	
Goals For	26
Goals Against	29
Ken McDonald Era	4-5-0
Ronnie Woodard Era	
Darren Ambrose Era	2-3-1
vs. Baylor	0-1-0
<u>vs. Cincinnati</u>	
vs. Clemson	0-1-2
vs. Duke	0-1-0
vs. Florida	0-1-0
vs. Kentucky	2-0-0
vs. North Carolina	
vs. Ohio State	1-0-0
vs. Penn State	0-1-0
vs. Portland	0-1-0
vs. Samford	0-0-1
<u>vs. Santa Clara</u>	0-1-0
vs. UNC Greensboro	1-0-0
in Cary, N.C.	0-1-0
in Chapel Hill, N.C.	0-1-0
in Clemson, S.C.	
in Columbia, S.C.	
in Columbus, Ohio	
in Gainesville, Fla.	0-1-0
in Greensboro, N.C.	1-0-0
in Homewood, Ala.	0-0-1
in Lexington, Ky.	2-0-0
in Nashville, Tenn.	
in Portland, Ore.	0-1-0
in Waco, Texas	0-1-0
in First Round	6-2-3
in First Round under Ambrose	2-0-1
in Second Round	0-6-0
in Second Round under Ambrose	0-2-0









00 Kate Devine | GK



4 Raegan Kelley | M



0 Sara Wojdelko | GK



5 Hillary Schroeder | F



1 Alexa Gianoplus | GK



WANDERR 2 Peyton Cutshall | M/F



3 Maya Antoine | D



8 Olivia Stone | M



9 Alex Kerr | M/F



10 Kimya Raietparvar | M



11 Amber Nguyen | M



7 Vida Raietparvar | M

12 Brooke VanDyck | M



13 Abena Aidoo | D



14 Mia Castillo | M



15 Ava Hetzel | D



16 Francesca Yanchuk | F



17 Rachel Deresky | F



19 Hannah McLaughlin | M



20 Emma Mueller | D



27 Alex Wagner | D





28 Ally Bollig | M





29 Ella Zimmerman | D



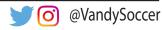


33 Abi Brighton | M





35 Caroline Betts | F







2022-23 Vanderbilt Women's Soccer **Overall Team Statistics** All games

Game Records

Overall	Conference	Home	Away	Neutral
4 - 0 - 0	0 - 0 - 0	2 - 0 - 0	2 - 0 - 0	0 - 0 - 0

Team statistics

	VANDY	OPP
SHOT STATISTICS		
Goals-Shot attempts	10-72	0-17
Goals scored per game	2.5	0
Shot pct.	.139	.000
Shots on goal-Attempts	33-72	7-17
SOG pct.	.458	.412
Shots/Game	18	4.3
Assists	7	0
GOAL BREAKDOWN		
Total Goals	10	0
Penalty	1	0
Unassisted	-	-
Overtime	0	0
Goals scored average	2.5	0
CORNER KICKS	27	6
Goals off corners	-	-
PENALTY KICKS	1-1	0-1
OFFSIDES	11	4
PENALTIES		
Fouls	36	32
Yellow cards	1	4
Red cards	0	0
ATTENDANCE		
Total	1095	909
Dates/Avg Per Date	2/548	2/455
Neutral Site #/Avg	0/0	-

Goals by Periods						Corners by Periods					
Team	1st	2nd	OT1	OT2	TOTAL	Team	1st	2nd	OT1	OT2	TOTAL
Vandy	1	9	0	0	10	Vandy	15	12	0	0	27
Opponents	0	0	0	0	0	Opponents	2	4	0	0	6

Shots by Periods

Team	1st	2nd	OT1	OT2	TOTAL
Vandy	36	36	0	0	72
Opponents	8	9	0	0	17

Team	1st	2nd	0Т1	ОТ2	TOTAL
Vandy	15	12	0	0	27
Opponents	2	4	0	0	6

Fouls by Periods

L	Team	1st	2nd	OT1	OT2	TOTAL
2	Vandy	15	21	0	0	36
7	Opponents	18	14	0	0	32

4

3

1st 2nd

7

1

OT1 OT2

0

0

0

0

TOTAL

11

4

Saves by Periods

Saves by Periods						Offsides by Periods
Team	1st	2nd	OT1	OT2	TOTAL	Team
Vandy	3	4	0	0	7	Vandy
Opponents	9	14	0	0	23	Opponents

LIVESTATS



LIVESTATS

2022-23 Vanderbilt Women's Soccer **Combined Statistics** All games

32

0

0

18

14

Date	Opponent	S	ore	Att.	Rec	ord			Ove	erall		Hon	ne	A	way		Ne	utral
08/18/2022	at Evansville	W 3	3-0	241	All	Games			4-	0-0		2-0-	-0	2	2-0-0		0-	0-0
08/21/2022	at Purdue	W :	1-0	668	Cor	nference			0-	0-0		0-0-	-0	0	0-0-0		0-	0-0
08/25/2022	Western Ky.	W 2	2-0	553	Nor	n-Conference			4-	0-0		2-0-	-0	2	2-0-0		0-	0-0
08/28/2022	Providence	W	1-0	542														
	1				#	Player		GP	G	A P	TS S	HS	H%	SOG	SOG	%GV	VG	PK-ATT
Team statist	ics				4	Kelley, Raegan		4	1	4	6 1	1.0	091	8	.72	27	0	0-0
		VAND	Y	OPP	17	Deresky, Rachel		4	2	1	5	4 .5	500	3	.75	0	2	0-0
SHOT STATIST					9	Kerr, Alex		4	2	0	4 1	.0.2	200	4	.40	0	1	0-0
Goals-Shot	attempts	10-7	2	0-17	35	Betts, Caroline		4	1	1	3	9.1	111	1	.11	.1	0	0-0
Goals score	ed per game	2	.5	0	12	VanDyck, Brook	е	4	1	0	2	4 .2	250	2	.50	0	0	0-0
Shot pct.		.13	39	.000	6	Porter, Addie		4	1	0	2	4 .2	250	3	.75	0	0	0-0
Shots on go	oal-Attempts	33-7	2	7-17	19	McLaughlin, Har	nah	4	1	0	2	3 .3	333	2	.66	57	0	0-0
SOG pct.		.45	8	.412	22			4	1	0	2		500	2	1.00	0	1	1-1
Shots/Gam	e	1	.8	4.3	26			3	0	1	1		000	0	.00		0	0-0
Assists			7	0	2			4	0	0	0	-	000	1	.12		0	0-0
GOAL BREAK	DOWN				33	Brighton, Abi		4	0	0	0		000	2	.28		0	0-0
Total Goals		1	.0	0	11			4	0	0	0	-	000	3	.60		0	0-0
Penalty			1	0	21			4	0	0	0		000	0	.00		0	0-0
Unassisted			_	-	8	Stone, Olivia		3	0	0	0		000	1			0	0-0
Overtime			0	0	14	Castillo. Mia		3	0	0	0	-	000	0	.00	-	0	0-0
Goals score	ed average	2	.5	0	27			4	0	0	0		000	1			0	0-0
CORNER KICK	5		27	6		Antoine, Maya		4	0	0	0	-	000	0	1.00		0	0-0
Goals off co		2		0	16	Yanchuk, France	200	4	0	0	0		000	0	.00		0	0-0
PENALTY KICK		1	-1	0-1	13		sud	4	0	0	0		000	0	.00		0	0-0
	.5		_	-	15	Hetzel, Ava		4		0	0		000	0	.00		0	0-0
OFFSIDES			.1	4	-			1	0			-	-				-	
PENALTIES					23			1	0	0	0		000	0	.00		0	0-0
Fouls		2	86	32	0	Wojdelko, Sara	_	1	0	0	0	-	000	0	.00		0	0-0
Yellow card	IS		1	4	29	Zimmerman, Ell	a	4	0	0	0		000	0	.00		0	0-0
Red cards			0	0	00	Devine, Kate		3	0	0	0	-	000	0	.00		0	0-0
ATTENDANCE						Mueller, Emma		1	0	0	0		000	0	.00	-	0	0-0
Total		109	-	909	Tot			4	10				L39	33	.45		-	1-1
Dates/Avg		2/54		2/455	Ор	ponents		4	0	0	0 1	7.0	000	7	.41	2	-	0-1
Neutral Site	e #/Avg	0	/0	-	##	Goalie	GP	M	IIN.	GΔ	3001	/G S/	۵VF	S		N-I -1	I SF	IO/CBO
						Wojdelko, Sara	1		:00	0	0.0					1-0-0	_	1/0
					00	Devine, Kate	3	270		0	0.0				0001	T-0-0		3/0
					00	: Devine, Nale			.00	0	0.0			6:10	000	200		5/0
					TM				.00	0	0.0	0				3-0-0		0/0
						TEAM	-	00	:00	0	0.0			0.	000	0-0-0		0/0
					Tot	TEAM tal	- 4	00 360 :	00	0	0.0	0		0 .0 7 1.0	000	0-0-0 4-0-0	,	4
					Tot	TEAM	- 4	00	00	0		0		0 .0 7 1.0	000	0-0-0	,	
					To: Op	TEAM tal ponents	- 4	00 360 :	00	0	0.0	0		0 .0 7 1.0	000	0-0-0 4-0-0	,	4
					Tot Op Goa	TEAM tal ponents Is by Periods	- 4	00 360 :	00	0 10	0.0 2.5	00 50	2	0 . 7 1.0 3 .0	000 000 597	0-0-0 4-0-0 0-4-0	,	4
					Tot Op Goa Tea	TEAM tal ponents Is by Periods m	- 4	00 360 :	00	0 10	0.0	2nd	2	0 7 1.0 3 0T1	000 000 597	0-0-0 4-0-0 0-4-0	,	4 0 TOTAL
					Tot Op Goa Tea Var	TEAM tal ponents Is by Periods Im ndy	- 4	00 360 :	00	0 10 1s	0.0	2nd 9	2	0 .0 7 1.0 3 .0 0T1 0	000 000 597	0-0-0 4-0-0 0-4-0 DT2 0	,	4 0 TOTAL 10
					Tot Op Goa Tea Var	TEAM tal ponents Is by Periods m	- 4	00 360 :	00	0 10	0.0	2nd	2	0 7 1.0 3 0T1	000 000 597	0-0-0 4-0-0 0-4-0	,	4 0 TOTAL
					Tot Op Goa Var Op	TEAM tal ponents Is by Periods Im ndy	- 4	00 360 :	00	0 10 1s	0.0	2nd 9	2	0 .0 7 1.0 3 .0 0T1 0	000 000 597	0-0-0 4-0-0 0-4-0 DT2 0	,	4 0 TOTAL 10
					Tot Op Goa Var Op	TEAM tal ponents Is by Periods m dy ponents ts by Periods	- 4	00 360 :	00	0 10 1s	0.0	2nd 9	2:	0 .0 7 1.0 3 .0 0T1 0	000 597 (0-0-0 4-0-0 0-4-0 DT2 0	,	4 0 TOTAL 10
					Tot Op Goa Var Op Sho Tea	TEAM tal ponents Is by Periods m dy ponents ts by Periods	- 4	00 360 :	00	0 10 1s 1 0	0.0	2nd 9 0	2	0 7 1.0 3 0 0 0	000 597 (0-0-0 4-0-0 0-4-0 0 0 0	,	4 0 TOTAL 10 0
					Tot Op Goa Var Op Sho Var	TEAM tal ponents Is by Periods m dy conents ts by Periods m	- 4	00 360 :	00	0 10 1st	0.0	00 50 2nd 9 0 2nd	2:	0 .0 7 1.0 3 .0 0T1 0 0	000 597 (0-0-0 4-0-0 0-4-0 0 0 0 0	,	4 0 TOTAL 10 0 TOTAL
					Tot Op Goa Var Op Sho Tea Var Op	TEAM TEAM TEAM TEAM TEAM TEAM TEAM TEAM	- 4	00 360 :	00	0 10 1st 0 1st 36	0.0	2nd 9 0 2nd 36	2:	0 .0 7 1.0 3 .0 0 0 0 0 0 0 0	000 597 (0-0-0 4-0-0 0-4-0 0 0 0 0	,	4 0 TOTAL 10 0 72
					Tot Op Goa Var Op Sho Var Op Sav	TEAM TEAM TEAM TEAM TEAM TEAM TEAM TEAM	- 4	00 360 :	00	0 10 1st 1 36 8	0.0	2nd 9 0 2nd 36 9	2:	0 7 1.0 30 0 0 0 0 0 0 0	000 000 597 0	0-0-0 4-0-0 0-4-0 0 0 0 0 0 0	,	4 0 TOTAL 10 0 TOTAL 72 17
					Tot Op Goa Tea Var Op Sho Tea Sav Tea	TEAM TEAM TEAM TEAM TEAM TEAM TEAM TEAM	- 4	00 360 :	00	0 10 1st 0 1st 36	0.0	2nd 9 0 2nd 36	2:	0 .0 7 1.0 3 .0 0 0 0 0 0 0 0	000 000 597 0	0-0-0 4-0-0 0-4-0 0 0 0 0	,	4 0 TOTAL 10 0 72
					Tot Op Goa Tea Var Op Sho Tea Var Op Sav Tea Var	TEAM TEAM TEAM TEAM TEAM TEAM TEAM TEAM	- 4	00 360 :	00	0 10 1st 1 36 8		2nd 9 0 2nd 36 9	2	0 7 1.0 30 0 0 0 0 0 0 0	000 000 597 0	0-0-0 4-0-0 0-4-0 0 0 0 0 0 0	,	4 0 TOTAL 10 0 TOTAL 72 17 TOTAL 7
					Tot Op Goa Tea Var Op Sho Tea Var Op Sav Tea Var	TEAM TEAM TEAM TEAM TEAM TEAM TEAM TEAM	- 4	00 360 :	00	0 10 1st 366 8 1st		00 50 2nd 9 0 2nd 36 9 2nd 2nd	2	0 7 1 3 0T1 0 0 0 1 0 0	000 000 597 0	0-0-0 4-0-0 0-4-0 0 0 0 0 0 0 0 0	,	4 0 TOTAL 10 0 TOTAL 72 17 TOTAL
					Tot Op Goaa Var Op Sho Tea Var Op Sav Var Op	TEAM TEAM TEAM TEAM TEAM TEAM TEAM TEAM	4 4	00 360 :	00	0 10 1st 36 8 1st 3		2nd 36 2nd 36 9 2nd 4	2	0 7 1 3 0T1 0 0 0 0 0 0 0 0 0 0	000 000 597 0	0-0-0 4-0-0 0-4-0 0 0 0 0 0 0 0 0 0 0 0	,	4 0 TOTAL 10 0 TOTAL 72 17 TOTAL 7
					Tot Op Goaa Var Op Sho Tez Var Op Sav Tez Var Op	TEAM TEAM TEAM TEAM TEAM TEAM TEAM TEAM	4 4	00 360 :	00	0 10 1st 1st 36 8 8 1st 39		2nd 9 0 2nd 36 9 2nd 4 14		0 7 1 7 1 0 0 0 0 0 0 0 0 0 0 0 0 0 0	0000	0-0-0 4-0-0 0-4-0 0 0 0 0 0 0 0 0 0 0 0	,	4 0 TOTAL 10 0 TOTAL 72 17 TOTAL 7 23
					Tot Op Goaa Var Op Sho Tez Var Op Sav Var Op Cor Tez	TEAM TEAM TEAM TEAM TEAM TEAM TEAM TEAM	4 4	00 360 :	00	0 10 1st 36 8 1st 3 9 9		2nd 9 0 2nd 36 9 2nd 4 14 2nd		0	0000	0-0-0 4-0-0 0-4-0 0 0 0 0 0 0 0 0 0 0 0	,	4 0 TOTAL 10 0 TOTAL 72 17 TOTAL 7 23
					Tot Op Goaa Var Op Sho Tez Var Op Var Op Cor Tez Var	TEAM TEAM TEAM TEAM TEAM TEAM TEAM TEAM	4 4	00 360 :	00	0 10 1st 366 8 1st 3 9 1st 1st 1st 1st 1st 1st 1st 1st		2nd 36 9 2nd 36 9 2nd 4 14 2nd 12		0	0000	0-0-0 4-0-0 0-4-0 0 772 0 0 0 0 0 0 0 0 0 0 0 0 0 0 0 0	,	4 0 TOTAL 10 0 TOTAL 72 17 TOTAL 7 23 TOTAL 27
					Tot Op Goaa Var Op Sho Tez Var Op Var Op Cor Tez Var	TEAM TEAM TEAM TEAM TEAM TEAM TEAM TEAM	4 4	00 360 :	00	0 10 1st 36 8 1st 3 9 9		2nd 9 0 2nd 36 9 2nd 4 14 2nd		0	0000	0-0-0 4-0-0 0-4-0 0 0 0 0 0 0 0 0 0 0 0	,	4 0 TOTAL 10 0 TOTAL 72 17 TOTAL 7 23
					Tot Op Goaa Var Op Sho Tez Var Op Sav Tez Var Op Cor Tez Var	TEAM TEAM TEAM TEAM TEAM TEAM TEAM TEAM	4 4	00 360 :	00	0 10 1st 366 8 1st 3 9 1st 15 15 15 15 15 15 15 15 15 15		2nd 36 9 2nd 36 9 2nd 4 14 2nd 12		0	0000	0-0-0 4-0-0 0-4-0 0 772 0 0 0 0 0 0 0 0 0 0 0 0 0 0 0 0	,	4 0 TOTAL 10 0 TOTAL 72 17 TOTAL 7 23 TOTAL 27
					Tot Op Goaa Var Op Sho Tea Var Op Sav Tea Var Op Cor Tea Var Op	TEAM TEAM TEAM TEAM TEAM TEAM TEAM TEAM	4 4	00 360 :	00	0 10 1st 36 8 36 8 39 1st 15 22		D0 Image: constraint of the second seco		0		0-0-0 4-0-0 0-4-0 0 0 0 0 0 0 0 0 0 0 0	,	4 0 TOTAL 10 0 TOTAL 72 17 TOTAL 7 23 TOTAL 27 6
					Tot Op Goaa Var Op Sho Tez Var Op Sav Tez Var Op Cor Tez Var	TEAM TEAM TEAM TEAM TEAM TEAM TEAM TEAM	4 4	00 360 :	00	0 10 1st 366 8 1st 3 9 1st 15 15 15 15 15 15 15 15 15 15		2nd 36 9 2nd 36 9 2nd 4 14 2nd 12		0		0-0-0 4-0-0 0-4-0 0 772 0 0 0 0 0 0 0 0 0 0 0 0 0 0 0 0	,	4 0 TOTAL 10 0 TOTAL 72 17 TOTAL 7 23 TOTAL 27

Opponents



2022-23 Vanderbilt Women's Soccer Overall/Conference Statistics All games

Page 1/2 as of Aug 30, 2022

Game Records

	Overall			Cor	nferen	ce				Home	e				Away				Neutral		
	4 - 0 - 0			0) - 0 - 0					2 - 0 -	0			2	- 0 - 0				0 - 0 - 0		
Ove	rall											Confere	ıce								
##	Player	GP-GS	G	Α	PTS	SH	SH%	SOG	SOG%	GW	PK	GP-GS	G	Α	PTS	SH	SH%	SOG	SOG%	GW	PK
4	Kelley, Raegan	4-4	1	4	6	11	.091	8	.727	0	0	0-0	0	0	0	0	.000	0	.000	0	0
17	Deresky, Rachel	4-4	2	1	5	4	.500	3	.750	2	0	0-0	0	0	0	0	.000	0	.000	0	0
9	Kerr, Alex	4-4	2	0	4	10	.200	4	.400	1	0	0-0	0	0	0	0	.000	0	.000	0	0
35	Betts, Caroline	4-0	1	1	3	9	.111	1	.111	0	0	0-0	0	0	0	0	.000	0	.000	0	0
12	VanDyck, Brooke	4-0	1	0	2	4	.250	2	.500	0	0	0-0	0	0	0	0	.000	0	.000	0	0
6	Porter, Addie	4-0	1	0	2	4	.250	3	.750	0	0	0-0	0	0	0	0	.000	0	.000	0	0
19	McLaughlin, Hannah	4-0	1	0	2	3	.333	2	.667	0	0	0-0	0	0	0	0	.000	0	.000	0	0
22	Shamburger, Ella	4-4	1	0	2	2	.500	2	1.000	1	1	0-0	0	0	0	0	.000	0	.000	0	0
26	Bruni, Tina	3-0	0	1	1	0	.000	0	.000	0	0	0-0	0	0	0	0	.000	0	.000	0	0
2	Cutshall, Peyton	4-4	0	0	0	8	.000	1	.125	0	0	0-0	0	0	0	0	.000	0	.000	0	0
33	Brighton, Abi	4-4	0	0	0	7	.000	2	.286	0	0	0-0	0	0	0	0	.000	0	.000	0	0
11	Nguyen, Amber	4-4	0	0	0	5	.000	3	.600	0	0	0-0	0	0	0	0	.000	0	.000	0	0
21	Gorski, Sophia	4-0	0	0	0	2	.000	0	.000	0	0	0-0	0	0	0	0	.000	0	.000	0	0
8	Stone, Olivia	3-0	0	0	0	1	.000	1	1.000	0	0	0-0	0	0	0	0	.000	0	.000	0	0
14	Castillo, Mia	3-0	0	0	0	1	.000	0	.000	0	0	0-0	0	0	0	0	.000	0	.000	0	0
27	Wagner, Alex	4-4	0	0	0	1	.000	1	1.000	0	0	0-0	0	0	0	0	.000	0	.000	0	0
3	Antoine, Maya	4-4	0	0	0	0	.000	0	.000	0	0	0-0	0	0	0	0	.000	0	.000	0	0
16	Yanchuk, Francesca	2-0	0	0	0	0	.000	0	.000	0	0	0-0	0	0	0	0	.000	0	.000	0	0
13	Aidoo, Abena	4-4	0	0	0	0	.000	0	.000	0	0	0-0	0	0	0	0	.000	0	.000	0	0
15	Hetzel, Ava	3-0	0	0	0	0	.000	0	.000	0	0	0-0	0	0	0	0	.000	0	.000	0	0
23	Baker, Maddie	1-0	0	0	0	0	.000	0	.000	0	0	0-0	0	0	0	0	.000	0	.000	0	0
0	Wojdelko, Sara	1-1	0	0	0	0	.000	0	.000	0	0	0-0	0	0	0	0	.000	0	.000	0	0
29	Zimmerman, Ella	4-0	0	0	0	0	.000	0	.000	0	0	0-0	0	0	0	0	.000	0	.000	0	0
00	Devine, Kate	3-3	0	0	0	0	.000	0	.000	0	0	0-0	0	0	0	0	.000	0	.000	0	0
20	Mueller, Emma	1-0	0	0	0	0	.000	0	.000	0	0	0-0	0	0	0	0	.000	0	.000	0	0
Tot	al	4	10	7	27	72	.139	33	.458	-	1	0	0	0	0	0	.000	0	.000	-	0
Ор	ponents	4	0	0	0	17	.000	7	.412	-	0	0	0	0	0	0	.000	0	.000	-	0

##	Player	GP-GS	MIN.	GA	GAAVG	SAVES	РСТ	W	L	Т	SHO/CBO	GP-GS	MIN.	GA	GAAVG	SAVES	РСТ	W	L	T SHO/CBO
0	Wojdelko, Sara	1-1	90:00	0	0.00	1	1.000	1	0	0	1/0	-	00:00	0	0.00	0	.000	0	0	0/0
00	Devine, Kate	3-3	270:00	0	0.00	6	1.000	3	0	0	3/0	-	00:00	0	0.00	0	.000	0	0	0/0
ΤM	TEAM	-	00:00	0	0.00	0	.000	0	0	0	0/0	-	00:00	0	0.00	0	.000	0	0	0/0
Tot	al	4	360:00	0	0.00	7	1.000	4	0	0	4	0	00:00	0	0.00	0	.000	0	0	0 }}
Opp	onents	4	360:00	10	2.50	23	.697	0	4	0	0	0	00:00	0	0.00	0	.000	0	0	0 }}

Shots by Periods

Team	1st	2nd	OT1	ОТ2	TOTAL
Vandy	36	36	0	0	72
Opponents	8	9	0	0	17

Shots by Periods

Team	1st	2nd	OT1	OT2	TOTAL
Vandy	0	0	0	0	0
Opponents	0	0	0	0	0

Goals by Periods

Team	1st	2nd	OT1	OT2	TOTAL
Vandy	1	9	0	0	10
Opponents	0	0	0	0	0

Goals by Periods

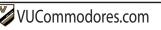
Team	1st	2nd	OT1	OT2	TOTAL
Vandy	0	0	0	0	0
Opponents	0	0	0	0	0

Saves by Periods

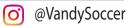
Team	1st	2nd	OT1	OT2	TOTAL
Vandy	3	4	0	0	7
Opponents	9	14	0	0	23

Saves by Periods

Team	1st	2nd	OT1	OT2	TOTAL
Vandy	0	0	0	0	0
Opponents	0	0	0	0	0









2022-23 Vanderbilt Women's Soccer Overall/Conference Statistics All games

Page 2/2 as of Aug 30, 2022

Attendance Summary			Attendance Summary		
	VANDY	Opponents		VANDY	Opponents
Total	1095	909	Total	0	0
Dates/Avg Per Date	2 / 548	2 / 455	Dates/Avg Per Date	0 / 0	0 / 0
Neutral Site #/Avg	0 / 0		Neutral Site #/Avg	0 / 0	





2022-23 Vanderbilt Women's Soccer **Individual Statistics** All games

Page 1/2 as of Aug 30, 2022

Game Records

Overall	Conference	Home	Away	Neutral
4 - 0 - 0	0 - 0 - 0	2 - 0 - 0	2 - 0 - 0	0 - 0 - 0

Team Box Score

	Player	GP-GS	MIN	G	Α	PTS	SH	SH%	SOG	SOG%	YC	RC	GWG	PK-ATT	FG	ОТ	HAT	GTG	FOUL
	Kelley, Raegan	4-4	280	1	4	6	11	.091	8	.727	0	0	0	0-0	0	0	0	0	5
17		4-4	153	2	1	5	4	.500	3	.750	0	0	2	0-0	2	0	0	0	1
9	Kerr, Alex	4-4	198	2	0	4	10	.200	4	.400	0	0	1	0-0	1	0	0	0	1
35	Betts, Caroline	4-0	192	1	1	3	9	.111	1	.111	0	0	0	0-0	0	0	0	0	1
12	VanDyck, Brooke	4-0	120	1	0	2	4	.250	2	.500	0	0	0	0-0	0	0	0	0	1
6	Porter, Addie	4-0	96	1	0	2	4	.250	3	.750	0	0	0	0-0	0	0	0	0	1
19	McLaughlin, Hannah	4-0	165	1	0	2	3	.333	2	.667	0	0	0	0-0	0	0	0	0	2
22	Shamburger, Ella	4-4	355	1	0	2	2	.500	2	1.000	0	0	1	1-1	1	0	0	0	2
26	Bruni, Tina	3-0	68	0	1	1	0	.000	0	.000	0	0	0	0-0	0	0	0	0	2
2	Cutshall, Peyton	4-4	212	0	0	0	8	.000	1	.125	0	0	0	0-0	0	0	0	0	5
33	Brighton, Abi	4-4	289	0	0	0	7	.000	2	.286	0	0	0	0-0	0	0	0	0	4
11	Nguyen, Amber	4-4	255	0	0	0	5	.000	3	.600	0	0	0	0-0	0	0	0	0	1
21	Gorski, Sophia	4-0	60	0	0	0	2	.000	0	.000	0	0	0	0-0	0	0	0	0	0
8	Stone, Olivia	3-0	15	0	0	0	1	.000	1	1.000	0	0	0	0-0	0	0	0	0	0
14	Castillo, Mia	3-0	55	0	0	0	1	.000	0	.000	0	0	0	0-0	0	0	0	0	0
27	Wagner, Alex	4-4	315	0	0	0	1	.000	1	1.000	0	0	0	0-0	0	0	0	0	2
3	Antoine, Maya	4-4	326	0	0	0	0	.000	0	.000	1	0	0	0-0	0	0	0	0	3
16	Yanchuk, Francesca	2-0	24	0	0	0	0	.000	0	.000	0	0	0	0-0	0	0	0	0	0
13	Aidoo, Abena	4-4	279	0	0	0	0	.000	0	.000	0	0	0	0-0	0	0	0	0	3
15	Hetzel, Ava	3-0	34	0	0	0	0	.000	0	.000	0	0	0	0-0	0	0	0	0	2
23	Baker, Maddie	1-0	27	0	0	0	0	.000	0	.000	0	0	0	0-0	0	0	0	0	0
0	Wojdelko, Sara	1-1	90	0	0	0	0	.000	0	.000	0	0	0	0-0	0	0	0	0	0
29	Zimmerman, Ella	4-0	76	0	0	0	0	.000	0	.000	0	0	0	0-0	0	0	0	0	0
00	Devine, Kate	3-3	270	0	0	0	0	.000	0	.000	0	0	0	0-0	0	0	0	0	0
20	Mueller, Emma	1-0	5	0	0	0	0	.000	0	.000	0	0	0	0-0	0	0	0	0	0
Tot	al	4	-	10	7	27	72	.139	33	.458	1	0	-	1-1	4	0	0	-	36
Ор	ponents	4	-	0	0	0	17	.000	7	.412	4	0	-	0-1	0	0	0	-	32

			Goal	Avera	nge	Sa	Record				
No.	Goalie	GP-GS	MINS	GA	GAAVG	SAVES	РСТ	W	L	Т	SHO/CBO
0	Wojdelko, Sara	1-1	90:00	0	0.00	1	1.000	1	0	0	1/0
00	Devine, Kate	3-3	270:00	0	0.00	6	1.000	3	0	0	3/0
ТМ	TEAM	-	00:00	0	0.00	0	.000	0	0	0	0/0
Total		4	360:00	0	0.00	7	1.000	4	0	0	4
Орро	nents	4	360:00	10	2.50	23	.697	0	4	0	0

Goals by Periods						Corners by Periods					
Team	1st	2nd	OT1	OT2	TOTAL	Team	1st	2nd	OT1	OT2	TOTAL
Vandy	1	9	0	0	10	Vandy	15	12	0	0	27
Opponents	0	0	0	0	0	Opponents	2	4	0	0	6





2022-23 Vanderbilt Women's Soccer Individual Statistics All games

Page 2/2 as of Aug 30, 2022

Shots by Periods

Team	1st	2nd	OT1	OT2	TOTAL	Team
Vandy	36	36	0	0	72	Vandy
Opponents	8	9	0	0	17	Opponents

Fouls by Periods

Team	1st	2nd	OT1	OT2	TOTAL
Vandy	15	21	0	0	36
Opponents	18	14	0	0	32

Saves by Periods

Team	1st	2nd	OT1	ОТ2	TOTAL
Vandy	3	4	0	0	7
Opponents	9	14	0	0	23

Attendance Summary

	VANDY	Opponents
Total	1095	909
Dates/Avg Per Date	2 / 548	2 / 455
Neutral Site #/Avg	0 / 0	





2022-23 Vanderbilt Women's Soccer Category Leaders All games

Page 1/1 as of Aug 30, 2022

##	Points	GP	G	A	Pts	Shots
4	Kelley, Raegan	4	1	4	6	11
17	Deresky, Rachel	4	2	1	5	4
9	Kerr, Alex	4	2	0	4	10
35	Betts, Caroline	4	1	1	3	9
12	VanDyck, Brooke	4	1	0	2	4
22	Shamburger, Ella	4	1	0	2	2
6	Porter, Addie	4	1	0	2	4
19	McLaughlin, Hannah	4	1	0	2	3

##	Shots	GP	G	Α	Shots	Shot%
4	Kelley, Raegan	4	1	4	11	.091
9	Kerr, Alex	4	2	0	10	.200
35	Betts, Caroline	4	1	1	9	.111
2	Cutshall, Peyton	4	0	0	8	.000
33	Brighton, Abi	4	0	0	7	.000
11	Nguyen, Amber	4	0	0	5	.000
12	VanDyck, Brooke	4	1	0	4	.250
6	Porter, Addie	4	1	0	4	.250
17	Deresky, Rachel	4	2	1	4	.500
19	McLaughlin, Hannah	4	1	0	3	.333

##	Goals	GP	G	A	Pts	Shots
17	Deresky, Rachel	4	2	1	5	4
9	Kerr, Alex	4	2	0	4	10
19	McLaughlin, Hannah	4	1	0	2	3
35	Betts, Caroline	4	1	1	3	9
12	VanDyck, Brooke	4	1	0	2	4
22	Shamburger, Ella	4	1	0	2	2
4	Kelley, Raegan	4	1	4	6	11
6	Porter, Addie	4	1	0	2	4

##	Shots On Goal	GP	G	A	Shots	Sog	Sog%
4	Kelley, Raegan	4	1	4	11	8	.727
9	Kerr, Alex	4	2	0	10	4	.400
11	Nguyen, Amber	4	0	0	5	3	.600
6	Porter, Addie	4	1	0	4	3	.750
17	Deresky, Rachel	4	2	1	4	3	.750
19	McLaughlin, Hannah	4	1	0	3	2	.667
33	Brighton, Abi	4	0	0	7	2	.286
12	VanDyck, Brooke	4	1	0	4	2	.500
22	Shamburger, Ella	4	1	0	2	2	1.000
27	Wagner, Alex	4	0	0	1	1	1.000
8	Stone, Olivia	3	0	0	1	1	1.000
35	Betts, Caroline	4	1	1	9	1	.111
2	Cutshall, Peyton	4	0	0	8	1	.125

##	Assists	GP	G	Α	Pts	Shots
4	Kelley, Raegan	4	1	4	6	11
35	Betts, Caroline	4	1	1	3	9
17	Deresky, Rachel	4	2	1	5	4
26	Bruni, Tina	3	0	1	1	0







2022-23 Vanderbilt Women's Soccer Game Results All games

Team Results

Date	Opponent		Score	Overall	Conf	Att.	Goals Scored
08/18/2022	at Evansville	W	3-0	1-0-0	0-0-0	241	Kelley, Raegan
							Betts, Caroline
							Deresky, Rachel
08/21/2022	at Purdue	W	1-0	2-0-0	0-0-0	668	Deresky, Rachel
08/25/2022	Western Ky.	W	2-0	3-0-0	0-0-0	553	Kerr, Alex
							Kerr, Alex
08/28/2022	Providence	W	4-0	4-0-0	0-0-0	542	Porter, Addie
							Shamburger, Ella
							Mclaughlin, Hannah
							Vandyck, Brooke

Team Record	W-L-T	
Overall:	4-0-0	
Conference:	0-0-0	
Home:	2-0-0	
Away:	2-0-0	
Neutral:	0-0-0	
Overtime:	0-0-0	

Attendance	Dates	Total	Avg.
Total:	4	2004	501
Home:	2	1095	548
Away:	2	909	455
Neutral:	0	0	0

