

Vanderbilt Women's Golf Record Book 2021-22



TABLE OF CONTENTS

GENERAL INFO

Quick Facts	3
Golf Facilities	

STATISTICS

Individual Career Statistics	
2021-22 Season Statistics	

BIOS

Player Information	15-21
Coaching Staff	22-24

PROGRAM RECORDS/AWARDS/RESULTS

Year-by-Year Results	
NCAA Results Results	
Golf Honors	
Academic Honors	
Records	
All-Time Letterwinners	
Mason Rudolph Championships Results	



2021-22 Vanderbilt Commodores

From left to right: Greg Allen (head coach), Natasha Kiel, Virginie Ding, Celina Sattelkau, Auston Kim, Ariel Yu, Louise Yu, Tess Davenport, Jayna Choi and Emilie Meason (associate head coach)



QUICK FACTS

Roster

Name
Jayna Choi
Tess Davenport
Virginie Ding
Natasha Kiel
Auston Kim
Celina Sattelkau
Ariel Yu
Louise Yu

Class Jr. Jr. So. Fr. Sr. Jr. So. 5th-Yr.

Hometown (Previous School) Collierville, Tenn. (Houston) Buford, Ga. (Mill Creek) Hong Kong, China (West Island School) New Hope, Pa. (Montverde [Fla.] Academy) St. Augustine, Fla. (Nease) Neustadt, Germany (Kurpfaiz Gymnasium) Windermere, Fla. (The First Academy) Duluth, Ga. (Peachtree Ridge)

Head Coach: Greg Allen (Murray State, 1993), 15th year **Associate Head Coach:** Emilie Meason (Georgia, 2013), Fifth year **Director of Operations:** Virginia Green (Vanderbilt, 2021), First year

PRONUNCIATION GUIDE

Jayna Choi	JAY-nuh Choy
	Ver-gin-E
	Sah-lean-nuh Sattle-cow
Ariel Yu	Air-E-ul YOU
Louise Yu	Lou-ise YOU
Emilie Meason	

COACHING STAFF

Head Coach	Greg Allen (15th season)
Associate Head Coach	0
Director of Operations	Virginia Green (First season)

ATHLETIC COMMUNICATIONS

SID Contact	Diana Ly
Mobile Phone	
Email	
Media Relations Address	

DIGITAL/SOCIAL

Twitter	<u>@VandyWGolf</u>
Instagram	- /
Facebook	@vanderbiltathletics
Website	<u>www.VUCommodores.com</u>

UNIVERSITY INFORMATION

Location	Nashville, Tenn.
Founded	
Conference	Southeastern (SEC)
Enrollment	
Nickname	Commodores
Colors	Black and Gold
Home Course	Vanderbilt Legends Club (36 holes)
Chancellor	
Director of Athletics	Candice Storey Lee

Interviews

All interviews with head coach Greg Allen and student-athletes must be coordinated through the Vanderbilt Athletics Communications office and women's golf communications contact Diana Ly. No student-athlete phone numbers or email addresses will be distributed.

Student-athletes will not be asked to miss class or any team functions to conduct an interview.

2021-22 TEAM INFORMATION

Letterwinners Returning/Lost	
Returning Players	
Jayna Choi (Jr.), Tess	s Davenport (Jr.), Celina Sattelkau (Jr.),
	Virginie Ding (So.), Ariel Yu (So.)
Newcomer	Natasha Kiel (Fr.)
Team Best Finish	1st (NCAA Franklin Regional)
Team Top-Five Finishes	2
Team Lowest 18-hole Round:279 (FAU Paradise Invitational., 1st-2nd Rd.;
Team Lowest 54-hole Round:	
Best Individual Finish:3rd (Austor	n Kim, Mason Rudolph Championship)
Best Individual 18-hole Round: 65	(Auston Kim, Mason Rudolph, 1st Rd.)
Best Individual 54-hole Round:	208, Auston Kim
(Mason Rudolph Champi Ni	

2022 SEC/NCAA Results

2022 SEC Championships Finish	7th in stroke play;
· · ·	
2022 NCAA Regional Team Finish	
2022 NCAA Championships Finish	T-22nd

SEC/NCAA Tournament History

All-time SEC Championships Team Ti	tles2 (2004, 2014)
NCAA Regional Appearances:	(22) 1996, 2000-16, 2018-19, 2021-22
Last	
Championship Appearances:	(11) 2002 - 18th; 2003 - T-14th;
2004 - 5th; 2007 - 6th	n; 2010 - 7th; 2011 - T-10th; 2012 -11th;
2013 - 18th; 20)14 - T-10th; 2019 - 23rd; 2022 - T-22nd
Last NCAA Championships:	
Best NCAA Championships Finish:	



GOLF FACILITIES

Vanderbilt Legends Club

Founded in 1992, Vanderbilt Legends Club is a 36-hole golf club located in Franklin, just 17 miles south of downtown Nashville. Vanderbilt Legends Club was designed by Bob Cupp, one of the world's foremost golf course architects, and Tom Kite, PGA Tour-Champions Tour veteran with 19 PGA TOUR victories including the 1992 U.S. Open championship. The North course is a 7,200 yard par-72 golf course and the South course plays 7,100 yards and par is 71.

On September 27, 2013, the dedication for Vanderbilt's new Golf House and Training Center at Legends Club took place.

Vanderbilt Legends Club is proud to have hosted many important championships in its history. Among the championships hosted by Vanderbilt Legends Club are the following:

- Tennessee State Open, 1993-1996
- Tennessee Challenge Cup Matches, 1993-2000
- National Club Championship for Women
- Southeastern Conference Women's Golf Championship, 1995
- U.S. Senior Open Qualifying
- The Tennessee State Open Pro-Am, 1993-1996, 1999-2000
- U.S. Girls' Junior Championship, 1997
- LPGA Electrolux USA Championship hosted by Vince Gill & Amy Grant, 2000-2001
- LPGA Aerus Electrolux USA Championship hosted by Vince Gill & Amy Grant, 2002
- LPGA Franklin American Mortgage Championship hosted by Vince Gill & Amy Grant, 2004-2006
- SGA Southern Amateur Qualifying, 2007-2008
- NCAA Women's Golf Championships, 2012
- NCAA Women's Golf Franklin Regional, 2022
- Men's and Women's Mason Rudolph Championships (held every year)



The Club also has one of the largest practice areas in the country. Its 21-acre facility serves as the home of the Vanderbilt Legends Golf Academy. Its lead instructor, Joe Hallett brings 18 years of PGA Professional instruction and education to VLC. He is a Top 100 Instructor with previous experience including Lead Instructor at the PGA Center for Learning & Performance in Port St. Lucie Florida, PGA Education faculty Lead Instructor & Presenter, and PGA Director and Chairman of the 2011 PGA Teaching Coaching Summit. He has been honored as a Top 50 Golf Instructor by Golf Range Magazine and is one of Golf Magazine's Top 100 Instructors. He is a PGA Certified Member in Instruction with his most recent success working with LPGA Tour Leader, Stacy Lewis and 2008 US Women's Open Champion, Inbee Park. In addition to offering more than 100 hitting stations on its double-ended practice range, the practice facility has an extensive short-game practice area and two indoor hitting bays for use during inclement weather.





4 // 2021-22 VANDERBILT WOMEN'S GOLF

GOLF FACILITIES

Golf House and Conner Family Training Center

Vanderbilt's Golf House is one of the finest facilities in collegiate golf. Home to both the men's and women's programs, the Golf House was dedicated in September, 2013 along with the Conner Family Training Center, an adjoining indoor facility with cutting edge teaching technology.



The multi-million dollar complex, built entirely through donations from Vanderbilt alumni and golf friends, offers a comfortable and effective base for Commodore golf with all the amenities necessary to maximize a golfer's potential. The Golf House sits conveniently on the Conner Family Short Game Facility adjacent to the driving range at the Vanderbilt Legends Club, home of Vanderbilt golf.

The first floor of the Golf House features two country-club style locker rooms with luxurious wood lockers, highend shower facilities, leather chairs and large flat screen televisions. Across from the player's first-class home are the coaches' offices.

Upstairs in the 4,500 square foot facility is a very spacious great room that includes a stone fireplace with flat screen televisions on each side. Leather chairs and sofas, beautiful dark hardwood flooring and ceiling and a kitchenette with granite counters make this a perfect place to relax and fellowship with teammates and coaches. The room also includes the ever-popular ping pong table.

The upstairs also features an executive meeting room with large windows overlooking a bent grass putting green and two mini-verde Bermuda chipping greens. Walls in the complex are brightened by historic golf artifacts, many donated by Vanderbilt golf enthusiasts. PGA TOUR star Brandt Snedeker has contributed one of his many trophies and it rests atop a cherry bookcase.

The Vanderbilt Golf House is truly a home away from home for the student-athletes.





JAYNA CHOI

FRESHMAN - 2019-20

<u>Tournamen</u>	t	D	ate		Rou	inds	Scores (Pa	r <u>)</u>	Finish
Cougar Class	sic	S	ept. 9-10,	2019	3		71-75-77=2	23 (+7)	T-60th
Mason Rudo	lph Championship	S	ept. 20-22	2,2019	3		74-71-77=2	22 (+6)	T-32nd
Windy City C	ollegiate Classic	S	ept. 30-0	ct. 1, 2019	3		75-75-78=2	28 (+12)	67th
Northrop Gru	umman Challenge	F	<u>eb. 9-11, 2</u>	2020	3		83-75-77=2	35 (+22)	T-80th
Season					12)8; Par: +6;	T-32nd
							Avg. 75.67		
SOPHOM	ORE - 2020-21								
Tournamen	t	D	ate		Rou	inds	Scores (Pa	r)	Finish
The Ally at O	ld Waverly	C	oct. 19-21,	2021	3		74-69-78 = 2	221 (+5)	T-33rd
Liz Murphey	Fall Collegiate Class	sic N	lov. 6-8, 2	021	3		75-74-74 = 2	223 (+7)	T-26th
FAU Paradise	e Invitational	F	eb. 8-9, 20	021	3		75-70-74 = 2	219 (+3)	T-17th
Lady Gators	Invitational	F	eb. 21-23,	,2021	3		78-76-73 = 2	227(+17)	T-56th
Liz Murphey	Collegiate Classic	Ν	larch 19-2	21, 2021	3		80-80-83 = 2	243 (+27)	T-85th
NCAA Colum	ibus Regional	Ν	lay 10-12,	2021	2		A-74-75 = 14	49 (+5)	94th
Season	0				17			282; Par: +3;	T-17th
							Avg. 75.41		
JUNIOR -	2021-22								
<u>Tournamen</u>	t		ate		Rou	nds	Scores (Pa	r)	Finish
Tournamen Cougar Class			o ate ept. 13-14	4,2021	Rou 3	inds	Scores (Pa 85-76-83 = 2		Finish 93rd
Cougar Class		S				Inds		244 (+28)	
Cougar Class Mason Rudo	sic	S S	ept. 13-14	5, 2021	3	inds	85-76-83 = 2	244 (+28) 222 (+6)	93rd
Cougar Class Mason Rudo FAU Paradise	sic lph Championship	S S F	ept. 13-14 ept. 24-26	5, 2021 022	3 3	inds	85-76-83 = 2 72-76-74 = 2	244 (+28) 222 (+6) 226 (+10)	93rd T-50th
Cougar Class Mason Rudo FAU Paradise	sic lph Championship e Invitational umman Regional Ch	S S F nallenge M	ept. 13-14 ept. 24-26 eb. 7-8, 20	5, 2021 022 15, 2022	3 3 3	inds	85-76-83 = 2 72-76-74 = 2 78-76-72 = 2	244 (+28) 222 (+6) 226 (+10) 237 (+24)	93rd T-50th T-62nd
Cougar Class Mason Rudo FAU Paradise Northrop Gru	sic lph Championship e Invitational umman Regional Ch itational	S S F nallenge M M	ept. 13-14 ept. 24-26 eb. 7-8, 20 Iarch 13-1	5, 2021 022 15, 2022 27, 2022	3 3 3 3	inds	85-76-83 = 2 72-76-74 = 2 78-76-72 = 2 79-79-79 = 2	244 (+28) 222 (+6) 226 (+10) 237 (+24) 234 (+18)	93rd T-50th T-62nd T-77th
Cougar Class Mason Rudo FAU Paradise Northrop Gru Clemson Inv	sic lph Championship e Invitational umman Regional Ch itational onships	S S F nallenge M A A	ept. 13-14 ept. 24-26 eb. 7-8, 20 larch 13-1 larch 25-2	5, 2021 022 15, 2022 27, 2022 9, 2022	3 3 3 3 3	inds	85-76-83 = 2 72-76-74 = 2 78-76-72 = 2 79-79-79 = 2 74-82-78 = 2	244 (+28) 222 (+6) 226 (+10) 237 (+24) 234 (+18) 53 (+9)	93rd T-50th T-62nd T-77th T-63rd
Cougar Class Mason Rudo FAU Paradise Northrop Gru Clemson Inv SEC Champio	sic lph Championship e Invitational umman Regional Ch itational onships in Regional	S F nallenge M A A N	ept. 13-14 ept. 24-26 eb. 7-8, 20 Iarch 13-1 Iarch 25-2 .pril 13-15	5, 2021 022 15, 2022 27, 2022 2, 2022 2022	3 3 3 3 3 2	inds	85-76-83 = 2 72-76-74 = 2 78-76-72 = 2 79-79-79 = 2 74-82-78 = 2 76-77-A = 1	244 (+28) 222 (+6) 226 (+10) 237 (+24) 234 (+18) 53 (+9) 212 (-4)	93rd T-50th T-62nd T-77th T-63rd
Cougar Class Mason Rudo FAU Paradise Northrop Gri Clemson Inv SEC Champi NCAA Frankl	sic lph Championship e Invitational umman Regional Ch itational onships in Regional	S F nallenge M A A N	ept. 13-14 ept. 24-26 eb. 7-8, 20 Iarch 13-1 Iarch 25-2 .pril 13-15 Iay 9-11, 2	5, 2021 022 15, 2022 27, 2022 2, 2022 2022	3 3 3 3 2 3	inds	85-76-83 = 2 72-76-74 = 2 78-76-72 = 2 79-79-79 = 2 74-82-78 = 2 76-77-A = 1 71-71-70 = 2 80-77-81 = 2	244 (+28) 222 (+6) 226 (+10) 237 (+24) 234 (+18) 53 (+9) 212 (-4)	93rd T-50th T-62nd T-77th T-63rd T-7th
Cougar Class Mason Rudo FAU Paradise Northrop Gru Clemson Inv SEC Champi NCAA Frankl NCAA Champ	sic lph Championship e Invitational umman Regional Ch itational onships in Regional	S F nallenge M A A N	ept. 13-14 ept. 24-26 eb. 7-8, 20 Iarch 13-1 Iarch 25-2 .pril 13-15 Iay 9-11, 2	5, 2021 022 15, 2022 27, 2022 2, 2022 2022	3 3 3 3 2 3 3 3 3 3	inds	85-76-83 = 2 72-76-74 = 2 78-76-72 = 2 79-79-79 = 2 74-82-78 = 2 76-77-A = 1 71-71-70 = 2 80-77-81 = 2	244 (+28) 222 (+6) 226 (+10) 237 (+24) 234 (+18) 53 (+9) 212 (-4) 238 (+22) 766; Par: -4;	93rd T-50th T-62nd T-77th T-63rd T-7th 121st
Cougar Class Mason Rudo FAU Paradise Northrop Gru Clemson Inv SEC Champi NCAA Frankl NCAA Champ	sic lph Championship e Invitational umman Regional Ch itational onships in Regional pionships	S F nallenge M A A N	ept. 13-14 ept. 24-26 eb. 7-8, 20 Iarch 13-1 Iarch 25-2 .pril 13-15 Iay 9-11, 2	5, 2021 022 15, 2022 27, 2022 2, 2022 2022	3 3 3 3 2 3 3 3 3 3	Inds	85-76-83 = 2 72-76-74 = 2 78-76-72 = 2 79-79-79 = 2 74-82-78 = 2 76-77-A = 1 71-71-70 = 2 80-77-81 = 2 Strokes: 1 ,	244 (+28) 222 (+6) 226 (+10) 237 (+24) 234 (+18) 53 (+9) 212 (-4) 238 (+22) 766; Par: -4;	93rd T-50th T-62nd T-77th T-63rd T-7th 121st
Cougar Class Mason Rudo FAU Paradise Northrop Gru Clemson Inv SEC Champi NCAA Frankl <u>NCAA Champ</u> Season	sic lph Championship e Invitational umman Regional Ch itational onships in Regional pionships	S F nallenge M A N M	ept. 13-14 ept. 24-26 eb. 7-8, 20 Iarch 13-1 Iarch 25-2 .pril 13-15 Iay 9-11, 2	5, 2021 022 15, 2022 27, 2022 2, 2022 2022	3 3 3 3 2 3 3 3 3 3	Wins	85-76-83 = 2 72-76-74 = 2 78-76-72 = 2 79-79-79 = 2 74-82-78 = 2 76-77-A = 1 71-71-70 = 2 80-77-81 = 2 Strokes: 1 ,	244 (+28) 222 (+6) 226 (+10) 237 (+24) 234 (+18) 53 (+9) 212 (-4) 238 (+22) 766; Par: -4;	93rd T-50th T-62nd T-77th T-63rd T-7th 121st
Cougar Class Mason Rudo FAU Paradise Northrop Gri Clemson Inv SEC Champie NCAA Frankl NCAA Champi Season	sic lph Championship e Invitational umman Regional Ch itational onships in Regional pionships ATISTICS	S F nallenge M A M M M	ept. 13-14 ept. 24-26 eb. 7-8, 20 larch 13-1 larch 25-2 pril 13-15 lay 9-11, 2 lay 20-23,	5, 2021 022 15, 2022 27, 2022 2022 2022 2022	3 3 3 2 3 3 2 3 2 3 2 3 2 3 2 3 2 3 2 3		85-76-83 = 2 72-76-74 = 2 78-76-72 = 2 79-79-79 = 2 74-82-78 = 2 76-77-A = 19 71-71-70 = 2 80-77-81 = 2 Strokes: 1, Avg. 76.78	244 (+28) 222 (+6) 226 (+10) 237 (+24) 234 (+18) 53 (+9) 212 (-4) 238 (+22) 766; Par: -4;	93rd T-50th T-62nd T-77th T-63rd T-7th 121st
Cougar Class Mason Rudo FAU Paradise Northrop Gri Clemson Inv SEC Champi NCAA Frankl NCAA Frankl NCAA Champi Season	sic lph Championship e Invitational umman Regional Ch itational onships in Regional pionships ATISTICS Events Round	S F nallenge M A M N N	ept. 13-14 ept. 24-20 eb. 7-8, 20 larch 13-1 larch 25-2 pril 13-15 lay 9-11, 2 lay 20-23, Avg.	5, 2021 022 15, 2022 27, 2022 2022 2022 2022 2022 Low Rd.	3 3 3 2 3 3 23	Wins	85-76-83 = 2 72-76-74 = 2 79-79-79 = 2 74-82-78 = 2 76-77-A = 1 71-71-70 = 2 80-77-81 = 2 Strokes: 1, Avg. 76.78 Top-5	244 (+28) 222 (+6) 226 (+10) 237 (+24) 234 (+18) 53 (+9) 212 (-4) 238 (+22) 766; Par: -4;	93rd T-50th T-62nd T-77th T-63rd T-7th 121st
Cougar Class Mason Rudo FAU Paradise Northrop Gru Clemson Inv SEC Champi NCAA Frankl NCAA Frankl NCAA Champ Season CAREER ST Season 2019-20 2020-21	sic lph Championship e Invitational umman Regional Ch itational onships in Regional pionships ATISTICS Events Round 4 12 6 17	S F nallenge M A M M M M 1 S trokes 908 1,282	ept. 13-14 ept. 24-26 eb. 7-8, 20 larch 13-1 larch 25-2 pril 13-15 lay 9-11, 2 lay 20-23, Avg. 75.67 75.41	5, 2021 022 15, 2022 27, 2022 2022 2022 2022 2022 Low Rd. 71	3 3 3 2 3 3 2 3 2 3 23 23 22 22 (+6) 219 (+3)	Wins	85-76-83 = 2 72-76-74 = 2 78-76-72 = 2 79-79-79 = 2 74-82-78 = 2 76-77-A = 1 71-71-70 = 2 80-77-81 = 2 Strokes: 1, Avg. 76.78 <u>Top-5</u>	244 (+28) 222 (+6) 226 (+10) 237 (+24) 234 (+18) 53 (+9) 212 (-4) 238 (+22) 766; Par: -4;	93rd T-50th T-62nd T-77th T-63rd T-7th 121st
Cougar Class Mason Rudo FAU Paradise Northrop Gru Clemson Inv SEC Champi NCAA Frankl NCAA Frankl NCAA Champ Season CAREER ST Season 2019-20	sic lph Championship e Invitational umman Regional Ch itational onships in Regional pionships ATISTICS <u>Events Round</u> 4 12 6 17	S F nallenge M A M N N N S trokes 908	ept. 13-14 ept. 24-20 eb. 7-8, 20 larch 13-1 larch 25-2 pril 13-15 lay 9-11, 2 lay 20-23, Avg. 75.67	5, 2021 022 15, 2022 27, 2022 2022 2022 2022 Low Rd. 71 69	3 3 3 2 3 3 2 3 2 3 2 3 2 3 2 3 2 3 2 3	<u>Wins</u> 	85-76-83 = 2 72-76-74 = 2 78-76-72 = 2 79-79-79 = 2 74-82-78 = 2 76-77-A = 1 71-71-70 = 2 80-77-81 = 2 Strokes: 1, Avg. 76.78 <u>Top-5</u>	244 (+28) 222 (+6) 226 (+10) 237 (+24) 234 (+18) 53 (+9) 212 (-4) 238 (+22) 766; Par: -4;	93rd T-50th T-62nd T-77th T-63rd T-7th 121st

TESS DAVENPORT

FRESHMAN - 2019-20

Tournament	Date	Rounds	Scores (Par)	Finish
Mason Rudolph Championship	Sept. 20-22, 2019	3	75-75-79 = 229 (+13)	T-60th
Darius Rucker Intercollegiate	March 6-8, 2020	3	80-84-86 = 250 (+37)	<u>T-88th</u>
Season		6	Strokes: 479; Par: +13;	T-60th
			Avg: 79.83	

SOPHOMORE - 2020-21

Tournament	Date	Rounds	Scores (Par)	Finish
The Blessings Collegiate Invitational	Oct. 5-7, 2020	3	81-80-78 = 239 (+23)	57th
The Ally at Old Waverly	Oct. 19-21, 2020	3	81-78-76 = 235 (+19)	66th
FAU Paradise Invitational	Feb. 8-9, 2021	3	72-75-74 = 221 (+5)	T-22nd
Lady Gators Invitational	Feb. 21-23, 2021	3	74-77-77 = 228 (+18)	T-59th
Liz Murphey Collegiate Classic	March 19-21, 2021	3	78-80-76 = 234 (+18)	T-55th
LSU Tiger Golf Classic	April 6-7, 2021	3	72-79-79 = 230 (+14)	T-55th
SEC Championships	April 14-17, 2021	3	69-69-72 = 210 (-6)	T-17th



NCAA Columbus Regional	May 10-12, 2021	3	75-79-75 = 229 (+13)	T-45th
Season		24	Strokes: 1,826; Par: -6;	T-17th
			Avg: 76.08	
JUNIOR - 2021-22				
Tournament	Date	Rounds	Scores (Par)	Finish
Cougar Classic	Sept. 13-14, 2021	3	75-75-73 = 223 (+7)	T-60th
Mason Rudolph Championship	Sept. 24-26, 2021	3	76-74-75 = 225 (+9)	T-66th
Ruth's Chris Tar Heel Invitational	Oct. 15-17, 2021	3	70-73-72 = 215 (-1)	T-21st
The Ally at Old Waverly	Oct. 25-27, 2021	3	76-76-71 = 223 (+7)	T-39th
Clemson Invitational	March 25-27, 2022	3	80-76-77 = 233 (+17)	T-57th
SEC Championships	April 13-15, 2022	3	78-73-75 = 226 (+10)	T-45th
NCAA Franklin Regional	May 9-11, 2022	3	71-69-73 = 213 (-3)	T-9th
NCAA Championships	May 20-23, 2022	3	80-77-76 = 233 (+17)	T-106th
Season		24	Strokes: 1,791; Par: -3;	T-9th
			Avg. 74.63	

CAREER STATISTICS

Season	Events	Rounds	Strokes	Avg.	Low Rd.	Low 54 (Par)	Wins	Top-5	Top-10
2019-20	2	6	479	79.83	75	229 (+13)			
2020-21	8	24	1,826	76.08	69	210 (-6)			
2021-22	8	24	1,791	74.63	69	213 (-3)			1
Career	18	54	4,096	75.85	69	210 (-6)			1

VIRGINIE DING

FRESHMAN - 2020-21

Tournament	Date	Rounds	Scores (Par)	Finish
The Blessings Collegiate Invitational	Oct. 5-7, 2020	3	80-76-78 = 234 (+18)	T-43rd
Liz Murphey Fall Collegiate Classic	Nov. 6-8, 2020	3	76-67-72 = 215 (-1)	T-4th
Gamecock Intercollegiate	March 1-3, 2021	3	76-78-79 = 233 (+17)	T-82nd
Season		9	Strokes: 682; Par: -1;	T-4th
			Avg: 75.78	

SOPHOMORE - 2021-22

Tournament	Date	Rounds	Scores (Par)	Finish
Cougar Classic	Sept. 13-14, 2021	3	73-70-72 = 215 (-1)	T-19th
Mason Rudolph Championship	Sept. 24-26, 2021	3	71-72-71 = 214 (-2)	T-17th
Ruth's Chris Tar Heel Invitational	Oct. 15-17, 2021	3	73-72-75 = 220 (+4)	T-43rd
The Ally at Old Waverly	Oct. 25-27, 2021	3	72-76-72 = 220 (+4)	T-27th
FAU Paradise Invitational	Feb. 7-8, 2022	3	70-67-74 = 211 (-5)	T-10th
Darius Rucker Intercollegiate	Feb. 28-March 2, 2022	3	75-76-74 = 224 (+11)	T-50th
Northrop Grumman Regional Challenge	March 13-15, 2022	3	76-75-82 = 233 (+20)	T-71st
SEC Championships	April 13-15, 2022	1	A-A-77 = 77 (+5)	
NCAA Championships	May 20-23, 2022	1	A-78-A = 78 (+6)	
Season	-	23	Strokes: 1,692; Par: -5;	T-10th
			Avg. 73.57	

V

CAREER STATISTICS

Season	Events	Rounds	Strokes	Avg.	Low Rd.	Low 54 (Par)	Wins	Top-5	Top-10
2020-21	3	9	682	75.78	67	215 (-1)		1	1
2021-22	9	23	1,692	73.57	67	211 (-5)			1
Career	12	32	2,374	74.19	67	211 (-5)		1	2

NATASHA KIEL

FRESHMAN - 2021-22

Tourname	nt		D	Date		Roun	ds	Scores (Par)	Finish
Mason Rud	olph Champ	ionship	S	Sept. 24-20	5,2021	3		77-77-74 = 22	8 (+12)	T-70th
FAU Paradis	se Invitation	al	F	eb. 7-8, 2	022	3		71-70-67 = 2	.08 (-8)	T-5th
Darius Ruck	ker Intercolle	egiate	F	eb. 28-Ma	arch 2, 2022	3		76-75-78 = 2	29 (+16)	T-68th
<u>Northrop G</u>	rumman Reg	gional Challe	enge M	Aarch 13-1	15,2022	3		77-74-77 = 2	28 (+15)	<u>T-60th</u>
Season						12		Strokes: 89 Avg: 74.42	3; Par: -8;	T-5th
CAREER S	TATISTICS									
Season	Events	Rounds	Strokes	Avg.	Low Rd.	Low 54 (Par)	Wins	Top-5	Top-10	
2021-22	4	12	893	74.42	67	208 (-8)		1	1	
Career	4	12	893	74.42	67	208 (-8)		1	1	

AUSTON KIM

FRESHMAN - 2018-19

Tournament	Date	Rounds	Scores (Par)	Finish
Cougar Classic	Sept. 9-10, 2018	2	70-66 = 136 (-8)	T-3rd
Mason Rudolph Championship	Sept. 21-22, 2018	2	69-72 = 141 (-3)	T-7th
Ruth's Chris Tar Heel Invitational	Oct. 12-14, 2018	3	75-71-73 = 219 (+3)	T-20th
Battle at the Beach	Nov. 2-4, 2018	3	73-68-81 = 222 (+9)	T-36th
UCF Challenge	Feb. 3-5, 2019	3	70-66-70 = 206 (-10)	T-2nd
Reynolds Lake Oconee Invitational	Feb. 16-17, 2019	3	70-78-68 = 216 (E)	T-2nd
Darius Rucker Intercollegiate	March 8-10, 2019	3	71-78-81=230 (+17)	T-62nd
Lamkin Invitational	March 25-27, 2019	1	76 = 76 (+4)	T-10th
Clemson Invitational	April 7-9, 2019	2	69-68 = 137 (-7)	T-3rd
SEC Championships	April 17-19, 2019	3	75-72-73 = 220 (+4)	T-16th
NCAA Auburn Regional	May 6-8, 2019	3	70-70-70 = 210 (-6)	1st
NCAA Championships	May 17-22, 2019	3	<u>78-78-80 = 236 (+17)</u>	T-79th
Season		31	Strokes: 2,249; Par: -10;	1st
			Avg. 72.55	
SOPHOMORE - 2019-20				
Tournament	Date	Rounds	Scores (Par)	Finish
Cougar Classic	Sept. 9-10, 2019	3	65-69-66 = 200 (-16)	1st
Mason Rudolph Championship	Sept. 20-22, 2019	3	74-72-75 = 221 (+5)	T-28th
Windy City Collegiate Classic	Sept. 30-Oct. 1, 2019	3	73-68-72 = 213 (-3)	T-6th
Battle at the Beach	Nov. 1-3, 2019	3	74-74-75 = 223 (+7)	T-36th
Northrop Grumman Regional Challenge	Feb. 9-11, 2020	3	71-79-77 = 227 (+14)	T-58th
Darius Rucker Intercollegiate	March 6-8, 2020	3	72-72-76 = 220 (+7)	T-10th
Season	·	18	Strokes: 1,304; Par: -16;	1st
			Avg. 72.44	
JUNIOR - 2020-21			-	
Tournament	Date	Rounds	Scores (Par)	Finish
FAU Paradise Invitational	Feb. 8-9, 2021	3	67-69-79 = 215 (-1)	8th
Lady Gators Invitational	Feb. 21-23, 2021	3	78-71-72 = 221 (+11)	T-35th
Gamecock Intercollegiate	March 1-3, 2021	3	70-74-72 = 216 (E)	T-6th
Liz Murphey Collegiate Classic	March 19-21, 2021	3	76-75-74 = 225 (+9)	T-26th
LSU Tiger Golf Classic	April 6-7, 2021	3	72-72-77 = 221 (+5)	T-20th
SEC Championships	April 14-17, 2021	3	71-80-72 = 223 (+7)	T-56th
NCAA Columbus Regional	May 10-12, 2021	3	78-79-73 = 230 (+14)	T-55th
Season	· · · ·	21	Strokes: 1,551; Par: -1;	T-6th
			Aug. 72.00	



SENIOR - 2021-22

Tournament	Date	Rounds	Scores (Par)	Finish
Cougar Classic	Sept. 13-14, 2021	3	72-67-70 = 209 (-7)	T-4th
Mason Rudolph Championship	Sept. 24-26, 2021	3	65-74-69 = 208 (-8)	T-3rd
The Ally at Old Waverly	Oct. 25-27, 2021	3	74-73-67 = 214 (-2)	T-11th
FAU Paradise Invitational	Feb. 7-8, 2022	3	66-70-72 = 208 (-8)	T-5th
Darius Rucker Intercollegiate	Feb. 28-March 2, 2022	3	79-76-72 = 227 (+14)	T-59th
Northrop Grumman Regional Challenge	March 13-15, 2022	3	70-75-76 = 221 (+8)	T-30th
Clemson Invitational	March 25-27, 2022	3	78-82-75 = 235 (+19)	T-71st
SEC Championships	April 13-15, 2022	3	71-76-69 = 216 (E)	T-6th
NCAA Franklin Regional	May 9-11, 2022	3	72-71-68 = 211 (-5)	T-4th
NCAA Championships	May 20-23, 2022	3	76-74-78 = 228 (+12)	T-75th
Season		30	Strokes: 2,177 Par: -8;	T-3rd
			Avg: 72.57	

CAREER STATISTICS

Season	Events	Rounds	Strokes	Avg.	Low Rd.	Low 54 (Par)	Wins	Top-5	Top-10
2018-19	12	31	2,249	72.55	66	206 (-10)	1	6	7
2019-20	6	18	1,304	72.44	65	200 (-16)	1	1	3
2020-21	7	21	1,551	73.86	67	215 (-1)			2
2021-22	10	30	2,177	72.57	65	208 (-8)		4	5
Career	35	100	7,281	72.81	65	200 (-16)	2	11	17

CELINA SATTELKAU

Avg. 74.17

FRESHMAN - 2019-20

Tournament	Date	Rounds	Scores (Par)	Finish
Mason Rudolph Championship	Sept. 20-22, 2019	3	78-72-75 = 225 (+9)	42nd
Windy City Collegiate Classic	Sept. 30-Oct. 1, 2019	3	77-72-71 = 220 (+4)	35th
Season		6	Strokes: 445; Par: +4;	35th

SOPHOMORE - 2020-21

Tournament	Date	Rounds	Scores (Par)	Finish
The Blessings Collegiate Invitational	Oct. 5-7, 2020	3	76-73-73 = 222 (+6)	T-11th
The Ally at Old Waverly	Oct. 19-21, 2020	3	76-72-73 = 221 (+5)	T-33rd
Liz Murphey Fall Collegiate Classic	Nov. 6-8, 2020	3	73-74-72 = 219 (+3)	T-13th
FAU Paradise Invitational	Feb. 8-9, 2021	3	70-72-71 = 213 (-3)	T-3rd
Lady Gators Invitational	Feb. 21-23, 2021	3	70-71-72 = 213 (+3)	T-8th
Gamecock Intercollegiate	March 1-3, 2021	3	70-77-70 = 217 (+1)	T-10th
Liz Murphey Collegiate Classic	March 19-21, 2021	3	70-78-73 = 221 (+5)	13th
LSU Tiger Golf Classic	April 6-7, 2021	3	71-73-73 = 217 (+1)	T-10th
SEC Championships	April 14-17, 2021	3	67-69-67 = 203 (-13)	3rd
NCAA Columbus Regional	May 10-12, 2021	3	72-72-74 = 218 (+2)	T-11th
NCAA Championships	May 21-24, 2021	4	75-69-75-79 = 298 (+10)	T-53rd
Season	-	34	Strokes: 2,462; Par: -13;	3rd
			Avg: 72.41	

JUNIOR - 2021-22

Tournament	Date	Rounds	Scores (Par)	Finish
Ruth's Chris Tar Heel Invitational	Oct. 15-17, 2021	3	70-70-74 = 214 (-2)	T-16th
The Ally at Old Waverly	Oct. 25-27, 2021	2	74-A-72 = 146 (+2)	
Darius Rucker Intercollegiate	Feb. 28-March 2, 2022	3	71-72-69 = 212 (-1)	T-3rd
Northrop Grumman Regional Challenge	March 13-15, 2022	3	78-75-74 = 227 (+14)	T-54th
Clemson Invitational	March 25-27, 2022	3	75-78-81 = 234 (+18)	T-63rd
SEC Championships	April 13-15, 2022	3	73-72-74 = 219 (+3)	T-15th
NCAA Franklin Regional	May 9-11, 2022	3	74-70-72 = 216 (E)	T-15th
NCAA Championships	May 20-23, 2022	3	72-78-69-77 = 296 (+8)	T-31st
Season	-	20	Strokes: 1,764; Par: -2;	T-3rd
			Avg. 73.50	



CAREER STATISTICS

Season	Events	Rounds	Strokes	Avg.	Low Rd.	Low 54 (Par)	Wins	Top-5	Top-10
2019-20	2	6	445	74.17	71	220 (+4)			
2020-21	11	34	2,462	72.41	67	203 (-13)		2	5
2021-22	8	24	1,764	73.50	69	212 (-1)		1	1
Career	21	64	4,671	72.98	67	203 (-13)		3	6

ARIEL YU

FRESHMAN - 2020-21

Tournament	t		D	ate		Rour	nds	Scores (Par)	Finish
<u>Gamecock In</u>	<u>tercollegia</u>	te	Μ	larch 1-3,	2021	3		74 -83-79 = 2	236 (+20)	<u>T-87th</u>
Season						3		Strokes: 23	6; Par: +20;	T-87th
								Avg: 78.67		
SOPHOMO	ORE - 202	1-22								
Tournament	:		D	ate		Rour	nds	Scores (Par)	Finish
Cougar Class	ic		S	ept. 13-14	4,2021	3		75-72-72 = 21	9 (+3)	T-36th
Mason Rudol	ph Champi	ionship	S	ept. 24-26	5, 2021	3		72-75-74 = 221 (+5)		T-48th
Ruth's Chris	Tar Heel Inv	/itational	0	ct. 15-17,	2021	3		77-72-81 = 23	0 (+14)	T-84th
The Ally at O	ld Waverly		0	Oct. 25-27, 2021		3		77-78-74 = 229 (+13)		T-59th
<u>Clemson Invi</u>	tational		Μ	larch 25-2	27,2022	3		76-78-78 = 23	2 (+16)	T-50th
Season						15		Strokes: 1,	L31; Par: +3;	T-36th
								Avg. 75.40		
CAREER ST/	ATISTICS									
Season	Events	Rounds	Strokes	Avg.	Low Rd.	Low 54 (Par)	Wins	Top-5	Top-10	
2020-21	1	3	236	78.67	74	236 (+20)				
2021-22	5	15	1,131	75.40	72	219 (+3)				
Career	6	18	1,367	75.94	72	219 (+3)				

LOUISE YU

FRESHMAN - 2017-18

Tournament	Date	Rounds	Scores (Par)	Finish
Mason Rudolph Championship	Sept. 15-17, 2017	3	68-75-69 = 212 (-4)	T-18th
Ruth's Chris Tar Heel Invitational	Oct. 13-15, 2017	3	74-77-72 = 223 (+7)	T-55th
Battle at the Beach	Nov. 3-5, 2017	3	76-75-71 = 222 (+9)	T-42nd
UCF Challenge	Feb. 4-6, 2018	3	74-73-70 = 217 (+1)	T-7th
Darius Rucker Intercollegiate	March 2-4, 2018	3	80-76-75 = 231 (+18)	T-65th
Clemson Invitational	March 23-25, 2018	3	76-71-73 = 220 (+4)	T-39th
Brickyard Collegiate	April 8-10, 2018	3	72-72-75 = 219 (+3)	T-4th
SEC Championships	April 18-21, 2018	3	70-80-73 = 223 (+7)	T-19th
NCAA Tallahassee Regional	May 7-9, 2018	3	70-71-76 = 217 (+1)	<u>T-30th</u>
Season	-	27	Strokes: 1,984; Par: -4;	T-4th
			Avg. 73.48	

SOPHOMORE - 2018-19

Tournament	Date	Rounds	Scores (Par)	Finish
Cougar Classic	Sept. 9-10, 2018	2	70-70 = 140 (-4)	T-15th
Mason Rudolph Championships	Sept. 21-22, 2018	2	74-71 = 145 (+1)	T-25th
Ruth's Chris Tar Heel Invitational	Oct. 12-14, 2018	3	73-77-75 = 225 (+9)	T-48th
Battle at the Beach	Nov. 2-4, 2018	3	77-71-73 = 221 (+8)	T-29th
UCF Challenge	Feb. 3-5, 2019	3	76-71-72 = 219 (+3)	T-49th
Reynolds Lake Oconee Invitational	Feb. 16-17, 2019	3	77-73-76 = 226 (+10)	T-13th
Darius Rucker Intercollegiate	March 8-10, 2019	3	80-72-78 = 230 (+17)	T-62nd
Lamkin Invitational	March 25-27, 2019	1	84 = 84 (+12)	T-52nd



				_	_			_		
Clemson Ir				April 7-9, 2		2		71-72 = 143		T-18th
SEC Cham				April 17-19		3		76-71-75 = 2		T-25th
	ırn Regional			May 6-8, 2		3		73-77-71 = 2		T-28th
	<u>npionships</u>			May 17-22	, 2019	3		83-80-76 = 2		T-93rd
Season						31		Strokes: 2,3 Avg. 74.68	315; Par: -4;	T-13th
JUNIOR	- 2019-20									
Tourname	nt			Date		Roui	nds	Scores (Par	·)	Finish
Cougar Cla	issic			Sept. 9-10	, 2019	3		72-71-64 = 2	207 (-9)	2nd
-	lolph Champ	pionship		Sept. 20-2	2,2019	3		73-75-74 = 2	222 (+6)	T-32nd
Windy City	Collegiate C	lassic		Sept. 30-C	oct. 1, 2019	3		74-75-68 = 2	217 (+1)	T-19th
Battle at th	ne Beach			Nov. 1-3, 2	2019	3		72-72-70 = 2	214 (-2)	T-8th
Northrop G	Grumman Re	gional Challe	enge	Feb. 9-11,	2020	3		75-77-75 = 2	227 (+14)	T-58th
<u>Darius Ruc</u>	ker Intercoll	egiate		March 6-8	, 2020	3		72-75-79 = 2	226 (+13)	T-43rd
Season						18		Strokes: 1,3 Avg. 72.94	313; Par: -9;	2nd
SENIOR	- 2020-21							AVG. 12.34		
Tourname	nt			Date		Roui	nds	Scores (Par	·)	Finish
The Blessir	ngs Collegiat	te Invitationa	ıl	Oct. 5-7, 2	020	3		77-72 -74 = 2	223 (+7)	17th
The Ally at	Old Waverly	r		Oct. 19-21	,2020	3		75-74-73 = 2	222 (+6)	T-38th
Liz Murphe	ey Fall Colleg	giate Classic		Nov. 6-8, 2		3		72-75-77 = 2	224 (+8)	T-33rd
	se Invitation			Feb. 8-9, 2	021	3		72-75-74 = 2		T-22nd
	Intercollegia			March 1-3	,2021	3		78-73-72 = 2	223 (+7)	T-40th
	ey Collegiate	Classic		March 19-2	21, 2021	3		75-77-76 = 2	228 (+12)	T-36th
0	Golf Classic			April 6-7, 2		3		71-73-71 = 2	. ,	T-4th
SEC Cham				April 14-17		3		74-73-69 = 2	. ,	T-36th
	mbus Regio	nal		May 10-12		3		72-75-70 = 2		T-5th
	<u>npionships</u>			May 21-24	, 2021	3		75-77-78 = 2		T-97th
Season						30		Strokes: 2,2 Avg: 73.97	219; Par: -1;	T-4th
FIFTH-Y	EAR - 202	1-22								
<u>Tourname</u>	nt			Date		Roui	nds	Scores (Par		Finish
Mason Rud	lolph Champ	pionship		Sept. 24-2	6,2021	3		74-75-74 = 22	3 (+7)	T-56th
Ruth's Chri	is Tar Heel In	ivitational		Oct. 15-17	,2021	3		73-75-76 = 22	4 (+8)	T-61st
The Ally at	Old Waverly	1		Oct. 25-27	, 2021	3		70-73-80 = 22	3 (+7)	T-39th
-	se Invitation			Feb. 7-8, 2	022	3		72-72-69 = 21	3 (-3)	T-15th
	ker Intercoll			-	arch 2, 2022	3		73-76-78 = 22		T-59th
		gional Challe	οησο	March 13-	,	3		78-74-69 = 22		T-30th
-	ivitational	-	enge	March 25-2	-	3		77-77-74 = 22		T-30th
SEC Cham				April 13-15		3		78-72-72 = 22		T-26th
	klin Regiona	l		May 9-11,		3		79-71-69 = 21		T-21st
	npionships			May 20-23	,2022	2		80-A-76 = 156		
Season						29		Strokes: 2,: Avg. 74.34	156; Par: -3;	T-15th
CAREER S	TATISTICS									
Season	Events	Rounds	Strokes	s Avg.	Low Rd.	Low 54 (Par)	Wins	Top-5	Top-10	
2017-18	9	27	1,984	73.48	68	212 (-4)		1	2	
2018-19	12	31	2,315	74.68	70	219 (+3)				
2010 20	<i>c</i>	10		72.04	~ ~	207(0)			•	

2019-20 6 18 1,313 72.94 64 207 (-9) 2 1 --30 215 (-1) 2 2 2020-21 10 2,219 73.97 69 --2021-22 10 29 2,156 74.34 69 213 (-3) --------4 Career 47 135 9,987 73.98 64 207 (-9) ---6

V

2021-22 SEASON STATISTICS

Date	Tournament	Rounds	Scores (Par)	Finish
Sept. 13-14	Cougar Classic	3	295-284-287 = 866 (+2)	7th
Sept. 24-26	Mason Rudolph Championship	3	282-296-288 = 866 (+2)	T-6th
Oct. 15-17	Ruth's Chris Tar Heel Invitational	3	286-287-297 = 870 (+6)	T-9th
Oct. 25-27	The Ally at Old Waverly	3	296-303-282 = 881 (+17)	10th
Feb. 7-8	FAU Paradise Invitational	3	279 - 279 - 280 = 838 (-26)	2nd
Feb. 28-March 2	Darius Rucker Intercollegiate*	3	295-299-293 = 887 (+35)	12th
March 13-15	Northrop Grumman Regional Challenge*	3	301-298-296 = 895 (+43)	13th
March 25-27	Clemson Invitational	3	304-313-304 = 921 (+57)	13th
April 13-15	SEC Championships - Stroke Play	3	298-293-290 = 881 (+17)	7th
April 15-16	SEC Championships Quarterfinals - Match Play	1	4-1	L
May 9-11	NCAA Franklin Regional	3	288-281-279 = 848 (-16)	1st
May 20-23	NCAA Championships	3	308-306-299 = 913 (+49)	T-22nd

*Denotes a Par-71 Course

Student-Athlete	Events	Rounds	Strokes	Avg.	Low Round	Low 54	Under Par	Wins	Top-5	Top-10
Jayna Choi	8	23	1,766	76.78	70	222 (+6)	3			1
Tess Davenport	8	24	1,791	74.63	69	213 (-3)	4			1
Virginie Ding	9	23	1,692	73.57	67	211 (-5)	5	-		1
Natasha Kiel	4	12	893	74.42	67 (-5)	208 (-8)	3		1	1
Auston Kim	10	30	2,177	72.57	65	208 (-8)	10		4	5
Celina Sattelkau	8	24	1,764	73.50	69	212 (-1)	5		1	1
Ariel Yu	5	15	1,131	75.40	72 (E)	219 (+3)				
Louise Yu	10	29	2,156	74.34	69	213 (-3)	5			
Totals	62	180	13,370	74.28	279 (-9)	838 (-26)	35		6	10

*Denotes a Par-71 Course

Sept. 13-14 • Cougar Classic • Yeamans Hall Club • Hanahan, S.C. • Par 72 • 6,301 yards

	Round 1	Round 2	Round 3	Total	Par	Finish
Vanderbilt	295	284	287	866	+2	7th
Auston Kim	72	67	70	209	-7	T-4th
Virginie Ding	73	70	72	215	-1	T-19th
Ariel Yu	75	72	72	219	+3	T-36th
Tess Davenport	75	75	73	223	+7	T-60th
Jayna Choi	85	76	83	244	+28	93rd

Sept. 24-26 • Mason Rudolph Championship • Vanderbilt Legends Club • Franklin, Tenn. • Par 72 • 6,475 yards

	Round 1	Round 2	Round 3	Total	Par	Finish
Vanderbilt	282	296	288	866	+2	T-6th
Auston Kim	65	74	69	208	-8	T-3rd
Virginie Ding	71	72	71	214	-2	T-17th
Ariel Yu	72	75	74	221	+5	T-48th
Jayna Choi (I)	72	76	74	222	+6	T-50th
Louise Yu	74	75	74	223	+7	T-56th
Tess Davenport (I)	76	74	75	225	+9	T-66th
Natasha Kiel	77	77	74	228	+12	T-70th

Oct. 15-17 • Ruth's Chris Tar Heel Invitational • UNC Finley Golf Course • Chapel Hill, N.C. • Par 72 • 6,393 yards

	Round 1	Round 2	Round 3	Total	Par	Finish
Vanderbilt	286	287	297	870	+6	T-9th
Celina Sattelkau	70	70	74	214	-2	T-16th
Tess Davenport	70	73	72	215	-1	T-21st
Virginie Ding	73	72	75	220	+4	T-43rd
Louise Yu	73	75	76	224	+8	T-61st
Ariel Yu	77	72	81	230	+14	T-84th



2021-22 SEASON STATISTICS

Oct. 25-27 • The Ally at Old Waverly • Old Waverly Gold Club • West Point, Miss. • Par 72 • 6,280 yards

	Round 1	Round 2	Round 3	Total	Par	Finish
Vanderbilt	296	303	282	881	+17	10th
Auston Kim	74	73	67	214	-2	T-11th
Virginie Ding	72	76	72	220	+4	T-27th
Tess Davenport	76	76	71	223	+7	T-39th
Louise Yu (I)	70	73	80	223	+7	T-39th
Ariel Yu	77	78	74	229	+13	T-59th
Celina Sattelkau	74		72			

Feb. 7-8 • FAU Paradise Invitational • Osprey Point Golf Club • Boca Raton, Fla. • Par 72 • 6,204 yards

	Round 1	Round 2	Round 3	Total	Par	Finish
Vanderbilt	279	279	280	838	-26	2nd
Natasha Kiel	71	70	67	208	-8	T-5th
Auston Kim	66	70	72	208	-8	T-5th
Virginie Ding	70	67	74	211	-5	T-10th
Louise Yu	72	72	69	213	-3	T-15th
Jayna Choi	78	76	72	226	+10	T-62nd

Feb. 28-March 2 • Darius Rucker Intercollegiate • Long Cove Golf Club • Hilton Head Island, S.C. • Par 71 • 6,281 yards

	Round 1	Round 2	Round 3	Total	Par	Finish
Vanderbilt	295	299	293	887	+35	12nd
Celina Sattelkau	71	72	69	212	-1	T-3rd
Virginie Ding	75	76	74	224	+11	T-50th
Auston Kim	79	76	72	227	+14	T-59th
Louise Yu	73	76	78	227	+14	T-59th
Natasha Kiel	76	75	78	229	+16	T-68th

March 13-15 • Northrop Grumman Regional Challenge • Palos Verdes Golf Club • Palos Verdes Estates, Calif. • Par 71 • 6,017 yards

	Round 1	Round 2	Round 3	Total	Par	Finish
Vanderbilt	301	298	296	895	+43	13th
Louise Yu	78	74	69	221	+8	T-30th
Auston Kim	70	75	76	221	+8	T-30th
Celina Sattelkau	78	75	74	227	+14	T-54th
Natasha Kiel	77	74	77	228	+15	T-60th
Virginie Ding	76	75	82	233	+20	T-71st
Jayna Choi (I)	79	79	79	237	+24	T-77th

March 25-27 • Clemson Invitational • The Reserve at Lake Keowee • Sunset, S.C. • Par 72 • 6,386 yards

	Round 1	Round 2	Round 3	Total	Par	Finish
Vanderbilt	304	313	304	921	+57	13th
Louise Yu	77	77	74	228	+12	T-30th
Ariel Yu (I)	76	78	78	232	+16	T-50th
Tess Davenport	80	76	77	233	+17	T-57th
Celina Sattelkau	75	78	81	234	+18	T-63rd
Jayna Choi	74	82	78	234	+18	T-63rd
Auston Kim	78	82	75	235	+19	T-71st

April 13-15 • SEC Championships - Stroke Play • Greystone Golf & Country Club • Birmingham, Ala. • Par 72 • 6,331 yards

	Round 1	Round 2	Round 3	Total	Par	Finish
Vanderbilt	298	293	290	880	+17	7th
Auston Kim	71	76	69	216	E	T-6th
Celina Sattelkau	73	72	74	219	+3	T-15th
Louise Yu	78	72	72	222	+6	T-26th
Tess Davenport	78	73	75	226	+10	T-45th
Jayna Choi	76	77				
Virginie Ding			77			

2021-22 SEASON STATISTICS

May 9-11 • NCAA Franklin Regional • Vanderbilt Legends Club • Franklin, Tenn. • Par 72 • 6,386-6,419 yards

	Round 1	Round 2	Round 3	Total	Par	Finish
Vanderbilt	288	281	279	848	-16	1st
Auston Kim	72	71	68	211	-5	T-4th
Jayna Choi	71	71	70	212	-4	T-7th
Tess Davenport	71	69	73	213	-3	T-9th
Celina Sattelkau	74	70	72	216	Е	T-15th
Louise Yu	79	71	69	219	+3	T-21st

May 20-23 • NCAA Championships • Grayhawk Golf Club • Scottsdale, Ariz. • Par 72 • 6,340 yards

	Round 1	Round 2	Round 3	Round 4	Total	Par	Finish
Vanderbilt	308	306	299		913	+49	T-22nd
Celina Sattelkau	72	78	69	77	296	+8	T-31st
Auston Kim	76	74	78		228	+12	T-75th
Tess Davenport	80	77	76		233	+17	T-106th
Jayna Choi	83	77	81		238	+22	121st
Louise Yu	80		76				
Virginie Ding		78					

Low Rounds

Team

- 279 (-9) FAU Paradise Invitational Feb. 7 First and Second Rounds
 279 (-9) NCAA Franklin Regional May 11 Third Round
 280 (-8) FAU Paradise Invitational Feb. 8 Third Round
 281 (-7) NCAA Franklin Regional May 10 Second Round
 282 (-6) Mason Rudolph Championship Sept. 24 First Round
 282 (-6) The Ally at Old Waverly Oct. 27 Third Round
 284 (-4) Cougar Classic Sept. 13 Second Round
- 286 (-2) Ruth's Chris Tar Heel Invitational Oct. 15 First Round
- 287 (-1) Cougar Classic Sept. 14 Third Round
- 287 (-1) Ruth's Chris Tar Heel Invitational Oct. 16 Second Round

Individual

- 65 (-7) Auston Kim Mason Rudolph Championship Sept. 24 First Round
- 66 (-6) Auston Kim FAU Paradise Invitational Feb. 7 Third Round
- 67 (-5) Auston Kim Cougar Classic Sept. 13 Second Round
- 67 (-5) Auston Kim The Ally at Old Waverly Oct. 27 Third Round
- 67 (-5) Virginie Ding FAU Paradise Invitational Feb. 7-8 Second Round
- 67 (-5) Natasha Kiel FAU Paradise Invitational Feb. 8 Third Round
- 68 (-4) Auston Kim NCAA Franklin Regional May 11 Third Round
- 69 (-3) Auston Kim Mason Rudolph Championship Sept. 26 Third Round
- 69 (-3) Louise Yu FAU Paradise Invitational Feb. 8 Third Round
- 69 (-2) Louise Yu Northrop Grumman Regional Challenge March 15 Third Round*
- 69 (-3) Auston Kim SEC Championships Stroke Play April 15 Third Round
- 69 (-3) Tess Davenport NCAA Franklin Regional May 10 Second Round
- 69 (-3) Louise Yu NCAA Franklin Regional May 11 Third Round
- 69 (-3) Celina Sattelkau NCAA Championships May 22 Third Round

*Denotes a Par-71 Course





Louise Yu

Fifth-Year Senior Duluth, Ga. Peachtree Ridge

MAJOR: Marketing

STUDENT-ATHLETE FEATURES: <u>VUCommodores.com – Vandy Trio Relishing</u> <u>Opportunity to Play as Team at NCAA Championships</u>

AS A FIFTH YEAR (2021-22)

• WGCA All-America Scholar

• Season-low round: 69 (third rounds, FAU Paradise Invitational, Northrop Grumman Regional Challenge and NCAA Franklin Regional)

 \bullet Season-low 54-hole score: Tied for 15th at the FAU Paradise Invitational with a 213 (-3)

• Posted four consecutive top 30 finishes – Northrop Grumman Regional Challenge (T-30th; March 13-15), Clemson Invitational (T-30th; March 25-27), SEC Championships Stroke Play (T-26th; April 13-15) and NCAA Franklin Regional (T-21st)

• Capped off her final performance at home with a bogey-free round (69) during the final day of the NCAA Franklin Regional, where she helped Vanderbilt win its first NCAA Regional title since 2019 and fourth in program history

• Season scoring average (29 rounds): 74.34

AS A SENIOR (2020-21)

- WGCA All-America Scholar
- Second Team Arthur Ashe Jr. Sports Scholar
- SEC Academic Honor Roll
- Spring 2021 Dean's List
- Fall 2020 Dean's List
- Season-low round: 69 (third round, SEC Championships)
- \bullet Season-low 54-hole score: Finished tied for fourth at the LSU Tiger Classic after shooting a 215 (-1)
- Season scoring average (30 rounds): 73.97
- Competed at the NCAA Championships and finished tied for 97th after three rounds
- \bullet Tied for fifth with a 217 (+1) at the Columbus Regional to advance to the NCAA Championships as an individual
- Finished 17th at The Blessings Collegiate Invitational
- Tied for 22nd at the FAU Paradise Invitational

AS A JUNIOR (2019-20)

- WGCA All-America Scholar
- SEC Academic Honor Roll
- Lowest round in program history with a career-low 64 during the third round at the Cougar Classic
- Tied for the seventh lowest 54-hole score in program history and placed second with a career-low 207 (-9) at the Cougar Classic
- Season scoring average (18 rounds): 72.94
- Tied for 19th at Windy City Collegiate Classic with a 217 (+1), which ranked second on team
- Low team score in the Battle at the Beach, shooting 214 (-2) to earn eighthplace individually

AS A SOPHOMORE (2018-19)

- WGCA All-America Scholar
- SEC Academic Honor Roll
- Season-low rounds: 70 (first and second rounds, Cougar Classic)
- Season scoring average (31 rounds): 74.68
- Tied for 93rd in stroke play at the NCAA Championships with a 239 (+20)
- Finished tied for 28th at NCAA Auburn Regionals with a 221 (+5)
- Tied for 25th at SEC Championships with a 222 (+6)
- Finished tied for 29th at Battle at the Beach Invitational
- Tied for 18th at Clemson Invitational with a two-round score of a 143 (-1)

AS A FRESHMAN (2017-18)

- WGCA All-America Scholar
- SEC First-Year Academic Honor Roll
- SEC All-Freshman Team
- Season-low round: 68 (first round, Mason Rudolph Championships)
- \bullet Season-low 54-hole score: Tied for 18th with a 212 (-4) at the Mason Rudolph Championships
- Season scoring average (27 rounds): 73.48
- Tied for 30th at the NCAA Tallahassee Regional with a 217 (+1)
- \bullet At the SEC Championships, tied for 19th with a 223 (+7) in stroke play and defeated Alabama's Cheyenne Knight 1-up in quarterfinal match play
- Finished fourth with a 219 (+3) at the Brickyard Collegiate
- Tied for 7th with a 217 (+1) at the UCF Challenge

THE YU FILE

- Ranked No. 127 nationally by Golfweek
- 2016 Georgia Junior Girls Player of the Year (Georgia State Golf Association)
- Daughter of Eric and Anne Yu
- Both parents are in private business
- Has an older brother, Christopher
- Chose Vanderbilt over offers from Furman and Mercer among others
- Four-year letter winner
- Third-place medalist finish at 2016 Georgia Class 6A state tournament
- Three-time All-Gwinnett County recipient (2015-17)
- Started playing competitive golf as prep freshman
- Student Council, Student-Athletic Leadership Team participant
- National Honor Society
- First alternate for 2017 United States Girls' Junior Amateur
- Won 2016 GSGA's Women's Match-Play Championships





Auston Kim

Senior St. Augustine, Fla. Nease

MAJOR: Political Science STUDENT-ATHLETE FEATURES:

• VUCommodores.com — Auston Kim Undaunted

• VUCommodores.com — Vandy Trio Relishing Opportunity to Play as Team at NCAA Championships

AS A SENIOR (2021-22)

• Qualified to the 2022 U.S. Women's Open after earning medalist honors at the U.S. Women's Open qualifier (69-69 = 138, Shannopin Country Club, Pittsburgh, Pa.)

- Participated in the 2022 Augusta National Women's Amateur
- Named to ANNIKA Award Watch List
- WGCA All-America Scholar
- Top-five finishes in three out of four tournaments during the fall season

• Matched a career-low and second lowest round in program history with a 65 during the first round at the Mason Rudolph Championships. The round also is the lowest first round score in program and tournament history.

• Tied for 12th lowest 54-hole score in program history: Shot a season-high 208 (-8) at the Mason Rudolph Championship and FAU Paradise Invitational

Tied for 20th lowest 54-hole score in program history: Shot a 209 (-7) to tie for fourth at the Cougar Classic

• Best SEC Championships finish with a tie for sixth and score of 216

• Earned fifth top-10 finish on the season after posting a 211 (-5) to tie for fourth at the NCAA Franklin Regional, where she helped Vanderbilt win its first NCAA Regional title since 2019 and fourth in program history

 \bullet Finished Vandy career tied for 75th after three rounds of stroke play at the NCAA Championships with a 228 (+12)

• Season scoring average (30 rounds): 72.57 (best on the team)

AS A JUNIOR (2020-21)

• One of 12 players to be invited to the 41st Curtis Cup

• Became the first Commodore to participate in the Augusta National Women's Amateur in 2021, advancing to the final round and finishing tied for 25th overall

- Named to ANNIKA Award Watch List
- WGCA All-America Scholar
- SEC Academic Honor Roll
- Spring 2021 Dean's List
- Fall 2020 Dean's List

• Earned exemption into 2020 U.S. Women's Open where she shot a 149 over two rounds

- Season scoring average (21 rounds): 73.86
- Shot a 216 (E) at the Gamecock Intercollegiate to finish tied for sixth
- Finished eighth with a 215 (-1) at the FAU Paradise Invitational
- Tied for 20th at the LSU Tiger Golf Classic

AS A SOPHOMORE (2019-20)

Golfweek Honorable Mention All-America

Second Team All-SEC

Invited to play in the 2020 Augusta National Women's Amateur

16 // 2021-22 VANDERBILT WOMEN'S GOLF

Named to ANNIKA Award Watch List

• SEC Academic Honor Roll

• A performance at the Cougar Classic included a pair of top-10 lowest round scores in program history - 65 in the first round (tied for second) and 66 in the third round (tied for eighth)

• Posted the lowest 54-hole score in program history with a career-low 200 (-16) after winning medalist honors at the Cougar Classic

- Season scoring average (18 rounds): 72.44
- Tied for sixth at Windy City Collegiate Classic with a 213 (-3)

 \bullet Tied for 10th at the Darius Rucker Intercollegiate in Hilton Head, South Carolina

AS A FRESHMAN (2018-19)

- Golfweek Third Team All-America
- WGCA Honorable Mention All-America
- First Team All-SEC
- SEC All-Freshman Team
- Three-time SEC Freshman of the Week recipient
- First-Year SEC Academic Honor Roll
- Ranked 45th nationally
- U.S. Women's Open qualifier (70-72-142, OGA Golf Club, Oregon)
- Fired a 70 (-1) in second round of the 2019 U.S. Women's Open
- Advanced to match play at 2019 U.S. Women's Amateur

• Tied for eighth lowest round in program history: Season-low rounds of 66 in the second round of both the Cougar Classic and UCF Challenge

 \bullet Fifth lowest 54-hole score in program history: Shot a season-best 206 (-10) to tie for second at the UCF Challenge

Season scoring average (31 rounds): 72.55

 \bullet Tied for 79th after three rounds of stroke play at NCAA Championships with a 236 (+17)

- Won medalist honors at the NCAA Auburn Regional with a 210 (-6)
- Tied for 16th with a 222 (+6) in stroke play at the SEC Championships
- Second at Reynolds Lake Oconee Invitational
- Finished tied for third at Cougar Classic with a 136 (-8)
- After two rounds at the Clemson Invitational, finished tied for third with a 137 (-7)

- In a two-round tournament, tied for seventh at Mason Rudolph Championships with 141 $(\mathrm{+1})$

THE KIM FILE

- No. 43 in the 2017 AJGA's ranking rankings
- Parents are Christopher and Piljo Kim
- Has older sister, August, who was medalist of 2016 Big Ten Conference Championships and plays on LPGA Symetra Tour
- Led Nease to a fifth-place finish at 2018 Florida state tournament Regional medalist as senior
- Advanced to 2017 U.S. Girls' Junior Championships after winning medalist honors at Georgia qualifier

Advanced to 2017 Junior PGA Championships





Jayna Choi

Junior Collierville, Tenn. Houston

MAJOR: Human and Organizational Development

AS A JUNIOR (2021-22)

• SEC Community Service Team

- WGCA All-America Scholar
- Career-low 54-hole score: Earned first top-10 finish (T-7th) after finishing with a 212 (-4) at the NCAA Franklin Regional, where she helped Vanderbilt win its first NCAA Regional title since 2019 and fourth in program history
- Season-low round: 70 (third round, NCAA Franklin Regional)
- \bullet 121st after three rounds of stroke play at the NCAA Championships with a 238 (+22)
- Season scoring average (23 rounds): 76.78

AS A SOPHOMORE (2020-21)

- First Team Arthur Ashe Jr. Sports Scholar
- WGCA All-America Scholar
- SEC Academic Honor Roll
- Spring 2021 Dean's List
- Fall 2020 Dean's List
- Career-low round: 69 (first round, The Ally at Old Waverly)
- \bullet Season-low 54-hole total: Tied for 17th with a 219 (+3) at the FAU Paradise Invitational
- Season scoring average (17 rounds): 75.41
- Tied for 26th with a 223 (+7) at the Liz Murphey Fall Collegiate Classic
- Finished tied for 33rd at The Ally at Old Waverly with a 221 (+5)

AS A FRESHMAN (2019-20)

- WGCA All-America Scholar
- First-Year SEC Academic Honor Roll
- Season-low round: 71 (first round, Cougar Classic; second round, Mason Rudolph Championships)
- \bullet Season-low 54-hole total: Tied for 32nd with a 222 (+6) at the Mason Rudolph Championships
- Season scoring average (12 rounds): 75.67
- Tied for 60th at Cougar Classic
- Tied for 67th at Windy City Collegiate Classic
- Tied for 80th at Northrop Grumman Regional Challenge

THE CHOI FILE

- Full name is Jayna Yoon Choi
- Daughter of Kwang Choi and Myung Choi
- Both parents are natives of South Korea
- Dad is a database administrator at FedEx, mom is a flutist
- One older brother, Jacob, who played golf at Baylor University and was successful junior golfer representing United States at the Evian Junior Championship
- Highest American Junior Golf Association ranking was 15

- \bullet Member of Team USA in the 2015 Evian Junior Championship where she finished second on the team
- Qualified for U.S. Women's Amateur Championships
- Played in U.S. Junior Girl's Championship three consecutive years, once reaching the semifinals
- Won two AJGA tournaments (Wells Fargo AJGA Open, Scott Stallings Junior Championship)
- Second-team AJGA Rolex Junior All-America recipient
- Led Houston to two Tennessee state titles, a runner-up result and fourthplace finish as four-year varsity player
- Won medalist honors at Tennessee state championships as freshman
- \bullet Two-time West Team representative in the Tennessee East vs. West Junior Cup
- Member of victorious Team Tennessee at the USGA Women's State Championship
- Chose Vanderbilt over Auburn, Georgia, UCLA, Duke and Stanford
- Enjoys food and travel



Tess Davenport

Junior Buford, Ga. Mill Creek

MAJOR: Medicine, Health and Society STUDENT-ATHLETE FEATURES: <u>Vanderbilt Hustler – Davenport on resetting expectations for the postseason</u>

AS A JUNIOR (2021-22)

- WGCA All-America Scholar
- Tied a career-low round: 69 (second round, NCAA Franklin Regional)

• Season-low 54-hole total: Earned first top-10 finish (T-9th) after finishing with a 213 (-3) at the NCAA Franklin Regional, where she helped Vanderbilt win its first NCAA Regional title since 2019 and fourth in program history

- Made her 2022 spring season debut at the Clemson Invitational with 233 (+17) to tie for 57th
- Tied for 45th at the SEC Championships with a 226 (+10) in stroke play
- Tied for 106th after three rounds of stroke play at the NCAA Championships with a 233 (+17)
- Season scoring average (24 rounds): 74.63

AS A SOPHOMORE (2020-21)

- WGCA All-America Scholar
- SEC Academic Honor Roll
- Spring 2021 Dean's List
- Fall 2020 Dean's List
- Career-low round: 69 (first and second rounds, SEC Championships)
- Career-low 54-hole total: Tied for 17th at the SEC Championships with a 210 (-6) in stroke play
- Season scoring average (24 rounds): 76.08
- Tied for 22nd at the FAU Paradise Invitational

AS A FRESHMAN (2019-20)

- First-Year SEC Academic Honor Roll
- Season-low round: 75 (first and second rounds, Mason Rudolph Championships)
- Season-low 54-hole total: Tied for 60th with a 229 (+13) at the Mason Rudolph Championships
- Scoring average (6 rounds): 79.83
- Tied for 88th at Darius Rucker Intercollegiate

THE DAVENPORT FILE

- Full name is Tess Elizabeth Davenport
- Daughter of Rod and Leah Davenport
- Mom serves as Federal Reserve Bank official, dad restores classic cars
- One brother, Gabe, who played baseball at the University of Tampa
- Highest American Junior Golf Association ranking was 364
- 2019 Region Player of the Year
- Highest Georgia state ranking was second
- Twice finished among top five individually at GSGA Girls Junior Championships
- Earned two match-play wins in Team Georgia's victory in the Georgia-South Carolina Junior Challenge
- At Mill Creek, twice finished second individually in GHSAA Class 7A state championship
- Led Mill Creek to 2018 Class 7A team title
- Enjoys art, dance and various outdoor activities





Celina Sattelkau

Junior Neustadt, Germany Kurpfalz Gymnasium Mannheim

MAJOR: Psychology

STUDENT-ATHLETE FEATURES:

• Vanderbilt Hustler — Celina Sattelkau's 'Winning Formula'

• VUCommodores.com — Vandy Trio Relishing Opportunity to Play as Team at <u>NCAA Championships</u>

AS A JUNIOR (2021-22)

- SEC Golfer of the Week (March 10)
- WGCA All-America Scholar

• In her first start of the 2022 spring season, she matched a career-best finish tied for third with a 212 (-1) at the Darius Rucker Intercollegiate

• Season-low round: 69 (third round, Darius Rucker Intercollegiate)

 \bullet Season-low 54-hole total: Top three finish with a 212 (-1) at the Darius Rucker Intercollegiate

 Top-15 finish at the SEC Championships stroke play portion after posting a 219 (+3)

• Earned third top-15 finish on the season after posting a score of 216 at the NCAA Franklin Regional, where she helped Vanderbilt win its first NCAA Regional title since 2019 and fourth in program history

• Became the first Commodore in program history to reach the fourth and final round of stroke play on multiple occasions at the NCAA Championships after shooting 3-over par and tying for 14th overall

 \bullet Posted the best NCAA Individual finish since 2014 after firing a 296 (+8), tying for 31st after 72 holes

• Season scoring average (17 rounds): 73.50 (second-best on the team)

AS A SOPHOMORE (2020-21)

- Golfweek Third Team All-America
- WGCA Honorable Mention All-America
- First Team All-SEC
- WGCA All-America Scholar
- SEC Academic Honor Roll
- Spring 2021 Dean's List
- Fall 2020 Dean's List
- Career-low round: 67 (first round, SEC Championships)

• Posted the second-lowest 54-hole score in program history after shooting a career-low 203 (-13) to finish third in stroke play at the SEC Championships

• Season scoring average (34 rounds): 72.41

• Advanced to the fourth and final round of the NCAA Championships after shooting 3-over par and tying for 23rd overall; finished tied for 53rd after 72 holes

 \bullet Finished tied for 11th (+2) at the Columbus Regional to advance to the 2021 NCAA Championships as an individual

- Finished tied for third at the FAU Paradise Invitational with a 213 (-3)
- Tied for eighth at the Lady Gators Invitational with a 213 (+3)

 \bullet Finished tied for 10th with a 217 (+1) at both the Gamecock Intercollegiate and LSU Tiger Golf Classic

- Tied for 11th at Blessings Collegiate Invitational
- \bullet Shot a 219 (+3) to tie for 13th at the Liz Murphey Collegiate Classic
- Finished tied for 33rd at The Ally at Old Waverly with 221 (+5)

AS A FRESHMAN (2019-20)

- First-Year SEC Academic Honor Roll
- Low round: 71 (third round, Windy City Collegiate Classic)
- \bullet Season-low 54-hole total: Tied for 35th with a 220 (+4) at the Windy City Collegiate Classic
- Scoring average (6 rounds): 74.17
- Tied for 46th at Mason Rudolph Championships

THE SATTELKAU FILE

- Full name is Celina Rosa Sattelkau
- Daughter of Wilhelm Sattelkau and Bettina Frielingsdorf-Sattekau

 $\bullet\, {\rm Dad}$ and mom are owners of an IT firm in the international automotive business industry

- Earned Best Chemistry Junior/Senior Class Award
- Selected Vanderbilt over Indiana, Wake Forest, North Carolina and California
- Started playing the violin at the age of three and played field hockey for several years prior to turning focus to golf
- Highest World Amateur Golf Rating: 241
- First non-English winner of the 2018 English Girls Open Championship
- Tied for ninth at the 2018 British Ladies Open Championship (now known as The Women's Amateur)
- Finished third at the 2017 Italian Ladies Open Championship
- Member of the German National Team since 2016
- Highest ranking (2018 full season): first in National Junior U-18 rankings, top 10 in Europe U-18 rankings
- Fired course-record 65 (-7) while finishing third individually at the 2018 European Girls Team Championship
- As Germany team captain, finished second in stroke-play qualifying at 2019 European Girls Team Championship to help team to a fourth-place result
- Represented Germany at the 2017 European Young Masters
- Germany Nations Cup winner at 2019 German International Ladies Amateur Championship
- Germany Nations Cup runner-up at the 2019 German Girls Open
- Fourth at the 2017 Doral Publix Junior (16-18)
- 2018 German Ladies Matchplay Championship runner-up
- 2015 German School Champion, two-time event runner-up (2016, 2017)
- 2017 Interstate Championship champion
- Five-time German Team Champion (U-14 twice, U-16, U-18, Ladies)
- Third at the 2018 German National Girls Championship





Virginie Ding

Sophomore Hong Kong, China West Island School

MAJOR: Undeclared

AS A SOPHOMORE (2021-22)

- Finished tied for 19th with a 215 (-1) at the Cougar Classic
- Matched a career-low round with a 67 during the second round at the FAU Paradise Invitational)
- Career-low 54-hole total: With her second top-10 finish, she shot a 211 (-5) at the FAU Paradise Invitational
- Season scoring average (22 rounds): 73.36 (second-best on the team)

AS A FRESHMAN (2020-21)

- First-Year SEC Academic Honor Roll
- Finished tied for fourth with a season-low 215 (-1) at the Liz Murphey Collegiate Classic
- Career-low round: 67 (second round, Liz Murphey Collegiate Classic)
- Season scoring average (9 rounds): 75.78

THE DING FILE

- Daughter to Edward and Anna Ding, younger sister to Elaine Ding
- When not golfing, enjoys dancing, horror movies and working out
- Started playing golf at the age of four
- Regarded among Hong Kong's top prep seniors
- Won the 2018 Pondok Indah International Junior Championship in Jakarta, Indonesia
- Won the 2019 Hong Kong Ladies Amateur Championship to qualify for the Hong Kong Ladies Open
- Runner-up at the 2019 Hong Kong Junior Classic
- Selected to play in the 2017 China National Games
- Qualified for the 2018 and 2019 U.S. Girls Junior championships
- Finished in a tie for 17th at the U.S. Girls Junior by advancing to second round of match play





Ariel Yu

Sophomore Windermere, Fla. The First Academy



Natasha Kiel

Freshman New Hope, Pa. Montverde (Fla.) Academy

MAJOR: Undeclared

AS A FRESHMAN (2021-22)

SEC All-Freshman Team

- SEC Freshman of the Week (Feb. 10)
- Closed out the FAU Paradise Invitational with a career-low round of 67 (-5)
- Tied for 12th lowest 54-hole score in program history: Shot a career-low 208
- (-8) to tie for fifth at the FAU Paradise Invitational
- Season scoring average (12 rounds): 74.42

THE KIEL FILE

- No. 2-ranked player out of Pennsylvania
- Ranked 44th nationally

• In 2018, became first female to win Friends Schools League Golf Championship by shooting a 71 while competing for the George School in Newtown, Pennsylvania

- Won 2020 Sea Pines Junior Heritage
- Part of team championship at 2020 Pennsylvania Junior Girls' Championship
- Finished third at the Golfweek International Junior Invitational and the 2020 Pennsylvania Junior Boys and Girls State Championship
- Came in fourth at the 2020 IJGT WAGR Event

 \bullet Won the 2019 HGJT College Prep Series at Penn State and the 2019 AJGA BGGA at Innisbrook Qualifier

• Placed second in the 2019 Faldo Series US Grand Final, the 2019 Northern Junior Championship and the AJGA Dan Incorporated Junior Open

• Finished fourth at the 2019 AJGA Judie Oppenheimer Memorial junior and fifth at the 2019 Junior PGA Championship Section Qualifier

- Took home second at the 2018 AJGA Junior Qualifier
- Came in third at the 2018 Orlando Junior Open, 2018 New Jersey Spring Junior Open and 2018 HJGT Junior Open at Eagle Creek
- Is a second-degree black belt



AS A SOPHOMORE (2021-22)

• WGCA All-America Scholar

• Career-low round: 72 (second and third rounds, Cougar Classic; second round, Ruth's Chris Tar Heel Invitational)

- Career-low 54-hole total: Tied for 36th with 219 (+3) at the Cougar Classic
- Tied for 48th at the Mason Rudolph Championships
- Made her 2022 spring season debut at the Clemson Invitational with a top-50 finish, posting a 232 (+16)
- Season scoring average (15 rounds): 75.40

AS A FRESHMAN (2020-21)

• First-Year SEC Academic Honor Roll

THE YU FILE

- Born in Paris, France
- Grew up in Shanghai, China
- Daughter of Guoming Yu
- Two siblings Rebecca and Stan
- National Honor Society
- National Art Honor Society
- Enjoys painting
- 2018 U.S. Women's Amateur qualifier
- 2017 U.S. Women's Amateur qualifier
- 2018 FHSAA 1A team state champion
- 2017 FHSAA 1A team state champion
- 2017 FHSAA 1A individual state champion



COACHING STAFF

Greg Allen, Head Coach



For Greg Allen, who is considered one of the outstanding collegiate golf coaches in the NCAA, the 2021-22 season is his 15th at the helm of the Vanderbilt women's golf program.

Allen has made a big impact at Vanderbilt, leading the Commodores to 13 postseason appearances while advancing to seven NCAA Championships including five consecutive from 2010-14 for the first time in program history.

Following the 2018-19 campaign, Allen was recognized as Southeastern Conference Coach of the Year, the first such honor in his career, after guiding the Commodores to a program-record six victories. The 2019 postseason was highlighted by winning

the NCAA Auburn Regional Championship in early May, which propelled Allen's nationallyranked Vanderbilt squad into the NCAA Championships. One of his top pupils, freshman standout Auston Kim, also swept the 2019 NCAA Auburn Regional Championships individual title.

Allen has guided the Commodores to 15 tournament titles in his tenure on West End, including four NCAA Regional crowns after the program claimed the title at the NCAA Franklin Regional held on its home course (Vanderbilt Legends Club) from May 9-11 during the 2021-22 season.

Allen's seventh Vanderbilt team in 2013-14 ranks with the 2018-19 among his most successful to date, winning four tournaments including the 2014 SEC Championship and the NCAA East Regional, the Commodores' first victories at the events since 2004. Simin Feng also won medalist honors at the SEC Championships and the Central District Invitational, while Jennifer Hahn won the NCAA East Regional individual title. Additionally, three different Vanderbilt golfers finished in the top five in 2013-14.

During his tenure at Vanderbilt, Allen's teams advanced to seven NCAA Championships (2010-14, 2019, 2022), including five consecutive from 2010-14. He has coached two first-team All-Americans in Marina Alex — a two-time SEC Player of the Year recipient — and Lauren Stratton, NCAA regional champions in Kim and Hahn, and SEC Freshman of the Year Feng.

Annually, Allen's Commodores are among the SEC's leaders in academic achievement. In 2017, he mentored the program's SEC Scholar-Athlete of the Year in Kate Sborov.

Allen has guided three teams to conference championships — the 2001 and 2002 Pac-10 titles at Arizona and the 2014 SEC crown at Vanderbilt.

In 2010, his first NCAA Championships team at Vanderbilt broke through to finish seventh in Wilmington, North Carolina. Also in 2010, he coached the SEC Player of the Year in Alex and had two freshmen make the All-SEC Freshman team in Anna Leigh Keith and Stratton.

In 2011, his Commodore team qualified for the NCAA Championships after winning a one-hole playoff against Florida State in the NCAA East Regional. It was Allen's second consecutive trip to the national championship as Vanderbilt's coach and eighth overall. He also guided Vanderbilt to its first back-to-back top-10 finishes at the NCAA Championships after his 2011 squad ended the event in a tie for 10th place. Two of his players, Alex and senior Megan Grehan, were named to the All-SEC second team at the end of the regular season.

In 2012, Vanderbilt advanced to the NCAA Championships for the third consecutive season and a date on their home course when the Commodores finished in second place at the NCAA Central Regional in Columbus, Ohio. The Commodores' second-place finish was the secondbest at a regional in program history — only the 2004 team's win at the Central Regional was better. Vandy finished in 11th place at the national championship, and Alex and Stratton were each named NGCA First-Team All-Americans. It was the first time in the history of the program that the Commodores had two first-team All-Americans in the same season.

Allen came to Vanderbilt after a seven-year tenure as the head coach at Arizona, where he twice won the Pac-10 Conference, finished as NCAA runner-up in 2002 and coached Lorena Ochoa — the number one ranked player on the LPGA Tour before her retirement in 2010 — among nine other All-Americans.

THE ALLEN FILE

40

Individual victories under his tutelage

26 Tournament titles

20

NCAA regional appearances as a head coach, including 13 at Vanderbilt

15 All-Americans

13

NCAA Championship appearances

13

NCAA regional appearances as Vanderbilt head coach

Conference Player of the Years

3

6

National Players of the Year

3

Golfstat Cup Awards

Coached

LPGA players Lorena Ochoa, Natalie Gulbis, Erica Blasberg, Laura Myerscough, Alison Walshe, Jacqui Concolino, Marina Alex, Simin Feng and Jennifer Hahn



COACHING STAFF

Allen had a lengthy record of achievement at Arizona during his seven years there. In addition to his Pac-10 titles and 10 All-Americans, he coached eight NCAA All-Scholars, 13 Academic All-Pac-10 studentathletes, three NCAA Players of the Year, two National Freshman of the Year, three Pac-10 Players of the Year, two Curtis Cup selections and 21 All-Pac-10 performers. Two of his players won the Golfstat Cup Award for the nation's lowest stroke average on three different occasions. His Wildcat teams also won nine tournament championships and registered 28 individual victories.

Allen arrived at Arizona after serving as assistant men's golf coach at Texas from 1998-2000. He helped lead the 1999-2000 Longhorns to a banner year that included the NCAA Central Region championship and a fifth-place finish at the NCAA Championships, its their best result in five years. The squad ended the season ranked No. 8 in the final MasterCard Collegiate Rankings. The 1998-99 team had its best showing in six years, as it earned three tournament victories and finished in the top three in seven of its 13

ALLEN'S SEC & NCAA HISTORY

Year	School	Position	SEC R	egional	NCAA
2022	Vanderbilt	Head Coach	7th (Stroke)/QF (Match)	1st	T-22nd
2021	Vanderbilt	Head Coach	T-5th (Stroke)/QF (Match)	8th	
2020	Vanderbilt	Head Coach			
2019	Vanderbilt	Head Coach	4th (Stroke)/QF (Match)	1st	23rd
2018	Vanderbilt	Head Coach	7th (Stroke)/QF (Match)	T-12th	
2017	Vanderbilt	Head Coach	9th		
2016	Vanderbilt	Head Coach	10th	10th	
2015	Vanderbilt	Head Coach	10th	9th	
2014	Vanderbilt	Head Coach	3rd	1st	T-10th
2013	Vanderbilt	Head Coach	1st	3rd	18th
2012	Vanderbilt	Head Coach	4th	2nd	11th
2011	Vanderbilt	Head Coach	7th	T-8th	T-10th
2010	Vanderbilt	Head Coach	2nd	5th	7th
2009	Vanderbilt	Head Coach	10th	11th	
2008	Vanderbilt	Head Coach	9th	11th	
2007	Arizona	Head Coach	4th	5th	T-14th
2006	Arizona	Head Coach	5th	7th	17th
2005	Arizona	Head Coach	4th	13th	
2004	Arizona	Head Coach	3rd	2nd	T-15th
2003	Arizona	Head Coach	2nd	5th	7th
2002	Arizona	Head Coach	lst	4th	T-2nd
2001	Arizona	Head Coach	1st	1st	8th
2000	Texas (Men)	Assistant Coach	4th	1st	5th
1999	Texas (Men)	Assistant Coach	3rd	17th	

competitions. Well known for his rapport with collegiate players, Allen handled many of the day-to-day operations for the Longhorns and assisted head coach John Fields with scheduling, recruiting and coaching at practices and tournaments.

Prior to that he was director of tournament operations for the American Junior Golf Association (AJGA) in Roswell, Georgia, where he was responsible for planning and executing 47 national junior golf tournaments and other AJGA events. He oversaw all AJGA tournaments and was responsible for the supervision of eight tournament directors, as well as the hiring of 24 summer interns.

He is a native of Beechmont, Kentucky and graduated from Murray State in 1993 with a degree in journalism. As a student, he worked in the sports information office, where he was a liaison for numerous sports including golf. Prior to graduation, Allen worked two summers as a communications intern for the AJGA, where he was responsible for all on-site media relations at 10 national junior golf tournaments.

Allen and the former Sarah Moore were married in August 2019. They are the parents of six children: Maggie, Mollie, Mason, Kylie, Mabry and Blake.

COACHING CAREER

2007-present	Vanderbilt, Head Coach (15th season)
2000-07	Arizona, Head Coach
1998-2000	Texas, Assistant Coach (men)

COLLEGE

Murray State: B.S., Journalism, 1993

HIGH SCHOOL

Hughes-Kirk (Ky.)

FAMILY

Wife: Sarah Six children: Maggie, Mollie, Mason, Kylie, Mabry, Blake



COACHING STAFF

Emilie Meason, Associate Head Coach



The 2021-22 season is the fifth on West End for Emilie Meason. She was promoted to associate head coach after helping the Commodores advance to the 2019 NCAA Championships.

Meason, an All-America student-athlete at Georgia, joined the Commodores' as an assistant coach in July of 2017 after spending the spring of 2016 as a volunteer assistant coach at her alma mater, and has helped the Commodores return to postseason competition while advancing to the 2018, 2019 and 2022 NCAA Championships. During the 2021-22 season, she was instrumental in Vanderbilt capturing its fourth NCAA Regional title in program history on its home course (Vanderbilt Legends Club) from May 9-11.

Meason's importance to Vanderbilt's success during the 2018-19 campaign was acknowledged by her peers when she was named Assistant Coach of the Year by the Women's Golf Coaches Association.

During the 2018-19 season, Meason's assistance with the Commodores paid huge dividends. The team

established a single-season program record with six tournament victories, including the NCAA Regional Championships in Auburn, Alabama, and Mason Rudolph Championship in Franklin, Tennessee.

Meason's contribution also helped Vanderbilt head coach Greg Allen earn SEC Coach-of-the-Year honors for the first time in his long tenure on West End.

Meason was instrumental in three Commodores earning All-SEC recognition in 2019, including Auston Kim, who became one of the nation's top freshmen, medalist at the NCAA Auburn Regional Championships, and a qualifier for the U.S. Women's Open.

In her first year on campus, Meason helped Allen mentor a young Commodore squad into 2018 NCAA postseason play after the team missed the tournament one year earlier.

Meason, a four-time All-SEC performer, was a mainstay in the Bulldogs' lineup from 2009-13, posting 14 top-10 and 28 top-20 finishes in 43 events played. She was a three-time medalist, securing wins at the 2010 Auburn Invitational, the Commodores' own Mason Rudolph Championship in 2012 and the 2013 Bryan National.

Meason's career-low round of 6-under-par 66 is second all-time at Georgia. She posted that score both in the first round of the 2012 Lady Puerto Rico Classic and in the third round of the 2010 Tiger/Wave Invitational. Meason also owns two of the top-15 season stroke averages in Georgia history. As a junior, she recorded the ninth-best average of 73.28, and as a senior, she posted a stroke average of 73.47, which is 14th on the Bulldogs' all-time list.

Following a brief career competing professionally, Meason regained her amateur status in 2015. She qualified for the U.S. Women's Amateur that summer and also helped Georgia win the USGA's Women's State Team Championship later in the year.

A native of Hoschton, Georgia, Meason was a standout junior who advanced to match play at both the 2008 U.S. Girls' Junior and the 2009 U.S. Women's Amateur and participated in the Canon (now Wyndham) Cup.

Emilie is married to William Meason, who played collegiate golf at Arkansas, and welcomed their son Hudson in 2021.

COACHING CAREER

2019-present	Vanderbilt, Associate Head Coach (Fifth season)
2017-18	
2016	Georgia, Volunteer Assistant Coach

COLLEGE

Georgia: B.S., Recreation Management, 2013





<u>2021-22</u>	Coach: Greg Allen		
Date	Event	Place	Score
9/13-14	Cougar Classic	7/17	295-284-287=866
	Top Individual: Auston Kim, T-4 (72-67-	70=209)	
9/24-26	Mason Rudolph Championship	T-6/15	282-296-288=866
	Top Individual: Auston Kim, T-3 (65-74-	69=208)	
10/15-17	Ruth's Chris Tar Heel Invitational	T-9/19	286-287-297=870
	Top Individual: Celina Sattelkau, T-16 (70-70-74=214)	
10/25-27	The Ally at Old Waverly	10/12	296-303-282=881
	Top Individual: Auston Kim, T-11 (74-73	-67=214)	
2/7-8	FAU Paradise Invitational	2/15	279-279-280=838
	Top Individuals: Natasha Kiel, T-5 (71-	70-67=208)	
	Auston Kim, T-5 (66-70)-72=208)	
2/28-3/2	Darius Rucker Intercollegiate	12/17	295-299-293=887
	Top Individual: Celina Sattelkau, T-3 (7	1-72-69=212)	
3/13-15	Northop Grumman Challenge	13/16	301-298-296=895
	Top Individuals: Auston Kim, T-30 (70-7	75-76=221)	
	Louise Yu, T-30 (78-74	-69=221)	
3/25-27	Clemson Invitational	13/17	304-313-304=921
	Top Individual: Louise Yu, T-30 (77-77-7	'4=228)	
4/13-15	SEC Championships	7/14	298-293-290=881
	Top Individual: Auston Kim, T-6 (71-76-	69=216)	
4/16-17	SEC Championships Match Play	Quarterfinals (1-4)	/s. LSU)
5/9-11	NCAA Franklin Regional	1/12	288-281-279=848
	Top Individual: Auston Kim, T-4 (72-71-	68=211)	
5/20-23	NCAA Championships	T-22/24	308-306-299=913
	Top Individual: Celina Sattelkau, T-31s	+ (72-78-69-77=296)	



Vanderbilt won its first NCAA Regional title since 2019 in front of Commodore Nation at the Vanderbilt Legends Club in Franklin, Tennessee.

2020-21 Coach: Greg Allen

Date	Event	Place	Score
10/5-7	The Blessings Collegiate Invitational	9/14	314-298-303=915
	Top Individual: Celina Sattelkau, T-11 (76-73-73=222)	
10/19-21	The Ally at Old Waverly	T-9/15	297-289-293=879
	Top Individual: Morgan Baxendale, T-16	5 (72-74-71=217)	
11/6-8	Liz Murphey Fall Collegiate Classic	4/12	292-289-295=876
	Top Individual: Virginie Ding, T-4 (76-67	-72=215)	
2/8-9	FAU Paradise Invitational	3/13	281-286-293=860
	Top Individual: Celina Sattelkau, T-3 (7	0-72-71=213)	
2/21-23	Lady Gators Invitational	11/14 30	0-292-292=884
	Top Individual: Celina Sattelkau, T-8 (7	0-71-72=213)	
3/1-3	Gamecock Intercollegiate	6/18	291-300-289=880
	Top Individual: Auston Kim, T-6 (70-74-7	72=216)	
3/19-21	Liz Murphey Collegiate Classic	10/18	299-310-299=908
	Top Individual: Celina Sattelkau, 13 (70	-78-73=221)	
4/6-7	LSU Tiger Golf Classic	T-2/14	286-290-298=874
	Top Individual: Louise Yu, T-4 (71-73-71	=215)	
4/14-16	SEC Championships	T-5/14	281-288-280=849
	Top Individual: Celina Sattelkau, 3 (67-	69-67=203)	
4/17	SEC Championship Match Play	Quarterfinals (1-	1-3 vs. Auburn)
5/10-12	NCAA Columbus Regional	8/18	297-300-292=889

 Top Individual: Louise Yu, T-5 (72-75-70=217)

 5/21-26
 NCAA Championships - Team did not qualify

 Top Individual: Celina Sattelkau, T-53 (75-69-75-79=298)

2019-20	Coach: Greg Allen		
Date	Event	Place	Score
9/9-10	Cougar Classic	1/17	277-282-278=837
	Top Individual: Auston Kim, 1 (65-69-66	5=200)	
9/20-22	Mason Rudolph Championship	T-2/15	287-288-293=868
	Top Individual: Abbey Carlson, T-2 (68-	70-74=212)	
9/30-10/1	Windy City Collegiate Classic	7/15	297-287-288=872
	Top Individual: Auston Kim, T-6 (73-68-	72=213)	
11/1-3	Battle at the Beach	9/16	298-300-285=883
	Top Individual: Louise Yu, T-8 (72-72-70)=214)	
2/9-11	Northrop Grumman Challenge	T-15/16	304-302-298=904
	Top Individual: Four players tied with	+14 totals of 227 (T-58	3)
3/6-8	Darius Rucker Intercollegiate	12/17	302-292-312=906
	Top Individual: Auston Kim, T-10 (72-72	?-76=220)	
3/20-22	Liz Murphey Collegiate Classic	Canceled	
3/27-29	Clemson Invitational	Canceled	
4/15-19	SEC Championships	Canceled	
5/11-13	NCAA Regionals	Canceled	
5/22-27	NCAA Championships	Canceled	
2018-19	Coach: Greg Allen		
Date	Event	Place	Score
9/9-10	Cougar Classic	2/19	280-269=549
,	Top Individual: Courtney Zeng, 2 (69-65	5=134)	
9/21-22	Mason Rudolph Championship	1/15	278-281=559
	Top Individual: Abbey Carlson, 1 (66-66	6=132)	
10/12-14	Ruth's Chris Tar Heel Invitational	6/18	290-293-294=877
	Top Individual: Abbey Carlson, T-12 (70)-73-72=215)	
11/2-4	Battle at the Beach	5/17	298-277-294=869
	Top Individual: Abbey Carlson, T-9 (78-	67-70=215)	
2/3-5	UCF Challenge	1/16	283-277-281=841
	Top Individual: Auston Kim, T-2 (70-66-	70=206)	
2/16-17	Reynolds Lake Oconee Invitational	1/17	292-299-290=881
	Top Individual: Auston Kim, T-2 (70-78	-68=216)	
3/8-10	Darius Rucker Intercollegiate	T-5/17	298-288-296=882
	Top Individual: Courtney Zeng, T-10 (7)	1-73-72=216)	
3/25-27	Lamkin Invitational	5/12 (stroke play)	313
	Top Individual: Auston Kim, T-10 (76 - s	troke play)	
3/27	Lamkin Invitational Match Play	1 (Finals, 4-1 vs. Ca	lifornia)
4/7-9	Clemson Invitational	1/18	278-277=555
	Top Individuals: Auston Kim, T-3 (69-68	8=137)	
	Courtney Zeng, T-3 (6		
4/17-19	SEC Championships	4/14	296-288-293=877
7/11-15	Top Individual: Abbey Carlson, T-13 (74	-72-73=219)	
,		Quarterfinals (2-3 \	is Georgia)
4/20	SEC Championships Match Play		
4/20 5/6-8	NCAA Auburn Regional	1/18	287-293-280=860
4/20 5/6-8	NCAA Auburn Regional Top Individual: Auston Kim, 1 (70-70-70	1/18)=210)	287-293-280=860
4/20	NCAA Auburn Regional	1/18)=210) 23/24	



The 2018-19 team established a single-season program record with six tournament victories, including the NCAA Auburn Regional.

 \mathbf{V}

2017-18	Coach: Greg Alle	n	
Date	Event	Place	Score
9/4-5	Ocean Course Invitational	8/16	296-303-301=900
	Top Individual: Morgan Baxendale, T-	22 (73-78-76=227)	
9/15-17	Mason Rudolph Championship	4/15	275-283-284=842
	Top Individual: Abbey Carlson, T-4 (60	5-69-71=206)	
10/13-15	Ruth's Chris Tar Heel Invitational	T-10/18	298-284-290=872
	Top Individual: Courtney Zeng, T-23 (73-69-72=214)	
11/3-5	Battle at the Beach	9/14	299-290-287=876
	Top Individuals: Abbey Carlson, T-33	(76-70-73=219);	
	Courtney Zeng, T-33	(77-71-71=219)	
2/4-6	UCF Challenge	T-4/16	304-285-291=880
	Top Individual: Virginia Green, T-3 (73	3-70-73=216)	
3/2-4	Darius Rucker Intercollegiate	11/18	295-300-306=901
Top Individuals: Morgan Baxendale, T-28 (74-73-77=224)			
	Courtney Zeng, T-28	(70-77-77=224)	
3/23-25	Clemson Invitational	4/15	286-287-289=862
	Top Individual: Abbey Carlson, 18 (74	-7-68=214)	
4/8-10	Brickyard Collegiate	1/14	294-285-290=869
	Top Individual: Morgan Baxendale, 1	(73-69-71=213)	
4/18-20	SEC Championships	7/14	296-306-297=899
	Top Individual: Morgan Baxendale, T-	15 (76-72-73=221)	
4/21	SEC Championships Match Play	Quarterfinals (2-3	3 vs. Alabama)
5/7-9	NCAA Tallahassee Regional	T-12/18	289-292-299=880
	Top Individual: Louise Yu, T-30 (70-71	-76-217)	

2016-17 Coach: Greg Allen

Date	Event	Place	Score
9/6	Cardinal Fall Kickoff	T-3/8	304-296=600
	Top Individual: Courtney Zeng, T-5 (7	'4-72=146)	
9/16-18	Mason Rudolph Championships	7/15	295-297-291=883
	Top Individual: Abbey Carlson, 7 (71-	72-70=213)	
10/3-4	Windy City Collegiate	13/14	300-309-299=908
	Top Individual: Alexandra Farnswort	h, T-52 (73-80-72=225)
10/14-16	Ruth's Chris Tar Heel Invitational	13/18	296-299-300=895
	Top Individual: Abbey Carlson, T-31 (73-75-74=222)	
10/23-25	Las Vegas Collegiate Showdown	6/19	285-277=562
	Top Individual: Alexandra Farnswort	h, T-3 (67-70=137)	
2/12-14	Lady Puerto Rico Classic	T-12/15	308-302-296=906
	Top Individual: Alexandra Farnswort	h, T-26 (77-76-71=224)
3/5-7	Darius Rucker Intercollegiate	15/17	294-302-316=912
	Top Individual: Courtney Zeng, T-38	(73-73-78=224)	
3/17-19	The Clover Cup	10/15	302-294-301=897
	Top Individual: Abbey Carlson, T-26 (74-75-72=221)	
3/31-4/2	Clemson Invitational	14/17	309-297-295=901
	Top Individual: Alexandra Farnswort	h, T-39 (76-74-72=222)
4/21-23	SEC Championships	9/14	287-302-293=882
	Top Individual: Alexandra Farnswort	h, T-17 (68-72-74=214)
5/8-10	NCAA Athens Regional - Team did not	participate	
	Top Individual: Alexandra Farnswort)

2015-16 Coach: Greg Allen


Date	Event	Place	Score
9/18-20	Mason Rudolph Championship	7/15	296-286-294=876
	Top Individual: Cindy Ha, T-7 (77-67	-70=214)	
10/9-11	Yale Women's Intercollegiate	4/12	296-296-292=884
	Top Individual: Cindy Ha, 5 (68-73-7	6=217)	
10/18-20	Stanford Intercollegiate	13/17	295-307-292=894
	Top Individual: Cindy Ha, T-17 (72-7.	2-72=216)	
10/25-27	Las Vegas Collegiate Showdown	T-1/14	280-307-292=894
	Top Individual: Jennifer Hahn, T-5 (68-69-68=205)	
2/7-9	UCF Challenge	T-6/18	309-289-297=895
	Top Individual: Cindy Ha, T-6 (78-71	-71=220)	
3/4-6	Darius Rucker Intercollegiate	11/17	282-300-307=889
	Top Individual: Alexandra Farnswor	th, T-2 (67-72-75=21	4)
3/14-15	Arizona Wildcat Invitational	9/15	298-292-300=890
	Top Individual: Alexandra Farnswor	th, T-13 (71-72-75=2	18)
4/1-3	Clemson Invitational	4/14	289-290-286=865
	Top Individual: Alexandra Farnswor	th, T-6 (72-69-72=21	3)

4/17-19	SEC Championships	10/14	309-304-292=905
	Top Individual: Alexandra Farnsworth,	Г-16 (76-76-69=221)	
5/5-7	NCAA Shoal Creek Regional	10/18	302-316-317=905
	Top Individual: Alexandra Farnsworth,	T-16 (76-76-79=221)	

2014-15 Coach: Greg Allen Event Place Score Date 9/19-21 Mason Rudolph Championship 1/15 288-283-293=864 Top Individual: Jennifer Hahn, 1 (72-68-71=211) 9/28-30 Anna Intercollegiate 300-291-291=882 T-11/12 Top Individual: Antonia Scherer, T-14 (73-71-72=216) 10/10-12 Ruth's Chris Tar Heel Invitational 9/18 293-296-299=888 Top Individual: Kendall Martindale, 2 (74-69-70=213) 10/22-23 Rainbow Wahine Invitational 288-286-288=862 1/14 *Top Individual: Cindy Ha*, 1 (73-69-68=210) UCF Challenge 277-282-300=859 2/8-10 4/18 Top Individual: Jennifer Hahn, T-1 (70-67-70=207) Allstate Sugar Bowl Intercollegiate 2/22-24 7/15 294-306-311=911 Top Individual: Cindy Ha, T-15 (69-77-78) Darius Rucker Intercollegiate 3/6-8 12/17 301-306-298=905 Top Individual: Kendall Martindale, T-20 (75-75-72=222) 4/6-7 Chattanooga Classic Top Individual: Morgan Ransom, 1 (71-72-71=214) 4/17-19 SEC Championships 293-292-282=867 3/14 Top Individual: Kendall Martindale, T-7 (72-75-67=867) 5/7-9 NCAA St. George Regional 319-297-296=912 9/18 Top Individual: Alexandra Farnsworth, T-26 (79-74-73=226)

2013-14 Coach: Greg Allen

Date	Event	Place	Score
9/9-11	Dale McNamara Fall Preview	13/15	287-295-296=878
	Top Individual: Kendall Martindale,	T-10 (71-69-71=2	11)
9/20-22	Mason Rudolph Championship	3/15	293-289-291=873
	Top Individual: Simin Feng, 5 (72-73	-71=216)	
10/11-13	Ruth's Chris Tar Heel Invitational	2/18	285-299-284=868
	Top Individual: Jennifer Hahn, 2 (73	-71-67=211)	
10/25-27	Stanford Intercollegiate	9/17	296-288-293=877
	Top Individual: Jennifer Hahn, T-16	(72-73-69=214)	
2/17-18	Central District Invitational	1/13	276-287-281=844
	Top Individual: Simin Feng, 1 (67-69	-71=207)	
3/7-9	Darius Rucker Intercollegiate	2/17	293-290-289=872
	Top Individual: Simin Feng, T-3 (74-	69-69=212)	
3/14-15	3M Lady Jaguar Intercollegiate	1/14	299-302-295=896
	Top Individual: Simin Feng, 3 (74-75	-73=222)	
4/4-6	PING/ASU Invitational	13/15	300-302-303=905
	Top Individual: Kendall Martindale,	T-20 (73-73-72=2	18)
4/19-21	SEC Championships	1/14	298-287-294=879
	Top Individual: Simin Feng, 1 (73-70	-66=209)	
5/8-10	NCAA East Regional	1/24	277-289-274=840
	Top Individual: Jennifer Hahn, 1 (68	-73-66=207)	
5/20-23	NCAA Championships	T-10/24	303-290-286-284=1163
	Top Individual: Simin Feng, T-13 (75	-71-71-67)	



The Dores win their second SEC championship in program history in 2014, which was the last time they accomplished this feat.

<u>2012-13</u>	Coach: Greg All	en	
Date	Event	Place	Score
9/9-11	Cougar Classic	4/24	289-285-290=864
	Top Individual: Lauren Stratton, T-3	(70-71-70=211)	
9/21-23	Mason Rudolph Championship	5/15	304-299-297=900
	Top Individual: Kendall Martindale,	T-4 (75-73-73=221)	
10/5-7	Liz Murphey Fall Preview	16/18	297-305-303=905
	Top Individual: Lauren Stratton, T-5	(73-72-71=216)	
10/19-21	Stanford Intercollegiate	5/17	288-291-294=873
	Top Individual: Kendall Martindale,	8 (70-73-71=214)	
2/18-19	Central District Invitational	2/12	299-289-302=890
	Top Individual: Lauren Stratton, T-2	(75-68-76=219)	
3/8-10	Darius Rucker Intercollegiate	2/15	296-282-302=880
	Top Individual: Kendall Martindale,	T-5 (73-71-72=216)	
3/15-17	Lady Jaguar Intercollegiate	2/18	290-293-294=877
	Top Individual: Jennifer Hahn, T-3 (70-73-75=218)	
3/29-31	Bryan National Collegiate	4/16	286-300-300=886
	Top Individual: Kendall Martindale,	T-7 (72-75-72=219)	
4/19-21	SEC Championships	4/14	309-309-301=919
	Top Individuals: Kendall Martindale	e, T-14 (80-79-71)	
	Irina Gabasa, T-14	(80-79-71=230)	
5/8-10	NCAA West Regional	3/24	289-289-291=869
Top Individual: Kendall Martindale, T-3 (71-71-68)			
5/21-24	NCAA Championships	18/24	299-289-307-311=1206
	Top Individual: Jennifer Hahn, T-17	(71-67-79-76)	

2011-12 Coach: Greg Allen

Top Individual: Marina Alex, T-9 (72-70-71=213) 9/23-25 Mason Rudolph Fall Preview 9/18 296-297-2 Top Individual: Lauren Stratton, T-3 (72-71-71=214) 10/14-16 Stanford Intercollegiate 2/16 281-279-2 Top Individual: Marina Alex, T-4 (65-71-71=207) 10/21-23 Pac-10/SEC Challenge 6/23 296-290-3 Top Individual: Lauren Stratton, 2 (68-72-73=213) 2/20-21 Central District Invitational 3/15 293-294-2 Top Individual: Marina Alex, T-6 (71-72-75=218) 3/2-4 Darius Rucker Intercollegiate 3/15 299-2 3/2-4 Darius Rucker Intercollegiate 3/15 299-2 Top Individual: Marina Alex, T-10 (76-70=146) 3/9-11 LSU Golf Classic 4/14 302-299-3 Top Individual: Marina Alex, T-5 (70-75-75=220) 3/30-4/1 PING/ASU Invitational 12/17 295-299-3 Top Individual: Lauren Stratton, T-32 (72-77-74=223) 4/14 Vanderbilt/Texas Dual 1/2 Top Individual: Marina Alex, 1 (73) 4/20-22 SEC Championships 8/12 318-307-3 Top Individual: Marina Alex, 2 (70-73-77) 318-307-3	S	Score
9/23-25 Mason Rudolph Fall Preview 9/18 296-297-2 Top Individual: Lauren Stratton, T-3 (72-71-71=214) 10/14-16 Stanford Intercollegiate 2/16 281-279-2 10/14-16 Stanford Intercollegiate 2/16 281-279-2 Top Individual: Marina Alex, T-4 (65-71-71=207) 10/21-23 Pac-10/SEC Challenge 6/23 296-290-3 Top Individual: Lauren Stratton, 2 (68-72-73=213) 2/20-21 Central District Invitational 3/15 293-294-2 Top Individual: Marina Alex, T-6 (71-72-75=218) 3/15 293-294-2 70p Individual: Marina Alex, T-6 (71-72-75=218) 3/2-4 Darius Rucker Intercollegiate 3/15 299-2 Top Individual: Marina Alex, T-10 (76-70=146) 302-299-3 3/9-11 LSU Golf Classic 4/14 302-299-3 Top Individual: Marina Alex, T-5 (70-75-75=220) 3/30-4/1 PING/ASU Invitational 12/17 295-299-3 3/30-4/1 Vanderbilt/Texas Dual 1/2 1/2 1/2 1/2 Top Individual: Marina Alex, 1 (73) 4/20-22 SEC Championships 8/12 318-307-3 4/20-22 SEC Championships 8/12 318-307-3 1/2 1/2<	290-291-284	4=865
Top Individual: Lauren Stratton, T-3 (72-71-71=214) 10/14-16 Stanford Intercollegiate 2/16 281-279-2 Top Individual: Marina Alex, T-4 (65-71-71=207) 10/21-23 Pac-10/SEC Challenge 6/23 296-290-3 Top Individual: Lauren Stratton, 2 (68-72-73=213) 2/20-21 Central District Invitational 3/15 293-294-2 Top Individual: Marina Alex, T-6 (71-72-75=218) 3/2-4 Darius Rucker Intercollegiate 3/15 299-2 3/2-4 Darius Rucker Intercollegiate 3/15 299-2 70p Individual: Marina Alex, T-6 (71-72-75=218) 3/9-11 LSU Golf Classic 4/14 302-299-3 Top Individual: Marina Alex, T-5 (70-75-75=220) 3/30-4/1 PING/ASU Invitational 12/17 295-299-3 3/30-4/1 Vanderbilt/Texas Dual 1/2 1/2 1/2 Top Individual: Marina Alex, 1 (73) 4/14 318-307-3 1/2 4/20-22 SEC Championships 8/12 318-307-3 Top Individual: Marina Alex, 2 (70-73-77) 1/2 1/2 318-307-3 Top Individual: Marina Alex, 3 (70-73-77) 5/10-12 NCAA Central		
10/14-16 Stanford Intercollegiate 2/16 281-279-2 Top Individual: Marina Alex, T-4 (65-71-71=207) 10/21-23 Pac-10/SEC Challenge 6/23 296-290-3 Top Individual: Lauren Stratton, 2 (68-72-73=213) 2/20-21 Central District Invitational 3/15 293-294-2 Top Individual: Marina Alex, T-6 (71-72-75=218) 3/2-4 Darius Rucker Intercollegiate 3/15 299-2 3/2-4 Darius Rucker Intercollegiate 3/15 299-2 Top Individual: Marina Alex, T-6 (70-70=146) 3/2-299-3 3/9-11 LSU Golf Classic 4/14 302-299-3 Top Individual: Marina Alex, T-5 (70-75-75=220) 3/30-4/1 PING/ASU Invitational 12/17 295-299-3 3/30-4/1 PING/ASU Invitational 12/2/17 295-299-3 Top Individual: Marina Alex, T-5 (70-77-77-74=223) 4/14 Vanderbilt/Texas Dual 1/2 Top Individual: Marina Alex, 1 (73) 1/2 4/20-22 SEC Championships 8/12 318-307-3 Top Individual: Marina Alex, 2 (70-73-77) 5/10-12 NCAA Central Regional 2/24 308-292-2 Top Individual: Marina Alex, 3 (70-73-72) <t< td=""><td>296-297-297</td><td>7=890</td></t<>	296-297-297	7=890
Top Individual: Marina Alex, T-4 (65-71-71=207) 10/21-23 Pac-10/SEC Challenge 6/23 296-290-3 Top Individual: Lauren Stratton, 2 (68-72-73=213) 2/20-21 Central District Invitational 3/15 293-294-2 Top Individual: Marina Alex, T-6 (71-72-75=218) 3/2-4 Darius Rucker Intercollegiate 3/15 299-2 J2-4 Darius Rucker Intercollegiate 3/15 299-2 Top Individual: Marina Alex, T-10 (76-70=146) 3/2-29-3 3/9-11 LSU Golf Classic 4/14 302-299-3 Top Individual: Marina Alex, T-5 (70-75-75=220) 3/30-4/1 PING/ASU Invitational 12/17 295-299-3 3/30-4/1 PING/ASU Invitational 12/17 295-299-3 Top Individual: Lauren Stratton, T-32 (72-77-74=223) 4/14 Vanderbilt/Texas Dual 1/2 Top Individual: Marina Alex, 1 (73) 4/20-22 SEC Championships 8/12 318-307-3 Top Individual: Marina Alex, 2 (70-73-77) 5/10-12 NCAA Central Regional 2/24 308-292-2 Top Individual: Marina Alex, 3 (70-73-72) 5/10-12 NCAA Central Regional 2/24 3		
10/21-23 Pac-10/SEC Challenge 6/23 296-290-3 Top Individual: Lauren Stratton, 2 (68-72-73=213) 2 2 2 2 2 2 3/15 2 2 2 2 3 2 2 2 3 2 3 2 3 2 3 2 3 2 3 2 3 2 3 3 15 2 3 2 3 3 15 2 3 2 3 3 15 2 3 2 2 3 3 15 2 3 2 3 3 15 2 3 2 3 3 15 2 3 3 2 3	281-279-285	5=845
Top Individual: Lauren Stratton, 2 (68-72-73=213) 2/20-21 Central District Invitational 3/15 293-294-2 Top Individual: Marina Alex, T-6 (71-72-75=218) 3/2 3/2 3/2 3/2-4 Darius Rucker Intercollegiate 3/15 299-2 Top Individual: Marina Alex, T-10 (76-70=146) 3/9-11 LSU Golf Classic 4/14 302-299-3 3/9-11 LSU Golf Classic 4/14 302-299-3 Top Individual: Marina Alex, T-5 (70-75-75=220) 3/30-4/1 PING/ASU Invitational 12/17 295-299-3 Top Individual: Lauren Stratton, T-32 (72-77-74=223) 4/14 Vanderbit/Texas Dual 1/2 4/14 Vanderbit/Texas Dual 1/2 Top Individual: Marina Alex, 1 (73) 4/20-22 SEC Championships 8/12 318-307-3 4/20-22 SEC Championships 8/12 318-307-3 Top Individual: Marina Alex, 2 (70-73-77) 5/10-12 NCAA Central Regional 2/24 308-292-2 Top Individual: Marina Alex, 3 (70-73-72) Top Individual: Marina Alex, 3 (70-73-72) 308-292-2 308-292-2		
2/20-21 Central District Invitational 3/15 293-294-2 Top Individual: Marina Alex, T-6 (71-72-75=218) 3/15 299-2 3/2-4 Darius Rucker Intercollegiate 3/15 299-2 Top Individual: Marina Alex, T-10 (76-70=146) 3/2 3/2 3/9-11 LSU Golf Classic 4/14 302-299-3 Top Individual: Marina Alex, T-5 (70-75-75=220) 3/30-4/1 PING/ASU Invitational 12/17 295-299-3 3/30-4/1 PING/ASU Invitational 12/17 295-299-3 70 10 4/14 Vanderbilt/Texas Dual 1/2 70 10 12 4/14 Vanderbilt/Texas Dual 1/2 70 10 12 4/20-22 SEC Championships 8/12 318-307-3 70 4/20-22 SEC Championships 8/12 318-307-3 70 5/10-12 NCAA Central Regional 2/24 308-292-2 70 5/10-12 NCAA Central Regional 2/24 308-292-2 70	296-290-301	1=887
Top Individual: Marina Alex, T-6 (71-72-75=218) 3/2-4 Darius Rucker Intercollegiate 3/15 299-2 Top Individual: Marina Alex, T-10 (76-70=146) 3/9-11 LSU Golf Classic 4/14 302-299-3 3/9-11 LSU Golf Classic 4/14 302-299-3 70 3/30-4/1 PING/ASU Invitational 12/17 295-299-3 3/30-4/1 PING/ASU Invitational 12/17 295-299-3 4/14 Vanderbilt/Texas Dual 1/2 70 4/14 Vanderbilt/Texas Dual 1/2 70 4/20-22 SEC Championships 8/12 318-307-3 70p Individual: Marina Alex, 2 (70-73-77) 5/10-12 NCAA Central Regional 2/24 308-292-2 70p Individual: Marina Alex, 3 (70-73-72) 70 70 70		
3/2-4 Darius Rucker Intercollegiate 3/15 299-2 Top Individual: Marina Alex, T-10 (76-70=146) 3/9-11 LSU Golf Classic 4/14 302-299-3 3/9-11 LSU Golf Classic 4/14 302-299-3 Top Individual: Marina Alex, T-5 (70-75-75=220) 3/30-4/1 PING/ASU Invitational 12/17 295-299-3 3/30-4/1 PING/ASU Invitational 12/17 295-299-3 70 1/14 Vanderbilt/Texas Dual 1/2 1/2 Top Individual: Marina Alex, 1 (73) 4/20-22 SEC Championships 8/12 318-307-3 4/20-22 SEC Championships 8/12 318-307-3 70 5/10-12 NCAA Central Regional 2/24 308-292-2 Top Individual: Marina Alex, 3 (70-73-72) 5/10-12 308-292-2	293-294-297	7=884
Top Individual: Marina Alex, T-10 (76-70=146) 3/9-11 LSU Golf Classic 4/14 302-299-3 Top Individual: Marina Alex, T-5 (70-75-75=220) 3/30-4/1 PING/ASU Invitational 12/17 295-299-3 3/30-4/1 PING/ASU Invitational 12/17 295-299-3 700 4/14 Vanderbilt/Texas Dual 1/2 700 700 4/14 Vanderbilt/Texas Dual 1/2 700 700 4/20-22 SEC Championships 8/12 318-307-3 700 Individual: Marina Alex, 2 (70-73-77) 5/10-12 NCAA Central Regional 2/24 308-292-2 700 Individual: Marina Alex, 3 (70-73-72) 5/10-12 NCAA Central Regional 2/24 308-292-2		
3/9-11 LSU Golf Classic 4/14 302-299-3 Top Individual: Marina Alex, T-5 (70-75-75=220) 70 70 3/30-4/1 PING/ASU Invitational 12/17 295-299-3 Top Individual: Lauren Stratton, T-32 (72-77-74=223) 70 70 4/14 Vanderbilt/Texas Dual 1/2 70 Top Individual: Marina Alex, 1 (73) 8/12 318-307-3 4/20-22 SEC Championships 8/12 318-307-3 Top Individual: Marina Alex, 2 (70-73-77) 5/10-12 NCAA Central Regional 2/24 308-292-2 Top Individual: Marina Alex, 3 (70-73-72) 70 70 70	299-294	4=593
Top Individual: Marina Alex, T-5 (70-75-75=220) 3/30-4/1 PING/ASU Invitational 12/17 295-299-3 Top Individual: Lauren Stratton, T-32 (72-77-74=223) 4/14 Vanderbilt/Texas Dual 1/2 4/14 Vanderbilt/Texas Dual 1/2 318-307-3 70p Individual: Marina Alex, 1 (73) 4/20-22 SEC Championships 8/12 318-307-3 Top Individual: Marina Alex, 2 (70-73-77) 5/10-12 NCAA Central Regional 2/24 308-292-2 Top Individual: Marina Alex, 3 (70-73-72) 5/10-12 NCAA Central Regional 2/24 308-292-2		
3/30-4/1 PING/ASU Invitational 12/17 295-299-3 Top Individual: Lauren Stratton, T-32 (72-77-74=223) 1/2 4/14 Vanderbilt/Texas Dual 1/2 Top Individual: Marina Alex, 1 (73) 1/2 4/20-22 SEC Championships 8/12 318-307-3 Top Individual: Marina Alex, 2 (70-73-77) 5/10-12 NCAA Central Regional 2/24 308-292-2 Top Individual: Marina Alex, 3 (70-73-72) 5/10-12 NCAA Central Regional 2/24 308-292-2	302-299-307	7=908
Top Individual: Lauren Stratton, T-32 (72-77-74=223) 4/14 Vanderbilt/Texas Dual 1/2 Top Individual: Marina Alex, 1 (73) 1/2 4/20-22 SEC Championships 8/12 Top Individual: Marina Alex, 2 (70-73-77) 318-307-3 5/10-12 NCAA Central Regional 2/24 308-292-2 Top Individual: Marina Alex, 3 (70-73-72) 318-307-3		
4/14 Vanderbilt/Texas Dual 1/2 Top Individual: Marina Alex, 1 (73) 1/2 4/20-22 SEC Championships 8/12 318-307-3 Top Individual: Marina Alex, 2 (70-73-77) 5/10-12 NCAA Central Regional 2/24 308-292-2 Top Individual: Marina Alex, 3 (70-73-72) 2/24 308-292-2 308-292-2	295-299-305	5=899
Top Individual: Marina Alex, 1 (73) 4/20-22 SEC Championships 8/12 318-307-3 Top Individual: Marina Alex, 2 (70-73-77) 5/10-12 NCAA Central Regional 2/24 308-292-2 Top Individual: Marina Alex, 3 (70-73-72) Top Individual: Marina Alex, 3 (70-73-72) 308-292-2		
4/20-22 SEC Championships 8/12 318-307-3 Top Individual: Marina Alex, 2 (70-73-77) 5/10-12 NCAA Central Regional 2/24 308-292-2 Top Individual: Marina Alex, 3 (70-73-72) 709 1000 1000 1000		304
Top Individual: Marina Alex, 2 (70-73-77) 5/10-12 NCAA Central Regional 2/24 308-292-2 Top Individual: Marina Alex, 3 (70-73-72) 308-292-2		
5/10-12 NCAA Central Regional 2/24 308-292-2 Top Individual: Marina Alex, 3 (70-73-72)	318-307-315	5=940
Top Individual: Marina Alex, 3 (70-73-72)		
	308-292-299	9=899
5/22-25 NCAA Championships 11/24 306-284-311-28		
	34-311-285=	=1186
Top Individual: Marina Alex, 3 (70-73-72)		

2010-11 Coach: Greg Allen Date Event Place

Date	Event	Place	Score
9/13-15	NCAA Fall Preview	6/16	284-290-292=866
	Top Individual: Marina Alex, 2 (67-71-	70=208)	
9/24-26	Mason Rudolph Championship	T-7/17	289-285-288=862
	Top Individual: Megan Grehan, T-14 (71-71-70=212)	
10/8-10	Tar Heel Invitational	T-8/18	298-287-289=874
	Top Individual: Marina Alex, T-16 (74-	70-69=213)	
11/5-7	Pac-10/SEC Challenge	12/15	291-302-304=897
	Top Individual: Marina Alex, 9 (66-70-	79=215)	
2/27-3/1	Allstate Sugar Bowl Intercollegiate	11/18	294-297-300=891
	Top Individual: Megan Grehan, T-11 (70-73-73=216)	
3/14-15	Dr. Donnis Thompson Invite	6/19	315-295-317=927
	Top Individual: Rene Sobolewski, T-1	9 (78-75-77=230)	
3/25-27	Bryan National Collegiate	6/17	299-309-305=913

	Top Individual: Megan Grehan,	T-7 (72-76-76=224)	
4/1-3	PING/ASU Invitational	9/17	296-295-303=894
	Top Individual: Lauren Strattor	, T-15 (72-73-75=220)	
4/15-17	SEC Championships	7/12	295-307-295=897
	Top Individual: Anna Leigh Keit	h, 8 (70-76-72=218)	
5/5-7	NCAA East Regional	T-8/24	302-295-293=890
	Top Individual: Marina Alex, T-2	?0 (77-70-73=220)	
5/18-21	NCAA Championships	T-10/24	297-294-304-301=1196
Top Individual: Anna Leigh Keith, T-15 (72-72-74-75=293)			93)

2009-10	Coach: Greg Alle	en	
Date	Event	Place	Score
9/13-14	Duramed Cougar Classic	7/18	286-293-302=881
	Top Individual: Marina Alex, T-7, (69)-73-72=214)	
9/13-14	Mason Rudolph Championship	11/17	285-293=578
	Top Individual: Marina Alex, T-2, (68	3-67=135)	
10/3-5	Tar Heel Invitational	T-4/18	298-284-298=880
	Top Individual: Marina Alex, T-2, (71	-68-73=212)	
10/17-19	Stanford Intercollegiate	3/15	290-283-289=862
	Top Individual: Marina Alex, T-3, (66	5-71-72=209)	
3/1-2	Kinderlou Forest Challenge	T-5/18	301-302-301=904
	Top Individual: Marina Alex, T-2, (71	-74-74=219)	
3/7	Auburn Invitational	4/4	305
	Top Individual: Marina Alex, T-5, (73	3)	
3/12-14	Tiger/Wave Classic	11/23	303-325-291=919
	Top Individual: Marina Alex, T-6, (75	5-77-69=221)	
3/26-28	Betsy Rawls Longhorn Invite	7/17	300-302-311=913
	Top Individual: Marina Alex, 2, (773-	-70-76=219)	
4/2-4	Bryan National Collegiate	T-3/18	291-304-291=886
	Top Individual: Marina Alex, T-6, (7	1-76-69=216)	
4/16-18	SEC Championships	2/12	284-281-287=852
	Top Individual: Marina Alex, T-1, (2	71-65-72=208)*	
	* Won on second pl	layoff hole	
5/7-9	NCAA East Regional	5/24	292-287-292=871
Top Individual: Marina Alex, T-9, (72-73-71=216)			
5/18-21	NCAA Championships	7/24	296-292-291-291=1170
	Top Individual: Brooke Goodwin, T-	13, (76-71-70-71=	288)



SEC Player of the Year Marina Alex wins SEC earned individual medalist honors on second playoff hole in 2010.

2008-09 **Coach: Greg Allen** Place Date Event Score 9/26-28 Mason Rudolph Championship 4/17 291-281-296=868 Top Individual: Marina Alex, 6, (69-73-70=212) 10/3-5 Tar Heel Invitational 3/18 302-300-290=892 Top Individual: Jacqui Concolino, T-4, (74-72-72=218) 10/17-19 Stanford Intercollegiate 6/16 289-285-291=865 Top Individual: Jacqui Concolino, T-24, (72-77-68=217) 11/2-4 Collegiate Match Play 15/16 300-307=607 Top Individual: Marina Alex, T-35, (72-77=149) Defeated Georgia, 4-1; Texas A&M, 2-1-2; lost to Kent State, 4-1 3/8-10 UCF Challenge 298-297-295=890 16/18 Top Individual: Megan Grehan, T-23, (72-74-72=218) 3/20-22 Betsy Rawls Longhorn Invite T-10/17 291-312-319=922 Top Individual: Megan Grehan, T-29, (73-82-78=233)

4/3-5	ASU/Ping Invitational	T-10/17	306-307-304=917	
.,	Top Individual: Marina Alex, T-23,	,		
4/11	Ladies Midwest Shootout	2/11	307-308=615	
	Top Individual: Marina Alex, T-17,	(73-69-79=221)		
4/17-19	SEC Championships	10/12	304-301-310=915	
	Top Individual: Marina Alex, T-17, (73-69-79=221)		
5/7-9	NCAA East Regional	11/21	286-299-309=894	
	Top Individual: Marina Alex, T-5, (6	9-72-73=214)		
5/19-22	NCAA Championships - Team did no	t participate		
	Top Individual: Marina Alex, T-37, (79-81-74-69=303)			
<u>2007-08</u>	Coach: Greg All	en		
Date	Event	Place	Score	
9/14-16	Mason Rudolph Championship	13/17	301-301-299=901	
	Top Individual: Jacqui Concolino, 1	-42, (77-73-74=224)		
9/24-26	NCAA Fall Preview	5/18	295-298-288=881	

	Top Individual: Liebelei Lawrence, 4	1. (71-70-69=210)	
10/5-7	Lady Tar Heel Invitational	T-5/18	297-299-290=886
	Top Individual: Jacqui Concolino, 3	, (70-73-71=214)	
10/19-21	Stanford Intercollegiate	10/15	307-306=307=920
	Top Individual: Liebelei Lawrence, 1	7-25, (75-76-72=223)	
11/4-6	Collegiate Match Play	Finished 1-1	
	Defeated Louisville, lost to New Mexi	со	
2/25-27	Wildcat Invitational	14/16	305-328-306=939
	Top Individual: Brooke Goodwin, T-	40, (75-82-74=231)	
3/9-11	UCF Challenge	15/18	302-297-297=896
	Top Individual: Liebelei Lawrence, 1	7-27, (72-74-73=219)	
3/21-23	Liz Murphey Collegiate Classic	16/18	316-321-319=956
	Top Individual: Liebelei Lawrence, 1	7-33, (73-82-78=233)	
4/4-6	ASU/Ping Invitational	14/17	299-307-314=920
	Top Individual: Megan Grehan, T-24	4, (72-72-78=222)	
4/18-20	SEC Championships	9/12	308-317-310=935
	Top Individual: Liebelei Lawrence, 1	7-23, (73-83-76=232)	
5/8-10	NCAA East Regional	11/21	308-305-301=914
	Top Individual: Liebelei Lawrence, 1	7-32, (78-73-76=227)	

2006-07 Coach: Martha Richards Freitag

2000-01	Coacii, Martina Aicharus	TTEILag	
Date	Event	Place	Score
9/15-17	Mason Rudolph Championship	10/15	301-297-297=895
	Top Individual: Jacqui Concolino, T-1	11, (72-74-71=217)	
9/22-24	NCAA Fall Preview	5/18	302-297-291=890
	Top Individual: Jacqui Concolino, T-4	1, (70-75-71=216)	
10/6-8	Lady Tar Heel Invitational	1/17	301-294-298=893
	Top Individual: Chris Brady, T-4, (74	-73-72=219)	
10/20-22	Stanford Intercollegiate	1/15	288-292-275=855
	Top Individual: Jacqui Concolino, 6, ((69-73-68=210)	
11/3-5	Collegiate Match Play	Lost 3-2 to Du	ke in final
2/26-27	Wildcat Invitational	T-10/15	303-297-314=914
	Top Individual: Kristen Svicarovich,	T-4, (73-70-73=216)	
3/5-6	UCF Challenge	T-3/13	302-298-298=898
	Top Individual: Jacqui Concolino, 2, ((72-75-70=217)	
3/16-18	LSU/Cleveland Golf Classic	2/21	294-298-286=878
	Top Individual: Brooke Goodwin, 5, (74-74-69=217)	
3/30-4/1	ASU/Ping Invitational	4/17	291-290-294=875
	Top Individual: Jacqui Concolino, T-	4, (69-71-71=211)	
4/14	Vanderbilt Triangular	1/3	294
	Top Individual: Jacqui Concolino, 2,	(71)	
4/20-22	SEC Championships	6/12	296-303-299=898
	Top Individual: Jacqui Concolino, T-5	5, (73-74-70=217)	
5/10-12	NCAA Central Regional	6/21	290-295-301=886
	Top Individual: Jacqui Concolino, 1, ((67-68-73=208)	
5/22-25	NCAA Championships	6/24	303-302-298-297=1200
	Top Individual: Jacqui Concolino, T-9	9, (75-69-73-79=296	5)

2005-06 Coach: Martha Richards Freitag

Date	Event	Place	Score
9/12-13	Cougar Classic	3/17	306-286-290=882
	Top Individuals: Jacqui Concolino,	T-8, (77-70-72=219)	
	Liebelei Lawrence,	, 78, (75-74-70=219)	
9/23-25	Mason Rudolph Championship	8/15	279-299-316=894
	Top Individual: Jacqui Concolino, T-	2, (68-69-76=213)	
10/7-9	Lady Tar Heel Invitational	3/17	300-291-302=893
	Top Individual: Chris Brady, T-3, (7.	2-71-72=215)	
10/21-23	Stanford Intercollegiate	T7/19	302-289-295=886
	Top Individual: Chris Brady, T-16, (7	73-72-72=217)	
2/20-21	Wildcat Invitational	14/17	298-293-301=892
	Top Individual: Jacqui Concolino, 1	st, (70-68-66=204)	
3/3-5	LSU/Cleveland Golf Classic	3/18	307-292-279=878
	Top Individual: Jacqui Concolino, 1	st, (75-68-67=210)	
3/18	Vanderbilt Triangular	1/3	296
	Top Individual: Jacqui Concolino, 1	st, (70)	
3/24-26	Liz Murphey Collegiate Classic	10/18	305-310-320=935
	Top Individual: Chris Brady, T-6, (7	5-73-76=224)	
3/31-4/2	Bryan National Collegiate	10/17	316-308-289=913
	Top Individual: Chris Brady, T-9, (78	8-74-69=221)	
4/14-16	SEC Championships	4/12	303-287-297=887
	Top Individual: Jacqui Concolino, 4,	(74-73-71=218)	
5/11-13	NCAA East Regional	T11/21	296-300-295=891
	Top Individual: Jacqui Concolino, T-	10, (71-73-72=216)	

2004-05 Coach: Martha Richards Freitag

Date	Event	Place	Score	
9/20-22	NCAA Fall Preview	7/18	306-303-293=902	
	Top Individual: Kristen Svicarovich,	13, (72-74-70=216)		
10/1-3	Mason Rudolph Championship	10/17	303-301-296=900	
	Top Individual: Chris Brady, T-8, (73	8-75-69=217)		
10/15-17	Stanford Intercollegiate	14/18	311-296-299=906	
	Top Individual: Chris Brady, T-6, (72	?-67-73=212)		
10/29-31	The Landfall Tradition	11	298-307-304=909	
	Top Individual: Chris Brady, 1st, (69	-72-68=209)		
2/21-22	Wildcat Invitational	11	314-316-306=936	
	Top Individuals: Chris Brady, T-44, (82-78-73=233)			
	Kristen Svicarovic	h, T-44, (77-82-74=2	33	
2/4-6	Lady Gator Invitational	15	319-311-323=953	
	Top Individual: Chris Brady, T-26, (7	78-79-75=232)		
3/18-20	LSU/Cleveland Golf Classic	4	305-302-307=914	
	Top Individual: Chris Brady, 1st, (72	-68-71=211)		
4/1-3	Bryan National Collegiate	14	306-313-337=956	
	Top Individual: Chris Brady, T-29, (7	/5-74-83=232)		
4/15-17	SEC Championships	9/12	308-316-303=927	
	Top Individual: Chris Brady, T-5, (76	5-80-69=225)		
5/5-7	NCAA East Regional	10/21	307-292-305=904	
	Top Individual: Kristen Svicarovich,	9, (77-69-70=216)		
5/18-21	NCAA Championships - Team did not	qualify		
	Top Individual: Kristen Svicarovich,	T-16, (79-71-76-70=	296)	

2003-04 Coach: Martha Richards Freitag

Date	Event	Place	Score
9/12-14	NCAA Fall Preview	7/18	295-305-299=899
	Top Individual: May Wood, T-8, (71-	73-72=216)	
9/26-28	Mason Rudolph Championship	3/17	290-297-299=886
	Top Individual: Sarah Jacobs, 3, (72	2-71-71=215)	
10/3-5	Wildcat Fall Invitational	1/18	311-312-303=926
	Top Individual: Chris Brady, T-1, (7	6-78-73=227)	
10/17-19	Stanford Intercollegiate	7/18	290-289-302=881
	Top Individual: Sarah Jacobs, T-11,	(70-73-72=215)	
2/23-25	Arizona Wildcat Invitational	1/14	290-289-290=869
	Top Individual: May Wood, 1st, (70-	70-69=209)	
3/7-9	Lady Gator Invitational	8/15	306-317-309=932
	Top Individual: K. Svicarovich, T-12, (77-76-75=228)		
3/21/-23	Betsy Rawls Longhorn	1/18	316-316-303=935
	Top Individual: Chris Brady, 1st, (7	2-77-77=226)	

4/2-4	Bryan National Collegiate	3/18	295-291-301=887		
	Top Individual: May Wood, 2, (72-	68-76=216)			
4/16-18	SEC Championships	1/12	295-291-291=877		
	Top Individual: May Wood, T-1, (7	3-67-73=213)			
5/6-8	NCAA Central Regional	1/21	298-307-288=893		
	Top Individual: May Wood, 2, (73-72-70=215)				
5/18-21	NCAA Championships	5/24	298-284-302-296=1180		
	Top Individual: Sarah Jacobs, T-6	, (72-69-75-71=28)	7)		



The 2003-04 team won the program's first conference championship

2002-03 Coach: Martha Richards Freitag

2002-0.				
Date	Event	Place	Score	
9/15-17	NCAA Fall Preview	3/18	(290-305-306=901)	
	Top Individual: Sarah Jacobs, T-2 (70)-73-76=219)		
9/23-24	Mason Rudolph Championship	1/14	(302-285-291=878)	
	Top Individual: Courtney Wood, 1 (77	'-68-69=214)		
10/18-20	Stanford-Pepsi Intercollegiate	2/17	(302-293-292=887)	
	Top Individual: Courtney Wood, T-4 (71-75-74=220)		
11/1-3	Auburn Tiger-Derby Invitational	10/13	(308-294-304=906)	
	Top Individual: Courtney Wood, T-10	(75-70-76=221)		
2/24-26	Arizona Wildcat Invitational	6/18	(297-307-304=908)	
	Top Individual: Sarah Jacobs, T-25 (7	73-77-77=227)		
3/14-16	Lady Gamecock Classic	T7/15	(310)	
	Top Individual: Joni Gossett, T-15 (75	5)		
3/28-30	Bryan Nat. Collegiate Tournament	2/18	(298-286=584)	
	Top Individual: May Wood, T-1 (71-71	=142)		
4/4-6	Liz Murphey Collegiate Classic	7/17	308-298-297=903	
	Top Individual: May Wood, T-8 (73-76	6-71=220)		
4/10	VU Triangular	1/2	303	
	Top Individual: Joni Gossett, 1 (74)			
4/18-20	SEC Championships	5/12	306-301-312=919	
	Top Individual: Courtney Wood, 13 (7	(5-75-78=228)		
4/8-10	NCAA Regional	T-2/19	295-288-282=865	
	Top Individual: Courtney Wood, T-5 (73-70-69=212)		
4/20-23	NCAA Championships	T-14/24	321-312-305-304=1242	
	Top Individual: May Wood, T-24 (81-7	7-73-73=304)		
	. , , ,	'		

2001-02 Coach: Martha Richards Freitag

Date	Event	Place	Score
9/17-18	Mason Rudolph Championship	2/14	295-284-298=877
	Top Individual: Nicki Cutler, 2 (74-6	8-71=213)	
10/5-7	Tar Heel Classic	3/14	301-307-306=914
	Top Individual: Nicki Cutler, 2 (74-7	3-75=222)	
10/19-21	Stanford-Pepsi Intercollegiate	2/17	280-296-296=972
	Top Individual: Nicki Cutler, T (67-6	9-74=210)	
10/26-28	Furman Lady Paladin	5/21	308-303-305=916
	Top Individual: Courtney Wood, T-4	(75-74-74=223)	
2/22-24	Lady Gator Invitational	4/15	307-305-308=920
	Top Individual: Sarah Jacobs, T-2 (7	74-72-75=221)	
3/15-17	Lady Gamecock Classic	5/15	296-307-304=907
	Top Individual: Nicki Cutler, T-8 (72	-75-75=222)	
3/25-26	Betsy Rawls Longhorn Classic	8/14	317-326-310=953

	Top Individual: Meredith Ward, T	-4 (73-79-74=226)	
4/5-7	LSU/Cleveland Golf Classic	4/13	300-308-305=913
	Top Individual: Nicki Cutler, T-5 (75-74-72=221)	
	VU Triangular	1/3	289
	Top Individual: Courtney Wood, 1	(69)	
4/19-21	SEC Championships	4/12	300-294-281=875
	Top Individual: Nicki Cutler, 2 (72	-72-67=211)	
5/9-11	NCAA East Regional	8/21	296-296-301=893
	Top Individuals: Meredith Ward,	T-35 (74-73-76=223)
	Sarah Jacobs, T	-35 (70-79-74=223)	
5/23-26	NCAA Championships	18/24	311-296-296-298=1201
Top Individual: Courtney Wood, T-22 (77-74-71-71=293)			93)



Vandy won it's first Mason Rudolph Championship, which was only the second year in the event's existance.

2000-01 Coach: Martha Richards Freitag

2000-0.	L CUACII. Mai ula Ricilai u	s Freilag	
Date	Event	Place	Score
9/8-10	Auburn Tiger-Derby Invitational	4/12	307-302-304=913
	Top Individual: Nicki Cutler, 4 (80-69	-73=222)	
10/6-8	Tar Heel Classic	6/17	306-316-315=937
	Top Individual: Nicki Cutler, 15 (74-7	7-79=230)	
10/13-15	Tennessee Mercedes	7/15	318-307-307=932
	Top Individual: Meredith Ward, 19 (8	80-76-74=230)	
10/20-22	Lady Paladin Invitational	5/22	297-302-301=900
	Top Individual: Nicki Cutler, 4 (72-74	-71=217)	
2/23-25	Lady Gator Invitational	4/17	305-300-292=897
	Top Individual: Sarah Jacobs, T-8 (7	7-74-69=220)	
3/5-6	Green Wave Women's Classic	2/15	307-317-318=942
	Top Individual: Meredith Ward, 2 (73	8-78-76=227)	
3/10	Texas Challenge	1/4	298
	Top Individual: Sarah Jacobs, 4 (73)		
3/12-14	Betsy Rawls Longhorn Classic	7/12	319-305-301=925
	Top Individual: Sarah Jacobs, T-6 (7	6-74-75=225)	
3/30-41	Liz Murphy Collegiate Classic	7/18	315-300-325=940
	Top Individual: Sarah Jacobs, T-17 (81-71-79=231)	
4/19-21	SEC Championships	8/12	301-299-308=908
	Top Individual: Nicki Cutler, T-14 (76	5-71-76=223)	
5/10-12	NCAA East Regional	10/21	311-296-304=911
	Top Individual: Meredith Ward, 10 (7	4-76-72=222)	
5/23-26	NCAA Championships	Team did not	qualify
	Top Individual: Meredith Ward, T-53	8 (76-76-78-75=305)	

<u>1999-2000</u> Coach: Page Dunlap

Date	Event	Place	Score	
9/20-21	Lady Razorback Invitational	7/13	312-323=635	
	Top Individual: Meredith Ward, T-7t	h (74-78=152)		
9/27-28	Heather Farr Invitational	12/15	311-318=629	
	Top Individual: Meredith Ward, T-14	th (74-76=150)		
10/8-10	Tar Heel Invitational	12/15	322-331-318=971	
	Top Individual: Julie Sabo, T-39th (7	79-81-79=239)		
10/15-17	Mercedes-Benz Championship	13/18	311-318-333=962	
Top Individual: Meredith Ward, T-43rd (79-76-81=236)				
10/29-31	Lady Paladin	16/24	327-317-321=965	

	Top Individual: Meredith Ward, T-4	2nd (81-78-78=237)	
2/26-28	Lady Gator Invitational	T-11/15	320-319-307=946
	Top Individual: Julie Sabo, T-23rd	(80-80-73=233)	
3/6-8	SJSU Spartan Invitational	6/14	306-306-324=936
	Top Individual: Meredith Ward, T-1	5 (75-71-84=230)	
3/13-14	Green Wave Women's Classic	5/15	310-314-319=943
	Top Individual: Meredith Ward, 1 (74-71-73=218)	
3/20-21	South Florida Invitational	5/15	312-310-306=928
	Top Individual: Meredith Ward, 3 (74-71-79=224)	
4/18-19	Bryan National Collegiate	T-4/15	311-300-302=913
	Top Individual: Nicki Cutler, T-20 (79-75-76=230)	
4/21-23	SEC Championships	10/12	328-318-320=966
	Top Individual: Meredith Ward, T-1	7 (76-83-75=234)	
5/11-13	NCAA East Regional	T-21/24	(318-304-324=946)
	Top Individual: Meredith Ward, T-2	28 (75-76-77=228)	

1998-99 Coach: Page Dunlap

Date	Event	Place	Score
9/25-27	Lady Tar Heel Invitational	9/17	314-319-301=934
	Top Individual: Meredith Ward, T-17 (75	-75-75=225)	
10/12-13	Lady Seahawk Invitational	2/14	314-304=618
	Top Individual: Mallory Crosland, 2 (74-	76=150)	
10/23-25	Lady Paladin	9/18	317-319-310=946
	Top Individual: Mallory Crosland, T-12 (77-79-72=228)	
11/1-3	Memphis Intercollegiate	7/15	313-316-299=928
	Top Individual: Mallory Crosland, T-4 (7	5-76-72=223)	
2/8-9	Lady Eagle Invitational	5/17	317-318=635
	Top Individual: Mallory Crosland, T-4 (7	7-77=154)	
2/26-28	Lady Gator Invitational	13/19	322-320=642
	Top Individual: Mallory Crosland, T-18 (77-76=153)	
3/12-13	Casa de Campo Ladies Intercollegiate	T-7/13	312-328-327=967
	Top Individual: Mallory Crosland, T-3 (7	1-85-78=234)	
3/19-21	Lady Gamecock Invitational	10/16	320-316=636
	Top Individual: Mallory Crosland, T-28 (79-78=157)	
3/29-30	Green Wave Women's Classic	3/12	310-305=615
	Top Individual: Mallory Crosland, T-4 (7	7-73=150)	
4/15-17	SEC Championships	T-7/12 (318-318-3	13=949)
	Top Individual: Mallory Crosland, 7 (79-	75-74=228)	
5/6-8	NCAA East Regional	Team did not qua	lify
	Top Individual: Mallory Crosland, T-7 (7	4-72-73=219)	
5/19-22	NCAA Championships	Team did not qua	lify
Top Individual: Mallory Crosland, T-63 (78-80-79=237)			
		-	

1997-98 Coach: Cindy Parrott

Date	Event	Place	Score
9/12-14	Lady Seminole Invitational	8/15	310-313-312=935
	Top Individual: Mallory Crosland, T-7 (75-75-77=227)	
10/3-5	Lady Tar Heel Classic	12/16	315-306-314=935
	Top Individual: Mallory Crosland, T-17	(76-72-76=224)	
10/10-12	Lady Kat Invitational	5/18	304-313-318=935
	Top Individual: Mallory Crosland, T-15	(72-76-83=231)	
10/26-28	Memphis Women's Intercollegiate	5/15	332-321-320=973
	Top Individual: Mallory Crosland, T-10	(82-76-75=233)	
3/2-3	College of Charleston Invitational	7/23	315-333=548
	Top Individual: Mallory Crosland, T-9 (74-83=157)	
3/6-8	Ben Hogan/Fripp Island Invitational	12/16	325-300-328=953
	Top Individual: Mallory Crosland, T-17	(76-72-76=224)	
3/20-22	Lady Gamecock Invitational	9/12	311-320-328=959
	Top Individual: Mallory Crosland, T-5 (76-77-75=228)	
3/27-29	Bryan Cup Invitational	13/15	319-318-319=956
	Top Individual: Julie Sabo, T-29 (74-79	-82=235)	
4/17-19	SEC Championships	12/12	331-326-312=969
	Top Individual: Mallory Crosland, T-24	(79-76-77=232)	
	·, · · · · · · · · · · · · · · · · · ·	,	

<u>1996-97</u>	7 Coach: Cindy Parro	tt	
Date	Event	Place	Score
9/13-15	Lady Seminole Invitational	6/19	317-310-314=941
	Top Individual: Elise Kimm, T-5 (76-72	-79=227)	
9/27-29	Lady Tar Heels Classic	9/18	325-300-328=953
	Top Individual: Lesley Henderson, T-1.	3 (78-73-79=230)	
10/11-13	Lady Kat Invitational	6/18	316-315-313=944
	Top Individual: Elise Kimm, T-10 (81-7.	3-75=229)	
11/8-10	Florida International/Pat Bradley	4/14	308-314-314=936
	Top Individual: Lesley Henderson, T-12	2 (76-79-77=232)	
3/3-4	College of Charleston Invitational	3/14	326-317=643
	Top Individual: Lesley Henderson, 2 (7	7-74=151)	
3/7-9	Ben Hogan/Fripp Island Invitational	7/17	326-319-312=957
	Top Individual: Lesley Henderson, T-3	(75-73-79=227)	
3/21-23	Lady Gamecock Classic	12/15	320-312-315=947
	Top Individual: Lesley Henderson, T-2	6 (79-74-76=229)	
3/6-8	Duke Invitational	9/12	320-322-341=983
	Top Individual: Mallory Crosland, T-24	(77-81-81=239)	
4/18-20	SEC Championships	9/12	323-311-309=943
	Top Individual: Lesley Henderson, T-6	(73-73-79=225)	
5/8-10	NCAA East Regional	Team did not	qualify
Top Individual: Lesley Henderson, T-22 (78-80-79=237)			

1995-96 Coach: Cindy Parrott

Date	Event	Place	Score		
9/10-11	Memphis True Temper Invitational	2/8	315-309-303=927		
	Top Individual: Mallory Crosland, T-6 (78-77-74=229)			
9/29-10/1	Lady Seminole Invitational	5/15	315-316-315=946		
	Top Individual: Lesley Henderson, T-14	4 (77-79-77=234)			
10/6-8	Lady Kat Invitational	8/17	318-316-310=944		
	Top Individual: Lesley Henderson, T-27	7 (75-82-77=234)			
10/12-14	Beacon Woods Invitational	5/11	316-313-306=935		
	Top Individual: Mallory Crosland, T-12	(79-75-77=231)			
3/3-5	College of Charleston Invitational	1/19	328-319=647		
	Top Individual: Lesley Henderson, T-6	(83-78=161)			
3/7-10	Ben Hogan/Fripp Island Invitational	T-7/24	329-323=652		
	Top Individual: Elise Kimm, T-21 (83-8	7=170)			
3/14-17	LSU Fairwood Invitational	12/18	320-315-313=948		
	Top Individual: Jamie Russell, T-21 (7	5-81-76=232)			
3/21-24	Lady Gamecock Classic	T-14/17	323-323-327=973		
	Top Individual: Elise Kimm, T-36 (83-78-76=237)				
4/18-21	SEC Championships	9/12	322-319=641		
Top Individual: Mallory Crosland, T-11 (77-77=144)					
5/9-11	NCAA East Regional	17/19	324-327-320=971		
	Top Individual: Mallory Crosland, T-35	(79-79-76=234)			

1994-95 Coach: Cindy Parrott

Date	Event	Place	Score
9/17-18	Tennessee Tech/Vanderbilt	T2/18	326-320=646
	Top Individual: Jamie Russell, T-4 (7	9-76=155)	
9/25-27	Memphis State Invitational	9/14	326-327-320=973
	Top Individual: Jamie Russell, T-12 (79-81-77=237)	
10/7-9	Lady Kat Invitational	16th/20	336-324-326=986
	Top Individual: Nakia Davis, T-48 (82	-83-77=242)	
10/14-16	Beacon Woods Invitational	8/12	317-312-314=943
	Top Individual: Lesley Henderson, T-	10 (79-74-76=229)	
10/29-30	Lady Cougar Invitational	4/20	309-309=618
	Top Individual: Lesley Henderson T-3	8 (73-76=149)	
3/5-6	College of Charleston Invitational	5/18	343-328=671
	Top Individual: Elise Kimm, T-7 (84-7	7=161)	
3/17-19	LSU Fairwood Invitational	10/15	321-324-323=968
	Top Individuals: Elise Kimm, T-30 (82	1-82-77=240)	
	Jamie Russell, T-30	(80-81-79=240)	
3/24-26	Lady Gamecock Classic	13/15	309-327-315=951
	Top Individual: Elise Kimm, T-33 (78-	79-77=234)	
4/21-23	SEC Championships	10/11	323-326-338=987
	Top Individual: Lesley Henderson, T-	31 (77-84-82=243)	

4/18-

5/2-5

<u>1993-94</u> **Coach: Cindy Parrott** Place Date Event Score Lady Sunshine Invitational 9/12-13 7/12 323-323=646 9/19-20 Tennessee Tech/Vanderbilt 2/12 332-327=659 Memphis/True Temper 9/27-29 6/16 333-313-320=966 Top Individual: Nancy Smalling 10/9-11 Beacon Woods Invitational 11/12 338-327-306=971 10/30-11/1 **Tiger-Tide Invitational** 9/19 329-321=650 College of Charleston Invitational 6/15 333-350=683 Top Individual: Leslie Henderson, 5 (81-81=162) 3/26-28 Lady Gamecock Classic 13/14 318-328-338=984 South Florida Invitational 4/8-10 T-18/21 336-331-330=997 4/30-5/2 SEC Championships 9/11 314-310-323=947 1992-93 Coach: Cindy Parrott Date Event Place Score 9/12-13 Lady Sunshine Invitational 6/11 317-323=640 Top Individual: Nancy Smalling, T-12 (79-77=156) Tennessee Tech/Vanderbilt 9/19-20 6/15 338-348=686 Top Individual: Nakia Davis, T-13 (84-84=168) 9/27-29 Memphis State Invitational 17/17 355-340-350=1,045 Top Individual: Nakia Davis T-38 (85-81-85=251) 10/9-11 Beacon Woods Invitational 338-327-334=999 12/12 Top Individual: Nakia Davis, T44 (84-80-79=243) Tiger-Tide Invitational 10/30-11/1 11/19319-327-333=975 3/26-28 Lady Gamecock Classic 18/18 344-334-340=1,018 Top Individual: Nancy Smalling, T-41 (78-82-81=241) UNC-Wilmington Invitational 346-347-329=1,022 4/9-11 8/10 Top Individual: Nakia Davis, T-9 (82-84-77=243) SEC Championships 4/30-5/2 344-348=692 11/11 Top Individual: Nakia Davis, T-43 (84-82=166)

1991-92 Coach: Cindy Parrott

Date	Event	Place	Score
9/14-15	Lady Sunshine Invitational	7/11	655
	Top Individual: Maren Winters, 17 (77-8	2=159)	
9/29-10/1	Memphis State Invitational	14/14	358-327-334=1,019
	Top Individual: Nancy Smalling, 47 (91-	81-80=252)	
10/11-13	Beacon Woods Invitational	12/12	325-336-323=984
	Top Individual: Nancy Smalling, T-37 (7	9-80-83=242)	
10/26-27	Tennessee Tech/Vanderbilt	3/11	330-318=648
	Top Individual: Nancy Smalling, T-2 (76	-77=153)	
11/1-3	Tiger-Tide Invitational	14/15	325-356-369=1,050
	Top Individual: Nancy Smalling, 34 (75-	83-93=251)	
2/21-23	UCF Invitational	13/15	341-344-341=1,026
	Top Individual: Tina Jovanovich, T-38 (8	3-87-81=251)	
3/6-8	Alabama Women's Intercollegiate 7/10	337-342-336	6=1,015
	Top Individual: Tina Jovanovich, T-26 (8	32-85-84=251)	
3/28-29	Lady Topper Invitational	5/8	325-328=653
	Top Individual: Tina Jovanovich, 2 (76-7	76=152)	
5/11-13	SEC Championships	10/10	327-332-338=997
	Top Individual: Tina Jovanovich T-39 (8	2-83-81=246)	

1990-91 Coach: Cindy Parrott

Date	Event	Place	Score
9/21-23	Tenn. Tech/Vanderbilt Invite	2/5	343-346=689
	Top Individual: Maren Winters, 3		
9/29-10/2	Memphis State Invitational	14/15	340-344-338=1,022
	Top Individual: Maren Winters, 54 (83	-87-81=251)	
10/10-13	Lady Kat Invitational	15/15	351-342=693
	Top Individual: Tina Jovanovich, T-44	(81-85= 166)	
11/1-4	Tiger-Tide Invitational	17/19	351-332-345=1,028
11/15-18	UNC-Wilmington Invitational	4/5	344-352-335=1,031
	Top Individual: Maren Winters, 10 (86	-84-85=255)	
2/28-3/3	Central Florida Rotary Golf Classic	17/24	352-344=696
	Top Individual: Tina Jovanovich, T-55	5 (87-82=169)	
3/17-19	Winthrop Invitational	5/10	359-355=714

	Top Individual: Tina Jovanovich, T-11 (84-89=173)	
-21	South Alabama Lady Jags Invitational	17/18	322-332-346=1,000
	Top Individual: Maren Winters, T-35 (74	4-79-88=241)	
5	SEC Championships	9/9	342-330-332=1,004
	Top Individual: Maren Winters, T-21 (84	4-76-82=242)	

1989-90 Coach: Cindy Parrott

Date	Event	Place	Score		
10/1-3	Memphis State Invitational	14/15	354-347-350=1,051		
	Top Individual: Tina Jovanovich, T	-61 (84-84-87=255)			
10/12-14	Lady Kat Invitational	16/17	355-339-341=1,035		
	Top Individual: Tina Jovanovich, T	-58 (82-84-85=251)			
10/27-29	Tiger-Tide Invitational	20/20	346-351-338=1,035		
	Top Individual: Tina Jovanovich, T-94 (85-84-84=253)				
11/10-12	UAB Invitational	6/10	347-344-341=1,032		
	Top Individual: Holly Paxman, T-15	5 (83-81-83=247)			
2/26-28	Central Florida Invitational	13/16	352-343-342=1,037		
	Top Individual: Tina Jovanovich (84-81-86=251)				
	Winthrop Invitational	4/13	341-354=695		
	Top Individual: Tina Jovanovich T-	43 (80-87= 167)			
4/20-22	S. Alabama-Gulf Shores Invite	16/17	344-344-342=1,030		
	Top Individual: Karen Winters, T-5	5 (90-81-82=253)			
5/4-6	SEC Championships	9/9	341-370=711		
	Top Individual: Mary Cline, 37 (82-	91=174)			

1988-89 Coach: Cindy Parrott

Date	Event	Place	Score		
9/9-10	Ohio State Invitational	13/13	335-338-355=1,028		
	Top Individual: Holly Paxman, T-46 (80-	85-87=252)			
10/2-4	Memphis State Invitational	17/17	347-340-344=1,031		
	Top Individual: Mary Cline, 70 (82-84-87	=253)			
10/13-15	Lady Kat Invitational	19/19	349-360-351=1,060		
	Top Individual: Holly Paxman, T-71 (87-	86-86=259)			
10/28-30	Tiger-Tide Invitational	10/13	330-338-333=1,001		
	Top Individual: Tina Jovanovich, T-43 (8	5-80-84=249)			
11/11-13	UAB Invitational	7/11	327-336-331=994		
	Top Individual: Holly Paxman, (81-85-81	=247)			
3/3-5	Peggy Kirk Bell Golf Tournament 12/13	364-356-384=	1,104		
	Top Individual: Holly Paxman, T-32 (81-	84-89=254)			
	Tennessee Tech Classic	1/2	334		
	Top Individual: Holly Paxman, (78)				
4/14-16	S. Alabama Gulf Shores Invite	15/16	1,027		
	Top Individual: Holly Paxman and Tina Jovanovich (254)				
5/5-7	SEC Championships	9/9	351-351-366=1,068		
	Top Individual: Mary Cline, T-37 (85-85-8	35=255)			

1987-88, Larry Shaver, No competition

1986-87, Larry Shaver, No competition

Team Results

Year	Finish	Event	Scores
2022	T-22nd	NCAA Championships	308-306-299=913
	1st	NCAA Franklin Regional	288-281-279=848
2021	8th	NCAA Columbus Regional	297-300-292=889
2019	23rd	NCAA Championships	319-316-311=946
	1st	NCAA Auburn Regional	287-293-280=860
2018	T-12th	NCAA Tallahassee Regional	289-292-299=880
2016	10th	NCAA Shoal Creek Regional	302-316-317=935
2015	9th	NCAA St. George Regional	319-297-296=912
2014	T-10th	NCAA Championships	303-290-286-284=1163
	1st	NCAA East Regional	277-289-274=840
2013	18th	NCAA Championships	299-289-307-311=1206
	3rd	NCAA West Regional	289-289-291=869
2012	11th	NCAA Championships	306-284-311-285=1186
	2nd	NCAA Central Regional	308-292-299=899
2011	T-10th	NCAA Championships	297-294-304-301=1196
	T-8th	NCAA East Regional	302-295-293=890*
2010	7th	NCAA Championships	296-292-291-291=1170
	5th	NCAA East Regional	292-287-292=871
2009	11th	NCAA East Regional	286-299-309=894
2008	11th	NCAA East Regional	308-305-301=914
2007	6th	NCAA Championships	303-302-298-297=1200
	6th	NCAA Central Regional	290-295-301=886
2006	T-11th	NCAA East Regional	296-300-295=891
2005	10th	NCAA East Regional	307-292-305=904
2004	5th	NCAA Championships	298-284-302-296=1180
	1st	NCAA Central Regional	298-307-288=893
2003	T-14th	NCAA Championships	321-312-305-304=1242
	T-2nd	NCAA East Regional	295-288-282=865
2002	18th	NCAA Championships	311-296-296-298=1201
	8th	NCAA East Regional	296-296-301=893
2001	10th	NCAA East Regional	311-296-304=911
2000	T-21st	NCAA East Regional	318-304-324=946
1996	17th	NCAA East Regional	324-327-320=971

* Won one-hole playoff against Florida State to advance to NCAA Championship

Top Individual Finishes

			- .	
:S	Year	Athlete	Event	Finish/Scores
.3 -8	2022	Celina Sattelkau	Championships	T-31st (72-78-69-77=296)
10 19		Auston Kim	Franklin Regional	T-4th (72-71-68=211)
6	2021	Celina Sattelkau	Championships	T-53rd (75-69-75-79=298)
50		Louise Yu	Columbus Region	
80	2019	Morgan Baxendale	Championships	T-79th (77-80-79=236)
5		Auston Kim	Championships	T-79th (78-78-80=236)
.2		Auston Kim	Auburn Regional	1st (70-70-70=210)
3	2018	Louise Yu	Tallahassee Reg.	T-34th (70-71-76=217)
0	2017	Alexandra Farnsworth	Athens Regional	T-75th (77-76-80=233)
6	2016	Courtney Zeng	Shoal Creek Reg.	T-12th (76-72-78=226)
9	2015	Alexandra Farnsworth	St. George Reg.	T-26th (79-74-73=226)
6	2014	Jennifer Hahn	East Regional	1st (68-73-66=207)
9	2013	Jennifer Hahn	Championships	T-17th (71-67-79-76=293)
6		Kendall Martindale	West Regional	T-3rd (71-71-68=210)
)*	2012	Marina Alex	Championships	T-14th (77-68-76-72=293)
0		Marina Alex	Central Regional	3rd (70-73-72=215)
'1	2011	Anna Leigh Keith	Championships	T-15th (72-72-74-75=293)
94		Marina Alex	East Regional	T-20th (77-70-73=220)
.4	2010	Brooke Goodwin	Championships	T-13th, 76-71-70-71=288)
0		Marina Alex	East Regional	T-9th (72-73-71=216)
86	2009	Marina Alex	Championships	T-37th (79-81-74-69=303)
)1		Marina Alex	East Regional	T-5th (69-72-73=214)
)4	2008	Liebelei Lawrence	East Regional	T-32nd (78-73-76=227)
80	2007	Jacqui Concolino	Championships	T-9th (75-69-73-79=296)
3		Jacqui Concolino	Central Regional	1st (67-68-73=208)
2	2006	Jacqui Concolino	East Regional	T-10th (71-73-72=216)
5	2005	Kristen Svicarovich	East Regional	9th (77-69-70=216)
)1)3	2004	Sarah Jacobs	Championships	T-6th (72-69-75-71=287)
.1		May Wood	Central Regional	2nd (73-72-70=215)
6	2003	May Wood	Championships	T-24th (81-77-73-73=304)
1		Courtney Wood	East Regional	T-5th (73-70-69=212)
-	2002	Courtney Wood	Championships	T-22nd (77-74-71-71=293)
-		Meredith Ward	East Regional	T-35th (74-73-76=223)
		Sarah Jacobs	East Regional	T-35th (70-79-74=223)
	2001	Meredith Ward	Championships	T-53rd (76-76-78-75=305)
		Meredith Ward	East Regional	10th (74-76-72=222)
	2000	Meredith Ward	East Regional	T-21st (76-83-75=234)
	1999	Mallory Crosland	Championships	T-63rd (78-80-79=237)
		Mallory Crosland	East Regional	T-7th (79-75-74=219)
	1997	Lesley Henderson	East Regional	T-6th (73-73-79=225)
	1996	Mallory Crosland	East Regional	T-35th (79-79-76=234)

All-Time NCAA Team Results

2022 NCAA Championships

Grayhawk Golf Club - Scottsdale, Ariz May 20-23						
	Vanderbilt (T-22nd)	308	306	299		913
T-31st.	Celina Sattelkau	72	78	69	77	296
T-75th.	Auston Kim	76	74	78		228
T-106th.	Tess Davenport	80	77	76		233
121st.	Jayna Choi	83	77	81		238
	Louise Yu	80		76		
	Virginie Ding		78			

2022 Franklin, Tennessee Regional

Vanderbilt Legends Club - North	Course -	Franklin,	Tenn	• May 9-11
	200	201	270	040

	Vanderbilt (1st)	288	281	279	848
T-4.	Auston Kim	72	71	68	211
T-7.	Jayna Choi	71	71	70	212
T-9.	Tess Davenport	71	69	73	213
T-15.	Celina Sattelkau	74	70	72	216
T-21.	Louise Yu	79	71	69	219

32 // 2021-22 VANDERBILT WOMEN'S GOLF



In 2022, Vandy won its fourth regional title in program history and advanced to its 11th NCAA Championships appearance.

2021 Columbus Regional

Scarlet Course - Columbus, Ohio - May 10-12						
	Vanderbilt (8th)	297	300	292	889	
T-5.	Louise Yu	72	75	70	217	
T-11.	Celina Sattelkau	72	72	74	218	
T-45.	Tess Davenport	75	79	75	229	
T-55.	Auston Kim	78	79	73	230	
94.	Jayna Choi		74	75	149	

2019 NCAA Championships

Blessings Golf Club	o - Fayetteville, A	rk May 17-20

0	Vanderbilt (23rd)	319	316	311	946
T-79.	Morgan Baxendale	77	80	79	236
T-79.	Auston Kim	78	78	80	236
T-90.	Abbey Carlson	81	81	76	238
T-93.	Louise Yu	83	80	76	239
T-105.	Courtney Zeng	84	78	80	242

2019 Auburn Regional

Suagahatchee Golf Club - Opelika, Ala May 6-8						
	Vanderbilt (1st)	287	293	280	860	
1.	Auston Kim	70	70	70	210	
T-3.	Morgan Baxendale	75	71	67	213	
T-23.	Abbey Carlson	73	75	72	220	
T-28.	Louise Yu	73	77	71	221	
T-60.	Courtney Zeng	71	80	76	227	



In a record breaking season, the Dores captured their sixth tournament victory at the 2019 NCAA Auburn Regional.

2018 Tallahassee Regional

Don Veller Seminole Golf Clu	ub - Tallahassee, Fla May 7-9
------------------------------	-------------------------------

	Vanderbilt (12th)	289	292	299	880
T-30.	Louise Yu	70	71	76	217
T-34.	Morgan Baxendale	72	74	72	218
T-44.	Courtney Zeng	74	73	73	220
T-63.	Abbey Carlson	73	75	78	226
T-79.	Virginia Green	75	74	81	230

2016 Shoal Creek Regional

Shoal Creek Country Club - Birmingham, Ala May 5-7						
	Vanderbilt (10th)	302	316	317	935	
T-12.	Courtney Zeng	76	72	78	226	
T-20.	Jennifer Hahn	70	79	80	229	
T-50.	Alexandra Farnsworth	75	80	80	235	
79.	Cindy Ha	81	87	79	247	
T-90.	Kate Sborov	85	85	85	255	

2015 St. George Regional

Entrada at Snow Canyon - St. George, Utah - May 7-9						
	Vanderbilt (9th)	319	297	296	912	
T-26.	Alexandra Farnsworth	79	74	73	226	
T-31.	Kendall Martindale	80	71	76	227	
T-34.	Cindy Ha	80	75	73	228	
T-50.	Jennifer Hahn	80	77	74	231	
T-79.	Antonia Scherer	83	77	80	240	

2014 NCAA Championships

Tulsa Country Club -- Tulsa, Okla. - May 20-22

	Vanderbilt (T-10th)	303	290	286	284	1163
T-13.	Simin Feng	75	71	71	67	284
T-33.	Kendall Martindale	72	68	72	77	289
T-80.	Irina Gabasa	76	76	72	74	298
T-84.	Jennifer Hahn	81	75	75	68	299
T-105.	Antonia Scherer	80	78	71	75	304

2014 NCAA East Regional

South	wood Golf Course - Tal	lahasse	ee, Fla.	- May 8	8-10
	Vanderbilt (1st)	277	289	274	840
1.	Jennifer Hahn	68	73	66	207
T-2.	Kendall Martindale	72	71	67	210
T-4.	Irina Gabasa	70	72	69	211

T-11.	Simin Feng	68	73	72	213
T-24.	Antonia Scherer	71	73	73	217

2013 NCAA Championships

UGA Go	lf Course - Athens, Ga	May	21-24			
	Vanderbilt (18th)	299	289	307	311	1206
T-17.	Jenny Hahn	71	67	79	76	293
36.	Irina Gabasa	74	72	77	74	297
T-68.	Lauren Stratton	77	75	76	76	304
T-104.	Kendall Martindale	77	75	75	85	312
126.	Rene Sobolewski	85	80	84	87	336

2013 NCAA West Regional ¢

Stanford Golf Course - Stanford, Calif May 8-10						
	Vanderbilt (3rd)	289	289	291	869	
T-3.	Kendall Martindale	71	71	68	210	
T-10.	Jenny Hahn	74	72	70	216	
T-30.	Lauren Stratton	73	73	78	222	
T-33.	Irina Gabasa	71	73	78	222	
T-99.	Rene Sobolewski	77	78	80	235	

2012 NCAA Championships

Vanderbilt Legends Clu	ub - North (Course - Fi	ranklin, Tenn	May 22-25

	Vanderbilt (11th)	306	284	311	285	1186
T-14.	Marina Alex	77	68	76	72	293
T-29.	Lauren Stratton	75	70	81	69	295
T-33.	Kendall Martindale	75	72	77	72	296
T-71.	Anna Leigh Keith	80	74	77	72	303
123.	Rene Sobolewski	79	76	84	79	318

2012 NCAA Central Regional Scarlet Course - Columbus, Ohio - May 10-12

	Vanderbilt (2nd)	308	292	299	899
2.	Marina Alex	70	73	72	215
T-8.	Lauren Stratton	75	68	79	222
17.	Kendall Martindale	80	73	72	225
T-75.	Rene Sobolewski	83	78	77	238
109.	Anna Leigh Keith	86	80	81	247

2011 NCAA Championships

Traditions Golf Club - Bryan, Texas - May 18-21						
	Vanderbilt (T-10th)	297	294	304	301	1196
T-15.	Anna Leigh Keith	72	72	74	75	293
T-22.	Marina Alex	72	76	74	73	294
T-53.	Lauren Stratton	76	74	76	76	302
T-88.	Rene Sobolewski	77	72	80	81	310
T-108	Megan Grehan	80	76	83	77	316

2011 NCAA East Regional

LPGA International - Daytona Beach, Fla. - May 5-7

	Vanderbilt (T-8th)	302	295	293	890
T-20.	Marina Alex	77	70	73	220
T-38.	Anna Leigh Keith	73	74	76	223
T-44.	Rene Sobolewski	76	75	74	225
T-52.	Megan Grehan	76	76	75	227
63.	Lauren Stratton	80	77	71	228

2010 NCAA Championships

Country Club of	Landfall - Wilmington,	N.C May 18-21
-----------------	------------------------	---------------

	Vanderbilt (7th)	296	292	291	291	1170
T-13.	Brooke Goodwin	76	71	70	71	288
T-21.	Marina Alex	75	72	73	72	292
T-50.	Lauren Stratton	78	74	73	72	297
T-82.	Anna Leigh Keith	71	81	75	76	303
T-86.	Megan Grehan	74	75	76	79	304

2010 NCAA East Regional

Ironwood Country Club - Greenville, N.C. - May 6-8

	Vanderbilt (5th)	286	299	309	894
T-9.	Marina Alex	72	73	71	216
T-13.	Megan Grehan	74	70	73	217
T-19.	Brooke Goodwin	73	70	75	218
T-39.	Anna Leigh Keith	75	74	73	222
T-59.	Lauren Stratton	73	77	75	225

2009 NCAA East Regional

Mark Bostick Golf Course - Gainesville, Fla May 7-9								
	Vanderbilt (11th)	286	299	309	894			
T-5.	Marina Alex	69	72	73	214			
T-40.	Jacqui Concolino	77	73	73	223			
T-61.	Andrea Messer	69	78	81	228			
T-67.	Brooke Goodwin	71	76	82	229			
105.	Megan Grehan	84	86	84	254			

2008 NCAA East Regional

UGA Golf Course - Athens, Ga May 8-10							
	Vanderbilt (11th)	308	305	301	914		
T-32.	Liebelei Lawrence	78	73	76	227		
T-36.	Brooke Goodwin	77	77	74	228		
T-43.	Megan Grehan	77	79	73	229		
T-48.	Amber Lundskog	76	76	78	230		
T-98.	Jacqui Concolino	82	81	83	246		

2007 NCAA Championships

LPGA International - Daytona Beach, Fla May 22-25							
	Vanderbilt (6th)	298	284	302	296	1180	
T-9.	Jacqui Concolino	75	69	73	79	296	
T-30.	Chris Brady	75	80	73	74	302	
T-46.	Kristen Svicarovich	76	75	78	76	305	
T-50.	Brooke Goodwin	80	78	77	71	306	
T-60.	Liebelei Lawrence	77	80	75	76	308	

2007 NCAA Central Regional

U-M Golf Course - Ann Arbor, Mich May 10-12							
	Vanderbilt (6th)	290	295	301	886		
1.	Jacqui Concolino	67	68	73	208		
T-33.	Chris Brady	75	78	74	227		
T-40.	Kristen Svicarovich	74	76	78	228		
T-46.	Brooke Goodwin	77	76	76	229		
T-56.	Liebelei Lawrence	74	75	82	231		

2006 NCAA East Regional

Bryan Park Champions Course - Browns Summit, N.C. - May 11-13

,	Vanderbilt (T-11th)	296	300	295	891
T-10.	Jacqui Concolino	71	73	72	216
T-18.	Chris Brady	71	76	72	219
T-20.	Kristen Svicarovich	76	69	77	222
99.	Julie Bartholomew	84	77	77	238
T-103.	Liebelei Lawrence	82	79	83	244

2005 NCAA East Regional

Mark Bostick Golf Course - Gainesville, Fla May 5-7							
	Vanderbilt (10th)	307	292	305	904		
9.	Kristen Svicarovich	77	69	70	216		

9.	KIIStell Svicalovich	11	09	10	210
T-15.	Chris Brady	75	71	74	220
T-57.	Liebelei Lawrence	77	76	77	230
T-83.	Julie Bartholomew	78	76	84	238
T-101.	Helen Richards	80	82	87	249

2004 NCAA Championships (

Grand National Lake Course - Opelika, Ala May 18-21							
	Vanderbilt (5th)	298	284	302	296	1180	
T-6.	Sarah Jacobs	72	69	75	71	287	
T-28.	Chris Brady	74	72	77	71	294	
T-37.	Courtney Wood	72	72	72	77	296	
T-69.	Kristen Svicarovich	77	71	78	77	303	

2004 NCAA Central Regional Illinois State University Golf Course - Normal, Ill. - May 6-8

101010-0	cate officersity ooth e	ourse	110111	, ici, ici.	indy o
	Vanderbilt (1st)	298	307	288	893
2.	May Wood	73	72	70	215
8.	Courtney Wood	76	72	75	223
T-10.	Kristen Svicarovich	77	78	72	227
T-15.	Sarah Jacobs	72	85	71	228
T-86.	Chris Brady	80	85	79	244



Hardware from the 2003-04 season, which was highlighted by Vandy's first NCAA Regional title and best NCAA Championships finish (fifth).

2003 NCAA Championships Kampen Golf Club - West Lafayette, Ind. - May 20-23

	Vanderbilt (T-14th)	321	312	305	304	1242
T-24.	May Wood	81	77	73	73	304
T-47.	Courtney Wood	82	75	75	76	308
T-64.	Nicki Cutler	78	78	77	78	311
T-106.	Sarah Jacobs	85	84	80	77	326
117.	Joni Gossett	81	79	81	78	319

2003 NCAA East Regional

Salem Glen Country Club - Winston-Salem, N.C. - May 8-10

	Vanderbilt (T-2nd)	295	288	282	865
T-5.	Courtney Wood	73	70	69	212
10.	Sarah Jacobs	74	71	70	215
T-18.	Nicki Cutler	71	78	70	219
T-26.	May Wood	79	69	73	221
T-66.	Joni Gossett	78	73	78	229

2002 NCAA Championships

Washington National Golf Course - Auburn, Wash. - May 23-26

	Vanderbilt (18th)	311	296	296	298	1201
T-22.	Courtney Wood	77	74	71	71	293
T-60.	Meredith Ward	77	72	77	75	301
T-73.	Nicki Cutler	77	75	73	78	303
T-75.	Sarah Jacobs	80	75	75	74	304
117.	Joni Gossett	81	79	81	78	319

2002 NCAA East Regional University Club - Baton Rouge, La. - May 9-11

	Vanderbilt (8th)	296	296	301	893
T-35.	Sarah Jacobs	70	79	74	223
T-35.	Meredith Ward	74	73	76	223
T-47.	Nicki Cutler	78	71	76	225
T-66.	Joni Gossett	78	73	78	229
T-66.	Courtney Wood	74	80	75	229



In 2002, the Dores qualified to their first NCAA Championships in program history.

2001 NCAA East Regional

Finley Golf Club - Chapel Hill, N.C. - May 10-12

,	Vanderbilt (10th)	311	296	304	911
T-10.	Meredith Ward	74	76	72	222
T-13.	Nicki Cutler	73	79	71	223
T-44.	Sarah Jacobs	74	77	82	233
T-56.	Leticia Lanham	75	83	79	237
T-75.	Ella Asbun	83	79	84	246

2000 NCAA East Regional

Scarlet Course - Columbus, Ohio - May 11-13					
	Vanderbilt (T-21st)	318	304	324	946
T-28.	Meredith Ward	75	76	77	228
T-65.	Nicki Cutler	81	74	79	234
T-75.	Leticia Lanham	79	76	81	236
117.	Katie Murinas	83	78	88	249
124.	Annie Kirkland	87	80	87	254

1996 NCAA East Regional

Grand National Lake Course - Auburn, Ala. - May 9-11

	Vanderbilt (17th)	324	327	320	971
T-35.	Mallory Crosland	79	79	76	234
T-48.	Elise Kimm	80	77	80	237
T-87.	Lesley Henderson	85	83	82	250
T-92.	Jamie Russell	80	91	82	253
99.	Andi Bullock	88	88	82	258



Vandy made its first NCAA Regionals appearance in 1996.

GOLF HONORS

NATIONAL HONORS

GOLFWEEK NATIONAL COACH OF THE YEAR

2004

Martha Richards Freitag

WGCA GOLF DIVISION PRIDE ASSISTANT **COACH OF THE YEAR** Emilie Meason 2019

WGCA COACHES HALL OF FAME 2021 Greg Allen



Head coach Greg Allen was inducted into the Women's Golf Coaches Association (WGCA) Hall of Fame as the 53rd member in Dec. 2021.

ALL-AMERICANS

WOMEN'S GOLF COACHES ASSOCIATION

(WGCA)	
2021	Celina Sattelkau (Honorable Mention)
2019	Auston Kim (Honorable Mention)
2014	Simin Feng (Second Team)
2013	Kendall Martindale (Honorable Mention)
2012	Marina Alex (First Team)
2012	Lauren Stratton (First Team)
2010	Marina Alex (First Team)
2007	Jacqui Concolino (First Team)
2006	Jacqui Concolino (Second Team)
2004	May Wood (First Team)
2004	Sarah Jacobs (Honorable Mention)
2003	Courtney Wood (Honorable Mention)
2002	Nicki Cutler (Honorable Mention)

GOLFWEEK

2021	Celina Sattelkau (Third Team)
2020	Auston Kim (Honorable Mention)
2019	Auston Kim (Third Team)
2019	Abbey Carlson (Honorable Mention)
2015	Jennifer Hahn (Honorable Mention)
2014	Simin Feng, Second Team)
2014	Jennifer Hahn (Honorable Mention)
2014	Kendall Martindale (Honorable Mention)
2013	Kendall Martindale (Honorable Mention)
2012	Marina Alex (First Team)
2012	Lauren Stratton (Third Team)
2011	Marina Alex (Honorable Mention)
2010	Marina Alex (First Team)
2007	Jacqui Concolino (Firs <mark>t</mark> Team)

2006	
2006	

Jacqui Concolino (Second Team) Chris Brady (Third Team)

NATIONAL GOLF COACHES ASSOCIATION (NGCA) 1971 1970

Peggy Harmon (AIAW) Peggy Harmon (AIAW)

CONFERENCE HONORS SEC PLAYER OF THE YEAR



Two-time LPGA Tour champion and five-time All-American, Marina Alex, is the only Dore to win multiple SEC Player of the Year awards.

2012	Marina Alex
2010	Marina Alex
2004	May Wood (co-recipient)
ALL-SEC	
2021	Celina Sattelkau (First Team)
2020	Auston Kim (Second Team)

2019

2018

2016

2015

2014

2013

2012

2011

2010

2009

2008

2007

2006

2005

2004

2003


2002

Auston Kim (Second Team) Abbey Carlson (First Team) Auston Kim (First Team) Courtney Zeng (Second Team) Morgan Baxendale (Second Team) Jennifer Hahn (Second Team) Jennifer Hahn (Second Team) Simin Feng (First Team) Jennifer Hahn (Second Team) Kendall Martindale (First Team) Lauren Stratton (Second Team) Marina Alex (First Team) Lauren Stratton (First Team) Marina Alex (Second Team) Megan Grehan (Second Team) Marina Alex (First Team) Marina Alex (Second Team) Liebelei Lawrence (Second Team) Jacqui Concolino (First Team) Kristen Svicarovich (Second Team) Jacqui Concolino (First Team) Chris Brady (Second Team) Chris Brady (First Team) May Wood (First Team) Sarah Jacobs (First Team) Chris Brady (Second Team) Courtney Wood (Second Team) Courtney Wood (First Team).. Sarah Jacobs (Second Team) May Wood (Second Team) Meredith Ward (Second Team) Nicki Cutler (Second Team) Courtney Wood (Honorable Mention)

2001	Nicki Cutler (Second Team)
	Meredith Ward (Honorable Mention)
	Sarah Jacobs (Honorable Mention)
2000	Meredith Ward (Second Team)
1999	Mallory Crosland (Second Team)
1998	Mallory Crosland (Second Team)
1997	Lesley Henderson (Second Team)
1	

SEC FRESHMAN OF THE YEAR 2014

Simin Feng



Former Vandy standout Simin Feng is the only Dore to garner SEC Freshman of the Year honors.

ALL-FRESHMAN TEAM

2022	Natasha Kiel
2019	Auston Kim
2018	Morgan Baxendale
	Louise Yu
2017	Abbey Carlson
2015	Cindy Ha
2014	Simin Feng
	Antonia Scherer
2013	Jennifer Hahn
2010	Anna Leigh Keith
2009	Marina Alex

SEC COACH OF THE YEAR 2019

2004

2003

Greg Allen
Martha Richards Freitag
Martha Richards Freitag



Former head coach Martha Richards Freitag is the only Vandy head coach to win national coach of the year honors and back-to-back SEC Coach of the year awards.

SEC LEGEND 2020

36 // 2021-22 VANDERBILT WOMEN'S GOLF

Nakia Davis

ACADEMIC HONORS

FIRST-YEAR SEC ACADEMIC HONOR ROLL

2021	Virginie Ding, Ariel Yu	
2020	Jayna Choi, Tess Davenport, Celina Sattelkau	
2019	Auston Kim	
2018	Virginia Green, Louise Yu	
2017	Abbey Carlson	
2016	Courtney Zeng	
2015	Alexandra Farnsworth, Cindy Ha	
2014	Katie Rose Higgins, Lauren Johnson,	
	Kate Sborov, Antonia Scherer	



Seven of the eight Commodores on the 2021-22 team have made the First-Year SEC Academic Honor Roll their freshman year.

Irina Gabasa, Kimmie Koehler,
Kendall Martindale, Rene Sobolewski,
Lauren Stratton
Gabrielle Balit, Anna Leigh Keith,
Rene Sobolewski, Lauren Stratton
Gabrielle Balit, Megan Grehan,
Anna Leigh Keith, Lauren Stratton,
Julia Thead
Marina Alex, Brooke Goodwin,
Megan Grehan, Andrea Messer
Christine Brown, Brooke Goodwin,
Megan Grehan, Amber Lundskog
Julie Bartholomew, Brooke Goodwin,
Megan Grehan, Amber Lundskog
Julie Bartholomew, Chris Brady,
Amber Lundskog, Kristen Svicarovich
Julie Bartholomew, Chris Brady,
Amber Lundskog, Helen Richards,
Kristen Svicarovich,
Julie Bartholomew, Chris Brady,
Liebelei Lawrence, Helen Richards,
Kristen Svicarovich, Devon Unkeless
Sarah Jacobs, Courtney Wood,
Kristen Svicarovich
Nicki Cutler, Joni Gossett,
Sarah Jacobs, Courtney Wood
Meredith Ward, Kathryn Murinas,
Leticia Lanham
Leticia Lanham, Kathryn Murinas,
Meredith Ward
Kathryn Murinas, Julie Sabo,
Courtney Sparks, Meredith Ward
Mallory Crosland
Mallory Crosland
Andi Bullock, Mallory Crosland,
Lesley Henderson
Tami Fisher, Andi Bullock
Lesley Henderson, Elizabeth McElhiney
Nancy Smalling
Nancy Smalling
Nancy Smalling
Kristin Rothermel



Kristin Rothermel is the first SEC Academic Honor Roll honoree for the women's golf program



Kate Sborov is the only Commodore to recieve the SEC Scholar-Athlete of the Year award.

2008

2007

2006

2005

2004

2003

2002

2001

2000

1999 1998 1997

1996 1995

SEC SCHOLAR-ATHLETE OF THE YEAR 2017 Kate Sborov

WGCA ALL-SCHOLAR TEAM

2021-22	Ariel Yu, Jayna Choi, Tess Davenport,
	Celina Sattelkau, Auston Kim, Louise Yu
2020-21	Jayna Choi, Tess Davenport,
	Celina Sattelkau, Auston Kim, Louise Yu
2019-20	Jayna Choi, Louise Yu
2018-19	Louise Yu
2017-18	Louise Yu
2016-17	Kate Sborov
2015	Alexandra Farnsworth, Cindy Ha
2014-16	Morgan Ransom
2014-16	Antonia Scherer
2011-14	Rene Sobolewski
2007-10	Megan Grehan
2007-08	Julie Bartholomew
2006-07	Kristen Svicarovich
2005-06	Amber Lundskog
2001-02	Joni Gossett
2001-02	Meredith Ward
1997-99	Mallory Crossland

SEC ACADEMIC HONOR ROLL

2021	Morgan Baxendale, Jayna Choi,	
	Tess Davenport, Virginia Green,	
	Auston Kim, Celina Sattelkau, Louise Yu	
2020	Abbey Carlson, Virginia Green,	
	Auston Kim, Louise Yu	
2019	Abbey Carlson, Virginia Green,	
	Louise Yu, Courtney Zeng,	
2018	Abbey Carlson,	
	Alexandra Farnsworth, Courtney Zeng	
2017	Alexandra Farnsworth,	
	Lauren Johnson, Kate Sborov,	
	Antonia Scherer, Courtney Zeng	
2016	Alexandra Farnsworth, Cindy Ha,	
	Jennifer Hahn, Lauren Johnson,	
	Morgan Ransom, Kate Sborov, Antonia Scherer	
2015	Irina Gabasa, Jennifer Hahn,	
	Katie Rose Higgins, Lauren Johnson,	
	Kendall Martindale, Morgan Ransom,	
	Kate Sborov, Antonia Scherer	
2014	Irina Gabasa, Jennifer Hahn,	
	Kimmie Koehler, Kendall Martindale,	
	Morgan Ransom, Rene Sobolewski	



RECORDS

Tournament Titles

TEAM TITLES


Year	Tournament	Team Score
2022	NCAA Franklin Regional	288-281-279=848
2019	Cougar Classic	278-282-277=837
2019	NCAA Auburn Regional	283-293-299=880
2019	Clemson Invitational	278-277=555
2019	Lamkin Invitational	Match play (5-0, over California)
2019	Reynolds Lake Oconee Invitationa	al 292-299-290=881
2019	UCF Challenge	283-277-281=841
2018	Mason Rudolph Championship	278-281=559
2018	Brickyard Collegiate	294-285-290=869
2015	Las Vegas Collegiate Showdown	280-275-276=831
2014	Central District Invitational	276-287-281=844
2014	3M Lady Jaguar Intercollegiate	299-302-295=896
2014	SEC Championship	298-287-294=879
2014	NCAA East Regional	277-289-274=840
2014	Mason Rudolph Championships	288-283-293=864
2014	Rainbow Wahine Invitational	288-286-288=862
2007	Vanderbilt Triangular	294
2006	Vanderbilt Triangular	296
2006	Lady Tar Heel Invitational	301-294-298=893
2006	Stanford Intercollegiate	288-292-275=855
2004	Arizona Wildcat Invitational	290-289-290=869
2004	Betsy Rawls Longhorn	316-316-303=935
2004	SEC Championships	295-291-291=877
2004	NCAA Central Regional	298-307-288=893
2003	Vanderbilt Triangular	303
2003	Wildcat Fall Invitational	311-312-303=926
2002	Vanderbilt Triangular	289
2002	Mason Rudolph Championship	302-285-291=878
2001	Texas Challenge	298
1996	College of Charleston Invitational	
1989	Tennessee Tech Classic	334

INDIVIDUAL MEDALISTS

Year Player (Score)

2019	Auston Kim (200)	Cougar Classic
2019	Auston Kim (210)	NCAA Auburn Regional
2018	Abbey Carlson (132)	Mason Rudolph Championship
2018	Morgan Baxendale (213)	Brickyard Collegiate
2015	Jennifer Hahn (207)	UCF Challenge
2015	Morgan Ransom (214)	Chattanooga Classic
2014	Simin Feng (207)	Central District Invitational
2014	Simin Feng (209)	SEC Championships
2014	Jennifer Hahn (207)	NCAA East Regional
2014	Jennifer Hahn (211)	Mason Rudolph Championship
2014	Cindy Ha (210)	Rainbow Wahine Invitational
2010	Marina Alex (208)	SEC Championships
2007	Jacqui Concolino (208)	NCAA Central Regional
2006	Jacqui Concolino (204)	Wildcat Invitational
2006	Jacqui Concolino (210)	LSU/Cleveland Golf Classic
2006	Jacqui Concolino (70)	Vanderbilt Triangular
2005	Chris Brady (211)	LSU/Cleveland Golf Classic
2004	May Wood (209)	Arizona Wildcat Invitational
2004	Chris Brady (226)	Betsy Rawls Longhorn
2004	May Wood (213)	SEC Championship
2004	Chris Brady (209)	The Landfall Tradition
2003	Courtney Wood (214)	Mason Rudolph Championship
2003	Joni Gossett (74)	VU Triangular
2003	Chris Brady (227)	Wildcat Fall Invitational
2002	Courtney Wood (69)	VU Triangular
2000	Meredith Ward (218)	Green Wave Women's Classic

Lowest Rounds



Two-time Vanderbilt graduate Louise Yu holds the lowest round in program history with a score of 64.

INDIVIDUAL

Year	Playe	r	Tournament	Score	Rd
1.	2019	Louise Yu	Cougar Classic	64	3rd
T-2.	2021	Auston Kim	Mason Rudolph Championship	65	1st
	2019	Auston Kim	Cougar Classic	65	1st
	2018	Courtney Zeng	Cougar Classic	65	2nd
	2011	Marina Alex	Stanford Intercollegiate	65	1st
	2010	Marina Alex	SEC Championship	65	2nd
	2008	Megan Grehan	Mason Rudolph Championship	65	2nd
T-8.	2022	Auston Kim	FAU Paradise Invitational	66	1st
	2019	Auston Kim	Cougar Classic	66	3rd
	2019	Auston Kim	UCF Challenge	66	2nd
	2018	Abbey Carlson	Mason Rudolph Championship	66	1st
	2018	Abbey Carlson	Mason Rudolph Championship	66	1st
	2017	Abbey Carlson	Mason Rudolph Championship	66	1st
	2015	Kate Sborov	Las Vegas Collegiate	66	3rd
	2015	Kendall Martindale	UCF Challenge	66	1st
	2014	Simin Feng	SEC Championships	66	3rd
	2014	Jennifer Hahn	NCAA East Regional	66	3rd
	2010	Marina Alex	Pac 10/SEC Challenge	66	1st
	2009	Marina Alex	Stanford Intercollegiate	66	1st
	2006	Chris Brady	LSU/Cleveland Golf Classic	66	3rd
	2006	Jacqui Concolino	Arizona Wildcat Invitational	66	3rd

TEAM

Tournament

	Year	Tournament	Score	e Rd
1.	2018	Cougar Classic	269	2nd
2.	2014	NCAA East Regional	274	3rd
T-3.	2017	Mason Rudolph Championships	275	1st
	2015	Las Vegas Collegiate	275	2nd
	2006	Stanford-Pepsi Intercollegiate	275	3rd
T-6.	2015	Las Vegas Collegiate	276	3rd
	2014	Central District Invitational	276	1st
T-8.	2019	Cougar Classic	277	2nd
	2019	UCF Challenge	277	2nd
	2018	Battle at the Beach	277	2nd
	2018	Clemson Invitational	277	2nd
	2015	UCF Challenge	277	1st
	2014	NCAA East Regional	277	1st
14.	2019	Cougar Classic	278	1st
	2018	Mason Rudolph Championship	278	1st
	2018	Clemson Invitational	278	1st
T-17.	2022	NCAA Franklin Regional	279	3rd
	2022	FAU Paradise Invitational	279	1st
	2022	FAU Paradise Invitational	279	2nd
	2011	Stanford Intercollegiate	279	2nd
	2005	Mason Rudolph Championships	279	1st
	2006	LSU/Cleveland Golf Classic	279	3rd

RECORDS

LOWEST FIRST-ROUND SCORE

Individual: 65 - Auston Kim at 2021 Mason Rudolph Championship and 2019 Cougar Classic; Marina Alex at 2011 Stanford Intercollegiate Team: 275 - 2017 Mason Rudolph Championship



Recent Vanderbilt graduate Auston Kim holds the record for the lowest first-round score in program history.

LOWEST SECOND-ROUND SCORE

Individual: 65 - Courtney Zeng at 2018 Powerade Cougar Classic; Marina Alex at 2010 SEC Championships; Megan Grehan at 2008 Mason Rudolph Championship Team: 269 - 2018 Cougar Classic

LOWEST THIRD-ROUND SCORE

Individual: 64 - Louise Yu at 2019 Cougar Classic Team: 274 - 2014 NCAA East Regional

Lowest 54-Hole Scores

TEAM

	Year	Tournament	Score
1.	2015	Las Vegas Collegiate	831
2.	2019	Cougar Classic	837
3.	2022	FAU Paradise Invitational	838
4.	2014	NCAA East Regional	840
5.	2019	UCF Challenge	841
6.	2017	Mason Rudolph Championship	842
7.	2014	Central District Invitational	844
8.	2011	Stanford Intercollegiate	845
9.	2022	NCAA Franklin Regional	848
10.	2021	SEC Championships	849
11.	2010	SEC Championships	852
12.	2006	Stanford-Pepsi Intercollegiate	855
13.	2015	UCF Challenge	859

INDIVIDUAL

Year	Player	Tournament	Score
1. 2019	Auston Kim	Cougar Classic	200
2. 2021	Celina Sattelkau	SEC Championships	203
3. 2006	Jacqui Concolino	Arizona Wildcat Invitational	204
4. 2015	Jennifer Hahn	Las Vegas Collegiate	205
T-5. 2019	Auston Kim	UCF Challenge	206
2017	Abbey Carlson	Mason Rudolph Championship	206
T-7. 2019	Louise Yu	Cougar Classic	207
2015	Jennifer Hahn	UCF Challenge	207

	2014	Jennifer Hahn	NCAA East Regional	207
			8	
	2014	Simin Feng	Central District Invitational	207
	2011	Marina Alex	Stanford Intercollegiate	207
T-12	. 2022	Auston Kim	FAU Paradise Invitational	208
	2022	Natasha Kiel	FAU Paradise Invitational	208
	2021	Auston Kim	Mason Rudolph Championship	208
	2015	Cindy Ha	Las Vegas Collegiate	208
	2011	Lauren Stratton	Stanford Intercollegiate	208
	2010	Marina Alex	NCAA Fall Preview	208
	2010	Marina Alex	SEC Championships	208
	2007	Jacqui Concolino	NCAA Central Regional	208
T-20	. 2021	Auston Kim	Cougar Classic	209
	2019	Courtney Zeng	UCF Challenge	209
	2015	Kate Sborov	Las Vegas Collegiate	209
	2014	Simin Feng	SEC Championships	209
	2010	Marina Alex	Stanford Intercollegiate	209
	2004	Chris Brady	Landfall Tradition	209
	2004	May Wood	Arizona Wildcat Invitational	209
1				



Auston Kim holds the lowest 54-hole score in program history after scoring 200 at the 2019 Cougar Classic as a freshman.

All-Time Vanderbilt Coaching History

Year	Name
1986-88	Larry Shaver
1989-98	Cindy Parrott
1998-2000	Page Dunlap
2000-2007	Martha Richards Freitag
2007-present	Greg Allen

ALL-TIME LETTERWINNERS

A

Alex, Marina	2008-2012
Armstrong, Alison	2016-2017
Asbun, Ella	2001-2002

В

. 2009-2012
. 2005-2008
. 2017-2021
. 2004-2007
1996-97
. 1994-1997

С

Carlson, Abbey	2016-2020
Carstens, Michelle	1991-1994
Choi, Jayna	2019-Present
Cleaver, Jennifer	1990-1991
Cline, Mary	1987-1990
Cloutier, Carla Ann	1993
Colpaert, Anne	1988-1989
Concolino, Jacqui	2006-2009
Crosland, Mallory	1996-1999
Cutler, Nicki	1999-2003

D

Davenport, Tess	2019-Present
Davis, Nakia	1993-1996
Demling, Leslie	1992-1994
Ding, Virginie	2020-Present

F

Farnsworth, Alexandra	2014-18
Feng, Simin	2013-2014
Fisher, Tami	1993-1996

G

Gabasa, Irina	2011-2015
Garza, Amy	1992
Goodwin, Brooke	2006-2010
Gossett, Joni	2002-2004
Green, Virginia	2017-2021
Grehan, Megan	2007-2011
Guerrisi, JoAnn	1989

Η

Ha, Cindy	2014-2016
Hahn, Jennifer	2012-2016
Hayden, Wendy	1992-1993

Healy, Alli	
Henderson, Lesley	1994-1997
Herman, Beth	1992
Higgins, Katie Rose	2013-2015
Holland, Ann	

J

Jacobs, Sarah	2001-2004
Johnson, Lauren	2013-17
Jovanovich, Tina	1989-1992

Κ

Keith, Anna Leigh	2009-2012
Kiel, Natasha	2021-Present
Kim, Annie	2018-2019
Kim, Auston	2018-Present
Kimm, Elise	1995-1998
Kindig, Kim	2001-2004
Kirkland, Annie	1999-2002
Koehler, Kimmie	2013-2014

L

Lanham, Leticia	1999-2002
Lawrence, Liebelei	2005-2008
Lundskog, Amber	2006-2009

Μ

Martindale, Kendall	2011-2015
Messer, Andrea	2008-2010
Merrick, Caroline	1992-1995
Murinas, Katie	2000-2001

Ρ

Paxman, Holly 1987-1990

R

Ransom, Morgan	2012-2016
Richards, Helen	2005-2006
Rothermel, Kristin	1990-1991
Russell, Jamie	1995-1998

S

1997-2000
2019-Present
2013-2017
2013-2017
1988-1990
1987-1988
1991-1994

Sobolewski, Rene	2010-2014
Stratton, Lauren	2009-2013
Svicarovich, Kristen	2004-2007

Т

Thead, Julia 2010-2011

U

W

Ward, Meredith	1999-2002
Winters, Maren	1990-1992
Wood, Courtney	2002-2004
Wood, May	2003-2004

Y

Yatco, Veronica	2002-2003
Yu, Ariel	2020-Present
Yu, Louise	2017-Present

Ζ

Zeng, Courtney..... 2015-2019



MASON RUDOLPH CHAMPIONSHIP



Vandy won its third Mason Rudolph Championship team title in 2018.

ANNUAL TEAM RESULTS

2021	School	1	2	3	Total
Team Champion:	Oregon	276	283	279	838 (-26)
Team Runner-Up:	Alabama	285	278	289	852 (-12)
2019	School	1	2	3	Total
Team Champion:	Houston	287	295	284	866 (+2)
Team Runner-Up:	Vanderbilt	287	288	293	868 (+4)
	Clemson	291	287	290	868 (+4)
2018	School	1	2	3	Total
Team Champion:	Vanderbilt	278	281		559 (-17)
Team Runner-Up:	Arizona State	279	292		571 (-5)
2017	School	1	2	3	Total
Team Champion:	Arkansas	273	277	273	823 (-41)
Team Runner-Up:	Alabama	284	272	273	829 (-35)
2016	School	1	2	3	Total
Team Champion:	Alabama	284	278	263	825 (-39)
Team Runner-Up:	SMU	288	293	287	868 (+4)
2015	School	1	2	3	Total
Team Champion:	Alabama	282	280	286	848 (-16)
Team Runner-Up:	Northwestern	283	281	285	849 (+15)
2014	School	1	2	3	Total
Team Champion:	Vanderbilt	288	283	293	864 (E)
Team Runner-Up:	LSU	285	292	298	875 (+11)
2013	School	1	2	3	Total
Team Champion:	UCLA	289	284	277	850 (-14)
Team Runner-Up:	Arizona State	285	293	292	870 (+6)
2012	School	1	2	3	Total
Team Champion:	Arizona	298	286	305	889 (+25)
Team Runner-Up:	Virginia	300	295	297	892 (+28)
2011	School	1	2	3	Total
Team Champion:	UCLA	296	283	294	873 (+9)
Team Runner-Up:	Alabama	296	289	294	879 (+15)
2010	School	1	2	3	Total
Team Champion:	LSU	278	282	283	843 (-21)
Team Runner-Up:	Purdue	279	282	284	845 (-19)
2009	School	1	2	3	Total
Team Champion:	USC	278	282	-	560 (-16)
Team Runner-Up:	UCLA	284	278	-	562 (-14)
2008	School	1	2	3	Total
Team Champion:	UCLA	287	277	286	850 (-14)
Team Runner-Up:	USC	288	285	283	856 (-8)
2007	School	1	2	3	Total
Team Champion:	UCLA	281	283	287	851 (-13)
Team Runner-Up:	Arizona State	280	293	292	865 (+1)
2006	School	1	2	3	Total
Team Champion:	Duke	283	284	296	863 (-1)
Team Runner-Up:	Georgia	280	294	292	866 (+2)
2005	School	1	2	3	Total
Team Champion:	Duke	285	297	296	878 (+14)
Team Runner-Up:	Georgia	285	293	303	881 (+17)
I.	U U				. ,

School	1	2	3	Total
Duke	301	283	289	873 (+9)
UCLA	289	288	297	874 (+10)
School	1	2	3	Total
Georgia	288	293	293	874 (+10)
UCLA	281	295	302	878 (+14)
School	1	2	3	Total
Vanderbilt	302	285	291	878 (+14)
Arizona	296	287	304	887 (+23)
School	1	2	3	Total
Ohio State	291	292	278	861 (-3)
Vanderbilt	295	284	298	877 (+13)
	UCLA School Georgia UCLA School Vanderbilt Arizona School Ohio State	Duke 301 UCLA 289 School 1 Georgia 288 UCLA 281 School 1 Vanderbilt 302 Arizona 296 School 1 Ohio State 291	Duke 301 283 UCLA 289 288 School 1 2 Georgia 288 293 UCLA 281 295 School 1 2 Vanderbilt 302 285 Arizona 296 287 School 1 2 Ohio State 291 292	Duke 301 283 289 UCLA 289 288 297 School 1 2 3 Georgia 288 293 293 UCLA 281 295 302 School 1 2 3 Vanderbilt 302 285 291 Arizona 296 287 304 School 1 2 3 Ohio State 291 292 278



Courtney Wood is the first individual medalist for the Dores at the Vandy hosted Mason Rudolph Championship in 2002.

ANNUAL INDIVIDUAL RESULTS

2021	Individual	School	1	2	3	Total
Champion:	Hsin-Yu Lu	Oregon	66	68	65	199 (-17)
Runner-Up:	Camille Boyd	Washington	66	70	69	205 (-11)
2019	Individual	School	1	2	3	Total
Champion:	Tunrada Piddon	UCF	70	71	69	210 (-6)
Runner-Up:	Maria Jose Martinez	Houston	70	73	69	212 (-4)
	Abbey Carlson	Vanderbilt	68	70	74	212 (-4)
2018	Individual	School	1	2	3	Total
Champion:	Abbey Carlson	Vanderbilt	66	66		132 (-12)
Runner-Up:	Emilia Migliaccio	Wake Forest	69	68		137 (-7)
	Siyun Liu	Wake Forest	67	70		137 (-7)
2017	Individual	School	1	2	3	Total
Champions:	Maria Fassi	Arkansas	65	71	64	200 (-16)
	Lauren Stephenson	Alabama	68	68	64	200 (-16)
2016	Individual	School	1	2	3	Total
Champion:	Cheyenne Knight	Alabama	68	67	67	202 (-14)
Runner-Up:	Lauren Stephenson	Alabama	74	68	65	207 (-9)
	Kristen Gillman	Alabama	71	68	68	207 (-9)
2015	Individual	School	1	2	3	Total
Champion:	Lakareber Abe	Alabama	67	68	69	204 (-12)
Runner-Up:	Lauren Coughlin	Virginia	66	71	68	205 (-11)
<u>2014</u>	Individual	School	1	2	3	Total
Champion:	Jennifer Hahn	Vanderbilt	72	68	71	211 (-5)
Runner-Up:	Cindy Ha	Vanderbilt	70	71	73	214 (-2)
	Clara Baena	Auburn	73	71	70	214 (-2)
2013	Individual	School	1	2	3	Total
Champion:	Erynne Lee	UCLA	73	68	68	209 (-7)
Runner-Up:	Alison Lee	UCLA	72	70	68	210 (-6)
2012	Individual	School	1	2	3	Total
Champion:	Emilie Burger	Georgia	72	72	72	216 (E)
Runner-Up:	Caroline Powers	Mich. St.	71	75	73	219 (+3)
	Kendall Prince	Arizona	73	70	76	219 (+3)

MASON RUDOLPH CHAMPIONSHIP

2011	Individual	School	1	2	3	Total
Champion:	Lindy Duncan	Duke	75	69	68	212 (-4)*
Runner-Up:	Jennifer Kirby	Alabama	72	66	74	212 (-4)
2010	Individual	School	1	2	3	Total
Champion:	Pia Halbig	California	68	67	68	203 (-12)
Runner-Up:	Michelle Shin	Wake Forest	65	70	71	206 (-10)
2009	Individual	School	1	2	3	Total
Champion:	Jennifer Song	USC	66	66	-	132 (-12)
Runner-Up:	Marina Alex	Vanderbilt	68	67	-	135 (-9)
	Cydney Clanton	Auburn	67	68	-	135 (-9)
	Sydnee Michaels	UCLA	70	65	-	135 (-9)
2008	Individual	School	1	2	3	Total
Champion:	Sydnee Michaels	UCLA	68	70	67	205 (-11)
Runner-Up:	Candace Schepperle	Auburn	67	70	72	209 (-7)
2007	Individual	School	1	2	3	Total
Champion:	Amanda Blumenherst	Duke	66	68	69	203 (-13)
Runner-Up:	Anna Nordqvist	Arizona St.	68	68	71	207 (-9)
2006	Individual	School	1	2	3	Total
Champion:	Alison Walshe	Arizona	71	72	67	210 (-6)
Runner-Up:	Garrett Phillips	Georgia	70	71	71	212 (-4)
2005	Individual	School	1	2	3	Total
Champion:	Amanda Blumenherst	Duke	69	71	68	208 (-8)
Runner-Up:	Jacqui Concolino	Vanderbilt	68	69	76	213 (-3)
	Maria Martinez	Auburn	69	73	71	213 (-3)
2004	Individual	School	1	2	3	Total
Champion:	Jackie Beers	Georgia	75	69	68	212 (-4)
Runner-Up:	Susie Mathews	UCLA	71	72	72	215 (-1)
2003	Individual	School	1	2	3	Total
Champion:	Erica Blasberg	Arizona	70	69	74	213 (-3)
Runner-Up:	Sarah Johnston	Furman	71	71	72	214 (-2)
2002	Individual	School	1	2	3	Total
Champion:	Courtney Wood	Vanderbilt	77	68	69	214 (-2)
Runner-Up:	Erica Blasberg	Arizona	72	69	75	216 (E)
2001	Individual	School	1	2	3	Total
Champion:	Jennifer Perri	Furman	71	69	70	210 (-6)
Runner-Up:	Nicki Cutler	Vanderbilt	74	68	71	213 (-3)

* Won in sudden death playoff

MASON RUDOLPH CHAMPIONSHIP SUPERLATIVES

Best 54-Hole Total Score

Team: 823 - Arkansas (2017) Individual: 199 (-17) - Hsin-Yu Lu, Oregon (2021)

Best 36-Hole Total Score

Team: 559 - Vanderbilt (2018) Individual: 132 (-12) - Abbey Carlson, Vanderbilt (2018)



2019 Vanderbilt graduate Abbey Carlson posted the best 36-hole total score en route to the individual medalist title at the 2018 Mason Rudolph Championship.

Best Round

Team: 263 - Alabama, Third Round (2016) Individual: 63 - Lakareber Abe, Third Round, Alabama (2016)

Best First Round

Team: 273 - Arkansas (2017) Individual: 65 - Tiffany Joh, UCLA (2007); Michelle Shin, Wake Forest (2010); Maria Fassi, Arkansas (2017); Auston Kim, Vanderbilt (2021)

Best Second Round

Team: 272 - Alabama (2017) Individual: 65 - Sydnee Michaels, UCLA (2009); Megan Grehan, Vanderbilt (2008)

Best Third Round

Team: 263 - Alabama (2016) Individual: 63 - Lakareber Abe, Alabama (2016)

