11 SEC CHAMPIONSHIPS | 26 ALL-AMERICANS | 13 SEC PLAYERS OF THE YEAR | 51 NBA DRAFT PICKS

THE MATCHUP

#24/#25 TENNESSEE VOLUNTEERS VS

11-5, 2-3 SEC

Head Coach: Rick Barnes (Lenoir-Rhyne, 1977) Record at Tennessee: 134-78 (.632) / 7th year Career Record: 738-392 (.653) / 35th year vs. Vanderbilt: 11-3 (10-3 with Tennessee)

VANDERBILT COMMODORES

10-6, 2-2 SEC

Head Coach: Jerry Stackhouse (North Carolina, 1999) Record at Vanderbilt: 30-43 (.411) / 3rd year Career Record: Same vs. Tennessee: 0-4 (all with Vanderbilt)

GAME 17 | TENNESSEE at VANDERBILT - Tuesday, Jan. 18, 2022 | 9:05 p.m. ET / 8:05 p.m. CT | Memorial Gym (14,316)



BROADCAST INFORMATION TV | SEC Network Tom Hart, PxP Dane Bradshaw, analyst Alyssa Lang, reporter **VIDEO STREAM**

ESPN.com and ESPN app

RADIO I Vol Network Bob Kesling, PxP Bert Bertelkamp, analyst Tim Berry, engineer SATELLITE RADIO | SiriusXM Sirius: 138 | XM: 190

PROBABLE STARTERS

Tenr	essee	9	Ht.	Wt.	Yr.	Hometown	PPG	RPG	Other
G	1	Kennedy Chandler	6-0	172	Fr.	Memphis, Tenn.	13.6	3.1	4.9 apg
G	25	Santiago Vescovi	6-3	188	Jr.	Montevideo, Uruguay	14.0	4.5	3.3 apg
G	30	Josiah-Jordan James	6-6	207	Jr.	Charleston, S.C.	7.0	5.9	1.6 spg
F	10	John Fulkerson	6-9	215	Su-Sr.	Kingsport, Tenn.	8.4	5.6	2.0 apg
F	13	Olivier Nkamhoua	6-8	223	Jr.	Helsinki, Finland	9.1	5.6	.500 3FG%
Vand	lerbil	t	Ht.	Wt.	Yr.	Hometown	PPG	RPG	Other
G	2	Scotty Pippen Jr.	6-3	185	Jr.	Los Angeles, Calif.	18.8	3.3	3.1 apg
G	5	Shane Dezonie	6-5	215	Fr.	Tobyhanna, Pa.	3.5	2.2	.600 3FG%
G/F	4	Jordan Wright	6-6	215	Jr.	Baton Rouge, La.	12.4	6.0	.344 3FG%
F	10	Myles Stute	6-7	210	So.	Washington, D.C.	8.5	3.3	.400 3FG%
F	42	Quentin Millora-Brown	6-10	235	Sr.	Lorton, Va.	5.5	5.9	2.6 orpg

• Since the start of the 2018-19

season. Tennessee has won more

games against SEC opponents

in Nashville than Vanderbilt. The

Vols have recorded six wins over

SEC teams in the state's capitol

(three at Vandy, three in the SEC

Tournament) during that span,

while Vanderbilt has won five (four

home, one in the SEC Tournament).

rank fifth in the nation in adjusted

defensive efficiency, allowing only

89.1 points per 100 possessions.

• The Vols are forcing an average of

18.6 turnovers per game during

SEC play. The next-closest SEC

team (LSU) forces 16.8 per game.

The Vols rank among the Division

I top 15 in steals per game (10.3,

8th), turnover margin (+5.5, 9th)

and assists per game (17.4, 14th).

Tennessee is shooting just .568

(46-81) from the free-throw line

over its last four games.

According to KenPom, the Vols

ONE FLY, WE ALL FLY

THE SERIES

- Tennessee leads its all-time series with Vanderbilt, 126-75, dating to 1922
- Tennessee has won 10 of the last 11 meetings in this series, including each of the last eight and five straight at Memorial Gym.
- No active Vol has ever lost a game at Vanderbilt's Memorial Gym.
- Just 181 miles separate UT's Thompson-Boling Arena and Vanderbilt's Memorial Gymnasium.
- During the Barnes era, Tennessee has held Vanderbilt to an average of 67.8 points per game (881 points in 13 games).
- In Rick Barnes' first season as the head coach at Clemson (1994-95), his Tigers faced North Carolinaled by first-team All-American Jerry Stackhouse-three times. Stackhouse and the Tar Heels won all three meetings on their way to the Final Four
- Three of the last five times the Vols traveled to Nashville, they returned home without playing.

LAYUP LINES - TEAM LAYUP LINES - PLAYERS

- · Santiago Vescovi has increased his team-leading 14.0 ppg scoring average to 15.6 ppg in SEC play.
- · Vescovi's 3.2 3-point makes per game during SEC play ranks second in the league.
- Josiah-Jordan James is 5-for-10 from 3-point range over UT's last two games while averaging 11.0 points and 8.0 rebounds.
- Kennedy Chandler's 2.27 steals per game rank second among Division I true freshmen. And his 4.9 assists per game rank third among true freshmen nationally.
- · Chandler's 3.0 steals per game during SEC play is tied for the league lead
- The SEC record for career games played is 152, held by Kentucky's Darius Miller (2008-12). John Fulkerson is closing in, having now appeared in a Tennesseerecord 146 career games.
- · Fulkerson also is just eight points shy of 1,000 for his career.

2021-22 SCHEDULE

SEC	2-3
	N-CONFERENCE 9-2
HON	
AW	
	JTRAL 1-2
INEC	
DATE	OPPONENT (TV) TIME/RESULT
N9	UT Martin (SEC Network) W, 90-62
N14	ETSU (SEC Network) W, 94-62
N20	1-vs. #5 Villanova (ESPN News) L, 71-53
N21	1-vs. #18 North Carolina (ESPN) W, 89-72
N26	Tennessee Tech (SEC Network+) W, 80-69
N30	Presbyterian (SEC Network) W, 86-44
D4	at Colorado (FOX Sports 1) W, 69-54
D7	2-vs. Texas Tech (ESPN) L, 57-52 O
D11	UNC Greensboro (SEC Network) W, 76-36
D14	USC Upstate (SEC Network+) W, 96-52
D18	vs. Memphis (ESPN2) Cancelled
D22	#6 Arizona (ESPN2) W, 77-73
D29	at #19 Alabama* (ESPN2) L, 73-68
J5	Ole Miss* (SEC Network) W, 66-60 O
J8	at #21 LSU* (ESPN2) L, 79-6
J11	South Carolina* (SEC Network) W, 66-46
J15	at #18 Kentucky* (ESPN) L, 107-79
J18	at Vanderbilt* (SEC Network) 9 p.m
J22	#13 LSU* (ESPN) 6 p.m
J26	Florida* (ESPN2) 6 p.m
J29	3-at Texas (ESPN) 8 p.m
F1	Texas A&M* (SEC Network) 7 p.m
F5	at South Carolina* (CBS) 1 p.m
F9	at Mississippi State* (ESPN2/ESPNU) 9 p.m
F12	Vanderbilt* (SEC Network) 6 p.m
F15	Kentucky* (ESPN/ESPN2) 9 p.m
F19	at Arkansas* (ESPN/ESPN2) 2 or 4 p.m
F22	at Missouri [*] (SEC Network) 7 p.m
F26	Auburn* (ESPN/ESPN2) noon or 4 p.m
M1	at Georgia* (SEC Network) 6:30 p.m
M5	Arkansas* (ESPN/ESPN2) noon or 2 p.m
M9-13	4-SEC Tournament TBE
1.13-12	4-SEC IOUMAINEIR IDL

2-Jimmy V Classic (New York, N.Y.) 3-Big 12/SEC Challenge 4-SEC Tournament (Tampa, Fla.) *SEC Game

All Times Eastern; Opponent Rankings are AP



Are you viewing these game notes on a wifi-enabled device? If so, click on any game's score above to view the video highlights from that contest.

DEVELOPMENT U

Seventh-year head coach Rick Barnes has recruited and developed seven Vols who have progressed to the NBA. That includes two fourstar, two three-star and one unranked prospect. Now, for the first time ever, Tennessee's roster features four *five*-star prospects.

GAME **17**

QUICK FACTS

THE BASICS

Location: Knoxville, Tenn. Founded: 1794 Conference: Southeastern Enrollment: 31,701 Colors: Orange & White Nickname: Volunteers Mascot: Smokey Band: Pride of the Southland University President: Randy Boyd Knoxville Chancellor: Dr. Donde Plowman Faculty Representative: Dr. Donald Bruce Director of Athletics: Dr. Danny White Athletic Department Phone: 865-974-1220 Ticket Office Phone: 1-800-332-VOLS (8657)

COURT FACTS

THOMPSON-BOLING ARENA Normal Capacity: 21,678 Record in Arena: 418-138 (.752), 35th season Record on Current Court: 87-20 (.813), 7th season Largest Crowd: 25,610 vs. Kentucky (1/21/89) Largest Crowd at Current Capacity: 22,326 vs. Gonzaga (1/7/09)

MEDIA INFORMATION

CREDENTIALS

Outlets interested in obtaining credentials to cover Tennessee basketball home games must apply for credentials via Sports Systems:

www.sportssystems.com/clients/seccredentials/

Applications for single-game credentials should be submitted at least five days in advance of the game(s) one plans to cover.

COVERING PRACTICE

Only select Tennessee basketball practices are open to the media. Contact Associate AD Tom Satkowiak (tomsid@tennessee.edu) for dates and times. See Page 279 of the Tennessee Media Guide for specific coverage guidelines.

WEEKLY PRESS CONFERENCES

Rick Barnes and select Tennessee players are typically available for interviews twice weekly during the season (in addition to postgame availabilities). For a particular week's schedule, please email Tom Satkowiak (tomsid@ tennessee.edu).

MEDIA RELATIONS STAFF



TOM SATKOWIAK

Associate AD for Communications *Rick Barnes Requests* Cell: 865-696-2897 Email: TomSID@tennessee.edu Twitter: @TomSatkowiak



WYETH WILSON Media Relations Graduate Assistant Student-Athlete Requests Cell: 865-308-1466 Email: wyethwilson@tennessee.edu

Twitter: <u>@WyethWilson</u>



TENNESSEE ROSTER

No.	Name	Pos.	Ht.	Wt.	CI.	Hometown (Previous School)
0	Jonas Aidoo	F	6-11	234	Fr.	Durham, N.C. (Liberty Heights Athletic Institute)
12	Victor Bailey Jr.	G	6-4	182	Sr.	Austin, Texas (University of Oregon)
1	Kennedy Chandler	G	6-0	171	Fr.	Memphis, Tenn. (Sunrise Christian Academy [Kan.])
3	Quentin Diboundje	G	6-5	217	Fr.	Montpellier, France (Monteverde Academy [Fla.])
10	John Fulkerson	F	6-9	219	Su-Sr.	Kingsport, Tenn. (The Christ School [N.C.])
21^	Kent Gilbert	G	6-1	175	So.	Greenville, N.C. (D.H. Conley HS)
2	Brandon Huntley-Hatfield	F	6-10	246	Fr.	Clarksville, Tenn. (Scotland Campus Prep [Pa.])
30	Josiah-Jordan James	G	6-6	214	Jr.	Charleston, S.C. (Porter-Gaud School)
35^	Brock Jancek	F	6-8	228	Sr.	Knoxville, Tenn. (Knoxville Catholic HS)
15	Jahmai Mashack	G	6-4	196	Fr.	Fontana, Calif. (Etiwanda HS)
13	Olivier Nkamhoua	F	6-8	232	Jr.	Helsinki, Finland (Bishop Walsh School [Md.])
33	Uroš Plavšić	F	7-0	251	Jr.	Ivanjica, Serbia (Arizona State University)
24	Justin Powell	G	6-6	197	So.	Prospect, Ky. (Auburn University)
31^	Isaiah Sulack	G	6-5	186	Jr.	Knoxville, Tenn. (Bossier Parish [La.] CC)
32	Handje Tamba	F	6-11	229	Fr.	Knoxville, Tenn. (Knoxville Catholic HS)
25	Santiago Vescovi	G	6-3	191	Jr.	Montevideo, Uruguay (NBA Global Academy)
5	Zakai Zeigler	G	5-9	167	Fr.	Long Island, N.Y. (Our Saviour Lutheran School)

^walk-on

STAFF

Head Coach: Rick Barnes Record at Tennessee: 134-78 (7th Year) Overall Record : 738-392 (35th Year) Associate Head Coach: Michael Schwartz Assistant Coach: Justin Gainey Assistant Coach: Rod Clark Sports Performance Coach: Garrett Medenwald Athletic Trainer: Chad Newman Director of Basketball Operations: Mary-Carter Eggert Director of Player Development: Bryan Lentz Director of Student-Athlete Development: Ken McDonald Video Coordinator: Luke Schapker Graduate Managers: Adam Eberhard, Josh Giardina

PRONUNCIATION GUIDE

Jonas Aidoo	AY-doo
Quentin Diboundje	DIH-boon-zhay
Brock Jancek	JAN-sik
Jahmai Mashack	juh-MY MAY-shack
Garrett Medenwald	MAY-dihn-wald
Olivier Nkamhoua	OH-liv-ee-AY KAHM-wuh
Uroš Plavšić	Ü-rōsh PLÄV-chich
Handje Tamba	AHN-jay TAHM-buh
Santiago Vescovi	sahn-tee-AH-go VESS-co-vee
Zakai Zeigler	zuh-KY ZEE-glur

SOCIAL [Social avol_hoops + F tennessee basketball + You [ube itn.co/youtube]

BY THE NUMBERS



There are only six active NCAA head coaches who have more career Division I wins to their credit than **Rick Barnes** (738).



Under **Rick Barnes**, the Vols have logged 16 victories over AP ranked opponents, including six wins over top-10 teams.



True freshman forward **Brandon Huntley-Hatfield** gave the Vols 11 points in just 10:12 off the bench Saturday at Kentucky.

NOTEWORTHY

VOLS SUCCESSFUL ON THE IN-STATE CIRCUIT

- Tennessee has won its last eight games against in-state opponents and is 23-5 vs. in-state foes under coach **Rick Barnes**.
- Those 23 wins include Vanderbilt (10x), Tennessee Tech (4x), ETSU (3x), Lipscomb (twice), Chattanooga, Memphis, Tennessee State and UT Martin.

THE NIGHT THE STREAK ENDED

- On Jan. 18, 2020, Tennessee ended Vanderbilt's decades-long 3-point streak during a 66-45 win at Memorial Gym.
- The Vols held Vanderbilt to an 0-25 night from 3-point range. It was the first time since the 3-point shot was introduced in the 1986-87 season (spanning 1,080 games) that the Commodores failed to knock down at least one 3-point attempt.
- The 0-for-25 effort represented one of the worst 3-point-shooting performances by a men's Division I team in 20 seasons. According to ESPN Stats & Information research, only Northwestern State's 0-for-26 effort in a game in 2012 was worse during that span.

NATION'S FIFTH-RATED DEFENSE

- Twice during the Barnes era, Tennessee's adjusted defensive efficiency (per KenPom) has ranked among the top 10 nationally.
- KenPom currently rates Tennessee's defensive efficiency as the fifth-best in the country.
- Last year's Vols finished the season with the nation's fifth-best defensive efficiency, allowing only 88.1 points per 100 possessions.

SEASON	DEF. EFF.	NAT'L RANK	
2021-22	89.1	5	
2020-21	88.1	5	
2019-20	95.8	62	
2018-19	96.5	42	
2017-18	92.4	6	
2016-17	97.5	55	

DEFENSIVE HIGHLIGHTS

- Tennessee has held 11 of its last 13 opponents less than 1.0 point per possession (LSU and Kentucky are the exceptions).
- In handing No. 6 Arizona its first loss of the season, the Vols were the first team to hold the Wildcats who boasted the highest scoring average in Division I (91.0 ppg)—to fewer than 80 points.
- Tennessee's 76-36 win over UNC Greensboro on Dec. 11 marked UT's fewest points allowed during the shot-clock era. It was the lowest point total for an opponent since Ohio Northern scored 33 in 1983.
- The Vols are forcing 18.0 turnovers per game and averaging 20.4 points off turnovers
- The Vols have forced 25 or more turnovers three times this season, including a Barnes-era best 27 turnovers forced in the win over Ole Miss (Jan. 5).
- The Vols average 29.2 pass deflections per game.

QUALITY LOSSES

- Four of the five teams that have beaten Tennessee this season are ranked in this week's AP Top 25. And the fifth, Alabama, is among the top unranked votegetters.
- Those five teams' average NET rating: 9.4

SUSTAINED SUCCESS

 Tennessee is the SEC's third-winningest program over the last five year (since the start of the 2017-18 season)—both in terms of total wins and winning percentage.

TEAM	TOTAL WINS	TEAM	WIN PCT.
Auburn	110-39	Auburn	.738
Kentucky	104-43	Kentucky	.707
Tennessee	103-43	Tennessee	.705
LSU	101-44	LSU	.697

VOLS GETTING TO THE LINE LATELY

- In its 11 games prior to entering SEC play, Tennessee attempted just 13.0 free throws per game. But through five conference outings, the Vols are shooting an average of 20.2 free throws per game.
- Kennedy Chandler (22), Santiago Vescovi (17), and *surprisingly* Uros Plavsic (16) lead the team in free-throw attempts during SEC play.
- In each of the last four seasons, Tennessee has shot at least 75 percent at the charity stripe.
- But since the start of the SEC play, this collection of Vols is shooting an uncharacteristic 62 percent (63 of 101).

SANTI SEEING A BIG RIM

- With 46 made 3-pointers so far this season, Santiago Vescovi is on pace to finish the season with the seventh-most made threes in program history (89).
- Tennessee is guaranteed to play at least 15 more games this season (14 regular season, one SEC Tournament), and Vescovi is averaging 2.9 made threes per game.
- Vescovi made a career-best 53 3-pointers in 27 games last season. He's already made 46 through 16 games this season.

KC & SANTI A DANGEROUS DUO

- Tennessee's starting backcourt duo of **Kennedy Chandler** and **Santiago Vescovi** combines to average 26.8 points, 7.4 assists, 7.9 rebounds and 4.2 steals per game while shooting .365 from 3-point range.
- Chandler and/or Vescovi have led or shared the team lead in scoring in eight of UT's 16 games.

BIG "ROSH" STEPPING UP

- Junior big man **Uros Plavsic** entered this season averaging 1.9 points and 5.9 minutes per game.
- Thanks to earning an enhanced role during the first five games of SEC play, Plavsic is now averaging career-bests in minutes (11.4 mpg), scoring (3.7 ppg), rebounding (2.9 rpg) and field-goal percentage (.556).
- And his 46 rebounds through 16 games are more than his total through his first two seasons (32).

GAMES	MPG	PPG	RPG
Pre-conference games (11)	9.9	3.0	1.9
SEC games (5)	14.7	5.2	5.0



SPECIALTY STAT TRACKER

Opponent	Off TOs	Paint	2nd Chance	FB	Bench
UT Martin	24	24	34	16	31
ETSU	26	42	20	22	33
vs. #5 Villanova	4	26	15	8	18
vs. #18 UNC	19	54	7	19	30
Tennessee Tech	24	48	12	14	18
Presbyterian	33	38	7	18	38
at Colorado	21	42	7	9	16
vs. Texas Tech	13	26	11	13	19
UNC Greensboro	32	24	18	17	36
USC Upstate	31	48	19	16	38
#6 Arizona	16	32	13	12	16
at #19 Alabama	16	22	9	9	20
Ole Miss	22	26	11	12	15
at #21 LSU	13	24	5	6	19
South Carolina	21	28	9	9	17
at #18 Kentucky	11	32	10	1	25
at Vanderbilt					
#13 LSU					
Florida					
at Texas					
Texas A&M					
at South Carolina	1				
at Mississippi Sta	te				
Vanderbilt					
Kentucky					
at Arkansas					
at Missouri					
Auburn					
at Georgia					
Arkansas					
Total +/-	+104	+106	+85	+39	
Season Highs	33	54	34	22	38

FAST BREAK

The Volunteers under head coach **Rick Barnes** are 4-2 at home against border-rival Kentucky, defeating the Wildcats in Thompson-Boling Arena in 2016, 2017, 2018 and 2019.

THE OPPONENT



STAT LEADERS

SCORING	G-GS	Pts.	PPG
Scotty Pippen Jr.	16-16	301	18.8
Jordan Wright	16-16	198	12.4
j			
REBOUNDING	G-GS	Rebs.	RPG
Jordan Wright	16-16	96	6.0
Quentin Millora-Bro	wn 16-16	94	5.9
ASSISTS	G-GS	Asts.	APG
Scotty Pippen Jr.	16-16	50	3.1
Jordan Wright	16-16	28	1.8
BLOCKS	G-GS	Blks.	BPG
Quentin Millora-Bro	wn 16-16	20	1.3
Jamaine Mann	13-1	9	0.7
STEALS	G-GS	Stls.	SPG
Scotty Pippen Jr.	16-16	28	1.8
Jordan Wright	16-16	23	1.4

ABOUT VANDERBILT

- Vanderbilt (10-6, 2-2 SEC) enters Tuesday's game coming off of its second conference win. The Commodores won at Georgia on Saturday, 73-66.
- The Commodores won just three SEC games during the entire 2020-21 season and have already won two of their first four conference games this season.
- Vanderbilt has posted two Quadrant 3 losses this season (Temple, South Carolina), but also has two Quadrant 1 wins (vs. BYU, at Arkansas).
- Five of Vanderbilt's six losses this season have come at Memorial Gymnasium.
- Preseason SEC Player of the Year Scotty Pippen Jr. leads all SEC players with 18.8 points per game this season. Pippen is averaging 21.0 ppg in Vanderbilt's four conference games. Pippen Jr. has seven games of 20 or more points this season, including two games of 30 or more points.
- Pippen Jr. has also been very effective at getting to the free throw line this season. He ranks 10th in Division I and leads the SEC with 105 free throw attempts. He also leads all SEC players with 76 made free throws.
- Vanderbilt ranks 26th in Division I and fourth in the SEC in turnovers forced with 16.4 forced per game. The Commodores have forced 15 or more turnovers in 10 games this season.

LAST MEETING WITH VANDERBILT

- 20-point scoring outputs from Victor Bailey Jr. and Jaden Springer, along with a doubledouble from senior Yves Pons, pushed the No. 25 Tennessee basketball team past Vanderbilt, 70-58, on Feb. 24, 2021, inside Memorial Gym.
- The win was Tennessee's eighth consecutive victory over Vanderbilt and UT's fifth straight in the Commodores' home gym.
- The Vols were led by Bailey Jr., who poured in 21 points on 7-of-14 shooting and 5-of-8 from 3-point range. He added three rebounds and three assists.
- Springer scored 20 points of his own, marking his fifth 20-point performance of the season. He finished the night 5-of-8 from the field and was a stellar 10-of-10 from the free-throw line. Springer also had three steals, a pair of assists and a block.
- Pons scored an even 10 points and grabbed 10 huge rebounds for his third career double-double.
- The opening half was defined by runs, as each team had a spurt during which it outscored the opponent by at least 10 points.
- Down 20-17 with less than seven minutes to play in the half, the Vols used an explosive 15-2 run to take a 32-22 lead into halftime.
- Out of the break, UT extended its run to 22-5 through the first four minutes of the second half, increasing its lead to 39-25 at the under-16 break.
- The Vols held an advantage as large as 15 points in the second half, but Vanderbilt refused to go away, trimming Tennessee's lead to as few as four points down the stretch.
- However, clutch free-throws and multiple key stops cemented the night's final score line.

MEMORABLE VOL PERFORMANCES AGAINST VANDERBILT

- Grant Williams (now with the Boston Celtics) erupted for a record-setting performance as the No. 1-ranked Volunteers held off Vanderbilt, 88-83, in overtime in Nashville on Jan. 23, 2019. Williams finished with a career-high 43 points and also tallied eight rebounds, four blocks, two assists and a steal. The junior forward was 10-of-15 from the field and a program-record 23-of-23 from the free-throw line.
- Josh Richardson (now with the Boston Celtics) helped the Vols rally from two separate double-digit deficits in the second half by scoring 15 of his gamehigh 22 points in the final stanza to lift Tennessee to a 67-61 comeback win over Vanderbilt in the 2015 SEC Tournament in Nashville on March 12, 2015. In what was the second-to-last game of his career, Richardson also led all players with three steals and was a perfect 6-for-6 from the foul line.
- Dyron Nix (17 points, 18 rebounds) and Doug Roth (10 points, 10 rebounds) recorded double-doubles and Tennessee beat Vanderbilt 79-69 in overtime in Stokely Athletics Center Feb. 4, 1987, in Knoxville.
- Dick Johnston made six free throws in double overtime to lift UT to a 77-72 win over the Dores in Nashville on Feb. 2, 1970. Jimmy England led the charge with 27 points, and Bobby Croft had an 18-16 double-double.
- Tennessee All-Century Team member Paul "Lefty" Walther (1948-49) never lost to Vanderbilt during his career as a Vol. The Covington, Kentucky, native helped lead Tennessee to a 4-0 record over the Dores, beating Vandy by an average of 9.8 points.

ZEIGLER WON'T BACK DOWN

- True freshman guard **Zakai Zeigler** has proven to a rock-solid addition to this Tennessee roster. He exploded for a team-high 18 points in the Vols' win over North Carolina.
- Zeigler ranks sixth on the team in scoring (6.6 ppg) and third in total assists (41) while averaging 18.7 minutes primarily off the bench.
- Zeigler also owns a 1.78 assist/turnover ratio.

HONORS WATCH

Team

- NCAA March Madness (Andy Katz)
- March Madness Team of the Week (Dec. 27, 2021)

Kennedy Chandler

- Los Angeles Athletic Club
- Wooden Award Preseason Top 50 Watch List Atlanta Tipoff Club
- Naismith Trophy Watch List
- Naismith Memorial Basketball Hall of Fame
- Bob Cousy Award Watch List
- CollegeInsider.com
- Lute Olson National Player of the Year Watch List SEC
- SEC Freshman of the Week (Nov. 15, 2021)



John Fulkerson

Naismith Memorial Basketball Hall of Fame • Karl Malone Award Watch List

SEC Head Coaches

Preseason All-SEC (First Team)
 SEC

• Co-SEC Player of the Week (Dec. 27, 2021) CollegeInsider.com

• Lute Olson National Player of the Week (Dec. 27, 2021)

Santiago Vescovi

- Naismith Memorial Basketball Hall of Fame
- 2021 Hall of Fame Tip-Off All-Tournament Team



281 WEEKS IN THE TOP 25 RANKINGS

• During his 35 seasons as a head coach, **Rick Barnes** has guided his teams to a total of 281 weeks in the Associated Press Top 25 rankings. That includes 124 total weeks in the top 10.

SCHOOL	WEEKS IN TOP 25	WEEKS IN TOP 10
George Mason	0	0
Providence	2	0
Clemson	34	14
Texas	180	84
Tennessee	65	26
TOTAL	281	124

FULKERSON TAKES AIM AT SEC'S CAREER GAMES PLAYED RECORD

- After taking advantage of a sixth (COVID) year this season, John Fulkerson has seized Tennessee's program record for career games played. His recordbreaking 143rd appearance was the Jan. 5 overtime win over Ole Miss.
- Fulky now pursues the SEC games played record:

RANK	PLAYER, YEARS	SCHOOL	GP
1	Darius Miller, 2008-12	Kentucky	152
2	Wayne Turner, 1995-99	Kentucky	151
	Walter Hodge, 2005-09	Florida	151
4	Patric Young, 2010-14	Florida	150
5	John Fulkerson, 2016-pres.	Tennessee	146
6	Jamaal Magloire, 1996-2000	Kentucky	145
	Kenny Boynton, 2009-13	Florida	145

FULKERSON & BAILEY NEARING 1,000-POINT MILESTONE

- With 992 points under his belt, super-senior forward **John Fulkerson** is eight points shy of reaching the 1,000-point mark for his career.
- Senior guard Victor Bailey Jr. also could score his 1,000th Division I point this season. Bailey is sitting on 871 career points. He scored 513 points as an Oregon Duck before transferring to Tennessee after two years.
- A total of 52 Vols have scored at least 1,000 points during their time on Rocky Top, with Fulkerson's former teammates, Jordan Bowden and Lamonté Turner, being the most recent additions to the club.

AFTER STRONG DEBUT VS. UNC, VOLS STICKING WITH THREE-PG LINEUP

- **Rick Barnes** deployed a new lineup that featured three point guards during Tennessee's convincing dismantling of North Carolina on Nov. 21.
- The lineup featured Kennedy Chandler, Zakai Zeigler and Santiago Vescovi along with a combination of five different forwards all 6-8 or taller.
- Chandler, Zeigler and Vescovi shared the court simultaneously for 16:50 of game time in that win.
- In total this season, that trio owns a plus/minus rating of +14 in 68:59 of shared court time.

3FGs MORE PREVALENT THIS YEAR

- 3-pointers accounted for 27.5 percent of Tennessee's total points last year.
- This season, 36.0 percent of Tennessee's points have come from beyond the arc.

UPDATE THE RECORDS IN PENCIL

- After the Vols shattered the program record for 3-pointers made (with 17) in their season-opener, it appears that section of the Tennessee records book is one to watch this winter.
- The Tennessee record for 3-point attempts in a game is 50, against North Carolina A&T on Nov. 27, 2007.
- In terms of 3-point attempts per game, the most the Vols have <u>ever</u> averaged is 25.6 per game in 2006-07. Look for that to be challenged this season; UT is currently averaging 27.4 3-point attempts per game.
- During the **Rick Barnes** era, the most 3-point attempts in a game is 40, which was set this year against UT Martin (Nov. 9) and vs. Texas Tech (Dec 7).

VOLS EIGHTH NATIONALLY IN STEALS

- Tennessee is logging steals at its highest rate of the Barnes era, averaging 10.3 per game. That ranks eighth among Division I teams.
- Through Barnes' first six seasons on Rocky Top, Tennessee averaged just 6.0 steals per game. And UT's highest per-game average during that span was 7.3 steals per game last season (with two firstround NBA Draft picks manning the wings).

CHANDLER ASSISTING VESCOVI

- In addition to being Tennessee's second-leading scorer (13.6 ppg), freshman phenom Kennedy Chandler also has a team-high 74 assists (4.9 apg).
- Chandler's assists have led directly to 177 points this season, and junior **Santiago Vescovi** has benefited the most, as he has 48 points off Chandler dimes.
- Vescovi has scored at least one basket off a Chandler assist in 12 of Tennessee's 16 games.

NATIONAL POLLS

ASSOCIATED PRESS POLL

Updat	ted: Jan. 17		
Rank	School	Record	Points
1	Gonzaga (25)	14-2	1486
2 3 4 5 6	Auburn (36)	16-1	1482
3	Arizona	14-1	1320
4	Purdue	14-2	1255
5	Baylor	15-2	1238
6	Duke	14-2	1205
7 8	Kansas	14-2	1192
8	Wisconsin	14-2	1056
9	UCLA	11-2	1041
10	Houston	15-2	1036
11	Villanova	13-4	908
12	Kentucky	14-3	804
13	LSU	15-2	738
14	Michigan State	14-3	681
15	Iowa State	14-3	665
16	USC	14-2	618
17	Illinois	13-3	521
18	Texas Tech	13-4	509
19	Ohio State	11-4	465
20	Xavier	13-3	427
21	Providence	14-2	350
22	Loyola Chicago	13-2	193
23	Texas	13-4	185
24	Tennessee	11-5	98
25	UConn	11-4	73

Receiving Votes: Iowa 56, BYU 50, Davidson 34, Alabama 26, San Diego State 25, Miami (Fla.) 21, Oregon 15, West Virginia 14, Colorado State 13, Texas A&M 10, Oklahoma 7, TCU 4, Indiana 2, North Carolina 2

Dropped from Rankings: Seton Hall 20, Alabama 24

USA TODAY COACHES' POLL

Updat	ted: Jan. 17		
Rank	School	Record	Points
1	Gonzaga	14-2	787
2	Auburn	16-1	759
2 3 4 5 6 7	Arizona	14-1	687
4	Purdue	14-2	647
5	Duke	14-2	643
6	Baylor	15-2	642
7	Kansas	14-2	611
8	Wisconsin	14-2	546
9	UCLA	11-2	530
10	Houston	15-2	491
11	Villanova	13-4	479
12	Kentucky	14-3	419
13	Michigan State	14-3	366
14	Iowa State	14-3	326
15	Southern California	14-2	322
16	LSU	15-2	300
17	Illinois	13-3	297
18	Ohio State	11-4	263
19	Texas Tech	13-4	261
20	Xavier	13-3	252
21	Providence	14-2	227
22	Texas	13-4	103
23	Colorado State	13-1	75
24	Loyola Chicago	13-2	60
T-25	Tennessee	11-5	52
T-25	Connecticut	11-4	52

Receiving Votes: Miami (Fla.) 40, Seton Hall 37, BYU 23, Alabama 21, Davidson 14, Texas A&M 11, San Diego State 10, Iowa 10, North Carolina 6, Indiana 6, SMU 5, Oregon 5, West Virginia 4, TCU 4, San Francisco 2, Oklahoma 1, Oakland 1, Murray State 1, Grand Canyon 1, Boise State 1

Dropped from Rankings: Seton Hall 18, Alabama 25

TRACKING TENNESSEE

	AP	Coaches
Pre	18	T-17
11/15	17	no poll
11/22	15	17
11/29	13	15
12/6	13	14
12/13	18	18
12/20	19	19
12/27	14	15
1/3	18	18
1/10	22	23
1/17	24	T-25
1/24	-	-
1/31	-	-
2/7	-	-
2/14	-	-
2/21	-	-
2/28	-	-
3/7	-	-
Final	-	-

Ratings Tracker	(through Jan. 16)
ESPN.com BPI	11
KenPom.com	14
NCAA NET Rank	ings 13
Sagarin	15

Tennessee's Quad 1 Games: 2-5 Wins - 2 Arizona, 32 North Carolina

Tennessee's Quad 2 Games: 1-0 Wins - 89 Colorado

Streak

W13 W8 W3 W2 L1 W1 L3 W2 L1 W1 L2 L2 L2 L2

2021 SEC STANDINGS (through Jan. 17)

							gii Juli	,		
	SEC	Pct.	н	Α	ALL	Pct.	н	Α	Ν	-
#2 Auburn	5-0	1.000	2-0	3-0	16-1	.941	8-0	5-0	3-1	
Texas A&M	4-0	1.000	2-0	2-0	15-2	.882	10-0	3-0	2-2	
#12 Kentucky	4-1	.800	3-0	1-1	14-3	.824	12-0	1-2	1-1	
Mississippi State	3-1	.750	3-0	0-1	12-4	.750	10-1	0-1	2-2	
#13 LSU	3-2	.600	2-1	1-1	15-2	.882	10-1	1-1	4-0	
Vanderbilt	2-2	.500	0-2	2-0	10-6	.625	5-5	4-1	1-0	
Alabama	2-3	.400	1-1	1-2	11-6	.647	7-1	1-3	3-2	
Arkansas	2-3	.400	1-1	1-2	12-5	.706	9-2	1-2	2-1	
#24 Tennessee	2-3	.400	2-0	0-3	11-5	.688	9-0	1-3	1-2	
Florida	1-3	.250	0-2	1-1	10-6	.625	6-3	1-2	3-1	
Ole Miss	1-3	.250	1-1	0-2	9-7	.563	8-2	0-2	1-3	
Missouri	1-3	.250	1-1	0-2	7-9	.438	6-3	0-4	1-2	
South Carolina	1-3	.250	0-2	1-1	10-6	.625	7-2	1-3	2-1	
Georgia	0-4	.000	0-2	0-2	5-12	.294	5-7	0-3	0-2	

TEAM NOTES

WINDICATORS

- The Vols are 8-0 this season when **Kennedy Chandler** and **Santiago Vescovi** combine for eight or more assists.
- Tennessee is 6-1 this season when it makes at least 10 3-pointers.
- Dating to the start of last season, Tennessee is 19-2 when **John Fulkerson** scores in double figures.
- The Vols are 10-2 during **Josiah-Jordan James** career when he records five or more assists.
- Tennessee under Rick Barnes is 67-9 when holding its opponent below a .390 field-goal percentage.
- Tennessee under **Rick Barnes** is 60-3 when it takes a double-digit lead into halftime.

INTERNATIONAL FLAVOR

- Tennessee head coach **Rick Barnes** has vastly expanded the program's recruiting pipelines since arriving on Rocky Top, including internationally. The 2021-22 roster includes five international student-athletes and six total nationalities.
- Since his hiring in 2015, Barnes has signed eight international players for the Vols, including two from Canada and two from France. At least one international player has been in UT's starting lineup for 178 of the 212 games during the Rick Barnes era.
- The Vols' five international team members this season are Olivier Nkamhoua, from Helsinki, Finland, Uroš Plavšic, from Ivanjica, Serbia, Santiago Vescovi, from Montevideo, Uruguay, Quentin Diboundje from Montpellier, France and Handje Tamba, from Kinshasa, Democratic Republic of the Congo.

BOOST FROM THE BENCH

- Through 16 contests, Tennessee's bench is averaging 24.9 points per game. The Vols' reserves are outscoring the opponents' reserves by 7.4 points per game.
- Justin Powell has scored in double figures off the bench in four games, and Zakai Zeigler exploded for 18 points off the bench in UT's win over North Carolina on Nov. 21.

VOLS' DEPTH EXTENDS TO SCORING

- Tennessee boasts impressive depth not only in terms of capable rotation players, but also as it relates to explosive scoring ability.
- Six different Vols have scored 20+ at least once.
- John Fulkerson and Santiago Vescovi both have a team high five career 20-point outings. Victor Bailey Jr. has four, followed by Kennedy Chandler, Olivier Nkamhoua and Justin Powell, who each have two 20-point games under their belt.

WIN/LOSS COMPARISON

• Several statistical differences stand out in a comparison of Tennessee's wins vs. its losses.

þ	WINS	STATISTIC	LOSSES
n	80.8	Points Per Game	63.8
š	.372	3-Point Percentage	.245
i,	20.2	Assists Per Game	11.2
", n	+5.7	Rebound Margin	-5.2
	+8.7	Turnover Margin	-1.6

#4 RANKED RECRUITING CLASS



"QUOTABLES"

COMMENTS THAT TELL A STORY

"He's a bit undersized at 6-foot-1 but has the ability to simultaneously play with speed and under control. He has great feel for when to get a bucket, but he's at his best distributing to teammates. If any freshman guard is going to work under Rick Barnes, this is the one. He makes good decisions and plays an extremely unselfish brand of basketball."

Josiah-Jordan James bagged a career-high

five steals in the Vols' season-opener.

- Sam Vecenie, The Athletic (on Kennedy Chandler)

(on Kennedy Chandler)

"The top floor general in the class of 2021, Chandler gets to his spots and makes those around him better. He's already very comfortable playing with and making other high level talent better which is a huge asset when making the leap from high school to college."

- Eric Bossi, 247sports.com (on Kennedy Chandler)

"Guys like Josiah, Santi, Justin—there are several they're always helping someone else, even when coach is getting after them, or even when they're getting their butt kicked. The culture of the team is really neat."

- Associate head coach Mike Schwartz

"His ability to play multiple positions, his ability to play with or without the ball, his ability to play inside/outside... his versatility and the mismatches he can create in this offense is game-changing for us."

- Associate head coach Mike Schwartz (on Josiah-Jordan James)

"A decade ago, a player like this would have broken a lot of people's brains; these days, James is understood for the massive value addition he represents. (He can thank Draymond Green et al. for this.) With him on the floor, Tennessee can get away with playing a wide range of lineup configurations. It can play a true big man and three guards; it can reasonably defend two-big lineups and create matchup problems on the other end; it can snuff out teams that prefer to snipe with a stretch-four. It can switch basically everything on the defensive end with very little downstream consequence. Thus James occupies a massive role, and has taken on a huge amount of interpersonal and leadership responsibility to go with it.

- Eamonn Brennan, *The Athletic* (on Josiah-Jordan James)

ONE FLY, WE ALL FLY: 14:00 PREGAME APPOINTMENT VIEWING

- Tennessee basketball's newest tradition only dates to the 2018-19 season, but it has become appointment viewing during pregame warmups.
- At approximately the 14:00 mark on the pregame clock, the Vols execute their "One Fly, We All Fly" unified slam dunk.
- Each game's "dunker" is determined by feel—the Vol who is feeling especially bouncy that day is identified. His teammates then begin circling the paint before the dunker explodes toward the rim.
- When the dunker takes flight, so too do each of his teammates. As the ball is slammed and the Vols land in unison, Tennessee fans in attendance let out a roar. The Vols then briefly return to the locker room for final pregame preparations.
- Teams across all levels of basketball across the globe—including multiple NBA teams (even LeBron weighed in on Instagram)—have replicated OFWAF, which is believed to have been named by VFL Admiral Schofield.

THE FINNISHER, THE STARTER

- Finnish forward **Olivier Nkamhoua**, a junior from Helsinki, made his first career start in the Vols' seasonopener, and he has started every game since.
- In that season-opening win over UT Martin, Nkamhoua played 28 minutes and recorded his second career double-double with 11 points and 14 rebounds.
- He is averaging 9.1 points and 5.6 rebounds while also shooting .500 from 3-point range (11 for 22) in 21.7 minutes per game—all career-bests.
- Nkamhoua is shooting .527 from the field and has posted 8-of-8 and 9-of-10 shooting games this year.

VESCOVI CLUTCH AT THE

- FREE-THROW LINE IN CRUNCH TIME
- Junior Santiago Vescovi has proven to deliver at the free-throw line in crunch time for the Vols.
- For his career, Vescovi is 43 of 46 from the foul line in the final four minutes of regulation and all of overtime. That's a near-automatic percentage of .935.

COMPREHENSIVE EXCELLENCE

- Tennessee's men's hoops squad isn't the only team enjoying success on Rocky Top.
- Eight UT teams are currently ranked in the top 25 of their respective sports—with four ranked in the top 10.
- Those teams include men's tennis (No. 4), women's basketball (No. 5), women's soccer (No. 6), women's swimming & diving (No. 6), men's golf (No. 12), men's swimming & diving (No. 15), men's basketball (No. 22) and women's tennis (No. 22).
- In addition, Tennessee baseball advanced to the College World Series last summer before securing the nation's fifth-ranked recruiting class earlier this fall.

FIVE VOLS DRAFTED SINCE 2019

- Over the last three NBA Drafts, five Tennessee Vols have been selected. That includes three first-round selections.
- Three Vols (Grant Williams, Admiral Schofield and Jordan Bone) were drafted in 2019. And two one-anddone phenoms were selected this past July (Keon Johnson and Jaden Springer).
- To add context to the "Rick Barnes effect" on Tennessee's talent influx, only six Vols were drafted in the <u>20</u> years preceding Barnes' arrival on Rocky Top.

VOLS', LADY VOLS' IN 1K CLUB

- Tennessee is one of only 10 Division I schools whose men's and women's basketball programs have both won more than 1,000 games.
- Joining Tennessee in that unique men's/women's 1K club is: Baylor, Georgia, Maryland, Notre Dame, Ohio State, Stanford, Texas, UConn and Western Kentucky.

EDGING ARIZONA: A WIN WITH "SHELF LIFE"

- In the words of ESPN's **Jimmy Dykes**, Tennessee's 77-73 triumph over No. 6 Arizona on Dec. 22 is a win that has "shelf life."
- Arizona entered the showdown in Knoxville boasting the No. 1 scoring offense in Division I at 91.0 ppg, but the Vols were the first team all season to hold the Wildcats to fewer than 80 points.
- Tennessee forced Arizona into turnovers on 22.7 percent of its possessions (17 total). UT also held the Wildcats below 1.0 points per possession (0.97 ppp).
- Arizona scored just 21 points in the first half, its lowest output in any half this season.
- Vols super senior John Fulkerson drew 13 fouls in the win. Projected NBA Draft picks Azuolas Tubelis and Christian Koloko combined for almost as many fouls (9) as points (10).

THINK HE REMEMBERS?

- Tennessee never trailed during its win over No. 6 Arizona on Dec. 22. It was the first time Tennessee never trailed in a victory over a top-10 opponent since a 96-78 upset at No. 6 Texas on Dec. 17, 2005
- Can you guess who coached those Longhorns?

POWELL FIRING ON THE CATCH

- Sophomore wing **Justin Powell** has given the Vols additional firepower along the perimeter and has proven adept at getting his shot off in a flash.
- The Vols' seventh-leading scorer (5.8 ppg), Powell has made 31 field goals this season, and more than half of them have been 3-pointers.
- Of Powell's 18 made 3-pointers, 12 (67 percent) have come directly off the catch—no dribble.

ATHLETIC GENES

- Multiple current Vols are blessed with athletic genes from their parents.
- Victor Bailey Jr.'s father was an NFL wide receiver (after starring at Mizzou), and his mother, Tonja Buford-Bailey, is an Olympic-medal-winning hurdler.
- Josiah-Jordan James' father, Kurt James, was a college teammate of Magic Johnson at Michigan State.
- Jahmai Mashack's father, Elton Mashack, played basketball at Loyola Marymount from 1997-01, scoring more than 1,000 career points and earning first-team All-WCC honors as a senior.
- And Jahmai Mashack's mother, Meika Mashack, ran track at UNLV before graduating from Cal.

BARNES' VOLS PIN TWO MORE BLUE-BLOOD PELTS TO THE WALL

- Tennessee under head coach **Rick Barnes** has logged several wins over college basketball "blue bloods."
- The list of highly successful programs that have suffered losses to the Vols dating to 2015-16 includes Kentucky (eight times), Kansas, Gonzaga, Purdue, North Carolina and Arizona.
- This season's win over the ranked Tar Heels on Nov. 21 was an emphatic, 17-point triumph. A month later, the Vols dealt No. 6 Arizona their first loss of the season.

SENIOR CITIZEN FULKY SEEKING COMMUNITY SERVICE CREDIT

- 24-year-old super senior John Fulkerson was asked after Tennessee's Nov. 26 game against Tennessee Tech about playing alongside four freshmen during the first half of the eventual win.
- Fulkerson's response: "I'm trying to get community service hours in for babysitting."
- Fulkerson went on to explain that the four-freshmen lineup made him think back to *his* true freshman season (2016-17), when he and fellow freshmen Grant Williams, Jordan Bone and Jordan Bowden joined senior Robert Hubbs III on the court at times.

TEAM STAT RANKINGS (SEC & NCAA)

Category Stat	SEC	NCAA	SEC*
Scoring Offense 75.5	7	96	69.2 9
Scoring Defense 63.6	5	56	73.0 9
Scoring Margin +11.9	5	36	-3.8 9
FG Pct. .442	9	176	.419 10
FG Pct. Defense .415	6	115	.478 12
3FG Pct. .330	4	212	.313 9
3FG Pct. Defense .337	12	220	.398 14
Free Throw Pct. .660	12	311	.624 10
Rebounds Per Game 37.1	8	120	33.2 10
Rebound Defense 34.8	10	-	36.0 10
Rebound Margin +2.3	11	155	-2.8 11
Off. Rebs Per Game 12.2	6	50	10.6 7
Def. Rebs Per Game 24.9	10	225	22.6 6
Assists Per Game 17.4	2	14	14.6 2
Assist/Turnover 1.4	2	30	0.9 8
Turnovers Per Game 12.5	5	120	16.0 T-10
Turnover Margin +5.5	2	9	+2.6 4
Blocks Per Game 4.8	7	46	3.0 12
Steals Per Game 10.3	3	8	10.2 3
Fouls Per Game 15.7	6	120	17.0 -
SEC thru Jan. 17 NCAA thru Jan. 1	6	* Conferer	nce games <u>only</u>

GAMES STARTED

	Streak	2021-22	Career	SEC
Jonas Aidoo	-	-	-	-
Victor Bailey Jr.	-	4	24	6
Kennedy Chandler	4	15	15	4
Quentin Diboundje	-	-	-	-
John Fulkerson	4	14	76	39
Brandon Huntley-Hatfie	eld -	-	-	-
Josiah-Jordan James	8	11	54	29
Jahmai Mashack	-	-	-	-
Olivier Nkamhoua	16	16	16	5
Uroš Plavšić	-	2	6	4
Justin Powell	-	1	8	2
Handje Tamba	-	-	-	-
Santiago Vescovi	20	16	58	38
Zakai Zeigler	-	1	1	1

NON-CONFERENCE BREAKDOWN

Team	Record	Date/Result
UT Martin	6-10	W, 90-62
ETSU	10-8	W, 94-62
<u>#5 Villanova</u>	12-4	L, 71-53
#18 North Carolina	11-4	W, 89-72
Tennessee Tech	3-10	W, 80-69
Presbyterian	8-10	W, 86-44
Colorado	11-3	W, 69-54
Texas Tech	12-3	L, 57-52
UNC Greensboro	10-5	W, 76-36
USC Upstate	5-10	W, 96-52
Memphis	9-6	Cancelled
<u>#6 Arizona</u>	12-1	W, 77-73
Texas	13-3	Jan. 29

Kennedy Chandler's 27-point outburst in the win at Colorado is the highest scoring output by a Vol this season.

THOMPSON-BOLING ARENA



CAPACITY: 21,678 | OVERALL RECORD IN 35 SEASONS AT THOMPSON-BOLING ARENA: 418-138

FACILITIES NOTES

ELITE ATTENDANCE

- For each of the last two non-COVID-impacted seasons, Tennessee finished fourth nationally in average home attendance. The Vols drew an average of 18,990 fans to 17 games at Thompson-Boling Arena in 2019-20.
- The Vols have ranked among the top 20 in men's college basketball attendance for 16 consecutive years, including nine seasons ranked in the top five nationally.
- Tennessee's total number of season tickets sold in 2019-20 (15,500) exceeded the average home attendance of all but 11 Division I programs. In other words, before selling any single-game tickets, the Vols were already assured of finishing at least 12th in average home attendance for 2019-20 (they finished fourth).

2021-22 AVERAGE HOME ATTENDANCE LEADERS

1. Kentucky	19,104	6. Creighton	16,217
2. Arkansas	18,790	7. Kansas	16,211
Syracuse	17,623	8. Wisconsin	15,896
4. North Carolin	a 17,448	9. BYU	15,389
5. Tennessee	16,414	10. Nebraska	15,143

VOLS, LADY VOLS BOASTED NCAA'S HIGHEST **COMBINED** ATTENDANCE

• The Vols and Lady Vols combined for a total attendance of 461,146 in 2019-20—the most of any school in the country.

2019-20 COMBINED BASKETBALL ATTENDANCE

Rank	School	Total Attendance
1.	Tennessee	461,146
2.	Kentucky	443,725
3.	Louisville	428,069
4.	lowa State	401,953
5.	South Carolina	390,340

HOME HOOPS DURING THE BARNES ERA

- The Volunteers own an 87-20 record at Thompson-Boling Arena under the direction of head coach **Rick Barnes**.
- With Barnes on the bench, Tennessee is 40-16 at home against SEC opposition.
- Barnes has led the Vols to a 6-7 home record against AP top-25 opponents.

AVERAGE HOME ATTENDANCE DURING THE BARNES ERA

Season	Average	NCAA Rank
2015-16	14,233	17th
2016-17	13,637	20th
2017-18	16,210	8th
2018-19	19,034	4th
2019-20	18,990	4th
2020-21	4,191 (COVID)	N/A
2021-22	16,414	5th

FULL CAPACITY THIS SEASON

- To comply with health and safety recommendations from the CDC, local officials and the Southeastern Conference, gameday capacity at Thompson-Boling Arena last season was 4,191—or about 18 percent of the venue's normal capacity (21,678).
- This season, the venue is operating at its traditional capacity.

SEASON TICKETS EXCEED 13K AGAIN

 For the third straight full-capacity season, Tennessee has sold more than 13,000 season tickets.

20,000 STRONG

Since **Rick Barnes** was named head coach prior to the 2015-16 campaign, Tennessee has played in front of 16 <u>home</u> crowds of 20,000 or larger.

LARGEST VENUES & LEGENDS IN THE RAFTERS

LARGEST COLLEGE ARENAS

1. The Carrier Dome (Syracuse)	35,446	
2. Greensboro Coliseum (UNC Greensboro)	23,000	
3. KFC Yum! Center (Louisville)	22,090	
4. Dean Smith Center (North Carolina)	21,750	
5. Thompson-Boling Arena (Tennessee)	21,678	
6. Capital One Arena (Georgetown)	20,600	
7. Rupp Arena (Kentucky)	20,500	
8 PNC Arena (NC State)	19,700	
9. Bud Walton Arena (Arkansas)	19,368	
10. Marriott Center (BYU)	18,987	

LEGENDS IN THE RAFTERS

RETIRED NUMBERS Name	No.	Retired on	
Ray Mears (coach)	*	March 1, 2006	
John Ward (broadcaster)	*	March 1, 2006	
Bernard King	53	Feb. 13, 2007	
Ernie Grunfeld	22	March 2, 2008	
Allan Houston	20	March 6, 2011	
RETIRED JERSEYS			
Dale Ellis	14	March 1, 2014	

COMMITMENT TO BASKETBALL

- Prior to the 2007-08 season, UT added a basketball-only practice facility, Pratt Pavilion, which houses two full-size gyms as well as an athletic training room, weight room and film-study room.
- Construction of Pratt Pavilion also marked the beginning of the "first phase" of renovations to Thompson-Boling Arena. This \$19 million phase included the addition of 32 luxury suites located in the north balcony, a loge area just below the suites that includes 166 side court seats, new seats for the entire arena, a \$3 million center-hung scoreboard and concourse refurbishments, such as graphics and other amenities.
- In the "second phase" of Thompson-Boling Arena renovations, the athletics department overhauled the men's and women's basketball offices during the 2010-11 campaign, creating a new and impressive "front door" for both programs.
- New to Thompson-Boling Arena for the 2013-14 season was a 360-degree LED ribbon board that runs along the bottom of the upper deck.
- In March of 2014, Thompson-Boling Arena became the third college basketball arena to install an LED lighting system, which features fixtures that are smaller, brighter, and up to 85 percent more efficient than conventional arena metal halide lights.
- The weight room in Pratt Pavilion was renovated and expanded to 4,350 square feet in the summer of 2016. Additions include a full-court-length stretch of synthetic turf, a custom rubber floor, a 40-foot, steel-reinforced throwing wall, six Keiser Functional Trainers, four TRUEStretch Cages, three custom, 10foot Power Lift pulley units (ideal for taller student-athletes), seven sets of 90-pound PowerBlocks and a zoned, high-powered stereo system.
- In September 2018, work concluded on a \$5 million locker-room renovation at Thompson-Boling Arena. In addition to the beautifully revamped spaces for the men's and women's teams, the Larry Pratt Basketball Locker Room Complex also includes an athletic training facility featuring world-class hydrotherapy systems.

MISC NOTES

WILLIAMS' WORDS PROPHETIC

- Before he developed from a three-star prospect to a two-time SEC Player of the Year, consensus first-team All-American and first-round NBA Draft pick after just three seasons at Tennessee—and don't forget, he also graduated—Grant Williams had this to say while he was still a high school senior...
- "We're not coming in just to be that foundation. We're coming in to start something and create something that's going to last forever... We want to be that huge burst that comes to Tennessee. I think we're national championship contenders in a few years."
- Williams saw action in 132 games during his first two seasons in the NBA and was an opening-night starter for Boston this season.

WILLIAMS EARNS NBA OFFICER ROLE

- In August, VFL and third-year Boston Celtics forward Grant Williams was selected as a vice president of the NBA Players Association. This comes as no surprise to those who knew him during his career as a Vol.
 Williams' VP term runs from 2021 to 2024.
- CJ McCollum is the NBAPA President, while Andre Iguodala is the First Vice President. Wiliams is one of six VPs.

ESPN EXPERTS RATE VOLS AMONG LEADERS IN PRO TALENT

- ESPN draft analysts **Jonathan Givony** and **Mike Schmitz** in mid-November ranked which teams have the most talent in the college game in 2021-22. They aimed to identify teams with "the most players who will eventually make money playing basketball, whether in the NBA or elsewhere."
- Tennessee was rated fifth on their list. The top four teams were Duke, Gonzaga, Auburn and UCLA.
- According to Givony: "**Rick Barnes** has made Knoxville a destination for NBA scouts with the success he has had in developing pros. He has one of his deepest, most talented teams ever this season."

MULTIPLE VOLS ON 2022 NBA MOCK DRAFT BOARDS

- Multiple Vols are projected as potential selections in the 2022 NBA Draft.
- In late August, Jonathan Givony of ESPN listed three Vols among his top 100 NBA Draft prospects: No. 13 Kennedy Chandler, No. 37 Josiah-Jordan James and No. 66 Justin Powell.
- Chandler also has been projected as 2022's No. 15 pick (Yahoo! Sports) and No. 18 pick (The Athletic).

BARNES' KD CONNECTION PUTS HIM IN RARE MVP COMPANY

- Rick Barnes is one of only five active college head coaches who has developed an NBA MVP, as Kevin Durant was honored as the NBA MVP in 2014.
- The other active head coaches who have produced an NBA MVP are Kentucky's John Calipari (Derrick Rose [Memphis], 2011), Mississippi State's Ben Howland (Russell Westbrook [UCLA], 2017), Davidson's Bob McKillop (Steph Curry, 2015 and 2016) and Santa Clara's Herb Sendek (James Harden [Arizona State], 2018).

VOLS WELL REPRESENTED IN THE NBA

- Seven Tennessee alums are active in the NBA, including five who were recruited and coached by Rick Barnes.
- Forward Tobias Harris (2010-11) is a regular starter for the Philadelphia 76ers and is one of the team's top scorers. This is his 11th NBA season.
- Guard Josh Richardson (2011-15) transitioned from the Dallas Mavericks to the Boston Celtics this past offseason. Richardson averaged 12.1 points and shot .330 from 3-point range in 59 games last season.
- Now in his third NBA season, forward **Grant Williams** (2016-19) comes off a 2020-21 campaign that saw him average 4.7 points and 2.8 rebounds per game.
- Admiral Schofield (2015-19) enters his third NBA season with a new team, having joined the Orlando Magic early in the fall.
- After being drafted in the first round this summer, oneand-done guards Keon Johnson (2020-21) and Jaden Springer (2020-21), embark on their rookie campaign with the Los Angeles Clippers and Philadelphia 76ers, respectively.
- And forward Yves Pons (2017-21) used a fantastic NBA Summer League showing with the Memphis Grizzlies to earn a free-agent contract with that franchise.
- New York Knicks Vice President for Player Leadership & Development Allan Houston (1989-93) continues to play a key insider's role with the franchise he once starred for. He also serves as GM of the NBA G-League's Westchester Knicks.

VOLS AD WHITE HAS HOOPS DNA

- Tennessee's director of athletics, Danny White, played college basketball at both Towson (1998-2000) and Notre Dame (2000-02).
- White's father, Kevin White, is a legendary career AD who recently retired following a long career at Duke. Danny's older brother, Mike White, played basketball at Ole Miss and is now the head coach at Florida.



LAST THREE GAMES

					Tota	l	3-Poi	nt	F-Thr	w	F	Rebou	nds									
##	Player	gp-gs	min	avg	fg-fga	fg%	3fg-fga	3fg%	ft-fta	ft%	off	def	tot	avg	pf	dq	а	to	blk	stl	pts	avg
25	Santiago Vescovi	3-3	95	31.7	15-29	.517	9-22	.409	9-14	.643	2	9	11	3.7	4	0	9	7	0	5	48	16.0
01	Kennedy Chandler	3-3	92	30.7	15-30	.500	4-9	.444	10-22	.455	2	10	12	4.0	7	0	9	10	0	8	44	14.7
30	Josiah-Jordan James	3-3	89	29.7	8-21	.381	6-17	.353	3-4	.750	5	14	19	6.3	10	1	4	5	4	2	25	8.3
13	Olivier Nkamhoua	3-3	57	19.0	7-15	.467	0-2	.000	7-10	.700	3	8	11	3.7	7	0	4	8	3	1	21	7.0
05	Zakai Zeigler	3-0	50	16.7	7-15	.467	2-7	.286	0-0	.000	1	2	3	1.0	4	0	6	5	0	4	16	5.3
33	Uros Plavsic	3-0	44	14.7	7-15	.467	0-0	.000	2-8	.250	6	7	13	4.3	5	0	1	3	0	1	16	5.3
10	John Fulkerson	3-3	65	21.7	5-11	.455	0-1	.000	3-6	.500	3	9	12	4.0	4	0	3	4	2	1	13	4.3
02	Brandon Huntley-Hatf	3-0	16	5.3	4-6	.667	0-1	.000	3-4	.750	2	1	3	1.0	1	0	1	1	1	0	11	3.7
12	Victor Bailey Jr.	3-0	24	8.0	2-9	.222	1-4	.250	3-5	.600	1	0	1	0.3	1	0	1	0	0	0	8	2.7
24	Justin Powell	3-0	47	15.7	2-6	.333	2-5	.400	0-0	.000	1	2	3	1.0	3	0	2	3	2	0	6	2.0
03	Quentin Diboundje	1-0	4	4.0	1-2	.500	0-0	.000	0-0	.000	1	1	2	2.0	0	0	0	0	0	0	2	2.0
15	Jahmai Mashack	3-0	17	5.7	1-3	.333	0-0	.000	0-0	.000	0	1	1	0.3	7	0	2	1	0	2	2	0.7
	Team										5	1	6					3				
	Total	3	600		74-162	.457	24-68	.353	40-73	.548	32	65	97	32.3	53	1	42	50	12	24	212	70.7
	Opponents	3	600		82-162	.506	25-55	.455	43-65	.662	29	75	104	34.7	60	1	42	51	12	28	232	77.3



CAREER RECORDS

Overall Record: 738-392 Conference Games (regular season): 333-239 Non-Conference Games (regular season): 338-91 Conference Tournament: 38-32 NCAA Tournament: 24-25 Overtime Games: 33-40 One-Point Games: 19-24 vs. AP Top 25: 112-188

VS. CURRENT SEC HEAD COACHES

COACH	All	Tenn	Тех	Clem	Prov	GMU
Calipari, John	10-9	8-7	2-2	-	-	-
Crean, Tom	2-1	2-1	-	-	-	-
Davis, Kermit	3-1	3-1	-	-	-	-
Howland, Ben	10-3	7-2	3-1	-	-	-
Martin, Cuonzo	5-2	4-2	1-0	-	-	-
Martin, Frank	11-8	8-4	3-4	-	-	-
Musselman, Eric	2-1	2-1	-	-	-	-
Oats, Nate	1-3	1-3	-	-	-	-
Pearl, Bruce	4-9	3-7	1-2	-	-	-
Stackhouse, Jerry	4-0	4-0	-	-	-	-
Wade, Will	1-4	1-4	-	-	-	-
White, Mike	7-2	7-2	-	-	-	-
Williams, Buzz	1-1	1-1	-	-	-	-
TOTAL	61-43	52-34	10-9			

vs. BARNES...

was 1-2 at Memphis; 7-8 at Kentucky
is 1-2 at Georgia
is 1-3 at Ole Miss
was 1-3 at UCLA; 2-6 at Miss. State
was 0-1 at Cal; 2-4 at Missouri
was 4-3 at K-State; 4-8 at S. Carolina
is 1-2 at Arkansas
is 3-1 at Alabama
was 2-1 at Tennessee, 7-3 at Auburn
is 0-4 at Vanderbilt
is 4-1 at LSU
is 2-7 at Florida
is 1-1 at Texas A&M

COACH BARNES: CAREER BREAKDOWN

Year	School	Ove	erall	Confe	rence	Finish	Postseason	Ranking	RPI/NET
1987-88	George Mason	20-10	.667	9-5	.643	T-2nd		-/-	103
Totals	One Season	20-10	.667	9-5	.643				
1988-89	Providence	18-11	.621	7-9	.438	T-6th	NCAA Tournament First Round	-/-	29
1989-90	Providence	17-12	.586	8-8	.500	T-6th	NCAA Tournament First Round	-/-	36
1990-91	Providence	19-13	.594	7-9	.438	T-7th	NIT Quarterfinals	-/-	53
1991-92	Providence	14-17	.452	6-12	.333	9th		-/-	119
1992-93	Providence	20-13		9-9	.500	T-4th	NIT Semifinals	-/-	41
1993-94	Providence	20-10	.667	10-8	.556	T-4th	NCAA Tournament First Round	-/-	23
Totals	Six Seasons	108-76	.587	47-55	.461				50.2
1994-95	Clemson	15-13	.536	5-11	.313	T-6th	NIT First Round	-/-	33
1995-96	Clemson	18-11	.621	7-9	.438	6th	NCAA Tournament First Round	-/-	44
1996-97	Clemson	23-10	.697	9-7	.563	4th	NCAA Tournament Sweet Sixteen	14/8	39
1997-98	Clemson	18-14	.563	7-9	.438	T-4th	NCAA Tournament First Round	-/-	25
Totals	Four Seasons	74-48		28-36	.438			,	35.3
1998-99	Texas	19-13	.594	13-3	.813	1st	NCAA Tournament First Round	-/-	45
1999-00	Texas	24-9	.727	13-3	.813	2nd	NCAA Tournament Second Round	15/21	8
2000-01	Texas	25-9	.735	12-4	.750	T-2nd	NCAA Tournament First Round	18/-	13
2001-02	Texas	22-12	.647	10-6	.625	T-3rd	NCAA Tournament Sweet Sixteen	-/T18	15
2002-03	Texas	26-7	.788	13-3	.813	2nd	NCAA Tournament Final Four	5/3	5
2003-04	Texas	25-8	.758	12-4	.750	T-2nd	NCAA Tournament Sweet Sixteen	12/10	9
2004-05	Texas	20-11	.645	9-7	.563	T-5th	NCAA Tournament First Round	-/-	38
2005-06	Texas	30-7	.811	13-3	.813	T-1st	NCAA Tournament Elite Eight	9/9	10
2006-07	Texas	25-10	.714	12-4	.750	3rd	NCAA Tournament Second Round	11/16	26
2007-08	Texas	31-7	.816	13-3	.813	T-1st	NCAA Tournament Elite Eight	7/5	6
2008-09	Texas	23-12	.657	9-7	.563	T-4th	NCAA Tournament Second Round	-/23	38
2009-10	Texas	24-10	.706	9-7	.563	T-6th	NCAA Tournament First Round	-/-	35
2010-11	Texas	28-8	.778	13-3	.813	2nd	NCAA Tournament Third Round	8/16	11
2011-12	Texas	20-14	.588	9-9	.500	6th	NCAA Tournament Second Round	-/-	57
2012-13	Texas	16-18	.471	7-11	.389	7th	CBI Opening Round	-/-	121
2013-14	Texas	24-11	.686	11-7	.611	T-3rd	NCAA Tournament Third Round	-/-	41
2014-15	Texas	20-14	.588	8-10	.444	T-6th	NCAA Tournament Second Round	-/-	51
Totals	17 Seasons	402-180	.691	186-95	.662				31.1
2015-16	Tennessee	15-19	.441	6-12	.333	12th		-/-	142
2015-18	Tennessee	16-16	.500	8-10	.333	9th		-/-	80
2010-17	Tennessee	26-9	.743	13-5	.722	T-1st	NCAA Tournament Second Round	13/16	10
2017-18	Tennessee	31-6	.743	15-3	.833	T-2nd	NCAA Tournament Sweet Sixteen	6/5	9
2019-20	Tennessee	17-14	.548	9-9	.500	8th	Postseason cancelled due to COVID-1		63
2019-20	Tennessee	17-14	.546	10-7	.588	4th	NCAA Tournament	-/-	13
2020-21	Tennessee	10-0	.688	2-3	.300	401		-/-	15
Totals	7 Seasons	134-78	.632	63-49	.563				53.8
101013	, 5005013	134 70	.052	33 43	.505				
OVERALL	35 Seasons	738-392	.653	333-239	.582				41.1

TENNESSEE	BASKETBALL
LINNLUULL	DHOILTDHEL

20-	WIN SEASONS - AG	CTIVE HEAD COACHES					
RANK	COACH	20-WIN SEASONS					
1	Mike Krzyzewski	36					
2	Jim Boeheim	34					
3	Bob Huggins	28					
4	John Calipari	25					
5	Bill Self	24					
6	Dana Altman	23					
7	Mark Few	22					
T-8	Rick Barnes	21					
T-8	Rick Pitino	21					
Division I only; through 2020-21 season							

DIVISION I WINS - ACTIVE HEAD COACH

	ISION I WINS - AC	TIVE HEAD COACHE	2
RANK	COACH	SCHOOL	WINS
1	Mike Krzyzewski	Duke	1,184
2	Jim Boeheim	Syracuse	990
3	Bob Huggins	West Virginia	842
4	Cliff Ellis	Coastal Carolina	807
5	John Calipari	Kentucky	756
6	Bill Self	Kansas	743
7	Rick Barnes	Tennessee	738
8	Dana Altman	Oregon	701
9	Rick Pitino	lona	673
T-10	Tom Izzo	Michigan State	657
T-10	Jim Larrañaga	Miami (Fla.)	656
12	Mark Few	Gonzaga	644
13	Tubby Smith	High Point	638
14	Jay Wright	Villanova	625

through Jan. 16

NCAA TOURNAMENTS - ACTIVE SEC COACHES

RANK	COACH	SCHOOL	BERTHS
1	Rick Barnes	Tennessee	25
2	John Calipari	Kentucky	18
3	Ben Howland	Mississippi St.	11
4	Bruce Pearl	Auburn	10
5	Tom Crean	Georgia	9
6	Buzz Williams	Texas A&M	8
7	Kermit Davis	Ole Miss	6
8	Frank Martin	South Carolina	5
T-9	Cuonzo Martin	Missouri	4
T-9	Eric Musselman	Arkansas	4
T-9	Nate Oats	Alabama	4
T-9	Will Wade	LSU	4
T-9	Michael White	Florida	4
14	Jerry Stackhouse	Vanderbilt	0
through	2020-21 season		

NCAA TOURNAMENT WINS - ACTIVE SEC COACHES

RANK	СОАСН	SCHOOL	WINS
1	John Calipari	Kentucky	46
2	Rick Barnes	Tennessee	24
3	Ben Howland	Mississippi State	19
4	Bruce Pearl	Auburn	15
5	Tom Crean	Georgia	11
T-6	Frank Martin	South Carolina	10
T-6	Buzz Williams	Texas A&M	10
8	Michael White	Florida	7
9	Eric Musselman	Arkansas	6
10	Nate Oats	Alabama	5
11	Cuonzo Martin	Missouri	4
12	Will Wade	LSU	3
13	Kermit Davis	Ole Miss	2
14	Jerry Stackhouse	Vanderbilt	0

through 2020-21 season

BARNES 16th ON DIVISION I WINS LIST

- In December of 2019, Rick Barnes became the 22nd all-
- time men's head coach to log 700 Division I victories. Barnes currently ranks 16th on the all-time Division I list with 738 wins.
- Barnes ranks seventh among active coaches (see chart on the left).

UNDER BARNES, VOLS ARE 82-29 AS AN AP-RANKED TEAM

• Tennessee has played 111 games as a ranked team (AP poll) under head coach Rick Barnes, and the Vols are 82-29 (.739) in those contests.

TOP SPOT: BARNES IS ONE OF SIX

- · Rick Barnes led Texas to the No. 1 ranking for two weeks in January 2010. He most recently guided Tennessee to four straight weeks at No. 1 in 2019.
- He is one of six coaches ever to lead multiple schools to a No. 1 ranking: John Calipari, Frank McGuire, Rick Pitino, Eddie Sutton and Roy Williams.

BARNES' COACHING TREE EXPANSIVE

· Rick Barnes has seen 12 of his assistant coaches move on to become head coaches in the Division I or professional ranks.

COACH	HEAD COACHING JOBS
Kim English	George Mason*
Dennis Felton	Western Kentucky, Georgia, Cleveland State
Fran Fraschilla	Manhattan, St. John's, New Mexico
Frank Haith	Miami (Fla.), Missouri, Tulsa*
Rob Lanier	Siena, Georgia State*
Ken McDonald	Western Kentucky, Austin Toros (NBGL)
Chris Ogden	Texas-Arlington
Desmond Oliver	ETSU*
Herb Sendek	Miami (Ohio), NC State, Arizona State
Larry Shyatt	Clemson, Wyoming
Ricky Stokes	Virginia Tech, East Carolina
Rodney Terry	Fresno State, UTEP

* current

TENNESSEE'S 2019 SWEET SIXTEEN PUT RICK BARNES IN RARE COMPANY

- Rick Barnes in 2019 became one of only a dozen head coaches ever to lead at least three different schools to an NCAA Tournament Round of 16 appearance (Clemson, Texas, Tennessee).
- The 12 coaches who have led at least three different schools to the Round of 16 are: Lon Kruger (did it with four schools), Barnes, Gene Bartow, John Calipari, Frank McGuire, Ralph Miller, Rick Pitino, Bruce Pearl, Bill Self, Eddie Sutton, Tubby Smith and Bruce Weber.



Keep up with the Vols on Twitter:

@J0nasAid00 - Jonas Aidoo, Forward @vbailey_ballisl - Victor Bailey Jr., Guard @KChandler 1 - Kennedy Chandler, Guard @qdiboundje - Quentin Diboundje, Guard @fulkerson_john - John Fulkerson, Forward @kgilbert799 - Kent Gilbert, Guard @RealGupaveli - Brandon Huntley-Hatfield, Forward @jjjames30 - Josiah-Jordan James, Guard @brockjancek - Brock Jancek, Forward @JahmaiM - Jahmai Mashack, Guard @olivier_rn - Olivier Nkamhoua, Forward @urosp34 - Uroš Plavšic, Forward @jtpowell241 - Justin Powell, Guard @isaiahsulack - Isaiah Sulack, Guard @HandjeTamba - Handje Tamba, Forward @Realzakaiz - Zakai Zeigler - Guard

See player bio pages for Instagram handles.



Here is a list of reporters who regularly cover the Tennessee basketball beat and tweet about the Vols:

@cdortch - Chris Dortch, Blue Ribbon @vincesports - Vince Ferrara, The Sports Animal @jimmyhyams - Jimmy Hyams, Sports Animal WNML @josh lane20 - Josh Lane, The Daily Beacon @volguest rob - Rob Lewis, Volguest.com @benmckee14 - Ben McKee, Volquest.com @troy_provost - Troy Provost-Heron, Maryville Daily Times @grantramey - Grant Ramey, GoVols247.com @wesrucker247 - Wes Rucker, GoVols247.com @wvltrick - Rick Russo, WVLT-TV @deacon schiele - David Schiele, WBIR-TV @rschump00 - Ryan Schumpert, RockyTopInsider.com @kellyannestitts - Kellyanne Stitts, WATE-TV @ethanstone23 - Ethan Stone, The Daily Beacon @teresamwalker - Teresa Walker, Associated Press @treywallace - Trey Wallace, Outkick.com @josh ward - Josh Ward, Sports Animal WNML @bymikewilson - Mike Wilson, Knoxville News Sentinel

BARNES vs. THE SEC

vs. Southeastern Conference: 123-79

All	Tenn	Тех	Clem	Prov	GMU
3-6	3-5	-	-	0-1	-
7-6	4-5	3-1	-	-	-
3-7	3-7	-	-	-	-
7-2	7-2	-	-	-	-
4-7	3-5	1-1	0-1	-	-
9-9	8-7	0-1	1-1	-	-
3-9	2-6	1-3	-	-	-
6-3	6-3	-	-	-	-
10-2	7-2	3-0	-	-	-
16-10	5-3	10-7	1-0	-	-
13-4	8-4	-	4-0	1-0	-
2-2	-	2-2	-	-	-
29-9	4-2	23-7	2-0	-	-
11-3	10-3	1-0	-	-	-
	3-6 7-6 3-7 7-2 4-7 9-9 3-9 6-3 10-2 16-10 13-4 2-2 29-9	3-6 3-5 7-6 4-5 3-7 3-7 7-2 7-2 4-7 3-5 9-9 8-7 3-9 2-6 6-3 6-3 10-2 7-2 16-10 5-3 13-4 8-4 2-2 - 29-9 4-2	3-6 3-5 - 7-6 4-5 3-1 3-7 3-7 - 7-2 7-2 - 4-7 3-5 1-1 9-9 8-7 0-1 3-9 2-6 1-3 6-3 6-3 - 10-2 7-2 3-0 16-10 5-3 10-7 13-4 8-4 - 2-2 - 2-2 29-9 4-2 23-7	3-6 3-5 - - 7-6 4-5 3-1 - 3-7 3-7 - - 7-2 7-2 - - 4-7 3-5 1-1 0-1 9-9 8-7 0-1 1-1 3-9 2-6 1-3 - 6-3 6-3 - - 10-2 7-2 3-0 - 16-10 5-3 10-7 1-0 13-4 8-4 - 4-0 2-2 - 2-2 - 29-9 4-2 23-7 2-0	3-6 3-5 - - 0-1 7-6 4-5 3-1 - - 3-7 3-7 - - - 7-2 7-2 - - - 4-7 3-5 1-1 0-1 - 9-9 8-7 0-1 1-1 - 3-9 2-6 1-3 - - 6-3 6-3 - - - 10-2 7-2 3-0 - - 10-2 7-2 3-0 - - 16-10 5-3 10-7 1-0 - 13-4 8-4 - 4-0 1-0 2-2 - 2-2 - - - 29-9 4-2 23-7 2-0 - -



ON THE BENCH



MICHAEL SCHWARTZ

Associate Head Coach • Texas, 1999 • Sixth season at Tennessee; played two years under Barnes at Texas and was a member of the 1999 Big 12 Championship team (then became a GA on Texas' staff). • In 2019, Schwartz earned feature placement on The Athletic's list of the nation's top 25 up-and-coming college basketball coaches.

• Since the 2017-18 campaign, Schwartz has served as Tennessee's "defensive coordinator."

• No stranger to the Southeast and East Coast, Schwartz spent six years on staff at Miami (Fla.) in the ACC.



JUSTIN GAINEY

- Assistant Coach NC State, 2000 • Gainey, who boasts 15 years of Division I coaching and administrative experience, is in first season on the Tennessee staff after joining the program in April 2021.
- Immediately prior to coming to Tennessee, Gainey spent the 2020-21 season as the associate head coach at Marquette; he also coached at Marquette from 2014-17.
- In between his stints in Milwaukee, Gainey was an assistant coach at Santa Clara in 2017-18 and Arizona from 2018-20.
- A native of High Point, North Carolina, was a standout point guard at NC State from 1996-2000 (giving some of Rick Barnes' Clemson squads fits).



ROD CLARK

- Assistant Coach Lindsey Wilson College (Ky.). 2015
- Clark, a young and energetic rising star in the profession at age 28, is in just his third season as a collegiate assistant in 2021-22 and his first at Tennessee. • A native of Kansas City, Missouri, Clark spent the 2020-21 season as an assistant coach at Austin Peay State University in Clarksville, Tennessee.
- His first stop as a collegiate coach came in the Horizon League as an assistant coach at the University of Illinois at Chicago in 2019-20.
- From 2017-19, Clark honed his coaching skills as the top assistant coach at Sunrise Christian Academy in Kansas—a national prep basketball powerhouse.



GARRETT MEDENWALD

- Director of Sports Performance Wisconsin-Whitewater, 2013
- Seventh season at Tennessee; he had three previous years of experience working alongside head coach Rick Barnes at Texas from 2012-15.
- As a football running back at UW-Whitewater, he helped lead the Warhawks to back-to-back national championships in 2010 and 2011.
- An elite powerlifter, Medenwald was a national qualifier in Olympic weightlifting and was a coach and co-founder of the UW-Whitewater Olympic Lifting Club.
- Native of Green Bay, Wisconsin (lifelong Green Bay Packers fan).



CHAD NEWMAN

- · 26th season with the Tennessee basketball program.
- Under his care, the Vols have advanced to postseason play 16 times, including 12 NCAA Tournament berths and six Sweet Sixteen appearances.
- 2009 Tennessee Athletic Trainer's Society (TATS) Athletic Trainer of the Year.
- Native of Chattanooga, Tennessee



BRYAN LENTZ

- Fourth season at Tennessee; is a North Carolina native.
- Had four previous years of experience as a member of Rick Barnes' basketball staff at Texas.
- His father, John Lentz, was a legendary head coach at Lenoir-Rhyne College in Hickory, N.C., and was Barnes' roommate during college.
- Spent the 2014-18 seasons as an assistant coach at Appalachian State University in Boone, N.C.

MARY-CARTER EGGERT

Director of Basketball Operations • Tennessee, 2011

Video Coordinator • Bowling Green, 2018

Director of Plaver Development • Lenoir-Rhvne, 2000

- A two-time Tennessee graduate, Eggert is in her seventh season working in the lead basketball operations role.
- One of very few women currently holding the role of director of basketball operations with a men's program at a major-conference school.
- Spent three years on UT's media relations staff, working closely with the Tennessee football program from 2012 to 2014.
- Native of Richmond, Virginia



LUKE SCHAPKER

- Schapker is in his fourth year with the Tennessee basketball program in 2021-22 after first joining the program as a graduate manager in 2018.
- He spent four years as a men's basketball student manager at Bowling Green State University in Ohio.
- Schapker was the head manager during the final three years of his four-year tenure with the BGSU program.
- He earned a master's degree in Sport Management from Tennessee in 2020.



KEN MCDONALD

Director of Student-Athlete Development • Providence, 1992

- The 2021-22 season marks McDonald's 11th season on staff with Rick Barnes and his third season on Barnes' staff at Tennessee.
- Their relationship dates to McDonald's collegiate playing career on Barnes' Providence teams from 1990-92.
- McDonald's career on the bench includes 27 years of extensive coaching experience at the collegiate, professional and international level.
- Was the head coach at Western Kentucky from 2008-12; also was head coach of the G League's Austin Spurs from 2013-17.



Athletic Trainer • Tennessee, 1994

0 Jonas Aidoo



SEASON/CAREER BESTS

POINTS

Season 2 (2x), last vs. USC Upstate (12/14/21) Career Same

REBOUNDS

Season 1 vs. Presbyterian (11/30/21) Career Same

ASSISTS

Season 1 vs. Presbyterian (11/30/21) Career Same

BLOCKS

Season -Career -

STEALS

Season 1 (2x), last vs. USC Upstate (12/14/21) Career Same

MINUTES

Season 4:30 vs. Presbyterian (11/30/21) Career Same

FIELD GOALS MADE

Season 1 vs. Presbyterian (11/30/21) Career Same

FIELD GOALS ATTEMPTED Season 1 (2x), last vs. Presbyterian (11/30/21) Career Same

3-PT. FIELD GOALS MADE

Season -Career -

3-PT. FIELD GOALS ATTEMPTED

Season -Career -

FREE THROWS MADE Season 2 vs. USC Upstate (12/14/21) Career Same

FREE THROWS ATTEMPTED Season 2 vs. USC Upstate (12/14/21) Career Same

CAREER STATS

2021-22

TOTAL

GP-GS	Min	Avg	FG-A	Pct	3FG-A	Pct	FT-A	Pct	Off-Def-Rebs	Avg	PF-FO	Ast	то	Blk	Stl	Pts
5-0	13	2.6	1-2	.500	0-0	.000	2-2	1.000	1-0-1	0.2	0-0	1	0	0	2	4
5-0	13	2.6	1-2	.500	0-0	.000	2-2	1.000	1-0-1	0.2	0-0	1	0	0	2	4

FR Forward | 6-11 | 234 | Journalism & Electronic Media Durham, North Carolina | Liberty Heights Athletic Institute

Last name pronounced: AY-doo

- Hit a pair of free throws and recorded a steal in three minutes of action against USC Upstate (12/14/21).
- Scored his first collegiate points with a dunk during Tennessee's win over Presbyterian (11/30/21), also recording an assist and rebound in five minutes of action.
- Made his Tennessee debut against ETSU (11/14/21), recording two minutes off the bench.
- Was sidelined multiple weeks in October with an illness.
- Boasts the longest wingspan on the team at 7'5.5", and his standing reach extends to 9'4", second-highest on the squad.
- Alters a lot of shots around the rim and is already one of the team's best rim protectors.
- Offensively, he has nice touch around the basket.
- Was rated as high as No. 21 nationally in the Class of 2021 by Rivals.com, and he was tabbed as the top prospect in the state of North Carolina by the 247sports.com composite.
- A growth spurt prior to his sophomore year added five inches to his frame.
- Enrolled at UT with more than 400,000 followers and close to nine million "likes" on TikTok (@jonasaidoo).

2021-22 GAME-BY-GAME STATS

OPPONENT	DATE	St	MIN	FG-FGA	РСТ	3FG-FGA	РСТ	FT-FTA	РСТ	OFF	DEF	тот	PF	Α	T/0	BLK	STL	PTS
UT Martin	11/9/21							DNP										
ETSU	11/14/21	-	2	0-0	.000	0-0	.000	0-0	.000	0	0	0	0	0	0	0	0	0
vs. Villanova	11/20/21	-	2	0-1	.000	0-0	.000	0-0	.000	0	0	0	0	0	0	0	0	0
vs. North Carolina	11/21/21	-	1	0-0	.000	0-0	.000	0-0	.000	0	0	0	0	0	0	0	0	0
Tennessee Tech	11/26/21							ILLNES	S									
Presbyterian	11/30/21	-	5	1-1	1.000	0-0	.000	0-0	.000	1	0	1	0	1	0	0	1	2
at Colorado	12/4/21							DNP										
vs. Texas Tech	12/7/21							DNP										
UNC Greensboro	12/11/21							INJ										
USC Upstate	12/14/21	-	3	0-0	.000	0-0	.000	2-2	1.000	0	0	0	0	0	0	0	1	2
Arizona	12/22/21							DNP										
at Alabama	12/29/21							DNP										
Ole Miss	1/5/22							DNP										
at LSU	1/8/22							DNP										
South Carolina	1/11/22							DNP										
at Kentucky	1/15/22							DNP										
at Vanderbilt	1/18/22																	
LSU	1/22/22																	
Florida	1/26/22																	
at Texas	1/29/22																	
Texas A&M	2/1/22																	
at South Carolina	2/5/22																	
at Miss. State	2/9/22																	
Vanderbilt	2/12/22																	
Kentucky	2/15/22																	
at Arkansas	2/19/22																	
at Missouri	2/22/22																	
Auburn	2/26/22																	
at Georgia	3/1/22																	
Arkansas	3/5/22																	

PRODUCTION TRACKER

	This Season
Scored 10+ Points	-
Scored 20+ Points	-
Had 10+ Rebounds	-
Led the Vols in Rebounding	-
Had 4+ Offensive Rebounds	-
Had a Double-Double	-
Had Multiple Assists	-
Had Multiple Steals	-
Had Multiple Blocks	-
Had a Positive Assist/TO Ratio) 1
Drew Multiple Charges	-



Avg

0.8

0.8

12 VICTOR BAILEY JR.



SEASON/CAREER BESTS

POINTS

Season 14 vs. Presbyterian (11/30/21) Career 29 vs. South Carolina (2/17/21)

REBOUNDS

Season 6 vs. Texas Tech (12/7/21) Career 7 vs. Alabama (1/2/21)

ASSISTS

Season 3 vs. UT Martin (11/9/21) Career 4(3x), last vs. South Carolina (2/17/21)

BLOCKS

Season 1 (2x), last vs. Texas Tech (12/7/21) Career 2 vs. Ball State (11/19/17)

STEALS

Season 3 vs. ETSU (11/14/21) Career 3 (4x), last vs. ETSU (11/14/21)

MINUTES

Season 23:11 vs. Villanova (11/20/21) Career 35:26 vs. Kentucky (2/20/21)

FIELD GOALS MADE

Season 4 (2x), last vs. Presbyterian (11/30/21) Career 9 vs. South Carolina (2/17/21)

FIELD GOALS ATTEMPTED

Season 8 (3x), last vs. USC Upstate (12/14/21) Career 18 vs. UCLA (1/10/19)

3-PT. FIELD GOALS MADE

Season 4 vs. Presbyterian (11/30/21) Career 7 (2x), last vs. South Carolina (2/17/21)

3-PT. FIELD GOALS ATTEMPTED

Season	8 vs. Presbyterian (11/30/21)	
Career	10 (2x), last vs. South Carolina (2/17/21)	

FREE THROWS MADE Season 2 (3x), last at LSU (1/8/22) Career 8 vs. Alabama (1/2/21)

FREE THROWS ATTEMPTED

Season 3 at LSU (1/8/22) Career 9 vs. Alabama (1/2/21)

CAREER STATS

	GP-GS	Min	Avg	FG-A	Pct	3FG-A	Pct	FT-A	Pct	Off-Def-Rebs	Avg	PF-FO	Ast	то	Blk	Stl	Pts	Avg
2017-18	36-0	597	16.6	81-194	.418	32-88	.364	47-54	.870	21-41-62	1.7	42-1	31	29	4	15	241	6.7
2018-19	37-8	708	19.1	92-223	.413	47-118	.398	41-45	.911	16-58-74	2.0	41-0	34	31	0	24	272	7.4
2019-20								REDSHIR	TED									
2020-21	27-12	666	24.7	97-241	.402	47-139	.338	53-64	.828	14-41-55	2.0	46-1	44	31	4	15	294	10.9
2021-22	16-4	209	13.1	23-75	.307	11-49	.224	7-10	.700	5-10-15	0.9	14-0	10	4	2	6	64	4.0
TOTAL	116-24	2180	18.8	293-733	.400	137-394	.348	148-173	.855	56-150-206	1.8	143-2	119	95	10	60	871	7.5

SR Guard | 6-4 | 182 | Political Science Austin, Texas | University of Oregon



- Completed his degree in Political Science in May of 2021.
- Is 129 points shy of scoring his 1,000th Division I point. He scored 513 points during his two seasons at Oregon.
- Scored seven points in 20 minutes off the bench in the SEC opener at Alabama (12/29/21).
- Shot 4-for-8 from beyond the arc against Presbyterian (11/30/21), scoring 14 points in 18 minutes.
- Scored nine points on 4-of-6 shooting while also tying a career high in steals with three vs. ETSU (11/14/21).
- Possesses extraordinary drive to become a "complete" player.
- Has vastly improved as an on-ball defender—described by coaches as "disruptive" on the ball.
- Averaged 24.7 minutes per game last season with 12 starts.
- Was Tennessee's third-leading scorer overall (10.9 ppg) and in SEC play (10.8 ppg) last season.
- Scored 15 or more points a team-high eight times last year and was UT's top scorer a team-high nine times. • Averaged a team-high 18.2 points over Tennessee's final five regular-season games, with 19 made 3-pointers during that span.

2021-22 GAME-BY-GAME STATS

OPPONENT	DATE	St	MIN	FG-FGA	РСТ	3FG-FGA	РСТ	FT-FTA	РСТ	OFF	DEF	тот	PF	Α	T/0	BLK	STL	PTS
UT Martin	11/9/21	-	17	2-8	.250	2-7	.286	0-0	.000	2	0	2	0	3	0	0	1	6
ETSU	11/14/21	-	21	4-6	.667	1-2	.500	0-0	.000	0	1	1	3	2	0	1	3	9
vs. Villanova	11/20/21	-	23	1-5	.200	0-4	.000.	0-0	.000	0	0	0	0	0	1	0	0	2
vs. North Carolina	11/21/21	-	6	1-4	.250	0-1	.000.	0-0	.000	0	1	1	0	0	0	0	1	2
Tennessee Tech	11/26/21	g	19	1-5	.200	0-3	.000.	0-0	.000	0	1	1	1	1	1	0	0	2
Presbyterian	11/30/21	g	18	4-8	.500	4-8	.500	2-2	1.000	0	0	0	0	1	1	0	0	14
at Colorado	12/4/21	g	14	0-0	.000	0-0	.000.	0-0	.000	0	0	0	1	0	0	0	0	0
vs. Texas Tech	12/7/21	g	20	1-6	.167	1-6	.167	0-1	.000	1	5	6	2	0	0	1	0	3
UNC Greensboro	12/11/21	-	14	2-6	.333	1-5	.200	0-0	.000	0	1	1	1	1	1	0	0	5
USC Upstate	12/14/21	-	10	3-8	.375	0-3	.000.	0-0	.000	0	1	1	1	0	0	0	0	6
Arizona	12/22/21	-	1	0-0	.000	0-0	.000.	0-0	.000	0	0	0	0	0	0	0	0	0
at Alabama	12/29/21	-	20	2-7	.286	1-4	.250	2-2	1.000	1	0	1	4	1	0	0	0	7
Ole Miss	1/5/22	-	2	0-3	.000	0-2	.000	0-0	.000	0	0	0	0	0	0	0	1	0
at LSU	1/8/22	-	8	0-2	.000	0-1	.000.	2-3	.667	0	0	0	0	0	0	0	0	2
South Carolina	1/11/22	-	8	2-5	.400	1-3	.333	1-2	.500	0	0	0	1	0	0	0	0	6
at Kentucky	1/15/22	-	8	0-2	.000	0-0	.000.	0-0	.000	1	0	1	0	1	0	0	0	0
at Vanderbilt	1/18/22																	
LSU	1/22/22																	
Florida	1/26/22																	
at Texas	1/29/22																	
Texas A&M	2/1/22																	
at South Carolina	2/5/22																	
at Miss. State	2/9/22																	
Vanderbilt	2/12/22																	
Kentucky	2/15/22																	
at Arkansas	2/19/22																	
at Missouri	2/22/22																	
Auburn	2/26/22																	
at Georgia	3/1/22																	
Arkansas	3/5/22																	

	Last Season	This Season	Career
Scored 10+ Points	13	1	38
Scored 20+ Points	2	-	4
Led the Vols in Scoring	9	-	9
Had 5+ Assists	-	-	-
Led the Vols in Assists	3	-	3
Had Multiple Steals	3	1	13
Had 3+ Steals	1	1	5
Made Multiple 3-Pointers	12	2	35
Made 4+ 3-Pointers	3	1	8
Had a Positive Assist/TO Ratio	14	3	39



1 KENNEDY CHANDLER



SEASON/CAREER BESTS

POINTS

Season 27 at Colorado (12/4/21) Career Same

REBOUNDS

Season 5 (4x), last vs. South Carolina (1/11/22) Career Same

ASSISTS

Season 10 vs. USC Upstate (12/14/21) Career Same

BLOCKS

Season 1(5x), last vs. Presbyterian (11/30/21) Career Same

STEALS

Season 7 vs. Presbyterian (11/30/21) Career Same

MINUTES

Season 39:01 vs. Texas Tech (12/7/21) Career Same

FIELD GOALS MADE

Season 13 at Colorado (12/4/21) Career Same

FIELD GOALS ATTEMPTED Season 20 at Colorado (12/4/21) Career Same

3-PT. FIELD GOALS MADE Season 4 vs. UT Martin (11/9/21) Career Same

3-PT. FIELD GOALS ATTEMPTED

Season 6 at Colorado (12/4/21) Career Same

FREE THROWS MADE Season 6 at LSU (1/8/22) Career Same

FREE THROWS ATTEMPTED

Season 10 at LSU (1/8/22) Career Same

CAREER STATS

FR Guard 6-0 171	Communication Studies
Memphis, Tennessee	Sunrise Christian Academy (Kan.)

- Has 15 steals in his last five games.
- Among Division I true freshmen, his 4.9 assists per game rank third and 2.3 steals per game rank second.
- Among all SEC players, ranks third in the conference in assists (4.9 apg) and third in steals (2.3 spg).
- In his SEC road debut, led the Vols with 19 points at #21 LSU (1/8/22), also contributing four steals and four rebounds.
- Recorded his first career double-double against USC Upstate (12/14/21) with a 15-point, 10-assist performance.
 Scored a career-high 27 points at Colorado (12/4/21) on 13-for-20 shooting in 36 minutes played. His 13 made field goals were the most by a Vol in a single game since Feb. 19, 2013.
- Tied the program record with seven steals against Presbyterian (11/30/21) with 15 points and seven assists.
- In Tennessee's win over #18 North Carolina at Mohegan Sun (11/21/21), scored 14 points, had a career-high eight assists and a career-high-tying five rebounds.
- Named SEC Freshman of the Week on Nov. 15 following his standout performances against UT Martin and ETSU.
- Uses change-of-pace and excellent vision to put tremendous pressure on the opposing defense.
- A consensus five-star prospect, he was rated by ESPN as the nation's top point guard in the Class of 2021.

2021-22 GAME-BY-GAME STATS

OPPONENT	DATE	St	MIN	FG-FGA	РСТ	3FG-FGA	РСТ	FT-FT/	РСТ	OFF	DEF	тот	PF	Α	T/0	BLK	STL	PTS
UT Martin	11/9/21	g	22	7-10	.700	4-4	1.000	2-2	1.000	1	0	1	0	4	3	0	0	20
ETSU	11/14/21	g	26	6-9	.667	2-3	.667	2-2	1.000	1	4	5	2	6	1	1	3	16
vs. Villanova	11/20/21	g	25	1-9	.111	0-2	.000	4-4	1.000	0	3	3	3	2	3	1	0	6
vs. North Carolina	11/21/21	g	32	6-13	.462	2-3	.667	0-0	.000	0	5	5	2	8	2	1	1	14
Tennessee Tech	11/26/21	g	34	6-13	.462	1-4	.250	2-2	1.000	0	2	2	0	4	4	1	5	15
Presbyterian	11/30/21	g	26	7-14	.500	1-4	.250	0-0	.000	0	1	1	1	7	0	1	7	15
at Colorado	12/4/21	g	36	13-20	.650	1-6	.167	0-2	.000	0	3	3	3	2	2	0	1	27
vs. Texas Tech	12/7/21	g	39	4-13	.308	1-5	.200	0-1	.000	1	2	3	4	5	5	0	0	9
UNC Greensboro	12/11/21	g	27	2-9	.222	1-4	.250	4-4	1.000	2	0	2	0	6	1	0	1	9
USC Upstate	12/14/21	g	25	6-11	.545	3-5	.600	0-1	.000	1	4	5	1	10	1	0	1	15
Arizona	12/22/21	g	34	2-14	.143	0-3	.000	4-6	.667	1	2	3	2	4	2	0	3	8
at Alabama	12/29/21							ILLNES	S									
Ole Miss	1/5/22	g	28	3-8	.375	0-4	.000	0-0	.000	0	2	2	2	7	5	0	4	6
at LSU	1/8/22	g	37	6-12	.500	1-3	.333	6-10	.600	1	3	4	3	3	6	0	4	19
South Carolina	1/11/22	g	25	2-7	.286	1-2	.500	3-8	.375	1	4	5	0	3	1	0	2	8
at Kentucky	1/15/22	g	30	7-11	.636	2-4	.500	1-4	.250	0	3	3	4	3	3	0	2	17
at Vanderbilt	1/18/22																	
LSU	1/22/22																	
Florida	1/26/22																	
at Texas	1/29/22																	
Texas A&M	2/1/22																	
at South Carolina	2/5/22																	
at Miss. State	2/9/22																	
Vanderbilt	2/12/22																	
Kentucky	2/15/22																	
at Arkansas	2/19/22																	
at Missouri	2/22/22																	
Auburn	2/26/22																	
at Georgia	3/1/22																	
Arkansas	3/5/22																	

	This Season
Scored 10+ Points	9
Scored 20+ Points	2
Led the Vols in Scoring	4
Made Multiple 3-Pointers	5
Had 5+ Rebounds	4
Had 5+ Assists	7
Had 10+ Assists	1
Led the Vols in Assists	10
Had Multiple Steals	8
Led the Vols in Steals	6
Had a Positive Assist/TO Ratio	9



	GP-GS	Min	Avg	FG-A	Pct	3FG-A	Pct	FT-A	Pct	Off-Def-Rebs	Avg	PF-FO	Ast	то	Blk	Stl	Pts	Avg
2021-22	15-15	446	29.7	78-173	.451	20-56	.357	28-46	.609	9-38-47	3.1	27-0	74	39	5	34	204	13.6
TOTAL	15-15	446	29.7	78-173	.451	20-56	.357	28-46	.609	9-38-47	3.1	27-0	74	39	5	34	204	13.6

3 QUENTIN DIBOUNDJE



SEASON/CAREER BESTS

POINTS

Season 4 vs. USC Upstate (12/14/21) Career Same

REBOUNDS

Season 3 vs. Presbyterian (11/30/21) Career Same

ASSISTS

Season 3 vs. USC Upstate (12/14/21) Career Same

BLOCKS

Season -Career -

STEALS

Season 2 vs. USC Upstate (12/14/21) Career Same

MINUTES

Season 10:57 vs. USC Upstate (12/14/21) Career Same

FIELD GOALS MADE

Season 1 (4x), last at Kentucky (1/15/22) Career Same

FIELD GOALS ATTEMPTED Season 2 (3x), last at Kentucky (1/15/22) Career Same

3-PT. FIELD GOALS MADE Season 1 vs. Presbyterian (11/30/21) Career Same

3-PT. FIELD GOALS ATTEMPTED

Season 1 (2x), last vs. Presbyterian (11/30/21) Career Same

FREE THROWS MADE Season 2 vs. USC Upstate (12/14/21) Career Same

FREE THROWS ATTEMPTED Season 4 vs. USC Upstate (12/14/21) Career Same

CAREER STATS

FR G	iuard	6-5	21	7	Business	Managem	nent
Mont	pellier,	France)	Mc	onteverde	Academy	(Fla.)

- Scored two points and grabbed two rebounds in his SEC debut at Kentucky (1/15/22).
- In a season-high 11 minutes against USC Upstate (12/14/21), scored a season-high four points and had three assists.
- Scored three points—including two off of a one-handed putback dunk—against UNC Greensboro (12/11/21).
- Scored his first collegiate points with a 3-pointer and also grabbed three rebounds against Presbyterian (11/30/21).
- Made his Tennessee debut against UT Martin, playing four minutes off of the bench (11/9/21).
- Strong, athletic guard with a scoring mindset.
- Still adjusting from the international game, as he only moved to the United States in August of 2020.
 Signed with Tennessee after spending the 2020-21 season on the "prep national" roster at Monteverde Academy
- Center for Basketball Development in Florida. • One of 16 players selected to participate in the French Basketball Federation's U18 team camp, which took
- place in January of 2020 at INSEP. • Tennessee's second all-time men's basketball student-athlete from France, following in the footsteps of Yves
- Pons (2018-21); the 2020 SEC Defensive Player of the Year, Pons is under contract with the Memphis Grizzlies.

2021-22 GAME-BY-GAME STATS

OPPONENT	DATE	St	MIN	FG-FGA	РСТ	3FG-FGA	РСТ	FT-FTA	РСТ	OFF	DEF	тот	PF	Α	T/O	BLK	STL	PTS
UT Martin	11/9/21	-	4	0-1	.000	0-1	.000	0-0	.000	0	0	0	0	0	0	0	0	0
ETSU	11/14/21	-	2	0-2	.000	0-0	.000	0-0	.000	0	1	1	0	0	0	0	0	0
vs. Villanova	11/20/21							DNP										
vs. North Carolina	11/21/21							DNP										
Tennessee Tech	11/26/21							DNP										
Presbyterian	11/30/21	-	6	1-1	1.000	1-1	1.000	0-0	.000	0	3	3	0	1	0	0	0	3
at Colorado	12/4/21							DNP										
vs. Texas Tech	12/7/21							DNP										
UNC Greensboro	12/11/21	-	5	1-2	.500	0-1	.000	1-2	.500	1	0	1	0	0	0	0	0	3
USC Upstate	12/14/21	-	11	1-1	1.000	0-0	.000	2-4	.500	0	1	1	0	3	0	0	2	4
Arizona	12/22/21							DNP										
at Alabama	12/29/21							DNP										
Ole Miss	1/5/22							DNP										
at LSU	1/8/22							DNP										
South Carolina	1/11/22							DNP										
at Kentucky	1/15/22	-	4	1-2	.500	0-0	.000	0-0	.000	1	1	2	0	0	0	0	0	2
at Vanderbilt	1/18/22																	
LSU	1/22/22																	
Florida	1/26/22																	
at Texas	1/29/22																	
Texas A&M	2/1/22																	
at South Carolina	2/5/22																	
at Miss. State	2/9/22																	
Vanderbilt	2/12/22																	
Kentucky	2/15/22																	
at Arkansas	2/19/22																	
at Missouri	2/22/22																	
Auburn	2/26/22																	
at Georgia	3/1/22																	
Arkansas	3/5/22																	

This Season
-
-
-
-
-
-
-
-
-
-
2



	GP-GS	Min	Avg	FG-A	Pct	3FG-A	Pct	FT-A	Pct	Off-Def-Rebs	Avg	PF-FO	Ast	то	Blk	Stl	Pts	Avg
2021-22	6-0	32	5.3	4-9	.444	1-3	.333	3-6	.500	2-6-8	1.3	0-0	4	0	0	2	12	2.0
TOTAL	6-0	32	5.3	4-9	.444	1-3	.333	3-6	.500	2-6-8	1.3	0-0	4	0	0	2	12	2.0

10 JOHN FULKERSON



SEASON/CAREER BESTS

POINTS

Season 24 vs. Arizona (12/22/21) Career 27 at Kentucky (3/3/20)

REBOUNDS

Season 10 (3x), last vs. Arizona (12/22/21) Career 12 (2x), last vs. Cincinnati (12/12/20)

ASSISTS

Season 6 vs. North Carolina (11/21/21) Career Same

BLOCKS

Season 5 vs. Texas Tech (12/7/21) Career 5 (2x), last vs. Texas Tech (12/7/21)

STEALS

Season 2 vs. USC Upstate (12/14/21) Career 4 at Cincinnati (12/18/19)

MINUTES

Season 35:45 vs. Texas Tech (12/7/21) Career 39 at Kentucky (3/3/20)

FIELD GOALS MADE

Season 8 vs. Arizona (12/22/21) Career 10 (2x), last at Kentucky (3/3/20)

FIELD GOALS ATTEMPTED

Season 13 vs. Arizona (12/22/21) Career 15 (2x), last at Kentucky (3/3/20)

3-PT. FIELD GOALS MADE

Season -Career 1 vs. Florida (2/29/20)

3-PT. FIELD GOALS ATTEMPTED

Season -Career 1 (5x), last vs. Florida (3/7/21)

FREE THROWS MADE Season 8 vs. Arizona (12/22/21) Career 10 vs. Kentucky (2/8/20)

FREE THROWS ATTEMPTED

Season 12 vs. Arizona (12/22/21) Career 14 at South Carolina (2/15/20)

CAREER STATS

	GP-GS	Min	Avg	FG-A	Pct	3FG-A	Pct	FT-A	Pct	Off-Def-Rebs	Avq	PF-FO	Ast	то	Blk	Stl	Pts	Avg
2016-17	10-6	160	16.0	17-30	.567	0-0	.000	13-20	.650	14-32-46	4.6	23-0	10	8	9	11	47	4.7
2017-18	30-1	279	9.3	18-42	.429	0-0	.000	16-22	.727	18-31-49	1.6	36-0	16	22	9	16	52	1.7
2018-19	36-0	434	12.1	42-72	.583	0-0	.000	29-45	.644	39-56-95	2.6	67-0	24	21	25	18	113	3.1
2019-20	31-31	936	30.2	156-255	.612	1-2	.500	113-151	.748	64-119-183	5.9	94-2	39	57	27	33	426	13.7
2020-21	25-24	661	26.4	89-169	.527	0-3	.000	59-79	.747	39-99-138	5.5	48-0	42	33	15	13	237	9.5
2021-22	14-14	340	24.3	46-86	.535	0-1	.000	25-36	.694	35-43-78	5.6	19-0	28	21	18	5	117	8.4
TOTAL	146-76	2810	19.2	368-654	.563	1-6	.167	255-353	.722	209-380-589	4.0	287-2	159	162	103	96	992	6.8

SU-SR Forward | 6-9 | 219 | Agricultural Leadership, Education & Communication Kingsport, Tennessee | The Christ School (N.C.)

- Completed his degree in Recreation & Sport Management in May 2020.
- Has played in a school-record 146 career games and is eight points shy of 1,000.
- Ranks seventh in the SEC in offensive rebounding (2.5 orpg) and sixth in blocks per game (1.3).
 Scored 24 points, grabbed 10 rebounds and drew 13 fouls during the win over #6 Arizona (12/22/21)—notching
- Scored 24 points, grabbed to rebounds and drew 15 rous during the win over #0 Anzona (12/22/21)—notching his second double-double of the season. Earned SEC Player of the Week honors for his performance.
 Recorded his sixth career double-double against Texas Tech (12/7/21) with 10 points and 10 rebounds, also
- Recorded his sixth career double-double against lexas lech (12/1/21) with 10 points and 10 rebounds, also adding a career-high-tying five blocks.
- Shot 6-for-7 from the field and scored 13 points while dishing out a career-high six assists during UT's win over North Carolina (11/21/21).
- Ranks in the top 10 among active SEC players in rebounds (9th/589) and blocks (5th/103).
- Using a portion of his NIL earnings to donate \$1 to the Tennessee Fund for every point the Vols score this season.
- Currently owns the sixth-best career field-goal percentage in school history, at .563 (minimum 500 attempts).
- Has benefited from new NIL legislation perhaps more than any other Tennessee student-athlete.

2021-22 GAME-BY-GAME STATS

OPPONENT	DATE	St	MIN	FG-FGA	PCT	3FG-FGA	PCT	FT-FTA	PCT	OFF	DEF	тот	PF	Α	T/O	BLK	STL	PTS
UT Martin	11/9/21							INJ										
ETSU	11/14/21	f	22	2-6	.333	0-0	.000	2-2	1.000	4	6	10	0	3	1	2	0	6
vs. Villanova	11/20/21	f	22	2-2	1.000	0-0	.000	0-1	.000	2	2	4	1	0	3	1	0	4
vs. North Carolina	11/21/21	f	27	6-7	.857	0-0	.000	1-1	1.000	2	3	5	1	6	2	1	0	13
Tennessee Tech	11/26/21	f	27	5-9	.556	0-0	.000	4-4	1.000	4	2	6	1	2	1	1	0	14
Presbyterian	11/30/21	f	24	1-2	.500	0-0	.000	2-2	1.000	3	2	5	0	4	0	0	0	4
at Colorado	12/4/21	f	31	4-10	.400	0-0	.000	2-2	1.000	1	5	6	2	2	1	2	1	10
vs. Texas Tech	12/7/21	f	36	4-9	.444	0-0	.000	2-4	.500	4	6	10	2	2	2	5	0	10
UNC Greensboro	12/11/21	f	20	1-3	.333	0-0	.000	0-0	.000	2	2	4	1	1	2	3	1	2
USC Upstate	12/14/21	f	18	6-7	.857	0-0	.000	0-0	.000	5	1	6	2	3	0	0	2	12
Arizona	12/22/21	f	30	8-13	.615	0-0	.000	8-12	.667	5	5	10	2	2	2	1	0	24
at Alabama	12/29/21							ILLNES:	S									
Ole Miss	1/5/22	f	18	2-7	.286	0-0	.000	1-2	.500	0	0	0	3	0	3	0	0	5
at LSU	1/8/22	f	17	0-0	.000	0-0	.000	3-6	.500	2	3	5	1	1	1	0	1	3
South Carolina	1/11/22	f	28	5-8	.625	0-0	.000	0-0	.000	1	6	7	3	0	0	2	0	10
at Kentucky	1/15/22	f	20	0-2	.000	0-0	.000	0-0	.000	0	0	0	0	2	3	0	0	0
at Vanderbilt	1/18/22																	
LSU	1/22/22																	
	1/26/22																	
at Texas	1/29/22																	
Texas A&M	2/1/22																	
at South Carolina	2/5/22																	
at Miss. State	2/9/22																	
Vanderbilt	2/12/22																	
Kentucky	2/15/22																	
at Arkansas	2/19/22																	
at Missouri	2/22/22																	
Auburn	2/26/22																	
at Georgia	3/1/22																	
Arkansas	3/5/22																	

	Last Season	This Season	Career
Scored 10+ Points	14	7	48
Led the Vols in Scoring	4	2	19
Had 5+ Rebounds	16	10	56
Had 10+ Rebounds	1	3	8
Led the Vols in Rebounds	8	4	27
Had a Double-Double	1	2	7
Had Multiple Assists	10	9	44
Had Multiple Steals	3	1	25
Had Multiple Blocks	3	5	21
Led the Vols in Blocks	5	5	28
Had a Positive Assist/TO Ratio) 12	6	45



21 KENT GILBERT



SEASON/CAREER BESTS

POINTS

Season 3 vs. USC Upstate (12/14/21) Career Same

REBOUNDS

Season 1 vs. USC Upstate (12/14/21) Career Same

ASSISTS

Season -

Career -

BLOCKS

Season -Career -

STEALS

Season 1 vs. USC Upstate (12/14/21) Career Same

MINUTES

Season 3:12 vs. USC Upstate (12/14/21) Career Same

FIELD GOALS MADE

Season 1 vs. USC Upstate (12/14/21) Career Same

FIELD GOALS ATTEMPTED Season 1 (2x), last vs. USC Upstate (12/14/21) Career Same

3-PT. FIELD GOALS MADE Season 1 vs. USC Upstate (12/14/21) Career Same

3-PT. FIELD GOALS ATTEMPTED Season 1 (2x), last vs. USC Upstate (12/14/21) Career Same

FREE THROWS MADE Season -Career -

FREE THROWS ATTEMPTED Season -Career -

CAREER STATS

	GP-GS	Min	Avg	FG-A	Pct	3FG-A	Pct	FT-A	Pct	Off-Def-Rebs	Avg	PF-FO	Ast	то	Blk	Stl	Pts	Avg
2020-21	1-0	3	3.0	0-0	.000	0-0	.000	0-0	.000	0-0-0	0.0	0-0	0	0	0	0	0	0.0
2021-22	4-0	7	1.8	1-2	.500	1-2	.500	0-0	.000	0-1-1	0.3	1-0	0	1	0	1	3	0.8
TOTAL	5-0	10	2.0	1-2	.500	1-2	.500	0-0	.000	0-1-1	0.2	1-0	0	1	0	1	3	0.6

SO Guard | 6-1 | 175 | Recreation & Sport Management Greenville, North Carolina | D.H. Conley High School

- Scored his first career points on a deep 3-pointer against USC Upstate (12/14/21).
- Made his third appearance of the season with one minute against UNC Greensboro (12/11/21).
- Logged a season-high two minutes against Presbyterian (11/30/21).
- Saw one minute of action off the bench against ETSU (11/14/21).
- Logged four minutes in Tennessee's exhibition win over Lenoir-Rhyne (10/30/21).
- Sophomore walk-on is no stranger to the UT basketball program, as his father, current East Carolina AD Jon Gilbert, was the executive senior associate AD and the men's basketball administrator at Tennessee when Rick Barnes was hired.
- Completed a fall semester practicum with local non-profit Emerald Youth Foundation in 2020.
- Graduated from D.H. Conley High School in Greenville, North Carolina.
- Attended Christian Academy of Knoxville (CAK) as a high school freshman before moving to Hattiesburg, Mississippi.
- Refers to super senior John Fulkerson as "Uncle."

2021-22 GAME-BY-GAME STATS

OPPONENT	DATE	St	MIN	FG-FGA	РСТ	3FG-FGA	РСТ	FT-FTA	РСТ	OFF	DEF	тот	PF	Α	T/O	BLK	STL	PTS
UT Martin	11/9/21							DNP										
ETSU	11/14/21	-	1	0-0	.000	0-0	.000	0-0	.000	0	0	0	0	0	1	0	0	0
vs. Villanova	11/20/21							DNP										
vs. North Carolina	11/21/21							DNP										
Tennessee Tech	11/26/21							DNP										
Presbyterian	11/30/21	-	2	0-1	.000	0-1	.000	0-0	.000	0	0	0	0	0	0	0	0	0
at Colorado	12/4/21							DNP										
vs. Texas Tech	12/7/21							DNP										
UNC Greensboro	12/11/21	-	1	0-0	.000	0-0	.000	0-0	.000	0	0	0	1	0	0	0	0	0
USC Upstate	12/14/21	-	3	1-1	1.000	1-1	1.000	0-0	.000	0	1	1	0	0	0	0	1	3
Arizona	12/22/21							DNP										
at Alabama	12/29/21							DNP										
Ole Miss	1/5/22							DNP										
at LSU	1/8/22							DNP										
South Carolina	1/11/22							DNP										
at Kentucky	1/15/22							DNP										
at Vanderbilt	1/18/22																	
LSU	1/22/22																	
Florida	1/26/22																	
at Texas	1/29/22																	
Texas A&M	2/1/22																	
at South Carolina	2/5/22																	
at Miss. State	2/9/22																	
Vanderbilt	2/12/22																	
Kentucky	2/15/22																	
at Arkansas	2/19/22																	
at Missouri	2/22/22																	
Auburn	2/26/22																	
at Georgia	3/1/22																	
Arkansas	3/5/22																	



2 BRANDON HUNTLEY-HATFIELD

FR Forward | 6-10 | 246 | Recreation & Sport Management Clarksville, Tennessee | Scotland Campus Prep (Pa.)



SEASON/CAREER BESTS

POINTS

Season 12 (2x), last vs. UNC Greensboro (12/11/21) Career Same

REBOUNDS

Season 8 vs. USC Upstate (12/14/21) Career Same

ASSISTS

Season 2 vs. Tennessee Tech (11/26/21) Career Same

BLOCKS

Season 2 (2x), last vs. Tennessee Tech (11/26/21) Career Same

STEALS

Season 3 vs. UT Martin (11/9/21) Career Same

MINUTES

Season 22:53 vs. North Carolina (11/21/21) Career Same

FIELD GOALS MADE

Season 6 (2x), last vs. UNC Greensboro (12/11/21) Career Same

FIELD GOALS ATTEMPTED Season 10 vs. UNC Greensboro (12/11/21) Career Same

3-PT. FIELD GOALS MADE Season 1 vs. UT Martin (11/9/21) Career Same

3-PT. FIELD GOALS ATTEMPTED

Season 1 (6x), last at Kentucky (1/15/22) Career Same

FREE THROWS MADE Season 3 (2x), last at Kentucky (1/15/22) Career Same

FREE THROWS ATTEMPTED Season 4 (2x), last at Kentucky (1/15/22) Career Same

CAREER STATS

	GP-GS	Min	Avg	FG-A	Pct	3FG-A	Pct	FT-A	Pct	Off-Def-Rebs	Avg	PF-FO	Ast	то	Blk	Stl	Pts	Avg
2021-22	16-0	187	11.7	33-62	.532	1-6	.167	7-11	.636	17-28-45	2.8	11-0	4	11	8	8	74	4.6
TOTAL	16-0	187	11.7	33-62	.532	1-6	.167	7-11	.636	17-28-45	2.8	11-0	4	11	8	8	74	4.6

- In 10 minutes at Kentucky (1/15/22), scored 11 points on 4-for-5 shooting and grabbed three rebounds.
- Scored eight points and had a pair of rebounds in 16 minutes at Alabama in the SEC opener (12/29/21).
- Grabbed a career-high eight rebounds and scored six points against USC Upstate (12/14/21).
- Tied his career high with 12 points against UNC Greensboro, shooting 6-for-10 from the field (12/11/21). • Had his first double-digit scoring outing against Tennessee Tech (11/26/21), scoring 12 points on 6-for-7 shooting.
- In a career-high 23 minutes off the bench against North Carolina (11/21/21), scored six points and grabbed five rebounds.
- Blessed with a great frame for a freshman—his wingspan covers 7'2.75"—and is highly skilled.
- On April 15, 2021, he announced his reclassification from the Class of 2022 to the Class of 2021.
- Grew up in Clarksville but graduated from Scotland Campus Prep in Scotland, Pennsylvania.
- Before his reclassification, he was rated by ESPN as the nation's fourth-best overall prospect in the Class of 2022; he then landed at No. 19 on ESPN's Class of 2021 ratings.
- Played his AAU ball with the BMaze Elite program, founded by former Tennessee point guard Bobby Maze (2008-10). • Enrolled as a 17-year-old and turned 18 on Aug. 6.

2021-22 GAME-BY-GAME STATS

OPPONENT	DATE	St	MIN	FG-FGA	РСТ	3FG-FGA	РСТ	FT-FTA	РСТ	OFF	DEF	тот	PF	Α	т/о	BLK	STL	PTS
UT Martin	11/9/21	-	20	3-5	.600	1-1	1.000	0-0	.000	3	3	6	1	0	1	2	3	7
ETSU	11/14/21	-	15	0-4	.000	0-0	.000	3-4	.750	3	3	6	1	0	1	0	0	3
vs. Villanova	11/20/21	-	12	1-1	1.000	0-0	.000	0-1	.000	0	2	2	0	0	0	0	0	2
vs. North Carolina	11/21/21	-	23	3-7	.429	0-0	.000	0-0	.000	2	3	5	2	0	1	1	1	6
Tennessee Tech	11/26/21	-	19	6-7	.857	0-0	.000	0-0	.000	2	2	4	1	2	2	2	1	12
Presbyterian	11/30/21	-	14	3-5	.600	0-0	.000	0-0	.000	0	2	2	1	0	0	0	0	6
at Colorado	12/4/21	-	8	0-2	.000	0-1	.000	0-0	.000	0	3	3	2	0	0	0	0	0
vs. Texas Tech	12/7/21	-	4	0-0	.000	0-0	.000	1-2	.500	0	1	1	0	0	0	0	0	1
UNC Greensboro	12/11/21	-	16	6-10	.600	0-1	.000	0-0	.000	2	0	2	0	0	0	1	1	12
USC Upstate	12/14/21	-	19	3-7	.429	0-1	.000	0-0	.000	3	5	8	2	1	1	0	1	6
Arizona	12/22/21	-	2	0-0	.000	0-0	.000	0-0	.000	0	0	0	0	0	0	0	0	0
at Alabama	12/29/21	-	16	4-7	.571	0-1	.000	0-0	.000	0	2	2	0	0	2	1	0	8
Ole Miss	1/5/22	-	3	0-1	.000	0-0	.000	0-0	.000	0	1	1	0	0	2	0	1	0
at LSU	1/8/22	-	3	0-0	.000	0-0	.000	0-0	.000	0	0	0	0	0	0	1	0	0
South Carolina	1/11/22	-	3	0-1	.000	0-0	.000	0-0	.000	0	0	0	0	0	0	0	0	0
at Kentucky	1/15/22	-	10	4-5	.800	0-1	.000	3-4	.750	2	1	3	1	1	1	0	0	11
at Vanderbilt	1/18/22																	
LSU	1/22/22																	
Florida	1/26/22																	
at Texas	1/29/22																	
Texas A&M	2/1/22																	
at South Carolina	2/5/22																	
at Miss. State	2/9/22																	
Vanderbilt	2/12/22																	
Kentucky	2/15/22																	
at Arkansas	2/19/22																	
at Missouri	2/22/22																	
Auburn	2/26/22		-									-				-		
at Georgia	3/1/22																	
Arkansas	3/5/22																	

	This Season
Scored 10+ Points	3
Scored 20+ Points	-
Had 10+ Rebounds	-
Led the Vols in Rebounding	1
Had 4+ Offensive Rebounds	-
Had a Double-Double	-
Had Multiple Assists	1
Had Multiple Steals	1
Had Multiple Blocks	2
Had a Positive Assist/TO Ratio	-
Drew Multiple Charges	-



30 Josiah-Jordan James



SEASON/CAREER BESTS

POINTS

Season 12 (2x), last vs. Arizona (12/22/21) Career 18 vs. Georgia (2/10/21)

REBOUNDS

Season 12 vs. South Carolina (1/11/22) Career 13 (2x), last vs. Oregon State (3/19/21)

ASSISTS

Season 2 (3x), last vs. South Carolina (1/11/22) Career 6 (3x), last vs. Florida (2/29/20)

BLOCKS

Season 4 (2x), last at Colorado (12/4/21) Career Same

STEALS

Season 5 vs. UT Martin (11/9/21) Career Same

MINUTES

Season 35:21 vs. Ole Miss (1/5/22) Career 39:53 vs. Florida (2/29/20)

FIELD GOALS MADE

Season 5 vs. Arizona (12/22/21) Career 6 (2x), last vs. Arkansas (1/6/21)

FIELD GOALS ATTEMPTED Season 12 vs. Texas Tech (12/7/21) Career 12 (2x), last vs. Texas Tech (12/7/21)

3-PT. FIELD GOALS MADE Season 4 vs. UNC Greensboro (12/11/21) Career Same

3-PT. FIELD GOALS ATTEMPTED

Season 8 vs. Texas Tech (12/7/21) Career Same

 FREE THROWS MADE

 Season 4 vs. ETSU (11/14/21)

 Career 6 (2x), last vs. Georgia (2/10/21)

FREE THROWS ATTEMPTED

Season 4 (2x), last vs. South Carolina (1/11/22) Career 7 vs. Georgia (2/10/21)

CAREER STATS

	GP-GS	Min	Avg	FG-A	Pct	3FG-A	Pct	FT-A	Pct	Off-Def-Rebs	Avg	PF-FO	Ast	то	Blk	Stl	Pts
2019-20	27-26	806	29.9	68-184	.370	29-79	.367	35-45	.778	28-121-149	5.5	68-3	79	68	23	23	200
2020-21	25-17	674	27.0	69-177	.390	28-91	.308	35-45	.778	51-111-162	6.5	55-2	51	30	25	36	201
2021-22	13-11	358	27.5	31-96	.323	19-72	.264	10-14	.714	19-58-77	5.9	33-1	15	15	16	21	91
TOTAL	65-54	1838	28.3	168-457	.368	76-242	.314	80-104	.769	98-290-388	6.0	156-6	145	113	64	80	492

JR Guard | 6-6 | 214 | Communication Studies Charleston, South Carolina | Porter-Gaud School

- Leads the team in rebounds per game (5.9) and third on the team in steals per game (1.6).
- Made three 3-pointers and scored 11 points while also grabbing four rebounds at Kentucky (1/15/22).
- Recorded his second career double-double with 11 points and 12 rebounds against South Carolina (1/11/22).
- In a then-season-high 32 minutes against #6 Arizona (12/22/21), scored 12 points and had five rebounds.
 Made four 3-pointers against UNC Greensboro (12/11/21), scoring 12 points.
- In his first game back after missing three games due to injury, scored five points, was a team-high +22 in 26 minutes
- of action and also posted team highs in rebounds (9) and blocks (4) at Colorado (12/4/21).
- On an off shooting night, set career highs in blocks (4) and steals (5) in the season-opener vs. UT Martin (11/9/21).
 Everyone (coaches and teammates) has confidence when the ball is in his hands.
- Knows every position on the floor, and can effectively step in and play one through four—mismatch nightmare.
 At 6'6" tall, he boasts a wingspan of 6'11.75".
- Switched his jersey number from No. 5 to No. 30 during the offseason.
- Attended the same high school as current NBA players Khris Middleton (Bucks) and Aaron Nesmith (Celtics).

2021-22 GAME-BY-GAME STATS

DATE	St	MIN	FG-FGA	РСТ	3FG-FGA	PCT	FT-FT/	A PCT	OFF	DEF	тот	PF	Α	T/O	BLK	STL	PTS
11/9/21	g	27	1-8	.125	0-5	.000	0-2	.000	4	1	5	0	1	1	4	5	2
11/14/21	g	21	2-6	.333	1-4	.250	4-4	1.000	1	5	6	2	2	2	0	2	9
11/20/21	g	27	1-8	.125	0-6	.000	0-0	.000	1	4	5	3	1	2	0	1	2
a 11/21/21							INJ										
11/26/21							INJ										
11/30/21							INJ										
12/4/21	-	26	2-3	.667	1-2	.500	0-0	.000	1	8	9	3	1	0	4	2	5
12/7/21	-	30	2-12	.167	1-8	.125	2-2	1.000	1	8	9	4	0	0	0	3	7
12/11/21	g	23	4-7	.571	4-7	.571	0-0	.000	1	3	4	3	2	1	0	1	12
12/14/21	g	14	1-5	.200	1-5	.200	1-2	.500	0	4	4	0	1	0	2	1	4
12/22/21	g	32	5-11	.455	2-6	.333	0-0	.000	3	2	5	2	1	3	2	2	12
12/29/21	g	34	1-8	.125	1-7	.143	0-0	.000	0	3	3	2	1	0	0	1	3
1/5/22	g	35	4-7	.571	2-5	.400	0-0	.000	2	6	8	4	1	1	0	1	10
1/8/22	g	27	1-8	.125	1-8	.125	0-0	.000	0	3	3	2	1	1	1	1	3
1/11/22	g	33	3-6	.500	2-4	.500	3-4	.750	4	8	12	3	2	1	1	1	11
1/15/22	g	29	4-8	.500	3-6	.500	0-0	.000	1	3	4	5	1	3	2	0	11
1/18/22																	
1/22/22																	
1/26/22																	
1/29/22																	
2/1/22																	
2/5/22																	
2/9/22																	
2/12/22																	
2/15/22																	
2/19/22																	
2/22/22																	
2/26/22																	
3/1/22																	
3/5/22																	
	II/9/21 II/14/21 II/20/21 II/20/21 II/20/21 II/20/21 II/20/21 IZ/4/21 I2/1/21 I2/1/21 I2/1/21 I2/1/21 I2/22/21 I2/2/221 I/2/22 I/5/22 I/15/22 I/15/22 I/26/22 I/26/22 2/22/22 2/26/22 2/1/22 2/1/22 2/1/22 2/1/22 2/1/22 2/1/22 2/1/22 2/1/22 2/1/22 2/1/22 2/1/22 2/1/22 2/1/22 2/1/22 2/1/22 2/1/22 2/1/22 2/1/22 2/1/22 2/2/2/22 2/2/2/22 2/2/2/22 2/2/2/22 2/2/2/22 2/2/2/2	III/9/21 g III/14/21 g II/20/21 g II/20/21 g II/20/21 g II/20/21 g II/20/21 g I2/1/21 - 12/1/21 g 12/1/21 g 12/2/22 g 12/2/22 g 1/5/22 g 1/1/22 g 1/15/22 g 1/26/22 g 1/1/22 g 1/26/22 g 1/26/22 g 1/26/22 g 1/26/22 g 2/1/22 g 2/1/22 g<	III/9/21 g 27 II/1/20/21 g 21 II/20/21 g 27 II/26/21 - 26 II/26/21 - 26 II/26/21 - 26 I2/1/21 - 30 12/1/21 g 32 12/1/21 g 32 12/1/21 g 32 12/1/21 g 32 12/1/22 g 32 12/1/21 g 32 12/1/22 g 32 12/1/22 g 32 12/1/22 g 33 1/15/22 g 33 1/15/22 g 2 2/1/22 - - 2/1/22 - - 2/1/22 - - 2/15/22 - - 2/15/22 - - 2/15/22 - - 2/15/22 -	III/9/21 g 27 1-8 II/1/21 g 21 2-6 II/20/21 g 27 1-8 II/21/21 - 26 2-3 II/26/21 - 26 2-3 II/21/21 - 30 2-12 I2/4/21 - 26 2-3 I2/1/21 - 30 2-12 I2/1/21 - 30 2-12 I2/1/21 - 30 2-12 I2/1/21 - 30 2-12 I2/1/21 g 33 4-7 I2/1/21 g 32 5-11 I2/2/221 g 33 3-6 1/1/22 g 33 3-6 1/1/22 g 33 3-6 1/1/22 g 33 3-6 1/18/22 - - - 1/26/22 - - - 1/26/22 - - - 1/26/22 - - - 1/26/22 - - - 2/1/202 - - - 2/1/202 - - - 2/1/202 -	11/9/21 g 27 1-8 .125 11/1/2(2) g 27 1-8 .125 11/2(2) - 26 2-3 .667 12/1/21 - 26 2-3 .667 12/1/21 - 30 2-12 .167 12/1/21 g 23 4-7 .571 12/1/21 g 32 5-11 .455 12/1/21 g 32 5-11 .455 12/1/21 g 32 4-7 .571 12/1/21 g 32 5-11 .455 12/22/21 g 32 4-7 .571 12/1/22 g 33 3-6 .500 1/1/22 g 33 3-6 .500 1/1/22 g 33 3-6 .500 1/18/22	11/9/21 g 27 1-8 .125 0-5 11/1/21 g 21 2-6 .333 1-4 11/20/21 g 27 1-8 .125 0-6 11/21/21 - 1-8 .125 0-6 11/26/21 - 26 2-3 .667 1-2 12/4/21 - 26 2-3 .667 1-2 12/1/21 - 30 2-12 .167 1-8 12/1/21 g 23 4-7 .571 4-7 12/1/21 g 23 4-7 .571 4-7 12/1/21 g 32 5-11 .455 2-6 12/22/21 g 32 5-11 .455 2-6 12/22/21 g 32 5-11 .455 2-6 12/29/21 g 33 3-6 .500 2-4 1/1/22 g 33 3-6 .500 2-4 1/1/22 g 33 3-6 .500 3-6 1/18/22 r - - - - 1/26/22 r - - - - 2/12/22 r	11/9/21 g 27 1-8 1.25 0-5 000 11/1/21 g 21 2-6 .333 1-4 .250 11/20/21 g 27 1-8 .125 0-6 .000 11/20/21 g 27 1-8 .125 0-6 .000 11/20/21 g 27 1-8 .125 0-6 .000 11/21/21 1-8 .125 0-6 .000 11/21/21 .26 2-3 .667 1-2 .500 12/1/21 - 30 2-12 .167 1-8 .125 12/1/21 - 30 2-12 .167 1-8 .125 12/1/21 g 23 4-7 .571 4-7 .571 12/1/21 g 32 5-11 .455 2-6 .333 12/22/21 g 32 5-11 .455 2-6 .333 12/5/22 g 33 3-6 .500 2-4 .500 1/8/22 g 33 3-6 .500 2-4 .500 1/1/22 g 33 3-6 .500 2-4 .50	11/9/21 g 27 1-8 .125 0-5 .000 0-2 11/1/21 g 21 2-6 .333 1-4 .250 4-4 11/20/21 g 27 1-8 .125 0-6 .000 0-0 11/21/21 INJ INJ INJ INJ INJ 11/26/21 INJ INJ INJ INJ 11/26/21 - 26 2-3 .667 1-2 .500 0-0 12/1/21 - 26 2-3 .667 1-2 .500 0-0 12/1/21 - 30 2-12 .167 1-8 .125 2-2 12/1/21 g 23 4-7 .571 4-7 .571 0-0 12/1/21 g 32 5-11 .455 2-6 .333 0-0 12/1/22 g 32 5-11 .455 2-6 .333 0-0 12/22/21 g 33 3-6 .500 2-4 .500 3-4 1/1/22	11/9/21 g 27 1-8 .125 .0-5 .000 0-2 .000 11/1/21 g 21 2-6 .333 1-4 .250 4-4 1.000 11/20/21 g 27 1-8 .125 0-6 .000 0-0 .000 11/20/21 g 27 1-8 .125 0-6 .000 0-0 .000 11/21/21 1-8 .125 0-6 .000 0-0 .000 11/26/21 26 2-3 .667 1-2 .500 0-0 .000 12/1/21 - 30 2-12 .167 1-8 .125 2-2 1.000 12/1/21 g 23 4-7 .571 4-7 .571 0-0 .000 12/1/21 g 34 1-8 .125 1-7 .143 0-0 .000 12/22/21 g 32 5-11 .455 2-6 .333 0-0 .000 1/8/22 g 27 1-8	11/9/21 g 27 1-8 .125 0-5 .000 0-2 .000 4 11/1/21 g 21 2-6 .333 1-4 .250 4-4 1.000 1 11/20/21 g 27 1-8 .125 0-6 .000 0-0 .000 1 11/20/21 g 27 1-8 .125 0-6 .000 0-0 .000 1 11/26/21 1-8 .125 0-6 .000 0-0 .000 1 11/2/121 26 2-3 .667 1-2 .500 0-0 .000 1 12/1/21 - 26 2-3 .667 1-2 .500 0-0 .000 1 12/1/21 g 30 2-12 .167 1-8 .125 2-2 1.000 1 12/1/21 g 32 4-7 .571 4-7 .571 0-0 .000 2 12/22/21 g 34 1-8 .125 1-7 .143	11/9/21 g 27 1-8 125 0-5 .000 0-2 .000 4 1 11/1/4/21 g 21 2-6 .333 1-4 .250 4-4 1.000 1 5 11/20/21 g 27 1-8 .125 0-6 .000 0-0 .000 1 4 11/21/21 INJ INJ INJ INJ INJ 11/26/21 INJ INJ INJ INJ INJ 11/21/21 - 26 2-3 .667 1-2 .500 0-0 .000 1 8 12/1/21 - 30 2-12 .167 1-8 .125 2-2 1.000 1 8 12/1/21 g 33 4-7 .571 4-7 .571 0-0 .000 3 2 12/1/21 g 34 1-8 .125 .200 1-2 .500 0 4 8 12/1/22 g 35 4-7 .571 2-5 .400 0-0	11/9/21 g 27 1-8 .125 0-0 0-2 .000 4 1 5 11/14/21 g 21 2-6 .333 1-4 .250 4-4 1.000 1 5 6 11/20/21 g 27 1-8 .125 0-6 .000 0-0 .000 1 4 5 11/20/21 g 27 1-8 .125 0-6 .000 0-0 .000 1 4 5 11/20/21 g 27 1-8 .125 0-6 .000 0-0 .000 1 8 9 11/21/21 - 26 2-3 .667 1-2 .500 0-0 .000 1 8 9 12/1/21 30 2-12 .167 1-8 .125 2-2 1.000 1 8 9 12/11/21 g 34 1-5 .200 1-5 .200 1-2 .500 3 3 3 3 3 3 3 3 3	11/9/21 g 27 1-8 .125 0-5 .000 0-2 .000 4 1 5 0 11/1/4/21 g 21 2-6 .333 1-4 .250 4-4 1.000 1 5 6 2 11/20/21 g 27 1-8 .125 0-6 .000 0-0 .000 1 4 5 3 11/20/21 g 27 1-8 .125 0-6 .000 0-0 .000 1 4 5 3 11/2h/21 - 26 2-3 .667 1-2 .500 0-0 .000 1 8 9 4 12/1/21 - 30 2-12 .167 1-8 .125 2-2 1.000 1 8 9 4 12/1/21 g 30 2-12 .167 1-8 .125 .200 1-2 .500 0 4 0 12/22/21 3 3 3 2 2 5 2 12/22/21 17 1.4	11/9/21 g 27 1-8 .125 0-5 .000 0-2 .000 4 1 5 0 1 11/1/4/21 g 21 2-6 .333 1-4 .250 4-4 1.000 1 5 6 2 2 11/20/21 g 27 1-8 .125 0-6 .000 0-0 .000 1 4 5 3 1 11/20/21 g 27 1-8 .125 0-6 .000 0-0 .000 1 4 5 3 1 11/26/21 INJ INJ INJ INJ INJ INJ I/1/21/21 30 2-12 .167 1-8 .125 2-2 1.000 1 8 9 3 1 12/1/21 g 23 4-7 .571 4-7 .571 0-0 .000 1 3 4 3 2 12/1/21 g 34 18 .125 1-6 .333 0-0 .0000 3 3 2<	11/9/21 g 2.7 1-8 1.25 0.00 02 0.00 1 5 6 2 2 2 11/1/4/21 g 2.1 2.6 .333 1-4 .250 4.4 1.000 1 5 6 2 2 2 2 11/20/21 g 2.7 1-8 .125 0.6 .000 0.00 1 4 5 3 1 2 11/20/21 g 2.7 1-8 .125 0.6 .000 0.0 1 4 5 3 1 2 11/2/21 - 2.6 2.3 .667 1-2 .500 0.0 .000 1 8 9 3 1 0 12/1/21 - 3.0 2.12 .167 1-8 .125 2.2 1.000 1 3 4 3 2 1 1 12/1/21 g 3.4 -7 .571 4-7 .571 0.0 .000 1 3 4 1 1	11/9/21 g 27 1-8 .125 0-5 .000 0-2 .000 1 5 6 2 2 2 0 11/1/4/21 g 27 1-8 .125 0-6 .000 0-0 .000 1 4 5 3 1 2 0 11/20/21 g 27 1-8 .125 0-6 .000 0-0 .000 1 4 5 3 1 2 0 11/20/21 g 27 1-8 .125 0-6 .000 0-0 .000 1 4 5 3 1 0 4 11/2/21 .26 2-3 .667 1-2 .500 0-0 .000 1 8 9 3 1 0 4 12/1/21 g 32 4-7 .571 4-7 .571 0-0 .000 1 3 4 0 0 0 0 1 1 0 1 1 1 0 1 1 1 <t< td=""><td>11/9/21 g 27 1-8 1.25 0-5 0.00 0-2 0.00 4 1 5 0 1 1 4 5 11/14/21 g 21 2-6 333 1-4 .250 4-4 1000 1 5 6 2 2 2 0 2 11/20/21 g 27 1-8 .125 0-6 .000 0-0 .000 1 4 5 3 1 2 0 1 11/20/21 g 27 1-8 .125 0-6 .000 0-0 .000 1 4 5 3 1 0 4 2 0 1 11/2 1 1 1 1 4 5 3 1 0 1</td></t<>	11/9/21 g 27 1-8 1.25 0-5 0.00 0-2 0.00 4 1 5 0 1 1 4 5 11/14/21 g 21 2-6 333 1-4 .250 4-4 1000 1 5 6 2 2 2 0 2 11/20/21 g 27 1-8 .125 0-6 .000 0-0 .000 1 4 5 3 1 2 0 1 11/20/21 g 27 1-8 .125 0-6 .000 0-0 .000 1 4 5 3 1 0 4 2 0 1 11/2 1 1 1 1 4 5 3 1 0 1

PRODUCTION TRACKER

	Last Season	This Season	Career
Scored 10+ Points	9	5	24
Scored 15+ Points	3	-	5
Led the Vols in Scoring	1	1	3
Led the Vols in Rebounding	13	5	18
Led the Vols in Assists	1	-	11
Had a Double-Double	1	1	2
Had 3+ Steals	6	2	9
Led the Vols in Steals	9	3	18
Made Multiple 3-Pointers	9	5	22
Had a Positive Assist/TO Ratio	12	5	30
Had Multiple Dunks	-	1	1



Avg

7.4

8.0

70

7.6

35 BROCK JANCEK



SEASON/CAREER BESTS

POINTS

Season 2 (2x), last vs. Presbyterian (11/30/21) Career Same

REBOUNDS

Season 3 vs. ETSU (11/14/21) Career Same

ASSISTS

Season 1 vs. Presbyterian (11/30/21) Career Same

BLOCKS

Season 2 vs. Presbyterian (11/30/21) Career Same

STEALS

Season -Career -

MINUTES

Season 3:33 vs. Presbyterian (11/30/21) Career Same

FIELD GOALS MADE

Season 1 vs. Presbyterian (11/30/21) Career Same

FIELD GOALS ATTEMPTED Season 2 (2x), last vs. Presbyterian (11/30/21) Career Same

3-PT. FIELD GOALS MADE Season -

Career -

3-PT. FIELD GOALS ATTEMPTED Season -

Career -

FREE THROWS MADESeason2 vs. ETSU (11/14/21)CareerSame

FREE THROWS ATTEMPTED Season 2 (2x), last vs. USC Upstate (12/14/21) Career Same

CAREER STATS

SR Forward | 6-8 | 228 | Civil Engineering Knoxville, Tennessee | Knoxville Catholic High School

- Recorded a block and made a free throw in three minutes against USC Upstate (12/14/21).
- Made his first field goal as a Vol and blocked a pair of shots in a career-high four minutes against Presbyterian (11/26/21).
 Scored his first points as a Vol by hitting a pair of free throws against ETSU (11/14/21) in addition to grabbing three offensive rebounds.
- Walk-on forward has seen action in 16 games during his career.
- Graduated from Knoxville Catholic High School, where he earned TSWA All-State honors as a senior after averaging 21.0 points and eight rebounds per game.
- His father, John Jancek, was the Tennessee football program's defensive coordinator from 2013-15 and held that same title at Colorado State in 2018 and 2019; he is now a football quality control analyst at Georgia.
- His *younger* brother, Jack, is a former high school quarterback who is a redshirt freshman receiver on the Volunteers football team.
- His older brother, Zac, was a quarterback on the Tennessee football team and completed his eligibility in 2018.

2021-22 GAME-BY-GAME STATS

OPPONENT	DATE	St	MIN	FG-FGA	РСТ	3FG-FGA	РСТ	FT-FTA	PCT	OFF	DEF	тот	PF	Α	T/O	BLK	STL	PTS
UT Martin	11/9/21	-	0	0-0	.000	0-0	.000	0-0	.000	0	0	0	0	0	0	0	0	0
ETSU	11/14/21	-	2	0-2	.000	0-0	.000	2-2	1.000	3	0	3	0	0	0	0	0	2
vs. Villanova	11/20/21							DNP										
vs. North Carolina	11/21/21							DNP										
Tennessee Tech	11/26/21							DNP										
Presbyterian	11/30/21	-	4	1-2	.500	0-0	.000	0-0	.000	0	0	0	0	1	1	2	0	2
at Colorado	12/4/21							DNP										
vs. Texas Tech	12/7/21							DNP										
UNC Greensboro	12/11/21							INJ										
USC Upstate	12/14/21	-	3	0-0	.000	0-0	.000	1-2	.500	0	0	0	1	0	1	1	0	1
Arizona	12/22/21							DNP										
at Alabama	12/29/21							DNP										
Ole Miss	1/5/22							DNP										
at LSU	1/8/22							DNP										
South Carolina	1/11/22							DNP										
at Kentucky	1/15/22							DNP										
at Vanderbilt	1/18/22																	
LSU	1/22/22																	
Florida	1/26/22																	
at Texas	1/29/22																	
Texas A&M	2/1/22																	
at South Carolina	2/5/22																	
at Miss. State	2/9/22																	
Vanderbilt	2/12/22																	
Kentucky	2/15/22																	
at Arkansas	2/19/22																	
at Missouri	2/22/22																	
Auburn	2/26/22																	
at Georgia	3/1/22																	
Arkansas	3/5/22																	



	GP-GS	Min	Avq	FG-A	Pct	3FG-A	Pct	FT-A	Pct	Off-Def-Rebs	Avq	PF-FO	Ast	то	Blk	Stl	Pts	Avq
2018-19	6-0	9	1.5	0-3	.000	0-0	.000	0-0	.000	0-2-2	0.3	0-0	0	0	1	0	0	0.0
2019-20	5-0	7	1.4	0-2	.000	0-0	.000	0-0	.000	1-0-1	0.2	0-0	0	0	0	0	0	0.0
2020-21	1-0	3	3.0	0-0	.000	0-0	.000	0-0	.000	0-0-0	0.0	0-0	0	0	0	0	0	0.0
2021-22	4-0	9	2.3	1-4	.250	0-0	.000	3-4	.750	3-0-3	0.8	1-0	1	2	3	0	5	1.3
TOTAL	16-0	28	1.8	1-9	.111	0-0	.000	3-4	.750	4-2-6	0.4	1-0	1	2	4	0	5	0.3

15 Jahmai Mashack



SEASON/CAREER BESTS

POINTS

Season 3 (2x), last vs. USC Upstate (12/14/21) Career Same

REBOUNDS

Season 5 vs. UT Martin (11/9/21) Career Same

ASSISTS

Season 2 (2x), last at Kentucky (1/15/22) Career Same

BLOCKS

Season 1 vs. Villanova (11/20/21) Career Same

STEALS

Season 2 (3x), last at Alabama (12/29/21) Career Same

MINUTES

Season 13:47 vs. USC Upstate (12/14/21) Career Same

FIELD GOALS MADE

Season 1 (4x), last vs. USC Upstate (12/14/21) Career Same

FIELD GOALS ATTEMPTED Season 2 (5x), last at LSU (1/8/22) Career Same

3-PT. FIELD GOALS MADE Season 1 vs. UNC Greensboro (12/11/21) Career Same

3-PT. FIELD GOALS ATTEMPTED

Season 2 vs. UNC Greensboro (12/11/21) Career Same

FREE THROWS MADE Season 1 (2x), last vs. USC Upstate (12/14/21) Career Same

FREE THROWS ATTEMPTED

Season 4 vs. Presbyterian (11/30/21) Career Same

CAREER STATS

FR Guard | 6-4 | 196 | Psychology Fontana, California | Etiwanda High School

O OJMASH.21

Played nine minutes at Kentucky (1/15/22), dishing out two assists and also recording one rebound and one assist.

Name pronounced: juh-MY MAY-shack

- Scored two points in six minutes off the bench at LSU (1/8/22).
- Grabbed three offensive rebounds in just six minutes against Ole Miss (1/5/22).
- Had two steals in four first-half minutes at Alabama (12/29/21).
- In a season-high 14 minutes against USC Upstate (12/14/21), scored three points and had two steals.
- Made his first collegiate 3-pointer vs. UNC Greensboro (12/11/21), scoring three points and also recording two steals.
- Pulled down five rebounds in just seven minutes of action in his Vol debut against UT Martin (11/9/21).
- A fierce competitor, he plays with great physicality for a true freshman.
- Takes great pride in playing intense, smothering defense. Among Tennessee's guards, he is the best offensive rebounder.
 Enrolled at UT in late-June so he could finish his senior high school season; the state of California moved its 2020-21 season to the spring as a result of the COVID-19 pandemic.
- Rated as high as No. 50 among nationwide prospects in the Class of 2021 by Rivals.com.
- Was rated by ESPN as a four-star, top-80 prospect (fourth-rated prospect in the state of California).

2021-22 GAME-BY-GAME STATS

OPPONENT	DATE	St	MIN	FG-FGA		3FG-FGA		FT-FTA			DEF		PF	Α	т/о	BLK		PTS
UT Martin	11/9/21	-	7	1-2	.500	0-1	.000	0-0	.000	2	3	5	0	1	0	0	0	2
ETSU	11/14/21	-	3	0-1	.000	0-0	.000	0-0	.000	1	0	1	1	2	0	0	0	0
vs. Villanova	11/20/21	-	5	1-2	.500	0-0	.000	0-0	.000	2	0	2	1	1	0	1	0	2
vs. North Carolina	11/21/21							DNP										
Tennessee Tech	11/26/21	-	6	0-1	.000	0-0	.000	0-0	.000	0	1	1	0	0	1	0	1	0
Presbyterian	11/30/21	-	7	0-0	.000	0-0	.000	1-4	.250	1	0	1	0	0	0	0	1	1
at Colorado	12/4/21							DNP										
vs. Texas Tech	12/7/21	-	0+	0-0	.000	0-0	.000	0-0	.000	0	0	0	0	0	0	0	0	0
UNC Greensboro	12/11/21	-	8	1-2	.500	1-2	.500	0-0	.000	0	0	0	1	1	0	0	2	3
USC Upstate	12/14/21	-	14	1-2	.500	0-0	.000	1-2	.500	0	1	1	4	1	1	0	2	3
Arizona	12/22/21							DNP										
at Alabama	12/29/21	-	4	0-0	.000	0-0	.000	0-0	.000	0	0	0	0	0	0	0	2	0
Ole Miss	1/5/22	-	6	0-0	.000	0-0	.000	0-0	.000	3	0	3	1	0	1	0	0	0
at LSU	1/8/22	-	6	1-2	.500	0-0	.000	0-0	.000	0	0	0	3	0	0	0	0	2
South Carolina	1/11/22	-	2	0-0	.000	0-0	.000	0-0	.000	0	0	0	2	0	0	0	1	0
at Kentucky	1/15/22	-	9	0-1	.000	0-0	.000	0-0	.000	0	1	1	2	2	1	0	1	0
at Vanderbilt	1/18/22																	
LSU	1/22/22																	
Florida	1/26/22																	
at Texas	1/29/22																	
Texas A&M	2/1/22																	
at South Carolina	2/5/22																	
at Miss. State	2/9/22																	
Vanderbilt	2/12/22													-			-	
Kentucky	2/15/22																	
at Arkansas	2/19/22																	
at Missouri	2/22/22																	
Auburn	2/26/22																	
at Georgia	3/1/22																	
Arkansas	3/5/22																	
	7.4 -																	

This Season
-
-
-
-
1
2
-
-
3
-
o 3



	GP-GS	Min	Avg	FG-A	Pct	3FG-A	Pct	FT-A	Pct	Off-Def-Rebs	Avg	PF-FO	Ast	то	Blk	Stl	Pts	Avg
2021-22	13-0	77	5.9	5-13	.385	1-3	.333	2-6	.333	9-6-15	1.2	15-0	8	4	1	10	13	1.0
TOTAL	13-0	77	5.9	5-13	.385	1-3	.333	2-6	.333	9-6-15	1.2	15-0	8	4	1	10	13	1.0

13 OLIVIER NKAMHOUA



SEASON/CAREER BESTS

POINTS

Season 23 vs. ETSU (11/14/21) Career Same

REBOUNDS

Season 14 vs. UT Martin (11/9/21) Career Same

ASSISTS

Season 3 (2x), last vs. Ole Miss (1/5/22) Career Same

BLOCKS

Season 3 vs. Arizona (12/22/21) Career 3 (2x), last vs. Arizona (12/22/21)

STEALS

Season 2 vs. UT Martin (11/9/21) Career 3 vs. Tennessee Tech (12/18/20)

MINUTES

Season 32:39 at Alabama (12/29/21) Career Same

FIELD GOALS MADE

Season 9 (2x), last vs. USC Upstate (12/14/21) Career Same

FIELD GOALS ATTEMPTED Season 17 at Alabama (12/29/21) Career Same

3-PT. FIELD GOALS MADE Season 2 (3x), last vs. USC Upstate (12/14/21) Career Same

3-PT. FIELD GOALS ATTEMPTED

Season 4 at Alabama (12/29/21) Career Same

FREE THROWS MADE Season 5 at LSU (1/8/22) Career 6 vs. Arkansas (2/11/20)

FREE THROWS ATTEMPTED Season 6 at LSU (1/8/22)

Career 8 vs. Arkansas (2/11/20)

CAREER STATS

JR Forward | 6-8 | 232 | Business Management Helsinki, Finland | Bishop Walsh School (Md.)

Name pronounced: OH-liv-ee-AY KAHM-wuh

- Tennessee's second-leading rebounder (5.6 rpg) and shot blocker (1.2 bpg), as well as third-leading scorer (9.1 ppg).
- Is talented as a scorer, but he helps the team most when his focus spans beyond offense.
- Scored 13 points—including five in overtime—on 5-for-7 shooting during the win over Ole Miss (1/5/22), also
 dishing a career-high-tying three assists.
- Scored 15 points and grabbed nine rebounds at Alabama (12/29/21)—both career-highs against SEC competition.
 Was a perfect 8-for-8 from the field—including 2-for-2 from 3-point range—vs. Tennessee Tech (11/26/21), scoring 18 points. It marks the most field goals made without a miss by any SEC player this season.
- In just 17 minutes against #18 North Carolina (11/21/21), scored seven points, had six rebounds and three assists.
- Scored a career-high 23 points on 9-of-14 shooting (2-for-2 from deep), also adding eight boards vs. ETSU (11/14/21).
- Owns an impressive 7'1.25" wingspan for his height.
- Over the summer, he traveled to Okinawa, Japan, with the Finnish National Team in July to compete in preparatory national matches against Belgium, Hungary and Japan; the experience positions Nkamhoua to participate with Finland as the nation aims to qualify for the 2024 Olympics.

2021-22 GAME-BY-GAME STATS

OPPONENT	DATE	St	MIN	FG-FGA	РСТ	3FG-FGA	РСТ	FT-FTA	РСТ	OFF	DEF	тот	PF	Α	T/O	BLK	STL	PTS
UT Martin	11/9/21	f	27	4-10	.400	1-3	.333	2-2	1.000	5	9	14	5	1	1	2	2	11
ETSU	11/14/21	f	24	9-14	.643	2-2	1.000	3-4	.750	2	6	8	0	1	1	0	1	23
vs. Villanova	11/20/21	f	27	0-2	.000	0-0	.000	0-0	.000	2	4	6	3	1	2	0	0	0
vs. North Carolina	11/21/21	f	17	3-6	.500	1-1	1.000	0-0	.000	1	5	6	5	3	3	1	1	7
Tennessee Tech	11/26/21	f	29	8-8	1.000	2-2	1.000	0-0	.000	1	3	4	2	1	1	1	0	18
Presbyterian	11/30/21	f	18	1-2	.500	0-0	.000	0-0	.000	1	2	3	1	1	3	2	1	2
at Colorado	12/4/21	f	13	1-5	.200	0-2	.000	1-3	.333	2	3	5	1	0	1	2	1	3
vs. Texas Tech	12/7/21	f	14	1-3	.333	0-0	.000	0-0	.000	1	2	3	1	1	0	2	0	2
UNC Greensboro	12/11/21	f	18	3-6	.500	1-3	.333	0-0	.000	1	2	3	1	0	0	0	1	7
USC Upstate	12/14/21	f	21	9-10	.900	2-2	1.000	1-1	1.000	3	5	8	1	1	1	1	0	21
Arizona	12/22/21	f	20	1-5	.200	0-0	.000	0-0	.000	2	5	7	3	1	4	3	1	2
at Alabama	12/29/21	f	32	6-17	.353	1-4	.250	2-2	1.000	4	5	9	1	1	0	1	0	15
Ole Miss	1/5/22	f	30	5-7	.714	1-1	1.000	2-3	.667	1	1	2	1	3	1	1	0	13
at LSU	1/8/22	f	31	2-6	.333	0-2	.000	5-6	.833	2	5	7	3	2	2	2	1	9
South Carolina	1/11/22	f	10	2-5	.400	0-0	.000	2-4	.500	1	3	4	4	1	3	0	0	6
at Kentucky	1/15/22	f	16	3-4	.750	0-0	.000	0-0	.000	0	0	0	0	1	3	1	0	6
at Vanderbilt	1/18/22																	
LSU	1/22/22																	
Florida	1/26/22																	
at Texas	1/29/22																	
Texas A&M	2/1/22																	
at South Carolina	2/5/22																	
at Miss. State	2/9/22																	
Vanderbilt	2/12/22																	
Kentucky	2/15/22																	
at Arkansas	2/19/22																	
at Missouri	2/22/22																	
Auburn	2/26/22																	
at Georgia	3/1/22																	
Arkansas	3/5/22																	

	Last Season	This Season	Career
Scored 5+ Points	4	11	23
Scored 10+ Points	-	6	9
Led the Vols in Scoring	-	4	4
Had 5+ Rebounds	-	9	16
Had 10+ Rebounds	-	1	3
Led the Vols in Rebounding	-	5	7
Had a Double-Double	-	1	2
Had Multiple Steals	1	1	2
Had Multiple Blocks	-	6	10
Had Multiple Dunks	1	2	4



	GP-GS	Min	Avg	FG-A	Pct	3FG-A	Pct	FT-A	Pct	Off-Def-Rebs	Avg	PF-FO	Ast	то	Blk	Stl	Pts	Avg
2019-20	30-0	343	11.4	39-70	.557	1-5	.200	19-31	.613	33-58-91	3.0	47-0	10	31	15	4	98	3.3
2020-21	24-0	172	7.2	26-46	.565	0-0	.000	4-9	.444	12-20-32	1.3	25-0	4	6	6	6	56	2.3
2021-22	16-16	347	21.7	58-110	.527	11-22	.500	18-25	.720	29-60-89	5.6	32-2	19	26	19	9	145	9.1
TOTAL	70-16	862	12.3	123-226	.544	12-27	.444	41-65	.631	74-138-212	3.0	104-2	33	63	40	19	299	4.3

33 uroš plavšić



SEASON/CAREER BESTS

POINTS

Season 12 at LSU (1/8/22) Career 16 at Mississippi State (2/1/20)

REBOUNDS

Season 9 at Alabama (12/29/21) Career Same

ASSISTS

Season2 (2x), last vs. Presbyterian (11/30/21)Career2 (3x), last vs. Presbyterian (11/30/21)

BLOCKS

Season 1 vs. UT Martin (11/9/21) Career 1 (4x), last vs. UT Martin (11/9/21)

STEALS

Season 1(4x), last vs. South Carolina (1/11/22) Career 1(8x), last vs. South Carolina (1/11/22)

MINUTES

Season 19:23 at Alabama (12/29/21) Career 26:37 at Mississippi State (2/1/20)

FIELD GOALS MADE

Season 5 at LSU (1/8/22) Career 6 at Mississippi State (2/1/20)

FIELD GOALS ATTEMPTED

Season 8 at LSU (1/8/22) Career 12 at Mississippi State (2/1/20)

3-PT. FIELD GOALS MADE

Season -Career -

3-PT. FIELD GOALS ATTEMPTED

Season 1 vs. North Carolina (11/21/21) Career Same

FREE THROWS MADE

Season 6 at Alabama (12/29/21) Career Same

FREE THROWS ATTEMPTED

Season 8 at Alabama (12/29/21) Career Same

CAREER STATS

	GP-GS	Min	Avg	FG-A	Pct	3FG-A	Pct	FT-A	Pct	Off-Def-Rebs	Avg	PF-FO	Ast	то	Blk	Stl	Pts	Avg
2019-20	16-3	117	7.3	16-38	.421	0-0	.000	10-15	.667	8-7-15	0.9	25-0	3	9	0	3	42	2.6
2020-21	16-1	71	4.4	7-15	.467	0-0	.000	4-10	.400	10-7-17	1.1	5-0	5	2	3	1	18	1.1
2021-22	16-2	184	11.5	25-45	.556	0-1	.000	9-19	.474	21-25-46	2.9	25-0	7	15	1	4	59	3.7
TOTAL	48-6	372	7.8	48-98	.490	0-1	.000	23-44	.523	39-39-78	1.6	55-0	15	26	4	8	119	2.5

JR Forward | 7-0 | 251 | Recreation & Sport Management Ivanjica, Serbia | Arizona State University

- Leads the team in field goal percentage (.556).
- Surpassed his minutes total from the 2020-21 season (71) in just eight games this season.
- In 16 minutes off the bench, scored a season-high 12 points at LSU (1/8/22) on 5-for-8 shooting, also pulling down seven rebounds.
- Started the SEC opener at Alabama (12/29/21), scoring six points and grabbing a career-high nine rebounds.
- Scored seven points against USC Upstate (12/14/21), also grabbing three rebounds.
- Has good feel as a passer; keeps the offense flowing and creates opportunities for the guards.
- His standing reach of 9'4.75" is the highest on the team; his 7'4" wingspan is second-longest on the squad.
 Arizona State transfer was inactive for UT's first 15 games of the 2019-20 season before he was finally ruled
- eligible by the NCAA's Committee for Legislative Relief on Jan. 14, 2020, and went on to appear in 16 games during his redshirt freshman season.
- Just the sixth 7-footer in program history and the first since Steve Hamer (1992-96).
- Has competed against fellow Serbian and NBA All-Star Nikola Jokić, as well as Croatian NBA center Ivica Zubac.

2021-22 GAME-BY-GAME STATS

OPPONENT	DATE	St	MIN	FG-FGA	РСТ	3FG-FGA	РСТ	FT-FTA	РСТ	OFF	DEF	тот	PF	Α	T/0	BLK	STL	PTS
UT Martin	11/9/21	f	16	3-6	.500	0-0	.000	0-1	.000	1	0	1	3	1	1	1	0	6
ETSU	11/14/21	-	7	2-2	1.000	0-0	.000	0-0	.000	0	0	0	1	0	0	0	0	4
vs. Villanova	11/20/21	-	5	0-0	.000	0-0	.000	0-0	.000	1	1	2	3	0	2	0	0	0
vs. North Carolina	11/21/21	-	13	2-3	.667	0-1	.000	0-0	.000	0	2	2	3	2	0	0	1	4
Tennessee Tech	11/26/21	-	6	1-2	.500	0-0	.000	0-0	.000	0	0	0	1	0	0	0	0	2
Presbyterian	11/30/21	-	15	0-1	.000	0-0	.000	0-0	.000	2	2	4	1	2	1	0	0	0
at Colorado	12/4/21	-	5	2-2	1.000	0-0	.000	0-0	.000	1	0	1	2	0	1	0	1	4
vs. Texas Tech	12/7/21	-	10	1-1	1.000	0-0	.000	0-0	.000	0	1	1	1	0	0	0	0	2
UNC Greensboro	12/11/21	-	9	1-1	1.000	0-0	.000	0-0	.000	2	2	4	1	0	1	0	0	2
USC Upstate	12/14/21	-	13	3-4	.750	0-0	.000	1-2	.500	2	1	3	0	0	3	0	0	7
Arizona	12/22/21	-	10	1-1	1.000	0-0	.000	0-0	.000	2	1	3	0	1	0	0	0	2
at Alabama	12/29/21	f	20	0-3	.000	0-0	.000	6-8	.750	4	5	9	3	0	2	0	0	6
Ole Miss	1/5/22	-	11	2-4	.500	0-0	.000	0-0	.000	0	3	3	1	0	1	0	1	4
at LSU	1/8/22	-	16	5-8	.625	0-0	.000	2-5	.400	3	4	7	2	0	0	0	0	12
South Carolina	1/11/22	-	15	0-3	.000	0-0	.000	0-2	.000	1	2	3	1	0	1	0	1	0
at Kentucky	1/15/22	-	13	2-4	.500	0-0	.000	0-1	.000	2	1	3	2	1	2	0	0	4
at Vanderbilt	1/18/22																	
LSU	1/22/22																	
Florida	1/26/22																	
at Texas	1/29/22																	
Texas A&M	2/1/22																	
at South Carolina	2/5/22																	
at Miss. State	2/9/22																	
Vanderbilt	2/12/22																	
Kentucky	2/15/22																	
at Arkansas	2/19/22																	
at Missouri	2/22/22																	
Auburn	2/26/22																	
at Georgia	3/1/22																	
Arkansas	3/5/22																	

PRODUCTION TRACKER

Last Season	This Season	Career
-	4	7
-	1	2
-	-	1
-	-	-
-	3	3
-	-	-
-	-	-
1	-	1
3	3	7
-	1	1
	Last Season	 1 -



Name pronounced: Ü-rōsh PLÄV-chich

24 JUSTIN POWELL



SEASON/CAREER BESTS

POINTS

Season 15 vs. Presbyterian (11/30/21) Career 26 (2x), last vs. Memphis (12/12/20)

REBOUNDS

Season 4 (2x), last vs. Arizona (12/22/21) Career 8 (2x), last vs. App State (12/22/20)

ASSISTS

Season 3 vs. Presbyterian (11/30/21) Career 9 (2x), last vs. Arkansas (12/30/20)

BLOCKS

Season 1(4x), last vs. South Carolina (1/11/22) Career Same

STEALS

Season 2 (2x), last at Alabama (12/29/21) Career 2 (5x), last at Alabama (12/29/21)

MINUTES

Season 28:03 at Colorado (12/4/21) Career 32:40 vs. Memphis (12/12/20)

FIELD GOALS MADE

Season 5 (2x), last vs. Presbyterian (11/30/21) Career 9 vs. Memphis (12/12/20)

FIELD GOALS ATTEMPTED

Season 9 vs. UT Martin (11/9/21) Career 13 vs. Memphis (12/12/20)

3-PT. FIELD GOALS MADE

Season 5 vs. Presbyterian (11/30/21) Career 7 vs. South Alabama (12/4/20)

3-PT. FIELD GOALS ATTEMPTED

Season 6 at Colorado (12/4/21) Career 9 vs. South Alabama (12/4/20)

FREE THROWS MADE Season 4 vs. Arizona (12/22/21) Career 6 vs. Saint Joseph's (11/26/20)

FREE THROWS ATTEMPTED Season 6 vs. Arizona (12/22/21)

Career 6 (4x), last vs. Arizona (12/22/21)

CAREER STATS

	GP-GS	Min	Avg	FG-A	Pct	3FG-A	Pct	FT-A	Pct	Off-Def-Rebs	Avg	PF-FO	Ast	то	Blk	Stl	Pts	Avg
2020-21	10-7	117	11.7	36-84	.429	19-43	.442	26-34	.765	9-52-61	6.1	11-0	47	26	0	9	117	11.7
2021-22	15-1	271	18.1	31-67	.463	18-45	.400	7-11	.636	9-19-28	1.9	9-0	14	8	4	6	87	5.8
TOTAL	25-8	388	15.5	67-151	.444	37-88	.420	33-45	.733	18-71-89	3.6	20-0	61	34	4	15	204	8.2

SO Guard | 6-6 | 197 | Journalism & Electronic Media Prospect, Kentucky | Auburn University

O OJTPOWELL24

- First-year Vol transferred from Auburn over the summer.
- Shooting 40 percent from the beyond the arc this season; has made 37 3-pointers in 25 career collegiate games.
- In 26 minutes during the win over #6 Arizona (12/22/21), shot 3-for-4 from the field and grabbed four rebounds, finishing with 11 points.
- Shot 5-for-5 from 3-point range against Presbyterian (11/30/21), becoming the ninth Vol in program history to make five or more threes without a miss in a single game.
- Made three 3-pointers for the second straight game, scoring 11 points against ETSU (11/14/21).
- Coming off the bench in Tennessee's season-opener against UT Martin (11/9/21), scored 13 points and hit three 3-pointers.
- Has great feel and basketball IQ-picked up Rick Barnes' offensive system very quickly; unflappable.
- Entered the NCAA Transfer Portal on March 10, 2021 before enrolling at Tennessee in May of 2021. A June 3 SEC legislative ruling on intraconference transfers granted him immediate eligibility with the Vols for the 2021-22 season.
- Appeared in 10 games as a true freshman at Auburn before being sidelined with a season-ending head injury.

2021-22 GAME-BY-GAME STATS

OPPONENT	DATE	St	MIN	FG-FGA	PCT	3FG-FGA	РСТ	FT-FTA	РСТ	OFF	DEF	тот	PF	А	т/о	BLK	STL	PTS
UT Martin	11/9/21	-	20	5-9	.556	3-5	.600	0-0	.000	2	1	3	0	1	1	0	1	13
ETSU	11/14/21	-	17	4-6	.667	3-4	.750	0-0	.000	1	0	1	2	0	0	0	0	11
vs. Villanova	11/20/21	-	18	2-6	.333	0-3	.000	1-2	.500	0	1	1	1	2	0	0	0	5
vs. North Carolina	11/21/21	g	23	4-8	.500	0-3	.000	0-0	.000	0	2	2	0	1	0	0	0	8
Tennessee Tech	11/26/21							ILLNES	S									
Presbyterian	11/30/21	-	21	5-6	.833	5-5	1.000	0-0	.000	0	3	3	0	3	0	1	0	15
at Colorado	12/4/21	-	28	1-8	.125	1-6	.167	2-2	1.000	0	1	1	0	1	1	0	2	5
vs. Texas Tech	12/7/21	-	8	0-3	.000	0-3	.000	0-0	.000	0	1	1	0	0	0	0	0	0
UNC Greensboro	12/11/21	-	13	1-2	.500	0-1	.000	0-1	.000	1	3	4	0	1	0	0	0	2
USC Upstate	12/14/21	-	13	1-2	.500	1-2	.500	0-0	.000	0	0	0	0	0	1	1	0	3
Arizona	12/22/21	-	26	3-4	.750	1-2	.500	4-6	.667	2	2	4	3	1	0	0	0	11
at Alabama	12/29/21	-	15	2-3	.667	1-2	.500	0-0	.000	1	2	3	0	0	2	0	2	5
Ole Miss	1/5/22	-	22	1-4	.250	1-4	.250	0-0	.000	1	1	2	0	2	0	0	1	3
at LSU	1/8/22	-	10	0-1	.000	0-1	.000	0-0	.000	0	0	0	1	0	2	1	0	0
South Carolina	1/11/22	-	20	0-0	.000	0-0	.000	0-0	.000	1	1	2	1	0	1	1	0	0
at Kentucky	1/15/22	-	17	2-5	.400	2-4	.500	0-0	.000	0	1	1	1	2	0	0	0	6
at Vanderbilt	1/18/22																	
LSU	1/22/22																	
Florida	1/26/22																	
at Texas	1/29/22																	
Texas A&M	2/1/22																	
at South Carolina	2/5/22																	
at Miss. State	2/9/22																	
Vanderbilt	2/12/22																	
Kentucky	2/15/22																	
at Arkansas	2/19/22																	
at Missouri	2/22/22																	
Auburn	2/26/22																	
at Georgia	3/1/22																	
Arkansas	3/5/22																	

	Last Season	This Season	Career
Scored 10+ Points	4	4	8
Scored 20+ Points	2	-	2
Led the Vols in Scoring	N/A	1	1
Made Multiple 3-Pointers	3	4	7
Had 5+ Rebounds	7	-	7
Had 5+ Assists	5	-	5
Had 10+ Assists	-	-	-
Led the Vols in Assists	N/A	1	1
Had Multiple Steals	3	2	5
Led the Vols in Steals	N/A	1	1
Had a Positive Assist/TO Ratio	7	7	14



31 ISAIAH SULACK



SEASON/CAREER BESTS

POINTS Season -

Career -

REBOUNDS Season -Career -

ASSISTS

Season -Career -

BLOCKS

Season -Career -

STEALS Season -

Career -

MINUTES

Season 2:17 vs. Presbyterian (11/30/21) Career Same

FIELD GOALS MADE Season -

Career -

FIELD GOALS ATTEMPTEDSeason1 vs. ETSU (11/14/21)CareerSame

3-PT. FIELD GOALS MADE

Season -Career -

3-PT. FIELD GOALS ATTEMPTED Season -

Career -

FREE THROWS MADE Season -Career -

FREE THROWS ATTEMPTED

Season -Career -

CAREER STATS

	GP-GS	Min	Avg	FG-A	Pct	3FG-A	Pct	FT-A	Pct	Off-Def-Rebs	Avg	PF-FO	Ast	то	Blk	Stl	Pts	Avg
2020-21	-	-	-	-	-	-	-	-	-	-	-	-	-	-	-	-	-	-
2021-22	3-0	5	1.7	0-1	.000	0-0	.000	0-0	.000	0-0-0	0.0	0-0	0	0	0	0	0	0.0
TOTAL	3-0	5	1.7	0-1	.000	0-0	.000	0-0	.000	0-0-0	0.0	0-0	0	0	0	0	0	0.0

JR Guard | 6-5 | 186 | Business Management Knoxville, Tennessee | Bossier Parish (La.) Community College

- Made his third appearance of the season against UNC Greensboro (12/11/21).
- Appeared for a season-high 2:17 against Presbyterian (11/30/21).
- Made his Tennessee debut against ETSU (11/14/21), logging two minutes of playing time.
- Logged three minutes in Tennessee's exhibition win over Lenoir-Rhyne (10/30/21) and handed out an assist.
- This is the walk-on guard's second year at Tennessee after transferring from junior college.
- Earned his associate's degree from Bossier Parish Community College in Louisiana in the spring of 2020.
- Knoxville native graduated from Christian Academy of Knoxville (CAK) in 2017.
- Shares an apartment with super senior John Fulkerson.

2021-22 GAME-BY-GAME STATS

OPPONENT	DATE	St	MIN	FG-FGA	РСТ	3FG-FGA	PCT	FT-FTA	РСТ	OFF	DEF	тот	PF	Α	T/O	BLK	STL	PTS
UT Martin	11/9/21							DNP										
ETSU	11/14/21	-	2	0-1	.000	0-0	.000	0-0	.000	0	0	0	0	0	0	0	0	C
vs. Villanova	11/20/21							DNP										
vs. North Carolina	11/21/21							DNP										
Tennessee Tech	11/26/21							DNP										
Presbyterian	11/30/21	-	2	0-0	.000	0-0	.000	0-0	.000	0	0	0	0	0	0	0	0	C
at Colorado	12/4/21							DNP										
vs. Texas Tech	12/7/21							DNP										
UNC Greensboro	12/11/21	-	1	0-0	.000	0-0	.000	0-0	.000	0	0	0	0	0	0	0	0	C
USC Upstate	12/14/21							DNP										
Arizona	12/22/21							DNP										
at Alabama	12/29/21							DNP										
Ole Miss	1/5/22							DNP										
at LSU	1/8/22							DNP										
South Carolina	1/11/22							DNP										
at Kentucky	1/15/22							DNP										
at Vanderbilt	1/18/22																	
LSU	1/22/22																	
Florida	1/26/22																	
at Texas	1/29/22																	
Texas A&M	2/1/22																	
at South Carolina	2/5/22																	
at Miss. State	2/9/22																	
Vanderbilt	2/12/22																	
Kentucky	2/15/22																	
at Arkansas	2/19/22																	
at Missouri	2/22/22																	
Auburn	2/26/22																	
at Georgia	3/1/22																	
Arkansas	3/5/22																	



32 HANDJE TAMBA



POINTS Season -

Career -

REBOUNDS

Season -Career -

ASSISTS

Season -Career -

BLOCKS

Season -Career -

STEALS Season -

Career -

MINUTES Season -

Career -

FIELD GOALS MADE Season -

Career -

FIELD GOALS ATTEMPTED

Season -Career -

3-PT. FIELD GOALS MADE

Season -Career -

3-PT. FIELD GOALS ATTEMPTED Season -

Career -

FREE THROWS MADE Season -Career -

FREE THROWS ATTEMPTED

Season -Career -

CAREER STATS

	GP-GS	Min	Avg	FG-A	Pct	3FG-A	Pct	FT-A	Pct	Off-Def-Rebs	Avg	PF-FO	Ast	то	Blk	Stl	Pts	Avg
2021-22	-	-	-	-	-	-	-	-	-	-	-	-	-	-	-	-	-	-
TOTAL	-	-	-	-	-	-	-	-	-	-	-	-	-	-	-	-	-	-

FR Forward | 6-11 | 229 | Exploratory/Undecided Knoxville, Tennessee | Knoxville Catholic High School

O OHANDJE.TAMBA

Name pronounced: AHN-jay TAHM-buh

- Incredibly fast learner-both academically and athletically-and is driven to improve.
- Added close to 20 pounds to his frame during his first 10 weeks on campus.
- Boasts a 7'3.5" wingspan, the third-longest on the team.
- Emigrated to the United States from Africa's Democratic Republic of the Congo in 2017.
- Graduated from Knoxville Catholic High School, where he was coached by Mike Hutchens.
- An elite academic achiever, he was a high school junior in 2020-21 but announced in July of 2021 that he was reclassifying into the Class of 2021.
- As a junior in 2020-21, he averaged 10.3 points, 7.0 rebounds and 2.4 blocks per game to earn DII-AA All-State acclaim from the Tennessee Sports Writers Association and All-PrepXtra second-team honors from the Knoxville News Sentinel.
- In addition to English, he also is fluent in French and Lingala.

2021-22 GAME-BY-GAME STATS

OPPONENT	DATE	St	MIN	FG-FG	A PC	r 3F	G-FGA	РСТ	FT-FTA	РСТ	OFF	DEF TO	т	PF	Α	T/0	BLK	STL	PTS
UT Martin	11/9/21								DNP										
ETSU	11/14/21								DNP										
vs. Villanova	11/20/21								DNP										
vs. North Carolina	11/21/21								DNP										
Tennessee Tech	11/26/21								DNP										
Presbyterian	11/30/21								DNP										
at Colorado	12/4/21								DNP										
vs. Texas Tech	12/7/21								DNP										
UNC Greensboro	12/11/21								DNP										
USC Upstate	12/14/21								DNP										
Arizona	12/22/21								DNP										
at Alabama	12/29/21								DNP										
Ole Miss	1/5/22								DNP										
at LSU	1/8/22								DNP										
South Carolina	1/11/22								DNP										
at Kentucky	1/15/22								DNP										
at Vanderbilt	1/18/22																		
LSU	1/22/22																		
Florida	1/26/22																		
at Texas	1/29/22																		
Texas A&M	2/1/22																		
at South Carolina	2/5/22																		
at Miss. State	2/9/22																		
Vanderbilt	2/12/22																		
Kentucky	2/15/22																		
at Arkansas	2/19/22																		
at Missouri	2/22/22																		
Auburn	2/26/22																		
at Georgia	3/1/22																		
Arkansas	3/5/22																		

PRODUCTION TRACKER

	This Season
Scored 5+ Points	-
Scored 10+ Points	-
Led the Vols in Scoring	-
Had 10+ Rebounds	-
Led the Vols in Rebounding	-
Had a Double-Double	-
Had 3+ Blocks	-
Led the Vols in Blocks	-
Made Multiple 3-Pointers	-
Had a Positive Assist/TO Ratio	-
Had Multiple Dunks	-



25 SANTIAGO VESCOVI



SEASON/CAREER BESTS

POINTS

Season 23 vs. Villanova (11/20/21) Career 23 (2x), last vs. Villanova (11/20/21)

REBOUNDS

Season 9 vs. North Carolina (11/21/21) Career Same

ASSISTS

Season 8 vs. UNC Greensboro (12/11/21) Career 8(3x), last vs. UNC Greensboro (12/11/21)

BLOCKS

Season -Career 1 (4x), last vs. Cincinnati (12/12/20)

STEALS

Season 4 vs. UNC Greensboro (12/11/21) Career 4 (2x), last vs. UNC Greensboro (12/11/21)

MINUTES

Season 41:39 vs. Ole Miss (1/5/22) Career Same

FIELD GOALS MADE

Season 7 (2x), last at Kentucky (1/15/22) Career 8 at Texas A&M (1/9/21)

FIELD GOALS ATTEMPTED Season 17 vs. Villanova (11/20/21) Career Same

3-PT. FIELD GOALS MADE

Season 6 vs. UT Martin (11/9/21) Career 6 (3x), last vs. UT Martin (11/9/21)

3-PT. FIELD GOALS ATTEMPTED

Season 12 (2x), last vs. Arizona (12/22/21) Career Same

FREE THROWS MADE Season 5 (2x), last at LSU (1/8/22) Career 8 vs. Georgia (2/10/21)

FREE THROWS ATTEMPTED Season 7 at LSU (1/8/22) Career 8 (2x), last vs. Georgia (2/10/21)

CAREER STATS

JR Guard | 6-3 | 191 | Business Management Montevideo, Uruguay | NBA Global Academy (Canberra, Australia)

Name pronounced: sahn-tee-AH-go VESS-co-vee

- Through the games of Jan. 15, is second in the SEC in made threes per game (2.9) and in 3-point percentage (.368). His 2.1 steals per game rank sixth in the SEC, while assist/turnover ratio of 2.17 is fourth.
- Tied a season-high with seven made field goals at Kentucky (1/15/22), scoring 20 points on 7-for-10 shooting.
 Scored 17 points—including 12 during the last four minutes and overtime—while also recording six rebounds and five assists against Ole Miss (1/5/22).
- Scored 15 points in the win over #6 Arizona (12/22/21), hitting three 3-pointers and also grabbing five rebounds.
- Tied career highs in assists (8) and steals (4) against UNC Greensboro (12/11/21), also registering no turnovers.
 Named to the 2021 Hall of Fame Tip-Off All-Tournament Team; averaged 20.0 points, 7.5 rebounds and hit
- seven total 3-pointers in two games at Mohegan Sun.
 Matched a career-high with six 3-pointers in UT's season-opening win over UT Martin (11/9/21), finishing with 20 points.
- During this past summer, earned a spot on Uruguay's 12-man Olympic qualifying team which contended for a spot in the Tokyo Olympics field through competing in the Victoria FIBA Qualifying Tournament in Victoria, Canada.
- Uses the name "Bob" when asked to give a name at restaurants; it's just easier that way.

2021-22 GAME-BY-GAME STATS

OPPONENT	DATE	St	MIN	FG-FGA	РСТ	3FG-FGA	PCT	FT-FT/	РСТ	OFF	DEF	тот	PF	Α	т/о	BLK	STL	PTS
UT Martin	11/9/21	g	27	6-13	.462	6-11	.545	2-4	.500	1	4	5	3	2	1	0	0	20
ETSU	11/14/21	g	25	3-11	.273	1-7	.143	0-0	.000	1	3	4	3	2	3	0	3	7
vs. Villanova	11/20/21	g	27	7-17	.412	4-12	.333	5-5	1.000	2	4	6	4	1	3	0	3	23
vs. North Carolina	11/21/21	g	31	6-12	.500	3-6	.500	2-3	.667	2	7	9	2	3	2	0	2	17
Tennessee Tech	11/26/21	g	34	4-12	.333	3-10	.300	2-2	1.000	2	5	7	3	7	1	0	3	13
Presbyterian	11/30/21	g	24	6-11	.545	1-5	.200	0-0	.000	0	2	2	3	4	0	0	1	13
at Colorado	12/4/21	g	23	5-5	1.000	3-3	1.000	0-0	.000	0	1	1	3	2	1	0	0	13
vs. Texas Tech	12/7/21	g	34	3-14	.214	2-10	.200	1-2	.500	0	5	5	4	1	0	0	2	9
UNC Greensboro	12/11/21	g	24	4-7	.571	2-5	.400	0-0	.000	0	2	2	2	8	0	0	4	10
USC Upstate	12/14/21	g	16	2-6	.333	2-4	.500	0-0	.000	1	2	3	3	4	1	0	3	6
Arizona	12/22/21	g	33	5-16	.313	3-12	.250	2-3	.667	0	5	5	4	1	2	0	1	15
at Alabama	12/29/21	g	32	5-11	.455	3-8	.375	0-0	.000	0	6	6	5	3	1	0	3	13
Ole Miss	1/5/22	g	42	5-12	.417	4-10	.400	3-3	1.000	1	5	6	0	5	2	0	3	17
at LSU	1/8/22	g	34	3-7	.429	3-7	.429	5-7	.714	0	5	5	2	3	1	0	1	14
South Carolina	1/11/22	g	34	5-12	.417	2-9	.222	2-5	.400	1	2	3	1	5	4	0	2	14
at Kentucky	1/15/22	g	27	7-10	.700	4-6	.667	2-2	1.000	1	2	3	1	1	2	0	2	20
at Vanderbilt	1/18/22																	
LSU	1/22/22																	
Florida	1/26/22																	
at Texas	1/29/22																	
Texas A&M	2/1/22																	
at South Carolina	2/5/22																	
at Miss. State	2/9/22																	
Vanderbilt	2/12/22																	
Kentucky	2/15/22																	
at Arkansas	2/19/22																	
at Missouri	2/22/22																	
Auburn	2/26/22																	
at Georgia	3/1/22																	
Arkansas	3/5/22																	

	Last Season	This Season	Career
Scored 10+ Points	10	13	34
Scored 20+ Points	1	3	5
Led the Vols in Scoring	4	5	13
Made Multiple 3-Pointers	14	14	37
Had 5+ Rebounds	10	9	22
Had 5+ Assists	6	4	16
Had 10+ Assists	-	-	-
Led the Vols in Assists	10	4	21
Had Multiple Steals	8	11	25
Led the Vols in Steals	7	7	20
Had a Positive Assist/TO Ratio	o 16	12	39



	GP-GS	Min	Avg	FG-A	Pct	3FG-A	Pct	FT-A	Pct	Off-Def-Rebs	Avg	PF-FO	Ast	то	Blk	Stl	Pts	Avg
2019-20	19-19	575	30.3	63-169	.373	36-100	.360	42-51	.824	10-52-62	3.3	61-2	70	67	3	23	204	10.7
2020-21	27-23	790	29.3	71-183	.388	53-142	.373	40-49	.816	8-93-101	3.7	62-0	84	51	1	32	235	8.7
2021-22	16-16	467	29.2	76-176	.432	46-125	.368	26-36	.722	12-60-72	4.5	43-1	52	24	0	33	224	14.0
TOTAL	62-58	1832	29.5	210-528	3 .398	135-367	.368	108-136	.794	30-205-235	3.8	166-3	206	142	4	88	663	10.7

5 ZAKAI ZEIGLER



SEASON/CAREER BESTS

POINTS

Season 18 vs. North Carolina (11/21/21) Career Same

REBOUNDS

Season 5 vs. Ole Miss (1/5/22) Career Same

ASSISTS

Season 5 (2x), last vs. USC Upstate (12/14/21) Career Same

BLOCKS

Season -Career -

STEALS Season 5 vs. Ole Miss (1/5/22) Career Same

MINUTES

Season 30:11 vs. Texas Tech (12/7/21) Career Same

FIELD GOALS MADE

Season 7 vs. North Carolina (11/21/21) Career Same

FIELD GOALS ATTEMPTED Season 11 vs. Ole Miss (1/5/22) Career Same

3-PT. FIELD GOALS MADE

Season 3 (2x), last vs. UNC Greensboro (12/11/21) Career Same

3-PT. FIELD GOALS ATTEMPTED

Season 8 vs. Ole Miss (1/5/22) Career Same

FREE THROWS MADE Season 7 at Alabama (12/29/21) Career Same

FREE THROWS ATTEMPTED

Season 8 at Alabama (12/29/21) Career Same

CAREER STATS

	GP-GS	Min	Avg	FG-A	Pct	3FG-A	Pct	FT-A	Pct	Off-Def-Rebs	Avg	PF-FO	Ast	то	Blk	Stl	Pts	Avg
2021-22	16-1	298	18.6	38-99	.384	16-54	.296	14-18	.778	3-23-26	1.6	21-0	41	23	0	24	106	6.6
TOTAL	16-1	298	18.6	38-99	.384	16-54	.296	14-18	.778	3-23-26	1.6	21-0	41	23	0	24	106	6.6

FR Guard | 5-9 | 167 | Exploratory/Undecided Long Island, New York | Our Saviour Lutheran School

- Owns a 1.78 assist/turnover ratio.
- In 22 minutes off the bench vs. South Carolina (1/11/22), scored 11 points, tallied four assists and had a team-high four steals.
- Stuffed the stat sheet with eight points, a career-high five rebounds and a career-high five steals vs. Ole Miss (1/5/22). Making his first career start, scored 11 points and a had a team-high four assists in 27 minutes at Alabama (12/29/21).
- Made three 3-pointers against UNC Greensboro (12/11/21), also recording two assists and two steals.
- Scored a career-high and team-leading 18 points on 7-for-10 shooting—including 3-for-5 from 3-point range against North Carolina (11/21/21). Also had five assists and did not commit a turnover in 28 minutes of action.
- Dished out a game-high-tying four assists in his Vol debut against UT Martin (11/9/21).
- Was the final piece added to this Tennessee roster when he signed on August 27.
- Graduated from Our Saviour Lutheran School in The Bronx, but he played the 2020-21 season with Immaculate Conception High School in Montclair, New Jersey, averaging 20 points and 4.6 assists per game.
- Continues a storied history of Vols who hail from the NYC area, including Naismith Hall of Famer Bernard King (Brooklyn), Ernie Grunfeld (Forest Hills), Howard Wood (East Hampton), Tobias Harris (Dix Hills) and Kevin Punter Jr. (Bronx).

2021-22 GAME-BY-GAME STATS

OPPONENT	DATE	St	MIN	FG-FGA	РСТ	3FG-FGA	РСТ	FT-FTA	РСТ	055	DEF	тот	PF		т/о	BLK	STL	DTC
UT Martin	11/9/21	5t -	13	1-5	.200	0-2	.000	1-2	.500	1	0 0	101	Р Е 0	A 4	1	0 D	0	3
ETSU	11/14/21	-	10	2-4	.200	0-2	.000	0-0	.000	0	0	0	0	4	2	0	2	4
vs. Villanova	11/20/21	-	7	3-4	.750	1-1	1.000	0-0	.000	0	1	1	0	1	2	0	0	7
vs. North Carolina		-	27	7-10	.700	3-5	.600	1-1	1.000	0	2	2	3	5	0	0	2	18
Tennessee Tech	11/26/21	-	26	1-6	.167	0-4	.000	2-2	1.000	0	4	4	2	4	1	0	1	4
Presbyterian	11/30/21	-	14	3-5	.600	2-3	.667	1-1	1.000	0	0	0	0	1	2	0	2	9
at Colorado	12/4/21	-	14	1-6	.167	0-4	.000	0-0	.000	0	3	3	2	3	2	0	1	2
vs. Texas Tech	12/7/21		30	3-10	.300	1-7	.143	2-4	.500	0	2	2	4	1	1	0	1	9
UNC Greensboro		-	21	3-10	.333	3-6	.500	0-0	.000	0	2	2	1	2	1	0	2	9
USC Upstate	12/14/21	-	17	1-4	.250	1-2	.500	0-0	.000	0	2	2	0	5	0	0	1	
Arizona	12/22/21	-	12	1-3	.333	1-1	1.000	0-0	.000	0	0	0	0	1	0	0	1	3
at Alabama	12/29/21	q	27	2-7	.286	0-3	.000	7-8	.875	0	1	1	4	4	4	0	2	11
Ole Miss	1/5/22	9	28	3-11	.273	2-8	.250	0-0	.000	1	4	5	1	3	2	0	5	8
at LSU	1/8/22	-	11	1-3	.333	1-2	.500	0-0	.000	1	0	1	1	0	1	0	0	3
South Carolina	1/11/22	-	22	5-8	.625	1-3	.333	0-0	.000	0	1	1	2	4	2	0	4	11
at Kentucky	1/15/22	-	17	1-4	.250	0-2	.000	0-0	.000	0	1	1	1	2	2	0	0	2
at Vanderbilt	1/18/22									-						-		
LSU	1/22/22																	
Florida	1/26/22																	
at Texas	1/29/22																	
Texas A&M	2/1/22																	
at South Carolina	2/5/22																	
at Miss. State	2/9/22																	
Vanderbilt	2/12/22																	
Kentucky	2/15/22																-	
at Arkansas	2/19/22																-	
at Missouri	2/22/22																	
Auburn	2/26/22																	
at Georgia	3/1/22																-	
Arkansas	3/5/22																	

	This Season
Scored 10+ Points	3
Scored 20+ Points	-
Led the Vols in Scoring	1
Made Multiple 3-Pointers	4
Had 5+ Rebounds	1
Had 5+ Assists	2
Had 10+ Assists	-
Led the Vols in Assists	3
Had Multiple Steals	7
Led the Vols in Steals	3
Had a Positive Assist/TO Ratio	9





THE LAST TIME...

LAST TIME A TENNESSEE PLAYER...

- Scored 40 Points: 43 by Grant Williams at Vanderbilt (1/23/19)
- Scored 35 Points: 43 by Grant Williams at Vanderbilt (1/23/19)
- Scored 30 Points: 30 by Jaden Springer vs. Georgia (2/10/21)
- Scored 25 Points: 27 by Kennedy Chandler at Colorado (12/4/21)
- Scored 30 Or More Points In Back-To-Back Games: Chris Lofton with 34 vs. Memphis (12/6/06) and 32 vs. Western Kentucky (12/16/06)
- Scored 25 or More Points in Back-To-Back Games: Admiral Schofield with 30 vs. #1 Gonzaga (12/9/18) and 29 at Memphis (12/15/18)
- Scored 20 or More Points in Five Consecutive Games: Seven Games: Kevin Punter Jr. with 24 vs. Gardner-Webb (11/22/15), 26 vs. Army West Point (11/24/15), 24 vs. George Washington (12/27/15), 23 vs. Nebraska (11/28/15), 27 at Butler (12/12/15), 24 vs. Florida Atlantic (12/16/15) and 23 vs. Gonzaga (12/19/15)
- Grabbed 20 Rebounds: 20 by Jeronne Maymon vs. Memphis (11/22/11)
- Grabbed 15 Rebounds: 17 by Kyle Alexander at Missouri (1/8/19)
- Grabbed 10 Offensive Rebounds: 10 by Jeronne Maymon vs. NC State (12/18/13)
- Made 15 Field Goals: 15 (15-19) by Dyron Nix vs. Tennessee Tech (11/25/88)
- Made 10 Field Goals: 13 (13-20) by Kennedy Chandler at Colorado (12/4/21)
- Attempted 25 Field Goals: 27 (14-27) by Allan Houston vs. LSU (2/10/90)
- Attempted 20 Field Goals: 20 (13-20) by Kennedy Chandler at Colorado (12/4/21)
- Made 8 3-pointers: 8 (8-11) by Jordan McRae at Georgia (3/2/13)
- Made 7 3-pointers: 7 (7-10) by Victor Bailey Jr. vs. South Carolina (2/17/21)
- Made 6 3-pointers: 6 (6-11) by Santiago Vescovi vs. UT Martin (11/9/21)
- Attempted 15 3-pointers: 15 (6-15) by Chris Lofton at Vanderbilt (2/26/08)
- Attempted 10 3-pointers: 10 (4-10) by Santiago Vescovi vs. Ole Miss (1/5/22)
- Made 15 Free Throws: 23 (23-23) by Grant Williams at Vanderbilt (1/23/19)
- Made 10 Free Throws: 10 (10-10) by Jaden Springer at Vanderbilt (2/24/21)
- Attempted 20 Free Throws: 23 (23-23) by Grant Williams at Vanderbilt (1/23/19)
- Attempted 15 Free Throws: 23 (23-23) by Grant Williams at Vanderbilt (1/23/19)
- Had 15 Assists: 15 by Fred Jenkins vs. Georgia (2/28/87) Had 10 Assists: 10 by Kennedy Chandler vs. USC Upstate (12/14/21)
- Had 6 Steals: 7 by Kennedy Chandler vs. Presbyterian (11/30/21)
- Had 5 Steals: 5 by Zakai Zeigler vs. Ole Miss (1/5/22)
- Had 5 Blocks: 5 by John Fulkerson vs. Texas Tech (12/7/21)
- Played Every Minute Of A Game: 40 minutes by Jordan Bowden at Missouri (1/7/20)
- Converted A 4-Point Play: Santiago Vescovi vs. Ole Miss (1/5/22)

- **Hit A Shot At The Buzzer To Send A Game To Overtime:** Robert Hubbs III hit a driving layup as time expired to tie the game 67-67. Tennessee won 76-73 in overtime at Vanderbilt (2/11/15).
- Hit A Shot In The Closing Seconds To Send A Game To Overtime: Josiah-Jordan James made a transition 3-pointer with 31 seconds left in regulation, tying the game at 44. Tennessee went on to lose, 57-52, in overtime (12/7/21).
- Hit A Shot At The Buzzer To Win A Game: With 1.7 seconds to play, Josiah-Jordan James inbounded the ball to Lamonté Turner, who hit a game-winning 3-pointer from the corner after coming off a John Fulkerson screen; the Vols beat VCU, 72-69 at the Emerald Coast Classic (11/30/19)
- Hit A Closing-Seconds Shot To Win A Game: Grant Williams made a go-ahead driving layup with 3 seconds left to play in UT's 73-71 victory at Ole Miss (2/27/19)
- Scored 20 or more points in a first half: Jordan McRae (20 of his 24) vs. South Carolina (2/8/14)
- Scored 20 or more points in a second half: Grant Williams (25 of his 43) at Vanderbilt (1/23/19)
- Had A Triple-Double: Tyler Smith (12 points, 10 rebounds, 10 assists) vs. UNC Asheville (12/3/08) The only triple-double in Tennessee basketball history

LAST TIME TENNESSEE...

Scored 110 Points: 124 vs. UNC Asheville (11/17/09) Scored 105 Points: 106 vs. Arkansas (1/15/19) Scored 100 Points: 102 vs. Saint Joseph's (12/21/20)

Allowed 100 Points: 107 at Kentucky (1/15/22)

- Scored 60 Points in a Half: 62 (2nd half) vs. East Carolina (11/20/09)
- Did Not Score 20+ Points in a Half: 19 (1st half) vs. Ole Miss (1/5/22)
- Grabbed 55 Rebounds: 58 vs. UT Martin (11/18/08) Grabbed 50 Rebounds: 51 vs. ETSU (11/14/21)

Made 40 Field Goals: 42 (42-72) vs. Tennessee Tech (12/18/20)

Attempted 90 Field Goals: 91 (38-91) vs. LSU (2/10/90) Attempted 80 Field Goals: 80 (29-80) vs. Purdue (11/22/17) Attempted 70 Field Goals: 71 (19-71) vs. Texas Tech (12/7/21)

Made 15 3-pointers: 17 (17-40) vs. UT Martin (11/9/21) Made 10 3-pointers: 11 (11-23) at Kentucky (1/15/22)

Attempted **35 3-pointers:** 35 (13-35) vs. UNC Greensboro (12/11/21)

Attempted 30 3-pointers: 34 (10-34) vs. Ole Miss (1/5/22)

Made 45 Free Throws: 45 (45-60) vs. George Washington (12/28/00)

Made 40 Free Throws: 45 (45-60) vs. George Washington (12/28/00)

Did Not Miss a Free Throw: 10-10 vs. Tenn, Tech (11/26/21)

Attempted 55 Free Throws: 60 (45-60) vs. George Washington (12/28/00)

Had 30 Assists: 30 vs. Tusculum (1/4/14) Had 25 Assists: 29 vs. USC Upstate (12/14/21) Had 20 Steals: 21 vs. North Carolina A&T (12/23/09) Had 15 Steals: 17 vs. Ole Miss (1/5/22) Had 12 Blocks: 12 vs. Tennessee Tech (12/29/18) Never trailed in a game: vs. Arizona (12/22/21)

- Faced a 25-Point Deficit: Final score at Kentucky (1/15/22); lost 107-79
- Faced a 20-Point Deficit: Final score at Kentucky (1/15/22); lost 107-79
- Faced a 15-Point Deficit: Final score at Kentucky (1/15/22); lost 107-79
- Overcame a 20-Point Deficit To Win: Trailed 13-34 in first half, won 84-77 vs. Kentucky (2/2/16)
- **Overcame a 15-Point Deficit To Win:** Trailed 48-31 in second half at Kentucky (3/2/20); won 81-73

Overcame a 10-Point Deficit To Win: Trailed 16-4 in first half vs. Ole Miss (1/5/22); won 66-60 in OT

- Overcame a 15-Point Halftime Deficit To Win: Trailed 35-50 at halftime, won 111-105 in overtime vs. Texas (12/23/06)
- **Overcame a 10-Point Halftime Deficit To Win:** Trailed 42-31 at halftime, won 81-73 at Kentucky (3/3/20)
- Did Not Make A 3-Pointer: 0 (0-8) vs. Duke (11/21/11) Active 3-point streak: 345 games
- Played a Half Without a Committing a Turnover: Second half vs. George Washington (11/27/15)
- Had Six Players Score In Double Figures in Same Game: Victor Bailey Jr. (18), Santiago Vescovi (16), Yves Pons (13), Keon Johnson (12), John Fulkerson (10) and Jaden Springer (10) vs. Saint Joseph's (12/21/20)
- Had Seven Players Score In Double Figures in Same Game: Vincent Yarbrough (18), Charles Hathaway (12), Harris Walker (12), Marcus Haislip (12), Isiah Victor (11), Tony Harris (11), Terrence Woods (11) vs. ETSU (11/19/00)
- Had Two Players Record Double-Doubles in Same Game: Jordan Bowden (13 pts, 12 rebs) and Lamonté Turner (17 pts, 12 assts) vs. Chattanooga (11/25/19)
- Tennessee Did Not Have A Player Score in Double Figures: vs. Wisconsin (12/28/19)

Opponent Did Not Have A Player Score in Double Figures: vs. Presbyterian (11/30/21)

- Had Three Players Score 20+ Points in Same Game: Jordan McRae (21), Josh Richardson (20) and Jarnell Stokes (20) vs. Virginia (12/30/13)
- Had Two Players Score 25+ Points in Same Game: Armani Moore (29) and Kevin Punter Jr. (26) vs. Army West Point (11/24/15)
- Tennessee Player Made SportCenter's Top 10 Plays: Keon Johnson vs. Georgia (2/10/21); Give-and-go, lefthanded jam over a larger defender (No. 1 play)
- Tennessee Player was Called for a Technical Foul: Josiah-Jordan James vs. Florida (3/12/21)
- Tennessee Player was Ejected: Yemi Makanjuola (type-2 flagrant foul) at Vanderbilt (1/24/12)
- Tennessee Head Coach was Called for a Technical Foul: Rick Barnes vs. Alabama (1/2/21) Tennessee Head Coach was Ejected: Bruce Pearl vs.
- College of Charleston (12/31/10)

Opposing Player was Ejected: Omar Payne of Florida (3/12/21)

Opposing Head Coach was Ejected: Mark Fox of Georgia (2/4/12)

RECORD & RESULTS

Record:	Overall	Home	Away	Neutral
All Games	11-5	9-0	1-3	1-2
Conference	2-3	2-0	0-3	0-0
Non-Conference	9-2	7-0	1-0	1-2

Date	Time	Opponent	Score	Attendance	Hi	gh Points	High Rebounds	High Assists
Nov. 9	7 p.m.	UT Martin (SEC Network)	W, 90-62	16,425	20	Kennedy Chandler	14 Olivier Nkamhoua	4 Kennedy Chandler
					20	Santiago Vescovi		4 Zakai Zeigler
Nov. 14	Noon	ETSU (SEC Network)	W, 94-62	16,564	23	Olivier Nkamhoua	10 John Fulkerson	6 Kennedy Chandler
Nov. 20	1 p.m.	1-vs. #5 Villanova (ESPN News)	L, 71-53	9,176	23	Santiago Vescovi	6 Olivier Nkamhoua	2 Kennedy Chandler
							6 Santiago Vescovi	2 Santiago Vescovi
Nov. 21	3:30 p.m.	1-vs. #18 North Carolina (ESPN)	W, 89-72	9,100	18	Zakai Zeigler	9 Santiago Vescovi	8 Kennedy Chandler
Nov. 26	3 p.m.	Tennessee Tech (SEC Network+)	W, 80-69	16,909	18	Olivier Nkamhoua	7 Santiago Vescovi	7 Santiago Vescovi
Nov. 30	7 p.m.	Presbyterian (SEC Network)	W, 86-44	15,768		Kennedy Chandler Justin Powell	5 John Fulkerson	7 Kennedy Chandler
Dec. 4	2 p.m.	at Colorado (FOX Sports 1)	W, 69-54	8,688	27	Kennedy Chandler	9 Josiah-Jordan James	3 Zakai Zeigler
Dec. 7	7 p.m.	2-vs. Texas Tech (ESPN)	L, 57-52	14,344	10	John Fulkerson	10 John Fulkerson	5 Kennedy Chandler
Dec. 11	4:30 p.m.	UNC Greensboro (SEC Network)	W, 76-36	16,074	12	B. Huntley-Hatfield	4 John Fulkerson	8 Santiago Vescovi
					12	Josiah-Jordan James	4 Josiah-Jordan James	
							4 Uros Plavsic	
							4 Justin Powell	
Dec. 14	7 p.m.	USC Upstate (SEC Network+)	W, 96-52	14,699	21	Olivier Nkamhoua	8 B. Huntley-Hatfield	10 Kennedy Chandler
							8 Olivier Nkamoua	
Dec. 18	Noon	vs. Memphis (ESPN2)	Cancelled	(COVID issues in	the Me	emphis program)		
Dec. 22	7 p.m.	#6 Arizona (ESPN)	W, 77-73	20,408	24	John Fulkerson	10 John Fulkerson	4 Kennedy Chandler
Dec. 29	9 p.m.	at #19 Alabama* (ESPN2)	L, 73-68	10,427	15	Olivier Nkamhoua	9 B. Huntley-Hatfield	4 Zakai Zeigler
							9 Uros Plavsic	
Jan. 5	7 p.m.	Ole Miss* (SEC Network)	W, 66-60			Santiago Vescovi	8 Josiah-Jordan James	7 Kennedy Chandler
Jan. 8	6 p.m.	at #21 LSU* (ESPN2)	L, 79-67	12,881	19	Kennedy Chandler	7 Olivier Nkamhoua	3 Kennedy Chandler
-							7 Uros Plavsic	3 Santiago Vescovi
Jan. 11	6:30 p.m.	South Carolina* (SEC Network)	W, 66-46	15,262		Santiago Vescovi	12 Josiah-Jordan James	5 Santiago Vescovi
Jan. 15	1 p.m.	at #18 Kentucky [*] (ESPN)	L, 107-79	20,278	20	Santiago Vescovi	4 Josiah-Jordan James	3 Kennedy Chandler
Jan. 18	9 p.m.	at Vanderbilt* (SEC Network)						
Jan. 22	6 p.m.	#13 LSU* (ESPN)						
Jan. 26	6 p.m.	Florida* (ESPN2)						
Jan. 29	8 p.m.	3-at Texas* (ESPN)						
Feb. 1	7 p.m.	Texas A&M [*] (SEC Network)						
Feb. 5	1 p.m.	at South Carolina [*] (CBS)						
Feb. 9	9 p.m.	at Mississippi State* (ESPN2/ESPI	NU)					
Feb. 12	6 p.m.	Vanderbilt* (SEC Network)						
Feb. 15	9 p.m.	Kentucky* (ESPN/ESPN2)						
Feb. 19	2 or 4 p.m.	at Arkansas* (ESPN/ESPN2)						
Feb. 22	7 p.m.	at Missouri [*] (SEC Network)						
Feb. 26		Auburn* (ESPN/ESPN2)						
March 1	6:30 p.m.	at Georgia* (SEC Network)						
March 5	noon or 2 p.m.	Arkansas* (ESPN/ESPN2)						
March 9-13		4-SEC Tournament						

1-Hall of Fame Tip-Off Tournament (Uncasville, Conn., Mohegan Sun Arena) 2-Jimmy V Classic (New York, N.Y., Madison Square Garden) 3-Big 12/SEC Challenge 4-SEC Tournament (Tampa, Fla.,) 4-NCAA Tournament (Indianapolis, Ind.)

*-Southeastern Conference Game

Rankings listed are Associated Press All Times Eastern

GAME-BY-GAME COMPARISON

									Daharanda								D 12 - 11
	Date	Result	FG-A	Pct	3FG-A	Pct	FT-A	Pct	Rebounds O-D-Total	PF	Pts	Α	то	Blk	Stl	Min	Pts. at Half
UT Martin	Putt	ncount	26-58		7-23	.304	3-9	.333	12-25-37	15	62	9	21	3	7	200	35
at #18 Tennessee	Nov. 9	W, 90-62	33-77	.429	17-40	.425	7-13	.538	23-23-46	12	90	18	10	9	12	200	43
ETSU			19-56	.339	10-32	.313	14-16	.875	5-20-25	14	62	10	17	3	6	200	23
at #18 Tennessee	Nov. 14	W, 94-62	34-74	.459	10-23	43.5	16-18	.889	19-32-51	15	94	19	12	4	14	200	46
vs. #5 Villanova			25-67	.373	8-24	.333	13-16	.813	14-27-41	19	71	14	7	3	8	200	35
#17 Tennessee	Nov. 20	L, 71-53	19-57	.333	5-28	.179	10-13	.769	12-27-39	19	53	9	18	3	4	200	15
vs. #18 North Carolina		W 00 70	22-55	.400	10-23	.435	18-22	.818	5-25-30	15	72	9	13	1	4	200	32
#17 Tennessee Tennessee Tech	Nov. 21	W, 89-72	38-70 26-55	.543 .473	9-20 6-14	.450 .429	4-5 11-16	.800 .688	8-30-38 11-18-29	18 12	89 69	28 15	10 19	4 3	9 7	200	<u> </u>
at #15 Tennessee	Nov. 26	W, 80-69	32-63	.508	6-23	.429	10-10	1.000	11-20-31	12	80	21	19	5	11	200	33
Presbyterian	1404. 20	vv, 00 0J	18-47	.383	7-17	.412	1-3	.333	10-20-30	14	44	12	25	1	5	200	21
at #13 Tennessee	Nov. 30	W, 86-44	33-59	.559	14-27	.519	6-9	.667	8-20-28	7	86	26	8	6	13	200	45
at Colorado		,	19-55	.345	4-17	.235	12-19	.632	1027-37	13	54	10	15	1	3	200	24
#13 Tennessee	Dec. 4	W, 69-54	29-61	.475	6-24	.250	5-9	.556	6-28-34	19	69	11	11	8	9	200	34
vs. Texas Tech			19-61	.311	4-24	.167	15-25	.600	10-44-54	12	57	9	15	6	6	200	29
#13 Tennessee	Dec. 7	L, 57-52 OT		.268	6-39	.154	8-16	.500	10-37-47	22	52	10	9	8	6	200	25
UNC Greensboro	D 11		14-38	.368	3-16	.188	5-7	.714	5-21-26	13	36	7	25	1	2	200	15
at #13 Tennessee	Dec. 11	W, 76-36	29-64		13-35	.371	5-7	.714	14-17-31	12	76	22	7	4	13	200	33
USC Upstate at #18 Tennessee	Dec. 14	W. 96-52	20-55 38-68		6-22 11-25	.273 .440	6-13 9-16	.462 .563	10-20-30 15-28-43	18 15	52 96	8 29	21 10	1 5	5 15	200 200	24 51
vs. Memphis	Dec. 14	VV, 90-52	30-00	.559	11-25	.440	9-10	.505	15-20-45	15	90	29	10	5	15	200	51
#18 Tennessee	Dec. 18	Cancelled															
#6 Arizona	000.10	Currecticu	26-58	.448	9-27	.333	12-18	.667	10-28-38	28	73	16	17	3	6	200	21
at #19 Tennessee	Dec. 22	W, 77-73	26-67		7-24	.292	18-27	.667	16-24-40	16	77	12	13	6	8	200	34
at #19 Alabama			26-60	.433	7-31	.226	14-21	.667	11-32-43	17	73	11	15	3	7	200	33
#14 Tennessee	Dec. 29	L, 73-68	22-63	.349	7-29	.241	17-20	.850	10-25-35	19	68	10	11	2	10	200	33
Ole Miss			22-50		11-22	.500	5-8	.625	5-28-33	13	60	14	27	1	12	200	21
at #18 Tennessee	Jan. 5	W, 66-60 OT			10-34	.294	6-8	.750	11-23-34	13	66	21	19	1	17	200	19
at #21 LSU			27-57	.474	8-18	.444	17-27	.630	14-27-41	26	79	13	16	6	11	200	42
#18 Tennessee	Jan. 9	L, 79-67	19-49	.388	6-24	.250	23-37	.622	10-23-33	18	67	10	15	5	8	200	35
South Carolina at #22 Tennessee	Jan. 11	W, 66-46	17-49 24-55	.347 .436	6-19 7-21	.316 .333	6-17 11-25	.353 .440	10-28-38 12-28-40	20 18	46 66	10 15	23 15	3 4	7 11	200 200	24 30
at #18 Kentucky	Jan. II	VV, 00-40	38-56	.679	11-18	.555	20-21	.952	5-20-25	14	107	19	12	3	10	200	52
#22 Tennessee	Jan. 15	L, 107-79	31-58	.534	11-23	.478	6-11	.545	10-14-24	17	79	17	20	3	5	200	38
at Vanderbilt	5011. 15	E, 107 73	51 50		11 20		0 11	.010	10 11 21	.,	75	17	20	5	0	200	00
#24 Tennessee	Jan. 18																
#13 LSU																	
at #24 Tennessee	Jan. 22																
Florida																	
at Tennessee	Jan. 26																
at Texas	la.r. 20																
Tennessee Texas A&M	Jan. 29																
at Tennessee	Feb. 1																
at South Carolina	100.1																
Tennessee	Feb. 5																
at Mississippi State																	
Tennessee	Feb. 9																
Vanderbilt																	
at Tennessee	Feb. 12																
Kentucky																	
at Tennessee	Feb. 15																
at Arkansas	E-h 10																
Tennessee at Missouri	Feb. 19																
Tennessee	Feb. 22																
Auburn	100.22																
at Tennessee	Feb. 26																
at Georgia																	
Tennessee	March 1																
Arkansas																	
at Tennessee	March 5																

Rankings listed are Associated Press

GAME-BY-GAME POINTS, REBOUNDS & ASSISTS

	Jonas Aidoo	Victor Bailey Jr.	Kennedy Chandler	Quentin Diboundje	John Fulkerson H	Brandon luntley-Hatfiel	Josiah-J. d James	Brock Jancek	Jahmai Mashack	Olivier Nkamhoua	Uroš Plavšić	Justin Powell	Santiago Vescovi	Zakai Zeigler
UT Martin	DNP	6-2-3	20-1-4	0-0-0	INJ	7-6-0	2-5-1	0-0-0	2-5-1	11-14-1	6-1-1	13-3-1	20-5-2	3-1-4
ETSU	0-0-0	9-1-2	16-5-6	0-1-0	6-10-3	3-6-0	9-6-2	2-3-0	0-1-2	23-8-1	4-0-0	11-1-0	7-4-2	4-0-1
vs. #5 Villanova	0-0-0	2-0-0	6-3-2	DNP	4-4-0	2-2-0	2-5-1	DNP	2-2-1	0-6-1	0-2-0	5-1-2	23-6-1	7-1-1
vs. #18 North Caroli	na 0-0-0	2-1-0	14-5-8	DNP	13-5-6	6-5-0	ILLNESS	DNP	DNP	7-6-3	4-2-2	8-2-1	17-9-3	18-2-5
Tennessee Tech	ILLNESS	2-1-1	15-2-4	DNP	14-6-2	12-4-2	INJ	DNP	0-1-0	18-4-1	2-0-0	ILLNESS	13-7-7	4-4-4
Presbyterian	2-1-1	14-0-1	15-1-7	3-3-1	4-5-4	6-2-0	INJ	2-0-1	1-1-0	2-3-1	0-4-2	15-3-3	13-2-4	9-0-1
at Colorado	DNP	0-0-0	27-3-2	DNP	10-6-2	0-3-0	5-9-1	DNP	DNP	3-5-0	4-1-0	5-1-1	13-1-2	2-3-3
vs. Texas Tech	DNP	3-6-0	9-3-5	DNP	10-10-2	1-1-0	7-9-0	DNP	0-0-0	2-3-1	2-1-0	0-1-0	9-5-1	9-2-1
UNC Greensboro	INJ	5-1-1	9-2-6	3-1-0	2-4-1	12-2-0	12-4-2	INJ	3-0-1	7-3-0	2-4-0	2-4-1	10-2-8	9-2-2
USC Upstate	2-0-0	6-1-0	15-5-10	4-1-3	12-6-3	6-8-1	4-4-1	1-0-0	3-1-1	21-8-1	7-3-0	3-0-0	6-3-4	3-2-5
#6 Arizona	DNP	0-0-0	8-3-4	DNP	24-10-2	0-0-0	12-5-1	DNP	DNP	2-7-1	2-3-1	11-4-1	15-5-1	3-0-1
at #19 Alabama	DNP	7-1-1	ILLNESS	DNP	ILLNESS	8-2-0	3-3-1	DNP	0-0-0	15-9-1	6-9-0	5-3-0	13-6-3	11-1-4
Ole Miss	DNP	0-0-0	6-2-7	DNP	5-0-0	0-1-0	10-8-1	DNP	0-3-0	13-2-3	4-3-0	3-2-2	17-6-5	8-5-3
at #21 LSU	DNP	2-0-0	19-4-3	DNP	3-5-1	0-0-0	3-3-1	DNP	2-0-0	9-7-2	12-7-0	0-0-0	14-5-3	3-1-0
South Carolina	DNP	6-0-0	8-5-3	DNP	10-7-0	0-0-0	11-12-2	DNP	0-0-0	6-4-1	0-3-0	0-2-0	14-3-5	11-1-4
at #18 Kentucky	DNP	0-1-1	17-3-3	2-2-0	0-0-2	11-3-1	11-4-1	DNP	0-1-2	6-0-1	4-3-1	6-1-2	20-3-1	2-1-2
at Vanderbilt														
#13 LSU														
Florida														
at Texas														
Texas A&M														
at South Carolina														
at Mississippi State														
Vanderbilt														
Kentucky														
at Arkansas														
at Missouri														
Auburn														
at Georgia														
Arkansas														

Rankings listed are Associated Press

GAME-BY-G	AME ST	ARTERS				OPPONENT	1	2	3	4	5
OPPONENT UT Martin ETSU vs. #5 Villanova vs. #18 UNC Tennessee Tech Presbyterian at Colorado vs. Texas Tech UNC Greensboro USC Upstate #6 Arizona at #19 Alabama Ole Miss at #21 LSU South Carolina at #18 Kentucky at Vanderbilt #13 LSU Florida	1 Chandler Chandler Chandler Chandler Chandler Chandler Chandler Chandler Chandler Chandler Chandler Chandler Chandler Chandler Chandler Chandler	2 Vescovi Vescovi Vescovi Vescovi Vescovi Vescovi Vescovi Vescovi Vescovi Vescovi Vescovi Vescovi Vescovi Vescovi Vescovi Vescovi	3 James James Powell Bailey Jr. Bailey Jr. Bailey Jr. Bailey Jr. James James James James James James James	4 Nkamhoua Fulkerson Fulkerson Fulkerson Fulkerson Fulkerson Fulkerson Fulkerson Fulkerson Fulkerson Fulkerson Fulkerson Fulkerson Fulkerson	5 Plavsic Nkamhoua Nkamhoua Nkamhoua Nkamhoua Nkamhoua Nkamhoua Nkamhoua Nkamhoua Nkamhoua Nkamhoua Nkamhoua Nkamhoua	at Texas Texas A&M at South Carolina at Mississippi State Vanderbilt Kentucky at Arkansas at Missouri Auburn at Georgia Arkansas					

HIGHS & LOWS

Individual Category	Tennessee	Opponent
Points	27 by Kennedy Chandler at Colorado (12/4/21)	28 T. Washington Jr., Kentucky (1/15/22) and by B. Mathurin, Arizona (12/22/21)
Points (Half)	16 by K. Chandler at Colorado (1st Half, 12/4/21) and vs. ETSU (1st Half, 11/14/21)	18 (2nd Half) by Tye Fagan, Ole Miss (1/5/22)
Field Goals Made	13 by Kennedy Chandler at Colorado (12/4/21)	10 by TyTy Washington Jr., Kentucky (1/15/22)
Field Goals Attempted	17 by Olivier Nkamhoua at Alabama (12/29/21)	18 by Justin Moore, Villanova (11/20/21)
Field Goal Percentage (min. 5 made)	1.000 (5-5) by Santiago Vescovi at Colorado (12/4/21)	.800 (8-10) by Noah Gurley, Alabama (12/29/21)
3-Pointers Made	6 by Santiago Vescovi vs. UT Martin (11/9/21)	6 by Brady Manek, North Carolina (11/21/21)
3-Pointers Attempted	12 by S. Vescovi vs. Arizona (12/22/21) and vs. Villanova (11/20/21)	11 by Kevin Obanor, Texas Tech (12/7/21)
3-Point Percentage (min. 2 made)	1.000 (5-5) by Justin Powell vs. Presbyterian (11/30/21)	.833 (5-6) by Tye Fagan, Ole Miss (1/5/22)
Free Throws Made	8 by John Fulkerson vs. Arizona (12/22/21)	9 by Bennedict Mathurin, Arizona (12/22/21)
Free Throws Attempted	12 by John Fulkerson vs. Arizona (12/22/21)	11 by Bennedict Mathurin, Arizona (12/22/21)
Free Throw Percentage (min. 3 made)	1.000 (5-5) by Santiago Vescovi vs. Villanova (11/20/21)	1.000 (6-6) by TyTy Washington Jr., Kentucky (1/15/22)
Offensive Rebounds	5 by John Fulkerson (2x) and Olivier Nkamhoua vs. UT Martin (11/9/21)	
	• • • • • • • •	5 by Tari Eason, LSU (1/8/22)
Defensive Rebounds	9 by Olivier Nkamhoua vs. UT Martin (11/9/21)	11 by Terrence Shannon Jr., Texas Tech (12/7/21)
Total Rebounds	14 by Olivier Nkamhoua vs. UT Martin (11/9/21)	12 by three players, last by Oscar Tshiebwe, Kentucky (1/15/22)
Assists	10 by Kennedy Chandler vs. USC Upstate (12/14/21)	8 by Sahvir Wheeler, Kentucky (1/15/22)
Blocks	5 by John Fulkerson vs. Texas Tech (12/7/21)	3 by Wildens Leveque, South Carolina (1/11/22)
Steals	7 by Kennedy Chandler vs. Presbyterian (11/30/21)	5 by Daeshun Ruffin, Ole Miss (1/5/22)
Minutes Played	41:39 by Santiago Vescovi vs. Ole Miss (1/5/22)	41:55 by Terrence Shannon Jr., Texas Tech (12/7/21)
Team Category	Tennessee	Opponent
Points	96 vs. USC Upstate (12/14/21)	107 by Kentucky (1/15/22)
Low	52 vs. Texas Tech (12/7/21)	36 by UNC Greensboro (12/11/21)
Points (Half)	51 (1st Half) vs. USC Upstate (12/14/21)	55 (2nd Half) by Kentucky (1/15/22)
Low	15 (1st Half) vs. Villanova (11/20/21)	15 (1st Half) by UNCG (12/11/21) and (2nd Half) by Texas Tech (12/7/21)
Field Goals Made	38 vs. USC Upstate (12/14/21) and vs. North Carolina (11/21/21)	38 by Kentucky (1/15/22)
Low	19 vs. LSU (1/8/22), Texas Tech (12/7/21) and Villanova (11/20/21)	14 by UNC Greensboro (12/11/21)
Field Goals Attempted	77 vs. UT Martin (11/9/21)	67 by Arizona (12/22/21) and by Villanova (11/20/21)
Low	49 at LSU (1/8/22)	38 by UNC Greensboro (12/11/21)
Field Goal Percentage	.559 (33-59) vs. Presbyterian (11/30/21)	.679 (38-56) by Kentucky (1/15/22)
Low	.268 (19-71) vs. Texas Tech (12/7/21)	.311 (19-61) by Texas Tech (12/7/21)
3-Pointers Made	17 vs. UT Martin (11/9/21)	11 by Kentucky (1/15/22) and by Ole Miss (1/5/22)
Low 3-Pointers Attempted	5 vs. Villanova (11/20/21) 40 vs. UT Martin (11/9/21)	3 by UNC Greensboro (12/11/21) 32 by ETSU (11/14/21)
Low	20 vs. North Carolina (11/21/21)	14 by Tennessee Tech (11/26/21)
3-Point Percentage	.519 (14-27) vs. Presbyterian (11/30/21)	.611 (11-18) by Kentucky (1/15/22)
Low	.154 (6-39) vs. Texas Tech (12/7/21)	.167 (4-24) by Texas Tech (12/7/21)
Free Throws Made	23 at LSU (1/8/22)	20 by Kentucky (1/15/22)
Low	4 vs. North Carolina (11/21/21)	1 by Presbyterian (11/30/21)
Free Throws Attempted	37 at LSU (1/8/22)	27 by LSU (1/8/22)
Low	5 vs. North Carolina (11/21/21)	3 by Presbyterian (11/30/21)
Free Throw Percentage	1.000 (10-10) vs. Tennessee Tech (11/26/21)	.952 (20-21) by Kentucky (1/15/22)
Low	.440 (11-25) vs. South Carolina (1/11/22)	.333 (1-3) by Presbyterian (11/30/21) and (3-9) by UT Martin (11/9/21)
Personal Fouls	22 vs. Texas Tech (12/7/21)	28 by Arizona (12/22/21)
Low	7 vs. Presbyterian (11/30/21)	12 by Texas Tech (12/7/21) and by Tennessee Tech (11/26/21)
Total Rebounds	51 vs. ETSU (11/14/21)	54 by Texas Tech (12/7/21)
Low Offensive Rebounds	24 at Kentucky (1/15/22) 23 vs. UT Martin (11/9/21)	25 by Kentucky (1/15/22) and by ETSU (11/14/21) 14 by LSU (1/8/22) and by Villanova (11/20/21)
Low	6 at Colorado (12/4/21)	5 5x, last by by Kentucky (1/15/22)
Assists	29 vs. USC Upstate (12/14/21)	19 by Kentucky (1/15/22)
Low	9 vs. Villanova (11/20/21)	7 by UNC Greensboro (12/11/21)
Turnovers	20 at Kentucky (1/15/22)	27 by Ole Miss (1/5/22)
Low	7 vs. UNC Greensboro (12/11/21)	7 by Villanova (11/20/21)
Blocks	9 vs. UT Martin (11/9/21)	6 by LSU (1/8/22) and by Texas Tech (12/7/21)
Low	1 vs. Ole Miss (1/5/22)	1 6x, last by by Ole Miss (1/5/22)
Steals	17 vs. Ole Miss (1/5/22)	12 by Ole Miss (1/5/22)
Low	4 vs. Villanova (11/20/21) and vs. ETSU (11/14/21)	2 by UNC Greensboro (12/11/21)
Dunks	9 vs. USC Upstate (12/14/21)	Not tracked

SUPERLATIVES

ATTENDANCE S	SUMMARY		
Home Away Neutral Total	Games 9 4 3 16	Totals 147,726 52,274 32,620 232,620	Average 16,414 13,069 10,873 14,539
TENNESSE	E'S RECORD WI	HEN	
Trailing at Tied at half	halftime ftime		
Trailing wit	h 10:00 remair	ning ning g	1-4
Trailing wit	h 5:00 remaini	ing	1-4
In Overtime	е		1-1
Tennessee	is out-rebound	opponent ded ls	2-5
Opponent	commits more	turnovers turnovers s	
		cent or better cent or better	
		an 50 percent n 50 percent	
Opponent	shoots better t	than opponent han Tennessee Je	3-5
Opponent Same amo	has more free- unt of free-thro	-throw attempts throw attempts ow attempts	
Opponent	bench outscore	es opponent be es Tennessee be	ench2-2
Tennessee Tennessee Tennessee Tennessee Tennessee	scores betwee scores betwee scores betwee scores betwee scores betwee	n 50 n 50-59 n 60-69 n 70-79 n 80-89 n 90-99 m ore	
Opponent Opponent Opponent Opponent Opponent	scores betwee scores betwee scores betwee scores betwee scores betwee	n 50 n 50-59 n 60-69 n 70-79 n 80-89 n 90-99 nore	
In Decemb In January In February	er /		
On Tuesda On Wedne On Thursda On Friday On Saturda	y sday ay ay		

Starting Lineups (listed in order of positions, 1-5) W-L 6-3 Chandler, Vescovi, James, Fulkerson, Nkamhoua Chandler, Vescovi, Bailey Jr., Fulkerson, Nkamhoua 3-1 1-0 Chandler, Vescovi, James, Nkamhoua, Plavsic 1-0 Chandler, Vescovi, Powell, Fulkerson, Nkamhoua Zeigler, Vescovi, James, Nkamhoua, Plavsic 0-1

Margin of Victory/Defeat

					5	6	7	8	9	10	11-15	16-19	20-24	25+
Wins	-	-	-	1	-	1	-	-	-	-	2	1	1	5
Losses	-	-	-	-	2	-	-	-	-	-	1	1	-	1

Kennedy Chandler 1

Olivier Nkamhoua 1

Josiah James

1 2

2

1

Most First Half Points

Tennessee	51	vs. USC Upstate (12/14/21)
Opponents	52	Kentucky (1/15/22)

Fewest First Half Points

Tennessee	15	vs. Villanova (11/20/21)
Opponents	15	UNC Greensboro (12/11/21)

Largest Halftime Lead

Tennessee	27	vs. USC Upstate (12/14/21)
Opponents	20	Villanova (11/20/21)

Jump Balls Controlled Tennessee 9 Opponents 8 How Scored First Points Lay-up 7 3-Pointer 5 Hook/Over Shoulder 2 Jump Shot 1	Points Leader*SeaCarSantiago Vescovi513Kennedy Chandler4Olivier Nkamhoua4John Fulkerson219B. Huntley-Hatfield11Josiah James13Justin Powell11Zakai Zeigler11
Free Throw 1 Dunk - Tip-in - Scored UT's First Points	Victor Bailey Jr 9 Uros Plavsic - 1 Reb. Leader* Sea Car John Fulkerson 5 30
Solivier Nkamhoua5Santiago Vescovi4Kennedy Chandler3Josiah James2John Fulkerson1Justin Powell1	John Fukerson 5 30 Josiah James 5 18 Olivier Nkamhoua 5 7 Uros Plavsic 3 3 Santiago Vescovi 3 6 B. Huntley-Hatfield 1 1 Justin Powell 1 1
First Off UT Bench^Uros Plavsic10Zakai Zeigler7Victor Bailey Jr.4B. Huntley-Hatfield3Josiah James2Justin Powell2^ includes multiple subs	Assists Leader* SeaCarKennedy Chandler1111Santiago Vescovi422Zakai Zeigler33Justin Powell11Josiah James-14John Fulkerson-10Victor Bailey Jr3
DunksSeaCarOlivier Nkamhoua1327John Fulkerson872B. Huntley-Hatfield5Kennedy Chandler4Josiah James314Uros Plavsic37Victor Bailey Jr.24Quentin Diboundje22Jonas Aidoo11	Steals Leader*SeaCarSantiago Vescovi719Kennedy Chandler 66Josiah James322Zakai Zeigler22Victor Bailey Jr.14Justin Powell11John Fulkerson-23Olivier Nkamhoua-1Uros Plavsic-1

Most Second Half Points

Fewest Seco	nd Hal	f Points
Opponents	55	by Kentucky (1/15/22)
Tennessee	50	vs. North Carolina (11/21/21)

Fewest Seco	nd H	alf Points
Tennessee	19	vs. Texas Tech (12/7/21)
Opponents	15	`Texas Tech (12/7/21)

Largest Margin of Victory

Tennessee	44	vs. USC Upstate (12/14/21)
Opponents	28	by Kentucky (1/15/22)

Blocks Leader* SeaCarOlivier Nkamhoua612John Fulkerson629Josiah James418B. Huntley-Hatfield33Kennedy Chandler22Brock Jancek11Jahmai Mashack11	Charges Drawn SeaCaJohn Fulkerson1023Olivier Nkamhoua47Josiah James25Zakai Zeigler22Victor Bailey Jr.13Kennedy Chandler11Santiago Vescovi110
Victor Bailey Jr 1	
Uros Plavsic - 1	Floor Burns
10+ PointsSeaCarSantiago Vescovi1334Kennedy Chandler99John Fulkerson748Olivier Nkamhoua69Josiah James524Justin Powell44B. Huntley-Hatfield33Zakai Zeigler33Victor Bailey Jr.114Uros Plavsic11220+ PointsSeaCar	(Diving Efforts)SeaCarJohn Fulkerson1221Santiago Vescovi1230Kennedy Chandler77Olivier Nkamhoua710Zakai Zeigler77Justin Powell66Josiah James422Uros Plavsic44Victor Bailey Jr.37Quentin Diboundje11Kent Gilbert11B. Huntley-Hatfield11Jahmai Mashack11
Santiago Vescovi 3 5	
Kennedy Chandler 2 2 Olivier Nkamhoua 2 2	Free Throws in
Olivier Nkamhoua 2 2 John Fulkerson 1 5	Final Four Minutes [^] Jonas Aidoo 2-2
Justin Powell - 2	Josiah James 2-2
Victor Bailey Jr 4	Olivier Nkamhoua 1-1
5	Santiago Vescovi 8-10
30+ Points Sea Car	Quentin Diboundje 3-4
10+ ReboundsSeaCarJohn Fulkerson38Josiah James17Olivier Nkamhoua1310+ AssistsSeaCarKennedy Chandler11	Brock Jancek3-4Justin Powell3-4John Fulkerson3-5Kennedy Chandler1-2B. Huntley-Hatfield1-3Jahmai Mashack1-4Victor Bailey Jr.0-1Uros Plavsic0-1
Double-Doubles Sea Car John Fulkerson 2 7	* Includes all ties ^ also includes <u>all</u> of OT

BOX SCORES

Γ							UT	Mai	sketba rtin a Ion-Bol I-22 Mr	t Te	enne	asse from	9	m.				Offici	als: Tony Greer	Game I Atten	Time: 7:01 Duration: 1 dance: 16, ard, Chris F
JT Martin - 62			Re	cord: 0	4																
		Т		FO	3P	FT		boui		Fu		TP	AS	то	ST	Blu		+/-		ing By Pr	
NO. Name			Min	M-A	M-A	M-A		DR			FD		-			BS	BA		1 st FG%	15-27	55.65
0 KK Curry			1:28	7-12	0-0	1-3	2	9	11	2	4	15	1	2	0	0	3	-21	3PT%	3.9	33.3
12 David Dideni			2.53	4-8	3-5	0-0	1	1	2	2	3	11	1	4	1	0	0	-12			
1 Koby Jeffries			1:57	3-7	0-0	1-2	3	3	6	3	2	7	2	3	0	0	3	-27	2 nd FG%	11-31	35.5
2 KJ Simon			9:10	6-12	1-5	1-2	0	6	6	3	1	14	0	5	3	2	1	-25	3PT%	4-14	28.6
3 Mikel Hender	son	G 2	8:40	2.7	2-6	0-2	0	3	3	3	1	6	3	3	1	1	1	-18	FT%	1-5	205
5 Chris Nix			6:26	2.3	0.0	0.0	1	0	1	1	0	4	0	0	0	0	0	-14	GM FG% 3PT%	26-58 7-23	44.8
10 Darius Simn			0:20	1-5	1-4	0-0	0	1	1	1	1	3	2	1	0	0	1	-11	FT%	3.9	33.3
20 Joslah Morris			7:04	0-0	0-0	0-0	0	0	0	0	0	0	0	0	0	0	0	-4		Ball Reb	
11 Grant Hurst			6:43	0-2	0-2	0-0	0	0	0	0	0	0	0	0	1	0	0	-6		Light Frence	Arios. 3
55 David Kamw	anga	0	6:19	1-2	0-1	0-0	1	1	2	0	0	2	0	1	1	0	0	-2			
Team							4	1	5			0		2					1		
Totals				26-58	7-23	3-9	12	25	37	15	12	62	9	21	7	3	9	-28	1		
ennessee - 90			Re	cord: 1	•								T	echr	nica	Fou	ille: N	ONE			
NO. Name		Τ.	Min	FG M-A	3P M-A	FT M-d			unds	Fo	Duls	ТР	AS	то	ST	Bk	nciks BA	+/-	Shoot 1 st FG%	ing By P 15-40	eriod 37.55
13 Olivier Nkam			7:30	4.10	1.3	2.2			14	5	2	11	1	1	2	2	1	14	3PT%	8.21	38.1
33 Uros Plavsic			6:23	3.6	0-0	0.1		0	14	3	1	6	1	1	6	1	0	14	ET%	5-10	50
1 Kennedy Ch			2:01	3-0 7-10	4-4	2-2		0	1	0	1	20	4	3	0	0	0	14	and FG%	18-37	48.67
25 Santiago Ver			6:08	6.13	6.11	2.4		4	5	3	4	20	2	1	0	0	0	21	301%	9.19	47 1
25 Santiago Vel 30 Josiah-Jorda				1-8	0-5	0.2		4	5	0	4	20	1	1	5	4	0	21	ET%	2.3	66.7
			9:05	3-5	1.1	0-2			6	1	0	7	0	1	3	2	0	4	GM FG%	33-77	42.9
2 Brandon Hur 12 Victor Bailey			7.13	2.8	2.7	0.0			2	6	1	6	3	0	1	0	0	8	3PT%	17-40	42.5
	Jr.		3:33	2-8	0-2	1-2		0	1	0	1	3	4	1	0	0	1	10	FT%	7-13	53.8
5 Zakai Zeigler 24 Justin Powel			9:42	5-9	3-5	0-0		1	3	10	0	13	4	1	1	0	1	25	Deac	Ball Reb	ounds: 2
			9.42 6-51	5-9	3-5	0.0			5	0	0	13	1	1	1	0	1	3			
					0-1	0-0			0	0	0	0	1	0				3			
3 Quentin Dibo 35 Brock Jancei			4:00	0-1	0-1	0-0			0	0	0	0	0	0	0	0	0	-1			
35 Brock Jance	(10	0.20	0-0	0-0	0-0	1	2	3	10	0	0	0	0	0	U	0	0			
		_	_	-		I will be										1	-				
Totals				33-77	17-40	7-1	s z	3 23	46	12	15	90	18 T	10	12	9	3	28 ONE			
	UTM	Т	TEN	IN	Dele	rts fra		_	UTM	TE	LIN1										
Biggest lead	4 (1 st 12:38	32	(2 nd	4-58)		ICS III		-1	10			Pe	noa	by P							
Boot Scoring Ru					Pain		9	-	10	2				18	2 2	nd	TOT	1			
ead Changes	0 (2 - ~ 1.30	9	1.6.100	4.55)		c nnd (·	-	34	2		1	тм	35	5	27	62				
Lead Changes		9		_		Brea		×.0	8	3		Ľ		+ "	+	_		-			
Time with Lead		-	30.4		Ben		185	-	8	1		Iτ	ENN	43	s I.	47	90				
	08:23																				

· Making a program-high 17 threes, No. 18 Tennessee cruised past UT Martin in the 2021-22 Four Vols scored in double figures and UT (1-0) won its fifth straight season opener

under head coach Rick Barnes.

ander head coach fixts barries. A new-look Volunteer offense connected on 17 3-pointers, the most Tennessee has ever made in a game. The Vols attempted 40, which ranks second most in school history behind the 50 UT shot against North Carolina A&T on Nov. 27, 2007.

Kennedy Chandler was perfect from beyond the arc, hitting four threes. With 20 points, he tied for the team lead in scoring with Santiago Vescovi. Vescovi drained six jumpers,

all 3-pointers Junior Oliver Nkamhoua registered the second double-double of his career, scoring 11

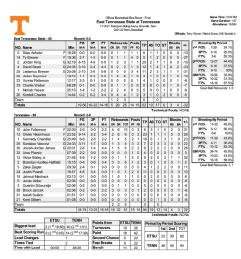
 Despite the Skyhawk offense shooting 56 percent in the first half, the Volunteers took a 43-35 lead into the break. Tennessee made its impact on the offensive glass, pulling down 13 boards, which led to 18 second-chance points. UT Martin (0-1) had just one offensive

 The Tennessee offense found its groove in the second half, shooting 18-of-37 from the floor and 9-of-19 from three. Spreading the ball around contributed to this offensive

 Josiah-Jordan James had five steals, contributing the band of model of the steal of the steal of the steals of the steal o 2020. Overall, the Vols forced the Skyhawks into 21 turnovers,

Even of volum, and voluce and even with an order of the second second

Vol to score in double figures.
 Tennessee's 23 offensive rebounds Tuesday were its most since Jan. 2, 2016, when the Vols grabbed 23 at Auburn.



 With a strong effort on both ends of the floor. No. 18 Tennessee defeated ETSU, 94-62. Monto a long to the formation of the long that a state of the long the

point mark for the second time in as many games.

• Olivier Visambual ed the Vols in scoring and set a new career-high, scoring 23 points on 9-of-14 shooting from the field. He knocked down both three pointers he attempted and also secured eight rebounds. **Kennedy Chandler**, UT's second-highest scorer, scored all of his points in the first half, notching 16 on 6-of-9 shooting. He added six assists, five rebounds and three steals.

 On the defensive end, Tennessee racked up 14 steals as a team—its most in a game since Feb. 7, 2015. The Vols also pulled down 51 rebounds, their first time nabbing more than 50 boards since Nov. 28, 2018.

The win marked the 729th of head coach **Rick Barnes'** career, tying him for 16th on the Division 1 all-time wins list with **Norm Stewart** and **Jerry Tarkanian**. • Tennessee saw its offense explode out of the gates, posting 46 points in the first half

after going on a pair of long sporte corrigrums. Holding a narrow 13-11 lead at the 15-41 mark in the first half, the Vols put together an 11-0 run to extend their lead to 13 points. UT also rounded out the half on a 15-1 run in the last 5:47. John Fulkerson dominated the glass in the period, pulling down eight rebounds in his first game back from injury. He finished

 with 10 and was the only Vol with double-digit boards.
 Nkamhoua and Justin Powell both finished in double figures for the second half, scoring 16 and 11, respectively. Sixteen Volunteers played in the half, as senior Knoxville native Brock Jancek recorded his first career points on a pair of free throws with less than two minutes left in the game. Jonas Aldoo and **kaiah** Sulack both made their career debuts, while Kent Gilbert checked into the second game of his career. • It was the second game as ETSU's head coach for former Vols assistant **Desmond Oliver**.

NC	244						Vill	ano	ketbal va a' regan 1 -22 Me	t Te	nne	Urca	e					Heinh	i: Terry Weymer	Game Du Attend	ime: 1:001 anation: 1 dance: 9,1
/ilar	iova - 71		Re	cord: 3-	1												-		,,		
				FG	3P	FT	R	sbor	inds	Fo	uls	TP	AS	то	ST	Blo	ocks			ing By Pr	
	Name		Min	M-A	M-A	M-A			TOT		FD					DS.	DA	+/*	1 st FG%	13-33	39.41
3	Brandon Slater		21:37	5-8	1-3	3-4	0	3	з	4	3	14	0	1	1	0	0	18	3PT%	4-13	30.81
23	Jermaine Samuels	F	31:09	6-10	2.4	0-0	4	7	11	2	3	14	0	2	0	1	1	19	FT%	5-8	62.5%
43	Eric Dixon	F	25:36	3-9	0.0	0-0	2	з	5	4	2	6	1	0	2	1	1	18	and FG%	12-34	35.31
2		G	32:17	3-10	2.7	6-8	1	2	3	2	5	14	4	1	2	0	0	24	3PT%	4-11	38.41
5	Justin Moore	G	33:30	5-18	1.5	2.2	2	5	7	3	4	13	6	з	2	0	1	22	FT%	8-8	100%
4	Chris Arcidiacono		22:48	1-3	1.2	0-0	0	1	1	0	0	3	2	0	0	0	0	2	GM FG%	25-67	37.31
14	Caleb Daniels		18:17	2.6	1.2	2.2	0	4	4	3	2	7	0	0	1	0	0	0	3PT%	8-24	33.31
15	Jordan Longino		09:54	0.1	0-1	0-0	1	1	2	0	0	0	1	0	0	1	0	-3	FT%	13-16	81.31
13	Trey Patterson		03:23	0.1	0.0	0-0	0	0	0	0	0	0	0	0	0	0	0	-5	Dead	Ball Reb:	sunda: 1.
22	Nnanna Njoku		01:29	0.1	0.0	0-0	1	1	2	1	0	0	0	0	0	0	0	-5			
Tear	n						3	0	3			0		0					i		
Tota	ls			25-67	8-24	13-16	14	27	41	19	19	71	14	7	8	3	3	18	i		
enne	rasee - 53		Re	cord: 2	1 3P	FT	B	bou	nds	Fo	uls	_	_	_	_		ls::N	_		ina By Pr	eriod
NO.	Name		Min	M-A	M-A	M-A	OR	DR	TOT	PF	FD	TP	AS	то	ST	85	DA.	+/+	1#1 FG%	5.22	22.75
10	John Fulkerson	F	21:45	2.2	0.0	0-1	2	2	4	1	2	4	0	3	0	1	0	-10	3PT%	1-11	9.15
13	Olivier Nkamhoua	F	27:05	0.2	0.0	0-0	2	4	6	3	3	0	1	2	0	0	0	-15	FT%	4.5	80%
1	Kennedy Chandler	G	25:11	1-9	0.2	4.4	0	3	3	3	5	6	2	3	0	1	1	-8	and FG%	14-35	40.01
25	Santiago Vescovi	G	26:57	7-17	4.12	5-5	2	4	6	4	4	23	1	3	3	0	0	-12	3PT%	4-17	23.51
30	Josiah-Jordan James	G	27:03	1-8	0-6	0-0	1	4	5	3	2	2	1	2	1	0	0	-9	FT%	6-8	75%
12	Victor Bailey Jr.		23:11	1-5	0.4	0.0	0	0	0	0	1	2	0	1	0	0	1	-19	GM FG%	19-57	33.3%
33	Uros Plavsic		05:06	0.0	0-0	0-0	1	1	2	3	0	0	0	2	0	0	0	-8	3PT%	5-28	17.99
5	Zakai Zeigler		06:55	3-4	1-1	0.0	0	1	1	0	0	7	1	2	0	0	0	-3	FT%	10-13	76.91
24	Justin Powell		18:13	2.6	0.3	1.2	0	1	1	1	1	5	2	0	0	0	0	-11	Dead	Ball Reb:	sunda: 1.
2	Brandon Huntley-Hatfield		11:53	1-1	0-0	0-1	0	2	2	0	1	2	0	0	0	0	0	-1			
15	Jahmai Mashack		04:50	1.2	0-0	0-0	2	0	2	1	0	2	1	0	0	1	1	1			
0	Jonas Aidoo		01:51	0-1	0-0	0-0	0	0	0	0	0	0	0	0	0	0	0	5			
Tear	n						2	5	7			0		0							
Tota	is .			19-57	5-28	10-13	12	27	39	19	19	53	9	18	4	3	3	-18			

	Nova	Tenn	Ī٢	Points from	Nova	-				
Biggest lead				Points from		renn	Period	by Pe	riod S	coring
	25 (2 nd 5:49)		41	Turnovers	13	4		1st	2nd	TOT
Best Scoring Run	14(1 ^{at} 3:01)	7(2 nd 0:02)	11	Paint	26	26		35		71
Lead Changes	0		TF	Second Chance	13	15	Nova	35	36	/1
Times Tied	0		TI	Fast Breaks	8	8	-		38	
Time with Lead	38:42	00:00	ΤÌ	Bench	10	18	Tenn	15	38	53

NCA

. Name

Brandon Zakai Ze

38-70 9-20 4-5 8

22-55 10-23 18

including 65.6 percent during the second half (21-for-32).

TEN UNC

Carolina, 89-72, on Nov. 21, 2021.

eight rebounds and five assists.

lead at the halftime break.

The 17th-ranked Tennessee basketball team struggled early offensively and never found its rhythm, falling 71-53 to No. 5 Villanova on Nov. 20, 2021, at the Basketball Hall of Fame Tip-Off Tournament. • Tennessee shot 19-for-57 (.333) from the field on Saturday. **Santiago Vescovi** was the

lone Vol in double figures, tying his career high with 23 points.

Out of the gates, Villarova jumped out to a 17-5 lead, aided by Tennessee's 2-for-12 shooting start. The Vols cut the Wildcats' lead to eight at 19-11, but Villarova answered by ending the half on a 16-4 run to take a 35-15 lead into the halftime break. Overall for the first half, Tennessee shot 5-for-22 (.227) from the field.

 The Vols and Wildcats battled even in the second half, but Tennessee was never able to draw closer than 15 points.

Villanova was led by Jermaine Samuels, who logged 14 points and a game-high 11 rebounds. Collin Gillespie and Brandon Slater also scored 14 in a balanced effort for the Wildcats.

Game T Game D Atten

17-38 3-11 2-2 21-32 6-9 2-3 38-70 9-20 4-5

FG% 3PT% FT% FT% 3PT% FT% MFG% 3PT% FT%

Datation: 1:42

44.7% 27.3% 100% 65.8% 66.7% 66.7% 54.3% 45.0%

35.71 33.31 801 44.41 54.51 83.31 40.01 43.51 81.81

4-12 8-10 12-27 6-11 10-12 22-55 10-23 18-22

3PT% FT% 3PT% FT% M FG% 3PT% FT%

9 13 4 1 4 -17

TEN 39 50

UNC 32 40

The 17th-ranked Tennessee basketball team controlled the game from start to finish and
closed out the Basketball Hall of Fame Tip-Off with a victory, taking down No. 18 North

Caloning, 3972, 501 Nov. 21, 2021.
• Four Vols scored in double figures during the win, led by freshman Zakai Zeigler, who scored a career-high 18 on 7-for-10 shooting—including 3-for-5 from 3-point range. Zeigler also had five assists and did not commit a turnover in 28 minutes of action.

- Unior Santiago Vescovi had a productive outing for the second consecutive game, scoring 17 points and grabbing a career-high nine rebounds. Freshman Kennedy Chandler had his third double-figure scoring output in four games as a Vol, finishing with 14 points,

Super-senior John Fulkerson shot 6-for-7 from the field, scoring a season-high 13 points,

dishing out a career-high six assist and that lallying five rebounds. • As a team, Tennessee (3-1) shot a season-high 54.3 percent (38-for-70) from the field,

After taking a seven-point lead into half time, Tennessee came out hot offensively in the second half, hitting nine of its first 10 shots and building its lead to 15 points on an **Olivier Nkamhoua** jumper in the paint at the 14:30 mark.

From that point forward. North Carolina never drew closer than nine points, while

Tennessee extended its lead to as many as 20 points. • Coming out of the gates playing solid on both ends of the floor, Tennessee held a 39-32

Head at the mainter break.
After the teams battled back and forth for the opening eight minutes of the game, the Vols used a 10-2 run to take a 23-16 lead and despite runs by North Carolina, did not trail for the remainder of the period or the rest of the game.

Tennessee used a balanced scoring attack early in the contest, as the Vols' first 23 points

came from eight different players. The Big Orange defense was also swarming during the opening 20 minutes, forcing nine UNC turnovers.



Tennessee's offense surged in the second half, as the 15th-ranked Vols took down

 The Vols (4-1) shot 17-of-28 (.607) in the second half, including Arena.
 The Vols (4-1) shot 17-of-28 (.607) in the second half, including 4-of-8 (.500) from deep to propel themselves to victory. Olivier Nkamhoua was a perfect 6-for-6 in the second half and 8-for-8 for the game. Of his team-high 18 points, 13 came in the second half. Santiago Vescovi joined him in double-digits for the second half, scoring 11 of his 13 points in the final stanza.

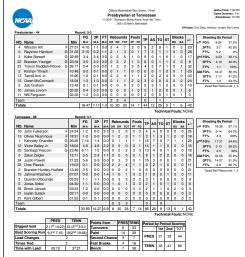
Kennedy Chandler, John Fulkerson and Brandon Huntley-Hatfield also scored in double figures for the game with 15, 14 and 12, respectively. Huntley-Hatfield's 12 points marked a career-high by way of 6-for-7 shooting. • Chandler jolted energy into the crowd of 16,909 at Thompson-Boling Arena, throwing

down a pair of breakaway dunks in the second half-the latter of which gave Tennessee Its largest lead of the game at the time at 64-51. The Vols jumped ahead by way of a 15-4 run spanning 7:38 in the middle portion of the second half. Huntley-Hatfield accounted for seven of those points.

After trailing at halftime, the Tennessee offense came out firing in the second half, Outress of a pair of Vescoir 3-pointers. UT struggled from deep in the second han, only 2-of-15 (.133) from beyond the arc.
 The Vols utilized a relentless scoring effort close to the basket to jump ahead, as

 The Vols difficult of the Colden Eagles, 48-32, in the paint.
 The Vols forced THU into 19 turnovers and had 11 steals. Chandler posted five steals and has totaled eight in his last two games at Thompson-Boling Arena, while Vescovi added three and has four straight games with multiple steals. Tennessee has already recorded Three games this season with double-digit sease after having just eight total in each of the last two seasons combined. Around the glass, Huntley-Hatfield tallied two blocks, while Chandler and Fulkerson each notched one.

 After the teams battled back and forth during the first half, Tennessee Tech took a 35-34 each into addition out of the data of the



Kennedy Chandler tied a program record with seven steals as No. 13 Tennessee downed Presbyterian, 86-44, on Nov. 30, 2021, at Thompson-Boling Arena.

In another record-book highlight, sophomore Justin Powell became only the ninth Vol in program history to shoot 100 percent from 3-point range when firing at least five attempts.

 Tennessee (5-1) was propelled by 14-of-27 (.519) shooting from beyond the 3-point arc. the was the first time the Vols have shot better than 50 percent while attempting 20 or more 3-pointers since Nov. 12, 2019, when UT shot .545 against Murray State. • The Vols showed especially stingy defense as they have all season long. Chandler

became the seventh Vol ever to reach the seven-steal mark and the first since Vincent Varbrough on Dec. 22, 1998. The freshman standout has 12 states in his last two games and 15 in his last three games inside Thompson-Boling Arena.

Chandler's terrific night saw him record 15 points on 7-of-14 shooting from the field. He

Added seven assists and his fifth block of the season.
Powell provided a potent scoring punch off the bench, shooting 5-for-5 from 3-point range to match Chandler with 15 points. Powell became the first Vol to shoot five or more triples in a game without a miss since Jordan Bowden in December of 2017.

Victor Bailey Jr. also scored in double figures with 14 points. He shot strictly threes and hit 4-of-8 from deep, while also knocking down a pair of free throws. Santiago Vescovi finished with 11 points and four assists.

Tennessee made 14 threes during the win, including nine in the first half. Six different Vols connected on triples. After averaging 6.6 made 3-pointers per game for the 2020-21 season, the Vols are averaging 10.2 per game through six games this year. • Presbyterian's **Rayshon Harrison**, who entered the game tied for 16th in the nation with

21.3 points per game, was limited to just seven points on 3-for-10 shooting.

BOX SCORES

w	744						Te 12	04/21	CU Eve Tenne	at C	Col	orac	io der				on	icials:	Mkel		Atten	anation: 2: dance: 0.6 Gerry Pole
enn	essee - 69		Re	cord: 6-																		
				FG	3P	FT	Re	bou	nds	Fou	ls.	TP	45	то	ST	Bloc	cks			Shooti	ng By P	eriod
NO.	. Name		Min	M-A	M-A	M-A	OR	DR	TOT	PF I	FD		*0	10	91	DS.	DA.	+/-	14	FG%	16-33	48.57
10	John Fulkerso	in I		4-10	0.0	2.2	1	5	6		4	10	2	1	1	2	0	5		SPT%	2-11	18.29
13	Olivier Nkamh	noua I	F 12:55	1.5	0.2	1-3	2	3	5	1	2	3	0	1	1	2	0	-8		FT%	0.4	05
1	Kennedy Char	ndier (36:18	13-20	1-6	0.2	0	3	3	3	1	27	2	2	1	0	0	11	200	FG%	13-28	46.41
12	Victor Balley J	Ir. C	13:59	0.0	0-0	0-0	0	0	0		0	0	0	0	0	0	0	-2		SPT%	4-13	30.85
25	Santiago Vesc	covi C	3 22:12	5.5	3-3	0-0	0	1	1	3	0	13	2	1	0	0	0	6		ET%	5.5	1005
24	Justin Powell		28:03	1-8	1-6	2.2	0	1	1	0	2	5	1	1	2	0	1	19	GN	FG%	29-61	47.55
30	Josiah-Jordan	James	25:30	2.3	1.2	0.0	1	8	9	3	1	5	1	0	2	4	0	22		SPT%	6-24	25.07
33	Uros Playsic		05:06	2.2	0.0	0.0	1	0	1	2	1	4	0	1	1	0	0	11		ET%	5.9	55.61
2	Brandon Huntl	lev-Hatfield	08:51	0.2	0-1	0-0	0	3	3	2	1	0	0	0	0	0	0	2	-	Dead	Ball Reb	number 3
5	Zakai Zeigler	.,	16:03	1-6	0.4	0.0	0	3	3	2	1	2	3	2	1	0	0	9				
[ear					-		1	1	2			0		2	_		-	-				
[otz	ale			29-61	6-24	5-9	6	28	34	19	13	69	11	11	9	8	4	15				
olo	rado - 54		Be	cord: 6-									т	echn	ical	Foul			_			
			1	FG	3P	FT	F		unds	Fo		тр	T	echn TO	ical ST	Bloc	:ks		- 11		ng By P	
NO.	Name		Min	FG M-A	3P M-A	M-A	R	R DF	TOT	Fo	FD		AS	то	ST	Bloc	cks DA	+/+	1 st	FG%	9-26	34.61
NO.	. Name Jabari Walker		Min 23:17	FG M-A 3-9	3P M-A 1-4	M-A 3-4	F o 1	R DF	1 TOT	Fo pr 2	FD	10	AS 3	TO 2	ST 1	Bloc BS	sks BA 2	+/• •4	1 st			34.61
NO. 12 21	Name Jabari Walker Evan Battey	1	Min 23:17 28:27	FG M-A 3-9 4-11	3P M-A 1-4 0-1	M-A 3-4 4-7	R 0	R DF	6 7	Fo pr 2 4	FD 3 7	10 12	AS 3 0	TO 2 0	ST 1 0	Bloc ns 1 0	2 2	+/* -4 4	Ĺ	FG% 3PT% FT%	9-26 3-9 3-4	34.61 33.31 751
NO.	Name Jabari Walker Evan Battey Tristan da Silv	a	Min 23:17 28:27 34:30	FG M-A 3-9	3P M-A 1-4	M-A 3-4	H 0	R DF	1 TOT	Fo pr 2 4 3	FD	10	AS 3	TO 2	ST 1 0 1	Bloc ns 1 0 0	sks BA 2	+/• •4 •4	Ĺ	FG% 3PT% FT% FG%	9-26 3-9 3-4 10-29	34.61 33.31 751 34.51
NO. 12 21 23 3	Name Jabari Walker Evan Battey Tristan da Silv Keeshawn Bar	a I rthelemy C	Min 23:17 28:27 34:30 29:52	FG M-A 3-9 4-11 4-7 2-13	3P M-A 1-4 0-1 2-2 0-5	M-A 3-4 4-7 1-2 0-0	H 0 1 4 1 2	R DF 5 3 2 7	6 7 3 9	Fo pr 2 4 3 0	7 1 1	10 12 11 4	AS 3 0 2 4	TO 2 0 2 1	ST 1 0 1 0	Bloc ns 1 0 0 0	2 2 0 1	+/• •4 •4 •15	Ĺ	FG% 3PT% FT% FG% 3PT%	9-28 3-9 3-4 10-29 1-8	34.61 33.31 751 34.51 12.51
12 21 23 3 24	Name Jabari Walker Evan Battey Tristan da Silv Keeshawn Bar Elijah Parquet	a	Min 23:17 28:27 34:30 29:52	FG M-A 3-9 4-11 4-7 2-13 2-3	3P M-A 1-4 0-1 2-2 0-5 0-1	M-A 3-4 4-7 1-2	H 0	R DF 5 3 2 7 2 7	6 7 3	Fo pr 2 4 3 0 3	7 1	10 12 11 4 4	AS 3 0 2	TO 2 0 2	ST 1 0 1 0	Bloc ns 1 0 0	2 2 0	+/• •4 •4	200	FG% 3PT% FT% FG% 3PT% FT%	9-26 3-9 3-4 10-29 1-8 9-15	34.61 33.31 751 34.51 12.51 601
NO. 12 21 23 3 24 32	Name Jabari Walker Evan Battey Tristan da Silv Keeshawn Ba Elijah Parquet Nique Clifford	a I rthelemy C	Min 23:17 28:27 34:30 329:52 34:40	FG M-A 3-9 4-11 4-7 2-13	3P M-A 1-4 0-1 2-2 0-5	M-A 3-4 4-7 1-2 0-0 0-0	F 0 1 4 1 2 2	R DF 5 3 2 7 2 7 2 1 0 0	6 7 3 9 3	Fo pr 2 4 3 0	7 1 1 0	10 12 11 4	AS 3 0 2 4 0	TO 2 0 2 1 2	ST 1 0 1 0	Bloc ns 1 0 0 0 0	2 2 0 1 0	+/* +/* -4 -4 -15 -12 -7	200	FG% 3PT% FT% FG% 3PT%	9-28 3-9 3-4 10-29 1-8	34.61 33.31 751 34.51 12.51 601 34.51
NO. 12 21 23 32 24 32 2	Name Jabari Walker Evan Battey Tristan da Silv Keeshawn Ba Elijah Parquet Nique Clifford K.J. Simpson	a I rthelemy C	Min 23:17 28:27 34:30 29:52 34:40 05:51 25:19	FG M-A 3-9 4-11 4-7 2-13 2-3 0-1 2-8	3P M-A 1-4 0-1 2-2 0-5 0-1 0-1 0-1 0-2	N-A 3-4 4-7 1-2 0-0 0-0 0-0 3-4	H 0 1 4 1 2 2 0 0	R DF 3 3 2 7 2 7 2 1 0 0 3	6 7 3 9 3 0 3	Fo PF 2 4 3 0 3 0 1	FD 3 7 1 1 0 5	10 12 11 4 4 0 7	AS 3 2 4 0 1	TO 2 0 2 1 2 1 2 1 4	ST 1 0 1 0 1 0	Bloc BS 1 0 0 0 0 0 0 0 0	2 2 0 1 0 0 2	+/• -4 -4 -15 -12 -7 -16	200	FG% 3PT% FT% FG% 3PT% FG% 3PT%	9-26 3-0 3-4 10-29 1-8 9-15 19-55 4-17	34.61 33.31 751 34.51 12.51 601 34.51 23.51
NO. 12 21 23 3 24 32	Name Jabari Walker Evan Battey Tristan da Silv Keeshawn Ba Elijah Parquet Nique Clifford	a I rthelemy C	Min 23:17 28:27 34:30 329:52 34:40 05:51	FG M-A 3.9 4.11 4.7 2.13 2.3 0.1 2.8 0.0	3P M-A 1-4 0-1 2-2 0-5 0-1 0-1 0-2 0-0	M-A 3-4 4-7 1-2 0-0 0-0 0-0 3-4 0-0	F 0 1 4 1 2 2 2 0 0 0 0 0 0	R DF 3 3 2 2 7 2 1 0 0 3 0 1	6 7 3 9 3 0 3 1	Fo pr 2 4 3 0 3 0 1 0	7 1 1 0 0	10 12 11 4 4 0 7 0	AS 3 0 2 4 0 0 1 0	TO 2 1 2 1 4 0	ST 1 0 1 0 1 0 0	Bloc ns 1 0 0 0 0 0 0 0 0 0 0	2 2 0 1 0 0 2 0	+/* -4 -4 -15 -12 -7 -16 -10	200	FG% 3PT% FG% 3PT% FG% SPT% FG% 3PT% FT%	9-28 3-9 3-4 10-29 1-8 9-15 19-55 4-17 12-19	34.61 33.31 751 34.51 12.51 601 34.51 23.51 63.21
NO. 12 21 23 3 24 32 24 32 2 34	Name Jabari Walker Evan Battey Tristan da Silv Keeshawn Ba Elijah Parquet Nique Clifford K.J. Simpson Lawson Lover	a I rthelemy C C	Min 23:17 28:27 34:30 29:52 34:40 05:51 25:19 06:33	FG M-A 3-9 4-11 4-7 2-13 2-3 0-1 2-8	3P M-A 1-4 0-1 2-2 0-5 0-1 0-1 0-1 0-2	N-A 3-4 4-7 1-2 0-0 0-0 0-0 3-4	H 0 1 4 1 2 2 0 0	R DF 3 3 2 7 2 1 2 7 2 1 0 0 3 0 1 1 0 1	6 7 3 9 3 0 3	Fo PF 2 4 3 0 3 0 1	FD 3 7 1 1 0 5 0	10 12 11 4 4 0 7 0 3	AS 3 2 4 0 1	TO 2 0 2 1 2 1 2 1 4	ST 1 0 1 0 1 0	Bloc BS 1 0 0 0 0 0 0 0 0	2 2 0 1 0 0 2	+/• -4 -4 -15 -12 -7 -16	200	FG% 3PT% FG% 3PT% FG% SPT% FG% 3PT% FT%	9-26 3-0 3-4 10-29 1-8 9-15 19-55 4-17	34.69 33.39 759 34.59 12.59 609 34.59 23.59 63.29
NO. 12 21 23 24 32 2 34 0 1	Name Jabari Walker Evan Battey Tristan da Silv Keeshawn Ba Elijah Parquet Nigue Cifford K-J. Simpson Lawson Lover Luke O'Brien Julian Hammo	a I rthelemy C C	Min 23:17 28:27 34:30 29:52 34:40 05:51 25:19 06:33 04:01	FG M-A 3-9 4-11 4-7 2-13 2-3 0-1 2-8 0-0 1-1	3P M-A 1-4 0-1 2-2 0-5 0-1 0-1 0-2 0-0 0-0 0-0	M-A 3-4 4-7 1-2 0-0 0-0 0-0 3-4 0-0 1-1	F 0 1 4 1 2 2 0 0 0 0 0 0 0 0 0 0 0 0 0 0 0	R DF 1 5 1 2 2 7 2 1 0 0 3 0 1 0 1 0 0 0 1 0 0	1 TOT 6 7 3 9 3 0 3 1 1 1 0	Fo PF 2 4 3 0 1 0 0	FD 3 7 1 1 1 0 5 0 1	10 12 11 4 4 0 7 0 3 3	AS 3 0 2 4 0 1 0 0	TO 2 1 2 1 4 0 2 1 4 0 2 1	ST 1 0 1 0 1 0 0 0	Bloc ns 1 0 0 0 0 0 0 0 0 0 0 0 0	2 2 0 1 0 0 2 0 0	+/+ -4 -4 -15 -12 -7 -16 -10 -9	200	FG% 3PT% FG% 3PT% FG% SPT% FG% 3PT% FT%	9-28 3-9 3-4 10-29 1-8 9-15 19-55 4-17 12-19	34.69 33.39 759 34.59 12.59 609 34.59 23.59 63.29
NO. 12 21 23 32 24 32 2 34 0 1 1	Name Jabari Walker Evan Battey Tristan da Silv Keeshawn Bai Elijah Parquet Nique Cifford K.J. Simpson Lawson Lover Luke O'Brien Julian Hammo m	a I rthelemy C C	Min 23:17 28:27 34:30 29:52 34:40 05:51 25:19 06:33 04:01	FG M-A 3-9 4-11 4-7 2-13 2-3 0-1 2-8 0-0 1-1 1-2	3P M-A 1-4 0-1 2-2 0-5 0-1 0-1 0-2 0-0 0-0 1-1	M-A 3-4 4-7 1-2 0-0 0-0 0-0 3-4 0-0 1-1 0-1	H 0 1 4 1 2 2 2 0 0 0 0 0 0 0 0 0 0 0 0 0 0 0 0	R DF 3 3 2 2 1 2 7 2 1 0 0 3 0 1 0 1 0 0 1 0 0 1 0 0 0 1 0 0 0 0 0 0 0 0 0 0 0 0 0	1 TOT 6 7 3 9 3 0 3 1 1 1 0 4	Fo pr 2 4 3 0 3 0 1 0 0 0 0 0	FD 3 7 1 1 0 0 5 0 1 1	10 12 11 4 7 0 3 3 0	AS 3 0 2 4 0 0 1 0 0 0 0	TO 2 1 2 1 4 0 2 1 4 0 2 1 0	ST 1 0 1 0 0 0 0 0	Bloc ns 1 0 0 0 0 0 0 0 0 0 0 0 0	2 2 0 1 0 0 2 0 0 1	+/+ -4 -4 -15 -12 -7 -16 -10 -9 -2	200	FG% 3PT% FG% 3PT% FG% SPT% FG% 3PT% FT%	9-28 3-9 3-4 10-29 1-8 9-15 19-55 4-17 12-19	34.69 33.39 759 34.59 12.59 609 34.59 23.59 63.29
NO. 12 21 23 32 24 32 2 34 0 1 1	Name Jabari Walker Evan Battey Tristan da Silv Keeshawn Bai Elijah Parquet Nique Cifford K.J. Simpson Lawson Lover Luke O'Brien Julian Hammo m	a I rthelemy C C	Min 23:17 28:27 34:30 29:52 34:40 05:51 25:19 06:33 04:01	FG M-A 3-9 4-11 4-7 2-13 2-3 0-1 2-8 0-0 1-1 1-2	3P M-A 1-4 0-1 2-2 0-5 0-1 0-1 0-2 0-0 0-0 0-0	M-A 3-4 4-7 1-2 0-0 0-0 0-0 3-4 0-0 1-1	H 0 1 4 1 2 2 2 0 0 0 0 0 0 0 0 0 0 0 0 0 0 0 0	R DF 3 3 2 2 1 2 7 2 1 0 0 3 0 1 0 1 0 0 1 0 0 1 0 0 0 1 0 0 0 0 0 0 0 0 0 0 0 0 0	1 TOT 6 7 3 9 3 0 3 1 1 1 0 4	Fo PF 2 4 3 0 1 0 0	FD 3 7 1 1 0 0 5 0 1 1	10 12 11 4 4 0 7 0 3 3	AS 3 0 2 4 0 0 1 0 0 0 0 1 0	TO 2 1 2 1 4 0 2 1 1 2 1 1 0 2 1 1 5	ST 1 0 1 0 0 0 0 0 3	Bloc ns 1 0 0 0 0 0 0 0 0 0 0 0 0	2 2 0 1 0 0 2 0 0 1 8	+/- -4 -4 -15 -12 -7 -16 -10 -9 -2 -15	200	FG% 3PT% FG% 3PT% FG% SPT% FG% 3PT% FT%	9-28 3-9 3-4 10-29 1-8 9-15 19-55 4-17 12-19	34.61 33.31 751 34.51 12.51 601 34.51 23.51 63.21
NO. 12 21 23 3 24 32 2 32 32 32 32 32 34 0	Name Jabari Walker Evan Battey Tristan da Silv Keeshawn Bai Elijah Parquet Nique Cifford K.J. Simpson Lawson Lover Luke O'Brien Julian Hammo m	a I rthelemy C C	Min 23:17 28:27 34:30 29:52 34:40 05:51 25:19 06:33 04:01	FG M-A 3-9 4-11 4-7 2-13 2-3 0-1 2-8 0-0 1-1 1-2 19-55	3P M-A 1-4 0-1 2-2 0-5 0-1 0-1 0-2 0-0 0-0 1-1 4-17	N-A 3-4 4-7 1-2 0-0 0-0 0-0 3-4 0-0 1-1 0-1 12-19	F 0 1 4 1 2 2 2 0 0 0 0 0 0 0 0 0 0 0 0 0 0 0 0	R DF 5 3 1 2 7 2 1 0 0 1 0 1 0 1 0 1 0 1 0 0 1 0 1 0 0 0 0 1 0 0 0 0 0 0 0 0 0 0 0 0 0	1 TOT 6 7 3 9 3 0 3 1 1 1 0 4 3 7	Fo pr 2 4 3 0 3 0 1 0 0 1 0 0 1 3 1 3	FD 3 7 1 1 0 0 5 0 1 1 1 9	10 12 11 4 4 0 7 0 3 3 0 54	AS 3 0 2 4 0 1 0 0 0 10 T	TO 2 0 2 1 2 1 4 0 2 1 1 4 0 2 1 1 5 echn	ST 1 0 1 0 0 0 0 0 0 0 0 0 0	Bloc ps 1 0 0 0 0 0 0 0 0 0 0 0 0 0	2 2 2 0 1 0 0 2 0 0 1 8 5: N	+/- -4 -4 -15 -12 -7 -16 -10 -9 -2 -15	200	FG% 3PT% FG% 3PT% FG% SPT% FG% 3PT% FT%	9-28 3-9 3-4 10-29 1-8 9-15 19-55 4-17 12-19	34.69 33.39 759 34.59 12.59 609 34.59 23.59 63.29
NO. 12 21 23 24 32 2 34 0 1 1 6 ar	Name Jabari Walker Evan Battey Tristan da Silv Keeshawn Ba Eijah Parquet Nique Citford K.J. Simpson Lawson Lover Luke O'Brien Julian Hammo m als	a I rthelemy C ing and III TENN	Min 23:17 28:27 34:30 29:52 34:40 05:51 25:19 06:33 04:01 07:30 COL	FG M-A 3-9 4-11 4-7 2-13 2-3 0-1 2-8 0-0 1-1 1-2 19-55 0	3P M-A 1-4 0-1 2-2 0-5 0-1 0-2 0-0 0-0 1-1 4-17 Points	M-A 3-4 4-7 1-2 0-0 0-0 0-0 0-0 0-0 0-0 0-0 0-0 0-0 0	F 0 1 4 1 2 2 2 0 0 0 0 0 0 0 0 0 0 0 0 0 0 0 0	R DF 5 3 1 2 7 2 1 0 0 3 1 0 1 0 0 1 0 0 1 0 1 0 1 0 1 0 1 0 0 1 0 0 1 0 0 1 0 1 0 0 1 0 0 1 0 1 0 0 1 0 0 0 1 0 0 0 1 0 0 0 1 0 0 0 1 0 0 0 0 1 0 0 0 0 1 0 0 0 0 0 1 0 0 0 0 0 0 0 0 0 0 0 1 0 0 0 0 0 0 0 0 0 0 0 0 0	1 TOT 6 7 3 9 3 0 3 1 1 1 0 4 4 7 37	Fo pr 2 4 3 0 3 0 1 0 1 0 0 1 3 0 1 1 3 0 0 1 3 0 0 1 1 3 0 0 0 1 1 0 0 0 1 1 0 0 0 0	FD 3 7 1 1 0 0 5 0 1 1 1 9	10 12 11 4 4 0 7 0 3 3 0 54	AS 3 0 2 4 0 1 0 0 0 10 T	TO 2 0 2 1 2 1 4 0 2 1 1 2 1 1 2 1 1 5 sechn	ST 1 0 1 0 0 0 0 0 0 0 0 0 0 0 0 0 0 0 0	Bloc ns 1 0 0 0 0 0 0 0 0 0 0 0 0 0	2 2 0 1 0 0 2 0 0 1 8 5::N	+/- -4 -4 -15 -12 -7 -16 -10 -9 -2 -15	200	FG% 3PT% FG% 3PT% FG% SPT% FG% 3PT% FT%	9-28 3-9 3-4 10-29 1-8 9-15 19-55 4-17 12-19	34.61 33.31 751 34.51 12.51 601 34.51 23.51 63.21
NO. 12 21 23 32 24 32 2 34 0 1 1 Tear 7012	Name Jabari Walker Evan Battey Tristan da Silv Keeshawn Ba Eijah Parquet Nique Citford K.J. Simpson Lawson Lover Luke O'Brien Julian Hammo m als	a I thelemy C ing and III <u>TENN</u> 15 (2 nd 0:05)	Min 23:17 28:27 34:30 29:52 34:40 05:51 25:19 06:33 04:01 07:30	FG M-A 3-9 4-11 4-7 2-13 2-3 0-1 2-8 0-0 1-1 1-2 19-55 0 8:01)	3P M-A 1-4 0-1 2-2 0-5 0-1 0-1 0-2 0-0 0-0 1-1 4-17	M-A 3-4 4-7 1-2 0-0 0-0 0-0 0-0 0-0 0-0 0-0 0-0 0-0 0	F 0 1 4 1 2 2 2 0 0 0 0 0 0 0 0 0 0 0 0 0 0 0 0	R DF 5 3 2 2 7 2 1 0 0 0 0 1 0 0 0 1 0 0 0 0 0 1 0 0 0 0 0 0 0 0 0 0 0 0 0	1 TOT 6 7 3 9 3 0 3 1 1 1 0 4 3 7	Fo pr 2 4 3 0 3 0 1 0 0 1 0 0 1 3 1 3	FD 3 7 1 1 0 0 5 0 1 1 1 9	10 12 11 4 4 0 7 0 3 3 0 54 Peri	AS 3 0 2 4 0 1 0 0 1 10 T od b	TO 2 1 2 1 2 1 4 0 2 1 1 0 15 echn y Per	ST 1 0 1 0 0 0 0 0 0 0 0 0 0 0 0 0	Bloc BS 1 0 0 0 0 0 0 0 0 0 0 0 0 0	2 2 0 1 0 0 2 0 0 1 1 8 s:N	+/- -4 -4 -15 -12 -7 -16 -10 -9 -2 -15	200	FG% 3PT% FG% 3PT% FG% SPT% FG% 3PT% FT%	9-28 3-9 3-4 10-29 1-8 9-15 19-55 4-17 12-19	34.61 33.31 751 34.51 12.51 601 34.51 23.51 63.21
NO. 12 21 23 32 24 32 2 34 0 1 Tear Bigg Besl	Name Jabari Walker Evan Battey Tristan da Silv Keeshawn Ba Elijah Parquet Nique Cifford K.J. Simpson Lawson Lover Luke O'Brien Julian Hammo m Julian Hammo m	a I rthelemy C ing and III TENN	Min 23:17 28:27 34:30 29:52 34:40 05:51 25:19 06:33 04:01 07:30 COL 8 (1 st 1 8(1 st 1)	FG M-A 3-9 4-11 4-7 2-13 0-1 2-8 0-0 1-1 1-2 19-55 0 801) 801)	3P M-A 1-4 0-1 2-2 0-5 0-1 0-2 0-0 0-0 0-0 1-1 4-17 Points	N-A 3-4 4-7 1-2 0-0 0-0 0-0 0-0 0-0 0-0 0-0 0-0 0-0 0	F 0 1 4 2 2 0 0 0 0 0 0 0 0 0 0 0 0 0 0 0 0 0	R DF 1 5 4 3 1 2 2 7 2 1 0 0 0 1 0 0 0 4 0 27 TEE 2 4 4	1 TOT 6 7 3 9 3 0 3 1 1 1 0 4 4 7 37	Fo pr 2 4 3 0 1 3 0 1 0 1 0 0 1 3 0 1 1 3 0 1 3 0 1 1 3 0 0 1 1 3 0 0 1 1 0 0 1 1 1 0 0 1 1 1 1	FD 3 7 1 1 0 0 5 0 1 1 1 9	10 12 11 4 4 0 7 0 3 3 0 54	AS 3 0 2 4 0 1 0 0 10 T od b	TO 2 0 2 1 2 1 4 0 2 1 1 2 1 1 2 1 1 5 sechn	ST 1 0 1 0 0 0 0 0 0 0 0 0 0 0 0 0	Bloc BS 1 0 0 0 0 0 0 0 0 0 0 0 0 0	2 2 0 1 0 0 2 0 0 1 8 5::N	+/- -4 -4 -15 -12 -7 -16 -10 -9 -2 -15	200	FG% 3PT% FG% 3PT% FG% SPT% FG% 3PT% FT%	9-28 3-9 3-4 10-29 1-8 9-15 19-55 4-17 12-19	34.61 33.31 751 34.51 12.51 601 34.51 23.51 63.21
NO. 12 21 23 32 24 32 2 34 0 1 Feat Bigg Best	Name Jabari Walker Evan Battey Tristan da Silv Koeshawn Ba Elijah Parquet Nique Cittord K.J. Simpson Lawson Loven Luke O'Brien Julian Hamme m als gest lead t Scoring Run	a I thelemy C ing and III <u>TENN</u> 15 (2 nd 0:05) 8(2 nd 6:48)	Min 23:17 28:27 34:30 29:52 34:40 05:51 25:19 06:33 04:01 07:30 COL 8 (1 st 1) 8(1 st 1)	FG MA 3-9 4-11 4-7 2-13 0-1 2-8 0-0 1-1 1-2 19-55 0 801) 801)	3P H-A 1.4 0.1 2.2 0.5 0.1 0.2 0.0 0.0 1.1 4.17 Points Furno	N-A 3-4 4-7 1-2 0-0 0-0 0-0 0-0 0-0 0-0 0-0 0-0 0-0 0	Fi or 11 1 2 2 2 0 0 0 0 0 0 0 0 0 0 0 0 0 0	R DF 1 55 1 2 2 7 2 1 0 0 0 3 0 1 0 1 0 0 0 4 0 27 TE 4 4 4 4	1 TOT 6 7 3 9 3 0 3 1 1 1 0 4 4 3 7 8 1 1 1 0 4 4 1 2	Fo pr 2 4 3 0 1 0 0 0 1 1 3 0 0 1 1 3 0 0 1 3 0 0 1 1 3 0 0 0 0 1 1 3 0 0 0 0 0 0 0 0 0 0 0 0 0	FD 3 7 1 1 0 0 5 0 1 1 1 9	10 12 11 4 4 0 7 0 3 3 0 54 Peri	AS 3 0 2 4 0 1 0 0 10 10 T od b	TO 2 1 2 1 2 1 4 0 2 1 1 0 15 echn y Per	ST 1 0 1 0 0 0 0 0 0 0 0 0 0 0 0 0	Bloc ps 1 0 0 0 0 0 0 0 0 0 0 0 0 0	2 2 0 1 0 0 2 0 0 1 1 8 s:N	+/- -4 -4 -15 -12 -7 -16 -10 -9 -2 -15	200	FG% 3PT% FG% 3PT% FG% SPT% FG% 3PT% FT%	9-28 3-9 3-4 10-29 1-8 9-15 19-55 4-17 12-19	34.69 33.39 759 34.59 12.59 609 34.59 23.59 63.29

Freshman Kennedy Chandler scored a career-high 27 points and No. 13 Tennessee

 defaated Colorado on the road on Dec. 4, 2021, 69-54.
 The Volunteers snapped Colorado's nine-game home win streak at CU Events Center The Buffaloes also saw their six-game home win streak against top-25 foes halted. Chandler shot 13-for-20 from the field in 36 minutes of action, leading the Vols in both In comparison to Chandler's 13-for-20 shooting performance, Colorado's five starters were

a combined 13-for-40 from the field.

a continued is store of noint the field. • Santiago Vescovi was Tennessee's second-leading scorer, totaling 13 points on a perfect 5-for-5 shooting from the field, including 3-for-3 from 3-point range. John Fulkerson joined Chandler and Vescovi in double figures with 10 points, also adding six rebounds. In his first game back after missing three games due to injury, Josiah-Jordan James After going into haftime trailing by 100 colorado cut formal y colorado to the second by the second b

 Separate occasions in the second half but was never able to draw closer.
 When the Buffaloes cut the Vols' lead to five for the final time at 50-45 with 8:34 remaining, James answered with a deep 3-pointer from the left wing that kickstarted to a second ball to the second ball. a 10-2 Tennessee run. From that point, Colorado never cut its deficit to fewer than nine

points In the first half, Tennessee shot 48 percent from the field—aided by 16 points from Chandler—and took a 34-24 lead into halftime.
 Colorado was hot out of the gates, racing out to an 8-0 lead in the opening two minutes.

The Vols and Buffs went back and forth until a Chandler driving layure and the fail.
 The Vols and Buffs went back and forth until a Chandler driving layup spurred a 14-5 Tennessee run to end the half. Chandler scored 12 of Tennessee's points during the run.

He finished the first half with 16 points on 8-for-11 shooting Tennesse held Colorado to 19-for-55 (345) shooting on Saturday—the Buffaloes lowest field-goal percentage at home since Dec. 12, 2017.

Game Time: 7:00 PM Game Duration: 2:23 Attendance: 14.344 Official Basketball Box ocore Texas Tech at Tenne NC44 37.91 27.31 66.71 O. Name IF FG% 3PT% FT% 3PT% FT% 3PT% FT% MI FG% 3PT% FT% 11-29 3-11 4-6 5-27 1-12 4-9 3-5 0-1 7-10 19-81 4-24 F 41:40 F 19:22 G 42:12 G 34:54 18.5% 8.3% 44.4% 60.0% 70% 31.1% 16.7% 60.0% 9 15 6 6 8 5 35.7* 15.4* 50* 18.8* 9.5* 55.6* 27.3* 40.0* # FG% 3PT% FT% 3PT% FT% 0TFG% 3PT% FT% M FG% 3PT% FT% 2-13 3-6 6-32 2-21 5-9 3-11 2-5 0-1 25 Santiago V 5 Zakai Zolol TEC 29 15 13 57

· Plagued by a cold shooting performance, No. 13 Tennessee fell to Texas Tech in overtime
on Dec. 7, 2021 at Madison Square Garden, 57-52

 Despite holding Texas Tech (7-1) to 19-for-61 (.311) shooting, Tennessee (6-2) shot just 19-for-71 (.268) from the field for the game, including 6-for-39 (.154) from 3-point range John Fulkerson led the Vola in scoring with 10 points, also adding 10 rebounds and five blocks. Kennedy Chandler, Santiago Vescovi and Zakai Zeigler had nine points apiece.
 Trailing 44-41 with just over 30 seconds remaining in regulation, Josiah-Jordan James

hit a 3-pointer from the right wing to send the game to overtime.

 In the overtime period, the Red Raiders outcome to vocation.
 After Zeigler made a layup to cut Texas Tech's lead to 38-35 with 11:50 remaining in the second half, the two teams combined to score just four total points through the 4:12 main-will zero made field goals. In total, 8:12 of game time elapsed between Zeigler's layup and the next made field goal—a dunk by **Bryson Williams** that gave Texas Tech a 41-38 lead.

 Tennessee tied the game at 41 and snapped its cold stretch from the field with a Pointer from Vescovi at the 155 mark. Prior to Vescovi's make, the Vols were 0-for-16 from 3-pointr range in the second half.
 Following Vescovi's three, Texas Tech added a pair of free throws from Kevin McCullar

with 1:26 left and then one more on a 1-for-2 performance at the line from Terrence Shannon Jr. with 37 seconds remaining. Tennessee then sent the game to overtime on James' 3-pointer

For more than 16 minutes of the back-and-forth first half, neither team led by more than the noise during the second se

a quick five points to open the second half to extend its lead to 34-25

Facing its largest deficit of the game, Tennessee responded with a 6-0 run to cut the TTU lead back down to three at 34-31.



	0.100		Points from	UNCG	TENN	Period b	v Pe	riod S	corinc
		42 (2 nd 0:31)		7	32		14	2nd	TOT
Best Scoring Run	6 (1 518.05)	19 (2 nd 5:29)	Paint	20	24				
Lead Changes		1	Second Chance	6	18	UNCG	15	21	36
Times Tied		0	Fast Breaks	5	17	TENN			76
Time with Load	00.00	37:67	Bench	17	36	TENN	33	43	76

Tennessee's defense was superb, leading the 13th-ranked Volunteers past UNC Greensboro, 76-36, on Dec. 11, 2021, at Thompson-Boling Arena.

 It was the fewest points the Vols have allowed in Thompson-Boling Arena history the way the teves points the Vols have an wear in hompson-bound a reliant story (opened in 1987) and fewest overall since the 1983 season-opener, when Tennessee held Ohio Northern to 33 points.
 The Vols (7-2), forced 25 turnovers, tied a season-high with 13 steals and held the

Spartans to 14-for-38 (.368) shooting-the fewest field goals made and attempted by

n opponent all season. Josiah-Jordan James shot a career-high 4-of-7 (.571) on 3-pointers and tied with Brandon Huntley-Hatfield for the team lead in points, with 12. Santiago Vescovi was the third Vol to score in double-figures, with 10 points. Vescovi also tied career-highs in both The Big Orange offense got in rhythm early and never looked back, draining 3-for-4

from beyond the arc to start the game. Leading 15-11 midway through the opening period, the Vols separated themselves from UNCG with a 13-0 run that lasted 4:04. UT was 5-of-7 from the floor during that span, with five different Vols logging a bucket.

Tennessee's strong four-game span of defense continued Satuday in the friendly confines of Thompson-Boling Area. The Vols held the Spartans to 7-of-21 (333) shooting from the field and 1-of-9 (.111) on 3-pointers during the first half. **John Fulkerson** was stingy around the rim, swatting away three UNCG shots. Vescovi was also strong on the defensive end, snagging three steals in the half.

• The second half was all UT. The Big Orange shot 16-of-32 (500) and opened up a 19-0 run lasting from 12:32 to 4:39. UNCG attempted only 17 field goals and UT forced the the provide Spartans to turn the ball over 12 times.

Spartans guard De'Monte Buckingham was the only UNCG player to score in double figures, finishing with 10 points

NC	CAA							homps	state on-Bol -22 Me	ng Ar	ena, I	(non		199						Game Di Attendi	ance
JSC	Upstate - 52		Re	cord: 24	8											0	ficiali	IC JOB L	indsay, Steven	Anderson,	R.B.
				FG	3P	FT	B	bou	nds	For	ıls	тр	45	-	ST	Blo	cks	+/-	Shooti	ing By P	erio
NO.	. Name		Min	M-A	M-A	M-A	OR	DR	тот	PF	FD	IP	AS	10	51	DS.	DA	+/*	1# FG%	8-24	3
34	Josh Aldrich	F	17:03	0.2	0.0	0.0	1	2	3	2	0	0	1	2	2	1	0	-21	3PT%	3-13	2
4	Jalen Breazeale	G	27:56	2.7	1.5	0-1	0	3	3	1	3	5	2	5	0	0	0	-27	FT%	5-8	63
5	Bryson Mozone	G	23:12	3.9	1-4	0.0	2	4	6	0	2	7	0	1	1	0	1	-28	and FG%	12-31	38
11	Jordan Gainey	G	22:36	1-7	0.2	0.0	0	3	3	4	0	2	2	2	0	0	1	-34	397%	3.9	3
24	Nick Alves	G	29:49	6-10	1.2	2.7	2	1	3	1	5	15	0	2	1	0	2	-34	ET%	1-5	
12	Dalvin White		16:09	1-4	1-4	0.0	0	1	1	0	0	3	1	1	0	0	0	-19	GM FG%	20-55	38
25	Jatayveous Watson		19:58	1-3	0.0	2.2	0	0	0	3	1	4	0	1	0	0	0	-19	3PT%	6-22	2
1	Quentin Hodge		12:13	2.5	0-1	1-1	1	3	4	1	2	5	1	3	0	0	1	-14	FT%	6-13	40
3	Mysta Goodloe		11:28	2.4	2.3	1.2	1	0	1	2	1	7	1	1	0	0	0	-9	Dead	Ball Reb	ound
35	Ahmir Langlais		03:45	1-1	0-0	0.0	0	0	0	1	0	2	0	1	0	0	0	0			
2	Cartier Jernigan		05:40	0-1	0.0	0.0	1	1	2	0	1	0	0	0	1	0	0	-4			
0	Khydarius Smith		04:23	0.0	0.0	0.0	0	0	0	0	0	0	0	1	0	0	0	-7			
14	Floyd Rideau Jr.		04:23	1.2	0.1	0-0	0	1	1	2	0	2	0	1	0	0	0	-7			
23	Dave Dickerson III		01:25	0-0	0.0	0.0	0	0	0	1	0	0	0	0	0	0	0	3			
T		-	_				-	-	-	-	-	0	-				-				
Tear				20-55	6-22	6-13	2	1 20	3 30	18	15	0 52	8 T	0 21 echr	5 ical	1 Fou	5 Is::N	-44 ONE			
Tota			Re	cord: 8-	2		10	20	30				т	21 echr	ical		ls::N		01		
Tota	essee - 96			cord: 8-	2 3P	FT	10 F	20	30 Jinds	Fo	uls		т	21 echr		Blo	ls::N			ing By P	
Tota (enni	essee - 96 . Name		Min	FG M-A	2 3P M-A	FT N-A	10 F	20 iebo	30 Jinds TOT	Fo	uls	52 TP	AS	21 echr	ST	Blo	ls::N ocks	ONE	1 st FG%	21-39	53
Tota Ienne NO. 10	essee - 96 . Name John Fulkerson	F	Min 18:16	cord: 8- FG M-A 6-7	2 3P M-A 0-0	FT M-A	10 F	20 ebo	30 unds ToT 6	Fo PF 2	uls FD 2	52 TP 12	T AS	21 echr TO	ST 2	Blc BS 0	ls::N ocks BA 0	+,6 24	1# FG% 3PT%	21-39 8-16	50 50
Tota (enm NO. 10 13	essee - 95 - Name John Fulkerson Olvier Nkamhoua	F	Min 18:16 20:34	FG M-A 6-7 9-10	2 3P M-A 0-0 2-2	FT M-A 0-0 1-1	10 F 0	20 ebo	30 Jinds TOT 6 8	Fa PF 2 1	uls FD 2 4	52 TP 12 21	T AS 3 1	21 echr 0 1	ST 2 0	Blc ns 0 1	ls::N nocks no 0 0	+/- 24 18	1# FG% 3PT% FT%	21-39 8-16 1-4	53 58
Tota Tota NO. 10 13 1	essee - 95 Name John Fulkerson Olivier Nitamhoua Kennedy Chandler	F	Min 18:16 20:34 24:44	FG M-A 6-7 9-10 6-11	2 3P M-A 0-0 2-2 3-5	FT M-A 0-0 1-1 0-1	10 F 0 5 5 1	20 ebo 1 5 4	30 Inds TOT 6 8 5	Fg PF 2 1	uls rp 2 4 2	52 TP 12 21 15	AS 3 1 10	21 echr 0 1	2 0 1	Bic 0 1 0	ls::N BA 0 0 0	+/4 24 18 29	1# F0% 3PT% FT% 2nd F0%	21-39 8-16 1-4 17-29	5
Tota Tota NO. 10 13 1 25	assee - 96 Name John Fulkerson Olivier Nicamhoua Kennedy Chandler Santlago Vescovi	F G G	Min 18:16 20:34 24:44 16:39	FG M-A 6-7 9-10 6-11 2-6	2 3P M-A 0-0 2-2 3-5 2-4	FT M-A 0-0 1-1 0-1 0-0	10 F 0 5 1	20 ebo 1 5 4 2	30 Inds TOT 6 8 5 3	Fg PF 2 1 1 3	uls FD 2 4 2 1	52 TP 12 21 15 6	AS 3 1 10 4	21 echr 0 1 1	ST 2 0 1 3	Blc ns 0 1 0 0	DCks BA 0 0 0 0 0	ONE +/- 24 18 29 25	1# F0% 3PT% FT% 2nd F0% 3PT%	21-39 8-16 1-4 17-29 3-9	5
Tota NO. 10 13 1 25 30	als essee - 98 Name John Fulkerson Olivier Nisamhoua Kennedy Chandler Santlago Vescovi Josiah-Jordan James	F G G G	Min 18:16 20:34 24:44 16:39 13:38	FG M-A 6-7 9-10 6-11 2-6 1-5	2 3P M-A 0-0 2-2 3-5 2-4 1-5	FT M-A 0-0 1-1 0-1 0-0 1-2	10 F 0 5 1 1	20 ebo 1 5 4 2 4	30 Inds ToT 6 8 5 3 4	Fg 21 1 30	uls FD 2 4 2 1 2	52 12 15 6 4	AS 3 1 10 4	21 echr 0 1 1 1 0	2 0 1 3	Blc 05 1 0 2	Docks BA 0 0 0 0 0 0	ONE +/- 24 18 29 25 19	1# FG% 3PT% FT% 2nd FG% 3PT% FT%	21-39 8-16 1-4 17-29 3-9 8-12	53 54 55 55 55 55 55 55 55 55 55 55 55 55
Tota NO. 10 13 1 25 30 2	als essee - 98 . Name John Fulkerson Olivier Nixamboua Kennedy Chandlar Santiago Vescovi Josiah-Jordan James Brandon Hurtley-Hattilde	F G G G	Min 18:16 20:34 24:44 16:39 13:38 18:33	FG M-A 6-7 9-10 6-11 2-6 1-5 3-7	2 3P M-A 0-0 2-2 3-5 2-4 1-5 0-1	FT M-A 0-0 1-1 0-1 0-0 1-2 0-0	10 F 0 5 1 1 1 0 3	20 ebo 1 5 4 2 4 5	30 Inds ToT 6 8 5 3 4 8	Fg 21 1 30 2	uls FD 2 4 2 1 2 0	52 52 12 12 15 6 4 6	AS 3 1 10 4 1	21 echr 0 1 1 1 1 1	ST 2 0 1 3 1	Bk 0 1 0 2 0	0 0 0 0 0 0 0 0 0 0 0 0 0 0 0 0 0 0 0	ONE +/- 24 18 29 25 19 25	1# FG% 3PT% FT% 2*** FG% 3PT% FT% GM FG%	21-39 8-16 1-4 17-29 3-9 8-12 38-68	555
Tota NO. 10 13 1 25 30 2 5	als essee - 96 . Name John Fulkerson Olvier Nkamhoua Kennedy Chandler Santlago Vescovi Josiah Jordan James Brandon Huntley-Hattleid Zakal Zeigler	F G G G	Min 18:16 20:34 24:44 16:39 13:38 18:33 16:47	FG N-A 6-7 9-10 6-11 2-6 1-5 3-7 1-4	2 3P M-A 0-0 2-2 3-5 2-4 1-5 0-1 1-2	FT M-A 0-0 1-1 0-0 1-2 0-0 0-0	10 F 0 5 1 1 1 0 5 0	20 tebo a pr 1 5 4 2 4 5 2 2	30 Inds TOT 6 8 5 3 4 8 2	Fc pr 2 1 1 3 0 2 0	uls FD 2 4 2 1 2 0 1	52 12 21 15 6 4 6 3	AS 3 1 10 4 1 5	21 echr 0 1 1 1 0 1 0	2 0 1 3 1 1	Blc ns 0 1 0 2 0 0	0 0 0 0 0 0 0 0 0 0 0 0 0 0 0 0 0 0 0	ONE + ⁴ 24 18 29 25 19 25 14	1 ⁴⁶ FG% 3PT% FT% 2 nd FG% 3PT% FT% GM FG% 3PT%	21-39 8-16 1-4 17-29 3-9 8-12 38-68 11-25	5 5 5 3 8 5 4
Tota Term NO. 10 13 1 25 30 2 5 12	als essee - 96 . Name John Fulkerson Olvier Niamhoua Kennedy Chandler Santiago Vescovi Josiah Jordan James Brandon Hurtley-Hattild Zakai Zeigler Victor Balley Jr.	F G G G	Min 18:16 20:34 24:44 16:39 13:38 18:33 16:47 10:15	FG M-A 6-7 9-10 6-11 2-6 1-5 3-7 1-4 3-8	2 3P M-A 0-0 2-2 3-5 2-4 1-5 0-1 1-2 0-3	FT M-A 0-0 1-1 0-0 1-2 0-0 0-0 0-0	10 F 0 5 5 5 5 5 5 5 5 5 5 5 5 5 5 5 5 5	20 ebo a pa 1 5 4 2 4 5 2 1 1 5 4 2 1 1 5 4 2 1 5 4 2 1 5 4 2 1 5 4 2 1 5 5 4 2 1 5 5 4 5 5 5 1 5 5 5 5 5 5 5 5 5 5 5 5 5	30 ands ToT 6 8 5 3 4 8 2 1	Fc pr 2 1 1 3 0 2 0 1	uls FD 2 4 2 1 2 0 1 0 1 0	52 52 12 12 15 6 4 6 3 6	AS 3 1 10 4 1 1 5 0	21 echr 0 1 1 1 0 1 0 0	ST 2 0 1 3 1 1 1 0	Blc 0 1 0 2 0 0 0 0 0 0	0 0 0 0 0 0 0 0 0 0 0 0 0 0 0 0 0 0 0	ONE + ⁴ 24 18 29 25 19 25 14 6	1 ⁴⁶ FG% 3PT% FT% 2 nd FG% 3PT% FT% GM FG% 3PT% FT%	21-39 8-16 1-4 17-29 3-9 8-12 38-68 11-25 9-16	5 5 5 5 5 5 5 5 5 5 5 5 5 5 5 5 5 5 5
Tota NO. 10 13 1 25 30 2 5 12 33	is ssees - 95 . Name John Fulkerson Olivier Nikamhoua, Kormady Chandler Santlago Vescovi Josish Jordan James Brandon Huntley-Hattlidd Zakal Zeigler Victor Balley Jr. Victor Balley Jr.	F G G G	Min 18:16 20:34 16:39 13:38 18:33 16:47 10:15 13:11	FG N-A 6-7 9-10 6-11 2-6 1-5 3-7 1-4 3-8 3-4	2 3P M-A 0-0 2-2 3-5 2-4 1-5 0-1 1-2 0-3 0-0	FT M-A 0-0 1-1 0-1 0-0 1-2 0-0 0-0 0-0 0-0 1-2	10 F 0 5 5 1 1 1 0 0 0 0 0 0 0 0 0 0 0 0 0 0	20 ebo a pro- 1 5 4 2 4 5 2 1 1 1 1 1	30 30 1005 1007 6 8 5 3 4 8 5 3 4 8 2 1 3	Fo pr 2 1 1 3 0 2 0 1 0	uls FD 2 4 2 1 2 0 1 0 1 0	52 52 12 21 15 6 4 6 3 6 7	AS 3 1 10 4 1 1 5 0 0	21 echr 0 1 1 1 0 1 0 3	ST 2 0 1 3 1 1 1 0 0	Blc 0 1 0 2 0 0 0 0 0 0 0 0 0 0 0 0 0	0 0 0 0 0 0 0 0 0 0 0 0 0 0 0 0 0 0 0	ONE + ⁴ 24 18 29 25 19 25 14 6 15	1 ⁴⁶ FG% 3PT% FT% 2 nd FG% 3PT% FT% GM FG% 3PT% FT%	21-39 8-16 1-4 17-29 3-9 8-12 38-68 11-25	5 5 5 5 5 5 5 5 5 5 5 5 5 5 5 5 5 5 5
Tota NO. 10 13 1 25 30 2 5 12 33 24	als essee - 96 . Name John Fulkerson Olvier Nkamhoua Kennedy Chardler Santlago Vescovi Josish-Jordan James Brandon Huntley-Hattleld Zakal Zorjder Victor Balley Jr. Uros Plarvsic Justin Powell	F G G G	Min 18:16 20:34 24:44 16:39 13:38 18:33 16:47 10:15 13:11 13:03	Cord: 8: FG M-A 6-7 9-10 6-11 2-6 1-5 3-7 1-4 3-8 3-4 1-2	2 3P M-A 0-0 2-2 3-5 2-4 1-5 0-1 1-2 0-3 0-0 1-2	FT M-A 0-0 1-1 0-1 0-0 1-2 0-0 0-0 0-0 0-0 0-0 0-0 0-0 0-0 0-0 0	10 F 0 5 5 1 1 1 0 0 0 2 2 0 0	20 eboo 1 5 4 2 4 5 2 1 1 0	30 30 1005 6 8 5 3 4 8 2 1 3 0	Fc pr 2 1 1 3 0 2 0 1 0 0 1 0 0	uls FD 2 4 2 1 2 1 2 1 2 1 0 1 0 1 0	52 52 12 21 15 6 4 6 3 6 7 3	AS 3 1 100 4 1 5 0 0 0 0	21 echr 0 1 1 1 0 1 0 3 1 1	ST 2 0 1 3 1 1 1 0 0 0 0	Blc ns 0 1 0 2 0 0 0 0 0 1	Is::N BA 0 0 0 0 0 0 0 0 0 0 0 0 0 0 0 0 0 0	ONE +/- 24 18 29 25 19 25 14 6 15 18	1 ⁴⁶ FG% 3PT% FT% 2 nd FG% 3PT% FT% GM FG% 3PT% FT%	21-39 8-16 1-4 17-29 3-9 8-12 38-68 11-25 9-16	5 5 5 5 5 5 5 5 5 5 5 5 5 5 5 5 5 5 5
Tota Tenne NO. 10 13 1 25 30 2 5 12 33 24 15	is ssees - 95 Name John Fulkerson Olvien Niamboua Kennedy Chandler Samlago Vescovi Josiah Jordan James Brandon Huntley-Hattield Zakal Zeigler Victor Balley Jr. Urdos Plavisc Jusin Powell Jushma Machack	F G G G	Min 18:16 20:34 24:44 16:39 13:38 18:33 16:47 10:15 13:11 13:03 13:47	Cord: 8: FG M-A 6-7 9-10 6-11 2-6 1-5 3-7 1-4 3-8 3-4 1-2 1-2	2 3P MA 0-0 2-2 3-5 2-4 1-5 0-1 1-2 0-3 0-0 1-2 0-0	FT M-A 0-0 1-1 0-1 0-0 1-2 0-0 0-0 1-2 0-0 1-2	10 F 0 5 5 5 5 5 5 5 5 5 5 5 5 5 5 5 5 5	20 ebo a pr 1 5 4 2 4 5 2 1 1 0 1	30 30 1005 6 8 5 3 4 8 5 3 4 8 2 1 3 0 1	Fc Pf 2 1 1 3 0 2 0 1 0 1 0 4	uls <u>FD</u> 2 4 2 1 2 1 2 0 1 0 1 0 1 0 1	52 52 12 21 15 6 4 6 3 6 7 3 3 3	AS 3 1 10 4 1 1 5 0 0 0 1	21 echr 0 1 1 1 1 0 0 3 1 1 1	ST 2 0 1 3 1 1 1 0 0 0 2	Blc 0 1 0 2 0 0 0 0 0 0 0 0 0 0 0 0 0	Is::N BA 0 0 0 0 0 0 0 0 0 0 0 0 0	ONE + ⁶ 24 18 29 25 19 25 14 6 15 18 8	1 ⁴⁶ FG% 3PT% FT% 2 nd FG% 3PT% FT% GM FG% 3PT% FT%	21-39 8-16 1-4 17-29 3-9 8-12 38-68 11-25 9-16	5 5 5 5 5 5 5 5 5 5 5 5 5 5 5 5 5 5 5
Tota Terms NO. 10 13 1 25 30 2 5 12 33 24 15 3	is assee - 95 John Fukerson Olvier Nkamhoua Kennedy Chandier Santiago Vescovi Josiah Jordan James Brandon Hurtley-Hattildd Zakal Zeigler Victor Baley Jr. Uros Plavsic Justin Powell Jahmal Mashack Quentin Dikoundje	F G G G	Min 18:16 20:34 24:44 16:39 13:38 18:33 16:47 10:15 13:11 13:03 13:47 10:57	Cord: 8: FG M-A 6-7 9-10 6-11 2-6 1-5 3-7 1-4 3-8 3-4 1-2 1-2 1-2 1-1	2 3P MA 0-0 2-2 3-5 2-4 1-5 0-1 1-2 0-3 0-0 1-2 0-0 0-0 0-0 0-0 0-0 0-0 0-0 0	FT N-A 0-0 1-1 0-1 0-0 0-0 0-0 0-0 0-0 0-0 1-2 2-4	10 F 0 5 5 1 1 1 0 0 2 2 0 0 0 0 0 0 0 0 0 0 0 0 0	20 ebo a pr 1 5 4 2 4 5 2 1 1 0 1 1 1 1 1 1 1 1 1 1 1 1 1	30 30 100 6 8 5 3 4 8 5 3 4 8 2 1 3 0 1 1	Fc pr 2 1 3 0 2 0 1 0 0 4 0	uls <u>rp</u> 2 4 2 4 2 1 2 0 1 0 1 0 1 2 1 1 1 1 1 1 1 1 1 1 1 1 1	52 52 12 21 15 6 4 6 7 3 6 7 3 4	AS 3 1 10 4 1 1 5 0 0 0 1 3	21 echr 0 1 1 1 1 0 0 3 1 1 1 0 0 3 1 1 0 0 3 1 1	ST 2 0 1 3 1 1 1 0 0 0 2 2 2	Blc ns 0 1 0 2 0 0 0 0 0 1 0 0 1 0 0 0 0 0 0 0 0 0 0 0 0 0	Is::N BA 0 0 0 0 0 0 0 0 0 0 0 0 0 0 0 0 0 0	+/- 24 18 29 25 19 25 14 6 15 18 8 16	1 ⁴⁶ FG% 3PT% FT% 2 nd FG% 3PT% FT% GM FG% 3PT% FT%	21-39 8-16 1-4 17-29 3-9 8-12 38-68 11-25 9-16	5 5 5 5 5 5 5 5 5 5 5 5 5 5 5 5 5 5 5
Tota Tota NO. 10 13 1 25 30 2 5 12 33 24 15 3 0	als essee - 95 John Fulkerson Olivier Naamhoua Olivier Naamhoua Olivier Naamhoua Olivier Naamhoua Brandon Huntley-Hattield Zakal Zaige Victor Bailey Jr. Uros Plansic Justin Powell Jahmal Mashack Quentin Diboundje Jonas Aldoo	F G G G	Min 18:16 20:34 24:44 16:39 13:38 18:33 16:47 10:15 13:11 13:03 13:47 10:57 03:12	Cord: 8: FG M-A 6-7 9-10 6-11 2-6 1-5 3-7 1-4 3-8 3-4 1-2 1-2 1-1 0-0	2 3P M-A 0-0 2-2 3-5 2-4 1-5 0-1 1-2 0-3 0-0 1-2 0-0 0-0 0-0 0-0 0-0 0-0 0-0 0	FT M-A 000 1-1 0-0 0-0 0-0 0-0 0-0 0-0 0-0 0-0	10 F 0 5 5 1 1 1 0 0 0 0 0 0 0 0 0 0 0 0 0 0	20 20 20 20 20 20 20 20 20 20	30 30 TOT 6 8 5 3 4 8 5 3 4 8 2 1 3 0 1 1 1 0	Fo pr 2 1 1 3 0 2 0 1 0 2 0 1 0 0 4 0 0	uls rp 2 4 2 1 2 0 1 0 1 0 1 2 1 2 1 2 1 2 1 2 1 2 1 2 1 2 1 2 1 1 1 1 1 1 1 1 1 1 1 1 1	52 52 12 21 15 6 4 6 3 6 7 3 3 4 2	AS 3 1 10 4 1 1 5 0 0 0 1 3 0	21 echr 0 1 1 1 0 0 3 1 1 0 0 3 1 1 1 0 0 0 3 0 0 0 0	ST 2 0 1 3 1 1 1 0 0 0 2 2 1	Blc ns 0 1 0 2 0 0 0 0 0 0 0 0 0 0 0 0 0 0 0 0	Is::N BA 0 0 0 0 0 0 0 0 0 0 0 0 0 0 0 0 0 0	+/- 24 18 29 25 19 25 14 6 15 18 8 16 1	1 ⁴⁶ FG% 3PT% FT% 2 nd FG% 3PT% FT% GM FG% 3PT% FT%	21-39 8-16 1-4 17-29 3-9 8-12 38-68 11-25 9-16	5 5 5 5 5 5 5 5 5 5 5 5 5 5 5 5 5 5 5
Tota NO. 10 13 1 25 30 2 5 12 33 24 15 3 0 21	is asses - 99 . Name John Fukerson Ohier Maanhau Konnody Chardler Santago Vescovi Joriah Jocktin James Brandon Hurting-Hattild Zakai Zegier Victor Bailey Jr. Uros Plavsic Jahmai Machack Quertin Diboundje Jonaz Aldon Kart Gibert	F G G G	Min 18:16 20:34 24:44 16:39 13:38 18:33 16:47 10:15 13:11 13:03 13:47 10:57 03:12 03:12	Cord: 8: FG M-A 6-7 9-10 6-11 2-6 1-5 3-7 1-4 3-8 3-4 1-2 1-2 1-1 0-0 1-1	2 3P M-A 0-0 2-2 3-5 2-4 1-5 0-1 1-2 0-3 0-0 1-2 0-0 0-0 0-0 1-1	FT MAA 000 1-1 0-0 1-2 0-0 0-0 0-0 1-2 0-0 1-2 2-4 2-2 2-4 2-2 0-0	10 F 0 5 3 1 1 1 0 5 5 5 5 1 1 1 0 5 5 5 5 5 5 5 5	20 20 20 20 20 20 20 20 20 20	30 30 10 10 10 10 10 10 10 10 10 10 10 10 10	Fc PF 2 1 3 0 2 0 1 0 0 4 0 0 0 0 0 0 0 0 0 0 0 0 0	uls PD 2 4 2 1 2 0 1 0 1 0 1 2 1 0 1 1 0 1 1 0 1 1 1 1 1 1 1 1 1 1 1 1 1	52 52 12 15 6 4 6 3 6 7 3 3 4 2 3 4 2 3	AS 3 1 10 4 1 1 5 0 0 0 0 1 3 0 0 0	21 TO 1 1 1 0 1 1 0 0 3 1 1 0 0 0 0 0 0 0 0 0 0 0 0 0	ST 2 0 1 3 1 1 1 1 0 0 0 2 2 1 1	Blc ns 0 1 0 2 0 0 0 0 0 0 0 0 0 0 0 0 0 0 0 0	Is::N BA 0 0 0 0 0 0 0 0 0 0 0 0 0 0 0 0 0 0	+/- 24 18 29 25 19 25 19 25 19 25 19 25 19 25 19 25 19 25 19 25 19 25 19 25 19 19 25 11 19 25 11 19 25 11 19 25 11 19 10 10 10 10 10 10 10 10 10 10 10 10 10	1 ⁴⁶ FG% 3PT% FT% 2 nd FG% 3PT% FT% GM FG% 3PT% FT%	21-39 8-16 1-4 17-29 3-9 8-12 38-68 11-25 9-16	5 5 5 5 5 5 5 5 5 5 5 5 5 5 5 5 5 5 5
Tota Tota NO. 10 13 1 25 30 2 5 12 33 24 15 3 0	is sese - 19 John Fukerson Ohver Naambour Konnedy Charder Konnedy Charder Konnedy Charder Josish Jodan Josish Jodan Janish Johan Janish Johan Mathabak Judish Ploveli Judish Ploveli Judish Ploveli Judish Dicuniçà Dana Aldoo Kerd Gilbert Brock Jancek	F G G G	Min 18:16 20:34 24:44 16:39 13:38 18:33 16:47 10:15 13:11 13:03 13:47 10:57 03:12	Cord: 8: FG M-A 6-7 9-10 6-11 2-6 1-5 3-7 1-4 3-8 3-4 1-2 1-2 1-1 0-0	2 3P M-A 0-0 2-2 3-5 2-4 1-5 0-1 1-2 0-3 0-0 1-2 0-0 0-0 0-0 0-0 0-0 0-0 0-0 0	FT M-A 000 1-1 0-0 0-0 0-0 0-0 0-0 0-0 0-0 0-0	10 F 0 5 5 1 1 1 0 0 0 0 0 0 0 0 0 0 0 0 0 0	20 20 20 20 20 20 20 20 20 20	30 30 TOT 6 8 5 3 4 8 5 3 4 8 2 1 3 0 1 1 1 0	Fo pr 2 1 1 3 0 2 0 1 0 2 0 1 0 0 4 0 0	uls rp 2 4 2 1 2 0 1 0 1 0 1 2 1 2 1 2 1 2 1 2 1 2 1 2 1 2 1 2 1 1 1 1 1 1 1 1 1 1 1 1 1	52 52 12 21 15 6 4 6 3 6 7 3 3 4 2	AS 3 1 10 4 1 1 5 0 0 0 1 3 0	21 echr 0 1 1 1 0 0 3 1 1 0 0 3 1 1 1 0 0 0 3 0 0 0 0	ST 2 0 1 3 1 1 1 0 0 0 2 2 1	Blc ns 0 1 0 2 0 0 0 0 0 0 0 0 0 0 0 0 0 0 0 0	Is::N BA 0 0 0 0 0 0 0 0 0 0 0 0 0 0 0 0 0 0	+/- 24 18 29 25 19 25 14 6 15 18 8 16 1	1 ⁴⁶ FG% 3PT% FT% 2 nd FG% 3PT% FT% GM FG% 3PT% FT%	21-39 8-16 1-4 17-29 3-9 8-12 38-68 11-25 9-16	5 5 5 5 5 5 5 5 5 5 5 5 5 5 5 5 5 5 5

	UPS	TENN	Points from	IIDC	TENN	Period b			
Biggest lead	0 (1 st 20:00)	48 (2 nd 1:25)	Turnovers	8	31	Period		2nd	TOT
Best Scoring Run	6(2 rd 14:24)	14(1 st 1:09)	Paint	24	48	-	-		
Lead Changes		0	Second Chance	6	19	UPS	24	28	52
Times Tied		0	Fast Breaks	4	16	TENN		15	96
Time with Lead	00:00	39:56	Bench	23	88	I EININ	51	40	30

 Tennessee's most complete performance of the season was on display Dec. 14, 2021, at Thompson-Boling Arena, as the Volunteers took down USC Upstate, 96-52. • Kennedy Chandler notched his first career double-double, scoring 15 points and adding

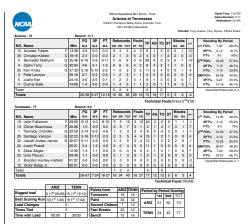
10 assists. He became the first Volunteer this season to log 10+ assists in a game. The team compiled 29 assists, the most in a game since Jan. 4, 2014, when the Vols had 30 against Tusculum

Olivier Nkamhoua led the 18th-ranked Volunteers with 21 points on 9-of-10 (.900) shooting. The junior also led the Big Orange in rebounds with eight. Nkamhoua now owns apair of games shooting better than 90 percent this season, as he fired an 8-of-8 game against Tennessee Tech on Nov. 26. **John Fulkerson** reached double-figures in scoring for the fifth time this season, notching 12 points on 6-of-7 shooting Tuesday.

The defensive output continued to impress, as Tennessee (8-2) nabbed 15 steals-a Rick Bares-ren high. The Vols recorded double-digit steals for the sixth game this season. Tennessee has been especially stout at home, averaging 12.3 steals at Thompson-Boling Arena. UT took care of the ball on offense too, only conceding 10 turnovers.

The Volunteer offense soared in the first half, winning the period 51-24. Tennessee scored its most points in any half this season with the 51, and its 27-point lead was the largest at the break all year. Nkamhous spearheaded the first half offense, sinking 6-0-7. (.857) shots from the floor. Tennessee shot 21-of-39 (.538) as a team, and 8-of-16 (.500) on Spointers. It was efficient play all around, as UT logged 15 first-half assists-four from both Chandler and Santiago Vescovi—and out-rebounded USC Upstate, 24-12.
 Tennessee improved on an impressive offensive first half after the break, shooting

17-of-29 (.586) from the floor in the second. 11 Vols found their way on the score sheet.



 On a night when he matched the program record for games played, super senior John Fulkerson posted a double-double to lead 19th-ranked Tennessee to a 77-73 victory against No. 6 Arizona in front of a raucous crowd at Thompson-Boling Arena on Dec. 22, 2021. The Vols never trailed.

 The Kingsport, Tennessee, native scored a season-high 24 points and grabbed 10 boards while adding two assists in 30 minutes of action. Fulkerson, who made his 142nd appearance for the Vols, tied Wayne Chism for the most games played in program history.

While not officially a triple-double. Fulkerson also drew 13 fouls as the Wildcats (11-1) struggled to guard him all game long. He made Arizona pay at the line, knocking down eight of his 11 free throws.

In a matchup between one of the nation's top offenses and UT's elite defense, the programs battled the entire 40 minutes of the game. Tennessee (9-2) entered the contest as the No. 2 team in the country in defensive efficiency, according to KenPom, while Arizona's 91.0 points per game led the nation.

 The Vols' stifling defense held the Wildcats, who entered the game at No. 1 in the NET The vois summer and the vindeals, who entered the gained rive, in the vict rankings, to a season-low 73 points and kept them from ever taking the lead during the contest. UT forced 17 turnovers in the game behind eight steals and five blocks.
 Santiago Vescovi scored 12 of his 15 points during the second half to help spark the

Volunteer offense. He knocked down three 3-points during the second han to help spark the and one steal. Josiah-Jordan James posted an all-around performance with 12 points, five rebounds, two blocks, two steals and one assist.

 Justin Powell rounded out the double-digit scorers for the Big Orange with 11 points. He knocked down three free throws with 4:08 left in the game to push Tennessee's lead to 66-62 and then iced the game with a free throw in the final seconds to make it a two-possession game.

 Kennedy Chandler finished the game with eight points, four assists, three rebounds and three steals in a team-high 34 minutes of action. • Tennessee opened the game scorching hot on both ends of the floor, shooting 8-of-12

from the field to jump out to an 18-5 lead with 13:56 left in the first half. Six different Vols scored during the stretch Tennessee held Arizona to just 21 first-half points on 7-for-25 (.280) shooting.

NC	244							Ter	1 Baske nnes: 1 Colen 2021-2	see a tan Coli	Ala	barr	3				~		oe Lindsav. Ohu		ince: 10,
fenne	essee - 68			Bes	cord: 9-	3 (0-1)											0		or Linutary, Unio	AN JURINE,	Charlen J
				1	FG	3P	FT		boun		ouls	TP	45	то	ST	Blo		46		ng By Pi	
	Name			Min	M-A	M-A	M-A		DR 1		F FD						DA.		1# FG%	13-32	40.6
	Olivier Nkamh			2:39	6-17	1-4	2.2	4		9 1		15	1	0	0	1	2	-11	3PT%-	4-13	30.8
	Uros Plavsic			9:23	0.3	0-0	6-8	4		9 3		6	0	2	0	0	1	4	FT%	34	75
	Zakai Zeigler			6:59	2.7	0-3	7-8	0	1	1 4		11	4	4	2	0	0	-4	2nd FG%	9-31	29.0
				2:28	5.11	3-8	0-0	0		6 5		13	3	1	3	0	0	-4	3PT%	3-16	18.8
	Josiah-Jordan			3:18	1-8	1.7	0.0	0		3 2		3	1	0	1	0	0	1	FT%	14-16	87.5
	Brandon Hunt			5:28	4-7	0-1	0.0	0				8	0		0	1	0	-4	GM FG%	22-63	34.1
	Victor Bailey J	r.		0:09	2.7	1-4	2.2	1		1 4			1	0	0	0	0	-5	3PT%	7-29	24.1
	Justin Powell			5:28 4:08	2.3	1.2	0.0	1		3 0		5	0	2	2	0	0	-5	FT%		85.0
		1CK	04	4:08	0.0	0-0	0-0				1 1		0		2	U	U	3	Dead	Ball Rebo	ounds
Tean								0	1	1		0		0				_			
					22-63	7.29	17:20	10	25 :	35 1	9 17	68	10	11	10	2	3	-5			
Total								10					Т	echn	ical	Foul	s::N	ONE			
Naba	ima - 73			Rec	FG)-3 (1-0 3P	FT	Re	boun	ds F	ouls		Te		_	Blo	cks	ONE		ng By Pi	
NO.	ma - 73 Name			Rec Min	FG M-A)-3 (1-4 3Р м-а	FT M-A	Re	boun	ids F	ouls	TP	AS	то	ST	Blo	cks BA	ONE +/+	1st FG%	14-30	46.
NO.	Mame Juwan Gary		F 20	Rec Min 10:24	FG M-A 1-3	3P M-A 0-1	FT M-A 0-0	Re or 3	boun on 1	ds F rot F	Fouls	TP	AS 0	то 1	ST 3	Blo ps	cks BA	ONE +/* 3	1# FG% 3PT%	14-30 4-16	46. 25.
NO. 4	Mame Juwan Gary Charles Bedia	ko	F 20 C 12	Rec Min 10:24 2:48	FG M-A 1-3 0-1	3P M-A 0-1 0-0	FT M-A 0-0 5-8	Ro 0R 3 2	boun on 1 1	ds F rot F 4 - 3 1	Fouls F FD 4 1 2 5	2 5	AS 0 0	TO 1 0	ST 3 0	Blo ps 1 0	cks nA 0 0	ONE */* 3 -6	1# FG% 3PT% FT%	14-30 4-16 1-4	46. 25. 2
NO. 4 10 5	Mame Juwan Gary Charles Bedia Jaden Shacke	ko iford	F 20 C 12 G 33	Rec Min 0:24 2:48 7:24	FG M-A 1-3 0-1 5-17	3P 3P M-A 0-1 0-0 2-10	FT M-A 0-0 5-8 0-0	Ra on 3 2 2	boun or 1 1 2	ds F rot F 4 - 3 - 4 -	Fouls F FD 4 1 2 5 0 1	2 5 12	AS 0 0	1 0 2	ST 3 0 1	Blo ps 1 0 0	cks 8A 0 1	ONE +/* 3 -6 2	1 ^{nt} FG% 3PT% FT% 2 nd FG%	14-30 4-16 1-4 12-30	46. 25. 2 40.
NO. 4 10 5 13	ma - 73 Name Juwan Gary Charles Bedia Jaden Shacko Jahvon Quine	ko iford rly	F 20 C 12 G 33 G 25	Rec Min 0:24 2:48 7:24 8:48	FG M-A 1-3 0-1 5-17 7-13	3P M-A 0-1 0-0 2-10 1-7	FT M-A 0-0 5-8 0-0 3-4	Re oR 3 2 2 0	boun 1 1 2 4	ds F rot F 3 2 4 0 4 0	Fouls	2 5 12 18	AS 0 0 3	1 1 2 3	ST 3 0 1	Blo as 1 0 0	cks BA 0 1 0	ONE +/* 3 6 2 3	1# FG% 3PT% FT% 2 nd FG% 3PT%	14-30 4-16 1-4 12-30 3-15	46.7 25.0 40.0 20.0
NO. 4 10 5 13 14	ma - 73 Name Juwan Gary Charles Bedia Jaden Shacko Jahvon Quine Keon Ellis	ko iford rly	F 20 C 12 G 33 G 25 G 35	Rec 0:24 2:48 7:24 8:48 5:46	FG M-A 1-3 0-1 5-17 7-13 3-9	3(1-4 3P M-A 0-1 0-0 2-10 1-7 2-6	FT M-A 0-0 5-8 0-0 3-4 1-3	Re oR 3 2 2 0 0	bour or 1 1 2 4 9	ds F rot F 3 2 4 0 4 4 9 3	Fouls F FD 4 1 2 5 0 1 4 4 3 2	2 5 12 18 9	AS 0 0 3 5	1 0 2 3 0	ST 3 0 1 1 1	Blo as 1 0 0 1	cks BA 0 1 0 1	ONE +/* 3 6 2 3 11	1 ⁴⁴ FG% 3PT% FT% 2 nd FG% 3PT% FT%	14-30 4-16 1-4 12-30 3-15 13-17	46. 25. 2 40. 20. 76.
NO. 4 10 5 13 14 0	ma - 73 Name Juwan Gary Charles Bedia Jaden Shacka Jahvon Quine Keon Ellis Noah Gurley	ko iford rly	F 20 G 12 G 37 G 25 G 35 31	Rec 0:24 2:48 7:24 8:48 5:46 11:49	FG M-A 1-3 0-1 5-17 7-13 3-9 8-10	3(1-4 3P M-A 0-1 0-0 2-10 1-7 2-6 2-4	FT M-A 0-0 5-8 0-0 3-4 1-3 2-2	Re or 3 2 2 0 0 1	boun 08 1 1 1 2 4 9 9	ds F rot F 4 4 4 4 9 3 10 3	Fouls F FD 4 1 2 5 0 1 4 4 3 2 3 2	TP 2 5 12 18 9 20	AS 0 0 3 5 0	TO 1 2 3 0 1	ST 3 0 1 1 1 1 0	Blo as 1 0 0 1 1	cks nA 0 1 0 1 0	ONE + 3 6 2 3 11 8	1 st FG% 3PT% FT% 2 nd FG% 3PT% FT% GM FG%	14-30 4-16 1-4 12-30 3-15 13-17 26-80	46. 25. 2 40. 20. 76. 43.
NO. 4 10 5 13 14 0 22	ma - 73 Name Juwan Gary Charles Bedia Jaden Shacke Jahvon Quine Keon Ellis Noah Gurley Keon Ambros	ko iford rly	F 20 C 12 G 30 G 25 G 35 31 07	Rec 0:24 2:48 7:24 8:48 5:46 11:49 7:08	FG M-A 1-3 0-1 5-17 7-13 3-9 8-10 1-3	3(1-6 3P M-A 0-1 0-0 2-10 1-7 2-6 2-4 0-0	FT M-A 0-0 5-8 0-0 3-4 1-3 2-2 0-0	Re ora 3 2 2 0 0 1	boun 08 1 1 2 4 9 9 0	ds F tot F 4 4 3 2 4 4 9 3 10 3 1 1	Fouls F FD 4 1 2 5 0 1 4 4 3 2 3 2 0 0	TP 2 5 12 18 9 20 2	AS 0 0 3 5 0 0	TO 1 2 3 0 1 0	ST 3 1 1 1 0 0	Blo ps 1 0 0 1 1 1 0	cks BA 0 1 0 1 0 0	ONE + 3 6 2 3 11 8 2	1 st FG% 3PT% FT% 2 nd FG% 3PT% FT% GM FG% 3PT%	14-30 4-16 1-4 12-30 3-15 13-17 26-80 7-31	46.7 25.0 20.0 76.5 43.1 22.6
NO. 4 10 5 13 14 0 22 1	ma - 73 Juwan Gary Charles Bedia Jaden Shacke Jahvon Quine Keon Ellis Noah Gurley Keon Ambrosi Jusaun Holt	ko iford rly	F 20 C 12 G 37 G 28 G 38 31 07 03	Rec Min 0:24 2:48 7:24 8:48 5:46 11:49 7:08 3:19	FG M-A 1-3 0-1 5-17 7-13 3-9 8-10 1-3 0-1	3(1-4 3P M-A 0-1 0-0 2-10 1-7 2-6 2-4 0-0 0-1	FT M-A 0-0 5-8 0-0 3-4 1-3 2-2 0-0 0-0 0-0	Re or 2 2 0 0 1 1 0	2 1 1 2 4 9 9 0 1	ds F rot F 4 - 3 : 4 - 9 : 10 : 1 - 1 -	Fouls F FD 4 1 2 5 0 1 4 4 3 2 3 2 0 0 0 0	TP 2 5 12 18 9 20 2 0	AS 0 0 3 5 0 0 0	TO 1 2 3 0 1 0	ST 3 0 1 1 1 1 0 0 0	Blo ps 1 0 0 1 1 0 0	cks BA 0 1 0 1 0 1 0 0 0 0 0 0 0 0 0 0 0 0 0	ONE + 3 6 2 3 11 8 2 6	1 ⁴¹ FG% 3PT% FT% 2 nd FG% 3PT% FT% GM FG% 3PT% FT%	14.30 4-16 1.4 12.30 3-15 13-17 26.60 7-31 14.21	46. 25. 20. 20. 76. 43. 22. 66.
NO. 4 10 5 13 14 0 22 1 3	ma - 73 Juwan Gary Charles Bedia Jaden Shacke Jahvon Quine Keon Ellis Noah Gurley Keon Ambross Jusaun Holt JU Davison	ko iford rly	F 20 C 12 G 37 G 28 G 38 31 07 03	Rec 0:24 2:48 7:24 8:48 5:46 11:49 7:08	FG M-A 1-3 0-1 5-17 7-13 3-9 8-10 1-3	3(1-6 3P M-A 0-1 0-0 2-10 1-7 2-6 2-4 0-0	FT M-A 0-0 5-8 0-0 3-4 1-3 2-2 0-0	Re ora 3 2 2 0 0 1	2 1 1 2 4 9 9 0 1 5	ds F rot F 4 - 3 - 4 - 9 - 10 - 1 - 6 -	Fouls F FD 4 1 2 5 0 1 4 4 3 2 3 2 0 0 0 0	TP 2 5 12 18 9 20 2 0 5	AS 0 0 3 5 0 0	TO 1 2 3 0 1 0 8	ST 3 1 1 1 0 0	Blo ps 1 0 0 1 1 1 0	cks BA 0 1 0 1 0 0	ONE + 3 6 2 3 11 8 2	1 ⁴¹ FG% 3PT% FT% 2 nd FG% 3PT% FT% GM FG% 3PT% FT%	14-30 4-16 1-4 12-30 3-15 13-17 26-80 7-31	46. 25. 20. 20. 76. 43. 22. 66.
NO. 4 10 5 13 14 0 22 1 3 Tean	Mame Juwan Gary Charles Bedia Jaden Shacke Jahvon Quine Keon Ellis Keon Ellis Noah Gurley Keon Ambross Jusaun Holt JD Davison	ko iford rly	F 20 C 12 G 37 G 28 G 38 31 07 03	Rec Min 0:24 2:48 7:24 8:48 5:46 11:49 7:08 3:19	FG M-A 1-3 0-1 5-17 7-13 3-9 8-10 1-3 0-1 1-3	3(1-6 3P M-A 0-1 0-0 2-10 1-7 2-6 2-4 0-0 0-1 0-2	FT M-A 0-0 5-8 0-0 3-4 1-3 2-2 0-0 0-0 0-0 3-4	Re or 2 2 0 0 1 1 0	boun 08 1 1 1 2 4 9 9 0 1 5 0	ds F rot F 4 - 3 : 4 - 9 : 10 : 1 - 6 -	Fouls F FD 4 1 2 5 0 1 4 4 3 2 3 2 0 0 0 0	TP 2 5 12 18 9 20 2 0 5 0	AS 0 0 3 5 0 0 0	TO 1 2 3 0 1 0 8 0	ST 3 1 1 1 0 0 1	Blo ps 1 0 0 1 1 0 0 0 0 0 0 0 0 0 0 0 0 0	cks 0 0 1 0 1 0 0 0 0 0 0	ONE 3 6 2 3 11 8 2 6 8	1 ⁴¹ FG% 3PT% FT% 2 nd FG% 3PT% FT% GM FG% 3PT% FT%	14.30 4-16 1.4 12.30 3-15 13-17 26.60 7-31 14.21	46. 25. 20. 20. 76. 43. 22. 66.
NO. 4 10 5 13 14 0 22 1 3	Mame Juwan Gary Charles Bedia Jaden Shacke Jahvon Quine Keon Ellis Keon Ellis Noah Gurley Keon Ambross Jusaun Holt JD Davison	ko iford rly	F 20 C 12 G 37 G 28 G 38 31 07 03	Rec Min 0:24 2:48 7:24 8:48 5:46 11:49 7:08 3:19	FG M-A 1-3 0-1 5-17 7-13 3-9 8-10 1-3 0-1	3(1-6 3P M-A 0-1 0-0 2-10 1-7 2-6 2-4 0-0 0-1 0-2	FT M-A 0-0 5-8 0-0 3-4 1-3 2-2 0-0 0-0 0-0	Ro or 3 2 2 0 0 1 1 1 0 1 1	boun 08 1 1 1 2 4 9 9 0 1 5 0	ds F rot F 4 - 3 : 4 - 9 : 10 : 1 - 6 -	Fouls F FD 4 1 2 5 0 1 4 4 3 2 3 2 0 0 0 0 1 4	TP 2 5 12 18 9 20 2 0 5 0	AS 0 0 3 5 0 0 0 3 11	TO 1 2 3 0 1 0 8 0 15	ST 3 0 1 1 1 1 0 0 0 1 7	Blo as 1 0 0 1 1 0 0 0 0 3	cks BA 0 1 0 1 0 0 0 0 0 2	ONE + 3 6 2 3 11 8 2 6	1 ⁴¹ FG% 3PT% FT% 2 nd FG% 3PT% FT% GM FG% 3PT% FT%	14.30 4-16 1.4 12.30 3-15 13-17 26.60 7-31 14.21	46. 25. 20. 20. 76. 43. 22. 66.
NO. 4 10 5 13 14 0 22 1 3 Tean Tota	ma - 73 Name Juwan Gary Charles Bedia Jaden Shacke Jahvon Quine Keon Ellis Noah Gurkey Keon Ambross Jusaun Holt Jusaun Holt Jusaun Holt Jusaun Holt S	ko iford rly	F 20 C 12 G 37 G 22 G 32 G 32 G 32 G 32 C 31 07 03 22	Rec Min 0:24 2:48 7:24 8:48 5:46 1:49 7:08 3:19 2:34 Bam	FG M-A 1-3 0-1 5-17 7-13 3-9 8-10 1-3 0-1 1-3 26-60 a	3(1-4 3P M-A 0-1 0-0 2-10 1-7 2-6 2-4 0-0 0-1 0-2 7-31	FT M-A 0-0 5-8 0-0 3-4 1-3 2-2 0-0 0-0 0-0 3-4	Ro or 3 2 2 0 0 1 1 1 0 1 1	boun 08 1 1 1 2 4 9 9 0 1 5 0	ds F ror F 4 3 : 4 9 : 10 : 1 - 1 1 - 1 6 1 - 1 43 1	Fouls F FD 4 1 2 5 0 1 4 4 3 2 3 2 0 0 0 0 1 4 7 19	TP 2 5 12 18 9 20 2 0 5 0 73	AS 0 0 3 5 0 0 0 3 3 11	TO 1 0 2 3 0 1 0 8 0 15 echn	ST 3 0 1 1 1 0 0 0 1 1 7 7	Blo ps 1 0 0 1 1 0 0 0 0 5 Foul	cks 0 0 1 0 1 0 0 0 0 2 2 s::N	ONE +/* 3 -6 2 3 11 8 2 -6 8 5 5	1 ⁴¹ FG% 3PT% FT% 2 nd FG% 3PT% FT% GM FG% 3PT% FT%	14.30 4-16 1.4 12.30 3-15 13-17 26.60 7-31 14.21	46. 25. 20. 20. 76. 43. 22. 66.
NO. 4 10 5 13 14 0 22 1 3 Tean Tota	Mame Juwan Gary Charles Bedia Jaden Shacke Jahvon Quine Keon Ellis Keon Ellis Noah Gurley Keon Ambross Jusaun Holt JD Davison	ko iford rly e-Hylton	F 20 C 12 G 37 G 22 G 32 G 32 G 32 G 32 C 31 07 03 22	Rec Min 0:24 2:48 7:24 8:48 5:46 5:46 1:49 7:08 3:19 2:34	FG M-A 1-3 0-1 5-17 7-13 3-9 8-10 1-3 0-1 1-3 26-60 a	3(1-4 3P M-A 0-1 0-0 2-10 1-7 2-6 2-4 0-0 0-1 0-2 7-31	FT MA 0.0 5.8 0.0 3.4 1.3 2.2 0.0 0.0 3.4 14.21 14.21	Ro or 3 2 2 0 0 1 1 1 0 1 1	boun 1 1 2 4 9 9 0 1 5 0 32	ds F ror F 4 - 3 : 4 - 4 - 9 : 10 : 1 - 1 - 6 - 1 - 43 1	Fouls F FD 4 1 2 5 0 1 4 4 3 2 3 2 0 0 0 0 1 4 7 19	TP 2 5 12 18 9 20 2 0 5 0 73	AS 0 0 3 5 0 0 3 11 11 Te	TO 1 0 2 3 0 1 0 8 0 15 Peri	ST 3 0 1 1 1 1 0 0 0 1 1 7 (cal	Blo ps 1 0 0 1 1 0 0 0 0 0 0 5 0 0 0 0 0 0 0 1 1 5 0 0 0 1 1 0 0 0 1 1 0 0 0 1 1 0 0 0 1 1 0 0 0 1 1 1 0 0 0 0 1 1 1 0 0 0 0 1 1 1 0 0 0 0 1 1 1 0 0 0 0 0 0 1 1 0	cks nA 0 0 1 0 1 0 0 0 0 2 s::N	ONE +/* 3 -6 2 3 11 8 2 -6 8 5 5	1 ⁴¹ FG% 3PT% FT% 2 nd FG% 3PT% FT% GM FG% 3PT% FT%	14.30 4-16 1.4 12.30 3-15 13-17 26.60 7-31 14.21	46. 25. 20. 20. 76. 43. 22. 66.
NO. 4 10 5 13 14 0 22 1 3 Tean Tota Bigg	ma - 73 Name Juwan Gary Charles Bedia Jaden Shacke Jahvon Quine Keon Ellis Noah Gurkey Keon Ambross Jusaun Holt Jusaun Holt Jusaun Holt Jusaun Holt S	ko iford riy e-Hylton Tenn	F 20 C 12 G 37 G 28 G 35 G 28 G 35 G 28 G 35 G 27 C 12 G 37 G 28 G 35 G 28 G 35 G 28 G 35 G 28 G 35 G 26 G 35 G 35 G 35 G 35 G 35 G 35 G 35 G 35	Rec Min 0:24 2:48 5:46 5:46 5:46 5:46 1:49 7:08 3:19 2:34 8:19 2:34	FG M-A 1-3 0-1 5-17 7-13 3-9 8-10 1-3 0-1 1-3 26-60 a 1:38)	3-3 (1-4 3P M-A 0-1 0-0 2-10 1-7 2-6 2-4 0-0 0-1 0-2 7-31 7-31	FT MA 0-0 5-8 0-0 3-4 1-3 2-2 0-0 0-0 3-4 14-21 14-21 s from	Ro or 3 2 2 0 0 1 1 1 0 1 1	boun 08 1 1 1 2 4 9 9 0 1 5 0 32 Tenr	ds F ror F 4 3 : 4 - 1 4 9 : 10 : 1 1 6 1 1 43 1 - - - - - - - - - - - - - - - - - - -	Fouls F FD 4 1 2 5 0 1 4 4 3 2 3 2 0 0 0 0 1 4 7 19	TP 2 5 12 18 9 20 2 0 5 0 73	AS 0 0 3 5 0 0 3 11 11 Te	TO 1 0 2 3 0 1 0 8 0 15 Peri	ST 3 0 1 1 1 0 0 0 1 1 7 7	Blo ps 1 0 0 1 1 0 0 0 0 5 Foul	cks nA 0 0 1 0 1 0 0 0 0 2 s::N	ONE +/* 3 -6 2 3 11 8 2 -6 8 5 5	1 ⁴¹ FG% 3PT% FT% 2 nd FG% 3PT% FT% GM FG% 3PT% FT%	14.30 4-16 1.4 12.30 3-15 13-17 26.60 7-31 14.21	46. 25. 20. 20. 76. 43. 22. 66.
NO. 4 10 5 13 14 0 22 1 3 Tean Total Bigg Best	ma - 73 Name Juwan Gary Charles Bodal Jadron Shacke Jahron Quine Keon Ambros Juasun Hölt JD Davison n Is sest lead Scoring Run	ko iford riy e-Hylton Tenn 10 (1 st 323)	F 20 C 12 G 37 G 28 G 35 G 28 G 35 G 28 G 35 G 27 C 12 G 37 G 28 G 35 G 28 G 35 G 28 G 35 G 28 G 35 G 26 G 35 G 35 G 35 G 35 G 35 G 35 G 35 G 35	Rec Min 0:24 2:48 7:24 8:48 5:46 1:49 7:08 3:19 2:34 Bam	FG M-A 1-3 0-1 5-17 7-13 3-9 8-10 1-3 0-1 1-3 26-60 a 1:38)	0-3 (1-4 3P M-A 0-1 0-0 2-10 1-7 2-6 2-4 0-0 0-1 0-2 7-31 Point Turn Paint	FT MA 0-0 5-8 0-0 3-4 1-3 2-2 0-0 0-0 3-4 14-21 14-21 s from	Re 0R 3 2 2 0 0 1 1 1 11 11	boun 1 1 2 4 9 0 1 5 0 32 Tenr 16	ds F ror F 4 - 3 2 4 - 4 - 4 - 4 - 4 - 4 - 10 1 1 1 6 - 1 1 6 - 1 1 6 - 1 1 6 - 1 1 1 1 1 1 1 1 1 1 1 1 1 1 1 1	Fouls F FD 4 1 2 5 0 1 4 4 3 2 3 2 0 0 0 0 1 4 7 19	TP 2 5 12 18 9 20 2 0 5 0 73	AS 0 0 3 5 0 0 3 11 11 Te d by	TO 1 0 2 3 0 1 0 8 0 15 Peri	ST 3 0 1 1 1 1 0 0 0 1 1 7 (cal	Blo ps 1 0 0 1 1 0 0 0 0 0 0 5 0 0 0 0 0 0 0 1 1 5 0 0 0 1 1 0 0 0 1 1 0 0 0 1 1 0 0 0 1 1 0 0 0 1 1 1 0 0 0 0 1 1 1 1 0 0 0 0 1 1 1 0 0 0 0 1 1 1 0 0 0 0 0 1 1 1 0	cks nA 0 1 0 1 0 1 0 0 0 0 0 2 s::N ng	ONE +/* 3 -6 2 3 11 8 2 -6 8 5 5	1 ⁴¹ FG% 3PT% FT% 2 nd FG% 3PT% FT% GM FG% 3PT% FT%	14.30 4-16 1.4 12.30 3-15 13-17 26.60 7-31 14.21	46. 25. 20. 20. 76. 43. 22. 66.
NO. 4 10 5 13 14 0 22 1 3 Tean Total Bigg Best Lead	ma - 73 Name Juwan Gany Charles Bodia Jahvon Quine Keon Ellis Noah Gurley Keon Ambros Jusaun Holt JD Davison m Is sest lead	ko iford riy e-Hylton Tenn 10 (1 st 323)	F 20 C 12 G 37 G 28 G 35 G 28 G 35 G 28 G 35 G 27 C 12 G 37 G 28 G 35 G 28 G 35 G 28 G 35 G 28 G 35 G 26 G 35 G 35 G 35 G 35 G 35 G 35 G 35 G 35	Rec Min 0:24 2:48 5:46 5:46 5:46 5:46 1:49 7:08 3:19 2:34 8:19 2:34	FG M-A 1-3 0-1 5-17 7-13 3-9 8-10 1-3 0-1 1-3 26-60 a 1:38)	-3 (1-6 3P M-A 0-1 0-0 2-10 1-7 2-6 2-4 0-0 0-1 0-2 7-31 7-31 7-31 7-31 7-31 7-31 7-31 7-31	FT M-A 0-0 5-8 0-0 3-4 1-3 2-2 0-0 0-0 3-4 14-21 14-21 s from	Re on 3 2 2 0 0 1 1 1 1 1 1 1 1	boun 1 1 2 4 9 9 0 1 5 0 32 Tenr 16 22	ds F ror F 4 - 3 2 4 - 4 - 4 - 4 - 4 - 10 2 1 1 6 - 1 1 6 - 1 1 6 - 1 1 6 - 1 1 1 1 1 1 1 1 38 -	Fouls F FD 4 1 2 5 0 1 4 4 3 2 0 0 0 0 1 4 7 19 10 10 10 10 10 10 10 10 10 10	TP 2 5 12 18 9 20 2 0 5 0 73 73	AS 0 0 3 5 0 0 3 11 11 Te d by	TO 1 0 2 3 0 1 0 1 0 8 0 15 echn Peri	ST 3 0 1 1 1 0 0 1 7 (cal 2nd	Bio ps 1 0 0 1 1 0 0 0 1 1 0 0 0 5 Foul Score TC	cks BA 0 1 0 1 0 0 0 0 0 0 2 s::N ng 0 T 3	ONE +/* 3 -6 2 3 11 8 2 -6 8 5 5	1 ⁴¹ FG% 3PT% FT% 2 nd FG% 3PT% FT% GM FG% 3PT% FT%	14.30 4-16 1.4 12.30 3-15 13-17 26.60 7-31 14.21	46. 25. 20. 20. 76. 43. 22. 66.

Junior forward Olivier Nkamhoua led the Vols in scoring and rebounding with 15 points

and nine boards. Junior guard Santiago Vescovi also had a productive night, contributing

 Making his first career start, freshman guard Zakai Zeigler scored 11 points and had four assists.

Senior Noah Gurley led Alabama with 20 points on 8-for-10 shooting

School for the and the second and the second and the second and After entering the halftime break tied at 33 with Alabama, Tennessee did not trail for the

Inst 18:58 of the second half, but never led by more than six points. • Facing its largest deficit of the second half at 63-57 with just over six minutes remaining, Alabama strung together a 10-2 run—capped off by a **Jaden Shackelford** layup that gave

 Tennessee quickly responded with a 3-pointer from Nkamhoua with 50 seconds remaining to regain the lead at 68-67, but Alabama fired back once more with a deep three from Keon Ellis to pull in front, 70-68.

After the Vols missed a 3-point attempt on the other end and Alabama's JD Davison vert 1-for-2 at the line, Zeigler missed a potential game-tying 3-pointer. UT led by as many as 10 in the first half, but the teams went into the halftime tied at 33.

The Vols and Tide played a tightly-contested first 12 minutes before Tennessee used a

 After hitting just two of its first 12 field goal attempts, Tennessee rebounded by making 11 of its next 16 shots, capped off by a **Brandon Huntley-Hatfield** layup that extended the Vols' lead to 10.

Alabama however quickly responded with a 10-0 run to end the first half that knotted up the score at the break.

BOX SCORES

s - 60																				WI How
		Re	cord: 8-																	
lame		Min	FG M-A	3P M-A	FT M-A		bour DR	nds TOT	For		TP	AS	то	ST	Blo	cks BA	+/•	Shooti	ng By Pe 8-20	riod 40.0
aemyn Brakefield	F	33:47	3.5	1-1	1.2	2	6	8	0	3	8	0	5	2	0	1	-9	3PT%	4-8	50.0
lysier Brooks	Ċ	36:28	3-6	0-0	0-0	1	9	10	2	2	6	2	1	2	1	0	-8	FT%	1-1	100
laeshun Ruttin	G	23:31	1.9	0.2	1-1	0	0	0	3	4	3	з	з	5	0	0	2	2 nd FG%	11-25	44.0
fatthew Murrell	G	33:57	6-9	4-6	1-3	0	1	1	1	1	17	1	2	0	0	0	-3	3PT%	6-12	50.0
ye Fagan	G	34:42	8-11	5-6	2.2	1	1	2	0	1	23	з	5	1	0	0	-4	FT%	2.5	40
uis Rodriguez		25:27	0.5	0.4	0.0	0	5	5	5	1	0	2	4	2	0	0	6	OTFO%	3-5	60.0
ustin Crowley		24:42	1-3	1-3	0.0	0	3	3	0	0	3	з	2	0	0	0	-13	3PT%	1-2	50.0
ammy Hunter		08:32	0.0	0-0	0-0	0	2	2	2	1	0	0	0	0	0	0	2	FT%	2.2	100
ames White		03:54	0.2	0-0	0.0	0	0	0	0	0	0	0	0	0	0	0	-3	GM FG%	22-50	44.0
						1	1	2			0		5					3PT%	11-22	50.0
			22.50	11-22	5.8	5	28	33	13	13	60	14	27	12	1	1	-6	FT%	5-8	62.5
			FG	3P	FT	B	bou	nds	Fo	uls					Blo	cks	П	Shooti	na By Pe	riod
lame		Min	FG M-A	3P M-A	FT			nds TOT		uls FD	TP	AS	то	ST	Blo	cks	+/-	Shooti	ng By Pe	riod
	F										TP	AS		ST			+/•		8-30	26.7
lame ohn Fulkerson Nivier Nkamhoua	F		M-A	M-A	86-A	OR	DR	тот	PF	FD			TO 3	- · ·	BS.	DA.	+/• •7 14	1 st FG%		26.1 13.5
ohn Fulkerson		17:44 28:55	M-A 2-7	M-A	M-A	08	DR 0	тот	PF 3	FD 2	5	0	3	0	85 0	8A 1		1 ^{#1} FG% 3PT%	8-30 2-15	26.1 13.3 50
ohn Fulkerson Nivier Nkamhoua	F	17:44 28:55	M-A 2-7 5-7	M-A 0-0 1-1	M-A 1-2 2-3	0R 0	DR 0 1	тот 0 2	рғ 3 1	FD 2 3	5 13	03	3	0	85 0 1	8A 1 0	14	1 st FO% 3PT% FT%	8-30 2-15 1-2	28.1 13.5 50 42.1
ohn Fulkerson Nivier Nkamhoua iennedy Chandler	FGG	17:44 28:55 28:03	M-A 2-7 5-7 3-8	M-A 0-0 1-1 0-4	M-A 1-2 2-3 0-0	0R 0 1 0	DR 0 1 2	10T 0 2 2	PF 3 1 2	2 3 0	5 13 6	037	3 1 5	0 0 4	85 0 1 0	8A 1 0	14 10	1 ⁴¹ FG% 3PT% FT% 2 nd FG%	8-30 2-15 1-2 12-28	28.3 13.3 50 42.4 37.5
ohn Fulkerson Nivier Nkamhoua Jennedy Chandler Jantiago Vescovi	FGG	17:44 28:55 28:03 41:39	M-A 2:7 5:7 3:8 5:12	M-A 0-0 1-1 0-4 4-10	M-A 2-3 0-0 3-3	0 1 0 1 2 1	DR 0 1 2 5 6 4	0 2 2 6	PF 3 1 2 0	2 3 0 6	5 13 6 17	0 3 7 5 1 3	3 1 5 2	0 0 4 3	0 1 0 0 0 0	BA 1 0 0	14 10 8	1 ^{#1} FO% 3PT% FT% 2 ^{ed} FO% 3PT%	8-30 2-15 1-2 12-28 6-16	26.1 13.5 50 42.1 37.5 66.1
ohn Fulkerson Divier Nkamhoua Cennedy Chandler iantiago Vescovi osiah-Jordan James	FGG	17:44 28:55 28:03 41:39 35:21	M-A 2-7 5-7 3-8 5-12 4-7	M-A 0-0 1-1 0-4 4-10 2-5	M-A 1-2 2-3 0-0 3-3 0-0	0R 0 1 0 1 2	DR 0 1 2 5 6	101 2 2 6 8	PF 3 1 2 0 4	2 3 0 6	5 13 6 17 10	0 3 7 5 1	3 1 5 2 1	0 0 4 3 1	0 1 0 0 0	BA 1 0 0 0 0	14 10 8 10	1 ⁴⁴ FG% 3PT% FT% 2 nd FG% 3PT% FT%	8-30 2-15 1-2 12-28 6-16 2-3	28.1 13.3 50 42.1 37.5 68.1 83.3
ohn Fulkerson Nivier Nkamhoua Iennedy Chandler antiago Vescovi oslah Jordan James akal Zeigler ros Plavsic ustin Powell	FGG	17:44 28:55 28:03 41:39 35:21 28:28 11:29 22:04	M-A 2.7 5.7 3.8 5.12 4.7 3.11 2.4 1.4	M-A 0-0 1-1 0-4 4-10 2-5 2-8 0-0 1-4	M-A 1-2 2-3 0-0 3-3 0-0 0-0 0-0 0-0 0-0	0R 0 1 0 1 2 1 0 1 0 1	DR 0 1 2 5 6 4 3 1	TOT 0 2 2 6 8 5 3 2	PF 3 1 2 0 4 1 1 0	FD 2 3 0 6 0 1 1 0 0	5 13 6 17 10 8 4 3	0 3 7 5 1 3 0 2	3 1 5 2 1 2 1 2	0 4 3 1 5 1	85 0 1 0 0 0 0 0 0 0	BA 1 0 0 0 0 0 0 0 0 0 0 0 0 0 0 0 0 0 0	14 10 8 10 -4 -9 11	1 ⁴¹ FO% 3PT% FT% 2 nd FO% 3PT% FT% 3PT% 3PT% FT%	8-30 2-15 1-2 12-28 6-16 2-3 5-6 2-3 3-3	26.1 13.1 50 42.1 37.5 68.1 83.1 68.1 100
ohn Fulkerson Nivier Nkamhoua ennedy Chandler antiago Vescovi oslah Jordan James akal Zeigler tros Plavsic ustin Powell randon Huntley-Hattleid	FGG	17:44 28:55 28:03 41:39 35:21 28:28 11:29 22:04 03:45	M-A 2-7 5-7 3-8 5-12 4-7 3-11 2-4 1-4 0-1	M-A 0-0 1-1 0-4 4-10 2-5 2-8 0-0 1-4 0-0	M-A 1-2 2-3 0-0 3-3 0-0 0-0 0-0 0-0 0-0 0-0	0R 0 1 0 1 2 1 0 1 0 1 0	DR 0 1 2 5 6 4 3 1 1	TOT 0 2 6 8 5 3 2 1	PF 3 1 2 0 4 1 1 0 0	FD 2 3 0 6 0 1 1 0 0 0	5 13 6 17 10 8 4 3 0	0 3 7 5 1 3 0 2 0	3 1 5 2 1 2 1 2 1 0 2	0 4 3 1 5 1 1 1	85 0 1 0 0 0 0 0 0 0 0 0 0	BA 1 0 0 0 0 0 0 0 0 0 0 0 0 0 0 0 0 0 0	14 10 8 10 -4 -9 11 -1	1 ⁴¹ FO'S SPT'S FT'S 2 nd FO'S SPT'S FT'S SPT'S FT'S OM FO'S	8-30 2-15 1-2 12-28 6-16 2-3 5-6 2-3 3-3 25-64	26.1 13.5 50 42.1 37.5 66.1 83.5 68.1 100 39.1
ohn Fulkerson Ukier Nkamhoua lennedy Chandler antlago Vescovi osiah-Jordan James akal Zelgler fros Plavsic ustin Powell intor Balley Jr.	FGG	17:44 28:55 28:03 41:39 35:21 28:28 11:29 22:04 03:45 02:18	M-A 2-7 5-7 3-8 5-12 4-7 3-11 2-4 1-4 0-1 0-3	M-A 0-0 1-1 0-4 4-10 2-5 2-8 0-0 1-4 0-0 0-2	M-A 1-2 2-3 0-0 3-3 0-0 0-0 0-0 0-0 0-0 0	0R 0 1 0 1 2 1 0 1 0 1 0 0 0 0	DR 0 1 2 5 6 4 3 1 1 1 0	TOT 0 2 6 8 5 3 2 1 0	PF 3 1 2 0 4 1 1 0 0 0 0	FD 2 3 0 6 0 1 1 0 0 0 0 0	5 13 6 17 10 8 4 3 0 0	0 3 7 5 1 3 0 2 0	3 1 5 2 1 2 1 2 1 0 2 0	0 4 3 1 5 1 1 1	85 0 1 0 0 0 0 0 0 0 0 0 0 0 0 0	BA 1 0 0 0 0 0 0 0 0 0 0 0 0 0 0 0 0 0 0	14 10 8 10 -4 -9 11 -1 -5	1 ⁴¹ FO'S SPT% FT% 2 nd FO'S SPT% SPT% FT% GM FO'S SPT%	8-30 2-15 1-2 12-28 6-18 2-3 5-6 2-3 3-3 25-64 10-34	26.1 13.3 50 42.1 37.5 66.1 83.5 66.1 100 30.1 29.4
ohn Fulkerson Nivier Nkamhoua ennedy Chandler antiago Vescovi oslah Jordan James akal Zeigler tros Plavsic ustin Powell randon Huntley-Hattleid	FGG	17:44 28:55 28:03 41:39 35:21 28:28 11:29 22:04 03:45	M-A 2-7 5-7 3-8 5-12 4-7 3-11 2-4 1-4 0-1	M-A 0-0 1-1 0-4 4-10 2-5 2-8 0-0 1-4 0-0	M-A 1-2 2-3 0-0 3-3 0-0 0-0 0-0 0-0 0-0 0-0	0R 0 1 0 1 2 1 0 1 0 1 0 1 0 3	DR 0 1 2 5 6 4 3 1 1 0 0	TOT 0 2 6 8 5 3 2 1 0 3	PF 3 1 2 0 4 1 1 0 0	FD 2 3 0 6 0 1 1 0 0 0	5 13 6 17 10 8 4 3 0 0 0	0 3 7 5 1 3 0 2 0	3 1 5 2 1 2 1 0 2 0 1	0 4 3 1 5 1 1 1	85 0 1 0 0 0 0 0 0 0 0 0 0	BA 1 0 0 0 0 0 0 0 0 0 0 0 0 0 0 0 0 0 0	14 10 8 10 -4 -9 11 -1	1 st FOS 3PTS FTS 2 nd FOS 3PTS FTS 3PTS FTS 3PTS FTS 5PTS FTS	8.30 2-15 1-2 12-28 6-16 2.3 5-6 2.3 3.3 25-64 10.34 6-8	26.1 13.5 5(42.1 37.5 66.1 68.1 10(39.1 29.4 75.0
ohn Fulkerson Ukier Nkamhoua lennedy Chandler antlago Vescovi osiah-Jordan James akal Zelgler fros Plavsic ustin Powell intor Balley Jr.	FGG	17:44 28:55 28:03 41:39 35:21 28:28 11:29 22:04 03:45 02:18	M-A 2.7 5.7 3.8 5.12 4.7 3.11 2.4 1.4 0.1 0.3 0.0	M-A 0-0 1-1 0-4 4-10 2-5 2-8 0-0 1-4 0-0 0-2 0-0	1-2 2-3 0-0 3-3 0-0 0-0 0-0 0-0 0-0 0-0 0-0 0	08 0 1 0 1 2 1 0 1 0 1 0 1 0 3 2	DR 0 1 2 5 6 4 3 1 1 0 0 0	TOT 0 2 6 8 5 3 2 1 0 3 2 2	PF 3 1 2 0 4 1 1 0 0 0 0 1	FD 2 3 0 6 0 1 1 1 0 0 0 0 0 0	5 13 6 17 10 8 4 3 0 0 0 0	0 3 7 5 1 3 0 2 0 0 0	3 1 5 2 1 2 1 2 1 0 2 0 1	0 4 3 1 5 1 1 1 1 1 0	85 0 1 0 0 0 0 0 0 0 0 0 0 0 0 0 0 0 0 0	BA 1 0 0 0 0 0 0 0 0 0 0 0 0 0 0 0 0 0 0	14 10 8 10 4 9 11 -1 5 3	1 st FOS 3PTS FTS 2 nd FOS 3PTS FTS 3PTS FTS 3PTS FTS 5PTS FTS	8-30 2-15 1-2 12-28 6-18 2-3 5-6 2-3 3-3 25-64 10-34	26.7 13.3 50 42.9 37.5 66.7 100 39.1 29.4 75.0
ohn Fulkerson Ukier Nkamhoua lennedy Chandler antlago Vescovi osiah-Jordan James akal Zelgler fros Plavsic ustin Powell intor Balley Jr.	FGG	17:44 28:55 28:03 41:39 35:21 28:28 11:29 22:04 03:45 02:18	M-A 2-7 5-7 3-8 5-12 4-7 3-11 2-4 1-4 0-1 0-3	M-A 0-0 1-1 0-4 4-10 2-5 2-8 0-0 1-4 0-0 0-2	1-2 2-3 0-0 3-3 0-0 0-0 0-0 0-0 0-0 0-0 0-0 0	0R 0 1 0 1 2 1 0 1 0 1 0 1 0 3	DR 0 1 2 5 6 4 3 1 1 0 0	TOT 0 2 6 8 5 3 2 1 0 3	PF 3 1 2 0 4 1 1 0 0 0 0 1	FD 2 3 0 6 0 1 1 0 0 0 0 0	5 13 6 17 10 8 4 3 0 0 0	0 3 7 5 1 3 0 2 0 0 0 0 2 1	3 1 5 2 1 2 1 2 1 2 1 2 1 2 0 1 1 1 9	0 4 3 1 5 1 1 1 1 0 17	85 0 1 0 0 0 0 0 0 0 0 0 0 0 0 0 0 1	BA 1 0 0 0 0 0 0 0 0 0 0 0 0 0 1	14 10 8 10 -4 -9 11 -1 -5 3 6	1 st FOS 3PTS FTS 2 nd FOS 3PTS FTS 3PTS FTS 3PTS FTS 5PTS FTS	8.30 2-15 1-2 12-28 6-16 2.3 5-6 2.3 3.3 25-64 10.34 6-8	26.1 13.5 5(42.1 37.5 66.1 68.1 10(39.1 29.4 75.0
ohn Fulkerson Ukier Nkamhoua lennedy Chandler antlago Vescovi osiah-Jordan James akal Zelgler fros Plavsic ustin Powell intor Balley Jr.	FGG	17:44 28:55 28:03 41:39 35:21 28:28 11:29 22:04 03:45 02:18	M-A 2.7 5.7 3.8 5.12 4.7 3.11 2.4 1.4 0.1 0.3 0.0	M-A 0-0 1-1 0-4 4-10 2-5 2-8 0-0 1-4 0-0 0-2 0-0	1-2 2-3 0-0 3-3 0-0 0-0 0-0 0-0 0-0 0-0 0-0 0	08 0 1 0 1 2 1 0 1 0 1 0 1 0 3 2	DR 0 1 2 5 6 4 3 1 1 0 0 0	TOT 0 2 6 8 5 3 2 1 0 3 2 2	PF 3 1 2 0 4 1 1 0 0 0 0 1	FD 2 3 0 6 0 1 1 1 0 0 0 0 0 0	5 13 6 17 10 8 4 3 0 0 0 0	0 3 7 5 1 3 0 2 0 0 0 0 2 1	3 1 5 2 1 2 1 2 1 2 1 2 1 2 0 1 1 1 9	0 4 3 1 5 1 1 1 1 0 17	85 0 1 0 0 0 0 0 0 0 0 0 0 0 0 0 0 1	BA 1 0 0 0 0 0 0 0 0 0 0 0 0 0 0 0 0 0 0	14 10 8 10 -4 -9 11 -1 -5 3 6	1 st FOS 3PTS FTS 2 nd FOS 3PTS FTS 3PTS FTS 3PTS FTS 5PTS FTS	8.30 2-15 1-2 12-28 6-16 2.3 5-6 2.3 3.3 25-64 10.34 6-8	26.1 13.5 5(42.1 37.5 66.1 68.1 10(39.1 29.4 75.0
	ysier Brooks aeshun Ruffin atthew Murrell ve Fagan uis Rodriguez ustin Crowley ammy Hunter	ysier Brooks C aeshun Ruffin G athew Murrell G ve Fagan G is Rodriguez ustin Crowley ammy Hunter immes White	yslaf Brooks C 9528 acathun Ruftin G 2331 athrew Murrell G 3357 re Fagan G 34:42 is Rodriguez 25527 ustin Crowkey 24:42 ammy Hunter 06:32 mos White 03:54	ysier Brooks C 3928 3-6 sechun Ruthr G 2331 1-9 atthew Murrell G 3357 6-9 re Fagan G 3442 8-11 is Rodiguez 25:27 0-5 sch Crowley 24:42 1-3 ammy Hunter 08:32 0-0 mes White 03:54 0-2 22:50 e - 65 Reced: 15	spise Books C 5528 3-6 0-0 secture Natific G 2331 1-0 0-2 saffwar Marrell G 3357 6-9 4-6 or Segan G 3442 8-11 5-6 sis Rodriguez 2527 0-5 0-4 sis Rodriguez 2424 1-3 1-3 ammy Hanter 0832 0-0 0-0 2240 11.92 0-0 0 zezeo 11.22 1-3 1-3 ammy Hanter 0832 0-0 0 0	sale Books C 26528 3.6 00 00 2231 1.6 02 1.1 atthew Martel C 33357 64 46 1.5 16 7842 8.1 1.5 6 2.2 16 Rodriguz 2527 05 0.4 00 00 2542 8.1 1.5 6 2.2 16 Rodriguz 2527 05 0.4 00 0.0 2554 0.2 0.0 0.0 0.0 2554 0.2 0.0 0.0 0.0 2254 0.1 2.2 5.4 2250 11.22 5.8 8e - 6 Recent :tb3 (1-)	spire Books C 2628 364 0.0 0.0 10 asthur AVIII C 23.31 1.9 6.4 1.31 1.0 1.0 atthew Murrell C 35.25 6.9 6.4 1.31 0.0 0.0 1.0 atthew Murrell C 35.25 1.0 0.0	pare Books C 8528 3 6 0.0 00 1 0 1 0 0 0 0 0 0 0 0 0 0 0 0 0	spise Books C \$9528 \$46 0.0 0,0 0,1 0 10 sathew Murat C \$9523 1.9 0,0 1,1 0 0,0 sathew Murat C \$3527 69 4.6 13 0,1 1 sathew Murat C \$3527 69 4.6 13 0,1 1 6424 51 4,1 0,0 0,0 1,1 0,0 0,0 1,0 0,0 0,0 0,0 0	spel Book C Statu Pain D <thd< th=""> <thd< th=""> D <t< td=""><td>pare Brooks C 2828 36 00 01 1 0 1 2 2 sathere Marriel C 2321 19 02 10 0 0 1 1 0 0 0 3 sathere Marriel C 2325 6 0 44 13 0 1 1 1 1 of span C 242 8 11 56 4 13 0 1 1 1 1 of span C 242 8 11 56 0 1 1 1 2 0 1 1 1 1 altr C marriel C 242 1 1 1 2 0 1 1 1 1 1 altr C marriel C 242 0 1 1 5 0 0 1 0 1 0 1 0 1 altr C marriel C 242 0 1 1 5 0 0 1 0 0 1 0 1 altr C marriel C 242 0 1 1 5 0 0 0 1 0 0 1 0 1 altr C marriel C 242 0 1 1 0 0 0 0 1 0 0 1 0 0 1 altr C marriel C 242 0 1 0 0 0 0 0 0 0 0 0 0 0 0 0 0 0 0 0</td><td>pare Brooks C 50628 59 60 501 1 9 10 2 16 statew Martin G 2327 1 9 0 2 1 4 5 10 0 1 3 1 1 1 1 2 1 6 statew Martin G 2327 1 9 0 2 1 4 5 1 1 1 1 1 1 1 1 1 1 1 1 1 1 1 1 1</td><td>pare Brooks C 2828 36 00 00 1 0 0 0 2 2 6 3 2 athere Mann 2 2 2 1 0 0 0 0 1 0 0 0 1 2 2 6 3 2 athere Mann 2 2 2 1 0 0 0 0 1 0 0 0 1 2 2 6 1 2 2 5 0 2 athere Mann 2 2 2 1 0 0 0 0 1 0 0 0 0 1 0 1 0 1 0 1</td><td>parelibrada C 2620 190 00 00 19 10 20 2 5 2 5 3 1 3 3 4 4 5 4 5 5 5 5 5 5 5 5 5 5 5 5 5 5</td><td>pare Brooks C 2628 36 00 00 1 0 0 2 2 6 2 1 3 3 5 sathere kinnet C 2523 1 6 0 0 1 0 0 0 1 0 0 1 2 2 6 2 1 3 3 5 sathere kinnet C 253 1 6 0 0 1 0 0 1 0 0 1 1 1 1 1 1 1 1 1 1</td><td>parelibrada C 25678 356 00 00 1 9 10 2 2 2 6 2 1 1 2 1 3 5 0 0 0 0 0 0 0 0 0 1 9 10 0 0 2 2 6 6 2 1 1 2 1 3 5 0 0 0 0 0 0 0 0 0 0 0 0 0 0 0 0 0 0</td><td>psei Brode, C 3028 3 0 0 0 0 0 0 0 0 0 0 2 2 0 2 1 0 2 1 0 0 0 0</td><td>per Brade C 3623 36 1 9 02 1 9 02 1 9 02 1 9 03 1 9 03 1 9 10 1 9 10 1 9 1 0 1 0</td><td>see Books C 93628 36 00 00 1 9 10 2 2 6 2 1 2 1 0 0 0 9 1 9 10 0 0 0 1 4 1 1 1 1 1 1 1 1 2 1 1 0 0 1 9 1 1 1 1 1 1 1 1 1 1 1 1 1 1</td><td>see Brook C 3228 3 6 0 0 0 0 1 9 1 0 2 2 6 2 1 1 0 0 8 9 1 75 1 1 0 0 6 9 1 9 1 1 0 0 1 0 1 0 1 9 1 9 1 1 1 1 1</td></t<></thd<></thd<>	pare Brooks C 2828 36 00 01 1 0 1 2 2 sathere Marriel C 2321 19 02 10 0 0 1 1 0 0 0 3 sathere Marriel C 2325 6 0 44 13 0 1 1 1 1 of span C 242 8 11 56 4 13 0 1 1 1 1 of span C 242 8 11 56 0 1 1 1 2 0 1 1 1 1 altr C marriel C 242 1 1 1 2 0 1 1 1 1 1 altr C marriel C 242 0 1 1 5 0 0 1 0 1 0 1 0 1 altr C marriel C 242 0 1 1 5 0 0 1 0 0 1 0 1 altr C marriel C 242 0 1 1 5 0 0 0 1 0 0 1 0 1 altr C marriel C 242 0 1 1 0 0 0 0 1 0 0 1 0 0 1 altr C marriel C 242 0 1 0 0 0 0 0 0 0 0 0 0 0 0 0 0 0 0 0	pare Brooks C 50628 59 60 501 1 9 10 2 16 statew Martin G 2327 1 9 0 2 1 4 5 10 0 1 3 1 1 1 1 2 1 6 statew Martin G 2327 1 9 0 2 1 4 5 1 1 1 1 1 1 1 1 1 1 1 1 1 1 1 1 1	pare Brooks C 2828 36 00 00 1 0 0 0 2 2 6 3 2 athere Mann 2 2 2 1 0 0 0 0 1 0 0 0 1 2 2 6 3 2 athere Mann 2 2 2 1 0 0 0 0 1 0 0 0 1 2 2 6 1 2 2 5 0 2 athere Mann 2 2 2 1 0 0 0 0 1 0 0 0 0 1 0 1 0 1 0 1	parelibrada C 2620 190 00 00 19 10 20 2 5 2 5 3 1 3 3 4 4 5 4 5 5 5 5 5 5 5 5 5 5 5 5 5 5	pare Brooks C 2628 36 00 00 1 0 0 2 2 6 2 1 3 3 5 sathere kinnet C 2523 1 6 0 0 1 0 0 0 1 0 0 1 2 2 6 2 1 3 3 5 sathere kinnet C 253 1 6 0 0 1 0 0 1 0 0 1 1 1 1 1 1 1 1 1 1	parelibrada C 25678 356 00 00 1 9 10 2 2 2 6 2 1 1 2 1 3 5 0 0 0 0 0 0 0 0 0 1 9 10 0 0 2 2 6 6 2 1 1 2 1 3 5 0 0 0 0 0 0 0 0 0 0 0 0 0 0 0 0 0 0	psei Brode, C 3028 3 0 0 0 0 0 0 0 0 0 0 2 2 0 2 1 0 2 1 0 0 0 0	per Brade C 3623 36 1 9 02 1 9 02 1 9 02 1 9 03 1 9 03 1 9 10 1 9 10 1 9 1 0 1 0	see Books C 93628 36 00 00 1 9 10 2 2 6 2 1 2 1 0 0 0 9 1 9 10 0 0 0 1 4 1 1 1 1 1 1 1 1 2 1 1 0 0 1 9 1 1 1 1 1 1 1 1 1 1 1 1 1 1	see Brook C 3228 3 6 0 0 0 0 1 9 1 0 2 2 6 2 1 1 0 0 8 9 1 75 1 1 0 0 6 9 1 9 1 1 0 0 1 0 1 0 1 9 1 9 1 1 1 1 1

 Lead Changes
 3
 Second Chance
 4
 MISS
 21
 30
 9
 60

 Times Tided
 4
 Fast Breaks
 10
 12
 10
 9
 60

 Times tilt Lead
 33:45
 0328
 Bench
 3
 15

 Clutch 3-point shooting late in regulation and a strong offensive overtime pushed the 18th-ranked Tennessee Volunteers past Ole Miss, 66-60, on Jan. 5, 2022, in Knoxville. On the volumeers (i) -3, 1 -1 -5, which is a set of the set of the set of the set of the volumeers of the set of the s

clicked in overtime, making 5-of-6 shots from the field, 2-of-3 from beyond the arc and Sof-3 from the free-throw line.
 Tennessee totaled 17 steals, its most in a game since it had 21 on Dec. 23, 2009, against North Carolina A&T, and its most in an SEC game since Feb. 21, 2007, when the Vols had

Is against Alaman. It was the eighth time this year UT posted double-digit steals as a team. The Vols have swiped 10+ in both games of SEC play thus far.

"and-1" 3-pointer with 3:39 left in the game to jumpstart a Tennessee comeback. Following that 4-point play, he then sum another three to tie the game with 1:10 left, that number would hold for the remainder of regulation. Fifteen of Vescovi's 17 points came in the second half or overtime.

Vescovi led all Vol scorers with his 17. Nkamhoua finished with 13 points on 5-of-7 shooting.

Josiah-Jordan James added 10 points and led the team in rebounding with eight.
As a team, the Vols had 21 assists on 25 made field goals.
Zakai Zeigler had a career-best five steals, Kennedy Chandler had four takeaways and

Vescovi had three. • Ole Miss (8-5, 0-1 SEC) was led by **Tye Fagan**, who scored 23 points on 8-of-11 shooting, Fagan was 7-of-7 from the floor in the second half, with four of the field goals coming from 3-point range. **Matthew Murrell** scored 17 for the Rebels.

 Tennessee overcame a 12-point deficit in the win, its first double-digit comeback of the energies of the second half.
 energies owned the first half of the game, as the night's first point wasn't scored for

4:12. The half ended with Ole Miss leading, 21-19.

Game Time: 5:00 PM Game Duration: 2:25 Tennessee at LSU 01/09/22 Maravich Assembly Center, Ba **IC4**4 eriod 40.97 28.6% 68.4% 37.0% 20.0% 55.6% 38.8% 25.0% 62.2% Shooting By Pe 1⁴¹ F0% 9-22 3PT% 4-14 FT% 13-19 2⁴⁰ F0% 10-27 3PT% 2-10 FT% 10-18 GM F0% 19-40 3PT% 6-24 FT% 6-24 FT% 23-37 Dead Ball Factor FG 3P 1 DR TOT Olivie Zakal Zeigle 5856-12 19-49 6-24 23-37 1
 3P
 FT
 Rebounds
 Home

 MA
 MA
 OR DR TOT
 PF FD

 2:5
 1:4
 2
 6
 8
 5
 3

 0:0
 0
 1
 1
 4
 0
 4 Darius I 53.39 60.09 50% 40.7% 25.0% 68.4% 47.4% FD% SPT% FT% AFG% SPT% FT% SPT% SPT% FT% 16-30 6-10 4-8 11-27 2-8 13-19 27-57 8-18 17-27 Efton Re 27-57 8-18 17-11 6 5 12 TEN LSU
 TEN
 LSU

 13
 23

 24
 38

 26
 5
 18

 6
 14

 19
 34
 (1st 16:36) 20 (2rd 14:13 (1st 16:36) 11(2rd 14:13 ing R TEN 35 32 67 nd Cha

• The 18th-ranked Tennessee basketball team rallied in the second half, but eventually fell

on the road to No. 21 LSU on Jan. 8. 2021, 79-67.

a social galorg with sever rebolators and the bench. Sophomor **Trait Eason** led the way for LSU with 24 points. Second-chance points played a major role in the game, as LSU outscored Tennessee, 18-5. • After holding a seven-point lead at halftime, LSU was hot out of the gates in the second

half, exploding for a 20-7 run that extended its lead to 20 points at 62-42. Refusing to go away quietly, Tennessee responded by gradually chipping away at the Tigers' lead, cutting it down to as few as five points at 71-66 on a Vescovi 3-pointer with

three minutes remaining. Following Vescovi's three, two straight fast-break layups from LSU guard Brandon Murray and Eason quickly pushed the Tigers' lead back to nine points, paving the way for LSU's 12-point win.

 After controlling the majority of the opening period, LSU took a 42-35 lead into the High the controlling the majority of the opening period, tab took a 42-30 fead into the halfime break. The Tigers led for 1120 of the first half, pulling in front by as many as 10. LSU's 42 first-half points were Tennessee's most given up to an opponent this season. • Tennessee took an early six-point lead at 9-3 on a 3-pointer by Vescovi, but LSU

responded immediately with a 13-2 run to pull ahead for good. Chandler led the Vols with 14 points in the first half on 5-for-7 shooting.

Game Time: 6:31 PM Game Duration: 2:03 Attendance: 15:292 verilood 37.5% 33.3% 32.0% 28.6% 36.4% 34.7% 31.6% 35.3% 3010001mg By P1 14T FG% 9-24 3077% 4-12 FT% 2-6 2nd FG% 8-25 3077% 2-7 FT% 4-11 GM FG% 17-49 3077% 6-19 FT% 6-17 Dead Ball Refe Min Jerma Erik S
 09:52
 0.0

 13:50
 2-4

 15:21
 2-6

 21:39
 2-6

 14:10
 1-2

 12:38
 0-1

 01:41
 0-0

 09:34
 2-4
 0-0 1-2 0-0 0-2 0-0 0-2 show st FG% 3PT% FT% get FG% 3PT% FT% GM FG% 3PT% FT% M-A 5-8 2-5 2-7 40.9% 37.5% 50% 45.5% 30.8% 28.6% 43.6% 33.3% Name John Fu 9-22 3-8 9-18 15-33 4-13 2-7 24-55 7-21 11-25 TENN Points from Turnovers Paint Second Chanc Fast Breaks Bench 6 (1 st 15:35) 22 (2 nd 0:35) 8 (1 st 15:35) 7 (2 nd 18:15)
 13
 21

 16
 28

 6
 9

 10
 9

 25
 17

 1st
 2nd
 TOT

 USC
 24
 22
 46
 Lead Changes
Times Tied
2
Time with Lead
08:09
30:01 TENN 30

· A balanced offensive effort, coupled with stout defense, led the No. 22 Tennessee

 Volunteers past South Carolina, 66-46, on Jan. 11, 2022, at Thompson-Boling Arena.
 Charleston, South Carolina, native Josiah-Jordan James provided the spark for Tennessee (11-4, 2-2 SEC), sinking a 3-pointer at the buzzer in the first half. That gave the Vols' offense confidence and momentum to start the second period. James finished with In points and 12 rebounds for his second career double-double and first of the season. He also had a pair of assists, one block and a steal.

Zakai Zeigler brought an energetic presence to the floor when he checked in. The rebound, an assist and two steals his first rotation in the game. Zeigler finished the game with 11 points, four steals and four assists.

In total, four Vols scored in double figures, as Santiago Vescovi led the team with 14

South Carolina (10-5, 1-2 SEC) was led by James Reese V, who notched 15 points on 3-of-6 shooting from beyond the 3-point arc.

The Gamecocks were stifled in the paint as the Volunteers did not allow either starting

 The dambedox's were simed in the paint as the Volumeers out not allow earlier starting forward for Carolina to make a field goal. South Carolina was only 1-of-30 (36.7 percent) on 2-point field-goal attempts, as the Vols made it tough to get shots up around the rim.
 The offenses battled in the first half, both jockeying to sustain a lead. As the first period wound to a close, 3-pointers from Zeigler and Kennedy Chandler helped the Big Orange build a lead, but it was James' trey as the buzzer sounded that extended Tennessee's lead to a 30-24 lead, and the Vols would never look back.

 The Vols rode the offensive momentum to start the second half, starting on a 9-2 run for the first four and a half minutes. The steadfast defense Tennese has boasted all season held the Gamecocks to 8-of-25 (32 percent) shooting from the floor after the break. UT caused 12 turnovers in the first half, seven coming on steals, and carried that success over

to the second half, forcing 11 more turnovers Tennessee held South Carolina to just 0.667 points per possession

Game Time: 1:00 PM Game Dutation: 2:06 Attendance: 20,278 Tennessee a 01/15/22 Rupp Ar 2021-22 Mer NC44
 Shooting By Pe

 1⁴¹ F05%
 15.28

 3PT%
 6-13

 F7%
 2.2

 2nd F05%
 16.30

 3PT%
 5-10

 FT%
 4.9

 GM F05%
 31.58

 3PT%
 11.23

 FT%
 6-11
 53.8% 46.2% 100% 53.3% 50.0% 44.4% 53.4% 47.8% 54.5% 000
24
46
36
02
00
24
00
24
00 . Name FT% SPT% FT% SPT% FT% MFG% SPT% 4-6 4-4 16-28 7-12 16-17 38-56 11-18 78.61 66.71 1001 57.11 58.31 94.19 67.91 61.11 4 Osc 2 Sah 3 TyTy

												Te	cho	ion! I	Foul	er 24	ONE
Tota	als		38-56	11-18	20-21	5	20	25	14	17	107	19	12	10	3		28
Tear	m					0	2	2			0		0				
11	Dontale Allen	01:00	0.0	0.0	0.0	0	0	0	0	0	0	0	0	0	0	0	0
14	Brennan Canada	01:17	0.0	0.0	0.0	0	0	0	0	0	0	0	0	0	1	0	0
25	Kareem Watkins	01:27	0.0	0.0	0.0	0	0	0	0	0	0	0	1	0	0	0	-2
20	Zan Payne	01:27	0.0	0.0	2.2	0	0	0	0	1	2	0	0	0	0	0	-2
4	Daimion Collins	03:25	0.1	0.0	0.0	0	1	1	0	0	0	0	0	0	0	0	з
23	Bryce Hopkins	04:14	1-1	1-1	0-0	0	0	0	1	0	3	0	0	0	0	0	1

 The 22nd-ranked Tennessee basketball team fell to No. 18 Kentucky on the road Saturday, 107-79.

Kentucky shot 61 percent from the field for the game and made 38 field goals-

surpassing the previous season-high of 27 by a fennessee opponent. • Despite defensive deficiencies, Tennessee shot 53 percent from the floor. Junior Santiago Vescovi led the Vols with 20 points on 7-for-10 shooting, while Kennedy Chandler had 17. Josiah-Jordan James and Brandon Huntlev-Hatfield also scored in Advalle figures with 11 points apiece.
 After Kentucky shot 79 percent from the field during the first half and entered the

halftime break with a 52-38 lead, the Wildcats again came out hot in the second half-

 Tenshman guard TyTy Washington led the Wildcats with 28 points on 10-for-13 shooting.
 Tennessee took an early 5-4 lead, but Kentucky quickly responded with a 10-0 run and never surrendered the lead for the remainder of the context. Tennessee to deficit was limited to single digits until the last two minutes of the first half, when Kentucky extended its lead to as many as 16. The Wildcats finished the first half on an 11-4 run. As a team, Kentucky shot 79 percent (22-for-28) from the field during the first half,

including 67 percent from 3-point range (4-for-6). Washington led Kentucky with 14 points

Including of percent from Spont range (4-101-6), washington ed ventucky with 14 points on 6-for-7 shooting through the first 20 minutes. • Tennessee shot 54 percent in the opening period, led by double-figure scoring outputs from Chandler and Vescovi, who tallied 11 and 10 points, respectively.



2021-22 Tennessee Men's Basketball Combined Team Statistics All games

Game Records					Score by Periods				
Record	Overall	Home	Away	Neutral	Team	1st	2nd	от	тот
ALL GAMES	11-5	9-0	1-3	1-2		554	631	22	1208
CONFERENCE	2-3	2-0	0-3	0-0	Tennessee			25	
NON-CONFERENCE	9-2	7-0	1-0	1-2	Opponents	466	529	22	1017

					Tota		3-Poi	nt	F-Thr	ow		Rebo	ounds	;								
No.	Player	GP-GS	MIN	AVG	FG-FGA	FG%	3FG-3FGA	3FG%	FT-FTA	FT%	OFF	DEF	тот	AVG	PF	DQ	Α	то	BLK	STL	PTS	AVG
25	VESCOVI, Santiago	16-16	465:15	29.1	76-176	.432	46-125	.368	26-36	.722	12	60	72	4.5	43	1	52	24	0	33	224	14.0
1	CHANDLER, Kennedy	15-15	447:23	29.8	78-173	.451	20-56	.357	28-46	.609	9	38	47	3.1	27	0	74	39	5	34	204	13.6
13	NKAMHOUA, Olivier	16-16	347:51	21.7	58-110	.527	11-22	.500	18-25	.720	29	60	89	5.6	32	2	19	26	19	9	145	9.1
10	FULKERSON, John	14-14	339:51	24.3	46-85	.541	0-0	.000	25-36	.694	35	43	78	5.6	19	0	28	21	18	5	117	8.4
30	JAMES, Josiah-Jordan	13-11	355:33	27.4	31-97	.320	19-73	.260	10-14	.714	19	58	77	5.9	33	1	15	15	16	21	91	7.0
5	ZEIGLER, Zakai	16-1	299:55	18.7	38-99	.384	16-54	.296	14-18	.778	3	23	26	1.6	21	0	41	23	0	24	106	6.6
24	POWELL, Justin	15-1	270:47	18.1	31-67	.463	18-45	.400	7-11	.636	9	19	28	1.9	9	0	14	8	4	6	87	5.8
2	HUNTLEY-HATFIELD, Brandon	16-0	185:44	11.6	33-62	.532	1-6	.167	7-11	.636	17	28	45	2.8	11	0	4	11	8	8	74	4.6
12	BAILEY JR., Victor	16-4	210:55	13.2	23-75	.307	11-49	.224	7-10	.700	5	10	15	0.9	14	0	10	4	2	6	64	4.0
33	PLAVSIC, Uros	16-2	182:30	11.4	25-45	.556	0-1	.000	9-19	.474	21	25	46	2.9	25	0	7	15	1	4	59	3.7
3	DIBOUNDJE, Quentin	6-0	31:49	5.3	4-9	.444	1-3	.333	3-6	.500	2	6	8	1.3	0	0	4	0	0	2	12	2.0
35	JANCEK, Brock	4-0	09:17	2.3	1-4	.250	0-0	.000	3-4	.750	3	0	3	0.8	1	0	1	2	3	0	5	1.3
15	MASHACK, Jahmai	13-0	77:47	6.0	5-13	.385	1-3	.333	2-6	.333	9	6	15	1.2	15	0	8	4	1	10	13	1.0
0	AIDOO, Jonas	5-0	12:25	2.5	1-2	.500	0-0	.000	2-2	1.000	1	0	1	0.2	0	0	1	0	0	2	4	0.8
21	GILBERT, Kent	4-0	07:13	1.8	1-2	.500	1-2	.500	0-0	.000	0	1	1	0.3	1	0	0	1	0	1	3	0.8
31	SULACK, Isaiah	3-0	05:06	1.7	0-1	.000	0-0	.000	0-0	.000	0	0	0	0.0	0	0	0	0	0	0	0	0.0
Теа	am										21	22	43					7				
Tot	tal	16	3249		451-1020	.442	145-439	.330	161-244	.660	195	399	594	37.1	251	4	278	200	77	165	1208	75.5
Op	ponents	16	3250		364-877	.415	117-347	.337	172-258	.667	147	410	557	34.8	263	5	186	288	42	106	1017	63.6

Team Statistics

	UT	OPP
Scoring	1208	1017
Points per game	75.5	63.6
Scoring margin	+11.9	-
Field goals-att	451-1020	364-877
Field goal pct	.442	.415
3 point fg-att	145-439	117-347
3-point FG pct	.330	.337
3-pt FG made per game	9.1	7.3
Free throws-att	161-244	172-258
Free throw pct	.660	.667
F-Throws made per game	10.1	10.8
Rebounds	594	557
Rebounds per game	37.1	34.8
Rebounding margin	+2.3	-
Assists	278	186
Assists per game	17.4	11.6
Turnovers	200	288
Turnovers per game	12.5	18.0
Turnover margin	+5.5	-
Assist/turnover ratio	1.4	0.6
Steals	165	106
Steals per game	10.3	6.6
Blocks	77	42
Blocks per game	4.8	2.6
Winning streak	0	-
Home win streak	9	-
Attendance	147726	52274
Home games-Avg/Game	9-16414	4-13069
Neutral site-Avg/Game		3-10873

Team Results Att. Date Opponent Score 11/09/2021 UT Martin W 90-62 16425 11/14/2021 ETSU W 94-62 16564 11/20/2021 vs Villanova L 53-71 9176 11/21/2021 vs North Carolina W 89-72 9100 11/26/2021 80-69 16909 Tennessee Tech W 11/30/2021 Presbyterian W 86-44 15768 12/04/2021 at Colorado w 69-54 8688 12/07/2021 vs Texas Tech Lot 52-57 14344 12/11/2021 UNC Greensboro w 76-36 16074 12/14/2021 USC Upstate W 96-52 14699 12/22/2021 77-73 20408 Arizona W at Alabama 12/29/2021 L 68-73 10427 01/05/2022 Ole Miss Wot 66-60 15617 at LSU 67-79 12881 01/08/2022 L 01/11/2022 South Carolina W 66-46 15262 at Kentucky 01/15/2022 79-107 20278 L





2021-22 Tennessee Men's Basketball Combined Team Statistics In Conference games

Game Records					Score by Periods				
Record	Overall	Home	Away	Neutral	Team	1st	2nd	ОТ	тот
ALL GAMES	2-3	2-0	0-3	0-0		-		15	346
CONFERENCE	2-3	2-0	0-3	0-0	Tennessee	155	176	15	
NON-CONFERENCE	0-0	0-0	0-0	0-0	Opponents	172	184	9	365

Team Box Score

	Diawar				Tota	l I	3-Poi	nt	F-Thr	ow		Reb	ounds	5								
NO.	Player	GP-GS	MIN	AVG	FG-FGA	FG%	3FG-3FGA	3FG%	FT-FTA	FT%	OFF	DEF	тот	AVG	PF	DQ	A	то	BLK	STL	PTS	AVG
25	VESCOVI, Santiago	5-5	169:11	33.8	25-52	.481	16-40	.400	12-17	.706	3	20	23	4.6	9	1	17	10	0	11	78	15.6
1	CHANDLER, Kennedy	4-4	119:38	29.9	18-38	.474	4-13	.308	10-22	.455	2	12	14	3.5	9	0	16	15	0	12	50	12.5
13	NKAMHOUA, Olivier	5-5	120:04	24.0	18-39	.462	2-7	.286	11-15	.733	8	14	22	4.4	9	0	8	9	5	1	49	9.8
30	JAMES, Josiah-Jordan	5-5	156:58	31.4	13-37	.351	9-30	.300	3-4	.750	7	23	30	6.0	16	1	6	6	4	4	38	7.6
5	ZEIGLER, Zakai	5-1	105:36	21.1	12-33	.364	4-18	.222	7-8	.875	2	7	9	1.8	9	0	13	11	0	11	35	7.0
33	PLAVSIC, Uros	5-1	73:37	14.7	9-22	.409	0-0	.000	8-16	.500	10	15	25	5.0	9	0	1	6	0	2	26	5.2
10	FULKERSON, John	4-4	83:07	20.8	7-17	.412	0-0	.000	4-8	.500	3	9	12	3.0	7	0	3	7	2	1	18	4.5
2	HUNTLEY-HATFIELD, Brandon	5-0	34:41	6.9	8-14	.571	0-2	.000	3-4	.750	2	4	6	1.2	1	0	1	5	2	1	19	3.8
12	BAILEY JR., Victor	5-0	47:16	9.5	4-19	.211	2-10	.200	5-7	.714	2	0	2	0.4	5	0	2	0	0	1	15	3.0
24	POWELL, Justin	5-0	83:14	16.6	5-13	.385	4-11	.364	0-0	.000	3	5	8	1.6	3	0	4	5	2	3	14	2.8
3	DIBOUNDJE, Quentin	1-0	03:41	3.7	1-2	.500	0-0	.000	0-0	.000	1	1	2	2.0	0	0	0	0	0	0	2	2.0
15	MASHACK, Jahmai	5-0	27:21	5.5	1-3	.333	0-0	.000	0-0	.000	3	1	4	0.8	8	0	2	2	0	4	2	0.4
Tea	am										7	2	9					4				
Tot	tal	5	1024		121-289	.419	41-131	.313	63-101	.624	53	113	166	33.2	85	2	73	80	15	51	346	69.2
Op	ponents	5	1025		130-272	.478	43-108	.398	62-94	.660	45	135	180	36.0	90	2	67	93	16	47	365	73.0

Team Statistics

	UT	OPP
Scoring	346	365
Points per game	69.2	73.0
Scoring margin	-3.8	-
Field goals-att	121-289	130-272
Field goal pct	.419	.478
3 point fg-att	41-131	43-108
3-point FG pct	.313	.398
3-pt FG made per game	8.2	8.6
Free throws-att	63-101	62-94
Free throw pct	.624	.660
F-Throws made per game	12.6	12.4
Rebounds	166	180
Rebounds per game	33.2	36.0
Rebounding margin	-2.8	-
Assists	73	67
Assists per game	14.6	13.4
Turnovers	80	93
Turnovers per game	16.0	18.6
Turnover margin	+2.6	-
Assist/turnover ratio	0.9	0.7
Steals	51	47
Steals per game	10.2	9.4
Blocks	15	16
Blocks per game	3.0	3.2
Winning streak	0	-
Home win streak	2	-
Attendance	30879	43586
Home games-Avg/Game	2-15440	3-14529
Neutral site-Avg/Game	-	0-0

Team Results

Date	Opponent		Score	Att.
12/29/2021	at Alabama	L	68-73	10427
01/05/2022	Ole Miss	Wot	66-60	15617
01/08/2022	at LSU	L	67-79	12881
01/11/2022	South Carolina	W	66-46	15262
01/15/2022	at Kentucky	L	79-107	20278



BROADCAST MEDIA CHEAT SHEET | Probable starters noted with orange numbers

	0	AY-doo Fr. F- 6-11 • 234 • Durham, N.C./Liberty Heights Athletic Institute GP/GS PG RPG FG% FG% FF% 21-22 5/0 0.8 0.2 0.0 .000 - 1.000 Career 5/0 0.8 0.2 0.0 .000 - 1.000 Career Highs Pts: 2 Reb: 1 Blk: - Stl: 1 Min: 5	 His wingspan of 7'5.5" is the longest on the team, and he has a standing reach of 9'4" Offensively, has soft touch around the basket Defensively he alters shots and is one of the team's most effective rim protectors Was rated by Rivals.com as a five-star prospect—one of four five-star signees on this UT roster A growth spurt prior to his sophomore year of high school added five inches to his frame Enrolled at Tennessee with more than 400,000 followers and close to nine million "likes" on TikTok
LAST GAME		KENNEDY CHANDLER Fr. • 6 • 6 - 0 • 171 • Memphis, Tenn./Sunrise Christian Acad. (Kan.) GP/GS PG APG FG* FT% 21-22 15/15 13.6 4.9 2.3 .451 .357 .609 Career 15/15 13.6 4.9 2.3 .451 .357 .609 Career 15/15 13.6 4.9 2.3 .451 .357 .609 Career 15/15 13.6 4.9 2.3 .451 .357 .609	 Has 12 steals in his first four SEC games (3.0 spg) Among D-I true freshmen, his 4.9 assists per game rank third and 2.3 steals per game rank second Scored 27 points on 13 made field goals at Colorado (12/4); most made FGs in a game by a Vol since 2013 Tied the program record with seven steals vs. Presbyterian (11/30); also had 15 points and seven assists Scored 14 points, had eight assists and career-high-tying five boards in the win vs. North Carolina (11/21) A five-star prospect, he was rated by ESPN as the nation's top point guard in the Class of 2021
	2	BRANDON HUNTLEY-HATFIELD Fr. •F. •6-10 · 246 • Clarksville, Tenn./Scotland Campus Prep (Pa.) GP/GS PG BPG FG% FF% 21-22 16/0 4.6 2.8 0.5 .532 .167 .636 Career 16/0 4.6 2.8 0.5 .532 .167 .636 Career Highs Pts: 12 Reb: 8 Bik: 2 Stl: 3 Min: 23	 Coming off of scoring 11 points and grabbing three rebounds at Kentucky (1/15) in just 10 minutes Scored eight points and had a pair of rebounds in 16 minutes at Alabama in the SEC opener (12/29) Tied his career high with 12 points on 6-for-10 shooting against UNC Greensboro (12/11) Enrolled as a 17-year-old and turned 18 on Aug. 6 Rated as a five-star prospect by ESPN and 247sports—one of four five-star signees on this UT roster Reclassified from the Class of 2022 to the Class of 2021 in April (was rated No. 4 nationally in 2022)
	5	Zuh-KY ZEE-glur Fr. • 6 • 5-9 • 167 • Long Island, N.Y./Dur Saviour Lutheran School GP/GS PPG APG SPG FG% SFG% FT% 21-22 16/1 6.6 2.6 1.5 384 2.96 .778 Career 16/1 6.6 2.6 1.5 .384 .296 .778 Career Highs Pts: 18 Ast: 5 Stt: 5 Reb: 5 Min: 30	 Recorded an 11-point, four-steal performance against South Carolina (1/11) Had eight points, a career-high five rebounds and a career-high five steals vs. Ole Miss (1/5) In his first career start, scored 11 points and a had a team-high four assists in 27 minutes at Alabama (12/29) Scored a career-high and team-leading 18 points on 7-for-10 shooting vs. North Carolina (11/21)—including 3-for-5 from 3-point range. Also had five assists and did not commit a turnover in 28 minutes of action Is the smallest scholarship Vol since Ralph Parton in 1979-80, who was 5-7
	10 €	JOHN FULKERSON Su-Sr. + F - 6 - 9 - 219 - Kingsport, Tenn./The Christ School (N.C.) GP/GS PG RPG APG FG% FT% 21-22 14/14 8.4 5.6 2.0 0.4 5.35 6.94 Career 146/76 6.8 4.0 1.1 0.7 .563 .722 Career Highs Pts: 27 Reb: 12 Ast: 6 Stl: 4 Min: 39	 Led the Vols with 24 points, 10 rebounds and 13 drawn fouls during the win over #6 Arizona (12/22) Earned co-SEC Player of the Week after his game vs. Arizona; also a Preseason All-SEC First Team selection With 146 career appearances, holds the Tennessee program record for career games played Currently owns the sixth-best <u>career</u> field-goal percentage in program history (.563, min. 500 atts) Needs just eight points to reach the 1,000-point milestone for his career Has made the most of his NIL opportunities, striking multiple significant partnerships
	12	VICTOR BAILEY JR. St. • 6. • 6. 4 · 102 · Austin, Texas/University of Dregon GP/GS PPG RPG APG FG% 3FG% FT% 21-22 16/4 4.0 0.9 0.6 307 224 .700 Career 116/24 7.5 1.8 1.0 .400 .348 8.855 Career Highs Pts: 29 Reb: 7 Ast: 4 St1: 3 Min: 35	 Shot 4-for-8 from beyond the arc against Presbyterian (11/30), scoring 14 points in 18 minutes Scored nine points on 4-of-6 shooting and tied a career high with three steals against ETSU (11/14) His 10.9 ppg last season ranked third on the team Finished 10th in the SEC in made 3-point field goals during league play last year (33 total, 1.9 pg) Is 129 points shy of scoring his 1,000th Division I point (513 points scored in two years at Oregon) His mother is an Olympic-medal-winning hurdler, and his father was an NFL wide receiver
	13	OLIVIER NKAMHOUA OH-liv-ee-AY KAHM-wuh Jr. • F • 6.8 • 232 • Helsinki, Finland/Bishop Walsh School (Md.) GP/GS PPG RPG APG FG% FF% 21-22 16/16 9.1 5.6 1.1 .527 .500 .720 Career 70/16 4.3 3.0 0.5 .544 .444 .631 Career Highs Pts: 23 Reb: 14 Blk: 3 Stl: 3 Min: 33	 Scored 15 points and had nine rebounds at Alabama (12/29)—both career-highs against SEC competition Shot 9-for-10 from the field and scored 21 points against USC Upstate (12/14), also pulling down eight boards Scored a career-high 23 points on 9-of-14 shooting and recorded eight rebounds against ETSU (11/14) Nkamhoua is showing extended shooting range this season: 11-of-22 from 3-point range thus far Competed with the Finnish National Team in Japan in July, averaging 8.3 ppg and 5.7 rpg His mother is Scottish/Finnish, and his father hails from Cameroon
LAST GAME	15	juh-MY MAY-shack Fr. • 6 • 6 • 4 • 196 • Fontana, Calif,/Etiwanda High School GP/GS PPG RPG APG FG% 3FG% FT% 21-22 13/0 1.0 1.2 0.6 .385 .333 .333 Career 13/0 1.0 1.2 o.6 .385 .333 .333 Career Highs Pts: 3 Reb: 5 Ast: 2 StI: 2 Min: 14	 Has provided valuable minutes off the bench in all five of Tennessee's SEC games A fierce competitor who plays with great physicality for a true freshman Takes great pride in playing intense, smothering defense, which coach Barnes says will earn him minutes Among Tennessee's guards, he is the most effective offensive rebounder Enrolled at UT in late-June so he could finish his senior high school season; due to the pandemic, California moved its 2020-21 high school basketball season to the spring His father, Elton Mashack, was a 1,000-point scorer at Loyola Marymount from 1997-2001
	24	JUSTIN POWELL So. · 6 · 6 · 6 · 197 · Prospect, Ky./Auburn University GP/GS PG APG FG% SFG% FT% 21-22 15/1 5.8 1.9 0.9 .463 .400 .636 Career 25/8 8.2 3.6 2.4 .444 .420 .733 Career Highs Pts: 26 Reb: 8 Ast: 9 Stl: 2 Min: 33	 Shot 5-for-5 from 3-point range against Presbyterian (11/30), becoming the ninth Vol in program history to make five or more threes without a miss in a single game Scored in double figures in each of his first two games as a Vol against UT Martin (13 pts) and ETSU (11 pts) One of the top-rated Division I transfers in the offseason, he left Auburn to enroll at UT in May Appeared in 10 games with the Tigers last season before suffering a season-ending head injury Averaged 11.7 points, 6.1 rebounds and 4.7 assists as a true freshman while shooting .442 from deep
	25	SANTIAGO VESSCOVI sahn-tee-AH-go VESS-co-vee Jr. • G • G 3 • 191 • Montevideo, Uruguay/NBA Global Academy GP/GS PFG RPG FG% SFG% FT% 21-22 16/16 14.0 4.5 3.3 4.32 .368 .722 Career 62/58 10.7 3.8 3.3 .398 .368 .794 Career Highs pts: 23 Reb: 9 Ast: 8 StI: 4 Min: 42	 As of Jan. 16, is second in the SEC in 3-pointers made per game (2.9) and in 3-point percentage (.368) Scored 17 points—including 12 in the last four minutes and overtime—while also recording six rebounds and five assists against Ole Miss (1/5) Scored 15 points in the win over #6 Arizona (12/22), hitting three 3-pointers and also grabbing five rebounds Named to the 2021 Hall of Fame Tip-Off All-Tournament Team; averaged 20.0 points, 7.5 rebounds and hit seven total 3-pointers in two games against top-20 opponents at Mohegan Sun Has 135 career 3-point makes in 62 career games played (2.2 makes per game)
	30	JOSIAH-JORDAN JAMES Jr. • 6 • 6 • 214 • Charleston, S.C./Porter-Gaud School GP/GS PPG RPG APG FG% 3FG% FT% 21-22 13/11 7.0 5.9 1.2 .323 .264 .714 Career 65/54 7.6 6.0 2.2 .368 .314 .769 Career Highs Pts: 18 Reb: 13 Ast: 6 Stl: 5 Min: 40	 Leads the team in rebounds per game (5.9) and third on the team in steals per game (1.6) Recorded his second career double-double with 11 points and 12 rebounds against South Carolina (1/11) In a season-high 32 minutes against #6 Arizona (12/22), scored 12 points and had five rebounds Returned at Colorado (12/4) after missing three games to injury, notching team-highs in rebounds (9) and blocks (4) Can play positions 1-4 and is one of the most versatile players in the SEC Switched from jersey No. 5 to No. 30 for this season; his father, Kurt James, wore No. 30 at Michigan State
	33	URDŠ PLAVŠIĆ Ú-rösh PLÄV-chich Jr. • F • 7-0 • 251 • Ivanjica, Serbia/Arizona State University GP/GS PPG RPG BPG FG% FT% 21-22 16/2 3.7 2.9 0.1 556 .000 .474 Career 48/6 2.5 1.6 0.1 .490 .000 .523 Career Highs Pts: 16 Reb: 4 Bik: Sti: Min: 26	 Leads the team in field goal percentage (.556) Surpassed his minutes total from the 2020-21 season (71) in just eight games this season Scored a season-high 12 points at LSU (1/8) on 5-for-8 shooting, also pulling down seven rebounds Started the SEC opener at Alabama (12/29), scoring six points and grabbing a career-high nine rebounds Has improved his offensive repertoire—particularly his right hook Attended high school in Chattanooga before beginning his college career at Arizona State