VANDERBILT (2-4, 0-2) SOUTH CAROLINA (3-3, 0-3) CARULINA GAME NOTES





ON THE AIR

TELEVISION	
National Broadcast	SEC Network
Play-by-Play	Dave Neal
Analyst	Deuce McCallister
Sideline	Andraya Carter
RADIO	
Gamecock IMG Sports Net	work
Play-by-Play	Todd Ellis
Analyst	Tommy Suggs
Sideline	Jamar Nesbit
Satellite Radio	Sirius 137/XM 190

QUICK FACTS

Location	Columbia, S.C.
Founded	
Enrollment	
Stadium	Williams-Brice Stadium
Capacity	

COACHING STAFF

Head CoachShane Beamer Alma MaterVirginia Tech (2000) Overall Record3-3 (1st year)
Record at South Carolina
Defensive Backs
Running Backs Montario Hardesty
Tight EndsErik Kimrey*
Assoc. HC/Special Teams Coord Pete Lembo
Defensive LineJimmy Lindsey
Outside LBs/Defensive Ends Mike Peterson
Offensive Coord./QBsMarcus Satterfield*
Wide Receivers Justin Stepp
Defensive Coord./Inside LBsClayton White
Director of Strength & Conditioning Luke Day
Head Football Athletic TrainerClint Haggard

*In the Press Box on Game Day

COMMUNICATIONS

Associate AD/CommunicationsSteve Fin	ık
Fink Email finksc@mailbox.sc.ed	u
Fink Office	7
Fink Cell803-240-526	8
Fink Twitter@SteveFink_SI	D
Associate Communications DirKent Reicher	rt
Associate Communications Dir Michael DeBate	2S
Official Website www.gamecocksonline.cor	n
Twitter@GamecockF	В
@GamecockEBInf	0

vs



























2021 SOUTH CAROLINA SCHEDULE	
EASTERN ILLINOIS PANTHERS: Sept. 4 - 7 pm - ESPN+/SECN+	SC 46, EIU 0
'illiams-Brice Stadium (77,559), Columbia, S.C.	SC: 1-0; 0-0 SEC

Wi JIII (77, 559), COIUIIIDId, S.C. Noland throws 4 TD passes in debut as SC pitches shutout, snappinig 6-game slide.

at EAST CAROLINA PIRATES: Sept. 11 - Noon - ESPN2	SC 20, ECU 17
Dowdy-Ficklin Stadium (50,000), Greenville, N.C.	SC: 2-0; 0-0 SEC
White's 36-yard FG as time expires lifts Carolina to a 2-0 start for t	the 1st time since 2017.

at #2/2 GEORGIA BULLDOGS: Sept. 18 - 7 pm - ESPN	UGA 40, SC 13
Vince Dooley Field at Sanford Stadium (92,746), Athens, Ga.	SC: 2-1; 0-1 SEC
Gamecocks force 3 turnovers, but still fall to 2nd-ranked Bulldogs in Sl	EC lidlifter.

vs RV/RV KENTUCKY WILDCATS: Sept. 25 - 7 pm - ESPN2 UK 16, SC 10 Williams-Brice Stadium (77,559), Columbia, S.C. SC: 2-2; 0-2 SEC Carolina is plus-3 in turnovers, but held to 216 yards of offense in defensive slugfest.

vs TROY TROJANS: Oct. 2 - 3:30 pm - SECN	SC 23, TROY 14
Williams-Brice Stadium (77,559), Columbia, S.C.	SC: 3-2; 0-2 SEC
Gamecocks force 4 turnovers including a Spaulding pick-6; White adds	s 3 FGs in win.

at TENNESSEE VOLUNTEERS: Oct. 9 - Noon - ESPN2 UT 45, SC 20 Neyland Stadium (102,455), Knoxville, Tenn. SC: 3-3; 0-3 SEC Vols aided by 2 SC turnovers to open up a 28-0 first quarter lead and never look back.

vs VANDERBILT COMMODORES: Oct. 16 - 4 pm - SECN Williams-Brice Stadium (77,559), Columbia, S.C. Carolina has dominated the series, winning 12-straight and 26 of 30 overall

at #21/18 TEXAS A&M AGGIES: Oct. 23 - 7:30 pm - SECN Kyle Field (102,733), College Station, Texas Carolina eyes first win over Aggies and first win in the state of Texas since 1957

vs #20/17 FLORIDA GATORS: Nov. 6 - TBA - TBA Williams-Brice Stadium (77,559), Columbia, S.C. Carolina has scored at least 24 pts in last 4 games after not scoring that many in prior 6

at MISSOURI TIGERS: Nov. 13 - TBA - TBA Faurot Field/Memorial Stadium (62,621), Columbia, Mo. Tigers hold slim 6-5 advantage for the Mayor's Cup Trophy

vs RV/RV AUBURN TIGERS: Nov. 20 - TBA - TBA Williams-Brice Stadium (77,559), Columbia, S.C. Gamecocks defeated Tigers in 2020 for first time since 1933

vs RV/#25 CLEMSON TIGERS: Nov. 27 - TBA - TBA Williams-Brice Stadium (77,559), Columbia, S.C. Palmetto state bragging rights not played in 2020 for first time since 1908

THE OPPONENT



VANDERBILT

Record: 2-4 (0-2 SEC)

Career Record	
Football Contact	Michael Scholl
Email	mike.scholl@vanderbilt.edu
Office	615-343-6811
Cell	
Official Website	www.vucommodores.com

Commodores Schedule

Sept. 4	vs East Tennessee State	,
Sept. 11	at Colorado State	W, 24-21
Sept. 18	vs Stanford	L, 23-41
Sept. 25	vs Georgia*	L, 0-62
Oct. 2	vs UConn	W, 30-28
Oct. 9	at Florida*	L, 0-42
Oct. 16	at South Carolina*	4 pm
Oct. 23	vs Mississippi State*	4 pm
Oct. 30	vs Missouri*	TBA
Nov. 13	vs Kentucky*	TBA
Nov. 20	at Ole Miss*	TBA
Nov. 27	at Tennessee*	TBA

*-SEC game

Series Capsule

Series History	SC leads 26-4
In Columbia	
In Nashville	SC leads 14-2
At Neutral Site	Never Met
First Meeting	SC 23, VU 7; 10/25/61
	in Nashville
Last Meeting	SC 41, VU 7; 10/10/20
-	in Nashville
Last Meeting in Columbia.	SC 24, VU 7; 11/2/19
Last VU Win	
	in Nashville
Last VU Win in Columbia	VU 17, SC 6; 10/20/06
Last 5 Games	SC 5, VU 0
Last 10 Games	
Beamer vs. Vanderbilt	
Lea vs. South Carolina	

Series Superlatives

Most Points - SC	
Most Points - VU	
Most Points - Combined	
	SC 48, VU 34
Biggest Margin Victory - SC.	
Biggest Margin Victory - VU	11 (2007, 17-6)
Longest Winning Streak - SC	
Longest Winning Streak - VI	J2 (twice)
	(1998-99; 2007-08)
Current Streak	SC has won 12 in a row

CAROLINA VS. VANDY: This is the 31st all-time meeting between South Carolina and Vanderbilt, with the Gamecocks holding a commanding 26-4 advantage, including a 12-2 mark when the teams have met in Columbia and a 14-2 record when the games have been played in Nashville. The teams met just once (1961) before they became SEC Eastern Division rivals in 1992, and have met every year since.

IN DOMINATING FASHION: The Gamecocks have won each of the last 12 games between the two squads, their longest winning streak in the series, and 19 of the last 21 meetings between these two SEC Eastern Division rivals. Of the Division I FBS opponents against whom the Gamecocks have at least 10 all-time meetings, Carolina has its best winning percentage against Vanderbilt at .867. In the previous 30 outings, Vanderbilt has tallied more than 17 points just six times (24 in 2003, 28 in 2005, 24 in 2008, 25 in 2013, a record-high 34 in 2014 and 27 in 2017).

THE OUTLIERS: Vanderbilt's four wins in the series have come in back-to-back fashion on two occasions - first in 1998 and '99, then again in 2007 and '08. Those four wins have been by a combined to-tal of 22 points (17-14, 11-10, 17-6 and 24-17).

THE LAST TIME THEY MET: South Carolina left Nashville on Oct. 10, 2020 with a convincing 41-7 win over the Vanderbilt Commodores. Carolina led just 10-0 at the intermission, but exploded for 31 second-half points. Kevin Harris led the charge with 171 rushing yards and two touchdowns on 21 carries. Collin Hill connected on 16-of-24 passes for 196 yards and added two rushing TDs. Nick Muse was the top receiver with five catches for 85 vards. Ernest Jones notched 13 tackles including a sack and 3.0 tackles for loss as the Gamecocks outgained the Commodores, 485-249. Vandy was just 1-for-11 on third-down conversions and 0-for-4 on fourth-down tries. It was the Gamecocks' 12thconsecutive win over Vandy, their longest streak against any SEC opponent.

THE LAST TIME THEY MET HERE: Bryan Edwards caught a school record-tying 14 passes for a career-best 139 yards to lead the Gamecocks to a 24-7 win over Vanderbilt on Nov. 2, 2019 in Columbia. Ryan Hilinski was 24-for-31 for 235 yards for the Gamecocks, including a 25-yard touchdown pass to Edwards midway through the fourth quarter that sealed the win. Freshman Deshaun Fenwick got his first action of 2019, running 18 times for 102 yards. The Commodores lost starting quarterback Riley Neal to injury after the first drive and, with Mo Hasan not playing, turned to third string Deuce Wallace. The junior was 8-for-17 for 30 yards and two interceptions.

VANDY TIES: South Carolina associate head coach/ special teams coordinator **Pete Lembo** was the head coach at Ball State from 2011-15. During that time, his special teams coordinator/running backs coach was Justin Lustig, who is now Vanderbilt's assistant head coach/special teams coordinator/ tight ends coach. Joey Lynch, Vandy's quarterbacks coach, was also on Lembo's staff at Ball State as the tight ends coach and later as offensive coordinator. **Ryan Bellerose** spent the 2018-19 seasons at South Carolina on the strength and conditioning staff. He is now an assistant strength coach for the Commodores.

By the Numbers

	SC	VU
Record	3-3	2-4
Points/Game	22.0	13.3
Opp. Points/Game	22.0	36.2
Rushing Attempts	214	207
Yards Rushing/Game	124.7	113.8
Yards Per Rush	3.5	3.3
Opp. Rushing Attempts	213	216
Opp. Yards Rush/Game	161.3	200.7
Opp. Yards/Rush	4.5	5.6
Passes Attempted	173	230
Passes Completed	103	125
Yards Pass/Game	209.0	196.8
Opp. Passes Attempted	165	188
Opp. Passes Completed	103	115
Opp. Yards Pass/Game	171.2	251.8
Total Plays	387	437
Total Offense	2002	1864
Avg. Yards/Game	333.7	310.7
Avg. Yards/Play	5.2	4.3
Opp. Total Plays	378	404
Opp. Total Offense	1995	2715
Opp. Total Yards/Game	332.5	452.5
Opp. Total Yards/Play	5.3	6.7
- FF		
3rd Down Conv.	37%	32%
Opp. 3rd Down Conv.	45%	31%
4th Down Conv.	7-14	9-13
Opp. 4th Down Conv.	2-2	8-12
	74 77	70 50
Avg. Poss. Time/Game	31:37	30:50

Carolina vs. Vanderbilt

Year	Date	SC Result	Score	Site
1961	11/25	W	23-7	A
1901	10/24	W	21-7	A
1992	10/24	W	22-0	Н
1995	10/23	W	19-16	A
1995	11/21	W	52-14	Н
1996	10/26	W	27-0	A
1997	10/20	Ŵ	35-3	H
1998	10/23	L	14-17	A
1999	10/23	L	10-11	Н
2000	10/21	Ŵ	30-14	A
2001	10/20	Ŵ	46-14	Н
2002	09/28	Ŵ	20-14	A
2003	10/25	W	35-24	Н
2004	09/04	W	31-6	A
2005	10/22	W	35-28	Н
2006	10/21	W	31-13	А
2007	10/20	L	6-17	Н
2008	09/04	L	17-24	А
2009	10/24	W	14-10	Н
2010	10/23	W	21-7	А
2011	09/24	W	21-3	Н
2012	08/30	W	17-13	А
2013	09/14	W	35-25	Н
2014	09/20	W	48-34	А
2015	10/17	W	19-10	Н
2016	09/01	W	13-10	А
2017	10/28	W	34-27	Н
2018	09/22	W	37-14	А
2019	11/02	W	24-7	Н
2020	10/10	W	41-7	А

2021 SEC Standings

EASTERN DIVISION					N			
	SEC	PCT	PF	PA	ALL	РСТ	PF	PA
Georgia	4-0	1.000	173	23	6-0	1.000	239	33
Kentucky	4-0	1.000	113	72	6-0	1.000	186	105
Tennessee	2-1	667	121	82	4-2	.667	249	129
Florida	2-2	.500	122	65	4-2	.667	199	99
Missouri	0-2	.000	52	97	3-3	.500	227	225
Vanderbilt	0-2	.000	0	104	2-4	.333	80	217
S. Carolina	0-3	.000	43	101	3-3	500	132	132

WESTERN DIVISION

	SEC	РСТ	PF	PA	ALL	РСТ	PF	PA
Alabama	2-1	.667	111	91	5-1	.833	266	132
Ole Miss	1-1	.500	73	93	4-1	.800	231	155
Auburn	1-1	.500	34	53	4-2	.667	210	115
Miss State	1-1	.500	51	50	3-2	.600	139	125
Arkansas	1-2	.333	71	99	4-2	.667	194	147
Texas A&M	1-2	.333	73	84	4-2	.667	158	101
LSU	1-2	.333	68	91	3-3	.500	178	157

Last Week in the SEC Games of October 9

Tennessee 45, South Carolina 20 Florida 42, Vanderbilt 0 Ole Miss 52, Arkansas 51 Georgia 34, Auburn 10 Missouri 48, North Texas 35 Kentucky 42, LSU 21 Texas A&M 41, Alabama 38

This Week in the SEC Games of October 16

Vanderbilt at South Carolina, 4 pm Auburn at Arkansas, Noon Florida at LSU, Noon Texas A&M at Missouri, Noon Kentucky at Georgia, 3:30 pm Alabama at Mississippi State, 7 pm Ole Miss at Tennessee, 7:30 pm

Next Week in the SEC Games of October 23

South Carolina at Texas A&M, 7:30 pm UAPB at Arkansas (Little Rock), Noon LSU at Ole Miss, 3:30 pm Mississippi State at Vanderbilt, 4 pm Tennessee at Alabama, 7 pm

All times Eastern



collegepressbox

collegepressbox is the official media website for Division I football. Access and download game notes, quotes, statistics, media guides, headshots, logos and more for all FBS schools, conferences, postseason games, awards and the College Football Playoff. For access, please sign up at collegepressbox.com/register.

A South Carolina win over Vanderbilt would...

- ◆ Snap the Gamecocks' nine-game SEC losing streak.
- ♦ Give the Gamecocks their fourth win of the season, doubling their win total from 2020.
 - Extend the Gamecocks' winning streak over the Commodores to 13 games and be Carolina's 27th

win in 31 tries in the all-time series with the 'Dores.

QUICKLY: First-year head coach Shane Beamer and the South Carolina Gamecocks (3-3, 0-3 SEC) return to the friendly confines of Williams-Brice Stadium (77,559) this week when they host the Vanderbilt Commodores (2-4, 0-2 SEC) and firstyear head coach Clark Lea in a 4 pm ET contest on Saturday, Oct. 16. The SEC Eastern Division matchup will be televised on SEC Network. It's the second of six-straight SEC contests for the Gamecocks. This week's game caps Homecoming week on the University of South Carolina campus.

OVER THE AIRWAVES: Dave Neal will call the action for SEC Network. He will be joined in the booth by Deuce McAllister. Andraya Carter will patrol the sidelines. The familiar voices of Carolina Hall of Famers Todd Elis and Tommy Suggs handle the call for the Gamecock Radio Network with Jamar Nesbit on the sidelines.

A LITTLE HISTORY: 2021 marks the 128th season of intercollegiate football at the University of South Carolina dating back to 1892. It is the 115th-consecutive year in which South Carolina has competed on the gridiron. The University did not field a team in either 1893 or 1906. Carolina owns an all-time record of 617-598-44, a .508 winning pct.

IT JUST MEANS MORE: The 2021 season marks South Carolina's 30th year in the Southeastern Conference. South Carolina and Arkansas joined the league prior to the 1992 campaign. The Gamecocks earned the SEC Eastern Division title in the 2010 season. The Gamecocks are 99-137-1 (.420) all-time in SEC regular-season play.

LOOKING FOR A MILESTONE WIN: A win over Vanderbilt would mark South Carolina's 100th conference win since joining the SEC in 1992.

HALL OF FAME: Ten new members were inducted into the University of South Carolina Athletics Hall of Fame, sponsored by the Association of Lettermen, on Thursday night and recognized on the field Saturday. This year's class includes John Abraham, Mike Durrah and Connor Shaw from football. Michael Roth from baseball. Scotti Ward from men's basketball, Brantley Southers and head coach Nancy Wilson from women's basketball, Ron Willis from track & field, volleyball coach Kim (Hudson) Williams and Athletics Director Dr. Mike McGee. Since the University of South Carolina Athletics Hall of Fame was created in 1967, 197 members, including these ten, have been selected by the University of South Carolina Association of Lettermen.

FIRST-YEAR SEC COACHES HEAD-TO-HEAD: South Carolina and Vanderbilt feature a pair of first-year head coaches in **Shane Beamer** and Clark Lea, respectively. Coach Beamer will go head-to-head with the other three first-year SEC coaches this season. Josh Heupel of Tennessee got the better of it last week. Later this season, Auburn's first-year coach Bryan Harsin will bring his Tigers to Columbia for a meeting with the Gamecocks.

ABOUT LAST WEEK: With the help of two Carolina turnovers, Tennessee scored on each of its first four possessions in opening up a 28-0 lead after the first quarter and never looked back in a 45-20 win over South Carolina in Knoxville last Saturday afternoon. The Gamecocks would score 20 of the game's final 30 points and collect a season-high six sacks, but could not overcome the slow start. Carolina had not allowed as many as 28 first-quarter points in at least 40 years.

HARRIS FINDS THE END ZONE: Kevin Harris reached the end zone twice at Tennessee, his first two rushing touchdowns of the season. Harris moved into sole possession of 10th place on Carolina's all-time rushing touchdowns list with 21. RUSHING TOUCHDOWNS-CAREER

70

1. Marcus Lattimore (2010-12).....

10:	
10. Kevin Harris (2019-21)	
Mike Davis (2012-14)	
8. Jay Lynn Hodgin (1972-74)	
7. Cory Boyd (2003-07)	23
6. Jeff Grantz (1973-75)	
Andrew Pinnock (1999-02)	27
4. Brandon Bennett (1991-94)	
Harold Green (1986-89)	
2. George Rogers (1977-80)	
. ,	
1. Marcus Lattimore (2010-12)	

SPECIAL TEAMS SCORE: The Gamecocks got a touchdown from their special teams when punter **Kai Kroeger** connected with **Payton Mangrum** on a 44-yard pass on a fake punt in the third quarter at Tennessee. It was Kroeger's second career completion in as many attempts, as he connected with **Dakereon Joyner** on a similar play last season. It was the Gamecocks' fourth non-offensive touchdown of the season.

TARGETING THE TIGHT END: The trio of tight ends - Nick Muse, Jaheim Bell and Traevon Kenion were targeted 12 times at Tennessee, with seven receptions for 78 yards. They gained 54 of the 78 yards after contact.

SACK MASTERS: The Gamecock defense was credited with a season-high six sacks at Tennessee, with six different players each getting credit for one sack. It was the most sacks recorded by the Gamecocks since notching seven sacks at Tennessee in 2017.

JAYLAN PLAYING LIKE AN ALL-AMERICAN: Jaylan Foster had another big day at Tennessee in an All-America-type season. He logged a career-high 13 tackles, including 2.0 tackles for loss and a sack. It was his third-consecutive game with at least 11 tackles and he ranks third in the SEC with 8.67 tackles per game. He is tied for the NCAA lead with four interceptions.

FINISH STRONG: The Gamecocks have been very good in the fourth quarter of their games this season. Carolina has outscored its opponents by a 39-13 margin in the final period. Carolina has been outscored by a 56-24 margin in the first quarter, but hold an advantage in each of the final three stanzas (42-39 in the 2nd and 27-24 in the 3rd).

National Polls

Associated Press

	Associated	1055	
1.	Georgia (62)	6-0	1550
2.	lowa	6-0	1476
3.	Cincinnati	5-0	1407
4.	Oklahoma	6-0	1336
5.	Alabama	5-1	1286
6.	Ohio State	5-1	1157
7.	Penn State	5-1	1147
8.	Michigan	6-0	1139
9.	Oregon	4-1	1057
10.	Michigan State	6-0	992
11.	Kentucky	6-0	918
12.	Oklahoma State	5-0	830
13.	Ole Miss	4-1	779
14.	Notre Dame	5-1	732
15.	Coastal Carolina	6-0	712
16.	Wake Forest	6-0	526
17.	Arkansas	4-2	470
18.	Arizona State	5-1	428
19.	BYU	5-1	421
20.	Florida	4-2	397
21.	Texas A&M	4-2	348
22.	NC State	4-1	265
23.	SMU	6-0	225
24.	San Diego State	5-0	176
25.	Texas	4-2	108

AFCA Coaches

1.	Georgia (64)	6-0	1624
2.	lowa (1)	6-0	1537
3.	Oklahoma	6-0	1452
4.	Cincinnati	5-0	1418
5.	Alabama	5-1	1363
6.	Ohio State	5-1	1254
7.	Michigan	6-0	1237
8.	Penn State	5-1	1124
9.	Michigan State	6-0	1064
10.	Oregon	4-1	1004
11.	Kentucky	6-0	994
12.	Oklahoma State	5-0	910
13.	Notre Dame	5-1	817
14.	Ole Miss	4-1	741
15.	Coastal Carolina	6-0	708
16.	Wake Forest	6-0	580
17.	Florida	4-2	543
18.	Texas A&M	4-2	396
19.	Arkansas	4-2	386
20.	BYU	5-1	342
21.	NC State	4-1	321
22.	Arizona State	5-1	294
23.	SMU	6-0	269
24.	San Diego State	5-0	156
25.	Clemson	3-2	155

THAT'S OUR BALL: The Gamecock defense has been outstanding in forcing turnovers this season. They forced a season-high four turnovers against Troy, collecting a pair of fumbles along with two interceptions. For the season, South Carolina has forced 14 turnovers - nine interceptions and five fumbles, ranking in a tie for seventh in the NCAA with Oregon State, Wake Forest and Washington State. Iowa leads the country with 20.

PICK PARTY: The Gamecocks have picked off two passes in four of their six games this season and have nine interceptions total. Included are a trio of pick-sixes by **Jordan Burch, Damani Staley** and **David Spaulding. Jaylan Foster** leads the way individually with four, which ties him for the NCAA lead. The Gamecocks are tied for fifth in the nation in pass interceptions. South Carolina recorded just eight INTs in 10 games last year. Iowa leads the nation with 16 interceptions.

THREE TO THE HOUSE: The Gamecock defense has scored three times this season on pick-sixes. In the opener against Eastern Illinois, it was defensive end Jordan Burch who picked off a pass and rumbled 61 yards to paydirt. That was Carolina's first pick-six since Israel Mukuamu went 53 yards for a score at Georgia in 2019 and the first for a Gamecock defensive lineman since Devin Taylor raced 48 yards at Arkansas in 2011. Linebacker Damani Staley got the Gamecocks on the scoreboard with just a minute left in the first half on a 63-yard interception return against East Carolina. David Spaulding went 74 yards with an interception return in the final minute of the first half against Troy. The Gamecocks are tied for second in the NCAA behind only Ohio State (5) with three defensive touchdowns. The three interception returns for touchdowns is the most for Carolina in a season since 2010 (5)

Offense

SATT ATTACK: The Gamecock offense is under the direction of **Marcus Satterfield**. Satterfield most recently was part of Matt Rhule's staff with the Carolina Panthers. He and Coach Beamer first met each other as graduate assistants at Tennessee under head coach Phillip Fulmer. Offensive line coach **Greg Adkins** was on that staff as well.

DOTY IS QB1: Sophomore **Luke Doty** came out of the spring as the projected starter at quarterback and did nothing to change that early in fall camp. However, he suffered a mid-foot sprain in his left foot on August 13 and was sidelined for the first two games. He made his 2021 debut at Georgia in relief of an injured Zeb Noland and went the distance in his first start the following week against Kentucky. He earned his first win as a starter against Troy. For the season, he is 69-for-116 (59.5 pct.) for 733 yards with three touchdowns and one interception.

LUKE, I AM YOUR STARTER: Luke Doty has made five career starts - the final two games of the 2020 season vs. Georgia and at Kentucky as a true freshman, along with the last three weeks against Kentucky, Troy and Tennessee. He is 1-4 as a starter, completing 85-of-137 passes (62.0 pct.) for 855 yards with four touchdowns and two interceptions. He has thrown a touchdown pass in four of his five career starts. **CAREER DAY FOR DOTY: Luke Doty** had the biggest passing game of his young career in the win over Troy. He set career-highs in completions (20), attempts (34) and yards passing (255) against the Trojans. It was his first collegiate victory as a starting quarterback.

STORY WORTHY OF THE BIG SCREEN: In what could be taken straight from a Hollywood script, **Zeb Noland** transitioned from graduate assistant to active player during preseason camp following a foot injury to Luke Doty, and started each of the first three games, winning two. Noland, who began his career at Iowa State, then transferred to North Dakota State where he played behind his best friend, Trey Lance, joined the Carolina staff as a G.A. in late May with one year of eligibility left. When Doty was injured, the wheels were put into motion to get Noland back on the field for one final season. His first practice came on Aug. 17, one day after his 24th birthday.

IN A PREVIOUS LIFE: Zeb Noland began his career at lowa State. In two seasons in Ames (2017-18), he completed 106-of-176 passes (60.2 pct.) for 1,255 yards with six touchdowns and two picks in nine contests. His best performance came against Oklahoma on Sept. 15, 2018, when he completed 25-of-36 passes for 360 yards with two touchdowns. He played in seven games in the spring of 2021 for the North Dakota State Bison, completing 51-of-100 passes for 721 yards with five touchdowns and six interceptions.

COLONEL ZEBULIAH: Zeb Noland is 2-1 as the Gamecock starting quarterback. He became the first signal-caller to post victories in each of his first two starts since Jake Bentley in 2016. He is 27-for-47 (57.4 pct.) for 406 yards with five touchdowns and one interception in a Gamecock uniform. He threw four touchdown passes in his Gamecock debut against Eastern Illinois, the most for a Carolina QB since Bentley threw for five TDs at Clemson in 2018. He completed a 61-yard pass to Josh Vann on the first offensive series at Georgia, but cut his finger when had his hand stepped on early in the contest and was unable to continue in that game. He has not played since.

WHAT CAN BROWN DO FOR YOU?: Jason Brown, a transfer from FCS-level St. Francis (Pa.), joined the squad in the spring to compete in the quarterback room. He played in 18 games, making a dozen starts for the Red Flash, completing 253-of-411 passes (61.6 pct.) for 3,124 yards with 28 touchdowns and just six interceptions. He was QB2 in the season opener and saw second-half action, completing 4-of-5 passes for 45 yards. He also got in one snap, throwing an incomplete pass, at Georgia.

BACKFIELD IN MOTION: New running backs coach **Montario Hardesty** inherited a talented room that includes **Kevin Harris, MarShawn Lloyd, Juju McDowell** and **ZaQuandre White**, four viable options to carry the pigskin. All have had their opportunities this season, with the carries ranging from a team-high 62 for Harris to 22 for White.

HARRIS HAS MADE HISTORY: Junior **Kevin Harris** burst onto the scene a year ago, rushing for 1,138 yards in just 10 games, earning first-team All-SEC accolades while leading the conference in rushing. He entered the season as the school's career leader in rushing average per carry at 6.4 for those

Career Start Chart

Player	'17	'18	'19	'20	'21	All
Dylan Wonnum	-	7	7	10	6	30
Sherrod Greene	2	13	9	1	3	28
Jovaughn Gwyn	-	RS	11	10	6	27
R.J. Roderick	-	5	11	6	4	26
Aaron Sterling	0	4	11	3	6	24
Eric Douglas	RS	0	1	10	6	17
Nick Muse	WM	WM	1	10	6	17
Jabari Ellis	JC	RS	1	8	6	15
Kingsley Enagbare	-	0	1	8	6	15
Kevin Harris	-	-	0	10	4	14
Josh Vann	-	1	3	4	6	14
Zacch Pickens	-	-	0	7	6	13
Damani Staley	0	0	0	8	4	12
Jaylan Foster	RS	0	0	5	6	11
Jakai Moore	-	-	2	6	3	11
Jalen Brooks	-	W	W	4	6	10
Brad Johnson	0	2	RS	1	6	9
Xavier Legette	-	-	3	6	0	9
Jaylen Nichols	-	-	4	0	4	8
Darius Rush	-	RS	0	0	6	6
Cam Smith	-	-	RS	3	3	6
Jazston Turnetine	-	JC	JC	3	3	6
Luke Doty	-	-	-	2	3	5
Dakereon Joyner	-	RS	0	2	3	5
David Spaulding	-	-	RS	GSU	5	5
Marcellas Dial	-	-	JC	JC	3	3
Tonka Hemingway	-	-	-	3	0	3
Mohamed Kaba	-	-	RS	3	0	3
Vershon Lee	-	-	-	1	2	3
Zeb Noland	ISU	ISU	NDS	NDS	3	3
Jaheim Bell	-	-	-	0	2	2
Rodricus Fitten	-	-	RS	2	0	2
Hank Manos	-	1/RS	1	0	0	2
M.J. Webb	RS	0	0	2	0	2
ZaQuandre White	RS	FSU	JC	-	2	2
Jahmar Brown	-	-	0	RS	1	1
Jaylin Dickerson	RS	0	RS	0	1	1
Juju McDowell	-	-	-	-	1	1
Note: South Carolina Star RS-Redshirt JC-Junior College FSU-Florida State GSU-Georgia Southern GW-Gardner-Webb ISU-Iowa State NDS-North Dakota State WM-William & Mary W-Wingate	rts On	ly				

backs with at least 1,000 career rushing yards. Harris was slowed in fall camp after have a minor procedure on his back over the summer and was not dressed for the opener due to illness. He has started the last four games and leads the team with 62 carries, garnering 202 yards. He is 10th on the school's all-time list with 21 rushing touchdowns. He ranks 28th in school history with 1,519 career rushing yards. Jeff Grantz is 27th with 1,577.

JUJU ON THAT BEAT: One of the favorites among his teammates and quickly becoming a fan favorite is freshman running back Juju McDowell. McDowell brings a different dimension to the attack with his quickness and toughness despite his small stature. He had his best game at East Carolina when he rushed for a game-high 71 yards on 11 carries, including 46 yards on seven totes in the deciding fourth quarter. He also logged a 63-yard kickoff return, setting up the game-tying score. That kick return was the longest for a Gamecock since Deebo Samuel raced 90 yards to paydirt on the opening kick against Ole Miss in 2018. For the season, he has rushed 41 times for 187 yards, has seven receptions for 41 yards and has six kickoff returns for 191 yards, a 31.8-yard average, as the coaches look to get the ball in his hands.

THAT WILL DO 'ER, LLOYD: Gamecock fans waited patiently for the debut of **MarShawn Lloyd**, who suffered a knee injury on the second day of fall camp in 2020. Lloyd was a highly-regarded talent when he joined the squad. He responded with a team-high 14 carries for 55 yards in his debut against Eastern Illinois. He has 36 carries for 125 yards this season.

WHITE READY WHEN CALLED ON: ZaQuandre White, who began his career at Florida State, carried just 16 times a year ago for 59 yards, but has 167 rushing yards on 22 carries, an average of 7.6 yards per carry. However, he has not had a carry in any of the last three contests after starting the season's first two games.

THAT'S A FULL BACK: Redshirt freshman offensive lineman **Trai Jones** wore number 44 and played fullback for the first time this season at Tennessee. Jones stands 6-3 and weighs 305 pounds,

THE LEADER OF THE PACK: Senior **Josh Vann** has become the go-to receiver under new wide receivers coach Justin Stepp, coming out from the shadows of **Deebo Samuel**, **Bryan Edwards** and **Shi Smith**. Through six games, Vann leads the team with 19 receptions for a team-high 355 receiving yards, an average of 18.7-yards per catch, including a pair of scores. He has 66 career receptions, which also leads the team. He needs just 22 receiving yards to match his career total (377) entering the 2021 season.

REMEMBERING DEEBO: With back-to-back games of 127 receiving yards at East Carolina and 128 at Georgia, **Josh Vann** became the first Gamecock to record consecutive 100-yard receiving games since **Deebo Samuel** went for 112 vs Chattanooga and 210 at Clemson at the end of the 2018 regular season.

BROOKS IS NOT DONE: Jalen Brooks is in his second year at Carolina. His journey started at Wingate, then he spent a semester at Tarleton State before joining the Gamecocks. He did not gain NCAA eligibility until the fifth game of the 2020 season and ended that season with 11 receptions. A deep play threat, Brooks showed his ability with a highlight-reel one-handed catch at Georgia. He set career-highs in receiving yards in back-to-back games, going for 54 yards on three receptions at Georgia before logging 63 yards on four catches against Kentucky. For the season, he has 14 receptions for 181 yards, 12.9-yards per catch.

DK JOINS IN: Junior **Dakereon Joyner**, who began his Gamecock career at quarterback, continues to make strides at wide receiver. He was the co-Offensive Player of the Spring and can make plays with the ball in his hand. He caught five passes in the win at East Carolina, including a touchdown grab on a 13-yard reception that tied the game late in the third quarter. He is second on the squad with 15 receptions overall.

NICK'S MUSINGS: "Super Senior" **Nick Muse** is back for another campaign. A preseason All-SEC tight end candidate who began his career at William & Mary, Muse caught 30 passes a season ago, most among the returning players. His best performance came in the Georgia game last year when he caught eight passes for 131 yards. He caught a touchdown and added the two-point conversion in the season-opening win over Eastern Illinois. For the season he has 10 catches for 102 yards, including a season-high 25-yard reception against Kentucky.

IT TOLLS FOR THEE: Regarded as a "Swiss Army Knife," sophomore **Jaheim Bell** could lineup just about anywhere on offense. Listed as a tight end, Bell showed he could also run the ball effectively in the spring game. He caught a touchdown pass in the opener against Eastern Illinois and also had a 65-yard TD run called back. He added a 48-yard reception in the win at East Carolina and had a career-high four catches for 43 yards against Tennessee. For the season he has 10 receptions for 145 yards.

JENKINS COMES UP BIG: E.J. Jenkins, a transfer from FCS-level St. Francis (Pa.), is starting to his presence felt as he has adjusted to big-time football. The big 6-7 target who can play both wide receiver and tight end, caught two passes for 28 yards, including his first career touchdown in the win over Troy. He has three receptions for 41 yards and a score this season.

LEFT SIDE, STRONG SIDE: New offensive line coach **Greg Adkins** has experience to work with, as eight of his linemen have made starts for the Gamecocks. The left side of the line has been more in flux this season with **Jazston Turnetine** (3 starts) and **Jakai Moore** (3 starts) sharing duties at left tackle, while **Jaylen Nichols** (4 starts) and **Vershon Lee** (2 starts) have split the reps at left guard. The right side has been more stable with center **Eric Douglas**, right guard **Jovaughn Gwyn** and right tackle **Dylan Wonnum** each starting all six games this season. Wonnum (a team-high 30 career starts) and Gwyn (27) received some preseason All-SEC recognition.

Defense

4-2-5 IS RIGHT WITH WHITE: New defensive coordinator **Clayton White** brought a 4-2-5 scheme to Columbia. A three-time nominee for the Broyles Award as the nation's top assistant coach, White most recently served as the defensive coordinator at Western Kentucky. He has the Gamecocks ranked seventh in the nation in turnovers gained, 12th in pass defense, 36th in pass efficiency defense, 38th in total defense and 40th in scoring defense.

A VAST IMPROVEMENT: The Carolina defense ranks 40th in the nation in scoring defense, allowing 22.0 points per game, with four of its six opponents being held to 17 points or less, including an opening game shutout of Eastern Illinois. Last season, South Carolina gave up an average of 36.0 points per game and held just two of their 10 opponents to 17 points or less. They ranked 105th

in the country in scoring defense a year ago when they had three starters (**Jaycee Horn, Ernest Jones** and **Israel Mukuamu**) who are now playing in the NFL.

LONG LIVE THE KING: Senior EDGE Kingsley (JJ) Enagbare gained most of the off-season attention, and rightly so. A 2020 first-team All-SEC selection, Enagbare has not rested on his laurels, but was named the 2021 Rex Enright Defensive Player of the Spring. With 21.0 career tackles for loss including 14.0 sacks, he is just one sack shy of moving into a five-way tie for ninth on the school's all-time career sacks list. Enagbare has put himself in position to possibly become the third Gamecock defensive player in as many years to be an NFL first-round draft pick, following in the shoes of Javon Kinlaw (49ers) and Jaycee Horn (Panthers).

WHY JJ?: Kingsley Enagbare was tagged with the nickname "JU" as a youngster in deference to the children's television series Jay Jay the Jet Plane.

JUST THE SACKS, MA'AM: EDGE rusher Kingsley Enagbare is a returning All-SEC selection, and the Gamecocks added the nation's sack leader from a season ago in Jordan Strachan. Enagbare led the Gamecocks with 6.0 sacks, ranking second in the SEC with 0.75 sacks per game a year ago. Strachan had a Georgia State school record 10.5 sacks, tying for first in the FBS. South Carolina has recorded 16 sacks this season, including a season-high six at

2021 Carolina Rankings

Category	Avg./No.	SEC	NCAA
Scoring Offense	22.0	13	108
Rushing Offense	124.7	11	98
Passing Offense	209.0	12	92
Passing Efficiency	134.12	11	81
Total Offense	333.7	13	111
Scoring Defense	22.0	7	40
Rushing Defense	161.3	10	84
Passing Defense	171.2	3	12
Pass Eff. Defense	117.80	4	36
Total Defense	332.5	7	38
Kickoff Returns	25.40	4	26
Opp. Kickoff Returns	20.75	7	67
Punt Returns	3.60	12	112
Opp. Punt Returns	7.80	9	78
Net Punting	39.96	7	60
Fumbles Recovered	5	1	24
Fumbles Lost	8	14	129
Passes Intercepted	9	1	5
Passes Had Intercepte	d 3	5	29
Turnovers Gained	14	1	7
Turnovers Lost	11	12	109
Turnover Margin	0.50	5	37
Sacks	2.67	6	36
Sacks Allowed	2.67	13	94
Tackles for Loss	4.80	13	101
Tackles for Loss Allow	ed 6.83	14	103
3rd Down Percentage	.369	12	83
Opp. 3rd Down Pct.	.451	13	114
4th Down Percentage	.500	10	71
Opp. 4th Down Pct.	1.000	14	129
Penalties/Game	7.33	8	100
Penalty Yards/Game	59.83	9	85
Time of Possession	31:37	4	33

Tennessee. That was the most sacks in a game for the Gamecocks since they notched seven against the Vols in 2017.

THREE IN DOUBLE FIGURES: The Gamecocks have three players who have recorded double-digits in career sacks with **Kingsley Enagbare** (14.5), **Aaron Sterling** (12.0) and **Jordan Strachan** (11.5) all in double figures. Here are the career sack numbers:

SACKS	2021	CAREER
Kingsley Enagbare	3.5	14.0
Aaron Sterling	2.5	12.0
Jordan Strachan	1.0	11.5
Brad Johnson	2.0	5.5
Zacch Pickens	2.5	3.5
Jabari Ellis	0.5	2.0
Jaylan Foster	2.0	2.0
Rick Sandidge	0.0	1.5
Jahmar Brown	1.0	1.0
Carlins Platel	1.0	1.0
R.J. Roderick	0.0	1.0
Jaylin Dickerson	0.0	0.5
Hot Rod Fitten	0.0	0.5
Sherrod Greene	0.0	0.5

BRAD IS A BAD MAN: Fifth-year senior **Brad Johnson** is off to a strong start this season as he has made a smooth transition to the linebacker position. He had a solid performance in the opener against Eastern Illinois, collecting a pair of tackles for loss including a sack. He followed that up with a game-high nine tackles at East Carolina, including his second sack of the season. He had a career-high 11 stops against Kentucky along with a fumble recovery. He is second on the squad with 38 tackles and is tied for second on the team with 3.5 tackles for loss through six games.

GONE GREENE: Fifth-year senior **Sherrod Greene**, the Gamecocks' top linebacker, suffered a serious lower leg injury on the second play from scrimmage in the loss at Georgia and will be out for an extended period of time after undergoing surgery. It's the second-straight year that the season ended very early on for Greene, as he suffered a fracture in his hip in the 2020 season opener against Tennessee and missed the remainder of the season.

STALEY STEPS UP: With the loss of Sherrod Greene, **Damani Staley** has stepped up. The Super Senior, who is the son of former Gamecock and NFL running back Duce Staley, is third on the team with 31 tackles, including a career-high nine stops against Kentucky. He also has a pair of interceptions, including a pick-six at East Carolina, and a fumble recovery.

CLASS ACT: Linebacker Spencer Eason-Riddle has been named one of 30 candidates for the prestigious Senior CLASS Award. He is also a semifinalist for the Campbell Trophy and is on the Wuerffel Trophy Watch List. Eason-Riddle owns two degrees, graduating in May 2019 with a bachelor's degree in public health and in May 2021 with a master's degree in health services policy and management. He has been a regular at the Dorn VA Medical Center and the oncology center of the Prisma Health Children's Hospital among other community service endeavors. He founded and developed the "Sandstorm Buddies Program" which matches student-athletes with cancer patients and their families, where they can serve in a mentor capacity. He also spearheaded a shoe drive in 2021, asking fellow student-athletes and staff to donate lightly worn shoes and cleats to the Boys and Girls Clubs of the Midlands so they can be used by area middle or high school students. On the field, the former walk-on earned a scholarship and became a vital part of the Carolina special teams unit, while overcoming a pair of season-ending knee injuries.

REVAMPED SECONDARY: The defensive secondary took the biggest hit in the offseason, as Jaycee Horn and israel Mukuamu both gave up their eligibility to turn pro while Jammie Robinson (Florida State), John Dixon (Penn State) and Shilo Sanders (Jackson State) all elected to transfer. The Carolina coaches hit the transfer portal hard and brought in several players including **B.J. Gibson** (Navy) **Carlins Platel** (Assumption), **Tyrese Ross** (Washington State), and **David Spaulding** (Georgia Southern). Spaulding and Platel have seen regular action.

TOP COVER CORNER: Cam Smith is considered the Gamecocks' top cover corner. Despite missing much of camp with an injury, Smith has acquitted himself nicely in the first six games, collecting 15 tackles and a team-leading five pass breakups. He did not travel to Tennessee due to injury.

FOSTER HAS BEEN BANANAS: "Super Senior" **Jay-Ian Foster** is having an All-America campaign. The former walk-on who began his career at Gardner-Webb, leads the team with 52 tackles from his safety position, including a career-high 13 stops against Tennessee, and is tied for the NCAA lead with four interceptions. He is third in the SEC with 8.7 tackles per game. In addition, he forced a pair of fumbles in the win over Troy, both of which came in the fourth quarter with the Trojans in Gamecock territory, helping to preserve the win.

FOSTER JUBILEE: Sixth-year senior safety **Jaylan Foster** is in a five-way tie for the NCAA lead with four interceptions. The Gamecocks have not had an individual intercept more than four passes in a season since Ko Simpson logged six picks in 2004.

PICK THIS: The Gamecocks are tied for fifth in the nation with nine interceptions, including four by Jaylan Foster and a trio of pick-sixes by **Jordan Burch, Damani Staley** and **David Spaulding**. Here are the career numbers:

INTERCEPTIONS	2021	CAREER
Jaylan Foster	4	4
R.J. Roderick	0	2
Cam Smith	0	2
David Spaulding	1	2
Damani Staley	2	2
Jordan Burch	1	1
Jaylin Dickerson	0	1
Sherrod Greene	0	1
Darius Rush	1	1

Special Teams

BEAMER BALL 2.0: "Beamer Ball" is alive and well in Columbia, as the Gamecocks have blocked three punts. They blocked two in the season opener against Eastern Illinois, both credited to **Debo Williams**, then got another from **Jahmar Brown** in the win over Troy. Williams, who was named the SEC Freshman of the Week for his efforts, became the first SEC player to record two blocked punts in a game since Florida's Chris Rainey accomplished the feat in 2010. Prior to the three this season, the Gamecocks had not blocked a punt since 2014. With three blocked punts, the Gamecocks are in a six-way tie for second in the NCAA in that category behind only Old Dominion (4).

GAME NOTES

Preseason Accolades

Jaylin Dickerson Allstate AFCA Good Works

Spencer Eason-Riddle

Wuerffel Trophy Watch List Senior Class Award Candidate Campbell Trophy Semifinalist

Kingsley Enagbare

SEC Coaches 1st Team All-SEC Phil Steele 1st team All-SEC Athlon Sports 1st Team All-SEC USA Today 1st Team All-SEC SEC Media 1st Team All-SEC CFN 1st team All-SEC Bednarik Award Watch List Bronko Nagurski Trophy Watch List Senior Bowl Watch List No. 26 on CFN's SEC Top 30

Jaylan Foster

Senior Bowl Watch List

Sherrod Greene

Senior Bowl Watch List

Jovaughn Gwyn

Phil Steele 4th team All-SEC

Kevin Harris

2nd Team College Football America Yearbook Preseason Dream Team Pro Football Network 3rd Team All-America Athlon Sports 4th Team All-America CFN SEC Offensive Player of the Year CFN 1st team All-SEC Athlon Sports 1st Team All-SEC USA Today 1st Team All-SEC SEC Coaches 2nd team All-SEC Phil Steele 2nd team All-SEC SEC Media 2nd Team All-SEC Maxwell Award Watch List Doak Walker Award Watch List CFPA National Performer of the Year Trophy Watch List No. 3 on CFN's SEC Top 30

Kai Kroeger

Ray Guy Award Watch List

Nick Muse

Phil Steele 2nd team All-SEC SEC Coaches 3rd Team All-SEC Athlon Sports 3rd Team All-SEC SEC Media 3rd Team All-SEC John Mackey Award Watch List Senior Bowl Watch List

Zacch Pickens

SEC Coaches 3rd Team All-SEC Phil Steele 3rd team All-SEC Athlon Sports, 4th Team All-SEC

Jordan Strachan

Butkus Award Watch List Senior Bowl Watch List

Dylan Wonnum

Athlon Sports 4th Team All-SEC Senior Bowl Watch List

WHITE ON THE MONEY: Parker White is the first four-year returning starter in school history. He took advantage of the NCAA ruling to allow him to return for a sixth year and fifth season. White is on a quest to become the school's all-time leading scorer. With 328 points, he needs 32 more to surpass Elliott Fry's school record of 359 points scored. He has converted 42-of-47 (89. pct.) field goal attempts from inside 40 yards and owns a career long of 54 yards. He is third among active kickers with 65 career field goals. White owns six fourth-quarter or overtime game-winning field goals in his career, providing the deciding points in wins over Louisiana Tech (2017), Tennessee (2017), Missouri (2018), Tennessee (2018), Georgia (2019) and East Carolina (2021).

WHITE'S LATE-GAME HEROICS

DATE	OPPONENT	QTR	TIME	SCORE	FG YD	FINAL
09/23/17	vs LA Tech	4	0:04	14-16	31	17-16
10/14/17	at Tennessee	4	5:17	9-9	21	15-9
10/06/18	vs Missouri	4	0:02	34-35	33	37-35
10/27/18	vs Tennessee	4	5:52	24-24	25	27-24
10/12/19	at Georgia	2OT	-	17-17	24	20-17
09/11/21	at ECU	4	0:00	17-17	36	20-17

PARKER'S BEEN PERFECT: Parker White has been perfect so far this season, connecting on all nine field goal attempts and all 11 of his extra point attempts. He is the Gamecocks' leading scorer with 38 points. His career-long 54-yard field goal versus Kentucky ties for the sixth-longest in the country this season and tied for the fourth-longest in school history. It was his second career field goal of 50-plus yards.

HIGH PRAISE: Parker White was recognized as the SEC Co-Special Teams Player of the Week following his performance at East Carolina. He connected on a 39-yard game-tying field goal with 6:46 remaining in the contest, then converted a 36-yard field goal as time expired to lift the Gamecocks to the win. Carolina had trailed the entire game until White's game-winner. It marked the second time that White has been recognized by the SEC. He was also named the Co-SEC Special Teams Player of the Week for his performance in the 2018 win over Missouri when he hit on all three of his field goal attempts on a soggy field, including a 33-yard game-winner with two second remaining.

CAROLINA CAREER LEADERS

.65

49

FIELD GOALS MADE

- 1. Collin Mackie (1987-90) 72 66
- Elliott Fry (2013-16)...... 2
- 3. Parker White (2017-21)......
- 4 Ryan Succop (2005-08)
- Mark Fleetwood (1981-83) T5. .39 Reed Morton (1993-96) 39

FIELD GOALS ATTEMPTED

1.	Collin Mackie (1987-90)	98
2.	Parker White (2017-21)	91
3.	Elliott Fry (2013-16)	
4.	Ryan Succop (2005-08)	69

4.	Ryan Succop (2	2005-08)	
5.	Reed Morton (1993-96	

PATs MADE

1.	Elliott Fry (2013-16)	
2.		
3.	Scott Hagler (1983-86)	
4.	Collin Mackie (1987-90)	
5.	Ryan Succop (2005-08)	

4. 5. Parker White (2017-21)......

POIN	IS SCOREL	
4	Ellis at Em	

PATs ATTEMPTED

3.

4.

5.

2.

3.

1. Elliott Fry (2013-16).....

2. Parker White (2017-21).....

Scott Hagler (1983-86)

Collin Mackie (1987-90)

Ryan Succop (2005-08).....

PAT PERCENTAGE (Min. 40 Made)

1. Adam Yates (2008-12).....

Elliott Fry (2013-16)

Scott Hagler (1983-86)

Collin Mackie (1987-90)

1.	Elliott Fry (2013-16)	359
2.	Collin Mackie (1987-90)	330
3.	Parker White (2017-21)	328
4.	Ryan Succop (2005-08)	251
5.	Marcus Lattimore (2010-12)	246

2021 Award Winners

Debo Williams Parker White Kai Kroeger

Co-SEC Freshman of the Week Co-SEC Special Teams Player of the Week Ray Guy Award "Ray's 8"

vs Eastern Illinois (Sept. 4) at East Carolina (Sept. 11)

vs Kentucky (Sept. 25)

162

135

115

..106

..1.000

.994

992

.991

.. .985

Tracking the 2021 Opponents

Opponent (Date vs. SC)	Rec.	Last Week (Oct. 9)	This Week (Oct. 16)
vs Eastern Illinois (9/4)	1-5	Open Date	vs UT-Martin
at East Carolina (9/11)	3-3	L, 20-16 at UCF	Open Date
at Georgia (9/18)	6-0	W, 34-10 at Auburn	vs Kentucky
vs Kentucky (9/25)	6-0	W, 42-21 vs LSU	at Georgia
vs Troy (10/2)	3-3	W, 27-24 vs Georgia Southern	at Texas State
at Tennessee (10/9)	4-2	W, 45-20 vs South Carolina	vs Ole Miss
vs Vanderbilt (10/16)	2-4	L, 42-0 at Florida	at South Carolina
at Texas A&M (10/23)	4-2	W, 41-38 vs Alabama	at Missouri
vs Florida (11/6)	4-2	W, 42-0 vs Vanderbilt	at LSU
at Missouri (11/13)	3-3	W, 48-35 vs North Texas	vs Texas A&M
vs Auburn (11/20)	4-2	L, 34-10 vs Georgia	at Arkansas
vs Clemson (11/27)	3-2	Open Date	at Syracuse (Oct. 15)

GAME NOTES

Beamer Trends

	2021
Overall	3-3
Home	2-1
Road	1-2
Neutral	0-0
August	0-0
September	2-2
October	
November	
December	
January	0-0
Leading after 1st Quarter	
Tied after 1st Quarter	
Trailing after 1st Quarter	1-3
Leading at Halftime	
Tied at Halftime	
Trailing at Halftime	1-3
Leading after 3rd Quarter	
Tied after 3rd Quarter	
Trailing after 3rd Quarter	0-3
When Scoring First	2-0
When Opp. Scores First	1-3
Largest Halftime Lead	29
Largest Halftime Deficit	
Largest Come From Behind Win	14
Score 20-plus Points	
Score 30-plus Points	
Opponents Score 20 or less	
Decided by 3 or less	
Decided by 7 or less Decided by 8 or less	
Decided by 10 or less	
Decided by 10 of less	Z-1
Rush for 100-plus Yards	
Rush for 150-plus Yards	
Pass for 200-plus Yards	
Pass for 300-plus Yards	
Total 400-plus Yards	1-0
Opp. Rush 100 yards or less	
Opp. Pass 200 yards or less	
Opp. Total 300 yards or less	2-0
Commit More Turnovers	
Commit Fewer Turnovers	
Commit Equal Turnovers	0-0
Lead in Time of Possession	
Trail in Time of Possession	0-1
Games with a Defensive Score	3-0
Games with a Blocked Kick	2-0

FROM WAY DOWNTOWN, BANG: Parker White drilled a 54-yard field late in the game against Kentucky. It was the longest of White's career, surpassing his previous long of 50 yards, set against Appalachian State in 2019. The 54-yard field goal matched the fourth-longest in school history. LONGEST FIELD GOALS

	54	Parker White	Kentucky	09/25/21
	54	Ryan Succop	Arkansas	11/08/08
4.	54	Scott Hagler	Clemson	11/23/85
	55	Elliott Fry	Vanderbilt	09/01/16
2.	55	Ryan Succop	Vanderbilt	10/21/06
1.	58	Mark Fleetwood	Georgia	09/25/82

KROEGER KICKS IT: Second-year punter **Kai Kroeger** was named to the SEC Coaches' all-Freshman team in 2020. In 2021, Kroeger has punted 27 times for a 42.1-yard average with a long of 56 yards against Kentucky. He's had seven punts of 50-plus yards with nine inside the 20 and just one touchback. He was named to the "Ray's 8" list by the Ray Guy Award for his efforts against the Wildcats when he placed four of five punts inside the 20. Kroeger also handles the holder duties on placements with short snapper **Matthew Bailey** and placekicker **Parker White**. He is considered one of the top holders in the country. He also threw a 44-yard touchdown pass on a fake punt at Tennessee.

BIG RETURNS: The Gamecocks got a 63-yard kickoff return from **Juju McDowell** to set up the game-tying field goal midway through the fourth quarter in the win at East Carolina. The return was the longest since Deebo Samuel raced 90 yards to paydirt on the opening kick against Ole Miss in 2018. The Gamecocks rank 26th in the country in kickoff return average at 25.4 yards per return after ranking 73rd a year ago with a 19.7-yard average.

Miscellaneous

RING THE BELL: Shane Beamer got off to a 2-0 start as the South Carolina head coach. He became the first coach to win his first two games since Richard Bell got off to a 2-0 start in 1982.

PITCHING A SHUTOUT: The Gamecocks recorded their first shutout in the opener against EIU since August 28, 2008, a 34-0 win over NC State.

NEVER SAY NEVER: The Gamecocks overcame a 14-0 deficit to defeat East Carolina, 20-17. The 14-point deficit was the largest that resulted in victory for the Gamecocks since they trailed Michigan by 16 points, 19-3, in the third quarter of the 2018 Outback Bowl before storming back for a 26-19 win.

YOUR MONEY'S NO GOOD HERE: Head coach Shane Beamer placed both linebacker **Darryle Ware** and deep snapper **Matthew Bailey** on scholarship on Sept 21 and 22, respectively. Bailey became the first recipient of the scholarship named in memory of Jake Panus.

SUPER SENIORS: The Gamecocks list eight players whose eligibility would have expired had not the NCAA allowed the 2020 season to be a "free" year. Those "super" seniors are LB Spencer Eason-Riddle, DT Jabari Ellis, DB Jaylan Foster, TE Nick Muse, QB Zeb Noland, LB Damani Staley, EDGE Aaron Sterling and PK Parker White. UTILIZING THE PORTAL: The Gamecocks' roster features 10 scholarship transfers, including seven who enrolled at Carolina in January. The list includes WR Ahmarean Brown (Georgia Tech), QB Jason Brown (St. Francis, Pa.), DT Keem Green (Nebraska), WR E.J. Jenkins (St. Francis, Pa.), DB David Spaulding (Georgia Southern), EDGE Jordan Strachan (Georgia State) and LB Debo Williams (Delaware). QB Zeb Noland (North Dakota State), DB Carlins Platel (Assumption) and DB Tyrese Ross (Washington State) joined the roster in the fall.

ONE FOR THE THUMB: With the NCAA rule allowing for an extra year, three Gamecocks - LB **Damani Staley**, EDGE **Aaron Sterling** and PK **Parker White** - can become the first players in school history to letter five times in their career.

WEARING THE PATCH: Nineteen Gamecocks, have their undergraduate degrees in hand. The list includes: Wyatt Campbell, Devontae Davis, Eric Douglas, Jabari Ellis, Kingsley Enagbare, Jaylan Foster, Spencer Eason-Riddle, Sherrod Greene, Tyreek Johnson, Hank Manos, Sean McGonigal, Zeb, Noland, Carlins Platel, Darius Rush, Or'Tre Smith, Damani Staley, M.J. Webb, Parker White and Dylan Wonnum. Eason-Riddle has both a bachelor's and master's degree.

NFL TIES: Dylan Wonnum is the younger brother of former Gamecock, D.J. Wonnum, who is with the Minnesota Vikings. **Damani Staley** is the son of former South Carolina and NFL standout Duce Staley. Duce and walk-on running back **Bruce Stal**ey are first cousins. Duce is currently the assistant head coach/running backs coach for the Detroit Lions. **Landon Grier's** father, Chris, is the general manager of the Miami Dolphins.

WORKING OVERTIME: The Gamecocks are 3-4 in games decided in overtime in their history:

Date	Opponent	W/L	Score	No. of OT
09/27/03	at Tennessee	L	20-23	1
10/27/07	at Tennessee	L	24-27	1
10/26/13	at Missouri	W	27-24	2
11/01/14	vs Tennessee	L	42-45	1
11/15/14	at Florida	W	23-20	1
12/29/16	USF (Birmingham)	L	39-46	1
10/12/19	at Georgia	W	20-17	2

UP NEXT: The Gamecocks are back on the road next week when they travel to College Station, Texas for an Oct. 23 date with the Texas A&M Aggies. South Carolina will be looking for its first win in the all-time series with A&M, as the Aggies have won each of the first seven meetings between the two schools, including a 48-3 win in Columbia last season.

LOOKING FURTHER AHEAD: The 2022 South Caro-

lina football schedule has	s been released:
September 3	vs Georgia State
September 10	at Arkansas*
September 17	vs Georgia*
September 24	vs Charlotte
October 1	vs South Carolina State
October 8	at Kentucky*
October 22	vs Texas A&M*
October 29	vs Missouri*
November 5	at Vanderbilt*
November 12	at Florida*
November 19	vs Tennessee*
November 26	at Clemson
*-SEC Game	

Media Services

Weekly Press Conferences:

Head Coach Shane Beamer conducts a weekly press conference at 1:15 pm ET on Tuesdays. The University of South Carolina communications office will make Coach Beamer's weekly press conference available for the media via an FTP site. For more information, contact Matt Freed at mfreed@mailbox. sc.edu.

Offensive coordinator Marcus Satterfield and defensive coordinator Clayton White will meet with the media each Wednesday during the regular season beginning at 12:20 pm

Weekly Teleconference:

Head Coach Shane Beamer conducts a weekly teleconference at 7:15 pm ET on Sundays. Please contact Steve Fink at finksc@mailbox.sc.edu for the phone number and passcode to participate.

SEC Teleconference:

The Southeastern Conference will host a weekly press teleconference each Wednesday from Sept. 1 through Nov. 24. The teleconference, open to the media, will feature the head coach from each team every week. Coach Beamer's scheduled time is 12:10 pm ET. Contact the SEC Media Relations office at for the number and passcode.

Carolina Calls:

Carolina Calls with Head Coach Shane Beamer is on the airwaves on most Thursdays throughout the season. Hosted by the voice of Carolina Football and Gamecock Hall of Famer, Todd Ellis, the show will originate from a new location this year – Backstreets Grill, located at 2400 Devine Street in Columbia. The show airs from 7-8 pm ET and is carried on the flagship station of the Gamecocks, WNKT-FM, across the Palmetto State on the Gamecock Radio Network and over the internet at GamecocksOnline.com.

Television Show:

The Gamecock Football with Shane Beamer show airs at 11:30 am and 6:30 pm on Sundays on Bally Sports Southeast,

Gamecocks in the NFL

Name	Team	Position
Zack Bailey*	Minnesota Vikings	Offensive Guard
T.J. Brunson**	New York Giants	Linebacker
Damiere Byrd	Chicago Bears	Wide Receiver
A.J. Cann**	Jacksonville Jaguars	Offensive Guard
Joseph Charlton	Carolina Panthers	Punter
Jadeveon Clowney	Cleveland Browns	Defensive End
Jared Cook	Los Angeles Chargers	Tight End
Dennis Daley	Carolina Panthers	Offensive Line
Mike Davis	Atlanta Falcons	Running Back
Rico Dowdle**	Dallas Cowboys	Running Back
Bryan Edwards	Las Vegas Raiders	Wide Receiver
Tavien Feaster*	Arizona Cardinals	Running Back
Rashad Fenton	Kansas City Chiefs	Cornerback
Elliott Fry*	Atlanta Falcons	Placekicker
Stephon Gilmore	Carolina Panthers	Cornerback
Jaycee Horn	Carolina Panthers	Cornerback
Hayden Hurst	Atlanta Falcons	Tight End
Sadarius Hutcherson**	Tampa Bay Buccaneers	Offensive Guard
Melvin Ingram	Pittsburgh Steelers	Linebacker
Ernest Jones	Los Angeles Rams	Linebacker
Javon Kinlaw	San Francisco 49ers	Defensive Tackle
Chris Lammons	Kansas City Chiefs	Cornerback
Skai Moore**	Indianapolis Colts	Linebacker
Israel Mukuamu	Dallas Cowboys	Defensive Back
Keisean Nixon**	Las Vegas Raiders	Defensive Back
Adam Prentice	New Orleans Saints	Fullback
Deebo Samuel	San Francisco 49ers	Wide Receiver
Brandon Shell	Seattle Seahawks	Offensive Tackle
Kobe Smith*	Tampa Bay Buccaneers	Defensive Tackle
Shi Smith	Carolina Panthers	Wide Receiver
Taylor Stallworth	Indianapolis Colts	Defensive Tackle
Ryan Succop	Tampa Bay Buccaneers	Placekicker
Ty'Son Williams	Baltimore Ravens	Running Back
D.J. Wonnum	Minnesota Vikings	Defensive End
	-	

*Practice Squad **Injured Reserve

Carolina Football Radio Affiliates

Aiken/Augusta	WYBO-FM	92.9	Lake City	WHYM-AM	1260
Allendale	WDOG-FM	93.5	Myrtle Beach	WSEA-FM	100.3
Camden	WCAM-AM	1590	Newberry	WKDK-AM	1240
Charleston	WTMZ-FM	98.9	Rock Hill/	WRHM-FM	107.1
Chesterfield	WVSZ-FM	107.3	Lancaster		
Columbia	WNKT-FM	107.5	Seneca	WSNW-AM	1150
Florence	WFRK-FM	95.3	Seneca	WSNW-FM	94.1
Gaffney	WZZQ-AM	1500	Spartanburg	WSPG-AM	1400
Gaffney	WZZQ-FM	104.3	Spartanburg	WSPG-FM	98.3
Greenville	WROO-FM	104.9	Sumter	WIBZ-FM	95.5
Greenwood	WCZZ-AM	1090	Union	WBCU-AM	1460
Greenwood	WCZZ-FM	102.7	Union	WBCU-FM	103.5
1					

Weekly South Carolina Football Media Availability

SUNDAY	MONDAY	TUESDAY	WEDNESDAY	THURSDAY	FRIDAY	SATURDAY
Practice is sched- uled for 6 pm. Head coach Shane Beamer holds a teleconference at 7:15 p.m. ET. No player availability. Deadline for Tues- day's player inter- view requests is 5 pm.	The team is scheduled for its NCAA-mandated off day. No me- dia availability for coaches or play- ers.	Practice is sched- uled for 9:30 am. A limited num- ber of requested players will be available following practice. Coach Beamer holds a 1:15 pm press conference.	Practice is sched- uled for 9:30 am. Coach Beamer is on the SEC con- ference call at 12:10 p.m. ET. OC Marcus Satterfield and DC Clayton White hold a press conference begin- ning at 12:20 pm.	Practice is sched- uled for 9:30 am. There is no post- practice availabil- ity. Coach Shane Beamer's weekly radio show is from 7-8 p.m. ET from Backstreets Grill on Devine Street.	Head coach Shane Beamer, OC Mar- cus Satterfield, DC Clayton White and selected play- ers are available for network tele- vision only.	Head coach Shane Beamer and se- lected players will be available via Zoom following the game. The Gamecocks' lock- er room is closed.



South Carolina 41 South Car Vanderbilt 7 Vanderbil



October 10, 2020 Vanderbilt Stadium Nashville, Tenn. 1,288



NASHVILLE, TENN. (AP) — The South Carolina Gamecocks ran the ball so well on a rainy, sloppy day that quarterback Collin Hill would not have minded if he never threw the ball.

Hill ran for two touchdowns and Kevin Harris ran for two TDs and a career-high 171 yards as the South Carolina Gamecocks beat Vanderbilt 41-7 Saturday for their first victory of the season.

"I just like winning," Hill said.

The Gamecocks (1-2, 1-2 SEC) won their 12th straight in this series by dominating Vanderbilt 486-249 in total offense and three sacks on a rainy day. South Carolina had more yards rushing (290) than the Commodores had total yards.

Harris, the sophomore running back limited last season by an injured groin, had himself a day. He ran for a 25-yard TD early in the third, and he added a career-long 88-yarder early in the fourth. South Carolina coach Will Muschamp said Harris gets better as the game goes on.

"You get tired of hitting him, and there's nothing really soft on his body," Muschamp said. "He's got a short stature but he's a very muscular guy. He runs with high knees, he gets behind his pads and when you take him on there's nothing there that's soft to hit. He's a guy that wears on people as the game continues to go."

Vanderbilt (0-3, 0-3) remains winless after having 56 scholarship players available for this game, just three above the limit set by the Southeastern Conference for a team to play a game. The Commodores already had six players opt out of this season.

Vanderbilt coach Derek Mason said he learned Thursday that his numbers would be limited by injuries and contact tracing during a pandemic.

"These are challenging times, and I think in challenging times what you've got to do is just take it one day at a time ..." Mason said.

Parker White kicked a pair of field goals, including a 43-yarder that gave the Gamecocks the lead for good in the first quarter.

Vanderbilt had its chances early to either tie or take a lead. Pierson Cooke missed a 29-yard field goal wide right for Vanderbilt and is now 1 of 4 this season.

In the second quarter, the Commodores went for it on fourth-and-2 at the South Carolina 3. Freshman Ken Seals rolled right and wound up being tackled, missing the chance to throw to a receiver in the end zone when open or run himself.

"We had a chip on our shoulder because we were 0-2," Gamecocks linebacker Ernest Jones said.

Hill hit Nick Muse with a 32-yard pass, starting a 12-play, 96-yard drive that the South Carolina quarterback capped himself for a 14-point swing. Hill went over the top for a 1-yard touchdown and a 10-0 lead with 2:09 left in the first half.

South Carolina scored the final 24 points. Hill ran for a 10-yard TD in the third, and Harris broke loose for his 88-yarder and Dakereon Joyner had a 47-yard TD, both in the fourth.

GAME CHANGER

Carolina scored the final 24 points of the game, starting with a 10-yard Collin Hill touchdown run with 4:22 left in the third quarter. Kevin Harris sealed the win with an 88-yard touchdown run with 13:07 left in the fourth, the longest run by a Carolina back since 2006.

KEY STAT

171 – Harris has back-to-back 100-yard rushing performances after his 171 yards on 21 carries on the ground in the Vandy win. It was part of 289 rushing yards for the Gamecocks in the victory.

South Card	plina	<u> </u>	/	1/	14	41			
Vanderbilt	0	0	7	0	7				
SCORING SUMMARY									
1st 5:19 SC P. White 43-vard field goal (13-42-6:58) 3-0									
2nd 2:09 SC (C. Hill 1-ya	rd run (P. V	Vhite kick) (2	12-96-6:08)		10-0			
3rd 13:00 SC	Harris 25-y	ard run (P.	White kick)	(2-34-0:29)		17-0			
3rd 9:01 VU	Johnson 2	2-yard pas	s from Seals	(Cooke kick) (9-75-3:59)) 17-7			
3rd 4:22 SC (C. Hill 10-y	ard run (P.	White kick)	(9-75-4:39)		24-7			
3rd 0:21 SC F	P. White 40-yard field goal (7-26-2:52) 27-7								
4th 13:07 SC	Harris 88-yard run (P. White kick) (1-88-0:12)								
4th 10:21 SC	loyner 47-	yard run (I	P. White kick) (1-47-0:13)	1	41-7			

a line

TEAM STATISTICS

	SC	VU	
First Downs	18	15	
Rushing	8	7	
Passing	9	8	
Penalty	1	0	
Net Yards Rushing	289	76	
Rushing Attempts	39	33	
Net Yards Passing	196	173	
CmpAttInt.	16-24-0	18-27-1	
Total Offense Yards	485	249	
Total Offense Plays	63	60	
Fumbles: NoLost	1-1	3-1	
Penalties: NoYards	4-20	2-21	
Punts-Yards	2-97	6-241	
Avg. Yards Per Punt	48.5	40.2	
Punt Returns: NoYards	3-30	2-16	
Kickoff Returns: NoYards	1-31	5-104	
Interceptions: NoYards	1-0	0-0	
Possession Time	31:27	28:33	
Third Down Conversions	6-14	1-11	
Fourth Down Conversions	1-1	0-3	
Red Zone Scores-Chances	3-3	0-2	
Sacks By: NoYards	3-19	2-7	
PAT Kicks	5-5	1-1	
Field Goals	2-3	0-1	

INDIVIDUAL STATISTICS

RUSHING: SC: Harris 21-171; Joyner 1-47; D. White 2-29; Fenwick 5-28; C. Hill 6-12; S. Smith 1-2; Doty 1-2; Team 1-(-1); Hilinski (1-(-1). **VU**: Henry-Brooks 13-72; Wakefield 6-27; Hamilton 1-3; Griffin Jr. 2-1; Wright 5-(-1); Alexander 1-(-6); Seals 5-(-20).

PASSING: SC: C. Hill 16-24-0-196. **VU**: Seals 17-24-0-148; Wright 1-3-1-25.

RECEIVING: SC: Muse 5-85; S. Smith 4-46; Harris 4-29; Legette 2-30; Vann 1-6. **VU**: Bresnahan 5-38; Johnson 4-43; Henry-Brooks 4-21; Abdur-Rahman 2-46; Harrison 1-25; Alexander 1-5; Wakefield 1-(-5).

PUNT RETURNS: SC: Robinson 3-30. VU: Johnson 2-16.

KICKOFF RETURNS: SC: S.Smith 1-31. VU: Harrison 5-104.

INTERCEPTION RETURNS: SC: C. Smith 1-0. VU: None.

THE LAST TIME THEY MET HERE



South Carolina 24 Vanderbilt 7



Nov. 2, 2019 Williams-Brice Stadium Columbia, S.C. 71,945



COLUMBIA, S.C. (AP) — With one of their key playmakers out injured, South Carolina again turned to dependable "old man" Bryan Edwards.

Edwards caught a school record 14 passes for a career best 139 yards to lead the Gamecocks (4-5, 3-4 Southeastern) to a 24-7 win that keeps South Carolina's season from skidding into a ditch for now.

The senior shouldered the offensive load for the Gamecocks after receiver Shi Smith tweaked his hamstring this week and did not play.

"He competes every down like it is his last down," South Carolina coach

Will Muschamp said. "I've seen that for four years now."

Ryan Hilinski was 24-for-31 for 235 yards for the Gamecocks, including a 25-yard touchdown pass to Edwards midway through the fourth quarter that sealed the win.

"He was hard to tackle," Vanderbilt coach Derek Mason said. "At times we knew the football was coming to him and we still had a hard time getting him down."

Edwards' teammates call him "old man," in part because he is one of the few seniors on the offense and in part because he is a mature, calming presence in the locker room. That's been especially important in an up-and-down year that included an upset of No. 8 Georgia and second half collapses in losses to No. 6 Florida, North Carolina and Tennessee.

"Everybody calls me 'old man.' I haven't turned 21 yet," said Edwards, who also had a 38-yard punt return late in the third quarter that flipped the field a defensive struggle.

Freshman Deshaun Fenwick got his first action of 2019, running 18 times for 102 yards.

Muschamp said Fenwick came to him to discuss a transfer after he didn't play the first two months of the season.

"He stuck it out," Muschamp said. "He's a great example of a guy who handled adversity and fought it a little bit."

The Commodores (2-6, 1-4) lost starting quarterback Riley Neal to injury after the first drive and, with Mo Hasan not playing, turned to third string Deuce Wallace. The junior was 8-for-17 for 30 yards and two interceptions.

The SEC's third leading rusher, Vanderbilt's Ke'Shawn Vaughn, ran 20 times for 87 yards.

The Gamecocks have won 11 straight over Vanderbilt. South Carolina is the only SEC East team that the Commodores never beat this decade.

GAME CHANGER

Kevin Harris scored from one yard out with 1:38 left in the first half, giving the Gamecocks a 14-7 lead that it would never relinquish. Carolina added 10 points in the fourth quarter for the 24-7 victory.

KEY STAT

139 – Bryan Edwards set a career-best in catches and receiving yards in a game on Saturday, making 14 catches for 139 yards and a touchdown. It was part of 440 yards of total offense in the game for the Gamecocks.

Vanderbi	lt 7	0	0	0	7			
South Ca	rolina 0	14	0	10	24			
SCORING SUMMARY								
1st 7:16 VU	Johnson 26-yard	bass from Neal	(Guay kick)	(11-77-6:06)	0-7			
2nd 7:50 SC	Legette 20-yard p	ass from Hilins	ki (White kic	k) (8-54-3:05)) 7-7			
2nd 1:38 SC	Harris 1-yard run	White kick) (13	3-69-4:30)		14-7			
4th 12:18 SC White 22-yard field goal (8-25-2:58) 17-7								
4th 6:39 SC	Edwards 25-yard	bass from Hilin	ski (White ki	ck) (9-76-3:48	3) 24-7			

TEAM STATISTICS

	VU	SC	
First Downs	12	25	
Rushing	7	14	
Passing	3	11	
Penalty	2	0	
Net Yards Rushing	113	205	
Rushing Attempts	29	49	
Net Yards Passing	76	235	
CmpAttInt.	11-21-2	24-31-0	
Total Offense Yards	189	440	
Total Offense Plays	50	80	
Fumbles: NoLost	0-0	1-1	
Penalties: NoYards	2-20	11-94	
Punts-Yards	7-315	3-111	
Avg. Yards Per Punt	45.0	37.0	
Punt Returns: NoYards	0-0	3-53	
Kickoff Returns: NoYards	3-55	1-25	
Interceptions: NoYards	0-0	2-6	
Possession Time	26:13	33:47	
Third Down Conversion	3-11	9-15	
Fourth Down Conversions	0-0	0-2	
Red Zone Scores-Chances	0-0	3-5	
Sacks By: NoYards	0-0	2-3	
PAT Kicks	1-1	3-3	
Field Goals	0-0	1-1	

INDIVIDUAL STATISTICS

RUSHING: VU: Vaughn 20-87; Brooks 5-24; Shelton-Mosley 1-3; Neal 2-0; Wallace 1-(-1). **SC**: Fenwick 18-102; Feaster 11-53; Harris 10-20; Hilinski 1-14; Joyner 6-9; Vann 1-5; Denson 1-3; O. Smith 1-(-1).

PASSING: VU: Wallace 8-17-2-30; Neal 3-4-0-46. **SC**: Hilinski 24-31-0-235.

RECEIVING: VU: Bolar 3-16; Vaughn 2-11; Brooks 2-(-2); Johnson 1-26; Bostic 1-11; Shelton-Mosley 1-8; Pierce 1-6. **SC**: Edwards 14-139; Legette 3-34; Feaster 2-10; Markway 1-19; Vann 1-17; Muse 1-15; O. Smith 1-5; Hilinski 1-(-4).

PUNT RETURNS: VU: None. SC: Edwards 3-53.

KICKOFF RETURNS: VU: Shelton-Mosley 3-55. SC: Legette 1-25.

INTERCEPTION RETURNS: VU: None. SC: Brunson 1-5; Roderick 1-1.



NUMERICAL ROSTER

NUMERICA		53		`			
No.Name	POS.	нт	wт	CL	EXP	Hometown (High/Last School)	No.Name
0 Jaheim Bell	TE	6-3	232	SO	1L	Lake City, Fla. (Valdosta)	32 Moha
0 Debo Williams	LB	6-1	235	R-FR	TR	Smyrna, Del. (Smyrna/Delaware)	32 Bradle
1 Kingsley Enagbare	EDGE		265	SR	3L	Atlanta, Ga. (Hapeville Charter)	33 Sam R
1 MarShawn Lloyd	RB	5-9		R-FR		Wilmington, Del. (DeMatha)	33 Kolbe
3 Jalen Brooks	WR	6-2	202	SR	1L	Harrisburg, N.C. (Hickory Ridge/ Tarleton State)	34 Matth
3 Jordan Burch	EDGE	6-6	268	SO	1L	Columbia, S.C. (Hammond School)	34 Cam F
4 Jaylin Dickerson	DB	6-1	197	R-JR		Southern Pines, N.C. (Pinecrest)	35 K.J. Sc
4 Luke Doty	QB	6-1	210	SO	1L	Myrtle Beach, S.C. (Myrtle Beach)	36 B.J. Git
5 Rick Sandidge	DL	6-5	302	SR	3L	Concord, N.C. (Concord)	36 Hunte
5 Dakereon Joyner	WR	6-1	207	R-JR	2L	N. Charleston, S.C. (Fort Dorchester)	39 Kai Kro
6 Josh Vann	WR	5-11	190	SR	3L	Tucker, Ga. (Tucker)	40 Alex H
6 Zacch Pickens	DL	6-4	305	JR	2L	Anderson, S.C. (T.L. Hanna)	40 Ronnie
7 Jordan Strachan	EDGE	6-5	250	R-SR	TR	Kingsland, Ga. (Camden County/	41 Darryl
7 44 5		5.0	4.65	10	TD	Georgia State)	42 Rosen
7 Ahmarean Brown	WR	5-9	165	JR	TR	Tampa, Fla. (Jefferson/Georgia Tech)	47 Devices
8 Zeb Noland	QB	6-2	232	GR	TR	Watkinsville, Ga. (Oconee County/ North Dakota State)	43 Parker 43 Josepl
8 Jahmar Brown	DB	6-1	208	R-SO	11		43 Joseph 44 Sherro
		0-1	200	1-30	IL	(St. Thomas Aquinas)	44 Trai Jo
9 Nick Muse	TE	6-5	249	SR	2L	Belmont, N.C. (South Point/	45 Spenc
						William & Mary)	45 Williar
9 Cam Smith	DB	6-1	187	R-SO	1L	Blythewood, S.C. (Westwood)	46 Cole R
10 R.J. Roderick	DB	6-0	207	SR	3L	Summerville, S.C. (Cane Bay)	47 Cole H
10 Colten Gauthier	QB	6-3	217	FR	HS	Bethlehem, Ga. (Hebron Christian	47 King-D
						Academy)	48 James
11 ZaQuandre White	RB	6-1	215	R-SR	1L	Cape Coral, Fla. (North Fort Myers/	
						Iowa Western C.C.)	48 Sean M
11 Keem Green	DL			R-SR			49 Dave
12 Jaylan Foster 12 Traevon Kenion	DB TE	5-10 6-4		R-SR		Duncan, S.C. (Byrnes/Gardner-Webb)	50 Nick B 50 Andre
13 E.J. Jenkins	WR	0-4 6-7				Monroe, N.C. (Wake Forest) Fredericksburg, Va. (Chancellor/	50 Andre
15 E.J. JEHKIHS	VVIX	0-7	243	11-311	IIX	St. Francis [Pa.])	52 Jaylen
13 Gilber Edmond	EDGE	6-5	250	R-FR	SO	Fort Pierce, Fla. (Westwood)	53 Versh
14 Joey Hunter	DB	6-1				Atlanta, Ga. (Sandy Creek)	54 Jovau
14 Connor Jordan	QB	6-4				Raleigh, N.C. (Millbrook)	55 Jakai I
15 Aaron Sterling	EDGE	6-2	250	SR	4L	Atlanta, Ga. (Tucker)	57 Will Ro
15 Jason Brown	QB	6-3	229	R-SR	TR	Fredericksburg, Va. (Chancellor/	58 Mark
						St. Francis [Pa.])	60 Jordar
16 Trey Adkins	WR	5-11	182	R-JR	2L	Simpsonville, S.C. (Hillcrest)	61 Colin I
16 Hot Rod Fitten						Atlanta, Ga. (Booker T. Washington)	62 Tyshav
17 Xavier Legette	WR					Mullins, S.C. (Mullins)	64 JonDa
17 La'Dareyen Craig	DB	6-1	172	FR		Mobile, Ala. (Baker)	68 Wyatt
18 Dominick Hill	DB	6-2	200	SO	1L	Orlando, Fla. (Jones)	70 Hank
19 Brad Johnson 19 Ben Rollins	LB WR	6-3 5-9		R-SR		Pendleton, S.C. (Pendleton) Inman, S.C. (Chapman)	71 Eric Do 75 Jazsto
20 Tyrese Ross	DB	6-0		R-JR		Jacksonville, Fla. (Westlake/	
20 1910301033	00	00	200	IV JIV	IIX	Washington State)	76 Vincer
20 Kevin Harris	RB	5-10	220	JR	2L	e	
21 Carlins Platel	DB	6-1	205	GR	TR	Everett, Mass. (Everett/Assumption)	79 Dylan
21 Juju McDowell	RB	5-9	177	FR	HS	Leesburg, Ga. (Lee County)	80 Keveo
22 Bruce Staley	RB	5-10	210	R-FR	SQ	West Columbia, S.C. (Airport)	81 Aaron
23 Rashad Amos	RB	6-2	222	R-FR	SQ	Fayetteville, Ga. (Sandy Creek)	82 Eric Sh
24 Marcellas Dial	DB	6-0	190	R-SO	JC	Woodruff, S.C. (Woodruff/	83 Patricl
						Georgia Military)	84 Rico P
24 Eriq Rice	WR	6-1	187		HS		85 Payto
25 O'Donnell Fortune	DB	6-1		R-FR		Sumter, S.C. (Sumter)	86 Chad
26 Landon Grier	DB	5-9	170	K-FK	SQ	Fort Lauderdale, Fla.	88 Jesse
26 Nothon Horris Moveni	ck DD	E 10	210	ED	Цς	(St. Thomas Aquinas)	89 Ger-Ca
26 Nathan Harris-Wayni27 Isaiah Norris	DB	5-10 6-0	170	FR JR	HS JC	Sumter, S.C. (Sumter) Anderson, S.C. (T.L. Hanna/	90 T.J. Sar 91 Tonka
	טט	0-0	1/0	716	50	Georgia Military)	91 Torika 92 Tyreek
28 Darius Rush	DB	6-2	195	R-JR	21	Kingstree, S.C. (C.E. Murray)	94 M.J. W
28 Jake Helfrich	QB	6-0	190		HS	Charlotte, N.C. (Providence Day)	95 Alex H
29 David Spaulding	DB	6-1		R-SO		Riceboro, Ga. (Bradwell Institute/	97 Devor
			-			Georgia Southern)	
30 Damani Staley	LB	6-1	240	SR	4L	e	98 Mitch
31 Bam Martin-Scott	LB	6-2	230	JR	JC	Fort Wayne, Ind. (Snider/	99 Jabari
						Dodge City CC)	
31 O'Mega Blake	WR	6-3	182	FR	HS	Rock Hill, S.C. (South Pointe)	I

No	.Name	POS.	нт	wт	CL EX	ХР	Hometown (High/Last School)
	Mohamed Kaba	LB	6-2	235	SO 1	1L	Clinton, N.C. (Clinton)
	Bradley Dunn	RB	5-9	210	R-FR S		Columbia, S.C. (Hammond School)
	Sam Reynolds	WR	5-9	185		HS	Alabaster, Ala. (Thompson)
55	Kolbe Fields	LB	6-1	225	FR H	HS	New Orleans, La. (Archbishop Rummel)
34	Matthew Bailey	LS	6-2	210	R-SO 1	11	Deland, Fla. (Deland)
	Cam Hardy	DB	6-1	190		HS	Frisco, Texas (Reedy)
	K.J. Scott	LB	6-1	220		HS	Greenwood, S.C. (Greenwood)
36	B.J. Gibson	DB	6-4	209	R-SO T	ΓR	Marietta, Ga. (Walton/Navy)
36	Hunter Rogers	LS	6-1	197	R-FR S	Q	Columbia, S.C. (Spring Valley)
39	Kai Kroeger	Р	6-4	195	SO 1	1L	Lake Forest, III. (Lake Forest)
	Alex Herrera	K/P	6-0		R-SO S		Columbia, S.C. (Spring Valley)
	Ronnie Porter	LB	6-1	230		HS	Columbia, S.C. (Heathwood Hall)
	Darryle Ware Rosendo Louis Jr.	LB LB	6-1 6-2	217 240	R-FR S R-JR 1		Charleston, S.C. (Fort Dorchester) Deerfield Beach, Fla.
42	Rosendo Louis Ji.	LD	0-2	240	К-JК 1	LL	(Deerfield Beach)
43	Parker White	PK	6-5	205	R-SR 4	4L	Mount Pleasant, S.C. (Wando)
43	Joseph Byrnes	DB	6-0	183	FR H	IS	Camden, S.C. (Camden)
44	Sherrod Greene	LB	6-1	230	R-SR 3	3L	Rocky Mount, N.C. (Rocky Mount)
44	Trai Jones	FB	6-3	305	R-FR S	Q	Abbeville, S.C. (Abbeville)
	Spencer Eason-Riddl		6-0	230	R-SR 3		Raleigh, N.C. (Leesville Road)
	William Joyce	K/P	6-3	220		HS	Spartanburg, S.C. (Spartanburg)
	Cole Rasmussen Cole Hanna	LS PK	5-11 5-8	210 183	R-FR T R-JR S		Fort Mill, S.C. (Fort Mill/Charleston So.) Norcross, Ga. (Norcross)
	King-Demenian Ford		6-2	207	R-FR H		Blythewood, S.C. (Blythewood)
	James Bartholomew		5-9	180	R-SR T		Hilton Head, S.C.
							(Hilton Head Christian/Illinois)
48	Sean McGonigal	EDGE	6-2	240	R-SR S	SQ.	Myrtle Beach, S.C. (Myrtle Beach)
	Dave Adams	TE	6-2	230	R-FR H	HS	Gadsden, S.C. (Blythewood)
	Nick Barrett	DL	6-3	312		HS	Goldsboro, N.C. (Eastern Wayne)
	Andrew Colasurdo	LB	6-1 6-2	230		HS	Inman, S.C. (Chapman)
	Chuck Strickland Jaylen Nichols	OL OL	6-5	267 327	R-FR S	2L	Spartanburg, S.C. (Byrnes) Charlotte, N.C. (Myers Park)
_	Vershon Lee	OL	6-4	307		1L	Woodbridge, Va. (Freedom)
	Jovaughn Gwyn	OL	6-3	300	R-JR 2		Charlotte, N.C. (Harding University)
55	Jakai Moore	OL	6-6	312	R-SO 1	1L	Nokesville, Va. (Patriot)
57	Will Rogers	DL	6-4	300	R-SO S	SQ	Hampton, Ga. (Lovejoy)
	Mark Fox	OL	6-4		R-SO S		Miami, Fla. (Northwestern)
	Jordan Davis	OL	6-5	302		HS	Fairburn, Ga. (Creekside)
	Colin Henrich Tyshawn Wannamake	OL ar Ol	6-3 6-4	305 314	FR F R-FR S	HS	Leesburg, Va. (IMG Academy) St. Matthews, S.C. (Calhoun County)
	JonDarius Morgan	OL	6-3	320		HS	Birmingham, Ala. (Huffman)
	Wyatt Campbell	OL	6-6	305	R-JR S		Elgin, S.C. (Lugoff-Elgin)
	Hank Manos	OL	6-4	300	R-JR S		Chapin, S.C. (Chapin)
71	Eric Douglas	OL	6-4	308	R-SR 3	3L	Charlotte, N.C. (Mallard Creek)
75	Jazston Turnetine	OL	6-7	342	SR 1	1L	Ellenwood, Ga. (Stockbridge/
70		~	6.0	740	D.C.O. C		Hutchinson CC)
/6	Vincent Murphy	OL	6-2	512	R-SO S	οQ	Fort Lauderdale, Fla. (St. Thomas Aquinas)
79	Dylan Wonnum	OL	6-5	308	SR 3	3L	Tucker, Ga. (Tucker)
_	Keveon Mullins	TE	6-3		R-SO 1		Memphis, Tenn. (Whitehaven)
81	Aaron Morton	WR	5-8	175		HS	Cincinnati, Ohio (Loveland)
82	Eric Shaw	WR	6-5	212	SO 1	1L	Reeltown, Ala. (Reeltown)
83	Patrick Reedy	TE	6-7	260	R-JR S	Q	Columbia, S.C. (Cardinal Newman)
	Rico Powers	WR	6-2	187		1L	Atlanta, Ga. (Hapeville Charter)
	Payton Mangrum	WR	6-0	195			Greenville, S.C. (Eastside)
	Chad Terrell Jesse Sanders	WR TE	6-3 6-3	222 242	R-SR 2		Bogue Chitto, Miss. (North Paulding) Aiken, S.C. (South Aiken)
	Ger-Cari Caldwell	TE WR	6-5	242	R-FR S SO 1	1L	Rock Hill, S.C. (Northwestern)
	T.J. Sanders	DL	6-5	300		HS	Marion, S.C. (Marion)
	Tonka Hemingway	DL	6-3	300		1L	Conway, S.C. (Conway)
	Tyreek Johnson	EDGE	6-4		R-SO S		Sumter, S.C. (Lakewood)
	M.J. Webb	DL	6-3	310	R-SR 2	2L	Rutledge, Ga. (Morgan County)
	Alex Huntley	DL	6-4	305	R-FR S		Blythewood, S.C. (Hammond School)
97	Devontae Davis	DL	6-4	300	R-SR S	Q	New Ellenton, S.C. (Silver Bluff/
90	Mitch Jeter	PK	5-11	190	SO 1	1L	Georgia Military) Salisbury, N.C. (Cannon School)
	Jabari Ellis	DL	6-3		R-SR 2		Vance, S.C. (Lake Marion/
						-	Georgia Military)

No.Name	POS	нт	wт	CI	FXP	Hometown (High/Last School)	N
49 Dave Adams	TE	6-2		R-FR		Gadsden, S.C. (Blythewood)	5
16 Trey Adkins	WR					Simpsonville, S.C. (Hillcrest)	32
23 Rashad Amos	RB	6-2		R-FR		Fayetteville, Ga. (Sandy Creek)	12
34 Matthew Bailey	LS	6-2	210	R-SO	1L	Deland, Fla. (Deland)	39
50 Nick Barrett	DL	6-3	312	FR	HS	Goldsboro, N.C. (Eastern Wayne)	53
48 James Bartholomev	v WR	5-9	180	R-SR	TR	Hilton Head, S.C.	17
						(Hilton Head Christian/Illinois)	1
0 Jaheim Bell	TE	6-3	232	SO	1L	Lake City, Fla. (Valdosta)	42
31 O'Mega Blake	WR	6-3	182	FR	HS	Rock Hill, S.C. (South Pointe)	
3 Jalen Brooks	WR	6-2	202	SR	1L	Harrisburg, N.C. (Hickory Ridge/	8
7 Ahmarean Brown	WR	5-9	165	JR	TR	Tarleton State)	70
8 Jahmar Brown	DB	6-1		R-SO		Tampa, Fla. (Jefferson/Georgia Tech) Fort Lauderdale, Fla.	5.
	DB	0-1	200	K-30	IL	(St. Thomas Aquinas)	2:
15 Jason Brown	QB	6-3	229	R-SR	TR	Fredericksburg, Va. (Chancellor/	48
	~-					St. Francis [Pa.])	5
3 Jordan Burch	EDGE	6-6	268	SO	1L	Columbia, S.C. (Hammond School)	64
43 Joseph Byrnes	DB	6-0	183	FR	HS	Camden, S.C. (Camden)	83
89 Ger-Cari Caldwell	WR	6-5	200	SO	1L	Rock Hill, S.C. (Northwestern)	80
68 Wyatt Campbell	OL	6-6	305	R-JR	SQ	Elgin, S.C. (Lugoff-Elgin)	76
50 Andrew Colasurdo	LB	6-1	230	FR	HS	Inman, S.C. (Chapman)	
17 La'Dareyen Craig	DB	6-1	172	FR	HS	Mobile, Ala. (Baker)	g
97 Devontae Davis	DL	6-4	300	R-SR	SQ	New Ellenton, S.C. (Silver Bluff/	
						Georgia Military)	52
60 Jordan Davis	OL	6-5	302	FR	HS	Fairburn, Ga. (Creekside)	8
24 Marcellas Dial	DB	6-0	190	R-SO	JC	Woodruff, S.C. (Woodruff/	2
1 Jaylin Dickorson	DD	6 1	107	R-JR	21	Georgia Military)	27
4 Jaylin Dickerson4 Luke Doty	DB QB	6-1 6-1	197 210	к-лк SO	2L 1L	Southern Pines, N.C. (Pinecrest) Myrtle Beach, S.C. (Myrtle Beach)	6
71 Eric Douglas	OL	6-4		R-SR		Charlotte, N.C. (Mallard Creek)	2:
32 Bradley Dunn	RB	5-9		R-FR		Columbia, S.C. (Hammond School)	40
45 Spencer Eason-Riddl		6-0		R-SR		Raleigh, N.C. (Leesville Road)	84
13 Gilber Edmond	EDGE	6-5		R-FR		Fort Pierce, Fla. (Westwood)	46
99 Jabari Ellis	DL	6-3	278	R-SR	2L	Vance, S.C. (Lake Marion/	83
						Georgia Military)	33
1 Kingsley Enagbare	EDGE	6-4	265	SR	3L	Atlanta, Ga. (Hapeville Charter)	24
33 Kolbe Fields	LB	6-1	225	FR	HS	New Orleans, La.	10
						(Archbishop Rummel)	36
16 Hot Rod Fitten	EDGE			R-SO		Atlanta, Ga. (Booker T. Washington)	57
47 King-Demenian Ford				R-FR		Blythewood, S.C. (Blythewood)	19
25 O'Donnell Fortune	DB	6-1		R-FR		Sumter, S.C. (Sumter)	20
12 Jaylan Foster				R-SR			
58 Mark Fox 10 Colten Gauthier	OL	6-4 6-3	217	R-SO FR		Miami, Fla. (Northwestern) Bethlehem, Ga. (Hebron Christian	28
	QB	0-3	217	ΓK	HS	Academy)	90
36 B.J. Gibson	DB	6-4	209	R-SO	TR	Marietta, Ga. (Walton/Navy)	5
11 Keem Green	DL	6-4		R-SR		Sumter, S.C. (Sumter/Nebraska)	35
44 Sherrod Greene	LB	6-1		R-SR		Rocky Mount, N.C. (Rocky Mount)	82
26 Landon Grier	DB	5-9	170	R-FR	SQ	Fort Lauderdale, Fla.	g
						(St. Thomas Aquinas)	29
54 Jovaughn Gwyn	OL	6-3	300	R-JR	2L	Charlotte, N.C. (Harding University)	
47 Cole Hanna	PK	5-8	183	R-JR	SQ	Norcross, Ga. (Norcross)	22
34 Cam Hardy	DB	6-1	190	FR	HS	Frisco, Texas (Reedy)	30
20 Kevin Harris	RB	5-10		JR	2L	Hinesville, Ga. (Bradwell Institute)	15
26 Nathan Harris-Waynie		5-10		FR	HS	Sumter, S.C. (Sumter)	7
28 Jake Helfrich	QB	6-0	190	FR	HS	Charlotte, N.C. (Providence Day)	
91 Tonka Hemingway	DL	6-3	300	SO	1L	Conway, S.C. (Conway)	51
61 Colin Henrich	OL	6-3	305	FR	HS	Leesburg, Va. (IMG Academy)	86
40 Alex Herrera 18 Dominick Hill	K/P DB	6-0 6-2	200	R-SO SO	SQ 1L	Columbia, S.C. (Spring Valley) Orlando, Fla. (Jones)	75
18 Dominick Hill 14 Joey Hunter	DB	6-2	200			Atlanta, Ga. (Sandy Creek)	6
95 Alex Huntley	DL	6-4		R-FR		Blythewood, S.C. (Hammond School)	62
13 E.J. Jenkins	WR	6-7		R-SR		Fredericksburg, Va. (Chancellor/	42
		57	- 13	51		St. Francis [Pa.])	94
98 Mitch Jeter	РК	5-11	190	SO	1L	Salisbury, N.C. (Cannon School)	43
19 Brad Johnson	LB	6-3		R-SR		Pendleton, S.C. (Pendleton)	1:
92 Tyreek Johnson	EDGE			R-SO		Sumter, S.C. (Lakewood)	
44 Trai Jones	FB	6-3	305	R-FR	SQ	Abbeville, S.C. (Abbeville)	0
14 Connor Jordan	QB	6-4	208	R-SO	SQ	Raleigh, N.C. (Millbrook)	79
45 William Joyce	K/P	6-3	220	FR	HS	Spartanburg, S.C. (Spartanburg)	

	N				C 1	5 \/ D	
	.Name	POS.		WT			Hometown (High/Last School)
	Dakereon Joyner Mohamed Kaba	WR LB	6-1 6-2	207 235	R-JR SO	2L 1L	N. Charleston, S.C. (Fort Dorchester) Clinton, N.C. (Clinton)
	Traevon Kenion	TE	6-4		R-SO		
	Kai Kroeger	Р	6-4	195	SO	3Q 1L	Lake Forest, III. (Lake Forest)
	Vershon Lee	OL	6-4	307	SO	1L	Woodbridge, Va. (Freedom)
	Xavier Legette	WR	6-1	217	JR	2L	Mullins, S.C. (Mullins)
	MarShawn Lloyd	RB	5-9	215	R-FR	SQ	Wilmington, Del. (DeMatha)
42	Rosendo Louis Jr.	LB	6-2	240	R-JR	1L	Deerfield Beach, Fla.
							(Deerfield Beach)
85	Payton Mangrum	WR	6-0	195	R-FR	SQ	Greenville, S.C. (Eastside)
70	Hank Manos	OL	6-4	300	R-JR	SQ	Chapin, S.C. (Chapin)
31	Bam Martin-Scott	LB	6-2	230	JR	JC	Fort Wayne, Ind. (Snider/
							Dodge City CC)
	Juju McDowell	RB	5-9	177	FR	HS	Leesburg, Ga. (Lee County)
	Sean McGonigal	EDGE		240	R-SR		Myrtle Beach, S.C. (Myrtle Beach)
	Jakai Moore	OL	6-6		R-SO		Nokesville, Va. (Patriot)
	JonDarius Morgan	OL	6-3 5-8	320 175	FR FR	HS HS	Birmingham, Ala. (Huffman)
	Aaron Morton Keveon Mullins	WR TE	5-0 6-3		R-SO		Cincinnati, Ohio (Loveland) Memphis, Tenn. (Whitehaven)
	Vincent Murphy	OL	6-2		R-SO		Fort Lauderdale, Fla.
70	vincent warphy	OL	0-2	512	1-30	50	(St. Thomas Aquinas)
9	Nick Muse	TE	6-5	249	SR	2L	Belmont, N.C. (South Point/
2			0.5	2.15	5.1		William & Mary)
52	Jaylen Nichols	OL	6-5	327	JR	2L	Charlotte, N.C. (Myers Park)
	Zeb Noland	QB	6-2	232	GR	TR	Watkinsville, Ga. (Oconee County/
							North Dakota State)
27	Isaiah Norris	DB	6-0	170	JR	JC	Anderson, S.C. (T.L. Hanna/
							Georgia Military)
6	Zacch Pickens	DL	6-4	305	JR	2L	Anderson, S.C. (T.L. Hanna)
21	Carlins Platel	DB	6-1	205	GR	TR	Everett, Mass. (Everett/Assumption)
40	Ronnie Porter	LB	6-1	230	FR	HS	Columbia, S.C. (Heathwood Hall)
84	Rico Powers	WR	6-2	187	SO	1L	Atlanta, Ga. (Hapeville Charter)
46	Cole Rasmussen	LS	5-11		R-FR		Fort Mill, S.C. (Fort Mill/Charleston So.)
	Patrick Reedy	TE	6-7	260	R-JR		Columbia, S.C. (Cardinal Newman)
	Sam Reynolds	WR	5-8	185	FR	HS	Alabaster, Ala. (Thompson)
	Eriq Rice	WR	6-1	187	FR	HS	Columbia, S.C. (A.C. Flora)
	R.J. Roderick	DB	6-0	207	SR	3L	Summerville, S.C. (Cane Bay)
	Hunter Rogers	LS	6-1 6-4		R-FR		Columbia, S.C. (Spring Valley) Hampton, Ga. (Lovejoy)
	Will Rogers Ben Rollins	DL WR	0-4 5-9	163	R-SO R-FR		Inman, S.C. (Chapman)
	Tyrese Ross	DB	6-0	200	R-JR		Jacksonville, Fla. (Westlake/
20	Tyrese noss	00	00	200	IX JIX	IIX	Washington State)
28	Darius Rush	DB	6-2	195	R-JR	2L	Kingstree, S.C. (C.E. Murray)
	Jesse Sanders	TE	6-3	242	R-FR		Aiken, S.C. (South Aiken)
90	T.J. Sanders	DL	6-5	300	FR	HS	Marion, S.C. (Marion)
5	Rick Sandidge	DL	6-5	302	SR	3L	Concord, N.C. (Concord)
35	K.J. Scott	LB	6-1	220	FR	HS	Greenwood, S.C. (Greenwood)
82	Eric Shaw	WR	6-5	212	SO	1L	Reeltown, Ala. (Reeltown)
9	Cam Smith	DB	6-1	187	R-SO	1L	Blythewood, S.C. (Westwood)
29	David Spaulding	DB	6-1	195	R-SO	TR	Riceboro, Ga. (Bradwell Institute/
							Georgia Southern)
	Bruce Staley	RB	5-10				West Columbia, S.C. (Airport)
	Damani Staley	LB	6-1	240	SR	4L	Columbia, S.C. (Ridge View)
	Aaron Sterling	EDGE		250	SR	4L	Atlanta, Ga. (Tucker)
/	Jordan Strachan	EDGE	6-5	250	R-SR	IR	Kingsland, Ga. (Camden County/
F 1	Church Strictland		6.2	267		60	Georgia State)
	Chuck Strickland Chad Terrell	OL WR	6-2 6-3	267 222	R-FR R-SR		Spartanburg, S.C. (Byrnes) Bogue Chitto, Miss. (North Paulding)
	Jazston Turnetine		6-7	342	SR	2L 1L	Ellenwood, Ga. (Stockbridge/
13	Juzzion numerine	OL	0-7	J42	71C	τL	Hutchinson CC)
6	Josh Vann	WR	5-11	190	SR	3L	Tucker, Ga. (Tucker)
	Tyshawn Wannamak		6-4	314	R-FR		St. Matthews, S.C. (Calhoun County)
	Darryle Ware	LB	6-1	217	R-FR		Charleston, S.C. (Fort Dorchester)
	M.J. Webb	DL	6-3	310	R-SR		Rutledge, Ga. (Morgan County)
	Parker White	PK	6-5	205	R-SR		Mount Pleasant, S.C. (Wando)
	ZaQuandre White	RB	6-1	215	R-SR		Cape Coral, Fla. (North Fort Myers/
							Iowa Western C.C.)
0	Debo Williams	LB	6-1	235	R-FR	TR	Smyrna, Del. (Smyrna/Delaware)
79	Dylan Wonnum	OL	6-5	308	SR	3L	Tucker, Ga. (Tucker)

ALPHABETICAL ROSTER

DEPTH CHART

		Offe	ens	se		
WR		Jalen Brooks Xavier Legette	6-2 6-1		SR-1L JR-2L	Harrisburg, N.C. Mullins, S.C.
WR	5 7	Dakereon Joyner Ahmarean Brown	6-1 5-9	207 165	JR-2L JR-TR	N. Charleston, S.C. Tampa, Fla.
WR	6 89	Josh Vann Ger-Cari Caldwell			SR-3L SO-1L	Tucker, Ga. Rock Hill, S.C.
LT		Jazston Turnetine Jakai Moore			SR-1L SO-1L	Ellenwood, Ga. Nokesville, Va.
LG		Vershon Lee Jaylen Nichols			SO-1L JR-2L	Woodbridge, Va. Charlotte, N.C.
ОС		Eric Douglas Vincent Murphy				Charlotte, N.C. Ft. Lauderdale, Fla.
RG	68	Jovaughn Gwyn Wyatt Campbell Hank Manos	6-6	300 305 300	JR-2L JR-SQ JR-SQ	Charlotte, N.C. Elgin, S.C. Chapin, S.C.
RT		Dylan Wonnum Tyshawn Wannamaker			SR-3L FR-RS	Tucker, Ga. St. Matthews, S.C.
TE		Nick Muse E.J. Jenkins			SR-2L SR-TR	Belmont, N.C. Fredericksburg, Va.
ΤΕ	12	Jaheim Bell Traevon Kenion Keveon Mullins	6-4	245	SO-SQ	Lake City, Fla. Monroe, N.C. Memphis, Tenn.
QB	8	Luke Doty Zeb Noland Jason Brown	6-2		SO-1L GR-TR SR-TR	Myrtle Beach, S.C. Watkinsville, Ga. Fredericksburg, Va.
RB	or 1 or 21	ZaQuandre White MarShawn Lloyd Juju McDowell Kevin Harris	5-9 5-9	215 177	SR-1L FR-RS FR-HS JR-2L	Cape Coral, Fla. Wilmington, Del. Leesburg, Ga. Hinesville, Ga.

		Def	ens	se		
DE		Aaron Sterling Jordan Burch				Atlanta, Ga. Columbia, S.C.
DT		Jabari Ellis Tonka Hemingway				Vance, S.C. Conway, S.C.
DT	•	Zacch Pickens Alex Huntley			JR-2L FR-RS	Anderson, S.C. Blythewood, S.C.
BUCK		Kingsley Enagbare Jordan Strachan			SR-3L SR-TR	,
NICK	29 21	David Spaulding Carlins Platel				Riceboro, Ga. Everett, Mass.
MLB		Damani Staley Debo Williams				Columbia, S.C. Smyrna, Del.
WLB	32	Brad Johnson Mohamed Kaba Darryle Ware	6-2	235	SO-1L	Pendleton, S.C. Clinton, N.C. Charleston, S.C.
СВ	-	Cam Smith Dominick Hill				Blythewood, S.C. Orlando, Fla.
SS	4	R.J. Roderick Jaylin Dickerson Jahmar Brown	6-1	197	JR-2L	Summerville, S.C. Southern Pines, N.C. Ft. Lauderdale, Fla.
FS		Jaylan Foster Tyrese Ross			SR-1L JR-TR	Duncan, S.C. Jacksonville, Fla.
СВ		Darius Rush Marcellas Dial			JR-2L SO-JC	Kingstree, S.C. Woodruff, S.C.

		Spe	ciali	sts	5	
РК		Parker White Mitch Jeter				Mt. Pleasant, S.C. Salisbury, N.C.
КО	or 98	Parker White Mitch Jeter Alex Herrera	5-11	190	SO-1L	Mt. Pleasant, S.C. Salisbury, N.C. Columbia, S.C.
Р		Kai Kroeger Alex Herrera				Lake Forest, III. Columbia, S.C.
LS		Matthew Bailey Hunter Rogers				Deland, Fla. Columbia, S.C.
Н		Kai Kroeger Alex Herrera				Lake Forest, III. Columbia, S.C.
KOR		Dakereon Joyner Juju McDowell				N. Charleston, S.C. Leesburg, Ga.
PR	6 7	Josh Vann Ahmarean Brown		190 165		Tucker, Ga. Tampa, Fla.

Pronunciation Guide

CLASS DISTINCTION: The SEC student-athlete classification subgroup recommended that schools advance student-athletes forward on their rosters as usual, adding a year on at the end of their eligibility. This more closely mirrors academic progress and is also consistent with criteria for a number of awards. Advancing a student-athlete also includes advancing him to the designation of redshirt freshman redshirt sophomore, etc.

Shane BEAMER

Shane Beamer, considered to be one of the rising stars among coaches in college football, was named the University of South Carolina's 36th head football coach on Dec. 6, 2020.

Beamer, 44, has been an assistant coach at seven Football Bowl Subdivision schools for 21 seasons. During his career, he has coached in 17 bowl games, including a College Football Playoff National Championship Game, has posted 18 non-losing seasons, six of those with double-digit victories and his teams have won 63.0 percent of its games.

Beamer has been a part of building programs throughout his career. He has been a part of three coaching staffs, where the head coach was in his first or second season at the school. He joined Sylvester Croom's staff at Mississippi State in his first season, Kirby Smart's program at Georgia in his first season, and Lincoln Riley's unit at Oklahoma in his second season.

He comes to Carolina from Oklahoma, where he has served as the assistant head coach for offense, coaching tight ends and H-backs, for the last three seasons. In 2020, Oklahoma ranked sixth in the country in scoring (43.0), 11th in total offense (494.7) and 14th in passing offense (315.0). The Sooners led the nation in yards per play (8.0) and ranked third in total offense (537.6) and fourth in passing efficiency rating (187.0) in 2019. Oklahoma led the nation in total offense (570.3), scoring offense (48.4) and yards per play (FBS-record 8.6), and ranked second in passing eficiency rating (194.9) in 2018.

The Charleston, S.C. native, returns to one of his previous coaching stops, having been with the Gamecocks for four seasons (2007-10). In 2007, he served as the outside linebackers coach and co-special teams coordinator. He mentored the cornerbacks in 2008, then coached the Spurs and strong safeties and was both the special teams coordinator and recruiting coordinator in 2009 and 2010 under Steve Spurrier.

In 2009 at South Carolina, Beamer was nominated for the Frank Broyles Award, which goes annually to the nation's top assistant coach. His special teams' units recorded five blocked kicks that season, tying for the SEC lead and tying for the eighth-highest total in the nation. He also helped coach a defensive unit that ranked third in the SEC and 15th in



the country in total defense, and second in the league and eighth in the country in passing defense.

As the Gamecocks' recruiting coordinator, his 2009 class was ranked 12th-best by both Rivals and Scout, and the 2010 and 2011 classes were ranked in the Top 25.

During Beamer's tenure as recruiting coordinator at Carolina, nine of his signees were selected in the NFL draft. Those include first round selection Stephen Gilmore (Buffalo Bills) and second round selections Alshon Jeffery (Chicago Bears) and D.J. Swearinger (Houston Texans).

The Gamecocks all-time winningest quarterback, Connor Shaw, and rushing touchdown leader, Marcus Lattimore, were also in the 2010 class.

Prior to his arrival in Norman, Beamer spent two seasons on the staff at Georgia as tight ends coach and special teams coordinator under Kirby Smart. The Bulldogs posted a 21-7 combined record with Beamer on staff. In 2017, the Bulldogs won the SEC Championship and finished second in the nation, falling in the CFP title game to Alabama in overtime. His special teams ranked eighth nationally in net punting (41.7), and 20th in kickoff returns (23.5) while blocking four kicks.

The son of Hall of Fame coach, Frank Beamer, he worked with his father as the associate head coach and running backs coach at Virginia Tech from 2011-15. In his first year, he coached David Wilson, who broke the Tech single-season rushing record and was named All-American and ACC Player of the Year and went on to become a first-round NFL draft selection by the New York Giants. Shane served as the Hokies' acting head coach in the 2014 Military Bowl win while his father watched from the press box following throat surgery.

Beamer's first full-time coaching position was at Mississippi State, joining the Bulldogs in 2004 as cornerbacks coach and recruiting coordinator. In his first two seasons at State, he guided three defensive backs to SEC All-Freshman Team accolades. He maintained the recruiting coordinator title but made the move to running backs coach in the spring of 2006 where he tutored running back Anthony Dixon to SEC All-Freshman honors.

Beamer spent three seasons (2001-03) as a graduate assistant at Tennessee, helping with the cornerbacks, coaching the placekickers, punters, and long snappers, and assisting in all special teams areas. He also oversaw game opponent scouting while earning a master's degree in sport management in December 2003.

Before joining the staff at Tennessee, he worked one season (2000) as a graduate assistant at Georgia Tech, helping with the Yellow Jacket quarterbacks and wide receivers.

A 2000 graduate of Virginia Tech, Beamer was a member of five bowl teams (1995-99 seasons) and three Big East Conference championship squads on the Hokie football team as a long snapper and wide receiver. He was a long snapper on the 1999 Tech team that played for the BCS National Championship.

Beamer and his wife, Emily, are the parents of three children - two daughters, Sutton and Olivia, both born in Columbia, and a son, Hunter, born in Blacksburg, Va.

Beamer Through the Years

Year	School	Position	Record	Conf.	Head Coach	Bowl Game
<u>1995</u>	Virginia Tech	WR/Long Snapper	10-2	6-1	Frank Beamer	Sugar
<u>1996</u>	Virginia Tech	WR/Long Snapper	10-2	6-1	Frank Beamer	Orange
<u>1997</u>	Virginia Tech	WR/Long Snapper	7-5	5-2	Frank Beamer	Gator
<u>1998</u>	Virginia Tech	WR/Long Snapper	9-3	5-2	Frank Beamer	Music City
<u>1999</u>	Virginia Tech	WR/Long Snapper	11-1	7-0	Frank Beamer	Sugar
<u>2000</u>	Georgia Tech	Graduate Assistant	9-3	6-2	George O'Leary	Peach
2001	Tennessee	Graduate Assistant	11-2	7-1	Phillip Fulmer	Citrus
2002	Tennessee	Graduate Assistant	8-5	5-3	Phillip Fulmer	Peach
<u>2003</u>	Tennessee	Graduate Assistant	10-3	6-2	Phillip Fulmer	Peach
<u>2004</u>	Mississippi State	Cornerbacks/RC	3-8	2-6	Sylvester Croom	-
2005	Mississippi State	Cornerbacks/RC	3-8	1-7	Sylvester Croom	-
<u>2006</u>	Mississippi State	Running Backs/RC	3-9	1-7	Sylvester Croom	-
<u>2007</u>	South Carolina	OLB/Co-ST Coord.	6-6	3-5	Steve Spurrier	-
2008	South Carolina	Cornerbacks	7-6	4-4	Steve Spurrier	Outback
<u>2009</u>	South Carolina	Spurs/SS/STC/RC	7-6	3-5	Steve Spurrier	Papajohns.com
<u>2010</u>	South Carolina	Spurs/SS/STC/RC	9-5	5-3	Steve Spurrier	Chick-fil-A
2011	Virginia Tech	AHC/Running Backs	11-3	7-1	Frank Beamer	Sugar
<u>2012</u>	Virginia Tech	AHC/Running Backs	7-6	4-4	Frank Beamer	Russell Athletic
<u>2013</u>	Virginia Tech	AHC/Running Backs	8-5	5-3	Frank Beamer	Sun
2014	Virginia Tech	AHC/Running Backs	7-6	3-5	Frank Beamer	Military
<u>2015</u>	Virginia Tech	AHC/Running Backs	7-6	4-4	Frank Beamer	Independence
<u>2016</u>	Georgia	Tight Ends/STC	8-5	4-4	Kirby Smart	Liberty
2017	Georgia	Tight Ends/STC	13-2	7-1	Kirby Smart	Rose (CFP)/
						CFP Championship
<u>2018</u>	Oklahoma	AHC/TE/H-Backs	12-2	8-1	Lincoln Riley	Orange (CFP)
2019	Oklahoma	AHC/TE/H-Backs	12-2	8-1	Lincoln Riley	Peach (CFP)
<u>2020</u>	Oklahoma	AHC/TE/H-Backs	9-2	6-2	Lincoln Riley	Cotton
2021	South Carolina	Head Coach	3-3	0-3		



The Beamer File

Full Name: Shane Oakley Beamer
Born: March 31, 1977 in Charleston, S.C.
Hometown: Blacksburg, Va.
Wife: Emily
Children: Sutton, Olivia and Hunter
High School: Blacksburg (1995)
College: Virginia Tech (1999)
Tennessee (2003)

Virginia Tech	Player	47-13	29-6
Georgia Tech	Graduate Assistant	9-3	6-2
Tennessee	Graduate Assistant	29-10	18-6
Mississippi State	Assistant Coach	9-25	4-20
South Carolina	Assistant Coach	29-23	15-17
Virginia Tech	Assistant Coach	40-26	23-17
Georgia	Assistant Coach	21-7	11-5
Oklahoma	Assistant Coach	33-6	22-4
TOTAL	Player	47-13	29-6
TOTAL	Graduate Assistant	38-13	24-8
TOTAL	Assistant Coach	132-87	75-63
TOTAL	Head Coach	3-3	0-3
OVERALL		220-116	128-80

Beamer in Bowl Games

Year	School	Opponent	Bowl Game	Result
1995	Virginia Tech	Texas	Sugar	W, 28-10
<u>1996</u>	Virginia Tech	Nebraska	Orange	L, 21-41
1997	Virginia Tech	North Carolina	Gator	L, 3-42
<u>1998</u>	Virginia Tech	Alabama	Music City	W, 38-7
1999	Virginia Tech	Florida State	Sugar	L, 29-46
2000	Georgia Tech	LSU	Peach	L, 14-28
2001	Tennessee	Michigan	Citrus	W, 45-17
2002	Tennessee	Maryland	Peach	L, 3-30
2003	Tennessee	Clemson	Peach	L, 14-27 🧉
2008	South Carolina	lowa	Outback	L, 10-31
2009	South Carolina	UConn	Papajohns.com	L, 7-20
<u>2010</u>	South Carolina	Florida State	Chick-fil-A	L, 17-26
2011	Virginia Tech	Michigan	Sugar	L, 20-23
2012	Virginia Tech	Rutgers	Russell Athletic	W, 13-10
<u>2013</u>	Virginia Tech	UCLA	Sun	L, 12-42
2014	Virginia Tech	Cincinnati	Military	W, 33-17
<u>2015</u>	Virginia Tech	Tulsa	Independence	W, 55-52
2016	Georgia	TCU	Liberty	W, 31-23
2017	Georgia	Oklahoma	Rose (CFP)	W, 54-48
		Alabama	CFP Championship	L, 23-26
<u>2018</u>	Oklahoma	Alabama	Orange (CFP)	L, 34-45
<u>2019</u>	Oklahoma	LSU	Peach (CFP)	L, 28-63













MARCUS SATTERFIELD **Offensive Coordinator/ Quarterback Coach**

- First year at South Carolina. Most recently was on Matt Rhule's staff with the NFL Carolina Panthers.
- Has previous head coaching experience at Tennessee Tech.
- Worked with Coach Beamer when both were graduate assistants at Tennessee.

GREG ADKINS Offensive Line Coach

- First year at South Carolina. Most recently was the offensive line coach at Marshall.
- Has previous SEC coaching experience at Tennessee and Georgia
- Boasts NFL coaching experience with the Bufflao Bills.
- A 1990 graduate of Marshall where he played as an offensive lineman.

MONTARIO HARDESTY Running Backs Coach

- First year at South Carolina.
- Most recently was the wide receivers coach at Charlotte.
- Running back who played his collegiate ball at Tennessee, graduating in 2009.
- Was a second-round pick by the Cleveland Browns in the 2010 NFI Draft
- A native of New Bern, N.C.

ERIK KIMREY **Tight Ends Coach**

First year at South Carolina.

- Local product who has spent his entire life in Columbia.
- Highly successful high school coach who won 12 state title in 17 years at The Hammond School.
- Played quarterback in college at South Carolina.
- Best remembered for throwing "The Fade" to beat Mississippi St.

JUSTIN STEPP Wide Receivers Coach

- First vear at South Carolina. Most recently sered as the wide
- receivers coach at Arkansas. Was a finalist for the 2017
- FootballScoop Wide Receivers Coach of the Year award.
- Local product who was raised in the Columbia area and attended Pelion High School.
- Twin brother, Josh, is an assistant coach at Georgia State.











CLAYTON WHITE Defensive Coordinator/

ASSISTANT COACH CAPSULES

Inside Linebackers Coach

- First year at South Carolina. Most recently served as the defensive coordinator at Western Kentucky.
- A three-time nominee for the Broyles Award as the nation's top assistant coach.
- Played in the NFL for three seasons after graduating from NC State in 2001.

TORRIAN GRAY Defensive Backs Coach

- First year at South Carolina.
- Most recently worked as the cornerbacks coach at Florida.
- Boasts NFL coaching experience with Washington and Chicago.
- A 1990 graduate of Virginia Tech, he coached for the Hokies for 10 years (1006-15).
- Was a second-round draft pick of the Minnesota Vikings and played three seasons in the NFL.

JIMMY LINDSEY **Defensive Line Coach**

- First year at South Carolina. Most recently was on Lovie Smith's staff at Illinois.
- Worked on the Western Kentucky staff with Clayton White from 2017-19.
- Was born in Cheraw, S.C. and grew up in Morven, N.C.
- Has participated in the NFL's Minority Coaching Internship program with four teams.

MIKE PETERSON Outside Linebackers/ **Defensive Ends Coach**

- Sixth year at South Carolina.
- Is the lone holdover from Will Muschamp's staff.
- Logged 14 seasons in the NFL including stints with Indianapolis, Jacksonville and Atlanta.
- A member of the 1996 Florida National Championship team.
- Established the Mike Peterson Foundation in 2004.

PETE LEMBO Associate Head Coach/ **Special Teams Coordinator**

- First year at South Carolina.
 - Most recently spent two seasons at Memphis.
- Regarded as one of the top special teams coordinators in college football.
- Has head coaching experience at Ball State, Elon and Lehigh.
- Nominated for the Broyles Award in 2019

2021 SOUTH CAROLINA FOOTBALL GAME NOTES











2021 STATISTICS									
	SC	OPP	RUSHING	G Att (Gain Los	s Net	Avg	TD Lon	g Avg/G
SCORING	132	132	Kevin Harris	5 62	216 1		3.3	2 1	
Points Per Game	22.0	22.0	JuJu McDowell		201 1		4.6	0 2	
Points Off Turnovers	42	35	Zaquandre White			1 167	7.6	1 6	
FIRST DOWNS	104	113	MarShawn Lloyd		137 1		3.5	0 1	
Rushing	45	53	Josh Vann	6 3		0 62		0 3	
Passing	52	50	Luke Doty	4 29	94 6		0.9	0 2	
Penalty	7	10	Jaheim Bell	6 2		0 16	8.0	0 1	
RUSHING YARDAGE	761	953	Dakereon Joyner			2 10 0 4	1.7		6 1.7
Yards gained rushing	922	1087	Bradley Dunn Ahmarean Browr	12 161		0 4 0 0	2.0 0.0		2 4.0 0 0.0
Yards lost rushing	161	134	TEAM	6 3		0 0 4 -4	-1.3		0 -0.7
Rushing Attempts	215	215	Jason Brown	2 1	0 1		-10.0	-	0 -5.0
Average Per Rush	3.5	4.4	Zeb Noland	3 7	12 3		-3.4	0 1	
Average Per Game	126.8	158.8	Total	6215		1 761	3.5		3 126.8
TDs Rushing	3	9	Opponents	62151		4 953	4.4		5 158.8
PASSING YARDAGE	1254	1027		• • -				•	
Comp-Att-Int	103-173-3	103-164-9	PASSING	G Effi	c Cmp-At	t-Int P	ct Yds	TD Ln	g Avg/G
Average Per Pass	7.2	6.3	Luke Doty	4 119.3	-				• •
Average Per Catch	12.2	10.0	Zeb Noland	3 161.0	4 27-47	-1 57	.4 407	756	1 135.7
Average Per Game	209.0	171.2	Jason Brown	2 129.6	7 4-6-0	0 66	.7 45	5 0 1	8 22.5
TDs Passing	205.0	7	Colten Gauthier	1 259.6	0 1-1-(0 100	.0 19	0 1	9 19.0
TOTAL OFFENSE	2015	1980	Kai Kroeger	6 799.6	0 1-1-0	0 100	.0 44	1 4	4 7.3
Total Plays	388	379	Jordan Burch	6-200.0			.0 0	0 0	0.0
Average Per Play	5.2	5.2	Josh Vann	6 150.4				-	6 1.0
Average Per Game	335.8	330.0	Total		2 103-17				
KICK RETURNS: #-Yards	10-254	8-166	Opponents	6118.5	2 103-16	4-9 62	.8 1027	77	5 171.2
PUNT RETURNS: #-Yards	7-36	5-39	DECENTING		V.I.	A	тр		A
INT RETURNS: #-Yards	9-237	3-9		G No.	Yds	Avg	TD	Long	Avg/G
KICK RETURN AVERAGE	25.4	20.8	Josh Vann	6 19 6 15	355 122	18.7 8.1	2 1	61 24	59.2 20.3
PUNT RETURN AVERAGE	5.1	7.8	Dakereon Joyner Jalen Brooks	6 14	122	0.1 12.9	1	24 36	20.5 30.2
INT RETURN AVERAGE	26.3	3.0	Jaheim Bell	6 10	145	14.5	1	48	24.2
FUMBLES-LOST	12-8	8-5	Nick Muse	6 10	102	10.2	1	25	17.0
PENALTIES-Yards	44-359	23-192	Kevin Harris	5 9	82	9.1	0	30	16.4
Average Per Game	59.8	32.0	JuJu McDowell	6 7	41	5.9	0	13	6.8
PUNTS-Yards	27-1138	33-1347	Ahmarean Browr	n6 5	26	5.2	0	8	4.3
Average Per Punt	42.1	40.8	Zaquandre White	e6 4	39	9.8	1	12	6.5
Net punt average	40.0	37.9	EJ Jenkins	5 3	41	13.7	1	16	8.2
KICKOFFS-Yards	30-1765	25-1553	Rico Powers	2 2	12	6.0	0	10	6.0
Average Per Kick	58.8	62.1	Payton Mangrum		44	44.0	1	44	7.3
Net kick average	40.0	38.0	Trey Adkins	4 1	19	19.0	0	19	4.8
TIME OF POSSESSION/Game		28:56	MarShawn Lloyd		19	19.0	0	19	3.2
3RD-DOWN Conversions	31/83	37/81	OrTre Smith	5 1	15	15.0	0	15	3.0
3rd-Down Pct	37%	46%	Traevon Kenion Total	6 1 6 103	11 1254	11.0 12.2	0 9	11 61	1.8 209.0
4TH-DOWN Conversions	7/14	2/2		6 103	1254	12.2	9 7	75	209.0 171.2
4th-Down Pct	50%	100%		0 105	1027	10.0	'	75	1/1.2
SACKS BY-Yards	16-100	16-99	PUNT RETURNS	No.	Yds	Avg	TD	Long	
MISC YARDS	0 101	0	Josh Vann	3	14	4.7	0	7	
TOUCHDOWNS SCORED	15	0 16	Ahmarean Brown		4	2.0	0	0	
FIELD GOALS-ATTEMPTS	9-9	6-7	Debo Williams	1	3	3.0	0	0	
ON-SIDE KICKS	9-9 0-0	0-0	Jahmar Brown	1	15	15.0	0	0	
	(15-17) 88%	(13-14) 93%	Total	7	36	5.1	0	7	
RED-ZONE TOUCHDOWNS	(9-17) 53%	(8-14) 57%	Opponents	5	39	7.8	0	19	
		(16-16) 100%							
ATTENDANCE	203113	222999	INTERCEPTIONS		Yds	Avg	TD	Long	
Games/Avg Per Game	3/67704	3/74333	Jaylan Foster	4	39	9.8	0	35	
Games/Avgi el Game	5/07/04		Damani Staley	2	62	31.0	1	63	
SCORE BY QUARTERS 1st	2nd 3rd 4	th OT Total	Jordan Burch	1	61	61.0	1	61	
South Carolina 24		59 - 132	David Spaulding	1 1	74	74.0	1	74 1	
Opponents 56		13 - 132	Darius Rush Total	1 9	1 237	1.0 26.3	0 3	1 74	
500000000000000000000000000000000000000	JJ 24]	1.5 1.72	Opponents	9	257	20.5	5	74 9	

Opponents.....

3.0

2021 STATISTICS

Ĵ																	
KICK RETURNS	No.	Yds	Avg	TD	L	ong			TOTAL OFFENSE	G	Play	ys F	Rush	Pass	Тс	otal	Avg/G
JuJu McDowell	6	191	31.8	0		63			Luke Doty	4	14	15	26	733	-	759	189.8
Dakereon Joyner	2	48	24.0	0		28			Zeb Noland	3	5	54	-24	407	-	383	127.7
Jalen Brooks	1	12	12.0	0		12			Kevin Harris	5	E	52	202	0		202	40.4
Josh Vann	1		3.0	0		3			JuJu McDowell	6		11	187	0		187	31.2
Total	10	254	25.4	Ő		63			Zaquandre White	6		22	167	0		167	27.8
Opponents	8	166	20.8	0		28			MarShawn Lloyd	6		56	125	0		125	20.8
opponentismi	Ū	100	2010	Ū		20			Josh Vann	6	-	4	62	6		68	11.3
FUMBLE RETURNS	No.	Yds	Avg	TD		ong			Kai Kroeger	6		1	02	44		44	7.3
O'Donnell Fortune	1	8	8.0	0		8			Jason Brown	2		7	-10	45		35	17.5
Damani Staley	1	13	13.0	0		8			Colten Gauthier	1		1	01-	19		19	19.0
	0	15 57		0													
Jahmar Brown			0.0			56			Jaheim Bell	6		2	16 10	0		16 10	2.7
Total	2	78	39.0	0		56			Dakereon Joyner	6		6	10	0		10	1.7
Opponents	2	17	8.5	0		16			Bradley Dunn	1		2	4	0		4	4.0
									TEAM	6		3	-4	0		-4	-0.7
			PATs						Total	6	38		761	1254		015	335.8
SCORING TD	FGs		Rush F					oints	Opponents	6	37	'9	953	1027	19	980	330.0
Parker White 0	9-9	11-11	0-0		0-0	0	0	38									
Kevin Harris 2	0-0	0-0	0-0		0-0	0	0	12	ALL PURPOSE	G	Rush	Rec	PR	KOR	IR		Avg/G
Josh Vann 2	0-0	0-0	0-0	0	0-0	0	0	12	Josh Vann	6	62	355	14	3	0	434	72.3
Zaquandre White 2	0-0	0-0	0-0	0	0-0	0	0	12	JuJu McDowell	6	187	41	0	191	0	419	69.8
Nick Muse 1	0-0	0-0	1-1	0	0-0	0	0	8	Kevin Harris	5	202	82	0	0	0	284	56.8
Jalen Brooks 1	0-0	0-0	0-0	0	0-0	0	0	6	Zaquandre White	6	167	39	0	0	0	206	34.3
EJ Jenkins 1	0-0	0-0	0-0	0	0-0	0	0	6	Jalen Brooks	6	0	181	0	12	0	193	32.2
Jaheim Bell 1	0-0	0-0	0-0	0	0-0	0	0	6	Dakereon Joyner	6	10	122	0	48	0	180	30.0
David Spaulding 1	0-0	0-0	0-0	0	0-0	0	0	6	Jaheim Bell	6	16	145	0	0	0	161	26.8
Jordan Burch 1	0-0	0-0	0-0	0	0-0	0	0	6	MarShawn Lloyd	6	125	19	0	0	0	144	24.0
Damani Staley 1	0-0	0-0	0-0	0	0-0	0	0	6	Nick Muse	6	0	102	0	0	0	102	17.0
, Dakereon Joyner 1	0-0	0-0	0-0	0	0-0	0	0	6	David Spaulding	6	0	0	0	0	74	74	12.3
Payton Mangrum 1	0-0	0-0	0-0	0	0-0	0	0	6	Damani Staley	6	0	0	0	0	62	62	10.3
, Mitch Jeter 0	0-0	2-2	0-0	0	0-0	0	0	2	Jordan Burch	6	0	0	0	0	61	61	10.2
Luke Doty 0	0-0	0-0	0-0	0	0-1	0	0	0	Payton Mangrum	6	0	44	0	0	0	44	7.3
Total 15		13-13	1-1		0-1	0	0	132	EJ Jenkins	5	0	41	0	0	0	41	8.2
Opponents 16		16-16	0-0		0-0	0	1	132	Jaylan Foster	6	0	0	0	0	39	39	6.5
	• •	10 10		Ũ	•••	Ũ	-	101	Ahmarean Brown	6	0	26	4	0	0	30	5.0
									Luke Doty	4	26	0	0	0	0	26	6.5
FIELD GOALS M-A	Det	01-19	20-203	0_30	10-10	50+	١σ	BIL	Trey Adkins	4	0	19	0	0	0	19	4.8
		0-0		5-5		1-1	-		Jahmar Brown	5	0	0	15	0	0	15	3.0
Tarker writte 3-3	100.0	0-0	2-2	<u>J</u> -J	1-1	1-1	54	0	OrTre Smith	5	0	15	0	0	0	15	3.0
FG SEQUENCE	5	outh Car	rolina		Орро	nonte			Rico Powers	2	0	12	0	0	0	12	6.0
Eastern Illinois	50	(36)			Ομμο	nents	•		Traevon Kenion	6	0	11	0	0	0	11	1.8
East Carolina		(39),(3			44,((26)			Bradley Dunn	1	4	0	0	0	0	4	4.0
Georgia		(37),(2			(3	. ,			Debo Williams	6	4	0	3	0	0	4	4.0 0.5
-		(57),(2		((3 (43),(2		'n		Darius Rush	6	0	0	0	0	1	1	0.2
Kentucky	((4J),(Z	1),(27)		TEAM	6	-4	0	0	0	0	-4	-0.7
Troy	(23),(48)	,(57)		- (ว	- _\			Jason Brown	2	-4 -10	0	0	0	0	-4 -10	
Tennessee		- • • • • • • • • • •			(2				Zeb Noland		-10	0	0			-10	-5.0
Numbers in (parentl	neses) Indicat	епеіа	goai	was m	iade.				3		-	-	0	0		-8.0
			-						Total	6		1254	36				423.7
PUNTING No.	Yds	-	ong T		€ I2				Opponents	6	955	1027	39	166	9	2194	365.7
0	1138	42.1				9	7	0									
	1138	42.1				9	7	0									
Opponents 33	1347	40.8	60	31	.5 1	2	9	3									
KICKOFFS No.	Yds	Avg	ТВ		Retn	Ne	et Y	/dLn									
	1466	58.6	14	0													
Alex Herrera 5	299	59.8	2	0													
	1765	58.8	16	0		40.		25									
Opponents 25	1553	62.1	14	0	254	38.	0	27									

2021 DEFENSIVE STATISTICS

2(021 DEFENSIV	E S	TATIS	STICS										
				Tackles-			-Sacks-	Pas	s Def		Fumb	les	Blkd	
No	. PLAYER	GP	Solo	Ast	Total	TFL/Yds		Int-Yds		QBH	Rcv-Yds			Saf
12	Jaylan Foster	6	35	17	52	3.0-13	2.0-12	4-39		1		2		
19	Brad Johnson	6	21	17	38	3.5-19	2.0-16				1-0			
30	Damani Staley	6	17	14	31	1.0-1		2-62			1-13			
10	R.J. Roderick	5	13	11	24							2		
1	Kingsley Enagbare	6	15	8	23	4.0-23	3.5-22		2	5	1-0			
99	Jabari Ellis	6	12	11	23	3.0-10	0.5-4			1				
9	Cam Smith	5	12	3	15	1.0-2			5					
6	Zacch Pickens	6	7	7	14	3.5-13	2.5-12		1		1-0			
29	David Spaulding	6	6	6	12	1.0-5		1-74	2			1		
21	Carlins Platel	5	8	4	12	2.5-7	1.0-6					2		
94	M.J. Webb	6	8	3	11			-				_	-	
15	Aaron Sterling	6	6	5	11	2.5-19	2.5-19			1	·		-	·
8	Jahmar Brown	5	7	3	10	1.0-2	1.0-2		1	-	0-57		. 1	<u> </u>
28	Darius Rush	6	8	2	10	1.0 2	1.0 2	1-1	1		0.57	•	1	
20	Marcellas Dial	6	6	3	9	•	•	11	1		•	•	•	
3	Jordan Burch	6	5	3	8	•	•	1-61	1		•	•	•	
4	Jaylin Dickerson	6	8		8	1.0-7	•	1-01		•	•	•	•	
4	Jordan Strachan	6	6	2	8	1.0-7	1.0-7	•	2	1	·	•	-	·
, 44	Sherrod Greene	3	4	2	8 7	1.0-7	1.0-7		Z	1	·	•	-	·
		6		1		1.0-1						•		·
<u>95</u>	Alex Huntley	6	5	2	6 6	•	•	•	•	. 1	•	•	•	<u> </u>
32	Mohamed Kaba			2		•	•	•	•	1	·	•	-	
18	Dominick Hill	6	2		5	•	•	•	•	•	·	•	•	
91	Tonka Hemingway	6	3	1	4	•	•			•	•	•	-	
9	Nick Muse	6	2	•	2	•	•			•	•	•		·
41	Darryle Ware	5	2	•	2	•	·	•	1	•	·		•	
42	Rosendo Louis Jr.	5		1	1									
25	O'Donnell Fortune	5	1		1		•				1-8			
7	Ahmarean Brown	6	1	•	1	•	•	•	•	•	•	•	-	·
71	Eric Douglas	6		1	1								-	
20	Kevin Harris	5	1		1								-	
52	,	4		1	1									
48	Sean McGonigal	1	1	<u> </u>	1						•			
45	Spencer Eason-Riddle	6	•	1	1									
11	Zaquandre White	6	1		1			•	•	•				
0	Debo Williams	6	1		1								2	
ΤM	TEAM	6	1		1	1.0-1						1		
20	Tyrese Ross	3	1		1						•			
34	Matthew Bailey	6	1		1			•	•					
13	Gilber Edmond	3	1		1			•	•					
97	Devontae Davis	4	1		1									
92	Tyreek Johnson	1		1	1									
	T.J. Sanders	1								1				
	Total	6	233	134	367	30-130	16-100	9-237	17	11	5-78	8	3	
	Opponents	6	236	134	370	42-158	16-99	3-9	19	9	8-17	7	-	1
		0			5,5	.2 150	20.00	55	10	5	J 1/	,	•	-

E									2021 DEFENSIVE STATISTICS						
TOTAL TACKLES	UA-A	тот	EIU	ECU	UGA	KENT	TROY	TENN	VANDY	TAMU	FLA	MIZZ	AUB	CU	
Jaylan Foster	35-17	52	2-0	3-4	4-3	4-8	11-0	11-2							
Brad Johnson	21-17	38	2-1	3-6	1-0	6-5	5-2	4-3							
Damani Staley	17-14	31	3-1	2-2	4-3	5-4	2-2	1-2							
R.J. Roderick	13-11	24	DNP	0-1	4-4	7-3	1-0	1-3							
Jabari Ellis	12-11	23	-	1-4	2-3	2-2	5-1	2-1							
Kingsley Enagbare	15-8	23	1-0	2-0	2-3	3-3	3-1	4-1							
Cam Smith	12-3	15	4-0	4-2	2-0	0-1	2-0	DNP							
Zacch Pickens	7-7	14	0-2	1-2	0-1	0-1	2-1	4-0							
David Spaulding	6-6	12	1-0	0-2	1-0	1-2	3-2	-							
Carlins Platel	8-4	12	-	2-1	1-1	3-1	DNP	2-1							
M.J. Webb	8-3	11	1-1	1-0	-	-	3-1	3-1							
Aaron Sterling	6-5	11	1-2	1-2	-	3-1	-	1-0							
Darius Rush	8-2	10	0-1	1-0	2-0	1-1	2-0	2-0							
Jahmar Brown	7-3	10	2-0	DNP	-	-	2-1	3-2							
Marcellas Dial	6-3	9	-	1-0	1-1	-	1-1	3-1							
Jaylin Dickerson	8-0	8	2-0	4-0	2-0	-	-	-							
Jordan Strachan	6-2	8	1-0	1-1	2-0	-	0-1	2-0							
Jordan Burch	5-3	8	1-0	-	0-2	1-0	1-0	2-1							
Sherrod Greene	4-3	7	2-0	2-3	-	DNP	DNP	DNP							
Mohamed Kaba	4-2	6	1-0	-	2-1	-	1-1	-							
Alex Huntley	5-1	6	1-0	2-0	0-1	-	-	2-0							
Dominick Hill	2-3	5	0-1	-	2-0	-	-	0-2							
Tonka Hemingway	3-1	4	-	1-0	0-1	1-0	-	1-0							
Darryle Ware	2-0	2	-	DNP	1-0	-	1-0	-							
Nick Muse	2-0	2	-	-	1-0	-	-	1-0							
Tyrese Ross	1-0	1	1-0	-	-	DNP	DNP	DNP							
Rosendo Louis Jr.	0-1	1	0-1	DNP	-	-	-	-							
Spencer Eason-Riddle	0-1	1	0-1	-	-	-	-	-							
Sean McGonigal	1-0	1	1-0	DNP	DNP	DNP	DNP	DNP							
Jaylen Nichols	0-1	1	-	0-1	-	-	DNP	DNP							
Eric Douglas	0-1	1	-	0-1	-	-	-	-							
Matthew Bailey	1-0	1	-	-	1-0	-	-	-							
Tyreek Johnson	0-1	1	0-1	DNP	DNP	DNP	DNP	DNP							
Debo Williams	1-0	1	1-0	-	-	-	-	-							
Devontae Davis	1-0	1	-	-	1-0	DNP	DNP	-							
TEAM	1-0	1	-	1-0	-	-	-	-							
Kevin Harris	1-0	1	DNP	-	1-0	-	-	-							
Gilber Edmond	1-0	1	DNP	-	-	DNP	DNP	1-0							
Ahmarean Brown	1-0	1	-	-	-	-	-	1-0							
O'Donnell Fortune	1-0	1	DNP	-	-	-	1-0	-							
Zaquandre White	1-0	1	-	-	-	-	-	1-0							

2021 STATISTICS/STARTERS

2021 STATISTICS/STARTERS													
Team	Score	1st Downs	Rushing No-Yds-TD	Passing C-A-I-Yds-TD	Total Offense Play-Yds-TD	Punts No-Avg		Penalties No-Yds	KO Ret. No-Yds		Int. Ret. No-Yds	3rd Dns	Time of Poss
E. Illinois	0	9	22-31-0	13-22-2-78-0	44-109-0	8-32.6	0-0	5-45	1-21	0-0	0-0	0-9	25:20
S. Carolina	46	22	47-254-1	18-27-0-185-4	74-439-5	2-42.0	1-1	8-61	1-3	2-9	2-66	7-14	34:40
S. Carolina	20	15	39-99-0	13-24-1-225-1	63-324-1	8-40.8	3-2	7-55	3-111	0-0	2-63	2-12	31:01
E. Carolina	17	12	38-116-1	12-25-2-152-1	63-268-2	9-46.7	1-0	3-20	1-21	2-6	1-0	2-16	28:59
S. Carolina	13	13	34-96-0	14-29-1-214-1	63-310-1	5-41.8	1-1	9-70	1-12	0-0	2-35	8-17	31:57
Georgia	40	26	31-184-2	24-35-2-307-3	66-491-5	3-51.7	1-1	7-52	2-44	1-0	1-9	9-12	28:03
Kentucky	16	22	44-230-1	15-22-1-102-0	66-332-1	3-40.7	4-2	4-29	0-0	0-0	0-0	6-12	35:36
S. Carolina	10	12	26-58-0	17-25-0-158-1	51-216-1	5-42.8	0-0	5-45	1-19	1-7	1-(-1)	3-12	24:24
Troy	14	21	31-145-2	22-38-2-163-0	69-308-2	5-33.8	2-2	2-16	3-62	0-0	0-0	8-15	29:32
S. Carolina	23	19	28-101-0	20-34-0-255-1	62-356-1	2-38.5	5-3	10-93	1-28	4-20	2-73	4-13	30:28
S. Carolina	20	22	41-153-2	21-34-1-217-1	75-370-3	5-45.6	2-1	5-35	3-81	0-0	0-0	7-16	33:55
Tennessee	45	24	49-247-3	17-23-0-225-3	72-472-6	5-44.0	0-0	2-30	1-18	2-33	1-0	12-17	26:05
Vanderbilt													
S. Carolina													
S. Carolina													
Texas A&M													
Florida													
S. Carolina													
S. Carolina													
Missouri													
Auburn													
S. Carolina													

Clemson

S. Carolina

2021 South Carolina Game-by-Game Starters

	Offense													
POS.	EIU	ECU	UGA	KENT	TROY	TENN	VANDY	TAMU	FLA	MIZZ	AUB	CLEM		
WR	Brooks	Brooks	Brooks	Brooks	Brooks	Brooks								
WR	Vann	Vann	Vann	Vann	Vann	Vann								
WR	-	Joyner	Joyner	-	Joyner	-								
TE	Bell	-	-	Bell	-	-								
TE	Muse	Muse	Muse	Muse	Muse	Muse								
LT	Turnetine	Turnetine	Moore	Moore	Moore	Turnetine								
LG	Nichols	Nichols	Nichols	Nichols	Lee	Lee								
с	Douglas	Douglas	Douglas	Douglas	Douglas	Douglas								
RG	Gwyn	Gwyn	Gwyn	Gwyn	Gwyn	Gwyn								
RT	Wonnum	Wonnum	Wonnum	Wonnum	Wonnum	Wonnum								
QB	Noland	Noland	Noland	Doty	Doty	Doty								
RB	Z. White	Z. White	Harris	Harris	Harris	Harris								
RB	-	-	-	-	-	McDowell								
						Defen	se							
POS.	EIU	ECU	UGA	KENT	TROY	TENN	VANDY	TAMU	FLA	MIZZ	AUB	CLEM		
DE	Sterling	Sterling	Sterling	Sterling	Sterling	Sterling								
DT	Ellis	Ellis	Ellis	Ellis	Ellis	Ellis								
DT	Pickens	Pickens	Pickens	Pickens	Pickens	Pickens								
DE	Enagbare	Enagbare	Enagbare	Enagbare	Enagbare	Enagbare								
LB	Johnson	Johnson	Johnson	Johnson	Johnson	Johnson								
LB	Greene	Greene	Greene	Staley	Staley	Staley								
LB	-	-	Staley	-	-	-								
NIK	Spaulding	Spaulding	-	Spaulding	Spaulding	Spaulding								
CB	Dial	Dial	C. Smith	C. Smith	C. Smith	Dial								
S	Dickerson	Roderick	Roderick	Roderick	Roderick	Jah. Brown								
S	Foster	Foster	Foster	Foster	Foster	Foster								
CB	Rush	Rush	Rush	Rush	Rush	Rush								
			2024	South	Caroli	ina Ca	mah	Cam	a Cant	ainc				
				L South										
	EIU	ECU	UGA	KENT	TROY	TENN	VANDY	TAMU	FLA	MIZZ	AUB	CLEM		
	Foster	Dickerson	Enagbare	Foster	Douglas	Foster								
	Gwyn	Douglas	Sterling	Gwyn	Ellis	Gwyn								
	Muse	Greene	Vann	D. Staley	Muse	Johnson								

2021 SOUTH CAROLINA FOOTBALL GAME NOTES

Joyner

Pickens

Sterling

Joyner

Wonnum P. White

INDIVIDUAL GAME STATISTICS

	Individual Rushing (Att-Yds/TD)														
PLAYER	TOTAL	EIU	ECU	UGA	KENT	TROY	UT	VANDY	A&M	FLA	MIZZOU	AUB	CLEM		
Kevin Harris	62-202/2	DNP	7-23/0	16-31/0	12-38/0	11-49/0	16-61/2								
JuJu McDowell	41-187/0	12-42/0	11-71/0	-	5-13/0	5-20/0	8-41/0								
Zaquandre White	22-167/1	12-128/1	5-8/0	5-31/0	-	-	-								
MarShawn Lloyd	36-125/0	14-55/0	7-21/0	5-19/0	1-3/0	3-3/0	6-24/0								
Josh Vann	3-62/0	-	1-10/0	-	-	2-52/0	-								
Luke Doty	29-26/0	DNP	DNP	6-15/0	8-4/0	622/0	9-29/0								
Jaheim Bell	2-16/0	2-16/0	-	-	-	-	-								
Dakereon Joyner	6-10/0	3-9/0	2-2/0	-	-	-	11/0								
Bradley Dunn	2-4/0	2-4/0	DNP	DNP	DNP	DNP	DNP								
Ahmarean Brown	1-0/0	-	1-0/0	-	-	-	-								
TEAM	34/0	-	12/0	-	-	11/0	11/0								
Jason Brown	110/0	110/0	DNP	-	DNP	DNP	DNP								
Zeb Noland	724/0	1-10/0	434/0	2-0/0	DNP	DNP	DNP								

Individual Passing (Cmp-Att-Int-Yds-TD)

	BROWN	BURCH	DOTY	GAUTHIER	KROEGER	NOLAND	VANN
EIU	4-5-0-45-0	-	DNP	1-1-0-19-0	-	13-21-0-121-4	-
ECU	DNP	-	DNP	DNP	-	13-24-1-225-1	-
UGA	0-1-0-0-0	-	13-26-1-153-1	DNP	-	1-2-0-61-0	-
KENT	DNP	-	17-25-0-158-1	DNP	-	DNP	-
TROY	DNP	-	20-34-0-255-1	DNP	-	DNP	-
TENN	DNP	0-1-1-0-0	19-31-0-167-0	DNP	1-1-0-44-1	DNP	1-1-0-6-0
VANDY							
TAMU							

FLA

MIZZ AUB

CLEM

	Individual Receiving (Rec-Yds/TD)												
PLAYER	TOTAL	EIU	ECU	UGA	KENT	TROY	UT	VANDY	A&M	FLA	MIZZOU	AUB	CLEM
Josh Vann	19-355/2	2-27/1	5-127/0	3-128/1	3-16/0	3-45/0	3-12/0						
Jalen Brooks	14-181/1	1-18/0	-	3-54/0	4-63/1	3-20/0	3-26/0						
Jaheim Bell	10-145/1	2-11/1	1-48/0	1-2/0	-	2-41/0	4-43/0						
Dakereon Joyner	15-122/1	1-3/0	5-38/1	4-17/0	-	1-24/0	4-40/0						
Nick Muse	10-102/1	2-15/1	1-6/0	2-5/0	1-25/0	2-27/0	2-24/0						
Kevin Harris	9-82/0	DNP	-	1-8/0	4-13/0	2-49/0	2-12/0						
Payton Mangrum	1-44/1	-	-	-	-	-	1-44/1						
JuJu McDowell	7-41/0	1-4/0	-	-	2-16/0	3-16/0	1-5/0						
EJ Jenkins	3-41/1	-	DNP	-	1-13/0	2-28/1	-						
Zaquandre White	4-39/1	4-39/1	-	-	-	-	-						
Ahmarean Brown	5-26/0	2-15/0	1-6/0	-	-	2-5/0	-						
MarShawn Lloyd	1-19/0	1-19/0	-	-	-	-	-						
Trey Adkins	1-19/0	1-19/0	DNP	-	DNP	-	-						
OrTre Smith	1-15/0	1-15/0	-	-	-	-	DNP						
Rico Powers	2-12/0	DNP	DNP	-	2-12/0	DNP	DNP						
Traevon Kenion	1-11/0	-	-	-	-	-	1-11/0						

Game-by-Game Leaders

Opponent	Rushing	Passing	Receiving (No.)	Receiving (Yds.)	Tackles
EIU	Z. White 12-129/1	Noland 13-21-0-121-4	Z. White 4-39-1	Z. White 4-39-1	C. Smith 4-0-4/Staley 3-1-4
ECU	McDowell 11-71/0	Noland 13-24-1-225-1	Vann 5-127-0/Joyner 5-38-1	Vann 5-127-0	B. Johnson 3-6-9
UGA	Harris 16-31/0	Doty 13-26-1-153-1	Joyner 4-21-0	Vann 3-128-1	Roderick 4-4-8
KENT	Harris 12-38/0	Doty 17-25-0-158-1	Brooks 4-63-1/Harris 4-13-0	Brooks 4-63-1	Foster 4-8-12
TROY	Vann 2-52/0	Doty 20-34-0-255-1	Three with 3	Vann 3-45-0	Foster 11-0-11
TENN	Harris 16-61/2	Doty 19-31-1-167-0	Bell 4-43-0/Joyner 4-40-0	Mangrum 1-44-1	Foster 11-2-13
VANDY					
TAMU					
FLA					
MIZZ					
AUB					
CLEM					

2021 SCORING DRIVES

~ .		~	•
Sout	h	(aro	lina
2040		Culto	

Eastern Illinois	Qtr	Plays	Yards	TOP	Result
Muse 4-yard pass from Noland	1	7	27	3:33	TD
Bell 3-yard pass from Noland	1	10	43	5:04	TD
Vann 12-yard pass from Noland	2	7	38	4:00	TD
Z. White 10-yard pass from Noland	2	6	52	0:59	TD
P. White 36-yard field goal	3	14	66	6:12	FG
Z. White 63-yard run	4	4	86	1:51	TD
Z. White 05-yald full	4	4	80	1.51	ID
East Carolina	Qtr	Plays	Yards	ТОР	Result
Joyner 13-yard pass from Noland	3	5	69	1:38	TD
P. White 39-yard field goal	4	5	12	1:50	FG
P. White 36-yard field goal	4	10	54	4:54	FG
Georgia	Qtr	Plays	Yards	TOP	Result
P. White 37-yard field goal	1	7	56	3:30	FG
P. White 27-yard field goal	1	4	3	1:39	FG
Vann 36-yard pass from Doty	4	5	46	2:01	TD
Kentucky	Qtr	Plays	Yards	тор	Result
Brooks 5-yard pass from Doty	3	10	75	4:08	TD
P. White 54-yard field goal	4	5	39	1:55	FG
, 6					
Troy	Qtr	Plays	Yards	TOP	Result
P. White 23-yard field goal	1	15	70	6:08	FG
Jenkins 16-yard pass from Doty	2	10	77	4:07	TD
P. White 48-yard field goal	3	4	-7	1:35	FG
P. White 37-yard field goal	4	12	53	5:57	FG
, 0					
Tennessee	Qtr	Plays	Yards	TOP	Result
Harris 6-yard run	2	7	75	3:36	TD
Mangrum 44-yard pass from Kroeger	3	7	59	3:18	TD
Harris 1-yard run	4	15	80	7:03	TD

Opponents												
Eastern Illinois None	Qtr	Plays	Yards	тор	Result							
East Carolina	Qtr	Plays	Yards	TOP	Result							
Hatfield 75-yard pass from Snead	1	1	75	0:11	TD							
Ahlers 3-yard rush	2	2	13	0:45	TD							
Daffer 26-yard field goal	4	14	67	7:00	FG							
Georgia Cook 23-yard run Burton 43-yard pass from Daniels Mitchell 38-yard pass from Daniels Podlesny 36-yard field goal White 5-yard run Cook 4-yard pass from Daniels	Qtr 1 2 2 3 3	Plays 6 11 5 2 8	Yards 75 90 39 20 53	TOP 2:39 1:51 4:36 0:18 0:16 3:04	Result TD TD TD FG TD TD							
Kentucky	Qtr	Plays	Yards	TOP	Result							
Smoke 15-yard run	1	12	75	6:33	TD							
Ruffolo 43-yard field goal	2	10	57	4:39	FG							
Ruffolo 21-yard field goal	3	13	67	7:09	FG							
Ruffolo 27-yard field goal	4	9	51	5:17	FG							
Troy	Qtr	Plays	Yards	TOP	Result							
Smith 35-yard run	2	8	67	3:36	TD							
Woods 1-yard run	3	8	75	3:29	TD							
Tennessee	Qtr 1 1 1 1 2 2 4	Plays	Yards	TOP	Result							
Hyatt 3-yard pass from Hooker		14	66	4:29	TD							
Payton 39-yard pass from Hooker		3	57	0:35	TD							
Hooker 11-yard run		5	80	1:18	TD							
Jones Jr. 21-yard pass from Hooker		3	24	0:33	TD							
Evans 45-yard run		5	76	1:43	TD							
McGrath 25-yard field goal		11	64	1:58	FG							
Whitehead 2-yard run		6	41	3:06	TD							

EXPLOSIVES/DRIVE SUMMARY

Running Plays (12+ Yards)

No.	Yds	Rusher	Opponent	Qtr	Play Result	Drive Result
1.	15	Lloyd	E. Illinois	1	First Down	TD
2.	15	Z. White	E. Illinois	2	First Down	TD
3.	15	Lloyd	E. Illinois	3	First Down	FG
4.	63	Z. White	E. Illinois	4	TD	TD
5.	16	McDowell	East Carolina	3	First Down	Punt
6.	15	McDowell	East Carolina	4	First Down	FG
7.	16	McDowell	East Carolina	4	First Down	FG
8.	16	Z. White	Georgia	4	First Down	Downs
9.	34	Vann	Troy	3	First Down	Punt
10.	18	Vann	Troy	4	First Down	Fumble
11.	22	McDowell	Tennessee	1	First Down	INT
12.	13	Harris	Tennessee	2	First Down	Punt
13.	23	Doty	Tennessee	3	First Down	TD

INT/Fumble Returns (20+ yards)

No.	Yds	Returner	Opponent	Qtr	Play	Drive Result
1.	61	Burch	E. Illinois	4	INT	TD
2.	63	Staley	East Carolina	2	INT	TD
3.	35	Foster	Georgia	2	INT	FG
4.	74	Spaulding	Troy	2	INT	TD
5.	56	Brown	Troy	4	Fumble	Fumble

Special Teams/Defensive Scores

No.	Yds	Player	Opponent	Qtr	Play
1.	61	Burch	E. Illinois	4	INT Return
2.	63	Staley	East Carolina	2	INT Return
3.	74	Spaulding	Troy	2	INT Return
4.	44	Mangrum	Tennessee	3	Fake Punt

Kick Returns (30+ yards)

No.	Yds	Returner	Opponent	Qtr	Drive Result
1.	63	McDowell	East Carolina	4	FG
2.	39	McDowell	Tennessee	4	Downs
		_			

Punt Returns (20+ yards)

No. Yds Returner

Opponent

Passing Plays (18+ Yards)

No.	Yds	Connection	Opponent	Qtr	Play Result	Drive Result
1.	19	Noland-Lloyd	E. Illinios	3	First Down	FG
2.	18	Brown-Brooks	E. Illinois	3	First Down	Fumble
3.	19	Gauthier-Adkins	E. Illinois	4	First Down	Half
4.	26	Noland-Vann	East Carolina	1	First Down	Int
5.	48	Noland-Bell	East Carolina	1	First Down	Fumble
6.	26	Noland-Vann	East Carolina	1	Fumble	Fumble
7.	24	Noland-Vann	East Carolina	3	First Down	Punt
8.	45	Noland-Vann	East Carolina	3	First Down	TD
9.	61	Noland-Vann	Georgia	1	First Down	FG
10.	31	Doty-Vann	Georgia	2	First Down	Punt
11.	36	Doty-Vann	Georgia	4	TD	TD
12.	36	Doty-Brooks	Georgia	4	First Down	Downs
13.	19	Doty-Harris	Kentucky	2	First Down	Punt
14.	25	Doty-Muse	Kentucky	3	First Down	TD
15.	30	Doty-Brooks	Kentucky	4	First Down	FG
16.	24	Doty-Joyner	Troy	1	First Down	FG
17.	26	Doty-Bell	Troy	1	First Down	Downs
18.	30	Doty-Harris	Troy	2	First Down	Punt
19.	28	Doty-Vann	Troy	2	First Down	TD
20.	19	Doty-Harris	Troy	4	First Down	Fumble
21.	24	Doty-Joyner	Tennessee	2	First Down	TD
22.	44	Kroeger-Mangrum	Tennessee	3	TD	TD
23.	24	Doty-Bell	Tennessee	4	First Down	Downs

2021 Drive Chart Summary

South	Carolina											Орроі	nents	
Opp.	Drives	TD	FG	MissFG	Punt	Downs	Fum	INT	SAF	Half	3-Out	Opp.	Drives	TD
EIU	10	5	1	0	2	0	1	0	0	1	1	EIU	11	0
ECU	15	1	2	0	8	0	2	1	0	1	4	ECU	15	2
UGA	12	1	2	0	5	1	1	1	1	0	3	UGA	13	5
KENT	10	1	1	0	5	3	0	0	0	0	4	KENT	11	1
TROY	8	1	3	0	2	1	1	0	0	0	0	TROY	12	2
TENN	12	3	0	0	5	2	1	1	0	0	3	TENN	13	6
VANDY	(VAND	(
TAMU												TAMU		
FLA												FLA		
MIZZ												MIZZ		
AUB												AUB		
CLEM												CLEM		
тот	67	12	9	0	27	7	6	3	1	2	15	TOT	75	16

Qtr

Drive Result

Opponents											
Opp.	Drives	TD	FG	MissFG	Punt	Downs	Fum	INT	SAF	Half	3-Out
EIU	11	0	0	0	8	0	0	2	0	1	4
ECU	15	2	1	1	9	0	0	2	0	0	6
UGA	13	5	1	0	3	0	1	2	0	1	0
KENT	11	1	3	0	3	0	2	1	0	1	2
TROY	12	2	0	0	5	0	2	2	0	1	2
TENN	13	6	1	0	5	0	0	0	0	1	3
VANDY	,										
TAMU											
FLA											
MIZZ											
AUB											
CLEM											
тот	75	16	6	1	33	0	5	9	0	5	17

Carolina Team Game Highs

Yards Rushing254vs Eastern III. (Sep 04, 2021)Yards Per Rush5.4vs Eastern III. (Sep 04, 2021)TD Rushes2at Tennessee (Oct 09, 2021)Pass attempts34vs Troy (Oct 02, 2021)Pass completions21at Tennessee (Oct 09, 2021)Yards Passing255vs Troy (Oct 02, 2021)Yards Per Pass9.4at East Carolina (Sep 11, 2021)TD Passes4vs Eastern III. (Sep 04, 2021)Total Plays75at Tennessee (Oct 09, 2021)Total Offense439vs Eastern III. (Sep 04, 2021)Yards Per Play5.9vs Eastern III. (Sep 04, 2021)Yards Per Play5.9vs Eastern III. (Sep 04, 2021)Points46vs Eastern III. (Sep 04, 2021)Points45at Tennessee (Oct 09, 2021)Sacks By6at Tennessee (Oct 09, 2021)Penalties10vs Troy (Oct 02, 2021)Penalties10vs Troy (Oct 02, 2021)Penalties10vs Troy (Oct 02, 2021)Interceptions By2vs Eastern III. (Sep 04, 2021)at East Carolina (Sep 11, 2021)vs Troy (Oct 02, 2021)Punts8at East Carolina (Sep 11, 2021)Punting Avg45.6at Tennessee (Oct 09, 2021)Punting Avg45.6<	Rushes	47	vs Eastern III. (Sep 04, 2021)
TD Rushes2at Tennessee (Oct 09, 2021)Pass attempts34vs Troy (Oct 02, 2021)Pass attempts21at Tennessee (Oct 09, 2021)Pass completions21at Tennessee (Oct 09, 2021)Yards Passing255vs Troy (Oct 02, 2021)Yards Per Pass9.4at East Carolina (Sep 11, 2021)TD Passes4vs Eastern III. (Sep 04, 2021)Total Plays75at Tennessee (Oct 09, 2021)Total Offense439vs Eastern III. (Sep 04, 2021)Yards Per Play5.9vs Eastern III. (Sep 04, 2021)Points46vs Eastern III. (Sep 04, 2021)Points46vs Eastern III. (Sep 04, 2021)Sacks By6at Tennessee (Oct 09, 2021)First Downs22vs Eastern III. (Sep 04, 2021)Penalties10vs Troy (Oct 02, 2021)Penalties10vs Troy (Oct 02, 2021)Penalty Yards93vs Troy (Oct 02, 2021)Interceptions By2vs Eastern III. (Sep 04, 2021)at East Carolina (Sep 11, 2021)vs Troy (Oct 02, 2021)Punts8at East Carolina (Sep 11, 2021)at Georgia (Sep 18, 2021)vs Troy (Oct 02, 2021)Punting Avg45.6at Tennessee (Oct 09, 2021)Punting Avg45.6at Tennessee (Oct 09, 2021)Punts inside 204vs Kentucky (Sep 25, 2021)	Yards Rushing	254	vs Eastern III. (Sep 04, 2021)
Pass attempts34vs Troy (Oct 02, 2021) at Tennessee (Oct 09, 2021)Pass completions21at Tennessee (Oct 09, 2021)Yards Passing255vs Troy (Oct 02, 2021)Yards Per Pass9.4at East Carolina (Sep 11, 2021)TD Passes4vs Eastern III. (Sep 04, 2021)Total Plays75at Tennessee (Oct 09, 2021)Total Offense439vs Eastern III. (Sep 04, 2021)Yards Per Play5.9vs Eastern III. (Sep 04, 2021)Points46vs Eastern III. (Sep 04, 2021)Sacks By6at Tennessee (Oct 09, 2021)First Downs22vs Eastern III. (Sep 04, 2021)Penalties10vs Troy (Oct 02, 2021)Penalties10vs Troy (Oct 02, 2021)Penalties10vs Troy (Oct 02, 2021)Interceptions By2vs Eastern III. (Sep 04, 2021)at East Carolina (Sep 11, 2021) vs Troy (Oct 02, 2021)at East Carolina (Sep 11, 2021)Punts8at East Carolina (Sep 11, 2021) vs Troy (Oct 02, 2021)Punting Avg45.6at Tennessee (Oct 09, 2021)Punting Avg45.6at Tennessee (Oct 09, 2021)Punts inside 204vs Kentucky (Sep 25, 2021)	Yards Per Rush	5.4	vs Eastern III. (Sep 04, 2021)
at Tennessee (Oct 09, 2021)Pass completions21at Tennessee (Oct 09, 2021)Yards Passing255yards Per Pass9.4at East Carolina (Sep 11, 2021)TD Passes4vs Eastern III. (Sep 04, 2021)Total Plays75at Tennessee (Oct 09, 2021)Total Offense439vs Eastern III. (Sep 04, 2021)Yards Per Play5.9vs Eastern III. (Sep 04, 2021)Points46vs Eastern III. (Sep 04, 2021)Points46vs Eastern III. (Sep 04, 2021)Sacks By6at Tennessee (Oct 09, 2021)First Downs22vs Eastern III. (Sep 04, 2021)at Tennessee (Oct 09, 2021)Penalties10vs Troy (Oct 02, 2021)Penalties10vs Troy (Oct 02, 2021)Penalty Yards93vs Troy (Oct 02, 2021)Interceptions By2vs Eastern III. (Sep 04, 2021)at East Carolina (Sep 11, 2021)vs Troy (Oct 02, 2021)Punts8at East Carolina (Sep 11, 2021)vs Troy (Oct 02, 2021)Punting Avg45.6at Tennessee (Oct 09, 2021)Punts inside 204vs Kentucky (Sep 25, 2021)	TD Rushes	2	at Tennessee (Oct 09, 2021)
Pass completions21at Tennessee (Oct 09, 2021)Yards Passing255vs Troy (Oct 02, 2021)Yards Per Pass9.4at East Carolina (Sep 11, 2021)TD Passes4vs Eastern III. (Sep 04, 2021)Total Plays75at Tennessee (Oct 09, 2021)Total Offense439vs Eastern III. (Sep 04, 2021)Yards Per Play5.9vs Eastern III. (Sep 04, 2021)Points46vs Eastern III. (Sep 04, 2021)Sacks By6at Tennessee (Oct 09, 2021)First Downs22vs Eastern III. (Sep 04, 2021)Penalties10vs Troy (Oct 02, 2021)Penalties10vs Troy (Oct 02, 2021)Penalties10vs Troy (Oct 02, 2021)Interceptions By2vs Eastern III. (Sep 04, 2021)at East Carolina (Sep 11, 2021)vs Troy (Oct 02, 2021)Punts8at East Carolina (Sep 11, 2021)Punts8at East Carolina (Sep 11, 2021)Punting Avg45.6at Tennessee (Oct 09, 2021)Punts inside 204vs Kentucky (Sep 25, 2021)	Pass attempts	34	vs Troy (Oct 02, 2021)
Yards Passing Yards Per Pass255vs Troy (Oct 02, 2021)Yards Per Pass9.4at East Carolina (Sep 11, 2021)TD Passes4vs Eastern III. (Sep 04, 2021)Total Plays75at Tennessee (Oct 09, 2021)Total Offense439vs Eastern III. (Sep 04, 2021)Yards Per Play5.9vs Eastern III. (Sep 04, 2021)Points46vs Eastern III. (Sep 04, 2021)Sacks By6at Tennessee (Oct 09, 2021)First Downs22vs Eastern III. (Sep 04, 2021)Penalties10vs Troy (Oct 02, 2021)Penalties10vs Troy (Oct 02, 2021)Penalties10vs Troy (Oct 02, 2021)Interceptions By2vs Eastern III. (Sep 04, 2021)at East Carolina (Sep 11, 2021) vs Troy (Oct 02, 2021)at East Carolina (Sep 11, 2021)Punts8at East Carolina (Sep 11, 2021)Punting Avg45.6at Tennessee (Oct 09, 2021)Punts inside 204vs Kentucky (Sep 25, 2021)			at Tennessee (Oct 09, 2021)
Yards Per Pass9.4at East Carolina (Sep 11, 2021)TD Passes4vs Eastern III. (Sep 04, 2021)Total Plays75at Tennessee (Oct 09, 2021)Total Offense439vs Eastern III. (Sep 04, 2021)Yards Per Play5.9vs Eastern III. (Sep 04, 2021)Points46vs Eastern III. (Sep 04, 2021)Sacks By6at Tennessee (Oct 09, 2021)First Downs22vs Eastern III. (Sep 04, 2021)Penalties10vs Troy (Oct 02, 2021)Penalties10vs Troy (Oct 02, 2021)Penalty Yards93vs Troy (Oct 02, 2021)Interceptions By2vs Eastern III. (Sep 04, 2021)at Georgia (Sep 11, 2021)vs Troy (Oct 02, 2021)Interceptions By2vs Eastern III. (Sep 04, 2021)Punts8at East Carolina (Sep 11, 2021)Punts8at East Carolina (Sep 11, 2021)Punting Avg45.6at Tennessee (Oct 09, 2021)Punts inside 204vs Kentucky (Sep 25, 2021)	Pass completions	21	at Tennessee (Oct 09, 2021)
TD Passes4vs Eastern III. (Sep 04, 2021)Total Plays75at Tennessee (Oct 09, 2021)Total Offense439vs Eastern III. (Sep 04, 2021)Yards Per Play5.9vs Eastern III. (Sep 04, 2021)Points46vs Eastern III. (Sep 04, 2021)Sacks By6at Tennessee (Oct 09, 2021)First Downs22vs Eastern III. (Sep 04, 2021)Penalties10vs Troy (Oct 02, 2021)Penalties10vs Troy (Oct 02, 2021)Penalty Yards93vs Troy (Oct 02, 2021)Turnovers3at East Carolina (Sep 11, 2021) vs Troy (Oct 02, 2021)Interceptions By2vs Eastern III. (Sep 04, 2021) at Carolina (Sep 11, 2021) vs Troy (Oct 02, 2021)Punts8at East Carolina (Sep 11, 2021) vs Troy (Oct 02, 2021)Punting Avg45.6at Tennessee (Oct 09, 2021)Punts inside 204vs Kentucky (Sep 25, 2021)	Yards Passing	255	vs Troy (Oct 02, 2021)
Total Plays75at Tennessee (Oct 09, 2021)Total Offense439vs Eastern III. (Sep 04, 2021)Yards Per Play5.9vs Eastern III. (Sep 04, 2021)Points46vs Eastern III. (Sep 04, 2021)Sacks By6at Tennessee (Oct 09, 2021)First Downs22vs Eastern III. (Sep 04, 2021)Penalties10vs Troy (Oct 02, 2021)Penalties10vs Troy (Oct 02, 2021)Penalty Yards93vs Troy (Oct 02, 2021)Turnovers3at East Carolina (Sep 11, 2021) vs Troy (Oct 02, 2021)Interceptions By2vs Eastern III. (Sep 04, 2021) at East Carolina (Sep 11, 2021) vs Troy (Oct 02, 2021)Punts8at East Carolina (Sep 11, 2021) vs Troy (Oct 02, 2021)Punting Avg45.6at Tennessee (Oct 09, 2021)Punts inside 204vs Kentucky (Sep 25, 2021)	Yards Per Pass	9.4	at East Carolina (Sep 11, 2021)
Total Offense439vs Eastern III. (Sep 04, 2021)Yards Per Play5.9vs Eastern III. (Sep 04, 2021)Points46vs Eastern III. (Sep 04, 2021)Sacks By6at Tennessee (Oct 09, 2021)First Downs22vs Eastern III. (Sep 04, 2021)at Tennessee (Oct 09, 2021)at Tennessee (Oct 09, 2021)Penalties10vs Troy (Oct 02, 2021)Penalties10vs Troy (Oct 02, 2021)Penalty Yards93vs Troy (Oct 02, 2021)Turnovers3at East Carolina (Sep 11, 2021) vs Troy (Oct 02, 2021)Interceptions By2vs Eastern III. (Sep 04, 2021) at East Carolina (Sep 11, 2021) vs Troy (Oct 02, 2021)Punts8at East Carolina (Sep 11, 2021) vs Troy (Oct 02, 2021)Punting Avg45.6at Tennessee (Oct 09, 2021)Long Punt56vs Kentucky (Sep 25, 2021)Punts inside 204vs Kentucky (Sep 25, 2021)	TD Passes	4	vs Eastern III. (Sep 04, 2021)
Yards Per Play5.9vs Eastern III. (Sep 04, 2021)Points46vs Eastern III. (Sep 04, 2021)Sacks By6at Tennessee (Oct 09, 2021)First Downs22vs Eastern III. (Sep 04, 2021)at Tennessee (Oct 09, 2021)at Tennessee (Oct 09, 2021)Penalties10vs Troy (Oct 02, 2021)Penalty Yards93vs Troy (Oct 02, 2021)Turnovers3at East Carolina (Sep 11, 2021)vs Troy (Oct 02, 2021)vs Troy (Oct 02, 2021)Interceptions By2vs Eastern III. (Sep 04, 2021)at East Carolina (Sep 11, 2021)at East Carolina (Sep 11, 2021)vs Troy (Oct 02, 2021)vs Troy (Oct 02, 2021)Punts8at East Carolina (Sep 11, 2021)Punting Avg45.6at Tennessee (Oct 09, 2021)Long Punt56vs Kentucky (Sep 25, 2021)Punts inside 204vs Kentucky (Sep 25, 2021)	Total Plays	75	at Tennessee (Oct 09, 2021)
Points46vs Eastern III. (Sep 04, 2021)Sacks By6at Tennessee (Oct 09, 2021)First Downs22vs Eastern III. (Sep 04, 2021)at Tennessee (Oct 09, 2021)at Tennessee (Oct 09, 2021)Penalties10vs Troy (Oct 02, 2021)Penalty Yards93vs Troy (Oct 02, 2021)Turnovers3at East Carolina (Sep 11, 2021)vs Troy (Oct 02, 2021)vs Troy (Oct 02, 2021)Interceptions By2vs Eastern III. (Sep 04, 2021)at East Carolina (Sep 11, 2021)at East Carolina (Sep 11, 2021)vs Troy (Oct 02, 2021)vs Troy (Oct 02, 2021)Punts8at East Carolina (Sep 11, 2021)Punting Avg45.6at Tennessee (Oct 09, 2021)Long Punt56vs Kentucky (Sep 25, 2021)Punts inside 204vs Kentucky (Sep 25, 2021)	Total Offense	439	vs Eastern III. (Sep 04, 2021)
Sacks By6at Tennessee (Oct 09, 2021)First Downs22vs Eastern III. (Sep 04, 2021) at Tennessee (Oct 09, 2021)Penalties10vs Troy (Oct 02, 2021)Penalty Yards93vs Troy (Oct 02, 2021)Turnovers3at East Carolina (Sep 11, 2021) vs Troy (Oct 02, 2021)Interceptions By2vs Eastern III. (Sep 04, 2021) at East Carolina (Sep 11, 2021) at Georgia (Sep 18, 2021) vs Troy (Oct 02, 2021)Punts8at East Carolina (Sep 11, 2021) vs Troy (Oct 02, 2021)Punting Avg45.6at Tennessee (Oct 09, 2021)Punts inside 204vs Kentucky (Sep 25, 2021)	Yards Per Play	5.9	vs Eastern III. (Sep 04, 2021)
First Downs22vs Eastern III. (Sep 04, 2021) at Tennessee (Oct 09, 2021)Penalties10vs Troy (Oct 02, 2021)Penalty Yards93vs Troy (Oct 02, 2021)Turnovers3at East Carolina (Sep 11, 2021) vs Troy (Oct 02, 2021)Interceptions By2vs Eastern III. (Sep 04, 2021) at East Carolina (Sep 11, 2021) vs Troy (Oct 02, 2021)Interceptions By2vs Eastern III. (Sep 04, 2021) at East Carolina (Sep 11, 2021) vs Troy (Oct 02, 2021)Punts8at East Carolina (Sep 11, 2021) vs Troy (Oct 02, 2021)Punts8at East Carolina (Sep 11, 2021) vs Troy (Oct 02, 2021)Punting Avg45.6at Tennessee (Oct 09, 2021) to s Kentucky (Sep 25, 2021)Punts inside 204vs Kentucky (Sep 25, 2021)	Points	46	vs Eastern III. (Sep 04, 2021)
Penalties10vs Troy (Oct 02, 2021)Penalty Yards93vs Troy (Oct 02, 2021)Turnovers3at East Carolina (Sep 11, 2021) vs Troy (Oct 02, 2021)Interceptions By2vs Eastern III. (Sep 04, 2021) at East Carolina (Sep 11, 2021) vs Troy (Oct 02, 2021)Interceptions By2vs Eastern III. (Sep 04, 2021) at East Carolina (Sep 11, 2021) vs Troy (Oct 02, 2021)Punts8at East Carolina (Sep 11, 2021) vs Troy (Oct 02, 2021)Punts8at East Carolina (Sep 11, 2021) vs Troy (Oct 02, 2021)Punting Avg45.6at Tennessee (Oct 09, 2021)Long Punt56vs Kentucky (Sep 25, 2021)Punts inside 204vs Kentucky (Sep 25, 2021)	Sacks By	6	at Tennessee (Oct 09, 2021)
Penalties10vs Troy (Oct 02, 2021)Penalty Yards93vs Troy (Oct 02, 2021)Turnovers3at East Carolina (Sep 11, 2021) vs Troy (Oct 02, 2021)Interceptions By2vs Eastern III. (Sep 04, 2021) at East Carolina (Sep 11, 2021) at Georgia (Sep 18, 2021) vs Troy (Oct 02, 2021)Punts8at East Carolina (Sep 11, 2021) vs Troy (Oct 02, 2021)Punting Avg45.6at Tennessee (Oct 09, 2021)Punts inside 204vs Kentucky (Sep 25, 2021)	First Downs	22	vs Eastern III. (Sep 04, 2021)
Penalty Yards93vs Troy (Oct 02, 2021)Turnovers3at East Carolina (Sep 11, 2021) vs Troy (Oct 02, 2021)Interceptions By2vs Eastern III. (Sep 04, 2021) at East Carolina (Sep 11, 2021) at Georgia (Sep 18, 2021) vs Troy (Oct 02, 2021)Punts8at East Carolina (Sep 11, 2021) vs Troy (Oct 02, 2021)Punting Avg45.6at Tennessee (Oct 09, 2021)Punts inside 204vs Kentucky (Sep 25, 2021)			at Tennessee (Oct 09, 2021)
Turnovers3at East Carolina (Sep 11, 2021) vs Troy (Oct 02, 2021)Interceptions By2vs Eastern III. (Sep 04, 2021) at East Carolina (Sep 11, 2021) at Georgia (Sep 18, 2021) vs Troy (Oct 02, 2021)Punts8at East Carolina (Sep 11, 2021) vs Troy (Oct 02, 2021)Punting Avg45.6at Tennessee (Oct 09, 2021) vs Kentucky (Sep 25, 2021)Punts inside 204vs Kentucky (Sep 25, 2021)	Penalties	10	vs Troy (Oct 02, 2021)
Interceptions By2vs Troy (Oct 02, 2021)Interceptions By2vs Eastern III. (Sep 04, 2021) at East Carolina (Sep 11, 2021) at Georgia (Sep 18, 2021) vs Troy (Oct 02, 2021)Punts8at East Carolina (Sep 11, 2021) vs Troy (Oct 02, 2021)Punting Avg45.6 4t Tennessee (Oct 09, 2021)Long Punt56vs Kentucky (Sep 25, 2021)Punts inside 204vs Kentucky (Sep 25, 2021)	Penalty Yards	93	vs Troy (Oct 02, 2021)
Interceptions By2vs Eastern III. (Sep 04, 2021) at East Carolina (Sep 11, 2021) at Georgia (Sep 18, 2021) vs Troy (Oct 02, 2021)Punts8at East Carolina (Sep 11, 2021) vs Troy (Oct 02, 2021)Punting Avg45.6at Tennessee (Oct 09, 2021)Long Punt56vs Kentucky (Sep 25, 2021)Punts inside 204vs Kentucky (Sep 25, 2021)	Turnovers	3	at East Carolina (Sep 11, 2021)
at East Carolina (Sep 11, 2021) at Georgia (Sep 18, 2021) vs Troy (Oct 02, 2021)Punts8at East Carolina (Sep 11, 2021) at East Carolina (Sep 11, 2021)Punting Avg45.6Long Punt56vs Kentucky (Sep 25, 2021)Punts inside 204vs Kentucky (Sep 25, 2021)			vs Troy (Oct 02, 2021)
at Georgia (Sep 18, 2021) vs Troy (Oct 02, 2021)Punts8at East Carolina (Sep 11, 2021)Punting Avg45.6at Tennessee (Oct 09, 2021)Long Punt56vs Kentucky (Sep 25, 2021)Punts inside 204vs Kentucky (Sep 25, 2021)	Interceptions By	2	vs Eastern III. (Sep 04, 2021)
Vos Troy (Oct 02, 2021)Punts8Punting Avg45.6Long Punt56Vos Kentucky (Sep 25, 2021)Punts inside 204Vos Kentucky (Sep 25, 2021)			at East Carolina (Sep 11, 2021)
Punts8at East Carolina (Sep 11, 2021)Punting Avg45.6at Tennessee (Oct 09, 2021)Long Punt56vs Kentucky (Sep 25, 2021)Punts inside 204vs Kentucky (Sep 25, 2021)			at Georgia (Sep 18, 2021)
Punting Avg45.6at Tennessee (Oct 09, 2021)Long Punt56vs Kentucky (Sep 25, 2021)Punts inside 204vs Kentucky (Sep 25, 2021)			vs Troy (Oct 02, 2021)
Long Punt56vs Kentucky (Sep 25, 2021)Punts inside 204vs Kentucky (Sep 25, 2021)	Punts	8	at East Carolina (Sep 11, 2021)
Punts inside 20 4 vs Kentucky (Sep 25, 2021)	Punting Avg	45.6	at Tennessee (Oct 09, 2021)
· · · · · · · · · · · · · · · · · · ·	Long Punt	56	vs Kentucky (Sep 25, 2021)
Long Punt Return 7 vs Kentucky (Sep 25, 2021)	Punts inside 20	4	vs Kentucky (Sep 25, 2021)
	Long Punt Return	7	vs Kentucky (Sep 25, 2021)

Carolina Individual Game Highs

Rushes	16	Harris,Kevin at Georgia (Sep 18, 2021)
		Harris, Kevin at Tennessee (Oct 09, 2021)
Yards Rushing	128	White,Zaquandre vs Eastern III. (Sep 04, 2021)
TD Rushes	2	Harris, Kevin at Tennessee (Oct 09, 2021)
Long Rush	63	White,Zaquandre vs Eastern III. (Sep 04, 2021)
Pass attempts	34	Doty,Luke vs Troy (Oct 02, 2021)
Pass completions	20	Doty,Luke vs Troy (Oct 02, 2021)
Yards Passing	255	Doty,Luke vs Troy (Oct 02, 2021)
TD Passes	4	Noland,Zeb vs Eastern III. (Sep 04, 2021)
Long Pass	61	Noland,Zeb at Georgia (Sep 18, 2021)
Receptions	5	Vann, Josh at East Carolina (Sep 11, 2021)
		Joyner,Dakereon at East Carolina (Sep 11, 2021)
Yards Receiving	128	Vann,Josh at Georgia (Sep 18, 2021)
TD Receptions	1	Nine with 1
Long Reception	61	Vann,Josh at Georgia (Sep 18, 2021)
Field Goals	3	White, Parker vs Troy (Oct 02, 2021)
Long Field Goal	54	White, Parker vs Kentucky (Sep 25, 2021)
Punts	8	Kroeger,Kai at East Carolina (Sep 11, 2021)
Punting Avg	45.6	Kroeger,Kai at Tennessee (Oct 09, 2021)
Long Punt	56	Kroeger,Kai vs Kentucky (Sep 25, 2021)
Punts inside 20	4	Kroeger,Kai vs Kentucky (Sep 25, 2021)
Long Punt Return	7	Vann, Josh vs Kentucky (Sep 25, 2021)
Long Kickoff Return	63	McDowell, Juju at East Carolina (Sep 11, 2021)
Tackles	13	Foster, Jaylan at Tennessee (Oct 09, 2021)
Sacks	2.0	Enagbare,Kingsley at East Carolina (Sep 11, 2021)
Tackles For Loss	2.0	Johnson,Brad vs Eastern III. (Sep 04, 2021)
		Enagbare,Kingsley at East Carolina (Sep 11, 2021)
		Foster, Jaylan at Tennessee (Oct 09, 2021)
Interceptions	2	Foster,Jaylan at Georgia (Sep 18, 2021)

Opponent Team Game Highs

Rushes	49	at Tennessee (Oct 09, 2021)
Yards Rushing	247	at Tennessee (Oct 09, 2021)
Yards Per Rush	5.9	at Georgia (Sep 18, 2021)
TD Rushes	3	at Tennessee (Oct 09, 2021)
Pass attempts	38	vs Troy (Oct 02, 2021)
Pass completions	24	at Georgia (Sep 18, 2021)
Yards Passing	307	at Georgia (Sep 18, 2021)
Yards Per Pass	9.8	at Tennessee (Oct 09, 2021)
TD Passes	3	at Georgia (Sep 18, 2021)
		at Tennessee (Oct 09, 2021)
Total Plays	72	at Tennessee (Oct 09, 2021)
Total Offense	491	at Georgia (Sep 18, 2021)
Yards Per Play	7.4	at Georgia (Sep 18, 2021)
Points	45	at Tennessee (Oct 09, 2021)
Sacks By	4	at Tennessee (Oct 09, 2021)
First Downs	26	at Georgia (Sep 18, 2021)
Penalties	7	at Georgia (Sep 18, 2021)
Penalty Yards	52	at Georgia (Sep 18, 2021)
Turnovers	4	vs Troy (Oct 02, 2021)
Interceptions By	1	at East Carolina (Sep 11, 2021)
		at Georgia (Sep 18, 2021)
		at Tennessee (Oct 09, 2021)
Punts	9	at East Carolina (Sep 11, 2021)
Punting Avg	51.7	at Georgia (Sep 18, 2021)
Long Punt	60	at Tennessee (Oct 09, 2021)
Punts inside 20	4	vs Eastern III. (Sep 04, 2021)
Long Punt Return	19	at Tennessee (Oct 09, 2021)

Opponent Individual Game Highs

Rushes	26	Rodriguez Jr.,C, vs Kentucky (Sep 25, 2021)
Yards Rushing	144	Rodriguez Jr.,C, vs Kentucky (Sep 25, 2021)
TD Rushes	1	Nine with 1
Long Rush	45	Evans, Tiyon, at Tennessee (Oct 09, 2021)
Pass attempts	38	Powell,Taylor, vs Troy (Oct 02, 2021)
Pass completions	23	Daniels,JT, at Georgia (Sep 18, 2021)
Yards Passing	303	Daniels,JT, at Georgia (Sep 18, 2021)
TD Passes	3	Daniels,JT, at Georgia (Sep 18, 2021)
		Hooker, Hendon, at Tennessee (Oct 09, 2021)
Long Pass	75	Snead,Tyler, at East Carolina (Sep 11, 2021)
Receptions	7	Robinson, Wan'Da, vs Kentucky (Sep 25, 2021)
Yards Receiving	103	Jones Jr., Velus, at Tennessee (Oct 09, 2021)
TD Receptions	1	Seven with 1
Long Reception	75	Hatfield, Jsi, at East Carolina (Sep 11, 2021)
Field Goals	3	Ruffolo,Matt, vs Kentucky (Sep 25, 2021)
Long Field Goal	43	Ruffolo,Matt, vs Kentucky (Sep 25, 2021)
Punts	9	Young,Jonn, at East Carolina (Sep 11, 2021)
Punting Avg 5	51.7	Camarda,Jake, at Georgia (Sep 18, 2021)
Long Punt	60	Brooks, Paxton, at Tennessee (Oct 09, 2021)
Punts inside 20	4	Neidhardt,Logen, vs Eastern III. (Sep 04, 2021)
Long Punt Return	19	Jones Jr., Velus, at Tennessee (Oct 09, 2021)
Long Kickoff Return	28	McIntosh,Kenny, at Georgia (Sep 18, 2021)
Tackles	14	Turnage, Brandon, at Tennessee (Oct 09, 2021)
Sacks	1.5	Smith,Nolan, at Georgia (Sep 18, 2021)
		Jibunor,Richard, vs Troy (Oct 02, 2021)
		Banks, Jeremy, at Tennessee (Oct 09, 2021)
Tackles For Loss	2.0	McDonald, Jayden, vs Troy (Oct 02, 2021)
		Turnage, Brandon, at Tennessee (Oct 09, 2021)
Interceptions	1	Saba,Warren, at East Carolina (Sep 11, 2021)
		Kendrick,Derion, at Georgia (Sep 18, 2021)
		McCollough, Jayl, at Tennessee (Oct 09, 2021)



The Last Time South Carolina...

SHUT OUT AN OPPONENT: 46-0, vs Eastern Illinois (9/4/21)

WAS SHUT OUT: 28-0, vs. Virginia (12/29/18)

SCORED ON A SAFETY: vs UCF (9/26/15)

ALLOWED A SAFETY: at Georgia (9/18/21)

FORCED 4+ TURNOVERS: 4, vs. Troy (10/2/21)

FORCED 5+ TURNOVERS: 5, vs. Michigan (1/1/18)

FORCED 6+ TURNOVERS: 6, vs. Clemson (11/30/13)

RETURNED A KICKOFF FOR A TD: Deebo Samuel, 90 yards at Ole Miss (11/3/18)

ALLOWED KICK RET. FOR A TD: Trey Palmer, 93 yards vs. LSU (10/24/20)

ALLOWED 2 KICK RET. FOR TDs: Darrius Sims at Vanderbilt, 91 and 100 yards (9/20/14)

RETURNED A PUNT FOR A TD: Ace Sanders, 63 yards vs. Michigan (1/1/13)

ALLOWED A PUNT RET. FOR A TD: Daniel Bituli, Tennessee, 29 yards (10/26/19)

RETURNED AN INT FOR A TD: David Spaulding, Troy, 74 yards (10/2/21)

ALLOWED AN INT FOR A TD: Eli Ricks, LSU, 45 yards (10/24/20)

RETURNED A FUMBLE FOR A TD: Deebo Samuel, 0 yards, Akron (12/1/18)

ALLOWED FUMBLE RET. FOR A TD: Cale Garrett, Missouri, 0 yards (9/21/19)

HAD A DEFENSIVE PLAYER SCORE TWO TOUCHDOWNS IN A GAME: Melvin Ingram at Georgia, 68-yard fake punt & 5-yard fumble recovery (9/10/11)

SCORED THREE DEFENSIVE TOUCHDOWNS IN A GAME: vs. Arkansas (10/7/17)

HAD A PLAYER RUSH, PASS AND RECEIVE A TD IN A GAME: Pharoh Cooper, vs. Tennessee (11/1/14)

HAD A FAKE PUNT FOR A TD: Kai Kroeger to Payton Mangrum, 44 yards, at Tennessee (10/9/21)

HAD A PLAYER PASS FOR 300+ YDS: 325, Ryan Hilinski, vs. Appalachian State (11/9/19) HAD A PLAYER PASS FOR 350+ YDS: 510, Jake Bentley, at Clemson (11/24/18)

HAD A PLAYER PASS FOR 400+ YDS: 510, Jake Bentley, at Clemson (11/24/18)

HAD A PLAYER PASS FOR 450+ YDS: 510, Jake Bentley, at Clemson (11/24/18)

HAD A PLAYER PASS FOR 500+ YDS: 510, Jake Bentley, at Clemson (11/24/18)

HAD A PLAYER COMP. 30+ PASSES: 32, Ryan Hilinski, vs. Appalachian State (11/9/19)

HAD A PLAYER ATT. 40+ PASSES: 57, Ryan Hilinski, vs. Appalachian State (11/9/19)

HAD A PLAYER ATT. 50+ PASSES: 57, Ryan Hilinski, vs. Appalachian State (11/9/19)

HAD A PLAYER RUSH FOR 150+ YDS: 210, Kevin Harris vs. Kentucky (12/5/20)

HAD A PLAYER RUSH FOR 200+ YDS: 210, Kevin Harris vs. Kentucky (12/5/20)

HAD A PLAYER RUSH FOR 250+ YDS: 278, Brandon Bennett, vs. East Tennessee State (10/5/91)

HAD TWO PLAYERS RUSH FOR 100+ YARDS: Tavien Feaster (107) and Rico Dowdle (102) vs. Kentucky (9/28/19)

HAD A PLAYER WITH 150+ YARDS RECEIVING: 156, Shi Smith, at Tennessee (10/26/19)

HAD A PLAYER WITH 200+ YARDS RECEIVING: 210, Deebo Samuel, at Clemson (11/24/18)

HAD TWO PLAYERS WITH 100 YARDS RECEIVING: Deebo Samuel (210) and Shi Smith (109) at Clemson (11/24/18)

HAD TWO PLAYERS WITH 10+ RECEPTIONS: Bruce Ellington (10) and Mike Davis (10), at Missouri (10/26/13)

HAD A PLAYER WITH 500+ YARDS TOTAL OFFENSE: 512, Steve Taneyhill vs. Mississippi State (10/14/95)

HAD A PLAYER RUSH AND PASS FOR 100 YARDS EACH: Lorenzo Nuñez, vs. UCF, 123 rush, 184 pass (09/26/15)

HAD A PLAYER SCORE 4+ TDs: 5, Kevin Harris, at Ole Miss (11/14/20)

HAD A PLAYER PASS FOR 4 TDs: 4, Zeb Noland, vs. E. Illinois (9/4/21)

HAD A PLAYER PASS FOR 5 TDs: 5, Jake Bentley, at Clemson (11/24/18) HAD A PLAYER RUSH FOR 3 TDs: 5, Kevin Harris, at Ole Miss (11/14/20)

HAD A PLAYER CATCH 3+ TDs: 3, Deebo Samuel at Clemson (11/24/18)

HAD A PLAYER CATCH 4+ TDs: 5, Sidney Rice vs. Fla. Atlantic (9/23/06)

HAD A PLAYER CATCH 5+ TDs: 5, Sidney Rice vs. Fla. Atlantic (9/23/06)

HAD A PLAYER ACCOUNT FOR 4+ TDs: 5, 243, Kevin Harris, at Ole Miss (11/14/20)

HAD A PLAYER KICK 4 FGs: 4, Elliott Fry vs. Vanderbilt (10/17/15)

HAD A PLAYER KICK 5+ FGs: 5, Spencer Lanning at Georgia (9/12/09)

HAD A PLAYER WITH 2 INTs: 2, Jaylan Foster at Georgia (9/18/21)

HAD A PLAYER WITH 3 INTs: 3, Israel Mukuamu at Georgia (10/12/19)

BLOCKED A FIELD GOAL ATT.: DJ Wonnum at Georgia (10/12/19)

RETURNED A BLOCKED FIELD GOAL ATTEMPT FOR A TD: Captain Munnerlyn at Kentucky, 81 yards, (10/11/08)

BLOCKED A PAT: Kingsley Enagbare vs. Chattanooga (11/17/18)

RETURNED AN EXTRA POINT FOR A DEFENSIVE PAT: Victor Hampton at Florida (10/20/12)

BLOCKED A PUNT: Jahmar Brown vs. Troy (10/2/21)

BLOCKED TWO PUNTS IN A GAME: Debo Williams vs. E. Illinois (9/4/21) RETURNED A BLOCKED PUNT FOR A TD:

Derek Watson vs Florida, 2 yds, (11/11/00)

BLOCKED A PUNT AND FIELD GOAL IN THE SAME GAME: at Florida (11/15/14)

HAD A PUNT BLOCKED: at Tennessee (10/26/19)

HAD A FIELD GOAL BLOCKED: vs. Michigan (1/1/13)

HAD A PAT BLOCKED: vs. Georgia (11/28/20)

ALLOWED PAT TO BE RETURNED FOR 2 POINTS: Denzil Ware, vs. Kentucky (9/12/15)

MISSED A PAT: vs. Kentucky (9/16/17)

FAILED A PAT ATTEMPT: vs. Tennessee (10/14/17)

MADE A 2-PT CONVERSION: Nick Muse rush, vs. E. Illinois (9/4/21)

THE LAST TIME IT HAPPENED

MADE A PAIR OF 2-PT CONVERSIONS: vs. Texas A&M (10/13/18)

ATTEMPTED A 2-PT CONVERSION: at Tennessee (10/9/21)

RECOVERED OWN ONSIDE KICK: at Auburn (10/25/14)

HAD LESS THAN 50 YDS RUSHING: 45, at Texas A&M (11/16/19)

HAD 300+ YARDS RUSHING: 318, at Ole Miss (11/14/20)

HAD 600+ TOTAL NET YARDS: 775, vs Charleston Southern (9/7/19)

HAD A 50+ YARD RUN: 63, ZaQuandre White vs. E. Illinois (9/4/21)

HAD A 50+ YARD RECEPTION: 61, Zeb Noland to Josh Vann, at Georgia (9/18/21)

The Last an Opponent Had...

TEAM... LESS THAN 50 YARDS RUSHING: 31, vs Eastern Illinois (9/4/21) **300+ YARDS RUSHING**: 332, vs. Georgia (11/28/20) LESS THAN 100 YARDS PASSING: 78, vs. Eastern Illinois (9/4/21) **400+ YARDS PASSING**: 513, at Ole Miss (11/14/20) LESS THAN 200 TOTAL NET YARDS: 109, vs. Eastern Illinois (9/4/21) **500+ TOTAL NET YARDS**: 708, at Ole Miss (11/14/20) **600+ TOTAL NET YARDS**: 708, at Ole Miss (11/14/20)

INDIVIDUAL... 350+ YARDS PASSING: 513, Matt Corral, Ole Miss (11/14/20) 400+ YARDS PASSING: 513, Matt Corral, Ole Miss (11/14/20) 150+ YARDS RUSHING: 159, Jordan Scarlett, Florida (11/10/18) 200+ YARDS RUSHING: 246, Mark Ingram, at Alabama (10/17/09) 250+ YARDS RUSHING: 321, Darren McFadden, Ark. (11/3/07) 300+ YARDS RUSHING: 321, Darren McFadden, Ark. (11/3/07) 200+ YARDS RECEIVING: 225, Elijah Moore, Ole Miss (11/14/20) 50+ YARD RUN: 79, Chris Rodriguez, Kentucky (12/5/20) 50+ YARD RECEPTION: 75, Tyler Sneed to Jsi Hatfield, East Carolina (9/11/21) MADE 4+ FIELD GOALS: 4, Seth Small, Texas A&M (11/16/19) **RUSHED FOR 4+ TOUCHDOWNS:** 4, Chad Jasmin, Clemson (11/21/03) PASSED FOR 4+ TOUCHDOWNS: 4, Matt Corral, Ole Miss (11/14/20)

TWO PLAYERS WITH... 100+ YARDS RUSHING: at Kentucky, Chris Rodriguez (139) and Asim Rose (101), (12/5/20) 100+ YARDS RECEIVING: Ole Miss, Elijah Moore (225) & Braylon Sanders (141), (11/14/20)

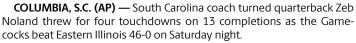
2021 SOUTH CAROLINA FOOTBALL GAME NOTES



South Carolina 46 Eastern Illinois 0



September 4, 2021 Williams-Brice Stadium Columbia, S.C. 64,868



It was the debut for South Carolina coach Shane Beamer. He promised "Beamer Ball" just like his dad Frank Beamer played at Virginia Tech and his team delivered, holding the Panthers (0-2) to 109 yards and getting its first shutout in 13 years,

The Gamecocks version of Beamer Ball blocked two punts, picked off two passes with one going back for a 61-yard touchdown, ran a successful two-point trick play with the kicking team on the field after their first touchdown, converted all three fourth downs it tried including a fourthand-goal from the 3, had two sacks and hit hard.

"People talk about Beamer Ball — that's what it was. You have the ability to score on offense, defense or special teams no matter who is on the field. We want to have that mentality," Shane Beamer said.

Beamer, 44, brought joy and enthusiasm to a team that had lost six in a row and 11 of its past 14 games — at least for a night and against a Football Championship Subdivision opponent.

Beamer won his opener with an unusual quarterback. Noland came to Columbia this spring to be a graduate assistant after playing seven games for North Dakota State in a season delayed to spring 2021 because of COVID-19.

Chris Katrenick was 13-for-22 for 78 yards and Tyler Hamilton caught five passes for 32 yards for Eastern Illinois.

GAME CHANGER

Jaheim Bell caught a 3-yard pass from Zeb Noland with 5:04 left in the first, giving Carolina a 15-0 lead on its way to the shutout of the Panthers. It was Bell's first career touchdown.

KEY STAT

129 – ZaQuandre White led the Gamecocks with 129 yards rushing and a touchdown, including a 63-yard touchdown run with 10:24 left in the game. White also had 39 yards receiving, leading the Gamecocks in that category as well.

Eastern Illinois	0	0	0	0	0
South Carolina	15	14	3	14	46

SCORING SUMMARY

1st	10:23	SC	Muse 4-yard pass from Noland (Muse run) (7-27-3:33)	8-0
1st	3:25	SC	Bell 3-yard pass from Noland (P. White kick) (10-43-5:04)	15-0
2nd	11:49	SC	Vann 12-yard pass from Noland (P. White kick) (7-38-4:00)	22-0
2nd	0:34	SC	Z. White 10-yard pass from Noland (P. White kick) (6-52-0:59)	29-0
3rd	3:10	SC	P. White 36-yard field goal (14-66-6:12)	32-0
4th	10:24	SC	Z. White 63-yard run (Jeter kick) (4-86-1:51)	39-0
4th	7:44	SC	Burch 61-yard interception return (Jeter kick)	46-0

TEAM STATISTICS

	EIU	SC
<u>First Downs</u>	9	22
Rushing	3	13
Passing	5	8
Penalty	1	1
Net Yards Rushing	31	254
Rushing Attempts	22	47
Net Yards Passing	78	185
CmpAttInt.	13-22-2	18-27-0
Total Offense Yards	109	439
Total Offense Plays	44	74
Fumbles: NoLost	0-0	1-1
Penalties: NoYards	5-45	8-61
Punts-Yards	8-261	2-84
Avg. Yards Per Punt	32.6	42.0
Punt Returns: NoYards	0-0	2-9
Kickoff Returns: NoYards	1-21	1-3
Interceptions: NoYards	0-0	2-66
Possession Time	25:20	34:40
Third Down Conversions	0-9	7-14
Fourth Down Conversions	1-1	3-3
Red Zone Scores-Chances	0-0	5-5
Sacks By: NoYards	1-11	2-14
PAT Kicks	0-0	5-5
Field Goals	0-0	1-1

INDIVIDUAL STATISTICS

RUSHING: EIU: Bey-Buie 5-12; Pierre 6-11; Young 4-4; Katrenick 6-3; Cooks Jr. 1-1. **SC**: Z. White 12-128; Lloyd 14-55; McDowell 12-42; Bell 2-16; Noland 1-10; Joyner 3-9; Dunn 2-4; Jas. Brown 1-(-10).

PASSING: EIU: Kaatrenick 13-22-2-78. **SC**: Noland 13-21-0-121; Jas. Brown 4-5-0-45; Gauthier 1-1-0-19.

RECEIVING: EIU: Hamilton 5-32; Manaves 2-21; Richards 2-12; Pierre 2-6; Cooks Jr. 1-9; Lofton 1-(-2). **SC**: Z. White 4-39; Vann 2-27; Muse 2-15; A. Brown 2-15; Bell 2-11; Lloyd 1-19; Adkins 1-19; Brooks 1-18; O. Smith 1-15; McDowell 1-4; Joyner 1-3.

PUNT RETURNS: EIU: None. SC: Vann 1-6, Williams 1-3.

KICKOFF RETURNS: EIU: Manaves 1-21. SC: Vann 1-3.

INTERCEPTION RETURNS: EIU: None. SC: Foster 1-5; Burch 1-61.

2021 GAME RECAPS



South Carolina 20 East Carolina 17



GREENVILLE, N.C. (AP) — Parker White kicked a 36-yard field goal as time expired as South Carolina rallied from 14 down to beat East Carolina 20-17 on Saturday, earning its first road win under first-year coach Shane Beamer.

Damani Staley had a 63-yard interception return for a touchdown just before halftime to give the Gamecocks a needed spark after trailing 14-0 in a mistake-filled opening half. Former graduate assistant Zeb Noland also had a game-tying touchdown pass to Dakereon Joyner in the back of the end zone late in the third quarter.

In the end, the Gamecocks (2-0) did enough to give themselves a shot, then rode the legs of Juju McDowell - who gained 45 yards on six carries on South Carolina's final 10-play drive - to set up White's winner that had the Gamecocks spilling onto the field from the sideline to celebrate.

South Carolina won despite committing three turnovers in its first five drives, including a goal-line fumble that went through the end zone for a turnover in the first half.

Tyler Snead hit on a 75-yard trick-play touchdown pass to Jsi Hatfield on the game's first offensive snap for the Pirates (0-2), while Holton Ahlers also ran for a short touchdown for the 14-0 lead. But East Carolina struggled to generate consistent offense, with Ahlers completing 11 of 24 passes for just 77 yards and two interceptions.

The Pirates were hosting a Southeastern Conference team for the first time since South Carolina's last visit here in 1997.

GAME CHANGER

The Gamecock defense stopped East Carolina on a 3rd-and-5 to force a punt, giving the Gamecocks the ball for its game-winning drive. Jaylan Foster and David Spaulding made the tackle to hold ECU's Tyler Sneed to just a one-yard gain.

KEY STAT

54 – The Gamecocks ended the game on a 10-play, 54-yard drive that ended with Parker White's sixth career game-winning field goal. JuJu Mc-Dowell had 45 yards rushing on that final drive.

South Carolina			0	7	7	6	20		
East Carolina			7	7	0	3	17		
SCORING SUMMARY									
1st	14:43 I	ECU Hatfield 7	5-yard pass	from Snead	d (Daffer kick	(1-75-0:17)	0-7		
2nd	11:53 I	ECU Ahlers 3-y	ard run (Da	ffer kick) (2-	13-0:45)		0-14		
2nd	1:00 9	SC Staley 63-	Staley 63-yard interception return (P. White kick)						
3rd	0:46	SC Joyner 13	Joyner 13-yard pass from Noland (P. White kick) (5-72-1:38)						
4th	8:46 I	ECU Duffer 26-	Duffer 26-yard field goal (14-67-7:00)						
4th	6:46	SC P. White 3	9-yard field	l goal (5-12-	1:50)		17-17		
4th	0:00	SC P. White 3	6-yard field	l goal (10-54	1-4:54)		20-17		

TEAM STATISTICS

	SC	ECU
First Downs	15	12
Rushing	10	6
Passing	4	5
Penalty	1	1
Net Yards Rushing	99	116
Rushing Attempts	39	38
Net Yards Passing	225	152
CmpAttInt.	13-24-1	12-25-2
Total Offense Yards	324	268
Total Offense Plays	63	63
Fumbles: NoLost	3-2	1-0
Penalties: NoYards	7-55	3-20
Punts-Yards	8-326	9-420
Avg. Yards Per Punt	40.8	46.7
Punt Returns: NoYards	0-0	2-6
Kickoff Returns: NoYards	3-111	1-21
Interceptions: NoYards	2-64	1-0
Possession Time	31:01	28:59
Third Down Conversions	2-12	2-16
Fourth Down Conversions	0-0	1-1
Red Zone Scores-Chances	2-2	2-2
Sacks By: NoYards	5-41	3-23
PAT Kicks	2-2	2-2
Field Goals	2-2	1-2

INDIVIDUAL STATISTICS

RUSHING: SC: McDowell 11-71; Harris 7-23; Lloyd 7-21; Vann 1-10; Z. White 5-8; Joyner 2-2; A. Brown 1-0; Team 1-(-2); Noland 4-(-34). **ECU**: Harris 14-70; Mitchell 14-42; Ahlers 10-4.

PASSING: SC: Noland 13-24-1-225. **ECU**: Ahlers 11-24-2-77; Snead 1-1-0-75.

RECEIVING: SC: Vann 5-127; Joyner 5-38; Bell 1-48; A. Brown 1-6; Muse 1-6. **ECU**: Snead 5-35; Hatfield 2-90; Johnson 2-15; Mitchell 2-7; Harris 1-5.

PUNT RETURNS: SC: None. ECU: Snead 2-6.

KICKOFF RETURNS: SC: Joyner 2-48; McDowell 1-63. ECU: Snead 1-21.

INTERCEPTION RETURNS: SC: Staley 1-63; Rush 1-0. ECU: Saba 1-0.



#2/2 Georgia 40 South Carolina 13



September 18, 2021 Sanford Stadium Athens, Ga. 92,746



ATHENS, GA. (AP) — JT Daniels returned to the lineup with three touchdown passes, Georgia's fearsome defense nearly made it three-straight games without allowing a TD and the No. 2 Bulldogs romped to a 40-13 victory over South Carolina on Saturday night.

Daniels completed 23-of-31 for 303 yards, including scoring throws of 43 yards to Jermaine Burton, 38 yards to freshman Adonai Mitchell and 4 yards to James Cook.

Georgia (3-0, 1-0 Southeastern Conference) finally gave up a touchdown while on defense when Luke Doty, getting the ball on the Bulldogs' side of the field after a fumble, connected with Josh Vann on a 36-yard touchdown pass with 10:55 remaining.

To that point, the only touchdown against Georgia this season had come on an interception return.

With Doty playing for the first time this season, South Carolina (2-1, 0-1) gave up three sacks and a safety, along with two turnovers that led to Georgia touchdowns.

Daniels sat out a 56-7 victory over UAB with an oblique injury, watching as backup Stetson Bennett tied a school record with five touchdown passes.

Daniels wasted no time re-establishing his hold on the No. 1 spot, completing a 21-yard pass to Brock Bowers on his very first snap and guiding the Bulldogs to the end zone on their first two possessions.

Bennett got a shot the third time the Bulldogs had the ball. He promptly threw an interception that was returned to the Georgia 12, setting up a field goal.

Daniels returned to the game and didn't leave until early in the fourth quarter with the outcome no longer in doubt.

After punting the ball away in the closing seconds of the first half and content to settle for a 21-6 lead, Georgia wound up scoring five more points.

Backed up on their own 1, the Gamecocks explicably attempted to throw out of the end zone. Doty was sacked by Jordan Davis and Nolan Smith for a safety.

Then, after receiving the free kick, Daniels completed three passes for 39 yards to set up Jack Podlesny's 36-yard field goal as time expired, sending Georgia to the locker room up 26-6.

Georgia put it away in opening minute of the second half, again sparked by a huge defensive play.

Doty's pass was picked off by Derion Kendrick, who returned it to the South Carolina 20. Zamir White ripped off a 15-yard run, then took it in from the 5 to pad the lead to 33-6.

Cook had two touchdowns, also scoring on a 23-yard run.

GAME CHANGER

Jaylan Foster picked off a JT Daniels pass at the Georgia 47 and returned it 35 yards to the Bulldog 12. Carolina was not able to punch it in the end zone, as Parker White's 27-yard field goal made it 14-6 Georgia with 1:34 left in the first quarter. The Bulldogs responded with a second quarter touchdown drive, a safety and a field goal as the Gamecocks did not get any closer in their first loss of 2021.

KEY STAT

128 – Josh Vann went over 100 yards receiving for the second straight game, hauling in three passes which included a 36-yard touchdown reception in the fourth quarter. Vann had 127 receiving yards last week vs. East Carolina.

South Carolina	6	0	0	7	13
Georgia	14	12	14	0	40

SCORING SUMMARY

1st	12:21	UGA	Cook 23-yard run (Podlesny kick) (6-75-2:39)	0-7
1st	8:51	SC	P. White 37-yard field goal (7-56-3:30)	3-7
1st	7:00	UGA	Burton 43-yard pass from Daniels (Podlesny kick) (6-75-1:51)	3-14
1st	1:34	SC	P. White 27-yard field goal (4-3-1:39)	6-14
2nd	6:06	UGA	Mitchell 38-yard pass from Daniels (Podlesny kick) (11-90-4:36) 6-21
2nd	0:24	UGA	Team 1-yard Safety (Doty tackled in end zone)	6-23
2nd	0:01	UGA	Podlesny 36-yard field goal (5-39-0:18)	6-26
3rd	13:57	UGA	White 5-yard run (Podlesny kick) (2-20-0:16)	6-33
3rd	7:37	UGA	Cook 4-yard pass from Daniels (Podlesny kick) (8-53-3:04)	6-40
4th	10:55	SC	Vann 36-yard pass from Doty (P. White kick) (5-46-2:01)	13-40

TEAM STATISTICS

	SC	UGA
<u>First Downs</u>	13	26
Rushing	5	8
Passing	7	16
Penalty	1	2
Net Yards Rushing	96	184
Rushing Attempts	34	31
Net Yards Passing	214	307
CmpAttInt.	14-29-1	24-35-2
Total Offense Yards	310	491
Total Offense Plays	63	66
Fumbles: NoLost	1-1	1-1
Penalties: NoYards	9-70	7-52
Punts-Yards	5-209	3-155
Avg. Yards Per Punt	41.8	51.7
Punt Returns: NoYards	0-0	1-0
Kickoff Returns: NoYards	1-12	2-44
Interceptions: NoYards	2-35	1-9
Possession Time	31:57	28:03
Third Down Conversions	8-17	9-12
Fourth Down Conversions	0-1	0-0
Red Zone Scores-Chances	2-3	3-3
Sacks By: NoYards	1-7	3-9
PAT Kicks	1-1	5-5
Field Goals	2-2	1-1
	AL STATISTICS	

INDIVIDUAL STATISTICS

RUSHING: SC: Harris 16-31; Z. White 5-31; Lloyd 5-19; Doty 6-15; Noland 2-0. **UGA**: Milton 10-66; White 8-51; Cook 4-51; Bennett 1-12; McIntosh 4-9; Edwards 1-4; Team 2-(-2); Daniels 1-(-7).

PASSING: SC: Doty 13-26-1-153; Noland 1-2-0-61; Jas. Brown 0-1-0-0. **UGA**: Daniels 23-31-1-303; Bennett 1-3-1-4; Team 0-1-0-0.

RECEIVING: SC: Joyner 4-17; Vann 3-128; Brooks 3-54; Muse 2-5; Harris1-8; Bell 1-2. **UGA**: Bowers 5-53; Mitchell 4-77; Cook 4-20; Burton 3-70; McIntosh 3-35; Jackson 2-17; Rosemy-Jacksaint 1-19; McConkey 1-12; Milton 1-4.

PUNT RETURNS: SC: None. UGA: Jackson 1-0.

KICKOFF RETURNS: SC: Brooks 1-12. UGA: McIntosh 2-44.

INTERCEPTION RETURNS: SC: Foster 2-35. UGA: Kendrick 1-9.

2021 GAME RECAPS

GM

Kentucky 16KentuckySouth Carolina 10South Carolina



COLUMBIA, S.C. (AP) — Matt Ruffolo made three field goals to help Kentucky beat South Carolina 16-10 on Saturday night.

Despite its three turnovers, Kentucky (4-0, 2-0 Southeastern Conference) beat South Carolina (2-2, 1-1) for the seventh time in eight years, and set up a collision course toward next week's matchup at home against No. 11 Florida.

"We just have to worry about ourselves. We got to prove to each other and the team that we can go out there and compete with anybody who steps on the field," said Kentucky linebacker DeAndre Square, who led the Wildcats with eight tackles. "It's not about anybody else, it's about us."

Chris Rodriguez Jr. ran for 144 yards on 26 carries for the Wildcats. Will Levis was 15-of-22 passing for 102 yards and threw an interception.

Kavosiey Smoke scored on 15-yard touchdown run on the first series of the game, capping a 12-play, 75-yard drive for Kentucky. Ruffolo's 41-yard field goal to end the second quarter gave the Wildcats a 10-0 lead.

Luke Doty threw a threw a 5-yard touchdown pass to Jalen Brooks early in the third quarter for South Carolina. Ruffalo made field goals from 21 and 27 yards before Parker White's 54-yard field goal capped the scoring with 2:31 remaining.

Doty was 17-of-25 passing for 158 yards. Kevin Harris was held to just 38 yards rushing on 12 carries.

South Carolina recovered fumbles on back-to-back Kentucky possessions but couldn't get any points despite going for it twice on fourth down. Each time, a dropped pass ended the drive.

"If you just look at some things, our turning the ball over, there's no excuse for it. The ball bouncing to the other team sometimes, there's no controlling that," Kentucky coach Bob Stoops said. "When I first got here, we couldn't play a lick of defense, but we led the country in fumbles. With some of those fumbles (this year), we just can't do it."

The Gamecocks' defense has recovered multiple takeaways in every game but the offense hasn't been able to take advantage. After scoring 46 points over hapless Eastern Illinois in its opener, South Carolina has a mere 43 points since.

"I don't know. There's a lot. We ran the ball 26 times for 58 yards. Not good enough," South Carolina coach Shane Beamer said. "Each week's different, and right now, it ain't good enough."

GAME CHANGER

Kentucky had three field goals on the night, the final one with 4:26 left in the game that gave the Wildcats a 16-7 lead. Carolina answered with a field goal of its own, a career-high 54-yard field goal from Parker White, but the Wildcats were able to salt the clock and earn the six-point win.

KEY STAT

144 – Kentucky's Chris Rodriguez had 26 carries for 144 yards on the night as the Wildcat offense accounted for 230 rushing yards in the win. Rodriguez averaged 5.5 yards per carry.

		-					
So	uth	Carolina	0	0	7	3	10
			SCORII	NG SUMM	ARY		
1st	8:27 l	UK Smoke 15-	yard run (I	Ruffolo kick)	(12-75-6:33	3)	0-7
2nd	0:00 l	UK Ruffolo 43	-yard field	goal (10-57-	-4:39)		0-10
3rd	10:52 9	SC Brooks 5-y	ard pass fr	om Doty (P.	White kick)	(10-75-4:08)	7-10
3rd	3:43 l	UK Ruffolo 21	-yard field	goal (13-67-	-7:09)		7-13
4th	4:26 l	UK Ruffolo 27	-yard field	goal (9-51-5	5:17)		7-16
4th	2:31	SC P. White 54	4-yard field	goal (5-39-	1:55)		10-16

3

TEAM STATISTICS

· 	UK	SC
<u>First Downs</u>	22	12
Rushing	13	2
Passing	7	9
Penalty	2	1
Net Yards Rushing	230	58
Rushing Attempts	44	26
Net Yards Passing	102	158
CmpAttInt.	15-22-1	17-25-0
Total Offense Yards	332	216
Total Offense Plays	66	51
Fumbles: NoLost	4-2	0-0
Penalties: NoYards	4-29	5-45
Punts-Yards	3-122	5-214
Avg. Yards Per Punt	40.7	42.8
Punt Returns: NoYards	0-0	1-7
Kickoff Returns: NoYards	0-0	1-19
Interceptions: NoYards	0-0	1-(-1)
Possession Time	35:36	24:24
Third Down Conversions	6-12	3-12
Fourth Down Conversions	0-0	0-3
Red Zone Scores-Chances	3-3	1-1
Sacks By: NoYards	2-12	0-0
PAT Kicks	1-1	1-1
Field Goals	3-3	1-1

INDIVIDUAL STATISTICS

RUSHING: UK: Rodriguez Jr. 26-144; Smoke 9-50; Levis 5-30; Robinson 1-5; Ali 2-2; Team 1-(-1). **SC**: Harris 12-38; McDowell 5-13; Doty 8-4; Lloyd 1-3.

PASSING: UK: Levis 15-22-1-102. SC: Doty 17-25-0-158.

RECEIVING: UK: Robinson 7-65; Ali 4-14; Rodriguez Jr. 2-5; Bates 1-15; Smoke 1-3. **SC**: Brooks 4-63; Harris 4-13; Vann 3-16; McDowell 2-16; Powers 2-12; Muse 1-25; Jenkins 1-13.

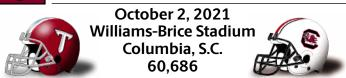
PUNT RETURNS: UK: None. SC: Vann 1-7.

KICKOFF RETURNS: UK: None. SC: McDowell 1-19.

INTERCEPTION RETURNS: UK: None. SC: Foster 1-(-1).



South Carolina 23 Troy 14 Sout



COLUMBIA, S.C. (AP) — South Carolina's offensive consternation still isn't cured. The Gamecocks have scored one rushing touchdown in five games.

But as long as the Gamecocks' defense can pick up the slack, as they did with their third touchdown of the year against Troy, they can continue to work on it without feeling too bad.

David Spaulding returned an interception 74 yards for a touchdown, Parker White kicked three field goals and South Carolina overcame several mistakes in the second half to hold off the Trojans 23-14 on Saturday.

White booted a 37-yard field goal in the fourth quarter with just over two minutes left to make it a two-possession lead and Damani Staley intercepted Taylor Powell with less than 30 seconds to play.

"I don't know about you guys, I feel like I aged about 40 years during that game," said South Carolina coach Shane Beamer, who saw his Gamecocks score one defensive TD and should have scored another. "We talk about playing smart football. We didn't do a great job of that today."

The Gamecocks (3-2) led 17-7 at halftime after Spaulding's return. Yet the Trojans (2-3) wouldn't go away and South Carolina's inability to take advantage of its numerous chances to score helped Troy stay in it.

"The key to the game, obviously, the turnovers. Seemed to be the difference," Troy coach Chip Lindsey said. "We matched their intensity, we matched their physicality, I thought. At the end of the day, we can't put the ball on the ground."

The Gamecocks still haven't found a solution for their sputtering running game, but quarterback Luke Doty completed 20 of 34 passes for 255 yards and a touchdown with no interceptions and one fumble.

The Gamecocks blocked a Troy punt in the third quarter but only got a field goal out of a possession starting at the Trojans' 23-yard line. Then after an interception by South Carolina's Jahmar Brown was wiped by a booth review, the nuttiness began.

The Gamecocks forced a punt but Ahmarean Brown muffed the catch. Troy set up for a third-and-9 on the next possession. The Gamecocks' Jaylan Foster sacked Powell on a safety blitz and the ball squirted loose. Staley retrieved it and tried to run, but was tripped.

The ball again tumbled to the turf and Brown picked it up and began running. He easily out-paced the rest of the field for a touchdown, except Brown flipped the ball to the referee a split-second before he crossed the goal line and it rolled out of bounds.

Touchback. Not touchdown.

South Carolina held again, forced a punt, and again tried to drive for the game-clinching score. Doty had the ball knocked out of his hand and the Trojans recovered.

The Gamecocks got it right back after Foster forced a fumble and Zacch Pickens recovered.

South Carolina managed to hold onto the ball and drove 53 yards in 12 plays for White's last field goal. The sixth-year "super senior" hasn't missed a kick all year and mentioned Samson in the post-game as he showed up with a bushy beard. He has vowed not to shave or cut his hair until he misses one.

GAME CHANGER

David Spaulding returned an interception 74 yards for a touchdown to give the Gamecocks a 17-7 lead heading into halftime. It is the third interception return for a touchdown by rthe Gamecocks this season.

KEY STAT

255 – Luke Doty set a career high with 255 passing yards and completed passes to nine different receivers. Doty was 20-for-34 with a touchdown in the win over the Trojans.

поу			/	V	
South Car	olina 3	14	3	3	23
	SCOR	ING SUMM	ARY		
1st 8:52 SC	P. White 23-yard fie	ld goal (15-70)-6:08)		3-0
2nd 14:30 TROY	Smith 35-yard run (Buce kick) (8-	67-3:36)		3-7
2nd 4:12 SC	Jenkinns 16-yard pa	ass from Doty	(P. White kid	ck) (10-77-4	:07) 10-7
2nd 0:28 SC	Spaulding 74-yard in	nterception re	eturn (P. Whi	te kick)	17-7
3rd 11:25 TROY	Woods 1-yard run (Buce kick) (8-	75-3:29)		17-14
3rd 4:43 SC	P. White 48-yard fie	ld goal (4-(-7)	-1:35)		20-14

 3rd
 4:43
 SC
 P. White 48-yard field goal (4-(-7)-1:35)

 4th
 2:20
 SC
 P. White 37-yard field goal (12-53-5:57)

TEAM STATISTICS

23-14

·	TROY	SC
First Downs	21	19
Rushing	8	5
Passing	10	14
Penalty	3	0
Net Yards Rushing	145	101
Rushing Attempts	31	28
Net Yards Passing	163	255
CmpAttInt.	22-38-2	20-34-0
Total Offense Yards	308	356
Total Offense Plays	69	62
Fumbles: NoLost	2-2	5-3
Penalties: NoYards	2-16	10-93
Punts-Yards	5-169	2-77
Avg. Yards Per Punt	33.8	38.5
Punt Returns: NoYards	0-0	4-20
Kickoff Returns: NoYards	3-62	1-28
Interceptions: NoYards	0-0	2-73
Possession Time	29:32	30:28
Third Down Conversions	8-15	4-13
Fourth Down Conversions	0-0	2-3
Red Zone Scores-Chances	1-2	3-3
Sacks By: NoYards	3-22	2-13
PAT Kicks	2-2	2-2
Field Goals	0-0	3-3

INDIVIDUAL STATISTICS

RUSHING: TROY: Smith 19-102; Woods 9-49; Todd 1-11; Powell 2-(-17). **SC**: Vann 2-52; Harris 11-49; McDowell 5-20; Lloyd 3-3; Team 1-(-1); Doty 6-(-22).

PASSING: TROY: Powell 22-38-2-163. SC: Doty 20-34-0-255.

RECEIVING: TROY: Johnson 6-49; Todd 4-33; Barber 3-36; Smith 3-14; Lewis 2-26; Whittemore 1-4; Stoudemire 1-4; Lewis 1-2; Billingsley 1-(-5). **SC**: Vann 3-45; Brooks 3-20; McDowell 3-16; Harris 2-49; Bell 2-41; Jenkins 2-28; Muse 2-27; A. Brown 2-5; Joyner 1-24.

PUNT RETURNS: TROY: None. **SC**: A. Brown 2-4; J. Brown 1-15; Vann 1-1.

KICKOFF RETURNS: TROY: Colvin 2-48; Woods 1-14. SC: McDowell 1-28.

INTERCEPTION RETURNS: TROY: None. **SC**: Spaulding 1-74; Staley 1-(-1).

2021 GAME RECAPS



Tennessee 45South Carolina0South Carolina 20Tennessee28



October 9 2021 Neyland Stadium Knoxville, Tenn. 89,437



KNOXVILLE, TENN. (AP) — Hendon Hooker threw for 225 yards and three touchdowns to lead Tennessee to a 45-20 Southeastern Conference victory over South Carolina Saturday.

The Volunteers (4-2, 2-1) led 35-0 in the second quarter before the Gamecocks (3-3, 0-3) staged a recovery

Vols' running back Tiyon Evans rushed for 119 yards and a touchdown before leaving midway through the third quarter with an injury.

South Carolina's Kevin Harris scored from a yard out to start the fourth quarter. A missed two-point conversion made the score 38-20. Tennessee's offense generated just 25 offensive yards in the third quarter. Len'Neth Whitehead, replacing the injured Evans at running back, scored Tennessee's last TD from two yards.

Trailing by 31 midway through the third quarter, South Carolina had fourth-and-9 on the Tennessee 44. Punter Kai Kroeger hit wide-open Payton Mangrum with what turned out to be a scoring pass and a 38-14 difference.

A 28-0 first-quarter lead blossomed to 38-7 by halftime. Hooker completed 15 of 20 passes for 217 yards and three scores in the first 30 minutes.

As the Vols were leading 28-0 with just under six minutes left in the first half, Evans found a seam up the middle and won the race to the end zone for a 45-yard TD and 35-0 Tennessee lead. With just over 2 minutes left in the half, South Carolina finally got on the board. Luke Doty's 24-yard pass to Dakereon Joyner was the key play in a 75-yard drive that was culminated by a 6-yard run by Harris.

Tennessee's Jalin Hyatt scored the game's first touchdown when he caught a slant from Hooker from three yards to cap a 66-yard drive. Less than three minutes later, Hooker connected with JaVonta Payton from 39 yards for a 14-0 advantage.

Before the first quarter ran out, Tennessee upped the score to 21-0. South Carolina had the ball inside the Vols' 5-yard line when receiver Jalen Brooks threw a pass that was intercepted in the end zone by Jaylen McCollough. Five plays later Hooker scored on an 11-yard run. With 12 seconds left in the first quarter, the Vols made it 28-0. Four plays after a Gamecocks fumble, Hooker hit Velus Jones for a 21-yard score.

GAME CHANGER

With Tennessee leading 14-0, Carolina drove down to the Volunteer one-yard line but a halfback pass from Jordan Burch was intercepted by Jaylen McCollough in the end zone. Tennessee then went 80 yards in five plays to go up 21-0.

KEY STAT

28 – The Volunteers scored 28 points in the first quarter with 227 yards of total offense in the first 15 minutes. Hendon Hooker was 10-for-13 for 164 yards and three touchdown passes while also recording a rushing touchdown.

50	uui	Car	Ullila	<u> </u>	/		U	20
Tennessee		28	10	0	7	45		
				SCORI	NG SUMM	ARY		
1st	9:18	UT	Hyatt 3-ya	rd pass fro	om Hooker (l	McGrath kicl	<) (14-66-4:2	29) 0-7
1st	6:46	UT	Payton 39	-yard pass	from Hooke	er (McGrath I	kick) (3-57-0):35) 0-14
1st	0:58	UT	Hooker 11	-yard run ((McGrath kid	:k) (5-80-1:1	8)	0-21
1st	0:12	UT	Jones Jr. 2	1-yard pas	s from Hook	ker (McGrath	kick) (3-24-	-0:33) 0-28
2nd	5:40	UT	Evans 45-y	vard run (N	AcGrath kick)	(5-76-1:43)		0-35
2nd	2:04	SC	Harris 6-ya	rd run (P. \	White kick) (7-75-3:36)		7-35
2nd	0:00	UT	McGrath 2	5-yard fiel	d goal (11-6	4-1:58)		7-38
3rd	7:15	SC	Mangrum	44-yard pa	ass from Kro	eger (P. Whit	te kick) (7-5	9-3:18)14-38
4th	12:19	SC	Harris 1-ya	ird run (pa	ss failed) (15	5-80-7:03)		20-38
4th	4:45	UT	Whitehea	d 2-yard ru	n (McGrath	kick) (6-41-3	5:06)	20-45

7

TEAM STATISTICS

TEAM STATISTICS					
	SC	UT			
<u>First Downs</u>	22	24			
Rushing	10	15			
Passing	10	8			
Penalty	2	1			
Net Yards Rushing	153	247			
Rushing Attempts	41	49			
Net Yards Passing	217	225			
CmpAttInt.	21-34-1	17-23-0			
Total Offense Yards	370	472			
Total Offense Plays	75	72			
Fumbles: NoLost	2-1	0-0			
Penalties: NoYards	5-35	2-30			
Punts-Yards	5-228	5-220			
Avg. Yards Per Punt	45.6	44.0			
Punt Returns: NoYards	0-0	2-33			
Kickoff Returns: NoYards	3-81	1-18			
Interceptions: NoYards	0-0	1-0			
Possession Time	33:55	26:05			
Third Down Conversions	7-16	12-17			
Fourth Down Conversions	2-4	0-0			
Red Zone Scores-Chances	2-4	4-4			
Sacks By: NoYards	6-25	4-23			
PAT Kicks	2-2	6-6			
Field Goals	0-0	1-1			

INDIVIDUAL STATISTICS

RUSHING: SC: Harris 16-61; McDowell 8-41; Doty 9-29; Lloyd 6-24; Joyner 1-(-1); Team 1-(-1). **UT**: Evans 16-119; Hooker 20-66; White-head 10-41; Jones Jr. 1-15; Pierce 2-6.

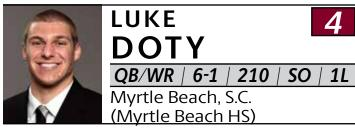
PASSING: SC: Doty 19-31-0-167; Burch 0-1-1-0; Kroeger 1-1-0-44; Vannn 1-1-0-6. **UT**: Hooker 17-23-0-225.

RECEIVING: SC: Bell 4-43; Joyner 4-40; Brooks 3-26; Vann 3-12; Muse 2-24; Harris 2-12; Mangrum 1-44; Kenion 1-11; McDowell 1-5. **UT**: Jones Jr. 6-103; Tillman 6-59; Hyatt 3-21; Payton 1-39; Fant 1-3.

PUNT RETURNS: SC: None. UT: Jones 2-33.

KICKOFF RETURNS: SC: McDowell 3-81. UT: Campbell 1-18.

INTERCEPTION RETURNS: SC: None. UT: McCollough 1-0..



2020-21 SEC First-Year Academic Honor Roll

QUICK HITS

• Was 19-for-31 for 167 yards at Tennessee (10/9); also had season-high nine carries for 29 yards, including a career-long rush of 23 yards

• Led team to 23-14 win vs. Troy (10/2) after recording career highs for completions (20), attempts (34) and passing yards (255)

• Started for the first time in 2021 vs. Kentucky (9/25) ; went 17-for-25 for 158 yards and a TD

• Came in for the injured Zeb Noland midway through the first quarter at No. 2/2 Georgia (9/18) ; went 13-for-26 for 153 yards, a TD and an INT ; also had six carries for 15 yards

• The incumbent starting QB, missed the first two games with a foot injury sustained duuring fall camp

DOTY'S CAREER STATISTICS

-Passing-

Year	GP/GS	C-A-I	Pct.	Yds	TD	Lg	
2020	8/2	43-71-3	60.6	405	2	35	
2021	4/3	69-116-1	59.5	759	3	36T	
Total	12/5	112-187-4	59.9	1,138	5	36T	
–Rushin	g-						
Year	GP/GS	Rush	Yds	Avg	TD	Lg	
2020	8/2	41	91	2.2	-	17	
2021	4/3	29	26	0.9	-	23	
Total	12/5	70	117	1.7	0	23	

DOTY'S 2021 SEASON HIGHS

Pass Completions	20 • vs. Troy (10/2)
Pass Attempts	34 • vs. Troy (10/2)
Passing Yards	255 • vs. Troy (10/2)
Passing Touchdowns	1 • 3x, last vs. Troy (10/2)
Long Pass	36T • at Georgia (9/18)
Carries	9 • at Tennessee (10/9)
Yards Rushing	29 • at Tennessee (10/9)
Long Rush	23 • at Tennessee (10/9)

DOTY'S CAREER HIGHS

20 • vs. Troy (10/2/21)
34 • vs. Troy (10/2/21)
255 • vs. Troy (10/2/21)
1 • 5x, last vs. Troy (10/2/21)
36T • at Georgia (9/18/21)
<u> 15 • vs. Georgia (11/28/20)</u>
59 • vs. Missouri (11/21/20)
23 • at Tennessee (10/9/21)

Орр.	<u> </u>	Com-Att-Int	Pct.	Yds		Long	Rush-Yds-ID
vs. EIU (9/4)			-	DNP-			
at ECU (9/11)			-	-DNP-			
at UGA (9/18)		13-26-1	50.0	153	1	36T	6-15-0
vs. UK (9/25)	*	17-25-0	68.0	158	1	30	8-4-0
vs. TROY (10/2)	*	20-34-0	58.8	255	1	30	6-(-)22-0
at TENN (10/9)	*	19-31-0	61.3	167	-	24	9-29-0
vs. VAN (10/16)							
at A&M (10/23)							
		D			Z1)		

BYE WEEK (10/31)

vs. FLA (11/6) at MIZ (11/13) vs. AUB (11/20)

vs. CLEM (11/27)







QUICK HITS

• Started at No. 2/2 Georgia (9/18) and injured his hand on the team's first drive of the game, did not return ; threw a season-long 61 yard pass to Josh Vann on the game's opening drive leading to a FG

• Led team to comeback road win in start at ECU (9/11); threw a 13-yard TD late in the third quarter to tie the game

• Started season-opener vs. EIU (9/4) and threw a career-high four touchdown passes (all in the first half) of a 46-0 win

• Joined the Gamecock squad in late May as a graduate assistant for offense...

• Was activated to the playing roster midway through fall camp, using his final (sixth) year of eligibility... began his collegiate career at Iowa State and later transferred to North Dakota State.

NOLAND'S CAREER STATISTICS

-Passing							
Year	GP/GS	C-A-I	Pct.	Yds	TD	Lg	
2016*	-	-	-	-	-	-	
2017^	4/1	36-66-1	54.5	533	2	67	
2018^	5/4	70-110-1	63.6	722	4	57T	
2019#	8/-	9-14-0	64.3	120	1	29	
2020#	7/7	51-100-6	51.0	721	5	81T	
2021	3/3	27-47-1	57.4	396	5	61	
Total	27/15	193-337-9	57.3	2,492	17	81T	
–Rushing							
Year	g– GP/GS	Rush	Yds	Avg	TD	Lg	
		Rush -	Yds -	Avg	TD -	Lg -	
Year		- 1	Yds - -9	Avg - -9	TD - -	Lg -	
Year 2016*	GP/GS	-	-	-	TD - - -	Lg - - 28	
Year 2016* 2017^	GP/GS - 4/1	- 1	-9	-9	TD - - - -	-	
Year 2016* 2017^ 2018^	GP/GS - 4/1 5/4	1 7	-9 -13	-9 -1.9	TD - - - 1	-	
Year 2016* 2017^ 2018^ 2019#	GP/GS - 4/1 5/4 8/-	- 1 7 1	-9 -13 -2	-9 -1.9 -2.0	- - -	- 28	

* - Granted a redshirt season

^ - at Iowa State

- at NDSU

NOLAND'S 2021 SEASON HIGHS

Pass Completions	13 • 2x, last at ECU (9/11)
Pass Attempts	24 • at ECU (9/11)
Passing Yards	214 • at ECU (9/11)
Passing Touchdowns	4 • vs. EIU (9/4)
Long Pass	61 • at Georgia (9/18)
Carries	4 • at ECU (9/11)
Yards Rushing	10 • vs. EIU (9/4)
Rushing Touchdowns	
Long Rush	10 • vs. EIU (9/4)

NOLAND'S CAREER HIGHS

Pass Completions	^26 • at Akron (9/22/18)
Pass Attempts	^36 • vs. Oklahoma (9/15/18)
Passing Yards	^360 • vs. Oklahoma (9/15/18)
Passing Touchdwons	4 • vs. EIU (9/4/21)
Long Pass	*81T • at Missouri State (3/6/21)
Carries	#4 • 2x, last at Northern Iowa (4/10/21)
Yards Rushing	^16 • at TCU (9/29/18)
Long Rush	^28 • at TCU (9/29/18)
Rushing Touchdowns	#1 • at Southern Illinois (2/27/21)

[^]at lowa State #at NDSU

THE QUARTERBACKS

NOLAND 2021 GAME-BY-GAME STATISTICS							
Орр.	GS	Com-Att-Int	Pct.	Yds	TD	Long	Rush-Yds-TD
vs. EIU (9/4)	*	13-21-0	62.9	121	4	19	1-10-0
at ECU (9/11)	*	13-24-1	54.2	214	1	48	4-(-)34-0
at UGA (9/18)	*	1-2-0	50.0	61	-	61	2-0-0
vs. UK (9/25)		-DNP-					
vs. TROY (10/2)		-DNP-					
at TENN (10/9)		-DNP-					
vs. VAN (10/16)							
at A&M (10/23)_	A&M (10/23)						
		В	YE WE	EK (10/	(31)		
<u>vs. FLA (11/6)</u>							
at MIZ (11/13)	at MIZ (11/13)						
vs. AUB (11/20)	vs. AUB (11/20)						
VC CIEM (11/27							





THE RUNNING BACKS



2020 First Team All-SEC (AP) ; Second Team All-SEC (Coaches)

QUICK HITS

• Rushed 16 times for 61 yards at Tennessee (10/9) and had his first two TDs of the

Rushed To thres for of yards at refinessee (10/9) and had his first two TDs of the season from 1-yard and 6-yards out
Had 11 carries for season-high 49 yards (4.5 avg) in 23-14 win vs. Troy (10/2); also had two catches for career-high and team-high 49 yards
Earned start vs. Kentucky (9/25) and led the team with 12 carries for 38 yards;

had a career-long, 19-yard catch and run in the second half
Started for the first time in the 2021 season at No. 2/2 Georgia (9/18)
Made 2021 season debut in 20-17 win at ECU (9/11); returned from back injury

Made 2021 season debut in 20-17 win at ECU (9/11); returned from back injury and had seven carries for 23 yards
Became the first Gamecock to lead the SEC in rushing yards per game (113.8) while logging the fifth-best single-season rushing total in school history (1,138) despite playing in just 10 games, all starts in 2020
Notched the 11th 1,000-yard rushing season in school history and the first since Mike Davis in 2013; his 113.8-yard average ranks fifth in school history
Recorded five 100-yard rushing games, including a pair of 200-yard games, and set a school record with five rushing touchdowns at Ole Miss; ranked seventh in the nation in rushing yards, 11th in rushing yards per game and 23rd in rushing yards per carry (6.15)
Tied for fifth in the country with 15 rushing touchdowns and leighth with 16 TDs overall; scored 16 of the Gamecocks' 29 touchdowns and 16 TDs overall both tied for second in school annals tied for second in school annals

 Was one of only four players to have multiple 200-yard rushing games in 2020, joining Jaret Patterson (Buffalo), Michael Carter (North Carolina) and Mohamed İbrahim (Minnesota)

• Had joined George Rogers (3) and Marcus Lattimore (2) as only Gamecocks with multiple 200-yard games in a career, and the only player to have multiple 200-yard games in a single season

HARRIS' CAREER STATISTICS

–Rushin	g-						
Year	GP/GS	Rush	Yds	Avg	TD	Lg	
2019	6/0	21	179	8.5	4	lg 75T	
2020	10/10	185	1,138	6.2	15	88T	
2021	5/4	62	202	3.3	2	13	
Total	21/14	268	1,519	5.7	21	88T	
–Receivi	ng-						
–Receivi Year	ng– GP/GS	Rec	Yds	Avg	TD	Lg	
–Receivi Year 2019	ng– GP/GS 6/0	Rec 3	Yds 26	Avg 8.7	TD	Lg 11	
Year	GP/GS			Avg 8.7 7.6	TD 1	Lg 11 17	
Year 2019	GP/GS 6/0	3	26	8.7	TD 1		

HARRIS' 2021 SEASON HIGHS

Carries	16 • 2x, last at Tennessee (10/9)
Yards Rushing	61 • at Tennessee (10/9)
Long Rush	13 • at Tennessee (10/9)
Rushing Touchdowns	2 • at Tennessee (10/9)
Receptions	4 • vs. Kentucky (9/25)
Receiving Yards	49 • vs. Troy (10/2)
Long Reception	30 • vs. Troy (10/2)
Receiving Touchdowns	,

HARRIS' CAREER HIGHS

Carries	25 • 2X, last at Ole Miss (11/24/20)
Yards Rushing	243 • at Ole Miss (11/24/20)
Long Rush	88T • at Vanderbilt (10/10/20)
Rushing Touchdowns	5 • at Ole Miss (11/24/20)
Receptions	4 • 4x, last vs. Kentucky (9/25/21)
Receiving Yards	49 • vs. Troy (10/2/21)
Long Reception	30 • vs. Troy (10/2/21)
Receiving Touchdowns	1 • at Florida (10/3/20)
•	

HARRIS' 2021 G	AME	-BY-GAN	NE STAT	ISTICS					
Орр.	GS	Rush	Yds	Avg	TD	Rec	Yds	Avg	TD
vs. EIU (9/4)			-	-DNP-				-	
at ECU (9/11)		7	24	3.4	-	-	-	-	-
at UGA (9/18)	*	16	31	1,9	-	1	8	8.0	-
vs. UK (9/25)	*	12	38	3.2	-	4	13	3.3	-
vs. TROY (10/2)	*	11	49	4.5	-	2	49	24.5	-
at TENN (10/9)	*	16	61	3.8	2	2	12	6.0	-
vs. VAN (10/16)									
at A&M (10/23)									
			B	YE WEE	K (10/	31)			

	DIE WEEN (10/31)
<u>vs. FLA (11/6)</u>	
at MIZ (11/13)	
vs. AUB (11/20)	
vs. CLEM (11/27)	





THE RUNNING BACKS



RFR SQ

QUICK HITS

Had six carries for 24 yards (4.0 avg) at Tennessee (10/9)
Made his Gamecock debut in a 46-0 win vs. EIU (9/4) ; had 14 carries (team high) for 55 yards; also had one catch for 19 yards

Missed all of the 2020 season with a torn ACL and was limited this spring

LLOYD'S CAREER STATISTICS

-Rushing	g–						
Year	GP/GS	Rush	Yds	Avg	TD	Lg	
2020*	-	-	-	-	-	_	
2021	6/0	36	125	3.5	-	15	
–Receivi		_					
Year	GP/GS	Rec	Yds	Avg	TD	Lg	
2020*	-	-	-	-	-	-	
2021	6/0	1	19	19.0	-	19	

* - Granted a redshirt season

LLOYD'S 2021 SEASON HIGHS

Carries	14 • vs. EIU (9/4)
Yards Rushing	55 • vs. EIU (9/4)
Long Rush	15 • vs. EIU (9/4)
Rushing Touchdowns	
Receptions	1 • vs. EIU (9/4)
Receiving Yards	19 • vs. EIU (9/4)
Long Reception	19 • vs. EIU (9/4)

LLOYD'S 2021 GAME-BY-GAME STATISTICS

Орр.	GS Rush	Yds	Avg	TD	Rec	Yds	Avg	TD
vs. EIU (9/4)	14	55	3.9	-	1	19	19.0	-
<u>at ECU (9/11)</u>	7	21	3.0	-	-	-	-	-
<u>at UGA (9/18)</u>	5	19	3.8	-	-	-	-	-
<u>vs. UK (9/25)</u>	1	3	3.0	-	-	-	-	-
vs. TROY (10/2)	3	3	1.0	-	-	-	-	-
<u>at TENN (10/9)</u>	6	24	4.0	-	-	-	-	-
<u>vs. VAN (10/16)</u>								
at A&M (10/23)								
		В	YE WE	EK (10/	31)			
vs. FLA (11/6)								
<u>at MIZ (11/13)</u>								
vs. AUB (11/20)								
vs. CLEM (11/27	7)							





QUICK HITS

 Started for the first time in Garnet and Black and led the team with 127 all-Started for the first time in Garnet and Black and led the team with 127 all-purpose yards (81 kickoff return, 41 rushing, 5 receiving) at Tennessee (10/9)
Logged five carries for 20 yards and had a career-high three catches in 23-14 win vs. Troy (10/2); also had a 28-yard kickoff return in the second quarter
Had breakout game in 20-17, comeback road win at ECU (9/11); setup the game-tying field goal with a 63-yard kickoff return in the fourth quarter, longest KO return since Deebo Samuel at Ole Miss (11/3/18); finished with career-high 71 yards on 11 carries; had 45 rushing yards alone on the final drive to setup Parker White's game-winning FG as time expired
Made his Gamecock debut in a 46-0 win vs. ElU (9/4); finished with 12 carries for 42 yards and also added one catch for four yards

carries for 42 yards and also added one catch for four yards

McDOWELL'S CAREER STATISTICS

-Rushing	-								
Year	GP/GS	Rush	Yd		Avg		TD		Lg
2021	6/1	41	18	7	4.6		-		22
–Receivir	ισ_								
Year	GP/GS	Rec	Yd	c .	Avg		TD		Lg
2021	6/1	7	4	-	5.9		-		-5 3
2021	0/1	1	•	•	5.5				
-Kick Ret									
Year	GP/GS	No.	Yd	-	Avg		TD	Loi	
2021	6/1	6	19:	1	31.8		-		53
Carries	ELL'S 2021	L SEASON	попз	<u>•</u>			10		IU (9/4)
Yards Rus	shing								J (9/11)
Long Rus						22			e(10/9)
	 Fouchdow	vns					ut ici	messee	. (10/ 5/
Reception							3•	vs. Trov	/(10/2)
Receiving						16•2			(10/2)
Long Rec									(10/2)
	eturn Yaro	ds				81 •			e (10/9)
Long Kicl	coff Retur	n					63	 at ECL 	J (9/11)
-									
<u>McDOWI</u> Opp.	<u>ELL'S 2021</u>	<u>i GAME-B</u> S Rush	<u>Y-GAM</u> Yds	<u>E STATI.</u> Avg	TD	Rec	Yds	Avg	TD
vs. EIU (9		12	42	3.6		1	4	4.0	
at ECU (9/	-	12	71	<u> </u>			4	4.0	
at UGA (9			- /1	- 0.5					
vs. UK (9		- 5	13	- 3.8	-	2	16	8.0	
		5				3			-
vs. TROY		-	20	4.0	-		16	5.3	-
<u>at TENN (</u>		8	41	5.1	-	1	5	5.0	-
<u>vs. VAN (</u>									

at A&M (10/23)	
	BYE WEEK (10/31)
vs. FLA (11/6)	
at MIZ (11/13)	
vs. AUB (11/20)	
vs. CLEM (11/27)	





2021 Most Improved Player of the Spring - Offense

QUICK HITS • Had five carries for 31 yards (6.5 avg) at No. 2/2 Georgia (9/18) • Started for the first time in his career and led the team in rushing yards (128), receiving yards (39) and all-purpose yards (167) in a 46-0 win vs. EIU (9/4); had a 63-yard TD run in the fourth quarter and also had a TD catch late in the first half

WHITE'S CAREER STATISTICS

-Rushing		<u>,,,,,,,,,,,,,,,,,,,,,,,,,,,,,,,,,,,,,</u>							
Year	GP/GS	Rush	Yds	Avg	5	TD		Lį	g
2017*^	-	-	-		-	-			-
2018^	11/0	-	-		-	-			-
2020	8/0	16	59	3.7	7	-		23	1
2021	6/2	22	167	7.6	5	1		63	Г
Total	25/2	38	226	5.9)	1		63	т
–Receivi	ng–								
Year	GP/GS	Rec	Yds	Avg	5	TD	1	Lį	g
2017*^	-	-	-		-	-			-
2018^	11/0	-	-		-	-			-
2020	8/0	2	-4	-4.0)	-			-
2021	6/2	4	39	9.8	3	1		12	2
Total	25/2	6	35	5.8	3	1		12	2
–Defens	ive-								
Year GP	/GS UT	AT TT	TFL	QBS	INT	PBU (QBH	FF	FR
2017*^			-	-	-	-	-	-	-
2018^ 11	L/O 10	12 22	-	-	-	-	-	-	-
2020 8	/0 3	36	-	-	-	-	-	-	-
<u>2021 6</u>	/2 1	0 1	-	-	-	-	-	-	-
Total 25	5/2 14	15 29	0.0	0.0	0	0	0	0	0

* - Granted a redshirt season

^ - at Florida State

WHITE'S 2021 SEASON HIGHS

Carries	12 • vs. EIU (9/4)
Yards Rushing	128 • vs. EIU (9/4)
Long Rush	63T • vs. EIU (9/4)
Rushing Touchdowns	1 • vs. EIU (9/4)
Receptions	4 • vs. EIU (9/4)
Receiving Yards	39 • vs. EIU (9/4)
Long Reception	12 • vs. EIU (9/4)
Receiving Touchdowns	1 • vs. EIU (9/4)

WHITE'S CAREER HIGHS

Carries	12 • vs. EIU (9/4/21)
Yards Rushing	128 • vs. EIU (9/4/21)
Long Rush	63T • vs. EIU (9/4/21)
Rushing Touchdowns	1 • vs. EIU (9/4/21)
Receptions	4 • vs. EIU (9/4/21)
Receiving Yards	39 • vs. EIU (9/4/21)
Long Reception	12 • vs. EIU (9/4/21)

WHITE'S 2021 C	AM	E-BY-GA	ME STA	TISTICS					
Орр.	GS	Rush	Yds	Avg	TD	Rec	Yds	Avg	TD
vs. EIU (9/4)	*	12	128	10.7	1	4	39	9.8	1
at ECU (9/11)	*	5	8	1.6	-	-	-	-	-
at UGA (9/18)		5	31	6.2	-	-	-	-	-
vs. UK (9/25)		-	-	-	-	-	-	-	-
vs. TROY (10/2)		-	-	-	-	-	-	-	-
at TENN (10/9)		-	-	-	-	-	-	-	-
vs. VAN (10/16)									
at A&M (10/23)									
	BYE WEEK (10/31)								
vs. FLA (11/6)									

at MIZ (11/13) vs. AUB (11/20) vs. CLEM (11/27)







2021 South Carolina Spirit Award

QUICK HITS

• Had three catches for 26 yards at Tennessee (10/9)

• Logged three catches for 20 yards in 23-14 win vs. Troy (10/2)

Had career-high four catches for 63 yards (15.8 avg) vs. Kentucky (9/25) and also hauled in his first career TD from five yards out early in the third quarter
Started at No. 2/2 Georgia (9/18) and had three catches for a career-best 54 yards; hauled in career-long, 36-yard yard reception with one hand in second half

• Started in a 46-0 win vs. EIU (9/4) and had one catch for 18 yards

BROOKS' CAREER STATISTICS

–Receiv	ing-						
Year	GP/GS	Rec	Yds	Avg	TD	Lg	
2020	6/4	11	100	9.1	-	27	
2021	6/6	14	181	12.9	1	36	
Total	12/10	25	281	11.2	1	36	
–Rushir	ıg–						
–Rushir Year	ng– GP/GS	Rush	Yds	Avg	TD	Lg	
	•	Rush	Yds	Avg	TD -	Lg -	
Year	GP/GS			•	TD - -	-	
Year 2020	GP/GS 6/4	-	-	-	-	-	

BROOKS' 2021 SEASON HIGHS

Receptions	4 • vs. Kentucky (9/25)
Yards Receiving	63 • vs. Kentucky (9/25)
Long Reception	36 • at Georgia (9/18)
Receiving Touchdowns	1 • vs. Kentucky (9/25)
-	

BROOKS' CAREER HIGHS

Receptions	4 • vs. Kentucky (9/25/21)
Yards Receiving	63 • vs. Kentucky (9/25/21)
Long Reception	36 • at Georgia (9/18/21)
Receiving Touchdowns	1 • vs. Kentucky (9/25/21)

BROOKS' 2021 GAME-BY-GAME STATISTICS

Орр.	GS	Rush	Yds	Avg	TD	Rec	Yds	Avg	TD
vs. EIU (9/4)	*	-	-	-	-	1	18	18.0	-
<u>at ECU (9/11)</u>	*	-	-	-	-	-	-	-	-
<u>at UGA (9/18)</u>	*	-	-	-	-	3	54	18.0	-
vs. UK (9/25)	*	-	-	-	-	4	63	15.8	1
vs. TROY (10/2)	*	-	-	-	-	3	20	6.7	-
<u>at TENN (10/9)</u>	*	-	-	-	-	3	26	8.7	-
<u>vs. VAN (10/16)</u>)								
at A&M (10/23)									
			B	YE WEE	<u>K (10/</u>	31)			
vs. FLA (11/6)									
<u>at MIZ (11/13)</u>									
<u>vs. AUB (11/20)</u>									
vs. CLEM (11/27	7)								





THE WIDE RECEIVERS





QUICK HITS

• Hauled in two passes for 15 yards in a 46-0 win vs. EIU (9/4)

• Transfer wide receiver from Georgia Tech who joined the team in January

BROWN'S CAREER STATISTICS

-			
-Rece	1	/Ir	۱¢

Year	GP/GS	Rec	Yds	Avg	TD	Long	
2019*	12/10	21	396	18.9	7	59	
2020*	7/7	11	183	16.6	1	40	
2021	6/0	5	26	5.2	-	8	
Total	25/17	37	605	16.4	8	59	

* - at Georgia Tech

BROWN'S 2020 SEASON HIGHS

Receptions	2 • 2x, last vs. Troy (10/2)
Yards Receiving	15 • vs. EIU (9/4)
Long Reception	8 • vs. EIU (9/4)
Receiving Touchdowns	
Kickoff Return Yards	
Long Kickoff Return	

BROWN'S CAREER HIGHS

Receptions	4 • at Boston College (10/24/20)
Yards Receiving	75 • at Boston College (10/24/20)
Long Reception	59 • at Virginia (11/9/19)
Receiving Touchdowns	2 • vs. N.C. State (11/21/19)
Rushing Touchdowns	1 • at Boston College (10/24/20)
Passing Touchdowns	1 • vs. Louisville (10/9/20)

BROWN'S 2021 GAME-BY-GAME STATISTICS

Орр.	GS	Rush	Yds	Avg	TD	Rec	Yds	Avg	TD
vs. EIU (9/4)		-	-	-	-	2	15	7.5	-
<u>at ECU (9/11)</u>		1	0	0.0	-	1	6	6.0	-
<u>at UGA (9/18)</u>		-	-	-	-	-	-	-	-
vs. UK (9/25)		-	-	-	-	-	-	-	-
vs. TROY (10/2)		-	-	-	-	2	5	2.5	-
<u>at TENN (10/9)</u>		-	-	-	-	-	-	-	-
<u>vs. VAN (10/16)</u>									
at A&M (10/23)									
			B	YE WEE	<u>K (10/</u>	31)			
vs. FLA (11/6)									
<u>at MIZ (11/13)</u>									
<u>vs. AUB (11/20)</u>									
vs. CLEM (11/27	7)								





QUICK HITS

Athletic wide receiver who looks to take the next step after spending the last two seasons honing his skills at the position... should be a factor in the wide receiver corps in 2021... could also be a candidate for kick return duties... showed flashes, but needs to gain consistency in his performance... was not healthy in the spring... has appeared in 17 games with nine career starts... has 16 career receptions for 193 yards (12.1 per catch) with one touchdown... Appeared in six games in 2020, all starts... started the first six contests before injuries sidelined him for the final four games... caught seven passes for 113 yards, an average of 16.1 per catch... best game came in the season opener against Tennessee when he grabbed four passes for a career-high 61 yards, including a career-long 42-yard reception... had a pair of catches for 30 yards at Vanderbilt... named to the SEC Fall Academic Honor Roll.l

LEGETTE'S CAREER STATISTICS

-Receiv	ing–						
Year	GP/GS	Rec	Yds	Avg	TD	Long	
2019	11/3	9	80	8.9	1	20T	
2020	6/6	7	113	16.1	-	42	
2021	4/0	-	-	-	-	-	
Total	21/9	16	193	12.1	1	42	
–Kicoff	Returns–						
Year	GP/GS	No.	Yds	Avg	TD	Long	
2019	11/3	4	113	28.3	-	50	
2020	6/6	-	-	-	-	-	
2021	4/0	-	-	-	-	-	
Total							

LEGETTE'S 2021 SEASON HIGHS

Receptions
Yards Receiving
Long Reception
Receiving Touchdowns
Kickoff Return Yards
Long Kickoff Return

LEGETTE'S CAREER HIGHS

Receptions	5 • vs. App State (11/9/19)
Yards Receiving	61 • vs. Tennessee (9/26/20)
Long Reception	42 • vs. Tennessee (9/26/20)
Receiving Touchdowns	1 • vs. Vanderbilt (11/2/19)
Kickoff Return Yards	74 • at Texas A&M (11/16/19)
Long Kickoff Return	50 • at Texas A&M (11/16/19)

LEGETTE'S 2021 GAME-BY-GAME STATISTICS

Орр.	GS	Rush	Yds	Avg	TD	Rec	Yds	Avg	TD
vs. EIU (9/4)		-	-	-	-	-	-	-	-
<u>at ECU (9/11)</u>		-	-	-	-	-	-	-	-
<u>at UGA (9/18)</u>				-	DNP-				
vs. UK (9/25)				-	DNP-				
vs. TROY (10/2)		-	-	-	-	-	-	-	-
<u>at TENN (10/9)</u>		-	-	-	-	-	-	-	-
vs. VAN (10/16)									
at A&M (10/23)									
			B	YE WEE	K (10/	′31)			
vs. FLA (11/6)									
at MIZ (11/13)									
vs. AUB (11/20)									
vs. CLEM (11/27	7)								



DAKEREON JOYNER WR | 6-1 | 207 | RJR | 2L North Charleston, S.C. (Fort Dorchester HS)

2021 Joe Morrison Co-Offensive Player of the Spring 2021 Jim Carlen Special Teams Player of the Spring 2021 Harold White GPA Award - Offense

QUICK HITS • Had four catches for season-high 40 yards (10.0 avg) at Tennessee (10/9) • Hauled in one catch for 24 yards in 23-14 win vs. Troy (10/2) • Started and led the team with four catches on five targets at No. 2/2 Georgia (9/18) • Started at WR and caught a career-high five passes on five targets for 38 yards ; hauled in the game-tying 13-yard TD late in the third quarter • Had three carries for nine yards and had one catch for three yards in a 46-0 win vs. EIU (9/4)

JOYNER'S CAREER STATISTICS

-Passing	<u>z</u> _						
Year	GP/GS	C-A-I	Pct.	Yds	TD	Lg 1	
2018*	1/0	1-2-0	50.0	1	-		
2019	8/0	16-28-0	57.1	168	-	25	
2020	10/3	-	-	-	-	-	
<u>2021</u>	6/3	-		-	-	-	
Total	25/6	17-30-0	56.7	169	0	25	
-Rushin	g-						
Year	GP/GS	Rush	Yds	Avg	TD	Long	
2018*	1/0	3	24	8.0	-	11	
2019	8/0	29	107	3.7	1 1	41	
2020	10/3	2 6	61	30.5	1	47T	
<u>2021</u>	6/3	6	10	1.7	-	6	
Total	25/6	40	202	5.2	2	47T	
-Receivi	ng–						
-Receivi Year	⁻ GP/GS	Rec	Yds	Avg	TD	Long	
Year 2018*	GP/GS	0	0	-	TD	-	
Year 2018* 2019	GP/GS 1/0 8/0	0	0 46	7.7	-	13	
Year 2018* 2019 2020	GP/GS 1/0 8/0 10/3	0 6 7	0 46 55	7.7 7.9	TD	13 30T	
Year 2018* 2019 2020 2021	GP/GS 1/0 8/0 10/3 6/3	0 6 7	0 46 55 122	7.7 7.9 8.1	- - 1 1	13 30T 24	
Year 2018* 2019 2020	GP/GS 1/0 8/0 10/3	0	0 46 55	7.7 7.9	-	13 30T	
Year 2018* 2019 2020 <u>2021</u> Total –Kick Re	GP/GS 1/0 8/0 10/3 6/3 25/6 eturns-	0 6 7 <u>15</u> 28	0 46 55 <u>122</u> 223	7.7 7.9 8.1	- 1 1 2	13 30T 24 30T	
Year 2018* 2019 2020 <u>2021</u> Total –Kick Re Year	GP/GS 1/0 8/0 10/3 6/3 25/6 eturns- GP/GS	0 6 7	0 46 55 122	7.7 7.9 8.1	- - 1 1	13 30T 24	
Year 2018* 2019 2020 2021 Total -Kick Re Year 2018	GP/GS 1/0 8/0 10/3 6/3 25/6 eturns- GP/GS 1/0	0 6 7 <u>15</u> 28	0 46 55 <u>122</u> 223	7.7 7.9 <u>8.1</u> 8.0	- 1 1 2	13 30T 24 30T	
Year 2018* 2019 2020 2021 Total -Kick Re Year 2018 2019	GP/GS 1/0 8/0 10/3 6/3 25/6 eturns- GP/GS 1/0 8/0	0 6 7 15 28 No.	0 46 55 122 223 Yds	7.7 7.9 8.1 8.0 Avg	- 1 1 2	13 30T 24 30T Long	
Year 2018* 2019 2020 2021 Total –Kick Re Year 2018 2019 2020	GP/GS 1/0 8/0 10/3 6/3 25/6 eturns- GP/GS 1/0 8/0 10/3	0 6 7 15 28 No.	0 46 55 122 223 Yds 165	7.7 7.9 8.1 8.0 Avg 23.6	- 1 1 2	13 30T 24 30T Long	
Year 2018* 2019 2020 2021 Total -Kick Re Year 2018 2019	GP/GS 1/0 8/0 10/3 6/3 25/6 eturns- GP/GS 1/0 8/0	0 6 7 <u>15</u> 28	0 46 55 122 223 Yds	7.7 7.9 8.1 8.0 Avg	- 1 1 2	13 30T 24 30T	

* - Granted a redshirt season

JOYNER'S 2021 SEASON HIGHS

Receptions	5 • at ECU (9/11)
Yards Receiving	40 • at Tennessee (10/9)
Long Reception	24 • 2x, last at Tennessee (10/9)
Receiving Touchdowns	1 • at ECU (9/11)
Carries	3 • vs. EIU (9/4)
Yards Rushing	9 • vs. EIU (9/4)
Long Rush	6 • vs. EIU (9/4)
Kickoff Returns	2 • at ECU (9/11)
Kickoff Return Yards	48 • at ECU (9/11)
Long Kickoff Return	28 • at ECU (9/11)

JOYNER'S CAREER HIGHS	
Pass Completions	6 • 2x, last at Georgia (10/12/19)
Pass Attempts	12 • at Georgia (10/12/19)
Passing Yards	89 • at Missouri (9/21/19)
Long Pass	25 • at Texas A&M (11/16/19)
Carries	6 • 2x, last vs. Vanderbilt (11/2/19)
Yards Rushing	53 • vs. Char. So. (9/7/19)
Long Rush	47T • at Vanderbilt (10/10/20)
Rushing Touchdowns	<u>1 •2x, last at Vanderbilt (10/10/20)</u>
Receptions	5 • at ECU (9/11/21)
Yards Receiving	43 • at Kentucky (12/5/20)
Long Reception	30T • at Kentucky (12/5/20)
Receiving Touchdowns	1 • 2x, last at ECÜ (9/11/21)
Kickoff Returns	2 • 4x, last at ECU (9/11/21)
Kickoff Return Yards	75 • at UK (12/5/20)
Long Kickoff Return	52 • at UK (12/5/20)

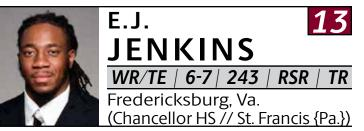
IOVNIED'S 2021 CAME-BY-CAME STATISTICS

JUTINER 5 ZUZI	GAP	VIE-BT-G	AIVIE 3		-2					
Орр.	GS	Rush	Yds	Avg	TD	Rec	Yds	Avg	TD	_
vs. EIU (9/4)		3	9	3.0	-	1	3	3.0	-	_
<u>at ECU (9/11)</u>	*	2	2	1.0	-	5	38	7.6	1	
<u>at UGA (9/18)</u>	*	-	-	-	-	4	17	4.3	-	
vs. UK (9/25)		-	-	-	-	-	-	-	-	
vs. TROY (10/2)	*	-	-	-	-	1	24	24.0	-	_
<u>at TENN (10/9)</u>		1	-1	-1.0	-	4	40	10.0	-	
<u>vs. VAN (10/16)</u>)									
at A&M (10/23)										_
BYE WEEK (10/31)							_			
vs. FLA (11/6)										
<u>at MIZ (11/13)</u>										_

vs. AUB (11/20) vs. CLEM (11/27)







QUICK HITS

• Hauled in two passes for 28 yards including a 16-yard TD, his first in Garnet and Black, late in the second quarter of a 23-14 win vs. Troy (10/2)

• Caught his first career pass in Garnet and Black vs. Kentucky (9/25)

• Transfer from St. Francis, an FCS school in Pennsylvania, where he was coached by Chris Villarrial

• Enrolled at Carolina in mid-March and went through spring drills, missing the shortened spring season due to COVID at St. Francis

JENKINS' CAREER STATISTICS

–Receivii	1g–						
Year	GP	Rec	Yds	Avg	TD	Long	
2017*	-	-	-	-	-	-	
2018^	9	5	52	10.4	1	30	
2019^	12	39	779	20.4	13	79T	
2020	-	-	-	-	-	-	
2021	5	3	41	13.7	1	16T	
Total	26	47	872	186	15	79T	

* - Granted a redshirt

^ - at FCS St. Francis (Pa.)

JENKINS' 2021 SEASON HIGHS

Receptions	2 • vs. Troy (10/2)
Yards Receiving	28 • vs. Troy (10/2)
Long Reception	16T • vs. Troy (10/2)
Receiving Touchdowns	1 • vs. Troy (10/2)

JENKINS' CAREER HIGHS

Receptions	^9 • vs. Wagner (11/23/19)
Yards Receiving	^128 • vs. Wagner (11/23/19)
Long Reception	^79T • at Long Island (10/16/19)
Receiving Touchdowns	^3 • vs. Wagner (11/23/19)

^ - at FCS St. Francis (Pa.)

vs. CLEM (11/27)

JENKINS' 2021	GAM	E-BY-GA	AME ST	ATISTIC	s				
Орр.	GS	Rush	Yds	Avg	TD	Rec	Yds	Avg	TD
<u>vs. EIU (9/4)</u>		-	-	-	-	-	-	-	-
at ECU (9/11)				-[DNP-				
<u>at UGA (9/18)</u>		-	-	-	-	-	-	-	-
vs. UK (9/25)		-	-	-	-	1	13	13.0	-
vs. TROY (10/2)		-	-	-	-	2	28	14.0	1
at TENN (10/9)		-	-	-	-	-	-	-	-
<u>vs. VAN (10/16)</u>									
at A&M (10/23)									
	BYE WEEK (10/31)								
<u>vs. FLA (11/6)</u>									
at MIZ (11/13)									
<u>vs. AUB (11/20)</u>									





THE WIDE RECEIVERS



• 2019 Most Improved Player in the Spring - Offense • 2019, 2020 SEC Academic Honor Roll

QUICK HITS

• Ranks ninth in the SEC in receiving yards (355) through six games

• His 18,7 yard per catch average is fourth in the SEC and 36th nationally

• Had two carries for 52 yards (26.0 avg) and had three catches for 45 yards (15.0 avg) in 23-14 win vs. Troy (10/2)

Hauled in three passes for a career-best 128 yards at No. 2/2 Georgia (9/18); hauled in a career-long, 61-yard catch on the team's first series of the game and also caught a 36-yard TD in the fourth quarter; first receiver since Deebo Samuel (2018) with back-to-back, 100-yard games; team captain for game
 Had the best game of his career to date in comeback, 20-17 road win at ECU

(9/11) ; hauled in career-high five catches for 127 yards (25.4 avg) • Started and had two catches for 27 yards, including a 12-yard TD reception

early in the second quarter of a 46-0 win vs. EIU (9/4)

VANN'S CAREER STATISTICS

-Receiv	ing–						
Year	GP/GS	Rec	Yds	Avg	TD	Long	
2018	13/1	18	118	6.6	1	16	
2019	9/3	19	171	9.0	0	19	
2020	10/4	10	88	8.8	1	16	
2021	6/6	19	355	18.7	2	61	
Total	38/14	66	732	11.1	4	61	
–Rushin	ıg—						
Year	GP/GS	Rush	Yds	Avg	TD	Long	
2018	13/1	1	5	5.0	-	5	
2019	9/3	1	5	5.0	-	5	
2020	10/4	-	-	-	-	-	
2021	6/6	3	62	20.7	-	34	
Total	38/14	5	72	14.4	0	34	
–Punt R	eturns–						
Year	GP/GS	No.	Yds	Avg	TD	Long	
2018	13/1	-	-	-	-	-	
2019	9/3	2	24	12.0	0	22	
2020	10/4	-	-	-	-	-	
<u>2021</u>	6/6	3	14	4.7	-	7	
Total	38/14	5	38	7.6	0	22	

VANN'S 2021 SEASON HIGHS

Receptions	5 • at ECU (9/11)
Yards Receiving	128 • at Georgia (9/18)
Long Reception	61 • at Georgia (9/18)
Receiving Touchdowns	1 • 2x, lat at Georgia (9/18)
Carries	2 • vs. Troy (10/2)
Yards Rushing	52 • vs. Troy (10/2)
Long Rush	34 • vs. Troy (10/2)
Punt Returns	1 • 3x, last vs. Troy (10/2)
Punt Return Yards	7 • vs. Kentucky (9/25)
Long Punt Return	7 • vs. Kentucky (9/25)

VANN'S CAREER HIGHS

Receptions	5 • at ECU (9/11/21)
Yards Receiving	128 • at Georgia (9/18/21)
Long Reception	61 • at Georgia (9/18/21)
Receiving Touchdowns	1 • 4x, last at Georgia (9/18/21)
Carries	2 • vs. Troy (10/2/21)
Yards Rushing	52 • vs. Troy (10/2/21)
Long Rush	34 • vs. Troy (10/2/21)
Punt Returns	2 • vs. Char. So. (9/7/19)
Punt Return Yards	24 • vs. Char. So. (9/7/19)
Long Punt Return	22 • vs. Char. So. (9/7/19)

VANN'S 2021 GAME-BY-GAME STATISTICS									
Орр.	GS	Rush	Yds	Avg	TD	Rec	Yds	Avg	TD
vs. EIU (9/4)	*	-	-	-	-	2	27	13.5	1
<u>at ECU (9/11)</u>	*	1	10	10.0	-	5	127	25.2	_
<u>at UGA (9/18)</u>	*	-	-	-	-	3	128	42.7	1
vs. UK (9/25)	*	-	-	-	-	3	16	5.3	-
vs. TROY (10/2)	*	2	52	26.0	-	3	45	15.0	-
<u>at TENN (10/9)</u>	*	-	-	-	-	3	12	4.0	-
vs. VAN (10/16)									
at A&M (10/23)									
BYE WEEK (10/31)									
<u>vs. FLA (11/6)</u>									
<u>at MIZ (11/13)</u>									
<u>vs. AUB (11/20)</u>									

vs. CLEM (11/27)





THE TIGHT ENDS



• 2020-21 SEC First-Year Academic Honor Roll

QUICK HITS

• Led team with four catches (career high) for 43 yards at Tennessee (10/9)

• Had pair of catches for 41 yards in 23-14 win vs. Troy (10/2)

• Started vs. Kentucky (9/25) but did not record any stats

• Hualed in a career-long 48-yard reception in 20-17 win at ECU (9/11)

• Started for the first time in his career in a 46-0 win vs. EIU (9/4); had two catches for 11 yards and two carries for 16 yards; hauled in his first career TD, a 3-yard pass late in the first quarter

BELL'S CAREER STATISTICS

-Receiv	ing–								
Year	GP/GS	Rec	Yds	Avg	TD	Long			
2020	5/0	1	29	290	-	29			
2021	6/2	10	145	14.5	1	48			
Total	11/2	11	174	15.8	1	48			
-Rushing-									
Year	GP/GS	Rush	Yds	Avg	TD	Long			
2020	5/0	-	-	-	-	-			
2021	6/2	2	16	8.0	-	10			

16

8.0

0

10

2

11/2 BELL'S 2021 SEASON HIGHS

Total

Receptions	4 • at Tennessee (10/9)
Yards Receiving	48 • at ECU (9/11)
Long Reception	48 • at ECU (9/11)
Receiving Touchdowns	1 • vs. EIU (9/4)
Carries	2 • vs. EIU (9/4)
Yards Rushing	16 • vs. EIU (9/4)
Long Rush	10 • vs. EIU (9/4)
Rushing Touchdowns	

BELL'S CAREER HIGHS

Receptions	4 • at Tennessee (10/9/21)
Yards Receiving	48 • at ECU (9/11/21)
Long Reception	48 • at ECU (9/11/21)
Receiving Touchdowns	1 • vs. EIU (9/4/21)
Carries	2 • vs. EIU (9/4/21)
Yards Rushing	16 • vs. EIU (9/4/21)
Long Rush	10 • vs. EIU (9/4/21)
Rushing Touchdowns	

BELL'S 2021 GAME-BY-GAME STATISTICS

Орр.	GS	Rush	Yds	Avg	TD	Rec	Yds	Avg	TD
vs. EIU (9/4)	*	2	16	8.0	-	2	11	5.5	1
<u>at ECU (9/11)</u>		-	-	-	-	1	48	48.0	-
at UGA (9/18)		-	-	-	-	1	2	2.0	-
vs. UK (9/25)	*	-	-	-	-	-	-	-	-
vs. TROY (10/2)		-	-	-	-	2	41	20.5	-
at TENN (10/9)		-	-	-	-	4	43	10.8	-
vs. VAN (10/16)									
at A&M (10/23)									
			B	YE WEE	K (10/	31)			
vs. FLA (11/6)									
at MIZ (11/13)									
vs. AUB (11/20)									
vs. CLEM (11/27	7)								





• 2019, 2020 SEC Academic Honor Roll

QUICK HITS

• Has appeared in every game so far during the 2021 season

• Caught his first career pass for 11 yards at Tennessee (10/9)

KENION'S CAREER STATISTICS

	O GULLEN	517 (115 11 C	<u> </u>				
Year	GP/GS	Rec	Yds	Avg	TD	Long	
2019*	3/0	-	-	-	-	-	
2020	3/0	-	-	-	-	-	
2021	6/0	1	11	11.0	-	11	
Total	12/0	1	11	11.0	0	11	

* - Granted a redshirt season

KENION'S 2021 SEASON HIGHS

Receptions	1 • at Tennessee (10/9)
Yards Receiving	11 • at Tennessee (10/9)
Long Reception	11 • at Tennessee (10/9)
Receiving Touchdowns	

KENION'S CAREER HIGHS

Receptions	1 • at Tennessee (10/9/21)
Yards Receiving	11 • at Tennessee (10/9/21)
Long Reception	11 • at Tennessee (10/9/21)
Receiving Touchdowns	

KENION'S 2021 GAME-BY-GAME STATISTICS

Opp.		Rush	Yds	Avg	TD	Rec	Yds	Avg	TD
vs. EIU (9/4)		-	-	-	-	-	-	_	-
<u>at ECU (9/11)</u>		-	-	-	-	-	-	-	-
<u>at UGA (9/18)</u>		-	-	-	-	-	-	-	-
vs. UK (9/25)		-	-	-	-	-	-	-	-
vs. TROY (10/2)		-	-	-	-	-	-	-	-
<u>at TENN (10/9)</u>		-	-	-	-	1	11	11.0	-
vs. VAN (10/16)									
<u>at A&M (10/23)</u>									
			B	<u>YE WEE</u>	<u>K (10/</u>	31)			
<u>vs. FLA (11/6)</u>									
<u>at MIZ (11/13)</u>									
vs. AUB (11/20)									
vs. CLEM (11/27	')								

THE TIGHT ENDS



• 2020 SEC Academic Honor Roll

QUICK HITS

Third-year player who transitioned from a wide receiver position to tight end in the spring of 2020... has more of an "H-Back" body type... brings a speed factor on the perimeter... gaining confidence in his blocking... showed flashes and could be primed for a breakout season... appeared in five games in 2020 after making the transition from wide receiver to tight end... had three catches for 110 yards, a gaudy 36.7-yard average... made his debut in the season opener against Tennessee... caught his first pass, a nine-yard reception, at Florida... tallied two catches for 101 yards at LSU, including a career-long 57-yard reception... injured his foot on that play and was sidelined for the remainder of the season... named to the SEC Fall Academic Honor Roll.

MULLINS' CAREER STATISTICS

Year	GP/GS	Rec	Yds	Avg	TD	Long	
2019*	-	-	-	-	-	-	
2020	5/0	3	110	36.7	-	57	
2021	1/0						
Total	6/0	3	110	36.7	0	57	

* - Granted a redshirt season

MULLINS' 2021 SEASON HIGHS

Receptions	
Yards Receiving	
Long Reception	
Receiving Touchdowns	

MULLINS' CAREER HIGHS

Receptions	2 • at LSU (10/24/20)
Yards Receiving	101 • at LSU (10/24/20)
Long Reception	57 • at LSU (10/24/20)
Receiving Touchdowns	

MULLINS' 2021 GAME-BY-GAME STATISTICS

Орр.	GS	Rush	Yds	Avg		Rec	Yds	Avg	TD
vs. EIU (9/4)				-	DNP-				
<u>at ECU (9/11)</u>				-	DNP-				
<u>at UGA (9/18)</u>		-	-	-	-	-	-	-	-
<u>vs. UK (9/25)</u>				-	DNP-				
vs. TROY (10/2)				-	DNP-				
<u>at TENN (10/9)</u>				-	DNP-				
vs. VAN (10/16))								
at A&M (10/23)									
			B	YE WEE	K (10/	31)			
<u>vs. FLA (11/6)</u>									
<u>at MIZ (11/13)</u>									
<u>vs. AUB (11/20)</u>)								
vs. CLEM (11/27	7)								





- 2021 Joe Morrison Co-Offensive Player of the Spring
- 2019, 2020 SEC Academic Honor Roll

QUICK HITS

- Started at Tennessee (10/9) and had two catches for 24 yards
- Hauled in two catches for season-high 27 yards in 23-14 win vs. Troy (10/2)
- Had one catch for season-long 25 yards in start vs. Kentucky (9/25)

Started at No. 2/2 Georgia (9/18) and had pair of catches for five yards
Started in a 46-0 win vs. EIU (9/4); had two catches for 15 yards and hauled in the team's first TD of the season with 10:23 on the clock in the opening quarter; also converted a successful, swinging gate, two-point conversion try after the score

MUSE'S CAREER STATISTICS

Year	GP/GS	Rec	Yds	Avg	TD	Long
2017*	6/1	4	55	13.8	1	30
2018*	7/3	30	453	15.1	1	71
2019	8/1	17	158	9.3	-	21
2020	10/10	30	425	14.2	1	35
2021	6/6	10	102	10.2	1	25
Total	37/21	91	1,194	13.1	4	71

* - at William & Mary

MUSE'S 2021 SEASON HIGHS

Receptions	2 • 4x, last at Tennessee (10/9)
Yards Receiving	27 • vs. vs. Troy (10/2)
Long Reception	25 • vs. Kentucky (9/25)
Receiving Touchdowns	1 • vs. EIU (9/4)

MUSE'S CAREER HIGHS

Receptions	8 • 2x, last vs. Georgia (11/28/20)
	*vs. Maine (10/20/18)
Yards Receiving	131 • vs. Georgia (11/28/20)
Long Reception	*71 • at Virginia Tech (9/8/18)
Receiving Touchdowns	1 • 4x, last vs. EIU (9/4/21)

* - at William & Mary

MUSE'S 2021 GAME-BY-GAME STATISTICS

Opp.	GS	Rush	Yds	Avg	TD	Rec	Yds	Avg	TD
<u>vs. EIU (9/4)</u>	*	-	-	-	-	2	15	7.5	1
<u>at ECU (9/11)</u>	*	-	-	-	-	1	6	6.0	-
<u>at UGA (9/18)</u>	*	-	-	-	-	2	5	2.5	-
<u>vs. UK (9/25)</u>	*	-	-	-	-	1	25	25.0	-
vs. TROY (10/2)	*	-	-	-	-	2	27	13.5	-
<u>at TENN (10/9)</u>	*	-	-	-	-	2	24	12.0	-
vs. VAN (10/16)									
at A&M (10/23)									
			B	YE WEE	K (10/	31)			
<u>vs. FLA (11/6)</u>									
<u>at MIZ (11/13)</u>									
vs. AUB (11/20)									
vs. CLEM (11/27	7)								

THE OFFENSIVE LINE





- 2019 Co-Most Improved Player in the Spring Offense
 2017, 2018, 2019, 2020 SEC Academic Honor Roll
 2017 Offensive Scout Team Award
- 2017 Offensive Scout Team Award

QUICK HITS

- Earned start at center at Tennessee (10/9)
- Started at center and was game captain for 23-14 win vs. Troy (10/2)
- Started at center vs. Kentucky (9/25)
- Started at center at No. 2/2 Georgia (9/18)
- \bullet Started at center in 20-17 road victory at ECU (9/11) ; one of four team captains for the game
- Started at center in a 46-0 win vs. EIU (9/4) ; blocked for an offense that amassed 439 total yards (254 rushing)

DOUGLAS' CAREER STATISTICS

<u>GP/GS:</u> 2018: 12/0 | 2019: 9/1 | 2020: 10/10 | 2021: 6/6 Total: 37/17</u>





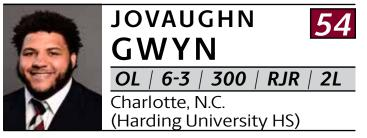
QUICK HITS

- Has appeared in each of the first six games so far in the 2021 season
- Earned start at left guard at Tennessee (10/9)
- Earned first start of the season at left guard in a 23-14 win vs. Troy (10/2)
- Played in three games in 2020, making first start at right tackle in a 41-7 win at
- Vanderbilt (10/10/20) ; team amassed 485 total yards (196 passing, 289 rushing) • Made Gamecock debut in 2020 season opener vs. Tennessee (9/26/20)
- Wade Gamecock debut in 2020 season opener vs. Te
 Was an all-district basketball player in high school

LEE'S CAREER STATISTICS

GP/GS: 2020: 3/1 | **2021:** 6/2

Total: 9/3



2021 Gamecock Toughness Award - Offense 2018, 2019, 2020 SEC Academic Honor Roll

QUICK HITS

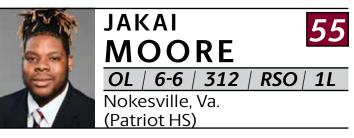
- Has started 27 consecutive games
- Earned start at right guard at Tennessee (10/9)
- Started at right guard in 23-14 win vs. Troy (10/2)
- Started at right guard vs. Kentucky (9/25)
- Started at right guard at No. 2/2 Georgia (9/18)
- Started at right guard in 20-17 road victory at ECU (9/11)

• Started at right guard in a 46-0 win vs. EIU (9/4) ; blocked for an offense that amassed 439 total yards (254 rushing)

GWYN's CAREER STATISTICS

<u>GP/GS: *2018: 1/0 | 2019: 12/11 | 2020: 10/10 | 2021: 6/6</u> Total: 29/27

* - Granted a redshirt season



2019, 2020 SEC Academic Honor Roll

QUICK HITS

- Saw action at left tackle at Tennessee (10/9)
- Started at left tackle in 23-14 win vs. Troy (10/2)
- Started at left tackle for the second straight week vs. Kentucky (9/25)
- Made first start of the season at left tackle at No. 2/2 Georgia (9/18)
- Saw action at left tackle in a 46-0 win vs. EIU (9/4) ; blocked for an offense that amassed 439 total yards (254 rushing)

MOORE'S CAREER STATISTICS

GP/GS: *2019: 3/2 | 2020: 7/5 | 2021: 7/3

Total: 17/11

THE OFFENSIVE LINE





QUICK HITS

• Missed first game of the season vs. Troy (10/2) with high ankle sprain

- Started at left guard vs. Kentucky (9/25)
- Started at left guard at No. 2/2 Georgia (9/18)
- Started at left guard in 20-17 road victory at ECU (9/11)

• Made his first career start inside at left guard (previous starts came at tackle) in a 46-0 win vs. EIU (9/4) ; blocked for an offense that amassed 439 total yards (254 rushing)

NICHOLS' CAREER STATISTICS

GP/GS: 2019: 5/4 | **2020:** 8/0 | **2021**: 4/4





• 2021 Dodie Academic MVP

- 2021 President's Outstanding Student-Athlete Award
- 2020 Wuerffel Trophy Nominee
- 2018 First Team Freshman All-American (247Sports)
- 2018 SEC All-Freshman Team (Coaches)
- 2018, 2019, 2020 SEC Academic Honor Roll

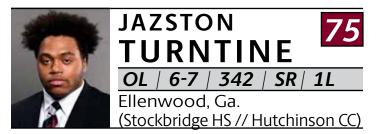
QUICK HITS

Total: 17/8

- Earned start at right tackle at Tennessee (10/9)
- Started at right tackle in 23-14 win vs. Troy (10/2)
- Started at right tackle vs. Kentucky (9/25)
- Started right tackle at No. 2/2 Georgia (9/18) ; served as one of four game captains
- Started at right tackle in 20-17 road victory at ECU (9/11)
- Started at right tackle in a 46-0 win vs. EIU (9/4); blocked for an offense that amassed 439 total yards (254 rushing)
- Fourth-year offensive lineman who is a three-year starter at right tackle
- Younger brother of former Gamecock and current Minnesota Viking, D. J. Wonnum

WONNUM'S CAREER STATISTICS

<u>GP/GS:</u> 2018: 9/7 | 2019: 7/7 | 2020: 10/10 | 2021: 6/6 Total: 32/30</u>



2020 SEC Academic Honor Roll

QUICK HITS

- Earned start at left tackle at Tennessee (10/9)
- Saw action at left tackle in 23-14 win vs. Troy (10/2)
- Played several snaps at left tackle vs. Kentucky (9/25)
- Saw action at left tackle at No. 2/2 Georgia (9/18)
- Started at left tackle in 20-17 road victory at ECU (9/11)
- Started at left tackle in a 46-0 win vs. EIU (9/4) ; blocked for an offense that amassed 439 total yards (254 rushing)

TURNETINE'S CAREER STATISTICS

GP/GS: 2020: 6/3 | **2021**: 6/2

Total: 12/5



• 2020 SEC Academic Honor Roll

QUICK HITS

• Had season-high three tackles and his first career PBU at Tennessee (10/9)

• Logged pair of tackles at No. 2/2 Georgia (9/18)

• Had a 61-yard INT returned for a TD in a 46-0 win vs. EIU (9/4); had one tackle and was part of a defense that pitched team's first shutout since 2008

BURCH'S CAREER STATISTICS

Year GP/GS	UT	AT	TT	TFL	QBS	INT	PBU	QBH	FF	FR
2020 8/-	9	10	19	2.5-7	-	-	-	-	-	1
2021 6/-	5	3	8	-	-	1	1	-	-	-
Total 14/0	14	13	27	2.5-7	0.0-0	1	1	0	0	1

BURCH'S 2021 SEASON HIGHS

Tackles	3 • at Tennessee (10/9)
Tackles for Loss	
Sacks	
QB Hurries	
Fumble Recoveries	
Interceptions	1 • vs. EIU (9/4)
Pass Breakups	1 • at Tennessee (10/9)

BURCH'S CAREER HIGHS

Tackles	5 • 2x, last at LSU (10/24/20)
Tackles for Loss	1.0 • 2x, last at Florida (10/3/20)
Sacks	
QB Hurries	
Fumble Recoveries	1 • at Vanderbilt (10/10/20)
Interceptions	1 • vs. EIU (9/4/21)
Pass Breakups	1 • at Tennessee (10/9/21)

BURCH'S 2021 GAME-BY-GAME STATISTICS

Орр.	GS	UT	AT	TT	TFL	QBS	Misc.	
vs. EIU (9/4)		1	0	1	-	-	1 INT	
<u>at ECU (9/11)</u>		-	-	-	-	-	-	
<u>at UGA (9/18)</u>		-	2	2	-	-	-	
<u>vs. UK (9/25)</u>		1	0	1	-	-	-	
vs. TROY (10/2)		1	0	1	-	-	-	
<u>at TENN (10/9)</u>		2	1	3	-	-	1 PBU	
<u>vs. VAN (10/16)</u>								
at A&M (10/23)								
			B١	<u>(E WEE</u>	K (10/31)		
vs. FLA (11/6)								
<u>at MIZ (11/13)</u>								
<u>vs. AUB (11/20)</u>								
vs. CLEM (11/2)	7)							





QUICK HITS

3

1L

• Logged three tackles and a QB hurry in start at Tennessee (10/9)

- Had season-high six tackles and a tackle for loss in 23-14 win vs. Troy (10/2)
 Logged four tackles vs. Kentucky (9/25)
- Started and had five tackles, including a career-best 1.5 tackles for loss, at No. 2/2 Georgia (9/18)
- Started and finished with five tackles in 20-17 win at ECU (9/11)

• Started in a 46-0 win vs. EIU (9/4) and was part of a defense that pitched team's first shutout since 2008

ELLIS' CAREER STATISTICS

Year GP	GS UT	AT	TT	TFL	QBS	INT	PBU	QBH	FF	FR
2018* 4	/0 2	4	6	1.5-4	1.0-3	-	-	-	-	-
2019 8/	/1 6	1	7	-	-	-	1	-	-	-
2020 10	/8 11	16	27	3.0-8	0.5-1	-	-	2	-	-
<u>2021</u> 6/	/6 12	11	23	3.0-10	0.5-4	-	-	3	-	-
Total 28	/15 31	32	63	7.5-22	2.0-8	0	1	3	0	0

* - Granted a redshirt season

ELLIS' 2021 SEASON HIGHS

6 • vs. Troy (10/2)
1.5 • at Georgia (9/18)
0.5 • at Georgia (9/18)
1 • at Tennessee (10/9)

ELLIS' CAREER HIGHS

10 • at Ole Miss (11/14/20)
1.5 • at Georgia (9/18/21)
1.0 • vs. Virginia (12/29/18)
1 • 3x, last at Tennessee (10/9/21)

ELLIS' 2021 GAME-BY-GAME STATISTICS

Орр.	GS	UT	AT	TT	TFL	QBS	Misc.
vs. EIU (9/4)	*	-	-	-	-	-	-
at ECU (9/11)	*	1	4	5	-	-	-
at UGA (9/18)	*	2	3	5	1.5-8	0.5-4	-
vs. UK (9/25)	*	2	2	4	0.5-1	-	-
vs. TROY (10/2)	*	5	1	6	1.0-1	-	-
at TENN (10/9)	*	2	1	3	-	-	1 QBH
vs. VAN (10/16)							
at A&M (10/23)							
			0		1/ /10/7	1)	

	BYE WEEK (10/31)
vs. FLA (11/6)	
at MIZ (11/13)	
vs. AUB (11/20)	
vs. CLEM (11/27)	



- 2021 Rex Enright Defensive Player of the Spring
- 2020 First-Team All-SEC (Coaches & Phil Steele)
- 2020 Second-Team All-SEC (Associated Press)

QUICK HITS

• Logged five tackles and a sack at Tennessee (10/9)

• Had four tackles, two QB hurries and matched a career high with two PBUs in 23-14 win vs. Troy (10/2)

• Logged season-high six tackles and had his first career fumble recovery vs. Kentucky (9/25); also had a QB hurry

• Had five tackles in start at No. 2/2 Georgia (9/18) ; served as one of four game captains

• Started and matched single-game, career high with 2.0 sacks in 20-17 road win at ECU (9/11); part of defense that had 5.0 sacks in the game

• Started in a 46-0 win vs. EIU (9/4) and was part of a defense that pitched team's first shutout since 2008; had one tackle and a QB hurry

• Played and started eight games at the BUCK position in 2020 and led the team with 6.0 sacks and with three forced fumbles; ranked second in the SEC in both sacks (0.75) and fumbles forced (0.38) per game

ENAGBARE'S CAREER STATISTICS

Year GP/GS	UT	AT	TT	TFL	QBS	INT	PBU	QBH	FF	FR
2018 12/0	12	8	20	3.0-11	1.0-7	-	2	3	-	-
2019 12/1	16	11	27	7.0-32	3.5-18	-	-	3	-	-
2020 8/8	16	14	30	7.0-42	6.0-40	-	-	2	3	-
2021 6/6	15	8	23	4.0-23	3.5-22	-	2	5	-	1
Total 38/15	59	41	1002	21.0-108	14.0-87	0	4	13	.3	1

ENAGBARE'S 2021 SEASON HIGHS

Tackles	6 • vs. Kentucky (9/25)
Tackles for Loss	2.0 • at ECU (9/11)
Sacks	2.0 • at ECU (9/11)
QB Hurries	2 • vs. Troy (10/2)
Forced Fumbles	
Fumble Recoveries	1 • vs. Kentucky (9/25)
Pass Breakups	2 • vs. Troy (10/2)

ENAGBARE'S CAREER HIGHS

Tackles	9 • vs. Tennessee (9/26/20)
Tackles for Loss	2.5 • vs. Tennessee (9/26/20)
Sacks	2.0 • 2x, last at ECU (9/11/21)
QB Hurries	3 • vs. Akron (12/1/18)
Forced Fumbles	1 • 3x, last at Ole Miss (11/14/20)
Fumble Recoveries	1 • vs. Kentucky (9/25/21)
Pass Breakups	2 • 2x, last vs. Troy (10/2/21)
Blocked PATs	1 • vs. Chattanooga (11/17/18)

ENAGBARE'S 2021 GAME-BY-GAME STATISTICS

Орр.	GS	UT	AT	TT	TFL	QBS	Misc.
vs. EIU (9/4)	*	1	0	1	-	-	1 QBH
<u>at ECU (9/11)</u>	*	2	0	2	2.0-15	2.0-15	-
at UGA (9/18)	*	2	3	5	0.5-3	0.5-3	-
vs. UK (9/25)	*	3	3	6	0.5-1	-	1 FR, 1 QBH
vs. TROY (10/2)	*	3	1	4	-	-	2 PBU, 2 QBH
at TENN (10/9)	*	4	1	5	1.0-4	1.0-4	-
vs. VAN (10/16)							
at A&M (10/23)							

	BYE WEEK (10/31)
vs. FLA (11/6)	
at MIZ (11/13)	
vs. AUB (11/20)	
vs. CLEM (11/27)	





QUICK HITS

- Logged one tackle at Tennessee (10/9)
- Had a tackle at No. 2/2 Georgia (9/18)
- Recorded one tackle in 20-17 road win at ECU (9/11)
- Did not record any stats but was part of a defense that pitched team's first shutout since 2008 in a 46-0 win vs. EIU (9/4)

• Played basketball and baseball for the Conway Tigers in high school and; was a first team all-state selection in hoops after averaging 20.0 points per game

• Older brother Junior played college ball at Michigan and three seasons in the NFL for the Kansas City Chiefs

HEMINGWAY'S CAREER STATISTICS

Year	GP/GS	UT	AT	TT	TFL	QBS	INT	PBU	QBH	FF	FR
2020	10/3	11	5	16	1.0-2	-	-	2	1	1	-
2021	6/0	3	1	4	-	-	-	-	-	-	-
Total	16/3	14	6	20	1.0-2	0.0-0	0	2	1	1	0

HEMINGWAY'S 2021 SEASON HIGHS

lackles	<u>1 • 4x, last at lennessee (10/9)</u>
Tackles for Loss	
Sacks	
QB Hurries	
Forced Fumbles	
Pass Breakups	

HEMINGWAY'S CAREER HIGHS

Tackles	4 • 2x, last at Kentucky (12/5/20)
Tackles for Loss	1.0 • at LSU (10/24/20)
Sacks	
QB Hurries	1 • vs. Auburn (10/17/20)
Forced Fumbles	1 • at Florida (10/3/20)
Pass Breakups	1 • 2x, last vs. Auburn (10/17/20)

HEMINGWAY'S 2021 GAME-BY-GAME STATISTICS

Орр.	GS	UT	AT	TT	TFL	QBS	Misc.
vs. EIU (9/4)		-	-	-	-	-	-
<u>at ECU (9/11)</u>		1	0	1	-	-	-
<u>at UGA (9/18)</u>		0	1	1	-	-	-
<u>vs. UK (9/25)</u>		1	0	1	-	-	-
vs. TROY (10/2)		-	-	-	-	-	-
<u>at TENN (10/9)</u>		1	0	1	-	-	-
vs. VAN (10/16)							
at A&M (10/23)							
			B	<u> /E WEE</u>	EK (10/31)		
vs. FLA (11/6)							
<u>at MIZ (11/13)</u>							
vs. AUB (11/20)							
vs. CLEM (11/27	')						





- 2021 Most Improved Player of the Spring Defense
- 2021 Harold White GPA Award Defense
- 2019 Freshman Honorable Mention All-American (PFF)
- 2019 SEC All-Freshman Team (Coaches)
- 2019, 2020 SEC Academic Honor Roll

QUICK HITS

• Had season-high four tackles (all solo) and a sack in start at Tennessee (10/9)

- Logged three tackles, a sack and a fumble recovery in 23-14 win vs. Troy (10/2)
- Had tackle and first career PBU in start vs. Kentucky (9/25)
- Started and logged one tackle at No. 2/2 Georgia (9/18)
- Started and had three tackles, including one for loss, in 20-17 road win at

ECU (9/11); part of defense that recorded 5.0 sacks and 8.0 tackles for loss • Started in a 46-0 win vs. EIU (9/4) and was part of a defense that pitched team's first shutout since 2008; had two tackles and a half sack

PICKENS' CAREER STATISTICS

Year GP/GS	UT	AT	TT	TFL	QBS	INT	PBU	QBH	FF	FR
2019 12/0	8	8	16	-	-	-	-	1	-	-
2020 10/7	16	19	35	2.5-18	1.0-12	-	-	1	-	-
2021 6/6	7	7	14	3.5-13	2.5-12	-	1	-	-	1
Total 28/13	31	34	65	6.0-31	3.5-24	0	1	2	0	1

PICKENS' 2021 SEASON HIGHS

Tackles	4 • at Tennessee (10/9)
Tackles for Loss	1.0 • 3x, last at Tennessee (10/9)
Sacks	1.0 • 2x, last at Tennessee (10/9)
QB Hurries	
Pass Breakups	1 • vs. Kentucky (9/25)
Fumble Recoveries	1 • vs. Troy (10/2)

PICKENS' CAREER HIGHS

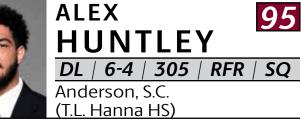
Tackles	8 • at Ole Miss (11/14/20)
Tackles for Loss	1.0 • 5x, last at Tennessee (10/9/21)
Sacks	1.0 • 3x, last at Tennessee (10/9/21)
QB Hurries	1 • 2x, last vs. Missouri (11/21/20)
Pass Breakups	1 • vs. Kentucky (9/25/21)
Fumble Recoveries	1 • vs. Troy (10/2/21)

PICKENS' 2021 GAME-BY-GAME STATISTICS

Орр.	GS	UT	AT	TT	TFL	QBS	Misc.
vs. EIU (9/4)	*	0	2	2	0.5-3	0.5-3	-
at ECU (9/11)	*	1	2	3	1.0-1	-	-
at UGA (9/18)	*	0	1	1	-	-	-
vs. UK (9/25)	*	0	1	1	-	-	1 PBU
vs. TROY (10/2)) *	2	1	3	1.0-5	1.0-5	1 FR
at TENN (10/9)	*	4	0	4	1.0-4	1.0-4	-
vs. VAN (10/16)						
at A&M (10/23)							
			B	YE WEI	EK (10/3	1)	
<u>vs. FLA (11/6)</u>							
at MIZ (11/13)							
vs. AUB (11/20)						
VA CLENA (11/2	7)						

vs. CLEM (11/27)





• 2020 SEC Academic Honor Roll

QUICK HITS

- Matched career high with two tackles at Tennessee (10/9)
- Had one tackle at No. 2/2 Georgia (9/18)
- Logged career-high two tackles in 20-17 road win at ECU (9/11)
- Had one tackle and was part of a defense that pitched team's first shutout since 2008 in a 46-0 win vs. EIU (9/4)

• Coached in high school by current Gamecocks' tight ends coach Erik Kimrey and was also high school teammates with fellow Gamecock defensive lineman Jordan Burch

HUNTLEY'S CAREER STATISTICS

Year	GP/GS	UT	AT	TT	TFL	QBS	INT	PBU	QBH	FF	FR	
2020	1/-	0	1	1	-	-	-	-	-	-	-	
2021	6/-	5	1	6	-	-	-	-	-	-	-	
Total	7/0	5	2	7	0.0-0	0.0-0	0	0	0	0	0	

HUNTLEY'S 2021 SEASON HIGHS

Tackles	2 • 2x, last at Tennessee (10/9)
Tackles for Loss	
Sacks	
QB Hurries	

HUNTLEY'S CAREER HIGHS

vs. CLEM (11/27)

Tackles	2 • 2x, last at Tennessee (10/9/21)
Tackles for Loss	
Sacks	
QB Hurries	

HUNTLEY'S 2021 GAME-BY-GAME STATISTICS

Орр.	GS	UT	AT	TT	TFL	QBS	Misc.	
vs. EIU (9/4)		1	0	1	-	-	-	
at ECU (9/11)		2	0	2	-	-	-	
at UGA (9/18)		0	1	1	-	-	-	
vs. UK (9/25)		-	-	-	-	-	-	
vs. TROY (10/2))	-	-	-	-	-	-	
at TENN (10/9)		2	0	2	-	-	-	
vs. VAN (10/16))							
at A&M (10/23)								
			B	YE WEE	EK (10/31)		
vs. FLA (11/6)								
at MIZ (11/13)								
vs. AUB (11/20))							





QUICK HITS

- Had a sack a Tennessee (10/9), his first since Week 2
- Logged a QB hurry in 23-14 win vs. Troy (10/2)
- Had season-high four tackles in start vs. Kentucky (9/25)
- Started and was one of four game captains at No. 2/2 Georgia (9/18)

• Started in 20-17 road win at ECU (9/11) and had three tackles and a sack ; part of defense that had 5.0 sacks and 8.0 tackles for loss in the game

Started and had three tackles and a half sack vs. EIU (9/4); was part of a defense that pitched team's first shutout since 2008

• "Super Senior" who is taking advantage of the NCAA rule allowing him to return for a fifth year

• Missed most of the 2020 season with a knee injury

STERLING'S CAREER STATISTICS

Year GP/GS	UT	AT	TT	TFL	QBS	INT	PBU	QBH	FF	FR
2017 13/0	12	11	23	3.0-18	2.0-16	-	-	2	-	-
2018 8/4	13	2	15	3.0-13	1.0-10	-	-	3	-	1
2019 12/11	19	21	40	10.0-44	6.0-34	-	2	4	1	1
2020 4/3	4	5	9	0.5-2	0.5-2	-	-	-	-	-
2021 6/6	6	5	11	2.5-19	2.5-19	-	-	1	-	-
Total 43/24	54	44	98	19.0-96	12.0-84	0	2	10	1	2

STERLING'S 2021 SEASON HIGHS

Tackles	4 • vs. Kentucky (9/25)
Tackles for Loss	1.0 • 2x, last at Tennessee (10/9)
Sacks	1.0 • 2x, last at Tennessee (10/9)
QB Hurries	1 • vs. Troy (10/2)
Pass Breakups	· · · · · · · · · · · · · · · · · · ·
Forced Fumbles	

STERLING'S CAREER HIGHS

Tackles	7 • at Tennessee (10/26/19)
Tackles for Loss	2.0 • 3x, last vs. Vanderbilt (11/2/19)
Sacks	2.0 • vs. Vanderbilt (11/2/19)
QB Hurries	1 • 10x, last vs. Troy (10/2/21)
Fumble Recoveries	1 • 2x, last vs. Kentucky (9/28/19)
Forced Fumbles	1 • at Missouri (9/21/19)
Pass Breakups	1 • 2x, last at Georgia (10/12/19)

STERLING'S 2021 GAME-BY-GAME STATISTICS

Орр.	GS	UT	AT	TT	TFL	QBS	Misc.
vs. EIU (9/4)	*	1	2	3	0.5-3	0.5-3	-
at ECU (9/11)	*	1	2	3	1.0-11	1.0-11	-
<u>at UGA (9/18)</u>	*	-	-	-	-	-	-
vs. UK (9/25)	*	3	1	4	-	-	-
vs. TROY (10/2)) *	-	-	-	-	-	1 QBH
<u>at TENN (10/9)</u>	*	1	0	1	1.0-5	1.0-5	-
vs. VAN (10/16)						
at A&M (10/23)							
BYE WEEK (10/31)							
vs. FLA (11/6)							
<u>at MIZ (11/13)</u>							

vs. AUB (11/20)	
vs. CLEM (11/27)	





QUICK HITS

- Recorded season-high three tackles at Tennessee (10/9)
- Had a tackle and a PBU in 23-14 win vs. Troy (10/2)
- Logged PBU and a QB hurry vs. Kentucky (9/25)
- Had two tackles at No. 2/2 Georgia (9/18)

Logged pair of tackles and recorded first career sack as a Gamecock in 20-17 road win at ECU (9/11); part of defense that had 5.0 sacks and 8.0 tackles for loss
Had one tackle and was part of a defense that pitched team's first shutout since 2008 in a 46-0 win vs. EIU (9/4)

• Transfer from Georgia State where he was originally a walk-on for former Gamecock assistant coach Shawn Elliott

• Led the nation in sacks (10.5) while playing for the Panthers in 2020

SANDIDGE'S CAREER STATISTICS

Year GP/GS	UT	AT	TT	TFL	QBS	INT	PBU	QBH	FF	FR
2018* 12/4	17	19	36	1.5-6	-	-	1	1	-	1
2019* 1/1	1	0	1	-	-	-	-	-	-	-
2020*10/10	24	17	41	14.0-64	10.5-59	-	-	4	3	2
2021 6/0	7	2	9	1.0-7	1.0-7	-	2	1	-	-
Total 29/15	49	38	87	16.5-77	11.5-66	0	3	6	3	3

* - at Georgia State

1

STRACHAN'S 2021 SEASON HIGHS

Tackles	3 • at Tennessee (10/9)
Tackles for Loss	1.0 • at ECU (9/11)
Sacks	1.0 • at ECU (9/11)
QB Hurries	1 • vs. Kentucky (9/25)
Pass Breakups	1 • 2x, last vs. Troy (10/2)

STRACHAN'S CAREER HIGHS

Tackles	6 • at App. State (11/14/20)
Tackles for Loss	3.0 • at Troy (10/24/20)
	3.0 • at South Alabama (11/21/20)
Sacks	2.5 • at Troy (10/24/20)
QB Hurries	3 • vs. Western Kentucky (12/26/20)
Fumble Recoveries	2 • at Troy (10/24/20)
Forced Fumbles	1 • 3x, last vs. Georgia Southern (11/28/20)
Pass Breakups	1 • 3x, last vs. Troy (10/2/21)

STRACHAN'S 2021 GAME-BY-GAME STATISTICS

Орр.	GS	UT	AT	TT	TFL	QBS	Misc.
vs. EIU (9/4)		1	0	1	-	-	-
<u>at ECU (9/11)</u>		1	1	1	1.0-7	1.0-7	-
at UGA (9/18)		2	0	2	-	-	-
vs. UK (9/25)		-	-	-	-	-	1 PBU, 1 QBH
vs. TROY (10/2)		0	1	1	-	-	1 PBU
at TENN (10/9)		3	0	3	-	-	-
vs. VAN (10/16)							
at A&M (10/23)							
			B	<u>YE WEI</u>	EK (10/3:	1)	
vs. FLA (11/6)							
at MIZ (11/13)							
vs. AUB (11/20)							
vs. CLEM (11/2	7)						

THE LINEBACKERS





• 2019 Jim Carlen Special Teams Player of the Spring • 2017, 2018, 2019, 2020 SEC Academic Honor Roll

QUICK HITS

• Started at No. 2/2 Georgia but was carted off the field on the second play of the game after sustaining a lower right leg injury; had surgery the day after the game and will miss an extended period of time

• Had five tackles, including first tackle for loss of the season, in a 20-17 road win at ECU (9/11); part of defense that had 5.0 sacks and 8.0 tackles for loss; served as a captain for the game

• Started and had two tackles in 46-0 win vs. EIU (9/4); part of a defense that pitched first shutout since 2008

• Two-year starter who returns for another campaign after his 2020 season was cut short by injury

GREENE'S CAREER STATISTICS

				_							
Year GP/GS	UT	AT	TT	TFL	QBS	INT	PBU	QBH	FF	FR	
2017 10/2	18	4	22	-	-	-	-	-	-	-	
2018 13/13	32	41	73	3.0-6	-	1	2	1	1	1	
2019 12/9	24	11	35	6.5-18	0.5-0	-	-	2	-	-	
2020 1/1	1	0	1	-	-	-	-	-	-	-	
2021 3/3	4	3	7	1.0-1	-	-	-	-	-	-	
Total 39/28	79	59	138 :	10.5-25	0.5-0	1	2	3	1	1	

GREENE'S 2021 SEASON HIGHS


Tackles	5 • at ECU (9/11)
Tackles for Loss	1.0 • at ECU (9/11)
Sacks	
Interceptions	
Pass Breakups	


GREENE'S CAREER HIGHS

Tackles	12 • vs. Texas A&M (10/13/18)
Tackles for Loss	3.0 • vs. App. State (11/9/19)
Sacks	0.5 • vs. App. State (11/9/19)
Interceptions	1 • vs. Missouri (10/6/18)
Pass Breakups	1 • vs. Akron (12/1/18)
	vs. Texas A&M (10/13/18)
Forced Fumbles	1 • vs. Akron (12/1/18)
Fumble Recoveries	1 • vs. Akron (12/1/18)
QB Hurries	1 • twice, last vs. Kentucky (9/28/19)

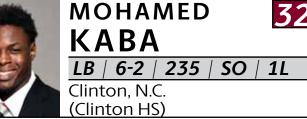
GREENE'S 2021 GAME-BY-GAME STATISTICS

GREENE S LOLI	0/ 0//		0/ U//IE		51165			
Орр.	GS	UT	AT	TT	TFL	QBS	Misc.	
vs. EIU (9/4)	*	2	0	2	-	-	-	
at ECU (9/11)	*	2	3	5	1.0-1	-	-	
<u>at UGA (9/18)</u>	*	-	-	-	-	-	-	
vs. UK (9/25)					-DNP-			
vs. TROY (10/2))				-DNP-			
at TENN (10/9)					-DNP-			
vs. VAN (10/16))							
at A&M (10/23)								
			B١	E WE	EK (10/31)		
vs. FLA (11/6)								
<u>at MIZ (11/13)</u>								
vs. AUB (11/20))							









- 2020 SEC Coaches All-Freshman Team
- 2020 SEC Academic Honor Roll

QUICK HITS

- Logged season-best three tackles at No. 2/2 Georgia (9/18)
- Had one tackle and was part of a defense that pitched team's first shutout since 2008 in a 46-0 win vs. EIU (9/4); recorded first career QBH in the game

KABA'S CAREER STATISTICS

10.107	10 C/ III E	-11.01		100								
Year	GP/GS	UT	AT	TT	TFL	QBS	INT	PBU	QBH	FF	FR	
2020	9/3	4	9	13	0.5-3	-	-	-	-	-	-	
<u>2021</u>	6/0	3	1	4	-	-	-	-	1	-	-	
Total	15/3	7	10	17	0.5-3	0.0-0	0	0	1	0	0	

KABA'S 2021 SEASON HIGHS

Tackles	<u>3 • at Georgia (9/18)</u>
Tackles for Loss	
Sacks	
QB Hurries	1 • vs. EIU (9/4)
Interceptions	
Pass Breakups	
-	

KABA'S CAREER HIGHS

Tackles	<u>5 • vs. Georgia (11/28)</u>
Tackles for Loss	0.5 • at Vanderbilt (10/10)
Sacks	
QB Hurries	1 • vs. EIU (9/4/21)
Interceptions	
Pass Breakups	


KABA'S 2021 GAME-BY-GAME STATISTICS

Орр.	GS	UT	AT	TT	TFL	QBS	Misc.
vs. EIU (9/4)		1	0	1	-	-	1 QBH
at ECU (9/11)		-	-	-	-	-	-
<u>at UGA (9/18)</u>		2	1	3	-	-	-
vs. UK (9/25)		-	-	-	-	-	-
vs. TROY (10/2)		-	-	-	-	-	-
<u>at TENN (10/9)</u>		-	-	-	-	-	-
vs. VAN (10/16)							
at A&M (10/23)							
			B	E WEE	EK (10/31)		
vs. FLA (11/6)							
at MIZ (11/13)							
vs. AUB (11/20)							



THE LINEBACKERS





QUICK HITS

 \bullet Logged four tackles, a tackle for loss, a fumble recovery and the game-sealing INT in 23-14 win vs. Troy (10/2)

• Had season-high nine tackles in start vs. Kentucky (9/25)

 \bullet Earned first start of the season at No. 2/2 Georgia (9/18) ; tied for second on the team with seven tackles

• Had four tackles and the first INT of his career, which was returned 63 yards for a TD late in the second quarter of a 20-17 road win at ECU (9/11)

• Tied for the team lead with four tackles and was part of a defense that pitched team's first shutout since 2008 in a 46-0 win vs. EIU (9/4)

• "Super Senior" linebacker who is back for a second senior season and his fifth year as a Gamecock.

STALEY'S CAREER STATISTICS

Year GP/GS	UT	AT	TT	TFL	QBS	INT	PBU	QBH	FF	FR
2017 6/0	-	-	-	-	-	-	-	-	-	-
2018 13/0	13	18	31	-	-	-	-	-	-	2
2019 9/0	12	10	22	2.0-3	-	-	1	-	-	-
2020 10/8	28	23	51	0.5-1	-	-	1	-	-	-
2021 6/4	17	14	31	1.0-1	-	2	-	-	-	1
Total 44/12	70	65	135	3.5-5	0.0-0	2	2	0	0	3

STALEY'S 2021 SEASON HIGHS

Tackles	9 • vs. Kentucky (9/25)
Tackles for Loss	1.0 • vs. Troy (10/2)
Sacks	· · · · · · · · · · · · · · · · · · ·
Interceptions	1 • 2x, last vs. Troy (10/2)
Pass Breakups	
Fumble Recoveries	1 • vs. Troy (10/2)

STALEY'S CAREER HIGHS

Tackles	12 • vs. Missouri (11/21/20)
Tackles for Loss	1.0 • 3x, last vs. Troy (10/2/21)
Fumble Recoveries	1 • 3x, last vs. Troy (10/2/21)
Pass Breakups	1 • vs. Kentucky (9/28/20)
Interceptions	1 • 2x, last vs. Troy (10/2/21)

STALEY'S 2021 GAME-BY-GAME STATISTICS

Орр.	GS	UT	AT	TT	TFL	QBS	Misc.
vs. EIU (9/4)		3	1	4	-	-	-
at ECU (9/11)		2	2	4	-	-	1 INT (63-yard pick 6)
<u>at UGA (9/18)</u>	*	4	3	7	-	-	
vs. UK (9/25)	*	5	4	9	-	-	-
vs. TROY (10/2)) *	2	2	4	1.0-1	-	1 INT, 1FR
at TENN (10/9)	*	1	2	3	-	-	-
vs. VAN (10/16))						
at A&M (10/23)							
			B	YE WEI	EK (10/31)	
vs. FLA (11/6)							
at MIZ (11/13)							

vs. AUB (11/20) vs. CLEM (11/27)





QUICK HITS

- Second on the team with seven tackles at Tennessee (10/9)
- Finished second on the team with seven tackles in 23-14 win vs. Troy (10/2)
- Had career-high 11 tackles and a fumble recovery in start vs. Kentucky (9/25)
- Started at No. 2/2 Georgia (9/18) and had one tackle but was limited with an illness

• Led team with nine tackles in 20-17 road win at ECU (9/11); also had a sack ; part of a defense that had 5.0 sacks and 8.0 tackles for loss

• Started in a 46-0 win vs. EIU (9/4); had his first sack since 2018 in the opening quarter and led the team with a career-high 2.0 tackles for loss

• Fifth-year linebacker and the lone returning permanent team captain from 2020

• Sidelined with injuries for much of the last two seasons

JOHNSON'S CAREER STATISTICS

201111	50115	C/ 11/12	LIN 01.		100							
Year (GP/GS	UT	AT	TT	TFL	QBS	INT	PBU	QBH	FF	FR	
2017	11/0	4	1	5	1.0-12	1.0-12	-	-	2	-	-	
2018	13/2	13	11	24	2.5-11	2.5-11	-	1	4	1	1	
2019*	4/0	0	1	1	-	-	-	-	-	-	-	
2020	6/0	3	5	8	-	-	-	-	-	-	-	
<u>2021</u>	6/6	21	17	38	3.5-19	2.0-16	-	-	-	-	1	
Total	40/8	41	35	76	7.0-42	5.5-39	0	1	6	1	2	

* - granted redshirt year

JOHNSON'S 2021 SEASON HIGHS

Tackles	<u>11 • vs. Kentucky (9/25)</u>
Tackles for Loss	2.0 • vs. EIU (9/4)
Sacks	1.0 • 2x, last at ECU (9/11)
QB Hurries	
Pass Breakups	
Fumble Recoveries	1 • vs. Kentucky (9/25)

JOHNSON'S CAREER HIGHS

Soffing CAREER HIGHS	
Tackles	11 • vs. Kentucky (9/25/21)
Tackles for Loss	2.0 • vs. EIU (9/4/21)
Sacks	1.5 • vs. Akron (12/1/18)
Quarterback Hurries	2 • vs. Akron (12/1/18)
Pass Breakups	1 • vs. Akron (12/1/18)
Forced Fumbles	1 • vs. Akron (12/1/18)
Fumble Recoveries	1 • 2x, last vs. Kentucky (9/25/21)

JOHNSON'S 2021 GAME-BY-GAME STATISTICS OBS Misc. Opp. GS UT AT TT TFL vs. EIU (9/4) 3 2.0-10 1.0-8 at ECU (9/11) 6 9 1.0-8 1.0-8 3 at UGA (9/18) 0 1 1 vs. UK (9/25) 0.5-1 1 FR 6 5 11 vs. TROY (10/2) 5 at TENN (10/9) * 4 3 vs. VAN (10/16) at A&M (10/23) BYE WEEK (10/31) vs. FLA (11/6) at MIZ (11/13) vs. AUB (11/20) vs. CLEM (11/27)





QUICK HITS

• Started at CB at Tennessee (10/9) and had career-high four tackles

- Logged pair of stops in 23-14 win vs. Troy (10/2)
- Had two tackles and first career PBU at No. 2/2 Georgia (9/18)

• Made start at CB and had one tackle in 20-17 road win at ECU (9/11)

• Started at corner in his first career game as a Gamecock, a 46-0 win vs. EIU (9/4) ;

was part of a defense that pitched team's first shutout since 2008

• Junior college defensive back who enrolled at South Carolina in January after spending the previous year and a half at Georgia Military College in Milledgeville

DIAL'S CAREER STATISTICS

Year	GP/GS	UT	AT	TT	TFL	QBS	INT	PBU	QBH	FF	FR
2021	6/3	6	3	9	-	-	-	-	-	-	-

DIAL'S 2021 SEASON HIGHS

Tackles	4 • at Tennessee (10/9)
Tackles for Loss	
Interceptions	
Pass Breakups	1 • at Georgia (9/18)
	1 • at Georgia (9/18)

DIAL'S 2021 GAME-BY-GAME STATISTICS

Орр.	GS	UT	AT	TT	TFL	QBS	Misc.
vs. EIU (9/4)	*	-	-	-	-	-	-
at ECU (9/11)	*	1	0	1	-	-	-
at UGA (9/18)		1	1	2			1 PBU
vs. UK (9/25)		-	-	-	-	-	-
vs. TROY (10/2)		1	1	2	-	-	-
at TENN (10/9)		3	1	4	-	-	-
vs. VAN (10/16))						
at A&M (10/23)							
			B	YE WEE	K (10/31)		
vs. FLA (11/6)							

VS. FLA (11/0)	
at MIZ (11/13)	
vs. AUB (11/20)	
vs. CLEM (11/27)	





QUICK HITS

• Had pair of tackles at No. 2/2 Georgia (9/18)

• Served as a captain and had four tackles in 20-17 road win at ECU (9/11)

• Started for the first time in his career vs. EIU (9/4) and finished with a pair of tackles, including a tackle for loss

. . .

DICKERSON'S CAREER STATISTICS

DICKERSON'S CAREER STATISTICS											
Year GP/GS	UT	AT	ΤT	TFL	QBS	INT	PBU	QBH	FF	FR	
2017* -	-	-	-	-	-	-	-	-	-	-	
2018 10/0	7	6	13	-	-	-	-	-	-	-	
2019^ -	-	-	-	-	-	-	-	-	-	-	
2020 8/0	10	10	20	1.5-9	-	1	-	-	-	-	
<u>2021 6/1</u>	8	0	8	1.0-7	-	-	-	-	-	-	
Totals 24/1	25	16	41	2.5-16	0.0-0	1	0	0	0	0	

* - Granted a redshirt season

^ - Granted a medical redshirt

DICKERSON'S 2021 SEASON HIGHS

4 ● at ECU (9/11)
1.0 • vs. EIU (9/4)

DICKERSON'S CAREER HIGHS

vs. CLEM (11/27)

Tackles	6 • at Florida (11/10/18)
Tackles for Loss	1.0 • 2x, last vs. EIU (9/4/21)
Interceptions	1 • vs. Auburn (10/17/20)
Pass Breakups	

DICKERSON'S 2021 GAME-BY-GAME STATISTICS

Орр.	GS	UT	AT	TT	TFL	QBS	Misc.
vs. EIU (9/4)	*	2	0	2	1.0-7	-	-
at ECU (9/11)		4	0	4	-	-	-
at UGA (9/18)		2	0	2	-	-	-
vs. UK (9/25)		-	-	-	-	-	-
vs. TROY (10/2)		-	-	-	-	-	-
at TENN (10/9)		-	-	-	-	-	-
vs. VAN (10/16)							
at A&M (10/23)							
			B	E WE	EK (10/31)	
vs. FLA (11/6)							
at MIZ (11/13)							
vs. AUB (11/20)							



• 2019 Scout Team Award - Special Teams

QUICK HITS

• His four INTs through six games lead the SEC and are T-1st nationally

Ranks third in the SEC (T-28th nationally) with 52 tackles (leads all DBs in SEC)
Had a career-high 13 tackles (11 solo) to lead team at Tennessee (10/9); also had a sack and 2.0 tackles for loss

• Led team with 11 tackles (all solo), two forced fumbles and his first career sack in 23-14 win vs. Troy (10/2)

• Led the team with 12 tackles and had another INT vs. Kentucky (9/25)

• Had two INTs and T-2nd on the team with seven tackles in start at No. 2/2 Georgia (9/18); logged 35 return yards on the two takeaways

Was second on the team with seven tackles in 20-17 road win at ECU (9/11)
Started at safety in a 46-0 win vs. EIU (9/4); had his first career INT on the team's first defensive play from scrimmage; finished with two tackles and was part of a defense that pitched the team's first shutout since 2008; one of four team captains for the game

• Former walk-on who used the NCAA ruling to return for a sixth year

• Placed on scholarship prior to the start of the 2020 season

FOSTER'S CAREER STATISTICS

			• • • • • •									
Year	GP/GS	UT	AT	ΤT	TFL	QBS	INT	PBU	QBH	FF	FR	
2018	3/0	2	0	2	-	-	-	-	-	-	-	
2019	3/0	0	0	0	-	-	-	-	-	-	-	
2020	10/5	25	18	43	2.0-2	-	-	-	-	-	-	
<u>2021</u>	6/6	35	17	52	3.0-13	2.0-12	4	-	-	2	-	
Total	22/11	62	35	97	5.0-15	2.0-12	4	0	0	2	0	

FOSTER'S 2021 SEASON HIGHS

Tackles	13 • at Tennessee (10/9)
Tackles for Loss	2.0 • at Tennessee (10/9)
Sacks	1.0 • 2x, last at Tennessee (10/9)
Interceptions	2 • at Georgia (9/18)
Pass Breakups	
Forced Fumbles	2 • vs. Troy (10/2)

FOSTER'S CAREER HIGHS

Tackles	<u>13 • at Tennessee (10/9/21)</u>
Tackles for Loss	2.0 • 2x, last at Tennessee (10/9/21)
Sacks	1.0 • 2x, last at Tennessee (10/9/21)
Interceptions	2 • at Georgia (9/18/21)
Pass Breakups	
Forced Fumbles	2 • vs. Troy (10/2/21)

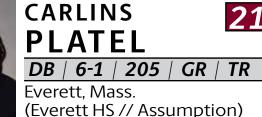
FOSTER'S 2021 GAME-BY-GAME STATISTICS

Орр.	GS	UT	AT	TT	TFL	QBS	Misc.
vs. EIU (9/4)	*	2	0	2	-	-	1 INT
at ECU (9/11)	*	3	4	7	-	-	-
<u>at UGA (9/18)</u>	*	4	3	7	-	-	2 INT
vs. UK (9/25)	*	4	8	12	-	-	1 INT
vs. TROY (10/2)) *	11	0	11	1.0-8	1.0-8	2 FF
at TENN (10/9)	*	11	2	13	2.0-5	1.0-4	-
vs. VAN (10/16))						
at A&M (10/23)							
						- `	

BYE WEEK (10/31) vs. FLA (11/6) at MIZ (11/13)

<u>vs. AUB (11/20)</u> vs. CLEM (11/27)





QUICK HITS

- Had three tackles and his first career sack at Tennessee (10/9)
- Had four tackles and two forced fumbles vs. Kentucky (9/25)
- Logged pair of tackles at No. 2/2 Georgia (9/18)

Had three tackles, including a tackle for loss, in 20-17 road win at ECU (9/11); was part of a defense that had 5.0 sacks and 8.0 tackles for loss

• Made Gamecock debut in 46-0 win vs. EIU (9/4) ; was part of defense that pitched team's first shutout since 2008

Graduate transfer from Division II Assumption University in Worchester, Mass., a member of the Northeast-10 Conference

• Tommy Galt, who was part of the Gamecocks' football staff from 2010-12, serves as the Greyhounds offensive coordinator/offensive line coach

PLATEL'S CAREER STATISTICS

				<u>,,,,,,,,,,,,,,,,,,,,,,,,,,,,,,,,,,,,,</u>							
Year	GP/GS	UT	AT	TT	TFL	QBS	INT	PBU	QBH	FF	FR
2021	5/-	7	3	10	2.5-8	1.0-6	-	-	-	2	-

PLATEL'S 2021 SEASON HIGHS

Tackles	4 • vs. Kentucky (9/25)
Tackles for Loss	1.0 • 2x, last at Tennessee (10/9)
Sacks	1.0 • at Tennessee (10/9)
Interceptions	
Pass Breakups	
Forced Fumbles	2 • vs. Kentucky (9/25)

PLATEL'S 2021 GAME-BY-GAME STATISTICS

Орр.	GS	UT	AT	TT	TFL	QBS	Misc.
vs. EIU (9/4)		-	-	-	-	-	-
at ECU (9/11)		2	1	3	1.0-1	-	-
<u>at UGA (9/18)</u>		1	1	2	-	-	-
vs. UK (9/25)		3	1	4	0.5-1	-	2 FF
vs. TROY (10/2)					-DNP-		
at TENN (10/9)		2	1	3	1.0-6	1.0-6	-
vs. VAN (10/16))						
at A&M (10/23)							
			B١	E WE	EK (10/3)	1)	
vs. FLA (11/6)							
at MIZ (11/13)							
vs. AUB (11/20))						

vs. CLEM (11/27)





QUICK HITS

• Missed the first half at Tennessee (10/9); finished with four tackles

• Had a tackle in 23-14 win vs. Troy (10/2); was ejected for targeting early in the second half

• Logged season-high 10 tackles and had a forced fumble vs. Kentucky (9/25) • Started at No. 2/2 Georgia and led the team with eight tackles ; also had his third career forced fumble in the second half (first since 2018)

• Made season debut and had one tackle in 20-17 road win at ECU (9/11)

RODERICK'S CAREER STATISTICS

Year GP/GS	UT	AT	TT	TFL	QBS	INT	PBU	QBH	FF	FR
2018 13/5	36	20	56	-	-	-	1	-	2	-
2019 12/11	38	17	55	3.5-12	1.0-8	2	1	-	-	-
2020 6/6	16	7	21	1.0-1	-	-	1	1	-	-
<u>2021 5/4</u>	13	11	24	-	-	-	-	-	2	-
Total 36/26	103	55	158	4.5-13	1.0-8	2	3	1	4	0

RODERICK'S 2021 SEASON HIGHS	
Tackles	10 • vs. Kentucky (9/25)
Tackles for Loss	
Sacks	
Forced Fumbles	1 • 2x, last Kentucky (9/25)
nterceptions	
Pass Breakups	
QB Hurries	

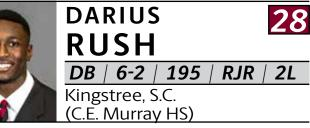
RODERICK'S CAREER HIGHS

Tackles	13 • at Ole Miss (11/3/18)
Tackles for Loss	1.0 • 3x, last at Florida (10/3/20)
Sacks	1.0 • vs. Alabama (9/19)
Interceptions	1 • 2x, last vs. Vanderbilt (11/2/19)
Pass Breakups	1 • 3x, last at Vanderbilt (10/10/20)
Forced Fumbles	1 • 4x, last at Kentucky (9/25/21)
QB Hurries	1 • vs. Tennessee (9/26/20)

RODERICK'S 2021 GAME-BY-GAME STATISTICS

Орр.	GS	UT	AT	TT	TFL	QBS	Misc.	
vs. EIU (9/4)					-DNP-			
<u>at ECU (9/11)</u>	*	0	1	1	-	-	-	
at UGA (9/18)	*	4	4	8	-	-	1 FF	
vs. UK (9/25)	*	7	3	10	-	-	1 FF	
vs. TROY (10/2)) *	1	0	1	-	-	-	
at TENN (10/9)		1	3	4	-	-	-	
vs. VAN (10/16)							
at A&M (10/23)								
			B	YE WE	EK (10/31)		
vs. FLA (11/6)								
at MIZ (11/13)								
vs. AUB (11/20)							





• 2018, 2019 SEC Academic Honor Roll

QUICK HITS

- Started and had pair of tackles at Tennessee (10/9)
- Had two tackles and first career PBU in 23-14 win vs. Troy (10/2)
- Logged two tackles in start vs. Kentucky (9/25)
- Had pair of tackles in start at No. 2/2 Georgia (9/18)
- Started at CB and had first career INT in first half of 20-17 road win at ECU (9/11) • Earned first career start at corner in a 46-0 win vs. EIU (9/4); had one tackle and was part of a defense that pitched the team's first shutout since 2008 • Began his career at South Carolina as a wide receiver, but moved to defensive side of the ball in 2019

RUSH'S CAREER STATISTICS

Year GP/GS	UT	AT	TT	TFL	QBS	INT	PBU	QBH	FF	FR
2018* -/-	-	-	-	-	-	-	-	-	-	-
2019 12/0	2	1	3	-	-	-	-	-	-	-
2020 8/0	7	1	8	-	-	-	-	-	-	-
2021 6/6	8	2	10	-	-	1	1	-	-	-
Total 26/6	17	4	21	0.0-0	0.0-0	1	1	0	0	0

* - Granted a redshirt season

RUSH'S 2021 SEASON HIGHS

Tackles	2 • 4x, last vs. Troy (10/2)
Tackles for Loss	
Interceptions	1 • at ECU (9/11)
Pass Breakups	1 • vs. Troy (10/2)

RUSH'S CAREER HIGHS

Tackles	4 • at Vanderbilt (10/10/20)
Tackles for Loss	
Interceptions	1 • at ECU (9/11/21)
Pass Breakups	1 • vs. Troy (10/2/21)
	•

RUSH'S 2021 GAME-BY-GAME STATISTICS

Орр.	GS	UT	AT	TT	TFL	QBS	Misc.
<u>vs. EIU (9/4)</u>	*	0	1	1	-	-	-
<u>at ECU (9/11)</u>	*	1	0	1	-	-	1 INT
<u>at UGA (9/18)</u>	*	2	0	2	-	-	-
vs. UK (9/25)	*	1	1	2	-	-	-
vs. TROY (10/2)	*	2	0	2	-	-	1 PBU
at TENN (10/9)	*	2	0	2	-	-	-
vs. VAN (10/16))						
at A&M (10/23)							
			B	YE WEE	K (10/31)		
vs. FLA (11/6)							
at MIZ (11/13)							
vs. AUB (11/20)							
vs. CLEM (11/27	7)						

vs. CLEM (11/27)





QUICK HITS

• Logged career-high five tackles in 23-14 win vs. Troy (10/2); grabbed his first INT in Garnet & Black and returned it 74 yards for a TD with 28 seconds to go in the second quarter to put the team ahead, 17-7

- Had season-high three tackles and first career forced fumble vs. Kentucky (9/25)
- Logged a tackle at No. 2/2 Georgia (9/18)
- Had two tackles and a pass breakup in a 20-17 road win at ECU (9/11)

• Made first career start at nickel in a 46-0 win vs. ElU (9/4) ; had one tackle, a pass breakup and was part of a defense that pitched team's first shutout since 2008

• Transfer defensive back from Georgia Southern who enrolled at Carolina in January and went through spring drills

SPAULDING'S CAREER STATISTICS

Year	GP/GS	UT	AT	TT	TFL	QBS	INT	PBU	QBH	FF	FR	
2019*	-	-	-	-	-	-	-	-	-	-	-	
2020	8/0	4	3	7	-	-	1	1	-	-	-	
2021	6/5	6	6	12	-	-	1	2	-	1	-	
Total	14/5	10	9	19	0.0-0	0.0-0	2	3	0	1	0	

* - Granted a redshirt season

SPAULDING'S 2021 SEASON HIGHS

Tackles	5 • vs. Troy (10/2)
Tackles for Loss	
Interceptions	
Pass Breakups	1 • 2x, last at ECU (9/11)
Forced Fumbles	1 • vs. Kentucky (9/25)

SPAULDING'S CAREER HIGHS	
Tackles	5 • vs. Troy (10/2/21)
Tackles for Loss	
Interceptions	1 • 2x, last vs. Troy (10/2/21)
Pass Breakups	1 • 3x, last at ECU (9/11/21)
Forced Fumbles	1 • vs. Kentucky (9/25/21)

SPAULDING'S 2021 GAME-BY-GAME STATISTICS

Орр.	GS	UT	AT	TT	TFL	QBS	Misc.
vs. EIU (9/4)	*	1	0	1	-	-	1 PBU
<u>at ECU (9/11)</u>	*	0	2	2	-	-	1 PBU
<u>at UGA (9/18)</u>		1	0	1	-	-	-
vs. UK (9/25)	*	1	2	3	-	-	1 FF
vs. TROY (10/2)) *	3	2	5	-	- 1	1 INT (74-yard pick 6)
<u>at TENN (10/9)</u>	*	-	-	-	-	-	
vs. VAN (10/16))						
at A&M (10/23)							
			B	YE WEE	K (10/31)		
vs. FLA (11/6)							
<u>at MIZ (11/13)</u>							
vs. AUB (11/20))						
vs. CLEM (11/2	7)						





QUICK HITS

- Missed his first game of the season at Tennessee (10/9)
- Notched two tackles and a PBU in 23-14 win vs. Troy (10/2)
- Had a tackle and a PBU in start vs. Kentucky (9/25)

• Started for the first time in 2021 at No. 2/2 Georgia (9/18); logged pair of tackles before leaving the game with an injury in the second half

• Led the team with a career-high three pass breakups in a 20-17 road win at ECU (9/11); also tied career high with six tackles

• Tied for the team lead with four tackles (all solo) in a 46-0 win vs. ElU (9/4) ; part of a defense that pitched the team's first shutout since 2008

SMITH'S CAREER STATISTICS

511111	15000			1100								
Year	GP/GS	UT	AT	TT	TFL	QBS	INT	PBU	QBH	FF	FR	
2019*	* 3/0	5	2	7	-	-	-	-	-	-	-	
2020	8/3	7	5	12	-	-	2	2	-	-	-	
<u>2021</u>	5/3	12	3	15	-	-	-	5	-	-	-	
Total	16/6	24	10	34	0.0-0	0.0-0	2	7	0	0	0	

* - Granted a redshirt season

Forced Fumbles

SMITH'S 2021 SEASON HIGHS

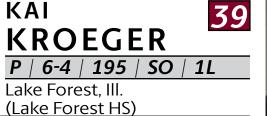
Tackles	6 • at ECU (9/11)
Tackles for Loss	
Interceptions	
Pass Breakups	3 • at ECU (9/11)
SMITH'S CAREER HIGHS	
Tackles	6 • 2x, last at ECU (9/11/21)
Tackles for Loss	
Interceptions	1 • 2x, last vs. Missouri (11/21/20)
Pass Breakups	3 • at ECU (9/11/21)

SMITH'S 2021 GAME-BY-GAME STATISTICS

<u>SWITTI S 2021 GAME-DI-GAME STATISTICS</u>									
Орр.	GS	UT	AT	TT	TFL	QBS	Misc.		
vs. EIU (9/4)		4	0	4	-	-	-		
at ECU (9/11)		4	2	6	-	-	3 PBUs		
at UGA (9/18)	*	2	0	2	-	-	-		
vs. UK (9/25)	*	0	1	1	-	-	1 PBU		
vs. TROY (10/2)	*	2	0	2	-	-	1 PBU		
at TENN (10/9)					-DNP-				
vs. VAN (10/16)									
at A&M (10/23)									
			B	YE WE	EK (10/31)				
vs. FLA (11/6)									
<u>at MIZ (11/13)</u>									
vs. AUB (11/20)									
vs. CLEM (11/2)	7)								

THE SPECIALISTS





- 2020 SEC Coaches All-Freshman Team
- 2020 SEC Academic Honor Roll
- SEC Special Teams Player of the Week 10/19/20

QUICK HITS

• Had five punts for 228 yards (45.6 avg) at Tennessee (10/9) with a pair of 50-yarders; threw a 44-yard TD to Payton Mangrum on a fake punt with 7:15 remaining in the third quarter

• Punted just twice in 23-14 win vs. Troy (10/2); pinned both inside the 20

• Logged five punts for 214 yards (42.8 avg) vs. Kentucky (9/25) ; pinned four punts inside the 20 and had pair of 50-yard kicks including a career-long 56-varder

• Had five punts for 209 yards (41.8 avg) at No. 2/2 Georgia (9/18)

• Logged career-high eight punts for 326 yards (40.8 avg) in 20-17 road win at ECU (9/11); hit two 50-yarders

• Had two punts for 84 yards in season-opening, 46-0 win vs. EIU (9/4) ; had his first 50-yard punt of the season in the game

• Second-year punter who was named to the SEC Coaches' All-Freshman team in 2020

• Became the first scholarship punter for the program since Joseph Charlton committed as part of the 2015 class

KROEGER'S CAREER STATISTICS

Year	GP	No.	Yards	Avg.	Long	ТВ	FC	120	50+	
2020	10	39	1,690	43.3	53	2	15	8	7	
2021	6	27	1,138	42.1	56	1	14	9	7	
Total	16	66	2 828	428	56	3	29	17	14	

KROEGER'S 2021 SEASON HIGHS

Punts	8 • at ECU (9/11)
Long Punt	56 • vs. Kentucky (9/25)
Punting Average	45.6 • at Tennessee (10/9)
Long Pass	44T • at Tennessee (10/9)
Passing Touchdowns	1 • at Tennessee (10/9)

KROEGER'S CAREER HIGHS

Punts	8 • at ECU (9/11/21)
Long Punt	56 • vs. Kentucky (9/25)
Punting Average	48.5 • at Vanderbilt (10/10/20)
Long Pass	44T • at Tennessee (10/9/21)
Passing Touchdowns	1 • at Tennessee (10/9/21)

KROEGER'S 2021 GAME-BY-GAME STATISTICS

Орр.	Punts	Yards	Avg.	Long	ТВ	FC	120	
vs. EIU (9/4)	2	84	42.0	50	-	2	-	
at ECU (9/11)	8	326	40.8	52	1	4	1	
<u>at UGA (9/18)</u>	5	209	41.8	48	-	2	1	
vs. UK (9/25)	5	214	42.8	56	-	3	4	
vs. TROY (10/2)	2	77	38.5	40	-	1	2	
at TENN (10/9)	5	228	45.6	51	-	2	1	
vs. VAN (10/16)								
at A&M (10/23)								
				1/ /40/74	·			

	BYE WEEK (10/31)
vs. FLA (11/6)	
at MIZ (11/13)	
vs. AUB (11/20)	
vs. CLEM (11/27)	





QUICK HITS

• Logged five kickoffs (two TBs) for 308 yards (61.6 avg) in a 23-14 win vs. Troy (10/2)

- Had three kickoffs (all TBs) for 195 yards (65.0 avg) vs. Kentucky (9/25)
- Kicked off five times for 326 yards (65.2 avg) and three TBs at No. 2/2 Georgia (9/18)

• Handled kickoff duties in 46-0 win vs. EIU (9/4) ; scored the first two points

of his career with a pair of extra points in the second half

JETER'S CAREER STATISTICS –Placekicking–

-Place	KICKIIIg-					
Year	GP	FG-A	Pct	Long	PAT-A	Pts.
2020	9	-	-	_	-	-
2021	5	-	-	-	2-2	2
Total	14	0-0	.000	0	2-2	2
–Field	Goals-					
Year	M-A	Pct 01-19	20-29	30-39 40)-49 50+	Lg Blk
2020	-		-	-		
2021	-		-	-		
Total						
–Kicko	offs-					
Year	No.	Yds	Avg.	ТВ	OB	
2020	41	2,386	58.2	22	4	
2021	25	1,466	58.6	14	0	
Total	66	3.852	58.4	36	4	

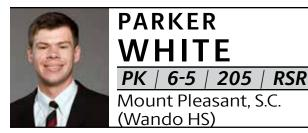
JETER'S 2021 SEASON HIGHS

Points	2 • vs. EIU (9/4)
Extra Points Made	2 • vs. EIU (9/4)
Field Goals Made	
Field Goals Attempted	
Long Field Goal	

JETER'S 2021 GAME-BY-GAME STATISTICS

Орр.	FGM-A	1-19	20-29	30-39	40-49	50+	Lg	Blk
vs. EIU (9/4)	-	-	-	-	-	-	-	-
at ECU (9/11)				-DNP-				
<u>at UGA (9/18)</u>	-	-	-	-	-	-	-	-
vs. UK (9/25)	-	-	-	-	-	-	-	-
vs. TROY (10/	2) -	-	-	-	-	-	-	-
at TENN (10/9) -	-	-	-	-	-	-	-
vs. VAN (10/1	6)							
at A&M (10/23	3)							
			BYE	WEEK	(10/31)			
vs. FLA (11/6)								
at MIZ (11/13))							
vs. AUB (11/2	0)							
vs. CLEM (11/	27)							

Blk



- 2021 Harold White GPA Award Special Teams
 SEC Special Teams Player of the Week 10/8/18, 9/13/21
- 2017, 2018, 2019, 2020 SEC Academic Honor Roll

QUICK HITS

• Four-year returning starter, the first in school history ; took advantage of the NCAA ruling to allow him to return for a sixth year and fifth season

- Scored season-high 11 points (3-for-3 FGs) in 23-14 win vs. Troy (10/2)
- Hit career-long, 54-yard FG with 2:31 remaining in fourth quarter vs. Kentucky (9/25)
- Scored seven points at No. 2/2 Georgia (9/18) and hit pair of short FGs
- Hit the game-winning 36-yard FG as time expired to lead the team to a 20-

17 road win at ECU; also connected on another FG from 39-yards to tie the game at 17-17 with 6:46 left in the fourth quarter ; marked the sixth gamewinning kick of his career at South Carolina

• With 326 career points scored, needs 34 more to surpass Elliott Fry's school record (359)

• Ranks among the top-3 in school history in field goals made (65) and attempted (91) and PATs made (131) and attempted (133)

• Has converted 42-of-47 (89.4 pct.) field goal attempts from inside 40 yards • Owns six fourth-quarter or overtime game-winning field goals in his career, providing the deciding points in wins over Louisiana Tech (2017), Tennessee (2017), Missouri (2018), Tennessee (2018), Georgia (2019) and ECU (2021)

WHITE'S CAREER STATISTICS

-Placekicking-								
Year	GP	FG-A	Pct	Long	PAT-A	Pts.		
2017	13	14-25	.560	47	26-26	68		
2018	13	13-16	.813	42	45-46	84		
2019	12	18-22	.818	50	25-25	79		
2020	10	11-19	.579	48	26-27	59		
2021	6	9-9	1.000	54	11-11	38		
Total	54	65-91	.714	54	133-135	328		

-Field Goals-

Year	M-A	Pct	01-19	20-29	30-39	40-49	50+	Lg	Blk
2017	14-25	.560	-	6-6	4-5	4-12	0-2	47	-
2018	13-16	.813	1-1	5-5	5-6	2-4	-	42	-
2019	18-22	.818	-	5-5	6-7	6-6	1-4	50	-
2020	11-19	.579	-	-	3-5	8-10	0-4	48	-
2021	9-9	1.000	-	2-2	5-5	1-1	1-1	54	-
Total	65-91	.714	1-1	18-18	23-28	21-33	2-11	54	0

-Kickoffs-

Year	No.	Yds	Avg.	ТВ	OB
2017	65	4,172	64.2	44	2
2018	19	1,226	64.5	12	-
2019	-	-	-	-	-
2020	9	500	55.6	1	-
2021	-	-	-	-	-
Total	93	5 898	634	57	2

WHITE'S 2021 SEASON HIGHS

Points	11 • vs. Troy (10/2)
Extra Points Made	3 • vs. Troy (10/2)
Field Goals Made	3 • vs. Troy (10/2)
Field Goals Attempted	3 • 2x, last at Georgia (9/18)
Long Field Goal	54 • vs. Kentucky (9/25)

WHITE'S CAREER HIGHS

Points	13 • vs. Missouri (10/6/18)
	at Vanderbilt (9/22/18)
Extra Points Made	7 • vs. Coastal Carolina (9/1/18)
Field Goals Made	3 • 6x, last vs. Troy (10/2)
Field Goals Attempted	4 • 3x, last at LSU (10/24/20)
Long Field Goal	54 • vs. Kentucky (9/25/21)

WHITE'S 2021 GAME-BY-GAME STATISTICS								
Орр.	FGM-A	1-19	20-29	30-39	40-49	50+	Lg	
<u>vs. EIU (9/4)</u>	1-1	-	-	1-1	-	-	36	
at ECU (9/11)	2-2	-	-	2-2	-	-	39	
at UGA (9/18)	2-2	-	1-1	1-1	-	-	37	
vs. UK (9/25)	1-1	-	-	-	-	1-1	54	
vs. TROY (10/	′ 2) 3-3	-	1-1	1-1	1-1	-	48	

at TENN (10/9) 0-0 vs. VAN (10/16) at A&M (10/23) BYE WEEK (10/31)

vs. FLA (11/6)

at MIZ (11/13) vs. AUB (11/20)

41

vs. CLEM (11/27)



CAROLINA CAREER LEADERS

FIEL	D GOALS MADE	
1.	Collin Mackie (1987-90)7	2
2.	Elliott Fry (2013-16)6	6
3.	Parker White (2017-21)6	5
4.	Ryan Succop (2005-08)4	9
T5.	Mark Fleetwood (1981-83)	9
	Reed Morton (1993-96)	9
FIEL	D GOALS ATTEMPTED	
1.	Collin Mackie (1987-90)9	8
2.	Parker White (2017-21)9	1
7	$FII:_{ott} F_{m} (2017, 16)$	0

۷.	Faiker winte (2017-21)	91
3.	Elliott Fry (2013-16)	88
4.	Ryan Succop (2005-08)	69
5	Reed Morton (1993-96)	54

PATs MADE

MIS	INADE	
1.	Elliott Fry (2013-16)	161
2.	Parker White (2017-21)	133
3.	Scott Hagler (1983-86)	117
4	Collin Mackie (1987-90)	114

4.	COIIIII IVIACKIE (1987-90)114
5.	Ryan Succop (2005-08)104

1.	 `	,	

PATs	FIN	IPI	FD)	

ATS	ATTEMPTED
1.	Elliott Fry (2013-16)162
2.	Parker White (2017-21)135
3.	Scott Hagler (1983-86)118
4	Collin Mackie (1987-90) 115

5. Ryan Succop (2005-08) ... 106

PAT	PERCENTAGE (Min. 40 Made	e)
1.	Adam Yates (2008-12)	1.000
2.	Elliott Fry (2013-16)	994
3.	Scott Hagler (1983-86)	992
4.	Collin Mackie (1987-90)	991
5.	Parker White (2017-21)	985

OII	VIS SCORED
1.	Elliott Fry (2013-16)

2.	Collin Mackie (1987-90)	330
3.	Parker White (2017-21)	328
4.	Ryan Succop (2005-08)	251

.359

5. Marcus Lattimore (2010-12).....246

WHITE'S LATE-GAME HEROICS

DATE	OPPONENT	QTR	TIME	SCORE AT TIME	FG YDS.	FINAL
09/23/17	vs Louisiana Tech	4	0:04	14-16	31	17-16
10/14/17	at Tennessee	4	5:17	9-9	21	15-9
10/06/18	vs Missouri	4	0:02	34-35	33	37-35
10/27/18	vs Tennessee	4	5:52	24-24	25	27-24
10/12/19	at Georgia	2OT	-	17-17	24	20-17
9/11/21	at ECU	4	0:03	17-17	36	20-17

