

# COLORADO STATE

#### FOOTBALL.

15 CONFERENCE CHAMPIONSHIPS | 17 BOWL GAME APPEARANCES | 45 WEEKS IN THE POLLS SINCE 1994 | 36 ALL-AMERICANS 257 FIRST-TEAM ALL-CONFERENCE SELECTIONS | 3 COLLEGE FOOTBALL HALL OF FAME SELECTIONS | 1 JIM THORPE AWARD WINNER

Primary Contact: Kyle Neaves, Associate Athletic Director for Communications • Kyle.Neaves@colostate.edu • (228) 424-6921 • @KyleNeavesCSU

Secondary Contact: Mike Brohard, Assistant Director for Athletics Communications and Content Development • Mike.Brohard@colostate.edu • (970) 290-0650 • @MBrohard

## GAME 2

#### vs. Vanderbilt

8:00 p.m. MT | Sept. 11, 2021 | Canvas Stadium (36,500)

CBS SPORTS NETWORK **Play-by-Play:** Rich Waltz **Analyst:** Aaron Taylor **Reporter**: Jenny Dell

RADIO:



**Play-by-Play:** Brian Roth **Analyst:** Kevin McGlue **Reporter:** Marty Cesario

Colorado State Sports Network: KARS 102.9 FM Internet Radio: SiriusXM Ch. 971 and Varsity Network App

COLORADO STATE RAMS (0-1)						
DATE	OPPONENT	TIME (MT)	TV/RESULT			
SEPTEMBER						
3	South Dakota St.	7 p.m.	L, 23-42			
11	Vanderbilt	8 p.m.	CBS SN			
18	at Toledo	2 p.m.	ESPNU			
25	at Iowa	12-Days	TBD			
OCT(	OBER					
9	San Jose State*	12-Days	Fox Sports			
16	at New Mexico*	5 p.m.	Stadium			
22	at Utah State*	7:30 p.m.	CBS SN			
30	Boise State*	5 p.m.	CBS SN			
NOV	EMBER					
6	at Wyoming*	1:30 p.m.	CBS SN			
13	Air Force*	5 p.m.	CBS SN			
20	at Hawai'i*	10 p.m.	Spectrum			
27	Nevada*	7 p.m.	CBS SN			
_						

-	WANDEDDIT COMMODORES (0.4)						
VANDERBILT COMMODORES (0-1)							
DATE	OPPONENT	TIME (CT)	TV/RESULT				
SEP	SEPTEMBER						
4	East Tennessee St.	7 p.m.	L, 3-23				
11	at Colorado State	9 p.m.	CBS SN				
18	Stanford	7 p.m.	ESPNU				
25	Georgia*	TBA	TBA				
OCT	OCTOBER						
2	UConn	TBA	TBA				
9	at Florida*	TBA	TBA				
16	at South Carolina*	TBA	TBA				
23	Mississippi State*	TBA	TBA				
30	Missouri*	TBA	TBA				
NOV	NOVEMBER						
13	Kentucky*	TBA	TBA				
20	at Ole Miss*	TBA	TBA				
27	at Tennessee*	TBA	TBA				







COLORADO STATE VS. VANDERBILT	0-0
Steve Addazio vs. Vanderbilt	0-0
Clark Lea vs. Colorado State	0-0
in Fort Collins	0-0
Last Result vs. Vanderbilt	First Meeting
Last Result in Fort Collins	First Meeting

#### **NOTING THE RAMS**

- Colorado State enters year two and the first true full season under head coach
   Steve Addazio who was named the program's 23rd head coach on Dec. 12,
   2019. Addazio is in his 11th year as an FBS head coach in 2021 with the Rams
   after seven seasons at Boston College (2013-19) and two seasons at Temple
   (2011-12). He is only the second Colorado State head coach (Earle Bruce) to
   have won a bowl game as a head coach with another school.
- Addazio has been a head coach in five bowl games and led his teams to six bowl games. He has coached in more bowl games as a head coach than all other CSU head coaches except Earle Bruce (10 prior to CSU).
- Colorado State returned all but one starter from the 2020 squad and has a roster which includes **33** senior, fifth-year or beyond players.
- Tight end Trey McBride, fresh off a 2020 All-American season, elected to return to Colorado State in 2021 and is bringing NFL scouts to campus on a weekly basis. McBride appeared on Todd McShay's Big Board as the top tight end and No. 27 overall prospect for the 2022 NFL Draft.
- Senior Ryan Stonehouse, a two-time All-American (2018, 2020), is currently the NCAA's all-time career leader in punt average with a 47.1 mark. The three-time All-Mountain West performer is aiming to finish his career above 46.31.
- SACK MASTERS: Colorado State enjoyed an offseason of highlights at the
  professional level as former Ram Shaq Barrett the NFL's leading sacker in 2019
   won a Super Bowl with Tampa Bay, and Al Baker (1974-77) was unofficially
  named the NFL's single-season sack record holder based on a review of film by
  Pro Football Reference for his 23 sacks in his rookie season.
- Speaking of sacks, Colorado State returns every contributor from a defensive front that led the nation in tackles for loss per game last season, including All-Mountain West First Team performer **Scott Patchan** who ranked No. 6 nationally in the category a season ago. The Rams were the most improved defensive line in the nation in 2020.

#### **NOTING THE GAME**

- Colorado State hosts Vanderbilt on Ag Day, the school's annual celebration
  of Colorado State's rich agricultural tradition. The celebration began in 1981
  to recognize Colorado State's roots as Colorado A&M when the sports teams
  were the Aggies. For more information on Ag Day, see pages 13 and 17.
- Colorado State will also recognize the 20th anniversary of the September 11 terror attacks in the pre-game ceremony.
- This week's opponent, Vanderbilt, is just the second SEC opponent to visit
  Canvas Stadium and third to come to Fort Collins overall (Arkansas, 2018;
  Mississippi State, 1981). Colorado State won the Arkansas game 34-27.
- Vanderbilt pass game coordinator/quarterbacks coach Joey Lynch served as Colorado State's offensive coordinator in 2020 and worked with CSU wide receiver coach Alex Bailey at Ball State.
- The Rams are looking to avoid opening 0-2 for the first time since 2018.

#### WHERE TO FIND IT

#### **GENERAL**

Media Information	. 2
Weekly Schedule	. 2
Steve Addazio8	-9
Addazio Record Book	10
MW Standings	15
CSU Rosters 19-:	20
What Returns	20

#### ON THE GAME

Game Center3
Depth Chart4
Assistant Coaches4
Record Breakdown14

#### **NOTEBOOK**

Offensive Notes5
Defensive Notes6
Special Teams Notes 7
Schedule Notes7
Trey McBride11
Ryan Stonehouse12
Notebook13-17
Start Chart15
Games Played Chart16
Game Notables23
The Last Time 25-26

#### **STATISTICS**

Opening Drives	21
Position/Game Starts.	22
By-Game Starters	22
Explosive Plays	23
Turnovers/Big Plays	24
Drive Summaries	27
Game Recaps	28



Scan to view or download the 2021 media guide.

#### NUMBERS TO WATCH

*304* 

In the opener, QB Todd Centeio threw for 304 yards on 42 attempts. Those marks tie for the most-ever by an Addazio-led quarterback.

1

With one more touchdown catch, TE Trey McBride (9) will tie Joel Dreesen (10) for second place on CSU's career touchdown receptions among tight ends. *100* 

Trey McBride and Dante Wright both tallied 100 yards in the opener, making CSU one of five schools in Week 1 to have a pair of 100-yard receivers.



## Media INFORMATION

**CREDENTIALS:** To request credentials, submit a request at CSURams.com/FootballCredentials. All requests should be made as early as possible and should be limited to working press only. Requests made on game day will not be approved. Credentials are issued to the individual

As of August 11, 2021, proof of full vaccination status is required prior to being issued a credential. Individuals who are unvaccinated, cannot provide vaccination proof, or are not fully vaccinated may not receive a credential.

**MEDIA/SCOUTS WILL CALL AND PARKING:** Due to ease of pick up outside Canvas Stadium, credentials will **NOT** be mailed this season. Credential pick up is available at the northwest corner of Canvas Stadium at a ticket office window and begins three hours prior to kick off.

Parking passes will also be delivered digitally to media and scouts to the phone number listed on the credential application. Parking passes will be sending during game week.

**MEDIA/STAFF ELEVATOR:** An elevator is available for use throughout the game to allow media to travel between the field level, first floor, and sixth floor press box. However, this elevator is also used by food and beverage staff. The elevator may also be held for coaches of either team in the final minutes of each half, and media members are encouraged to use the stairwell if they are physically able to do so.

**POST-GAME PRESS CONFERENCE:** After a cooling off period and conversation with the team, head coach Steve Addazio and select players will be available to the media. Post-game video is available by request

**PHOTOGRAPHERS:** Credentials for photographers will be issued on the basis of circulation, with priority granted to agencies covering the participating schools on a regular basis. Credentials will not be issued to freelance photographers unless they are employed by a reputable publication or the Communications office of the participating schools. Credentials are issued to photographers for the purpose of media coverage only, and images of the game may not be used for commercial purposes without the expressed, written permission of Colorado State Athletics.

**SIDELINE AREAS:** Excluding select portions of the game, media sideline access is reserved for photographers/videographers. Credentialed photographers/videographers who arrive without proper equipment will not be granted sideline access. When on the sideline, media must remain outside the bench area. This includes during pre-game activities.

LOCKER ROOM ACCESS: Colorado State's locker room is closed at all times.

**RECRUITS:** Per NCAA rule, media are not permitted to have contact with a prospect or family members of a prospect during their visit (official or unofficial) to campus, including prospects in attendance at practice or games. Contact includes in-person conversations, phone calls, text messages, e-mails, etc. Media are also asked to make every effort to keep distance from prospects on campus, including at practice, during pre-game activities on the sidelines and in the stands.

**WEEKLY PRESS CONFERENCE:** Each Monday during the season, with the exception of the bye week, head coach Steve Addazio holds his weekly press conference beginning at Noon. Video will be available of the full availability courtesy of Colorado State Athletics.

**PRACTICES:** During the regular season, practices are open for the final 30 minutes of Tuesday and Wednesday practices. Media members should submit interview requests for student-athletes a day prior to the interview. When attending practice, please contact Kyle Neaves or Mike Brohard prior to entering the facility.

#### COLORADO STATE ATHLETIC COMMUNICATIONS

Kyle Neaves Associate A.D./Communications
Kyle.Neaves@colostate.edu Cell: (228) 424-6921

Primary Football Contact

Mike Brohard Assistant Communications Dir.
Mike.Brohard@colostate.edu Cell: (970) 290-0650

Mike.Brohard@colostate.edu Secondary Football Contact

John Martin Assistant Communications Dir.

John.A.Martin@colostate.edu

Jeff Schmidt Assistant Communications Dir.

Jeff.Schmidt@colostate.edu

Austin Hannon Assistant Communications Dir.

Austin.Hannon@colostate.edu

Brandon Randall Digital Media Coordinator

Brandon.Randall@colostate.edu

John Hirn Historian

football@coloradoaggies.com

**Mailing Address:** 

Colorado State Athletic Communications Campus Delivery 0120

Fort Collins, CO 80523

#### WEEKLY PRESS CONFERENCE

Head Coach Steve Addazio will host a press conference at Noon on the Monday of a game week each Monday throughout the season. To request access to the Zoom call, contact Kyle Neaves.

#### **Weekly Press Conference Dates:**

 August 30
 October 18

 September 6
 October 25

 September 13
 November 1

 September 20
 November 8

 October 4
 November 15

 October 11
 November 22

#### COLLEGEPRESSBOX.COM

Now in its 17th season, collegepressbox.com is the official media website of Division I football. Access is provided to approved members of the media as well as a variety or working professionals in the college football industry, including coaches, scouts, analysts and more. In order to be provided with the full range of content, you must register and be approved for access, a process that takes just a few minutes.

## **WEEKLY SCHEDULE**

5	6	7	8	9	10	11
SUNDAY	MONDAY	TUESDAY	WEDNESDAY	THURSDAY		SATURDAY
No availability	Weekly Press Conference Steve Addazio weekly press conference - Noon Steve Addazio Coach's Show 7 p.m C.B. & Potts	Post-Practice Addazio and Offensive Players ~10:30 a.m.	Post-Practice Addazio and Defensive Players ~10:30 a.m.	No availability	No availability	Game #2 vs. Vanderbilt 8 p.m. MT CBS SN  Post Game Steve Addazio and select players available.



## **Game CENTER**

#### LAST **MEETING**

**First Meeting** 

QUICK <b>FACTS</b>					
	CSU	Vanderbilt			
Location	Fort Collins, Colo.	Nashville, Tenn.			
Founded	1870	1873			
Enrollment	33,769	13,537			
Nickname	Rams	Commodores			
Colors	Green and Gold	Black and Gold			
Home Stadium	Canvas Stadium	Vanderbilt Stadium			
Stadium Capacity	36,500	39,790			
Conference Affiliation	Mountain West	SEC			
2021 Record	0-1	0-1			
2021 Conference Record	0-0	0-0			
2020 Conference Finish	4th, Mountain	7th, West			

#### TEAM **COMPARISON 2021 STATS CSU** Vanderbilt Scoring Offense 42.0 3.0 Scoring Defense 23.0 23.0 Rushing Yards 124.0 85.0 Rushing Defense 242.0 179.0 Passing Yards 338.0 236.0 Passing Defense 224.0 135.0 Total Offense 462.0 321.0 Total Defense 466.0 314.0 Interceptions Lost/Gained 1/0 2/0 1/0 1/0 Fumbles Lost/Gained Penalties/Yards 5.0/50.0 8.0/70.0 Time of Possession 29:33 27:13 33.0%/40.0% Third Down Off./Def. 52.6%/45.5% Fourth Down Off./Def. 50.0%/1.000% 50.0%/1.000% Sacks For/Allowed 0/3 0/2 Touchdowns For/Allowed 3/5 0/2 Field Goal Attempts 1-2 1-1 Red Zone Touchdowns Off./Def. 80.0%/1.000% 0.0%/33.0%

## NCAA RANKING **COMPARISON**

#### **2021 RANKINGS**

	CSU	Vandy
Scoring Offense	80	122
Scoring Defense	112	71
Rushing Offense	81	100
Rushing Defense	109	91
Passing Offense	15	56
Passing Defense	69	23
Total Offense	38	95
Total Defense	102	47
First Downs Offense	19	49
First Downs Defense	76	17
Penalty Yards	59	89
Turnover Margin	105	116
Sacks For		
Sacks Against	83	54
Third Down Offense	28	76
Third Down Defense	93	74
Red Zone Offense	82	108
Red Zone Defense	109	62

#### SERIES BREAKDOWN

SERIES First Meeting



# Depth CHART

#### **OFFENSE**

QB	7	Todd Centeio	6-1	225	r-Sr.
	17	Evan Olaes	6-0	200	Fr.
RB	5	David Bailey	6-0	240	Sr.
/		Marcus McElroy, Jr.	6-0	230	Gr.
-					
/	1	Jaylen Thomas A'Jon Vivens	5-11		r-So.
/	1	A'Jon vivens	5-11	200	r-Jr.
TE	85	Trey McBride	6-4	260	Sr.
		Gary Williams	6-2	240	r-Jr.
		,			
TE	16	Cam Butler	6-2	250	Gr.
/	88	Brian Polendey	6-5	260	r-Sr.
		•			
WR	22	Dante Wright	5-9	180	Jr.
	2	Justice McCoy	6-2	200	r-Sr.
WR	3	E.J. Scott	6-2	195	r-Sr.
WR	<b>3</b>	<b>E.J. Scott</b> Ty McCullouch	<b>6-2</b> 6-1	<b>195</b> 180	r-Sr. Jr.
WR	6	E.J. Scott Ty McCullouch			
WR LT	6	E.J. Scott Ty McCullouch Barry Wesley			
	6 <b>69</b>		6-1	180	Jr.
LT	6 <b>69</b>	Barry Wesley	6-1 <b>6-7</b>	180 <b>310</b>	Jr. <b>r-Sr.</b>
LT	6 <b>69</b> <b>77</b>	Barry Wesley	6-1 <b>6-7</b>	180 <b>310</b>	Jr. <b>r-Sr.</b>
LT /	6 <b>69</b> 77 76	Barry Wesley Keith Williams	6-1 <b>6-7</b> <b>6-7</b>	180 310 285	Jr. r-Sr. Gr.
LT / LG	6 <b>69</b> 77 76	Barry Wesley Keith Williams Vincent Picozzi	6-1 6-7 6-7	180 310 285 310	Jr. r-Sr. Gr. Gr.
LT / LG	6 69 77 76 69	Barry Wesley Keith Williams Vincent Picozzi	6-1 6-7 6-7	180 310 285 310	Jr. r-Sr. Gr. Gr.
LT / LG /	6 69 77 76 69 55	Barry Wesley Keith Williams Vincent Picozzi Barry Wesley	6-7 6-7 6-4 6-7	310 285 310 310	Jr. r-Sr. Gr. Gr. r-Sr.
LT / LG /	6 69 77 76 69 55	Barry Wesley Keith Williams Vincent Picozzi Barry Wesley Cam Reddy	6-1 6-7 6-7 6-4 6-7	310 285 310 310 310	r-Sr. Gr. Gr. r-Sr.
LT / LG /	6 <b>69</b> <b>77</b> <b>76</b> <b>69</b> <b>55</b>	Barry Wesley Keith Williams Vincent Picozzi Barry Wesley Cam Reddy	6-1 6-7 6-7 6-4 6-7	310 285 310 310 310	r-Sr. Gr. Gr. r-Sr.
LT / LG /	6 69 77 76 69 55 65	Barry Wesley Keith Williams Vincent Picozzi Barry Wesley Cam Reddy Tautai Li'o Marks	6-1 6-7 6-7 6-4 6-7 6-2	310 285 310 310 310 300	Jr. r-Sr. Gr. r-Sr. r-Sr. r-Fr.
LT / LG /	6 69 77 76 69 55 65	Barry Wesley Keith Williams Vincent Picozzi Barry Wesley Cam Reddy Tautai Li'o Marks Adam Korutz	6-1 6-7 6-7 6-4 6-7 6-2 6-2	310 285 310 310 310 300 305	Jr. r-Sr. Gr. r-Sr. r-Fr. Gr.
LT / LG /	6 69 77 76 69 55 65 52 76	Barry Wesley Keith Williams Vincent Picozzi Barry Wesley Cam Reddy Tautai Li'o Marks Adam Korutz	6-1 6-7 6-7 6-4 6-7 6-2 6-2	310 285 310 310 310 300 305	Jr. r-Sr. Gr. r-Sr. r-Fr. Gr.
LT / LG / C	6 69 77 76 69 55 65 52 76	Barry Wesley Keith Williams Vincent Picozzi Barry Wesley Cam Reddy Tautai Li'o Marks Adam Korutz Vincent Picozzi	6-1 6-7 6-7 6-4 6-7 6-2 6-2 6-2	310 285 310 310 310 300 305 310	r-Sr. Gr. r-Sr. r-Fr. Gr. Gr. r-Fr.

## DEFENSE

DE	1	Scott Patchan	6-6	270	Gr.
	50	Cian Quiroga	6-2	280	r-So.
DT		Devin Phillips	6-2	305	Sr.
	98	Ellison Hubbard	6-2	290	Gr.
/	91	James Mitchell	6-3	300	So.
DT	33	Manny Jones	6-4	290	Gr.
	54	Mike Ciaffoni	6-3	290	r-So.
DE		Mohamed Kamara	6-3	235	Jr.
/	0	Toby McBride	6-3	270	Gr.
LB	12	Cam'Ron Carter	6-2	230	Sr.
		Bam Amina	6-0	220	So.
	13	Daili Allilla	0-0	220	50.
LB	5	Dequan Jackson	6-2	230	Sr.
		Anthony Koclanakis	6-1	230	Gr.
	.,	, arenothy receitarians	٠.		0
LB	55	Tavian Brown	6-1	230	r-So.
	30	Chase Wilson	6-2	230	So.
CB	4	Rashad Ajayi	<b>5-11</b> 5-9	190	Sr. Fr.
	25	Robert Floyd	5-9	170	Fr.
S		Henry Blackburn	<b>6-0</b> 5-11	<b>205</b>	So. Fr.
	17	Jack Howell	5-11	195	Fr.
_	_				_
<u>S</u>	8	Tywan Francis	6-0	195	Sr.
	9	Logan Stewart	6-1	210	Gr.
СВ	26	Marshaun Cameron	F 0	100	Gr.
СВ			<b>5-9</b> 5-10	<b>190</b>	Fr.
	20	Langston Williams	5-10	100	Fr.
NK	18	Thomas Pannunzio	5-9	170	Sr.
		Robert Floyd	5-9	170	Fr.
	23	Hoberthoya	5 )	.,,	

**Bold** indicates expected starter. / listed alphabetically.





JON BUDMAYR PRESS BOX



CHUCK HEATER SIDELINE



LOUIE ADDAZIO **SIDELINE** 



SEAN CRONIN PRESS BOX



ALEX BAILEY SIDELINE



KAP DEDE **SIDELINE** 



CODY BOOTH PRESS BOX



ANTHONY PERKINS PRESS BOX



BRIAN WHITE SIDELINE



SMITH SIDELINE

#### **SPECIAL TEAMS**

K	95	Cayden Camper	6-4	215	Jr.
	93	Jonathan Terry	6-0	200	r-Jr.
P	41	Ryan Stonehouse	5-11	185	Sr.
	35	Joe DeLine	6-0	220	Gr.
Н	35	Joe DeLine	6-0	220	Gr.
ко	93	Jonathan Terry	6-0	200	r-Jr.
LS	86	Ross Reiter	6-0	235	Sr.
	46	Cody Pettit	6-1	220	Fr.
PR	18	<b>Thomas Pannunzio</b>	5-9	170	Sr.
/	22	Dante Wright	5-9	180	Jr.
KR	18	<b>Thomas Pannunzio</b>	5-9	170	Sr.
	86	Gerrick Robinson	5-8	180	Fr.

	PRONUNCI	ATIO	N GUIDE
Α	Audio of these pronunciation available on the officient		
1	Scott <b>PATCHAN</b>		Patch-In
4	Rashad <b>AJAYI</b>		uh-Jye-e
5	<b>DEQUAN</b> Jackson		duh-KWON
6	Ty MCCULLOUCH		Mc-Cull-Uh
7	Todd <b>CENTEIO</b>		SIN-Tay-Oh
10	TYWAN Francis		TY-WON
12	<b>GILES</b> Pooler		Jye-lls
13	Bam <b>AMINA</b>		Uh-Mean-Uh
17	Evan <b>OLAES</b>		Uh-Lie-Us
18	Thomas <b>PANNUN</b>	ZIO	Puh-Nun-Zee-Oh
20	A'JON Vivens		AY-jon
24	KYJUAN Herndon		Kee-Waan
32	Marcus MCELROY	', Jr.	mick-ELL-roy
39	SANJAY Strickland	d	SAAN-Jay
47	David <b>AGGREY</b>		AH-grey
50	CIAN QUIROGA	SIGH	ann CURE-row-guh
52	Adam <b>KORUTZ</b>		Co-Roots
54	Mike <b>CIAFFONI</b>		Shuh-phone-ee
55	TAVIAN Provin		Tay-yo-an

55 TAVIAN Brown Tay-ve-an
CHES Jackson Chess

63 Alex AZUSENIS Ah-ZEUS-enis
65 TAUTAI LI'O-Marks Ta-ow-tie Le-Oh

68 Cam BARITEAU Bear-Ihh-Toe
 70 JOCTAVIS Phillips Jock-Tay-Viss
 71 Brian CRESPO-JAQUEZ Cress-po HA-Kez

83 Chris MCEAHERN Mc-Air-In

86Ross REITERright-ER86GERICK RobinsonJerrick88Brian POLENDEYPole-In-Day

92 MUKENDI WA-KALONJI Moo-Ken-Dee WAH-Kuh-LONE-Gee

HC Steve ADDAZIO Uh-Dazz-Ee-Oh



### OFFENSIVE **NOTES**





#12 Todd Centeio	•	Started season opener for second consecutive year
6-1, 225, r-Sr, Palm Beach Gardens, Fla.	•	Career best in attempts (42) and completions (29)
0-1, 223, 1-31, Faiiii Deacii Gaideiis, Fia.		Threw for a career-best 304 yards with 1TD

#17 Evan Olaes Earned backup job with strong preseason camp

Saw relief action in season opener 6-0, 200, Fr., North Las Vegas, Nev.

Hit on 3-of-6 passes for 22 yards and 1 interception Drew the opening start in 2020, his eighth career start #32 Marcus McElroy, Jr. Tied career best with two TD runs vs. San Diego State Posted first 100-yard game vs. Fresno State in 2019 finishing with 117 6-0, 230, Gr., Denver, Colo.

Established career bests of yards (117) and carries (18) vs. Fresno State in 2019 Started season opener vs. South Dakota State **#5 David Bailey** 

Named a team captain for the season

Led team in carries (19) and yards (46) 6-0, 240, Sr., Ridgely, Md.

Scored two touchowns in opener, one rushing and one receiving



#85 Trey McBride 6-4, 260, Jr., Fort Morgan, Colo.

Led country with 13 catches in first week of season His 13 catche vs. SDSU were a career best, resulting in 116 yards Became fifth TE in program history to surpass 1,000 career receiving yards (1,095) Named a team captain for the season

Appeared in all four games of 2020 in a reserve role Played in three games as a redshirt freshman in 2019 #84 Gary Williams Saw first game action vs. Western Illinois in 2019

6-2, 240, r-Jr., Charlotte, N.C.

6-2, 250, Gr., Columbia, S.C Had a career-best five catches vs. Hawaii in 2018 Notched career-best 107 receiving yards vs. Arkansas in 2018

Transferred from Miami, where he spent three years #88 Brian Polendey Started all four games in 2020 6-5, 260, r-Sr., Denton, Texas

Proven blocker for Rams in 12 personnel



#22 Dante Wright

#16 Cam Butler

5-9, 180, Jr., Navarre, Fla

Started season opener; has started all 16 games of his caree Had six catches for 113 yards vs. South Dakota State Was the fifth 100-yard receiving game of his career Is averaging 76.4 receiving yards and 14.7 yards per catch in his two seasons Saw action at both quarterback and wide receiver in season opener

#2 Justice McCov Completed a pass to starting QB Todd Centeio for 12 yards 6-2, 200, r-Sr., New Orleans, La. Recorded his first career catch, good for 8 yards



#3 E.J. Scott

6-2, 195, r-Sr., Atlanta, Ga.

#6 Ty McCullouch

6-1, 180, Jr., Moreno Valley, Calif.

Had two catches for 12 yards in the season opener

Had a season-best three catches against both Fresno State and San Diego State (2020) Established a career-best with 4 catches vs. Nevada in 2018

Set career-best with 63 receiving yards vs. Western Illinois in 2019 Had three catches for 36 yards in 2021 opener, both career bests First appearance of 2020 came vs. Wyoming, producing one catch for 8 yards First career catch came vs. Western Illinois (29 yards) in 2019

Started as he returned after a nine-game absence from lineup

Has posted 49 receptions for 555 yards and 4 TDs in his career



#69 Barry Wesley

6-7, 310, r-Sr., Morrison, Colo.

**#77 Keith Williams** 

6-7, 285, Gr., Baltimore, Md.

Former walk-on has started 29 consecutive games Honorable mention All-MW in 2020

Made three preseason All-MW teams for 2021 Has seen game action at all five positions in his career

Started the first three games of 2020 at tackle Has played in 16 games with CSU, starting seven
Joined program in 2018 from Independence Community College



#76 Vincent Picozzi

6-3, 300, Gr., Collegeville, Pa.

#69 Barry Wesley 6-7, 310, r-Sr., Morrison, Colo. Made 34 career starts, beginning his career as a walk-on Has started at four of the five offensive line spots (right tackle)

Tranferred from Temple, where he appeared in 38 games

Former walk-on has started 28 consecutive games Honorable mention All-MW in 2020 Made three preseason All-MW teams for 2021



#55 Cam Reddy

6-2, 310, r-So., Franklin, Mass.

#65 Tautai Li'o Marks

Has now started all five games in his CSU career Started all four games of 2020 at center Named to 2020 Rimington Trophy Watch List Honorable mention All-MW pick in 2020

6-2, 300, r-Fr., Santa Ana, Calif.

Saw action at guard in the 2020 season opener Redshirted as a true freshman last season Ranked as 30th-best center coming out of high school



#52 Adam Korutz

6-2, 305, Gr., Johnson City, N.Y.

#76 Vincent Picozzi 6-3, 300, Gr., Collegeville, Pa. Has now started all five games in his CSU career Started all four games at right guard in 2020 Spent four years at Boston College before joining Rams

Played in nine games overall for Eagle

Tranferred from Temple, where he appeared in 38 games Made 34 career starts, beginning his career as a walk-on Has started at four of the five offensive line spots (right tackle)



#56 Ches Jackson

6-4, 295, r-Jr., Tifton, Ga.

#60 Elijah Johnson 6-6, 305, r-Sr., Severn, Md. Made on career start in 2019 as a redshirt freshman vs. Boise State Has appeared in 12 games overall in his career

Versatile, he can play guard or tackle Played in two games in 2020 in a reserve role Has started all five games of his CSU career

Started all four games in 2020, his first starts in three years A fourth-team preseason All-MW pick by Phil Steele

Year	GP/GS	Cmp.	Att.	Pct.	Yds.	TD/INT
2021	1/1	29	42	69.0	304	1/0
Career	28/3	91	149	61.0	1,124	9/2
Car. Hi	ghs:	29	42	100.0	304	1/1

Year	GP/GS	Cmp	Att	Pct.	Yds	TD/INT
2021	1/0	3	6	50.0	22	0/1
Car. H	ighs:	3	6	50.0	22	0/1

Year	GP/GS	Rush	Yds.	Avg.	TD	Long
2021	1/0	2	35	17.5	0	19
Career	34/11	177	743	4.2	6	37
Car. Hi	ghs:	18	117	17.5		37

Year	GP/GS	Rush	Yds.	Avg.	TD	Long
2021	1/1	19	46	2.4	1	9
Car H	inhe	28	181	11 3	2	74

Year	GP/GS	Rec	Yds.	Avg.	TD	Long
2021	1/1	13	116	8.9	0	17
Caree	r 29/16	87	1,095	12.6	9	69
Car. H	ighs:	13	130	39.5	2	69
Year	GP/GS	Rec.	Yds.	Avg.	TD	Long

14 7.0 0

14 7.0 0

14 14.0 0

1/0

Car. Highs:

Car. Highs:

Car. Highs:

Year	GP/GS	Rec	Yds.	Avg.	TD	Long
2021	1/1	0	0	0.0	0	0
Caree	r 32/20	49	555	11.3	4	54
Car. H	ighs:	5	107	26.8		54
Year	GP/GS	Rec.	Yds.	Avg.	TD	Long
2021	1/0	0	0	0.0	0	0

Year	GP/GS	Rec	Yds.	Avg.	TD	Long
2021	1/1	6	103	17.1	0	36
Caree	r 16/16	83	1,223	14.7	4	75
	ighs:		146	24.3		75
Year	GP/GS	Rec.	Yds.	Avg.	TD	Long
2021	1/0	1	8	8.0	n	8

1/0 1 8 8.0

Year	GP/GS	Rec	Yds.	Avg.	TD	Long
2021	1/0	2	12	6.0	0	9
Caree	24/9	29	359	12.3	1	40
Car. Hi	ighs:	4	63	40.0	1	40
Year	GP/GS	Rec.	Yds.	Ava.	TD	Long

Year	GP/GS	Rec.	Yds.	Avg.	TD	Long
2021	1/0	3	36	12.0	0	20
Car. H	ighs:	3	36	29.0	0	29



Year	GP/GS
2021	1/0
Career:	17/7











Year	GP/G
2021	1/
Career:	39/3



Year	GP/GS
2021	1/1
Career:	20/15



## **Defensive NOTES**







#50 Cian Quiroga

#54 Mike Ciaffoni

Named a team captain for the season

Recorded a sack in every game played, finishing with 5.5 Led the Mountain West in sacks per game (1.38) to rank third nationally Lead the MW with 1.88 TFLs per game to rank sixth nationally

Had one assisted tackle in the 2021 opener Saw game action in three contests as a true freshman First appearance came in 2019 vs. Western Illinois

Career 22/11 Year GP/GS UT AT TT Sack TFL 2021 1/0 0.0-





#33 Manny Jones 6-4, 290, Gr., Cartersville, Ga.

6-3, 290, r-So., Sudbury, Mass.

6-2, 280, r-So., Denver, Colo.

Tied for 9th all-time on career TFL list (28.0) Started all four games in 2020 Named honorable mention All-MW for past two seasons Has started 16 consecutive games, 24 overall

Saw action as a reserve in 2021 opener Transfer from Boston College Appeared in two games in 2019 and redshirted

65 138 11.0 Career 37/24 28.0 4.0 Year GP/GS UT AT TT TFL 0.0 1/0

1.0

0.0

2.0

TFL

0.0

2.0

1.0

TFL

0.0

0.0

UT AT TT TFL INT/PD

0.0

0.0

0/0





#94 Devin Phillips 6-2, 305, Sr., Monroe, La. #98 Ellison Hubbard

6-2, 290, Gr., Loganville, Ga.

Has started all 25 college games he's played Established game career-best six tackles vs. New Mexico in 2019 Has 61 career tackles, 7.5 for loss, including 4.5 sacks

Played in all four games in 2020

ear GP/GS UT AT TT Sack Career 25/25 18 44 62 Year GP/GS UT AT TT Sack TFL 2021 1/0 0.0 Car. Highs:





#97 Toby McBride 6-3, 270, r-Sr., Fort Morgan, Colo.

Named a team captain for the season Started the three games he played in 2020 Became first player to wear '0' on his jersey in program history Missed 2021 season opener

Has deflected a pass in each of his three seasons

Recorded 3.5 sacks vs. Western Illinois in 2019

Has 41 career appearances with 20 starts

0 0 0.0 0.0 Year GP/GS UT AT TT TFL 0.0





#42 Mohamed Kamara 6-2, 235, Jr., Newark, N.J. Started 2021 season opener Started the final three games of 2020 Has appeared in 14 games, starting eight Car. Highs: 1.0 UT AT TT Sack

> UT AT TT

0 2 2

4 7

#12 Cam'Ron Carter 6-2, 230, Sr., Tucker, Ga.

#13 Bam Amina

Posted a career starts and 28 appearances
Posted a career-best 11 tackles vs. Wyoming in 2020
Intercepted his first pass vs. Air Force (2019)

Finished third on the team with seven tackles in 2021 opener

Year GP/GS Had two assisted tackles in 2021 season opener First game action came in opener at Fresno State, recording three stops 2021 1/0 Had a career-best six tackles at San Diego State



#5 Dequan Jackson 6-2, 230, Sr., Jacksonville, Fla.

#47 Anthony Koclanakis

6-0, 220, So., Waianae, Hawaii

Named a team captain for the season Recorded four tackles ini 2021 season opener Second-team All-MW selection in 2020

Led the team with 40 tackles, with a career-best 13 stops at San Diego State Recorded an assisted tackles in a reserve role in 2021 season opener Joined team as a transfer from Murray State Collected 190 tackles in two seasons at Murray State

UT AT TT Sack 0.0 74 142 10 13 Year GP/GS UT AT TT TFL 2021 1/0 0 0.0



#55 Tavian Brown 6-1, 230, r-So., Demopolis, Ala

6-1, 230, GR., Yorba Linda, Calif.

Made his first career start ini 2021 season opener Played in all four games in 2020 Had three tackles last season, and his first half tackle for loss First game action came vs. Western Illinois (2019)

Appeared in two games as a true freshman in 2020 Year GP/GS UT AT TT Sack First game came at home vs. Wyoming 2021 1/0 0 0 0 Earned regular time on special teams Car. Highs: 0 0



#14 Rashad Aiavi 5-11, 190, Sr., Atlanta, Ga.

6-2, 230, So., Arvada, Colo.

#30 Chase Wilson

#25 Robert Floyd

#17 Jack Howell

#37 Logan Stewart

6-1, 210, Gr., Loveland, Colo.

Started season opener for fourth consecutive years Limited to 9 games and 7 starts due to injury in 2019 Started all 12 games as a true freshman in 2018

Two-sport athlete in high school, incluing track

An early enrollee who participated in spring camp Started prep career at Valor Christian in Colorado

Joined the team as a walk-on

Returned his only interception 55 yards for a TD vs. San Jose State (2018) Saw action as a true freshman in 2021 season opener

TFL INT/PD Year GP/GS UT AT TT 0 0 Car. Highs: 0 0 0 0/0



#11 Henry Blackburn 6-0, 205, So., Boulder, Colo.

5-9, 170, Fr., Pompano Beach, Fla.

Started 2021 season opener, his third successive start Matched career-best 10 tackles in opener with South Dakota State First had 10 stops in 2020 finale at San Diego State Broke up the first pass of his career at Boise State

5/3 Year GP/GS UT AT TT TFL INT/PD 2021 0/0

Car. Highs:

5-11, 195, Fr., Chandler, Ariz.

His father, John, played safety at CSU and won a Super Bowl with Tampa Bay Has now started season opener two straight year Has now started three games in his careers

AT TT 0/0 Year GP/GS UT AT TT TFL INT/PBU



#8 Tywan Francis 6-0, 195, Sr., New Orleans, La.

Set career bests with 11 tackles and six assists in 2021 season opener Has 27 career appearances, playing safety and nickel for the team Had started 16 consecutive games for the Rams Saw action in 2021 season opener as a reserve Had a career-best 11 stops vs. New Mexico (2019)

0 1 6 11 Car. Highs:



# 26 Marshaun Cameron 5-9, 190, Gr., Los Angeles, Calif. Has now made 11 consecutive starts

Turned his first career interception into a 30-yard pick six vs. Wyoming (2020) Set a career standard with 10 stops vs. Wyoming (2020) First start came against Utah State (2019)

#20 Langston Williams 5-10, 160, Fr., Aurora, Colo. Has impressed from the start in preseason camp Was a two-way player in high school, playing wideout on offense Had 44 tackles, one interception and 10 break-ups as a prep

0/1 Career 18/13 41 28 69 Year GP/GS UT AT TT TFL INT/PBU 2021 0/0 Car. Highs:



# Special Teams NOTES OFFICIAL DEPTH CHART ON PAGE 4

Car. Highs:








#95 Cayden Camper 6-4, 215, Jr., Pueblo, Colo..

#93 Jonathan Terry

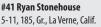
Made 1-of-2 attempts in 2021 season opener Perfect on all 20 of his career PATs Career long 50-yard FG came against UNLV (2019)

Twice has made two FGs in a game Handled kickoffs for CSU in 2021 season opener Averaged 60.2 yards per kick with four touchbacks Has not attempted a placement kick in a game









6-0, 200, Jr., Castle Rock, Colo.

- CSU and NCAA leader in punting average at 46.9 Three-time First-Team All-Mountain West Punter 2018 Sporting News Second-Team All-American
  - Completed only career pass for 11 yards

Y	ear	GP/GS	Punt	Yds.	Avg.	I-20	LG
20	021	4/0	4	220	55.0	2	65
C	areer	42/0	190	8,923	46.9	65	70
C	ar. Hi	ghs		439	59.0	4	70







#86 Ross Reiter 6-0, 235, Sr., Phoenix, Ariz.

- Has been Rams' longsnapper in every game the past four years Has appeared in all 29 collegiate games in his career Phil Steele Preseason All-Mountain West, second team
- 2021 Rubio Long Snapping Preseason All-American

Year	GP/GS
2021	1/1
Career	29/29





#23 Dante Wright 5-9, 180, Jr., Navarre, Fla. **#18 Thomas Pannunzio** 

5-9, 170, Sr., Pueblo, Colo.

- Returned five punts in 2020
- AVeraged 6.8 yards per return with a long of 13 in 2020 Averaged 7.1 yards per return in 2019
- Has a long return of 29 yards (2019)
- Had two punt returns in season opener at Fresno State
- Averaged 16.0 per return
- Had a long return of 23 yards vs. Fresno State

<u>rear</u>	PK/Yas.	Lg.	KK/Yas.	Lg.	<u> 10</u>
2021	2/8	9	-/-	-	0
Career	26/177	27	-/-		0
Car. Highs:	4/61	27	-/-		0
Year	PR/Yds.	Lg.	KR/Yds.	Lg.	TD
2021	0/0	0	0/0	0	0
Car. Highs:	2/32	23	6/132	48	_





**#18 Thomas Pannunzio** 5-9, 170, Sr., Pueblo, Colo.

#86 Gerrick Robinson

5-8, 180, Fr., Las Vegas, Nev.

- Earned honorable mention All-MW as a kick returner in 2020 Went from walk-on to scholarship player in 2020 Averaged 22.8 yards per kick return in 2020
  - Had at least one kick return of 30 yards or longer in each game A receiver on offense, he had 1,350 all-purpose yards as a prep
  - A two-sport athlete in high school, including track
  - His father, Gerald, played at UNLV

/ear	PR/Yds.	Lg.	KR/Yds.	Lg.	TD
2021	0/0	0	0/0	0	0
Career	2/32	23	14/296	48	0
Car. Highs:	2/32	23	6/132	48	0

Year	PR/Yds.	Lg.	KR/Yds.	Lg.	TD
2021	0/0	0	0/0	0	0-
Car. Highs:	0/0	0	0/0	0	0

#### 2021 SCHEDULE NOTES AND RESULTS

DATE		OPPONENT (RECORD)	LOCATION	BROADCAST	TIME (MT)	RESULT/SERIES	NOTES
Sept. 3	Indiana.	SOUTH DAKOTA STATE (1-0) Jackrabbits	Fort Collins, Colo. Canvas Stadium	FS1	7 p.m.	L, 23-42	Rams fall in front of fifth-largest crowd in Canvas Stadium history
Sept. 11	女	VANDERBILT (0-1) Commodores	Fort Collins, Colo. Canvas Stadium	CBS Sports Network	8 p.m.	First Meeting	Rams lost road game with SEC foe last year due to COVID
Sept. 18	TOLEU	at TOLEDO (1-0) Rockets	Toledo, Ohio Canvas Stadium	ESPNU	2 p.m.	Toledo 2-1	Rams lost in only trip to Toledo back in 1970
Sept. 25	<b>(23)</b>	at IOWA (1-0) Hawkeyes	lowa City, lowa Kinnick Stadium	ТВА	TBA	First Meeting	lowa is 168-106 under coach Kirk Ferentz
Oct. 9		SAN JOSE STATE (1-1) Spartans	Fort Collins, Colo. Canvas Stadium	FS1 or FS2	TBA	CSU 6-4	Defending MW champs visit to open conference play for Rams
Oct. 16		at NEW MEXICO (1-0) Lobos	Albuquerque, N.M. Dreamstyle Stadium	Stadium	5 p.m.	CSU 42-25	Rams have won 10 consecutive contests with the Lobos
Oct. 22	STATE	at UTAH STATE (1-0) Aggies	Logan, Utah Maverik Stadium	CBS Sports Network	7:30 p.m.	CSU 39-35-2	Aggies in first season under coach Blake Anderson
Oct. 30		BOISE STATE (0-1) Broncos	Fort Collins, Colo. Canvas Stadium	CBS Sports Network	5 p.m.	BSU 10-0	Rams seek first win against Mountain Division opponent
Nov. 6	**	at WYOMING (1-0) Cowboys	Laramie, Wyo. War Memorial Stadium	CBS Sports Network	1:30 p.m.	CSU 58-48-5	Rams look to make return trip still in possession of Bronze Boot
Nov. 13	$A_{\rm F}$	AIR FORCE (1-0) Falcons	Fort Collins, Colo. Canvas Stadium	CBS Sports Network	5 p.m.	AFA 36-21-1	Rams out to snap four-game skid to Front Range rival
Nov. 20	H	at HAWAII (1-1) Rainbow Warriors	Manoa, Hawaii tc Ching Athletics Complex	Spectrum	10 p.m.	CSU 15-10	CSU has won three straight road games vs. Hawaii
Nov. 27	NEVADA	NEVADA (1-0) Wolf Pack	Fort Collins, Colo. Canvas Stadium	CBS Sports Network	7 p.m.	CSU 12-4	Colorado State is 8-0 against Wolf Pack in Fort Collins



## Head Coach STEVE ADDAZIO

#### 0-1 // SECOND YEAR

58-59 Overall/11th Year

Steve Addazio, a two-time BCS National Champion with nine years of head coaching experience at two universities prior to coming to Fort Collins, was named the 23rd head football coach at Colorado State on Dec. 12, 2019, the 127th anniversary of the founding of the football program.

Addazio has tallied 58 wins over his 10-year coaching career which included stints at Temple (2011-12) and Boston College (2013-19) where he became the first coach in BC history to lead the program to six bowls in the first seven seasons as a head coach, and the first bowlwinning head coach at Temple in over 30 years in his first season as head coach.

In his first season with the Rams, Addazio was welcomed with a once-in-a-century worldwide pandemic that brought spring practices to a close halfway through, saw the season get cancelled only to return weeks later, and a four-week preseason camp that resulted in just four games. All totaled, three games were lost due to COVID-19 complications at opposing schools, and the Rams played just one game at home in Addazio's initial season.

But what a game it was. The Rams defeated Wyoming to bring the Bronze Boot back to Fort Collins for the first time since 2015.

His 2019 Eagles led the Atlantic Coast Conference in rushing offense and ranked No. 6 nationally at 267.8 yards per game while also protecting the quarterback at an ACC-best clip of 0.92 sacks allowed per game – third-best nationally.

Known as hard-nosed teams with powerful rushing attacks, the Eagles had a 1,000-yard rusher in five of seven years under Addazio, highlighted by Heisman Trophy finalist and Doak Walker Award Winner Andre Williams' 2,177 yards in 2013. The Eagles spent four weeks in the 2018 AP Top 25 (hitting a peak of No. 17) and appeared in the College Football Playoff rankings for the first time in 2018, the first time the program had been ranked since 2007.

Addazio's first opportunity as a head coach came at Temple where he spent two seasons, leading the Owls to a 9-4 mark in his inaugural season of 2011. That season, the Owls won their first bowl game in 32 years, capturing the New Mexico Bowl with a 37-15 victory over Wyoming.


An offensive line coach by trade, Addazio is considered one of the top teachers nationally at the position and one of the nation's top recruiters. In 2010, Addazio was honored by ESPN.com as the nation's No. 1 recruiter as he helped put together a pair of recruiting classes in 2009 and 2010 that ranked in the top 5 nationally including the nation's best class in 2010. He spent three years as an offensive coordinator, two at Florida under coach Urban Meyer when the Gators won two BCS national championships. He served as Indiana's offensive coordinator in 2004

He began his coaching career at Western Connecticut State as the offensive line coach and recruiting coordinator from 1985-87. He then stepped back to coach Cheshire High School from 1988-1994, with that team winning three state championships, 49 consecutive games and sending 20 players to college programs.

He returned to college coaching in 1995, the first of four seasons at Syracuse working with tight ends and the offensive line. In 1999, he spent the first of two seasons at Notre Dame, coaching tackles, tight ends and special teams.

That was followed by three years at Indiana (2002-04), the first two as the offensive line coach. He was with Florida from 2005-10 as the Gators won a pair of national championships, first coaching tackles and tight ends before being promoted to assistant head coach in 2007, still working with the offensive line. In 2009-10, he added the duties as the Gators' offensive coordinator. In 2010, Florida ranked 10th nationally in scoring offense, sixth in total offense.

Addazio and his wife, Kathleen, have three children: Nicole, Jessica and Louie.



#### The Addazio FILE

Birthdate: June 1, 1959
Hometown: Farmington, Conn.
Education: Central Connecticut State
(B.A., 1981; M.A., 1985)

Wife: Kathleen

Children: Nicole, Jessica, Louie

#### Coaching CAREER

**1985-87** Western Conn. St. Offensive Line

Recruiting Coordinator

1988-94 Cheshire HS Head Coach1995-96 Syracuse Tight Ends/Asst. OL

**1997-98** Syracuse Offensive Line **1999-01** Notre Dame Offensive Line (T/TE)

Special Teams

2002-03 Indiana Offensive Line
2004 Indiana Offensive Coord./OL
2005-06 Florida Offensive Line (T/TE)

**2007** Florida Offensive Line

**2008** Florida Asst. HC/Offensive Line

 2009-10
 Florida
 Asst. HC/OC/OL

 2011-12
 Temple
 Head Coach

 2013-19
 Boston College
 Head Coach

**2020-21** Colorado State Head Coach

#### Year-by-Year **RECORDS**

Overall		58-59 (30-45)
2021	Colorado State	0-1 (0-0)
2020	Colorado State	1-3 (1-3)
2019	Boston College	6-6 (4-4)
2018	Boston College	7-5 (4-4)
2017	Boston College	7-6 (4-4)
2016	Boston College	7-6 (2-6)
2015	Boston College	3-9 (0-8)
2014	Boston College	7-6 (4-4)
2013	Boston College	7-6 (4-4)
2012	Temple	4-7 (2-5)
2011	Temple	9-4 (5-3)

#### WHAT THEY ARE SAYING ABOUT STEVE ADDAZIO



Chris Lindstrom Atlanta Falcons

"Coach Addazio is an outstanding coach and an incredible person. He helped shape my brother and I into the men we are today. I would not be where I am today without Coach Addazio. He brings out the best in everyone he interacts with. He loves his players and we love him."



Mike Pouncey
Los Angeles Chargers

"Colorado State got a great man and great football coach in Steve Addazio. I wouldn't be the man I am today without him. Not only did he help me become the football player I am today, he was also was a father figure to me and my brother, Maurkice, while away from our family. He turned two young kids from Lakeland, Fla. into men."



**Urban Meyer** Former Head Coach

"Steve Addazio has all of the qualities you want in a head football coach. Coach Addazio and I have a long-standing relationship through coaching, including winning two national championships together at Florida, and I have seen first-hand how passionate he is about the game of football, the players he coaches, and the programs he leads. He is one of the nation's top recruiters and will represent Colorado State well. I am excited to see the Rams develop under his leadership."

## ALL-TIME RECORD **VS. OPPONENTS**

Opponent	Recor
Akron	1-
Arizona	0-
Army	3-
Ball State	1-
Boise State	0-
Bowling Green	0-
Buffalo	2-
Central Michigan	1-
Cincinnati	0-
Clemson	0-
Colorado State	0-
Connecticut	1-
Duke	0-
Florida State	1-
Fresno State	0-
Georgia Tech	0-
Holy Cross	1-
Howard	1-
lowa	0-
Kansas	0-
Kent State	1-
Louisville	2-
Maine	2-
Maryland	3-
Massachusetts	1-
Miami (Fla.)	1-
Miami (Ohio)	1-
North Carolina State	4-
New Mexico State	1-
North Carolina	0-
Northern Illinois	2-
Notre Dame	0-
Ohio	0-
Penn State	0-
Pittsburgh	1-
Purdue	0-
Richmond	1-
Rutgers	1-
San Diego State	0-
South Dakota State	0-
South Florida	1-
Syracuse	3-
Temple	1-
Toledo	0-
UConn	2-
UMass	2-
USC	1-
Villanova	3-
Virginia Tech	4-
Virginia	1-
Wagner	1-
Wake Forest	4-
Wyoming	2-

## Addazio YEAR-BY-YEAR

New N	1exi	co Bowl Champions		
S 3		Villanova	W, 42-7	32,368
S 10	at	Akron*	W, 41-3	15,156
S 17		Penn State	L, 10-14	57,323
S 24	at	Maryland	W, 38-7	39,102
01		Toledo*	L, 13-36	21,705
08	at	Ball State*	W, 42-0	11,874
O 15		Buffalo*	W, 34-0	25,820
O 22	at	Bowling Green*	L, 10-13	12,056
N 2	at	Ohio*	L, 31-35	17,490
N 9		Miami (Ohio)*	W, 24-21	17,050
N 19		Army	W, 42-14	25,516
N 25		Kent State*	W, 34-16	16,368
D 17	VS.	Wyoming^	W, 37-15	25,762
^ — N	lew l	Mexico Bowl; Albuqu	erque, N.M.	

2011 Temple Owls (9-4, 5-3 MAC)

2012 T	2012 Temple Owls (4-7, 2-5 Big East)			
A 31		Villanova	W, 41-10	32,709
S 8		Maryland	L, 27-36	23,322
S 22	at	Penn State	L, 13-24	93,680
06		South Florida*	W, 37-28	25,796
0 13	at	Connecticut*	W, 17-14 (OT)	37,279
O 20		Rutgers (-/17)*	L, 10-35	35,145
O 27	at		L, 17-47	42,425
N 3	at	Louisville (-/10)*	L, 17-45	44,609
N 10		Cincinnati*	L, 10-34	20,192
N 17	at	Army	W, 63-32	27,019
N 23		Syracuse*	L, 20-38	22,317
			(= 4 4 4 4 6 6)	

2013 Boston College Eagles (7-6, 4-4 ACC)				
A 31		Villanova	W 24-14	30,922
S 6		Wake Forest*	W 24-10	32,465
S 14	at	USC	L 7-35	62,006
S 28		Florida State (-/8)*	L 34-48	40,129
O 5		Army	W 48-27	33,128
O 12	at	Clemson (-/3)*	L 14-24	77,506
O 26	at	North Carolina*	L 10-34	43,000
N 2		Virginia Tech*	W 34-27	30,129
N 9	at	New Mexico State	W 48-34	14,997
N 16		NC State*	W 38-21	31,262
N 23	at	Maryland*	W 29-26	32,147
N 30	at	Syracuse*	L 31-34	37,406
D 31	VS.	Arizona^	L 19-42	36,917
^ — A	dvo	Care V100 Bowl; Shrev	eport, La.	

2014 Boston College Eagles (7-6, 4-4 ACC)			
at	Massachusetts	W, 30-7	30,479
	Pittsburgh*	L, 20-30	30,083
	USC (-/9)	W, 37-31	41,632
	Maine	W, 40-10	28,676
	Colorado State	L, 21-24	33,632
at	NC State*	W, 30-14	49,125
	Clemson (-/24)*	L, 13-17	42,038
at	Wake Forest*	W, 23-17	26,439
at	Virginia Tech*	W, 33-31	55,729
	Louisville*	L, 19-38	33,565
at	Florida State (-/1)*	L, 17-20	82,300
	Syracuse*	W, 28-7	30,267
VS.	Penn State^	L, 30-31 (OT)	49,012
lew	Era Pinstripe Bowl; N	ew York	
	at at at at vs.	at Massachusetts Pittsburgh* USC (*/9) Maine Colorado State at NC State* Clemson (*/24)* at Wake Forest* at Virginia Tech* Louisville* at Florida State (*/1)* Syracuse* vs. Penn State^	at Massachusetts Pittsburgh* USC (**9) USC (**9) USC (**9) W, 37–31 Waine W, 40–10 Colorado State L, 21–24 at NC State* W, 30–14 Clemson (**24)* L, 13–17 at Wake Forest* W, 23–17 at Virginia Tech* Louisville* U, 17–20 Syracuse* W, 28–7

2015 E	2015 Boston College Eagles (3-9, 0-8 ACC)			
S 5		Maine	W, 24-3	29,626
S 12		Howard	W, 76-0	26,132
S 18		Florida State (-/9)*	L, 0-14	39,111
S 26	S 26 Northern Illinois		W, 17-14	30,193
03	at	Duke*	L, 7-9	20,009
O 10		Wake Forest*	L, 0-3	30,094
O 17	at	Clemson (-/5)*	L, 17-34	81,416
0 24	at	Louisville*	L, 14-17	41,486
031		Virginia Tech*	L, 10-26	28,108
N 7		NC State*	L, 8-24	28,533
N 21	VS.	Notre Dame (-/4)	L, 16-19	38,686
N 28	at	Syracuse*	L, 17-20	30,317
	_			

2016 Boston College Eagles (7-6, 2-6 ACC) Quick Lane Bowl Champions				
S 3	VS.	Georgia Tech*	L, 14–17	40,562
S 10	at	UMass	W, 26-7	25,112
S 17	at	Virginia Tech*	L, 0-49	60,054
S 24		Wagner	W, 42-10	22,728
01		Buffalo	W, 35-3	24,203
07		Clemson (-/3)*	L, 10-56	44,500
O 22		Syracuse*	L, 20-28	34,647
O 29	at	NC State*	W, 21-14	56,443
N 5		Louisville (-/5)*	L, 7-52	30,644
N 11	at	Florida State (-/20)*	L, 7-45	73,917
N 19		UConn	W, 30-0	36,220
N 26	at	Wake Forest*	W, 17-14	24,866
D 26	VS.	Maryland^	W, 36-30	19,117
^ — Q	uick	Lané Bowl; Detroit, I	Mich.	

2017 Boston College Eagles (7-6, 4-4 ACC)					
S 1		Northern Illinois	W, 23–20	16,421	
S 9		Wake Forest*	L, 10-34	38,082	
S 16		Notre Dame	L, 20-49	44,500	
S 23	at	Clemson (-/2)*	L, 7-34	80,525	
S 30		Central Michigan	W, 28-8	27,036	
07		Virginia Tech (-/16)*	L, 10-23	32,057	
0 14	at	Louisville*	W, 45-42	44,679	
O 21	at	Virginia*	W, 41-10	39,216	
O 27		Florida State*	W, 35-3	40,629	
N 11		NC State*	L, 14-17	33,242	
N 18	VS.	UConn	W, 39-16	20,133	
N 25	at	Syracuse*	W, 42-14	30,202	
D 27	VS.	lowa^	L, 20-27	37,667	
^ — N	∧ — New Fra Pinstripe Bowl: New York				

2018 B	ost	on College Eagles (7-5,	4-4 ACC)	
S 1		UMass	W, 5-21	30,112
S 8		Holy Cross	W, 62-14	40,311
S 13	at	Wake Forest*	W, 41-34	25,309
S 22	at	Purdue (23/-)	L, 13-30	47,119
S 29		Temple	W, 45-35	40,111
06	at	NC State (-/23)*	L, 23-28	57,241
O 13		Louisville*	W, 38-20	31,478
O 26		Miami (FL)*	W, 27-14	41,892
N 3	at	Virginia Tech (24/-)*	W, 31-21	65,632
N 10		Clemson (17/2)*	L, 7-27	44,500
N 17	at	Florida State (22/-)*	L, 21-22	57,274
N 24		Syracuse (-/19)*	L, 21-42	34,959
D 26		Boise State (-/23)∧	DNF	
^ — Fi	rst F	esponder's Bowl; Dallas		

2019 E	2019 Boston College Eagles (6-6, 4-4 ACC)				
A 31		Virginia Tech*	W, 35-28	35,213	
S 7		Richmond	W, 45-13	30,111	
S 13		Kansas	L, 24-48	32,848	
S 21	at	Rutgers	W, 30-16	32,217	
S 28		Wake Forest*	L, 24-27	39,352	
05	at	Louisville*	L, 39-41	46,007	
0 19		NC State*	W, 45-24	30,275	
0 26	at	Clemson (-/4)*	L, 7-59	81,081	
N 2	at	Syracuse*	W, 58-27	42,857	
N 9		Florida State*	L, 31-38	37,312	
N 23	at	Notre Dame (-/16)	L, 7-40	71,827	
N 30	at	Pittsburgh*	W, 26-19	40,889	

2020 Colorado State Rams (1-3 MW)				
0 24	New Mexico*	Canceled	-	
O 29	at Fresno State*	L, 17-38	0	
N 5	Wyoming*	W, 34-24	0	
N 12	at Boise State*	L, 21-52	1,100	
N 21	UNLV*	Canceled	-	
N 26	at Air Force*	Canceled	-	
D 5	at San Diego State*	L, 17-29	0	
D 12	Utah State*	Forfeit	-	

2021 Colorado State Railis (0-1, 0-0 MW)				
S 3	South Dakota St.	L, 23-42	32,327	
S 11	Vanderbilt	8 p.m.	CBS SN	
S 18	at Toledo	2 p.m.	ESPNU	
S 25	at Iowa	12-Days	TBD	
09	San Jose State*	12-Days	Fox Sports	
0 16	at New Mexico*	5 p.m.	Stadium	
O 22	at Utah State*	7:30 p.m.	CBS SN	
O 30	Boise State*	5 p.m.	CBS SN	
N 6	at Wyoming*	1:30 p.m.	CBS SN	
N 13	Air Force*	5 p.m.	CBS SN	
N 20	at Hawai'i*	10 p.m.	Spectrum	
N 27	Nevada*	7 p.m.	CBS SN	
		•		



# Addazio **RECORD BOOK**

#### **PASSING**

Pas	sing Yards	Opp.	Date.	Yards
1.	Todd Centeio (CSU)	South Dakota State	9/3/21	304
	Anthony Brown (BC)	at Wake Forest	9/13/18	304
3.	Anthony Brown (BC)	at Florida State	11/17/18	297
4.	Chase Rettig (BC)	Villanova	8/31/13	285
5.	Anthony Brown (BC)	Massachusetts	9/1/18	279

To	uchdown Passes	Opp.	Date.	TDs	
1.	Anthony Brown (BC)	at Wake Forest	9/13/18	5	
2.	Anthony Brown (BC)	Massachusetts	9/1/18	4	
	Chase Rettig (BC)	Villanova	8/31/13	4	
7	Nine others with	_	_	3	

Pass Attempts		Opp.	Date.	Atts.
1.	Todd Centeio (CSU)	South Dakota State	9/3/21	42
	Anthony Brown (BC)	at Northern Ilinois	9/1/17	42
3.	Anthony Brown (BC)	Notre Dame	9/16/17	40
4.	Anthony Brown (BC)	Syracuse	11/24/18	37
	John Fadule (BC)	NC State	11/7/15	37

Pass Completions		Opp.	Date.	Cmps.
1.	Todd Centeio (CSU)	South Dakota State	9/3/21	29
2.	Anthony Brown (BC)	at Northern Ilinois	9/1/17	26
3.	Anthony Brown (BC)	Notre Dame	9/16/17	24
4.	John Fadule (BC)	NC State	11/7/15	23
	Chase Rettig (BC)	Villanova	8/31/13	23

#### **RUSHING**

Rus	shing Yards	Opp.	Date.	Yards
1.	Montel Harris (Temple)	at Army	11/17/12	351
2.	Andre Williams (BC)	NC State	11/16/13	339
3.	Andre Williams (BC)	at NM State	11/9/13	295
4.	AJ Dillon (BC)	at Louisville	10/14/17	272
5.	Andre Williams (BC)	at Maryland	11/23/13	263
	Andre Williams (BC)	Army	10/5/13	263

Rus	shing Touchdowns	Opp.	Date.	TDs
1.	Montel Harris (Temple)	at Army	11/17/12	7
2.	Andre Williams (BC)	Army	10/5/13	5
	Bernard Pierce	at Maryland	9/24/11	5
4.	AJ Dillon (BC)	at Louisville	10/14/17	4
5.	11 others with	_	_	3

Rus	sh Attempts	Opp.	Date.	Atts.
1.	Andre Williams (BC)	NC State	11/16/13	42
2.	AJ Dillon (BC)	Florida State	11/9/19	40
3.	AJ Dillon (BC)	at Louisville	10/14/17	39
4.	AJ Dillon (BC)	at Florida State	11/17/18	37
5.	Montel Harris (Temple)	at Army	11/17/12	36
	AJ Dillon (BC)	NC State	11/11/17	36

## **RECEIVING**

Red	ceiving Yards	iving Yards Opp. Date.		Yards
1.	Dante Wright (CSU)	Wyoming	11/5/20	146
	Alex Amidon (BC)	Villanova	8/31/13	146
3.	Jeff Smith (BC)	at Wake Forest	9/13/18	145
4.	Tommy Sweeney (BC)	vs. Iowa	12/27/17	137
5.	Alex Amidon (BC)	vs. Arizona	12/31/13	129

Re	ceiving Touchdowns	Орр.	Date.	TDs
1.	Seven withmost recent below	-	-	2
	Trey McBride (CSU)	Wyoming	11/5/20	2

Receptions		Opp.	Date.	Recs.
1.	Trey McBride (CSU)	South Dakota State	9/3/21	13
	Alex Amidon (BC)	Villanova	8/31/13	13
3.	Dante Wright (CSU)	Wyoming	11/5/20	11
4.	Alex Amidon (BC)	vs. Arizona	12/31/13	10
5.	Alex Amidon (BC)	at North Carolina	10/26/13	8
	Alex Amidon (BC)	at NM State	11/9/13	8
	Michael Walker (BC)	at Northern Ilinois	9/1/17	8

οτ	al Yards	Yard
	Boston College at Syracuse, 11/2/19	69
	Boston College vs. Holy Cross, 9/8/18	6
	Boston College vs. UMass, 9/1/18	5'
	Boston College at Syracuse, 11/25/17	5
	Temple at Army, 11/17/12	5
ot	al Plays	Pla
	Boston College vs. Temple, 9/29/18	1
	Boston College vs. Florida State, 11/9/19	
	Boston College at Northern Illinois, 9/1/17	
	Colorado State vs. South Dakota St., 9/3/21	
	Boston College vs. Kansas, 9/13/19	
	al Points	Poin
	Boston College vs. Howard, 9/12/15	
	Temple at Army, 11/17/12	
	Boston College vs. Holy Cross, 9/8/18	
	Boston College at Syracuse, 11/2/19	
	Boston College vs. UMass, 9/1/18	
ig	hest Yards Per Play	Y
	Boston College vs. Army, 10/5/13	g
	Temple at Army, 11/17/12	g
	Boston College at NM State, 11/9/13	g
	Boston College at Syracuse, 11/2/19	9
	Boston College vs. Howard, 9/12/15	
	Temple vs. Army, 11/19/11	
	Temple vs. Army, 11/19/11  AM - DEFENSE	8
Έ		
Έ	AM - DEFENSE	3
E	AM - DEFENSE vest Yards Allowed	3
<b>E</b>	vest Yards Allowed Boston College vs. Howard, 9/12/15 Boston College vs. Buffalo, 10/1/16 Boston College vs. Maine, 9/5/15	Yar
E	vest Yards Allowed Boston College vs. Howard, 9/12/15 Boston College vs. Buffalo, 10/1/16 Boston College vs. Maine, 9/5/15 Boston College vs. Wagner, 9/24/16	Yar
ev	vest Yards Allowed Boston College vs. Howard, 9/12/15 Boston College vs. Buffalo, 10/1/16 Boston College vs. Maine, 9/5/15	<b>Yar</b> 1
ev	West Yards Allowed Boston College vs. Howard, 9/12/15 Boston College vs. Buffalo, 10/1/16 Boston College vs. Maine, 9/5/15 Boston College vs. Wagner, 9/24/16 Boston College vs. UConn, 11/19/16 West Points Allowed	<b>Yar</b>
ev	west Yards Allowed Boston College vs. Howard, 9/12/15 Boston College vs. Buffalo, 10/1/16 Boston College vs. Maine, 9/5/15 Boston College vs. Wagner, 9/24/16 Boston College vs. UConn, 11/19/16  west Points Allowed Boston College vs. Howard, 9/12/15	<b>Yar</b> 1
ev	West Yards Allowed Boston College vs. Howard, 9/12/15 Boston College vs. Buffalo, 10/1/16 Boston College vs. Maine, 9/5/15 Boston College vs. Wagner, 9/24/16 Boston College vs. UConn, 11/19/16  West Points Allowed Boston College vs. Howard, 9/12/15 Boston College vs. UConn, 11/19/16	<b>Yar</b> 1
ev	West Yards Allowed  Boston College vs. Howard, 9/12/15  Boston College vs. Buffalo, 10/1/16  Boston College vs. Maine, 9/5/15  Boston College vs. Wagner, 9/24/16  Boston College vs. UConn, 11/19/16  West Points Allowed  Boston College vs. Howard, 9/12/15  Boston College vs. UConn, 11/19/16  Temple vs. Buffalo, 10/15/11	<b>Yar</b> 1
ev	West Yards Allowed Boston College vs. Howard, 9/12/15 Boston College vs. Buffalo, 10/1/16 Boston College vs. Maine, 9/5/15 Boston College vs. Wagner, 9/24/16 Boston College vs. UConn, 11/19/16  West Points Allowed Boston College vs. Howard, 9/12/15 Boston College vs. UConn, 11/19/16	<b>Yar</b> 1
ev	west Yards Allowed Boston College vs. Howard, 9/12/15 Boston College vs. Buffalo, 10/1/16 Boston College vs. Maine, 9/5/15 Boston College vs. Wagner, 9/24/16 Boston College vs. UConn, 11/19/16  west Points Allowed Boston College vs. Howard, 9/12/15 Boston College vs. UConn, 11/19/16 Temple vs. Buffalo, 10/15/11 Temple at Ball State, 9/10/11 Boston College vs. Maine, 9/5/15	Yar
ev	West Yards Allowed  Boston College vs. Howard, 9/12/15  Boston College vs. Buffalo, 10/1/16  Boston College vs. Maine, 9/5/15  Boston College vs. Wagner, 9/24/16  Boston College vs. UConn, 11/19/16  West Points Allowed  Boston College vs. Howard, 9/12/15  Boston College vs. UConn, 11/19/16  Temple vs. Buffalo, 10/15/11  Temple at Ball State, 9/10/11	<b>Yar</b> 1
ev	West Yards Allowed Boston College vs. Howard, 9/12/15 Boston College vs. Buffalo, 10/1/16 Boston College vs. Maine, 9/5/15 Boston College vs. Wagner, 9/24/16 Boston College vs. UConn, 11/19/16  West Points Allowed Boston College vs. Howard, 9/12/15 Boston College vs. UConn, 11/19/16 Temple vs. Buffalo, 10/15/11 Temple at Ball State, 9/10/11 Boston College vs. Maine, 9/5/15 Boston College vs. Florida State, 10/27/17 Boston College vs. Wake Forest, 10/10/15	<b>Yar</b>
ev	West Yards Allowed Boston College vs. Howard, 9/12/15 Boston College vs. Buffalo, 10/1/16 Boston College vs. Maine, 9/5/15 Boston College vs. Wagner, 9/24/16 Boston College vs. UConn, 11/19/16 West Points Allowed Boston College vs. Howard, 9/12/15 Boston College vs. UConn, 11/19/16 Temple vs. Buffalo, 10/15/11 Temple at Ball State, 9/10/11 Boston College vs. Maine, 9/5/15 Boston College vs. Florida State, 10/27/17	<b>Yar</b> 1



## Trey **MCBRIDE**



# TREY McBRIDE

TIGHT END | 6-4 | 260 | SENIOR | FORT MORGAN, COLORADO

#### 2020 PFF Honorable Mention All-American

Mackey Award Watch List (2021, 2020, 2019) Lombardi Award Watch List (2021) Senior Bowl Watch List NFLPA Bowl Big Board No. 1 Tight End/No. 27 Overall on Todd McShay's Big Board

2021 PFF Preseason All-Mountain West, 1st Team 2021 Phil Steele Preseason All-Mountain West, 2nd Team 2021 Athlon Preseason All-Mountain West, 2nd Team

2020 PFF All-Mountain West, 1st Team 2020 All-Mountain West, 2nd Team 2020 Phil Steele All-Mountain West, 3rd Team

2019 All-Mountain West, 1st Team

- Two-time team captain (2020, 2021) as voted on by his teammates
- Led the team in receptions, receiving yards, and caught the only four touchdown passes in 2020
- First tight end to lead the Rams in receiving yardage since Keli McGregor in 1984
- · First tight end to ever lead the team in scoring
- Led all tight ends nationally with 82.5 receiving yards per game in 2020 and was No. 39 nationally - No. 2 Greg Dulcich (UCLA) - 73.9
- Brother, Toby, is a defensive lineman for Colorado State
- Parents are Jennifer and Kate McBride
- Has a twin brother, Dylan
- Played baseball and basketball in high school at Fort Morgan
- Owns Fort Morgan's school records for most career points in basketball and most home runs and RBI in baseball

#### 2021 Rec. Yds TD LG South Dakota St. 116 0 17 Vanderbilt at Toledo at lowa San Jose State at New Mexico at Utah State **Boise State** at Wyoming Air Force at Hawaii Nevada

2020	Rec.	Yds	TD	LG
at Fresno State	8	130	1	27
Wyoming	5	90	2	38
at Boise State	4	48	1	21
at San Diego State	5	62	0	31

vs. Colorado	4	52	U	22
Western Illinois	3	23	0	14
at Arkansas	3	22	0	10
Toledo	3	42	0	29
at Utah State	1	6	0	6
San Diego State	1	5	0	5
at New Mexico	5	57	1	42
at Fresno State	2	79	1	69
UNLV	2	29	0	18
Air Force	6	66	1	24
at Wyoming	6	72	Λ	1Ω

Rec. Yds TD LG

101

2018	Rec.	Yds	TD	LG
Hawaii	0	0	0	0
Vs. Colorado	0	0	0	0
Arkansas	0	0	0	0
at Florida	3	60	1	48
Illinois State	0	0	0	0
at San Jose State	0	0	0	0
New Mexico	0	0	0	0
at Boise State	1	11	0	11
Wyoming	0	0	0	0
at Nevada	2	13	0	7
Utah State	0	0	0	0
at Air Force	1	5	0	0

CAREER <b>YEAR-BY-YEAR</b>

YEAR	GP/GS	REC	YDS	TD	LG	YPG
2018	12/0	7	89	1	48	7.4
2019	12/11	45	560	4	69	46.7
2020	4/4	22	330	4	38	82.5
2021	1/1	13	116	0	17	116.0
TOTAL	29/16	87	1,095	9	69	37.8

CAREER GAME-BY-GAME

**Boise State** 



## Ryan **STONEHOUSE**



# RYAN STONEHOUSE

PUNTER | 5-11 | 180 | SENIOR | LA VERNE, CALIF.

#### 2020 Phil Steele Honorable Mention All-American 2018 Sporting News 2nd Team All-American

Ray Guy Award Watch List ('21, '20, '19, '18, '17)

2021 Preseason All-Mountain West, 1st Team 2021 PFF Preseason All-Mountain West, 1st Team 2021 Phil Steele Preseason All-Mountain West, 1st Team 2021 Athlon Preseason All-Mountain West, 1st Team

2020 All-Mountain West, 1st Team 2020 Phil Steele All-Mountain West, 1st Team 2020 PFF All-Mountain West, 1st Team

2019 All-Mountain West, 1st Team

2018 All-Mountain West, 1st Team

2017 All-Mountain West, Honorable Mention

- NCAA active career leader in punting average
- · Two-time All-American
- Only punter in Mountain West history to be named first-team All-Mountain West in three consecutive seasons (2018, 2019, 2020)
- Has produced a 50+ yard punt on 41 percent of all punt attempts over his career
- Colorado State record holder in career and season punting average
- Both his father (Paul) and uncles John Stonehouse and Jeff Banks - played collegiality at Stanford, USC, and Washington State, respectively
- Cousin, Jack, punts at Mizzou
- Paul and John previously ran punting camps

YEAR-BY-YEAR SUMMARY ON PAGE 14

#### CAREER GAME-BY-GAME 2021 No. Yds Avg. LG South Dakota St. 220 55.0 65 Vanderbilt at Toledo at Iowa San Jose State at New Mexico at Utah State **Boise State** at Wyoming Air Force at Hawaii Nevada 2020 No. Yds Avg. LG at Fresno State 213 42.6 Wyoming 5 230 46.0 51 at Boise State 8 346 43.2 56 at San Diego State 8 389 48.6 2019 No. Yds Avg. LG vs Colorado 59 59.0 59 Western Illinois 139 46.3 55 at Arkansas 285 47.5 6 56 193 48.2 Toledo at Utah State 43.9 57 351 San Diego State 258 51.6 64 at New Mexico 228 45.6 56 at Fresno State 211 42.2 49 UNLV 93 46.5 53 Air Force 184 46.0 62 at Wyoming 48.0 192 52 **Boise State** 81 40.5 45

2018	No.	Yds	Avg.	LG
Hawai'i	4	176	44.0	50
vs. Colorado	9	439	48.8	61
Arkansas	5	284	56.8	70
at Florida	3	157	52.3	57
Illinois State	6	315	52.5	68
at San Jose State	8	362	45.2	55
New Mexico	6	329	54.8	62
at Boise State	4	208	52.0	58
Wyoming	6	253	42.2	56
at Nevada	7	337	48.1	57
Utah State	3	107	35.7	44
at Air Force	4	173	43.2	51
2017	No.	Yds	Avg.	LG
Oregon State	2	102	51.0	56
vs. Colorado	5	214	42.8	59
Abilene Christian	2	108	54.0	57
at Alabama	3	151	50.3	65
at Hawai'i		94	47.0	55
at Utah State	3	158	52.7	62
Nevada	4	202	50.5	62
at New Mexico	5	236	47.2	53
Air Force	2	96	48.0	53
at Wyoming	4	186	46.5	56
Boise State	4	165	41.2	44
San Jose State	2	65	32.5	34
vs. Marshall	8	334	41.8	50



## This Week IN HISTORY



Hail to the Colorado Aggies

By John Hirn

The Rams revert to their roots this week and once again will don the Aggie orange uniforms, this time with a 1966 throwback Ram logo on their helmets. The celebration of Ag Day goes back more than 40 years as Colorado State honors its heritage when the team went by the name Colorado Aggies from 1890-1945.

Since 2010, CSU has emphasized the orange of the Aggie era with Orange Outs and orange jerseys, one of the original colors of the school when the first football team chose green and orange as the school colors in 1893. The official school colors have been green and gold since 1909, when then college president Charles Lory made the change. The orange in the school's colors, a secondary color with green as the dominant color, was meant to represent pumpkin. Later, the gold was meant to represent the golden corn grown in Colorado by farmers attending the school, it had nothing to do with the mineral mined in the mountains of the great state.

Between 1909 and roughly 1957, that "gold" often appeared as an orange color on uniforms and other college material. These were the days when there were no guidelines to color, the green changed from dark green to light green and back to an exceptionally dark green that was nearly black. Yellow often represented gold as well, but frequently orange was used during the so-called Aggie era.

The Aggie era can be defined as 1899 to 1959. The Aggies represented the agricultural education that CSU was founded upon, farmers were needed to learn about how to grow and engineer food for an ever-expanding nation. Students came from the farms of Colorado and the surrounding states to learn about everything from growing wheat to raising cattle -- something still very necessary in this country today and why we honor this era in our history.

In August 2021, color slides of 1938 Aggies football season surfaced on eBay and have been returned to the school to preserve in the athletic archives. These photos show what the orange of the Aggie era really looked like in the infancy of color photography. These earliest known color photos of CSU football were taken by William Madsen, a senior and editor of the yearbook who aspired to be a journalist. Color photography by the Kodak Corporation became available for still pictures in 1936, just two years before these amazing shots were taken by Madsen.

Madsen captured the close-up look of football from the sidelines and his color images allow us to see for the first time those uniforms and orange helmets brightly shining on a sunny Thanksgiving Day in Albuquerque. Although the Aggies went 1-5-2 in 1938, we can see the legendary Harry Hughes with his trusty assistant coach Hans Wagner sitting on the bench, a young unidentified boy lurking over the team on the light tower. The photo seemingly has a Norman Rockwell feel and might appear as if it came from the cover of The Saturday Evening Post. It shows an era of football none of us have ever known, and by having it in brilliant color, the photos bring the game to life.

The Aggies always used green as their primary color, but in 1940, Hughes ordered the first orange jerseys to go along with new orange pants. The "Orange-clad Aggies" of 1940 brightly lit up the football field and were mocked at a time prior to the modern era when both pants and jerseys were never the same color. It was not until 2010 that CSU football ever wore an orange jersey again.

As we look back on the Aggie era, it is important to remember why we honor our agricultural roots, not just in sports but in American history. A wise old man once said, "Never make fun of a farmer when you have food on the table." We can thank our agricultural community today for keeping that food on our tables through the research and extension services still possible at Colorado State University.



#### **SEASON CAPTAINS NAMED**

Under head coach Steve Addazio, Colorado State names captains for the season as voted on by the team at the end of fall camp.

For 2021, five Rams were voted captains by their teammates: **Trey McBride** (Two-Time Captain), **Dequan Jackson** (Two-Time Captain), **Scott Patchan**, **Toby McBride**, and **Todd Centeio**.

The McBride brothers are the only known pair of brothers serving as captains for their teams in the FBS this season.

#### STONEHOUSE IS RECORD CHASING

All-American punter Ryan Stonehouse currently ranks as the FBS career leader in punt average. Not just the active career leader. The **all-time** leader.

Todd Sauerbrun's (West Virginia, 1991-94) mark of 46.31 on 167 punts for punters with 150-249 punts stands at the current mark, and Stonehouse will be keeping an eye on that average all season after electing to return in 2021.

#### STONEHOUSE YEAR-BY-YEAR PUNTING

YEAR	ATT	YDS	LG	AVG	TB	FC	i20	50+	
2017	46	2,111	65	45.9	7	12	24	18	
2018	65	3,140	70	48.3	8	9	18	31	
2019	49	2,275	64	46.4	5	9	13	16	
2020	26	1,178	58	45.3	1	5	8	9	
2021	4	245	65	55.0	0	0	2	3	
CAREER	190	8,948	70	47.1	21	35	65	77	

#### **NO. 9 MEANS SOMETHING EXTRA FOR STEWART**

The story of safety Logan Stewart is well-known around Colorado State. A nearby native from Loveland, Colo., Stewart grew up selling popcorn and sodas in the stands at old Hughes Stadium, dreaming of one day becoming a Ram himself.

After grades forced him to Pima Community College, and then the need for better exposure sent him to lowa Central, Stewart walked on at Colorado State and slept on teammates' couches just to get by. Then, prior to the 2019 season, Stewart was put on scholarship and subsequently started every game that season.

Stewart switched to No. 9 from No. 37 a year ago to pay homage to his family. Stewart is one of Kari and Jeff Stewart's nine children - six of whom are adopted, including Stewart.

#### MCBRIDE SETTING THE TIGHT END STANDARD

After a 2019 campaign that saw him fully establish himself as one of the nation's best tight ends, All-American Trey McBride showed no sign of slowing down in 2020. After surprising many and electing to return in 2021, McBride is poised to continue his climb up the Colorado State record book and cement himself as one of the program's all-time greats at the position.

#### **COLORADO STATE TIGHT END CAREER RECORDS**

Yards	
Kory Sperry	1,763
Keli McGregor	1,604
Crockett Gillmore	1,308
Joel Dreessen	1,295
Trey McBride	1,095

Catches	
Keli McGregor	153
Kory Sperry	145
Joel Dreessen	123
Crockett Gillmore	111
Trey McBride	87

Touchdowns	
Kory Sperry	20
Joel Dreessen	10
Trey McBride	9
Crockett Gillmore	8
Keli McGregor	8
Justin Shull	7

Average Per Catch		
Justin Shull	17.1	
Trey McBride	12.6	
Kory Sperry	12.5	
Crockett Gillmore	11.8	
Joel Dreessen	10.5	

#### **JONES ANOTHER RECORD CHASER**

Defensive lineman Manny Jones has enjoyed a productive career in the backfield - of opposing teams - during his career at Colorado State. Jones cracked the Top 10 of the school's career tackles for loss record in 2020 and is well-positioned to climb those ranks in 2021. In 2020, the former linebacker averaged 1.38 tackles for loss per game and another productive season could well move him into the top five at that pace.

#### **COLORADO STATE CAREER TACKLES FOR LOSS RECORDS**

1.	Mike Bell, 1975-78	62.0
2.	Clark Haggans, 1996-99	54.0
3.	Mychal Sisson, 2008-11	42.0
	Brady Smith, 1993-95	42.0
5.	Cory James, 2012-15	41.5

6.	Sean Moran, 1992-95	37.0
7.	Shaquil Barrett, 2011-13	32.0
	Adrian Ross, 1994-97	32.0
9.	Joey Porter, 1995-98	28.0
	Manny Jones, 2017-Pres.	28.0

# DECODO **DDEAVDOWN**

	In 2021	Und Addaz
Record	0-1	1
Mountain West	0-0	1
Non-Conference Home		
Away		
Neutral		
Artificial Turf		
Natural Grass Day Games		
Night Games		
In August		
In September		
In October		
In NovemberIn December		
When Scoring First		
When Opponent Scores First		
When Leading after 1st Quarter	0-0	1
When Trailing after 1st Quarter		
When Tied after 1st Quarter When Leading at Half		
When Trailing at Half		
When Tied at Half	0-0	0
When Leading after 3rd Quarter		
When Trailing after 3rd Quarter		
When Tied after 3rd QuarterIn Overtime Games		
vs. Top 25		
	0-0	0
Scoring 20+ points		
Scoring 30+ points		
Scoring 40+ points Opponent scoring < 20 points	0-0 0-0	
Opponent scoring 20+ points		
Opponent scoring 30+ points	0-1	0
Opponent scoring 40+ points		
Rushing for < 100 yards Rushing for 100+ yards		
Rushing for 200+ yards		
Rushing for 300+ yards		
Passing for < 100 yards	0-0	0
Passing for 100+ yards		
Passing for 200+ yards Passing for 300+ yards		
Passing for 400+ yards		
Opponent rushes for < 100 yards	0-0	0
Opponent rushes for 100+ yards		
Opponent passes for 200+ yards Opponent passes for 300+ yards	0-1	1
Opponent passes for 300+ yards Total Offense < 300 Yards	0-0	I
Total Offense 300+ Yards		
Opponent has < 300 yards total off		
Opponent has 300+ yards total off Having a 100-yard rusher		
naving a 100-yard rusher Opp. has a 100-yard rusher		
3rd Down % <25		
3rd Down % 25-49	0-0	1
3rd Down % 50+		
Opponent 3rd Down % <25 Opponent 3rd Down % 25-49		
Opponent 3rd Down % 25-49 Opponent 3rd Down % 50+		
Commit No Turnovers		
Win Turnover Battle	0-0	1
Equal Turnovers as Opponent		
Lose Turnover Battle Lead Time of Possession		
Trail Time of Possession		
Commit < 6 Penalties		
Commit 6+ Penalties	0-0	1
More Plays than Opponent		
Same Number of Plays as Opponent	0-0	0



#### COLORADO STATE START CHART

OFFENSE			
Player	2021	Streak	Career
David Bailey, RB	1	-	1/9
Cam Butler, TE	1	-	21
Todd Centeio, QB	1	1	1/3
Kyle Helbig, TE	-	-	1
Ches Jackson	-	-	1
Elijah Johnson, OL	1	5	4/15
Adam Korutz, OL	1	5	5
Jordan Kress, WR	1	1	0/15
Trey McBride, TE	1	16	21
Marcus McElroy, Jr., RB	-	-	11
Joctavis Phillips, OL	-	-	1
Nick Picozzi, TE	-	-	0/1
Vincent Picozzi, OL	1	1	1/35
Brian Polendey, TE	-	-	4/5
Cam Reddy, OL	1	5	5
E.J. Scott, WR	-	-	11
Barry Wesley, OL	1	29	29
Keith Williams, OL	-	-	7
Dante Wright, WR	1	4	16

DEFENSE			
Player	2021	Streak	Career
Rashad Ajayi, DB	1	5	24
Henry Blackburn, DB	1	3	3
Tavian Brown, LB	1	1	1
Marshaun Cameron, DB	1	11	12
Cam'Ron Carter, LB	1	5	12
Linwood Crump, DB	-	-	0/5
Tywan Francis, DB	1	1	3
Brandon Hickerson-Rooks, LB	-	-	2
Ellison Hubbard, DL	-	-	21
Dequan Jackson, LB	1	16	16
Manny Jones, DL	1	10	25
Mohamed Kamara, LB	1	4	8
Toby McBride, DL	-	-	4
Scott Patchan, DL	1	5	5/11
Devin Phillips, DL	1	1	25
Logan Stewart, DB	-	-	16

Career numbers for FBS transfers with starts shown as CSU games started/Career games started

#### 2021 MOUNTAIN WEST STANDINGS

Overall	MW
1-0	0-0
1-0	0-0
1-0	0-0
1-0	0-0
0-1	0-0
0-1	0-0
1-0	0-0
1-0	0-0
1-1	0-0
1-1	0-0
1-1	0-0
0-1	0-0
	1-0 1-0 1-0 1-0 0-1 <b>0-1</b> 1-0 1-0 1-1 1-1

#### RAMS ACTIVE IN THE TRANSFER PORTAL UNDER ADDAZIO

Since coming to Colorado State, head coach Steve Addazio and staff have been active in the transfer market. In 2020, Colorado State brought in six FBS transfers including former Miami defensive end Scott Patchan who was a breakout star for the Rams in 2020. Patchan's connection to the staff runs through his brother, Matt, who played for Addazio at Boston College. In 2021, the Rams added another

#### **2020 FBS TRANSFERS**

PLAYER	PREVIOUS SCHOOL
#7 Todd Centeio, QB	Temple (2017-19)
#53 Elijah Johnson, OL	Boston College (2016-19)
#52 Adam Korutz, OL	Boston College (2016-19)
#1 Scott Patchan, DL	Miami (2015-19)
#88 Brian Polendey, TE	Miami (2017-19)
#55 Cam Reddy, OL	Boston College (2018-19)

#### **2021 FBS TRANSFERS**

PLAYER	PREVIOUS SCHOOL
#5 David Bailey, RB	Boston College (2018-20)
#54 Mike Ciaffoni, DL	Boston College (2019-20)
#7 Linwood Crump, DB	Temple (2016-20)
#44 Nick Picozzi, TE	Temple (2018-20)
#76 Vincent Picozzi, OL	Temple (2016-20)
#4 Matt Valecce, QB	Boston College (2018-20)

#### LIVING BEHIND THE LINE

Colorado State's defensive line showed massive improvement under the direction of **Steve Addazio** and line coach **Antoine Smith** in 2020. In the season prior to their arrival, the Rams averaged just 5.7 tackles for loss per game - No. 83 nationally. In 2020, **the Rams led the nation in tackles for loss per game at 10.5** and had the widest margin of improvement year over year of any team in the country.

Heading into 2021, Smith returns every contributor from that front and added depth along the way.

#### FBS TACKLES FOR LOSS PER GAME IMPROVEMENT, 2019 TO 2020

1.	Colorado State	+4.83
2.	Colorado	+3.92
3.	Massachusetts	+3.75
4.	Tulsa	+3.35
5.	Georgia State	+3.20

6.	UTEP	+3.04
7.	Tulane	+2.93
8.	Arizona State	+2.81
9.	Western Michigan	+2.78
10.	Fresno State	+2.67

#### THE NATION'S MOST TENURED ASSISTANT

Now entering his 45th season as a full-time assistant coach at the collegiate level, defensive coordinator **Chuck Heater** is the nation's most senior assistant both in terms of years and games coached (524) entering 2021. Northwestern's Mike Hankwitz previously held the top spot prior to his retirement in 2020.

Heater has coached at 13 universities - including two stops at Colorado State - and 30 bowl games since beginning his career as an assistant coach at Northern Arizona in 1976. Maryland's **Ron Zook** (536) and New Mexico's **Rocky Long** (528) have technically coached in more football games overall when you include time in professional football. Heater has never coached in the professional ranks.

#### **MOST TENURED COLLEGE COACHES ENTERING 2021**

NAME	SCHOOL	POSITION	SEASONS	<b>COLLEGE GAMES COACHED</b>
Chuck Heater	Colorado State	Defensive Coordinator	45	524
Robbie Caldwell	Clemson	Offensive Line	44	519
Jim Reid	UMass	Defensive Tackles	45	493
Rocky Long	New Mexico	Defensive Coordinator	44	489
Duane Akina	Stanford	Defensive Backs	41	496
Kevin Higgins	Wake Forest	Wide Receivers	41	408
Ron Zook	Maryland	Special Teams Coordinator	41	339

#### ONE OF THE NATION'S YOUNGEST COORDINATORS

Fittingly, on the other side of the ball, Colorado State's offensive coordinator **Jon Budmayr** is one of the nation's youngest coordinators. At 30 years old, Budmayr is the fourth-youngest coordinator in the country and is in his first season coordinating the offense at Colorado State.

NAME	SCHOOL	POSITION	AGE
Austin Armstrong	Southern Miss	Defensive Coordinator	28
Tommy Rees	Notre Dame	Offensive Coordinator	29
Zach Kittley	Western Kentucky	Offensive Coordinator	30
Jon Budmayr	Colorado State	Offensive Coordinator	30
Tyler Stockton	Ball State	Defensive Coordinator	31
Garrett Riley	SMU	Offensive Coordinator	31
Spencer Danielson	Boise State	Defensive Coordinator	32



#### **WATCH LIST RAMS**

Colorado State was well represented on the preseason watch lists as **14 Rams** earned preseason accolades or appeared on watch lists for national awards.

NAME	PRESEASON HONORS
David Bailey, RB	Phil Steele All-Mountain West, 4th Team
Marshaun Cameron, RB	PFF All-Mountain West, 1st Team
Dequan Jackson, LB	Phil Steele All-Mountain West, 2nd Team
	PFF All-Mountain West, Honorable Mention
Elijah Johnson, OL	Phil Steele All-Mountain West, 4th Team
Manny Jones, DL	NFLPA Bowl Watch List
	Phil Steele All-Mountain West, 2nd Team
	PFF All-Mountain West, 3rd Team
	Athlon All-Mountain West, 3rd Team
Toby McBride, DL	Phil Steele All-Mountain West, 4th Team
	Athlon All-Mountain West, 4th Team
Trey McBride, TE	Mackey Award Watch List
	Lombardi Award Watch List
	Senior Bowl Watch List
	NFLPA Bowl Watch List
	PFF All-Mountain West, 1st Team
	Phil Steele All-Mountain West, 2nd Team
	Athlon All-Mountain West, 2nd Team
Scott Patchan, DL	Bednarik Award Watch List
	Nagurski Trophy Watch List
	All-Mountain West, 1st Team
	PFF All-Mountain West, 1st Team
	Athlon All-Mountain West, 1st Team
	Phil Steele All-Mountain West, 2nd Team
Vincent Picozzi, OL	PFF All-Mountain West, 2nd Team
Ross Reiter, LS	Rubio Long Snapping Preseason All-American
	Mannelly Award Watch List
	Phil Steele All-Mountain West, 2nd Team
Ryan Stonehouse, P	Ray Guy Award Watch List
	NFLPA Bowl Watch List
	All-Mountain West, 1st Team
	PFF All-Mountain West, 1st Team
	Phil Steele All-Mountain West, 1st Team
	Athlon All-Mountain West, 1st Team
A'Jon Vivens, RB	Wuerrfel Trophy Watch List
Barry Wesley, OL	NFLPA Bowl Watch List
	PFF All-Mountain West, 3rd Team
	Phil Steele All-Mountain West, 4th Team
	Athlon All-Mountain West, 4th Team
Dante Wright, WR	PFF All-Mountain West, 1st Team
	Athlon All-Mountain West, 2nd Team
	Phil Steele All-Mountain West, 2nd Team

#### **#NEXTLEVELRAMS**

Colorado State currently has **eight former players** on professional football rosters in the National Football League.

NAME, POS. (Years Lettered)	TEAM
Shaquill Barrett, DL (2011-13)	Tampa Bay Buccaneers
Michael Gallup, WR (2016-17)	Dallas Cowboys
Rashard Higgins, WR (2013-15)	Cleveland Browns
Olabisi Johnson, WR (2015-18)	Minnesota Vikings
Adam Prentice, FB (2017-19)	New Orleans Saints
Ty Sambrailo, OL (2011-14)	Tennessee Titans
Trent Sieg, LS (2014-17)	Las Vegas Raiders
Preston Williams, WR (2018)	Miami Dolphins

#### **GAMES PLAYED CHART**

OFFENSE			
Player	2021	Streak	Career
David Bailey, RB	1	1	29
Blake Beecher, RB	-	-	2
Cam Butler, TE	1	1	33
Todd Centeio, QB	1	3	4/28
Kyle Helbig, TE	-	-	3
Ches Jackson, OL	1	3	13
Elijah Johnson, OL	1	5	5/17
Adam Korutz, OL	1	5	5/14
Jordan Kress, WR	1	1	1/16
Trey McBride, TE	1	29	29
Justice McCoy, WR	1	3	6
Ty McCullouch, WR	1	1	10
Marcus McElroy, RB	1	16	34
Tai Marks, OL	1	1	1
Evan Olaes, QB	1	1	1
Joctavis Phillips, OL	-	-	27
Nick Picozzi, TE	-	-	14
Vincent Picozzi, OL	1	1	1/39
Cade Plath, FB	1	5	5
Brian Polendey, TE	1	5	5/19
Cam Reddy, OL	1	5	5/6
Gerick Robinson, WR	1	1	1
E.J. Scott, WR	1	10	26
Jaylen Thomas, RB	1	1	11
Matt Valecce, QB	-	-	6
A'Jon Vivens, RB	1	6	9
Barry Wesley, OL	1	29	29
Gary Williams, TE	1	4	7
Keith Williams, OL	1	1	17
Dante Wright, WR	1	4	16

#### DEFENSE

2021	Streak	Caree
1	5	26
1	2	
1	5	5
1	5	3
1	17	17/38
1	23	28
1	1	1/3
1	6	27
1	1	1
1	3	19
1	1	2
1	1	
1	42	42
-	-	12
1	20	27
1	10	38
1	1	1
1	13	14
1	1	1/24
-	-	26
1	1	3
-	-	4
1	11	23
1	1	5/23
1	1	26
1	1	4
1	17	17
1	2	3
1	4	
	1 1 1 1 1 1 1 1 1 1 1 1 1 1 1 1 1 1 1	1 5 1 2 1 5 1 5 1 17 1 23 1 1 1 1 6 1 1 3 1 1 1 1 42 1 1 20 1 10 1 1 1 1 1 1 1 1 1 1 1 1 1 1 1 1 1 1 1

#### SPECIAL TEAMS

Player	2021	Streak	Career
Cayden Camper, K	1	1	10
Joe DeLine, P	1	4	17
Ross Reiter, LS	1	29	29
Ryan Stonehouse, P	1	42	42
Jonathan Terry, K	1	1	1

Career numbers for Division 1 transfers shown as CSU games played/Career games played



#### 2021 MW PLAYERS OF THE WEEK

Aug. 30 Offense: Nick Starkel, San Jose State **Defense:** Aaron Mosby, Fresno State Special Teams: Will Hart, San Jose State Freshman: Cale Sanders, Jr., Fresno State Sept. 6 Offense: Defense: **Special Teams:** Freshman: Sept. 13 Offense: Defense: **Special Teams:** Freshman: Sept. 20 Offense: Defense: **Special Teams:** Freshman: Sept. 27 Offense: Defense: **Special Teams:** Freshman: Oct. 4 Offense: Defense: **Special Teams:** Freshman: Oct. 11 Offense: Defense: **Special Teams:** Freshman: Oct. 18 Offense: Defense: **Special Teams:** Freshman: Oct. 25 Offense: Defense: **Special Teams:** Freshman: Nov. 1 Offense: Defense: **Special Teams:** Freshman: Nov. 8 Offense: Defense: **Special Teams:** Freshman: Nov. 15 Offense: Defense: **Special Teams:** Freshman: Nov. 22 Offense: Defense: Special Teams: Freshman:

#### **CELEBRATING AG DAY**

When Colorado State hosts Vanderbilt on Sept. 11, the school also celebrates Ag Day. Since 1981, Colorado State University has hosted the annual celebration to honor the school's agricultural roots. In 2010, the athletic department began incorporating that celebration into uniform colors when the Rams become the Aggies again for one day.

Colorado State will wear a white helmet with a Ram logo last seen in 1968 along with orange jerseys and white pants. The orange jerseys represent the pumpkin color the Aggies wore as the school colors were pumpkin and alfalfa.

For more information on the Ag Day celebration from the University, visit agsci.colostate.edu/AgDay.



#### **RAMS NEARLY 100% VACCINATED**

Colorado State is nearly **100% vaccinated** against COVID-19, a point of pride for head coach Steve Addazio and the locker room as a whole. The Rams lost the opportunity to play four of their eight scheduled games in 2020, three due to COVID-19 complications and team leaders have all mentioned those moments as the driving force for unity within the locker room to all get vaccinated.

#### **R.A.M LIFE EXPANDING UNDER ADDAZIO**

Under Steve Addazio, Colorado State's player development program was re-imagined - using Ohio State as a model - with the creation of **R.A.M. Life**. R.A.M stands for Real and Meaningful and provides Colorado State student-athletes with a playbook for life after football.

Each player, scholarship and walk-on, receives a tailored suit that is used for team travel as well as for job interviews. Program director **Ricky Santo** assists with resume workshops, organizing weekly speakers, and coordinates job fairs to help Colorado State student-athletes secure internships while they earn their degrees.

Nov. 29
Offense:
Defense:
Special Teams:
Freshman:





#### **CANVAS STADIUM**

Canvas Stadium is the new name for Colorado State University's 36,500-capacity multipurpose stadium that opened on the school's Fort Collins campus in 2017. Canvas Credit Union received naming rights to the facility through a \$37.7 million partnership agreement announced in April 2018. The agreement, which stands as one of the largest collegiate athletic venue naming agreements in history, was part of an ambitious re-branding initiative being undertaken by the previously branded Public Service Credit Union, under the direction of company President and CEO Todd Marksberry.

The \$220 million, 727,000-square-foot stadium proved immensely popular and attractive to fans in its inaugural season of 2017, and drew rave reviews from local and national media, as well national television networks that broadcast Colorado State's games to large audiences. The Rams set an all-time attendance record with a total of 192,369 fans and a per-game average of 32,062, representing a 16-percent attendance increase from 2016—eighth-highest in all of college football. Season ticket sales also reached an all-time high of 15,477, a 40-percent increase from the 2016 total of 11,054.

The return of CSU football games to campus from Hughes Stadium in 2017 brought the pageantry and celebration of Rams game days back to the heart of the university for the first time in 50 years, providing countless new engagement opportunities for the entire university. The stadium's design embraces Colorado's natural beauty, topography and visual connections to the Rocky Mountains from campus and ensures functionality for both game-day and non-game day usage.

The agreement with Canvas Credit Union combined with \$20 million given in 2016 to name Sonny Lubick Field brings the total naming rights revenues at Colorado State to \$57 million for the stadium. This compares favorably with the recently announced \$69 million United Airlines Memorial Coliseum at University of Southern California and the \$41 million Alaska Airlines Field at Husky Stadium at the University of Washington. The Colorado State agreement with Canvas Credit Union is for 15 years and includes annual escalator clauses for inflation, as well as a signing bonus, in recognition of the visibility and success of the stadium.

	MOUNTAIN WEST SCHOOLS BY ELEVATION				
UNI	/ERSITY	STADIUM	ELEVATION		
1.	Wyoming	War Memorial Stadium	7,220 ft.		
2.	Air Force	Falcon Stadium	7,163 ft.		
3.	New Mexico	Dreamstyle Stadium	5,312 ft.		
4.	Colorado State	Canvas Stadium	5,004 ft.		
5.	Utah State	Maverik Stadium	4,778 ft.		
6.	Nevada	Mackay Stadium	4,505 ft.		
7.	Boise State	Albertson Stadium	2,842 ft.		
8.	UNLV	Sam Boyd Stadium	2,030 ft.		
9.	Fresno State	Bulldog Stadium	352 ft.		
10.	San Jose State	CEFCU Stadium	82 ft.		
11.	San Diego State	SDCCU Stadium	46 ft.		
12.	Hawai'i	T.C. Ching Complex	18 ft.		

TOP CROWDS IN CANVAS						
DATE	OPP.	ATT.				
8/26/17	Oregon State	37,584				
10/14/17	Nevada	36,765				
10/13/18	New Mexico	36,514				
10/28/17	Air Force	33,074				
9/3/21	South Dakota St.	32,327				
11/11/17	Boise State	32,166				
10/26/18	Wyoming	32,125				
9/8/18	Arkansas	31,894				
8/25/18	Hawai'i	31,007				

#### **2021 RULE CHANGES**

Each offseason, college football's rules and regulations are reviewed. The below are three changes that will be in place for the 2021 season.

#### **Team Area and Coaching Box**

After evaluating the adjustment in 2020 for COVID-19 and to allow for social distancing, the Rules Committee has made a permanent extension of the Team Area and Coaching Box. On each side of the field, a team area in back of the limit line and between the 20-yard lines shall be marked for the exclusive use of substitutes, athletics trainers and other persons affiliated with the team. The front of the coaching box shall be marked with a solid line six feet outside the sideline between the 20-yard lines.

#### **Extra Periods**

In Football Bowl Subdivision competition during the 2020 season, overtime accounted for an average of 16.8 additional plays per overtime period in those games. There shall be an equal number of possession series unless Team B scores other than on the try. Beginning with the second extra period, teams scoring a touchdown must attempt a two-point try. Although not illegal, a one-point try attempt by Team A will not result in a score. Beginning with the third extra period, a team's possession series will be one play for a two-point try from the three-yard line, unless relocated by penalty.

#### **Feigning Injuries Emphasis**

Feigning an injury for any reason is unethical. An injured player must be given full protection under the rules, but feigning an injury is dishonest, unsportsmanlike, and contrary to the spirit of the rules. For questionable game action, an institution or conference has the option to consult the National Coordinator of Football Officials who would then facilitate a video review. After the review, the National Coordinator will communicate any findings with the Director of Athletics at the institution for further action.

#### GRADUATED RAMS

Colorado State's 2021 roster includes 20 student-athletes who have already earned their degrees.

1.	Cam Butler	11. Jordan Kress
2.	Marshaun Cameron	12. Justice McCoy
3.	Todd Centeio	13. Marcus McElroy
4.	Linwood Crump	14. Scott Patchan
5.	Joe Deline	15. Vince Picozzi
6.	Ellison Hubbard	16. Brian Polendey
7.	Elijah Johnson	17. Logan Stewart
8.	Emmanuel Jones	18. Matt Valecce
9.	Anthony Koclanakis	19. Barry Wesley
10	. Adam Korutz	20. Keith Williams



# 2021 **RAMS**

	NUMERICAL <b>ROSTER</b>
0	Toby McBrideDL
1	Scott PatchanDL
1	A'Jon VivensRB
2	Justice McCoyWR
3	E.J. ScottWR
4	Rashad AjayiDB
4	Matt Valecce QB
5	David BaileyRB
5	Dequan JacksonLB
6	Ty McCullouchWR
7	Todd CenteioQB
7	Linwood CrumpDB
8	Tywan FrancisDB
9	Logan StewartDB
10	Jordan KressWR
11	Henry BlackburnDB
12	Cam'Ron CarterLB
12	Giles PoolerQB
13	Bam AminaLB
14	Brandon GuzmanDB
15	Brandon Hickerson-RooksLB
15	Jonah O'BrienQB
16	Cam ButlerTE
17	Jack HowellDB
17	Evan Olaes
18 19	Thomas PannunzioWR
20	Branden ColemanDB  Langston WilliamsDB
22	Dante WrightWR
23	Mikell HarveyDB
24	Kyjuan HerndonWR
25	Robert FloydDB
26	Marshaun CameronDB
26	Logan LudwigWR
27	Jaylen ThomasRB
28	Christian HunterDB
29	Alex BerrouetRB
30	Chase WilsonLB
32	Marcus McElroy, JrRB
33	Manny JonesDL
34	Titus JonesDB
35 35	Joe DeLineK Aaron MooreLB
36	Payton Polson LB
36	Kory TachaRB
37	Blake BeecherRB
38	Griffin Vander WaerdtDB
38	Mason VeveRB
39	Keenan BrownWR
39	Sanjay StricklandLB
40	Dawson MenegattiWR
41	Tanner ArkinTE
41	Ryan StonehouseP
42	Mohamed KamaraLB
43	Troy Golden LB
44	Nick PicozziTE
45	Malakai GrantLB
46	Devon Edwards LB

l No.	NAME	POS.	нт	wT	CL	HOMETOWN/LAST SCHOOL
80	Damir Abdullah	WR	6-4	195	FrHS	West Covina, Calif. (Charter Oak)
47	David Aggrey	RB	5-10	205	r-JrSQ	Bronx, N.Y. (Rangeview)
4	Rashad Ajayi	DB	5-11	190	Sr3L	Atlanta, Ga. (Langston Hughes)
13	Bam Amina	LB	6-0	220	So1L	Waianae, Hawaii (Mililani)
41	Tanner Arkin	TE	6-4	245	FrHS	Fort Collins, Colo. (Fossil Ridge)
63	Alex Azusenis	OL	6-6	300	r-SoSQ	Powell, Ohio (Olentangy Liberty)
5	David Bailey	RB	6-0	240	SrTR	Ridgely, Md. (North Caroline/Boston College)
68	Cam Bariteau	DL	6-1	290	SoRS	Wareham, Mass. (Peddie)
37	Blake Beecher	RB	5-10	200	r-SoSQ	Norco, Calif. (Norco)
29	Alex Berrouet	RB	5-11	200	FrHS	Acton, Mass. (Acton-Boxborough)
11	Henry Blackburn	DB	6-0	205	So1L	Boulder, Colo. (Fairview)
39	Keenan Brown	WR	6-2	185	r-SoJC	Littleton, Colo. (Dakota Ridge/Fond du Lac)
55	Tavian Brown	LB	6-1	230	r-So1L	Demopolis, Ala. (Demopolis)
16	Cam Butler	TE	6-2	250	Gr3L	Columbia, S.C. (Ridge View)
26	Marshaun Cameron	DB	5-9	190	Gr2L	Los Angeles, Calif. (Cathedral/N. Colorado)
95	Cayden Camper	K	6-4	215	Jr1L	Pueblo, Colo. (Pueblo County)
12	Cam'Ron Carter	LB	6-2	230	Sr3L	Tucker, Ga. (Tucker)
7	Todd Centeio	QB	6-1	225	r-Sr1L	Palm Beach Gardens, Fla. (Dwyer/Temple)
54	Mike Ciaffoni	DL	6-3	290	r-SoTR	Sudbury, Mass. (Lincoln-Sudbury/Boston College)
19	Branden Coleman	DB	5-11	175	FrHS	Miami, Fla. (Columbus) Fort Collins, Colo. (Poudre)
71	Brian Crespo-Jaquez	OL	6-6	310	r-FrRS	, , ,
7	Linwood Crump	DB	6-0	180	GrTR	South Amboy, N.J. (Piscataway/Temple)
35	Joe DeLine Devon Edwards	K	6-0 6-1	220	Gr2L r-FrRS	Steamboat Springs, Colo. (Steamboat Springs)
46 79	Tex Elliott	LB OL	6-4	230 300	r-FrRS	Mead, Colo. (Mead)
60	Cole Feinauer	OL	6-6	295	FrHS	Indianapolis, Ind. (Cathedral) Cheshire, Conn. (Cheshire)
25	Robert Floyd	DB	5-9	170	FrHS	Pompano Beach, Fla. (Deerfield Beach)
8	Tywan Francis	DB	6-0	195	Sr3L	New Orleans, La. (Landry-Walker)
73	Gage Gaynor	OL	6-4	290	SoSQ	Parkland, Fla. (Stoneman Douglas)
43	Troy Golden	LB	6-2	240	r-Jr1L	Orlando, Fla. (Olympia)
45	Malakai Grant	LB	6-0	210	FrHS	Palm Coast, Fla. (Flagler)
14	Brandon Guzman	DB	6-0	180	r-FrRS	Pasadena, Calif. (Covina)
23	Mikell Harvey	DB	5-8	170	r-JrSQ	Slidell, La. (Northshore)
89	Kyle Helbig	TE	6-4	255	r-SoSQ	Broomfield, Colo. (Holy Family)
24	Kyjuan Herndon	WR	5-9	185	r-FrRS	Jacksonville, Fla. (Trinity Christian)
15	Brandon Hickerson-Rook	sLB	6-0	225	r-Sr1L	Harrisburg, Pa. (Lackawanna CC)
17	Jack Howell	DB	5-11	195	FrHS	Chandler, Ariz. (Hamilton)
98	Ellison Hubbard	DL	6-2	290	Gr4L	Loganville, Ga. (Grayson)
28	Christian Hunter	DB	5-11	195	Jr1L	Fontana, Calif. (Kaiser)
56	Ches Jackson	OL	6-4	295	r-Jr1L	Tifton, Ga. (Tift County)
5	Dequan Jackson	LB	6-2	230	Sr3L	Jacksonville, Fla. (Robert E. Lee)
57	Elijah Jackson	LB	6-0	235	FrHS	Hyrum, Utah (Mountain Crest)
53	Elijah Johnson	OL	6-6	305	r-Sr1L	Severn, Md. (Dematha/Boston College)
33	Manny Jones	DL	6-4	290	Gr4L	Cartersville, Ga. (Woodland)
34	Titus Jones	DB	6-0	195	r-FrTR	Kingston, Ga. (Woodland/Alabama A&M)
42	Mohamed Kamara	LB	6-3	245	Jr2L	Newark, N.J. (Central)
90	Grady Kelly	DL	6-4	270	FrHS	Navarre, Fla. (Navarre)
47	Anthony Koclanakis	LB	6-1	230	GrTR	Yorba Linda, Calif. (Murray State/Santa Ana)
52	Adam Korutz	OL	6-2	305	Gr1L	Johnson City, N.Y. (Johnson City/Boston College)
10	Jordan Kress	WR	6-0	200	GrTR	Loveland, Colo. (New Mexico/Mountain View)
49	Drew Kulick	LB	6-2	200	FrHS	Aurora, Colo. (Regis Jesuit)
26	Logan Ludwig	WR	6-0	180	r-JrSQ	Roxborough, Colo. (ThunderRidge)
65	Tautai Li'o Marks	OL	6-2	300	r-FrRS	Long Beach, Calif. (Mater Dei)
87	Drake Martinez	TE	6-2	220	FrHS	Cypress, Texas (St. Thomas)
97	Toby McBride	DL	6-3	270	Gr3L	Fort Morgan, Colo. (Fort Morgan)
85	Trey McBride	TE	6-4	260	Sr3L	Fort Morgan, Colo. (Fort Morgan)
2	Justice McCoy	WR	6-2	200	r-SrSQ	New Orleans, La. (Saint Augustine)
6	Ty McCullouch	WR	6-1	180	Jr1L	Moreno Valley, Calif. (Rancho Verde)
83	Chris McEahern	WR	5-11	180	r-SoSQ	Arvada, Colo. (Arvada West)
32	Marcus McElroy, Jr.	RB W/D	6-0	230	Gr4L	Aurora, Colo. (Mullen)
40 51	Dawson Menegatti Justin Michael	WR OI	6-2 6-4	185	r-FrHS	Pueblo West, Colo. (Pueblo West)
58	George Miki-Han	OL OL	6-4 6-0	275 310	FrHS FrHS	Fort Collins, Colo. (Poudre) Irvine, Calif. (Mater Dei)
91	James Mitchell	DL	6-0 6-3	300	SoSQ	Duncanville, Texas (Duncanville)
35	Aaron Moore	LB	6-3 6-1	215	503Q So1L	Oakland, Tenn. (Oakland)
1	NAME	POS.	HT	WT	CL	HOMETOWN/LAST SCHOOL
		. 03.		1		HOME TO WIN LAST SCHOOL



# 2021 **RAMS**

97	Clay Nanke	DL	6-7	215	FrHS	Denver, Colo. (Regis Jesuit)
72	Dirk Nelson	OL	6-3	300	SoSQ	Visalia, Calif. (Central Valley Christian)
51	Sammy Norris	OL	6-0	285	FrHS	Las Vegas, Nev. (Centennial)
15	Jonah O'Brien	QB	6-4	210	r-SoSQ	Bartlett, III. (Bartlett/Eastern Illinois)
17	Evan Olaes	QB	6-0	200	FrHS	North Las Vegas, Nev. (Legacy)
31	Dane Olson	WR	5-11	185	r-SoSQ	San Diego, Calif. (San Marcos)
18	Thomas Pannunzio	WR	5-9	170	Sr3L	Pueblo, Colo. (Pueblo South)
1	Scott Patchan	DL	6-6	270	Gr1L	Tampa, Fla. (IMG Academy/Miami)
46	Cody Pettitt	LS	6-1	220	FrHS	Fort Collins, Colo. (Fossil Ridge)
94	Devin Phillips	DL	6-2	305	Sr3L	Monroe, La. (Neville)
70	Joctavis Phillips	OL	6-4	315	r-Sr1L	West Monroe, La. (Neville)
14	Nick Picozzi	TE	6-4	250	r-JrTR	Collegeville, Pa. (Lansdale Catholic/Temple)
76	Vincent Picozzi	OL	6-4	310	GrTR	Collegeville, Pa. (Lansdale Catholic/Temple)
53	Cade Plath	FB	6-0	225	r-So1L	Chanhassen, Minn. (Chanhassen)
38	Brian Polendey	TE	6-5	260	r-Sr1L	Denton, Texas (Guyer/Miami)
36	Payton Polson	LB	6-0	215	r-SoSQ	Highlands Ranch, Colo. (Valor Christian)
12	Giles Pooler	QB	6-4	210	FrHS	Louisville, Ky. (St. Xavier)
95	Tyler Quinn	DL	6-3	280	FrHS	DeSoto, Texas (Duncanville)
50	Cian Quiroga	DL	6-2	280	r-SoSQ	Denver, Colo. (Valor Christian)
37	Jackson Ray	Р	5-11	170	FrHS	Chandler, Ariz. (Highland)
55	Cam Reddy	OL	6-2	310	r-Jr1L	Franklin, Mass. (Lawrence/Boston College)
36	Ross Reiter	LS	6-0	225	Sr3L	Phoenix, Ariz. (Brophy Prep)
36	Gerick Robinson	WR	5-8	180	FrHS	Las Vegas, Nev. (Centennial)
3	E.J. Scott	WR	6-2	195	r-Sr2L	Atlanta, Ga. (McEachern)
50	Owen Snively	OL	6-5	305	r-FrRS	Fremont, N.H. (Tilton)
9	Logan Stewart	DB	6-1	210	Gr2L	Loveland, Colo. (Mountain View/Iowa Central)
59	<b>Grant Stewartson</b>	OL	6-2	300	r-FrRS	Castle Pines, Colo. (Highlands Ranch)
41	Ryan Stonehouse	Р	5-11	185	Gr4L	La Verne, Calif. (Mater Dei)
39	Sanjay Strickland	LB	6-2	240	SoSQ	Arvada, Colo. (Pomona)
36	Kory Tacha	RB	6-0	210	FrHS	Limon, Colo. (Limon)
93	Jonathan Terry	K	6-0	200	r-Jr1L	Castle Rock, Colo. (Castle View)
27	Jaylen Thomas	RB	5-11	220	Jr1L	Colorado Springs, Colo. (Vista Ridge)
4	Matt Valecce	QB	6-5	225	r-JrTR	Mamaroneck, N.Y. (Fordham Prep/Boston College)
38	Griffin Vander Waerdt	DB	6-0	190	r-FrRS	Parker, Colo. (Chaparral)
38	Mason Veve	RB	5-9	190	FrHS	Erie, Colo. (Erie)
1	A'Jon Vivens	RB	5-11	200	r-Jr1L	Denver, Colo. (Mullen)
92	Mukendi Wa-Kalonji	DL	6-5	230	FrHS	Aurora, Colo. (Grandview)
32	Dylan Walker	TE	6-5	250	r-FrRS	Douglassville, Pa. (Pope John Paul II)
59	Barry Wesley	OL	6-7	310	r-Sr3L	Morrison, Colo. (Bear Creek)
34	Gary Williams	TE	6-2	240	r-JrSQ	Charlotte, N.C. (Vance)
77	Keith Williams	OL	6-7	285	Gr2L	Baltimore, Md. (Overlea/Independence CC)
20	Langston Williams	DB	5-10	160	FrHS	Aurora, Colo. (Eaglecrest)
30	Chase Wilson	LB	6-2	230	So1L	Arvada, Colo. (Ralston Valley)
22	Dante Wright	WR	5-9	180	Jr2L	Navarre, Fla. (Navarre)
						Official Stanta But and a second seco

WHAT RETURNS
Rushing Yards 97.9%
<b>Passing Yards</b> 25.9%
Receiving Yards 91.5%
Punt Return Yards 100.0%
Kick Return Yards100.0%
Interceptions 100.0%
<b>Scoring</b> 86.5%
<b>Total Offense</b> 53.5%
All-Purpose Yards 95.7%
<b>Field Goals</b> 100.0%
<b>Punting Yards</b> 100.0%
<b>Tackles</b> 93.5%
Tackles for Loss100.0%
<b>Sacks</b> 100.0%
Fumbles Recovered . $100.0\%$
Fumbles Forced 100.0%

Offensive Starts Returning	
Vincent Picozzi, OL(34)	
Barry Wesley, OL28	
Cameron Butler, TE20	
Trey McBride, TE20	
Dante Wright, WR15	
Elijah Johnson, OL(14)	
Jordan Kress, WR(14)	
E.J. Scott, WR11	
Marcus McElroy, RB11	
David Bailey, RB(8)	
Keith Williams, OL7	
Brian Polendey, TE(5)	
Adam Korutz, OL4	
Cam Reddy, OL4	
Todd Centeio, QB(2)	
Kyle Helbig, TE1	
Ches Jackson, OL1	
Joctavis Phillips, OL1	
Nick Picozzi, TE(1)	

Defensive Starts Returning
Manny Jones, DL24
Devin Phillips, DL24
Rashad Ajayi, DB23
Ellison Hubbard, DL21
Logan Stewart, DB16
Dequan Jackson, LB15
Marshaun Cameron, DB 11
Cam'ron Carter, LB11
Scott Patchan(10)
Mohamed Kamara, LB7
Linwood Crump, DB5
Toby McBride, DL4
Henry Blackburn, DB2
Tywan Francis, DB2
Brandon Hickerson-Rooks, LB2

	Offensive Starts Lost	
	John Blasco, OL	1
	Scott Brooks, OL	12
	Nate Craig-Myers, WR	5
	Patrick O'Brien, QB	12
	Defensive Starts Lost	
	Keevan Bailey, DB	1
	Quinn Brinnon, DB	3
	Dajon Owens, DB	2
- 1	1:: 1 D C DI	_

	NUMERICAL <b>ROSTER</b>
46	Cody PettittLS
47	David AggreyRB
47	Anthony KoclanakisLB
49	Drew KulickLB
50	Cian QuirogaDL
50	Owen SnivelyOL
51	Justin MichaelOL
52	Adam KorutzOL
53	Elijah JohnsonOL
53	Cade PlathFB
54	Mike CiaffoniDL
55	Tavian BrownLB
55	Cam ReddyOL
56	Ches JacksonOL
57	Elijah JacksonLB
58	George Miki-HanOL
59	Grant StewartsonOL
60	Cole FeinauerOL
61	Sammy NorrisOL
63	Alex AzusenisOL
65	Tautai Li'o MarksOL
68	Cam BariteauDL
69	Barry WesleyOL
70	Joctavis PhillipsOL
71	Brian Crespo-JaquezOL
72	Dirk NelsonOL
73	Gage GaynorOL
76	Vincent PicozziOL
77	Keith WilliamsOL
79	Tex ElliottOL
80	Damir AbdullahWR
81	Dane OlsonWR
82	Dylan WalkerTE
83	Chris McEahernWR
84	Gary WilliamsTE
85	Trey McBrideTE
86	Ross ReiterLS
86	Gerick RobinsonWR
87	Drake MartinezTE
87	Jackson RayP
88	Brian PolendeyTE
89	Kyle HelbigTE
90	Grady KellyDL
91	James MitchellDL
92	Mukendi Wa-KalonjiDL
93	Jonathan TerryK
94	Devin PhillipsDL
95	Cayden CamperK
95	Tyler QuinnDL
97	Clay NankeDL

98 Ellison Hubbard.....



# **Experience BREAKDOWN**

#### OFFENSE RETURNING LETTERMEN (20)

**Quarterbacks (1)** Todd Centeio

Running Backs (4)

Christian Hunter Marcus McElroy Jaylen Thomas A'Jon Vivens

**Tight Ends (4)**Cameron Butler
Trey McBride
Brian Polendey
Cade Plath (FB)

Wide Receivers (4)

Ty McCullouch E.J. Scott Thomas Pannunzio

Dante Wright

Offensive Line (7) Ches Jackson Elijah Johnson Adam Korutz Joctavis Phillips Cam Reddy Barry Wesley Keith Williams

#### **DEFENSE RETURNING LETTERMEN (19)**

**Defensive Line (5)** Ellison Hubbard Manny Jones Toby McBride Scott Patchan

**Devin Phillips** 

Linebackers (9)
Bam Amina
Tavian Brown
Cam'Ron Carter
Troy Golden
Brandon HickersonRooks

Dequan Jackson Mohamed Kamara Aaron Moore Chase Wilson SPECIALISTS (5)

Cayden Camper, K Joe DeLine, K/P Ross Reiter, LS Ryan Stonehouse, P Jonathan Terry, K

#### CAREER CONSECUTIVE AND TOTAL STARTS BY YEAR ENTERING 2021

OFFENSE	Yr.	Total	Consec.		-Starts	by Year-	
		Starts	Starts	2020	2019	2018	2017
Vincent Picozzi, OL	Gr.	(34)	-	6	9	13	6
Barry Wesley, OL	Sr.	28	28	4	12	12	-
Cameron Butler, TE	Gr.	20	-	0	3	10	7
Trey McBride, TE	Sr.	20	15	4	11	5	-
Dante Wright, WR	Jr.	15	3	3	12	-	-
Elijah Johnson, OL*	Sr.	(14)	4	4	0	0	0
Jordan Kress, WR	Gr.	(14)	0	2	12	-	-
E.J. Scott, WR	Sr.	11	5	4	6	1	-
Marcus McElroy, RB	Sr.	11	9	4	7	0	0
David Bailey, RB	Sr.	(8)	-	7	1	0	-
Keith Williams, OL	Gr.	7	-	3	4	-	-
Brian Polendey, TE	Sr.	(5)	4	4	1	0	0
Adam Korutz, OL	Gr.	4	4	4	0	0	0
Cam Reddy, OL	Jr.	4	4	4	0	0	-
Todd Centeio, QB	Sr.	(2)	-	1	0	(1)	0
Kyle Helbig, TE	So.	1	-	0	1	-	-
Ches Jackson, OL	Jr.	1	1	0	1	0	0
Joctavis Phillips, OL	Sr.	1	-	0	1	0	0
Nick Picozzi, TE	Jr.	(1)	-	1	0	-	-

DEFENSE	Yr.	Total	Consec.	Starts by Year					
		Starts	Starts	2020	2019	2018	2017		
Manny Jones, DL	Gr.	24	9	4	11	8	1		
Devin Phillips, DL	Sr.	24	-	2	12	10	0		
Rashad Ajayi, DB	Sr.	23	4	4	7	12	0		
Ellison Hubbard, DL	Gr.	21	1	1	8	12	0		
Logan Stewart, DB	Gr.	16	16	4	12	0	0		
Dequan Jackson, LB	Sr.	15	15	4	11	0	0		
Marshaun Cameron, DB	Gr.	11	10	4	7	0	0		
Cam'ron Carter, LB	Sr.	11	4	4	6	1	0		
Scott Patchan, DL	Gr.	(10)	4	4	(6)	0	0		
Mohamed Kamara, LB	Jr.	7	3	3	4	-	-		
Linwood Crump, DB	Gr.	(5)	-	5	0	0	0		
Toby McBride, DL*	Gr.	4	1	3	0	0	0		
Henry Blackburn, DB	So.	2	2	2	-	-	-		
Tywan Francis, DB	Sr.	2	-	1	0	1	0		
Brandon Hickerson-Rooks, L	B Sr.	2	-	2	-	-	-		

Numbers in parentheses include starts at previous FBS school. Asterisk indicates starts during the 2016 season.

Secondary (5)

Henry Blackburn

Marshaun Cameron

Rashad Ajayi

**Tywan Francis** 

Logan Stewart

#### **GAME-OPENING DRIVES**

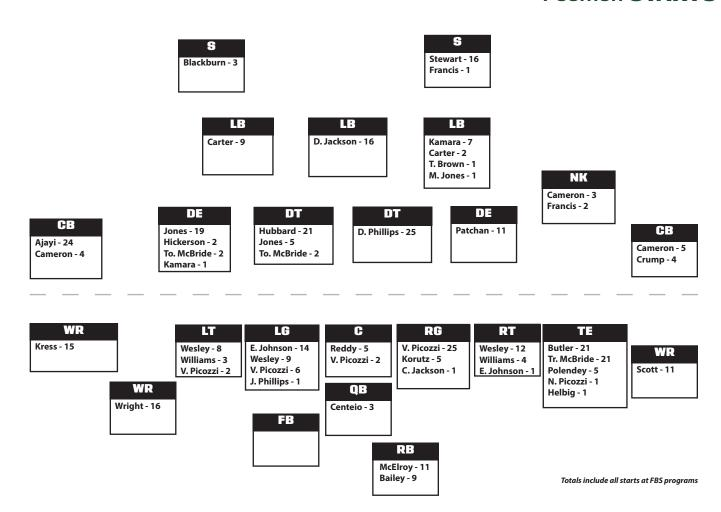
			U				יראין	
	Plays	Yds.	TOP	Result	Plays	Yds.	TOP	Result
South Dakota St.	3	0	0:58	Punt	3	3	0:40	Punt
Vanderbilt	-	-	-	-	-	-	-	-
at Toledo	-	-	-	-	-	-	-	-
at Iowa	-	-	-	-	-	-	-	-
San Jose State	-	-	-	-	-	-	-	-
at New Mexico	-	-	-	-	-	-	-	-
at Utah State	-	-	-	-	-	-	-	-
Boise State	-	-	-	-	-	-	-	-
at Wyoming	-	-	-	-	-	-	-	-
Air Force	-	-	-	-	-	-	-	-
at Hawai'i	-	-	-	-	-	-	-	-
Nevada	-	-	-	-	-	-	-	-

#### SECOND HALF-OPENING DRIVES

	CS	U		OPP					
Plays	Yds.	TOP	Result	Plays	Yds.	TOP	Result		
4	9	1:32	Downs	3	4	1:51	Punt		
-	-	-	-	-	-	-	-		
-	-	-	-	-	-	-	-		
-	-	-	-	-	-	-	-		
-	-	-	-	-	-	-	-		
-	-	-	-	-	-	-	-		
-	-	-	-	-	-	-	-		
-	-	-	-	-	-	-	-		
-	-	-	-	-	-	-	-		
-	-	-	-	-	-	-			
-	-	-	-	-	-	-	-		
-	-	-	-	-	-	-	-		
	Plays 4	Plays         Yds.           4         9           -         -           -         -           -         -           -         -           -         -           -         -           -         -           -         -           -         -           -         -           -         -           -         -           -         -           -         -	Plays         Yds.         TOP           4         9         1:32           -         -         -           -         -         -           -         -         -           -         -         -           -         -         -           -         -         -           -         -         -           -         -         -           -         -         -           -         -         -           -         -         -           -         -         -           -         -         -	Plays         Yds.         TOP         Result           4         9         1:32         Downs           -         -         -           -         -           -	Plays         Yds.         TOP         Result         Plays           4         9         1:32         Downs         3           -         -         -         -         -           -         -         -         -         -         -           - </td <td>Plays         Yds.         TOP         Result         Plays         Yds.           4         9         1:32         Downs         3         4           -         -         -         -         -         -           -         -         -         -         -         -         -           -         -         -         -         -         -         -         -           -         -         -         -         -         -         -         -         -           -</td> <td>Plays         Yds.         TOP         Result         Plays         Yds.         TOP           4         9         1:32         Downs         3         4         1:51           -         -         -         -         -         -           -         -         -         -         -         -           -         -         -         -         -         -           -         -         -         -         -         -           -         -         -         -         -         -           -         -         -         -         -         -           -         -         -         -         -         -           -         -         -         -         -         -         -           -         -         -         -         -         -         -         -           -         -         -         -         -         -         -         -         -           -         -         -         -         -         -         -         -         -           -         -         -</td>	Plays         Yds.         TOP         Result         Plays         Yds.           4         9         1:32         Downs         3         4           -         -         -         -         -         -           -         -         -         -         -         -         -           -         -         -         -         -         -         -         -           -         -         -         -         -         -         -         -         -           -	Plays         Yds.         TOP         Result         Plays         Yds.         TOP           4         9         1:32         Downs         3         4         1:51           -         -         -         -         -         -           -         -         -         -         -         -           -         -         -         -         -         -           -         -         -         -         -         -           -         -         -         -         -         -           -         -         -         -         -         -           -         -         -         -         -         -           -         -         -         -         -         -         -           -         -         -         -         -         -         -         -           -         -         -         -         -         -         -         -         -           -         -         -         -         -         -         -         -         -           -         -         -		



## **Position STARTS**



#### **OFFENSIVE GAME-BY-GAME STARTERS**

OPPONENT	QB	RB	WR	WR	TE	LT	LG	C	RG	RT	11
South Dakota St	Centeio	Bailey	Wright	Kress	Tr. McBride	Wesley	V. Picozzi	Reddy	Korutz	Johnson	Butler (TE)
Vanderbilt											
at Toledo											
at Iowa											
San Jose State											
at at New Mexico											
at Utah State											
<b>Boise State</b>											
at Wyoming											
Air Force											
at Hawaii										-	
Novada											

#### **DEFENSIVE GAME-BY-GAME STARTERS**

OPPONENT	DE	DT	DT	DE	LB	LB	СВ	S	S	CB	11
South Dakota St	Kamara	D. Phillips	M. Jones	Patchan	D. Jackson	Carter	Cameron	Francis	Blackburn	Ajayi	T. Brown (LB)
Vanderbilt											
at Toledo											
at Iowa											
San Jose State											
at at New Mexico											
at Utah State											
Boise State											
at Wyoming											
Air Force											
at Hawaii											
Nevada											

Nevada



# Explosive **PLAYS**

Yds	Type	Player	Opp.	Qtr.
36	Pass	Centeio/Wright	SDSU	2
30	Pass	Centeio/Wright	SDSU	4
20	Pass	Centeio/McCullouch	SDSU	4
19	Run	McElroy	SDSU	4
16	Run	McElroy	SDSU	4

<sup>\*</sup> Indicates a touchdown-scoring play

BY TYPE (TOUCHDOWNS)         Passing       3(0)         Rushing       2(0)         Defensive Return       0(0)         Kickoff Return (30+)       0(0)         Punt Return (15+)       0(0)         TOTALS       5(0)
BY GAME         vs. South Dakota State       5 (0)         vs. Vanderbilt          at Toledo          at lowa          vs. San Jose State          at New Mexico          at Utah State          vs. Boise State          at Wyoming          vs. Air Force          at Hawai'i          vs. Nevada
BY QUARTER         1st
PASSING Todd Centeio2 (0)
RECEIVING (20+)           Dante Wright
RUSHING (15+) Marcus McElroy2 (0) DEFENSIVE RETURN KICK RETURN (30+)

**PUNT RETURN (15+)** 

#### **GAME-BY-GAME NOTABLES**

Opponent	Captains	Coin	Kick or	First	Kick	Game	Helmet	Jersey	Pants	Game
		Toss	Receive	Poss.	Time	Length	Style	Color	Color	Result
South Dakota St	Season Captains	Lost	Receive	Punt	7:40	3:26	Green	Green	Green	L, 23-42
Vanderbilt										
at Toledo										
at Iowa										
San Jose State										_
at at New Mexico										
at Utah State										_
Boise State										
at Wyoming										
Air Force										_
at Hawaii			•			•	•	•	•	

Nevada



# Big Play **BREAKDOWN**

#### **TURNOVERS**

	Forced	by CSU			Pts. Off	Forced b	y Opponen	t		
Opponent	Fum	INT	Tot	Pts Off	Margin	Fum	INT	Tot	Pts Off	
South Dakota State	0	0	0	0	-7	1	1	2	7	
Vanderbilt	-	-	-	-	-	-	-	-	-	
at Toledo	-	-	-	-	-	-	-	-	-	
at lowa	-	-	-	-	-	-	-	-	-	
San Jose State	-	-	-	-	-	-	-	-	-	
at New Mexico	-	-	-	-	-	-	-	-	-	
at Utah State	-	-	-	-	-	-	-	-	-	
Boise State	-	-	-	-	-	-	-	-	-	
at Wyoming	-	-	-	-	-	-	-	-	-	
Air Force	-	-	-	-	-	-	-	-	-	
at Hawaii	-	-	-	-	-	-	-	-	-	
Nevada	-	-	-	-	-	-	-	-	-	
TOTAL	0	0	0	0	-7	1	1	2	7	

#### **COLORADO STATE BIG PLAYS**

		Rus	hing			Pas	sing		Specia	l Teams	Defensi	ve Plays
Opponent	15-19	20-29	30-39	40+	20-29	30-39	40-49	50+	Block	Ret. TD	INT	TD
South Dakota State	2	-	-	-	1	2	-	-	0	0	0	0
Vanderbilt	-	-	-	-	-	-	-	-	-	-	-	-
at Toledo	-	-	-	-	-	-	-	-	-	-	-	-
at Iowa	-	-	-	-	-	-	-	-	-	-	-	-
San Jose State	-	-	-	-	-	-	-	-	-	-	-	-
at New Mexico	-	-	-	-	-	-	-	-	-	-	-	-
at Utah State	-	-	-	-	-	-	-	-	-	-	-	-
Boise State	-	-	-	-	-	-	-	-	-	-	-	-
at Wyoming	-	-	-	-	-	-	-	-	-	-	-	-
Air Force	-	-	-	-	-	-	-	-	-	-	-	-
at Hawaii	-	-	-	-	-	-	-	-	-	-	-	-
Nevada	-	-	-	-	-	-	-	-	-	-	-	-
TOTAL	2	0	0	0	1	2	0	0	0	0	0	0

#### **OPPONENT BIG PLAYS**

		Rus	hing			Pas	sing	-	Specia	l Teams	Defensive Plays	
Opponent	15-19	20-29	30-39	40+	20-29	30-39	40-49	50+	Block	Ret. TD	INT	TD
South Dakota State	1	-	2	1	3	0	1	0	0	0	1	0
Vanderbilt	-	-	-	-	-	-	-	-	-	-	-	-
at Toledo	-	-	-	-	-	-	-	-	-	-	-	-
at Iowa	-	-	-	-	-	-	-	-	-	-	-	-
San Jose State	-	-	-	-	-	-	-	-	-	-	-	-
at New Mexico	-	-	-	-	-	-	-	-	-	-	-	-
at Utah State	-	-	-	-	-	-	-	-	-	-	-	-
Boise State	-	-	-	-	-	-	-	-	-	-	-	-
at Wyoming	-	-	-	-	-	-	-	-	-	-	-	-
Air Force	-	-	-	-	-	-	-	-	-	-	-	-
at Hawaii	-	-	-	-	-	-	-	-	-	-	-	-
Nevada	-	-	-	-	-	-	-	-	-	-	-	-
TOTAL	1	0	2	1	3	0	1	0	0	0	1	0

#### **SCORING DRIVES**

Opponent	No.	Plays	Yards	Time	TD Drives	Plays	Yards	Time	
South Dakota State	4	11.5	70.7	3:47	3	12	75.0	3:43	
Vanderbilt	-	-	-	-	-	-	-	-	
at Toledo	-	-	-	-	-	-	-	-	
at Iowa	-	-	-	-	-	-	-	-	
San Jose State	-	-	-	-	-	-	-	-	
at New Mexico	-	-	-	-	-	-	-	-	
at Utah State	-	-	-	-	-	-	-	-	
Boise State	-	-	-	-	-	-	-	-	
at Wyoming	-	-	-	-	-	-	-	-	
Air Force	-	-	-	-	-	-	-	-	
at Hawaii	-	-	-	-	-	-	-	-	
Nevada	-	-	-	-	-	-	-	-	
AVERAGE	4	11.5	70.7	3:47	3	12	75.0	3:43	



# The Last Time A RAM...

PASSING	RUSHING	TEAM	
Pass Yards	Rushing Yards	Total Offense	D.4.
Stat Individual Total Opponent Date	• • • • • • • • • • • • • • • • • • • •		onent Date
500+ K.J. Carta-Samuels 537 Hawai'i 8/25/18	·	650+ 694 Toledo	
450+ K.J. Carta-Samuels 537 Hawai'i 8/25/18	·	600+ 694 Toledo	
400+ Patrick O'Brien 420 at UNM 10/11/19	,,,,,,,,,,,,,,,,,,,,,,,,,,,,,,,,,,,,,,,	550+ 551 at UN	
350+ Patrick O'Brien 405 Toledo 9/21/19	150+ Marvin Kinsey, Jr.246 Toledo 9/21/19	500+ 551 at UN	IM 10/11/19
300+ Todd Centeio 304 SD State 9/3/21			
Touchdown Passes	Rush Attempts	Points Scored	
Stat Individual Total Opponent Date		Stat Total Oppo	onent Date
6 Mark Driscoll 6 Nevada 10/19/74	• • • • • • • • • • • • • • • • • • • •	70+ 76 at UTE	EP 10/27/73
5 K.J. Carta-Samuels 5 Hawai'i 8/25/18	,	60+ 63 at SDS	SU 11/26/16
4 Collin Hill 4 W. Illinois 9/7/19	•	50+ 52 Boise	State 11/11/17
1 (1.11111013 3,77113	John Bulyin Bullinini J. Bolise St. 11,111,17	40+ 41 at Fre	esno 10/26/19
Pass Attempts	Rush Touchdowns		
Stat Individual Total Opponent Date	Stat Individual Total Opponent Date	Offensive Plays	
50+ Patrick O'Brien 52 Toledo 9/21/19	• • • • • • • • • • • • • • • • • • • •	-	pponent Date
40+ Todd Centeio 42 SD State 9/3/21	5 Dee Hart 5 New Mexico 11/22/14		oise State 11/2/13
30+ Patrick O'Brien 40 Boise State 11/29/19			ledo 9/21/19
	3 Dee Hart 5 New Mexico 11/22/14	80+ 89 462 SD	O State 9/3/21
Pass Completions		V 1 5 51	
Stat Individual Total Opponent Date	Long Rush	Yards Per Play	
35+ Garrett Grayson 36 Boise St. 9/6/14	Stat Individual Total Opponent Date		onent Date
30+ Patrick O'Brien 32 Toledo 9/21/19	80+ Kapri Bibbs 85 Nevada 11/9/13	10.0+ 10.3 at Hav	
25+ Todd Centeio 29 SD State 9/3/21	50+ Marvin Kinsey Jr.74 Toledo 9/21/19	9.0+ 10.3 at Hav	
		8.0+ 8.5 W. Illir	nois 9/7/19
Completion Pct. (Min. 15 Attempts)	Two Players Rush for 100+ Yards	Passes Intercepted	
Stat Individual Total Opponent Date	Izzy Matthews (104) and Dalyn Dawkins (103) at San		onent Date
85%+ Garrett Grayson 18-21 Wyoming 10/25/14	Diego State, 11/26/16		Virginia 11/18/78
80%+ Nick Stevens 26-32 SJSU 11/18/17			w Mexico 11/17/01
75%+ Collin Hill 25-32 W Illinois 9/7/19	*		w Mexico 11/17/01
	Karvin Kinsey, Jr. (127), Izzy Matthews (107) and		on State 8/26/17
	Dalyn Dawkins (102), New Mexico, 11/19/16	3	
RECEIVING	DEFENSE	Sacks	
Receiving Yards	Tackles		onent Date
_	e Stat Individual Total Opponent Date	7 7 W. Illir	nois 9/7/19
	7 25+ Eric Tippeconnic 27 at Arkansas 9/29/90		
200+ Warren Jackson 213 at UNM 10/11/1		Forced Fumbles	
	9 15+ Jamal Hicks 15 Boise State 11/29/19	• • • • • • • • • • • • • • • • • • • •	onent Date
1301 Wallett 3dek3011 170 de 1163110 10/20/1	, 15 50.00 50.00 1.0	7 7 Wyom	ming 11/16/00
Touchdown Receptions		SPECIAL TEAMS	
Stat Individual Total Opponent Dat	Sacks	Kickoff Returned for TD	
4 Rashard Higgins 4 Tulsa 10/4/1	4 Stat Individual Total Opponent Date	Anthony Hawkins (99 yds) vs. Ul	NLV. 11/2/19
3 Preston Williams 3 at AFA 11/22/1	8 4+ Guy Miller 4.5 UNLV 10/16/10		,,
	3+ Jan-Philip Bombek 3.0 SJSU 10/6/18	Punt Returned for TD	
Receptions	Five Players Passed & Cook	Robert Ruiz (91) at San Diego St	tate, 11/26/16
Stat Individual Total Opponent Dat			
14+ Jeff Champine 14 New Mexico 10/29/8	Vamara (E) M. Janas (2) C. Datshan (1) vs. Myamina	Blocked A Punt	
12+ Trey McBride 13 SD State 9/3/2	11/5/20	Troy Golden, at Utah State, 9/28	3/19
10+ Dante Wright 10 Wyoming 11/5/2	0 11/5/20	•	
Lang Parantian	Interception Returned for TD	Blocked A Field Goal	
Long Reception	Marshaun Cameron 30 yards vs Wyoming 11/5/20	DeAndre Elliott, at New Mexico,	, 11/21/15
Stat Individual Total Opponent Dat			
90+ Ron Harris 94 UNC 9/24/7	Fumble Returned for TD		
80+ Warren Jackson 87 at UNM 10/11/1 70+ Dante Wright 75 Arkansas 9/14/1	Mohamed Kamara 63 yards vs Air Force 11/16/19		
70+ Dante Wright 75 Arkansas 9/14/1	·		
Two Players with 100+ Receiving Yards	Forced Safety		
Trey McBride (116), Dante Wright (103) vs. South	[Team], UTSA, 9/26/15		
Dakota State (9/3/21)			



## The Last Time AN OPPONENT...

INDIVIDUAL		OPPONENT
30 Rushing Attempts	36	Gerold Bright, Utah State, Sept. 28, 2019
200 Yards Rushing	228	Bryant Koback, Toledo, Sept. 21, 2019
150 Yards Rushing	154	Xavier Valladay, Wyoming, Nov. 22, 2019
4 Touchdowns Rushing	4	Tim McVey, Air Force; Nov. 12, 2016
3 Touchdowns Rushing	3	Bryant Koback, Toledo, Sept. 21, 2019
400 Yards Passing	404	Ty Gangi, Nevada; Nov. 10, 2018
350 Yards Passing	404	Ty Gangi, Nevada; Nov. 10, 2018
50 Pass Attempts	51	Joe Gray, San Jose State; Nov. 1, 2014
40 Pass Attempts	40	Josh Live, San Jose State; Oct. 6, 2018
35 Pass Attempts	36	Jaylon Henderson, Boise State; Nov. 29, 2019
30 Pass Completions	32	Jake Haener, Fresno State; Oct. 29, 20
25 Pass Completions	26	Jaylon Henderson, Boise State; Nov. 29, 2019
20 Pass Completions	26	Jaylon Henderson, Boise State; Nov. 29, 2019
4 Touchdown Passes	4	Ty Gangi, Nevada; Nov. 10, 2018
400 Yards Total Offense	411	Ty Gangi, Nevada; Nov. 10, 2018
300 Yards Total Offense	305	Nick Starkel, Arkansas; Sept. 14, 2019
10 Receptions	11	Laviska Shenault, Colorado; Aug. 31, 2018
200 Receiving Yards	208	Laviska Shenault, Colorado; Aug. 31, 2018
3 Touchdown Receptions	3	Kendal Keys, UNLV; Nov. 14, 2015
3 Field Goals Made	3	Ryan Meskell, Hawai'i; Aug. 25, 2018
2 Pass Interceptions	3	Luq Barcoo, SDSU; Oct. 5, 2019
50-Yard Field Goal	54	Connor Limpert, Arkansas; Sept. 14, 2019
60-Yard Punt	72	Bailey Flint, Toledo, Sept. 21, 2019
Kickoff Return For Touchdown	93	Jordan Byrd, San Diego State, Dec. 5, 2020
Punt Return For Touchdown	90	BJ Busbee, San Diego State, Dec. 5, 2020
Fumble Return For Touchdown	8	David Woodward, Utah State, Sept. 28, 2019
Interception Return For Touchdown	99	Zane Lewis, Air Force; Nov. 16, 2019
Punt Block For Touchdown	20	DJ Schramm, Boise State; Nov. 12, 2020
TEAM		OPPONENT
30 First Downs	30	Air Force; Nov. 22, 2018
400 Yards Rushing	436	Toledo; Sept. 21, 2019
300 Yards Rushing	436	Toledo; Sept. 21, 2019
60 Rushing Attempts	67	Air Force; Nov. 22, 2018
50 Rushing Attempts	50	Wyoming, Nov. 2, 2019
4 Rushing Touchdowns	4	South Dakota State; Sept. 3, 2021
400 Yards Passing	404	Nevada, Nov. 10, 2018
50 Pass Attempts	51	San Jose State; Nov. 1, 2014
40 Pass Attempts	45	Boise State; Nov. 11, 2017
30 Pass Completions	31	Hawal'l; Sept. 30, 2017
4 Touchdown Passes	4	Nevada, Nov. 10, 2018
600 Yards Total Offense	636	Nevada, Nov. 10, 2018
80 Total Plays	80	Wyoming, Nov. 5, 2020
4 Turnovers Forced	4	Colorado; Aug. 30, 2019
0 Turnovers Given Up	0	South Dakota State; Sept. 3, 2021
2 Players In Game/100 Yards Rushing	2	Toledo; Sept. 21, 2019
3 Players In Game/100 Yards Rushing	3	Air Force; Sept. 30, 1989
2 Players In Game/100 Yards Receiving	2	Colorado; Aug. 31, 2018
100-yd. Rusher and 100-yd. Receiver		Wyoming; Nov. 5, 2020
100-yd. Rusher and 200-yd. Receiver		Colorado; Aug. 31, 2018
10 or Fewer First Downs	9	Northern Colorado; Sept. 10, 2011
4 Passes Had Intercepted	5	Northern Colorado, 3ept. 10, 2011  New Mexico; Nov. 17, 2001
100 Yards Or Fewer Rushing	89	Boise State; Nov. 12, 2020
50 Yards Or Fewer Rushing	48	San Jose State; Oct. 6, 2018
300 Yards Or Fewer Total Offense	238	San Diego State; Oct. 5, 2019
Scored a Safety	1	San Jose State; Oct. 6, 2018
Blocked Punt	2	Boise State; Nov. 12, 2020
Blocked Field Goal	1	Boise State, Nov. 12, 2020
2-Point Conversion	1 26.24	Hawai'i; Oct. 26, 2013
35:00 Time Of Possession	36:24	Boise State; Nov. 29, 2018
50 Points Scored	55	Arkansas, Sept. 14., 2019
Shutout	13-0	Utah State; Nov. 23, 2013
0 Points Scored 1st Quarter	0	Wyoming, Nov. 5, 2020
0 Points Scored, 1st Half	0	UNLV, Nov. 2, 2019
0 Points Scored Through 3 Quarters	0	Fresno State; Nov. 5, 2016
0 Points Scored, 4th Quarter	0	Nevada, Nov. 10, 2018
0 Points Scored, 2nd Half	0	Colorado; Sept. 1, 2017



## **Drive SUMMARIES**

Sept. 3 vs. South Dakota State	Qtr.	Time	Plays	Yds. E	lapsed
Bailey 5 rush (Camper kick)	2	11:51	17	75	5:31
Camper 35 kick	2	1:27	10	58	4:02
Centeio to Bailey, 11 pass (2-pt failed)	4	12:53	10	75	3:36
Thomas 4 rush (Camper kick)	4	6:33	9	75	2:02
Sept. 11 vs. Vanderbilt	Qtr.	Time	Plays	Yds. I	Elapsed
Sept. 18 at Toledo	Qtr.	Time	Plays	Yds. I	lapsed
Sept. 25 vs. lowa	Qtr.	Time	Plays	Yds. I	Elapsed
Oct. 9 vs. San Jose State	Qtr.	Time	Plays	Yds. I	Elapsed
Oct. 16 at New Mexico	Qtr.	Time	Plays	Yds. I	Elapsed
Oct. 22 at Utah State	Qtr.	Time	Plays	Yds. I	Elapsed
Oct. 30 vs. Boise State	Qtr.	Time	Plays	Yds. I	Elapsed
Nov. 6 at Wyoming	Qtr.	Time	Plays	Yds. I	lapsed
Nov. 13 vs. Air Force	Qtr.	Time	Plays	Yds. I	Elapsed
Nov. 20 at Hawai'i	Qtr.	Time	Plays	Yds. I	Elapsed
Nov. 27 vs. Nevada	Qtr.	Time	Plays	Yds. I	Elapsed

#### DRIVE SUPERLATIVES

**Longest TD Drive (Yards) -** 75 yards (three times) **Shortest TD Drive (Yards) -** 75 yards (three times)

**Longest TD Drive (Time)** - 5:31 vs. South Dakota St. (Bailey 5 rush) **Shortest TD Drive (Time)** - 2:02 vs. South Dakota St. (Thomas 4 rush)

Most Plays on TD Drive - 17 plays vs. South Dakota St. (Bailey 5 rush)
Fewest Plays on TD Drive - 9 plays vs. South Dakota St. (Thomas 4 rush)



## Game RECAPS

## **GAME 1**



Score South Dakota St.	1	2	3	4	ОТ	FINAL
South Dakota St.	7	14	14	7	-	42
		10				23

#### GAME **DETAILS Kick Time** 7:40 p.m. MT Canvas Stadium Location Fort Collins, Colo. **Attendance**

32,327

Date

FORT COLLINS, Colo. (AP) — Chris Oladokun passed for 224 yards with tw0 touchdowns and ran for another, Pierre Strong, Jr. rushed for two more scores as South Dakota State thundered past Colorado State 42-23 on Friday night.

Oladokun, who came to SDSU as a graduate transfer (Samford, USF) over the summer was 18-for-28 passing without an interception. Strong piled up 106 yards by halftime, finishing with 138. Sophomore Isaiah Davis rushed for 84 yards and a TD, most in the second half. Jadon Janke caught six passes for 92 yards and a pair of touchdowns.

The Rams failed to convert a risky fourth-and-1 in their own territory on their first possession of the third quarter when David Bailey was stopped for no gain at the 38. The Jackrabbits scored in two plays when Oladokun passed for 21 and 17 yards, the latter to Janke, pushing the lead to 28-10.

After pinning South Dakota State at the 3 with a deep punt, Colorado State regained possession at midfield,  $but \, Todd \, Centeio \, was \, sacked \, and \, fumbled. \, Davis \, capped \, SDSU's \, eight \, play \, drive \, with \, three \, straight \, carries \, drive \,$ including a fourth-down conversion from the 3 and a touchdown from the 2.

GAME <b>BREAKD</b>	<b>AWN</b>	
GAME <b>DREAKD</b>	OWN	
	SDST	CSU
FIRST DOWNS	22	28
Rushing	10	7
Passing	11	21
Penalty	1	0
NET YARDS RUSHING	242	124
Rushing Attempts	34	40
Average Per Rush	7.1	3.1
Rushing Touchdowns	4	2
Yards Gained Rushing	254	141
Yards Lost Rushing	12	17
NET YARDS PASSING	224	338
Completions-Attempts-Int	18-28-0	33-49-1
Average Per Attempt	8.0 12.4	6.9 10.2
Average Per Completion Passing Touchdowns		
TOTAL OFFENSE YARDS	<u>2</u> 466	<u>1</u> 462
Total offense plays	62	89
Average Gain Per Play	7.5	5.2
Fumbles: Number-Lost	1-0	1-1
Penalties: Number-Yards	6-42	5-50
PUNTS-YARDS	4-168	4-220
Average Yards Per Punt	42.0	55.0
Net Yards Per Punt	40.0	53.5
Inside 20	1	2
50+ Yards	0	3
Touchbacks	0	0
Fair catch	2	0
KICKOFFS-YARDS	7-455	4-245
Average Yards Per Kickoff	65.0	61.2
Net Yards Per Kickoff	40.0	36.8
Touchbacks	7	4
Fair Catch Yards	0	0
Punt returns: Number-Yards-TD	0-6-0	0-8-0
Average Per Return	0.0	0.0
Kickoff returns: Number-Yds-TD	12-0	0-0-0
Average Per Return	-2.0	0.0
Interceptions: Number-Yds-TD	1-0-0	0-0-0
Fumble Returns: Number-Yds-TD	0-0-0	0-0-0
Miscellaneous Yards	0	0
Possession Time	30:27	29:33
1st Quarter	7:26	7:34
2nd Quarter	7:04	7:56
3rd Quarter	9:18	5:42
4th Quarter	6:39	8:21
Third-Down Conversions	5 of 11	10 of 19
Fourth-Down Conversions	1 of 1	2 of 4
Red-Zone Scores-Chances	5-5	4-5
Touchdowns	5-5	3-5
Field goals	0-5	1-5
Sacks By: Number-Yards	3-0	0-0
PAT Kicks	6-6	2-2
Field Goals	0-1	1-2
Points off turnovers	7	0

#### **GAME NOTES**

- Captains: Trey and Toby McBride, Todd Centeio, Dequan Jackson and Scott Patchan.
- Coin Toss/Result: SDSU wins, defers; CSU receives
- Welcome Vack: Fans returned to Canvas Stadium for the first time since 2019, and led by a large student section, the announced crowd of 32,327 was the fifth largest in facility history.
- First Start: Offensively, Jordan Kress (WR), David Bailey (RB) and Vincent Picozzi (OL), made their first starts for the Rams. All three are transfers from other programs. Defensively, redshirt sophomore Tavian Brown was at linebacker in his eighth career game.
- First CSU action: Mike Ciaffoni (DL), Devin Edwards (LB), Tautai Li'o Marks (OL) played in their first games at Colorado State.
- Fresh Faces: Robert Floyd, a walk-on, Gerick Robinson (WR) and Evan Olaes (QB) were the only true freshman to play in the game for Colorado State.

		SCORING SUMMARY			
Team	Qtr Time	Scoring Play	PI.	TOP	Score
SDST	1st 02:22	Strong,Pierre 48 yd run (Frahm kick)	3-71	0:45	7-0
CSU	2nd 11:51	Bailey, David 1 yd run (Camper kick)	17-75	5:31	7-7
SDST	2nd 05:29	Janke, Jadon 10 yd pass from (Frahm kick)	12-75	6:22	14-7
CSU	2nd 01:27	Camper,Cayden 35 yd field goal	10-58	4:02	14-10
SDST	2nd 00:49	Strong,Pierre 12 yd run (Frahm kick)	6-75	0:38	21-10
SDST	3rd 10:56	Janke, Jadon 17 yd pass from (Frahm kick)	2-38	0:41	28-10
SDST	3rd 01:29	Davis,Isaiah 2 yd run (Frahm kick)	7-46	4:08	35-10
CSU	4th 12:53	Bailey, David 11 yd pass from Centeio (2PT failed)	10-75	3:36	35-16
SDST	4th 08:35	Oladokun,Chris 11 yd run (Frahm kick)	7-75	4:18	42-16
CSU	4th 06:33	Thomas, Jaylen 4 yd run (Camper kick)	9-75	2:02	42-23

#### STATISTICS LEADERS

Co	lor	ad	0	5ta	te

PASSING	C-A-I	Yds	TD	LG	SACK
Centeio,Todd	29-42-0	304	1	36	2
Olaes,Evan	3-6-1	22	0	8	1
McCoy, Justice	1-1-0	12	0	12	0
TOTALS	33-49-1	338	1	36	3

RUSHING	No.	Gain	Loss	Net	TD	LG	Avg.
Bailey, David	19	49	3	46	1	9	2.4
McElroy, Jr., Marcus	2	35	0	35	0	19	17.5
Olaes, Evan	6	19	3	16	0	8	2.7
Vivens, A'Jon	3	11	0	11	0	9	3.7
Centeio, Todd	8	21	11	10	0	8	1.2
Thomas, Jaylen	2	6	0	6	1	4	3.0
TOTALS	40	141	17	124	2	19	3.1

RECEIVING	No.	Yds	TD	LG	
McBride,Trey	13	116	0	17	
Wright,Dante	6	103	0	36	
McCullouch,Ty	3	36	0	20	
Bailey,David	3	23	1	11	
Williams, Gary	2	14	0	7	
Scott,E.J.	2	12	0	9	
Kress, Jordan	1	12	0	12	
Centeio,Todd	1	12	0	12	
McCoy,Justice	1	8	0	8	
Vivens, A'Jon	1	2	0	2	
TOTALS	33	338	1	36	

#### **South Dakota State**

DACCING		V				-	CACK
PASSING	C-A-I	Yo		TD	LC	3	SACK
Oladokun,Chris	18-28-0	22	.4	2	46	5	0
RUSHING	No.	Gain	Loss	Net	TD	LG	Avg.
Strong,Pierre	13	143	5	138	2	48	10.6
Davis, Isaiah	15	88	4	84	1	32	5.6
Oladokun,Chris	2	19	0	19	1	11	9.5
Johnson,Amar	3	4	0	4	0	3	1.3
TEAM	1	0	3	-3	0	0	-3.0
TOTALS	34	254	12	242	4	48	7.1
RECEIVING	No.	Yds	TD	L	.G		
Janke, Jadon	6	92	2	4	ŀ6		
Kraft,Tucker	5	53	0	2	21		
Janke,Jaxon	3	58	0	2	22		
Strong,Pierre	3	8	0	4	ļ		
Bauer, Canyon	1	13	0	1	3		
TOTALS	18	224	2	4	ŀ6		