

BASEBALL

2020 Schedule/Results

Overall: 7-4 (Home: 4-3 Road: 2-0 Neutral: 1-1) Pac-12: 0-0 (Home: 0-0 Road: 0-0)

Date	Opponent	Time/Res.
Feb. 14	Western Michigan	16-2
Feb. 15	Western Michigan	5-8
Feb. 16	Western Michigan	14-3
Feb. 21	vs. Seattle#	W, 6-2
Feb. 22	vs. Southern Illinois#	L. 1-3
Feb. 23	at San Diego State#	L, 1-3 W, 11-5
Feb. 25	at Cal State Fullerton	W, 7-1
Feb. 28	Seton Hall	L, 3-6
Feb. 29	Seton Hall	W, 3-0
March 1	Seton Hall	W, 10-1
March 3	UC Irvine	L, 1-5
March 6	No. 22 TCU\$	6 p.m.
March 7	No. 2 Vanderbilt\$	2 p.m.
March 8	No. 6 UCLA\$	3 p.m.
March 10	Xavier	6 p.m.
March 13	Washington*	6 p.m.
March 14	Washington*	2 p.m.
March 15	Washington*	1 p.m.
March 17	at Pepperdine	3 p.m.
March 20	at Oregon*	6 p.m.
March 21	at Oregon*	1 p.m.
March 22	at Oregon*	1 p.m.
March 24	at Long Beach State	6 p.m.
March 27	Arizona*	6 p.m.
March 28	Arizona*	2 p.m.
March 29	Arizona*	1 p.m.
March 31	at UC Irvine	6 p.m.
April 3	at Washington State*	3 p.m.
April 4	at Washington State*	1 p.m.
April 5	at Washington State*	12 p.m.
April 9	Long Beach State	6 p.m.
April 10	at Long Beach State	6 p.m.
April 11	Long Beach State	2 p.m.
April 17	at Stanford*	6 p.m.
April 18	at Stanford*	2 p.m.
April 19	at Stanford*	1 p.m.
April 21	Cal State Fullerton	6 p.m.
April 24	California*	6 p.m.
April 25	California*	2 p.m.
April 26	California*	1 p.m.
April 29	Grand Canyon	6 p.m.
May 1	at Arizona State*	6:30 p.m.
May 2	at Arizona State*	6:30 p.m.
May 3	at Arizona State*	12:30 p.m.
May 8	Oregon State*	6 p.m.
May 9	Oregon State*	2 p.m.
May 10	Oregon State*	1 p.m.
May 15	Utah*	6 p.m.
May 16	Utah*	2 p.m.
May 17	Utah*	1 p.m.
May 19	CSUN	6 p.m.
May 21	at UCLA*	6 p.m.
May 22	at UCLA*	6 p.m.
May 23	at UCLA*	1:30 p.m.
, _,		

* Pac-12 Conference game

\$ Southern California College Baseball Classic # Tony Gwynn Classic % Exhibition

Home games in bold

All times PT | Dates and times subject to change

No. 22 TCU **Horned Frogs**

1948 · 1958 · 1961 · 1963 · 1968 · 1970 $1971 \cdot 1972 \cdot 1973 \cdot 1974 \cdot 1978 \cdot 1998$

> 2020 Record: 2019 Record: 34-28, 11-12 B12 2019 Record: 2019 Postseason: Head Coach: Jim Schlossnagle (18th yr) Head Coach:

10-2, 0-0 B12 2020 Record: Regional 2019 Postseason:

C Troians Base

59-12, 23-7 SEC NCAA Champs

11-3, 0-0 SEC 2020 Record: 2019 Record:

11-1 0-0 Pac-12 52-11, 24-5 Pac-12 2019 Postseason: Super Regional Tim Corbin (18th yr) Head Coach: John Savage (16th yr)

llela

No. 6 UCLA

Bruins

No. 2 Vanderbilt

Commodores

THIS WEEK: The USC baseball team plays host to the Southern California College Baseball Classic, welcoming No. 22 TCU (Friday), No. 2 Vanderbilt (Saturday) and No. 6 UCLA (Sunday) to Dedeaux Field. UCLA is co-hosting the tournament (formerly known as the Dodger Stadium Classic) on Friday and Saturday, with all four teams competing at Dedeaux Field on Sunday.

GAME SCHEDULE (DEDEAUX FIELD GAMES):

Friday - USC vs. No. 22 TCU (Dedeaux Field), March 6, 6 p.m. (USC Live Stream) Saturday - USC vs. No. 2 Vanderbilt (Dedeaux Field), March 7, 2 p.m. (USC Live Stream) Sunday - No. 2 Vanderbilt vs. No. 22 TCU (Dedeaux Field), March 8, 10 a.m. (Live Stats) Sunday - USC vs. No. 6 UCLA (Dedeaux Field), March 8, 3 p.m. (Pac-12 Network)

BROADCAST INFO: The Trojans' Friday and Saturday games against TCU and Vanderbilt will be streamed live via the USC Live Stream. Sunday's game against the Bruins will be shown on Pac-12 Network. Links to all of the broadcasts are available on the baseball schedule page at USCTrojans.com.

FOLLOW: Fans can also follow the action through live stats on USCTrojans.com. Live, ingame updates will be available for all games from @USC Baseball on Twitter as well.

GET SOCIAL: Follow USC Baseball on social media to get updates on everything going on with the team this season. The Trojans can be found at @USC Baseball on Twitter, @sctrojans baseball on Instagram and USC Trojans Baseball on Facebook.

SCCBC: The Southern California College Baseball Classic was formerly the Dodger Stadium Classic, but due to renovations at Chavez Ravine, the tournament had to be moved to campus sites only. The tournament is scheduled to be back at Dodger Stadium next year. This is the same field as the 2015 and 2018 Dodger Stadium Classics. UCLA will host Vanderbilt and TCU opposite of USC on Friday

Probable Starting Pitchers

Friday USC: RHP Kyle Hurt (1-1, 4.91 ERA) TCU: TBA () Saturday USC: LHP John Beller (2-0, 1.12 ERA) VU: TBA () Sunday USC: LHP Alex Cornwell (2-0, 3.52 ERA) UCLA: RHP Jesse Bergin (3-0, 0.59 ERA)

ш	<u>Fliudy allu Satuludy.</u>
	Probable Starting Lineu
	C - #2 Tyler Lozano
	1B - #22 Clay Owens
	2B - #10 Tyler Pritchard
	3B - #3 Jamal O'Guinn
	SS - #8 Ben Ramirez
	LF - #13 Tyresse Turner
	CF - #32 Rhylan Thomas
	RF - #23 Brady Shockey
	DH - #15 Ben Wanger





Dedeaux Field

You knew there had to be something special about Dedeaux Field from the day it first opened its gates on March 30, 1974.

 $Righthander\,Russ\,McQueen\,threw\,a\,no-hitter\,that\,afternoon\,in\,the$ first game ever played at Dedeaux Field as USC swept a doubleheader from California. The Trojans went on to win the national championship that year and Dedeaux Field has been their home ever since.

The 2020 season marks the 46th season of play at Dedeaux Field.

The facility has continually been improved over recent years with the grandest project taking place before the 2002 season. A \$4 million project signified the largest improvement made to the facility as a new clubhouse and players' lounge were added on the first base side. Expanded offices for the coaching staff and new Hall of Fame were also part of the project, along with a new restroom pavilion.

A new bleacher section was added on the first base side, pushing capacity to 2,500 at Dedeaux Field.

The 2008 season brought a new scoreboard, along with the million-dollar Rod Dedeaux Research for Baseball Institute (RDRBI) which added batting cages, a new weight room and state-of-the-art video motion analysis.


Prior to the 2011 season, a \$600,000 project added new lights to Dedeaux Field to bring the facility to NCAA-mandated standards for hosting postseason play.

With dimensions of 335 feet down the right and left field lines, 365 in the right field power alleys and 375 to the left field power alleys, and 395 to straightaway center, Dedeaux Field is a natural grass field.

Dedeaux Field has also been used extensively by the entertainment industry. It has been the site of MTV's "Rock-and-Jock" softball game and was used in the production and filming of several motion pictures, including "Mr. Baseball," "The Big Leaguer," "A League of Their Own" and "For Love of the Game."

USC at Dedeaux Field - Year-by-Year (prior to 2020)

1975	$\begin{array}{c}$	1998
1990 1991		201311-17 201420-13
1993 1994 1995 1996	22-7 21-9 23-7	2016
1997	19-6	All-Time880-496-2 (.639)



Jason Gill, who has College World Series experience as both a player and coach, and guided Loyola Marymount to the brink of a 2019 NCAA Super Regional appearance, was named USC baseball's head coach on June 14, 2019.

Jason Gill

12th year overall

Gill comes to USC after 11 seasons at Loyola Marymount, where he posted a 322-286-1 (.530) overall record. This past year, he led the Lions to a 34-25 record and into the NCAA postseason, with LMU reaching the final of the Los Angeles Regional after wins over Baylor and UCLA, before narrowly falling to the top-seeded Bruins.

Gill's LMU teams have made the West Coast Conference Tournament (top four teams in the conference) five of the last six years, with the Lions winning the tournament title this past season and a regular season title in 2017.

He has made a total of four trips to Omaha as a player and coach, reaching the College World Series as a player with Cal State Fullerton in 1994 and then returning as an undergraduate assistant under legendary coach Augie Garrido with the Titans' 1995 National Championship squad. Gill later served under George Horton as an assistant coach at his alma mater, helping to lead the Titans to CWS appearances in 2006 and 2007. In total, Gill has been to the postseason nine times as a coach.

Known as an outstanding recruiter and developer of talent, Gill has seen 31 Lions selected in the MLB Draft during his tenure at LMU and three of them have reached the big leagues, including David Fletcher with the Angels. Over the entirety of his coaching career, both as an assistant and head coach, Gill has worked with 24 players who went on to make it to the majors. Notable names on that list include Khris Davis, Justin Turner, Lyle Overbay, Aaron Rowand, Mike Lamb, Mark Kotsay and Jeremy Giambi.

Gill brought in a pair of Top 25 recruiting classes while at LMU, something that hadn't been done in 15 years at the school. In total during his time as an assistant, Gill served as a collegiate recruiting coordinator for seven seasons, recording six recruiting classes in the Top 30 and two in the Top 10 over that span to solidify his place as one of the top recruiters in the country. In his 11 years as a head coach at LMU, Gill helped develop 62 All-WCC players, four WCC Defensive Players of the Year, two WCC Pitchers of the Year and five All-Americans.

Prior to his time at LMU, he was the hitting coach and recruiting coordinator under Horton at both Cal State Fullerton and Oregon, bringing in a Top 10 recruiting class in 2007 at Fullerton. He was Horton's first hire as both men left Cal State Fullerton to begin the reconstruction of the Oregon baseball program in 2007.

Gill spent the three years (2001-04) preceding his time with the Titans at UC Irvine, where he brought in the No. 8 class in the country for the Anteaters in 2002 and had a pair of Top 30 classes following that. At UC Irvine, he helped guide the program back from extinction and worked alongside then UCI head coach John Savage to get the Anteaters back to the postseason in 2004.

Gill was an assistant at LMU in 1999 and 2000, helping to lead the Lions to WCC titles in both seasons, and prior to that worked as an assistant at Nevada (1997-98), helping to lead the Wolfpack to the program's second ever postseason appearance.

He also comes to the Trojans with Team USA experience, serving as an assistant coach for the U.S. Collegiate National Team in both 2012 and 2016.

2020 USC Trojans Baseball Quick Facts

General Information

	Los Angeles, CA 90089
Nickname	Trojans
School Colors	Cardinal and Gold
Home Field	Dedeaux Field (2,500)
	Natural grass, 335-375-395-365-335
Affiliation	NCAA Division I
Conference	Pac-12
President	Dr. Carol L. Folt
Athletics Director	Mike Bohn
Athletic Dept. Phone	(213) 740-3843

History

First Year of Baseball	
Overall All-Time Record	3,129-1,851-45
Conference All-Time Record	1,168-798-3
National Championships	12
(1948, 1958, 1961, 1963,	1968, 1970, 1971,
	1974, 1978, 1998)
Post-season Record	210-79
College World Series Appearances, Last Time	21, 2001
College World Series Record	74-26
Playoff/Regional Appearances, Last Time	
Regional Record	102-45

Coaching Staff

Head Coach	Jason Gill
Record at School	0-0 (1st Year)
Career Record	
Baseball Office Phone	(213) 740-5762
Best Time to Reach Staff	mornings/after practice
Assistant Coach/Pitching	Ted Silva
Assistant Coach/Recruiting	Gabe Alvarez
Volunteer Assistant	Bobby Andrews
Director of Baseball Operations	Marty Butterick
Asst. Director of Baseball Operations	Apoorv Gaur
Athletic Trainer	Paul Diaz

Team Information

2019 Overall Record	25-29-1, H 16-15-1, A 9-13, N 0-1
2019 Pac-12 Record	
2019 Pac-12 Finish	7th
Final Ranking	N/A
Post-season Play	N/A
Lettermen Returning/Lost	
Non-lettermen Returning	
Newcomers	
Starting Position Players Return	ning/Lost 5/4
Pitchers Returning/Lost	

Sports Information

Baseball Sports Information Directo	rJacob Breems
Office Phone	(213) 740-3809
Breems Cell:	
Email	breems@usc.edu
Dedeaux Field Press Box	(213) 748-3449
SID Mailing Address	HER-103
	University Park
	Los Angeles, CA 90089-0601

NOTES

1970 CHAMPS: USC will honor the Trojans' 1970 NCAA Championship team this weekend, marking the 50th anniversary of USC's sixth College World Series title winning team. The 1970 alums will be honored prior to Sunday's game against UCLA. The alums will also have an event on Saturday and will be recognized at the USC basketball game against UCLA that afternoon. The 1970 champs, led by legendary coach Rod Dedeaux, went 45-13 that season, defeating Florida State 2-1 in the title game. It was the first of an unprecedented five straight titles for USC. See page 30 of the notes for more info on the 1970 team.

SATURDAY DOUBLE FEATURE: The Trojans' men's basketball team will be playing UCLA on Saturday at the Galen Center starting at 12:15 p.m. Trojan fans who attend that game can use their ticket to also attend USC's baseball game against reigning NCAA Champions Vanderbilt at 2 p.m. for no additional charge.

A NEW ERA BEGINS: The Trojans open the 2020 season with a new manager at the helm in collegiate coaching veteran Jason Gill. Gill was hired this past June to replace Dan Hubbs, whose contract was not renewed after seven seasons. A 25-year veteran of the college coaching ranks, Gill is the fifth USC head coach since the famed Rod Dedeaux retired in 1986. He comes to USC after 11 years at the helm for Loyola Marymount and a postseason run into the finals of the UCLA regional last season.

SERIES VS TCU: TCU leads 5-4 | Last meeting: 2018 | Notes: The teams last played in the Dodger Stadium Classic in 2018, with TCU picking up a 10-1 win.

SERIES VS VANDERBILT: VU leads 3-1 | Last meeting: 2015 | Notes: Vanderbilt was in town for the 2018 Dodger Stadium Classic, but their game against the Trojans was rained out. USC won the last meeting between the teams, 6-5, in the 2015 Dodger Stadium Classic.

SERIES VS UCLA: USC leads 263-143 | Last meeting: 2019 | Note: The crosstown classic was first played in 1928. UCLA won three of the four meetings last year. The two teams will play a conference series at UCLA (May 21-23) to close the year. Sunday's game this week will count as a non-conference matchup for the teams.

LAST WEEK: The Trojans won 2-of-3 games against Seton Hall at home last weekend, dropping the opener before coming back to win the final two. USC then fell to UC Irvine, 5-1, on Tuesday, despite 6.0 no-hit innings from Brian Gursky.

PLAYER NOTES:

- Brian Gursky tossed a career-high 6.0 no-hit innings against UC Irvine, giving up just an unearned run. He also struck out a career-best seven batters.
- After battling through injuries the past two seasons, Alex
 Cornwell impressed in his debut on the mound, throwing
 5.2 innings against Western Michigan. He picked up the
 win giving up three hits and two runs while striking out six
 batters and walking two. Cornwell also had a strong outing
 against Seton Hall, tossing a season-high 6.0 innings, giving
 up one run.
- Johnny Olmstead had an explosive start to his collegiate career, hitting a pinch-hit grand slam against Western Michigan in his first ever at-bat as a Trojan.

SEASON NOTES

- Ben Ramirez posted the first two-homer game of his career, hitting two balls off the right field scoreboard against the Broncos. He also hit a key three-run triple to spark USC's comeback against San Diego State. Ramirez is second on the team with 9 RBI on the year.
- Grad transfer **Ben Wanger** leads the team and is 17th in the country and second in the Pac-12with a .484 batting average and has also posted 4.1 relief innings on the mound without an earned run. Wanger had a 4-for-4 day against Fullerton, hitting 3 doubles and driving in 3 runs. Wanger also has a .584 on-base percentage, good for 28th in the country, and a .677 slugging percentage.
- **Clay Owens** is tied for the team lead with 15 hits this year, leads the team with 13 RBI and is second with a .395 avg. His average is ninth in the Pac-12 and 13 RBI are sixth.
- Jamal O'Guinn has worked 12 free bases in 45 plate appearances to help him to a .533 on-base percentage. O'Guinn's nine walks are eighth in the Pac-12.
- In his first start this year, John Beller threw a season-high 7.0 shutout innings against Seton Hall, striking out six batters. Beller's 1.12 ERA is eight in the Pac-12 and his .140 opponent batting average is third in the league among qualifying pitchers.
- Freshman **Rhylan Thomas** has been a spark plug for the USC offense since being inserted in the leadoff spot, batting .394 which is good for 10th in the Pac-12.
- Freshman **Tyresse Turner** has also given USC a spark at the top of the lineup, currently sitting second in the Pac-12 with six stolen bases. He has yet to be caught stealing.
- Ethan Hoopingarner has proven to be a reliable arm out of the bullpen for USC as a freshman, making a team-high seven appearances so far and posting a 1.08 ERA. His seven appearances are 17th in the NCAA and third in the Pac-12.
- **Isaac Esqueda** is seventh in the Pac-12 with just three runs allowed so far this year. He owns a 1.20 ERA, good for 10th in the league.

TEAM NOTES

- USC's 7-4 record is tied for fourth best in the Pac-12.
- The Trojans have taken 2-of-3 games each of the first three weekends to start the year.
- USC is second in the Pac-12 in batting average (.291).
- The Trojans' .982 fielding percentage is 26th in the country and second in the Pac-12.
- USC has seven triples on the year, leading the Pac-12 and sitting fifth in the NCAA.
- Trojan batters have recorded the second fewest strikeouts in the Pac-12 so far, with a total of 72 in 11 games.
- USC is third in the Pac-12 with 15 stolen bases.
- The Trojans' 2.39 team ERA is second in the conference.
- Trojan pitchers have surrendered just 16 extra-base hits this year, second fewest in the Pac-12.

STRENGTH OF SCHEDULE: Including defending national champs Vanderbilt, USC faces seven teams that made it to the 2019 postseason this year (TCU, Stanford, Cal, Oregon State, Arizona State and UCLA). Four Trojan opponents finished last year in the Top 25 (Vanderbilt-No. 1, UCLA-No. 8, Stanford-No. 10, Oregon State-No. 23) and two others were receiving votes at the end of the year (Arizona State, Cal). Of the Trojans' 24 opponents, 13 finished with records better than .500. **TOP PROSPECTS:** D1Baseball.com released its Pac-12 prospect rankings and impact freshmen lists, and nine USC baseball players were named to the lists. The prospect rankings included lists for the 2020 and 2021 drafts, to go along with the Top 30 impact freshmen in the conference. In addition, Kyle Hurt was named the No. 98 draft prospect nationally by MLB Pipeline. *2020 Draft Prospects:* No. 14 – RHP Kyle Hurt, No. 17 – RHP Chandler Champlain, No. 20 – SS Ben Ramirez, No. 23 – 3B Jamal O'Guinn, No. 39 – LHP Alex Cornwell, No. 50 – LHP John Beller *2021 Draft Prospects:* No. 26 – RHP Carson Lambert, No. 38 – OF Preston Hartsell

Impact Freshmen: No. 29 – OF/INF Tyresse Turner

DRAFTED: The Trojans lost seven players to last year's MLB Draft, and had one more sign as a free agent immediately following the draft. Chris Clarke was taken in the fourth round by the Cubs, Blake Sabol in the seventh round by the Pirates, CJ Stubbs in the 10th round by the Astros, Connor Lunn in the 11th round by the Cardinals, Matthew Acosta in the 12th round by the Padres, Austin Manning in the 19th round by the Royals and Augie Sylk in the 38th round by the Royals. Chase Bushor also signed as a free agent with the Royals. It was the most players selected for the Trojans since 12 USC players were taken in the 2016 draft.

LAST YEAR: The Trojans went 25-29-1 overall last year and 13-15-1 in conference play, finishing seventh in the Pac-12 and missing the postseason.

USC TO THE MLB: No other school can claim a larger number of alumni who have made it to the big leagues, with 114 Trojans having played in the MLB. The list includes three Trojans who have made it to the MLB Hall of Fame (Randy Johnson, Tom Seaver, Pat Gillick), nine Cy Young Awards (Johnson 5 times, Seaver 3 times, Barry Zito once), three Rookie of the Years (Seaver, Fred Lynn, Mark McGwire), one American League MVP (Lynn), one World Series MVP (Johnson), 29 World Series appearances and 67 All-Star Game appearances. In all, 340 Trojans have been selected in the MLB Draft.

CHAMPIONSHIP HISTORY: The Trojans have an unparalleled history of championship success at the College World Series, winning 12 total national titles (1948, 1958, 1961, 1963, 1968, 1970, 1971, 1972, 1973, 1974, 1978, 1998). The 12 titles are double any other team in the country and were won in 21 CWS appearances by the Trojans. USC won five straight NCAA Championships from 1970-74, a feat no other program has accomplished.

IT HAPPENED LAST.

The Last Time a USC Player... Hitting

Hit a walk-off home run: CJ Stubbs vs. Arkansas - Feb. 23, 2019 (Trojans win 6-4 in the B10 on the two-run HR)

Hit back-to-back-to-back home runs: Jason Lane, Eric Munson and Dominic Correa vs. Washington - May 16, 1999

Hit back-to-back home runs: Corey Dempster and Lars Nootbaar, Feb. 26, 2017 at Wake Forest

Homered in four straight games: Cyle Hankerd, April 25-30, 2006

Had back-to-back multi-home run games: Jeff Clement vs. South Alabama - February 14-15, 2003

Had home runs in the same inning: Jeff Clement at Arizona (3rd inning) - March 21, 2003

Had two home runs in a game: Ben Ramirez vs. Western Michigan - Feb. 16, 2020

Had three home runs in a game: Ricky Oropesa vs. Washington - May 28, 2010

Hit a grand slam: Johnny Olmstead vs. Western Michigan - Feb. 14, 2020

Hit for the cycle: Michael Moon vs. Washington State - May 17, 2003

Had five hits in a game: David Oppenheim at Long Beach State -March 1, 2016

Had three doubles in a game: Ben Wanger at Cal State Fullerton - Feb. 25, 2020

Had two triples in a game: Lars Nootbaar at Utah - May 15, 2017

Had seven or more RBI: Joey Metropoulos at UCLA (7) - May 26, 2002

Had eight RBI in a game: Jeff Inglin vs. Arizona State - March 16, 1996

Had four walks in a game: Ricky Oropesa at Pacific - March 21, 2010

Stole home (not double steal): Joe De Pinto vs. Oregon State - April 1, 2010

USC scored in every inning: vs. North Carolina - February 14, 1998

USC batters had zero strikeouts in a game: vs. Long Beach State - March 15, 2008

Pitching

Threw a no-hitter: March 15, 2018 vs. Utah, won 2-0 (combined: Kyle Hurt 7.2 IP, Austin Manning 0.1 IP, Connor Lunn 1.0 IP); (Last solo-9 inning no hitter: Russ McQueen vs. California - March 30, 1974, USC won 7-0)

Threw a one-hitter: Jim Barr vs. Stanford - April 20, 1968 (last combined one-hitter: Connor Lunn (6), Carson Lambert (1), Austin Manning (2) at Utah - April 11, 2019, USC won, 6-0)

Threw a two-hitter: Mitch Hart vs. Washington State - March 15, 2015, USC won 11-0 (last combined two-hitter: lan Kennedy (8.2) and Ryan Schlack (0.1) vs. Kansas - February 17, 2006, USC won 1-0)

Threw a complete game shutout: Connor Lunn vs. Washington State - April 18, 2019, USC won 4-0

Struck out 10 or more batters: Kyle Hurt vs. Washington, March 24, 2019 (10 strikeouts).

Threw 10+ innings: Ian Kennedy (10.0) vs. California - April 7, 2006

Fielding

Team had five or more errors in a game: vs. Oregon (6 errors) -March 16, 2013 (USC lost, 8-4)

Player had 15 or more putouts in a game: Jamal O'Guinn vs. Long Beach State - March 12, 2019

Scoring and Miscellaneous

USC recorded 20 or more hits in a game: vs. Coppin State -Feb. 18, 2017 (22 hits); at Arizona State - May 29, 2016 (30 hits)

USC recorded 20 or more runs in a game: vs. Coppin State - Feb. 18, 2017 (USC won 22-2); at Arizona State - May 29, 2016 (USC won 31-9)

USC scored 10 or more runs in an inning: Feb. 23, 2018 vs. Villanova (10 runs in the 4th inning)

USC swept a Pac-10/12 Conference series: April 2-4, 2015 at Arizona

USC swept a Pac-10/12 Conference series on the road: April 2-4, 2015 at Arizona

USC was swept in a Pac-10/12 Conference series: March 22-24, 2019 at Washington.

USC was swept in a Pac-10/12 Conference series at home: May 4-6, 2017 vs. UCLA

USC played 13 or more innings in a game: vs. Cal (14 innings) -May 5, 2018 (Dedeaux Field)

BOLD INDICATES IT HAPPENED THIS SEASON

2020 ROSTER

NO	NAME	POS	B-T	нт	₩Т
2	Tyler Lozano	C/INF	R-R	6-0	190
3	, Jamal O'Guinn	INF/OF	R-R	6-4	220
4	Johnny Olmstead	INF	R-R	6-2	185
5	, Miko Rodriquez	OF	R-R	6-1	205
6	John Beller	LHP	L-L	5-11	188
8	Ben Ramirez	INF	L-R	6-3	200
9	Preston Hartsell	OF	L-L	6-0	215
10	Tyler Pritchard	INF	L-R	6-1	185
11	, Carson Lambert	RHP	L-R	6-3	220
13	Tyresse Turner	INF	S-R	5-10	170
14	Gus Culpo	RHP	L-R	6-3	170
15	Ben Wanger	RHP/1B	L-R	6-3	220
17	Riley Lamb	RHP/C	R-R	6-1	190
18	Trevor Halsema	OF	R-R	6-3	210
20	Ethan Hoopingarne	r RHP	R-R	6-3	200
21	Adrian Colon-Rosad	oOF	L-L	6-2	185
22	Clay Owens	C/1B	L-R	6-0	196
23	Brady Shockey	OF	L-R	6-0	195
24	Ethan Reed	RHP	L-R	6-4	200
25	John Thomas	1B	L-R	6-1	205
26	Patrick Hubbs	RHP	L-R	6-0	175
27	Emilio Rosas	INF	R-R	6-2	185
28	Kyle Hurt	RHP	R-R	6-3	220
29	Isaac Esqueda	LHP	L-L	6-0	220
30	Alex Cornwell	LHP	L-L	6-2	190
31	Connor Cirillo	INF	R-R	5-9	160
32	Rhylan Thomas	OF	L-L	6-0	170
34	Taylor Johnson	С	S-R	5-10	190
35	Charles Acker	LHP	L-L	6-2	210
36	Bart West	OF	R-R	6-3	210
37	Brian Gursky	LHP	R-L	6-2	200
39	Jason Starrels	RHP	L-R	5-10	185
50	Frank Yokas	С	R-R	6-2	215
51	Quentin Longrie	LHP	L-L	5-11	205
55	Chandler Champlai	n RHP/1B	R-R	6-5	220

HEAD COACH: 16 Jason Gill (1st season) ASSISTANT COACH/PITCHING: 12 Ted Silva (1st season) ASSISTANT COACH/RECRUITING: 7 Gabe Alvarez (10th season) VOLUNTEER ASSISTANT COACH: 40 Bobby Andrews (1st season) DIRECTOR OF BASEBALL OPERATIONS: Marty Butterick ASSISTANT DIRECTOR OF BASEBALL OPERATIONS: Apoorv Gaur ATHLETIC TRAINER: Paul Diaz SPORTS INFORMATION DIRECTOR: Jacob Breems


YR	HOMETOWN (HIGH SCHOOL/COLLEGE)
So.	Stockton, Calif. (Saint Mary's HS)
Jr.	Fresno, Calif. (Buchanan HS)
Fr.	Newport Beach, Calif. (Newport Harbor HS)
RS-Fr.	Grand Rapids, Mich. (Forest Hills Central HS/Texas A&M)
Jr.	Hermosa Beach, Calif. (St. John Bosco HS)
Jr.	Chula Vista, Calif. (Eastlake HS)
So.	Newport Coast, Calif. (Corona del Mar HS)
Sr.	Huntington Beach, Calif. (Temescal Canyon HS)
So.	Thousand Oaks, Calif. (Newbury Park HS)
Fr.	La Palma, Calif. (Gahr HS)
RS-Jr.	Providence, R.I. (Bishop Hendricken HS/Drange Coast College)
Gr.	Newton, Mass. (Belmont Hill HS/Yale)
RS-So.	Elk Grove, Calif. (Elk Grove HS)
Jr.	San Diego, Calif. (Madison HS)
Fr.	Laguna Beach, Calif. (Aliso Niguel HS)
Fr.	Humacao, P.R. (Leadership Christian Academy)
So.	Corona, Calif. (Norco HS)
Sr.	Irvine, Calif. (JSerra HS)
RS-Fr.	Laguna Niguel, Calif. (Aliso Niguel HS)
Sr.	Los Angeles, Calif. (Harvard-Westlake HS)
So.	Pasadena, Calif. (Loyola HS)
So.	Yorba Linda, Calif. (Mater Dei HS)
Jr.	Rancho Santa Fe, Calif. (Torrey Pines HS)
Jr.	Pomona, Calif. (Bishop Amat HS)
RS-So.	La Cañada, Calif. (Maranatha HS)
Fr.	Bellevue, Wash. (Bellevue HS)
Fr.	Newbury Park, Calif. (Oaks Christian HS)
Fr.	San Diego, Calif. (Poway HS)
Fr.	Pasadena, Calif. (Bishop Alemany HS)
Jr.	Singapore (Singapore American School)
Jr.	Granger, Ind. (IMG Academy)
Jr.	Pacific Palisades, Calif. (Brentwood HS)
Jr.	Burbank, Calif. (Burbank HS/Pasadena City College)
RS-Sr.	Mission Viejo, Calif. (JSerra HS)
So.	Coto de Caza, Calif. (Santa Margarita Catholic HS)

PRONUNCIATION GUIDE

Turner, TYRESSE	Tie-reese
CULPO, Gus	KOOL-poh
WANGER, Ben	WANG-ger
CIRILLO, Connor	Sir-rillo
Thomas, RHYLAN	RYE-lan .
STARRELS, Jason	STAIR-els
YOKAS, Frank	Yo-kuss
LONGRIE, Quentin LON	lG-ree, Kwentin
HALSEMA, Trevor	HALL-seh-muh
ESQUEDA, Isaac	es-KAY-duh
Rodriguez, MIKO	MEE-ko
CHAMPLAIN, Chandler	Sham-plain

2020 TV ROSTER

2020 USC BASEBALL ROSTER



2020 OVERALL STATS

2020 USC Trojans Baseball Overall Statistics for USC (as of Mar 03, 2020) (All games Sorted by Batting avg)

Record: 7-4 Home: 4-3 Away: 2-0 Neutral: 1-1 Pac-12: 0-0

Player	avg	gp-gs	ab	r	h	2b	зь	hr	rbi	tb	slg%	bb	hp	so g	gdp	ob%	sf	sh	sb-att	ро	а	e fl	ld%
15 Wanger, Ben	.484	10-7	31	5	15	4	1	0	8	21	.677	5	0	6	1	.556	0	0	1-1	0	2	0 1	.000
22 Owens, Clay	.395	11-11	38	5	15	1	1	2	13	24	.632	6	0	8	0	.457	2	0	0-0	68	5	0 1	1.000
32 Thomas, Rhylan	.394	11-8	33	10	13	0	1	0	5	15	.455	2	1	4	1	.444	0	0	2-3	15	1	0 1	.000
3 O'Guinn, Jamal	.364	10-10	33	9	12	4	0	0	6	16	.485	9	3	9	1	.533	0	1	1-2	3	18	2.	.913
36 West, Bart	.286	8-4	14	1	4	1	0	0	2	5	.357	2	1	1	0	.412	0	0	0-0	4	0	0 1	.000
18 Halsema, Trevor	.273	7-3	11	2	3	1	0	0	1	4	.364	3	0	3	0	.429	0	0	0-0	1	0	0 1	1.000
13 Turner, Tyresse	.258	11-9	31	7	8	0	2	0	2	12	.387	7	0	4	0	.385	1	0	6-6	15	0	0 1	.000
8 Ramirez, Ben	.250	11-11	44	8	11	2	1	2	9	21	.477	4	0	6	1	.313	0	1	0-0	14	22	2.	.947
10 Pritchard, Tyler	.250	11-11	36	5	9	1	0	0	3	10	.278	4	1	5	0	.341	0	0	4-4	13	23	0 1	.000
23 Shockey, Brady	.240	10-6	25	5	6	2	0	0	1	8	.320	1	0	3	1	.269	0	0	0-0	20	0	0 1	1.000
25 Thomas, John	.182	10-2	11	2	2	0	0	0	2	2	.182	2	0	2	1	.308	0	1	0-0	15	0	0 1	.000
2 Lozano, Tyler	.171	11-11	35	10	6	0	1	0	3	8	.229	4	1	11	0	.268	1	2	1-2	105	4	1.	.991
9 Hartsell, Preston	.143	7-5	14	2	2	0	0	1	4	5	.357	3	0	4	0	.278	1	0	0-0	7	0	0 1	1.000
				-	_		-			_	اممم				-	امما	-			ı			
4 Olmstead, Johnny	.333	5-1	6	2	2	0	0	1	4	5	.833	0	1	1	0	.429	0	1	0-1	1	0		.500
21 Colon-Rosado, Adrian	.250	3-0	4	1	1	0	0	0	0	1	.250	0	0	0	0	.250	0	0	0-0	0	0	0.	.000
17 Lamb, Riley	.000	3-0	3	0	0	0	0	0	0	0	.000	0	0	1	0	.000	0	0	0-0	5	0	0 1	.000
31 Cirillo, Connor	.000	5-0	2	1	0	0	0	0	1	0	.000	0	0	2	0	.000	1	0	0-0	0	4	0 1	1.000
5 Rodriguez, Miko	.000	5-0	2	1	0	0	0	0	0	0	.000	2	0	1	0	.500	0	0	0-0	1	0	0 1	.000
27 Rosas, Emilio	.000	3-0	2	1	0	0	0	0	0	0	.000	1	0	1	0	.333	0	0	0-0	2	1	0 1	1.000
Totals	.291	11	375	77	109	16	7	6	64	157	.419	55	8	72	6	.387	6	6	15-19	294	92	7.	.982
Opponents	.215	11	358	36	77	11	0	5	30	103	.288	45	10	108	4	.318	2	8	6-8	282	113	21 .	.950

LOB - Team (91), Opp (93). DPs turned - Team (5), Opp (7). IBB - Team (1), Owens, C. 1, Opp (3).

(All games Sorted by Earned run avg)

Player	era	w-I	app gs	cg	sho	sv	ip	h	r	er	bb	so	2b	Зb	hr	b/avg	wp	hp	bk s	sfa s	sha
6 Beller, John	1.12	2-0	3 1	0	0/1	1	16.0	8	3	2	4	18	1	0	1	.140	2	0	0	0	0
29 Esqueda, Isaac	1.20	0-1	32	0	0/0	0	15.0	14	3	2	6	13	3	0	0	.250	0	1	0	0	0
30 Cornwell, Alex	3.52	2-0	33	0	0/0	0	15.1	17	8	6	4	12	3	0	2	.274	0	0	0	0	1
28 Hurt, Kyle	4.91	1-1	33	0	0/0	0	11.0	8	6	6	7	16	0	0	1	.216	0	3	0	1	1
37 Gursky, Brian	0.00	1-1	32	0	0/0	0	10.0	3	2	0	3	9	1	0	0	.097	0	3	0	1	1
15 Wanger, Ben	0.00	0-0	4 0	0	0/1	1	4.1	3	1	0	1	4	0	0	0	.200	0	0	0	0	1
14 Culpo, Gus	0.00	0-0	30	0	0/0	0	2.2	3	1	0	3	2	0	0	0	.300	0	0	0	0	1
20 Hoopingarner, Ethan	1.08	1-0	70	0	0/1	0	8.1	3	1	1	2	14	1	0	0	.115	2	1	0	0	1
55 Champlain, Chandler	1.80	0-0	4 0	0	0/0	1	5.0	7	1	1	3	5	0	0	0	.318	0	0	0	0	0
11 Lambert, Carson	2.25	0-0	50	0	0/0	0	4.0	5	1	1	3	4	1	0	0	.313	0	0	0	0	1
24 Reed, Ethan	7.36	0-0	50	0	0/0	0	3.2	4	3	3	4	6	0	0	1	.267	0	2	0	0	0
51 Longrie, Quentin	13.50	0-1	4 0	0	0/0	0	2.2	2	6	4	5	5	1	0	0	.182	2	0	0	0	1
Totals	2.39	7-4	11 11	0	1/1	3	98.0	77	36	26	45	108	11	0	5	.215	6	10	0	2	8
Opponents	5.17	4-7	11 11	0	0/0	2	94.0	109	77	54	55	72	16	7	6	.291	12	8	1	6	6

PB - Team (3), Lozano, T. 3. SBA/ATT - Lozano, T. (6-7), Esqueda, I. (2-3), Hoopingarner (1-2), Gursky, B. (1-1), Cornwell, A. (1-1), Hurt, K. (1-1).

2019 OVERALL STATS

2019 USC Trojans Baseball Overall Statistics for USC (as of Oct 17, 2019) (All games Sorted by Batting avg)

Record: 25-29-1 Home: 16-15-1 Away: 9-13 Neutral: 0-1 Pac-12: 13-15-1

Player	avg	gp-gs	ab	r	h	2b	3b	hr	rbi	tb	slg%	bb	hp	so	gdp	ob%	sf	sh	sb-att	ро	а	е	fld%
6 Acosta, Matthew	.319	50-50	191	36	61	10	0	7	40	92	.482	28	4	28	5	.417	0	0	8-15	121	4	1	.992
23 Shockey, Brady	.295	44-37	149	24	44	10	0	2	14	60	.403	8	1	17	4	.331	2	1	4-4	65	1	1	.985
3 Stubbs, CJ	.285	54-53	193	38	55	11	3	6	35	90	.466	20	10	44	4	.378	2	5	4-7	371	41	7	.983
16 O'Guinn, Jamal	.281	41-41	146	22	41	8	1	5	29	66	.452	27	5	32	5	.401	4	0	2-3	181	11	2	.990
10 Pritchard, Tyler	.279	29-19	61	10	17	1	0	0	7	18	.295	11	1	11	0	.392	1	3	4-4	32	50	3	.965
22 Owens, Clay	.275	35-29	109	14	30	7	1	3	16	48	.440	12	2	22	1	.358	0	0	0-0	128	7	2	.985
8 Ramirez, Ben	.273	48-47	183	21	50	11	1	0	24	63	.344	13	1	28	4	.318	4	1	3-6	55	104	10	.941
5 Sabol, Blake	.268	55-55	231	37	62	8	3	3	22	85	.368	29	1	40	3	.346	5	0	13-16	96	0	2	.980
2 Lozano, Tyler	.267	24-17	60	7	16	3	0	0	9	19	.317	5	3	16	0	.353	0	3	2-2	93	7	1	.990
15 Bushor, Chase	.264	48-45	174	29	46	8	0	2	25	60	.345	24	0	44	3	.348	3	7	2-3	55	129	8	.958
4 Perez, Brandon.	.256	48-47	160	22	41	6	3	3	20	62	.388	19	1	26	2	.337	1	1	2-3	51	97	6	.961
27 Rosas, Emilio	.250	28-16	72	9	18	4	1	1	6	27	.375	5	0	17	1	.299	0	0	0-0	36	16	4	.929
18 Halsema, Trevor	.278	23-14	54	11	15	1	1	0	4	18	.333	5	2	18	0	.361	0	0	1-1	2	0	0	1.000
25 Thomas, John	.171	32-14	41	7	7	0	0	0	10	7	.171	7	1	9	3	.306	0	4	1-2	126	13	3	.979
9 Hartsell, Preston	.152	22-8	33	5	5	0	0	0	3	5	.152	3	2	9	0	.263	0	0	1-1	14	0	1	.933
36 West, Bart	.000	8-2	9	2	0	0	0	0	1	0	.000	3	0	3	0	.231	1	0	0-2	11	0	0	1.000
13 Murphy, Kaleb	.000	3-1	4	0	0	0	0	0	0	0	.000	0	0	1	0	.000	0	0	0-0	11	0	0	1.000
Totals	.272	55	1870	294	508	88	14	32	265	720	.385	219	34	365	35	.355	23	25	47-69	1470	544	60	.971
Opponents	.241	55	1841	298	443	102	10	40	266	685	.372	247	36	479	33	.339	15	36	39-59	1465	556	55	.974

LOB - Team (412), Opp (407). DPs turned - Team (39), Opp (44). IBB - Team (9), Sabol, B. 3, O'Guinn, J. 2, Bushor, C. 2, Acosta, M. 2, Opp (8). Picked off - Acosta, M. 5, Sabol, B. 3, Bushor, C. 1, O'Guinn, J. 1.

(All games Sorted by Earned r	run avg)
-------------------------------	----------

Player	era	w-l	app gs	cg	sho	sv	ip	h	r	er	bb	so	2b	Зb	hr l	b/avg	wp	hp	bk s	fa s	sha
35 Lunn, Connor	3.69	7-4	15 11	1	1/1	1	83.0	68	36	34	27	79	10	1	11	.219	5	3	0	1	4
29 Esqueda, Isaac	3.94	3-5	15 13	0	0/1	0	64.0	59	35	28	37	57	16	0	4	.248	6	2	0	2	6
28 Hurt, Kyle	5.69	3-7	17 12	0	0/1	0	74.1	61	52	47	41	81	15	2	5	.223	7	6	1	2	5
33 Sylk, Augie	0.00	0-0	1 0	0	0/0	0	2.0	0	0	0	2	2	0	0	0	.000	0	0	0	0	0
44 Clarke, Chris	1.03	5-2	27 0	0	0/3	8	52.1	32	12	6	18	60	10	0	2	.170	7	2	0	1	2
17 Beller, John	3.86	2-2	17 6	0	0/2	0	49.0	47	25	21	22	55	14	3	3	.251	2	3	0	1	5
32 Schapira, Calvin	3.86	0-0	70	0	0/0	0	7.0	8	3	3	5	4	1	0	0	.286	2	2	0	0	1
11 Lambert, Carson	4.86	3-3	27 1	0	0/3	1	50.0	52	32	27	19	41	9	1	5	.265	6	3	0	0	2
24 Reed, Ethan	4.91	0-0	4 0	0	0/0	0	3.2	2	5	2	7	8	0	0	0	.154	1	1	0	0	2
51 Longrie, Quentin	5.62	0-1	6 1	0	0/0	0	8.0	7	7	5	7	7	2	0	0	.233	3	1	0	1	1
55 Champlain, Chandler	6.40	1-4	15 6	0	0/1	0	45.0	39	35	32	28	32	9	1	3	.242	5	7	0	2	3
20 Manning, Austin	7.29	0-0	15 0	0	0/1	0	21.0	27	20	17	16	25	6	1	2	.318	5	1	1	2	2
26 Hubbs, Patrick	9.00	0-0	1 0	0	0/0	0	1.0	2	1	1	1	0	2	0	0	.400	0	0	0	0	0
14 Culpo, Gus	9.39	1-0	60	0	0/0	0	7.2	9	9	8	2	10	3	0	1	.290	0	1	2	1	1
42 Gursky, Brian	9.82	0-1	12 5	0	0/0	0	22.0	30	26	24	15	18	5	1	4	.333	10	4	0	2	2
Totals	4.63	25-29	55 55	1	6/5	10	490.0	443	298	252	247	479	102	10	40	.241	59	36	4	15	36
Opponents	4.79	29-25	55 55	0	0/0	16	488.1	508	294	260	219	365	88	14	32	.272	50	34	5	23	25

PB - Team (20), Stubbs, C. 12, Lozano, T. 8, Opp (6). Pickoffs - Team (9), Esqueda, I. 2, Lunn, C. 1, Longrie, Q. 1, Lambert, C. 1, Hurt, K. 1, Clarke, C. 1, Stubbs, C. 1, Champlain, C 1, Opp (10). SBA/ATT - Stubbs, C. (27-40), Lozano, T. (12-14), Lunn, C. (10-13), Esqueda, I. (7-11), Lambert, C. (5-8), Hurt, K. (5-8), Clarke, C. (3-5), Champlain, C (2-4), Manning, A. (3-4), Longrie, Q. (1-2), Gursky, B. (1-1), Culpo, G. (1-1), Schapira, C. (1-1), Beller, J. (0-1).

2020 RESULTS

Date	Opponent		Score	Inns	Overall	Pac-12	Pitcher of record	Attend	Time
Feb 14, 2020	WESTERN MICHIGAN	W	16-2	9	1-0-0	0-0-0	Beller, J. (W 1-0)	671	3:22
Feb 15, 2020	WESTERN MICHIGAN	L	5-8	9	1-1-0	0-0-0	Longrie, Q. (L 0-1)	511	3:27
Feb 16, 2020	WESTERN MICHIGAN	w	14-3	9	2-1-0	0-0-0	Cornwell, A. (W 1-0)	664	3:03
Feb 21, 2020	vs Seattle	w	6-2	9	3-1-0	0-0-0	Hurt, K. (W 1-0)	231	2:47
Feb 22, 2020	vs Southern Illinois	L	1-3	9	3-2-0	0-0-0	Esqueda, I. (L 0-1)	233	2:40
Feb 23, 2020	at San Diego State	w	11-5	9	4-2-0	0-0-0	Hoopingarner (W 1-0)	1748	3:32
Feb 25, 2020	at Cal State Fullerton	w	7-1	9	5-2-0	0-0-0	Gursky, B. (W 1-0)	1461	3:14
Feb 28, 2020	SETON HALL	L	3-6	9	5-3-0	0-0-0	Hurt, K. (L 1-1)	311	2:57
Feb 29, 2020	SETON HALL	w	3-0	9	6-3-0	0-0-0	Beller, J. (W 2-0)	427	2:15
Mar 01, 2020	SETON HALL	w	10-1	9	7-3-0	0-0-0	Cornwell, A. (W 2-0)	313	2:42
Mar 03, 2020	UC IRVINE	L	1-5	9	7-4-0	0-0-0	Gursky, B. (L 1-1)	303	2:36

() extra inning game

2020 USC Trojans Baseball Team Game-by-Game for USC (as of Mar 03, 2020) Batting (All games)

Date	Opponent	ab	r	h	rbi	2b	3b	hr	tb	bb	ibb	sb	CS	hbp	sac	sf	gdp	k	ро	а	е	lob	avg
Feb 14	WESTERN MICHIGAN	36	16	15	15	1	0	2	22	10	0	4	0	5	0	2	0	7	27	3	0	13	.417
Feb 15	WESTERN MICHIGAN	34	5	10	4	3	1	0	15	5	0	1	1	0	0	1	1	4	27	8	3	8	.357
Feb 16	WESTERN MICHIGAN	39	14	16	8	3	0	2	25	7	1	4	0	2	2	0	1	10	27	6	0	12	.376
Feb 21	vs Seattle	31	6	9	6	0	0	1	12	4	0	1	2	0	1	1	0	4	27	9	1	7	.357
Feb 22	vs Southern Illinois	31	1	4	1	0	0	0	4	6	0	0	1	0	0	0	0	9	24	11	0	9	.316
Feb 23	at San Diego State	36	11	8	7	1	1	0	11	6	0	0	0	0	1	0	0	8	27	9	1	5	.300
Feb 25	at Cal State Fullerton	39	7	13	7	3	3	0	22	1	0	1	0	0	0	0	0	4	27	9	1	6	.305
Feb 28	SETON HALL	36	3	9	3	0	0	1	12	5	0	0	0	1	0	0	0	8	27	11	0	12	.298
Feb 29	SETON HALL	26	3	7	3	4	0	0	11	5	0	3	0	0	1	1	4	4	27	6	0	6	.295
Mar 01	SETON HALL	36	10	14	9	1	2	0	19	5	0	1	0	0	1	1	0	4	27	8	0	9	.305
Mar 03	UC IRVINE	31	1	4	1	0	0	0	4	1	0	0	0	0	0	0	0	10	27	12	1	4	.291
Totals		375	77	109	64	16	7	6	157	55	1	15	4	8	6	6	6	72	294	92	7	91	.291

2020 USC Trojans Baseball Team Game-by-Game for USC (as of Mar 03, 2020) Pitching (All games)

Date	Opponent	ip	h	r	er	bb	SO	2b	3b	hr	wp	bk	hbp	dp	ibb	score	W-l	SV	era
Feb 14	WESTERN MICHIGAN	9.0	3	2	2	4	14	0	0	0	1	0	2	0	0	16-2	1-0	0	2.00
Feb 15	WESTERN MICHIGAN	9.0	12	8	5	8	11	3	0	0	0	0	2	0	1	5-8	1-1	0	3.50
Feb 16	WESTERN MICHIGAN	9.0	5	3	3	4	12	0	0	0	0	0	2	1	0	14-3	2-1	0	3.33
Feb 21	vs Seattle	9.0	5	2	1	3	14	1	0	1	1	0	0	1	0	6-2	3-1	1	2.75
Feb 22	vs Southern Illinois	8.0	7	3	2	5	6	3	0	0	3	0	1	2	0	1-3	3-2	1	2.66
Feb 23	at San Diego State	9.0	13	5	3	3	6	1	0	1	0	0	0	0	1	11-5	4-2	1	2.72
Feb 25	at Cal State Fullerton	9.0	8	1	0	7	8	1	0	0	0	0	1	1	0	7-1	5-2	1	2.32
Feb 28	SETON HALL	9.0	7	6	6	2	9	0	0	1	0	0	1	0	0	3-6	5-3	1	2.79
Feb 29	SETON HALL	9.0	5	0	0	2	8	0	0	0	0	0	0	0	0	3-0	6-3	2	2.47
Mar 01	SETON HALL	9.0	8	1	1	3	9	2	0	1	0	0	0	0	0	10-1	7-3	3	2.33
Mar 03	UC IRVINE	9.0	4	5	3	4	11	0	0	1	1	0	1	0	1	1-5	7-4	3	2.39
Totals		98.0	77	36	26	45	108	11	0	5	6	0	10	5	3	77-36	7-4	3	2.39

2020 SUMMARY STATS

2020 USC Trojans Baseball Games Summary for USC (as of Mar 03, 2020) (All games)

Score I USC Oppone		ngs	1 11 5	2 11 0	3 8 4	4 6 3	5 10 1	6 8 6	7 9 10	8 8 3	9 6 4	Total 77 36	
		Record	_	-		-		-		-			
	r	Co Non-Co Hom Awa Ne Da Nigi vs Le	Overa nference e game y game utral sin y game t game ft starte	all ce ce es es es es es er	7-4 0-0 7-4 4-3 2-0 1-1 5-2 2-2 1-2 6-2					After	6 lead trail 7 lead trail 8 lead trail t	ling tied ling tied ling ling	6-1 0-3 1-0 7-0 0-4 0-0 7-0 0-4 0-0
		1-Ru 2-Ru 5+Ru	nt starte n game n game n game a inning	es es es	0-2 0-0 0-1 5-0 0-0					1	iome r home iome r	run	4-3 1-1 2-0
	9	Scoring	Shutou 0-2 rur	ts 1s	1-0 0-2			Op		1	iome r home 2+ ł	run	4-2 3-2 0-0
			3-5 rur 6-9 rur L0+ rur	าร	1-2 2-0 4-0						e 0 err 1 er 2+ err	ror	4-2 3-1 0-1
	Op		0-2 rur 3-5 rur 6-9 rur L0+ rur	าร าร	5-0 2-2 0-2 0-0						e 0 err 1 er 2+ err	ror	1-2 1-1 5-1
	O	red in 1 pp. scor Sc Opp. sc	ed in 1 ores fir	st st	4-1 1-1 6-1 1-3					hit by	oppon oppon s are t	ent	6-1 1-2 0-1
Record Runs W-L	0 0 0-0	team s 1 0-2	2 0-0	3 1-1	4 0-0)	5 0-1		5 -0	7 1-0	8 0-0	9 0-0	10+ 4-0
Record Runs W-L	0 1-0	oppon 1 2-0	ent sco 2 2-0	ores: 3 1-1	4 0-0)	5 1-1		5 -1	7 0-0	8 0-1	9 0-0	10+ 0-0
Record Inn. W-L	1 4-0	leadin 2 6-1	g after 3 6-1	4 6-1	5 6-1		6 6-1	_	7 -0	8 7-0			
Record Inn. W-L	when 1 1-1	trailing 2 1-1	3 1-1	: 4 1-1	5 0-2	2	6 0-3		7 -4	8 0-4			
Record Inn. W-L	1 2-3	tied af 2 0-2	ter: 3 0-2	4 0-2	5 1-1		6 1-0	-	7 -0	8 0-0			
Current Longest Longest	: winnin	ig strea	<: 2										
Home a Away at Total at	ttendan	ice: 3	200(673(73(1	4 date	es avg) =	918	3)					

2020 GAME HIGHS

TEAM GAME HIGHS

Batting

INDIVIDUAL GAME HIGHS

Batting

		Batting			
			At bats:	5 -	(12 times)
At bats:	30 -	vs Western Michigan (Feb 16, 2020)	Runs scored:	2 -	(16 times)
At buts.			Hits:	4 -	Wanger, Ben at Cal State Fullerton (Feb 25, 2020)
		at Cal State Fullerton (Feb 25, 2020)	RBIs:		Olmstead, Johnny vs Western Michigan (Feb 14, 2020)
Runs scored:	16 -	vs Western Michigan (Feb 14, 2020)			Owens, Clay vs Seattle (Feb 21, 2020 at San Diego, Cali
Hits:	16 -	vs Western Michigan (Feb 16, 2020)	Doubles:		Wanger, Ben at Cal State Fullerton (Feb 25, 2020)
RBIs:	15 -	vs Western Michigan (Feb 14, 2020)	Triples:		(7 times)
Doubles:		vs Seton Hall (Feb 29, 2020)	Home runs:	2 -	Ramirez, Ben vs Western Michigan (Feb 16, 2020)
			Total bases:		Ramirez, Ben vs Western Michigan (Feb 16, 2020)
Triples:		at Cal State Fullerton (Feb 25, 2020)	Walks:		Turner, Tyresse vs Seton Hall (Feb 29, 2020)
Home runs:	2 -	vs Western Michigan (Feb 14, 2020)	Strikeouts:		Turner, Tyresse vs Southern Illinois (Feb 22, 2020 at Sa
	2 -	vs Western Michigan (Feb 16, 2020)			Owens, Clay vs Seton Hall (Feb 28, 2020)
Total bases:	25 -	vs Western Michigan (Feb 16, 2020)	Sac hits:		(6 times)
Walks:		vs Western Michigan (Feb 14, 2020)	Sac flies:		(6 times)
			Stolen bases:		Pritchard, Tyler vs Western Michigan (Feb 14, 2020)
Strikeouts:		vs Western Michigan (Feb 16, 2020)		2 -	Pritchard, Tyler vs Western Michigan (Feb 16, 2020)
	10 -	vs UC Irvine (Mar 03, 2020)			Turner, Tyresse vs Seton Hall (Feb 29, 2020)
Sac hits:	2 -	vs Western Michigan (Feb 16, 2020)	Hit by pitch:		(8 times)
Sac flies:	2 -	vs Western Michigan (Feb 14, 2020)	aught stealing:		(4 times)
Stolen bases:		vs Western Michigan (Feb 14, 2020)	Runners LOB:		Pritchard, Tyler vs Southern Illinois (Feb 22, 2020 at Sar
Stolen bases.		5 (, , ,			
		vs Western Michigan (Feb 16, 2020)			Fielding
Hit by pitch:		vs Western Michigan (Feb 14, 2020)			
Caught stealing:	2 -	vs Seattle (Feb 21, 2020 at San Diego, C	Ca Putouts:	13 -	Lozano, Tyler vs Western Michigan (Feb 14, 2020)
Runners LOB:	13 -	vs Western Michigan (Feb 14, 2020)	Assists:		(4 times)
Hit into DP:	4 -		Errors:		(7 times)
The life DF.	4 -	vs Seton Han (1 eb 29, 2020)	Passed balls:		Lozano, Tyler vs UC Irvine (Mar 03, 2020)
		Fielding			Pitching
		Fielding			Pitching
Putouts:	27 -	Fielding (10 times)	nnings pitched:	7.0 -	Beller, John vs Seton Hall (Feb 29, 2020)
		(10 times)	nnings pitched: Runs allowed:	5 -	Beller, John vs Seton Hall (Feb 29, 2020) Longrie, Quentin vs Western Michigan (Feb 15, 2020)
Assists:	12 -	(10 times) vs UC Irvine (Mar 03, 2020)		5 - 5 -	Beller, John vs Seton Hall (Feb 29, 2020) Longrie, Quentin vs Western Michigan (Feb 15, 2020) Cornwell, Alex at San Diego State (Feb 23, 2020)
Assists: Errors:	12 - 3 -	(10 times) vs UC Irvine (Mar 03, 2020) vs Western Michigan (Feb 15, 2020)	Runs allowed:	5 - 5 - 5 -	Beller, John vs Seton Hall (Feb 29, 2020) Longrie, Quentin vs Western Michigan (Feb 15, 2020) Cornwell, Alex at San Diego State (Feb 23, 2020) Hurt, Kyle vs Seton Hall (Feb 28, 2020)
Assists: Errors: Passed balls:	12 - 3 - 2 -	(10 times) vs UC Irvine (Mar 03, 2020) vs Western Michigan (Feb 15, 2020) vs UC Irvine (Mar 03, 2020)	Runs allowed: Earned runs:	5 - 5 - 5 -	Beller, John vs Seton Hall (Feb 29, 2020) Longrie, Quentin vs Western Michigan (Feb 15, 2020) Cornwell, Alex at San Diego State (Feb 23, 2020) Hurt, Kyle vs Seton Hall (Feb 28, 2020) Hurt, Kyle vs Seton Hall (Feb 28, 2020)
Assists: Errors:	12 - 3 - 2 -	(10 times) vs UC Irvine (Mar 03, 2020) vs Western Michigan (Feb 15, 2020)	Runs allowed: Earned runs: Walks allowed:	5 - 5 - 5 - 5 - 4 -	Beller, John vs Seton Hall (Feb 29, 2020) Longrie, Quentin vs Western Michigan (Feb 15, 2020) Cornwell, Alex at San Diego State (Feb 23, 2020) Hurt, Kyle vs Seton Hall (Feb 28, 2020) Hurt, Kyle vs Seton Hall (Feb 28, 2020) Esqueda, Isaac vs Southern Illinois (Feb 22, 2020 at Sar
Assists: Errors: Passed balls:	12 - 3 - 2 -	(10 times) vs UC Irvine (Mar 03, 2020) vs Western Michigan (Feb 15, 2020) vs UC Irvine (Mar 03, 2020)	Runs allowed: Earned runs: Walks allowed: Strikeouts:	5 - 5 - 5 - 4 - 8 -	Beller, John vs Seton Hall (Feb 29, 2020) Longrie, Quentin vs Western Michigan (Feb 15, 2020) Cornwell, Alex at San Diego State (Feb 23, 2020) Hurt, Kyle vs Seton Hall (Feb 28, 2020) Hurt, Kyle vs Seton Hall (Feb 28, 2020) Esqueda, Isaac vs Southern Illinois (Feb 22, 2020 at Sar Hurt, Kyle vs Seattle (Feb 21, 2020 at San Diego, Calif.)
Assists: Errors: Passed balls:	12 - 3 - 2 -	(10 times) vs UC Irvine (Mar 03, 2020) vs Western Michigan (Feb 15, 2020) vs UC Irvine (Mar 03, 2020) vs Southern Illinois (Feb 22, 2020 at Sar	Runs allowed: Earned runs: Walks allowed: Strikeouts: Hits allowed:	5 - 5 - 5 - 4 - 8 - 9 -	Beller, John vs Seton Hall (Feb 29, 2020) Longrie, Quentin vs Western Michigan (Feb 15, 2020) Cornwell, Alex at San Diego State (Feb 23, 2020) Hurt, Kyle vs Seton Hall (Feb 28, 2020) Hurt, Kyle vs Seton Hall (Feb 28, 2020) Esqueda, Isaac vs Southern Illinois (Feb 22, 2020 at Sar Hurt, Kyle vs Seattle (Feb 21, 2020 at San Diego, Calif.) Cornwell, Alex at San Diego State (Feb 23, 2020)
Assists: Errors: Passed balls:	12 - 3 - 2 -	(10 times) vs UC Irvine (Mar 03, 2020) vs Western Michigan (Feb 15, 2020) vs UC Irvine (Mar 03, 2020)	Runs allowed: Earned runs: Walks allowed: Strikeouts:	5 - 5 - 5 - 4 - 8 - 9 - 2 -	Beller, John vs Seton Hall (Feb 29, 2020) Longrie, Quentin vs Western Michigan (Feb 15, 2020) Cornwell, Alex at San Diego State (Feb 23, 2020) Hurt, Kyle vs Seton Hall (Feb 28, 2020) Hurt, Kyle vs Seton Hall (Feb 28, 2020) Esqueda, Isaac vs Southern Illinois (Feb 22, 2020 at Sar Hurt, Kyle vs Seattle (Feb 21, 2020 at San Diego, Calif.) Cornwell, Alex at San Diego State (Feb 23, 2020) Esqueda, Isaac vs Southern Illinois (Feb 22, 2020 at Sar
Assists: Errors: Passed balls: DPs turned:	12 - 3 - 2 - 2 -	(10 times) vs UC Irvine (Mar 03, 2020) vs Western Michigan (Feb 15, 2020) vs UC Irvine (Mar 03, 2020) vs Southern Illinois (Feb 22, 2020 at Sar Pitching	Runs allowed: Earned runs: Walks allowed: Strikeouts: Hits allowed: oubles allowed:	5 - 5 - 5 - 4 - 9 - 2 - 2 -	Beller, John vs Seton Hall (Feb 29, 2020) Longrie, Quentin vs Western Michigan (Feb 15, 2020) Cornwell, Alex at San Diego State (Feb 23, 2020) Hurt, Kyle vs Seton Hall (Feb 28, 2020) Hurt, Kyle vs Seton Hall (Feb 28, 2020) Esqueda, Isaac vs Southern Illinois (Feb 22, 2020 at Sar Hurt, Kyle vs Seattle (Feb 21, 2020 at San Diego, Calif.) Cornwell, Alex at San Diego State (Feb 23, 2020) Esqueda, Isaac vs Southern Illinois (Feb 23, 2020) Esqueda, Isaac vs Southern Illinois (Feb 22, 2020 at Sar Cornwell, Alex vs Seton Hall (Mar 01, 2020)
Assists: Errors: Passed balls: DPs turned: Innings pitched:	12 - 3 - 2 - 2 - 9.0 -	(10 times) vs UC Irvine (Mar 03, 2020) vs Western Michigan (Feb 15, 2020) vs UC Irvine (Mar 03, 2020) vs Southern Illinois (Feb 22, 2020 at Sar Pitching (10 times)	Runs allowed: Earned runs: Walks allowed: Strikeouts: Hits allowed: oubles allowed: omers allowed:	5 - 5 - 5 - 4 - 8 - 9 - 2 - 2 - 1 -	Beller, John vs Seton Hall (Feb 29, 2020) Longrie, Quentin vs Western Michigan (Feb 15, 2020) Cornwell, Alex at San Diego State (Feb 23, 2020) Hurt, Kyle vs Seton Hall (Feb 28, 2020) Hurt, Kyle vs Seton Hall (Feb 28, 2020) Esqueda, Isaac vs Southern Illinois (Feb 22, 2020 at Sar Hurt, Kyle vs Seattle (Feb 21, 2020 at San Diego, Calif.) Cornwell, Alex at San Diego State (Feb 23, 2020) Esqueda, Isaac vs Southern Illinois (Feb 22, 2020 at Sar Cornwell, Alex vs Seton Hall (Mar 01, 2020) (5 times)
Assists: Errors: Passed balls: DPs turned: Innings pitched: Runs allowed:	12 - 3 - 2 - 2 - 9.0 - 8 -	(10 times) vs UC Irvine (Mar 03, 2020) vs Western Michigan (Feb 15, 2020) vs UC Irvine (Mar 03, 2020) vs Southern Illinois (Feb 22, 2020 at Sar Pitching (10 times) vs Western Michigan (Feb 15, 2020)	Runs allowed: Earned runs: Walks allowed: Strikeouts: Hits allowed: oubles allowed: Wild pitches:	5 - 5 - 5 - 4 - 8 - 9 - 2 - 2 - 1 - 2 -	Beller, John vs Seton Hall (Feb 29, 2020) Longrie, Quentin vs Western Michigan (Feb 15, 2020) Cornwell, Alex at San Diego State (Feb 23, 2020) Hurt, Kyle vs Seton Hall (Feb 28, 2020) Esqueda, Isaac vs Southern Illinois (Feb 22, 2020 at Sar Hurt, Kyle vs Seattle (Feb 21, 2020 at San Diego, Calif.) Cornwell, Alex at San Diego State (Feb 23, 2020) Esqueda, Isaac vs Southern Illinois (Feb 22, 2020 at Sar Cornwell, Alex vs Seton Hall (Mar 01, 2020) (5 times)
Assists: Errors: Passed balls: DPs turned: Innings pitched:	12 - 3 - 2 - 2 - 9.0 - 8 -	(10 times) vs UC Irvine (Mar 03, 2020) vs Western Michigan (Feb 15, 2020) vs UC Irvine (Mar 03, 2020) vs Southern Illinois (Feb 22, 2020 at Sar Pitching (10 times)	Runs allowed: Earned runs: Walks allowed: Strikeouts: Hits allowed: oubles allowed: omers allowed:	5 - 5 - 5 - 4 - 8 - 9 - 2 - 2 - 1 - 2 - 2 - 2 -	Beller, John vs Seton Hall (Feb 29, 2020) Longrie, Quentin vs Western Michigan (Feb 15, 2020) Cornwell, Alex at San Diego State (Feb 23, 2020) Hurt, Kyle vs Seton Hall (Feb 28, 2020) Esqueda, Isaac vs Southern Illinois (Feb 22, 2020 at Sar Hurt, Kyle vs Seattle (Feb 21, 2020 at San Diego, Calif.) Cornwell, Alex at San Diego State (Feb 23, 2020) Esqueda, Isaac vs Southern Illinois (Feb 22, 2020 at Sar Cornwell, Alex vs Seton Hall (Mar 01, 2020) (S times) Hoopingarner, Ethan vs Southern Illinois (Feb 22, 2020 at Hurt, Kyle vs Western Michigan (Feb 14, 2020)
Assists: Errors: Passed balls: DPs turned: Innings pitched: Runs allowed:	12 - 3 - 2 - 2 - 9.0 - 8 - 6 -	(10 times) vs UC Irvine (Mar 03, 2020) vs Western Michigan (Feb 15, 2020) vs UC Irvine (Mar 03, 2020) vs Southern Illinois (Feb 22, 2020 at Sar Pitching (10 times) vs Western Michigan (Feb 15, 2020) vs Seton Hall (Feb 28, 2020)	Runs allowed: Earned runs: Walks allowed: Strikeouts: Hits allowed: oubles allowed: Wild pitches:	5 - 5 - 5 - 4 - 8 - 9 - 2 - 2 - 1 - 2 - 2 - 2 -	Beller, John vs Seton Hall (Feb 29, 2020) Longrie, Quentin vs Western Michigan (Feb 15, 2020) Cornwell, Alex at San Diego State (Feb 23, 2020) Hurt, Kyle vs Seton Hall (Feb 28, 2020) Esqueda, Isaac vs Southern Illinois (Feb 22, 2020 at Sar Hurt, Kyle vs Seattle (Feb 21, 2020 at San Diego, Calif.) Cornwell, Alex at San Diego State (Feb 23, 2020) Esqueda, Isaac vs Southern Illinois (Feb 22, 2020 at Sar Cornwell, Alex vs Seton Hall (Mar 01, 2020) (5 times)
Assists: Errors: Passed balls: DPs turned: Innings pitched: Runs allowed: Earned runs: Walks allowed:	12 - 3 - 2 - 2 - 9.0 - 8 - 6 - 8 - 8 -	(10 times) vs UC Irvine (Mar 03, 2020) vs Western Michigan (Feb 15, 2020) vs UC Irvine (Mar 03, 2020) vs Southern Illinois (Feb 22, 2020 at Sar Pitching (10 times) vs Western Michigan (Feb 15, 2020) vs Seton Hall (Feb 28, 2020) vs Western Michigan (Feb 15, 2020)	Runs allowed: Earned runs: Walks allowed: Strikeouts: Hits allowed: oubles allowed: Wild pitches:	5 - 5 - 5 - 4 - 8 - 9 - 2 - 2 - 1 - 2 - 2 - 2 -	Beller, John vs Seton Hall (Feb 29, 2020) Longrie, Quentin vs Western Michigan (Feb 15, 2020) Cornwell, Alex at San Diego State (Feb 23, 2020) Hurt, Kyle vs Seton Hall (Feb 28, 2020) Esqueda, Isaac vs Southern Illinois (Feb 22, 2020 at Sar Hurt, Kyle vs Seattle (Feb 21, 2020 at San Diego, Calif.) Cornwell, Alex at San Diego State (Feb 23, 2020) Esqueda, Isaac vs Southern Illinois (Feb 22, 2020 at Sar Cornwell, Alex vs Seton Hall (Mar 01, 2020) (S times) Hoopingarner, Ethan vs Southern Illinois (Feb 22, 2020 at Hurt, Kyle vs Western Michigan (Feb 14, 2020)
Assists: Errors: Passed balls: DPs turned: Innings pitched: Runs allowed: Earned runs:	12 - 3 - 2 - 2 - 9.0 - 8 - 6 - 8 - 14 -	 (10 times) vs UC Irvine (Mar 03, 2020) vs Western Michigan (Feb 15, 2020) vs UC Irvine (Mar 03, 2020) vs Southern Illinois (Feb 22, 2020 at Sar Pitching (10 times) vs Western Michigan (Feb 15, 2020) vs Seton Hall (Feb 28, 2020) vs Western Michigan (Feb 15, 2020) vs Western Michigan (Feb 15, 2020) vs Western Michigan (Feb 14, 2020) 	Runs allowed: Earned runs: Walks allowed: Strikeouts: Hits allowed: oubles allowed: omers allowed: Wild pitches: Hit batters:	5 - 5 - 5 - 4 - 8 - 9 - 2 - 2 - 1 - 2 - 2 - 2 -	Beller, John vs Seton Hall (Feb 29, 2020) Longrie, Quentin vs Western Michigan (Feb 15, 2020) Cornwell, Alex at San Diego State (Feb 23, 2020) Hurt, Kyle vs Seton Hall (Feb 28, 2020) Esqueda, Isaac vs Southern Illinois (Feb 22, 2020 at Sar Hurt, Kyle vs Seattle (Feb 21, 2020 at San Diego, Calif.) Cornwell, Alex at San Diego State (Feb 23, 2020) Esqueda, Isaac vs Southern Illinois (Feb 22, 2020 at Sar Cornwell, Alex vs Seton Hall (Mar 01, 2020) (S times) Hoopingarner, Ethan vs Southern Illinois (Feb 22, 2020 at Hurt, Kyle vs Western Michigan (Feb 14, 2020)
Assists: Errors: Passed balls: DPs turned: Innings pitched: Runs allowed: Earned runs: Walks allowed: Strikeouts:	12 - 3 - 2 - 2 - 9.0 - 8 - 6 - 8 - 14 - 14 -	 (10 times) vs UC Irvine (Mar 03, 2020) vs Western Michigan (Feb 15, 2020) vs UC Irvine (Mar 03, 2020) vs Southern Illinois (Feb 22, 2020 at Sar Pitching (10 times) vs Western Michigan (Feb 15, 2020) vs Seton Hall (Feb 28, 2020) vs Western Michigan (Feb 15, 2020) vs Western Michigan (Feb 15, 2020) vs Western Michigan (Feb 14, 2020) vs Seattle (Feb 21, 2020 at San Diego, Comparison (Feb 14, 2020) 	Runs allowed: Earned runs: Walks allowed: Strikeouts: Hits allowed: oubles allowed: omers allowed: Wild pitches: Hit batters:	5 - 5 - 5 - 4 - 8 - 9 - 2 - 2 - 1 - 2 - 2 - 2 -	Beller, John vs Seton Hall (Feb 29, 2020) Longrie, Quentin vs Western Michigan (Feb 15, 2020) Cornwell, Alex at San Diego State (Feb 23, 2020) Hurt, Kyle vs Seton Hall (Feb 28, 2020) Esqueda, Isaac vs Southern Illinois (Feb 22, 2020 at Sar Hurt, Kyle vs Seattle (Feb 21, 2020 at San Diego, Calif.) Cornwell, Alex at San Diego State (Feb 23, 2020) Esqueda, Isaac vs Southern Illinois (Feb 22, 2020 at Sar Cornwell, Alex vs Seton Hall (Mar 01, 2020) (S times) Hoopingarner, Ethan vs Southern Illinois (Feb 22, 2020 at Hurt, Kyle vs Western Michigan (Feb 14, 2020)
Assists: Errors: Passed balls: DPs turned: Innings pitched: Runs allowed: Earned runs: Walks allowed: Strikeouts: Hits allowed:	12 - 3 - 2 - 2 - 2 - 9.0 - 8 - 8 - 8 - 14 - 14 - 13 -	 (10 times) vs UC Irvine (Mar 03, 2020) vs Western Michigan (Feb 15, 2020) vs UC Irvine (Mar 03, 2020) vs Southern Illinois (Feb 22, 2020 at Sar Pitching (10 times) vs Western Michigan (Feb 15, 2020) vs Seton Hall (Feb 28, 2020) vs Western Michigan (Feb 15, 2020) vs Western Michigan (Feb 15, 2020) vs Western Michigan (Feb 14, 2020) vs Seattle (Feb 21, 2020 at San Diego, Cat San Diego State (Feb 23, 2020) 	Runs allowed: Earned runs: Walks allowed: Strikeouts: Hits allowed: oubles allowed: omers allowed: Wild pitches: Hit batters:	5 - 5 - 5 - 4 - 8 - 9 - 2 - 2 - 1 - 2 - 2 - 2 -	Beller, John vs Seton Hall (Feb 29, 2020) Longrie, Quentin vs Western Michigan (Feb 15, 2020) Cornwell, Alex at San Diego State (Feb 23, 2020) Hurt, Kyle vs Seton Hall (Feb 28, 2020) Esqueda, Isaac vs Southern Illinois (Feb 22, 2020 at Sar Hurt, Kyle vs Seattle (Feb 21, 2020 at San Diego, Calif.) Cornwell, Alex at San Diego State (Feb 23, 2020) Esqueda, Isaac vs Southern Illinois (Feb 22, 2020 at Sar Cornwell, Alex vs Seton Hall (Mar 01, 2020) (S times) Hoopingarner, Ethan vs Southern Illinois (Feb 22, 2020 at Hurt, Kyle vs Western Michigan (Feb 14, 2020)
Assists: Errors: Passed balls: DPs turned: Innings pitched: Runs allowed: Earned runs: Walks allowed: Strikeouts:	12 - 3 - 2 - 2 - 2 - 8 - 6 - 8 - 8 - 14 - 14 - 13 - 3 -	 (10 times) vs UC Irvine (Mar 03, 2020) vs Western Michigan (Feb 15, 2020) vs UC Irvine (Mar 03, 2020) vs Southern Illinois (Feb 22, 2020 at Sar Pitching (10 times) vs Western Michigan (Feb 15, 2020) vs Seton Hall (Feb 28, 2020) vs Western Michigan (Feb 15, 2020) vs Western Michigan (Feb 14, 2020) vs Seattle (Feb 21, 2020 at San Diego, Cat San Diego State (Feb 23, 2020) vs Western Michigan (Feb 15, 2020) vs Western Michigan (Feb 15, 2020) 	Runs allowed: Earned runs: Walks allowed: Strikeouts: Hits allowed: oubles allowed: Wild pitches: Hit batters:	5 - 5 - 5 - 4 - 8 - 9 - 2 - 2 - 1 - 2 - 2 - 2 -	Beller, John vs Seton Hall (Feb 29, 2020) Longrie, Quentin vs Western Michigan (Feb 15, 2020) Cornwell, Alex at San Diego State (Feb 23, 2020) Hurt, Kyle vs Seton Hall (Feb 28, 2020) Esqueda, Isaac vs Southern Illinois (Feb 22, 2020 at Sar Hurt, Kyle vs Seattle (Feb 21, 2020 at San Diego, Calif.) Cornwell, Alex at San Diego State (Feb 23, 2020) Esqueda, Isaac vs Southern Illinois (Feb 22, 2020 at Sar Cornwell, Alex vs Seton Hall (Mar 01, 2020) (S times) Hoopingarner, Ethan vs Southern Illinois (Feb 22, 2020 at Hurt, Kyle vs Western Michigan (Feb 14, 2020)
Assists: Errors: Passed balls: DPs turned: Innings pitched: Runs allowed: Earned runs: Walks allowed: Strikeouts: Hits allowed:	12 - 3 - 2 - 2 - 2 - 8 - 6 - 8 - 8 - 14 - 14 - 13 - 3 -	 (10 times) vs UC Irvine (Mar 03, 2020) vs Western Michigan (Feb 15, 2020) vs UC Irvine (Mar 03, 2020) vs Southern Illinois (Feb 22, 2020 at Sar Pitching (10 times) vs Western Michigan (Feb 15, 2020) vs Seton Hall (Feb 28, 2020) vs Western Michigan (Feb 15, 2020) vs Western Michigan (Feb 15, 2020) vs Western Michigan (Feb 14, 2020) vs Seattle (Feb 21, 2020 at San Diego, Cat San Diego State (Feb 23, 2020) 	Runs allowed: Earned runs: Walks allowed: Strikeouts: Hits allowed: oubles allowed: Wild pitches: Hit batters:	5 - 5 - 5 - 4 - 8 - 9 - 2 - 2 - 1 - 2 - 2 - 2 -	Beller, John vs Seton Hall (Feb 29, 2020) Longrie, Quentin vs Western Michigan (Feb 15, 2020) Cornwell, Alex at San Diego State (Feb 23, 2020) Hurt, Kyle vs Seton Hall (Feb 28, 2020) Esqueda, Isaac vs Southern Illinois (Feb 22, 2020 at Sar Hurt, Kyle vs Seattle (Feb 21, 2020 at San Diego, Calif.) Cornwell, Alex at San Diego State (Feb 23, 2020) Esqueda, Isaac vs Southern Illinois (Feb 22, 2020 at Sar Cornwell, Alex vs Seton Hall (Mar 01, 2020) (S times) Hoopingarner, Ethan vs Southern Illinois (Feb 22, 2020 at Hurt, Kyle vs Western Michigan (Feb 14, 2020)
Assists: Errors: Passed balls: DPs turned: Innings pitched: Runs allowed: Earned runs: Walks allowed: Strikeouts: Hits allowed: Oubles allowed:	12 - 3 - 2 - 2 - 2 - 3 - 4 - 14 - 13 - 3 - 3 - 3 -	 (10 times) vs UC Irvine (Mar 03, 2020) vs Western Michigan (Feb 15, 2020) vs UC Irvine (Mar 03, 2020) vs Southern Illinois (Feb 22, 2020 at Sar Pitching (10 times) vs Western Michigan (Feb 15, 2020) vs Western Michigan (Feb 15, 2020) vs Western Michigan (Feb 15, 2020) vs Western Michigan (Feb 14, 2020) vs Seattle (Feb 21, 2020 at San Diego, Cat San Diego State (Feb 23, 2020) vs Western Michigan (Feb 15, 2020) vs Western Michigan (Feb 15, 2020) vs Western Michigan (Feb 23, 2020) vs Western Michigan (Feb 15, 2020) vs Western Michigan (Feb 15, 2020) vs Western Michigan (Feb 15, 2020) vs Southern Illinois (Feb 22, 2020 at Sar 	Runs allowed: Earned runs: Walks allowed: Strikeouts: Hits allowed: oubles allowed: Wild pitches: Hit batters:	5 - 5 - 5 - 4 - 8 - 9 - 2 - 2 - 1 - 2 - 2 - 2 -	Beller, John vs Seton Hall (Feb 29, 2020) Longrie, Quentin vs Western Michigan (Feb 15, 2020) Cornwell, Alex at San Diego State (Feb 23, 2020) Hurt, Kyle vs Seton Hall (Feb 28, 2020) Esqueda, Isaac vs Southern Illinois (Feb 22, 2020 at Sar Hurt, Kyle vs Seattle (Feb 21, 2020 at San Diego, Calif.) Cornwell, Alex at San Diego State (Feb 23, 2020) Esqueda, Isaac vs Southern Illinois (Feb 22, 2020 at Sar Cornwell, Alex vs Seton Hall (Mar 01, 2020) (S times) Hoopingarner, Ethan vs Southern Illinois (Feb 22, 2020 at Hurt, Kyle vs Western Michigan (Feb 14, 2020)
Assists: Errors: Passed balls: DPs turned: Innings pitched: Runs allowed: Earned runs: Walks allowed: Strikeouts: Hits allowed: Oubles allowed:	12 - 3 - 2 - 2 - 2 - 2 - 3 - 14 - 13 - 3 - 3 - 1 - 1 -	<pre>(10 times) vs UC Irvine (Mar 03, 2020) vs Western Michigan (Feb 15, 2020) vs UC Irvine (Mar 03, 2020) vs Southern Illinois (Feb 22, 2020 at Sar Pitching (10 times) vs Western Michigan (Feb 15, 2020) vs Western Michigan (Feb 15, 2020) vs Western Michigan (Feb 15, 2020) vs Seattle (Feb 21, 2020 at San Diego, C at San Diego State (Feb 23, 2020) vs Western Michigan (Feb 15, 2020) vs Western Michigan (Feb 15, 2020) vs Western Michigan (Feb 15, 2020) vs Western Michigan (Feb 22, 2020 at Sar (5 times)</pre>	Runs allowed: Earned runs: Walks allowed: Strikeouts: Hits allowed: oubles allowed: Wild pitches: Hit batters:	5 - 5 - 5 - 4 - 8 - 9 - 2 - 2 - 1 - 2 - 2 - 2 -	Beller, John vs Seton Hall (Feb 29, 2020) Longrie, Quentin vs Western Michigan (Feb 15, 2020) Cornwell, Alex at San Diego State (Feb 23, 2020) Hurt, Kyle vs Seton Hall (Feb 28, 2020) Esqueda, Isaac vs Southern Illinois (Feb 22, 2020 at Sar Hurt, Kyle vs Seattle (Feb 21, 2020 at San Diego, Calif.) Cornwell, Alex at San Diego State (Feb 23, 2020) Esqueda, Isaac vs Southern Illinois (Feb 22, 2020 at Sar Cornwell, Alex vs Seton Hall (Mar 01, 2020) (S times) Hoopingarner, Ethan vs Southern Illinois (Feb 22, 2020 at Hurt, Kyle vs Western Michigan (Feb 14, 2020)
Assists: Errors: Passed balls: DPs turned: Innings pitched: Runs allowed: Earned runs: Walks allowed: Strikeouts: Hits allowed: Oubles allowed: Wild pitches:	12 - 3 - 2 - 2 - 2 - 2 - 3 - 14 - 13 - 3 - 3 - 3 - 3 - 3 - 3 - 3 -	<pre>(10 times) vs UC Irvine (Mar 03, 2020) vs Western Michigan (Feb 15, 2020) vs UC Irvine (Mar 03, 2020) vs Southern Illinois (Feb 22, 2020 at Sar Pitching (10 times) vs Western Michigan (Feb 15, 2020) vs Western Michigan (Feb 15, 2020) vs Western Michigan (Feb 15, 2020) vs Seattle (Feb 21, 2020 at San Diego, C at San Diego State (Feb 23, 2020) vs Western Michigan (Feb 15, 2020) vs Western Michigan (Feb 15, 2020) vs Western Michigan (Feb 15, 2020) vs Western Michigan (Feb 22, 2020 at Sar (5 times) vs Southern Illinois (Feb 22, 2020 at Sar</pre>	Runs allowed: Earned runs: Walks allowed: Strikeouts: Hits allowed: oubles allowed: Wild pitches: Hit batters:	5 - 5 - 5 - 4 - 8 - 9 - 2 - 2 - 1 - 2 - 2 - 2 -	Beller, John vs Seton Hall (Feb 29, 2020) Longrie, Quentin vs Western Michigan (Feb 15, 2020) Cornwell, Alex at San Diego State (Feb 23, 2020) Hurt, Kyle vs Seton Hall (Feb 28, 2020) Esqueda, Isaac vs Southern Illinois (Feb 22, 2020 at Sar Hurt, Kyle vs Seattle (Feb 21, 2020 at San Diego, Calif.) Cornwell, Alex at San Diego State (Feb 23, 2020) Esqueda, Isaac vs Southern Illinois (Feb 22, 2020 at Sar Cornwell, Alex vs Seton Hall (Mar 01, 2020) (S times) Hoopingarner, Ethan vs Southern Illinois (Feb 22, 2020 at Hurt, Kyle vs Western Michigan (Feb 14, 2020)
Assists: Errors: Passed balls: DPs turned: Innings pitched: Runs allowed: Earned runs: Walks allowed: Strikeouts: Hits allowed: Oubles allowed:	$\begin{array}{rrrrrrrrrrrrrrrrrrrrrrrrrrrrrrrrrrrr$	 (10 times) vs UC Irvine (Mar 03, 2020) vs Western Michigan (Feb 15, 2020) vs UC Irvine (Mar 03, 2020) vs Southern Illinois (Feb 22, 2020 at Sar Pitching (10 times) vs Western Michigan (Feb 15, 2020) vs Seton Hall (Feb 28, 2020) vs Western Michigan (Feb 15, 2020) vs Western Michigan (Feb 14, 2020) vs Seattle (Feb 21, 2020 at San Diego, Cat San Diego State (Feb 23, 2020) vs Western Michigan (Feb 15, 2020) vs Western Michigan (Feb 15, 2020) vs Southern Illinois (Feb 22, 2020 at Sar (5 times) vs Southern Illinois (Feb 22, 2020 at Sar vs Western Michigan (Feb 14, 2020) 	Runs allowed: Earned runs: Walks allowed: Strikeouts: Hits allowed: oubles allowed: Wild pitches: Hit batters:	5 - 5 - 5 - 4 - 8 - 9 - 2 - 2 - 1 - 2 - 2 - 2 -	Beller, John vs Seton Hall (Feb 29, 2020) Longrie, Quentin vs Western Michigan (Feb 15, 2020) Cornwell, Alex at San Diego State (Feb 23, 2020) Hurt, Kyle vs Seton Hall (Feb 28, 2020) Esqueda, Isaac vs Southern Illinois (Feb 22, 2020 at Sar Hurt, Kyle vs Seattle (Feb 21, 2020 at San Diego, Calif.) Cornwell, Alex at San Diego State (Feb 23, 2020) Esqueda, Isaac vs Southern Illinois (Feb 22, 2020 at Sar Cornwell, Alex vs Seton Hall (Mar 01, 2020) (S times) Hoopingarner, Ethan vs Southern Illinois (Feb 22, 2020 at Hurt, Kyle vs Western Michigan (Feb 14, 2020)
Assists: Errors: Passed balls: DPs turned: Innings pitched: Runs allowed: Earned runs: Walks allowed: Strikeouts: Hits allowed: Oubles allowed: Wild pitches:	$\begin{array}{rrrrrrrrrrrrrrrrrrrrrrrrrrrrrrrrrrrr$	(10 times) vs UC Irvine (Mar 03, 2020) vs Western Michigan (Feb 15, 2020) vs UC Irvine (Mar 03, 2020) vs Southern Illinois (Feb 22, 2020 at Sar Pitching (10 times) vs Western Michigan (Feb 15, 2020) vs Seton Hall (Feb 28, 2020) vs Western Michigan (Feb 15, 2020) vs Western Michigan (Feb 15, 2020) vs Western Michigan (Feb 14, 2020) vs Seattle (Feb 21, 2020 at San Diego, Cat San Diego State (Feb 23, 2020) vs Western Michigan (Feb 15, 2020) vs Southern Illinois (Feb 22, 2020 at Sar IS Southern Illinois (Feb 22, 2020 at Sar Vs Western Michigan (Feb 15, 2020) vs Southern Illinois (Feb 22, 2020 at Sar Vs Western Michigan (Feb 14, 2020) vs Western Michigan (Feb 14, 2020) vs Western Michigan (Feb 15, 2020)	Runs allowed: Earned runs: Walks allowed: Strikeouts: Hits allowed: oubles allowed: Wild pitches: Hit batters:	5 - 5 - 5 - 4 - 8 - 9 - 2 - 2 - 1 - 2 - 2 - 2 -	Beller, John vs Seton Hall (Feb 29, 2020) Longrie, Quentin vs Western Michigan (Feb 15, 2020) Cornwell, Alex at San Diego State (Feb 23, 2020) Hurt, Kyle vs Seton Hall (Feb 28, 2020) Esqueda, Isaac vs Southern Illinois (Feb 22, 2020 at Sar Hurt, Kyle vs Seattle (Feb 21, 2020 at San Diego, Calif.) Cornwell, Alex at San Diego State (Feb 23, 2020) Esqueda, Isaac vs Southern Illinois (Feb 22, 2020 at Sar Cornwell, Alex vs Seton Hall (Mar 01, 2020) (S times) Hoopingarner, Ethan vs Southern Illinois (Feb 22, 2020 at Hurt, Kyle vs Western Michigan (Feb 14, 2020)
Assists: Errors: Passed balls: DPs turned: Innings pitched: Runs allowed: Earned runs: Walks allowed: Strikeouts: Hits allowed: Oubles allowed: Wild pitches:	$\begin{array}{rrrrrrrrrrrrrrrrrrrrrrrrrrrrrrrrrrrr$	 (10 times) vs UC Irvine (Mar 03, 2020) vs Western Michigan (Feb 15, 2020) vs UC Irvine (Mar 03, 2020) vs Southern Illinois (Feb 22, 2020 at Sar Pitching (10 times) vs Western Michigan (Feb 15, 2020) vs Seton Hall (Feb 28, 2020) vs Western Michigan (Feb 15, 2020) vs Western Michigan (Feb 14, 2020) vs Seattle (Feb 21, 2020 at San Diego, Cat San Diego State (Feb 23, 2020) vs Western Michigan (Feb 15, 2020) vs Western Michigan (Feb 15, 2020) vs Southern Illinois (Feb 22, 2020 at Sar (5 times) vs Southern Illinois (Feb 22, 2020 at Sar vs Western Michigan (Feb 14, 2020) 	Runs allowed: Earned runs: Walks allowed: Strikeouts: Hits allowed: oubles allowed: Wild pitches: Hit batters:	5 - 5 - 5 - 4 - 8 - 9 - 2 - 2 - 1 - 2 - 2 - 2 -	Beller, John vs Seton Hall (Feb 29, 2020) Longrie, Quentin vs Western Michigan (Feb 15, 2020) Cornwell, Alex at San Diego State (Feb 23, 2020) Hurt, Kyle vs Seton Hall (Feb 28, 2020) Esqueda, Isaac vs Southern Illinois (Feb 22, 2020 at Sar Hurt, Kyle vs Seattle (Feb 21, 2020 at San Diego, Calif.) Cornwell, Alex at San Diego State (Feb 23, 2020) Esqueda, Isaac vs Southern Illinois (Feb 22, 2020 at Sar Cornwell, Alex vs Seton Hall (Mar 01, 2020) (S times) Hoopingarner, Ethan vs Southern Illinois (Feb 22, 2020 at Hurt, Kyle vs Western Michigan (Feb 14, 2020)

2020 MISCELLANEOUS STATS

2020 USC Trojans Baseball Miscellaneous Stats for USC (as of Mar 03, 2020) (All games)

Multiple Hit Games	2	3	4	5+	Total
32 Thomas, Rhylan	3	2	-	-	5
15 Wanger, Ben	4	-	1	-	5
22 Owens, Clay	5	-	-	-	5
3 O'Guinn, Jamal	4	-	-	-	4
2 Lozano, Tyler	2	-	-	-	2
8 Ramirez, Ben	1	1	-	-	2
10 Pritchard, Tyler	2	-	-	-	2
23 Shockey, Brady	1	1	-	-	2
9 Hartsell, Preston	1	-	-	-	1
13 Turner, Tyresse	1	-	-	-	1
TEAM	24	4	1	0	29

Multiple RBI Games	2	3	4	5+	Total
22 Owens, Clay	3	-	1	-	4
15 Wanger, Ben	1	1	-	-	2
8 Ramirez, Ben	-	2	-	-	2
3 O'Guinn, Jamal	2	-	-	-	2
4 Olmstead, Johnny	-	-	1	-	1
9 Hartsell, Preston	-	1	-	-	1
TEAM	6	4	2	0	12

Hitting Streaks	Longest	Current
15 Wanger, Ben	6	2
3 O'Guinn, Jamal	5	-
22 Owens, Clay	5	5
13 Turner, Tyresse	4	-
8 Ramirez, Ben	4	-
36 West, Bart	3	1
32 Thomas, Rhylan	3	2
23 Shockey, Brady	2	-
18 Halsema, Trevor	2	-
10 Pritchard, Tyler	2	-
9 Hartsell, Preston	1	-
21 Colon-Rosado, Adri	1	-
25 Thomas, John	1	-
2 Lozano, Tyler	1	-
4 Olmstead, Johnny	1	-

Reached Base Streaks	Longest	Current
22 Owens, Clay	11	11
10 Pritchard, Tyler	10	-
3 O'Guinn, Jamal	9	-
15 Wanger, Ben	7	2
8 Ramirez, Ben	6	-
2 Lozano, Tyler	5	-
36 West, Bart	5	1
13 Turner, Tyresse	5	-
9 Hartsell, Preston	3	-
32 Thomas, Rhylan	3	2
18 Halsema, Trevor	3	-
23 Shockey, Brady	2	-
5 Rodriguez, Miko	2	-
4 Olmstead, Johnny	1	-
21 Colon-Rosado, Adri	1	-
25 Thomas, John	1	-
27 Rosas, Emilio	1	-

STARTING PITCHER STATS

#28 Hurt, Kyle - 3 appearances (All games)

Date	Opponent	GS	IP	Н	R	ER	BB	SO	2B	3B	HR	WP	ΒK	HBP	IBB	Score	W-L	Sv	ERA	NP
Feb 14	WESTERN MICHIGAN	*	3.0	1	1	1	3	6	0	0	0	0	0	2	0	16-2	0-0	0	3.00	59
Feb 21	vs Seattle	*	5.0	3	0	0	2	8	0	0	0	0	0	0	0	6-2	1-0	0	1.12	74
Feb 28	SETON HALL	*	3.0	4	5	5	2	2	0	0	1	0	0	1	0	3-6	1-1	0	4.91	67
Totals		3	11.0	8	6	6	7	16	0	0	1	0	0	3	0	25-10	1-1	0	4.91	-

#6 Beller, John - 3 appearances (All games)

Date	Opponent WESTERN MICHIGAN	GS	IP 5 0	H	R	ER 1	BB 1	SO	2B	3B	HR	WP 1	BK	HBP	IBB	Score 16-2	W-L	Sv	ERA	NP 70
Feb 14 Feb 21	WESTERN MICHIGAN		5.0 4.0	2	2	1	1	6	1	0	1	1	0	0	0	6-2	1-0	1	1.80 2.00	79 61
Feb 29	SETON HALL	*	7.0	4	ō	Ò	Ż	ő	Ò	Ŏ	Ò	Ò	Ŏ	Ŏ	Ŏ	3-Ō	2-0	1	1.12	87
Totals		1	16.0	8	3	2	4	18	1	0	1	2	0	0	0	25-4	2-0	1	1.12	-

#30 Cornwell, Alex - 3 appearances (All games)

Date Feb 16	Opponent WESTERN MICHIGAN	GS *	⊮ 5.2	⊢ 3	R 2	ER 2	BB 2	SO 6	2B 0	3B 0	HR 0	WP 0	BK 0	HBP 0	IBB 0	Score 14-3	₩-L 1-0	Sv O	ERA 3.18	NP 81
Feb 23	at San Diego State	*	3.2	9	5	3	1	Ő	1	Ő	1	Õ	Ő	Ő	Õ	11-5	1-0	Ő	4.82	67
Mar 01	SETON HĂLL	*	6.0	5	1	1	1	6	2	0	1	0	0	0	0	10-1	2-0	0	3.52	93
Totals		3	15.1	17	8	6	4	12	3	0	2	0	0	0	0	35-9	2-0	0	3.52	-

#37 Gursky, Brian - 3 appearances (All games)

Date	Opponent	GS	IP	Н	R	ER	BB	SO	2B	3B	HR	WP	ΒK	HBP	IBB	Score	W-L	Sv	ERA	NP
Feb 15	WESTERN MICHIGAN		0.2	2	1	0	0	1	0	0	0	0	0	1	0	5-8	0-0	0	0.00	21
Feb 25	at Cal State Fullerton	*	3.1	1	0	0	1	1	1	0	0	0	0	1	0	7-1	1-0	0	0.00	59
Mar 03	UC IRVINE	*	6.0	0	1	0	2	7	0	0	0	0	0	1	1	1-5	1-1	0	0.00	82
Totals		2	10.0	3	2	0	3	9	1	0	0	0	0	3	1	13-14	1-1	0	0.00	-

SCORES FAIR RAX

2020 USC Trojans Baseball Seton Hall at USC Feb 28, 2020 at Los Angeles, CA (Dedeaux Field)

Seton Hall 6 (4-3)												U	SC	3 (5	i-3)											
Player	ab	r	h	rbi	ьь	50	ро	a	lob	av	/g	Pla	ayer				ab	r	h	rbi	bb	so	ро	al	ob	avg
SHEDLER-MCAVOY, Tyle	4	1	1	0	0	1	0	0	0	.24	12	Th	oma	as, Rh	ıylan c	F	4	1	3	1	1	0	1	1	0	.520
HOOD, Connor 2b	3	1	1	0	0	1	1	4	0	.39	94	Ra	mire	ez, Be	en ss		5	0	1	0	0	1	0	2	2	.231
TOKE, Matt 1b	3	1	1	0	1	0	5	0	0	.33	33	0'	Guir	nn, Ja	mal 3b		4	0	2	0	0	1	1	1	2	.440
DANA, Casey 3b	3	2	2	2	0	0	2	0	0	.35	57	Ov	vens	s, Cla	y 1b		5	1	1	1	0	3	8	3	0	.344
DEL CASTILLO, Christ rf	4	1	1	1	0	1	0	0	0	.15	54	Wa	ange	er, Be	n dh		4	0	1	1	1	1	0	0	3	.542
HUNTZINGER, Jerry c	3	0	0	1	1	2	8	0	2	.14	13	Sh	lock	ey, B	rady rf		3	0	0	0	0	0	3	0	2	.222
GROBER, Steve ss	4	0	0	0	0	2	3	1	0	.20	07	v	Vest	, Bar	t ph		1	0	0	0	0	0	0	0	0	.273
HOLDORF, Thomas dh	4	0	1	2	0	1	0	0	0	.30	80	F	larts	sell, P	reston	ph	1	0	0	0	0	0	0	0	1	.143
HACK, Devin If	4	0	0	0	0	1	8	0	0	.22	27	Pri	itcha	ard, T	yler 2t)	2	0	0	0	1	0	1	1	1	.207
MCLINSKEY, Ryan p	0	0	0	0	0	0	0	0	0		-	H	lalse	ema,	Trevor	ph	1	0	1	0	0	0	0	0	0	.375
PATTEN, Cole p	0	0	0	0	0	0	0	0	0		-	C	Cirillo	o, Coi	nnor pi		0	0	0	0	0	0	0	1	0	.000
ESPINAL, Blake p	0	0	0	0	0	0	0	0	0		-	Lo	zano	o, Tyl	er c		4	1	0	0	0	2	9	0	1	.129
SAWYER, Corey p	0	0	0	0	0	0	0	0	0		-	Tu	rner	r, Tyr	esse If		2	0	0	0	2	0	2	0	0	.250
PAYERO, Nick p	0	0	0	0	0	0	0	0	0		-	Hu	urt, I	Kyle p			0	0	0	0	0	0	1	1	0	-
Totals	32	6	7	6	2	9	27	5	3			E	squ	eda,	Isaac p	,	0	0	0	0	0	0	1	1	0	-
												L	amb	pert, I	Carson	р	0	0	0	0	0	0	0	0	0	-
												F	۱eed	, Ethi	an p		0	0	0	0	0	0	0	0	0	-
												То	tals				36	3	9	3	5	8	27	11	12	
Score by Innings	1	2 :	3	4	5	6		7	8	9	F	R I	н	E												
Seton Hall	4	0 :	L	0	0	0		0	1	0		6	7	0												
USC	1	D ()	0	0	1		0	1	0	3	3	9	0												

LOB - HALL 3; USC 12. HR - DANA, Ca.(1); Owens, C.(2). HBP - DANA, Ca.; O'Guinn, J.. SH - HOOD(1).

Seton Hall	ip	h	r	er	bb	so	ab	bf	era	USC	ip	h	r	er	bb	so	ab	bf	er
MCLINSKEY, Ryan	5.2	5	2	2	2	6	22	24	3.43	Hurt, Kyle	3.0	4	5	5	2	2	11	15	7.0
PATTEN, Cole	0.2	0	0	0	2	1	2	4	0.00	Esqueda, Isaac	4.2	3	1	1	0	4	17	17	1.3
ESPINAL, Blake	0.2	1	0	0	0	1	3	4	0.00	Lambert, Carson	0.1	0	0	0	0	1	1	1	2.0
SAWYER, Corey	1.0	2	1	1	1	0	5	6	6.00	Reed, Ethan	1.0	0	0	0	0	2	3	3	0.0
PAYERO, Nick	1.0	1	0	0	0	0	4	4	2.25										

Win - MCLINSKEY (2-0). Loss - Hurt, K. (1-1). Save - PAYERO (1). WP - MCLINSKEY(1); ESPINAL(1); SAWYER(1). HBP - by Hurt, K. (DANA, Ca.); by ESPINAL (O'Guinn, J.).

Umpires - HP: Ramon Armendariz 1B: Brandon Vandermyde 2B: John Bullock 3B: Jeffrey Henrichs Start: 6 pm Time: 2:57 Attendance: 311 Weather: partly cloudy, 70

2020 USC Trojans Baseball Seton Hall at USC Mar 01, 2020 at Los Angeles, CA (Dedeaux Field)

Seton Hall 1 (4-5)													usc	10	(7-3)											
Player	ab	r	h	rbi	bb	so	ро	а	lob		avg		Playe	r			ab	r	h	rbi	bb	so	ро	al	ob	avg
SHEDLER-MCAVOY, Tyle	4	0	2	0	1	0	1	0	0	Ι.	243		Thom	as, R	thylan cf		5	2	2	1	0	0	3	0	0	.400
DEL CASTILLO, Christ rf	5	0	1	0	0	2	1	0	3	Ι.	222		Rod	rigue	z, Miko cf		0	0	0	0	0	0	0	0	0	.000
TOKE, Matt 1b	4	0	0	0	0	0	9	1	3	Ι.	241		Turne	er, Ty	resse If		0	1	0	1	1	0	1	0	0	.296
DANA, Casey 3b	4	1	2	1	0	0	0	1	0	١.	375		Hals	ema	, Trevor If		2	1	1	1	1	0	0	0	1	.333
HOOD, Connor 2b	4	0	1	0	0	2	1	3	0	١.	342		O'Gui	nn, J	amal 3b		4	1	1	2	1	2	0	1	0	.414
ESPOSITO, Mike dh	2	0	0	0	1	2	0	0	0	١.	154		Olm	stead	d, Johnny p	or	0	0	0	0	0	0	0	0	0	.333
HOLDORF, Thomas ph	1	0	1	0	0	0	0	0	0	ι,	400		Ower	s, Cl	ay 1b		4	0	2	2	0	0	6	0	0	.382
HUNTZINGER, Jerry c	2	0	0	0	0	1	2	0	1		161		Tho	mas,	John ph		1	0	0	0	0	0	4	0	3	.200
HABERMAN, David c	1	0	0	0	1	0	3	0	2		200		Rami	rez, E	Ben ss		3	0	1	1	1	0	0	0	1	.268
GROBER, Steve ss	4	0	0	0	0	1	2	3	1		182		Ros	as, Ei	milio ss		1	0	0	0	0	1	0	1	0	.000
BAQUI, Jace If	4	0	1	0	0	1	4	1	0	١.	200		West	Bart	t rf		4	0	1	0	0	0	3	0	2	.286
FESTA, David p	0	0	0	0	0	0	0	0	0		-		Colo	n-Ro	sado, Adria	an rf	1	0	0	0	0	0	0	0	0	.250
O'NEILL, Brennan p	0	0	0	0	0	0	1	1	0		-		Wang	er, B	ien dh		3	2	2	0	1	0	0	0	2	.519
PANZINI, Blaise p	0	0	0	0	0	0	0	0	0		-		Lam	b, Ri	ley ph		1	0	0	0	0	1	0	0	0	.000
WALDIS, Hunter p	0	0	0	0	0	0	0	0	0		-		Lozar	io, Ty	/ler c		3	2	2	1	0	0	10	0	0	.188
Totals	35	1	8	1	3	9	24	10	10				Pritch	ard,	Tyler 2b		4	0	2	0	0	0	0	3	0	.265
													Ciril	lo, Co	onnor pr		0	1	0	0	0	0	0	3	0	.000
													Cornv	vell, i	Alex p		0	0	0	0	0	0	0	0	0	-
													Cha	mpla	in, Chandle	er p	0	0	0	0	0	0	0	0	0	
													Total	5			36	10	14	9	5	4	27	8	9	
Score by Innings	1	2	3	4	5	6		7	8	9		R	н	E												
Seton Hall	0	0	0	1	0	0		0	0	0		1	8	1												
USC	1	3	0	1	0	3		2	0	х	1	10	14	0												

E - HOOD(2). LOB - HALL 10; USC 9. 2B - DEL CASTILLO(1); HOOD(3); O'Guinn, J.(4). 3B - Thomas, R.(1); Wanger, B.(1). HR - DANA, Ca.(2). SH - Lozano, T.(2). SF - Turner, T.(1). SB - Thomas, R.(2).

Seton Hall	ip	h	r	er	bb	so	ab	bf	era	USC	ip	h	r	er	ьь	50	ab	bf	
FESTA, David	2.0	6	4	4	1	2	10	12	5.84	Cornwell, Alex	6.0	5	1	1	1	6	23	24	3
O'NEILL, Brennan	3.2	5	4	3	2	0	16	19	5.14	Champlain, Chandler	3.0	3	0	0	2	3	12	14	1
PANZINI, Blaise	1.0	3	2	2	1	0	6	7	-										
WALDIS, Hunter	1.1	0	0	0	1	2	4	5	-										

Win - Cornwell, A. (2-0). Loss - FESTA (1-2). Save - Champlain, C (1).

Umpires - HP: John Bullock 1B: Jeffrey Henrichs 2B: Ramon Aremendariz 3B: Brandon Vandermyde Start: 12 pm Time: 2:42 Attendance: 313 Weather: Cloudy, 60

2020 USC Trojans Baseball Seton Hall at USC Feb 29, 2020 at Los Angeles, CA (Dedeaux Field)

Seton Hall 0 (4-4)											USC 3 (6-3)										
Player	ab	r	h	rbi	ьь	50	ро	а	lob	avg	Player	ab	r	h	rbi	ьь	so	ро	а	lob	avg
SHEDLER-MCAVOY, Tyle	4	0	0	0	0	0	1	0	0	.189	Thomas, Rhylan cf	4	0	0	0	0	0	5	0	0	.345
HOOD, Connor 3b	4	0	0	0	0	0	0	1	1	.316	Turner, Tyresse If	1	1	1	0	3	0	3	0	0	.321
TOKE, Matt 1b	4	0	0	0	0	2	10	2	0	.241	O'Guinn, Jamal 3b	4	0	2	1	0	0	1	2	2	.448
DANA, Casey dh	3	0	2	0	1	0	0	0	0	.387	Owens, Clay 1b	3	0	1	0	1	1	4	0	0	.364
HUNTZINGER, Jerry c	4	0	1	0	0	2	4	0	0	.182	Rodriguez, Miko pr	0	0	0	0	0	0	0	0	0	.000
DEL CASTILLO, Christ rf	4	0	2	0	0	0	1	0	2	.294	Thomas, John 1b	0	0	0	0	0	0	1	0	0	.222
GROBER, Steve ss	4	0	0	0	0	1	3	6	4	.182	Wanger, Ben dh	4	0	0	0	0	2	0	1	2	.429
CLYDE, Alex 2b	3	0	0	0	0	1	2	4	0	.136	Ramirez, Ben ss	4	1	2	0	0	0	2	2	1	.286
HACK, Devin If	2	0	0	0	1	2	1	0	0	.227	Lozano, Tyler c	2	1	0	0	0	0	8	0	1	.129
THOMPSON, Noah p	0	0	0	0	0	0	1	0	0	-	Pritchard, Tyler 2b	3	0	1	1	0	1	0	0	0	.242
BURNHAM, Tyler p	0	0	0	0	0	0	0	0	0	-	Hartsell, Preston rf	1	0	0	1	0	0	2	0	0	.133
MILLER, Sean p	0	0	0	0	0	0	1	0	0		Shockey, Brady rf	0	0	0	0	1	0	1	0	0	.250
Totals	32	0	5	0	2	8	24	13	7		Beller, John p	0	0	0	0	0	0	0	1	0	-
											Hoopingarner, Ethan p	0	0	0	0	0	0	0	0	0	-
											Totals	26	3	7	3	5	4	27	6	6	_
					_			_													

Score by Innings	1	2	3	4	5	6	7	8	9	R	н	E
Seton Hall	0	0	0	0	0	0	0	0	0	0	5	2
USC	0	2	0	0	0	0	0	1	х	3	7	0

E - TOKE(1); THOMPSON(1). DP - HALL 4. LOB - HALL 7; USC 6. 2B - O'Guinn, J.(3); Ramirez, B. 2(2); Pritchard, T(1). SH - Lozano, T.(1). SF - Hartsell, P.(1). SB - Turner, T. 2(6); O'Guinn, J.(1).

Seton Hall	ip	h	r	er	bb	50	ab	bf	e	USC	ip	h	r	er	bb	50	ab	bf	е
THOMPSON, Noah	7.0	6	2	1	3	3	23	28	1.7	Beller, John	7.0	4	0	0	2	6	25	27	0.7
BURNHAM, Tyler	0.0	1	1	1	2	0	1	3	7.7	Hoopingarner, Ethan	1.0	0	0	0	0	1	3	3	1.0
MILLER, Sean	1.0	0	0	0	0	1	2	2	2.2	Wanger, Ben	1.0	1	0	0	0	1	4	4	0.0

Win - Beller, J. (2-0). Loss - THOMPSON (0-2). Save - Wanger, B. (1).

Umpires - HP: Brandon Vandermyde 1B: John Bullock 2B: Jeffrey Henrichs 3B: Ramon Armendariz Start: 2 pm Time: 2:15 Attendance: 427 Weather: Partly cloudy, 65

2020 USC Trojans Baseball UC Irvine at USC Mar 03, 2020 at Los Angeles, CA (Dedeaux Field)

UC Irvine 5 (6-6)												ι	ISC	1 (7	/-4)											
Player	ab	r	h	rbi	bb	so	ро	а	lob	av	g	Р	laye				ab	r	h	rbi	bb	so	ро	al	lob	avg
Palmer, Jake If	4	0	1	0	0	1	1	0	0	.39	1	Т	hom	as, Rh	nylan c	f	3	1	1	0	1	2	2	0	0	.394
Peabody, Mike cf	4	0	0	0	1	2	3	0	3	.24	4	Т	urne	r, Tyr	esse lf		4	0	0	0	0	1	0	0	1	.258
Spillane, Luke rf	3	0	0	1	0	2	2	0	0	.26	3	C	'Gui	nn, Ja	mal 3b	,	4	0	0	0	0	2	0	0	0	.364
Damla, Adrian 1b	3	0	0	0	1	0	9	0	2	.23	3	C	wen	s, Cla	y 1b		4	0	2	1	0	1	12	1	0	.395
Mazur, Griffin c	3	1	0	0	1	1	10	0	0	.18	85	V	/ang	er, Be	n dh		4	0	1	0	0	0	0	0	1	.484
Sheck, Josh dh	4	1	1	0	0	1	0	0	0	.38	81	н	alse	ma, Ti	revor r	f	2	0	0	0	0	1	0	0	0	.273
Antone, Andre 3b	2	0	0	0	0	1	0	1	1	.18	8		Sho	key,	Brady	ph	1	0	0	0	0	0	0	0	1	.240
McGuire, Connor 3b	2	0	0	1	0	1	0	0	0	.23	1	R	amir	ez, Be	en ss		3	0	0	0	0	0	1	4	1	.250
Nakawake, Taishi ss	3	2	1	0	0	1	2	4	0	.18	8	L	ozan	o, Tyl	er c		3	0	0	0	0	2	11	0	0	.171
Ireland, Sam 2b	1	0	0	0	0	1	0	2	0	.33	3	Р	ritch	ard, T	yler 2t	0	2	0	0	0	0	1	0	4	0	.250
Jensen, John ph	1	1	1	3	0	0	0	0	0	.40	0		Thor	nas, J	ohn ph	n	1	0	0	0	0	0	0	0	0	.182
Cosgrove, Jake 2b	0	0	0	0	1	0	0	1	0	.16	7		Cirill	o, Coi	nnor 21	b	0	0	0	0	0	0	0	0	0	.000
Pinto, Nick p	0	0	0	0	0	0	0	0	0		-	G	iursk	y, Bri	an p		0	0	0	0	0	0	1	2	0	-
Ibarra, Josh p	0	0	0	0	0	0	0	0	0		-		Reed	i, Ethi	an p		0	0	0	0	0	0	0	0	0	-
Vergara, John p	0	0	0	0	0	0	0	0	0		-		Hoo	oingar	mer, El	than p	0	0	0	0	0	0	0	0	0	-
Totals	30	5	4	5	4	11	27	8	6				Culp	o, Gu	sp		0	0	0	0	0	0	0	0	0	-
												_	Long	rie, Q	uentin	р	0	0	0	0	0	0	0	1	0	-
												т	otals				31	1	4	1	1	10	27	12	4	
Score by Innings	1 3	2 :	3	4	5	6		7	8	9	F	ł	н	E												
UC Irvine	0 0) (D	0	0	1		3	0	1	1	5	4	0												
USC	0 0) (D	0	0	0		0	0	1	1	1	4	1												

E - O'Guinn, J.(2). LOB - UCI 6; USC 4. HR - Jensen(1). HBP - Ireland. SH - Palmer, J.(1); Nakawake(4). SF - Spillane(1).

UC Irvine	ip	h	r	er	bb	so	ab	bf	era	USC	ip	h	r	er	bb	so	ab	b
Pinto, Nick	6.0	2	0	0	0	7	20	20	4.73	Gursky, Brian	6.0	0	1	0	2	7	17	22
Ibarra, Josh	2.2	2	1	1	1	3	10	11	2.61	Reed, Ethan	0.2	3	3	3	1	2	5	6
Vergara, John	0.1	0	0	0	0	0	1	1	4.26	Hoopingarner, Ethan	0.1	0	0	0	0	0	1	1
										Culpo, Gus	1.0	0	0	0	0	0	3	3
										Longrie, Quentin	1.0	1	1	0	1	2	4	6

Win - Pinto (1-2). Loss - Gursky, B. (1-1). Save - None. WP - Longrie, Q.(2). HBP - by Gursky, B. (Ireland). PB - Lozano, T. 2(3).

Umpires - HP: Joe Maiden 1B: Joe Burleson 2B: Jeff Macias 3B: Eric Petersen Start: 6 pm Time: 2:36 Attendance: 303 Weather: Clear, 65

Beller, John

Year	avg	gp-gs	ab	r	h	2b	3b	hr	rbi	tb	slg%	bb	hbp	SO	gdp	ob%	sf	sh st	o-att	ро	а	е	fld%
2018	.000	0-0	0	0	0	0	0	0	0	0	.000	0	0	0	0	.000	0	0 0)-0	4	7	2	.846
2019	.000	0-0	0	0	0	0	0	0	0	0	.000	0	0	0	0	.000	0	0 0)-0	2	2	1	.800
2020	.000	0-0	0	0	0	0	0	0	0	0	.000	0	0	0	0	.000	0	0 0)-0	0	1	0	1.000
TOTAL	.000	0-0	0	0	0	0	0	0	0	0	.000	0	0	0	0	.000	0	0 0)-0	6	10	3	.842
Year	era	w-l	app	as	са	sho	SV	ip	h	r	er	bb	SO	2b	3b	hr	b	of bav	aw p	hbp	bk	sfa	sha
2018	2.72	3-1	17	3	0	0/0	0	49.2	43	22	15	24	45	8	1	1	226	6 .22	24 4	5	1	1	4
2019	3.86	2-2	17	6	0	0/2	0	49.0	47	25	21	22	55	14	3	3	218	8.25	51 2	3	0	1	5
2020	1.12	2-0	3	1	0	0/1	1	16.0	8	3	2	4	18	1	0	1	6′	1.14	0 2	0	0	0	0
TOTAL	2.98	7-3	37	10	0	0/3	1	114.2	98	50	38	50	118	23	4	5	505	5.22	25 8	8	1	2	9

SINGLE-GAME HIGHS [all-time ranking]:

Innings pitched: 8.0, at Loyola Marymount, Apr 18, 2018

Walks allowed: 4, at UC Santa Barbara, Apr 02, 2019; Arizona, Apr 13, 2018; Villanova, Feb 24, 2018 Strikeouts: 9, at Loyola Marymount, Apr 18, 2018; at Oregon State, May 23, 2019 Batters faced: 34 [t-7th], Long Beach State, Apr 24, 2018 Field chances: 6, Long Beach State, Apr 24, 2018 Putouts: 2, at Loyola Marymount, Apr 18, 2018 Assists: 3, Long Beach State, Apr 24, 2018 Runners CS: 1, UC Irvine, Apr 23, 2019

						Champlain, Chandler																		
Year	avg	gp-gs	ab	Г	h	2b	3b	hr	rbi	tb	slg%	bb	hbp	SO	gdp	ob%	sf	sh	sb-att		ро	а	е	fld%
2019 TOTAL	.000. .000	0-0 0-0	0 0	0 0	0 0	0 0	0 0	0 0	0 0	0 0	.000. .000	0 0	0 0	0 0	0 0	.000 .000	0 0	-	0-0 0-0		2 2	5 5	1 1	.875 .875
Year 2019 2020 TOTAL	era 6.40 1.80 5.94	w-I 1-4 0-0 1-4	арр 15 4 19	gs 6 0 6	сд 0 0 0	sho 0/1 0/0 0/1	SV 0 1 1	ip 45.0 5.0 50.0	7	3	1 1	bb 28 3 31	32 5	2b 9 0 9	1 0	3	2	bf 01 25 26	bavg .242 .318 .251	wp 5 0 5	hbp 7 0 7	bk 0 0 0	sfa 2 0 2	sha 3 0 3

SINGLE-GAME HIGHS [all-time ranking]:

Innings pitched: 5.2, UC Irvine, Apr 23, 2019

Walks allowed: 4, Arizona State, Apr 07, 2019; vs UCLA, Mar 10, 2019

Strikeouts: 6, UC Santa Barbara, Feb 26, 2019; Oregon, May 18, 2019

Batters faced: 24, Arizona State, Apr 07, 2019

Field chances: 2, Long Beach State, Mar 19, 2019

Putouts: 1, at Cal Poly, Apr 28, 2019; Long Beach State, Mar 19, 2019

Assists: 1, 5 times

Runners CS: 1, Arizona State, Apr 07, 2019; UCLA, Mar 30, 2019

				[Cir	illo,	Coni	nor												
Year	avg	gp-gs	ab	Г	h	2b	3b	hr	rbi	tb	slg%	bb	hbp	SO	gdp	ob%	sf	sh	sb-att	ро	а	e	fld%
2020 TOTAL	.000. .000.	5-0 5-0		1 1					1 1							.000 .000			0-0 0-0		4 4		1.000 1.000

SINGLE-GAME HIGHS [all-time ranking]: RBI: 1, Western Michigan, Feb 14, 2020 Runs scored: 1, Seton Hall, Mar 01, 2020 Struck out: 1, Western Michigan, Feb 14, 2020; Western Michigan, Feb 16, 2020 Sac flies: 1 [t-6th], Western Michigan, Feb 14, 2020 At bats: 1, Western Michigan, Feb 14, 2020; Western Michigan, Feb 16, 2020 Field chances: 3, Seton Hall, Mar 01, 2020

Assists: 3, Seton Hall, Mar 01, 2020

Colon-Rosado, Adrian

Year	avg	gp-gs	ab	r	h	2b	3b	hr	rbi	tb	slg%	bb	hbp	SO	gdp	ob%	sf	sh	sb-att	ро	а	е	fld%
2020	.250	3-0	4	1	1	0	0	0	0	1	.250	0	0	0	0	.250	0	0	0-0	0	0	0	.000
TOTAL	.250	3-0	4	1	1	0	0	0	0	1	.250	0	0	0	0	.250	0	0	0-0	0	0	0	.000

SINGLE-GAME HIGHS [all-time ranking]: Hits: 1, Western Michigan, Feb 14, 2020 Total bases: 1, Western Michigan, Feb 14, 2020 Runs scored: 1, Western Michigan, Feb 14, 2020 At bats: 2, Western Michigan, Feb 14, 2020

						Cornwell, Alex																		
Year	avg	gp-gs	ab	r	h	h 2b 3b hr rbi tb slg% bb hbp so g												sh	sb-att		ро	а	е	fld%
2020	.000	0-0	0	0	0	0	0	0	0	0	.000	0	0	0	0	.000	0	0	0-0		0	1	0	1.000
TOTAL	.000	0-0	0	0	0	0	0	0	0	0	.000	0	0	0	0	.000	0	0	0-0		0	1	0	1.000
Year	era	W-	app	gs	cg	sho	SV	i	ip	h	r e	r bl	D SO	2b	3b	hr		bf	bavg	wp	hbp	bk	sfa	sha
2020	3.52	2-0	3	3	0	0/0	0	15.	.1 1	7	8 6	6 4	4 12	3	0	2	(67	.274	0	0	0	0	1
TOTAL	3.52	2-0	3	3	0	0/0	0	15.	.1 1	7	8 6	6 4	4 12	3	0	2	(67	.274	0	0	0	0	1

SINGLE-GAME HIGHS [all-time ranking]:

Innings pitched: 6.0, Seton Hall, Mar 01, 2020

Walks allowed: 2, Western Michigan, Feb 16, 2020

Strikeouts: 6, Western Michigan, Feb 16, 2020; Seton Hall, Mar 01, 2020

Batters faced: 24, Seton Hall, Mar 01, 2020 Field chances: 1, Western Michigan, Feb 16, 2020

Assists: 1, Western Michigan, Feb 16, 2020

| avg | gp-gs | ab | r | h | 2b | 3b | hr
 | rbi

 | tb s
 | slg%

 | bb
 | hbp
 | SO
 | gdp
 | ob%
 | sf
 | sh
 | sb-att |
 | ро | а | e
 | fld% |
|--------------|-------------------------------------|---|--|---|--|---
--

--
--
--

--
--
--

--
--
--

--

--

--
---|--
---|--|--|
| .000
.000 | 0-0
0-0 | 0
0 | 0
0 | 0
0 | 0
0 | 0
0 | 0
0
 | -

 |
 |

 | 0
0
 | 0
0
 | 0
0
 | 0
0
 | .000
.000
 | 0
0
 | 0
0
 | 0-0
0-0 |
 | 0
0 | 1
1 |
 | 1.000
1.000 |
| era | w-l | app | gs | cg | sho | SV | ip
 | h

 | r
 | er

 | bb
 | SO
 | 2b
 | 3b
 | hr
 |
 | bf
 | bavg | wp
 | hbp | bk | sfa
 | sha |
| 9.39 | 1-0 | 6 | 0 | 0 | 0/0 | 0 | 7.2
 | 9

 | 9
 | 8

 |
 |
 | 3
 | 0
 | 1
 |
 |
 | .290 | 0
 | | 2 | 1
 | 1 |
| | | - | - | 0 | | |
 |

 | 1
 | 0

 | _
 |
 |
 | 0
 | 0
 |
 |
 | |
 | 0 | 0 | 0
 | 1 |
| | .000
.000
era
9.39
0.00 | .000 0-0
era w-l
9.39 1-0
0.00 0-0 | .000 0-0 0 .000 0-0 0 era w-l app 9.39 1-0 6 0.000 0-0 3 | .000 0-0 0 0 .000 0-0 0 0 era w-l app qs 9.39 1-0 6 0 0.000 0-0 3 0 | .000 0-0 0 0 0 0 .000 0-0 0 0 0 0 0 era w-l app qs cq 9.39 1-0 6 0 0 0.000 0-0 3 0 0 | .000 0-0 0 0 0 0 0 .000 0-0 0 0 0 0 0 0 era w-l app qs cq sho 9.39 1-0 6 0 0 0/0 0.00 0-0 3 0 0/0 | .000 0-0 0 <th>.000 0-0 0<th>.000 0-0 0<th>.000 0-0 0<th>.000 0-0 0<th>.000 0-0 0<th>.000 0-0 0<th>.000 0-0 0<th>.000 0-0 0
 0 0<th>.000 0-0 0<th>.000 0-0 0<th>.000 0-0 0<th>.000 0-0 0<th>.000 0-0 0<th>.000 0-0 0<th>.000 0-0 1 1 0<th>.000 0-0 1 0 0 1 0 0 0 0 0 0 0 0 0 0 0 0 0 0 0 0 0 1 0 0 1 0 0 1 0</th></th></th></th></th></th></th></th></th></th></th></th></th></th></th></th> | .000 0-0 0 <th>.000 0-0 0
 0 0<th>.000 0-0 0<th>.000 0-0 0<th>.000 0-0 0<th>.000 0-0 0<th>.000 0-0 0<th>.000 0-0 0<th>.000 0-0 0<th>.000 0-0 0<th>.000 0-0 0<th>.000 0-0 0
 0 0<th>.000 0-0 0<th>.000 0-0 0<th>.000 0-0 1 1 0<th>.000 0-0 1 0 0 1 0 0 0 0 0 0 0 0 0 0 0 0 0 0 0 0 0 1 0 0 1 0 0 1 0</th></th></th></th></th></th></th></th></th></th></th></th></th></th></th> | .000 0-0 0 <th>.000 0-0 0<th>.000 0-0 0<th>.000 0-0 0<th>.000 0-0 0<th>.000 0-0 0
 0 0<th>.000 0-0 0<th>.000 0-0 0<th>.000 0-0 0<th>.000 0-0 0<th>.000 0-0 0<th>.000 0-0 0<th>.000 0-0 0<th>.000 0-0 1 1 0<th>.000 0-0 1 0 0 1 0 0 0 0 0 0 0 0 0 0 0 0 0 0 0 0 0 1 0 0 1 0 0 1 0</th></th></th></th></th></th></th></th></th></th></th></th></th></th> | .000 0-0 0
 0 0 <th>.000 0-0 0<th>.000 0-0 0<th>.000 0-0 0<th>.000 0-0 0<th>.000 0-0 0<th>.000 0-0 0<th>.000 0-0 0<th>.000 0-0 0<th>.000 0-0 0<th>.000 0-0 0
 0 0<th>.000 0-0 0<th>.000 0-0 1 1 0<th>.000 0-0 1 0 0 1 0 0 0 0 0 0 0 0 0 0 0 0 0 0 0 0 0 1 0 0 1 0 0 1 0</th></th></th></th></th></th></th></th></th></th></th></th></th> | .000 0-0 0 <th>.000 0-0 0<th>.000 0-0 0<th>.000 0-0 0<th>.000 0-0 0<th>.000 0-0 0<th>.000 0-0 0
 0 0<th>.000 0-0 0<th>.000 0-0 0<th>.000 0-0 0<th>.000 0-0 0<th>.000 0-0 1 1 0<th>.000 0-0 1 0 0 1 0 0 0 0 0 0 0 0 0 0 0 0 0 0 0 0 0 1 0 0 1 0 0 1 0</th></th></th></th></th></th></th></th></th></th></th></th> | .000 0-0 0 <th>.000 0-0 0<th>.000 0-0 0<th>.000 0-0 0
 0 0 0<th>.000 0-0 0<th>.000 0-0 0<th>.000 0-0 0<th>.000 0-0 0<th>.000 0-0 0<th>.000 0-0 0<th>.000 0-0 1 1 0<th>.000 0-0 1 0 0 1 0 0 0 0 0 0 0 0 0 0 0 0 0 0 0 0 0 1 0 0 1 0 0 1 0</th></th></th></th></th></th></th></th></th></th></th> | .000 0-0 0 <th>.000 0-0 0<th>.000 0-0 0
 0 0<th>.000 0-0 0<th>.000 0-0 0<th>.000 0-0 0<th>.000 0-0 0<th>.000 0-0 0<th>.000 0-0 0<th>.000 0-0 1 1 0<th>.000 0-0 1 0 0 1 0 0 0 0 0 0 0 0 0 0 0 0 0 0 0 0 0 1 0 0 1 0 0 1 0</th></th></th></th></th></th></th></th></th></th> | .000 0-0 0 <th>.000 0-0 0
 0 0<th>.000 0-0 0<th>.000 0-0 0<th>.000 0-0 0<th>.000 0-0 0<th>.000 0-0 0<th>.000 0-0 0<th>.000 0-0 1 1 0<th>.000 0-0 1 0 0 1 0 0 0 0 0 0 0 0 0 0 0 0 0 0 0 0 0 1 0 0 1 0 0 1 0</th></th></th></th></th></th></th></th></th> | .000 0-0 0 <th>.000 0-0 0<th>.000 0-0 0 0 0 0 0 0 0 0 0 0 0 0 0 0
0 0<th>.000 0-0 0<th>.000 0-0 0<th>.000 0-0 0<th>.000 0-0 0<th>.000 0-0 1 1 0<th>.000 0-0 1 0 0 1 0 0 0 0 0 0 0 0 0 0 0 0 0 0 0 0 0 1 0 0 1 0 0 1 0</th></th></th></th></th></th></th></th> | .000 0-0 0 <th>.000 0-0 0<th>.000 0-0 0<th>.000 0-0 0
 0 0<th>.000 0-0 0<th>.000 0-0 0<th>.000 0-0 1 1 0<th>.000 0-0 1 0 0 1 0 0 0 0 0 0 0 0 0 0 0 0 0 0 0 0 0 1 0 0 1 0 0 1 0</th></th></th></th></th></th></th> | .000 0-0 0 <th>.000 0-0 0<th>.000 0-0 0<th>.000 0-0 0<th>.000 0-0 0<th>.000 0-0 1 1 0<th>.000 0-0 0
 0 1 0 0 1 0 0 0 0 0 0 0 0 0 0 0 0 0 0 0 0 0 1 0 0 1 0 0 1 0</th></th></th></th></th></th> | .000 0-0 0 <th>.000 0-0 0<th>.000 0-0 0<th>.000 0-0 0<th>.000 0-0 1 1 0<th>.000 0-0 1 0 0 1 0 0 0 0 0 0 0 0 0 0 0 0 0 0 0 0 0 1 0 0 1 0 0 1 0</th></th></th></th></th> | .000 0-0 0 <th>.000 0-0 0<th>.000 0-0 0<th>.000 0-0 0
0 1 1 0<th>.000 0-0 1 0 0 1 0 0 0 0 0 0 0 0 0 0 0 0 0 0 0 0 0 1 0 0 1 0 0 1 0</th></th></th></th> | .000 0-0 0 <th>.000 0-0 0<th>.000 0-0 1 1 0<th>.000 0-0 1 0 0 1 0 0 0 0 0 0 0 0 0 0 0 0 0 0 0 0 0 1 0 0 1 0 0 1 0</th></th></th> | .000 0-0 0 <th>.000 0-0 1 1 0<th>.000 0-0 1 0 0 1 0 0 0 0 0 0 0 0 0 0 0 0 0 0 0 0 0 1 0 0 1 0 0 1 0</th></th> | .000 0-0 1 1 0 <th>.000 0-0 1 0 0 1 0 0 0 0 0 0 0 0 0 0 0
 0 0 0 0 0 0 1 0 0 1 0 0 1 0</th> | .000 0-0 1 0 0 1 0 0 0 0 0 0 0 0 0 0 0 0 0 0 0 0 0 1 0 0 1 0 0 1 0 |

Culpo, Gus

SINGLE-GAME HIGHS [all-time ranking]:

Innings pitched: 2.0, Loyola Marymount, Mar 05, 2019; Long Beach State, Mar 19, 2019; at Long Beach State, Mar 26, 2019

Walks allowed: 2, at Cal State Fullerton, Feb 25, 2020

Strikeouts: 3, Loyola Marymount, Mar 05, 2019; at Long Beach State, Mar 26, 2019

Batters faced: 9, Loyola Marymount, Mar 05, 2019; at Long Beach State, Mar 26, 2019

Field chances: 1, at Long Beach State, Mar 26, 2019

Assists: 1, at Long Beach State, Mar 26, 2019

po,	

Year	avg	gp-gs	ab	r	h	2b	3b	hr	rbi	tb :	slg%	bb	hbp	SO	gdp	ob%	sf	sh	sb-att		ро	а	е	fld%
2019	.000	0-0	0	0	0	0	0	0	0	0	.000	0	0	0	0	.000	0	0	0-0		0	1	0	1.000
TOTAL	.000	0-0	0	0	0	0	0	0	0	0	.000	0	0	0	0	.000	0	0	0-0		0	1	0	1.000
Year	era	w-l	app	gs	cg	sho	SV	ip	h	r	er	bb	SO	2b	3b	hr		bf	bavg	wp	hbp	bk	sfa	sha
2019	9.39	1-0	6	0	0	0/0	0	7.2	9	9	8	2	10	3	0	1	:	36	.290	0	1	2	1	1
2020	0.00	0-0	3	0	0	0/0	0	2.2	3	1	0	3	2	0	0	0		14	.300	0	0	0	0	1
TOTAL	6.97	1-0	9	Δ	Δ	0/0	0	10.1	12	10	8	5	12	3	0	1		50	.293	0	1	2	1	2

SINGLE-GAME HIGHS [all-time ranking]:

Innings pitched: 2.0, Loyola Marymount, Mar 05, 2019; Long Beach State, Mar 19, 2019; at Long Beach State, Mar 26, 2019

Walks allowed: 2, at Cal State Fullerton, Feb 25, 2020

Strikeouts: 3, Loyola Marymount, Mar 05, 2019; at Long Beach State, Mar 26, 2019

Batters faced: 9, Loyola Marymount, Mar 05, 2019; at Long Beach State, Mar 26, 2019

Field chances: 1, at Long Beach State, Mar 26, 2019

Assists: 1, at Long Beach State, Mar 26, 2019

					Esqueda, Isaac																			
Year	avg	gp-gs	ab	r	h	2b	3b	hr	rbi	tb	slg%	bb	hbp	SO	gdp	ob%	sf	sh	sb-att		ро	а	е	fld%
2018 2019 2020 TOTAL	.000. .000 .000 .000	0-0 0-0 0-0 0-0	0 0 0 0	0 0 0	0 0 0 0	0	0 0 0 0	0 0 0 0	0 0 0 0	0 0 0	.000 .000 .000 .000	0 0 0 0	0 0 0 0	0 0 0 0	0 0 0	.000 .000 .000 .000	0 0 0 0	0 0 0 0	0-0 0-0 0-0 0-0		3 3 1 7	4 18 4 26	2 2 0 4	.778 .913 1.000 .892
Year	era	w-l	app	gs	cg	sho	sv	ip	h	Ŭ	r er	bb		2b	3b	hr	•	bf	bavg	wp	hbp	bk	sfa	
2018 2019 2020 TOTAL	6.44 3.94 1.20 4.24	0-0 3-5 0-1 3-6	16 15 3 34	0 13 2 15	0 0 0 0	0/0 0/1 0/0 0/1	0 0 0 0	29.1 64.0 15.0 108.1	36 59 14 109	2: 3: 6:	5 28 3 2	19 37 62	57 5 13	7 16 3 26	1 0 0 1	0 4 0 4	13 28 6 48	35 33	.313 .248 .250 .267	4 6 0 10	2 2 1 5	0 0 0 0	2 2 0 4	· ·

SINGLE-GAME HIGHS [all-time ranking]: Innings pitched: 6.1, Stanford, May 04, 2019 Walks allowed: 5, at UC Santa Barbara, Apr 03, 2018 Strikeouts: 7, Stanford, May 04, 2019 Batters faced: 29, at Utah, Apr 12, 2019 Field chances: 4, at Utah, Apr 12, 2019; UCLA, Mar 30, 2019 Putouts: 1, 7 times Assists: 4, at Utah, Apr 12, 2019 Runners CS: 1, 5 times

					Gursky, Brian																			
Year	avg	gp-gs	ab	r	h	2b	3b	hr	rbi	tb	slg%	bb	hbp	SO	gdp	ob%	sf	sh	sb-att		ро	а	е	fld%
2018	.000	0-0	0	0	0	0	0	0	0	0	.000	0	0	0	0	.000	0	0	0-0		1	3	0	1.000
2019	.000	0-0	0	0	0	0	0	0	0	0	.000	0	0	0	0	.000	0	0	0-0		1	3	0	1.000
2020	.000	0-0	0	0	0	0	0	0	0	0	.000	0	0	0	0	.000	0	0	0-0		1	2	0	1.000
TOTAL	.000	0-0	0	0	0	0	0	0	0	0	.000	0	0	0	0	.000	0	0	0-0		3	8	0	1.000
Year	era	W-l	app	gs	сg	sho	SV	ip	h	r	- er	bb	SO SO	2b	3b	hr	k	of	bavg	wp	hbp	bk	sfa	sha
2018	4.93	3-1	23	2	0	0/1	0	34.2	33	22	2 19	26	30	4	1	2	15	7	.260	9	2	1	0	2
2019	9.82	0-1	12	5	0	0/0	0	22.0	30	26	5 24	15	18	5	1	4	11	3	.333	10	4	0	2	2
2020	0.00	1-1	3	2	0	0/0	0	10.0	3	2	2 0	3	9	1	0	0	3	9	.097	0	3	0	1	1
TOTAL	5.81	4-3	38	9	0	0/1	0	66.2	66	50) 43	44	57	10	2	6	30	9	.266	19	9	1	3	5
TOTAL	5.81	4-3	38	9	0	0/1	0	66.2	66	50) 43	44	57	10	2	6	30	19	.266	19	9	1	3	5

SINGLE-GAME HIGHS [all-time ranking]: Innings pitched: 6.0, UC Irvine, Mar 03, 2020

Walks allowed: 4, at Stanford, Mar 25, 2018

Strikeouts: 7, UC Irvine, Mar 03, 2020

Batters faced: 22, UC Irvine, Mar 03, 2020

Field chances: 3, UC Irvine, Mar 03, 2020

Putouts: 1, at Long Beach State, Feb 20, 2018; Grand Canyon, Mar 03, 2019; UC Irvine, Mar 03, 2020 Assists: 2, UC Irvine, Mar 03, 2020

Halsema, Trevor

Year	avg gp	p-gs ab	r	h	2b	3b	hr	rbi	tb	slg%	bb	hbp	SO	gdp	ob%	sf	sh	sb-att	ро	а	е	fld%
2018	.227 13	3-3 22	3	5	2	0	0	1	7	.318	1	0	5	0	.261	0	0	0-0	2	0	0	1.000
2019	.278 23	3-14 54	11	15	1	1	0	4	18	.333	5	2	18	0	.361	0	0	1-1	2	0	0	1.000
2020	.273 7	7-3 11	2	3	1	0	0	1	4	.364	3	0	3	0	.429	0	0	0-0	1	0	0	1.000
TOTAL	.264 43	3-20 87	16	23	4	1	0	6	29	.333	9	2	26	0	.347	0	0	1-1	5	0	0	1.000

SINGLE-GAME HIGHS [all-time ranking]: Hits: 2, 5 times Doubles: 1, 4 times Triples: 1 [t-3rd], at UC Irvine, May 21, 2019 Total bases: 4, at UC Irvine, May 21, 2019 RBI: 1, 6 times Runs scored: 2, Oregon, May 17, 2019; Oregon, May 19, 2019; Oregon State, May 20, 2018 Walks: 1, 9 times Hit by pitch: 1, Loyola Marymount, Mar 05, 2019; Oregon, May 17, 2019 Struck out: 2, at Utah, Apr 13, 2019; Oregon, May 17, 2019 At bats: 4, 7 times Stolen bases: 1, at Loyola Marymount, 5/14/2019 Field chances: 2, at California, Mar 17, 2019 Putouts: 2, at California, Mar 17, 2019

				[Har	tsell,	Pres	ston												
Year	avg	gp-gs	ab	Г	h	2b	3b	hr	rbi	tb	slg%	bb	hbp	SO	gdp	ob%	sf	sh	sb-att	ро	а	e	fld%
2019	.152	22-8	33	5	5	0	0	0	3	5	.152	3	2	9	0	.263	0	0	1-1	14	0	1	.933
2020	.143	7-5	14	2	2	0	0	1	4	5	.357	3	0	4	0	.278	1	0	0-0	7	0	0	1.000
TOTAL	.149	29-13	47	7	7	0	0	1	7	10	.213	6	2	13	0	.268	1	0	1-1	21	0	1	.955

SINGLE-GAME HIGHS [all-time ranking]: Hits: 2, Western Michigan, Feb 14, 2020; Michigan, Mar 09, 2019 Home runs: 1 [t-10th], Western Michigan, Feb 14, 2020 Total bases: 5, Western Michigan, Feb 14, 2020 RBI: 3, Western Michigan, Feb 14, 2020 Runs scored: 1, 7 times Walks: 1, 6 times Hit by pitch: 2 [t-2nd], Long Beach State, Mar 19, 2019 Struck out: 2, at California, Mar 16, 2019 Sac flies: 1 [t-6th], Seton Hall, Feb 29, 2020 At bats: 4, 5 times Stolen bases: 1, at Cal State Fullerton, Mar 12, 2019 Field chances: 5, at Cal State Fullerton, Mar 12, 2019 Putouts: 5, at Cal State Fullerton, Mar 12, 2019

							-	looping	arne	r, E	than												
Year	avg	gp-gs	ab	r	h	2b	3b	hr rt	oi tł	b s	lg%	bb	hbp	SO	gdp	ob%	sf sh	sb-at	t	ро	а	е	fld%
Year	era	w-l	app	qs	сq	sho	SV	ip	h	r	er	bb	SO	2b	3b	hr	bf	bavg	wp	hbp	bk	sfa	<u>sha</u>
2020 TOTAL	1.08 1.08	1-0 1-0	7 7	0 0	0 0	0/1 0/1	0 0	8.1 8.1	3 3	1 1	1 1	2		1 1	0 0	0 0	30 30	.115 .115	2 2	1 1	0 0	0 0	1 1

SINGLE-GAME HIGHS [all-time ranking]:

Innings pitched: 2.0, Western Michigan, Feb 16, 2020; at San Diego State, Feb 23, 2020 Walks allowed: 1, vs Southern Illinois, Feb 22, 2020; at Cal State Fullerton, Feb 25, 2020 Strikeouts: 5, Western Michigan, Feb 16, 2020 Batters faced: 7, at Cal State Fullerton, Feb 25, 2020 Runners CS: 1, at San Diego State, Feb 23, 2020

Hubbs, Patrick

Year	avg	gp-gs	ab	r	h	2b	3b	hr	rbi	tb	slg%	bb	hbp	SO	gdp	ob%	sf s	sh sb-at	t	ро	а	е	fld%
2019 TOTAL	.000 .000	0-0 0-0	0 0		0 0	-	0 0	0 0	0 0	0 0	.000. .000	0 0	0 0	0 0	0 0	.000 .000	0 0			0 0	1 1		1.000 1.000
Year	era	w-l	app	gs	сg	sho	SV	ip	h		r er	bb	S0	2b	3b	hr	bf	bavg	wp	hbp	bk	sfa	sha
2019 TOTAL	9.00 9.00	0-0 0-0	1 1	0 0	0 0	0/0 0/0	0 0	1.0 1.0			1 1 1 1	1 1	0 0	2 2	-	0 0	6 6		0 0	-	0 0	0 0	0 0

SINGLE-GAME HIGHS [all-time ranking]: Innings pitched: 1.0, at Cal State Fullerton, Mar 12, 2019 Walks allowed: 1, at Cal State Fullerton, Mar 12, 2019 Batters faced: 6, at Cal State Fullerton, Mar 12, 2019 Field chances: 1, at Cal State Fullerton, Mar 12, 2019 Assists: 1, at Cal State Fullerton, Mar 12, 2019

Year	avg	gp-gs	ab	r	h	2b	3b	hr	rbi	tb s	ilg%	bb	hbp	SO	gdp	ob%	sf s	sh st	p-att	ро	а	е	fld%
2018	.000	0-0	0	0	0	0	0	0	0	0.	000	0	0	0	0	.000	0	0 0	0-0	5	13	3	.857
2019	.000	0-0	0	0	0	0	0	0	0	0.	000	0	0	0	0	.000	0	0 0	0-0	4	4	0	1.000
2020	.000	0-0	0	0	0	0	0	0	0	0.	000	0	0	0	0	.000	0	0 0	D-0	1	2	0	1.000
TOTAL	.000	0-0	0	0	0	0	0	0	0	0.	000	0	0	0	0	.000	0	0 0	0-0	10	19	3	.906
Year	era	w-l	app	gs	сg	sho	SV	ip	h	r	er	bb	SO	2b	3b	hr	bf	f bav	/g wp	hbp	bk	sfa	sha
2018	4.76	4-5	15	14	0	0/2	0	81.1	69	44	43	58	64	18	1	4	368	.23	38 10	9	0	5	6
2019	5.69	3-7	17	12	0	0/1	0	74.1	61	52	47	41	81	15	2	5	327	.22	23 7	6	1	2	5
2020	4.91	1-1	3	3	0	0/0	0	11.0	8	6	6	7	16	0	0	1	49	.21	16 0	3	0	1	1
TOTAL	5.18	8-13	35	29	0	0/3	0	166.2	138	102	96	106	161	33	3	10	744	.23	30 17	18	1	8	12

Hurt, Kyle

SINGLE-GAME HIGHS [all-time ranking]:

Innings pitched: 8.0, at Washington, Mar 24, 2019

Walks allowed: 6 [t-5th], at Oregon, 4/27/18; Utah, Mar 15, 2018; at Washington State, May 11, 2018

Г

Strikeouts: 10 [t-6th], at Washington, Mar 24, 2019

Batters faced: 32, at Oregon, 4/27/18; at Washington, Mar 24, 2019

Field chances: 6, Oregon State, May 18, 2018

Putouts: 2, at Arizona State, Apr 06, 2018; at Washington, Mar 24, 2019; Oregon State, May 18, 2018

Assists: 3, California, May 04, 2018; Oregon State, May 18, 2018

Runners CS: 1, 4 times

								Lá	amb,	Ril	ey													
Year	avg	gp-gs	ab	Г	h	2b	3b	hr	rbi	tb	slg%	bb	hbp	SO	gdp	ob%	sf	sh	sb-att		ро	а	e	fld%
2018	.000	0-0	0	0	0	0	0	0	0	0	.000	0	0	0	0	.000	0	0	0-0		0	2	1	.667
2020	.000	3-0	3	0	0	0	0	0	0	0	.000	0	0	1	0	.000	0	0	0-0		5	0	0	1.000
TOTAL	.000	3-0	3	0	0	0	0	0	0	0	.000	0	0	1	0	.000	0	0	0-0		5	2	1	.875
Year	era	W-I	app	gs	сg	sho	SV	i	p ł	n	r e	r bl	b so	2b) 3b	hr		bf	bavg	wp	hbp	bk	sfa	sha
2018	12.38	0-0	6	0	0	0/0	0	8.0	0 8	В	11 1 [.]	1 1	08	1	0	2		42	.258	5	0	0	0	1
TOTAL	12.38	0-0	6	0	0	0/0	0	8.0) (В	11 1 [.]	1 1	08	1	0	2		42	.258	5	0	0	0	1

SINGLE-GAME HIGHS [all-time ranking]: Struck out: 1, Seton Hall, Mar 01, 2020 At bats: 2, Western Michigan, Feb 14, 2020 Innings pitched: 3.0, at UCLA, Apr 20, 2018 Walks allowed: 3, at UCLA, Apr 20, 2018; at Stanford, Mar 24, 2018 Strikeouts: 3, Arizona, Apr 13, 2018 Batters faced: 15, at UCLA, Apr 20, 2018 Field chances: 3, Western Michigan, Feb 16, 2020 Putouts: 3, Western Michigan, Feb 16, 2020 Assists: 1, UC Santa Barbara, Apr 17, 2018; at UCLA, Apr 20, 2018

Lambert, Carson

Year	avg	gp-gs	ab	r	h	2b	3b	hr	rbi	tb s	lg%	bb	hbp	SO	gdp	ob%	sf	sh	sb-att		ро	а	е	fld%
2019	.000	0-0	0	0	0	0	0	0	0	0.	000	0	0	0	0	.000	0	0	0-0		5	4	1	.900
2020	.000	0-0	0	0	0	0	0	0	0	0.	000	0	0	0	0	.000	0	0	0-0		1	1	0	1.000
TOTAL	.000	0-0	0	0	0	0	0	0	0	0.	000	0	0	0	0	.000	0	0	0-0		6	5	1	.917
Year	era	w-l	app	gs	cg	sho	SV	ip	h	r	er	bb	SO	2b	3b	hr	1	of	bavg	wp	hbp	bk	sfa	sha
<u>Year</u> 2019	era 4.86	w- 3-3	app 27	gs 1		<u>sho</u> 0/3	sv 1	ip 50.0	h 52	г 32	er 27	bb 19	so 41	2b 9	3b 1	hr 5	22		bavg .265	wp 6	hbp 3	bk 0	sfa 0	<u>sha</u> 2
				gs 1 0	0		sv 1 0	ip 50.0 4.0	h 52 5	г 32 1					3b 1 0		22					bk 0 0	sfa 0 0	sha 2 1

SINGLE-GAME HIGHS [all-time ranking]:

Innings pitched: 4.1, Grand Canyon, Mar 03, 2019; Oklahoma State, Mar 08, 2019

Walks allowed: 3, Stanford, May 04, 2019

Strikeouts: 5, Oklahoma State, Mar 08, 2019

Batters faced: 20, Oklahoma State, Mar 08, 2019

Field chances: 3, at UC Irvine, May 21, 2019

Putouts: 2, at UC Irvine, May 21, 2019

Assists: 1, 5 times

Runners CS: 1, UC Santa Barbara, Feb 26, 2019; Stanford, May 04, 2019; at UC Irvine, May 21, 2019

								Long	rie, C)uer	itin													
Year	avg	gp-gs	ab	r	h	2b	3b	hr	rbi	tb	slg%	bb	hbp	SO	gdp	ob%	sf	sh	sb-att		ро	а	е	fld%
2016	.000	0-0	0	0	0	0	0	0	0	0	.000	0	0	0	0	.000	0	0	0-0		1	2	0	1.000
2017	.000	0-0	0	0	0	0	0	0	0	0	.000	0	0	0	0	.000	0	0	0-0		0	7	0	1.000
2018	.000	0-0	0	0	0	0	0	0	0	0	.000	0	0	0	0	.000	0	0	0-0		7	13	1	.952
2019	.000	0-0	0	0	0	0	0	0	0	0	.000	0	0	0	0	.000	0	0	0-0		1	2	1	.750
2020	.000	0-0	0	0	0	0	0	0	0	0	.000	0	0	0	0	.000	0	0	0-0		0	1	1	.500
TOTAL	.000	0-0	0	0	0	0	0	0	0	0	.000	0	0	0	0	.000	0	0	0-0		9	25	3	.919
Year	era	W-	app	gs	cg	sho	SV	ip	h	r	er	bb	SO	2b	3b	hr	b	of k	bavg	wp	hbp	bk	sfa	sha
2016	3.00	0-0	5	0	0	0/0	0	6.0	2	2	2	8	2	0	0	0	3	1.	.100	0	3	0	0	0
2017	3.97	3-1	14	0	0	0/0	0	22.2	13	10	10	24	27	4	0	2	10	1.	.181	1	1	0	0	4
2018	5.79	4-7	14	14	0	0/0	0	65.1	79	50	42	49	46	8	1	5	31	7.	.316	12	6	1	4	8
2019	5.62	0-1	6	1	0	0/0	0	8.0	7	7	5	7	7	2	0	0	4	0.	.233	3	1	0	1	1
2020	13.50	0-1	4	0	0	0/0	0	2.2	2	6	4	5	5	1	0	0	1	7.	.182	2	0	0	0	1
TOTAL	5.42	7-10	43	15	0	0/0	0	104.2	103	75	63	93	87	15	1	7	50	6.	.269	18	11	1	5	14

SINGLE-GAME HIGHS [all-time ranking]: Innings pitched: 7.1, at Arkansas, Mar 03, 2018 Walks allowed: 6 [t-5th], at Oregon, 4/28/18 Strikeouts: 9, Villanova, Feb 24, 2018 Batters faced: 30, at Arkansas, Mar 03, 2018 Field chances: 5, Utah, Mar 17, 2018 Putouts: 2, at Arkansas, Mar 03, 2018 Assists: 4, vs UCLA, Mar 11, 2018 Runners CS: 1, 5 times

Lozano, Tyler

Year	avg	gp-gs	ab	r	h	2b	3b	hr	rbi	tb	slg%	bb	hbp	SO	gdp	ob%	sf	sh	sb-att	ро	а	е	fld%
2019	.267	24-17	60	7	16	3	0	0	9	19	.317	5	3	16	0	.353	0	3	2-2	93	7	1	.990
2020	.171	11-11	35	10	6	0	1	0	3	8	.229	4	1	11	0	.268	1	2	1-2	105	4	1	.991
TOTAL	.232	35-28	95	17	22	3	1	0	12	27	.284	9	4	27	0	.321	1	5	3-4	198	11	2	.991

SINGLE-GAME HIGHS [all-time ranking]:

Hits: 3, Long Beach State, Mar 19, 2019

Doubles: 1, UC Irvine, Apr 23, 2019; Loyola Marymount, Mar 05, 2019; at Washington, Mar 23, 2019

Triples: 1 [t-3rd], at Cal State Fullerton, Feb 25, 2020

Total bases: 4, at Cal State Fullerton, Feb 25, 2020

RBI: 3, UC Irvine, Apr 23, 2019

Runs scored: 2, 5 times

Walks: 1, 9 times

Hit by pitch: 1, 4 times

Struck out: 2, 7 times

Sac flies: 1 [t-6th], Western Michigan, Feb 15, 2020

Sac bunts: 1, 5 times

At bats: 5, Washington State, Apr 20, 2019; Western Michigan, Feb 16, 2020

Stolen bases: 2 [t-2nd], at Cal State Fullerton, Mar 12, 2019

Caught stealing: 1 [t-4th], vs Southern Illinois, Feb 22, 2020

Field chances: 14, vs Seattle, Feb 21, 2020; Loyola Marymount, Mar 05, 2019

Putouts: 13, Western Michigan, Feb 14, 2020; Loyola Marymount, Mar 05, 2019

Assists: 3, vs Seattle, Feb 21, 2020

Runners CS: 1, UC Irvine, Apr 23, 2019; at San Diego State, Feb 23, 2020; Grand Canyon, Mar 03, 2019

Г

Year	avg	gp-gs	ab	r	h	2b	3b	hr	rbi	tb	slg%	bb	hbp	SO	gdp	ob%	sf	sh	sb-att	ро	а	е	fld%
2018	.240	39-30	96	17	23	4	1	0	8	29	.302	21	3	28	2	.392	0	1	1-4	70	2	2	.973
2019	.281	41-41	146	22	41	8	1	5	29	66	.452	27	5	32	5	.401	4	0	2-3	181	11	2	.990
2020	.364	10-10	33	9	12	4	0	0	6	16	.485	9	3	9	1	.533	0	1	1-2	3	18	2	.913
TOTAL	.276	90-81	275	48	76	16	2	5	43	111	.404	57	11	69	8	.415	4	2	4-9	254	31	6	.979

O'Guinn, Jamal

SINGLE-GAME HIGHS [all-time ranking]: Hits: 4 [t-1st], at Utah, Apr 11, 2019 Doubles: 2 [t-4th], Villanova, Feb 24, 2018 Triples: 1 [t-3rd], at Utah, Apr 11, 2019; Villanova, Feb 24, 2018 Home runs: 1 [t-10th], 5 times Total bases: 7, at Utah, Apr 11, 2019; Villanova, Feb 24, 2018 RBI: 3, 4 times Runs scored: 3 [t-8th], at Arizona State, Apr 07, 2018 Walks: 3 [t-1st], Arizona State, Apr 05, 2019 Hit by pitch: 1, 11 times Struck out: 3 [t-8th], Arizona, Apr 15, 2018 Sac flies: 1 [t-6th], 4 times Sac bunts: 1, at Arizona State, Apr 07, 2018; Western Michigan, Feb 16, 2020 At bats: 5, 10 times Stolen bases: 1, 4 times Caught stealing: 1 [t-4th], 5 times Field chances: 15, Long Beach State, Mar 19, 2019 Putouts: 15 [t-5th], Long Beach State, Mar 19, 2019 Assists: 3, 4 times

Year	avg	gp-gs	ab	r	h	2b	3b	hr	rbi	tb	slg%	bb	hbp	SO	gdp	ob%	sf	sh	sb-att	ро	а	е	fld%
2020	.333	5-1	6	2	2	0	0	1	4	5	.833	0	1	1	0	.429	0	1	0-1	1	0	1	.500
TOTAL	.333	5-1	6	2	2	0	0	1	4	5	.833	0	1	1	0	.429	0	1	0-1	1	0	1	.500

SINGLE-GAME HIGHS [all-time ranking]: Hits: 1, Western Michigan, Feb 14, 2020; vs Seattle, Feb 21, 2020 Home runs: 1 [t-10th], Western Michigan, Feb 14, 2020 Total bases: 4, Western Michigan, Feb 14, 2020 RBI: 4, Western Michigan, Feb 14, 2020 Runs scored: 1, Western Michigan, Feb 14, 2020; Western Michigan, Feb 16, 2020 Hit by pitch: 1, Western Michigan, Feb 14, 2020 Struck out: 1, Western Michigan, Feb 16, 2020 Sac bunts: 1, vs Seattle, Feb 21, 2020 At bats: 3, vs Seattle, Feb 21, 2020 Caught stealing: 1 [t-4th], vs Seattle, Feb 21, 2020 Field chances: 2, vs Seattle, Feb 21, 2020 Putouts: 1, vs Seattle, Feb 21, 2020

								0	wens	s, Cla	ay												
Year	avo	an-as	ab	r	h	2b	3b	hr	rbi	tb	slg%	bb	hbp	SO	qdp	ob%	sf	sh	sb-att	DO	а	е	fld%
2019	- 3	35-29	109	14	30	7						12								128	7	2	
2020 TOTAL		11-11 46-40	38 147	5 19	15 45	1 8	1 2		13 29		.632 .490	6 18	0 2	8 30	0 1					68 196	5 12	0 2	1.000 .990

SINGLE-GAME HIGHS [all-time ranking]:

Hits: 3, Arizona State, Apr 07, 2019; Washington State, Apr 20, 2019; Oregon, May 17, 2019

Doubles: 2 [t-4th], at UC Irvine, May 21, 2019

Triples: 1 [t-3rd], at Cal Poly, Apr 28, 2019; at Cal State Fullerton, Feb 25, 2020

Home runs: 1 [t-10th], 5 times

Total bases: 6, Arizona State, Apr 07, 2019; Oregon, May 17, 2019

RBI: 4, vs Seattle, Feb 21, 2020

Runs scored: 3 [t-8th], Oregon, May 17, 2019

Walks: 3 [t-1st], Washington State, Apr 19, 2019 Hit by pitch: 1, at Loyola Marymount, 5/14/2019; Cal State Fullerton, Apr 09, 2019

Struck out: 3 [t-8th], Seton Hall, Feb 28, 2020

Sac flies: 1 [t-6th], Western Michigan, Feb 14, 2020; vs Seattle, Feb 21, 2020

At bats: 5, 5 times

Field chances: 14, Washington State, Apr 20, 2019

Putouts: 13, Washington State, Apr 20, 2019

Assists: 3, Seton Hall, Feb 28, 2020

Pritchard, Tyler

Year	avg	gp-gs	ab	r	h	2b	3b	hr	rbi	tb	slg%	bb	hbp	SO	gdp	ob%	sf	sh	sb-att	ро	а	е	fld%
2018	.265	33-32	117	18	31	2	0	2	17	39	.333	5	4	18	3	.317	0	1	2-2	50	73	5	.961
2019	.273	48-47	183	21	50	11	1	0	24	63	.344	13	1	28	4	.318	4	1	3-6	55	104	10	.941
2020	.250	11-11	44	8	11	2	1	2	9	21	.477	4	0	6	1	.313	0	1	0-0	14	22	2	.947
TOTAL	.267	92-90	344	47	92	15	2	4	50	123	.358	22	5	52	8	.317	4	3	5-8	119	199	17	.949

SINGLE-GAME HIGHS [all-time ranking]: Hits: 4 [t-1st], at California, Mar 17, 2019 Doubles: 2 [t-4th], at Utah, Apr 12, 2019; Seton Hall, Feb 29, 2020 Triples: 1 [t-3rd], at San Diego State, Feb 23, 2020; Stanford, May 03, 2019 Home runs: 2 [t-1st], Western Michigan, Feb 16, 2020 Total bases: 9 [t-2nd], Western Michigan, Feb 16, 2020 RBI: 4, at Arizona State, Apr 07, 2018 Runs scored: 3 [t-8th], Villanova, Feb 23, 2018 Walks: 1, 22 times Hit by pitch: 1, 5 times Struck out: 3 [t-8th], UCLA, Mar 31, 2019; at Washington State, May 12, 2018 Sac flies: 1 [t-6th], 4 times Sac bunts: 1, at Arizona State, Apr 07, 2018; at San Diego State, Feb 23, 2020; at California, Mar 15, 2019 At bats: 6 [t-8th], California, May 05, 2018 Stolen bases: 1, 5 times Caught stealing: 1 [t-4th], Pepperdine, Apr 16, 2019; vs UCLA, Mar 10, 2019; Long Beach State, Mar 19, 2019 Field chances: 8, Arizona, Apr 14, 2018; Oregon State, May 18, 2018 Putouts: 6, Arizona, Apr 14, 2018 Assists: 6, at Utah, Apr 11, 2019; UC Irvine, May 15, 2018

Reed, Ethan

Year	avg	gp-gs	ab	r	h	2b	3b	hr	rbi	tb	slg%	bb	hbp	SO	gdp	ob%	sf	sh	sb-att		ро	а	е	fld%
2019	.000	0-0	0	0	0	0	0	0	0	0	.000	0	0	0	0	.000	0	0	0-0		0	0	1	.000
2020	.000	0-0	0	0	0	0	0	0	0	0	.000	0	0	0	0	.000	0	0	0-0		1	0	0	1.000
TOTAL	.000	0-0	0	0	0	0	0	0	0	0	.000	0	0	0	0	.000	0	0	0-0		1	0	1	.500
Year	era	w-l	app	gs	сg	sho	SV	ip	h	r	er	bb	SO	2b	3b	hr	t	of	bavg	wp	hbp	bk	sfa	sha
Year 2019	era 4.91	w- 0-0	app 4	<u>gs</u>	<u>сд</u> 0	sho 0/0	sv 0	ip 3.2	h 2	r 5		bb 7	so 8	2b 0	3b 0	hr 0	t 2		bavg .154	wp 1	hbp 1	bk 0	sfa 0	sha 2
					<u>сд</u> 0 0			ip 3.2 3.2	h 2 4	5 3	2	bb 7 4						3		wp 1 0	hbp 1 2	bk 0 0	<u>sfa</u> 0 0	<u>sha</u> 2 0

SINGLE-GAME HIGHS [all-time ranking]:

Innings pitched: 2.0, Loyola Marymount, Mar 05, 2019

Walks allowed: 3, at Cal State Fullerton, Feb 25, 2020; Oklahoma State, Mar 08, 2019

Strikeouts: 4, Loyola Marymount, Mar 05, 2019

Batters faced: 9, Loyola Marymount, Mar 05, 2019

Field chances: 1, vs Southern Illinois, Feb 22, 2020; Loyola Marymount, Mar 05, 2019

Putouts: 1, vs Southern Illinois, Feb 22, 2020

				[Roc	drigu	ez, N	/liko												
Year	avg	gp-gs	ab	Г	h	2b	3b	hr	rbi	tb	slg%	bb	hbp	SO	gdp	ob%	sf	sh	sb-att	ро	а	е	fld%
2020 TOTAL	.000. .000	5-0 5-0							0 0							.500 .500			0-0 0-0		0 0	-	1.000 1.000

SINGLE-GAME HIGHS [all-time ranking]:

Runs scored: 1, Western Michigan, Feb 14, 2020

Walks: 1, Western Michigan, Feb 14, 2020; Western Michigan, Feb 16, 2020

Struck out: 1, Western Michigan, Feb 16, 2020

At bats: 1, Western Michigan, Feb 16, 2020; at San Diego State, Feb 23, 2020

Field chances: 1, Western Michigan, Feb 16, 2020

Putouts: 1, Western Michigan, Feb 16, 2020

								Ro	osas,	Emi	lio												
Year	avo	ap-as	ab	г	h	2b	3b	hr	rbi	tb	slq%	bb	hbp	SO	adp	ob%	sf	sh	sb-att	DO	а	e	fld%
2019 2020 TOTAL	.000	28-16 3-0 31-16	72 2 74	9 1 10	0		1 0	1 0		27 0	.375 .000 .365	5 1				.299 .333	0 0	0 0	0-0 0-0	36 2 38	16 1 17	4 0 4	.929 1.000 .932

SINGLE-GAME HIGHS [all-time ranking]: Hits: 3, Omaha, Feb 16, 2019 Doubles: 1, 4 times Triples: 1 [t-3rd], Omaha, Feb 16, 2019 Home runs: 1 [t-10th], at Arizona, May 11, 2019 Total bases: 5, Omaha, Feb 16, 2019 RBI: 3, at Arizona, May 11, 2019 Runs scored: 2, Omaha, Feb 16, 2019 Walks: 1, 6 times Struck out: 2, Omaha, Feb 17, 2019; UC Santa Barbara, Feb 26, 2019; Stanford, May 04, 2019 At bats: 5, Omaha, Feb 16, 2019; Grand Canyon, Mar 03, 2019 Field chances: 9, at Washington, Mar 23, 2019 Putouts: 8, at Washington, Mar 23, 2019 Assists: 3, Omaha, Feb 15, 2019; Omaha, Feb 17, 2019

Thomas John

								Th	omas	s, Jo	hn												
Year	avq	qp-qs	ab	r	h	2b	3b	hr	rbi	tb	slg%	bb	hbp	SO	gdp	ob%	sf	sh	sb-att	po	а	e	fld%
2017	.222	21-0	27	4	6	0	0	0	1	6	.222	1	0	10	0	.250	0	0	1-1	11	9	1	.952
2018	.231	25-8	39	3	9	1	0	0	7	10	.256	2	1	4	0	.279	1	2	1-3	7	1	0	
2019	.171	32-14	41	7	7	0	0	0	10	7	.171	7	1	9	3	.306	0	4	1-2	126	13	3	.979
2020 TOTAL	.182 .203	10-2 88-24	11 118	2 16	2 24	0 1	0 0	0 0	2 20	2 25	.182 .212	2 12	0 2	2 25	1 4	.308 .286	0 1	1 7	0-0 3-6	15 159	0 23	4	1.000 .978
						-		-					_					-				-	
SINGLE-GAME HIGHS	[all-time rar	nking]:																					
Hits: 1, 24 times Doubles: 1, at UCLA, Ap	r 20 2018																						
Total bases: 2, at UCLA,		18																					
RBI: 2, Villanova, Feb 23	8, 2018; Gra	ind Canyo	n, Mar C)1, 20	19																		
Runs scored: 1, 16 times	;																						
Walks: 1, 12 times Hit by pitch: 1, Grand Ca	nvon Mar (13 2010.	at Arkan	6.96 N	/or 0/	2018																	
Struck out: 2, 4 times	nyon, war	55, 2015, 6		505, N	/iai 04,	2010																	
Sac flies: 1 [t-6th], Orego	on State, M	ay 20, 201	8																				
Sac bunts: 1, 7 times																							
At bats: 4, Arkansas, Feb Stolen bases: 1, Washing						to Eo	h 21 '	0017-1	/illano	va Er	h 22 2	018											
Caught stealing: 1 [t-4th	-			-									3										
Field chances: 12, UCLA						,		,	,	,	.,	,											
Putouts: 12, UCLA, Mar 2	29, 2019; U	CLA, Mar	30, 201	9																			
								Tho	mas	, Rh	ylan												
Year	avg	qp-qs	ab	r	h	2b	3b	hr	rbi	tb	slg%	bb	hbp	SO	gdp	ob%	sf	sh	sb-att	po	а	е	fld%
2020	.394	11-8	33	10	13	0	1	0	5	15	.455	2	1	4	1	.444	0	0	2-3	15	1		1.000
TOTAL	.394	11-8	33	10	13	0	1	0	5	15	.455	2	1	4	1	.444	0	0	2-3	15	1	0	1.000
Triples: 1 [t-3rd], Seton H Total bases: 4, Seton Ha RBI: 1, 5 times Runs scored: 2, Western Walks: 1, Seton Hall, Fet Hit by pitch: 1, Western M Struck out: 2, UC Irvine, I At bats: 5, at San Diego Stolen bases: 1, Western Caught stealing: 1 [t-4th] Field chances: 5, Seton H Putouts: 5, Seton Hall, Fe Assists: 1, Seton Hall, Fe	II, Mar 01, 2 Michigan, 5 28, 2020; Michigan, Fo Mar 03, 202 State, Feb 2 Michigan,], vs Seattle Hall, Feb 29 eb 29, 2020	2020 Feb 14, 20 UC Irvine, eb 14, 202 20 23, 2020; a Feb 14, 20 9, Feb 21, 2 9, Feb 21, 2 9, 2020	, Mar 03 20 at Cal Si 020; Set	, 2020 tate F) ullertor	n, Feb	25, 20																
								Tur	ner,	Tyre	sse												
Year	avg	qp-qs	ah	r	h	2b	3b	hr	rbi	tb	slg%	bb	hbp	SO	gdp	ob%	cf	sh	sb-att	no	а	е	fld%
2020	.258	<u>up-us</u> 11-9	ab 31	7	8	0	2	0	2	12	.387	7	0	<u> </u>	<u>gup</u>	.385	1	0	6-6	po 15	0		1.000
TOTAL	.258	11-9	31	7	8	0	2	0	2	12	.387	7	0	4	0	.385	1	0	6-6	15	0		1.000
SINGLE-GAME HIGHS Hits: 2, vs Seattle, Feb 2 Triples: 1 [t-3rd], Wester Total bases: 3, Western I	1, 2020 n Michigan	0.	0000. et	0-1-0	tata Fi				~~														

University of Southern California Baseball •usctrojans.com

Stolen bases: 2 [t-2nd], Seton Hall, Feb 29, 2020 Field chances: 4, Western Michigan, Feb 15, 2020

Wanger,	Ren

Year	avg	gp-gs	ab	r	h	2b	3b	hr	rbi	tb	slg%	bb	hbp	SO	gdp	ob%	sf	sh	sb-ati	t	ро	а	е	fld%
2020	.484	10-7	31			-	1	0	8	21	.677	5	0	6	1	.556					0	2		1.000
TOTAL	.484	10-7	31	5	15	4	1	0	8	21	.677	5	0	6	1	.556	0	0	1-1		0	2	0 1	1.000
Year	era	W-	app	gs	сg	sho	SV	ip)	h	r e	r bl) SO	2b	3b	hr		bf	bavg	wp	hbp	bk	sfa	sha
2020	0.00	0-0	4	0	0	0/1	1	4.1		3	1) <i>·</i>	4	0	0	0		17	.200	0	0	0	0	1
TOTAL	0.00	0-0	4	0	0	0/1	1	4.1		3	1) ′	I 4	0	0	0		17	.200	0	0	0	0	1

SINGLE-GAME HIGHS [all-time ranking]: Hits: 4 [t-1st], at Cal State Fullerton, Feb 25, 2020 Doubles: 3 [t-1st], at Cal State Fullerton, Feb 25, 2020 Triples: 1 [t-3rd], Seton Hall, Mar 01, 2020 Total bases: 7, at Cal State Fullerton, Feb 25, 2020 RBI: 3, at Cal State Fullerton, Feb 25, 2020 Runs scored: 2, Seton Hall, Mar 01, 2020 Walks: 1, 5 times Struck out: 2, at San Diego State, Feb 23, 2020; Seton Hall, Feb 29, 2020 At bats: 4, 5 times Stolen bases: 1, at Cal State Fullerton, Feb 25, 2020 Innings pitched: 1.1, at Cal State Fullerton, Feb 25, 2020 Walks allowed: 1, Western Michigan, Feb 15, 2020 Strikeouts: 1, 4 times Batters faced: 6, Western Michigan, Feb 15, 2020

Field chances: 1, Western Michigan, Feb 15, 2020; Seton Hall, Feb 29, 2020

Assists: 1, Western Michigan, Feb 15, 2020; Seton Hall, Feb 29, 2020

								1	West	, Bar	t												
Year	avg	gp-gs	ab	r	h	2b	3b	hr	rbi	tb	slg%	bb	hbp	SO	gdp	ob%	sf	sh	sb-att	ро	а	е	fld%
2018	.000	3-0	2	0	0	0	0	0	0	0	.000	0	0	1	1	.000	0	0	0-0	2	0	0	1.000
2019	.000	8-2	9	2	0	0	0	0	1	0	.000	3	0	3	0	.231	1	0	0-2	11	0	0	1.000
2020	.286	8-4	14	1	4	1	0	0	2	5	.357	2	1	1	0	.412	0	0	0-0	4	0	0	1.000
TOTAL	.160	19-6	25	3	4	1	0	0	3	5	.200	5	1	5	1	.313	1	0	0-2	17	0	0	1.000

SINGLE-GAME HIGHS [all-time ranking]: Hits: 1, 4 times Doubles: 1, Western Michigan, Feb 15, 2020 Total bases: 2, Western Michigan, Feb 15, 2020 RBI: 1, Western Michigan, Feb 16, 2020; Omaha, Feb 17, 2019; vs Seattle, Feb 21, 2020 Runs scored: 2, Omaha, Feb 16, 2019 Walks: 3 [t-1st], Omaha, Feb 16, 2019 Hit by pitch: 1, Western Michigan, Feb 14, 2020 Struck out: 1, 5 times Sac flies: 1 [t-6th], Omaha, Feb 17, 2019 At bats: 4, Seton Hall, Mar 01, 2020 Caught stealing: 1 [t-4th], Omaha, Feb 16, 2019; at Washington, Mar 23, 2019 Field chances: 8, Grand Canyon, Mar 03, 2019 Putouts: 8, Grand Canyon, Mar 03, 2019

Opponent Team Batting Records

Individual Pitching Records

Innings Pitched

- 1. 14.0Jim Barr vs. Washington State, 4/30/1968
- 2. 11.2Sid Akins vs. Arizona, 4/22/1983
- 11.0Ken Yaryan vs. California, 3/23/1962 3.
 - 11.0 Tom House vs. Washington State, 4/14/1967
 - 11.0Bill Bordley vs. Cal State Fullerton, 5/27/1978

Strikeouts

-Dale Zeigler vs. Fresno State, 4/16/1957 1. 21
- 2 17.....John Herbst vs. UC Santa Barbara, 3/12/1965
- 3. 16.....Barry Zito vs. Oregon State, 3/12/1999
 - 16.....Barry Zito vs. Arizona, 3/19/1999 16.....Barry Zito vs. UCLA, 4/30/1999

No-Hitters

- Joe Gonzales (9.0 IP) vs. Stanford, 3/26/1937 (USC won 8-0)
- Jerry Merz (9.0 IP) vs. BYU, 3/23/1961 (USC won 3-0)
- Ron Cook (8.0 IP) vs Pacific, 4/5/1966 (USC won 12-0)
- Russ McQueen (9.0 IP) vs. California, 3/30/1974 (USC won 7-0)
- Brad Brink (7. 0 IP) and Brian Brooks (2.0 IP) vs. Cal State Los Angeles, 2/18/1986 (USC won 2-1)
- Rik Currier (5.0 IP) vs. Mississippi State, 3/4/2000 (USC won 7-1)
- Kyle Hurt (7.2 IP), Austin Manning (0.1 IP), Connor Lunn (1.0 IP) vs. Utah, 3/15/2018 (USC won 2-0)

One-Hitters

- Hal Forney (9) vs. Whittier, 3/3/1934 (USC won 10-1)
- Joe Gonzales vs. UCLA, 4/20/1935 (USC won 4-0)
- Dave Cesca (9) vs. Santa Clara, 4/14/1951 (USC won 10-0)
- Ralph Pausig (7) and Eddie Allen (2) vs. Pepperdine, 4/20/1954 (USC won 3-0)
- Al Lasas (9) vs. Santa Clara, 4/24/1963 (USC won 11-1)
- Ray Lamb (9) vs. Long Beach State, 3/7/1966 (USC won 2-0)
- Jim Barr (7) vs. Stanford, 4/20/1968 (USC won 3-1)
- Brent Strom (6) and Walt Failor (1) vs. Washington State, 4/19/1969 (USC won 9-0)
- Tim Kammeyer (7), Lee Jones (1) and Bob Gunnarsson (1) vs. California, 4/19/1980 (USC won 4-0)
- Mike Penney (7), Jason Saenz (2), Paul Sanchez (1) and Mike Weibling (1) vs. Cal Lutheran, 3/21/1996 (USC won 20-0)
- Sean Silva (6), Brent Wheatley (3) vs. Arizona State, 4/12/13 (USC won 5-0) Two-Hitters (since 1976)
- Rod Boxberger (6) and Ernie Mauritson (1) vs. Texas, 4/13/1976 (USC won 4-0)
- Brian Hayes (7) and Jeff Schattinger (2) vs. Hawai'i, 4/26/1977 (USC won 10-1)
- Brian Hayes (5) and Jeff Wick (4) vs. Long Beach State, 5/6/1977 (USC won 11-0)
- Ernie Mauritson (2), Rod Boxberger (2), Bill Bordley (1), Jeff Schattinger (2) and Brian Hayes (2) vs. Cal Lutheran, 3/28/1978 (USC won 2-1)
- Ron Arnold (4), Dave Leeper (2) and Spiro Psaltis (3) vs. Cal Lutheran, 3/24/1979 (USC won 13-0)
- Steve Heslop (6) and George Ponce (1) vs. Hawai'i, 2/9/1982 (USC lost 4-3) • Phil Smith (9) vs. Arizona, 4/24/1983 (USC won 4-0)
- John Cummings (5.1), Jeff Cirillo (0.1), Reid Mizuguchi (1.1) and Darrin Beer (2) vs. UC Irvine, 1/31/1989 (USC won 6-2)
- Mike Smedes (8) and Darrin Beer (1) vs. San Diego State, 3/8/1989 (USC lost 1-0) Jackie Nickell (9) vs. Portland, 2/21/1992 (USC won 3-0)
- Grant Vermillion (2.1), Jimmy Burchit (0.2) and Justin Parle (6) vs. California, 3/19/1993 (USC won 5-1)
- Randy Flores (9) vs. Washington, 5/17/1996 (USC won 7-3)
- Seth Etherton (9) vs. Oregon State, 3/6/1998 (USC won 9-0)
- Seth Etherton (8) and Mike Weibling (1) vs. California, 4/17/9198 (USC won 10-0)
- Rik Currier (7.2), Tim Petke (1), Ronald Flores (0) and Steve Immel (0.1) vs. Cal Lutheran, 3/16/1999 (USC won 4-0)
- Barry Zito (9) vs. UCLA, 4/30/1999 (USC won 4-1)
- Barry Zito (8) vs. Stanford, 6/4/1999 (USC lost 1-0)
- Mark Prior (2), Rik Currier (3), Anthony Reyes (2), Ron Flores (1) and Chad Clark (1) vs. University of San Diego, 2/22/2000 (USC won 7-3)
- Mark Prior (9) at Washington, 3/17/2001 (USC won 5-1)
- Mark Prior (9) at California, 4/12/2001 (USC won 1-0)
- Brett Bannister (2.2), Anthony Encinas (5.1) and Paul Koss (1), 5/22/2005 (USC won 12-2)
- Ian Kennedy (8.2) and Ryan Schlack (0.1), 2/17/2006 (USC won 10-1)
- Anthony Vasquez vs. Cal Poly, 5/5/2009 (USC won 5-0)
- Mitch Hart vs. Washington State, 3/15/15 (USC won 11-0)

- Runs
- 31 --- Loyola Marymount, 3/19/2002

Runs in an Inning 13 --- Stanford, 5/26/2007 (4th inning)

Hits 29 --- Loyola Marymount, 3/19/2002

Doubles 8 --- twice (last: Tulane, 3/17/2004)

> **Triples** 4 ---- Arizona, 2/22/1991

Home Runs 8 ---- LSU, 5/30/1998

Stolen Bases 7 --- several (last: UC Santa Barbara, 5/18/2008)

> Walks 16 --- Arizona, 4/13/1979

Walks in an Inning 10 --- Villanova, 2/23/2018 (4th inning)

Strikeouts 18 ---- Arizona, 3/19/1999 17 --- several (last: Washington, 4/1/2005)

Double Plays 5 --- several (last: UC Santa Barbara, 4/19/1988)

Errors 10 --- several (last: Stanford, 4/27/1975)

Opponent Individual Records

Hits 6 ---- Joe Dillon, Texas Tech, 3/26/1996

Runs

5 --- several (last: Shawn Stevenson, Wash. State, 3/27/1999)

Doubles 3 --- several (last: Chip Gosewisch, Arizona State, 4/25/1999)

Triples 2 --- several (last: Neal Honma, Hawaii, 2/14/1997)

Home Runs

3 --- several (last: Tyler Davidson, Washington, 5/11/2002)

Runs Batted In 8 --- Lenn Gilmore, Cal State Northridge, 3/1/1988

Total Bases 14 --- Todd Brown, Arizona State, 4/14/1985

Stolen Bases 5 --- Pete Stanicek, Stanford, 4/27/1984

Walks

5 --- Alvin Davis, Arizona State, 4/8/1982

Innings Pitched

13.0 --- Bob Bandettini, California, 5/8/1959 Tim Layana, Loyola Marymount, 4/9/1985

Strikeouts

University of Southern California Baseball •usctrojans.com

SINGLE-GAME BATTING RECORDS

Team Records

- 1. 35.....vs. Occidental, 5/5/1959
- 2. 31.....vs. Arizona State, 5/29/2016
- 3. 29.....vs. Pacific, 4/12/1955
- 4. 26.....vs. Stanford, 3/25/1942
 - 26.....vs. Houston, 5/25/1990 26.....at UCLA, 2/23/2002

Runs in an Inning

- 1. 13.....vs. Pacific, 4/12/1955
- 13.....vs. UNC Greensboro, 5/28/1994 3. 11.....several
 - (last: vs. Stanford, 4/22/1977)

Hits

- 1. 36.....vs. UC Santa Barbara, 4/29/1997
- 2. 30.....vs. Occidental, 5/5/1959
- 30.....vs. Arizona State, 5/29/2016
- 3. 28.....vs. UC Santa Barbara, 5/13/1992

Doubles

9several (last: at South Alabama, 3/20/2004)

1.

Triples

- 1. 4vs. Oregon State, 5/31/1952
- 2. 3several
 - (last: vs. Arizona, 4/5/1996)

Home Runs

7vs. San Diego State, 4/28/1998
 6vs. Loyola, 5/10/1955
 6vs. Arizona State, 3/29/1991
 6vs. UC Santa Barbara, 4/29/1997

Stolen Bases

- 1. 12.....vs. Arizona, 5/15/1995
- 2. 8vs. Azusa Pacific, 4/8/1987 8vs. UC Santa Barbara, 2/22/1989

Walks

- 1. 20.....vs. Houston, 3/20/1978
- 2. 17.....vs. CS Los Angeles, 1/24/1997
 - 15.....several
 - (last: vs. Villanova, 2/23/2018)

Strikeouts

- 1. 17.....vs. Hawaii, 2/25/1995
- 2. 16....several

3.

(last: vs. CS Northridge, 2/25/1992)

Double Plays

- 1. 5vs. Stanford, 3/20/1994
- 5vs. Arizona State, 2/2/1997
- 3. 4several (last: vs. San Diego St., 4/21/1998)

Errors

1. 10.....vs. UCLA, 4/11/1953 10.....vs. UCLA, 3/25/1996

Individual Records

- 1. 6 Morgan Ensberg vs. UC Santa Barbara, 4/29/1997
- 2. 5several

1.

2.

1.

1.

3.

1.

last: Ricky Oropesa at Hawai'i, 3/14/2010)

Runs

- 6 Bret Barberie vs. UC Riverside, 2/20/1988
- 5several (last: J.P. Roberge vs. UNC Greensboro, 5/26/1994)

Doubles

- 4Al Waxman vs. Occidental, 5/5/1959
 3several (last: Robert Stock at UC Riverside,
 - (last: Robert Stock at OC Riverside, 5/14/2008)

Triples

 2several (last: Lucas Duda vs. Oregon State, 4/6/2007)

Home Runs

3several (last: Ricky Oropesa vs. Washington, 5/28/2010)

Runs Batted In

- 1. 8Ron Fairly vs. UCLA, 5/23/1958
 - 8Rich Dauer vs. Pepperdine, 6/2/1974
 - 8 Steve Kemp vs. San Francisco, 4/6/1975
 - 8 Jeff Inglin vs. Arizona State, 3/16/1996

Total Bases

- 15 Mickey McNamee vs. Santa Clara, 4/15/1961
- 15 Bret Barberie vs. UC Riverside, 2/20/1988
- 14 Jeff Wetherby vs. Loyola Marymount, 2/6/1985
- 14 Ricky Oropesa vs. Washington, 5/28/2010

Stolen Bases

- 4J.P. Roberge vs. Chapman, 5/7/1993
- 2. 3several
 - (last: Michael Morales vs. Loyola Marymount, 4/16/2002)

Walks

- 5Johnny Werhas vs. Stanford, 5/9/1958
 5 John Jackson vs. UC Santa Barbara,
- 2/20/1990 3. 4several (last: Ricky Oropesa at Pacific, 3/21/2010)

Hit-by-Pitches

- 1. 4 Manny Anguiano vs. Hawaii, 2/6/1987
- 2. 3 Brett Jenkins vs. Arizona State,
 - 3/30/1991
- 3. 2 several (last: Bobby Stahel vs.
- Washington State, 5/10/2013)

University of Southern California Baseball •usctrojans.com

USC Team Season Records


	ung
Games:	70 (1974, 95)
Wins:	54 (1978)
Losses:	44 (1985)
At-Bats:	2,480 (1995)
Runs:	543 (1998)
Hits:	781 (1995)
Total Bases:	1,253 (1998)
Doubles:	157 (1997)
Triples:	28 (1960)
Home Runs:	114 (1998)
RBI:	506 (1998)
Most Walks:	409 (1974)
Most Strikeouts:	471 (1968 and 1999)
Highest Average:	.335 (1996)
Most Stolen Bases:	115 (1990)
Most Sacrifice Hits:	79 (1998)
Most Sacrifice Flies:	40 (1994)

Pitching

Most Games Completed:	20 (1971, 77)
Most Strikeouts:	605 (2001)**
Fewest Walks:	116 (1967)
Most Innings:	631.3 (1995)
Lowest ERA:	2.26 (1967)
Most Saves:	24 (1998)**

Note: 605 strikeouts ties Pac-10 mark, held by Stanford (1999)

Single-game records are complete from 1983 to the present. Records are incomplete prior to 1983. Prior to 1983, surviving box scores and newspaper accounts provide for additional records.



Two years later, USC won the first of an unprecedented five straight NCAA baseball titles, though it took many extra innings to accomplish the feat.

As in 1958 and 1963, the Trojans lost their opening game, 4-1 to Ohio, and had to win all of the rest of their games for the national title. The loss to the Bobcats snapped the Trojans' 13-game winning streak. But the Trojans came back with easy victories over Delaware, 7-1, and Dartmouth, 6-1.

Things looked bleak in the next game against Texas when the Trojans fell behind, 7-1, after six innings. But USC exploded for six runs in the top of the seventh, and the game stayed tied until the top of the 14th inning, when outfielder Jeff Pedersen singled and scored on shortstop Cal Meier's triple. Righthander Jim Barr pitched eight innings of scoreless relief in the 8-7 victory.

In an interesting situation, the remaining three teams — USC, Texas and Florida State all had records of 3-1. The Trojans won a coin flip, giving them a bye and putting them into the final.

The championship game against Florida State was another extra-inning affair, as it took 15 innings to earn a 2-1 victory. Barr pitched another eight scoreless innings in relief on just one day's rest to earn the win.

Meier led off the bottom of the 15th inning with a walk. Third baseman Dan Stoligrosz walked and rightfielder Dave Kingman singled to load the bases with nobody out. Second baseman Frank Alfano, who already had two hits on the day, singled home the winning run.

USC won the regular-season Pac-8 title, the Pac-8 Tournament and the District 8 Playoffs before moving on to the CWS.

Roster

Frank Alfano, if Daryl Arenstein, if Mike Ball, if Jim Barr, rhp Russ Bennett, of Steve Busby, rhp Gordon Carter, of Sam Ceci, c Dick Cross, if Larry Diel, if Walt Failor, rhp Orrin Freeman, rhp Jim George, rhp Milt Guggia, if Jack Harrington, rhp Bill Jenkins, of Dave Kingman, of Cal Meier, if John Morrisset, of Jeff Pedersen, of Craig Perkins, c Jeff Port, if Rick Raczka, c Eric Raich, rhp Al Rossi, if Wayne Schrader, Ihp Bob Singer, of Mark Sogge, rhp Dan Stoligrosz, if Brent Strom, Ihp Mike Swiderski, c John Vella, if Greg Widman, rhp

National C	hamr	io	ns	hin -	Iun	e 19 1970			
	-	10	113	шP					
Florida State	I AB	R	ч	RBI	USC Playe		AB	R I	H RBI
Nichls, 2b	AD 7	0	0	0	Cross		3		0 0
Cocks, If	6	0	0	0		dersen, ph	3		1 0
Grubb, cf	6	0	2	0		r, p	3	0 0	0 0
Cash, 3b	6	0	1	0	Meie		6		31
Safrght, c	5	0	1	0		grosz, 3b	6		0 0
G. Gromk, ss	6 6	0 0	0 0	0 0	Alfan	man, rf	7 7		10 31
Kasmier, 1b Porter, rf	4	1	2	0	Perki		6		1 0
Osburn, p	2	0	0	õ		rter, pr	0		0 0
Ferguson, p	0	0	0	0		iderski, c	0	0 (0 0
Slade, p	0	0	0	0	Ball, ⁻	1b	2	0 (0 0
Scarce, p	2	0	1	0		enstein, 1b	3		0 0
C. Gromk, p	0	0	0	0		ett, cf	6		0 0
						nan, p	1		0 0
					POI	rt, ph	1	0 (0 0
Totals	50	1	7	0	Total	s	51	2	92
Florida St.	000 010	000	000	000 1	-7-1				
USC	000 000								
000									
E - Cash, Widman									
DP - USC 2. LOB - I	Florida S	t. 9, I	USC	14.					
2B - Meier									
S - Arenstein, Slade	5								
Florida St. IP	ΗR	FR	BB	so	USC	IP H	R ER	BB	so
Osburn 4.0	4 0	0	0	4	Widn		1 0	3	4
Ferguson 2.0	1 1	1	2	2	Barr	8.0 3	0 0	1	4
Slade 0.0	1 0	0	0	0					
Scarce 7.0	1 1	1	2	9					
C. Gromk 0.0	2 0	0	0	0					
W - Barr (14-2) L -	Scarce (1-2)							
HBP - by Scarce (Po		- 2)							
T - 3:50 A - 11,542									
	R	ec	or	d: 4	5-1	3, 11-3			
F27 Loyola Mary	mount		w	38	A18	* at Stanford		L	. 1-2
M3 UC Irvine			L	. 6-8	A20	at Santa Clara		W	56
M6 UC Santa Ba	rbara		w	24	1 A21	Chapman		L	. 3-5
M7 at UC Santa	Barbara		w	24	1 A24	* Stanford		L	. 2-7
M7 at UC Santa			L		A25	* California		W	00
M10 Long Beach			w	13		* California		L	
M13 at Fresno Sta			w	26	A28	at Cal Poly Pomo	ona (10)	L	
M14 at Fresno Sta			w		M1	* Washington	/	W	39
M14 at Fresno Sta			L		M1	* Washington		W	46
M17 Pepperdine	-		w		M2	* Washington St	ate	w	37
M20 Utah			w	24		* Washington St		w	52
M20 at Long Bead	h State		w		M5	Cal Poly Pomona		W	81
M21 BYU			w		1 M9	* at Oregon		W	06
M21 BYU (11)					M15			w	58
M23 Air Force (n)				. 9-10	M16			w	1-4

10114	at Fresho State	L	0-7	IVII	washington	vv	
M17	Pepperdine	W	2-3	M2	* Washington State	W	
M20	Utah	W	24	M2	* Washington State	W	
M20	at Long Beach State	W	1-8	M5	Cal Poly Pomona	W	
M21	BYU	W	04	M9	* at Oregon	W	
M21	BYU (11)	L	4-8	M15	* at UCLA	W	
M23	Air Force (n)	L	9-10	M16	* UCLA	W	
M23	at UC Riverside	W	32	M21	^ Oregon State	W	
M25	Tulsa (n)	W	91	M22	^ UCLA	W	
M26	Stanford (n)	W	5-7	M23	^ UCLA	W	
M26	St. John's (n)	W	21	M29	# Santa Clara	W	
M27	Oregon State (n)	W	04	M30	# Santa Clara	W	
M28	Arizona State (n)	W	2-5	J12	+ Ohio	L	1
M31	at San Fernando Valley State	L	2-7	J13	+ Delaware	W	
A1	at Chapman	L	7-9	J15	+ Dartmouth	W	
A2	Westmont	W	34	J16	+ Texas (14)	W	
A3	San Diego State	W	2-3	J18	+ Florida State (15)	W	
A4	San Diego State	W	24				
A4	San Diego State	W	1-8	* Pac-	-8 game		
A6	Cal State Los Angeles	W	47	^ Pac	-8 Playoffs at USC		
A7	San Fernando Valley State	W	1-4	# Dist	rict 8 Playoffs at USC		
A11	* UCLA	W	2-8	+ Col	lege World Series at Omah	ia, Neb	
A13	at Cal State Los Angeles (14)	W	45				
A17	* at California (12)	W	24				

31

4€ 1-7 1-2 1-6

1-4

1-7

1€

7-8

1-1