## **18 NCAA TOURNAMENTS**

## 2014 NATIONAL CHAMPIONS ★ 2019 NATIONAL CHAMPIONS





# VANDERBILT **2020 BASEBALL GAME NOTES**



Vanderbilt Athletic Communications ★ 2601 Jess Neely Dr. Nashville, TN 37212 Baseball Contact: Andrew Pate ★ Cell: 713.387.9119 ★ Email: andrew.pate@vanderbilt.edu VUCommodores.com ★ Twitter: @VandyBoys

## 2020 SCHEDULE/RESULTS

OVERALL: 8-2 | SEC: 0-0 | H: 7-0 | A: 0-0 | N: 1-2

| FEBRI<br>14 | VS. No. 13 Michigan# | L, 4-3     | Scottsdale, Ariz.   |
|-------------|----------------------|------------|---------------------|
| 15          | vs. UConn#           | W, 6-1     | Scottsdale, Ariz.   |
| 16          | vs. Cal Poly#        | L, 9-8     | Scottsdale, Ariz    |
| 18          | South Alabama        | W, 3-0     | Nashville, Tenn.    |
| 19          | South Alabama        | W, 4-0     | Nashville, Tenn     |
| 21          | Illinois-Chicago     | W, 9-0     | Nashville, Tenn     |
| 22          | Illinois-Chicago     | W, 9-3     | Nashville, Tenn     |
| 23          | Illinois-Chicago     | W, 5-2     | Nashville, Tenn     |
| 25          | Evansville           | W, 6-0     | Nashville, Tenn.    |
| 26          | Saint Louis          | W, 10-2    | Nashville, Tenn.    |
| 28          | Hawaii               | 4:30 p.m.  | Nashville, Tenn.    |
| 29          | Hawaii               | 2 p.m.     | Nashville, Tenn.    |
| MARC        | H (0-0)              |            |                     |
| 1           | Hawaii               | Noon       | Nashville, Tenn.    |
| 3           | Central Arkansas     | 4:30 p.m.  | Nashville, Tenn.    |
| 6           | at UCLA              | 8 p.m.     | Los Angeles, Calif. |
| 7           | at USC               | 4 p.m.     | Los Angeles, Calif  |
| 8           | vs. TCU\$            | Noon       | Los Angeles, Calif  |
| 11          | Toledo               | 6:30 p.m.  | Nashville, Tenn.    |
| 13          | Kentucky*            | 6:30 p.m.  | Nashville, Tenn.    |
| 14          | Kentucky*            | 2 p.m.     | Nashville, Tenn.    |
| 15          | Kentucky*            | 1 p.m.     | Nashville, Tenn     |
| 17          | vs. Belmont^         | 6:30 p.m.  | Nashville, Tenn     |
| 20          | at Tennessee*        | 5:30 p.m.  | Knoxville, Tenn     |
| 21          | at Tennessee*        | 11 a.m.    | Knoxville, Tenn     |
| 22          | at Tennessee*        | 11 a.m.    | Knoxville, Tenn     |
| 24          | vs. Lipscomb^        | 6:30 p.m.  | Nashville, Tenn     |
| 27          | Georgia*             | 6:30 p.m.  | Nashville, Tenn     |
| 28          | Georgia*             | 2 p.m.     | Nashville, Tenn     |
| 29          | Georgia*             | 1 p.m.     | Nashville, Tenn     |
| 31          | Tennessee Tech       | 6:30 p.m.  | Nashville, Tenn     |
| APRIL       | . (0-0)              |            |                     |
| 2           | at LSU*              | 6 p.m.     | Baton Rouge, La.    |
| 3           | at LSU*              | 7:30 p.m.  | Baton Rouge, La     |
| 4           | at LSU*              | 3 p.m.     | Baton Rouge, La.    |
| 7           | Western Kentucky     | 6:30 p.m.  | Nashville, Tenn.    |
| 10          | South Carolina*      | 6:30 p.m.  | Nashville, Tenn.    |
| 11          | South Carolina*      | 2 p.m.     | Nashville, Tenn     |
| 12          | South Carolina*      | 11 a.m.    | Nashville, Tenn     |
| 14          | Indiana State        | 6:30 p.m.  | Nashville, Tenn.    |
| 17          | at Ole Miss*         | 6:30 p.m.  | Oxford, Miss        |
| 18          | at Ole Miss*         | 2:30 p.m.  | Oxford, Miss.       |
| 19          | at Ole Miss*         | 1:30 p.m.  | Oxford, Miss.       |
| 24          | Alabama*             | 6:30 p.m.  | Nashville, Tenn     |
| 25          | Alabama*             | 7 p.m.     | Nashville, Tenn     |
| 26          | Alabama*             | 2 p.m.     | Nashville, Tenn.    |
| 28          | Austin Peay          | 6:30 p.m.  | Nashville, Tenn     |
| MAY (       | 0-0)                 |            |                     |
| 1           | at Missouri*         | 6:30 p.m.  | Columbia, Mo        |
| 2           | at Missouri*         | 2 p.m.     | Columbia, Mo        |
| 3           | at Missouri*         | 1 p.m.     | Columbia, Mo        |
| 5           | Louisville           | 6 p.m.     | Nashville, Tenn     |
| 7           | at Florida*          | 6 p.m.     | Gainesville, Fla    |
| 8           | at Florida*          | 5:30 p.m.  | Gainesville, Fla    |
| 9           | at Florida*          | 1 p.m.     | Gainesville, Fla    |
| 12          | Middle Tennessee     | 6:30 p.m.  | Nashville, Tenn     |
| 14          | Mississippi State*   | 6:30 p.m.  | Nashville, Tenn     |
| 15          | Mississippi State*   | 6:30 p.m.  | Nashville, Tenn     |
| 16          | Mississippi State*   | 2 p.m.     | Nashville, Tenn     |
| 19-24       | SEC Tournament%      | TBA        | Hoover, Ala         |
| 29-31       | NCAA Regionals       | TBA        | TBD                 |
|             | (0.0)                |            |                     |
| JUNE        | (0-0)                |            |                     |
| JUNE        | NCAA Regionals       | TBA        | TBD                 |
|             |                      | TBA<br>TBA | TBD<br>TBD          |

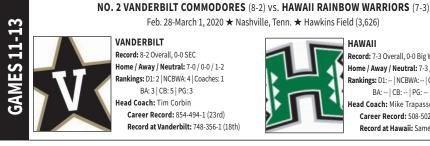
# MLB4 Collegiate Baseball Tournament (Salt River Fields)

\$ Dodger Classic (Dedeaux Field)

<sup>^</sup> First Tennessee Park \* Southeastern Conference game

% Hoover Met Stadium

+ TD Ameritrade Park



Home / Away / Neutral: 7-0 / 0-0 / 1-2 Rankings: D1: 2 | NCBWA: 4 | Coaches: 1 BA: 3 | CB: 5 | PG: 3 Head Coach: Tim Corbin Career Record: 854-494-1 (23rd) Record at Vanderbilt: 748-356-1 (18th)

#### HOME COOKING: The Commodores have been tough to beat at Hawkins Field since the facility opened its gates in 2002.

- Vanderbilt 476-165-1 (.742) all-time at Hawkins Field × including a 368-106-1 (.775) mark since 2007.
- Against nonconference opponents at the facility, \* Vanderbilt is 277-51 (.844). Since 2007 at home vs. nonconference teams, the Dores are 211-34 (.861).
- The Dores won all eight regular season home series in 2019 and won 6-of-7 in 2018. Vandy has won 55-of-67 three-game sets at The Hawk since 2011.

#### LATEST TRENDS: A closer look at Vanderbilt through 10 games.

- ★ After hitting two homers in its first seven contests, the Dores have crushed two apiece in each of their last three.
- Cooper Davis, Harrison Ray, Isaiah Thomas and Austin Martin -- have reached base in all 10 games this season.
- Vanderbilt has held its opponents to two-or-fewer runs seven times. They are 7-0 in those contests.
- Vanderbilt has scored 33% of its runs (21) in the first \* inning. The Dores most runs have come in the sixth (13).

ARSENAL OF ARMS: Vanderbilt starting pitching has been among the best in the country to start the season.

- ★ Commodore starting pitchers have gone 8-0 with a 0.85 ERA while limiting opponents to a .126 average.
- In 53.0 innings, the group has registered a 80-19 \* strikeout-to-walk ratio across 10 starts. At home, the group is 7-0 with a 0.70 ERA in 38.2 innings.

FRESHMAN 15: Vanderbilt's 15-member freshman class has made a big impact with 13 making debuts.


- ★ Commodore freshmen have accounted for 47 percent (28 of 60) of the team's RBIs, 39 percent (38 of 97) of hits and 32 percent of runs (20 of 63).
- \* True freshmen pitchers have registered a 1.48 ERA alongside a 46-8 strikeout-to-walk ratio in 36.1 innings.

MIDWEEK MINDSET: With a pair of wins last week, Vanderbilt is 19-1 in its last 20 midweek games dating to May 15, 2018.

- ★ The Commodores batted .344 while averaging 9.73 runs per game in midweek matchups a season ago.
- Commodore pitching posted a 3.09 ERA and limited teams to a .203 average in 2019.
- Vanderbilt is riding an 11-game home midweek win streak following wins vs. Evansville and Saint Louis. The last loss came Feb. 27, 2019, in 10 innings vs. Austin Peay.

NEW YEAR, NEW ME: Vandy returns just three positional players who started 50 percent of last season's games (Ty Duvall, Austin Martin and Harrison Ray).

- ★ The Commodores lost 12 players to the 2019 MLB Draft, including all six draft-eligible pitchers, and two additional to graduation.
- Vanderbilt welcomes 15 freshmen. The class was \* ranked tops nationally by Baseball America.



Record: 7-3 Overall, 0-0 Big West Home / Away / Neutral: 7-3 / 0-0 / 0-0 Rankings: D1: -- | NCBWA: -- | Coaches: --BA: -- | CB: -- | PG: --Head Coach: Mike Trapasso Career Record: 508-502 (19th) Record at Hawaii: Same

ALL FOR NAUGHT: Vanderbilt has recorded four shutouts in its first 10 games. It marks the most in the first 10 contests since the 1971 Commodores blanked five.

- ★ The Dores shut out three straight teams from Feb. 18-21. The stretch was the longest since March 15-19, 2011.
- \* During the three-game period, the Commodores held South Alabama and Illinois-Chicago to a .101 average (9for-89) including .111 (3-for-27) with runners aboard.

MAJOR LEAGUE DORES: Fifteen former student-athletes made an MLB appearance in 2019, a mark that led the nation.

- ★ Shortstop Dansby Swanson (Atlanta) and starting pitcher Walker Buehler (L.A. Dodgers) represented Vanderbilt in the 2019 postseason.
- Vandy led the nation with three former student-athletes -- all starting pitchers -- selected to the MLB All-Star Game. They included Buehler, Sonny Gray (Cincinnati) and Mike Minor (Texas).

REWIND TO '19: Vanderbilt's march to its second College World Series title in six seasons was a historic one.

- ★ The Commodores' 59 victories were the most for a College World Series champion in three decades. The 59 wins also set an SEC record.
- Vanderbilt set five single-season records in 2019 including home runs (100), RBIs (541), walks (339), runs (578) and strikeouts (765).
- The 2019 Commodores joined the 1993 LSU Tigers as the only program to win the SEC regular season outright, SEC Tournament and national championship in the same season.

THE STREAK CONTINUES: Vanderbilt's stretch of 14 consecutive NCAA Tournament appearances (2006-19) under head coach Tim Corbin is tied for the longest streak by a head coach in SEC history.

| $\star$ | Coach                 | Streak | Start-End    |
|---------|-----------------------|--------|--------------|
|         | Tim Corbin            | 14     | 2006-present |
|         | Dave Van Horn (Ark.)  | 14     | 2003-2015    |
|         | Skip Bertman (LSU)    | 13     | 1989-2001    |
|         | Rob Childress (A&M)   | 13     | 2007-present |
|         | Ray Tanner (USC)      | 13     | 2000-2012    |
|         | Kevin O'Sullivan (UF) | 12     | 2008-present |

MOUND PRESENCE: Commodore returning pitchers went 34-6 with a 3.13 ERA in 374.0 innings a season ago.

- ★ The group accounted for 91% of saves, 62% of appearances, 61% of strikeouts, 58.5% of innings pitched and 47.9% of games started in 2019.
- Relief pitcher **Tyler Brown** is a first-team preseason All-SEC honoree and starting pitcher Kumar Rocker has been recognized on the second team.

## Feb. 28-March 1, 2020 ★ Nashville, Tenn. ★ Hawkins Field (3,626) VANDERBILT

Record: 8-2 Overall, 0-0 SEC

NO. 4, MR. TIM CORBIN: On Thursday, it was announced head coach Tim Corbin will be inducted in the Tennessee Sports Hall of Fame as part of the 2020 class.

- ★ In his 18th season (2003-present) at the helm. Corbin has led the Commodores to 15 NCAA Tournaments, nine super regionals, four College World Series, two national titles (2014, 2019) and one national runner-up (2015).
- Under Corbin, 48 players have been named an All-American and 24 players have gone on to play in the Major Leagues, the most in the SEC since 2003.

STATISTICALLY SPEAKING: A closer look at where Vanderbilt ranks statistically entering the midweek:

| Statistic       | National Rank | SEC Rank | Value |
|-----------------|---------------|----------|-------|
| Shutouts        | 2nd           | 1st      | 4     |
| WHIP            | 7th           | 2nd      | 0.90  |
| Strikeouts/9 in | ın. 7th       | 2nd      | 12.8  |
| Hits allowed/9  | inn. 7th      | 1st      | 5.02  |
| ERA             | 8th           | 2nd      | 1.61  |
| Hits            | 8th           | 4th      | 97    |
| Doubles         | 9th           | 3rd      | 23    |

ARMS RACE: In 2019, Vanderbilt became the first NCAA program in history to have three Major League Baseball pitchers reach 200 strikeouts in the same season.

- The trio included Walker Buehler (207), Sonny
- Gray (205) and Mike Minor (200). \*
- Four NCAA programs have boasted two 200-plus strikeout pitchers in the same season (Southern Cal, Stetson, Texas and UCLA).

NATIONAL ACCLAIM: Vanderbilt has been recognized as the nation's No. 2 program in D1Baseball.com's bi-annual Top 100 rankings, the publication announced in September.

- The Commodores, who trail only Florida in the \* rankings, were first in 2015 and second in 2017.
- Vanderbilt is the only school to win multiple national \* titles (2014, '19) at TD Ameritrade Park and the only school to play in three national titles at the ballpark (2014, '15, '19).

SEC RECORD DRAFT: Vandy matched an SEC record (2016 Texas A&M; 2018 Kentucky) and set a school record with 13 players selected in the 2019 MLB Draft.

| Rd.  | Name           | Pos. | Team         |
|------|----------------|------|--------------|
| 1st  | JJ Bleday      | OF   | Miami        |
| 6th  | Drake Fellows  | RHP  | San Diego    |
| 9th  | Philip Clarke  | С    | Toronto      |
| 9th  | Ethan Paul     | SS   | Pittsburgh   |
| 10th | Stephen Scott  | OF   | Boston       |
| 13th | Zach King      | LHP  | Miami        |
| 13th | Jackson Gillis | LHP  | Milwaukee    |
| 16th | Joe Gobillot   | LHP  | Tampa Bay    |
| 17th | AJ Franklin    | LHP  | Kansas City  |
| 17th | Patrick Raby   | RHP  | Cincinnati   |
| 17th | Pat DeMarco    | OF   | N.Y. Yankees |
| 25th | Ty Duvall      | С    | Oakland      |
| 36th | Julian Infante | 1B   | Miami        |

SEC FAVORITES: Vanderbilt is the preseason favorite to win the Southeastern Conference according to the league's head coaches. The Commodores garnered eight first-place votes while Florida had the second most with two.

DE-FENSE: Vanderbilt finished atop the SEC and 10th in the nation with a .980 fielding percentage in 2019.

The school record for fielding percentage is .981 and \* was set in 2018 as the Dores finished fifth nationally.

#SENIORSZN: Vandy will rely, in part, on senior catcher Ty Duvall and senior infielder Harrison Ray in 2020.

★ The tandem has reached at least the NCAA Super Regionals in their first three seasons while helping the Commodores to a combined 134-65 record.

WHAT'S NEXT: Vandy closes its 11-game homestand with a visit from Central Arkansas. The Commodores are 4-0 all-time vs. the Bears including a 9-1 win in 2017 at Hawkins Field.

The Commodores return west in early March, visiting UCLA (March 6) and USC (March 7) before facing TCU (March 7) in a neutral site contest.

| DATE      | BA | NCBWA | СВ | USA | D1 | PC |
|-----------|----|-------|----|-----|----|----|
| Preseason | 1  | 1     | 2  | 1   | 2  | 2  |
| Feb. 17   | 5  | 4     | 5  | 1   | 4  | 2  |
| Feb. 24   | 3  | 4     | 5  | 1   | 2  |    |
| March 2   |    |       |    |     |    |    |
| March 9   |    |       |    |     |    |    |
| March 16  |    |       |    |     |    |    |
| March 23  |    |       |    |     |    |    |
| March 30  |    |       |    |     |    |    |
| April 6   |    |       |    |     |    |    |
| April 13  |    |       |    |     |    |    |
| April 20  |    |       |    |     |    |    |
| April 27  |    |       |    |     |    |    |
| May 4     |    |       |    |     |    |    |
| May 11    |    |       |    |     |    |    |
| May 18    |    |       |    |     |    |    |
| May 25    |    |       |    |     |    |    |
| June 1    |    |       |    |     |    |    |
| June 8    |    |       |    |     |    |    |
| FINAL     |    |       |    |     |    |    |

#### \*For consistency, Vanderbilt uses the D1Baseball.com (D1) poll as its primary ranking.

**OPPONENT** 

Hawaii

Hawaii

Hawaii

## **PROBABLE PITCHING MATCHUPS**

#### DATE February 28 February 29 March 1

VANDERBILT STARTER RHP Mason Hickman (1-0, 0.00 ERA) RHP Kumar Rocker (2-0, 0.75 ERA) LHP Jake Eder (1-0, 4.00 ERA)

**OPPOSING STARTER** RHP Logan Pouelsen (0-1, 6.06 ERA) RHP Aaron Davenport (2-0, 2.76 ERA) LHP Brandon Ross (1-0, 0.00 ERA)

### VANDERBILT RECORD WHEN ....

|                                   | <u>2020</u> |
|-----------------------------------|-------------|
| SEC Standing                      |             |
| SEC East Standing                 |             |
| Home/Road/Neutral                 | 7-0/0-0/1-2 |
| Day/Night                         |             |
| vs. RH/LH starters                |             |
| Leading after 6 innings           |             |
| Tied after 6 innings              |             |
| Trailing after 6 innings          |             |
| Leading after 7 innings           |             |
| Tied after 7 innings              |             |
| Trailing after 7 innings          |             |
| Leading after 8 innings           |             |
| Tied after 8 innings              |             |
| Trailing after 8 innings          |             |
| Vanderbilt scores first           |             |
| Opponents score first             |             |
| Shutouts                          | 4-0         |
| Scoring less than 3 runs          | 0-0         |
| Scoring 3 to 5 runs               |             |
| Scoring 6 or more runs            | 5-1         |
| Vanderbilt hits HR/hit 0 HR       | 3-1/5-1     |
| 1-run/2-run games                 |             |
| Walk-offs                         | 0-1         |
| Extra innings (home/road/neutral) | 0-0/0-0/0-0 |
| Series openers/finales            | 1-1/1-1     |
| Series W-L (home)                 |             |
| Series W-L (road)                 |             |
| Series W-L (neutral)              | 0-1         |
| Series W-L (total)                | 1-1         |
| Three-game sweeps (home/road)     | 1-0/0-0     |
| Come-from-behind-wins             |             |

#### **UPCOMING CAREER MILESTONES**

| Ty Duvall     | 100 Hits (88)       |
|---------------|---------------------|
| Jake Eder     | 100 Strikeouts (92) |
| Mason Hickman | 200 Victories (18)  |
| Austin Martin | 200 Hits (193)      |
| Austin Martin | 150 Runs (142)      |

### **TEAM LEADERS**

| Batting |                                       |
|---------|---------------------------------------|
| Hits    | Austin Martin/Cooper Davis (13)       |
| Doubles | Austin Martin (4)                     |
| Triples | Cooper Davis (2)                      |
|         | Austin Martin (3)                     |
|         | Three student-athletes (8)            |
| Runs    | Austin Martin (11)                    |
| SB      | Harrison Ray (4)                      |
| BB      | Justyn-Henry Malloy/Austin Martin (8) |
| AVG     | Ty Duvall (.417)                      |
| OBP     | Austin Martin (.543)                  |
| SLG     | Austin Martin (.788)                  |

#### **Pitching**

| ERA (reliever)        | Four student-athletes (0.00)   |
|-----------------------|--------------------------------|
| ERA (starter)         | Three student-athletes (0.00)  |
| Wins                  | Three student-athletes (2)     |
| Saves                 | Four student-athletes (1)      |
| Appearances           | Tyler Brown/Chris McElvain (3) |
| Starts                | Five student-athletes (2)      |
| Innings (reliever)    | Michael Doolin (6.0)           |
| Innings (starter)     | Three student-athletes (12.0)  |
| Strikeouts (reliever) | Michael Doolin (11)            |
| Strikeouts (starter)  | Kumar Rocker (21)              |



## Vanderbilt Baseball Overall Statistics for Vanderbilt (as of Feb 25, 2020) (All games Sorted by Batting avg)



Record: 8-2 Home: 7-0 Away: 0-0 Neutral: 1-2 SEC: 0-0

| Player                 | avg  | gp-gs | ab  | r  | h  | 2b | 3b | hr | rbi | tb  | slg% | bb | hp | so g | jdp | ob%   | sf | sh | sb-att | ро  | а   | e fld%  |
|------------------------|------|-------|-----|----|----|----|----|----|-----|-----|------|----|----|------|-----|-------|----|----|--------|-----|-----|---------|
| 20 Ty Duvall           | .417 | 8-6   | 24  | 6  | 10 | 1  | 0  | 0  | 5   | 11  | .458 | 4  | 1  | 2    | 2   | .500  | 1  | 0  | 0-0    | 33  | 3   | 0 1.000 |
| 16 Austin Martin       | .394 | 10-10 | 33  | 11 | 13 | 4  | 0  | 3  | 8   | 26  | .788 | 8  | 4  | 1    | 1   | .543  | 1  | 0  | 1-2    | 9   | 2   | 2 .846  |
| 5 CJ Rodriguez         | .344 | 8-8   | 32  | 4  | 11 | 3  | 0  | 0  | 8   | 14  | .438 | 3  | 1  | 1    | 0   | .395  | 2  | 0  | 0-0    | 93  | 4   | 0 1.000 |
| 3 Cooper Davis         | .333 | 10-10 | 39  | 8  | 13 | 2  | 2  | 0  | 2   | 19  | .487 | 6  | 0  | 4    | 0   | .422  | 0  | 1  | 1-1    | 18  | 0   | 0 1.000 |
| 9 Carter Young         | .333 | 10-10 | 36  | 6  | 12 | 3  | 0  | 0  | 9   | 15  | .417 | 1  | 0  | 10   | 0   | .351  | 0  | 1  | 1-1    | 12  | 14  | 2 .929  |
| 25 Parker Noland       | .294 | 9-6   | 34  | 4  | 10 | 2  | 0  | 0  | 6   | 12  | .353 | 3  | 0  | 5    | 1   | .333  | 2  | 0  | 1-1    | 3   | 13  | 0 1.000 |
| 8 Isaiah Thomas        | .263 | 10-10 | 38  | 8  | 10 | 3  | 0  | 2  | 7   | 19  | .500 | 3  | 1  | 7    | 0   | .333  | 0  | 0  | 2-2    | 17  | 1   | 0 1.000 |
| 2 Harrison Ray         | .229 | 10-10 | 35  | 5  | 8  | 1  | 0  | 1  | 8   | 12  | .343 | 5  | 1  | 10   | 0   | .341  | 0  | 1  | 4-4    | 12  | 14  | 1 .963  |
| 42 Justyn-Henry Malloy | .200 | 7-5   | 15  | 5  | 3  | 1  | 0  | 0  | 1   | 4   | .267 | 8  | 3  | 3    | 0   | .538  | 0  | 0  | 1-1    | 31  | 2   | 0 1.000 |
|                        |      |       |     |    |    |    |    |    |     |     |      |    |    |      |     |       |    |    |        |     |     |         |
| 12 Dominic Keegan      | .333 | 1-1   | 3   | 0  | 1  | 0  | 0  | 0  | 0   | 1   | .333 | 0  | 2  | 1    | 0   | .600  | 0  | 0  | 0-0    | 2   | 1   | 0 1.000 |
| 18 Will Duff           | .286 | 6-1   | 7   | 1  | 2  | 1  | 0  | 0  | 3   | 3   | .429 | 0  | 0  | 3    | 0   | .250  | 1  | 1  | 0-0    | 1   | 1   | 0 1.000 |
| 34 Spencer Jones       | .158 | 8-5   | 19  | 5  | 3  | 1  | 0  | 0  | 2   | 4   | .211 | 2  | 3  | 3    | 0   | .333  | 0  | 0  | 2-2    | 28  | 0   | 3 .903  |
| 6 Tate Kolwyck         | .063 | 7-4   | 16  | 0  | 1  | 1  | 0  | 0  | 1   | 2   | .125 | 2  | 1  | 5    | 0   | .211  | 0  | 0  | 0-0    | 5   | 0   | 0 1.000 |
| 10 Tyler McKenzie      | .000 | 3-0   | 1   | 0  | 0  | 0  | 0  | 0  | 0   | 0   | .000 | 0  | 0  | 0    | 0   | .000  | 0  | 0  | 0-0    | 0   | 0   | 0 .000  |
| 11 Matt Hogan          | .000 | 4-0   | 1   | 0  | 0  | 0  | 0  | 0  | 0   | 0   | .000 | 0  | 0  | 1    | 0   | .000  | 0  | 0  | 0-0    | 2   | 0   | 1 .667  |
| 19 Troy Laneve         | .000 | 1-0   | 0   | 0  | 0  | 0  | 0  | 0  | 0   | 0   | .000 | 0  | 1  | 0    | 0   | 1.000 | 0  | 0  | 0-0    | 0   | 0   | 0 .000  |
| 80 Kumar Rocker        | .000 | 1-1   | 0   | 0  | 0  | 0  | 0  | 0  | 0   | 0   | .000 | 0  | 0  | 0    | 0   | .000  | 0  | 0  | 0-0    | 0   | 4   | 0 1.000 |
| 44 Mason Hickman       | .000 | 2-2   | 0   | 0  | 0  | 0  | 0  | 0  | 0   | 0   | .000 | 0  | 0  | 0    | 0   | .000  | 0  | 0  | 0-0    | 0   | 1   | 0 1.000 |
| 30 Sterling Hayes      | .000 | 3-0   | 0   | 0  | 0  | 0  | 0  | 0  | 0   | 0   | .000 | 0  | 0  | 0    | 0   | .000  | 0  | 0  | 0-0    | 1   | 0   | 1 .500  |
| 39 Jake Eder           | .000 | 1-1   | 0   | 0  | 0  | 0  | 0  | 0  | 0   | 0   | .000 | 0  | 0  | 0    | 0   | .000  | 0  | 0  | 0-0    | 0   | 3   | 0 1.000 |
| Totals                 | .291 | 10    | 333 | 63 | 97 | 23 | 2  | 6  | 60  | 142 | .426 | 45 | 18 | 56   | 4   | .397  | 7  | 4  | 13-14  | 269 | 65  | 10 .971 |
| Opponents              | .160 | 10    | 313 | 21 | 50 | 9  | 0  | 2  | 19  | 65  | .208 | 31 | 4  | 128  | 1   | .243  | 2  | 4  | 4-7    | 249 | 105 | 14 .962 |

\_OB - Team (95), Opp (64). DPs turned - Team (3), Opp (6). IBB - Team (2), Martin 1, Duvall 1, Opp (1). Picked off - Davis 1.

#### bb 2b 3b hr b/avg wp hp bk sfa sha Player w-I app gs cg sho sv ip h er so era r 12.0 44 Mason Hickman 0.00 0/1.154 1-0 27 Ethan Smith 0.00 2-0 0/112.0 .146 0 0 .032 22 Jack Leiter 0.00 2-0 0/2 10.0 80 Kumar Rocker 0.75 2-0 2 2 0/0 12.0 .103 0 1 0 0 ------0.00 6.0 .143 43 Michael Doolin 0-0 2 0 0/2 2 0 0 40 Sam Hliboki 0.00 0-0 0/0 5.2 .053 5.1 66 Thomas Schultz 0.00 0/1.158 0-0 33 Erik Kaiser 0.00 0-0 0/13.0 .000 39 Jake Eder 4.00 2 2 0/0 9.0 .212 1-0 29 Nick Maldonado 4.50 0-0 0/0 4.0 .368 5.79 4.2 .316 21 Tyler Brown 0-2 0/0 35 Chris McElvain 6.75 0-0 3 0 0/2 5.1 .238 50 Luke Murphy 27.00 0-0 0/0 0.2 .333 0 0 .160 Totals 1.61 8-2 10 10 4/4 89.2 5.75 Opponents 2-8 10 10 0/0 83.0 .291 7 18

## (All games Sorted by Earned run avg)

<sup>2</sup>B - Team (1), Duvall 1, Opp (5). Pickoffs - Team (2), Rocker 1, Hickman 1, Opp (1). SBA/ATT - Rodriguez (4-5), Smith (2-4), Eder (1-2), Duvall (0-2), Brown (1-1).



## Vanderbilt Baseball Overall Statistics for Vanderbilt (as of Feb 25, 2020) (All games Sorted by Fielding pct)



| Player                 | c   | ро  | а   | е  | fld%  | dp | sba | csb | sba%  | pb | ci |
|------------------------|-----|-----|-----|----|-------|----|-----|-----|-------|----|----|
| 5 CJ Rodriguez         | 97  | 93  | 4   | 0  | 1.000 | 0  | 4   | 1   | .800  | 0  | 0  |
| 20 Ty Duvall           | 36  | 33  | 3   | 0  | 1.000 | 1  | 0   | 2   | .000  | 1  | 0  |
| 42 Justyn-Henry Malloy | 33  | 31  | 2   | 0  | 1.000 | 0  | 0   | 0   | .000  | 0  | 0  |
| 8 Isaiah Thomas        | 18  | 17  | 1   | 0  | 1.000 | 0  | 0   | 0   | .000  | 0  | 0  |
| 3 Cooper Davis         | 18  | 18  | 0   | 0  | 1.000 | 0  | 0   | 0   | .000  | 0  | 0  |
| 25 Parker Noland       | 16  | 3   | 13  | 0  | 1.000 | 0  | 0   | 0   | .000  | 0  | 0  |
| 6 Tate Kolwyck         | 5   | 5   | 0   | 0  | 1.000 | 0  | 0   | 0   | .000  | 0  | 0  |
| 80 Kumar Rocker        | 4   | 0   | 4   | 0  | 1.000 | 0  | 0   | 0   | .000  | 0  | 0  |
| 12 Dominic Keegan      | 3   | 2   | 1   | 0  | 1.000 | 0  | 0   | 0   | .000  | 0  | 0  |
| 39 Jake Eder           | 3   | 0   | 3   | 0  | 1.000 | 0  | 1   | 1   | .500  | 0  | 0  |
| 18 Will Duff           | 2   | 1   | 1   | 0  | 1.000 | 0  | 0   | 0   | .000  | 0  | 0  |
| 22 Jack Leiter         | 2   | 1   | 1   | 0  | 1.000 | 0  | 0   | 0   | .000  | 0  | 0  |
| 44 Mason Hickman       | 1   | 0   | 1   | 0  | 1.000 | 0  | 0   | 0   | .000  | 0  | 0  |
| 43 Michael Doolin      | 1   | 1   | 0   | 0  | 1.000 | 0  | 0   | 0   | .000  | 0  | 0  |
| 40 Sam Hliboki         | 1   | 0   | 1   | 0  | 1.000 | 0  | 0   | 0   | .000  | 0  | 0  |
| 2 Harrison Ray         | 27  | 12  | 14  | 1  | .963  | 3  | 0   | 0   | .000  | 0  | 0  |
| 9 Carter Young         | 28  | 12  | 14  | 2  | .929  | 0  | 0   | 0   | .000  | 0  | 0  |
| 34 Spencer Jones       | 31  | 28  | 0   | 3  | .903  | 1  | 0   | 0   | .000  | 0  | 0  |
| 16 Austin Martin       | 13  | 9   | 2   | 2  | .846  | 0  | 0   | 0   | .000  | 0  | 0  |
| 11 Matt Hogan          | 3   | 2   | 0   | 1  | .667  | 0  | 0   | 0   | .000  | 0  | 0  |
| 30 Sterling Hayes      | 2   | 1   | 0   | 1  | .500  | 0  | 0   | 0   | .000  | 0  | 0  |
| 35 Chris McElvain      | 0   | 0   | 0   | 0  | .000  | 0  | 0   | 0   | .000  | 0  | 0  |
| 27 Ethan Smith         | 0   | 0   | 0   | 0  | .000  | 0  | 2   | 2   | .500  | 0  | 0  |
| 21 Tyler Brown         | 0   | 0   | 0   | 0  | .000  | 0  | 1   | 0   | 1.000 | 0  | 0  |
| 66 Thomas Schultz      | 0   | 0   | 0   | 0  | .000  | 0  | 0   | 0   | .000  | 0  | 0  |
| 50 Luke Murphy         | 0   | 0   | 0   | 0  | .000  | 0  | 0   | 0   | .000  | 0  | 0  |
| 10 Tyler McKenzie      | 0   | 0   | 0   | 0  | .000  | 0  | 0   | 0   | .000  | 0  | 0  |
| 29 Nick Maldonado      | 0   | 0   | 0   | 0  | .000  | 0  | 0   | 0   | .000  | 0  | 0  |
| 19 Troy Laneve         | 0   | 0   | 0   | 0  | .000  | 0  | 0   | 0   | .000  | 0  | 0  |
| 33 Erik Kaiser         | 0   | 0   | 0   | 0  | .000  | 0  | 0   | 0   | .000  | 0  | 0  |
| Totals                 | 344 | 269 | 65  | 10 | .971  | 3  | 4   | 3   | .571  | 1  | 0  |
| Opponents              | 368 | 249 | 105 | 14 | .962  | 6  | 13  | 1   | .929  | 5  | 0  |

Hitting minimums - 2.5 TPA/Game Pitching minimums - 1.0 IP/Game



#### The Automated ScoreBook Overall Statistics for Vanderbilt (as of Jun 26, 2019) (All games Sorted by Batting avg)



Record: 59-12 Home: 28-5 Away: 13-4 Neutral: 18-3 SEC: 23-7

| Player                 | avg  | gp-gs | ab   | r   | h   | 2b  | 3b   | hr | rbi | tb   | slg%  | bb  | hp | so  | gdp | ob%  | sf | sh | sb-att | ро   | а   | е  | fld%  |
|------------------------|------|-------|------|-----|-----|-----|------|----|-----|------|-------|-----|----|-----|-----|------|----|----|--------|------|-----|----|-------|
| 16 Austin Martin       | .392 | 65-65 | 268  | 87  | 105 | 19  | 4 1  | 10 | 46  | 162  | .604  | 40  | 12 | 34  | 5   | .486 | 3  | 0  | 18-23  | 57   | 91  | 9  | .943  |
| 51 JJ Bleday           | .347 | 71-71 | 274  | 82  | 95  | 14  | 12   | 27 | 72  | 192  | .701  | 61  | 5  | 58  | 4   | .465 | 6  | 1  | 1-2    | 108  | 2   | 2  | .982  |
| 19 Stephen Scott       | .325 | 69-69 | 252  | 68  | 82  | 21  | 1 1  | 14 | 61  | 147  | .583  | 47  | 9  | 71  | 2   | .445 | 2  | 0  | 5-6    | 187  | 14  | 3  | .985  |
| 10 Ethan Paul          | .315 | 71-71 | 286  | 55  | 90  | 23  | 1    | 9  | 73  | 142  | .497  | 32  | 6  | 64  | 4   | .386 | 8  | 0  | 11-13  | 74   | 170 | 9  | .964  |
| 5 Philip Clarke        | .308 | 70-70 | 279  | 49  | 86  | 13  | 4    | 9  | 70  | 134  | .480  | 31  | 7  | 43  | 5   | .388 | 3  | 0  | 3-5    | 436  | 64  | 5  | .990  |
| 18 Pat DeMarco         | .293 | 53-53 | 205  | 49  | 60  | 19  | 3    | 7  | 50  | 106  | .517  | 24  | 5  | 63  | 4   | .376 | 3  | 0  | 7-10   | 108  | 1   | 0  | 1.000 |
| 2 Harrison Ray         | .276 | 66-64 | 232  | 50  | 64  | 18  | 2    | 2  | 38  | 92   | .397  | 30  | 4  | 73  | 2   | .358 | 8  | 7  | 21-24  | 92   | 118 | 8  | .963  |
| 20 Ty Duvall           | .275 | 63-35 | 189  | 35  | 52  | 11  | 0    | 5  | 42  | 78   | .413  | 42  | 6  | 46  | 1   | .418 | 2  | 0  | 0-1    | 249  | 23  | 1  | .996  |
| 22 Julian Infante      | .231 | 59-57 | 199  | 34  | 46  | 9   | 0 1  | 12 | 39  | 91   | .457  | 27  | 2  | 72  | 6   | .326 | 2  | 2  | 3-4    | 456  | 21  | 3  | .994  |
|                        |      |       |      |     |     |     |      |    |     |      |       |     |    |     |     |      |    |    |        |      |     |    |       |
| 6 Tate Kolwyck         | .667 | 4-0   | 3    | 1   | 2   | 2   | 0    | 0  | 1   | 4    | 1.333 | 1   | 0  | 0   | 0   | .750 | 0  | 0  | 0-0    | 1    | 2   | 0  | 1.000 |
| 8 Isaiah Thomas        | .368 | 21-6  | 38   | 9   | 14  | 3   | 0    | 3  | 10  | 26   | .684  | 1   | 2  | 12  | 0   | .405 | 1  | 0  | 1-1    | 25   | 0   | 0  | 1.000 |
| 99 Jayson Gonzalez     | .357 | 25-13 | 56   | 14  | 20  | 2   | 0    | 1  | 10  | 25   | .446  | 11  | 1  | 21  | 1   | .471 | 0  | 0  | 2-2    | 8    | 21  | 5  | .853  |
| 17 Walker Grisanti     | .333 | 19-1  | 21   | 5   | 7   | 2   | 1    | 1  | 6   | 14   | .667  | 5   | 0  | 9   | 0   | .462 | 0  | 1  | 0-0    | 5    | 0   | 0  | 1.000 |
| 3 Cooper Davis         | .331 | 35-31 | 121  | 26  | 40  | 7   | 2    | 0  | 19  | 51   | .421  | 23  | 1  | 19  | 4   | .441 | 0  | 5  | 6-7    | 53   | 1   | 0  | 1.000 |
| 12 Dominic Keegan      | .227 | 15-0  | 22   | 3   | 5   | 1   | 0    | 0  | 1   | 6    | .273  | 2   | 1  | 6   | 0   | .320 | 0  | 0  | 0-0    | 12   | 3   | 0  | 1.000 |
| 13 Kiambu Fentress     | .125 | 21-2  | 8    | 5   | 1   | 0   | 0    | 0  | 0   | 1    | .125  | 3   | 1  | 3   | 0   | .417 | 0  | 3  | 2-2    | 5    | 0   | 1  | .833  |
| 42 Justyn-Henry Malloy | .067 | 14-0  | 15   | 3   | 1   | 0   | 0    | 0  | 2   | 1    | .067  | 6   | 1  | 4   | 1   | .364 | 0  | 0  | 0-0    | 6    | 0   | 0  | 1.000 |
| 11 Matt Hogan          | .000 | 4-0   | 4    | 1   | 0   | 0   | 0    | 0  | 0   | 0    | .000  | 1   | 0  | 2   | 0   | .200 | 0  | 0  | 0-0    | 0    | 0   | 0  | .000  |
| 36 John Malcom         | .000 | 2-0   | 3    | 0   | 0   | 0   | 0    | 0  | 1   | 0    | .000  | 0   | 0  | 2   | 0   | .000 | 0  | 0  | 0-0    | 0    | 0   | 0  | .000  |
| 30 Sterling Hayes      | .000 | 5-0   | 2    | 2   | 0   | 0   | 0    | 0  | 0   | 0    | .000  | 2   | 0  | 1   | 0   | .500 | 0  | 0  | 0-0    | 2    | 2   | 0  | 1.000 |
| 80 Kumar Rocker        | .000 | 3-3   | 0    | 0   | 0   | 0   | 0    | 0  | 0   | 0    | .000  | 0   | 0  | 0   | 0   | .000 | 0  | 0  | 0-0    | 1    | 8   | 1  | .900  |
| 66 Drake Fellows       | .000 | 9-9   | 0    | 0   | 0   | 0   | 0    | 0  | 0   | 0    | .000  | 0   | 0  | 0   | 0   | .000 | 0  | 0  | 0-0    | 5    | 16  | 3  | .875  |
| 29 Patrick Raby        | .000 | 19-19 | 0    | 0   | 0   | 0   | 0    | 0  | 0   | 0    | .000  | 0   | 0  | 0   | 0   | .000 | 0  | 0  | 0-0    | 3    | 5   | 0  | 1.000 |
| Totals                 | .311 | 71    | 2477 | 578 | 770 | 164 | 19 1 | 00 | 541 | 1272 | .514  | 389 | 63 | 603 | 39  | .412 | 38 | 19 | 80-100 | 1901 | 598 | 50 | .980  |
| Opponents              | .227 | 71    | 2368 | 291 | 537 | 111 | 9    | 33 | 270 | 765  | .323  | 268 | 68 | 765 | 25  | .320 | 20 | 22 | 44-62  | 1805 | 542 | 72 | .970  |

\_OB - Team (603), Opp (554). DPs turned - Team (36), Opp (48). IBB - Team (14), Bleday 6, Scott 2, Duvall 2, Paul 2, Martin 1, Davis 1, Opp (2). Picked off - Ray 3, Martin 2, Paul 2, DeMarco 1, Clarke 1.

#### (All games Sorted by Earned run avg)

| Player            | era   | w-l   | app g | js | cg | sho | sv | ip    | h   | r   | er  | bb  | so  | 2b  | 3b | hr  | b/avg | wp | hp | bk s | fa s | sha |
|-------------------|-------|-------|-------|----|----|-----|----|-------|-----|-----|-----|-----|-----|-----|----|-----|-------|----|----|------|------|-----|
| 44 Mason Hickman  | 2.05  | 9-0   | 20 1  | 3  | 0  | 0/1 | 3  | 96.2  | 64  | 24  | 22  | 28  | 129 | 20  | 1  | 7   | .183  | 3  | 6  | 0    | 2    | 0   |
| 29 Patrick Raby   | 3.08  | 10-1  | 18 1  | 5  | 0  | 0/1 | 0  | 76.0  | 75  | 34  | 26  | 46  | 81  | 10  | 0  | 5   | .260  | 6  | 2  | 1    | 4    | 3   |
| 80 Kumar Rocker   | 3.25  | 12-5  | 19 1  | .6 | 1  | 1/0 | 0  | 99.2  | 88  | 40  | 36  | 21  | 114 | 18  | 2  | 2   | .233  | 7  | 7  | 5    | 3    | 6   |
| 66 Drake Fellows  | 4.09  | 13-2  | 19 1  | 9  | 2  | 1/1 | 0  | 116.2 | 111 | 57  | 53  | 47  | 133 | 24  | 1  | 9   | .249  | 17 | 17 | 0    | 1    | 5   |
|                   |       |       |       |    |    |     |    |       |     |     |     |     |     |     |    |     |       |    |    |      |      |     |
| 21 Tyler Brown    | 2.19  | 3-1   | 31    | 0  | 0  | 0/3 | 17 | 49.1  | 35  | 13  | 12  | 9   | 65  | 6   | 1  | 1   | .193  | 3  | 0  | 0    | 1    | 1   |
| 39 Jake Eder      | 2.97  | 2-0   | 19    | 0  | 0  | 0/1 | 4  | 39.1  | 28  | 18  | 13  | 16  | 41  | 7   | 0  | 2   | .200  | 2  | 2  | 0    | 1    | 3   |
| 27 Ethan Smith    | 3.27  | 4-0   | 17    | 0  | 0  | 0/2 | 0  | 33.0  | 17  | 13  | 12  | 17  | 47  | 5   | 1  | 1   | .150  | 4  | 5  | 1    | 1    | 1   |
| 32 Hugh Fisher    | 4.41  | 2-0   | 22    | 0  | 0  | 0/2 | 4  | 34.2  | 31  | 18  | 17  | 21  | 46  | 5   | 1  | 2   | .231  | 7  | 8  | 0    | 1    | 0   |
| 35 Jackson Gillis | 5.14  | 1-1   | 7     | 0  | 0  | 0/0 | 0  | 7.0   | 7   | 6   | 4   | 5   | 7   | 0   | 0  | 0   | .269  | 3  | 2  | 0    | 2    | 0   |
| 34 Zach King      | 6.18  | 0-2   | 22    | 3  | 0  | 0/3 | 3  | 39.1  | 40  | 27  | 27  | 22  | 47  | 3   | 1  | 1   | .274  | 3  | 8  | 0    | 3    | 2   |
| 45 Chance Huff    | 6.38  | 2-0   | 8     | 4  | 0  | 0/0 | 0  | 18.1  | 16  | 13  | 13  | 16  | 21  | 7   | 0  | 0   | .229  | 5  | 2  | 1    | 1    | 0   |
| 43 Austin Becker  | 6.75  | 0-0   | 2     | 0  | 0  | 0/0 | 1  | 4.0   | 3   | 4   | 3   | 4   | 9   | 0   | 0  | 0   | .200  | 1  | 1  | 0    | 0    | 0   |
| 49 AJ Franklin    | 10.43 | 1-0   | 14    | 0  | 0  | 0/0 | 0  | 14.2  | 16  | 17  | 17  | 13  | 17  | 6   | 0  | 2   | .267  | 2  | 6  | 0    | 0    | 1   |
| 33 Erik Kaiser    | 12.00 | 0-0   | 1     | 1  | 0  | 0/0 | 0  | 3.0   | 4   | 4   | 4   | 0   | 4   | 0   | 1  | 1   | .308  | 0  | 1  | 0    | 0    | 0   |
| 55 Joe Gobillot   | 13.50 | 0-0   | 2     | 0  | 0  | 0/0 | 0  | 2.0   | 2   | 3   | 3   | 3   | 4   | 0   | 0  | 0   | .250  | 1  | 1  | 0    | 0    | 0   |
| Totals            | 3.72  | 59-12 | 71 7  | 71 | 3  | 6/4 | 32 | 633.2 | 537 | 291 | 262 | 268 | 765 | 111 | 9  | 33  | .227  | 64 | 68 | 8    | 20   | 22  |
| Opponents         | 7.55  | 12-59 | 71 7  | 71 | 0  | 1/1 | 4  | 601.2 | 770 | 578 | 505 | 389 | 603 | 164 | 19 | 100 | .311  | 75 | 63 | 10   | 38   | 19  |

<sup>9</sup>B - Team (12), Clarke 8, Duvall 4, Opp (14). Pickoffs - Team (7), Clarke 2, Raby 2, Eder 1, Fellows 1, King 1, Opp (9). SBA/ATT - Clarke (29-41), Duvall (9-12), Rocker (10-11), Fellows (4-10), King (6-9), Hickman (7-8), Raby (4-7), Eder (5-7), Scott (4-5), Fisher (2-2), Smith (1-2), Gillis (2-2), Brown (1-1), Gobillot (1-1), Franklin (1-1), Huff (0-1), Keegan (1-1).

| Multiple Hit Games | 2  | 3 | 4 | 5+ | Total |
|--------------------|----|---|---|----|-------|
| 16 Austin Martin   | 5  | 1 | - | -  | 6     |
| 9 Carter Young     | 2  | 2 | - | -  | 4     |
| 25 Parker Noland   | 4  | - | - | -  | 4     |
| 3 Cooper Davis     | 4  | - | - | -  | 4     |
| 20 Ty Duvall       | 3  | 1 | - | -  | 4     |
| 5 CJ Rodriguez     | 3  | - | 1 | -  | 4     |
| 2 Harrison Ray     | 2  | - | - | -  | 2     |
| 18 Will Duff       | 1  | - | - | -  | 1     |
| 8 Isaiah Thomas    | 1  | - | - | -  | 1     |
| 34 Spencer Jones   | 1  | - | - | -  | 1     |
| TEAM               | 26 | 4 | 1 | 0  | 31    |

| Multiple RBI Games | 2  | 3 | 4 | 5+ | Total |
|--------------------|----|---|---|----|-------|
| 5 CJ Rodriguez     | 2  | 1 | - | -  | 3     |
| 8 Isaiah Thomas    | 2  | - | - | -  | 2     |
| 20 Ty Duvall       | 2  | - | - | -  | 2     |
| 2 Harrison Ray     | 1  | 1 | - | -  | 2     |
| 9 Carter Young     | 1  | 1 | - | -  | 2     |
| 18 Will Duff       | 1  | - | - | -  | 1     |
| 16 Austin Martin   | -  | - | 1 | -  | 1     |
| 34 Spencer Jones   | 1  | - | - | -  | 1     |
| 25 Parker Noland   | 1  | - | - | -  | 1     |
| TEAM               | 11 | 3 | 1 | 0  | 15    |

| Longest | Current  |
|---------|--|
| 9       | -  |
| 9       | -  |
| 5       | 5  |
| 4       | 1  |
| 3       | -  |
| 3       | 3  |
| 2       | 2  |
| 2       | -  |
| 2       | 1  |
| 1       | -  |
| 1       | -  |
| 1       | 1  |
| 1       | -  |
|         | 9<br>9<br>5<br>4<br>3<br>2<br>2<br>2<br>1<br>1 |

| Reached | Base | Streaks | Longest | Current |
|---------|------|---------|---------|---------|
|         | -    |         |         |         |

| 3 Cooper Davis        | 10 | 10 |
|-----------------------|----|----|
| 2 Harrison Ray        | 10 | 10 |
| 8 Isaiah Thomas       | 10 | 10 |
| 16 Austin Martin      | 10 | 10 |
| 42 Justyn-Henry Mallo | 7  | 7  |
| 20 Ty Duvall          | 6  | 1  |
| 25 Parker Noland      | 5  | 5  |
| 5 CJ Rodriguez        | 4  | 3  |
| 9 Carter Young        | 3  | 3  |
| 34 Spencer Jones      | 3  | -  |
| 6 Tate Kolwyck        | 2  | 1  |
| 18 Will Duff          | 1  | -  |
| 12 Dominic Keegan     | 1  | 1  |
| 19 Troy Laneve        | 1  | 1  |
|                       |    |    |

## **STARTERS SUMMARY**

|                  |    |   |   |    |    | Ро | sitio | n  |    |    |    |    | Batti | ng O | rder |     |     |     |     |     |            |
|------------------|----|---|---|----|----|----|-------|----|----|----|----|----|-------|------|------|-----|-----|-----|-----|-----|------------|
| Player           | GS | р | с | 1b | 2b | 3b | SS    | lf | cf | rf | of | dh | 1st   | 2nd  | 3rd  | 4th | 5th | 6th | 7th | 8th | <u>9th</u> |
| 2 Harrison Ray   | 10 |   |   |    | 10 |    |       |    |    |    |    |    |       |      |      |     |     |     | 2   | 7   | 1          |
| 9 Carter Young   | 10 |   |   |    |    |    | 10    |    |    |    |    |    | .     |      |      |     |     |     |     | 1   | 9          |
| 16 Austin Martin | 10 |   |   |    |    | 4  |       |    | 6  |    |    |    | 2     |      | 8    |     |     |     |     |     |            |
| 3 Cooper Davis   | 10 |   |   |    |    |    |       | 10 |    |    |    |    | 8     | 2    |      |     |     |     |     |     |            |
| 8 Isaiah Thomas  | 10 |   |   |    |    |    |       |    |    | 10 |    |    | .     |      |      | 3   | 2   |     | 5   |     |            |
| 5 CJ Rodriguez   | 8  |   | 7 |    |    |    |       |    |    |    |    | 1  | .     | 6    | 2    |     |     |     |     |     |            |
| 25 Parker Noland | 6  |   |   |    |    | 6  |       |    |    |    |    |    | .     | 1    |      |     |     | 4   | 1   |     |            |
| 20 Ty Duvall     | 6  |   | 3 |    |    |    |       |    |    |    |    | 3  | .     |      |      | 6   |     |     |     |     |            |
| 42 Justyn-Henry  | 5  |   |   | 5  |    |    |       |    |    |    |    |    | .     |      |      |     | 4   | 1   |     |     |            |
| 34 Spencer Jones | 5  |   |   | 4  |    |    |       |    |    |    |    | 1  | .     |      |      |     | 1   | 4   |     |     |            |
| 6 Tate Kolwyck   | 4  |   |   |    |    |    |       |    | 4  |    |    |    | .     |      |      |     | 2   | 1   |     | 1   |            |
| 44 Mason Hickma  | 4  | 2 |   |    |    |    |       |    |    |    |    | 2  | .     |      |      | 1   |     |     |     | 1   |            |
| 80 Kumar Rocker  | 3  | 2 |   |    |    |    |       |    |    |    |    | 1  | .     |      |      |     |     |     | 1   |     |            |
| 39 Jake Eder     | 3  | 2 |   |    |    |    |       |    |    |    |    | 1  | .     |      |      |     |     |     | 1   |     |            |
| 22 Jack Leiter   | 2  | 2 |   |    |    |    |       |    |    |    |    |    | .     |      |      |     |     |     |     |     |            |
| 27 Ethan Smith   | 2  | 2 |   |    |    |    |       |    |    |    |    |    |       |      |      |     |     |     |     |     |            |
| 18 Will Duff     | 1  |   |   |    |    |    |       |    |    |    |    | 1  |       | 1    |      |     |     |     |     |     |            |
| 12 Dominic Keega | 1  |   |   | 1  |    |    |       |    |    |    |    |    |       |      |      |     | 1   |     |     |     |            |

## Starting Lineup By Position (Team W-L record when starter)

| PITCHER:<br>27 Ethan Smith<br>22 Jack Leiter<br>39 Jake Eder<br>44 Mason Hickman<br>80 Kumar Rocker<br>CATCHER:           | 2<br>2<br>2<br>2<br>2           | (2-0)<br>(2-0)<br>(1-1)<br>(1-1)<br>(2-0)                   |
|---|---------------------------------|---|
| 5 CJ Rodriguez<br>20 Ty Duvall<br>FIRST BASE:   | 7<br>3                          | (5-2)<br>(3-0)  |
| 42 Justyn-Henry Mall<br>34 Spencer Jones<br>12 Dominic Keegan<br>SECOND BASE:   | 5<br>4<br>1                     | (5-0)<br>(2-2)<br>(1-0)                                     |
| 2 Harrison Ray<br>THIRD BASE:   | 10                              | (8-2)   |
| 25 Parker Noland<br>16 Austin Martin<br>SHORTSTOP:  | 6<br>4                          | (6-0)<br>(2-2)  |
| 9 Carter Young<br>LEFT FIELD:   | 10                              | (8-2)   |
| 3 Cooper Davis<br>CENTER FIELD:   | 10                              | (8-2)   |
| 16 Austin Martin<br>6 Tate Kolwyck<br>RIGHT FIELD:  | 6<br>4                          | (6-0)<br>(2-2)  |
| 8 Isaiah Thomas<br>DESIGNATED HITTER:   | 10                              | (8-2)   |
| 20 Ty Duvall<br>44 Mason Hickman<br>39 Jake Eder<br>18 Will Duff<br>34 Spencer Jones<br>5 CJ Rodriguez<br>80 Kumar Rocker | 3<br>2<br>1<br>1<br>1<br>1<br>1 | (3-0)<br>(2-0)<br>(0-1)<br>(1-0)<br>(1-0)<br>(1-0)<br>(0-1) |

## Starting Lineup By Lineup Spot (Team W-L record when starter)

| LEADOFF:<br>3 Cooper Davis<br>16 Austin Martin  | 8<br>2           | (6-2)<br>(2-0)                            |
|---|------------------|---|
| 2ND SPOT:<br>5 CJ Rodriguez<br>3 Cooper Davis<br>18 Will Duff<br>25 Parker Noland                               | 6<br>2<br>1<br>1 | (4-2)<br>(2-0)<br>(1-0)<br>(1-0)          |
| 3RD SPOT:<br>16 Austin Martin<br>5 CJ Rodriguez<br>CLEANUP:   | 8<br>2           | (6-2)<br>(2-0)                            |
| 20 Ty Duvall<br>8 Isaiah Thomas<br>44 Mason Hickman   | 6<br>3<br>1      | (6-0)<br>(1-2)<br>(1-0)                   |
| 5TH SPOT:<br>42 Justyn-Henry Mall<br>6 Tate Kolwyck<br>8 Isaiah Thomas<br>12 Dominic Keegan<br>34 Spencer Jones | 4<br>2<br>1<br>1 | (4-0)<br>(1-1)<br>(2-0)<br>(1-0)<br>(0-1) |
| 6TH SPOT:<br>34 Spencer Jones<br>25 Parker Noland<br>6 Tate Kolwyck<br>42 Justyn-Henry Mall                     | 4<br>4<br>1<br>1 | (3-1)<br>(4-0)<br>(0-1)<br>(1-0)          |
| 7TH SPOT:<br>8 Isaiah Thomas<br>2 Harrison Ray<br>39 Jake Eder<br>25 Parker Noland<br>80 Kumar Rocker           | 5<br>2<br>1<br>1 | (5-0)<br>(2-0)<br>(0-1)<br>(1-0)<br>(0-1) |
| 8TH SPOT:<br>2 Harrison Ray<br>6 Tate Kolwyck<br>44 Mason Hickman<br>9 Carter Young                             | 7<br>1<br>1<br>1 | (6-1)<br>(1-0)<br>(1-0)<br>(0-1)          |
| 9TH SPOT:<br>9 Carter Young<br>2 Harrison Ray   | 9<br>1           | (8-1)<br>(0-1)                            |

#21 Tyler Brown - 3 appearances (All games)

|   |  |                           |                        |                  | yici L             |                    | Ju                        | pcc          | ii ui ic          | 03 (7             | ui yai            | 1103)             |                   |                    |                    |                            |                           |                  |                              |                              |
|---|--|---------------------------|------------------------|------------------|--------------------|--------------------|---------------------------|--------------|-------------------|-------------------|-------------------|-------------------|-------------------|--------------------|--------------------|----------------------------|---------------------------|------------------|------------------------------|------------------------------|
| bate<br>eb 14<br>eb 16<br>eb 23         | Opponent<br>vs Michigan<br>vs Cal Poly<br>ILLINOIS-CHICAGO | GS                        | ₽<br>2.0<br>0.2<br>2.0 | ⊢<br>3<br>2<br>1 | R E<br>2<br>2<br>0 | 1                  | B SC<br>0 3<br>1 0<br>0 2 | )<br>}<br>)  | 2B<br>0<br>1<br>0 | 3B<br>0<br>0<br>0 | HR<br>1<br>0<br>0 | WP<br>0<br>0      | BK<br>0<br>0<br>0 | HBP<br>0<br>0<br>0 | IBB<br>0<br>1<br>0 | Score<br>3-4<br>8-9<br>5-2 | ₩-∟<br>0-1<br>0-2<br>0-2  | Sv<br>0<br>0     | ERA<br>9.00<br>10.12<br>5.79 | NP<br>27<br>18<br>32         |
| otals                                   |  | 0                         | 4.2                    | 6                | 4                  | 3                  | <u>1</u> 5                | 5            | 1                 | Ŏ                 | 1<br>1            | Ŏ                 | Ŏ                 | Ŏ                  | ľ                  | 16-15                      | 0- <u>2</u>               | 1                | 5.79                         | -                            |
|   |  |                           |                        | #3               | Соор               | er Da              | vis - 1                   | 0 ga         | ames              | (All g            | game              | es)               |                   |                    |                    |                            |                           |                  |                              |                              |
| )ate<br>eb 14<br>eb 15                  | Opponent<br>vs Michigan<br>vs UConn                        | Pos<br>*of<br>*of         | AB<br>5                | R<br>0<br>2      | H<br>2<br>1        | RBI<br>0<br>0      | 2B<br>1<br>0              | 3B<br>0<br>1 | HR<br>0<br>0<br>0 | BB<br>0<br>0<br>0 | SB<br>0<br>0      | CS<br>0<br>0<br>0 | HBP<br>0<br>0     | SAC<br>0<br>0<br>0 | 0                  | GDP<br>0<br>0              | K PO<br>1 3<br>0 0<br>0 4 | A<br>0<br>0<br>0 | E<br>0<br>0                  | Avg<br>.400<br>.300          |
| eb 16<br>eb 18<br>eb 19                 | vs Cal Poly<br>SOUTH ALABAMA<br>SOUTH ALABAMA              | *of<br>*of<br>*of         | 5555<br>24             | 0<br>1<br>0      | 1<br>2<br>1        | 0<br>0<br>0        | 0<br>0<br>0               | 0<br>0<br>0  | 0                 | 1                 | 0<br>1<br>0       | 0                 | 0<br>0<br>0       | 1                  | 0<br>0<br>0        | 0<br>0<br>0                | 0 4<br>0 1                | 0                | 0<br>0<br>0                  | .300<br>.267<br>.353<br>.333 |
| eb 21<br>eb 22<br>eb 23                 | ILLINOIS-CHICAGO<br>ILLINOIS-CHICAGO<br>ILLINOIS-CHICAGO   | *of<br>*of<br>*of         | 4<br>5<br>2            | 2                | 2                  | 0<br>0<br>0        | 0<br>1<br>0               | 1<br>0<br>0  | 0<br>0<br>0       | 0<br>0<br>3       | 0<br>0<br>0       | 0<br>0<br>0       | 0<br>0<br>0       | 0<br>0<br>0        | 0<br>0<br>0        | 0<br>0<br>0                | 1 1<br>1 2<br>0 1         | 0<br>0<br>0      | 0<br>0<br>0                  | .360<br>.333<br>.344         |
| eb 25<br>eb 26<br>otals                 | EVANSVILLE<br>SAINT LOUIS                                  | *of<br><u>*of</u><br>10gs | 4<br>3<br>39           | 1                | 2<br>0<br>13       | 1<br>1<br>2        | 0<br>0<br>2               | 0<br>0<br>2  | 0<br>0<br>0       | 1<br>6            | 0<br>0<br>1       | 0<br>0<br>0       | 0<br>0<br>0       | 0<br>0<br>1        | 0<br>0<br>0        | 0<br>0<br>0                | 1 1<br>0 1<br>4 18        | 0<br>0<br>0      | 0<br>0<br>0                  | .361<br><u>.333</u><br>.333  |
| )n base                                 | pct422 • Slugging pct.                                     | .487                      |                        |                  |                    |                    |                           |              |                   |                   |                   |                   |                   |                    |                    |                            |                           |                  |                              |                              |
| #43 Michael Doolin - 1 game (All games) |  |                           |                        |                  |                    |                    |                           |              |                   |                   |                   |                   |                   |                    |                    |                            |                           |                  |                              |                              |
| )ate<br>•eb 25<br>otals                 | Opponent<br>EVANSVILLE                                     | Pos<br>p<br>Ogs           | AB<br>0                | 0                | H<br>0<br>0        | RBI<br>0           | 2B<br>0                   | 3B<br>0      | HR<br>0           | BB<br>0           | SB<br>0           | CS<br>0           | HBP<br>0          | SAC<br>0           | SF<br>0            | GDP<br>0                   | K PO<br>0 1<br>0 1        | A<br>0<br>0      | E<br>0<br>0                  | Avg<br>.000<br>.000          |
|   | pct000 • Slugging pct.                                     | •                         |                        | •                | •                  | Ū                  | Ū                         |              | Ū                 |                   | Ū                 | Ū                 |                   | Ū                  |                    |                            | •                         |                  | •                            |                              |
|   |  |                           | #4                     | 43 Mio           | chael              | Dool               | in - 2 a                  | app∈         | earan             | ces (             | (All g            | ames              | )                 |                    |                    |                            |                           |                  |                              |                              |
| )ate<br>eb 19<br>eb 25                  | Opponent<br>SOUTH ALABAMA<br>EVANSVILLE                    | GS                        | IP<br>4.0<br>2.0       | H<br>1<br>2      |                    | -                  | B SC<br>1 7<br>0 4        |              | 2B<br>0<br>1      | 3B<br>0<br>0      | HR<br>0<br>0      | WP<br>0<br>0      | BK<br>0<br>0      | HBP<br>0           | IBB<br>0<br>0      | Score<br>4-0<br>6-0        | ₩-L<br>0-0<br>0-0         | Sv<br>1          | ERA<br>0.00<br>0.00          | NP<br>62<br>48               |
| otals                                   |  | 0                         | <u>2.0</u><br>6.0      | <u>2</u><br>3    | 0                  | 0                  | 1 11                      |              | 1                 | 0                 | 0                 | 0                 | 0                 | 2                  | 0                  | 10-0                       | 0-0                       | 1                | 0.00                         | -                            |
|   |  |                           |                        | #                | 18 W               | 'ill Du            | ff - 6 (                  | gam          | es (A             | -                 |                   |                   |                   |                    |                    |                            |                           |                  |                              |                              |
| )ate<br>eb 14<br>eb 16                  | Opponent<br>vs Michigan<br>vs Cal Poly                     | Pos<br>ph<br>ph/o         | AB<br>1<br>f 1         | 0<br>1           | ⊢<br>0<br>0<br>0   | RBI<br>0<br>2<br>0 | 2B<br>0<br>0              | 3B<br>0<br>0 | HR<br>0<br>0      | BB<br>0<br>0<br>0 | SB<br>0<br>0      | 0                 | 0                 | SAC<br>0<br>0<br>0 | 0<br>1             | GDP<br>0<br>0<br>0         | K PO<br>0 0<br>0 0        | A<br>0<br>0      | E<br>0<br>0                  | Avg<br>.000<br>.000          |
| eb 21<br>eb 22<br>eb 23                 | ILLINOIS-CHICAGO<br>ILLINOIS-CHICAGO<br>ILLINOIS-CHICAGO   | 2b<br>2b<br>*dh           | 0<br>0<br>4            | 0                | 0                  | 0<br>1             | 0<br>0<br>1               | 0<br>0<br>0  | 0<br>0<br>0       | 0                 | 0<br>0<br>0       | 0<br>0<br>0       | 0<br>0<br>0       | 0<br>1             | 0<br>0<br>0        | 0<br>0                     | 0 1<br>0 0<br>2 0         | 1<br>0<br>0      | 0<br>0<br>0                  | .000<br>.000<br>.333         |
| eb 26<br>otals                          | SAINT LOUIS  | ph/o<br>1gs               | <u>t 1</u><br>7        | <u>0</u><br>1    | 0<br>2             | 0<br>3             | <u>0</u><br>1             | 0            | 0                 | 0                 | 0                 | 0                 | 0                 | 0                  | <u>0</u><br>1      | 0<br>0                     | <u>1 0</u><br>3 1         | 0                | 0                            | .286<br>.286                 |

On base pct. .250 • Slugging pct. .429

## #20 Ty Duvall - 8 games (All games)

|   |  |   |   | 11 20                                     | , i y i                               | Juvun  | 0 gu  | 11105 (/                                      | ui gu                                      | 11103)   |   |   |   |                                       |   |                   |  |                                      |  |  |
|---|--|---|---|---|---------------------------------------|--|---|---|--|--|---|---|---|---------------------------------------|---|-------------------|--|--------------------------------------|--|--|
| bate<br>eb 16<br>eb 18<br>eb 19<br>eb 21<br>eb 22<br>eb 23<br>eb 25<br>eb 26<br>otals | Opponent<br>vs Cal Poly<br>SOUTH ALABAMA<br>SOUTH ALABAMA<br>ILLINOIS-CHICAGO<br>ILLINOIS-CHICAGO<br>ILLINOIS-CHICAGO<br>EVANSVILLE<br>SAINT LOUIS<br>pct500 • Slugging pct. | Pos<br>ph<br>ph/dh<br>*c<br>*dh<br>*c<br>*c<br>*c<br>*dh<br>6gs | AB<br>0<br>3<br>3<br>4<br>3<br>4<br>3<br>4<br>4<br>24 | R<br>0<br>2<br>2<br>1<br>0<br>0<br>1<br>6 | H<br>1<br>2<br>2<br>0<br>0<br>3<br>10 | RBI 2<br>0<br>2<br>0<br>0<br>2<br>0<br>1<br>0<br>5 | 2B 3E<br>0 0<br>0 0<br>0 0<br>1 0<br>0 0<br>0 0<br>0 0<br>0 0<br>0 0<br>0 0 | ) 0<br>0 0<br>0 0<br>0 0<br>0 0<br>0 0<br>0 0 | BB<br>1<br>0<br>1<br>0<br>1<br>0<br>0<br>4 | SB<br>0<br>0<br>0<br>0<br>0<br>0<br>0<br>0<br>0<br>0 | CS<br>0<br>0<br>0<br>0<br>0<br>0<br>0<br>0<br>0 | HBP<br>0<br>1<br>0<br>0<br>0<br>0<br>0<br>1 | SAC<br>0<br>0<br>0<br>0<br>0<br>0<br>0<br>0 | SF<br>0<br>0<br>0<br>1<br>0<br>0<br>1 | GDP<br>0<br>0<br>0<br>0<br>1<br>1<br>0<br>2 | K 0 0 1 0 0 1 0 2 | PO<br>0<br>13<br>0<br>12<br>8<br>0<br>33 | A<br>0<br>1<br>0<br>2<br>0<br>0<br>3 | E<br>0<br>0<br>0<br>0<br>0<br>0<br>0<br>0<br>0 | Avg<br>.000<br>.333<br>.500<br>.556<br>.538<br>.438<br>.350<br><u>.417</u><br>.417 |
|   | pol000 Oldgging pol.   | .400  |   | #20                                       |                                       |  | - ) ac  | mag   |  | mac  |   |   |   |                                       |   |                   |  |                                      |  |  |
|   |  |   |   | #39                                       | Jak                                   | e Euei   | r - 3 ga  | imes (  | All ga                                     | imes)  |   |   |   |                                       |   |                   |  |                                      |  |  |
| eb 14<br>eb 16<br>eb 23<br>otals  | Opponent<br>vs Michigan<br>vs Cal Poly<br>ILLINOIS-CHICAGO   | Pos<br>*dh<br>*p<br><u>*p</u><br>3gs                            | AB<br>0<br>0<br>0                                     | R<br>0<br>0<br>0                          |                                       | RBI 2<br>0<br>0<br>0<br>0                          | 2B 3E<br>0 0<br>0 0<br>0 0<br>0 0   | ) ()<br>) ()                                  | BB<br>0<br>0<br>0                          | SB<br>0<br>0<br>0                                    | CS<br>0<br>0<br>0                               | HBP<br>0<br>0<br>0                          | SAC<br>0<br>0<br>0                          | SF<br>0<br>0<br>0                     | GDP<br>0<br>0<br>0                          | K<br>0<br>0<br>0  | PO<br>0<br>0<br>0                        | A<br>0<br>2<br>1<br>3                | E<br>0<br>0<br>0                               | Avg<br>.000<br>.000<br>.000<br>.000  |
| )n base   | pct000 • Slugging pct.   | .000  |   |   |                                       |  |   |   |  |  |   |   |   |                                       |   |                   |  |                                      |  |  |
|   |  |   | ц   | 20 1                                      | Jun E                                 | dor  | )   |   |  |  | ~~)   |   |   |                                       |   |                   |  |                                      |  |  |
|   |  |   | #   | 39 Ja                                     | ake Ei                                |  | 2 appea   | ararice                                       |  |  | es)   |   |   |                                       |   |                   |  |                                      |  |  |
| eb 16<br>eb 23<br>otals   | Opponent<br>vs Cal Poly<br>ILLINOIS-CHICAGO  | GS<br>*<br>2  | 3.1 4   | + 33<br>4 33<br>7 5                       | 32                                    | 3  | SO<br>3<br>11<br>14   | 2B<br>0<br>0                                  | 3B<br>0<br>0<br>0                          | HR<br>0<br>1   | WP<br>0<br>0                                    | BK<br>0<br>0                                | HBP<br>1<br>0<br>1                          | IBB<br>0<br>0                         | Score<br>8-9<br><u>5-2</u><br>13-11         | 0                 | ∨-∟<br>)-0<br><u>-0</u><br>-0            | Sv<br>0<br>0<br>0                    | ERA<br>5.40<br><u>4.00</u><br>4.00             | NP<br>73<br>93   |
|   |  |   | -   | #30 S                                     | Sterlin                               | ia Hav   | /es - 3   | dame:   | s (All                                     | aam∈   | <u>s</u> S)                                     |   |   |                                       |   |                   |  |                                      |  |  |
| eb 14<br>eb 16<br>eb 22   | Opponent<br>vs Michigan<br>vs Cal Poly<br>ILLINOIS-CHICAGO   | Pos<br>ss<br>ss<br>pr   | AB<br>0<br>0<br>0                                     | R<br>0<br>0<br>0                          |                                       |  | 2B 3E<br>0 (<br>0 (<br>0 (  | B HR<br>00<br>00                              | BB<br>0<br>0<br>0                          | SB<br>0<br>0   |   | HBP<br>0<br>0<br>0                          | SAC<br>0<br>0<br>0                          | SF<br>0<br>0                          | GDP<br>0<br>0                               | K<br>0<br>0<br>0  | PO<br>1<br>0                             | A<br>0<br>0<br>0                     | E<br>0<br>1<br>0                               | Avg<br>.000<br>.000<br>.000  |
| otals   |  | Ogs   | 0   | 0   | 0                                     | U  | 0 (   | ) ()  | 0  | 0  | 0   | 0   | 0   | 0                                     | U   | U                 | 1  | 0                                    | 1  | .000   |
| )n base   | pct000 • Slugging pct.   | .000  |   |   |                                       |  |   |   |  |  |   |   |   |                                       |   |                   |  |                                      |  |  |
|   |  |   | #   | 44 M                                      | ason                                  | Hickr  | nan - 3   | game  | es (All                                    | gam  | es)   |   |   |                                       |   |                   |  |                                      |  |  |
| )ate  | Opponent   | Pos   | AB  | R   | HI                                    |  | 2B 3E   |   | BB   | SB   |   |   | SAC   |                                       | GDP   | K                 | PO                                       | A<br>1                               | E<br>0   | Avg<br>.000  |
| eb 14<br>eb 15<br>eb 18   | vs Michigan<br>vs UConn<br>SOUTH ALABAMA   | *p<br>*dh<br>*dh  | 0<br>0<br>0   | 0<br>0<br>0                               | 0<br>0<br>0                           | 0<br>0<br>0  | 0 (<br>0 (<br>0 (   | ) ()  | 0<br>0<br>0                                | 0<br>0<br>0  | 0<br>0<br>0                                     | 0<br>0<br>0                                 | 0<br>0<br>0                                 | 0<br>0<br>0                           | 0<br>0<br>0                                 | 0<br>0<br>0       | 0<br>0<br>0                              | 0                                    | 0  | .000   |
| otals   | 300111 ALABANIA  | 3gs   | 0   | 0   | 0                                     | 0  | 0 0   | ) 0   | 0  | 0  | 0   | 0   | 0   | 0                                     | 0   | Ö                 | 0  | 1                                    | 0  | .000<br>.000   |
| )n base   | pct000 • Slugging pct.   | .000  |   |   |                                       |  |   |   |  |  |   |   |   |                                       |   |                   |  |                                      |  |  |
|   |  |   | #44   | Maso                                      | on Hid                                | :kmar  | n - 2 ap  | peara   | nces                                       | (All g   | ames  | 5)  |   |                                       |   |                   |  |                                      |  |  |
| )ate  | Opponent   | GS  |   |   |                                       |  |   | 2B  | 3B   | HR   | WP  | ,<br>BK                                     | HBP   | IBB                                   | Score                                       | V                 | V-L                                      | Sv                                   | ERA  | NP   |
| eb 14<br>eb 21  | Opponent<br>vs Michigan<br>ILLINOIS-CHICAGO  | *   | 7.0 3   | ⊣ ⊩<br>3 1<br><u>3 0</u>                  | R ER<br>0<br>0000                     |  | SO<br>3<br><u>12</u><br>15  | 1   | 0  | 0  | 0   | 0   | 0   | 0                                     | Score<br>3-4<br>9-0<br>12-4                 | 1                 | )-0<br>-0                                | 0                                    | ERA<br>0.00<br><u>0.00</u>                     | NP<br>85<br>97   |
| otals   |  | 2 1   | 2.0 (   | o 1                                       | 0                                     | 3  | 15  | 1   | 0  | 0  | 0   | 0   | 0   | 0                                     | 12-4  | 1                 | -0                                       | 0                                    | 0.00   | -  |

| Opponent<br>vs Michigan | GS<br>* | IP<br>50 | H<br>3 | R<br>1 | ER<br>0 | BB<br>2 | SO<br>3 | 2B<br>1 | 3B<br>0 | HR<br>0 | WP<br>0 | BK I | HBP | IBB<br>0 | Score<br>3-4 | ₩-L<br><b>0-0</b> | Sv<br>O | ( |
|-------------------------|---------|----------|--------|--------|---------|---------|---------|---------|---------|---------|---------|------|-----|----------|--------------|-------------------|---------|---|
| ILLINOIS-CHICAGO        | *       | 7.0      | 3      | Ó      | ŏ       | 1       | 12      | Ó       | ŏ       | ŏ       | ŏ       | ŏ    | ŏ   | ŏ        | 9-0          | 1-0               | ŏ       | Č |
|                         | 2       | 12.0     | 6      | 1      | 0       | 3       | 15      | 1       | 0       | 0       | 0       | 0    | 0   | 0        | 12-4         | 1-0               | 0       | ( |

#40 Sam Hliboki - 1 game (All games)

| oate<br>eb 22<br>otals  | Opponent<br>ILLINOIS-CHICAGO   | Pos<br>p<br>Ogs   | AB<br>0<br>0                                | R<br>0<br>0                     | H RB<br>0 0<br>0 0   | ) ()  | 3B<br>0<br>0   | HR<br>0<br>0                                    | BB<br>0<br>0   | SB<br>0<br>0   | CS<br>0<br>0   | HBP<br>0<br>0                                    | SAC<br>0  | SF<br>0<br>0   | GDP<br>0<br>0                                    | K PO<br>0 0<br>0 0  | A<br>1<br>1   | E<br>0<br>0                               | Avg<br>.000<br>.000   |
|---|--|---|---|---------------------------------|--|---|--|---|--|--|--|--|---|--|--|---|---|---|---|
| )n base   | pct000 • Slugging pct.   | .000  |   |                                 |  |   |  |   |  |  |  |  |   |  |  |   |   |   |   |
|   |  |   | #4  | 0 Sar                           | n Hlibo  | )ki - 2 a   | appea  | aranc   | es (A  | ll gar   | nes)   |  |   |  |  |   |   |   |   |
| eb 15<br>eb 22<br>otals   | Opponent<br>vs UConn<br>ILLINOIS-CHICAGO   | GS<br>0   |   | H R<br>1 0<br>0 0<br>1 0        | ER<br>0<br>0   | BB S<br>0<br>0  | ))<br>3<br><u>3</u><br>6                             | 2B<br>1<br>0<br>1                               | 3B<br>0<br>0<br>0                                    | HR<br>0<br>0<br>0  | WP<br>0<br>0<br>0                                    | BK<br>0<br>0                                     | HBP<br>0<br>0   | IBB<br>0<br>0<br>0                                   | Score<br>6-1<br>9-3<br>15-4                      | ₩-∟<br>0-0<br>0-0<br>0-0  | Sv<br>1<br>1  | ERA<br>0.00<br>0.00<br>0.00               | NP<br>36<br>31  |
|   |  |   |   | #11                             | Mott I I   | 0.000   | 1 00   | mag   | (All a   | amac   | )  |  |   |  |  |   |   |   |   |
| )ata  | Opponent   | Pos   | AB  | #11<br>R                        | Matt H<br>н RB   | -   |  | mes (<br>HR                                     | -  |  |  | HBP  | SAC   | SF   | GDP  | K PO  | ٨   | Г   | Aug   |
| eb 15<br>eb 16  | vs UConn<br>vs Cal Polv  | of<br>pr/of   | 1   | 0                               |  | ) ()  | 3B<br>0<br>0   | 0   | BB<br>0<br>0   | SB<br>0<br>0   | CS<br>0<br>0   | 0<br>0   | 0<br>0  | 0  | 0<br>0   | к ро<br>1 1<br>0 1  | A<br>0<br>0   | E<br>0<br>1                               | Avg<br>.000<br>.000   |
| eb 18<br>eb 22  | SOUTH ALABAMA<br>ILLINOIS-CHICAGO  | of<br>of  | 0<br>Q                                      | 0<br>0                          | 0 0  | ) ()<br>) ()  | 0  | 0   | 0<br>0   | 0<br>0   | 0<br>0   | 0<br>0   | 0<br>0  | 0  | 0<br>0   | 0 0   | 0<br>0  | 0   | .000<br>.000<br>.000  |
| otals   |  | 0gs   | 1   | 0                               | 0 0  | ) ()  | 0  | 0   | 0  | 0  | 0  | 0  | 0   | 0  | 0  | 12  | 0   | 1   | .000  |
| )n base   | pct000 • Slugging pct.   | .000  |   |                                 |  |   |  |   |  |  |  |  |   |  |  |   |   |   |   |
|   |  |   | i   | #34 Sj                          | bencer   | Jones   | - 8 g  | james   | s (All   | gam€   | es)  |  |   |  |  |   |   |   |   |
| bate<br>eb 14<br>eb 15<br>eb 16<br>eb 18<br>eb 21<br>eb 22<br>eb 25<br>eb 26<br>otals | Opponent<br>vs Michigan<br>vs UConn<br>vs Cal Poly<br>SOUTH ALABAMA<br>ILLINOIS-CHICAGO<br>ILLINOIS-CHICAGO<br>EVANSVILLE<br>SAINT LOUIS | Pos<br>*1b<br>*1b<br>*1b<br>*1b<br>1b<br>1b<br>*dh<br>ph<br>5gs | AB<br>2<br>3<br>4<br>1<br>0<br>4<br>1<br>19 | R<br>1<br>0<br>0<br>1<br>0<br>5 | H RB<br>0 0<br>2 0<br>0 2<br>0 0<br>0 0<br>1 0<br>0 0<br>3 2 | 0 0<br>0 0<br>0 0<br>0 0<br>0 0<br>0 0<br>0 0<br>0 0<br>0 0 | 3B<br>0<br>0<br>0<br>0<br>0<br>0<br>0<br>0<br>0<br>0 | HR<br>0<br>0<br>0<br>0<br>0<br>0<br>0<br>0<br>0 | BB<br>1<br>0<br>1<br>0<br>0<br>0<br>0<br>0<br>0<br>2 | SB<br>0<br>0<br>0<br>0<br>0<br>0<br>0<br>0<br>0<br>0<br>0<br>2 | CS<br>0<br>0<br>0<br>0<br>0<br>0<br>0<br>0<br>0<br>0 | HBP<br>1<br>2<br>0<br>0<br>0<br>0<br>0<br>0<br>3 | SAC<br>0<br>0<br>0<br>0<br>0<br>0<br>0<br>0<br>0<br>0 | SF<br>0<br>0<br>0<br>0<br>0<br>0<br>0<br>0<br>0<br>0 | GDP<br>0<br>0<br>0<br>0<br>0<br>0<br>0<br>0<br>0 | K         PO           0         7           1         9           1         7           0         4           0         1           0         0           1         0           3         28 | A<br>0<br>0<br>0<br>0<br>0<br>0<br>0<br>0<br>0<br>0 | E<br>2<br>0<br>0<br>0<br>0<br>0<br>0<br>3 | Avg<br>.000<br>.222<br>.154<br>.143<br>.143<br>.167<br>.158<br>.158 |
| )n base   | pct333 • Slugging pct.   | .211  |   |                                 |  |   |  |   |  |  |  |  |   |  |  |   |   |   |   |
|   |  |   | #   | 22 Eri                          | k Kaise  | ar 2a   | nnoa   | rance   | مد (۱۸   | laam   |  |  |   |  |  |   |   |   |   |
| )ate  | Opponent   | GS  |   | H R                             | ER   |   | 60<br>10   | 2B  |  | HR   | WP   | BK   | HBP   | IBB  | Score  | W-L   | Sv  | ERA                                       | NP  |
| eb 21<br>eb 26  | ILLINOIS-CHICAGO<br>SAINT LOUIS  |   | 1.0<br>2.0                                  | 0 C<br>0 C                      | 0<br>0   | 1   | 2<br>6<br>8  | 0<br>0  | 0<br>0   | 0<br>0   | 0<br>0   | 0<br>0   | 0<br>0  | 0<br>0   | 9-0<br>10-2                                      | 0-0<br>0-0  | 0<br>0  | 0.00                                      | 16<br>25  |
| otals   |  | 0   | 3.0   | 0 0                             | 0  | 1   | 8  | 0   | 0  | 0  | 0  | 0  | 0   | 0  | 19-2   | 0-0   | 0   | 0.00                                      | -   |
|   |  |   | Ŧ   | #12 Do                          | ominic   | Keega   | in - 1   | game  | e (All   | game   | es)  |  |   |  |  |   |   |   |   |
| )ate<br>eb 26<br>otals  | Opponent<br>SAINT LOUIS  | Pos<br>*1b<br>1gs   | AB<br>3<br>3                                | R<br>0<br>0                     | H RB<br>1 (<br>1 (   |   | 3B<br>0<br>0   | HR<br>0<br>0                                    | BB<br>0<br>0   | SB<br>0<br>0   | CS<br>0<br>0   | HBP<br>2<br>2                                    | SAC<br>0  | SF<br>0  | GDP<br>0   | K PO<br>1 2<br>1 2  | A<br>1<br>1   | E<br>0<br>0                               | Avg<br>.333<br>.333   |

On base pct. .600 • Slugging pct. .333

## #6 Tate Kolwyck - 7 games (All games)

| )ate<br>eb 14<br>eb 15<br>eb 16<br>eb 18<br>eb 21<br>eb 22<br>eb 26<br>otals | Opponent<br>vs Michigan<br>vs UConn<br>vs Cal Poly<br>SOUTH ALABAMA<br>ILLINOIS-CHICAGO<br>ILLINOIS-CHICAGO<br>SAINT LOUIS        | Pos<br>*of<br>*of/of<br>*of<br>of<br>of<br>of<br>ph/of<br>4gs | AB<br>4<br>3<br>3<br>1<br>0<br>1<br>16                          | R<br>0<br>0<br>0<br>0<br>0<br>0      | H F<br>1<br>0<br>0<br>0<br>0<br>0<br>0<br>1 | 1<br>0<br>0<br>0<br>0 | B 3B<br>1 0<br>0 0<br>0 0<br>0 0<br>0 0<br>0 0<br>0 0<br>0 0<br>1 0  | HR<br>0<br>0<br>0<br>0<br>0<br>0<br>0<br>0 | BB<br>0<br>1<br>0<br>1<br>0<br>0<br>0<br>2 | SB<br>0<br>0<br>0<br>0<br>0<br>0<br>0 | CS<br>0<br>0<br>0<br>0<br>0<br>0<br>0<br>0<br>0 | HBP 1<br>0<br>0<br>0<br>0<br>0<br>1<br>1 | SAC<br>0<br>0<br>0<br>0<br>0<br>0<br>0 | SF<br>0<br>0<br>0<br>0<br>0<br>0<br>0<br>0 | GDP<br>0<br>0<br>0<br>0<br>0<br>0<br>0 | K<br>1<br>2<br>0<br>1<br>0<br>0<br>5      | PO<br>1<br>2<br>0<br>0<br>0<br>2<br>0<br>5 | A<br>0<br>0<br>0<br>0<br>0<br>0<br>0<br>0 | E<br>0<br>0<br>0<br>0<br>0<br>0<br>0 | Avg<br>.250<br>.125<br>.091<br>.071<br>.067<br>.067<br>.062<br>.062 |
|--|---|---|---|--------------------------------------|---|-----------------------|--|--|--|---------------------------------------|---|--|--|--|--|---|--|---|--------------------------------------|---|
| )n base  | pct211 • Slugging pct.  | .125  |   |                                      |   |                       |  |  |  |                                       |   |  |  |  |  |   |  |   |                                      |   |
| )ate   | Opponent  | Pos   | AB  | #19<br>R                             |   | RBI 2                 |  | HR   | All ga<br>BB                               | SB                                    | CS  | HBP :                                    | SAC                                    | SF   | GDP                                    | K   | PO   | A   | E                                    | Avg   |
| eb 21<br>otals   | ILLINOIS-CHICAGO  | ph<br>Ogs   | 0   | 0<br>0                               | 0   | 0                     | <u>0 0</u><br>0 0  | 0  | 0  | 0<br>0                                | 0   | 1  | 0                                      | 0  | 0                                      | 0   | 0  | 0   | 0<br>0                               | <u>000.</u><br>000.   |
| )n base  | pct. 1.000 • Slugging pc  | t000  |   |                                      |   |                       |  |  |  |                                       |   |  |  |  |  |   |  |   |                                      |   |
|  |   |   |   | #22                                  | Jack  | < Leite               | er - 1 ga  | ime (A                                     | All ga                                     | mes)                                  |   |  |  |  |  |   |  |   |                                      |   |
| oate<br>eb 25<br>otals   | Opponent<br>EVANSVILLE  | Pos<br>*p<br>1gs  | AB<br>0<br>0  | R<br>0<br>0                          | H F<br>0<br>0                               |                       | B 3B<br>0 0<br>0 0   | HR<br>0<br>0                               | BB<br>0<br>0                               | SB<br>0                               | CS<br>0   | HBP :<br>0<br>0                          | SAC<br>0<br>0                          | SF<br>0                                    | GDP<br>0                               | К<br>0<br>0                               | PO<br>1<br>1                               | A<br>1<br>1                               | E<br>0<br>0                          | Avg<br>.000<br>.000   |
| )n base  | pct000 • Slugging pct.  | .000  |   |                                      |   |                       |  |  |  |                                       |   |  |  |  |  |   |  |   |                                      |   |
|  |   |   | #2  | 22 Ja                                | ck Le                                       | eiter - 2             | 2 appea  | rance                                      | es (Al                                     | l gam                                 | ies)  |  |  |  |  |   |  |   |                                      |   |
| )ate<br>eb 18<br>eb 25<br>otals  | Opponent<br>SOUTH ALABAMA<br>EVANSVILLE   | * .   | 1P F<br>5.0 0<br>5.0 1<br>0.0 1                                 | H R<br>) 0<br>  0<br>  0             | 0   |                       | SO<br>12<br>4<br>16  | 2B<br>0<br>0                               | 3B<br>0<br>0<br>0                          | HR<br>0<br>0<br>0                     | WP<br>1<br>0<br>1                               | ВК<br>0<br>0                             | HBP<br>0<br>0<br>0                     | IBB<br>0<br>0                              | Score<br>3-0<br>6-0<br>9-0             | 1   | /-∟<br>-0<br><u>-0</u><br>!-0              | Sv<br>0<br>0                              | ERA<br>0.00<br><u>0.00</u><br>0.00   | 80  |
|  |   |   | #29   | Nick                                 | Maldo                                       | onado                 | - 2 app  | earar                                      | nces                                       | (All g                                | ames  | 5)                                       |  |  |  |   |  |   |                                      |   |
| )ate<br>eb 16<br>eb 26<br>otals  | Opponent<br>vs Cal Poly<br>SAINT LOUIS  |   | IP H<br>2.0 1<br>2.0 6<br>4.0 7                                 |                                      |   |                       | SO<br>0<br>5<br>5  | 2B<br>1<br>1<br>2                          | 3B<br>0<br>0<br>0                          | HR<br>0<br>0<br>0                     | WP<br>0<br>0                                    | ВК<br>0<br>0                             | HBP<br>0<br>0<br>0                     | IBB<br>0<br>0                              | Score<br>8-9<br>10-2<br>18-11          | 0   | /-∟<br> -0<br> -0<br> -0                   | Sv<br>0<br>0                              | ERA<br>0.00<br><u>4.50</u><br>4.50   | 23  |
|  |   |   | #42   | Just                                 | yn-He                                       | enry N                | 1alloy -   | 7 gan                                      | nes (/                                     | All ga                                | imes)   | 1  |  |  |  |   |  |   |                                      |   |
| )ate<br>eb 14<br>eb 16<br>eb 19<br>eb 21<br>eb 22<br>eb 23<br>eb 25<br>otals | Opponent<br>vs Michigan<br>vs Cal Poly<br>SOUTH ALABAMA<br>ILLINOIS-CHICAGO<br>ILLINOIS-CHICAGO<br>ILLINOIS-CHICAGO<br>EVANSVILLE | Pos<br>ph/dh<br>ph<br>*1b<br>*1b<br>*1b<br>*1b<br>*1b<br>5gs  | AB<br>3<br>0<br>2<br>3<br>2<br>3<br>2<br>3<br>2<br>3<br>2<br>15 | R<br>1<br>1<br>1<br>2<br>0<br>0<br>5 | H F<br>0<br>1<br>1<br>1<br>0<br>0<br>3      | 0<br>0<br>1<br>0<br>0 | B     3B       0     0       0     0       0     0       1     0       0     0       0     0       0     0       0     0       0     0       0     0       1     0 | HR<br>0<br>0<br>0<br>0<br>0<br>0<br>0<br>0 | BB<br>1<br>2<br>1<br>3<br>0<br>1<br>8      | SB<br>0<br>1<br>0<br>0<br>0<br>0      | CS<br>0<br>0<br>0<br>0<br>0<br>0<br>0<br>0      | HBP 1<br>0<br>0<br>0<br>1<br>1<br>3      | SAC<br>0<br>0<br>0<br>0<br>0<br>0<br>0 | SF<br>0<br>0<br>0<br>0<br>0<br>0<br>0<br>0 | GDP<br>0<br>0<br>0<br>0<br>0<br>0<br>0 | K<br>1<br>0<br>1<br>0<br>0<br>1<br>0<br>3 | PO<br>0<br>7<br>6<br>5<br>7<br>31          | A<br>0<br>0<br>0<br>0<br>0<br>0<br>2<br>2 | E<br>0<br>0<br>0<br>0<br>0<br>0<br>0 | Avg<br>.000<br>.200<br>.250<br>.300<br>.231<br>.200<br>.200         |
| )n base  | pct538 · Slugging pct.  | .267  |   |                                      |   |                       |  |  |  |                                       |   |  |  |  |  |   |  |   |                                      |   |

)n base pct. .538 • Slugging pct. .267

## #16 Austin Martin - 10 games (All games)

| bate<br>eb 14<br>eb 15<br>eb 16<br>eb 18<br>eb 19<br>eb 21<br>eb 22<br>eb 23<br>eb 25<br>eb 26<br>otals | Opponent<br>vs Michigan<br>vs UConn<br>vs Cal Poly<br>SOUTH ALABAMA<br>SOUTH ALABAMA<br>ILLINOIS-CHICAGO<br>ILLINOIS-CHICAGO<br>ILLINOIS-CHICAGO<br>EVANSVILLE<br>SAINT LOUIS | Pos<br>*3b<br>*3b<br>*3b<br>*3b<br>*3b<br>*of<br>*of<br>*of<br>*of<br>*of<br>*of | AB<br>4<br>3<br>4<br>2<br>5<br>4<br>2<br>3<br>3<br>3<br>3<br>3 | R<br>0<br>3<br>2<br>0<br>1<br>2<br>0<br>1<br>2<br>0<br>1<br>2 | H<br>0<br>2<br>2<br>0<br>2<br>3<br>0<br>2<br>2<br>3<br>0<br>2<br>2<br>13 | RBI<br>1<br>0<br>0<br>0<br>1<br>0<br>1<br>1<br>4<br>8 | 2B<br>0<br>2<br>0<br>0<br>0<br>0<br>2<br>0<br>0<br>0<br>0<br>0<br>0<br>0<br>0<br>4 | 3B<br>0<br>0<br>0<br>0<br>0<br>0<br>0<br>0<br>0<br>0<br>0<br>0<br>0<br>0 | HR<br>0<br>0<br>0<br>0<br>0<br>0<br>0<br>0<br>0<br>1<br>2<br>3 | BB<br>0<br>2<br>1<br>0<br>2<br>0<br>0<br>0<br>1<br>0<br>2<br>8 | SB<br>0<br>0<br>1<br>0<br>0<br>0<br>0<br>0<br>0<br>0<br>0<br>0<br>0 | CS<br>0<br>0<br>0<br>0<br>0<br>0<br>0<br>0<br>0<br>0<br>1<br>0<br>0 | HBP<br>1<br>0<br>1<br>0<br>0<br>1<br>0<br>1<br>0<br>4 | SAC<br>0<br>0<br>0<br>0<br>0<br>0<br>0<br>0<br>0<br>0<br>0<br>0 | SF<br>0<br>0<br>0<br>0<br>0<br>0<br>0<br>0<br>0<br>1<br>0<br>0 | GDP<br>0<br>0<br>0<br>0<br>0<br>0<br>1<br>0<br>0<br>1 | K<br>0<br>0<br>0<br>0<br>0<br>0<br>0<br>1<br>0<br>0 | PO<br>1<br>0<br>1<br>1<br>1<br>4<br>0<br>0<br>9 | A<br>1<br>0<br>0<br>0<br>0<br>0<br>0<br>0<br>0<br>2 | E<br>0<br>2<br>0<br>0<br>0<br>0<br>0<br>0<br>0<br>0<br>0<br>0<br>0<br>0<br>0<br>0 | Avg<br>.000<br>.200<br>.286<br>.250<br>.286<br>.360<br>.333<br>.367<br>.394<br>.394  |
|---|---|--|--|---|--|---|--|--|--|--|---|---|---|---|--|---|---|---|---|---|--|
| )n base   | pct543 • Slugging pct.  | .788   |  |   |  |   |  |  |  |  |   |   |   |   |  |   |   |   |   |   |  |
|   |   |  | #35  |   |  | Elvai   |  |  |  |  |   |   |   |   |  |   |   |   |   |   |  |
| eb 16<br>eb 21<br>eb 25<br>otals  | Opponent<br>vs Cal Poly<br>ILLINOIS-CHICAGO<br>EVANSVILLE   | GS<br>O  | 2.1<br>1.0   | 4 4<br>1 (  | ) (  | R BE<br>4 2<br>0 1<br>0 (<br>4 3                      | 2 (<br>1 1   | )<br>  | 2B<br>0<br>0<br>0  | 3B<br>0<br>0<br>0  | HR<br>0<br>0<br>0   | WP<br>3<br>0<br>0<br>3  | BK<br>0<br>0<br>0                                     | HBP<br>0<br>0<br>0  | IBB<br>0<br>0<br>0   | Score<br>8-9<br>9-0<br>6-0<br>23-9                    | W<br>0.<br>0.<br>0.<br>0.                           | -0<br>-0<br>-0                                  | Sv<br>0<br>0<br>0                                   | ERA<br>15.43<br>10.80<br><u>6.75</u><br>6.75                                      | 53<br>17<br>27   |
|   |   |  | 7  | #10 T   | yler   | McKe  | enzie  | - 3 g  | james  | s (All   | game  | es)   |   |   |  |   |   |   |   |   |  |
| bate<br>eb 21<br>eb 22<br>eb 26<br>otals  | Opponent<br>ILLINOIS-CHICAGO<br>ILLINOIS-CHICAGO<br>SAINT LOUIS   | Pos<br>ph/of<br>of<br>Ogs  | AB<br>1<br>0<br>0<br>1   | R<br>0<br>0<br>0  | ⊢<br>0<br>0<br>0   | RBI<br>0<br>0<br>0                                    | 2B<br>0<br>0<br>0  | 3B<br>0<br>0<br>0  | HR<br>0<br>0<br>0  | BB<br>0<br>0<br>0  | SB<br>0<br>0<br>0   | CS<br>0<br>0<br>0   | HBP<br>0<br>0<br>0                                    | SAC<br>0<br>0<br>0  | SF<br>0<br>0<br>0  | GDP<br>0<br>0<br>0                                    | K<br>0<br>0<br>0<br>0                               | PO<br>0<br>0<br>0                               | A<br>0<br>0<br>0                                    | E<br>0<br>0<br>0  | Avg<br>.000<br>.000<br>.000<br>.000  |
| )n base   | pct000 • Slugging pct.  | .000   |  |   |  |   |  |  |  |  |   |   |   |   |  |   |   |   |   |   |  |
|   |   |  | #5   | 0 Lui   | ke Mi  | urphy   | · - 2 a  | ppe  | aranc  | ces (A   | All gai   | mes)  |   |   |  |   |   |   |   |   |  |
| bate<br>eb 16<br>eb 22<br>otals   | Opponent<br>vs Cal Poly<br>ILLINOIS-CHICAGO   | GS<br>O  |  | ⊣ F<br>1 (<br>0 2<br>1 2                                      |  | R BE<br>0 2<br>2 2<br>2 6                             | 2 1  | 1  | 2B<br>0<br>0   | 3B<br>0<br>0   | HR<br>0<br>0  | WP<br>0<br>0  | BK<br>0<br>0  | HBP<br>0<br>0   | IBB<br>0<br>0  | Score<br>8-9<br>9-3<br>17-12                          | W<br>0.<br>0.<br>0.                                 | -0<br>-0  | Sv<br>0<br>0  | ERA<br>0.00<br><u>27.00</u><br>27.00  | 29<br>20   |
|   |   |  |  | #25 F   | Parke  | er Nol  | land -   | 9 g  | ames   | s (All   | game  | es)   |   |   |  |   |   |   |   |   |  |
| bate<br>eb 14<br>eb 15<br>eb 16<br>eb 19<br>eb 21<br>eb 22<br>eb 23<br>eb 25<br>eb 26<br>otals          | Opponent<br>vs Michigan<br>vs UConn<br>vs Cal Poly<br>SOUTH ALABAMA<br>ILLINOIS-CHICAGO<br>ILLINOIS-CHICAGO<br>ILLINOIS-CHICAGO<br>EVANSVILLE<br>SAINT LOUIS                  | Pos<br>ph<br>dh<br>*3b<br>*3b<br>*3b<br>*3b<br>*3b<br>*3b<br>6gs                 | AB<br>1<br>3<br>4<br>3<br>5<br>4<br>4<br>5<br>5<br>3<br>4      | R<br>0<br>0<br>0<br>1<br>0<br>1<br>1<br>4                     | H<br>1<br>0<br>0<br>2<br>2<br>2<br>2<br>1<br>10                          | RBI<br>1<br>0<br>1<br>1<br>2<br>0<br>0<br>0<br>0      | 2B<br>0<br>0<br>0<br>0<br>0<br>0<br>0<br>2<br>0<br>0<br>0                          | 3B<br>0<br>0<br>0<br>0<br>0<br>0<br>0<br>0<br>0<br>0                     |  | BB<br>0<br>1<br>0<br>0<br>1<br>0<br>0<br>0<br>3                | SB<br>0<br>0<br>1<br>0<br>0<br>0<br>0<br>0<br>0<br>0                |   | HBP<br>0<br>0<br>0<br>0<br>0<br>0<br>0<br>0<br>0      | SAC<br>0<br>0<br>0<br>0<br>0<br>0<br>0<br>0<br>0                | SF<br>0<br>1<br>0<br>1<br>0<br>0<br>0<br>0<br>0<br>2           | GDP<br>0<br>0<br>0<br>0<br>0<br>0<br>1<br>0<br>1      | K<br>0<br>1<br>0<br>0<br>0<br>0<br>1<br>2<br>5      | PO<br>0<br>0<br>0<br>1<br>0<br>1<br>1<br>0<br>3 | A<br>0<br>0<br>3<br>2<br>3<br>1<br>3<br>1<br>3<br>1 | E<br>0<br>0<br>0<br>0<br>0<br>0<br>0<br>0<br>0<br>0                               | Avg<br>1.000<br>.250<br>.125<br>.091<br>.188<br>.250<br>.292<br>.310<br>.294<br>.294 |

On base pct. .333 • Slugging pct. .353

## #2 Harrison Ray - 10 games (All games)

| )ate<br>eb 14<br>eb 15<br>eb 16<br>eb 18<br>eb 19<br>eb 21<br>eb 22<br>eb 23<br>eb 25<br>eb 26<br>otals<br>)n base | Opponent<br>vs Michigan<br>vs UConn<br>vs Cal Poly<br>SOUTH ALABAMA<br>SOUTH ALABAMA<br>ILLINOIS-CHICAGO<br>ILLINOIS-CHICAGO<br>ILLINOIS-CHICAGO<br>EVANSVILLE<br>SAINT LOUIS<br>pct341 • Slugging pct. | Pos<br>*2b<br>*2b<br>*2b<br>*2b<br>*2b<br>*2b<br>*2b<br>*2b<br>*2b<br>*2b | AB<br>4<br>3<br>3<br>4<br>3<br>4<br>3<br>3<br>5<br>35 | R<br>0<br>1<br>0<br>1<br>0<br>1<br>1<br>5 | H<br>1<br>0<br>1<br>0<br>2<br>1<br>0<br>2<br>8 | RBI<br>1<br>0<br>3<br>0<br>0<br>1<br>2<br>0<br>0<br>1<br>8 | 2B<br>0<br>0<br>0<br>0<br>0<br>0<br>0<br>0<br>0<br>0<br>0<br>0<br>0<br>0<br>1<br>1 | B F<br>0<br>0<br>0<br>0<br>0<br>0<br>0<br>0<br>0<br>0<br>0      | R0010000000000000000000000000000000000  | BB<br>0<br>1<br>0<br>1<br>0<br>0<br>0<br>5 | SB<br>0<br>0<br>0<br>0<br>0<br>0<br>0<br>0<br>0<br>0<br>0<br>0<br>0<br>0<br>0<br>0<br>0<br>0<br>0 |   | HBP<br>0<br>0<br>0<br>0<br>0<br>0<br>0<br>1<br>0<br>1 | SAC<br>0<br>0<br>0<br>0<br>0<br>0<br>0<br>0<br>1      | SF<br>0<br>0<br>0<br>0<br>0<br>0<br>0<br>0<br>0<br>0 | GDP<br>0<br>0<br>0<br>0<br>0<br>0<br>0<br>0<br>0<br>0<br>0 | 1<br>2<br>2<br>2<br>1<br>0<br>0<br>2<br>2 | 0<br>4<br>0<br>1<br>0<br>1<br>1<br>1<br>12 | A<br>2<br>3<br>1<br>2<br>0<br>1<br>1<br>2<br>0<br>1<br>1<br>2<br>0<br>14 | E<br>0<br>0<br>0<br>0<br>0<br>0<br>0<br>0<br>1 | Avg<br>.250<br>.143<br>.200<br>.214<br>.176<br>.208<br>.222<br>.200<br>.229<br>.229 |
|--|---|---|---|---|--|--|--|---|---|--|---|---|---|---|--|--|---|--|--|--|---|
|  |   |   |   | #80 H                                     | Kuma   | ar Roc   | :ker - 2   | 2 gar   | nes   | (All (                                     | game  | s)  |   |   |  |  |   |  |  |  |   |
| )ate<br>eb 15<br>eb 16<br>otals  | Opponent<br>vs UConn<br>vs Cal Poly   | Pos<br>*p<br>*dh<br>2gs   | AB<br>0<br>0  | R<br>0<br>0                               | ⊢<br>0<br>0                                    | RBI<br>0<br>0<br>0   | 2B 3<br>0<br>0   | 3B H<br>0<br>0<br>0   | HR<br>0<br>0<br>0   | BB<br>0<br>0                               | SB<br>0<br>0  | CS<br>0<br>0  | HBP<br>0<br>0<br>0                                    | SAC<br>0<br>0   | SF<br>0<br>0   | GDP<br>0<br>0  | K F<br>0<br>0                             | 0<br>0<br>0<br>0                           | A<br>4<br>0<br>4   | E<br>0<br>0<br>0                               | Avg<br>.000<br>.000<br>.000   |
| )n base  | pct000 • Slugging pct.  | .000  |   |   |  |  |  |   |   |  |   |   |   |   |  |  |   |  |  |  |   |
|  |   |   |   |   |  |  | - 2 ap   |   |   |  |   |   |   |   |  |  |   |  |  |  |   |
| eb 15<br>eb 22<br>otals  | Opponent<br>vs UConn<br>ILLINOIS-CHICAGO  | GS<br>*<br>2  | 6.0<br><u>6.0</u><br>12.0                             | H F<br>2 2<br>4 2                         | i ·  | R BB<br>3<br>1 1<br>1 4                                    | SO<br>9<br>12<br>21  | 2E<br>(   | 3 :<br>0<br>1<br>1  | 3B<br>0<br>0<br>0                          | HR<br>0<br>0<br>0   | WP<br>0<br>0  | BK<br>0<br>0  | HBP<br>0<br>1<br>1                                    | IBB<br>0<br>0  | Score<br>6-1<br>9-3<br>15-4                                | W-L<br>1-0<br><u>2-0</u><br>2-0           |  | Sv<br>0<br>0<br>0  | ERA<br>0.00<br><u>0.75</u><br>0.75             | NP<br>93<br>82  |
|  |   |   |   | #5 (                                      | CJ Ro  | odrigu   | iez - 8  | gam   | es (  | All g                                      | ames  | 5)  |   |   |  |  |   |  |  |  |   |
| )ate<br>eb 14<br>eb 15<br>eb 16<br>eb 18<br>eb 19<br>eb 21<br>eb 22<br><u>eb 26</u><br>otals                       | Opponent<br>vs Michigan<br>vs UConn<br>vs Cal Poly<br>SOUTH ALABAMA<br>SOUTH ALABAMA<br>ILLINOIS-CHICAGO<br>ILLINOIS-CHICAGO<br>SAINT LOUIS   | Pos<br>*c<br>*c<br>*c<br>*c<br>*dh<br>*c<br>*c<br>*c<br>8gs               | AB<br>3<br>4<br>5<br>3<br>4<br>3<br>5<br>5<br>32      | R<br>1<br>0<br>2<br>0<br>0<br>1<br>0<br>4 | H<br>0<br>4<br>0<br>0<br>1<br>2<br>2<br>11     | RBI<br>0<br>3<br>0<br>0<br>0<br>2<br>1<br>2<br>8           | 2B 3<br>0 0<br>0 0<br>0 0<br>1 0<br>3  | B F<br>0<br>0<br>0<br>0<br>0<br>0<br>0<br>0<br>0<br>0<br>0<br>0 | R<br>0<br>0<br>0<br>0<br>0<br>0<br>0<br>0<br>0<br>0<br>0<br>0<br>0<br>0<br>0<br>0 | BB<br>1<br>0<br>1<br>0<br>1<br>0<br>3      | SB<br>0<br>0<br>0<br>0<br>0<br>0<br>0<br>0<br>0<br>0<br>0   | CS<br>0<br>0<br>0<br>0<br>0<br>0<br>0<br>0<br>0<br>0<br>0 | HBP<br>1<br>0<br>0<br>0<br>0<br>0<br>0<br>0<br>1      | SAC<br>0<br>0<br>0<br>0<br>0<br>0<br>0<br>0<br>0<br>0 | SF<br>0<br>1<br>0<br>0<br>0<br>1<br>0<br>0<br>2      | GDP<br>0<br>0<br>0<br>0<br>0<br>0<br>0<br>0<br>0<br>0      | 0 1<br>0 1<br>1 0<br>0 1                  | 8<br>13<br>4<br>19<br>15<br>16<br>18<br>33 | A<br>2<br>0<br>0<br>0<br>0<br>0<br>0<br>0<br>0<br>2<br>4                 | 0<br>0<br>0                                    | Avg<br>.000<br>.571<br>.500<br>.400<br>.316<br>.318<br>.333<br><u>.344</u><br>.344  |
| )n base  | pct395 • Slugging pct.  | .438  |   |   |  |  |  |   |   |  |   |   |   |   |  |  |   |  |  |  |   |
|  |   |   | #66   | Thor                                      | nas S  | Schult   | z - 2 a  | appea   |   |  | . 0   |   |   |   |  |  |   |  |  |  |   |
| eb 18<br>eb 23<br>otals  | Opponent<br>SOUTH ALABAMA<br>ILLINOIS-CHICAGO   | GS<br>O   | 4.0<br><u>1.1</u><br>5.1                              | H F<br>2 (<br><u>1 (</u><br>3 (           | ) (  | R BB<br>0 0<br>0 0<br>0 0                                  | 7<br>0   |   | ∃ :<br>0<br>0<br>0  | 3B<br>0<br>0<br>0                          | HR<br>0<br>0<br>0   | WP<br>0<br>0  | BK<br>0<br>0  | HBP<br>0<br>0   | IBB<br>0<br>0  | Score<br>3-0<br>5-2<br>8-2                                 | ₩-∟<br>0-0<br><u>0-0</u><br>0-0           | )  | Sv<br>1<br>1<br>1  | ERA<br>0.00<br>0.00<br>0.00                    | NP<br>55<br>15  |
|  |   |   | #2  | 27 Etł                                    | han S  | Smith  | - 3 ap   | peara   | ance  | es (A                                      | ll gar  | nes)  |   |   |  |  |   |  |  |  |   |
| eb 14<br>eb 19<br>eb 26<br>otals   | Opponent<br>vs Michigan<br>SOUTH ALABAMA<br>SAINT LOUIS   | GS<br>*<br>2  | 2.0<br>5.0  | H F<br>2 (<br>2 (<br>2 (<br>6 (           | 1 (<br>) (                                     | R BB<br>0<br>0<br>0<br>3<br>0<br>3                         | 3  |   |   | 3B<br>0<br>0<br>0<br>0                     | HR<br>0<br>0<br>0   | WP<br>1<br>2<br>0<br>3                                    | BK<br>0<br>0<br>0                                     | HBP<br>0<br>0<br>0                                    | IBB<br>0<br>0<br>0                                   | Score<br>3-4<br>4-0<br>10-2<br>17-6                        | ₩-L<br>0-0<br>1-0<br><u>2-0</u><br>2-0    |  | Sv<br>0<br>0<br>0  | ERA<br>0.00<br>0.00<br>0.00<br>0.00            | NP<br>29<br>77<br>70  |

## Vanderbilt Baseball Team Game-by-Game for Vanderbilt (as of Feb 27, 2020) Batting (All games)

| Date   | Opponent         | ab  | r  | h  | rbi | 2b | 3b | hr | tb  | bb | ibb | sb | CS | hbp | sac | sf | gdp | k  | ро  | а  | е  | lob | avc  |
|--------|------------------|-----|----|----|-----|----|----|----|-----|----|-----|----|----|-----|-----|----|-----|----|-----|----|----|-----|------|
| Feb 14 | vs Michigan      | 33  | 3  | 6  | 3   | 3  | 0  | 0  | 9   | 4  | 0   | 1  | 0  | 3   | 0   | 0  | 0   | 7  | 27  | 8  | 3  | 10  | .182 |
| Feb 15 | vs UConn         | 36  | 6  | 11 | 6   | 2  | 1  | 0  | 15  | 5  | 0   | 3  | 0  | 2   | 1   | 2  | 0   | 7  | 27  | 10 | 2  | 13  | .246 |
| Feb 16 | vs Cal Poly      | 35  | 8  | 8  | 8   | 2  | 0  | 1  | 13  | 5  | 0   | 0  | 0  | 2   | 0   | 1  | 0   | 6  | 26  | 5  | 4  | 8   | .240 |
| Feb 18 | SOUTH ALABAMA    | 31  | 3  | 7  | 2   | 0  | 0  | 0  | 7   | 4  | 0   | 4  | 0  | 0   | 1   | 0  | 0   | 3  | 27  | 3  | 0  | 9   | .237 |
| Feb 19 | SOUTH ALABAMA    | 29  | 4  | 6  | 4   | 1  | 0  | 0  | 7   | 5  | 0   | 2  | 0  | 1   | 0   | 1  | 0   | 10 | 27  | 8  | 0  | 8   | .232 |
| Feb 21 | ILLINOIS-CHICAGO | 37  | 9  | 14 | 9   | 4  | 1  | 0  | 20  | 4  | 0   | 1  | 0  | 1   | 0   | 1  | 0   | 4  | 27  | 7  | 0  | 10  | .259 |
| Feb 22 | ILLINOIS-CHICAGO | 36  | 9  | 14 | 9   | 5  | 0  | 0  | 19  | 4  | 0   | 0  | 0  | 2   | 0   | 1  | 0   | 2  | 27  | 6  | 0  | 10  | .278 |
| Feb 23 | ILLINOIS-CHICAGO | 27  | 5  | 9  | 4   | 3  | 0  | 1  | 15  | 7  | 2   | 1  | 1  | 1   | 2   | 1  | 2   | 5  | 27  | 5  | 0  | 9   | .284 |
| Feb 25 | EVANSVILLE       | 33  | 6  | 11 | 6   | 2  | 0  | 2  | 19  | 2  | 0   | 1  | 0  | 3   | 0   | 0  | 2   | 5  | 27  | 8  | 0  | 8   | .290 |
| Feb 26 | SAINT LOUIS      | 36  | 10 | 11 | 9   | 1  | 0  | 2  | 18  | 5  | 0   | 0  | 0  | 3   | 0   | 0  | 0   | 7  | 27  | 5  | 1  | 10  | .291 |
| Totals |                  | 333 | 63 | 97 | 60  | 23 | 2  | 6  | 142 | 45 | 2   | 13 | 1  | 18  | 4   | 7  | 4   | 56 | 269 | 65 | 10 | 95  | .291 |

## Vanderbilt Baseball Team Game-by-Game for Vanderbilt (as of Feb 27, 2020) Pitching (All games)

| Date   | Opponent         | ip   | h  | r  | er | bb | SO  | 2b | 3b | hr | wp | bk | hbp | dp | ibb | score | W-l | SV | era  |
|--------|------------------|------|----|----|----|----|-----|----|----|----|----|----|-----|----|-----|-------|-----|----|------|
| Feb 14 | vs Michigan      | 9.0  | 8  | 4  | 2  | 2  | 9   | 2  | 0  | 1  | 1  | 0  | 0   | 1  | 0   | 3-4   | 0-1 | 0  | 2.00 |
| Feb 15 | vs UConn         | 9.0  | 3  | 1  | 0  | 3  | 12  | 1  | 0  | 0  | 0  | 0  | 0   | 0  | 0   | 6-1   | 1-1 | 1  | 1.00 |
| Feb 16 | vs Cal Poly      | 8.2  | 12 | 9  | 7  | 8  | 4   | 2  | 0  | 0  | 3  | 0  | 1   | 1  | 1   | 8-9   | 1-2 | 1  | 3.04 |
| Feb 18 | SOUTH ALABAMA    | 9.0  | 2  | 0  | 0  | 1  | 19  | 0  | 0  | 0  | 1  | 0  | 0   | 0  | 0   | 3-0   | 2-2 | 2  | 2.27 |
| Feb 19 | SOUTH ALABAMA    | 9.0  | 3  | 0  | 0  | 1  | 14  | 1  | 0  | 0  | 2  | 0  | 0   | 0  | 0   | 4-0   | 3-2 | 3  | 1.81 |
| Feb 21 | ILLINOIS-CHICAGO | 9.0  | 4  | 0  | 0  | 3  | 15  | 0  | 0  | 0  | 0  | 0  | 0   | 0  | 0   | 9-0   | 4-2 | 3  | 1.51 |
| Feb 22 | ILLINOIS-CHICAGO | 9.0  | 2  | 3  | 3  | 5  | 16  | 1  | 0  | 0  | 0  | 0  | 1   | 0  | 0   | 9-3   | 5-2 | 3  | 1.72 |
| Feb 23 | ILLINOIS-CHICAGO | 9.0  | 5  | 2  | 2  | 2  | 13  | 0  | 0  | 1  | 0  | 0  | 0   | 1  | 0   | 5-2   | 6-2 | 4  | 1.76 |
| Feb 25 | EVANSVILLE       | 9.0  | 3  | 0  | 0  | 3  | 8   | 1  | 0  | 0  | 0  | 0  | 2   | 0  | 0   | 6-0   | 7-2 | 4  | 1.56 |
| Feb 26 | SAINT LOUIS      | 9.0  | 8  | 2  | 2  | 3  | 18  | 1  | 0  | 0  | 0  | 0  | 0   | 0  | 0   | 10-2  | 8-2 | 4  | 1.61 |
| Totals |                  | 89.2 | 50 | 21 | 16 | 31 | 128 | 9  | 0  | 2  | 7  | 0  | 4   | 3  | 1   | 63-21 | 8-2 | 4  | 1.61 |

## **CAREER HIGHS**

#### 21 ★ Tyler Brown

Innings Pitched: 5.0, vs. Texas A&M (5/22/18) Strikeouts: 6, 3x, last vs. Illinois St. (3/8/19) Hits Allowed: 6, at Florida (3/31/18) Walks Allowed: 3, vs. Mississippi St. (6/10/18) Runs Allowed: 6, at Florida (3/31/18)

#### 3 ★ Cooper Davis

Hits: 4, vs. SEMO (2/26/19) Runs: 3, 2x, last vs. Tennessee (3/30/19) RBI: 3, 2x, last at Texas A&M (3/15/19) Walks: 3, vs. Illinois-Chicago (2/23/20) HRs: None Strikeouts: 2, 3x, last at Georgia (4/5/19) Stolen Bases: 1, 8x, last vs. South Alabama (2/18/20)

#### 43 ★ Michael Doolin

Innings Pitched: 4.0, vs. South Alabama (2/19/20) Strikeouts: 7, vs. South Alabama (2/19/20) Hits Allowed: 2, vs. Evansville (2/25/20) Walks Allowed: 1, vs. South Alabama (2/19/20) Runs Allowed: None

#### 18 ★ Will Duff

Hits: 2, vs. Illinois-Chicago (2/23/20) Runs: 1, vs. Cal Poly (2/16/20) RBI: 2, vs. Cal Poly (2/16/20) Walks: None HRs: None Strikeouts: 2, vs. Illinois-Chicago (2/23/20) Stolen Bases: None

#### 20 ★ Ty Duvall

Hits: 3, 5x, last vs. Saint Louis (2/26/20) Runs: 3, 3x, last at South Carolina (5/3/19) RBI: 4, 4x, last vs. Indiana State (6/2/19) Walks: 3, 4x, last at Kentucky (5/18/19) HRs: 1, 7x, last vs. LSU (5/25/19) Strikeouts: 3, 3x, last vs. Michigan (6/26/19) Stolen Bases: 1, at Missouri (4/21/18)

#### 39 ★ Jake Eder

Innings Pitched: 5.2, vs. Illinois-Chicago (2/23/20) Strikeouts: 11, vs. Illinois-Chicago (2/23/20) Hits Allowed: 6, 2x, last at MTSU (4/3/18) Walks Allowed: 5, vs. Louisville (5/1/18) Runs Allowed: 5, vs. Louisville (5/1/18)

#### 32 ★ Hugh Fisher

Innings Pitched: 4.0, vs. Illinois State (3/10/19) Strikeouts: 8, vs. Missouri (5/12/19) Hits Allowed: 4, vs. Arkansas (4/14/19) Walks Allowed: 2, 7x, last vs. LSU (5/25/19) Runs Allowed: 4, vs. Duke (6/7/19)

#### 30 ★ Sterling Hayes

Hits: None Runs: 1, 2x, last vs. Davidson (3/5/19) RBI: None Walks: 1, 2x, last vs. Davidson (3/5/19) HRs: None Strikeouts: 1, vs. Tennessee Tech (4/30/19) Stolen Bases: None

#### 44 ★ Mason Hickman

Innings Pitched: 7.0, 6x, last vs. Illinois-Chicago (2/21/20) Strikeouts: 12, 2x, last vs. Illinois-Chicago (2/21/20) Hits Allowed: 8, at Florida (4/1/18) Walks Allowed: 6, at Tennessee (5/13/18) Runs Allowed: 6, vs. Kentucky (5/19/18)

#### 40 ★ Sam Hliboki

Innings Pitched: 3.0, vs. UConn (2/15/20) Strikeouts: 3, 2x, last vs. Illinois-Chicago (2/22/20) Hits Allowed: 1, vs. UConn (2/15/20) Walks Allowed: None Runs Allowed: None

#### 11 ★ Matt Hogan

Hits: None

Runs: 1, vs. Davidson (3/5/19) RBI: None Walks: 1, vs. Davidson (3/5/19) HRs: None

Strikeouts: 1, Twice, last vs. UConn (2/15/20) Stolen Bases: None

#### 45 ★ Chance Huff

Innings Pitched: 6.0, vs. Davidson (3/5/19) Strikeouts: 7, vs. Davidson (3/5/19) Hits Allowed: 6, vs. Davidson (3/5/19) Walks Allowed: 3, 4x, last vs. TTU (4/30/19) Runs Allowed: 3, 2x, last vs. Austin Peay (2/27/19)

#### 34 ★ Spencer Jones

Hits: 2, vs. UConn (2/15/20) Runs: 2, vs. UConn (2/15/20) RBI: 2, vs. Cal Poly (2/16/20) Walks: 1, Twice, last vs. Cal Poly (2/16/20) HRs: None Strikeouts: 1, 3x, last vs. Saint Louis (2/26/20) Stolen Bases: 2, vs. UConn (2/15/20)

#### 33 ★ Erik Kaiser

Innings Pitched: 3.0, vs. ETSU (3/6/19) Strikeouts: 6, vs. Saint Louis (2/26/20) Hits Allowed: 4, vs. ETSU (3/6/19) Walks Allowed: 1, vs. Illinois-Chicago (2/21/20) Runs Allowed: 4, vs. ETSU (3/6/19)

#### 12 ★ Dominic Keegan

Hits: 2, vs. Tennessee Tech (4/30/19) Runs: 2, vs. Tennessee Tech (4/30/19) RBI: 1, vs. Tennessee Tech (4/30/19) Walks: 1, 2x, last at South Carolina (5/3/19) HRs: None Strikeouts: 1, 6x, last vs. Saint Louis (2/26/20) Stolen Bases: None

# 49 ★ Ryan Keenan

RBI: None Walks: None HRs: None Strikeouts: None Stolen Bases: None

Hits: None

Runs: None

#### 16 ★ Tate Kolwyck

Hits: 2, vs. Tennessee Tech (4/30/19) Runs: 1, vs. Tennessee Tech (4/30/19) RBI: 1, Twice, last vs. UConn (2/15/20) Walks: 1, 3x, last vs. South Alabama (2/18/20) HRs: None Strikeouts: 2, vs. Cal Poly (2/16/20) Stolen Bases: None

#### 19 ★ Troy Laneve

Hits: None Runs: None RBI: None Walks: None HRs: None Strikeouts: None Stolen Bases: None

#### 22 ★ Jack Leiter

Innings Pitched: 5.0, 2x, last vs. Evansville (2/25/20) Strikeouts: 12, vs. South Alabama (2/18/20) Hits Allowed: 1, vs. Evansville (2/25/20) Walks Allowed: 3, vs. Evansville (2/25/20) Runs Allowed: None

#### 29 ★ Nick Maldonado

Innings Pitched: 2.0, 2x, last vs. Saint Louis (2/26/20) Strikeouts: 5, vs. Saint Louis (2/26/20) Hits Allowed: 6, vs. Saint Louis (2/26/20) Walks Allowed: None Runs Allowed: 2, vs. Saint Louis (2/26/20)

#### 42 ★ Justyn-Henry Malloy

Hits: 1, 4x, last vs. Illinois-Chicago (2/22/20) Runs: 2, vs. Illinois-Chicago (2/22/20) RBI: 1, 3x, last vs. Illinois-Chicago (2/21/20) Walks: 3, vs. Illinois-Chicago (2/23/20) HRs: None Strikeouts: 2, vs. TCU (2/17/19) Stolen Bases: 1, vs. South Alabama (2/19/20)

#### 16 ★ Austin Martin

Hits: 4, 4x, last vs. Arkansas (4/14/19) Runs: 4, 3x, last vs. Arkansas (4/14/19) RBI: 4, vs. Saint Louis (2/26/20) Walks: 3, 3x, last vs. Virginia (2/15/19) HRs: 2, 3x, last vs. Saint Louis (2/26/20) Strikeouts: 4, vs. Indiana State (2/28/18) Stolen Bases: 3, vs. Presbyterian (2/21/18)

#### 35 ★ Chris McElvain

Innings Pitched: 2.1, vs. Cal Poly (2/16/20) Strikeouts: None Hits Allowed: 4, vs. Cal Poly (2/16/20) Walks Allowed: 2, vs. Cal Poly (2/16/20) Runs Allowed: 4, vs. Cal Poly (2/16/20)

#### 10 ★ T.J. McKenzie

Hits: None Runs: None RBI: None Walks: None HRs: None Strikeouts: None Stolen Bases: None

#### 50 ★ Luke Murphy

Innings Pitched: 0.1, 2x, last vs. Illinois-Chicago (2/22/20) Strikeouts: 1, 2x, last vs. Illinois-Chicago (2/22/20) Hits Allowed: 1, vs. Cal Poly (2/16/20) Walks Allowed: 4, vs. Illinois-Chicago (2/22/20) Runs Allowed: 2, vs. Illinois-Chicago (2/22/20)

#### 25 ★ Parker Noland

Hits: 2, 4x, last vs. Evansville (2/25/20) Runs: 1, 4x, last vs. Saint Louis (2/26/20) RBI: 2, vs. Illinois-Chicago (2/22/20) Walks: 1, 3x, last vs. Illinois-Chicago (2/22/20) HRs: None Strikeouts: 2, vs. Saint Louis (2/26/20) Stolen Bases: 1, vs. South Alabama (2/19/20)

#### 2 ★ Harrison Ray

Hits: 3, 3x, last vs. Duke (6/8/19) Runs: 4, vs. Florida (3/22/19) RBI: 4, vs. South Carolina (4/29/18) Walks: 3, vs. Duke (6/7/19) HRs: 1, 5x, last vs. Cal Poly (2/16/20) Strikeouts: 3, 6x, last vs. Louisville (6/21/19) Stolen Bases: 2, 4x, last vs. South Alabama (2/19/20)

#### 80 ★ Kumar Rocker

Innings Pitched: 9.0, vs. Duke (6/8/19) Strikeouts: 19, vs. Duke (6/8/19) Hits Allowed: 10, vs. Tennessee (3/31/19) Walks Allowed: 4, at Alabama (4/20/19) Runs Allowed: 7, vs. Tennessee (3/31/19)

#### 5 ★ CJ Rodriguez

Hits: 4, vs. UConn (2/15/20) Runs: 2, vs. Cal Poly (2/16/20) RBI: 3, vs. UConn (2/15/20) Walks: 1, 3x, last vs. Illinois-Chicago (2/21/20) HRs: None Strikeouts: 1, vs. South Alabama (2/19/20) Stolen Bases: None

#### 55 ★ Maxwell Romero Jr.

Hits: None Runs: None RBI: None Walks: None HRs: None Strikeouts: None Stolen Bases: None

#### 66 ★ Thomas Schultz

Innings Pitched: 4.0, vs. South Alabama (2/18/20) Strikeouts: 7, vs. South Alabama (2/18/20) Hits Allowed: 2, vs. South Alabama (2/18/20) Walks Allowed: None Runs Allowed: None

#### 27 ★ Ethan Smith

Innings Pitched: 5.0, 2x, last vs. Saint Louis (2/26/20) Strikeouts: 8, at South Carolina (5/3/19) Hits Allowed: 3, 2x, last vs. Arkansas (4/13/19) Walks Allowed: 3, 3x, last vs. Saint Louis (2/26/20) Runs Allowed: 2, 4x, last vs. Arkansas (4/13/19)

#### $8 \star Isaiah Thomas$

Hits: 4, vs. Tennessee Tech (4/30/19) Runs: 3, vs. Tennessee Tech (4/30/19) RBI: 5, vs. Tennessee Tech (4/30/19) Walks: 1, 4x, last vs. Saint Louis (2/26/20) HRs: 2, vs. Tennessee Tech (4/30/19) Strikeouts: 3, at Alabama (4/19/19) Stolen Bases: 1, 2x, last vs. UConn (2/15/20)

#### 9 ★ Carter Young

Hits: 3, 2x, last vs. Evansville (2/25/20) Runs: 2, 2x, last vs. Saint Louis (2/26/20) RBI: 3, vs. South Alabama (2/19/20) Walks: 1, vs. Saint Louis (2/26/20) HRs: None Strikeouts: 2, 3x, last vs. South Alabama (2/19/20) Stolen Bases: 1, vs. Illinois-Chicago (2/21/20)

# THE LAST TIME VANDERBILT $\ldots$

| Lost 7 or more consecutive conference games<br>Lost 8 or more consecutive conference games<br>Lost 9 or more consecutive conference games   | 12 games (May 12, 2019-June 2, 2019<br>13 games (April 16-May 10, 2010)<br>14 games (April 20-May 16, 2013)<br>19 games (Feb. 18, 2020-present<br>8 games (Feb. 18, 2020-present<br>17 games (Feb. 18, 2020-present<br>11 games (April 9, 2019-present<br>11 games (April 9, 2019-present<br>11 games (April 9, 2019-present<br>11 games (April 9, 2019-present<br>11 games (April 9, 2019-present<br>10 games (April 19-May 10, 2019)<br>10 games (April 19-May 10, 2019)<br>10 games (April 19-May 10, 2019)<br>10 games (April 20-May 16, 2013)<br>9 games (May 17, 2018-March 30, 2019)<br>9 games (May 17, 2018-March 30, 2019)<br>9 games (May 17, 2018-March 30, 2019)<br>9 games (April 19, 2019-present<br>9 games (April 19, 2019-present<br>9 games (April 19, 2019-present<br>15 games (March 5, 2019-present<br>11 games (March 5, 2019-present<br>13 games (March 23, 2010-Feb. 22, 2017)<br>6 games (March 28-April 6, 1997)<br>12 games (March 28-April 6, 1997)<br>12 games (March 28-April 10, 1994)<br>12 games (March 28-April 10, 1994)<br>13 games (March 28-April 10, 1994)<br>14 games (March 28-April 10, 1994)<br>15 games (March 28-April 10, 1994)<br>16 games (April 30-May 22, 2005)<br>17 games (March 28-April 30-May 22, 2005)<br>18 games (April 30-May 22, 2005)<br>19 games (April 30-May 22, 2005)<br>10 gam  |
|---|---|
| Won 13 or more consecutive games         Won 14 or more consecutive home games         Won 5 or more consecutive home games         Won 10 or more consecutive home games         Won 20 or more consecutive home games         Won 7 or more consecutive road games         Won 10 or more consecutive road games         Won 5 or more consecutive conference games         Won 10 or more consecutive conference games         Won 10 or more consecutive conference games         Won 10 or more consecutive conference pames         Won 10 or more consecutive conference home games         Won 10 or more consecutive conference home games         Won 10 or more consecutive conference road games         Won 10 or more consecutive conference road games         Won 10 or more consecutive conference road games         Won 10 or more consecutive midweek games         Won 10 or more consecutive midweek games         Won 10 or more consecutive midweek kome games         Won 10 or more consecutive midweek home games         Lost 5 or more consecutive midweek home games         Lost 5 or more consecutive midweek home games         Lost 5 or more consecutive midweek | 13 games (April 16-May 10, 2019           14 games (April 20-May 16, 2012           19 games (Feb. 9-March 16, 2007           7 games (Feb. 18, 2020-present           8 games (Feb. 18, 2020-present           7 games (Feb. 18, 2020-present           8 games (Feb. 18, 2020-present           9 games (Kay 29, 2015-March 15, 2016           7 games (April 9, 2019-present           11 games (April 9, 2019-present           11 games (April 9, 2019-present           3 games (April 20, 2013-March 18, 2014           10 games (April 19-May 10, 2015           10 games (April 19-May 10, 2016           10 games (April 19-May 10, 2017           10 games (April 19-May 10, 2019           11 games (April 20-May 16, 2013           9 games (May 17, 2018-March 30, 2019           12 games (March 23-May 16, 2013           9 games (April 19, 2019-present           9 games (April 19, 2019-present           9 games (April 19, 2019-present           11 games (March 5, 2019-present           9 games (April 19, 2019-present           11 games (March 5, 2019-present           13 games (March 5, 2019-present           13 games (March 5, 2019-present           13 games (March 27, 2012-April 9, 2013           6 games (March 28, April 29-May 8, 2018           7 games (March 28, April   |
| Won 14 or more consecutive games         Won 15 or more consecutive home games         Won 8 or more consecutive home games         Won 20 or more consecutive home games         Won 20 or more consecutive road games         Won 10 or more consecutive conference games         Won 6 or more consecutive conference games         Won 10 or more consecutive conference games         Won 5 or more consecutive conference games         Won 5 or more consecutive conference games         Won 5 or more consecutive conference home games         Won 5 or more consecutive conference home games         Won 5 or more consecutive conference road games         Won 5 or more consecutive conference road games         Won 5 or more consecutive conference road games         Won 5 or more consecutive midweek games         Non 10 or more consecutive midweek games         Non 12 or more consecutive midweek games         Sor more consecutive midweek home games         Lost 5 or more consecutive midweek home games         | 14 games (April 20-May 16, 201<br>19 games (Feb. 9-March 16, 200<br><b>7 games (Feb. 18, 2020-presen</b><br>8 games (Feb. 18-28, 201<br>7 games (May 29, 2015-March 15, 201<br><b>7 games (May 29, 2015-March 15, 201</b><br><b>1 games (April 9, 2019-presen</b><br><b>1 games (April 9, 2019-presen</b><br><b>1 games (April 9, 2019-presen</b><br><b>3 games (April 9, 2019-presen</b><br><b>1 games (April 19-May 10, 201</b><br>10 games (April 19-May 10, 201<br>11 games (April 20-May 16, 201<br>9 games (May 17, 2018-March 30, 201<br>9 games (Mary 17, 2018-March 30, 201<br>9 games (March 19, 2019-presen<br>9 games (April 19, 2019-presen<br>9 games (April 19, 2019-presen<br><b>1 games (March 5, 2019-presen</b><br><b>1 5 games (March 27, 2012-April 9, 201</b><br>6 games (March 28-April 6, 199<br>12 games (March 28-April 29-May 8, 201<br>7 games (March 28-April 10, 199<br>12 games (March 28-April 20-May 22, 200<br>6 games (April 30-May 22, 200<br>6 games (April 30-May 22, 200<br>6 games (April 30-May 22, 200<br><b>1 5 games (April 30-May 22, 200</b><br><b>1 5 games (April 30-May </b> |
| Won 15 or more consecutive pome games   | 19 games (Feb. 9-March 16, 200 7 games (Feb. 18, 2020-presen<br>8 games (Feb. 18-28, 201) 7 games (May 29, 2015-March 15, 201) 7 games (May 29, 2015-March 15, 201) 9 conserved Happene 11 games (April 9, 2019-presen 11 games (April 9, 2019-presen 2 games (April 20, 2013-March 18, 201) 10 games (April 19-May 10, 201) 11 games (April 19-May 10, 201) 12 games (May 17, 2018-March 30, 201) 9 games (May 17, 2018-March 30, 201) 9 games (April 19, 2019-presen 15 games (March 5, 2019-presen 16 games (March 5, 2019-presen 17 games (March 5, 2019-presen 18 games (March 5, 2019-presen 19 games (March 5, 2019-presen 12 games (March 5, 2019-presen 13 games (March 5, 2019-presen 14 games (March 5, 2019-presen 12 games (March 5, 2019-presen 12 games (March 5, 2019-presen 13 games (March 5, 2019-presen 14 games (March 23, 2010-Feb. 22, 201) 6 games (April 29-May 8, 201) 6 games (April 29-May 8, 201) 6 games (April 30-May 22, 200) 6 game  |
| Won 5 or more consecutive home games  | 7 games (Feb. 18, 2020-present           8 games (Feb. 18-28, 2011)           7 games (May 29, 2015-March 15, 2011)           7 games (May 29, 2015-March 15, 2011)           9 games (April 9, 2019-present           11 games (April 19, 2019-present           10 games (April 19-May 10, 2011)           10 games (April 20-May 10, 2011)           10 games (April 20-May 10, 2012)           11 games (May 17, 2018-March 30, 2019)           9 games (May 17, 2018-March 30, 2019)           12 games (March 23-May 16, 2012)           9 games (April 19, 2019-present           9 games (April 19, 2019-present           9 games (April 19, 2019-present           15 games (March 5, 2019-present           15 games (March 5, 2019-present           13 games (March 27, 2012-April 9, 2011)           6 games (April 29-May 8, 2011           7 games (March 28, April 29-May 8, 2011           7 games (March 28, April 29-May 8, 2011           7 games (March 28, April 29-May 8, 2011           7 games (March 28-April 10, 199)  |
| Won 8 or more consecutive home games       1         Won 20 or more consecutive home games       1         Won 20 or more consecutive road games       1         Won 10 or more consecutive conference games       1         Won 9 or more consecutive conference home games       1         Won 9 or more consecutive conference home games       1         Won 9 or more consecutive conference road games       1         Won 9 or more consecutive conference road games       1         Won 9 or more consecutive conference road games       1         Won 10 or more consecutive midweek games       1         Won 10 or more consecutive midweek games       1         Won 12 or more consecutive midweek home games       1         Won 13 or more consecutive midweek home games       1         Lost 5 or more consecutive midweek home games       1         Lost 5 or more consecutive midweek home games       1         Lost 5 or more consecutive midweek hom  | 8 games (Feb. 18-28, 2011           7 games (May 29, 2015-March 15, 2011           7 games (May 29, 2015-March 15, 2011           9 games (April 9, 2019-present           11 games (April 9, 2019-present           11 games (April 9, 2019-present           3 games (April 9, 2019-present           11 games (April 9, 2019-present           3 games (April 19, 2019-present           10 games (April 19-May 10, 2011           10 games (April 19-May 10, 2011           10 games (April 19-May 10, 2011           10 games (April 20-May 16, 2011           9 games (May 17, 2018-March 30, 2019           9 games (May 17, 2018-March 30, 2019           9 games (Mary 17, 2018-March 30, 2019           9 games (March 23-May 16, 2011           9 games (March 19, 2019-present           9 games (March 19, 2019-present           9 games (March 5, 2019-present           9 games (March 5, 2019-present           15 games (March 5, 2019-present           16 games (March 27, 2012-April 9, 2011           6 games (April 29-May 8, 2011           7 games (March 28, April 6, 1997           12 games (March 28, April 28,  |
| Won 10 or more consecutive home games       1         Won 20 or more consecutive road games   | 7 games (May 29, 2015-March 15, 2011<br>  |
| Won 20 or more consecutive home games   | Never Happene<br>11 games (April 9, 2019- presen<br>11 games (April 9, 2019- presen<br>11 games (April 9, 2019- presen<br>3 games (April 20, 2013- March 18, 201-<br>10 games (April 19-May 10, 2011<br>10 games (April 19-May 10, 2011<br>10 games (April 19-May 10, 2011<br>10 games (April 20-May 10, 2011<br>11 games (April 20-May 10, 2011<br>12 games (April 20-May 10, 2011<br>9 games (May 17, 2018-March 30, 2011<br>9 games (Marth 23-May 16, 2011<br>9 games (Marth 23-May 16, 2011<br>9 games (March 23-May 16, 2011<br>9 games (March 23-May 16, 2011<br>9 games (April 19, 2019- presen<br>9 games (April 19, 2019- presen<br>15 games (March 5, 2019- presen<br>15 games (March 5, 2019- presen<br>15 games (March 5, 2019- presen<br>13 games (March 27, 2012- April 9, 2011<br>6 games (March 28- April 6, 199<br>12 games (March 28- April 10, 199-<br>12 games (March 28- April 10, 199-<br>12 games (March 28- April 10, 199-<br>12 games (March 28- April 30-May 22, 2000<br>6 games (April 30-May 22, 2000<br>6 games (April 30-May 22, 2000<br>6 games (April 30-May 22, 2000<br>15   |
| Won 5 or more consecutive road games         Won 10 or more consecutive road games         Won 12 or more consecutive road games         Won 12 or more consecutive road games         Won 5 or more consecutive conference home games         Won 9 or more consecutive conference home games         Won 7 or more consecutive conference home games         Won 7 or more consecutive conference road games         Won 5 or more consecutive midweek games         Won 10 or more consecutive midweek games         Won 10 or more consecutive midweek games         Won 12 or more consecutive midweek home games         Won 12 or more consecutive midweek home games         Lost 5 or more consecutive games         Lost 5 or more consecutive games         Lost 5 or more consecutive midweek home games         Lost 5 or more consecutive mages         Lost 5 or more consecutive games         Lost 5 or more consecutive mages         Lost 5 or more consecutive mages                | 11 games (April 9, 2019-presen<br>11 games (April 9, 2019-presen<br>11 games (April 9, 2019-presen<br>13 games (April 20, 2013-March 18, 201-<br>10 games (April 19-May 10, 2019-<br>10 games (April 19-May 10, 2019-<br>10 games (April 19-May 10, 2019-<br>11 games (April 20-May 16, 2017)<br>9 games (May 17, 2018-March 30, 2019-<br>9 games (May 17, 2018-March 30, 2019-<br>9 games (May 17, 2018-March 30, 2019-<br>9 games (April 19, 2019-presen<br>9 games (April 19, 2019-presen<br>9 games (April 19, 2019-presen<br>15 games (March 5, 2019-presen<br>15 games (March 5, 2019-presen<br>13 games (March 5, 2019-presen<br>13 games (March 27, 2012-April 9, 2017-<br>6 games (April 29-May 8, 2011<br>7 games (March 28-April 6, 199<br>12 games (March 28-April 10, 199-<br>12 games (March 28-April 30-May 22, 2007-<br>6 games (April 30-May 22, 2007-<br>10-10-10-10-10-10-10-10-10-10-10-10-10-1   |
| Won 7 or more consecutive road games  | 11 games (April 9, 2019-present<br>11 games (April 9, 2019-present<br>3 games (April 20, 2013-March 18, 2014<br>10 games (April 19-May 10, 2015<br>10 games (April 19-May 10, 2015<br>10 games (April 19-May 10, 2015<br>11 games (April 19-May 10, 2015<br>9 games (May 17, 2018-March 30, 2015<br>9 games (May 17, 2018-March 30, 2015<br>9 games (May 17, 2018-March 30, 2015<br>9 games (Marth 23-May 16, 2015<br>9 games (April 19, 2019-present<br>9 games (April 19, 2019-present<br>15 games (March 5, 2019-present<br>13 games (March 23, 2010-Feb. 22, 2017<br>6 games (March 24-April 6, 1997<br>12 games (March 28-April 0, 1994<br>4 games (April 30-May 22, 2005<br>6 games (April 30-May 22, 2005<br>16 games (April 30-May 22, 2005<br>17 games (April 30-May 22, 2005<br>18 games (April 30-May 22, 2005<br>19 games (April 30-May 22, 2005<br>19 games (April 30-May 22, 2005<br>10 games (April 30-May 22, 2005   |
| Won 7 or more consecutive road games  | 11 games (April 9, 2019-present<br>11 games (April 9, 2019-present<br>3 games (April 20, 2013-March 18, 2014<br>10 games (April 19-May 10, 2015<br>10 games (April 19-May 10, 2015<br>10 games (April 19-May 10, 2015<br>11 games (April 19-May 10, 2015<br>9 games (May 17, 2018-March 30, 2015<br>9 games (May 17, 2018-March 30, 2015<br>9 games (May 17, 2018-March 30, 2015<br>9 games (Marth 23-May 16, 2015<br>9 games (April 19, 2019-present<br>9 games (April 19, 2019-present<br>15 games (March 5, 2019-present<br>13 games (March 23, 2010-Feb. 22, 2017<br>6 games (March 24-April 6, 1997<br>12 games (March 28-April 0, 1994<br>4 games (April 30-May 22, 2005<br>6 games (April 30-May 22, 2005<br>16 games (April 30-May 22, 2005<br>17 games (April 30-May 22, 2005<br>18 games (April 30-May 22, 2005<br>19 games (April 30-May 22, 2005<br>19 games (April 30-May 22, 2005<br>10 games (April 30-May 22, 2005   |
| Won 12 or more consecutive road games       11         Won 5 or more consecutive conference games   | 3 games (April 20, 2013-March 18, 201-<br>10 games (April 19-May 10, 2019<br>10 games (April 19-May 10, 2019<br>10 games (April 19-May 10, 2019<br>11 games (April 20-May 16, 2012<br>9 games (May 17, 2018-March 30, 2019<br>9 games (May 17, 2018-March 30, 2019<br>12 games (March 23-May 16, 2012<br>9 games (May 17, 2018-March 30, 2019<br>12 games (March 23-May 16, 2012<br>9 games (April 19, 2019-presen<br>9 games (April 19, 2019-presen<br>9 games (April 19, 2019-presen<br>15 games (March 5, 2019-presen<br>15 games (March 5, 2019-presen<br>13 games (March 5, 2019-presen<br>13 games (March 5, 2019-presen<br>13 games (March 5, 2019-presen<br>13 games (March 27, 2012-April 9, 2011<br>6 games (March 28-April 6, 199<br>12 games (March 28-April 6, 199<br>12 games (March 28-April 10, 199-<br>12 games (March 28-April 30-May 22, 2000<br>6 games (April 30-May 22, 2000<br>6 games (April 30-May 22, 2000)  |
| Won 5 or more consecutive conference games         Won 9 or more consecutive conference games         Won 11 or more consecutive conference games         Won 5 or more consecutive conference home games         Won 5 or more consecutive conference home games         Won 7 or more consecutive conference road games         Won 7 or more consecutive midweek games         Won 10 or more consecutive midweek games         Won 10 or more consecutive midweek games         Won 12 or more consecutive midweek home games         Won 13 or more consecutive midweek home games         Lost 5 or more consecutive games         Lost 5 or more consecutive games         Lost 5 or more consecutive magames         L                           | 10 games (April 19-May 10, 2011<br>10 games (April 19-May 10, 2011<br>10 games (April 19-May 10, 2011<br>11 games (April 19-May 10, 2011<br>11 games (April 20-May 16, 2011<br>9 games (May 17, 2018-March 30, 2011<br>12 games (March 23-May 16, 2011<br>9 games (March 23-May 16, 2011<br>9 games (April 19, 2019-presen<br>9 games (April 19, 2019-presen<br>9 games (April 19, 2019-presen<br>15 games (March 5, 2019-presen<br>15 games (March 5, 2019-presen<br>15 games (March 5, 2019-presen<br>13 games (March 5, 2019-presen<br>13 games (March 5, 2019-presen<br>13 games (March 5, 2019-presen<br>13 games (March 27, 2012-April 9, 2011<br>6 games (March 28-April 6, 199<br>12 games (March 28-April 6, 199<br>12 games (March 28-April 10, 199-<br>12 games (March 28-April 10, 199-<br>4 games (Feb. 24-29, 2011<br>6 games (April 30-May 22, 2000<br>6 games (April 30-May 22, 2000<br>15 games (April 30-May 22, 2000)<br>15 games (April 30-May 22, 2000)  |
| Won 6 or more consecutive conference games  | 10 games (April 19-May 10, 2019<br>10 games (April 19-May 10, 2019<br>11 games (April 20-May 10, 2019<br>11 games (April 20-May 10, 2019<br>9 games (May 17, 2018-March 30, 2019<br>9 games (May 17, 2018-March 30, 2019<br>12 games (March 23-May 16, 2019-<br>9 games (April 19, 2019-presen<br>9 games (April 19, 2019-presen<br>9 games (April 19, 2019-presen<br>15 games (March 5, 2019-presen<br>15 games (March 5, 2019-presen<br>15 games (March 5, 2019-presen<br>11 games (March 5, 2019-presen<br>13 games (March 27, 2012-April 9, 2011<br>6 games (March 28-April 6, 199<br>12 games (March 28-April 6, 199<br>12 games (March 28-April 10, 199-<br>12 games (March 28-April 10, 199-<br>4 games (March 28-April 10, 199-<br>2000<br>6 games (April 30-May 22, 2000<br>6 games (April 30-May 22, 2000<br>6 games (April 30-May 22, 2000<br>10 games (April 30-May 22, 2000)<br>10 games (A  |
| Won 6 or more consecutive conference games  | 10 games (April 19-May 10, 2019<br>10 games (April 19-May 10, 2019<br>11 games (April 20-May 10, 2019<br>11 games (April 20-May 10, 2019<br>9 games (May 17, 2018-March 30, 2019<br>9 games (May 17, 2018-March 30, 2019<br>12 games (March 23-May 16, 2019-<br>9 games (April 19, 2019-presen<br>9 games (April 19, 2019-presen<br>9 games (April 19, 2019-presen<br>15 games (March 5, 2019-presen<br>15 games (March 5, 2019-presen<br>15 games (March 5, 2019-presen<br>11 games (March 5, 2019-presen<br>13 games (March 27, 2012-April 9, 2011<br>6 games (March 28-April 6, 199<br>12 games (March 28-April 6, 199<br>12 games (March 28-April 10, 199-<br>12 games (March 28-April 10, 199-<br>4 games (March 28-April 10, 199-<br>2000<br>6 games (April 30-May 22, 2000<br>6 games (April 30-May 22, 2000<br>6 games (April 30-May 22, 2000<br>10 games (April 30-May 22, 2000)<br>10 games (A  |
| Won 9 or more consecutive conference games         Won 11 or more consecutive conference home games         Won 5 or more consecutive conference home games         Won 5 or more consecutive conference home games         Won 5 or more consecutive conference road games         Won 5 or more consecutive conference road games         Won 7 or more consecutive conference road games         Won 5 or more consecutive conference road games         Won 5 or more consecutive midweek games         Won 5 or more consecutive midweek games         Won 5 or more consecutive midweek games         Won 10 or more consecutive midweek games         Won 10 or more consecutive midweek games         Won 10 or more consecutive midweek home games         Won 12 or more consecutive midweek home games         So 17 or more consecutive games         Lost 5 or more consecutive magames         Lost 5 or more consecutive home games         Lost 5 or more consecutive magames         Lost 5 or more consecutive magames         Lost 5 or                           | 10 games (April 19-May 10, 201<br>11 games (April 20-May 16, 201<br>9 games (May 17, 2018-March 30, 201<br>9 games (May 17, 2018-March 30, 201<br>12 games (March 23-May 16, 201<br>9 games (March 23-May 16, 201<br>9 games (April 19, 2019-presen<br>9 games (April 19, 2019-presen<br>15 games (March 5, 2019-presen<br>15 games (March 5, 2019-presen<br>15 games (March 5, 2019-presen<br>11 games (March 5, 2019-presen<br>13 games (March 5, 2019-presen<br>13 games (March 5, 2019-presen<br>13 games (March 5, 2019-presen<br>14 games (March 27, 2012-April 9, 201<br>6 games (March 28-April 6, 199<br>12 games (March 28-April 6, 199<br>12 games (March 28-April 10, 199<br>12 games (March 28-April 10, 199<br>12 games (March 28-April 30-May 22, 200<br>6 games (April 30-May 22, 200<br>6 games (April 30-May 22, 200  |
| Won 11 or more consecutive conference games   | 11 games (April 20-May 16, 201<br>9 games (May 17, 2018-March 30, 201<br>9 games (May 17, 2018-March 30, 201<br>12 games (March 23-May 16, 201<br>9 games (March 23-May 16, 201<br>9 games (April 19, 2019-presen<br>9 games (April 19, 2019-presen<br>15 games (Aarch 5, 2019-presen<br>15 games (March 5, 2019-presen<br>15 games (March 5, 2019-presen<br>13 games (March 5, 2019-presen<br>13 games (March 5, 2019-presen<br>13 games (March 5, 2019-presen<br>13 games (March 27, 2012-April 9, 201<br>6 games (March 28-April 6, 199<br>12 games (March 28-April 10, 199<br>12 games (March 28-April 30-May 22, 200<br>6 games (April 30-May 22, 200  |
| Won 8 or more consecutive conference home games         Won 9 or more consecutive conference home games         Won 7 or more consecutive conference road games         Won 9 or more consecutive conference road games         Won 5 or more consecutive conference road games         Won 5 or more consecutive midweek games         Won 5 or more consecutive midweek games         Won 10 or more consecutive midweek games         Won 5 or more consecutive midweek games         Won 15 or more consecutive midweek home games         Won 12 or more consecutive midweek home games         Won 15 or more consecutive midweek home games         Soft 7 or more consecutive games         Lost 5 or more consecutive midweek home games         Lost 5 or more consecutive games         Lost 5 or more consecutive games         Lost 5 or more consecutive magames         Lost 5 or more consecutive home games         Lost 5 or more consecutive magames         Lost 5 or more consecutive noad games         Lost 5 or more consecutive road games         Lost 5 or more consecutive road games         Lost 5 or more consecutive road games         Lost 6 or more consecutive road games         Lost 7 or more c                           | 9 games (May 17, 2018-March 30, 201<br>12 games (March 23-May 16, 201<br>9 games (April 19, 2019-presen<br>9 games (April 19, 2019-presen<br>15 games (April 19, 2019-presen<br>15 games (March 5, 2019-presen<br>15 games (March 5, 2019-presen<br>15 games (March 5, 2019-presen<br>11 games (March 5, 2019-presen<br>13 games (March 5, 2019-presen<br>13 games (March 27, 2012-April 9, 201<br>6 games (April 29-May 8, 201<br>7 games (March 28-April 6, 199<br>12 games (March 28-April 10, 199<br>12 games (March 28-April 10, 199<br>4 games (Feb. 24-29, 201<br>6 games (April 30-May 22, 200<br>6 games (April 30-May 22, 200   |
| Won 8 or more consecutive conference home games         Won 9 or more consecutive conference home games         Won 7 or more consecutive conference road games         Won 7 or more consecutive conference road games         Won 7 or more consecutive conference road games         Won 7 or more consecutive midweek games         Won 5 or more consecutive midweek games         Won 5 or more consecutive midweek games         Won 5 or more consecutive midweek games         Won 10 or more consecutive midweek home games         Won 12 or more consecutive midweek home games         Won 12 or more consecutive midweek home games         Lost 5 or more consecutive midweek home games         Lost 5 or more consecutive games         Lost 5 or more consecutive mames         Lost 5 or more consecutive home games         Lost 5 or more consecutive home games         Lost 5 or more consecutive home games         Lost 5 or more consecutive road games         Lost 7 or more consecutive road games         Lost 8                           | 9 games (May 17, 2018-March 30, 2019<br>12 games (March 23-May 16, 201:<br>9 games (April 19, 2019-presen<br>9 games (April 19, 2019-presen<br>15 games (April 19, 2019-presen<br>15 games (March 5, 2019-presen<br>15 games (March 5, 2019-presen<br>15 games (March 5, 2019-presen<br>11 games (March 5, 2019-presen<br>13 games (March 27, 2012-April 9, 2011<br>6 games (March 27, 2012-April 9, 2011<br>6 games (March 28-April 6, 199<br>12 games (March 28-April 10, 199-<br>12 games (March 28-April 10, 199-<br>12 games (March 28-April 10, 199-<br>4 games (Feb. 24-29, 2011<br>6 games (April 30-May 22, 2000<br>6 games (April 30-May 22, 2000   |
| Won 9 or more consecutive conference noad games         Won 7 or more consecutive conference road games         Won 9 or more consecutive conference road games         Won 9 or more consecutive conference road games         Won 10 or more consecutive midweek home games         Won 12 or more consecutive midweek home games         Won 12 or more consecutive midweek home games         Lost 5 or more consecutive games         Lost 7 or more consecutive games         Lost 8 or more consecutive games         Lost 4 or more consecutive magames         Lost 5 or more consecutive road games         Lost 5 or more consecutive road games         Lost 7 or more consecutive road games         Lost 8 or more consecutive road games         Lost 7 or more consecutive road games         Lost 7 or more consecutive road games         Lost 8 or more consecutive road games         Lost 7 or more consecutive road games         Lost 8 or more consecutive road games         Lost 9 or more consecutive road games         Lost 10 or more consecuti                           | 12 games (March 23-May 16, 201:<br>9 games (April 19, 2019-presen<br>9 games (April 19, 2019-presen<br>9 games (April 19, 2019-presen<br>15 games (March 5, 2019-presen<br>15 games (March 5, 2019-presen<br>15 games (March 5, 2019-presen<br>13 games (March 5, 2019-presen<br>13 games (March 27, 2019-presen<br>13 games (March 27, 2019-presen<br>13 games (March 27, 2019-presen<br>13 games (March 27, 2019-presen<br>14 games (March 28-April 6, 199<br>12 games (March 28-April 6, 199<br>12 games (March 28-April 10, 199-<br>12 games (March 28-April 10, 199-<br>4 games (Feb. 24-29, 2011<br>6 games (April 30-May 22, 2000<br>6 games (April 30-May 22, 2000  |
| Won 5 or more consecutive conference road games         Won 7 or more consecutive conference road games         Won 9 or more consecutive onference road games         Won 10 or more consecutive midweek home games         Won 10 or more consecutive midweek home games         Won 10 or more consecutive midweek home games         Sor more consecutive midweek home games         Isot 5 or more consecutive games         Lost 5 or more consecutive games         Lost 5 or more consecutive games         Lost 6 or more consecutive midweek home games         Lost 8 or more consecutive mames         Lost 6 or more consecutive mames         Lost 6 or more consecutive home games         Lost 6 or more consecutive nod games         Lost 7 or more consecutive road games         Lost 7 or more consecutive road games         Lost 8 or more consecutive road games         Lost 8 or more consecutive road games         Lost 7 or more consecutive road games         Lost 8 or more consecutive road games         Lost 9 or more consecutiv                           | 9 games (April 19, 2019-presen<br>9 games (April 19, 2019-presen<br>9 games (April 19, 2019-presen<br>15 games (March 5, 2019-presen<br>15 games (March 5, 2019-presen<br>15 games (March 5, 2019-presen<br>11 games (March 27, 2012-April 9, 2011<br>6 games (March 23, 2010-Feb. 22, 2011<br>6 games (March 23, 2010-Feb. 22, 2011<br>6 games (March 23, 2010-Feb. 22, 2011<br>7 games (March 28-April 6, 1997<br>12 games (March 28-April 10, 1997<br>12 games (March 25-April 10, 1997<br>12 games (March 25-April 10, 1997<br>12 games (March 28-April 20, 2001)<br>6 games (April 30-May 22, 2000)<br>6 games (April 30-May 22, 2000)   |
| Won 7 or more consecutive conference road games         Won 9 or more consecutive midweek games         Won 5 or more consecutive midweek games         Won 10 or more consecutive midweek games         Won 15 or more consecutive midweek games         Won 5 or more consecutive midweek games         Won 5 or more consecutive midweek home games         Won 12 or more consecutive midweek home games         Won 15 or more consecutive midweek home games         Lost 5 or more consecutive games         Lost 5 or more consecutive games         Lost 5 or more consecutive midweek home games         Lost 5 or more consecutive games         Lost 5 or more consecutive midweek mome games         Lost 5 or more consecutive mome games         Lost 5 or more consecutive home games         Lost 5 or more consecutive road games         Lost 5 or more consecutive road games         Lost 8 or more consecutive road games         Lost 5 or more consecutive road games         Lost 5 or more consecutiv                           | 9 games (April 19, 2019-presen<br>9 games (April 19, 2019-presen<br>15 games (April 19, 2019-presen<br>15 games (March 5, 2019-presen<br>15 games (March 5, 2019-presen<br>13 games (March 27, 2019-presen<br>13 games (March 27, 2012-April 9, 2011<br>6 games (March 27, 2012-April 9, 2011<br>6 games (March 23, 2010-Feb. 22, 2011<br>6 games (March 28-April 6, 199<br>12 games (March 28-April 10, 199-<br>12 games (March 28-April 10, 199-<br>12 games (March 28-April 10, 199-<br>4 games (Feb. 24-29, 2011<br>6 games (April 30-May 22, 2000<br>6 games (April 30-May 22, 2000)   |
| Won 9 or more consecutive conference road games         Won 5 or more consecutive midweek games         Won 10 or more consecutive midweek games         Won 15 or more consecutive midweek games         Won 15 or more consecutive midweek home games         Won 12 or more consecutive midweek home games         Won 12 or more consecutive midweek home games         In 10 or more consecutive midweek home games         In 10 or more consecutive midweek home games         Lost 5 or more consecutive games         Lost 5 or more consecutive games         Lost 6 or more consecutive home games         Lost 5 or more consecutive road games         Lost 6 or more consecutive road games         Lost 6 or more consecutive road games         Lost 8 or more consecutive road games         Lost 8 or more consecutive road games         Lost 9 or more consecutive road games         Lost 5 or more consecutive road games         Lost 5 or more consecutive road games         Lost 5 or more consecutive conference games         Lost 5 or more consecutive conference games         Lost 6 or mor                           | 9 games (April 19, 2019-presen<br>15 games (March 5, 2019-presen<br>15 games (March 5, 2019-presen<br>15 games (March 5, 2019-presen<br>11 games (March 27, 2019-presen<br>31 games (March 27, 2012-April 9, 2011<br>6 games (March 23, 2010-Feb. 22, 2011<br>6 games (March 23, 2010-Feb. 22, 2011<br>7 games (March 28-April 6, 199<br>12 games (March 28-April 10, 199-<br>12 games (March 25-April 10, 199-<br>4 games (Feb. 24-29, 2011<br>6 games (April 30-May 22, 2000<br>6 games (April 30-May 22, 2000)   |
| Won 5 or more consecutive midweek games         Won 10 or more consecutive midweek games         Won 15 or more consecutive midweek home games         Won 12 or more consecutive midweek home games         Won 12 or more consecutive midweek home games         Is or more consecutive midweek home games         Is or more consecutive midweek home games         Lost 5 or more consecutive games         Lost 5 or more consecutive games         Lost 6 or more consecutive midweek home games         Lost 8 or more consecutive more games         Lost 6 or more consecutive home games         Lost 6 or more consecutive home games         Lost 6 or more consecutive nome games         Lost 7 or more consecutive road games         Lost 8 or more consecutive road games         Lost 9 or more consecutive road games         Lost 5 or more consecutive conference games         Lost 5 or more consecutive conference games         Lost 5 or more consecutive conference games         Lost 8 or more con                           | <ul> <li>15 games (March 5, 2019-present</li> <li>15 games (March 5, 2019-present</li> <li>15 games (March 5, 2019-present</li> <li>11 games (March 5, 2019-present</li> <li>13 games (March 27, 2012-April 9, 2013</li> <li>6 games (March 23, 2010-Feb. 22, 2013</li> <li>6 games (March 28-April 6, 199</li> <li>12 games (March 28-April 10, 199-</li> <li>12 games (March 28-April 10, 199-</li> <li>12 games (March 28-April 10, 199-</li> <li>6 games (April 30-May 22, 2003)</li> <li>6 games (April 30-May 22, 2003)</li> </ul>  |
| Won 10 or more consecutive midweek games         Won 15 or more consecutive midweek home games         Won 12 or more consecutive midweek home games         Won 12 or more consecutive midweek home games         Won 15 or more consecutive midweek home games         Lost 5 or more consecutive midweek home games         Lost 5 or more consecutive games         Lost 5 or more consecutive home games         Lost 5 or more consecutive road games         Lost 5 or more consecutive road games         Lost 7 or more consecutive road games         Lost 8 or more consecutive road games         Lost 9 or more consecutive road games         Lost 5 or more consecutive road games         Lost 5 or more consecutive road games         Lost 5 or more consecutive conference games         Lost 5 or more consecutive conference games         Lost 5 or more consecutive conference games         Lost 5 or more consecutive con                           | <ul> <li>15 games (March 5, 2019-presen</li> <li>15 games (March 5, 2019-presen</li> <li>11 games (May 5, 2019-presen</li> <li>13 games (March 27, 2012-April 9, 2011</li> <li>6 games (March 23, 2010-Feb. 22, 2012</li> <li>6 games (March 28-April 6, 199</li> <li>12 games (March 28-April 10, 199-</li> <li>12 games (March 28-April 10, 199-</li> <li>12 games (March 28-April 10, 199-</li> <li>12 games (March 28-April 30-May 22, 2002</li> <li>6 games (April 30-May 22, 2002</li> <li>6 games (April 30-May 22, 2002</li> </ul>  |
| Won 15 or more consecutive midweek games         Won 5 or more consecutive midweek home games         Won 12 or more consecutive midweek home games         Non 15 or more consecutive midweek home games         Lost 5 or more consecutive games         Lost 5 or more consecutive games         Lost 6 or more consecutive games         Lost 7 or more consecutive games         Lost 6 or more consecutive home games         Lost 7 or more consecutive home games         Lost 6 or more consecutive home games         Lost 7 or more consecutive home games         Lost 6 or more consecutive home games         Lost 6 or more consecutive road games         Lost 6 or more consecutive road games         Lost 8 or more consecutive conference games         Lost 6 or more consecutive conference games         Lost 8 or more consecutive co                           | 15 games (March 5, 2019-present<br>11 games (May 5, 2019-present<br>13 games (March 27, 2012-April 9, 2013<br>6 games (March 23, 2010-Feb. 22, 2013<br>6 games (April 29-May 8, 2011<br>7 games (March 28-April 6, 199<br>12 games (March 28-April 10, 199-<br>4 games (March 25-April 10, 199-<br>4 games (Feb. 24-29, 2013<br>6 games (April 30-May 22, 2003<br>6 games (April 30-May 22, 2003)   |
| Won 5 or more consecutive midweek home games  | 11 games (May 5, 2019-presen           13 games (March 27, 2012-April 9, 2013           6 games (March 23, 2010-Feb. 22, 2013          6 games (April 29-May 8, 2014          7 games (March 28-April 6, 1997          7 games (March 28-April 6, 1997          4 games (March 28-April 10, 1994          4 games (Feb. 24-29, 2013          6 games (April 30-May 22, 2003          6 games (April 30-May 22, 2003   |
| Won 12 or more consecutive midweek home games       1         Won 15 or more consecutive games       1         Lost 5 or more consecutive games   | 13 games (March 27, 2012-April 9, 2012<br>6 games (March 23, 2010-Feb. 22, 2013<br>6 games (April 29-May 8, 2011<br>7 games (March 28-April 6, 199<br>12 games (March 28-April 10, 199<br>4 games (Feb. 24-29, 2013<br>6 games (April 30-May 22, 2003<br>6 games (April 30-May 22, 2003   |
| Won 12 or more consecutive midweek home games       1         Won 15 or more consecutive games       1         Lost 5 or more consecutive games       1         Lost 7 or more consecutive games       1         Lost 8 or more consecutive games       1         Lost 5 or more consecutive games       1         Lost 6 or more consecutive home games       1         Lost 6 or more consecutive home games       1         Lost 7 or more consecutive home games       1         Lost 6 or more consecutive home games       1         Lost 7 or more consecutive road games       1         Lost 8 or more consecutive road games       1         Lost 9 or more consecutive road games       1         Lost 10 or more consecutive road games       1         Lost 5 or more consecutive road games       1         Lost 5 or more consecutive conference games       1         Lost 5 or more consecutive conference games       1         Lost 6 or more consecutive conference games       1         Lost 8 or more consecutive conference games   | 13 games (March 27, 2012-April 9, 2012<br>6 games (March 23, 2010-Feb. 22, 2013<br>6 games (April 29-May 8, 2011<br>7 games (March 28-April 6, 199<br>12 games (March 28-April 10, 199<br>4 games (Feb. 24-29, 2013<br>6 games (April 30-May 22, 2003<br>6 games (April 30-May 22, 2003   |
| Lost 5 or more consecutive games  | 6 games (April 29-May 8, 2014<br>7 games (March 28-April 6, 199<br>12 games (March 25-April 10, 199<br>4 games (Feb. 24-29, 2017<br>6 games (April 30-May 22, 2000<br>6 games (April 30-May 22, 2000  |
| Lost 7 or more consecutive games  | 7 games (March 28-April 6, 199<br>12 games (March 25-April 10, 199<br>4 games (Feb. 24-29, 201:<br>6 games (April 30-May 22, 200<br>6 games (April 30-May 22, 200   |
| Lost 7 or more consecutive games  | 7 games (March 28-April 6, 199<br>12 games (March 25-April 10, 199<br>4 games (Feb. 24-29, 201:<br>6 games (April 30-May 22, 200<br>6 games (April 30-May 22, 200   |
| Lost 8 or more consecutive games  | <ul> <li>12 games (March 25-April 10, 199</li> <li>4 games (Feb. 24-29, 2012</li> <li>6 games (April 30-May 22, 2003</li> <li>6 games (April 30-May 22, 2003</li> </ul>   |
| Lost 5 or more consecutive home games   | 6 games (April 30-May 22, 200<br>6 games (April 30-May 22, 200  |
| Lost 5 or more consecutive home games   | 6 games (April 30-May 22, 200<br>6 games (April 30-May 22, 200  |
| Lost 6 or more consecutive home games   | 6 games (April 30-May 22, 200   |
| Lost 7 or more consecutive nome games   |   |
| Lost 5 or more consecutive conference games   |   |
| Lost 6 or more consecutive road games   |   |
| Lost 7 or more consecutive road games   |   |
| Lost 8 or more consecutive road games   |   |
| Lost 9 or more consecutive road games :<br>Los 10 or more consecutive conference games :<br>Lost 5 or more consecutive conference games<br>Lost 6 or more consecutive conference games<br>Lost 8 or more consecutive conference games<br>Lost 9 or more consecutive conference games  | 8 games (Feb. 17-April 6, 201   |
| Los 10 or more consecutive conference games   |   |
| Lost 5 or more consecutive conference games<br>Lost 6 or more consecutive conference games<br>Lost 7 or more consecutive conference games<br>Lost 8 or more consecutive conference games<br>Lost 9 or more consecutive conference games   |   |
| Lost 6 or more consecutive conference games<br>Lost 7 or more consecutive conference games<br>Lost 8 or more consecutive conference games<br>Lost 9 or more consecutive conference games  | 8   |
| Lost 7 or more consecutive conference games<br>Lost 8 or more consecutive conference games<br>Lost 9 or more consecutive conference games   |   |
| Lost 8 or more consecutive conference gamesLost 9 or more consecutive conference games  | 6 games (May 10, 2009-March 20, 201   |
| Lost 9 or more consecutive conference games   |   |
|   |   |
| Lost 10 or more consecutive conference games  |   |
| -   |   |
| Lost 5 or more consecutive conference home games  | 5 games (April 12-27, 200   |
| Lost 6 or more consecutive conference home games  | 9 games (April 14-May 14, 200   |
| Lost 7 or more consecutive conference home games  |   |
| Lost 8 or more consecutive conference home games  | 9 games (April 14-May 14, 200   |
| Lost 5 or more consecutive conference road games  | 5 games (March 30-April 20, 201)  |
| Lost 6 or more consecutive conference road games  | 10 games (April 5-May 17, 200   |
| Lost 7 or more consecutive conference road games  |   |
| Lost 8 or more consecutive conference road games  |   |
| Shutout an opponent   | ve Eveneville C.O./Eeb. 25. 2020  |
| Shutout an opponentShutout an opponent on Opening Day   | vs. Santa Clara 4-0 (Feb. 23, 202)  |
| Shutout an opponent at home   |   |
| Shutout an SEC opponent at home   | vs. Florida, 5-0 (March 21, 201   |
| Shutout an opponent on the road   | at Alabama, 2-0 (April 21, 201  |
| Shutout an SEC opponent on the road   | at Alabama, 2-0 (April 21, 201  |
| Shutout an opponent on a neutral field vs. Duke, 3-0 @ 1  | Nashville Super Regional (June 8, 201   |
| Shutout a midweek opponent at homea   | vs. Evansville, 6-0 (Feb. 25, 2020  |
| Shutout a midweek opponent on the roada Shutout back-to-back opponentsa South   | t Miudie Tennessee, 1-0 (April 12, 201<br>Alabama, 3-0 + 4-0 (Feb. 18-19, 202)  |
| Shutout three consecutive opponentsvs. South Alabama, 3-0 + 4-0; vs. Il   | linois-Chicago, 9-0 (Feb. 18-21, 202  |
|   |   |
| Was shutout<br>Was shutout in back-to-back games  |   |
| אמז אותוטער ווו שערג-נט-שערג בעווובא  |   |
| Was shutout on Opening Day  |   |
| Was shutout at home   | vs. San Diego, 10-0 (Feb. 17, 200   |
| Was shutout at home by an SEC opponent  | Kentucky, 3-0 (April 17, 2016   |
| Was shutout on the road<br>Was shutout on the road by an SEC opponent   | Kentucky, 3-0 (April 17, 201)<br>Kentucky, 3-0 (April 17, 201)  |

| Was shutout on a neutral field                           | vs. Louisiana, 3-0, at Minute Maid Park (March 3, 2018)   |
|--|---|
| Was shutout against a midweek opponent at home           | vs. Belmont, 1-0 (Feb. 26, 2003)<br>at North Florida, 2-0 (March 5, 1991)                                 |
| Was shutout against a midweek opponent on the road       | at North Florida, 2-0 (March 5, 1991)   |
| Was shutout against a non-conference opponent on a neuti | ral sitevs. Louisiana, 3-0, at MMP (March 3, 2018)  |
| Pup ruled an opponent                                    | vs. Auburn, 11-1, 8 inn. @ SEC Tournament (May 22, 2019)  |
| Run-ruled an opponent at home                            | vs. Auburn, 11-1, 8 inn. @ Sec Tournament (May 22, 2019)<br>vs. Evansville, 14-3, 5 inn. (April 17, 2002) |
|  | V3. EValisville, 14-5, 5 IIII. (April 11, 2002)   |
| Was run-ruled  | vs. Texas A&M, 13-3, 7 inn. @ SEC Tournament (May 27, 2016)   |
| Played in 14 or more innings                             | 14 innings, vs. Illinois-Chicago (W, 6-5) (Feb. 27, 2016)   |
| Played in 15 or more innings                             | 16 innings, vs. Ole Miss (L, 6-5) (April 10, 2015)  |
|  | 16 innings, vs. Ole Miss (L, 6-5) (April 10, 2015)  |
|  | 17 innings, vs. Louisville (W, 11-10) (May 11, 2010)  |
| ,  |   |
| Won both games of a doubleheader                         | at South Carolina: 9-3, 6-2 (May 5, 2019)   |
| Shutout opponent in both games of a doubleheader         | vs. Georgia: 3-0, 6-0 (April 27, 1976)  |
| Lost both games of a doubleheader                        | at Tennessee: 4-2 (11), 4-3 (April 25, 2010)  |
|  |   |
| Swept a 3-game series at home                            | vs. Illinois-Chicago (Feb. 21-23, 2020)<br>nent vs. Illinois-Chicago (Feb. 21-23, 2020)                   |
|  |   |
| Swept a 3-game series off the road                       | at Kentucky (May 16-18, 2019)<br>vs. #25 Auburn (April 25-27, 2019)                                       |
| Swept a 3-game SEC series on the road                    | at Kentucky (May 16-18, 2019)   |
| Swept a midweek series at home                           | 2 games, vs. South Alabama (Feb. 18-19, 2020)   |
|  | 2 games, at Ohio (May 17-18, 2005)  |
|  | vs. Sewanee (1907)  |
|  |   |
| Was swept in a 3-game series at home                     | vs. Oregon (Feb. 24-26, 2012)   |
|  | pponent vs. Oregon (Feb. 24-26, 2012)   |
| Was swept in a 3-game series on the road                 | at Auburn (May 4-6, 2018)   |
| Was swept in a 3-game SEC series at home                 | vs. Tennessee (May 14-16, 2009)   |
| was swept in a 3-game SEC series on the road             | at Auburn (May 4-6, 2018)   |
| Swept 3 or more SEC series in a season                   | 5, 2019 (vs. UF, at ALA, vs. AUB, at USC, at UK)  |
| Swept 5 or more SEC series in a season                   | 5, 2019 (vs. UF, at ALA, vs. AUB, at USC, at UK)  |
| Swept 5 of more SEC series in a season                   | 6, 2013 (at AUB, vs. UT, at OM, vs. MIZ, vs. MSU, vs. UK)   |
| Was swent in 3 or more SEC series in a season            | 0,2013 (at AOD, V3. 01, at OM, V3. MI2, V3. M30, V3. 01)<br>3 2009 (vs. ALA at LISC vs. LIT)              |
| Was swept in 4 or more SEC series in a season            | 3, 2009 (vs. ALA, at USC, vs. UT)<br>4, 2002 (vs. UGA, at OM, at UF, at AUB)                              |
| ·····  |   |
| Swept Alabama in a 3-game series at home                 | April 9-11, 2011  |
|  | April 19-21, 2019   |
|  | April 17-19, 2009   |
| Was swept by Alabama in a 3-game series on the road      | April 22-23, 2006   |
| Curent Florida in a 2 game service at home               | March 21 22 2010  |
| Swept Florida in a 3-game series at nome                 | March 21-23, 2019<br>Never Happened   |
| Was swort by Elorida in a 2 game series of the Todu      | Never Happened  |
| Was swept by Florida in a 3-game series on the road      | May 20-22, 2005<br>March 30-April 1, 2018   |
| has swept by Honda in a 5 game series on the road        | Mater 50 April 2010   |
| Swept Georgia in a 3-game series at home                 | April 29-May 1, 2016  |
| Swept Georgia in a 3-game series on the road             | April 3-5, 2015   |
|  | March 22-24, 2002   |
| Was swept by Georgia in a 3-game series on the road      | May 2-4, 2003   |
| Count Kentucks in a 2 mere and in a thema                | No. 17 10 2010  |
|  | May 17-19, 2018<br>May 16-18, 2019  |
|  | May 16-18, 2019<br>May 12-14, 2000  |
|  | May 12-14, 2000<br>April 9-10, 1988   |
|  |   |
| Swept LSU in a 3-game series at home                     | April 22-24, 2011   |
| Swept LSU in a 3-game series on the road                 | Never Happened  |
|  | Never Happened  |
| Was swept by LSU in a 3-game series on the road          | March 7-9, 1997   |
| Curant Mississingi Chatalia - 2 anno 1 1                 | 1 100 00 TTT  |
|  | April 26-28, 2013   |
|  | March 16-18, 2018   |
|  | April 20-21, 1991<br>ad March 11-12, 2000   |
| the surprogrammed and series of the for                  |   |
| Swept Missouri in a 3-game series at home                | April 24-26, 2015   |
|  | May 25-27, 2016   |
| Was swept by Missouri in a 3-game series at home         | Never Happened  |
| Was swept by Missouri in a 3-game series on the road     | Never Happened  |
|  |   |
| Swept Ole Miss in a 3-game series at home                | May 17-19, 2012   |
|  | April 5-7, 2013   |
| was swept by Ole Miss in a 3-game series at home         | 1967<br>April 5-6, 2008   |
| was swept by Ole Miss III a s-gattle series off the road | April 5-6, 2008   |
| Swept South Carolina in a 3-game series at home          | Never Happened  |
|  | Never happened  |
|  | May 3-3, 2019<br>April 12-14, 2002  |
|  | May 1-3, 2009   |
|  |   |
| Swept Tennessee in a 3-game series at home               | March 29-31, 2013   |
| Swept Tennessee in a 3-game series on the road           | May 2-4, 2008   |
| Was swept by Tennessee in a 3-game series at home        | May 14-16, 2009   |
| was swept by Tennessee in a 3-game series on the road    | May 5-7, 2000   |
|  |   |

## THE LAST TIME VANDERBILT ...

| Defeated a Top 25 ranked team                                | vs. #11 Louisville, 3-2 (June 21, 2019)<br>vs. #21 Missouri, 7-2 (May 12, 2019)  |
|--|--|
| Defeated a Top 25 ranked team at home                        | vs. #21 Missouri, 7-2 (May 12, 2019)   |
| Defeated a Top 25 ranked team on the road                    | at #6 Louisville, 6-2 (May 7, 2019)<br>vs. #11 Louisville, 3-2 (June 21, 2019)<br>vs. #11 Louisville, 3-2 (June 21, 2019)            |
| Defeated a Top 25 ranked team at a neutral site              | vs. #11 Louisville, 3-2 (June 21, 2019)  |
| Defeated a Top 25 ranked non-conference team                 | vs. #11 Louisville, 3-2 (June 21, 2019)  |
| Defeated a Top 25 ranked non-conference team at home_        | vs. #23 Indiana State, 12-1 (June 2, 2019)   |
| Defeated a Top 25 ranked non-conference team on the ro       | adat #6 Louisville, 6-2 (May 7, 2019)  |
| Defeated a Top 20 ranked team                                | vs. #11 Louisville, 3-2 (June 21, 2019)  |
| Defeated a Top 20 ranked team at home                        | vs. #12 Arkansas. 12-2 (April 13, 2019)  |
| Defeated a Top 20 ranked team on the road                    | at #6 Louisville, 6-2 (May 7, 2019)  |
| Defeated a Top 20 ranked team at a neutral site              | vs. #11 Louisville, 3-2 (June 21, 2019)  |
| Defeated a Ten 15 ventred team                               | un #11   quiquille 2.2 ( lune 21.2010)   |
| Defeated a Top 15 ranked team at home                        | vs. #11 Louisville, 3-2 (June 21, 2019)<br>vs. #12 Arkansas, 12-2 (April 13, 2019)   |
| Defeated a Top 15 ranked team on the read                    | vs. #12 Arkansas, 12-2 (April 13, 2013)  |
| Defeated a Top 15 ranked team at a neutral site              | at #0 Edusvite, 0-2 (May 1, 2013)  |
|  |  |
| Defeated a Top 10 ranked team                                | vs. #3 Mississippi State, 6-3 (June 19, 2019)  |
| Defeated a Top 10 ranked team at home                        | vs. #5 Ole Miss, 8-7 (April 15, 2018)  |
| Defeated a Top 10 ranked team on the road                    | at #6 Louisville, 6-2 (May 7, 2019)  |
| Defeated a Top 10 ranked team at a neutral site              | vs. #5 Ole Miss, 8-7 (April 15, 2018)<br>at #6 Louisville, 6-2 (May 7, 2019)<br>vs. #3 Mississippi State, 6-3 (June 19, 2019)        |
| Defeated a Top 5 ranked team                                 | vs. #3 Mississippi State, 6-3 (June 19, 2019)  |
| Defeated a Top 5 ranked team at home                         | vs. #5 Ole Miss. 8-7 (April 15, 2018)  |
| Defeated a Top 5 ranked team on the road                     | at #4 Georgia, 3-2 11 inn. (April 5, 2019)   |
| Defeated a Top 5 ranked team at a neutral site               | vs. #5 Ole Miss, 8-7 (April 15, 2018)<br>at #4 Georgia, 3-2 11 inn. (April 5, 2019)<br>vs. #3 Mississippi State, 6-3 (June 19, 2019) |
|  |  |
| Defeated a #1 ranked team                                    | vs. #1 Texas A&M, 6-5 (May 25, 2016)<br>vs. #1 Kentucky, 4-3 (April 28, 2012)  |
| Defeated a #1 ranked team on the road                        | vs. #1 Kenducky, 4-5 (April 28, 2012)<br>at #1 Florida, 5-0 (May 14, 2016)   |
| Defeated a #1 ranked team at a neutral site                  |  |
|  |  |
| Won a series against a Top 25 ranked team                    | vs. #21 Missouri: 5-2, 2-5, 7-2 (May 10-12, 2019)  |
| Won a series against a Top 10 ranked team                    | vs #5 Ole Miss: 3-11 8-7 8-7 (April 13-15 2018)  |
| Won a series against a Top 25 ranked team at home            | vs. #21 Missouri: 5-2, 2-5, 7-2 (May 10-12, 2019)  |
| Won a series against a 1 op 10 ranked team at home           | vs. #5 Ole Miss: 3-11, 8-7, 8-7 (April 13-15, 2018)  |
| Won a series against a Top 25 ranked team on the road        | at #19 Miss. St.: 5-0, 10-1, 4-3 (March 16-18, 2018)   |
| Won a series against a Top 10 ranked team on the road        | at #4 Florida: 0-1, 3-0, 16-2 (May 8-10, 2014)<br>vs. #25 Auburn: 12-6, 5-2, 9-5 (April 25-27, 2019)                                 |
| Swept a series against a Top 25 ranked team                  | vs. #25 Auburn: 12-6, 5-2, 9-5 (April 25-27, 2019)   |
| Swept a series against a Top 10 ranked team                  | 2 games, at #1 Arkansas, 9-0, 13-6 (April 10-11, 2009)   |
| Played to a tie  | Have not swept a 3-game series in the Tim Corbin era<br>vs. Alabama, 3-3 - 8 inn. (May 20, 2017)                                     |
|  | VS. Alabania, 5-5 * 6 min. (May 20, 2017)  |
| Hit back-to-back home runs Ty Duvall (grand slan             | n), Julian Infante (solo) - 6th inn. vs. Indiana State (June 2, 2019)  |
| Hit back-to-back HR twice in a game                          | Connor Kaiser (3R), Philip Clarke (solo) - 3rd inn;<br>te (solo), Harrison Ray (solo) - 8th inn at Clemson (June 3, 2018)            |
| Julian Infan<br>Had multiple players hit 2-or-more home runs | te (solo), Harrison Ray (solo) - 8th inn at Clemson (June 3, 2018)   |
| Flag multiple players mit 2-or-more nome runs                | 2), Philip Clarke (2), Connor Kaiser (3) at Clemson (June 3, 2018)   |
|  | 2, 1 mip clarke (2), como reaser (5) at clerison (sure 3, 2015)  |
| Hit 3 or more home runs in an inning                         | 2, 13t mining, vs. bake (suite 3, 2013)  |
| Hit 5 or more home runs in a game                            | 5, vs. Duke (June 9, 2019)   |
| Hit 6 or more home runs in a game                            | 9, vs. #8 Clemson @ NCAA Clemson Regional (June 3, 2018)   |
| Hit 8 or more home runs in a game                            | 9. vs. #8 Clemson @ NCAA Clemson Regional (June 3, 2018)   |
| Hit multiple grand slams in a season                         | 6 (P. Clarke, P. DeMarco, S. Scott, J. Infante, T. Duvall) (2019)  |
|  | 6 (P. Clarke, P. DeMarco, S. Scott, J. Infante, T. Duvall) (2019)  |
| Hit 4 or more grand slams in a season                        | 6 (P. Clarke, P. DeMarco, S. Scott, J. Infante, T. Duvall) (2019)  |
| Homorod in 2 or more concentric inning                       | 2 ve Topposson Tesh and the File (April 20, 2010)  |
|  | 3, vs. Tennessee Tech, 3rd-4th-5th (April 30, 2019)  |
| Homered in 5 or more consecutive rames                       | 4, vs. Clemson, 5th-6th-7th-8th (June 3, 2018)   |
| Homered in 8 or more consecutive games                       | 6 games (May 12-22 2019)<br>1 games (April 13-May 5, 2019)   |
|  | 11 games (April 13-May 5, 2019)  |
|  |  |

| Homered in 10 or more consecutive games               | 11 games (April 13-May 5, 2019)       |
|---|---------------------------------------|
| Scored 10 or more runs in 3 consecutive games         | 3 games (March 22-26, 2019)           |
| Scored 10 or more runs in 4 consecutive games         | 4 games (April 9-14, 2013)            |
| Scored 10 or more runs in 5 or more consecutive games | 6 games (April 22-May 1, 2011)        |
| Scored 15 or more runs in a game                      | 16, at Kentucky, 16-10 (May 16, 2019) |

#### 

| Scored 10 or more runs in a loss<br>Scored 15 or more runs in a loss |  |
|--|--|
| Scored 17 or more runs in a loss                                     | 17-22, vs. Michigan State (March 20, 1993)               |
| Scored 20 or more runs in a loss                                     | Never Happened   |
| Scored 10 or more unanswered runs                                    | 18, vs. Middle Tennessee (May 15, 2018)                  |
| Scored 15 or more unanswered runs                                    | 18, vs. Middle Tennessee (May 15, 2018)                  |
| Scored 20 or more unanswered runs                                    | 21, vs. Radford @ NCAA Nashville Regional (June 1, 2015) |
| Scored in 5 consecutive innings                                      | 5, (1st-5th inn.) vs.vs. Duke (June 9, 2019)             |
| Scored in 6 consecutive innings                                      | 6, (3rd-8th inn.) vs. Tennessee Tech (April 30, 2019)    |
| Scored 5 or more runs in the first inning                            | 6, vs. Tennessee Tech (April 30, 2019)                   |
|  |  |

| Scored 5 or more runs in the first inning | 6, vs. Tennessee Tech (April 30, 2019) |
|---|--|
| Scored 7 or more runs in the first inning | 7, vs. #12 Arkansas (April 13, 2019)   |
| Scored 9 or more runs in the first inning | 9, vs. Samford (March 12, 2019)        |

| Scored in the first inning in 4 or more consecutive games<br>Scored 7 or more runs in an inning<br>Scored 10 or more runs in an inning<br>Scored 14 or more runs in an inning 14 (3 |   |
|---|---|
| Scored 4 or more runs in three diff. innings_7 (4th inn), 9 (6th inn)   | & 5 (7th inn) at South Carolina (May 3, 2019) |
| Scored 4 or more runs in three diff. innings in consecutive games<br>vs. Tennessee Tech (April 30, 2019) and 7 (4th inn), 9 (6th  |   |

| Scored 10 or more runs in a road game  | 12. at Kentucky (May 17. 2019)                        |
|--|---|
| Scored 15 or more runs in a road game  |   |
| Scored 20 or more runs in a road game  | 22 at South Carolina (May 3, 2019)                    |
| Scored 25 or more runs in a road game  |   |
|  |   |
| Allowed 10 or more runs in a loss<br>Allowed 10 or more runs in a win                                      | 18, vs. Duke (June 7, 2019)                           |
| Allowed 10 or more runs in a win   | _10, vs. Ole Miss @ SEC Tournament (May 26, 2019)     |
| Allowed 15 or more runs in a game  | 18, vs. Duke (June 7, 2019)                           |
| Allowed 20 or more runs in a game<br>Allowed 7 or more runs in an inning                                   | 20, vs. Florida (April 15, 2017)                      |
| Allowed 7 or more runs in an inning  | 10, 8th inn. vs. Duke (June 7, 2019)                  |
| Allowed 10 or more runs in an inning   | 13, 7th inn. vs. Xavier (June 4, 2016)                |
| Allowed 5 or more runs in the first inning   | 6, vs. Ole Miss @ SEC Tourney (May 26, 2019)          |
| Overcame a deficit of 4 or more runs in a win  | 8 vs. Olo Miss @ SEC Tournamont (May 26, 2010)        |
| Overcame a deficit of 5 or more runs in a win  |   |
| Overcame a deficit of 6 or more runs in a win  |   |
|  |   |
| Overcame a deficit of 7 or more runs in a win  |   |
| Overcame a deficit of 8 or more runs in a win  |   |
| Overcame a deficit of 9 or more runs in a win  | 10, vs. Illinois State (Iviarch 1, 2015)              |
| Squandered a lead of 4 or more runs in a loss  | 4, vs. #12 Arkansas (April 14, 2019)                  |
| Squandered a lead of 5 or more runs in a loss  |   |
| Squandered a lead of 6 or more runs in a loss  |   |
| Squandered a lead of 7 or more runs in a loss  |   |
|  |   |
| Had 15 or more hits in a game  |   |
| Had 15 or more hits in a win   |   |
| Had 18 or more hits in a game  |   |
| Had 18 or more hits in a win   | 19, at Kentucky (May 16, 2019)                        |
| Had 20 or more hits in a win   | 21, vs. Tennessee Tech (April 30, 2019)               |
| Had 30 or more hits in a game  | 30, vs. Alabama (April 17, 1988)                      |
| Had 50 or more hits in an SEC series   | 54, vs. Missouri (April 12-14, 2013)                  |
| Had 15 or more hits in a loss  | 17, vs. Florida (April 15, 2017)                      |
|  | 0. 1 0  |
| Had 10 or more total bases in a game   | Stephen Scott (10) at Kentucky (IVIay 16, 2019)       |
| Had 11 or more total bases in a game   | Connor Kaiser (14) at Clemson (June 3, 2018)          |
| Had at least 15 hits in back-to-back games   |   |
|  | nn. Tech and at South Carolina (April 27-May 3, 2019) |
| Had at least 10 hits in 5 or more consecutive games  | 5 games (April 25-May 3, 2019)                        |
| Had at least 10 hits in 6 or more consecutive games  | 6 games (Feb. 20-March 1, 2019)                       |
| Had at least 10 hits in 7 or more consecutive games  | 7 games (Feb. 18-27, 2018)                            |
| Had at least 10 hits in 7 or more consecutive games<br>Had at least 10 hits in 8 or more consecutive games | 8 games (Feb. 27-March 12, 2010)                      |
|  |   |
| Had 5 or more doubles in a game  |   |

| nau 5 of more uoubles in a game     | 3, vs. IIIII015-GIICay0 (Feb. 22, 2020) |
|-------------------------------------|---|
| Had 6 or more doubles in a game     | 6, vs. Davidson (March 5, 2019)         |
| Had 7 or more doubles in a game     | 8, at Clemson (June 3, 2017)            |
| Allowed 5 or more doubles in a game | 6, vs. Arkansas (April 14, 2019)        |
| Allowed 6 or more doubles in a game | 6, vs. Arkansas (April 14, 2019)        |
|                                     |   |
| Had 2 or more triples in a game     | 2, vs. ETSU (March 6, 2019)             |
| Had 3 or more triples in a name     | 4 vs Badford (May 31, 2015)             |

| Had 3 or more triples in a game     | 4, vs. Radford (May 31, 2015)     |
|-------------------------------------|-----------------------------------|
| Had 4 or more triples in a game     | 4, vs. Radford (May 31, 2015)     |
| Allowed 2 or more triples in a game | 2, vs. Duke (June 7, 2019)        |
| Allowed 3 or more triples in a game | 3, vs. Texas A&M (April 11, 2014) |

# THE LAST TIME VANDERBILT ...

| Allowed 3 or more home runs in a game                     | 3, by Kentucky (May 19, 2018)<br>4, vs. Sam Houston State @ Minute Maid Park (March 2, 2018)  |
|---|---|
| Allowed 4 or more home runs in a game                     | 4, vs. Sam Houston State @ Minute Maid Park (March 2, 2018)   |
| Allowed 5 or more home runs in a game                     | 5, at Auburn (March 27, 2009)   |
| -   |   |
| Did not draw a walk in a game                             | vs. #12 Arkansas (April 12, 2019)   |
| Walked 10 or more times in a game                         | 11, at South Carolina (May 3, 2019)   |
| Walked 15 or more times in a game                         | 17, vs. Davidson (March 5, 2019)  |
| Walked 18 or more times in a game                         | 17, VS. Burdson (March 5, 2015)<br>19, vs. Middle Tennessee (May 15, 2018)  |
| Allowed 0 walks in a game                                 | at Kentucky (May 17, 2019)  |
| Allowed 0 walks in back to back games                     |   |
| Allowed 0 walks in Dack-to-Dack games                     | at San Diego, DH (Feb. 20, 2011)  |
| Allowed 10 or more walks in a game                        | 10, vs. Tennessee Tech (April 30, 2019)   |
| Allowed 12 or more walks in a game                        | 12, vs. Austin Peay (Feb. 27, 2019)<br>12, vs. Illinois State; 12, vs. Evansville (March 1-3, 2015)   |
| Allowed 10-plus walks in back-to-back games               | 12, vs. Illinois State; 12, vs. Evansville (March 1-3, 2015)  |
|   | T   |
| Did not strikeout in a game                               | vs. Tennessee-Martin (Feb. 23, 2005)<br>12, vs. Michigan @ CWS Finals (June 26, 2019)<br>16, vs. Mississippi St. @ Nashville Super Regional (June 10, 2018) |
| Struck out 12 or more times in a game                     | 12, vs. Michigan @ CWS Finals (June 26, 2019)   |
| Struck out 15 or more times in a game                     | 16, vs. Mississippi St. @ Nashville Super Regional (June 10, 2018)  |
| Struck out 15 or more batters in a game                   | 18, vs. Saint Louis (Feb. 26, 2020)   |
| Struck out 19 or more batters in a game                   | 19, vs. South Alabama (Feb. 18, 2020)   |
| Struck out 20 or more opposing batters in a game          | 22, vs. Ole Miss (April 10, 2015)   |
| Struck out 10 or more opposing batters in 5 conse         | cutive games 5 games (Feb. 18-23, 2020)   |
| Struck out 10 or more opposing batters in 8 consecu       | cutive games5 games (Feb. 18-23, 2020)<br>tive games13 games (Feb. 20, 2019-March 10, 2019)   |
| 11 8  | · · · · · · · · · · · · · · · · · · ·   |
| Pitching staff held opponent scoreless for 10 consecutive | utive inn. in a game11 inn. at Missouri (March 26, 2016)  |
| 8   | J   |
| Had 5 or more hit batters in a game                       | 5, by Arkansas (March 14, 2015)   |
| Had 6 or more hit batters in a game                       | 6, by Rhode Island (March 4, 2012)  |
| 5   | ,   |
| Had 5 or more stolen bases in a game                      | 5, vs. South Carolina (April 29, 2018)  |
| Had 6 or more stolen bases in a game                      | 6, vs. LSU (March 23, 2018)   |
| Had 7 or more stolen bases in a game                      | 7, vs. UMass-Lowell (Feb. 25, 2018)   |
| Had 8 or more stolen bases in a game                      | 8, vs. UNC-Wilmington (June 1, 2012)  |
|   | 0, vs. one withington (sure 1, 2012)  |
| Left 13 or more runners on base                           | 13, vs. UConn (Feb. 15, 2020)   |
| Loft 14 or more runners on base                           |   |
| Left 15 common combase                                    | 15, vs. #14 Holida (Malch 22, 2019)   |
| Left 15 or more runners on base                           | 15, vs. #14 Florida (March 22, 2019)<br>17, vs. Mississippi State @ Nashville Super Regional (June 10, 2018)  |
| Left 16 or more runners on base                           | _ 17, vs. Mississippi State @ Nashville Super Regional (June 10, 2018)  |
| Committed 4 or more envoya in a some                      | A via Cal Baly (Fab. 10. 2020)  |
| Committed 4 or more errors in a game                      | 4, vs. Cal Poly (Feb. 16, 2020)<br>6, at Middle Tennessee (March 22, 2016)  |
| Committed 5 or more errors in a game                      |   |
| Committed 6 or more errors in a game                      | 6, at Middle Tennessee (March 22, 2016)   |
| Combined for a no bitter at Western K                     | antucly (1 Lowis N. Billyington, J. Scott M. Bucchmann), May 6, 2002  |
| Combined for a perfect game at Western K                  | entucky (J. Lewis, N. Pilkington, J. Scott, M. Buschmann), May 6, 2003  |
| Combined for a perfect gameat Western Ke                  | entucky (J. Lewis, N. Pilkington, J. Scott, M. Buschmann), May 6, 2003  |
| combined on a one-nitter vs. Quinnipiac (                 | T. Ferguson, R. Johnson, M. Ruppenthal, B. Bowden), March 11, 2015  |
| Combined on a two-hitter vs                               | . Tennessee-Martin (C. Day, J. Gillis, C. Snider, R. Hayes), April 4, 2017  |
|   | at Alabama (P. Raby, H. Fisher, T. Brown), April 21, 2019   |
| Was no-hit  | at Texas A&M (Kyle Simonds, 9.0), May 7, 2016   |
|   |   |
| Started six true freshmen                                 | at Auburn (Austin Martin - LF, Philip Clarke - DH, Pat DeMarco - RF,  |

Jayson Gonzalez - SS, Garrett Blaylock - 3B, Mason Hickman - SP), May 6, 2018

| HITTING:   |   |
|--|---|
|  | Will Toffey vs. Belmont (March 22, 2017)  |
| Hit a pinch-hit home run                               | Will Toffey vs. Belmont (March 22, 2017)<br>Walker Grisanti at #4 Georgia (April 5, 2019)                 |
| Hit a grand slam                                       | Ty Duvall vs. Indiana State (June 2, 2019)  |
| Hit a grand slam on the road                           | Ty Duvall vs. Indiana State (June 2, 2019)<br>Julian Infante at South Carolina (May 3, 2019)              |
| Hita walk off home run                                 | LI Pladavure Mississinni Stata (Juna 0, 2019)   |
| Hit a walk-off hore hit                                | JJ Bleday vs. Mississippi State (June 9, 2018)<br>Philip Clarke vs. Ole Miss @ SEC Tourney (May 26, 2019) |
|  | Philip Clarke VS. Ole Miss @ SEC Tourney (May 20, 2015)   |
| Hit 2 or more home runs in a game                      | Austin Martin (2) vs. Saint Louis (Feb. 26, 2020)   |
| Hit 2 or more home runs in an SEC game                 | Stephen Scott (2) at Kentucky (May 16, 2019)  |
| Hit 3 or more home runs in a game                      | Connor Kaiser (3) at Clemson (June 3, 2018)   |
| Hit 2 or more home runs consecutive games              | Austin Martin (2) vs. Duke + Louisville (June 9-16, 2019)   |
| Homered in consecutive at-bats                         | Austin Martin, 1st inn., 2nd inn. vs. Duke (June 9, 2019)   |
| Homered in consecutive at-bats in an SEC game          | S. Scott, 1st inn., 3rd inn. at Kentucky (May 16, 2019)   |
|  |   |
| Hit for the cycle                                      | Clinton Johnston vs. Kentucky (April 28, 1996)<br>Clinton Johnston vs. Kentucky (April 28, 1996)          |
| Hit for the cycle in an SEC game                       | Clinton Johnston vs. Kentucky (April 28, 1996)  |
| Had a 20 game hit streak                               | JJ Bleday and Austin Martin, 20 (May 17, 2018-March 1, 2019)  |
| Had a 25-game hit streak                               | Xavier Turner, 27 (March 4-April 22, 2014)  |
| Had a 45-game on-base streak                           | JJ Bleday, 50 (March 19-June 26, 2019)  |
|  | 55 bleddy, 56 (march 15 5ane 26, 2015)  |
| Had 2 hits in an inning                                | Ethan Paul (1B, 2B) vs. Davidson (March 5, 2019)  |
| Had 5 or more hits in a game                           | Ethan Paul (5) vs. #14 Florida (March 22, 2019)   |
|  |   |
| Had 5 or more RBIs in a game                           | Julian Infante (6) at South Carolina (May 3, 2019)<br>Julian Infante (6) at South Carolina (May 3, 2019)  |
| Had 6 or more RBIs in a game                           | Julian Infante (6) at South Carolina (May 3, 2019)  |
| Had 7 or more RBIs in a game                           | Pat DeMarco (7) vs. Davidson (March 5, 2019)  |
| Had 10 or more RBIs in a game                          | Connor Kaiser (10) at Clemson (June 3, 2018)  |
| Stole home   | Ethan Paul vs. Auburn (May 19, 2016)  |
| Had a triple steal Ethan Paul (home), Jeren            | Kendall (3rd), Bryan Reynolds (2nd) vs. Auburn (May 19, 2016)   |
| Had 3 or more stolen bases in a game                   | Austin Martin (3) vs. Presbyterian (Feb. 21, 2018)  |
|  |   |
| PITCHING:<br>Throw a Q inning no hittor                | ar Rocker vs. Duke @ Nashville Super Regional (June 8, 2019)  |
|  | Doug Wessel vs. Belmont (April 19, 1971)  |
|  |   |
| Struck out 10 or more batters in a game                | Jake Eder, 11, vs. Illinois-Chicago (Feb. 23, 2020)   |
| Struck out 10 or more batters in an SEC game           | Kumar Rocker, 10, vs. #25 Auburn (April 26, 2019)   |
| Struck out 12 or more batters in a game                | Kumar Rocker, 12, vs. Illinois-Chicago (Feb. 22, 2020)  |
| True freshman struck out 10 or more batters in a game  | Jack Leiter, 12, vs. South Alabama (Feb. 18, 2020)  |
| True freshman struck out 10 or more batters in debut   | Jack Leiter, 12, vs. South Alabama (Feb. 18, 2020)  |
| I rue freshman struck out 15 or more batters in a game | Kumar Rocker, 19, vs. Duke (June 8, 2019)   |
|  | Kumar Rocker, 19, vs. Duke (June 8, 2019)   |
| Struck out 10 or more batters in consecutive games     | er, 11 and Mason Hickman, 10 vs. Michigan (June 25-26, 2019)  |
|  | Kumar Rocker, 19, vs. Duke (June 8, 2019)   |
| Pitched a 7-inning, complete game                      | Mason Hickman vs. LSU (March 25, 2018)  |
| Pitched 9 or more innings                              | 9.0, Kumar Rocker vs. Duke (June 8, 2019)   |
| Pitched 9 or more scoreless innings                    | 9.0, Kumar Rocker vs. Duke (June 8, 2019)   |
| Pitched a 9-inning, complete game                      | 9.0, Kumar Rocker vs. Duke (June 8, 2019)   |
| Pitched a 9-inning, complete-game shutout              | 9.0, Kumar Rocker vs. Duke (June 8, 2019)<br>9.0, Kumar Rocker vs. Duke (June 8, 2019)                    |
| Picked up 10 or more saves in a season                 | 17, Tyler Brown (2019)  |

Picked up 10 or more saves in a season \_\_\_\_ Picked up 15 or more saves in a season \_\_\_\_ Picked up win and save on same day \_\_\_\_\_ **Picked up the save (true freshman)**\_\_\_\_\_

## **NUMERICAL ROSTER**

| No. | Name                | Pos. | B/T | Ht.  | Wt. | Cl.      | Hometown/High School                             |
|-----|---------------------|------|-----|------|-----|----------|--|
| 2   | Harrison Ray        | IF   | R/R | 5-11 | 200 | Sr./3L   | Longwood, Fla./Lake Brantley                     |
| 3   | Cooper Davis        | OF   | L/R | 5-10 | 175 | Jr./2L   | Mississauga, Ontario/St. Aloysius Gonzaga        |
| 5   | CJ Rodriguez        | С    | R/R | 5-10 | 185 | Fr./HS   | Newport Beach, Calif./Mater Dei                  |
| 6   | Tate Kolwyck        | OF   | R/R | 5-11 | 185 | So./1L   | Memphis, Tenn./Arlington                         |
| 8   | Isaiah Thomas       | OF   | R/R | 6-2  | 190 | So./1L   | Palm Beach Gardens, Fla./The Benjamin School     |
| 9   | Carter Young        | IF   | S/R | 6-0  | 177 | Fr./HS   | Selah, Wash./Selah                               |
| 10  | T.J. McKenzie       | OF   | R/R | 6-1  | 160 | Fr./HS   | Loxahatchee, Fla./The Benjamin School            |
| 11  | Matt Hogan          | OF   | L/R | 6-0  | 190 | So./1L   | Melville, N.Y./Half Hollow Hills East            |
| 12  | Dominic Keegan      | UTL  | R/R | 6-0  | 210 | So./1L   | Methuen, Mass./Central Catholic                  |
| 16  | Austin Martin       | UTL  | R/R | 6-0  | 175 | Jr./2L   | Jacksonville, Fla/Trinity Christian Academy      |
| 18  | Will Duff           | UTL  | R/R | 5-11 | 185 | Fr./HS   | Springfield, Mo./Springfield Catholic            |
| 19  | Troy LaNeve         | OF   | L/R | 6-0  | 210 | Fr./HS   | Pittsburgh, Pa./Pine Richland                    |
| 20  | Ty Duvall           | С    | L/R | 5-10 | 185 | Sr./3L   | Lebanon, Ohio/Lebanon                            |
| 21  | Tyler Brown         | RHP  | R/R | 6-4  | 233 | Jr./2L   | Ashland, Ohio/Olentangy Orange                   |
| 22  | Jack Leiter         | RHP  | R/R | 6-1  | 195 | Fr./HS   | Summit, N.J./Delbarton School                    |
| 25  | Parker Noland       | IF   | L/R | 6-1  | 195 | Fr./HS   | Knoxville, Tenn./Farragut                        |
| 27  | Ethan Smith         | RHP  | R/R | 6-1  | 200 | So./1L   | Mt. Juliet, Tenn./Mt. Juliet                     |
| 29  | Nick Maldonado      | RHP  | R/R | 6-2  | 195 | Fr./HS   | Short Hills, N.J./Seton Hall Prep                |
| 30  | Sterling Hayes      | IF   | R/R | 6-1  | 190 | So./1L   | San Diego, Calif./Francis Parker                 |
| 32  | Hugh Fisher         | LHP  | R/L | 6-5  | 187 | Jr./2L   | Eads, Tenn./Briarcrest Christian                 |
| 33  | Erik Kaiser         | RHP  | R/R | 6-4  | 215 | Jr./2L   | Waterloo, Ill./Waterloo                          |
| 34  | Spencer Jones       | UTL  | L/L | 6-7  | 205 | Fr./HS   | Encinitas, Calif./La Costa Canyon                |
| 35  | Chris McElvain      | RHP  | R/R | 6-1  | 195 | Fr./HS   | Thompson Station, Tenn./Summit                   |
| 39  | Jake Eder           | LHP  | L/L | 6-4  | 220 | Jr./2L   | Ocean Ridge, Fla./Calvary Christian Academy      |
| 40  | Sam Hliboki         | RHP  | L/R | 6-3  | 185 | Fr./HS   | Los Angeles, Calif./Harvard Westlake             |
| 42  | Justyn-Henry Malloy | UTL  | R/R | 6-2  | 210 | So./1L   | Bergenfield, N.J./St. Joseph Regional            |
| 43  | Michael Doolin      | RHP  | L/R | 6-3  | 200 | Fr./HS   | Schererville, Ind./Andrean                       |
| 44  | Mason Hickman       | RHP  | R/R | 6-6  | 230 | Jr./2L   | Hendersonville, Tenn./Pope John Paull II         |
| 45  | Chance Huff         | RHP  | R/R | 6-4  | 210 | So./1L   | Niceville, Fla./Niceville                        |
| 49  | Ryan Keenan         | LHP  | L/L | 5-10 | 165 | Fr./HS   | Lighthouse Point, Fla./Calvary Christian Academy |
| 50  | Luke Murphy         | RHP  | R/R | 6-5  | 175 | R-Fr./HS | Cross Plains, Tenn./East Robertson               |
| 55  | Maxwell Romero Jr.  | С    | L/R | 6-0  | 185 | Fr./HS   | Miramar, Fla./Pembroke Pines Charter             |
| 66  | Thomas Schultz      | RHP  | R/R | 6-6  | 205 | Fr./HS   | Mount Carmel, Pa./Our Lady of Lourdes Regional   |
| 80  | Kumar Rocker        | RHP  | R/R | 6-4  | 255 | So./1L   | Athens, Ga./North Oconee                         |

Head Coach: 4 Tim Corbin (Ohio Wesleyan '84) – 18th season at Vanderbilt Associate Head Coach: 26 Scott Brown (SUNY-Cortland '99) Assistant Coach: 24 Mike Baxter (Vanderbilt '05) Volunteer Coach: 1 David Macias (Vanderbilt '08) Strength and Conditioning Coach: Chris Ham (Illinois '05) Director of Baseball Operations: Brooks Webb (Birmingham Southern '11) Internal Operations Coordinator: Casey Stangel (Washington '17) Athletic Trainer: Chris Matarazzo (Springfield College '12) Director of Player Development: Brandon Barak (Illinois '12) Video Coordinator: Josh Ruchotzke (Vanderbilt '17) Equipment Manager: Kevin Collins (Purdue '15) Student Managers: Sebastian Baca, Drew Baxley, Chase Casali, Jackson Kelley

#### **PRONUNCIATION CHART**

| Brandon Barak  | BARE-uck    |
|----------------|-------------|
| Mater Dei      | mah-tur day |
| Jake Eder      | EE-der      |
| Sam Hliboki    | luh-BO-kee  |
| Tate Kolwyck   | COLE-wick   |
| Troy LaNeve    |             |
| Miramar, Fla   | MEER-uh-mar |
| Kumar Rocker   | KOO-mar     |
| Josh Ruchotzke |             |
| Methuen, Mass  |             |

## **ALPHABETICAL ROSTER**

| 21Tyler BrownRHP3Cooper DavisOF43Michael DoolinRHP18Will DuffUTL20Ty DuvallC39Jake EderLHP32Hugh FisherLHP30Sterling HayesIF44Mason HickmanRHP40Sam HlibokiRHP11Matt HoganOF45Chance HuffRHP33Erik KaiserRHP12Dominic KeeganUTL49Ryan KeenanLHP6Tate KolwyckOF19Troy LaNeveOF20Jack LeiterRHP | Jr.<br>Jr.<br>Fr.<br>Fr.<br>Sr.<br>Jr.<br>Jr.<br>So.<br>Jr. |
|---|---|
| 43Michael DoolinRHP18Will DuffUTL20Ty DuvallC39Jake EderLHP32Hugh FisherLHP30Sterling HayesIF44Mason HickmanRHP40Sam HlibokiRHP11Matt HoganOF45Chance HuffRHP33Erik KaiserRHP12Dominic KeeganUTL49Ryan KeenanLHP6Tate KolwyckOF19Troy LaNeveOF22Jack LeiterRHP                                | Fr.<br>Fr.<br>Sr.<br>Jr.<br>Jr.<br>So.<br>Jr.               |
| 18Will DuffUTL20Ty DuvallC39Jake EderLHP32Hugh FisherLHP30Sterling HayesIF44Mason HickmanRHP40Sam HlibokiRHP11Matt HoganOF45Chance HuffRHP33Erik KaiserRHP12Dominic KeeganUTL49Ryan KeenanLHP6Tate KolwyckOF19Troy LaNeveOF22Jack LeiterRHP   | Fr.<br>Sr.<br>Jr.<br>Jr.<br>So.<br>Jr.                      |
| 20Ty DuvallC39Jake EderLHP32Hugh FisherLHP30Sterling HayesIF44Mason HickmanRHP40Sam HlibokiRHP11Matt HoganOF45Chance HuffRHP34Spencer JonesUTL33Erik KaiserRHP12Dominic KeeganUTL49Ryan KeenanLHP6Tate KolwyckOF19Troy LaNeveOF22Jack LeiterRHP   | Sr.<br>Jr.<br>Jr.<br>So.<br>Jr.                             |
| 10171739Jake EderLHP32Hugh FisherLHP30Sterling HayesIF44Mason HickmanRHP40Sam HlibokiRHP41Matt HoganOF45Chance HuffRHP34Spencer JonesUTL33Erik KaiserRHP12Dominic KeeganUTL49Ryan KeenanLHP6Tate KolwyckOF19Troy LaNeveOF22Jack LeiterRHP   | Jr.<br>Jr.<br>So.<br>Jr.                                    |
| 32Hugh FisherLHP30Sterling HayesIF44Mason HickmanRHP40Sam HlibokiRHP11Matt HoganOF45Chance HuffRHP34Spencer JonesUTL33Erik KaiserRHP12Dominic KeeganUTL49Ryan KeenanLHP6Tate KolwyckOF19Troy LaNeveOF22Jack LeiterRHP   | Jr.<br>So.<br>Jr.   |
| 30Steling HayesIF44Mason HickmanRHP40Sam HlibokiRHP11Matt HoganOF45Chance HuffRHP34Spencer JonesUTL33Erik KaiserRHP12Dominic KeeganUTL49Ryan KeenanLHP6Tate KolwyckOF19Troy LaNeveOF22Jack LeiterRHP  | So.<br>Jr.  |
| 44Mason HickmanRHP40Sam HlibokiRHP11Matt HoganOF45Chance HuffRHP34Spencer JonesUTL33Erik KaiserRHP12Dominic KeeganUTL49Ryan KeenanLHP6Tate KolwyckOF19Troy LaNeveOF22Jack LeiterRHP   | Jr.   |
| 40Sam HlibokiRHP11Matt HoganOF45Chance HuffRHP34Spencer JonesUTL33Erik KaiserRHP12Dominic KeeganUTL49Ryan KeenanLHP6Tate KolwyckOF19Troy LaNeveOF22Jack LeiterRHP   |   |
| 11Matt HoganOF45Chance HuffRHP34Spencer JonesUTL33Erik KaiserRHP12Dominic KeeganUTL49Ryan KeenanLHP6Tate KolwyckOF19Troy LaNeveOF22Jack LeiterRHP   |   |
| 45Chance HuffRHP34Spencer JonesUTL33Erik KaiserRHP12Dominic KeeganUTL49Ryan KeenanLHP6Tate KolwyckOF19Troy LaNeveOF22Jack LeiterRHP   | Fr.   |
| 34Spencer JonesUTL33Erik KaiserRHP12Dominic KeeganUTL49Ryan KeenanLHP6Tate KolwyckOF19Troy LaNeveOF22Jack LeiterRHP   | So.   |
| 33Erik KaiserRHP12Dominic KeeganUTL49Ryan KeenanLHP6Tate KolwyckOF19Troy LaNeveOF22Jack LeiterRHP   | So.   |
| 12Dominic KeeganUTL49Ryan KeenanLHP6Tate KolwyckOF19Troy LaNeveOF22Jack LeiterRHP   | Fr.   |
| 49Ryan KeenanLHP6Tate KolwyckOF19Troy LaNeveOF22Jack LeiterRHP  | Jr.   |
| 6 Tate Kolwyck OF<br>19 Troy LaNeve OF<br>22 Jack Leiter RHP  | So.   |
| 19Troy LaNeveOF22Jack LeiterRHP   | Fr.   |
| 22 Jack Leiter RHP  | So.   |
|   | Fr.   |
|   | Fr.   |
| 29 Nick Maldonado RHP   | Fr.   |
| 42 Justyn-Henry Malloy UTL  | So.   |
| 16 Austin Martin UTL  | Jr.   |
| 35 Chris McElvain RHP   | Fr.   |
| 10 T.J. McKenzie OF   | Fr.   |
| 50 Luke Murphy RHP  | R-Fr.   |
| 25 Parker Noland IF   | Fr.   |
| 2 Harrison Ray IF   | Sr.   |
| 80 Kumar Rocker RHP   | So.   |
| 5 CJ Rodriguez C  | Fr.   |
| 55 Maxwell Romero Jr. C   | Fr.   |
| 66 Thomas Schultz RHP   | Fr.   |
| 27 Ethan Smith RHP  | So.   |
| 8 Isaiah Thomas OF  | So.   |
| 9 Carter Young IF   | Fr.   |

#### **EXPERIENCE BREAKDOWN**

| Seniors (2)             | Duvall, Ray                               |
|-------------------------|---|
| Juniors (7)             |   |
|                         | Hickman, Kaiser, Martin                   |
| Sophomores (9)          | Hayes, Hogan, Huff, Keegan,               |
|                         | Kolwyck, Malloy, Rocker, Smith, Thomas    |
| Redshirt Freshman (1) _ | Murphy                                    |
| Freshmen (15)           | Doolin, Duff, Hliboki, Jones, Keenan,     |
| Lanev                   | e, Leiter, Maldonado, McElvain, McKenzie, |
| Nola                    | nd, Rodriguez, Romero Jr., Schultz, Young |





**Harrison Ray** Jr. ★ 5-11 ★ 200 ★ R/R IF ★ Longwood, Fla.



**Cooper Davis** Jr. ★ 5-10 ★ 175 ★ L/R OF ★ Mississauga, Ontario



**CJ Rodriguez** Fr. ★ 5-10 ★ 185 ★ R/R C ★ Newport Beach, Calif.



Tate Kolwyck So ★ 5-11 ★ 185 ★ R/R OF ★ Memphis, Tenn.



Isaiah Thomas So. ★ 6-2 ★ 190 ★ R/R OF ★ Palm Beach Gardens, Fla.



**Carter Young** Fr. ★ 6-0 ★ 177 ★ S/R IF★ Selah, Wash.



T.J. McKenzie Fr.  $\star$  6-1  $\star$  160  $\star$  R/R OF ★ Loxahatchee, Fla.



Matt Hogan So. ★ 6-0 ★ 190 ★ L/R OF ★ Melville, N.Y.



Dominic Keegan So. ★ 6-0 ★ 210 ★ R/R UTL ★ Methuen, Mass.



Austin Martin Jr.  $\star$  6-0  $\star$  175  $\star$  R/R UTL ★ Jacksonville, Fla.



Will Duff Fr. ★ 5-11 ★ 185 ★ R/R UTL ★ Springfield, Mo.



Troy Laneve Fr.  $\star$  6-0  $\star$  210  $\star$  L/R OF ★ Pittsburgh, Pa.



Ty Duvall Sr. ★ 5-10 ★ 185 ★ L/R C ★ Lebanon, Ohio

21

Tyler Brown Jr. ★ 6-4 ★ 233 ★ R/R RHP ★ Ashland, Ohio



Jack Leiter Fr. ★ 6-1 ★ 195 ★ R/R RHP ★ Summit, N.J.



Parker Noland Fr. ★ 6-1 ★ 195 ★ L/R IF ★ Knoxville, Tenn.



**Ethan Smith** So. ★ 6-1 ★ 200 ★ R/R RHP ★ Mt. Juliet, Tenn.



Nate Maldonado Fr. ★ 6-2 ★ 195 ★ R/R RHP ★ Short Hills, N.J.



Sterling Hayes So. ★ 6-1 ★ 190 ★ R/R IF ★ San Diego, Calif.



Hugh Fisher Jr. ★ 6-5 ★ 187 ★ R/L LHP ★ Eads, Tenn.



Erik Kaiser Jr. ★ 6-4 ★ 215 ★ R/R RHP ★ Waterloo, Ill.



**Spencer Jones** Fr. ★ 6-7 ★ 205 ★ L/L UTL ★ Encinitas, Calif.



**Chris McElvain** Fr. ★ 6-1 ★ 195 ★ R/R RHP ★ Thompson Station, Tenn. LHP ★ Ocean Ridge, Fla.



Jake Eder Jr. ★ 6-4 ★ 220 ★ L/L



Sam Hliboki Fr. ★ 6-3 ★ 185 ★ L/R RHP ★ Los Angeles, Calif.



Justyn-Henry Malloy So. ★ 6-2 ★ 210 ★ R/R UTL ★ Bergenfield, N.J.



RHP ★ Schererville, Ind.





Mason Hickman Jr. ★ 6-6 ★ 230 ★ R/R RHP ★ Hendersonville, Tenn.



**Chance Huff** So. ★ 6-4 ★ 210 ★ R/R RHP ★ Niceville, Fla.



Ryan Keenan Fr.  $\star$  5-10  $\star$  165  $\star$  L/L UTL ★ Lighthouse Point, Fla.



Luke Murphy R-Fr.  $\star$  6-5  $\star$  175  $\star$  R/R RHP ★ Cross Plains, Tenn.



Maxwell Romero Jr. Fr.  $\star$  6-0  $\star$  185  $\star$  L/R C ★ Miramar, Fla.



**Thomas Schultz** Fr. ★ 6-6 ★ 205 ★ R/R



So. ★ 6-4 ★ 255 ★ R/R RHP ★ Athens, Ga.



Kumar Rocker




**Tim Corbin** Head Coach 18th Season



Scott Brown Associate Head Coach 8th Season



Mike Baxter Assistant Coach 3rd Season



**David Macias** Volunteer Assistant Coach 3rd Season















