2010-11 GAMENOTES

Vanderbilt Athletic Communications 2601 Jess Neely Drive Nashville, TN 37212

Basketball SID: Andy Boggs **Phone**: (615) 343-1847

Email: Andy.Boggs@Vanderbilt.edu Website: VUCommodores.com



201	N-11	BASKETBALL	SCHEDULE

2010-11 BASKETBALL SCHEDULE							
<u>Date</u>	Opponent	Site	Time				
- November -							
3	Alabama-Huntsville#	Memorial Gym	W, 69-53				
8	Southern Indiana#	Memorial Gym	W, 77-40				
12	Presbyterian	Memorial Gym	W, 88-47				
2010 Pu	erto Rico Tip Off						
18	Nebraska (ESPNU)	San Juan, P.R.	W, 59-49				
19	West Virginia	San Juan, P.R.	L, 71-74				
21	North Carolina	San Juan, P.R.	W, 72-65				
24	Grambling State	Memorial Gym	W, 92-59				
27	Appalachian State	Memorial Gym	W, 86-73				
		ember -					
1	Western Kentucky (CSS)	Memorial Gym	W, 82-62				
4	Belmont (CSS)	Memorial Gym	W, 85-76				
8	Missouri (ESPNU)	Columbia, Mo.	L, 82-85 (OT)				
18	SE Louisiana	Memorial Gym	6 p.m.				
21	MTSU (CSS)	Murfreesboro, Tenn.	8 p.m.				
29	Marquette (ESPN2)	Memorial Gym	8 p.m.				
	- Ja	nuary -					
2	Davidson	Memorial Gym	4 p.m.				
8	South Carolina* (ESPN2)	Columbia, S.C.	4 p.m.				
12	Georgia* (SEC Network)	Memorial Gym	7 p.m.				
15	Tennessee* (ESPN)	Knoxville, Tenn.	11 a.m.				
19	Ole Miss* (CSS)	Memorial Gym	8 p.m.				
22	Saint Mary's	Memorial Gym	1 p.m.				
27	Miss. State* (ESPN/ESPN2)	Starkville, Miss.	6 p.m.				
29	Arkansas* (FSN)	Memorial Gym	5 p.m.				
		oruary -					
1	Florida* (ESPN)	Gainesville, Fla.	8 p.m.				
5	South Carolina* (SEC Network)	•	12:30 p.m.				
10	Alabama* (ESPN/ESPN2)	Memorial Gym	8 p.m.				
12	Kentucky* (CBS)	Memorial Gym	12 p.m.				
16	Georgia* (ESPNU)	Athens, Ga.	6 p.m.				
19	Auburn* (SEC Network)	Auburn, Ala.	3 p.m.				
22	Tennessee* (ESPN)	Memorial Gym	8 p.m.				
26	LSU* (SEC Network)	Baton Rouge, La.	12:30 p.m.				
	==	larch -					
1	Kentucky* (ESPN)	Lexington, Ky.	8 p.m.				
5	Florida* (ESPN)	Memorial Gym	5 p.m.				
10-13	SEC Tournament	Atlanta, Ga.	TBA				
Notes:	#) Exhibition; CSS - Comcast/ Cl	narter Sports Southeast;	FSN - Fox Sports				

Net; Dates and times are subject to change. All times Central.

GAME AT A GLANCE

RV/RV Vanderbilt (7-2) vs. Southeastern Louisiana (5-3) Saturday * December 18, 2010 * 6 p.m. CT Memorial Gym (14,316) - Nashville, Tenn. No TV

Series Info: Vanderbilt leads the all-time series, 1-0.

Last Meeting: Vanderbilt defeated Southeastern Louisiana, 80-58, on

November 22, 2002, at Memorial Gym.

Head Coaches: Kevin Stallings is in his 12th year at Vanderbilt (220-139) and his 18th overall (342-202). Jim Yarbrough is in his sixth year at Southeastern Louisiana (86-71) and 11th year (183-113) overall.

Radio: Vanderbilt Sports Network from IMG College (WRQQ - 97.1 FM);

vucommodores.com

Play-by-Play: Joe Fisher (13th year) Color: Tim Thompson (10th year)

TV: No TV

Vanderbilt Returns From Final Exams To Face Southeastern

The Vanderbilt Commodores emerge from a 10-day, final-exam break to take on Southeastern Louisiana at 6 p.m. at Memorial Gym. The game can be heard on the Vanderbilt Sports Network from IMG College and vucommodores.com.

There will be no television for the contest, but a live webcast is available on vucommodores.com as a part of the All-Access package.

Vanderbilt-Missouri Tidbits

The Commodores had a five-game winning streak ended in their last time out at Missouri on December 8th in an 85-82 loss to the Tigers. It was Vanderbilt's first overtime game and first true road game of the season. John Jenkins led all Commodore players with 23 points.

- Vanderbilt dropped its first true road contest of the season against Missouri.
- Vanderbilt is now 82-102 all-time in games against teams ranked in the AP Top 25, 18-123 in games on the road all-time against ranked opponents.
- Vanderbilt is now 27-48 in games played against ranked opponents and 6-24 in road games against ranked teams in the Stallings' era.
- VU played its first overtime game of the 2010-11 campaign, and their first since a 96-94 win over Georgia on February 25, 2010. The Commodores are now 55-49 in overtime games.
- Vanderbilt's last overtime loss came at Alabama on March 8, 2008 (73-78).
- The Commodores shot 52.5% for the game against Missouri, the sixth time this season VU has shot over 50%. Wednesday was the first loss when shooting 50% or better.
- Vanderbilt was 11-for-22 from the charity stripe (50%), its lowest of the season.

Van	IDERBILT								Today's Probable Starters
#	Name	Pos.	Ht.	Wt.	CI.	PPG	RPG	A/B/S	Hometown
1	Brad Tinsley	G	6'3	210	Jr.	9.1	4.7	5.0a	Oregon City, Ore.
Tinsley	notched the first triple-double i	n Vanderbilt basketba	ll history	vs. Presbyteria	n - 11 pts, 1	10 rebs, 10 ass	sists; named S	SEC Player of th	ne Week for his efforts; had 14 pts vs. Belmont.
3	Festus Ezeli	C	6′11	255	R-Jr.	13.6	7.9	2.3b	Benin City, Nigeria
Named	d SEC Player of the Week for Bei	mont and WKU game	s; scored	l 16 points, had s	9 rebounds,	, and career-l	high six block	s at Missouri (1	12/8).
5	Lance Goulbourne	F	6'8	225	Jr.	8.2	6.6	1.2a	Brooklyn, N.Y.
Made	first start of his career against N	lissouri; scored 11 po	ints, had	seven rebounds	s, and a cal	reer-high five	assists.		
23	John Jenkins	G	6'4	215	So.	19.1	2.8	0.7a	Hendersonville, Tenn.
Won St	EC Player of the Week honors for p	olay in San Juan - aver	aged 21.7	points in three g	ames; led to	eam at Missou	(12/1) with 23	points, his 6th 2	0+-point game this year.
44	Jeffery Taylor	G	6′7	225	Jr.	12.8	4.6	2.1a	Norrkoping, Sweden
Team's	leading returning scorer; first-t	eam All-SEC preseasc	n select	ion by media an	d coaches;	garnered firs	t double-doul	ble of 2010-11 v	vith 18 pts and 10 rebs at Missouri (12/8)

The previous low was 69.2% (18-26) against Nebraska on November 18.

- Missouri shot only 38.3% from the floor, the fifth time Vanderbilt has held its opponent to under 40% from the floor. The Commodores are now 3-2 in those games.
- Missouri outrebounded Vanderbilt, 45-40, including 21-8 on the offensive glass. The Tigers outscored VU in second-chance points for the game, 12-7.
- Missouri attempted 81 shots in the game, the most by an opponent all season, and the most since South Carolina attempted 81 on February 28, 2009.
- The Commodores made nine threes, compared to eight for Missouri, the eighth time VU has made more threes than their opponent
- The Commodores had 10 blocks as a team, which tied for the most in the Stallings era (10 vs. Southern Miss (1/2/09); vs. MTSU (1/4/10); vs. Manhattan (12/30/09)).
- Ties: 12; Lead Changes: 22; Vanderbilt largest lead: 6, 2nd half (12:59).
- Missouri outscored Vanderbilt 36-32 in the paint,
 12-7 off of second chance points, and 15-7 in bench points. VU outscored the Tigers 18-17 off of turnovers and both teams had six fast-break points.

Player notes:

- John Jenkins led the team with 23 points, his sixth 20+ effort of the season. He was 7-for-14 from the field, 5-for-10 from three, and 4-for-4 from the free throw line.
- Jeffery Taylor scored 18 points and grabbed 10 rebounds, his sixth career double-double and his first of 2010-11.
- Festus Ezeli tallied 16 points, his seventh double-figure scoring game of the season and 10th of his career. He also pulled down nine rebounds.
- Ezeli was 6-of-7 from the floor. He is now 28-for-35 from the field in his last four contests.
- Ezeli also had a career-high six blocks, the first time since Julian Terrell blocked six against Appalachian State on December 22, 2003.
- Lance Goulbourne scored in double figures with 11 points, his third double-figure game of the season and ninth of his career. He also added a career-high five assists
- Rod Odom had a career-high four steals, and is now 7-for-8 in his last three games from beyond-the-arc.
- Taylor, 43 minutes, and Jenkins, 41 minutes, each played career highs in minutes.

Team Notes

About Southeastern Louisiana

Southeastern Louisiana is 5-3 after dropping a 59-38 decision to Alabama on Wednesday night in Tuscaloosa.

Trent Hutchin leads the Lions in scoring with 16.6 points per game and is shooting over 47.9% from three-point range on the season (23-48). Brandon Fortenberry (10.4) and David Ndoumba (10.4) also average double digits. Ndoumba leads the team on the glass with 7.4 rebounds per contest.

Ezeli Claims VU's Third SEC POTW Nod

Center Festus Ezeli was honored by the SEC office on Monday with his first career SEC Player of the Week award for his play against Belmont and Western Kentucky during the week of November 29-December 6. Ezeli averaged 19.0 points, 6.5 rebounds and 3.0 blocks in the two Commodore wins.

The three awards in the first four weeks of the season mark the first time since the honor's inception in 1985 that one school has won three out of the first four awards.

Stallings Versus Southeastern Louisiana

Vanderbilt head coach Kevin Stallings is 1-0 Southeastern Louisiana. His lone win as a head coach came in the Commodores' lone meeting with the Lions in 2002.

Stallings In Non-Conference Play

Entering his 12th season at the helm of the Commodores, Kevin Stallings is 136-47 in non-confernce games and an astounding 100-8 in home non-conference games.

Vanderbilt Vs. The Southland Conference

Vanderbilt is 3-0 all-time against the Southland Conference, with wins over Central Arkansas, Nicholls State, and Southeastern Louisiana.

VU Wins 700 At Memorial Gym

The Commodores got their 700th win at Memorial Gym with the win over Belmont on December 4. VU has posted a 700-188 (.788) all-time record at the 59-year old facility. Memorial Gym is the oldest basketball building in use in the Southeastern Conference.

Comparing The Teams

2010-11 Statistics	Vanderbilt	SE Louisiana
Record	7-2	5-3
Scoring Offense	79.7	75.4
Scoring Defense	65.6	68.6
Scoring Margin	+14.1	+6.8
FG%	.476	.447
FG% Defense	.385	.441
3FG%	.376	.369
3FG% Defense	.289	.339
Free Throw %	.735	.725
Rebounding	40.6	37.1
Rebounding Margin	+8.0	+1.8
Turnovers/game	16.1	15.4
Opponent Turnovers	14.3	15.5
Steals	5.7	7.0
Blocks	5.8	4.6

Commodores Near The Top In A Number Of SEC Categories

Although it's in the early goings of the 2010-11 campaign (as of 12/16), Vanderbilt has asserted itself near the top of the SEC team rankings in a number of different categories.

The Commodores rank first in free throw percentage (73.5) and rebound margin (+8.0), and second in scoring (79.7), scoring margin (+14.1), field goal percentage (47.6), 3-point field goal percentage defense (28.9), 3-point field goals made (8.1), and assists (15.7).

Commodores Vs. Ranked Opponents

- Vanderbilt's game with Missouri was their second against a ranked opponent this season.
- Vanderbilt knocked off a top 10 team earlier this year (#8 North Carolina at the Puerto Rico Tip-Off) for the first time since defeating number one Tennessee, 72-69, on Feb. 26, 2008. The Commodores are now 82-102 in games against teams in the AP Top 25 all-time (since 1949). In the Stallings' era, Vanderbilt is now 27-48 in games against ranked opponents.
- In the 61-year history of the AP Poll, VU is 18-123 in road games against ranked opponents, however, their last win on the road came against #14 Tennessee last year in Knoxville, 85-76.
- The win over North Carolina was Vanderbilt's first over a ranked opponent in November in the Stallings era, and the first since defeating #4 UCLA, 75-71, on November 22, 1995.

RADIO NETWORK AFFILIATES

Fisher, Thompson Courtside to Call Action on Vanderbilt Radio Network From IMG College

Joe Fisher and Tim Thompson are back courtside this season, describing the action of every Commodore game to Vanderbilt followers throughout the Southeast.

Fisher, the Voice of the Commodores, will anchor Vanderbilt play-by-play for the 13th consecutive year.

A Nashville native, Fisher also handles the play-by-play broadcasting duties for Commodore football and a selected number of baseball games. He also serves as the Director of Broadcasting for Vanderbilt Student Athletics.

Prior to working for Vanderbilt, Fisher served as a television sports anchor in the Nashville market (1987-1996), with stints at WSMV-4 and WKRN-2. He also worked in the public relations field for two years.

Thompson, who is in his 10th year providing color commentary, played for Vanderbilt from 1975-79, receiving the Outstanding Leader and Civitan Sportsmanship Awards. He currently works with Nike College Sports Marketing.

Broadcast Engineer Bob Horner is in his 29th year courtside producing broadcasts of Commodore basketball. During his tenure, Horner has worked more than 750 games for Vanderbilt.

The broadcasts are produced by IMG College, the exclusive multi-media rightsholder for Vanderbilt. Jeff Miller is the general manager.

Radio Affiliates	
WRQQ 97.1 FM	Nashville*
WSLV 1110-AM	Ardomore, Ala.
WQSV 7900-AM	Ashland City
WD0D 1310-AM	Chattanooga
WKFN 540-AM	Clarksville
WEKR 1240-AM	Fayetteville
WJJM 1490-AM	Lewisburg
WMSR 1320-AM	Manchester
KWAM 990-AM	Memphis
WCDT 1340-AM	Winchester
* Commodore Flagship Station	

3-Point Streak Continues Through 21st Season; VU One Of Three Teams To Hit A Trey In Every Game Since 1986-87 Season

Vanderbilt has made a 3-pointer in 771 consecutive games, a streak which began at the inception of the 3-point line in 1986-87. The Commodores rank second only to UNLV (781) for the longest streak in Division I basketball. Vanderbilt, UNLV and Princeton (658) are the only three schools in college basketball to have made at least one 3-pointer in every game played since the 3-point line was implemented.

Vanderbilt Signs Three To NLI's

Vanderbilt head men's basketball coach Kevin Stallings announced the signing of 6'5 point guard Kedren Johnson (Lewisburg, Tenn.), 6'8 forward Shelby Moats (Waconia, Minn.), and 6'4 shooting guard Dai-Jon Parker (Alpharetta, Ga.) to National Letters of Intent. All three will be eligible to play for the Commodores beginning in the fall of 2011-12.

Many have ranked the Commodores' group in their top 25 recruiting classes. ESPN has the group ranked #23 in the nation.

Commodores Finish Third In San Juan

Vanderbilt saw some good competition at the 2010 Honda Puerto Rico Tip-Off - the Commodores knocked off Nebraska and then-#8 North Carolina, and dropped a tough three-point decision to West Virginia in the tournament semifinals.

VU Sets Rebounding Mark Against Grambling

Vanderbilt outrebounded Grambling, 65-26, on November 24, its largest margin of the season. The 65 rebounds is also the highest single-game total of the Stallings era.

Preseason Team Notes

Commodores Return Nine Scholarship Players From 2009-10

Vanderbilt returns nine scholarship players from 2009-10 and three walk-ons to the fold for the 2010-11 campaign. The Commodores' roster will sport three seniors (Joe Duffy, Darshawn McClellan, Chris Meriwether), seven juniors (Jeffery Taylor, Brad Tinsley, Andre Walker, Festus Ezeli, Steve Tchiengang, Lance Goulbourne, and Aaron Noll), two sophomores (John Jenkins, Jordan Smart), and four freshmen (Kyle Fuller, Josh Henderson, Rod Odom, James Siakam).

2009-10 Postseason Player Accolades

Senior guard Jermaine Beal became the 51st Vanderbilt player to make the All-SEC First Team since voting began in the 1948 campaign. The Commodores have had a player on the first team in four out of the last five years, and six in the last nine. Vanderbilt's last first-team selection was Shan Foster in 2008 - Foster also claimed the league's Player of the Year honor.

Jeffery Taylor's selection is his first to the All-SEC second team. He made the All-SEC freshman team in 2009. A.J. Ogilvy's selection to the second team is his third in three years. He was named to the All-Freshman team in 2008, and named to the second team in 2008, 2009, and now 2010.

John Jenkins is the 10th Vanderbilt player to be named to the All-Freshman team, and only the second to claim the league's Sixth Man of the Year award. Scott Hundley was the only other Commodore to be awarded with the honor, when he won it in 2004.

Stallings Wins SEC Coach of the Year in 2010

Vanderbilt head coach won his second SEC Coach of the Year award in 2010 in a vote by SEC Coaches. He was also awarded with the honor in 2007 by the league's coaches. Stallings was also named the District 21 Coach of

the Year by the National Association of Basketball Coaches, and a finalist for the Skip Prosser Man of the Year Award.

Quick 2009-10 Recap

- Vanderbilt made its 11th appearance in the NCAA Tournament, and its fourth since 2004. The Commodores lost a heartbreaking, 66-65, decision to Murray State in San Jose, Calif.
- With the win over Ole Miss on February 18, 2010, Kevin Stallings clinched his fifth 20-win season as head coach of the Commodores, and his ninth as a head coach. Stallings is one 20-win season away from tying legendary VU head coach Roy Skinner (1959, 1962-76), who had six.
- The Commodores went 12-4 in SEC play in 2009-10, the most conference wins since the 1992-93 season when the Commodores won the SEC regular season title with a 14-2 record. The 12 wins is a new league high under head coach Kevin Stallings.
- Vanderbilt finished SEC play with a 6-2 road record - the six wins is a new Stallings-era record for road league victories in a season, and ties for the most since divisional play began in the SEC in the 1991-92 season. The 1992-93 team also had six road wins in league play.
- The Commodores had a regular season sweep of Florida, the first since 2000-01, and Tennessee, the first time since the 2004-05 campaign. The last time Vanderbilt was unbeaten against Tennessee and Florida in the same season 1966.
- The Commodores finished the season 14-2 in home games at Memorial Gym, the sixth time in the Stallings' era that Vanderbilt has finished with 14 or more wins at home.
- For the year, VU had 167 blocks, a new record for blocks in a season for a Vanderbilt team. The previous best was 137 blocked shots, which happened in 2008-09.
- Vanderbilt finished the regular season with 23 wins, which tied for third most in school history with the 1965 and 1974 teams ... Only the 1993 and 2008 teams had more regular season victories (25).
- Vanderbilt made 616 free throws in 2009-10, which is the second most in school history and most since making 742 during the 1989-90 season ... VU surpassed its total of 594 from the 1971-72 season.
- Vanderbilt was ranked in the Top 25 10 times in 2009-10 and for eight straight weeks. The number 13 ranking in the AP poll was Vanderbilt's best since January 7, 2008, when the Commodores also came in at the 13 spot in the Associated Press poll.

Getting to the Line

In 16 SEC games, Vanderbilt went to the free throw line an SEC-best 471 times, an average of 29.4 times per game. In fact, the Commodores made 355 in SEC play, which is more than nine teams in the SEC attempted in league play. VU was first in the league in free throw percentage in all games (72.1, 616-854) and in SEC games only at 75.4% (355-471).

Beal and Ogilvy Depart

Two Vanderbilt All-SEC players from 2009-10, Jermaine Beal and A.J. Ogilvy, have departed the Commodore roster for the 2010-11 campaign. Beal, who graduated in May, and Ogilvy, who left school early to pursue professional basketball opportunities, combined to score 36.4% of the team's points a year ago. Both also left as 1,000-point scorers.

International Flavor

The Commodores sport a very wordly roster, with players from four different countries. , Festus Ezeli is from Nigeria, Jeffery Taylor is from Sweden, and Steve Tchiengang and James Siakam are from Cameroon.

Commodores Add Four Freshmen In 2010-11

The Commodores have added four freshmen to the roster in 2010-11. Freshman point guard Kyle Fuller (6'1, 180), center Josh Henderson (6'11, 220), forward Rod Odom (6'9, 207), and James Siakam (6'7, 210) have joined the Vanderbilt roster.

Vanderbilt And National Rankings

The Commodores ended the season ranked 26th in the nation in blocks (5.2 bpg), 29th in scoring offense (76.9), and 34th in field goal percentage (47.0).

McClellan Redshirting

Vanderbilt head coach Kevin Stallings announced after the Alabama Huntsville game that senior forward Darshawn McClellan will redshirt the 2010-11 season. He is on track to graduate in May with a degree in Human and Organizational Development and will have one year of eligibility remaining.

2010-11 Roster

Name	Pos.	Ht.	Wt.	CIYr	Hometown (Previous School)
Brad Tinsley	G	6-3	210	Jr3rd	Oregon City, Ore. (Oregon City)
Festus Ezeli	С	6-11	255	R.Jr4th	Benin City, Nigeria (Igbindedion Education Center/Jesuit (Calif.))
Lance Goulbourne	F	6-8	225	Jr3rd	Brooklyn, N.Y. (The Hun School (N.J.))
Chris Meriwether	G	6-0	180	Sr3rd	Nashville, Tenn. (Father Ryan)
Kyle Fuller	G	6-1	220	Fr1st	Moreno Valley, Calif. (Rancho Verde)
Jordan Smart	G/F	6-6	200	R-So3rd	Lexington, Ky. (Lexington Catholic)
Aaron Noll	F	6-7	220	Jr3rd	Fort Mitchell, Ky. (Covington Catholic)
Darshawn McClellan	F	6-7	229	Sr4th	Fresno, Calif. (Edison)
John Jenkins	G	6-4	215	So2nd	Hendersonville, Tenn. (Station Camp)
Steve Tchiengang	F	6-9	240	Jr3rd	Douala, Cameroon (Montverde Acad. (Fla.)/Cypress Comm. School (Texas))
James Siakam	F	6-7	210	Fr1st	Douala, Cameroon (Brehm Prep (III.))
Josh Henderson	С	6-11	220	Fr1st	Roanoke, Va. (Cave Spring)
Jeffery Taylor	F	6-7	225	Jr3rd	Norrkoping, Sweden (Hobbs (N.M.))
Rod Odom	F	6-9	207	Fr 1st	Central Islip, N.Y. (Middlesex School (Mass.))
Joe Duffy	F	6-8	225	Sr4th	Charlotte, N.C. (Phillips Exeter Acad. (N.H.)/Charlotte Catholic)
Andre Walker	F	6-7	220	R-Jr4th	Flossmoor, III. (Brewster Acad. (N.H.)/Homewood-Flossmoor)
	Festus Ezeli Lance Goulbourne Chris Meriwether Kyle Fuller Jordan Smart Aaron Noll Darshawn McClellan John Jenkins Steve Tchiengang James Siakam Josh Henderson Jeffery Taylor Rod Odom Joe Duffy	Brad Tinsley Festus Ezeli C Lance Goulbourne F Chris Meriwether G Kyle Fuller Jordan Smart Aaron Noll F Darshawn McClellan John Jenkins G Steve Tchiengang James Siakam F Josh Henderson C Jeffery Taylor Rod Odom F F C C C C C C C C C C C C C C C C	Brad Tinsley G 6-3 Festus Ezeli C 6-11 Lance Goulbourne F 6-8 Chris Meriwether G 6-0 Kyle Fuller G 6-1 Jordan Smart G/F 6-6 Aaron Noll F 6-7 Darshawn McClellan F 6-7 John Jenkins G 6-4 Steve Tchiengang F 6-9 James Siakam F 6-7 Josh Henderson C 6-11 Jeffery Taylor F 6-9 Joe Duffy F 6-8	Brad Tinsley G 6-3 210 Festus Ezeli C 6-11 255 Lance Goulbourne F 6-8 225 Chris Meriwether G 6-0 180 Kyle Fuller G 6-1 220 Jordan Smart G/F 6-6 200 Aaron Noll F 6-7 220 Darshawn McClellan F 6-7 229 John Jenkins G 6-4 215 Steve Tchiengang F 6-9 240 James Siakam F 6-7 210 Josh Henderson C 6-11 220 Jeffery Taylor F 6-9 207 Joe Duffy F 6-8 225	Brad Tinsley G 6-3 210 Jr3rd Festus Ezeli C 6-11 255 R.Jr4th Lance Goulbourne F 6-8 225 Jr3rd Chris Meriwether G 6-0 180 Sr3rd Kyle Fuller G 6-1 220 Fr1st Jordan Smart G/F 6-6 200 R-So3rd Aaron Noll F 6-7 220 Jr3rd Darshawn McClellan F 6-7 229 Sr4th John Jenkins G 6-4 215 So2nd Steve Tchiengang F 6-9 240 Jr3rd James Siakam F 6-7 210 Fr1st Josh Henderson C 6-11 220 Fr1st Jeffery Taylor F 6-7 225 Jr3rd Rod Odom F 6-9 207 Fr1st Joe Duffy F 6-8 225 Sr4th

COACHING STAFF

Head Coach	Kevin Stallings (Purdue, 1982) - 12th
Basketball Staff	Brad Frederick (North Carolina, 1999) - 12th
Basketball Staff	Dan Muller (Illinois State, 1998) - 11th
Basketball Staff	King Rice (North Carolina, 1992) - 5th
Basketball Staff	. Tom Richardson (St. Xavier (III.), 1977) - 8th

SUPPORT STAFF

Athletic Communications Dir	Andy Boggs (Florida State, 1998)
Asst. Director of Basketball Ops.	Dan Cage (Vanderbilt, 2007)
Academic Support	Neal Clark (Kentucky, 1992)
Director of Video Operations	Sam Ferry (Vanderbilt, 2010)
Athletic TrainerShan	non Gordon (Indiana State, 1992)
Administrative Asst Meredi	th Schakel (North Carolina, 2003)
Strength and Conditioning	Curtis Turner (Clemson, 2002)

PRONUNCIATION GUIDE

Festus Ezeli	e-ZEE-lee
Lance Goulbourne	GOAL-burn
Steve Tchiengang	CHEEN-gang
James Siakam	See-OK-em

ROSTER BY CLASS

Seniors (3)	
Joe Duffy	Charlotte, N.C.
Darshawn McClellan	Fresno, Calif.
Chris Meriwether	Nashville, Tenn.
Juniors (7)	
Festus Ezeli	Benin City, Nigeria
Lance Goulbourne	, ,
Aaron Noll	•
Jeffery Taylor	
Steve Tchiengang	Douala, Cameroon
Brad Tinsley	Oregon City, Ore.
Andre Walker	
Sophomores (2)	
John Jenkins	Hendersonville, Tenn.
Jordan Smart	
Freshmen (4)	
Kyle Fuller	Moreno Valley, Calif.
Josh Henderson	
Rod Odom	-
	Douala, Cameroon

Individual Notes

#44 Jeffery Taylor

- Tallied first double-double of the season with 18 points and 10 rebounds against Missouri (12/8).
- Had 16 points and 8 rebounds vs. Belmont (12/4)
- Scored 13 points vs. Western Kentucky (12/1) his 50th career double-digit scoring game.
- Scored a career-high 27 points in season opener against Presbyterian on 11-of-12 shooting.
- A preseason All-SEC selction by the media and the league's coaches, put on 25 pounds of muscle this offseason and is ready for a breakout season in 2010-11. Taylor has scored in double-digits in 45 career games, and has started every game of his Vanderbilt career.

#23 John Jenkins

- Led team with 23 points at Missouri (12/8),
 22 points against Grambling (11/24),
 21 vs. App.
 State (11/27), and 21 vs. WKU (12/1) has led the team in scoring in seven of nine games this season.
- Scored 20 or more points in six games this season; made at least 5 threes in four games.
- Won SEC Player of the Week for his play at the Honda Puerto Rico Tip-Off... Averaged 21.7 points and 3.0 rebounds in three games, and led the Commodores in scoring in each of the three games during the tournament. Jenkins finished the tournament having made 25-of-28 free throws (.893) and was selected to the Puerto Rico Tip-Off All-Tournament team.
- Scored career-high 27 points vs. WVU
 (11/19); also had a career-high in FG attempts
 (19), 3-point FG attempts (11), and was a perfect
 10-for-10 from the FT line (both career highs).
- Named as a second-team, All-SEC preseason selection by the league's coaches prior to the 2010-11 season.
- Named to the SEC All-Freshman team and was named the Sixth Man of the Year by the league's coaches in 2009-10...Averaged 11.0 points per game, and shot 48.3% (72-149) from three in his freshman season.
- Played in 31 games and made seven starts, and averaged 11.0 points per game...his 48.3% 3-point FG% from three in 2009-10 ranks as the third-best single-season three-point percentage in the program's history, and ranks as the 11th-best single season in SEC history.
- Made 72 threes in 2009-10, a new Vanderbilt single-season freshman record.

#1 Brad Tinsley

- Has had five or more assists in five of nine games this season; dished out eight assists vs.
 App. State (11/27)
- Scored 14 points vs. Belmont (12/4).
- Played career-high 35 min. vs. Nebraska (11/18).
- Notched the school's first-ever triple-double with 11 points, 10 rebounds, and 10 assists against Presbyterian. The 10 rebounds and 10 assists were both career highs. It was also his first career double-double.
- Played in all 33 games and made 27 starts as a sophomore at the two guard...Averaged 6.9 points, 2.5 rebounds, and 2.8 assists per game...Scored in double figures in eight games, including a season-best 18-point performance at Georgia (2/25).
- Played in all 31 games and started 28 in his true freshman campaign...Averaged 11.0 points, 2.5 rebounds, and 2.8 assists per game in 31.0 minutes of action per game... Made 69 threes in his freshman season, which tied Shan Foster (2004-05) for the school's then-single season three-point field goals made record by a freshman.

#54 Andre Walker

- Out with mononucleosis...projected return is after the Christmas break.
- Posted a career-high eight assists vs. WKU (12/1) - has 15 assists in last two games.
- Had a season-high eight points vs. App. State (11/27)...also added seven assists.
- Owns great range from the perimeter with solid ball handling skills...Returned to the floor in 2009-10 after missing most of the 2008-09 season with a knee injury...Changed his number from 24 to 54 for his junior season.
- Played in 32 games and started 31...Averaged 6.1 points, 5.4 rebounds, and 2.5 assists per game.
- Scored a career-high 17 points in a careerhigh 38 minutes in an overtime win against Georgia at Memorial Gym (2/25).

#33 Steve Tchiengang

- Scored a career-high 12 points vs. Grambling (11/24)
- 6'9 forward/center who is a physical presence around the basket who can step out and hit a perimeter jumpshot to keep defenses honest.
- Played in all 33 games and started in one in 2009-10...Averaged 11.6 minutes per game... Averaged 3.4 points and 2.5 rebounds per game.

#3 Festus Ezeli

- Had career-high six blocks vs. Missouri (12/8), most by a Commodore in seven years (last was Julian Terrell vs. Appalachian State on December 22, 2003.); currently fifth on alltime block list with 86.
- · Scored in double-figures in last six games.
- Had career-high 24 points and 10 rebounds vs. Belmont (12/4), the first 20-10 game of his career and second career double-double; also made a career-high 10 free throws (10-14) named SEC Player of the Week for his play against Belmont and WKU.
- Was 7-of-7 from the floor vs. WKU (12/1) -Leads the SEC in FG% (.646).
- Scored career-high 18 points vs. App. State.
- Tallied his first double-double with 11 points and a career-high and 2010 team-best 13 rebounds; had career-best nine offensive rebounds.
- Scored a then-career-high 15 points vs.
 North Carolina was one rebound short of a double-double (9).
- Grabbed a then-career-best 11 rebounds vs. West Virginia (11/19).
- Played in 32 games in 2009-10, made five starts, and averaged 12.7 minutes per game.
- His 43 blocks in 2009-10 is the sixth-best single season total in the history of the program...Had three or more blocks seven times, including a career-best four block performance against Manhattan on 12/30

#5 Lance Goulbourne

- Made first career start vs. Missouri (12/8) scored 11 points and had 7 rebounds.
- · Had career-high three steals vs. WKU (12/1).
- Coralled a career-high 12 rebounds vs. Grambling (11/24); scored 17 pts. vs. App. State.
- Played significant minutes (career high 29)
 vs. WVU because of Jeffery Taylor foul trouble.
 Scored three points and had seven rebounds.
- Very skilled wing player with great athletic ability and explosiveness...also very versatile player, and could see time at three different positions (2, 3, and 4).
- Played in 31 games as a sophomore...Averaged 3.3 points and 2.1 rebounds...Scored a career-high 18 points off of the bench against LSU (2/13)...Also added a career-high nine rebounds against the Tigers in a career-high 26 minutes.

#50 Joe Duffy

- · Duffy's new nickname, "The Microwave", has surely applied to his play the season - he has 18 points in only nine minutes of action.
- Scored career-high nine points in only four minutes against Grambling (11/24)
- · Made the 2009 and 2010 SEC Honor Roll for his work in the classroom.
- · Organized a charity outing for the "Nothing But Nets" organization in the spring of 2010.
- · Blogging for the New York Times this basketball season.

#10 Chris Meriwether

- · Nashville native who made the team as a walk-on during tryouts in October of 2008. He graduated with an undergraduate degree in political science in May, but has one year of eligibilty remaining...Currently enrolled in Vanderbilt's Owen School of Business.
- Named to SEC Academic Honor Roll in 2009-10.

#14 Aaron Noll

- · Made the team as a walk on during tryouts in October of 2008...named to SEC Academic Honor Roll in 2009-10.
- · Saw action in eight games...Scored two points against Manhattan (12/30) and two at Arkansas (2/27)...Grabbed two rebounds against Mercer (12/21)...Was four-for-four on the year from the charity stripe.

#12 Jordan Smart

- · Has added 20 pounds to his frame heading into the 2010-11 season...Redshirted his freshman season.
- · Played in 10 games as a redshirt freshman... Tallied career-high two rebounds in games against Chaminade (11/24) and Manhattan (12/30)...Had career-best two assists against Southern Miss (1/2)...Named to the SEC Academic Honor Roll.

Newcomers #11 Kyle Fuller

- · Made first career three-pointer vs. WKU (12/1)
- · Recorded a career-high three assists vs. Grambling (11/24) and WKU (12/1).
- · Scored six points, had two assists, a block and a steal in 17 minutes of action vs. Presbyterian.
- · Freshman point guard who will back up Brad Tinsley at the point guard position...Third player from California on Vanderbilt roster (Darshawn McClellan, Festus Ezeli).
- Averaged 27.6 points, eight assists, six rebounds, and four steals per game as a point guard at Rancho Verde High School...Winningest player in Rancho Verde history, was a four-year captain, and a three-year starter.

#40 Josh Henderson

- Signed in the spring of 2010 with the Commodores...6'11 center chose Vanderbilt over Virginia, Wake Forest, Davidson, Cincinnati, Maryland, and Penn State.
- Averaged 20 points, 11 rebounds, four blocks, and four steals per game in his senior season at Cave Spring...His Knights' team won two district titles, two region titles, and two state titles, and captured the Holiday Hoopla tournament in 2010.

#45 Rod Odom

- Made first career start vs. Belmont (12/4).
- Tied a career-high (vs. WVU) with 11 points vs. WKU; hit career-best three 3's (3-3).
- Scored five points in collegiate debut vs. Presbyterian; made his first three-point basket on Brad Tinsley's 10th assist.
- · Signed with the Commodores in the early period in November of 2009.
- · Four-year varsity letterwinner in basketball at Middlesex, and a one-year letterman in crew...Was a three-year starter in basketball, and averaged 25.6 points, 14.0 rebounds, 6.0 assists, and 3.1 blocks in his senior season

#35 James Siakam

- Signed in the late period with the Commodores.
- Averaged 18 points, 10 rebounds, and five blocks per game for his Brehm (III.) Prep team.

SEC Preseason Poll

Vanderbilt was picked to finish fifth in the SEC East by a select group of 30 media members in a poll released by the league prior to the SEC Basketball Media Days in Birmingham.

The Commodores received 52 points in the poll to finish behind Florida (110), Kentucky (95), Georgia (72), and Tennessee (71). South Carolina was chosen sixth (20)

Mississippi State was chosen to win the SEC West with 118 votes, 34 votes better than Ole Miss

Florida received eight votes from the league's media to win the SEC Championship.

2009-10 Results

Team	Poll	SEC	Overall
Eastern Division			
Florida (13)*	110	9-7	21-13
Kentucky (3)	95	14-2	35-3
Georgia (2)	72	5-11	14-17
Tennessee (2)	71	11-5	28-9
Vanderbilt	52	12-4	24-9
South Carolina	20	6-10	14-17
Western Division	,		
Miss. State (18)	118	9-7	13-4
Ole Miss (2)	84	9-7	24-11
Alabama	82	6-10	17-15
Arkansas	72	7-9	14-18
LSU	41	2-14	11-20
Auburn	23	6-10	15-17
*Picked as SEC C	hamnion		

Picked as SEC Champion First place votes in parenthesis

Media First Team

Brandon Knight, Kentucky Travis Leslie, Georgia Jeffery Taylor, Vanderbilt Trey Thompkins, Georgia*

Chris Warren, Ole Miss * Preseason Player of the Year

Media Second Team

Kenny Boynton, Florida JaMychal Green, Alabama Scotty Hopson, Tennessee Chandler Parsons, Florida Marshawn Powell, Arkansas

Coaches First Team

Dee Bost, Mississippi State JaMychal Green, Alabama Scotty Hopson, Tennessee Travis Leslie, Georgia Chandler Parsons, Florida Marshawn Powell, Arkansas Jeffery Taylor, Vanderbilt Trey Thompkins, Georgia Chris Warren, Ole Miss

Coaches Second Team

Kenny Boynton, Florida Rotnei Clarke, Arkansas

John Jenkins, Vanderbilt

Rayern Johnson, Mississippi State Brandon Knight, Kentucky Darius Miller, Kentucky Alex Tyus, Florida Erving Walker, Florida

CAREER HIGHS

NO. 1 - BRAD TINSLEY **Career Highs**

Points: 20, vs. Alabama (3/12/09); FG Made: 7, 2x, last at Georgia (2/6/10); FG Atts: 15, at Kentucky (1/10/09); 3FG Made: 5. 2x. last vs. Alabama (3/12/09): 3FG Atts: 10, 2x, last vs. Alabama (3/12/09); FT Made: 8, 2x, last at Arkansas (2/27/10); FT Atts: 8, 3x, last at Arkansas (2/27/10); Rebounds: 10 vs. Presbyterian (11/12/10); Assists: 11, vs. Presbyterian (11/12/10); Turnovers: 6, 2x, last vs. Tenn. St. (12/19/09); Blocks: 1, 7x, last vs. North Carolina (11/21/10); Steals: 3, 3x, last vs. Presbyterian (11/12/10); Minutes: 37, 2x, last vs. Alabama (2/5/09).

NO. 3 - FESTUS EZELI **Career Highs**

Points: 24, vs. Belmont (12/4/10); FG Made: 8, vs. Appalachian State (11/27/10); FG Atts: 12, vs. Appalachian State (11/27/10); 3FG Made: 0: 3FG Atts: 0;

FT Made: 10, vs. Belmont (12/4/10); FT Atts: 14, vs. Belmont (12/4/10); Rebounds: 11, vs. W. Virginia (11/19/10); Assists: 1 vs. North Carolina (11/21/10); Turnovers: 4, 2x, last vs. Florida (1/25/09); Blocks: 6 vs. Missouri (12/8/10); Steals: 4 vs. Belmont (12/4/10); Minutes: 33 vs. Missouri (12/8/10).

NO. 5 - LANCE GOULBOURNE **Career Highs**

Points: 18, vs. LSU (2/13/10); FG Made: 7, vs. Appalachian State (11/27/10); FG Atts: 11, vs. Appalachian State (11/27/10); 3FG Made: 3, 2x, last vs. Kentucky (2/17/09); 3FG Atts: 5, vs. Kentucky (2/17/09); FT Made: 8 vs. Belmont (12/4/10); FT Atts: 10, vs. Manhattan (12/30/09); Rebounds: 9, vs. LSU (2/13/10): Assists: 5 vs. Missouri (12/8/10); Turnovers: 4 vs. Belmont. (12/4/10); Blocks: 2, 6x, last vs. App. State (11/27/10); Steals: 3, vs. Western Kentucky (12/1/10); Minutes: 31 vs. Missouri (12/8/10).

NO. 10 - CHRIS MERIWETHER **Career Highs**

FG Made: 2, vs. Manhattan (12/30/09); FG Atts: 2, vs. Manhattan (12/30/09); 3FG Made: 0: 3FG Atts: 0; FT Made: 0; FT Atts: 0: Rebounds: 1, 3x, last vs. W. Kentucky (12/1/10); Assists: 2, vs. Manhattan (12/30/09); Turnovers: 2, vs. Manhattan (12/30/09); Blocks: 0; Steals: 0:

Minutes: 8, vs. Manhattan (12/30/09).

Points: 2, 2x, last vs. Mercer (12/21/09);

NO. 11 - KYLE FULLER **Career Highs**

Points: 6, vs. Presyberian (11/12/10); FG Made: 3, vs. Presyberian (11/12/10); FG Atts: 6, vs. Presyberian (11/12/10); 3FG Made: 1 vs. Western Kentucky (12/1/10); 3FG Atts: 3 vs. Western Kentucky (12/1/10); FT Made: 0; FT Atts: 0:

Rebounds: 2, 2x, last vs. Belmont (12/4/10); Assists: 3 vs. Western Kentucky (12/1/10); Turnovers: 3, 2x, last vs. W. Kentucky (12/1/10); Blocks: 1, vs. Presbyterian (11/12/10); Steals: 2, vs. North Carolina (11/21/10) Minutes: 19, vs. W. Kentucky (12/1/10).

NO. 14 - AARON NOLL

Career Highs

Points: 2, 3x, last at Arkansas (2/27/10); FG Made: 1, vs. St. Francis (12/31/08); FG Atts: 1, vs. St. Francis (12/31/08); 3FG Made: 0; 3FG Atts: 0; FT Made: 2, 2x, last at Arkansas (2/27/10); FT Atts: 2, 2x, last at Arkansas (2/27/10); Rebounds: 2, vs. Mercer (12/21/09); Assists: 0; Turnovers: 0; Blocks: 0: Steals: 0; Minutes: 3, vs. Manhattan (12/30/09).

NO. 23 - JOHN JENKINS **Career Highs**

Points: 27, vs. West Virginia (11/19/10); FG Made: 8, 2x, last vs. App. State (11/27/10); FG Atts: 19, vs. W. Virginia(11/19/10); 3FG Made: 6, 2x, last at Florida (3/2/10): 3FG Atts: 11; vs. West Virginia (11/19/10); FT Made: 10, 2x, last vs. N. Carolina (11/21/10); FT Atts: 12. vs. North Carolina (11/21/10): Rebounds: 6, vs. Manhattan (12/30/09); Assists: 3, 2x, last vs. S. Miss (1/2/10); Turnovers: 3, 4x, last vs. App. State (11/27/10); Blocks: 2, at S.C. (1/16/10); Steals: 2, 3x, last at Florida (3/2/10); Minutes: 41, vs. Missouri (12/8/10).

NO. 33 - STEVE TCHIENGANG Career Highs

Points: 9, 3x, last vs. Georgia (3/12/10); FG Made: 3, 6x, last vs. Georgia (3/12/10); FG Atts: 6, 2x, last vs. App. State (11/27/10); 3FG Made: 2, 2x, last at vs. Tennessee (1/20/09); 3FG Atts: 4, 2x, last vs. App. State (11/27/10); FT Made: 5, at Georgia (2/25/09); FT Atts: 6, vs. Ga. Tech (12/6/08); Rebounds: 8, 2x, last vs. Nebraska (11/18/10); Assists: 2, 4x, last vs. W. Kentucky (12/1/10); Turnovers: 4, vs. S. Carolina (3/6/10); Blocks: 4, vs. Nebraska (11/18/10); Steals: 2, 2x, last vs. Miss. State (3/13/10); Minutes: 26, at S.C. (1/28/09).

NO. 44 - JEFFERY TAYLOR **Career Highs**

Points: 27, vs. Presbyterian (11/12/10); FG Made: 11, vs. Presbyterian (11/12/10); FG Atts: 16, vs. Missouri (12/8/10); 3FG Made: 3, vs. Presbyterian (11/12/10); 3FG Atts: 4, 2x, last vs. Missouri (12/8/10); FT Made: 12, vs. Tennessee (2/9/10); FT Atts: 14, at S.C. (1/28/09); Rebounds: 11, 2x, last vs. Missouri (12/2/09); Assists: 6, vs. Arkansas (3/8/09); Turnovers: 6, vs. Missouri (12/8/10); Blocks: 2. 3x. last vs. North Carolina (11/21/10): Steals: 4, 2x, last at Georgia (2/6/10); Minutes: 43 vs. Missouri (12/8/10).

NO.45 - ROD ODOM **Career Highs**

FG Made: 5, vs. West Virginia (11/19/10); FG Atts: 9, vs. West Virginia (11/19/10); 3FG Made: 3 vs. W. Kentucky (12/1/10): 3FG Atts: 4 vs. West Virginia (11/19/10); FT Made: 0: FT Atts: 0: Rebounds: 6 vs. W. Kentucky (12/1/10); Assists: , 2x, last vs. Missouri (12/8/10); Turnovers: 5 vs. Belmont (12/4/10); Blocks: 2 at Missouri (12/8/10); Steals: 4 at Missouri (12/8/10);

Minutes: 17, 2x, last vs. Belmont (12/4/10).

Points: 11, 2x, last vs. W. Kentucky (12/1/10);

NO. 50 - JOE DUFFY **Career Highs**

Points: 9, vs. Grambling State (11/24/10); FG Made: 3 vs. Grambling State (11/24/10); FG Atts: 5, vs. Drake (11/29/08); 3FG Made: 1, vs. Presbyterian (11/12/10); 3FG Atts: 1, 3x, last vs. Presbyterian (11/12/10); FT Made: 2, 3x, last vs. Mercer (12/21/09); FT Atts: 2, 3x, last vs. Mercer (12/21/09); Rebounds: 5, vs. Drake (11/29/08); Assists: 2, 2x, last vs. St. Francis (12/31/08); Turnovers: 2, 2x, last vs. St. Francis (12/31/08); Blocks: 1, at Tenn. (2/14/09); Steals: 1, 4x, last vs. MTSU (1/4/10); Minutes: 22, vs. St. Francis (12/31/08).

NO. 54 - ANDRE WALKER **Career Highs**

Points: 17, vs. Georgia (2/25/10); FG Made: 6, at St. Mary's (11/20/09); FG Atts: 9, at Alabama (3/8/08); 3FG Made: 1, 3x, last at Florida (3/2/10); 3FG Atts: 2, at Florida (3/2/10); FT Made: 6, vs. Georgia (2/25/10); FT Atts: 8, vs. Kentucky (2/12/08); Rebounds: 12, vs. Missouri (12/2/09); Assists: 7, vs. Florida (1/9/10); Turnovers: 5, vs. Western Kentucky (12/1/10); Blocks: 4, vs. S. Miss (1/2/10): Steals: 3, 2x, last vs. Florida (1/9/10); Minutes: 38, vs. Georgia (2/25/10).

Head Coach Kevin Stallings



Born: October 1, 1960

High School: Collinsville (III.) '78 College: Bachelor's Degree in Business Management and Marketing, Purdue, '82, Master's Degree in Counseling, Purdue, '85 Family: Wife, Lisa, three children,

Jacob (20), Alexa (16), Jordyn (10)

STALLINGS' SUCCESSES IN COLLEGE BASKETBALL (AS A PLAYER, ASSISTANT AND HEAD COACH)

- In 32 seasons as a player and coach, his teams have made 25 tournament appearances, including 17 NCAA berths and three Final Fours.
- He has posted 20-win seasons 22 times and has won 12 conference championships.
- Stallings has posted just one losing season in 32 seasons as a player and coach.
- Stallings is the second winningest coach in Vanderbilt history with 220 victories.
- Stallings is the first Vanderbilt coach to lead two Commodore squads to the NCAA Tournament Sweet 16 since the field expanded to as many as 64 teams in 1985.
- Stallings is only the second coach in Vanderbilt history to register five 20-win seasons (Roy Skinner - six).
- All 29 of his seniors at Vanderbilt have earned their degree or are working towards it.
- One of only three Vanderbilt coaches with 150 or more wins.
- Led 2007-08 team to a perfect 19-0 record at home, the most single-season home wins in the history of the program.

WINNINGEST COACHES AT VANDERBILT

Coach	Yrs	Record	Pct
1. Roy Skinner (1959, 1962-76)	16	278-135	.673
2. Kevin Stallings (1999-)	12	220-139	.613
3. Bob Polk (1948-58, 1960-61)	13	197-106	.650
4. C.M. Newton (1982-89)	8	129-115	.529
5. Jan van Breda Kolff (1994-99)	6	104-81	.562
6. Josh Cody (1924-27, 1932-36)	9	98-100	.495
7. Eddie Fogler (1990-93)	4	81-48	.628

WINNINGEST COACHES AT MEMORIAL GYM

WINNINGEST COACHE	3 A I IVI	LIVIONIAL G
Coach	Yrs	Record
1. Roy Skinner (1959, 1962-76)	16	181-41
2. Kevin Stallings (2000-)	12	156-39
3. Bob Polk (1948-58, 1960-61)	8	96-15
4. C.M. Newton (1982-89)	8	91-37
5. Jan van Breda Kolff (1994-99)	6	75-20
6. Eddie Fogler (1990-93)	4	54-12

CTALLINGS TUDGLICH THE VEADS

	STALLINGS THROUGH THE YEARS					
<u>Year</u>	School	Position	W-L	Conf.	Postseason	
2011	Vanderbilt	Head Coach	7-2	-	-	
2010	Vanderbilt	Head Coach	24-9	12-4	NCAA First Round	
2009	Vanderbilt	Head Coach	19-11	8-8	-	
2008	Vanderbilt	Head Coach	26-8	10-6	NCAA First Round	
2007	Vanderbilt	Head Coach	22-12	10-6	NCAA Regional Semifinals	
2006	Vanderbilt	Head Coach	17-13	7-9	NIT First Round	
2005	Vanderbilt	Head Coach	20-14	8-8	NIT Quarterfinals	
2004	Vanderbilt	Head Coach	23-10	8-8	NCAA Regional Semifinals	
2003	Vanderbilt	Head Coach	11-18	3-13	_	
2002	Vanderbilt	Head Coach	17-15	6-10	NIT First Round^	
2001	Vanderbilt	Head Coach	15-15	4-12	_	
2000	Vanderbilt	Head Coach	19-11	8-8	NIT First Round	
1999	Illinois State	Head Coach	16-15	7-11	_	
1998	Illinois State	Head Coach	25-6	16-2 • #	NCAA Second Round	
1997	Illinois State	Head Coach	24-6	14-4•#	NCAA First Round	
1996	Illinois State	Head Coach	22-12	13-5	NIT Quarterfinals	
1995	Illinois State	Head Coach	20-13	13-5	NIT Second Round	
1994	Illinois State	Head Coach	16-11	12-6	_	
1993	Kansas	Assistant	29-7	11-3•	NCAA Final Four	
1992	Kansas	Assistant	27-5	11-3•#	NCAA Second Round	
1991	Kansas	Assistant	27-8	10-4•	NCAA Final Four*	
1990	Kansas	Assistant	30-5	11-3	NCAA Second Round	
1989	Kansas	Assistant	19-12	6-8	_	
1988	Purdue	Assistant	29-4	16-2•	NCAA Sweet 16	
1987	Purdue	Assistant	25-5	15-3•	NCAA Second Round	
1986	Purdue	Assistant	22-10	11-7	NCAA First Round	
1985	Purdue	Assistant	20-9	12-6	NCAA First Round	
1984	Purdue	Assistant	22-7	15-3•	NCAA First Round	
1983	Purdue	Assistant	21-9	11-7	NCAA Second Round	
1982	Purdue	Player	18-14	11-7	NIT Final Four	
1981	Purdue	Player	21-11	10-8	NIT Final Four	
1980	Purdue	Player	27-8	11-7#	NCAA Final Four*	
1979	Belleville J.C.	Player	28-9	_	NJCAA Tournament	
Totals	at Vanderbilt (Head Co		220-139	84-92		
Totals	at Illinois State (Head	Coach)	123-63	75-33		
	Coach Totals		343-202	159-124		
	at Kansas (Assistant C	coach)	132-37	49-21		
Totals	at Purdue (Assistant C	oach)	139-44			
	at Purdue (playing)		66-33			
	, , , ,			N .: 101 : 1:		

[•] Regular season conference champions; # Conference tournament champions; * Lost in National Championship game;

[^] Included an Opening Round play-in game that Vanderbilt won over Houston.

Memorial Magic - The Home To Vanderbilt Hoops Since 1952

HISTORIC MEMORIAL GYMNASIUM IN 59th Season

Storied Memorial Gymnasium is in its 59th season as the host venue of Vanderbilt basketball. The SEC's most historic hoops setting has played host to more than 850 men's contests as well as the 1984 and 1991 SEC Tournaments and 40 men's and women's NCAA Tournament contests (since the early 1980s).

As the oldest gymnasium in the SEC, Memorial Gymnasium is renown for its end zone benches, raised floor and unique atmosphere. It was dedicated in 1952 as a memorial to all Vanderbilt men and women who served in World War II. It was built by the late master architect Edwin Keeble, who was commissioned to build a combination gymnasium/concert hall.

"Memorial Magic" has claimed many victims over the years, most notably the nation's No. 1 ranked teams. Vanderbilt has won its last four home games against the top team in the country, most recently, a 72-69 victory over in-state rival Tennessee on February 26, 2008.

- The Commodores have posted a 700-188 (.788) all-time record at Memorial
- VU concluded the 2007-08 season 19-0 at Memorial Gym. It marks the most games won at Memorial Gym in one season, and the sixth time a Vanderbilt team has gone undefeated at home.
- Vanderbilt has won 120 of its last 127 home games against non-conference opponents.
- Since the 1990 season, Vanderbilt owns a 167-15 non-conference record at home (.916 win percentage).
- The Commodores are 100-8 against non-conference opponents at home during the Kevin Stallings era.
- · The Commodores have posted six undefeated seasons at home.

Winningest Coaches at Memorial Gymnasium

Coach	Yrs	Record
1. Roy Skinner (1959, 1962-76)	16	181-41
2. Kevin Stallings (2000-Present)	12	156-39
3. Bob Polk (1948-58, 1960-61)	8	96-15
4. C.M. Newton (1982-89)	8	91-37
5. Jan van Breda Kolff (1994-99)	6	75-20
6. Eddie Fogler (1990-93)	4	54-12

Stallings' Year-By-Year Record At Memorial Gym

Year	Won	Lost
2010-11	5	0
2009-10	14	2
2008-09	13	4
2007-08	19	0
2006-07	14	3
2005-06	10	6
2004-05	17	2
2003-04	15	2
2002-03	10	6
2001-02	13	4
2000-01	12	7
1999-00	14	3

ANNUAL ATTENDANCE FIGURES

Year	All Comoc	Attendance	Avorago	NCAA Rank	SEC Comos	SEC Attendance	Avorago
2010-11	5	66,628	13,326	INCAA NAIIK	SEC Gailles	SEC Allemance	<u>Average</u>
2009-10	16	217,965	13,623	21	8	113,539	14,192
2008-09	17	217,303		25	8		
			13,276			112,833	14,104
2007-08	19	254,954	13,418	22	8	113,713	14,214
2006-07	17	204,511	12,030	31	8	109,043	13,630
2005-06	16	195,159	12,197	24	8	108,258	13,532
2004-05/		191,678	10,088	43	8	105,357	13,170
2003-04	17	192,301	11,312	33	8	106,990	13,374
2002-03	16	153,123	9,570	46	8	96,906	12,113
2001-02	17	150,325	8,843	50	8	93,873	11,734
2000-01	19	186,468	9,814	45	8	102,055	12,757
1999-00		197,770	10,987	30	8	106,741	13,343
1998-99	16	192,538	12,034	26	8	106,128	13,266
1997-98	16	213,974	13,373	21	8	117,819	14,727
1996-97	16	207,771	12,986	25	8	120,214	15,027
1995-96	18	226,354	12,575	28	8	112,996	14,125
1994-95	13	183,042	14,080	17	8	118,932	14,867
1993-94	16	223,997	14,000	15	8	121,345	15,168
1992-93	14	212,156	15,154	11	8	122,536	15,317
1991-92	17	210,585	12,387	29	8	115,104	14,388
1990-91	16	214,638	13,415	19	9	133,482	14,831
1989-90	19	259,992	13,684	18	9	136,136	15,126
1988-89	15	224,657	14,977	13	9	137,212	15,246
1987-88	16	223,747	13,984	14	9	138,393	15,377
1986-87	17	226,343	13,314	14	9	130,854	14,539
1985-86	15	200,806	13,387	14	9	128,059	14,229
1984-85	16	194,390	12,149	17	9	122,514	13,613
1983-84	18	249,292	13,850	10	9	135,546	15,050
1982-83	17	237,584	13,976	9	9	135,418	15,046
1981-82	14	202,225	14,445	9	9	131,699	14,633
1980-81	15	227,478	15,165	9	9	136,436	15,160
1979-80	15	228,029	15,202	5	9	138,754	15,417
1978-79	14	215,330	15,380	5	9	139,930	15,547
1977-78	14	207,375	14,813	5	9	134,232	14,915
1976-77	15	211,966	14,131	4	9	149,108	16,568
1975-76	13	180,901	13,915	-	9	135,375	15,042
1974-75	12			-	9	134,304	
	12	178,527	14,877	-		•	14,923
1973-74		182,728	15,227	-	9	140,252	15,584
1972-73	12	173,567	14,464		9	131,193	14,577
1971-72	12	156,778	13,065	-	9	120,172	13,352
1970-71	12	170,634	14,220	-	9	130,260	14,473
1969-70	12	176,763	14,730	-	9	135,745	14,861
1968-69	12	126,896	10,575	-	9	95,300	10,589
1967-68	12	129,722	10,810	-	9	96,274	10,697
1966-67	12	105,492	8,791	-	9	79,173	8,797
1965-66	12	106,022	8,835	-	9	62,368	8,910
1964-65	12	98,821	8,235	-	9	65,712	8,214
1963-64	12	84,827	7,069	-	6	35,684	5,947
1962-63	12	75,261	6,272	-	6	46,183	6,598
1961-62	13	73,640	5,665	-	8	47,357	5,920
1960-61	13	74,187	5,707	-	7	45,549	6,507
1959-60	14	76,199	5,443	-	8	46,064	5,758

[^] First year capacity increased from 14,168 to 14,316; * First year capacity decreased from 15,311 to 14,168



THE SEC

2010-11	SEC	STA	NDINGS	(12/16)
	EAST	ERN [DIVISION	
	CEC	Dat	ΛII	Dot

	SEC	Pct.	All	Pct.
South Carolina	0-0	.000	7-1	.875
Tennessee	0-0	.000	7-1	.875
Vanderbilt	0-0	.000	7-2	.778
Florida	0-0	.000	7-2	.778
Kentucky	0-0	.000	7-2	.778
Georgia	0-0	.000	6-2	.750

WESTERN DIVISION

	SEC	Pct.	All	Pct.
Arkansas	0-0	.000	7-1	.875
Miss. State	0-0	.000	7-2	.778
Ole Miss	0-0	.000	6-2	.750
LSU	0-0	.000	6-3	.667
Alabama	0-0	.000	5-5	.500
Auburn	0-0	.000	3-6	.333

VU TEAM SEC RANKINGS (12/16)

Category	SEC	All
Scoring	NA	2nd (79.7)
Scoring Defense		
Scoring Margin	NA	2nd (+14.1)
FT%		
FG%		
FG% Defense	NA	5th (.385)
3FG%	NA	3rd (.376)
3FG% Defense	NA	2nd (.289)
3FG Made	NA	T-2nd (8.1)
Rebound Margin	NA	1st (+8.0)
Blocks	NA	3rd (5.8)
Assists	NA	2nd (15.7)
Steals	NA	10th (5.7)
Turnover Margin	NA	12th (-1.8)
Assist/T0 Ratio		

VU INDIVIDUAL SEC RANKINGS (12/16)

TO HILDHARD OTTE	<u> </u>	100 (12/10/
Festus Ezeli	SEC	Total
Scoring	NA	13th (13.6)
Rebounding	NA	8th (7.9)
FG %	NA	1st (.688)
Blocks	NA	5th (2.3)
Off. Rebounds	NA	2nd (3.7)
Def. Rebounds	NA	T-15th (4.2)
Lance Goulbourne	SEC	Total
Rebounding	NA	12th (6.6)
FT %		
Def. Rebounds	NA	8th (4.7)
John Jenkins	SEC	Total
Scoring		
FT %		
3FG %	NA	15th (.397)
3FG Made	NA	T-2nd (3.0)
Minutes Played	NA	6th (32.9)
Rod Odom	SEC	Total
3FG %	NA	5th (.478)
Jeffery Taylor	SEC	Total
Scoring		
3FG %	NA	10th (.455)
Brad Tinsley	SEC	Total
Assists	NA	2nd (5.0)
A/TO Ratio	NA	9th (1.5)
Def. Rebounds	NA	12th (4.4)
Andre Walker	SEC	Total
Assists	NA	6th (3.7)
A/TO Ratio	NA	3rd (2.6)

2010-11 TRENDS

Winning Opening Tip6-0
Losing Opening Tip1-2
VU Scores First6-1
Opponent Scores First1-1
Leading at Halftime5-0
Trailing at Halftime2-2
Tied at Halftime0-0
Leading with Five Minutes Remaining7-1
Trailing with Five Minutes Remaining0-1
Tied with Five Minutes Remaining0-0
Leading with Two Minutes Remaining7-0
Trailing with Two Minutes Remaining0-0
Tied with Two Minutes Remaining0-2
Overtime0-0
Games Decided by Three Points or Less0-2
Games Decided by 4-10 Points3-0
Games Decided by 11-20 Points2-0
Games Decided by 21-plus Points2-0
VU Shoots 50% or Better5-1
VU Shoots 40% or Better5-1
VU Shoots Lower Than 40%1-1
Opponent Shoots 50% or Better0-0
Opponent Shoots 40% or Better4-0
Opponent Shoots Lower Than 40%3-2
VU Scores 70 Points or More
VU Scores Less Than 70 Points1-0
VU Scores 80 Points or More5-1
VU Scores 90 Points or More1-0
Opponent Scores 70 Points or More2-2 Opponent Scores Less Than 70 Points5-0
Opponent Scores 80 Points or More0-1
Opponent Scores 80 Points or More0-1 Opponent Scores 90 Points or More0-0
Makes More 3-Pointers Than Opponent6-2
Makes Fewer 3-Pointers Than Opponent1-0
3-Pointers are Equal0-0
Outrebounds Opponent
Rebounds are Equal0-1
Playing on National TV2-2
Playing on Regional TV2-0
Playing on Weekday4-2
Playing on Weekend3-0
Game Tips Before 6 p.m. CT (afternoons)4-1
Game Tips After 6 p.m. CT (evenings)3-1
In November5-1
In December2-1
In January0-0
In February0-0
In March0-0
Home5-0
Neutral2-1
Away0-1
Conferences
vs. Non-Conference7-2
Big South1-0
Big 121-1
Big East0-1
ACC1-0
SWAC1-0
Southern1-0
Sun Belt1-0
Atlantic Sun1-0
Southeastern — Eastern Division0-0
Southeastern — Western Division0-0
Southeastern — Western Division0-0 Lineups Tinsley, Jenkins, Taylor, Walker, Ezeli6-1

Tinsley, Jenkins, Taylor, Odom, Ezeli......1-0 Tinsley, Jenkins, Taylor, Goulbourne, Ezeli......0-1

Polls

AP :	Top 25 - December 13,	2010			
1	Duke (65)	10-0	1,625		
2	Ohio State	8-0	1,547		
3	Kansas	9-0	1,467		
4	Connecticut	8-0	1,343		
5	Syracuse	10-0	1,331		
6	Kansas State	9-1	1,320		
7	Tennessee	7-0	1,316		
8	Pittsburgh	10-1	1,137		
9	Baylor	6-0	1,023		
10	Villanova	8-1	926		
11	San Diego State	10-0	914		
12	Illinois	10-1	779		
13	Missouri	8-1	771		
14	Michigan State	7-3	755		
15	Georgetown	9-1	722		
16	Brigham Young	10-0	688		
17	Kentucky	7-2	668		
18	Memphis	7-1	561		
19	Purdue	9-1	506		
20	Louisville	8-0	464		
21	Minnesota	9-1	336		
22	UNLV	9-1	181		
22	Texas	7-2	181		
24	Notre Dame	9-1	165		
25	Texas A&M	9-1	105		
Oth	Others Receiving Votes				

UCF 62, Florida 55, Washington 37, Temple 30, Vanderbilt 29, North Carolina 21, Cleveland State 15, Arizona 8, Wisconsin 8, Saint Mary's 6, Washington State 5, Cincinnati 5, Northwestern 5, Richmond 3, West Virginia 2, Old Dominion 2, Boston College 1

ESPN/USA Today Poll - December 13, 2010

1	Duke (31)	10-0	775
2	Ohio State	8-0	742
3	Kansas	9-0	710
4	Connecticut	8-0	642
5	Syracuse	10-0	639
6	Kansas State	9-1	618
7	Tennessee	7-0	557
8	Pittsburgh	10-1	516
9	Baylor	6-0	510
10	San Diego State	10-0	440
11	Villanova	8-1	434
12	Missouri	8-1	417
13	Georgetown	9-1	394
14	Illinois	10-1	356
15	Michigan State	7-3	351
16	Kentucky	7-2	294
17	Purdue	9-1	278
18	Brigham Young	10-0	275
19	Memphis	7-1	216
20	Minnesota	9-1	194
21	Louisville	8-0	185
22	UNLV	9-1	113
23	Notre Dame	9-1	108
24	Florida	7-2	48
25	Texas	7-2	41
O4L	ana Dagaining Vatas		

Others Receiving Votes

Texas A&M 39, Washington 35, Wisconsin 29, West Virginia 28, Vanderbilt 19, Northwestern 15, Temple 15, UCF 12, Richmond 6, North Carolina 6, New Mexico 5, Cleveland State 4, Cincinnati 3, Old Dominion 3, Wichita State 2, Washington State 1

COMMODORE SUPERLATIVES AND STARTING LINEUPS

	COMMODULE
Top 2	010-11 Performances
Points	27 JENKINS, John vs West Virginia (11/19/10)
Tomto	27 TAYLOR, Jeffery vs Presbyterian (11/12/10)
	24 EZELI, Festus vs Belmont (12/04/10)
	23 JENKINS, John at Missouri (12-08-10)
	22 JENKINS, John vs Grambling State (11/24/10)
	22 JENKINS, John vs Nebraska (11/18/10)
FG Made	11 TAYLOR, Jeffery vs Presbyterian (11/12/10)
I a iviauc	9 TAYLOR, Jeffery at Missouri (12-08-10)
FG Att.	19 JENKINS, John vs West Virginia (11/19/10)
TU AIL	16 TAYLOR, Jefferv at Missouri (12-08-10)
	16 JENKINS, John vs Grambling State (11/24/10)
FG Pct (1.000 (7-7)EZELI, Festus vs Western Kentucky (12/01/10)
10161	.917 (11-12) TAYLOR, Jeffery vs Presbyterian (11/12/10)
3 FG Made	5 JENKINS, John at Missouri (12-08-10)
J I U IVIAUG	5 JENKINS, John vs Western Kentucky (12/01/10)
	5 JENKINS, John vs Appalachian State (11/27/10)
	5 JENKINS, John vs West Virginia (11/19/10)
3FG Att.	11 JENKINS, John vs West Virginia (11/19/10)
JFU AIL	10 JENKINS, John at Missouri (12-08-10)
2 D4 FC D44	10 JENKINS, John vs Western Kentucky (12/01/10)
3-Pt FG Pct	1.000 (3-3) ODOM, Rod vs Western Kentucky (12/01/10)
	1.000 (2-2) ODOM, Rod vs Belmont (12/04/10)
FT Made	1.000 (2-2) TAYLOR, Jeffery vs Nebraska (11/18/10)
FI IVIAUE	10 EZELI, Festus vs Belmont (12/04/10)
	10 JENKINS, John vs North Carolina (11/21/10)
ET A.	10 JENKINS, John vs West Virginia (11/19/10)
FT Att.	14 EZELI, Festus vs Belmont (12/04/10)
	12 JENKINS, John vs North Carolina (11/21/10)
ET D .	12 TAYLOR, Jeffery vs Nebraska (11/18/10)
FT Pct	1.000 (10-10) JENKINS, John vs W. Virginia (11/19/10)
	1.000 (4-4) JENKINS, John at Missouri (12-08-10)
	1.000 (4-4) TAYLOR, Jeffery vs W. Kentucky (12/01/10)
	1.000 (4-4) JENKINS, John vs Grambling (11/24/10)
	1.000 (4-4) TCHIENGANG, Steve vs Grambling (11/24/10)
	1.000 (3-3) GOULBOURNE, Lance vs App. State (11/27/10)
B	1.000 (3-3) TAYLOR, Jeffery vs West Virginia (11/19/10)
Rebounds	13 EZELI, Festus vs Grambling State (11/24/10)
	12 GOULBOURNE, Lance vs Grambling State (11/24/10)
Assists	TINSLEY, Brad vs Presbyterian (11/12/10)
	8 WALKER, Andre vs Western Kentucky (12/01/10)
0. 1	8 TINSLEY, Brad vs Appalachian State (11/27/10)
Steals	4 ODOM, Rod at Missouri (12-08-10)
	4 EZELI, Festus vs Belmont (12/04/10)
B	WALKER, Andre vs Grambling State (11/24/10)
Blocked Shots	6 EZELI, Festus at Missouri (12-08-10)
_	4 TCHIENGANG, Steve vs Nebraska (11/18/10)
Turnovers	6 TAYLOR, Jeffery at Missouri (12-08-10)
	5 ODOM, Rod vs Belmont (12/04/10)
	5 TAYLOR, Jeffery vs Western Kentucky (12/01/10)
	5 TINSLEY, Brad vs Grambling State (11/24/10)
	5 TINSLEY, Brad vs North Carolina (11/21/10)
	5 TAYLOR, Jeffery vs North Carolina (11/21/10)
Fouls	5 WALKER, Andre vs North Carolina (11/21/10)
	5 EZELI, Festus vs West Virginia (11/19/10)
	5 TAYLOR, Jeffery vs West Virginia (11/19/10)
	5 WALKER, Andre vs Nebraska (11/18/10)

Double Digit Scoring Ga	ames		Double-Doubles		
	2010-11	Career		2010-11	Caree
Jeffery Taylor	6	52	Jeffery Taylor	1	6
Brad Tinsley	4	31	Brad Tinsley	1	1
John Jenkins	9	28	Festus Ezeli	2	2
Festus Ezeli	7	10			
Lance Goulbourne	3	9	5 + Assist Games		
Andre Walker	0	5		2010-11	Caree
Rod Odom	1	1	Brad Tinsley	5	15
Steve Tchiengang	1	1	Andre Walker	3	10
			Lance Goulbourne	1	1
20-Point Scoring Games	S				
	2010-11	Career	3+ 3-Point Gield Goals		
John Jenkins	6	8		2010-11	Caree
Jeffery Taylor	1	5	John Jenkins	5	18
Festus Ezeli	1	1	Brad Tinsley	0	12
			Lance Goulbourne	0	2
Double Digit Reboundin	ıg Games		Jeffery Taylor	1	1
	2010-11	Career	Rod Odom	1	1
Jeffery Taylor	1	6			
Andre Walker	0	4	Career Starts		
Festus Ezeli	3	3		2010-11	Caree
Brad Tinsley	1	1	Jeffery Taylor	9	72
Lance Goulbourne	1	1	Brad Tinsley	9	64
			Andre Walker	7	38
			Festus Ezeli	9	20
			Steve Tchiengang	0	16
			John Jenkins	9	15
			Rod Odom	1	1
			Lance Goulburne	1	1
Starting Lineups N12 Presbyterian	Tinslev	Jenkins	Taylor Walker	Ezeli	

Starting Lineups					
N12 Presbyterian	Tinsley	Jenkins	Taylor	Walker	Ezeli
N18 Nebraska	Tinsley	Jenkins	Taylor	Walker	Ezeli
N19 West Virginia	Tinsley	Jenkins	Taylor	Walker	Ezeli
N21 North Carolina	Tinsley	Jenkins	Taylor	Walker	Ezeli
N24 Grambling State	Tinsley	Jenkins	Taylor	Walker	Ezeli
N27 Appalachian State	Tinsley	Jenkins	Taylor	Walker	Ezeli
D1 Western Kentucky	Tinsley	Jenkins	Taylor	Walker	Ezeli
D4 Belmont	Tinsley	Jenkins	Taylor	Odom	Ezeli
D8 Missouri	Tinsley	Jenkins	Taylor	Goulbourne	Ezeli

GAME RECAPS

Game 1 • Nov. 12, 2010 Presbyterian......47 at Vanderbilt 88 Nashville, Tenn. (Memorial Gym)

			-								-		•		
Pre	esbyterian 47 • 0-1														
			Total	3-Ptr			ooun	ds							
æ	Player		FG-FGA	FG-FGA	FT-FTA	Off	Def	Tot	PF	TP	Α	TO	Blk	Stl	Mir
30	TROYLI, Jake	f	1-9	0-1	2-2	0	0	0	1	4	0	0	1	0	24
34	COLEMAN, Al'Lonzo	С	8-15	1-3	0-0	1	5	6	4	17	2	4	0	3	29
03	MILLER, Pierre	g	3-9	1-3	1-1	2	2	4	1	8	2	3	0	- 1	36
22	JOHNSON, Josh	g	3-7	1-3	4-4	0	2	2	1	11	0	1	1	1	26
24	MUTAKABBIR, Khalid	ā	0-5	0-0	0-0	0	1	- 1	1	0	- 1	2	0	0	36
01	CLYBURN, Joshua		1-3	0-0	0-0	0	1	- 1	0	2	0	0	0	0	9
02	DEIHL, Tyler		0-0	0-0	0-0	0	0	0	0	0	- 1	- 1	0	0	1
21	ALLEN, Walt		1-5	1-4	0-0	0	3	3	0	3	0	0	0	1	19
44	REYNOLDS, Jay		1-2	0-0	0-0	0	- 1	- 1	1	2	0	- 1	1	0	20
	Team					3	0	3							
	Totals		18-55	4-14	7-7	6	15	21	9	47	6	12	3	6	200
	FG % 1st Half 10-29 34 5%	٠.	nd half 8	26 30		me:			2.7%)eadh:
				2-7 28			4-14		8.6%						eboun
	FT % 1st Half: 0-0 0.0%	21	d half: 7	7-7 100	0% Gar	me:	7-7	10	0.0%						0
Va	nderbilt 88 • 1-0														
			Total	3-Ptr			ooun								
æ	Player			FG-FGA		Off	Def	Tot		TP	Α		Blk	Stl	Mir
44		f	11-12	3-4	2-2	0	1	- 1	1	27	2	3	0	0	26
54	WALKER, Andre	f	1-2	0-0	0-0	3	4	7	2	2	4	- 1	1	0	24
03	EZELI, Festus	С	7-8	0-0	0-0	2	4	6	3	14	0	- 1	3	0	21
01	TINSLEY, Brad	g	4-6	2-3	1-2	0	10	10	0	11	10	2	1	3	29
23	JENKINS, John	g	4-14	0-6	2-2	0	0	0	0	10	0	0	0	1	25
05	GOULBOURNE, Lance		2-4	1-2	0-0	2	5	7	2	5	0	0	0	0	18
10	MERIWETHER, Chris		0-1	0-1	0-0	0	0	0	0	0	- 1	0	0	0	- 2
11	FULLER, Kyle		3-6	0-1	0-0	0	2	2	0	6	2	2	1	- 1	17
12	SMART, Jordan		0-0	0-0	0-0	0	0	0	0	0	3	0	0	0	- 4
14	NOLL, Aaron		0-0	0-0	0-0	0	0	0	0	0	0	0	0	0	2
33	TCHIENGANG, Steve		2-4	1-2	0-0	0	4	4	1	5	0	0	1	1	16
45	ODOM, Rod		2-3	1-2	0-0	0	0	0	1	5	0	0	0	0	14
50	DUFFY, Joe		1-1	1-1	0-0	1	0	- 1	0	3	0	0	0	0	2
	Team					1	1	2				- 1			
	Totals		37-61	9-22	5-6	9	31	40	10	88	22	10	7	6	200
	EG % 1st Half 18-27 66 7%	٠.	d half 19	9.34 55	nar c	me:	701		0.7%)eadh:
				-12 33			9-22		0.9%						eboun
	FT % 1st Half: 1-2 50.0%	2r	d half: 4	4-4 100.	0% Gar	me:	5-6	8	3.3%						1
	ials: Anthony Jordan, James Barker.	_													
	nical fouls: Presbyterian-Team. Van														
	ndance: 13481	Je	nom-40tic.												
	ore by periods 1st		2nd T	otal					In	Of		2nd	Fé		
	stre by periods 1st sbyterian 22			47			Point	4	Paint	T/I		2nd Chanc			Bench
	soytenan 22 iderbilt 42			88			PC		26	4		2			7
van	iderbit 42	_	40	00			VU		42	12	2	9	- 1	6	24
	FG - PC 2nd-01:00, VU 2nd-00:32.									core tie					
arg	est lead - PC None, VU by 42 2nd-01:51.								L	ead cha	anged	- 0 tin	105.		

NASHVILLE - Brad Tinsley recorded the first tripledouble in school history and Jeffery Taylor scored a career-high 27 points as Vanderbilt rolled to an 88-47 victory over Presbyterian in the season opener for both teams.

Tinsley finished with 11 points, plus career highs of 10 assists and 10 rebounds. His pass that set up Rod Odom's 3-pointer with 4:31 left sealed the feat and sent the Vanderbilt bench into a frenzy. Coach Kevin Stallings quickly called a timeout and Tinsley's teammates mauled him at halfcourt.

The game was well in hand by that point as the Commodores opened with six straight baskets and made 10 of their first 12 shots to take a 24-11 lead with 11:47 left in the first half.

Festus Ezeli had a career-high 14 points and John Jenkins added 10 for Vanderbilt. Al'Lonzo Coleman had 17 points and Josh Johnson scored 11 for Presbyterian.

Notes

- Brad Tinsley recorded the first triple double in Vanderbilt history with 11 points, 10 rebounds and 10 assists.
- Head Coach Kevin Stallings moves to 11-1 in season openers with the lone loss coming against Georgetown on November 15, 2006.
- Vanderbilt is now 52-7 in home openers.
- After a Presbyterian layup with 3:36 remaining in the first half, the Commodores went on a 20-0 run into the second half to take a 52-22 lead with 16:31 remaining.

Game 2 • Nov. 18, 2010	
Nebraska	49
vs. Vanderbilt	59
San Juan, P.R. (Coliseo de Puerto Ric	o)

NEBRASKA 49 • 2-1		Total	3-Ptr		P~	boun	do							
⊯ Plaver			FG-FGA	ET ETA			Tot	PF	TP	Α	то	Blk	Sti	Mir
	f	3-7	0-0	2-4	011	8	8	3	8	0	1	0	0	28
21 Diaz, Jorge Brian 32 Almeida. Andre		2-4	0-0	0-0	1	3	4	3	4	2	3	2	0	18
	С	3-8		0-0	0	2	2	3	6	0	0	0	2	27
	g		0-2											
3 Richardson, Brandon	g	0-3	0-2	0-0	0	3	3	2	0	3	4	0	1	22
34 Jeter, Lance	g	3-9	0-2	2-6	1		4		8	2	2	1		32
Jones, Eshaunte		0-0	0-0	0-0	0	0	0	0	0	0	0	0	0	0-
11 Standhardinger, Chr.		2-7	0-0	3-5	2	3	5	3	7	0	0	0	0	17
13 Ubel, Brandon		3-4	0-1	4-4	1	- 1	2	2	10	0	1	0	1	16
15 Gallegos, Ray		0-0	0-0	0-0	0	0	0	0	0	0	0	0	0	
25 Walker, Caleb		0-6	0-2	2-2	3	0	3	2	2	0	2	0	0	23
31 Beranek, Drake		2-3	0-1	0-0	0	3	3	2	4	1	2	0	0	14
Team					3	0	3							
Totals		18-51	0-10	13-23	11	26	37	23	49	8	15	3	4	20
EG % 1st Half 12-30 40.0%	20	d balf 6	.21 28	894 Gas	me:	18.51	21	5 3%						Deadh
3FG % 1st Half: 0-5 0.0%			1.5 0			0-10		0.0%						Rebou
FT % 1st Half: 4-6 66.7%			-17 52		me:			3.5%						3
≠ Player		Total FG-FGA	3-Ptr FG-FGA	FT-FTA		boun Def		PF	TP		то	Blk	Sti	Mi
		Total	2 Dtr		D.	houn	do							
⊯ Player				FT-FTA				PF	TP		то	Blk		Mir
	f			FT-FTA 6-12				PF 2	TP	A 3	TO 1	Blk 1	Stl	
14 TAYLOR, Jeffery 154 WALKER, Andre	f	FG-FGA	FG-FGA 2-2 0-0	6-12 0-0	0 0	Def 4 3	Tot 4 3	2 5	14 4	3	1 2	1	1	34 27
44 TAYLOR, Jeffery		3-7 2-5 0-4	FG-FGA 2-2 0-0 0-0	6-12 0-0 2-2	0 0 3	Def 4 3 2	Tot 4 3 5	2 5 4	14 4 2	0	2 2	1 1 0	0 0	34 27
TAYLOR, Jeffery WALKER, Andre EZELI, Festus	f	FG-FGA 3-7 2-5	FG-FGA 2-2 0-0	6-12 0-0 2-2 2-2	0 0 3 1	Def 4 3 2 5	Tot 4 3 5 6	2 5 4 0	14 4 2 7	3 0 0 5	1 2 2 2	1 1 0	1 0 0 2	34 27 13
TAYLOR, Jeffery WALKER, Andre EZELI, Festus TINSLEY, Brad	f	3-7 2-5 0-4	FG-FGA 2-2 0-0 0-0	6-12 0-0 2-2	0 0 3	Def 4 3 2	Tot 4 3 5 6 2	2 5 4	14 4 2	0	2 2	1 1 0	1 0 0 2	34 27 13
TAYLOR, Jeffery WALKER, Andre EZELI, Festus TINSLEY, Brad JENKINS, John	f c g	3-7 2-5 0-4 2-7	2-2 0-0 0-0 1-4	6-12 0-0 2-2 2-2	0 0 3 1	Def 4 3 2 5	Tot 4 3 5 6	2 5 4 0	14 4 2 7	3 0 0 5	1 2 2 2	1 1 0	1 0 0 2	34 27 13 35 35
TAYLOR, Jeffery WALKER, Andre SEELI, Festus TINSLEY, Brad JENKINS, John GOULBOURNE, Lance	f c g	3-7 2-5 0-4 2-7 8-13	FG-FGA 2-2 0-0 0-0 1-4 1-5 0-1 0-1	6-12 0-0 2-2 2-2 5-6 3-4 0-0	Off 0 0 3 1 0 0	Def 4 3 2 5 2 1	Tot 4 3 5 6 2 1	2 5 4 0 0 2	14 4 2 7 22 5 0	3 0 0 5 1 0	1 2 2 2 1 1	1 1 0 1	1 0 0 2 1 1 0	3: 2: 1: 3: 3: 1:
TAYLOR, Jeffery WALKER, Andre EZELI, Festus TINSLEY, Brad SHINSLEY, Brad SOULBOURNE, Lance FULLER, Kyle	f c g	FG-FGA 3-7 2-5 0-4 2-7 8-13 1-2 0-2 2-4	FG-FGA 2-2 0-0 0-0 1-4 1-5 0-1 0-1 1-2	6-12 0-0 2-2 2-2 5-6 3-4	0 0 3 1 0 0 0	Def 4 3 2 5 2 1 1 8	Tot 4 3 5 6 2 1 1 8	2 5 4 0 0 2 1 4	14 4 2 7 22 5 0 5	3 0 0 5 1 0 0	1 2 2 2 1 1 1 2	1 0 1 1 0 0 4	1 0 0 2 1 1 0	34 21 13 38 38 14 10 28
TAYLOR, Jeffery KALKER, Andre ZEZELI, Festus TINSLEY, Brad JENKINS, John GOULBOURNE, Lance TCHIENGANG, Steve	f c g	FG-FGA 3-7 2-5 0-4 2-7 8-13 1-2 0-2	FG-FGA 2-2 0-0 0-0 1-4 1-5 0-1 0-1	6-12 0-0 2-2 2-2 5-6 3-4 0-0	Off 0 0 3 1 0 0	Def 4 3 2 5 2 1	Tot 4 3 5 6 2 1	2 5 4 0 0 2	14 4 2 7 22 5 0	3 0 0 5 1 0	1 2 2 2 1 1	1 1 0 1 1 0 0	1 0 0 2 1 1 0	34 21 13 38 38 14 10 28
4 TAYLOR, Jeffery 4 WALKER, Andre 5 EZELJ, Festus 11 TINSLEY, Brad 2 JENKINS, John 5 GOULBOURNE, Lance 1 FULLER, Kyle 15 TCHIENGANG, Steve 16 ODOM, Rod Team	f c g	FG-FGA 3-7 2-5 0-4 2-7 8-13 1-2 0-2 2-4 0-2	FG-FGA 2-2 0-0 0-0 1-4 1-5 0-1 0-1 1-2 0-2	6-12 0-0 2-2 2-2 5-6 3-4 0-0 0-0	Off 0 0 3 1 0 0 0 0 0	Def 4 3 2 5 2 1 1 8 3 0	Tot 4 3 5 6 2 1 1 8 3	2 5 4 0 0 2 1 4 3	14 4 2 7 22 5 0 5	3 0 0 5 1 0 0	1 2 2 2 1 1 1 2 0	1 1 0 1 1 0 0 4 0	1 0 0 2 1 1 0 1	34 21 13 38 38 14 10 28
TAYLOR, Jeffery WALKER, Andre SEZEL, Festus TINSLEY, Brad JENKINS, John GOULBOURNE, Lance TCHIENGANG, Steve TOHENGANG, Steve	f c g	FG-FGA 3-7 2-5 0-4 2-7 8-13 1-2 0-2 2-4	FG-FGA 2-2 0-0 0-0 1-4 1-5 0-1 0-1 1-2	6-12 0-0 2-2 2-2 5-6 3-4 0-0 0-0	Off 0 3 1 0 0 0 0	Def 4 3 2 5 2 1 1 8 3	Tot 4 3 5 6 2 1 1 8 3	2 5 4 0 0 2 1 4	14 4 2 7 22 5 0 5	3 0 0 5 1 0 0	1 2 2 2 1 1 1 2	1 0 1 1 0 0 4	1 0 0 2 1 1 0	3: 2: 1: 3: 3: 1: 1: 2:
ATAYLOR, Jeffery WALKER, Andre SELI, Festus TINSLEY, Brad JENKINS, John GOULBOURNE, Lance TULLER, Kyle TODM, Rod Team Totals	f c g	FG-FGA 3-7 2-5 0-4 2-7 8-13 1-2 0-2 2-4 0-2	FG-FGA 2-2 0-0 0-0 1-4 1-5 0-1 0-1 1-2 0-2	6-12 0-0 2-2 2-2 5-6 3-4 0-0 0-0 18-26	Off 0 0 3 1 0 0 0 0 1 5	Def 4 3 2 5 2 1 1 8 3 0	Tot 4 3 5 6 2 1 1 8 3 1	2 5 4 0 0 2 1 4 3	14 4 2 7 22 5 0 5	3 0 0 5 1 0 0	1 2 2 2 1 1 1 2 0	1 1 0 1 1 0 0 4 0	1 0 0 2 1 1 0 1 0	3 2 1: 3: 3: 1- 1: 2:
ta TAYLOR, Jeffery WALKER, Andre SZELI, Festus TINSLEY, Brad JENKINS, John GOULBOURNE, Lance FULLER, Kyle TODOM, Rod Team Totals Totals	f c g g	FG-FGA 3-7 2-5 0-4 2-7 8-13 1-2 0-2 2-4 0-2 18-46	FG-FGA 2-2 0-0 0-0 1-4 1-5 0-1 0-1 1-2 0-2 5-17	6-12 0-0 2-2 2-2 5-6 3-4 0-0 0-0 0-0 18-26	Off 0 0 3 1 0 0 0 0 1 5	Def 4 3 2 5 2 1 1 8 3 0 29	Tot 4 3 5 6 2 1 1 8 3 1 34	2 5 4 0 0 2 1 4 3	14 4 2 7 22 5 0 5	3 0 0 5 1 0 0	1 2 2 2 1 1 1 2 0	1 1 0 1 1 0 0 4 0	1 0 0 2 1 1 0 1 0	3: 2: 1: 3: 3: 1: 1: 2: 20:
44 TAYLOR, Jeffery 54 WALKER, Andre 55 EZELI, Festus 56 TINSLEY, Brad 57 JENKINS, John 58 GOULBOURNE, Lance 58 TOLIBER, Kyle 59 TOLIBER, Kyle 50 DOM, Rod Team Totals	f c g g	FG-FGA 3-7 2-5 0-4 2-7 8-13 1-2 0-2 2-4 0-2 18-46	FG-FGA 2-2 0-0 0-0 1-4 1-5 0-1 0-1 1-2 0-2 5-17	6-12 0-0 2-2 2-2 5-6 3-4 0-0 0-0 0-0 18-26	Off 0 0 3 1 0 0 0 0 1 5	Def 4 3 2 5 2 1 1 8 3 0 29	Tot 4 3 5 6 2 1 1 1 8 3 1 1 34 34 34	2 5 4 0 0 2 1 4 3	14 4 2 7 22 5 0 5	3 0 0 5 1 0 0	1 2 2 2 1 1 1 2 0	1 1 0 1 1 0 0 4 0	1 0 0 2 1 1 0 1 0	34 21 13 35 35 14 10 25 200 Deadb
44 TAYLOR, Jeffery WALKER, Andre 20 EZELI, Festus 7 INSLEY, Brad 20 JENKINS, John GOULBOURNE, Lance 11 FULLER, Kyle 13 CHIENGANG, Steve 15 ODOM, Rod Team 7 total 7 For % 1st Half: 9-24 37.5% 3F0 % 1st Half: 3-9 33.3% FT % 1st Half: 5-10 50.0%	f c g g g	FG-FGA 3-7 2-5 0-4 2-7 8-13 1-2 0-2 2-4 0-2 18-46 d half: 9 d half: 13 d half: 13	FG-FGA 2-2 0-0 0-0 1-4 1-5 0-1 0-1 1-2 0-2 5-17	6-12 0-0 2-2 2-2 5-6 3-4 0-0 0-0 0-0 18-26	Off 0 0 3 1 0 0 0 0 1 5 me:	Def 4 3 2 5 2 1 1 8 3 0 29	Tot 4 3 5 6 2 1 1 1 8 3 1 1 34 34 34	2 5 4 0 0 2 1 4 3 21 2.1%	14 4 2 7 22 5 0 5	3 0 0 5 1 0 0	1 2 2 2 1 1 1 2 0	1 1 0 1 1 0 0 4 0	1 0 0 2 1 1 0 1 0	Deadb
TAYLOR, Jeffery WALKER, Andre EZELI, Festus TINSLEY, Brad JERNINS, John GOULBOURNE, Lance TCHIENGANG, Steve TOODM, Rod Team Totals F6 % ist Half. 9-24 37.5% F6 % ist Half. 5-10 50.0% Ff % ist Half. 5-0 50.0%	f c g g g	FG-FGA 3-7 2-5 0-4 2-7 8-13 1-2 0-2 2-4 0-2 18-46 id half: 9 id half: 13 eve Skiles	FG-FGA 2-2 0-0 0-0 1-4 1-5 0-1 0-1 1-2 0-2 5-17	6-12 0-0 2-2 2-2 5-6 3-4 0-0 0-0 0-0 18-26	Off 0 0 3 1 0 0 0 0 1 5 me:	Def 4 3 2 5 2 1 1 8 3 0 29	Tot 4 3 5 6 2 1 1 1 8 3 1 1 34 34 34	2 5 4 0 0 2 1 4 3 21 2.1%	14 4 2 7 22 5 0 5	3 0 0 5 1 0 0	1 2 2 2 1 1 1 2 0	1 1 0 1 1 0 0 4 0	1 0 0 2 1 1 0 1 0	34 21 13 35 14 10 25 200 Deadb
14 TAYLOR, Jeffery WALKER, Andre 15 EZELI, Festus 15 EZELI, Festus 16 TINSLEY, Brad 12 JENKINS, John 16 GOULBOURNE, Lance 17 FULLER, Kyde 16 DODM, Rod 17 Taam 17 Totals 17 Totals 18 Jeffers 18 Totals 18 Jeffers 18 Totals 18 Jeffers 18 Totals 18 Jeffers 18 Jeffers 18 Totals 18 Jeffers 18 Totals 18 Jeffers 18	f c g g g	FG-FGA 3-7 2-5 0-4 2-7 8-13 1-2 0-2 2-4 0-2 18-46 id half: 9 id half: 13 eve Skiles	FG-FGA 2-2 0-0 0-0 1-4 1-5 0-1 0-1 1-2 0-2 5-17	6-12 0-0 2-2 2-2 5-6 3-4 0-0 0-0 0-0 18-26	Off 0 0 3 1 0 0 0 0 1 5 me:	Def 4 3 2 5 2 1 1 8 3 0 29	Tot 4 3 5 6 2 1 1 1 8 3 1 1 34 34 34	2 5 4 0 0 2 1 4 3 21 2.1%	14 4 2 7 22 5 0 5	3 0 0 5 1 0 0	1 2 2 2 1 1 1 2 0	1 1 0 1 1 0 0 4 0	1 0 0 2 1 1 0 1 0	34 21 13 35 14 10 25 200 Deadb
TAYLOR, Jeffery WALKER, Andre EZELI, Festus TINSLEY, Brad JERNINS, John GOULBOURNE, Lance TCHIENGANG, Steve TOODM, Rod Team Totals F6 % ist Half. 9-24 37.5% F6 % ist Half. 5-10 50.0% Ff % ist Half. 5-0 50.0%	f c g g g g 2r	FG-FGA 3-7 2-5 0-4 2-7 8-13 1-2 0-2 2-4 0-2 18-46 dd half: 9 dd half: 12 dd half: 12 eve Skiles bill-None.	FG-FGA 2-2 0-0 0-0 1-4 1-5 0-1 0-1 1-2 0-2 5-17	6-12 0-0 2-2 2-2 5-6 3-4 0-0 0-0 0-0 18-26	Off 0 0 3 1 0 0 0 0 1 5 me:	Def 4 3 2 5 2 1 1 8 3 0 29	Tot 4 3 5 6 2 1 1 1 8 3 1 1 34 34 34	2 5 4 0 0 2 1 4 3 21 2.1%	14 4 2 7 22 5 0 5	3 0 0 5 1 0 0	1 2 2 2 1 1 1 2 0	1 1 0 1 1 0 0 4 0	1 0 0 2 1 1 0 1 0	34 21 13 35 14 10 25 200 Deadb
su TAYLOR, Jeffery WALKER, Andre DEZELI, Festus TINSLEY, Brad TINSLEY, Brad TINSLEY, Brad TORNING GOULBOURNE, Lance FULLER, KW TORNING	f c g g g g 2r	FG-FGA 3-7 2-5 0-4 2-7 8-13 1-2 0-2 2-4 0-2 18-46 ad half: 9 dd half: 13 eve Skiles bilt-NoneOff	FG-FGA 2-2 0-0 0-0 1-4 1-5 0-1 1-2 0-2 5-17 -22 40:-88 25:-16 81:-	6-12 0-0 2-2 2-2 5-6 3-4 0-0 0-0 0-0 18-26	Off 0 0 3 1 0 0 0 0 1 5 me:	Def 4 3 2 5 2 1 1 8 3 0 29	Tot 4 3 5 6 2 1 1 1 8 3 1 1 34 34 34	2 5 4 0 0 2 1 4 3 21 21 3.1%	14 4 2 7 22 5 0 5 0	3 0 0 5 1 0 0 1 0	1 2 2 2 1 1 1 1 2 0	1 1 0 1 1 0 0 4 0	1 0 0 2 1 1 0 1 0	34 21 13 35 14 10 25 200 Deadb
### TAYLOR, Jeffery ### WALKER, Andre ### EZELL, Featus ### EZELL,	f c g g g g g 2r 2r 2r 2r 2r 2r 2r 2r 2r 3r	FG-FGA 3-7 2-5 0-4 2-7 8-13 1-2 0-2 18-46 0-2 18-46 d half: 9 dd half: 13 eve Skiles bill-NoneOff	FG-FGA 2-2 0-0 0-0 1-4 1-5 0-1 0-1 1-2 0-2 5-17 -22 40: 28 81:	6-12 0-0 2-2 2-2 5-6 3-4 0-0 0-0 0-0 18-26	Off 0 0 3 1 0 0 0 0 1 5 me:	Def 4 3 2 5 2 1 1 8 3 0 29 118-466 5-17 18-26	Tot 4 3 5 6 6 2 1 1 1 8 3 1 1 34 3 2 6 6	2 5 4 0 0 2 1 4 3 21 9.4% 9.4%	14 4 2 7 22 5 0 5 0	3 0 0 5 1 0 0 1 0	1 2 2 2 1 1 1 1 2 0	1 1 0 1 1 1 0 0 4 0	1 0 0 2 1 1 0 1 0	34 27 13 35 35 14 10 25 20 20 Deadbur 5
su TAYLOR, Jeffery WALKER, Andre DEZELI, Festus TINSLEY, Brad TINSLEY, Brad TINSLEY, Brad TORNING GOULBOURNE, Lance FULLER, KW TORNING	f c g g g g 2r	FG-FGA 3-7 2-5 0-4 2-7 8-13 1-2 0-2 2-4 0-2 18-46 dd half: 9 dd half: 13 eve Skiles bill-None. Off 2nd T 21	FG-FGA 2-2 0-0 0-0 1-4 1-5 0-1 1-2 0-2 5-17 -22 40:-88 25:-16 81:-	6-12 0-0 2-2 2-2 5-6 3-4 0-0 0-0 0-0 18-26	Off 0 0 3 1 0 0 0 0 1 5 me:	Def 4 3 2 5 2 1 1 8 3 0 29	Tot 4 3 5 6 6 2 1 1 1 8 3 1 1 34 3 2 6 6	2 5 4 0 0 2 1 4 3 21 21 3.1%	14 4 2 7 22 5 0 5 0	3 0 0 5 1 0 0 1 0	1 2 2 2 1 1 1 1 2 0	1 1 0 1 1 1 0 0 4 0	1 0 0 2 1 1 0 1 0 6 F	34 21 13 35 14 10 25 200 Deadb

SAN JUAN, Puerto Rico (AP)-- John Jenkins scored 22 points and Jeffery Taylor had 14 to lead Vanderbilt to a 59-49 win over Nebraska in the opening round of the Puerto Rico Tip-Off.

Jenkins sparked a 16-3 run for the Commodores (2-0) that sends them into the semifinals against West Virginia Friday at 11:30 a.m. CT (ESPNU). The three-day tournament ends Sunday.

Jenkins kept Vanderbilt's hopes of playing for the title alive with a tying 3-pointer, then a jumper for a 48-46 lead with 5:45 left. Steve Tchiengang hit a 3-pointer for a 54-48 lead and the Commodores completely put away Nebraska (2-1).

Brandon Ubel led Nebraska with 10 points. The Huskers shot 6 for 21 from the field in the second half.

- Vanderbilt held their second straight opponent to under 50 points in the 2010-11 season. The Commodores have held their two opponents this year to a 46.5 ppg average.
- The Commodores now own a 5-2 series advantage over Nebraska.
- In neutral site, preseason tournament games since 2006. Vanderbilt has a 9-2 record (loss to Appalachian State in the finals of 2006 San Juan Shootout, first-round loss to Cincinnati in 2009 EA Sports Maui Invitational).
- With John Jenkins' jumper with 5:45 to go in regulation, Vanderbilt claimed the lead for good at 48-46.
- Vanderbilt ended the game on a 16-3 run, and held Nebraska without a field goal for the last 7:49 of the game.
- The 59 points scored in a Vanderbilt win marked the lowest win total since the Commodores defeated Georgia, 50-40, on January 14, 2009.
- . Nebraska's 0-for-10 mark from three is the first time since December 7, 2002 (Tulane), that Vanderbilt has held an opponent scoreless from three.

Game 3 • Nov. 19, 2010	
Vanderbilt	71
vs. West Virginia	74
San Juan, P.R. (Coliseo de Puerto I	

			Total	3-Ptr		Rel	onine	19							
m	Player		FG-FG	A FG-FGA	FT-FTA	Off	Def	Tot	PF	TP	А	TO	Blk	Stil	Mir
14	TAYLOR, Jeffery	f	1-4	0-1	3-3	0	1	1	- 5	- 5	- 1	2	0	0	14
4	WALKER, Andre	f	1-2	0-0	0-0	1	3	4	3	2	2	1	0	0	17
3	EZELI, Festus	Ċ	2-4	0-0	4-9	3	8	11	5	8	0	- 1	2	1	20
1	TINSLEY, Brad	9	3-12	1-7	3-4	1	3	4	1	10	3	3	1	0	3
3	JENKINS, John	g	6-19	5-11	10-10	3	2	5	1	27	0	3	ò	1	3:
5	GOULBOURNE, Lance	*	0-3	0-1	3-4	3	4	7	1	3	1	1	2	1	2
1	FULLER, Kyle		1-3	0-1	0-0	0	0	ó	3	2	2	0	0	-1	1:
13	TCHIENGANG, Steve		0-2	0-1	3-4	2	4	6	4	3	0	1	0	ó	2
15	ODOM. Rod		5-9	1-4	0-0	1	1	2	3	11	0	1	0	0	2
0			3-8	1-4	0-0	1	1	2	1		0			۳	-
_	Team Totals		19-58	7-26	26-34		27	42	27	71	9	13	5	4	20
	TOTALS		1 19-50	7-20	20-34	15	21	42	21	71	9	13	5	*1	20
	FT % 1st Half: 6-7 85.7 EST VIRGINIA 74 • 3-0	% 2	nd half: 1		1% Ga	me: 2	26-34		6.5%						4
			Total	3-Ptr			ooun								
a	Player		FG-FG	A FG-FGA		Off	Def	Tot		TP	А	то	Blk	Sti	
	JONES, Kevin	f	FG-FG/ 5-11	A FG-FGA 0-2	2-4	Off 7	Def 4	Tot 11	2	12	0	3	0	2	3
5	JONES, Kevin KILICLI, Deniz	f	FG-FG/ 5-11 2-6	0-2 0-0	2-4 2-4	Off 7 0	Def 4 3	Tot 11 3	2	12	0	3	0	2	3
3	JONES, Kevin KILICLI, Deniz FLOWERS, John		5-11 2-6 0-4	0-2 0-0 0-1	2-4 2-4 5-7	Off 7 0 3	Def 4 3 5	Tot 11 3 8	2 3 4	12 6 5	1 3	1 1	1	0	1 2
5 3 1 3	JONES, Kevin KILICLI, Deniz FLOWERS, John MITCHELL, Casey	f	5-11 2-6 0-4 9-15	0-2 0-0 0-1 6-12	2-4 2-4 5-7 7-8	7 0 3 2	4 3 5 2	Tot 11 3 8 4	2 3 4 4	12 6 5 31	0 1 3 1	3 1 1 3	0 1 1	0 0 1	3 1 2 3
5 3 1 3	JONES, Kevin KILICLI, Deniz FLOWERS, John MITCHELL, Casey BRYANT, Darryl	f f g	5-11 2-6 0-4 9-15 2-11	0-2 0-0 0-1 6-12 0-3	2-4 2-4 5-7 7-8 7-8	7 0 3 2 0	Def 4 3 5 2 4	Tot 11 3 8 4 4	2 3 4 4 2	12 6 5 31 11	0 1 3 1 6	3 1 1 3	0 1 1 1 0	0 0 1	3 1 2 3
6 3 1 3	JONES, Kevin KILICLI, Deniz FLOWERS, John MITCHELL, Casey	f f g	5-11 2-6 0-4 9-15	0-2 0-0 0-1 6-12	2-4 2-4 5-7 7-8	7 0 3 2 0	Def 4 3 5 2 4 3	Tot 11 3 8 4 4 4	2 3 4 4 2 5	12 6 5 31 11 2	0 1 3 1	3 1 1 3 1 0	0 1 1 1 0 0	0 0 1 0	3 1 2 3
5 1 3 5 2	JONES, Kevin KILICLI, Deniz FLOWERS, John MITCHELL, Casey BRYANT, Darryl	f f g	5-11 2-6 0-4 9-15 2-11	0-2 0-0 0-1 6-12 0-3	2-4 2-4 5-7 7-8 7-8	7 0 3 2 0	Def 4 3 5 2 4	Tot 11 3 8 4 4 4 2	2 3 4 4 2	12 6 5 31 11 2	0 1 3 1 6	3 1 1 3	0 1 1 1 0	0 0 1	3 1 2 3 3 1
3	JONES, Kevin KILICLI, Deniz FLOWERS, John MITCHELL, Casey BRYANT, Darryl THOROUGHMAN, Can	f f g	5-11 2-6 0-4 9-15 2-11 0-2	0-2 0-0 0-1 6-12 0-3 0-0	2-4 2-4 5-7 7-8 7-8 2-2	7 0 3 2 0	Def 4 3 5 2 4 3	Tot 11 3 8 4 4 4	2 3 4 4 2 5	12 6 5 31 11 2	0 1 3 1 6 2	3 1 1 3 1 0	0 1 1 1 0 0	0 0 1 0	3 1 2 3 3 1 1
5 3 1 3 5 2 1	JONES, Kevin KILICLI, Deniz FLOWERS, John MITCHELL, Casey BRYANT, Darryl THOROUGHMAN, Can MAZZULLA, Joe	f f g	5-11 2-6 0-4 9-15 2-11 0-2 0-2	0-2 0-0 0-1 6-12 0-3 0-0 0-1	2-4 2-4 5-7 7-8 7-8 2-2 1-2	0ff 0 3 2 0 1	Def 4 3 5 2 4 3 2	Tot 11 3 8 4 4 4 2	2 3 4 4 2 5	12 6 5 31 11 2	0 1 3 1 6 2	3 1 1 3 1 0 0	0 1 1 1 0 0	2 0 0 1 0 0	3 1 2 3 3 1 1
5 3 1 3 5 2 1	JONES, Kevin KILICLI, Deniz FLOWERS, John MTCHELL, Casey BRYANT, Darryl THOROUGHMAN, Can MAZZULLA, Joe JENNINGS, Dan	f f g	FG-FG 5-11 2-6 0-4 9-15 2-11 0-2 0-2 1-1	0-2 0-0 0-1 6-12 0-3 0-0 0-1 0-0	2-4 2-4 5-7 7-8 7-8 2-2 1-2	Off 7 0 3 2 0 1 0	Def 4 3 5 2 4 3 2 0	Tot 11 3 8 4 4 4 4 2	2 3 4 4 2 5 2 3	12 6 5 31 11 2 1	0 1 3 1 6 2 1	3 1 1 3 1 0 0	0 1 1 1 0 0 0	0 0 1 0 0 0	3 1 2 3 3 1 1
5 3 1 3 5 2 1	JONES, Kevin KILICLI, Deniz FLOWERS, John MITCHELL, Casey BRYANT, Darryl THOROUGHMAN, Can MAZZULLA, Joe JENNINGS, Dan PEPPER, Dalton	f f g	FG-FG 5-11 2-6 0-4 9-15 2-11 0-2 0-2 1-1	A FG-FGA 0-2 0-0 0-1 6-12 0-3 0-0 0-1 0-0 0-2	2-4 2-4 5-7 7-8 7-8 2-2 1-2	Off 7 0 3 2 0 1 0 1	Def 4 3 5 2 4 3 2 0 2	Tot 11 3 8 4 4 4 2 1 2	2 3 4 4 2 5 2 3 2	12 6 5 31 11 2 1	0 1 3 1 6 2 1 0	3 1 1 3 1 0 0	0 1 1 1 0 0 0	0 0 1 0 0 0	3 1 2 3 3 1 1
5 3 1 3 5 2 1 0 2	JONES, Kevin KILICLI, Deniz FLOWERS, John MITCHELL, Casey BRYANT, Darryl THOROUGHMAN, Can MAZZULLA, Joe JENNINGS, Dan PEPPER, Dalton Team	f f g g	FG-FG 5-11 2-6 0-4 9-15 2-11 0-2 0-2 1-1 1-3 20-55 and half:	A FG-FGA 0-2 0-0 0-1 6-12 0-3 0-0 0-1 0-0 0-1 8-26 30: 4-12 33:	2-4 2-4 5-7 7-8 7-8 2-2 1-2 1-2 1-2 28-39 8% Gai 3% Gai	Off 7 0 3 2 0 1 0 1 0 0 14	Def 4 3 5 2 4 3 2 0 2 3 28 20-55 6-21	Tot 11 3 8 4 4 4 4 2 1 2 3 42 3	2 3 4 4 2 5 2 3 2	12 6 5 31 11 2 1 3 3	0 1 3 1 6 2 1 0	3 1 1 3 1 0 0 0	0 1 1 1 0 0 0	2 0 0 1 0 0 0 0	3 1 2 3 3 1 1 1
6 3 1 3 5 2 1 1 0 2 3 efficient	JONES, Kevin KILICUI, Deniz FLOWERS, John MITCHELL, Casey BRYANT, Daryl THOROUGHMAN, Can MAZZULLA, Joe JENNINGS, Dan PEPPER, Dalton Team Totals FG% tist Half: 12-29 41A 29 422 41A 429 41A 429 41A 429 41A 429 41A 429 421 421 421 422 431 431 431 431 431 431 431 431 431 431	f f g g g l l l l l l l l l l l l l l l	FG-FG 5-11 2-6 0-4 9-15 2-11 0-2 0-2 1-1 1-3 20-55 nd half: nd half: nd half: athis	A FG-FGA 0-2 0-0 0-1 6-12 0-3 0-0 0-1 0-0 0-2 6-21 8-26 30.0 0-1 10-15 66.	2-4 2-4 5-7 7-8 7-8 2-2 1-2 1-2 1-2 28-39 8% Gai 3% Gai	Off 7 0 3 2 0 1 0 1 0 1 0 1 4	Def 4 3 5 2 4 3 2 0 2 3 28 20-55 6-21	Tot 11 3 8 4 4 4 2 1 2 3 42 3 2 7	2 3 4 4 2 5 2 3 2 27 8.4% 8.6%	12 6 5 31 11 2 1 3 3	0 1 3 1 6 2 1 0 0	3 1 1 3 1 0 0 0	0 1 1 1 1 0 0 0 0 0	2 0 0 1 0 0 0 0 0 0 0 3	Deadl

SAN JUAN, Puerto Rico (AP) -- Casey Mitchell hit the winning 3-pointer with 3.8 seconds left, finishing with a career-high 31 points to lift the Mountaineers past Vanderbilt 74-71 and into the Puerto Rico Tip-Off championship.

The Commodores (2-1) will play the loser between North Carolina and Minnesota Sunday at 4:30 p.m. CT on ESPN2.

Mitchell and Vanderbilt's John Jenkins hit all the big shots as the teams went basket-for-basket over the tense final minutes. Mitchell came out on top when he made his sixth 3 of the game from the wing on a pass from Truck Bryant.

Jenkins scored 27 points and hit the tying 3 with 1:58 left after the Commodores trailed almost the entire

Kevin Jones had 12 points and 11 rebounds for West Virginia.

Rod Odom, who missed a last-chance shot as time expired, had 11 points for Vanderbilt.

Notes

- The Commodores dropped their first contest of the 2010-11 season with a 74-71 loss to West Virginia in the second game of the 2010 Honda Puerto Rico Tip-Off.
- This was the first meeting between the two teams. • Vanderbilt led one time, and that was in the early
- goings of the game. West Virginia took the lead for good at the 17:33 mark in the first half. Vanderbilt tied the game four other times, but could never regain the
- John Jenkins led the team with 27 points, a careerhigh, and was 6-for-19 from the floor, 5-of-11 from three, and a perfect 10-for-10 from the charity stripe. The 19 field goal attempts was also a career-high, as were the 10 free throws made and attempted.

2010-11 GAME RECAPS

Game 4 • Nov. 21, 2010 Vanderbilt......72

	nderbilt 72 • 3-1		Total	3-Ptr		D-1	hound	to.							
	Player				LET-ETA I			Tot	PF	TP	Α	то	Blk	Sti	Min
_	TAYLOR, Jefferv	f	6-13	2-5	1-2	2	5	7	1	15	- A	5	2	0	34
14		f	1-1	0-0	0-0	0	0	0	5	15	2	0	1	1	17
13	WALKER, Andre EZELI, Festus	c	5-7	0-0	5-7	4	5	9	4	15	1	2	1	1	25
-	TINSLEY Brad		2-6	1-3	3-4	0	2	2	2	8	5	5	0	1	31
)1		g	2-10	2-7	10-12	0	2	2	2	16	0	2	0	0	37
23	JENKINS, John GOULBOURNE, Lance	g	3-4	1-1	2-2	2	6	8	3	9	1	4	0	0	20
11	FULLER, Kyle		1-3	0-1	0-0	0	0	0	0	2	0	2	0	2	12
11	TCHIENGANG, Steve		1-3	0-0	0-0	1	1	2	1	2	2	1	0	0	15
15	ODOM. Rod		1-1	1-1	0-0	0	1	1	2	3	0	0	0	0	9
45	Team		1-2	1-1	0-0	1	2	3	- 4	3	U	U	U	U	9
	Totals		22-47	7-18	21-27	10	24	34	20	72	14	21	4	-5	200
	lotais		22-47	/-18	21-27	10	24	34	20	/2	14	21	4	5	200
	G % 1st Half: 14-22 63.69			-25 32.			22-47		8.8%						Deadbal
	FG % 1st Half: 6-9 66.71 FT % 1st Half: 5-6 83.31		nd half: 1	1-9 11. 3-21 76		ne:	7-18		8.9%					F	Rebound
	F1 % 15t Hair: 5-6 83.31	6 2	id nair: 16	3-21 /0.	2% Gar	ne: .	21-27	- /	7.8%						
NΩ	RTH CAROLINA 65 • 2-2														
•••	TITIO TITO E E		Total	3-Ptr		Pal	hound	10							
	Player				FT-FTA		Def		PF	TP	А	TO	Rik	Sti	Min
21	John Henson	f	0-2	0-0	2-6	4	4	8	3	2	0	6	0	1	16
51 50	Harrison Barnes	f	4-12	0-0	3-4	2	2	4	3	11	2	1	1	2	29
10	Tyler Zeller	f	7-13	0-3	6-6	3	7	10	4	20	1	1	2	0	33
11	Dexter Strickland	9	3-6	0-0	0-0	2	1	3	3	6	1	4	0	1	26
11	Larry Drew II	9	2-5	1-3	0-0	0	1	1	2	5	1	1	0	1	23
02	Leslie McDonald	9	2-7	0-3	1-2	1	0	1	3	5	0	2	0	1	16
	Kendall Marshall		0-0	0-0	1-2	ò	1	-1	2	1	2	1	0	- 1	17
	Justin Watts		0-0	0-0	0-0	0	2	2	1	0	0	1	0	0	7
			0-1	0-0	5-7	0	1	1	3	5	1	4	0	0	18
24	horstin Maran			2-2	0-0	1	1	2	1	10	0	1	0	1	15
24 25	Justin Knox								- 1	10	U	- 1	U	- 1	15
24	Reggie Bullock		4-6	2-2	0-0	2									
24	Reggie Bullock Team					2	0	25	26	23		22	2	0	
24 25	Reggie Bullock		4-6 22-54	3-11	18-27	2 15	20	35	25	65	8	22	3	8	200
24 25 35	Reggie Bullock Team Totals FG % 1st Half: 12-28 42.99		22-54 nd half: 10	3-11	18-27 5% Gar	15 ne: :	20	35	0.7%	65	8	22	3	-	Deadbal
24 25 35	Reggie Bullock Team Totals G % 1st Half: 12-28 42.91 G % 1st Half: 0-4 0.01	6 2	22-54 nd half: 10 nd half: 3	3-11 0-26 38. 3-7 42.	18-27 5% Gar 9% Gar	15 ne:	20 22-54 3-11	35 4 2	0.7% 7.3%	65	8	22	3	-	Deadbal
24 25 35	Reggie Bullock Team Totals FG % 1st Half: 12-28 42.99	6 2	22-54 nd half: 10	3-11 0-26 38. 3-7 42.	18-27 5% Gar 9% Gar	15 ne: :	20 22-54 3-11	35 4 2	0.7%	65	8	22	3	-	Deadbal
24 25 35 31	Reggie Bullock Team Totals FG % 1st Half: 12-28 42-91 FG % 1st Half: 0-4 0.01 FT % 1st Half: 5-9 55.61 ials: Jamie Luckie, Randy Heim	6 2: 6 2: erman	22-54 nd half: 10 nd half: 13 nd half: 13 Kevin Mat	3-11 3-26 38. 3-7 42. 3-18 72. his	18-27 5% Gar 9% Gar	15 ne:	20 22-54 3-11	35 4 2	0.7% 7.3%	65	8	22	3	-	Deadbal
24 25 35 31 Offici	Reggie Bullock Team Totals FG % 1st Half: 12-28 42-91 FG % 1st Half: 0-4 0.01 FT % 1st Half: 5-9 55.61 falst: Jamie Luckle, Randy Heim nical fouls: Vanderbill-None. Ni	6 2: 6 2: erman	22-54 nd half: 10 nd half: 13 nd half: 13 Kevin Mat	3-11 3-26 38. 3-7 42. 3-18 72. his	18-27 5% Gar 9% Gar	15 ne:	20 22-54 3-11	35 4 2	0.7% 7.3%	65	8	22	3	-	Deadbal
24 25 35 36 Office Atter	Reggie Bullock Team Totals Totals G% 1st Half: 12-28 42-91 G% 1st Half: 0-4 0.01 FT % 1st Half: 5-9 55.61 ials: Jamie Luckie, Randy Heimical fouls: Vanderbilk-None. Ni dance:	6 2i 6 2i erman ORTH	22-54 ad half: 10 ad half: 13 d half: 13 Kevin Mat	3-11 3-26 38. 3-7 42. 3-18 72. his	18-27 5% Gar 9% Gar 2% Gar	15 ne:	20 22-54 3-11	35 4 2	0.7% 7.3%	65	8	22	3	-	Deadbal
Offici Fech	Reggie Bullock Team Totals FG % 1st Half: 12-28 42-91 FG % 1st Half: 0-4 0.01 FT % 1st Half: 5-9 55.61 falst: Jamie Luckle, Randy Heim nical fouls: Vanderbill-None. Ni	6 2i 6 2i erman ORTH	22-54 ad half: 10 ad half: 13 d half: 13 Kevin Mat	3-11 3-26 38. 3-7 42. 3-18 72. his	18-27 5% Gar 9% Gar 2% Gar	15 ne:	20 22-54 3-11	35 4 2	0.7% 7.3%	65	8	22	3	-	Deadbal
24 25 35 Office Cecher Sam	Reggie Bullock Team Totals Totals G% 1st Half: 12-28 42-91 G% 1st Half: 0-4 0.01 FT % 1st Half: 5-9 55.61 ials: Jamie Luckie, Randy Heimical fouls: Vanderbilk-None. Ni dance:	6 2i 6 2i erman ORTH	22-54 ad half: 10 ad half: 13 ACROLINA ip-Off (Thir	3-11 3-26 38. 3-7 42. 3-18 72. his	18-27 5% Gar 9% Gar 2% Gar	15 ne:	20 22-54 3-11	35 4 2	0.7% 7.3% 8.7%		,	22 2nd	3		Deadbal
24 25 35 Office Atter Sam	Reggie Bullock Team Totals FG % 1st Half: 12-28	6 2i 6 2i erman ORTH Rico T	22-54 ad half: 10 ad half: 13 ACE AROLINA ip-Off (Thir	3-11 3-26 38. 3-7 42. 3-18 72. his None. d Place Ga	18-27 5% Gar 9% Gar 2% Gar	15 ne:	20 22-54 3-11	35 4 2 6	0.7% 7.3% 8.7%		m 0 0	_	Fa	ist iak	Deadbal

SAN JUAN, P.R. - John Jenkins scored 16 points, and Festus Ezeli and Jeffery Taylor each had 15 to lead Vanderbilt to a 72-65 win over No. 8 North Carolina on Sunday night in the Puerto Rico Tip-Off tournament.

The Commodores (3-1) beat a top-10 team for the first time since knocking off No. 1 Tennessee on Feb. 26, 2008.

UNC's Tyler Zeller had 20 points and 10 rebounds for North Carolina, and freshman Harrison Barnes rebounded from a poor performance to score 11.

Outside of Zeller, the Tar Heels had no offensive threat inside or out. He made seven baskets, and no one else made more than four.

That wasn't a problem for the Commodores. Taylor and Ezeli were tough inside, with 16 rebounds and three blocked shots between them. Jenkins did his work from the free-throw line with a 10-for-12 effort that first built the lead, then helped Vanderbilt keep it for the win. The Commodores bounced back after losing in the final seconds to West Virginia on Friday.

The Tar Heels had made a last gasp effort for the win when they got the ball inside to Zeller, who got the basket and the foul. Vanderbilt forward Andre Walker fouled out on the play and Zeller made the free throw to make it 59-57.

It wasn't enough.

Vanderbilt fattened the lead from the free-throw line and Taylor slid down the baseline for a banklayup and a 65-58 lead. Lance Goulbourne slammed home a 3-point miss for a seven-point lead with 1:20 left.

Notes

- The Commodores finished the 2010 Honda Puerto Rico Tip-Off with a 2-1 record after knocking off North Carolina Sunday.
- The series record moves to 6-4 in favor of North Carolina. It was the first meeting between the two schools since 1995.
- Vanderbilt knocked off a top 10 team for the first time since defeating number one Tennesse, 72-69, on Feb. 26, 2008. The Commodores are now 82-101 in games against teams in the AP Top 25 all-time (since 1949) and 7-13 on neutral floors.

Game 5 • Nov. 24, 2010	
Grambling State	59
vs. Vanderbilt	92
Nashville, Tenn. (Memorial Gym)	

3-9 1-5 2 0 0 0 0 0 0 0 0 0 0 0 0 0 0 0 0 0 0	9-29 3 4-12 3 bounds	5 20 4 2 2 2 2 2 6 1 11 1 2 0 6 2 3 1 0 4 7 1 0 23 59 23 59 24% 3.3%	2 1 0 3 0 1 1 3 2 0 1 0 1 0 1 1 0 1 1 0 1 1 0 1 1 1 1 1	O Bik 3 0 1 0 0 2 2 0 0 0 0 1 0 1 0 0 0 1 1 0 0 0 0 1 1 1 2 0 Bik 0 1 3 4 1	1 0 0 0 0 0 0 0 0 0 0 0 0 0 0 0 0 0 0 0	34 24 18 23 24 15 20 16 2 22 2 2 20 Deadbal Rebound 5
02 0-1 0 0 1 0 0 0 0 0 0 0 0 0 0 0 0 0 0 0	4 4 4 1 1 1 1 1 1 2 2 2 4 1 1 2 2 3 3 3 4 1 2 3 3 4 1 2 3 4 4 4 4 2 4 4 7 7 5 8 8 0 0 0 2 5 5 8	4 2 2 2 2 2 2 2 6 6 1 11 1 2 0 6 6 2 3 1 0 0 4 7 1 0 0 23 59 24% 5 9 2 4 5 1 4 4 3 11 1 14 4 3 11 1 14 4	1 0 3 0 0 1 1 3 2 0 0 1 1 0 0 1 3 1 1 1 3 1 1	1 0 0 2 2 0 0 0 0 1 1 0 0 0 0 0 0 1 1 1 2 2 0 0 0 0	0 0 0 0 0 0 0 0 0 0 0 0 0 0 0 0 0 0 0	24 18 23 24 15 20 16 2 22 2 2 2 2 2 2 2 0 0 0 0 0 0 0 0 0 0
0-0 0-0 1 0-0 1 0-0 0-0 0-0 0-0 0-0 0-0	0 1 1 1 1 1 2 4 1 1 1 1 1 1 1 1 1 1 1 1 1	2 2 2 6 1 111 1 1 2 0 6 6 2 3 1 0 0 4 7 1 0 0 23 59 2.4% 0.9% 0.9% 0.9% 0.9% 0.9% 0.9% 0.9% 0.9	0 3 0 1 3 2 0 0 1 1 0 0 1 1 3 1 1 1 1 1 1 1 1 1 1 1	0 2 2 0 0 0 1 1 0 0 0 1 1 0 0 0 1 1 0 0 0 1 1 2 0 0 0 0 0 0 0 0 0 0 0 0 0 0 0 0 0 0 0	: 0 0 0 1 2 2 1 0 0 1 1 1 2 2 1 0 0 1 1 1 0 0 1 1 1 1	18 23 24 15 20 16 2 2 2 2 2 2 2 2 2 2 Min 12 26
0-3 22 0 1 0 1 0 0 1 0 1 0 1 0 1 0 1 0 1 0	1 1 1 1 0 1 1 1 1 2 2 4 1 1 1 1 2 2 2 4 1 1 1 1 1	2 6 1 11 1 2 2 0 6 2 3 1 0 4 7 1 0 23 59 24% 5,3%	3 0 1 3 2 0 1 0 1 3 1 0	2 0 0 0 1 0 1 0 0 0 1 0 1 1 0 1 1 1 2 1 1 2 1 1 2 1 1 2 1 1 1 2 1 1 1 2 1 1 1 1 2 1	0 1 2 2 0 0 1 1 1 2 2 0 0 0 1 1 1 1 2 2 1 0 0 0 1 1 1 1	23 24 15 20 16 2 2 2 2 2 2 2 2 0 Min 12 26
377 00 1 1 00 1 0 0 0 0 0 0 0 0 0 0 0 0 0	0 1 1 1 1 1 2 2 2 0 0 0 0 1 3 3 0 0 0 1 3 3 4 12 3 3 4 12 3 3 4 12 3 4 12 4 7 5 8 8 0 0 0 2 5 5 8	1 11 1 2 0 6 2 3 1 0 0 4 7 1 0 0 23 59 2 4 6 6 .0% .3% FPF TP 0 4 1 4 3 11 1 14	0 1 3 2 0 1 0 1 3 1 1 3 1	0 0 0 1 0 0 0 0 1 0 0 0 1 1 1 1 2 1 1 2 1 1 2 1 1 3 1 1 3 1 1	2 0 0 1 1 1 2 0 0 1 1 1 1 0 0 1 1 1 1 0 0 1 1 1 1	24 15 20 16 2 22 2 2 2 200 Deadba Rebound 5
0-0 0-0 2 2 7 7 0 0 0 0 0 0 0 0 0 0 0 0 0 0 0	2 4 1 1 2 2 2 0 0 0 0 1 3 0 0 0 0 1 5 2 5 1 5 26 0 1 2 2 2 4 6 6 4 13 4 4 4 2 4 9 1 2 2 4 9 1 2 2 4 7 5 8 0 0 0 0 2 5 5 8 0 0 0 0 2 5 5 8 0 0 0 0 0 0 0 0 0 0 0 0 0 0 0 0 0	1 2 0 6 2 3 1 0 0 4 7 1 0 0 23 59 2.4% .0% .0% .0% .0% .0% .0% .0% .0% .0% .0	1 3 2 0 1 0 1 3 1 1 3 1	1 0 1 0 1 0 0 0 1 0 0 0 1 1 1 2	0 1 1 1 1 2 2 1 0 0 1 1 1 0 0 1 1 1 1 1	200 166 2 22 2 2 2 2 2 2 2 2 2 2 2 2 2 2 2
277 00 0 0 1 1-1 1 00 0 2 0 0 0 0 0 0 0 0 0 0 0 0 0 0 0	1 1 1 2 2 2 0 0 0 0 1 3 3 0 2 5 7 15 26 23-71 3 3 4-12 3 3 4 12 4 7 9 12 2 0 0 0 1 1 1 1 2 2 2 4 7 5 8 8 0 0 5 2 5 8	0 6 2 3 1 0 4 4 7 1 0 23 59 24% 0.0% 0.0% 0 4 1 4 3 11 1 14	3 2 0 1 0 0 13 1 1 3 1	1 0 0 0 1 0 0 0 1 0 1 1 11 2	1 2 0 1 1 0 1 7 F	200 166 2 22 2 2 2 2 2 2 2 2 2 2 2 2 2 2 2
1-11 0.9 0 1 0 0 0 0 0 0 0 0 0 0 0 0 0 0 0 0 0	2 2 2 0 0 0 1 1 3 0 0 0 0 2 5 5 15 26 6 4 13 4 4 4 9 12 0 0 0 1 1 1 1 1 2 2 4 7 5 8 8 0 0 5 2 5 8	2 3 1 0 4 7 1 0 23 59 2.4%	2 0 1 0 13 1 1 3 1	1 0 0 0 1 0 0 0 1 11 2	2 0 1 1 0 7	16 2 22 2 2 2 2 2 2 2 2 2 2 2 2 2 2 2 2
0-0 0-0 0 0 0 0 0 0 0 0 0 0 0 0 0 0 0 0	0 0 0 1 3 0 0 0 0 2 5 5 15 26 23-71 33 9-29 3 4-12 3 5 0 0 0 0 1 1 1 1 1 2 2 2 4 6 7 5 8 0 0 5 2 5 8 8 0 0 5 2 5 5 8	1 0 4 7 1 0 23 59 2.4% 0.0% 0.0% 1 4 1 4 3 11 1 14	0 1 0 13 1 1 3 1	0 0 0 0 0 1 1 1 2 1 2 1 2 1 2 1 2 1 2 1	0 1 1 0 7 5 5 1 0 4	2 22 2 2 2 2 2 2 2 2 2 2 2 2 2 2 2 2 2
0-0 1-4 2	1 3 0 0 0 2 5 15 26 23-71 3: 9-29 3 4-12 3: bounds Def Tot 2 2 2 4 6 6 4 13 4 4 9 12 0 0 1 1 1 1 1 1 2 2 4 7 5 8 8 0 0 5 2 5 8	4 7 1 0 23 59 24% 1.0% 3.3% PF TP 0 4 1 4 3 11 1 14	1 0 13 1 1 1 3 1	1 0 0 0 1 11 2 O Bik	1 1 0 F	22 2 200 Deadba Rebound 5
0-0 0 0 0 0 0 0 0 0 0 0 0 0 0 0 0 0 0 0	0 0 2 5 5 15 26 23-71 3 9-29 3 4-12 3 bounds Def Tot 2 2 4 6 4 13 4 4 2 4 9 12 0 0 0 1 1 1 1 1 2 2 4 7 5 8 8 0 0 0 2 5 5	1 0 23 59 2.4% 0.0% 3.3% PF TP 0 4 1 4 3 11 1 14	0 13 1 1 1 3 1 1 3 1	0 0 1 11 2 0 Bik 0 1 3 1	0 : 7 : Stil	200 Deadba Rebound 5
\$\begin{align*} \begin{align*} \be	2 5 5 15 26 23-71 33 9-29 3 4-12 3 4 12 4 6 4 13 4 4 4 12 4 9 12 2 4 7 5 8 0 0 0 2 5 5 8	23 59 2.4% 3.3% PF TP 0 4 1 4 3 11 1 14	13 1 A T 1 3	0 Bik	. Stil	200 Deadba Rebound 5
9.29 4-12 11 1 1 1 1 1 1 1 1 1 1 1 1 1 1 1 1 1	15 26 23-71 3: 9-29 3 4-12 3: bounds Def Tot 2 2 2 4 6 4 13 4 4 2 4 9 10 0 0 1 1 1 1 1 2 2 4 7 5 8 0 0 0 2 5 8	PF TP 0 4 1 4 3 11 1 14	A T 1 3 1	O Bik	Stil 0 4	Deadba Rebound 5
7.23 2196, Games 20-24 2191 27-35, Games 24-24 24-25, Games 24-24 24-25, Games 24-24 27-35, Games 24-24 27-3	23-71 3: 9-29 3: 4-12 3: 4-12 3: 5 5 5 6 4 13 4 4 4 2 4 4 7 7 5 8 6 0 0 2 5	PF TP 0 4 1 4 3 11 1 14	A T 1 3 1	O Bik	Stil 0 4	Deadba Rebound 5
NE-FEA Off De Off	Def Tot 2 2 4 6 4 13 4 4 4 9 12 0 0 0 1 1 1 1 1 2 2 4 7 5 8 0 0 0 2 5	0 4 1 4 3 11 1 14	1 3 1	0 1	0	12 26
NE-FEA Off De Off	Def Tot 2 2 4 6 4 13 4 4 4 9 12 0 0 0 1 1 1 1 1 2 2 4 7 5 8 0 0 0 2 5	0 4 1 4 3 11 1 14	1 3 1	0 1	0	12 26
0-1 2-2 0 1 2 0 0 0 1 0 1 0 0 0 2 0 0 0 0 0 0	2 2 4 6 4 13 4 4 9 12 0 0 1 1 1 1 2 2 4 7 5 8 0 0 2 5	0 4 1 4 3 11 1 14	1 3 1	0 1	0	12 26
0-1 0-0 2 - 1 0-0	4 6 4 13 4 4 9 12 0 0 1 1 1 1 2 2 4 7 5 8 0 0 2 5	1 4 3 11 1 14	3	3 1	4	26
0-0 7-10 9 4-4 1-4 1-4 1-4 1-4 1-4 1-4 1-4 1-4 1-4	4 13 4 4 2 4 9 12 0 0 1 1 1 1 2 2 4 7 5 8 0 0 2 5	3 11 14	1			
1-4 5-7 4 2 4 9 4-4 2 2 1-1 1 1-2 3 3 5 7 0 0 0 0 0 0 0 0 0 0 0 0 0 0 0 0 0 0	4 4 9 12 0 0 1 1 1 1 2 2 4 7 5 8 0 0 2 5	1 14		4 1		
4-9 4-4 2 2 3 0-1 1-1 1-2 3 0-1 0-1 0-0 0-1 0-0 0-1 0-0 0-1 0-0 0-1 0-0 0-1 0-1	9 12 0 0 1 1 1 1 2 2 4 7 5 8 0 0 2 5					
1-1 1-2 3 3 0 0 0 0 0 0 0 0 0 0 0 0 0 0 0 0 0	9 12 0 0 1 1 1 1 2 2 4 7 5 8 0 0 2 5		5	5 0		
0-0 0-0 0-0 0-0 0-0 0-0 0-0 0-0 0-0 0-0	0 0 1 1 1 1 2 2 4 7 5 8 0 0 2 5	0 22	2	1 0		
0-1 0-0 0 0 0-1 0-1 0-0 0 0 0-0 0-0 0 0 0-0 0 0 0-0 0 0 0-0 0 0 0-	1 1 1 1 2 2 4 7 5 8 0 0 2 5	1 6	0	2 2		
0-1 0-0 0 0 0 0 0 0 0 0 0 0 0 0 0 0 0 0	1 1 2 2 4 7 5 8 0 0 2 5	0 0	2	0 0		
0-0 0-0 0 2 2-5 4-4 3 4 1-5 3-4 3 5 1-1 2-4 0 0 10-29 28-37 25 4t 5-30 50.0% Game: 27-4 5-13 38.5% Game: 28-2 0ne.	2 2 4 7 5 8 0 0 2 5	2 2	3	0 0		
2-5 4-4 3 4 1-5 3-4 3 5 1-5 3-4 3 5 1-1 2-4 0 0 0 1 10-29 28-37 25 40 5-30 50.0% Game: 274 5-13 38.5% Game: 10-7.23 73.9% Game: 28-3 one.	4 7 5 8 0 0 2 5	0 0	0	0 0		
1-5 3-4 3 5 1-1 2-4 0 (3 3 3 10-29 28-37 25 40 5-30 50.0% Game: 27-4 5-13 38.5% Game: 10-2 7-23 73.9% Game: 28-3 one.	5 8 0 0 2 5	0 0	0	0 0		
1-1 2-4 0 0 (3 3 2 10-29 28-37 25 44 5-30 50.0% Game: 27-6 5-13 38.5% Game: 10-3 7-23 73.9% Game: 28-3 one.	0 0 2 5	3 12	0	1 0		
10-29 28-37 25 40 10-29 28-37 25 40 5-13 38.5% Game: 10-4 7-23 73.9% Game: 28-3	2 5	1 8	0	1 0		
10-29 28-37 25 4(5-30 50.0% Game: 27-4 5-13 38.5% Game: 10-4 7-23 73.9% Game: 28-3		0 9	0	0 0	0	4
5-30 50.0% Game: 27-6 5-13 38.5% Game: 10-2 7-23 73.9% Game: 28-3	40 651			_		
5-13 38.5% Game: 10-2 7-23 73.9% Game: 28-3 one.		12 92	17 1	7 5	4	200
7-23 73.9% Game: 28-3 one.		0.9%				Deadba
one.						Rebound
	28-37 7					
		2.7 70				8
if		ounc. 2007			5% Game: 10-29 34.5%	

NASHVILLE - Festus Ezeli posted his first career double-double and John Jenkins scored 22 points as Vanderbilt defeated Grambling State 92-59.

Ezeli had 11 points and 13 rebounds, and the Commodores (4-1) played the second half without the services of preseason All-SEC pick Jeffery Taylor.

Taylor took a blow to his left eye with about 5 minutes to play in the first half on an intentional foul by Tigers guard Rupert Rose.

The 6-foot-7 junior forward was on the floor for a couple of minutes and didn't return because of blurry vision.

The outcome was still in doubt at the half as Vanderbilt shot 33 percent and led just 40-38.

Grambling (1-5) hung around in large part because of Justin Patton, who had 15 points in the first half and finished with 20.

Brad Tinsley added 14 points and Steve Tchiengang had a career-high 12.

Notes

- The Commodores grabbed a season-best 25 offensive rebounds, breaking the previous mark of 15 set against West Virginia on November 19, 2010.
- Vanerbilt's 65 rebounds are the most in the Stallings era, breaking the previous high of 57 set against Manhattan on December 30, 2009.
- Vanderbilt scored 52 second-half points, the most since putting up 52 against Ole Miss in an 82-78 victory on February 18, 2010.
- The Commodores held the Tigers to only 21 points in the second half, matching the season-low set against Nebraska on November 18, 2010.
- · Festus Ezeli's nine offensive rebounds are a careerhigh and the most by a Commodore this season.
- · Ezeli grabbed 13 rebounds, a career-high and season-high for any player on the team.
- . Festus Ezeli recorded his first double-double of his career with 11 points and 13 rebounds.
- · Lance Goulbourne had a career-high 12 rebounds, breaking his previous mark of nine set against LSU on February 13, 2010.
- . Joe Duffy recorded a career-high nine points.

Game 6 • Nov. 27, 2010	
Appalachian State	73
vs. Vanderbilt	86
Nashville, Tenn. (Memorial Gym)	

Nashville, Tenn. (Memorial Gym)															
Apı	palachian State 73 • 2-2														
			Total	3-Ptr		Rei	houn	ris							
==	Player		FG-FGA	FG-FGA	ET-ETA	Off	Def	Tot	DE	TP	l a	то	RIV	Stil	Min
50	WILLIAMSON Andre	f	4-8	0-0	3-3	1	5	6	4	11	1	1	2	0	28
54	HAUSLEY, Petev	f	5-7	0-0	1-2	1	3	4	3	11	1	1	0	1	34
00	SIMS. Donald	g	9-19	4-9	5-5	1	1	2	2	27	2	2	0	2	38
21	CARTER, Omar	g	6-14	1-1	4-9	4	4	8	1	17	0	2	0	2	34
33	WOODS, Mitch	a	0-14	0-0	0-2	0	3	3	0	.,	7	2	0	1	28
11	HEALY, Nathan	я	0-3	0-0	0-2	2	0	2	3	0	0	2	0	ó	19
12	WRIGHT, Marcus		1-1	1-1	0-0	0	0	0	1	3	0	1	0	0	6
15	BOOTH, Jeremi		1-2	1-2	1-2	0	3	3	0	4	0	0	0	2	13
15			1-2	1-2	1-2	1	1	2	U	*	U	1	U	-4	13
	Team Totals		26-55	7-15	14-23	10	20	30	14	73	11	12	2	8	200
	TOTALS		20-55	1-15	14-23	10	20	301	14	13	111	12	- 4	91	200
	FG % 1st Half: 15-28 53.69			1-27 40.			26-55		7.3%						Deadbal
	FG % 1st Half: 4-8 50.09			3-7 42			7-15		8.7%					F	Rebound
	FT % 1st Half: 2-6 33.39	i 2r	nd half: 1	2-17 70.	8% Gar	me:	14-23	6	0.9%						ь
	nderbilt 86 • 5-1														
vai	iderbiit oo • 3-1		Total	3-Ptr		-									
				JFG-FGA			boun		PF	_				1	
10	Player	_					Def			TP	A	TO	Blk	Stl	Min
4	TAYLOR, Jeffery	f	1-8	1-3	0-0	0	2	2	4	3	1	0	- 1	0	21
4	WALKER, Andre	f	3-5	0-0	2-2	2	5	7	1	8	7	1	0	0	30
13	EZELI, Festus	С	8-12	0-0	2-4	2	3	5	4	18	0	- 1	2	0	25
1	TINSLEY, Brad	g	2-4	1-3	0-0	0	5	5	2	5	8	3	0	- 1	30
3	JENKINS, John	g	8-11	5-8	0-0	0	1	1	1	21	0	3	- 1	0	34
5	GOULBOURNE, Lance		7-11	0-1	3-3	5	3	8	2	17	- 1	- 1	2	0	23
0	MERIWETHER, Chris		0-1	0-0	0-0	0	0	0	0	0	0	0	0	0	1
1	FULLER, Kyle		1-2	0-1	0-0	0	0	0	2	2	2	3	0	0	10
2	SMART, Jordan		0-1	0-1	0-0	0	0	0	0	0	0	0	0	0	1
4	NOLL, Aaron		0-0	0-0	0-0	0	0	0	0	0	0	0	0	0	1
13	TCHIENGANG, Steve		2-6	2-4	2-2	0	0	0	3	8	- 1	0	0	- 1	14
15	ODOM, Rod		1-4	0-1	0-1	2	1	3	0	2	0	0	0	1	9
0	DUFFY, Joe		1-1	0-0	0-0	- 1	0	- 1	0	2	0	0	0	0	- 1
	Team					2	3	5							
	Totals		34-66	9-22	9-12	14	23	37	19	86	20	12	6	3	200
31	FG % 1st Half: 17-35 48.69 FG % 1st Half: 6-11 54.59 FT % 1st Half: 3-4 75.09 ials: Joe Lindsay, Anthony Jorda	2r 2r	nd half: 3 nd half:	7-31 54: 9-11 27: 6-8 75:	3% Gar		34-66 9-22 9-12	4	1.5% 0.9% 5.0%						Deadbal Rebound 1
Atter	nical fouls: Appalachian State-N dance: 13398 re by periods	Ione. \		None.					In	0		2nd	Fe		
	alachian State	36		73			Point	9	Paint	T)	0 0	Chanc	e Bro	ak	Bench
	derbilt	43		86			ASU		30	- 1		8			7
v (21)	UCTUR		70	-			VU		44	1	/	15		5	31
	FG - ASU 2nd-00:30, VU 2nd-00:03. sst lead - ASU by 4 1st-08:48, VU by	15 2nc	1-01:32.							core tie ead ch			nes.		

NASHVILLE - John Jenkins scored 21 points and Festus Ezeli added a career-high 18 and to lead Vanderbilt to an 86-73 win over Appalachian State.

The Mountaineers (2-2) had cut the Vanderbilt lead to 73-69 after an Omar Carter three-point play, but the Commodores went on an 11-0 run to ensure there would be no upset.

Lance Goulbourne dunked off a set play drawn up by Vanderbilt coach Kevin Stallings while Carter was attempting his free-throw to start the run. Goulbourne then capped the run with a thunderous one-handed jam coming down the right side of the lane.

Goulbourne, the Commodores' sixth man. contributed 17 points and eight rebounds. Vanderbilt (5-1) shot 51.5 percent (34 of 56), including 54.8 in the second half (17 of 31), and made 9 of 22 3-point

Donald Sims finished with 27 points for Appalachian State, including four 3-pointers, and Carter had 17.

- The Commodores have now won 15 consecutive nonconference games at Memorial Gym.
- . Vanderbilt's 43 points are the most points scored in the first half this season.
- The Commodores are now 5-0 when they get more assists than opponents; the 20 assists were the secondhighest total for VU this season (22 vs. Presbyterian).
- · Vanderbilt attempted 66 field goals for the second consecutive game.
- Festus Ezeli recorded a career-high 18 points, breaking his previous mark of 15 against North Carolina on November 21, 2010.
- . John Jenkins had a career-high 15 first-half points, topping his previous best of 14 set against Grambling State on Wednesday.
- · Andre Walker had a season-high eight points, the most since scoring 17 against Georgia on February 25,
- Lance Goulbourne had a season-high 17 points, the most since recording 18 against LSU on February 13, 2010.

2010-11 GAME RECAPS

			Total	3-Ptr		Pal	ooune	to							
22	Player		FG-FGA	FG-FGA	FT-FTA			Tot	PF	TP	Α	то	Blk	Stil	Min
01	Kerusch, Sergio	f	6-11	0-3	0-1	1	2	3	1	12	2	1	0	1	28
02	Pattillo, Juan	f	7-13	0-0	4-5	1	6	7	2	18	0	5	1	2	32
30	Pettigrew, Steffphon	f	2-4	0-1	0-0	4	1	5	4	4	2	4	- 1	1	31
12	Brown, Ken	g	1-5	0-2	2-2	0	3	3	2	4	3	3	0	2	24
23	Peters, Brandon	a	1-6	1-2	2-3	1	2	3	1	5	1	5	0	1	16
03	McDonald, Kahlil		0-6	0-5	0-0	0	3	3	1	0	2	0	0	o	14
05	Dixon. Cliff		3-6	0-0	0-0	3	2	5	2	6	1	2	1	ō	13
10	Dickerson, Caden		4-8	3-6	1-3	0	0	0	0	12	1	0	0	4	26
14	Crook, Jamal		0-0	0-0	0-0	0	0	0	0	0	0	1	0	- 1	7
15	Anvigbo, Kene		0-0	0-0	1-2	0	0	0	1	1	0	0	0	0	3
20	Gabbard, Mike		0-1	0-1	0-0	0	0	0	0	0	2	0	0	0	6
	Team					1	2	3				1			
	Totals		24-60	4-20	10-16	11	21	32	14	62	14	22	3	12	200
Var	derbilt 82 • 6-1		Total	3-Ptr		Bol	nouni	40							
==	Player			FG-FGA	ET-ETA			as Tot	PF	TP	Α	то	Blk	Stil	Min
	TAVLOR Infform	f	4 12												
	TAYLOR, Jeffery WALKER Andre	f	4-13 2-4	1-4	4-4	2	4	6	2	13	3	5	0	0	28
54	WALKER, Andre	f	4-13 2-4 7-7	1-4 0-0			4	6	2	13	3	5	0	0	28
54 03	WALKER, Andre EZELI, Festus	f c	2-4	1-4	4-4 0-0	2 0	4 0 2	6 0 3	1 2	13 4 14	3	5	0	0 1 0	28 21 20
54 03 01	WALKER, Andre	f c g	2-4 7-7	1-4 0-0 0-0	4-4 0-0 0-1	0	4	6	2	13	3 8 0	5 2 0	1 3	0	28 21 20 21
54 03 01 23	WALKER, Andre EZELI, Festus TINSLEY, Brad	f c	2-4 7-7 2-4	1-4 0-0 0-0 0-0	4-4 0-0 0-1 2-2	2 0 1	4 0 2 3	6 0 3	2 1 2 2	13 4 14 6	3 8 0 4	5 2 0 4	0 1 3 0	0 1 0 2	28 21 20 21 29
54 03 01 23 05	WALKER, Andre EZELI, Festus TINSLEY, Brad JENKINS, John	f c g	2-4 7-7 2-4 7-13	1-4 0-0 0-0 0-0 5-10	4-4 0-0 0-1 2-2 2-2	2 0 1 0	4 0 2 3 5	6 0 3 5	2 1 2 2	13 4 14 6 21	3 8 0 4 1	5 2 0 4 3	0 1 3 0 0	0 1 0 2 0 3	28 21 20 21 29
54 03 01 23 05 10	WALKER, Andre EZELI, Festus TINSLEY, Brad JENKINS, John GOULBOURNE, Lance	f c g	2-4 7-7 2-4 7-13 1-1	1-4 0-0 0-0 0-0 5-10 0-0	4-4 0-0 0-1 2-2 2-2 1-2	2 0 1 0 0	4 0 2 3 5	6 0 3 3 5 3	2 1 2 2 1	13 4 14 6 21 3	3 8 0 4 1	5 2 0 4 3 2	0 1 3 0 0	0 1 0 2 0 3	28 21 20 21 29 19
54 03 01 23 05 10	WALKER, Andre EZELI, Festus TINSLEY, Brad JENKINS, John GOULBOURNE, Lance MERIWETHER, Chris	f c g	2-4 7-7 2-4 7-13 1-1 0-1	1-4 0-0 0-0 0-0 5-10 0-0 0-0	4-4 0-0 0-1 2-2 2-2 1-2 0-0 0-0	2 0 1 0 0 1 0 0	4 0 2 3 5 2 1 1 0	6 0 3 5 3 1 1	2 1 2 2 1 1 0 2 0	13 4 14 6 21 3 0 3	3 8 0 4 1 1 0 3	5 2 0 4 3 2 1 3	0 1 3 0 0 0 0	0 1 0 2 0 3 0 0	28 21 20 21 29 19 2
54 03 01 23 05 10 11	WALKER, Andre EZELI, Festus TINSLEY, Brad JENKINS, John GOULBOURNE, Lance MERIWETHER, Chris FULLER, Kyle SMART, Jordan NOLL, Aaron	f c g	2-4 7-7 2-4 7-13 1-1 0-1 1-3 0-0 0-0	1-4 0-0 0-0 0-0 5-10 0-0 0-0 1-3 0-0 0-0	4-4 0-0 0-1 2-2 2-2 1-2 0-0 0-0 0-0	2 0 1 0 0 1 0 0 0	4 0 2 3 5 2 1 1 0	6 0 3 5 3 1 1 0	2 1 2 2 1 1 0 2 0	13 4 14 6 21 3 0 3 0	3 8 0 4 1 1 0 3 0	5 2 0 4 3 2 1 3 0	0 1 3 0 0 0 0 0	0 1 0 2 0 3 0 0 0	28 21 20 21 29 19 2 19 2
54 03 01 23 05 10 11 12	WALKER, Andre EZELI, Festus TINSLEY, Brad JENKINS, John GOULBOURNE, Lance MERIWETHER, Chris FULLER, Kyle SMART, Jordan NOLL, Aaron TCHIENGANG, Steve	f c g	2-4 7-7 2-4 7-13 1-1 0-1 1-3 0-0 0-0 1-4	1-4 0-0 0-0 0-0 5-10 0-0 0-0 1-3 0-0 0-0 1-3	4-4 0-0 0-1 2-2 2-2 1-2 0-0 0-0 0-0 0-0	2 0 1 0 0 1 0 0 0 0	4 0 2 3 5 2 1 1 0 0 3	6 0 3 5 3 1 1 0 0 4	2 1 2 2 1 1 0 2 0 0	13 4 14 6 21 3 0 3 0 0 3	3 8 0 4 1 1 0 3 0 0	5 2 0 4 3 2 1 3 0 0	0 1 3 0 0 0 0 0 0	0 1 0 2 0 3 0 0 0	28 21 20 21 29 19 2 19 2 18
54 03 01 23 05 10 11 12 14 33 45	WALKER, Andre EZELI, Festus TINSLEY, Brad JENKINS, John GOULBOURNE, Lance MERIWETHER, Chris FULLER, Kyle SMART, Jordan NOLL, Aaron TCHIENGANG, Steve ODOM, Rod	f c g	2-4 7-7 2-4 7-13 1-1 0-1 1-3 0-0 0-0 1-4 4-6	1-4 0-0 0-0 5-10 0-0 1-3 0-0 0-0 1-3 3-3	4-4 0-0 0-1 2-2 2-2 1-2 0-0 0-0 0-0 0-0 0-0	2 0 1 0 0 1 0 0 0 0 0 1 3	4 0 2 3 5 2 1 1 0 0 3 3	6 0 3 5 3 1 1 0 4 6	2 1 2 2 1 1 0 2 0 0 1 2	13 4 14 6 21 3 0 3 0 0 3 11	3 8 0 4 1 1 0 3 0 0 2	5 2 0 4 3 2 1 3 0 0 1 2	0 1 3 0 0 0 0 0 0 0	0 1 0 2 0 3 0 0 0 0	28 21 20 21 29 19 2 19 2 18 17
54 03 01 23 05 10 11 12 14 33 45	WALKER, Andre EZELI, Festus TINSLEY, Brad JENKINS, John GOULBOURNE, Lance MERIWETHER, Chris FULLER, Kyle SMART, Jordan NOLL, Aaron TCHIENGANG, Steve ODOM, Rod DUFFY, Joe	f c g	2-4 7-7 2-4 7-13 1-1 0-1 1-3 0-0 0-0 1-4	1-4 0-0 0-0 0-0 5-10 0-0 0-0 1-3 0-0 0-0 1-3	4-4 0-0 0-1 2-2 2-2 1-2 0-0 0-0 0-0 0-0	2 0 1 0 0 1 0 0 0 0 0 1 3 0	4 0 2 3 5 2 1 1 0 0 3 3 0	6 0 3 5 3 1 1 0 4 6 0	2 1 2 2 1 1 0 2 0 0	13 4 14 6 21 3 0 3 0 0 3	3 8 0 4 1 1 0 3 0 0	5 2 0 4 3 2 1 3 0 0	0 1 3 0 0 0 0 0 0	0 1 0 2 0 3 0 0 0	28 21 20 21 29 19 2 19 2 18 17
54 03 01 23 05 10 11 12 14 33 45	WALKER, Andre EZELI, Festus TINSLEY, Brad JENKINS, John GOULBOURNE, Lance MERIWETHER, Chris FULLER, Kyle SMART, Jordan NOLL, Aaron TCHIENGANG, Steve ODOM, Rod DUFFY, Joe Team	f c g	2-4 7-7 2-4 7-13 1-1 0-1 1-3 0-0 0-0 1-4 4-6 1-1	1-4 0-0 0-0 0-0 5-10 0-0 1-3 0-0 0-0 1-3 3-3 0-0	4-4 0-0 0-1 2-2 2-2 1-2 0-0 0-0 0-0 0-0 0-0 0-0 2-3	2 0 1 0 0 1 0 0 0 0 1 3 0	4 0 2 3 5 2 1 1 0 0 3 3 0	6 0 3 3 5 3 1 1 0 0 4 6 0 2	2 1 2 2 1 1 0 0 0 1 2	13 4 14 6 21 3 0 3 0 0 3 11 4	3 8 0 4 1 1 0 3 0 0 2 1 0	5 2 0 4 3 2 1 3 0 0 1 2	0 1 3 0 0 0 0 0 0 0	0 1 0 2 0 3 0 0 0 0 1 0	28 21 20 21 29 19 2 19 2 18 17
54 03 01 23 05 10 11 12 14 33 45 50	WALKER, Andre EZELI, Festus TINSLEY, Brad JENKINS, John GOULBOURNE, Lance MERIWETHER, Chris FULLER, Kyle SMART, Jordan NOLL, Aaron TCHIENGANG, Steve ODOM, Rod DUFFY, Joe	f c g g g	2-4 7-7 2-4 7-13 1-1 0-1 1-3 0-0 0-0 1-4 4-6 1-1 30-57	1-4 0-0 0-0 0-0 5-10 0-0 1-3 0-0 0-0 1-3 3-3 0-0	4-4 0-0 0-1 2-2 2-2 1-2 0-0 0-0 0-0 0-0 0-0 2-3 11-14 8% Gai 3% Gai	2 0 1 0 0 1 0 0 0 0 0 1 3 0	4 0 2 3 5 2 1 1 0 0 3 3 0 1 25 80.67 11.23	6 0 3 3 5 3 1 1 0 0 4 6 0 2 34	2 1 2 2 1 1 0 2 0 0 1 2	13 4 14 6 21 3 0 3 0 0 3 11	3 8 0 4 1 1 0 3 0 0 2	5 2 0 4 3 2 1 3 0 0 1 2	0 1 3 0 0 0 0 0 0 0	0 1 0 2 0 3 0 0 0 0 0 0 1 0	28 21 20 21 29 19 2 2 18 17 2 2 200
54 03 01 23 06 10 11 12 14 33 45 50	WALKER, Andre EZELI, Festus EZELI, Festus EZELI, Festus EJENKINS, John GOULBOURNE, Lance MERIWETHER, Chris FULLER, Kyle SMART, Jordan NOLL, Aaron TCHIENGANG, Steve ODOM, Rod DUFFY, Joe Team 100, 100, 100, 100, 100, 100, 100, 100	f c g g g g	2-4 7-7 2-4 7-13 1-1 0-1 1-3 0-0 0-0 0-0 1-4 4-6 1-1 30-57 ad half: 18 dd half: 5 dd half: 10	1-4 0-0 0-0 0-0 5-10 0-0 0-0 1-3 0-0 0-0 1-3 3-3 0-0 11-23 **27 59:41 45:41 45:41 45:41 46	4-4 0-0 0-1 2-2 2-2 1-2 0-0 0-0 0-0 0-0 0-0 2-3 11-14 8% Gai 3% Gai	2 0 1 0 0 0 0 0 0 0 1 3 0 0 1 1 9 1 9	4 0 2 3 5 2 1 1 0 0 3 3 0 1 25 80.67 11.23	6 0 3 3 5 3 1 1 0 0 4 6 0 2 34	2 1 2 2 1 1 0 2 0 0 1 2 0	13 4 14 6 21 3 0 3 0 0 3 11 4	3 8 0 4 1 1 0 3 0 0 2 1 0	5 2 0 4 3 2 1 3 0 0 1 2	0 1 3 0 0 0 0 0 0 0	0 1 0 2 0 3 0 0 0 0 0 0 1 0	28 21 20 21 29 19 2 2 18 17 2 2 200 200 200 200 200 200 200 200 20
54 03 01 23 05 10 11 12 14 33 45 50 Office Tech	WALKER, Andre ZEZLI, Festus TRNSLEY, Brad TRNSLEY, Brad GOULE BOURNE, Lance MERIWETHER, Chris FULLER, Kyle SMART, Jordan NOLL, Auron NOLL, Auron DUE, Auron DUFFY, Jordan DUFFY, Jordan DUFFY, Jordan ST, St. 14 May 12 May	f c g g g	2-4 7-7 2-4 7-13 1-1 0-1 1-3 0-0 0-0 1-4 4-6 1-1 30-57 id half: 16 id half: 10	1-4 0-0 0-0 0-0 5-10 0-0 0-0 1-3 0-0 0-0 1-3 3-3 0-0 11-23 **27 59:41 45:41 45:41 45:41 46	4-4 0-0 0-1 2-2 2-2 1-2 0-0 0-0 0-0 0-0 0-0 2-3 11-14 8% Gai 3% Gai	2 0 1 0 0 0 0 0 0 0 1 3 0 0 1 1 9 1 9	4 0 2 3 5 2 1 1 0 0 3 3 0 1 25 2 1 1 25 1 1 1 25 1 1 1 1 1 1 1 1	6 0 3 3 5 3 1 1 0 0 4 6 0 2 3 4 5 4 7 7	2 1 2 2 2 1 1 0 0 0 0 1 1 2 0 0 0 1 1 4 1 1 1 1 1 1 1 1 1 1 1 1 1 1	13 4 14 6 21 3 0 0 3 0 0 3 11 4	3 8 0 4 1 1 1 0 3 0 0 2 1 0	5 2 0 4 3 2 1 3 0 0 1 2 0	0 1 3 0 0 0 0 0 0 0 0 0 0 4	0 1 0 2 0 3 0 0 0 0 0 1 0 0	28 21 20 21 29 19 2 2 18 17 2 200 0
Offic Tech Atter	WALKER, Andre ZEZLI, Festus TRNSLEY, Brad TRNSLEY, Brad GOULE BOURNE, Lance MERIWETHER, Chris FULLER, Kyle SMART, Jordan NOLL, Auron NOLL, Auron DUE, Auron DUFFY, Jordan DUFFY, Jordan DUFFY, Jordan ST, St. 14 May 12 May	g g g g 2r 2r 2r 2r 2r 2r 2r	2-4 7-7 2-4 7-13 1-1 0-1 1-3 0-0 0-0 1-4 4-6 1-1 30-57 dd half: 18 dd half: 10	1-4 0-0 0-0 0-0 5-10 0-0 0-0 1-3 0-0 0-0 1-3 3-3 0-0 11-23 427 59: 11 46. 12 83:	4-4 0-0 0-1 2-2 2-2 1-2 0-0 0-0 0-0 0-0 0-0 2-3 11-14 8% Gai 3% Gai	2 0 1 0 0 0 0 0 0 0 1 3 0 0 1 1 9 1 9	4 0 2 3 5 2 1 1 0 0 3 3 0 1 25 80.67 11.23	6 0 3 3 5 3 1 1 0 0 4 6 0 2 3 4 5 4 7 7	2 1 2 2 2 1 1 0 0 0 1 2 0 0 1 1 2 0 0 1 1 4 1 1 1 1 1 1 1 1 1 1 1 1 1 1 1	13 4 14 6 21 3 0 3 0 0 3 11 4	3 8 0 4 1 1 1 0 3 0 0 2 1 0	5 2 0 4 3 2 1 3 0 0 1 2 0	0 1 3 0 0 0 0 0 0 0 0 0 0 4	0 1 0 2 0 3 0 0 0 0 0 1 0 0) De

NASHVILLE - John Jenkins scored 21 points, hitting 5 of 10 from 3-point range, to lead Vanderbilt to an 82-62 win over Western Kentucky.

Jenkins, who has led the Commodores (6-1) in scoring the past six games, hit a 3-pointer on the right wing to give Vanderbilt a 22-10 lead and the Hilltoppers (3-4) never got within single digits again.

Festus Ezeli added 14 points for the Commodores. The 6-foot-11 junior from Nigeria, who stood a good 5 inches taller than anyone in the Western Kentucky starting lineup, hit all seven of his field-goal attempts and blocked three shots.

Juan Pattillo led Western Kentucky with 18 points and Sergio Kerusch and Caden Dickerson each added 12.

Vanderbilt took a 35-17 lead into halftime. The Commodores shot 50 percent from 3-point range (6 of 12), including three consecutive 3s as part of an 11-0 run that pushed their lead to 35-13.

Jenkins had eight points at the break. Odom had six on the strength of two 3-pointers and Ezeli had six.

Western Kentucky committed 16 turnovers in the first half that led to 17 points the other way.

Vanderbilt didn't take great care of the ball in a sloppy first half either, turning it over 12 times. But the Hilltoppers couldn't take advantage, shooting just 8 of 28 (28.6 percent) and making 1 of 9 3 pointers.

Notes

- Western Kentucky's 17 first-half points were the least Vanderbilt has allowed since heading into the half up 31-17 on Middle Tennessee State on November 24, 2008.
- The eight field goals made by Western Kentucky are the least Vanderbilt has allowed this season.
- Vanderbilt recorded a season-high seven steals, the most since taking away eight against Florida on March 2, 2010
- The Commodores had a season-high 23 assists, breaking the previous best of 22 set against Presbyterian on November 12, 2010.
- Vanderbilt's 11 three-point field goals are the most since making 12 against Tennessee State on December 19, 2009.

Game 8 • Dec. 4, 2010
Belmont 76
at Vanderbilt85
Nashville Tenn (Memorial Gvm)

			Total	3-Ptr			ooun								
##	Player		FG-FGA	FG-FGA	FT-FTA	Off	Def	Tot	PF	TP	Α	TO	Blk	Sti	Min
34	HEDGEPETH, Mick	f	6-12	2-5	2-2	0	5	5	2	16	0	0	0	- 1	28
45	BAKER, Brandon	f	1-5	1-3	2-2	1	1	2	5	5	0	2	0	0	17
01	HANLEN, Drew	g	0-3	0-2	4-4	0	0	0	4	4	4	2	0	0	26
13	HOUSE, Jon	g	3-3	0-0	2-2	0	1	1	4	8	2	1	0	- 1	17
21	CLARK, Ian	g	3-7	1-4	2-2	0	- 1	- 1	2	9	2	3	0	- 1	31
02	JENKINS, Blake		1-3	0-0	0-0	1	1	2	3	2	0	2	0	0	7
03	JOHNSON, Kerron		5-8	0-0	3-3	1	1	2	3	13	3	3	0	2	17
14	MANN, J.J.		0-3	0-2	0-0	0	0	0	2	0	0	0	0	0	7
23	SAUNDERS, Scott		2-4	0-0	1-2	2	2	4	3	5	0	1	- 1	0	11
24	BARNES, Adam		0-0	0-0	0-0	0	0	0	0	0	0	0	0	0	- 1
30	NOACK, Trevor		0-3	0-3	2-3	0	2	2	0	2	0	0	0	2	12
			4-5	3-4	1-2	0	1	1	4	12	1	- 1	0	- 1	26
32	CAMPBELL, Jordan														
32	CAMPBELL, Jordan Team		4-5	3-4	1-2	1	4	5	-	12			0	-1	20
_		2	25-56 id half: 12	7-23 -27 44. -12 25.1	19-22 4% Ga 0% Ga		19 25-56 7-23	25 4 3	32 4.6% 0.4% 6.4%	76		15	1	8	200 Deadbo
3	Team Totals FG % 1st Half: 13-29 44.8% FG % 1st Half: 4-11 36.4% FT % 1st Half: 5-6 83.3%	2	25-56 id half: 12 id half: 3	7-23 -27 44. -12 25.1	19-22 4% Ga 0% Ga	1 6 me: 2	19 25-56 7-23	25 4 3	4.6% 0.4%			Ė	_	8	200 Deadbu
3	Team Totals FG % 1st Half: 13-29 44.8% FG % 1st Half: 4-11 36.4%	2	25-56 ad half: 12 ad half: 3 ad half: 14	7-23 :27 44.: :12 25.: :-16 87.:	19-22 4% Ga 0% Ga	f 6	19 25-56 7-23 19-22	25 4 3 8	4.6% 0.4%			Ė	_	8	200 Deadbu
Va	Team Totals FG % 1st Half: 13-29 44.8% FG % 1st Half: 4-11 38.4% FT % 1st Half: 5-6 83.3% nderbilt 85 • 7-1	2	25-56 ad half: 12 ad half: 3 ad half: 14	7-23 9-27 44 12 25.1 1-16 87.1	19-22 4% Ga 0% Ga 5% Ga	1 6 me: ame: me: Rei	4 19 25-56 7-23 19-22	5 25 4 3 8	4.6% 0.4% 6.4%	76	12	15	1	8	200 Deadbuilebouri
Va	Team Totals FG % 1st Half: 13-29 44.8% FG % 1st Half: 4-11 36.4% FT % 1st Half: 5-6 83.3% nderbilt 85 • 7-1 Player	21	25-56 ad half: 12 ad half: 3 ad half: 14 Total FG-FGA	7-23 -27 44. -12 25. -16 87. 3-Ptr FG-FGA	19-22 4% Ga 0% Ga 5% Ga	1 6 me: 2 me: me: Rel	4 19 25-56 7-23 19-22 50un Def	5 25 4 3 8 ds Tot	4.6% 0.4% 6.4%	76 TP	12 A	15 TO	1 Blk	8 Sti	200 Deadbi Reboun 0
3 Va ##	Team Totals FG % 1st Half: 13-29 44.8% FG % 1st Half: 4-11 36.4% FT % 1st Half: 5-6 83.3% nderbilt 85 • 7-1 Player TAYLOR, Jeffery	21 21	25-56 ad half: 12 ad half: 3 ad half: 14 Total FG-FGA 5-11	7-23 927 44.4 12 25.1 16 87.1 3-Ptr FG-FGA 1-2	19-22 4% Ga 0% Ga 5% Ga FT-FTA 5-7	1 6 me: ame: me: Rei Off 2	4 19 25-56 7-23 19-22 50un Def	5 25 4 3 8 ds Tot 8	4.6% 0.4% 6.4% PF 2	76 TP 16	12 A	15 TO 4	1 Bik 0	8 Stil	200 Deadbuilebouri
3 Va ## 44 45	Team Totals FG % 1st Half: 13-29 44.8% FG % 1st Half: 4-11 36.4% FT % 1st Half: 5-6 83.3% nderbilt 85 - 7-1 Player TAYLOR, Jeffery ODOM, Rod	2r 2r f	25-56 ad half: 12 ad half: 3 ad half: 14 Total FG-FGA 5-11 2-3	7-23 1-27 44. 12 25.1 16 87.1 3-Ptr FG-FGA 1-2 2-2	19-22 4% Ga 0% Ga 5% Ga FT-FTA 5-7 0-0	Rel Off	4 19 25-56 7-23 19-22 Doun Def 6 0	5 25 4 3 8 ds Tot 8	4.6% 0.4% 6.4% PF 2 3	76 TP 16 6	12 A	15 TO 4 5	1 Blk 0 0	8 Stl 2 1	200 Deadby tebourn 0 Min 37
3 Va ## 44 45 03	Team Totals F6 % 1st Half: 13-29 F6 % 1st Half: 13-29 F6 % 1st Half: 4-11 F6 % 1st Half: 5-6 F6 % 13-3% Inderbilt 85 • 7-1 Player TAYLOR, Jeffery ODOM, Rod EZELI, Festus	f f c	25-56 ad half: 12 ad half: 3 ad half: 14 Total FG-FGA 5-11 2-3 7-9	7-23 3-27 44.4 12 25.1 16 87.1 3-Ptr FG-FGA 1-2 2-2 0-0	19-22 4% Ga 0% Ga 5% Ga FT-FTA 5-7 0-0 10-14	Rel Off 2 0 6	4 19 25-56 7-23 19-22 50un Def 6 0 4	5 25 4 3 8 ds Tot 8 0 10	4.6% 0.4% 6.4% PF 2 3 3	76 TP 16 6 24	12 A 2 0 0	15 TO 4 5	1 Blk 0 0 3	Stl 2 1 4	200 Deadbatebourn 0 Mirr 37 17 25
3 Va ## 44 45 03 01	Team Totals F6 % 1st Half: 13-29 44.8% F6 % 1st Half: 4-11 56 83.3% nderbilt 85 - 7-1 Player TAYLOR, Jeffery ODOM, Rod EZELI, Festus TINSLEY, Brad	f f c g	25-56 25-56 d half: 12 d half: 3 d half: 14 Total FG-FGA 5-11 2-3 7-9 4-7	7-23 -27 44, -12 25, -16 87, 3-Ptr FG-FGA 1-2 2-2 0-0 2-3	19-22 4% Ga 0% Ga 5% Ga FT-FTA 5-7 0-0 10-14 4-6	Rel Off 2 0 6	4 19 25-56 7-23 19-22 50un Def 6 0 4 5	5 25 4 3 8 ds Tot 8 0 10	4.6% 0.4% 6.4% PF 2 3 3 0	76 TP 16 6 24 14	12 A 2 0 0 2	15 TO 4 5 1 2	1 Blk 0 0 3 0	Stl 2 1 4 0	200 Deadby lebourn 0 Mir 37 17 25 34
3 Va ## 44 45 03 01 23	Team Totals F6 % 1st Half: 13-29 44-8%, F6 % 1st Half: 4-11 38-8%, F7 % 1st Half: 5-6 83.3% nderbilt 85 • 7-1 Player TAYLOR, Jeffery ODOM, Rod EZELI, Festus TINSLEY, Brad JENKINS, John	f f c	25-56 Id half: 12 Id half: 3 Id half: 14 Total FG-FGA 5-11 2-3 7-9 4-7 1-7	7-23 -27 44 -12 25 -16 87 3-Ptr FG-FGA 1-2 2-2 2-0 0-0 2-3 0-2	19-22 4% Ga 0% Ga 5% Ga FT-FTA 5-7 0-0 10-14 4-6 8-9	1 6 me: 2 me: Pel Off 2 0 6 0 1	4 19 25-56 7-23 19-22 5 5 0 4 5 2	5 25 4 3 8 ds Tot 8 0 10 5 3	4.6% 0.4% 6.4% PF 2 3 3 0	76 TP 16 6 24 14 10	12 A 2 0 0 2 2	15 TO 4 5 1 2	1 Blk 0 0 3 0 0 0	Stl 2 1 4 0 1	200 Deadbitebourt 0 Min 37 17 25 34 34
3 Va ## 44 45 03 01 23 05	Team Totals FG % 1st Half: 13-29 FG % 1st Half: 411 30-4% FG % 1st Half: 411 30-4% FG % 1st Half: 411 30-4% FG % 1st Half: 415 30-4% FG % 1st Half: 415 30-4% FG % 1st Half: 415 30-4% FG % 1st Half: 41 30-4% FG % 1st Half:	f f c g	25-56 ad half: 12 ad half: 3 ad half: 14 Total FG-FGA 5-11 2-3 7-9 4-7 1-7 3-5	7-23	19-22 4% Ga 0% Ga 5% Ga FT-FTA 5-7 0-0 10-14 4-6 8-9 8-9	1 6 me: 2 me: me: 7 0 6 0 1 0	4 19 25-56 7-23 19-22 500un Def 6 0 4 5 2 6	5 25 4 3 8 ds Tot 8 0 10 5 3 6	4.6% 0.4% 6.4% PF 2 3 0 1 3	76 TP 16 6 24 14 10 15	12 A 2 0 0 2 2 2	TO 4 5 1 2 1 4	1 Blk 0 0 0 3 0 0 0 0	Stl 2 1 4 0 1 0	200 Deadbe leboun 0 Min 37 17 25 34 34 24
3 Va ## 44 45 03 01 23 05 11	Team Totals F0 % 1st Hust: 13-29 44.8% F0 % 1st Hust: 4-11 38.4% FT % 1st Hust: 5-6 83.3% nderbilt 85 • 7-1 Player TAYLOR, Jeffery ODOM, Rod EZELI, Festus TINSLEY, Brad JENKINS, John GOULBOURNE, Lance FULLER, Kyle	f f c g	25-56 ad half: 12 ad half: 3 ad half: 14 Total FG-FGA 5-11 2-3 7-9 4-7 1-7 3-5 0-2	7-23 -27 4412 2516 87. 3-Ptr FG-FGA 1-2 2-2 0-0 2-3 0-2 1-2 0-1	19-22 4% Ga 0% Ga 5% Ga FT-FTA 5-7 0-0 10-14 4-6 8-9 0-0	Rel Off 2 0 6 0 1 0 0	4 19 25-56 7-23 19-22 500un Def 6 0 4 5 2 6 2	5 25 4 3 8 0 10 5 3 6 2	4.6% 0.4% 6.4% PF 2 3 3 0 1 3 2	76 TP 16 6 24 14 10 15 0	12 A 2 0 0 2 2 2 2	15 TO 4 5 1 2 1 4 1	1 Blk 0 0 3 0 0 0 0 0	Stil 2 1 4 4 0 1 0 0 0	200 Deadbit 0 Min 37 17 28 34 24 15
3 Va ## 44 45 03 01 23 05	Team Totals FG % 144 Mat. 13-29 44.8 % FG % 144 Mat. 13-29 44.8 % FF % 144 Mat. 13-20 44.8 % FF % 144 Mat. 5-6 83.3 % And The State of	f f c g	25-56 ad half: 12 ad half: 3 ad half: 14 Total FG-FGA 5-11 2-3 7-9 4-7 1-7 3-5	7-23	19-22 4% Ga 0% Ga 5% Ga FT-FTA 5-7 0-0 10-14 4-6 8-9 8-9	Rel Off 2 0 6 0 0 1 0 0 2	4 19 25-56 7-23 19-22 000un Def 6 0 4 5 2 6 2 2	5 25 4 3 8 0 10 5 3 6 2 4	4.6% 0.4% 6.4% PF 2 3 0 1 3	76 TP 16 6 24 14 10 15	12 A 2 0 0 2 2 2	TO 4 5 1 2 1 4	1 Blk 0 0 0 3 0 0 0 0	Stl 2 1 4 0 1 0	200 Deadbutebourn 0 Mir 37 17 25 34 34 24
3 Va ## 44 45 03 01 23 05 11	Team Totals F0 % 1st Hust: 13-29 44.8% F0 % 1st Hust: 4-11 38.4% FT % 1st Hust: 5-6 83.3% nderbilt 85 • 7-1 Player TAYLOR, Jeffery ODOM, Rod EZELI, Festus TINSLEY, Brad JENKINS, John GOULBOURNE, Lance FULLER, Kyle	f f c g	25-56 ad half: 12 ad half: 3 ad half: 14 Total FG-FGA 5-11 2-3 7-9 4-7 1-7 3-5 0-2	7-23 -27 4412 2516 87. 3-Ptr FG-FGA 1-2 2-2 0-0 2-3 0-2 1-2 0-1	19-22 4% Ga 0% Ga 5% Ga FT-FTA 5-7 0-0 10-14 4-6 8-9 0-0	Rel Off 2 0 6 0 1 0 0	4 19 25-56 7-23 19-22 500un Def 6 0 4 5 2 6 2	5 25 4 3 8 0 10 5 3 6 2	4.6% 0.4% 6.4% PF 2 3 0 1 3 2 3	76 TP 16 6 24 14 10 15 0	12 A 2 0 0 2 2 2 2 1	15 TO 4 5 1 2 1 4 1	1 Blk 0 0 3 0 0 0 0 0	Stil 2 1 4 4 0 1 0 0 0	200 Deadbitebourn 0 Mirr 37 17 25 34 34 24 15

3elmont	35	41	76
Vanderbilt	32	53	85
ast FG - BELMONT 2nd-0 argest lead - BELMONT by		13 2nd	-03:04.

NASHVILLE - Festus Ezeli scored a career-high 24 points and added 10 rebounds as Vanderbilt beat cross-town rival Belmont 85-76.

Ezeli scored 17 points in the second half as the Commodores overcame a 35-32 halftime deficit.

Vanderbilt scored the first six points of the second half and never trailed again. The Commodores shot 57 percent (12 of 21) over the final 20 minutes.

Jeffery Taylor added 16 points and eight rebounds for the Commodores (7-1). Lance Goulbourne had 15 points, and Brad Tinsley added 14 as Vanderbilt attempted 45 free throws -- the most in the Kevin Stallings era (2000-present). The Commodores made 35 of them.

Belmont was led by Mick Hedgepeth with 16 points. Kerron Johnson added 13, and Jordan Campbell had

The scrappy Bruins (5-2) led by as much as seven in the first half before settling for a three-point lead at the break.

Notes

- \bullet Vanderbilt recorded its 700th win in Memorial Gym.
- Kevin Stallings is now 4-0 all-time against Belmont.
- Festus Ezeli's 24 points and 10 rebounds marked the first time a Commodore has recorded a 20-10 game since A.J. Ogilvy had 20 points and 12 rebounds against Alabama on February 5, 2009.
- Five Commodores scored in double-figures, the first time it has happened since Jeffery Taylor (18), A.J. Ogilvy (14), John Jenkins (13), Brad Tinsley (13), and Darshawn McClellan (11) did so against Arkansas on February 27, 2010.
- Vanderbilt's 45 free throw attempts were the most in the Stallings era, breaking the previous high of 40 set against Kentucky on February 17, 2009 and Boston College on December 30, 2000.
- The Commodores shot a season-high 50.0% from the three-point line.
- Vanderbilt has trailed at the half three times this season with this game being the first time trailing in Memorial Gym.
- Ezeli had a career-high 24 points, and garnered his second career double-double.

Nashville, Tenn. (Memorial Gym)															82 85
Vanderbilt 82 • 7-2, 0-0															
22	Player				FT-FTA			Tot		TP			Blk		
										11	- 5	2	- 1	0	31
05	GOULBOURNE, Lance	f	4-7	1-3	2-2	1	6	7	2						
44	TAYLOR, Jeffery	f	9-16	0-4	0-2	2	8	10	3	18	4	6	1	0	43
	TAYLOR, Jeffery EZELI, Festus	f C	9-16 6-7	0-4 0-0	0-2 4-10	2	8	10	3	18	4	6	1	0	43
44 03 01	TAYLOR, Jeffery EZELI, Festus TINSLEY, Brad	f c g	9-16 6-7 3-9	0-4 0-0 1-4	0-2 4-10 0-1	3 0	8	10	3	18 16 7	4 0	3	6	0 1 2	43 33 36
44 03 01 23	TAYLOR, Jeffery EZELI, Festus TINSLEY, Brad JENKINS, John	f C	9-16 6-7 3-9 7-14	0-4 0-0 1-4 5-10	0-2 4-10 0-1 4-4	2 3 0 0	8 6 3 3	10 9 3	3 4 2 4	18 16 7 23	4 0 3 0	6 3 4 1	1 6 0	0 1 2 0	43 33 36 41
44 03 01 23 11	TAYLOR, Jeffery EZELI, Festus TINSLEY, Brad JENKINS, John FULLER, Kyle	f c g	9-16 6-7 3-9 7-14 0-2	0-4 0-0 1-4 5-10 0-1	0-2 4-10 0-1 4-4 1-2	2 3 0 0	8 6 3 3 0	10 9 3	3 4 2 4 2	18 16 7 23 1	4 0 3 0	3	1 6 0 0	0 1 2 0 1	43 33 36 41 15
44 03 01 23 11 33	TAYLOR, Jeffery EZELI, Festus TINSLEY, Brad JENKINS, John FULLER, Kyle TCHIENGANG, Steve	f c g	9-16 6-7 3-9 7-14 0-2 0-1	0-4 0-0 1-4 5-10 0-1 0-0	0-2 4-10 0-1 4-4 1-2 0-0	2 3 0 0 1	8 6 3 0 2	10 9 3 3 1	3 4 2 4 2 0	18 16 7 23 1	4 0 3 0 2	6 3 4 1 0	1 6 0 0 0	0 1 2 0 1 0	43 33 36 41 15
44 03 01 23 11	TAYLOR, Jeffery EZELI, Festus TINSLEY, Brad JENKINS, John FULLER, Kyle TCHIENGANG, Steve ODOM, Rod	f c g	9-16 6-7 3-9 7-14 0-2	0-4 0-0 1-4 5-10 0-1	0-2 4-10 0-1 4-4 1-2	2 3 0 0	8 6 3 0 2	10 9 3	3 4 2 4 2	18 16 7 23 1	4 0 3 0	6 3 4 1	1 6 0 0	0 1 2 0 1	43 33 36 41 15
44 03 01 23 11 33	TAYLOR, Jeffery EZELI, Festus TINSLEY, Brad JENKINS, John FULLER, Kyle TCHIENGANG, Steve ODM, Rod Team	f c g	9-16 6-7 3-9 7-14 0-2 0-1 2-3	0-4 0-0 1-4 5-10 0-1 0-0 2-3	0-2 4-10 0-1 4-4 1-2 0-0 0-1	2 3 0 0 1 0 0	8 6 3 0 2 1 3	10 9 3 3 1 2 1 4	3 4 2 4 2 0 1	18 16 7 23 1 0 6	4 0 3 0 2 0 1	6 3 4 1 0 1	1 6 0 0 0 0	0 1 2 0 1 0 4	43 33 36 41 15 12 14
44 03 01 23 11 33	TAYLOR, Jeffery EZELI, Festus TINSLEY, Brad JENKINS, John FULLER, Kyle TCHIENGANG, Steve ODOM, Rod	f c g	9-16 6-7 3-9 7-14 0-2 0-1	0-4 0-0 1-4 5-10 0-1 0-0	0-2 4-10 0-1 4-4 1-2 0-0	2 3 0 0 1	8 6 3 0 2	10 9 3 3 1	3 4 2 4 2 0 1	18 16 7 23 1	4 0 3 0 2 0 1	6 3 4 1 0	1 6 0 0 0 0	0 1 2 0 1 0	43 33 36 41 15 12 14
44 03 01 23 11 33 45	TAYLOR, Jeffery EZELI, Festus TINSLEY, Brad JENKINS, John FULLER, Kyle TCHIENGANG, Steve ODM, Rod Team	f c g q	9-16 6-7 3-9 7-14 0-2 0-1 2-3 31-59	0-4 0-0 1-4 5-10 0-1 0-0 2-3	0-2 4-10 0-1 4-4 1-2 0-0 0-1 11-22	2 3 0 0 1 0 0	8 6 3 0 2 1 3	10 9 3 3 1 2 1 4	3 4 2 4 2 0 1	18 16 7 23 1 0 6	4 0 3 0 2 0 1	6 3 4 1 0 1 0	1 6 0 0 0 0	0 1 2 0 1 0 4	43 33 36 41 15 12 14

Game 9 • Dec. 8, 2010

				Total	3-Ptr		Rel	boun	ds							
22	Player			FG-FGA	FG-FGA	FT-FTA	Off	Def	Tot	PF	TP	Α	TO	Blk	Stl	Min
10	RATLIFFE, Ricardo		f	6-11	0-0	2-4	4	5	9	4	14	1	1	0	2	38
21	BOWERS, Laurence		f	3-9	0-1	2-2	5	2	7	5	8	1	- 1	3	0	26
11	DIXON, Michael		g	7-15	1-3	0-0	1	3	4	- 1	15	4	- 1	0	3	37
12	DENMON, Marcus		g	7-19	2-7	5-6	1	5	6	2	21	4	0	0	2	39
24	ENGLISH, Kim		g	3-10	3-5	3-4	0	6	6	3	12	0	0	0	0	29
01	PRESSEY, Phil			1-4	0-2	0-2	0	- 1	1	4	2	1	2	0	1	16
03	PRESSEY, Matt			1-4	1-3	0-0	1	0	- 1	0	3	- 1	2	0	0	14
23	SAFFORD, Justin			2-6	1-2	3-4	3	0	3	2	8	- 1	3	0	0	18
32	MOORE, Steve			1-3	0-0	0-0	2	0	2	0	2	0	0	0	0	8
	Team						4	2	6							
	Totals			31-81	8-23	15-22	21	24	45	21	85	13	10	3	8	225
	FG % 1st Half: 18-41 43	1.9%	2п	nd half: 9	-33 27.	3% OT:	4-7		57.19	6	Game:	31-	81	38.39	6 1	Deadball
3	FG % 1st Half: 4-11 36	.4%	2n	nd half: 3	-11 27.		1-1	- 1	00.09	6	Game:	8-2	3	34.89	b F	Rebounds
	FT % 1st Half: 0-0 0	1.0%	2n	nd half: 11	1-17 64.	7% OT:	4-5		80.09	6	Game:	15-	22	68.29	ь	4
Offic	ials: Patrick Adams. Doug S	irmone	ма	ke Nance												
	nnical fouls: Vanderbilt-None															

			_							
Score by periods	1st	2nd	OT	Total		In	Off	2nd	Fast	
Vanderbilt	37	35	10	82	oints	Paint	T/O	Chance	Break	Bench
Missouri	40	32	13	85	U	32 36	18 17	12	6	15
ast FG - VU OT-00:54, MU OT-00:05. argest lead - VU by 6 2nd-12:59, MU by	y 7 1st-1	14:14.						12 times. ed - 22 time	es.	

NASHVILLE - Marcus Denmon scored all but two of his 21 points after halftime and made a three-point play off his steal and layup with 5.8 seconds to go in overtime as the Tigers (No. 11 ESPN/USA Today, No. 15 AP) held off Vanderbilt 85-82.

Missouri (7-1) entered with 43 straight non-conference home wins with an average margin of 26 points under Anderson, in his fifth season.

Ricardo Ratliffe added 14 points and nine rebounds for Missouri.

On the deciding play, Denmon deflected a pass toward the Missouri basket, retrieved the ball in plenty of time for a layup while being fouled by Brad Tinsley, then added the free throw.

John Jenkins had 23 points and five 3-pointers for Vanderbilt (7-2), which had won five straight. Tinsley missed on long 3-point attempts at the end of regulation and at the buzzer in overtime.

Jeffery Taylor added 18 points and 10 rebounds and Festus Ezeli had 16 points, nine rebounds and six blocked shots in the Commodores' first road game of the season.

Notes

- Despite the loss, Vanderbilt still leads the all-time series, 3-2. Both losses have come in Columbia.
- Vanderbilt dropped its first true road contest of the season against Missouri.
- VU played its first overtime game of the 2010-11 campaign, and their first since a 96-94 win over Georgia on February 25, 2010. The Commodores are now 55-49 in overtime games.
- Vanderbilt's last overtime loss came at Alabama on March 8, 2008 (73-78).
- •• The Commodores shot 52.5% for the game against Missouri, the sixth time this season that has happened. Wednesday was the first loss when shooting 50% or better.
- Vanderbilt was 11-for-22 from the charity stripe (50%), its lowest of the season. The previous low was 69.2% (18-26) against Nebraska on November 18.
- Missouri shot only 38.3% from the floor, the fifth time Vanderbilt has held its opponent to under 40%. from the floor.

THE LAST TIME...

VANDERBILT

INDIVIDUALS

Scoring:

Scored 25 points - John Jenkins(27), vs. West Virginia, 11/19/2010

Scored 30 points - A.J. Ogilvy (33), at LSU,

Scored 35 points – Billy McCaffrey (35), vs. Georgia, 2/24/1993

Scored 40 points – Shan Foster (42) vs. Mississippi State, 3/5/2008

Two Players Had 20 Points -

Jeffery Taylor (26) and Jermaine Beal (20) vs. Tennessee, 2/9/2010

Three Players Had 20 Points - Derrick Byars (28), Shan Foster (21) and Ross Neltner (20) vs. Toledo, 12/2/2006

Scored 20 Points in Two Straight

Games - John Jenkins vs. Grambling State (11/24/2010) and Appalachian State (11/27/10)

Scored 20 Points in Three Straight Games

- John Jenkins vs. Grambling State (21), 11/24/2010; vs. Appalachian State (21), 11/27/2010; vs. Western Kentucky (21), 12/1/2010

Scored 20 Points in Four Straight Games -

Shan Foster vs. Georgia (29), 2/23/2008; vs. Tennessee (32), 2/26/2008; at Arkansas (22), 3/1/2008; vs. Mississippi State (42), 3/5/2008

Scored 20 Points in Five Straight Games -

Shan Foster vs. Georgia (29), 2/23/2008; vs. Tennessee (32), 2/26/2008; at Arkansas (22), 3/1/2008; vs. Mississippi State (42), 3/5/2008; at Alabama (21), 3/8/2008

Scored 20 Points in Six Straight Games -

Shan Foster vs. Georgia (29), 2/23/2008; vs. Tennessee (32), 2/26/2008; at Arkansas (22), 3/1/2008; vs. Mississippi State (42), 3/5/2008; at Alabama (21), 3/8/2008; vs. Auburn (26), 3/13/2008

Five Players Scored in Double Figures -

Jeffery Taylor (18), A.J. Ogilvy (14), John Jenkins (13), Brad Tinsley (13), Darshawn McClellan (11), at. Arkansas, 2/27/2010

Six Players Scored in Double Figures -

Jeffery Taylor (16), George Drake (14), Jermaine Beal (12), Festus Ezeli (11), Brad Tinsley (11), and A.J. Ogilvy (10) vs. Central Arkansas, 11/26/2008

Four Players with 15 or more points -

Julian Terrell (17), Shan Foster (16), Derrick Byars (15) and DeMarre Carroll (15) vs. UNC Greensboro, 11/22/2005

Double-Doubles:

Double-Double - Jeffery Taylor (18 points, 10 rebounds) at Missouri (12/8/10) 20-10 game - Festus Ezeli (24 points, 10 rebounds) vs. Belmont, 12/4/2010 **30-10 game** - A.J. Ogilvy (33 points, 10 rebounds) at LSU, 3/4/2009

Back-to-back 20-10 games - Matt Freije vs. South Carolina (26 points, 11 rebounds) 1/28/04; vs. Kentucky (20 points, 11 rebounds) 1/31/04

Double-Double in Points and Rebounds

 Jeffrey Taylor (18 points, 10 rebounds) at Missouri (12/8/10)

Double-Double in Points and Assists

- Brad Tinsley (11 points, 10 assits) vs. Presbyterian, 11/12/2010

Double-Double in Points and Blocks -Never

Double-Double in Points and Steals -

Double-Double in Two Consecutive games

- Jeffery Taylor vs. Arizona (13 points, 10 rebounds) 11/25/2009, vs. Missouri (18 points, 11 rebounds) 12/2/2009

Double-Double in three consecutive games

- Dan Langhi vs. Notre Dame (33 points, 10 rebounds) 11/21/1998; vs. Morehead State (18 points, 10 rebounds) 11/24/1998; vs. Ohio State (14 points, 17 rebounds) 11/28/1998

Two players record double-double -

A.J. Ogilvy (12 points, 10 rebounds), Jeffrey Taylor (16 points, 10 rebounds) vs. Arknsas, 3/8/2009

Triple-Doubles:

Triple-Double - Brad Tinsley (11 points, 10 rebounds, 10 assists) vs. Presbyterian, 11/12/2010

Field Goals:

Made 10 FG in a game – Jeffery Taylor (11) vs. Presbyterian, 11/12/2010

Made 11 FG in a game – Jeffery Taylor (11) vs. Presbyterian, 11/12/2010

Made 12 FG in a game - A.J. Ogilvy (12) at

Made 16 FG in a game - Shan Foster (16) vs. Mississippi State, 3/5/2008

Attempted 15 FG in a game -

A.J. Ogilvy (15) vs. Arizona, 11/25/2009 Attempted 16 FG in a game - Jeffery Taylor(16) at Missouri (12/8/10) Attempted 17 FG in a game - A.J. Ogilvy

(17) at LSU, 3/4/2009 Attempted 18 FG in a game -

Shan Foster (18) vs. Georgia, 2/23/2008 Attempted 19 FG in a game -

John Jenkins (19) vs. West Virginia, 11/19/2010

Attempted 20 FG in a game -

Shan Foster (25) vs. Mississippi State, 3/5/2008

Three-Pointers:

Made 5 3-pointers in a game - John Jenkins (5) at Missouri, 12/8/2010 Made 6 3-pointers in a game - John Jen-

kins (6) at Florida, 3/2/2010 Made 7 3-pointers in a game - Jermaine

Beal (7) at Auburn, 1/31/2009 Made 8 3-pointers in a game - Shan Foster

(8) vs. UMass, 1/5/2008 Made 9 3-pointers in a game - Shan Foster (9) vs. Mississippi State, 3/5/2008

Attempted 10 3-pointers in a game -

John Jenkins (10) vs. Western Kentucky, 12/1/2010

Attempted 15 3-pointers in a game - Shan Foster (15) vs. Mississippi State, 3/5/2008

Free Throws:

Made 8 FT in a game - Jermaine Beal (8) vs. South Carolina, 3/6/2010

Made 9 FT in a game - Jeffery Taylor (9) vs. Kentucky, 2/20/2010

Made 10 FT in a game - Festus Ezeli (10) vs. Belmont, 12/4/2010

Made 12 FT in a game - Jeffery Taylor (12) vs. Tennessee, 2/9/2010

Made 13 FT in a game - A.J. Ogilvy (13) vs. DePaul, 12/5/2009

Made 18 FT in a game - Matt Freije (18) vs. Indiana, 11/24/2003

Attempted 12 FT in a game - John Jenkins (12) vs. North Carolina, 11/21/2010

Attempted 14 FT in a game - Festus Ezeli (14) vs. Belmont, 12/4/2010

Attempted 15 FT in a game - A.J. Ogilvy (15) vs. DePaul, 12/5/09

Rebounds:

10 Rebounds in a game – Jeffery Taylor (10), at Missouri (12/8/10)

15 Rebounds in a game - Dawid Przybyszewski (16) vs. Toledo, 11/19/2004

10+ Rebounds in Three Consecutive Games - Dan Langhi (10) vs. Notre Dame, 11/21/1998; (10) vs. Morehead State, 11/24/1998; (17) vs. Ohio State, 11/28/1998

Assists:

8 Assists - Brad Tinsley (8) vs. Appalachian State, 11/27/2010

9 Assists - Brad Tinsley (10) vs. Presbyterian, 11/12/2010

10 Assists - Brad Tinsley (10), vs. Presbyterian, 11/12/2010

11 Assists - Mario Moore (13) vs. Arkansas, 2/19/2005

12 Assists - Mario Moore (13) vs. Arkansas, 2/19/2005

13 Assists - Mario Moore (13) vs. Arkansas, 2/19/2005

14 Assists - Billy McCaffrey (14) vs. Kentucky, 1/13/1993

5+ Assists in Four Consecutive Games

- Jermaine Beal (6) vs. South Carolina, 1/9/2008; at Kentucky (5), 1/12/2008; at Tennessee (5), 1/17/2008; vs. LSU (9), 1/19/2008 8+ Assists in Two Consecutive Games-

Atiba Prater (9) at Georgia, 2/2/2000; (9) vs. Boston College, 2/6/2000

Blocks:

4 Blocked Shots - Andre Walker (4), vs. Southern Miss, 1/2/2010

5 Blocked Shots - A.J. Ogilvy (5) vs. Auburn, 1/23/2010

6 Blocked Shots - Festus Ezeli (6) at Missouri, 12/8/2010

7 Blocked Shots - Will Perdue (7) vs. East Carolina, 12/28/1987

Steals:

4 Steals - Rod Odom (4) at Missouri (12/8/10)

5 Steals - Derrick Byars (5) vs. Florida, 2/17/2007

6 Steals - Dan Cage (6) vs. Furman, 11/28/2006

7 Steals - James Strong (8) vs. Morehead State, 11/24/1998

8 Steals – James Strong (8) vs. Morehead State, 11/24/1998

Minutes:

Played every minute - Jermaine Beal (40), vs. Alabama (2/5/2009)

Played over 40 minutes - Jeffery Taylor (43) and John Jenkins (41) at Missouri, 12/8/2010

Fouls:

Technical Foul - Jeffery Taylor vs. Belmont, 12/4/2010

Fouled Out - Andre Walker vs. North Carolina, 11/21/2010

Two Players Fouled Out - Jeffery Taylor and Festus Ezeli vs. West Virginia, 11/19/2010

Three Players Fouled Out - Jeffery Taylor, Festus Ezeli, A.J. Ogilvy, at South Carolina, 1/28/2009

TEAM

Started the game with Opponent Technical

Foul - Furman bench, 12/22/2008 Scored 95 or more points - 96 vs. Georgia,

Scored 100 or more points - 102 vs. UPR-Mayaguez 12/19/2006 (W, 102-59)

Scored 100 or more points (SEC game) -101 vs. Georgia 3/1/2000 (W, 101-89)

Scored 110 or more points - 113 vs. Alabama A&M 12/30/1998 (W, 113-71)

Scored 110 or more points (SEC game) -111 vs. Alabama 2/21/1972 (W, 111-91)

Scored 120 or more points - 130 vs. Ole Miss 12/22/1970 (W, 130-112)

Scored 120 or more points (SEC game) -130 vs. Ole Miss 12/22/1970 (W, 130-112)

Scored 130 or more points - 130 vs. Ole Miss 12/22/1970 (W, 130-112)

Scored Less than 50 points - 44 vs. Kentucky, 3/5/2003 (L, 44-106)

Scored 20 or less points in half - 18 at Tennessee, 2/14/2009

Scored 90+ points in three consecutive games - 95 vs. Bradley, 11/24/2007 (W, 95-86); 91 vs. South Alabama, 11/29/2007 (W, 91-88); vs. Georgia Tech, 12/1/2007 (W,

92-79) Allowed 90 or more points - 94,

Florida, 1/25/2009 (L, 69-94) Allowed 100 or more points - 106, Kentucky, 3/5/2003 (L, 44-106)

Allowed Less than 50 points - 49, Nebraska, 11/18/2010 (W, 59-49)

Allowed 40 or Less points -40, Georgia, 1/14/2009 (W, 50-40)

Shot 60% or better - .611 at South Carolina, 1/16/2010 (W, 89-79)

Shot over 67% FG - .679 vs. TSU, 12/19/2009 (W, 84-71)

Shot 50% or better - .525 at Missouri 12/8/2010 (L, 85-82 OT)

Shot lower than 30% - .275 vs. Cincinnati 11/23/2009 (L, 67-58)

2010-11 Commodore Basketball

SE Louisiana

THE LAST TIME...

Allowed 60% shooting - .612 at Florida, 2/21/2009 (L, 68-82)

Scored 100 points in two

consecutive games – 111 vs. North Alabama 12/20/1980 (W, 111-79) and 111 vs. Memphis 12/23/1980 (W, 111-96)

Scored 100 points in three consecutive games – Never

Scored 100 points in Consecutive SEC games – 104 vs. LSU 2/19/1972 (W, 104-83) and 111 vs. Alabama 2/21/1972 (W, 111-91) Won game by 70 points or more – 71 vs. Union (Tenn.) (W, 95-24), 1911-12

Won game by 60 points or more – 71 vs. Union (Tenn.) (W, 95-24), 1911-12

Won game by 50 points or more -51 vs. Army (W, 92-41) 11/14/1998

Game decided by one point – vs. Mississippi State, 3/5/2008 (W, 86-85)

Two consecutive games decided by one point – at South Carolina (L, 70-71) 1/7/1998 and Tennessee (W, 80-79) 1/10/1998

Three consecutive games decided by one point – Never

Shot 90% or Better from Free Throw Line – 1.000 vs. Mississippi State (11-11) 3/5/2008 Shot less than 50% from Free Throw Line – .333 vs. Chaminade (1-of-3) 11/24/2009

Shot less than 20% from 3PT – .100 (2-of-20) vs. Kentucky, 2/20/2010

Attempted 30 FT – 45 (35-45) vs. Belmont (12/4/10)

Attempted 40 FT – 45 (35-45) vs. Belmont, 12/4/2010

Attempted five or less FT – 3 vs. Chaminade, 11/24/2009

Made 20 FT – 35 vs. Belmont, 12/4/2010 Made 30 FT – 35 vs. Belmont, 12/5/2010 Won an Overtime Game – vs. Georgia, 2/25/2010 (W, 96-94)

Lost by 25 or More Points – vs. Florida, 1/25/2009 (L, 69-94)

Lost an Overtime Game - at Missouri, 12/8/2010 (L, 85-82)

Played Two Overtimes – at Kentucky,

1/12/2008 (L, 79-73) **Played Three Overtimes** – at Ole Miss

2/17/1982 (L, 51-48)

Played Four Overtimes – at Ole Miss 2/17/1982 (L, 51-48)

Played consecutive games that went to overtime – vs. Mississippi State 3/5/2008 (W, 86-85) and at Alabama, 3/8/2008 (L, 78-73)

Had 20 Turnovers – 20 vs. Belmont, 12/4/2010

Had fewer than 10 Turnovers in two straight games – vs. Florida (7) 1/9/2010, at Alabama (8) 1/13/2010

OPPONENT - INDIVIDUALS

Scoring:

Scored 25 points – Donald Sims (27) vs. Appalachian State, 11/27/2010 Scored 30 points – Casey Mitchell (31) vs. West Virginia, 11/19/2010 Scored 35 points – Devan Downey, (35)

scored 35 points – Devan Downey, (35₎ 1/16/2010

Scored 40 points – Morris Almond (44), Rice, 1/3/2007 Two Players Had 20 Points – Devan Downey (26) and Sam Muldrow (20) vs. South Carolina, 3/6/2010

Five Players Scored in Double FiguresTravis Leslie (22), Trey Thompins (21), Dustin

Ware (16), Ricky McPhee (14), Jeremy Price (12) vs. Georgia, 2/25/2010

Six Players Scored in Double Figures — Bam Doyne (22), Dwayne Curtis (12), Todd Abernethy (11), Clarence Sanders (11), Polynice (10) and Williams (10), vs. Ole Miss, 1/27/2007

Four Players with 15 or more points — Erik Daniels (20), Marquis Estill (17), Kelenna Azubuike (16) and Gerald Fitch (15) vs. Kentucky, 3/5/2003

Double-Doubles:

Double-Double – Tyler Zeller (20 points, 11 rebounds) vs. N. Carolina, 11/21/2010

Triple-Double – Jamont Gordon (15 points, 12 rebounds and 10 assists) vs. Mississippi State, 2/21/2007

20-10 game – Travis Leslie (22 points, 10 rebounds), vs. Georgia, 2/25/2010 **30-10 game** – Morris Almond (44 points, 12 rebounds) at Rice, 1/3/2007

Double-Double in Points and Rebounds

– Tyler Zeller (20 points, 10 rebounds) vs. North Carolina, 11/21/2010

Double-Double in Points and Assists – Nick Calathes (15 points, 10 assists) at Florida, 1/27/2008

Two players record double-doubles –

Yancy Gates (16 points, 10 rebounds), Dion Dixon (12 points, 10 rebounds) vs. Cincinnati, 11/23/2009

Field Goals:

Made 10 FG in a game – Devan Downey (10) vs. South Carolina, 3/6/2010

Made 11 FG in a game – Omar Samhan (11) at St. Mary's, 11/20/2009

Made 12 FG in a game – Travis Leslie, (12) vs. Georgia, 3/12/2010

Made 13 FG in a game - Lester Hudson (13) vs. Tennessee-Martin, 12/29/2007

Attempted 15 FG in a game – Michael Dixon (15) at Missouri, 12/8/2010

Attempted 16 FG in a game – Travis Leslie (16) vs. Georgia, 2/25/2010

Attempted 17 FG in a game – Justin Patton (17) vs. Grambling (11/24/10)

Attempted 18 FG in a game – David Huertas (18) vs. Ole Miss, 2/7/2009

Attempted 19 FG in a game – Marcus Denmon (19) at Missouri, 12/8/2010

Attempted 20 FG in a game – Travis Leslie (23) vs. Georgia, 3/12/2010

Attempted 25 FG in a game - Courtney Fortson (27) vs. Arkansas, 3/8/2009

Three-Pointers:

Made 5 3-pointers in a game – Chris Warren (5) at 0le Miss (2/18/2010)

Made 6 3-pointers in a game – Casey

Mitchell (6) vs. West Virginia, 11/19/2010

Made 7 3-pointers in a game – Chandler

Parsons (7) vs. Florida, 1/25/2009

Made 8 3-pointers in a game— Josh Mayo (8) vs. Illinois-Chicago, 12/3/2008

Attempted 10 3-pointers in a game – Casey Mitchell (12) vs. West Virginia, 11/19/2010

Free Throws

Made 8 FT in a game – Lucas Hargrove (8) vs. Auburn, 1/23/2010

Made 9 FT in a game – Travis Leslie (9), vs. Georgia, 3/12/2010

Made 10 FT in a game – Tasmin Mitchell (10) at LSU, 3/4/2009

Made 11 FT in a game – Iman Shumpert (11) at Georgia Tech, 12/6/2008

Made 17 FT in a game – Morris Almond (17) at Rice, 1/3/2007

Attempted 10 FT in a game – Jarvis Varnado (10) vs. Mississippi St., 3/13/2010
Attempted 13 FT in a game - DeMarcus
Cousins (13) at Kentucky, 1/30/2010
Attempted 14 FT in a game - Brandon
Moore (14) vs. Mercer, 12/21/2009
Attempted 15 FT in a game – Morris Almond
(19) at Rice, 1/3/2007

Rebounds:

10 Rebounds in a game – Tyler Zeller (10) vs. North Carolina, 11/21/2010

15 Rebounds in a game – Wayne Chism (16) at Tennessee, 1/27/2010

18 Rebounds in a game – Daniel Northern (18) vs. Tennessee Tech, 12/20/2008

19 Rebounds in a game – Omar Samhan (19) at St. Mary's, 11/20/2009

20 Rebounds in a game – Roy Rogers (20) at Alabama, 1/3/1996

Assists

8 Assists – Mike Washington (8) at Arkansas, 2/27/2010

9 Assists – John Wall (9) at Kentucky, 1/30/2010

10 Assists – Nick Calathes (10) at Florida, 1/27/2008

11 Assists – Taliek Brown (11) at Connecticut, 1/19/2001

12 Assists – G.G. Smith (12) vs. Georgia, 2/3/1999

Rincks:

4 Blocked Shots – Jeremy Evans (4), vs. Western Kentucky 12/11/2009

5 Blocked Shots – Wayne Chism (5) at Tennessee, 1/27/2010

6 Blocked Shots – Jarvis Varnado (6) vs. Mississippi State, 3/13/2010

8 Blocked Shots – Jarvis Varnado (9) vs. Mississippi State, 2/3/2010

Steals:

4 Steals – Caden Dickerson (4) vs. Western Kentucky, 12/1/2010

5 Steals – Zaire Taylor (5) vs. Missouri, 12/2/2009

6 Steals – Devan Downey (6) at South Carolina, 1/16/2010

7 Steals – Aaron Lucas (7) at South Carolina, 1/19/2002

8 Steals – Steve Wojoechowski (8) at Duke, 11/22/1996

Two players with 3 steals — Devan Downey (6), Lakeem Jackson (4), at USC, 1/16/2010 Minutes:

Played every minute – Jodie Meeks (40) vs. Kentucky, 2/17/2009

Played over 40 minutes – Ricky McPhee (41) vs. Georgia, 2/25/2010

Fouls:

Technical Foul – Lakeem Jackson vs. South Carolina, 3/6/2010

Fouled Out - Laurence Bowers at Missouri, 12/8/2010

Three Players Fouled Out – Garrett Green, Storm Warren, Dennis Harris vs. LSU, 2/13/2010

OPPONENT - TEAM

Scored 90 or more points at Memorial

Gym – 94 vs. Georgia, 2/25/2010 (VU 96, UGA 94 (OT)

Scored 100 or more points – 106 at Kentucky 3/5/2003 (L, 44-106)

Scored 110 or more points – 120 vs. Ken-

tucky 2/7/1996 (L, 81-120)

Scored 120 or more points – 120 vs. Kentucky 2/7/1996 (L, 81-120)

Scored 130 or more points – Never Scored Less than 50 points – 49 vs. Ne-

braska, 11/18/2010 (W, 59-49) **Scored Less than 40 points** – 40 vs. Georgia 1/14/2009 (W, 50-40)

Shot 50% or Better - .532 at Georgia, 2/6/2010, (VU 58, UGA 72)

Shot 60% or Better - .612 at Florida (UF 82, VU 68), 2/21/2009

Shot 60% or Better from 3PT - .600 (15-25) vs. Florida, 1/25/2009 (L. 69-94)

Shot less than 30% FG— .188 (3-of-16), vs. Kentucky, 2/20/2010 (L, 58-56)

Shot less than 15% from 3PT– .154 (2-13), at Florida, 3/2/2010 (VU 64, UF 60)

Held Opponent Without a 3-Pointer – vs. Nebraska, 11/18/10 (W, 59-49)

Shot 90% or Better from Free Throw Line – 1.000 vs Presbyterian (7-7), 11/12/2010

Shot less than 50% from Free Throw Line – .450 at Arkansas, 2/27/2010
Attempted 30 FT – 39 vs. West Virginia,

11/19/2010 Attempted 40 FT – 42 at Mississippi State,

2/12/2007 **Attempted 45 or More FT** – 49 at South Carolina, 1/28/2009

Attempted five or less FT – 2 vs. Georgia, 1/14/2009

Made 20 FT – 26 at West Virginia, 11/19/2010

Made 30 FT – 32 at South Carolina, 1/28/2009

Made 0 FT – Georgia, 1/14/2009 Made 12 3PT – 12 at Kentucky, 1/30/2010

 $\begin{tabular}{ll} \textbf{Made 15 3PT}-15 \ vs. \ Florida, \ 1/25/2009 \\ \textbf{Attempted 30 or more 3PT}-34 \ vs. \ Missis- \\ \end{tabular}$

sippi State, 2/3/2010 **Had 20 Turnovers** – 26 vs. North Carolina, 11/21/2010

SE Louisiana 2010-11 Commodore Basketball

ER INFORMATION



JOE DUFFY

Senior, Forward 6' 8" 225 lbs. Charlotte, N.C.
Charlotte Catholic, Philips Exeter (N.H.)

GENERAL ★ Joined the team at the start of the 2007-08 season as a walkon... Has been on scholarship for the last two seasons and is on scholarship this year...Made the 2009 and 2010 SEC Honor Roll for his work in the classroom.

2010-11 (SENIOR) * Scored a career high nine points in four minutes against Grambling (11/24).

HIGH SCHOOL ★ Attended the Exeter, N.H., school in 2006-07 and averaged 15 points and nine rebounds per game... Averaged 21 points and ten rebounds per game for Charlotte Catholic High School in 2006 and was named the 2006 Queen City Conference Player of the Year...Was also a first-team all-conference selection in 2005.

PERSONAL ★ Joseph Patrick Duffy...Born March 4, 1988...Son of Thomas and Anne Duffy...His father played basketball at the University of Dayton...His cousin Roger Duffy played center for the New York Jets and Pittsburgh Steelers...Majoring in Economics...Advice to youngsters: "Never throw away your dreams. If you work hard enough, you can achieve anything."

JOE DUFFY 2010-11 GBG

	U-II (Senior) Opponent	М	FG-A	3P-A	FT-A R	leb	PF	Α	Т	В	S	PTS
N12	Presbyterian	2	1-1	1-1	0-0	1	0	0	0	0	0	3
N18	Nebraska				Did n	not pla	У					
N19	West Virginia				Did n	ot pla	y					
N21	North Carolina				Did n	ot pla	y					
N24	Grambling State	4	3-3	1-1	2-4	0	0	0	0	0	0	9
N27	Appalachian State	1	1-1	0-0	0-0	1	0	0	0	0	0	2
D1	Western Kentucky	2	1-1	0-0	2-3	0	0	0	0	0	0	4
D4	Belmont				Did n	ot pla	У					
D8	Missouri				Did n	ot pla	y					
D18	SE Louisiana											
D21	MTSU											
D29	Marquette											
J2	Davidson											
J8	South Carolina											
J12	Georgia											
J15	Tennessee											
J19	Ole Miss											
J22	Saint Mary's											
J27	Mississippi State											
J29	Arkansas											
F1	Florida											
F5	South Carolina											
F10	Alabama											
F12	Kentucky											
F16	Georgia											
F19	Auburn											
F22	Tennessee											
F26	LSU											
M1	Kentucky											
MAG	Elorido											

Duffy's	Overa	all St	atisti	cs at	Var	nderk	oilt																		
Year	GP	GS	Min	Avg	FG	FGA	Pct	3FG 3	FGA	Pct	FT	FTA	Pct	Off	Def	Tot	Avg	PF	F0	Ast	T0	Blk	Stl	Pts	Avg
2007-08	11	0	19	1.7	4	6	.667	0	1	.000	2	2	1.000	1	1	2	0.2	2	0	0	0	0	1	10	0.9
2008-09	19	0	126	6.6	8	20	.400	0	0	.000	3	4	.750	8	14	22	1.2	18	0	7	8	1	1	19	1.0
2009-10	8	0	21	2.6	0	6	.000	0	1	.000	2	2	1.000	0	3	3	0.4	1	0	1	1	0	2	2	0.3
2010-11	4	0	9	2.3	6	6	1.000	2	2	1.000	4	7	.571	2	0	2	0.5	0	0	0	0	0	0	18	4.5
TOTAL	42	0	175	4.2	18	38	.474	2	4	.500	11	15	.733	11	18	29	0.7	21	0	8	9	1	4	49	1.2
Duffy's	SEC S	Stati	stics	at Va	ande	erbilt																			
Year	GP	GS	Min	Avg	FG	FGA	Pct.	3pt	3ptA	Pct	FT	FTA	Pct	Off	Def	Tot	Avg	PF	F0	Ast	T0	Blk	Stl	Pts	Avg
2007-08	3	0	3	1.0	1	2	.500	0	1	.000	0	0	.000	0	0	0	0.0	0	0	0	0	0	0	2	0.7
2008-09	6	0	18	3.0	1	3	.333	0	0	.000	0	0	.000	1	2	3	0.5	4	0	1	1	1	0	2	0.3
2009-10	2	0	2	1.0	0	1	.000	0	0	.000	0	0	.000	0	0	0	0.0	0	0	0	0	0	0	0	0.0
TOTAL	11	0	23	2.1	2	6	.333	0	1	.000	0	0	.000	1	2	3	0.3	4	0	1	1	1	0	4	0.4

PLAYER INFORMATION



FESTUS EZELI

3

RS-Junior, Center 6'11" 255 lbs. Benin City, Nigeria Igbinedion Educ. Center/ Jesuit HS (Calif.)

GENERAL ★ Nigeria native who was a late signee for Vanderbilt in the summer of 2007... Redshirted in 2007-08... Added bulk to his frame during his redshirt season and dramatically improved his feel for the game during practice... Named Most Improved Player by Vanderbilt players at the end-of-the-year banquet in 2008... Changed his number from one to three for his redshirt freshman season...Expected to fill in for the departed A.J. Ogilvy in the starting role at center.

2010-11 (RS JUNIOR) * Scored 14 points on 7-for-8 shooting in the season opener against Presbyterian (11/12/10) ... Grabbed a career-high 11 rebounds against West Virginia (11/19/10... Scored a career-high 15 points and pulled down nine rebounds in with over No. 8 North Carolina (11/21/10) ... Registered first career double-double with 11 points and 13 rebounds against Grambling (11/24) ... Recorded second career double-double against Belmont with 24 points and 10 rebounds (12/4).

PERSONAL ★ Ifeanyi Festus Ezeli-Ndelue... Born October 21, 1989...Son of Festus, Sr., and Patricia... Has three brothers, Ik, Chucky, and Kenny, and one sister, Oby... Majoring in Biology... Graduated from Igbinedion Secondary School in Nigeria at the age of 14...Moved to the United States in 2004... Advice to youngsters: "Enjoy being young"... Chose Vanderbilt over Florida, Connecticut, West Virginia, Minnesota, Pacific, UC-Santa Barbara, Nevada, Reno, Creighton, South Florida, and UNLV.

FESTUS EZELI 2010-11 GBG

2010-11 (Redshirt Junior)

Florida

	0-11 (Denzillit 2	unit										
Date	Opponent	M			FT-A		PF	Α	T	В	S	PTS
N12	Presbyterian	21	7-8	0-0	0-0	6	3	0	1	3	0	14
N18	Nebraska	13	0-4	0-0	2-2	5	4	0	2	0	0	2
N19	West Virginia	20	2-4	0-0	4-9	11	5	0	1	2	1	8
N21	North Carolina	25	5-7	0-0	5-7	9	4	1	2	1	1	15
N24	Grambling State	21	2-6	0-0	7-10	13	3	1	4	1	0	11
N27	Appalachian State	25	8-12	0-0	2-4	5	4	0	1	2	0	18
D1	Western Kentucky	20	7-7	0-0	0-1	3	2	0	0	3	0	14
D4	Belmont	25	7-9	0-0	10-14	10		0	1	3	4	24
D8	Missouri	33	6-7	0-0	4-10	9	4	0	3	6	1	16
D18	SE Louisiana											
D21	MTSU											
D29	Marquette											
J2	Davidson											
J8	South Carolina											
J12	Georgia											
J15	Tennessee											
J19	Ole Miss											
J22	Saint Mary's											
J27	Mississippi State											
J29	Arkansas											
F1	Florida											
F5	South Carolina											
F10	Alabama											
F12	Kentucky											
F16	Georgia											
F19 F22	Auburn											
F26	Tennessee LSU											
M1	Kentucky											
IVII	Kentucky											

Ezeli's (Overal	l Sta	atistic	re at	Vand	derhi	lt																		
Year	GP	GS	Min	Ava	FG	FGA	Pct	3FG :	BFGA	Pct	FT	FTA	Pct	Off	Def	Tot	Ava	PF	FO	Ast	T0	Blk	Stl	Pts	Ava
2008-09	29	6	360	12.4	41	75	.547	0	0	.000	28	55	.509	28	46	74	2.6	58	1	1	43	22	4	110	3.8
2009-10	32	5	406	12.7	49	90	.544	0	0	.000	22	59	.373	30	72	102	3.2	70	3	3	34	43	6	120	3.8
2010-11	9	9	203	22.6	44	64	.688	0	0	.000	34	57	.596	33	38	71	7.9	32	1	2	15	21	7	122	13.6
TOTAL	70	20	969	13.8	134	229	.585	0	0	.000	84	171	.491	91	156	247	3.5	160	5	6	92	86	17	352	5.0
Ezeli's S	SEC S	tatis	tics a	at Va	nder	bilt																			
Year	GP	GS	Min	Avg	FG	FGA	Pct.	3pt	3ptA	Pct	FT	FTA	Pct	Off	Def	Tot	Avg	PF	F0	Ast	T0	Blk	Stl	Pts	Avg
2008-09	16	3	194	12.1	20	32	.625	0	0	.000	12	29	.414	15	23	38	2.4	31	1	0	22	7	3	52	3.3
2009-10	16	0	186	11.6	15	29	.517	0	0	.000	11	25	.440	13	32	45	2.8	38	2	1	11	16	4	41	2.6
TOTAL	32	3	380	11.9	35	61	.574	0	0	.000	23	54	.426	28	55	83	2.6	69	3	1	33	23	7	93	2.9

AYER INFORMATION



KYLE FULLER

Freshman, Guard 6'1" 220 lbs. Moreno Valley, Calif. Rancho Verde HS

GENERAL ★ Freshman point guard who will back up Brad Tinsley at the point quard position...Third player from California on Vanderbilt roster (Darshawn McClellan, Festus Ezeli).

2010-11 (FRESHMAN) * Scored six points in season opener against Presbyterian (11/12/10) ... Handed out two assists against West Virginia (11/19) ... Recorded two steals in win over No. 8 North Carolina (11/21) ... Dished out career-high three assists vs. Grambling (11/24) ... Recorded first career three-pointer and also handed out three assits in win over Western Kentucky (12/1).

HIGH SCHOOL ★Averaged 27.6 points, eight assists, six rebounds, and four steals per game as a point guard at Rancho Verde High School...Winningest player in Rancho Verde history, was a four-year captain, and a three-year starter...Third all-time leading scorer at Rancho Verde...Won Inland Valley Conference title four times...Named first team All-C.I.F. Division IAA selection and the MVP of the Inland Valley Conference in 2010...Posted a 3.4 GPA at Rancho Verde...Played alongside Michael Snaer, who plays basketball at Florida State.

PERSONAL ★ Kyle Alejandro Fuller, Jr.... Born Jan. 27, 1992... Son of Kyle Sr. and Olga Coronado Fuller... Has a brother, Khalil (14)... Plans to major in Psychology... Nickname is Boo-Bop... Chose the Commodores over UCLA, USC, Cal, and Marquette...Advice to youngsters: "It doesn't matter how high you're ranked if you practice every day and ball out."

KYLE FULLER 2010-11 GBG

2010-11 (Freshman)

	Opponent	М	FG-A	3P-A	FT-A	Reb	PF	Δ	т	В	s	PTS
N12	Presbyterian	17	3-6	0-1	0-0	2	0	A 2	2	1	1	6
N18	Nebraska	10	0-2	0-1	0-0	1	1	0	1	0	0	0
N19	West Virginia	12	1-3	0-1	0-0	0	3	2	0	0	1	2
N21	North Carolina	12	1-3	0-1	0-0	0	0	0	2	0	2	2
N24	Grambling State	16	1-4	0-1	0-0	1	0 2 2 2 2 2	0 3 2 3 2	2 0 3 3	0	0	2 2 2 3 0
N27	Appalachian State	10	1-2	0-1	0-0	0	2	2	3	0	0	2
D1	Western Kentucky	19	1-3	1-3	0-0	1	2	3	3	0	0	3
D4	Belmont	15	0-2	0-1	0-0	2	2	2		0	0	
D8	Missouri	15	0-2	0-1	1-2	1	2	2	0	0	1	1
D18	SE Louisiana											
D21	MTSU											
D29 J2	Marquette Davidson											
J2 J8	South Carolina											
J12	Georgia											
J15	Tennessee											
J19	Ole Miss											
J22	Saint Mary's											
J27	Mississippi State											
J29	Arkansas											
F1	Florida											
F5	South Carolina											
F10	Alabama											
F12	Kentucky											
F16	Georgia											
F19	Auburn											
F22	Tennessee											
F26	LSU											
M1	Kentucky											
M5	Florida											

Fuller's	0.0.0	•		oo ac	• •			
	0.0	00	B.4.		FO	FOA	D .	

Year	GP	GS	Min	Avg	FG	FGA	Pct	3FG 3	FGA	Pct	FT	FTA	Pct	Off	Def	Tot	Avg	PF	F0	Ast	T0	Blk	Stl	Pts	Avg
2010-11	9	0	131	14.6	8	27	.296	1	11	.091	1	2	.500	1	7	8	0.9	14	0	16	12	1	5	18	2.0
TOTAL	9	0	131	14.6	8	27	.296	1	11	.091	1	2	.500	1	7	8	0.9	14	0	16	12	1	5	18	2.0

Fuller's SEC Statistics at Vanderbilt

GP GS Min Avg FG FGA Pct. 3pt 3ptA Pct FT FTA Pct Off Def Tot Avg PF FO Ast TO Blk Stl Pts Avg Year

2010-11 TOTAL

PLAYER INFORMATION



LANCE GOULBOURNE

5

Junior, Forward 6' 8" 225 lbs. Brooklyn, N.Y. The Hun School (N.J)

GENERAL ★ Very skilled wing player with great athletic ability and explosiveness... Was a consensus Top 100 recruit in 2008... Also was a standout tennis player in high school, with a serve that topped out at 130 mph.

2010-11 (JUNIOR) ★ Grabbed eight rebounds and scored nine points in win over No. 8 North Carolina (11/21/10)...Had career-best 12 rebounds vs. Grambling (11/24) ... Handed out a career-high five assists against Missouri (12/8).

PERSONAL ★ Lance Avery Goulbourne... Born April 6, 1989 in New York, N.Y. ... Son of Laverne and Mary Goulbourne... Has a brother, Laverne, Jr. (28)... Majoring in Human and Organizational Development... Brother played basketball at the University of Bridgeport... Nickname is LG... Chose Vanderbilt over Rutgers, Notre Dame, Marquette, and Virginia... Advice to youngsters: "Hard work beats talent when talent fails to work hard."

LANCE GOULBOURNE 2010-11 GBG

2010-11 (.lunior)

ZU I	U-11 (JUIIIOI)											
Date	Opponent	M	FG-A	3P-A	FT-A	Reb	PF	Α	T	В	S	PTS
N12	Presbyterian	18	2-4	1-2	0-0	7	2	0	0	0	0	5
N18	Nebraska	14	1-2	0-1	3-4	1	2	0	1	0	1	5 3 9
N19	West Virginia	29	0-3	0-1	3-4	7	1	1	1	2	1	3
N21	North Carolina	20	3-4	1-1	2-2	8	3	1	2	0	0	9
N24	Grambling State	21	2-6	1-1	1-2	12	1	0		2	0	6
N27	Appalachian State	23	7-11	0-1	3-3	8	2	1	1	2	0	17
D1	Western Kentucky	19	1-1	0-0	1-2	3	1	1	2	0	3	3
D4	Belmont	24	3-5	1-2	8-9	6	3	2 5	4	0	0	15
D8	Missouri	31	4-7	1-3	2-2	7	2	5	2	1	0	11
D18	SE Louisiana											
D21	MTSU											
D29	Marquette											
J2	Davidson											
J8	South Carolina											
J12	Georgia											
J15 J19	Tennessee Ole Miss											
J22	Saint Mary's											
J27												
J27 J29	Mississippi State Arkansas											
F1	Florida											
F5	South Carolina											
F10	Alabama											
F12	Kentucky											
F16	Georgia											
F19	Auburn											
F22	Tennessee											
F26	LSU											
M1	Kentucky											
M5	Florida											
0												

Goulbour	rne's	Ove	erall S	Statis	tics	at Va	andei	bilt																	
Year	GP	GS	Min	Avg	FG	FGA	Pct	3FG	3FGA	Pct	FT	FTA	Pct	Off	Def	Tot	Avg	PF	F0	Ast	T0	Blk	Stl	Pts	Avg
2008-09	23	0	325	14.1	42	89	.472	11	31	.355	22	31	.710	21	54	75	3.3	25	0	7	25	12	10	117	5.1
2009-10	31	0	398	12.8	29	74	.392	10	36	.278	34	50	.680	17	47	64	2.1	46	0	16	29	17	5	102	3.3
2010-11	9	1	199	22.1	23	43	.535	5	12	.417	23	28	.821	17	42	59	6.6	17	0	11	17	7	5	74	8.2
TOTAL	63	1	922	14.6	94	206	.456	26	79	.329	79	109	.725	55	143	198	3.1	88	0	34	71	36	20	293	4.7
Goulbour	rne's	SE(C Sta	tistic	s at	Vanc	lerbil	t																	
Year	GP	GS	Min	Avg	FG	FGA	Pct.	3pt	3ptA	Pct	FT	FTA	Pct	Off	Def	Tot	Avg	PF	F0	Ast	TO	Blk	Stl	Pts	Avg
2008-09	16	0	221	13.8	27	60	.450	8	23	.348	11	18	.611	13	27	40	2.5	23	0	6	17	8	6	73	4.6
2009-10	14	0	192	13.7	16	45	.356	6	24	.250	15	21	.714	10	16	26	1.9	23	0	4	9	8	2	53	3.8
TOTAL	30	0	413	13.8	43	105	.410	14	47	.298	26	39	.667	23	43	66	2.2	46	0	10	26	16	8	126	4.2

AYER INFORMAT



JOSH HENDERSON

Freshman, Center 6'11" 220 lbs. Roanoke, Va. Cave Spring HS

GENERAL ★ Signed in the spring of 2010 with the Commodores...6'11 center chose Vanderbilt over Virginia, Wake Forest, Davidson, Cincinnati, Maryland, and Penn State.

2010-11 (FRESHMAN) *

HIGH SCHOOL ★ Averaged 20 points, 11 rebounds, four blocks, and four steals per game in his senior season at Cave Spring...His Knights' team won two district titles, two region titles, and two state titles, and captured the Holiday Hoopla tournament in 2010...Named the team's MVP for three years, and was the district, region, and state player of the year for two consecutive years..Was the Timesland Player of the Year...Named All-Roanoke Metro in 2009, and was the 2010 Associated Press Player of the Year...Set school record in career rebounds and blocks, and is second all-time in scoring... Member of the A-B Honor Roll.

PERSONAL ★ Joshua Henderson... Jan. 28, 1992... Son of David and Carol Henderson... Has one brother, Matthew (24), and one sister, Rebecca (22)... Undecided on major... Advice to youngsters: "Find something you're good at and work your hardest to be the best you can, but have fun along the way."

JOSH HENDERSON 2010-11 GBG

2010-11 (Freshman)

Opponent	М	FG-A	3P-A	FT-A	Reb	PF	Α	т	В	S	PTS
North Carolina											
Grambling State											
Belmont											
Missouri											
SE Louisiana						,					
MTSU											
Marguette											
Davidson											
South Carolina											
Georgia											
Tennessee											
Ole Miss											
Saint Mary's											
Mississippi State											
Arkansas											
Florida											
South Carolina											
Alabama											
Kentucky											
Georgia											
Auburn											
Tennessee											
LSU											
Kentucky											
Florida											
	Opponent Presbyterian Nebraska West Virginia North Carolina Grambling State Appalachian State Western Kentucky Belmont Missouri SE Louisiana MTSU Marquette Davidson South Carolina Georgia Tennessee Ole Miss Saint Marys Mississippi State Arkansas Florida South Carolina Alabama Kentucky Georgia Alabuma Kentucky Georgia Alabuma Kentucky Georgia Auburn Tennessee LSU Kentucky	Opponent M Presbyterian Nebraska West Virginia North Carolina Grambling State Appalachian State Western Kentucky Belmont Missouri SE Louisiana MTSU Marquette Davidson South Carolina Georgia Tennessee Ole Miss Saint Mary's Mississippi State Arkansas Florida South Carolina Georgia Tennessee Ole Miss Saint Mary's Mississippi State Arkansas Florida South Carolina Alabama Kentucky Georgia Auburn Tennessee LSU Kentucky	Opponent M FG-A Presbyterian Nebraska West Virginia North Carolina Grambling State Appalachian State Western Kentucky Belmont Missouri SE Louisiana MTSU Marquette Davidson South Carolina Georgia Tennessee Ole Miss Saint Mary's Mississippi State Arkansas Florida South Carolina Georgia Tennessee Un Mississippi State Arkansas Florida South Carolina Alabama Kentucky Georgia Alabum Tennessee LSU Kentucky Kentu	Opponent M FG-A 3P-A Presbyterian Nebraska West Viriginia North Carolina Grambling State Appalachian State Western Kentucky Belmont Missouri SE Louisiana MTSU Marquette Davidson South Carolina Georgia Tennessee Ole Miss Saint Mary's Mississippi State Arkansas Florida South Carolina Alabama Kentucky Georgia Alabama Kentucky Georgia Alabama Kentucky Georgia Alabum Tennessee LSU Kentucky	Opponent M FG-A 3P-A FT-A Presbyterian Dic Dic Dic Nebraska Dic Dic Nebraska Dic Nebraska Dic Nebraska Dic Nebraska Dic Nebraska Dic Nebraska Nebraska Dic Nebraska Nebraska	Opponent M FG-A 3P-A FT-A Reb. Presbyterian Did not pl not pl	Opponent M FG-A 3P-A FT-A Reb PF- Presbyterian Did not play Appalachian State Did not play Did not play <td>Opponent M FG-A 3P-A Reb PF A Presbyterian Did not play Did not play Did not play Not not play Did not play Did not play Did not play Appalachian State Did not play Appalachian State Did not play Appalachian State Did not play Did not play Appalachian State Did not play Appalachian State Did not play Did not play Appalachian State Did not play Appalachian State Appalachia</td> <td>Opponent M FG-A 3P-A FT-A Reb PF A T Presbyterian Did not play Nebraska Did not play Nebraska Did not play North Carolina North Carolina North Carolina Play North Car</td> <td>Opponent M FG-A 3P-A FT-A Reb PF A T B Presbyterian Did not play Not not play</td> <td>Opponent M FG-A 3P-A FT-A Reb PF A T B S Presbyterian Did not play Nebraska West Virginia Did not play Did not play Und not play Und not play Und not play Belmont Appalachian State Did not play Did not play Belmont Western Kentucky Did not play Belmont Did not play Belmont Missouri Did not play Belmont Play Belmont Did not play Belmont Play Belmont Belmont Belmont Belmont Did not play Belmont B</td>	Opponent M FG-A 3P-A Reb PF A Presbyterian Did not play Did not play Did not play Not not play Did not play Did not play Did not play Appalachian State Did not play Appalachian State Did not play Appalachian State Did not play Did not play Appalachian State Did not play Appalachian State Did not play Did not play Appalachian State Did not play Appalachian State Appalachia	Opponent M FG-A 3P-A FT-A Reb PF A T Presbyterian Did not play Nebraska Did not play Nebraska Did not play North Carolina North Carolina North Carolina Play North Car	Opponent M FG-A 3P-A FT-A Reb PF A T B Presbyterian Did not play Not not play	Opponent M FG-A 3P-A FT-A Reb PF A T B S Presbyterian Did not play Nebraska West Virginia Did not play Did not play Und not play Und not play Und not play Belmont Appalachian State Did not play Did not play Belmont Western Kentucky Did not play Belmont Did not play Belmont Missouri Did not play Belmont Play Belmont Did not play Belmont Play Belmont Belmont Belmont Belmont Did not play Belmont B

Henderson's Overall Statistics at Vanderbilt

GP GS Min Avg FG FGA Pct. 3pt 3ptA Pct FT FTA Pct Off Def Tot Avg PF FO Ast TO Blk Stl Pts Avg 2010-11

TOTAL

Henderson's SEC Statistics at Vanderbilt

GP GS Min Avg FG FGA Pct. 3pt 3ptA Pct FT FTA Pct Off Def Tot Avg PF FO Ast TO Blk Stl Pts Avg Year

2010-11

TOTAL

PLAYER INFORMATION



JOHN JENKINS

23

Sophomore, Guard 6'4" 215 lbs. Hendersonville, Tenn. Station Camp HS

GENERAL ★ Named to the SEC All-Freshman team and was named the Sixth Man of the Year by the league's coaches in 2009-10...Averaged 11.0 points per game, and shot 48.3% (72-149) from three in his freshman season...Expected to start at the two guard position in 2010-11.

2010-11 (SOPHOMORE) ★ Scored a career-high 27 points on 6-for-19 shooting, including 5-for-11 from beyond the arc and 10-for-10 from the free throw line against West Virginia (11/19/10)...Tallied 21 points vs. Grambling (11/24) ... Scored 21 points for the third consecutive game against Western Kentucky (12/1) ... Played a career-high 41 minutes in overtime game against Missouri (12/8).

PERSONAL ★ John Logan Jenkins III... Born March 6, 1991... Son of John Jenkins Jr. and Melodye Jenkins... Has a sister, Adrianne (13)... Undecided in major... Nickname is Johnny J... Advice to youngsters: "Stay humble, holy, and hungry."


JOHN JENKINS 2010-11 GBG

2010-11 (Sophomore)

Date	Opponent	M	FG-A	3P-A	FT-A	Reb	PF	Α	Т	В	S	PTS
N12	Presbyterian	25	4-14	0-6	2-2	0	0	0	0	0	1	10
N18	Nebraska	35	8-13	1-5	5-6	2	0	1	1	1	1	22
N19	West Virginia	33	6-19	5-11	10-10	5	1	0	3	0	1	27
N21	North Carolina	37	2-10	2-7	10-12	2	2	0	2	0	0	16
N24	Grambling State	28	7-16	4-9	4-4	4	1	Ó	2	0	0	21
N27	Appalachian State	34	8-11	5-8	0-0	1	1	0	2	1	0	21
D1	Western Kentucky	29	7-13	5-10	2-2	5	1	1	3	0	0	21
D4	Belmont	34	1-7	0-2	8-9	3	1	2	1	0	1	10
D8	Missouri	41	7-14	5-10	4-4	3	4	0	1	0	0	23
D18	SE Louisiana											
D21	MTSU											
D29	Marguette											
J2	Davidson											
J8	South Carolina											
J12	Georgia											
J15	Tennessee											
J19	Ole Miss											
J22	Saint Mary's											
J27	Mississippi State											
J29	Arkansas											
F1	Florida											
F5	South Carolina											
F10	Alabama											
F12	Kentucky											
F16	Georgia											
F19	Auburn											
F22	Tennessee											
F26	LSU											
M1	Kentucky											
M5	Florida											

Jenkins'	Over	all S	Statis	tics a	at Va	nder	bilt																		
Year	GP	GS	Min	Avg	FG	FGA	Pct	3FG	3FGA	Pct	FT	FTA	Pct	Off	Def	Tot	Avg	PF	F0	Ast	T0	Blk	Stl	Pts	Avg
2009-10	31	7	716	23.1	110	234	.470	72	149	.483	48	60	.800	8	61	69	2.2	36	0	30	23	5	14	340	11.0
2010-11	9	9	296	32.9	50	117	.427	27	68	.397	45	49	.918	6	19	25	2.8	10	0	6	15	2	4	172	19.1
TOTAL	40	16	1012	25.3	160	351	.456	99	217	.456	93	109	.853	14	80	94	2.4	46	0	36	38	7	18	512	12.8
Jenkins'	SEC	Sta	tistic	s at \	V and	erbil [.]	t																		
Year	GP	GS	Min	Avg	FG	FGA	Pct.	3pt	3ptA	Pct	FT	FTA	Pct	Off	Def	Tot	Avg	PF	F0	Ast	TO	Blk	Stl	Pts	Avg
2009-10	14	3	332	23.7	47	103	.456	30	66	.455	19	25	.760	1	25	26	1.9	12	0	9	7	5	9	143	10.2
TOTAL	14	3	332	23.7	47	103	.456	30	66	.455	19	25	.760	1	25	26	1.9	12	0	9	7	5	9	143	10.2

AYER INFORMATION



CHRIS MERIWETHER

Senior, Guard 6'0" 180 lbs. Nashville, Tenn. Father Ryan HS

GENERAL ★ Nashville native who made the team as a walk-on during tryouts in October of 2008. He graduated with an undergraduate degree in political science in May, but has one year of eligibilty remaining...Currently enrolled in Vanderbilt's Owen School of Business.

2010-11 (SENIOR) * Logged three minutes and had two assists vs. Grambling (11/24).

PERSONAL ★ Christopher Julius Meriwether... Born Aug. 2, 1988... Son of Chuck and Curline Meriwether... Has a brother, Jeremy (22)... Earned a degree in political science in May of 2010... Nickname Bullet or Flash... Advice to youngsters: "With hard work and a positive attitude, anything is

CHRIS MERIWETHER 2010-11 GBG

2010-11 (Senior)

201	0 11 (0011101)											
Date	Opponent	M	FG-A	3P-A	FT-A	Reb	PF	Α	T	В	S	PTS
N12	Presbyterian	2	0-1	0-1	0-0	0	0	1	0	0	0	2
N24	Grambling	3	0-0	0-0	0-0	0	0	2	0	0	0	0
N27	Appalachian State	1	0-1	0-0	0-0	0	0	0	0	0	0	0
D1	Western Kentucky	2	0-1	0-0	0-0	1	0	0	1	0	0	0



AARON NOLL

Junior, Forward 6'7" 220 lbs. Fort Mitchell, Ky.. Covington Catholic HS

GENERAL ★ Made the team as a walk on during tryouts in October of 2008. 2010-11 (JUNIOR) *Had two rebounds in three minutes vs. Grambling

PERSONAL * Aaron Robert Noll... Born Oct. 30, 1989... Son of Bob and Rhonda Noll... Has two brothers, Andrew (22) and Danny (20), and one sister, Krista (17)... Majoring in biology (Pre-Med)... Advice to youngsters: "Never let anyone tell you that you can't do something if you put your mind to it."

AARON NOLL 2010-11 GBG

2010-11 (Junior)

Date	Opponent	М	FG-A	3P-A	FT-A	Reb	PF	Α	T	В	S	PTS
N12	Presbyterian	2	0-0	0-0	0-0	0	0	0	0	0	0	0
N24	Grambling	3	0-0	0-0	0-0	2	0	0	0	0	0	0
N27	Appalachian State	1	0-0	0-0	0-0	0	0	0	0	0	0	0
D1	Western Kentucky	2	0-0	0-0	0-0	0	0	0	0	0	0	0

her's	Ove	rall S	Statis	tics a	at Va	ander	bilt																	
GP	GS	Min	Avg	FG	FGA	Pct	3FG	3FGA	Pct	FT	FTA	Pct	Off	Def	Tot	Avg	PF	F0	Ast	TO	Blk	Stl	Pts	Ave
5	0	9	1.8	1	1	1.000	0	0	.000	0	0	.000	0	0	0	0.0	2	0	0	1	0	0	2	0.
8	0	20	2.5	1	5	.200	0	4	.000	0	0	.000	0	2	2	0.3	0	0	2	2	0	0	2	0
4	0	8	2.0	0	3	.000	0	1	.000	0	0	.000	0	1	1	0.3	0	0	3	1	0	0	0	0.
17	0	37	2.2	2	9	.222	0	5	.000	0	0	.000	0	3	3	0.2	2	0	5	4	0	0	4	0.
her's	SEC	: Stat	tistics	s at \	Vand	lerhilt	-																	
GP			_			_		3ptA	Pct	FT	FTA	Pct	Off	Def	Tot	Ava	PF	FO	Ast	TO	Blk	Stl	Pts	Αv
1	0	1	1.0	0	0	.000	0	0	.000	0	0	.000	0	0	0	0.0	0	0	0	0	0	0	0	0
2	0	2	1.0	0	1	.000	0	1	.000	0	0	.000	0	0	0	0.0	0	0	0	0	0	0	0	0
3	0	3	1.0	0	_		0	-		_	_		_	_	_		0	_	0	_	0	_	0	0
	5 8 4 17 ner's GP 1 2	5 0 8 0 4 0 17 0 ner's SEC GP GS 1 0 2 0	GP GS Min 5 0 9 8 0 20 4 0 8 17 0 37 The contraction of the contracti	GP GS Min Avg 5 0 9 1.8 8 0 20 2.5 4 0 8 2.0 17 0 37 2.2 Output SEC Statistics GP GS Min Avg 1 0 1 1.0 2 0 2 1.0	GP GS Min Avg FG 5 0 9 1.8 1 8 0 20 2.5 1 4 0 8 2.0 0 17 0 37 2.2 2 Her's SEC Statistics at Value of the properties of the properti	GP GS Min Avg FG FGA 5 0 9 1.8 1 1 8 0 20 2.5 1 5 4 0 8 2.0 0 3 17 0 37 2.2 2 9 Output Decr's SEC Statistics at Vance of the properties of t	GP GS Min Avg FG FGA Pct 5 0 9 1.8 1 1 1.000 8 0 20 2.5 1 5 .200 4 0 8 2.0 0 3 .000 17 0 37 2.2 2 9 .222 Part SEC Statistics at Vanderbill GP GS Min Avg FG FGA Pct. 1 0 1 1.0 0 0 0.000 2 0 .000 2 1 0.000 1 0.000	GP GS Min Avg FG FGA Pct 3FG 5 0 9 1.8 1 1 1.000 0 8 0 20 2.5 1 5 .200 0 4 0 8 2.0 0 3 .000 0 17 0 37 2.2 2 9 .222 0 Authorized British Size SEC Statistics at Vanderbilt Fig. FGA Pct. 3pt 1 0 1 1.0 0 0 0.000 0 2 0 2 1.0 0 1 .000 0 3 0.000 0 3 0.000 0 4 0.000 0 5 0.000 0 6 0.000 0 6 0.000 0 7 0.000 0 7 0.000 0 7 0.000 0 8 0.000 0 9	GP GS Min Avg FG FGA Pct 3FG 3FGA 5 0 9 1.8 1 1 1.000 0 0 0 0 0 4 4 0 4 2.0 0 3 .000 0 1 1 17 0 37 2.2 2 2 9 .222 0 5 OF SEC Statistics at Vanderbilt GP GS Min Avg FG FGA Pct. 3pt 3ptA 3ptA	GP GS Min Avg FG FGA Pct 3FG FGA Pct 5 0 9 1.8 1 1 1.000 0 0 .000 8 0 20 2.5 1 5 .200 0 4 .000 4 0 8 2.0 0 3 .000 0 1 .000 17 0 37 2.2 2 2 9 .222 0 5 .000 Heri's SEC Statistics at Vanderbilt GP 6 Min Avg FG FGA Pct 3pt 3ptA Pct 1 0 1 1.0 0 0 0 0 0 0 0 2 0 2 1.0 0 1 .000 0 1 .000	GP GS Min Avg FG FGA Pct 3FG 3FGA Pct FT 5 0 9 1.8 1 1 1.000 0 0 0.000 0 8 0 20 2.5 1 5 .200 0 4 .000 0 17 0 37 2.2 2 9 .222 0 5 .000 0 0 0 37 2.2 2 9 .222 0 5 .000 0 0 0 37 2.2 2 9 .222 0 5 .000 0 0 0 38 3.00 0 0 0 0 0 0 0 37 2.2 2 9 .222 0 5 .000 0 0 0 4 0 0 0 0 0 0	GP GS Min Avg FG FGA Pct 3FG 3FG Pct FT FTA 5 0 9 1.8 1 1 1.000 0 0 0.000 0 0 8 0 20 2.5 1 5 .200 0 4 .000 0<	GP GS Min Avg FG FGA Pct 3FG 3FG Pct FT FTA Pct 5 0 9 1.8 1 1 1.000 0 0 .000 0 .000 8 0 20 2.5 1 5 .200 0 4 .000 0 0 .000 4 0 8 2.0 0 3 .000 0 1 .000 0 .000 17 0 37 2.2 2 9 .222 0 5 .000 0 .000 0 SEC Statistics at Vanderbilt Training Training FG FGA Pct. 3pt 3ptA Pct FT FTA Pct 1 0 1 .00 .000 0 .000 0 .000 2 0 2 1.0 0 1 .000 0 <	GP GS Min Avg FG FGA Pct 3FG 3FGA Pct FT FTA Pct Off 5 0 9 1.8 1 1 1.000 0 0 .000 0 .000 0 8 0 20 2.5 1 5 .200 0 4 .000 0 0 .000 0 4 0 8 2.0 0 3 .000 0 1 .000 0 .000 0 17 0 37 2.2 2 9 .222 0 5 .000 0 .000 0 0 0 37 2.2 2 9 .222 0 5 .000 0 .000 0 0 0 8 Min Avg FG FGA Pct. 3pt 3ptA Pct FT FTA Pct Off 0	GP GS Min Avg FG FGA Pct 3FG 3FG Pct FT FTA Pct 0ff Def 5 0 9 1.8 1 1 1.000 0	GP GS Min Avg FG FGA Pct 3FG 3FGA Pct FT FTA Pct 0ff Def Tot 5 0 9 1.8 1 1 1.000 0 0.000 0 0 0.000 0<	GP GS Min Avg FG FGA Pct 3FG 3FGA Pct FT FTA Pct 0ff Def Tot Avg 5 0 9 1.8 1 1 1.000 0 0.000 0	GP GS Min Avg FG FGA Pct 3FG 3FGA Pct FT FTA Pct Off Def Tot Avg PF 5 0 9 1.8 1 1 1.000 0 0.000 0 </td <td>GP GS Min Avg FG FGA Pct 3FG FG FT FTA Pct 0ff Def Tot Avg PF FO 5 0 9 1.8 1 1 1.000 0 .000 0 .000 0</td> <td>GP GS Min Avg FG FGA Pct 3FG FG Pct FT FTA Pct Off Def Tot Avg PF FO Ast 5 0 9 1.8 1 1 1.000 0 .000 0 .000 0<</td> <td>GP GS Min Avg FG FGA Pct 3FG 3FGA Pct FT FTA Pct Off Def To Avg PF FO Ast TO 5 0 9 1.8 1 1 1.000 0 .000 0</td> <td>GP GS Min Avg FG FGA Pct 3FG 3FGA Pct FT FTA Pct Off Def Tot Avg PF FO Ast TO Blk 5 0 9 1.8 1 1 1.000 0 0.000 0 0.000 0</td> <td>GP GS Min Avg FG FGA Pct 3FG FG Pct FT FD Oct Def Tot Avg PF FO Ast TO Blk St 5 0 9 1.8 1 1 1.000 0 0.000 0<!--</td--><td>GP GS Min Avg FG FGA Pct 3FG FG FT FTA Pct Off Def Tot Avg PF FO Ast TO Blk St1 Pts 5 0 9 1.8 1 1 1.000 0 .000 0</td></td>	GP GS Min Avg FG FGA Pct 3FG FG FT FTA Pct 0ff Def Tot Avg PF FO 5 0 9 1.8 1 1 1.000 0 .000 0 .000 0	GP GS Min Avg FG FGA Pct 3FG FG Pct FT FTA Pct Off Def Tot Avg PF FO Ast 5 0 9 1.8 1 1 1.000 0 .000 0 .000 0<	GP GS Min Avg FG FGA Pct 3FG 3FGA Pct FT FTA Pct Off Def To Avg PF FO Ast TO 5 0 9 1.8 1 1 1.000 0 .000 0	GP GS Min Avg FG FGA Pct 3FG 3FGA Pct FT FTA Pct Off Def Tot Avg PF FO Ast TO Blk 5 0 9 1.8 1 1 1.000 0 0.000 0 0.000 0	GP GS Min Avg FG FGA Pct 3FG FG Pct FT FD Oct Def Tot Avg PF FO Ast TO Blk St 5 0 9 1.8 1 1 1.000 0 0.000 0 </td <td>GP GS Min Avg FG FGA Pct 3FG FG FT FTA Pct Off Def Tot Avg PF FO Ast TO Blk St1 Pts 5 0 9 1.8 1 1 1.000 0 .000 0</td>	GP GS Min Avg FG FGA Pct 3FG FG FT FTA Pct Off Def Tot Avg PF FO Ast TO Blk St1 Pts 5 0 9 1.8 1 1 1.000 0 .000 0

Noll's Ov	/erall	Stat	istics	at V	and	erbilt	t																		
Year	GP	GS	Min	Avg	FG	FGA	Pct	3FG 3	FGA	Pct	FT	FTA	Pct	Off	Def	Tot	Avg	PF	F0	Ast	TO	Blk	Stl	Pts	Avg
2008-09	3	0	4	1.3	1	1	1.000	0	0	.000	0	1	.000	0	1	1	0.3	0	0	0	0	0	0	2	0.7
2009-10	8	0	12	1.5	0	0	.000	0	0	.000	4	4	1.000	2	3	5	0.6	2	0	0	0	0	0	4	0.5
2010-11	4	0	8	2.0	0	0	.000	0	0	.000	0	0	.000	0	2	2	0.5	0	0	0	0	0	0	0	0.0
TOTAL	15	0	24	1.6	1	1	1.000	0	0	.000	4	5	.800	2	6	8	0.5	2	0	0	0	0	0	6	0.4
Noll's SE	C St	atist	ics a	t Van	derb	ilt																			
Year	GP	GS	Min	Avg	FG	FGA	Pct.	3pt 3	3ptA	Pct	FT	FTA	Pct	Off	Def	Tot	Avg	PF	F0	Ast	T0	Blk	Stl	Pts	Avg
2009-10	2	0	2	1.0	0	0	.000	0	0	.000	2	2	1.000	0	1	1	0.5	1	0	0	0	0	0	2	1.0
TOTAL	2	0	2	1.0	0	0	.000	0	0	.000	2	2	1.000	0	1	1	0.5	1	0	0	0	0	0	2	1.0

PLAYER INFORMATION



ROD ODOM

45

Freshman, Forward 6'9" 220 lbs. Central Islip, N.Y. Middlesex School (Mass.)

GENERAL ★ Power forward who is expecting to compete for time at the four spot...Signed with the Commodores in the early period in November of 2009.

2010-11 (FRESHMAN) ★ Scored a career-high 11 points on 5-for-9 shooting against West Virginia (11/19/10)...Grabbed career-best eight rebounds vs. Grambling (11/24) ... Equalled his career high with 11 points on 4-for-6 shooing and 3-for-3 from the free throw line against Western Kentucky (12/1) ... Recorded a career-high four steals and two blocks at Missouri (12/8).

HIGH SCHOOL ★ Four-year varsity letterwinner in basketball at Middlesex, and a one-year letterman in crew...Was a three-year starter in basketball, and averaged 25.6 points, 14.0 rebounds, 6.0 assists, and 3.1 blocks in his senior season...His Middlesex team made the New England Preparatory School Athletic Council (NEPSAC) semifinals twice...First-team All-Independent School League (ISL) player in his sophomore, junior, and senior seasons...2009 Preseason All-New England Defensive Player of the Year...2010 Gatorade Player of the Year finalist, McDonald's All-American nominee, and Academic All-American.

PERSONAL ★ Roderick Odom... Born Sept., 23, 1991... Son of Roderick Odom and Valerie Dickens... Has a brother, Brandon (14), and a sister, Ariona (12)... Undecided on major at Vanderbilt... Nickname is 0... Chose the Commodores over Harvard, West Virginia, Arizona, UConn, Louisville, Boston

ROD ODOM 2010-11 GBG

2010-11 (Freshman)

Date	Opponent	М			FT-A	Reb	PF	Α	T	В	S	PTS
N12	Presbyterian	14	2-3	1-2	0-0	0	1	0	0	0	0	5
N18	Nebraska	7	0-2	0-2	0-0	3	3 3 2	0	0	0	0	0
N19	West Virginia	23	5-9	1-4	0-0	2	3	0	1	0	0	11
N21	North Carolina	9	1-2	1-1	0-0	1		0	0	0	0	3
N24	Grambling Stat	19	2-7	1-5	3-4	8	1	0	1	0	0	8
N27	Appalachian State	9	1-4	0-1	0-13	0	0	0	0	0	1	2
D1	Western Kentucky	17	4-6	3-3	0-0	6	2	1	2	0	0	11
D4	Belmont	17	2-3	2-2	0-0	0	3	0	5	0	1	6
D8	Missouri	14	2-3	2-3	0-1	1	1	1	0	2	4	6
D18	SE Louisiana											
D21	MTSU											
D29	Marquette											
J2	Davidson											
J8	South Carolina											
J12	Georgia											
J15	Tennessee											
J19	Ole Miss											
J22	Saint Mary's											
J27	Mississippi State											
J29	Arkansas											
F1	Florida											
F5	South Carolina											
F10	Alabama											
F12	Kentucky											
F16	Georgia											
F19	Auburn											
F22	Tennessee											
F26	LSU											
M1	Kentucky											
M5	Florida											

T0

 Stl
 Pts
 Avg

 6
 52
 5.8

 6
 52
 5.8

Odom's (Over	all S	tatist	ics a	t Vai	nderl	oilt													
Year	GP	GS	Min	Avg	FG	FGA	Pct	3FG 3	FGA	Pct	FT	FTA	Pct	Off	Def	Tot	Avg	PF	F0	Ast
2010-11	9	1	129	14.3	19	39	.487	11	23	.478	3	6	.500	9	15	24	2.7	16	0	2
TOTAL	9	1	129	14.3	19	39	.487	11	23	.478	3	6	.500	9	15	24	2.7	16	0	2

Odom's SEC Statistics at Vanderbilt

Year GP GS Min Avg FG FGA Pct. 3pt 3ptA Pct FT FTA Pct Off Def Tot Avg PF FO Ast TO Blk Stl Pts Avg

2010-11

TOTAL

AYER INFORMATION



JAMES SIAKAM

Freshman, Forward 6'7" 210 lbs. Douala, Cameroon Brehm Prep (III.)

GENERAL ★ Signed in the late period with the Commodores.

2010-11 (FRESHMAN) *

PERSONAL ★ James Bamba Siakam...Born May 23, 1992... Son of Tchamo and Victoire Siakam... Has three brothers, Boris, Christian, and Pascal and two sisters, Raissa and Vanessa... Undecided on major at Vanderbilt... Chose the Commodores over Southern Illinois, Marquette, Illinois, Florida, Virginia, and UCLA...Advice to youngsters: "Work hard for whatever you want because nothing is free. Stay humble, and above all, put God first in any of your endeavors."

JAMES SIAKAM 2010-11 GBG

2010-11 (BS Sonhomore)

	0-11 (119 20bilotti							_	_	_	_	
	Opponent	M	FG-A	3P-A	FT-A			Α		В	<u> </u>	PTS
N12	Presbyterian					not pla						
N18	Nebraska					not pla						
N19	West Virginia					not pla						
N21	North Carolina					not pla						
N24	Grambling State				Did	not pla	ay .					
N27	Appalachian State				Did	not pla	ay .					
D1	Western Kentucky				Did	not pla	ay					
D4	Belmont				Did	not pla	iv					
D8	Missouri					not pla						
D18	SE Louisiana					•						
D21	MTSU											
D29	Marguette											
J2	Davidson											
J8	South Carolina											
J12	Georgia											
J15	Tennessee											
J19	Ole Miss											
J22	Saint Mary's											
J27	Mississippi State											
J29	Arkansas											
F1	Florida											
F5	South Carolina											
F10	Alabama											
F12	Kentucky											
F16	Georgia											
F19	Auburn											
F22												
	Tennessee											
F26	LSU											
M1	Kentucky											
M5	Florida											



JORDAN SMART

RS Sophomore, Guard 6' 6" 200 lbs. Lexington, Ky. Lexington Catholic HS

GENERAL ★ Has added 20 pounds to his frame heading into the 2010-11 season...Redshirted his freshman season.

2010-11 (RS SOPHOMORE) * Handed out three assists in just four minutes in season opener against Presbyterian (11/12/10).

PERSONAL ★ Jordan David Smart... Born Aug. 30, 1989 in Richmond, Va. ... Son of David and Jennifer Smart... Majoring in English... Nickname is Smeez or Smarty... Chose Vanderbilt over Princeton, Harvard and Centenary...

JORDAN SMART 2010-11 GBG

20	iu-ii (iio oupiiui	HUIT	;]									
Date	Opponent	М	FG-A	3P-A	FT-A	Reb	PF	A	T	B	S	PTS
N12	Presbyterian	4	0-0	0-0	0-0	0	0	3	0	0	0	0
N18	Nebraska				Di	d not pl	ay					
N19	West Virginia					d not pl						
N21	North Carolina					d not pl	ay					
N24	Grambling State	5	0-1	0-1	0-0	1	0	0	0	0	0	0
N27	Appalachian State	1	0-1	0-1	0-0	0	0	0	0	0	0	0
D1	Western Kentucky	2	0-0	0-0	0-0	0	0	0	0	0	0	0
D4	Belmont					d not pl						
D8	Missouri				Di	d not pl	ay					
D18	SE Louisiana											
D21	MTSU											
D29	Marquette											
J2	Davidson											
J8	South Carolina											
J12	Georgia											
J15	Tennessee											
J19	Ole Miss											
J22	Saint Mary's											
J27	Mississippi State											
J29	Arkansas											
F1	Florida											
F5 F10	South Carolina											
F10	Alabama											
F12	Kentucky											
F19	Georgia Auburn											
F22	Tennessee											
F26	LSU											
M1	Kentucky											
M5	Florida											

Siakam's Overall Statistics at Vanderbilt

Year GP GS Min Avg FG FGA Pct. 3FG 3FGA Pct FT FTA Pct Off Def Tot Avg PF FO Ast TO Blk Stl Pts Avg 2010-11


TOTAL

Siakam's SEC Statistics at Vanderbilt

GP GS Min Avg FG FGA Pct. 3pt 3ptA Pct FT FTA Pct Off Def Tot Avg PF FO Ast TO Blk Stl Pts Avg 2010-11 **TOTAL**

Smart's	Over	all S	tatist	ics a	at Va	nder	bilt																		
Year	GP	GS	Min	Avg	FG	FGA	Pct	3FG	3FGA	Pct	FT	FTA	Pct	Off	Def	Tot	Avg	PF	F0	Ast	T0	Blk	Stl	Pts	Avg
2009-10	10	0	27	2.7	0	6	.000	0	5	.000	0	0	.000	1	5	6	0.6	1	0	4	0	0	2	0	0.0
2010-11	4	0	12	3.0	0	2	.000	0	2	.000	0	0	.000	0	1	1	0.3	0	0	3	0	0	0	0	0.0
TOTAL	14	0	39	2.8	0	8	.000	0	7	.000	0	0	.000	1	6	7	0.5	1	0	7	0	0	2	0	0.0
Smart's	SEC	Stat	istics	at V	and)	erbilt																			
Year	GP	GS	Min	Avg	FG	FGA	Pct.	3pt	3ptA	Pct	FT	FTA	Pct	Off	Def	Tot	Avg	PF	F0	Ast	TO_	Blk	Stl	Pts	Avg
2009-10	3	0	7	2.3	0	2	.000	0	2	.000	0	0	.000	0	1	1	0.3	0	0	0	0	0	1	0	0.0
TOTAL	3	0	7	2.3	0	2	.000	0	2	.000	0	0	.000	0	1	1	0.3	0	0	0	0	0	1	0	0.0

PLAYER INFORMATION



JEFFERY TAYLOR

44

Junior, Forward 6'7" 225 lbs. Norrkoping, Sweden Hobbs HS (N.M.)

GENERAL ★ Multifaceted, high scoring wing player who has added 25 pounds to his frame heading into the 2010-11 season...Named a second-team All-SEC player in 2009-10 after being named to the All-SEC Freshman team in 2008-09...Started in every game of his Vanderbilt career...Scored 438 points as a sophomore, which ranks eighth all-time on the Vanderbilt sophomore single-season list.

2010-11 (JUNIOR) ** Scored a career-high 27 points on 11-for-12 shooting in season opener against Presbyterian (11/12/10) ... Scored 15 points and grabbed seven rebounds in win over No. 8 North Carolina (11/21/10) ... Played a career-high 43 minutes and recorded a double-double with 18 points and 10 rebounds in overtime game against Missouri (12/8).

PERSONAL ★ Jeffery Matthew Taylor... Born May 23, 1989 in Norrkoping, Sweden... Parents are Jeff and Pia Taylor... Taylor's father, Jeff, played at Hobbs High School and Texas Tech University before playing in the NBA for the Houston Rockets and Detroit Pistons... Majoring in Sociology...His father eventually played professionally in Sweden and still lives there today... Has two brothers, Marques (14) and Vincent (10), and three sisters, Michaela (22), Melanie (18), and Vanessa (8)... Chose Vanderbilt over UCLA, Texas, Arizona, Kentucky and Gonzaga... Advice to youngsters: "Work hard and you can achieve anything."

JEFFERY TAYLOR 2010-11 GBG

2010-11 (Junior

U-11 (JUIIIOI)											
Opponent	M				Reb	PF	Α	T	В	S	PTS
					1				0		27
									1		14
West Virginia								2			5
							3				15
					2						4
					2						3
Western Kentucky						2	3				13
						2					16
	43	9-16	0-4	0-2	10	3	4	6	1	0	18
FIOLIG											
		Opponent M Presbyterian 26 Nebraska 34 West Virginia 14 North Carolina 34 Grambling State 12 Appalachian State 21 Western Kentucky 28 Belmont 37 Missouri 43 SE Louisiana MTSU MTSU Marquette Davidson South Carolina Georgia Tennessee Ole Miss Saint Mary's Mississippi State Arkansas Florida South Carolina Alabama Kentucky Georgia Aubum Tennessee LSU Kentucky Kentucky	Opponent M FG-A Presbyterian 26 11-12 (a) Presbyterian 26 11-12 (b) 11-12 (c) Nebraska 34 3-7 (c) 34 3-7 (c) West Viriginia 14 1-4 (c) 14 1-4 (c) North Carolina 34 6-13 (c) 21 1-2 (c) Appalachian State 21 1-8 (c) 43 9-16 (c) Belmont 37 5-11 (c) 5-11 (c) Missouri 43 9-16 (c) 9-16 (c) SE Louisiana MTSU Marquette Davidson South Carolina Georgia 1-1 (c) 1-1 (c) Florida South Carolina Alabama (c) 1-1 (c) 1-1 (c) Kentucky Georgia Auburn Tennessee 1-1 (c) 1-1 (c) 1-1 (c) Laure Tennessee 1-1 (c) 1-1 (c) 1-1 (c) 1-1 (c) 1-1 (c) Laure Tennessee 1-1 (c) 1-1 (c)	Opponent M FG-A 3P-A Presbyterian 26 11-12 3-4 Nebraska 34 3-7 2-2 West Virginia 14 1-4 0-1 North Carolina 34 6-13 2-5 Grambling State 12 1-2 0-1 Appalachian State 21 1-8 1-3 Western Kentucky 28 4-13 1-4 Belmont 37 5-11 1-2 Missouri 43 9-16 0-4 SE Louisiana MTSU Marquette Davidson South Carolina Georgia Fennessee 0le Misss South Carolina Alabama Kentucky Georgia Alabama Kentucky Georgia Auburn Tennessee LSU Kentucky	Opponent M FG-A 3P-A FT-A Presbyterian 26 11-12 3-4 2-2 6-12 Nebraska 34 3-7 2-2 6-12 West Virginia 14 1-4 0-1 3-3 North Carolina 34 6-13 2-5 1-2 Grambling State 12 1-2 0-1 2-2 Appalachian State 21 1-8 1-3 0-0 4-0 4-0 Western Kentucky 28 4-13 1-4 4-0 4-0 Belmont 37 5-11 1-2 5-7 Missouri 43 9-16 0-4 0-2 SE Louisiana MTSU Marquette Davidson South Carolina Georgia Fennessee 0 le Mississippi State Arkansas Florida South Carolina Alabama Kentucky Georgia Fentucky Georgia Fentucky Fentu	Opponent M F6-A 3P-A FT-A Reb Presbyterian 26 11-12 3-4 2-2 1 4 2-1 4 2-2 4 2-2 4 4 2-1 4 2-2 4 4 2-1 4 2-2 1 4 1-2 7 7 7 1-2 7 7 7 1-2 7 7 7 7 8 4 1-2 1-2 2 2 2 4 4 4 6 8 8 4 1-3 3-0 0 2 2 4 4 4 6 8 8 8 4 4 4 6 8 9 10 9 10 2 2 4 4 6 9 10 9 10 9 10 9 10 9 10 9 10 9 10 9 10 9 10 9	Opponent M FG-A 3P-A TT-A Reb PF Presbyterian 26 11-12 3-4 2-2 1 1 Nebraska 34 3-7 2-2 6-12 4 2 West Viriginia 14 1-4 0-1 3-3 1 5 North Carolina 34 6-13 2-5 1-2 7 7 1 Grambling State 12 1-2 0-1 2-2 2 0 Appalachian State 21 1-8 1-3 0-0 2 4 Western Kentucky 28 4-13 1-4 4-4 6 2 Belmont 37 5-11 1-2 5-7 8 2 Missouri 43 9-16 0-4 0-2 10 3 SE Louisiana MTSU Marquette Davidson 8 8 8 8 8 8 8 8 8 8 <	Opponent M FG-A 3P-A FT-A Reb PF A Presbyterian 26 11-12 3-4 2-2 1 1 2 3 West Viriginia 14 1-4 0-1 3-3 1 5 1 3 1 5 1 3 1 5 1 3 1 5 1 3 1 5 1 3 1 5 1 3 3 1 5 1 3 3 1 5 1 3 3 1 5 1 3 3 1 5 1 3 3 1 5 1 3 3 4 8 4 1 2 2 0 1 4 4 4 6 2 3 3 4 8 1 1 1 2 2 2 4 1 4 9 2 1 3	Presbyterian	Opponent M F6-A 3P-A F1-A Reb PF A T B Presbyterian 26 11-12 3-4 2-2 1 1 2 3 1 1 West Viriginia 14 1-4 0-1 3-3 1 5 1 2 3 1 1 West Viriginia 14 1-4 0-1 3-3 1 5 1 2 3 5 2 Grambling State 12 1-2 0-1 2-2 2 0 1 0 1 Appalachian State 21 1-8 1-3 0-0 2 4 1 0 1 Belmont 37 5-11 1-2 5-7 8 2 2 4 0 0 1 8 1 1 SULVIOLE 1 1 2 5 7 8 2 2 4 0 0 1 1 1 <t< td=""><td> Presbyterian</td></t<>	Presbyterian

Taylor's	Overa	all S	tatist	ics a	t Var	nderk	oilt																		
Year	GP	GS	Min	Avg	FG	FGA	Pct	3FG 3I	FGA	Pct	FT	FTA	Pct	Off	Def	Tot	Avg	PF	F0	Ast	T0	Blk	Stl	Pts	Avg
2008-09	31	31	805	26.0	136	271	.502	9	41	.220	96	139	.691	82	110	192	6.2	76	5	53	69	12	29	377	12.2
2009-10	33	33	883	26.8	148	300	.493	1	11	.091	141	189	.746	64	108	172	5.2	87	2	57	74	13	36	438	13.3
2010-11	9	9	249	27.7	41	86	.477	10	26	.385	23	34	.676	8	33	41	4.6	20	1	20	26	6	3	115	12.8
TOTAL	73	73	1937	26.5	325	657	.495	20	78	.256	260	362	.718	154	251	405	5.5	183	8	130	169	31	68	930	12.7
Taylor's	SEC	Stat	istics	at V	ande	erbilt																			
Year	GP	GS	Min	Avg	FG	FGA	Pct.	3pt 3	ptA	Pct	FT	FTA	Pct	Off	Def	Tot	Avg	PF	F0	Ast	T0	Blk	Stl	Pts	Avg
2008-09	16	16	425	26.6	64	131	.489	4	12	.333	53	76	.697	47	53	100	6.3	38	3	30	43	5	12	185	11.6
2009-10	16	16	444	27.8	68	137	.496	0	3	.000	83	108	.769	25	46	71	4.4	46	2	29	40	7	20	219	13.7
TOTAL	32	32	869	27.2	132	268	.493	4	15	.267	136	184	.739	72	99	171	5.3	84	5	59	83	12	32	404	12.6

AYER INFORMAT



STEVE TCHIENGANG

Junior, Forward 6' 9" 240 lbs. Douala, Cameroon Montverde Acad. (Fla.)/Cypress Comm. Christian (Texas)

GENERAL \star 6'9 forward who is a physical presence around the basket who can step out and hit a perimeter jumpshot to keep defenses honest... Also saw time as a sophomore at the center position.

2010-11 (JUNIOR) * Grabbed eight rebounds and recorded four blocks in win over Nebraska (11/18/10)...Scored career-high 12 points vs. Grambling (11/24) - also added seven rebounds.


PERSONAL ★ Steve Leandre Noubissie Tchiengang... Born Dec. 29, 1988 in Douala, Cameroon... Birth parents are Noubissie Emmanuel and Noubissie Veronique in Cameroon; American parents are David and Kathy Ambrose... Has three brothers, Daniel Ambrose (20), Kyle Ambrose (17), and Michael Ambrose (15), and one sister, Amy Ambrose (19)... Majoring in Economics ... Nickname is "The Proof"... Chose Vanderbilt over Baylor, Georgia Tech, Notre Dame and Oklahoma... Advice to youngsters: "Always hold on to your dreams, work hard at it, and never give up no matter what."

STEVE TCHIENGANG 2010-11 GBG

201	0-11 (Junior)											
Date	Opponent	М	FG-A	3P-A	FT-A	Reb	PF	Α	T	В	S	PTS 5 5 3
N12	Presbyterian	16	2-4	1-2	0-0	4	1	0	0	1	1	5
N18	Nebraska	25	2-4	1-2	0-0	8	4	1	2	4	1	5
N19	West Virginia	21	0-2	0-1	3-4	6	4	0	1	0	0	3
N21	North Carolina	15	1-1	0-0	0-0	2	1	2	1	0	0	2
N24	Grambling State	16	3-8	2-5	4-4	7	3	0	1	0	0	12
N27	Appalachian State	14	2-6	2-4	2-2	0	3	1	0	0	1	8
D1	Western Kentucky	18	1-4	1-3	0-0	4	1	2	1	0	1	3
D4	Belmont	14	0-0	0-0	0-0	4	3	1	2	0	0	0
D8	Missouri	12	0-1	0-0	0-0	2	0	0	1	0	0	0
D18	SE Louisiana											
D21 D29	MTSU											
J29	Marquette Davidson											
J8	South Carolina											
J12	Georgia											
J15	Tennessee											
J19	Ole Miss											
J22	Saint Mary's											
J27	Mississippi State											
J29	Arkansas											
F1	Florida											
F5	South Carolina											
F10	Alabama											
F12	Kentucky											
F16	Georgia											
F19	Auburn											
F22	Tennessee											
F26	LSU											
M1	Kentucky											
M5	Florida											

Tchienga	ang's	Ove	rall S	Statis	tics	at Va	ander	bilt																	
Year	ĞP	GS	Min	Avg	FG	FGA	Pct		3FGA	Pct	FT	FTA	Pct	Off	Def	Tot	Avg	PF	F0	Ast	T0	Blk	Stl	Pts	Avg
2008-09	25	16	432	17.3	28	85	.329	12	39	.308	23	32	.719	23	56	79	3.2	71	2	12	30	11	9	91	3.6
2009-10	33	1	382	11.6	38	75	.507	5	13	.385	31	51	.608	31	52	83	2.5	74	2	7	37	5	7	112	3.4
2010-11	9	0	151	16.8	11	30	.367	7	17	.412	9	10	.900	9	28	37	4.1	20	0	7	9	5	4	38	4.2
TOTAL	67	17	965	14.4	77	190	.405	24	69	.348	63	93	.677	63	136	199	3.0	165	4	26	76	21	20	241	3.6
Tchienga	ang's	SEC	Sta	tistics	s at	Vanc	lerbil ^a	t																	
Year	ĞP	GS	Min	Avg	FG	FGA	Pct.		3ptA	Pct	FT	FTA	Pct	Off	Def	Tot	Avg	PF	F0	Ast	TO	Blk	Stl	Pts	Avg
2008-09	16	10	279	17.4	20	55	.364	9	26	.346	18	23	.783	13	37	50	3.1	48	2	7	20	8	7	67	4.2
2009-10	16	1	207	12.9	18	36	.500	3	6	.500	18	30	.600	16	30	46	2.9	42	2	3	20	2	2	57	3.6
TOTAL	32	11	486	15.2	38	91	.418	12	32	.375	36	53	.679	29	67	96	3.0	90	4	10	40	10	9	124	3.9

PLAYER INFORMATION



BRAD TINSLEY

1

Junior, Guard 6' 3" 210 lbs. Oregon City, Ore. Oregon City HS

GENERAL * Combo guard who played both guard positions as a freshman and sophomore...Slated to open the season as the starting point guard, but will also play the two guard spot.

2010-11 (JUNIOR) ★ Named SEC Player of the Week (11/15) after becoming the first player in Commodore history to post a triple-double with 11 points, 10 rebounds and 10 assists in win over Presbyterian (11/12/10)... Scored 10 points agaisnt West Virginia (11/19/10) ... Scored 14 points vs. Grambling (11/24).

PERSONAL ★ Bradley Glen Tinsley... Born May 10, 1989 in Oregon City, Ore. ... Son of Carl and Kathy Tinsley... Has one sister Cassie (24) and one brother David (21)... Majoring in Sociology.. Nickname is Tins... Chose Vanderbilt over Utah, Oregon, Wake Forest, Butler, Colorado and North Carolina... Advice to youngsters: "Enjoy your childhood because it goes by fast."

BRAD TINSLEY 2010-11 GBG

004	_ 4			
201	11 - 1	1 (. lur	nınr

Date	Opponent (Outrior)	M		3P-A		Reb	PF	Α	Т	В	S	PTS
N12	Presbyterian	29	4-6	2-3	1-2	10	0	10	2	1	3	11
N18	Nebraska	35	2-7	1-4	2-2	6	0	5	2 3 5	1	2	7
N19	West Virginia	31	3-12	1-7	3-4	4	1	3 5	3	1	0	10
N21	North Carolina	31	2-6	1-3	3-4	2	2	5	5	0	1	8
N24	Grambling State	26	4-8	1-4	5-7	4	1	5	5	0	0	14
N27	Appalachian State	30	2-4	1-3	0-0	5 3	2	8	3	0	1	5
D1	Western Kentucky	21	2-4	0-0	2-2	3	2	4	4	0	2	6
D4	Belmont	34	4-7	2-3	4-6	5	0	2	2 4	0	0	14
D8	Missouri	36	3-9	1-4	0-1	3	2	3	4	0	2	16
D18	SE Louisiana											
D21	MTSU											
D29	Marquette											
J2	Davidson											
J8	South Carolina											
J12	Georgia											
J15	Tennessee											
J19	Ole Miss											
J22	Saint Mary's											
J27	Mississippi State											
J29	Arkansas											
F1	Florida											
F5	South Carolina											
F10	Alabama											
F12	Kentucky											
F16	Georgia											
F19	Auburn											
F22	Tennessee											
F26	LSU											
M1	Kentucky											
M5	Florida											

Tinsley's	s Ove	rall :	Statis	tics	at Va	andei	rbilt																		
Year	GP	GS	Min	Avg		FGA	Pct	3FG	3FGA	Pct	FT	FTA	Pct	Off	Def	Tot	Avg	PF	F0	Ast	T0	Blk	Stl	Pts	Avg
2008-09	31	28	960	31.0	108	258	.419	69	168	.411	56	68	.824	7	72	79	2.5	36	0	86	64	5	20	341	11.0
2009-10	33	27	858	26.0	77	190	.405	31	105	.295	44	51	.863	5	78	83	2.5	38	0	94	60	5	15	229	6.9
2010-11	9	9	273	30.3	26	63	.413	10	31	.323	20	28	.714	2	40	42	4.7	10	0	45	30	3	11	82	9.1
TOTAL	73	64	2091	28.6	211	511	.413	110	304	.362	120	147	.816	14	190	204	2.8	84	0	225	154	13	46	652	8.9
Tinsley's	s SEC	Sta	tistic	s at '	Vanc	lerbil	t																		
<u>Year</u>	GP	GS	Min	Avg	FG	FGA	Pct.	3pt	3ptA	Pct	FT	FTA	Pct	Off	Def	Tot	Avg	PF	F0	Ast	T0	Blk	Stl	Pts	Avg
2008-09	16	15	508	31.8	56	135	.415	32	83	.386	31	36	.861	5	38	43	2.7	20	0	47	35	3	9	175	10.9
2009-10	16	13	420	26.3	38	98	.388	11	46	.239	31	33	.939	4	42	46	2.9	20	0	45	23	2	7	118	7.4
TOTAL	32	28	928	29.0	94	233	.403	43	129	.333	62	69	.899	9	80	89	2.8	40	0	92	58	5	16	293	9.2

AYER INFORMAT



ANDRE WALKER

RS Junior, Forward 6' 7" 220 lbs. Flossmoor, III. Brewster Acad. (N.H.)/ Homewood-Flossmoor HS

GENERAL ★ Owns great range from the perimeter with solid ball handling skills...Returned to the floor in 2009-10 after missing most of the 2008-09 season with a knee injury...Changed his number from 24 to 54 for his junior season.

2010-11 (JUNIOR) ★ Grabbed seven rebounds in season-opener against Presbyerian (11/12/10)...Had career-high four steals vs. Grambling (11/24) ... Handed out eight assists agaisnt Western Kentucky (12/1).

PERSONAL ★ Andre Medart Walker, Jr. ...Born March 9, 1988 in Hayward, Calif. ... Son of Jane (deceased) and Andre Sr. ... Majoring in Human and Organizational Development... Chose Vanderbilt over Illinois, Creighton and Southern Illinois.

ANDRE WALKER 2010-11 GBG

2010-11 (RS Junior)

	М	FG-A	3P-A	FT-A	Reb	PF	Α	Т	В	S	PTS
Presbyterian	24	1-2	0-0	0-0	7		4	1	1	0	2
									1		4
West Virginia						3	2				2
						5	2				
						1	3				4
						1			0		8
	21	2-4	0-0				8	2	1	1	4
				Di	id not pl	lay					
Tiorida											
	Opponent Presbyterian Nebraska West Virginia North Carolina Grambling State Appalachian State Western Kentucky Belmont Missouri SE Louisiana MTSU Marquette Davidson South Carolina Georgia Tennessee Ole Miss Saint Marys Mississippi State Arkansas Hotul South Carolina Alabama Kentucky Georgia Aubum Tennessee LSU Kentucky Florida	Opponent MI Presbyterian 24 Nebraska 27 West Virginia 17 North Carolina 17 Grambling State 26 Appalachian State 30 Western Kentucky 21 Belmont Missouri SE Louisiana MTSU Marquette Davidson South Carolina Georgia Tennessee Ole Miss Saint Mary's Mississippi State Arkansas Florida South Carolina Alabama Kentucky Georgia Aubum Tennessee LSU Kentucky	Opponent M FG-A Presbyterian 24 1.2 Nebraska 27 2.5 West Virginia 17 1-2 North Carolina 17 1-1 Grambling State 26 2.5 Appalachian State 30 3-5 Western Kentucky 21 2-4 Belmont Missouri SE Louisiana MTSU Marquette Davidson South Carolina Georgia Seorgia Tennessee 0 le Miss Saint Mary's Mississippi State Arkansas Florida South Carolina Alabama Kentucky Georgia Aubum Tennessee LSU Kentucky Kentucky	Opponent M FG-A 3P-A Presbyterian 24 1-2 0-0 Nebraska 27 2-5 0-0 West Virginia 17 1-2 0-0 Morth Carolina 17 1-1 0-0 Grambling State 26 2-5 0-1 Appalachian State 30 3-5 0-0 Western Kentucky 21 2-4 0-0 Belmont Missouri SE Louisiana NTSU MTSU Marquette Davidson South Carolina Georgia Tennessee 0le Misssispipi State Arkanas Florida South Carolina Alabama Kentucky Georgia Aubum Tennessee LSU Kentucky Kentucky Kentucky	Opponent M FG-A 3P-A FT-A Presbyterian 24 1.2 0.0 0.2 2.2 0.0 0.2 2.2 Western Kentucky 21 2.4 0.0 0.0 0.2 2.2 Western Kentucky 0.0 0.2 0.0 0.2 0.0 0.2 0.0 0.2 0.0	Opponent M F6-A 3P-A FT-A Reb Presbyterian 24 1-2 0-0 0-0 7 Nebraska 27 2-5 0-0 0-0 3 West Virginia 17 1-1 0-0 0-0 0 Morth Carolina 17 1-1 0-0 0-0 0 Grambling State 26 2-5 0-1 0-0 6 Appalachian State 30 3-5 0-0 2-2 7 Western Kentucky 21 2-4 0-0 0-0 0 Belmont Missouri S Under the point of pid not pid	Opponent M FG-A 3P-A FT-A Reb PF Presbyterian 24 1-2 0-0 0-0 7 2 Nebraska 27 2-5 0-0 0-0 3 5 West Viriginia 17 1-2 0-0 0-0 4 3 Morth Carolina 17 1-1 0-0 0-0 6 1 Appalachian State 26 2-5 0-1 0-0 0 1 Appalachian State 30 3-5 0-0 2-2 7 7 1 Western Kentucky 21 2-4 0-0 0-0 0 1 Belmont Missori Did not play Did not play Missori Did not play MISSUM Marquette Davidson South Carolina South Carolina<	Opponent M FG-A 3P-A FT-A Reb PF A Presbyterian 24 1-2 0-0 0-0 7 2 4 Nebraska 27 2-5 0-0 0-0 3 5 0 West Virginia 17 1-2 0-0 0-0 4 3 2 Worth Carolina 17 1-1 0-0 0-0 0 5 2 Grambling State 26 2-5 0-1 0-0 6 1 3 Appalachian State 30 3-5 0-0 0-2 7 1 7 Western Kentucky 21 2-4 0-0 0-0 0 1 8 Belmont Missouri 8 Did not play 10id not play 10id not play 1 1 1 2 1 1 2 1 2 1 2 1 1 3 1 3 1 3	Opponent M FG-A 3P-A TT-A Reb PF A T Presbyterian 24 1-2 0-0 0-0 0-0 2 4 1 Nebraska 27 2-5 0-0 0-0 3 5 0 2 West Viriginia 17 1-2 0-0 0-0 4 3 2 1 North Carolina 17 1-1 0-0 0-0 0 5 2 0 Grambling State 26 2-5 0-1 0-0 6 1 3 3 Appalachian State 30 3-5 0-0 2-2 7 1 7 7 1 7 1 7 1 7 1 8 2 Belmont Missori Did not play Did not play Did not play Missori 8 1 8 2 8 8 8 8 8 8 8 8 8	Opponent M F6-A 3P-A FT-A Reb PF A T B Presbyterian 24 1-2 0-0 0-0 7 2 4 1 1 2 1 1 1 2 1 1 1 2 1 0 0 0 3 5 0 2 1 0 0 0 3 5 0 2 1 0 0 0 0 5 2 0 0 1 3 3 1 0 0 0 0 5 2 0 0 1 3 3 1 1 0 0 0 0 0 1 3 3 1 1 0 0 0 0 0 1 0 0 0 0 0 0 0 0 0 0 0 0 0 0 0 0 0	Opponent M FG-A 3P-A TT-A Reb PF A T B S Presbyterian 24 1-2 0-0 0-0 7 2 4 1 0 0 1 0 1 0 0 3 5 0 2 1 0 0 0 3 5 0 2 1 0

Walker's	Ove	rall S	Statis	stics	at Va	ander	bilt																		
Year	GP	GS	Min	Avg	FG	FGA	Pct	3FG 3	BFGA	Pct	FT	FTA	Pct	Off	Def	Tot	Avg	PF	F0	Ast	TO	Blk	Stl	Pts	Avg
2007-08	34	0	381	11.2	30	78	.385	2	10	.200	19	35	.543	28	40	68	2.0	57	1	36	26	11	9	81	2.4
2008-09	3	1	71	23.7	5	8	.625	0	0	.000	4	5	.800	5	9	14	4.7	6	0	4	6	4	2	14	4.7
2009-10	32	31	799	25.0	82	152	.539	2	4	.500	29	42	.690	61	111	172	5.4	91	3	81	52	29	30	195	6.1
2010-11	7	7	162	23.1	12	24	.500	0	1	.000	2	2	1.000	8	19	27	3.9	18	2	26	10	5	6	26	3.7
TOTAL	76	39	1413	18.6	129	262	.492	4	15	.267	54	84	.643	102	179	281	3.7	172	6	147	94	49	47	316	4.2
Walker's	SEC	Sta	tistic	s at	Vanc	derbil	t																		
Year	GP	GS	Min	Avg	FG	FGA	Pct.	3pt	3ptA	Pct	FT	FTA	Pct	Off	Def	Tot	Avg	PF	F0	Ast	<u>T0</u>	Blk	Stl	Pts	Avg
2007-08	16	0	158	9.9	18	38	.474	1	5	.200	8	13	.615	13	20	33	2.1	23	0	15	6	6	3	45	2.8
2009-10	15	15	398	26.5	35	65	.538	2	4	.500	14	19	.737	30	59	89	5.9	47	2	43	31	11	12	86	5.7
TOTAL	31	15	556	17.9	53	103	.515	3	9	.333	22	32	.688	43	79	122	3.9	70	2	58	37	17	15	131	4.2

2010-11 Vanderbilt Basketball Vanderbilt Combined Team Statistics (as of Dec 15, 2010) All games

RECORD:	OVERALL	HOME	AWAY	NEUTRAL
ALL GAMES	7-2	5-0	0-1	2-1
CONFERENCE	0-0	0-0	0-0	0-0
NON-CONFERENCE	7-2	5-0	0-1	2-1

					Total		3-Poi	nt	F-Thro	W	I	Rebou	nds									
##	Player	gp-gs	min	avg	fg-fga	fg%	3fg-fga	3fg%	ft-fta	ft%	off	def	tot	avg	pf	dq	a	to	blk	stl	pts	avg
23	JENKINS, John	9-9	296	32.9	50-117	.427	27-68	.397	45-49	.918	6	19	25	2.8	10	0	6	15	2	4	172	19.1
03	EZELI, Festus	9-9	203	22.6	44-64	.688	0-0	.000	34-57	.596	33	38	71	7.9	32	1	2	15	21	7	122	13.6
44	TAYLOR, Jeffery	9-9	249	27.7	41-86	.477	10-26	.385	23-34	.676	8	33	41	4.6	20	1	20	26	6	3	115	12.8
01	TINSLEY, Brad	9-9	273	30.3	26-63	.413	10-31	.323	20-28	.714	2	40	42	4.7	10	0	45	30	3	11	82	9.1
05	GOULBOURNE, Lance	9-1	199	22.1	23-43	.535	5-12	.417	23-28	.821	17	42	59	6.6	17	0	11	17	7	5	74	8.2
45	ODOM, Rod	9-1	129	14.3	19-39	.487	11-23	.478	3-6	.500	9	15	24	2.7	16	0	2	9	2	6	52	5.8
50	DUFFY, Joe	4-0	9	2.3	6-6	1.000	2-2	1.000	4-7	.571	2	0	2	0.5	0	0	0	0	0	0	18	4.5
33	TCHIENGANG, Steve	9-0	151	16.8	11-30	.367	7-17	.412	9-10	.900	9	28	37	4.1	20	0	7	9	5	4	38	4.2
54	WALKER, Andre	7-7	162	23.1	12-24	.500	0-1	.000	2-2	1.000	8	19	27	3.9	18	2	26	10	5	6	26	3.7
11	FULLER, Kyle	9-0	126	14.0	8-27	.296	1-11	.091	1-2	.500	1	7	8	0.9	14	0	16	12	1	5	18	2.0
10	MERIWETHER, Chris	4-0	8	2.0	0-3	.000	0-1	.000	0-0	.000	0	1	1	0.3	0	0	3	1	0	0	0	0.0
14	NOLL, Aaron	4-0	8	2.0	0-0	.000	0-0	.000	0-0	.000	0	2	2	0.5	0	0	0	0	0	0	0	0.0
12	SMART, Jordan	4-0	12	3.0	0-2	.000	0-2	.000	0-0	.000	0	1	1	0.3	0	0	3	0	0	0	0	0.0
	Team										11	14	25		1			1				
	Total	9	1825		240-504	.476	73-194	.376	164-223	.735	106	259	365	40.6	158	4	141	145	52	51	717	79.7
	Opponents	9	1825		207-538	.385	48-166	.289	128-191	.670	105	188	293	32.6	188	-	99	129	23	64	590	65.6

TEAM STATISTICS	VU	OPP
SCORING	717	590
Points per game	79.7	65.6
Scoring margin	+14.1	-
FIELD GOALS-ATT	240-504	207-538
Field goal pct	.476	.385
3 POINT FG-ATT	73-194	48-166
3-point FG pct	.376	.289
3-pt FG made per game	8.1	5.3
FREE THROWS-ATT	164-223	128-191
Free throw pct	.735	.670
F-Throws made per game	18.2	14.2
REBOUNDS	365	293
Rebounds per game	40.6	32.6
Rebounding margin	+8.0	-
ASSISTS	141	99
Assists per game	15.7	11.0
TURNOVERŠ	145	129
Turnovers per game	16.1	14.3
Turnover margin	-1.8	-
Assist/turnover ratio	1.0	0.8
STEALS	51	64
Steals per game	5.7	7.1
BLOCKS	52	23
Blocks per game	5.8	2.6
ATTENDANČE	66628	36888
Home games-Avg/Game	5-13326	1-11168
Neutral site-Avg/Game	-	3-8573

Score by Periods	1st	2nd	OT	Totals
Vanderbilt	327	380	10	717
Opponents	289	288	13	590

Date	Opponent		Score	Att.
11/12/10	PRESBYTERIAN	W	88-47	13481
11/18/10	vs Nebraska	W	59-49	4018
11/19/10	vs West Virginia	L	71-74	10127
11/21/10	vs North Carolina	W	72-65	11575
11/24/10	GRAMBLING STATE	W	92-59	12270
11/27/10	APPALACHIAN STATE	W	86-73	13398
12/01/10	WESTERN KENTUCKY	W	82-62	13577
12/04/10	BELMONT	W	85-76	13902
12-08-10	at Missouri	Lot	82-85	11168

^{* -} Conference game

2010-11 Vanderbilt Basketball Vanderbilt Team Game-by-Game (as of Dec 15, 2010) All games

TEAM STATISTICS

				Total		3-Point	ers	Free thr	ows		Rebou	nds								
Opponent	Date	Score		fg-fga	pct	3fg-fga	pct	ft-fta	pct	off	def	tot	avg	pf	a	t/o	blk	stl	pts	avg
PRESBYTERIAN	11/12/10	88-47	W	37-61	.607	9-22	.409	5-6	.833	9	31	40	40.0	10	22	10	7	6	88	0.88
vs Nebraska	11/18/10	59-49	W	18-46	.391	5-17	.294	18-26	.692	5	29	34	37.0	21	10	12	8	6	59	73.5
vs West Virginia	11/19/10	71-74	L	19-58	.328	7-26	.269	26-34	.765	15	27	42	38.7	27	9	13	5	4	71	72.7
vs North Carolina	11/21/10	72-65	W	22-47	.468	7-18	.389	21-27	.778	10	24	34	37.5	20	14	21	4	5	72	72.5
GRAMBLING STATE	11/24/10	92-59	W	27-66	.409	10-29	.345	28-37	.757	25	40	65	43.0	12	17	17	5	4	92	76.4
APPALACHIAN STATE	11/27/10	86-73	W	34-66	.515	9-22	.409	9-12	.750	14	23	37	42.0	19	20	12	6	3	86	78.0
WESTERN KENTUCKY	12/01/10	82-62	W	30-57	.526	11-23	.478	11-14	.786	9	25	34	40.9	14	23	23	4	7	82	78.6
BELMONT	12/04/10	85-76	W	22-44	.500	6-12	.500	35-45	.778	11	28	39	40.6	17	11	20	3	8	85	79.4
at Missouri	12-08-10	82-85	Lot	31-59	.525	9-25	.360	11-22	.500	8	32	40	40.6	18	15	17	10	8	82	79.7
Vanderbilt		717		240-504	.476	73-194	.376	164-223	.735	106	259	365	40.6	158	141	145	52	51	717	79.7
Opponents		590		207-538	.385	48-166	.289	128-191	.670	105	188	293	32.6	188	99	129	23	64	590	65.6

Games played: 9 Points/game: 79.7 FG Pct: 47.6 3FG Pct: 37.6 FT Pct: 73.5 Rebounds/game: 40.6 Assists/game: 15.7 Turnovers/game: 16.1 Assist/turnover ratio: 1.0 Steals/game: 5.7 Blocks/game: 5.8

2010-11 Vanderbilt Basketball Vanderbilt Opponent Game-by-Game (as of Dec 15, 2010) All games

OPPONENT STATISTICS

				Total		3-Point	ers	Free th	rows		Rebou	nds								
Opponent	Date	Score		fg-fga	pct	3fg-fga	pct	ft-fta	pct	off	def	tot	avg	pf	a	t/o	blk	stl	pts	avg
PRESBYTERIAN	11/12/10	88-47	W	18-55	.327	4-14	.286	7-7	1.000	6	15	21	21.0	9	6	12	3	6	47	47.0
vs Nebraska	11/18/10	59-49	W	18-51	.353	0-10	.000	13-23	.565	11	26	37	29.0	23	8	15	3	4	49	48.0
vs West Virginia	11/19/10	71-74	L	20-55	.364	6-21	.286	28-39	.718	14	28	42	33.3	27	14	10	3	3	74	56.7
vs North Carolina	11/21/10	72-65	W	22-54	.407	3-11	.273	18-27	.667	15	20	35	33.8	25	8	22	3	8	65	58.8
GRAMBLING STATE	11/24/10	92-59	W	23-71	.324	9-29	.310	4-12	.333	11	15	26	32.2	23	13	11	2	7	59	58.8
APPALACHIAN STATE	11/27/10	86-73	W	26-55	.473	7-15	.467	14-23	.609	10	20	30	31.8	14	11	12	2	8	73	61.2
WESTERN KENTUCKY	12/01/10	82-62	W	24-60	.400	4-20	.200	10-16	.625	11	21	32	31.9	14	14	22	3	12	62	61.3
BELMONT	12/04/10	85-76	W	25-56	.446	7-23	.304	19-22	.864	6	19	25	31.0	32	12	15	1	8	76	63.1
at Missouri	12-08-10	82-85	Lot	31-81	.383	8-23	.348	15-22	.682	21	24	45	32.6	21	13	10	3	8	85	65.6
Opponents		590		207-538	.385	48-166	.289	128-191	.670	105	188	293	32.6	188	99	129	23	64	590	65.6
Vanderbilt		717		240-504	.476	73-194	.376	164-223	.735	106	259	365	40.6	158	141	145	52	51	717	79.7

Games played: 9 Points/game: 65.6 FG Pct: 38.5 3FG Pct: 28.9 FT Pct: 67.0 Rebounds/game: 32.6 Assists/game: 11.0 Turnovers/game: 14.3 Assist/turnover ratio: 0.8 Steals/game: 7.1 Blocks/game: 2.6

2010-11 Vanderbilt Basketball Vanderbilt Points-Rebounds-Assists (as of Dec 15, 2010) All games

				01	03	05	10	11	12	14
Opponent	Date	Score		TINSLEY,BR	EZELI,FEST	GOULBOURNE	MERIWETHER	FULLER,KYL	SMART,JORD	NOLL,AARON
PRESBYTERIAN	11/12/10	88-47	W	11-10-10	14-6-0	5-7-0	0-0-1	6-2-2	0-0-3	0-0-0
vs Nebraska	11/18/10	59-49	W	7-6-5	2-5-0	5-1-0	DNP	0-1-0	DNP	DNP
vs West Virginia	11/19/10	71-74	L	10-4-3	8-11-0	3-7-1	DNP	2-0-2	DNP	DNP
vs North Carolina	11/21/10	72-65	W	8-2-5	15-9-1	9-8-1	DNP	2-0-0	DNP	DNP
GRAMBLING STATE	11/24/10	92-59	W	14-4-5	11-13-1	6-12-0	0-0-2	2-1-3	0-1-0	0-2-0
APPALACHIAN STATE	11/27/10	86-73	W	5-5-8	18-5-0	17-8-1	0-0-0	2-0-2	0-0-0	0-0-0
WESTERN KENTUCKY	12/01/10	82-62	W	6-3-4	14-3-0	3-3-1	0-1-0	3-1-3	0-0-0	0-0-0
BELMONT	12/04/10	85-76	W	14-5-2	24-10-0	15-6-2	DNP	0-2-2	DNP	DNP
at Missouri	12-08-10	82-85	L	7-3-3	16-9-0	11-7-5	DNP	1-1-2	DNP	DNP
				23	33	44	45	50	54	
Opponent	Date	Score		23 JENKINS,JO	33 TCHIENGANG	44 TAYLOR,JEF	45 ODOM,ROD	50 DUFFY,JOE	54 WALKER,AND	
Opponent PRESBYTERIAN	Date 11/12/10	Score 88-47	W							
			W	JENKINS,JO	TCHIENGANG	TAYLOR,JEF	ODOM,ROD	DUFFY,JOE	WALKER,AND	
PRESBYTERIAN	11/12/10	88-47		JENKINS,JO 10-0-0	TCHIENGANG 5-4-0	TAYLOR,JEF 27-1-2	ODOM,ROD 5-0-0	DUFFY,JOE 3-1-0	WALKER,AND 2-7-4	
PRESBYTERIAN vs Nebraska	11/12/10 11/18/10	88-47 59-49		JENKINS,JO 10-0-0 22-2-1	5-4-0 5-8-1	TAYLOR,JEF 27-1-2 14-4-3	ODOM,ROD 5-0-0 0-3-0	DUFFY,JOE 3-1-0 DNP	2-7-4 4-3-0	
PRESBYTERIAN vs Nebraska vs West Virginia	11/12/10 11/18/10 11/19/10	88-47 59-49 71-74	W L	JENKINS,JO 10-0-0 22-2-1 27-5-0	5-4-0 5-8-1 3-6-0	27-1-2 14-4-3 5-1-1	0DOM,ROD 5-0-0 0-3-0 11-2-0	3-1-0 DNP DNP	2-7-4 4-3-0 2-4-2	
PRESBYTERIAN vs Nebraska vs West Virginia vs North Carolina	11/12/10 11/18/10 11/19/10 11/21/10	88-47 59-49 71-74 72-65	W L W	JENKINS,JO 10-0-0 22-2-1 27-5-0 16-2-0	5-4-0 5-8-1 3-6-0 2-2-2	TAYLOR,JEF 27-1-2 14-4-3 5-1-1 15-7-3	ODOM,ROD 5-0-0 0-3-0 11-2-0 3-1-0	3-1-0 DNP DNP DNP DNP	2-7-4 4-3-0 2-4-2 2-0-2	
PRESBYTERIAN vs Nebraska vs West Virginia vs North Carolina GRAMBLING STATE	11/12/10 11/18/10 11/19/10 11/21/10 11/24/10	88-47 59-49 71-74 72-65 92-59	W L W	JENKINS, JO 10-0-0 22-2-1 27-5-0 16-2-0 22-4-2	5-4-0 5-8-1 3-6-0 2-2-2 12-7-0	TAYLOR,JEF 27-1-2 14-4-3 5-1-1 15-7-3 4-2-1	ODOM,ROD 5-0-0 0-3-0 11-2-0 3-1-0 8-8-0	3-1-0 DNP DNP DNP DNP 9-0-0	2-7-4 4-3-0 2-4-2 2-0-2 4-6-3	
PRESBYTERIAN vs Nebraska vs West Virginia vs North Carolina GRAMBLING STATE APPALACHIAN STATE	11/12/10 11/18/10 11/19/10 11/21/10 11/24/10 11/27/10	88-47 59-49 71-74 72-65 92-59 86-73	W L W W	JENKINS, JO 10-0-0 22-2-1 27-5-0 16-2-0 22-4-2 21-1-0	5-4-0 5-8-1 3-6-0 2-2-2 12-7-0 8-0-1	TAYLOR,JEF 27-1-2 14-4-3 5-1-1 15-7-3 4-2-1 3-2-1	0DOM,ROD 5-0-0 0-3-0 11-2-0 3-1-0 8-8-0 2-3-0	3-1-0 DNP DNP DNP DNP 9-0-0 2-1-0	2-7-4 4-3-0 2-4-2 2-0-2 4-6-3 8-7-7	