

Ŷ

# GAME 27/FLORIDA



2013-14 VANDERBILT BASK	ETBALL NOTES		GAME 27/FLORIDA	×.
		With VU down to seven		
VANDERBILT		scholarship players, a	<u>2013-14 TRENDS</u>	
ATHLETIC COMMUNICATIONS			Winning Operating Tin	0.10
ATTILE TIC COMMUNICATIONS		few players have logged	Winning Opening Tip Losing Opening Tip	8-10
· · · · · · · · · · · · · · · · · · ·		some major minutes in	VU Scores First	7-1 10-7
		SEC play. Guard Dai-Jon	Opponent Scores First	107
INTERVIEW POLICY		Parker has played the	Leading at Halftime	11-3
		full 40 minutes eight	Trailing at Halftime	4-8
Vanderbilt head coach Kevin Stallings and selected		times since league play	Tied at Halftime	0-0
Vanderbilt players will be available to the media before prac-			Leading with Five Minutes Remaining	12-2
tice on a weekly basis during the non-conference season,	WORK-	began, with Rod Odom	Trailing with Five Minutes Remaining	3-8
and bi-weekly during the SEC season.	TIODOEO	and Kyle Fuller doing it	Tied with Five Minutes Remaining	0-1
The times for those media sessions will be emailed to	HORSES	five times apiece. The	Leading with Two Minutes Remaining	13-0
media members in advance of those pre-practice interviews.		trio is 1, Parker (39.1	Trailing with Two Minutes Remaining Tied with Two Minutes Remaining	1-10
Media may photograph the first 20 minutes of practice.		mpg), 2, Fuller (37.7), 3,	Overtime	
All practices are closed to the public.		Odom (36.9) in minutes	Games Decided by Three Points or Less	
F			Games Decided by Three Points of Less	
POSTGAME INTERVIEW POLICY		played in SEC play. Only	Games Decided by 11-20 Points	3-1
		one other player has	Games Decided by 21-plus Points	1-1
Vanderbilt head coach Kevin Stallings will enter the		played the full 40 minutes	VU Shoots 50% or Better	5-2
Memorial Gym interview room after the NCAA-mandated		in league play this year	VU Shoots 40% or Better	9-6
,		(Trevor Releford, vs. LSU).	VU Shoots Lower Than 40%	4-4
10-minute cooling off period, followed by Vanderbilt players.		· · · · ·	Opponent Shoots 50% or Better	0-1
Visiting coach and player interviews will be at the discre-		Five of Vanderbilt's seven	Opponent Shoots 40% or Better	5-9
tion of the visiting SID.		scholarship players are	Opponent Shoots Lower Than 40%	10-2
	RANKED	ranked in the top 10 in	VU Outshoots Opponent	
VUCOMMODORES.COM	INAINKED	· · ·	VU Outshot by Opponent	2-6
	IN	the SEC in one category	Shoot Same Percentage VU Scores 70 Points or More	0-0 7_2
The official website of Vanderbilt athletics, vucom-		or another, with Rod	VU Scores Less Than 70 Points	7-2 8-0
modores.com, includes pregame notes, season statistics,	SEC	Odom and Damian Jones	VU Scores 80 Points or More	2-0
videos of press conferences and meetings with the media,		leading the way (ranked in	VU Scores 90 Points or More	0-0
live stats, twitter feeds, and streaming audio and video of		four different categories).	Opponent Scores 70 Points or More	2-5
everything that is Commodore athletics.			Opponent Scores Less Than 70 Points	13-6
		Vanderbilt is 677-665	Opponent Scores 80 Points or More	1-2
		all-time in Southeastern	Opponent Scores 90 Points or More	
@VANDYMBB	677-665	Conference play. VU is in	Makes More 3-Pointers Than Opponent	8-0
			Makes Fewer 3-Pointers Than Opponent	
The official Twitter feed of Vanderbilt men's basketball,		their 80th SEC season.	3-Pointers are Equal	
follow the latest information and get breaking news on Com-		The Commodores	Outrebounds Opponent Outrebounded by Opponent	8-0 7 5
modore basketball.		currently have 123 blocks	Rebounds are Equal	
			Plaving on National TV	2-7
		as a team this year, which	Playing on National TV Playing on Regional TV	2-7
		already places them sixth	Playing on Weekday	7-8
QUICK FACTS		on the all-time list for	Playing on Weekend	6-3
	BLOCK	team blocks in a season.	Game Tips Before 6 p.m. CT (afternoons)	7-3
Location	<b>_</b>	The record is 171, which	Game Tips After 6 p.m. CT (evenings)	8-8
Founded	PARTY		In White Uniforms	11-4
Conference		came in the 2009-10	In Black Uniforms	4-6
Enroliment		season. James Siakam	In Gold Uniforms	
Nickname		(1.5) and Damian Jones	In November	
Colors		(1.4) lead Vanderbilt this	In December	
		season in blocks.	In January In February	
Home Arena Memorial Gymnasium (14,316)			In March	
ChancellorNicholas Zeppos			Home	
Vice Chancellor		Freshman post player	Neutral	
Faculty RepRichard McCarty		Damian Jones has had	Away	
			Conferences	
Basketball Staff		an outstanding start to	vs. Non-Conference	
Head Coach		his freshman campaign,	Sun Belt	
Record Overall		averaging 11.6 points	Atlantic Sun	
Record at Vanderbilt292-187 (14)		and 5.8 rebounds per	Big East	
Assistant Coaches David Cason, Yanni Hufnagel,		contest and has scored	MEAC	
Tom Richardson,		in double figures in 18	Big 12	
Director of OperationsDan Cage			Gig 12 C-USA	
Athletic Trainer Shannon Gordon		games this season. He	Ohio Valley	
Academic CounselorNeal Clark	JONES	has four double-doubles	ACC	
Administrative Assistant Debbie Green		on the season, including	Atlantic 10.	
Strength and Conditioning Coach Garry Christopher		games against South	Colonial	
Office Number		Carolina and Texas A&M.	Lineups	
		He recently won SEC	Odom, Siakam. Jones, Fuller, Parker	7-7
Athletic Communications			Odom, Siakam, Jones, McClellan, Parker	
Men's Basketball SID Andy Boggs		Freshman of the Week	Odom, Siakam, Jones, McClellan, Fuller	
Media Relations Address		for averaging 16.5 points	Odom, Siakam, Henderson, McClellan, Parker	
Nashville, TN 37212		and 5.5 rebounds in	Odom, Moats, Jones, McClellan, Parker	
IVASIIVIIIU, IIV 3/212		aamaa againat Missouri	Odom, Siakam, Henderson, McClellan, Fuller	U- I
		games against missouri		
Office Phone		games against Missouri and Auburn last week.		





# 2013-14 VANDERBILT BASKETBALL NOTES

GAME 27/FLORIDA

 $\mathbf{\mathbf{x}}$ 

	MEDIA AVAILABILITY SCHEDULE										
SUNDAY 2/23 No Availability	MONDAY 2/24 Media Availability 1:30 pm	Florida	ilability , 6 p.m.	WEDNESDAY 2/26 No Availability	THURSDAY 2/27 Media Availabilit 2:30 pm	у	FRIDAY 2/28 No Availability	SATURDAY 3/1 No Availability @Tennessee, 11 am			
SUNDAY 3/2 No Availability	<b>MONDAY</b> 3/3 Media Availability TBA	<b>TUESI</b> 3/4 No Ava		WEDNESDAY 3/5 No Availability	THURSDAY 3/6 vs. LSU, 6 p.m.		<b>FRIDAY</b> 3/7 Media Availability TBA	SATURDAY 3/8 at Ole Miss, 12:30 pm			
10+ ASSISTS	games. Since 2000-01,         Vanderbilt has had only         six games with a player         with 10 or more assists in         a game. Brad Tinsley has         two games, Mario Moore         one, and Alex Gordon one.         Some trends from         Vanderbilt's wins and         losses this year.         ★ Vanderbilt is 8-0 when         making more threes than         their opponent.         ★ The Commodores are         11-3 when leading at         the half.         ★ VU is 11-2 when         leading with five minutes         remaining, 12-0 when         leading with two minutes         remaining.         ★ The Commodores are         10-2 when teams shoot         lower than 40%.         ★ Vanderbilt has made         the same amount of three			FULLER			Senior point guard Kyle Fuller is having a solid senior season, averaging 11.6 points per game in all game and 13.4 points per game in league play. Fuller is ranked second in the SEC in assists in all games (4.5) and leads the league in SEC games only (5.1). Fuller has scored in double-figures in 16 games this season, and has had 11 games with five or more assists. He has two double-doubles, with the first coming against Tennessee with 12 points and 10 as sists, and added his first career double-double with 17-point, 10-assist game vs. Kentucky.				
			game. Brad Insley has o games, Mario Moore e, and Alex Gordon one.Eight Commodores have se one category or another in 2/22 - at Auburn Dai-Jon Parker - Scoring (2' (9); Nathan Watkins - Scorin 2/19 - at Missouri Damian Jones - Scoring (19); 2/15 - vs. Texas A&M Rod Odom - Assists (4); Jan 2/13 - at South Carolina Damian Jones - Blocks (7); 2/8 - vs. Arkansas Rod Odom - Scoring (26); J 1 - vs. Tennessee Rod Odom - Scoring (26); J Although junior James Siak four man at 6'7, he more t glass. He has three double Lipscomb, at Texas A&M, v the team with 1.5 blocks p 3-0 in the games in which and 5-1 when he scores in				Dai-Jon Parker - Scoring (21); Carter Josephs - Assist (9); Nathan Watkins - Scoring (7), Rebounds (3) <b>2/19 - at Missouri</b> Damian Jones - Scoring (19); Shelby Moats - 3FG Made (2 <b>2/15 - vs. Texas A&amp;M</b> Rod Odom - Assists (4); James Siakam - FT Made (12 <b>2/13 - at South Carolina</b> Damian Jones - Blocks (7); Kyle Fuller - FG Made (8 <b>2/8 - vs. Arkansas</b> Rod Odom - FG Made (8)				
TRENDS							am is an undersized nan holds his own on the -doubles this season (vs. s. Texas A&M), and leads er game. Vanderbilt is he has a double-double,				
ALL- TIME VU WINS	pointers as their oppor on seven occasions th year, and are 1-6 in th games. Head Coach Kevin Stallings, who won his 279th career game with Vanderbilt agains Lipscomb on November 15, is now the all-time Vanderbilt wins leader surpassing legendary coach Roy Skinner. Stallings now has 292 wins at Vanderbilt, is t	iis nose t er e; 2 he	C	ONTRIBUT: WALK ON		Two Commodore walk-ons, Carter Josephs an Nathan Watkins, played significant minutes at and helped Vanderbilt to a win on February 22 two entered the game at the 8:12 mark of the half with the team trailing, 27-11, and left the with 12:03 to go in regulation with the Commo leading 47-45. Each played 16 minutes, with Josephs dishing out a career-high nine assists Watkins adding a career-high seven points and rebounds. Josephs had one career assist enter the Auburn game, and Watkins had played 10 utes in his career and scored only one career heading into the game.					
	wins leader at Memori Gym with 198, and ha 415 victories as a hea	ial Is									

coach.



	66	<b>Rod Odom</b> $F \bigstar 6-9 \bigstar 212 \bigstar Sr. \bigstar Central Islip,$	, N.Y.	<b>NOTES:</b> Forward who has played in 129 games in his VU careerScored career-high 26 pts vs. Tennessee; tallied	CAREER HIGHS Pts 26, vs. Tenn. (2/5/14) Rebs 12, at Georgia (1/29/14)		
O	A SA	PPG         RPG         APG         SPG         BPG           14.3         5.7         1.2         0.5         0.7	<b>MPG</b> 35.9	22 vs. ArkHas 7 20+ games this yearPosted 2nd career double-double vs. UGA (16, 12)4th in the SEC in 3 Point FG % (.405) and 2nd in 3's made (2.9/game).	Aebs 12, at Georgia (1729/14) Ast 4, vs. TAMU (2/16/13) Min 42, vs. TAMU (2/15/14)		
3		Perform         <	as MPG 14.0	<b>NOTES:</b> Tallied career-high three 3's at Texas A&M Scored 10 pts at AuburnGrew 7 inches in last 2 years, and grown 2 inches since his arrival at VUSon of Frank Kornet, a former Vanderbilt basketball standout of his own from 1986-89Scored career-high 11 pts vs. Morgan St.	CAREER HIGHS Pts 11, vs. Morgan St. (11/23/13) Rebs 7, 2x, last at Alabama (1/7/14) Ast 3, vs. St. Louis (12/30/13) Min 26, vs. Morgan St. (11/23/13)		
10		NATHAN WATKINS           G ★ 6-5 ★ 195 ★ So. ★ Brentwood,           PPG         RPG         APG         SPG         BPG           1.6         0.6         0.0         0.0         0.0	Tenn. MPG 4.2	<b>NOTES:</b> Walk-on guard from Brentwood, Tenn., who played at Ensworth School in NashvillePlayed in four games this yearPlayed 16 huge minutes at Auburn, scored 7 points and had 3 reboundsHad career bests in pts, rebs, min., FG's made, 3 FG's made.	CAREER HIGHS Pts 7, at Auburn (2/22/14) Rebs 3, at Auburn (2/22/14) Ast Min 16, at Auburn (2/22/14)		
11	Real Providence	Kyle Fuller           G ★ 6-1 ★ 188 ★ Sr. ★ Moreno Valley,           PPG         RPG         APG         SPG         BPG           11.6         3.8         4.5         0.8         0.1	Calif. MPG 32.8	<b>NOTES:</b> Posted 2nd career double-double with 12 points and 10 assists vs. TennTallied season-best 22 pts vs. Missouri2nd in SEC in assists (4.5/game) in all games, 1st in SEC games only (5.1)Averaging 13.4 ppg in league play.	CAREER HIGHS Pts 25, vs. Xavier (12/6/12) Rebs 9, vs. Ole Miss (1/22/14) Ast 10, 2x, last vs. Tenn. (2/5/14) Min 44, vs. TAMU (2/15/14)		
14		PPG         RPG         APG         SPG         BPG           0.0         0.2         0.7         0.1         0.0	Texas MPG 5.2	<b>NOTES:</b> Walk-on guard from San Antonio, Texas, who played at Tom C. Clark High SchoolPlayed in 15 games this seasonPlayed career-high 17 min. vs. Arkansas Dished out 9 assists, had 1 steal, no turnovers in 16 min. at AuburnEntered Auburn game with 1 career assist.	CAREER HIGHS Pts 2, at Miss. State (2/23/13) Rebs 1, 2x, last at TAMU (1/25/14) Ast 9, at Auburn (2/22/14) Min 17, vs. Arkansas (2/8/14)		
24		Dai-Jon Parker           G ★ 6-3 ★ 190 ★ Jr. ★ Baton Rouge           PP6         RP6         AP6         SP6         BP6           7.5         4.2         3.3         0.8         0.4	e, La. MPG 34.3	<b>NOTES:</b> Scored career-high 21 points at Auburn - made 5 threes & 8 FG's vs. Tigerstallied 17 pts vs. KentuckyScored 15 pts at UGA, added 7 rebsScored in double figures in seven games this seasonPlayed full 40 minutes in eight games this year.	CAREER HIGHS Pts 21, at Auburn (2/22/14) Rebs 13, at Miss. St. (2/23) Ast 6, at Miss. St. (2/23) Min 41 vs. TAMU (2/15/14)		
30	(a)	Damian Jones           C ★ 6-10 ★ 235 ★ Fr. ★ Baton Roug           PPG         RPG         APG         SPG         BPG           11.6         5.8         0.3         0.3         1.3	ge, La. MPG 25.8	<b>NOTES:</b> Started 23 games this yearPosted four double-doubles this season, latest coming in a 10-point, career-high 13-rebound effort vs. TAMU; followed a 16-point, 10-rebound game at SC - also added a career-high seven blocks, at SC which also tied a school record.	CAREER HIGHS Pts 19, vs. Ga. St. (11/12/13) Rebs 13, vs. TAMU (2/15/14) Ast 2, 2x, last at TAMU (1/25/14) Min 41, vs. TAMU (2/15/14)		
34		Shelby Moats           F ★ 6-8 ★ 227 ★ Jr. ★ Waconia, Mi           PPG         RPG         APG         SPG         BPG           1.4         1.6         0.3         0.3         0.1	nn. MPG 10.4	<b>NOTES:</b> Played in all 26 games in 2013-14Scored season-high 8 points at MizzouStarted vs. Austin PeayTied season high with four pts vs. Northeastern Named to the 2013 SEC Winter Academic Honor Roll and a 2014 CoSida All-Academic District 2 selection.	CAREER HIGHS Pts 9, vs. UK (1/10/13) Rebs 10, vs. UK (1/10/13) Ast 4, vs. Ole Miss (1/15/13) Min 36, vs. Ole Miss (1/15/13)		
35		JAMES         SIAKAM           F ★ 6-7 ★ 215 ★ R-Jr. ★ Douala, Ca           PPG         RPG         APG         SPG         BPG           7.8         5.4         1.2         0.9         1.5	MPG 25.3	<b>NOTES:</b> Started 25 games in 2013-14Posted career-high 22 pts, added 10 rebs. at TAMUHad another double-double vs. TAMU at home - 16 points, 10 reboundsBlocked career-high 5 shots at LSU4th in blocks in league games only (1.9).	CAREER HIGHS Pts 22, at TAMU (1/25/14) Rebs 13, vs. Lipscomb (11/15/13) Ast 4, 2x, last at Missouri (2/19/14) Min 37, vs. Texas A&M (2/15/14)		
40	19	JOSH HENDERSON           C ★ 6-11 ★ 231 ★ R-Jr. ★ Roanoke           PPG         RPG         APG         SPG         BPG           6.6         4.3         0.4         0.6         0.4	e, Va. <b>MPG</b> 19.0	<b>NOTES:</b> Played in seven games and started three in 2013-14Averaged 10.0 ppg in three games at Paradise JamHad season-high 12 points at Texas Tore the ACL, MCL, and lateral miniscus in left knee vs. MarshallWill miss remainder of the 2013-14 season.	CAREER HIGHS Pts 13, 3x, last at UK (2/20) Rebs 7, 2x, last vs. Providence (11/22/13) Ast 4, vs. Bucknell (11/15/11) Min 32, 2x, last at Aub (3/2/13)		



#### About Florida

#### **QUICK FACTS**

Location	Gainesville, Fla.
Conference	SEC
Enrollment	
Nickname	Gators
Colors	Orange and Blue
Home Arena	Stephen C. O'Connell Center (11,548)
President	Dr. Bernie Machen
Athletics Director	Jeremy Foley

#### **Basketball Staff**

Head Coach	Billy Donovan
Record Overall	
Record at Florida	
Assistant Coaches	Ryan Miller, Tony Madlock,
	Milt Wagner

#### Florida enters Tuesday night's game as the • number one team in the country with a 25-2 overall record and a 14-0 mark in league play.

• Jackson, Tenn., native Casey Prather leads four Gators in double figures with 15.4 points per game. Scottie Wilbekin adds 13.8, Michael Frazier 12.3, and Patric Young 10.8 points per game.

Florida has played at Memorial Gym one other • time as the number one team - Vanderbilt defeated the Gators, 83-70, on February 17, 2007.

• The Gators have won 19 consecutive games and haven't loss since December 2 (at UConn).

Vanderbilt has a 41-14 all-time record against • the Gators at home.

PARADISE

JAM

STAT COMPARISON									
	VU		FLA						
	All	SEC	All	SEC					
Record	15-11	7-7	25-2	14-0					
Scoring Offense	66.5	62.8	71.3	70.9					
Scoring Defense	65.2	64.1	58.7	58.7					
Scoring Margin	+1.3	-1.4	+12.5	+12.1					
FG%	.443	.422	.458	.455					
FG% Defense	.401	.399	.400	.403					
3FG%	.322	.308	.342	.328					
3FG% Defense	.299	.322	.344	.350					
Free Throw %	.653	.677	.679	.699					
Rebounding	34.9	32.4	36.5	35.6					
Rebounding Margin	-1.2	-4.9	+5.7	+4.6					
Turnovers/game	13.2	12.1	11.3	10.9					
Opponent Turnovers	11.0	10.6	13.7	13.0					
Steals	4.8	4.7	6.6	6.1					
Blocks	4.8	5.1	2.9	2.9					

GAME 27/FLORIDA

LL DRK	891	Vanderbilt has made a 3-pointer in 891 consecutive games, a streak which began at the inception of the 3-point line in 1986-87. The Commodores rank second only to UNLV for the longest streak in Division I basketball. Vanderbilt, UNLV and Princeton are the only three schools in college basketball to have made at least one 3-pointer in every game played since the 3-point line was implemented.
de re st.  a	SIAKAM'S STELLAR PLAY	Although junior James Siakam is an undersized four man at 6'7, he more than holds his own on the glass. He has three double-doubles this season (vs. Lipscomb, at Texas A&M, vs. Texas A&M), and leads the team with 1.5 blocks per game. Vanderbilt is 3-0 in the games in which he has a double-double, and 5-1 when he scores in double figures. In his last two games, he has averaged 14.5 points per game.
the ics. 7-	ROSTER ADDITION	The Commodores added senior manager Rob Cross to the roster on January 16. Cross served as the senior manager for the last two seasons, and has been a part of the program for four years.
ceiv- ip	EUROPE	In August, the Commodores ventured to Greece and Italy for a 10-day tour of the two countries, which included two games against a French Division I All-Star team in Greece and two against an Italian Division III squad in Rome. Vanderbilt came away 4-0 on the trip. Freshman Damian Jones, who only played in the two games in Greece because of a school obligation, led the team with 13 points per game.
et-	NLI'S	Vanderbilt head basketball coach Kevin Stallings announced the signings of Wade Baldwin IV (6'2 guard, Metuchen, N.J.), Matthew Fisher-Davis (6'5 guard, Charlotte, N.J.), and Riley LaChance (6'2 guard, Brookfield, Wisc.) to National Letters of Intent in November. The three, all ranked in the top 100 by national scouting services, comprise a class that is ranked number 24 in the country by ESPN and number 26 by Rivals.com.
lle* rille ore City oga rille urg ster	STAFF ADDITIONS	Head coach Kevin Stallings added assistant coach Yanni Hufnagel to his staff over the summer after the departure of longtime assistant Brad Frederick, who took a position at his alma mater, the University of North Carolina. Hufnagel was an assistant at Harvard for four seasons prior to his arrival in Nashville. Coach Stallings also added former Vanderbilt standout Julian Terrell as his Director of Video Operations after an eight-year professional career. Terrell starred for Stallings' Commodores from 2003-06 and helped lead Vanderbilt to the Sweet 16 in 2004.

The Commodores finished the 2013 ezyBonds USVI Paradise Jam with a 2-1 record, with wins over Morgan State and Loyola Marymount and a loss to Providence. Senior guard Kyle Fuller was the team's leading scorer at the tournament, averaging 14.0 points per game.

VANDERBILT RADIO NETWOR

#### FISHER. THOMPSON COURTSIDE TO CAL ACTION ON VANDERBILT RADIO NETWO FROM IMG COLLEGE

Joe Fisher and Tim Thompson are back at courtside this season, describing the action of every Commodore game to Vanderbilt followers throughout the Southeast

Fisher, the Voice of the Commodores, will anchor Vanderbilt play-by-play for the 16th consecutive year. A Nashville native, Fisher also handles the play-byplay broadcasting duties for Commodore football and a

select number of baseball games. He also serves as th Director of Broadcasting for Vanderbilt Student Athletic Prior to working for Vanderbilt, Fisher served as a

television sports anchor in the Nashville market (1987 1996), with stints at WSMV-4 and WKRN-2. He also worked in the public relations field for two years.

Thompson, who is in his 13th year providing color commentary, played for Vanderbilt from 1975-79, rece ing the Outstanding Leader and Civitan Sportsmanship Awards. He currently works with Nike College Sports Marketing.

Broadcast Engineer Bob Horner is in his 31st year courtside producing broadcasts of Commodore basket ball. During his tenure, Horner has worked more than 750 games for Vanderbilt.

The broadcasts are produced by IMG College, the exclusive multi-media rightsholder for Vanderbilt. Jeff Miller is the general manager.

#### **Radio Affiliates**

WLAC 1510-AM	Nashville*
WNSR 560-AM	Nashville
WNSR 95.9-FM	Nashville
WSLV 1110-AM	Ardmore
WQSV 790-AM	Ashland City
WDEF 1370-AM	Chattanooga
WEKR 1240-AM	Fayetteville
WJJM 1490-AM	Lewisburg
WMSR 1320-AM	Manchester
WOWW 1430-AM	Memphis
WOWW 97.7 FM	Memphis
* Commodore Flagship Station	



# HEAD COACH KEVIN STALLINGS



#### THE STALLINGS FILE

Born: October 1, 1960 High School: Collinsville (III.) '78 College: Bachelor's Degree in Business Management and Marketing, Purdue, '82, Master's Degree in Counseling, Purdue, '85 Family: Wife, Lisa, three children, Jacob (23), Alexa (19), Jordyn (13)

Coach	Yrs	Record	Pct
1. Kevin Stallings (1999-)	15	292-186	.61
2. Roy Skinner (1959, 1962-76)	16	278-135	.67
3. Bob Polk (1948-58, 1960-61)	13	197-106	.65
4. C.M. Newton (1982-89)	8	129-115	.52
5. Jan van Breda Kolff (1994-99)	6	104-81	.56
6. Josh Cody (1924-27, 1932-36)	9	98-100	.49
7. Eddie Fogler (1990-93)	4	81-48	.62
WINNINGEST COACHE	S AT ME	MORIAL GYN	I
WINNINGEST COACHE	S AT ME Yrs	MORIAL GYN Record	I
			I
Coach	Yrs	Record	I
Coach 1. Kevin Stallings (2000-)	Yrs 15	Record 198-57	1
Coach 1. Kevin Stallings (2000-) 2. Roy Skinner (1959, 1962-76)	Yrs 15 16	<b>Record</b> <b>198-57</b> 181-41	I
Coach 1. Kevin Stallings (2000-) 2. Roy Skinner (1959, 1962-76) 3. Bob Polk (1948-58, 1960-61)	<b>Yrs</b> <b>15</b> 16 8	<b>Record</b> <b>198-57</b> 181-41 96-15	I

#### STALLINGS THROUGH THE YEARS

		SIALL	.וועטס דחהטטעה	I ITE TEANO	
Year	School	Position	W-L	Conf.	Postseasor
2014	Vanderbilt	Head Coach	15-11	7-7	
2013	Vanderbilt	Head Coach	16-17	8-10	
2012	Vanderbilt	Head Coach	25-11	10-6	NCAA Third Round
2011	Vanderbilt	Head Coach	23-11	9-7	NCAA Second Round
2010	Vanderbilt	Head Coach	24-9	12-4	NCAA First Round
2009	Vanderbilt	Head Coach	19-11	8-8	
2008	Vanderbilt	Head Coach	26-8	10-6	NCAA First Round
2007	Vanderbilt	Head Coach	22-12	10-6	NCAA Regional Semifinals
2006	Vanderbilt	Head Coach	17-13	7-9	NIT First Round
2005	Vanderbilt	Head Coach	20-14	8-8	NIT Quarterfinals
2004	Vanderbilt	Head Coach	23-10	8-8	NCAA Regional Semifinals
2003	Vanderbilt	Head Coach	11-18	3-13	-
2002	Vanderbilt	Head Coach	17-15	6-10	NIT First Round
2001	Vanderbilt	Head Coach	15-15	4-12	_
2000	Vanderbilt	Head Coach	19-11	8-8	NIT First Round
999	Illinois State	Head Coach	16-15	7-11	_
998	Illinois State	Head Coach	25-6	16-2•#	NCAA Second Round
997	Illinois State	Head Coach	24-6	14-4•#	NCAA First Round
996	Illinois State	Head Coach	22-12	13-5	NIT Quarterfinal
995	Illinois State	Head Coach	20-13	13-5	NIT Second Round
994	Illinois State	Head Coach	16-11	12-6	_
993	Kansas	Assistant	29-7	11-3•	NCAA Final Fou
992	Kansas	Assistant	27-5	11-3•#	NCAA Second Round
991	Kansas	Assistant	27-8	10-4•	NCAA Final Four
990	Kansas	Assistant	30-5	11-3	NCAA Second Round
989	Kansas	Assistant	19-12	6-8	
988	Purdue	Assistant	29-4	16-2•	NCAA Sweet 16
987	Purdue	Assistant	25-5	15-3•	NCAA Second Round
986	Purdue	Assistant	22-10	11-7	NCAA First Round
985	Purdue	Assistant	20-9	12-6	NCAA First Round
984	Purdue	Assistant	22-7	15-3•	NCAA First Round
983	Purdue	Assistant	21-9	11-7	NCAA Second Round
982	Purdue	Player	18-14	11-7	NIT Final Fou
981	Purdue	Player	21-11	10-8	NIT Final Fou
980	Purdue	Player	27-8	11-7#	NCAA Final Four
979	Belleville J.C.	Player	28-9		NJCAA Tournamen
	at Vanderbilt (H	,	292-187	118-122	
	at Illinois State (He		123-63	75-33	
	Coach Totals		415-250	193-154	
	at Kansas (Assista	unt Coach)	132-37	49-21	
	at Purdue (Assista		139-44	.5 בי	
	at Purdue (playing		66-33		
				ournament chamn	ions <sup>.</sup> * Lost in National

• Regular season conference champions; # Conference tournament champions; \* Lost in National Championship game; ^ Included an Opening Round play-in game that Vanderbilt won over Houston.

Pct .611	25	In 33 seasons, his teams have made 25 tournament appearances, including 19 NCAA berths and three Final Fours.						
.673 .650 .529 .562 .495 .628	24	20-Win Seasons in his career and 12 conference championships.						
	7	20-Win Seasons in last 10 seasons and total number of 20-win seasons at Vanderbilt, the most of any Commodore coach.						
	292	Number of victories at Vanderbilt. Now winningest all-time Vanderbilt coach, surpassing legendary VU mentor Roy Skinner vs. Lipscomb on November 15, 2013.						
Postseason - - Third Round	415	Total victories as a head coach.						
Cond Round First Round First Round First Round Semifinals	3	SEC Players of the Year in his 15- year tenure - Dan Langhi (2000), Derrick Byers (2007), Shan Foster (2008).						
First Round Quarterfinals A Semifinals I Semifinals I I I I I I I I I I I I I I I I I I I	24	All-SEC Performers during his time at Vanderbilt.						
First Round	3	Consecutive trips to the NCAA Tournament (2010, 2011, 2012), the first time Vanderbilt has accomplished the feat.						
Quarterfinals econd Round A Final Four econd Round	6	NCAA Tournaments in the last nine seasons.						
A Final Four* cond Round A Sweet 16 cond Round First Round	2	Sweet 16 appearances as Commodore mentor (2004, 2007).						
First Round First Round econd Round IT Final Four IT Final Four	44	At Vanderbilt, all 44 of his seniors either have earned or are currently working toward their college degree.						
A Final Four* Tournament	61	The Commodores won their first SEC Tournament crown in 61 years after defeating #1 Kentucky in final in 2012.						
	-							





or coach in 33 years.

2

I



Only two losing seasons as a player



LAST TIME OUT

### Box Score vs. AUBURN

Official Basketball Box Score -- Game Totals -- Final Statistics Vanderbilt vs Auburn 02/22/14 5:00 p.m. at Auburn Arena -- Auburn, Ala.

Rebounds

3-Ptr



#### Total FG-FGA FG-FGA FT-FTA Off Def Tot PF

Vanderbilt 67 • 15-11, 7-7

			, iotai	. <u>J-i u</u>			Jouri	us .							
##	Player		FG-FGA	FG-FGA	FT-FTA	Off	Def	Tot	PF	TP	Α	то	Blk	Stl	Min
00	ODOM, Rod	f	3-9	2-7	0-1	0	5	5	3	8	1	0	0	0	24
35	SIAKAM, James	f	0-2	0-0	1-3	4	5	9	3	1	0	1	2	2	28
30	JONES, Damian	С	4-8	0-0	6-10	1	3	4	4	14	1	1	0	0	26
11	FULLER, Kyle	g	2-7	1-2	1-1	0	3	3	0	6	4	3	0	2	24
24	PARKER, Dai-Jon	g	8-15	5-9	0-0	0	3	3	1	21	3	3	0	2	40
03	KORNET, Luke		4-4	2-2	0-0	1	1	2	2	10	0	1	0	0	16
10	WATKINS, Nathan		2-6	1-5	2-2	1	2	3	0	7	0	1	0	0	16
14	JOSEPHS, Carter		0-0	0-0	0-0	0	1	1	0	0	9	0	0	1	16
34	MOATS, Shelby		0-1	0-1	0-0	1	2	3	1	0	0	1	0	0	10
	Team					2	0	2							
	Totals		23-52	11-26	10-17	10	25	35	14	67	18	11	2	7	200
3F	=G % 1st Half: 1-8 12.	.5% 2r	nd half: 10	-30 43.3 -18 55.6 -9 66.7	5% Gar	ne: 1	23-52  1-26  0-17	42	4.2% 2.3% 8.8%						Deadball tebounds 2,1
	FI% ISLHall: 4-8 50.	.0% ∠r	id nair: d	-9 00.	/% Gar	ne: I	10-17	50	0.0%						

#### Auburn 59 • 12-13, 4-10

			Total	3-Ptr		Re	boun	ds							
##	Player		FG-FGA	FG-FGA	FT-FTA	Off	Def	Tot	PF	TP	Α	то	Blk	Stl	Min
02	Payne, Allen	f	5-10	0-1	1-1	5	4	9	4	11	0	2	0	1	21
00	Dixon-Tatum, Asauhn	с	4-5	0-0	3-4	4	5	9	4	11	0	2	3	1	25
01	Harrell, KT	g	4-15	3-10	2-2	0	4	4	1	13	1	4	0	1	34
03	Denson, Chris	g	3-15	0-3	7-9	2	4	6	2	13	3	1	0	2	34
13	Shamsid-Deen, Tahj	g	3-10	1-7	0-0	1	1	2	3	7	5	0	0	1	34
11	Wade, Dion		0-3	0-3	0-0	0	2	2	1	0	0	0	0	2	12
20	Thompson, Alex		0-0	0-0	0-0	0	0	0	1	0	0	0	0	0	4
21	Canada, Malcolm		0-2	0-0	0-0	0	1	1	0	0	1	1	0	0	6
25	Granger, Jordon		1-1	0-0	0-0	1	1	2	1	2	0	1	0	0	15
41	Atewe, Matthew		1-1	0-0	0-0	0	2	2	0	2	0	0	0	0	15
	Team					4	0	4							
	Totals		21-62	4-24	13-16	17	24	41	17	59	10	11	3	8	200
3F	FG % 1st Half:         11-31         35.5%         2nd half:         10-31         32.3%         Game:         21-62         33.9%         Deadball           3FG % 1st Half:         2-9         22.2%         2nd half:         2-15         13.3%         Game:         4-24         16.7%         Rebounds           FT % 1st Half:         8-11         72.7%         2nd half:         5-5         100.0%         Game:         13-16         81.3%         1														

Officials: Joe Lindsay, Jeff Smith, Jim Burr Technical fouls: Vanderbilt-None. Auburn-None. Attendance: 6814

Score by periods	1st	2nd	Total		In	Off	2nd	Fast
Vanderbilt	25	42	67	Points	Paint	T/O	Chance	Break
Auburn	32	27	59	VU AU	20 30	10 11	6 17	8

Last EG - VI 2nd-02:28 AU 2nd-00:46 argest lead - VU by 10 2nd-01:00, AU by 16 1st-08:12. Score tied - 3 times Lead changed - 5 times

#### **RECAP & NOTES**

AUBURN, Ala. - Vanderbilt coach Kevin Stallings turned to the walk-ons to get his team out of its early funk.

Then, the Commodores finished the job with Dai-Jon Parker and a barrage of 3-pointers. Parker scored a careerhigh 21 points and Vanderbilt rallied from a 16-point deficit to beat Auburn 67-59.

The Commodores (15-11, 7-7 SEC) made 10 of 18 3-pointers in the second half after hitting just one before halftime. With Rod Odom nursing a sore leg and the team struggling. Stallings turned to walk-ons Nathan Watkins and Carter Josephs for a spark with 8 minutes left in the half.

"Our bench by and large was better than our starters," Stallings said. "That hasn't happened much but I wasn't going to watch that garbage that I watched the first eight or nine minutes. We were down and I said to hell with that, we're going to put some guys in who are going to play hard."

Parker led Vandy's 3-point barrage with three in a row during an 18-4 run early in the second half. He was 5 of 9 from 3-point range.

Damian Jones scored 14 points and Luke Kornet added 10

KT Harrell and Chris Denson each scored 13 points for Auburn. But that was 14 shy of the combined average for the nation's No. 2 scoring duo.

Harrell was just 4-of-15 shooting and Denson made 3 of 15 shots

Vanderbilt, which had lost three of four games, trailed 29-13 with less than seven minutes remaining in the first half before pulling to within seven by halftime.

The Commodores were 23-of-52 shooting (44.2 percent) in addition to clamping down on the Tigers' shooters. Auburn was 21 of 62 (33.9 percent) and made just 4 of 24 3-pointers (16.7 percent).

Kyle Fuller's 3-pointer with 2:28 left gave Vanderbilt its biggest lead, 66-57.

Auburn didn't end its drought until Allen Payne's jumper in the final minute.

Parker hit three consecutive 3-pointers during an 18-4 run early in the second half to give the Commodores their first lead, going ahead 43-38. Vandy's six baskets during that stretch were all 3s.

The Commodores, down to seven scholarship players, had to turn to the walk-ons with several starters having foul trouble.

Watkins, who hadn't played more than two minutes in a game, had seven points in 16 minutes. Carter Josephs dished out nine assists with no turnovers. Notes:

★ The Commodores overcame a 16-point deficit, the most in a win this season.

★ Vanderbilt shot 44.2% from the floor for the game and 42.3% from three. The Commodores were 10-18 from beyond-the-arc in the second half (55.6%).

★ Dai-Jon Parker had a career-high eight made field goals and five made threes.

★ Luke Kornet scored in double figures for the second time of his career.

★ Before Saturday's game, Watkins had played only 10 career minutes and scored one point in his career. Watkins played 16 minutes and scored seven points and grabbed three rebounds.

★ Joseph's nine assists was a career high. Entering the Auburn game, Josephs had one career assist.

★ The Commodores made 11 threes compared to four for Auburn. VU is 8-0 when making more threes than their opponent.

★ Vanderbilt's bench outscored Auburn's, 17-4.

★ The Commodores had 18 assists on 23 made baskets.



Ŵ

# 2013-14 Roster

No.	Name	Pos.	Ht.	Wt.	CIYr	Hometown (Previous School)
0	Rod Odom	F	6-9	212	Sr 4th	Central Islip, N.Y. (Middlesex School (Mass.))
3	Luke Kornet	F	7-0	216	Fr1st	Lantana, Texas (Liberty Christian)
10	Nathan Watkins	G	6-5	195	So2nd	Brentwood, Tenn. (Ensworth School)
11	Kyle Fuller	G	6-1	188	Sr4th	Moreno Valley, Calif. (Rancho Verde)
12	Rob Cross	G	6-0	195	Sr4th	Chappaqua, N.Y. (Horace Greely)
14	Carter Josephs	G	6-0	185	So2nd	San Antonio, Texas (Tom C. Clark)
24	Dai-Jon Parker	G	6-3	190	Jr3rd	Baton Rouge, La. (Milton (Ga.))
30	Damian Jones	F/C	6-10	235	Fr1st	Baton Rouge, La. (Scotlandville Magnet)
34	Shelby Moats	F	6-8	227	Jr3rd	Waconia, Minn. (Waconia)
35	James Siakam	F	6-7	215	R-Jr4th	Douala, Cameroon (Brehm Prep (III.))
40	Josh Henderson	С	6-11	231	R-Jr4th	Roanoke, Va. (Cave Spring)

# **COACHING STAFF**

Head Coach	Kevin Stallings (Purdue, 1982) - 15th
Assistant Coach	David Cason (Illinois State, 1995) - 3rd
Assistant Coach	Yanni Hufnagel (Cornell, 2006) - 1st
Assistant Coach Tom	Richardson (St. Xavier (III.), 1977) - 11th
Director of Operations	Dan Cage (Vanderbilt, 2007) - 4th
Director of Video Operations	Julian Terrell (Vanderbilt, 2006) - 1st

# SUPPORT STAFF

Athletic Communications Dir.	Andy Boggs (Florida State, 1998)
Academic Support	Neal Clark (Kentucky, 1992)
Athletic TrainerS	Shannon Gordon (Indiana State, 1992)
Strength and Conditioning	Garry Christopher (Baylor, 2008)

# **PRONUNCIATION GUIDE**

David Cason	KAY-Sahn
Dai-Jon Parker	DAY-Jon
James Siakam	See-OCK-em

# **ROSTER BY CLASS**

## Seniors (3)

Kyle Fuller	Moreno Valley, Calif.
Rod Odom	Central Islip, N.Y.
Rob Cross	Chappaqua, N.Y.

# Juniors (4)

Josh Henderson	Roanoke, Va.
Shelby Moats	Waconia, Minn.
Dai-Jon Parker	Baton Rouge, La.
James Siakam	Douala, Cameroon

# Sophomores (2)

Carter Josephs	San Antonio, Texas
Nathan Watkins	Nashville, Tenn.

# Freshman (2)

Damian Jones	Baton Rouge, La.
Luke Kornet	Lantana, Texas



# MEMORIAL MAGIC - THE HOME TO VANDERBILT HOOPS SINCE 1952

ANNUAL ATTENDANCE FIGURES

### HISTORIC MEMORIAL GYMNASIUM IN 62ND SEASON

Storied Memorial Gymnasium is in its 62nd season as the host venue of Vanderbilt basketball. The SEC's most historic hoops setting has played host to more than 850 men's contests as well as the 1984 and 1991 SEC Tournaments and 40 men's and women's NCAA Tournament contests (since the early 1980s).

As the oldest gymnasium in the SEC, Memorial Gymnasium is renown for its end zone benches, raised floor and unique atmosphere. It was dedicated in 1952 as a memorial to all Vanderbilt men and women who served in World War II. It was built by the late master architect Edwin Keeble, who was commissioned to build a combination gymnasium/concert hall.

.782	All-time winning percentage at Memorial Gym (743-207).
197	Career wins at Memorial Gym for Kevin Stallings, and is the facility's all-time wins leader.
.899	Winning percentage against non-conference opponents since 1990 (188-21).
121-14	Stallings' non-conference record at home.
6	Undefeated seasons at home.

Winningest Coaches at Men	norial Gymnasium							
Coach	Yrs	Record						
1 Kevin Stallings (2000-Present)	15	197-57						
2. Roy Skinner (1959, 1962-76)	16	181-41						
3. Bob Polk (1948-58, 1960-61)	8	96-15						
4. C.M. Newton (1982-89)	8	91-37						
5. Jan van Breda Kolff (1994-99)	6	75-20						
6. Eddie Fogler (1990-93)	4	54-12						
Stallings' Year-By-Year Record At Memorial Gym								
Year	Won	Lost						
2013-14	10	4						
2012-13	9	6						
2011-12	13	5						
2010-11	14	3						

14

13

19

14

10

17

15

10

13

12

14

2

4

0

3 6

2

2

6

4

7 3

2009-10

2008-09

2007-08

2006-07

2005-06

2004-05

2003-04

2002-03

2001-02

2000-01

1999-00

		ITENUA					
<u>Year</u>		Attendance		NCAA Rank	SEC Games	SEC Attendance	<u>Average</u>
2013-14	14	131,439	9,388	-	7	71,355	10,194
2012-13	15	159,557	10,637	36	9	100,986	11,221
2011-12	18	246,561	13,698	18	8	112,368	14,046
2010-11	17	234,632	13,802	18	8	114,346	14,293
2009-10	16	217,965	13,623	21	8	113,539	14,192
2008-09	17	225,686	13,276	25	8	112,833	14,104
2007-08	19	254,954	13,418	22	8	113,713	14,214
2006-07	17	204,511	12,030	31	8	109,043	13,630
2005-06	16	195,159	12,197	24	8	108,258	13,532
2004-05/	\ 19	191,678	10,088	43	8	105,357	13,170
2003-04	17	192,301	11,312	33	8	106,990	13,374
2002-03	16	153,123	9,570	46	8	96,906	12,113
2001-02	17	150,325	8,843	50	8	93,873	11,734
2000-01	19	186,468	9,814	45	8	102,055	12,757
1999-00*	18	197,770	10,987	30	8	106,741	13,343
1998-99	16	192,538	12,034	26	8	106,128	13,266
1997-98	16	213,974	13,373	21	8	117,819	14,727
1996-97	16	207,771	12,986	25	8	120,214	15,027
1995-96	18	226,354	12,575	28	8	112,996	14,125
1994-95	13	183,042	14,080	17	8	118,932	14,123
1993-94	16	223,997	14,000	15	8	121,345	15,168
1992-93	14	212,156	15,154	11	8	122,536	15,317
1991-92	17	210,585	12,387	29	8	115,104	14,388
1990-91	16	214,638	13,415	19	9	133,482	14,831
1989-90	19	259,992	13,684	18	9	136,136	15,126
1988-89	15	224,657	14,977	13	9	137,212	15,246
1987-88	16	223,747	13,984	14	9	138,393	15,377
1986-87	17	226,343	13,314	14	9	130,854	14,539
1985-86	15	200,806	13,387	14	9	128,059	14,229
1984-85	16	194,390	12,149	17	9	122,514	13,613
1983-84	18	249,292	13,850	10	9	135,546	15,050
1982-83	17	237,584	13,976	9	9	135,418	15,046
1981-82	14	202,225	14,445	9	9	131,699	14,633
1980-81	15	227,478	15,165	9	9	136,436	15,160
1979-80	15	228,029	15,202	5	9	138,754	15,417
1978-79	14	215,330	15,380	5	9	139,930	15,547
1977-78	14	207,375	14,813	5	9	134,232	14,915
1976-77	15	211,966	14,131	4	9	149,108	16,568
1975-76	13	180,901	13,915		9	135,375	15,042
1974-75	12	178,527	14,877	-	9	134,304	14,923
1973-74	12	182,728	15,227	-	9	140,252	15,584
1972-73	12	173,567	14,464		9	131,193	14,577
1971-72	12	156,778	13,065	_	9	120,172	13,352
1970-71	12	170,634	14,220		9	130,260	14,473
1969-70	12	176,763	14,730		9	135,745	14,861
			,	-		,	
1968-69	12	126,896	10,575	-	9	95,300	10,589
1967-68	12	129,722	10,810	-	9	96,274	10,697
1966-67	12	105,492	8,791	-	9	79,173	8,797
1965-66	12	106,022	8,835	-	9	62,368	8,910
1964-65	12	98,821	8,235	-	9	65,712	8,214
1963-64	12	84,827	7,069	-	6	35,684	5,947
1962-63	12	75,261	6,272	-	6	46,183	6,598
1961-62	13	73,640	5,665	-	8	47,357	5,920
1960-61	13	74,187	5,707	-	7	45,549	6,507
1959-60	14	76,199	5,443	-	8	46,064	5,758

^ First year capacity increased from 14,168 to 14,316; \* First year capacity decreased from 15,311 to 14,168

2013-14 VANDERBILT BASKETBALL NOTES

# VANDERBILT BASKETBALL QUICK HITTERS

• This is the 112th year of Vanderbilt basketball, with the first season taking place in 1900-01. There were no teams in 1904-05 and 1905-06.

• The Commodores have been to 13 NCAA Tournaments and 11 NIT's. Vanderbilt advanced to the Elite 8 in 1965 (field of 23), and the Sweet 16 in 1988, 1993, 2004, and 2007. The Commodores captured the NIT Championship in 1990 and finished runner-up in 1994.

• The Commodores are a charter member of the SEC, with the 2013-14 season being the 80th year in the conference.

• Vanderbilt is the only private institution in the SEC with the lowest enrollment of any of the 14 schools (6,738).

 Vanderbilt's Perry Wallace became the first African-American scholarship basketball player in the SEC when he took the court in 1967.

 The Commodores have 43 career 1,000-point scorers, with Shan Foster (2004-08) the all-time leading scorer with 2,011 career points.

• Vanderbilt has had 12 All-Americans since 1950. They are: Billy Joe Adcock (1950), Clyde Lee (1965), Tom Hagan (1969), Jan van Breda Kolff (1974), Will Perdue (1988), Billy McCaffrey (1993), Dan Langhi (2000), Matt Freije (2004), Derrick Byars (2007), Shan Foster (2008), and John Jenkins (2011).

• The Commodores had three players drafted in the first 31 picks of the 2012 NBA Draft - John Jenkins, Atlanta, 23rd pick, Festus Ezeli, Golden State, 30th pick, Jeffery Taylor, Charlotte, 31st pick - the most by the Commodores in one draft. In all, 35 Vanderbilt players have been selected in the NBA Draft since 1950.

• The Commodores ended a 61-year SEC Tournament drought in 2012 by claiming the tournament championship in New Orleans, the team's first SEC championship since 1951.

• Coach Stallings is the winningest coach in Vanderbilt history after surpassing legendary mentor Roy Skinner on November 15, 2013, against Lipscomb.

 Stallings has led his Commodore teams to 10 postseason tournaments since his arrival in 1999 and has had seven 20+-win seasons. His 2004 and 2007 teams advanced to the Sweet 16 for the first time since the tournament expanded to 64+ teams.

• Stallings has appeared in the NCAA Tournament six times, including a stretch of three consecutive appearances from 2010-2012. It was the first time in school history that Vanderbilt has advanced to three consecutive NCAA Tournaments.

• All three of the university's top all-time scorers played for Coach Stallings (Foster, Jeffery Taylor, Matt Freije). John Jenkins, who is 10th on the list, also played for him.

• Vanderbilt's intercollegiate athletics teams are nicknamed the Commodores, in honor of the nickname given to founder Cornelius Vanderbilt, who made his fortune in shipping. Vanderbilt donated \$1 million to begin "Central University" in 1875 - the campus was later renamed for Cornelius because of his generosity. Cornelius never stepped foot on the campus that bears his namesake.

18 (9-9) Damian Jones 18 (9-9) Josh Henderson 11 (7-4) 3 (1-2) James Siakam 6 (5-1) 6 (5-1) Luke Kornet 2 (2-0) 2 (2-0) **Double-Digit Rebounding Games** Player Career '13-14 James Siakam 4 (3-1) 4 (3-1) 3 (1-2) Damian Jones 3 (1-2) 2 (1-1) Rod Odom 2(1-1)Shelby Moats 1 (0-1) 1 (0-1) Dai-Jon Parker 1 (1-0) 1 (1-0) **Double-Doubles** Career **'13-14** Player Damian Jones 4 (1-3) 4 (1-3) James Siakam 3 (3-0) 3 (3-0) 2 (1-1) Rod Odom 2 (1-1) 2 (1-1) Kvle Fuller 2(1-1)

#### 2012-13 Lineup Record

Odom, Siakam, Jones, Fuller, Parker	7-7
Odom, Siakam, Jones, McClellan, Parker	3-2
Odom, Siakam, Henderson, McClellan, Parker	2-0
Odom, Siakam, Henderson, McClellan, Fuller	0-1
Odom, Siakam, Jones, McClellan, Fuller	2-1
Odom, Moats, Jones, McClellan, Parker	1-0

INS AND OUTS

Starts

68

34

42

10

26

24

23

0

0

0

**'13-14** 

19 (11-8)

16 (11-5)

7 (4-3)

**Cons. Starts** 

39

14

18

17

0

23

0

0

0

Cons.

1 (1-0)

5 (2-3)

1 (1-0)

Cons.

Cons.

Games

129

111

87

72

65

49

26

22

20

**Double-Digit Scoring Games** 

Career (Record)

39 (23-16)

26 (19-7)

15 (10-5)

9

**Career Games Played** 

Player

Rod Odom

Kyle Fuller

Dai-Jon Parker

Shelby Moats

James Siakam

Damian Jones

Carter Josephs

Nathan Watkins

Luke Kornet

Player

Rod Odom

Kyle Fuller

Dai-Jon Parker

Josh Henderson

#### PRESEASON SEC POLL

PRESEASON MEDIA POLL PTS	
Kentucky (21)	375
Florida (5)	353
Tennessee (1)	320
LSU	270
Missouri	262
Alabama	257
Ole Miss	216
Arkansas	197
Texas A&M	125
Vanderbilt	125
Georgia	119
South Carolina	108
Mississippi State	59
Auburn	39
*Eirot Diago Votos in Daronthagos	

#### \*First-Place Votes in Parentheses MEDIA VOTE - PRESEASON ALL-SEC FIRST TEAM ALL-SEC

Trevor Releford – Alabama, G, G-O, 190, Sr., Kansas City, Mo. Julius Randle – Kentucky, F, G-9, 250, Fr., Dallas, Texas Johnny O'Bryant III – LSU, F, G-9, 256, Jr., Cleveland, Miss. Marshall Henderson – Ole Miss, G, G-2, 177, Sr., Hurst, Texas Jordan McRae – Tennessee, G, G-6, 185, Sr., Midway, Ga. SECOND TEAM ALL-SEC

Sottie Wilbekin – Florida, G, 6-2, 176, Sr., Gainesville, Fla. Patric Young – Florida, C, 6-9, 240, Sr., Jacksonville, Fla. Willie Cauley-Stein – Kentucky, F, 7-0, 244, So., Olathe, Kan. Andrew Harrison – Kentucky, G, 6-6, 215, Fr., Brooklyn, N.Y. Jabari Brown – Kentucky, C, 7-0, 265, Fr., Brooklyn, N.Y. Jabari Brown – Missouri, G, 6-5, 214, Jr., Oakland, Calif. Jeronne Maymon – Tennessee, F, 6-8, 260, Sr., Madison, Wis. Jarnell Stokes – Tennessee, F, 6-8, 260, Jr., Memphis, Tenn. SEC Player of the Year: Julius Randle, Kentucky GAME 27/FLORIDA

2013-1	4 SEC	STAND	NGS (2/2	4)
	SEC	Pct.	Âli	Pct.
Florida	14-0	1.000	25-2	.926
Kentucky	11-3	.786	21-6	.778
Georgia	9-5	.643	15-11	.577
Vanderbilt	7-7	.500	15-11	.577
Ole Miss	7-7	.500	16-11	.593
Texas A&M	7-7	.500	16-11	.593
Tennessee	7-7	.500	16-11	.593
LSU	7-7	.500	16-10	.615
Missouri	7-7	.500	19-8	.704
Arkansas	7-7	.500	18-9	.667
Auburn	4-10	.286	12-13	.480
Alabama	5-9	.357	11-16	.407
Miss. State	3-11	.214	13-14	.482
South Carolina	3-11	.214	10-17	.370

# SEC STATS

#### VU TEAM SEC RANKINGS (2/24)

Category	SEC	All
	13th (62.8)	
Scoring Defense	4th (64.1)	4th (65.2)
Scoring Margin	9th (-1.4)	11th (+1.3)
FT%	11th (.677)	13th (.653)
FG%	9th (.422)	10th (.443)
FG% Defense	2nd (.399)	5th (.401)
3FG%	14th (.308)	12th (.322)
3FG% Defense	4th (.322)	2nd (.299)
3FG Made	5th (6.4)	6th (6.0)
Rebound Margin	11th (-4.9)	9th (-1.2)
Blocks	3rd (5.1)	7th (4.8)
Assists	T-4th (12.6)	3rd (13.3)
Steals	12th (4.7)	13th (4.8)
Turnover Margin	11th (-1.4)	13th (-2.2)
Assist/TO Ratio	6th (1.0)	7th (1.0)

### VU INDIVIDUAL SEC RANKINGS (2/24)

Kyle Fuller		
Assists	( )	( )
A/TO Ratio	8th (1.4)	8th (1.4)
Minutes	2nd (37.7)	7th (32.8)
Rod Odom	SEC	Total
3 PT %	8th (.384)	4th (.405)
3 PT Made	4th (3.1)	2nd (2.9)
Def. Rebounds	T-7th (4.7)	9th (4.2)
Minutes Played	3rd (36.9)	2nd (35.9)
Dai-Jon Parker	SEC	Total
Assists	9th (3.3)	8th (3.3)
A/TO Ratio		
Minutes	1st (39.1)	5th (34.3)
James Siakam	SEC	Total
Blocks	T-4th (1.9)	7th (1.5)
Off. Rebounds		
Damian Jones	SEC	Total
Rebounding	10th (6.8)	NA
FG%	3rd (.543)	NA
Blocks		
Def. Rebounds	8th (4.6)	NA





Game 1 • Nov. 12, 2013

	-		Total	3-Ptr		Re	boun	ds							
**	Player		FG-FGA	FG-FGA	FT-FTA	Off	Def	Tot	PF	TP	А	то	Blk	Sti	Min
23	Atkins, Manny	f	2-7	1-5	0-0	0	2	2	1	5	2	1	0	1	34
42	Washington, Curtis	f	5-8	0-0	3-5	5	4	9	4	13	0	0	4	0	34
12	White, Devonta	g	4-8	1-4	2-3	1	4	5	4	11	5	4	0	0	34
22	Hunter, R.J.	ā	6-14	3-9	6-9	1	6	7	4	21	0	0	1	1	35
55	Harrow, Ryan	ā	10-21	1-4	6-6	1	3	4	0	27	4	1	0	2	38
25	Richardson, Rashaad		0-0	0-0	1-2	0	1	1	0	1	0	0	0	0	7
31	Shipes, T.J.		0-0	0-0	0-0	2	1	3	4	0	0	1	0	0	6
33	Crider, Markus		1-3	0-0	0-0	0	0	0	2	2	1	0	0	0	12
	Team					2	1	3							
	Totals		28-61	6-22	18-25	12	22	34	19	80	12	7	5	4	200
			d half: 1 d half: 13	-9 11. -19 68		ne: ne:			7.3% 2.0%					F	4 4
			Total	3-Ptr		Re	boun	ds .							
22	Player		FG-FGA	FG-FGA	FT-FTA	Off	Def	Tot	PF	TP	Α	то	Blk	Stl	Min
00	ODOM, Rod	f	5-9	5-7	4-4	0	5	5	3	19	3	1	0	0	34
35		f	3-4	0-0	0-2	1	1	2	2	6	1	0	1	1	19
40	HENDERSON, Josh	с	3-4	0-0	0-0	1	0	1	1	6	1	0	0	0	16
01		g	6-12	2-5	4-7	0	5	5	3	18	3	3	0	0	33
24		g	3-7	3-6	0-0	0	2	2	4	9	5	1	0	1	29
11	FULLER, Kyle		1-7	0-2	3-4	0	3	3	3	5	7	3	0	2	28
30	JONES, Damian		7-8	0-0	5-8	2	5	7	2	19	0	0	2	0	24
34	MOATS, Shelby		2-3	0-1	0-2	2	1	3	2	4	0	1	0	0	17
	Team Totals	-	30-54	10-21	16-27	7	23	30	20	86	20	9	3	4	200
_			00 04				20			00	20				Deadbal
3i Offic	FG % 1st Half: 4-8 50.0%	2n 2n Pat	d half: 13 ick Evans	13 463 1-20 65.1	2% Gai	ne: ne: ne:	10-21	4	5.6% 7.6% 9.3%						6,1
3i Offic Fect Atte	EG % 1st Half: 4-8 50.0% FT % 1st Half: 3-7 42.9% ials: Anthony Jordan, Glenn Tuitt, F nnical fouls: Georgia State-None. Va ndance: 8241	2n 2n Pat	d half: 6 d half: 13 ick Evans erbilt-None	-13 46.: I-20 65.I	2% Gai	ne:	10-21	4	7.6% 9.3%					F	
3i Offic Tech Atter Sco	FG % 1st Half: 4-8 50.0% FT % 1st Half: 3-7 42.9% ials: Anthony Jordan, Glenn Tuitt, F nical fous: Georgia State-None. Va ndance: 8241 re by periods 1st	2n 2n Pati and	d half: 6 d half: 13 ick Evans erbilt-None 2nd T	-13 46.: I-20 65.1	2% Gai	ne:	10-21	4	7.6%	0		2nd	Fi	F	
3i Offic Tect Atte Sco Geo	EG % 1st Half: 4-8 50.0% FT % 1st Half: 3-7 42.9% ials: Anthony Jordan, Glenn Tuitt, F nnical fouls: Georgia State-None. Va ndance: 8241	2n 2n 2at and	d half: 6 d half: 13 ick Evans erbilt-None 2nd T 46	-13 46.: I-20 65.I	2% Gai	ne:	10-21 16-27	4	7.6% 9.3% In		000			F sat sak	6,1

NASHVILLE - Vanderbilt got an impressive debut performances from some new faces Tuesday night to help head coach Kevin Stallings tie the school's all-time wins record.

Freshman Damian Jones had 19 points and seven rebounds, while transfer Eric McClellan scored 18 to help the Commodores pull away from Georgia State for an 86-80 season-opening victory. Rod Odom, one of two VU seniors, also scored 19 points including five 3-pointers.

"I'm pretty sure of what we have. Now it's a matter of us getting to be as good as we can be," said Stallings, who tied Roy Skinner (1961-76) with most victories as Vanderbilt head coach (278).

Odom, the team's top returning scorer, hit two 3s early to close it to 12-10 after four different GSU shooters hit 3-pointers the first 4:07 for a 12-7 lead.

Jones, a 6-foot-10 center from Baton Rouge, La., gave the Commodores a boost off the bench early with five straight points including a dunk to launch a 10-2 run for a 20-16 lead.

In a game that saw 16 lead changes and 10 ties, Jones hit a big jumper and Dai-Jon Parker sank his third 3-pointer to push Vanderbilt ahead 78-73 with 1:06 left.

Jones' jumper that gave Vanderbilt the lead for good was about a 17-footer after most of his baskets came inside, including alley-oops and other dunks.

Stallings, who liked his team's resolve to pull out the victory, said the freshman has a lot to learn but could go up and catch almost anything thrown his way.

VU senior Kyle Fuller hit a pair of free throws with 45.1 seconds left for the largest lead in the game (80-74) since 8:09 remaining.

Odom had back-to-back 3s for Vanderbilt down the stretch and sank a pair of free throws with 9.8 seconds for an 84-80 lead. McClellan, a transfer from Tulsa, added two fouls shots for the final points.

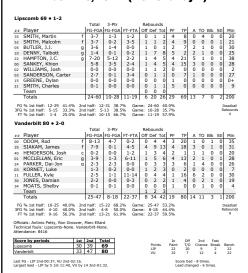
GSU transfer Ryan Harrow, who started 24 games last season for Kentucky, had a game-high 27 points for the Panthers (1-1). He lost to the Commodores in the Southeastern Conference tournament in his last game with the Wildcats.

Sophomore R.J. Hunter scored 21 points including three 3-pointers for Georgia State.

Devonta White's two free throws cut it to 82-80 with 10 seconds remaining for the Panthers, picked as a preseason Sun Belt favorite by several outlets.

### Game 2 • Nov. 15, 2013

Nashville. Tenn. (Memorial Gvm)



NASHVILLE - Vanderbilt coach Kevin Stallings entered the 2013-14 season needing only two wins to become the Commodores' all-time wins leader.

He got there in only two games, but he had to sweat a little.

Vanderbilt defeated Lipscomb 80-69 in front of a crowd of 8,416 as Stallings picked up his 279th win at Vanderbilt (2-0). The victory moved him past Roy Skinner, who coached Vanderbilt from 1958-76. Stallings is 279-175 in 14 seasons with the Commodores. In tying the late Skinner's record, Vanderbilt also had to pull away late in Tuesday's opener against Georgia State.

"I wish somehow I could win a lot of games and not break his record because you don't want to break his records," Stallings said. "He's too nice a guy."

Vanderbilt forward James Siakam picked up his first career double-double, and forward Rod Odom matched a career-high with 20 points against the Bisons (1-2).

Lipscomb, a crosstown foe from the Atlantic Sun that hadn't won in Memorial Gym since 1939, gave Vanderbilt trouble for more than 30 minutes before the Commodores pulled away late. J.C. Hampton led Lipscomb with 21 points. Khion Sankey added 15 for the Bisons.

The difference though was Siakam and Odom.

Siakam provided energy on several occasions for Vanderbilt, especially in the second half. He had a dunk and three-point play as the Commodores pulled away after the break. The junior added three assists and a block.

"Every time the game got tight and things got close, James came up with a big play," said Odom, who was 8-of-13 from the field. "In a lot of ways, he kept us going, kept us ahead and kept us ahead. He provided energy through is play."

Siakam had never had more than eight points and eight rebounds in a game before Friday, when he topped his career high in the first half alone.

Stallings might not expect 18 points and 13 rebounds out of Siakam every night, but with his energy and length, Stallings said he knew this kind of game was a possibility.

"I want to be that energy guy," said Siakam, who arrived at Vanderbilt from Douala, Cameroon. "I want to be active on defense and block shots."

00 OE 115 SI/4 116 UI 117 FU 117 FU 117 FU 117 FU 117 FU 118 F	2007 COM, Rod COM, Rod NDERSON, Josh SCIELLAN, Eric ILLER, Kyle RKER, Dai-Jon NES, Damian ATS, Sheby am Table 114 Hat 10-23 435% 114 Hat 10-33 435% 114 Hat 10-33 435% 114 Hat 114 Stat 114 Stat 114 Stat 114 Stat 114 Stat 114 Stat 115	21	3-8 1-2 2-6 9-21 4-6 2-3 2-2 3-6 0-0 26-54 d half: 1: d half: 1: Total	2-5 40.	0-0 3-4 0-0 11-16 0-2 0-0 0-0 6-8 0-0 20-30 2% 0T: 7% 0T:	Off 0 1 1 2 1 0 1 1 1 2 10 10 3.7 0.2 1.4 Ref		Tot 6 4 6 5 0 4 3 2 2		TP 9 5 4 29 8 5 5 12 0 77 3ame: 3ame: 3ame:	1 3 0 3 1 0 3 0 1 1 26-5 5-1	2 1 0 3 3 1 2 3 4 19	Blk 0 2 1 1 0 1 1 0 0 6 48.1% 66.7%	F	Min 38 22 19 40- 29 7 37 18 15 225 Deadba 89boun 4,2
00 OE 11 FU 11 FU 10 MC 10	20M, Rod KKAM, James INDERSON, Josh ZCIELLAN, Krie LLER, Kyle RNET, Luke RKER, Dai-Jon NES, Danian JATS, Sheby an ist Hali 19, 1942 ist Hali 19, 1942 ist Hali 19, 1945 ist Hali 19, 1945 ist Hali 19, 1947 ist Ha	f c g g 2r 2r 2r	3-8 1-2 2-6 9-21 4-6 2-3 2-2 3-6 0-0 26-54 d half: 1: d half: 1: Total	3-7 0-0 0-0 0-0 1-2 1-1 0-0 0-0 5-16 3-24 54. 2-5 40. 2-14 85. 3-Ptr	0-0 3-4 0-0 11-16 0-2 0-0 0-0 6-8 0-0 20-30 2% 0T: 7% 0T:	0 1 1 2 1 0 1 1 1 1 2 10 3-7 0-2 1-4 Ref	6 3 5 4 4 0 3 2 1 0 28 4	6 4 6 5 0 4 3 2 2 38 2.9% 0.0%	4 5 2 5 4 0 2 5 4 31	9 5 4 29 8 5 5 12 0 77 3ame: 3ame:	1 3 0 3 1 0 3 0 1 1 26-5 5-1	2 1 0 3 3 1 2 3 4 19	0 2 1 1 0 1 1 0 0 6 48.1% 31.3%	0 1 0 1 0 0 3	38 22 19 40- 29 7 37 18 15 225 Deadba
as SI/ a HE 11 FU 13 KC 14 PA 15 PA 10 JO 14 PA 10 JO 10	KKAM, James NKOERSON, Josh SCLELLAN, Eric LLER, Kyle ILER, Kyle IRKET, Da-Jon NES, Damian DATS, Shelby am Italis Is Hatir 10-23 43.5% Is Hatir 3-9 33.3% Is Hatir 3-9 33.5% Is Hatir 3-9 35.5% Is Hatir 3-9	f c g g 2r 2r 2r	1-2 2-6 9-21 4-6 2-3 2-2 3-6 0-0 26-54 d half: 1 d half: 1 Total	0-0 0-6 0-0 1-2 1-1 0-0 0-0 5-16 3-24 54. 2-5 40. 2-14 85. 3-Ptr	0-0 11-16 0-2 0-0 0-0 6-8 0-0 20-30 2% 0T: 2% 0T: 2% 0T:	1 2 1 0 1 1 1 1 2 0 1 1 1 1 2 0 2 1-4 Ref	3 5 4 0 3 2 1 0 28 4	4 6 5 0 4 3 2 2 38 2.9% 0.0%	2 5 4 0 2 5 4 31	5 4 29 8 5 5 12 0 77 3ame: 3ame:	0 3 1 0 3 0 1 12 26-5 5-1	1 0 3 1 2 3 4 19 4 5	2 1 1 1 0 0 0 6 48.1% 31.3%	1 0 1 0 1 0 0 3	22 19 40- 29 7 37 18 15 225 Deadba
Image: Market Action         Image: Ma	CLELLAN, Eric LLER, Kyle IRNET, Luke IRKER, Dah-Jon NES, Damian DATS, Shelby an tals ist Half: 10-23 43.5% ist Half: 3-9 33.5% ist Half: 3-9 33.5% ist Half: 3-9 33.5% ist Half: 3-9 33.5% ist Half: 10-23 43.5% Ist Half: 3-9 33.5% Ist Half: 3-9 33.	9 9 2r 2r 2r	9-21 4-6 2-3 2-2 3-6 0-0 26-54 md half: 1 d half: 1 d half: 1 Total	0-6 0-0 1-2 1-1 0-0 0-0 5-16 3-24 54. 2-5 40. 2-14 85. 3-Ptr	11-16 0-2 0-0 0-0 6-8 0-0 20-30 2% 0T: 0% 0T: 7% 0T:	2 1 0 1 1 1 1 2 10 3-7 0-2 1-4 Ref	4 4 0 3 2 1 0 28 4	6 5 0 4 3 2 2 38 2.9% 0.0%	5 4 0 2 5 4 31	29 8 5 12 0 77 3ame: 3ame:	3 1 0 3 0 1 12 26-5 5-1	3 3 1 2 3 4 19 4 5	1 0 1 0 0 6 48.1% 31.3%	1 0 1 0 3	40- 29 7 37 18 15 225 Deadba
II         FU           03         KC           04         PA           05         JO           04         PA           05         JO           04         FG %           05         FT %           05         FT %           06         PI2           07         FG %           08         FT %           09         PI2           01         WC           04         FR           03         BA           04         DU	ILLER, Kyle RKER, Dai-Jon NES, Damian NES, Damian ATS, Shelby am tals ist Hait: 3-9 33.3% ist Hait: 3-712 58.3% ist Hait: 7-12 58.3% ist Hait: A-12 State - 3-0 ayer RSHALL, Khyle DODS, Kameron	g 2r 2r	4-6 2-3 2-2 3-6 0-0 26-54 nd half: 1 nd half: 1 nd half: 1 Total	0-0 1-2 1-1 0-0 0-0 5-16 3-24 54. 2-5 40. 2-14 85. 3-Ptr	0-2 0-0 6-8 0-0 20-30 2% 0T: 2% 0T: 7% 0T:	1 0 1 1 1 2 10 3-7 0-2 1-4 Ref	4 0 3 2 1 0 28 4	5 0 4 3 2 2 38 2.9% 0.0%	4 0 2 5 4 31	8 5 12 0 77 3ame: 3ame:	1 0 3 0 1 12 26-5 5-1	3 1 2 3 4 19	0 1 1 0 0 6 48.1% 31.3%	0 1 0 3	29 7 37 18 15 225 Deaths
33         KC           24         PA           30         JO           34         MC           Toi         Toi           3FG %         FT %           BUTLE         #**           #**         Pla           31         WC           34         FR           33         BA           34         DU	RNRET, Luke           IRKER, Dai-Jon           NRS, Damian           ATS, Shelby           am           tals           ist Half:           ist Half:           ist Half:           rest Aas           ist Half:           rest Aas           rest Aas           am           am           ist Half:           rest Aas           rest Aas           rest Aas           rest Aas           obs           Kameron	g 2r 2r	2-3 2-2 3-6 0-0 26-54 ad half: 13 ad half: 13 Total	1-2 1-1 0-0 0-0 5-16 3-24 54 2-5 40 2-14 85	0-0 0-0 6-8 0-0 20-30 2% OT: 0% OT: 7% OT:	0 1 1 1 1 2 10 3-7 0-2 1-4 Ref	0 3 2 1 0 28 4	0 4 3 2 2 38 2.9% 0.0%	0 2 5 4 31	5 5 12 0 77 3ame: 3ame:	0 3 0 1 12 26-5 5-1	1 2 3 4 19	1 1 0 0 6 48.1% 31.3%	0 1 0 3	7 37 18 15 225 Deadba
24         PA           20         JO           34         MC           Toi         Toi           3FG %         FT %           BUTLE         #**           #**         Pla           23         MA           31         WC           34         FR           34         DU	IRKER, Dai-Jon NES, Damian NES, Damian AATS, Shelby am tals 1 st Hait: 0-23 43.5% 1 st Hait: 7-12 59.3% is tal Hait: 7-12 59.3% is tal Hait: 7-12 59.3% is tal Hait: 7-12 59.3% is tal Hait: 7-12 59.3% IR 85 • 3-0 3900 RSHALL, Khyle DODS, Kameron	2r 2r	2-2 3-6 0-0 26-54 ad half: 1: ad half: 1: nd half: 1: Total	1-1 0-0 0-0 5-16 3-24 54. 2-5 40. 2-14 85. 3-Ptr	0-0 6-8 0-0 20-30 2% 0T: 2% 0T: 7% 0T:	1 1 1 2 10 3-7 0-2 1-4 Ref	3 2 1 0 28 4	4 3 2 38 2.9% 0.0%	2 5 4 31	5 12 0 77 3ame: 3ame:	3 0 1 12 26-5 5-1	2 3 4 19	1 0 0 6 48.1% 31.3%	1 0 3	37 18 15 225 Deadba
30         JO           34         MC           Tex         To           3FG %         FT %           BUTLE         #           #         Pla           33         MA           34         WC           34         WC           34         MA           34         WC           34         MA           34         WC           34         WC           34         DU	NES, Damian DATS, Shelby am tals ist Half: 10-23 43.5% ist Half: 7-12 58.3% ist Half: 7-12 58.3%ist Half: 7-12 58.3% ist Half: 7-12 58.3%ist Half: 7-12 58	2r 2r	3-6 0-0 26-54 nd half: 1: nd half: 1: Total	0-0 0-0 5-16 3-24 54 2-5 40 2-14 85	6-8 0-0 20-30 2% 0T: 0% 0T: 7% 0T:	1 1 2 10 3-7 0-2 1-4 Ref	2 1 28 4	3 2 38 2.9% 0.0%	5 4 31	12 0 77 Same: Same:	0 1 12 26-5 5-1	3 4 19 4	0 0 6 48.1% 31.3%	0 0 3	18 15 225 Deadba
34         MC           Tex         To           FG %         3FG %           FT %         BUTLE           #         Pla           23         MA           24         FR           23         BA	DATS, Shelby am tals ist Half: 10-23 43.5% ist Half: 3-9 33.3% ist Half: 7-12 58.3% ist Half: 7-12 58.3% ist St All, Khyle DDDS, Kameron	2r 2r	0-0 26-54 nd half: 1: nd half: 1: nd half: 1: Total	0-0 5-16 3-24 54. 2-5 40. 2-14 85. 3-Ptr	0-0 20-30 2% OT: 0% OT: 7% OT:	1 2 10 3-7 0-2 1-4 Ref	1 0 28 4	2 2 38 2.9% 0.0%	4	0 77 Same: Same:	1 12 26-5 5-1	4	0 6 48.1% 31.3%	0 3	15 225 Deadba
Tex To FG % 3FG % FT % BUTLE 23 M4 23 M4 24 FR 23 BA 24 DU	am tais i tst Half: 10-23 43.6% i tst Half: 3-9 33.3% i tst Half: 7-12 58.3% ist Half: 7-12 58.3% ist St - 3-0 ayer ARSHALL, Khyle DODS, Kameron	2r 2r	26-54 nd half: 13 nd half: 2 nd half: 12 Total	5-16 3-24 54. 2-5 40. 2-14 85. 3-Ptr	20-30 2% OT: 0% OT: 7% OT:	2 10 3-7 0-2 1-4 Rel	0 28 4	2 38 2.9% 0.0%	31	77 Same: Same:	12 26-5 5-1	19 4	6 48.1% 31.3%	3	225 Deadba
To FG % 3FG % FT % BUTLE 23 MA 23 MA 24 FR 23 BA 24 DU	tals is 1st Half: 10-23 43.5% is 1st Half: 3-9 33.3% ist Half: 7-12 58.3% ist 85 • 3-0 ayer ARSHALL, Khyle DODS, Kameron	2r 2r	nd half: 13 nd half: 3 nd half: 13 Total	3-24 54. 2-5 40. 2-14 85. 3-Ptr	2% OT: 0% OT: 7% OT:	10 3-7 0-2 1-4 Rel	28 4	38 2.9% 0.0%		Game: Game:	26-5	i4 8	- 48.1% 31.3%	ļ	Deadba
FG % 3FG % FT % BUTLE ## Pla 23 MA 24 FR 34 FR 35 BA 34 DU	1 tst Half: 10-23 43.6% 1 tst Half: 3-9 33.3% 1 tst Half: 7-12 58.3% ist Half: 7-12 58.3% ist Half: 7-12 standard: 5-3-0 ayer RRSHALL, Khyle DODS, Kameron	2r 2r	nd half: 13 nd half: 3 nd half: 13 Total	3-24 54. 2-5 40. 2-14 85. 3-Ptr	2% OT: 0% OT: 7% OT:	3-7 0-2 1-4 Rel	4	2.9%		Game: Game:	26-5	i4 8	- 48.1% 31.3%	ļ	Deadba
3FG % FT % BUTLE 3 MA 31 WC 04 FR 03 BA 23 DU	itst Half: 3-9 33.3% itst Half: 7-12 58.3% ER 85 • 3-0 ayer ARSHALL, Khyle DODS, Kameron	2r 2r	nd half: 1 nd half: 1 Total	2-5 40. 2-14 85. 3-Ptr	0% OT: 7% OT:	0-2 1-4 Rel		0.0%		Same:	5-1	5	31.3%	F	Reboun
13 MA 11 W0 14 FR 13 BA 14 DU	ARSHALL, Khyle DODS, Kameron	f			FT-FTA										
13 MA 11 W0 14 FR 13 BA 14 DU	ARSHALL, Khyle DODS, Kameron	f					ounc Def		PF	трl		-	Blk	Sti	Min
31 W0 34 FR 33 BA 34 DU	DODS, Kameron		11-15	0-0	4-8	2	Jer 3	5	3	26	A 1	0	DIK 0	1	27
4 FR 33 BA		f	3-6	0-0	4-8	2	3	9	2	10	4	2	4	1	41
3 BA			3-6	0-0	4-6	4	0		2		4	2	4	0	41 26
24 DU	OMM, Erik	с	2-4	1-2	0-0	4	4	4	3	4	1	0	1	1	20
	RLOW, Alex	g	6-15	3-7	1-3	1	4	4	2	16	2	4	1	1	20
	ORGAN, Devontae	g	1-3	0-1	0-2	0	3	3	2	2	0	0	0	2	16
	OWN. Elijah		1-5	0-1	2-2	0	2	2	2	4	1	1	0	2	16
	DRIDGE Jackson		2-7	2-3	1-2	0	1	1	2	7	0	0	0	0	20
	STRO, Rene		1-1	1-1	1-2	1	0	-1	0	4	0	0	0	0	20
	RRY, Nolan		0-0	0-0	0-0	0	0	0	0	0	0	0	0	0	1
															10
			2-2	0-0	3-10					- 1	0	0		-1	10
			20.64	7.10	10.21				22	95	12	10	6	6	225
Te To FG % 3FG % FT %	IRABASCZ, Andrew am tals i 1st Half: 12-29 41.4% i 1st Half: 6-9 66.7% i 1st Half: 6-9 7.1% Michael Stephens, Jamie L	21		-10 10. 5-8 62.	0% OT:	0-0		2 36 0.0% 5.6%		7 85 Game: Game: Game:	7-1	Э	1 6 46.9% 36.8% 58.1%	F	

INDIANAPOLIS - Khyle Marshall scored 16 of his careerhigh 26 points in the final seven minutes Tuesday night, leading Butler past Vanderbilt 85-77 in overtime.

Last FG - VU OT-00:43, BUTLER OT-00:38. Largest lead - VU by 8 1st-16:44, BUTLER by 14 2nd-11:55.

Kellen Dunham added 16 points for the Bulldogs, who won for the 22nd time in 25 games at Hinkle Fieldhouse -- though few have been this challenging.

Butler led 61-47 with 7:43 left in regulation and appeared bound for an easy win.

But the Commodores (2-1) went on a 15-2 run to trim the deficit to one and took the lead when Eric McClellan completed a three-point play with 53.8 seconds to go. Marshall gave Butler the lead with a layup, and then after McClellan tied it with a free throw, he missed the second free throw and was called for a travel. Dunham missed a running 3-pointer at the buzzer.

But Marshall dominated overtime as the Bulldogs pulled away.

McClellan finished with a career-high 29 points.

The Commodores fell to 0-5 all-time against Butler on one of the strangest nights in recent memory at Hinkle Fieldhouse.

The teams combined for 54 fouls and traded scoring flurries all night.

Dunham was held scoreless for nearly 9 1/2 minutes before going on a 3-point binge and then fading from view over the closing stretch. The oddest play of the night might have been when Butler's Kameron Woods came up with a loose ball on the defensive end and the 6-foot-9 forward dribbled coast to coast and went in for a one-handed dunk that appeared to get batted out of the basket as it was going through the net -- ruled a miss.

But nothing was stranger than the Commodores comeback.

They trailed by 14 three different times in the second half and spent most of the night in foul trouble, yet somehow dug deep to shut down Butler's outside scorers over the final seven minutes of regulation.

Meanwhile, the Commodores continually drove to the basket, scoring, drawing fouls -- or both -- leading to the 15-2 run.

Vandy finally took its first lead, 69-68, in nearly 23 minutes when McClellan converted the late three-point play.


Marshall answered with a layup to give Butler a 70-69 lead, and after Woods was called for a foul with 11.1 seconds left, McClellan grabbed the rebound off the missed free throw and was called for traveling. That gave Dunham a chance to win it with a running 3-pointer, which fell short.

In overtime, it was all Marshall, who gave Butler the lead for good on a short jumper in the lane with 4:26 left. Marshall scored nine of Butler's 16 points.



# Game 4 • Nov. 22. 2013

VS St	ovidence . Vanderb . Thomas, U	il	t	JSVI	Spo	ori	t 8	  & I	Fit	 ne	 959	 s (	 Ce	 en	. 66 . 60 ter)
Pro	ovidence 67 • 5-0		Tetel	3-Ptr											
	Player		Total FG-FGA				boun Def			TP		то		~	Min
23	HENTON, LaDontae	4	5-11	1-5	1-1	2	3	5	2	12	1	0	2	2	30
25	HARRIS, Tyler	f	6-12	2-4	1-3	1	3	4	2	15	1	1	2	1	33
10	BATTS, Kadeem	c	2-5	0-0	4-6	2	4	6	4	8	Ó	3	0	Ó	22
04	FORTUNE, Josh	g	1-4	0-2	0-0	0	0	0	2	2	2	0	0	0	18
11	COTTON, Byrce	ā	5-16	2-8	2-2	0	2	2	0	14	4	2	0	0	36
03	DUNN, Kris		4-9	0-1	2-2	1	3	4	2	10	5	3	0	3	31
21	GOLDSBROUGH, Lee		0-0	0-0	0-0	0	0	0	0	0	0	0	0	0	0+
22	BANCROFT, Ted		0-0	0-0	1-2	1	1	2	0	1	0	0	0	0	5
33	DESROSIERS, Carson		2-4	0-1	1-1	2	- 4		2	5	0	1	1	0	25
_	Team	_				2	3	5			_				
	Totals		25-61	5-21	12-17	11	23	34	14	67	13	10	5	6	200



ST. THOMAS, USVI - Tyler Harris scored 15 points, including a key 3-pointer during a late 18-0 run, as Providence won 67-60 in a thrilling come-from-behind victory over Vanderbilt in the Paradise Jam.

Providence trailed 56-40 with 10:42 left, but caught fire and Vanderbilt crashed and burned. The Friars held Vanderbilt scoreless for nearly 9 minutes, ending on Rod Odom's 3-pointer to give Vanderbilt a 59-57 lead with 2:55 left.

Providence scored the next eight points to build its biggest lead of the game at 65-59. The Friars hadn't led since 9-7 early in the game.

Bryce Cotton added 14 for Providence (5-0) and LaDontae Henton had 12.

Odom led Vanderbilt (2-2) with 17 points, Eric Mc-Clellan added 13 and Josh Henderson tied a career-high with 13 points. Henderson scored a combined 11 points in Vanderbilt's first three games, 6, 1, and 4 respectively.

The Friars will play the winner of the Morgan State-La Salle matchup.

Throughout most of the second half, Providence couldn't get the stops when it needed to. The Friars didn't score more than five consecutive points in the second half until the 6:34 mark.

But Providence rallied back, going on an 18-0 run, with 3-pointers by Harris. Kris Dunn and a three-point play by Carson Desrosiers.

Damian Jones missed two crucial free throws with 3:53 left that would have given Vanderbilt its first points in nearly 7 minutes.

Providence trailed for a majority of the first half too.

The Friars were held to without a field goal for over 4 minutes, but LaDontae Henton's 3-pointer pulled the Friars to 19-18 with 7:43 left.

Vanderbilt led 31-22 with 1:41 remaining but did not make a field goal in the final 2 minutes and Providence scored the next four to trail 31-26 at halftime.

Providence was held to 34.5 percent shooting, including 2 of 15 3-pointers, in the first half.

Kevin Stallings commented at halftime about Vanderbilt's defense in the first half, saying "...defensively, that's the best 20 minutes of basketball we've played this season."

Vanderbilt out-rebounded the Friars 23-15 in the opening half and made 42 percent of its shots, mostly coming in the paint.

#### Game 5 • Nov. 23, 2013

Vanderbilt.....75 vs. Morgan State ......66 St. Thomas, USVI (USVI Sport & Fitness Center) derbilt 75 • 3-2 ## Player 00 ODOM, Rod 4-11 1-2 6-10 4-12 1-2 5-8 4-8 0-0 0-0 3-9 2-8 0-0 0-2 0-2 1-2 1-3 0-0 0-0 0-0 0-0 Min 32 4 21 34 27 26 25 7 5 19 ODOM, Rod SIAKAM, James JONES, Damian MCCLELLAN, Eric PARKER, Dai-Jon KORNET, Luke FULLER, Kyle JOSEPHS, Carter MOATS, Shelby HENDERSON, Josh Team 1-2 0-0 1-8 4-8 0-0 0-1 7-8 0-0 0-1 2-4 010102002 2 5 5 6 6 6 0 1 2 13 12 2 11 16 0 0 8 6 0 0 2 0

4-15 15-32

6 200 2

28-62

Team

 
 FG % 1st Half:
 16-37
 43.2%
 2nd half:
 12-25
 48.0%

 3FG % 1st Half:
 2-10
 20.0%
 2nd half:
 2-5
 40.0%

 FT % 1st Half:
 3-10
 30.0%
 2nd half:
 12-25
 54.5%
 Game: 28-62 45.2% Game: 4-15 26.7% Game: 15-32 46.9% Deadball Rebounds Morgan State 66 • 0-6 Player BOZEM BLOSSO Min 36 23 35 36 25 5 11 9 3 17 4 3 0 0 1 3 5 4 0 4 1 1 1 0 0 1 0 0 0 0 3-12 0-1 7-12 6-17 4-8 0-2 0-2 1-1 0-0 2-2 3-9 0-0 2-7 1-4 0-1 0-0 1-1 0-0 0-0 0-0 1-2 4-8 3-4 0-0 1-2 0-0 0-0 0-0 3-4 1 0 5 1 1 0 0 0 1 BLOSSOM, Cedric CHILES, Ian BLACK, Justin HUBBARD, Anthony PRETLOW, Donte MATEY, Emmanuel THOMAS, Kyle MANNING, HASSANTE DUNCAN, Shaquille Team 1 15 18 12 0 1 3 0 23-57 7-22 13-22 11 30 41 24 12 16 5 10 200 
 FG % tst Half:
 9.28
 32.1%
 2nd half:
 14.29
 48.3%
 Game:
 23.57
 40.4%

 3FG % tst Half:
 2.11
 18.2%
 2nd half:
 5.11
 45.5%
 Game:
 7.22
 31.8%

 FT % tst Half:
 3.4
 75.0%
 2nd half:
 10.18
 55.6%
 Game:
 13.22
 59.1%
 Deadball Rebounds onds U.S. Virign Islands Paradise Jam Men's Ba by Barkethall Travelere Score by periods Vanderbilt 
 1st
 2nd
 Total

 37
 38
 75

 23
 43
 66
 2no Chance 11 9 T/D 10 17 Paint 42 30 Bench 35 23 43 Last FG - VU 2nd-02:59, MORST 2nd-01:08. Largest lead - VU by 17 2nd-19:37, MORST None

ST. THOMAS, USVI - Kyle Fuller made four free throws in the final minute and finished with 16 points as Vanderbilt held off Morgan State 75-66 in the Paradise Jam.

Damian Jones scored 13 points for Vanderbilt (3-2) and Eric McClellan added 12 -- all coming from behind the 3-point line. Rod Odom and Luke Kornet added 11 apiece. Vanderbilt grabbed 16 offensive rebounds and shot 45.2 percent for the game.

Justin Black scored 18 for Morgan State (0-6) and lan Chiles added 15 and nine rebounds. Black's layup with 15:08 left pulled Morgan State within single digits at 45-37. Chiles' dunk moved Morgan State closer at 71-66.

But Fuller sealed the game for Vanderbilt, making all four of his free throw attempts with just seconds left.

Vanderbilt will face Loyola Marymount in the fourthplace game on Monday. The Commodores led by as many as 17 in the second half. But Morgan State kept clawing away at its deficit.

The Bears shot just 32.1 percent in the first half, but turned it around in the second, making 14 of 29.

Kornet, a freshman, scored all 11 of his points in the second half for Vanderbilt. Ahead 57-50 with 7:49 left, Kornet threw down a dunk and his 3-pointer less than 2 minutes later extended Vanderbilt's lead to 62-53.

Morgan State did not score in the final minute after missing both 3-point attempts.

The first half was much of the same.

The Commodores built an early 14-11 lead, behind seven points by Fuller. He finished with 10 points in the half as Vanderbilt led 37-23 at the break. They outscored Morgan State 26-12 in the paint.

#### vs. Vanderbilt.....77 St. Thomas, USVI (USVI Sport & Fitness Center) LMU 68 • 5-2 Total 3-Pir Rebounds FPGCA FF-FA OFD et 24 3 1 4 59 0-0 0-2 3 1 4 5 3 5 3 5 3 5 3 5 3 5 3 5 3 5 3 6 1 1 3 1 3 6 1 1 2 3 1 4 1 1 3 1 3 6 1 2 1 2 3 1 4 1 1 3 4 1 1 3 4 1 1 3 4 1 1 3 4 1 1 3 4 1 1 3 4 1 1 3 4 1 3 4 1 3 4 1 3 4 1 3 4 1 1 3 4 3 4 ## Player 10 DICKINSON, Ben TP 10 10 9 20 3 2 0 4 3 7 Image <th DICKINSON, Ben LEVIN, Gabe PAYNE, Evan IRELAND, Anthony EGBEYEMI, Ayodeji JACKSON, Nino STOVER, Nick OSBORNE, Alex 23 26 37 21 17 0 1 0 2 0 0 1 1 4 3 2 16 19 18 FLINT, Chase 23 25-62 4-18 14-21 7 200 FG % 1st Half: 11-34 32.4% 2nd half: 14-28 50.0% 3FG % 1st Half: 2-8 25.0% 2nd half: 2-10 20.0% FT % 1st Half: 6-9 66.7% 2nd half: 8-12 66.7% Game: 25-62 40.3% Game: 4-18 22.2% Game: 14-21 66.7% Deadball Rebounds Vanderbilt 77 • 4-2 Player ODOM, Rod Stil Min 0 36 0 24 0 12 0 26 2 31 1 10 0 0+ 0 28 0 5 0 28 SIAKAM, James JONES, Damian MCCLELLAN, Eric FULLER, Kyle KORNET, Luke WATKINS, Nathan 1-7 4-6 2-3 6-12 5-7 1-3 0-0 0-0 3-7 0-2 3-5 0-1 0-0 0-1 2-2 0-2 0-2 0-0 0-0 1-3 0-1 0-0 4-4 3-4 0-0 4-5 8-10 0-0 0-0 0-0 0-0 0-1 0-0 5-8 3535000326 1 0 0 0 0 0 0 3 JOSEPHS, Carter PARKER, Dai-Jon MOATS, Shelby HENDERSON Jost 2 1 3 25-52 3-10 24-32 11 27 38 19 3 200 FG % 1st Half: 13-32 40.6% 2nd half: 12-20 60.0% Game: 25-52 48.1% 3FG % 1st Half: 1-8 12.5% 2nd half: 2-2 100.0% Game: 3-10 30.0% FT % 1st Half: 7-11 63.0% 2nd half: 17-21 81.0% Game: 24-32 78.0% Deadball Rebounds Officials: Dennis Allocco, Tim Ebersole, Jacyn Goble Technical fouls: LMU-None. Vanderbilt-None. Attendance: 1222 2013 Ezybonds Global Payments U.S. Virgin Islands F Presented by Basketball Travelers Score by periods 1st 2nd Total 30 38 68 34 43 77 0ff T/O 20 13 2nd Chance 5 12 Points LMU Bench 16 1U nderbilt

Game 6 • Nov. 25, 2013

Loyola Marymount......68

Score tied - 5 times.

ST. THOMAS, USVI - Kyle Fuller scored 19 points, all but five coming in the second half, as Vanderbilt beat Loyola Marymount 77-68 to secure fourth place in the Paradise Jam on Monday.

Last FG - LMU 2nd-00:05, VU 2nd-00:14. 1 mmest least - LMU by 3 1st-16:28, VU by 11 1st-05:25

Fuller's basket with 1:44 left pushed Vanderbilt's lead to 66-62. He made all four of his free throws on Vanderbilt's next two possessions to make it 70-62 with 48 seconds remaining.

"Kyle played well in this tournament." Vanderbilt's coach Kevin Stallings said. "That bodes well for us going forward."

Eric McClellan made three of his four free throws in the final 30 seconds and Rod Odom made two more with 3 seconds remaining to end it.

McClellan added 17 points for the Commodores (4-2) and James Siakam scored all 11 of his points in the second half. Vanderbilt made 25 of its 52 shots and nailed 75 percent of its 32 free throws.

"We didn't make many 3's and the good news is we scored 77 points, with only three 3-point baskets. And we like to shoot the three. We depend on the 3 and it was good to see us go to the foul line so much," Stallings said.

McClellan had nine of Vanderbilt's first 21 points and the Commodores were up 34-30 at the break.

Vanderbilt opened the second half on a 7-2 run, capped by a Fuller 3-pointer.

The lead was cut to one-point (50-49) after LMU's Chase Flint hit a 3-pointer, followed by a steal and dunk by Marin Mornar.

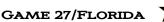
Ireland's bucket at 8:45 gave LMU its first lead of the second half at 55-53. LMU later led 60-57, but Vanderbilt went on a 7-0 fun, highlighted by Fuller's 3-pointer.

"We showed out most resolve when they took the lead," Stallings said. "Our defense got better. Our offense got better. We were 17 of 21 from the foul line in the second half "

Ireland finished with 20 points, his third-straight 20-plus point game for Loyola Marymount (5-2), while Ben Dickinson and Gabe Levin chipped in with 10 each.

It was the first ever meeting between the two programs.





Game 7 • Dec. 2, 2013

Vanderbilt...... 64 at Texas ....... 70 Austin, Texas (Erwin Center)

			Total	3-Ptr		Rel	boun	ds							
	Player		FG-EGA	EG-EGA	ET-ETA	Off	Def	Tot	PF	TP	А	то	Blk	Sti	Min
00	ODOM Rod	f	4-10	2-6	1-2	6	0	6	3	11	0	3	0	0	31
35	SIAKAM, James	f	0-2	0-0	1-2	Ō	1	1	4	1	1	1	1	1	22
30	JONES, Damian	с	2-5	0-0	0-0	0	6	6	3	4	0	1	2	0	18
01	MCCLELLAN, Eric	ġ	5-14	1-7	11-15	0	2	2	2	22	2	5	0	2	37
11		a	1-5	0-1	0-0	0	3	3	1	2	4	1	0	0	29
03	KORNET Luke	•	2-5	0-2	0-0	0	4	4	1	4	1	0	0	0	12
24	PARKER, Dai-Jon		3-9	2-5	0-0	0	6	6	4	8	5	3	0	1	26
34	MOATS, Shelby		0-0	0-0	0-0	0	1	1	0	0	0	0	0	1	4
40	HENDERSON, Josh		5-8	0-0	2-2	2	1	3	3	12	0	1	0	3	21
	Team					2	1	3						-	
	Totals		22-58	5-21	15-21	10	25	35	21	64	13	15	3	8	200
			d half: 14 d half: 3	-34 41.1 -12 25 1		ne: 2			7.9%						Deadba
				12 66		ne: 1			1.4%						3,2
I e	xas 70 • 7-1		Total	3-Ptr		Dol	hour	do							
	Player			EG-EGA	CT CTA		Def			тр	А	то	Blk	Sti	Min
10		f	2-6	1-2	4-5	3	4	7	4	9	1	10	3	2	24
10		c	2-0	0-0	2-4	2	4	6	3	9	0	3	1	0	29
55 00			4-6	1-1	2-4	2	4	6	2	11	0	1	0	1	20
00		g	6-11	0-1	2-0	0	5	5	2	14	8	2	0	0	31
U1 02		g	4-11	1-3	3-7	0	3	3	2	12	2	1	0	2	32
02	Felix Javan	9	4-11	2-3	2-2	0	1	1	0	12	2	3	0	1	29
03	Croaker Damarcus		4-0	0-1	0-0	0	1	1	0	0	2	1	0	0	29
21	Lammert Connor		2-4	0-1	0-0	2	4	6	1	4	2	0	0	1	22
	Walker, Martez		0-1	0-1	0-0	2	4	0	0	4	2	0	0	0	22
	Ibeh Prince		1-3	0-0	0-0	1	0	1	4	2	0	2	2	0	9
24			1-3	0-0	0-0	1	1	1	4	2	0	2	2	U	9
24									18	-	15	14	6	7	200
24	Team	-	25 56	5.12	15 20	12							0	- 1	
24 44	Totals		25-56	5-13	15-29	13	28	41		70	15				Dearlha
24 44	Totals FG % 1st Half: 12-32 37.5%		d half: 13	-24 54.3	2% Gai	ne: 1	25-56	4	4.6%	70	15				
24 44 3	Totals FG % 1st Half: 12-32 37.5% FG % 1st Half: 4-10 40.0%	21	d half: 13 d half: 1	-24 54.3 -3 33.3	2% Gai 3% Gai	ne: 1 ne:	25-56 5-13	4	4.6% 8.5%	70	15				lebouni 5.1
24 44 3	Totals FG % 1st Half: 12-32 37.5% FG % 1st Half: 4-10 40.0% FT % 1st Half: 3-6 50.0%	2n 2n	d half: 13 d half: 1 d half: 12	-24 54.3	2% Gai 3% Gai	ne: 1	25-56 5-13	4	4.6%	70	15				leboune
24 44 3 Offic	Totals FG % 1st Half: 12-32 37.5% FG % 1st Half: 4-10 40.0% FT % 1st Half: 3-6 50.0% cials: Joe DeRosa, Rick Hartzell, Pat	2n 2n ric	d half: 13 d half: 1 d half: 12 k Adams	-24 54.3 -3 33.3	2% Gai 3% Gai	ne: 1 ne:	25-56 5-13	4	4.6% 8.5%	70	15				leboune
24 44 3 Dffii	Totals           FG % 1st Half: 12-32         37.5%           FG % 1st Half: 4-10         40.0%           FT % 1st Half: 3-6         50.0%           cials: Joe DeRosa, Rick Hartzell, Pat Inicial fouls: Vanderbilt-Nome. Texas-	2n 2n ric	d half: 13 d half: 1 d half: 12 k Adams	-24 54.3 -3 33.3	2% Gai 3% Gai	ne: 1 ne:	25-56 5-13	4	4.6% 8.5%	70	15				leboune
24 44 3 Offic Ted	Totals           FG % 1st Half: 12-32         37.5%           FG % 1st Half: 4-10         40.0%           FT % 1st Half: 3-6         50.0%           cials: Joe DeRosa, Rick Hartzell, Pathical fouls: Vanderbilt-None. Texas- natance: 7431	2n 2n ric	d half: 13 d half: 1 d half: 12 k Adams	-24 54.3 -3 33.3	2% Gai 3% Gai	ne: 1 ne:	25-56 5-13	4	4.6% 8.5%	70	15				leboune
24 44 3 Dffii Tech Atte	Totals           FG % 1st Half: 12-32         37.5%           FG % 1st Half: 4-10         40.0%           FT % 1st Half: 3-6         50.0%           cials: Joe DeRosa, Rick Hartzell, Pat Inicial fouls: Vanderbilt-Nome. Texas-	2n 2n ric	d half: 13 d half: 1 d half: 12 k Adams	-24 54.3 -3 33.3	2% Gai 3% Gai	ne: 1 ne:	25-56 5-13	4	4.6% 8.5%	70	15				leboune
24 44 3 Dffii Tech Atte	Totals           FG % 1st Haif: 12-32         37.5%           FG % 1st Haif: 4-10         40.0%           FT % 1st Haif: 3-6         50.0%           cials: Joe DeRosa, Rick Hartzell, Pat Infocal fouls: Vanderbill-None. Texas- indance: 7431         12-8EC Challenge	2n 2n ric	d half: 13 d half: 1 d half: 12 k Adams	-24 54.3 -3 33.3	2% Gai 3% Gai	ne: 1 ne:	25-56 5-13	4	4.6% 8.5%	70	15				leboune
24 44 3 Diffii Teci Atte Big Turr Sco	Totals         7.5%         FG % 1st Haif: 12-32         37.5%           FG % 1st Haif: 4-10         40.0%         FT % 1st Haif: 3-6         50.0%           FT % 1st Haif: 3-6         50.0%         Hartzell, Pal         Hindial foulk: Vanderbilt-None. Texas- relance: 743           Haince: Challenge natile - 4,066         sate         1st         SetC         Sate	2n 2n ric No	d half: 13 d half: 1 d half: 12 k Adams one. 2nd T	1-24 54: 1-3 33: 1-23 52: 1-23 52:	2% Gai 3% Gai	ne: 1 ne:	25-56 5-13 15-29	4 3 5	4.6% 8.5% 1.7%	0	'n	2nd	Fa	F	5,1
24 44 3 Diffii Teci Atte Big Turr Sco	Totals           FG % tar Haff. 12-32         37.5%           FG % tar Haff. 4-10         40.0%           FT % tar Haff. 4-10         40.0%           FT % tar Haff. 4-10         40.0%           FT % tar Haff. 3-6         50.0%           FT % tar Haff. 3-6         50.0%           Inical fourits variable in the state of target and targ	2n 2n ric No	d half: 13 d half: 1 d half: 12 k Adams one. 2nd Tr 39	1-24 54: 1-3 33: 1-23 52:	2% Gai 3% Gai	ne: 1 ne:	25-56 5-13	4 3 5	4.6% 8.5% 1.7%					F st sk	leboune

AUSTIN - Isaiah Taylor had 14 points and eight assists and Texas won its first game against a power conference team this season in a 70-64 victory over Vanderbilt on Monday.

Demarcus Holland and Javan Felix each scored 12 points for Texas (7-1). Felix went 2 of 3 from beyond the arc and Kendal Yancy contributed 11 points and six rebounds.

The Longhorns led by as many as 13 points in the second half and were able to hold off Vanderbilt (4-3), which trimmed the Longhorns lead to one point in the final minute after an Eric McClellan steal and dunk.

Felix sunk a pair of key free throws to make it 65-62 before Holland's three-point play with 12.6 seconds left sealed the win.

Austin native McClellan scored a team-high 22 points for Vanderbilt while Josh Henderson scored 12 points on 5 of 8 shooting and Rod Odom had 11 points.

Texas needed second-half comebacks in four of its previous six wins this year but started the game on an 8-2 run and never looked back. The Longhorns led for the final 39 minutes of the game, using a 16-3 run to take a 31-25 halftime lead.

Vanderbilt trimmed Texas' lead to three points when Henderson knocked down a jumper to make it 57-54 with 2:30 left to play.

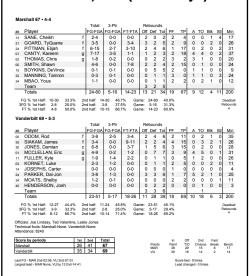
Then, Taylor helped the Longhorns take control of the game down the stretch. He completed a three-point play and hit a floater following a steal by Holland all in less than 30 seconds to give Texas a 62-54 lead with 1:47 to go.

The Longhorns initially struggled from the free throw line, making just 10 of 16 attempts before knocking down five straight in the final 24 seconds.

Texas, whose victory Monday came in the first-ever Big 12-SEC challenge, has now won 46 consecutive home games against unranked non-conference opponents. The Longhorns have also won seven of their first eight games for the first time in three years.



Nashville, Tenn. (Memorial Gym)



NASHVILLE - Vanderbilt held on to win the game with a money shot and a big stop, but also lost a seasoned player to injury in a 69-67 victory over Marshall.

Dai-Jon Parker sank a 3-pointer just inside the final minute to give the Commodores (5-3) a 69-65 lead over the hard-charging Thundering Herd (4-4). Shawn Smith sank his final two free throws and Marshall had a chance to tie it on a drive into the paint before James Siakam stole the ball.

"We changed and had a small lineup, not knowing they also changed and had a small lineup," VU Coach Kevin Stallings said. "James (Siakam) came off and defended on a ball screen. He tends to give guards trouble because he has a seven-foot wingspan. Obviously their coach thought he got fouled.

"James made a very good defensive play. I'm proud of him for that nine seconds - at that point anything can happen."

Siakam and freshman center Damian Jones scored 15 points apiece, and Rod Odom added 11 points including two 3-pointers.

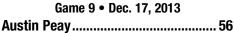
Vanderbilt junior center Josh Henderson, however, suffered a knee injury at 11:15 of the first half right after back-to-back blocks by his teammates on a Herd fast break. Initial indications are a torn ACL and MCL, with an MRI scheduled to confirm the damage.

"It's tough because he was playing well," Stallings said. "He really improved in the offseason and had three really good games in a row. I'm disappointed for him."

Jones, starting his fifth straight game, played a career-high 28 minutes and was a force inside. Marshall Coach Tom Herrion said the freshman from Baton Rouge, La., had the chance to be "something special" and played like he had even more points and rebounds than Jones actually did.

Jones' 3-point play a half-second before intermission handed Vanderbilt the largest lead of the first half at 35-26. He powered in a basket after halftime, then slammed in a dunk on a loose ball for a 41-30 advantage.

Point guard Kareem Canty, last week's Conference USA freshman of the week, led the Thundering Herd with 18 points. His third 3-pointer of the game cut what had been a 13-point lead to 66-65, and Marshall put the ball in Canty's hands for the chance to tie. GAME 27/FLORIDA



#### 

Austin Peav 56 • 5-6														
		Total	3-Ptr		Reb	oun	ds							
## Player			FG-FGA						TP		то			Min
10 TRIGGS, Will	f	3-15	0-1	5-6	4	4	8	3	11	1	3	0	1	31
24 DYSON, Ed	f	1-9	0-3	0-0	0	6	6	2	2	2	2	0	0	36
os HORTON, Chris	с	8-11	0-0	0-0	5	5	10	1	16	0	0	1	1	32
04 BETRAN, Travis	g	3-13	1-4	1-1	0	1	1	1	8	0	0	0	1	29
22 SMITH, Demarius	g	3-5	2-2	1-2	1	1	2	5	9	1	4	0	3	21
01 GARMON, Fred		0-0	0-0	0-0	0	1	1		0	2	2	0	1	15
02 WILLIAMS, Zavion		4-9	0-3	0-1	0	1	1	3	8	1	0	0	1	20
15 FREEMAN, Chris		0-1	0-0	0-0	0	1	1	0	0	0	1	1	1	6
23 MBOUP, Seriqne		1-4	0-0	0-0	3	3	6	2	2	1	2	1	0	10
Team Totals		23-67	3-13	7-10	15	23	2	19	56	8	14	3	9	200
									56	8	14	3	9	200
FG % 1st Half: 9-35 25.7%		i half: 14			ne: 2			.3%						Deadball
3FG % 1st Half: 1-6 16.7% FT % 1st Half: 3-3 100.0			-7 28.6		ne: 3			.1%					R	ebounds 0
FT % 15t Mair: 3-3 100.0	Zne	i nair: 4	-/ 5/.1	.% Gan	ne: ,	-10	70	.0%						0
Vanderbilt 58 • 6-3														
		Total	3-Ptr		Reb	oun	ds							
## Player		FG-FGA	FG-FGA	FT-FTA	Off I	Def 1	Tot	PF	TP	А	то	Blk	Stl	Min
00 ODOM, Rod	f	4-12	1-8	2-2	3	6	9	1	11	2	1	0	0	39
34 MOATS, Shelby	f	0-2	0-1	0-0	0	4	4	3	0	1	0	2	0	15
30 JONES, Damian	с	4-6	0-0	4-7	3	4	7	2	12	0	1	2	0	27
01 MCCLELLAN, Eric	g	4-10	0-1	1-2	1	7	8	2	9	2	6	0	2	26
24 PARKER, Dai-Jon	q	1-5	0-2	0-0	0	2	2	0	2	3	3	1	0	30
03 KORNET, Luke		2-4	2-3	0-0	1	1	2	1	6	0	1	1	1	14
11 FULLER, Kyle		2-8	1-5	5-6	0	2	2	3	10	0	3	0	1	25
35 SIAKAM, James		2-4	0-0	4-7	3	4	7	2	8	1	3	3	1	24
Team					1	1	2				1		_	
Totals		19-51	4-20	16-24	12	31	43	14	58	9	19	9	5	200
FG % 1st Half: 8-26 30.8%	2nd	i half: 11	-25 44.0	1% Gan	ne: 1	9-51	37	.3%						Deadball
3FG % 1st Half: 2-12 16.7%			-8 25.0		ne: 4			.0%					R	ebounds
FT % 1st Half: 2-5 40.0%	2nd	i half: 14	-19 73.7	% Gan	ne: 1	6-24	66	.7%						5,1
Officials: Kevin Fehr, Byron Jarret	tt. La	amar Simo	son											
Technical fouls: Austin Peay-None														
Attendance: 8422														
Score by periods	1st	2nd To	otal					In	Off		2nd	Fa		
Austin Peay	22	34 5	56			Point	s	Paint	т/О	c	hance			Bench
Vanderbilt	20	38	58			AP VU		34 26	12		12 9	4		10
								20			-			
Last FG - AP 2nd-00:09, VU 2nd-02:1									one tie					

NASHVILLE - Kyle Fuller scored all 10 of his points in the final 6:22 including 5 of 6 free throws to help host Vanderbilt defeat neighboring Austin Peay 58-56.

Freshman Damian Jones scored 12 points, and Rod Odom added 11 points and nine rebounds for the Commodores (6-3).

Chris Horton's 16 points and 10 rebounds led the Governors (5-6), while Will Triggs chipped in 11 points.

Fuller sank a pair of free throws with 15.8 seconds remaining for a 57-53 advantage. But Travis Betran hit a long 3-pointer to trim it to 58-56 before Fuller hit his final foul shot with 8.2 seconds left. Peay missed a chance at the buzzer.

Demarius Smith's 3-pointer pulled Austin Peay even at 50-50, but Fuller made a steal and drove the lane for the go-ahead score. After a James Siakam block, Fuller's first free throws gave the Commodores a 54-50 lead with 1:23 to play.

The Governors' Zavion Williams had three straight baskets including two transition scores to push Peay ahead 43-41. Fuller's 3-pointer ended the drought for a 44-43 cushion and Siakam scored Vanderbilt's next six points for a 50-47 margin.

Siakam didn't play the first 10 minutes for Vanderbilt, which was already down to eight scholarship players after losing redshirt junior Josh Henderson for the season. Henderson suffered a severe knee injury in the Commodores' last outing, 12 days ago in a win over Marshall.

Austin Peay extended its 22-20 halftime lead to 24-20 on Triggs' basket to open the second half. But Vanderbilt went on a 6-0 spurt to retake the lead on two straight baskets by Jones.

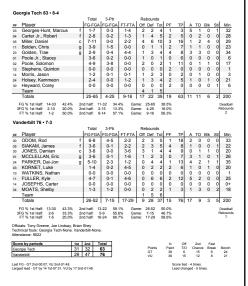
Peay's Smith picked up back-to-back fouls for his third and fourth fouls with 13:37 to play, and Jones hit both free throws for a 33-30 lead.

Vanderbilt's Eric McClellan opened the game by scoring the first four points on fast breaks including a dunk. Smith, however, hit a 3-pointer for Peay and Horton's bucket gave the Govs a 5-4 lead.

Seven-foot freshman Luke Kornet, playing center, hit a pair of 3 pointers that put the Commodores back up 7-5 and ahead 14-11 after Horton's baseline jumper tied it 11-11. The second trey started a 6-0 Commodores run for the biggest lead of the first half at 17-11.



Game 10 • Dec. 21, 2013



NASHVILLE - Rod Odom scored 18 points -- including four 3-pointers -- and Vanderbilt rallied from 14 points down in the first half to end Georgia Tech's three-game win streak 76-63.

Dai-Jon Parker added 13 points and a pair of treys, while Kyle Fuller came off the bench to score 12 points for the Commodores (7-3).

Daniel Miller had 11 of his 16 points in the first half for the Yellow Jackets (8-4). He then went 27 minutes without a field goal, scoring his final five points in the last 3 minutes of the game. Miller, who has started all 105 games in his Tech career, finished with 10 rebounds.

Miller extended Georgia Tech's advantage to 25-15 on a three-point play. Stacey Poole Jr. then had back-toback baskets to push the lead to 29-15 on a 12-0 run.

Vanderbilt, which cut a 14-point deficit to 31-29 at halftime, opened the second half with a 9-2 run. Odom's second 3-pointer of the game put the Commodores ahead 34-33 for their first lead since 11-10, and Vanderbilt stretched it to 43-36 on five straight points by Kyle Fuller.

Solomon Poole's third 3-pointer cut it to 43-39, but Shelby Moats sank a trey for Vanderbilt. The Commodores then pushed it out to 52-39 on Odom's jumper, Luke Kornet's 2-of-3 free throws, and Eric McClellan's dunk after a steal.

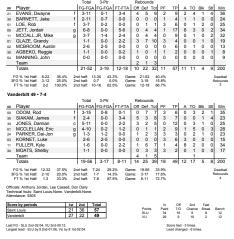
The Commodores completed a 29-point turnaround to take a 56-41 advantage with 10:21 left on Fuller's drive and subsequent assist to Kornet. The Yellow Jackets scored only 10 points over a period of 17-plus minutes and were outscored 41-12 during the decisive run.

Odom, who missed only one of five 3-point shots, hit two 3-pointers during an 11-4 spurt down the stretch to hold off the Yellow Jackets. Parker added his own 3-pointer to give Vanderbilt its largest lead at 71-54.



Saint Louis ......57





NASHVILLE - Jordair Jett scored 17 points to spark Saint Louis to its sixth straight victory, 57-49 over host Vanderbilt.

After trailing much of the game, Rob Loe had back-to-back baskets, including a dunk after Jett's steal, to put Saint Louis back on top 41-40 with 6:49 left -- its first lead since midway through the first half. Saint Louis stretched it to 49-44 on Dwayne Evans' steal and subsequent dunk on the fast break with 2 minutes left.

Damian Jones scored 12 points to lead the Commodores (7-4), who saw a three-game win streak end with its first home court loss this season. It was Vanderbilt's lowest offensive output at Memorial Gym since scoring 43 in back-to-back losses in February 2002.

The Billikens' defense, ranked fourth in the nation in points allowed and 3-point percentage, held Vanderbilt to 33.9 percent shooting overall and 17.6 percent from beyond the arc (3 of 17). Commodore leading scorer Rod Odom went 0-for-8 from 3-point range and scored just six points.

Evans, the Billikens' leading scorer, got his first basket just after halftime, and SLU then cut it to 27-25 on Jett's fast-break. Evans and McCall scored nine points apiece, and Evans also got a key rebound during the stretch run on Jett's missed free throw and made one of his two free throws.

Glaze finished with 10 rebounds and Evans added nine.

Saint Louis shot ahead 6-0 on three straight drives with Jett scoring the first two buckets after neither team scored the first 3 1/2 minutes.

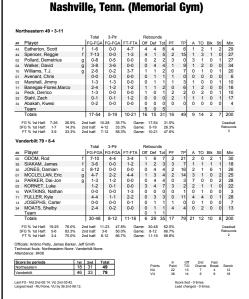
Vanderbilt closed to 6-5 on Damian Jones' inside basket and Dai-Jon Parker's 3-pointer, but the Billikens pushed ahead 11-5 with their own 5-0 run capped by McCall's 3-pointer.

The Commodores took their first lead at 12-11 on one of two free throws by Eric McClellan after putbacks by James Siakam and Jones. Jones then threw down a dunk on an alley-oop and finished off an 11-0 run with a turn-around jumper for a 16-11 lead.

Austin McBroom's two straight treys put Saint Louis back ahead 17-16, but Luke Kornet nailed a 3-pointer to spark an 11-2 Vanderbilt spurt. The Commodores took their largest lead at 27-19 on McClellan's jumper and led 27-21 at halftime. GAME 27/FLORIDA Game 12 • Jan. 4, 2014

# Northeastern ...... 49

# 



NASHVILLE - Rod Odom had 21 points, Damian Jones scored 16 and Eric McClellan added 14 to lead Vanderbilt's torrid shooting performance in a 79-49 blowout of Northeastern.

Odom, with four 3-pointers, and McClellan, with a pair of treys, were perfect from beyond the arc as VU (8-4) warmed up for its Southeastern Conference opener next week.

McClellan only missed one shot on his way to 12 first-half points. The Commodores shot 76.0 percent from the field the first half and 83.3 from 3-point range (5 of 6) to lead 46-18 at intermission.

Kyle Fuller didn't miss at all to finish with 11 points, and Jones also had six blocks for Vanderbilt.

Reggie Spencer led the Huskies (3-11) with 15 points.

Odom's 3-pointer that extended the lead to 44-17 pushed the percentage to 78.3, one game after the Commodores had their poorest shooting performance in Monday's loss to Saint Louis.

Referees even waived off Jones' turn-around desperation shot that banked in at the buzzer, after he initially bobbled the pass.

The Commodores made 17 of their first 22 shots for a 77.3 field-goal percentage. At one point, VU hit nine straight field goals -- going 8 1/2 minutes without a miss.

McClellan scored eight straight points for Vanderbilt -- including two 3-pointers, the first after his steal -for an early 10-4 lead. He had 12 points in the first 8 minutes, plus his second steal led to Kyle Fuller's fast-break layup and an 18-8 advantage.

Marco Banegas-Flores cut it to 18-11 on his trey, but the Commodores doubled up the score 28-14 on Dai-Jon Parker's 3.

Fuller stretched it to 31-15 on an over-the-shoulder reverse after dropping the ball as the shot clock expired.

Jones scored eight straight points, including a dunk, as Vanderbilt stretched it to 39-15, and Odom's jumper made it 41-15 to cap a 20-2 run.

The Huskies, meanwhile, missed nine straight field goals between Reggie Spencer's jumper at 10:07 to pull within 21-13 and his layup 2:34 before halftime at 41-17.

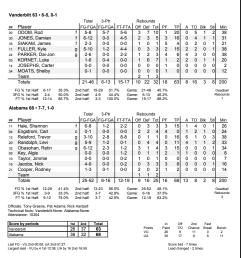
Northeastern had defeated Georgetown earlier, and seven of its 10 previous losses had been by five points or less.





### 2013-14 VANDERBILT BASKETBALL NOTES

Game 13 • Jan. 4, 2014



TUSCALOOSA - Alabama's seven losses this season have been by 10 points or fewer. After a 68-63 win against Vanderbilt, The Crimson Tide have now won two close games in a row.

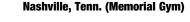
After beating Robert Morris in its last non-conference game 64-56, Alabama held on to defeat Vanderbilt in the opening SEC game for both teams.

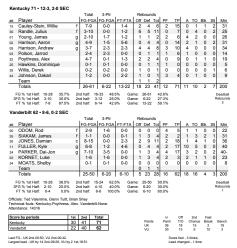
Trevor Releford scored 16 points and had six assists for Alabama (7-7, 1-0). Shannon Hale and Obasohan had 15 points each, and Levi Randolph added 11 points.

Vanderbilt's (8-5, 0-1) Rod Odom had a doubledouble with 20 points and 10 rebounds. Damian Jones had 16 points and Kyle Fuller added 12 points for the Commodores.

With Alabama ahead 52-36 with 12:11 to go, the Commodores went on a 22-9 run to slice the lead to 61-58 with 3:20 left, but Obasohan buried a three-point shot to extend the lead to 66-60 with 1:27 remaining. The Crimson Tide pushed the lead back up to 68-60 with 25 seconds to go in the game.

It was a pretty evenly played first half, with the score tied 20 at the 6:58 mark before the Crimson Tide went on a 12-2 run to take a 32-22 lead on an alley-oop dunk by Rodney Cooper with 1:19 left in the half. Releford scored eight points to spark the rally. Alabama maintained a 36-26 advantage, matching its largest lead of the first half, at intermission. Game 14 • Jan. 11, 2014





NASHVILLE - John Calipari sees his young Kentucky Wildcats growing up and playing more the way he wants even if youthful mistakes still slip through.

Willie Cauley-Stein scored 15 points, and No. 14 Kentucky beat Vanderbilt 71-62 for the Wildcats' fourth straight victory.

Aaron Harrison added 14 points and Andrew Harrison 10 and Kentucky (12-3, 2-0) started off a two-game road swing through the Southeastern Conference with a win. Julius Randle had 10 of his 11 rebounds in the first half.

That left senior Rod Odom as Vandy's leading scorer averaging 13.8 points a game, and he spent 10 minutes of the first half on the bench because of foul trouble. He finished with five points.

Freshman Damian Jones had a game-high 18 points and 11 rebounds for Vanderbilt (8-6, 0-2). Kyle Fuller had 17 points and 10 assists, and Dai-Jon Parker added 17.

Vanderbilt outshot Kentucky 50 percent (25 of 50) to 42.6 percent (26 of 61).

But the Wildcats used their size for a 41-28 rebounding edge, and their much deeper bench outscored the two scholarship players on Vanderbilt's bench 19-3.

The Wildcats took advantage of Vanderbilt's woes by painting the inside of Memorial Gym blue with fans making themselves right at home chanting "Go Big Blue" early and often.

Kentucky took the lead for good at 8-6 on a jumper by Aaron Harrison, the first of nine straight points as the Wildcats took advantage of a nearly 6-minute scoring drought by Vanderbilt to go up 15-6. Calipari anticipated Vanderbilt trying to grind his Wildcats down, so he had them open the game trying to match that pace.

The Wildcats led 30-22 at halftime but didn't take control until Andrew Harrison hit back-to-back 3-pointers, the second midway through the second half pushing the Wildcats' lead back to double digits. Alex Poythress added his first bucket on a layup giving Kentucky its biggest lead at 53-39 with 9:26 left.

Cauley-Stein said he thought the Wildcats played a good game.

A technical called on Poythress for delay after a dunk with 5:37 left helped Vanderbilt score five quick points including a 3-pointer by Parker to pull within 60-52 with 5:20 left.

t N	Vanderb	bilt													. 7
	Nash			enn	. (N	lei	no	or	ial	G	ÿ	m)	)	•••	
Misso	uri 75 • 13-3, 1-2 SEC	c	Total	3-Ptr			boun								
₩ PI	laver			FG-FGA	ET.ETA		Def		PF	TP	А	то	RIV	Stil	Mir
	ILLIAMS, Johnathan	f	3-8	0-0	3-3	4	2	6	2	9	1	2	3	0	26
	OSBURG, Rvan	f	1-3	0-0	0-1	3	0	3	4	2	0	2	0	ŏ	19
	LARKSON, Jordan	ġ	7-18	0-4	4-4	1	6	7	3	18	1	1	ō	ō	34
32 BF	ROWN, Jabari	g	7-13	4-7	4-4	1	5	6	2	22	2	3	1	0	36
	OSS, Earnest	g	4-13	0-7	3-4	3	6	9	2	11	5	1	0	- 1	31
	LARK, Wes		2-5	1-4	2-2	0	5	5	2	7	3	0	0	1	28
	RISWELL, Tony		1-3	1-1	2-2	0	1	1	3	5	0	0	0	0	10
	ONES, Torren		0-1	0-0	0-0	1	0	1	3	0	0	1	0	1	Ę
	OST, Keanau		0-0	0-0	1-2	0	2	2	3	1	0	0	0	0	ę
	eam otals		25-64	6-23	19-22	3	2	5 45	24	75	12	10	4	3	200
	% 1st Half: 3,11 27.3	1% 27		.12 251	1% Gat	me	6.23	- 2	8 1%					F	lebour
FT 9	% 1st Half: 9-10 90.0	1% 2r	d half: 3 d half: 10			me: 1			8.1% 8.4%					F	2
FT 9		1% 2r				me: 1		8						F	
FT 9	% 1st Half: 9-10 90.0	1% 2r	d half: 10 Total	0-12 83.3	3% Gai	Rel	19-22	8 ds	6.4%	TP	A	то	Bik	sul	2
FT 9 /ande # Pl	% 1st Half: 9-10 90.0 erbilt 78 • 9-6, 1-2 SE	1% 2r	d half: 10 Total	3-Ptr	3% Gai	Rel	19-22 bount	8 ds Tot 8	6.4%	TP 24	<u>A</u>	<u>T0</u>	Bik 4		2 Mir
FT 9 /ande # Pl 10 Ol	% 1stHalf: 9-10 90.0 erbilt 78 • 9-6, 1-2 SE layer	1% 2r C	d half: 10 Total FG-FGA 8-19 2-5	3-Ptr <u>FG-FGA</u> 6-13 0-1	5-7 Gat	Rel Off 3	000001 000001 000000	a ds Tot 8 6	8.4% PF 2 5	24 9	3 1	1	4	Sti 1	2 Mir 4( 23
FT 9 /ande # Pl 0 Ol 15 SI 10 JC	% 1st Half: 9-10 90.0 erbilt 78 • 9-6, 1-2 SE layer DOM, Rod IAKAM, James DNES, Damian	1% 2r C	d half: 10 Total FG-FGA 8-19 2-5 4-7	3-Ptr FG-FGA 6-13 0-1 0-0	FT-FTA 2-2 5-7 2-3	Rel Off 3 1 2	19-22 bound Def 5 5 6	a tot 8 6 8	PF 2 5 4	24 9 10	3 1 0	1 0 2	4 1 0	Stl 1 1	2 Mir 40 23
FT 9 /ande # Pl 0 Ol 15 SI 10 JC 11 FU	% 1st Half: 9-10 900 arbilt 78 • 9-6, 1-2 SE layer DOM, Rod IAKAM, James DNES, Damian ULLER, Kyle	1% 2r C f f g	d half: 10 Total FG-FGA 8-19 2-5 4-7 6-17	3-Ptr FG-FGA 6-13 0-1 0-0 4-11	FT-FTA 2-2 5-7 2-3 6-7	Rel Off 3 1 2 1	000000 000000 000000 000000 5 5 6 6 1	8 Tot 8 6 8 2	PF 2 5 4 2	24 9 10 22	3 1 0 5	1 0 2 3	4 1 0 1	Sti 1 1 0	2 Mir 40 23 24 40
FT 9 /ande # Pl 0 Ol 15 SI 10 JC 11 FL 14 P/	% 1st Half: 9-10 90.0 erbilt 78 • 9-6, 1-2 SE layer DOM, Rod IAKAM, James ONES, Damian ULLER, Kyle ARKER, Dai-Jon	1% 2r C f f	d half: 10 Total FG-FGA 8-19 2-5 4-7 6-17 2-6	3-Ptr FG-FGA 6-13 0-1 0-0 4-11 2-4	FT-FTA 2-2 5-7 2-3 6-7 5-6	Rel Off 3 1 2 1 0	19-22 bound Def 5 6 1	8 Tot 8 6 8 2 1	PF 2 5 4 2	24 9 10 22 11	3 1 0 5 6	1 0 2 3 1	4 1 0 1 0	Stl 1 0 0 2	2 Mir 40 23 24 40 40
FT 9 /ande # Pl 10 Ol 15 SI 10 JC 11 FU 14 P/ 13 KC	% 1st Half: 9-10 900 erbilt 78 • 9-6, 1-2 SE layer DOM, Rod IAKAM, James DNES, Damian ULLER, Kyle ARKER, Dai-Jon ORNET, Luke	1% 2r C f f g	total FG-FGA 8-19 2-5 4-7 6-17 2-6 1-5	3-Ptr FG-FGA 6-13 0-1 0-0 4-11 2-4 0-3	FT-FTA 2-2 5-7 2-3 6-7 5-6 0-2	Rel Off 3 1 2 1 0 1	19-22 bound Def 5 6 1 1 3	8 Tot 8 6 8 2 1 4	PF 2 5 4 2 1 2	24 9 10 22 11 2	3 1 0 5 6 2	1 0 2 3 1	4 1 0 1 0	Sti 1 1 0 0 2 0	2 Mir 40 23 24 40 40 40
FT 9 /ande # Pl 10 Ol 15 SI 10 JC 11 FL 14 Pl 13 KC 14 M	% tst Half: 9-10 90.0 erbilt 78 • 9-6, 1-2 SE layer DOM, Rod IAKAM, James DNES, Damian ULER, Kyle ARKER, Dai-Jon ORNET, Luke OATS, Shelby	1% 2r C f f g	d half: 10 Total FG-FGA 8-19 2-5 4-7 6-17 2-6	3-Ptr FG-FGA 6-13 0-1 0-0 4-11 2-4	FT-FTA 2-2 5-7 2-3 6-7 5-6	Ref 0ff 3 1 2 1 0 1 1	5 5 6 1 3 1	8 Tot 8 6 8 2 1 4 2	PF 2 5 4 2	24 9 10 22 11	3 1 0 5 6	1 0 2 3 1 1 0	4 1 0 1 0	Stl 1 0 0 2	2 Mir 40 23 24 40 40 40
FT 9 Vande 20 Ol 25 SI 20 JC 21 FU 24 P/ 23 KC 24 M Te	% 1st Half: 9-10 900 erbilt 78 • 9-6, 1-2 SE layer DOM, Rod IAKAM, James DNES, Damian ULLER, Kyle ARKER, Dai-Jon ORNET, Luke	1% 2r C f f g	total FG-FGA 8-19 2-5 4-7 6-17 2-6 1-5	3-Ptr FG-FGA 6-13 0-1 0-0 4-11 2-4 0-3	FT-FTA 2-2 5-7 2-3 6-7 5-6 0-2	Rel Off 3 1 2 1 0 1	19-22 bound Def 5 6 1 1 3	8 Tot 8 6 8 2 1 4	PF 2 5 4 2 1 2 2	24 9 10 22 11 2	3 1 0 5 6 2	1 0 2 3 1	4 1 0 1 0	Sti 1 1 0 0 2 0	2 Mir 40 23 40 40 21
FT 9 Vande	% tst Hait: 9-10 900 arbitt 78 - 9-6, 1-2 SE layer DOM, Rod IAKAM, James DNES, Damian ULLER, Kyle ARKER, Dai-Jon ORNET, Luke QATS, Shelby eam	1% 2r C f f c g g g u% 2r % 2r % 2r % 2r g	d half: 10 Total FG-FGA 8-19 2-5 4-7 6-17 2-6 1-5 0-0 23-59 d half: 11 d half: 13 se Kitts	3-Ptr FG-FGA 6-13 0-1 0-0 4-11 2-4 0-3 0-0 12-32 1-30 36:: -15 26:	FT-FTA 2-2 5-7 2-3 6-7 5-6 0-2 0-0 20-27 7% Gam	Rel Off 3 1 2 1 0 1 1 2 1 2 1 2 2 1 2 2 1 2	000000 000000 000000 000000 000000 00000	8 ds Tot 8 6 8 2 1 4 2 4 35 3 3	PF 2 5 4 2 1 2 2	24 9 10 22 11 2 0	3 1 0 5 6 2 1	1 0 2 3 1 1 0 1	4 1 0 1 0	Stl 1 1 0 2 0 0 4	2 Mir 40 22 40 40 22 40 20 20 20 20 20 20 20 20 20 20 20 20 20
FT 9 Vande ## Pl 00 OI 35 Si 35 OI 20 JC 35 Si 35 OI 35 OI 36 OI 36 OI 37 G 9 7 TC 7 C 7 C 7 C 7 C 7 C 7 C 7 C 7 C 7 C 7	% tst Hall:         9-10         90.0           Jayer         DOM. Rod         DOM. Rod           DAKAM, James         Social Science         Social Science           JAKAM, James         Social Science         Social Science           JAKAM, James         Social Science         Social Science           JAKAM, James         Social Science         Social Science           JAKER, Das-Jon         ONNET, Likke         Social Science         Social Science           Social Science         Social Science         Social Science         Social Science         Social Science           Social Science         Social Scial Scial Science	7% 2r C f f c g g g g s 2r % 2r % 2r % 2r y f f c , c , c f f f c , c , c f f f f c , c , f f f f f f f f f f f f f f f f f f f	d half: 10 FG-FGA 8-19 2-5 4-7 6-17 2-6 1-5 0-0 23-59 d half: 11 d half: 11 we Kitts None.	3-Ptr FG-FGA 6-13 0-1 2-4 0-0 4-11 2-4 0-3 0-0 12-32 130 36: -15 26: 3-20 65.	FT-FTA 2-2 5-7 2-3 6-7 5-6 0-2 0-0 20-27 7% Gam	Ref Off 3 1 2 1 0 1 1 2 1 1 1 1 1 1 1 1 1 1 1 1 1	000000 000000 000000 000000 000000 00000	8 ds Tot 8 6 8 2 1 4 2 4 35 3 3	8.4% PF 2 5 4 2 2 1 2 2 1 8.0% 18 9.0% 5,5%	24 9 10 22 11 2 0 78	3 1 0 5 6 2 1 18	1 0 2 3 1 1 1 0 1 9	4 1 0 1 0 1 0 7	Sti 1 1 0 0 0 0 0 4	2 Mii 40 22 40 40 22 40 40 20 200 200 200 200
FT 9 Vande ## Pl 00 OI 35 Si 35 OI 20 JC 35 Si 35 OI 35 OI 36 OI 36 OI 37 G 9 7 TC 7 C 7 C 7 C 7 C 7 C 7 C 7 C 7 C 7 C 7	% tet hat         9-0         900           shriht 78 • 9-6, 1-2 SE         Isore         2004           DOM, Rod         DOM, Rod         DOM, Rod           DOM, Rod         DOM, Rod         DOM, Rod           DULER, Kyle         AntKER, Dai-Jon         ORNET, Luke           OANET, Luke         OANET, Tuke         Variat           Variat         Shelby         9           Vist Hat         12.7         100.           Tory Greene, John Ham         Falue: Missouri-Nore, Visco         2000           Conce Sh70         y periods         10	1% 2r C f f c g g g u% 2r % 2r % 2r % 2r g	d half: 10 Total FG-FGA 8-19 2-5 4-7 6-17 2-6 1-5 0-0 23-59 d half: 11 d half: 12 we Kitts None. 2nd T	3-Ptr FG-FGA 6-13 0-1 0-0 4-11 2-4 0-3 0-0 12-32 1-30 36:: -15 26:	FT-FTA 2-2 5-7 2-3 6-7 5-6 0-2 0-0 20-27 7% Gam	Ref Off 3 1 2 1 0 1 1 2 1 1 1 1 1 1 1 1 1 1 1 1 1	000000 000000 000000 000000 000000 00000	8 ds Tot 8 6 8 2 1 4 2 4 35 3 7	PF 2 5 4 2 1 2 2 1 8 9.0% 7.5%	24 9 10 22 11 2 0	3 1 0 5 6 2 1 1 18	1 0 2 3 1 1 0 1	4 1 0 1 0 1 0 7	Stil 1 1 0 0 0 0 0 4	2 Mii 40 22 40 40 22 40 40 20 200 200 200 200

GAME 27/FLORIDA

Game 15 • Jan. 16, 2014

Missouri .....75

NASHVILLE - Rod Odom scored a career-high 24 points, hitting six 3-pointers, and the short-handed Vanderbilt Commodores beat Missouri 78-75 in the Tigers' first visit to Memorial Gym as a member of the Southeastern Conference.

Last FG - MU-M 2nd-00:02, VU 2nd-01:04. Largest lead - MU-M by 3 1st-19:12, VU by 12 1st-15:54.

Vanderbilt (9-6, 1-2) snapped a two-game skid by avoiding foul trouble and hitting a season-high 12 3-pointers. The Commodores are down to seven scholarship players after leading scorer Eric McClellan first was suspended from the university, then kicked off the team for good last week. They lost their first two games without McClellan.

Missouri (13-3, 1-2) now has lost two of three. The Tigers were looking for their third road win this season trying to work their way back into the Top 25.

Kyle Fuller added 22 points for Vanderbilt. Dai-Jon Parker had 11, and Damian Jones added 10.

Jabari Brown scored 22 points for Missouri, while Jordan Clarkson had 18 and Ross 11.

The Tigers opened the second half by scoring the first eight points in taking their first lead since the opening bucket on a layup by Williams at 40-39. The teams swapped the lead back and forth before Fuller finished off a fast-break with a layup for Vanderbilt putting the Commodores back ahead 45-44 with 13:30 to go. That started a 10-2 spurt featuring a pair of 3s from Odom, the second giving Vandy a 53-46 lead with 10:52 remaining.

Missouri pulled within 60-57 on a jumper by Brown with 4:17 left. First Fuller hit a 3-pointer, then Odom added his sixth 3 to push the lead to 66-59 with 2:00 left. The Tigers couldn't get closer than the final score on a 3-pointer by Clarkson with 2 seconds left as Vanderbilt went 6 of 7 at the free throw line in the final 40 seconds with Fuller hitting all six of attempts at the line to seal the win.

These are two of the SEC's best shooting teams and the league's best defending against the 3-pointer with Vanderbilt (27.8 percent) just ahead of Missouri (28.6 percent). The Commodores shredded Missouri's defense as they knocked down 3 after 3 and finished 12 of 32 (37.5 percent) -- both season-highs allowed by the Tigers. That more than made up for Missouri outrebounding Vanderbilt 45-35 and the Tigers' 36-16 scoring edge in the paint.



### Game 16 • Jan. 18, 2014

t	anderbilt LSU Baton Rouge	 	 La. (	(Mai	ravi	ch	 A			 nb		 			. 58 . 81 er)
	, atom 1.2-13-	' <b>,</b> -		[								-			.,
ar	nderbilt 58 • 9-7 (1-3)														
			Total	3-Ptr			boun								
¢	Player	_		FG-FGA			Def			TP	A	TO		Sti	Min
)	ODOM, Rod	f	6-10	4-6	4-5	1	5	6	2	20	0	1	0	2	38
5	JONES, Damian SIAKAM, James	f	7-14 2-5	0-0	2-2	5	1	6	4	16 4	0	0	0	0	25 29
	SIAKAM, James FULLER, Kyle		2-5	0-0	0-1	2	2	4	4	4	4	1	5	0	29
	PARKER, Dai-Jon	g	1-9 3-8	1-5	3-5	1	3	3	4	10	2	3	0	1	38
	KORNET, Luke	9	0-5	0-5	4-5	1	1	2	2	0	0	0	0	1	15
	WATKINS, Nathan		0-0	0-0	0-0	ò	0	0	ő	0	0	0	0	ó	1
	JOSEPHS, Carter		0-0	0-0	0-0	0	0	0	1	0	0	0	0	0	2
	MOATS, Shelby		0-2	0-1	2-2	1	1	2	2	2	1	0	0	2	14
	Team		19-53	5-20	15-20	0	0	0	20			_	5		200
ЗF	FG % 1st Half: 8-23 34.8% FG % 1st Half: 2-9 22.2%	2n	d half: 3-	-30 36.1	3% Gar		5-20	2!	5.8% 5.0%			10			Deadball lebounds
3F	FG % 1st Half: 2-9 22.2% FT % 1st Half: 7-11 63.6% U 81 • 11-5 (2-2)	2n	id half: 3- id half: 8 Total	-11 27.3 I-9 88.9 3-Ptr	3% Gan 3% Gan	me: 1 me: 1 Rel	5-20 15-20 boun	2! 7! ds	5.0% 5.0%					R	lebounds 1
3F 1 SL	FG % 1st Half: 2-9 22.2% FT % 1st Half: 7-11 63.6% U 81 • 11-5 (2-2) Player	2n 2n	d half: 3- d half: 8 Total FG-FGA	-11 27.3 I-9 88.9 3-Ptr FG-FGA	3% Gai 9% Gai	me: 1 Rel Off	5-20 15-20 boun Def	2! 7! ds Tot	5.0% 5.0% PF	ТР	A	то	Bik	Sti	1 Min
3F 1 SU	FG % 1st Half: 2-9 22.2% FT % 1st Half: 7-11 63.6% U 81 • 11-5 (2-2) Player O'BRYANT III, Johnny	2n 2n f	d half: 3- d half: 8 Total FG-FGA 5-10	11 27.3 19 88.9 3-Ptr FG-FGA 1-1	3% Gai 9% Gai <u>FT-FTA</u> 11-14	Rel Off	5-20 15-20 boun <u>Def</u> 8	21 71 ds Tot 12	5.0% 5.0% PF 2	22	2	<u>TO</u>	0	R Stl	Min 29
3F 1 5	FG % 1st Half: 2-9 22.2% FT % 1st Half: 7-11 63.6% U 81 • 11-5 (2-2) Player O'BRYANT III, Johnny COLEMAN, Shavon	2n 2n f	td half: 3 d half: 8 Total FG-FGA 5-10 0-6	11 27.3 19 88.9 3-Ptr FG-FGA 1-1 0-3	3% Gai 3% Gai FT-FTA 11-14 0-0	Rel Off 4	5-20 15-20 boun <u>Def</u> 8 4	2! 7! ds Tot 12 5	5.0% 5.0% PF 2 2	22 0	2	<u>то</u> 3	0	R Sti 2 1	Min 29 29
3F 1 5	FG % 1st Hait: 2-9 222% FT % 1st Hait: 7-11 63.6% U 81 • 11-5 (2-2) Player O'BRYANT III, Johnny COLEMAN, Shavon MICKEY, Jordan	2n 2n f f	d half: 3- d half: 8 FG-FGA 5-10 0-6 6-12	-11 27.3 I-9 88.9 FG-FGA 1-1 0-3 0-0	5% Gar 5% Gar 11-14 0-0 1-3	Rel Off 4 1	5-20 15-20 boun <u>Def</u> 8 4 4	2! 7! ds Tot 12 5	5.0% 5.0% PF 2 2 3	22 0 13	2 4 1	TO 3 1	0	R Sti 2 1	Min 29 29 26
3F SU 5	C % 1st Haif: 2-9 222% FT % 1st Haif: 7-11 63.6% U 81 - 11-5 (2-2) Player O'BRYANT III, Johnny COLEMAN, Shavon MICKEY, Jordan HICKEY, Anthony	2n 2n f f g	Total FG-FGA 5-10 0-6 6-12 2-3	-11 27.3 I-9 88.9 FG-FGA 1-1 0-3 0-0 1-2	5% Gar 5% Gar 11-14 0-0 1-3 0-0	Rel 0ff 4 1 1	5-20 15-20 boun <u>Def</u> 8 4 4 4	2! 7! ds Tot 12 5 5 2	5.0% 5.0% PF 2 2 3 2	22 0 13 5	2 4 1 0	TO 3 1 1	0 0 1 0	R Sti 2 1 1 0	Min 29 26 20
3F 1 .SU 2 5 5 1 4	FG % 1at Haif: 2-9 222% FT % 1at Haif: 7-11 63.6% U 81 • 11-5 (2-2) Player O'BRYANT III, Johnny COLEMAN, Shavon MICKEY, Jordan HICKEY, Anthony MORGAN, Malik	2n 2n f f	Total FG-FGA 5-10 0-6 6-12 2-3 4-5	3-Ptr FG-FGA 1-1 0-3 0-0 1-2 1-2	5% Gar 5% Gar 11-14 0-0 1-3 0-0 0-1	Rel 0ff 4 1 1 2	5-20 15-20 boun <u>Def</u> 8 4 4 1	21 71 ds Tot 12 5 5 2 3	PF 2 2 2 3 2 0	22 0 13 5 9	2 4 1 0 0	TO 3 1 1 1 0	0 0 1 0 0	R Sti 2 1 1 0 0	Min 29 29 26 20 21
3F 1 .SU 2 5 5 1 4 3	FG % 1at Hatf: 2-9 222% FT % 1at Hatf: 7-11 63.6% U B1 • 11-5 (2-2) Player O'BRYANT III, Johnny COLEMAN, Shavon MICKEY, Jordan HICKEY, Anthony MORGAN, Malik SHORTESS, Henry	2n 2n f f g	Total FG-FGA 5-10 0-6 6-12 2-3 4-5 0-0	3-Ptr FG-FGA 1-1 0-3 0-0 1-2 1-2 0-0	5% Gar 5% Gar 11-14 0-0 1-3 0-0 0-1 0-0	Rel 0ff 4 1 1 2 0	5-20 15-20 boun Def 8 4 4 1 1 0	2! 7! ds Tot 12 5 5 2 3 0	PF 2 2 2 3 2 0 0	22 0 13 5 9 0	2 4 1 0 0 0	TO 3 1 1 1 0	0 0 1 0 0 0	Sti 2 1 1 0 0	Min 29 29 26 20 21 1
3F 8 .SU 2 5 5 1 4 3 0	C % tat Haff: 2-9 222% FT % tat Haff: 7-11 63.6% U 81 • 11-5 (2-2) Player O'BRYANT III, Johnny COLEMAN, Shavon MICKEY, Anthony MICKEY, Anthony MORGAN, Malik SHORTESS, Henry STRINGER, Andre	2n 2n f f g	d half: 3- d half: 8 Total FG-FGA 5-10 0-6 6-12 2-3 4-5 0-0 4-8	-11 27.3 I-9 88.9 <b>FG-FGA</b> 1-1 0-3 0-0 1-2 1-2 0-0 1-2 1-2	5% Gar 5% Gar 5% Gar 5% Gar 11-14 0-0 1-3 0-0 0-1 0-0 1-1	Ref 0ff 4 1 1 2 0 1	5-20 15-20 boun Def 8 4 4 1 1 0 1	21 71 ds Tot 12 5 5 2 3 0 2	PF 2 2 3 2 0 0 3	22 0 13 5 9 0 10	2 4 1 0 0 0 1	TO 3 1 1 1 0 1 0	0 0 1 0 0 0 0 0 0 0 0	R Stil 2 1 1 0 0 3	Min 29 29 26 20 21 1 24
3F 1 2 5 5 1 4 3 0 1	FG % tar Haif:         2.9         22.2%           FT % tar Haif:         2.9         22.2%           U 81 • 11-5 (2-2)         Player         O'BRYANT III, Johnny           COLEMAN, Shavon         MICKEY, Jordan         HICKEY, Anthony           MCGAN, Malik         SHORTESS, Henry         STRINGER, Andre           HAMMINK, Shane         Admetric Mathematical Share         Admetric Mathematical Share	2n 2n f f g	Total FG-FGA 5-10 0-6 6-12 2-3 4-5 0-0	3-Ptr FG-FGA 1-1 0-3 0-0 1-2 1-2 0-0	5% Gar 5% Gar 11-14 0-0 1-3 0-0 0-1 0-0	Rel 0ff 4 1 1 2 0	5-20 15-20 boun Def 8 4 4 1 1 0	21 71 12 5 2 3 0 2 0	PF 2 2 2 3 2 0 0	22 0 13 5 9 0	2 4 1 0 0 0	TO 3 1 1 1 1 0 1 0	0 0 1 0 0 0	Sti 2 1 1 0 0	Min 29 29 26 20 21 1 24 2
3F 1 2 5 5 5 1 4 3 0 1 2	FG % tst Hait: 2-9 222% FU §1 +1Hait: 2-9 222% FU §1 +11-15 (2-2) Player O'BRYANT III, Johnny COLEMAN, Shavon MICKEY, Jordan HICKEY, Anthony MORGAN, Maik SHORTESS, Henry STRINGER, Andre HAMMINK, Shane MARTIN, Jarell	2n 2n f f g	d half: 3- d half: 8 FG-FGA 5-10 0-6 6-12 2-3 4-5 0-0 4-8 0-0 4-7	11 27.3 19 88.9 3-Ptr FG-FGA 1-1 0-3 0-0 1-2 1-2 0-0 1-2 0-0 0-1	3% Gai 3% Gai 11-14 0-0 1-3 0-0 0-1 0-0 1-1 0-0 3-3	Rel 0ff 4 1 1 2 0 1 0	5-20 15-20 boun <u>Def</u> 8 4 4 1 1 1 0 1 0 0 0	2: 7: 12 5 2 3 0 2 0 5	PF 2 2 3 2 0 0 3 2	22 0 13 5 9 0 10 0 11	2 4 1 0 0 0 1 0	TO 3 1 1 1 1 0 1 0 1 2	0 0 1 0 0 0 0 0 0 0	Stil 2 1 1 0 0 0 3 0 0	Min 29 29 26 20 21 1 24
3F 2 5 5 1 4 3 0 1 2 2	FG % tar Haif:         2.9         22.2%           FT % tar Haif:         2.9         22.2%           U 81 • 11-5 (2-2)         Player         O'BRYANT III, Johnny           COLEMAN, Shavon         MICKEY, Jordan         HICKEY, Anthony           MCGAN, Malik         SHORTESS, Henry         STRINGER, Andre           HAMMINK, Shane         Admetric Mathematical Share         Admetric Mathematical Share	2n 2n f f g	d half: 3- d half: 8 FG-FGA 5-10 0-6 6-12 2-3 4-5 0-0 4-8 0-0	11         27.3           19         88.9           3-Ptr         FG-FGA           1-1         0-3           0-0         1-2           1-2         0-0           1-2         0-0           1-2         0-0           1-2         0-0	FT-FTA 11-14 0-0 1-3 0-0 0-1 0-0 1-1 0-0	Rel 0ff 4 1 1 2 0 1 0 5	5-20 15-20 boun Def 8 4 4 1 1 1 0 1 0	21 71 12 5 2 3 0 2 0	PF 2 2 2 2 3 2 0 0 3 2 0 0 3 2 0	22 0 13 5 9 0 10 0	2 4 1 0 0 1 0 1 0 0	TO 3 1 1 1 1 0 1 0	0 0 1 0 0 0 0 0 0 0 0 0	Stl 2 1 1 0 0 3 0	Min 29 29 26 20 21 1 24 2 2 21
3F 1 2 5 5 1 4 3 0 1 2 2 1 1 2 1 1 2 1 1 2 1 1 2 1 1 2 1 1 2 1 1 2 1 1 1 1 1 1 1 1 1 1 1 1 1	FG % trained: 2-9 222% FT % trained: FG 836% U 81 - 11-5 (2-2) Player O'BRYANT III, Johnny COLEMAN, Shavon MICKEY, Jordan HICKEY, Anthony MORGAN, Malik SHORTESS, Henry STRINGER, Andre HAMMINK, Shane MARTIN, Jareli	2n 2n f f g	total FG-FGA 5-10 0-6 6-12 2-3 4-5 0-0 4-8 0-0 4-7 1-1	11 27.3 19 88.9 3-Ptr FG-FGA 1-1 0-3 0-0 1-2 1-2 0-0 1-2 0-0 0-1 0-0 0-1 0-0	3% Gai 3% Gai 11-14 0-0 1-3 0-0 0-1 0-0 1-1 0-0 3-3 0-0	Rel 0ff 4 1 1 1 2 0 1 0 5 0	5-20 15-20 boun <u>Def</u> 8 4 4 1 1 0 1 0 0 0 0	2: 7: 7: 7: 7: 7: 7: 7: 7: 7: 7: 7: 7: 7:	PF 2 2 2 3 2 0 0 3 2 0 1	22 0 13 5 9 0 10 0 11 2	2 4 1 0 0 0 1 0 0 1 0 0	TO 3 1 1 1 1 0 1 0 1 2 0	0 0 1 0 0 0 0 0 0 0 1 0	R Stil 2 1 1 0 0 0 3 0 0 0 0	Min 29 29 26 20 21 1 24 2 2 1 24 2 2 1 4
3F 22 55 11 4 3 0 1 22 1 5	FG % tri Hait: 2-9 222% JU 81-11-5 (2-2) Player OBRYANT III, Johnny COLEMAN, Shavon MICKEY, Jordon MICKEY, Anthony MICKEY, Anthony MICKEY, Anthony MICKEY, Anthony MICKEY, Anthony MICKEY, Anthony MARTIN, Jareli MALONE, Darcy OD, John	2n 2n f f g	total FG-FGA 5-10 0-6 6-12 2-3 4-5 0-0 4-8 0-0 4-7 1-1 1-2	<sup>411</sup> 27.3 <sup>149</sup> 88.9 <sup>3.</sup> Ptr <u>FG-FGA</u> 1.1 0.3 0-0 1.2 1.2 0-0 1.2 0-0 1.2 0-0 1.2 0-0 0.0 0.1 0.0 0.1 0.0 0.1 0.0 0.1 0.0 0.1 0.0 0.1 0.1	%         Gat           %         Gat           11-14         0-0           1-3         0-0           0-1         0-0           1-1         0-0           3-3         0-0           0-0         0-0	Rel Off 4 1 1 2 0 1 0 5 0 0 0 3	5-20 15-20 boun Def 8 4 4 4 1 1 0 0 0 0 0 1 0 0 5	2: 7: 12 5 5 2 3 0 2 0 5 0 1 0 8	PF 2 2 3 2 0 0 3 2 0 1 0	22 0 13 5 9 0 10 0 11 2 2	2 4 1 0 0 1 0 1 0 1 0	TO 3 1 1 1 1 1 0 1 0 1 2 0 0	0 0 1 0 0 0 0 0 0 1 0 0 0	Stil 2 1 1 0 0 0 0 0 0 0 0 0	Min 29 29 26 20 21 1 24 2 2 1 24 2 2 1 4 1
3F 22 55 11 4 3 0 1 22 1 5	r2 % ist Hair: 2:0 222% U 81-11-5 (2-2) Player O'BPYANT III, Johnny COLEMAN, Shavon MICKEY, Jordan HICKEY, Jordan HICKEY, Andhaik SHORTESS, Henry STRINGER, Andre HAMMINK, Shanel MALONE-andre DOL, John ODD, John EDDLESTONE, Brandon QUARTERNAN, Tim Team	2n 2n f f g	d half: 3 d half: 8 FG-FGA 5-10 0-6 6-12 2-3 4-5 0-0 4-8 0-0 4-7 1-1 1-2 0-0 2-6	-11         27.3           -3         -9           FG-FGA         -1-1           0-3         0-0           1-2         0-0           1-2         0-0           1-2         0-0           0-1         0-0           0-1         0-0           0-1         0-0           0-1         0-0           0-1         0-0           0-1         0-0           0-1         0-0           0-1         0-1           0-1         0-1           0-1         0-1           0-1         0-1           0-1         0-1           0-1         0-1           0-1         0-1           0-1         0-1	3%         Gan           #FT-FTA         Gan           11-14         0-0           1-3         0-0           0-1         0-0           1-1         0-0           1-1         0-0           0-0         1-1           0-0         0-0           0-0         0-0           2-2         0-0	Rel Off 4 1 1 2 0 1 0 5 0 0 0 3 3	5-20 15-20 boun <u>Def</u> 8 4 4 1 1 0 0 0 1 0 0 0 1 0 5 2	2: 7: 12 5 5 2 3 0 2 0 5 0 1 0 8 5 5	5.0% 5.0% 2 2 3 2 2 0 0 3 2 0 0 3 2 0 0 1 0 0 2	22 0 13 5 9 0 10 0 11 2 2 0 7	2 4 1 0 0 0 1 0 0 1 0 0 1 0 0 2	TO 3 1 1 1 1 0 1 0 0 0 0 0 2	0 0 1 0 0 0 0 0 0 0 0 0 0 0 0 0 0 0 0	R SU 2 1 1 0 0 0 0 0 0 0 0 0 0 0 0 0 0 0 0	Min 29 29 26 20 21 1 24 2 21 4 1 21 1 21
3F 2 5 5 1 4 3 0 1 2 1 5 1 5 1 5 1 5 5 1 4 3 0 1 5 5 5 1 4 5 5 5 5 5 5 5 5 5 5 5 5 5	FG % transf 2: 0 222,% U 81 + 11-5 (2-2) Player OBRYANT III, Johnny COLEMAN, Shavon OCKEV, Anthony MICKEY, Jordon HICKEY, Anthony MORGAN, Malk SHORTESS, Henry SHINGERS, Andre HAMMINK, Shane MARTIN, Jarell MALON, Darcy ODA, Evany EDDLESTONE, Brandon UARTERMAN, Tim	2n 2n f f g	to half: 3- d half: 8 Total FG-FGA 5-10 0-6 6-12 2-3 4-5 0-0 4-8 0-0 4-7 1-1 1-2 0-0	-11         27.3           -9         88.9           3-Ptr         FG-FGA           1-1         0-3           0-0         1-2           1-2         0-0           1-2         0-0           0-1         0-0           0-0         0-1           0-0         0-0           0-0         0-0	%         Gat           %         Gat           11-14         0-0           1-3         0-0           0-1         1-3           0-0         1-1           0-0         3-3           0-0         0-0           0-0         0-0	Rel Off 4 1 1 2 0 1 0 5 0 0 0 3	5-20 15-20 boun Def 8 4 4 4 1 1 0 0 0 0 0 1 0 0 5	2: 7: 12 5 5 2 3 0 2 0 5 0 1 0 8	5.0% 5.0% 2 2 2 3 2 2 0 0 0 3 2 0 0 1 0 0 0 0 0 0 0 0 0 0 0 0 0 0 0 0	22 0 13 5 9 0 10 0 11 2 2 0	2 4 1 0 0 1 0 1 0 1 0 0	TO 3 1 1 1 0 1 0 1 2 0 0 0	0 0 1 0 0 0 0 0 0 0 0 0 0 0 0 0 0 0 0	Stil 2 1 1 0 0 0 0 0 0 0 0 0 0	Min 29 29 26 20 21 1 24 2 21 4 1 1
3F 1 2 5 5 1 4 3 0 1 2 2 1 5 5 1 4 3 6 5 1 1 5 5 1 1 5 5 1 1 5 5 5 1 1 5 5 5 5 5 5 5 5 5 5 5 5 5	19 % 19 41 20 22% 19 % 19 41 21 21% 19 % 19 41 21% 19 % 19 41 21% 19 % 19 % 19 % 19 % 19 % 19 % 19 % 11 % 19 % 11 % 10 % 11 % 10	2n 2n f f f f g g g g 2n 2n 2n 2n 2n 2n 2n 2n 2n 2n 2n 2n 2n	rotal FG-FGA 5-10 0-6 6-12 2-3 4-5 0-0 4-8 0-0 4-7 1-1 1-2 0-0 2-6 29-60 ad half: 11 d half: 11 arrett	-11         27.3           1-9         88.9           3-Ptr         FG-FGA           1-1         0-3           0-0         1-2           1-2         0-0           1-2         1-2           0-0         0-1           1-2         0-0           1-2         0-0           1-2         0-0           0-1         1-3           3-3         33	3%         Gau           P%         Gau           11-14         0-0           1-3         0-0           0-1         0-0           1-1         0-0           1-1         0-0           0-0         0-1           0-0         1-1           0-0         0-2           18-24         3%           Gau         3%	Rel Off 4 1 1 1 2 0 1 0 5 0 0 0 0 3 3 21 me:	5-20 15-20 boun Def 8 4 4 1 1 0 1 0 0 0 1 0 0 0 1 0 5 2 27 29-60 5-14	25 7 ds Tot 12 5 5 2 3 0 2 0 5 0 1 0 8 5 48 48 48	5.0% 5.0% 2 2 3 2 2 0 0 3 2 0 0 3 2 0 0 1 0 0 2	22 0 13 5 9 0 10 0 11 2 2 0 7	2 4 1 0 0 0 1 0 0 1 0 0 1 0 0 2	TO 3 1 1 1 1 0 1 0 0 0 0 0 2	0 0 1 0 0 0 0 0 0 0 0 0 0 0 0 0 0 0 0	R Stl 2 1 1 0 0 0 0 0 0 0 0 0 0 7	Min 29 29 26 20 21 1 24 2 21 4 1 21 21
3F 1 2 5 5 1 4 3 0 1 2 2 5 5 1 4 3 6 5 1 1 2 5 5 1 1 5 5 1 1 5 5 1 1 5 5 1 1 5 5 1 1 5 5 1 1 5 5 1 1 5 5 1 1 5 5 1 1 5 5 1 1 5 5 1 1 5 5 1 1 5 5 1 1 5 5 1 1 5 5 1 1 5 5 1 1 5 5 1 1 5 5 1 1 5 5 5 1 1 5 5 5 1 1 5 5 5 1 1 5 5 5 1 1 5 5 5 1 1 5 5 5 1 1 5 5 5 1 5 5 5 5 5 5 5 5 5 5 5 5 5	16 % Is Hell 24         22 / / / / / / / / / / / / / / / / / /	2n 2n f f f f g g g g g g n 2n 2n 2n 2n 2n 2n - - - - - - - - - -	Ind half: 3 Ind half: 8 Total FG-FGA 5-10 0-6 6-12 2-3 4-5 0-0 4-8 0-0 4-7 1-1 1-2 0-0 2-6 2-6 2-60 Ind half: 17 Ind half: 17 Ind half: 11 arrett he.	-11         27.3           1-9         88.9           3-Phr         FG-FGA           1-1         0-3           0-3         0-0           1-2         0-0           1-2         0-0           0-1         1-2           0-0         0-1           0-1         0-0           0-1         0-0           0-1         0-0           0-0         0-1           0-13         3-33           -13         84.6	3%         Gau           P%         Gau           11-14         0-0           1-3         0-0           0-1         0-0           1-1         0-0           1-1         0-0           0-0         0-1           0-0         1-1           0-0         0-2           18-24         3%           Gau         3%	Rel off 4 1 1 2 0 1 0 5 0 0 0 0 3 3 21 me:	5-20 15-20 boun Def 8 4 4 1 1 0 1 0 0 0 1 0 0 0 1 0 5 2 27 29-60 5-14	25 7 ds Tot 12 5 5 2 3 0 2 0 5 0 1 0 8 5 48 48 48	5.0% 5.0% 5.0% 2 2 2 3 2 2 0 0 0 3 3 2 0 0 0 1 0 0 2 1 7 8.3% 5.0%	22 0 13 5 9 0 0 0 0 10 0 11 2 2 0 7 81	2 4 1 0 0 0 1 0 0 1 0 0 2 11	TO 3 1 1 1 0 1 2 0 0 0 2 12	0 0 1 0 0 0 0 0 0 0 0 0 0 2	R SU211100030000000000000000000000000000000	Min 1 29 26 20 21 1 24 2 21 24 2 21 1 1 24 21 1 21 200 200 200 201 201 200 200 201 200 200
3F 12 12 15 15 11 14 13 10 11 12 12 11 15 15 15 11 12 12 15 15 15 15 15 15 15 15 15 15 15 15 15	16 % 16 Hz 24 22% 17 % 16 Hz 71 1 23% U81+11-5(2-2) Player OBRYANT III, Johnny COLEMAN, Shawon UNCEA, Mank SHORTESS, Henry STRINGER, Andre HOKEY, Anthony MCAGN, Naik SHORTESS, Henry STRINGER, Andre HOMMINK, Shawon MCAGNE, Carey OOD, John EDULESTONE, Brandon OULANTERNAN, Tim Team T	2n 2n f f f f g g g g g g n 2n 2n 2n 2n 2n 2n 1 Non 141	Ide half:         3           ide half:         8           Total         FG-FGA           5-10         0-6           6-12         2-3           3-4-5         0-0           4-8         0-0           4-7         1-1           1-2         0-0           2-6         29-60           Ide half:         11           arrett         10           arrett         11	-11         27.3           1-9         88.9           3-Ptr         FG-FGA           1-1         0-3           0-0         1-2           1-2         0-0           1-2         1-2           0-0         0-1           0-1         0-0           0-0         1-3           5-14         -29           58.6         33.3           -13         84.6	3%         Gau           P%         Gau           11-14         0-0           1-3         0-0           0-1         0-0           1-1         0-0           1-1         0-0           0-0         0-1           0-0         1-1           0-0         0-2           18-24         3%           Gau         3%	Rel off 4 1 1 2 0 1 0 5 0 0 0 0 3 3 21 me:	5-20 15-20 boun Def 8 4 4 4 1 1 0 1 1 0 0 1 0 0 0 1 0 5 2 27 29-60 5-14 18-24	25 75 12 5 5 2 3 0 2 0 5 0 2 0 5 0 1 0 8 5 48 43 75	5.0% 5.0% 5.0% 2 2 2 2 2 2 2 2 0 0 3 3 2 0 0 3 2 0 0 3 2 0 0 1 0 2 2 0 1 7 8.3%	22 0 13 5 9 0 0 10 0 0 11 2 2 0 7 81	2 4 1 0 0 0 1 0 0 1 0 0 2 11	TO 3 1 1 1 0 1 0 0 0 0 2 12 2nd	0 0 1 0 0 0 0 0 0 0 0 0 0 0 0 0 2	R SU 2 1 1 0 0 0 0 0 0 0 0 0 0 0 0 0 0 0 0 0	Min 1 29 29 20 20 21 1 24 2 21 4 1 21 21 21 21 21 3 200 20eadball
3F 1 2 5 5 1 4 3 0 1 2 2 5 5 1 4 3 6 5 1 1 2 2 5 5 1 4 3 6 5 1 1 5 5 1 1 5 5 1 1 5 5 1 1 5 5 1 1 5 5 1 1 5 5 1 1 5 5 1 1 5 5 1 1 5 5 1 1 5 5 1 1 5 5 1 1 5 5 1 1 5 5 1 1 5 5 1 1 5 5 1 1 5 5 5 1 1 5 5 5 1 1 5 5 5 1 1 5 5 5 1 1 5 5 5 1 1 5 5 5 1 1 5 5 5 1 1 5 5 5 5 1 1 5 5 5 5 1 1 5 5 5 1 1 5 5 5 1 1 5 5 5 1 1 5 5 5 1 1 5 5 5 1 1 5 5 5 1 1 5 5 5 1 1 5 5 5 1 1 5 5 5 1 1 5 5 5 1 1 5 5 5 1 1 5 5 5 1 1 5 5 5 1 1 5 5 5 1 1 5 5 5 5 1 1 5 5 5 1 1 5 5 5 5 5 5 5 5 5 5 5 5 5	To be an end of the second of	2n 2n f f f f g g g g g g n 2n 2n 2n 2n 2n 2n - - - - - - - - - -	Id half: 3 Id half: 8 Total FG-FGA 5-10 0-6 6-12 2-3 4-5 0-0 4-8 0-0 4-8 0-0 4-7 1-1 1-2 0-0 2-6 29-60 Id half: 17 Id half: 17	-11         27.3           1-9         88.9           3-Ptr         FG-FGA           1-1         0-3           0-3         0-0           1-2         0-0           1-2         0-0           0-1         1-2           0-0         0-1           0-1         0-0           0-1         0-0           0-1         0-0           0-0         0-1           0-13         3-33           -13         84.6	3%         Gau           P%         Gau           11-14         0-0           1-3         0-0           0-1         0-0           1-1         0-0           1-1         0-0           0-0         0-1           0-0         1-1           0-0         0-2           18-24         3%           Gau         3%	Rel off 4 1 1 2 0 1 0 5 0 0 0 0 3 3 21 me:	5-20 15-20 boun Def 8 4 4 1 1 0 1 0 0 0 1 0 0 5 2 27 29-60 5-14	25 75 12 5 5 2 3 0 2 0 5 0 2 0 5 0 1 0 8 5 48 43 75	5.0% 5.0% 5.0% 2 2 2 3 2 2 0 0 0 3 3 2 0 0 0 1 0 0 2 1 7 8.3% 5.0%	22 0 13 5 9 0 0 0 0 10 0 11 2 2 0 7 81	2 4 1 0 0 0 1 0 0 1 0 0 2 11	TO 3 1 1 1 0 1 2 0 0 0 2 12	0 0 1 0 0 0 0 0 0 0 0 0 0 0 0 0 2	R Stl 2 1 1 1 0 0 0 0 0 0 0 0 0 0 0 0 0 0 0 0	Min 1 29 26 20 21 1 24 2 21 24 2 21 1 1 24 21 1 21 200 200 200 201 201 200 200 201 200 200

BATON ROUGE, La. - Johnny O'Bryant scored 22 points and grabbed 12 rebounds as LSU defeated Vanderbilt 81-58.

Score tied - 5 times.

Last FG - VU 2nd-02:49, LSU 2nd-00:14.

O'Bryant had struggled in the past four games -- three of which were Tigers losses. O'Bryant averaged ten points and six rebounds in those four games. In LSU's overtime defeat at Ole Miss last Wednesday, O'Bryant had only six points and five rebounds.

Going against a Commodores team with just seven scholarship players available, O'Bryant was 5-of-10 from the field and 11-of-14 at the foul line. The 22 points were his most since the season-opener at Massachusetts when he scored 25 points. The 12 rebounds were O'Bryant's second most of the season.

Jordan Mickey had 13 points for the Tigers (11-5, 2-2). Jarell Martin and Andre Stringer scored 11 and 10 points, respectively. Rod Odom led Vanderbilt (9-7, 1-3) with 20 points. Damian Jones had 16 points, while Dai-Jon Parker finished with 10.

O'Bryant was dominant in the opening half for LSU with 13 points and 10 rebounds. He even made his first 3-pointer of the season in the first 20 minutes.

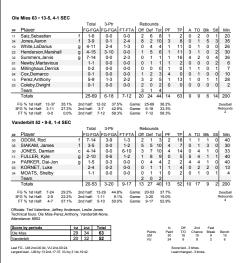
The Tigers took control of the game with a 10-0 run during the middle of the opening half. O'Bryant started the outburst with two foul shots which tied the score at 11-11 with 12:22 remaining before halftime. A basket by Martin on the next possession gave LSU the lead for good.

Mickey made one of two free throws and Tim Quarterman connected on a 3-pointer. A basket by Stringer put the Tigers in front 19-11 with 9:17 remaining in the half.

Vanderbilt came no closer than five points during the rest of the first half. A pair of foul shots by both 0'Bryant and Quarterman in the last 90 seconds gave LSU a 35-25 lead at the break.

The Tigers didn't allow the Commodores to cut into their comfortable halftime advantage. Back-to-back field goals by 0'Bryant and Malik Morgan put LSU on top 45-32 with 16:16 remaining in the game. Vanderbilt came no closer than nine points the rest of the way.

### Game 17 • Jan. 22, 2014



NASHVILLE - Marshall Henderson struggled with Vanderbilt's sticky defense trying to keep the Mississippi guard under control. As usual, he hit the biggest shots of the night helping the Rebels pull out another key win.

Henderson hit back-to-back 3-pointers in an 11-point spurt where Mississippi took control of a 63-52 win over Vanderbilt after blowing a 13-point lead in the second half.

The Rebels (13-5, 4-1 Southeastern Conference) now have won three straight overall and leave Memorial Gym with back-to-back wins in a place where they had won in only six of their first 55 visits.

Vanderbilt (9-8, 1-4) just couldn't overcome the Rebels' 44-40 edge on the boards for a 15-8 edge in secondchance points, and Ole Miss turned the Commodores' 17 turnovers into 16 points.

Rod Odom scored a game-high 18 points for Vanderbilt. Damian Jones had 14 and 10 rebounds. Point guard Kyle Fuller had nearly as many turnovers (four) as he had points (five), and Parker finished with two more turnovers than points (two).

The Rebels took a 29-20 lead into halftime and went up 33-20 in the opening minutes of the second half. But after a first half when Vanderbilt shot 29.2 percent, the Commodores hit nine of their first 17 in the second half. When James Siakam scored underneath with 6:10 left, that gave Vanderbilt its first lead since 3-0 at 46-45.

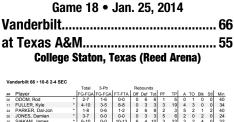
But then the Commodores went cold as Jones missed a pair of free throws.

Aaron Jones hit a jumper putting the Rebels ahead to stay with 5:48 to go the first of 11 straight points.

Henderson fed a pass to Perez for a layup. Then Odom lost the ball on the sideline leading to a scramble that ended with Henderson hitting a 3-pointer. Henderson then hit a second consecutive 3, pushing the lead to 55-46 with 3:57 left, and celebrated with a big fist pump in front of the Vanderbilt student section that had been booing him all night long when he touched the ball.

Henderson's back-to-back 3-pointers were the highlight of the night for the senior guard who came in as the SEC's best 3-point shooter and was named the league's player of the week on Monday. He forced overtime here last season from about 30 feet out had trouble connecting Wednesday night. Henderson also missed a shot just after he crossed mid-court that bounced off the rim before the halftime buzzer.

### GAME 27/FLORIDA



00															
	ODOM, Rod	•	2-7	1-6	0-0	0	6	6	1	5	0	1	0	0	40
11	FULLER, Kyle		4-10	3-5	8-8	0	3	3	3	19	4	3	0	0	34
24	PARKER, Dai-Jon		1-8	0-6	1-2	2	6	8	2	3	5	2	1	2	40
30	JONES, Damian		3-7	0-0	0-0	0	3	3	5	6	2	0	2	0	24
35	SIAKAM, James		6-10	0-0	10-13	6	4	10	3	22	3	2	4	0	32
03	KORNET, Luke		3-5	3-5	0-0	1	0	1	1	9	1	1	0	1	16
14	JOSEPHS, Carter		0-0	0-0	0-0	0	1	1	0	0	0	0	0	0	6
34	MOATS, Shelby		1-1	0-0	0-0	0	2	2	2	2	0	0	0	0	8
	Team					0	2	2						- 1	
	Totals		20-48	7-22	19-23	9	27	36	17	66	15	9	7	3	200
	FG % 1st Half: 9.25 36.0%		d half 11	-23 47		me: 3			1.7%						
	FG % 1st Half: 9-25 36.0% FG % 1st Half: 4-13 30.8%			-23 473		me: 2 me: 1			1.7%						Deadba leboury
	FT % 1st Half: 5-6 83.3%		d half: 14			me: 1			2.6%						2,1
Te:	kas A&M 55 • 12-7, 3-3 SE	C													
			Total	3-Ptr		Ret	ouni	1s							
80	Player		FG-FGA	FG-FGA	FT-FTA	lorr	Def	Tot	PF	TP	A	то	Blk	Sti	Min
02	Shawn Smith	*	4-11	1-5	0-1	1	4	5	0	9	3	0	0	1	32
05	Jordan Green		2-6	2-3	3-4	1	2	3	1	9	0	1	0	0	25
14	Kourtney Roberson		6-8	0-0	2-2	5	5	10	2	14	1	2	0	0	32
21	Alex Caruso		2-8	0-1	2-2	0	4	4	5	6	0	1	1	1	29
23	Jamal Jones		1-9	1-4	4-4	0	2	2	3	7	3	1	0	0	29
12	Fabyon Harris		3-9	0-3	2-2	1	1	2	2	8	1	0	0	1	18
15	Davonte Fitzgerald		0-3	0-2	0-2	0	0	0	2	0	0	0	0	0	13
24	Antwan Space		1-3	0-0	0-0	3	2	5	2	2	1	1	0	0	18
45	Dylan Johns		0-0	0-0	0-0	0	0	0	0	0	0	0	1	0	4
	Team					1	1	2		-					
_	Totals		19-57	4-18	13-17	12	21	33	17	55	9	6	2	3	200
	FG % 1st Half: 9.26 34.6%		d balf 10	-31 32.		me: 1			1.3%						
	FG % 1st Half: 9-26 34.6% FG % 1st Half: 2-9 22.2%			9 22		me: 1 me: 1			3.3% 2.2%						Deadba
- 11							3.17		5.6%						2
		-													
	FT % 1st Half: 5-6 83.3%		d half: 8	11 72	7% Ga	me: 1	3-17		3.0%						
offic	FT % 1st Half: 5-6 83.3%	ct, Mar	c Ellard	11 72.	7% Ga	me: 1	3-17		3.3%						
Offic	FT % 1st Half: 5-6 83.3% tials: Lee Cassell, Bruce Benedii mical fouls: Vanderbilt-None. Te	ct, Mar	c Ellard	11 72.	7% Gai	me: 1	3-17		2.0%						
Offic	FT % 1st Half: 5-6 83.3%	ct, Mar	c Ellard	11 72.	7% Gai	me: 1	3-17		2.0%						
Offic Fect Atte	FT % 1st Half: 5-6 83.3% tials: Lee Cassell, Bruce Benedii mical fouls: Vanderbilt-None. Te	ct, Mar	c Ellard M-None.	11 72.	7% Ga	me: 1			In	or		2nd	Fé		
Offic Tecl Atte	FT % 1st Half: 5-6 83.3% ials: Lee Cassell, Bruce Benedii nical fouls: Vanderbilt-None. Te ndance: 6520	ct, Mar xas Al	c Ellard M-None. 2nd To		7% Ga	me: 1	Point			01 T.C		2nd thance		ak	Bench

COLLEGE STATION - Vanderbilt coach Kevin Stallings glanced at the final box on Saturday and seemed as amazed as anyone at the outcome.

"It's surprising we would come out with a win, because eight points from our wing players is usually not enough," Stallings said following the Commodores' 66-55 toppling of Texas A&M before 6,520 fans in Reed Arena.

Rod Odom entered the game averaging a team-high 14.5 points per game, but managed only five. Dai-Jon Parker chipped in three points, less than half of his usual 6.8 per game. No worries, however, as forward James Siakam tallied 22 points and 10 rebounds in Vanderbilt's first road triumph in Southeastern Conference action.

The Aggies led 34-33 five minutes into the second half before the Commodores ripped off 13 consecutive points to build a lead they wouldn't relinquish. Kyle Fuller and Siakam accounted for 11 points in that decisive span.

A&M (12-7, 3-3 SEC) cut Vanderbilt's lead to four at 52-48 with 4:49 remaining, but the Commodores (10-8, 2-4) used a 14-7 run to close out the scoring, and hand the Aggies a third consecutive loss.

Vanderbilt was down to seven scholarship players, but snapped a two-game losing streak and improved its all-time record against the Aggies to 3-0.

Kourtney Roberson led the Aggies with 14 points and 10 rebounds, while Fuller added 19 for the Commodores.

Vanderbilt put the clamps on A&M's leading scorer, Jamal Jones, who finished 1 of 9 from the field with seven points. He entered the contest averaging 18 points in SEC play.

Vanderbilt forward Luke Kornet surprised Stallings as well. The 7-footer made 3 of 5 3-pointers, all in the first half, after entering the game having made one of his previous 21 attempts.

Neither team was particularly good from the 3-point line, but Vanderbilt was better by making 7 of 22 (31.8 percent) compared to the Aggies' 4 of 18 (22.2 percent). The Aggies outscored the Commodores 12-2 in fast-break points.

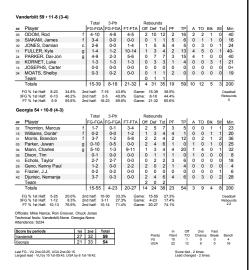
Vanderbilt made 20 of 48 (41.7 percent) from the field, including 11 of 23 while pulling away in the second half.



Game 19 • Jan. 29, 2014

Vanderbilt......59 at Georgia .......54

Athens, Ga. (Stegeman Coliseum)



ATHENS, Ga. - Rod Odom scored 16 points as Vanderbilt defeated Georgia 59-54 and ended the Bulldogs' eight-game home winning streak.

Odom scored Vanderbilt's (11-8, 3-4 SEC) last field goal with 3:23 to play, nailing a 3-pointer to put the Commodores up 44-36. Vanderbilt made 15 of 21 free throws the rest of the way to thwart any comeback efforts by Georgia (10-9, 4-3).

Dai-Jon Parker scored 15 for Vanderbilt, and Kyle Fuller added 13 -- 10 of those from the line.

Charles Mann led Georgia with 20 points, hitting 9 of 11 free throws. The Bulldogs shot 27 percent from the field and a woeful 4 for 23 from behind the 3-point line.

Brandon Morris's 3-point basket 90 seconds into the game launched Georgia to an early 8-2 lead. But the Bulldogs did not make another 3 in the first half, missing 11 straight. The streak reached 17 straight misses before Georgia hit three of its last five 3-pointers in the last minute of a desperation comeback attempt.

The teams were tied 12-12 after Morris hit one free throw with 10:17 to play, but Vanderbilt went on a 13-2 run, highlighted by Odom's four-point play.

The Commodores twice led by as much as 10 points, the last time at 27-17 after two free throws by Fuller with 4:51 to play. Vanderbilt did not score again in the first half.

Georgia managed to narrow the gap to 27-21 with 3:42 to play, and then the Bulldogs did not score again in the half.

Georgia took a different approach to start the second half as point guard Mann started to penetrate, getting two early layups and a free throw to help tie the game 28-all with 17:20 to go.

However, Vanderbilt regained the lead. The Commodores never put together a dramatic run, but gradually pulled away from the struggling Bulldogs.

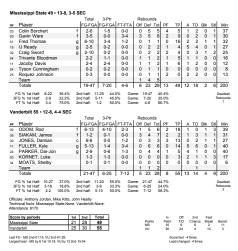
Walk-on Taylor Echols hit a 3-pointer with 57.3 seconds to play that closed the gap for the Bulldogs to 51-44. Another 3-pointer by Mann with 15.8 seconds left cut it to 56-52, but an intentional foul on Georgia's Kenny Paul Geno gave Vandy a chance to ice the game with 3 of 4 free throws.

Morris added 12 points for Georgia, which had not lost a home game since arch-rival Georgia Tech won 80-71 Nov. 15.

## Game 20 • Feb. 1, 2014

at Vanderbilt ......55

Nashville, Tenn. (Memorial Gym)



NASHVILLE - Slow down the game by using up as much of the shot clock each possession as possible or playing zone on defense, the Vanderbilt Commodores are willing to do whatever it takes.

Now they're starting to string together some victories.

Rod Odom scored 18 points, and Vanderbilt beat Mississippi State 55-49 for their third straight win.

"All the ones that we win are probably going to be just like this," Vanderbilt coach Kevin Stallings said. "They're probably going to be dog fight, grind-it-out games where we've got to make some plays down the stretch and at the end. And I'm proud of our team because we're getting better at doing that."

The Commodores (12-8, 4-4 Southeastern Conference) have to work harder because they're down to only seven scholarship players. Kyle Fuller added 14 points playing a full 40 minutes for his fourth game since league play started in January, and Dai-Jon Parker notched his sixth such game. Odom got a minute of rest in the first half that kept him from his fifth.

Vanderbilt returned to Memorial Gym after winning its first two road games this season and started a three-game home stand by adding yet another win over Mississippi State. The Commodores held the Bulldogs to a season-low in points in winning their fourth in five games in this series.

Damian Jones also had 13 for Vanderbilt, helping the Commodores to a 26-16 scoring edge in the paint.

Mississippi State (13-8, 3-5) now has lost three straight, scoring a season-low in each of the last two. The Bulldogs also extended their road skid to 13 straight. Coach Rick Ray noted Thursday night's loss was to No. 3 Florida and now a good Vanderbilt team on the road.

Thomas scored 16 points for the Bulldogs. Craig Sword, the Bulldogs' leading scorer averaging 13.9 points a game, didn't score until he hit a jumper with 11:18 left. He finished with four points.

Vanderbilt outshot the Bulldogs 44.7 percent (21 of 47) compared to 40.4 percent (19 of 47). Ray said his Bulldogs' shooting woes are "well documented." But he wasn't happy with his Bulldogs turning the ball over 18 times, which Vanderbilt turned into 24 points.

GAME 27/FLORIDA

#### Game 21 • Feb. 5, 2014 Tennessee ...... 60

# at Vanderbilt .....64

#### Nashville, Tenn. (Memorial Gym)

			Total	3-Ptr			bound								
a#	Player		FG-FGA	FG-FGA	FT-FTA	Off	Def 1	Tot	PF	TP	Α	то	Blk	Sti	Min
05	Stokes, Jarnell	f	3-8	0-0	5-8	6	8	14	1	11	3	3	0	0	38
34	Maymon, Jeronne	f	4-11	0-0	1-1	6	5	11	4	9	0	2	0	0	36
01	Richardson, Josh	g	6-12	2-5	0-0	1	0	1	2	14	0	0	0	0	35
15	Thompson, Darius	g	0-2	0-2	0-0	0	0	0	2	0	5	1	0	2	18
52	McRae, Jordan	g	6-18	3-10	1-2	1	3	4	3	16	2	1	1	0	38
02	Barton, Antonio		2-8	2-6	0-0	1	5	6	1	6	0	1	0	0	22
04	Moore, Armani		1-1	0-0	0-0	0	0	0	1	2	0	0	0	0	7
21	Davis, A.J.		1-1	0-0	0-0	1	0	1	1	2	0	0	2	0	6
	Team					- 4	0	4							
	Totals		23-61	7-23	7-11	20	21	41	15	60	10	8	3	2	200
	EG % 1st Half: 10,25 40.0	% 2	nd half 1	1.36 36	1% Gas	ne: 3	23.61	- 11	7%						Deartha
	FG % 1st Half: 4-11 36.4			-12 25.0			7-23		.4%						lebound
	FT % 1st Half: 2-4 50.0	% 2	nd half: 8	5-7 71.4	4% Gai	ne:	7-11	63	1.6%						3
va	nderbilt 64 • 13-8, 5-4 S	-0													
			Total	3-Ptr			bound								
##	Player			FG-FGA			Def			TP		TO		Stl	Min
00	ODOM, Rod	f	8-12	4-7	6-8	2	3	5	4	26	0	0	1	0	38
35	SIAKAM, James	f	4-6	0-0	1-2	1	2	3	3	9	1	3	2	0	26
30	JONES, Damian	C	3-7	0-0	3-4	0	2	2	5	9	0	0	3	0	27
11	FULLER, Kyle	g	6-11	0-2	0-3	0	2	2	1	12	10	2	0	2	38
24	PARKER, Dai-Jon	9	2-7	2-4	0-0	1	6	7	1	6	2	0	0	-1	40
03	KORNET, Luke		0-2	0-2	0-0	0	1	1	0	0	0	1	0	0	14
14	JOSEPHS, Carter		0-0	0-0	0-0	0	0	0	1	0	0	0	0	0	2
34	MOATS, Shelby		1-1	0-0	0-0	1	0	1	1	2	1	0	0	0	15
_	Team					2	3	5						_	
	Totals		24-46	6-15	10-17	7	19	26	16	64	14	6	6	3	200
	FG % 1st Half: 15-25 60.0			21 42.9		ne: 2			.2%						Deadba
3	FG % 1st Half: 4-8 50.0			2-7 28.6		ne:			1.0%					F	lebouni 1
	FT % 1st Half: 2-5 40.0	% 2	nd half: 8	-12 66.	7% Gai	ne: 1	10-17	58	.8%						1
066	cials: Doug Shows. Mike Nano	Kavie	Eabr												
	hnical fouls: Tennessee-None.														
Atte	ndance: 10733														
	ore by periods	141	2nd T	otal						0		201	-	ist.	
	ore by periods	1st 26		otal 60			Points		In Paint			2nd Chano			Bench
	nessee						UT		22	4		18		4	10
Ter	nderbilt	36	28	64			Ŵi -		34	11		5		÷ .	2

NASHVILLE - The Vanderbilt Commodores are so short-handed right now they aren't even holding shootarounds before games. And if they had, point guard Kyle Fuller would have missed Wednesday's due to an illness that had him at the student-health center most of the morning.

Fuller even vomited during a timeout in the first half.

Yet Rod Odom hit two free throws with 3.4 seconds left as undermanned Vanderbilt held off Tennessee 64-60 for its fourth straight victory, and coach Kevin Stallings couldn't be more proud of his team.

"They really fought, and we leaked oil there at the end," Stallings said "We didn't handle the end of the game so well. That's something we've been doing well. But aside from that, I was just tickled pink with how well our guys played and how hard they played. Tennessee's got a really, really good team."

Odom finished with 26 points, and Fuller added 12 points and 10 assists for Vanderbilt (13-8, 5-4 Southeastern Conference). The Commodores snapped a three-game skid to their in-state rival.

Tennessee (14-8, 5-4) came in having won two straight overall and five of the last six in this series. The Volunteers wanted to get the Commodores, with only seven healthy scholarship players, into foul trouble. But they didn't get Vanderbilt to pile up enough fouls with only Damian Jones fouling out.

Richardson had hit a jumper to pull the Vols within 62-60 and was driving to the basket for a dunk only to be stripped by Dai-Jon Parker. Odom got the ball, was fouled and hit both free throws for the win.

Jordan McRae scored 16 points for Tennessee, Josh Richardson added 14 points and Jarnell Stokes 11 and 14 rebounds.

Vanderbilt outshot Tennessee 52.2 percent (24 of 46) to 37.7 percent (23 of 61) with a 34-22 edge in the paint despite being out-rebounded 41-26.

The Vols tied it up for the fifth and last time at 53 on a bucket by Jeronne Maymon with 6:35 remaining to cap a 14-3 run. Parker hit a 3-pointer to put Vandy back ahead. Stokes hit one of two free throws to pull the Vols within 57-54 before Jones reached way back to throw down a one-handed, alley-oop dunk off a pass from James Siakam with 4:16 to go.

Stallings said the lob was 2 feet over Jones' head, and the freshman said he jumped high to grab the ball. The dunk was so pretty Fuller instantly felt better.

Jones then fouled out with 2:36 left.

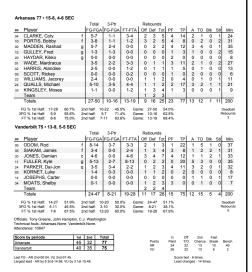
Tennessee had led wire-to-wire in winning its last two games, and the Vols led in the opening minutes in Memorial Gym with their last at 11-9.

Then Odom put Vanderbilt ahead with his second straight 3-pointer on a long fade-away that beat the shot clock with 13:37 left. Odom hit his first three shots outside the arc and his first six shots for 15 points helping Vanderbilt go up 25-18 with 8:07 remaining.

Stokes went 1 of 5 in the first half, and McRae was 2 of 7. One sequence late in the half summed up their shooting woes. McRae missed a jumper, got the rebound and missed another jumper. Stokes rebounded the ball and tried to go to the basket only to have his shot blocked by Jones.

The Vols couldn't even take set up the final shot of the half. McRae dribbled before throwing the ball in only to have Parker pick off his pass, and Fuller finished off the fast break with a layup that counted on goaltending for a 36-26 halftime lead. Game 22 • Feb. 8. 2014

Arkansas ...... 77 at Vanderbilt .....75 Nashville, Tenn. (Memorial Gym)



NASHVILLE - Michael Qualls sank a 3-pointer with 4 seconds remaining to lift Arkansas to its first road victory of the season in a 77-75 win that ended Vanderbilt's fourgame win streak.

Qualls finished with 17 points for the Razorbacks (15-8, 4-6 Southeastern Conference). Coty Clarke added 14, Rashad Madden scored 12 and Mardracus Wade had 11

Rod Odom scored 22 points and Kyle Fuller had 20 for the short-handed Commodores (13-9, 5-5), who have only seven scholarship players. Fuller's two free throws with 11.6 seconds left gave the Commodores a 75-74 lead, and Odom missed a jumper on the buzzer.

Fuller hit one of two free throws and Siakam made an inside bucket as Vanderbilt went ahead 71-68 with 3 minutes left after a 12-0 run. Madden's 3-pointer, however, ended the Razorbacks' drought and evened the game again.

Damian Jones scored 12 points for Vanderbilt, and Dai-Jon Parker had 11 including 3-for-4 from 3-point range.

The Razorbacks' hot shooting (15 of 22 for 68 percent the first 16 minutes) and full-court press (nine first-half steals) wore on the Commodores' small roster. Vanderbilt played only eight including a walk-on due to injury, dismissal and departures.

Parker picked up his fourth foul with 16 minutes to go just after his 3-pointer pulled the Commodores within 51-48. Wade's three-point play on the foul pushed Arkansas back out to 54-48, and Bobby Portis stepped out for a 3-pointer for the largest lead at 57-48.

Fuller did a flip after being fouled on the break following Siakam's block, the basket dropped in and Fuller -completed the three-point point play to cut it to 68-62. Vanderbilt then tied it after Siakam had two big defensive plays, stealing an interior pass before Odom's 3-pointer and taking a charge before Jones powered it in for a tie at 68

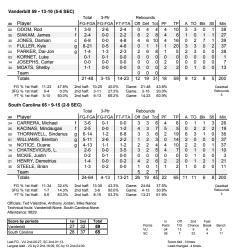
Clarke had 11 first-half points on the way to a 20-17 Razorbacks lead, including nine straight during an 11-5 run

Arkansas scored seven straight points for a 27-19 lead on Qualls' first 3-pointer and two steals off the press that led to Jacorey Williams' back-to-back baskets. But the Commodores retook the lead 31-30 with a 12-3 spurt including four free throws by Fuller and consecutive treys by Parker and Fuller.

Game 23 • Feb. 13, 2014

Vanderbilt......59 at South Carolina......65

**Columbia, S.C. (Colonial Life Arena)** 



COLUMBIA, S.C. - For a kid from the South, snow on the ground is a rare treat. For Sindarius Thornwell, this season's two snow storms have meant strong performances and South Carolina victories.

Thornwell scored 19 points to lead the Gamecocks to a 65-59 victory over Vanderbilt in a game delayed because of a winter storm that postponed Wednesday night's regularly-scheduled tipoff.

The only other Southeastern Conference victory for South Carolina (9-15, 2-9) came on another snow day that closed campus back on January 29th. And Thornwell had 19 points in that victory over Texas A&M.

The Gamecocks will likely have to rely more on the play of their 6-foot-5 freshman guard instead of waiting on Mother Nature to send more snow the rest of the season.

Thornwell has scored in double digits in eight of the Gamecocks' 11 league games. He turned things up when his team needed it with 13 of his points coming in the second half.

Thornwell's value was seen at the end when Vanderbilt had cut a 13-point lead to 58-52 on Rod Odom's 3-pointer with 2:52 remaining. That's when Thornwell hit a foul shot, then followed with a bucket to give the Gamecocks back some breathing room. He scored six of his team's final seven points.

Stallings said he didn't believe his players were affected by the delay or extra time in town. "We're not a program that looks for excuses," he said. Duane Notice's 3-pointer with 13:59 left put South Carolina ahead for good, 41-38. Thornwell added a 3-pointer moments later for a 44-40 lead and started a 17-5 run as the Gamecocks took control.

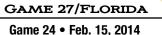
Brenton Williams added 14 points for South Carolina and Notice 10.

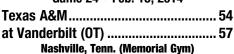
Kyle Fuller led the Commodores with 20 points. Freshman center Damian Jones had 16 points. 10 rebounds and a career-high seven blocks for Vanderbilt.

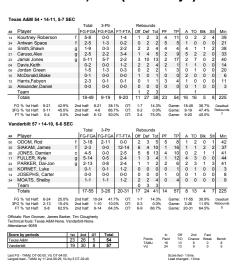
The Gamecocks held Vanderbilt's top scorer, reigning SEC player of the week Odom, to 3-of-9 shooting for 10 points, five fewer than his season's average.

South Carolina moved in front 58-45 on Brian Steele's fast-break finish with 3:58 to go. Vanderbilt put together a final charge with seven straight points to draw within 58-52 on Odom's 3-pointer.

But Thornwell added a foul shot and a bucket to restore the big margin and South Carolina closed things out.







NASHVILLE - Vanderbilt's Rod Odom started off the game 0 for 7, but hit the big shot when it mattered to force overtime as Vanderbilt rallied to beat Texas A&M.

Vanderbilt (14-10, 6-6 SEC), led by James Siakam's 16 points, came back to beat Texas A&M 57-54 in OT after trailing by 11 in the second half. Damian Jones' threepoint play a minute into extra time was the first lead for the Commodores, 52-49.

Odom sent the game into overtime at 49-49 with his long jumper.

Referees reviewed Odom's shot to see if it was a 3-point winner, but ruled it a tying basket.

Siakam's dunk had cut it to 49-47 with 9 seconds left, and Dai-Jon Parker forced a jump ball with the possession favoring Vanderbilt to set up Odom's game-tying basket.

"I had a rough game, but my shot didn't feel bad all game, so I figured by the law of averages I was due to make one," said Odom, who fouled out in OT.

"I had missed one at the end of (last week's loss to) Arkansas that I had been thinking about a while. It was a perfect opportunity to rectify that."

Texas A&M (14-11, 5-7) was down 55-52 with a chance to tie it, but Jamal Jones was called for an offensive flagrant foul against Carter Josephs with 8.1 seconds left.

Luke Kornet hit 1 of 2 free throws for a 56-52 lead after Josephs had to leave for stitches following the flagrant. Kyle Fuller then sank another free throw to preserve the win.

Siakam went 12 of 14 from the foul line and had 10 rebounds. Damian Jones added 10 points and 13 boards, while Fuller had 12 points mostly on drives down the stretch.

Jamal Jones led the Aggies with 17 points, including 5 of 7 from long range, to go along with 13 rebounds. Kourtney Roberson added 11 points.

A&M hit 9 of 20 free throws and missed 2 of 3 in the final minute of regulation before Jamal Jones and Shawn Smith each converted a pair with less than 30 seconds left

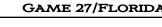
Vanderbilt gained a 55-50 lead in overtime after Siakam sank two free throws, but Alex Caruso cut it to 55-52 on his foul shots for A&M.

The Aggies scored the first 10 points of the game and held their biggest lead at 44-33 on Jordan Green's 3-pointer. Vanderbilt used a 7-0 run to close to 44-40 on Siakam's free throws with 1:19 left.



Game 25 • Feb. 19. 2014

#### Game 26 • Feb. 22, 2014





Vanderbilt......64 at Missouri......67 Columbia, Mo. (Mizzou Arena)

			Total	3-Ptr			boun	ds							
a#	Player		FG-FGA	FG-FGA	FT-FTA	Off	Def	Tot	PF	TP	l a	то	Blk	Stil	Min
00	ODOM, Rod	f	3-13	2-9	2-2	2	4	6	4	10	1	0	0	0	40
35	SIAKAM, James	f	6-10	0-0	1-1	2	4	6	3	13	4	2	0	1	36
30	JONES, Damian	c	9-14	0-0	1-3	2	5	7	3	19	0	1	1	1	31
11	FULLER, Kyle	g	1-12	0-3	4-6	1	5	6	4	6	9	4	0	2	40
24	PARKER, Dai-Jon	ğ	3-7	2-4	0-0	1	3	4	3	8	2	1	1	0	40-
03	KORNET, Luke	5	0-2	0-1	0-0	0	0	0	0	0	0	0	0	0	9
14	JOSEPHS, Carter		0-0	0-0	0-0	0	0	0	0	0	0	0	0	0	0+
34	MOATS, Shelby		2-2	2-2	2-2	1	1	2	1	8	0	1	0	0	4
	Team					2	2	4						_	
	Totals		24-60	6-19	10-14	11	24	35	18	64	16	9	2	4	200
3	FG % 1st Half: 9-27 33.3 FG % 1st Half: 2-7 28.6 FT % 1st Half: 1-2 50.0 asouri 67 • 19-7.7-6	% 2r	id half: 19 id half: 4 id half: 9		3% Ga	ne: ne: ne:	6-19	3	0.0% 1.6% 1.4%						beadba ebourn 2
MIR	soun 6/ • 19-/, /-6		Total	3-Ptr		Rei	boun	do							
==	Player				FT-FTA		Def		PF	тр	A	то	DIL	SI	Min
03	WILLIAMS, Johnathan	f	2-4	1-1	0-0	1	3	4	3	5	0	10	3	0	28
44	ROSBURG, Rvan	f	1-1	0-0	0-0	0	2	2	4	2	0	1	1	0	19
44 05	CLARKSON, Jordan		5-9	0-0	11-11	0	5	2	4	21	5	2	0	1	37
32	BROWN Jabari	9	3-11	1-4	3-6	1	4	5	1	10	3	3	0	1	35
32	ROSS, Earnest	9	5-11	4-8	2-6	1	2	3	1	16	1	2	0	ö	30
33	CLARK. Wes	g	3-3	2-2	1-4	0	3	3	2	9	1	0	0	0	25
01	CRISWELL, Tony		0-1	0-1	0-0	0	1	3	2	9	0	0	0	0	25
24	JONES. Torren		2-4	0-0	0-0	1	3	4	1	4	1	0	0	3	18
24 45	POST. Keanau		0-0	0-0	0-0	0	0	4	1	4	0	0	0	0	10
	Team		0.0	1	5-0	0	2	2		0		0	0		
_	Totals		21-44	8-18	17-27	4	25	29	14	67	11	9	4	5	200
31	FG % 1st Half: 7-21 33.3 FG % 1st Half: 2-9 22.2 FT % 1st Half: 4-4 100.0	% 2r % 2r	id half: 1 id half: 6 id half: 13	1-23 60. 3-9 66. 3-23 56.	9% Ga 7% Ga	пе: пе: пе:	21-44 8-18	4	7.7% 4.4% 3.0%	5,		5	•		beadba bound 5,2
Tech Atte	ials: Mike Nance, Anthony Jo nnical fouls: Vanderbilt-None. I ndance: 9635	Missouri	None.	otal							_	201	Fi		
	re by periods derbilt	1st 21		otal 64			Point	\$	In Paint	0 T/		2nd Chano			Bench
	souri	20		67			VU		32	6		11			8
miS	soun	20	47	07			MU-N	4	20	1	1	3	6	3	13
	FG - VU 2nd-00:03, MU-M 2nd-02: ast lead - VU by 5 1st-12:16. MU-M		02.07							core tie ad chi					

COLUMBIA, Mo. - Jordan Clarkson scored 21 points, including all 11 free throw attempts, as Missouri held off Vanderbilt 67-64.

Earnest Ross added 16 points for the Tigers (19-7, 7-6 SEC), who survived an off-game from top scorer Jabari Brown in a matchup of schools tied for fifth place in the conference. Brown, held to nine points on 3 for 11 shooting, averaged 23.9 points the previous 10 games including 22 the first meeting at Vanderbilt last month.

Damian Jones had 19 points and seven rebounds for Vanderbilt (14-11, 6-7). Down eight points with just over two minutes to go, the Commodores shaved the deficit to two on Shelby Moats' 3-pointer with 19.4 seconds to go.

Kyle Fuller's bid to force overtime on a shot that drew iron from beyond midcourt came after the buzzer. Fuller made just one of 12 shots and had four points, eight below his average.

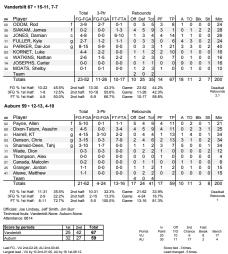
Missouri helped make the finish exciting by going 6 for 12 at the free throw line the final 1:31.

Clarkson scored nine points in the final six minutes, including three baskets in a 13-2 run that put the Tigers up 61-53.

Vanderbilt led 21-20 at the half with both teams shooting 33 percent and enduring lengthy dry spells. Missouri went nearly seven minutes without a point and Vanderbilt was scoreless more than 4 1/2 minutes before Jones's tip-in to end the half for the lead.

The first-half scoring total was a season-worst by five points for Missouri. Vanderbilt's season low was 19 points its last time out against Texas A&M.

# Vanderbilt......67 at Auburn ...... 59 Auburn, Ala. (Auburn Arena)



AUBURN, Ala. - Vanderbilt coach Kevin Stallings turned to the walk-ons to get his team out of its early funk.

Then, the Commodores finished the job with Dai-Jon Parker and a barrage of 3-pointers. Parker scored a career-high 21 points and Vanderbilt rallied from a 16-point deficit to beat Auburn 67-59.

The Commodores (15-11, 7-7 SEC) made 10 of 18 3-pointers in the second half after hitting just one before halftime. With Rod Odom nursing a sore leg and the team struggling, Stallings turned to walk-ons Nathan Watkins and Carter Josephs for a spark with 8 minutes left in the half.

"Our bench by and large was better than our start-' Stallings said. "That hasn't happened much but I ers.' wasn't going to watch that garbage that I watched the first eight or nine minutes. We were down and I said to hell with that, we're going to put some guys in who are going to play hard."

Parker led Vandy's 3-point barrage with three in a row during an 18-4 run early in the second half. He was 5 of 9 from 3-point range.

Damian Jones scored 14 points and Luke Kornet added 10

KT Harrell and Chris Denson each scored 13 points for Auburn. But that was 14 shy of the combined average for the nation's No. 2 scoring duo.

Harrell was just 4-of-15 shooting and Denson made 3 of 15 shots.

Vanderbilt, which had lost three of four games, trailed 29-13 with less than seven minutes remaining in the first half before pulling to within seven by halftime.

The Commodores were 23-of-52 shooting (44.2 percent) in addition to clamping down on the Tigers' shooters. Auburn was 21 of 62 (33.9 percent) and made just 4 of 24 3-pointers (16.7 percent).

Kyle Fuller's 3-pointer with 2:28 left gave Vanderbilt its biggest lead, 66-57.

Auburn didn't end its drought until Allen Payne's jumper in the final minute.

Parker hit three consecutive 3-pointers during an 18-4 run early in the second half to give the Commodores their first lead, going ahead 43-38. Vandy's six baskets during that stretch were all 3s.

The Commodores, down to seven scholarship players, had to turn to the walk-ons with several starters having foul trouble.

Watkins, who hadn't played more than two minutes in a game, had seven points in 16 minutes. Carter Josephs dished out nine assists with no turnovers.



#### 

#### Scoring:

Scored 25 points – Rod Odom (26), vs. Tennessee, 2/5/2014 Scored 30 points –Jeffery Taylor (30), at Davidson, 12/7/2011 Scored 35 points – Billy McCaffrey (35), vs. Georgia, 2/24/1993 Scored 40 points – Shan Foster (42) vs.

Mississippi State, 3/5/2008

#### Two Players Had 20 Points -

Rod Odom (22), Kyle Fuller (20) vs. Arkansas , 2/8/14

**Three Players Had 20 Points** – Derrick Byars (28), Shan Foster (21) and Ross Neltner (20) vs. Toledo, 12/2/2006

Scored 20 Points in Two Straight Games – Kyle Fuller vs. Arkansas (20), 2/8/14, vs. S. Carolina (20), 2/13/14

#### **Scored 20 Points in Three Straight Games**

 John Jenkins at Ole Miss (26), 2/16/2012, at Georgia (28), 2/19/2012, vs. S. Carolina (21), 2/22/2012

Scored 20 Points in Four Straight Games – John Jenkins vs. Monmouth (25), 11/25/11, vs. Xavier (20), 11/28/11, at Louisville (27), 12/2/2011, at Davidson (22), 12/7/2011

Scored 20 Points in Five Straight Games – Shan Foster vs. Georgia (29), 2/23/2008; vs. Tennessee (32), 2/26/2008; at Arkansas (22), 3/1/2008; vs. Mississippi State (42), 3/5/2008; at Alabama (21), 3/8/2008

Scored 20 Points in Six Straight Games – Shan Foster vs. Georgia (29), 2/23/2008; vs. Tennessee (32), 2/26/2008; at Arkansas (22), 3/1/2008; vs. Mississippi State (42), 3/5/2008; at Alabama (21), 3/8/2008; vs. Auburn (26), 3/13/2008

Five Players Scored in Double Figures – Kyle Fuller (16), Damian Jones (13), Eric McClellan (12), Rod Odom (11) and Luke Kornet (11) vs. Morgan State 11/23/13

Six Players Scored in Double Figures – Jeffery Taylor (16), George Drake (14), Jermaine Beal (12), Festus Ezeli (11), Brad Tinsley (11), and A.J. Ogilvy (10) vs. Central Arkansas, 11/26/2008

Four Players with 15 or more points – Jeffery Taylor (20), John Jenkins (17), Brad Tinsley (16), Lance Goulbourne (16), Festus Ezeli (15) at LSU, 2/26/2011

#### **Double-Doubles:**

Double-Double – Damian Jones (10 points, 13 rebounds), James Siakam (16 points, 10 rebounds) vs. Texas A&M, 2/15/2014 20-10 game – James Siakam (22 points, 10 rebounds) at Texas A&M, 1/25/2014 30-10 game – A.J. Ogilvy (33 points, 10 rebounds) vs. Oregon, 11/11/2011 Back-to-back 20-10 games – Matt Freije vs. South Carolina (26 points, 11 rebounds) 1/28/04; vs. Kentucky (20 points, 11 rebounds) 1/31/04

Double-Double in Points and Rebounds – Damian Jones (10 points, 13 rebounds), James Siakam (16 points, 10 rebounds) vs. Texas A&M, 2/15/2014 Double-Double in Points and Assists –Kyle

Fuller (12 points, 10 assists) vs. Tennessee, 2/5/2014

Double-Double in Points and Blocks – Never

**Double-Double in Points and Steals** – Never

#### Double-Double in Two Consecutive games

Kevin Bright vs. Villanova (12 points, 12 rebounds) 12/1/2012, at Xavier (11 points, 10 rebounds) 12/6/2011
 Double-Double in three consecutive

games – Dan Langhi vs. Notre Dame (33 points, 10 rebounds) 11/21/1998; vs. Morehead State (18 points, 10 rebounds) 11/24/1998; vs. Ohio State (14 points, 17 rebounds) 11/28/1998

#### Two players record double-double -

Damian Jones (10 points, 13 rebounds), James Siakam (16 points, 10 rebounds) vs. Texas A&M, 2/15/2014

#### Triple-Doubles:

Triple-Double – Brad Tinsley (11 points, 10 rebounds, 10 assists) vs. Presbyterian, 11/12/2010

#### **Field Goals**:

Made 10 FG in a game – Jeffery Taylor (10) at Ole Miss, 2/16/2012 Made 11 FG in a game – Kedren Johnson (11) vs. Davidson, 11/22/2012 Made 12 FG in a game – Jeffery Taylor (12) vs. Longwood, 12/19/2011 Made 16 FG in a game - Shan Foster (16) vs. Mississippi State, 3/5/2008

Attempted 15 FG in a game – Dai-Jon Parker (15) at Auburn, 2/22/14 Attempted 16 FG in a game – Rod Odom (19), Kyle Fuller (17) vs. Missouri, 1/16/14 Attempted 17 FG in a game – Rod Odom (19), Kyle Fuller (17) vs. Missouri, 1/16/14 Attempted 18 FG in a game – Rod Odom (18) vs. Texas A&M, 2/15/14 Attempted 19 FG in a game – Rod Odom (19) vs. Missouri, 1/16/14 Attempted 20 FG in a game – Kyle Fuller (21), at S. Carolina, 2/13/2014

#### **Three-Pointers:**

Made 5 3-pointers in a game –Dai-Jon Parker (5), at Auburn, 2/22/14 Made 6 3-pointers in a game – Rod Odom (6) vs. Missouri, 1/16/14 Made 7 3-pointers in a game – John Jenkins (7) vs. Lafayette, 12/21/2011 Made 8 3-pointers in a game – Shan Foster (8) vs. UMass, 1/5/2008 Made 9 3-pointers in a game – Shan Foster (9) vs. Mississippi State, 3/5/2008 Attempted 10 3-pointers in a game – Rod Odom (11) vs. Texas A&M, 2/15/14 Attempted 15 3-pointers in a game – John Jenkins (16) vs. Oregon, 11/11/2011

#### Free Throws:

THE LAST TIME....

Made 8 FT in a game – Kyle Fuller (8), vs. Arkansas, 2/8/14 Made 9 FT in a game – Kyle Fuller (10), at Georgia, 1/29/14 Made 10 FT in a game – Kyle Fuller (10), at Georgia, 1/29/14 Made 12 FT in a game – James Siakam (12) vs. Texas A&M, 2/15/2014 Made 13 FT in a game – A.J. Ogilvy (13) vs. DePaul, 12/5/2009 Made 18 FT in a game – Matt Freije (18) vs. Indiana, 11/24/2003

Attempted 12 FT in a game – Kyle Fuller (13), vs Arkansas, 2/8/14 Attempted 14 FT in a game – James Siakam (14) vs. Texas A&M, 2/15/2014 Attempted 15 FT in a game – Eric McClellan (15) at Texas, 12/2/2013

#### Rebounds:

10 Rebounds in a game – Damian Jones (13), James Siakam (10) vs. Texas A&M, 2/15/2014

15 Rebounds in a game – Lance Goulbourne (16) at Marquette, 12/29/2011 10+ Rebounds in Three Consecutive Games – Lance Goulbourne (16) vs. Ole Miss,1/19/2011; (10) vs. St. Mary's, 1/22/2011; (12) at Miss. State, 1/27/2011

#### Assists:

8 Assists – Carter Josephs (9) at Auburn, 2/22/14 9 Assists – Carter Josephs (9) at Auburn,

2/22/14 10 Assists – Kyle Fuller (10) vs. Tennessee, 2/5/2014

**11 Assists** – Mario Moore (13) vs. Arkansas, 2/19/2005 **12 Assists** – Mario Moore (13) vs. Arkansas, 2/19/2005 **13 Assists** – Mario Moore (13) vs. Arkansas, 2/19/2005 **14 Assists** – Billy McCaffrey (14) vs. Kentucky, 1/13/1993

**5+ Assists in Four Consecutive Games** - Jermaine Beal (6) vs. South Carolina, 1/9/2008; at Kentucky (5), 1/12/2008; at Tennessee (5), 1/17/2008; vs. LSU (9), 1/19/2008 **8+ Assists in Two Consecutive Games**-Atiba Prater (9) at Georgia, 2/2/2000; (9) vs. Boston College, 2/6/2000

#### Blocks:

4 Blocked Shots – James Siakam (4) at Texas A&M, 1/25/14 5 Blocked Shots – James Siakam (5) at LSU, 1/18/14 6 Blocked Shots – Damian Jones (6) vs. Northeastern, 1/4/14 7 Blocked Shots – Damian Jones (7) at S. Carolina, 2/13/14

#### Steals:

4 Steals – James Siakam (4) vs. Saint Louis, 12/30/13 5 Steals – Jeffery Taylor (5) vs. Oregon, (11/11/2011) 6 Steals – Dan Cage (6) vs. Furman, 11/28/2006 7 Steals - James Strong (8) vs. Morehead State, 11/24/1998 8 Steals – James Strong (8) vs. Morehead State, 11/24/1998

#### Minutes:

**Played every minute** – Dai-Jon Parker at Auburn, 2/22/14

Played over 40 minutes – Rod Odom (42), Damian Jones (41), Kyle Fuller (44), Dai-Jon Parker (41) vs. Texas A&M (2/15/14) All 5 starters played 40 minutes –Steve Tchiengang (40), Brad Tinsley (40), Lance Goulbourne (41), Jeffery Taylor (41), and John Jenkins (41), at Louisville, 12/2/2011

#### Fouls:

Technical Foul – Festus Ezeli, vs. Kentucky, 3/11/12

Fouled Out – Rod Odom, vs. Texas A&M, 2/15/14

Two Players Fouled Out – James Siakam, Eric McClellan, Damian Jones at Butler, 11/19/2013

Three Players Fouled Out – James Siakam, Eric McClellan, Damian Jones at Butler, 11/19/2013

#### Теам

Started the game with Opponent Technical Foul - Furman bench, 12/22/2008 Scored 95 or more points - 99 vs. Longwood 12/19/11 (W, 99-71) Scored 100 or more points - 102 at Ole Miss, 2/16/2012 (W, 102-76) Scored 100 or more points (SEC game) -102 at Ole Miss, 2/16/2012 (W, 102-76) Scored 110 or more points - 113 vs. Alabama A&M 12/30/1998 (W, 113-71) Scored 110 or more points (SEC game) -111 vs. Alabama 2/21/1972 (W, 111-91) Scored 120 or more points - 130 vs. Ole Miss 12/22/1970 (W, 130-112) Scored 120 or more points (SEC game) -130 vs. Ole Miss 12/22/1970 (W, 130-112) Scored 130 or more points - 130 vs. Ole Miss 12/22/1970 (W, 130-112) Scored Less than 50 points - 49 vs. Saint Louis, 12/30/13, L, 57-49 Scored Less than 40 points - 33 at Arkansas 1/12/2013 (L, 56-33) Scored 20 or less points in half - 20 (1st half) vs. Ole Miss, 1/22/14, (L, 63-52) Scored 90+ points in three consecutive games - 95 vs. Bradley, 11/24/2007 (W, 95-86); 91 vs. South Alabama, 11/29/2007 (W, 91-88); vs. Georgia Tech, 12/1/2007 (W, 92-79) Allowed 90 or more points - 94, Florida, 1/25/2009 (L, 69-94) Allowed 100 or more points - 106, Kentucky, 3/5/2003 (L, 44-106)

Allowed Less than 50 points – 49, Miss. State, 2/1/14 (W, 55-49)



# The Last Time....

#### Allowed 40 or Less points - 31, at Mississippi State, 2/23/2013 (W, 72-31) Scoring: Shot 60% or better - .625 vs. Northeastern, 1/4/14 (W, 79-49) Shot over 67% FG - .679 vs. TSU, 12/19/2009 (W, 84-71) Shot 50% or better - .511 vs. Arkansas, 2/8/14 (L. 77-75) Shot lower than 30% - .269 at Florida 3/6/2013 (1.66-40) Allowed 60% shooting - .612 at Florida, 2/21/2009 (L, 68-82) Scored 100 points in two consecutive games - 111 vs. North Alabama 12/20/1980 (W, 111-79) and 111 vs. Memphis 12/23/1980 (W, 111-96) Scored 100 points in three consecutive games - Never **Scored 100 points in Consecutive SEC** games - 104 vs. LSU 2/19/1972 (W, 104-83) and 111 vs. Alabama 2/21/1972 (W, 111-91) Won game by 70 points or more - 71 vs. Union (Tenn.) (W, 95-24), 1911-12 Won game by 60 points or more - 71 vs. Union (Tenn.) (W, 95-24), 1911-12 Won game by 50 points or more - 51 vs. Army (W. 92-41) 11/14/1998 Lost by 25 or More Points – at Florida, 3/6/2013 (L, 40-66) Game decided by one point - vs. Georgia, 2/27/2013 (W, 63-62) Two consecutive games decided by one 1/8/2010 point – at South Carolina (L, 70-71) 1/7/1998 and Tennessee (W, 80-79) 1/10/1998 Three consecutive games decided by one point - Never Shot 90% or Better from Free Throw Line -94.4% vs. Georgia (17-18) 2/27/2013 Shot less than 50% from Free Throw Line -46.9% vs. Morgan State (15-32) 11/23/13 Shot less than 20% from 3PT - .150 (3-20) vs. Ole Miss 1/22/14 (L. 63-52) Attempted 30 FT - 32 (21-32) at Georgia, 1/29/2014 Attempted 35 FT - 37 (22-37) vs. Lipscomb, 11/15/2013 Attempted 40 FT - 45 (30-45) vs. Georgia, 1/14/2012 Attempted five or less FT - 3 vs. Chaminade, 11/24/2009 Made 20 FT - 21, (21-32) at Georgia, 1/29/2014 Made 30 FT - 30 at Ole Miss, 2/16/2012 Made 15 3FG - 17 vs. Ole Miss, 1/15/2013 Won an Overtime Game - vs. Texas A&M, 2/15/2014 (W, 57-54) Lost an Overtime Game - at Butler, 11/19/2013 (L, 85-77) Played Two Overtimes - at Kentucky, 1/12/2008 (L, 79-73) Played Three Overtimes - at Ole Miss 2/17/1982 (L, 51-48) Played Four Overtimes - at Ole Miss 2/17/1982 (L. 51-48) Played consecutive games that went to overtime – vs. Xavier 11/28/2011 (L. 82-70) and at Louisville, 12/2/2011 (L, 62-60) Had 20 Turnovers - 26 at Arkansas, 1/12/2013 Had fewer than 10 Turnovers in two straight games - at Florida (9) 3/6/2013, vs. South Carolina (9) 3/9/2013

# **Opponent - Individuals**

Scored 25 points - Khyle Marshall (26) at Butler 11/19/2013 Scored 30 points - Casey Mitchell (31) vs. West Virginia, 11/19/2010 Scored 35 points - Rotnei Clarke (36), Butler, 1/29/2011 Scored 40 points - Morris Almond (44), Rice, 1/3/2007 Two Players Had 20 Points -- Ryan Harrow (27)

and RJ Hunter (21) vs. Ga. State, 11/12/2013 **Five Players Scored in Double Figures** Rickey Scott (18), Julysses Nobles (17), BJ Young (12), Mardracus Wade (10), Rashad Madden (10) at Arkansas, 1/31/2012 Six Players Scored in Double Figures -Bam Doyne (22), Dwayne Curtis (12), Todd Abernethy (11), Clarence Sanders (11), Polynice (10) and Williams (10), vs. Ole Miss. 1/27/2007

Four Players with 15 or more points - Erik Daniels (20), Marquis Estill (17), Kelenna Azubuike (16) and Gerald Fitch (15) vs. Kentucky, 3/5/2003

#### **Double-Doubles:**

Double-Double - Jamal Jones, vs. Texas A&M (17 points, 13 rebounds), 2/15/14 Triple-Double - Sam Muldrow (16 points, 14 rebounds and 10 blocks) at South Carolina,

20-10 game - Johnny O'Bryant III, LSU (22 points, 12 rebounds), 1/18/14 30-10 game - Morris Almond (44 points, 12 rebounds) at Rice, 1/3/2007

#### **Double-Double in Points and Rebounds**

- Jamal Jones, vs. Texas A&M (17 points, 13 rebounds), 2/15/14 Double-Double in Points and Assists -Nick Calathes (15 points, 10 assists) at Florida, 1/27/2008

Two players record double-doubles -Yancy Gates (16 points, 10 rebounds), Dion Dixon (12 points, 10 rebounds) vs. Cincinnati, 11/23/2009

#### **Field Goals:**

Made 10 FG in a game - Khyle Marshall (11), at Butler, 11/19/2013 Made 11 FG in a game - Khyle Marshall (11), at Butler, 11/19/2013 Made 12 FG in a game - Storm Warren, (12) at LSU, 2/26/2011 Made 13 FG in a game - Lester Hudson (13) vs. Tennessee-Martin, 12/29/2007

Attempted 15 FG in a game - Jordan McRae (18) vs. Tennessee, 2/5/14 Attempted 16 FG in a game - Jordan McBae (18) vs. Tennessee, 2/5/14 Attempted 17 FG in a game – Jordan McRae (18) vs. Tennessee, 2/5/14 Attempted 18 FG in a game - Jordan McRae (18) vs. Tennessee, 2/5/14 Attempted 19 FG in a game - Anthony Ireland (21) vs. LMU, 11/25/2013 Attempted 20 FG in a game – Anthony Ireland (21) vs. LMU, 11/25/2013 Attempted 25 FG in a game - Courtney Fortson (27) vs. Arkansas, 3/8/2009

#### **Three-Pointers:**

Made 5 3-pointers in a game - Jamal Jones (5), vs. Texas A&M, 2/15/2014 Made 6 3-pointers in a game -Rotnei Clarke vs. Butler, 12/29/2012 Made 7 3-pointers in a game - Chandler Parsons (7) vs. Florida, 1/25/2009 Made 8 3-pointers in a game- Brian Sullivan (8) vs. Miami (OH), 1/2/2012 Attempted 10 3-pointers in a game - Jordan McRae (10) vs. Tennessee, 2/5/14

#### Free Throws:

Made 8 FT in a game - Charles Mann, (9) at Georgia, 1/29/14 Made 9 FT in a game - Charles Mann, (9) at Georgia, 1/29/14 Made 10 FT in a game - Johnny O'Bryant III, (11) at LSU, 1/18/14 Made 11 FT in a game – Jordan Clarkson, (11) at Missouri, 2/19/14 Made 17 FT in a game - Morris Almond (17) at Rice, 1/3/2007

Attempted 10 FT in a game - Jordan Clarkson, (11) at Missouri, 2/19/14

Attempted 13 FT in a game - Johnny O'Bryant III, (14) at LSU, 1/18/14 Attempted 14 FT in a game - Johnny O'Bryant III, (14) at LSU, 1/18/14 Attempted 15 FT in a game - Morris Almond (19) at Rice, 1/3/2007

#### **Rebounds:**

10 Rebounds in a game – Jamal Jones (13), vs. Texas A&M, 2/15/2014 15 Rebounds in a game - Shonn Miller (15) vs. Cornell, 12/17/12 18 Rebounds in a game – Daniel Northern (18) vs. Tennessee Tech, 12/20/2008 19 Rebounds in a game – Omar Samhan (19) at St. Mary's, 11/20/2009 20 Rebounds in a game – Roy Rogers (20) at Alabama, 1/3/1996 Assists 8 Assists - Jordair Jett (8) vs. Saint Louis 12/30/13 9 Assists – John Wall (9) at Kentucky, 1/30/2010

10 Assists - Nick Calathes (10) at Florida, 1/27/2008 11 Assists - Dee Bost (11) vs. Mississippi State, 3/11/2011 12 Assists - G.G. Smith (12) vs. Georgia, 2/3/1999

#### Blocks:

4 Blocked Shots - Aaron Jones, (5) vs. Ole Miss, 1/22/14 5 Blocked Shots - Aaron Jones, (5) vs. Ole Miss, 1/22/14 6 Blocked Shots - Anthony Davis (6) at Kentucky, 2/25/2012 7 Blocked Shots - Anthony Davis (7), vs. Kentucky, 2/11/2012 8 Blocked Shots - Jarvis Varnado (9) vs. Mississippi State, 2/3/2010 10 Blocked Shots - Sam Muldrow (10) at South Carolina, 1/8/2011

#### Steals:

5 Steals - Justin Black (5) vs. Morgan State, 11/23/13

6 Steals - Marshawn Powell (6) at Arkansas, 1/12/13 7 Steals - Aaron Lucas (7) at South Carolina, 1/19/2002 8 Steals – Steve Wojoechowski (8) at Duke, 11/22/1996 Two players with 3 steals -Ed Waite (4)

and Andrew Nicholas (4) vs Monmouth. 11/25/201

#### Minutes:

Played every minute - Arnett Moultrie (45) vs. Miss. St., 1/21/2012 Played over 40 minutes – Kameron Woods (41), Kellen Dunham (44) at Butler, 11/19/2013

#### Fouls:

Technical Foul – Anthony Perez, vs. Ole Miss, 1/22/14 Fouled Out - Antwan Space vs. Texas A&M, 2/15/2014 Three Players Fouled Out - Donte' Williams, Nemanja Djuristic, John Florveus vs. Georgia, 1/14/2012

### **Opponent - Team**

Scored 90 or more points at Memorial Gym - 94 vs. Georgia, 2/25/2010 (VU 96, UGA 94 (OT)) Scored 100 or more points - 106 at Kentucky 3/5/2003 (L, 44-106) Scored 110 or more points - 120 vs. Kentucky 2/7/1996 (L, 81-120) Scored 120 or more points - 120 vs. Kentucky 2/7/1996 (L, 81-120) Scored 130 or more points - Never Scored Less than 50 points – 49 vs. Miss. State (2/1/14) W, 55-49 Scored Less than 40 points - 31 at Mississippi State, 2/23/2013 (W, 72-31) Shot 50% or Better - .540 vs. Arkansas, 2/8/2014 Shot 60% or Better - .612 at Florida (UF 82, VU 68), 2/21/2009 Shot 60% or Better from 3PT - .625 (10-16) vs. Arkansas, 2/8/2014 (L, 75-77) Shot less than 30% FG- .273 (15-of-55), at Georgia, 1/29/2019 (W, 59-54) Shot less than 15% from 3PT-.105 (2-19), at Miss. State (2/23/13) (W, 72-31) Held Opponent Without a 3-Pointer - vs. Nebraska, 11/18/10 (W, 59-49) Shot 90% or Better from Free Throw Line -90.0, at Arkansas (9-10), 1/12/2013 Shot less than 50% from Free Throw Line -.450, vs. Texas A&M, 2/15/2014 Attempted 30 FT – Butler (31), at Butler 11/19/2013 Attempted 40 FT – 42 at Mississippi State, 2/12/2007 Attempted 45 or More FT - 49 at South Carolina, 1/28/2009 Attempted five or less FT - 1 vs. Miami (OH), 1/2/2012 Made 20 FT - 20, at Georgia, 1/29/2014 Made 30 FT - 32 at South Carolina, 1/28/2009 Made 0 FT - Georgia, 1/14/2009 Made 12 3PT - 12 at Kentucky, 1/30/2010 Made 15 3PT - 15 vs. Florida, 1/25/2009 Attempted 30 or more 3PT - 34 vs. Mississippi State, 2/3/2010 Had 20 Turnovers - 20 vs. MTSU, 12/21/2012





# **KYLE FULLER**

11

Senior, Guard 6'1" 188 lbs. Moreno Valley, Calif. Rancho Verde HS

# **SEASON HIGHS**

Points: 22, vs. Missouri (1/16/14) FG Made: 8, at S. Carolina (2/13/14) FG Atts: 21, at S. Carolina (2/13/14) 3FG Made: 4, vs. Missouri (1/16/14) 3FG Atts: 11, vs. Missouri (1/16/14) FT Made: 11, vs. Lipscomb (11/15/13) FT Atts: 14, 2x, last at Georgia (1/29/14) Rebounds: 9, vs. Ole Miss (1/22/14) Assists: 10, 2x, last vs. Tennessee (2/5/14) Turnovers: 6, vs. Miss. State (2/1/14) Blocks: 1, 2x, last vs. Ole Miss (1/22/14) Steals: 2, 5x, last at Missouri (2/19/14) Minutes: 44, vs. Texas A&M (2/15/14)

## **CAREER HIGHS**

Points: 25, at Xavier (12/6/12) FG Made: 8, 2x, last at S. Carolina (2/13/14) FG Atts: 21, at S. Carolina (2/13/14) 3FG Made: 4, vs. Missouri (1/16/14) 3FG Atts: 11, vs. Missouri (1/16/14) FT Made: 11, vs. Lipscomb (11/15/13) FT Atts: 14, 2x, last at Georgia (1/29/14) Rebounds: 9, vs. Ole Miss (1/22/14) Assists: 10, 2x, last vs. Tennessee (2/5/14) Turnovers: 6, 2x, last vs. Miss. State (2/1/14) Blocks: 1, 4x, last vs. Missouri (1/16/14) Steals: 3, 2x, last vs. MTSU (12/21/12) Minutes: 44, vs. Texas A&M (2/15/14)

### **MISCELLANEOUS**

Career

17

	2013-14
Assists	12

5+

### FULLER NOTEBOOK

- Second in the SEC in all games in assists at 4.5 per game, first in league games only (5.1), and has had 12 games this year with 5+ assists...Averaging 13.9 ppg in SEC play.
- Played career-high 44 minutes vs. Texas A&M.
- Scored 20 points vs. Arkansas and at South Carolina.
- Had 2nd double-double of his career with 12 points and 10 rebounds vs. Tennessee.
- Scored season-high 22 points vs. Missouri.
- Tallied first double-double of career with 17 points and 10 assists vs. Kentucky. Became first Commodore with 10 assists since Brad Tinsley's triple-double against Presbyterian in 2010.
- Scored in double figures in 16 games this year.
- Scored 19 points at Texas A&M was 8-8 from free throw line in the game.
- Scored 12 points off the Vanderbilt bench against Ga. Tech, also added six rebounds and five assists.
- Tallied a season-high 20 points in win over LMU at Paradise Jam; averaged 14 ppg in three games.
- Dished out a career-high seven assists vs. Georgia State (11/12/13).
- Point guard who scored a career-high 25 points at Xavier (12/6) in 2012-13 won SEC Player of the Week for his performance. Also added career-high three steals, and a career-high in free throws made (7) and field goals made (8), and scored all 12 of the team's points in overtime.
- O Averaged 8.7 points in 2012-13, second leading returning scorer.
- ✿ Tallied 14 points in 24 minutes at Kentucky (2/20).
- Tied a career high with six assists vs. Texas A&M (2/16).
- S Made career-high three three-pointers vs. Alabama (2/2) and vs. Arkansas (3/14).
- Only player from Californian on roster.
- O Played in 18 games in 2011-12, averaged 0.9 points, 0.9 rebounds, and 0.9 points per game.
- Played in all 34 games in 2010-11, and averaged 1.9 points and 1.6 assists per game in 15 minutes of action.
   Averaged 27.6 points, eight assists, six rebounds, and four steals per game as a point guard at Rancho Verde High School.
- Winningest player in Rancho Verde history, was a four-year captain, and a three-year starter.
- O Nickname is Zoomey.

### FULLER GAME-BY-GAME (SENIOR)

Opponent         M         FG-A         3P-A         FT-A         Reb         PF         A         T         B         S           N12         Georgia State         28         1-7         0-2         3-4         3         3         7         3         0         2           N15         Lipscomb         30         2-5         1-1         11-14         4         1         6         2         0         0           N19         @Butler*         29         4-6         0-0         0-2         5         4         1         3         0         0           N22         vs. Providence         15         3-6         0-1         0-0         3         2         1         1         0         0           N22         vs. Providence         15         3-6         0-1         0-0         3         2         1         1         0         0           N23         vs. Morgan State         25         4-8         1-3         7-8         6         1         5         0         2         0         2           D2         @Texas*         29         1-5         0-1         0-0         3         1 <th><b>PTS</b> 5 16 8 6</th>	<b>PTS</b> 5 16 8 6
N15       Lipscomb       30       2-5       1-1       11-14       4       1       6       2       0       0         N19       @Butler*       29       4-6       0-0       0-2       5       4       1       3       0       0         N22       vs. Providence       15       3-6       0-1       0-0       3       2       1       1       0       0         N23       vs. Morgan State       25       4-8       1-3       7-8       6       1       5       2       0       2         N25       vs. Loyola Marymount*       31       5-7       2-2       8-10       5       0       4       5       0       2         D2       @Texas*       29       1-5       0-1       0-0       3       1       4       1       0       0         D5       Marshall*       26       1-9       1-4       2-2       1       0       1       2       0       0         D17       Austin Peay       25       2-8       1-5       5-6       2       3       0       3       0       1         D21       Georgia Tech       25       4-7 <th>16 8</th>	16 8
N19       @Butler*       29       4-6       0-0       0-2       5       4       1       3       0       0         N22       vs. Providence       15       3-6       0-1       0-0       3       2       1       1       0       0         N23       vs. Morgan State       25       4-8       1-3       7-8       6       1       5       2       0       2         N25       vs. Loyola Marymount*       31       5-7       2-2       8-10       5       0       4       5       0       2         D2       @Texas*       29       1-5       0-1       0-0       3       1       4       1       0       0         D5       Marshall*       26       1-9       1-4       2-2       1       0       1       2       0       0         D17       Austin Peay       25       2-8       1-5       5-6       2       3       0       3       1       1       0       0         D21       Georgia Tech       25       4-7       0-1       4-6       6       2       5       2       0       0       0         D30	8
N22       vs. Providence       15       3-6       0-1       0-0       3       2       1       1       0       0         N23       vs. Morgan State       25       4-8       1-3       7-8       6       1       5       2       0       2         N25       vs. Loyola Marymount*       31       5-7       2-2       8-10       5       0       4       5       0       2         D2       @Texas*       29       1-5       0-1       0-0       3       1       4       1       0       0         D5       Marshall*       26       1-9       1-4       2-2       1       0       1       2       0       0         D17       Austin Peay       25       2-8       1-5       5-6       2       3       0       3       0       1         D21       Georgia Tech       25       4-7       0-1       4-6       6       2       5       2       0       0         D30       Saint Louis       34       1-6       0-0       2-2       7       1       8       2       0       0         J4       Northeastern       28       4-4	
N23       vs. Morgan State       25       4-8       1-3       7-8       6       1       5       2       0       2         N25       vs. Loyola Marymount*       31       5-7       2-2       8-10       5       0       4       5       0       2         D2       @Texas*       29       1-5       0-1       0-0       3       1       4       1       0       0         D5       Marshall*       26       1-9       1-4       2-2       1       0       1       2       0       0         D17       Austin Peay       25       2-8       1-5       5-6       2       3       0       3       1         D21       Georgia Tech       25       4-7       0-1       4-6       2       5       2       0       0         D30       Saint Louis       34       1-6       0-0       2-2       7       1       8       2       0       0         J4       Northeastern       28       4-4       1-1       2-2       3       0       4       4       0       1         J7       @Alabama*       38       5-10       1-2       4-4<	6
N25       vs. Loyola Marymount*       31       5-7       2-2       8-10       5       0       4       5       0       2         D2       @Texas*       29       1-5       0-1       0-0       3       1       4       1       0       0         D5       Marshall*       26       1-9       1-4       2-2       1       0       1       2       0       0         D17       Austin Peay       25       2-8       1-5       5-6       2       3       0       3       1         D21       Georgia Tech       25       4-7       0-1       4-6       6       2       5       2       0       0         D30       Saint Louis       34       1-6       0-0       2-2       7       1       8       2       0       0         J4       Northeastern       28       4-4       1-1       2-2       3       0       4       0       1         J7       @Alabama*       38       5-10       1-2       4-4       3       2       2       0       1	0
D2       @Texas*       29       1-5       0-1       0-0       3       1       4       1       0       0         D5       Marshall*       26       1-9       1-4       2-2       1       0       1       2       0       0         D17       Austin Peay       25       2-8       1-5       5-6       2       3       0       3       1         D21       Georgia Tech       25       4-7       0-1       4-6       6       2       5       2       0       0         D30       Saint Louis       34       1-6       0-0       2-2       7       1       8       2       0       0         J4       Northeastern       28       4-4       1-1       2-2       3       0       4       4       0       1         J7       @Alabama*       38       5-10       1-2       4-4       3       2       2       0       1	16
D5       Marshall*       26       1-9       1-4       2-2       1       0       1       2       0       0         D17       Austin Peay       25       2-8       1-5       5-6       2       3       0       3       0       1         D21       Georgia Tech       25       4-7       0-1       4-6       6       2       5       2       0       0         D30       Saint Louis       34       1-6       0-0       2-2       7       1       8       2       0       0         J4       Northeastern       28       4-4       1-1       2-2       3       0       4       4       0       1         J7       @Alabama*       38       5-10       1-2       4-4       3       2       2       0       1	20
D17       Austin Peay       25       2-8       1-5       5-6       2       3       0       3       0       1         D21       Georgia Tech       25       4-7       0-1       4-6       6       2       5       2       0       0         D30       Saint Louis       34       1-6       0-0       2-2       7       1       8       2       0       0         J4       Northeastern       28       4-4       1-1       2-2       3       0       4       4       0       1         J7       @Alabama*       38       5-10       1-2       4-4       3       2       2       0       1	2
D21       Georgia Tech       25       4-7       0-1       4-6       6       2       5       2       0       0         D30       Saint Louis       34       1-6       0-0       2-2       7       1       8       2       0       0         J4       Northeastern       28       4-4       1-1       2-2       3       0       4       4       0       1         J7       @Alabama*       38       5-10       1-2       4-4       3       2       2       0       1	5
D30       Saint Louis       34       1-6       0-0       2-2       7       1       8       2       0       0         J4       Northeastern       28       4-4       1-1       2-2       3       0       4       4       0       1         J7       @Alabama*       38       5-10       1-2       4-4       3       2       2       2       0       1	10
J4         Northeastern         28         4-4         1-1         2-2         3         0         4         4         0         1           J7         @Alabama*         38         5-10         1-2         4-4         3         2         2         2         0         1	12
J7 @Alabama* 38 5-10 1-2 4-4 3 2 2 2 0 1	4
	11
	15
11 Kentucky* 40 6-8 1-2 4-6 4 2 10 5 0 0	17
16 Missouri* 40 6-17 4-11 6-7 2 2 5 3 1 0	22
18 @LSU* 38 1-9 1-5 3-5 1 1 1 5 0 0	6
2 Ole Miss* 40 2-10 0-6 1-2 9 0 5 4 1 1	5
25 @Texas A&M* 34 4-10 3-5 8-8 3 3 4 3 0 0	19
J29 @Georgia* 40- 1-4 1-2 10-14 4 2 4 5 0 1	13
F1 Mississippi State* 40 5-13 1-4 3-4 6 0 5 6 0 1	14
F5 Tennessee* 38 6-11 0-2 0-3 2 1 10 2 0 2	12
<sup>18</sup> Arkansas <sup>*</sup> 35 5-13 2-7 8-13 2 0 5 3 0 0	20
F12 @South Carolina* 37 8-21 0-5 4-6 1 1 3 3 0 2	20
F15 Texas A&M* 44 5-14 0-5 2-4 2 2 2 3 1 3	12
F19 @Missouri* 40 1-12 0-3 4-6 6 4 9 4 0 2	6
F22 @Auburn* 24 2-7 1-2 1-1 3 0 4 3 0 2	6
F25 Florida	
M1 @Tennessee	
M6 LSU	
M8 @Ole Miss	

Fuller's	Overa	all St	tatisti	cs at	: Van	derb	oilt																		
Year	GP	GS	Min	Avg	FG	FGA	Pct	3pt	3ptA	Pct	FT	FTA	Pct	Off	Def	Tot	Avg	PF	FO	Ast	т0	Blk	Stl	Pts	Avg
2010-11	34	0	499	14.7	24	78	.308	7	29	.241	8	16	.500	8	38	46	1.4	44	0	55	34	1	13	63	1.9
2011-12	18	1	125	6.9	6	22	.273	0	8	.000	5	8	.625	2	14	16	0.9	7	0	17	10	0	5	17	0.9
2012-13	33	14	866	26.2	96	248	.387	28	103	.272	66	94	.702	5	72	77	2.3	45	0	65	47	2	20	286	8.7
2013-14	26	18	853	32.8	89	237	.376	22	82	.268	102	139	.734	8	90	98	3.8	37	0	117	81	2	20	302	11.6
TOTAL	111	33	2343	21.1	215	585	.368	57	222	.257	181	257	.704	23	214	237	2.1	133	0	254	172	5	58	668	6.0
Fuller's	SEC S	Stati	stics	at Va	ande	rbilt																			
Year	GP	GS	Min	Avg	FG	FGA	Pct.	3pt	3ptA	Pct	FT	FTA	Pct	Off	Def	Tot	Avg	PF	FO	Ast	TO	Blk	Stl	Pts	Avg
2010-11	16	0	218	13.6	7	28	.250	4	8	.500	5	10	.500	4	18	22	1.4	18	0	21	11	0	5	23	1.4
2011-12	8	0	24	3.0	1	5	.200	0	1	.000	1	2	.500	0	3	3	0.4	0	0	4	3	0	0	3	0.4
2012-13	18	2	393	21.8	36	108	.333	13	47	.277	25	35	.714	2	35	37	2.1	18	0	30	23	0	6	110	6.1
2013-14	14	14	528	37.7	57	159	.358	15	61	.246	58	83	.699	6	44	50	3.6	19	0	71	51	2	12	187	13.4
TOTAL	56	16	1163	20.8	101	300	.337	32	117	.274	89	130	.685	12	100	112	2.0	55	0	126	88	2	23	323	5.8





# JOSH HENDERSON



# SEASON HIGHS

Points:12, at Texas (12/2/13) FG Made: 5, 2x, last at Texas (12/2/13) FG Atts: 9, 2x, last vs. Morgan State (11/23/13) 3FG Made: N/A 3FG Atts: N/A FT Made: 5, vs. Loyola Marymount (11/25/13) FT Atts: 8, vs. Loyola Marymount (11/25/13) Rebounds: 7, vs. Providence (11/22/13) Assists: 1, 3x, last vs. Providence (11/22/13) Turnovers: 2, vs. Providence (11/22/13) Blocks: 2, vs. Providence (11/22/13) Steals: 3, at Texas (12/2/13) Minutes: 28, vs. Loyola Marymount (11/25/13)

# CAREER HIGHS

Points: 13, 2x, last at Tennessee (1/29/13) FG Made: 6, 2x, last at Tennessee (1/29/13) FG Atts: 10, at Tennessee (1/29/13) 3FG Made: N/A 3FG Atts: 1, at Auburn (3/2/13) FT Made: 5, 2x, last vs. Loyola Marymount (11/25/13) FT Atts: 8, vs. Loyola Marymount (11/25/13) Rebounds: 7, 2x, last vs. Providence (11/22/13) Assists: 4, vs Bucknell (11/15/11) Turnovers: 4, 2x, last vs. Alabama (2/2/13) Blocks: 3, 2x, last vs. South Carolina (3/9/13) Steals: 3, at Texas (12/2/13) Minutes: 32, 2x, last at Auburn (3/2/13)

### HENDERSON NOTEBOOK

- Tore his ACL, MCL in his left knee vs. Marshall will miss the remainder of the season.
- Scored 12 points at Texas, and has averaged 10.5 points per game in his last four games.
- C Tallied six points in season opener vs. Georgia State.
- O Played in all 33 games and started 21 in 2012-13...Averaged 5.4 points and 3.4 rebounds per game.
  - Started 21 games at center position, scored in double figures in seven 13 vs. Alabama A&M (12/15), 11 vs. Cornell (12/17), 13 at Tennessee (1/29), 11 vs. Arkansas (2/9), 11 vs. Texas A&M (2/16), 13 at Kentucky (2/20), 11 at Auburn (3/2). Vanderbilt is 5-2 in those games.

GAME 27/FLORID

- Scored career-high 13 points on three occasions in 2012-13.
- O Played in eight games in 2011-12 and averaged 2.6 points and 2.9 rebounds.
- Played in first game as a collegian against Oregon last year scored four points and had four rebounds in 11 minutes.
- Scored a career-high 10 points vs. Monmouth (11/25); was 4-4 from the floor.
- Has team-high four assists vs. Bucknell (11/15)
- Redshirted in 2010-11.

D17

J4

J7

J11

J18 @LSU

J22

.125

.129

F1

F5

F8

F12

F15

F19

F22

F25

M1

M8

D21 Georgia Tech

Northeastern

@Alabama

Kentucky

Ole Miss

@Georgia

Tennessee

Arkansas

Texas A&M

@Missouri

@Tennessee

@Ole Miss

@Auburn

Florida

LSU M6

@Texas A&M

Mississippi State

@South Carolina

J16 Missouri

D30 Saint Louis

Signed in the spring of 2010 with the Commodores.

-DNP-

-DNP--DNP-

-DNP-

-DNP-

-DNP-

-DNP-

-DNP-

6'11 center chose Vanderbilt over Virginia, Wake Forest, Davidson, Cincinnati, Maryland, and Penn State.

### HENDERSON GAME-BY-GAME (RS-JUNIOR)

Opponent	М	FG-A	3P-A	FT-A	Reb	PF	Α	Т	В	S	PTS
N12 Georgia State*	16	3-4	0-0	0-0	1	1	1	0	0	0	6
N15 Lipscomb*	20	0-2	0-0	1-2	4	2	1	1	0	0	1
N19 @Butler*	19	2-6	0-0	0-0	6	2	0	0	1	0	4
N22 vs. Providence	26	5-9	0-0	1-1	7	4	1	2	2	0	11
N23 vs. Morgan State	19	3-9	0-0	2-4	5	2	0	0	0	2	8
N25 vs. Loyola Marymount	28	3-5	0-0	5-8	6	2	0	1	0	0	11
D2 @Texas	21	5-8	0-0	2-2	3	3	0	1	0	3	12
D5 Marshall	3	0-0	0-0	0-0	2	0	0	1	0	0	0
D17 Austin Peav	-DNP-										

Henders	on's	Ove	rall S	tatist	ics a	at Va	nder	bilt																	
Year	GP	GS	Min	Avg	FG	FGA	Pct	3FG 3	FGA	Pct	FT	FTA	Pct	Off	Def	Tot	Avg	PF	FO	Ast	Т0	Blk	Stl	Pts	Avg
2011-12	8	0	69	8.6	8	17	.471	0	0	.000	5	9	.556	12	11	23	2.9	15	0	5	5	0	1	21	2.6
2012-13	33	21	678	20.5	73	157	.465	0	1	.000	31	60	.517	47	66	113	3.4	75	1	27	49	29	18	177	5.4
2013-14	8	3	152	19.0	21	43	.488	0	0	.000	11	17	.647	14	20	34	4.3	16	0	3	6	3	5	53	6.6
TOTAL	49	24	899	18.3	102	217	.470	0	1	.000	47	86	.547	73	97	170	3.5	106	1	35	60	32	24	251	5.1
Henders	on's	SEC	Stat	istics	at \	Vand	erbilt																		
Year	GP	GS	Min	Avg	FG	FGA	Pct	3FG 3	FGA	Pct	FT	FTA	Pct	Off	Def	Tot	Avg	PF	FO	Ast	Т0	Blk	Stl	Pts	Avg
2012-13	18	10	359	19.9	47	91	.516	0	1	.000	17	32	.531	22	37	59	3.3	42	1	9	30	17	8	111	6.2
TOTAL	18	10	359	19.9	47	91	.516	0	1	.000	17	32	.531	22	37	59	3.3	42	1	9	30	17	8	111	6.2





# **DAMIAN JONES**

30

Senior, Center 6'10" 235 lbs. Baton Rouge, La. Scotlandville Magnet HS

# SEASON HIGHS

Points: 19, 2x, last at Missouri (2/19/14) FG Made: 9, at Missouri (2/19/14) FG Atts: 15, vs. Kentucky (1/11/14) 3FG Made: N/A 3FG Atts: N/A FT Made: 6, 3x, last at Auburn (1/22/14) FT Atts: 10, 2x, last at Auburn (1/22/14) FT Atts: 10, 2x, last at Auburn (1/22/14) Rebounds: 13, vs. Texas A&M (2/15/14) Assists: 2, 2x, last at Texas A&M (1/25/14) Turnovers: 4, 3x, last vs. Ole Miss (1/22/14) Blocks: 7, at S. Carolina (2/13/14) Steals: 1, 6x, last vs. Arkansas (2/8/14) Minutes: 41, vs. Texas A&M (2/15/14)

## **CAREER HIGHS**

Points: 19, 2x, last at Missouri (2/19/14) FG Made: 9, at Missouri (2/19/14) FG Atts: 15, vs. Kentucky (1/11/14) 3FG Made: N/A 3FG Atts: N/A FT Made: 6, 2x, last vs. Ole Miss (1/22/14) FT Atts: 10, vs. Ole Miss (1/22/14) Rebounds: 13, vs. Texas A&M (2/15/14) Assists: 2, 2x, last at Texas A&M (1/25/14) Turnovers: 4, 3x, last vs. Ole Miss (1/22/14) Blocks: 7, at S. Carolina (2/13/14) Steals: 1, 6x, last vs. Arkansas (2/8/14) Minutes: 41, vs. Texas A&M (2/15/14)

### **MISCELLANEOUS**

Career 18 4

	2013-14
Double-Digit Pts.	18
Double-Doubles	4

## JONES NOTEBOOK

- Averaging 12.7 ppg in league play. Has scored in double figures in 18 games this season.
- Won SEC Freshman of the Week honors after averaging 16.5 points and 5.5 rebounds in games against Missouri and Auburn.
- O Tallied team-high and tied a career high with 19 points at Missouri, also grabbed seven rebounds.
- Posted his second consecutive double-double with 10 points and a career-high 13 rebounds vs. Texas A&M.
   Scored 16 points and grabbed 10 rebounds at South Carolina (third career double-double), while adding a
- career-high seven blocks. The seven blocks also tied a school record.
- Scored 13 points vs. Mississippi State was 6-6 from the floor for the game.
   Posted second double-double of his career with 14-point, 10-rebound effort vs. Ole Miss.
- Scored 16 points at Alabama in SEC opener and his first career double-double with 18 points and 11 rebounds vs. Kentucky.
- S Tied team lead in scoring with 15 points against Marshall was 6-8 from the floor.
- Tied a team-high with 19 points vs. Georgia State in collegiate debut (11/12)...also had team-high seven re bounds.
- Made last 22 starts at center.
- 6'10 post player who won two Louisiana state championships for his Scotlandville Magnet High School team in Baton Rouge who is expecting to study electrical engineering at Vanderbilt.
- Chose the Commodores over LSU, Oklahoma, Oklahoma State, Duke, Syracuse, Kansas, Stanford, Florida, and Alabama.
- O Averaged 15.4 points, 8.0 rebounds, 4.0 blocks, and 2.0 assists in his senior season at Scotlandville Magnet.
- His Scotlandville teams won back-to-back state championships in his junior and senior seasons, and he was named Louisiana's 5A Player of the Year as a senior.
- Scotlandville also captured four district championships...Was a member of the A Honor Roll.
- O Advice to youngsters: "Do your best in what you put most of your interest in."

### JONES GAME-BY-GAME (FRESHMAN)

<u>JU</u>	INES GAIVIE-D	1-0		REDH	VIAN							
Орр	oonent	Μ	FG-À	3P-A	FT-A	Reb	PF	Α	Т	В	S	PTS
N12	Georgia State	24	7-8	0-0	5-8	7	2	0	0	2	0	19
N15	Lipscomb	19	2-2	0-0	0-3	2	1	0	2	1	0	4
N19	@Butler	18	3-6	0-0	6-8	3	5	0	3	0	0	12
N22	vs. Providence*	13	1-3	0-0	1-4	1	4	0	3	0	0	3
N23	vs. Morgan State*	21	6-10	0-0	1-8	5	2	0	1	0	1	13
N25	vs. Loyola Marymount*	12	2-3	0-0	0-0	5	4	0	0	0	0	4
D2	@Texas*	18	2-5	0-0	0-0	6	3	0	1	2	0	4
D5	Marshall*	28	6-8	0-0	3-7	6	3	0	2	0	0	15
D17	Austin Peay*	27	4-6	0-0	4-7	7	2	0	1	2	0	12
D21	Georgia Tech*	20	3-8	0-0	3-6	4	4	0	1	1	0	9
D30	Saint Louis*	25	5-11	0-0	2-2	5	0	0	3	1	0	12
J4	Northeastern*	26	8-12	0-0	0-0	4	2	2	1	6	1	16
J7	@Alabama*	31	6-12	0-0	4-5	5	3	0	4	1	1	16
J11	Kentucky*	36	8-15	0-0	2-3	11	2	1	4	1	0	18
J16	Missouri*	24	4-7	0-0	2-3	8	4	0	2	0	0	10
J18	@LSU*	25	7-14	0-0	2-2	6	4	0	0	0	0	16
J22	Ole Miss*	33	4-14	0-0	6-10	10	4	0	4	1	0	14
J25	@Texas A&M*	24	3-7	0-0	0-0	3	5	2	0	2	0	6
J29	@Georgia*	24	2-6	0-0	1-4	6	4	0	3	0	1	5
F1	Mississippi State*	27	6-6	0-0	1-2	3	3	0	2	1	1	13
F5	Tennessee*	27	3-7	0-0	3-4	2	5	0	0	3	0	9
F8	Arkansas*	33	4-6	0-0	4-6	7	4	1	1	2	1	12
F12	@South Carolina*	39	6-8	0-0	4-8	10	4	0	2	7	1	16
F15	Texas A&M*	41	4-5	0-0	2-5	13	4	0	2	1	1	10
F19	@Missouri*	31	9-14	0-0	1-3	7	3	0	1	1	1	19
F22	@Auburn*	26	4-8	0-0	6-10	4	4	1	1	0	0	14
F25	Florida											
M1	@Tennessee											
M6	LSU											

				-			_			_			-			_	-			-				_	-
Year	GP	GS	Min	Avg	FG	FGA	Pct	3pt	2ptA	Pct	FT	FTA	Pct	Off	Def	Tot	Avg	PF	FO	Ast	TO	Blk	Stl	Pts	Avg
2013-14	26	23	672	25.8	119	211	.564	0	0	.000	63	118	.534	46	104	150	5.8	86	3	7	44	35	9	301	11.6
TOTAL	26	23	672	25.8	119	211	.564	0	0	.000	63	118	.534	46	104	150	5.8	86	3	7	44	35	9	301	11.6
Jones'	SEC S	Statis	stics	at Va	ndei	bilt																			
Year	GP	GS	Min	Avg	FG	FGA	Pct.	3pt	3ptA	Pct	FT	FTA	Pct	Off	Def	Tot	Avg	PF	FO	Ast	TO	Blk	Stl	Pts	Avg
	<b>GP</b> 14	<b>GS</b> 14	<b>Min</b> 421	<b>Avg</b> 30.1	<b>FG</b> 70	<b>FGA</b> 129	Pct. .543	<b>3pt</b> 0	<b>3ptA</b> 0	Pct .000	<b>FT</b> 38	<b>FTA</b> 65	Pct .585	<b>Off</b> 30	<b>Def</b> 65	<b>Tot</b> 95	<b>Avg</b> 6.8	<b>PF</b> 53	<b>FO</b> 2	<b>Ast</b> 5	<b>TO</b> 26	<b>Blk</b> 20	<u>Stl</u> 7		Avg 12.7

@Ole Miss

M8





# LUKE KORNET

3

Freshman, Forward 7'0" 216 lbs. Lantana, Texas Liberty Christian HS

# **SEASON HIGHS**

Points: 11, vs. Morgan State (11/23/13) FG Made: 5, vs. Morgan State (11/23/13) FG Atts: 8, vs. Morgan State (11/23/13) 3FG Made: 3, at Texas A&M (1/25/14) 3FG Atts: 6, vs. Kentucky (1/11/14) FT Made: 4, vs. Ga. Tech (12/21/13) FT Atts: 5, vs. Ga. Tech (12/21/13) FT Atts: 5, vs. Ga. Tech (12/21/13) Rebounds: 7, 2x, last vs. Alabama (1/7/14) Assists: 3, vs. Saint Louis (12/30/13) Turnovers: 3, vs. Morgan State (11/23/13) Blocks: 3, at Georgia (1/29/14) Steals: 3, vs. Morgan State (11/25/13)

# **CAREER HIGHS**

Points: 11, vs. Morgan State (11/23/13) FG Made: 5, vs. Morgan State (11/23/13) FG Atts: 8, vs. Morgan State (11/23/13) 3FG Made: 3, at Texas A&M (1/25/14) 3FG Atts: 6, vs. Kentucky (1/11/14) FT Made: 4, vs. Ga. Tech (12/21/13) FT Atts: 5, vs. Ga. Tech (12/21/13) FT Atts: 5, vs. Ga. Tech (12/21/13) Rebounds: 7, 2x, last vs. Alabama (1/7/14) Assists: 3, vs. Saint Louis (12/30/13) Turnovers: 3, vs. Morgan State (11/23/13) Blocks: 3, at Georgia (1/29/14) Steals: 3, vs. Mirgan State (11/25/13)

# KORNET NOTEBOOK

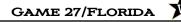
- Will back up Damian Jones at the five position, while also playing the four.
- Scored 10 points in 16 minutes against Auburn.
- O Had career-high three steals vs. Mississippi State.
- Had career-best three blocks at Georgia.
- Scored nine points at Texas A&M, made a career-high three threes.
- Grabbed career-high seven rebounds vs. Northeastern and Alabama.
- Made career-high two threes against Austin Peay and St. Louis.
- 7'0 forward who signed in the late signing period with the Commodores.
- Scored a career-high 11 points in win over Morgan State in career-best 26 minutes.
- Grew seven inches in his senior season and then two more when he arrived on campus.
- Son of Frank Kornet, a former Vanderbilt basketball standout of his own from 1986-89.
   Averaged 15.0 points, 8.0 rebounds, 3.0 blocks, and 3.0 steals at Liberty Christian School in Argyle, Texas.
- Team was a state finalist in 2013, and were District TAPPS 5A-1 Champions in 2013.
- Named to TAPPS 5A First Team All-State in 2012-13, and was an honorable all-state selection in 2011-12.
- Named to TAPPS 5A-1 First Team All-District team in 2011-12 and 2012-13...Denton Record Chronicle Defensive Player of the Area in 2012-13...Selected to the 2013 TAPPS State All-Tournament Team, and was also a member of the 2012 and 2013 Academic All-State Team.
- Advice to youngsters: "Your life is a gift from God, so do everything possible to give back to Him."

### KORNET GAME-BY-GAME (FRESHMAN)

Ор	ponent	М	FG-A	3P-A	FT-A	Reb	PF	Α	Т	В	S	PTS
N12	Georgia State	-DNP-										
N15	Lipscomb	7	1-3	0-2	0-0	3	0	0	0	0	0	2
N19	@Butler	7	2-3	1-2	0-0	0	0	0	1	1	0	5
	vs. Providence	8	0-5	0-3	0-0	2	2	0	1	1	0	0
N23	vs. Morgan State	26	5-8	1-2	0-1	6	0	2	3	0	0	11
N25	vs. Loyola Marymount	10	1-3	0-2	0-0	0	0	0	0	0	1	2
D2	@Texas	12	2-5	0-2	0-0	4	1	1	0	0	0	4
D5	Marshall	11	2-3	1-2	0-0	1	2	0	0	2	0	5
D17	Austin Peay	14	2-4	2-3	0-0	2	1	0	1	1	1	6
D21	Georgia Tech	20	1-4	0-2	4-5	2	2	1	0	1	0	6
D30	Saint Louis	15	2-6	2-5	0-0	0	3	3	0	0	0	6
J4	Northeastern	22	1-2	0-1	0-0	7	3	2	1	1	0	2
J7	@Alabama	20	1-6	0-4	0-0	7	1	2	0	1	1	2
J11	Kentucky	23	1-6	1-6	0-0	4	2	2	1	1	0	3
J16	Missouri	21	1-5	0-3	0-2	4	2	2	1	1	0	2
J18	@LSU	15	0-5	0-5	0-0	2	2	0	0	0	1	0
J22	Ole Miss	13	2-4	0-2	0-0	1	1	0	2	2	0	4
J25	@Texas A&M	16	3-5	3-5	0-0	1	1	1	1	0	1	9
J29	@Georgia	21	1-3	1-3	1-3	3	1	0	0	3	1	4
F1	Mississippi State	17	1-3	1-3	0-0	0	0	2	1	1	3	3
F5	Tennessee	14	0-2	0-2	0-0	1	0	0	1	0	0	0
F8	Arkansas	8	1-4	0-3	0-0	2	0	0	0	0	0	2
F12	@South Carolina	1	0-1	0-1	0-0	0	0	0	0	0	0	0
F15	Texas A&M	3	0-0	0-1	1-2	0	0	0	1	0	0	1
F19	@Missouri	9	0-2	0-1	0-0	0	0	0	0	0	0	0
F22	@Auburn	16	4-4	2-2	0-0	2	2	0	1	0	0	10
F25	Florida											
M1	@Tennessee											
M6	LSU											
M8	@Ole Miss											

/ear	GP	GS	Min	Avg	FG	FGA	Pct	3FG 3	FGA	Pct	FT	FTA	Pct	Off	Def	Tot	Avg	PF	FO	Ast	<b>TO</b>	Blk	Stl	Pts	Avg
2013-14	25	0	349	14.0	34	97	.351	15	67	.224	6	13	.462	16	38	54	2.2	26	0	18	16	16	9	89	3.6
TOTAL	25	0	349	14.0	34	97	.351	15	67	.224	6	13	.462	16	38	54	2.2	26	0	18	16	16	9	89	3.6
Korpot'a		Cto	tiatia	ι of Μ	'and	arbilt																			
Kornet's	SEC	Sta	tistic	s at V	and	ərbilt	•																		
Kornet's Year		Sta <b>GS</b>		s at V Avg			-	3FG 3	FGA	Pct	FT	FTA	Pct	Off	Def	Tot	Avg	PF	FO	Ast	то	Blk	Stl	Pts	Avg
							-	<b>3FG 3</b> 8	<b>FGA</b> 41	<b>Pct</b> .195	<b>FT</b>	<b>FTA</b> 7	<b>Pct</b> .286	<b>Off</b> 7	<b>Def</b> 20	<b>Tot</b> 27	<b>Avg</b>	<b>PF</b> 12	<b>FO</b>	Ast 9	<b>TO</b> 9	<b>Bik</b> 9	<b>Stl</b> 7	<b>Pts</b> 40	<b>Avg</b> 2.9







# **CARTER JOSEPHS**

Sophomore, Guard 6'0" 185 lbs. San Antonio, Texas Tom C. Clark HS

14

# **SEASON HIGHS**

Points:
FG Made:
FG Atts:
3FG Made:
3FG Atts:
FT Made:
FT Atts: 1, vs. Northeastern (1/4/14)
Rebounds: 1, 3x, last at Auburn (2/22/14)
Assists: 9, at Auburn (2/22/14)
Turnovers: 1 vs. Northeastern (1/4/14)
Blocks:
Steals: 1, 2x, last at Auburn (2/22/14)
Minutes: 17, vs. Arkansas (2/8/14)

# **CAREER HIGHS**

Points: 2, at Mississippi State (2/23/13) FG Made: 1, at Mississippi State (2/23/13) FG Atts: 1, at Mississippi State (2/23/13) 3FG Made: 3FG Atts: FT Made: FT Atts: 1, vs. Northeastern (1/4/14) Rebounds: 1, 3x, last at Auburn (2/22/14) Assists: 9, at Auburn (2/22/14) Turnovers: 1 vs. Northeastern (1/4/14) Blocks: Steals: 1, 2x, last at Auburn (2/22/14) Minutes: 17, vs. Arkansas (2/8/14)

# **MISCELLANEOUS**

Josephs'	Ove	rall	Statis	stics	at V	anderbilt																		
Year	GP	GS	Min	Avg	FG	FGA Pct	3FG	3FGA	Pct	FT	FTA	Pct	Off	Def	Tot	Avg	PF	FO	Ast	TO	Blk	Stl	Pts	Avg
2012-13	6	0	6	1.0	1	1 1.000	0	0	.000	0	0	.000	0	0	0	0.0	1	0	0	0	0	0	2	0.3
2013-14	15	0	78	5.2	0	0 .000	0	0	.000	0	1	.000	0	3	3	0.2	8	0	10	3	0	2	0	0.0
TOTAL	21	0	84	4.0	1	1 1.000	0	0	.000	0	1	.000	0	3	3	0.1	9	0	10	3	0	2	2	0.1
Josephs'	SEC	C Sta	atistic	s at	Vano	derbilt																		
Year	GP	GS	Min	Avg	FG	FGA Pct	3FG	3FGA	Pct	FT	FTA	Pct	Off	Def	Tot	Avg	PF	FO	Ast	<b>TO</b>	Blk	Stl	Pts	Avg
2012-13	2	0	2	1.0	1	1 1.000	0	0	.000	0	0	.000	0	0	0	0.0	1	0	0	0	0	0	2	1.0
2013-14	10	0	60	6.0	0	0 .000	0	0	.000	0	0	.000	0	2	2	0.2	6	0	10	2	0	2	0	0.0
TOTAL	12	0	62	52	1	1 1 000	0	Ω	000	Ο	Ο	000	Ο	2	2	0.2	7	Ο	10	2	Ο	2	2	02

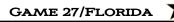
#### WWW.VUCOMMODORES.COM

# JOSEPHS NOTEBOOK

- OPlayed in 15 games this year.
- O Dished out a career-high nine assists in 16 minutes of action at Auburn.
- O Played a career-high 17 minutes vs. Arkansas had an assist and a steal.
- Swalk-on guard from San Antonio, Texas, who played at Tom C. Clark High School.
- Tallied the first points of his collegiate career with a layup against Mississippi State (2/23).
- Was his high school team's captain and defensive MVP in 2011-12, where he averaged 7.8 points, 5.2 assists, and 3.7 rebounds per game.
- Academically, he was a member of the National Honor Society and the Spanish National Honor Society, and was a National Achievement Scholar Semifinalist, and won the Clark Principal's Award from 2009-12.
- Plans to major in mechanical engineering.
- O Advice to youngsters: "Work harder than everyone else."

JOSEPHS GAM	E-BY-	GAME	(SOP	номо	DREI						
Opponent	М	FG-A	3P-A	FT-A	Reb	PF	Α	т	В	S	PTS
N12 Georgia State	-DNP-										
N15 Lipscomb	-DNP-										
N19 @Butler	-DNP-										
N22 vs. Providence	-DNP-										
N23 vs. Morgan State	7	0-0	0-0	0-0	0	0	0	0	0	0	0
N25 vs. Loyola Marymount	0+	0-0	0-0	0-0	0	0	0	0	0	0	0
D2 @Texas	-DNP-										
D5 Marshall	4	0-0	0-0	0-0	0	1	0	0	0	0	0
D17 Austin Peay	-DNP-										
D21 Georgia Tech	0-0	0-0	0-0	0-0	0	0	0	0	0	0	0
D30 Saint Louis	-DNP-										
J4 Northeastern	7	0-0	0-0	0-1	1	1	0	1	0	0	0
J7 @Alabama	2	0-0	0-0	0-0	0	1	0	0	0	0	0
J11 Kentucky	-DNP-										
J16 Missouri	-DNP-										
J18 @LSU	2	0-0	0-0	0-0	0	1	0	0	0	0	0
J22 Ole Miss	-DNP-										
J25 @Texas A&M	6	0-0	0-0	0-0	1	0	0	0	0	0	0
J29 @Georgia	0+	0-0	0-0	0-0	0	0	0	0	0	0	0
F1 Mississippi State	-DNP-										
F5 Tennessee	2	0-0	0-0	0-0	0	0	0	0	0	0	0
F8 Arkansas	17	0-0	0-0	0-0	0	0	1	1	0	1	0
F12 @South Carolina	7	0-0	0-0	0-0	0	2	0	0	0	0	0
F15 Texas A&M	8	0-0	0-0	0-0	0	1	0	1	0	0	0
F19 @Missouri	0+	0-0	0-0	0-0	0	0	0	0	0	0	0
F22 @Auburn	16	0-0	0-0	0-0	1	0	9	0	0	1	0
F25 Florida											
M1 @Tennessee											
M6 LSU											
M8 @Ole Miss											







# SHELBY MOATS

Junior, Forward 6'8" 227 lbs. Waconia, Minn. Waconia HS

# 

# **CAREER HIGHS**

2011-12

2012-13

2013-14

TOTAL

Points: 9, vs. Kentucky (1/10/13)
FG Made: 4, vs. Kentucky (1/10/13)
FG Atts: 7, 2x, last vs. Kentucky (1/10/13)
3FG Made: 2, 2x, last at Missouri (2/19/14)
3FG Atts: 5, vs. Nicholls State (11/10/12)
FT Made: 3, vs. Butler (12/29/12)
FT Atts: 5, vs. Butler (12/29/12)
Rebounds: 10, vs. Kentucky (1/10/13)
Assists: 4, vs. Ole Miss (1/15/13)
Turnovers: 4, 2x, last at Butler (11/19/13)
Blocks: 2, 2x last vs. Austin Peay (12/17/13)
Steals: 2, 3x, last at LSU (1/18/14)
Minutes: 36, vs. Ole Miss (1/15/13)

### MOATS NOTEBOOK

- Named to 2014 CoSida Academic All-District 2 team.
- Scored season-high eight points in only four minutes at Missouri. Was 2-2 from three.
- Played a season-high 18 minutes against Georgia Tech, scored three points, grabbed two rebounds, and had two steals.
- O Made his first start of the season against Austin Peay.
- Tallied four points and three rebounds in season debut vs. Ga. State (11/12).
- O Played in 31 games and made nine starts in 2012-13...Averaged 3.0 points and 2.9 rebounds.
- Scored career-high 10 points and had career-best nine rebounds vs. UK (1/10).
- O Played 30 minutes in first collegiate start vs. Nicholls State scored eight points and had two rebounds.
- O Played career-high 36 minutes vs. Ole Miss in fifth career start grabbed eight rebounds.
- C Played in 16 games in 2011-12 as a true freshman and averaged 0.5 points and 0.9 rebounds per game. Had first two blocks of his collegiate career at Ole Miss (2/16/12).
- Made first career 3-pointer vs Monmouth (11/25); also added career-high six boards vs. Monmouth.
- O Powerfully-built power forward who has excellent shooting touch from beyond-the-arc.
- O Was the valedictorian of his Waconia High School senior class in 2011.
- Four-year varsity letterwinner in basketball, two-year captain, and a two-year letterman in football at Waconia Averaged 22 points and 12 rebounds in his senior year at Waconia and ended his career with 1,772 points and 985 rebounds.
- Majoring in Economics at Vanderbilt, scheduled to graduate in spring of 2014.
- Chose the Commodores over Washington State and Northwestern.

# MOATS GAME-BY-GAME (JUNIOR)

Opponent	м	FG-A	3P-A	FT-A	Reb	PF	Α	т	В	S	PTS
N12 Georgia State	17	2-3	0-1	0-2	3	2	0	1	0	0	4
N15 Lipscomb	4	0-1	0-1	0-0	0	1	0	1	0	0	0
N19 @Butler	15	0-0	0-0	0-0	2	4	1	4	0	0	0
N22 vs. Providence	6	0-1	0-1	0-0	1	1	0	0	0	0	0
N23 vs. Morgan State	5	0-0	0-0	0-1	1	0	0	0	0	0	0
N25 vs. Loyola Marymount	5	0-2	0-1	0-0	2	1	1	0	0	0	0
D2 @Texas	4	0-0	0-0	0-0	1	0	0	0	0	1	0
D5 Marshall	11	1-2	0-1	0-0	0	2	0	0	0	1	2
D17 Austin Peay*	15	0-2	0-1	0-0	4	3	1	0	2	0	0
D21 Georgia Tech	18	1-3	1-2	0-0	2	1	1	3	0	2	3
D30 Saint Louis	17	1-1	0-0	0-0	3	3	0	1	0	0	2
J4 Northeastern	13	2-4	0-2	0-0	1	4	0	2	0	0	4
J7 @Alabama	12	0-1	0-0	0-0	0	1	0	0	0	0	0
J11 Kentucky	8	0-1	0-1	0-0	0	0	0	0	0	0	0
J16 Missouri	12	0-0	0-0	0-0	2	2	1	0	0	0	0
J18 @LSU	14	0-2	0-1	2-2	2	2	1	0	0	2	2
J22 Ole Miss	4	1-1	0-0	0-0	1	0	0	1	0	1	2
J25 @Texas A&M	8	1-1	0-0	0-0	2	2	0	0	0	0	2
J29 @Georgia	19	0-3	0-2	0-0	1	2	0	0	0	0	0
F1 Mississippi State	6	0-1	0-1	0-0	0	0	0	0	0	0	0
F5 Tennessee	15	1-1	0-0	0-0	1	1	1	0	0	0	2
F8 Arkansas	7	0-1	0-0	0-0	3	3	0	1	0	0	0
F12 @South Carolina	13	1-1	0-0	0-0	0	2	0	1	0	0	2
F15 Texas A&M	9	1-1	1-1	1-2	4	0	0	0	0	0	4
F19 @Missouri	4	2-2	2-2	2-2	2	1	0	1	0	0	8
F22 @Auburn	10	0-1	0-1	0-0	3	1	0	1	0	0	0
F25 Florida											
M1 @Tennessee											
M6 LSU											

M8 @Ole Miss

.000

37 .486 0 2

4

3 9 .333

7 24 .292

0 2

18

7 17 412

25 56 .446

15.1

Moats'	Overa	ull St	atisti	cs at	Van	derb	ilt													
Year	GP	GS	Min	Avg	FG	FGA	Pct	3FG 3	FGA	Pct	FT	FTA	Pct	Off	Def	Tot	Avg	PF	FO	
2011-12	16	0	65	4.1	3	13	.231	2	11	.182	0	1	.000	3	12	15	0.9	8	0	
2012-13	31	9	514	16.6	35	89	.393	11	38	.289	13	30	.433	38	52	90	2.9	67	2	
2013-14	26	1	271	10.4	14	36	.389	4	19	.211	5	9	.556	12	29	41	1.6	39	0	
TOTAL	73	10	850	11.6	52	138	.377	17	68	.250	18	40	.450	53	93	146	2.0	114	2	
Moats'	SEC S	Stati	stics	at Va	Inde	rbilt														
Year	GP	GS	Min	Avg	FG	FGA	Pct	3FG 3	FGA	Pct	FT	FTA	Pct	Off	Def	Tot	Avg	PF	FO	

.000

.308

13

0

3

5 6 833

8 16 .500

.000

0

10 .300 0

18

8

26 43 69 1.9

4 4 0.6

26

13

44

21

2.8

1.5

141 101

5 241

0

7 0 16 2.3

16

14

37 5 398 10.8



TO Blk

TO Blk

> 1 3

5

2 10 94 3.0

2 7 37 1.4

7

1

0 3 22

4 7 65 1.8

Ast

5 6 3 1 8 0.5

23 21

7 17

35 ΔΔ

Ast

8 10

0 0

0 11 16

1

29 0

17 0 3

47

Stl Pts

18 139 19

Stl

0 0 0.0

4 43

Pts Ava

Avg

2.7

16



# **ROD ODOM**

0

Senior, Forward 6'9" 212 lbs. Central Islip, N.Y. Middlesex School (Mass.)

# **SEASON HIGHS**

Points: 26, vs. Tennessee (2/5/14) FG Made: 8, 4x, last vs. Arkansas (2/8/14) FG Atts: 19, vs. Missouri (1/16/14) 3FG Made: 6, vs. Missouri (1/16/14) 3FG Atts: 13, vs. Missouri (1/16/14) FT Made: 6, vs. Tennessee (2/5/14) FT Atts: 8, vs. Tennessee (2/5/14) FT Atts: 8, vs. Tennessee (2/5/14) Rebounds: 12, at Georgia (1/29/14) Assists: 3, 3x, last at S. Carolina (2/13/14) Turnovers: 5, 2x, last vs. Arkansas (2/8/14) Blocks: 4, vs. Missouri (1/16/14) Steals: 3, vs. Miss. State (2/1/14) Minutes: 42, vs. Texas A&M (2/15/14)

# **CAREER HIGHS**

Points: 26, vs. Tennessee (2/5/14) FG Made: 8, 3x, last vs. Tennessee (2/5/14) FG Atts: 19, vs. Missouri (1/16/14) 3FG Made: 6, vs. Missouri (1/16/14) 3FG Atts: 13, vs. Missouri (1/16/14) FT Made: 7, at LSU (2/6/13) FT Atts: 11, vs. Arkansas (3/14/13) Rebounds: 12, at Georgia (1/29/14) Assists: 4, vs. Texas A&M (2/16/13) Turnovers: 5, 3x, last vs. Arkansas (2/8/14) Blocks: 4, 2x, last vs. Missouri (1/16/14) Steals: 4, at Missouri (12/8/10) Minutes: 42, vs. Texas A&M (2/15/14)

# MISCELLANEOUS

	2013-14	Career
Double-Digit Scoring	19	38
3+ 3-Pt FG's	14	25
20-point scoring	7	9

### ODOM NOTEBOOK

Played in all 129 games in his Commodores career. Started all 26 this year and 32 of 33 a season ago.
 Won SEC Player of the Week after averaging 24.0 points and 4.0 rebounds in games against Tennessee and

GAME 27/FLORID

- Arkansas.
- Scored in double figures in 19 games this season.
- Tallied career-high 26 points vs. Tennessee.
- Fourth in the SEC in 3-point FG% (.405) and threes made (2.9).
- O Tallied second career double-double at Georgia with 16 points and career-high 12 rebounds.
- $\ensuremath{\mathfrak{O}}$  Led the team with 20 points at LSU.
- Scored a then-career-high 23 points vs. Missouri also made a career-best six made threes.
- C Recorded first double-double of his career at Alabama with 20 points and 10 rebounds.
- Scored 21 points (7-10 shooting, 4-4 from three) vs. Northeastern; also added seven rebounds.
- Scored 20 points vs. Lipscomb, which tied a career-high.
- Started in 32 of 33 games in 2012-13, leading returning scorer with 10.4 ppg.
- Scored in double figures in 14 games in 2012-13, including career-high 20-point performance at LSU (2/6) and vs. Arkansas in the SEC Tournament (3/14).
- Scored 19 points vs. Texas A&M (2/16) tied career highs in field goals made (6), threes made (4), threes at tempted (9), and rebounds (7). Set new career high in assists with four.
- Averaged 2.4 points and 2.0 rebounds per game in 2011-12.
- O Scored five points and had six rebounds in 27 minutes against Harvard in NCAA Tournament (3/15/12).
- Scored in double-figures vs. Bucknell with 10 points (11/15/11)
- Made first start of his career vs. Monmouth (11/25/11).
- O Power forward who played in all 34 games as a true freshman...Started eight games.
  - Averaged 3.9 points and 2.6 rebounds per game as a freshman.
  - Scored in double-figures in five games in 2010-11, and tallied a career-high 12 points against Arkansas (1/29/11).
     Scored five points in collegiate debut vs. Presbyterian in 2010; made his first three-point basket on Brad Tinsley's 10th assist, which capped off the school's first ever triple-double.
- Chose Vanderbilt over Harvard, West Virginia, Arizona, UConn, Louisville, BC, Michigan, and Oklahoma State.

# ODOM GAME-BY-GAME (SENIOR)

	<b>Ү-СА</b>	IVIE (S	EINIUH	K]							
Opponent	М	FG-À	3P-A	FT-A	Reb	PF	Α	т	в	S	PTS
N12 Georgia State*	34	5-9	5-7	4-4	5	3	3	1	0	0	19
N15 Lipscomb*	35	8-13	4-7	0-2	4	3	1	0	1	0	20
N19 @Butler*	38	3-8	3-7	0-0	6	4	1	2	0	0	9
N22 vs. Providence*	39	5-12	5-7	2-4	5	0	0	1	0	1	17
N23 vs. Morgan State*	32	4-11	2-8	1-2	1	2	2	0	0	0	11
N25 vs. Loyola Marymount*	36	1-7	0-1	4-4	8	3	2	1	1	0	6
D2 @Texas*	31	4-10	2-6	1-2	6	3	0	3	0	0	11
D5 Marshall*	35	3-8	2-5	3-4	6	2	0	2	1	0	11
D17 Austin Peay*	39	4-12	1-8	2-2	9	1	2	1	0	0	11
D21 Georgia Tech*	33	6-8	4-5	2-2	5	1	2	0	0	0	18
D30 Saint Louis*	35	3-15	0-8	0-1	7	3	0	3	2	1	6
J4 Northeastern*	30	7-10	4-4	3-4	7	2	2	0	2	1	21
J7 @Alabama*	38	5-8	5-7	5-6	10	1	0	5	1	2	20
J11 Kentucky*	22	2-9	1-6	0-0	0	4	1	1	0	0	5
J16 Missouri*	40	8-19	6-13	2-2	8	2	3	1	4	1	24
J18 @LSU*	38	6-10	4-6	4-5	6	2	0	1	0	2	20
J22 Ole Miss*	40	7-14	3-9	1-3	3	2	1	1	1	0	18
J25 @Texas A&M*	40	2-7	1-6	0-0	6	1	0	1	0	0	5
J29 @Georgia*	40	4-10	4-8	4-5	12	2	2	2	1	0	16
F1 Mississippi State*	39	6-13	4-10	2-3	6	2	1	0	1	3	18
F5 Tennessee*	38	8-12	4-7	6-8	5	4	0	0	1	0	26
F8 Arkansas*	37	8-14	3-7	3-3	3	1	1	5	1	0	22
F12 @South Carolina*	38	3-9	2-6	2-4	4	4	3	3	0	1	10
F15 Texas A&M*	42	3-18	2-11	0-0	5	5	1	2	0	1	8
F19 @Missouri*	40	3-13	2-9	2-2	6	4	1	0	0	0	10
F22 @Auburn*	24	3-9	2-7	0-1	5	3	1	0	0	0	8
F25 Florida											
M1 @Tennessee											
M6 LSU											

M8 @Ole Miss

Odom's	Overa	all S	tatist	ics a	t Var	nderl	oilt																		
Year	GP	GS	Min	Avg	FG	FGA	Pct	3FG 🗧	3FGA	Pct	FT	FTA	Pct	Off	Def	Tot	Avg	PF	FO	Ast	<b>TO</b>	Blk	Stl	Pts	Avg
2010-11	34	8	533	15.7	47	115	.409	28	75	.373	10	16	.625	35	53	88	2.6	71	1	12	38	4	15	132	3.9
2011-12	36	2	517	14.4	30	77	.390	15	40	.375	12	22	.545	25	48	73	2.0	70	0	19	20	8	7	87	2.4
2012-13	33	32	999	30.3	109	299	.365	55	156	.353	70	109	.642	57	92	149	4.5	74	2	28	43	26	16	343	10.4
2013-14	26	26	933	35.9	121	288	.420	75	185	.405	53	73	.726	38	110	148	5.7	64	1	30	36	17	13	370	14.2
TOTAL	129	68	2982	23.1	307	779	.394	173	456	.379	145	220	.659	155	303	458	3.6	279	4	89	137	55	51	932	7.2
Odom's	SEC S	Stat	istics	at V	ande	erbilt																			
Year	GP	GS	Min		FC	FGA	Pct.	2nt	3ptA	Dat			_			<b>T</b> .			50		-	<b>D</b> 11		D4-	-
			Min	Avg	гч	<b>FUA</b>	F UL	3pt	SPIR	Pct	FT	FTA	Pct	Off	Def	Tot	Avg	PF	FO	Ast	TO	Blk	Stl	PTS	Avg
2010-11	16	4	268	<b>Avg</b> 16.8	24	51	.471	13	32	.406	<u>FI</u> 4	<u> FIA</u> 6	.667	0ff 15	<u>Def</u> 25	<b>10t</b> 40	<b>Avg</b> 2.5	9F 37	<b>FU</b> 1	Ast 6	20	0 <u>BIK</u>	<u>Sti</u> 6	65	<b>Avg</b> 4.1
2010-11 2011-12	16 16	4 0									-								<b>FU</b> 1 0		-				
		4 0 17	268	16.8		51	.471	13	32	.406	4	6	.667	15		40		37	<b>FU</b> 1 0 1		-			65	4.1
2011-12	16	4 0	268 205	16.8 12.8	24 9	51 25	.471 .360	13 6	32 15	.406 .400	4 8	6 13	.667 .615	15 6	25 21	40 27	2.5 1.7	37 24	<b>FU</b> 1 0 1 1	6 13	-	0 3	6 2	65 32	4.1 2.0





# **DAI-JON PARKER**

Junior, Guard 6'3" 190 lbs. Baton Rouge, La. Milton HS (Ga.)

## **SEASON HIGHS**

Points: 21, at Auburn (2/22/14) FG Made: 8, at Auburn (2/22/14) FG Atts: 15, at Auburn (2/22/14) 3FG Made: 5, at Auburn (2/22/14) 3FG Made: 5, at Auburn (2/22/14) FT Made: 5, 2x, last at Georgia (1/29/14) FT Atts: 6, 2x, last at Georgia (1/29/14) FT Atts: 6, 2x, last at S. Carolina (2/14) Assists: 7, vs. Northeastern (1/4/14) Turnovers: 4, 2x, last vs. Ole Miss (1/22/14) Blocks: 1, 9x, last vs. Texas A&M (2/15/14) Minutes: 41, vs. Texas A&M (2/15/14)

# **CAREER HIGHS**

Points: 21, at Auburn (2/22/14) FG Made: 8, at Auburn (2/22/14) FG Atts: 15, at Auburn (2/22/14) 3FG Made: 5, 2x, last at Auburn (2/22/14) 3FG Atts: 9 at Auburn (2/22/14) FT Made: 6, at South Carolina (1/19/13) FT Atts: 7, 2x, last at South Carolina (1/19/13) Rebounds: 13, at Mississippi State (2/23/13) Assists: 7, vs. Northeastern (1/4/14) Turnovers: 5, at South Carolina (1/19/13) Blocks: 3, vs. William & Mary (1/2/13) Steals: 3, 2x, last vs. Texas A&M (2/15/14) Minutes: 41, vs. Texas A&M (2/15/14)

### PARKER NOTEBOOK

- Tallied a career-high 21 points at Auburn on a career-best five made threes.
- Scored 11 points vs. Missouri, added six assists. Also added 11 points against Arkansas.
  - Scored 15 points, seven rebounds, and four assists at Georgia in 40 minutes of action.
  - Played eight full 40-minute games this season. Played 208 minutes and 50 seconds consecutively before being taken out of the game at the 11:10 mark in the first half against Arkansas.
  - Tallied season-best 17 points vs. Kentucky.
  - $\ensuremath{\mathfrak{O}}$  Posted career-high seven assists vs. Northeastern.
  - Scored 13 points while adding four rebounds and assists against Georgia Tech.
  - Scored nine points and had five assists in win over Georgia State (11/12).
  - Averaged 7.2 points and 4.4 rebounds per game in 2012-13 and made 19 starts.
  - C Tallied career-high 18 points in season finale win over South Carolina (3/9).
  - Scored a then-career high 17 points against Texas A&M (2/16) and made a new career high five threes. Also had two blocks.
  - Had 13 rebounds and six assists, both new career highs, against Miss. State (2/23). The 13 rebounds were a season-best for a Commodore in 2012-13.
  - Made first collegiate start against Ole Miss (1/15) and had then career bests in points (16), then-best rebounds (6), assists (4), and minutes (38).
  - O Played in all 36 games as a true freshman, and averaged 1.7 points and 1.0 rebounds per game.
  - Tied a career high with two made threes against Auburn (1/7/12).
  - C Had career high four free throws made and five rebounds vs. Georgia (1/14/12).
  - Scored career-high 10 points vs. Monmouth (11/25/11), his first double-digit scoring game.
  - Athletic shooting guard whose Milton High School team in Alpharetta, Ga., had three other Division I players in the starting five.
  - Averaged 14 points, six rebounds, five assists, two blocks and two steals in his senior season at Milton.
  - Milton teammates Shannon Scott (Ohio State), Julian Royal (George Mason), and Jordan Loyd (Furman) all signed to play Division I basketball.
  - Advice to youngsters: "Get the grades, basketball isn't going anywhere."

### PARKER GAME-BY-GAME (JUNIOR)

PARKER GAIVIE											
Opponent	М	FG-A	3P-A	FŤ-A	Reb	PF	Α	т	В	S	PTS
N12 Georgia State*	29	3-7	3-6	0-0	2	4	5	1	0	1	9
N15 Lipscomb*	26	2-3	2-3	0-0	3	3	1	4	0	0	6
N19 @Butler	37	2-2	1-1	0-0	4	2	3	2	1	1	5
N22 vs. Providence*	31	2-3	0-1	0-0	5	2	1	2	0	1	4
N23 vs. Morgan State*	27	1-2	0-0	0-0	6	3	4	2	1	1	2
N25 vs. Loyola Marymount	28	3-7	1-3	0-1	3	1	1	3	0	0	7
D2 @Texas	26	3-9	2-5	0-0	6	4	5	3	0	1	8
D5 Marshall	25	3-8	1-3	0-0	6	1	5	2	1	0	7
D17 Austin Peay*	30	1-5	0-2	0-0	2	0	3	3	1	0	2
D21 Georgia Tech*	35	5-10	2-3	1-2	4	1	4	2	1	1	13
D30 Saint Louis*	23	1-3	1-2	0-0	3	3	0	2	1	0	3
J4 Northeastern*	28	1-3	1-2	0-0	4	0	7	0	0	2	3
J7 @Alabama*	38	2-6	0-0	2-2	3	4	4	3	0	0	6
J11 Kentucky*	40	7-10	3-5	0-0	4	4	3	2	0	2	17
J16 Missouri*	40	2-6	2-4	5-6	1	1	6	1	0	2	11
J18 @LSU*	38	3-8	0-3	4-5	3	4	2	3	0	1	10
J22 Ole Miss*	40	1-5	0-3	0-0	4	2	4	4	1	0	4
J25 @Texas A&M*	40	1-8	0-6	1-2	8	2	5	2	1	2	3
J29 @Georgia*	40	4-9	2-3	5-6	7	3	4	1	0	0	15
F1 Mississippi State*	40	2-9	0-6	1-3	4	1	4	1	0	0	5
F5 Tennessee*	40	2-7	2-4	0-0	7	1	2	0	0	1	6
F8 Arkansas*	32	3-5	3-4	2-2	3	4	3	2	0	1	11
F12 @South Carolina*	38	1-4	1-3	2-3	8	1	2	3	0	0	5
F15 Texas A&M*	41	2-13	0-8	2-4	2	2	2	3	1	3	6
F19 @Missouri*	40-	3-7	2-4	0-0	4	3	2	1	1	0	8
F22 @Auburn*	40	8-15	5-9	0-0	3	1	3	3	0	2	21
F25 Florida											
M1 @Tennessee											
M6 LSU											
M8 @Ole Miss											

Parker's	s Over	rall S	Statis	tics a	at Va	nder	bilt																		
Year	GP	GS	Min	Avg	FG	FGA	Pct	3FG	3FGA	Pct	FT	FTA	Pct	Off	Def	Tot	Avg	PF	FO	Ast	TO	Blk	Stl	Pts	Avg
2011-12	36	0	398	11.1	22	71	.310	11	44	.250	6	9	.667	5	30	35	1.0	28	0	25	17	6	9	61	1.7
2012-13	25	19	713	28.5	60	145	.414	29	73	.397	31	50	.620	12	99	111	4.4	51	0	60	38	7	17	180	7.2
2013-14	26	22	892	34.3	68	174	.391	34	93	.366	25	36	.694	15	94	109	4.2	57	0	85	55	10	22	195	7.5
TOTAL	87	41	2003	23.0	150	390	.385	74	210	.352	62	95	.653	32	223	255	2.9	136	0	170	110	23	48	436	5.0
Parker's	s SEC	Sta	tistics	s at \	/and	erbilt																			
Year	GP	GS	Min	Avg	FG	FGA	Pct	3FG	3FGA	Pct	FT	FTA	Pct	Off	Def	Tot	Avg	PF	FO	Ast	Т0	Blk	Stl	Pts	Avg
2011-12	16	0	171	10.7	10	23	.435	6	16	.375	4	5	.800	1	18	19	1.2	16	0	9	8	0	2	30	1.9
2012-13	18	16	525	29.2	43	108	.398	22	54	.407	29	45	.644	9	72	81	4.5	38	0	49	30	4	10	137	7.6
2013-14	14	14	547	39.1	41	112	.366	20	62	.323	24	33	.727	10	51	61	4.4	33	0	46	29	4	14	126	9.0
TOTAL				25.9			.387		132	.364			.687			161		87		104	67			293	6.1





# **JAMES SIAKAM**

35

RS Junior, Forward 6'7" 215 lbs. Douala, Cameroon Brehm Prep (III.)

## **SEASON HIGHS**

Points: 22, at Texas A&M (1/25/14) FG Made: 7, vs. Lipscomb (11/15/13) FG Atts: 10, 2x, last at Missouri (2/19/14) 3FG Made: N/A 3FG Atts: 1, 3x, last vs. Missouri (1/16/14) FT Made: 12, vs. Texas A&M (2/15/14) FT Atts: 14, vs. Texas A&M (2/15/14) Rebounds: 13, vs. Lipscomb (11/15/13) Assists: 4, 2x, last at Missouri (2/19/14) Turnovers: 4, vs. Providence (11/22/13) Blocks: 5, at LSU (1/18/14) Steals: 4, vs. Saint Louis (12/30/13) Minutes: 37, vs. Texas A&M (2/15/14)

# **CAREER HIGHS**

Points: 22, at Texas A&M (1/25/14) FG Made: 7, vs. Lipscomb (11/15/13) FG Atts: 10, 2x, last at Missouri (2/19/14) 3FG Made: N/A 3FG Atts: 1, 4x, last vs. Missouri (1/16/14) FT Made: 12, vs. Texas A&M (2/15/14) FT Atts: 14, vs. Texas A&M (2/15/14) Rebounds: 13, vs. Lipscomb (11/15/13) Assists: 4, 2x, last at Missouri (2/19/14) Turnovers: 4, vs. Providence (11/22/13) Blocks: 5, at LSU (1/18/14) Steals: 4, vs. Saint Louis (12/30/13) Minutes: 37, vs. Texas A&M (2/15/14)

# SIAKAM NOTEBOOK

- Started 25 games this season this season at the four spot.
- Tallied 13 points at Missouri also tied a career high with four assists.
- Had third career double-double vs. Texas A&M with team-high 16 points and 10 rebounds; made career-high 12 free throws against the Aggies.
- O Led the team in win over Texas A&M with career-high 22 points and 10 rebounds 2nd career double-double.
- O Posted second double-figure rebound game of his career with a 10-rebound effort vs. Ole Miss.
- Blocked a career-best five shots at LSU, and three vs. Ole Miss. Ranked seventh in all games in blocks and third in league games only.
- Fourth in the SEC in blocks in league games only (1.8 per game).
- Tied for team lead in scoring with 15 points vs. Marshall...made career high nine free throws.
- Tallied first double-double of his career with 18 points and 11 rebounds vs. Lipscomb.
- Played in 26 games in 2012-13 and made the first and only start of his career at Tennessee (1/29); averaged 2.0 points and 1.9 rebounds per contest.
- O Played 19 minutes at Arkansas (1/12), scored four points and had seven rebounds vs. Razorbacks.
- O Played 16 minutes at Missouri (1/26), tallied seven points in 16 minutes.
- Scored career high eight points and grabbed career high eight rebounds vs. Marist (11/23).
- O Played in 13 games in 2011-12, and averaged 0.5 points and 0.2 rebounds per game.
- Appeared in first game of his college career against Cleveland St. (11/13/11); scored first point of career against Bucknell (11/15/11).
- C Tallied his first collegiate field goal against LSU (2/9/12).
- C Redshirted in 2010-11.
- O Averaged 18 points, 10 rebounds, and five blocks per game for his Brehm (III.) Prep team.
- O Chose the Commodores over Southern Illinois, Marquette, Illinois, Florida, Virginia, and UCLA.
- Advice to youngsters: "Work hard for whatever you want because nothing is free. Stay humble, and above all, put God first in any of your endeavors."

SIAKAM	GAME-BY-GAME	(RS-JUNIOR)
--------	--------------	-------------

<u>SI</u>	<u>AKAIVI GAIVIE-</u>	<u>Вү-(</u>	<u>JAIVIE  </u>	<u> KƏ-JU</u>	<u> </u>							
Ор	ponent	Μ	FG-A	3P-A	FT-A	Reb	PF	Α	т	В	S	PTS
N12	Georgia State*	19	3-4	0-0	0-2	2	2	1	0	1	1	6
N15	Lipscomb*	31	7-9	0-1	4-5	13	4	3	0	1	0	18
N19	@Butler*	22	1-2	0-0	3-4	4	5	3	1	2	1	5
N22	vs. Providence*	26	3-5	0-0	0-0	6	1	2	4	0	1	6
N23	vs. Morgan State*	4	1-2	0-0	0-0	2	3	0	0	0	0	2
N25	vs. Loyola Marymount*	24	4-6	0-0	3-4	3	4	1	0	0	0	11
D2	@Texas*	22	0-2	0-0	1-2	1	4	1	1	1	1	1
D5	Marshall*	26	3-4	0-0	9-11	4	4	0	2	2	1	15
D17	Austin Peay	24	2-4	0-0	4-7	7	2	1	3	3	1	8
D21	Georgia Tech*	22	3-6	0-1	2-2	5	4	1	0	0	1	8
D30	Saint Louis*	23	2-4	0-0	3-4	8	3	0	0	1	4	7
J4	Northeastern*	18	3-6	0-0	1-2	3	3	1	1	1	1	7
J7	@Alabama*	21	2-3	0-0	0-0	1	5	0	2	0	1	4
J11	Kentucky*	31	1-1	0-0	0-1	4	2	1	3	2	1	2
J16	Missouri*	23	2-5	0-1	5-7	6	5	1	0	1	1	9
J18	@LSU*	29	2-5	0-0	0-1	4	4	4	1	5	0	4
J22	Ole Miss*	30	3-5	0-0	1-2	10	4	0	1	3	0	7
J25	@Texas A&M*	32	6-10	0-0	10-13	10	3	3	2	4	0	22
J29	@Georgia*	16	3-4	0-0	0-0	1	5	0	1	1	0	6
F1	Mississippi State*	31	1-2	0-1	0-0	7	2	1	3	1	1	2
F5	Tennessee*	26	4-6	0-0	1-2	3	3	1	3	2	0	9
F8	Arkansas*	31	3-4	0-0	2-4	4	3	1	2	2	1	8
F12	@South Carolina*	27	2-4	0-0	2-2	8	4	1	0	1	1	6
F15	Texas A&M*	37	2-3	0-0	12-14	10	1	1	1	2	2	16
F19	@Missouri*	36	6-10	0-0	1-1	6	3	4	2	0	1	13
F22	@Auburn*	28	0-2	0-0	1-3	9	3	0	1	2	2	1
F25	Florida											
N/11	@Toppossoo											

M1 @Tennessee

- M6 LSU
- M8 @Ole Miss

Siakam's				-	50		_	250 2		D-4	ГТ	ГТА	D-4	04	D-4	<b>T</b> -4	A	ПГ	го	A - 4	то	БΠ.	041	D4-	A
Year	GP	GS	Min	Avg	FG	FGA	Pct	<u>3FG 3</u>	FGA	Pct	FT	FTA	Pct	Off	Def	lot	Avg	PF	<u>F0</u>	Ast	<u>T0</u>	Blk	Stl	Pts	Avg
2011-12	13	0	25	1.9	2	5	.400	0	0	.000	2	4	.500	1	1	2	0.2	3	0	0	1	1	0	6	0.5
2012-13	26	1	229	8.8	19	40	.475	0	1	.000	15	30	.500	27	23	50	1.9	30	0	7	16	7	7	53	2.0
2013-14	26	25	659	25.3	69	118	.585	0	4	.000	65	93	.699	63	78	141	5.4	86	4	32	35	38	23	203	7.8
TOTAL	65	26	913	14.0	90	163	.552	0	5	.000	82	127	.646	91	102	193	3.0	119	4	39	52	46	30	262	4.0
									-																
Siakam's	s SEC	C Sta	atistic	s at			ilt		-																
Siakam's <u>Year</u>	s SEC <u>gp</u>	C Sta <u>gs</u>	atistic Min	s at Avg	Vand		ilt Pct	3FG 3		Pct	FT	FTA	Pct	Off	Def	Tot	Avg	PF	FO	Ast	то	Bik	Stl	Pts	Avg
				_	Vand	derb		<b>3FG 3</b> 0		_	<b>FT</b>	<b>FTA</b> 0	_	<b>Off</b>	<b>Def</b>	<b>Tot</b> 2	_	<b>PF</b> 3	<b>FO</b>	<b>Ast</b>	<b>TO</b>	Bik	<b>Stl</b> 0	<b>Pts</b> 4	<b>Avg</b> 0.7
Year	GP		Min	_	Vand	derb	Pct			Pct	<b>FT</b> 0 7	<b>FTA</b> 0 16	Pct	<b>Off</b> 1 13	<b>Def</b> 1 12	<b>Tot</b> 2 25	Avg	<b>PF</b> 3 11	<b>FO</b> 0 0	<b>Ast</b> 0 3	<b>TO</b> 0 6	<b>Bik</b> 0 3	<b>Sti</b> 0 3		
<b>Year</b> 2011-12	GP		<b>Min</b> 9	<b>Avg</b> 1.5	Vand	derb FGA 2	Pct 1.000	0		<b>Pct</b>	<b>FT</b> 0 7 35	0	<b>Pct</b>	1	1	2	<b>Avg</b> 0.3	<b>PF</b> 3 11 47	<b>FO</b> 0 0 3	0	0	0	0	4	0.7





# NATHAN WATKINS

Sophomore, Guard 6'5" 195 lbs. Brentwood, Tenn. Ensworth School

SEASON HIGHS
Points: 7, at Auburn (2/22/14)
FG Made: 2, at Auburn (2/22/14)
FG Atts: 6, at Auburn (2/22/14)
3FG Made: 1, at Auburn (2/22/14)
3FG Atts: 5, at Auburn (2/22/14)
FT Made: 2, at Auburn (2/22/14)
FT Atts: 3, vs. Northeastern (1/4/14)
Rebounds: 3, at Auburn (2/22/14) Assists:
Turnovers: 1,2x, last at Auburn (2/22/14)
Blocks:
Steals:
Minutes: 16, at Auburn (2/22/14)

### **CAREER HIGHS**

Points: 7, at Auburn (2/22/14) FG Made: 2, at Auburn (2/22/14) FG Atts: 6, at Auburn (2/22/14) 3FG Made: 1, at Auburn (2/22/14) 3FG Atts: 5, at Auburn (2/22/14) FT Made: 2, at Auburn (2/22/14) FT Atts: 3, vs. Northeastern (1/4/14) Rebounds: 3, at Auburn (2/22/14) Assists: Turnovers: 2, vs. Alabama A&M (12/15/12) Blocks: Steals: 1, at Mississippi State (2/23/13) Minutes: 16, at Auburn (2/22/14)

# MISCELLANEOUS

Watkins'	Ove	rall S	Statis	tics a	at Va	andei	bilt																		
Year	GP	GS	Min	Avg	FG	FGA	Pct	3FG 3FG	A	Pct	FT	FTA	Pct	Off	Def	Tot	Avg	PF	FO	Ast	TO	Blk	Stl	Pts	Avg
2012-13	5	0	5	1.0	0	1	.000	0	1	.000	0	0	.000	0	1	1	0.2	0	0	0	2	0	1	0	0.0
2013-14	5	0	21	4.2	2	6	.333	1	5	.200	3	5	.600	1	2	3	0.6	0	0	0	2	0	0	8	1.6
TOTAL	10	0	26	2.6	2	7	.286	1	6	.167	3	5	.600	1	3	4	0.4	0	0	0	4	0	1	8	0.8
Watkins'	SEC	Sta	tistic	s at \	Vanc	lerbil	t																		
Year	GP	GS	Min	Avg	FG	FGA	Pct	3FG 3FG	A	Pct	FT	FTA	Pct	Off	Def	Tot	Avg	PF	FO	Ast	<b>TO</b>	Blk	Stl	Pts	Avg
2012-13	2	0	2	1.0	0	1	.000	0	1	.000	0	0	.000	0	0	0	0.0	0	0	0	0	0	1	0	0.0
2013-14	2	0	17	8.5	2	6	.333	1	5	.200	2	2	1.000	1	2	3	1.5	0	0	0	1	0	0	7	3.5
TOTAL	4	0	19	4.8	2	7	.286	1	6	.167	2	2	1.000	1	2	3	0.8	0	0	0	1	0	1	7	1.8

### WATKINS NOTEBOOK

- O Walk-on guard from Brentwood, Tenn., who played at Ensworth School in Nashville.
- Played a career-high 16 minutes at Auburn. Scored a career-high seven points and grabbed three rebounds.
- Averaged 13 points and five rebounds in his senior season at Ensworth, where he was team captain.
  - In his junior and senior years, he was a part of two state and regional championship teams, and his Ensworth squad claimed the 2012 Naples Daily News Tournament Championship.

GAME 27/FLORIDA

- Individually, he was named to the TSSAA State All-Tournament team and the Tennessee Prep Hoops All-Region team in his senior season, while also being named a finalist for the Moss-Oliver Award, an award the Nashville City Civitan Club presents annually to a girl and boy basketball player from a Nashville high school who excels in athletics, academics, school activities and community involvement.
- Undecided on major at Vanderbilt. O Nickname is Swatkins.

M8 @Ole Miss

O Advice to youngsters: "Never be satisfied with where you're at."

# WATKINS GAME-BY-GAME (SOPHOMORF)

WATKINS	<u>GAIVIE-BY</u>	<u>-GAIVII</u>	<u>= 150P</u>	<u>'HUIVI'</u>	UKEL						
Opponent	М	FG-A	3P-A	FT-A	Reb	PF	Α	т	В	S	PTS
N12 Georgia State	e -DNP-										
N15 Lipscomb	-DNP-										
N19 @Butler	-DNP-										
N22 vs. Providence	e -DNP-										
N23 vs. Morgan S	State -DNP-										
N25 vs. Loyola Ma		0-0	0-0	0-0	0	0	0	0	0	0	0
D2 @Texas	-DNP-										
D5 Marshall	-DNP-										
D17 Austin Peay	-DNP-										
D21 Georgia Tech		0-0	0-0	0-0	0	0	0	0	0	0	0
D30 Saint Louis	-DNP-										
J4 Northeastern		0-0	0-0	1-3	0	0	0	1	0	0	1
J7 @Alabama	-DNP-										
J11 Kentucky	-DNP-										
J16 Missouri	-DNP-										
J18 @LSU	1	0-0	0-0	0-0	0	0	0	0	0	0	0
J22 Ole Miss	-DNP-										
J25 @Texas A&N											
J29 @Georgia	-DNP-										
F1 Mississippi S											
F5 Tennessee	-DNP-										
F8 Arkansas	-DNP-										
F12 @South Card											
F15 Texas A&M	-DNP-										
F19 @Missouri	-DNP-		4.5						0	•	-
F22 @Auburn	16	2-6	1-5	2-2	3	0	0	1	0	0	7
F25 Florida											
M1 @Tennessee											
M6 LSU											

WWW.VUCOMMODORES.COM



### 2013-14 Vanderbilt Basketball Vanderbilt Combined Team Statistics (as of Feb 24, 2014) All games



RECORD:	OVERALL	HOME	AWAY	NEUTRAL
ALL GAMES	15-11	10-4	3-6	2-1
CONFERENCE	7-7	4-3	3-4	0-0
NON-CONFERENCE	8-4	6-1	0-2	2-1

					Total		3-Poir	nt	F-Thro	w		Rebou	unds									
##	Player	gp-gs	min	avg	fg-fga	fg%	3fg-fga	3fg%	ft-fta	ft%	off	def	tot	avg	pf	dq	а	to	blk	stl	pts	avg
01	MCCLELLAN, Eric	12-12	370	30.8	58-133	.436	6-33	.182	49-81	.605	8	45	53	4.4	29	1	38	42	2	15	171	14.3
00	ODOM, Rod	26-26	933	35.9	121-288	.420	75-185	.405	53-73	.726	38	110	148	5.7	64	1	30	36	17	13	370	14.2
11	FULLER, Kyle	26-18	853	32.8	89-237	.376	22-82	.268	102-139	.734	8	90	98	3.8	37	0	117	81	2	20	302	11.6
30	JONES, Damian	26-23	672	25.8	119-211	.564	0-0	.000	63-118	.534	46	104	150	5.8	86	3	7	44	35	9	301	11.6
35	SIAKAM, James	26-25	659	25.3	69-118	.585	0-4	.000	65-93	.699	63	78	141	5.4	86	4	32	35	38	23	203	7.8
24	PARKER, Dai-Jon	26-22	892	34.3	68-174	.391	34-93	.366	25-36	.694	15	94	109	4.2	57	0	85	55	10	22	195	7.5
40	HENDERSON, Josh	8-3	152	19.0	21-43	.488	0-0	.000	11-17	.647	14	20	34	4.3	16	0	3	6	3	5	53	6.6
03	KORNET, Luke	25-0	349	14.0	34-97	.351	15-67	.224	6-13	.462	16	38	54	2.2	26	0	18	16	16	9	89	3.6
10	WATKINS, Nathan	5-0	21	4.2	2-6	.333	1-5	.200	3-5	.600	1	2	3	0.6	0	0	0	2	0	0	8	1.6
34	MOATS, Shelby	26-1	271	10.4	14-36	.389	4-19	.211	5-9	.556	12	29	41	1.6	39	0	7	17	2	7	37	1.4
14	JOSEPHS, Carter	15-0	78	5.2	0-0	.000	0-0	.000	0-1	.000	0	3	3	0.2	8	0	10	3	0	2	0	0.0
	Team										37	37	74					5				
	Total	26	5250		595-1343	.443	157-488	.322	382-585	.653	258	650	908	34.9	448	9	347	342	125	125	1729	66.5
	Opponents	26	5250		607-1514	.401	150-502	.299	331-515	.643	351	589	940	36.2	484	-	283	285	94	178	1695	65.2

TEAM STATISTICS	VU	OPP		Date	Opponent		Score	Att.
SCORING	1729	1695	-	11/12/13	GEORGIA STATE	W	86-80	8241
Points per game	66.5	65.2		11/15/13	LIPSCOMB	W	80-69	8416
Scoring margin	+1.3	-		11/19/13	at BUTLER	Lot	77-85	6617
FIELD GOALS-ATT	595-1343	607-1514		11/22/13	vs Providence	L	60-67	2275
Field goal pct	.443	.401		11/23/13	vs Morgan State	W	75-66	1323
3 POINT FG-ATT	157-488	150-502		11/25/13	vs LMŬ	W	77-68	1222
3-point FG pct	.322	.299	#		at Texas	L	64-70	7431
3-pt FG made per game	6.0	5.8		12/05/13	MARSHALL	W	69-67	8240
FREE THROWS-ATT	382-585	331-515		12/17/13	AUSTIN PEAY	W	58-56	8422
Free throw pct	.653	.643		12/21/13	GEORGIA TECH	W	76-63	9022
F-Throws made per game	14.7	12.7		12/30/13	SAINT LOUIS	L	49-57	9305
REBOUNDS	908	940		01/04/14	NORTHEASTERN	W	79-49	8438
Rebounds per game	34.9	36.2	*	01/07/14	at Alabama	L	63-68	10304
Reboundingmargin	-1.2	-	*	01/11/14	KENTUCKY	L	62-71	14316
ASSISTS	347	283	*	01/16/14	MISSOURI	W	78-75	8478
Assists per game	13.3	10.9	*	01/18/14	at LSU	L	58-81	9716
TURNOVERS	342	285	*	01/22/14	OLE MISS	L	52-63	8952
Turnovers per game	13.2	11.0	*	01/25/14	at Texas A&M	W	66-55	6520
Turnover margin	-2.2	-	*	01/29/14	at Georgia	W	59-54	6234
Assist/turnover ratio	1.0	1.0	*	02/01/14	MISSISSIPPI STATE	W	55-49	9170
STEALS	125	178	*	02/05/14	TENNESSEE	W	64-60	10733
Steals per game	4.8	6.8	*	02/08/14	ARKANSAS	L	75-77	10647
BLOCKS	125	94	*	02/13/14	at South Carolina	L	59-65	9829
Blocks per game	4.8	3.6	*	02/15/14	TEXAS A&M	Wot	57-54	9059
ATTENDANCE	131439	77920	*	02/19/14	at Missouri	L	64-67	9635
Home games-Avg/Game	14-9388	9-8122	*	02/22/14	at Auburn	W	67-59	6814
Neutral site-Avg/Game	-	3-1607						
			*	- Conference	name			

Score by Periods	1st	2nd	ОТ	Totals
Vanderbilt	761	953	15	1729
Opponents	733	942	20	1695

\* - Conference game

### 2013-14 Vanderbilt Basketball Vanderbilt Combined Team Statistics (as of Feb 22, 2014) **Conference games**



RECORD:	OVERALL	HOME	AWAY	NEUTRAL
ALL GAMES	7-7	4-3	3-4	0-0
CONFERENCE	7-7	4-3	3-4	0-0
NON-CONFERENCE	0-0	0-0	0-0	0-0

					Total		3-Poir	nt	F-Thro	w		Rebou	nds									
##	Player	gp-gs	min	avg	fg-fga	fg%	3fg-fga	3fg%	ft-fta	ft%	off	def	tot	avg	pf	dq	а	to	blk	stl	pts	avg
00	ODOM, Rod	14-14	516	36.9	68-165	.412	43-112	.384	31-42	.738	20	59	79	5.6	37	1	15	22	10	10	210	15.0
11	FULLER, Kyle	14-14	528	37.7	57-159	.358	15-61	.246	58-83	.699	6	44	50	3.6	19	0	71	51	2	12	187	13.4
30	JONES, Damian	14-14	421	30.1	70-129	.543	0-0	.000	38-65	.585	30	65	95	6.8	53	2	5	26	20	7	178	12.7
24	PARKER, Dai-Jon	14-14	547	39.1	41-112	.366	20-62	.323	24-33	.727	10	51	61	4.4	33	0	46	29	4	14	126	9.0
35	SIAKAM, James	14-14	398	28.4	37-64	.578	0-2	.000	35-50	.700	39	44	83	5.9	47	3	18	22	26	11	109	7.8
10	WATKINS, Nathan	2-0	17	8.5	2-6	.333	1-5	.200	2-2	1.000	1	2	3	1.5	0	0	0	1	0	0	7	3.5
03	KORNET, Luke	14-0	197	14.1	15-51	.294	8-41	.195	2-7	.286	7	20	27	1.9	12	0	9	9	9	7	40	2.9
34	MOATS, Shelby	14-0	141	10.1	7-17	.412	3-9	.333	5-6	.833	8	13	21	1.5	17	0	3	5	0	3	22	1.6
14	JOSEPHS, Carter	10-0	60	6.0	0-0	.000	0-0	.000	0-0	.000	0	2	2	0.2	6	0	10	2	0	2	0	0.0
	Team										15	18	33					2				
	Total	14	2825		297-703	.422	90-292	.308	195-288	.677	136	318	454	32.4	224	6	177	169	71	66	879	62.8
	Opponents	14	2825		317-795	.399	86-267	.322	178-263	.677	203	319	522	37.3	250	-	151	149	46	98	898	64.1

TEAM STATISTICS	VU	OPP		Date	Opponent		Score	Att.
SCORING	879	898	*	01/07/14	at Alabama	L	63-68	10304
Points per game	62.8	64.1	*	01/11/14	KENTUCKY	L	62-71	14316
Scoring margin	-1.4	-	*	01/16/14	MISSOURI	W	78-75	8478
FIELD GOALS-ATT	297-703	317-795	*	01/18/14	at LSU	L	58-81	9716
Field goal pct	.422	.399	*	01/22/14	OLE MISS	L	52-63	8952
3 POINT FG-ATT	90-292	86-267	*	01/25/14	at Texas A&M	W	66-55	6520
3-point FG pct	.308	.322	*	01/29/14	at Georgia	W	59-54	6234
3-pt FG made per game	6.4	6.1	*	02/01/14	MISSISŠIPPI STATE	W	55-49	9170
FREE THROWS-ATT	195-288	178-263	*	02/05/14	TENNESSEE	W	64-60	10733
Free throw pct	.677	.677	*	02/08/14	ARKANSAS	L	75-77	10647
F-Throws made per game	13.9	12.7	*	02/13/14	at South Carolina	L	59-65	9829
REBOUNDS	454	522	*	02/15/14	TEXAS A&M	Wot	57-54	9059
Rebounds per game	32.4	37.3	*	02/19/14	at Missouri	L	64-67	9635
Reboundingmargin	-4.9	-	*	02/22/14	at Auburn	W	67-59	6814
ASSISTS	177	151						
Assists per game	12.6	10.8	*	- Conference	game			
TURNOVERO	410				5			

Score by Periods	1st	2nd	OT	Totals
Vanderbilt	379	492	8	879
Opponents	403	490	5	898

169

12.1

-1.4

1.0

66

4.7

71

5.1

\_

71355

7-10194

149

10.6

1.0

98

7.0

46

3.3

59052

7-8436 0-0

TURNOVERŠ

STEALS

BLOCKS

Turnovers per game

Assist/turnover ratio

Turnover margin

Steals per game

Blocks per game ATTENDANCE

Home games-Avg/Game Neutral site-Avg/Game

### 2013-14 Vanderbilt Basketball Vanderbilt Team Game-by-Game (as of Feb 24, 2014) All games



### TEAM STATISTICS

			1	Total		3-Point	ers	Free three	ows		Rebou	nds								
Opponent	Date	Score		fg-fga	pct	3fg-fga	pct	ft-fta	pct	off	def	tot	avg	pf	а	t/o	blk	stl	pts	avg
GEORGIA STATE	11/12/13	86-80	W	30-54	.556	10-21	.476	16-27	.593	7	23	30	30.0	20	20	9	3	4	86	86.0
LIPSCOMB	11/15/13	80-69	W	25-47	.532	8-18	.444	22-37	.595	8	34	42	36.0	19	14	11	3	1	80	83.0
at BUTLER	11/19/13	77-85	Lot	26-54	.481	5-16	.313	20-30	.667	10	28	38	36.7	31	12	19	6	3	77	81.0
vs Providence	11/22/13	60-67	L	25-55	.455	5-14	.357	5-12	.417	8	27	35	36.2	16	11	17	3	5	60	75.8
vs Morgan State	11/23/13	75-66	W	28-62	.452	4-15	.267	15-32	.469	16	27	43	37.6	16	18	14	2	6	75	75.6
vs LMU	11/25/13	77-68	W	25-52	.481	3-10	.300	24-32	.750	11	27	38	37.7	19	13	13	1	3	77	75.8
at Texas	12/02/13	64-70	L	22-58	.379	5-21	.238	15-21	.714	10	25	35	37.3	21	13	15	3	8	64	74.1
MARSHALL	12/05/13	69-67	W	23-51	.451	5-17	.294	18-26	.692	11	28	39	37.5	18	10	18	6	3	69	73.5
AUSTIN PEAY	12/17/13	58-56	W	19-51	.373	4-20	.200	16-24	.667	12	31	43	38.1	14	9	19	9	5	58	71.8
GEORGIA TECH	12/21/13	76-63	W	26-52	.500	7-15	.467	17-29	.586	9	28	37	38.0	15	17	9	3	5	76	72.2
SAINT LOUIS	12/30/13	49-57	L	19-56	.339	3-17	.176	8-11	.727	14	25	39	38.1	18	12	17	5	8	49	70.1
NORTHEASTERN	01/04/14	79-49	W	30-48	.625	8-12	.667	11-16	.688	6	29	35	37.8	17	21	12	10	8	79	70.8
at Alabama	01/07/14	63-68	L	21-46	.457	6-13	.462	15-17	.882	10	22	32	37.4	18	8	16	3	6	63	70.2
KENTUCKY	01/11/14	62-71	L	25-50	.500	6-20	.300	6-10	.600	5	23	28	36.7	16	18	16	4	3	62	69.6
MISSOURI	01/16/14	78-75	W	23-59	.390	12-32	.375	20-27	.741	11	24	35	36.6	18	18	9	7	4	78	70.2
at LSU	01/18/14	58-81	L	19-53	.358	5-20	.250	15-20	.750	11	13	24	35.8	20	8	10	5	6	58	69.4
OLE MISS	01/22/14	52-63	L	20-53	.377	3-20	.150	9-17	.529	13	27	40	36.1	13	10	17	9	2	52	68.4
at Texas A&M	01/25/14	66-55	W	20-48	.417	7-22	.318	19-23	.826	9	27	36	36.1	17	15	9	7	3	66	68.3
at Georgia	01/29/14	59-54	W	15-39	.385	8-18	.444	21-32	.656	4	31	35	36.0	19	10	12	5	3	59	67.8
MISSISSIPPI STATE	02/01/14	55-49	W	21-47	.447	6-25	.240	7-12	.583	5	23	28	35.6	8	13	14	4	9	55	67.2
TENNESSEE	02/05/14	64-60	W	24-46	.522	6-15	.400	10-17	.588	7	19	26	35.1	16	14	6	6	3	64	67.0
ARKANSAS	02/08/14	75-77	L	24-47	.511	8-21	.381	19-28	.679	11	17	28	34.8	15	12	15	5	4	75	67.4
at South Carolina	02/13/14	59-65	L	21-48	.438	3-15	.200	14-23	.609	12	19	31	34.7	18	9	12	8	5	59	67.0
TEXAS A&M	02/15/14	57-54	Wot	17-55	.309	3-26	.115	20-31	.645	17	24	41	34.9	14	8	13	4	7	57	66.6
at Missouri	02/19/14	64-67	L	24-60	.400	6-19	.316	10-14	.714	11	24	35	34.9	18	16	9	2	4	64	66.5
at Auburn	02/22/14	67-59	W	23-52	.442	11-26	.423	10-17	.588	10	25	35	34.9	14	18	11	2	7	67	66.5
Vanderbilt		1729		595-1343	.443	157-488	.322	382-585	.653	258	650	908	34.9	448	347	342	125	125	1729	66.5
Opponents		1695		607-1514	.401	150-502	.299	331-515	.643	351	589	940	36.2	484	283	285	94	178	1695	65.2

Games played: 26 Points/game: 66.5 FG Pct: 44.3 3FG Pct: 32.2 FT Pct: 65.3 Rebounds/game: 34.9 Assists/game: 13.3 Turnovers/game: 13.2 Assist/turnover ratio: 1.0 Steals/game: 4.8 Blocks/game: 4.8

#### 2013-14 Vanderbilt Basketball Vanderbilt Opponent Game-by-Game (as of Feb 24, 2014) All games



### **OPPONENT STATISTICS**

				Total		3-Point	ers	Free three	ows		Rebou	nds								
Opponent	Date	Score		fg-fga	pct	3fg-fga	pct	ft-fta	pct	off	def	tot	avg	pf	а	t/o	blk	stl	pts	avg
GEORGIA STATE	11/12/13	86-80	W	28-61	.459	6-22	.273	18-25	.720	12	22	34	34.0	19	12	7	5	4	80	80.0
LIPSCOMB	11/15/13	80-69	W	24-60	.400	10-28	.357	11-19	.579	6	20	26	30.0	29	13	7	0	2	69	74.5
at BUTLER	11/19/13	77-85	Lot	30-64	.469	7-19	.368	18-31	.581	13	23	36	32.0	23	12	10	6	6	85	78.0
vs Providence	11/22/13	60-67	L	25-61	.410	5-21	.238	12-17	.706	11	23	34	32.5	14	13	10	5	6	67	75.2
vs Morgan State	11/23/13	75-66	W	23-57	.404	7-22	.318	13-22	.591	11	30	41	34.2	24	12	16	5	10	66	73.4
vs LMU	11/25/13	77-68	W	25-62	.403	4-18	.222	14-21	.667	11	21	32	33.8	23	7	10	2	7	68	72.5
at Texas	12/02/13	64-70	L	25-56	.446	5-13	.385	15-29	.517	13	28	41	34.9	18	15	14	6	7	70	72.1
MARSHALL	12/05/13	69-67	W	24-60	.400	5-16	.313	14-23	.609	13	21	34	34.8	19	9	12	4	11	67	71.5
AUSTIN PEAY	12/17/13	58-56	W	23-67	.343	3-13	.231	7-10	.700	15	23	38	35.1	19	8	14	3	9	56	69.8
GEORGIA TECH	12/21/13	76-63	W	25-65	.385	4-25	.160	9-16	.563	17	22	39	35.5	19	11	11	6	2	63	69.1
SAINT LOUIS	12/30/13	49-57	L	21-52	.404	3-19	.158	12-18	.667	10	22	32	35.2	11	11	11	4	9	57	68.0
NORTHEASTERN	01/04/14	79-49	W	17-54	.315	5-19	.263	10-21	.476	16	15	31	34.8	16	9	14	2	7	49	66.4
at Alabama	01/07/14	63-68	L	25-52	.481	6-16	.375	12-19	.632	9	16	25	34.1	16	13	8	2	8	68	66.5
KENTUCKY	01/11/14	62-71	L	26-61	.426	6-22	.273	13-22	.591	18	23	41	34.6	12	11	10	2	7	71	66.9
MISSOURI	01/16/14	78-75	W	25-64	.391	6-23	.261	19-22	.864	16	29	45	35.3	24	12	10	4	3	75	67.4
at LSU	01/18/14	58-81	L	29-60	.483	5-14	.357	18-24	.750	21	27	48	36.1	17	11	12	2	7	81	68.2
OLE MISS	01/22/14	52-63	L	25-69	.362	6-18	.333	7-12	.583	20	24	44	36.5	14	9	9	6	14	63	67.9
at Texas A&M	01/25/14	66-55	W	19-57	.333	4-18	.222	13-17	.765	12	21	33	36.3	17	9	6	2	3	55	67.2
at Georgia	01/29/14	59-54	W	15-55	.273	4-23	.174	20-27	.741	14	24	38	36.4	23	3	9	4	8	54	66.5
MISSISSIPPI STATE	02/01/14	55-49	W	19-47	.404	7-20	.350	4-6	.667	6	23	29	36.0	13	12	18	2	6	49	65.7
TENNESSEE	02/05/14	64-60	W	23-61	.377	7-23	.304	7-11	.636	20	21	41	36.3	15	10	8	3	2	60	65.4
ARKANSAS	02/08/14	75-77	L	27-50	.540	10-16	.625	13-19	.684	9	16	25	35.8	23	13	12	1	11	77	65.9
at South Carolina	02/13/14	59-65	L	24-64	.375	4-13	.308	13-21	.619	26	19	45	36.2	22	11	11	6	8	65	65.9
TEXAS A&M	02/15/14	57-54	Wot	18-49	.367	9-19	.474	9-20	.450	11	27	38	36.2	23	16	16	5	8	54	65.4
at Missouri	02/19/14	64-67	L	21-44	.477	8-18	.444	17-27	.630	4	25	29	36.0	14	11	9	4	5	67	65.4
at Auburn	02/22/14	67-59	W	21-62	.339	4-24	.167	13-16	.813	17	24	41	36.2	17	10	11	3	8	59	65.2
Opponents		1695		607-1514	.401	150-502	.299	331-515	.643	351	589	940	36.2	484	283	285	94	178	1695	65.2
Vanderbilt		1729		595-1343	.443	157-488	.322	382-585	.653	258	650	908	34.9	448	347	342	125	125	1729	66.5

Games played: 26 Points/game: 65.2 FG Pct: 40.1 3FG Pct: 29.9 FT Pct: 64.3 Rebounds/game: 36.2 Assists/game: 10.9 Turnovers/game: 11.0 Assist/turnover ratio: 1.0 Steals/game: 6.8 Blocks/game: 3.6

# 2013-14 Vanderbilt Basketball Vanderbilt Points-Rebounds-Assists (as of Feb 24, 2014) All games



				00	01	03	10	11	14	24
Opponent	Date	Score		ODOM,ROD	MCCLELLAN,	KORNET,LUK	WATKINS,NA	FULLER,KYL	JOSEPHS,CA	PARKER,DAI
GEORGIA STATE	11/12/13	86-80	W	19-5-3	18-5-3	DNP	DNP	5-3-7	DNP	9-2-5
LIPSCOMB	11/15/13	80-69	W	20-4-1	13-6-2	2-3-0	DNP	16-4-6	DNP	6-3-1
at BUTLER	11/19/13	77-85	L	9-6-1	29-6-3	5-0-0	DNP	8-5-1	DNP	5-4-3
vs Providence	11/22/13	60-67	L	17-5-0	13-3-6	0-2-0	DNP	6-3-1	DNP	4-5-1
vs Morgan State	11/23/13	75-66	W	11-1-2	12-5-5	11-6-2	DNP	16-6-5	0-0-0	2-6-4
vs LMŪ	11/25/13	77-68	W	6-8-2	16-3-4	2-0-0	0-0-0	20-5-4	0-0-0	7-3-1
at Texas	12/02/13	64-70	L	11-6-0	22-2-2	4-4-1	DNP	2-3-4	DNP	8-6-5
MARSHALL	12/05/13	69-67	W	11-6-0	9-7-4	5-1-0	DNP	5-1-1	0-0-0	7-6-5
AUSTIN PEAY	12/17/13	58-56	W	11-9-2	9-8-2	6-2-0	DNP	10-2-0	DNP	2-2-3
GEORGIA TECH	12/21/13	76-63	W	18-5-2	7-3-3	6-2-1	0-0-0	12-6-5	0-0-0	13-4-4
SAINT LOUIS	12/30/13	49-57	L	6-7-0	9-1-1	6-0-3	DNP	4-7-8	DNP	3-3-0
NORTHEASTERN	01/04/14	79-49	W	21-7-2	14-4-3	2-7-2	1-0-0	11-3-4	0-1-0	3-4-7
at Alabama	01/07/14	63-68	L	20-10-0	DNP	2-7-2	DNP	15-3-2	0-0-0	6-3-4
KENTUCKY	01/11/14	62-71	L	5-0-1	DNP	3-4-2	DNP	17-4-10	DNP	17-4-3
MISSOURI	01/16/14	78-75	W	24-8-3	DNP	2-4-2	DNP	22-2-5	DNP	11-1-6
at LSU	01/18/14	58-81	L	20-6-0	DNP	0-2-0	0-0-0	6-1-1	0-0-0	10-3-2
OLE MISS	01/22/14	52-63	L	18-3-1	DNP	4-1-0	DNP	5-9-5	DNP	2-4-4
at Texas A&M	01/25/14	66-55	W	5-6-0	DNP	9-1-1	DNP	19-3-4	0-1-0	3-8-5
at Georgia	01/29/14	59-54	W	16-12-2	DNP	4-3-0	DNP	13-4-4	0-0-0	15-7-4
MISSISSIPPI STATE	02/01/14	55-49	W	18-6-1	DNP	3-0-2	DNP	14-6-5	DNP	5-4-4
TENNESSEE	02/05/14	64-60	W	26-5-0	DNP	0-1-0	DNP	12-2-10	0-0-0	6-7-2
ARKANSAS	02/08/14	75-77	L	22-3-1	DNP	2-2-0	DNP	20-2-5	0-0-1	11-3-3
at South Carolina	02/13/14	59-65	L	10-4-3	DNP	0-0-0	DNP	20-1-3	0-0-0	5-8-2
TEXAS A&M	02/15/14	57-54	W	8-5-1	DNP	1-0-0	DNP	12-4-4	0-0-0	6-2-2
at Missouri	02/19/14	64-67	L	10-6-1	DNP	0-0-0	DNP	6-6-9	0-0-0	8-4-2
at Auburn	02/22/14	67-59	W	8-5-1	DNP	10-2-0	7-3-0	6-3-4	0-1-9	21-3-3
				30	34	35	40			
Opponent	Date	Score		30 JONES,DAMI	34 MOATS,SHEL	35 SIAKAM,JAM	40 HENDERSON,			
		Score 86-80	W			SIAKAM, JAM				
GEORGIA STATE	11/12/13	86-80	W	JONES,DAMI 19-7-0	MOATS,SHEL 4-3-0	SIAKAM,JAM 6-2-1	HENDERSON,			
	11/12/13 11/15/13			JONES,DAMI 19-7-0 4-2-0	MOATS,SHEL 4-3-0 0-0-0	SIAKAM,JAM 6-2-1 18-13-3	HENDERSON, 6-1-1 1-4-1			
GEORGIA STATE LIPSCOMB	11/12/13 11/15/13 11/19/13	86-80 80-69	W	JONES,DAMI 19-7-0 4-2-0 12-3-0	MOATS,SHEL 4-3-0	SIAKAM,JAM 6-2-1 18-13-3 5-4-3	HENDERSON, 6-1-1 1-4-1 4-6-0			
GEORGIA STATE LIPSCOMB at BUTLER vs Providence	11/12/13 11/15/13 11/19/13 11/22/13 11/23/13	86-80 80-69 77-85 60-67	WL	JONES,DAMI 19-7-0 4-2-0 12-3-0 3-1-0	MOATS,SHEL 4-3-0 0-0-0 0-2-1 0-1-0	SIAKAM,JAM 6-2-1 18-13-3 5-4-3 6-6-2 2-2-0	HENDERSON, 6-1-1 1-4-1 4-6-0 11-7-1			
GEORGIA STATE LIPSCOMB at BUTLER vs Providence vs Morgan State	11/12/13 11/15/13 11/19/13 11/22/13 11/23/13	86-80 80-69 77-85	W L L	JONES,DAMI 19-7-0 4-2-0 12-3-0 3-1-0 13-5-0	MOATS,SHEL 4-3-0 0-0-0 0-2-1	SIAKAM,JAM 6-2-1 18-13-3 5-4-3 6-6-2 2-2-0	HENDERSON, 6-1-1 1-4-1 4-6-0 11-7-1 8-5-0			
GEORGIA STATE LIPSCOMB at BUTLER vs Providence vs Morgan State vs LMU	11/12/13 11/15/13 11/19/13 11/22/13 11/23/13 11/25/13 12/02/13	86-80 80-69 77-85 60-67 75-66	W L L W	JONES,DAMI 19-7-0 4-2-0 12-3-0 3-1-0	MOATS,SHEL 4-3-0 0-0-0 0-2-1 0-1-0 0-1-0	SIAKAM,JAM 6-2-1 18-13-3 5-4-3 6-6-2 2-2-0 11-3-1 1-1-1	HENDERSON, 6-1-1 1-4-1 4-6-0 11-7-1			
GEORGIA STATE LIPSCOMB at BUTLER vs Providence vs Morgan State	11/12/13 11/15/13 11/19/13 11/22/13 11/23/13 11/25/13	86-80 80-69 77-85 60-67 75-66 77-68	W L W W	JONES,DAMI 19-7-0 4-2-0 12-3-0 3-1-0 13-5-0 4-5-0	MOATS,SHEL 4-3-0 0-0-0 0-2-1 0-1-0 0-1-0 0-1-0 0-2-1	SIAKAM,JAM 6-2-1 18-13-3 5-4-3 6-6-2 2-2-0 11-3-1	HENDERSON, 6-1-1 1-4-1 4-6-0 11-7-1 8-5-0 11-6-0 12-3-0 0-2-0			
GEORGIA STATE LIPSCOMB at BUTLER vs Providence vs Morgan State vs LMU at Texas	11/12/13 11/15/13 11/19/13 11/22/13 11/23/13 11/25/13 12/02/13 12/05/13 12/17/13	86-80 80-69 77-85 60-67 75-66 77-68 64-70	W L W W	JONES,DAMI 19-7-0 4-2-0 12-3-0 3-1-0 13-5-0 4-5-0 4-6-0	MOATS,SHEL 4-3-0 0-0-0 0-2-1 0-1-0 0-1-0 0-2-1 0-1-0 2-0-0 0-4-1	SIAKAM,JAM 6-2-1 18-13-3 5-4-3 6-6-2 2-2-0 11-3-1 1-1-1 1-1-1 15-4-0 8-7-1	HENDERSON, 6-1-1 1-4-1 4-6-0 11-7-1 8-5-0 11-6-0 12-3-0 0-2-0 DNP			
GEORGIA STATE LIPSCOMB at BUTLER vs Providence vs Morgan State vs LMU at Texas MARSHALL	11/12/13 11/15/13 11/19/13 11/22/13 11/23/13 11/25/13 12/02/13 12/05/13 12/17/13 12/21/13	86-80 80-69 77-85 60-67 75-66 77-68 64-70 69-67 58-56 76-63	W L W W L W	JONES,DAMI 19-7-0 4-2-0 12-3-0 3-1-0 13-5-0 4-5-0 4-5-0 15-6-0 12-7-0 9-4-0	MOATS,SHEL 4-3-0 0-0-0 0-2-1 0-1-0 0-1-0 0-2-1 0-1-0 2-0-0 0-4-1 3-2-1	SIAKAM,JAM 6-2-1 18-13-3 5-4-3 6-6-2 2-2-0 11-3-1 1-1-1 1-1-1 15-4-0 8-7-1 8-5-1	HENDERSON, 6-1-1 1-4-1 4-6-0 11-7-1 8-5-0 11-6-0 11-6-0 12-3-0 0-2-0 DNP DNP			
GEORGIA STATE LIPSCOMB at BUTLER vs Providence vs Morgan State vs LMU at Texas MARSHALL AUSTIN PEAY GEORGIA TECH SAINT LOUIS	11/12/13 11/15/13 11/19/13 11/22/13 11/25/13 11/25/13 12/02/13 12/05/13 12/17/13 12/21/13 12/21/13	86-80 80-69 77-85 60-67 75-66 77-68 64-70 69-67 58-56	W L W W L W	JONES,DAMI 19-7-0 4-2-0 12-3-0 3-1-0 13-5-0 4-5-0 4-6-0 15-6-0 12-7-0 9-4-0 12-5-0	MOATS,SHEL 4-3-0 0-0-0 0-2-1 0-1-0 0-2-1 0-1-0 2-0-0 0-4-1 3-2-1 2-3-0	SIAKAM,JAM 6-2-1 18-13-3 5-4-3 6-6-2 2-2-0 11-3-1 1-1-1 15-4-0 8-7-1 8-5-1 7-8-0	HENDERSON, 6-1-1 1-4-1 4-6-0 11-7-1 8-5-0 11-6-0 12-3-0 0-2-0 DNP DNP DNP DNP			
GEORGIA STATE LIPSCOMB at BUTLER vs Providence vs Morgan State vs LMU at Texas MARSHALL AUSTIN PEAY GEORGIA TECH	11/12/13 11/15/13 11/19/13 11/22/13 11/25/13 12/02/13 12/05/13 12/17/13 12/21/13 12/21/13 12/21/13 01/04/14	86-80 80-69 77-85 60-67 75-66 77-68 64-70 69-67 58-56 76-63	W L W W L W W W	JONES,DAMI 19-7-0 12-3-0 3-1-0 13-5-0 4-5-0 4-5-0 15-6-0 15-6-0 12-7-0 9-4-0 12-5-0 16-4-2	MOATS,SHEL 4-3-0 0-0-0 0-2-1 0-1-0 0-2-1 0-1-0 2-0-0 0-4-1 3-2-1 2-3-0 4-1-0	SIAKAM,JAM 6-2-1 18-13-3 5-4-3 6-6-2 2-2-0 11-3-1 1-1-1 1-1-1 15-4-0 8-7-1 8-5-1 7-8-0 7-3-1	HENDERSON, 6-1-1 1-4-1 4-6-0 11-7-1 8-5-0 11-6-0 12-3-0 0-2-0 DNP DNP DNP DNP DNP			
GEORGIA STATE LIPSCOMB at BUTLER vs Providence vs Morgan State vs LMU at Texas MARSHALL AUSTIN PEAY GEORGIA TECH SAINT LOUIS	11/12/13 11/15/13 11/19/13 11/22/13 11/25/13 12/02/13 12/05/13 12/17/13 12/21/13 12/21/13 12/20/13 01/04/14 01/07/14	86-80 80-69 77-85 60-67 75-66 77-68 64-70 69-67 58-56 76-63 49-57 79-49 63-68	W L W W L W W W W	JONES,DAMI 19-7-0 4-2-0 12-3-0 3-1-0 13-5-0 4-5-0 4-6-0 15-6-0 12-7-0 9-4-0 12-5-0 16-4-2 16-5-0	MOATS,SHEL 4-3-0 0-0-0 0-2-1 0-1-0 0-2-1 0-1-0 2-0-0 0-4-1 3-2-1 2-3-0 4-1-0 0-0-0	SIAKAM,JAM 6-2-1 18-13-3 5-4-3 6-6-2 2-2-0 11-3-1 1-1-1 1-1-1 15-4-0 8-7-1 8-5-1 7-8-0 7-3-1 4-1-0	HENDERSON, 6-1-1 1-4-1 4-6-0 11-7-1 8-5-0 11-6-0 12-3-0 0-2-0 DNP DNP DNP DNP DNP DNP DNP			
GEORGIA STATE LIPSCOMB at BUTLER vs Providence vs Morgan State vs LMU at Texas MARSHALL AUSTIN PEAY GEORGIA TECH SAINT LOUIS NORTHEASTERN	11/12/13 11/15/13 11/19/13 11/22/13 11/25/13 12/02/13 12/05/13 12/17/13 12/21/13 12/21/13 12/21/13 01/04/14	86-80 80-69 77-85 60-67 75-66 77-68 64-70 69-67 58-56 76-63 49-57 79-49	W L W U W W W U U W	JONES,DAMI 19-7-0 12-3-0 3-1-0 13-5-0 4-5-0 4-5-0 15-6-0 15-6-0 12-7-0 9-4-0 12-5-0 16-4-2	MOATS,SHEL 4-3-0 0-0-0 0-2-1 0-1-0 0-2-1 0-1-0 2-0-0 0-4-1 3-2-1 2-3-0 4-1-0 0-0-0 0-0-0 0-0-0	SIAKAM,JAM 6-2-1 18-13-3 5-4-3 6-6-2 2-2-0 11-3-1 1-1-1 1-1-1 15-4-0 8-7-1 8-5-1 7-8-0 7-3-1	HENDERSON, 6-1-1 1-4-1 4-6-0 11-7-1 8-5-0 11-6-0 12-3-0 0-2-0 DNP DNP DNP DNP DNP DNP DNP DNP DNP			
GEORGIA STATE LIPSCOMB at BUTLER vs Providence vs Morgan State vs LMU at Texas MARSHALL AUSTIN PEAY GEORGIA TECH SAINT LOUIS NORTHEASTERN at Alabama KENTUCKY MISSOURI	11/12/13 11/15/13 11/19/13 11/22/13 11/25/13 12/02/13 12/05/13 12/17/13 12/17/13 12/21/13 12/30/13 01/04/14 01/07/14 01/11/14	86-80 80-69 77-85 60-67 75-66 77-68 64-70 69-67 58-56 76-63 49-57 79-49 63-68 62-71 78-75	W L W U U W W U U U U U U U L	JONES,DAMI 19-7-0 4-2-0 12-3-0 3-1-0 13-5-0 4-5-0 4-6-0 15-6-0 12-7-0 9-4-0 12-5-0 16-4-2 16-5-0	MOATS,SHEL 4-3-0 0-0-0 0-2-1 0-1-0 0-2-1 0-1-0 2-0-0 0-4-1 3-2-1 2-3-0 4-1-0 0-0-0 0-0-0 0-0-0 0-2-1	SIAKAM,JAM 6-2-1 18-13-3 5-4-3 6-6-2 2-2-0 11-3-1 1-1-1 1-1-1 15-4-0 8-7-1 8-5-1 7-8-0 7-3-1 4-1-0	HENDERSON, 6-1-1 1-4-1 4-6-0 11-7-1 8-5-0 11-6-0 12-3-0 0-2-0 DNP DNP DNP DNP DNP DNP DNP DNP DNP DNP			
GEORGIA STATE LIPSCOMB at BUTLER vs Providence vs LMU at Texas MARSHALL AUSTIN PEAY GEORGIA TECH SAINT LOUIS NORTHEASTERN at Alabama KENTUCKY MISSOURI at LSU	11/12/13 11/15/13 11/19/13 11/22/13 11/25/13 12/02/13 12/05/13 12/05/13 12/17/13 12/21/13 12/21/13 12/30/13 01/04/14 01/07/14 01/16/14 01/18/14	86-80 80-69 77-85 60-67 75-66 77-68 64-70 69-67 58-56 76-63 49-57 79-49 63-68 62-71 78-75 58-81	W L W W W W W U U U U L	JONES,DAMI 19-7-0 4-2-0 12-3-0 3-1-0 13-5-0 4-5-0 15-6-0 12-7-0 9-4-0 12-5-0 16-4-2 16-5-0 18-11-1 10-8-0 16-6-0	MOATS,SHEL 4-3-0 0-0-0 0-2-1 0-1-0 0-1-0 0-2-1 0-1-0 2-0-0 0-4-1 3-2-1 2-3-0 4-1-0 0-0-0 0-0-0 0-0-1 2-2-1 2-2-1	SIAKAM,JAM 6-2-1 18-13-3 5-4-3 6-6-2 2-2-0 11-3-1 1-1-1 15-4-0 8-7-1 8-5-1 7-8-0 7-3-1 4-1-0 2-4-1 9-6-1 4-4-4	HENDERSON, 6-1-1 1-4-1 4-6-0 11-7-1 8-5-0 11-6-0 12-3-0 0-2-0 DNP DNP DNP DNP DNP DNP DNP DNP DNP DNP			
GEORGIA STATE LIPSCOMB at BUTLER vs Providence vs Morgan State vs LMU at Texas MARSHALL AUSTIN PEAY GEORGIA TECH SAINT LOUIS NORTHEASTERN at Alabama KENTUCKY MISSOURI at LSU OLE MISS	11/12/13 11/15/13 11/19/13 11/22/13 11/23/13 11/25/13 12/02/13 12/05/13 12/05/13 12/05/13 12/17/13 12/21/13 12/30/13 01/04/14 01/07/14 01/16/14 01/18/14 01/22/14	86-80 80-69 77-85 60-67 75-66 77-68 64-70 69-67 58-56 76-63 49-57 79-49 63-68 62-71 78-75 58-81 52-63	W L W W W W W U U U U U U	JONES,DAMI 19-7-0 4-2-0 12-3-0 3-1-0 13-5-0 4-5-0 4-6-0 15-6-0 12-7-0 9-4-0 12-5-0 16-4-2 16-5-0 18-11-1 10-8-0 16-6-0 14-10-0	MOATS,SHEL 4-3-0 0-0-0 0-2-1 0-1-0 0-2-1 0-1-0 2-0-0 0-4-1 3-2-1 2-3-0 4-1-0 0-0-0 0-0-0 0-0-0 0-2-1 2-2-1 2-2-1 2-1-0	SIAKAM,JAM 6-2-1 18-13-3 5-4-3 6-6-2 2-2-0 11-3-1 1-1-1 15-4-0 8-7-1 8-5-1 7-8-0 7-3-1 4-1-0 2-4-1 9-6-1 4-4-4 7-10-0	HENDERSON, 6-1-1 1-4-1 4-6-0 11-7-1 8-5-0 11-6-0 12-3-0 0-2-0 DNP DNP DNP DNP DNP DNP DNP DNP DNP DNP			
GEORGIA STATE LIPSCOMB at BUTLER vs Providence vs Morgan State vs LMU at Texas MARSHALL AUSTIN PEAY GEORGIA TECH SAINT LOUIS NORTHEASTERN at Alabama KENTUCKY MISSOURI at LSU OLE MISS at Texas A&M	11/12/13 11/15/13 11/15/13 11/22/13 11/25/13 12/02/13 12/02/13 12/05/13 12/05/13 12/17/13 12/21/13 12/30/13 01/04/14 01/07/14 01/11/14 01/16/14 01/22/14 01/25/14	86-80 80-69 77-85 60-67 75-66 77-68 64-70 69-67 58-56 76-63 49-57 79-49 63-68 62-71 78-75 58-81 52-63 66-55	W L W W W W W U U U U U U U U	JONES,DAMI 19-7-0 4-2-0 12-3-0 3-1-0 13-5-0 4-5-0 4-6-0 12-7-0 9-4-0 12-7-0 9-4-0 12-5-0 16-4-2 16-5-0 18-11-1 10-8-0 16-6-0 14-10-0 6-3-2	MOATS,SHEL 4-3-0 0-0-0 0-2-1 0-1-0 0-2-1 0-1-0 2-0-0 0-4-1 3-2-1 2-3-0 4-1-0 0-0-0 0-0-0 0-2-1 2-2-1 2-2-1 2-1-0 2-2-0	SIAKAM,JAM 6-2-1 18-13-3 5-4-3 6-6-2 2-2-0 11-3-1 1-1-1 15-4-0 8-7-1 8-5-1 7-8-0 7-3-1 4-1-0 2-4-1 9-6-1 4-4-4 7-10-0 22-10-3	HENDERSON, 6-1-1 1-4-1 4-6-0 11-7-1 8-5-0 11-6-0 12-3-0 0-2-0 DNP DNP DNP DNP DNP DNP DNP DNP			
GEORGIA STATE LIPSCOMB at BUTLER vs Providence vs Morgan State vs LMU at Texas MARSHALL AUSTIN PEAY GEORGIA TECH SAINT LOUIS NORTHEASTERN at Alabama KENTUCKY MISSOURI at LSU OLE MISS at Texas A&M at Georgia	11/12/13 11/15/13 11/15/13 11/22/13 11/25/13 12/02/13 12/02/13 12/05/13 12/17/13 12/21/13 12/21/13 12/30/13 01/04/14 01/07/14 01/07/14 01/11/14 01/16/14 01/22/14 01/25/14 01/25/14	86-80 80-69 77-85 60-67 75-66 77-68 64-70 69-67 58-56 76-63 49-57 79-49 63-68 62-71 78-75 58-81 52-63 66-55 59-54	W L W W W W W U U U U U U U U U U	JONES,DAMI 19-7-0 12-3-0 3-1-0 13-5-0 4-5-0 4-5-0 15-6-0 12-7-0 9-4-0 12-5-0 16-4-2 16-5-0 18-11-1 10-8-0 16-6-0 14-10-0 6-3-2 5-6-0	MOATS,SHEL 4-3-0 0-0-0 0-2-1 0-1-0 0-2-1 0-1-0 2-0-0 0-4-1 3-2-1 2-3-0 4-1-0 0-0-0 0-0-0 0-2-1 2-2-1 2-2-1 2-1-0 2-2-0 0-1-0	SIAKAM,JAM 6-2-1 18-13-3 5-4-3 6-6-2 2-2-0 11-3-1 1-1-1 1-1-1 15-4-0 8-7-1 8-5-1 7-8-0 7-3-1 4-1-0 2-4-1 9-6-1 4-4-4 7-10-0 22-10-3 6-1-0	HENDERSON, 6-1-1 1-4-1 4-6-0 11-7-1 8-5-0 11-6-0 12-3-0 0-2-0 DNP DNP DNP DNP DNP DNP DNP DNP			
GEORGIA STATE LIPSCOMB at BUTLER vs Providence vs Morgan State vs LMU at Texas MARSHALL AUSTIN PEAY GEORGIA TECH SAINT LOUIS NORTHEASTERN at Alabama KENTUCKY MISSOURI at LSU OLE MISS at Texas A&M at Georgia MISSISSIPPI STATE	11/12/13 11/15/13 11/15/13 11/22/13 11/25/13 12/02/13 12/02/13 12/07/13 12/17/13 12/21/13 12/30/13 01/04/14 01/07/14 01/07/14 01/11/14 01/16/14 01/122/14 01/25/14 01/25/14 01/29/14	86-80 80-69 77-85 60-67 75-66 77-68 64-70 69-67 58-56 76-63 49-57 79-49 63-68 62-71 78-75 58-81 52-63 66-55 59-54 55-49	W L W W W W W U U U U U U U U U U U U U	JONES,DAMI 19-7-0 4-2-0 12:3-0 3-1-0 13-5-0 4-5-0 4-5-0 15-6-0 12-7-0 9-4-0 12-5-0 16-4-2 16-5-0 18-11-1 10-8-0 16-6-0 14-10-0 6-3-2 5-6-0 13-3-0	MOATS,SHEL 4-3-0 0-0-0 0-2-1 0-1-0 0-2-1 0-1-0 2-0-0 0-4-1 3-2-1 2-3-0 4-1-0 0-0-0 0-0-0 0-2-1 2-2-1 2-2-1 2-1-0 2-2-0 0-1-0 0-0-0 0-1-0 0-0-0 0-2-1 0-1-0 0-0-0 0-2-1 0-1-0 0-0-0 0-1-0 0-1-0 0-1-0 0-1-0 0-1-0 0-2-1 0-2-1 0-2-0 0-1-0 0-0 0-0-0 0-0	SIAKAM,JAM 6-2-1 18-13-3 5-4-3 6-6-2 2-2-0 11-3-1 1-1-1 1-1-1 15-4-0 8-7-1 8-5-1 7-8-0 7-3-1 4-1-0 2-4-1 9-6-1 4-4-4 7-10-0 22-10-3 6-1-0 2-7-1	HENDERSON, 6-1-1 1-4-1 4-6-0 11-7-1 8-5-0 11-6-0 12-3-0 0-2-0 DNP DNP DNP DNP DNP DNP DNP DNP			
GEORGIA STATE LIPSCOMB at BUTLER vs Providence vs Morgan State vs LMU at Texas MARSHALL AUSTIN PEAY GEORGIA TECH SAINT LOUIS NORTHEASTERN at Alabama KENTUCKY MISSOURI at LSU OLE MISS at Texas A&M at Georgia MISSISSIPPI STATE TENNESSEE	11/12/13 11/15/13 11/15/13 11/22/13 11/25/13 12/02/13 12/02/13 12/05/13 12/17/13 12/21/13 12/30/13 01/04/14 01/07/14 01/11/14 01/16/14 01/18/14 01/22/14 01/25/14 02/05/14	86-80 80-69 77-85 60-67 75-66 77-68 64-70 69-67 58-56 76-63 49-57 79-49 63-68 62-71 78-75 58-81 52-63 66-55 58-54 55-49 64-60	W L W W U U W U U U U U U U U U U U U U	JONES,DAMI 19-7-0 4-2-0 12:3-0 3-1-0 13-5-0 4-5-0 4-6-0 15-6-0 12-7-0 9-4-0 12-7-0 9-4-0 12-5-0 16-4-2 16-5-0 18-11-1 10-8-0 16-6-0 14-10-0 6-3-2 5-6-0 13-3-0 9-2-0	MOATS,SHEL 4-3-0 0-0-0 0-2-1 0-1-0 0-2-1 0-1-0 2-0-0 0-4-1 3-2-1 2-3-0 4-1-0 0-0-0 0-0-0 0-2-1 2-2-1 2-2-1 2-1-0 2-2-0 0-1-0 0-1-0 0-0-0 0-2-1 2-2-1 2-1-0 2-2-0 0-1-0 0-1-0 0-0-0 0-2-1 2-1-1 0-1-0 0-2-1 0-2-2-1 0-2-2-0 0-1-1 0-1-0 0-1-1-0 0-1-0	SIAKAM,JAM 6-2-1 18-13-3 5-4-3 6-6-2 2-2-0 11-3-1 1-1-1 1-1-1 15-4-0 8-7-1 8-5-1 7-8-0 7-3-1 4-1-0 2-4-1 9-6-1 4-4-4 7-10-0 22-10-3 6-1-0 2-7-1 9-3-1	HENDERSON, 6-1-1 1-4-1 4-6-0 11-7-1 8-5-0 11-6-0 12-3-0 0-2-0 DNP DNP DNP DNP DNP DNP DNP DNP DNP DNP			
GEORGIA STATE LIPSCOMB at BUTLER vs Providence vs Morgan State vs LMU at Texas MARSHALL AUSTIN PEAY GEORGIA TECH SAINT LOUIS NORTHEASTERN at Alabama KENTUCKY MISSOURI at LSU OLE MISS at Texas A&M at Georgia MISSISSIPPI STATE TENNESSEE ARKANSAS	11/12/13 11/15/13 11/15/13 11/22/13 11/22/13 11/25/13 12/02/13 12/05/13 12/17/13 12/21/13 12/21/13 12/30/13 01/04/14 01/07/14 01/07/14 01/11/14 01/16/14 01/18/14 01/22/14 01/25/14 02/05/14 02/05/14 02/05/14	86-80 80-69 77-85 60-67 75-66 77-68 64-70 69-67 58-56 78-56 78-56 78-57 79-49 63-68 62-71 78-75 58-81 52-63 66-55 59-54 55-49 64-60 75-77	W L W W U W U U U U U U U U U U U U U U	JONES,DAMI 19-7-0 4-2-0 12:3-0 3-1-0 13-5-0 4-5-0 15-6-0 12-7-0 9-4-0 12-5-0 16-4-2 16-5-0 18-11-1 10-8-0 14-10-0 6-3-2 5-6-0 13:3-0 9-2-0 12-7-1	MOATS,SHEL 4-3-0 0-0-0 0-2-1 0-1-0 0-2-1 0-1-0 2-0-0 0-4-1 3-2-1 2-3-0 4-1-0 0-0-0 0-0-0 0-0-0 0-2-1 2-2-1 2-2-1 2-1-0 2-2-0 0-1-0 0-0-0 0-0-0 0-2-1 2-2-1 0-1-0 0-0-0 0-2-1 0-2-1 0-1-0 0-0-0 0-2-1 0-2-2-0 0-1-0 0-0-0 0-1-0 0-1-0 0-0-0 0-1-0 0-1-0 0-1-0 0-1-0 0-1-0 0-1-0 0-1-0 0-1-0 0-1-0 0-0-0 0-1-0 0-0-0 0-1-0 0-0-0 0-1-0 0-1-0 0-0-0 0-1-0 0-0-0 0-0-0 0-1-0 0-0-0 0-0-0 0-1-0 0-0-0 0-1-1 0-3-0 0-0 0-0 0-0 0-0 0-0 0-0 0	SIAKAM,JAM 6-2-1 18-13-3 5-4-3 6-6-2 2-2-0 11-3-1 1-1-1 15-4-0 8-7-1 8-5-1 7-8-0 7-8-0 7-8-0 7-8-1 7-8-0 7-3-1 4-1-0 2-4-1 9-6-1 4-4-4 7-10-0 22-10-3 6-1-0 22-7-1 9-3-1 8-4-1	HENDERSON, 6-1-1 1-4-1 4-6-0 11-7-1 8-5-0 11-6-0 12-3-0 0-2-0 DNP DNP DNP DNP DNP DNP DNP DNP DNP DNP			
GEORGIA STATE LIPSCOMB at BUTLER vs Providence vs Morgan State vs LMU at Texas MARSHALL AUSTIN PEAY GEORGIA TECH SAINT LOUIS NORTHEASTERN at Alabama KENTUCKY MISSOURI at LSU OLE MISS at Texas A&M at Georgia MISSISSIPPI STATE TENNESSEE ARKANSAS at South Carolina	11/12/13 11/15/13 11/15/13 11/22/13 11/22/13 11/25/13 12/02/13 12/05/13 12/17/13 12/21/13 12/21/13 12/30/13 01/04/14 01/07/14 01/07/14 01/07/14 01/16/14 01/12/14 01/22/14 01/25/14 02/05/14 02/05/14 02/05/14 02/05/14 02/05/14	86-80 80-69 77-85 60-67 75-66 77-68 64-70 69-67 58-56 76-63 49-57 79-49 63-68 62-71 78-75 58-81 52-63 66-55 59-54 55-49 64-60 75-77 59-65	W L W W W W U U U U U U U U U U U U U U	JONES, DAMI 19-7-0 4-2-0 12:3-0 3-1-0 13-5-0 4-5-0 15-6-0 12-7-0 9-4-0 12-5-0 16-4-2 16-5-0 18-11-1 10-8-0 16-6-0 14-10-0 6-3-2 5-6-0 13-3-0 9-2-0 12-7-1 16-10-0	MOATS,SHEL 4-3-0 0-0-0 0-2-1 0-1-0 0-2-1 0-1-0 2-0-0 0-4-1 3-2-1 2-3-0 4-1-0 0-0-0 0-0-0 0-0-0 0-2-1 2-2-1 2-2-1 2-2-0 0-1-0 0-0-0 0-1-0 0-1-0 0-1-0 0-2-1 2-2-1 2-2-1 0-1-0 0-2-1 0-0 0-0-0 0-0-0 0-2-1 0-2-2-0 0-1-0 0-1-0 0-1-0 0-1-0 0-1-0 0-1-0 0-1-0 0-2-1 0-2-0 0-2-1 0-2-1 0-2-1 0-2-0 0-2-1 0-2-1 0-2-0 0-2-1 0-2-1 0-2-1 0-2-1 0-2-1 0-2-0 0-2-1 0-2-1 0-2-0 0-2-1 0-2-1 0-2-0 0-2-1 0-2-0 0-2-	SIAKAM,JAM 6-2-1 18-13-3 5-4-3 6-6-2 2-2-0 11-3-1 1-1-1 15-4-0 8-7-1 8-5-1 7-8-0 7-8-0 7-8-0 7-8-1 4-1-0 2-4-1 9-6-1 4-4-4 7-10-0 22-10-3 6-1-0 2-7-1 9-3-1 8-4-1 6-8-1	HENDERSON, 6-1-1 1-4-1 4-6-0 11-7-1 8-5-0 11-6-0 12-3-0 0-2-0 DNP DNP DNP DNP DNP DNP DNP DNP DNP DNP			
GEORGIA STATE LIPSCOMB at BUTLER vs Providence vs LMU at Texas MARSHALL AUSTIN PEAY GEORGIA TECH SAINT LOUIS NORTHEASTERN at Alabama KENTUCKY MISSOURI at LSU OLE MISS at Texas A&M at Georgia MISSISSIPPI STATE TENNESSEE ARKANSAS at South Carolina TEXAS A&M	11/12/13 11/15/13 11/15/13 11/22/13 11/23/13 11/25/13 12/02/13 12/05/13 12/05/13 12/05/13 12/17/13 12/21/13 12/30/13 01/04/14 01/07/14 01/07/14 01/07/14 01/18/14 01/25/14 02/05/14 02/05/14 02/05/14	86-80 80-69 77-85 60-67 75-66 77-68 64-70 69-67 58-56 76-63 49-57 79-49 63-68 62-71 78-75 58-81 52-63 66-55 59-54 55-49 64-60 75-77 59-65 57-54	W L W W W U U U U U U U U U U U U U U U	JONES,DAMI 19-7-0 4-2-0 12-3-0 3-1-0 13-5-0 4-5-0 15-6-0 12-7-0 9-4-0 12-5-0 16-4-2 16-4-2 16-5-0 18-11-1 10-8-0 14-10-0 6-3-2 5-6-0 13-3-0 9-2-0 12-7-1 16-10-0 10-13-0	MOATS,SHEL 4-3-0 0-0-0 0-2-1 0-1-0 0-2-1 0-1-0 2-0-0 0-4-1 3-2-1 2-3-0 4-1-0 0-0-0 0-0-0 0-0-0 0-2-1 2-2-1 2-2-1 2-2-1 2-1-0 2-2-0 0-1-0 0-0-0 2-2-1 0-1-0 0-0-0 0-2-1 2-2-1 0-1-0 0-0-0 0-2-1 0-1-0 0-0-0 0-2-1 0-1-0 0-0-0 0-2-1 0-1-0 0-2-1 0-1-0 0-2-1 0-1-0 0-2-1 0-1-0 0-2-1 0-2-1 0-1-0 0-2-1 0-0 0-0 0-0 0-0 0-0 0-0 0-0 0	SIAKAM,JAM 6-2-1 18-13-3 5-4-3 6-6-2 2-2-0 11-3-1 1-1-1 15-4-0 8-7-1 8-5-1 7-8-0 7-3-1 4-1-0 2-4-1 9-6-1 4-4-4 7-10-0 22-10-3 6-1-0 2-7-1 9-3-1 8-4-1 6-8-1 16-10-1	HENDERSON, 6-1-1 1-4-1 4-6-0 11-7-1 8-5-0 11-6-0 12-3-0 0-2-0 DNP DNP DNP DNP DNP DNP DNP DNP DNP DNP			
GEORGIA STATE LIPSCOMB at BUTLER vs Providence vs Morgan State vs LMU at Texas MARSHALL AUSTIN PEAY GEORGIA TECH SAINT LOUIS NORTHEASTERN at Alabama KENTUCKY MISSOURI at LSU OLE MISS at Texas A&M at Georgia MISSISSIPPI STATE TENNESSEE ARKANSAS at South Carolina TEXAS A&M at Missouri	11/12/13 11/15/13 11/15/13 11/22/13 11/22/13 11/25/13 12/02/13 12/05/13 12/05/13 12/05/13 12/17/13 12/21/13 12/30/13 01/04/14 01/07/14 01/07/14 01/07/14 01/25/14 02/05/14 02/05/14 02/15/14 02/15/14 02/15/14	$\begin{array}{c} 86-80\\ 80-69\\ 77-85\\ 60-67\\ 75-66\\ 77-68\\ 64-70\\ 69-67\\ 58-56\\ 76-63\\ 49-57\\ 79-49\\ 63-68\\ 62-71\\ 78-75\\ 58-81\\ 52-63\\ 66-55\\ 59-54\\ 55-49\\ 64-60\\ 75-77\\ 59-65\\ 57-54\\ 64-67\\ \end{array}$	W L W W W W V U U W L L W U L L W L L U U L L	JONES, DAMI 19-7-0 4-2-0 12-3-0 3-1-0 13-5-0 4-5-0 4-6-0 12-7-0 9-4-0 12-7-0 9-4-0 12-5-0 16-4-2 16-5-0 18-11-1 10-8-0 16-6-0 14-10-0 6-3-2 5-6-0 13-3-0 9-2-0 12-7-1 16-10-0 10-13-0 19-7-0	MOATS,SHEL 4-3-0 0-0-0 0-2-1 0-1-0 0-2-1 0-1-0 2-0-0 0-4-1 3-2-1 2-3-0 4-1-0 0-0-0 0-0-0 0-2-1 2-2-1 2-2-1 2-2-1 2-2-1 0-1-0 0-0-0 0-2-1 2-2-1 0-1-0 0-2-1 2-2-1 0-1-0 0-0-0 0-2-1 2-1-1 0-2-1 0-2-1 0-1-0 0-0-0 0-2-1 0-1-0 0-0-0 0-1-0 0-1-0 0-1-0 0-1-0 0-1-0 0-1-0 0-1-0 0-1-0 0-1-0 0-1-0 0-1-0 0-1-0 0-1-0 0-1-0 0-1-0 0-2-1 0-1-0 0-2-1 0-1-0 0-2-1 0-1-0 0-2-1 0-1-0 0-0-0 0-0-0 0-0-0 0-0-0 0-0-0 0-2-1 0-1-0 0-0-0 0-0-0 0-0-0 0-0-0 0-0-0 0-2-1 0-1-0 0-0-0 0-2-1 0-1-0 0-0-0 0-0-0 0-2-1 0-1-0 0-0-0 0-0-0 0-0-0 0-0-0 0-0-0 0-0-0 0-2-1 0-1-0 0-2-1 0-1-0 0-0-0 0-2-1 0-2-0 0-1-0 0-0-0 0-2-1 0-2-0 0-1-0 0-0-0 0-2-1 0-2-0 0-1-0 0-0-0 0-2-1 0-2-0 0-2-1 0-2-0 0-2-1 0-2-0 0-2-1 0-2-0 0-2-0 0-2-0 0-2-1 0-2-0 0-2-0 0-2-0 0-2-0 0-2-1 0-2-0 0-2-	SIAKAM,JAM 6-2-1 18-13-3 5-4-3 6-6-2 2-2-0 11-3-1 1-1-1 15-4-0 8-7-1 8-7-1 8-7-1 8-5-1 7-8-0 7-3-1 4-1-0 2-4-1 9-6-1 4-4-4 7-10-0 22-10-3 6-1-0 22-7-1 9-3-1 8-4-1 6-8-1 16-10-1 13-6-4	HENDERSON, 6-1-1 1-4-1 4-6-0 11-7-1 8-5-0 11-6-0 12-3-0 0-2-0 DNP DNP DNP DNP DNP DNP DNP DNP			
GEORGIA STATE LIPSCOMB at BUTLER vs Providence vs LMU at Texas MARSHALL AUSTIN PEAY GEORGIA TECH SAINT LOUIS NORTHEASTERN at Alabama KENTUCKY MISSOURI at LSU OLE MISS at Texas A&M at Georgia MISSISSIPPI STATE TENNESSEE ARKANSAS at South Carolina TEXAS A&M	11/12/13 11/15/13 11/15/13 11/22/13 11/23/13 11/25/13 12/02/13 12/05/13 12/05/13 12/05/13 12/17/13 12/21/13 12/30/13 01/04/14 01/07/14 01/07/14 01/07/14 01/18/14 01/25/14 02/05/14 02/05/14 02/05/14	86-80 80-69 77-85 60-67 75-66 77-68 64-70 69-67 58-56 76-63 49-57 79-49 63-68 62-71 78-75 58-81 52-63 66-55 59-54 55-49 64-60 75-77 59-65 57-54	W L W W W W V U U W L L W U L L W L L U U L L	JONES,DAMI 19-7-0 4-2-0 12-3-0 3-1-0 13-5-0 4-5-0 15-6-0 12-7-0 9-4-0 12-5-0 16-4-2 16-4-2 16-5-0 18-11-1 10-8-0 14-10-0 6-3-2 5-6-0 13-3-0 9-2-0 12-7-1 16-10-0 10-13-0	MOATS,SHEL 4-3-0 0-0-0 0-2-1 0-1-0 0-2-1 0-1-0 2-0-0 0-4-1 3-2-1 2-3-0 4-1-0 0-0-0 0-0-0 0-0-0 0-2-1 2-2-1 2-2-1 2-1-0 2-2-1 2-2-1 0-1-0 0-0-0 0-1-0 0-1-0 0-1-0 0-2-1 2-2-1 2-1-0 0-2-1 0-2-1 0-1-0 0-0-0 0-2-1 0-1-0 0-0-0 0-2-1 0-1-0 0-2-1 0-1-0 0-2-1 0-1-0 0-2-1 0-1-0 0-2-1 0-1-0 0-2-1 0-0 0-0 0-0 0-0 0-0 0-0 0-0 0	SIAKAM,JAM 6-2-1 18-13-3 5-4-3 6-6-2 2-2-0 11-3-1 1-1-1 15-4-0 8-7-1 8-5-1 7-8-0 7-3-1 4-1-0 2-4-1 9-6-1 4-4-4 7-10-0 22-10-3 6-1-0 2-7-1 9-3-1 8-4-1 6-8-1 16-10-1	HENDERSON, 6-1-1 1-4-1 4-60 11-7-1 8-5-0 11-6-0 12-3-0 0-2-0 DNP DNP DNP DNP DNP DNP DNP DNP DNP DNP			

# 2013-14 Vanderbilt Basketball Vanderbilt Game-by-Game Highs (as of Feb 24, 2014) All games



Vanderbilt Game-by-Game Highs (as of Feb 24, 2014) All games										
Opponent	Date	Score	Points	Rebounds	Assists	Steals	Blocked shots			
GEORGIA STATE	11/12/13	86-80	19-JONES, Damian ODOM, Rod	7-JONES, Damian	7-FULLER, Kyle	2-FULLER, Kyle	2-JONES, Damian			
LIPSCOMB	11/15/13	80-69	20-ODOM, Rod	13-SIAKAM, James	6-FULLER, Kyle	1-MCCLELLAN, Eric	1-SIAKAM, James JONES, Damian ODOM, Rod			
at BUTLER	11/19/13	77-85	29-MCCLELLAN, Eric	6-MCCLELLAN, Eric HENDERSON, Josh ODOM, Rod	3-PARKER, Dai-Jon SIAKAM, James MCCLELLAN, Eric	1-MCCLELLAN, Eric PARKER, Dai-Jon SIAKAM, James	2-SIAKAM, James			
vs Providence vs Morgan State	11/22/13 11/23/13		17-ODOM, Rod 16-FULLER, Kyle	7-HENDERSON, Jos 6-FULLER, Kyle PARKER, Dai-Jon KORNET, Luke	6-MCCLELLAN, Eric 5-FULLER, Kyle MCCLELLAN, Eric	2-MCCLELLAN, Eric 2-HENDERSON, Jos FULLER, Kyle	2-HENDERSON, Jos 1-PARKER, Dai-Jon MCCLELLAN, Eric			
vs LMU	11/25/13	77-68	20-FULLER, Kyle	8-ODOM, Rod	4-MCCLELLAN, Eric FULLER, Kyle	2-FULLER, Kyle	1-ODOM, Rod			
at Texas	12/02/13	64-70	22-MCCLELLAN, Eric	6-PARKER, Dai-Jon ODOM, Rod JONES, Damian	5-PARKER, Dai-Jon	3-HENDERSON, Jos	2-JONES, Damian			
MARSHALL	12/05/13	69-67	15-SIAKAM, James JONES, Damian	7-MCCLELLAN, Eric	5-PARKER, Dai-Jon	1-MCCLELLAN, Eric SIAKAM, James MOATS, Shelby	2-SIAKAM, James KORNET, Luke			
AUSTIN PEAY GEORGIA TECH	12/17/13 12/21/13	76-63	12-JONES, Damian 18-ODOM, Rod	9-ODOM, Rod 6-FULLER, Kyle	3-PARKER, Dai-Jon 5-FULLER, Kyle	2-MCCLELLAN, Eric 2-MOATS, Shelby	3-SIAKAM, James 1-KORNET, Luke JONES, Damian PARKER, Dai-Jon			
SAINT LOUIS NORTHEASTERN	12/30/13 01/04/14		12-JONES, Damian 21-ODOM, Rod	8-SIAKAM, James 7-KORNET, Luke ODOM, Rod	8-FULLER, Kyle 7-PARKER, Dai-Jon	4-SIAKAM, James 2-PARKER, Dai-Jon MCCLELLAN, Eric	2-ODOM, Rod 6-JONES, Damian			
at Alabama	01/07/14	63-68	20-ODOM, Rod	10-ODOM, Rod	4-PARKER, Dai-Jon	2-ODOM, Rod	1-ODOM, Rod JONES, Damian KORNET, Luke			
KENTUCKY MISSOURI	01/11/14 01/16/14		18-JONES, Damian 24-ODOM, Rod	11-JONES, Damian 8-JONES, Damian ODOM, Rod	10-FULLER, Kyle 6-PARKER, Dai-Jon	2-PARKER, Dai-Jon 2-PARKER, Dai-Jon	2-SIAKAM, James 4-ODOM, Rod			
at LSU	01/18/14	58-81	20-ODOM, Rod	6-JONES, Damian ODOM, Rod	4-SIAKAM, James	2-MOATS, Shelby ODOM, Rod	5-SIAKAM, James			
OLE MISS	01/22/14	52-63	18-ODOM, Rod	10-SIAKAM, James JONES, Damian	5-FULLER, Kyle	1-MOATS, Shelby FULLER, Kyle	3-SIAKAM, James			
at Texas A&M at Georgia	01/25/14 01/29/14		22-SIAKAM, James 16-ODOM, Rod	10-SIAKAM, James 12-ODOM, Rod	5-PARKER, Dai-Jon 4-PARKER, Dai-Jon FULLER, Kyle	2-PARKER, Dai-Jon 1-KORNET, Luke FULLER, Kyle JONES, Damian	4-SIAKAM, James 3-KORNET, Luke			
MISSISSIPPI STATE	02/01/14	55-49	18-ODOM, Rod	7-SIAKAM, James	5-FULLER, Kyle	3-KORNET, Luke ODOM, Rod	1-SIAKAM, James ODOM, Rod JONES, Damian KORNET, Luke			
TENNESSEE ARKANSAS	02/05/14 02/08/14	75-77	26-ODOM, Rod 22-ODOM, Rod	7-JONES, Damian	10-FULLER, Kyle 5-FULLER, Kyle	2-FULLER, Kyle 1-JOSEPHS, Carter SIAKAM, James JONES, Damian PARKER, Dai-Jon	3-JONES, Damian 2-SIAKAM, James JONES, Damian			
at South Carolina	02/13/14		20-FULLER, Kyle	10-JONES, Damian	3-FULLER, Kyle ODOM, Rod	2-FULLER, Kyle	7-JONES, Damian			
TEXAS A&M	02/15/14	57-54	16-SIAKAM, James	13-JONES, Damian	4-FULLER, Kyle	3-PARKER, Dai-Jon	2-SIAKAM, James			



### 2013-14 Vanderbilt Basketball Vanderbilt Game-by-Game Highs (as of Feb 24, 2014) All games

Opponent	Date	Score	Points	Rebounds	Assists	Steals	Blocked shots
at Missouri	02/19/14	64-67	19-JONES, Damian	7-JONES, Damian	9-FULLER, Kyle	2-FULLER, Kyle	1-JONES, Damian PARKER, Dai-Jon
at Auburn	02/22/14	67-59	21-PARKER, Dai-Jon	9-SIAKAM, James	9-JOSEPHS, Carter	2-PARKER, Dai-Jon SIAKAM, James FULLER, Kyle	2-SIAKAM, James

# 2013-14 Vanderbilt Basketball Vanderbilt Team High/Low Analysis (as of Feb 24, 2014) All games



# Vanderbilt - TEAM GAME HIGHS

POINTS	86		GEORGIA STATE (11/12/13)
	80		LIPSCOMB (11/15/13)
	79		NORTHEASTERN (01/04/14)
	78		MISSOURI (01/16/14)
	77		vs LMU (11/25/13)
	77		at BUTLER (11/19/13)
FIELD GOALS MADE	30		NORTHEASTERN (01/04/14)
	30		GEORGIA STATE (11/12/13)
FIELD GOAL ATTEMPTS	62		vs Morgan State (11/23/13)
	60		at Missouri (02/19/14)
FIELD GOAL PERCENTAGE	.625	(30-48)	NORTHEASTERN (01/04/14)
	.556	(30-54)	GEORGIA STATE (11/12/13)
3 PT FIELD GOALS MADE	12	· · ·	MISSOURI (01/16/14)
	11		at Auburn (02/22/14)
3 PT FG ATTEMPTS	32		MISSOURI (01/16/14)
	26		at Auburn (02/22/14)
	26		TEXAS A&M (02/15/14)
3 PT FG PERCENTAGE	.667	(8-12)	NORTHEASTERN (01/04/14)
	.476	(10-21)	GEORGIA STATE (11/12/13)
FREE THROWS MADE	24		vs LMU (11/25/13)
	22		LIPSCOMB (11/15/13)
FREE THROW ATTEMPTS	37		LIPSCOMB (11/15/13)
	32		at Georgia (01/29/14)
	32		vs LMU (11/25/13)
	32		vs Morgan State (11/23/13)
FREE THROW PERCENTAGE	.882	(15-17)	at Alabama (01/07/14)
	.826	(19-23)	at Texas A&M (01/25/14)
REBOUNDS	43		AUSTIN PEAY (12/17/13)
	43		vs Morgan State (11/23/13)
ASSISTS	21		NORTHEASTERN (01/04/14)
	20		GEORGIA STATE (11/12/13)
STEALS	9		MISSISSIPPI STATE (02/01/14)
	8		NORTHEASTERN (01/04/14)
	8		SAINT LOUIS (12/30/13)
	8		at Texas (12/02/13)
BLOCKED SHOTS	10		NORTHEASTERN (01/04/14)
	9		OLE MISS (01/22/14)
	9		AUSTIN PEAY (12/17/13)
TURNOVERS	19		AUSTIN PEAY (12/17/13)
	19		at BUTLER (11/19/13)
FOULS	31		at BUTLER (11/19/13)
	21		at Texas (12/02/13)

### 2013-14 Vanderbilt Basketball Vanderbilt High/Low Analysis (as of Feb 24, 2014) All games



# Opponent - GAME HIGHS

POINTS	85		at BUTLER (11/19/13)
	81		at LSU (01/18/14)
	80		GEORGIA STATE (11/12/13)
	77		ARKANSAS (02/08/14)
	75		MISSOURI (01/16/14)
FIELD GOALS MADE	30		at BUTLER (11/19/13)
	29		at LSU (01/18/14)
FIELD GOAL ATTEMPTS	69		OLE MISS (01/22/14)
	67		AUSTIN PEAY (12/17/13)
FIELD GOAL PERCENTAGE	.540	(27-50)	ARKANSAS (02/08/14)
	.483	(29-60)	at LSU (01/18/14)
3 PT FIELD GOALS MADE	10	(2700)	ARKANSAS (02/08/14)
STITLED GONES MINDE	10		LIPSCOMB (11/15/13)
3 PT FG ATTEMPTS	28		LIPSCOMB (11/15/13)
STITO ATTEMITS	25		GEORGIA TECH (12/21/13)
3 PT FG PERCENTAGE	.625	(10-16)	ARKANSAS (02/08/14)
STITUTERCENTAGE	.025	(9-19)	TEXAS A&M (02/15/14)
FREE THROWS MADE	20	(7-17)	at Georgia (01/29/14)
	19		MISSOURI (01/16/14)
FREE THROW ATTEMPTS	31		at BUTLER (11/19/13)
	29		at Texas (12/02/13)
FREE THROW PERCENTAGE	.864	(19-22)	MISSOURI (01/16/14)
TREE THROW FERGENTAGE	.813	(13-16)	at Auburn (02/22/14)
REBOUNDS	.013	(13-10)	at LSU (01/18/14)
REBOONDS	40		at South Carolina (02/13/14)
	45		MISSOURI (01/16/14)
ASSISTS	16		TEXAS A&M (02/15/14)
A331313	15		at Texas (12/02/13)
STEALS	14		OLE MISS (01/22/14)
STEALS	14		ARKANSAS (02/08/14)
	11		MARSHALL (12/05/13)
BLOCKED SHOTS	6		at South Carolina (02/13/14)
BEUCKED SHOTS	6		OLE MISS (01/22/14)
	6		GEORGIA TECH (12/21/13)
	6		at Texas (12/02/13)
	6		at BUTLER (11/19/13)
TURNOVERS	18		MISSISSIPPI STATE (02/01/14)
TURNOVERS	16		TEXAS A&M (02/15/14)
	16		vs Morgan State (11/23/13)
FOULS	29		LIPSCOMB (11/15/13)
I UULS	29		MISSOURI (01/16/14)
	24		vs Morgan State (11/23/13)
	Ζ4		vs woryan state (11/23/13)

### 2013-14 Vanderbilt Basketball Vanderbilt High/Low Analysis (as of Feb 24, 2014) All games



### Vanderbilt - GAME LOWS

POINTS	40		SAINT I OLUS (12/20/12)
POINTS	49 52		SAINT LOUIS (12/30/13)
			OLE MISS (01/22/14) MISSISSIPPI STATE (02/01/14)
	55 57		
	57		TEXAS A&M (02/15/14) AUSTIN PEAY (12/17/13)
	58		· · · · ·
FIELD GOALS MADE			at LSU (01/18/14)
FIELD GUALS MADE	15 17		at Georgia (01/29/14)
FIELD GOAL ATTEMPTS	39		TEXAS A&M (02/15/14) at Georgia (01/29/14)
FIELD GOAL ATTEMPTS	39 46		at Alabama (01/07/14)
	40		TENNESSEE (02/05/14)
FIELD GOAL PERCENTAGE	.309	(17-55)	TEXAS A&M (02/15/14)
FIELD GOAL PERCENTAGE	.309	• •	SAINT LOUIS (12/30/13)
3 PT FIELD GOALS MADE		(19-56)	· · · ·
3 PT FIELD GUALS MADE	3		vs LMU (11/25/13)
	3		SAINT LOUIS (12/30/13)
			OLE MISS (01/22/14)
	3		at South Carolina (02/13/14) TEXAS A&M (02/15/14)
3 PT FG ATTEMPTS			
3 PT FG ATTEMPTS	10 12		vs LMU (11/25/13)
3 PT FG PERCENTAGE		(2.27)	NORTHEASTERN (01/04/14)
3 PT FG PERCENTAGE	.115	(3-26)	TEXAS A&M (02/15/14)
	.150	(3-20)	OLE MISS (01/22/14)
FREE THROWS MADE	5		vs Providence (11/22/13)
	6		KENTUCKY (01/11/14)
FREE THROW ATTEMPTS	10 11		KENTUCKY (01/11/14)
		(F 10)	SAINT LOUIS (12/30/13)
FREE THROW PERCENTAGE	.417	(5-12)	vs Providence (11/22/13)
REPOUNDS	.469	(15-32)	vs Morgan State (11/23/13)
REBOUNDS	24		at LSU (01/18/14)
ACCICTC	26		TENNESSEE (02/05/14)
ASSISTS	8		at Alabama (01/07/14)
	8		at LSU (01/18/14)
STEALS	8		TEXAS A&M (02/15/14)
STEALS	1		LIPSCOMB (11/15/13) OLE MISS (01/22/14)
	2		
BLOCKED SHOTS	1		vs LMU (11/25/13)
	-		vs Morgan State (11/23/13)
	2		at Missouri (02/19/14)
	2		at Auburn (02/22/14)
TURNOVERS	6		TENNESSEE (02/05/14)
	9		GEORGIA STATE (11/12/13)
	9		GEORGIA TECH (12/21/13)
	9		MISSOURI (01/16/14)
	9		at Texas A&M (01/25/14)
	9		at Missouri (02/19/14)
FOULS	8		MISSISSIPPI STATE (02/01/14)
	13		OLE MISS (01/22/14)

### 2013-14 Vanderbilt Basketball Vanderbilt High/Low Analysis (as of Feb 24, 2014) All games



# Opponent - GAME LOWS

49         MISSISSIPPI STATE (02/01/14)           54         al Georgia (01/29/14)           54         al Georgia (01/29/14)           55         al TEXAS A&M (02/15/14)           55         al Georgia (01/29/14)           64         TEXAS A&M (02/15/14)           7         NORTHEASTERN (01/04/14)           FIELD GOAL ATTEMPTS         44           47         MISSISSIPPI STATE (02/01/14)           FIELD GOAL PERCENTAGE         2.73           15-55         al Georgia (01/29/14)	POINTS	49		NORTHEASTERN (01/04/14)
54         al Georgia (01/29/14)           54         TEXAS A&M (02/15/14)           FIELD GOALS MADE         15         al Georgia (01/29/14)           7         NORTHE ASTERN (01/04/14)           FIELD GOAL ATTEMPTS         44         at Missouri (02/19/14)           6004 PERCENTAGE         .273         (15-55)         at Georgia (01/29/14)           7         MISSISSIPPI STATE (02/01/14)         15           7         FIELD GOAL PERCENTAGE         .273           .35         (17-55)         at Georgia (01/29/14)           3 PT FIELD GOALS MADE         3         SAINT LOUIS (12/30/13)           3 PT FG ATTEMPTS         13         at Texas (12/02/13)           3 PT FG PERCENTAGE         .158         (3-19)           .160         (4-22)         GEORGIA TECH (12/21/13)           7         OLE MISS (01/22/14)         13           7         OLE MISS (01/22/14)         14           7         <				
54         TEXAS ÅRM (02/15/14)           55         at Texas A&M (01/25/14)           FIELD GOALS MADE         15         at Georgia (01/29/14)           FIELD GOAL ATTEMPTS         44         at Missouri (02/19/14)           FIELD GOAL ATTEMPTS         44         at Missouri (02/19/14)           FIELD GOAL PERCENTAGE         .273         (15-55)         at Georgia (01/29/14)           AT         MISSISSIPPI STATE (02/01/14)         MISSISSIPPI STATE (02/01/14)           FIELD GOALS MADE         3         SAINT LOUIS (12/30/13)           3 PT FG ATTEMPTS         13         at Texas (12/02/13)           3 PT FG ATTEMPTS         13         at South Carolina (02/13/14)           3 PT FG PERCENTAGE         .158         (3-19)           13         at South Carolina (02/13/14)         14           3 PT FG PERCENTAGE         .158         (3-19)           .100         (4-25)         GEORGIA TECH (12/21/13)           FREE THROWS MADE         4         MISSISSIPPI STATE (02/01/14)           7         OLE MISS (01/22/14)         14           7         AUSTIN PEAY (12/1713)           7         TENNESSEE (02/05/14)           7         FREE THROW SADE         4           7         AUSTIN PEAY (12/17				
55         al Texas A&M (01/25/14)           FIELD GOALS MADE         15         al Georgia (01/29/14)           17         NORTHEASTERN (01/04/14)           FIELD GOAL ATTEMPTS         44         al Missouri (02/19/14)           47         MISSISSIPE ISTATE (02/01/14)           FIELD GOAL PERCENTAGE         273         (15-55)         al Georgia (01/29/14)           3 PT FIELD GOALS MADE         3         AUSTIN PEAY (12/17/13)           3 PT FIELD GOALS MADE         3         SAINT VEAY (12/17/13)           3 PT FIELD GOALS MADE         3         AUSTIN PEAY (12/17/13)           3 PT FIELD GOALS MADE         3         AUSTIN PEAY (12/17/13)           3 PT FIELD GOALS MADE         13         al South Carolina (02/13/14)           3 PT FIE PERCENTAGE         158         (3-19)         SAINT LOUIS (12/30/13)           3 PT FIG PERCENTAGE         158         (3-19)         SAINT LOUIS (12/30/13)           5 FREE THROW MADE         4         MISSISSIPPI STATE (02/01/14)         MISSISSIPPI STATE (02/01/14)           7         OLE MISS (01/22/14)         7         TENNESSEE (02/05/14)           7         TENNESSEE (02/05/14)         TENNESSEE (02/05/14)           7         TENNESSEE (02/05/14)         MISISSISIPI STATE (02/01/14)           8		54		
FIELD GOALS MADE         15         at Georgia (01/29/14)           TT         NORTHEASTERN (01/04/14)           FIELD GOAL ATTEMPTS         44         at Missioni (02/19/14)           FIELD GOAL PERCENTAGE         273         (15-55)         at Georgia (01/29/14)           FIELD GOAL SMADE         35         (17-54)         NORTHEASTERN (01/04/14)           3 PT FIELD GOALS MADE         3         AUSTIN PEAY (12/17/13)           3 PT FIG ATTEMPTS         13         at Texas (12/02/13)           3 PT FG ATTEMPTS         13         at South Carolina (02/13/14)           3 PT FG PERCENTAGE         158         (3-19)           3 PT FG PERCENTAGE         160         (4-25)           GEORGIA TECH (12/21/13)         TEXASTSSIPPI STATE (02/01/14)           FREE THROWS MADE         4         MISSISSIPPI STATE (02/01/14)           7         OLE MISS (01/22/14)         TENNESSEE (02/05/14)           FREE THROW ATTEMPTS         6         MISSISPIPI STATE (02/01/14)           7         OLE MISS (01/22/14)         TENNESSEE (02/05/14)           FREE THROW PERCENTAGE         450         (9-20)           8         10         AUSTIN PEAY (12/17/13)           FREE THROW PERCENTAGE         450         (9-20)           10				
17         NORTHEASTERN (01/04/14)           FIELD GOAL ATTEMPTS         44         at Missouri (02/19/14)           47         MISSISSIPPI STATE (02/01/14)           315         (17-54)         NORTHEASTERN (01/04/14)           3 PT FIELD GOALS MADE         3         SAINT LOUIS (12/30/13)           3 PT FIELD GOALS MADE         3         SAINT LOUIS (12/30/13)           3 PT FG ATTEMPTS         13         at Texas (12/02/13)           3 PT FG PERCENTAGE         .158         (3-19)           3 PT FG PERCENTAGE         .160         (4-25)           3 PT FG PERCENTAGE         .160         (4-25)           44         MISSISSIPPI STATE (02/01/14)           5         AUSTIN PEAY (12/17/13)           5         ATSON PEAY (12/17/13)           6         MISSISSIPPI STATE (02/01/14)           7         CLEMISS (02/05/14) <t< td=""><td>FIELD GOALS MADE</td><td></td><td></td><td></td></t<>	FIELD GOALS MADE			
FIELD GOAL ATTEMPTS         44         at Missouri (02/19/14)           47         MISSISSIPPI STATE (02/01/14)           FIELD GOAL PERCENTAGE         .273         (15-55)         at Georgia (01/29/14)           3 PT FIELD GOALS MADE         3         SAINT LOUIS (12/30/13)           3 PT FIELD GOALS MADE         3         SAINT LOUIS (12/30/13)           3 PT FG ATTEMPTS         13         at Texas (12/02/13)           13         AUSTIN PEAY (12/17/13)         AUSTIN PEAY (12/17/13)           14         AUSTIN PEAY (12/17/13)         AUSTIN PEAY (12/17/13)           15         (3-19)         SAINT LOUIS (12/30/13)           3 PT FG PERCENTAGE         .158         (3-19)         SAINT LOUIS (12/30/13)           3 PT FG PERCENTAGE         .158         (3-19)         SAINT LOUIS (12/30/13)           14         MISSISSIPPI STATE (02/01/14)         AUSTIN PEAY (12/17/13)           15         TEG PERCENTAGE         .158         (3-19)         SAINT LOUIS (12/30/14)           16         (4-25)         GEORGIA TECH (12/21/13)         TEG PERCENTAGE         .160           17         AUSTIN PEAY (12/17/13)         TENNESSEE (02/05/14)         AUSTIN PEAY (12/17/13)           17         TENNESSEE (02/05/14)         AUSTIN PEAY (12/17/13)         AUSTIN PEAY (12/		17		
47         MISSISSIPPI STATE (02/01/14)           FIELD GOAL PERCENTAGE         .273         (15-55)         at Georgia (01/29/14)           3 PT FIELD GOALS MADE         .315         (17-54)         NORTHEASTERN (01/04/14)           3 PT FIELD GOALS MADE         .3         SAINT LOUIS (12/30/13)           3 PT FG ATTEMPTS         .13         at Texas (12/02/13)           3 PT FG PERCENTAGE         .158         (3-19)           .13         at South Carolina (02/13/14)           3 PT FG PERCENTAGE         .158         (3-19)           .160         (4-25)         GEORGIA TECH (12/21/13)           FREE THROWS MADE         .4         MISSISSIPPI STATE (02/01/14)           .7         OLE MISS (01/22/14)         .7           .7         OLE MISS (01/22/14)         .7           .7         .7         .7           .7         .7         .7           .7         .7         .7           .7         .7         .7           .7         .7         .7           .7         .7         .7           .7         .7         .7           .7         .7         .7           .7         .7         .7           .7<	FIELD GOAL ATTEMPTS	44		
FIELD GOAL PERCENTAGE         273         (15-55)         at Georgia (01/29/14)           315         (17-54)         NORTHEASTERN (01/04/14)           3 PT FIELD GOALS MADE         3         AUSTIN PEAY (12/17/13)           3         SAINT LOUIS (12/30/13)         3           3 PT FG ATTEMPTS         13         at Texas (12/02/13)           13         AUSTIN PEAY (12/17/13)           3 PT FG PERCENTAGE         158         (3-19)           160         (4-25)         GEORGIA TECH (12/21/13)           FREE THROWS MADE         4         MISSISSIPPI STATE (02/01/14)           7         OLE MISS (01/22/14)         7           8         (10-21)         NORTHEASTERN (01/04/14)           9         AUSTIN PEAY (12/17/13)         7           9         FREE THROW ATTEMPTS         6         MISSISSIPPI STATE (02/01/14)           6         MISSISSIPPI STATE (02/01/14)         7         7           8         10         AUSTIN PEAY (12/17/13)         7 <t< td=""><td></td><td>47</td><td></td><td>MISSISSIPPI STATE (02/01/14)</td></t<>		47		MISSISSIPPI STATE (02/01/14)
.315         (17-54)         NORTHEASTERN (01/04/14)           3 PT FIELD GOALS MADE         3         AUSTIN PEAY (12/17/13)           3 PT FG ATTEMPTS         13         at Texas (12/02/13)           3 PT FG ATTEMPTS         13         at South Carolina (02/13/14)           13         AUSTIN PEAY (12/17/13)           14         at South Carolina (02/13/14)           15         (3.19)         SAINT LOUIS (12/30/13)           160         (4-25)         GEORGIA TECH (12/21/13)           FREE THROWS MADE         4         MISSISSIPPI STATE (02/01/14)           17         AUSTIN PEAY (12/17/13)           7         OLE MISS (01/22/14)           7         OLE MISS (01/22/14)           7         OLE MISS (01/22/14)           7         TENNESSEE (02/05/14)           7         FREE THROW ATTEMPTS           6         MISSISSIPPI STATE (02/01/14)           7         TENNESSEE (02/05/14)           7         FREE THROW PERCENTAGE           .476         (10-21)           8         10           9         41/20/11/13)           7         VSLMU (11/25/13)           8         25           8         at Georgia (01/29/14)	FIELD GOAL PERCENTAGE	.273	(15-55)	
3 PT FIELD GOALS MADE       3       AUSTIN PEAY (12/17/13)         3 PT FG ATTEMPTS       13       at Texas (12/02/13)         3 PT FG ATTEMPTS       13       at Texas (12/02/13)         13       at South Carolina (02/13/14)         3 PT FG PERCENTAGE       .158       (3.19)         .100       K4251       GEORGIA TECH (12/17/13)         3 PT FG PERCENTAGE       .158       (3.19)         .160       (4-25)       GEORGIA TECH (12/17/13)         FREE THROWS MADE       4       MISSISSIPPI STATE (02/01/14)         .17       OLE MISS (01/22/14)		.315	(17-54)	
3         SAINT LOUIS (12/30/13)           3 PT FG ATTEMPTS         13         at Texas (12/02/13)           13         AUSTIN PEAY (12/17/13)           13         at South Carolina (02/13/14)           3 PT FG PERCENTAGE         .158         (3.19)           .160         (4-25)         GEORGIA TECH (12/21/13)           FREE THROWS MADE         4         MISSISSIPPI STATE (02/01/14)           7         AUSTIN PEAY (12/17/13)           7         OLE MISS (01/22/14)           7         TENNESSEE (02/05/14)           FREE THROW ATTEMPTS         6           6         MISSISSIPPI STATE (02/01/14)           7         TENNESSEE (02/05/14)           FREE THROW PERCENTAGE         .0           .10         AUSTIN PEAY (12/17/13)           7         TEXAS A&M (02/15/14)           8         .0           8         .0           8         .0           8         .0           9         .0           9         .0           10         AUSTIN PEAY (12/17/13)           11         .0           8         .0           10         FAUSTIN PEAY (12/17/13)           8         .0 <td>3 PT FIELD GOALS MADE</td> <td></td> <td>. ,</td> <td></td>	3 PT FIELD GOALS MADE		. ,	
13         AUSTIN PEAY (12/17/13)           13         at South Carolina (02/13/14)           3 PT FG PERCENTAGE         .158         (3-19)         SAINT LOUIS (12/30/13)           3 PT FG PERCENTAGE         .158         (3-19)         SAINT LOUIS (12/30/13)           FREE THROWS MADE         .160         (4-25)         GEORGIA TECH (12/21/13)           FREE THROWS MADE         4         MISSISSIPPI STATE (02/01/14)           7         OLE MISS (01/22/14)		3		
13         at South Carolina (02/13/14)           3 PT FG PERCENTAGE         .158         (3-19)         SAINT LOUIS (12/30/13)           .160         (4-25)         GEORGIA TECH (12/21/13)           FREE THROWS MADE         4         MISSISSIPPI STATE (02/01/14)           7         AUSTIN PEAY (12/17/13)           7         OLE MISS (01/22/14)           7         TENNESSEE (02/05/14)           FREE THROW ATTEMPTS         6           10         AUSTIN PEAY (12/17/13)           FREE THROW PERCENTAGE         .450         (9-20)           .476         (10-21)         NORTHEASTERN (01/04/14)           REBOUNDS         .25         at Alabama (01/07/14)           ASSISTS         .3         at Georgia (01/29/14)           ASSISTS         .3         at Georgia (01/29/14)           STEALS         .2         LIPSCOMB (11/15/13)           STEALS         .2         LIPSCOMB (11/15/13)           .2         GEORGIA TECH (12/21/13)           .2         .2         GEORGIA TECH (12/21/13)           .2         .2         .2           .2         .3         .4           .3         .4         .4           .3         .4         .4	3 PT FG ATTEMPTS	13		at Texas (12/02/13)
3 PT FG PERCENTAGE         .158         (3.19)         SAINT LOUIS (12/30/13)           FREE THROWS MADE         .4         GEORGIA TECH (12/21/13)           FREE THROWS MADE         .4         MISSISSIPPI STATE (02/01/14)           .7         OLE MISS (01/22/14)           .7         TENNESSEE (02/05/14)           FREE THROW ATTEMPTS         .6         MISSISSIPPI STATE (02/01/14)           .7         TENNESSEE (02/05/14)		13		AUSTIN PEAY (12/17/13)
3 PT FG PERCENTAGE         .158         (3-19)         SAINT LOUIS (12/30/13)           FREE THROWS MADE         4         MISSISSIPPI STATE (02/01/14)           7         AUSTIN PEAY (12/17/13)           7         OLE MISS (01/22/14)           7         OLE MISS (01/22/14)           7         TENNESSEE (02/05/14)           7         FREE THROW ATTEMPTS           6         MISSISSIPPI STATE (02/01/14)           7         TENNESSEE (02/05/14)           7         TENNESSEE (02/05/14)           7         AUSTIN PEAY (12/17/13)           7         TENNESSEE (02/05/14)           7         AUSTIN PEAY (12/17/13)           7         TEXAS A&M (02/15/14)           7         AUSTIN PEAY (12/17/13)           7         FREE THROW PERCENTAGE         .450           .476         (10-21)         NORTHEASTERN (01/41)           8         ATABABM (01/07/14)		13		at South Carolina (02/13/14)
FREE THROWS MADE         4         MISSISSIPPI STATE (02/01/14)           7         AUSTIN PEAY (12/17/13)         7           7         OLE MISS (01/22/14)         7           7         TENNESSEE (02/05/14)         7           FREE THROW ATTEMPTS         6         MISSISSIPPI STATE (02/01/14)           6         MISSISSIPI STATE (02/01/14)         7           7         TENNESSEE (02/05/14)         7           7         TENNESSEE (02/05/14)         7           8         MISSISSIPI STATE (02/01/14)         7           8         MISSISSIPI STATE (02/01/14)         7           9         AUSTIN PEAY (12/17/13)         7           9         FREE THROW PERCENTAGE         450         (9-20)         TEXAS A&M (02/15/14)           9         476         (10-21)         NORTHEASTERN (01/04/14)         7           8         25         at Alabama (01/07/14)         7         7           8         25         ARKANSAS (02/08/14)         7         7           4         SISTS         3         at Georgia (01/15/13)         7           8         5         ARKANSAS (02/08/14)         7         7           8         1         SISTEALS <td< td=""><td>3 PT FG PERCENTAGE</td><td>.158</td><td>(3-19)</td><td></td></td<>	3 PT FG PERCENTAGE	.158	(3-19)	
7         AUSTIN PEAY (12/17/13)           7         OLE MISS (01/22/14)           7         TENNESSEE (02/05/14)           FREE THROW ATTEMPTS         6           10         AUSTIN PEAY (12/17/13)           FREE THROW PERCENTAGE         .450         (9-20)           .476         (10-21)         NORTHEASTERN (01/04/14)           REBOUNDS         .25         at Alabama (01/07/14)           .476         (10-21)         NORTHEASTERN (01/04/14)           REBOUNDS         .25         at Alabama (01/07/14)           .476         (10-21)         NORTHEASTERN (01/04/14)           REBOUNDS         .25         at Alabama (01/07/14)           .7         vs LMU (11/25/13)		.160		GEORGIA TECH (12/21/13)
7         OLE MISS (01/22/14)           7         TENNESSEE (02/05/14)           FREE THROW ATTEMPTS         6           10         AUSTIN PEAY (12/17/13)           FREE THROW PERCENTAGE         .450         (9-20)           .476         (10-21)         NORTHEASTERN (01/04/14)           REBOUNDS         .25         at Alabama (01/07/14)           ASSISTS         .3         at Georgia (01/29/14)           ASSISTS         .3         at Georgia (01/29/14)           .25         ARKANSAS (02/08/14)	FREE THROWS MADE	4	. ,	MISSISSIPPI STATE (02/01/14)
7         TENNESSEE (02/05/14)           FREE THROW ATTEMPTS         6         MISSISSIPPI STATE (02/01/14)           10         AUSTIN PEAY (12/17/13)           FREE THROW PERCENTAGE         .450         (9-20)           .476         (10-21)         NORTHEASTERN (01/04/14)           REBOUNDS         .25         at Alabama (01/07/14)           ASSISTS         .3         at Georgia (01/29/14)           ASSISTS         .3         at Georgia (01/29/14)           STEALS         .2         LIPSCOMB (11/15/13)           STEALS         .2         LIPSCOMB (11/15/13)           BLOCKED SHOTS         .0         LIPSCOMB (11/15/13)           TURNOVERS         .6         at Texas A&M (01/25/14)           TURNOVERS         .6         at Texas A&M (01/25/14)           FOULS         .11         SAINT LOUIS (12/30/13)		7		AUSTIN PEAY (12/17/13)
FREE THROW ATTEMPTS         6         MISSISSIPPI STATE (02/01/14)           10         AUSTIN PEAY (12/17/13)         AUSTIN PEAY (12/17/13)           FREE THROW PERCENTAGE         .450         (9-20)         TEXAS A&M (02/15/14)           .476         (10-21)         NORTHEASTERN (01/04/14)         AUSTIN PEAY (12/17/13)           REBOUNDS         .25         at Alabama (01/07/14)         AUSTIN PEAY (12/17/14)           ASSISTS         .3         at Georgia (01/29/14)         AUSTIN PEAY (12/17/13)           STEALS         .2         LIPSCOMB (11/15/13)         AUSTIN PEAY (12/17/13)           2         GEORGIA TECH (12/21/13)         AUSTIN PEAY (12/17/13)         AUSTIN PEAY (12/17/14)           BLOCKED SHOTS         .0         LIPSCOMB (11/15/13)         AUSTIN PEAY (12/17/13)         AUSTIN PEAY (12/17/13)           1         ARKANSAS (02/08/14)         .1         AUSTIN PEAY (11/12/13)         AUSTIN PEAY (11/12/13)           2         GEORGIA STATE (11/12/13)         .1         AUSTIN PEAY (11/15/13)         AUSTIN PEAY (11/15/13)           3         .3         .3         .3         .3         .3         .3           4         .3         .4         .4         .2         .4         .4           5         .4         .4		7		OLE MISS (01/22/14)
10         AUSTIN PEAY (12/17/13)           FREE THROW PERCENTAGE         .450         (9-20)         TEXAS A&M (02/15/14)           .476         (10-21)         NORTHEASTERN (01/04/14)           REBOUNDS         .25         at Alabama (01/07/14)           ASSISTS         .3         at Georgia (01/29/14)           ASSISTS         .3         at Georgia (01/29/14)           STEALS         .2         LIPSCOMB (11/15/13)           2         GEORGIA TECH (12/21/13)           2         GEORGIA TECH (12/21/13)           2         TENNESSEE (02/05/14)           BLOCKED SHOTS         .0         LIPSCOMB (11/15/13)           1         ARKANSAS (02/08/14)           TURNOVERS         .6         at Texas A&M (01/25/14)           7         .1         .1           7         .1         .1           7         .1         .1           7         .1         .1           8         .1         .1           7         .1         .1           8         .1         .1           9         .1         .1           9         .1         .1           10         .1         .1  <		7		TENNESSEE (02/05/14)
FREE THROW PERCENTAGE       .450       (9-20)       TEXAS A&M (02/15/14)         REBOUNDS       .25       at Alabama (01/07/14)         25       ARKANSAS (02/08/14)         ASSISTS       .3       at Georgia (01/29/14)         ASSISTS       .3       at Georgia (01/29/14)         STEALS       .2       LIPSCOMB (11/15/13)         STEALS       .2       GEORGIA TECH (12/21/13)         2       TENNESSEE (02/05/14)         BLOCKED SHOTS       .0       LIPSCOMB (11/15/13)         1       ARKANSAS (02/08/14)         TURNOVERS       .6       at Texas A&M (01/25/14)         7       UPSCOMB (11/15/13)         7       LIPSCOMB (11/12/14)         7       GEORGIA STATE (11/12/13)         7       LIPSCOMB (11/15/13)         7       LIPSCOMB (11/15/13)         7       LIPSCOMB (11/15/14)         7       GEORGIA STATE (11/12/13)         7       LIPSCOMB (11/15/13)         7       LIPSCOMB (11/15/13)         7       LIPSCOMB (11/15/13)         7       LIPSCOMB (11/15/13)	FREE THROW ATTEMPTS	6		MISSISSIPPI STATE (02/01/14)
.476       (10-21)       NORTHEASTERN (01/04/14)         REBOUNDS       25       at Alabama (01/07/14)         25       ARKANSAS (02/08/14)         ASSISTS       3       at Georgia (01/29/14)         7       vs LMU (11/25/13)         STEALS       2       LIPSCOMB (11/15/13)         2       GEORGIA TECH (12/21/13)         2       TENNESSEE (02/05/14)         BLOCKED SHOTS       0       LIPSCOMB (11/15/13)         1       ARKANSAS (02/08/14)         TURNOVERS       6       at Texas A&M (01/25/14)         7       LIPSCOMB (11/15/13)         7       GEORGIA STATE (11/12/13)         7       LIPSCOMB (11/15/13)         7       GEORGIA STATE (11/12/13)         7       LIPSCOMB (11/15/13)         7       GEORGIA STATE (11/12/13)         7       LIPSCOMB (11/15/13)		10		AUSTIN PEAY (12/17/13)
REBOUNDS       25       at Alabama (01/07/14)         ASSISTS       25       ARKANSAS (02/08/14)         ASSISTS       3       at Georgia (01/29/14)         7       vs LMU (11/25/13)         STEALS       2       LIPSCOMB (11/15/13)         2       GEORGIA TECH (12/21/13)         2       TENNESSEE (02/05/14)         BLOCKED SHOTS       0       LIPSCOMB (11/15/13)         1       ARKANSAS (02/08/14)         TURNOVERS       6       at Texas A&M (01/25/14)         7       LIPSCOMB (11/15/13)         7       GEORGIA STATE (11/12/13)         7       GEORGIA STATE (11/12/13)         7       LIPSCOMB (11/15/13)         7       LIPSCOMB (11/15/13)         6       at Texas A&M (01/25/14)         7       GEORGIA STATE (11/12/13)         7       LIPSCOMB (11/15/13)         7       LIPSCOMB (11/15/13)         FOULS       11       SAINT LOUIS (12/30/13)	FREE THROW PERCENTAGE	.450	(9-20)	TEXAS A&M (02/15/14)
25         ARKANSAS (02/08/14)           ASSISTS         3         at Georgia (01/29/14)           7         vs LMU (11/25/13)           STEALS         2         LIPSCOMB (11/15/13)           2         GEORGIA TECH (12/21/13)           2         TENNESSEE (02/05/14)           BLOCKED SHOTS         0         LIPSCOMB (11/15/13)           1         ARKANSAS (02/08/14)           TURNOVERS         6         at Texas A&M (01/25/14)           7         GEORGIA STATE (11/12/13)           7         LIPSCOMB (11/15/13)           7         SAINT LOUIS (12/30/13)		.476	(10-21)	NORTHEASTERN (01/04/14)
ASSISTS       3       at Georgia (01/29/14)         7       vs LMU (11/25/13)         STEALS       2         2       GEORGIA TECH (12/21/13)         2       TENNESSEE (02/05/14)         BLOCKED SHOTS       0       LIPSCOMB (11/15/13)         1       ARKANSAS (02/08/14)         TURNOVERS       6       at Texas A&M (01/25/14)         7       GEORGIA STATE (11/12/13)         7       GEORGIA STATE (11/12/13)         7       LIPSCOMB (11/15/13)         7       LIPSCOMB (11/15/13)	REBOUNDS	25		at Alabama (01/07/14)
7         vs LMU (11/25/13)           STEALS         2           2         GEORGIA TECH (12/21/13)           2         TENNESSEE (02/05/14)           BLOCKED SHOTS         0           1         ARKANSAS (02/08/14)           TURNOVERS         6           7         GEORGIA STATE (11/12/13)           7         GEORGIA STATE (11/12/13)           7         LIPSCOMB (11/15/13)		25		ARKANSAS (02/08/14)
STEALS       2       LIPSCOMB (11/15/13)         2       GEORGIA TECH (12/21/13)         2       TENNESSEE (02/05/14)         BLOCKED SHOTS       0       LIPSCOMB (11/15/13)         1       ARKANSAS (02/08/14)         TURNOVERS       6       at Texas A&M (01/25/14)         7       GEORGIA STATE (11/12/13)         7       LIPSCOMB (11/15/13)	ASSISTS	3		at Georgia (01/29/14)
2         GEORGIA TECH (12/21/13)           2         TENNESSEE (02/05/14)           BLOCKED SHOTS         0         LIPSCOMB (11/15/13)           1         ARKANSAS (02/08/14)           TURNOVERS         6         at Texas A&M (01/25/14)           7         GEORGIA STATE (11/12/13)           7         LIPSCOMB (11/15/13)           7         LIPSCOMB (11/15/13)           7         LIPSCOMB (11/15/13)           7         LIPSCOMB (11/15/13)           FOULS         11         SAINT LOUIS (12/30/13)		7		vs LMU (11/25/13)
2       TENNESSEE (02/05/14)         BLOCKED SHOTS       0       LIPSCOMB (11/15/13)         1       ARKANSAS (02/08/14)         TURNOVERS       6       at Texas A&M (01/25/14)         7       GEORGIA STATE (11/12/13)         7       LIPSCOMB (11/15/13)         FOULS       11       SAINT LOUIS (12/30/13)	STEALS	2		LIPSCOMB (11/15/13)
BLOCKED SHOTS         0         LIPSCOMB (11/15/13)           1         ARKANSAS (02/08/14)           TURNOVERS         6         at Texas A&M (01/25/14)           7         GEORGIA STATE (11/12/13)           7         LIPSCOMB (11/15/13)           FOULS         11         SAINT LOUIS (12/30/13)		2		GEORGIA TECH (12/21/13)
1       ARKANSAS (02/08/14)         TURNOVERS       6       at Texas A&M (01/25/14)         7       GEORGIA STATE (11/12/13)         7       LIPSCOMB (11/15/13)         FOULS       11       SAINT LOUIS (12/30/13)		2		TENNESSEE (02/05/14)
TURNOVERS         6         at Texas A&M (01/25/14)           7         GEORGIA STATE (11/12/13)           7         LIPSCOMB (11/15/13)           FOULS         11         SAINT LOUIS (12/30/13)	BLOCKED SHOTS	0		LIPSCOMB (11/15/13)
7         GEORGIA STATE (11/12/13)           7         LIPSCOMB (11/15/13)           FOULS         11           SAINT LOUIS (12/30/13)		1		ARKANSAS (02/08/14)
7         LIPSCOMB (11/15/13)           FOULS         11         SAINT LOUIS (12/30/13)	TURNOVERS	6		at Texas A&M (01/25/14)
FOULS 11 SAINT LOUIS (12/30/13)		7		GEORGIA STATE (11/12/13)
		7		
12 KENTUCKY (01/11/14)	FOULS	11		SAINT LOUIS (12/30/13)
		12		KENTUCKY (01/11/14)

### 2013-14 Vanderbilt Basketball Vanderbilt Player High/Low Analysis (as of Feb 24, 2014) All games



## Vanderbilt - INDIVIDUAL GAME HIGHS

Points	29 26		MCCLELLAN, Eric at BUTLER (11/19/13) ODOM, Rod vs Tennessee (02/05/14)
	20		ODOM, Rod vs Missouri (01/16/14)
	24		ODOM, Rod vs Arkansas (02/08/14)
	22		SIAKAM, James at Texas A&M (01/25/14)
	22		FULLER, Kyle vs Missouri (01/16/14)
	22		MCCLELLAN, Eric at Texas (12/02/13)
Field Goals Made	9		JONES, Damian at Missouri (02/19/14)
Field Goals Made	9		MCCLELLAN, Eric at BUTLER (11/19/13)
Field Goal Att.	21		FULLER, Kyle at South Carolina (02/13/14)
Field Goal All.	21		MCCLELLAN, Eric at BUTLER (11/19/13)
FG Pct (min 5 made)	1.000	(6-6)	
FG PCI (IIIII 5 IIIaue)	.875		JONES, Damian vs Mississippi State (02/01/14)
3-Point FG Made		(7-8)	JONES, Damian vs Georgia State (11/12/13)
3-Politi FG Made	6		ODOM, Rod vs Missouri (01/16/14)
	5		PARKER, Dai-Jon at Auburn (02/22/14)
	5		ODOM, Rod at Alabama (01/07/14)
	5		ODOM, Rod vs Providence (11/22/13)
2 Doint EC Att	5		ODOM, Rod vs Georgia State (11/12/13) ODOM, Rod vs Missouri (01/16/14)
3-Point FG Att.	13		
	11		ODOM, Rod vs Texas A&M (02/15/14)
	11	(4.4)	FULLER, Kyle vs Missouri (01/16/14)
3-Pt FG Pct (min 2 made)	1.000	(4-4)	ODOM, Rod vs Northeastern (01/04/14)
	1.000	(2-2)	KORNET, Luke at Auburn (02/22/14)
	1.000	(2-2)	MOATS, Shelby at Missouri (02/19/14)
	1.000	(2-2)	MCCLELLAN, Eric vs Northeastern (01/04/14)
	1.000	(2-2)	FULLER, Kyle vs LMU (11/25/13)
Free Throws Made	12		SIAKAM, James vs Texas A&M (02/15/14)
	11		MCCLELLAN, Eric at Texas (12/02/13)
	11		MCCLELLAN, Eric at BUTLER (11/19/13)
	11		FULLER, Kyle vs Lipscomb (11/15/13)
Free Throw Att.	16		MCCLELLAN, Eric at BUTLER (11/19/13)
	15		MCCLELLAN, Eric at Texas (12/02/13)
FT Pct (min 3 made)	1.000	(8-8)	FULLER, Kyle at Texas A&M (01/25/14)
	1.000	(4-4)	FULLER, Kyle at Alabama (01/07/14)
	1.000	(4-4)	MCCLELLAN, Eric vs Northeastern (01/04/14)
	1.000	(4-4)	ODOM, Rod vs LMU (11/25/13)
	1.000	(4-4)	ODOM, Rod vs Georgia State (11/12/13)
	1.000	(3-3)	ODOM, Rod vs Arkansas (02/08/14)
Rebounds	13		JONES, Damian vs Texas A&M (02/15/14)
	13		SIAKAM, James vs Lipscomb (11/15/13)
Assists	10		FULLER, Kyle vs Tennessee (02/05/14)
	10		FULLER, Kyle vs Kentucky (01/11/14)
Steals	4		SIAKAM, James vs Saint Louis (12/30/13)
	3		PARKER, Dai-Jon vs Texas A&M (02/15/14)
	3		ODOM, Rod vs Mississippi State (02/01/14)
	3		KORNET, Luke vs Mississippi State (02/01/14)
	3		MCCLELLAN, Eric vs Saint Louis (12/30/13)
	3		HENDERSON, Josh at Texas (12/02/13)
Blocked Shots	7		JONES, Damian at South Carolina (02/13/14)
	6		JONES, Damian vs Northeastern (01/04/14)
Turnovers	6		FULLER, Kyle vs Mississippi State (02/01/14)
	6		MCCLELLAN, Eric vs Austin Peay (12/17/13)
	6		MCCLELLAN, Eric vs Morgan State (11/23/13)

### 2013-14 Vanderbilt Basketball Vanderbilt Opponent High/Low Analysis (as of Feb 24, 2014) All games



# OPPONENT INDIVIDUAL GAME HIGHS

Points	27		Harrow, Ryan vs Georgia State (11/12/13)
T UIIIIS	26		MARSHALL, Khyle at BUTLER (11/19/13)
	20		O'BRYANT III, Johnny at LSU (01/18/14)
	22		BROWN, Jabari vs Missouri (01/16/14)
	22		CLARKSON, Jordan at Missouri (02/19/14)
	21		HAMPTON, J.C. vs Lipscomb (11/15/13)
	21		Hunter, R.J. vs Georgia State (11/12/13)
Field Goals Made	11		MARSHALL, Khyle at BUTLER (11/19/13)
Field Goals Made	10		Harrow, Ryan vs Georgia State (11/12/13)
Field Goal Att.	21		IRELAND, Anthony vs LMU (11/25/13)
Field Goal All.	21		Harrow, Ryan vs Georgia State (11/12/13)
FC Dat (min E mada)		(7.0)	
FG Pct (min 5 made)	.778	(7-9)	Cauley-Stein, Willie vs Kentucky (01/11/14)
	.750	(6-8)	Kourtney Roberson at Texas A&M (01/25/14)
	.750	(6-8)	Hale, Shannon at Alabama (01/07/14)
	.750	(6-8)	JETT, Jordair vs Saint Louis (12/30/13)
3-Point FG Made	5		Jamal Jones vs Texas A&M (02/15/14)
	5		HAMPTON, J.C. vs Lipscomb (11/15/13)
3-Point FG Att.	12		HAMPTON, J.C. vs Lipscomb (11/15/13)
	10		Harrell, KT at Auburn (02/22/14)
	10		McRae, Jordan vs Tennessee (02/05/14)
	10	(0, 0)	Henderson, Marshall vs Ole Miss (01/22/14)
3-Pt FG Pct (min 2 made)	1.000	(2-2)	CLARK, Wes at Missouri (02/19/14)
	1.000	(2-2)	Caruso, Alex vs Texas A&M (02/15/14)
	1.000	(2-2)	WADE, Mardracus vs Arkansas (02/08/14)
	1.000	(2-2)	SMITH, Demarius vs Austin Peay (12/17/13)
Free Throws Made	11		CLARKSON, Jordan at Missouri (02/19/14)
	11		O'BRYANT III, Johnny at LSU (01/18/14)
Free Throw Att.	14		O'BRYANT III, Johnny at LSU (01/18/14)
	11		CLARKSON, Jordan at Missouri (02/19/14)
	11		Mann, Charles at Georgia (01/29/14)
FT Pct (min 3 made)	1.000	(11-11)	CLARKSON, Jordan at Missouri (02/19/14)
	1.000	(8-8)	Releford, Trevor at Alabama (01/07/14)
	1.000	(6-6)	Harrow, Ryan vs Georgia State (11/12/13)
	1.000	(4-4)	QUALLS, Michael vs Arkansas (02/08/14)
	1.000	(4-4)	Jamal Jones at Texas A&M (01/25/14)
	1.000	(4-4)	CLARKSON, Jordan vs Missouri (01/16/14)
	1.000	(4-4)	BROWN, Jabari vs Missouri (01/16/14)
	1.000	(4-4)	Golden, Trae vs Georgia Tech (12/21/13)
	1.000	(3-3)	WADE, Mardracus vs Arkansas (02/08/14)
	1.000	(3-3)	MARTIN, Jarell at LSU (01/18/14)
	1.000	(3-3)	WILLIAMS, Johnathan vs Missouri (01/16/14)
	1.000	(3-3)	MORNAR, Marin vs LMU (11/25/13)
Rebounds	14		Stokes, Jarnell vs Tennessee (02/05/14)
	13		Jamal Jones vs Texas A&M (02/15/14)
Assists	8		JETT, Jordair vs Saint Louis (12/30/13)
	8		Taylor, Isaiah at Texas (12/02/13)
Steals	5		BLACK, Justin vs Morgan State (11/23/13)
	4		Kourtney Roberson vs Texas A&M (02/15/14)
	4		Summers, Jarvis vs Ole Miss (01/22/14)
	4		EVANS, Dwayne vs Saint Louis (12/30/13)
	4		SANE, Cheikh vs Marshall (12/05/13)
Blocked Shots	5		Jones, Aaron vs Ole Miss (01/22/14)
0.000 0.1010	4		Miller, Daniel vs Georgia Tech (12/21/13)
	т		