



### Game 15/Vanderbilt (8-6, 0-2) vs. Missouri (13-2, 1-1) Nashville, Tenn. - Memorial Gym - 6 p.m. CT

Radio: Vanderbilt Radio Network from IMG College, vucommodores.com Radio Talent: Joe Fisher (pxp), Tim Thompson (analyst)

TV: ESPN2

TV Talent: Rece Davis (pxp), Bob Knight (analyst) Satellite Radio: Sirius 108, XM 199 Live Stats: vucommodores.com

Twitter Updates: @VandyMBB

#### Vanderbilt Athletic Communications

2601 Jess Neely Drive, Nashville, TN 37212

**phone:** 615-322-4121 www.vucommodores.com

#### VANDERBILT SCHEDULE/RESULTS

NOVEMB	ER							
Date	VU	0pp	Opponent	Time/Result	TV/Rec.			
Nov. 6	-	-	AlaHuntsville	W, 66-60	-			
Nov. 12	-	-	Ga. State	W, 86-80	1-0			
Nov. 15	-	-	Lipscomb	W, 80-69	2-0			
Nov. 19	-	-	Butler	L, 77-85	2-1			
Nov. 22	-	-	Providence	L, 60-66	2-2			
Nov. 23/24	! -	-	Morgan State	W, 75-66	3-2			
Nov. 25	-	-	Loyola-Marymount	W, 77-68	4-2			
ezyBonds	ezyBonds Global Payments USVI Paradise Jam							

DECEMB	ER						
Date	VU	0pp	Opponent	Time	TV		
Dec. 2	-	-	Texas	L,64-70	4-3		
Dec. 5	-	-	Marshall	W, 69-67	5-3		
Dec. 17	-	-	Austin Peay	W, 58-56	6-3		
Dec. 21	-	-	Ga. Tech	W, 76-63	7-3		
Dec. 30	-	-	St. Louis	L, 49-57	7-4		
JANUARY	1						
Date	VU	0pp	Opponent	Time	TV		
Jan. 4	-	-	Northeastern	W, 79-49	8-4		
Jan. 7	-	-	Alabama*	L, 63-68	8-5, 0-1		
Jan. 11	-	14/16	Kentucky*	L, 62-71	8-6, 0-2		
Jan. 16	-	RV/RV	Missouri*	6 p.m.	ESPN2		
Jan. 18	-	-	LSU*	8 p.m.	ESPNU		
Jan. 22	-	-	Ole Miss*	8 p.m.	CSS		
Jan. 25	-	-	Texas A&M*	12 p.m.	ESPNU		
Jan. 29	-	-	Georgia*	6 p.m.	CSS		
FEBRUAF	RY						
Date	VU	0pp	Opponent	Time	TV		
Feb. 1	-	-	Miss. State*	4 p.m.	FSN		
Feb. 5	-	-	Tennessee*	7 p.m.	ESPN3		
Feb. 8	-	-	Arkansas*	3 p.m.	SECTV		
Feb. 12	-	-	South Carolina*	7 p.m.	SECTV		
Feb. 15	-	-	Texas A&M*	12:30 p.m	. SECTV		
Feb. 19	-	-	Missouri*	7 p.m.	SECTV		
Feb. 22	-	-	Auburn*	5 p.m.	FSN		
Feb. 25	-	-	Florida*	6 p.m.	ESPN		
MARCH							
Date	VU	Opp	Opponent	Time	TV		
Mar. 1	-	-	Tennessee*	11 a.m.	ESPN/2		
Mar. 6	-	-	LSU*	6 p.m.	ESPN/2		
Mar. 8	-	-	Ole Miss*	12:30 p.m	. SECTV		
Mar. 12-1	16		SEC Tournament	SI	CTV/ABC		

#### **ALL TIMES CENTRAL**

BANKINGS: AP/FSPN \*SEC GAME

#### **GAME INFORMATION**



2013-14 Record: 8-6, 0-2 **Head Coach:** Kevin Stallings Career Record: 408-245 (20) **VU Record:** 285-182 (15)

### 2013-14 LEADERS

Points: Rod Odom (13.2) Rebounds: Rod Odom (5.6) Assists: Kyle Fuller (4.1) **Blocks:** Damian Jones (1.2)

## **SERIES INFORMATION**

Series Record: The series is tied at 3. Last Meeting: Mizzou win, 81-59, 1/26/13.

Record at Vanderbilt: VU leads. 2-0. Record at Mizzou: Mizzou leads. 3-0. Record at Neutral Site: VU leads, 1-0.

Coach Stallings vs. Mizzou: Coach Stallings is 1-2 against Missouri.



2013-14 Record: 13-2, 1-1 Head Coach: Frank Haith Career Record: 195-119 (10) Missouri Record: 66-18 (3)

#### 2013-14 LEADERS

Points: Jordan Clarkson (18.9) Rebounds: Johnathan Williams (7.1) Assists: Jordan Clarkson (3.7) **Blocks:** Johnathan Williams (1.5)

## **LAST TIME**

to Kentucky on Saturday at Memorial Gym. Commodore freshman Damian Jones led three Vanderbilt players in double figures with 18 points, and also added 11 rebounds for his first career double-double. Senior guard Kyle Fuller also added a double-double with 17 points and 10 assists, and junior guard Dai-Jon Parker added a season-best 17 points. Vanderbilt shot 50% from the floor for the game, but Kentucky outrebounded the Commodores, 41-28, including 18-5 on the offensive glass, which resulted in a 15-5 advantage in second-

Vanderbilt dropped to 8-6 on the season, 0-2 in league play after a 71-62 loss

#### 7

The Commodores have seven scholarship players and nine overall on the roster after Josh Henderson was lost for the season with a left knee injury Dec. 5 against Marshall and Eric McClellan was dismissed from the team.

## **ALL-TIME VU WINS**

Head Coach Kevin Stallings, who won his 279th career game with Vanderbilt against Lipscomb on November 15, is now the all-time Vanderbilt wins leader, surpassing legendary coach Roy Skinner. Stallings now has 285 wins at Vanderbilt, is the wins leader at Memorial Gym with 193, and has 408 victories as a head coach.

Rod Odom is quietly establishing himself as one of the nation's top shooters,

## ODOM

averaging 13.2 points and 5.6 rebounds per game, while shooting 44.2% from three and 73.0% from the free-throw line. Odom is 2nd in the SEC in 3-point percentage (.442) and in 3's made (2.7/game), and has scored in double figures in 10 games this season. He has also made three or more threes in a game on seven occasions in 2013-14, and tallied his first career double-double at Alabama with 20 points and 10 rebounds.

#### **FULLER**

Senior point guard Kyle Fuller has had a solid six game stretch for the Commodores - he is averaging 11.5 points, 4.2 rebounds, and 4.8 assists per game in those games. Fuller is ranked second in the SEC in assists with 4.1 assists per game and sixth in assist-to-turnover ratio (1.6). He also added his first career double-double with a 17-point, 10-assist game vs. Kentucky.

## **PERIMETER**

D

The Commodores lead the SEC in all games in three-point field goal percentage defense, limiting opponents to 27.8% from the floor from beyond-the-arc.





## **HEAD COACH KEVIN STALLINGS**



## **THE STALLINGS FILE**

**Born:** October 1, 1960 High School: Collinsville (III.) '78 College: Bachelor's Degree in Business Management and Marketing, Purdue, '82, Master's Degree in Counseling, Purdue, '85 Family: Wife, Lisa, three children, Jacob (23), Alexa (19), Jordyn (13)

WINNINGEST COACHES AT VANDERBILT										
Coach	Yrs	Record	Pct							
1. Kevin Stallings (1999-)	15	285-181	.612							
2. Roy Skinner (1959, 1962-76)	16	278-135	.673							
3. Bob Polk (1948-58, 1960-61)	13	197-106	.650							
4. C.M. Newton (1982-89)	8	129-115	.529							
5. Jan van Breda Kolff (1994-99)	6	104-81	.562							
6. Josh Cody (1924-27, 1932-36)	9	98-100	.495							
7. Eddie Fogler (1990-93)	4	81-48	.628							

## WINNINGEST COACHES AT MEMORIAL GYM

Coach	Yrs	Record
1. Kevin Stallings (2000-)	15	193-55
2. Roy Skinner (1959, 1962-76)	16	181-41
3. Bob Polk (1948-58, 1960-61)	8	96-15
4. C.M. Newton (1982-89)	8	91-37
5. Jan van Breda Kolff (1994-99)	6	75-20
6. Eddie Fogler (1990-93)	4	54-12

LATS	LINICO	THROUGH	THE '	VEV BC
JIAL	LIIVUƏ	Innuuun	INE	I EANJ

	STALLINGS THROUGH THE YEARS								
<u>Year</u>	School	Position	W-L	Conf.	<u>Postseason</u>				
2014	Vanderbilt	Head Coach	8-6	0-2	-				
2013	Vanderbilt	Head Coach	16-17	8-10	-				
2012	Vanderbilt	Head Coach	25-11	10-6	NCAA Third Round				
2011	Vanderbilt	Head Coach	23-11	9-7	NCAA Second Round				
2010	Vanderbilt	Head Coach	24-9	12-4	NCAA First Round 1				
2009	Vanderbilt	Head Coach	19-11	8-8	- 1				
2008	Vanderbilt	Head Coach	26-8	10-6	NCAA First Round I				
2007	Vanderbilt	Head Coach	22-12	10-6	NCAA Regional Semifinals				
2006	Vanderbilt	Head Coach	17-13	7-9	NIT First Round				
2005	Vanderbilt	Head Coach	20-14	8-8	NIT Quarterfinals				
2004	Vanderbilt	Head Coach	23-10	8-8	NCAA Regional Semifinals				
2003	Vanderbilt	Head Coach	11-18	3-13	<del>-</del>				
2002	Vanderbilt	Head Coach	17-15	6-10	NIT First Round^				
2001	Vanderbilt	Head Coach	15-15	4-12	<u> </u>				
2000	Vanderbilt	Head Coach	19-11	8-8	NIT First Round				
1999	Illinois State	Head Coach	16-15	7-11	_				
1998	Illinois State	Head Coach	25-6	16-2•#	NCAA Second Round				
1997	Illinois State	Head Coach	24-6	14-4●#	NCAA First Round				
1996	Illinois State	Head Coach	22-12	13-5	NIT Quarterfinals				
1995	Illinois State	Head Coach	20-13	13-5	NIT Second Round				
1994	Illinois State	Head Coach	16-11	12-6	<del>-</del> i				
1993	Kansas	Assistant	29-7	11-3●	NCAA Final Four				
1992	Kansas	Assistant	27-5	11-3•#	NCAA Second Round				
1991	Kansas	Assistant	27-8	10-4●	NCAA Final Four*				
1990	Kansas	Assistant	30-5	11-3	NCAA Second Round				
1989	Kansas	Assistant	19-12	6-8	— I				
1988	Purdue	Assistant	29-4	16-2●	NCAA Sweet 16 I				
1987	Purdue	Assistant	25-5	15-3●	NCAA Second Round I				
1986	Purdue	Assistant	22-10	11-7	NCAA First Round I				
1985	Purdue	Assistant	20-9	12-6	NCAA First Round				
1984	Purdue	Assistant	22-7	15-3●	NCAA First Round				
1983	Purdue	Assistant	21-9	11-7	NCAA Second Round				
1982	Purdue	Player	18-14	11-7	NIT Final Four				
1981	Purdue	Player	21-11	10-8	NIT Final Four				
1980	Purdue	Player	27-8	11-7#	NCAA Final Four*				
1979	Belleville J.C.	Player	28-9	_	NJCAA Tournament				
	at Vanderbilt (H	•	285-182	111-117					
	at Illinois State (He	ead Coach)	123-63	75-33					
	Coach Totals		408-245	186-149					
	at Kansas (Assista		132-37	49-21					
	at Purdue (Assista		139-44		i				
	at Purdue (playing		66-33		, ,, <b>,</b> , , ,				
					ions; * Lost in National				
Champ	pionship game; ^	Included an Openi	ing Round play-	in game that Vand	lerbilt won over Houston.				

Championship game; ^ Included an Opening Round play-in game that Vanderbilt won over Houston.

GAA	ME 15/MISSOURI
25	In 33 seasons, his teams have made 25 tournament appearances, including 19 NCAA berths and three Final Fours.
24	20-Win Seasons in his career and 12 conference championships.
7	20-Win Seasons in last 10 seasons and total number of 20-win seasons at Vanderbilt, the most of any Commodore coach.
285	Number of victories at Vanderbilt. Now winningest all-time Vanderbilt coach, surpassing legendary VU mentor Roy Skinner vs. Lipscomb on November 15, 2013.
408	Total victories as a head coach.
3	SEC Players of the Year in his 13- year tenure - Dan Langhi (2000), Derrick Byers (2007), Shan Foster (2008).
24	All-SEC Performers during his time at Vanderbilt.
3	Consecutive trips to the NCAA Tournament (2010, 2011, 2012), the first time Vanderbilt has accomplished the feat.
6	NCAA Tournaments in the last nine seasons.
2	Sweet 16 appearances as Commodore mentor (2004, 2007).
44	At Vanderbilt, all 44 of his seniors either have earned or are currently working toward their college degree.
61	The Commodores won their first SEC Tournament crown in 61 years after defeating #1 Kentucky in final in 2012.
2	Only two losing seasons as a player or coach in 33 years.





0	138	ROD ODOM         F ★ 6-9 ★ 212 ★ Sr. ★ Central Islip, N.Y.         PPG       RPG       APG       SPG       BPG       MPG         13.2       5.6       1.1       0.4       0.6       34.1	<b>NOTES:</b> Power forward who has played in 117 games in his VU careerScored career-high 21 points vs. NortheasternScored 20 points vs. LipscombHad 1st career double-double (20-10) at AlabamaHe is 2nd in the SEC in both 3 Point FG % (.442) and 3's made (2.7/game).	CAREER HIGHS Pts 21, vs. Northeastern (1/4/14) Rebs 10, at Alabama (1/7/14) Ast 4, vs. TAMU (2/16/13) Min 39, 2x, vs. Austin Peay (12/17/13)
3		LUKE KORNET         F ★ 7-0 ★ 216 ★ Fr. ★ Lantana, Texas         PPG       RPG       APG       SPG       BPG       MPG         4.2       2.9       1.0       0.2       0.6       15.0	<b>NOTES:</b> 7'0 forward who signed in spring with the CommodoresGrew seven inches in last two years, and grown 2 inches since his arrival at VUSon of Frank Kornet, a former Vanderbilt basketball standout of his own from 1986-89Scored career-high 11 pts vs. Morgan St.	CAREER HIGHS Pts 11, vs. Morgan St. (11/23/13) Rebs 7, 2x, last at Alabama (1/7/14) Ast 3, vs. St. Louis (12/30/13) Min 26, vs. Morgan St. (11/23/13)
10		NATHAN WATKINS         G ★ 6-5 ★ 195 ★ So. ★ Brentwood, Tenn.         PPG       RPG       APG       SPG       BPG       MPG         0.3       0.0       0.0       0.0       0.0       1.3	<b>NOTES:</b> Walk-on guard from Brentwood, Tenn., who played at Ensworth School in NashvillePlayed in three games this year, and five games in 2012-13Scored first points of career vs. Northeastern.	CAREER HIGHS Pts 1, vs. Northeastern (1/4/14) Rebs 1, vs. Alabama A&M (12/15/12) Ast Min 2, at Miss. State (2/23/13)
11		KYLE FULLER         G ★ 6-1 ★ 188 ★ Sr. ★ Moreno Valley, Calif.         PPG       RPG       APG       SPG       BPG       MPG         10.5       3.9       4.1       0.6       0.0       28.8	<b>NOTES:</b> Scored 12 points, added six rebounds and six assists vs. Ga. TechTallied career highs in rebounds (7) and assists (8) vs. SLUScored 15 points at Alabama in SEC openerPosted 1st double-double with 17 points and 10 assists vs. UK.	CAREER HIGHS Pts 25, vs. Xavier (12/6/12) Rebs 7, vs. St. Louis (12/30/13) Ast 10, vs. Kentucky (1/11/14) Min 40, vs. Xavier (12/6/12)
14		CARTER JOSEPHS         G ★ 6-0 ★ 185 ★ So. ★ San Antonio, Texas         PPG       RPG       APG       SPG       BPG       MPG         0.0       0.2       0.0       0.0       0.0       3.3	<b>NOTES:</b> Walk-on guard from San Antonio, Texas, who played at Tom C. Clark High SchoolPlayed in six games in 2012-13, and scored the first two points of his career with a lay-up at Mississippi State (2/23).	CAREER HIGHS Pts 2, at Miss. State (2/23/13) Rebs 1, vs. Northeastern (1/4/14) Ast Min 7, vs. Northeastern (1/4/14)
24		DAI-JON PARKER         G ★ 6-3 ★ 190 ★ Jr. ★ Baton Rouge, La.         PPG       RPG       APG       SPG       BPG       MPG         6.6       3.9       3.3       0.7       0.4       30.2	<b>NOTES:</b> Tallied season-high 17 points vs. Kentucky Scored 13 points vs. Ga. Tech, also added 4 rebounds and assistsPlayed in all 36 games as a true freshman and 25 as a sophomoreWas a standout three-sport athlete in high school.	CAREER HIGHS Pts 18, vs. S.C. (3/9/13) Rebs 13, at Miss. St. (2/23) Ast 6, at Miss. St. (2/23) Min 40, vs. Kentucky (1/11/14)
30		DAMIAN JONES         C ★ 6-10 ★ 235 ★ Fr. ★ Baton Rouge, La.         PPG       RPG       APG       SPG       BPG       MPG         11.2       5.1       0.2       0.2       1.2       22.7	<b>NOTES:</b> 6'10 post player who won two La. state championships for his Scotlandville Magnet High School team in Baton Rouge, started 11 games this yearHad 1st double-double vs. UK (18 pts, 11 rebs)Tallied double digits in 4 straight games.	CAREER HIGHS Pts 19, vs. Ga. St. (11/12/13) Rebs 11, vs. Kentucky (1/11/14) Ast Min 31, at Alabama (1/7/14)
34		SHELBY MOATS         F ★ 6-8 ★ 227 ★ Jr. ★ Waconia, Minn.         PPG       RPG       APG       SPG       BPG       MPG         1.1       1.4       0.3       0.3       0.1       10.7	NOTES: Played in all 14 games in 2013-14Played season-high 18 min. vs. Ga. TechStarted vs. Austin PeayTied season high with four points vs. NortheasternNamed to the 2013 SEC Winter Academic Honor RollPlayed in 31 games as a sophomore.	CAREER HIGHS Pts 9, vs. UK (1/10/13). Rebs 10, vs. UK (1/10/13) Ast 4, vs. Ole Miss (1/15/13) Min 36, vs. Ole Miss (1/15/13)
35		JAMES SIAKAM         F ★ 6-7 ★ 215 ★ R-Jr. ★ Douala, Cameroon         PPG       RPG       APG       SPG       BPG       MPG         7.1       4.5       1.1       1.0       1.0       22.4	<b>NOTES:</b> Started 13 games in 2013-14Team's best offensive rebounderHad 18-points, 13-rebounds vs. Lipscomb, first career-double doubleWas 7-9 from floor vs. Bisons, also added three assistsHad 11 points and 4 rebounds vs. LMUScored 15 points vs. Marshall.	CAREER HIGHS Pts 18, vs. Lipscomb (11/15/13) Rebs 13, vs. Lipscomb (11/15/13) Ast 3, 2x, last at Butler (11/19/12) Min 31, 2x, last vs. UK (1/11/14)
40		JOSH HENDERSON           C ★ 6-11 ★ 231 ★ R-Jr. ★ Roanoke, Va.           PPG         RPG         APG         SPG         BPG         MPG           6.6         4.3         0.4         0.6         0.4         19.0	NOTES: Played in seven games and started three in 2013-14Averaged 10.0 ppg in three games at Paradise JamHad season-high 12 points at Texas Tore the ACL, MCL, and lateral miniscus in left knee vs. MarshallWill miss remainder of the 2013-14 season.	CAREER HIGHS Pts 13, 3x, last at UK (2/20) Rebs 7, 2x, last vs. Providence (11/22/13) Ast 4, vs. Bucknell (11/15/11) Min 32, 2x, last at Aub (3/2/13)



### LAST TIME OUT

## Box Score vs. Kentucky

Official Basketball Box Score -- Game Totals -- Final Statistics Kentucky vs Vanderbilt 01/11/14 2:30 p.m. at Nashville, Tenn. (Memorial Gym)



#### Kentucky 71 • 12-3, 2-0 SEC

		lotal	3-Ptr		Rei	boun	ds į							
##	Player	FG-FGA	FG-FGA	FT-FTA	Off	Def	Tot	PF	TP	Α	TO	Blk	Stl	Min
15	Cauley-Stein, Willie f	7-9	0-0	1-4	2	4	6	2	15	0	1	1	2	31
30	Randle, Julius f	3-10	0-0	1-2	6	5	11	0	7	0	4	0	2	25
01	Young, James g	2-10	1-7	1-2	1	1	2	2	6	4	2	0	0	26
02	Harrison, Aaron g	4-9	1-5	5-6	0	4	4	0	14	2	1	0	2	31
05	Harrison, Andrew g	3-7	2-3	2-3	4	4	8	3	10	4	0	0	0	34
03	Polson, Jarrod	2-4	2-3	0-0	0	1	1	1	6	1	0	0	0	14
22	Poythress, Alex	4-7	0-1	1-3	2	2	4	0	9	0	1	1	0	19
25	Hawkins, Dominique	0-1	0-1	0-0	0	1	1	1	0	0	0	0	0	5
35	Willis, Derek	0-2	0-2	0-0	1	0	1	0	0	0	0	0	1	6
44	Johnson, Dakari	1-2	0-0	2-2	1	0	1	3	4	0	1	0	0	9
	Team				1	1	2							
	Totals	26-61	6-22	13-22	18	23	41	12	71	11	10	2	7	200

FG % 1st Half: 10-28 35.7% 2nd half: 16-33 48.5% Game: 26-61 42 6% Deadhall Rebounds 3FG % 1st Half: 30.0% 2nd half: 25.0% 3-10 3-12 Game: 6-22 27.3% FT % 1st Half: 6-14 13-22 2nd half: 42.9%

#### Vanderbilt 62 • 8-6, 0-2 SEC

		Total	. 3-Ptr		<sub>.</sub> Re	boun	ds							
##	Player	FG-FG	A FG-FGA	FT-FTA	Off	Def	Tot	PF	TP	Α	TO	Blk	Stl	Min
00	ODOM, Rod	2-9	1-6	0-0	0	0	0	4	5	1	1	0	0	22
35	SIAKAM, James	1-1	0-0	0-1	1	3	4	2	2	1	3	2	1	31
30	JONES, Damian	8-15	0-0	2-3	2	9	11	2	18	1	4	1	0	36
11	FULLER, Kyle	6-8	1-2	4-6	0	4	4	2	17	10	5	0	0	40
24	PARKER, Dai-Jon	7-10	3-5	0-0	1	3	4	4	17	3	2	0	2	40-
03	KORNET, Luke	1-6	1-6	0-0	1	3	4	2	3	2	1	1	0	23
34	MOATS, Shelby	0-1	0-1	0-0	0	0	0	0	0	0	0	0	0	8
	Team				0	1	1							
	Totals	25-50	6-20	6-10	5	23	28	16	62	18	16	4	3	200

FG % 1st Half: 10-26 38.5% 2nd half: 15-24 62.5% Game: 25-50 50.0% Deadhall 3FG % 1st Half: 40.0% 2-10 20.0% 2nd half: 4-10 Rebounds 6-20 30.0% Game: FT % 1st Half 0-4 0.0% 2nd half: 6-6 100.0% 6-10 60.0% Game:

Officials: Ted Valentine, Glenn Tuitt, Brian Shey Technical fouls: Kentucky-Poythress, Alex. Vanderbilt-None Attendance: 14316

Score by periods	1st	2nd	Total
Kentucky	30	41	71
Vanderbilt	22	40	62

Last FG - UK 2nd-00:50, VU 2nd-00:42. Largest lead - UK by 14 2nd-09:26, VU by 2 1st-18:51.

Points	Paint	T/O	Chance	Break	
UK	36	18	15	2	
VU	30	13	5	10	
	Sco	re tied -	3 times		

Lead changed - 1 time

Bench

### RECAP & NOTES

NASHVILLE - Willie Cauley-Stein scored 15 points, and No. 14 Kentucky beat Vanderbilt 71-62 for the Wildcats' fourth straight victory.

Aaron Harrison added 14 points and Andrew Harrison 10 and Kentucky (12-3, 2-0) started off a two-game road swing through the Southeastern Conference with a win. Julius Randle had 10 of his 11 rebounds in the first half.

That left senior Rod Odom as Vandy's leading scorer averaging 13.8 points a game, and he spent 10 minutes of the first half on the bench because of foul trouble. He finished with five points.

"Rod's now our leading scorer," Stallings said. "Every team needs their leading scorer."

Freshman Damian Jones had a game-high 18 points and 11 rebounds for Vanderbilt (8-6, 0-2). Kyle Fuller had 17 points and 10 assists, and Dai-Jon Parker added 17. Vanderbilt outshot Kentucky 50 percent (25 of 50) to 42.6 percent (26 of 61).

But the Wildcats used their size for a 41-28 rebounding edge, and their much deeper bench outscored the two scholarship players on Vanderbilt's bench 19-3.

"They attack offensive rebounds," Stallings said of Kentucky. "Randle is a great offensive rebounder. I thought Cauley-Stein played well for them. Sometimes you watch film, and there's a guy who stands out who you like. He's that player. You don't have to make plays for him, and he'll still get you good production. They're a great offensive rebounding team."

The Wildcats took advantage of Vanderbilt's woes by painting the inside of Memorial Gym blue with fans making themselves right at home chanting "Go Big Blue" early and often.

Kentucky took the lead for good at 8-6 on a jumper by Aaron Harrison, the first of nine straight points as the Wildcats took advantage of a nearly 6-minute scoring drought by Vanderbilt to go up 15-6. Calipari anticipated Vanderbilt trying to grind his Wildcats down, so he had them open the game trying to match that pace.

#### Notes: ★ Freshman Damian Jones led Vanderbilt with his first

- career double-double with 18 points and 11 rebounds, while senior guard Kyle Fuller also added his first career double-double with 17 points and 10 assists.
- $\bigstar$  Junior guard Dai-Jon Parker added a season-high 17 points. The Commodores shot 50 percent from the floor for the game (25-of-50). It was the fifth time this season the `Dores shot at least 50 percent from the floor.
- ★ Vanderbilt hit six three-pointers against Kentucky, marking the sixth time this season the `Dores hit more than five threes in a game.
- ★ The Commodores had two players finish with double-doubles (Jones 18 pt, 11 reb. and Fuller 17 pt, 10 ast.) for the first time since March 8, 2009 against Arkansas (A.J. Ogilvy 12 pts, 10 reb. and Jeffery Taylor 16 pt, 10 reb.).





## 2013-14 Roster

No.	Name	Pos.	Ht.	Wt.	CIYr	Hometown (Previous School)
0	Rod Odom	F	6-9	212	Sr 4th	Central Islip, N.Y. (Middlesex School (Mass.))
3	Luke Kornet	F	7-0	216	Fr1st	Lantana, Texas (Liberty Christian)
10	Nathan Watkins	G	6-5	195	So2nd	Brentwood, Tenn. (Ensworth School)
11	Kyle Fuller	G	6-1	188	Sr4th	Moreno Valley, Calif. (Rancho Verde)
14	Carter Josephs	G	6-0	185	So2nd	San Antonio, Texas (Tom C. Clark)
24	Dai-Jon Parker	G	6-3	190	Jr3rd	Baton Rouge, La. (Milton (Ga.))
30	Damian Jones	F/C	6-10	235	Fr1st	Baton Rouge, La. (Scotlandville Magnet)
34	Shelby Moats	F	6-8	227	Jr3rd	Waconia, Minn. (Waconia)
35	James Siakam	F	6-7	215	R-Jr4th	Douala, Cameroon (Brehm Prep (III.))
40	Josh Henderson	С	6-11	231	R-Jr4th	Roanoke, Va. (Cave Spring)

## **COACHING STAFF**

Head Coach	<b>Kevin Stallings</b> (Purdue, 1982) - 15th
Assistant Coach	<b>David Cason</b> (Illinois State, 1995) - 3rd
Assistant Coach	Yanni Hufnagel (Cornell, 2006) - 1st
Assistant CoachTom	Richardson (St. Xavier (III.), 1977) - 11th
Director of Operations	<b>Dan Cage</b> (Vanderbilt, 2007) - 4th
Director of Video Operations	Julian Terrell (Vanderbilt, 2006) - 1st

## **SUPPORT STAFF**

## **PRONUNCIATION GUIDE**

KAY-Sahn	David Cason
ker <b>DAY-Jon</b>	Dai-Jon Parker
ım <b>See-0CK-em</b>	James Siakam.

## **ROSTER BY CLASS**

Seniors (2) Kyle Fuller Rod Odom	
Juniors (4) Josh Henderson Shelby Moats Dai-Jon Parker James Siakam	Waconia, Minn. Baton Rouge, La.
Sophomores (3) Carter Josephs Eric McClellan Nathan Watkins	Austin, Texas
Freshman (2) Damian Jones	





## Memorial Magic - The Home To Vanderbilt Hoops Since 1952

## HISTORIC MEMORIAL GYMNASIUM IN 62ND SEASON

Storied Memorial Gymnasium is in its 62nd season as the host venue of Vanderbilt basketball. The SEC's most historic hoops setting has played host to more than 850 men's contests as well as the 1984 and 1991 SEC Tournaments and 40 men's and women's NCAA Tournament contests (since the early 1980s).

As the oldest gymnasium in the SEC, Memorial Gymnasium is renown for its end zone benches, raised floor and unique atmosphere. It was dedicated in 1952 as a memorial to all Vanderbilt men and women who served in World War II. It was built by the late master architect Edwin Keeble, who was commissioned to build a combination gymnasium/concert hall.

.783	All-time winning percentage at Memorial Gym (739-205).
193	Career wins at Memorial Gym for Kevin Stallings, and is now the facility's all-time wins leader.
.899	Winning percentage against non-conference opponents since 1990 (188-21).
121-14	Stallings' non-conference record at home.
6	Undefeated seasons at home.

#### **Winningest Coaches at Memorial Gymnasium**

Coach	Yrs	Record
1 Kevin Stallings (2000-Present)	15	193-55
2. Roy Skinner (1959, 1962-76)	16	181-41
3. Bob Polk (1948-58, 1960-61)	8	96-15
4. C.M. Newton (1982-89)	8	91-37
5. Jan van Breda Kolff (1994-99)	6	75-20
6. Eddie Fogler (1990-93)	4	54-12

#### Stallings' Year-By-Year Record At Memorial Gym

Year	Won	Lost
2013-14	6	2
2012-13	9	6
2011-12	13	5
2010-11	14	3
2009-10	14	2
2008-09	13	4
2007-08	19	0
2006-07	14	3
2005-06	10	6
2004-05	17	2
2003-04	15	2
2002-03	10	6
2001-02	13	4
2000-01	12	7
1999-00	14	3

## **ANNUAL ATTENDANCE FIGURES**

WIAIA	UAL A	IILIIDA	MOLI	IUUIILS	,		
<u>Year</u>	All Games	<u>Attendance</u>	<u>Average</u>	NCAA Rank	SEC Games	SEC Attendance	<u>Average</u>
2013-14	8	74,400	9,300	-	1	14,316	14,316
2012-13	15	159,557	10,637	36	9	100,986	11,221
2011-12	18	246,561	13,698	18	8	112,368	14,046
2010-11	17	234,632	13,802	18	8	114,346	14,293
2009-10	16	217,965	13,623	21	8	113,539	14,192
2008-09	17	225,686	13,276	25	8	112,833	14,104
2007-08	19	254,954	13,418	22	8	113,713	14,214
2006-07	17	204,511	12,030	31	8	109,043	13,630
2005-06	16	195,159	12,197	24	8	108,258	13,532
2004-05/		191,678	10,088	43	8	105,357	13,170
2003-04	17	192,301	11,312	33	8	106,990	13,374
2002-03	16	153,123	9,570	46	8	96,906	12,113
2001-02	17	150,325	8,843	50	8	93,873	11,734
2000-01	19	186,468	9,814	45	8	102,055	12,757
					8		
1999-00*		197,770	10,987	30	8	106,741	13,343
1998-99	16	192,538	12,034	26		106,128	13,266
1997-98	16	213,974	13,373	21	8	117,819	14,727
1996-97	16	207,771	12,986	25	8	120,214	15,027
1995-96	18	226,354	12,575	28	8	112,996	14,125
1994-95	13	183,042	14,080	17	8	118,932	14,867
1993-94	16	223,997	14,000	15	8	121,345	15,168
1992-93	14	212,156	15,154	11	8	122,536	15,317
1991-92	17	210,585	12,387	29	8	115,104	14,388
1990-91	16	214,638	13,415	19	9	133,482	14,831
1989-90	19	259,992	13,684	18	9	136,136	15,126
1988-89	15	224,657	14,977	13	9	137,212	15,246
1987-88	16	223,747	13,984	14	9	138,393	15,377
1986-87	17	226,343	13,314	14	9	130,854	14,539
1985-86	15	200,806	13,387	14	9	128,059	14,229
1984-85	16	194,390	12,149	17	9	122,514	13,613
1983-84	18	249,292	13,850	10	9	135,546	15,050
1982-83	17	237,584	13,976	9	9	135,418	15,046
1981-82	14	202,225	14,445	9	9	131,699	14,633
1980-81	15	227,478	15,165	9	9	136,436	15,160
1979-80	15	228,029	15,202	5	9	138,754	15,417
1978-79	14	215,330	15,380	5	9	139,930	15,547
1977-78	14	207,375	14,813	5	9	134,232	14,915
1976-77	15	211,966	14,131	4	9	149,108	16,568
1975-76	13	180,901	13,915	-	9	135,375	15,042
1974-75	12	178,527	14,877	-	9	134,304	14,923
1973-74	12	182,728	15,227	-	9	140,252	15,584
1972-73	12	173,567	14,464	-	9	131,193	14,577
1971-72	12	156,778	13,065	-	9	120,172	13,352
1970-71	12	170,634	14,220	-	9	130,260	14,473
1969-70	12	176,763	14,730	-	9	135,745	14,861
1968-69	12	126,896	10,575	_	9	95,300	10,589
1967-68	12	129,722	10,810	_	9	96,274	10,697
1966-67	12	105,492	8,791	_	9	79,173	8,797
1965-66	12	106,022	8,835	_	9	62,368	8,910
1964-65	12	98,821	8,235	_	9	65,712	8,214
1963-64	12	84,827	7,069	_	6	35,684	5,947
1962-63	12	75,261	6,272	_	6	46,183	6,598
1961-62	13	73,640	5,665	-	8	40,103	
	13			-			5,920 6,507
1960-61 1959-60	14	74,187	5,707	-	7 8	45,549 46,064	6,507 5,759
1909-00	14	76,199	5,443	-	0	46,064	5,758

^ First year capacity increased from 14,168 to 14,316; \* First year capacity decreased from 15,311 to 14,168





# <u>VANDERBILT</u> ATHLETIC COMMUNICATIONS

#### **INTERVIEW POLICY**

Vanderbilt head coach Kevin Stallings and selected Vanderbilt players will be available to the media before practice on a weekly basis during the non-conference season, and bi-weekly during the SEC season.

The times for those media sessions will be emailed to media members in advance of those pre-practice interviews.

Media may photograph the first 20 minutes of practice. All practices are closed to the public.

## POSTGAME INTERVIEW POLICY

Vanderbilt head coach Kevin Stallings will enter the Memorial Gym interview room after the NCAA-mandated 10-minute cooling off period, followed by Vanderbilt players. Visiting coach and player interviews will be at the discretion of the visiting SID.

### **VUCOMMODORES.COM**

The official website of Vanderbilt athletics, vucommodores.com, includes pregame notes, season statistics, videos of press conferences and meetings with the media, live stats, twitter feeds, and streaming audio and video of everything that is Commodore athletics.

#### @VANDYMBB

The official Twitter feed of Vanderbilt men's basketball, follow the latest information and get breaking news on Commodore basketball.

QUIC	K FACTS
Location	Nashville, Tenn.
	1873
Conference	Southeastern (East)
Enrollment	6,738
	Commodores
	Black and Gold
	Memorial Gymnasium (14,316)
	Nicholas Zeppos
	David Williams II
Faculty Rep	Richard McCarty
Basketball Staff	
	Kevin Stallings
	408-245 (20)
Record at Vanderbilt	285-182 (14)
Assistant Coaches	David Cason, Yanni Hufnagel,
	Tom Richardson,
Director of Operations	Dan Cage
Athletic Trainer	Shannon Gordon
	Neal Clark
	Debbie Green
Strength and Conditionin	g Coach Garry Christopher
Office Number	(615) 322-6530
Athletic Communicat	
Media Polationa Address	Andy Boggs 2601 Jess Neely Dr.
	Nashville, TN 37212
	(615) 343-1847
	(615) 343-7064
	Andy.Boggs@Vanderbilt.edu
- 111411	, anay. Doggo vandorbili. odd

SIAKAM	Redshirt junior forward James Siakam tallied his first career double- double with a 18-point, 13-rebound performance against Lipscomb, and has scored in double figures three times this season and leads the team in blocks with 14 on the season.
INTER NATIONAL	The Commodores are represented by two countries on this year's roster - the United States and Cameroon (James Siakam) - to continue Vanderbilt's line of foreign players. VU has had a player from outside of the United States on its roster for every season dating back to the 1996-97 campaign.
RANKED IN SEC	Five of Vanderbilt's seven scholarship players are ranked in the top 10 in the SEC in one category or another, with Kyle Fuller leading the way being ranked in five different categories.
80TH SEC SEASON	The Commodores are now playing in their 80th season in the Southeastern Conference. Vanderbilt is a charter member of the league.
671-659	Vanderbilt is 671-659 all-time in Southeastern Conference play.
JONES	Freshman post player Damian Jones has had a solid start to his freshman campaign, averaging 11.2 points and 5.1 rebounds per contest. He has scored in double figures in eight games this season, and six of the last seven games. He also added his first career double-double with 18 points and 11 rebounds vs. Kentucky.
8-3	The Commodores are 8-3 in games in which they outshoot their opponent.

### 2013-14 TRENDS

2013-14 TRENDS	
Winning Opening Tip	4-5
Losing Opening Tip	.4-1
VU Scores First	
Leading at Halftime	6-2
Trailing at Halftime	2-4
Tied at Halftime	0-0
Leading with Five Minutes Remaining	6-2
Trailing with Five Minutes Remaining	2-4
Leading with Two Minutes Remaining	u-c
Trailing with Two Minutes Remaining	0-6
Tied with Two Minutes Remaining	1-0
Overtime	0-1
Games Decided by Three Points or Less	2-(
Games Decided by 4-10 Folints	
Games Decided by 21-plus Points	1-0
VU Shoots 50% or Better	4-1
VU Shoots 40% or Better	6-3
VU Shoots Lower Than 40%	1-2 0 0
Opponent Shoots 40% or Better	
Opponent Shoots Lower Than 40%	3-0
VÜ Outshoots Opponent	8-3
VU Outshot by Opponent	0-3
Shoot Same Percentage	
VU Scores Less Than 70 Points	۱-۵ ۶-۶
VU Scores 80 Points or More	2-0
VU Scores 90 Points or More	0-0
Opponent Scores 70 Points or More	1-3
Opponent Scores Less Than 70 Points	7-3
Opponent Scores 80 Points or More Opponent Scores 90 Points or More	
Makes More 3-Pointers Than Opponent	u-c
Makes Fewer 3-Pointers Than Opponent	3-1
3-Pointers are Equal	1-5
Outrebounds Opponent	6-4
Outrebounded by Opponent	
Playing on National TV	u-c
Playing on Regional TV	2-0
Playing on Weekday	5-5
Playing on Weekend	3-1
Game Tips Before 6 p.m. CT (afternoons)	.3-1 5-5
In White Uniforms	8-2
In Black Uniforms	
In Gold Uniforms	
In November	
In December	.3-2
In February	1-2 0-0
In March	
Home	6-2
Neutral	
Away	0-3
Conferences vs. Non-Conference	8-/
Sun Belt	
Atlantic Sun	
Big East	
MEAC	
WCC	
C-USA	
Ohio Valley	
ACC	1-0
Atlantic 10	
Colonial	1-0
Lineups Odom, Siakam, Jones, McClellan, Parker	3_9
Odom, Siakam, Jones, McClellan, Fuller	2-1
Odom, Siakam, Henderson, McClellan, Parker	2-0
Odom, Siakam, Jones, Fuller, Parker	0-2
Odom, Moats, Jones, McClellan, Parker	
Odom, Siakam, Henderson, McClellan, Fuller	U- I





#### ABOUT MISSOURI

#### **QUICK FACTS**

Location	Columbia, Mo.
Founded	1839
Conference	SEC
Enrollment	34,748
Nickname	Tigers
Colors	Old Gold and Black
Home Arena	Mizzou Arena (15,061)
President	Tim Wolfe
Athletics Director	Mlke Alden
Basketball Staff	
Head Coach	Frank Haith
Record Overall	195-119 (10)

- Missouri enters the game with a 13-2 overall mark and a 1-1 record in SEC play.
- Guard Jordan Clarkson leads the team in scoring with 18.9 points per game. Jabari Brown adds 18.2 points per contest, while Earnest Ross chips in 14.2 ppg.
- This will be Missouri's first meeting at Memorial Gym as a member of the SEC and third overall. The Commodores have won the previous two meetings (77-65, 1961-62; 89-83, 2009-10) at Memorial.
- This will be the seventh overall meeting, with the series tied at three.

Stat (	Сомр	ARISO	N	
	VU		Miz	ZOU
	AII	SEC	AII	SEC
Record	8-6	0-2	13-2	1-1
Scoring Offense	69.6	62.5	75.0	67.0
Scoring Defense	66.9	69.5	65.6	69.0
Scoring Margin	+2.8	-7.0	+9.4	-2.0
FG%	.467	.479	.471	.361
FG% Defense	.410	.451	.389	.434
3FG%	.345	.364	.362	.355
3FG% Defense	.278	.316	.286	.333
Free Throw %	.642	.778	.715	.726
Rebounding	36.7	30.0	39.6	39.0
Rebounding Margin	+2.1	-3.0	+8.2	+3.5
Turnovers/game	14.6	16.0	13.1	13.0
Opponent Turnovers	11.0	9.0	10.8	10.5
Steals	4.9	4.5	5.1	5.0
Blocks	4.4	3.5	5.9	4.5

#### VANDERBILT RADIO NETWORK

# FISHER, THOMPSON COURTSIDE TO CALL ACTION ON VANDERBILT RADIO NETWORK FROM IMG COLLEGE

Joe Fisher and Tim Thompson are back at courtside this season, describing the action of every Commodore game to Vanderbilt followers throughout the Southeast.

Fisher, the Voice of the Commodores, will anchor Vanderbilt play-by-play for the 16th consecutive year.

A Nashville native, Fisher also handles the play-byplay broadcasting duties for Commodore football and a select number of baseball games. He also serves as the Director of Broadcasting for Vanderbilt Student Athletics.

Prior to working for Vanderbilt, Fisher served as a television sports anchor in the Nashville market (1987-1996), with stints at WSMV-4 and WKRN-2. He also worked in the public relations field for two years.

Thompson, who is in his 13th year providing color commentary, played for Vanderbilt from 1975-79, receiving the Outstanding Leader and Civitan Sportsmanship Awards. He currently works with Nike College Sports Marketing.

Broadcast Engineer Bob Horner is in his 31st year courtside producing broadcasts of Commodore basketball. During his tenure, Horner has worked more than 750 games for Vanderbilt.

The broadcasts are produced by IMG College, the exclusive multi-media rightsholder for Vanderbilt. Jeff Miller is the general manager.

### **Radio Affiliates**

\* Commodore Flagship Station

	madio / minatoo
Nashville*	WLAC 1510-AM
Nashville	WNSR 560-AM
Nashville	WNSR 95.9-FM
Ardmore	WSLV 1110-AM
Ashland City	WQSV 790-AM
Chattanooga	WDEF 1370-AM
Fayetteville	WEKR 1240-AM
Lewisburg	WJJM 1490-AM
Manchester	WMSR 1320-AM
Memphis	WOWW 1430-AM
Memphis	WOWW 97.7 FM

_		_
മ	7	9

Vanderbilt has made a 3-pointer in 879 consecutive games, a streak which began at the inception of the 3-point line in 1986-87. The Commodores rank second only to UNLV for the longest streak in Division I basketball. Vanderbilt, UNLV and Princeton are the only three schools in college basketball to have made at least one 3-pointer in every game played since the 3-point line was implemented.

## EUROPE

In August, the Commodores ventured to Greece and Italy for a 10-day tour of the two countries, which included two games against a French Division I All-Star team in Greece and two against an Italian Division Ill squad in Rome. Vanderbilt came away 4-0 on the trip. Freshman Damian Jones, who only played in the two games in Greece because of a school obligation, led the team with 13 points per game. In four games, Eric McClellan averaged 12.3 points per game, Rod Odom 11.5 points per contest, Dai-Jon Parker 10.3 per game, and Josh Henderson 10.0 points per game.

## **NLI'S**

Vanderbilt head basketball coach Kevin Stallings announced the signings of Wade Baldwin IV (6'2 guard, Metuchen, N.J.), Matthew Fisher-Davis (6'5 guard, Charlotte, N.J.), and Riley LaChance (6'2 guard, Brookfield, Wisc.) to National Letters of Intent in November. The three, all ranked in the top 100 by national scouting services, comprise a class that is ranked number 24 in the country by ESPN and number 26 by Rivals.com.

## STAFF ADDITIONS

Head coach Kevin Stallings added assistant coach Yanni Hufnagel to his staff over the summer after the departure of longtime assistant Brad Frederick, who took a position at his alma mater, the University of North Carolina. Hufnagel was an assistant at Harvard for four seasons prior to his arrival in Nashville. Coach Stallings also added former Vanderbilt standout Julian Terrell as his Director of Video Operations after an eight-year professional career. Terrell starred for Stallings' Commodores from 2003-06 and helped lead Vanderbilt to the Sweet 16 in 2004.

## PARADISE JAM

The Commodores finished the 2013 ezyBonds USVI Paradise Jam with a 2-1 record, with wins over Morgan State and Loyola Marymount and a loss to Providence. Senior guard Kyle Fuller was the team's leading scorer at the tournament, averaging 14.0 points per game, including a 20-point performance against Loyola Marymount and 16 vs. Morgan State, both team highs. Vanderbilt finished the tournament in fourth place.





## VANDERBILT BASKETBALL **QUICK HITTERS**

- This is the 112th year of Vanderbilt basketball, with the first season taking place in 1900-01. There were no teams in 1904-05 and 1905-06.
- The Commodores have been to 13 NCAA Tournaments and 11 NIT's. Vanderbilt advanced to the Elite 8 in 1965 (field of 23), and the Sweet 16 in 1988, 1993, 2004, and 2007. The Commodores captured the NIT Championship in 1990 and finished runner-up in 1994.
- The Commodores are a charter member of the SEC, with the 2013-14 season being the 80th year in the conference
- Vanderbilt is the only private institution in the SEC with the lowest enrollment of any of the 14 schools (6,738).
- Vanderbilt's Perry Wallace became the first African-American scholarship basketball player in the SEC when he took the court in 1967.
- The Commodores have 43 career 1,000-point scorers, with Shan Foster (2004-08) the all-time leading scorer with 2,011 career points.
- Vanderbilt has had 12 All-Americans since 1950. They are: Billy Joe Adcock (1950), Clyde Lee (1965), Tom Hagan (1969), Jan van Breda Kolff (1974), Will Perdue (1988), Billy McCaffrey (1993), Dan Langhi (2000), Matt Freije (2004), Derrick Byars (2007), Shan Foster (2008), and John Jenkins (2011).
- The Commodores had three players drafted in the first 31 picks of the 2012 NBA Draft - John Jenkins, Atlanta, 23rd pick, Festus Ezeli, Golden State, 30th pick, Jeffery Taylor, Charlotte, 31st pick - the most by the Commodores in one draft. In all, 35 Vanderbilt players have been selected in the NBA Draft since 1950.
- The Commodores ended a 61-year SEC Tournament drought in 2012 by claiming the tournament championship in New Orleans, the team's first SEC championship since 1951.
- Coach Stallings is the winningest coach in Vanderbilt history after surpassing legendary mentor Roy Skinner on November 15, 2013, against Lipscomb.
- Stallings has led his Commodore teams to 10 postseason tournaments since his arrival in 1999 and has had seven 20+-win seasons. His 2004 and 2007 teams advanced to the Sweet 16 for the first time since the tournament expanded to 64+ teams.
- Stallings has appeared in the NCAA Tournament six times, including a stretch of three consecutive appearances from 2010-2012. It was the first time in school history that Vanderbilt has advanced to three consecutive NCAA
- All three of the university's top all-time scorers played for Coach Stallings (Foster, Jeffery Taylor, Matt Freije). John Jenkins, who is 10th on the list, also played for him.
- Vanderbilt's intercollegiate athletics teams are nicknamed the Commodores, in honor of the nickname given to founder Cornelius Vanderbilt, who made his fortune in shipping. Vanderbilt donated \$1 million to begin "Central University" in 1875 - the campus was later renamed for Cornelius because of his generosity. Cornelius never stepped foot on the campus that bears his namesake.

## INS AND OUTS

Career	Games	riayeu		
Player		Games	Starts	Cons. Starts
Rod Odo	m	117	56	27
Kyle Full	er	99	22	2
Dai-Jon	Parker	75	30	6
Shelby I	Moats	61	10	1
James S	iakam	53	14	5
Josh Her	nderson	49	24	0
Damian .	Jones	14	11	11
Carter Jo	osephs	11	0	0
Luke Kor	net	10	0	0
Nathan V	Vatkins	7	0	0

Double-Digit Scoring Games				
Player Care	er (Record)	<b>'13-14</b>	Cons.	
Rod Odom	30 (19-11)	10 (7-3)	-	
Kyle Fuller	22 (14-5)	9 (6-3)	3 (1-2)	
Josh Henderson	11 (7-4)	3 (1-2)	-	
Dai-Jon Parker	10 (7-3)	9 (6-3)	1 (0-1)	
Damian Jones	9 (5-4)	9 (5-4)	4 (1-3)	
James Siakam	3 (3-0)	3 (3-0)	-	
Luke Kornet	1 (1-0)	1 (1-0)	-	

Double-Digit Rebounding Games				
Player	Career	<b>'12-13</b>	Cons.	
Shelby Moats	1 (0-1)	1 (0-1)	-	
Dai-Jon Parker	1 (1-0)	1 (1-0)	-	
James Siakam	1 (1-0)	1 (1-0)	-	
Rod Odom	1 (0-1)	1 (0-1)	-	
Damian Jones	1 (0-1)	1 (0-1)	1 (0-1)	

Double-Doubles					
Player	Career	<b>'12-13</b>	Cons.		
James Siakam	1 (1-0)	1 (1-0)	-		
Rod Odom	1 (0-1)	1 (0-1)	-		
Damian Jones	1 (0-1)	1 (0-1)	1 (0-1)		
Kyle Fuller	1 (0-1)	1 (0-1)	1 (0-1)		

#### 2012-13 Lineup Record

Odom, Siakam, Jones, McClellan, Parker	3-2
Odom, Siakam, Henderson, McClellan, Parker	2-0
Odom, Siakam, Henderson, McClellan, Fuller	0-1
Odom, Siakam, Jones, McClellan, Fuller	2-1
Odom, Moats, Jones, McClellan, Parker	1-0
Odom, Siakam, Jones, Fuller, Parker	0-2

#### PRESEASON SEC POLL

PRESEASON MEDIA PULL PIS	
Kentucky (21)	375
Florida (5)	353
Tennessee (1)	320
LSU	270
Missouri	262
Alabama	257
Ole Miss	216
Arkansas	197
Texas A&M	125
Vanderbilt	125
Georgia	119
South Carolina	108
Mississippi State	59
Auburn	39
*Eiret_Dlace Votes in Darentheese	

#### First-Place Votes in Parentheses MEDIA VOTE - PRESEASON ALL-SEC FIRST TEAM ALL-SEC

Trevor Releford - Alabama, G. 6-0, 190, Sr., Kansas City, Mo. Julius Randle - Kentucky, F, 6-9, 250, Fr., Dallas, Texas Johnny O'Bryant III - LSU, F., 6-9, 256, Jr., Cleveland, Miss. Marshall Henderson – Ole Miss, G, 6-2, 177, Sr., Hurst, Texas Jordan McRae - Tennessee, G, 6-6, 185, Sr., Midway, Ga.

### **SECOND TEAM ALL-SEC**

Scottie Wilbekin - Florida, G, 6-2, 176, Sr., Gainesville, Fla. Patric Young - Florida, C, 6-9, 240, Sr., Jacksonville, Fla. Willie Cauley-Stein - Kentucky, F, 7-0, 244, So., Olathe, Kan. Andrew Harrison - Kentucky, G, 6-6, 215, Fr., Richmond, Texas Dakari Johnson - Kentucky, C, 7-0, 265, Fr., Brooklyn, N.Y. Jabari Brown - Missouri, G, 6-5, 214, Jr., Oakland, Calif. Jeronne Maymon - Tennessee, F, 6-8, 260, Sr., Madison, Wis. Jarnell Stokes - Tennessee, F, 6-8, 260, Jr., Memphis, Tenn. SEC Player of the Year: Julius Randle, Kentucky

## SEC STANDINGS

2013-14	SEC	STAND	INGS (1/13)	
	SEC	Pct.	Àll	Pct.
Florida	2-0	1.000	13-2	.867
Georgia	2-0	1.000	8-6	.533
Kentucky	2-0	1.000	12-3	.800
Texas A&M	2-0	1.000	11-4	.733
Alabama	1-1	.500	7-8	.467
LSU	1-1	.500	10-4	.714
Ole Miss	1-1	.500	10-5	.667
Tennessee	1-1	.500	10-5	.667
Miss. State	1-1	.500	11-4	.733
Missouri	1-1	.500	13-2	.867
Arkansas	0-2	.000	11-4	.733
Auburn	0-2	.000	8-5	.615
South Carolina	0-2	.000	7-8	.467
Vanderbilt	0-2	.000	8-6	.533

## SEC STATS

<b>VU TEA</b>	M SEC	RANK	INGS	(1/13)	3)	
ory		SEC		All (	Éina	ıl)
•						-:

		1140 (17.10)
Category	SEC	All (Final)
Scoring	12th (62.5)	13th (69.6)
Scoring Defense	10th (69.5)	7th (66.9)
Scoring Margin	10th (-7.0)	13th (+2.8)
FT%	1st (.778)	14th (.642)
FG%	2nd (.479)	5th (.467)
FG% Defense	13th (.451)	9th (.410)
3FG%	5th (.464)	7th (.345)
3FG% Defense	7th (.316)	1st (.278)
3FG Made	7th (6.0)	8th (5.6)
Rebound Margin	10th (-3.0)	9th (+2.1)
Blocks	T-9th (3.5)	10th (4.4)
Assists	T-5th (13.0)	3rd (14.0)
Steals	13th (4.5)	13th (4.9)
Turnover Margin	13th (-7.0)	14th (-3.6)
Assist/TO Ratio		

l	<u>vu individl</u>	<u>JAL SEC RANKIN</u>	IGS (1/13)
		SEC	
	Assists	2nd (6.0)	2nd (4.1)
		NA	
	A/TO Ratio	8th (1.7)	6th (1.6)
	Minutes	T-3rd (39.0)	NA
	FG%	6th (.611)	NA
	Rod Odom	SEC	Total
	3 PT %	5th (.462)	2nd (.442)
	3 PT Made	T-3rd (3.0)	2nd (2.7)
	Minutes Played	T-4th (38.0)	3rd (34.1)
	Dai-Jon Parker	SEC	Total
	Assists	T-8th (3.5)	7th (3.3)
	A/TO Ratio	NA	8th (1.5)
	Minutes	T-3rd (39.0)	NA
	Luke Kornet	SEC	Total
	Def. Rebounds	T-9th (4.5)	NA
	Damian Jones	SEC	Total
	Scoring	T-9th (17.0)	NA
	Rebounding	T-7th (8.0)	NA
	FG%	10th (.519)	NA
	Def. Rebounds	T-5th (6.0)	NA





Georgia State 80 • 1-1														
		Total	3-Ptr			boun								
## Player		FG-FGA	FG-FGA	FT-FTA	Off	Def		PF	TP		то	Blk	Sti	Min
23 Atkins, Manny	f	2-7	1-5	0-0	0	2	9	1	5	2	- 1	0	- 1	34
42 Washington, Curtis	f	5-8	0-0	3-5	5	4		4	13	0	0	4	0	34
12 White, Devonta	9	4-8	1-4	2-3	- 1	4	5	4	11	5	4	0	0	34
22 Hunter, R.J.	9	6-14	3-9	6-9	- 1	6	7	4	21	0	0	1	- 1	35
ss Harrow, Ryan	9	10-21	1-4	6-6	- 1	3	4	0	27	4	- 1	0	2	38
25 Richardson, Rashaad		0-0	0-0	1-2	0	1	- 1	0	- 1	0	0	0	0	7
31 Shipes, T.J.		0-0	0-0	0-0	2	1	3	4	0	0	- 1	0	0	6
33 Crider, Markus		1-3	0-0	0-0	0	0	0	2	2	- 1	0	0	0	12
Team					2	1	3							
Totals		28-61	6-22	18-25	12	22	34	19	80	12	7	5	4	200
FG % 1st Half: 12-28 42.5 3FG % 1st Half: 5-13 38.5 FT % 1st Half: 5-6 83.3 Vanderbilt 86 • 1-0	5% 2n		3-33 48.9 1-9 11.3 3-19 68.4	1% Gar	ne: 2 ne: 1 ne: 1	6-22	2	5.9% 7.3% 2.0%						Deadba leboune 4
		Total	3-Ptr		Ret	boun	ds							
## Player		FG-FGA	FG-FGA	FT-FTA	Off	Def	Tot	PF	TP	Α	то	Blk	Sti	Min
00 ODOM, Rod	f	5-9	5-7	4-4	0	5	5	3	19	3	- 1	0	0	34
35 SIAKAM, James	f	3-4	0-0	0-2	- 1	- 1	2	2	6	- 1	0	1	- 1	19
40 HENDERSON, Josh	C	3-4	0-0	0-0	- 1	0	- 1	1	6	- 1	0	0	0	16
01 MCCLELLAN, Eric	g	6-12	2-5	4-7	0	5	5	3	18	3	3	0	0	33
24 PARKER, Dai-Jon	g	3-7	3-6	0-0	0	2	2	4	9	5	- 1	0	-1	29
11 FULLER, Kyle		1-7	0-2	3-4	0	3	3	3	5	7	3	0	2	28
30 JONES, Damian		7-8	0-0	5-8	2	5	7	2	19	0	0	2	0	24
34 MOATS, Shelby		2-3	0-1	0-2	2	1	3	2	4	0	- 1	0	0	17
Team			_		1	1	2						_	
Totals FG % 1st Half: 14-25 56.0 3FG % 1st Half: 4-8 50.0 FT % 1st Half: 3-7 42.9	1% 2n 1% 2n	d half: 13	-13 46.3 3-20 65.1	2% Gar	7 me: 3 me: 1 me: 1	10-21	4	20 5.6% 7.6% 9.3%	86	20	9	3		200 Deadba Sebound 6,1
Officials: Anthony Jordan, Glenn 1 Technical fouls: Georgia State-No Attendance: 8241 Score by periods		erbilt-None						In			2nd	Fa		
Georgia State	34		80			Point		Paint	T/		2nd Chance			Rench
Georgia State Vanderbilt	35		86			GSU	-	34	- 1	0	12	8		3
vanoeroiit	1 35	31   1	00			VU		34	1	1	11	6	3	28

NASHVILLE - Vanderbilt got an impressive debut performances from some new faces Tuesday night to help head coach Kevin Stallings tie the school's all-time wins record.

Last FG - GSU 2nd-00:18, VU 2nd-00:24. Largest lead - GSU by 5 1st-15:53, VU by 6 1st-03:09.

Freshman Damian Jones had 19 points and seven rebounds, while transfer Eric McClellan scored 18 to help the Commodores pull away from Georgia State for an 86-80 season-opening victory. Rod Odom, one of two VU seniors, also scored 19 points including five 3-pointers.

"I'm pretty sure of what we have. Now it's a matter of us getting to be as good as we can be," said Stallings, who tied Roy Skinner (1961-76) with most victories as Vanderbilt head coach (278).

Odom, the team's top returning scorer, hit two 3s early to close it to 12-10 after four different GSU shooters hit 3-pointers the first 4:07 for a 12-7 lead.

Jones, a 6-foot-10 center from Baton Rouge, La., gave the Commodores a boost off the bench early with five straight points including a dunk to launch a 10-2 run for a 20-16 lead.

In a game that saw 16 lead changes and 10 ties, Jones hit a big jumper and Dai-Jon Parker sank his third 3-pointer to push Vanderbilt ahead 78-73 with 1:06 left.

Jones' jumper that gave Vanderbilt the lead for good was about a 17-footer after most of his baskets came inside, including alley-oops and other dunks.

Stallings, who liked his team's resolve to pull out the victory, said the freshman has a lot to learn but could go up and catch almost anything thrown his way.

VU senior Kyle Fuller hit a pair of free throws with 45.1 seconds left for the largest lead in the game (80-74) since 8:09 remaining.

Odom had back-to-back 3s for Vanderbilt down the stretch and sank a pair of free throws with 9.8 seconds for an 84-80 lead. McClellan, a transfer from Tulsa, added two fouls shots for the final points.

GSU transfer Ryan Harrow, who started 24 games last season for Kentucky, had a game-high 27 points for the Panthers (1-1). He lost to the Commodores in the Southeastern Conference tournament in his last game with the Wildcats.

Sophomore R.J. Hunter scored 21 points including three 3-pointers for Georgia State.

Devonta White's two free throws cut it to 82-80 with 10 seconds remaining for the Panthers, picked as a preseason Sun Belt favorite by several outlets.

Game 2 • Nov. 15, 2013	
Lipscomb 6	9
at Vanderbilt8	0
Nashville, Tenn. (Memorial Gym)	

Lipscomb 69 • 1-2														
		Total	3-Ptr			oun								
## Player			FG-FGA						TP		TO			
s SMITH, Martin	f	3-7	1-3	1-2	0	1	1	4	8	0	4	0	0	2
52 SMITH, Malcolm	f	3-7	0-2	3-5	1	1	2	4	9	0	0	0	1	2
s BUTLER, J.J.	g	3-6	1-4	0-0	1	0	1	2	7	2	1	0	0	3
o DENNY, Talbott	g	1-4	0-1	0-2	1	7	8	5	2	2	1	0	0	2
2 HAMPTON, J.C.	g	7-20	5-12	2-2	1	4	5	4	21	5	1	0	1	3
o SANKEY, Khion		5-8	3-5	2-4	1	4	5	4	15	3	0	0	0	2
2 WILLIAMS, Josh		0-0	0-0	0-0	1	1	2	0	0	0	0	0	0	
3 SANDERSON, Carter		2-7	0-1	3-4	0	1	1	0	7	1	0	0	0	2
15 GREENE, Dylan		0-0	0-0	0-0	0	0	0	1	0	0	0	0	0	0
21 SMITH, Charles		0-1	0-0	0-0	0	1	1	5	0	0	0	0	0	
Team					0	0	0							
Totals		24-60	10-28	11-19	6	20	26	29	69	13	7	0	2	20
/anderbilt 80 ◆ 2-0		Total	3_Dtr		Dal	oun	de							
		Total	3-Ptr	FT-FTA		oun Def		PF	трІ	Α.	то	Rik	Stil	М
## Player	f	FG-FGA	FG-FGA		Off	Def	Tot		TP 20		то			
## Player  O ODOM, Rod	f	FG-FGA 8-13	FG-FGA 4-7	0-2	Off 0	Def 4	Tot 4	3	20	1	0	1	0	3
## Player ODOM, Rod S SIAKAM, James	f	FG-FGA 8-13 7-9	FG-FGA 4-7 0-1	0-2 4-5	Off 0 4	Def 4 9	Tot 4 13	3	20 18	1	0	1	0	3
Player DO ODOM, Rod S SIAKAM, James HENDERSON, Josh	f c	FG-FGA 8-13 7-9 0-2	FG-FGA 4-7 0-1 0-0	0-2 4-5 1-2	Off 0 4 1	Def 4 9 3	Tot 4 13 4	3 4 2	20 18 1	3	0	1 0	0	3 2
Player ODOM, Rod SIAKAM, James HENDERSON, Josh MCCLELLAN, Eric	f c g	FG-FGA 8-13 7-9 0-2 3-9	FG-FGA 4-7 0-1 0-0 1-3	0-2 4-5 1-2 6-11	Off 0 4 1	Def 4 9 3 5	Tot 4 13 4 6	3 4 2 4	20 18 1 13	1 3 1 2	0 0 1	1 1 0 0	0 0 0 1	3 2 2
Player ODOM, Rod SIAKAM, James HENDERSON, Josh MCCLELLAN, Eric PARKER, Dai-Jon	f c	FG-FGA 8-13 7-9 0-2 3-9 2-3	FG-FGA 4-7 0-1 0-0 1-3 2-3	0-2 4-5 1-2 6-11 0-0	0 4 1 1	Def 4 9 3 5	Tot 4 13 4 6 3	3 4 2 4 3	20 18 1 13 6	1 3 1 2	0 0 1 1 4	1 0 0 0	0 0 0 1	3 2 2 2
Player ODOM, Rod SIAKAM, James HENDERSON, Josh MCCLELLAN, Eric PARKER, Dai-Jon KORNET, Luke	f c g	FG-FGA 8-13 7-9 0-2 3-9 2-3 1-3	FG-FGA 4-7 0-1 0-0 1-3 2-3 0-2	0-2 4-5 1-2 6-11 0-0 0-0	0 4 1 1 0 1	Def 4 9 3 5 3	Tot 4 13 4 6 3	3 4 2 4 3 0	20 18 1 13 6 2	1 3 1 2 1 0	0 0 1 1 4 0	1 0 0 0 0	0 0 0 1 0	3 2 2 2
Player  ODOM, Rod  SIAKAM, James  HENDERSON, Josh  MCCLELLAN, Eric  APAKER, Dai-Jon  SKORNET, Luke  FULLER, Kyle	f c g	FG-FGA 8-13 7-9 0-2 3-9 2-3 1-3 2-5	FG-FGA 4-7 0-1 0-0 1-3 2-3 0-2 1-1	0-2 4-5 1-2 6-11 0-0 0-0 11-14	0 4 1 1 0 1	Def 4 9 3 5 3 2 4	Tot 4 13 4 6 3 4	3 4 2 4 3 0	20 18 1 13 6 2 16	1 3 1 2 1 0 6	0 0 1 1 4 0 2	1 0 0 0 0	0 0 0 1 0 0	3 3 2 2 2
Player ODOM, Rod STAKAM, James HENDERSON, Josh HENDERSON, Josh PARKER, Dai-Jon KORNET, Luke JONES, Damian ONES, Damian	f c g	FG-FGA 8-13 7-9 0-2 3-9 2-3 1-3 2-5 2-2	FG-FGA 4-7 0-1 0-0 1-3 2-3 0-2 1-1 0-0	0-2 4-5 1-2 6-11 0-0 0-0 11-14 0-3	0 4 1 1 0 1 0 0 0	Def 4 9 3 5 3 2 4 2	Tot 4 13 4 6 3 3 4 2	3 4 2 4 3 0 1	20 18 1 13 6 2 16 4	1 3 1 2 1 0 6	0 0 1 1 4 0 2	1 0 0 0 0 0	0 0 0 1 0 0 0	3 2 2 2 2 3
Player  ODOM, Rod  SIAKAM, James  HENDERSON, Josh  MCCLELLAN, Eric  PARKER, Dai-Jon  KORNET, Luke  FULLER, Kyle  JONES, Damian  MOATS, Shelby	f c g	FG-FGA 8-13 7-9 0-2 3-9 2-3 1-3 2-5	FG-FGA 4-7 0-1 0-0 1-3 2-3 0-2 1-1	0-2 4-5 1-2 6-11 0-0 0-0 11-14	0 4 1 1 0 1 0 0 0 0	Def 4 9 3 5 3 2 4 2	Tot 4 13 4 6 3 4 2 0	3 4 2 4 3 0	20 18 1 13 6 2 16	1 3 1 2 1 0 6	0 0 1 1 4 0 2	1 0 0 0 0	0 0 0 1 0 0	3 2 2 2 2 3
Player ODOM, Rod STAKAM, James HENDERSON, Josh HENDERSON, Josh PARKER, Dai-Jon KORNET, Luke JONES, Damian ONES, Damian	f c g	FG-FGA 8-13 7-9 0-2 3-9 2-3 1-3 2-5 2-2	FG-FGA 4-7 0-1 0-0 1-3 2-3 0-2 1-1 0-0	0-2 4-5 1-2 6-11 0-0 0-0 11-14 0-3	0 4 1 1 0 1 0 0 0	Def 4 9 3 5 3 2 4 2	Tot 4 13 4 6 3 3 4 2	3 4 2 4 3 0 1	20 18 1 13 6 2 16 4	1 3 1 2 1 0 6 0	0 0 1 1 4 0 2	1 0 0 0 0 0	0 0 0 1 0 0 0	3 3 2 2 2 2 3 1
rz Player  10 ODOM, Rod  10 SIAKAM, James  10 HENDERSON, Josh  11 MCCLELLAN, Eric  10 ARKER, Jan-Jon  13 KORNET, Luke  10 JONES, Damian  10 MOATS, Shelby  Team  Totals  10 Totals  10 40,009  10 41 Half: 10-25 40,009  10 10 10 10 10 10 10 10 10 10 10 10 10 1	f c g q	FG-FGA 8-13 7-9 0-2 3-9 2-3 1-3 2-5 2-2 0-1 25-47	FG-FGA 4-7 0-1 0-0 1-3 2-3 0-2 1-1 0-0 0-1 8-18	0-2 4-5 1-2 6-11 0-0 0-0 11-14 0-3 0-0 22-37	0 4 1 1 0 1 0 0 0 1 1	Def 4 9 3 5 3 2 4 2 0 2 34 5 5 34 5 5 6 7 8 8 8 8 9 9 9 9 9 9 9 9 9 9 9 9 9	Tot 4 13 4 6 3 3 4 2 0 3 4 2 0 3 4 4 2	3 4 2 4 3 0 1 1 1 1 19 .2%	20 18 1 13 6 2 16 4 0	1 3 1 2 1 0 6 0	0 0 1 1 4 0 2 2	1 0 0 0 0 0 0	0 0 0 1 0 0 0 0	3 3 2 2 2 2 3 1
practical player of the process of t	f c g q q 2nc	FG-FGA 8-13 7-9 0-2 3-9 2-3 1-3 2-5 2-2 0-1 25-47 8 half: 15 8 half: 4 9 half: 4 9 half: 4 9 half: 4	FG-FGA 4-7 0-1 0-0 1-3 2-3 0-2 1-1 0-0 0-1 8-18 -22 68.2 -8 50.6 -21 61.9 d ne.	0-2 4-5 1-2 6-11 0-0 0-0 11-14 0-3 0-0 22-37	Off 0 4 1 1 0 1 0 0 0 1 8	Def 4 9 3 5 3 2 4 2 0 2 34 5 5 34 5 5 6 7 8 8 8 8 9 9 9 9 9 9 9 9 9 9 9 9 9	Tot 4 13 4 6 3 3 4 2 0 3 4 2 0 3 4 4 2	3 4 2 4 3 0 1 1 1 1 19 .2%	20 18 1 13 6 2 16 4 0	1 3 1 2 1 0 6 0 0	0 0 1 1 4 0 2 2 1	1 0 0 0 0 0 0	0 0 0 1 0 0 0 0	20 22 22 23 11
se Player 30 ODOM, Rod 30 SIAKAM, James 5 SIAKAM, James 10 HENDERSON, Josh 10 HENDERSON,	f C g q q q q q q q q q q q q q q q q q q	FG-FGA 8-13 7-9 0-2 3-9 2-3 1-3 2-5 2-2 0-1 25-47 8 half: 15 4 half: 13 Marc Ellar erbilt-Nor	FG-FGA 4-7 0-1 0-0 1-3 2-3 0-2 1-1 0-0 0-1 8-18 22 68.2 -8 50.0 21 61.5 d ne.	0-2 4-5 1-2 6-11 0-0 0-0 11-14 0-3 0-0 22-37	Off 0 4 1 1 0 1 0 0 0 1 8	Def 4 9 3 5 3 2 4 2 0 2 34 2-37 8-18 2-37	Tot 4 13 4 6 3 3 4 2 0 3 42 59	3 4 2 4 3 0 1 1 1 1 1 1 19 .2%	20 18 1 13 6 2 16 4 0	1 3 1 2 1 0 6 0 0	0 0 1 1 4 0 2 2 1	1 1 0 0 0 0 0 0 1 0	0 0 0 0 0 0 0 0	3 3 2 2 2 2 3 1 1
00 DOM, Rod 35 SIAKAM, James 40 HENDERSON, Josh 51 MCCLELLAN, Eric 24 PARKER, Dai-Jon 51 KORNET, Luke 15 JONES, Damian MOATS, Shelby Team Totals FG % 1st Half: 10-25 40.09 376 % 1st Half: 4-10 40.09	f c g q q 2nc	FG-FGA 8-13 7-9 0-2 3-9 2-3 1-3 2-5 2-2 0-1 25-47 25-47 4 half: 13 Marc Ellar erbilt-Nor	FG-FGA 4-7 0-1 0-0 1-3 2-3 0-2 1-1 0-0 0-1 8-18 -22 68.2 -8 50.6 -21 61.9 d ne.	0-2 4-5 1-2 6-11 0-0 0-0 11-14 0-3 0-0 22-37	Off 0 4 1 1 0 1 0 0 0 1 8	Def 4 9 3 5 3 2 4 2 0 2 34 5 5 34 5 5 6 7 8 8 8 8 9 9 9 9 9 9 9 9 9 9 9 9 9	Tot 4 13 4 6 3 3 4 2 0 3 42 59	3 4 2 4 3 0 1 1 1 1 1 19 .2%	20 18 1 13 6 2 16 4 0	1 3 1 2 1 0 6 0 0 0	0 0 1 1 4 0 2 2 1	1 1 0 0 0 0 0 0 1 0	0 0 0 0 0 0 0 0 0	3 2 2 2 2 3 1

NASHVILLE - Vanderbilt coach Kevin Stallings entered the 2013-14 season needing only two wins to become the Commodores' all-time wins leader.

He got there in only two games, but he had to sweat a little.

Vanderbilt defeated Lipscomb 80-69 in front of a crowd of 8,416 as Stallings picked up his 279th win at Vanderbilt (2-0). The victory moved him past Roy Skinner, who coached Vanderbilt from 1958-76. Stallings is 279-175 in 14 seasons with the Commodores. In tying the late Skinner's record, Vanderbilt also had to pull away late in Tuesday's opener against Georgia State.

"I wish somehow I could win a lot of games and not break his record because you don't want to break his records," Stallings said. "He's too nice a guy."

Vanderbilt forward James Siakam picked up his first career double-double, and forward Rod Odom matched a career-high with 20 points against the Bisons (1-2).

Lipscomb, a crosstown foe from the Atlantic Sun that hadn't won in Memorial Gym since 1939, gave Vanderbilt trouble for more than 30 minutes before the Commodores pulled away late. J.C. Hampton led Lipscomb with 21 points. Khion Sankey added 15 for the Bisons.

The difference though was Siakam and Odom.

Siakam provided energy on several occasions for Vanderbilt, especially in the second half. He had a dunk and three-point play as the Commodores pulled away after the break. The junior added three assists and a block.

"Every time the game got tight and things got close, James came up with a big play," said Odom, who was 8-of-13 from the field. "In a lot of ways, he kept us going, kept us ahead and kept us ahead. He provided energy through is play."

Siakam had never had more than eight points and eight rebounds in a game before Friday, when he topped his career high in the first half alone.

Stallings might not expect 18 points and 13 rebounds out of Siakam every night, but with his energy and length, Stallings said he knew this kind of game was a possibility.

"I want to be that energy guy," said Siakam, who arrived at Vanderbilt from Douala, Cameroon. "I want to be active on defense and block shots."

Game 3 • Nov. 19, 2013
Vanderbilt77
at Butler (OT)85
Indiananolis Ind (Hinkle Fieldhouse)

	Di		Total	3-Ptr FG-FGA	ı		bounc Def		PF	тр			RIk	Stl	Min
p#	ODOM Rod	f	3-8	3-7	n-n	011	Det 6	6	PF 4	9	_A	2	RIK	0	35
35	SIAKAM, James	f	1-2	0-0	3-4	1	3	4	5	5	3	1	2	1	20
40	HENDERSON, Josh	c	2-6	0-0	0-0	1	5	6	2	4	0	0	1	0	15
01	MCCLELLAN, Eric	g	9-21	0-6	11-16	2	4	6	5	29	3	3	- 1	1	40
11	FULLER, Kyle	g	4-6	0-0	0-2	1	4	5	4	8	1	3	0	0	2
03	KORNET, Luke		2-3	1-2	0-0	0	0	0	0	5	0	1	1	0	-
24	PARKER, Dai-Jon		2-2	1-1	0-0	1	3	4	2	5	3	2	- 1	1	37
30	JONES, Damian		3-6	0-0	6-8	1	2	3	5	12	0	3	0	0	18
34	MOATS, Shelby		0-0	0-0	0-0	1	1	2	4	0	- 1	4	0	0	15
	Team					2	0	2							
	Totals		26-54	5-16	20-30	10	28	38	31	77	12	19	6	3	225
	FG % 1st Half: 10.23 43.5%	. 20	d half 1	1.24 54	% OT-	3.7	- 4	2 99		Same:	26.	u	48 19	6	Dearth
31	FG % 1st Half: 3-9 33.3%	5 2r	d half:	2-5 40.1	0% OT:	0-2		0.09		Same:	5-1	6	31.35	6 8	debour
	FT % 1st Half: 7-12 58.3%	5 2r	d half: 1:	2-14 85.3	7% OT:	1-4	2	5.09	. (	Same:	20-	90	66.75	6	4,2
DII	TLER 85 • 3-0														
			Total	3.Dtr		Del	NO LINE	10							
	Player		Total EG-EGA	3-Ptr	ET-ETA		Def		DE	тоІ		TO	BIL	Sti	Mi
	Player	•	FG-FGA	FG-FGA		Off	Def	Tot	PF 2	TP	Α 1	то	Blk	Stl	
23	MARSHALL, Khyle	f	FG-FGA 11-15	FG-FGA 0-0	4-8	Off 2	Def 3	Tot 5	3	26	- 1	0	0	1	Mir 27
23 31	MARSHALL, Khyle WOODS, Kameron	f	FG-FGA 11-15 3-6	0-0 0-0	4-8 4-6	Off 2 2	Def 3 7	Tot 5	3	26 10	1 4	0	0	1	4
23 31 04	MARSHALL, Khyle WOODS, Kameron FROMM, Erik	f c	FG-FGA 11-15 3-6 1-6	FG-FGA 0-0	4-8	Off 2	Def 3	Tot 5	3	26 10 4	- 1	0	0	1	
23 31 04 03 24	MARSHALL, Khyle WOODS, Kameron	f c g	FG-FGA 11-15 3-6	0-0 0-0 0-3	4-8 4-6 2-2	Off 2 2 4	Def 3 7 0	Tot 5 9 4	3 2 3	26 10	4	0 2 3	0 4 0	1 0	21 41 26 20
23 31 04 03 24	MARSHALL, Khyle WOODS, Kameron FROMM, Erik BARLOW, Alex	f c	FG-FGA 11-15 3-6 1-6 2-4	0-0 0-0 0-3 1-2	4-8 4-6 2-2 0-0	Off 2 2 4 0	Def 3 7 0 4	Tot 5 9 4	3 2 3 5	26 10 4 5	1 4 1 3	0 2 3 0	0 4 0 1	1 0 1	21 21 21 4
23 31 04 03	MARSHALL, Khyle WOODS, Kameron FROMM, Erik BARLOW, Alex DUNHAM, Kellen	f c g	FG-FGA 11-15 3-6 1-6 2-4 6-15	0-0 0-0 0-3 1-2 3-7	4-8 4-6 2-2 0-0 1-3	Off 2 2 4 0 1	Def 3 7 0 4 1	Tot 5 9 4 4 2	3 2 3 5 2 3 2	26 10 4 5 16 2	1 4 1 3 2	0 2 3 0 4	0 4 0 1	1 1 0 1 0 2	20 20 20 44 16
23 31 04 03 24 02	MARSHALL, Khyle WOODS, Kameron FROMM, Erik BARLOW, Alex DUNHAM, Kellen MORGAN, Devontae	f c g	FG-FGA 11-15 3-6 1-6 2-4 6-15 1-3	FG-FGA 0-0 0-0 0-3 1-2 3-7 0-1	4-8 4-6 2-2 0-0 1-3 0-2 2-2 1-2	Off 2 2 4 0 1	Def 3 7 0 4 1 3 2	Tot 5 9 4 4 2 3 2 1	3 2 3 5 2 3 2 2	26 10 4 5 16 2 4 7	1 4 1 3 2 0	0 2 3 0 4 0	0 4 0 1 0	1 0 1 0 2 0	20 4: 20 4: 16
23 31 04 03 24 02 05	MARSHALL, Khyle WOODS, Kameron FROMM, Erik BARLOW, Alex DUNHAM, Kellen MORGAN, Devontae BROWN, Elijah ALDRIDGE, Jackson CASTRO, Rene	f c g	FG-FGA 11-15 3-6 1-6 2-4 6-15 1-3 1-5 2-7 1-1	FG-FGA 0-0 0-0 0-3 1-2 3-7 0-1 0-2 2-3 1-1	4-8 4-6 2-2 0-0 1-3 0-2 2-2 1-2 1-2	0ff 2 2 4 0 1 0 0 0 1	Def 3 7 0 4 1 3 2 1	Tot 5 9 4 4 2 3 2 1 1	3 2 3 5 2 3 2 2 0	26 10 4 5 16 2 4 7 4	1 4 1 3 2 0 1 0 0	0 2 3 0 4 0 1 0	0 4 0 1 0 0 0 0	1 0 1 0 2 0 0	20 4: 20 4: 4: 16 20
23 31 04 03 24 02 05 11	MARSHALL, Khyle WOODS, Kameron FROMM, Erik BARLOW, Alex DUNHAM, Kellen MORGAN, Devontae BROWN, Elijah ALDRIDGE, Jackson CASTRO, Rene BERRY, Nolan	f c g	FG-FGA 11-15 3-6 1-6 2-4 6-15 1-3 1-5 2-7 1-1 0-0	FG-FGA 0-0 0-0 0-3 1-2 3-7 0-1 0-2 2-3 1-1 0-0	4-8 4-6 2-2 0-0 1-3 0-2 2-2 1-2 1-2 0-0	0ff 2 2 4 0 1 0 0 0 0 0	Def 3 7 0 4 1 3 2 1 0	Tot 5 9 4 4 2 3 2 1 1 0	3 2 3 5 2 3 2 2 0 0	26 10 4 5 16 2 4 7 4 0	1 4 1 3 2 0 1 0 0 0	0 2 3 0 4 0 1 0 0	0 4 0 1 0 0 0 0	1 0 1 0 2 0 0 0	20 4: 20 4: 16 16 20
23 31 04 03 24 02 05 11 14 22	MARSHALL, Khyle WOODS, Kameron FROMM, Erik BARLOW, Alex DUNHAM, Kellen MORGAN, Devontae BROWN, Elijah ALDRIJGSE, Jackson CASTRO, Rene BERRY, Nolan CHRABASCZ, Andrew	f c g	FG-FGA 11-15 3-6 1-6 2-4 6-15 1-3 1-5 2-7 1-1	FG-FGA 0-0 0-0 0-3 1-2 3-7 0-1 0-2 2-3 1-1	4-8 4-6 2-2 0-0 1-3 0-2 2-2 1-2 1-2	Off 2 2 4 0 1 0 0 0 0 1 0	3 7 0 4 1 3 2 1 0 0	Tot 5 9 4 4 2 3 2 1 1 0 2	3 2 3 5 2 3 2 2 0	26 10 4 5 16 2 4 7 4	1 4 1 3 2 0 1 0 0	0 2 3 0 4 0 1 0	0 4 0 1 0 0 0 0	1 0 1 0 2 0 0	20 4: 20 4: 4: 16 20
23 31 04 03 24 02 05 11 14	MARSHALL, Khyle WOODS, Kameron FROMM, Enk BARLOW, Alex DUNHAM, Kellen MORGAN, Devontae BROWN, Elijah ALDRIDGE, Jackson CASTRO, Rene BERRY, Nolan CHRABASCZ, Andrew Team	f c g	FG-FGA 11-15 3-6 1-6 2-4 6-15 1-3 1-5 2-7 1-1 0-0 2-2	FG-FGA 0-0 0-0 0-3 1-2 3-7 0-1 0-2 2-3 1-1 0-0 0-0	4-8 4-6 2-2 0-0 1-3 0-2 2-2 1-2 1-2 0-0 3-4	Off 2 2 4 0 1 0 0 0 1 1 0 1 2	Def 3 7 0 4 1 3 2 1 0 0 1	5 9 4 4 2 3 2 1 1 0 2 3	3 2 3 5 2 3 2 2 0 0	26 10 4 5 16 2 4 7 4 0 7	1 4 1 3 2 0 1 0 0 0	0 2 3 0 4 0 1 0 0 0	0 4 0 1 0 0 0 0 0	1 0 1 0 2 0 0 0 1	20 4: 20 4: 16 16 20
23 31 04 03 24 02 05 11	MARSHALL, Khyle WOODS, Kameron FROMM, Erik BARLOW, Alex DUNHAM, Kellen MORGAN, Devontae BROWN, Elijah ALDRIJGSE, Jackson CASTRO, Rene BERRY, Nolan CHRABASCZ, Andrew	f c g	FG-FGA 11-15 3-6 1-6 2-4 6-15 1-3 1-5 2-7 1-1 0-0	FG-FGA 0-0 0-0 0-3 1-2 3-7 0-1 0-2 2-3 1-1 0-0	4-8 4-6 2-2 0-0 1-3 0-2 2-2 1-2 1-2 0-0	Off 2 2 4 0 1 0 0 0 0 1 0	3 7 0 4 1 3 2 1 0 0	Tot 5 9 4 4 2 3 2 1 1 0 2	3 2 3 5 2 3 2 2 0 0	26 10 4 5 16 2 4 7 4 0	1 4 1 3 2 0 1 0 0 0	0 2 3 0 4 0 1 0 0	0 4 0 1 0 0 0 0	1 0 1 0 2 0 0 0	20 4: 20 4: 16 16 20
23 31 04 03 24 02 05 11 14 22 45	MARSHALL, Khyle WOODS, Kameron FROMM, Erik BARLOW, Alex BARLOW, Alex DUNHAM, Kellen MORGAN, Devontae BROWN, Elijah ALDRIDGE, Jackson CASTRO, Rene BERRY, Nolan CHRABASCZ, Andrew Team Totala	f c g g g	FG-FGA 11-15 3-6 1-6 2-4 6-15 1-3 1-5 2-7 1-1 0-0 2-2 30-64	FG-FGA 0-0 0-0 0-3 1-2 3-7 0-1 0-2 2-3 1-1 0-0 0-0 7-19	4-8 4-6 2-2 0-0 1-3 0-2 2-2 1-2 1-2 0-0 3-4 18-31	Off 2 2 4 0 1 0 0 0 1 1 0 1 2 13 5-5	Def 3 7 0 4 1 3 2 1 0 0 1 1 1 23	Tot 5 9 4 4 4 2 3 2 1 1 1 0 2 3 3 36 10.09	3 2 3 5 2 3 2 2 0 0 1	26 10 4 5 16 2 4 7 4 0 7	1 4 1 3 2 0 1 0 0 0 0 0	0 2 3 0 4 0 1 0 0 0 0 0	0 4 0 1 0 0 0 0 0 0 1	1 1 0 1 0 2 0 0 0 0 1 1	21 4: 26 20 4: 16 16 20 4: 10 22:
23 31 04 03 24 02 05 11 14 22 45	MARSHALL, Kryle WOODS, Kameron FROMM, Erik BARLOW, Alex DUNHAM, Kellen MORGAN, Devontae BROWN, Elijah ALDRIDGE, Jackson CASTRO, Rene BERRY, Nolan CHRABASCZ, Andrew Team Totals FG % tal Half: 12.29 41.4% FG % tal Half: 12.99 67.7%	f c g g g	FG-FGA 11-15 3-6 1-6 2-4 6-15 1-3 1-5 2-7 1-1 0-0 2-2 30-64 d half: 1: d half: 1:	FG-FGA 0-0 0-0 0-3 1-2 3-7 0-1 0-2 2-3 1-1 0-0 0-0 7-19 3-30 43:	4-8 4-6 2-2 0-0 1-3 0-2 2-2 1-2 1-2 0-0 3-4 18-31	Off 2 2 4 0 1 0 0 0 1 1 0 1 2 13 5-5 0-0	Def 3 7 0 4 1 3 2 1 0 0 1 1 23 10	Tot 5 9 4 4 4 2 3 2 1 1 1 0 2 3 3 36 10.0%	3 2 3 5 2 3 2 2 0 0 1	26 10 4 5 16 2 4 7 4 0 7	1 4 1 3 2 0 1 0 0 0 0 0 0 0	0 2 3 0 4 0 1 0 0 0 0 0	0 4 0 1 0 0 0 0 0 0 1 1 6 46.95	1 1 0 1 0 0 0 0 0 0 1 1	27 4 26 20 4 4 16 16 20 4 10 22 22 22 23
23 31 04 03 24 02 05 11 14 22 45	MARSHALL, Khyle WOODS, Kameron FROMM, Erik BARLOW, Alex BARLOW, Alex DUNHAM, Kellen MORGAN, Devontae BROWN, Elijah ALDRIDGE, Jackson CASTRO, Rene BERRY, Nolan CHRABASCZ, Andrew Team Totala	f c g g g	FG-FGA 11-15 3-6 1-6 2-4 6-15 1-3 1-5 2-7 1-1 0-0 2-2 30-64 d half: 1 d half: 1	FG-FGA 0-0 0-0 0-3 1-2 3-7 0-1 0-2 2-3 1-1 0-0 0-0 7-19	4-8 4-6 2-2 0-0 1-3 0-2 2-2 1-2 1-2 0-0 3-4 18-31	Off 2 2 4 0 1 0 0 0 1 1 0 1 2 13 5-5	Def 3 7 0 4 1 3 2 1 0 0 1 1 23 10	Tot 5 9 4 4 4 2 3 2 1 1 1 0 2 3 3 36 10.09	3 2 3 5 2 3 2 2 0 0 1	26 10 4 5 16 2 4 7 4 0 7	1 4 1 3 2 0 1 0 0 0 0 0 0 0	0 2 3 0 4 0 1 0 0 0 0 0	0 4 0 1 0 0 0 0 0 0 1	1 1 0 1 0 0 0 0 0 0 1 1	2 4 2 2 2 4 1 1 1 2 2 2 2 2 2 2 2 2 2 2
23 31 04 03 24 02 05 11 14 22 45	MARSHALL, Kryle WOODS, Kameron FROMM, Erik BARLOW, Alex DUNHAM, Kellen MORGAN, Devontae BROWN, Elijah ALDRIDGE, Jackson CASTRO, Rene BERRY, Nolan CHRABASCZ, Andrew Team Totals FG % tal Half: 12.29 41.4% FG % tal Half: 12.99 67.7%	f c g g g	FG-FGA 11-15 3-6 1-6 2-4 6-15 1-3 1-5 2-7 1-1 0-0 2-2 30-64 d half: 1 d half: 1	FG-FGA 0-0 0-0 0-3 1-2 3-7 0-1 0-2 2-3 1-1 0-0 0-0 7-19 3-30 43: -10 10: 15: 62: 16: 17: 18: 18: 18: 18: 18: 18: 18: 18	4-8 4-6 2-2 0-0 1-3 0-2 2-2 1-2 1-2 0-0 3-4 18-31	Off 2 2 4 0 1 0 0 0 1 1 0 1 2 13 5-5 0-0	Def 3 7 0 4 1 3 2 1 0 0 1 1 23 10	Tot 5 9 4 4 4 2 3 2 1 1 1 0 2 3 3 36 10.0%	3 2 3 5 2 3 2 2 0 0 1	26 10 4 5 16 2 4 7 4 0 7	1 4 1 3 2 0 1 0 0 0 0 0 0 0	0 2 3 0 4 0 1 0 0 0 0 0	0 4 0 1 0 0 0 0 0 0 1 1 6 46.95	1 1 0 1 0 0 0 0 0 0 1 1	27 4 26 20 4 4 16 16 20 4 10 22 22 22 23
23 31 04 03 24 02 05 11 14 22 45	MARSHALL, Knyle WOODS, Kameron FROMM, Erik BARLOW, Alex DUNI-HAM, Kellen MORGAN, Devontae BROWN, Elijah MORGAN, Devontae BROWN, Elijah BROWN, Elijah BROWN, Elijah BERRY, Nolan CHERARSCZ, Andrew Team Totala For % Ist Hati: 12.29 41.4% FOR % Ist Hati: 69 66.7%	f c g g g g	FG-FGA 11-15 3-6 1-6 2-4 6-15 1-3 1-5 2-7 1-1 0-0 2-2 30-64 d half: 1 d half: 1 d half: 1	FG-FGA 0-0 0-0 0-3 1-2 3-7 0-1 0-2 2-3 1-1 0-0 0-0 7-19 3-30 43: -10 10: 15: 62: 16: 17: 18: 18: 18: 18: 18: 18: 18: 18	4-8 4-6 2-2 0-0 1-3 0-2 2-2 1-2 1-2 0-0 3-4 18-31	Off 2 2 4 0 1 0 0 0 1 1 0 1 2 13 5-5 0-0	Def 3 7 0 4 1 3 2 1 0 0 1 1 23 10	Tot 5 9 4 4 4 2 3 2 1 1 1 0 2 3 3 36 10.0%	3 2 3 5 2 3 2 2 0 0 1	26 10 4 5 16 2 4 7 4 0 7	1 4 1 3 2 0 1 0 0 0 0 0 0 0	0 2 3 0 4 0 1 0 0 0 0 0	0 4 0 1 0 0 0 0 0 0 1 1 6 46.95	1 1 0 1 0 0 0 0 0 0 1 1	27 4 26 20 4 4 16 16 20 4 10 22 22 22 23
23 31 04 03 24 02 05 11 14 22 45 Office Tech	MARSHALL, Knyle WOODS, Kameron FROMM, Erik BARLOW, Alex DUNI-NAM, Kellen MORGAN, Devorate BROWN, Elijah ALDRIOGE, Jackson CASTRO, Rene BERRY, Molan CHRABASCZ, Andrew Team Totals F6 % Ist Hati: 12.29 41.4% F6 % Ist Hati: 12.29 41.4% FF % Ist Hati: 84.48 FF FF % Ist Hati: 84.84 FF FF % Ist Hati: 84.84	f c g g g g	FG-FGA 11-15 3-6 1-6 2-4 6-15 1-3 1-5 2-7 1-1 0-0 2-2 30-64 d half: 1 d half: 1 d half: 1	FG-FGA 0-0 0-0 0-3 1-2 3-7 0-1 0-2 2-3 1-1 0-0 0-0 7-19 3-30 43: -10 10: 15: 62: 16: 17: 18: 18: 18: 18: 18: 18: 18: 18	4-8 4-6 2-2 0-0 1-3 0-2 2-2 1-2 1-2 0-0 3-4 18-31	Off 2 2 4 0 1 0 0 0 1 1 0 1 2 13 5-5 0-0	Def 3 7 0 4 1 3 2 1 0 0 1 1 23 10	Tot 5 9 4 4 4 2 3 2 1 1 1 0 2 3 3 36 10.0%	3 2 3 5 2 3 2 2 0 0 1	26 10 4 5 16 2 4 7 4 0 7	1 4 1 3 2 0 1 0 0 0 0 0 0 0	0 2 3 0 4 0 1 0 0 0 0 0	0 4 0 1 0 0 0 0 0 0 1 1 6 46.95	1 1 0 1 0 0 0 0 0 0 1 1	27 4 26 20 4 4 16 16 20 4 10 22 22 22 23
23 31 04 03 24 02 05 11 14 22 45 Offic Tech	MARSHALL, Knyle WOODS, Kameron FROMM, Erik BARLOW, Alex DUNHAM, Kellen MORGAN, Deyoniae BROWN, Eljah MORGAN, Espan BROWN, Eljah BROWN, Eljah CASTRO, Rene BERRY, Nolan CHRABASCZ, Andrew Team Totals FG % Ist Hat: 12.29 41.49 FG % Ist Hat: 6.49 67.79 FT % Ist Hat: 8.44 57.19 FT % Ist Hat: 8.44 57.19 FT finicial knick wardenbit None. Bl. trincial folia: Vanderbit None. Bl.	f c g g g g g g g g g g g g g g g g g g	FG-FGA 11-15 3-6 1-6 2-4 6-15 1-3 1-5 2-7 1-1 0-0 2-2 30-64 d half: 1 d half: 1 d half: 1	FG-FGA 0-0 0-0 0-3 1-2 3-7 0-1 0-2 2-3 1-1 0-0 0-0 7-19 3-30 43:3 10 10 10:8 62:5 88	4-8 4-6 2-2 0-0 1-3 0-2 2-2 1-2 1-2 0-0 3-4 18-31	Off 2 2 4 0 1 0 0 0 1 1 0 1 2 13 5-5 0-0	Def 3 7 0 4 1 3 2 1 0 0 1 1 23 10	Tot 5 9 4 4 4 2 3 2 1 1 1 0 2 3 3 36 10.0%	3 2 3 5 2 2 2 2 0 0 1	26 10 4 5 16 2 4 7 4 0 7 85 Same:	1 4 1 3 2 0 1 0 0 0 0 0 0 0 1 7-1 18-3	0 2 3 0 4 0 1 0 0 0 0 0 0	0 4 0 1 0 0 0 0 0 0 1 1 6 46.99 36.89 58.19	1 1 0 1 0 2 0 0 0 0 1 1 6	27 4 26 20 4 4 16 16 20 4 10 22 22 22 23
23 31 04 03 24 02 05 11 14 22 45 Offic Tect Atte	MARSHALL, Knyle WOODS, Kameron FROMM, Erik BARLOW, Alex DUNI-KAM, Kellen MORGAN, Devontae BROWN, Elijah ALDRIDGE, Jackson CASTRO, Rene BERRY, Nolan CHRABASCZ, Andrew Team Totals Totals FG % 1st Hatt. 12.29 41.4% FG % 1st Hatt. 42.71% States	f c g g g g	FG-FGA 11-15 3-6 1-6 2-4 6-15 1-3 1-5 2-7 1-1 0-0 2-2 30-64 d half: 1 d half: 1 d half: 1	FG-FGA 0-0 0-0 0-3 1-2 3-7 0-1 0-2 2-3 1-1 0-0 0-0 7-19 3-30 43:3 10 10 10:8 62:5 88	4-8 4-6 2-2 0-0 1-3 0-2 2-2 1-2 1-2 0-0 3-4 18-31	Off 2 2 4 0 1 0 0 0 1 1 0 1 2 13 5-5 0-0	Def 3 7 0 4 1 3 2 1 0 0 1 1 23 10	Tot 5 9 4 4 2 3 2 1 1 0 2 3 36 10.00 10.00 15.60 1	3 2 3 5 2 3 2 2 0 0 1	26 10 4 5 16 2 4 7 4 0 7 85 Same:	1 4 1 3 2 0 1 1 0 0 0 0 0 1 1 2 3 0 - 1 1 8 - 1 1 8 - 1	0 2 3 0 4 0 1 0 0 0 0 0	0 4 0 1 0 0 0 0 0 0 0 1 1 6 46.99 58.19	1 1 0 1 0 2 0 0 0 0 0 1 1 6 6 6 6 6 6 6 6 6 6 6 6 6	27 4 26 20 4 4 16 16 20 4 10 22 22 22 23

INDIANAPOLIS - Khyle Marshall scored 16 of his careerhigh 26 points in the final seven minutes Tuesday night, leading Butler past Vanderbilt 85-77 in overtime.

Kellen Dunham added 16 points for the Bulldogs, who won for the 22nd time in 25 games at Hinkle Fieldhouse -- though few have been this challenging.

Butler led 61-47 with 7:43 left in regulation and appeared bound for an easy win.

But the Commodores (2-1) went on a 15-2 run to trim the deficit to one and took the lead when Eric McClellan completed a three-point play with 53.8 seconds to go. Marshall gave Butler the lead with a layup, and then after McClellan tied it with a free throw, he missed the second free throw and was called for a travel. Dunham missed a running 3-pointer at the buzzer.

But Marshall dominated overtime as the Bulldogs pulled away.

McClellan finished with a career-high 29 points.

The Commodores fell to 0-5 all-time against Butler on one of the strangest nights in recent memory at Hinkle Fieldhouse.

The teams combined for 54 fouls and traded scoring flurries all night.

Dunham was held scoreless for nearly 9 1/2 minutes before going on a 3-point binge and then fading from view over the closing stretch. The oddest play of the night might have been when Butter's Kameron Woods came up with a loose ball on the defensive end and the 6-foot-9 forward dribbled coast to coast and went in for a one-handed dunk that appeared to get batted out of the basket as it was going through the net -- ruled a miss.

But nothing was stranger than the Commodores comeback.

They trailed by 14 three different times in the second half and spent most of the night in foul trouble, yet somehow dug deep to shut down Butler's outside scorers over the final seven minutes of regulation.

Meanwhile, the Commodores continually drove to the basket, scoring, drawing fouls -- or both -- leading to the 15-2 run.

Vandy finally took its first lead, 69-68, in nearly 23 minutes when McClellan converted the late three-point play.

Marshall answered with a layup to give Butler a 70-69 lead, and after Woods was called for a foul with 11.1 seconds left, McClellan grabbed the rebound off the missed free throw and was called for traveling. That gave Dunham a chance to win it with a running 3-pointer, which fell short.

In overtime, it was all Marshall, who gave Butler the lead for good on a short jumper in the lane with 4:26 left. Marshall scored nine of Butler's 16 points.





Pro	vidence 67 • 5-0															
				Total	3-Ptr		Rel	boun	ds .							
D#	Player			FG-FGA	FG-FGA	FT-FTA	Off	Def	Tot	PF	TP	A	TO	Blk	Sti	Mir
23	HENTON, LaDonta	e	f	5-11	1-5	1-1	2	3	5	2	12	- 1	0	2	2	30
25	HARRIS, Tyler		f	6-12	2-4	1-3	- 1	3	4	2	15	- 1	1	2	1	33
10	BATTS, Kadeem		С	2-5	0-0	4-6	2	4	6	4	8	0	3	0	0	22
04	FORTUNE, Josh		g	1-4	0-2	0-0	0	0	0	2	2	2	0	0	0	18
11	COTTON, Byrce		g	5-16	2-8	2-2	0	2	2	0	14	4	2	0	0	36
03	DUNN, Kris			4-9	0-1	2-2	- 1	3	4	2	10	5	3	0	3	31
21	GOLDSBROUGH,	Lee		0-0	0-0	0-0	0	0	0	0	0	0	0	0	0	0+
22	BANCROFT, Ted			0-0	0-0	1-2	1	1	2	0	- 1	0	0	0	0	
33	DESROSIERS, Car	rson		2-4	0-1	1-1	2	4	6	2	5	0	1	1	0	25
	Team						2	3	5			_	_	_		
	Totals			25-61	5-21	12-17	11	23	34	14	67	13	10	5	6	200
	T % 1st Half: 4-7	57.1%	2n		-10 80.1	3% Gai	ne: 1	12-17 houn		1.6%						2,1
	Discours			Total	3-Ptr	l					1				1	
	Player		,	FG-FGA	FG-FGA		Off	Def	Tot	PF	TP	A		Blk	Sti	
24	PARKER, Dai-Jon		f	FG-FGA 2-3	FG-FGA 0-1	0-0	0	Def 5	Tot 5	2	4	1	2	0	1	31
24 30	PARKER, Dai-Jon JONES, Damian		f	FG-FGA 2-3 1-3	FG-FGA 0-1 0-0	0-0 1-4	000	Def 5	Tot 5	2	4	1 0	2	0	1	Mir 31
24 30 35	PARKER, Dai-Jon JONES, Damian SIAKAM, James		f	FG-FGA 2-3 1-3 3-5	0-1 0-0 0-0	0-0 1-4 0-0	0 0 1	Def 5 1 5	Tot 5 1 6	2 4 1	4 3 6	0 2	2 3 4	0	1 0 1	31 13 26
24 30 35 00	PARKER, Dai-Jon JONES, Damian SIAKAM, James ODOM, Rod		f f g	FG-FGA 2-3 1-3 3-5 5-12	FG-FGA 0-1 0-0 0-0 5-7	0-0 1-4 0-0 2-4	Off 0 0 1	Def 5 1 5 3	Tot 5 1 6 5	2 4 1 0	4 3 6 17	1 0 2 0	2 3 4 1	0 0 0	1 0 1	3° 13 26 39
24 30 35 30 31	PARKER, Dai-Jon JONES, Damian SIAKAM, James ODOM, Rod MCCLELLAN, Eric		f	FG-FGA 2-3 1-3 3-5 5-12 6-11	FG-FGA 0-1 0-0 0-0 5-7 0-1	0-0 1-4 0-0 2-4 1-3	0 0 1 2	Def 5 1 5 3 2	Tot 5 1 6 5 3	2 4 1 0 0	4 3 6 17 13	1 0 2 0 6	2 3 4 1 3	0 0 0	1 0 1 1 2	3° 13 26 39 36
24 30 35 30 31 33	PARKER, Dai-Jon JONES, Damian SIAKAM, James ODOM, Rod MCCLELLAN, Eric KORNET, Luke		f f g	FG-FGA 2-3 1-3 3-5 5-12 6-11 0-5	FG-FGA 0-1 0-0 0-0 5-7 0-1 0-3	0-0 1-4 0-0 2-4 1-3 0-0	Off 0 0 1 2 1 0 0	Def 5 1 5 3 2 2	Tot 5 1 6 5 3 2	2 4 1 0 0 2	4 3 6 17 13	1 0 2 0 6	2 3 4 1 3	0 0 0 0 0	1 0 1 1 2 0	31 26 39 36
24 30 35 00 01 03 11	PARKER, Dai-Jon JONES, Damian SIAKAM, James ODOM, Rod MCCLELLAN, Eric KORNET, Luke FULLER, Kyle		f f g	FG-FGA 2-3 1-3 3-5 5-12 6-11 0-5 3-6	FG-FGA 0-1 0-0 0-0 5-7 0-1 0-3 0-1	0-0 1-4 0-0 2-4 1-3 0-0 0-0	Off 0 0 1 2 1 0 0 0	Def 5 1 5 3 2 2 3	Tot 5 1 6 5 3 2 3	2 4 1 0 0 2 2	4 3 6 17 13 0 6	1 0 2 0 6 0	2 3 4 1 3 1	0 0 0 0 0 1	1 0 1 1 2 0 0	31 13 26 38 36 8
24 30 35 00 01 03 11	PARKER, Dai-Jon JONES, Damian SIAKAM, James ODOM, Rod MCCLELLAN, Eric KORNET, Luke FULLER, Kyle MOATS, Shelby		f f g	FG-FGA 2-3 1-3 3-5 5-12 6-11 0-5 3-6 0-1	FG-FGA 0-1 0-0 0-0 5-7 0-1 0-3 0-1 0-1	0-0 1-4 0-0 2-4 1-3 0-0 0-0	Off 0 0 1 2 1 0 0	Def 5 1 5 3 2 2 3	Tot 5 1 6 5 3 2 3 1	2 4 1 0 0 2 2 1	4 3 6 17 13 0 6	1 0 2 0 6 0 1	2 3 4 1 3 1 1	0 0 0 0 0 1	1 0 1 1 2 0 0	31 13 26 38 36 8
24 30 35 00 01 03 11	PARKER, Dai-Jon JONES, Damian SIAKAM, James ODOM, Rod MCCLELLAN, Eric KORNET, Luke FULLER, Kyle MOATS, Shelby HENDERSON, Jos	h	f f g	FG-FGA 2-3 1-3 3-5 5-12 6-11 0-5 3-6	FG-FGA 0-1 0-0 0-0 5-7 0-1 0-3 0-1	0-0 1-4 0-0 2-4 1-3 0-0 0-0	Off 0 0 1 2 1 0 0 0 3	Def 5 1 5 3 2 2 3	Tot 5 1 6 5 3 2 3 1 7	2 4 1 0 0 2 2	4 3 6 17 13 0 6	1 0 2 0 6 0	2 3 4 1 3 1	0 0 0 0 0 1	1 0 1 1 2 0 0	31 13 26 38 36 8
24 30 35 00 01 03 11	PARKER, Dai-Jon JONES, Damian SIAKAM, James ODOM, Rod MCCLELLAN, Eric KORNET, Luke FULLER, Kyle MOATS, Shelby	h	f f g	FG-FGA 2-3 1-3 3-5 5-12 6-11 0-5 3-6 0-1	FG-FGA 0-1 0-0 0-0 5-7 0-1 0-3 0-1 0-1	0-0 1-4 0-0 2-4 1-3 0-0 0-0	Off 0 0 1 2 1 0 0	5 1 5 3 2 2 3 1 4	Tot 5 1 6 5 3 2 3 1	2 4 1 0 0 2 2 1	4 3 6 17 13 0 6	1 0 2 0 6 0 1	2 3 4 1 3 1 1	0 0 0 0 0 1	1 0 1 1 2 0 0	3° 13 26 36 36 15 6 26
24 30 335 00 01 03 11 34 40	PARKER, Dai-Jon JONES, Damian SIAKAM, James ODOM, Rod MCCLELLAN, Eric KORNET, Luke FULLER, Kyle HENDERSON, Jos Team	41.9% 33.3% 50.0%	f f g g g 2n 2n	FG-FGA 2-3 1-3 3-5 5-12 6-11 0-5 3-6 0-1 5-9 25-55 d half: 12 d half: 3	FG-FGA 0-1 0-0 0-0 5-7 0-1 0-3 0-1 0-1 0-0	0-0 1-4 0-0 2-4 1-3 0-0 0-0 0-0 1-1 5-12	Off 0 0 1 2 1 0 0 0 3 1 1	Def 5 1 5 3 2 2 2 3 1 4 1 27 25-55 5-14	Tot 5 1 6 5 3 2 3 1 7 2 35 45 35	2 4 1 0 0 2 2 2 1 4	4 3 6 17 13 0 6 0 11	1 0 2 0 6 0 1 0	2 3 4 1 3 1 1 0 2	0 0 0 0 0 0 1 0 0 2	1 0 1 1 2 0 0 0 0	31 26 38 36 15 26 200 Deadb
24 30 35 00 01 03 11 34 40 Offici Fech Attent Provivand	PARKER, Dal-Jon JONES, Damian SIAKAM, James ODOM, Rod MCCLELLAN, Eric KORNET, Luke FULLER, Kyle MOATS, Shelby HENDERSON, Jos Taeam Totals G % tst Hast: 3-31 G % tst Hast: 2-6 T % tst Hast: 2-6 T inical fouls: Providence Notacce. 2279 Exphorate diplasment of the providence of the control of	41.9% 33.3% 50.0% ark, Brian : lone. Vanc ents Parad elers 27-4 run ov 4 turnove	f f g g g 2n 2n 2n Shert liste	FG-FGA 2-3 1-3 3-5 5-12 6-11 0-5 3-6 0-1 5-9 25-55 d half: 12 d half: 12 d half: 2 d half: 12 d half: 13	FG-FGA 0-1 0-0 0-0 5-7 0-1 0-3 0-1 0-1 0-0 5-14 2-24 50.03 33.3 5 Basketba	0-0 1-4 0-0 2-4 1-3 0-0 0-0 0-0 1-1 5-12 0% Gai 3% Gai	Off 0 0 1 2 1 0 0 0 3 1 8 me: 1 me:	Def 5 1 5 3 2 2 2 3 1 4 1 27 25-55 5-14	Tot 5 1 6 5 3 2 3 1 7 2 35 45 35	2 4 1 0 0 2 2 1 4 16 5.5% 1.7%	4 3 6 17 13 0 6 0 11	1 0 2 0 6 0 1 0 1	2 3 4 1 3 1 1 0 2	0 0 0 0 0 0 1 0 0 2 3	1 0 1 1 1 2 0 0 0 0 0	31 26 39 36 8 15 26 200 Deadb
Offici Tech Atten 2013 Prese Provi Vand	PARKER, Dal-Jon JONES, Damian SIAKAM, James ODOM, Rod MCCLELLAN, Eric KORNET, Luke FULLER, Kyle MOATS, Shelby HENDERSON, Jos Taeam Totals G % tst Hast: 2-6 G % tst Hast: 2-6	41.9% 33.3% 50.0% ark, Brian : lone. Vanc ents Parac elers 27-4 run ov	f f g g g 2n 2n 2n Shirlert	FG-FGA 2-3 1-3 3-5 5-12 6-11 0-5 3-6 0-1 5-9 25-55 d half: 12 d half: 3 d half: 3 ey silt-None. Jam Men last 9:36	FG-FGA 0-1 0-0 0-0 5-7 0-1 0-3 0-1 0-1 0-0 5-14 2-24 50:3-8 37:3-6 33:3-6	0-0 1-4 0-0 2-4 1-3 0-0 0-0 0-0 1-1 5-12 0% Gai 3% Gai	Off 0 0 1 2 1 0 0 0 3 1 8 me: 1 me:	Def 5 1 5 3 2 2 2 3 1 4 1 27 25-55 5-14	Tot 5 1 6 5 3 2 2 3 1 7 7 2 35 45 35 41	2 4 1 0 0 2 2 1 4 16 i.5%	4 3 6 17 13 0 6 0 11	1 0 2 0 6 0 1 1 1 1	2 3 4 1 3 1 1 0 2	0 0 0 0 0 0 1 0 0 2	1 0 1 1 2 0 0 0 0 0 5 R	31 26 39 36 8 15 26 200 Deadb

ST. THOMAS, USVI - Tyler Harris scored 15 points, including a key 3-pointer during a late 18-0 run, as Providence won 67-60 in a thrilling come-from-behind victory over Vanderbilt in the Paradise Jam.

Providence trailed 56-40 with 10:42 left, but caught fire and Vanderbilt crashed and burned. The Friars held Vanderbilt scoreless for nearly 9 minutes, ending on Rod Odom's 3-pointer to give Vanderbilt a 59-57 lead with 2:55 left.

Providence scored the next eight points to build its biggest lead of the game at 65-59. The Friars hadn't led since 9-7 early in the game.

Bryce Cotton added 14 for Providence (5-0) and LaDontae Henton had 12.

Odom led Vanderbilt (2-2) with 17 points, Eric Mc-Clellan added 13 and Josh Henderson tied a career-high with 13 points. Henderson scored a combined 11 points in Vanderbilt's first three games, 6, 1, and 4 respectively.

The Friars will play the winner of the Morgan State-La Salle matchup.

Throughout most of the second half, Providence couldn't get the stops when it needed to. The Friars didn't score more than five consecutive points in the second half until the 6:34 mark.

But Providence rallied back, going on an 18-0 run, with 3-pointers by Harris, Kris Dunn and a three-point play by Carson Desrosiers.

Damian Jones missed two crucial free throws with 3:53 left that would have given Vanderbilt its first points in nearly 7 minutes.

Providence trailed for a majority of the first half too. The Friars were held to without a field goal for over 4 minutes, but LaDontae Henton's 3-pointer pulled the Friars to 19-18 with 7:43 left.

Vanderbilt led 31-22 with 1:41 remaining but did not make a field goal in the final 2 minutes and Providence scored the next four to trail 31-26 at halftime.

Providence was held to 34.5 percent shooting, including 2 of 15 3-pointers, in the first half.

Kevin Stallings commented at halftime about Vanderbilt's defense in the first half, saying "...defensively, that's the best 20 minutes of basketball we've played this season."

Vanderbilt out-rebounded the Friars 23-15 in the opening half and made 42 percent of its shots, mostly coming in the paint.

## 

Va	nderbilt 75 • 3-2														
			Total	3-Ptr			ooun	ds .							
22	Player		FG-FGA	FG-FGA	FT-FTA	Off	Def	Tot	PF	TP	Α	TO	Blk	StI	Min
00	ODOM, Rod	f	4-11	2-8	1-2	0	1	1	2	11	2	0	0	0	32
35	SIAKAM, James	f	1-2	0-0	0-0	2	0	2	3	2	0	0	0	0	4
30	JONES, Damian	С	6-10	0-0	1-8	2	3	5	3	13	0	- 1	0	- 1	21
01	MCCLELLAN, Eric	g	4-12	0-2	4-8	0	5	5	2	12	5	6	- 1	0	34
24	PARKER, Dai-Jon	g	1-2	0-0	0-0	0	6	6	3	2	4	2	- 1	- 1	27
03	KORNET, Luke		5-8	1-2	0-1	4	2	6	0	11	2	3	0	0	26
11	FULLER, Kyle		4-8	1-3	7-8	0	6	6	1	16	5	2	0	2	25
14	JOSEPHS, Carter		0-0	0-0	0-0	0	0	0	0	0	0	0	0	0	7
34	MOATS, Shelby		0-0	0-0	0-1	1	0	-1	0	0	0	0	0	0	5
40	HENDERSON, Josh		3-9	0-0	2-4	3	2	5	2	8	0	0	0	2	19
	Team Totals		28-62	4-15	15-32	16	27	43	16	75	18	14	2	6	200
	FG % 1st Half: 2-10 20.0% FT % 1st Half: 3-10 30.0% rgan State 66 • 0-6		d half: 12			ne: 1	5-32	4	5.7% 5.9%						Rebound 5
==	Player		Total	3-Ptr	FT-FTA		oun Def		PF	TP	Α	то	Blk	Stl	Min
22	BOZEMAN Blake	f	3-12	3-9	0-0	2	1	3	3	9	4	3	0	1	36
	DLOSSOM Codrin					2					0		0	- 4	22
	BLOSSOM, Cedric	f	0-1	0-0	1-2	3	1	4	3	1 1 5	0	0	0	1	23
50	CHILES, Ian	c	7-12	0-0	1-2	0	9	9	4	15	- 1	3	3	0	35
50 05	CHILES, Ian BLACK, Justin	c g	7-12 6-17	0-0 2-7	1-2 4-8	0	9	9	4	15 18	5	3	3	0	35 36
50 05 11	CHILES, Ian BLACK, Justin HUBBARD, Anthony	c	7-12	0-0	1-2	0	9	9	4	15	- 1	3	3	0	35
50 05 11	CHILES, Ian BLACK, Justin	c g	7-12 6-17 4-8	0-0 2-7 1-4	1-2 4-8 3-4	0 2 3	9 4 5	9 6 8	4 4 1	15 18 12	5	3 4 4	0	5	35 36 25
50 05 11 01	CHILES, Ian BLACK, Justin HUBBARD, Anthony PRETLOW, Donte	c g	7-12 6-17 4-8 0-2	0-0 2-7 1-4 0-1	1-2 4-8 3-4 0-0	0 2 3 0	9 4 5 1	9 6 8 1	4 1 1	15 18 12 0	1 5 0 1	3 4 4 1	3 0 0	0 5 1	35 36 25 5
50 05 11 01 10 21	CHILES, Ian BLACK, Justin HUBBARD, Anthony PRETLOW, Donte MATEY, Emmanuel	c g	7-12 6-17 4-8 0-2 0-2	0-0 2-7 1-4 0-1 0-0	1-2 4-8 3-4 0-0 1-2	0 2 3 0	9 4 5 1 0	9 6 8 1	4 1 1 1 1	15 18 12 0	1 5 0 1	3 4 4 1 0	0 0 0	0 5 1 1 0	35 36 25 5
50 05 11 01 10 21 33	CHILES, lan BLACK, Justin HUBBARD, Anthony PRETLOW, Donte MATEY, Emmanuel THOMAS, Kyle	c g	7-12 6-17 4-8 0-2 0-2 1-1	0-0 2-7 1-4 0-1 0-0 1-1	1-2 4-8 3-4 0-0 1-2 0-0	0 2 3 0 1	9 4 5 1 0	9 6 8 1 1	4 4 1 1 1 1 2	15 18 12 0 1	1 5 0 1 1 0	3 4 4 1 0	3 0 0 0 0	0 5 1 1 0 0	35 36 25 5 11
50 05 11 01 10 21 33	CHILES, Ian BLACK, Justin HUBBARD, Anthony PRETLOW, Donte MATEY, Emmanuel THOMAS, Kyle MANNING, HASSANTE DUNCAN, Shaquille Team	c g	7-12 6-17 4-8 0-2 0-2 1-1 0-0 2-2	0-0 2-7 1-4 0-1 0-0 1-1 0-0 0-0	1-2 4-8 3-4 0-0 1-2 0-0 0-0 3-4	0 2 3 0 1 0	9 4 5 1 0 1 3 3	9 6 8 1 1 3 3	4 4 1 1 1 2 2 3	15 18 12 0 1 3 0 7	1 5 0 1 1 0 0	3 4 4 1 0 1 0	3 0 0 0 0 1 0	0 5 1 1 0 0 0	35 36 25 5 11 9 3
21 33 44	CHILES, Ian BLACK, Justin HUBBARD, Anthony PRETLOW, Donte MATEY, Emmanuel THOMAS, Kyle MANNING, HASSANTE DUNCAN, Shaquille	c g g	7-12 6-17 4-8 0-2 0-2 1-1 0-0	0-0 2-7 1-4 0-1 0-0 1-1 0-0 0-0	1-2 4-8 3-4 0-0 1-2 0-0 0-0 3-4	0 2 3 0 1 0 0	9 4 5 1 0 1 3 3 2	9 6 8 1 1 3 3 2	4 4 1 1 1 2 2	15 18 12 0 1 3 0 7	1 5 0 1 1 0 0	3 4 4 1 0 1 0	3 0 0 0 0 1	0 5 1 1 0 0	35 36 25 5 11 9

ST. THOMAS, USVI - Kyle Fuller made four free throws in the final minute and finished with 16 points as Vanderbilt held off Morgan State 75-66 in the Paradise Jam.

Damian Jones scored 13 points for Vanderbilt (3-2) and Eric McClellan added 12 -- all coming from behind the 3-point line. Rod Odom and Luke Kornet added 11 apiece. Vanderbilt grabbed 16 offensive rebounds and shot 45.2 percent for the game.

Justin Black scored 18 for Morgan State (0-6) and lan Chiles added 15 and nine rebounds. Black's layup with 15:08 left pulled Morgan State within single digits at 45-37. Chiles' dunk moved Morgan State closer at 71-66.

But Fuller sealed the game for Vanderbilt, making all four of his free throw attempts with just seconds left.

Vanderbilt will face Loyola Marymount in the fourthplace game on Monday. The Commodores led by as many as 17 in the second half. But Morgan State kept clawing away at its deficit.

The Bears shot just 32.1 percent in the first half, but turned it around in the second, making 14 of 29.

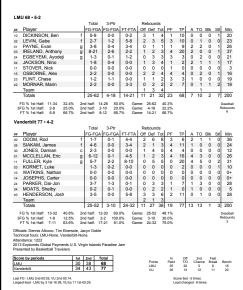
Kornet, a freshman, scored all 11 of his points in the second half for Vanderbilt. Ahead 57-50 with 7:49 left, Kornet threw down a dunk and his 3-pointer less than 2 minutes later extended Vanderbilt's lead to 62-53.

Morgan State did not score in the final minute after missing both 3-point attempts.

The first half was much of the same.

The Commodores built an early 14-11 lead, behind seven points by Fuller. He finished with 10 points in the half as Vanderbilt led 37-23 at the break. They outscored Morgan State 26-12 in the paint.

## 



ST. THOMAS, USVI - Kyle Fuller scored 19 points, all but five coming in the second half, as Vanderbilt beat Loyola Marymount 77-68 to secure fourth place in the Paradise Jam on Monday

Fuller's basket with 1:44 left pushed Vanderbilt's lead to 66-62. He made all four of his free throws on Vanderbilt's next two possessions to make it 70-62 with 48 seconds remaining.

"Kyle played well in this tournament," Vanderbilt's coach Kevin Stallings said. "That bodes well for us going forward."

Eric McClellan made three of his four free throws in the final 30 seconds and Rod Odom made two more with 3 seconds remaining to end it.

McClellan added 17 points for the Commodores (4-2) and James Siakam scored all 11 of his points in the second half. Vanderbilt made 25 of its 52 shots and nailed 75 percent of its 32 free throws.

"We didn't make many 3's and the good news is we scored 77 points, with only three 3-point baskets. And we like to shoot the three. We depend on the 3 and it was good to see us go to the foul line so much," Stallings said.

McClellan had nine of Vanderbilt's first 21 points and the Commodores were up 34-30 at the break.

Vanderbilt opened the second half on a 7-2 run, capped by a Fuller 3-pointer.

The lead was cut to one-point (50-49) after LMU's Chase Flint hit a 3-pointer, followed by a steal and dunk by Marin Mornar.

Ireland's bucket at 8:45 gave LMU its first lead of the second half at 55-53. LMU later led 60-57, but Vanderbilt went on a 7-0 fun, highlighted by Fuller's 3-pointer.

"We showed out most resolve when they took the lead," Stallings said. "Our defense got better. Our offense got better. We were 17 of 21 from the foul line in the second half."

Ireland finished with 20 points, his third-straight 20-plus point game for Loyola Marymount (5-2), while Ben Dickinson and Gabe Levin chipped in with 10 each.

It was the first ever meeting between the two programs.





			Total	3-Ptr		Rel	noun	ris							
==	Plaver		FG-FGA	FG-FGA	FT-FTA	Off	Def	Tot	PF	TP	А	то	Rik	Stil	Min
00		f	4-10	2-6	1-2	6	0	6	3	11	0	3	0	0	31
35	SIAKAM, James	f	0-2	0-0	1-2	0	1	1	4	- 1	- 1	1	1	1	22
30	JONES, Damian	С	2-5	0-0	0-0	0	6	6	3	4	0	- 1	2	0	18
01	MCCLELLAN, Eric	g	5-14	1-7	11-15	0	2	2	2	22	2	5	0	2	37
11		g	1-5	0-1	0-0	0	3	3	1	2	4	- 1	0	0	29
03	KORNET, Luke	_	2-5	0-2	0-0	0	4	4	1	4	- 1	0	0	0	12
24	PARKER, Dai-Jon		3-9	2-5	0-0	0	6	6	4	8	- 5	3	0	1	26
34	MOATS, Shelby		0-0	0-0	0-0	0	1	1	0	0	0	0	0	1	4
40	HENDERSON, Josh		5-8	0-0	2-2	2	- 1	3	3	12	0	- 1	0	3	21
	Team					2	1	3						- 1	
_	Totals	_	22-58	5-21	15-21	10	25	35	21	64	13	15	3	8	200
				-12 25.1 -12 66.1		ne: ne: 1			3.8% 1.4%					F	3,2
			Total	3-Ptr		Rel	ooun	ds							
22	Player		FG-FGA	FG-FGA	FT-FTA	Off	Def	Tot	PF	TP	Α	то	Blk	Stil	Min
10	Holmes, Jonathan	f	2-6	1-2	4-5	3	4	7	4	9	- 1	- 1	3	2	24
55	Ridley, Cameron	С	2-5	0-0	2-4	2	4	6	3	6	0	3	1	0	25
00	Yancy, Kendal	g	4-6	1-1	2-6	1	5	6	2	11	0	- 1	0	- 1	20
01	Taylor, Isaiah	g	6-11	0-1	2-5	0	5	5	2	14	8	2	0	0	31
02	Holland, Demarcus	ā	4-11	1-3	3-7	0	3	3	2	12	2	- 1	0	2	32
03	Felix, Javan		4-8	2-3	2-2	0	1	1	0	12	2	3	0	- 1	29
05	Croaker, Damarcus		0-1	0-1	0-0	0	1	1	0	0	0	- 1	0	0	6
21	Lammert, Connor		2-4	0-1	0-0	2	4	6	1	4	2	0	0	- 1	22
24	Walker, Martez		0-1	0-1	0-0	0	0	0	0	0	0	0	0	0	2
44	Ibeh, Prince		1-3	0-0	0-0	1	0	1	4	2	0	2	2	0	9
	Team					4	1	- 5							
	Totals		25-56	5-13	15-29	13	28	41	18	70	15	14	6	7	200
3	FG % 1st Half: 4-10 40.0%	2n 2n	d half: 12	1-3 33.3	3% Gar	ne: 2 ne: ne: 1	5-13	3	4.6% 8.5% 1.7%						Deadba lebound 5,1
Ted Atte Big	hnical fouls: Vanderbilt-None. Texas ndance: 7431 12-SEC Challenge nstile - 4,086														
	ore by periods 1st			otal			Point		_In	Ot		2nd	Fa		
	derbilt 25		39	64				9	Paint	TA		Chance			Bench
Var Tea				70			VU		26	16		8	8		24

AUSTIN - Isaiah Taylor had 14 points and eight assists and Texas won its first game against a power conference team this season in a 70-64 victory over Vanderbilt on Monday.

Demarcus Holland and Javan Felix each scored 12 points for Texas (7-1). Felix went 2 of 3 from beyond the arc and Kendal Yancy contributed 11 points and six rebounds.

The Longhorns led by as many as 13 points in the second half and were able to hold off Vanderbilt (4-3), which trimmed the Longhorns lead to one point in the final minute after an Eric McClellan steal and dunk.

Felix sunk a pair of key free throws to make it 65-62 before Holland's three-point play with 12.6 seconds left sealed the win

Austin native McClellan scored a team-high 22 points for Vanderbilt while Josh Henderson scored 12 points on 5 of 8 shooting and Rod Odom had 11 points.

Texas needed second-half comebacks in four of its previous six wins this year but started the game on an 8-2 run and never looked back. The Longhorns led for the final 39 minutes of the game, using a 16-3 run to take a 31-25 halftime lead.

Vanderbilt trimmed Texas' lead to three points when Henderson knocked down a jumper to make it 57-54 with 2:30 left to play.

Then, Taylor helped the Longhorns take control of the game down the stretch. He completed a three-point play and hit a floater following a steal by Holland all in less than 30 seconds to give Texas a 62-54 lead with 1:47 to go.

The Longhorns initially struggled from the free throw line, making just 10 of 16 attempts before knocking down five straight in the final 24 seconds.

Texas, whose victory Monday came in the first-ever Big 12-SEC challenge, has now won 46 consecutive home games against unranked non-conference opponents. The Longhorns have also won seven of their first eight games for the first time in three years.

Game 8 • Dec. 5, 2013	
Marshall	67
at Vanderbilt	69
Nashville, Tenn. (Memorial Gym)	

⊯ Player		FG-FGA	FG-FGA	FT-FTA	Off	Def T	ot PF	TP	Α	TO	Blk	Stil	Min
3 SANE, Cheikh	f	2-4	0-0	0-0	2	0	2 2	4	0	0	1	4	17
g GOARD, TyQuane	f	3-5	0-0	3-4	3	2	5 2	9	0	0	2	0	26
4 PITTMAN, Elijah	f	6-15	2-7	3-10	2	4	6 1	17	0	2	0	2	31
1 CANTY, Kareem	g	7-17	3-5	1-1	1	2	3 2	18	4	4	0	2	37
2 THOMAS, Chris	a	1-8	0-2	0-0	0	2	2 3	2	3	1	0	0	20
o SMITH, Shawn	_	4-6	0-0	7-8	2	2	4 2	15	0	1	0	0	24
15 BOYKINS, DeVince		0-1	0-1	0-0	0	5	5 2	0	1	1	0	0	9
MANNING, Tamron		0-3	0-1	0-0	0	1	1 3	0	1	1	0	3	24
MBAO, Yous		1-1	0-0	0-0	0	1	1 2	2	0	2	1	0	12
Team					3	2	5						
Totals		24-60	5-16	14-23	13	21 3	34 19	67	9	12	4	11	200
FG % 1st Half: 10-30 33.3% 3FG % 1st Half: 2-8 25.0% FT % 1st Half: 4-8 50.0%	2n	d half: 14 d half: 3 d half: 10	8 37.5	5% Gar	me: 2 me: 1 me: 1	5-16	40.0% 31.3% 60.9%						Deadba leboun 4
/anderbilt 69 • 5-3		Total	3-Ptr		Dal	nounds							
⊯ Plaver			FG-FGA	ler er .		Def T		трĺ		то	ъ.	Stil	Min
	f	3-8	2-5	3-4	2	4	6 2	11	0	2	1	0	35
00 ODOM, Rod 35 SIAKAM, James	f	3-8	0-0	9-11	2	2	4 4	15	0	3	2	1	26
IS SIAKAWI, James IO JONES, Damian	C	6-8	0-0	3-7	1	5	6 3	15	0	2	0	0	28
MCCLELLAN, Eric	g	4-9	0-0	1-2	0	7	7 3	9	4	5	0	1	31
11 FULLER, Kyle	g	1-9	1-4	2-2	0	1	1 0	5	1	2	0	0	26
3 KORNET Luke	9	2-3	1-2	0-0	0	1	1 2	5	0	0	2	0	11
		0-0	0-0	0-0	n	0	0 1	0	0	0	0	0	4
		3-8	1-3	0-0	3	3	6 1	7	5	2	1	0	25
JOSEPHS, Carter PARKER Dai-Jon					0	0	0 2	2	0	0	0	1	11
24 PARKER, Dai-Jon		1-2	0-1	0-0									3
PARKER, Dai-Jon MOATS, Shelby			0-1	0-0	0	2	2 0	0	0	1	0	0	
PARKER, Dai-Jon MOATS, Shelby		1-2						0	0	1	0	0	
PARKER, Dai-Jon MOATS, Shelby HENDERSON, Josh		1-2			0	2	2 0	69	_		6	3	200
PARKER, Dai-Jon MOATS, Shelby HENDERSON, Josh Team Totals	_	1-2 0-0 23-51	0-0 5-17	0-0 18-26	0 3 11	2 3 28 3	2 0 6 89 18	-1	_	1	_	3	
PARKER, Dai-Jon MOATS, Shelby HENDERSON, Josh Team		1-2 0-0 23-51 d half: 11	0-0 5-17	0-0 18-26 8% Gar	0	2 3 28 3	2 0	-1	_	1	_	3	Deadba
24 PARKER, Dai-Jon 34 MOATS, Shelby 40 HENDERSON, Josh Team Totals FG % 1st Half: 12-27 44.4%	2n	1-2 0-0 23-51 d half: 11	0-0 5-17 1-24 45.8 2-8 25.0	0-0 18-26 8% Gai 0% Gai	0 3 11	2 3 28 3 28 3 5-17	2 0 6 89 18 45.1%	-1	_	1	_	3	200 Deadba lebourn 4
24 PARKER, Dai-Jon 34 MOATS, Shelby 14 HENDERSON, Josh Team Totals FG % 1st Half: 12-27 44.4% 3FG % 1st Half: 3-9 33.3% FT % 1st Half: 8-12 66.7%	2n 2n Lesli	1-2 0-0 23-51 d half: 11 d half: 2 d half: 10	0-0 5-17 1-24 45.8 2-8 25.0	0-0 18-26 8% Gai 0% Gai	0 3 11 me: 2	2 3 28 3 28 3 5-17	2 0 6 89 18 45.1% 29.4%	-1	_	1	_	3	Deadba
24 PARKER, Dai-Jon 24 MOATS, Shelby 35 HENDERSON, Josh Team Totals FG % 1st Half: 12.27 44.4% 3FG % 1st Half: 8-12 66.7% FT % 1st Half: 8-12 66.7% Dicials: Joe Lindsay, Ted Valentive, cerbrical foul: Marshall-Now-Iven,	2n 2n Lesli	1-2 0-0 23-51 d half: 11 d half: 2 d half: 10	0-0 5-17 1-24 45.8 2-8 25.0	0-0 18-26 8% Gai 0% Gai	0 3 11 me: 2	2 3 28 3 28 3 5-17	2 0 6 89 18 45.1% 29.4%	-1	_	1	_	3	Deadba
28 PARKER, Dal-Jono 34 MOATS, Shelby 40 MOATS, Shelby 40 HENDERSON, Josh Team Totals 47 Totals 47 FG % tat Haif: 12-27 44-4.% 47 FG % tat Haif: 3-9 33-3% FF % tat Haif: 3-9 33-3% FF % tat Haif: 8-12 66-7% Spitiatis: Loc Linday, Ted Valentine, etchnical fouls: Marshall-Nore: Vand tendence: 82-0 Score by periods	2n 2n Lesli erbilt	1-2 0-0 23-51 d half: 11 d half: 2 d half: 10 e Jones None.	0-0 5-17 1-24 45.8 2-8 25.0 0-14 71.4	0-0 18-26 8% Gai 0% Gai	0 3 11 me: 2	2 3 28 3 28 3 3-51 5-17 8-26	2 0 6 89 18 45.1% 29.4% 69.2%	69 on	10	1 18	6 Fa	3 R	Deadba leboun 4
28 PARKER, Dai-Jon 29 MOATS, Shelby 40 HENDERSON, Josh Team Totals FG % ist Haif: 12-27 44-4% 76 % ist Haif: 3-9 33.3% FF % ist Haif: 3-9 33.3% FF % ist Haif: 3-12 66.7% Fillicitats: Joet Indexy, Ted Valentine, echnical fouls: Marshall-None. Vand tetendance: 62-04 Score by periods Marshall	2n 2n Lesti erbilt	1-2 0-0 23-51 d half: 11 d half: 2 d half: 10 e Jones None.	0-0 5-17 1-24 45.8 2-8 25.0 1-14 71.4	0-0 18-26 8% Gai 0% Gai	0 3 11 me: 2 me: 1	2 3 28 3 28 3 5-17	2 0 6 89 18 45.1% 29.4% 69.2%	69	10	18	6 Fa	3 E	Deadba

NASHVILLE - Vanderbilt held on to win the game with a money shot and a big stop, but also lost a seasoned player to injury in a 69-67 victory over Marshall.

Dai-Jon Parker sank a 3-pointer just inside the final minute to give the Commodores (5-3) a 69-65 lead over the hard-charging Thundering Herd (4-4). Shawn Smith sank his final two free throws and Marshall had a chance to tie it on a drive into the paint before James Siakam stole the ball.

"We changed and had a small lineup, not knowing they also changed and had a small lineup," VU Coach Kevin Stallings said. "James (Siakam) came off and defended on a ball screen. He tends to give guards trouble because he has a seven-foot wingspan. Obviously their coach thought he got fouled.

"James made a very good defensive play. I'm proud of him for that nine seconds - at that point anything can happen."

Siakam and freshman center Damian Jones scored 15 points apiece, and Rod Odom added 11 points including two 3-pointers.

Vanderbilt junior center Josh Henderson, however, suffered a knee injury at 11:15 of the first half right after back-to-back blocks by his teammates on a Herd fast break. Initial indications are a torn ACL and MCL, with an MRI scheduled to confirm the damage.

"It's tough because he was playing well," Stallings said. "He really improved in the offseason and had three really good games in a row. I'm disappointed for him."

Jones, starting his fifth straight game, played a career-high 28 minutes and was a force inside. Marshall Coach Tom Herrion said the freshman from Baton Rouge, La., had the chance to be "something special" and played like he had even more points and rebounds than Jones actually did.

Jones' 3-point play a half-second before intermission handed Vanderbilt the largest lead of the first half at 35-26. He powered in a basket after halftime, then slammed in a dunk on a loose ball for a 41-30 advantage.

Point guard Kareem Canty, last week's Conference USA freshman of the week, led the Thundering Herd with 18 points. His third 3-pointer of the game cut what had been a 13-point lead to 66-65, and Marshall put the ball in Canty's hands for the chance to tie.

Game 9 • Dec. 17, 2013

Austin Peay......56

at Vanderbilt ......58
Nashville, Tenn. (Memorial Gym)

Αu	stin Peay 56 • 5-6														
			Total	3-Ptr			bour	ıds							
==	Player		FG-FGA	FG-FGA	FT-FTA	Off	Def	Tot	PF	TP	Α	TO	Blk	Stl	Min
10	TRIGGS, Will	f	3-15	0-1	5-6	4	4	8	3	11	1	3	0	1	31
24	DYSON, Ed	f	1-9	0-3	0-0	0	6	6	2	2	2	2	0	0	36
05	HORTON, Chris	С	8-11	0-0	0-0	5	5	10	1	16	0	0	1	1	32
04	BETRAN, Travis	q	3-13	1-4	1-1	0	1	1	1	8	0	0	0	1	29
22	SMITH, Demarius	a l	3-5	2-2	1-2	1	1	2	5	9	1	4	0	3	21
01	GARMON, Fred	- 1	0-0	0-0	0-0	0	1	1	2	0	2	2	0	1	15
02	WILLIAMS, Zavion		4-9	0-3	0-1	0	1	1	3	8	1	0	0	1	20
15	FREEMAN, Chris		0-1	0-0	0-0	0	1	1	0	0	0	1	1	1	6
23	MBOUP, Serigne		1-4	0-0	0-0	3	3	6	2	2	1	2	1	0	10
	Team					2	0	2							
	Totals		23-67	3-13	7-10	15	23	38	19	56	8	14	3	9	200
50	6 % 1st Half: 9-35 25.7% 2		half: 14	-32 43 8	20/ Can		23-6		1.3%						Deadha
				-7 28.6			3-13		1.1%						tebouni
FI		nd		-7 57.	1% Gan	ne:	7-10		.0%						0
Va	nderbilt 58 • 6-3														
		-	Total	3-Ptr	i		bour			- 1					
22					FT-FTA		Def			TP			Blk		
00		f	4-12	1-8	2-2	3	6	9	1	11	2	1	0	0	39
34		f	0-2	0-1	0-0	0	4	4	3	0	1	0	2	0	15
30		С	4-6	0-0	4-7	3	4	7	2	12	0	1	2	0	27
01		g	4-10	0-1	1-2	1	7	8	2	9	2	6	0	2	26
24		q	1-5	0-2	0-0	0	2	2	0	2	3	3	1	0	30
03	KORNET, Luke		2-4	2-3	0-0	1	1	2	1	6	0	1	1	1	14
11	FULLER, Kyle		2-8	1-5	5-6	0	2	2	3	10	0	3	0	1	25
35	SIAKAM, James		2-4	0-0	4-7	3	4	7	2	8	1	3	3	1	24
	Team	_				1	_1	_2			_	_1	_	_	
	Totals		19-51	4-20	16-24	12	31	43	14	58	9	19	9	5	200
FG	6 % 1st Half: 8-26 30.8% 2	nd	half: 11	-25 44.0	0% Gan	ne:	19-5	1 37	.3%					- 1	Deadba
				-8 25.0			4-20		.0%					F	lebound
FI	Г % 1st Half: 2-5 40.0% 2	nd	half: 14	-19 73.7	7% Gan	ne:	16-2	66	.7%						5,1
Offic	gials: Kevin Fehr, Byron Jarrett,	La	mar Simr	eson											
Tech	nnical fouls: Austin Peay-None.														
Atte	ndance: 8422														
Sco	re by periods 1st	. 1	2nd To	otal					In	Of		2nd		act	
	tin Peav 22			66			Poin	ts	Paint	T/C		Thanc	ne Br	eak	Bench
	iderbilt 20			58			AP VU		34 26	12		12		4	10
• 611	ocron Zu	-	50 5				νU		26	9		9		9	24
	FG - AP 2nd-00:09, VU 2nd-02:14.									core tie					
arg	est lead - AP by 4 2nd-19:43, VU by	/ 6	1st-08:46	i.					Le	ead cha	ange	d - 6	times		

NASHVILLE - Kyle Fuller scored all 10 of his points in the final 6:22 including 5 of 6 free throws to help host Vanderbilt defeat neighboring Austin Peay 58-56.

Freshman Damian Jones scored 12 points, and Rod Odom added 11 points and nine rebounds for the Commodores (6-3).

Chris Horton's 16 points and 10 rebounds led the Governors (5-6), while Will Triggs chipped in 11 points.

Fuller sank a pair of free throws with 15.8 seconds remaining for a 57-53 advantage. But Travis Betran hit a long 3-pointer to trim it to 58-56 before Fuller hit his final foul shot with 8.2 seconds left. Peay missed a chance at the buzzer.

Demarius Smith's 3-pointer pulled Austin Peay even at 50-50, but Fuller made a steal and drove the lane for the go-ahead score. After a James Siakam block, Fuller's first free throws gave the Commodores a 54-50 lead with 1:23 to play.

The Governors' Zavion Williams had three straight baskets including two transition scores to push Peay ahead 43-41. Fuller's 3-pointer ended the drought for a 44-43 cushion and Siakam scored Vanderbilt's next six points for a 50-47 margin.

Siakam didn't play the first 10 minutes for Vanderbilt, which was already down to eight scholarship players after losing redshirt junior Josh Henderson for the season. Henderson suffered a severe knee injury in the Commodores' last outing, 12 days ago in a win over Marshall.

Austin Peay extended its 22-20 halftime lead to 24-20 on Triggs' basket to open the second half. But Vanderbilt went on a 6-0 spurt to retake the lead on two straight baskets by Jones.

Peay's Smith picked up back-to-back fouls for his third and fourth fouls with 13:37 to play, and Jones hit both free throws for a 33-30 lead.

Vanderbilt's Eric McClellan opened the game by scoring the first four points on fast breaks including a dunk. Smith, however, hit a 3-pointer for Peay and Horton's bucket gave the Govs a 5-4 lead.

Seven-foot freshman Luke Kornet, playing center, hit a pair of 3 pointers that put the Commodores back up 7-5 and ahead 14-11 after Horton's baseline jumper tied it 11-11. The second trey started a 6-0 Commodores run for the biggest lead of the first half at 17-11.





			Total	3-Ptr		Re	boun	ds							
	Player		FG-FGA	FG-FGA	FT-FTA	Off	Def	Tot	PF	TP	l a	то	RIk	Stl	Min
03	Georges-Hunt, Marci	us f	1-7	0-3	1-4	2	2	4	1	3	5	1	0	1	32
04	Carter Jr., Robert	f	2-8	0-2	1-3	1	4	5	2	5	0	2	0	0	28
05	Miller, Daniel	С	7-11	0-0	2-2	4	6	10	3	16	1	2	4	0	29
11	Bolden, Chris	9	3-9	1-5	0-0	0	- 1	1	2	7	1	1	0	0	23
23	Golden, Trae	9	2-9	0-4	4-4	- 1	3	4	4	8	3	3	0	0	34
01	Poole Jr., Stacey		3-6	0-2	0-0	1	0	1	0	6	0	0	0	0	6
02	Poole, Solomon		4-9	3-8	0-0	2	0	2	1	11	0	1	- 1	0	17
12	Stephens, Quinton		0-0	0-0	0-0	0	0	0	2	0	0	0	0	0	- 1
14	Morris, Jason		1-2	0-1	0-1	1	2	3	0	2	0	1	0	0	3
24	Holsey, Kammeon		2-4	0-0	1-2	1	3	4	2	5	1	0	- 1	0	21
30	Heyward, Corey		0-0	0-0	0-0	0	0	0	2	0	0	0	0	- 1	6
	Team					4	- 1	5							
	Totals		25-65	4-25	9-16	17	22	39	19	63	11	11	6	2	200
	FG % 1st Half: 2-10 2 FT % 1st Half: 1-2 5 nderbilt 76 • 7-3	10.0% 21	nd half: 8	-14 57.	1% Gai	ne:	9-16	5	6.3%						2
			Total	3-Ptr			boun	ds .							
==	Player		FG-FGA	FG-FGA	FT-FTA	Off	Def	Tot	PF	TP	A	TO	Blk	Stl	Min
00	ODOM, Rod	f	6-8	4-5	2-2	2	3	5	1	18	2	0	0	0	33
	SIAKAM, James	f f	3-6	0-1	2-2	2	3	5	4	18 8	2	0	0	1	22
35	SIAKAM, James JONES, Damian		3-6 3-8	0-1 0-0	2-2 3-6	2	3	5	4	18 8 9	2 1 0	0	0	1	22
35 30	SIAKAM, James JONES, Damian MCCLELLAN, Eric	f	3-6 3-8 3-6	0-1 0-0 0-1	2-2 3-6 1-6	2 3 1	1 2	5 4 3	4 4 0	18 8 9 7	2 1 0 3	0 0 1	1 0	1 0	22 20 26
35 30 01	SIAKAM, James JONES, Damian MCCLELLAN, Eric PARKER, Dai-Jon	f	3-6 3-8 3-6 5-10	0-1 0-0 0-1 2-3	2-2 3-6 1-6 1-2	2 3 1 0	3 1 2 4	5 4 3 4	4 4 0 1	18 8 9 7 13	2 1 0 3 4	0 0 1 1	0 1 0 1	1 1 1	22 20 26 35
35 30 01 24 03	SIAKAM, James JONES, Damian MCCLELLAN, Eric PARKER, Dai-Jon KORNET, Luke	f c g	3-6 3-8 3-6 5-10 1-4	0-1 0-0 0-1 2-3 0-2	2-2 3-6 1-6 1-2 4-5	2 3 1 0	3 1 2 4 2	5 4 3 4 2	4 4 0 1 2	18 8 9 7 13 6	2 1 0 3 4 1	0 0 1 1 2 0	0 1 0 1 1	1 1 1 0	22 20 26 35 20
35 30 01 24 03	SIAKAM, James JONES, Damian MCCLELLAN, Eric PARKER, Dai-Jon KORNET, Luke WATKINS, Nathan	f c g	3-6 3-8 3-6 5-10 1-4 0-0	0-1 0-0 0-1 2-3 0-2 0-0	2-2 3-6 1-6 1-2 4-5 0-0	2 3 1 0 0	3 1 2 4 2 0	5 4 3 4 2 0	4 4 0 1 2 0	18 8 9 7 13 6	2 1 0 3 4 1	0 0 1 1 2 0	0 1 0 1 1	1 1 1 0 0	22 20 26 35 20
35 30 01 24 03 10	SIAKAM, James JONES, Damian MCCLELLAN, Eric PARKER, Dai-Jon KORNET, Luke WATKINS, Nathan FULLER, Kyle	f c g	3-6 3-8 3-6 5-10 1-4 0-0 4-7	0-1 0-0 0-1 2-3 0-2 0-0 0-1	2-2 3-6 1-6 1-2 4-5 0-0 4-6	2 3 1 0 0 0	3 1 2 4 2 0 6	5 4 3 4 2 0 6	4 4 0 1 2 0 2	18 8 9 7 13 6 0	2 1 0 3 4 1 0 5	0 0 1 1 2 0 0	0 1 0 1 1 0 0	1 0 1 1 0 0 0 0	22 20 26 35 20 1 25
35 30 01 24 03 10 11	SIAKAM, James JONES, Damian MCCLELLAN, Eric PARKER, Dai-Jon KORNET, Luke WATKINS, Nathan FULLER, Kyle JOSEPHS, Carter	f c g	3-6 3-8 3-6 5-10 1-4 0-0 4-7 0-0	0-1 0-0 0-1 2-3 0-2 0-0 0-1 0-0	2-2 3-6 1-6 1-2 4-5 0-0 4-6 0-0	2 3 1 0 0 0 0	3 1 2 4 2 0 6	5 4 3 4 2 0 6 0	4 4 0 1 2 0 2	18 8 9 7 13 6 0 12 0	2 1 0 3 4 1 0 5	0 0 1 1 2 0 0 2	0 1 0 1 1 0 0	1 1 0 0 0 0 0 0	22 20 26 35 20 1 25 0+
35 30 01 24 03 10 11	SIAKAM, James JONES, Damian MCCLELLAN, Eric PARKER, Dai-Jon KORNET, Luke WATKINS, Nathan FULLER, Kyle JOSEPHS, Carter MOATS, Shelby	f c g	3-6 3-8 3-6 5-10 1-4 0-0 4-7	0-1 0-0 0-1 2-3 0-2 0-0 0-1	2-2 3-6 1-6 1-2 4-5 0-0 4-6	2 3 1 0 0 0 0	3 1 2 4 2 0 6 0 2	5 4 3 4 2 0 6 0 2	4 4 0 1 2 0 2	18 8 9 7 13 6 0	2 1 0 3 4 1 0 5	0 0 1 1 2 0 0	0 1 0 1 1 0 0	1 0 1 1 0 0 0 0	22 20 26 35 20 1 25
00 35 30 01 24 03 10 11 14 34	SIAKAM, James JONES, Damis MCCLELLAN, Eric PARKER, Dai-Jon KORNET, Luke WATKINS, Nathan FULLER, Kyle JOSEPHS, Carter MOATS, Shelby Team	f c g	3-6 3-8 3-6 5-10 1-4 0-0 4-7 0-0 1-3	0-1 0-0 0-1 2-3 0-2 0-0 0-1 0-0 1-2	2-2 3-6 1-6 1-2 4-5 0-0 4-6 0-0 0-0	2 3 1 0 0 0 0 0	3 1 2 4 2 0 6 0 2 5	5 4 3 4 2 0 6 0 2 6	4 4 0 1 2 0 2 0 1	18 9 7 13 6 0 12 0 3	2 1 0 3 4 1 0 5 0	0 0 1 1 2 0 0 2 0 3	0 1 0 1 1 0 0 0	1 0 1 1 0 0 0 0 2	22 20 26 35 20 1 25 0+ 18
35 30 01 24 03 10 11	SIAKAM, James JONES, Damian MCCLELLAN, Eric PARKER, Dai-Jon KORNET, Luke WATKINS, Nathan FULLER, Kyle JOSEPHS, Carter MOATS, Shelby	f c g	3-6 3-8 3-6 5-10 1-4 0-0 4-7 0-0	0-1 0-0 0-1 2-3 0-2 0-0 0-1 0-0	2-2 3-6 1-6 1-2 4-5 0-0 4-6 0-0	2 3 1 0 0 0 0	3 1 2 4 2 0 6 0 2	5 4 3 4 2 0 6 0 2	4 4 0 1 2 0 2 0 1	18 9 7 13 6 0 12 0 3	2 1 0 3 4 1 0 5	0 0 1 1 2 0 0 2	0 1 0 1 1 0 0	1 1 0 0 0 0 0 0	22 20 26 35 20 1 25 0+ 18
35 30 01 24 03 10 11 14 34	SIAKAM, James JONES, Damilan MCCLELLAN, Eric PARKER, Dai-Jon KORNET, Luke WATKINS, Nathan FULLER, Kyle JOSEPHS, Carter MOATS, Shelby Team Totals F6% 1st Half: 13-30 4	f c g g g	3-6 3-8 3-6 5-10 1-4 0-0 4-7 0-0 1-3	0-1 0-0 0-1 2-3 0-2 0-0 0-1 0-0 1-2 7-15	2-2 3-6 1-6 1-2 4-5 0-0 4-6 0-0 0-0	2 3 1 0 0 0 0 0 0 1	3 1 2 4 2 0 6 0 2 5 28	5 4 3 4 2 0 6 0 2 6 37	4 4 0 1 2 0 2 0 1 15	18 9 7 13 6 0 12 0 3	2 1 0 3 4 1 0 5 0	0 0 1 1 2 0 0 2 0 3	0 1 0 1 1 0 0 0	1 0 1 1 0 0 0 0 2	22 20 26 35 20 1 25 0+ 18
35 30 01 24 03 10 11 14 34	SIAKAM, James JONES, Damian MCCLELLAN, Eric PARKER, Dai-Jon KORNET, Luke WATKINS, Nathan FULLER, Kyle JOSEPHS, Carter MOATS, Shelby Team Totals F6% 1st Half: 13-30 F6% 1st Half: 26 56 % 1st Half: 26 56	f c g g g	3-6 3-8 3-6 5-10 1-4 0-0 4-7 0-0 1-3 26-52	0-1 0-0 0-1 2-3 0-2 0-0 0-1 0-0 1-2 7-15	2-2 3-6 1-6 1-2 4-5 0-0 4-6 0-0 0-0 17-29	2 3 1 0 0 0 0 0 0 1 9	3 1 2 4 2 0 6 0 2 5 28 26-52 7-15	5 4 3 4 2 0 6 0 2 6 37	4 4 0 1 2 0 2 0 1 15 0.0% 8.7%	18 9 7 13 6 0 12 0 3	2 1 0 3 4 1 0 5 0	0 0 1 1 2 0 0 2 0 3	0 1 0 1 1 0 0 0	1 0 1 1 0 0 0 0 2	22 20 26 35 20 1 25 0+ 18 200 Deadbal Rebound
35 30 01 24 03 10 11 14 34	SIAKAM, James JONES, Damian MCCLELLAN, Eric PARKER, Dai-Jon KORNET, Luke WATKINS, Nathan FULLER, Kyle JOSEPHS, Carter MOATS, Shelby Team Totals F6% 1st Half: 13-30 F6% 1st Half: 26 56 % 1st Half: 26 56	f c g g g	3-6 3-8 3-6 5-10 1-4 0-0 4-7 0-0 1-3	0-1 0-0 0-1 2-3 0-2 0-0 0-1 0-0 1-2 7-15	2-2 3-6 1-6 1-2 4-5 0-0 4-6 0-0 0-0 17-29	2 3 1 0 0 0 0 0 0 1	3 1 2 4 2 0 6 0 2 5 28 26-52 7-15	5 4 3 4 2 0 6 0 2 6 37	4 4 0 1 2 0 2 0 1 15	18 9 7 13 6 0 12 0 3	2 1 0 3 4 1 0 5 0	0 0 1 1 2 0 0 2 0 3	0 1 0 1 1 0 0 0	1 0 1 1 0 0 0 0 2	22 20 26 35 20 1 25 0+ 18
35 30 01 24 03 10 11 14 34	SIAKAM, James JONES, Damian MCCLELLAN, Eric PARKER, Dai-Jon KORNET, Luke WATKINS, Nathan FULLER, Kyle JOSEPHS, Carter MOATS, Shelby Team Totals FG % 1st Half: 13-30 4 FG % 1st Half: 15-5 2 ials: Tony Greene, Joe Lin:	f C g g g g g s 3.3% 2:13.3% 2:10.0% 2	3-6 3-8 3-6 5-10 1-4 0-0 4-7 0-0 1-3 26-52 ad half: 11 ad half: 11 shey	0-1 0-0 0-1 2-3 0-2 0-0 0-1 0-0 1-2 7-15 3-22 59.	2-2 3-6 1-6 1-2 4-5 0-0 4-6 0-0 0-0 17-29	2 3 1 0 0 0 0 0 0 1 9	3 1 2 4 2 0 6 0 2 5 28 26-52 7-15	5 4 3 4 2 0 6 0 2 6 37	4 4 0 1 2 0 2 0 1 15 0.0% 8.7%	18 9 7 13 6 0 12 0 3	2 1 0 3 4 1 0 5 0	0 0 1 1 2 0 0 2 0 3	0 1 0 1 1 0 0 0	1 0 1 1 0 0 0 0 2	22 20 26 35 20 1 25 0+ 18 200 Deadbal Rebound
35 30 01 24 03 10 11 14 34	SIAKAM, James JONES, Damian MCCLELLAN, Eric PARKER, Dai-Jon KORNET, Luke WATKINS, Nathan FULLER, Kyle JOSEPHS, Carler MOATS, Shelby Team Totals F6 % 1st Half: 13-30 F6 % 1st Half: 2-6 F6 % 1st Half: 15-5 F7 % 1st Half: 1-5	f C g g g g g s 3.3% 2:13.3% 2:10.0% 2	3-6 3-8 3-6 5-10 1-4 0-0 4-7 0-0 1-3 26-52 ad half: 11 ad half: 11 shey	0-1 0-0 0-1 2-3 0-2 0-0 0-1 0-0 1-2 7-15 3-22 59.	2-2 3-6 1-6 1-2 4-5 0-0 4-6 0-0 0-0 17-29	2 3 1 0 0 0 0 0 0 1 9	3 1 2 4 2 0 6 0 2 5 28 26-52 7-15	5 4 3 4 2 0 6 0 2 6 37	4 4 0 1 2 0 2 0 1 15 0.0% 8.7%	18 9 7 13 6 0 12 0 3	2 1 0 3 4 1 0 5 0	0 0 1 1 2 0 0 2 0 3	0 1 0 1 1 0 0 0	1 0 1 1 0 0 0 0 2	22 20 26 35 20 1 25 0+ 18 200
35 30 01 24 03 10 11 14 34	SIAKAM, James JONES, Damian MCCLELLAN, Eric PARKER, Dai-Jon KORNET, Luke WATKINS, Nathan FULLER, Kyle JOSEPHS, Carter MOATS, Shelby Team Totals FG % 1st Half: 13-30 4 FG % 1st Half: 18-30 1 FG % 1st File 15-32 ials: Tony Greene, Joe Lin micral foxis: Georgia Tech-1	f C g g g g g s 3.3% 2:13.3% 2:10.0% 2	3-6 3-8 3-6 5-10 1-4 0-0 4-7 0-0 1-3 26-52 1d half: 1s nd half: 1s shey lerbit-None	0-1 0-0 0-1 2-3 0-2 0-0 0-1 0-0 1-2 7-15 3-22 59.	2-2 3-6 1-6 1-2 4-5 0-0 4-6 0-0 0-0 17-29	2 3 1 0 0 0 0 0 0 1 9	3 1 2 4 2 0 6 0 2 5 28 28 26-52 7-15 17-29	5 4 3 4 2 0 6 0 2 6 37 5	4 4 0 1 2 0 2 0 1 1 15 0.0% 8.7%	18 8 9 7 13 6 0 12 0 3	2 1 0 3 4 1 0 5 0 1	0 0 1 1 1 2 0 0 2 0 3	0 1 0 1 1 1 0 0 0 0	1 0 1 1 1 0 0 0 0 2 5	22 20 26 35 20 1 25 0+ 18 200 Deadbal Rebound 7
35 30 01 24 03 10 11 14 34 20 6 6 7 6 6 7	SIAKAM, James JONES, Damian MCCLELLAN, Eric PARKER, Dai-Jon KORNET, Luke WATKINS, Nathan FULLER, Kyle JOSEPHS, Carler MOATS, Shelby Team Totals F0 % 1st Half: 13-30 4 F0 % 1st Half: 16-32 claist. Tony Greene, Joe Linuincal Souta Ceorgia Tech-Polance: 6022	f C 9 9 9 9 13.3% 2:13.3% 2:10.0% 2:10	3-6 3-8 3-6 5-10 1-4 0-0 4-7 0-0 1-3 26-52 ad half: 11 dhalf: 14 Shey eirbit-None	0-1 0-0 0-1 2-3 0-2 0-0 0-1 0-0 1-2 7-15 3-22 59 55.3 3-24 66.	2-2 3-6 1-6 1-2 4-5 0-0 4-6 0-0 0-0 17-29	2 3 1 0 0 0 0 0 0 1 9	3 1 2 4 2 0 6 0 2 5 28 26-52 7-15	5 4 3 4 2 0 6 0 2 6 37 5	4 4 0 1 2 0 2 0 1 1 15 0.0% 6.7% 8.6%	18 8 9 7 13 6 0 12 0 3	2 1 0 3 4 1 0 5 0 1	0 0 1 1 1 2 0 0 2 0 3	0 1 0 1 1 1 0 0 0 0 0	1 0 1 1 1 0 0 0 0 2 5	22 20 26 35 20 1 25 0+ 18 200

NASHVILLE - Rod Odom scored 18 points -- including four 3-pointers -- and Vanderbilt rallied from 14 points down in the first half to end Georgia Tech's three-game win streak 76-63.

Dai-Jon Parker added 13 points and a pair of treys, while Kyle Fuller came off the bench to score 12 points for the Commodores (7-3).

Daniel Miller had 11 of his 16 points in the first half for the Yellow Jackets (8-4). He then went 27 minutes without a field goal, scoring his final five points in the last 3 minutes of the game. Miller, who has started all 105 games in his Tech career, finished with 10 rebounds.

Miller extended Georgia Tech's advantage to 25-15 on a three-point play. Stacey Poole Jr. then had back-to-back baskets to push the lead to 29-15 on a 12-0 run.

Vanderbilt, which cut a 14-point deficit to 31-29 at halftime, opened the second half with a 9-2 run. Odom's second 3-pointer of the game put the Commodores ahead 34-33 for their first lead since 11-10, and Vanderbilt stretched it to 43-36 on five straight points by Kyle Fuller.

Solomon Poole's third 3-pointer cut it to 43-39, but Shelby Moats sank a trey for Vanderbilt. The Commodores then pushed it out to 52-39 on Odom's jumper, Luke Kornet's 2-of-3 free throws, and Eric McClellan's dunk after a

The Commodores completed a 29-point turnaround to take a 56-41 advantage with 10:21 left on Fuller's drive and subsequent assist to Kornet. The Yellow Jackets scored only 10 points over a period of 17-plus minutes and were outscored 41-12 during the decisive run.

Odom, who missed only one of five 3-point shots, hit two 3-pointers during an 11-4 spurt down the stretch to hold off the Yellow Jackets. Parker added his own 3-pointer to give Vanderbilt its largest lead at 71-54.

Game 11 • Dec. 30, 2013	
Saint Louis	. 57
at Vanderbilt	. 49
Nashville, Tenn. (Memorial Gvm)	

			Total	3-Ptr			bound								
na .	Player			FG-FGA			Def			TP		TO		StI	Min
21	EVANS, Dwayne	f	3-11	0-1	3-4	4	5	9	2	9	2	4	- 1	4	36
90	BARNETT, Jake	f	2-11	0-7	0-0	0	0	0	1	4	- 1	- 1	0	0	24
51	LOE, Rob	f	3-7	0-2	0-0	0	- 1	- 1	3	6	0	- 1	2	0	25
05	JETT, Jordair	g	6-8	0-0	5-6	0	4	4	1	17	8	3	0	2	34
11	MCCALL JR, Mike	g	3-7	1-4	2-4	0	4	4	0	9	0	- 1	0	2	32
1	GLAZE, Grandy		1-1	0-0	2-2	3	7	10	3	4	0	0	1	0	19
02	MCBROOM, Austin		2-6	2-5	0-0	0	0	0	0	6	0	- 1	0	0	13
35	AGBEKO, Reggie		1-1	0-0	0-2	1	0	1	1	2	0	0	0	- 1	8
54	MANNING, John		0-0	0-0	0-0	0	0	0	0	0	0	0	0	0	9
	Team					2	1	3							
	Totals		21-52	3-19	12-18	10	22	32	11	57	11	11	4	9	200
/aı	nderbilt 49 • 7-4		Total	3-Ptr		Rel	bound	ds							
m	Player		FG-FGA	FG-FGA	FT-FTA	Off	Def	Tot	PF	TP	Α	то	Blk	StI	Min
_	Player ODOM, Rod	f	FG-FGA 3-15	FG-FGA 0-8	FT-FTA 0-1	Off	7	Tot 7	3	6	A 0	TO 3	Blk 2	Stl 1	
00		f f		0-8 0-0	0-1 3-4	0 5	7	7	3	6	0	3	2	1 4	35 23
00	ODOM, Rod SIAKAM, James JONES, Damian		3-15 2-4 5-11	0-8 0-0 0-0	0-1 3-4 2-2	0 5 3	7 3 2	7 8 5	3 3 0	6 7 12	0	3 0 3	1	1 4 0	35 23 25
00 85 80	ODOM, Rod SIAKAM, James JONES, Damian MCCLELLAN, Eric	f	3-15 2-4 5-11 4-10	0-8 0-0 0-0 0-2	0-1 3-4 2-2 1-2	0 5 3 0	7 3 2 1	7 8 5	3 3 0 2	6 7 12 9	0 0 0 1	3 0 3 5	2 1 1 0	1 4 0 3	35 23 25 28
00 85 80 01	ODOM, Rod SIAKAM, James JONES, Damian MCCLELLAN, Eric PARKER, Dai-Jon	f	3-15 2-4 5-11 4-10 1-3	0-8 0-0 0-0 0-2 1-2	0-1 3-4 2-2 1-2 0-0	0 5 3 0 1	7 3 2 1 2	7 8 5 1 3	3 3 0 2 3	6 7 12 9 3	0 0 1 0	3 0 3 5 2	2 1 1 0 1	1 4 0 3 0	35 23 25 28 23
00 85 90 01 84 03	ODOM, Rod SIAKAM, James JONES, Damian MCCLELLAN, Eric PARKER, Dai-Jon KORNET, Luke	f c	3-15 2-4 5-11 4-10 1-3 2-6	0-8 0-0 0-0 0-2 1-2 2-5	0-1 3-4 2-2 1-2 0-0 0-0	0 5 3 0 1	7 3 2 1 2 0	7 8 5 1 3 0	3 3 0 2 3 3	6 7 12 9 3 6	0 0 0 1 0 3	3 0 3 5 2	2 1 1 0 1	1 4 0 3 0	35 23 25 28 23 15
00 85 90 01 84 03	ODOM, Rod SIAKAM, James JONES, Damian MCCLELLAN, Eric PARKER, Dai-Jon KORNET, Luke FULLER, Kyle	f c	3-15 2-4 5-11 4-10 1-3 2-6 1-6	0-8 0-0 0-0 0-2 1-2 2-5 0-0	0-1 3-4 2-2 1-2 0-0 0-0 2-2	0 5 3 0 1 0	7 3 2 1 2 0 6	7 8 5 1 3 0 7	3 0 2 3 3	6 7 12 9 3 6 4	0 0 0 1 0 3 8	3 0 3 5 2 0 2	2 1 1 0 1 0 0	1 4 0 3 0 0	35 23 25 28 23 15 34
00 85 90 01 84 03	ODOM, Rod SIAKAM, James JONES, Damian MCCLELLAN, Eric PARKER, Dai-Jon KORNET, Luke FULLER, Kyle MOATS, Shelby	f c	3-15 2-4 5-11 4-10 1-3 2-6	0-8 0-0 0-0 0-2 1-2 2-5	0-1 3-4 2-2 1-2 0-0 0-0	0 5 3 0 1 0 1	7 3 2 1 2 0 6 3	7 8 5 1 3 0 7	3 3 0 2 3 3	6 7 12 9 3 6	0 0 0 1 0 3	3 0 3 5 2 0 2	2 1 1 0 1	1 4 0 3 0	35 23 25 28 23 15 34
10 15 10 11 14 13 11	ODOM, Rod SIAKAM, James JONES, Damian MCCLELLAN, Eric PARKER, Dai-Jon KORNET, Luke FULLER, Kyle MOATS, Shelby Team	f c	3-15 2-4 5-11 4-10 1-3 2-6 1-6 1-1	0-8 0-0 0-0 0-2 1-2 2-5 0-0	0-1 3-4 2-2 1-2 0-0 0-0 2-2 0-0	0 5 3 0 1 0 1 0 4	7 3 2 1 2 0 6 3 1	7 8 5 1 3 0 7 3 5	3 3 0 2 3 3 1	6 7 12 9 3 6 4 2	0 0 0 1 0 3 8	3 0 3 5 2 0 2 1	2 1 1 0 1 0 0 0	1 4 0 3 0 0 0	35 23 25 28 23 15 34
00 85 90 01 84 03	ODOM, Rod SIAKAM, James JONES, Damian MCCLELLAN, Eric PARKER, Dai-Jon KORNET, Luke FULLER, Kyle MOATS, Shelby	f c	3-15 2-4 5-11 4-10 1-3 2-6 1-6	0-8 0-0 0-0 0-2 1-2 2-5 0-0	0-1 3-4 2-2 1-2 0-0 0-0 2-2	0 5 3 0 1 0 1	7 3 2 1 2 0 6 3	7 8 5 1 3 0 7	3 0 2 3 3	6 7 12 9 3 6 4	0 0 0 1 0 3 8	3 0 3 5 2 0 2	2 1 1 0 1 0 0	1 4 0 3 0 0	35 23 25 28 23
00 85 80 01 84 03 11 84	ODOM, Rod SIAKAM, James JONES, Damian MCCLELLAN, Eric PARKER, Dai-Jon KORNET, Luke FULLER, Kyle MOATS, Shelby Team Totals	f c g g	3-15 2-4 5-11 4-10 1-3 2-6 1-6 1-1 19-56	0-8 0-0 0-0 0-2 1-2 2-5 0-0 0-0 3-17	0-1 3-4 2-2 1-2 0-0 0-0 2-2 0-0 8-11	0 5 3 0 1 0 1 0 4 14	7 3 2 1 2 0 6 3 1 25	7 8 5 1 3 0 7 3 5 3 5	3 3 0 2 3 3 1 3	6 7 12 9 3 6 4 2	0 0 0 1 0 3 8	3 0 3 5 2 0 2 1	2 1 1 0 1 0 0 0	1 4 0 3 0 0 0 0	35 23 25 28 23 15 34 17 200
00 85 80 01 84 33 11 84	ODOM, Rod SIAKAM, James JONES, Damian MCCLELLAN, Eric PARKER, Dal-Jon KORNET, Luke FULLER, Kyle MOATS, Shelby Team Totals FG % 1st Half: 12-32 37.5	f c g g g	3-15 2-4 5-11 4-10 1-3 2-6 1-6 1-1 19-56	0-8 0-0 0-0 0-2 1-2 2-5 0-0 0-0 3-17	0-1 3-4 2-2 1-2 0-0 0-0 2-2 0-0 8-11 2% Ga 3% Ga	0 5 3 0 1 0 1 0 4 14	7 3 2 1 2 0 6 3 1 25 19-56 3-17	7 8 5 1 3 0 7 3 5 3 5	3 3 0 2 3 3 1 3 1 3	6 7 12 9 3 6 4 2	0 0 0 1 0 3 8	3 0 3 5 2 0 2 1	2 1 1 0 1 0 0 0	1 4 0 3 0 0 0 0	35 23 25 28 23 15 34 17 200 eadba
0 15 10 11 14 13 11 14	ODOM, Rod SIAKAM, James JONES, Damian MCCLELLAN, Eric PARKER, Dai-Jon KORNET, Luke FULLER, Kyle MOATS, Shelby Team Totals	f c g g g	3-15 2-4 5-11 4-10 1-3 2-6 1-6 1-1 19-56	0-8 0-0 0-0 0-2 1-2 2-5 0-0 0-0 3-17	0-1 3-4 2-2 1-2 0-0 0-0 2-2 0-0 8-11 2% Ga 3% Ga	0 5 3 0 1 0 1 0 4 14	7 3 2 1 2 0 6 3 1 25	7 8 5 1 3 0 7 3 5 3 5	3 3 0 2 3 3 1 3	6 7 12 9 3 6 4 2	0 0 0 1 0 3 8	3 0 3 5 2 0 2 1	2 1 1 0 1 0 0 0	1 4 0 3 0 0 0 0	35 23 25 28 23 15 34 17 200
00 15 10 11 14 13 14 14	ODOM, Rod SIAKAM, James JONES, Damilan MCCLELLAN, Eric PARKER, Da-Jon KORNET, Luke FULLER, Kyle MOATS, Shelby Team Totals FG % tst Haif: 12-32 37.E FG % tst Haif: 12-32 37.E FG % tst Haif: 13-3 33.E	f c g g g g % 2 % 2 % 2 sell, Do	3-15 2-4 5-11 4-10 1-3 2-6 1-6 1-1 19-56 and half: 7 nd half: 7 nd half: 7	0-8 0-0 0-0 0-2 1-2 2-5 0-0 0-0 3-17	0-1 3-4 2-2 1-2 0-0 0-0 2-2 0-0 8-11 2% Ga 3% Ga	0 5 3 0 1 0 1 0 4 14	7 3 2 1 2 0 6 3 1 25 19-56 3-17	7 8 5 1 3 0 7 3 5 3 5	3 3 0 2 3 3 1 3 1 3	6 7 12 9 3 6 4 2	0 0 0 1 0 3 8	3 0 3 5 2 0 2 1	2 1 1 0 1 0 0 0	1 4 0 3 0 0 0 0	35 23 25 28 23 15 34 17 200 eadba
000 85 80 01 24 03 11 34	ODÓM, Rod SIAKAM, James JONES, Damilan MCCLELLAN, Eric PARKER, Da-Jon KORNET, Luke FULLER, Kyle MOATS, Shelby Team Totals 6% fist Half: 12-32 37. FG % fist Half: 13-3 33.3	f c g g g g % 2 % 2 % 2 sell, Do	3-15 2-4 5-11 4-10 1-3 2-6 1-6 1-1 19-56 and half: 7 nd half: 7 nd half: 7	0-8 0-0 0-0 0-2 1-2 2-5 0-0 0-0 3-17	0-1 3-4 2-2 1-2 0-0 0-0 2-2 0-0 8-11 2% Ga 3% Ga	0 5 3 0 1 0 1 0 4 14	7 3 2 1 2 0 6 3 1 25 19-56 3-17	7 8 5 1 3 0 7 3 5 3 5	3 3 0 2 3 3 1 3 1 3	6 7 12 9 3 6 4 2	0 0 0 1 0 3 8	3 0 3 5 2 0 2 1	2 1 1 0 1 0 0 0	1 4 0 3 0 0 0 0	35 23 25 28 23 15 34 17 200 eadba
000 000 001 04 033 11 04 06 06 06 06 06 06 06 06 06 06 06 06 06	ODOM, Rod SIAKAM, James JONES, Damian MCCLELLAN, Eric PARKER, Dai-Jon KORNET, Luke FULLER, Kyle MOATS, Shelby Team Totals 76 % 1st Haif: 12-32 37.f 66 % 1st Haif: 12-32 37.f 76 % 1st Haif: 13-33.i Jaik: Anthony Jordan, Lec Cas	f C g g g g g g g g g g g g g g g g g g	3-15 2-4 5-11 4-10 1-3 2-6 1-6 1-1 19-56 and half: 1 nd half: 1 n Daily bilt-None.	0-8 0-0 0-0 0-2 1-2 2-5 0-0 0-0 3-17 1-7 1-7 1-7 1-7 1-8 87.	0-1 3-4 2-2 1-2 0-0 0-0 2-2 0-0 8-11 2% Ga 3% Ga	0 5 3 0 1 0 1 0 4 14	7 3 2 1 2 0 6 3 1 25 19-56 3-17 8-11	7 8 5 1 3 0 7 3 5 3 9 3 9	3 3 0 2 3 3 1 3 1 3 18 8.9%	6 7 12 9 3 6 4 2	0 0 0 1 0 3 8 0	3 0 3 5 2 0 2 1 1 17	2 1 1 0 1 0 0 0 0	1 4 0 3 0 0 0 0 0 0	28 23 15 34 17 200 Peadba eboun 4
30 Office Scale	ODOM, Rod SIAKAM, James JONES, Damian MCCLELLAN, Eric PACELLAN, Er	f c g g g g g g g g g g g g g g g g g g	3-15 2-4 5-11 4-10 1-3 2-6 1-6 1-1 19-56 nd half: 7 nd half: 1 n Daily bilt-None.	0-8 0-0 0-0 0-2 1-2 2-5 0-0 0-0 3-17 -24 29 1-7 14,7-8 87.	0-1 3-4 2-2 1-2 0-0 0-0 2-2 0-0 8-11 2% Ga 3% Ga	0 5 3 0 1 0 1 0 4 14	7 3 2 1 2 0 6 3 1 25 19-56 3-17	7 8 5 1 3 0 7 3 5 3 9 3 9	3 3 0 2 3 3 1 3 1 8 9.9% 7.6% 2.7%	6 7 12 9 3 6 4 2	0 0 0 1 0 3 8 0	3 0 3 5 2 0 2 1 1 17	2 1 1 0 1 0 0 0 0	1 4 0 3 0 0 0 0 0 0 0 8 R	35 23 25 28 23 15 34 17 200 eadba

NASHVILLE - Jordair Jett scored 17 points to spark Saint Louis to its sixth straight victory, 57-49 over host Vanderhilt

After trailing much of the game, Rob Loe had back-to-back baskets, including a dunk after Jett's steal, to put Saint Louis back on top 41-40 with 6:49 left -- its first lead since midway through the first half. Saint Louis stretched it to 49-44 on Dwayne Evans' steal and subsequent dunk on the fast break with 2 minutes left.

Damian Jones scored 12 points to lead the Commodores (7-4), who saw a three-game win streak end with its first home court loss this season. It was Vanderbilt's lowest offensive output at Memorial Gym since scoring 43 in back-to-back losses in February 2002.

The Billikens' defense, ranked fourth in the nation in points allowed and 3-point percentage, held Vanderbilt to 33.9 percent shooting overall and 17.6 percent from beyond the arc (3 of 17). Commodore leading scorer Rod Odom went 0-for-8 from 3-point range and scored just six points.

Evans, the Billikens' leading scorer, got his first basket just after halftime, and SLU then cut it to 27-25 on Jett's fast-break. Evans and McCall scored nine points apiece, and Evans also got a key rebound during the stretch run on Jett's missed free throw and made one of his two free throws.

Glaze finished with 10 rebounds and Evans added nine.

Saint Louis shot ahead 6-0 on three straight drives with Jett scoring the first two buckets after neither team scored the first 3 1/2 minutes.

Vanderbilt closed to 6-5 on Damian Jones' inside basket and Dai-Jon Parker's 3-pointer, but the Billikens pushed ahead 11-5 with their own 5-0 run capped by McCall's 3-pointer.

The Commodores took their first lead at 12-11 on one of two free throws by Eric McClellan after putbacks by James Siakam and Jones. Jones then threw down a dunk on an alley-oop and finished off an 11-0 run with a turn-around jumper for a 16-11 lead.

Austin McBroom's two straight treys put Saint Louis back ahead 17-16, but Luke Kornet nailed a 3-pointer to spark an 11-2 Vanderbilt spurt. The Commodores took their largest lead at 27-19 on McClellan's jumper and led 27-21 at halftime.

Game 12 • Jan. 4, 2014	
Northeastern	49
at Vanderbilt	
Nashville. Tenn. (Memorial Gym)	

			Total	3-Ptr		Re	bound	is							
au	Player		FG-FGA	FG-FGA	FT-FTA	Off	Def	Tot	PF	TP	Α	то	Blk	StI	Min
43	Eatherton, Scott	f	1-6	0-0	4-7	4	4	8	4	6	- 1	2	1	2	29
44	Spencer, Reggie	f	7-13	0-0	1-3	4	- 1	5	2	15	- 1	3	- 1	0	27
02	Pollard, Demetrius	g	0-8	0-5	0-0	0	2	2	3	0	3	- 1	0	- 1	27
04	Walker, David	g	3-8	3-6	0-0	0	4	4	1	9	1	2	0	0	34
10	Williams, T.J.	g	2-6	0-2	3-7	- 1	1	2	0	7	0	- 1	0	- 1	20
01	Avenant, Chris		0-0	0-0	0-0	0	1	1	1	0	0	0	0	0	6
03	Marshall, Jimmy		1-3	1-3	0-0	0	1	- 1	1	3	- 1	0	0	- 1	10
11	Banegas-Flores, Marco		2-4	1-2	1-2	- 1	1	2	0	6	1	2	0	0	16
24	Peck, Derrico		1-3	0-0	0-0	- 1	0	- 1	2	2	0	2	0	- 1	10
33	Stahl, Zach		0-1	0-1	1-2	0	0	0	2	- 1	- 1	- 1	0	- 1	17
34	Abakah, Kwesi		0-2	0-0	0-0	0	0	0	0	0	0	0	0	0	4
	Team					5	0	5							
	Totals		17-54	5-19	10-21	16	15	31	16	49	9	14	2	7	200
	FG % 1st Half 7,26 26 95	6 20	od half: 10	.28 35	7% Gav	me:	17.54	2	1.6%						Seartha
	FG % 1st Half 1.7 14.39			12 33		me:			5.3%						eboune
	FT % 1st Half: 3-9 33.31	6 2r	nd half: 7	12 58	3% Gar	me:	10-21	4	7.6%						3
200	Player ODOM Pod				FT-FTA		Def			TP 24	A 2	TO	Blk	Sti	Mir
nn	ODOM Rod	f	7-10	4-4	3-4	1	6	7	2	21	2	0	2	- 1	30
35	SIAKAM, James	f	3-6	0-0	1-2	- 1	2	3	3	7	1	- 1	1	- 1	18
30	JONES, Damian	С	8-12	0-0	0-0	0	4	4	2	16	2	- 1	6	- 1	26
01	MCCLELLAN, Eric	g	4-7	2-2	4-4	- 1	3	4	2	14	3	- 1	0	2	25
24	PARKER, Dai-Jon	g	1-3	1-2	0-0	0	4	4	0	3	7	0	0	2	28
	KORNET, Luke		1-2	0-1	0-0	3	4	7	3	2	2	- 1	- 1	0	22
03															
	WATKINS, Nathan		0-0	0-0	1-3	0	0	0	0	- 1	0	- 1	0	0	3
10			0-0	0-0 1-1	1-3 2-2	0	0	3	0	11	0	4	0	0	28
10	WATKINS, Nathan														
10 11 14	WATKINS, Nathan FULLER, Kyle		4-4	1-1	2-2	0	3	3	0	11	4	4	0	1	
10 11 14	WATKINS, Nathan FULLER, Kyle JOSEPHS, Carter MOATS, Shelby Team		4-4 0-0 2-4	1-1 0-0 0-2	2-2 0-1	0 0	3 1 1	1 1 1	0 1 4	11 0 4	0 0	4	0	0 0	28 7 13
10 11 14	WATKINS, Nathan FULLER, Kyle JOSEPHS, Carter MOATS, Shelby		4-4 0-0	1-1 0-0	2-2 0-1	0	1	1 1	0 1 4	11	0 0	4	0	1 0	28 7 13
10 11 14 34	WATKINS, Nathan FULLER, Kyle JOSEPHS, Carter MOATS, Shelby Team	6 2r	4-4 0-0 2-4 30-48	1-1 0-0 0-2	2-2 0-1 0-0	0 0	3 1 1 1 29	3 1 1 1 35	0 1 4	11 0 4	0 0	1 2	0	0 0	28 7 13
3	WATKINS, Nathan FULLER, Kyle JOSEPHS, Carter MOATS, Shelby Team Totals FG % 1st Half: 19-25 FG % 1st Half: 5-6 83.31	6 2r	4-4 0-0 2-4 30-48 ad half: 11 ad half: 3	1-1 0-0 0-2 8-12 -23 47:	2-2 0-1 0-0 11-16 8% Gai 0% Gai	0 0 0 0 6	3 1 1 1 29 30-48 8-12	3 1 1 1 35 66	0 1 4 17 2.5% 3.7%	11 0 4	0 0	1 2	0	1 0 0	28 7 13 200 Deadba
10 11 14 34	WATKINS, Nathan FULLER, Kyle JOSEPHS, Carter MOATS, Shelby Team Totals FG % 1st Half: 19-25 76.01	6 2r	4-4 0-0 2-4 30-48 ad half: 11 ad half: 3	1-1 0-0 0-2 8-12	2-2 0-1 0-0 11-16 8% Gai 0% Gai	0 0 0 0	3 1 1 1 29 30-48 8-12	3 1 1 1 35 66	0 1 4 17	11 0 4	0 0	1 2	0	1 0 0	28 7 13 200 Deadb
10 11 14 34	WATKINS, Nathan FULLER, Kyle JOSEPHS, Carter MOATS, Shelby Team Totals Totals FG % 1st Half: 19-25 76.01 FG % 1st Half: 5-6 83.31 FT % 1st Half: 3-4 75.01	6 2r 6 2r	4-4 0-0 2-4 30-48 ad half: 11 ad half: 3 ad half: 8	1-1 0-0 0-2 8-12 -23 47:	2-2 0-1 0-0 11-16 8% Gai 0% Gai	0 0 0 0 6	3 1 1 1 29 30-48 8-12	3 1 1 1 35 66	0 1 4 17 2.5% 3.7%	11 0 4	0 0	1 2	0	1 0 0	28 7 13 200 Deadba
10 11 14 34	WATKINS, Nathan FULLER, Kyle JOSEPHS, Carler MOATS, Shelby Team Totals F6 % 1st Half: 19-25 76.01 F6 % 1st Half: 56 83.31 FT % 1st Half: 3-4 75.01 sids: Anniole Petty, James Bark	6 2r 6 2r er, Jeff	4-4 0-0 2-4 30-48 ad half: 11 ad half: 3 ad half: 8	1-1 0-0 0-2 8-12 -23 47:	2-2 0-1 0-0 11-16 8% Gai 0% Gai	0 0 0 0 6	3 1 1 1 29 30-48 8-12	3 1 1 1 35 66	0 1 4 17 2.5% 3.7%	11 0 4	0 0	1 2	0	1 0 0	28 7 13 200 Deadba
10 11 14 34	WATKINS, Nathan FULLER, Kyle JOSEPHS, Carter MOATS, Shellby Team Totals FG % 1st Half: 19-25 FG % 1st Half: 5-6 FG % 1st Half: 3-4 FG % 1st Half:	6 2r 6 2r er, Jeff	4-4 0-0 2-4 30-48 ad half: 11 ad half: 3 ad half: 8	1-1 0-0 0-2 8-12 -23 47:	2-2 0-1 0-0 11-16 8% Gai 0% Gai	0 0 0 0 6	3 1 1 1 29 30-48 8-12	3 1 1 1 35 66	0 1 4 17 2.5% 3.7%	11 0 4	0 0	1 2	0	1 0 0	28 7 13 200 Deadba
10 11 14 34 3 Office Tech	WATKINS, Nathan FULLER, Kyle JOSEPHS, Carler MOATS, Shelby Team Totals Totals 19-25 76.01 fe/6 % 1st Half: 19-25 76.01 fe/6 % 1st Half: 5-8 83.31 fe/6 fe/6 % 1st Half: 3-4 75.01 fe/6 % 1st Half: 3-4 75.01 fe/6 % 1st Half: 3-8 83.31 fe/6 fe/6 % 1st Half: 3-8 75.01	6 2r 6 2r er, Jeff Vande	4-4 0-0 2-4 30-48 ad half: 11 ad half: 3 dd half: 8 Smith erbilt-None.	1-1 0-0 0-2 8-12 8-6 50 12 66	2-2 0-1 0-0 11-16 8% Gai 0% Gai	0 0 0 0 6	3 1 1 1 29 30-48 8-12 11-16	3 1 1 1 35 66 66	0 1 4 17 2.5% 3.7% 3.8%	79	4 0 0 0	1 2 12 2nd	0 0 0	1 0 0 8	28 7 13 200 Deadbe Seboun 2
10 11 14 34 3 Office Tech	WATKINS, Nathan FULLER, Kyle JOSEPHS, Carler MOATS, Shelby Team Totals F6 % 1st Haif: 56 83; F7 % 1st Haif: 56 83; F7 % 1st Haif: 34 75.01 ialsis: Anisnio Petty, James Barkrinical fouls: Northeastern-None ndance: 8438	6 2r 6 2r er, Jeff Vande	4-4 0-0 2-4 30-48 and half: 11 and half: 3 and half: 8 Smith erbilt-None.	1-1 0-0 0-2 8-12 8-12 6 50 12 66	2-2 0-1 0-0 11-16 8% Gai 0% Gai	0 0 0 0 6	3 1 1 1 29 30-48 8-12 11-16	3 1 1 1 35 66 66	0 1 4 17 2.5% 3.7% 3.8%	11 0 4 79	21	4 1 2 12	0 0 0 10	1 0 0 8	28 7 13 200 Deadba Seboune 2
10 11 14 34 34 Office Tech Atter	WATKINS, Nathan FULLER, Kyle JOSEPHS, Carler MOATS, Shelby Team Totals Totals 19-25 76.01 fe/6 % 1st Half: 19-25 76.01 fe/6 % 1st Half: 5-8 83.31 fe/6 fe/6 % 1st Half: 3-4 75.01 fe/6 % 1st Half: 3-4 75.01 fe/6 % 1st Half: 3-8 83.31 fe/6 fe/6 % 1st Half: 3-8 75.01	6 2r 6 2r er, Jeff Vande	4-4 0-0 2-4 30-48 and half: 11 and half: 3 and half: 8 Smith erbilt-None.	1-1 0-0 0-2 8-12 8-6 50 12 66	2-2 0-1 0-0 11-16 8% Gai 0% Gai	0 0 0 0 6	3 1 1 1 29 30-48 8-12 11-16	3 1 1 1 35 66 66	0 1 4 17 2.5% 3.7% 3.8%	79	4 0 0 21	1 2 12	0 0 0 10	1 0 0 8	28 7 13 200 Deadb Seboun 2

NASHVILLE - Rod Odom had 21 points, Damian Jones scored 16 and Eric McClellan added 14 to lead Vanderbilt's torrid shooting performance in a 79-49 blowout of Northeastern.

Odom, with four 3-pointers, and McClellan, with a pair of treys, were perfect from beyond the arc as VU (8-4) warmed up for its Southeastern Conference opener next week.

McClellan only missed one shot on his way to 12 first-half points. The Commodores shot 76.0 percent from the field the first half and 83.3 from 3-point range (5 of 6) to lead 46-18 at intermission.

Kyle Fuller didn't miss at all to finish with 11 points, and Jones also had six blocks for Vanderbilt.

Reggie Spencer led the Huskies (3-11) with 15 points.

Odom's 3-pointer that extended the lead to 44-17 pushed the percentage to 78.3, one game after the Commodores had their poorest shooting performance in Monday's loss to Saint Louis.

Referees even waived off Jones' turn-around desperation shot that banked in at the buzzer, after he initially bobbled the pass.

The Commodores made 17 of their first 22 shots for a 77.3 field-goal percentage. At one point, VU hit nine straight field goals -- going 8 1/2 minutes without a miss.

McClellan scored eight straight points for Vanderbilt -- including two 3-pointers, the first after his steal -for an early 10-4 lead. He had 12 points in the first 8 minutes, plus his second steal led to Kyle Fuller's fast-break layup and an 18-8 advantage.

Marco Banegas-Flores cut it to 18-11 on his trey, but the Commodores doubled up the score 28-14 on Dai-Jon Parker's 3.

Fuller stretched it to 31-15 on an over-the-shoulder reverse after dropping the ball as the shot clock expired.

Jones scored eight straight points, including a dunk, as Vanderbilt stretched it to 39-15, and Odom's jumper made it 41-15 to cap a 20-2 run.

The Huskies, meanwhile, missed nine straight field goals between Reggie Spencer's jumper at 10:07 to pull within 21-13 and his layup 2:34 before halftime at 41-17.

Northeastern had defeated Georgetown earlier, and seven of its 10 previous losses had been by five points or less.





	re by periods	1st 26		otal 63			Points		In Paint	Of T/I		2nd chance	Fa		Bench
Atter	ndance: 10304														
	ials: Tony Greene, Pat Adams														
	FT % 1st Half: 9-12 75.0	3% 2	nd half:	3-7 42.	9% Gar	ne: 1	12-19	63	3.2%						3
38	FG % 1st Half: 3-9 33.3			3-7 42.	9% Gar	ne:	6-16		7.5%					F	Rebound 3
	FG % 1st Half: 12-29 41.4	1% 2	nd half: 1	3-23 56.	5% Gar	ne: 2	25-52	41	3.1%					- 1	Deadbal
_	Totals		25-52	6-16	12-19	9	16	25	16	68	13	8	2	8	200
	Team					1	1	2			Ť		Ĺ	Ī	
1	Cooper, Rodney		1-3	0-1	0-0	2	0	2	1	2	0	0	0	0	14
5	Jacobs, Nick		4-9	0-0	0-2	0	3	3	3	8	0	0	0	1	16
0	Taylor, Jimmie		0-0	0-0	0-2	1	0	-1	0	0	0	0	0	0	7
12	Obasohan, Retin Key, Algie	g	6-12	2-3	1-2	3	1	4	2	15	0	0	0	1	34
0	Randolph, Levi	g		1-2	0-1	0	4	4	0	11	4	1	1	2	33
2	Releford, Trevor	g		2-8	8-8	0	1	1	0	16	6	- 1	0	3	38
4	Engstrom, Carl	С		0-0	0-0	2	2	4	4	0	- 1	2	1	0	24
1	Hale, Shannon	f		1-2	2-2	0	3	3	3	15	- 1	4	0	1	26
=	Player		Total FG-FGA	3-Ptr FG-FGA	FT-FTA		Def :		PF	TP	Α	то	Blk	StI	Min
	bama 68 • 7-7, 1-0	~ 2			un Gal										
31	FG % 1st Half: 6-17 35.3 FG % 1st Half: 2-4 50.0 FT % 1st Half: 12-14 85.3	3% 2	nd half:	5-29 51. 4-9 44. 3-3 100	4% Gar	ne: 2 ne:	6-13	46	5.7% 5.2%						Deadbal Rebound
			1		15-17	10		32		63	8	16	3	6	200
_	Team Totals		21-46	6-13	45.43	2	1	3	18		8	16	3	_	000
14	MOATS, Shelby		0-1	0-0	0-0	0	0	0	1	0	0	0	0	0	12
14	JOSEPHS, Carter		0-0	0-0	0-0	0	0	0	-1	0	0	0	0	0	2
13	KORNET, Luke		1-6	0-4	0-0	1	6	7	1	2	2	0	1	1	20
4	PARKER, Dai-Jon	g		0-0	2-2	- 1	2	3	4	6	4	3	0	0	38
1	FULLER, Kyle	g	5-10	1-2	4-4	0	3	3	2	15	2	2	0	1	38
15	SIAKAM, James	f	2-3	0-0	0-0	1	0	1	5	4	0	2	0	1	21
in in	JONES, Damian	f		0-0	4-5	2	3	5	3	16	0	4	1	1	31
200	ODOM Rod	f		5-7	5-6	3		10	1	20	0	5	1 1	2	38
	Player		Total	3-Ptr			Def :		25	те		то	nu.	Sti	Min

TUSCALOOSA - Alabama's seven losses this season have been by 10 points or fewer. After a 68-63 win against Vanderbilt, The Crimson Tide have now won two close games in a row.

After beating Robert Morris in its last non-conference game 64-56, Alabama held on to defeat Vanderbilt in the opening SEC game for both teams.

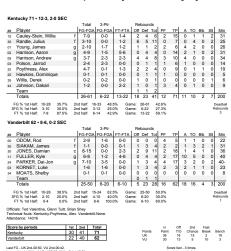
Trevor Releford scored 16 points and had six assists for Alabama (7-7, 1-0). Shannon Hale and Obasohan had 15 points each, and Levi Randolph added 11 points.

Vanderbilt's (8-5, 0-1) Rod Odom had a doubledouble with 20 points and 10 rebounds. Damian Jones had 16 points and Kyle Fuller added 12 points for the Commodores.

With Alabama ahead 52-36 with 12:11 to go, the Commodores went on a 22-9 run to slice the lead to 61-58 with 3:20 left, but Obasohan buried a three-point shot to extend the lead to 66-60 with 1:27 remaining. The Crimson Tide pushed the lead back up to 68-60 with 25 seconds to go in the game.

It was a pretty evenly played first half, with the score tied 20 at the 6:58 mark before the Crimson Tide went on a 12-2 run to take a 32-22 lead on an alley-oop dunk by Rodney Cooper with 1:19 left in the half. Releford scored eight points to spark the rally. Alabama maintained a 36-26 advantage, matching its largest lead of the first half, at intermission.

Gaille 14 • Jan. 11, 2014	
Kentucky	71
at Vanderbilt	
Nashville, Tenn. (Memorial Gym)	



NASHVILLE - John Calipari sees his young Kentucky Wildcats growing up and playing more the way he wants even if youthful mistakes still slip through.

Willie Cauley-Stein scored 15 points, and No. 14 Kentucky beat Vanderbilt 71-62 for the Wildcats' fourth straight victory.

Aaron Harrison added 14 points and Andrew Harrison 10 and Kentucky (12-3, 2-0) started off a two-game road swing through the Southeastern Conference with a win. Julius Randle had 10 of his 11 rebounds in the first half.

That left senior Rod Odom as Vandy's leading scorer averaging 13.8 points a game, and he spent 10 minutes of the first half on the bench because of foul trouble. He finished with five points.

Freshman Damian Jones had a game-high 18 points and 11 rebounds for Vanderbilt (8-6, 0-2). Kyle Fuller had 17 points and 10 assists, and Dai-Jon Parker added 17.

Vanderbilt outshot Kentucky 50 percent (25 of 50) to 42.6 percent (26 of 61).

But the Wildcats used their size for a 41-28 rebounding edge, and their much deeper bench outscored the two scholarship players on Vanderbilt's bench 19-3.

The Wildcats took advantage of Vanderbilt's woes by painting the inside of Memorial Gym blue with fans making themselves right at home chanting "Go Big Blue" early and often.

Kentucky took the lead for good at 8-6 on a jumper by Aaron Harrison, the first of nine straight points as the Wildcats took advantage of a nearly 6-minute scoring drought by Vanderbilt to go up 15-6. Calipari anticipated Vanderbilt trying to grind his Wildcats down, so he had them open the game trying to match that pace.

The Wildcats led 30-22 at halftime but didn't take control until Andrew Harrison hit back-to-back 3-pointers, the second midway through the second half pushing the Wildcats' lead back to double digits. Alex Poythress added his first bucket on a layup giving Kentucky its biggest lead at 53-39 with 9:26 left.

Cauley-Stein said he thought the Wildcats played a

A technical called on Poythress for delay after a dunk with 5:37 left helped Vanderbilt score five quick points including a 3-pointer by Parker to pull within 60-52 with 5:20 left.



## THE LAST TIME...

## **VANDERBILT**

#### INDIVIDUALS

#### Scoring:

Scored 25 points – Eric McClellan (29), at Butler, 11/19/2013

**Scored 30 points** – Jeffery Taylor (30), at Davidson, 12/7/2011

**Scored 35 points** – Billy McCaffrey (35), vs. Georgia, 2/24/1993

**Scored 40 points** – Shan Foster (42) vs. Mississippi State, 3/5/2008

#### Two Players Had 20 Points -

Jeffery Taylor (28) and John Jenkins (26) at Ole Miss, 2/16/2012

Three Players Had 20 Points – Derrick Byars (28), Shan Foster (21) and Ross Neltner (20) vs. Toledo, 12/2/2006

## Scored 20 Points in Two Straight Games – Rod Odom vs. Northeastern (21) 1/4/14 at

Rod Odom vs. Northeastern (21), 1/4/14, at Alabama (20), 1/7/14

## Scored 20 Points in Three Straight Games – John Jenkins at Ole Miss (26), 2/16/2012,

– John Jenkins at Ule Miss (26), 2/16/2012 at Georgia (28), 2/19/2012, vs. S. Carolina (21), 2/22/2012

## Scored 20 Points in Four Straight Games – John Jenkins vs. Monmouth (25), 11/25/11,

vs. Xavier (20), 11/28/11, at Louisville (27), 12/2/2011, at Davidson (22), 12/7/2011

#### Scored 20 Points in Five Straight Games -

Shan Foster vs. Georgia (29), 2/23/2008; vs. Tennessee (32), 2/26/2008; at Arkansas (22), 3/1/2008; vs. Mississippi State (42), 3/5/2008; at Alabama (21), 3/8/2008

#### Scored 20 Points in Six Straight Games -

Shan Foster vs. Georgia (29), 2/23/2008; vs. Tennessee (32), 2/26/2008; at Arkansas (22), 3/1/2008; vs. Mississippi State (42), 3/5/2008; at Alabama (21), 3/8/2008; vs. Auburn (26), 3/13/2008

#### Five Players Scored in Double Figures -

Kyle Fuller (16), Damian Jones (13), Eric McClellan (12), Rod Odom (11) and Luke Kornet (11) vs. Morgan State 11/23/13

### Six Players Scored in Double Figures -

Jeffery Taylor (16), George Drake (14), Jermaine Beal (12), Festus Ezeli (11), Brad Tinsley (11), and A.J. Ogilvy (10) vs. Central Arkansas, 11/26/2008

# Four Players with 15 or more points – Jeffery Taylor (20), John Jenkins (17), Brad

Tinsley (16), Lance Goulbourne (16), Festus Ezeli (15) at LSU, 2/26/2011

#### **Double-Doubles:**

**Double-Double** – Damian Jones (18 points, 11 rebounds), Kyle Fuller (17 points, 10 assists) vs. Kentucky 1/11/2014

**20-10 game** – Rod Odom (20 points, 10 rebounds) at Alabama, 1/7/2014

**30-10 game** – A.J. Ogilvy (33 points, 10 rebounds) vs. Oregon, 11/11/2011

Back-to-back 20-10 games – Matt Freije vs. South Carolina (26 points, 11 rebounds)

1/28/04; vs. Kentucky (20 points, 11 rebounds) 1/31/04

## **Double-Double in Points and Rebounds** – Damian Jones (18 points, 11 rebounds) vs.

Kentukcy, 1/11/2014 **Double-Double in Points and Assists** – Kyle

Fuller (17 points, 10 assists) vs. Kentucky, 1/11/2014

**Double-Double in Points and Blocks** – Never

**Double-Double in Points and Steals** – Never

#### **Double-Double in Two Consecutive games**

Kevin Bright vs. Villanova (12 points, 12 rebounds) 12/1/2012, at Xavier (11 points, 10 rebounds) 12/6/2011

#### Double-Double in three consecutive games – Dan Langhi vs. Notre Dame (33 points, 10 rebounds) 11/21/1998; vs. Morehead State (18 points, 10 rebounds) 11/24/1998; vs. Ohio State (14 points, 17 rebounds) 11/28/1998

### Two players record double-double -

Damian Jones (18 points, 11 rebounds), Kyle Fuller (17 points, 10 assists) vs. Kentucky 1/11/2014

#### **Triple-Doubles:**

Triple-Double — Brad Tinsley (11 points, 10 rebounds, 10 assists) vs. Presbyterian, 11/12/2010

### Field Goals:

Made 10 FG in a game – Jeffery Taylor (10) at Ole Miss, 2/16/2012

Made 11 FG in a game – Kedren Johnson (11) vs. Davidson, 11/22/2012

Made 12 FG in a game – Jeffery Taylor (12) vs. Longwood, 12/19/2011

Made 16 FG in a game - Shan Foster (16) vs. Mississippi State, 3/5/2008

## Attempted 15 FG in a game – Damian Jones (15), vs. Kentucky, 1/11/2014

Attempted 16 FG in a game – Eric McClellan (21), at Butler, 11/19/2013

Attempted 17 FG in a game – Eric McClellan (21), at Butler, 11/19/2013

#### Attempted 18 FG in a game -

Eric McClellan (21), at Butler, 11/19/2013 Attempted 19 FG in a game –

Eric McClellan (21), at Butler, 11/19/2013

Attempted 20 FG in a game -

Eric McClellan (21), at Butler, 11/19/2013

#### **Three-Pointers:**

**Made 5 3-pointers in a game** – Rod Odom (5) at Alabama, 1/7/14

Made 6 3-pointers in a game – John Jenkins (6) vs. Florida, 2/28/2012

Made 7 3-pointers in a game – John Jenkins (7) vs. Lafayette, 12/21/2011

Made 8 3-pointers in a game — Shan Foster (8) vs. UMass, 1/5/2008

**Made 9 3-pointers in a game** – Shan Foster (9) vs. Mississippi State, 3/5/2008

Attempted 10 3-pointers in a game – Kedren Johnson (11) vs. Ole Miss, 1/15/2013

Attempted 15 3-pointers in a game – John Jenkins (16) vs. Oregon, 11/11/2011

#### Free Throws:

Made 8 FT in a game – James Siakam (9) vs. Marshall (12/5/13)

Made 9 FT in a game – James Siakam (9) vs. Marshall (12/5/13)

Made 10 FT in a game – Eric McClellan (11) at Texas, 12/2/2013

Made 12 FT in a game – John Jenkins (12) at Ole Miss, 2/16/2012

**Made 13 FT in a game** – A.J. Ogilvy (13) vs. DePaul, 12/5/2009

Made 18 FT in a game – Matt Freije (18) vs. Indiana, 11/24/2003

Attempted 12 FT in a game – Eric McClellan (15) at Texas, 12/2/2013

Attempted 14 FT in a game – Eric McClellan (15) at Texas, 12/2/2013

Attempted 15 FT in a game – Eric McClellan (15) at Texas, 12/2/2013

#### Rebounds:

**10 Rebounds in a game** – Damian Jones (11) vs. Kentucky, 1/11/2014

**15 Rebounds in a game** – Lance Goulbourne (16) at Marquette, 12/29/2011

10+ Rebounds in Three Consecutive Games – Lance Goulbourne (16) vs.

Ole Miss,1/19/2011; (10) vs. St. Mary's, 1/22/2011; (12) at Miss. State, 1/27/2011

#### Assists:

**8 Assists** – Kyle Fuller (10) vs. Kentucky, 1/11/2014

**9 Assists** – Kyle Fuller (10) vs. Kentucky, 1/11/2014

**10 Assists** – Kyle Fuller (10) vs. Kentucky, 1/11/2014

**11 Assists** – Mario Moore (13) vs. Arkansas, 2/19/2005

**12 Assists** – Mario Moore (13) vs. Arkansas, 2/19/2005

13 Assists – Mario Moore (13) vs. Arkansas, 2/19/2005

14 Assists – Billy McCaffrey (14) vs. Kentucky, 1/13/1993

#### 5+ Assists in Four Consecutive Games

- Jermaine Beal (6) vs. South Carolina, 1/9/2008; at Kentucky (5), 1/12/2008; at Tennessee (5), 1/17/2008; vs. LSU (9), 1/19/2008

**8+ Assists in Two Consecutive Games**-Atiba Prater (9) at Georgia, 2/2/2000; (9) vs. Boston College, 2/6/2000

#### Blocks:

4 Blocked Shots – Damian Jones (6) vs. Northeastern, 1/4/14

**5 Blocked Shots** – Damian Jones (6) vs. Northeastern, 1/4/14

**6 Blocked Shots** – Damian Jones (6) vs. Northeastern, 1/4/14

**7 Blocked Shots** – Festus Ezeli (7) at Georgia, 2/16/11

#### Steals:

4 Steals – James Siakam (4) vs. Saint Louis, 12/30/13

**5 Steals** – Jeffery Taylor (5) vs. Oregon, (11/11/2011)

**6 Steals** – Dan Cage (6) vs. Furman, 11/28/2006

**7 Steals** - James Strong (8) vs. Morehead State, 11/24/1998

**8 Steals** – James Strong (8) vs. Morehead State, 11/24/1998

#### Minutes:

Played every minute – Kyle Fuller (40), Dai-Jon Parker (40) vs. Kentucky 1/11/2014 Played over 40 minutes – Kedren Johnson

(41) vs. Ole Miss, 1/15/2013 **All 5 starters played 40 minutes** –Steve Tchiengang (40), Brad Tinsley (40), Lance Goulbourne (41), Jeffery Taylor (41), and John Jenkins (41), at Louisville, 12/2/2011

#### Eaula.

**Technical Foul** – Festus Ezeli, vs. Kentucky, 3/11/12

**Fouled Out** – James Siakam at Alabama, 1/7/14

Two Players Fouled Out – James Siakam, Eric McClellan, Damian Jones at Butler, 11/19/2013

Three Players Fouled Out – James Siakam, Eric McClellan, Damian Jones at Butler, 11/19/2013

#### TFAM

Started the game with Opponent Technical Foul – Furman bench, 12/22/2008

Scored 95 or more points – 99 vs. Longwood 12/19/11 (W, 99-71)

**Scored 100 or more points** – 102 at Ole Miss, 2/16/2012 (W, 102-76)

Scored 100 or more points (SEC game) – 102 at Ole Miss, 2/16/2012 (W, 102-76)

Scored 110 or more points – 113 vs. Alabama A&M 12/30/1998 (W, 113-71)
Scored 110 or more points (SEC game) –

111 vs. Alabama 2/21/1972 (W, 111-91) **Scored 120 or more points** – 130 vs. Ole Miss 12/22/1970 (W, 130-112)

Scored 120 or more points (SEC game) – 130 vs. Ole Miss 12/22/1970 (W, 130-112)

Scored 130 or more points – 130 vs. Ole Miss 12/22/1970 (W, 130-112) Scored Less than 50 points – 49 vs. Saint

Louis, 12/30/13, L, 57-49 **Scored Less than 40 points** – 33 at Arkan-

sas 1/12/2013 (L, 56-33)

Scored 20 or less points in half – 20 (1st half) vs. Austin Peay, 12/17/13, (W, 58-56)

Scored 90+ points in three consecutive games - 95 vs. Bradley, 11/24/2007 (W, 95-86); 91 vs. South Alabama, 11/29/2007 (W, 91-88); vs. Georgia Tech, 12/1/2007 (W,

92-79) **Allowed 90 or more points** – 94,
Florida, 1/25/2009 (L, 69-94)

**Allowed 100 or more points** – 106, Kentucky, 3/5/2003 (L, 44-106)

Allowed Less than 50 points – 49,

Northeastern, 1/4/14 (W, 79-49) **Allowed 40 or Less points** – 31,

at Mississippi State, 2/23/2013 (W, 72-31) **Shot 60% or better** – .625 vs. Northeastern, 1/4/14 (W, 79-49)





## 女

## THE LAST TIME...

**Shot over 67% FG** - .679 vs. TSU, 12/19/2009 (W, 84-71)

Shot 50% or better – .500 vs. Kentucky ,  $1/11/14 \; (L, 71\text{-}62)$ 

**Shot lower than 30%** - .269 at Florida 3/6/2013 (L. 66-40)

**Allowed 60% shooting** - .612 at Florida, 2/21/2009 (L. 68-82)

Scored 100 points in two

**consecutive games** – 111 vs. North Alabama 12/20/1980 (W, 111-79) and 111 vs. Memphis 12/23/1980 (W, 111-96)

Scored 100 points in three consecutive games – Never

Scored 100 points in Consecutive SEC games – 104 vs. LSU 2/19/1972 (W, 104-83) and 111 vs. Alabama 2/21/1972 (W, 111-91) Won game by 70 points or more – 71 vs. Union (Tenn.) (W, 95-24), 1911-12

**Won game by 60 points or more** – 71 vs. Union (Tenn.) (W, 95-24), 1911-12 **Won game by 50 points or more** – 51 vs.

Army (W, 92-41) 11/14/1998 **Lost by 25 or More Points** – at Florida,

3/6/2013 (L, 40-66)

**Game decided by one point** – vs. Georgia, 2/27/2013 (W, 63-62)

Two consecutive games decided by one point – at South Carolina (L, 70-71) 1/7/1998 and Tennessee (W, 80-79) 1/10/1998

Three consecutive games decided by one point – Never

Shot 90% or Better from Free Throw Line – 94.4% vs. Georgia (17-18) 2/27/2013
Shot less than 50% from Free Throw Line – 46.9% vs. Morgan State (15-32) 11/23/13
Shot less than 20% from 3PT – .176 (3-17) vs. Saint Louis 12/30/13 (L, 57-49)

**Attempted 30 FT** – 32 (24-32) vs. LMU, 11/25/2013

**Attempted 35 FT** – 37 (22-37) vs. Lipscomb, 11/15/2013

**Attempted 40 FT** – 45 (30-45) vs. Georgia, 1/14/2012

**Attempted five or less FT** – 3 vs. Chaminade, 11/24/2009

Made 20 FT – 24, (24-32) vs. LMU 11/25/2013 Made 30 FT – 30 at Ole Miss, 2/16/2012 Made 15 3FG – 17 vs. Ole Miss, 1/15/2013

Won an Overtime Game – at Xavier, 12/6/2012 (W, 66-64)

**Lost an Overtime Game** - at Butler, 11/19/2013 (L, 85-77)

**Played Two Overtimes** – at Kentucky, 1/12/2008 (L. 79-73)

**Played Three Overtimes** – at Ole Miss 2/17/1982 (L. 51-48)

Played Four Overtimes – at Ole Miss

2/17/1982 (L, 51-48) **Played consecutive games that went to overtime** – vs. Xavier 11/28/2011 (L, 82-70)

and at Louisville, 12/2/2011 (L, 62-60) **Had 20 Turnovers** – 26 at Arkansas, 1/12/2013

Had fewer than 10 Turnovers in two straight games – at Florida (9) 3/6/2013, vs. South Carolina (9) 3/9/2013

## OPPONENT - INDIVIDUALS

Scoring:

**Scored 25 points** – Khyle Marshall (26) at Butler 11/19/2013

**Scored 30 points** – Casey Mitchell (31) vs. West Virginia, 11/19/2010

Scored 35 points – Rotnei Clarke (36), Butler, 1/29/2011

Scored 40 points – Morris Almond (44), Rice, 1/3/2007

Two Players Had 20 Points -- Ryan Harrow (27) and RJ Hunter (21) vs. Ga. State, 11/12/2013 Five Players Scored in Double Figures

Rickey Scott (18), Julysses Nobles (17), BJ Young (12), Mardracus Wade (10), Rashad Madden (10) at Arkansas, 1/31/2012

Six Players Scored in Double Figures – Bam Doyne (22), Dwayne Curtis (12), Todd Abernethy (11), Clarence Sanders (11), Polynice (10) and Williams (10), vs. Ole Miss, 1/27/2007

Four Players with 15 or more points — Erik Daniels (20), Marquis Estill (17), Kelenna Azubuike (16) and Gerald Fitch (15) vs. Kentucky, 3/5/2003

#### **Double-Doubles:**

**Double-Double** – Chris Horton, Austin Peay (16 points, 10 rebounds), 12/17/13

Triple-Double — Sam Muldrow (16 points, 14 rebounds and 10 blocks) at South Carolina, 1/8/2010

**20-10 game** – Kentavious Caldwell-Pope (20 points, 14 rebounds), 2/27/13

**30-10 game** – Morris Almond (44 points, 12 rebounds) at Rice, 1/3/2007

#### **Double-Double in Points and Rebounds**

- Chris Horton, Austin Peay (16 points, 10 rebounds), 12/17/13

**Double-Double in Points and Assists** – Nick Calathes (15 points, 10 assists) at Florida, 1/27/2008

Two players record double-doubles –

Yancy Gates (16 points, 10 rebounds), Dion Dixon (12 points, 10 rebounds) vs. Cincinnati, 11/23/2009

#### Field Goals:

**Made 10 FG in a game** – Khyle Marshall (11), at Butler, 11/19/2013

**Made 11 FG in a game** – Khyle Marshall (11), at Butler, 11/19/2013

**Made 12 FG in a game** – Storm Warren, (12) at LSU, 2/26/2011

Made 13 FG in a game - Lester Hudson (13) vs. Tennessee-Martin, 12/29/2007

Attempted 15 FG in a game –Will Triggs (15) vs. Austin Peay (12/17/13)

Attempted 16 FG in a game – Kareem Canty (17) vs. Marshall (12/5/13)

Attempted 17 FG in a game – Kareem Canty (17) vs. Marshall (12/5/13)

Attempted 18 FG in a game – Anthony Ireland (21) vs. LMU, 11/25/2013

Attempted 19 FG in a game — Anthony Ireland (21) vs. LMU, 11/25/2013
Attempted 20 FG in a game — Anthony Ireland (21) vs. LMU, 11/25/2013

Attempted 25 FG in a game - Courtney Fortson (27) vs. Arkansas, 3/8/2009

#### **Three-Pointers:**

**Made 5 3-pointers in a game** – JC Hampton (5), vs. Lipscomb, 11/15/2013

Made 6 3-pointers in a game —Rotnei Clarke vs. Butler, 12/29/2012

Made 7 3-pointers in a game – Chandler Parsons (7) vs. Florida, 1/25/2009 Made 8 3-pointers in a game—Brian Sullivan (8) vs. Miami (0H), 1/2/2012

Attempted 10 3-pointers in a game — JC

Hampton (12) vs. Lipscomb 11/15/13

#### Free Throws:

Made 8 FT in a game – Trevor Releford (8) at Alabama. 1/7/2014

Made 9 FT in a game – E.J. Singler (9), at Oregon, 11/16/2012

Made 10 FT in a game – Mouphtaou Yarou (10) vs. Villanova, 12/1/2012

Made 11 FT in a game – Iman Shumpert (11) at Georgia Tech, 12/6/2008

Made 17 FT in a game – Morris Almond (17) at Rice, 1/3/2007

**Attempted 10 FT in a game** – Elijah Pittman (10) vs. Marshall (12/5/13)

Attempted 13 FT in a game - DeMarcus Cousins (13) at Kentucky, 1/30/2010

Attempted 14 FT in a game - Jae Crowder (14) at Marquette, 12/29/2011

Attempted 15 FT in a game – Morris Almond (19) at Rice, 1/3/2007

#### Rebounds:

**10 Rebounds in a game** – Julius Randle (11) vs. Kentucky, 1/11/2014

**15 Rebounds in a game** – Shonn Miller (15) vs. Cornell, 12/17/12

**18 Rebounds in a game** – Daniel Northern (18) vs. Tennessee Tech, 12/20/2008 **19 Rebounds in a game** – Omar Samhan

(19) at St. Mary's, 11/20/2009 **20 Rebounds in a game** – Roy Rogers (20) at Alabama, 1/3/1996

## Assists

**8 Assists** – Jordair Jett (8) vs. Saint Louis 12/30/13

9 Assists – John Wall (9) at Kentucky, 1/30/2010 10 Assists – Nick Calathes (10) at Florida,

1/27/2008

11 Assists – Dee Bost (11) vs. Mississippi State, 3/11/2011

**12 Assists** – G.G. Smith (12) vs. Georgia, 2/3/1999

#### Blocks:

4 Blocked Shots –Kameron Woods (4), at Butler, 11/19/2013

**5 Blocked Shots** – Jarnell Stokes (5) vs. Tennessee, 2/13/2013

6 Blocked Shots – Anthony Davis (6) at Kentucky. 2/25/2012

7 Blocked Shots —Anthony Davis (7), vs. Kentucky, 2/11/2012

8 Blocked Shots – Jarvis Varnado (9) vs. Mississippi State, 2/3/2010

10 Blocked Shots - Sam Muldrow (10) at South Carolina, 1/8/2011

#### Steals:

**5 Steals** – Justin Black (5) vs. Morgan State, 11/23/13

6 Steals – Marshawn Powell (6) at Arkansas, 1/12/13 7 Steals – Aaron Lucas (7) at South Caro-

lina, 1/19/2002 **8 Steals** – Steve Wojoechowski (8) at Duke, 11/22/1996 Two players with 3 steals –Ed Waite (4) and Andrew Nicholas (4) vs Monmouth, 11/25/201

#### Minutes:

**Played every minute** – Arnett Moultrie (45) vs. Miss. St., 1/21/2012

Played over 40 minutes – Kameron Woods (41), Kellen Dunham (44) at Butler, 11/19/2013

#### Fouls:

**Technical Foul** – Alex Poythress vs. Kentucky, 1/11/2014

Fouled Out - Alex Barlow at Butler, 11/19/2013

Three Players Fouled Out – Donte' Williams, Nemanja Djuristic, John Florveus vs. Georgia, 1/14/2012

## OPPONENT - TEAM

Scored 90 or more points at Memorial Gym – 94 vs. Georgia, 2/25/2010 (VU 96, UGA 94 (OT))

**Scored 100 or more points** – 106 at Kentucky 3/5/2003 (L, 44-106)

**Scored 110 or more points** – 120 vs. Kentucky 2/7/1996 (L, 81-120)

**Scored 120 or more points** – 120 vs. Kentucky 2/7/1996 (L. 81-120)

Scored 130 or more points – Never Scored Less than 50 points – 49 vs. North-

eastern (1/4/14) W, 79-49 **Scored Less than 40 points** – 31 at Mississippi State, 2/23/2013 (W, 72-31)

Shot 50% or Better - .518 at Kentucky, 2/20/2013

**Shot 60% or Better -** .612 at Florida (UF 82, VU 68), 2/21/2009

Shot 60% or Better from 3PT - .600 (15-25)

vs. Florida, 1/25/2009 (L, 69-94) **Shot less than 30% FG**—.175 (7-of-40), at

Miss. St., 2/23/2013 (W, 72-31)

Shot less than 15% from 3PT- .105 (2-19), at Miss. State (2/23/13) (W, 72-31)

Held Opponent Without a 3-Pointer – vs. Nebraska, 11/18/10 (W, 59-49)

**Shot 90% or Better from Free Throw Line** –90.0, at Arkansas (9-10), 1/12/2013

Shot less than 50% from Free Throw Line – .476, vs. Northeastern, 1/4/2014

Attempted 30 FT – Butler (31), at Butler

11/19/2013 **Attempted 40 FT** – 42 at Mississippi State,

2/12/2007 **Attempted 45 or More FT** – 49 at South Carolina, 1/28/2009

**Attempted five or less FT** – 1 vs. Miami (OH), 1/2/2012

Made 20 FT – 23 at Tennessee, 3/3/2012 Made 30 FT – 32 at South Carolina,

1/28/2009 **Made 0 FT** — Georgia, 1/14/2009

**Made 12 3PT** – 12 at Kentucky, 1/30/2010 **Made 15 3PT** – 15 vs. Florida, 1/25/2009

**Attempted 30 or more 3PT** - 34 vs. Mississippi State, 2/3/2010 **Had 20 Turnovers** - 20 vs. MTSU, 12/21/2012







## **KYLE FULLER**

Senior, Guard 6'1" 188 lbs. Moreno Valley, Calif. Rancho Verde HS

## SEASON HIGHS

Points: 20, vs. Loyola Marymount (11/25/13) FG Made: 6, vs. Kentucky (1/11/14)

FG Atts: 10, vs. Alabama (1/7/14)

3FG Made: 2, vs. Loyola Marymount (11/25/13) 3FG Atts: 5, vs. Austin Peay (12/17/13) FT Made: 11, vs. Lipscomb (11/15/13) FT Atts: 14, vs. Lipscomb (11/15/13)

Rebounds: 7, vs. Saint Louis (12/30/13) **Assists:** 10, vs. Kentucky (1/11/14) Turnovers: 5, 2x, last vs. Kentucky (1/11/14)

Steals: 2, 3x, last vs. Loyola Marymount (11/23/13)

Minutes: 40, vs. Kentucky (1/11/14)

## <u>Career Highs</u>

Points: 25. at Xavier (12/6/12) FG Made: 8, at Xavier (12/6/12) FG Atts: 16, at Xavier(12/6/12)

3FG Made: 3, 2x, last vs. Arkansas (3/14/13)

3FG Atts: 7, at Xavier (12/6/12) FT Made: 11, vs. Lipscomb (11/15/13) FT Atts: 14, vs. Lipscomb (11/15/13) Rebounds: 7 vs. Saint Louis (12/30/13) Assists: 10, vs. Kentucky (1/11/14) **Turnovers:** 6, at Oregon (11/16/1) **Blocks:** 1, 3x, last vs. Cornell (12/17/12) Steals: 3, 2x, last vs. MTSU (12/21/12) Minutes: 40, 2x, last vs. Kentucky (1/11/14)

#### MISCELLANEOUS

2013-14 Career

9 5+ Assists

## **FULLER NOTEBOOK**

- O Second in the SEC in assists at 4.1 per game, and has had five games this year with 5+ assists.
- Tallied first double-double of career with 17 points and 10 assists vs. Kentucky. Became first Commodore with 10 assists since Brad Tinsley's triple-double against Presbyterian in 2010.
- Scored in double figures in eight games this year, including at Alabama (15) and vs. Kentucky (17).
- Tallied four points and new career highs in rebounds (7) and assists (8) vs. Saint Louis.
- Scored 12 points off the Vanderbilt bench against Ga. Tech, also added six rebounds and five assists.
- Tallied a season-high 20 points in win over LMU at Paradise Jam; averaged 14 ppg in three games.
- Dished out a career-high seven assists vs. Georgia State (11/12/13).
- Point guard who scored a career-high 25 points at Xavier (12/6) in 2012-13 won SEC Player of the Week for his performance. Also added career-high three steals, and a career-high in free throws made (7) and field goals made (8), and scored all 12 of the team's points in overtime.
- Averaged 8.7 points in 2012-13, second leading returning scorer.
- Tallied 14 points in 24 minutes at Kentucky (2/20).
- Tied a career high with six assists vs. Texas A&M (2/16).
- Made career-high three three-pointers vs. Alabama (2/2) and vs. Arkansas (3/14).
- Only player from Californian on roster.
- O Played in 18 games in 2011-12, averaged 0.9 points, 0.9 rebounds, and 0.9 points per game.
- Played in all 34 games in 2010-11, and averaged 1.9 points and 1.6 assists per game in 15 minutes of action.
- Averaged 27.6 points, eight assists, six rebounds, and four steals per game as a point guard at Rancho Verde High School.
- Winningest player in Rancho Verde history, was a four-year captain, and a three-year starter.
- Nickname is Zoomey.

FULLER GAME-BY-GAME (SENIOR)

Opponent	M	FG-A	3P-A	FT-A	Reb	PF	Α	Т	В	S	PTS
N12 Georgia State	28	1-7	0-2	3-4	3	3	7	3	0	2	5
N15 Lipscomb	30	2-5	1-1	11-14	4	1	6	2	0	0	16
N19 @Butler*	29	4-6	0-0	0-2	5	4	1	3	0	0	8
N22 vs. Providence	15	3-6	0-1	0-0	3	2	1	1	0	0	6
N23 vs. Morgan State	25	4-8	1-3	7-8	6	1	5	2	0	2	16
N25 vs. Loyola Marymount*	31	5-7	2-2	8-10	5	0	4	5	0	2	20
D2 @Texas*	29	1-5	0-1	0-0	3	1	4	1	0	0	2
D5 Marshall*	26	1-9	1-4	2-2	1	0	1	2	0	0	5
D17 Austin Peay	25	2-8	1-5	5-6	2	3	0	3	0	1	10
D21 Georgia Tech	25	4-7	0-1	4-6	6	2	5	2	0	0	12
D30 Saint Louis	34	1-6	0-0	2-2	7	1	8	2	0	0	4
J4 Northeastern	28	4-4	1-1	2-2	3	0	4	4	0	1	11
J7 @Alabama*	38	5-10	1-2	4-4	3	2	2	2	0	1	15
J11 Kentucky*	40	6-8	1-2	4-6	4	2	10	5	0	0	17

- J16 Missouri
- J18 @LSU
- J22 Ole Miss
- @Texas A&M
- J29 @Georgia
- Mississippi State F1
- F5 Tennessee
- F8 Arkansas
- @South Carolina
- Texas A&M
- @Missouri F19
- F22 @Auburn
- F25 Florida
- @Tennessee M1
- M6 LSU

<b>Y</b> ear	GP	GS	Min	Ava	FG	FGA	Pct	3nt	3ptA	Pct	FT	FTA	Pct	Off	Def	Tot	Ava	PF	F0	Ast	TO	Blk	Stl	Pts	Δvn
2010-11	34	n	499	14.7	24	78	.308	7	29	.241	8	16	.500	8	38	46	1.4	44	<u> </u>	55	34	1	13	63	1.9
2011-12	18	1	125	6.9	6	22	.273	0	8	.000	5	8	.625	2	14	16	0.9	7	0	17	10	0	5	17	0.9
2012-13	33	14	866	26.2	96	248	.387	28	103	.272	66	94	.702	5	72	77	2.3	45	0	65	47	2	20	286	8.7
2013-14	14	6	403	28.8	43	96	.448	9	25	.360	52	66	.788	2	53	55	3.9	22	0	58	37	0	9	147	10.5
TOTAL	99	21	1893	19.1	169	444	.381	44	165	.267	131	184	.712	17	177	194	2.0	118	0	195	128	3	47	513	5.2
Fuller's	SEC S	Stati	stics	at Va	ande	rhilt																			
				ul vi	มานบ	INIIL																			
	GP	GS	Min	Avg		FGA	Pct.	3pt	3ptA	Pct	FT	FTA	Pct	Off	Def	Tot	Avg	PF	F0	Ast	TO	Blk	Stl	Pts	Avg
Year							<b>Pct.</b> .250	<b>3pt</b> 4	<b>3ptA</b>	Pct .500	<b>FT</b> 5	<b>FTA</b> 10	<b>Pct</b> .500	Off 4	<b>Def</b> 18	<b>Tot</b> 22	<b>Avg</b> 1.4	<b>PF</b> 18	<b>FO</b>	<b>Ast</b> 21	<b>TO</b>	<b>Blk</b> 0	<b>Stl</b> 5	<b>Pts</b> 23	<b>Avg</b>
<b>Year</b> 2010-11	GP	GS	Min	Avg		FGA													<b>FO</b> 0 0	<b>Ast</b> 21 4	<b>T0</b> 11 3	<b>Blk</b> 0 0			
<b>Year</b> 2010-11 2011-12	<b>GP</b> 16	<b>GS</b>	<b>Min</b> 218	<b>Avg</b> 13.6		<b>FGA</b> 28	.250	4		.500			.500	4			1.4		<b>FO</b> 0 0 0	21	11	0	5		1.4
	<b>GP</b> 16 8	<b>GS</b>	Min 218 24	<b>Avg</b> 13.6 3.0	<b>FG</b> 7	<b>FGA</b> 28 5	.250 .200	4	8 1	.500 .000	5 1	10 2	.500 .500	4	18 3	22 3	1.4 0.4	18 0	0 0 0 0	21 4	11 3	0	5 0	23 3	1.4 0.4





**JOSH HENDERSON** 

RS Junior, Center 6'11" 231 lbs. Roanoke, Va. Cave Spring HS

## SEASON HIGHS

Points:12, at Texas (12/2/13)

FG Made: 5, 2x, last at Texas (12/2/13) FG Atts: 9, 2x, last vs. Morgan State (11/23/13)

3FG Made: N/A 3FG Atts: N/A

FT Made: 5, vs. Loyola Marymount (11/25/13) FT Atts: 8, vs. Loyola Marymount (11/25/13) Rebounds: 7, vs. Providence (11/22/13) Assists: 1, 3x, last vs. Providence (11/22/13) Turnovers: 2, vs. Providence (11/22/13)

Blocks: 2, vs. Providence (11/22/13) Steals: 3, at Texas (12/2/13)

Minutes: 28, vs. Loyola Marymount (11/25/13)

## **CAREER HIGHS**

**Points:** 13, 2x, last at Tennessee (1/29/13) **FG Made:** 6, 2x, last at Tennessee (1/29/13)

FG Atts: 10, at Tennessee (1/29/13)

3FG Made: N/A

3FG Atts: 1, at Auburn (3/2/13)

FT Made: 5, 2x, last vs. Loyola Marymount (11/25/13) FT Atts: 8, vs. Loyola Marymount (11/25/13)

**Rebounds:** 7, 2x, last vs. Providence (11/22/13) **Assists:** 4, vs Bucknell (11/15/11)

Turnovers: 4, 2x, last vs. Alabama (2/2/13) Blocks: 3, 2x, last vs. South Carolina (3/9/13)

Steals: 3, at Texas (12/2/13)

Minutes: 32, 2x, last at Auburn (3/2/13)

### **HENDERSON NOTEBOOK**

- Tore his ACL, MCL in his left knee vs. Marshall will miss the remainder of the season.
- Scored 12 points at Texas, and has averaged 10.5 points per game in his last four games.
- Tallied six points in season opener vs. Georgia State.
- O Played in all 33 games and started 21 in 2012-13... Averaged 5.4 points and 3.4 rebounds per game.
- Started 21 games at center position, scored in double figures in seven 13 vs. Alabama A&M (12/15), 11 vs. Cornell (12/17), 13 at Tennessee (1/29), 11 vs. Arkansas (2/9), 11 vs. Texas A&M (2/16), 13 at Kentucky (2/20), 11 at Auburn (3/2). Vanderbilt is 5-2 in those games.
- Scored career-high 13 points on three occasions in 2012-13.
- Played in eight games in 2011-12 and averaged 2.6 points and 2.9 rebounds.
- Played in first game as a collegian against Oregon last year scored four points and had four rebounds in 11 minutes.
- Scored a career-high 10 points vs. Monmouth (11/25); was 4-4 from the floor.
- Has team-high four assists vs. Bucknell (11/15)
- Redshirted in 2010-11.
- Signed in the spring of 2010 with the Commodores.
- 3 6'11 center chose Vanderbilt over Virginia, Wake Forest, Davidson, Cincinnati, Maryland, and Penn State.

HENDERSON GAME-BY-GAME (RS-JUNIOR)

Opponent	M	FG-A	3P-A	FT-A	Reb	PF	Α	Т	В	S	PTS
N12 Georgia State*	16	3-4	0-0	0-0	1	1	1	0	0	0	6
N15 Lipscomb*	20	0-2	0-0	1-2	4	2	1	1	0	0	1
N19 @Butler*	19	2-6	0-0	0-0	6	2	0	0	1	0	4
N22 vs. Providence	26	5-9	0-0	1-1	7	4	1	2	2	0	11
N23 vs. Morgan State	19	3-9	0-0	2-4	5	2	0	0	0	2	8
N25 vs. Loyola Marymount	28	3-5	0-0	5-8	6	2	0	1	0	0	11
D2 @Texas	21	5-8	0-0	2-2	3	3	0	1	0	3	12
D5 Marshall	3	0-0	0-0	0-0	2	0	0	1	0	0	0
D17 Austin Peay	-DNP-										

- D21 Georgia Tech -DNP-D30 Saint Louis -DNP-J4 Northeastern -DNP-
- J7 @Alabama -DNP-J11 Kentucky -DNP-
- J16 Missouri
- J18 @LSU
- J22 Ole Miss
- J25 @Texas A&M
- J29 @Georgia
- F1 Mississippi State
- F5 Tennessee
- F8 Arkansas
- F12 @South Carolina
- F15 Texas A&M
- F19 @Missouri
- F22 @Auburn
- F25 Florida
- M1 @Tennessee
- M6 LSU
- M8 @Ole Miss

/ear	GP	GS	Min	Avg	FG	FGA	Pct	3FG 3FG	Α	Pct	FT	FTA	Pct	Off	Def	Tot	Avg	PF	F0	Ast	TO	Blk	Stl	Pts	Avg
011-12	8	0	69	8.6	8	17	.471	0	0 .	.000	5	9	.556	12	11	23	2.9	15	0	5	5	0	1	21	2.6
012-13	33	21	678	20.5	73	157	.465	0	1 .	.000	31	60	.517	47	66	113	3.4	75	1	27	49	29	18	177	5.4
013-14	8	3	152	19.0	21	43	.488	0	0 .	.000	11	17	.647	14	20	34	4.3	16	0	3	6	3	5	53	6.6
OTAL	49	24	899	18.3	102	217	.470	0	1 .	.000	47	86	.547	73	97	170	3.5	106	1	35	60	32	24	251	5.1
ender	on's	SEC	Stat	istics	at \	/ande	erbilt																		
ichiach							ъ.	200 200	٠.۸	D-4	FT	ETA	Dat	Off	Def	Tot	Ava	PF	F0	Ast	TO	Blk	Stl	Pts	A.,,
ear	GP	GS	Min	Avg	FG	FGA	Pct	3FG 3FG	JA _	Pct	<u> </u>	FTA	Pct	UII	DEI	101	<u> nvy</u>		10	Hai	10_	DIK	<u> </u>	rıs	Avy
	<b>GP</b> 18	<b>GS</b> 10	Min 359	<b>Avg</b> 19.9	<u>FG</u> 47	<b>FGA</b> 91	.516	<b>3FG 3FG</b> 0	1 .	.000	17	32	.531	22	37	59	3.3	42	1	9	30	17		111	6.2







## **DAMIAN JONES**



Senior, Center 6'10" 235 lbs. Baton Rouge, La. Scotlandville Magnet HS

## **SEASON HIGHS**

Points: 19, vs. Georgia State (11/12/13) FG Made: 8, 2x, last vs. Kentucky (1/11/14) FG Atts: 15, vs. Kentucky (1/11/14)

3FG Made: N/A 3FG Atts: N/A

FT Made: 6, at Butler (11/19/13)

FT Atts: 8, 3x, last vs. Morgan State (11/12/13) **Rebounds:** 11, vs. Kentucky (1/11/14) Assists: 2, vs. Northeastern (1/4/14) Turnovers: 4, 2x, last vs. Kentucky (1/11/14) Blocks: 6, vs. Northeastern (1/4/14) Steals: 1, 3x, last vs. Alabama (1/7/14) Minutes: 36, vs. Kentucky (1/11/14)

### <u>CAREER HIGHS</u>

Points: 19, vs. Georgia State (11/12/13) **FG Made:** 8, 2x, last vs. Kentucky (1/11/14) FG Atts: 15, vs. Kentucky (1/11/14)

3FG Made: N/A 3FG Atts: N/A

FT Made: 6, at Butler (11/19/13)

FT Atts: 8, 3x, last vs. Morgan State (11/12/13) Rebounds: 11, vs. Kentucky (1/11/14) Assists: 2, vs. Northeastern (1/4/14) Turnovers: 4, 2x, last vs. Kentucky (1/11/14) Blocks: 6, vs. Northeastern (1/4/14) Steals: 1, 3x, last vs. Alabama (1/7/14) Minutes: 36, vs. Kentucky (1/11/14)

## MISCELLANEOUS

2013-14 Career

Double-Digit Pts. 9 Double-Doubles

## JONES NOTEBOOK

- Scored 16 points at Alabama in SEC opener and his first career double-double with 18 points and 11 rebounds vs. Kentucky.
- **②** Tallied 16 points vs. Northeastern on 8-12 shooting. Also added a career-high six blocks.
- 2 Led team in scoring with 12 points in win over Austin Peay and scored 12 in game vs. St. Louis.
- Tied team lead in scoring with 15 points against Marshall was 6-8 from the floor.
- Tied a team-high with 19 points vs. Georgia State in collegiate debut (11/12)...also had team-high seven re bounds.
- Made last 11 starts at center.
- 🧿 6'10 post player who won two Louisiana state championships for his Scotlandville Magnet High School team in Baton Rouge who is expecting to study electrical engineering at Vanderbilt.
- Chose the Commodores over LSU, Oklahoma, Oklahoma State, Duke, Syracuse, Kansas, Stanford, Florida, and
- Averaged 15.4 points, 8.0 rebounds, 4.0 blocks, and 2.0 assists in his senior season at Scotlandville Magnet.
- His Scotlandville teams won back-to-back state championships in his junior and senior seasons, and he was named Louisiana's 5A Player of the Year as a senior.
- O Scotlandville also captured four district championships... Was a member of the A Honor Roll.
- Advice to youngsters: "Do your best in what you put most of your interest in."

JONES GAME-BY-GAME (FRESHMAN)

<u> </u>											
Opponent	M	FG-À	3P-A	FT-A	Reb	PF	Α	Т	В	S	PTS
N12 Georgia State	24	7-8	0-0	5-8	7	2	0	0	2	0	19
N15 Lipscomb	19	2-2	0-0	0-3	2	1	0	2	1	0	4
N19 @Butler	18	3-6	0-0	6-8	3	5	0	3	0	0	12
N22 vs. Providence*	13	1-3	0-0	1-4	1	4	0	3	0	0	3
N23 vs. Morgan State*	21	6-10	0-0	1-8	5	2	0	1	0	1	13
N25 vs. Loyola Marymount*	12	2-3	0-0	0-0	5	4	0	0	0	0	4
D2 @Texas*	18	2-5	0-0	0-0	6	3	0	1	2	0	4
D5 Marshall*	28	6-8	0-0	3-7	6	3	0	2	0	0	15
D17 Austin Peay*	27	4-6	0-0	4-7	7	2	0	1	2	0	12
D21 Georgia Tech*	20	3-8	0-0	3-6	4	4	0	1	1	0	9
D30 Saint Louis*	25	5-11	0-0	2-2	5	0	0	3	1	0	12
J4 Northeastern*	26	8-12	0-0	0-0	4	2	2	1	6	1	16
J7 @Alabama*	31	6-12	0-0	4-5	5	3	0	4	1	1	16
J11 Kentucky*	36	8-15	0-0	2-3	11	2	1	4	1	0	18
J16 Missouri											

- J18 @LSU
- J22 Ole Miss
- .125 @Texas A&M
- J29 @Georgia
- Mississippi State F1
- F5 Tennessee
- F8 Arkansas
- @South Carolina F12
- F15 Texas A&M
- F19 @Missouri
- F22 @Auburn
- Florida
- @Tennessee
- LSU M6
- @0le Miss

Jones'	Overa	II St	atisti	cs at	Van	derb	ilt																		
Year	GP	GS	Min	Avg	FG	FGA	Pct	3pt	2ptA	Pct	FT	FTA	Pct	Off	Def	Tot	Avg	PF	F0	Ast	T0	Blk	Stl	Pts	Avg
2013-14	14	11	318	22.7	63	109	.578	0	0	.000	31	61	.508	20	51	71	5.1	38	1	3	26	17	3	157	11.2
TOTAL	14	11	318	22.7	63	109	.578	0	0	.000	31	61	.508	20	51	71	5.1	38	1	3	26	17	3	157	11.2
Jones'	SEC S	Statis	stics	at Va	ınde	rbilt																			
Year	GP	GS	Min	Avg	FG	FGA	Pct.	3pt	3ptA	Pct	FT	FTA	Pct	Off	Def	Tot	Avg	PF	F0	Ast	T0	Blk	Stl	Pts	Avg
2012 14	2	2	67	33.5	14	27	.519	0	0	.000	6	8	.750	4	12	16	8.0	5	0	1	8	2	1	34	17.0
2013-14																									







## **LUKE KORNET**

3

Freshman, Forward 7'0" 216 lbs. Lantana, Texas Liberty Christian HS

## **SEASON HIGHS**

Points: 11, vs. Morgan State (11/23/13)

FG Made: 5, vs. Morgan State (11/23/13)
FG Atts: 8, vs. Morgan State (11/23/13)
3FG Made: 2, 2x, last vs. Saint Louis (12/30/13)
3FG Atts: 6, vs. Kentucky (1/11/14)
FT Made: 4, vs. Ga. Tech (12/21/13)
FT Atts: 5, vs. Ga. Tech (12/21/13)
Rebounds: 7, 2x, last vs. Alabama (1/7/14)
Assists: 3, vs. Saint Louis (12/30/13)
Turnovers: 3, vs. Morgan State (11/23/13)
Blocks: 2, vs. Marshall (12/5/13)
Steals: 1, 3x, last vs. Alabama (1/7/14)
Minutes: 26, vs. Morgan State (11/25/13)

### <u>CAREER HIGHS</u>

Points: 11, vs. Morgan State (11/23/13)

FG Made: 5, vs. Morgan State (11/23/13)
FG Atts: 8, vs. Morgan State (11/23/13)
3FG Made: 2, 2x, last vs. Saint Louis (12/30/13)
3FG Atts: 6, vs. Kentucky (1/11/14)
FT Made: 4, vs. Ga. Tech (12/21/13)
FT Atts: 5, vs. Ga. Tech (12/21/13)
Rebounds: 7, 2x, last vs. Alabama (1/7/14)
Assists: 3, vs. Saint Louis (12/30/13)
Turnovers: 3, vs. Morgan State (11/23/13)
Blocks: 2, vs. Marshall (12/5/13)
Steals: 1, 3x, last vs. Alabama (1/7/14)

Minutes: 26, vs. Morgan State (11/25/13)

### **KORNET NOTEBOOK**

- Will back up Damian Jones at the five position, while also playing the four.
- Grabbed career-high seven rebounds vs. Northeastern and Alabama.
- Made career-high two threes against Austin Peay and St. Louis.
- ② 7'0 forward who signed in the late signing period with the Commodores.
- Scored a career-high 11 points in win over Morgan State in career-best 26 minutes.
- Grew seven inches in his senior season and then two more when he arrived on campus.
- O Son of Frank Kornet, a former Vanderbilt basketball standout of his own from 1986-89.
- Averaged 15.0 points, 8.0 rebounds, 3.0 blocks, and 3.0 steals at Liberty Christian School in Argyle, Texas.
- Team was a state finalist in 2013, and were District TAPPS 5A-1 Champions in 2013.
- Named to TAPPS 5A First Team All-State in 2012-13, and was an honorable all-state selection in 2011-12.
- Named to TAPPS 5A-1 First Team All-District team in 2011-12 and 2012-13...Denton Record Chronicle Defensive Player of the Area in 2012-13...Selected to the 2013 TAPPS State All-Tournament Team, and was also a member of the 2012 and 2013 Academic All-State Team.
- Advice to youngsters: "Your life is a gift from God, so do everything possible to give back to Him."

KORNET GAME-BY-GAME (FRESHMAN)

Opponent	М	FG-A	3P-A	FT-A	Reb	PF	Α	Т	В	s	PTS
N12 Georgia State	-DNP-										
N15 Lipscomb	7	1-3	0-2	0-0	3	0	0	0	0	0	2
N19 @Butler	7	2-3	1-2	0-0	0	0	0	1	1	0	5
N22 vs. Providence	8	0-5	0-3	0-0	2	2	0	1	1	0	0
N23 vs. Morgan State	26	5-8	1-2	0-1	6	0	2	3	0	0	11
N25 vs. Loyola Marymount	10	1-3	0-2	0-0	0	0	0	0	0	1	2
D2 @Texas	12	2-5	0-2	0-0	4	1	1	0	0	0	4
D5 Marshall	11	2-3	1-2	0-0	1	2	0	0	2	0	5
D17 Austin Peay	14	2-4	2-3	0-0	2	1	0	1	1	1	6
D21 Georgia Tech	20	1-4	0-2	4-5	2	2	1	0	1	0	6
D30 Saint Louis	15	2-6	2-5	0-0	0	3	3	0	0	0	6
J4 Northeastern	22	1-2	0-1	0-0	7	3	2	1	1	0	2
J7 @Alabama	20	1-6	0-4	0-0	7	1	2	0	1	1	2
J11 Kentucky	23	1-6	1-6	0-0	4	2	2	1	1	0	3
J16 Missouri											

J16 Missou

J18 @LSU

J22 Ole Miss

J25 @Texas A&M

J29 @Georgia

F1 Mississippi State

F5 Tennessee F8 Arkansas

FO AIKAIISAS

F12 @South Carolina

F15 Texas A&M

F19 @Missouri

F22 @Auburn

F25 Florida

M1 @Tennessee

M6 LSU

M8 @Ole Miss

<u>Year</u>	GP	GS	Min	Avg	FG	FGA	Pct	3FG 3	BFGA	Pct	FT	FTA	Pct	Off	Def	Tot	Avg	PF	F0	Ast	T0	Blk	Stl	Pts	Avg
2013-14	13	0	195	15.0	21	58	.362	8	36	.222	4	6	.667	11	27	38	2.9	17	0	13	8	9	3	54	4.2
TOTAL	13	0	195	15.0	21	58	.362	8	36	.222	4	6	.667	11	27	38	2.9	17	0	13	8	9	3	54	4.2
Kornet's	s SEC	Sta	tistic	s at \	/and	lerbil <sup>1</sup>	t																		
	GP		Min	Ava				3FG 3	BEGA	Pct	FT	FTA	Pct	Off	Def	Tot	Avg	PF	F0	Ast	T0	Blk	Stl	Pts	Avo
Year	ur	<u>uu</u>																							
<b>year</b> 2013-14	<u>ur</u> 2	0	43	21.5	2	12	.167	1	10	.100	0	0	.000	2	9	11	5.5	3	0	4	1	2	1	5	2.5



0

0

0

0

0

0

0





## **CARTER JOSEPHS**

14

Sophomore, Guard 6'0" 185 lbs. San Antonio, Texas Tom C. Clark HS

## **SEASON HIGHS**

Points: FG Made: FG Atts: 3FG Made: 3FG Atts: FT Made:

FT Atts: 1, vs. Northeastern (1/4/14) Rebounds: 1, vs. Northeastern (1/4/14)

Assists:

Turnovers: 1 vs. Northeastern (1/4/14)

Blocks: Steals:

Minutes: 7, 2x, last vs. Northeastern (1/4/14)

## **CAREER HIGHS**

Points: 2, at Mississippi State (2/23/13) FG Made: 1, at Mississippi State (2/23/13) FG Atts: 1, at Mississippi State (2/23/13)

3FG Made: 3FG Atts: FT Made:

FT Atts: 1, vs. Northeastern (1/4/14) Rebounds: 1, vs. Northeastern (1/4/14)

Assists:

Turnovers: 1 vs. Northeastern (1/4/14)

Blocks: Steals:

Minutes: 7, 2x, last vs. Northeastern (1/4/14)

## **MISCELLANEOUS**

## **JOSEPHS NOTEBOOK**

- Walk-on guard from San Antonio, Texas, who played at Tom C. Clark High School.
- Tallied the first points of his collegiate career with a layup against Mississippi State (2/23).
- Was his high school team's captain and defensive MVP in 2011-12, where he averaged 7.8 points, 5.2 assists, and 3.7 rebounds per game.
- Academically, he was a member of the National Honor Society and the Spanish National Honor Society, and was a National Achievement Scholar Semifinalist, and won the Clark Principal's Award from 2009-12.
- O Plans to major in mechanical engineering.
- Advice to youngsters: "Work harder than everyone else."

-DNP-

7

2

-DNP-

0-0

0-0

0-0

0-0

JOSEPHS GAM	E-BY-	<b>GAME</b>	(SOP	НОМ	DREI						
Opponent	M	FG-A	3P-A	FT-A	Reb	PF	Α	Т	В	S	PTS
N12 Georgia State	-DNP-										
N15 Lipscomb	-DNP-										
N19 @Butler	-DNP-										
N22 vs. Providence	-DNP-										
N23 vs. Morgan State	7	0-0	0-0	0-0	0	0	0	0	0	0	0
N25 vs. Loyola Marymount	0+	0-0	0-0	0-0	0	0	0	0	0	0	0
D2 @Texas	-DNP-										
D5 Marshall	4	0-0	0-0	0-0	0	1	0	0	0	0	0
D17 Austin Peay	-DNP-										
D21 Georgia Tech	0-0	0-0	0-0	0-0	0	0	0	0	0	0	0

0-1

0-0

0

J11 Kentucky

D30 Saint Louis

Northeastern

@Alabama

- J16 Missouri J18 @LSU
- J18 @LSU

J7

- J22 Ole Miss
- J25 @Texas A&M
- J29 @Georgia
- F1 Mississippi State
- F5 Tennessee
- F8 Arkansas
- F12 @South Carolina
- F15 Texas A&M
- F19 @Missouri
- F22 @Auburn
- F25 Florida
- M1 @Tennessee
- M6 LSU
- M8 @Ole Miss

Josephs				_									~"			_	-				ъ.,		ъ.	_
<u>Year</u>	GP	GS	Min	Avg	FG	FGA Po	t 3F	G 3FG/	A Pct	<u>FT</u>	FTA	Pct	Off	Def	Tot	Avg	PF	F0	Ast	<u>T0</u>	Blk	Stl	Pts	Avg
2012-13	6	0	6	1.0	1	1 1.00	)	0	.000	0	0	.000	0	0	0	0.0	1	0	0	0	0	0	2	0.3
2013-14	6	0	20	3.3	0	0 .00	)	0	.000	0	1	.000	0	1	1	0.2	3	0	0	1	0	0	0	0.0
TOTAL	12	0	26	2.2	1	1 1.00	0	0	.000	0	1	.000	0	1	1	0.1	4	0	0	1	0	0	2	0.2
Josephs	' SEC	C Sta	atistic	s at	Vanc	derbilt																		
Josephs Year	' SEC GP	Sta <b>GS</b>	atistic Min	s at ' Avg		derbilt FGA Po	t 3F	G 3FG/	A Pct	FT	FTA	Pct	Off	Def	Tot	Avg	PF	FO	Ast	то	Blk	Stl	Pts	Avg
Year '				_				<b>G 3FG/</b>	<b>A Pct</b>	<b>FT</b> 0	<b>FTA</b>	<b>Pct</b> .000	<b>Off</b>	<b>Def</b>	<b>Tot</b> 0	<b>Avg</b> 0.0	<b>PF</b>	<b>FO</b>	<b>Ast</b> 0	<b>TO</b>	<b>Bik</b> 0	<b>Stl</b> 0	<b>Pts</b> 2	<b>Avg</b> 1.0
				_		FGA Po	)	<b>G 3FG/</b> 0 0			<b>FTA</b> 0 0		<b>Off</b> 0 0	<b>Def</b> 0 0	<b>Tot</b> 0 0		<b>PF</b> 1 1	<b>FO</b> 0 0	<b>Ast</b> 0 0	<b>TO</b> 0 0	<b>Bik</b> 0 0	<b>Stl</b> 0 0	<b>Pts</b> 2 0	





**SHELBY MOATS** 

Junior, Forward 6'8" 227 lbs. Waconia, Minn. Waconia HS

## **SEASON HIGHS**

Points: 4, 2x, last vs. Northeastern (1/4/14) FG Made: 2, 2x, last vs. Northeastern (1/4/14) FG Atts: 4, vs. Northeastern (1/4/14) 3FG Made: 1. vs. Ga. Tech (12/21/13)

**3FG Atts:** 2, 2x, last vs. Northeastern (1/4/14)

FT Made: N/A

FT Atts: 2, vs. Georgia State (11/12/13) Rebounds: 4, vs. Austin Peay (12/17/13) Assists: 1, 3x, last vs. Austin Peay (12/17/13)

Turnovers: 4, at Butler (11/19/13) Blocks: 2, vs. Austin Peay (12/17/13) Steals: 2, vs. Ga. Tech (12/21/13) Minutes: 18, vs. Ga. Tech (12/21/13)

#### CAREER HIGHS

Points: 9, vs. Kentucky (1/10/13)
FG Made: 4, vs. Kentucky (1/10/13)
FG Atts: 7, 2x, last vs. Kentucky (1/10/13)
3FG Made: 2, vs. Nicholls State (11/10/12)
3FG Atts: 5, vs. Nicholls State (11/10/12)
FT Made: 3, vs. Butler (12/29/12)
FT Atts: 5, vs. Butler (12/29/12)

Rebounds: 10, vs. Kentucky (1/10/13) Assists: 4, vs. Ole Miss (1/15/13) Turnovers: 4, 2x, last at Butler (11/19/13) Blocks: 2, 2x last vs. Austin Peay (12/17/13)

**Steals:** 2, at Arkansas (1/12/13) **Minutes:** 36, vs. Ole Miss (1/15/13)

### **MOATS NOTEBOOK**

- Played a season-high 18 minutes against Georgia Tech, scored three points, grabbed two rebounds, and had two steals
- Made his first start of the season against Austin Peay.
- Tallied four points and three rebounds in season debut vs. Ga. State (11/12).
- O Played in 31 games and made nine starts in 2012-13... Averaged 3.0 points and 2.9 rebounds.
- © Scored career-high 10 points and had career-best nine rebounds vs. UK (1/10).
- O Played 30 minutes in first collegiate start vs. Nicholls State scored eight points and had two rebounds.
- ② Played career-high 36 minutes vs. Ole Miss in fifth career start grabbed eight rebounds.
- ② Played in 16 games in 2011-12 as a true freshman and averaged 0.5 points and 0.9 rebounds per game.
- Had first two blocks of his collegiate career at Ole Miss (2/16/12).
- ◆ Made first career 3-pointer vs Monmouth (11/25); also added career-high six boards vs. Monmouth.
- ② Powerfully-built power forward who has excellent shooting touch from beyond-the-arc.
- Was the valedictorian of his Waconia High School senior class in 2011.
- Four-year varsity letterwinner in basketball, two-year captain, and a two-year letterman in football at Waconia
- Averaged 22 points and 12 rebounds in his senior year at Waconia and ended his career with 1,772 points and 985 rebounds.
- O Plans on majoring in Economics at Vanderbilt.
- Chose the Commodores over Washington State and Northwestern.

**MOATS GAME-BY-GAME (JUNIOR)** 

IVIOA I O CAIVIL	<u> </u>		<u> </u>								
Opponent	M	FG-A	3P-A	FT-A	Reb	PF	Α	Т	В	S	PTS
N12 Georgia State	17	2-3	0-1	0-2	3	2	0	1	0	0	4
N15 Lipscomb	4	0-1	0-1	0-0	0	1	0	1	0	0	0
N19 @Butler	15	0-0	0-0	0-0	2	4	1	4	0	0	0
N22 vs. Providence	6	0-1	0-1	0-0	1	1	0	0	0	0	0
N23 vs. Morgan State	5	0-0	0-0	0-1	1	0	0	0	0	0	0
N25 vs. Loyola Marymount	5	0-2	0-1	0-0	2	1	1	0	0	0	0
D2 @Texas	4	0-0	0-0	0-0	1	0	0	0	0	1	0
D5 Marshall	11	1-2	0-1	0-0	0	2	0	0	0	1	2
D17 Austin Peay*	15	0-2	0-1	0-0	4	3	1	0	2	0	0
D21 Georgia Tech	18	1-3	1-2	0-0	2	1	1	3	0	2	3
D30 Saint Louis	17	1-1	0-0	0-0	3	3	0	1	0	0	2
J4 Northeastern	13	2-4	0-2	0-0	1	4	0	2	0	0	4
J7 @Alabama	12	0-1	0-0	0-0	0	1	0	0	0	0	0
J11 Kentucky	8	0-1	0-1	0-0	0	0	0	0	0	0	0
14 C M 4:											

J16 Missouri

J18 @LSU

J22 Ole Miss

J25 @Texas A&M

J29 @Georgia

F1 Mississippi State

F5 Tennessee

F8 Arkansas

F12 @South Carolina

F15 Texas A&M

F19 @Missouri

F22 @Auburn

F25 Florida


M1 @Tennessee

M6 LSU

M8 @Ole Miss

Moats'	Overa	ll St	atisti	cs at	Van	derb	ilt																		
Year	GP	GS	Min	Avg	FG	FGA	Pct	3FG 3	BFGA	Pct	FT	FTA	Pct	Off	Def	Tot	Avg	PF	F0	Ast	TO	Blk	Stl	Pts	Avg
2011-12	16	0	65	4.1	3	13	.231	2	11	.182	0	1	.000	3	12	15	0.9	8	0	5	6	3	1	8	0.5
2012-13	31	9	514	16.6	35	89	.393	11	38	.289	13	30	.433	38	52	90	2.9	67	2	23	21	2	10	94	3.0
2013-14	14	1	150	10.7	7	21	.333	1	11	.091	0	3	.000	4	16	20	1.4	23	0	4	12	2	4	15	1.1
TOTAL	61	10	729	12.0	45	123	.366	14	60	.233	13	34	.382	45	80	125	2.0	98	2	32	39	7	15	117	1.9
Moats'	SEC S	Statis	stics	at Va	ınde	rbilt																			
<u>Year</u>	GP	GS	Min	Avg	FG	FGA	Pct	3FG 3	BFGA	Pct	FT	FTA	Pct	Off	Def	Tot	Avg	PF	F0	Ast	T0	Blk	Stl	Pts	Avg
2011-12	7	0	16	2.3	0	2	.000	0	2	.000	0	0	.000	0	4	4	0.6	1	0	0	1	3	0	0	0.0
2012-13	16	5	241	15.1	18	37	.486	4	13	.308	3	10	.300	18	26	44	2.8	29	0	8	10	1	4	43	2.7
2013-14	2	0	20	10.0	0	2	.000	0	1	.000	0	0	.000	0	0	0	0.0	1	0	0	0	0	0	0	0.0
TOTAL	25	5	277	11.1	18	41	.439	4	16	.250	3	10	.300	18	30	48	1.9	31	0	8	11	4	4	43	1.7





## **ROD ODOM**



Senior, Forward 6'9" 212 lbs. Central Islip, N.Y. Middlesex School (Mass.)

## **SEASON HIGHS**

Points: 21, vs. Northeastern (1/4/14)
FG Made: 8, vs. Lipscomb (11/15/13)
FG Atts: 15, vs. Saint Louis (12/30/13)
3FG Made: 5, 3x, last vs. Alabama (1/7/14)
3FG Atts: 8, 3x, last vs. Saint Louis (12/30/13)
FT Made: 5, vs. Alabama (1/7/14)
FT Atts: 6, vs. Alabama (1/7/14)
Rebounds: 10, vs. Alabama (1/7/14)
Assists: 3, vs. Georgia State (11/12/13)

Turnovers: 5, vs. Alabama (1/7/14)

Blocks: 2, 2x, last vs. Northeastern (1/4/14)

Steals: 2, vs. Alabama (1/7/14)

Minutes: 39, 2x, last vs. Austin Peay (12/17/13)

## CAREER HIGHS

Points: 21, vs. Northeastern (1/4/14) FG Made: 8, vs. Lipscomb (11/15/13) FG Atts: 16, vs. Kentucky (1/10/13) 3FG Made: 5, 4x, last vs. Alabama (1/7/14)

**3FG Atts:** 9, 3x, last vs. Arkansas (3/14/13)

FT Made: 7, at LSU (2/6/13)
FT Atts: 11, vs. Arkansas (3/14/13)
Rebounds: 10, vs. Alabama (1/7/14)
Assists: 4, vs. Texas A&M (2/16/13)
Turnovers: 5, 2x, last vs. Alabama (1/7/14)
Blocks: 4, vs. Arkansas (3/14/13)
Steals: 4, at Missouri (12/8/10)

**Minutes:** 39, 2x, last vs. Austin Peay (12/17/13)

#### MISCELLANEOUS

	2013-14	Career
Double-Digit Scoring	9	28
3+ 3-Pt FG's	6	17
20-point scoring	3	5

## **ODOM NOTEBOOK**

- Played in all 117 games in his Commodores career, tied a team-high with 19 points vs. Ga State in season 2013-14 season opener.
- Recorded first double-double of his career at Alabama with 20 points and 10 rebounds.
- Scored career-high 21 points (7-10 shooting, 4-4 from three) vs. Northeastern; also added seven rebounds.
- O Scored 18 points vs. Ga. Tech on 6-8 shooting, 4-5 from three. Also added five rebounds and two assists.
- Scored 20 points vs. Lipscomb, which tied a career-high.
- Second in the SEC in 3-point FG% (.463) and threes made (2.8).
- Started in 32 of 33 games in 2012-13, leading returning scorer with 10.4 ppg.
- Scored in double figures in 14 games in 2012-13, including career-high 20-point performance at LSU (2/6) and vs. Arkansas in the SEC Tournament (3/14).
- Scored 19 points vs. Texas A&M (2/16) tied career highs in field goals made (6), threes made (4), threes at tempted (9), and rebounds (7). Set new career high in assists with four.
- Averaged 2.4 points and 2.0 rebounds per game in 2011-12.
- Recorded a career-high of eight rebounds vs. Oregon in 2011 (11/11/11). His previous best was seven vs. Kentucky on February 12, 2011.
- Scored five points and had six rebounds in 27 minutes against Harvard in NCAA Tournament (3/15/12).
- Scored in double-figures vs. Bucknell with 10 points (11/15/11)
- O Power forward who played in all 34 games as a true freshman...Started eight games.
- ② Averaged 3.9 points and 2.6 rebounds per game as a freshman.
- 😊 Scored in double-figures in five games in 2010-11, and tallied a career-high 12 points against Arkansas (1/29/11).
- Scored 10 points and had five rebounds off of the bench vs. Florida (3/5/11).
- Scored five points in collegiate debut vs. Presbyterian in 2010; made his first three-point basket on Brad Tinsley's 10th assist, which capped off the school's first ever triple-double.
- Chose the Commodores over Harvard, West Virginia, Arizona, UConn, Louisville, Boston College, Michigan, and Oklahoma State.

**ODOM GAME-BY-GAME (SENIOR)** 

ODOM GAME-D	<u> </u>	NIVIL 10	<u>LIVIUN</u>	<u> </u>							
Opponent	M	FG-À	3P-A	FT-A	Reb	PF	Α	Т	В	S	PTS
N12 Georgia State*	34	5-9	5-7	4-4	5	3	3	1	0	0	19
N15 Lipscomb*	35	8-13	4-7	0-2	4	3	1	0	1	0	20
N19 @Butler*	38	3-8	3-7	0-0	6	4	1	2	0	0	9
N22 vs. Providence*	39	5-12	5-7	2-4	5	0	0	1	0	1	17
N23 vs. Morgan State*	32	4-11	2-8	1-2	1	2	2	0	0	0	11
N25 vs. Loyola Marymount*	36	1-7	0-1	4-4	8	3	2	1	1	0	6
D2 @Texas*	31	4-10	2-6	1-2	6	3	0	3	0	0	11
D5 Marshall*	35	3-8	2-5	3-4	6	2	0	2	1	0	11
D17 Austin Peay*	39	4-12	1-8	2-2	9	1	2	1	0	0	11
D21 Georgia Tech*	33	6-8	4-5	2-2	5	1	2	0	0	0	18
D30 Saint Louis*	35	3-15	8-0	0-1	7	3	0	3	2	1	6
J4 Northeastern*	30	7-10	4-4	3-4	7	2	2	0	2	1	21
J7 @Alabama*	38	5-8	5-7	5-6	10	1	0	5	1	2	20
J11 Kentucky*	22	2-9	1-6	0-0	0	4	1	1	0	0	5
I16 Miccouri											

J16 Missouri

J18 @LSU

J22 Ole Miss

J25 @Texas A&M

J29 @Georgia

F1 Mississippi State

F5 Tennessee

F8 Arkansas

F12 @South Carolina

F15 Texas A&M

F19 @Missouri

F22 @Auburn F25 Florida

M1 @Tennessee

M6 LSU

Odom's	Overa	all S	tatist	ics a	t Vai	nderl	oilt																		
Year	GP	GS	Min	Avg	FG	FGA	Pct	3FG	3FGA	Pct	FT	FTA	Pct	Off	Def	Tot	Avg	PF	F0	Ast	T0	Blk	Stl	Pts	Avg
2010-11	34	8	533	15.7	47	115	.409	28	75	.373	10	16	.625	35	53	88	2.6	71	1	12	38	4	15	132	3.9
2011-12	36	2	517	14.4	30	77	.390	15	40	.375	12	22	.545	25	48	73	2.0	70	0	19	20	8	7	87	2.4
2012-13	33	32	999	30.3	109	299	.365	55	156	.353	70	109	.642	57	92	149	4.5	74	2	28	43	26	16	343	10.4
2013-14	14	14	477	34.1	60	140	.429	38	86	.442	27	37	.730	21	58	79	5.6	32	0	16	20	8	5	185	13.2
TOTAL	117	56	2526	21.6	246	631	.390	136	357	.381	119	184	.647	138	251	389	3.3	247	3	75	121	46	43	747	6.4
Odom's	SEC :	Stat	istics	at V	ande	erbilt																			
Year	GP	GS	Min	Avg	FG	FGA	Pct.	3pt	3ptA	Pct	FT	FTA	Pct	Off	Def	Tot	Avg	PF	F0	Ast	T0	Blk	Stl	Pts	Avg
2010-11	16	4	268	16.8	24	51	.471	13	32	.406	4	6	.667	15	25	40	2.5	37	1	6	20	0	6	65	4.1
2011-12	16	0	205	12.8	9	25	.360	6	15	.400	8	13	.615	6	21	27	1.7	24	0	13	7	3	2	32	2.0
2012-13	18	17	547	30.4	59	158	.373	31	85	.365	43	61	.705	33	48	81	4.5	36	1	15	21	10	5	192	10.7
2013-14	2	2	60	30.0	7	17	.412	6	13	.462	5	6	.833	3	7	10	5.0	5	0	1	6	1	2	25	12.5
TOTAL																									





## **DAI-JON PARKER**

24

Junior, Guard 6'3" 190 lbs. Baton Rouge, La. Milton HS (Ga.)

## **SEASON HIGHS**

Points: 17, vs. Kentucky (1/11/14)
FG Made: 7, vs. Kentucky (1/11/14)
FG Atts: 10, 2x, last vs. Kentucky (1/11/14)
FG Atts: 10, 2x, last vs. Kentucky (1/11/14)
FG Atts: 6, vs. Georgia State (11/12/13)
FT Made: 2, vs. Alabama (1/7/14)
FT Atts: 2, 2x, last vs. Alabama (1/7/14)
Rebounds: 6, 3x, last vs. Marshall (12/5/13)
Assists: 7, vs. Northeastern (1/4/14)
Turnovers: 4, vs. Lipscomb (11/15/13)
Blocks: 1, 6x, last vs. Saint Louis (12/30/13)
Steals: 2, 2x, last vs. Kentucky (1/11/14)
Minutes: 40, vs. Kentucky (1/11/14)

## **CAREER HIGHS**

Points: 18, vs. South Carolina (3/9/13)
FG Made: 7, vs. Kentucky (1/11/14)
FG Atts: 10, 3x, last vs. Kentucky (1/11/14)
3FG Made: 5, vs. Texas A&M (2/16/13)
3FG Atts: 7, 2x, last vs. Texas A&M (2/16/13)
FT Made: 6, at South Carolina (1/19/13)
FT Atts: 7, 2x, last at South Carolina (1/19/13)
Rebounds: 13, at Mississippi State (2/23/13)
Assists: 7, vs. Northeastern (1/4/14)
Turnovers: 5, at South Carolina (1/19/13)
Blocks: 3, vs. William & Mary (1/2/13)
Steals: 3, vs. Georgia (2/27/13)
Minutes: 40, vs. Kentucky (1/11/14)

## PARKER NOTEBOOK

- ◆ Tallied season-best 17 points vs. Kentucky.
- O Posted career-high seven assists vs. Northeastern.
- O Scored 13 points while adding four rebounds and assists against Georgia Tech.
- Scored nine points and had five assists in win over Georgia State (11/12).
- Averaged 7.2 points and 4.4 rebounds per game in 2012-13 and made 19 starts.
- Tallied career-high 18 points in season finale win over South Carolina (3/9).
- Scored a then-career high 17 points against Texas A&M (2/16) and made a new career high five threes. Also had two blocks.
- Had 13 rebounds and six assists, both new career highs, against Miss. State (2/23). The 13 rebounds were a season-best for a Commodore in 2012-13.
- Made first collegiate start against Ole Miss (1/15) and had then career bests in points (16), then-best rebounds (6), assists (4), and minutes (38).
- Played in all 36 games as a true freshman, and averaged 1.7 points and 1.0 rebounds per game.
- Tied a career high with two made threes against Auburn (1/7/12).
- Had career high four free throws made and five rebounds vs. Georgia (1/14/12).
- Scored career-high 10 points vs. Monmouth (11/25/11), his first double-digit scoring game.
- Athletic shooting guard whose Milton High School team in Alpharetta, Ga., had three other Division I players in the starting five.
- Standout three-sport athlete in high school.
- Averaged 14 points, six rebounds, five assists, two blocks and two steals in his senior season at Milton.
- His 2010 Milton team captured the Class 5A state championship, and the 2011 team won the regional champion ship.
- Milton teammates Shannon Scott (Ohio State), Julian Royal (George Mason), and Jordan Loyd (Furman) all signed to play Division I basketball.
- Advice to youngsters: "Get the grades, basketball isn't going anywhere."

PARKER GAME-BY-GAME (JUNIOR)

PARKER GAIVIE	<u>-81-6</u>	JAIVIE	JUNIU								
Opponent	М	FG-A	` 3P-A	FŤ-A	Reb	PF	Α	Т	В	S	PTS
N12 Georgia State*	29	3-7	3-6	0-0	2	4	5	1	0	1	9
N15 Lipscomb*	26	2-3	2-3	0-0	3	3	1	4	0	0	6
N19 @Butler	37	2-2	1-1	0-0	4	2	3	2	1	1	5
N22 vs. Providence*	31	2-3	0-1	0-0	5	2	1	2	0	1	4
N23 vs. Morgan State*	27	1-2	0-0	0-0	6	3	4	2	1	1	2
N25 vs. Loyola Marymount	28	3-7	1-3	0-1	3	1	1	3	0	0	7
D2 @Texas	26	3-9	2-5	0-0	6	4	5	3	0	1	8
D5 Marshall	25	3-8	1-3	0-0	6	1	5	2	1	0	7
D17 Austin Peay*	30	1-5	0-2	0-0	2	0	3	3	1	0	2
D21 Georgia Tech*	35	5-10	2-3	1-2	4	1	4	2	1	1	13
D30 Saint Louis*	23	1-3	1-2	0-0	3	3	0	2	1	0	3
J4 Northeastern*	28	1-3	1-2	0-0	4	0	7	0	0	2	3
J7 @Alabama*	38	2-6	0-0	2-2	3	4	4	3	0	0	6
J11 Kentucky*	40	7-10	3-5	0-0	4	4	3	2	0	2	17

J16 Missouri

J18 @LSU

J22 Ole Miss

J25 @Texas A&M

J29 @Georgia

F1 Mississippi State

F5 Tennessee

F8 Arkansas

F12 @South Carolina

F15 Texas A&M

F19 @Missouri

F22 @Auburn

FZZ @AUDUI

F25 Florida

M1 @Tennessee

M6 LSU M8 @Ole Miss

Parker's	Over	all S	Statis	tics a	at Va	ınder	bilt																		
Year	GP	GS	Min	Avg	FG	FGA	Pct	3FG	3FGA	Pct	FT	FTA	Pct	Off	Def	Tot	Avg	PF	F0	Ast	T0	Blk	Stl	Pts	Avq
2011-12	36	0	398	11.1	22	71	.310	11	44	.250	6	9	.667	5	30	35	1.0	28	0	25	17	6	9	61	1.7
2012-13	25	19	713	28.5	60	145	.414	29	73	.397	31	50	.620	12	99	111	4.4	51	0	60	38	7	17	180	7.2
2013-14	14	10	423	30.2	36	78	.462	17	36	.472	3	5	.600	7	48	55	3.9	32	0	46	31	6	10	92	6.6
TOTAL	75	29	1534	20.5	118	294	.401	57	153	.373	40	64	.625	24	177	201	2.7	111	0	131	86	19	36	333	4.4
Parker's	SEC	Sta	tistic	s at \	/and	erbil	t																		
Parker's <u>Year</u>	SEC GP	Sta <b>GS</b>	tistic: Min	s at \ Avg	/and <b>FG</b>		t Pct	3FG	3FGA	Pct	FT	FTA	Pct	Off	Def	Tot	Avg	PF	F0	Ast	TO	Blk	Stl	Pts	Avg
							_	<b>3FG</b>	<b>3FGA</b> 16	<b>Pct</b> .375	<b>FT</b> 4	<b>FTA</b> 5	<b>Pct</b> .800	<b>Off</b>	<b>Def</b> 18	<b>Tot</b> 19	<b>Avg</b> 1.2	<b>PF</b> 16	<b>FO</b>	<b>Ast</b> 9	<b>TO</b>	<b>Bik</b> 0	<b>Stl</b> 2	<b>Pts</b> 30	<b>Avg</b> 1.9
Year	GP				FG	FGA	Pct							<b>Off</b> 1 9			<b>Avg</b> 1.2 4.5					<b>Bik</b> 0 4	<b>Stl</b> 2 10		
<b>Year</b> 2011-12	<b>GP</b> 16	<b>GS</b>	<b>Min</b> 171	<b>Avg</b> 10.7	<b>FG</b>	<b>FGA</b> 23	<b>Pct</b> .435	6	16	.375	4	5	.800	1	18	19	1.2	16	0	9	8	0	2	30	1.9





## JAMES SIAKAM

35

RS Junior, Forward 6'7" 215 lbs. Douala, Cameroon Brehm Prep (III.)

### **SEASON HIGHS**

**Points:** 18, vs. Lipscomb (11/15/13) **FG Made:** 7, vs. Lipscomb (11/15/13) **FG Atts:** 9, vs. Lipscomb (11/15/13)

3FG Made: N/A

3FG Atts: 1, 2x, last vs. Ga. Tech (12/21/13)
FT Made: 9, vs. Marshall (12/5/13)
FT Atts: 11, vs. Marshall (12/5/13)
Rebounds: 13, vs. Lipscomb (11/15/13)
Assists: 3, 2x, last at Butler (11/19/13)
Turnovers: 4, vs. Providence (11/22/13)
Blocks: 3, vs. Austin Peay (12/17/13)
Steals: 4, vs. Saint Louis (12/30/13)
Minutes: 31, 2x, last vs. Kentucky (1/11/14)

#### CAREER HIGHS

Points: 18 vs. Lipscomb (11/15/13) FG Made: 7 vs. Lipscomb (11/15/13) FG Atts: 9 vs. Lipscomb (11/15/13)

3FG Made: N/A

3FG Atts: 1, 3x, last vs. Ga. Tech (12/21/13) FT Made: 9, vs. Marshall (12/5/13) FT Atts: 11, vs. Marshall (12/5/13) Rebounds: 13 vs. Lipscomb (11/15/13) Assists: 3, 2x, last at Butler (11/19/13) Turnovers: 4, vs. Providence (11/22/13) Blocks: 3, vs. Austin Peay (12/17/13) Steals: 4, vs. Saint Louis (12/30/13)

Minutes: 31, 2x, last vs. Kentucky (1/11/14)

## SIAKAM NOTEBOOK

- Started 13 games this season this season at the four spot.
- Had eight rebounds and a career-high four steals vs. St. Louis.
- Tied for team lead in scoring with 15 points vs. Marshall...made career high nine free throws.
- **②** Tallied first double-double of his career with 18 points and 11 rebounds vs. Lipscomb.
- Scored in double figures with 11 points against LMU, all in the second half.
- Played in 26 games in 2012-13 and made the first and only start of his career at Tennessee (1/29); averaged 2.0 points and 1.9 rebounds per contest.
- Played 19 minutes at Arkansas (1/12), scored four points and had seven rebounds vs. Razorbacks.
- Played 16 minutes at Missouri (1/26), tallied seven points in 16 minutes.
- O Scored career high eight points and grabbed career high eight rebounds vs. Marist (11/23).
- Was a dominant force around the basket vs. St. Xavier in an exhibition game, posting a 22-point, 17-rebound ef fort both would have been career highs. He had 11 offensive rebounds, and had a double-double before the first half was complete. Averaged 11 points and 12 rebounds in the two exhibition contests.
- Played in 13 games in 2011-12, and averaged 0.5 points and 0.2 rebounds per game.
- Appeared in first game of his college career against Cleveland St. (11/13/11); scored first point of career against Bucknell (11/15/11).
- **☼** Tallied his first collegiate field goal against LSU (2/9/12).
- Redshirted in 2010-11.
- ② Averaged 18 points, 10 rebounds, and five blocks per game for his Brehm (III.) Prep team.
- Chose the Commodores over Southern Illinois, Marquette, Illinois, Florida, Virginia, and UCLA.
- Advice to youngsters: "Work hard for whatever you want because nothing is free. Stay humble, and above all, put God first in any of your endeavors."

SIAKAM GAME-BY-GAME (RS-JUNIOR)

Opponent	М	FG-A	3P-A	FT-A	Reb	PF	Α	Т	В	s	PTS
N12 Georgia State*	19	3-4	0-0	0-2	2	2	1	0	1	1	6
N15 Lipscomb*	31	7-9	0-1	4-5	13	4	3	0	1	0	18
N19 @Butler*	22	1-2	0-0	3-4	4	5	3	1	2	1	5
N22 vs. Providence*	26	3-5	0-0	0-0	6	1	2	4	0	1	6
N23 vs. Morgan State*	4	1-2	0-0	0-0	2	3	0	0	0	0	2
N25 vs. Loyola Marymount*	24	4-6	0-0	3-4	3	4	1	0	0	0	11
D2 @Texas*	22	0-2	0-0	1-2	1	4	1	1	1	1	1
D5 Marshall*	26	3-4	0-0	9-11	4	4	0	2	2	1	15
D17 Austin Peay	24	2-4	0-0	4-7	7	2	1	3	3	1	8
D21 Georgia Tech*	22	3-6	0-1	2-2	5	4	1	0	0	1	8
D30 Saint Louis*	23	2-4	0-0	3-4	8	3	0	0	1	4	7
J4 Northeastern*	18	3-6	0-0	1-2	3	3	1	1	1	1	7
J7 @Alabama*	21	2-3	0-0	0-0	1	5	0	2	0	1	4
J11 Kentucky*	31	1-1	0-0	0-1	4	2	1	3	2	1	2

J16 Missouri

J18 @LSU

J22 Ole Miss

J25 @Texas A&M

J29 @Georgia

F1 Mississippi State

F5 Tennessee

F8 Arkansas

F12 @South Carolina

F15 Texas A&M

F19 @Missouri

F22 @Auburn

F25 Florida


M1 @Tennessee

M6 LSU

M8 @Ole Miss

Siakam's	s Ove	erall	Stati	stics	at Va	ande	erbilt																		
Year	GP	GS	Min	Avg	FG	FGA	Pct	3FG 3	FGA	Pct	FT	FTA	Pct	Off	Def	Tot	Avg	PF	F0	Ast	T0	Blk	Stl	Pts	Avg
2011-12	13	0	25	1.9	2	5	.400	0	0	.000	2	4	.500	1	1	2	0.2	3	0	0	1	1	0	6	0.5
2012-13	26	1	229	8.8	19	40	.475	0	1	.000	15	30	.500	27	23	50	1.9	30	0	7	16	7	7	53	2.0
2013-14	14	13	313	22.4	35	58	.603	0	2	.000	30	44	.682	26	37	63	4.5	46	2	15	18	14	14	100	7.1
				40 -		400		_	_										_						
TOTAL	53	14	567	10.7	56	103	.544	0	3	.000	47	78	.603	54	61	115	2.2	79	2	22	35	22	21	159	3.0
								U	3	.000	47	78	.603	54	61	115	2.2	79	2	22	35	22	21	159	3.0
TOTAL Siakam's Year					Vano			0 3FG 3		.000 Pct	47 FT	78 FTA	.603 Pct	54 Off	61 Def	115 Tot	2.2 Avg	79 PF	2 F0	22 Ast	35 TO	22 Blk	21 Stl	159 Pts	
Siakam's	s SEC	Sta	atistio	cs at	Vano	derbi	ilt			_			_			_			_	_				_	
Siakam's Year	s SEC	Sta	atistic Min	cs at	Vano	derbi	lt Pct	3FG 3	FGA	Pct	FT		Pct			_	Avg	PF	_	_		Blk		Pts 4	Avg
Siakam's <u>Year</u> 2011-12	s SEC	Sta	atistic Min	os at Avg 1.5	Vano FG	derbi FGA	Pct 1.000	3FG 3	FGA	<b>Pct</b> .000	FT	<b>FTA</b>	<b>Pct</b> .000	<b>Off</b>	<b>Def</b>	<b>Tot</b> 2	<b>Avg</b> 0.3	PF	_	<b>Ast</b> 0	<b>TO</b>	<b>Bik</b> 0	<b>Stl</b> 0	Pts 4	<b>Avg</b> 0.7





## **NATHAN WATKINS**

Sophomore, Guard 6'5" 195 lbs. Brentwood, Tenn. Ensworth School

## SEASON HIGHS

Points: 1, vs. Northeastern (1/4/14)

FG Made: FG Atts: 3FG Made: 3FG Atts:

FT Made: 1, vs. Northeastern (1/4/14) FT Atts: 3, vs. Northeastern (1/4/14)

Rebounds: Assists:

Turnovers: 1, vs. Northeastern (1/4/14)

Blocks: Steals:

Minutes: 3, vs. Northeastern (1/4/14)

### CAREER HIGHS

Points: 1, vs. Northeastern (1/4/14)

FG Made:

FG Atts: 1, at Mississippi State (2/23/13)

3FG Made:

3FG Atts: 1, at Mississippi State (2/23/13) FT Made: 1, vs. Northeastern (1/4/14) FT Atts: 3. vs. Northeastern (1/4/14) Rebounds: 1, vs. Alabama A&M (12/15/12)

Assists:

Turnovers: 2, vs. Alabama A&M (12/15/12)

Blocks:

Steals: 1, at Mississippi State (2/23/13) Minutes: 3, vs. Northeastern (1/4/14)

## **MISCELLANEOUS**

### **WATKINS NOTEBOOK**

- Walk-on guard from Brentwood, Tenn., who played at Ensworth School in Nashville.
- Averaged 13 points and five rebounds in his senior season at Ensworth, where he was team captain.
- On his junior and senior years, he was a part of two state and regional championship teams, and his Ensworth squad claimed the 2012 Naples Daily News Tournament Championship.
- ♦ Individually, he was named to the TSSAA State All-Tournament team and the Tennessee Prep Hoops All-Region team in his senior season, while also being named a finalist for the Moss-Oliver Award, an award the Nashville City Civitan Club presents annually to a girl and boy basketball player from a Nashville high school who excels in athletics, academics, school activities and community involvement.
- Undecided on major at Vanderbilt.
- O Nickname is Swatkins.
- Advice to youngsters: "Never be satisfied with where you're at."

WATKING GAME-RY-GAME (SOPHOMORE)

VVAIIVIIVO GAI		-GAIVII	_ 100								
Opponent	M	FG-A	3P-A	FT-A	Reb	PF	Α	Т	В	S	PTS
N12 Georgia State	-DNP-										
N15 Lipscomb	-DNP-										
N19 @Butler	-DNP-										
N22 vs. Providence	-DNP-										
N23 vs. Morgan State	-DNP-										
N25 vs. Loyola Marymoun	: 0+	0-0	0-0	0-0	0	0	0	0	0	0	0
D2 @Texas	-DNP-										
D5 Marshall	-DNP-										
D17 Austin Peay	-DNP-										
D21 Georgia Tech	1	0-0	0-0	0-0	0	0	0	0	0	0	0
D30 Saint Louis	-DNP-										
J4 Northeastern	3	0-0	0-0	1-3	0	0	0	1	0	0	1
J7 @Alabama	-DNP-										
J11 Kentucky	-DNP-										

J16 Missouri

J18 @LSU

J22 Ole Miss

J25 @Texas A&M

@Georgia

Mississippi State F1

F5 Tennessee

F8 Arkansas

F12 @South Carolina

F15 Texas A&M

@Missouri F19

@Auburn

F22

F25 Florida

M1 @Tennessee

M6 LSU

M8 @0le Miss

Year	GP	GS	Min	Avg	FG	FGA	Pct	3FG 3	FGA	Pct	<u>FT</u>	FTA	Pct	Off	Def	Tot	Avg	PF	FO_	Ast	<u>T0</u>	Blk	Stl	Pts	Αv
012-13	5	0	5	1.0	0	1	.000	0	1	.000	0	0	.000	0	1	1	0.2	0	0	0	2	0	1	0	0
013-14	3	0	4	1.3	0	0	.000	0	0	.000	1	3	.333	0	0	0	0.0	0	0	0	1	0	0	1	0
OTAL	8	0	9	1.1	0	1	.000	0	1	.000	1	3	.333	0	1	1	0.1	0	0	0	3	0	1	1	0.
Vatkins'	SEC	Sta	tistic	s at \	<b>V</b> and	lerbil	t																		
		Sta <b>GS</b>	tistic Min				-	3FG 3	FGA	Pct	FT	FTA	Pct	Off	Def	Tot	Avg	PF	F0	Ast	T0	Blk	Stl	Pts	A۱
Vatkins' <del>'ear</del> <sub>012-13</sub>							-	<b>3FG 3</b>	<b>FGA</b>	<b>Pct</b> .000	<b>FT</b>	<b>FTA</b>	<b>Pct</b> .000	<b>Off</b>	<b>Def</b>	<b>Tot</b> 0	<b>Avg</b> 0.0	<b>PF</b>	<b>FO</b>	<b>Ast</b> 0	<b>TO</b>	<b>Blk</b> 0	<b>Stl</b>	<b>Pts</b> 0	<b>A</b> \

## 2013-14 Vanderbilt Basketball Vanderbilt Combined Team Statistics (as of Jan 09, 2014) All games



RECORD:	OVERALL	HOME	AWAY	NEUTRAL
ALL GAMES	8-6	6-2	0-3	2-1
CONFERENCE	0-2	0-1	0-1	0-0
NON-CONFERENCE	8-4	6-1	0-2	2-1

					Total		3-Poi	nt	F-Thro	W		Rebou	ınds									
##	Player	gp-gs	min	avg	fg-fga	fg%	3fg-fga	3fg%	ft-fta	ft%	off	def	tot	avg	pf	dq	а	to	blk	stl	pts	avg
01	MCCLELLAN, Eric	12-12	370	30.8	58-133	.436	6-33	.182	49-81	.605	8	45	53	4.4	29	1	38	42	2	15	171	14.3
00	ODOM, Rod	14-14	477	34.1	60-140	.429	38-86	.442	27-37	.730	21	58	79	5.6	32	0	16	20	8	5	185	13.2
30	JONES, Damian	14-11	318	22.7	63-109	.578	0-0	.000	31-61	.508	20	51	71	5.1	38	1	3	26	17	3	157	11.2
11	FULLER, Kyle	14-6	403	28.8	43-96	.448	9-25	.360	52-66	.788	2	53	55	3.9	22	0	58	37	0	9	147	10.5
35	SIAKAM, James	14-13	313	22.4	35-58	.603	0-2	.000	30-44	.682	26	37	63	4.5	46	2	15	18	14	14	100	7.1
40	HENDERSON, Josh	8-3	152	19.0	21-43	.488	0-0	.000	11-17	.647	14	20	34	4.3	16	0	3	6	3	5	53	6.6
24	PARKER, Dai-Jon	14-10	423	30.2	36-78	.462	17-36	.472	3-5	.600	7	48	55	3.9	32	0	46	31	6	10	92	6.6
03	KORNET, Luke	13-0	195	15.0	21-58	.362	8-36	.222	4-6	.667	11	27	38	2.9	17	0	13	8	9	3	54	4.2
34	MOATS, Shelby	14-1	150	10.7	7-21	.333	1-11	.091	0-3	.000	4	16	20	1.4	23	0	4	12	2	4	15	1.1
10	WATKINS, Nathan	3-0	4	1.3	0-0	.000	0-0	.000	1-3	.333	0	0	0	0.0	0	0	0	1	0	0	1	0.3
14	JOSEPHS, Carter	6-0	20	3.3	0-0	.000	0-0	.000	0-1	.000	0	1	1	0.2	3	0	0	1	0	0	0	0.0
	Team										24	21	45					3				
	Total	14	2825		344-736	.467	79-229	.345	208-324	.642	137	377	514	36.7	258	4	196	205	61	68	975	69.6
	Opponents	14	2825		341-832	.410	76-273	.278	178-293	.608	175	309	484	34.6	262	-	156	154	52	95	936	66.9

TEAM STATISTICS	VU	OPP
SCORING	975	936
Points per game	69.6	66.9
Scoring margin	+2.8	-
FIELD GOALS-ATT	344-736	341-832
Field goal pct	.467	.410
3 POINT FG-ATT	79-229	76-273
3-point FG pct	.345	.278
3-pt FG made per game	5.6	5.4
FREE THROWS-ATT	208-324	178-293
Free throw pct	.642	.608
F-Throws made per game	14.9	12.7
REBOUNDS	514	484
Rebounds per game	36.7	34.6
Rebounding margin	+2.1	-
ASSISTS	196	156
Assists per game	14.0	11.1
TURNOVERS	205	154
Turnovers per game	14.6	11.0
Turnover margin	-3.6	-
Assist/turnover ratio	1.0	1.0
STEALS	68	95
Steals per game	4.9	6.8
BLOCKS	61	52
Blocks per game	4.4	3.7
ATTENDANCE	74400	29172
Home games-Avg/Game	8-9300	3-8117
Neutral site-Avg/Game	-	3-1607

Score by Periods	1st	2nd	OT	Totals
Vanderbilt	430	538	7	975
Opponents	396	525	15	936

_	Date	Opponent		Score	Att.
	11/12/13	GEORGIA STATE	W	86-80	8241
	11/15/13	LIPSCOMB	W	80-69	8416
	11/19/13	at BUTLER	Lot	77-85	6617
	11/22/13	vs Providence	L	60-67	2275
	11/23/13	vs Morgan State	W	75-66	1323
	11/25/13	vs LMŪ	W	77-68	1222
#	12/02/13	at Texas	L	64-70	7431
	12/05/13	MARSHALL	W	69-67	8240
	12/17/13	AUSTIN PEAY	W	58-56	8422
	12/21/13	GEORGIA TECH	W	76-63	9022
	12/30/13	SAINT LOUIS	L	49-57	9305
	01/04/14	NORTHEASTERN	W	79-49	8438
*	01/07/14	at Alabama	L	63-68	10304
*	01/11/14	KENTUCKY	L	62-71	14316

<sup>\* -</sup> Conference game

## 2013-14 Vanderbilt Basketball Vanderbilt Combined Team Statistics (as of Jan 11, 2014) Conference games



RECORD:	OVERALL	HOME	AWAY	NEUTRAL
ALL GAMES	0-2	0-1	0-1	0-0
CONFERENCE	0-2	0-1	0-1	0-0
NON-CONFERENCE	0-0	0-0	0-0	0-0

					Total		3-Poi	nt	F-Thr	OW	I	Rebou	nds									
##	Player	gp-gs	min	avg	fg-fga	fg%	3fg-fga	3fg%	ft-fta	ft%	off	def	tot	avg	pf	dq	а	to	blk	stl	pts	avg
30	JONES, Damian	2-2	67	33.5	14-27	.519	0-0	.000	6-8	.750	4	12	16	8.0	5	0	1	8	2	1	34	17.0
11	FULLER, Kyle	2-2	78	39.0	11-18	.611	2-4	.500	8-10	.800	0	7	7	3.5	4	0	12	7	0	1	32	16.0
00	ODOM, Rod	2-2	60	30.0	7-17	.412	6-13	.462	5-6	.833	3	7	10	5.0	5	0	1	6	1	2	25	12.5
24	PARKER, Dai-Jon	2-2	78	39.0	9-16	.563	3-5	.600	2-2	1.000	2	5	7	3.5	8	0	7	5	0	2	23	11.5
35	SIAKAM, James	2-2	52	26.0	3-4	.750	0-0	.000	0-1	.000	2	3	5	2.5	7	1	1	5	2	2	6	3.0
03	KORNET, Luke	2-0	43	21.5	2-12	.167	1-10	.100	0-0	.000	2	9	11	5.5	3	0	4	1	2	1	5	2.5
34	MOATS, Shelby	2-0	20	10.0	0-2	.000	0-1	.000	0-0	.000	0	0	0	0.0	1	0	0	0	0	0	0	0.0
14	JOSEPHS, Carter	1-0	2	2.0	0-0	.000	0-0	.000	0-0	.000	0	0	0	0.0	1	0	0	0	0	0	0	0.0
	Team										2	2	4									
	Total	2	400		46-96	.479	12-33	.364	21-27	.778	15	45	60	30.0	34	1	26	32	7	9	125	62.5
	Opponents	2	400		51-113	.451	12-38	.316	25-41	.610	27	39	66	33.0	28	-	24	18	4	15	139	69.5

TEAM STATISTICS	VU	OPP
SCORING	125	139
Points per game	62.5	69.5
Scoring margin	-7.0	-
FIELD ĞOALŠ-ATT	46-96	51-113
Field goal pct	.479	.451
3 POINT FG-ATT	12-33	12-38
3-point FG pct	.364	.316
3-pt FG made per game	6.0	6.0
FREE THROWS-ATT	21-27	25-41
Free throw pct	.778	.610
F-Throws made per game	10.5	12.5
REBOUNDS	60	66
Rebounds per game	30.0	33.0
Rebounding margin	-3.0	-
ASSISTS	26	24
Assists per game	13.0	12.0
TURNOVERS	32	18
Turnovers per game	16.0	9.0
Turnover margin	-7.0	-
Assist/turnover ratio	0.8	1.3
STEALS	9	15
Steals per game	4.5	7.5
BLOCKS	7	4
Blocks per game	3.5	2.0
ATTENDANCE	14316	10304
Home games-Avg/Game	1-14316	1-10304
Neutral site-Avg/Game	-	0-0

Score by Periods	1st	2nd	Totals
Vanderbilt	48	77	125
Opponents	66	73	139

	Date	Opponent		Score	Att.
*	01/07/14	at Alabama	L	63-68	10304
*	01/11/14	KENTUCKY	L	62-71	14316

<sup>\* -</sup> Conference game

## 2013-14 Vanderbilt Basketball Vanderbilt Team Game-by-Game (as of Jan 09, 2014) All games



## TEAM STATISTICS

				Total		3-Point	ers	Free thre	ows		Rebou	nds	- 1							
Opponent	Date	Score		fg-fga	pct	3fg-fga	pct	ft-fta	pct	off	def	tot	avg	pf	a	t/o	blk	stl	pts	avg
GEORGIA STATE	11/12/13	86-80	W	30-54	.556	10-21	.476	16-27	.593	7	23	30	30.0	20	20	9	3	4	86	86.0
LIPSCOMB	11/15/13	80-69	W	25-47	.532	8-18	.444	22-37	.595	8	34	42	36.0	19	14	11	3	1	80	83.0
at BUTLER	11/19/13	77-85	Lot	26-54	.481	5-16	.313	20-30	.667	10	28	38	36.7	31	12	19	6	3	77	81.0
vs Providence	11/22/13	60-67	L	25-55	.455	5-14	.357	5-12	.417	8	27	35	36.2	16	11	17	3	5	60	75.8
vs Morgan State	11/23/13	75-66	W	28-62	.452	4-15	.267	15-32	.469	16	27	43	37.6	16	18	14	2	6	75	75.6
vs LMU	11/25/13	77-68	W	25-52	.481	3-10	.300	24-32	.750	11	27	38	37.7	19	13	13	1	3	77	75.8
at Texas	12/02/13	64-70	L	22-58	.379	5-21	.238	15-21	.714	10	25	35	37.3	21	13	15	3	8	64	74.1
MARSHALL	12/05/13	69-67	W	23-51	.451	5-17	.294	18-26	.692	11	28	39	37.5	18	10	18	6	3	69	73.5
AUSTIN PEAY	12/17/13	58-56	W	19-51	.373	4-20	.200	16-24	.667	12	31	43	38.1	14	9	19	9	5	58	71.8
GEORGIA TECH	12/21/13	76-63	W	26-52	.500	7-15	.467	17-29	.586	9	28	37	38.0	15	17	9	3	5	76	72.2
SAINT LOUIS	12/30/13	49-57	L	19-56	.339	3-17	.176	8-11	.727	14	25	39	38.1	18	12	17	5	8	49	70.1
NORTHEASTERN	01/04/14	79-49	W	30-48	.625	8-12	.667	11-16	.688	6	29	35	37.8	17	21	12	10	8	79	70.8
at Alabama	01/07/14	63-68	L	21-46	.457	6-13	.462	15-17	.882	10	22	32	37.4	18	8	16	3	6	63	70.2
KENTUCKY	01/11/14	62-71	L	25-50	.500	6-20	.300	6-10	.600	5	23	28	36.7	16	18	16	4	3	62	69.6
Vanderbilt		975		344-736	.467	79-229	.345	208-324	.642	137	377	514	36.7	258	196	205	61	68	975	69.6
Opponents		936		341-832	.410	76-273	.278	178-293	.608	175	309	484	34.6	262	156	154	52	95	936	66.9

Games played: 14 Points/game: 69.6 FG Pct: 46.7 3FG Pct: 34.5 FT Pct: 64.2 Rebounds/game: 36.7 Assists/game: 14.0 Turnovers/game: 14.6 Assist/turnover ratio: 1.0 Steals/game: 4.9 Blocks/game: 4.4

## 2013-14 Vanderbilt Basketball Vanderbilt Opponent Game-by-Game (as of Jan 09, 2014) All games



## OPPONENT STATISTICS

				Total		3-Point	ers	Free thre	ows		Rebou	nds								
Opponent	Date	Score		fg-fga	pct	3fg-fga	pct	ft-fta	pct	off	def	tot	avg	pf	a	t/o	blk	stl	pts	avg
GEORGIA STATE	11/12/13	86-80	W	28-61	.459	6-22	.273	18-25	.720	12	22	34	34.0	19	12	7	5	4	80	80.0
LIPSCOMB	11/15/13	80-69	W	24-60	.400	10-28	.357	11-19	.579	6	20	26	30.0	29	13	7	0	2	69	74.5
at BUTLER	11/19/13	77-85	Lot	30-64	.469	7-19	.368	18-31	.581	13	23	36	32.0	23	12	10	6	6	85	78.0
vs Providence	11/22/13	60-67	L	25-61	.410	5-21	.238	12-17	.706	11	23	34	32.5	14	13	10	5	6	67	75.2
vs Morgan State	11/23/13	75-66	W	23-57	.404	7-22	.318	13-22	.591	11	30	41	34.2	24	12	16	5	10	66	73.4
vs LMU	11/25/13	77-68	W	25-62	.403	4-18	.222	14-21	.667	11	21	32	33.8	23	7	10	2	7	68	72.5
at Texas	12/02/13	64-70	L	25-56	.446	5-13	.385	15-29	.517	13	28	41	34.9	18	15	14	6	7	70	72.1
MARSHALL	12/05/13	69-67	W	24-60	.400	5-16	.313	14-23	.609	13	21	34	34.8	19	9	12	4	11	67	71.5
AUSTIN PEAY	12/17/13	58-56	W	23-67	.343	3-13	.231	7-10	.700	15	23	38	35.1	19	8	14	3	9	56	69.8
GEORGIA TECH	12/21/13	76-63	W	25-65	.385	4-25	.160	9-16	.563	17	22	39	35.5	19	11	11	6	2	63	69.1
SAINT LOUIS	12/30/13	49-57	L	21-52	.404	3-19	.158	12-18	.667	10	22	32	35.2	11	11	11	4	9	57	68.0
NORTHEASTERN	01/04/14	79-49	W	17-54	.315	5-19	.263	10-21	.476	16	15	31	34.8	16	9	14	2	7	49	66.4
at Alabama	01/07/14	63-68	L	25-52	.481	6-16	.375	12-19	.632	9	16	25	34.1	16	13	8	2	8	68	66.5
KENTUCKY	01/11/14	62-71	L	26-61	.426	6-22	.273	13-22	.591	18	23	41	34.6	12	11	10	2	7	71	66.9
Opponents		936		341-832	.410	76-273	.278	178-293	.608	175	309	484	34.6	262	156	154	52	95	936	66.9
Vanderbilt		975		344-736	.467	79-229	.345	208-324	.642	137	377	514	36.7	258	196	205	61	68	975	69.6

Games played: 14 Points/game: 66.9 FG Pct: 41.0 3FG Pct: 27.8 FT Pct: 60.8 Rebounds/game: 34.6 Assists/game: 11.1 Turnovers/game: 11.0 Assist/turnover ratio: 1.0 Steals/game: 6.8 Blocks/game: 3.7

## 2013-14 Vanderbilt Basketball Vanderbilt Points-Rebounds-Assists (as of Jan 09, 2014) All games



				00	01	03	10	11	14	24
Opponent	Date	Score		ODOM,ROD	MCCLELLAN,	KORNET,LUK	WATKINS,NA	FULLER,KYL	JOSEPHS,CA	PARKER,DAI
GEORGIA STATE	11/12/13	86-80	W	19-5-3	18-5-3	DNP	DNP	5-3-7	DNP	9-2-5
LIPSCOMB	11/15/13	80-69	W	20-4-1	13-6-2	2-3-0	DNP	16-4-6	DNP	6-3-1
at BUTLER	11/19/13	77-85	L	9-6-1	29-6-3	5-0-0	DNP	8-5-1	DNP	5-4-3
vs Providence	11/22/13	60-67	L	17-5-0	13-3-6	0-2-0	DNP	6-3-1	DNP	4-5-1
vs Morgan State	11/23/13	75-66	W	11-1-2	12-5-5	11-6-2	DNP	16-6-5	0-0-0	2-6-4
vs LMU	11/25/13	77-68	W	6-8-2	16-3-4	2-0-0	0-0-0	20-5-4	0-0-0	7-3-1
at Texas	12/02/13	64-70	L	11-6-0	22-2-2	4-4-1	DNP	2-3-4	DNP	8-6-5
MARSHALL	12/05/13	69-67	W	11-6-0	9-7-4	5-1-0	DNP	5-1-1	0-0-0	7-6-5
AUSTIN PEAY	12/17/13	58-56	W	11-9-2	9-8-2	6-2-0	DNP	10-2-0	DNP	2-2-3
GEORGIA TECH	12/21/13	76-63	W	18-5-2	7-3-3	6-2-1	0-0-0	12-6-5	0-0-0	13-4-4
SAINT LOUIS	12/30/13	49-57	L	6-7-0	9-1-1	6-0-3	DNP	4-7-8	DNP	3-3-0
NORTHEASTERN	01/04/14	79-49	W	21-7-2	14-4-3	2-7-2	1-0-0	11-3-4	0-1-0	3-4-7
at Alabama	01/07/14	63-68	L	20-10-0	DNP	2-7-2	DNP	15-3-2	0-0-0	6-3-4
KENTUCKY	01/11/14	62-71	L	5-0-1	DNP	3-4-2	DNP	17-4-10	DNP	17-4-3

				30	34	35	40
Opponent	Date	Score		JONES,DAMI	MOATS,SHEL	SIAKAM,JAM	HENDERSON,
GEORGIA STATE	11/12/13	86-80	W	19-7-0	4-3-0	6-2-1	6-1-1
LIPSCOMB	11/15/13	80-69	W	4-2-0	0-0-0	18-13-3	1-4-1
at BUTLER	11/19/13	77-85	L	12-3-0	0-2-1	5-4-3	4-6-0
vs Providence	11/22/13	60-67	L	3-1-0	0-1-0	6-6-2	11-7-1
vs Morgan State	11/23/13	75-66	W	13-5-0	0-1-0	2-2-0	8-5-0
vs LMU	11/25/13	77-68	W	4-5-0	0-2-1	11-3-1	11-6-0
at Texas	12/02/13	64-70	L	4-6-0	0-1-0	1-1-1	12-3-0
MARSHALL	12/05/13	69-67	W	15-6-0	2-0-0	15-4-0	0-2-0
AUSTIN PEAY	12/17/13	58-56	W	12-7-0	0-4-1	8-7-1	DNP
GEORGIA TECH	12/21/13	76-63	W	9-4-0	3-2-1	8-5-1	DNP
SAINT LOUIS	12/30/13	49-57	L	12-5-0	2-3-0	7-8-0	DNP
NORTHEASTERN	01/04/14	79-49	W	16-4-2	4-1-0	7-3-1	DNP
at Alabama	01/07/14	63-68	L	16-5-0	0-0-0	4-1-0	DNP
KENTUCKY	01/11/14	62-71	L	18-11-1	0-0-0	2-4-1	DNP

## 2013-14 Vanderbilt Basketball Vanderbilt Game-by-Game Highs (as of Jan 09, 2014) All games



Opponent	Date	Score	Points	Rebounds	Assists	Steals	Blocked shots
GEORGIA STATE	11/12/13	86-80	19-JONES, Damian ODOM, Rod	7-JONES, Damian	7-FULLER, Kyle	2-FULLER, Kyle	2-JONES, Damian
LIPSCOMB	11/15/13	80-69	20-ODOM, Rod	13-SIAKAM, James	6-FULLER, Kyle	1-MCCLELLAN, Eric	1-SIAKAM, James JONES, Damian ODOM, Rod
at BUTLER	11/19/13	77-85	29-MCCLELLAN, Eric	6-MCCLELLAN, Eric HENDERSON, Josh ODOM, Rod	3-PARKER, Dai-Jon SIAKAM, James MCCLELLAN, Eric	1-MCCLELLAN, Eric PARKER, Dai-Jon SIAKAM, James	2-SIAKAM, James
vs Providence	11/22/13	60-67	17-ODOM, Rod	7-HENDERSON, Jos	6-MCCLELLAN, Eric	2-MCCLELLAN, Eric	2-HENDERSON, Jos
vs Morgan State	11/23/13	75-66	16-FULLER, Kyle	6-FULLER, Kyle PARKER, Dai-Jon KORNET, Luke	5-FULLER, Kyle MCCLELLAN, Eric	2-HENDERSON, Jos FULLER, Kyle	1-PARKER, Dai-Jon MCCLELLAN, Eric
vs LMU	11/25/13	77-68	20-FULLER, Kyle	8-ODOM, Rod	4-MCCLELLAN, Eric FULLER, Kyle	2-FULLER, Kyle	1-ODOM, Rod
at Texas	12/02/13	64-70	22-MCCLELLAN, Eric	6-PARKER, Dai-Jon ODOM, Rod JONES, Damian	5-PARKER, Dai-Jon	3-HENDERSON, Jos	2-JONES, Damian
MARSHALL	12/05/13	69-67	15-SIAKAM, James JONES, Damian	7-MCCLELLAN, Eric	5-PARKER, Dai-Jon	1-MCCLELLAN, Eric SIAKAM, James MOATS, Shelby	2-SIAKAM, James KORNET, Luke
AUSTIN PEAY GEORGIA TECH	12/17/13 12/21/13	58-56 76-63	12-JONES, Damian 18-ODOM, Rod	9-ODOM, Rod 6-FULLER, Kyle	3-PARKER, Dai-Jon 5-FULLER, Kyle	2-MCCLELLAN, Eric 2-MOATS, Shelby	3-SIAKAM, James 1-KORNET, Luke JONES, Damian PARKER, Dai-Jon
SAINT LOUIS	12/30/13	49-57	12-JONES, Damian	8-SIAKAM, James	8-FULLER, Kyle	4-SIAKAM, James	2-ODOM, Rod
NORTHEASTERN	01/04/14	79-49	21-ODOM, Rod	7-KORNET, Luke ODOM, Rod	7-PARKER, Dai-Jon	2-PARKER, Dai-Jon MCCLELLAN, Eric	6-JONES, Damian
at Alabama	01/07/14	63-68	20-ODOM, Rod	10-ODOM, Rod	4-PARKER, Dai-Jon	2-ODOM, Rod	1-ODOM, Rod JONES, Damian KORNET, Luke
KENTUCKY	01/11/14	62-71	18-JONES, Damian	11-JONES, Damian	10-FULLER, Kyle	2-PARKER, Dai-Jon	2-SIAKAM, James