



Game Six/#18/22 VANDERBILT (4-1) vs. MONMOUTH (0-5) Fri., Nov. 25, 2011 - 9 p.m. CST

Nashville, Tenn. - Memorial Gym (14,316)

Radio: Vanderiblt Radio Network from IMG College, vucommodores.com Radio Talent: Joe Fisher (pxp), Tim Thompson (analyst) TV: none

> Live Video Stream: vucommodores.com Live Stats: vucommodores.com Twitter Updates: @VandyMBB

Vanderbilt Athletic Communications

2601 Jess Neely Drive, Nashville, TN 37212

phone: 615-322-4121 www.vucommodores.com

<u>#7/7</u>	VAN	<u>DERB</u>	ILT SCHEDU	ILE/RES	BULTS
NOVEME	BER				
Date	VU	Орр	Opponent	Time/Resu	ItTV/Rec.
Nov. 7	7/7	-	Xavier (La.)	W, 102-62	
Exhibition	on				
Nov. 11	7/7	-	Oregon	W, 78-64	1-0
Nov. 13	7/7	-	Cleveland State	L, 58-71	1-1
TicketCi	ity Leg	ends C	lassic - Regiona	l Round	
Nov. 15	18/20	-	Bucknell	W, 80-68	2-1
TicketCi	ity Leg	ends C	lassic - Regiona	l Round	
Nov. 19	18/20	-	NC State	W, 86-79	3-1
TicketCi	ty Lege	ends Cla	ssic - Finals - Ea	st Rutherfo	ord, N.J.
Nov. 21	18/20	-	Oregon St.	W, 64-62	4-1
TicketCi	ty Lege	ends Cla	nssic - Finals - Ea	st Rutherf	ord, N.J.
Nov. 25	18/22	-	Monmouth	9 p.m.	none
Nov. 28	-	-	Xavier	6 p.m.	ESPN2
DECEMB	ER				
Date	VU	Орр	Opponent	Time	TV
Dec. 2	-	-	Louisville	7:30 p.m.	ESPN
Dec. 7	-	-	Davidson	6 p.m.	none
Dec. 17	-	-	Indiana State	4:30 p.m.	CSS
Dec. 19	-	-	Longwood	7 p.m.	none
Dec. 21	-	-	Lafayette	7 p.m.	FSN

JANUARY WI

Dec. 29

Date	VU	opp	Opponent	HIIIC	1 4
Jan. 2	-	-	Miami (Ohio)	7 p.m.	none
Jan. 7	-	-	Auburn*	12:30 p.m.	SECN
Jan. 10	-	-	South Carolina*	8 p.m.	ESPNU
Jan. 14	-	-	Georgia*	3 p.m.	SECN
Jan. 19	-	-	Alabama*	6 p.m.ESP	N/ESPN2
Jan. 21	-	-	Mississippi St.*	6 p.m.ESP	N/ESPN2
Jan. 24	-	-	Tennessee*	6 p.m.	ESPNU
Jan. 28	-	-	MTSU	1 p.m.	none
Jan. 31	-	-	Arkansas*	8 p.m.	ESPN
FEBRUA	RY				
Date	VII	Onn	Onnonent	Time	TV

Marquette

FSPN2

τv

8 p.m.

Feb. 4	_		Florida*	12 p.m.	CBS
Feb. 8	_		LSU*	8 p.m.	CSS
	-	-		•	
Feb. 11	-	-	Kentucky*	8 p.m.	ESPN
ESPN C	Colleg	ge Gam	eday Driven By	State Farm	
Feb. 16	-	-	Ole Miss*	8 p.m.ESP	N/ESPN2
Feb. 19	-	-	Georgia*	12 p.m.	FSN
Feb. 22	-	-	South Carolin	a* 7 p.m.	SECN
Feb. 25	-	-	Kentucky*	11 a.m.	CBS
Feb. 28	-	-	Florida*	8 p.m.	ESPN

MARCH

Date	VU	Орр	Opponent	Time	TV
Mar. 3	-	- "	Tennessee*	3 p.m.ESPN	I/ESPN2
Mar. 8-11		SEC To	urnament	SEC Netwo	rk/ABC
New Or	leans .	Arena.	New Orleans.	La.	

ALL TIMES CENTRAL

RANKINGS: AP/ESPN *SEC GAME

GAME INFORMATION



2011-12 Record: 4-1 Head Coach: Kevin Stallings Career Record: 363-212 (18) VU Record: 240-149 (13)

2011-12 STATISTICAL LEADERS

Points: John Jenkins (20.8) Rebounds: Jeffery Taylor (7.4) Assists: Jeffery Taylor (2.8) Blocks: Lance Goulbourne (0.8)

SERIES INFORMATION

Series Record: Monmouth leads, 1-0. Last Meeting: Monmouth won the only meeting on Nov. 24, 2001, at the Hawaii Pacific Thanksgiving Classic, 81-67.

Record at Vanderbilt: NA Record at Monmouth: NA Record at Neutral Site: 0-1 **Coach Stallings vs. Monmouth:** Coach Stallings is 0-1 against

Monmouth.



2011-12 Record: 0-5 Head Coach: King Rice Career Record: 0-5 (1) **OSU Record**: 0-5 (1)

2011-12 STATISTICAL LEADERS

Points: Ed Waite (8.6) Rebounds: Ed Waite (8.0) Assists: Waite and Jesse Steele

(2.6)

Blocks: Andrew Nicholas (0.8)

QUICK HITTERS

- ★ The Commodores are now 4-1 on the season after defeating Oregon State, 64-62, to capture the TicketCity Legends Classic in East Ruthorford, N.J. It was Vanderbilt's third preseason tournament title in five years - the Commodores also won the 2007 South Padre Island Invitational and the 2008 Cancun Challenge.
- ★ VU moved to 2-0 on neutral floors in 2011-12.
- ★ The Commodores have now defeated the two Pac 12 schools from Oregon in 2011.
- ★ The championship game against Oregon State featured nine ties, and the lead changed hands nine times. Senior guard Brad Tinsley scored the game winning basket with 4.5 seconds remaining in regulation.
- ★ John Jenkins was named MVP of the TicketCity Legends Classic after averaging 21.0 points per game in the two games at the IZOD Center. Jeffery Taylor also made the all-tournament team.
- ★ Jenkins leads the SEC in scoring at 20.8 points per game, and has now scored in double figures in 37 straight games, dating back to Vanderbilt's loss to Mississippi State in the 2010 SEC Tournament.
- ★ Jenkins was 4-7 from beyond-the-arc, the third time this season he has made three threes in a game this season and the 34th time of his career.
- ★ Taylor held Oregon State's leading scorer, Jared Cunningham to only nine points. Cunningham had averaged 36 points per game in his previous two games against Texas and Hofstra.
- ★ Vanderbilt attempted only six attempts from the free throw line (5-6); it was VU's fewest attempts at the charity stripe this season, and the fewest since the Commodores were 5-6 against Presbyterian. The Commodores' 83.3% from the charity stripe against the Beavers is a season-high.
- ★ The Commodores committed 22 turnovers, a season-high. Oregon State converted 22 points off of those turnovers
- ★ Kevin Stallings is now 363-212 in his career, and 240-149 with the Commodores.

<u>Vanderbilt Probable Starters</u>

BRAD TINSLEY JOHN JENKINS JEFFERY TAYLOR LANCE GOULBOURNE STEVE TCHIENGANG #1 #23 #44 #5 #33 Senior, Guard Junior, Guard Senior, Forward Senior, Forward Senior, Forward/Center

Oregon City, Ore. Hendersonville, Tenn. '11-12 Avgs Pts: 11.0 Rehs: 26

6' 3" 210 lbs.

Asst: 26 FG%: 52.4 3FG%: 33.3

6' 4" 215 lbs.



6' 7" 225 lbs.

Norrkoping, Sweden

<u> 11-12 Avgs</u> Pts: 14.8 Rehs: 74 Asst: 28 FG%: 48.3 3FG%: 28.6

6' 8" 225 lbs.

Brooklyn, N.Y.

Pts: 10.4 Rehs: 7.0 Blks: 0.8 FG%: 56.3 3FG%: 33.3

6' 9" 240 lbs. Douala, Cameroon 11-12 Avgs 11-12 Avgs



Pts: 6.2 Rehs: 64 Blks: 0.6 FG%: 50.0 3FG%: 33.3





VANDERBILT ATHLETIC COMMUNICATIONS

2601 Jess Neelv Drive, Nashville, TN 37212 phone: 615-322-4121

INTERVIEW POLICY

Vanderbilt head coach Kevin Stallings and selected Vanderbilt players will be available to the media before practice on a weekly basis during the non-conference season, and bi-weekly during the SEC season.

The times for those media sessions will be emailed to media members in advance of those pre-practice interviews.

Media may photograph the first 20 minutes of practice. All practices are closed to the public.

POSTGAME INTERVIEW POLICY

Vanderbilt head coach Kevin Stallings will enter the Memorial Gym interview room after the NCAAmandated 10-minute cooling off period, followed by Vanderbilt players.

Visiting coach and player interviews will be at the discretion of the visiting SID.

SEC TELECONFERENCE

Vanderbilt head coach Kevin Stallings and the 11 other SEC coaches will be available on a Monday teleconference January 2-March 5. Details on the teleconference will be released by the SEC Office via email to media members a day before the teleconfer-

Order of Appearance (All Times Central):

10:00 a.m.	Kevin Stallings, Vanderbilt
10:07 a.m.	Billy Donovan, Florida
10:14 a.m.	Darrin Horn, S. Carolina
10:21 a.m.	Mark Fox, Georgia
10:28 a.m.	Trent Johnson, LSU
10:35 a.m.	John Calipari, Kentucky
10:42 a.m.	Cuonzo Martin, Tennessee
10:49 a.m.	Mike Anderson, Arkansas
10:56 a.m.	Anthony Grant, Alabama
11:03 a.m.	Tony Barbee, Auburn
11:10 a.m.	Andy Kennedy, Ole Miss
11:17 a.m.	Rick Stansbury, Miss. St.

VUCOMMODORES.COM

The official website of Vanderbilt athletics, vucommodores.com, includes pregame notes, season statistics, videos of press conferences and meetings with the media, live stats, twitter feeds, and streaming audio and video of everything that is Commodore athletics.

@VANDYMBB

The official Twitter feed of Vanderbilt men's basketball, follow the latest information and get breaking news on Commodore basketball.

MORE ON THE MONMOUTH SERIES

- ★ Friday's meeting will be the second in the series between the two schools. Monmouth won the first meeting at the Hawaii Pacific Thanksgiving Invitational in 2001.
- ★ Monmouth head coach King Rice is in his first season with the Hawks. Rice was an assistant with Coach Stallings at Vanderbilt from 2006-11 and at Illinois State from 1993-98.
- ★ Sam Ferry, who was a manager for four years with the Commodores and the video coordinator in 2010-11, is in his first year on Rice's staff as the Director of Operations.

JENKINS ECLIPSES 1,000 POINTS, TAYLOR CLIMBS **SCORING LIST**

John Jenkins scored 17 points against Cleveland

becoming the 42nd Vanderbilt player to surpass the 1,000-point barrier and is currently 37th on the all-time scoring list. Jeffery Taylor now has 1,390 points in his career, and is now 16th on the Vanderbilt all-time scoring list. He trails former Commodore great Bobby Thym by 13 points for 15th place on the list.

• • • • • • • • • • • • • • • • • • • •	commission of the points against city
State or	November 13, and now has 1,047 points
1	41 40 17

THREE ON WOODEN PRESEASON WATCH LIST

The Commodores' Festus Ezeli, John Jenkins, and Jeffery Taylor are three of 50 players on the preseason Wooden Award Preseason Watch List - Vanderbilt, North Carolina, and Ohio State are the only three teams in the country with three players on the list.

LAST TIME OUT - VANDERBILT 64, OREGON STATE 62

Brad Tinsley hit a game-winning jumper with 4.5 seconds remaining to send Vanderbilt to the TicketCity Legends Classic Championship in a 64-62 win over Oregon State Monday night in East Rutherford, N.J. John Jenkins scored 14 points to lead the Commodores, while Jeffery Taylor added 13 points in the win.

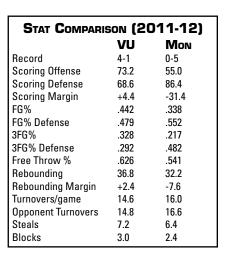
- ★ Vanderbilt outrebounded Oregon State, 33-31, and moved to 4-0 on the season when outrebounding their opponent.
- ★ The 64 points scored was the lowest scoring output in a win this season.
- ★ John Jenkins (14) and Jeffery Taylor (13) were Vanderbilt's only double-digit scorers. It was the first time this season VU has had less than three double-figure scorers.
- ★ Taylor held Oregon State's leading scorer, Jared Cunningham to only nine points. Cunningham had averaged 36 points per game in his previous two games against Texas and Hofstra.
- ★ Vanderbilt attempted only six attempts from the free throw line (5-6); it was VU's fewest attempts at the charity stripe this season, and the fewest since the Commodores were 5-6 against Presbyterian. The Commodores' 83.3% from the charity stripe against the Beavers is a season-
- ★ The Commodores committed 22 turnovers, a season-high. Oregon State converted 22 points off
- ★ The game was tied nine times, and the lead changed hands nine times. Senior guard Brad Tinsley scored the game winning basket with 4.5 seconds remaining in regulation.
- ★ Vanderbilt held the Beavers to 43.3% from the floor and only 14.3% from three, both season
- ★ Monday night marked the first time this season that Vanderbilt has come away with a victory after being tied with two minutes to go.
- ★ Fifty-four of the team's 64 points were scored by the team's starters.

NEXT UP FOR COMMODORES

Vanderbilt has a busy week next week, with a home game set with #12/12 Xavier on Monday night and a road contest with #7/7 Louisville on Friday as a part of the Big East/SEC Invitational.

VANDERBILT AND NATIONAL RANKINGS

The Commodores ended the 2010-11 season ranked 29th in the nation in scoring offense (75.9), 35th in scoring margin (+8.2), 27th in 3FG% defense (31.3%), 37th in free throw percentage (74.3), and 38th in blocks per game (4.8). Individually, John Jenkins ranked ninth in three-point field goals per game (3.1), 25th in three-point field goal percentage (40.8), and 30th in scoring (19.5 ppg). Festus Ezeli finished 18th in blocks per game (2.6), and Brad Tinsley ended the year 27th in assist-toturnover ratio (2.46).





PLAYER OF THE WEEK BONANZA IN 2010-11

Four of Vanderbilt's five starters (Brad Tinsley, John Jenkins, Lance Goulbourne, Festus Ezeli) claimed an SEC Player of the Week award last season.

FOUR 1.000-POINT SCORERS?

Jeffery Taylor became the 41st player in Vanderbilt history to surpass the 1,000-point barrier in 2010-11, and John Jenkins recently surpassed the 1,000-point mark to become the 42nd, and Brad Tinsley is 30 points shy. Festus Ezeli currently has 672 points.

COMMODORES LED SEC IN SEVERAL CATEGORIES IN 2010-11

Vanderbilt led the SEC in scoring in all games (75.9) and SEC games only (73.8 ppg). In all games, the Commodores finished statistically in the top three in scoring margin (3rd, +8.2), free throw percentage (2nd, .743), field goal percentage (3rd, .458), 3-point field goal percentage (2nd, .371), 3-point field goal percentage defense (2nd, .313), assists (3rd, 13.4), defensive rebounds (2nd, 26.0), and threes made (2nd, 7.7).

In SEC games only, Vanderbilt also led the league in three-point field goal percentage defense (30.5). VU finished in the top three in SEC games only in free throw percentage (2nd, .752), field goal percentage (3rd, .381), and threes made (3rd, 7.5).

GETTING TO THE LINE

For the second consecutive season (2009-10, 2010-11), Vanderbilt topped the league in free throws made and attempted in all games and in the 16 conference games. Vanderbilt attempted 837 free throws on the season, for an average of 24.6 attempts per game, and made 622 (18.3 per game). In league play, the Commodores attempted 383 free throws (23.9) and connected on 288 of those attempts (18.0).

Individually, Festus Ezeli was second in the league in free throw attempts with 216, with Jeffery Taylor finishing eighth in the conference with 167, and John Jenkins ninth with 161.

In 2011-12, the Commodores have made 67 free throws (107 attempts), compared to 55 makes by opponents (93 attempts).

MORE FREE THROW NUMBERS

One more reason that the Commodores will miss center Festus Ezeli - of the returning players in college basketball, Ezeli is the seventh-leading player in the country in terms of getting fouled. Ezeli was 140-216 from the charity stripe last season (64.8%).

LOOKING FOR THREE CONSECUTIVE NCAA TOURNAMENTS

The Commodores have appeared in two consecutive NCAA Tournaments, and are seeking a third consecutive berth for the first time in the program's history.

PRESEASON QUICK HITTERS

- ★ Vanderbilt entered the 2011-12 campaign as the number seven team in the nation according to the Associated Press and the ESPN/USA Today Coaches Poll.
- ★ It marked the first time since November of 1993 (23rd) that the team had been ranked in the preseason, and it's the highest preseason ranking for a Commodore team since 1965, when VU was ranked fifth.
- ★ The Commodores return five starters from last year's team, but will miss the services of senior center Festus Ezeli, who sprained his MCL and PCL in his right knee in late October and will be out 6-8 weeks.
- ★ Junior John Jenkins, the SEC's leading scorer and leader in threes made in 2010-11 was named to the preseason All-SEC first team, along with senior forward Jeffery Taylor. Ezeli was named to the second team.
- ★ First time in the Stallings' era (since 1999) that he has had five returning starters.
- ★ Along with Jenkins, Ezeli, and Taylor, seniors Brad Tinsley (point guard) and Lance Goulbourne (forward) return as starters.
- ★ Tinsley led the SEC in assists in 2010-11 with 4.6 per game, and notched the schools' first-ever triple-double against Presbyterian (11 points, 10 rebounds, 10 assists).
- \star Goulbourne was the team's leading rebounder a season ago, and averaged 7.3 rebounds per game.
- ★ 6'9 senior forward/center Steve Tchiengang will fill in for Ezeli while he is injured. Redshirt freshman center Josh Henderson may also see action.

NATIONAL POLLS

AI	7 TOP 25 - WI	EK 3		
1	North Carolina (62)	3-0	1,621	
2	Kentucky	4-0	1,528	
3	Ohio State (1)	3-0	1,493	
4	Connecticut (2)	4-0	1,426	
5	Syracuse	4-0	1,353	
6	Duke	4-0	1,305	
7	Louisville	3-0	1,186	
8	Memphis	1-0	1,123	
9	Baylor	3-0	1,079	
10	Florida	2-1	998	
11	Wisconsin	3-0	916	
12	Xavier	3-0	912	
13	Alabama	5-0	820	
14	Kansas	1-1	717	
15	Michigan	3-0	587	
16	Marquette	4-0	558	
17	Pittsburgh	2-1	524	
18	Vanderbilt	3-1	468	
19	Gonzaga	3-0	454	
20	California	3-0	420	
21	Missouri	3-0	327	
22	Florida State	4-0	323	
23	Arizona	4-1	273	
24	Mississippi State	4-1	215	
25	Texas A&M	3-1	108	
Others Receiving Votes				

Others Receiving Votes

Cleveland State 94, Michigan State 58, Creighton 48, Cincinnati 30, Washington 27, UNLV 23, Villanova 18, Temple 14, San Diego State 12, Saint Mary's 9, Oregon State 7, Kent State 7, Belmont 6, Saint Louis 6, Purdue 4, New Mexico State 4, Notre Dame 4, Long Beach State 4, Texas 4, Harvard 3, Illinois 2, Georgetown 2, Middle Tennessee 2, Minnesota 1, Marshall 1, West Virginia 1

ESPN/USA TODAY POLL - PRESEASON

North Carolina (30)	3-0	774
Kentucky (1)	4-0	732
Ohio State	3-0	708
Connecticut	4-0	668
Syracuse	4-0	652
Duke	4-0	640
Louisville	3-0	555
Memphis	1-0	497
Florida	2-1	480
Baylor	3-0	443
Wisconsin	3-0	438
Xavier	3-0	394
Alabama	5-0	379
Kansas	1-1	327
Michigan	3-0	288
Pittsburgh	2-1	252
Marquette	4-0	241
California	3-0	216
Gonzaga	3-0	208
Florida State	4-0	189
Missouri	3-0	181
Vanderbilt	3-1	179
Arizona	4-1	134
Texas A&M	3-1	65
Creighton	4-0	62
	Kentucky (1) Ohio State Connecticut Syracuse Duke Louisville Memphis Florida Baylor Wisconsin Xavier Alabama Kansas Michigan Pittsburgh Marquette California Gonzaga Florida State Missouri Vanderbilt Arizona Texas A&M	Kentucky (1) 4-0 Ohio State 3-0 Connecticut 4-0 Syracuse 4-0 Duke 4-0 Louisville 3-0 Memphis 1-0 Florida 2-1 Baylor 3-0 Wisconsin 3-0 Xavier 3-0 Alabama 5-0 Kansas 1-1 Michigan 3-0 Pittsburgh 2-1 Marquette 4-0 California 3-0 Gonzaga 3-0 Florida State 4-0 Missouri 3-0 Vanderbilt 3-1 Texas A&M 3-1

Others Receiving Votes

Mississippi State 58, Purdue 48, Villanova 48, Texas 31, UNLV 23, Cincinnati 23, Northwestern 22, Temple 20, Cleveland State 20, Saint Louis 12, Michigan State 12, George Mason 10, Illinois 8, Long Beach State 8, San Diego State 8, Saint Mary's 6, Oklahoma State 6, Washington 3, Virginia 2, Indiana 2, Marshall 1, Harvard 1, Notre Dame 1





TOUGH SCHEDULE

- ★ The 2011-12 slate of games may be one of the most difficult the Commodores have ever faced and one that could see the Commodores take on as many as 13 teams that participated in postseason play a year ago.
- ★ The home schedule includes the season opener against Pac-12 member Oregon (November 11) and a matchup with perennial NCAA tournament stalwart and Atlantic 10 member Xavier on November 28. VU will travel to Louisville, also ranked in the preseason top 10, as part of the Big East/SEC Invitational on December 2nd, and will also host the ESPN Gameday franchise for the first time from Memorial Gym on February 11 against Kentucky.
- ★ Other NCAA Tournament teams on this year's non-conference schedule Bucknell (Nov. 19), Texas (possible opponent, Legends Classic, Nov. 21), Indiana State (Dec. 17), Marquette (Dec. 29).

COMMODORES ON TELEVISION

Vanderbilt will appear on television 25 times in the regular season, with 17 slated for national broadcasts.

AS JEFFERY TAYLOR GOES...

So do the Commodores. Since 2010-11, Vanderbilt is 19-3 in games in which Taylor scores 15 or more points, and 8-9 in games in which he fails to reach the 15-point barrier.

MEMORIAL GYM IN ITS 60TH SEASON

- ★ The Commodores are now in their 60th season in the Southeastern Conference's oldest facility for basketball. Vanderbilt has an all-time record of 710-192 in its 60 years of existence.
- ★ In 2010-11, the Commodores finished 14-3, averaged 80.3 points per game, and shot 49.1% from the floor. Vanderbilt also made 8.4 3's per game, shot 41.9% from beyond-the-arc, and outrebounded opponents by a margin of +4.7. VU also shot 77.4% from the FT line at Memorial Gym.
- ★ Vanderbilt has won 126 of its last 134 home games against non-conference opponents.
- ★ Since the 1990 season, Vanderbilt owns a 173-16 non-conference record at home (.919 win percentage).
- ★ The Commodores are 106-9 against non-conference opponents at home during the Kevin Stallings era.

3-POINT STREAK CONTINUES THROUGH 25TH SEASON; VU ONE OF THREE TEAMS TO HIT A TREY IN **EVERY GAME SINCE 1986-87 SEASON**

Vanderbilt has made a 3-pointer in 801 consecutive games, a streak which began at the inception of the 3-point line in 1986-87. The Commodores rank second only to UNLV (807) for the longest streak in Division I basketball. Vanderbilt, UNLV and Princeton (677) are the only three schools in college basketball to have made at least one 3-pointer in every game played since the 3-point line was implemented.

COMMODORES SELL OUT OF SEASON TICKETS FOR FIFTH CONSECUTIVE SEASON

Vanderbilt's games at Memorial Gym will once again be a hot ticket, with the 10,000+ season tickets allotted gone. The only single-game sales of tickets will be for the games in which Vanderbilt students are on holiday break - Friday, November 25 vs. Monmouth (8 p.m.), Saturday, December 17 vs. Indiana State (4:30 p.m.), Monday, December 19 vs. Longwood (7 p.m.), Wednesday, December 21 vs. Lafayette (7 p.m.), Monday, January 2 vs. Miami (OH) (7 p.m.). Tickets are \$20, and can be purchased on vucommodores.com or by calling 615-322-GOLD.

INTERNATIONAL FLAVOR

The Commodores sport a very wordly roster, with players from four different countries. Festus Ezeli is from Nigeria, Jeffery Taylor is from Sweden, and Steve Tchiengang and James Siakam are from Cameroon. The rest of the team hails from the United States.

COMMODORES LOSE TWO PLAYERS FROM LAST YEAR'S TEAM

Vanderbilt's Andre Walker and Darshawn McClellan, who each received their Vanderbilt degree in May of 2011, each transferred to another school for their fifth year of eligibility. Walker transferred to Xavier, whom the Commodores play on November 28 at Memorial Gym, and McClellan will use his final year of eligibility at Louisiana-Lafayette.

NEW ADDITIONS

The Commodores will welcome guards Dai-Jon Parker (6'4, Baton Rouge, La.) and Kedren Johnson (6'4, Lewisburg, Tenn.), as well as forward Shelby Moats (6'7, Waconia, Minn.) to the fold this season. Despite the return of five returning starters, each will push for playing time. Center Josh Henderson and forward James Siakam, who each redshirted last year, are also eligible for the Commodores.

VANDERBILT RADIO NETWORK

FISHER. THOMPSON COURTSIDE TO CALL ACTION ON VANDERBILT RADIO NETWORK FROM IMG COLLEGE

Joe Fisher and Tim Thompson are back at courtside this season, describing the action of every Commodore game to Vanderbilt followers throughout the Southeast.

Fisher, the Voice of the Commodores, will anchor Vanderbilt play-by-play for the 14th consecutive vear.

A Nashville native, Fisher also handles the play-by-play broadcasting duties for Commodore football and a select number of baseball games. He also serves as the Director of Broadcasting for Vanderbilt Student Athletics.

Prior to working for Vanderbilt, Fisher served as a television sports anchor in the Nashville market (1987-1996), with stints at WSMV-4 and WKRN-2. He also worked in the public relations field for two

Thompson, who is in his 11th year providing color commentary, played for Vanderbilt from 1975-79, receiving the Outstanding Leader and Civitan Sportsmanship Awards. He currently works with Nike College Sports Marketing.

Broadcast Engineer Bob Horner is in his 30th year courtside producing broadcasts of Commodore basketball. During his tenure, Horner has worked more than 750 games for Vanderbilt.

The broadcasts are produced by IMG College, the exclusive multi-media rightsholder for Vanderbilt. Jeff Miller is the general manager.

Radio Affiliates

WRQQ 97.1 FM Nashville* WSLV 1110-AM Ardomore, Ala. WQSV 7900-AM **Ashland City** Chattanooga WD0D 1310-AM WKFN 540-AM Clarksville WFKR 1240-AM Fayetteville WJJM 1490-AM Lewisbura WMSR 1320-AM Manchester KWAM 990-AM Memphis WCDT 1340-AM Winchester

* Commodore Flagship Station



<u>SEC PRESEASON POLL</u>

Vanderbilt was picked to finish second in the SEC by a select group of 30 media members in a poll released by the league prior to the SEC Basketball Media Days in Birmingham.

The Commodores received 265 points in the poll, and finished behind Kentucky, who was picked to win the league and the SEC Tournament.

The 2011-12 season is the first time since the league expanded in 1992 that the SEC will have one set of standings - compared to a two-division format.

PRESEASON MEDIA POLL -- PTS

Kentucky (18) -- 282 Vanderbilt (4) -- 265

Florida (1) -- 235 Alabama -- 219

Mississippi State -- 191

Arkansas -- 154

Ole Miss -- 119

Georgia -- 108

LSU -- 91

Auburn -- 80 Tennessee -- 71

South Carolina -- 57

*First-Place Votes in Parentheses

MEDIA VOTE **FIRST TEAM ALL-SEC**

JaMychal Green, Alabama Terrence Jones, Kentucky Dee Bost, Mississippi State John Jenkins, Vanderbilt Jeffery Taylor, Vanderbilt

SECOND TEAM ALL-SEC

Anthony Davis, Kentucky Doron Lamb, Kentucky Darius Miller, Kentucky Kenny Boynton, Florida Erving Walker, Florida Festus Ezeli, Vanderbilt

SEC Player of the Year: Terrence Jones, Kentucky

COACHES VOTE FIRST TEAM ALL-SEC

Dee Bost, Mississippi State Kenny Boynton, Florida Festus Ezeli, Vanderbilt JaMychal Green, Alabama John Jenkins, Vanderbilt Terrence Jones, Kentucky Jeffery Taylor, Vanderbilt Erving Walker, Florida

SECOND TEAM ALL-SEC

Reginald Buckner, Ole Miss Doron Lamb, Kentucky Darius Miller, Kentucky Tony Mitchell, Alabama Marshawn Powell, Arkansas Trevor Releford, Alabama Gerald Robinson, Georgia Renardo Sidney, Mississippi State Patric Young, Florida

SEC STATS/STANDINGS

2011-12 SEC STANDINGS (11/22/11) Pct. All <u>SEC</u> Pct. Alabama .000 1.000 .000 1.000 Kentucky 0-0 4-0 Auburn 0-0 .000 1.000 2-0 Miss. State 0-0 .000 .883 5-1 Vanderbilt 0-0 .000 4-1 .800 0-0 .000 4-1 .800 Georgia Ole Miss 0-0 .000 4-1 .800 Arkansas 0-0 .000 3-1 .750 .000 Florida 0-0 3-1 .750 LSU 0-0 .000 3-2 .600 South Carolina 0-0 .000 2-2 .500 Tennessee 0-0 .000 2-2 .500

VII TEAM SEC BANKINGS (11/22/11)

TO TEAM OF HAMMING	<u> </u>
Category	All
Scoring	
Scoring Defense	
Scoring Margin	11th (+4.4)
FT%	
FG%	7th (.442)
FG% Defense	12th (.479)
3FG%	7th (.328)
3FG% Defense	
3FG Made	3rd (7.8)
Rebound Margin	9th (+2.4)
Blocks	
Assists	10th (12.2)
Steals	
Turnover Margin	8th (+0.2)
Assist/TO Ratio	
	, ,

VU INDIVIDUAL SEC RANKINGS (TOP 10 - 11/22/11)

Lance Goulbourne	Total
FG %	8th (.563)
Steals	9th (1.8)
Def. Rebounds	9th (5.4)
John Jenkins	Total
Scoring	1st (20.8)
3 FG Made	1st (4.3)
Minutes Played	2nd (34.0)
Jeffery Taylor	Total
Rebounding	9th (7.4)
Steals	8th (2.0)
Off. Rebounds	4th (3.4)

<u> 2011-12 TRENDS</u>

Winning Opening Tip	∆ -1
Losing Opening Tip	 ∩_∩
VU Scores First	2 0
VU Scores First	3-0
Opponent Scores First	
Leading at Halftime	3-0
Trailing at Halftime	
Tied at Halftime	1-0
Leading with Five Minutes Remaining	3-0
Trailing with Five Minutes Remaining	
Tied with Five Minutes Remaining	0-0
Leading with Two Minutes Remaining	3-0
Trailing with Two Minutes Remaining	
Tied with Two Minutes Remaining	1.0
Tied with Two Millutes hemaining	1-0
Overtime	0-0
Games Decided by Three Points or Less	1-0
Games Decided by 4-10 Points	1-0
Games Decided by 11-20 Points	2-1
Games Decided by 21-plus PointsVU Shoots 50% or Better	0-0
VU Shoots 50% or Better	1-0
VU Shoots 40% or Better	3-0
VU Shoots Lower Than 40%	
Opponent Shoots 50% or Better	
Opponent Shoots 40% or Better	
Opponent Shoots Lower Than 40%	0 0
VU Outshoots Opponent	0-0
VU Outshouts Opponent	2-0
VU Outshot by Opponent	
Shoot same percentage	0-0
VU Scores 70 Points or More	
VU Scores Less Than 70 Points	
VU Scores 80 Points or More	
VU Scores 90 Points or More	0-0
Opponent Scores 70 Points or More	1-1
Opponent Scores Less Than 70 Points	3-0
Opponent Scores 80 Points or More	0-0
Opponent Scores 90 Points or More	
Makes More 3-Pointers Than Opponent	4-0
Makes Fewer 3-Pointers Than Opponent	∩-1
3-Pointers are Equal	n_n
Outrebounds Opponent	4 0
Outrebounded by Opponent	4-U
Dehaunds are Fruid	0-1
Rebounds are Equal	0-0
Playing on National TV	2-1
Playing on Regional TV	
Playing on Weekday	
Playing on Weekend	1-1
Game Tips Before 6 p.m. CT (afternoons)	1-1
Game Tips After 6 p.m. CT (evenings)	3-0
In white uniforms	2-1
In black uniforms	2-0
In gold uniforms	
In November	
Home	
Neutral	
Away	
Conferences	0-0
vs. Non-Conference	/ 1
Pac 12	
Horizon League	
Patriot League	
ACC	1-0

Tinsley, Jenkins, Taylor, Goulbourne, Tchiengang3-1 Tinsley, Fuller, Taylor, Goulbourne, Tchiengang1-0



2011-12 Roster

No.	Name	Pos.	Ht.	Wt.	ClYr	Hometown (Previous School)
1	Brad Tinsley	G	6-3	210	Sr4th	Oregon City, Ore. (Oregon City)
2	Kedren Johnson	G	6-4	215	Fr1st	Lewisburg, Tenn. (Marshall County)
3	Festus Ezeli	С	6-11	255	R.Sr5th	Benin City, Nigeria (Igbindedion Education Center/Jesuit (Calif.))
5	Lance Goulbourne	F	6-8	225	Sr4th	Brooklyn, N.Y. (The Hun School (N.J.))
11	Kyle Fuller	G	6-1	180	So2nd	Moreno Valley, Calif. (Rancho Verde)
12	Jordan Smart	G/F	6-6	200	R-Jr4th	Lexington, Ky. (Lexington Catholic)
14	Aaron Noll	F	6-7	220	Sr4th	Fort Mitchell, Ky. (Covington Catholic)
23	John Jenkins	G	6-4	215	Jr3rd	Hendersonville, Tenn. (Station Camp)
24	Dai-Jon Parker	G	6'3	190	Fr1st	Baton Rouge, La. (Milton (Ga.))
33	Steve Tchiengang	F	6-9	240	Sr4th	Douala, Cameroon (Montverde Acad. (Fla.)/Cypress Comm. School (Texas))
34	Shelby Moats	F	6-8	225	Fr1st	Waconia, Minn. (Waconia)
35	James Siakam	F	6-7	210	R-Fr2nd	Douala, Cameroon (Brehm Prep (III.))
40	Josh Henderson	С	6-11	220	R-Fr2nd	Roanoke, Va. (Cave Spring)
44	Jeffery Taylor	F	6-7	225	Sr4th	Norkopping, Sweden (Hobbs (N.M.))
45	Rod Odom	F	6-9	207	So 2nd	Central Islip, N.Y. (Middlesex School (Mass.))

COACHING STAFF

Head Coach	Kevin Stallings (Purdue, 1982) - 13th
Basketball Staff	David Cason (Illinois State, 1995) - 1st
Basketball Staff	Brad Frederick (North Carolina, 1999) - 13th
Basketball Staff	Dan Muller (Illinois State, 1998) - 12th
Basketball Staff	Tom Richardson (St. Xavier (III.), 1977) - 9th

SUPPORT STAFF

Athletic Communications Dir.	Andy Boggs (Florida State, 1998)
Asst. Director of Basketball C	Ops Dan Cage (Vanderbilt, 2007)
Academic Support	Neal Clark (Kentucky, 1992)
Athletic TrainerS	hannon Gordon (Indiana State, 1992)
Administrative Asst	Molly Blatt (South Carolina, 2007)
Strength and Conditioning	Curtis Turner (Clemson, 2002)

PRONUNCIATION GUIDE

David Cason	KAY-Sahn
Festus Ezeli	e-ZEE-lee
Lance Goulbourne	GOAL-burn
Kedren Johnson	KEE-Dren
Dai-Jon Parker	DAY-Jon
Steve Tchiengang	CHEEN-gang
James Siakam	

ROSTER BY CLASS

Seniors (6)	
Festus Ezeli	Benin City, Nigeria
Lance Goulbourne	Brooklyn, N.Y.
Aaron Noll	Fort Mitchell, Ky.
Jeffery Taylor	Norrkoping, Sweden
Steve Tchiengang	Douala, Cameroon
Brad Tinsley	Oregon City, Ore.
Juniors (2)	
John Jenkins	Hendersonville, Tenn.
Jordan Smart	Lexington, Ky.
Sophomores (2)	
Kyle Fuller	Moreno Valley, Calif.
Rod Odom	Central Islip, N.Y.
Freshmen (5)	
Josh Henderson	Roanoke, Va.
Kedren Johnson	Lewisburg, Tenn.
Shelby Moats	Waconia, Minn.
_	Baton Rouge, La.
James Siakam	Douala, Cameroon
1	

女

HEAD COACH KEVIN STALLINGS



THE STALLINGS FILE

Born: October 1, 1960 High School: Collinsville (III.) '78 College: Bachelor's Degree in Business Management and Marketing, Purdue, '82, Master's Degree in Counseling, Purdue, '85 Family: Wife, Lisa, three children, Jacob (21), Alexa (17), Jordyn (11)

STALLINGS' SUCCESSES IN COLLEGE BASKETBALL (AS A PLAYER, ASSISTANT AND HEAD COACH)

- In 32 seasons as a player and coach, his teams have made 25 tournament appearances, including 18 NCAA berths and three Final Fours.
- He has posted 20-win seasons 23 times and has won 12 conference championships.
- Stallings has posted just one losing season in 32 seasons as a player and coach.
- Stallings is the second winningest coach in Vanderbilt history with 240 victories.
- Stallings is the first Vanderbilt coach to lead two Commodore squads to the NCAA Tournament Sweet 16 since the field expanded to as many as 64 teams in 1985.
- Stallings has six 20-win seasons at Vanderbilt, which ties Roy Skinner for the most as a Commodore coach.
- All 32 of his seniors at Vanderbilt have earned their degree or are working towards it.
- One of only three Vanderbilt coaches with 150 or more wins.
- Led 2007-08 team to a perfect 19-0 record at home, the most single-season home wins in the history of the program.

WINNINGEST COACHES AT VANDERBILT

Coach	Yrs	Record	Pct
1. Roy Skinner (1959, 1962-76)	16	278-135	.673
2. Kevin Stallings (1999-)	13	240-149	.617
3. Bob Polk (1948-58, 1960-61)	13	197-106	.650
4. C.M. Newton (1982-89)	8	129-115	.529
5. Jan van Breda Kolff (1994-99)	6	104-81	.562
6. Josh Cody (1924-27, 1932-36)	9	98-100	.495
7. Eddie Fogler (1990-93)	4	81-48	.628

WINNINGEST COACHES AT MEMORIAL GYM

William GEO! COMONE	0 A1 1111	LIVIOIIIAE G
Coach	Yrs	Record
1. Roy Skinner (1959, 1962-76)	16	181-41
2. Kevin Stallings (2000-)	13	167-43
3. Bob Polk (1948-58, 1960-61)	8	96-15
4. C.M. Newton (1982-89)	8	91-37
5. Jan van Breda Kolff (1994-99)	6	75-20
6. Eddie Fogler (1990-93)	4	54-12

STALLINGS THROUGH THE YEARS

Year	School	Position	W-L	Conf.	Postseason
2012	Vanderbilt	Head Coach	4-1		1 03(36030)
2011	Vanderbilt	Head Coach	23-11	9-7	NCAA First Round
2010	Vanderbilt	Head Coach	24-9	12-4	NCAA First Round
2009	Vanderbilt	Head Coach	19-11	8-8	TOAA TIISE HOUNG
2008	Vanderbilt	Head Coach	26-8	10-6	NCAA First Round
2007	Vanderbilt	Head Coach	22-12	10-6	NCAA Regional Semifinals
2006	Vanderbilt	Head Coach	17-13	7-9	NIT First Round
2005	Vanderbilt	Head Coach	20-14	8-8	NIT Quarterfinals
2004	Vanderbilt	Head Coach	23-10	8-8	NCAA Regional Semifinals
2003	Vanderbilt	Head Coach	11-18	3-13	—
2002	Vanderbilt	Head Coach	17-15	6-10	NIT First Round^
2001	Vanderbilt	Head Coach	15-15	4-12	—
2000	Vanderbilt	Head Coach	19-11	8-8	NIT First Round
1999	Illinois State	Head Coach	16-15	7-11	—
1998	Illinois State	Head Coach	25-6	16-2 • #	NCAA Second Round
1997	Illinois State	Head Coach	24-6	14-4•#	NCAA First Round
1996	Illinois State	Head Coach	22-12	13-5	NIT Quarterfinals
1995	Illinois State	Head Coach	20-13	13-5	NIT Second Round
1994	Illinois State	Head Coach	16-11	12-6	
1993	Kansas	Assistant	29-7	11-3•	NCAA Final Four
1992	Kansas	Assistant	27-5	11-3•#	NCAA Second Round
1991	Kansas	Assistant	27-8	10-4∙	NCAA Final Four*
1990	Kansas	Assistant	30-5	11-3	NCAA Second Round
1989	Kansas	Assistant	19-12	6-8	_
1988	Purdue	Assistant	29-4	16-2•	NCAA Sweet 16
1987	Purdue	Assistant	25-5	15-3•	NCAA Second Round
1986	Purdue	Assistant	22-10	11-7	NCAA First Round
1985	Purdue	Assistant	20-9	12-6	NCAA First Round
1984	Purdue	Assistant	22-7	15-3∙	NCAA First Round
1983	Purdue	Assistant	21-9	11-7	NCAA Second Round
1982	Purdue	Player	18-14	11-7	NIT Final Four
1981	Purdue	Player	21-11	10-8	NIT Final Four
1980	Purdue	Player	27-8	11-7#	NCAA Final Four*
1979	Belleville J.C.	Player	28-9	_	NJCAA Tournament
	at Vanderbilt (Head (240-149	93-99	
	at Illinois State (Head		123-63	75-33	
	Coach Totals	•	363-212	168-131	
	at Kansas (Assistant	Coach)	132-37	49-21	
	at Purdue (Assistant	•	139-44		
	at Purdue (playing)	•	66-33		
	, , , ,				

[•] Regular season conference champions; # Conference tournament champions; * Lost in National Championship game;

twitter @VandyMBB

[^] Included an Opening Round play-in game that Vanderbilt won over Houston.



MEMORIAL MAGIC - THE HOME TO VANDERBILT HOOPS SINCE 1952

HISTORIC MEMORIAL GYMNASIUM IN 60th Season

Storied Memorial Gymnasium is in its 60th season as the host venue of Vanderbilt basketball. The SEC's most historic hoops setting has played host to more than 850 men's contests as well as the 1984 and 1991 SEC Tournaments and 40 men's and women's NCAA Tournament contests (since the early 1980s).

As the oldest gymnasium in the SEC, Memorial Gymnasium is renown for its end zone benches, raised floor and unique atmosphere. It was dedicated in 1952 as a memorial to all Vanderbilt men and women who served in World War II. It was built by the late master architect Edwin Keeble, who was commissioned to build a combination gymnasium/concert hall.

"Memorial Magic" has claimed many victims over the years, most notably the nation's No. 1 ranked teams. Vanderbilt has won its last four home games against the top team in the country, most recently, a 72-69 victory over in-state rival Tennessee on February 26, 2008.

- The Commodores have posted a 711-192 (.787) all-time record at Memorial Gymnasium.
- VU concluded the 2007-08 season 19-0 at Memorial Gym. It marks the most games won at Memorial Gym in one season, and the sixth time a Vanderbilt team has gone undefeated at home.
- Vanderbilt has won 126 of its last 134 home games against non-conference opponents.
- Since the 1990 season, Vanderbilt owns a 173-16 non-conference record at home (.915 win percentage).
- The Commodores are 106-9 against non-conference opponents at home during the Kevin Stallings era.
- The Commodores have posted six undefeated seasons at home.

Winningest Coaches at Memorial Gymnasium

Coach	Yrs	Record
1. Roy Skinner (1959, 1962-76)	16	181-41
2. Kevin Stallings (2000-Present)	13	167-43
3. Bob Polk (1948-58, 1960-61)	8	96-15
4. C.M. Newton (1982-89)	8	91-37
5. Jan van Breda Kolff (1994-99)	6	75-20
6. Eddie Fogler (1990-93)	4	54-12

Stallings' Year-By-Year Record At Memorial Gym

Year	Won	Lost
2011-12	2	1
2010-11	14	3
2009-10	14	2
2008-09	13	4
2007-08	19	0
2006-07	14	3
2005-06	10	6
2004-05	17	2
2003-04	15	2
2002-03	10	6
2001-02	13	4
2000-01	12	7
1999-00	14	3

ANNUAL ATTENDANCE FIGURES

	A111	IOAL /	VI I EIVD	AITOL		LU		
	<u>Year</u>		<u>Attendance</u>	_	NCAA Rank	SEC Games	SEC Attendance	<u>Average</u>
	2011-12	3	40,362	13,454	-	-	-	-
	2010-11	17	234,632	13,802	18	8	114,346	14,293
	2009-10	16	217,965	13,623	21	8	113,539	14,192
	2008-09	17	225,686	13,276	25	8	112,833	14,104
	2007-08	19	254,954	13,418	22	8	113,713	14,214
	2006-07	17	204,511	12,030	31	8	109,043	13,630
	2005-06	16	195,159	12,197	24	8	108,258	13,532
	2004-05^		191,678	10,088	43	8	105,357	13,170
	2003-04	17	192,301	11,312	33	8	106,990	13,374
	2002-03	16	153,123	9,570	46	8	96,906	12,113
	2001-02	17	150,325	8,843	50	8	93,873	11,734
	2000-01	19	186,468	9,814	45	8	102,055	12,757
	1999-00*	18	197,770	10,987	30	8	106,741	13,343
	1998-99	16	192,538	12,034	26	8	106,128	13,266
	1997-98	16	213,974	13,373	21	8	117,819	14,727
	1996-97	16	207,771	12,986	25	8	120,214	15,027
	1995-96	18	226,354	12,575	28	8	112,996	14,125
	1994-95	13	183,042	14,080	17	8	118,932	14,867
	1993-94	16	223,997	14,000	15	8	121,345	15,168
	1992-93	14	212,156	15,154	11	8	122,536	15,317
	1991-92	17	210,585	12,387	29	8	115,104	14,388
	1990-91	16	214,638	13,415	19	9	133,482	14,831
	1989-90	19	259,992	13,684	18	9	136,136	15,126
	1988-89	15	224,657	14,977	13	9	137,212	15,246
	1987-88	16	223,747	13,984	14	9	138,393	15,377
	1986-87	17	226,343	13,314	14	9	130,854	14,539
	1985-86	15	200,806	13,387	14	9	128,059	14,229
	1984-85	16	194,390	12,149	17	9	122,514	13,613
	1983-84	18	249,292	13,850	10	9	135,546	15,050
	1982-83	17	237,584	13,976	9	9	135,418	15,046
	1981-82	14	202,225	14,445	9	9	131,699	14,633
	1980-81	15	227,478	15,165	9	9	136,436	15,160
	1979-80	15	228,029	15,202	5	9	138,754	15,417
	1978-79	14	215,330	15,380	5	9	139,930	15,547
	1977-78	14	207,375	14,813	5	9	134,232	14,915
	1976-77	15	211,966	14,131	4	9	149,108	16,568
	1975-76	13	180,901	13,915	-	9	135,375	15,042
	1974-75	12	178,527	14,877	-	9	134,304	14,923
	1973-74	12	182,728	15,227	-	9	140,252	15,584
	1972-73	12	173,567	14,464	-	9	131,193	14,577
	1971-72	12	156,778	13,065	-	9	120,172	13,352
	1970-71	12	170,634	14,220	-	9	130,260	14,473
	1969-70	12	176,763	14,730	-	9	135,745	14,861
	1968-69	12	126,896	10,575	-	9	95,300	10,589
	1967-68	12	129,722	10,810		9	96,274	10,697
	1966-67	12	105,492	8,791	-	9	79,173	8,797
	1965-66	12	106,022	8,835		9	62,368	8,910
ĺ	1964-65	12	98,821	8,235	-	9	65,712	8,214
	1963-64	12	84,827	7,069		6	35,684	5,947
	1962-63	12	75,261	6,272	-	6	46,183	6,598
	1961-62	13	73,640	5,665	-	8	47,357	5,920
l	1960-61	13	74,187	5,707	_	7	45,549	6,507
	1959-60	14	76,199	5,443	-	8	46,064	5,758
	1000 00	17	, 0, 100	0,170		J	10,007	0,100

[^] First year capacity increased from 14,168 to 14,316; * First year capacity decreased from 15,311 to 14,168





Score by periods

Last FG - OREGON 2nd-01:20, VANDY 2nd-02:25. Largest lead - OREGON by 6 1st-12:18, VANDY by 20 2nd-13:36

Game 1 • Nov. 11, 2011 Oregon 64 at Vanderbilt 78 Nashville, Tenn. (Memorial Gym) Player SINGLER, E.J. ASHAOLU, Olu SINGLER, E.J. WOODS, Tony SIM, Garrett BROWN, Jabari LOYD, Johnatha KINGMA, Brett JACOB, Jeremy NARED, Tyrone EMORY, Carlos Team 26-53 6-20 4 200 2nd half: 15-32 46.9% 2nd half: 3-13 23.1% 2nd half: 2-10 20.0% FG % 1st Half: 11-21 3FG % 1st Half: 3-7 FT % 1st Half: 4-7 52.4% 42.9% 57.1% Total G-FGA F 2-3 2-3 8-16 5-7 8-19 1-6 0-2 0-3 1-3 0-4 7-16 0-2 0-2 0-2 0-2 0-2 0-2 0-0 0-1 27 21 32 17 32 17 13 9 11 21

NASHVILLE - John Jenkins scored 24 points, Jeffery Taylor added 21 and 11 rebounds as No. 7 Vanderbilt opened the season with a 78-64 victory over Oregon. Brad Tinsley had 13 points for Vanderbilt.

27-66 9-28 15-27 17 24 41 20

6 11 200

The Commodores hadn't been ranked in the preseason since November 1993 when they were No. 23, and they haven't been ranked this high since 1965 when they were fifth. That might be why they opened a bit slowly and even trailed by as many as six points early.

But the Commodores took control with an 18-0 run over the final 2:33 of the first half and the first few minutes of the second.

Oregon fell to 0-4 when opening against a ranked opponent. But the Ducks didn't go down easily as Tony Woods had 12 points and Brett Kingma and E.J. Singler added 10 each.

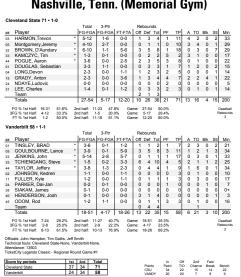
Vanderbilt led by 20 with 13:36 to go, but Oregon came back with 14 straight points. The Ducks got as close as 62-57 on a jumper by Kingma with 5:09 left. Taylor answered by putting back his own miss with 4:41 left, then Jabari Brown had a turnover at midcourt. Johnathan Loyd missed both free throws, then Taylor hit a jumper to start a 12-0 run to seal the win.

The Ducks finished with 20 turnovers, which Vandy turned into 24 points.

Notes

- ★ VU has now won 125 of its last 132 home games against non-conference opponents, and are 105-8 in the same category under Kevin Stallings.
- ★ The Commodores went on an 18-0 run at the end of the first half and beginning of second to give the team a cushion they would use the rest of the way. Vanderbilt led by as many as 20 points midway through the second half.
- ★ Jenkins broke his career record for three pointers made with seven. His previous career high was six. which he accomplished four times, most recently vs. Kentucky on Jan. 12, 2011. Jermaine Beal was the last VU player to hit 7 three's (vs. Auburn, 1/31/09) in
- ★ Tinsley's 13-point effort marked his 47th career double figure scoring game.

Game 2 • Nov. 13, 2011 Cleveland State 71 at Vanderbilt 58 Nashville, Tenn. (Memorial Gym)



NASHVILLE - D'Aundray Brown had 18 points, eight rebounds and seven steals as Cleveland State upset No. 7 Vanderbilt 71-58 in a regional game of the Legends Classic.

Last FG - CSU 2nd-00:40, VANDY 2nd-00:32.

Brown missed all of last season after tearing a tendon in his finger early, and the sophomore guard helped hold Vandy forward Jeffery Taylor to just nine points and forced the senior into six turn-

Cleveland State has four seniors back from a team that won the Horizon League last season. The Vikings hadn't played since an exhibition Wednesday night and looked very fresh, while Vanderbilt (1-1) appeared sloppy and slow after opening Friday night with a late tipoff against Oregon.

Cleveland State scored first on a 3-pointer by Trevon Harmon within the first minute and never trailed. The Vikings forced Vanderbilt into 21 turnovers - 15 of them steals. Harmon finished with 11 points and Jeremy Montgomery added 10.

John Jenkins, the Southeastern Conference's leading scorer with 19.5 points last season, had 17 for Vanderbilt. Lance Goulbourne added 11.

With the early tipoff, Cleveland State came into a Memorial Gym barely half full, and the Vikings jumped to a 16-point lead and were up 37-24 at halftime. They outshot Vanderbilt, hitting 50 percent (27 of 54) compared to 35.3 percent (18 of 51) and scored 22 points off the Commodores' turnovers.

Notes

- ★ The Vanderbilt loss ended a 20 game home nonconference winning streak, dating back to Dec. 3, 2008, in a 74-55 loss to UIC.
- ★ John Jenkins scored 17 points and became VU's 42nd player to eclipse the 1,000-point barrier.
- * Steve Tchiengang grabbed a career-high 10 rebounds.
- ★ Vanderbilt committed 21 turnovers, and Cleveland State scored 22 points off of those turnovers. The Vikings also outscored the Commodores, 15-7, in second-chance points.

Game 3 • Nov. 15, 2011	
Bucknell	80
at Vanderbilt	68
Nashville, Tenn. (Memorial Gym)	

Bu	cknell 68 • 0-2		Total	3-Ptr		Pal	oound	60							
==	Player			FG-FGA	FT-FTA		Def		PF	TP	Α	то	Blk	Sti	Ιw
15	Willman, Joe	f	8-12	0-0	1-1	0	2	2	3	17	- 1	1	0	1	-
31	Muscala, Mike	c	5-10	0-1	0-0	0	7	7	2	10	2	2	2	0	
04	Cohen, Bryan	g	1-2	1-1	0-0	0	1	1	2	3	0	0	0	0	-
12	Johnson, Bryson	9	1-4	0-3	2-2	0	4	4	1	4	- 1	1	0	0	
42	Ayers, Cameron	g	1-8	0-1	5-6	0	5	5	0	7	- 1	1	0	0	
03	Kaspar, Steven		2-3	1-1	0-1	0	0	0	4	5	- 1	1	0	2	
10	Fitzpatrick, Brian		3-3	0-0	4-4	2	- 1	3	0	10	- 1	0	0	0	
11	Singleton, Joshea		3-7	2-3	4-6	0	0	0	2	12	- 1	- 1	0	0	
21	Andoh, Enoch		0-1	0-0	0-0	0	0	0	1	0	0	1	0	0	
	Starkey, Cory		0-0	0-0	0-0	0	1	1	1	0	0	0	0	0	
24	Hill, Ryan		0-1	0-0	0-0	0	2	2	2	0	2	0	0	0	
33			0-0	0-0	0-0	0	2	2	1	0	0	0	0	0	
_	Team Totals		24-51	4-10	16-20	1 3	29	5 32	19	68	10	8	2	3	2
	Player		Total	3-Ptr	let.eta		oound		DE	тр	Δ	TO	RIV	SH	١,
##	Player GOLII ROLIRNE Lance	f	FG-FGA	FG-FGA		Off	Def	Tot	PF 0	TP	A		Blk 1	Sti	N
05	GOULBOURNE, Lance	f			FT-FTA 2-4 2-2		Def 5	Tot 9	PF 0	12	0	3	1	0	-
		f f	FG-FGA 5-6	FG-FGA 0-0	2-4	Off 4	Def	Tot	0						-
05 33	GOULBOURNE, Lance TCHIENGANG, Steve	f	FG-FGA 5-6 2-4	FG-FGA 0-0 1-2	2-4 2-2	Off 4 0	Def 5 3	Tot 9 3	0	12 7	0	3	1	0	
05 33 44	GOULBOURNE, Lance TCHIENGANG, Steve TAYLOR, Jeffery	f	5-6 2-4 6-10	0-0 1-2 2-4	2-4 2-2 0-1	Off 4 0 2	5 3 4	9 3 6	1 2	12 7 14	0 0 2	0	0 0	0	
05 33 44 01	GOULBOURNE, Lance TCHIENGANG, Steve TAYLOR, Jeffery TINSLEY, BRAD	f f g	5-6 2-4 6-10 5-15	0-0 1-2 2-4 1-7	2-4 2-2 0-1 1-2	Off 4 0 2 0	5 3 4 5	9 3 6 5	0 1 2 3	12 7 14 12	0 0 2 2	3 0 0	1 0 0	0 0	
05 33 44 01 11	GOULBOURNE, Lance TCHIENGANG, Steve TAYLOR, Jeffery TINSLEY, BRAD FULLER, Kyle	f f g	5-6 2-4 6-10 5-15 0-2	0-0 1-2 2-4 1-7 0-2	2-4 2-2 0-1 1-2 0-0 0-0 0-0	0ff 4 0 2 0 1 1	5 3 4 5 0 2	Tot 9 3 6 5 1 3	0 1 2 3 2 0	12 7 14 12 0 12 3	0 0 2 2 1 2	3 0 0 0 0 1	1 0 0 1 0 0	0 0 0 0	
05 33 44 01 11 02	GOULBOURNE, Lance TCHIENGANG, Steve TAYLOR, Jeffery TINSLEY, BRAD FULLER, Kyle JOHNSON, Kedren SMART, Jordan PARKER, Dai-Jon	f f g	FG-FGA 5-6 2-4 6-10 5-15 0-2 5-7 1-1 2-10	FG-FGA 0-0 1-2 2-4 1-7 0-2 2-3 1-1 1-7	2-4 2-2 0-1 1-2 0-0 0-0 0-0 2-2	0 4 0 2 0 1 1 1 0 1	5 3 4 5 0 2 0	Tot 9 3 6 5 1 3 0 2	0 1 2 3 2 0 0	12 7 14 12 0 12 3 7	0 0 2 2 1 2 0 0	3 0 0 0 0 1 0	1 0 0 1 0 0 0	0 0 0 0 0 0 2	
05 33 44 01 11 02 12 24 34	GOULBOURNE, Lance TCHIENGANG, Steve TAYLOR, Jeffery TINSLEY, BRAD FULLER, Kyle JOHNSON, Kedren SMART, Jordan PARKER, Dai-Jon MOATS, Shelby	f f g	FG-FGA 5-6 2-4 6-10 5-15 0-2 5-7 1-1 2-10 0-2	FG-FGA 0-0 1-2 2-4 1-7 0-2 2-3 1-1 1-7 0-1	2-4 2-2 0-1 1-2 0-0 0-0 0-0 2-2 0-0	Off 4 0 2 0 1 1 0 1 0	5 3 4 5 0 2 0 1	Tot 9 3 6 5 1 3 0 2	0 1 2 3 2 0 0 1	12 7 14 12 0 12 3 7	0 0 2 2 1 2 0 0	3 0 0 0 0 1 0 0	1 0 0 1 0 0 0 1	0 0 0 0 0 0 2 0	1
05 33 44 01 11 02 12 24 34 35	GOULBOURNE, Lance TCHIENGANG, Steve TAYLOR, Jeffery TINSLEY, BRAD FULLER, Kyle JOHNSON, Kedren SMART, Jordan PARKER, Dai-Jon MOATS, Shelby SJAKAM, James	f f g	FG-FGA 5-6 2-4 6-10 5-15 0-2 5-7 1-1 2-10 0-2 0-1	FG-FGA 0-0 1-2 2-4 1-7 0-2 2-3 1-1 1-7 0-1 0-0	2-4 2-2 0-1 1-2 0-0 0-0 0-0 2-2 0-0 1-2	Off 4 0 2 0 1 1 0 1 0 0	5 3 4 5 0 2 0 1 1	Tot 9 3 6 5 1 3 0 2 1	0 1 2 3 2 0 0 1 1	12 7 14 12 0 12 3 7 0	0 0 2 2 1 2 0 0 2	3 0 0 0 0 1 0 0 0	1 0 0 1 0 0 0 1 0	0 0 0 0 0 0 0 2 0 0	
05 33 44 01 11 02 12 24 34 35 40	GOULBOURNE, Lance TCHIENGANG, Steve TAYLOR, Jeffery TAYLOR, Jeffery TINSLEY, BRAD FULLER, Kyle JOHNSON, Kedren SMART, Jordan PARKER, Dai-Jon MOATS, Shelby SIAKAM, James HENDERSON, Josh	f f g	FG-FGA 5-6 2-4 6-10 5-15 0-2 5-7 1-1 2-10 0-2 0-1 1-3	FG-FGA 0-0 1-2 2-4 1-7 0-2 2-3 1-1 1-7 0-1 0-0 0-0	2-4 2-2 0-1 1-2 0-0 0-0 0-0 2-2 0-0 1-2 0-1	Off 4 0 2 0 1 1 0 1 0 2	5 3 4 5 0 2 0 1 1 0	Tot 9 3 6 5 1 3 0 2 1 0 3	0 1 2 3 2 0 0 1 1 0 3	12 7 14 12 0 12 3 7 0 1	0 0 2 2 1 2 0 0 2 0 4	3 0 0 0 0 1 0 0 0 0	1 0 0 1 0 0 0 1 0 0	0 0 0 0 0 0 0 0 0 0 0 0 0 0 0 0 0 0 0 0	
05 33 44 01 11 02 12 24 34 35	GOULBOURNE, Lance TCHIENGANG, Steve TAYLOR, Jeffery TINSLEY, BRAD FULLER, Kyle JOHNSON, Kedren SMART, Jordan PARKER, Dai-Jon MOATS, Shelby SIAKAM, James HENDERSON, Josh ODOM, Rod	f f g	FG-FGA 5-6 2-4 6-10 5-15 0-2 5-7 1-1 2-10 0-2 0-1	FG-FGA 0-0 1-2 2-4 1-7 0-2 2-3 1-1 1-7 0-1 0-0	2-4 2-2 0-1 1-2 0-0 0-0 0-0 2-2 0-0 1-2	0 1 1 0 0 2 2 2 2	5 3 4 5 0 2 0 1 1 0 1	Tot 9 3 6 5 1 3 0 2 1 0 3 3 3	0 1 2 3 2 0 0 1 1	12 7 14 12 0 12 3 7 0	0 0 2 2 1 2 0 0 2	3 0 0 0 0 1 0 0 0	1 0 0 1 0 0 0 1 0	0 0 0 0 0 0 0 2 0 0	
05 33 44 01 11 02 12 24 34 35 40	GOULBOURNE, Lance TCHIENGANG, Steve TAYLOR, Jeffery TINSLEY, BRAD FULLER, Kydren JOHNSON, Kedren SMART, Jordan PARKER, Dai-Jon MOATS, Shelby SIAKAM, James HENDERSON, Josh ODOM, Rod Team	f f g	FG-FGA 5-6 2-4 6-10 5-15 0-2 5-7 1-1 2-10 0-2 0-1 1-3 4-7	FG-FGA 0-0 1-2 2-4 1-7 0-2 2-3 1-1 1-7 0-1 0-0 0-0 2-3	2-4 2-2 0-1 1-2 0-0 0-0 0-0 2-2 0-0 1-2 0-1	Off 4 0 2 0 1 1 0 0 2 2 2 1	5 3 4 5 0 2 0 1 1 0 1 1	Tot 9 3 6 5 1 3 0 2 1 0 3 3 3 3 3	0 1 2 3 2 0 0 1 1 0 3 3 3	12 7 14 12 0 12 3 7 0 1 1 2	0 0 2 2 1 2 0 0 2 0 4	3 0 0 0 0 1 0 0 0 0	1 0 0 1 0 0 0 1 0 0 0	0 0 0 0 0 0 0 0 0 0 0 0	
05 33 44 01 11 02 12 24 34 35 40 45	GOULBOURNE, Lance TCHIENGANG, Steve TAYLOR, Jeffery TINSLEY, BRAD FULLER, Kye JOHNSON, Kedren SMART, Jordan PARKER, Dai-Jon MOATS, Shelby SIAKAM, James HENDERSON, Joh ODOM, Rod Team Totals	f f g g	FG-FGA 5-6 2-4 6-10 5-15 0-2 5-7 1-1 2-10 0-2 0-1 1-3 4-7	FG-FGA 0-0 1-2 2-4 1-7 0-2 2-3 1-1 1-7 0-1 0-0 0-0 2-3	2-4 2-2 0-1 1-2 0-0 0-0 2-2 0-0 1-2 0-1 0-1	Off 4 0 2 0 1 1 0 0 2 2 2 2 1	5 3 4 5 0 2 0 1 1 1 0 1 1 2	Tot 9 3 6 5 1 3 0 2 1 0 3 3 3 3 3	0 1 2 3 2 0 0 1 1 1 0 3 3 3	12 7 14 12 0 12 3 7 0 1	0 0 2 2 1 2 0 0 2 0 4	3 0 0 0 0 1 0 0 0 0	1 0 0 1 0 0 0 1 0 0	0 0 0 0 0 0 0 0 0 0 0 0	2
05 33 44 01 11 02 12 24 34 35 40 45	GOULBOURNE. Lance TCHENGANG, Steve TAYLOR, Jeffey TAYLOR, Jeffey TINSLEY, BRAD FULLER, Kyle JOHNSON, Kedren SMART, Jordan PARKER, Dai-Jon MOATS, Sheiby SIAKAM, James Todals Todals Todals 76% 1st Half 12:35 34.3%	f f g g	FG-FGA 5-6 2-4 6-10 5-15 0-2 5-7 1-1 2-10 0-2 0-1 1-3 4-7 31-68	FG-FGA 0-0 1-2 2-4 1-7 0-2 2-3 1-1 1-7 0-1 0-0 0-0 2-3	2-4 2-2 0-1 1-2 0-0 0-0 0-0 2-2 0-0 1-2 0-1 0-1 8-15	Off 4 0 2 0 1 1 0 1 0 2 2 2 1 1 4 0 1 1 0 1 1 0 1 1 0 1 1 1 1 1 1 1	5 3 4 5 0 2 0 1 1 0 1 1 2 25 3	Tot 9 3 6 5 1 3 0 2 1 1 0 3 3 3 3 3 3 3 9	0 1 2 3 2 0 0 1 1 0 3 3 3	12 7 14 12 0 12 3 7 0 1 1 2	0 0 2 2 1 2 0 0 2 0 4	3 0 0 0 0 1 0 0 0 0	1 0 0 1 0 0 0 1 0 0 0	0 0 0 0 0 0 0 0 0 0 0 0	2 Dea
05 33 44 01 11 02 12 24 35 40 45	GOULBOURNE. Lance TCHENGANG, Steve TAYLOR, Jeffey TAYLOR, Jeffey TINSLEY, BRAD FULLER, Kyle JOHNSON, Kedren SMART, Jordan PARKER, Dai-Jon MOATS, Sheiby SIAKAM, James Todals Todals Todals 76% 1st Half 12:35 34.3%	f f g g	FG-FGA 5-6 2-4 6-10 5-15 0-2 5-7 1-1 2-10 0-2 0-1 1-3 4-7 31-68	FG-FGA 0-0 1-2 2-4 1-7 0-2 2-3 1-1 1-7 0-1 0-0 0-0 2-3 10-30 10-30	2-4 2-2 0-1 1-2 0-0 0-0 0-0 2-2 0-0 1-2 0-1 0-1 8-15	Off 4 0 2 2 0 1 1 1 0 0 0 2 2 2 1 1 1 4 me: 3	5 3 4 5 0 2 0 1 1 0 1 1 2 25 3	Tot 9 3 6 5 1 3 0 2 1 1 0 3 3 3 3 3 3 3 3 3 3 3 3 3 3 3 3 3	0 1 2 3 2 0 0 1 1 1 0 3 3 3	12 7 14 12 0 12 3 7 0 1 1 2	0 0 2 2 1 2 0 0 2 0 4	3 0 0 0 0 1 0 0 0 0	1 0 0 1 0 0 0 1 0 0 0	0 0 0 0 0 0 0 0 0 0 0 0	2 Dea Rebo
05 33 44 01 11 02 12 24 34 35 40 45	GOULBOURNE, Lance TCHENGANG, Steve TAYLOR, Jeffery TAYLOR, Jeffery TAYLOR, Jeffery TINSLEY, BRANCH FULLER, Kyle JOHNSON, Kedren SMART, Jordan MOATS, Shelby SIAKAM, James HENDERSON, Josh ODOM, Rod Team Totals F6 % 1st Hast 12.336 34.3% F6 % 1st Hast 12.305 34.3%	f f g g g g	FG-FGA 5-6 2-4 6-10 5-15 0-2 5-7 1-1 2-10 0-2 0-1 1-3 4-7 31-68 d half: 19 d half: 8 d half: 8 d half: 7	FG-FGA 0-0 1-2 2-4 1-7 0-2 2-3 1-1 1-7 0-1 0-0 0-0 2-3 10-30 10-30	2-4 2-2 0-1 1-2 0-0 0-0 0-0 2-2 0-0 1-2 0-1 0-1 8-15	Off 4 0 2 0 1 1 1 0 0 0 2 2 1 1 1 4 me: 3	5 3 4 5 0 2 0 1 1 0 1 1 2 25 31 68 810 30 0	Tot 9 3 6 5 1 3 0 2 1 1 0 3 3 3 3 3 3 3 3 3 3 3 3 3 3 3 3 3	0 1 2 3 2 0 0 1 1 1 0 3 3 3 3	12 7 14 12 0 12 3 7 0 1 1 2	0 0 2 2 1 2 0 0 2 0 4	3 0 0 0 0 1 0 0 0 0	1 0 0 1 0 0 0 1 0 0 0	0 0 0 0 0 0 0 0 0 0 0 0	2 Dea Rebo
05 33 44 01 11 02 12 24 35 40 45	GOULBOURNE Lance TCHENGANG, Steve TAYLOR, Jeffery TAYLOR, Jeffery TINSLEY, JRSAD FULLER, Kyle JOHNSON, Kedren SMART, Jordan MOATS, Shelby MOATS, Shelby TOBAN TOBA	f f f g g g g	FG-FGA 5-6 2-4 6-10 5-15 0-2 5-7 1-1 2-10 0-2 0-1 1-3 4-7 31-68 d half: 15 dd half: 8 dd half: 7	FG-FGA 0-0 1-2 2-4 1-7 0-2 2-3 1-1 1-7 0-1 0-0 0-0 2-3 10-30 10-30	2-4 2-2 0-1 1-2 0-0 0-0 0-0 2-2 0-0 1-2 0-1 0-1 8-15	Off 4 0 2 0 1 1 1 0 0 0 2 2 1 1 1 4 me: 3	5 3 4 5 0 2 0 1 1 0 1 1 2 25 31 68 810 30 0	Tot 9 3 6 5 1 3 0 2 1 1 0 3 3 3 3 3 3 3 3 3 3 3 3 3 3 3 3 3	0 1 2 3 2 0 0 1 1 1 0 3 3 3 3	12 7 14 12 0 12 3 7 0 1 1 2	0 0 2 2 1 2 0 0 2 0 4	3 0 0 0 0 1 0 0 0 0	1 0 0 1 0 0 0 1 0 0 0	0 0 0 0 0 0 0 0 0 0 0 0	2 Dea Rebo
05 33 44 01 11 02 12 24 34 35 40 45	GOULBOURNE. Lance TCHIENGANG. Steve TAYLOR, Jeffery TINSLEY, JBRAD FULLER, Kyle JOHNSON, Kedren SMART, Ordan JOHNSON, Kedren SMART, Ordan MOATS, Shelby SIAKAM, James HENDERSON, Joh ODOM, Rod Totals Totals FOR % 1st Hati	f f f g g g g g	5-6 2-4 6-10 5-15 0-2 5-7 1-1 2-10 0-2 0-1 1-3 4-7 31-68 ad half: 19 dd half: 8 dd half: 7	FG-FGA 0-0 1-2 2-4 1-7 0-2 2-3 1-1 1-7 0-1 0-0 2-3 10-30 10-30 8-33 57) 15 53 13 53	2-4 2-2 0-1 1-2 0-0 0-0 0-0 2-2 0-0 1-2 0-1 0-1 8-15	Off 4 0 2 0 1 1 1 0 0 0 2 2 1 1 1 4 me: 3	5 3 4 5 0 2 0 1 1 0 1 1 2 25 31 68 810 30 0	Tot 9 3 6 5 1 3 0 2 1 1 0 3 3 3 3 3 3 3 3 3 3 3 3 3 3 3 3 3	0 1 2 3 2 0 0 1 1 1 0 3 3 3 3	12 7 14 12 0 12 3 7 0 1 1 2	0 0 2 2 1 2 0 0 2 0 4	3 0 0 0 0 1 0 0 0 0	1 0 0 1 0 0 0 1 0 0 0	0 0 0 0 0 0 0 0 0 0 0 0	2 Dea Rebo
05 33 44 01 11 02 12 24 34 35 40 45	GOULBOURNE Lance TCHENGANG, Steve TAYLOR, Jeffery TAYLOR, Jeffery TINSLEY, JRSAD FULLER, Kyle JOHNSON, Kedren SMART, Jordan MOATS, Shelby MOATS, Shelby TOBAN TOBA	f f f g g g g g	5-6 2-4 6-10 5-15 0-2 5-7 1-1 2-10 0-2 0-1 1-3 4-7 31-68 ad half: 19 dd half: 8 dd half: 7	FG-FGA 0-0 1-2 2-4 1-7 0-2 2-3 1-1 1-7 0-1 0-0 2-3 10-30 10-30 8-33 57) 15 53 13 53	2-4 2-2 0-1 1-2 0-0 0-0 0-0 2-2 0-0 1-2 0-1 0-1 8-15	Off 4 0 2 0 1 1 1 0 0 0 2 2 1 1 1 4 me: 3	5 3 4 5 0 2 0 1 1 0 1 1 2 25 31 68 810 30 0	Tot 9 3 6 5 1 3 0 2 1 1 0 3 3 3 3 3 3 3 3 3 3 3 3 3 3 3 3 3	0 1 2 3 2 0 0 1 1 1 0 3 3 3 3	12 7 14 12 0 12 3 7 0 1 1 2	0 0 2 2 1 2 0 0 2 0 4	3 0 0 0 0 1 0 0 0 0	1 0 0 1 0 0 0 1 0 0 0	0 0 0 0 0 0 0 0 0 0 0 0	2 Dea Rebo
05 33 44 01 11 02 12 24 34 35 40 45	GOULBOURNE. Lance TCHIENGANG. Steve TAYLOR, Jeffery TINSLEY, JBRAD FULLER, Kyle JOHNSON, Kedren SMART, Ordan JOHNSON, Kedren SMART, Ordan MOATS, Shelby SIAKAM, James HENDERSON, Joh ODOM, Rod Totals Totals FOR % 1st Hati	f f f g g g g g	5-6 2-4 6-10 5-15 0-2 5-7 1-1 2-10 0-2 0-1 1-3 4-7 31-68 ad half: 18 dd half: 18 dd half: 7 leley None.	FG-FGA 0-0 1-2 2-4 1-7 0-2 2-3 1-1 1-7 0-1 0-0 2-3 10-30 10-30 8-33 57) 15 53 13 53	2-4 2-2 0-1 1-2 0-0 0-0 0-0 2-2 0-0 1-2 0-1 0-1 8-15	Off 4 0 2 0 1 1 1 0 0 0 2 2 1 1 1 4 me: 3	5 3 4 5 0 2 0 1 1 0 1 1 2 25 31 68 810 30 0	Tot 9 3 6 5 1 3 0 2 1 1 0 3 3 3 3 3 3 3 3 3 3 3 3 3 3 3 3 3	0 1 2 3 2 0 0 1 1 1 0 3 3 3 3	12 7 14 12 0 12 3 7 0 1 1 2	0 0 2 2 1 1 2 0 0 2 0 4 0	3 0 0 0 0 1 0 0 0 0	1 0 0 1 0 0 0 1 0 0 0	0 0 0 0 0 0 0 0 0 0 0 0	2 Dea Rebo
05 33 44 01 11 02 12 24 35 40 45	GOULBOURNE. Lance TOHIENGANG, Steve TAYLOR, Jeffery TINSLEY, JBRAD JOHNSON, Kedren SMART, JOROSON, Kedren SMART, JOROSON, Josh ODOM, Rod Team Totals FG % 1st Heaf 2.25 133% F	f f f g g g g g g g g g g g g g g g g g	FG-FGA 5-6 2-4 6-10 5-15 0-2 5-7 1-1 2-10 0-2 0-1 1-3 4-7 31-68 d half: 19 d half: 8 d half: 7	FG-FGA 0-0 1-2 2-4 1-7 0-2 2-3 1-1 1-7 0-0 0-0 2-3 10-30 933 57/ 15 53. 13 53.	2-4 2-2 0-1 1-2 0-0 0-0 0-0 2-2 0-0 1-2 0-1 0-1 8-15	Off 4 0 2 0 1 1 1 0 0 0 2 2 1 1 1 4 me: 3	5 3 4 5 0 2 0 1 1 0 1 1 2 25 31 68 810 30 0	Tot 9 3 6 5 5 1 3 0 0 2 1 0 3 3 3 3 3 9 4 5 5 5 5 5 5 5 5 5 5 5 5 5 5 5 5 5 5	0 1 2 3 2 0 0 1 1 1 0 3 3 3 16 5.6%	12 7 14 12 0 12 3 7 0 1 2 10	0 0 2 2 2 1 2 0 0 2 0 4 0	3 0 0 0 0 0 1 0 0 0 0 1 0 0 0 5 5	1 0 0 1 0 0 0 0 0 0 0 3	0 0 0 0 0 0 0 0 0 0 0 0 0 0 0 0 0 0 0	

NASHVILLE - The Vanderbilt Commodores cost themselves enough, losing on their home court once already this season. They refused to drop another this

Jeffery Taylor scored 14 points and led five players in double digits to help No. 18 Vanderbilt beat Bucknell 80-68 with two starters out due to injuries.

The Commodores (2-1) bounced back after losing to Cleveland State to drop from No. 7. John Jenkins, the Southeastern Conference's leading scorer last season, hurt his right ankle in the loss when he stepped on a player's foot in the first half, while senior center Festus Ezeli is out with a sprained knee until at least December.

Brad Tinsley, Lance Goulbourne and Kedren Johnson each added 12 points, Rod Odom had 10.

Joe Willman led Bucknell (0-2) with 17 points. Joshea Singleton had 12 and Mike Muscala and Brian Fitzpatrick 10 apiece.

Josh Henderson, a redshirt freshman helping fill in with Ezeli out, hit a short jumper that put Vandy ahead to stay with 2:46 left. Tinsley hit a jumper, then Parker finished a fast-break with a layup for a 27-26 halftime lead. Vanderbilt kept building the lead from there, going up by as much as 76-55 on a 3-pointer by Parker with 2:30 left.

Notes

- ★ Five players scored in double-figures for Vanderbilt (Taylor 14, Tinsley 12, Goulbourne 12, Johnson 12, Odom 10) for the first time since January 19 of last season against Ole Miss.
- ★ The Commodores only recorded five turnovers in the win, tying the lowest total by Vanderbilt in the 2010-11 season. VU gave the ball away only five times against Mississippi State in the SEC Tournament on March 11, 2011.
- ★ Lance Goulbourne added 12 points and nine rebounds. Brad Tinsley and Kedren Johnson also tallied 12 points (career high), while Rod Odom finished the game with 10 points.





V	anderbilt			. • r											8
	NIO O														_
V٥	s. N.C. S1	Ιá	ate												/
	F 4 D 4									_			٠,		
	East Rut	n	erro	ora,	Ν.,	J. ((IZ	20	a (Ьe	n	te	r)		
Van	nderhilt 86 • 3-1														
vai	iderbiit 00 - 3-1		Total	3-Ptr		Ret	boun	ds							
==	Player		FG-FGA	FG-FGA	FT-FTA	Off	Def	Tot	PF	TP	Α	то	Blk	StI	N
05	GOULBOURNE, Lance	f	4-5	0-0	7-9	0	5	5	3	15	1	0	0	1	- 2
44	TAYLOR, Jeffery	f	5-11	1-4	6-11	4	4	8	1	17	5	4	0	2	3
33	TCHIENGANG, Steve	С	2-4	0-1	2-5	3	8	11	1	6	1	- 1	0	0	3
01	TINSLEY, BRAD	g	5-8	2-3	2-2	0	2	2	3	14	4	3	0	0	2
23	JENKINS, John	g	10-16	4-9	4-6	0	2	2	1	28	0	2	- 1	2	3
02	JOHNSON, Kedren		0-3	0-2	0-0	0	2	2	3	0	2	2	0	2	1
11	FULLER, Kyle		0-2	0-1	0-0	1	0	- 1	0	0	- 1	- 1	0	- 1	- 1
24	PARKER, Dai-Jon		1-3	1-3	0-0	0	- 1	- 1	2	3	0	0	0	0	
40			0-0	0-0	0-0						0	- 1			
45	ODOM, Rod		1-2	1-2	0-0				3	3	0		0	0	1
	Team											2			
45 ODOM, Rod 1-2 1-2 0-0 1 0 1 3 3 0 1 0 0 12															
3F	G % 1st Half: 8-17 47.1%	21	d half: 1 d half: 14	23 47.1 8 12.1 21 66.	8% Ga 5% Ga	me: 2 me: 2	28-54 9-25 21-33	5 3 6	1.9%	001		17		-	Dead
3F Nor	FG % 1st Half: 8-17 47.1% FT % 1st Half: 7-12 58.3% th Carolina State 79 • 2-1	21	d half: 1 d half: 14 Total	-23 47. -8 12. -21 66.	8% Ga 5% Ga 7% Ga	me: 2 me: 2 Ret	28-54 9-25 21-33	5 3 6 ds	1.9% 6.0% 3.6%						Dead
Nor	FG % 1st Half: 8-17 47.1% FT % 1st Half: 7-12 58.3% th Carolina State 79 • 2-1	2r 2r	d half: 1 d half: 14 Total FG-FGA	-23 47.1 -8 12.1 -21 66.1 3-Ptr FG-FGA	8% Ga 5% Ga 7% Ga	me: 2 me: 2 Ret Off	28-54 9-25 21-33 boun	5 3 6 ds Tot	1.9% 6.0% 3.6%	TP	A	то	Blk	Sti	Dead Reboi 3
Nor	FG % 1st Half: 8-17 47.1% FT % 1st Half: 7-12 58.3% th Carolina State 79 • 2-1 Player Howell, Richard	2r 2r	d half: 14 Total FG-FGA 8-14	-23 47.1 -8 12.1 -21 66.3 3-Ptr FG-FGA 0-0	8% Ga 5% Ga 7% Ga FT-FTA 0-0	me: 2 me: 2 Ret Off 4	28-54 9-25 21-33 boun Def	ds Tot	1.9% 6.0% 3.6% PF	TP 16	A 1	TO 1	Blk 0	Sti 1	Dead Reboi 3
3F Nor ## 01 34	FG % 1st Half: 8-17 47.1% FT % 1st Half: 7-12 58.3% th Carolina State 79 - 2-1 Player Howell, Richard Harris, Tyler	2r 2r f	Total FG-FGA 8-14 3-9	-23 47: -8 12: -21 66: 3-Ptr FG-FGA 0-0 0-1	8% Ga 5% Ga 7% Ga FT-FTA 0-0 1-2	Ret Off	28-54 9-25 21-33 boun Def 5	ds Tot	1.9% 6.0% 3.6% PF 4 3	TP 16 7	A 1 0	TO 1 1	Blk 0	Stil 1	Dead Rebox 3
3F Nor ## 01 34	**G % 1st Half: 8-17 47.1% FT % 1st Half: 7-12 58.3% th Carolina State 79 • 2-1 Player Howell,Richard Harris,Tyler Painter,DeShawn	f f c	Total FG-FGA 8-14 3-9 3-6	-23 47.1 -8 12.1 -21 66.3 3-Ptr FG-FGA 0-0 0-1 0-0	8% Ga 5% Ga 7% Ga FT-FTA 0-0 1-2 1-2	Rel Off 4 2	28-54 9-25 21-33 boun Def 5 4	5 3 6 ds Tot 9 6	1.9% 6.0% 3.6% PF 4 3	TP 16 7	A 1 0 0	TO 1 1 0	Blk 0 0 0 0	Sti 1 0 0	Dead Reboi 3
3F Nor ## 01 34 00 02	7-3% tat Half: 8-17 47.1% FT % 1st Half: 7-12 58.3% th Carolina State 79 • 2-1 Player Howell, Richard Harris, Tyler Painter, DeShawn Brown, Lorenzo	f f c g	Total FG-FGA 8-14 3-9 3-6 4-11	3-Ptr FG-FGA 0-0 0-1 0-0 1-3	8% Ga 5% Ga 7% Ga FT-FTA 0-0 1-2 1-2 4-6	Ret Off 4 2 0	28-54 9-25 21-33 bound Def 5 4 1 3	5 3 6 ds Tot 9 6 1 4	1.9% 6.0% 3.6% PF 4 3 3	TP 16 7 7	1 0 0 6	TO 1 1 0 4	Blk 0 0 0 0 0	Stl 1 0 0 4	M
3F Nor ## 01 34	"G% fist Haif. 8-17 47.1% FT% fist Haif. 7-12 58.3% th Carolina State 79 • 2-1 Player Howell, Richard Harris, Tyler Painter, DeShawn Brown, Lorenzo	f f c	Total FG-FGA 8-14 3-9 3-6	-23 47.1 -8 12.1 -21 66.3 3-Ptr FG-FGA 0-0 0-1 0-0	8% Ga 5% Ga 7% Ga FT-FTA 0-0 1-2 1-2	Rel Off 4 2	28-54 9-25 21-33 boun Def 5 4	5 3 6 ds Tot 9 6 1 4 2	1.9% 6.0% 3.6% PF 4 3	TP 16 7 7 13 7	A 1 0 0	TO 1 1 0	Blk 0 0 0 0	Stl 1 0 0 4 4 4	Dead Rebox 3
3F Nor 01 34 00 02 21	**G % tat Haif. 8-17 47.1% FT % tat Haif. 7-12 58.3% **th Carolina State 79 - 2-1 Player Howell, Richard Harris, Tyler Painter, DeShawn Brown, Lorenzo Williams, C.J Johnson, Alex	f f c g	Total FG-FGA 8-14 3-9 3-6 4-11 3-8	3-Ptr FG-FGA 0-0 0-1 0-0 1-3 1-3	8% Ga 5% Ga 7% Ga FT-FTA 0-0 1-2 1-2 4-6 0-0	Ret Off 4 2 0 1	28-54 9-25 21-33 bound Def 5 4 1 3 2	5 3 6 ds Tot 9 6 1 4	1.9% 6.0% 3.6% PF 4 3 3 0 5	TP 16 7 7	A 1 0 0 6 1	TO 1 1 0 4 1	Blk 0 0 0 0 1	Stl 1 0 0 4 4 1 1	Dead Reboi 3
3F Nor 01 34 00 02 21 03 05	**G % tst Haif: 8-17 4.7.1% FT % tst Haif: 7-12 68.3% th Carolina State 79 - 2-1 Player Howell, Richard Harris, Tyler Painter, DeShawn Brown, Lorenzo Williams, CJ Johnson, Alex Leslie, CJ	f f c g	Total FG-FGA 8-14 3-9 3-6 4-11 3-8 2-4	3-Ptr FG-FGA 0-0 0-1 0-0 1-3 1-3 2-4	8% Ga 5% Ga 7% Ga FT-FTA 0-0 1-2 1-2 4-6 0-0 1-2	Ret Off 4 2 0 1 0	28-54 9-25 21-33 bound Def 5 4 1 3 2 0	5 3 6 ds Tot 9 6 1 4 2	1.9% 6.0% 3.6% PF 4 3 0 5	TP 16 7 7 13 7	A 1 0 0 6 1 3	TO 1 1 0 4 1 3	Blk 0 0 0 0 1 0	Stl 1 0 0 4 4 4	Dead Reboi 3
3F Nor 01 34 00 02 21 03	"G% stat Haif: 8-17 47.1% FT% statHaif: 7-12 68.3% th Carolina State 79 - 2-1 Player Howell,Richard Harris,Tyler Painter,DeShawn Brown,Lorenzo Williams,CJ Johnson,Alex Leslie,CJ Raymond,Jaqawn	f f c g	Total FG-FGA 8-14 3-9 4-11 3-8 2-4 7-9	3-Ptr FG-FGA 0-0 0-1 1-3 1-3 2-4 0-0	8% Ga 5% Ga 7% Ga FT-FTA 0-0 1-2 1-2 4-6 0-0 1-2 6-10	Ret Off 4 2 0 1 0 1 2	28-54 9-25 21-33 bound Def 5 4 1 3 2 0 3	53 66 ds Tot 9 6 1 4 2 1 5	1.9% 6.0% 3.6% PF 4 3 3 0 5 2 2	TP 16 7 7 13 7 7 20	A 1 0 0 6 1 3 2	TO 1 1 0 4 1 3 3 3	Blk 0 0 0 0 1 0 0 1 0	Stl 1 0 0 4 4 4 1 2	M M
3F Nor 01 34 00 02 21 03 05 10	**G % tst Haif: 8-17 4.7.1% FT % tst Haif: 7-12 68.3% th Carolina State 79 - 2-1 Player Howell, Richard Harris, Tyler Painter, DeShawn Brown, Lorenzo Williams, CJ Johnson, Alex Leslie, CJ	f f c g	Total FG-FGA 8-14 3-9 3-6 4-11 3-8 2-4 7-9 0-0	3-Ptr FG-FGA 0-0 0-1 1-3 1-3 1-3 1-0-0 0-0	8% Ga 5% Ga 7% Ga 7% Ga FT-FTA 0-0 1-2 1-2 4-6 0-0 1-2 6-10 0-0	Ret Off 4 2 0 1 0 1 2 0	28-54 9-25 21-33 bounn Def 5 4 1 3 2 0 3 1	5 3 6 ds Tot 9 6 1 4 2 1 5	1.9% 6.0% 3.6% 2 3 0 5 2 2	TP 16 7 7 13 7 7 20 0	A 1 0 0 6 1 3 2	TO 1 1 0 4 1 3 3 3 0 0	Bik 0 0 0 0 1 0 0 0 0 0	Sti 1 0 0 4 4 1 1 2 0 0	M M
3F Nor 01 34 00 02 21 03 05 10	"-G" stat Haif: 8-17 4.7.1% FT" stat Haif: 7-12 68.3% th Carolina State 79 • 2-1 Player Howell Richard Harris, Tyler Painter, DeShawn Brown, Lorenzo Williams, CJ Johnson, Alex Leslie, CJ Raymond, Jlaqawn Vandenbern, Jordan	f f c g	Total FG-FGA 8-14 3-9 3-6 4-11 3-8 2-4 7-9 0-0	3-Ptr FG-FGA 0-0 0-1 1-3 1-3 1-3 1-0-0 0-0	8% Ga 5% Ga 7% Ga 7% Ga FT-FTA 0-0 1-2 1-2 4-6 0-0 1-2 6-10 0-0	Ret Off 4 2 0 1 0 1 2 0 0	28-54 9-25 21-33 bounn Def 5 4 1 3 2 0 3 1 3	5 3 6 ds Tot 9 6 1 4 2 1 5 1 3	1.9% 6.0% 3.6% 2 3 0 5 2 2	TP 16 7 7 13 7 7 20 0	A 1 0 0 6 1 3 2	TO 1 1 0 4 1 3 3 3 0 0	Bik 0 0 0 0 1 0 0 0 0 0	Sti 1 0 0 4 4 1 1 2 0 0	Dead Rebor 3
3F Nor	"Gö tisthata" 617 4711% This tisthat" 72 833% th Carolina State 79 • 2-1 Player Howell Richard Harris, Tyler Painter, DeShawn Brown, Lorenzo Williams, CJ Johnson, Alex Leslie, CJ Raymond, Jaqawn Vandenbern, Jordan Team	f f c g g	Total FG-FGA 8-14 3-9 3-6 4-11 3-8 2-4 7-9 0-0 1-1	3-Ptr FG-FGA 0-0 0-1 1-3 1-3 2-4 0-0 0-0 4-11	8% Ga 5% Ga 7% Ga 7% Ga FT-FTA 0-0 1-2 1-2 4-6 0-0 1-2 6-10 0-0 0-0	Rel Off 4 2 0 1 1 2 0 0 0 1 10	28-54 9-25 21-33 bounn Def 5 4 1 3 2 0 3 1 3 2 2 4	5 3 6 ds Tot 9 6 1 4 2 1 5 1 3 2 34	1.9% 6.0% 3.6% PF 4 3 3 0 5 2 2 0 3	TP 16 7 7 13 7 7 20 0	A 1 0 0 6 1 3 2 0 3	TO 1 1 0 4 1 3 3 3 0 0 0	Blk 0 0 0 0 0 1 0 0 0 0 0 0 0 0	Stil 1 0 0 0 4 4 4 1 1 2 0 0 0 12	M 22 1 3 2 2 2 2 2 2
3F Nor	"G% tstakat" 8-17 47-1% This tstakat" 7-2 8-3/% th Carolina State 79 - 2-1 Player Howell Richard Harris, Tyler Howell Richard Harris, Tyler Howell Richard Harris, Tyler H	2r 2r 2r 2r 2r 2r 2r	Total FG-FGA 8-14 3-9 3-6 4-11 3-8 2-4 7-9 0-0 1-1 31-62 d half: 16 d half: 16	23 47:18 12:	8% Ga 5% Ga 7% Ga FT-FTA 0-0 1-2 1-2 4-6 0-0 1-2 6-10 0-0 0-0 13-22 2% Ga 7% Ga	Rel 2 me: 2	28-54 9-25 21-33 bounn Def 5 4 1 3 2 0 3 1 3 2 2 24 31-62 4-11	5 3 6 6 6 1 1 4 2 1 5 1 3 2 3 4 5 3	1.9% 6.0% 3.6% PF 4 3 3 0 5 2 2 0 3 3 22	TP 16 7 7 13 7 7 20 0	A 1 0 0 6 1 3 2 0 3	TO 1 1 0 4 1 3 3 3 0 0 0	Blk 0 0 0 0 0 1 0 0 0 0 0 0 0 0	Stil 1 0 0 4 4 4 1 2 0 0 0	MM
3F Nor	"Gö tisthata" 617 4711% thathat 712 863% th Carolina State 79 • 2-1 Player Howell Richard Harris, Tyler Painter, DeShawn Brown, Lorenzo Williams, CJ John Colonia Raymond, Jagawn Vandenberg, Jordan Totals	2r 2r 2r 2r 2r 2r 2r	Total FG-FGA 8-14 3-9 3-6 4-11 3-8 2-4 7-9 0-0 1-1 31-62 d half: 16 d half: 16	3-Ptr FG-FGA 0-0 1-3 1-3 1-3 1-3 1-3 1-3 1-3 1-3 1-3 1-3	8% Ga 5% Ga 7% Ga FT-FTA 0-0 1-2 1-2 4-6 0-0 1-2 6-10 0-0 0-0 13-22 2% Ga 7% Ga	Ret Off 4 2 0 1 1 2 0 0 0 10 me: 13	28-54 9-25 21-33 bounn Def 5 4 1 3 2 0 3 1 3 2 2 24 31-62 4-11	5 3 6 6 6 1 1 4 2 1 5 1 3 2 3 4 5 3	PF 4 3 3 0 5 2 2 0 3 3 22 2 0 0.0%	TP 16 7 7 13 7 7 20 0	A 1 0 0 6 1 3 2 0 3	TO 1 1 0 4 1 3 3 3 0 0 0	Blk 0 0 0 0 0 1 0 0 0 0 0 0 0 0	Stil 1 0 0 4 4 4 1 2 0 0 0	MM 22 22 22 Dead
3F Nor ## 01 34 00 02 221 03 05 10 14 F 3F I	"G% tstakat" 8-17 47-1% This tstakat" 7-2 8-3/% th Carolina State 79 - 2-1 Player Howell Richard Harris, Tyler Howell Richard Harris, Tyler Howell Richard Harris, Tyler H	2r 2r 2r 2r 2r 2r	Total FG-FGA 8-14 3-9 3-6 4-11 3-8 2-4 7-9 0-0 1-1 31-62 d half: 16 d half: 16 d half: 16 ccarthy	23 47.1 8 12.1 -21 66. 3-Ptr FG-FGA 0-0 1-3 1-3 2-4 0-0 0-0 0-0 4-11 137 43.1 6 18.1 4 25.1	8% Ga 5% Ga 7% Ga FT-FTA 0-0 1-2 1-2 4-6 0-0 1-2 6-10 0-0 0-0 13-22 2% Ga 7% Ga	Rel 2 me: 2	28-54 9-25 21-33 bounn Def 5 4 1 3 2 0 3 1 3 2 2 24 31-62 4-11	5 3 6 6 6 1 1 4 2 1 5 1 3 2 3 4 5 3	1.9% 6.0% 3.6% PF 4 3 3 0 5 2 2 0 3 3 22	TP 16 7 7 13 7 7 20 0	A 1 0 0 6 1 3 2 0 3	TO 1 1 0 4 1 3 3 3 0 0 0	Blk 0 0 0 0 0 1 0 0 0 0 0 0 0 0	Stil 1 0 0 4 4 4 1 2 0 0 0	MM
3F Nor 1 1 1 1 1 1 1 1 1	"Gö ki stelkali 6-17 47 15% Thi ki stellar 7-17 86 33% Thi Carolina State 79 - 2-1 Player Howell, Richard Harris, Tyler Paniter, DeShawn Paniter, DeShawn Williams, GJ Johnson, Alex Leslie, GJ Raymond, Jagawn Vandenberg, Jordan Totalis "Gö ki stelkali 15-25 60,0% Fi ki stelkali 15-25 60,5% Fi ki stelkali 15-28 60,5% F	f f c g g	Total FG-FGA 8-14 3-9 3-6 4-11 3-8 2-4 7-9 0-0 1-1 31-62 d half: 1 d half: 1 cCarthy olina State	3-Ptr FG-FGA 0-0 0-1 1-3 1-3 2-4 0-0 0-0 4-11 1-37 43:1-6 18:1-4 25:1-1-1-1-1-1-1-1-1-1-1-1-1-1-1-1-1-1-1-	8% Ga 5% Ga 7% Ga FT-FTA 0-0 1-2 1-2 4-6 0-0 1-2 6-10 0-0 0-0 13-22 2% Ga 7% Ga	Rel 2 me: 2	28-54 9-25 21-33 bounn Def 5 4 1 3 2 0 3 1 3 2 2 24 31-62 4-11	5 3 6 6 6 1 1 4 2 1 5 1 3 2 3 4 5 3	1.9% 6.0% 3.6% PF 4 3 3 0 5 2 2 0 3 3 22 0.0% 6.4% 9.1%	TP 16 7 7 13 7 7 20 0 2	A 1 0 0 6 1 3 2 0 3 3	TO 1 1 0 4 1 3 3 0 0 0 13	Bik 0 0 0 0 0 1 0 0 0 0 0 1 1	Stil 1 0 0 0 4 4 4 1 2 0 0 0 12	MM
3F Nor	"Gö ki stelkali 6-17 47 15% Thi ki stellar 7-17 86 33% Thi Carolina State 79 - 2-1 Player Howell, Richard Harris, Tyler Paniter, DeShawn Paniter, DeShawn Williams, GJ Johnson, Alex Leslie, GJ Raymond, Jagawn Vandenberg, Jordan Totalis "Gö ki stelkali 15-25 60,0% Fi ki stelkali 15-25 60,5% Fi ki stelkali 15-28 60,5% F	f f c g g g	d half. 1 d half. 14 d half. 14 d half. 14 3-9 3-6 4-11 3-8 2-4 7-9 0-0 1-1 31-62 d half. 16 d half. 1 d half. 1 ccarthy olina State	23 47.1 8 12.1 -21 66. 3-Ptr FG-FGA 0-0 1-3 1-3 2-4 0-0 0-0 0-0 4-11 137 43.1 6 18.1 4 25.1	8% Ga 5% Ga 7% Ga FT-FTA 0-0 1-2 1-2 4-6 0-0 1-2 6-10 0-0 0-0 13-22 2% Ga 7% Ga	Rel 2 me: 2	28-54 9-25 21-33 bounn Def 5 4 1 3 2 0 3 1 3 2 2 24 31-62 4-11	53 6 ds Tot 9 6 1 1 4 2 1 5 1 3 2 34 5 3 5	1.9% 6.0% 3.6% PF 4 3 3 0 5 2 2 0 3 3 22	TP 16 7 7 13 7 7 20 0	A 1 0 0 6 6 1 3 2 0 3 3 16	TO 1 1 0 4 1 3 3 3 0 0 0	Bilk 0 0 0 0 0 0 0 0 0 0 0 0 0 0 0 0 0 0 0	Stil 1 0 0 0 4 4 4 1 2 0 0 0 12	MM

Came / a New 10 2011

EAST RUTHERFORD, N.J. - John Jenkins scored 28 points and No. 18 Vanderbilt closed the game on a 10-2 run for an 86-79 victory over North Carolina State in the semifinals of the TicketCity Legends Classic.

Jenkins, who missed the Commodores' last game with a sprained right ankle, had 20 points in the first half of a game that was close until Vanderbilt (3-1) took the lead for good with a spurt that started with 2:16 to play.

The Commodores will play Oregon State for the championship on Monday night at the Izod Center.

Jeffery Taylor added 17 points for Vanderbilt and Lance Goulbourne had 15, including 10 in the opening 7 minutes of the second half.

C.J. Leslie, who missed the first three games of the season while sitting out a suspension for accepting \$410 worth of impermissible benefits, had 20 points for the Wolfpack (2-1), but the sophomore forward missed the last 6 minutes of the game because of leg cramps.

Richard Howell had 16 points and nine rebounds for the Wolfpack.

Notes

- ★ Vanderbilt now leads the all-time series with North Carolina State, 3-1.
- ★ VU moved to 1-0 on neutral floors in 2011-12.
- \star The Commodores shot 51.9% from the floor against NC State, the first game this season VU has shot 50% or better.
- ★ Vanderbilt allowed N.C. State to shoot 50% from the floor. Opponents are now shooting 49.1% from the floor against the Commodores this year.
- ★ VU outrebounded N.C. State, 36-34, and is now 3-0 in games when they outrebound their opponent.
- ★ With his three-pointer at the 19:25 mark in the first half, Brad Tinsley extended Vanderbilt's streak to 800 straight games with a three-pointer.
- ★ Four players tallied double figures for Vanderbilt – John Jenkins (28), Jeffery Taylor (17), Lance Goulbourne (15), and Brad Tinsley (14).
- ★ Jenkins' 10 field goals made is the highest for a Commodores since he made 10 field goals against Mississippi State at the 2011 SEC Tournament.

	Ga	ın	ne S	5 • [VoV	. 2	1,	20 1	11					
V	anderbilt'	t.											. (64
				••••	•••••	•••	• • • • •	••••	•••	•••	•	•••	-	
V	s. Oregoi	1	St	ate)								١. (62
	East Rut						(174	hr	Ce	'n	tρ	r۱		
Vanderbilt 64 - 4-1 Total 3-Ptr Rebounds														
Va	nderbilt 64 • 4-1		Total	3-Ptr		Rel	oounds							
## Player FG-FGA FG-FGA FT-FTA Off Def Tot PF Tot To														
os GOULBOURNE, Lance f 4-9 1-2 0-0 1 8 9 3 9 2 6 0 2 31 44 TAYLOR, Jeffley f 6-13 0-2 1-2 5 3 8 1 13 2 3 1 2 29 33 TCHENGANG, Steve c 2-2 1-1 4-4 1 4 5 3 9 1 1 0 0 2														
44 TAYLOR, Jeffery f 6-13 0-2 1-2 5 3 8 1 13 2 3 1 2 29 3 3 TCHIENGANG, Steve c 2-2 1-1 4-4 1 4 5 3 9 1 1 0 0 24 1 TINSLEY, BRAD g 4-6 1-3 0-0 0 2 2 1 9 2 3 0 1 29														
44 TAYLOR, Jeffery f 6-13 0-2 1-2 5 3 8 1 13 2 3 1 2 29 3 3 TCHIENGANG, Steve c 2-2 1-1 4-4 1 4 5 3 9 1 1 0 0 24 0 1 TINSLEY, BRAD g 4-6 1-3 0-0 0 2 2 1 9 2 3 0 1 29														
33 TCHIENGANG, Steve c 2-2 1-1 4-4 1 4-5 3 9 1 1 0 0 24 01 TINSLEY, BRAD 9 4-6 1-3 0-0 0 2 2 1 9 2 3 0 1 29 23 JENKINS, John 9 5-13 4-7 0-0 0 3 3 0 14 0 3 0 0 38														
33 TCHIENGANG, Steve c 2-22 1-1 4-4 1 4 5 3 9 1 1 0 0 24 1 1 TINSLEY, BRAD g 4-6 1-3 0-0 0 2 2 1 9 2 3 0 1 29 2 3 JENKINS, John g 5-13 4-7 0-0 0 3 3 0 14 0 3 0 0 38 2 JOHNSON, Kedren 1-3 0-1 0-0 0 0 0 1 2 2 1 0 0 9														
44 TAVLOR_Jeffery														
33 TOHENGANG, Stree c 2.2 1.1 4.4 1 4 5 3 9 1 1 0 0 2.2 2 1 9 2 3 1 1 0 0 2 2 1 9 2 3 1 4 0 3 3 0 1 2 1 0 0 0 3 3 0 1 4 7 0 0 3 3 0 1 4 7 0 0 0 3 3 0 1 4 0 3 0 0 0 1 2 2 1 9 0 0 3 3 0 1 4 0 3 0<														
33 TCHENGANG Steve c 2-2 1-1 4-4 1 4-5 3 9 1 1 0 2-2 1 TINSLEY, BRAD g 4-6 1-3 0-0 0 2 2 1 9 2 3 0 1 29 23 JENKINS, John q 5-13 4-7 0-0 0 3 3 0 1 3 0 0 0 0 1 2 2 1 0 0 0 9 15 JULER, Kyle -0 0 0 0 0 1 0														
40	HENDERSON, Josh		1-2	0-0	0-0	1		1 3	2	0	1	0	0	4
45	ODOM. Rod		2-3	0-0	0-0	0		0 1	4	0	2	1	0	17
	Team					3	1	4	- 1	_	_		- 1	
Ore	egon State 62 • 3-2		Total	3-Ptr		Rel	oounds							
==	Player		FG-FGA	FG-FGA	FT-FTA	Off	Def To	ot PF	TP	Α	то	Blk	Stil	Min
_	Burton, Joe	f	2-7	0-0	0-0	2	3	5 3	4	1	1	1	0	25
11							1	5 0						
11	Collier, Devon	f	8-11	0-0	3-5	4			19	1	- 1	4	2	33
	Collier, Devon Brandt, Angus	С	1-3	0-2	0-0	0	1	1 1	2	1	- 1	- 1	2	24
44 12 01	Collier, Devon Brandt, Angus Cunningham, Jared	c g	1-3 3-9	0-2 0-2	0-0 3-5	0	1	1 1 3 3	9	1	7	1	1 7	24 37
44 12 01 03	Collier, Devon Brandt, Angus Cunningham, Jared Starks, Ahmad	С	1-3 3-9 6-20	0-2 0-2 2-9	0-0 3-5 2-2	0 1 0	1 2 4	1 1 3 3 4 2	9 16	1 3 5	7 2	0	2 1 7 4	24 37 36
44 12 01 03 00	Collier, Devon Brandt, Angus Cunningham, Jared Starks, Ahmad McShane, Kevin	c g	1-3 3-9 6-20 0-0	0-2 0-2 2-9 0-0	0-0 3-5 2-2 0-0	0 1 0 0	1 2 4 0	1 1 3 3 4 2 0 0	9 16 0	1 3 5 0	1 7 2 2	1 0 0	2 1 7 4 0	24 37 36 1
44 12 01 03 00 02	Collier, Devon Brandt, Angus Cunningham, Jared Starks, Ahmad McShane, Kevin Barton, Challe	c g	1-3 3-9 6-20 0-0 0-0	0-2 0-2 2-9 0-0 0-0	0-0 3-5 2-2 0-0 0-0	0 1 0 0	1 2 4 0	1 1 3 3 4 2 0 0 1 0	9 16 0	1 3 5 0	1 7 2 2 0	1 0 0 0	2 1 7 4 0	24 37 36 1 5
44 12 01 03 00 02 15	Collier, Devon Brandt, Angus Cunningham, Jared Starks, Ahmad McShane, Kevin Barton, Challe Moreland, Eric	c g	1-3 3-9 6-20 0-0 0-0 4-7	0-2 0-2 2-9 0-0 0-0 0-0	0-0 3-5 2-2 0-0 0-0 0-2	0 1 0 0 0 4	1 2 4 0 1	1 1 3 3 4 2 0 0 1 0 8 2	9 16 0 0 8	1 3 5 0 0 3	1 7 2 2 0 1	1 0 0 0 0	2 1 7 4 0 0	24 37 36 1 5 25
44 12 01 03 00 02	Collier, Devon Brandt, Angus Cunningham, Jared Starks, Ahmad McShane, Kevin Barton, Challe Moreland, Eric Nelson, Roberto	c g	1-3 3-9 6-20 0-0 0-0	0-2 0-2 2-9 0-0 0-0	0-0 3-5 2-2 0-0 0-0	0 1 0 0 0 4	1 2 4 0 1 4	1 1 3 3 4 2 0 0 1 0 8 2 1 1	9 16 0	1 3 5 0	1 7 2 2 0 1	1 0 0 0	2 1 7 4 0	24 37 36 1 5
44 12 01 03 00 02 15	Collier, Devon Brandt, Angus Cunningham, Jared Starks, Ahmad McShane, Kevin Barton, Challe Moreland, Eric	c g	1-3 3-9 6-20 0-0 0-0 4-7	0-2 0-2 2-9 0-0 0-0 0-0	0-0 3-5 2-2 0-0 0-0 0-2	0 1 0 0 0 4	1 2 4 0 1 4 1	1 1 3 3 4 2 0 0 1 0 8 2	9 16 0 0 8	1 3 5 0 0 3 0	1 7 2 2 0 1	1 0 0 0 0	2 1 7 4 0 0	24 37 36 1 5 25
44 12 01 03 00 02 15 55 Tech Atter * Tic	Collier, Devon Brandt, Angued Starks, Ahmad Marian Starks, Ahmad Moreland, Eric Nelson, Roberto Team Totals Totals Angued Starks, Ahmad Moreland, Eric Nelson, Roberto Team Totals Starks, Ahmad Moreland, Eric Nelson, Roberto Team Starks, Angued Moreland, Eric Nelson, Roberto Team Starks, Angued Moreland, Eric Nelson, Sanda Starks, Angued Moreland, Angued Morelan	g g g 2r 2r 2r 2r ship um	1-3 3-9 6-20 0-0 0-0 4-7 2-3 26-60 d half: 13 id half: 5 Pagano state-None.	0-2 0-2 2-9 0-0 0-0 0-0 0-1 2-14 3-31 41. 0-5 0.1 45.	0-0 3-5 2-2 0-0 0-0 0-2 0-0 8-14 9% Ga 9% Ga 6a	0 1 0 0 0 4 0 2 13	1 2 4 0 1 4 1 1 18 3	1 1 3 3 4 2 0 0 1 0 8 2 1 1 3	2 9 16 0 0 8 4	1 3 5 0 0 3 0	1 7 2 2 0 1 0 2	1 0 0 0 0	2 1 7 4 0 0 1 0	24 37 36 1 5 25 14
44 12 01 03 00 02 15 55 Office *Tice *MV Shell Jeffe	Collier, Devon Brandt, Angus Cunningham, Jared Cunningham, Jared Starks, Ahmad McShane, Kewin Barton, Challe Barton, Challe Barton, Challe Barton, Challe Challe Totals Totals Totals Totals FO % 1st Hall: 29 222% FO % 1st Hall: 29 222% FO % 1st Hall: 29 322% FO % 1st Hall: 29	2r 2r 2r 2r 2r 2r 2r 2r 2r	1-3 3-9 6-20 0-0 0-0 4-7 2-3 26-60 d half: 13 d half: 5 Pagano state-None. o round ament Tea ham (Oreg	0-2 0-2 2-9 0-0 0-0 0-0 0-1 2-14 3-31 41. 0-5 0. -11 45.	0-0 3-5 2-2 0-0 0-0 0-2 0-0 8-14 9% Ga 9% Ga 6a	0 1 0 0 0 4 0 2 13	1 2 4 0 1 1 1 1 18 3 26-60 2-14 8-14	1 1 3 3 4 2 0 0 0 1 0 8 8 2 1 1 1 3 1 12 43.3% 14.3% 57.1%	2 9 16 0 0 8 4 4 62 0 0 0 0 0 0 0 0 0 0 0 0 0 0 0 0 0 0	1 3 5 0 0 0 3 0 0 14	1 7 2 2 0 1 0 0 2 17 17 17 17 17 17 17 17 17 17 17 17 17	1 0 0 0 0 0 0 0 0 6	2 1 7 4 0 0 1 0 1 0 1 0 R	24 37 36 1 5 25 14 200 eadball abounds 2,1
44 12 01 03 00 02 15 55 Office Tech Atten * Tick *MV Shell Jeffe	Collier, Devon Brandt, Angus Brandt, Challe Moreland, Eric Nelson, Roberto Team Totals Collier, Angus Brandt, Angu	2r 2r 2r 2r 2r 2r 2r 1	1-3 3-9 6-20 0-0 0-0 4-7 2-3 26-60 ad half: 13 d half: 5 Pagano state-None. pround ament Tea ham (Oreg	0-2 0-2 2-9 0-0 0-0 0-0 0-1 2-14 3-31 41. 0-5 0. -11 45.	0-0 3-5 2-2 0-0 0-0 0-2 0-0 8-14 9% Ga 9% Ga 6a	0 1 0 0 0 4 0 2 13	1 2 4 0 1 4 1 1 18 3 26-60 2-14 8-14	1 1 3 3 4 2 0 0 0 1 1 0 2 8 2 1 1 1 3 3 1 1 12 43.3% 57.1%	2 9 16 0 0 8 4 62	1 3 5 0 0 3 0 0 14	1 7 2 2 0 0 1 0 2 2 17	1 0 0 0 0 0 0 0	2 1 7 4 0 0 1 1 0	24 37 36 1 5 25 14 200 eadba

EAST RUTHERFORD, N.J. - There was plenty of talk about Brad Tinsley's 15-foot jumper with 4.5 seconds left that gave No. 18 Vanderbilt a 64-62 victory over Oregon State in the championship game of the TicketCity Legends Classic at Izod Center.

There was even more about the defensive effort of the Commodores' Jeffery Taylor against Oregon State's Jared Cunningham, who had 35 and 37 points, respectively, in his previous two games.
Cunningham finished with nine points on 3-for-9 shooting.

John Jenkins, Vanderbilt's top scorer at 23 points per game and the tournament MVP, finished with 14 points for the Commodores (4-1), who led by eight with 10:10 to play. Taylor added 13 points and Tinsley had nine

Devon Collier had 19 points for the Beavers (4-1), while Ahmad Starks added 16.

Vanderbilt, especially Taylor, did an outstanding defensive job on Cunningham, who had two points in the second half. The junior guard scored 35 points against Hofstra and 37 in a semifinal win over Texas, but he just couldn't get open looks against Vanderbilt.

That included the game's final play, when Cunningham drove to the basket as time ran out but Taylor stayed with him and the ball didn't even hit the rim. The Oregon State bench was yelling for a foul, but replays showed it was a clean play by Taylor.

Notes

- ★ Vanderbilt claimed its third preseason tournament title in the last five years the Commodores won the 2007 South Padre Island Invitational and the 2008 Cancun Challenge.
- ★ VU moved to 2-0 on the season against the two Pac 12 Oregon schools.
- ★ Vanderbilt now leads the series over Oregon State, 1-0.
- ★ The Commodores outrebounded the Beavers, 33-31.
- \star VU committed a season-high 22 turnovers in the win.



文

THE LAST TIME...

VANDERBILT

INDIVIDUALS

Scoring:

Scored 25 points – John Jenkins (28), vs N.C. State, 11/19/2011

Scored 30 points – John Jenkins (32), vs. Kentucky, 2/12/2011

Scored 35 points – Billy McCaffrey (35), vs. Georgia, 2/24/1993

Scored 40 points – Shan Foster (42) vs. Mississippi State, 3/5/2008

Two Players Had 20 Points -

Jeffery Taylor (21) and John Jenkins (24) vs. Oregon, 11/11/2011

Three Players Had 20 Points – Derrick Byars (28), Shan Foster (21) and Ross Neltner (20) vs. Toledo, 12/2/2006

Scored 20 Points in Two Straight Games

-Jeffery Taylor vs. Mississippi State (20), 3/11/11; vs. Florida (21), 3/12/11

Scored 20 Points in Three Straight Games

Jeffery Taylor vs. LSU (21), 3/10/11; vs.
 Mississippi State (20), 3/11/11; vs. Florida (21), 3/12/11

Scored 20 Points in Four Straight Games

John Jenkins vs. Alabama (20), 2/10/11;
 vs. Kentucky (32), 2/12/11; at Georgia (22),
 2/16/11; at Auburn (22), 2/19/11

Scored 20 Points in Five Straight Games -

Shan Foster vs. Georgia (29), 2/23/2008; vs. Tennessee (32), 2/26/2008; at Arkansas (22), 3/1/2008; vs. Mississippi State (42), 3/5/2008; at Alabama (21), 3/8/2008

Scored 20 Points in Six Straight Games -

Shan Foster vs. Georgia (29), 2/23/2008; vs. Tennessee (32), 2/26/2008; at Arkansas (22), 3/1/2008; vs. Mississippi State (42), 3/5/2008; at Alabama (21), 3/8/2008; vs. Auburn (26), 3/13/2008

Five Players Scored in Double Figures -

Jeffery Taylor (14), Lance Goulbourne (12), Brad Tinsley (12), Kedren Johnson (12), Rod Odom (10) vs. Bucknell, 11/15/11

Six Players Scored in Double Figures -

Jeffery Taylor (16), George Drake (14), Jermaine Beal (12), Festus Ezeli (11), Brad Tinsley (11), and A.J. Ogilvy (10) vs. Central Arkansas, 11/26/2008

Four Players with 15 or more points – Jeffery Taylor (20), John Jenkins (17), Brad Tinsley (16), Lance Goulbourne (16), Festus

Double-Doubles:

Ezeli (15) at LSU, 2/26/2011

Double-Double – Jeffery Taylor (21 points, 11 rebounds) vs. Oregon, 11/11/2011
20-10 game – Jeffery Taylor (21 points, 11 rebounds) vs. LSU, 3/10/11
30-10 game – A. J. Doilyy (33 points, 10

30-10 game – A.J. Ogilvy (33 points, 10 rebounds) vs. Oregon, 11/11/2011

Back-to-back 20-10 games – Matt Freije vs. South Carolina (26 points, 11 rebounds)

1/28/04; vs. Kentucky (20 points, 11 rebounds) 1/31/04

Double-Double in Points and Rebounds

Jeffery Taylor (21 points, 11 rebounds) vs.
 Oregon, 11/11/2011

Double-Double in Points and Assists

Brad Tinsley (11 points, 10 assits) vs.
 Presbyterian, 11/12/2010

Double-Double in Points and Blocks – Never

Double-Double in Points and Steals — Never

Double-Double in Two Consecutive games

 Lance Goulbourne vs. Ole Miss (14 points, 16 rebounds) 1/19/2011, vs. St. Mary's (15 points, 10 rebounds) 1/22/2011

Double-Double in three consecutive games

 Dan Langhi vs. Notre Dame (33 points, 10 rebounds) 11/21/1998; vs. Morehead State (18 points, 10 rebounds) 11/24/1998; vs. Ohio State (14 points, 17 rebounds) 11/28/1998

Two players record double-double -

A.J. Ógilvy (12 points, 10 rebounds), Jeffrey Taylor (16 points, 10 rebounds) vs. Arknsas, 3/8/2009

Triple-Doubles:

Triple-Double – Brad Tinsley (11 points, 10 rebounds, 10 assists) vs. Presbyterian, 11/12/2010

Field Goals:

Made 10 FG in a game – John Jenkins (10) vs N.C. State, 11/19/2011

Made 11 FG in a game — John Jenkins (11) vs. Kentucky, 2/12/2011

Made 12 FG in a game – A.J. Ogilvy (12) at LSU. 3/4/2009

Made 16 FG in a game - Shan Foster (16) vs. Mississippi State, 3/5/2008

Attempted 15 FG in a game – Brad Tinsley (15) vs. Bucknell, 11/15/11

Attempted 16 FG in a game – John Jenkins (16) vs N.C. State, 11/19/2011

Attempted 17 FG in a game — John Jenkins (17) vs. Mississippi State, 3/11/2011

Attempted 18 FG in a game -

Jeffery Taylor (18) at Georgia, 2/16/2011 Attempted 19 FG in a game –

John Jenkins (19) vs. Oregon, 11/11/2011

Attempted 20 FG in a game -

John Jenkins (21) vs. Marquette, 12/29/2010

Three-Pointers:

Made 5 3-pointers in a game – John Jenkins (5) vs. Mississippi State, 3/11/2011

Made 6 3-pointers in a game – John Jenkins (6) vs. Kentucky, 2/12/2011

Made 7 3-pointers in a game — John Jenkins (7) vs. Oregon, 11/11/2011

Made 8 3-pointers in a game – Shan Foster (8) vs. UMass, 1/5/2008

Made 9 3-pointers in a game – Shan Foster (9) vs. Mississippi State, 3/5/2008

Attempted 10 3-pointers in a game – John Jenkins (12) vs. Florida, 3/12/2011

Attempted 15 3-pointers in a game – John Jenkins (16) vs. Oregon, 11/11/2011

Free Throws:

Made 8 FT in a game – Jeffery Taylor (8) vs. LSU. 3/10/2011

Made 9 FT in a game – John Jenkins (9) vs. Alabama, 2/10/2011

Made 10 FT in a game – John Jenkins (10) vs. Arkansas, 1/29/2011

Made 12 FT in a game – Jeffery Taylor (12) vs. Tennessee, 2/9/2010

 $\label{eq:made 13 FT in a game} \textbf{--} A.J. \ Ogilvy \ (13) \ vs. \\ \textbf{DePaul}, \ 12/5/2009$

Made 18 FT in a game – Matt Freije (18) vs. Indiana, 11/24/2003

Attempted 12 FT in a game – Jeffery Taylor (12) at LSU. 2/26/2011

Attempted 14 FT in a game – Festus Ezeli (14) vs. Belmont, 12/4/2010

Attempted 15 FT in a game – A.J. Ogilvy (15) vs. DePaul, 12/5/09

Rebounds:

10 Rebounds in a game – Steve Tchiengang (11) vs N.C. State, 11/19/2011

15 Rebounds in a game – Lance Goulbourne (17) at LSU, 2/26/2011 10+ Rebounds in Three Consecutive

Games – Lance Goulbourne (16) vs. Ole Miss,1/19/2011; (10) vs. St. Mary's, 1/22/2011; (12) at Miss. State, 1/27/2011

Assists:

8 Assists – Brad Tinsley (8) vs. Marquette, 12/29/2010

9 Assists – Brad Tinsley (9) at Kentucky, 3/1/2011

10 Assists – Brad Tinsley (10), vs. Presbyterian, 11/12/2010

11 Assists – Mario Moore (13) vs. Arkansas, 2/19/2005 12 Assists – Mario Moore (13) vs. Arkansas,

2/19/2005 13 Assists – Mario Moore (13) vs. Arkansas,

2/19/2005 14 Assists – Billy McCaffrey (14) vs. Ken-

tucky, 1/13/1993

5+ Assists in Four Consecutive Games

- Jermaine Beal (6) vs. South Carolina, 1/9/2008; at Kentucky (5), 1/12/2008; at Tennessee (5), 1/17/2008; vs. LSU (9), 1/19/2008

8+ Assists in Two Consecutive Games-Atiba Prater (9) at Georgia, 2/2/2000; (9) vs. Boston College, 2/6/2000

Blocks:

4 Blocked Shots – Festus Ezeli (4), vs. Florida, 3/6/2011

5 Blocked Shots – Festus Ezeli (5) at Auburn, 2/19/2010

6 Blocked Shots – Festus Ezeli (6) at LSU, 2/26/2011

7 Blocked Shots – Festus Ezeli (7) at Georgia, 2/16/11

Steals:

4 Steals – Festus Ezeli (4) vs. Georgia (1/12/11)

5 Steals – Derrick Byars (5) vs. Florida, 2/17/2007

6 Steals – Dan Cage (6) vs. Furman, 11/28/2006

7 Steals - James Strong (8) vs. Morehead

State, 11/24/1998

8 Steals – James Strong (8) vs. Morehead State, 11/24/1998

Minutes:

Played every minute – Jermaine Beal (40), vs. Alabama (2/5/2009)

Played over 40 minutes – John Jenkins (42) at Florida, 2/1/2011

Fouls

Technical Foul – Team vs. LSU, 3/10/2011 Fouled Out – Rod Odom vs. Florida, 3/6/2011 Two Players Fouled Out – Steve Tchiengag and Festus Ezeli vs. Tennessee, 2/22/2011 Three Players Fouled Out – Festus Ezeli, Steve Tchiengang, Jeffery Taylor at Florida, 2/1/2011

TEAM

Started the game with Opponent Technical Foul – Furman bench, 12/22/2008

Scored 95 or more points – 96 vs. Georgia, 2/25/2010

Scored 100 or more points – 102 vs. UPR-Mayaguez 12/19/2006 (W, 102-59)

Scored 100 or more points (SEC game) – 101 vs. Georgia 3/1/2000 (W, 101-89)

Scored 110 or more points – 113 vs. Alabama A&M 12/30/1998 (W, 113-71)

Scored 110 or more points (SEC game) – 111 vs. Alabama 2/21/1972 (W, 111-91)

Scored 120 or more points – 130 vs. Ole Miss 12/22/1970 (W, 130-112) **Scored 120 or more points (SEC game)** –

130 vs. Ole Miss 12/22/1970 (W, 130-112) Scored 130 or more points – 130

vs. Ole Miss 12/22/1970 (W, 130-112) **Scored Less than 50 points** – 44 vs. Kentucky, 3/5/2003 (L, 44-106)

Scored 20 or less points in half – 18 at Tennessee, 2/14/2009

Scored 90+ points in three consecutive

games - 95 vs. Bradley, 11/24/2007 (W, 95-86); 91 vs. South Alabama, 11/29/2007 (W, 91-88); vs. Georgia Tech, 12/1/2007 (W, 92-79)

Allowed 90 or more points – 94, Florida, 1/25/2009 (L, 69-94)

Allowed 100 or more points – 106, Kentucky, 3/5/2003 (L, 44-106)

Allowed Less than 50 points – 49,

Nebraska, 11/18/2010 (W, 59-49) Allowed 40 or Less points – 40,

Georgia, 1/14/2009 (W, 50-40) **Shot 60% or better** – .611 at South Carolina, 1/16/2010 (W, 89-79)

Shot over 67% FG – .679 vs. TSU, 12/19/2009 (W, 84-71)

Shot 50% or better – .519 vs N.C. State, 11/19/2011 (W, 86-79)

Shot lower than 30% - .275 vs. Cincinnati 11/23/2009 (L, 67-58)

Allowed 60% shooting - .612 at Florida, 2/21/2009 (L, 68-82)

Scored 100 points in two

consecutive games – 111 vs. North Alabama 12/20/1980 (W, 111-79) and 111 vs. Memphis 12/23/1980 (W. 111-96)

Scored 100 points in three consecutive games — Never





THE LAST TIME...

Scored 100 points in Consecutive SEC games - 104 vs. LSU 2/19/1972 (W, 104-83) and 111 vs. Alabama 2/21/1972 (W, 111-91) Won game by 70 points or more - 71 vs. Union (Tenn.) (W, 95-24), 1911-12 Won game by 60 points or more - 71 vs.

Union (Tenn.) (W, 95-24), 1911-12 Won game by 50 points or more -51 vs.

Army (W, 92-41) 11/14/1998 Game decided by one point - vs. Mar-

quette, 12/29/2010 (W, 77-76)

Two consecutive games decided by one point – at South Carolina (L, 70-71) 1/7/1998 and Tennessee (W, 80-79) 1/10/1998

Three consecutive games decided by one point - Never

Shot 90% or Better from Free Throw Line -90.9% vs. Mississippi State (20-22) 3/11/2011 Shot less than 50% from Free Throw Line -.333 vs. Chaminade (1-of-3) 11/24/2009

Shot less than 20% from 3PT - .182 (2-of-11) at Kentucky, 3/1/2011

Attempted 30 FT - 33 (21-33) vs N.C. State, 11/19/2011

Attempted 40 FT - 45 (35-45) vs. Belmont, 12/4/2010

Attempted five or less FT - 3 vs. Chaminade, 11/24/2009

Made 20 FT - 21 vs N.C. State, 11/19/2011 Made 30 FT - 35 vs. Belmont, 12/5/2010 Won an Overtime Game - vs. Georgia, 2/25/2010 (W, 96-94)

Lost by 25 or More Points - vs. Florida, 1/25/2009 (L, 69-94)

Lost an Overtime Game - at Florida, 2/1/2011 (L. 65-61)

Played Two Overtimes - at Kentucky,

1/12/2008 (L, 79-73) Played Three Overtimes - at Ole Miss

2/17/1982 (L, 51-48) Played Four Overtimes - at Ole Miss

2/17/1982 (L, 51-48) Played consecutive games that went to

overtime - vs. Mississippi State 3/5/2008 (W, 86-85) and at Alabama, 3/8/2008 (L, 78-73)

Had 20 Turnovers - 21 vs. Cleveland State, 11/13/2011

Had fewer than 10 Turnovers in two straight games - vs. Mississippi State (5) 3/1/2011, vs. Florida (6) 3/12/2011

OPPONENT - INDIVIDUALS

Scoring:

Scored 25 points - Kevin Anderson (25) vs. Richmond, 3/17/2011

Scored 30 points - Casey Mitchell (31) vs. West Virginia, 11/19/2010

Scored 35 points - Rotnei Clarke, (36) 1/29/2011

Scored 40 points - Morris Almond (44), Rice, 1/3/2007

Two Players Had 20 Points -- Terrence Jones (25) and Brandon Knight (20) vs. Kentucky, 2/12/2011 **Five Players Scored in Double Figures**

Kenny Boynton (17), Erving Walker (16), Vernon Macklin (13), Chandler Parsons (13), Alex Tyus (13) vs. Florida, 3/5/2011

Six Players Scored in Double Figures – Bam Doyne (22), Dwayne Curtis (12), Todd Abernethy (11), Clarence Sanders (11),

Polynice (10) and Williams (10), vs. Ole Miss, 1/27/2007

Four Players with 15 or more points - Erik Daniels (20), Marquis Estill (17), Kelenna Azubuike (16) and Gerald Fitch (15) vs. Kentucky, 3/5/2003

Double-Doubles:

Double-Double - Alex Tyus (13 points, 10 rebounds) vs. Florida, 3/5/2011

Triple-Double - Sam Muldrow (16 points, 14 rebounds and 10 blocks) at South Carolina, 1/8/2010

20-10 game - Travis Leslie (21 points, 13 rebounds), vs. Georgia, 1/12/2011 30-10 game - Morris Almond (44 points, 12 rebounds) at Rice, 1/3/2007

Double-Double in Points and Rebounds

- Tobias Harris (10 points, 11 rebounds) vs. Tennessee, 2/22/2011

Double-Double in Points and Assists -Nick Calathes (15 points, 10 assists) at Florida, 1/27/2008

Two players record double-doubles -Yancy Gates (16 points, 10 rebounds), Dion Dixon (12 points, 10 rebounds) vs. Cincinnati, 11/23/2009

Field Goals:

Made 10 FG in a game - Kevin Anderson (25) vs. Richmond, 3/17/2011

Made 11 FG in a game - Omar Samhan (11) at St. Mary's, 11/20/2009

Made 12 FG in a game - Storm Warren, (12) at LSU, 2/26/2011

Made 13 FG in a game - Lester Hudson (13) vs. Tennessee-Martin, 12/29/2007

Attempted 15 FG in a game -Rob Jones (15), Matthew Dellavedova (15) vs. St. Mary's, 1/22/2011

Attempted 16 FG in a game - Kenny Boynton (16) vs. Florida, 3/12/2011 Attempted 17 FG in a game - Bruce Elling-

ton (17) vs. South Carolina (2/5/11) Attempted 18 FG in a game - David Huertas

(18) vs. Ole Miss, 2/7/2009 Attempted 19 FG in a game - Marcus Den-

mon (19) at Missouri, 12/8/2010

Attempted 20 FG in a game - Ahmad Starks (20) vs. Oreogn State, 11/21/2011

Attempted 25 FG in a game - Courtney Fortson (27) vs. Arkansas, 3/8/2009

Three-Pointers:

Made 5 3-pointers in a game - Kenny Boynton (5) vs. Florida (3/11/2010) Made 6 3-pointers in a game - Rotnei Clarke (6) vs. Arkansas, 1/29/2011 Made 7 3-pointers in a game - Chandler Parsons (7) vs. Florida, 1/25/2009 Made 8 3-pointers in a game- Josh Mayo (8) vs. Illinois-Chicago, 12/3/2008 Attempted 10 3-pointers in a game - Andre Stringer (10) at LSU, 2/26/2011

Free Throws:

Made 8 FT in a game – Lucas Hargrove (8) vs. Auburn, 1/23/2010 Made 9 FT in a game - Travis Leslie (9), vs. Georgia, 3/12/2010

Made 10 FT in a game - Erving Walker (10) vs. Florida, 3/5/2011

Made 11 FT in a game - Iman Shumpert (11) at Georgia Tech, 12/6/2008

Made 17 FT in a game - Morris Almond (17) at Rice, 1/3/2007

Attempted 10 FT in a game - Erving Walker (11) vs. Florida, 3/5/2011

Attempted 13 FT in a game - DeMarcus Cousins (13) at Kentucky, 1/30/2010 Attempted 14 FT in a game - Brandon Moore (14) vs. Mercer, 12/21/2009

Attempted 15 FT in a game - Morris Almond (19) at Rice, 1/3/2007

Rebounds:

10 Rebounds in a game - Alex Tyus (11) vs. Florida, 3/5/2011

15 Rebounds in a game - Wayne Chism (16) at Tennessee, 1/27/2010

18 Rebounds in a game - Daniel Northern (18) vs. Tennessee Tech, 12/20/2008

19 Rebounds in a game – Omar Samhan (19) at St. Mary's, 11/20/2009

20 Rebounds in a game - Roy Rogers (20) at Alabama, 1/3/1996

Assists

8 Assists - Johnathan Loyd (10) vs. Oregon, 11/11/2011

9 Assists - John Wall (9) at Kentucky, 1/30/2010

10 Assists - Nick Calathes (10) at Florida,

11 Assists - Dee Bost (11) vs. Mississippi State, 3/11/2011

12 Assists - G.G. Smith (12) vs. Georgia, 2/3/1999

Blocks:

4 Blocked Shots - Devon Collier (4), vs. Oreogn State, 11/21/2011

5 Blocked Shots - Wayne Chism (5) at Tennessee, 1/27/2010

6 Blocked Shots - Jarvis Varnado (6) vs.

Mississippi State, 3/13/2010 8 Blocked Shots - Jarvis Varnado (9) vs.

Mississippi State, 2/3/2010 10 Blocked Shots - Sam Muldrow (10) at South Carolina, 1/8/2011

Steals:

4 Steals - Josh Wallace (4) at Auburn, 2/19/2011

5 Steals - Zaire Taylor (5) vs. Missouri, 12/2/2009

6 Steals - Devan Downey (6) at South Carolina, 1/16/2010

7 Steals - Aaron Lucas (7) at South Carolina, 1/19/2002

8 Steals - Steve Wojoechowski (8) at Duke,

Two players with 3 steals - Melvin Goins (3), Scotty Hopson (3) and Steven Pearl (3) vs. Tennessee 2/22/2011

Minutes:

Played every minute - Kevin Anderson (25) vs. Richmond, 3/17/2011

Played over 40 minutes - Ricky McPhee (41) vs. Georgia, 2/25/2010

Technical Foul - Bench at Auburn, 2/19/2011

Fouled Out - Storm Warren, Garrett Green vs. LSU, 3/10/2011

Three Players Fouled Out - Garrett Green, Storm Warren, Dennis Harris vs. LSU, 2/13/2010

OPPONENT - TEAM

Scored 90 or more points at Memorial Gym - 94 vs. Georgia, 2/25/2010 (VU 96, UGA 94 (OT))

Scored 100 or more points - 106 at Kentucky 3/5/2003 (L, 44-106)

Scored 110 or more points - 120 vs. Kentucky 2/7/1996 (L, 81-120)

Scored 120 or more points - 120 vs. Kentucky 2/7/1996 (L, 81-120)

Scored 130 or more points - Never Scored Less than 50 points - 49 vs. Nebraska, 11/18/2010 (W, 59-49)

Scored Less than 40 points - 40 vs. Georgia 1/14/2009 (W, 50-40)

Shot 50% or Better - .500 vs N.C. State, 11/19/2011 (VU 86-NCSU 79)

Shot 60% or Better - .612 at Florida (UF 82. VU 68), 2/21/2009

Shot 60% or Better from 3PT - .600 (15-25) vs. Florida, 1/25/2009 (L, 69-94)

Shot less than 30% FG-.293 (22-of-75), vs. Davidson, 1/2/2011 (VU 80, Davidson 52) Shot less than 15% from 3PT- .154 (2-13), at

Florida, 3/2/2010 (VU 64, UF 60) Held Opponent Without a 3-Pointer – vs. Nebraska, 11/18/10 (W, 59-49)

Shot 90% or Better from Free Throw Line -1.000, vs. Mississippi State (8-8), 3/11/2011 Shot less than 50% from Free Throw Line -

.450 at Arkansas, 2/27/2010 Attempted 30 FT - 39 vs. West Virginia, 11/19/2010

Attempted 40 FT - 42 at Mississippi State, 2/12/2007

Attempted 45 or More FT - 49 at South Carolina, 1/28/2009

Attempted five or less FT - 5 vs. Davidson, 1/2/2011

Made 20 FT - 21 vs. Florida, 3/5/2011 Made 30 FT - 32 at South Carolina, 1/28/2009

Made 0 FT - Georgia, 1/14/2009 Made 12 3PT – 12 at Kentucky, 1/30/2010 **Made 15 3PT** – 15 vs. Florida, 1/25/2009

Attempted 30 or more 3PT - 34 vs. Mississippi State, 2/3/2010

Had 20 Turnovers - 20 vs. North Carolina, 11/21/2010







FESTUS EZELI

RS-Senior, Center 6'11" 255 lbs. Benin City, Nigeria Igbinedion Educ. Center/ Jesuit HS (Calif.)

SEASON HIGHS

FG Made: FG Atts: 3FG Made: 3FG Atts: FT Made: FT Atts: Rebounds: Assists: Turnovers: Blocks: Steals: Minutes:

CAREER HIGHS

Points: 24, vs. Belmont (12/4/10); FG Made: 8, vs. Appalachian State (11/27/10); FG Atts: 13, vs. South Carolina (2/5/11);

3FG Made: 0; 3FG Atts: 0;

FT Made: 10, 2x, last vs. Ole Miss (1/19/11); FT Atts: 14, vs. Belmont (12/4/10); Rebounds: 13, 2x, last at Kentucky (3/1/11); Assists: 1, 3x, last vs. Kentucky (2/12/11);

Turnovers: 4, 5x, last at LSU (2/26/11); Blocks: 7, at Georgia (2/16/11);

Steals: 4, 2x, last vs. Georgia (1/12/11); Minutes: 36, at Kentucky (3/1/11).

<u>MISCELLANEOUS</u>

	2011-12	Career
Double-Digit Scoring	-	27
20-Pt Scoring	-	21
Double-Doubles	-	5
3+ Blocks	-	26
Starts	-	45

EZELI NOTEBOOK

- O Named to Preseason All-SEC 2nd Team; made All-SEC 2nd team in 2011.
- Will miss 6-8 weeks because of sprained MCL and PCL's in his right knee. Had surgery on his left knee in the
- Named nation's most improved player last season by Yahoo! Sports.
- Set a new Vanderbilt single-season record in blocks in 2010-11 with 87.
- Five blocks short of career mark, held by Will Perdue, with 152.
- Will miss first six games of the regular season for receiving improper benefits.
- O Did not play organized basketball until the summer before his arrival at Vanderbilt (2007).
- Played behind All-SEC performer A.J. Ogilvy for his first two seasons after redshirting in 2007-08.
- Averaged 13.0 points and 6.2 rebounds per game in 2010-11, compared to 3.8 and 3.2, respectively, in 2009-10.
- Finished Second in the SEC in FG% at 58.8% (151-257) in 2010-11.
- Had 25 double-digit scoring games, five double doubles, and 15 games with three blocks or more.
- Had career-high seven blocks against Georgia on 2/16/11 it was the most by a VU player since Dec. 28, 1987, when Will Perdue had seven against East Carolina
- Nickname is Fes.
- Full name is Ifeanyi Festus Ezeli-Ndelue. Ifeanyi means "Nothing is impossible with God".

EZELI GAME-BY-GAME (REDSHIRT SENIOR)

EZELI GAIVIE-E											
Opponent	М	FG-A	3P-A	FT-A	Reb	PF	Α	Т	В	S	PTS
N11 Oregon					DNP						
N13 Cleveland State					DNP						
N15 Bucknell					DNP						
N19 N.C. State					DNP						
N21 Oregon State					DNP						
N25 Monmouth											
N28 Xavier											
D2 @Louisville											
D7 @Davidson											
D17 Indiana State											
D19 Longwood											
D21 Lafayette											
D29 @Marquette											
J2 Miami (Ohio)											
J7 Auburn											
J10 @South Carolina											
J14 Georgia											
J19 @Alabama											
J21 Mississippi State											
J24 Tennessee											
J28 MTSU											
J31 @Arkansas											
F4 @Florida											
F8 LSU											
F11 Kentucky											
F16 @Ole Miss											
F19 @Georgia											
F22 South Carolina											
F25 @Kentucky											
F28 Florida											
M3 @Tennessee											

Ezeli's	Uverali	Sta	atistic	s at	vano	aerbii	Ţ		
Year	GP	GS	Min	Ava	FG	FGA	Pct	3FG 3FGA	Pct

Year	GP	GS	Min	Avg	FG	FGA	Pct	3FG 3	FGA	Pct	FT	FTA	Pct	Off	Def	Tot	Avg	PF	F0	Ast	TO	Blk	Stl	Pts	Avg
2008-09	29	6	360	12.4	41	75	.547	0	0	.000	28	55	.509	28	46	74	2.6	58	1	1	43	22	4	110	3.8
2009-10	32	5	406	12.7	49	90	.544	0	0	.000	22	59	.373	30	72	102	3.2	70	3	3	34	43	6	120	3.8
2010-11	34	34	799	23.5	151	257	.588	0	0	.000	140	216	.648	95	118	213	6.3	104	5	6	60	87	20	442	13.0
TOTAL	95	45	1565	16.5	241	422	.571	0	0	.000	190	330	.576	153	236	389	4.1	232	9	10	137	152	30	672	7.1
Ezeli's S	EC St	tatis	tics a	at Va	nder	bilt																			
Year	GP	GS	Min	Avg	FG	FGA	Pct.	3pt 3	3ptA	Pct	FT	FTA	Pct	Off	Def	Tot	Avg	PF	F0	Ast	T0	Blk	Stl	Pts	Avg
2008-09	16	3	194	12.1	20	32	.625	0	0	.000	12	29	.414	15	23	38	2.4	31	1	0	22	7	3	52	3.3
2009-10	16	0	186	11.6	15	29	.517	0	0	.000	11	25	.440	13	32	45	2.8	38	2	1	11	16	4	41	2.6
2010-11	16	16	404	25.3	66	125	.528	0	0	.000	77	109	.706	41	55	96	6.0	46	4	3	34	48	9	209	13.1
TOTAL	48	19	784	16.3	101	186	.543	0	0	.000	100	163	.613	69	110	179	3.7	115	7	4	67	71	16	302	6.3





KYLE FULLER

Sophomore, Guard 6'1" 180 lbs. Moreno Valley, Calif. Rancho Verde HS

<u>SEASON HIGHS</u>

Points: 3, vs. Cleveland State (11/13/11) FG Made: 1, vs. Cleveland State (11/13/11) **FG Atts:** 2, 3x, last vs. Bucknell (11/15/11)

3FG Made:

3FG Atts: 2, 2x, last vs. Bucknell (11/15/11) FT Made: 1, vs. Cleveland State (11/13/11) FT Atts: 1, vs. Cleveland State (11/13/11) **Rebounds:** 1, vs. Oregon (11/11/11) Assists: 2, vs. Oregon (11/11/11)

Turnovers: 3, vs. Cleveland State (11/13/11)

Blocks:

Steals: 1, vs. N.C State (11/19/11)

Minutes: 17, 2x, last vs. Bucknell (11/15/11)

CAREER HIGHS

Points: 6, 2x, last vs. Davidson (1/2/11); FG Made: 3, 2x, last vs. Davidson (1/2/11); FG Atts: 6, vs. Presyberian (11/12/10); **3FG Made:** 1, 3x, last vs. Miss. St. (3/11/11); 3FG Atts: 3 vs. Western Kentucky (12/1/10); FT Made: 2, 2x, last at Auburn (2/19/11); FT Atts: 5 at Auburn (2/19/11); Rebounds: 4 vs. MTSU (12/21/10);

Assists: 5 vs. Davidson (1/2/11); Turnovers: 3, 5x, last vs. Cleveland St (11/13/11); Blocks: 1, vs. Presbyterian (11/12/10);

Steals: 2, vs. North Carolina (11/21/10) Minutes: 29, vs. LSU (3/10/11).

MISCELLANEOUS

5+ Assists

Career

FULLER NOTEBOOK

- O Point guard who backs up Brad Tinsley at the point guard position.
- One of two players who currently calls California home (Festus Ezeli).
- OPlayed in all 34 games last season, and averaged 1.9 points and 1.6 assists per game in 15 minutes of action.
- Averaged 27.6 points, eight assists, six rebounds, and four steals per game as a point guard at Rancho Verde
- Winningest player in Rancho Verde history, was a four-year captain, and a three-year starter.
- O Nickname is Lil' Zoomey.

FULLER GAME-BY-GAME (SOPHOMORE)

Opponent	M	FG-A	3P-A	FT-A	Reb	PF	Α	Т	В	S	PTS
N11 Oregon	13	0-2	0-2	0-0	1	1	2	1	0	0	0
N13 Cleveland State	17	1-2	0-0	1-1	0	1	0	3	0	0	3
N15 Bucknell	17	0-2	0-2	0-0	1	2	1	0	0	0	0
N19 N.C. State	10	0-2	0-1	0-0	1	0	1	1	0	1	0
N21 Oregon State	3	0-0	0-0	0-0	1	0	0	0	0	0	1
NOT Managements											

N25 Monmouth

N28 Xavier

D2 @Louisville D7

@Davidson D17 Indiana State

D19 Longwood D21 Lafayette

D29 @Marquette

J2 Miami (Ohio)

Auburn

J7

J10 @South Carolina

J14 Georgia

J19 @Alabama

J21 Mississippi State

J24 Tennessee

J28 MTSU

J31 @Arkansas

F4 @Florida

F8 LSU

F11 Kentucky

@0le Miss F16

@Georgia

F22 South Carolina


F25 @Kentucky

F28 Florida

@Tennessee M3

Year	GP	GS	Min	Ava	FG	FGA	Pct	3nt	2ntA	Pct	FT	FTA	Pct	Off	Def	Tot	Ava	PF	F0	Ast	T0	Blk	Stl	Pts	Αvα
2010-11	34	0	499	14.7	24	78	.308	7	29	.241	8	16		8	38	46	1.4	44	0	55	34	1	13	63	1.9
2011-12	5	1	60	12.0	1	8	.125	0	5	.000	1	1	1.000	2	3	5	1.0	4	0	4	5	0	1	3	0.6
TOTAL	39	1	559	14.3	25	86	.291	7	34	.206	9	17	.529	10	41	51	1.3	48	0	59	39	1	14	66	1.7
Fuller's	SEC S	Stati	stics	at Va	ande	rbilt																			
Year	GP		Min	Ava			Pct.	3pt	3ptA	Pct	FT	FTA	Pct	Off	Def	Tot	Ava	PF	FO	Ast	T0	Blk	Stl	Pts	Αvα
							,,,,,,												-						
2010-11	16	0	218	13.6	7	28	.250	4	8	.500	5	10	.500	4	18	22	1.4	18	0	21	11	0	5	23	1.4





LANCE GOULBOURNE

5

Senior, Forward 6' 8" 225 lbs. Brooklyn, N.Y. The Hun School (N.J)

SEASON HIGHS

Points: 15, vs N.C. State (11/19/11)
FG Made: 5, vs Bucknell (11/15/11)
FG Atts: 9, 2x, last vs. Oregon State (11/21/11)
3FG Made: 1, vs Oregon State (11/21/11)
3FG Atts: 2, vs Oregon State (11/21/11)
FT Made: 7, vs N.C. State (11/19/11)
FT Atts: 9, 2x, last vs N.C. State (11/19/11)
Rebounds: 9, 2x, last vs N.C. State (11/19/11)
Assists: 1, 2x, last vs N.C. State (11/19/11)
Turnovers: 6, vs Oregon State (11/21/11)
Blocks: 2, vs. Oregon (11/11/11)
Steals: 3, vs. Cleveland State (11/13/11)
Minutes: 34, vs. Cleveland State (11/13/11)

CAREER HIGHS

Points: 18, vs. LSU (2/13/10);

FG Made: 7, vs. Appalachian State (11/27/10); FG Atts: 11, vs. Appalachian State (11/27/10); 3FG Made: 3, 2x, last vs. Kentucky (2/17/09);

3FG Atts: 5, vs. Kentucky (2/17/09); FT Made: 8 vs. Belmont (12/4/10); FT Atts: 10, vs. Manhattan (12/30/09); Rebounds: 17, at LSU (2/26/11); Assists: 5, 2x, last vs. Ole Miss (1/19/11); Turnovers: 5, vs. St. Mary's (1/22/11); Blocks: 3 vs Davidson (1/2/11);

Steals: 3, 2x, last vs.Cleveland State (11/13/11) Minutes: 36 at Mississippi State (1/27/11).

MISCELLANEOUS

 Double-Digit Rebs.
 9

 Double-Doubles
 3

 3+3-pt FG's
 2

GOULBOURNE NOTEBOOK

- Very skilled wing player with great athletic ability and explosiveness, led team in rebounding in 2010-11 (7.3).
- Scored season-high 15 points vs. N.C. State (11/19/11)
- Emerged as one of the SEC's top rebounders in 2010-11.
- Played in 32 games and started 21 at the four position in 2010-11.
- Averaged 6.9 points and a team-leading 7.3 rebounds per game in 2010-11.
- Finished in the top ten in the SEC in rebounding in SEC (Tied-7th, 7.3) and defensive rebounds (5th, 5.4).
- Had double-digit rebounds in nine games in 2010-11.
- **②** Came off the bench to grab 17 boards at LSU (2/26). The 17 rebounds set a new single-game record in the Stallings' era.
- O Posted three double-doubles on the season.
- Won SEC Player of the Week for his performances against Ole Miss (14 pts, 16 rebs) and Saint Mary's (15 pts, 10 rebs)
- Made first career start vs. Missouri (12/8) scored 11 points and had 7 rebounds.
- Was a consensus Top 100 recruit in 2008.
- Also was a standout tennis player in high school, with a serve that topped out at 130 mph.

GOULBOURNE GAME-BY-GAME (SENIOR)

Opponent	M	FG-A	3P-A	FT-A	Reb	PF	Α	Т	В	S	PTS
N11 Oregon	27	2-3	0-0	1-2	4	3	0	2	2	3	5
N13 Cleveland State	34	3-9	0-1	5-9	8	3	1	2	1	3	11
N15 Bucknell	21	5-6	0-0	2-4	9	0	0	3	1	0	12
N19 N.C. State	29	4-5	0-0	7-9	5	3	1	0	0	1	15
N21 Oregon State	31	4-9	1-2	0-0	9	3	2	6	0	2	9
N25 Monmouth											

120	IVIOIIIIIOGG
N28	Xavier

- D2 @Louisville
- D7 @Davidson
- D/ @Daviusoii
- D17 Indiana State
- D19 Longwood
- D21 Lafayette
- D29 @Marquette
- J2 Miami (Ohio)
- J7 Auburn
- J10 @South Carolina
- J14 Georgia
- J19 @Alabama
- J21 Mississippi State
- J24 Tennessee
- J28 MTSU
- J31 @Arkansas
- F4 @Florida
- F8 LSU
- F11 Kentucky
- F16 @Ole Miss
- F19 @Georgia
- F22 South Carolina
- F25 @Kentucky
- F28 Florida
- M3 @Tennessee

6 24 .250

7 27 .259

21

.402

74

.284

Goulbou	ırne's	Ove	erall S	Statis	tics	at Va	ander	bilt																	
Year	GP	GS	Min	Avg	FG	FGA	Pct	3FG 3	BFGA	Pct	FT	FTA	Pct	Off	Def	Tot	Avg	PF	F0	Ast	T0	Blk	Stl	Pts	Avg
2008-09	23	0	325	14.1	42	89	.472	11	31	.355	22	31	.710	21	54	75	3.3	25	0	7	25	12	10	117	5.1
2009-10	31	0	398	12.8	29	74	.392	10	36	.278	34	50	.680	17	47	64	2.1	46	0	16	29	17	5	102	3.3
2010-11	32	21	799	25.0	68	161	.422	16	58	.276	68	96	.708	61	174	235	7.3	61	0	43	48	16	18	220	6.9
2011-12	5	5	142	28.4	18	32	.563	1	3	.333	15	24	.625	8	27	35	7.0	12	0	4	13	4	9	52	10.4
TOTAL	91	26	1664	18.3	157	356	.441	38	128	.297	139	201	.692	107	302	409	4.5	144	0	70	115	49	42	491	5.4
Goulbou	ırne's	SE	C Sta	tistic	s at	Vanc	lerbil	t																	
<u>Year</u>	GP	GS	Min	Avg	FG	FGA	Pct.	3pt	3ptA	Pct	FT_	FTA	Pct	Off	Def	Tot	Avg	PF	F0	Ast	T0	Blk	Stl	Pts	Avg
2008-09	16	Λ	221	13.8	27	60	450	8	23	348	11	18	611	13	27	40	25	23	Λ	6	17	8	6	73	46

10 16 26 1.9

51

131 182

.630

23 0 4 9 8 2 53 3.8

31

77

7.3

4.0

21

19

45

0

0 31

15 21 .714

20 34 .588 28 88 116

46 73

13 207

5

81 5.1

4

20

809

17.6

14 0 192 13.7

16 13 396 24.8

46 13

16 45 .356

27 69 .391

70 174

2009-10

2010-11

TOTAL





JOSH HENDERSON

RS Freshman, Center 6'11" 220 lbs. Roanoke, Va. Cave Spring HS

<u>SEASON HIGHS</u>

Points: 4, vs. Oregon (11/11/11)

FG Made: 1, 2x, last vs. Bucknell (11/15/11) **FG Atts:** 3, 2x, last vs. Bucknell (11/15/11)

3FG Made: 3FG Atts:

FT Made: 2, vs. Oregon (11/11/11) FT Atts: 4, vs. Oregon (11/11/11)

Rebounds: 4, 2x, last vs Cleveland St (11/13/11)

Assists: 4, vs Bucknell (11/15/11)

Turnovers: 1, 3x, last vs. Oregon State (11/21/11)

Blocks:

Steals: 1, vs. Cleveland State (11/13/11) Minutes: 13, vs. Bucknell (11/15/11)

CAREER HIGHS

Points: 4, vs. Oregon (11/11/11)

FG Made: 1, 2x, last vs. Bucknell (11/15/11) FG Atts: 3, 2x, last vs. Bucknell (11/15/11)

3FG Made: 3FG Atts:

FT Made: 2, vs. Oregon (11/11/11) FT Atts: 4, vs. Oregon (11/11/11)

Rebounds: 4, 2x, last vs Cleveland St (11/13/11)

Assists: 4, vs Bucknell (11/15/11)

Turnovers: 1, 2x, last vs. N.C. State (11/19/11)

Steals: 1, vs. Cleveland State (11/13/11) Minutes: 13, vs. Bucknell (11/15/11)

HENDERSON NOTEBOOK

- O Played in first game as a collegian against Oregon scored four points and had four rebounds in 11 minutes.
- Has team-high four assists vs. Bucknell (11/15)
- Redshirted in 2010-11.
- ② Expected to see time at the five position, especially early on with the injury to Festus Ezeli.
- Signed in the spring of 2010 with the Commodores.
- 3 6'11 center chose Vanderbilt over Virginia, Wake Forest, Davidson, Cincinnati, Maryland, and Penn State.

HENDERSON GAME-BY-GAME (RS-FRESHMAN)

Opponent	М	FG-A	3P-A	FT-A	Reb	PF	Α	Т	В	S	PTS
N11 Oregon	11	1-3	0-0	2-4	4	2	0	0	0	0	4
N13 Cleveland State	16	0-1	0-0	0-0	4	0	0	0	0	1	4
N15 Bucknell	13	1-3	0-0	0-1	3	3	4	1	0	0	2
N19 N.C. State	4	0-0	0-0	0-0	2	3	0	1	0	0	0
N21 Oregon State	4	1-2	0-0	0-0	1	3	0	1	0	0	2
N25 Monmouth											

N28 Xavier

D2 @Louisville

D7 @Davidson

D17 Indiana State

D19 Longwood

D21 Lafayette

D29 @Marquette

J2 Miami (Ohio)

J7 Auburn

J10 @South Carolina

J14 Georgia

J19 @Alabama

J21 Mississippi State

J24 Tennessee

J28 MTSU

J31 @Arkansas

F4 @Florida

F8 LSU

F11 Kentucky

@0le Miss F16

@Georgia

F22 South Carolina

F25 @Kentucky

F28 Florida

M3 @Tennessee

Hende	erson's	Ove	erall S	tatist	ics a	at Va	nder	bilt																
Year	GF	GS	Min	Avg	FG	FGA	Pct	3FG 3FG	A Pct	FT	FTA	Pct	Off	Def	Tot	Avg	PF	F0	Ast	T0	Blk	Stl	Pts	Avg
2011-12		0	35	7.0	3	9	.333	0	0.000	2	5	.400	9	5	14	2.8	11	0	4	3	0	1	8	1.6
TOTAL		•	25	7.0	2	0	222	0	0 000			400	0		1/	20	11	Λ.		2	0	1	0	16





JOHN JENKINS

Junior, Guard 6'4" 215 lbs. Hendersonville, Tenn. Station Camp HS

<u>SEASON HIGHS</u>

Points: 28, vs. N.C. State (11/19/11) FG Made: 10, vs. N.C. State (11/19/11) FG Atts: 19, vs. Oregon (11/11/11) 3FG Made: 7, vs. Oregon (11/11/11) 3FG Atts: 16, vs. Oregon (11/11/11) FT Made: 4, vs. N.C. State (11/19/11) FT Atts: 6, vs. N.C. State (11/19/11) Rebounds: 4, vs. Oregon (11/11/11) Assists: 2, vs. Oregon (11/11/11) Turnovers: 3, 2x, last vs. Oregon State (11/21/11)

Blocks: 1, vs. N.C. State (11/19/11) Steals: 2, 2x, last vs. N.C. State (11/19/11) Minutes: 38, vs. Oregon State (11/21/11)

CAREER HIGHS Points: 32, vs. Kentucky (2/12/11);

FG Made: 11, vs. Kentucky (2/12/11); FG Atts: 21, vs. Marquette (12/29/10); 3FG Made: 7, vs. Oregon (11/11/11); 3FG Atts: 16; vs. Oregon (11/11/11); FT Made: 10, 3x, last vs. Arkansas (1/29/11); FT Atts: 12, vs. North Carolina (11/21/10); Rebounds: 6, 2x, last at Miss. State (1/27/11); Assists: 3, 6x, last at Georgia (2/16/11); Turnovers: 5, vs. Tennessee (2/22/11); Blocks: 2, 3x, last vs. Florida (3/12/11); Steals: 2, 5x, last vs. Oregon (11/11/11);

MISCELLANEOUS

	2011-12	Career	
Double-Figure Pts	4	55	
20+ Pt games	2	23	
3+ 3-Pt FG's	3	34	
Starts	4	43	

Minutes: 41, 2x, last at S. Carolina (1/8/11).

JENKINS NOTEBOOK

- Averages 20.8 points per game and leads the SEC in scoring named MVP of Legends Classic (21.0 pts in 2 games).
- **②** Tallied season-best 28 points vs. N.C. State (11/19/11) was 10-16 from the floor, 4-9 from three.
- Jenkins became the 42nd Commodore to break 1000 career points with 17 points against Cleveland St. on 11/13/11.
- Broke his career record for three pointers made with seven vs. Oregon. His previous career high was six, which he accomplished four times, most recently vs. Kentucky on Jan. 12, 2011. Also had a career-best 16 3-point attempts.
- O Now scored 20 points or more in 23 games in his career.
- O Named to preseason All-SEC team by the league media and coaches. Also on numerous preseason All-American teams.
- O Named as an All-SEC first-team selection by the league's coaches and media in 2010-11 as a sophomore after leading the league in scoring.
- One of the nation's top shooters from three.
- Played for Team USA this summer in Shenzen, China, in the World University Games led the team in scoring with 13.5 ppg in eight games.
- Became Vanderbilt's all-time leading sophomore scorer with 624 points and a 19.5 ppg average.
- Played in 32 games and averaged 19.5 points and 3.0 rebounds per game...Led the league in scoring in all games (19.5) and in 3-point field goals made per game (3.1) and finished second in free throw percentage (.894).
- Also led the SEC in scoring in league games only (20.8) and threes made (3.1) in SEC games only; finished second in freethrow percentage (.908).
- Made 100 three pointers as a sophomore, which is the fourth-best single season total in Vanderbilt history.
- His 89.4% free throw percentage was the third-best single-season total in Commodore history.
- Tallied double figures in every game played in 2010-11.
- Made at least 5 threes in eight games; led the SEC in 20-point games...Scored 20 or more in 10 of 16 league games in 2010-11.
- Named to the SEC All-Freshman team and was named the Sixth Man of the Year by the league's coaches in 2009-10... Averaged 11.0 points per game, and shot 48.3% (72-149) from three in his freshman season.
- From nearby Hendersonville, Tenn., and Station Camp High School, where he led the nation in scoring with 42.0 points per game as a senior.

IENKING CAME BY CAME CILINIODI

OLIVINIO ORIV	<u> </u>	CHIVIL	IOOIV								
Opponent	М	FG-A	`3P-A	FT-A	Reb	PF	Α	Т	В	S	PTS
N11 Oregon	32	8-19	7-16	1-2	4	1	2	1	0	2	24
N13 Cleveland State	33	5-14	2-8	5-7	1	1	0	3	0	1	17
N15 Bucknell				DNP							
N19 N.C. State	33	10-16	4-9	4-6	2	1	0	2	1	2	28
N21 Oregon State	38	5-13	4-7	0-0	3	0	0	3	0	0	14

N25 Monmouth

N28 Xavier

D2 @Louisville

@Davidson

D17 Indiana State

D19 Longwood

D21 Lafayette

D29 @Marquette Miami (Ohio)

.12

J7 Auburn

J10 @South Carolina

J14 Georgia

@Alabama J19

J21 Mississippi State

J24 Tennessee

J28 MTSU

.131

@Arkansas @Florida F4

F8 LSU

F11 Kentucky

@0le Miss

@Georgia F19

F28

F22 South Carolina

F25 @Kentucky Florida

Jenkins' Overall Statistics at Vanderbilt

Year	GP	GS	Min	Avg	FG	FGA	Pct	3FG	3FGA	Pct	FT	FTA	Pct	Off	Def	Tot	Avg	PF	F0	Ast	T0	Blk	Stl	Pts	Avq
2009-10	31	7	716	23.1	110	234	.470	72	149	.483	48	60	.800	8	61	69	2.2	36	0	30	23	5	14	340	11.0
2010-11	32	32	1105	34.5	190	411	.462	100	245	.408	144	161	.894	17	78	95	3.0	44	0	39	52	10	24	624	19.5
2011-12	4	4	136	34.0	28	62	.452	17	40	.425	10	15	.667	1	9	10	2.5	3	0	2	9	1	5	83	20.8
TOTAL	67	43	1957	29.2	328	707	.464	189	434	.435	202	236	.856	26	148	174	2.6	83	0	71	84	16	43	1047	15.6

Jenkins' SEC Statistics at Vanderbilt

Year	GP	GS	Min	Avg	FG	FGA	Pct.	3pt	3ptA	Pct	FT	FTA	Pct	Off	Def	Tot	Avg	PF	F0	Ast	T0	Blk	Stl	Pts	Avg
2009-10	14	3	332	23.7	47	103	.456	30	66	.455	19	25	.760	1	25	26	1.9	12	0	9	7	5	9	143	10.2
2010-11	16	16	578	36.1	102	201	.507	49	115	.426	79	87	.908	9	45	54	3.4	24	0	25	32	4	14	332	20.8
TOTAL	30	19	910	30.3	149	304	.490	79	181	.436	98	112	.875	10	70	80	2.7	36	0	34	39	9	23	475	15.8





KEDREN JOHNSON

Freshman, Guard 6'4" 215 lbs. Lewisburg, Tenn. Marshall County HS

SEASON HIGHS

Points: 12, vs. Bucknell (11/15/11) FG Made: 5, vs. Bucknell (11/15/11) FG Atts: 7, vs. Bucknell (11/15/11) 3FG Made: 2, vs. Bucknell (11/15/11) 3FG Atts: 3, vs. Bucknell (11/15/11) FT Made: 2, vs. Oregon (11/11/11) FT Atts: 2, vs. Oregon (11/11/11) **Rebounds:** 2, vs. Bucknell (11/15/11) Assists: 3, vs. Oregon (11/11/11)

Turnovers: 1, 2x, last vs. Bucknell (11/15/11)

Blocks:

Steals: 2, vs. N.C. State (11/19/11) Minutes: 24, vs. Bucknell (11/15/11)

<u>Career Highs</u>

Points: 4, vs. Oregon (11/11/11) FG Made: 5, vs. Bucknell (11/15/11) FG Atts: 7, vs. Bucknell (11/15/11) 3FG Made: 2, vs. Bucknell (11/15/11) 3FG Atts: 3, vs. Bucknell (11/15/11) FT Made: 2, vs. Oregon (11/11/11) FT Atts: 2, vs. Oregon (11/11/11) Rebounds: 2, vs. Bucknell (11/15/11) Assists: 3, vs. Oregon (11/11/11) Turnovers: 1, 2x, last vs. Bucknell (11/15/11)

Blocks:

Steals: 2, vs. N.C. State (11/19/11) Minutes: 24, vs. Bucknell (11/15/11)

JOHNSON NOTEBOOK

- O Played in first collegiate game vs. Oregon scored four points and had three assists in 17 minutes.
- Had career-high 12 points vs. Bucknell (11/15).
- Freshman point guard who starred at nearby Marshall County High School, where he was named Mr. Basketball for the state of Tennessee for Class 2A and was the Tennessean Player of the Year for two years.
- Averaged 27.3 points, 10.0 rebounds, 8.0 assists, 3.6 steals and 1.5 blocks in his senior season at Marshall County, where he departed as the school's all-time scoring and assist leader.
- O Nickname is Kee.
- O Chose the Commodores over Florida, Louisville, Memphis, and Alabama.

JOHNSON GAME-BY-GAME (FRESHMAN)

Opponent	М	FG-A	3P-A	FT-A	Reb	PF	Α	Т	В	S	PTS
N11 Oregon	17	1-6	0-2	2-2	0	3	3	0	0	0	4
N13 Cleveland State	10	1-1	0-0	1-1	0	3	0	1	0	0	0
N15 Bucknell	24	5-7	2-3	0-0	3	0	2	1	0	0	12
N19 N.C. State	15	0-3	0-2	0-0	2	3	2	2	0	2	0
N21 Oregon State	9	1-3	0-1	0-0	0	1	2	1	0	0	2
N25 Monmouth											

N28 Xavier

D2 @Louisville

@Davidson D7

D17 Indiana State

D19 Longwood

D21 Lafayette

D29 @Marquette Miami (Ohio)

J7 Auburn

J10 @South Carolina

J14 Georgia

J19 @Alabama J21 Mississippi State

J24 Tennessee

J28 MTSU

J31 @Arkansas

FΔ @Florida

F8 LSU

F11 Kentucky

F16 @0le Miss

F19 @Georgia

F22 South Carolina

@Kentucky F25

F28 Florida

M3 @Tennessee

JO	hnson's	Overall	Statistics	at	Vano	ert)ili	l
----	---------	---------	------------	----	------	-----	------	---

Year	GP	GS	Min	Avg	FG	FGA	Pct	3FG 3	FGA	Pct	FT	FTA	Pct	Off	Def	Tot	Avg	PF	F0	Ast	TO_	Blk	Stl	Pts	Avg
2011-12	5	0	75	15.0	8	20	.400	2	8	.250	3	3	1.000	1	4	5	1.0	7	0	9	5	0	2	21	4.2
TOTAL	5	0	75	15.0	8	20	.400	2	8	.250	3	3	1.000	1	4	5	1.0	7	0	9	5	0	2	21	4.2





SHELBY MOATS

34

Freshman, Forward 6'8" 225 lbs. Waconia, Minn. Waconia HS

SEASON HIGHS

Points:

FG Made:

FG Atts: 2, vs. Bucknell (11/15/11)

3FG Made:

3FG Atts: 1, vs. Bucknell (11/15/11)

FT Made: FT Atts:

Rebounds: 1, vs. Bucknell (11/15/11)

Assists: 2, vs. Bucknell (11/15/11)

Turnovers: Blocks: Steals:

Minutes: 9, vs. Bucknell (11/15/11)

CAREER HIGHS

Points: FG Made:

FG Atts: 2, vs. Bucknell (11/15/11)

3FG Made:

3FG Atts: 1, vs. Bucknell (11/15/11)

FT Made: FT Atts:

Rebounds: 1, vs. Bucknell (11/15/11)

Assists: 2, vs. Bucknell (11/15/11)

Turnovers: Blocks: Steals:

Minutes: 9, vs. Bucknell (11/15/11)

MOATS NOTEBOOK

- Saw his first collegiate minutes against Bucknell on 11/15/11.
- Powerfully-built power forward who has excellent shooting touch from beyond-the-arc.
- Was the valedictorian of his Waconia High School senior class in 2011.
- 3 Four-year varsity letterwinner in basketball, two-year captain, and a two-year letterman in football at Waconia
- Averaged 22 points and 12 rebounds in his senior year at Waconia and ended his career with 1,772 points and 985 rebounds.
- O Plans on majoring in Economics at Vanderbilt.
- Chose the Commodores over Washington State and Northwestern.

MOATS GAME-BY-GAME (FRESHMAN)

Opponent	М	FG-A	3P-A	FT-A	Reb	PF	Α	Т	В	s	PTS
N11 Oregon					DNP						
N13 Cleveland State					DNP						
N15 Bucknell	9	0-2	0-1	0-0	1	1	2	0	0	0	0
N19 N.C. State					DNP						
N21 Oregon State	3	0-1	0-1	0-0	0	1	1	0	0	0	0
l											

N25 Monmouth N28 Xavier

D2 @Louisville

D7 @Davidson

D17 Indiana State

D19 Longwood

D21 Lafayette

D29 @Marquette

J2 Miami (Ohio)

J7 Auburn

J10 @South Carolina

J14 Georgia

J19 @Alabama

J21 Mississippi State

J24 Tennessee

J28 MTSU

J31 @Arkansas

F4 @Florida

F8 LSU

F11 Kentucky

F16 @Ole Miss

F19 @Georgia

F22 South Carolina

F25 @Kentucky

F28 Florida

M3 @Tennessee

Moats' Overall Statistics at Vanderbilt

Year	GP	GS	Min	Avg	FG	FGA	Pct	3FG 3F	GA	Pct	FT	FTA	Pct	Off	Def	Tot	Avg	PF	F0	Ast	T0	Blk	Stl	Pts	Avg
2011-12	2	0	12	6.0	0	3	.000	0	2	.000	0	0	.000	0	1	1	0.5	2	0	3	0	0	0	0	0.0
TOTAL	2	0	12	6.0	0	3	.000	0	2	.000	0	0	.000	0	1	1	0.5	2	0	3	0	0	0	0	0.0





AARON NOLL

Senior, Forward 6'7" 220 lbs. Fort Mitchell, Ky .. Covington Catholic HS

SEASON HIGHS

FG Made: FG Atts: 3FG Made: 3FG Atts: FT Made: FT Atts: Rebounds: Assists: Turnovers: Blocks: Steals:

CAREER HIGHS

Points: 2, 3x, last at Arkansas (2/27/10); FG Made: 1, vs. St. Francis (12/31/08); FG Atts: 1, vs. St. Francis (12/31/08);

3FG Made: 0: 3FG Atts: 0;

Minutes:

FT Made: 2, 2x, last at Arkansas (2/27/10); FT Atts: 2, 2x, last at Arkansas (2/27/10); **Rebounds:** 2, vs. Mercer (12/21/09);

Assists: 0; Turnovers: 0; Blocks: 0; Steals: 0:

Minutes: 3, vs. Manhattan (12/30/09).

NOLL NOTEBOOK

J24 Tennessee

J31 @Arkansas

F11 Kentucky F16 @Ole Miss

F19 @Georgia F22

South Carolina

@Kentucky

M3 @Tennessee

@Florida

J28 MTSU

F4

F8 LSU

F25

F28 Florida

O Made the team as a walk on during tryouts in October of 2008, and has been named to the SEC Academic Honor Roll for the last two seasons (2010, 2011).

Had two rebounds in three minutes vs. Grambling (11/24)...Suffered a broken right foot in December, and did not play the rest of the season.

A pre-med student, Noll will attend Med School next season.

Advice to youngsters: "Never let anyone tell you that you can't do something if you put your mind to it."

NOLL GAME-BY-GAME (SENIOR)

Opponent	M	FĞ-A	3P-A	FT-A	Reb	PF	Α	Т	В	S	PTS
N11 Oregon					DNP						
N13 Cleveland State					DNP						
N15 Bucknell					DNP						
N19 N.C. State					DNP						
N21 Oregon State					DNP						
N25 Monmouth											
N28 Xavier											
D2 @Louisville											
D7 @Davidson											
D17 Indiana State											
D19 Longwood											
D21 Lafayette											
D29 @Marquette											
J2 Miami (Ohio)											
J7 Auburn											
J10 @South Carolina											
J14 Georgia											
J19 @Alabama											
J21 Mississippi State											

Year	GP	GS	Min	Ava	FG	FGA	Pct	3FG 3	FGA	Pct	FT	FTA	Pct	Off	Def	Tot	Ava	PF	F0	Ast	TO	Blk	Stl	Pts	Avo
2008-09	3	0	4	1.3	1	1	1.000	0	0	.000	0	1	.000	0	1	1	0.3	0	0	0	0	0	0	2	0.
2009-10	8	0	12	1.5	0	0	.000	0	0	.000	4	4	1.000	2	3	5	0.6	2	0	0	0	0	0	4	0.5
2010-11	4	0	8	2.0	0	0	.000	0	0	.000	0	0	.000	0	2	2	0.5	0	0	0	0	0	0	0	0.0
ΓΟΤΑL	15	0	24	1.6	1	1	1.000	0	0	.000	4	5	.800	2	6	8	0.5	2	0	0	0	0	0	6	0.4





ROD ODOM

Sophomore, Forward 6'9" 220 lbs. Central Islip, N.Y. Middlesex School (Mass.)

SEASON HIGHS

Points: 10, vs. Bucknell (11/15/11) FG Made: 4, vs. Bucknell (11/15/11) FG Atts: 7, vs. Bucknell (11/15/11) 3FG Made: 2, vs. Bucknell (11/15/11) 3FG Atts: 3, vs. Bucknell (11/15/11) FT Made: 3, 2x, last vs. Cleveland St. (11/13/11)

FT Atts: 6, vs. Oregon (11/11/11) Rebounds: 8, vs. Oregon (11/11/11) Assists: 2, vs. Oregon (11/11/11) Turnovers: 2, vs Oregon State (11/21/11)

Blocks: 1, vs. Oregon (11/11/11)

Steals:

Minutes: 21, vs. Oregon (11/11/11)

CAREER HIGHS

Points: 12, vs. Arkansas (1/29/11); **FG Made:** 5, vs. West Virginia (11/19/10); FG Atts: 9, vs. West Virginia (11/19/10); 3FG Made: 3, 3x, last vs. S. Carolina (2/5/11); **3FG Atts**: 5 vs. Arkansas (1/29/11); FT Made: 3, vs. Arkansas (1/29/11); FT Atts: 6, vs Oregon (11/11/11) Rebounds: 8, vs. vs. Oregon (11/11/11); Assists: 2, 3x, last vs. Oregon (11/11/11); **Turnovers:** 5 vs. Belmont (12/4/10);

Blocks: 2 at Missouri (12/8/10); Steals: 4 at Missouri (12/8/10);

Minutes: 27, 2x, last at Georgia (2/16/11).

MISCELLANEOUS

	2011-12	Career
Double-Digit Scoring	1	6
3+ 3-Pt FG's	-	4
Starts	-	8

ODOM NOTEBOOK

Recorded a career-high of eight rebounds vs. Oregon (11/11). His previous best was seven vs. Kentucky on February 12, 2011.

- Scored in double-figures vs. Bucknell with 10 points (11/15)
- O Power forward who played in all 34 games as a true freshman...Started eight games.
- Averaged 3.9 points and 2.6 rebounds per game as a freshman.
- Scored in double-figures in five games, and tallied a career-high 12 points against Arkansas (1/29).
- Scored 10 points and had five rebounds off of the bench vs. Florida (3/5).
- Tallied 11 points at Georgia (2/16), grabbed 5 rebounds, and was 3-of-5 from beyond the arc.
- Scored five points in collegiate debut vs. Presbyterian; made his first three-point basket on Brad Tinsley's 10th
- O Chose the Commodores over Harvard, West Virginia, Arizona, UConn, Louisville, Boston College, Michigan, and Oklahoma State.

ODOM GAME-RY-GAME (SOPHOMORE)

OD CIVI O/ VIVIE		<u> </u>	<u> </u>								
Opponent	М	FG-À	3P-A	FT-A	Reb	PF	Α	Т	В	S	PTS
N11 Oregon	21	0-4	0-1	3-6	8	4	2	0	1	0	3
N13 Cleveland State	16	1-2	1-1	0-0	1	3	0	1	0	0	3
N15 Bucknell	16	4-7	2-3	0-1	3	3	0	0	0	0	10
N19 N.C. State	12	1-2	1-2	0-0	1	3	0	1	0	0	3
N21 Oregon State	17	2-3	0-0	0-0	0	1	0	2	1	0	4

N25 Monmouth

N28 Xavier

D2 @Louisville

@Davidson

D17 Indiana State

D19 Longwood

D21 Lafayette

D29 @Marquette

.12 Miami (Ohio)

Auburn

J10 @South Carolina

J14 Georgia

@Alabama J19

J21 Mississippi State

J24 Tennessee

J28 MTSU

.131 @Arkansas

F4 @Florida

F8 LSU

F11 Kentucky

F16 @Ole Miss

F19 @Georgia

F22 South Carolina

@Kentucky

F28 Florida

@Tennessee

	Overa		latio	ics a																					
<u>Year</u>	<u>GP</u>	GS	Min	Avg	<u>FG</u>	FGA	Pct	3FG	<u> 3FGA</u>	Pct	<u>FT</u>	FTA	Pct	Off	Def	Tot	Avg	<u>PF</u>	<u>F0</u>	Ast	<u>T0</u>	Blk	<u>Stl</u>	Pts	Ave
2010-11	34	8	533	15.7	47	115	.409	28	75	.373	10	16	.625	35	53	88	2.6	71	1	12	38	4	15	132	3.9
2011-12	5	0	82	16.4	8	18	.444	4	7	.571	3	7	.429	8	5	13	2.6	14	0	2	4	2	0	23	4.6
TOTAL	39	8	615	15.8	55	133	.414	32	82	.390	13	23	.565	43	58	101	2.6	85	1	14	42	6	15	155	4.0
Odom's	SEC	Stat	istics	at V	ande	erbilt																			
Year	GP	GS	Min	Avg	FG	FGA	Pct.	3pt	3ptA	Pct	FT	FTA	Pct	Off	Def	Tot	Avg	PF	F0	Ast	T0	Blk	Stl	Pts	Av
2010-11	16	4	268	16.8	24	51	.471	13	32	.406	4	6	.667	15	25	40	2.5	37	1	6	20	0	6	65	4.
TOTAL	16	л	268	16.8	24	51	.471	13	32	.406	4	6	.667	15	25	40	2.5	37	4	6	20	•	6	65	4.





DAI-JON PARKER

Freshman, Guard 6'3" 190 lbs. Baton Rouge, La. Milton HS (Ga.)

SEASON HIGHS

Points: 7, vs. Bucknell (11/15/11) FG Made: 2, vs. Bucknell (11/15/11) FG Atts: 10, vs. Bucknell (11/15/11)

3FG Made: 1, 2x, last vs. N.C. State (11/19/11)

3FG Atts: 7, vs. Bucknell (11/15/11) FT Made: 2, vs. Bucknell (11/15/11) FT Atts: 2, 2x, last, vs. Bucknell (11/15/11) **Rebounds:** 2, vs. Bucknell (11/15/11) Assists: 2, vs Oregon State (11/21/11) Turnovers: 2, vs. Oregon State (11/21/11) Blocks: 1, 2x, last vs. Bucknell (11/15/11) Steals: 2, vs. Bucknell (11/15/11) Minutes: 22, vs. Bucknell (11/15/11)

CAREER HIGHS

Points: 7, vs. Bucknell (11/15/11) FG Made: 2, vs. Bucknell (11/15/11) **FG Atts:** 10, vs. Bucknell (11/15/11)

3FG Made: 1, 2x, last vs. N.C. State (11/19/11)

3FG Atts: 7, vs. Bucknell (11/15/11) FT Made: 2, vs. Bucknell (11/15/11) FT Atts: 2, 2x, last, vs. Bucknell (11/15/11) **Rebounds:** 2, vs. Bucknell (11/15/11)

Assists:

Turnovers: 1, vs. Oregon (11/11/11) **Blocks:** 1, 2x, last vs. Bucknell (11/15/11) Steals: 2, vs. Bucknell (11/15/11) Minutes: 22, vs. Bucknell (11/15/11)

PARKER NOTEBOOK

Played nine minutes in collegiate debut vs. Oregon (11/11).

Athletic shooting guard whose Milton High School team in Alpharetta, Ga., had three other Division I players in the starting five.

Standout three-sport athlete in high school.

Averaged 14 points, six rebounds, five assists, two blocks and two steals in his senior season at Milton.

His 2010 Milton team captured the Class 5A state championship, and the 2011 team won the regional champion-

Milton teammates Shannon Scott (Ohio State), Julian Royal (Georgia Tech), and Jordan Loyd (Furman) all signed to play Division I basketball.

Advice to youngsters: "Get the grades, basketball isn't going anywhere."

PARKER GAME-BY-GAME (FRESHMAN)

	<u> </u>	_)	\mathbf{u}	<u> </u>						
Op	ponent	М	FG-A	3P-A	FT-A	Reb	PF	Α	Т	В	S	PTS
N11	Oregon	9	0-3	0-2	0-2	1	0	0	1	0	1	0
N13	Cleveland State	7	0-2	0-1	0-0	0	1	0	0	1	0	0
N15	Bucknell	22	2-10	1-7	2-2	2	1	0	0	1	2	7
N19	N.C. State	9	1-3	1-3	0-0	1	2	0	0	0	0	3
N21	Oregon State	13	1-3	0-2	0-0	0	1	2	2	0	0	2

N25 Monmouth

N28 Xavier

D2 @Louisville

@Davidson

D17 Indiana State

D19 Longwood

D21 Lafayette

D29 @Marquette Miami (Ohio)

J2 J7 Auburn

J10 @South Carolina

J14 Georgia

J19 @Alabama

J21 Mississippi State

Tennessee

J28 MTSU

J31 @Arkansas

F4 @Florida

F8 LSU

F11 Kentucky

F16 @0le Miss

F19 @Georgia South Carolina

@Kentucky

F28 Florida

M3 @Tennessee

Parker's	Overall	Statistics	at Van	derhilt
Idingia	OVELAIL	Oldhollo	aı vaı	MCI DILL

Year	GP	GS	Min	Avg	FG	FGA	Pct	3FG 3	FGA	Pct	FT	FTA	Pct	Off	Def	Tot	Avg	PF	F0	Ast	TO	Blk	Stl	Pts	Avg
2011-12	5	0	60	12.0	4	21	.190	2	15	.133	2	4	.500	1	3	4	0.8	5	0	2	3	2	3	12	2.4
TOTAL	5	0	60	12.0	4	21	.190	2	15	.133	2	4	.500	1	3	4	0.8	5	0	2	3	2	3	12	2.4







JAMES SIAKAM

RS Freshman, Forward 6'7" 210 lbs. Douala, Cameroon Brehm Prep (III.)

SEASON HIGHS

FG Made:

FG Atts: 1, 2x, last vs. Bucknell (11/15/11)

3FG Made: 3FG Atts:

FT Made: 1, vs. Bucknell (11/15/11)

FT Atts: 2, vs. Bucknell (11/15/11)

Rebounds:

Assists:

Turnovers:

Blocks:

Steals:

Minutes: 2, vs. Bucknell (11/15/11)

CAREER HIGHS

Points:

FG Made:

FG Atts: 1, 2x, last vs. Bucknell (11/15/11)

3FG Made:

3FG Atts:

FT Made: 1, vs. Bucknell (11/15/11)

FT Atts: 2, vs. Bucknell (11/15/11)

Rebounds: Assists:

Turnovers: Blocks:

Steals:

Minutes: 2, vs. Bucknell (11/15/11)

SIAKAM NOTEBOOK

○ Appeared in first game of his college career against Cleveland St. (11/13/11); scored first point of career against Bucknell (11/15).

Redshirted in 2010-11.

② Averaged 18 points, 10 rebounds, and five blocks per game for his Brehm (III.) Prep team.

Chose the Commodores over Southern Illinois, Marquette, Illinois, Florida, Virginia, and UCLA.

Advice to youngsters: "Work hard for whatever you want because nothing is free. Stay humble, and above all, put God first in any of your endeavors."

SIVKVW CVME-BA-CVWE (DC-EDECHWVVI)

<u> JIAIVAIVI UAIVI</u>	<u> </u>	JAIVIL	ב								
Opponent	M	FG-A	3P-A	FT-A	Reb	PF	Α	T	В	S	PTS
N11 Oregon					DNP						
N13 Cleveland State	0	0-1	0-0	0-0	0	0	0	0	0	0	0
N15 Bucknell	2	0-1	0-0	1-2	0	0	0	0	0	0	1
N19 N.C. State					DNP						
N21 Oregon State					DNP						
N25 Monmouth											

N28 Xavier

D2 @Louisville

D7 @Davidson

D17 Indiana State

D19 Longwood

D21 Lafayette

D29 @Marquette

J2 Miami (Ohio)

J7 Auburn

J10 @South Carolina

J14 Georgia

J19 @Alabama

J21 Mississippi State

J24 Tennessee

J28 MTSU

J31 @Arkansas

@Florida

F8 LSU

F11 Kentucky

F16 @Ole Miss

F19 @Georgia

F22 South Carolina

F25 @Kentucky

F28 Florida

M3 @Tennessee

Siakam's Overall Statistics at Vanderbilt

Year	GP	GS	Min	Avg	FG	FGA	Pct	3FG 3F	GA	Pct	FT	FTA	Pct	Off	Def	Tot	Avg	PF	F0	Ast	TO_	Blk	Stl	Pts	Avg
2011-12	2	0	2	1.0	0	2	.000	0	0	.000	1	2	.500	0	0	0	0.0	0	0	0	0	0	0	1	0.5
TOTAL	2	0	2	1.0	0	2	.000	0	0	.000	1	2	.500	0	0	0	0.0	0	0	0	0	0	0	1	0.5





JORDAN SMART

RS Junior, Guard 6' 6" 200 lbs. Lexington, Ky. Lexington Catholic HS

SEASON HIGHS

Points: 3, vs. Bucknell (11/15/11) FG Made: 1, vs. Bucknell (11/15/11) **FG Atts**: 1, vs. Bucknell (11/15/11) 3FG Made: 1, vs. Bucknell (11/15/11) 3FG Atts: 1, vs. Bucknell (11/15/11)

FT Made: FT Atts: Rebounds: Assists: Turnovers: Blocks: Steals: Minutes:

CAREER HIGHS

Points: 3, 3x, last vs. Bucknell (11/15/11); FG Made: 1, 3x, last vs. Bucknell (11/15/11); FG Atts: 1, 5x, last vs. Bucknell (11/15/11); 3FG Made: 1, 3x, last vs. Bucknell (11/15/11); 3FG Atts: 1, 5x, last vs. Bucknell (11/15/11);

FT Made: 0; FT Atts: 0;

Rebounds: 2, 3x, last vs Davidson (1/2/11); Assists: 3 vs. Presbyterian (11/12/10);

Turnovers: 0;

Blocks: 1, vs. LSU (3/10/11);

Steals: 0:

Minutes: 16, vs. Davidson (1/2/11).

SMART NOTEBOOK

- Added 20 pounds to his frame over the last few seasons.
- Redshirted his freshman season.
- OPlayed in 14 games in 2010-11...Handed out three assists in just four minutes in season opener against Presbyterian (11/12/10)
- Scored first career points and pulled down a career-high two rebounds in win over SE Louisiana (12/18).
- O Named to the last two SEC Academic Honor Roll teams.
- Was the 11th Region MVP in 2008 as a senior at Lexington Catholic High School and was a member of the All-Region regular season team.
- An English major, he is on track to graduate in May of 2012, with an eye on Law School.
- O Nickname is Smarty.
- Advice to youngsters: "Respect your elders."

SMART GAME-BY-GAME (RS JUNIOR)

I	Opponent	M	FG-A	3P-A	FT-A	Reb	PF	Α	T	В	S	PTS
	N11 Oregon					DNP						
I	N13 Cleveland State					DNP						
	N15 Bucknell	1	1-1	1-1	0-0	0	0	0	0	0	0	3
	N19 N.C. State					DNP						
	N21 Oregon State					DNP						
ı												

N25 Monmouth

N28 Xavier

D2 @Louisville

D7 @Davidson

D17 Indiana State

D19 Longwood

D21 Lafayette

D29 @Marquette

Miami (Ohio) J7 Auburn

J10 @South Carolina

J14 Georgia

J19 @Alabama

J21 Mississippi State

J24 Tennessee

J28 MTSU

J31 @Arkansas

F4 @Florida

F8 LSU

F11 Kentucky

@0le Miss F16

F19 @Georgia

F22 South Carolina


F25 @Kentucky

Florida F28

M3 @Tennessee

Smart's	Over	all S	tatist	ics a	t Vai	nder	bilt																		
Year	GP	GS	Min	Avq	FG	FGA	Pct	3FG	3FGA	Pct	FT	FTA	Pct	Off	Def	Tot	Avg	PF	F0	Ast	T0	Blk	Stl	Pts	Avq
2009-10	10	0	27	2.7	0	6	.000	0	5	.000	0	0	.000	1	5	6	0.6	1	0	4	0	0	2	0	0.0
2010-11	14	0	47	3.4	2	5	.400	2	5	.400	0	0	.000	0	8	8	0.6	2	0	4	1	1	0	6	0.4
2011-12	1	0	1	1.0	1	1	1.000	1	1	1.000	0	0	.000	0	0	0	0.0	0	0	0	0	0	0	3	3.0
TOTAL	25	0	75	3.0	3	12	.250	3	11	.273	0	0	.000	1	13	14	0.6	3	0	8	1	1	2	9	0.4
Smart's	SEC	Stat	istics	at V	ande	erbilt																			
Year	GP	GS	Min	Avg	FG	FGA	Pct.	3pt	3ptA	Pct	FT	FTA	Pct	Off	Def	Tot	Avg	PF	F0	Ast	T0	Blk	Stl	Pts	Avg
2009-10	3	0	7	2.3	0	2	.000	0	2	.000	0	0	.000	0	1	1	0.3	0	0	0	0	0	1	0	0.0
2010-11	5	0	5	1.0	1	1	1.000	1	1	1.000	0	0	.000	0	0	0	0.0	0	0	0	0	0	0	3	0.6
TOTAL	8	0	12	1.5	1	3	.333	1	3	.333	0	0	.000	0	1	1	0.1	0	0	0	0	0	1	3	0.4





JEFFERY TAYLOR

Senior, Forward 6'7" 225 lbs. Norrkoping, Sweden Hobbs HS (N.M.)

<u>SEASON HIGHS</u>

Points: 21, vs. Oregon (11/11/11) FG Made: 8, vs. Oregon (11/11/11) FG Atts: 16, vs. Oregon (11/11/11) 3FG Made: 2, vs. Bucknell (11/15/11) 3FG Atts: 4, vs. Bucknell (11/15/11) FT Made: 6, vs. N.C. State (11/19/11) FT Atts: 11, vs. N.C. State (11/19/11) **Rebounds:** 11, vs. Oregon (11/11/11) Assists: 5, vs. N.C. State (11/19/11) Turnovers: 6, vs. Cleveland St. (11/13/11) **Blocks:** 1, 2x, last vs. Oregon State (11/21/11) Steals: 5, vs. Oregon (11/11/11)

<u>Career Highs</u>

Minutes: 34, vs. Cleveland St. (11/13/11)

Points: 27, vs. Presbyterian (11/12/10) FG Made: 11, vs. Presbyterian (11/12/10); FG Atts: 18, 2x, last at Georgia (2/16/11) 3FG Made: 4, vs. South Carolina (2/5/11); 3FG Atts: 9, at Miss. State (1/27/11) FT Made: 12, vs. Tennessee (2/9/10); FT Atts: 14, at S.C. (1/28/09); **Rebounds:** 13, at Georgia (2/16/11); Assists: 6, 2x, last vs. Ole Miss (1/19/11); **Turnovers:** 6, 2x, last vs. Cleveland St. (11/13/11); Blocks: 3, vs. South Carolina (2/5/11); Steals: 5, vs. Oregon (11/11/11); Minutes: 43, at Missouri (12/8/10).

MISCELLANEOUS

	2011-12	Career
Double-Digit Scoring	4	76
20+ Pt Scoring	1	12
Double-Digit Řeb.	1	10
Double-Doubles	1	9
5+ Assists	1	2
3+ 3-FGs	-	4
Starts	5	102

TAYLOR NOTEBOOK

- O Named to Legends Classic All-Tournament team; averaged 15.0 points and 8 rebs. in 2 games.
- Scored 17 points and had season-high five assists vs. N.C. State (11/19/11).
- Scored 14 points and led all Vanderbilt scorers vs. Bucknell (11/15) in his 100th career start.
- Tallied 21 points and 11 rebounds in win over Oregon (11/11). It was his 73rd double digit scoring game, 12th time scoring 20 or more points, 10th double-digit rebound contest, and the ninth double-double of his career.
- Also posted career-high five steals against Oregon.
- O Named to Preseason All-SEC 2nd Team; made All-SEC 2nd team in 2010 and 2011, and the All-Freshman team in
- Started in all but one game in his Vanderbilt career.
- Became 41st VU player to surpass 1.000-point mark with 22-point effort vs. Davidson (1/2).
- O Including 2010-11, Vanderbilt is now 18-3 in games in which Taylor scored 15 or more points.
- Had three double-doubles in 2010-11 (at Missouri, at Auburn, and at LSU).
- Averaged 21.7 points per game in three SEC Tournament games in 2010-11
- One of the SEC's most explosive players, he tallied 15 points, five rebounds, and three assists vs. Georgia (1/12) included a dunk which was named SportCenter's #1 "Top Play" on January 13.
- O Scored 438 points as a sophomore, which ranks eighth all-time on the Vanderbilt sophomore single-season list.
- His father Jeff, played basketball at New Mexico, the NBA, and in Sweden, where he currently lives.
- Can speak four languages (English, Swedish, Danish, Norwegian).

TAYLOR GAME-RY-GAME (SENIOR)

<u> </u>	_	2/ \ \ \ - 	<u> </u>								
Opponent	М	FG-A	3P-A	FT-A	Reb	PF	Α	Т	В	S	PTS
N11 Oregon	32	8-16	0-1	5-7	11	2	4	2	1	5	21
N13 Cleveland State	34	3-8	1-3	2-3	4	1	1	6	0	1	9
N15 Bucknell	23	6-10	2-4	0-1	6	2	2	0	0	0	14
N19 N.C. State	32	5-11	1-4	6-11	8	1	5	4	0	2	17
N21 Oregon State	29	6-13	0-2	1-2	8	1	2	3	1	2	13

N25 Monmouth N28 Xavier

D2 @Louisville

D7 @Davidson

D17 Indiana State

D19 Longwood

D21 Lafayette

@Marquette

.12 Miami (Ohio)

.17 Auburn

J10 @South Carolina

J14 Georgia

.119 @Alabama

J21 Mississippi State J24 Tennessee

J28

MTSU J31 @Arkansas

F4 @Florida

F8 LSU

F11 Kentucky

@0le Miss

@Georgia

F22 South Carolina


@Kentucky

F28 Florida

@Tennessee M3

<u>Year</u>	GP	GS	Min	Avg	FG	FGA	Pct	3FG 3	FGA	Pct	FT	FTA	Pct	Off	Def	Tot	Avg	PF	F0	Ast	T0	Blk	Stl	Pts	Avg
2008-09	31	31	805	26.0	136	271	.502	9	41	.220	96	139	.691	82	110	192	6.2	76	5	53	69	12	29	377	12.2
2009-10	33	33	883	26.8	148	300	.493	1	11	.091	141	189	.746	64	108	172	5.2	87	2	57	74	13	36	438	13.3
2010-11	34	33	1078	31.7	171	381	.449	39	113	.345	120	167	.719	57	131	188	5.5	83	3	80	87	19	35	501	14.7
2011-12	5	5	150	30.0	28	58	.483	4	14	.286	14	24	.583	17	20	37	7.4	7	0	14	15	2	10	74	14.8
TOTAL	103	102	2916	28.3	483	1010	.478	53	179	.296	371	519	.715	220	369	589	5.7	253	10	204	245	46	110	1390	13.5
Taylor's	CEC	Ctat	ictico	at \/	ando	rhilt																			
1aylul 5	SLU			_			_			_			_			_				_				_	_
															n ~t	Tot	Ava	PF	F0	A a t	TO	Blk	Stl	Pte	
Year	GP	GS	Min	Avg	FG	FGA	Pct.	3pt :	3ptA	Pct	<u>FT</u>	FTA	Pct	Off	Def	101	Avy	F_	FU	Ast	10	DIK	<u> </u>	ı tə	Avg
<u>Year</u>	GP 16	GS 16	Min 425	Avg 26.6	FG 64	131	.489	3pt 4	3ptA 12	.333	F1 53	76	.697	47	53	100	6.3	38	3	30	43	5 5	12	185	11.6
<u>Year</u> 2008-09								-	•																
	16	16	425	26.6	64	131	.489	-	•	.333	53	76	.697	47	53		6.3	38		30	43		12	185	11.6





STEVE TCHIENGANG

Senior, Forward 6' 9" 240 lbs. Douala, Cameroon Montverde Acad. (Fla.)/ Cypress Comm. Christian

<u>SEASON HIGHS</u>

Points: 9, vs. Oregon State (11/21/11) FG Made: 2, 4x, last vs. Oregon State (11/21/11)

FG Atts: 5, vs Cleveland State (11/13/11) 3FG Made: 1, vs. Bucknell (11/15/11) 3FG Atts: 2, 2x, last vs. Bucknell (11/15/11)

FT Made: 4, vs. Oregon State (11/21/11) FT Atts: 5, vs. N.C. State (11/19/11) Rebounds: 11, vs. N.C. State (11/19/11) Assists: 2, vs. Cleveland St. (11/13/11) **Turnovers:** 1, vs. Oregon (11/11/11) Blocks: 2, vs. Oregon (11/11/11) Steals: 2, vs. Cleveland St. (11/13/11) Minutes: 34, vs. N.C. State (11/19/11)

CAREER HIGHS
Points: 15, vs. SE La. (12/18/10);

FG Made: 5, 2x, last at S. Carolina (1/8/11);

FG Atts: 9, at S. Carolina (1/8/11);

3FG Made: 2, 4x, last vs. Kentucky (2/12/11); **3FG Atts**: 4, 2x, last vs. App. State (11/27/10);

FT Made: 5, at Georgia (2/25/09); FT Atts: 8, vs. Davidson (1/2/11); Rebounds: 11, vs. N.C. State (11/19/11) Assists: 3, vs. Kentucky (2/12/11);

Turnovers: 4, vs. S. Carolina (3/6/10); Blocks: 4, vs. Nebraska (11/18/10);

Steals: 2, 3x, last vs. Cleveland St. (11/13/11); **Minutes:** 34, vs. N.C. State (11/19/11)

MISCELLANEOUS

2011-12 Career **Double-Digit Scoring** Double-Digit Reb. 21

TCHIENGANG NOTEBOOK

Starting at the five spot for the injured/suspended Festus Ezeli.

Broke his previous career high of 9 rebounds with 10 against Cleveland St. (11/13/11), then had 11 rebounds vs. N.C. State (11/19/11).

Played a career-high 34 minutes vs. N.C. State (11/19/11)

🌣 6'9 forward/center who is a physical presence around the basket who can step out and hit a perimeter jumpshot to keep defenses honest.

• Will see time at the center position as Festus Ezeli recovers from a preseason knee injury.

O Played in all 34 games in 2010-11 and averaged 4.8 points and 3.0 rebounds per game.

Scored in double-digits seven times in 2010-11, including a career-high 15 points against Southeastern Louisiana

Tallied 10 points against Tennessee (2/22).

Scored 12 points and added 3 assists vs. Kentucky (2/12).

Shot 41.5% from three on the season (22-53).

Originally from Cameroon, he is very involved in the Nashville community, especially with African refugees.

• Speaks French and English. James Siakam is also a fellow Cameroonian.

TCHIENGANG GAME-BY-GAME (SENIOR)

Opponent	M	FG-A	3P-A	FT-A	Reb	PF	Α	Т	В	S	PTS
N11 Oregon	21	2-3	0-0	0-0	3	2	0	1	2	0	4
N13 Cleveland State	25	1-5	0-2	3-3	10	4	2	1	1	2	5
N15 Bucknell	21	2-4	1-2	2-2	3	1	0	0	0	0	7
N19 N.C. State	34	2-4	0-1	2-5	11	1	1	1	0	0	6
N21 Oregon State	24	2-2	1-1	4-4	5	3	1	1	0	0	9

N25 Monmouth

N28 Xavier Π2 @Louisville

@Davidson

D17 Indiana State

D19 Longwood

D21 Lafayette

D29 @Marquette

J2 Miami (Ohio)

J7 Auburn

@South Carolina .110

J14 Georgia

J19 @Alabama

J21 Mississippi State

J24 Tennessee

J28 MTSU

J31 @Arkansas

@Florida

F8 LSU

F11 Kentucky

@0le Miss F16

@Georgia F19

F22 South Carolina

@Kentucky

F28 Florida

@Tennessee

Tchienga	ang's	Ove	erall S	Statis	tics	at Va	ander	bilt																	
Year	ĞP	GS	Min	Avg		FGA	Pct		3FGA	Pct	FT	FTA	Pct	Off	Def	Tot	Avg	PF	F0	Ast	T0	Blk	Stl	Pts	Avg
2008-09	25	16	432	17.3	28	85	.329	12	39	.308	23	32	.719	23	56	79	3.2	71	2	12	30	11	9	91	3.6
2009-10	33	1	382	11.6	38	75	.507	5	13	.385	31	51	.608	31	52	83	2.5	74	2	7	37	5	7	112	3.4
2010-11	34	0	559	16.4	53	118	.449	22	53	.415	34	45	.756	32	70	102	3.0	72	2	15	34	12	11	162	4.8
2011-12	5	5	125	25.0	9	18	.500	2	6	.333	11	14	.786	12	20	32	6.4	11	0	4	4	3	2	31	6.2
TOTAL	97	22	1498	15.4	128	296	.432	41	111	.369	99	142	.697	98	198	296	3.1	228	6	38	105	31	29	396	4.1
Tchienga	ang's	SEC	C Sta	tistic	s at	Vanc	lerbil	t																	
<u>Year</u>	GP	GS	Min	Avg	FG	FGA	Pct.	3pt	3ptA	Pct	FT	FTA	Pct	Off	Def	Tot	Avg	PF	F0	Ast	T0	Blk	Stl	Pts	Avg
2008-09	16	10	279	17.4	20	55	.364	9	26	.346	18	23	.783	13	37	50	3.1	48	2	7	20	8	7	67	4.2
2009-10	16	1	207	12.9	18	36	.500	3	6	.500	18	30	.600	16	30	46	2.9	42	2	3	20	2	2	57	3.6
2010-11	16	0	253	15.8	22	54	.407	8	22	.364	10	15	.667	11	23	34	2.1	38	2	5	15	3	4	62	3.9
TOTAL	48	11	739	15.4	60	145	.414	20	54	.370	46	68	.676	40	90	130	2.7	128	6	15	55	13	13	186	3.9





BRAD TINSLEY

Senior, Guard 6'3" 210 lbs. Oregon City, Ore. Oregon City HS

<u>SEASON HIGHS</u>

Points: 14, vs. N.C. State (11/19/11)

FG Made: 5, 3x, last vs. N.C. State (11/19/11)

FG Atts: 15, vs. Bucknell (11/15/11)

3FG Made: 2, 2x, last vs. N.C. State (11/19/11)

3FG Atts: 7, vs. Bucknell (11/15/11) FT Made: 2, vs. N.C. State (11/19/11) FT Atts: 2,4x, last vs. N.C. State (11/19/11) Rebounds: 5, vs. Bucknell (11/15/11)

Assists: 3, Oregon (11/11/11)

Turnovers: 3, 3x, last vs. Oregon State (11/21/11)

Blocks: 1, vs. Bucknell (11/15/11) Steals: 2, vs. Cleveland St. (11/13/11) Minutes: 33, vs. N.C. State (11/19/11)

<u>Career Highs</u>

Points: 20, vs. Alabama (3/12/09); FG Made: 7, 3x, last at LSU (2/26/11); FG Atts: 15, at Kentucky (1/10/09);

3FG Made: 5, 2x, last vs. Alabama (3/12/09); 3FG Atts: 10, 2x, last vs. Alabama (3/12/09); FT Made: 8, 4x, last vs. Tennessee (2/22/11);

FT Atts: 10, vs. St. Mary's (1/22/11); Rebounds: 10, 2x, last vs. Davidson (1/2/11); **Assists:** 10, vs. Presbyterian (11/12/10); Turnovers: 6, 2x, last vs. Tenn. St. (12/19/09); Blocks: 1, 7x, last vs. North Carolina (11/21/10); Steals: 3, 3x, last vs. Presbyterian (11/12/10); Minutes: 39, at South Carolina (1/8/11).

MISCELLANEOUS

Career Double-Digit Scoring 3 49 Double-Digit Reb. Double-Doubles 2 **Triple-Doubles** 5+ Assists 28 3+ 3-FGs 14

TINSLEY NOTEBOOK

- O Scored game-winning bucket vs. Oregon State in finals of TicketCity Legends Classic.
- Scored 14 points on 5-8 shooting vs. N.C. State (11/19).
- Tinsley's scored 13 points vs. Oregon (11/11) and 12 vs. Bucknell (11/15).
- Combo guard who played both guard positions as a freshman and sophomore, and started all 34 games at the point guard position as a junior.
- O Posted the school's first triple-double in the team's season opener in 2010 against Presbyterian.
- Tallied 11 points, 10 rebounds, and 10 assists against Presbyterian. The 10 rebounds and 10 assists were both career highs. It was also his first career double-double.
- Averaged 10.6 points, 4.6 assists, and 3.7 rebounds per game in 2010-11, and led the SEC in assists in all games
- Had five or more assists in 18 games in 2010-11 and has 27 in his career.
- Dished out nine assists vs. South Carolina (2/5) and at Kentucky (3/1); had eight assists against Marquette
- Second in the SEC in assist to turnover ratio in all games (2.2).
- Second on VU's single-season junior assist list with 155.
- O Scored in double figures in 19 games with a season-high 18 points coming against Saint Mary's.
- Originally from Oregon City, Oregon, he is the state's second all-time leading scorer, behind Kevin Love, in "big school" competition, and the fifth all-time leading scorer for all schools (2,330 points).
- His mom and dad, Carl and Kathy, have moved to Nashville every basketball season of his career, and will do the same this season.
- Advice to youngsters: "Enjoy your childhood because it goes by fast."

TINSI FY GAME-RY-GAME (SENIOR)

			j								
Opponent	M	FG-A	3P-A	FŤ-A	Reb	PF	Α	Т	В	S	PTS
N11 Oregon	17	5-7	2-4	1-2	2	2	3	0	0	0	13
N13 Cleveland State	21	3-6	0-1	1-2	2	1	2	3	0	2	7
N15 Bucknell	31	5-15	1-7	1-2	5	3	2	0	1	0	12
N19 N.C. State	33	5-8	2-3	2-2	2	3	4	3	0	0	14
N21 Oregon State	29	4-6	1-3	0-0	2	1	2	3	0	1	9

N25 Monmouth

N28 Xavier D2 @Louisville

D7 @Davidson

D17 Indiana State

D19 Longwood

D21 Lafavette

D29 @Marquette J2 Miami (Ohio)

.17 Auburn

J10

@South Carolina

J14 Georgia

@Alabama

J21 Mississippi State

J24 Tennessee

J28 MTSU

J31 @Arkansas

@Florida

F8 LSU

F11 Kentucky

@0le Miss

F19 @Georgia

South Carolina F22

F25 @Kentucky

Tinsley's	s Ove	rall :	Statis	tics	at Va	andei	rbilt																		
<u>Year</u>	GP	GS	Min	Avg		FGA		3FG	3FGA	Pct	FT	FTA	Pct	Off	Def	Tot	Avg	PF	F0	Ast	TO	Blk	Stl	Pts	Avg
2008-09	31	28	960	31.0	108	258	.419	69	168	.411	56	68	.824	7	72	79	2.5	36	0	86	64	5	20	341	11.0
2009-10	33	27	858	26.0	77	190	.405	31	105	.295	44	51	.863	5	78	83	2.5	38	0	94	60	5	15	229	6.9
2010-11	34	34	1111	32.7	115	264	.436	45	122	.369	84	102	.824	9	117	126	3.7	36	0	155	63	7	28	359	10.6
2011-12	5	5	120	24.0	22	42	.524	6	18	.333	5	8	.625	1	12	13	2.6	10	0	13	9	1	3	55	11.0
TOTAL	103	94	3049	29.6	322	754	.427	151	413	.366	189	229	.825	22	279	301	2.9	120	0	348	196	18	66	984	9.6
Tinsley's	s SEC	Sta	atistic	s at '	Vanc	derbil	t																		
Year	GP	GS	Min	Avg	FG	FGA	Pct.	3pt	3ptA	Pct	FT	FTA	Pct	Off	Def	Tot	Avg	PF	F0	Ast	TO	Blk	Stl	Pts	Avg
2008-09	16	15	508	31.8	56	135	.415	32	83	.386	31	36	.861	5	38	43	2.7	20	0	47	35	3	9	175	10.9
2009-10	16	13	420	26.3	38	98	.388	11	46	.239	31	33	.939	4	42	46	2.9	20	0	45	23	2	7	118	7.4
0040 44	10	10	E 4 E	011	/	101	4.40	10	Г4	272	40	40	000		47	Г1	2.2	10	Ω	ee.	20	- 1	10	170	10.0
2010-11	16	16	545	34.1	54	121	.446	19	51	.373	43	48	.896	4	47	51	3.2	18	0	66	28	- 1	12	170	10.6

2011-12 Vanderbilt Basketball Vanderbilt Combined Team Statistics (as of Nov 23, 2011) All games

RECORD:	OVERALL	HOME	AWAY	NEUTRAL
ALL GAMES	4-1	2-1	0-0	2-0
CONFERENCE	0-0	0-0	0-0	0-0
NON-CONFERENCE	4-1	2-1	0-0	2-0

					Total		3-Poi	nt	F-Thro	OW	I	Rebou	nds									
##	Player	gp-gs	min	avg	fg-fga	fg%	3fg-fga	3fg%	ft-fta	ft%	off	def	tot	avg	pf	dq	a	to	blk	stl	pts	avg
23	JENKINS, John	4-4	136	34.0	28-62	.452	17-40	.425	10-15	.667	1	9	10	2.5	3	0	2	9	1	5	83	20.8
44	TAYLOR, Jeffery	5-5	150	30.0	28-58	.483	4-14	.286	14-24	.583	17	20	37	7.4	7	0	14	15	2	10	74	14.8
01	TINSLEY, BRAD	5-5	120	24.0	22-42	.524	6-18	.333	5-8	.625	1	12	13	2.6	10	0	13	9	1	3	55	11.0
05	GOULBOURNE, Lance	5-5	142	28.4	18-32	.563	1-3	.333	15-24	.625	8	27	35	7.0	12	0	4	13	4	9	52	10.4
33	TCHIENGANG, Steve	5-5	125	25.0	9-18	.500	2-6	.333	11-14	.786	12	20	32	6.4	11	0	4	4	3	2	31	6.2
45	ODOM, Rod	5-0	82	16.4	8-18	.444	4-7	.571	3-7	.429	8	5	13	2.6	14	0	2	4	2	0	23	4.6
02	JOHNSON, Kedren	5-0	75	15.0	8-20	.400	2-8	.250	3-3	1.000	1	4	5	1.0	7	0	9	5	0	2	21	4.2
12	SMART, Jordan	1-0	1	1.0	1-1	1.000	1-1	1.000	0-0	.000	0	0	0	0.0	0	0	0	0	0	0	3	3.0
24	PARKER, Dai-Jon	5-0	60	12.0	4-21	.190	2-15	.133	2-4	.500	1	3	4	8.0	5	0	2	3	2	3	12	2.4
40	HENDERSON, Josh	5-0	35	7.0	3-9	.333	0-0	.000	2-5	.400	9	5	14	2.8	11	0	4	3	0	1	8	1.6
11	FULLER, Kyle	5-1	60	12.0	1-8	.125	0-5	.000	1-1	1.000	2	3	5	1.0	4	0	4	5	0	1	3	0.6
35	SIAKAM, James	2-0	2	1.0	0-2	.000	0-0	.000	1-2	.500	0	0	0	0.0	0	0	0	0	0	0	1	0.5
34	MOATS, Shelby	2-0	12	6.0	0-3	.000	0-2	.000	0-0	.000	0	1	1	0.5	2	0	3	0	0	0	0	0.0
	Team										6	9	15					3				
	Total	5	1000		130-294	.442	39-119	.328	67-107	.626	66	118	184	36.8	86	0	61	73	15	36	366	73.2
	Opponents	5	1000		134-280	.479	21-72	.292	55-93	.591	47	125	172	34.4	98	-	68	74	18	49	344	68.8

TEAM STATISTICS	VANDY	OPP
SCORING	366	344
Points per game	73.2	68.8
Scoring margin	+4.4	-
FIELD GOALS-ATT	130-294	134-280
Field goal pct	.442	.479
3 POINT FG-ATT	39-119	21-72
3-point FG pct	.328	.292
3-pt FG made per game	7.8	4.2
FREE THROWS-ATT	67-107	55-93
Free throw pct	.626	.591
F-Throws made per game	13.4	11.0
REBOUNDS	184	172
Rebounds per game	36.8	34.4
Rebounding margin	+2.4	-
ASSISTS	61	68
Assists per game	12.2	13.6
TURNOVERŠ	73	74
Turnovers per game	14.6	14.8
Turnover margin	+0.2	-
Assist/turnover ratio	0.8	0.9
STEALS	36	49
Steals per game	7.2	9.8
BLOCKS	15	18
Blocks per game	3.0	3.6
ATTENDANČE	40362	3294
Home games-Avg/Game	3-13454	0-0
Neutral site-Avg/Game	-	2-1647

Score by Periods	1st	2nd	Totals
Vanderbilt	166	200	366
Opponents	168	176	344

Date	Opponent		Score	Att.
11/11/11	OREGON	W	78-64	14316
11/13/11	CLEVELAND STATE	L	58-71	13503
11/15/11	BUCKNELL	W	80-68	12543
11/19/11	vs North Carolina State	W	86-79	0
11/21/11	vs Oregon State	W	64-62	3294

^{* -} Conference game

2011-12 Vanderbilt Basketball Vanderbilt Team Game-by-Game (as of Nov 23, 2011) All games

TEAM STATISTICS

				Total		3-Point	ters	Free th	rows		Rebou	nds								
Opponent	Date	Score		fg-fga	pct	3fg-fga	pct	ft-fta	pct	off	def	tot	avg	pf	a	t/o	blk	stl	pts	avg
OREGON	11/11/11	78-64	W	27-66	.409	9-28	.321	15-27	.556	17	24	41	41.0	20	16	8	6	11	78	78.0
CLEVELAND STATE	11/13/11	58-71	L	18-51	.353	4-17	.235	18-26	.692	13	22	35	38.0	15	6	21	3	10	58	68.0
BUCKNELL	11/15/11	80-68	W	31-68	.456	10-30	.333	8-15	.533	14	25	39	38.3	16	13	5	3	2	80	72.0
vs North Carolina State	11/19/11	86-79	W	28-54	.519	9-25	.360	21-33	.636	11	25	36	37.8	20	14	17	1	8	86	75.5
vs Oregon State	11/21/11	64-62	W	26-55	.473	7-19	.368	5-6	.833	11	22	33	36.8	15	12	22	2	5	64	73.2
Vanderbilt		366		130-294	.442	39-119	.328	67-107	.626	66	118	184	36.8	86	61	73	15	36	366	73.2
Opponents		344		134-280	.479	21-72	.292	55-93	.591	47	125	172	34.4	98	68	74	18	49	344	68.8

Games played: 5 Points/game: 73.2 FG Pct: 44.2 3FG Pct: 32.8 FT Pct: 62.6

Rebounds/game: 36.8 Assists/game: 12.2 Turnovers/game: 14.6 Assist/turnover ratio: 0.8 Steals/game: 7.2

Blocks/game: 3.0

2011-12 Vanderbilt Basketball Vanderbilt Opponent Game-by-Game (as of Nov 23, 2011) All games

OPPONENT STATISTICS

				Total		3-Point	ers	Free th	rows		Rebou	nds								
Opponent	Date	Score		fg-fga	pct	3fg-fga	pct	ft-fta	pct	off	def	tot	avg	pf	a	t/o	blk	stl	pts	avg
OREGON	11/11/11	78-64	W	26-53	.491	6-20	.300	6-17	.353	11	28	39	39.0	24	15	20	5	4	64	64.0
CLEVELAND STATE	11/13/11	58-71	L	27-54	.500	5-17	.294	12-20	.600	10	26	36	37.5	21	13	16	4	15	71	67.5
BUCKNELL	11/15/11	80-68	W	24-51	.471	4-10	.400	16-20	.800	3	29	32	35.7	19	10	8	2	3	68	67.7
vs North Carolina State	11/19/11	86-79	W	31-62	.500	4-11	.364	13-22	.591	10	24	34	35.2	22	16	13	1	12	79	70.5
vs Oregon State	11/21/11	64-62	W	26-60	.433	2-14	.143	8-14	.571	13	18	31	34.4	12	14	17	6	15	62	68.8
Opponents		344		134-280	.479	21-72	.292	55-93	.591	47	125	172	34.4	98	68	74	18	49	344	68.8
Vanderbilt		366		130-294	.442	39-119	.328	67-107	.626	66	118	184	36.8	86	61	73	15	36	366	73.2

Games played: 5 Points/game: 68.8 FG Pct: 47.9 3FG Pct: 29.2 FT Pct: 59.1 Rebounds/game: 34.4 Assists/game: 13.6 Turnovers/game: 14.8 Assist/turnover ratio: 0.9 Steals/game: 9.8

Blocks/game: 3.6

2011-12 Vanderbilt Basketball Vanderbilt Points-Rebounds-Assists (as of Nov 23, 2011) All games

				01	02	05	11	12	23	24
Opponent	Date	Score		TINSLEY,BR	JOHNSON,KE	GOULBOURNE	FULLER,KYL	SMART,JORD	JENKINS,JO	PARKER,DAI
OREGON	11/11/11	78-64	W	13-2-3	4-0-3	5-4-0	0-1-2	DNP	24-4-2	0-1-0
CLEVELAND STATE	11/13/11	58-71	L	7-2-2	3-0-0	11-8-1	3-1-0	DNP	17-1-0	0-0-0
BUCKNELL	11/15/11	80-68	W	12-5-2	12-3-2	12-9-0	0-1-1	3-0-0	DNP	7-2-0
vs North Carolina State	11/19/11	86-79	W	14-2-4	0-2-2	15-5-1	0-1-1	DNP	28-2-0	3-1-0
vs Oregon State	11/21/11	64-62	W	9-2-2	2-0-2	9-9-2	0-1-0	DNP	14-3-0	2-0-2
				33	34	35	40	44	45	
Opponent	Date	Score		33 TCHIENGANG	34 MOATS,SHEL	35 SIAKAM,JAM	40 HENDERSON,	44 TAYLOR,JEF	45 ODOM,ROD	_
Opponent OREGON	Date 11/11/11	Score 78-64	W							-
			W	TCHIENGANG	MOATS,SHEL	SIAKAM,JAM	HENDERSON,	TAYLOR,JEF	ODOM,ROD	
OREGON	11/11/11	78-64	W L W	TCHIENGANG 4-3-0	MOATS,SHEL DNP	SIAKAM,JAM DNP	HENDERSON, 4-4-0	TAYLOR,JEF 21-11-4	ODOM,ROD 3-8-2	-
OREGON CLEVELAND STATE	11/11/11 11/13/11	78-64 58-71	L	TCHIENGANG 4-3-0 5-10-2	MOATS,SHEL DNP DNP	SIAKAM,JAM DNP 0-0-0	HENDERSON, 4-4-0 0-4-0	TAYLOR,JEF 21-11-4 9-4-1	ODOM,ROD 3-8-2 3-1-0	

2011-12 Vanderbilt Basketball Vanderbilt Game-by-Game Highs (as of Nov 23, 2011) All games

Opponent	Date	Score	Points	Rebounds	Assists	Steals	Blocked shots
OREGON	11/11/11	78-64	24-JENKINS, John	11-TAYLOR, Jeffery	4-TAYLOR, Jeffery	5-TAYLOR, Jeffery	2-TCHIENGANG, Ste
							GOULBOURNE, La
CLEVELAND STATE	11/13/11	58-71	17-JENKINS, John	10-TCHIENGANG, St	2-TCHIENGANG, Ste	3-GOULBOURNE, La	1-GOULBOURNE, La
					TINSLEY, BRAD		TCHIENGANG, Stev
							PARKER, Dai-Jon
BUCKNELL	11/15/11	80-68	14-TAYLOR, Jeffery	9-GOULBOURNE, La	4-HENDERSON, Jos	2-PARKER, Dai-Jon	1-PARKER, Dai-Jon
							TINSLEY, BRAD
							GOULBOURNE, La
vs North Carolina State	11/19/11	86-79	28-JENKINS, John	11-TCHIENGANG, St	5-TAYLOR, Jeffery	2-TAYLOR, Jeffery	1-JENKINS, John
						JENKINS, John	
						JOHNSON, Kedren	
vs Oregon State	11/21/11	64-62	14-JENKINS, John	9-GOULBOURNE, La	2-GOULBOURNE, La	•	1-ODOM, Rod
					JOHNSON, Kedren	TAYLOR, Jeffery	TAYLOR, Jeffery
					PARKER, Dai-Jon		
					TAYLOR, Jeffery		
					TINSLEY, BRAD		