
# **2019 OLE MISS BASEBALL**

2018 SEC TOURNAMENT CHAMPIONS • 2018 SEC WEST CHAMPIONS

MEDIA CONTACT: ALEX SIMS • APSIMS@OLEMISS.EDU • @APSIMS

## OLEMISSSPORTS.COM • @OLEMISSBSB • @COACHMIKEBIANCO



## No. 21 Ole Miss **REBELS**

(37-24, 16-14 SEC West)

Head Coach: Mike Bianco At Ole Miss: 747-436-1 (19th) Career: 847-507-1 (22nd)

#### GAME 62

Date: May 26
First Pitch: 2 p.m. CT
Location: Hoover, Ala.
Venue: Hoover Metropolitan Stadium (10,800)
Dimensions: LF-340, CF-405, RF-340
TV: SEC Network
Play by Play: Tom Hart
Analysts: Kyle Peterson, Chris Burke

Reporter: Kris Budden
Radio: Ole Miss Radio Network
Play by Play: David Kellum
Analyst: Keith Kessinger

Series History: Ole Miss leads 66-59 Last Meeting: Apr. 13-15, 2018 (in Nashville) 11-3, Ole Miss | 8-7, Vanderbilt (7) | 8-7, Vanderbilt (7) Last in Hoover: May 26, 2016

12-9, Ole Miss



# No. 2 Vanderbilt COMMODORES

(48-10, 23-7 SEC East)

Head Coach: Tim Corbin At Vandy: 729-352-1 (17th) Career: : 835-490-1 (22nd)

#### **LEADING OFF**

- Ole Miss will look to become the first team to win back-to-back SEC Tournament Championships since LSU in 2013 and 2014. Last year, the Rebels defeated LSU, 9-1, in the finale to win their third tournament title and ninth conference crown. The Rebels have won eight of their last nine SEC Tournament games, including eight straight wins in elimination games.
- The Rebels have come from behind in three of their four 2019 SEC Tournament victories.
- Ole Miss is making its sixth appearance in the SEC Tournament final. The Rebels are 3-2 in championship games.
- Ole Miss will tie an SEC Tournament record with six games played. The Rebels would become just the second No. 7 seed to go 5-1 in the SEC Tournament and the first team to go 5-1 since the tournament changed to its current format in 2013.
- The Rebels will look to become just the fifth team seeded No. 7 or higher to win an SEC Tournament title and the first since 2012.
- With its semifinal win over No. 3 seed Georgia, Ole Miss improved to 41-40 all-time in the SEC Tournament.
- After a 16-14 season in league play, the Rebels have now finished .500 or above in 15 of Mike Bianco's 19 seasons.
- Grae Kessinger (1st Team SS), Cooper Johnson (2nd Team, All-Defense C) and Doug Nikhazy (All-Freshman P) took home SEC honors, giving the Rebels four or more in consecutive seasons for the first time since 2007-08.
- All-SEC First Team shortstop Grae Kessinger had his 40-game reached-base streak snapped last Tuesday. It spanned from March 8 until May 14 and was the longest by a Rebel since Tanner Mathis reached 41 times in 2011. Kessinger finished the regular season with 51 hits in SEC play, the most in the league. Kessinger was recently named a semifinalist for the Brooks Wallace (Top Shortstop) Award.
- · All-SEC Second Team and All-Defensive Team catcher Cooper Johnson has caught 18 runners stealing, one shy of the league-high.
- Of the Rebels' 24 losses, 20 have come by 4 runs or fewer, and 18 have come by 3 runs or fewer.
- Ole Miss walked the fewest batters (93) in SEC play this season. Ole Miss entered the SEC Tournament No. 21 in the nation in strikeout-to-walk ratio at 2.73. The Rebels are 27th nationally and third in the SEC with 3.28 walks allowed per nine innings.
- Ole Miss entered the SEC Tournament No. 26 in the nation and No. 4 in the SEC with 394 runs scored on the season.
- Ole Miss has scored three or more runs in an inning 51 times this season.
- Ole Miss scored in double figures 17 times this season. The Rebels have reached double figures in hits 22 times.

## PROJECTED STARTING LINEUP

#### **POSITION PLAYERS**

Pos.	No.	Name	Yr.	B/T	GP-GS	Avg.	R	Н	2B	3B	HR	RBI	Of Note:
С	13	Cooper Johnson	Jr.	R/R	56-53	.253	31	45	10	0	6	25	All-SEC Second Team; All-Defensive Team
1B	14	Cole Zabowski	Jr.	L/L	61-61	.307	42	71	15	0	10	44	6th in SEC in slugging pct. in conf. play
2B	1	Jacob Adams	Sr.	L/R	50-40	.211	19	27	5	0	0	14	Just 4 E all season; 2 in conference play
3B	10	Tyler Keenan	So.	L/R	61-61	.276	34	63	7	1	13	60	No. 31 in nation, 3rd in SEC w/ 60 RBI
SS	15	Grae Kessinger	Jr.	R/R	61-61	.333	58	82	17	0	5	44	1st Team All-SEC; Brooks Wallace Semifinalist
LF	6	Thomas Dillard	Jr.	S/R	61-61	.306	51	66	9	2	10	49	2018 SEC All-Tournament Team
CF	2	Ryan Olenek	Sr.	R/R	53-53	.348	39	71	13	1	1	29	No. 4 in SEC in BA; 3rd w/ 13 HBPs
RF	3	Anthony Servideo	So.	L/R	59-53	.277	53	53	10	1	1	20	T2nd in SEC w/ 22 SB; 8 in SEC play
DH	35	Kevin Graham	Fr.	L/R	48-34	.258	23	34	6	1	9	31	T2nd among SEC freshmen with 9 HR

#### **ROTATION**

Pos. No.	Name	Yr. App-GS W-L	ERA IP H ER	BB SO Avg. Of Note:
LHP 24	Zack Phillips	Jr. 17-12 4-3	4.89 57.0 56 31	24 51 .251 Last GS: 5.2 IP, 4 H, 4 R, 2 BB, 3 K vs. Ark

ZUI9 SCHEDULE				
DAY	DATE	OPPONENT	RESULT/TIME	
Fri.	Feb. 15	WRIGHT STATE	W, 10-1	
Sat.	Feb. 16	WRIGHT STATE	L, 5-9	
Sun.	Feb. 17	WRIGHT STATE	Cancelled	
Wed.	Feb. 20	ARKANSAS STATE	W, 15-3	
Fri. Sat.	Feb. 22 Feb. 23	at Tulane at Tulane	W, 6-4	
Sun.	Feb. 24	at Tulane	L, 12-13 W, 6-3	
Tue.	Feb. 26	UT MARTIN	W, 12-6	
Fri.	Mar. 1	LONG BEACH STATE	W, 7-2	
Sat.	Mar. 2	LONG BEACH STATE	W, 7-6	
Sat.	Mar. 2	LONG BEACH STATE	W, 5-3	
Tue. Wed.	Mar. 5 Mar. 6	LITTLE ROCK #14 ECU	W, 11-8	
wea. Fri.	Mar. 8	UAB	L, 2-3 W, 15-9	
Sat.	Mar. 9	UAB	W, 13-4	
Sun.	Mar. 10	UAB	W, 2-1	
Tue.	Mar. 12	at #7 Louisville	L, 3-4 (10)	
Wed.	Mar. 13	at #7 Louisville	L, 8-10	
Fri.	Mar. 15	ALABAMA*	W, 1-0	
Sat. Sun.	Mar. 16 Mar. 17	ALABAMA* ALABAMA*	L, 6-8 W, 12-2	
Tue.	Mar. 19	ARKANSAS-PINE BLUFF	W, 12-2 W, 12-2	
Wed.	Mar. 20	ARKANSAS-PINE BLUFF	W, 25-0	
Fri.	Mar. 22	at Missouri*	L, 1-2	
Sat.	Mar. 23	at Missouri*	W, 3-0	
Sun.	Mar. 24	at Missouri*	L, 8-5	
Tue.	Mar. 26	at Memphis #	W, 9-6	
Fri. Sat.	Mar. 29 Mar. 30	at #8 Arkansas* at #8 Arkansas*	L, 3-5 W, 4-3	
Sun.	Mar. 31	at #8 Arkansas*	W, 10-5	
Tue.	Apr. 2	NORTH ALABAMA	L, 6-10	
Fri.	Apr. 5	#16 FLORIDA*	W, 12-4	
Sat.	Apr. 6	#16 FLORIDA*	W, 16-4	
Sat.	Apr. 6	#16 FLORIDA*	W, 12-10	
Tue.	Apr. 9	vs. Southern Miss^	W, 11-2	
Fri. Sat.	Apr. 12 Apr. 13	KENTUCKY* KENTUCKY*	W, 8-2 L, 1-4 (7)	
Sun.	Apr. 14	KENTUCKY*	L, 2-4 (7)	
Tue.	Apr. 16	MEMPHIS	W, 5-2	
Thu.	Apr. 18	at #22 Auburn*	L, 4-7	
Fri.	Apr. 19	at #22 Auburn*	W, 5-3	
Sat.	Apr. 20	at #22 Auburn*	L, 5-6 (10)	
Tue. Thu.	Apr. 23 Apr. 25	vs. #8 Mississippi State% #6 TEXAS A&M*	L, 1-8 <b>W, 5-4 (11)</b>	
Fri.	Apr. 26	#6 TEXAS A&M*	W, 3-4 (11) W, 13-3	
Sat.	Apr. 27	#6 TEXAS A&M*	W, 3-2	
Wed.	May 1	at Southern Miss	Ĺ, 3-5	
Fri.	May 3	at #9 LSU*	L, 3-8	
Sat.	May 4	at #9 LSU*	W, 5-1	
Sun.	May 5	at #9 LSU* #5 MISSISSIPPI STATE*	W, 19-15 (10) L. <b>0-2</b>	
Fri. Sat.	May 10 May 11	#5 MISSISSIPPI STATE*	L, 0-2 L, 5-8	
Sun.	May 12	#5 MISSISSIPPI STATE*	L, 5-11	
Tue.	May 14	at Arkansas State	L, 5-6	
Thu.	May 16	at #23 Tennessee*	L, 0-7	
Fri.	May 17	at #23 Tennessee*	L, 5-7	
Sat.	May 18	at #23 Tennessee*	W, 5-4	
		SEC TOURNAMENT		
Tue.	May 21	vs. Missouri	W, 2-1	
Wed.	May 22	vs. #4 Arkansas	L, 3-5	
Thu.	May 23	vs. #15 Texas A&M vs. #4 Arkansas	W, 1-0	
Fri. Sat.	May 24 May 25	vs. #4 Arkansas vs. #7 Georgia	W, 3-2 W, 5-3	
Sun.	May 26	vs. #2 Vanderbilt	w, 5-5 2 p.m.	
	, ·		- p	
	May 21 lun 2	NCAA Regionals	TDD	
	Jun. 7-9	NCAA Regionals NCAA Super Regionals	TBD TBD	
	Jun. 15-26	NCAA Super negionals  NCAA College World Series	TBD	
		-		
	stmark Park (Pe oZone Park (Me			

2010 CCHEDIII E

% - Governor's Cup at Trustmark Park (Pearl, Miss.)

\* - Southeastern Conference game
HOME GAMES INDICATED IN BOLD AND CAPS
All times Central and subject to change

### OUICK FACTS

NameUniversity o	f Mississippi (Ole Miss)
Location	Oxford, Miss.
Founded	Nov. 6, 1848
Enrollment	23,258
Nickname	Rebels
Colors Ca	rdinal Red & Navy Blue
Colors Ca	,
	Southeastern (West)
Conference	Southeastern (West) Larry Sparks
Conference	Southeastern (West) Larry Sparks hletics Ross Bjork

#### STADIUM INFO

Home Stadium	O-U Stadium/Swayze Field
Capacity	11,477
Dimensions	LF-330, CF-390, RF-330

#### COACHING/SUPPORT STAFF

Head Coach	Mike Bianco
Alma Mater	LSU, 1989
Record at Ole Miss	747-436-1
Year at Ole Miss	19th
Overall Record (21 Years)	847-507-1
Assistant Coach	Carl Lafferty
Alma Mater	Ole Miss, 2004
Year at Ole Miss	13th
Assistant Coach	Mike Clement
Alma MaterMornings	side College, 2002
Year at Ole Miss	5th
Volunteer Assistant Coach	Marc MacMillan
Alma Mater	Ole Miss, 1996
Year at Ole Miss	6th

#### PROGRAM HISTORY

First Year of Baseball	1893
All-Time Record (118 Seasons)2220-1607-20	(.580)
All-Time SEC Record 850-959-2	(.471)
SEC Championships	9
NCAA Tournament Appearances	22
NCAA Tournament Record 54-48	(.529)
NCAA Regional Championships	9
NCAA Super Regional Appearances	5
College World Series Appearance	5

#### TEAM INFORMATION

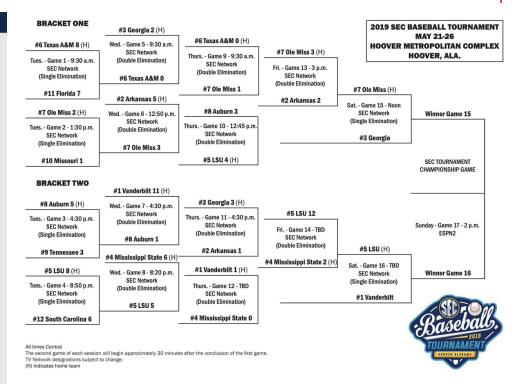
2018 Overall Record
2018 SEC Record (Finish) 18-12 (.600 - T1st West)
2018 NCAA PostseasonNCAA Oxford Regional
Letterwinners Returning/Lost23/8
Position Starters Returning/Lost7/2
Pitchers Returning/Lost 11/5
Newcomers14

#### COMMUNICATIONS

Baseball Communications	Contact Alex Sims
Email	apsims@olemiss.edu
Work Phone	662-816-9610
Cell Phone	515-720-2260
Secondary Contact	Davis McCool
Email	.dcmccool@go.olemiss.edu

#### ON THE WEB

Baseball Twitter	@0leMissBSB
Baseball Instagram	@0leMissBSB
Baseball Facebook	OleMissBaseball
Athletics Website	OleMissSports.com
Gameday Fan Info	OleMissGameday.com



ATHLETICS COMMUNICATIONS: Assistant director of communications Alex Sims handles all communications duties for the Ole Miss baseball program. For any questions or special requests, contact Alex at apsims@olemiss.edu or at (515) 720-2260.

PRACTICES/INTERVIEWS: The Rebels practice throughout the week and media availability will typically take place on Monday or Tuesday, depending on the week's schedule. The media op will generally range in the 1-2 p.m. time frame, but notification will be sent out in advance of specific details. Practices are generally open for those wishing to watch, but give a heads up. Office and phone interviews may also be arranged throughout the week, depending on the schedule and student-athletes' media block. Please notify the communications staff of any special requests or any questions relating to media ops.

WWW.OLEMISSSPORTS.COM: All information regarding the Rebels, including player/coach bios, game recaps, notes, stats, and more, can be found online at the Official Website of Ole Miss Athletics, OleMissSports.com.

LIVE STATS: Live stats are available for each Ole Miss baseball game. Links to follow will be made available online at OleMissSports.com, and can generally be found specifically in the game previews or in the game notes. For all Rebel home games, live stats are available on the schedule page via Gametracker, or on StatBroadcast by visiting olemiss.statbroadcast.com

WORKING CREDENTIALS: For any special credential requests, please email Alex Sims at least 24 hours in advance of the game to request credentials. Any last minute credential requests will be left at the Ole Miss Athletics Ticket Office will call location, located at the entrance of O-U Stadium/Swayze Field. For any other questions relating to credentials please contact the communications staff.

MEDIA PARKING: All season-long credential owners are permitted to park in Lot A, which is located next to the Main Athletics Building on the north side of Vaught-Hemingway Stadium. Single-came credential holders will also be placed on a list to park in Lot A.

TELEVISION INFORMATION: All Ole Miss home games not already scheduled for national television are broadcast live on SEC Network+, via WatchESPN. com and the ESPN app. Links for these broadcasts are made available on the schedule page at OleMissSports.com, as well as in each week's copy of the game notes. All other games scheduled on the ESPN family of networks can be found on the schedule page online, as well as the notes.

VISITING RADIO: All visiting teams traveling to O-U Stadium/Swayze Field will have full access to the venue's visiting radio booth, which is plenty spacious enough for a full crew plus any other traveling staff. For any special accomodations relating to radio please inform the communications staff prior to the game so arrangements can be made.

FOLLOW THE REBELS: Fans and media alike can get an exclusive, behind-the-scenes look at the Rebels on their official social media accounts, listed below and to the left. All four platforms will provide exclusive content throughout the season. Fans and media can also follow the Official Social Media Accounts of Ole Miss Athletics on Twitter (@OleMissSports), on Facebook (Facebook.com/OleMissSports), on Instagram (olemissathletics), and on Snapchat

#### **OLE MISS REBELS STYLE GUIDE**





ITU	MENIUAL					
NO	. NAME	POS.	B/T	HT./WT.	YREXP.	HOMETOWN/PREVIOUS SCHOOL
1	Adams, Jacob	IF	L/R	5-9/170	Sr1L	Conway, AR/Crowder College
2	Olenek, Ryan	OF/IF	R/R	6-4/190	Sr3L	Winter Park, FL/Trinity Prep
3	Anthony Servideo	IF	L/R	5-10/170	So1L	Jupiter, FL/Jupiter HS
4	Loposer, Knox	С	R/R	5-10/195	FrHS	Madison, MS/Jackson Prep
6	Dillard, Thomas	OF/C	S/R	6-0/230	Jr2L	Oxford, MS/Oxford HS
7	Hall, Josh	OF	L/R	5-9/185	FrHS	Birmingham, AL/Homewood HS
8	Bench, Justin	IF	R/R	6-0/180	FrHS	Redington Beach, FL/ Calvary Christian
9	Spears, Michael	OF	R/R	5-11/190	So1L	Winter Park, FL/Orangewood Christian
10	Keenan, Tyler	IF	L/R	6-3/240	So1L	Clayton, NC/Cleveland HS
11	Cockrell, Chase	IF/OF	R/R	6-4/225	Sr2L	Bastrop, LA/Hinds CC
12	Holston, Greer	RHP	R/R	6-4/220	Jr2L	Long Beach, MS/IMG Academy
13	Johnson, Cooper	С	R/R	6-0/215	Jr2L	Munedelein, IL/Carmel Catholic HS
14	Zabowski, Cole	IF	L/L	6-5/240	Jr2L	Lawrenceville, GA/Collins Hill
15	Kessinger, Grae	IF	R/R	6-2/200	Jr2L	Oxford, MS/Oxford HS
17	Hoglund, Gunnar	RHP/IF	L/R	6-4/225	FrHS	Hudson, FL/Dayspring Christian Academy
18	Green, Connor	RHP	R/R	6-4/225	Sr3L	Collierville, TN/St. Georges HS
19	Nabors, Hunter	С	R/R	5-11/215	JrJC	Montevallo, AL/Itawamba CC
20	Ethridge, Will	RHP	R/R	6-5/240	Jr2L	Liburn, GA/Parkview HS
21	Fowler, Jordan	LHP	L/L	6-3/180	So1L	Union City, TN/Dyer County HS
22	Hill, Kaleb	LHP	R/L	6-3/220	FrHS	Pine Bluff, AR/Watson Chapel
24	Phillips, Zack	LHP	L/L	6-0/170	JrJC	Texarkana, AR/Grayson County College
25	Elko, Tim	IF/OF	R/R	6-4/225	So1L	Lutz, FL/Hillsborough HS
26	Nikhazy, Doug	LHP/OF	L/L	5-10/200	FrHS	Windermere, FL/West Orange
27	Broadway, Taylor	RHP	R/R	5-11/205	JrJC	Cypress, TX/Tyler Junior College
28	Miller, Austin	RHP	R/R	6-7/225	Jr1L	North Liberty, IA/Kirkwood CC
29	Cioffi, Max	RHP	R/R	6-4/220	So1L	Chicago, IL/Saint Patrick HS
31	Coates, Colin	RHP	R/R	6-0/205	Sr1L	Nesbit, MS/Hinds CC
32	Fitzsimmons, Michael	IF	R/R	6-1/230	R-Sr3L	Eads, TN/Memphis University School
34	Myers, Tyler	RHP	R/R	6-1/190	JrJC	Houston, TX/Paris Junior College
35	Graham, Kevin	IF	L/R	6-0/195	FrHS	O'Fallon, MO/Westminster Christian
38	Savell, Logan	RHP	R/R	6-4/180	FrHS	Madison, MS/Madison Central
39	Steinberg, Jacob	RHP	R/R	6-2/225	FrHS	Darnestown, MD/St. John's College
40	Roth, Houston	RHP	R/R	6-3/220	Jr2L	Oxford, MS/Oxford HS
41	Smith, Pierce	LHP	L/L	6-5/220	Sr1L	Marietta, GA/Walton HS
44	Gindl, Carl	OF	L/R	5-10/185	So1L	Cantonment, FL/Pensacola Catholic HS
58	Falk, Ray	RHP	R/R	6-3/220	JrJC	Pacifica, CA/Skyline College
65	Caracci, Parker	RHP	R/R	6-0/205	R-Jr2L	Jackson, MS/Jackson Prep

ALP	PHABETICAL	
NO.	NAME	MAJOR
1	Adams, Jacob	General Business
8	Bench, Justin	Freshman Studies
27	Broadway, Taylor	General Studies
65	Caracci, Parker	Marketing
29	Cioffi, Max	Freshman Studies
31	Coates, Colin	Exercise Science
11	Cockrell, Chase	Criminal Justice
6	Dillard, Thomas	Sport and Recreation Admin.
25	Elko, Tim	Exercise Science
20	Ethridge, Will	General Business
58	Falk, Ray	General Studies
32	Fitzsimmons, Michael	Managerial Finance
21	Fowler, Jordan	General Business
44	Gindl, Carl	Electrical Engineering
35	Graham, Kevin	General Business
18	Green, Connor Bank	ing & Finance/Managerial Finance
7	Hall, Josh	Freshman Studies
22	Hill, Kaleb	Freshman Studies
17	Hoglund, Gunnar	General Studies
12	Holston, Greer	General Business
13	Johnson, Cooper	Sport and Recreation Admin.
10	Keenan, Tyler	Sport and Recreation Admin.
15	Kessinger, Grae	Managerial Finance
4	Loposer, Knox	Freshman Studies
28	Miller, Austin	General Business
34	Myers, Tyler	Exercise Science
19	Nabors, Hunter	General Studies
26	Nikhazy, Doug	Freshman Studies
2	Olenek, Ryan	General Business
24	Phillips, Zack	General Studies
40	Roth, Houston	Managerial Finance
38	Savell, Logan	Freshman Studies
3	Servideo, Anthony	Sport and Recreation Admin.
41	Smith, Pierce	Management
9	Spears, Michael	Accountancy
39	Steinberg, Jacob	Freshman Studies
14	Zabowski, Cole	History

AL DUADETICAL

#### **COACHING STAFF**

Head Coach: #5 Mike Bianco, 19th Season (LSU, 1989) Assistant Coach: #16 Carl Lafferty, 13th Season (Ole Miss, 2004) Assistant Coach: #30 Mike Clement, 5th Season (Morningside, 2002)

Volunteer Assistant Coach: #23 Marc MacMillan, 6th Season (Ole Miss, 1996)

#### SUPPORT STAFF

Director of Operations (Exernal Affairs): Chris Cleary, 1st Season (Menlo, 2012) Director of Operations (Internal Affairs): Chris Goudoras, 2nd Season (Bentley, 2015)

Athletic Trainer: Josh Porter, 7th Season (UNCG, 2007)

Strength and Conditioning: Zach Boone, 2nd Season (West Virginia, 2011)

## **ROSTER BREAKDOWN**

#### BY CLASS

Seniors | 7 Jacob Adams Colin Coates Chase Cockrell Michael Fitzsimmons Connor Green Ryan Olenek Pierce Smith

Juniors | 14 Taylor Broadway, Parker Caracci, Thomas Dillard, Will Ethridge, Ray Falk, Greer Holston, Cooper Johnson, Grae Kessinger, Austin Miller, Tyler Myers, Hunter Nabors, Zack Phillips, Houston Roth, Cole Zabowski

Sophomores | 7 Max Cioffi Tim Elko Jordan Fowler Carl Gindl Tyler Keenan Anthony Servideo Michael Spears

Freshmen | 9 Justin Bench Kevin Graham Josh Hall Kaleb Hill Gunnar Hoglund Knox Loposer Doug Nikhazy Logan Savell Jacob Steinberg

## PRONUNCIATION GUIDE

Parker Caracci Cuh-RAY-see Max Cioffi CHO-fee Carl Gindl GIHN-dull Gunnar Hoglund HO-glund Grae Kessinger Gray KES-sing-jer Knox Loposer Luh-POSS-er Doug Nikhazy Nuh-KAY-zee Oh-LIN-nick Ryan Olenek Anthony Servideo Sir-VID-ee-oh Cole Zabowski Zuh-BOW-ski

Mike Bianco Bee-AIN-co

## **HEAD COACH MIKE BIANCO**



#### NOTING NO. 5

- Longest tenured coach in baseball, football or men's basketball in the SEC.
- · All-time wins leader at Ole Miss
- · 3rd all-time winningest coach in SEC history
- Winningest active coach in the SEC
- 15 postseason berths in 18 seasons
- 106 Rebels selected in MLB Draft in 18 seasons
- Coached 19 future MLB Rebels in 19 seasons
  Two SEC Tournament titles, one SEC Regular-
- Season title, three SEC Western Division titles
- LSU graduate; caught Ben McDonald, Russ Springer, Curtis Leskanic, John O'Donoghue, Chad Ogea and Paul Byrd, led Tigers to CWS semifinals in 1989
- Has five children: sons, Michael, Benjamin (sophomore for Louisville baseball), Andrew (freshman for LSU baseball) and Samuel (Louisiana baseball commit) and one daughter, Catherine.

Ole Miss named Mike Bianco head coach of the Rebel baseball program on June 7, 2000. Since then, Bianco has become the winningest head coach in program history and one of the top coaches in Southeastern Conference history while establishing Ole Miss as one of the premier programs in college baseball.

In 18 seasons leading the program, Bianco has delivered 15 postseason appearances, including five Super Regional berths and a trip to the College World Series in 2014. He has racked up 710 victories, holding a 710-412-1 (.633) record. Those wins are the most in Rebel baseball history and rank fifth all-time among coaches in the SEC. He also stands as the winningest and longest-active coach in the SEC among the three major men's sports of baseball, men's basketball and football. The Rebels have reached the 30-win plateau in each of Bianco's 18 seasons, including seven 40-win campaigns, proving that the Rebels don't rebuild under Bianco—they reload.

The Rebels posted three straight 40-win seasons from 2005-07 for the first time in school history and have hit the program record of 48 wins three times, most recently a 48-17 (.738) season in 2018, which came as the best win percentage by a Rebel team in the past 48 seasons.

To become the all-time winningest coach in Ole Miss history, Bianco passed Rebel legend Jake Gibbs with his 486th win on March 9, 2013, against Lipscomb in non-conference action. On March 6, 2016, he won his 600th game at Ole Miss to become just the ninth coach in SEC history to record at least 600 wins. On May 11, 2018, Bianco became just the fifth coach in history to record 700 wins with an SEC school, as well as earning his 800th career win with a victory over Auburn.

The winning tradition has led to a wealth of success in the nation's strongest baseball conference. Under Bianco, the Rebels have won four SEC Western Division titles, two SEC Tournament titles and one SEC regular-season championship, coming in 2009. Ole Miss captured the SEC Tournament title in 2006 and again in 2018. The Rebels also won the SEC West crown in 2018, becoming just the second in program history to win both a divisional and tournament title in the same season.

#### **AWARD-WINNING REBELS**

On the field, Bianco has established a tradition of developing some of the nation's top players, as the Rebels have seen a combined 76 selections to All-America and Freshman All-America teams over the past 18 seasons. During the 2018 campaign, two Rebels earned Freshman All-America status in Tyler Keenan and Jordan Fowler, and closer Parker Caracci was selected to three different All-American teams. The feat marked the third consecutive season that Ole Miss has produced at least two Freshman All-Americans.

Ole Miss also became the first school to produce two different finalists for the Johnny Bench Award in consecutive seasons when Stuart Turner and Will Allen were named as finalists in 2013 and 2014, respectively. Turner claimed the award in 2013, becoming the first catcher in program history to be tabbed as the national catcher of the year. Nick Fortes carried on the tradition in 2018, earning a Johnny Bench Award semifinalist and

The Rebels have totaled 59 All-SEC nods under Bianco. Most recently, Ryan Olenek earned first-team honors in 2018, while Nick Fortes and Caracci were named to the second team. First baseman Cole Zabowski earned an All-Defensive Team nod, while Anthony Servideo was tabbed as an All-SEC freshman.

Bianco's Rebels have brought home a number of awards from the league office as well, including Stephen Head's SEC Player of the Year laurel in 2004, Drew Pomeranz earning SEC Pitcher of the Year honors in 2010 and the Rebels' trio of SEC Freshman of the Year winners: Seth Smith in 2002, Head in 2003 and Jordan Henry in 2007.

Bianco has also coached five C Spire Ferriss Trophy winners, given annually to the best college baseball player in Mississippi. Head won it in 2004, followed by Brian Pettway in 2005, Scott Bittle in 2008, Pomeranz in 2010 and Auston Bousfield in 2014.

The Rebels have also celebrated great academic success under Bianco. Five of his Rebels have been named CoSIDA Academic All-District. The SEC's First-Year Academic Honor Roll has included 59 Bianco-coached Rebels, while 194 student-athletes have been selected to the SEC Academic Honor Roll.

#### PERSONAL BACKGROUND

Bianco's winning ways can be traced back to his playing days. After spending two seasons at Indian River (Fla.) Community College, he played two seasons for Skip Bertman at perennial national-power LSU in 1988 and 1989. He was the starting catcher and team captain for the Tigers' 1989 team that finished third at the College World Series in Omaha, Nebraska. He homered in LSU's 6-3 win over Miami (Fla.) in the 1989 CWS to help advance the Tigers to the semifinals.

Bianco, 51, was born May 3, 1967, and is a native of Seminole, Florida. He is married to the former Camille Marquette, and the couple has five children: sons, Michael, Benjamin, Andrew and Samuel, and one daughter, Catherine.

Bianco was inducted into the Indian River Community College Hall of Fame in 2003. He was also named to the All-Alex Box Omaha Era Team by LSU in 2008. In 2010, Bianco was inducted into the Seminole High School Hall of Fame.

#### RECORD BREAKDOWN

OVERALL (22ND SEASON)
AT OLE MISS (19TH SEASON)

847-507-1 (.625) 747-436-1 (.631)

#### YEAR-BY-YEAR RECORDS

Year	School	W-L	Conf.	NCAA
1998	McNeese State	30-26		
1999	McNeese State	31-25		
2000	McNeese State	39-20		Regional
2001	Ole Miss	39-23-1	17-13	Regional
2002	Ole Miss	37-19	14-16	
2003	Ole Miss	35-27	17-13	Regional
2004	Ole Miss	39-21	18-12	Regional
2005	Ole Miss	48-20	18-12	Super Regional
2006	Ole Miss	44-22	17-13	Super Regional
2007	Ole Miss	40-25	16-14	Super Regional
2008	Ole Miss	39-26	15-15	Regional
2009	Ole Miss	44-20	20-10	Super Regional
2010	Ole Miss	39-24	16-14	Regional
2011	Ole Miss	30-25	13-17	
2012	Ole Miss	37-26	14-16	Regional
2013	Ole Miss	38-24	15-15	Regional
2014	Ole Miss	48-21	19-11	CWS
2015	Ole Miss	30-28	15-14	Regional
2016	Ole Miss	43-19	18-12	Regional
2017	Ole Miss	32-25	14-16	
2018	Ole Miss	48-17	18-12	Regional
2019	Ole Miss	37-24	16-14	
Total	22 Seasons	847-507-1	310-259	

#### BIANCO VS. 2019 OPPONENTS

DITITION TO: E010 011				
<u>Team</u>	.Wins	Losses	Ties	Percentage
Alabama	.35	. 29	0	547
Arkansas	.37	. 29	0	554
Arkansas-Pine Bluff	.10	. 0	0	1.000
Arkansas State	.28	. 11	0	
Auburn	.34	. 27	0	557
ECU	.3	. 1	0	
Florida	.27	. 20	0	574
Kentucky	.29	. 18	0	617
Little Rock	.13	. 2	0	867
Long Beach State	.5	. 1	0	
Louisville	.5	.7	0	417
LSU	.32	. 37	0	464
Memphis	.27	. 11	0	
Mississippi State	.37	. 43	0	463
Missouri	.88	. 6	0	571
North Alabama	.0	. 1	0	
Southern Miss	.19	. 21	0	475
Tennessee	.29	. 19	0	604
Texas A&M	.15	. 9	0	609
Tulane	.9	.7	0	563
UAB	.5	. 2	0	714
UT Martin	.9	. 0	0	1.000
Wright State	.7	. 4	0	636

#### RECORD BREAKDOWN

Category	Record (Pct)
Home	480-176-1 (.731)
Road	201-196 (.506)
Neutral	67-63 (.512)
vs. SEC Teams	347-293 (.540)
vs. SEC West	189-167 (.528)
vs. SEC East	164-127 (.562)
In SEC Games	310-259 (.545)
SEC Tournament	
NCAA Regionals	25-21 (.543)
NCAA Super Regionals	5-9 (.357)
NCAA College World Series	2-2 (.500)
Non-Conference Foes	394-140-1 (.737)
In February	123-30 (.804)
In March	246-119-1 (.674)
In April	208-133 (.610)
In May	141-125 (.525)
In June	26-24 (.520)
One Run Games	161-126 (.558)
Two Run Games	101-70 (.588)
Extra-Inning Games	43-31 (.581)

#### BIANCO CLIMBING RECORD BOOKS

Head coach Mike Bianco began the season fifth on the all-time SEC coaching wins chart, and since, the Rebel head coach has moved to third. When Ole Miss defeated Texas A&M 13-3 on Friday, April 26, Bianco won his 739th game as the Rebel head coach, moving him to third all-time past South Carolina's Ray Tanner. On Friday, April 5, Ole Miss turned in a dominant 12-4 win over Florida to deliver Bianco's 300th win in SEC play, Ole Miss has finished at .500 or above in SEC play in 15 of Bianco's 19 seasons.

#### **GAME OF THRONES**

Ole Miss returns to Hoover as the reigning SEC Tournament Champion. The Rebels fell in their first game of the conference tournament to Auburn but reeled off five straight wins against top competition to capture the crown. The run culminated with a 9-1 drubbing of LSU in the title game. The Rebels won their third SEC Tournament title and their ninth overall conference crown. Ole Miss also secured a share of the SEC Western Division title in 2018, the 15th West championship won by the Rebels.

#### MENTIONABLE HONORS

Ole Miss earned four preseason All-SEC honors, the most in Rebel baseball history and tied for the most in the conference this season. Six of the Rebels' starting nine offensive players carry either 2019 preseason or 2018 postseason honors into the start of the season. Full awards list on page 10.

#### 2019 Weekly Honors

Thomas Dillard - SEC Player of the Week (Week 2), Golden Spikes Award Performance of the Week (Week 2), NCBWA National Hitter of the Week (Week 2), Collegiate Baseball National Player of the Week (Week 2) Ryan Olenek - Collegiate Baseball National Player of the Week (Week 3)

Doug Nikhazy - SEC Freshman of the Week (Week 8, Week 11)

Cooper Johnson - SEC Player of the Week (Week 12)

#### **FERRISS FINALISTS**

This week, Grae Kessinger and Tyler Keenan were both named finalists for the C Spire Ferriss Trophy, given annually to the top college baseball player in the state of Mississippi. Ryan Olenek was a finalist for the Rebels in 2018. Kessinger and Keenan will try to become the sixth Rebel to win the award.

#### **REBS VS. DORES**

Ole Miss and Vanderbilt have met 125 times coming into Sunday's SEC Tournament Championship Game with the Rebels holding the all-time series lead at 66-59.

The Rebels last met the Commodores in Nashville a season ago. Ole Miss claimed a dominant 11-3 victory in Game 1. The two squads played a pair of 7-inning games to decide the series, and the Commodores took both games, 8-7.

Ole Miss is 5-4 all-time against Vanderbilt in the SEC Tournament. The Rebels have won the last three meetings in 2008 (8-7), 2014 (7-2) and 2016 (12-9).

Three current Rebels played in the most recent SEC Tournament meeting. Ryan Olenek went 1-for-4 with a run scored, Michael Fitzsimmons was 1-for-2 with an RBI and Connor Green tossed 1.1 innings with two runs allowed, one earned, on three hits. Ole Miss jumped out to a 10-0 lead before Vanderbilt mounted a comeback, scoring all nine of its runs in the final four innings, but the Rebels held on for a 12-9 win.

Last year, Olenek led the way offensively against the Commodores, going 8-for-12 (.667) in the series with five runs scored, a double, a home run and three RBI. Tyler Keenan also homered in the series, whole Thomas Dillard drove in a pair of runs and scored three. Max Cioffi, Austin Miller and Greer Holston all posted flawless 0.00 ERAs in relief in the series.

<u>SEC STANDINGS</u>										
(Eastern)										
School	SEC	Pct.	Overall	Pct.	Last 10	Strk				
Vanderbilt	23-7	.767	45-10	.818	9-1	W5				
Georgia	21-9	.700	42-14	.750	8-2	W4				
Tennessee	14-16	.467	38-18	.679	6-4	L1				
Missouri	13-16-1	.450	34-21-1	.616	4-6	L4				
Florida	13-17	.433	33-23	.589	5-5	W3				
South Carolina	8-22	.267	28-27	.509	4-6	W1				
Kentucky	7-23	.233	26-29	.473	4-6	L3				
		(Wes	stern)							
School	SEC	Pct.	Overall	Pct.	Last 10	Strk				
Arkansas	20-10	.667	40-15	.727	6-4	L2				
Mississippi Stat	e 20-10	.667	45-11	.804	8-2	L1				
LSU	17-13	.567	34-22	.607	4-6	L1				
Texas A&M	16-13-1	.550	36-19-1	.652	6-4	W2				
Ole Miss	16-14	.533	33-23	.589	3-7	W1				
Auburn	14-16	.467	32-23	.582	4-6	W1				
Alabama	7-23	.233	30-26	.536	4-6	L3				
	,									

#### **PLAYER OF THE WEEK**

Feb. 18	Austin Martin, Vanderbilt
Feb. 25	Thomas Dillard, Ole Miss
Mar. 4	T.J. Hopkins, South Carolina
Mar. 11	Tucker Maxwell, Georgia
Mar. 18	Elijah MacNamee, Mississippi State
Mar. 25	Jordan Westburg, Mississippi State
Apr. 1	Chris Reid, LSU/JJ Bleday, Vanderbili
Apr. 8	Josh Smith, LSU
Apr. 15	T.J. Collett, Kentucky
Apr. 22	Casey Martin, Arkansas
Apr. 29	Jake Mangum, Mississippi State

May 6 May 13

May 20

Feb. 18

Feb. 25

Mar. 18 Mar. 25 Apr. 1

Apr. 8

Apr. 15 Apr. 22

Apr. 29 May 6

May 13 May 20

Apr. 29

May 6 May 13

May 20

Mar. 4 Mar. 11

#### Cooper Johnson, Ole Miss Andre Lipcius, Tennessee Stephen Scott, Vanderbilt

#### PITCHER OF THE WEEK

I II OHEN OF THE WEEK
John Doxakis, Texas A&M
Zach Linginfelter, Tennessee
Tanner Burns, Auburn
Jack Owen, Auburn
Christian Roa, Texas A&M
Drake Fellows, Vanderbilt
Zack Thompson, Kentucky
Sam Finnerty, Alabama/Tony Locey, Georgia
Garrett Stallings, Tennessee
Emerson Hancock, Georgia
T.J. Sikkema, Missouri
Ethan Small, Mississippi State
Drake Fellows, Vanderbilt/Tony Locey, Georgia
Jack Leftwich, Florida/Garrett Stallings, Tennesse
Table 201111011, Frontas, adirote otalingo, formoso

	FRESHMAN OF THE WEEK
Feb. 18	Jaden Hill, LSU
Feb. 25	JT Ginn, Mississippi State/Kendrick Calilao, Florida
Mar. 4	JT Ginn, Mississippi State/Brett Kerry, South Carolina
Mar. 11	Ty Coleman, Texas A&M
Mar. 18	Kendrick Calilao, Florida
Mar. 25	Jacob Nesbit, Arkansas
Apr. 1	Christian Scott, Florida
Apr. 8	Doug Nikhazy, Ole Miss
Apr. 15	Kumar Rocker, Vanderbilt
Apr. 22	Cole Henry, LSU/Connor Noland, Arkansas

Cole Henry, LSU/Connor Noland, Arkansas Doug Nikhazy, Ole Miss Ryan Bliss, Auburn/Cole Wilcox, Georgia Brett Kerry, South Carolina

Joseph Menefee, Texas A&M/Landon Marceaux, LSU

REBELS IN THE RANKINGS																	
	Pre. W1 W2 W3 W4 W5 W6 W7 W8 W9 W10 W11 W12 W13 W14 W15 Final																
Baseball America	13	13	13	12	12	18	22	20	15	18	23	18	11	17	21	-	-
Collegiate Baseball	11	13	17	18	19	28	NR	NR	16	17	22	17	13	18	NR	-	-
D1Baseball	10	10	10	10	9	18	24	18	11	15	19	13	11	15	22	-	-
Perfect Game	10	10	10	9	7	15	21	19	10	11	17	15	12	21	NR	-	-
NCBWA	11	16	17	15	12	20	25	19	15	17	19	16	15	19	24	-	-
USA Today/ESPN	10	10	10	13	8	20	22	18	15	17	19	15	14	16	23	-	-
RPI	-	-	-	-	32	28	48	30	20	25	28	21	18	28	31	-	-

## PROBABLE STARTERS

#### **TUESDAY**



LHP Zack Phillips
Jr. | Texarkana, Ark.
4-3, 4.89 ERA, 51 K, 24 BB



RHP Patrick Raby
Sr. | Knoxville, Tenn.
9-1, 2.67 ERA, 72 K, 37 BB



#### PHILLIPS NOTES

- Making 13th career start
- Wed. (5/22) vs. Arkansas: 5.2 IP, 4 R, 4 ER, 4 H, 2 BB, 3 K in loss
- Starting on three days rest
- Governor's Cup vs. Mississippi State (4/23): 5.1 IP, 1 H, 3 R, 2 ER, 2 BB, 5 K
- Started combined no-hitter 3/20 vs. UAPB
- Opened season as Saturday starter; Made first midweek start Wednesday vs. UAPB
- Played two years at Grayson CC in Texas
- Went 10-1 as a starter with a 2.70 ERA; All-Conference and All-Region First Team honors
- Held opposing batters to a .138 batting average while striking out 11 in 10 innings of work this spring

## THE BULLPEN



RHP Parker Caracci R-Jr. | Jackson, Miss. 3-3, 11 SV, 5.16 ERA, 36 K, 17 BB, 29.2 IP

- Three saves in SEC Tourney; ties tourn. record
   Surpassed his 2018 mark with 11 saves yesterday vs. Georgia
- No ER allowed in last four appearances
- Preseason All-America, Preseason All-SEC
- 2018 MLB Draft Pick (R37 Toronto)
- 2018 USA Baseball Collegiate National Team; Posted 0.00 ERA, in 9.2



**RHP Tyler Myers** 

Jr. | Houston, Texas 2-0, 3.41 ERA, 33 K, 7 BB, 34.1 IP

- Last 4 app: 4.1 IP, 4 H, 0 R, 1 BB, 4 K
- Turned in 10 straight scoreless IP 3/13-3/31
  K/BB ratio: 4.71
- Played for two years at Paris JUCO in Texas
- Went 39.2 IP in 2018 w/ 2.49 ERA, 35 K;

Named to the 2018 NJCAA Texas / New Mexico All-Star game

• Was named 1st team All-District pitcher and team MVP in 2015 before being selected to play in the Houston Area Baseball All-Star game



**LHP Kaleb Hill**Fr. | Pine Bluff, Ark.

0-0, 7.94 ERA, 14 K, 6 BB, 11.1 IP

- vs. MSU: 0.2 IP, 0 H, 0 R, 0 BB, 0 K
  Went 2.0 IP in combined no-hitter vs. UAPB
- 2018 MLB Draft Selection (39th Round -Cleveland Indians)
- Had a career ERA under 1.00 in high school ling 184 strikeouts and a career batting average against

at 0.92, including 184 strikeouts and a career batting average against of just .123



**RHP Max Cioffi** 

So. | Chicago, III. 2-2, 4.67 ERA, 34 K, 9 BB, 27.0 IP

- 1.2 scoreless innings yesterday vs. Georgia; earned second win of season
- Ten outings with 1 R or fewer allowed in 2019
- Was outstanding in 2019 debut, going 3.2

scoreless with just one hit allowed (.091 opponent batting average) while striking out five and walking one (2/16 vs. WSU)

• 14 relief appearances as frosh., 23.0 IP with a 1.96 ERA, the lowest of all Rebel pitchers with more than one IP



**RHP Austin Miller** 

Jr. | North Liberty, Iowa 5-2, 2 SV, 2.90 ERA, 55 K, 20 BB, 49.2 IP

- Currently tied for program single-season record in relief appearances (30)
- Third on team with 55 K, 2nd w/ .196 BA against
  First arm out of the Rebel bullpen in 2019;
  Excellent outing, going 3.1 innings with one run

allowed on three hits with 2 Ks and 0 BB

- Had a 7.33 K/BB ratio in 2018
- Made 12 relief app. with a 4.02 ERA in15.2 innings of work last year



RHP Ryan Olenek

Sr. | Winter Park, Fla. 0-0, 2 SV, 1.50 ERA, 6 K, 3 BB, 6.0 IP

- Earned second career save Tue. vs. Mizzou
- Sat. at Tenn: Threw perfect 9th inning, retiring three straight to earn first career save
- Third career app: 3/13 at Louisville: Pitched perfect eighth inning, retiring three straight, 1 K.
- $\bullet$  2019 debut: 2/26 vs. UT Martin; Pitched flawless 9th inning, retiring three straight batters, striking out two
- First career app: 6/4/18 in Oxford Regional vs. Tennessee Tech
- Posted 1.14 ERA his senior year of high school



## RHP Will Ethridge

Jr. | Lilburn, Ga. 6-6, 3.00 ERA, 67 K, 20 BB

- No. 12 in the SEC in ERA
- Worked primarily as reliever in 2018; expected to come out of 'pen Sunday
- 2017 Freshman All-American (CB)
- 2016 MLB Draft Selection (35th Round-Mariners)
- Had the lowest ERA (0.60) of all pitchers this fall
- Made 26 relief appearances in 2018, working 50.2 inn.



#### **RHP Taylor Broadway**

Jr. | Cypress, Texas 1-0, 7.17 ERA, 22 K, 3 BB, 21.1 IP

- Closed out combined no-hitter 3/20 vs. UAPB
- K/BB ratio: 7.0 (Team-best)
- Excellent second appearance as a Rebel Tuesday vs. UT Martin; 2.0 IP, 1 H, 0 BB, 0 R, 3 K
- Made Rebel debut in Game 2 vs. Wright State;

Allowed three runs on three hits with 2 BB, 1 K
• 2017 NJCAA DIII Player of the Year, 1st Team All-American for Tyler JC



#### **RHP Connor Green**

Sr. | Collierville, Tenn. 3-2, 4.63 ERA, 23 K, 11 BB, 23.1 IP

- Earned 1st career win Sunday at Tulane
- Earned 2nd career win Tuesday vs. UT Martin
- Made nine relief appearances in 2018
- Allowed five runs on 11 hits in 12.0 innings of work for a 3.75 ERA, while striking out nine
- Three straight appearances without allowing a hit against Memphis,
   Southern Miss and Arkansas State last year

## PITCHING NOTES

#### STARTING OFF

Ole Miss must replace its entire weekend starting rotation as Ryan Rolison (1st Round), Brady Feigl (5th Round) and James McArthur (12th Round) were all selected in the 2018 MLB Draft.

#### SEC STRONG

Ole Miss tied for the fewest walks allowed in SEC play this season.

#### FILLING UP THE ZONE

Ole Miss entered the SEC Tournament No. 21 in the nation in strikeout-to-walk ratio at 2.73. The Rebels are 27th nationally and third in the SEC with 3.28 walks allowed per nine innings.

#### **GOOD WILL PITCHING**

Will Ethridge earned the Friday night role after posting the team's best ERA over the offseason. The junior out of Lilburn, Georgia, posted a minuscule 0.60 ERA in the fall with 18 strikeouts compared to four walks (4.50 K/BB). He kept it going in the spring, holding opposing hitters to two runs over 11 innings for a 1.67 ERA.

Ethridge turned in the best start of his career Friday night against Kentucky, going 7.0 scoreless innings with just three hits allowed, no walks and 11 strikeouts in the Rebels' 8-2 victory.

#### **NIKHAZY CRAZIES**

Freshman lefty Doug Nikhazy has moved into the Saturday night role and has been electric. He didn't disappoint in his first weekend start and first SEC start at Missouri. Nikhazy took a no-hitter into the seventh inning and exited after 7.2, having allowed no runs on two hits. Parker Caracci closed out the win, and the two combined a two-hit shutout. Nikhazy became the first Rebel freshman to start a shutout in SEC play since Drew Pomeranz on April 5, 2008, against Vanderbilt.

The lefty out of Windermere, Florida, was named SEC Freshman of the Week after shutting down Florida, going 6.0 innings with just one run allowed and six strikeouts. He turned in another terrific performance last week against Texas A&M, striking out a career-high 10 in 7.0 innings with no walks, four hits and just one earned run allowed to once again earn SEC Freshman of the Week honors. The 10 strikeouts came as the most by a Rebel freshman since Will Ethridge fanned 10 in his collegiate debut.

Nikhazy is the only player in the conference to be named SEC Freshman of the Week twice during SEC play this season. Nikhazy's two awards and Tyler Keenan's two Freshman of the Week nods in 2018 made it back-to-back years that the Rebels have had a player bring home the honor twice during SEC play.

At season's end, Nikhazy earned a spot on the SEC All-Freshman Team.

#### **GUNNAR ON TARGET**

The final starting role was taken by highly touted freshman Gunnar Hoglund. Hoglund was drafted in the first round of the 2018 MLB Draft by the Pittsburgh Pirates but elected to come to Oxford. The rookie out of Hudson, Florida, has lived up to his billing thus far. His fall ERA was second only to Ethridge at 1.23 over 14.2 innings of work. He was outstanding in the spring as well, posting a 6.0 strikeout-to-walk ratio, going 8.2 innings without issuing a free pass. Before his final start of the spring, he allowed just two earned runs. Hoglund turned in a quality start in his last outing at Swayze against Texas A&M, going a career-long 6.0 innings with just two runs allowed on five hits with no walks and three strikeouts to help the Rebels sweep the Aggies.

#### **CLOSING TIME**

Parker Caracci had a breakout 2018 season that ended in All-America honors and a selection in the 37th round of the MLB Draft by the Toronto Blue Jays. However, Caracci elected to return for his redshirt-junior campaign, and he has worked his way back to top form going into the season. Caracci pitched for the USA Baseball Collegiate National Team over the summer, posting a perfect 0.00 ERA with two saves and an opposing batting average of .094 in 9.2 innings of work. Heading into the season, Caracci is a first-team All-American according to Perfect Game, in addition to four other All-America nods. He's also All-SEC Second Team and is on the NCBWA Stopper of the Year Award Watch List. After a slow start to 2019, Caracci has caught fire with the start of SEC play. Caracci went eight straight outings without allowing a run. His streak spanned 13.1 innings, in which he allowed just six hits with three walks, while striking out 19.

## THE BULLPEN



# RHP Greer Holston Jr. | Long Beach, Miss. 0-0, 0.00 ERA, 1 K, 1 BB

- Made first app. of 2019 Tue. vs. MSU (1 IP, 0 ER)
  Made 24 apperances in 2018, all in relief, third
- most appearances behind Caracci and Ethridge
   Allowed 1 R or fewer in 21 of 24 app, in 2018
- Allowed I K of lewer III 21 of 24 app. III 2016
- Threw two innings, striking out three and

allowing no runs on no hits and one walk to close out SEC Tournament Championship win over LSU  $\,$ 



#### LHP Jordan Fowler So. | Union City, Tenn. 1-0, 6.62 ERA, 18 K, 12 BB, 17.2 IP

- Win 3/19 vs. UAPB moved him to No. 1 in Ole Miss history for career win pct. (8-0, 1.000)
- 2018 Freshman All-American (Collegiate Baseball, NCBWA)
- 2017 MLB Draft Selection (R25 Texas Rangers)
- Combined with four others for two-hitter vs. Georgia St. on 3/14/18
- Tied single-season freshman record with seven straight wins
- Tied single-season program record with 1.000 win percentage

### TEAM DEFENSIVE RANKINGS (TOP 50)

Category	NCAA Rank	SEC Rank	Total
K/BB Ratio	23	5	2.71
BB/9 Inn	27	3	3.28
Fielding Pct.	45	6	976

### OLE MISS PITCHING COACHES



MIKE BIANCO
Mound Visits/Pitch Calling



CARL LAFFERTY
Bullpen

## PROBABLE STARTERS



SS Grae Kessinger

Jr. | Oxford, Miss. .333 BA, 58 R, 17 2B, 5 HR, 44 RBI

- 1st Team All-SEC
- · Brooks Wallace Award Semifinalist
- · Led SEC in hits, 2nd in BA, OBP during conf. play
- Had 40-game reached-base streak snapped
- Vs. SEC: .405/.472/.556, 27 R. 26 RBI, 13 XBH
- 2017, 2018 SEC Academic Honor Roll; 3.58 GPA in managerial finance
- Grandson of Don Kessinger, six-time MLB All-Star and Ole Miss All-

American/Former Coach. Dad and uncle played BSB at Ole Miss.



CF Rvan Olenek

Sr. | Winter Park, Fla. .348 BA, 39 R, 13 2B, 1 HR, 29 RBI

- No. 5 in the SEC in batting average
- 2nd in SEC with 16 HBPs
- T3rd all-time in Ole Miss history with 53 doubles
- · Week 3 Collegiate Baseball National Player of the Week
- 2019 Preseason All-American (Collegiate Baseball)
- 2018 MLB Draft Pick R17 (Giants)
- 2018 C Spire Ferriss Trophy Finalist; All-SEC First Team
- Utility man has played CF, RF, LF, 3B, 2B, SS, DH w/ three P appearance.
- · Excellent athlete; Three-time Omaha Challenge winner



DH Cole Zabowski

Jr. | Lawrenceville, Ga. .307 BA, 42 R, 15 2B, 10 HR, 44 RBI

- · 3-for-4, R yesterday vs. Georgia
- 5th in conference w/ 7 HR in SEC games
- · 6th in SEC in slugging in conference play
- 8th in confernece w/ 67 total bases in SEC games
- Last 11 SEC Gm: .370 BA, 6 R, 4 RBI, 5 2B, 1 HR
- 2019 Preseason All-SEC First Team
- 2018 SEC All-Defensive Team, Gold Glove Award Finalist
- Hit .300 with eight doubles, 10 HR and .481 slugging pct. in 2018



LF Thomas Dillard

Jr. | Oxford, Miss. .306 BA, 51 R, 9 2B, 10 HR, 49 RBI

- . No. 15 in the nation, 2nd in SEC with 53 walks
- · No. 2 in walks (25) in SEC play
- 2019 Preseason All-American (D1Baseball)
- 2018 SEC All-Tournament Team; College Home

Run Derby (3rd place)

- 2017, 2018 SEC Academic Honor Roll & Community Service Team
- Grandfather, Wilson, played HB for Ole Miss football team (1949-52)



#### 3B Tyler Keenan

So. | Clayton, N.C. .276 BA, 34 R, 7 2B, 13 HR, 60 RBI

- . No. 39 in the nation, 5th in SEC with 60 RBI
- Led SEC with 27 walks drawn in conference play
- · Leads team, 7th in SEC with 13 home runs
- 10th in SEC in OBP during conference play (.450)
- · Last week: two home runs, two runs scored 5 RBI, four walks drawn • 2019 Preseason All-SEC Second Team; 2018 Freshman All-American
- 2x SEC Freshman of the Week; 1x SEC Player of the Week in 2018
- Outstanding defensive 3B; Made just five errors as a freshman



#### 2B Jacob Adams

Sr. | Conway, Ark. .211 BA, 19 R, 5 2B, 0 HR, 14 RBI

- Sun. at LSU: Career-high 4 H (4-for-5, 2 R, RBI, 2B)
- Just 4 errors made all season; 1 in SEC play
- W/ runners on third < 2 outs: 9-for-12 (.750)
- 2018 NCAA Oxford Regional All-Tournament Team
- · Homered in SEC Tournament win over Auburn, went 1-for-3 with a
- double in championship game victory over LSU
- · Had RBI triple, run scored in NCAA Regional win over Saint Louis
- Played two seasons at Crowder College; Led team to NJCAA World Series
- · All-State, 7A State Runner-Up out of Conway HS



#### RF Anthony Servideo

So. | Jupiter, Fla.

.277 BA, 53 R, 10 2B, 1 HR, 20 RBI, 22 SB

- 12th in runs scored (27) during conference play
- 2nd in SEC w/ 22 stolen bases
- 27 runs scored in last 28 games
- Natural middle infielder; Filling OF/IF utility role in 2019
- · 2018 SEC All-Freshman Team (2B)
- 2017 Honorable Mention All-American (PG); 9A-9 Player and Hitter of the Year out of Jupiter HS
- Cal Ripken League All-Star, Hit .391 for Baltimore Redbirds this summer



#### 1B Kevin Graham

Fr. | O'Fallon, Mo. .258 BA, 23 R, 6 2B, 9 HR, 31 RBI

- T2nd in SEC in HR among freshmen (9)
- · Had 10-game hitting streak end in SEC Tourney
- Made first career start 3/10 vs. UAB; Hit home run in first at-bat as starter for first career hit
- Led Ole Miss with .389 batting average this spring
- · Conference Player of the Year, All-Missouri First Team (USA Today) out
- of Westminster Christian Academy • Grandfather, Cal Neeman, played for Chicago Cubs



### C Cooper Johnson

Jr. | Mundelein, III. .253 BA, 31 R, 10 2B, 6 HR, 25 RBI

- · Second Team All-SEC; SEC All-Defensive Team
- LSU series: .545/.643/.909, 6 R, 5 RBI, 2B, HR
- •5/6 at LSU: 4-for-5, 4 R, 4 RBI (Career-high H, R)
- Has caught 17 runners stealing; 2 PO (2nd in SEC)
- Ole Miss: T-Fewest stolen bases allowed (28) in SEC
- · Buster Posey Award Watch List; Week 12 SEC Player of the Week
- 2016 MLB Draft Selection (R26 Cincinnati)
- · Elite defensive catcher; Has thrown out 39 baserunners in OM career



#### DH Tim Elko

So. | Lutz, Fla.

.155 BA, 7 R, 2 2B, 2 HR, 8 RBI

- Hit first career triple Wednesday vs. UAPB
- · Moved from 3B to OF in offseason
- · Could still see time at corner infield · Had team's second-highest batting average

(.387) this spring with one home run, four doubles

- Hit first career HR at Georgia State (3/14/18)
- · No. 69 prospect in the nation and Perfect Game All-American out of Hillsborough HS; 2017 PG Florida HS Dream Team
- · Member of FCA and NHS, Hillsborough HS Vice President



#### OF Carl Gindl

So. | Cantonment, Fla. .250 BA, 12 R, 1 2B, 0 HR, 6 RBI

- · Scored from 2nd on a sac fly vs. UT Martin • Fastest player on roster; Posted 2.60-sec 20-yard
- dash, 6.42-sec 60-yard dash in 2018 Omaha Challenge · Tied for team lead with .432 batting average, lead

team with six doubles this fall

- · Cal Ripken League All-Star, Championship Series MVP, hit .383 for Baltimore Redbirds this summer
- All-American (Louisville Slugger, Collegiate Baseball); No. 84 prospect in Florida out of Pensacola Catholic HS



#### OF/DH Chase Cockrell

Sr. | Bastrop, La. .214 BA, 11 R, 5 2B, 0 HR, 11 RBI

- 2019 Preseason All-SEC Second Team
- · 2018 Dick Howser Trophy Semifinalist
- Hit .317 with nine HR, 38 RBI, 37 R in 2018

· Moved to outfield in offseason, may also see time at corner infield; Hit .371 with 3 HR, 8 RBI in preseason scrimmages

- Had two multi-homer games in 2018 (3/11 vs. EIU; 5/6 at USC)
- Homered in 7-0 SEC Tournament win over Auburn
- Played freshman season at Hinds CC (.335 BA, 45 R, 19 2B, 6 HR)
- · All-State First Team as senior at Oak Grove (La.) HS



#### OF Josh Hall

Fr. | Birmingham, Ala. .182 BA, 12 R, 0 2B, 1 HR, 7 RBI, 10 SB

- Game-winning 2-RBI 1B in 10th inn. 5/5. at LSU
- National high school record holder with 224
- career stolen bases out of Homewood HS
- Hit over .400 all four years of high school • Three-time HS All-American (Collegiate Baseball)
- · Alabama 6A Player of the Year; Hit .500 as a senior
- Finished second overall in 2018 Omaha Challenge; Tied for fastest 20yard dash (2.60 seconds), Third-fastest 60-yard dash (6.52 seconds)



#### IF Michael Fitzsimmons

R-Sr. | Eads, Tenn.

- .147 BA, 4 R, 0 2B, 0 HR, 1 RBI
- · 2019 Team Captain • Earned the nickname "Pinch Hit Prince" for prowess off the bench; Hit pinch-hit grand slam at Texas

A&M (3/23/18); Hit pinch-hit dagger home run vs.

- LSU in SEC Tournament Championship • Highest batting average on the team in 2018
- Led Rebels in pinch hits (5) with .333 BA as pinch hitter in 2017 · Father, Mike, played football at Ole Miss



#### C Knox Loposer

Fr. | Madison, Miss. .214 BA, 9 R, 2 2B, 1 HR, 8 RBI

- · Hitting .429 with RISP • Hit the second-most HR (4) on the team this fall,
- finishing with .273 batting average in 44 at-bats · Eased back into action this spring after sustaining
- broken foot in the fall · High Honorable Mention All-American (Perfect Game), All-Conference First Team out of Jackson Prep



## OFFENSIVE NOTES

#### **REBS ARE RUNNIN'**

Ole Miss entered the SEC Tournament at No. 26 in the nation and No. 4 in the SEC with 394 runs scored on the season. The Rebels are averaging 7.0 runs per game, good for 38th nationally and fourth in the conference.

#### **CROOKED NUMBERS**

Ole Miss has scored 3 or more runs in an inning 51 times this season. The Rebels have had 23 three-run innings, 11 four-run innings, 7 five-run innings, 5 six-run innings, 2 seven-run innings, 2 eight-run innings and one nine-run inning.

#### **DOUBLE DIGITS**

Ole Miss scored in double figures 17 times this season, including a season-high of 25 against UAPB. Ole Miss reached double figures in all three games of the Florida series. The Rebels have reached double figures in hits 21 times, including a season high of 23 in Sunday's series-deciding 10-inning win at LSU.

#### **40 SHADES OF GRAE**

Junior Grae Kessinger has been on fire since the start of SEC play. He has hits in 32 of 41 games since league play started and went on a 40-game reached-base streak, spanning from March 8 until May 14. His reached-base streak stands as the longest by a Rebel since Tanner Mathis reached in 41 straight in 2011. It's the 17th-longest streak in the nation this season.

The outstanding season landed Kessinger on the All-SEC First Team. Kessinger led SEC in hits during conference play. He finished No. 2 in the league in batting average and on-base percentage during SEC play. The junior out of Oxford slashed .405/.472/.556 in league play with 27 R, 26 RBI and 13 extra-base hits. He was also among the top 10 in the league in doubles, total bases, slugging percentage, RBI and stolen bases.

#### TK. THE RBI MACHINE

Tyler Keenan had a tremendous rookie campaign, earning Freshman All-American honors, as well as an All-SEC Second Team nod going into 2019—and he has shown no signs of a sophomore slump.

Keenan is No. 31 in the nation and No. 3 in the SEC in RBI with 60 on the year. Keenan leads Ole Miss and is seventh in the SEC with 13 home runs this year. He is 10th in the SEC in on-base percentage during conference play. He's also tied for fourth in the league with 11 HBPs on the year and led the league lead with 27 walks in SEC play.

#### **OLEEEEEY. OLEY. OLEY. OLEY**

Olenek has hits in 40 of 50 games this season and finished fourth in the SEC in batting average. Adding 13 doubles this season, Oley has 53 doubles in his Rebel career, putting him in a tie for third place in Rebel history. He is seven shy of the all-time record of 60, owned by Brad Henderson.

#### **DILLY DILLY!**

Thomas Dillard's incredible start to the 2019 season drew some major national recognition as the junior slugger swept the national awards in Week 2. He's one of the most feared hitters in college baseball, having drawn the 15th-most walks in the country, the second-most in the SEC. Dillard was also second in the SEC in walks drawn in conference play.

#### **CATCHER U**

Junior Cooper Johnson is off to an excellent start to 2019 and is poised to be the next in a line of prolific catchers to play for head coach Mike Bianco. Johnson has just seven passed balls in 52 games played and has erased 17 would-be base stealers, the second-most in the SEC, in addition to a pair of pickoffs, leading to a Second Team All-SEC selection and an SEC All-Defensive Team nod.

Johnson was named SEC Player of the Week after slashing .545/.643/.909 in the LSU series with 6 R, 5 RBI, 2B, HR. In Sunday's series-clinching win, Johnson went 4-for-5, with four runs scored and four RBI, posting career-highs in hits and runs scored.

Johnson was named to the Buster Posey Award Watch List (formerly known as the Johnny Bench Award), given annually to the best catcher in college baseball.

## RESERVES



IF Justin Bench
Fr. | Redington Beach, Fla.
.091 BA, 3 R, 0 2B, 0 HR, 2 RBI

- Returned to lineup May 10 vs. MSU after missing two months with a fractured hand
- · Led all freshmen with .342 batting avg. this fall
- Hit .258 with three runs scored this spring
- Will provide depth in middle infield
- Strong defender; made only one error from sophomore to senior seasons at Calvary Christian HS

#### OLE MISS HITTING COACHES





MIKE CLEMENT Infielders/3rd Base Coach

MARC MACMILLAN
Outfielders/1st Base Coach

### TEAM OFFENSIVE RANKINGS (TOP 50)

Category	NCAA Rank	SEC Rank	Total
Walks	23	3	285
Runs	26	4	395
Stolen Bases	s37	3	86
Runs/Game.	38	4	7.0
On-Base Pct	42	4	388
Hits	44	4	537
Home Runs.	44	8	57
SB/Game	47	4	1.54

#### THE LAST TIME OLE MISS ...... May 23, 2019 vs. #15 Texas A&M (W, 1-0) Scored 25+ Runs ......March 20, 2019 vs. UAPB (W, 25-0)

## THE LAST TIME A REBEL.

Hit two home runs in a game	
	Jude Voltz, April 2, 1999 vs. Vanderbilt
	Michael Fitzsimmons, March 23, 2018 at #11 Texas A&M
Hit a lead-off home run to begin the game	Jacob Adams, March 18, 2018 vs. Tennessee
	Kevin Graham, April 14, 2019 vs. Kentucky
Had five hits in a game	
Had six hits in a game	Tommy Nichols, April 5, 1967 vs. Delta State
Had six RBI in a game	Tyler Keenan, March 20, 2019 vs. UAPB (7)
Had eight RBI in a game	Thomas Dillard, February 23, 2019 at Tulane (8)
Had 10 RBI in a game	Charlie Conerly, April 28, 1947 vs. Millsaps
Hit back-to-back HRs	Tyler Keenan and Thomas Dillard, March 20, 2019 vs. UAPB
Had a walk-off hit/plate appearance	
Hit a walk-off HR	Thomas Dillard, March 2, 2019 vs. Long Beach State (W, 7-6)
Struck out 10 hitters in a game	Doug Nikhazy (10), April 27, 2019 vs. #6 Texas A&M (W, 3-2)
Struck out 10 hitters in his debut	
Threw a perfect game	
	erce Smith, Taylor Broadway, March 20, 2019 vs. UAPB (7 innings)
Threw a one-hitter	Adam Yates, Feb. 14, 2001 vs. SE Louisiana (7 innings)
Threw a two-hitter	Nikhazy and Parker Caracci, March 23, 2019 at Missouri (W, 3-0)

## INDIVIDUAL OFFENSIVE RANKINGS (TOP 50)

Rebel	Category	NCAA Rank	SEC Rank	Total
	Walks			
Tyler Keenan	RBI	31	3	60
Grae Kessinger	Hits	32	4	78
	Walks/Game			
	Toughest to Strike Out			
,	3			

### AWARDS TRACKER

#### Preseason All-American

Parker Caracci - 1st Team (Perfect Game); 2nd Team (D1Baseball, NCBWA, Collegiate Baseball); 3rd Team (Baseball America) Thomas Dillard - 2nd Team (D1Baseball) Ryan Olenek - 3rd Team (Collegiate Baseball)

#### Preseason All-SEC

1B Cole Zabowski - First Team RHP Parker Caracci - Second Team IF/OF/DH Chase Cockrell - Second Team 3B Tyler Keenan - Second Team

#### C Spire Ferriss Trophy Finalists

Grae Kessinger Tyler Keenan

#### Positional Awards

Grae Kessinger - Brooks Wallace Award Semifinalist Parker Caracci - Stopper of the Year Watch List Cooper Johnson - Buster Posey Award Watch List

#### SEC Year-End Awards

Grae Kessinger - First Team All-SEC (SS) Cooper Johnson - Second Team All-SEC (C) Cooper Johnson - SEC All-Defensive Team (C) Doug Nikhazy - SEC All-Freshman Team (P) Thomas Dillard - Community Service Team

### SIDE-BY-SIDE COMPARISON


OLE MISS	CATEGORY	VANDERBILT
37-24	Record	48-10
16-14	Conference Record	23-7
.277	Batting Average	317
2049	At Bats	2039
408	Runs	490
568	Hits	647
102	Doubles	138
8	Triples	16
	Home Runs	
359	Runs Batted In	461
.421	Slugging Percentage	416
	.Stolen Bases-Attempts	
	Walks	
449	Strikeouts	481
.384	On-Base Percentage	416
4.24	Team ERA	3.78
6.00	Opponent ERA	7.82
	Saves	
	Walks	
	Strikeouts	
	Batting Average Against	
	Errors	

### **SWAYZE SUPERLATIVES**

Category	Overall	SEC
In February	5-2	0-0
In March	15-7	5-4
In April	10-6	8-4
In May	7-9	7-7
Monday	0-0	0-0
Tuesday	7-4	1-0
Wednesday	2-4	0-1
Thursday	2-2	2-2
Friday	10-5	4-5
Saturday	11-5	6-3
Sunday	5-4	3-2
Come-from-behind wins	17	5
In red jerseys	8-6	4-4
In navy jerseys	12-8	6-5
In powder blue jerseys	14-4	10-4
In grey jerseys	0-3	0-1
In pinstripe jerseys	4-3	0-1

#### 2018-19 REREI GRADUATES

EDIO IO ILLEE	L UNAPONI LO
Fall 2018	Major
Michael Fitzsimmons	Managerial Finance
*John McNeese	University Studies
*Zachary Rutland	University Studies
*Matt Snyder	University Studies
*Jacob Waguespack	Managerial Finance
Spring 2019	Major
*Auston Bousfield	University Studies
Parker Caracci	Marketing
Chase Cockrell	Criminal Justice
*Matt Crouse	Criminal Justice
*David Dellucci	University Studies
Connor Green	Managerial Finance
*Jeff McAvoy	University Studies
Ryan Olenek	General Business
*Cody Satterwhite	University Studies
*Chris Snopek	University Studies
*J.B. Woodman	General Business
*Alex Yarbrough	Marketing
* - Rebel Reconnect Program	



# 1 JACOB ADAMS



## SR. | INF | CONWAY, ARK. | CROWDER COLLEGE

## SEASON HIGHS

- ▶ Runs: 2, 3x, MR at LSU (5/5/19)
- ▶ Hits: 4, at LSU (5/5/19)
- ▶ Home Runs: --
- ▶ RBI: 2, 2x, MR s. UAPB (3/20/19)
- ▶ Walks: 3, 2x, MR at Arkansas (3/31/19)
- ▶ Stolen Bases: 1, 4x, MR at Mizzou (3/24/19)
- ▶ Assists: 6, at Arkansas (3/31/19)

## **CAREER HIGHS**

- ▶ Runs: 2, 7x, at LSU (5/5/19)
- ▶ Hits: 4, at LSU (5/5/19)
- ▶ Home Runs: 1, 2x, MR vs. Tennessee (3/19/18)
- ▶ RBI: 3, vs. Tennessee (3/19/18)
- ▶ Walks: 3, 2x, MR at Arkansas (3/31/19)
- ► Stolen Bases: 2, vs. Georgia (4/21/18)
- Assists: 8, at Long Beach State (2/17/18)

		Assists: 6,	at Arkans	as (3/3	31/19)							Assists: 8,	at Lor	ng Beach	n State	(2/1/	(18)			
Date Feb 16 Feb 20 Feb 22 Feb 23 Feb 23 Feb 24 Mar 01 Mar 05 Mar 06 Mar 08 Mar 09 Mar 10 Mar 12 Mar 13 Mar 15 Mar 16 Mar 17 Mar 20 Mar 22 Mar 23 Mar 24 Mar 22 Mar 23 Mar 24 Mar 29 Mar 30 Mar 31 Apr 02 Apr 06 Apr 06 Apr 06 Apr 06 Apr 09 Apr 14 Apr 19 Apr 20 Apr 25 Apr 27 May 01 May 03 May 04 May 05 May 01 May 11 May 11 May 11	Opponent WRIGHT STATE ARKANSAS STATE at Tulane at Tulane at Tulane LONG BEACH STATE LONG BEACH STATE LITTLE ROCK ECU UAB UAB UAB at Louisville at Louisville ALABAMA ALABAMA ALABAMA ALABAMA ARKANSAS-PINE BLU at Mizzou at Mizzou at Mizzou at Arkansas at Arkansas at Arkansas NORTH ALABAMA FLORIDA-1 FLORIDA-1 FLORIDA-2 vs Southern Miss KENTUCKY-2 at Auburn at Auburn at Auburn at Auburn TEXAS A&M TEXAS A&M at Southern Miss at LSU at LSU at LSU at LSU at LSU at LSU silssispipi STATE MISSISSIPPI STATE MISSISSIPPI STATE MISSISSISPI STATE	Pos *2b	AB 4 0 3 0 2 3 2 3 3 0 4 1 3 2 3 2 2 2 4 5 2 4 4 0 4 2 4 1 0 3 2 3 4 4 3 2 1 4 4 2 4 1 0 3 2 3 4 4 4 2 4 1 0 3 2 3 4 4 4 2 4 1 0 3 2 3 4 4 4 2 4 1 0 3 2 3 4 4 4 3 2 1 4 3 5 1 4 4 2 4 1 0 3 2 3 4 4 3 2 1 4 3 5 1 4 4 2 4 1 0 3 2 3 4 4 3 2 1 4 3 5 1 4 4 2 4 1 0 3 2 3 4 4 3 2 1 4 3 5 1 4 4 2 4 1 0 3 2 3 4 4 3 2 1 4 3 5 1 4 4 2 4 1 0 3 2 3 4 4 3 2 1 4 3 5 1 4 4 2 4 1 0 3 2 3 4 4 3 2 1 4 3 5 1 4 4 2 4 1 0 3 2 3 4 4 3 2 1 4 3 5 1 4 4 2 4 1 0 3 2 3 4 4 3 2 1 4 3 5 1 4 4 2 4 1 0 3 2 3 4 4 3 2 1 4 3 5 1 4 4 2 4 1 0 3 2 3 4 4 3 2 1 4 3 5 1 4 4 2 4 1 0 3 2 3 4 4 3 2 1 4 3 5 1 4 4 4 2 4 1 0 3 2 3 4 4 3 2 1 4 3 5 1 4 4 4 2 4 1 0 3 2 3 4 4 3 2 1 4 3 5 1 4 4 4 2 4 1 0 3 2 3 4 4 3 2 1 4 3 5 1 4 4 4 2 4 1 0 3 2 3 4 4 3 2 1 4 3 5 1 4 4 4 2 4 1 0 3 2 3 4 4 3 2 1 4 3 5 1 4 4 4 2 4 1 0 3 2 3 4 4 3 2 1 4 3 5 1 4 4 4 2 4 1 0 3 2 3 4 4 3 2 1 4 3 5 1 4 4 4 2 4 1 0 3 2 3 4 4 4 3 2 1 4 3 5 1 4 4 4 2 4 1 0 3 2 3 4 4 4 3 2 1 4 4 4 2 4 4 1 4 4 2 4 4 4 4 4 4 4 4	as (3/3) R 0 0 0 0 1 0 0 2 0 0 0 0 1 0 1 0 1 0 0 0 0	H2010020100020101020000110010401100	RBI 0 0 0 0 0 0 0 0 0 0 0 0 0 0 0 0 0 0 0	2B 0 0 0 0 0 0 0 0 0 0 0 0 0 0 0 0 0 0 0	3B 0 0 0 0 0 0 0 0 0 0 0 0 0 0 0 0 0 0 0	H*************************************	BB 0 0 1 0 2 2 0 0 1 1 0 0 1 2 0 1 0 0 0 3 0 0 0 0 1 1 1 1 0 0 0 0 0 0	\$B0010000010000001000000000000000000000		SA C 0 0 0 0 0 0 0 0 0 0 0 0 0 0 0 0 0 0		GDP 0 0 0 0 0 0 0 0 0 0 0 0 0 0 0 0 0 0 0	K002000000300000011210020001111123001210200	PO 2 0 0 2 1 0 1 1 4 0 0 1 1 0 1 2 0 0 1 1 0 2 1 4 0 0 0 1 1 2 3 2 0 1 0 4 3 0 0 3 4 1	A2010221111202212032531126101312212301120122	E0000000000000000000000000000000000000	Avg .500 .500 .429 .333 .417 .357 .353 .300 .250 .240 .286 .267 .273 .257 .270 .244 .250 .231 .232 .232 .232 .232 .232 .232 .232
May 04 May 05 May 10 May 11	at LSU at LSU MISSISSIPPI STATE MISSISSIPPI STATE	*2b *2b ph *2b *2b *2b *2b *2b *2b *2b *2b	4 3 5 1 4 4 2 2 3 4 1 3 1 2	0 2 0 0 0	4 0 1	1 0 0	0 1 0 0 0	0 0 0 0	0 0 0 0	1 0 0	0 0 0 0	1 0 0 0 0 0 0 0 0 0	0 0 0 0	0 0 0 0	0 0 1 0 0	1 0 2 0	3 0 0 3		0 1 0 1 0	.208 .238 .235 .236 .236 .232 .228 .222 .223 .221
Totals	vo Ocorgia	40gs	128	19	27	14	5	0	Ŏ	23	4	2 5	3	1	4	35	67	84	4	. <u>211</u> .211

On base pct. .350 • Slugging pct. .250

	'			00 0	•																				
											'ΛRI	ER ST	214												
											AIN	LIN OI	חוט												
Year	Avg.	GP	GS	AB	R	Н	2B	3B	HR	RBI	TB	SLG%	ВВ	HBP	SO	GDP	<b>OB</b> %	SF	SH	SB	ATT	PO	Α	Е	FLD%
2018	.257	58	48	152	35	39	7	1	3	18	57	.375	28	7	34	5	.392	2	3	7	10	70	106	3	.983
2019	.211	50	40	128	19	27	5	0	0	14	32	.250	23	5	35	4	.350	1	3	4	6	67	84	4	.974
TOTAL	.236	108	88	280	54	66	12	1	3	32	89	.318	51	12	69	9	.373	3	6	11	16	137	190	7	.979





## SR. | IF/OF | WINTER PARK, FLA. | TRINITY PREP

## SEASON HIGHS

- ▶ Runs: 3, 2x, MR vs. UAB (3/9/19)
- ▶ Hits: 4, 2x, MR vs. UAPB (3/19/19)
- ▶ Home Runs: 1, vs. Wright State (2/16/19)
- ▶ RBI: 5, vs. UAPB (3/19/19)
- ▶ Walks: 2, 2x, MR at Louisville (3/13/19)
- ▶ Stolen Bases: 1, 6x, MR at Mizzou (3/24/19)

## **CAREER HIGHS**

- ▶ Runs: 4, at Vanderbilt (4/13)
- ▶ Hits: 4, 4x, MR vs. UAPB (3/19/19)
- ▶ Home Runs: 1, 9x, MR vs. Wright State (2/16/19)
- ▶ RBI: 5, vs. UAPB (3/19/19)
- ▶ Walks: 2, 2x, MR at Louisville (3/13/19)
- ▶ Stolen Bases: 1, 27x, MR at Mizzou (3/24/19)
- Assists: 4. 3x. MR vs. UAPB (3/19/19)

		Assists: 4, v	s. UAPB (	(3/19/	19)							•	Assists: 4, 3	sx, MR	vs. UAF	PB (3	/19/	19)			
Date	Opponent	Pos	AB	R	Н	RBI	2B	3B	HR	ВВ	SB	cs	HBP SA	c s	F GDI	,	Κ	РО	Α	Е	Ava
Feb 15	WRIGHT STATE	*of	3	2	ï	0	0	0	0	0	0	Ō				)	0	3	0	Ō	<b>Avg</b> .333
Feb 16	WRIGHT STATE	*of	4	1	1		0	Ó	1	0	1	0	1	) (	0 (	)	1	0	0	0	.286
Feb 20	ARKANSAS STATE	*of	5	2	4	2	0	0	0	0	1	1	0	) (	0 (	)	0	1	0	0	.500
Feb 22	at Tulane	*of	3	1	1	1	0	0	0	0	0	0	2	) (	0 (	)	0	2	0	0	.467
Feb 23	at Tulane	*of	4	3	2	0	0	0	0	1	0	0		) (	0 (	)	1	1	1	0	.474
Feb 24	at Tulane	*of	4	1	1	0	0	Ó	0	1	0	0	0	) (	Ö (	)	0	3	0	Ó	.435
Feb 26	UT MARTIN	*of/p	4	2	3	1	0	Ó	Ó	0	0	Ó		)	1 (	)	Ó	2	Ó	Ó	.481
Mar 01	LONG BEACH STATE	*of	5	1	1	0	0	Ó	0	0	1	0	0	) (	0 (	)	0	1	0	0	.438
Mar 02	LONG BEACH STATE	- *of	5	1	3	Ó	2	Ó	Ó	Ó	1	Ó	Ó	Ó	Ó (	)	Ó	2	Ó	Ó	.459
Mar 02	LONG BEACH STATE	- *of	3	1	2	0		Ó	0	0	0	0	1	) (	0 (	)	0	1	0	0	.475
Mar 05	LITTLE ROCK	*of	4	0	2	1	0	0	0	0	1	0	0	1 (	0 (	)	1	2	0	0	.477
Mar 06	ECU	*of	3	0	0	0	0	0	0	0	0	0			0 (	)	0	1	0	0	.447
Mar 08	UAB	*of	5	2	3	2	1	0	0	0	0	0			0 (	)	0	2	0	0	.462
Mar 09	UAB	*of	3	3	1	Ō	0	0	0	2	0	0			0 (	)	1	2	0	0	.455
Mar 10	UAB	*of	4	0	2	0	0	0	0	0	0	0			0 (	,	0	1	0	0	.458
Mar 12	at Louisville	*of	4	1	1	0	1	0	0	0	0	0			0 (	)	0	3	0	0	.444
Mar 13	at Louisville	*of/p	3	0	1	0	0	0	0	2	0	0	0	) (	0 ′	1	1	3	0	0	.439
Mar 15	ALABAMA	*of	4	0	0	0	0	0	0	0	0	0			0 (		2	2	0	0	.414
Mar 16	ALABAMA	*of/p	4	0	1	1	0	0	0	1	0	0				)	0	3	0	0	.405
Mar 17	ALABAMA	*of	3	2	1	0	0	0	0	0	0	0			0 (		0	3	0	0	.403
Mar 19	ARKANSAS-PINE BLU	J *3b	5	1	4	5	1	0	0	0	0	0				)	0	0	4	0	.427
Mar 20	ARKANSAS-PINE BLU		3	1	2	2	1	0	0	0	0	0	0		0 (	•	0	1	0	0	.435
Mar 22	at Mizzou	*of	4	Ō	2	Q	Q	Q	0	0	0	1			0 (	)	Ō	4	0	0	.438
Mar 23	at Mizzou	*of	4	Ō	1	1	1	0	0	0	0	0			0 (	)	Ō	4	0	0	.430
Mar 24	at Mizzou	*of	4	Ō	1	Q	0	Q	0	Q	1	1			0 (		1	1	0	0	.423
Mar 26	at Memphis	*of	3	2	1	1	0	1	0	1	0	0				)	1	2	0	0	.420
Mar 29	at Arkansas	*of	4	0	0	0	0	0	0	0	0	0			0 (	,	Ò	1	0	0	.404
Mar 30	at Arkansas	*of	4	0	0	Q	0	0	0	Q	0	0			0 (	•	1	2	0	0	.389
Mar 31	at Arkansas	*of	4	2	2	1	0	0	0	1	0	0			0 (	•	0	4	0	0	.393
Apr 02	NORTH ALABAMA	*of/p	5	0	0	Q	0	0	0	0	0	0		7.	0 (	•	0	2	0	0	.376
Apr 05	FLORIDA	*of	3	1	2 2 3	1	0	0	Õ	Õ	Õ	0		1		)	Õ	2 2 3	Õ	Õ	.383
Apr 06	FLORIDA-1	*of	4	- 1	2	2	1	0	0	0	0	0			0 (	į	0	3	0	0	.387
Apr 06	FLORIDA-2	*of	4	1		2	1	0	0	Õ	0	0			0 (	)	0	4	0	Õ	.398
Apr 12	KENTUCKY	*of	4	0	0	1	0	0	0	0	0	0			0 (	)	1	0	0	0	.386
Apr 14	KENTUCKY-1	*of	4	0	0	0	0	0	0	0	0	0			0 (	,	Ŏ	1	0	0	.375
Apr 14	KENTUCKY-2	*of	2	0	0	0	0	0	0	0	0	0	0		0 (	,	0	2	0	0	.370
Apr 23	vs Mississippi State	*of	5	Ų	1	0	0	0	0	0	0	0				)	)	3	0	0	.364
Apr 25	TEXAS A&M	*of	Ď	2	2	0	Ó	0	0	0	0	0			0 (	)	2	1	0	0	.362
Apr 26	TEXAS A&M	*of	5	0	ى 1	ļ	0			0	•	, I				,	0	4	0	0	.370
Apr 27	TEXAS A&M	*of	4	Ŭ	1	0	0	0	0	0	0	0			0 ( 0 (	,	1		0	0	.367
May 01	at Southern Miss at LSU	*of *of/3b	4	0	0	0	0	0	0	1	0	0			0 '	)	1	5	0	0	.364
May 03 May 04	at LSU	*of	4	1	1	0	ő	0	0	Ó	ő	0				)	Ó	5	0	0	.355
May 05	at LSU	*of	4		1	2	Ö	0	0	0	1	0		5		)	0	5 5	0	Ö	.353 .351
		*of	4	1	3	0	Ö	0	0	0	Ó	0					0	1	0	1	
May 14	at Arkansas State	*of	2	0	0	0	0	0	0	0	0	0			0 ( 0 (	,	0	ı	0	0	.358
May 16	at Tennessee	*of	3	0	1	0	0	0	0	0	0	0			0 (	1	0	0	0	0	.352 .349
May 17 May 18	at Tennessee	*of/p	4	0	2	0	1	0	0	0	1	0			0 (	1	1	3	0	0	.353
May 21	at Tennessee vs Missouri	*of/p	4	0	2	0	Ó	0	0	0	0	0			0 (	1	0	1	1	0	.356
May 22	vs Arkansas	*of	3	0	1	0	0	0	0	0	0	0			0 (	)	0	1	0	0	.355
May 23	vs Texas A&M	*of	1	Õ	Ó	Ő	0	Õ	Ő	2	1	ŏ			= :	)	0	3	Ö	Ŏ	.354
May 23	vs Arkansas	*of	۲ٔ	ñ	0	0	0	0	0	0	Ó	0			0  0	ĺ	0	4	0	Ö	.348
May 25	vs Georgia	*of/3b	3	1	1	0	Õ	0	Õ	0	Õ	ŏ	•		Ď Ó	ń	1	3	ő	0	.348
Totals	vo ocorgiu	53gs	204	39	71	29	13	<del>- ĭ</del>	<del>1</del>	12	9	5			$\frac{3}{3}$	ĺ	18	<del>114</del>	6	1	.348
· Otalo		Jugo		-			. 0				0	J	. 5		-				9		.0 10

On base pct. .421 • Slugging pct. .436

	70.00 p 0				.9 600																				
											'ARF	ER ST	214												
											JAINE	LIK UI	AIU												
Year	Avg.	GP	GS	AB	R	Н	2B	3B	HR	RBI	TB	SLG%	BB	HBP	SO	GDP	<b>OB</b> %	SF	SH	SB	ATT	PO	Α	Ε	FLD%
2016	.265	53	48	185	31	49	5	0	2	28	60	.324	11	7	24	4	.327	2	5	2	2	76	10	1	.989
2017	.272	53	53	206	23	56	17	0	3	25	82	.398	8	8	29	6	.317	5	2	10	13	120	6	1	.992
2018	.350	61	61	237	35	83	18	0	3	29	110	.464	10	8	17	8	.388	5	7	9	16	105	26	6	.956
2019	.348	53	53	204	39	71	13	1	1	29	89	.436	12	16	18	4	.421	3	4	9	14	114	6	1	.992
TOTAL	.311	220	215	832	128	259	53	1	9	111	341	.410	41	39	88	22	.366	15	18	30	45	415	48	9	.981



# 2 RYAN OLENEK



# SR. | RHP | WINTER PARK, FLA. | TRINITY PREP

## SEASON HIGHS

- ▶ IP (Start): --
- ▶ IP (Relief): 1.0, 5x, MR at Tennessee (5/17/19)
- ► Strikeouts: 2, 2x, MR vs. Alabama (3/16/19)
- ► ER Allowed: 1, vs. Alabama (3/16/19)
- ▶ Runs Allowed: 1, vs. Alabama (3/16/19)
- ▶ Walks: 1, 3x, MR vs. Missouri (5/21/19)
- ▶ Hits Allowed: 2, vs. Alabama (3/16/19)

- ▶ IP (Start): --
- ▶ IP (Relief): 1.0, 5x, MR at Tennessee (5/17/19)
- ▶ Strikeouts: 2, 2x, MR vs. Alabama (3/16/19)
- ► ER Allowed: 1, vs. Alabama (3/16/19)
- ▶ Runs Allowed: 1, vs. Alabama (3/16/19)
- ▶ Walks: 1, 3x, MR vs. Missouri (5/21/19)
- ▶ Hits Allowed: 2, vs. Alabama (3/16/19)

Date Feb 26	Opponent UT MARTIN	GS	<b>ІР</b> 1.0	H	<b>R</b> ∩	<b>ER</b> ∩	BB	SO 2	<b>2B</b> ∩	3 <b>B</b>	HR ∩	WP	<b>BK</b> ∩	HBP	IBB	<b>Score</b> 12-6	<b>W-L</b> 0-0	Sv O	<b>ERA</b> 0.00	NP 12
Mar 13	at Louisville		1.0	Õ	Õ	Õ	Õ	1	Õ	Õ	Õ	ŏ	Õ	Õ	Õ	8-10	0-0	ŏ	0.00	12
Mar 16	ALABAMA		1.0	2	ĭ	ĭ	ĭ	2	ĭ	ŏ	ŏ	ĭ	ŏ	ŏ	ŏ	6-8	0-0	ŏ	3.00	21
Apr 02	NORTH ALABAMA		1.0	Ō	Ó	Ó	1	0	Ó	Ŏ	Ŏ	Ó	Ŏ	Ŏ	Ŏ	6-10	0-0	Ŏ	2.25	10
May 18	at Tennessee		1.0	0	0	0	0	0	0	0	0	0	0	0	0	5-4	0-0	1	1.80	12
<u>May 21</u>	vs Missouri		1.0	0	0	0	1	1	0	0	0	0	0	1_	0	2-1	0-0	2	1.50	22
Totals		0	6.0	2	1	1	3	6	1	0	0	1	0	1	0	39-39	0-0	2	1.50	-

										(	ARE	ER S	TATS												
Year	ERA	W	L	Арр	GS	CG	SHO	СВО	sv	IP	н	R	ER	ВВ	so	2B	3B	HR	BF	B/Avg	WP	НВР	BK	SFA	SHA
2018	0.00	0	0	1	0	0	0	0	0	0.2	0	0	0	1	0	0	0	0	2	.000	0	0	0	0	0
2019	1.50	0	0	6	0	0	0	0	2	6.0	2	1	1	3	6	1	0	0	23	.105	1	1	0	0	0
TOTAL	1.35	0	0	7	0	0	0	0	2	6.2	2	1	1	4	6	1	0	0	25	.100	1	1	0	0	0



# 3 ANTHONY SERVIDEO



## SO. INF JUPITER, FLA. JUPITER HS

### **SEASON HIGHS**

- ▶ Runs: 4, vs. Florida (4/6/19)
- ▶ Hits: 3, 3x, MR vs. Texas A&M (4/26/19)
- ► Home Runs: 1, vs. Texas A&M (4/26/29)
- ▶ RBI: 2, 5x, MR vs. Texas A&M (4/26/19)
- ▶ Walks: 3, 4x, MR at Arkansas State (5/14/19)
- ▶ Stolen Bases: 2, 3x, MR vs. Kentucky (4/12/19)
- ▶ Assists: 4, 2x, MR vs. Kentucky (4/12/19)

## <u>Career</u> Highs

- ▶ Runs: 4, vs. Florida (4/6/19)
- ► Hits: 3, 3x, MR vs. Texas A&M (4/26/19)
- ▶ Home Runs: 1, 2x, MR vs. Texas A&M (4/26/19)
- ▶ RBI: 2, 5x, MR vs. Texas A&M (4/26/19)
- ▶ Walks: 3, 4x, MR at Arkansas State (5/14/19)
- ▶ Stolen Bases: 2, 3x, MR vs. Kentucky (4/12/19)
- Assists: 6, vs. Eastern Illinois (3/9/18)

Debt	Data	Onnonent	D	A.D.	_		DDI	an.	2D	ш	DD	CD.	CC UD	D CAC	CF 0	-DD	V	пο		-	A
Feb 22 at Tulane	Date	Opponent	Pos *2b/co	AB	R	H	RBI	2B	3B	HR	BB	SB					K	PO	A	E	Avg
Feb 22   at Tulane											- 1										
Feb 23				4	4	5	2	ŭ			1						7				.333
Feb 24				2	ı	Ŏ	Ŭ			·	-	Ų					4				.250
Mar 02 LONG BEACH STATE: "2b 2 0 1 1 1 0 0 0 1 0 0 0 1 0 0 0 1 2 4 0 333 Mar 03 LONG BEACH STATE: "6f 4 1 1 1 1 0 0 1 1 0 0 0 0 0 0 0 0 1 2 4 0 334 Mar 05 LITTLE ROCK "6f/Zb 4 2 2 2 1 0 0 1 0 0 0 0 0 0 0 0 0 0 0 0 3 0 0 346 Mar 08 ECU pr 6 0 1 0 0 0 0 0 0 0 0 0 0 0 0 0 0 0 346 Mar 08 ECU pr 7 0 1 0 0 0 0 0 0 0 0 0 0 0 0 0 0 0 0 0				4	Ų					~	Ţ	Ţ	•			~		2			.200
Mar 02 LONG BEACH STATE: "2b 2 0 1 1 1 0 0 0 1 0 0 0 1 0 0 0 1 2 4 0 333 Mar 03 LONG BEACH STATE: "6f 4 1 1 1 1 0 0 1 1 0 0 0 0 0 0 0 0 1 2 4 0 334 Mar 05 LITTLE ROCK "6f/Zb 4 2 2 2 1 0 0 1 0 0 0 0 0 0 0 0 0 0 0 0 3 0 0 346 Mar 08 ECU pr 6 0 1 0 0 0 0 0 0 0 0 0 0 0 0 0 0 0 346 Mar 08 ECU pr 7 0 1 0 0 0 0 0 0 0 0 0 0 0 0 0 0 0 0 0				4	1	- 2				·		Ų					2	3	Ų		
Mar 05				2	2	1	Ų				3	1					Ų	1	1		
Mar 06   ECU				2	Ų	1	1	Ų			1						1	2	4		.333
Mar 08 UAB				4	1	1	1	1		~ ~	1	Ō					Ų				.318
Mar 08				4	2			1	0		1	1					1	~			.346
Mar 10   UAB	Mar 06	ECU	pr	0	1		0		0	0	0	0	0	0 0	0	0	0	0	0	0	.346
Mar 10   UAB	Mar 08	UAB	*2b/ss	5	2	2	1	2	0	0	1	0	0	0 0	0	0	2	1	1	1	.355
Mart 22 at Louisville	Mar 09	UAB	*of	3	1	0	0	0	0	0	1	0	0	0 0	0	0	2	3	0	0	.324
Mart 22 at Louisville	Mar 10	ŬAB	*2b/of	3	1	Ó	0	0	Ó	Ó	1	Ó	Ó	0 0	Ó	Ó	0	1	2	0	297
Mar 13 at Louisville		at Louisville		5	0	0	0	0	0	0	0	0	Ó	0 0	0	Ó	2	3	0	0	.262
Mar 15				Ĭ.	Ŏ		Õ		Ŏ	Õ	Õ	Ŏ	Õ	Õ Õ		Õ	1		Ŏ	Õ	256
Mar 16 ALABAMA				3		Ĭ	Ŏ		Ŏ	Ŏ				Ŏ Ŏ			Ò	Ĭ	Ŏ		261
Mar 17				š		ż	ĭ				ĭ			7 2				i	ĭ		
Mar 19				ă	2	1	1		·	·	- 1			'nŏ			ĭ	- i	Ó		283
Mar 20				3		- 1	'n	1		~ ~	2	1					- 1	່ຊ່	•		286
Mar 22 at Mizzou				ĭ		- 1		'n	ž	~	2	'n	Ÿ		•	~	'n	~			283
Mar 23 at Mizzou				7		ή.	ń			Ÿ							1				266
Mar 24 at Mizzou				- 7													ή.	1			
Mar 26 at Memphis				1													1				
Mar 29 at Arkansas *2blofo				1	0												-	0	0		
Mar 30 at Arkansas				၁	ı					~ ~	Ş						ļ	ļ	ı		.240
Mar 31 at Arkansas				3	Ŏ	Ų	•		·	Ų	Ţ			ų ų					~		.236
Apr 02   NORTH ALABAMA				4	Ų	- ]				~ ~				•			Ų			•	.237
Apr 06 FLORIDA-1				5	1	- 1	•										1				.235
Apr 06         FLORIDA-1         *2b         3         4         3         1         0         0         0         0         0         1         1         0         20         0         1         1         0         20         0         1         1         0         20         0         0         0         0         0         0         1         1         0         287           Apr 10         FLORIDA-2         *2b/06         4         2         2         0			_ph/of	2	Ų	1						1							Q		.241
Apr 06 FLORIDA-2 *2b/of	Apr 05		^2b	4	1		Ų			~ ~	Ò	1	•					3	3		.253
Apr 14         KENTÜCKY-1         *2b         3         0	Apr 06			3	4	3	1		Ŏ		1	1					Ó	1	1		.278
Apr 14         KENTÜCKY-1         *2b         3         0				4	2	2	Ō		1								1	1	Ō		.287
Apr 14         KENTÜCKY-1         *2b         3         0			*of/of	5	1	2	1				0							2	1		.293
Apr 14         KENTUCKY-2         pr/of         1         1         0	Apr 12	KENTUCKY		3	2				0	0	1	2			0		0	2	4		.314
Apr 16         MEMPHIS         *2b         4         1         1         0	Apr 14			3	0					0							1				.305
Apr 18 at Auburn *of/of 5 1 2 1 0 0 0 0 1 1 0 0 0 0 1 3 0 0 .304 Apr 19 at Auburn *of 4 1 1 1 0 0 0 0 1 1 0 0 0 0 0 2 2 0 0 .303 Apr 20 at Auburn *of 4 1 1 1 0 0 0 0 1 1 0 0 0 0 0 2 2 0 0 .303 Apr 23 vs Mississippi State *2b 4 1 2 0 1 0 0 1 1 1 0 0 0 0 0 2 2 0 1 1 1 .297 Apr 25 TEXAS A&M *2b 2 0 0 0 0 0 0 0 0 0 0 0 0 0 0 0 1 2 3 0 .292 Apr 26 TEXAS A&M *2b 4 3 3 2 1 0 1 1 0 0 0 0 0 0 0 0 0 1 2 3 0 .292 Apr 27 TEXAS A&M *0f/2b 3 0 0 0 0 0 0 0 0 0 0 0 0 0 0 0 2 1 1 1 0 .299 May 01 at Southern Miss *of/2b 4 0 1 1 0 0 0 0 1 0 0 0 0 0 0 2 3 0 0 .298 May 03 at LSU *of 3 1 1 0 0 0 0 0 1 0 0 0 0 0 0 0 2 2 1 1 0 0 .298 May 04 at LSU *of 3 1 1 0 0 0 0 0 0 0 0 0 0 0 0 0 0 0 0 0			pr/of	1	1	0	0		0	0	0	0		0 0	0				0		.302
Apr 18         at Auburn         *of/of         5         1         2         1         0         0         0         0         0         0         1         3         0         0         304           Apr 19         at Auburn         *of         4         1         1         0	Apr 16	MEMPHIS	*2b	4	1	1	0	0	0	0	0	0	0	0 0	0	0	0	3	1	0	.300
Apr 20         at Auburn         *of/of         5         1         0	Apr 18	at Auburn	*of/of	5	1	2	1	0	0	0	0	1	0	0 0	0	0	1		0	0	.304
Apr 20         at Auburn         *of/of         5         1         0	Apr 19	at Auburn	*of	4	1	1	1	0	0	0	1	1	0	0 0	0	0	2	2	0	0	.303
Apr 23         vs Mississippi State         *2b         4         1         2         0         1         0<	Abr 20	at Auburn	*of/of	5	1	0	0	0	0	0	0	0	0	0 0	0	0	1	3	0	0	.290
Apr 25         TEXAS A&M         *2b         2         0	Apr 23			4	1	2	0	1	Ó	0	1	1	1	0 0	Ó	Ó	2	Ó	1	1	.297
Apr 26         TEXAS A&M         *2b         4         3         3         2         1         0         1         1         0	Apr 25	TEXAS A&M		2	0	0	0	0	Ó	Ó	0	0	0	0 0	Ó	Ó	1	2	3	0	.292
Apr 27         TEXAS A&M         *of/2b         3         0			*2b	4	3		2	1	Õ	Ž	1	Ŏ	Ŏ	0 0	Ŏ	Ŏ	Ó	3	Ĭ	Ŏ	.306
May 01         at Southern Miss         *of/2b         4         0         1         1         0         0         0         1         0 </td <td></td> <td></td> <td></td> <td>3</td> <td></td> <td>Ŏ</td> <td>0</td> <td>Ó</td> <td>Õ</td> <td>Ó</td> <td>Ò</td> <td>Ŏ</td> <td>Ŏ</td> <td>Ŏ Ŏ</td> <td>Ŏ</td> <td>Ŏ</td> <td>2</td> <td>1</td> <td>1</td> <td>Ŏ</td> <td>299</td>				3		Ŏ	0	Ó	Õ	Ó	Ò	Ŏ	Ŏ	Ŏ Ŏ	Ŏ	Ŏ	2	1	1	Ŏ	299
May 03       at LSU       *of       3       1       1       0       <				4	Ŏ	Ĭ	Ĭ		Ŏ	Ŏ		Ĭ					2	3	Ò	Ŏ	298
May 04         at LSU         *of         4         1         2         0         1         0         <				3	ĭ	1	Ò			ŏ		Ò	Ŏ	0 1			ō	ĭ	Ŏ		299
May 10         MISSISSIPPI STATE         *of/of         4         0<				4	1	2	Ŏ	Ĭ	Ŏ	Ŏ	Ĭ			Ŏ Ó				1			304
May 10         MISSISSIPPI STATE         *of/of         4         0<				5	3	1		i			1			7 2			ž	ż	ž	ĭ	
May 12       MISSISSIPPI STATE       *of/of       5       1       1       0				ĭ	~	Ò	•	'n			Ò			n ň			2	2	ō	Ò	
May 12       MISSISSIPPI STATE       *of/of       5       1       1       0				7							1						2	5			286
May 14       at Arkansas State       *of/2b       2       0       1       0       0       0       3       1       0		MISSISSIPPI STATE		5	1	1	•			~	'n							2	ň		283
May 16       at Tennessee       *of       4       0		at Arkaneae State		3		- 1												5	1		286
May 17       at Tennessee       ph/of       1       0				7														2			270
May 18       at Tennessee       *of       4       0       1       0				4																	
May 21       vs Missouri       *of       4       0       2       0       1       0				1	0	1													0		
May 22       vs Arkansas       *of/2b       3       1       1       0       0       0       1       1       0				4	Ú	_	•	U		Ÿ							Ü		Ú		.211
May 23       vs Texas A&M       *of       3       0	May 21			4	Ų	4	•	Ī	·	·	Ų	~					2	2	~		.282
May 24 vs Arkansas *of 0 0 0 0 0 0 0 2 0 0 1 0 0 0 2 0 0 .278 May 25 vs Georgia *of 4 1 1 0 0 0 0 0 1 0 0 0 0 0 1 4 0 0 .277	May 22			3	Ī					~ ~	Ţ			2 2				2			.283
May 25 vs Georgia *of 4 1 1 0 0 0 0 0 1 0 0 0 0 1 4 0 0 .277				న్ల														3			.278
111dy 20 10 0001gid 01 1 1 1 0 0 0 0 1 0 0 0 1 1 0 0 0 1 1 0 0 1 1 0 0 1 211	iviay 24				Ų	Ų						Ų					Ų				.2/8
Totals 53gs 191 53 53 20 10 1 1 38 22 1 4 4 0 0 50 110 40 3 .277		vs Georgia			- 7	- 7			Ų	Ų		7		<del></del>	Ŭ	<u> </u>	-7			Ŏ	
	otals		วงgs	191	53	53	20	10	1	Т	38	22	T	4 4	U	U	50	110	40	3	.277

On base pct. .408 • Slugging pct. .356

										(	CARE	ER ST	ATS												
Year	Avg.	GP	GS	AB	R	Н	2B	3 <b>B</b>	HR	RBI	ТВ	SLG%	ВВ	НВР	so	GDP	<b>OB</b> %	SF	SH	SB	ATT	PO	A	E	FLD%
2018	.226	34	15	62	10	14	2	0	1	7	19	.306	6	2	18	0	.314	0	1	1	2	27	31	2	.967
2019	.277	59	53	191	53	53	10	1	1	20	68	.356	38	4	50	0	.408	0	4	22	23	110	40	3	.980
TOTAL	.265	93	68	253	63	67	12	1	2	27	87	.344	44	6	68	0	.386	0	5	23	25	137	71	5	.977



# 4 KNOX LOPOSER



## FR. C MADISON, MISS. JACKSON PREP

## **SEASON HIGHS**


- ▶ Runs: 3, vs. UAPB (3/20/19)
- ▶ Hits: 2, 2x, MR vs. Southern Miss (4/9/19)
- ▶ Home Runs: 1, vs. UAPB (3/20/19)
- ▶ RBI: 3, vs. Southern Miss (4/9/19)
- ▶ Walks: 3, vs. UAPB (3/20/19)
- ▶ Stolen Bases: --
- ▶ Assists: 1, 3x, MR vs. Florida (4/6/19)

## **CAREER HIGHS**

- ▶ Runs: 3, vs. UAPB (3/20/19)
- ▶ Hits: 2, 2x, MR vs. Southern Miss (4/9/19)
- ▶ Home Runs: 1, vs. UAPB (3/20/19)
- ▶ RBI: 3, vs. Southern Miss (4/9/19)
- ▶ Walks: 3, vs. UAPB (3/20/19)
- ▶ Stolen Bases: --
- Assists: 1, 3x, MR vs. Florida (4/6/19)

On base pct. .298 • Slugging pct. .333

										(	CARE	ER ST	ATS												
Year	Avg.	GP	GS	AB	R	Н	2B	3B	HR	RBI	ТВ	SLG%	ВВ	НВР	so	GDP	<b>OB</b> %	SF	SH	SB	ATT	PO	A	E	FLD%
2019	.214	25	10	42	9	9	2	0	1	8	14	.333	5	0	9	0	.298	0	0	0	0	37	3	2	.952
TOTAL	.214	25	10	42	9	9	2	0	1	8	14	.333	5	0	9	0	.298	0	0	0	0	37	3	2	.952



# 6 THOMAS DILLARD



## JR. C/OF OXFORD, MISS. OXFORD HS

## **SEASON HIGHS**

- ▶ Runs: 3, 2x, MR vs. Florida (4/6/19)
- ▶ Hits: 4, 2x, MR at Tennessee (5/17/19)
- ▶ Home Runs: 2, MR vs. Tulane (2/23)
- ▶ RBI: 8, MR vs. Tulane (2/23)
- ▶ Walks: 3, 2x, MR vs. Florida (4/5/19)
- ▶ Stolen Bases: 3, at Arkansas (3/31/19)
- ▶ Assists: 2, 3x, MR at Memphis (3/25/19)


## **CAREER HIGHS**

- ▶ Runs: 3, 8x, MR vs. Florida (4/6/19)
- ▶ Hits: 4, 2x, MR at Tennessee (5/17/19)
- ▶ Home Runs: 2, 2x, MR vs. Tulane (2/23/19)
- ▶ RBI: 8, MR vs. Tulane (2/23/19)
- ▶ Walks: 3, 4x, MR vs. Florida (4/5/19)
- ▶ Stolen Bases: 3, at Arkansas (3/31/19)
- ▶ Assists: 2, 3x, MR at Memphis (3/25/19)

Data	2	D	4.0	_		DDI	00	۵۵.	n		0.0	00 UDD 0		0F 0DD	17	-		-	A
Date	Opponent	Pos	AB	R	H	RBI	2B	3B	HR	BB	SB	CS HBP SA		SF GDP	K	PO	A	Ē	Avg
Feb 15	WRIGHT STATE	*of	3	Ţ	3	- ]	1	0	Q	2	Ţ	0 0	Õ	0 0	0	2	0	0	1.000
Feb 16	WRIGHT STATE	*of	3	2	2	1	0	0	1	1	Q	0 0	0		0	.1	0	0	.833
Feb 20	ARKANSAS STATE	*c	4	2	2	3	0	1	1	1	1	0 0	0	0 0	0	11	2	0	.700
Feb 22	at Tulane	*of	4	0	1	- 1	0	0	0	1	0	0 0	0	0 0	1	3	0	0	.571
Feb 23	at Tulane	*of	5	2	3	8	1	0	2	0	0	0 0	0	0 0	1	1	0	0	.579
Feb 24	at Tulane	*of	4	Ō	Ĭ	Ť	Ó	Õ	0	Ŏ	Õ	Ŏ Ŏ	Ŏ	0 0	1	Ó	Ť	Ŏ	.522
Feb 26	UT MARTIN	*C	4	1	1	1	Ŏ	Õ	Ž	Ŏ	Õ	0 0	Ŏ	0 0	Ó	10	Ó	Ŏ	.481
Mar 01	LONG BEACH STATE	*of	ત્રં	ż	ż	- i	ŏ	ŏ	Ó	ĭ	ĭ	ŏŏ	Ŏ	Ŏ Ŏ	ĭ	2	ŏ	Ŏ	.500
Mar 02	LONG BEACH STATE-	*of	ž	1	1	- 1	ŏ	ŏ	1	Ó	Ó	ŏŏŏ	ŏ	ŏŏ	2	1	ŏ	ŏ	.457
Mar 02	LONG BEACH STATE-	*of	4	Ó	- 1	- 1	Ö	Ŏ	Ó	Ŏ	Ŏ	0 0	Ö	0 0	1	1	Ŏ	Ö	.436
	LITTLE DOCK		7	O O	1	Ó	ŏ		ő	3	Õ	0 0	Ŏ	0 0	Ó	9	2	Ö	
Mar 05	LITTLE ROCK	*C	4	4	1			0			Ų						0		.439
Mar 06	ECU	*of	4	ļ	ļ	0	0	0	0	0	- 1	0 0	0	0 0	2	0		0	.422
Mar 08	UAB	*of	3	2	2	0	0	0	0	2	- 1	0 0	0	0 0	0	2	0	1	.438
Mar 09	UAB	*of	3	3	1	0	0	0	0	2	1	0 0	0	0 0	0	0	0	0	.431
Mar 10	UAB	*of	2	1	1	1	0	0	1	2	0	0 0	0	0 0	0	4	0	0	.434
Mar 12	at Louisville	*c/of	5	0	0	0	0	0	0	0	0	0 0	0	0 0	0	5	0	0	.397
Mar 13	at Louisville	*of	4	1	0	0	0	0	0	1	0	0 0	0	0 1	0	0	0	0	.371
Mar 15	ALABAMA	*of	3	0	Ó	Ó	0	Ó	0	1	0	0 0	0	0 0	Ó	4	0	0	.354
Mar 16	ALABAMA	*of	Š	Ž	Ŏ	Õ	Ŏ	Ŏ	Õ	2	Õ	Ŏ Ŏ	Ŏ	0 1	Õ	4	Ŏ	Ŏ	.338
Mar 17	ALABAMA	*of	Ă	1	ĭ	ĭ	Ŏ	Ŏ	Ŏ	1	Ŏ	Ŏ Ŏ	Ŏ	Ŏ Ó	Ŏ	2	Ŏ	Ŏ	.333
Mar 19	ARKANSAS-PINE BLU	*of	- 7	- 1	Ó	i	ŏ	ŏ	ŏ	Ó	ŏ	ŏŏŏ	ŏ	ŏŏ	ŏ	ō	ŏ	ŏ	.329
Mar 20	ARKANSAS-PINE BLU	*of	2	1	2	2	ő	Ö	1		1	0 0	Ö	0 0	Ö	Ö	Ö	Ŏ	.347
Mar 22		*of	4	Ó	0	2	ŏ	ŏ	Ó	2	Ó	0 0	Ŏ	0 0	2	ő	ŏ	ő	.329
	at Mizzou		4	Ü							•								.329
Mar 23	at Mizzou	*of	4	Ų	0	0	0	0	0	2	0	0 0	0		0	2	0	0	.321
Mar 24	at Mizzou	*of	4	1	2	2	0	0	1	Q	Q	0 0	0	0 0	2	2 6	0	1	.329
Mar 26	at Memphis	*c/of	4	2		2	0	0	0	1	1	Õ Õ	Ŏ	0 0	0	6	2	0	.337
Mar 29	at Arkansas	*of	4	0	1	1	1	0	0	0	0	0 0	0	0 0	1	2	0	0	.333
Mar 30	at Arkansas	*of	4	0	0	0	0	0	0	0	0	0 0	0	0 0	1	2	0	0	.320 .333
Mar 31	at Arkansas	*of	5	2	3	Ž	1	0	0	1	3	0 0	0	0 1	0	0	0	0	.333
Apr 02	NORTH ALABAMA	*c	4	1	1	2	0	0	0	1	1	0 0	0	0 0	0	7	1	0	.330
Apr 05	FLORIDA	*of	2	2	2	0	0	0	0	3	0	1 0	0	0 0	0	3	0	0	.343
Apr 06	FLORIDA-1	*of	5	3	4	Õ	Ŏ	Õ	Ŏ	Ĭ.	Õ	Ó Ö	Ō	0 0	Õ	2	Ŏ	Ŏ	.363
Apr 06	FLORIDA-2	*of	š	ž	Ó	ĭ	Ŏ	ŏ	ŏ	ż	ŏ	ŏŏ	Ŏ	ŏŏ	ž	2	ŏ	ŏ	.353
Apr 09	vs Southern Miss	*of	ž	Ō	ŏ	Ó	ŏ	ŏ	ŏ	1	ŏ	ŏŏ	ŏ	ŏ ŏ	1	2	ŏ	ŏ	.345
Apr 12	KENTUCKY	*of	ž	Š	ž	1	1	ŏ	ŏ	- 1	Õ	ŏŏŏ	ŏ	ŏŏ	Ó	1	ŏ	ŏ	.352
Apr 14	KENTUCKY-1	*of	3	0	1	Ó	Ó	Ŏ	Ŏ	Ó	Õ	0 0	Ŏ	0 0	1	2	1	ŏ	.352
			3	Õ		Õ	ő	ő	ő	1	Õ	0 0	Ŏ	0 0	2	2	Ó	ŏ	
Apr 14	KENTUCKY-2	*of	၁	~	0	•				1	~				4	4			.344
Apr 16	MEMPHIS	*of	3	0	0	0	0	0	0	ļ	0	0 0	0	0 0		1	0	0	.336
Apr 18	at Auburn	*of	4	0	ļ	ļ	0		0	0	0	0 0	0	0 0	ļ	- !	0	0	.333
Apr 19	at Auburn	*of	3	0	0	0	0	0	0	1	0	0 1	0	0 0	2	4	0	Q	.326
Apr 20	at Auburn	*of	4	Ō	Q	Ō	0	0	0	1	0	0 0	0	0 2	Q	3	0	1	.317
Apr 23	vs Mississippi State	*of	3	0	1	Ō	0	0	0	1	Ō	0 0	0	0 0	1	Ō	0	Ō	.317
Apr 25	TEXAS A&M	*of	4	1	2	2	0	0	0	2	0	0 0	0	0 0	0	3	0	1	.322
Apr 26	TEXAS A&M	*of	4	0	1	2	0	0	0	1	0	0 0	0	0 0	2	2	0	0	.320
Apr 27	TEXAS A&M	*of	2	1	1	1	0	0	0	1	0	0 0	0	1 0	1	2	0	0	.323
May 01	at Southern Miss	*of	3	0	0	0	0	0	0	0	0	0 1	0	0 0	2	2	0	0	.316
May 03	at LSU	*of	5	Ó	Ó	Ó	0	0	Ó	Ó	Ô	0 0	0	0 0	3	3	0	0	.307
May 04	at LSU	*of	4	1	Ĭ.	Ť	Ö	Õ	Ž	Ŏ	Õ	0 0	Ŏ	0 0	Ö	4	Õ	Ö	.305
May 05	at LSU	*of	6	Ò	Ó	i	Ŏ	ŏ	Ó	ĭ	ŏ	ŏŏ	Ŏ	ŏŏ	š	5	ŏ	ŏ	.295
May 10	MISSISSIPPI STATE	*of	ž	ň	1	Ó	ŏ	Ŏ	ŏ	Ó	Õ	1 0	ŏ	ŏ ŏ	1	3	Ŏ	ő	.295
May 11	MISSISSIPPI STATE	*of	2	1	1	Ö	Ŏ	ő	Õ	2	Õ	0 0	Ŏ	0 0	Ó	1	ŏ	Ö	.298
					1			1	•		1				~				
May 12	MISSISSIPPI STATE	*of	4	0	_	2	0		0	0	7	0 0	0		0	2	0	0	.297
May 14	at Arkansas State	*of	3	ı	0	0	0	0	0	2	0	0 0	0	0 0	0	2	0	0	.292
May 16	at <u>T</u> ennessee	*of	4	0	0	0	Q	0	0	0	0	0 0	0	0 0	0	2	0	0	.286
May 17	at <u>T</u> ennessee	*of	5	2	4	0	1	0	0	Q	Q	0 0	0	0 0	1	0	0	0	.299
May 18	at Tennessee	*of	4	1	1	Q	1	0	0	1	1	0 0	0	0 0	0	2	0	0	.298
May 21	vs Missouri	*of	3	1	2	1	1	0	0	1	0	0 0	0	0 0	0	3	0	0	.303
May 22	vs Arkansas	*of	5	0	2	1	1	0	0	0	0	0 0	0	0 0	2	0	0	0	.306
May 23	vs Texas A&M	*of	3	1	1	Ó	Ó	Ŏ	Ŏ	1	Ŏ	Ŏ Ŏ	Ŏ	Ŏ Ŏ	1	4	Ŏ	Ŏ	.306
May 24	vs Arkansas	*of	3	Ò	1	Ť	Ŏ	Õ	Ŏ	1	Ŏ	0 0	Ŏ	0 0	1	5	Ŏ	Ŏ	.307
May 25	vs Georgia	*of	4	1	1	1	Ŏ	Ŏ	Ŏ	0	Ŏ	0 1	Ŏ	Ŏ Ŏ	2	2	Ŏ	Ŏ	.306
Totals		61gs	216	51	66	49	9	2	10	53	14	2 3	Ó	2 5	45	153	9	4	.306
		2.50		•			•	_	. •			- •	•				•		.000

On base pct. .445 • Slugging pct. .505

										(	CARE	ER ST	ATS												
Year	Avg.	GP	GS	AB	R	Н	2B	3 <b>B</b>	HR	RBI	ТВ	SLG%	ВВ	НВР	so	GDP	<b>OB</b> %	SF	SH	SB	ATT	PO	A	Е	FLD%
2017	.206	48	45	141	17	29	8	0	4	12	49	.348	25	1	51	5	.329	0	0	3	5	56	2	2	.967
2018	.310	65	65	229	67	71	15	2	13	59	129	.563	49	5	50	6	.439	2	0	17	20	108	3	0	1.000
2019	.306	61	61	216	51	66	9	2	10	49	109	.505	53	3	45	5	.445	2	0	14	16	153	9	4	.976
TOTAL	.283	174	171	586	135	166	32	4	27	120	287	.490	127	9	146	16	.416	4	0	34	41	317	14	6	.982



# 7 JOSH HALL



## FR. OF BIRMINGHAM, ALA. HOMEWOOD HS

## **SEASON HIGHS**

- ▶ Runs: 2, vs. UAPB (3/20/19)
- ▶ Hits: 1, 6x, MR at LSU (5/5/19)
- ▶ Home Runs: 1, vs. UAPB (3/20/19)
- ▶ RBI: 2, 2x, MR at LSU (5/5/19)
- ▶ Walks: 1, 5x, MR at Southern Miss (5/1/19)
- ▶ Stolen Bases: 2, at Southern Miss (5/1/19)
- ▶ Assists: 1, vs. Auburn (4/20/19)

- ▶ Runs: 2, vs. UAPB (3/20/19)
- ▶ Hits: 1, 6x, MR at LSU (5/5/19)
- ▶ Home Runs: 1, vs. UAPB (3/20/19)
- ▶ RBI: 2, 2x, MR at LSU (5/5/19)
- Walks: 1, 5x, MR at Southern Miss (5/1/19)
  Stolen Bases: 2, at Southern Miss (5/1/19)
- ▶ Assists: 1, vs. Auburn (4/20/19)

		, 10000000 1, v	J. Mabaili	(1/20/13							, ,,,,,,,,	5.5. 1, 15.70	100111	1/20/13	')				
Date Feb 15 Feb 16 Feb 20 Feb 22 Feb 23 Feb 24 Feb 26 Mar 01 Mar 02 Mar 05 Mar 08 Mar 10 Mar 10 Mar 10 Mar 15 Mar 15 Mar 15 Mar 15 Mar 12 Mar 22 Apr 02 Apr 02 Apr 02 Apr 02 Apr 06 Apr 09 Apr 12 Apr 14 Apr 16 Apr 17 Apr 18 Apr 19 Apr 20 Apr 27 Apr 27 Apr 28 Apr 29 Apr 29 Apr 10 Apr 29 Apr 10 Apr 20 Apr 05 Apr 06 Apr 09 Apr 12 Apr 16 Apr 17 Apr 18 Apr 19 Apr 20 Apr 27 May 01 May 03 May 05 May 05 May 10	Opponent WRIGHT STATE WRIGHT STATE ARKANSAS STATE at Tulane at Tulane at Tulane UT MARTIN LONG BEACH STATE LONG BEACH STATE LITTLE ROCK ECU UAB UAB UAB UAB UAB UAB UAB UAB ALABAMA ALABAMA ALABAMA ARKANSAS-PINE BLU at Mizzou at Memphis at Arkansas at Arkansas AT ARANSAS-PINE BLU ARKANSAS-PINE BLU at Mizzou at Memphis at Arkansas st Arkansas AT ARANSAS-PINE BLU ARKANSAS-PINE BLU ARKANSAS-P	Pos pr/of pr ph/of pr pr pr/of pr/of pr/of of of of of of of of of of of of of o	AB 0 0 1 0 0 0 0 0 1 1 0 0 0 0 0 1 1 1 0 0 0 0 1 1 1 0 0 0 0 1 1 1 0 0 0 0 1 1 1 0 0 0 1 1 1 0 0 0 1 1 1 0 0 1 1 1 0 0 1 1 1 0 0 1 1 1 1 0 1 1 1 1 0 1	R 1 0 0 0 0 0 0 0 0 0 0 0 0 0 0 0 0 0 0	RBI 0 0 0 0 0 0 0 0 0 0 0 0 0 0 0 0 0 0 0	2B 0 0 0 0 0 0 0 0 0 0 0 0 0 0 0 0 0 0 0	3B 000000000000000000000000000000000000	HO000000000000000000000000000000000000	BB 0 0 0 0 0 0 0 0 0 0 0 0 0 0 0 0 0 0	SB 0 0 0 1 1 1 0 0 1 1 0 0 0 0 0 0 0 0 0		HBP SAC 0 0 0 0 0 0 0 0 0 0 0 0 0 0 0 0 0 0 0	,	GDP 0 0 0 0 0 0 0 0 0 0 0 0 0 0 0 0 0 0 0	K0011000000000000000000000000000000000	PO 1 0 0 0 0 0 0 0 0 0 0 0 0 0 0 1 0 0 0 0 0 1 0 0 1 1 1 1 1 1 0 0 1 1 1 1 1 1 0 1	<b>A</b> 0 0 0 0 0 0 0 0 0 0 0 0 0 0 0 0 0 0 0	E0000000000000000000000000000000000000	Avg .000 .000 .000 .000 .000 .000 .000 .0
Apr 20 Apr 25 Apr 26 Apr 27 May 01 May 03	at Auburn TEXAS A&M TEXAS A&M TEXAS A&M at Southern Miss at LSU	*of *of *of pr of pr/of	3 2 2 0 1	0 0 0 0 0 0 1 0	0 0 0 0 0	0 0 0 0 0 0	0 0 0 0	0 0 0 0 0	0 0 0 1	0 0 0	0 0 0 1 0	0 0 0 0 0 0 0 0 0 0	0 0 0 0 0 0	0 0 0 0 0 0	0 0 1 0 0 0	Ĭ	1 0 0 0 0 0 0	0 0 0 0 0 0	.263 .238 .217 .217 .208 .208
May 10 May 11 May 12 May 14 May 18 May 21 May 22 May 23 May 25	MISSISSIPPI STATE MISSISSIPPI STATE MISSISSIPPI STATE at Arkansas State at Tennessee vs Missouri vs Arkansas vs Texas A&M vs Georgia		2 3 2 0 0 0 0		0 1 0 0 0 0		•			000000000000000000000000000000000000000				•		1 0 0 0 0 0 0 0			.240 .222 .200 .188 .188 .188 .188 .188
Totals	vo Ocorgia	9gs	33	12 6	7	0	1	1	5	10	1	1 0	0	0	7	24	1	0	.182



# **8** JUSTIN BENCH



## FR. INF | REDINGTON BEACH, FLA. | CALVARY CHRISTIAN

## **SEASON HIGHS**

- ▶ Runs: 1, 3x, MR vs. Arkansas (3/22/19)
- ▶ Hits: 1, vs. Long Beach State (3/2/19)
- ▶ Home Runs: --
- ▶ RBI: 2, vs. Long Beach State (3/2/19)
- ▶ Walks: 2, at Tennessee (5/17/19)
- ▶ Stolen Bases: --
- Assists: 2, 2x, MR at Tennessee (5/17/19)

## **CAREER HIGHS**

- ▶ Runs: 1, 3x, MR vs. Arkansas (3/22/19)
- ▶ Hits: 1, vs. Long Beach State (3/2/19)
- ▶ Home Runs: --
- ▶ RBI: 2, vs. Long Beach State (3/2/19)
- ▶ Walks: 1, vs. Wright State (2/15/19)
- ▶ Stolen Bases: --
- Assists: 2, 2x, MR at Tennessee (5/17/19)

Date	Opponent	Pos	AB	R	Н	RBI	2B	3B	HR	BB	SB	CS	HBP S	SAC	SF	GDP	K	PO	Α	Ε	Avg
Feb 15	WRIGHTSTATE	2b	0	1	0	0	0	0	0	1	0	0	0	0	0	0	0	0	1	0	.00Ŏ
Feb 20	ARKANSASSTATE	2b	1	0	0	0	0	0	0	0	0	0	0	0	0	0	0	0	1	0	.000
Feb 24	at Tulane	ph	1	0	0	0	0	0	0	0	0	0	0	0	0	0	0	0	0	0	.000
Mar 02	LONGBEACHSTATE-	2b	1	0	1	2	0	0	0	0	0	0	0	0	0	0	0	0	2	0	.333
Mar 05	LITTLE ROCK	ph	1	0	0	0	0	0	0	0	0	0	0	0	0	0	0	0	0	0	.250
May 10	MISSISSIPP\$TATE	*2b	3	0	0	0	0	0	0	0	0	0	0	0	0	0	3	6	2	0	.143
May 16	at Tennessee	ph/2b	1	0	0	0	0	0	0	0	0	0	0	0	0	0	0	0	0	0	.125
May 17	at Tennessee	*2b	2	1	0	0	0	0	0	2	0	0	0	0	0	1	0	5	2	0	.100
May 22	vs Arkansas	*2b	1	1	0	0	0	0	0	1	0	0	0	0	0	0	1	1	1	1	.091
Totals		3gs	11	3	1	2	0	0	0	4	0	0	0	0	0	1	4	12	9	1	.091

On base pct. .333 • Slugging pct. .091



# 10 TYLER KEENAN



# SO. | INF | CLAYTON, N.C. | CLEVELAND HS

## **SEASON HIGHS**

- ▶ Runs: 3, 2x, MR vs. Mississippi State (5/11/19)
- ► Hits: 5, vs. UAPB (3/20/19)
- ▶ Home Runs: 2, vs. UAPB (3/20/19)
- ▶ RBI: 7, vs. UAPB (3/20/19)
- ▶ Walks: 3, 2x, MR vs. Texas A&M (4/25/19)
- ▶ Stolen Bases: 1, 2x, MR at Arkansas (3/29/19)
- Assists: 4, vs. Mississippi State (5/11/19)

### **CAREER HIGHS**

- ▶ Runs: 3, 5x, MR vs. Mississippi State (5/11/19)
- ▶ Hits: 5, vs. UAPB (3/20/19)
- ▶ Home Runs: 2, vs. UAPB (3/20/19)
- ▶ RBI: 7, vs. UAPB (3/20/19)
- ▶ Walks: 3, 2x, MR vs. Texas A&M (4/25/19)
- ▶ Stolen Bases: 1, 3x, MR at Arkansas (3/29/19)
- Assists: 4, 4x, MR vs. Mississippi State (5/11/19)

1	► A	ssists: 4, vs.	Mississip	pi Sta	te (5/	11/19)						•	Assist	s: 4, 4	x, MK	vs. Mi	ssissip	ıpı Stat	te (5/1	1/19)	
Date	Opponent	Pos	AB	R	Н	RBI	2B	3B	HR	ВВ	SB	cs	HBP	SAC	SF	GDP	K	РО	Α	Е	Δνα
Feb 15	WRIGHT STATE	*3b	3	ï	- 1	2	0	0	1	0	0	Ő	0	0	1	0	Ö	. 1	3	ō	Avg .333
Feb 16	WRIGHT STATE	*3b	5	Ó	Ö	Ō	Ŏ	Ŏ	Ó	Ŏ	ŏ	Ŏ	Ŏ	ŏ	Ó	Ŏ	š	2	Ŏ	Ŏ	125
Feb 20	ARKANSAS STATE	*3b	5	ž	š	5	Ŏ	Ŏ	Ĭ	Ŏ	Ŏ	Ŏ	Ŏ	Ŏ	Ŏ	Ŏ	ĭ	1	Ĭ	Ŏ	.125
Feb 22	at Tulane	*3b	3	Ō	Õ	Ō	Ŏ	Ŏ	Ó	Ŏ	Ŏ	Ŏ	2	Õ	Õ	Ŏ	1	1	1	Ŏ	.250
Feb 23	at Tulane	*3b	4	1	Ž	2	Õ	Ŏ	Ž	Ŏ	Ŏ	Õ	Ō	Õ	Ž	Ŏ	1	2	3	Ŏ	.250
Feb 24	at Tulane	*3b	5	Ò	3	2	Ŏ	Ŏ	Ó	Ŏ	Ŏ	Ŏ	Ŏ	Õ	Ó	Ŏ	Ó	0	2	Ŏ	.320
Feb 26	UT MARTIN	*3b	3	1	Ž	2 2 0	Õ	Ŏ	Ž	2	Ŏ	Õ	Ŏ	Õ	Õ	Ŏ		2	0	Ĭ.	.321
Mar 01	LONG BEACH STATE	*3b	3	0	0	0	0	0	0	0	0	0	1	0	0	0	0	0	1	0	.290
Mar 02	LONG BEACH STATE-	*3b	5	0	1	2	1	0	0	0	0	0	0	0	0	0	1	0	3	0	.278
Mar 02	LONG BEACH STATE-	*3b	3	0	1	1	0	0	0	1	0	0	0	0	0	0	1	0	2	1	.282
Mar 05	LITTLE ROCK	*3b	5	0	3	4	1	0	0	0	0	1	0	0	0	0	0	1	2	0	.318
Mar 06	ECU	*3b	4	0	1	2	0	0	0	0	0	0	0	0	0	0	0	0	1	0	.312
Mar 08	UAB	*3b	4	1	0	1	0	0	0	1	0	0	0	0	1	0	0	1	2	0	.288
Mar 09	UAB	*3b	3	1	2	2	0	0	1	0	0	0	1	Ō	0	0	0	1	0	Q	.309
Mar 10	UAB	*3b	4	Ō	1	1	0	0	0	0	0	0	0	0	0	0	Q	0	1	1	.305
Mar 12	at Louisville	*3b	3	0	0	0	0	0	0	0	0	0	2	0	0	0	1	0	2	0	.290
Mar 13	at Louisville	*3b	3	1	1	2	0	0	0	2	0	0	0	0	0	0	0	2	2	0	.292
Mar 15	ALABAMA	*3b	4	0	0	0	0	0	0	0	0	0	0	0	0	0	1	0	0	0	.275
Mar 16	ALABAMA	*3b	4	0	0	1	0	0	0	0	0	0	1	0	0	Q	0	0	1	0	.260
Mar 17	ALABAMA	*3b	4	1	1	2	0	0	0	1	0	0	0	0	0	1	0	1	1	0	.260
Mar 19	ARKANSAS-PINE BLU	*1b	Ţ	2	Õ	1	0	0	0	Ţ	0	0	1	0	0	0	0	6	1	0	.256
Mar 20	ARKANSAS-PINE BLU	*3b	0	3	5	/	0	0	2	0	0	0	0	0	0	0	0	0	2	0	.298
Mar 22	at Mizzou	*3b	4	0		0	0	0	0	0	0	0	0	0	0	0	1	]	2	0	.307
Mar 23	at Mizzou	*3b	2	1	0	0	0	0	0	2	0	0	0	0	0	0	1	1	2	0	.300 .312
Mar 24 Mar 26	at Mizzou	*3b *3b	3	0	0	1		ı	0	- 1	Ó	0	0		0	1	3	ı	1	0	.299
Mar 20	at Memphis	*3b	4	1	0	Ó	0	0	0	2	1	0	0	0	0	Ó	0	0	ى 1	0	.293
Mar 29 Mar 30	at Arkansas at Arkansas	*3b	4	1	2	2	0	0	1	1	Ó	0	0	0	0	0	Ö	0	Ó	0	.301
Mar 31	at Arkansas	*3b	3	1	1	1	ő	ő	Ó	3	ő	ő	Ő	Õ	ő	ő	Ö	ő	ŏ	0	.302
Apr 02	NORTH ALABAMA	*3b	4	Ó	2	- 1	Ŏ	Ŏ	Ŏ	1	Ŏ	Ŏ	Ŏ	Ŏ	Ŏ	ŏ	ŏ	Ŏ	1	1	.302
Apr 05	FLORIDA	*3b	5	2	3	3	ŏ	ŏ	1	Ó	ŏ	ŏ	ŏ	ŏ	ŏ	ŏ	ŏ	1	3	1	.322
Apr 06	FLORIDA-1	*3b	5	Ō	1	1	Ŏ	Ŏ	Ó	1	ő	ŏ	ŏ	ŏ	ŏ	ŏ	2	1	Õ	Ó	.317
Apr 06	FLORIDA-2	*3b	4	ĭ	Ó	Ó	ŏ	ŏ	ŏ	1	ŏ	ŏ	ŏ	ŏ	ŏ	ŏ	1	Ó	š	ĭ	.306
Apr 09	vs Southern Miss	*3b	4	i	ĭ	ĭ	ĭ	ŏ	ŏ	1	ŏ	ŏ	ŏ	ŏ	ŏ	ĭ	1	ĭ	ĭ	Ó	.305
Apr 12	KENTUCKY	*3b	5	Ó	1	Ó	Ó	Ŏ	Ŏ	Ó	Ŏ	Ŏ	ŏ	Ŏ	Ŏ	Ó	ż	Ó	1	ŏ	.301
Apr 14	KENTUCKY-1	*3b	3	Ŏ	Ó	Ŏ	Ŏ	Ŏ	Ŏ	Ŏ	Ŏ	Õ	Ō	Õ	Ŏ	Ŏ	0	Ž	Ó	Ŏ	.294
Apr 14	KENTUCKY-2	*3b	2	Ŏ	Ŏ	Ŏ	Ŏ	Ŏ	Ŏ	2	Ŏ	Ŏ	Ŏ	Õ	Ŏ	Ŏ	2	Ó	Ŏ	Ŏ	.290
Apr 16	MEMPHIS	*3b	2	Ŏ	Ŏ	Ŏ	Ŏ	Ŏ	Ŏ	2	Ŏ	Ŏ	Ŏ	Ŏ	Ŏ	Ŏ	1	Ŏ	Ŏ	Ŏ	.286
Apr 18	at Auburn	*3b	4	0	1	0	0	0	0	0	0	0	1	0	0	1	1	1	2	0	.285
Apr 19	at Auburn	*3b	3	2	2	1	0	0	1	2	0	0	0	0	0	0	1	0	0	0	.293
Apr 20	at Auburn	*3b	5	0	3	1	1	0	0	0	0	0	0	0	0	0	0	2	2	0	.303
Apr 23	vs Mississippi State	*3b	4	0	1	0	0	0	0	0	0	0	1	0	0	0	0	0	1	0	.301
Apr 25	TEXAS A&M	*3b	3	1	0	0	0	0	Q	3	0	0	Q	0	0	0	0 2 0	1	1	0	.296
Apr 26	TEXAS A&M	*3b	3	2	2	3	1	0	1	1	0	0	1	0	0	0	0	Q	3	0	.302
Apr 27	TEXAS A&M	*3b	4	0	0	0	0	0	0	0	0	0	0	0	0	0	0	1	1	0	.295
May 01	at Southern Miss	*3b	5	0	0	0	0	0	0	0	0	0	0	0	0	0	2	0	2	0	.287
May 03	at LSU	*3b	4	0	ž	0	Ó	0	0	0	Ó	0	0	0	0	0		0		0	.297
May 04	at LSU	*3b	5	0	1	0	0	0	0	0	0	0	0	0	0	0	3	0	1	0	.294
May 05	at LSU	*3b	6	0	3	1	Ţ	0	0	1	0	0	0	0	0	1	1	0	2	0	.301
May 10	MISSISSIPPI STATE	*3b	3	0	1	0	0	0	0	7	0	0	0	0	0	0	0	1	2	0	.302
May 11	MISSISSIPPI STATE	*3b	4	3	1	0	0	0	0	1	0	0	0	0	0	1	1	0		0	.301
May 12	MISSISSIPPI STATE	*3b	4	1	1	0	0	0	0	1	0	0	0	0	0	0	1	0	4	0	.299
May 14	at Arkansas State	*3b	4	I	I	I	0	0	I	I	0	0	0	0	0	0	1	1	0	0	.299
May 16	at Tennessee	*3b	4	0	0	0	0	0	0	0	0	0	0	0	0	0	1	0	1	0	.293
May 17 May 18	at Tennessee	*3b *3b	Ş	1	1	3	0	v	1	2	0	0	0	0	0	0	0	1	4	0	.288
	at Lennessee	*3b	S	0	0	0	0	0	0	1	0	0	1	0	0	0	0	1	4	0	.286
May 21 May 22	vs Missouri	*3b	7	0	1	0	0	0	0	0	0	0	1	0	0	0	2	1	1	0	.286
May 22	vs Arkansas vs Texas A&M	*3b	4	0	0	0	0	0	0	1	0	0	Ó	0	0	0	1	Ó	Ó	0	282
May 23 May 24	vs Arkansas	*3b	4	Ö	Ö	Ö	Ö	0	ő	Ó	ő	ŏ	0	0	0	0	Ó	1	2	Õ	.282
May 25	vs Georgia	*3b	4	Õ	1	Õ	1	Õ	Õ	Õ	Õ	Õ	Õ	Õ	ŏ	1	Õ	1	Ó	Õ	276
Totals	10 Ooorgiu	61gs	228	34	63	60	7	1	13	42	2	1	13	ő	3	8	44	41	84	6	.276
701010		0.90		0.	00	00					_		.0	v	U	J			0.	•	5

On base pct. .413 • Slugging pct. .487

										(	CARE	ER ST	ATS												
Year	Avg.	GP	GS	AB	R	Н	2B	3 <b>B</b>	HR	RBI	ТВ	SLG%	ВВ	НВР	so	GDP	<b>OB</b> %	SF	SH	SB	ATT	РО	A	Е	FLD%
2018	.301	54	50	173	35	52	11	0	9	38	90	.520	15	12	39	5	.391	2	0	1	3	21	79	5	.952
2019	.276	61	61	228	34	63	7	1	13	60	111	.487	42	13	44	8	.413	3	0	2	3	41	84	6	.954
TOTAL	.287	115	111	401	69	115	18	1	22	98	201	.501	57	25	83	13	.404	5	0	3	6	62	163	11	.953



# 11 CHASE COCKRELL



## SR. | INF/OF | BASTROP, LA. | HINDS CC

## SEASON HIGHS

- ▶ Runs: 2, 3x, MR vs. UAB (3/8/19)
- ▶ Hits: 3, at Memphis (3/25/19)
- ▶ Home Runs: --
- ▶ RBI: 2, 2x, MR at Memphis (3/25/19)
- ▶ Walks: 2, 3x, MR vs. UAB (3/8/19)
- ▶ Stolen Bases: --
- Assists: 1, vs. Wright State (2/16/19)


### **CAREER HIGHS**

- ▶ Runs: 3, 2x, MR vs. Arkansas (3/31/18)
- ▶ Hits: 3, 6x, MR at Memphis (3/25/19)
- ▶ Home Runs: 2, 2x, MR at South Carolina (5/6/18)
- ▶ RBI: 3, 4x, MR at South Carolina (5/6/18)
- ▶ Walks: 2, 4x, MR vs. UAB (3/8/19)
- ▶ Stolen Bases: 1, vs. LSU (4/27/18)
- Assists: 2, at Kentucky (3/25/17)

Date Feb 15 WRIGHT STATE Feb 16 WRIGHT STATE Feb 20 ARKANSAS STATE Feb 22 at Tulane Feb 23 at Tulane Feb 26 UT MARTIN Mar 01 LONG BEACH STATE Mar 02 LONG BEACH STATE Mar 02 LONG BEACH STATE Mar 05 LITTLE ROCK Mar 06 ECU Mar 08 WAB Mar 10 UAB Mar 12 at Louisville Mar 13 at Louisville Mar 13 ALABAMA Mar 19 ARKANSAS-PINE BLU Mar 20 ARKANSAS-PINE BLU Mar 21 ARKANSAS-PINE BLU Mar 21 ARKANSAS-PINE B	Pos *dh *of *dh *dh *dh *dh *dh *of ph of ph	AB343353342232313120353234332131	RO10102101002001000010000000000000000000	H0211100001100000013000121010000	RBI 0 1 1 0 0 0 0 0 0 0 0 0 0 0 0 0 0 0 0	2B 0 0 1 1 1 0 0 0 0 0 0 0 0 0 0 0 0 0 0 0	3BOOOOOOOOOOOOOOOOOOOOOOOOOOOOOOOOOOOO	HOOOOOOOOOOOOOOOOOOOOOOOOOOOOOOO	BB 1 0 1 1 1 0 2 2 2 0 2 0 0 0 0 0 0 0 0 0	\$B000000000000000000000000000000000000	<b>cs</b> 0000000000001000000000000000000000000	HBP SAC 0 0 0 0 0 0 0 0 0 0 0 0 0 0 0 0 0 0 0	SF 0 0 0 0 0 0 0 0 0 0 0 0 0 0 0 0 0 0 0	GDP 000000000000000000000000000000000000	K122131121200202110023101131020	PO 0 3 0 0 0 0 0 0 0 0 0 0 0 0 0 0 0 0 0	A 0 1 0 0 0 0 0 0 0 0 0 0 0 0 0 0 0 0 0	E0000000000000000000000000000000000000	Avg .000 .286 .300 .308 .222 .238 .250 .250 .250 .216 .225 .200 .216 .225 .200 .216 .225 .200 .236 .224 .217 .222 .239 .243 .233 .240 .233 .240 .236
Apr 14 KENTUCKY-1 Apr 20 at Auburn Apr 23 vs Mississippi State	*of ph	2 1 3 1 0 1 2 1 84	0	1 0 0	0	0	0	0	0	0	0	0 0 0 0 0 0	0	0	1 0 2	3	0 0	0	.240 .237

On base pct. .353 • Slugging pct. .274

											CARE	ER ST	ATS												
Year	Avg.	GP	GS	AB	R	н	2B	3B	HR	RBI	ТВ	SLG%	ВВ	НВР	SO	GDP	<b>OB</b> %	SF	SH	SB	ATT	PO	A	E	FLD%
2017	.239	25	19	67	10	16	3	0	2	6	25	.373	4	1	27	0	.292	0	0	0	0	77	3	2	.976
2018	.317	54	52	180	37	57	13	0	9	38	97	.539	13	6	58	3	.376	3	0	1	2	0	0	0	.000
2019	.214	34	24	84	11	18	5	0	0	11	23	.274	14	4	39	0	.353	0	0	0	1	19	1	0	1.000
TOTAL	.275	113	95	331	58	91	21	0	11	55	145	.438	31	11	124	3	.354	3	0	1	3	96	4	2	.980



# 12 GREER HOLSTON



## JR. | RHP | LONG BEACH, MISS. | IMG ACADEMY

## SEASON HIGHS

- ▶ IP (Start): --
- ▶ IP (Relief): 1.0, vs. Mississippi State (4/23/19)
- ▶ Strikeouts: 1, vs. Mississippi State (4/23/19)
- ► ER Allowed: 0, vs. Mississippi State (4/23/19)
- ▶ Runs Allowed: 0, vs. Mississippi State (4/23/19)
- ▶ Walks: 1, vs. Mississippi State (4/23/19)
- ▶ Hits Allowed: 0, vs. Mississippi State (4/23/19)

- ▶ IP (Start): 7.0 vs. Furman (3/12/17)
- ▶ IP (Relief): 3.2 at Arkansas State (5/16/17)
- ▶ Strikeouts: 7 vs. UAPB (4/17/17)
- ▶ ER Allowed: 7, vs. ULM (5/2/17)
- ▶ Runs Allowed: 7, vs. ULM (5/2/17)
- ▶ Walks: 3, 3x, MR vs. UAPB (4/19/17)
- ▶ Hits Allowed: 9 vs. ULM (5/2/17)

Date	Opponent	GS	IP	Н	R	ER	BB	SO	2B	3B	HR	WP	BK	HBP	IBB	Score	W-L	Sv	ERA	NP
Apr 23	vs Mississippi State		1.0	0	0	0	1	1	0	0	0	0	0	1	0	1-8	0-0	0	0.00	12
Totals		0	1.0	0	0	0	1	1	0	0	0	0	0	1	0	1-8	0-0	0	0.00	-

										C	ARE	ER ST	TATS												
Year	ERA	W	L	Арр	GS	CG	SHO	СВО	sv	IP	Н	R	ER	ВВ	SO	2B	3 <b>B</b>	HR	BF	B/Avg	WP	НВР	BK	SFA	SHA
2017	5.27	2	3	17	8	0	0	2	0	54.2	55	34	32	22	55	10	2	6	244	.271	4	9	1	4	5
2018	3.27	2	1	24	0	0	0	0	0	33.0	36	17	12	9	35	10	0	2	148	.271	2	4	0	1	1
2019	0.00	0	0	1	0	0	0	0	0	1.0	0	0	0	1	1	0	0	0	5	.000	0	1	0	0	0
TOTAL	4.47	4	4	42	8	0	0	2	0	88.2	91	51	44	32	91	20	2	8	397	.268	6	14	1	5	6



# 13 COOPER JOHNSON



# JR. C MUNDELEIN, ILL. CARMEL CATHOLIC HS

## **SEASON HIGHS**

- ▶ Runs: 4, at LSU (5/5/19)
- ▶ Hits: 4, at LSU (5/5/19)
- ▶ Home Runs: 1, 6x, MR at LSU (5/3/19)
- ▶ RBI: 5, vs. Florida (4/5/19)
- ▶ Walks: 3, at Tennessee (5/17/19)
- ▶ Stolen Bases: 1, 3x, MR vs. Texas A&M (4/26/19)
- Assists: 6, vs. Long Beach State (3/1/19)

## **CAREER HIGHS**

- ▶ Runs: 4, at LSU (5/5/19)
- ▶ Hits: 4, at LSU (5/5/19)
- ► Home Runs: 1, 8x, MR at LSU (5/3/19)
- ▶ RBI: 5, vs. Florida (4/5/19)
- ▶ Walks: 3, at Tennessee (5/17/19)
- ▶ Stolen Bases: 1, 3x, MR vs. Texas A&M (4/26/19)
- Assists: 6, vs. Long Beach State (3/1/19)

1 11 7			J		,	,									•			,	,		
Date	Opponent	Pos	AB	Ŗ	Ĥ	RBI	2B	3B	HŖ	BB	SB		HBP SA			GDP	Ķ	PO	Ą	Ē	<b>Avg</b> .750
Feb 15	WRIGHT STATE	*c	4	2	3	2	1	0	1	0	0	0		0	0	0	1	6	1	0	.750
Feb 16	WRIGHT STATE	*c	3	1	1	1	0	0	0	1	0	0	0	0	0	1	0	9	2	0	.571
Feb 22	at Tulane	*c	3	0	0	0	0	0	0	0	0	1	0	1	0	0	0	10	1	0	.400
Feb 23	at Tulane	*c	Ă	Ŏ	Ĭ	Ŏ	Ĭ	Ŏ	Ŏ	Ŏ	Ĭ	Ó	Ĭ	Ó	Ŏ	Ŏ	Ĭ	7	Ó	Ŏ	.357
Feb 24	at Tulane	*C	3	ŏ	Ó	ŏ	Ó	ŏ	ŏ	ŏ	Ó	ŏ	Ó	1	ŏ	ŏ	Ó	8	ŏ	ŏ	.294
			3	1	1	1	1	Ö	Õ	Õ		Ö	Ÿ	Ó	1	Õ	Ö			0	
Mar 01	LONG BEACH STATE	*c	ွ	1	_ }	ļ	ļ			Ų	0			~	Ì	-		6	6		.300
Mar 02	LONG BEACH STATE-	*c	3	1	1	0	0	0	0	1	0	0		0	0	0	0	/	2	0	.304
Mar 02	LONG BEACH STATE-	*c	3	1	2	0	0	0	0	1	0	0		0	0	0	0	6	1	0	.346
Mar 06	ECU	*c	4	0	0	0	0	0	0	0	0	0	0	0	0	0	1	12	2	0	.300
Mar 08	UAB	*C	2	1	1	0	0	0	0	0	0	0	2	Ó	Ó	0	1	3	1	0	.312
Mar 09	UAB	*c	3	1	1	ž	ĭ	Ŏ	Ŏ	Ŏ	Ŏ	Ŏ		Ŏ	1	ň	Ó	6	1	Ŏ	.314
Mar 10	UAB	*C	Š	Ó	Ó	ō	Ó	Ŏ	Ő	2	Ŏ	ő		Ŏ	Ó	Õ	Ŏ	8	- 1	1	.297
			4	Ŏ	0				Õ							Õ	0	õ	ή.	Ó	.289
Mar 12	at Louisville	<sup>r</sup> C	Ţ	Ų		0	0	Õ	Ų	0	0	Õ		Ŏ	Õ	·	Ų	5	0		.289
Mar 13	at Louisville	*c	5	1	2	2	1	0	1	0	Õ	0		0	Ō	0	- 1	.8	1	0	.302
Mar 15	ALABAMA	*c	3	0	1	0	0	0	0	0	0	0		0	0	0	1	14	1	0	.304
Mar 16	ALABAMA	*c	4	1	1	0	0	0	0	1	0	0	0	0	0	0	1	11	2	0	.300
Mar 17	ALABAMA	*c	3	1	1	2	Ŏ	Ŏ	Ŏ	Ò	Ŏ	Ŏ		Ŏ	1	Õ	Ó	13	1	Ŏ	.302
Mar 19	ARKANSAS-PINE BLU	*c	ž	'n	Ò	ō	Ŏ	Ŏ	Ŏ	ŏ	Ŏ	Ŏ		Ŏ	Ò	ň	Ŏ		Ò	Ŏ	.286
Mar 22		*C	Š	ň	Õ	ŏ	ŏ	ŏ	ŏ	1	ŏ	ŏ	ŏ	1	ŏ	Õ	1	6 7	1	1	.276
	at Mizzou		4	Ų	Ų					ı			•	1	•		_		_	ı	
Mar 23	at Mizzou	*c	4	- ]	- ]	0	0	0	0	0	0	0		0	Ō	0	1	6	1	0	.274
Mar 24	at Mizzou	*c	4	1	1	0	0	0	0	0	0	0	·	0	0	0	2	6	2	0	.273
Mar 26	at Memphis	С	0	0	0	0	0	0	0	1	0	0	0	0	0	0	0	5 6	0	0	.273
Mar 29	at Arkansas	*c	4	1	1	1	0	0	1	0	0	0	0	0	0	0	1	6	2	1	.271
Mar 30	at Arkansas	*c	Δ	Ò	2	Ó	1	Ō	0	Ō	Ō	Õ	Ō	Ō	Ō	Õ	1	12	1	0	.284
Mar 31	at Arkansas	*c	i	ň	7	ŏ	Ó	ŏ	ŏ	1	ŏ	ŏ		ŏ	ŏ	ŏ	i	7	2	ŏ	.282
		· · · · · · · · · · · · · · · · · · ·	7	1	- 1	Õ	1	Ö	Õ	Ó	0	Ö		Ŏ	~	0	Ó	Ó	0	Õ	.291
Apr 02	NORTH ALABAMA	ph	ļ .	1	ļ	•	ļ		Ų	Ų			•		0	Ŏ	Ų		Ŏ		
Apr 05	FLORIDA	*c	4	- ]	2	5	0	0	1	1	0	0		0	0	0	1	4	3	0	.301
Apr 06	FLORIDA-1	*c	4	1	1	1	0	0	0	0	0	0		0	0	0	1	6	2	0	.299
Apr 06	FLORIDA-2	*c	1	0	0	0	0	0	0	0	0	0	0	0	0	0	0	7	0	0	.295
Apr 12	KENTUCKY	*c	4	Ó	1	Ó	0	Ô	Ô	0	0	0	0	Ó	Ô	0	3	14	Ó	Ô	.293
Apr 14	KENTUCKY-1	*c	3	ň	Ź	Ŏ	Ŏ	Ŏ	Ŏ	ň	Ŏ	Ŏ		Ŏ	Ŏ	Ŏ	Ŏ	12	ĭ	Ŏ	.305
Apr 14	KENTUCKY-2	*C	1	ň	1	Ŏ	1	Ő	Õ	ñ	Õ	Ŏ	•	Ŏ	Õ	0	Õ	12	Ó	Ŏ	.303
Apr 16			4	1	Α.		Α.			1				0		0	4		ý	Õ	.303
Apr 16	MEMPHIS	*c	ې	Ĭ	Õ	Õ	Õ	Õ	0	ļ	Õ	Õ	Ÿ	Ÿ	Ŏ	Ŏ		8	4		.294
Apr 18	at Auburn	*c	4	Ų	Ų	0	0	0	0	Ū	0	0		0	0	Ū	1	. [	1	0	.283
Apr 19	at Auburn	*c	4	1	1	0	0	0	0	0	0	0		0	0	0	1	10	0	0	.282
Apr 20	at Auburn	*c	3	1	1	1	0	0	1	1	1	0	0	0	0	0	1	9	1	0	.283
Apr 23	vs Mississippi State	*c	3	0	0	0	0	Ó	0	1	0	0	Ô	Ô	Ô	Ô	1	10	0	1	.276
Apr 25	TEXAS A&M	*c	ĭ	ň	ĭ	Ŏ	Ŏ	Ŏ	Ŏ	Ó	Ŏ	Ŏ	Ŏ	ĭ	Ŏ	Ŏ	Ò	12	Ŏ	Ó	.275
Apr 26	TEXAS A&M	*c	7	Š	Ó	Õ	ŏ	ŏ	ŏ	Š	1	ŏ	ŏ	1	ñ	Õ	1	11	ŏ	1	.270
			2	4	0	Ô			0	4	,		•	, 	Ų	0	- 1		Ö	Ó	.272
Apr 27	TEXAS A&M	*c	ွ	Ŭ	ļ	·	0	0		!	0	0	•	0	0		_	6			
May 01	at Southern Miss	*c	3	Ų	0	Q	0	Õ	Q	1	0	0		Ō	0	0	1	9	0	0	.266
May 03	at LSU	*c	4	1	2	1	0	0	1	0	0	0		0	0	0	1	4	0	0	.273
May 04	at LSU	*c	2	1	0	0	0	0	0	1	0	0	1	0	0	0	0	7	0	0	.269
May 05	at LSU	*c	5	4	4	4	1	Ŏ	Õ	1	Ŏ	Ŏ	Ò	Ŏ	Ŏ	Õ	1	6	Õ	Ŏ	.288
May 10	MISSISSIPPI STATE	*c	ž	Ó	Ò	Ó	Ó	ŏ	ŏ	Ó	ŏ	ŏ	•	ŏ	ŏ	ň	1	7	ŏ	ŏ	.282
May 10	MISSISSIPPI STATE	*C	1	Õ	1	1	Ö	Ö	Ő	0	0	Ö		Ŏ	Ŏ	Õ	1	9	2	0	.281
			4	1	1	_										~	1	5	4		200
May 12	MISSISSIPPI STATE	*c	4	Ĭ	_ ]	0	0	0	0	0	0	Õ		0	0	0	0	5	Ĭ	0	.280
May 14	at <u>A</u> rkansas State	*c	5	0	1	0	1	0	0	0	0	0		0	0	0	1	8	0	0	.277
May 16	at Tennessee	*c	3	0	1	0	0	0	0	0	0	0	0	0	0	0	2	4	1	1	.278
May 17	at Tennessee	*c	1	1	Ò	Ŏ	Ŏ	Ŏ	Õ	3	Ŏ	1	Ö	Ŏ	Ŏ	Õ	0	9	1	Ó	.277
May 18	at Tennessee	*c	À	Ó	ŏ	ŏ	ŏ	ŏ	ŏ	ŏ	ŏ	Ó		ŏ	ŏ	ŏ	ĭ	9	1	ŏ	.270
May 21		*C	7	ñ	1	Õ	Ö	Ö	Õ	Õ	Õ	Ö		Ŏ	Õ	Õ	1	10	Ó	0	.269
	vs Missouri		4	0	1						•		1	1	-	0	1		0		.203
May 22	vs Arkansas	*c	2	Ŏ	Õ	Õ	0	0	0	0	0	Õ	ļ	Ĭ	Ŏ	Ų	0	5		0	.266
May 23	vs Texas A&M	*C	4	Ō	0	0	0	0	0	Ō	0	0		0	0	1	3	3	1	0	.260
May 24	vs Arkansas	*c	2	1	0	0	0	0	0	1	0	0		0	0	0	0	7	0	0	.257
May 25	vs Georgia	*c	3	0	0	1	0	0	0	1	0	0	0	0	0	0	1	6	1	0	.2 <u>53</u> .253
Totals		53gs	178	31	45	25	10	0	6	24	3	2	6	6	3	2	40	424	51	6	.253
		2090					. •	•	•		•	_	•	-	•	_	. •		• .	•	

On base pct. .355 • Slugging pct. .410

										(	CARE	ER ST	ATS												
Year	Avg.	GP	GS	AB	R	Н	2 <b>B</b>	3B	HR	RBI	ТВ	SLG%	ВВ	НВР	so	GDP	<b>OB</b> %	SF	SH	SB	ATT	PO	A	Е	FLD%
2017	.213	42	38	108	17	23	6	0	0	8	29	.269	13	1	27	2	.301	1	5	0	3	342	47	2	.995
2018	.235	26	20	68	10	16	0	0	2	11	22	.324	9	1	3	5	.329	1	1	0	1	168	19	1	.995
2019	.253	56	53	178	31	45	10	0	6	25	73	.410	24	6	40	2	.355	3	6	3	5	424	51	6	.988
TOTAL	.237	124	111	354	58	84	16	0	8	44	124	.350	46	8	70	9	.334	5	12	3	9	934	117	9	.992



# 14 COLE ZABOWSKI



## JR. | INF | LAWRENCEVILLE, GA. | COLLINS HILL HS

## SEASON HIGHS

- ▶ Runs: 4, at LSU (5/5/19)
- ▶ Hits: 4, at LSU (5/5/19)
- ▶ Home Runs: 1, 10x, MR at LSU (5/5/19)
- ▶ RBI: 4, 3x, MR vs. Kentucky (4/12/19)
- ▶ Walks: 2, 3x, MR vs. Texas A&M (4/25/19)
- ▶ Stolen Bases: 1, 6x, MR at LSU (5/5/19)
- Assists: 2, 3x, MR at Arkansas (3/31/19)

## **CAREER HIGHS**

- ▶ Runs: 4, at LSU (5/5/19)
- ▶ Hits: 4, 3x, MR at LSU (5/5/19)
- ▶ Home Runs: 1, 20x, MR at Auburn (4/19/19)
- ▶ RBI: 6, at Alabama (5/19/18)
- ▶ Walks: 2, 7x, MR vs. Texas A&M (4/25/19)
- ▶ Stolen Bases: 1, 6x, MR at LSU (5/5/19)
- Assists: 3, vs. East Carolina (2/19/17)

				,		,									•				
Date	Opponent	Pos	AB	R	Н	RBI	2B	3B	HR	BB	SB	CS HBP SAC	SF	GDP	K	PO	Α	Е	Avg
Feb 15	WRIGHT STATE	*1b	5	1	2	1	1	0	0	0	0	0 0 0	0	0	1	8	1	0	<b>Avg</b> .400
Feb 16	WRIGHT STATE	*1b	3	Ó	Ō	Ò	Ó	Ŏ	Ō	- Ĭ	Ō	0 0 0	Ō	Ŏ	1		2	Ŏ	.250
Feb 20	ARKANSAS STATE	*1Ď	ă.	ĭ	š	ĭ	ĭ	Ŏ	Ŏ	Ó	ĭ	Ŏ Ŏ Ŏ	Ŏ	Ŏ	Ó	8 7	ō	Ŏ	.417
Feb 22	at Tulane	*1b	5	i .	ĭ	2	Ó	Ŏ	ĭ	Ŏ	Ó	Ŏ Ŏ Ŏ	Ŏ	ŏ	Ŏ		Ŏ	Ŏ	.353
Feb 23	at Tulane	*1b	5	ż	- 1	ō	ŏ	ŏ	Ó	ŏ	ŏ	0 0 0	ŏ	ŏ	1	5 6	1	1	.318
		*1b	4	1	,	0	0	0	0	0		0 0 0	0	Ö	-	10		1	
Feb 24	at Tulane				0	y			1		0				Ϊ.	10	0		.269
Feb 26	UT MARTIN	*1b	4	2	2	3	0	0		0	0	0 0 0	0	Õ	0	5	0	0	.300
Mar 01	LONG BEACH STATE	*1b	2	1	0	0	0	0	0	2	1	0 0 0	0	0	2	12	1	0	.281
Mar 02	LONG BEACH STATE-	*1b	4	1	2	0	Ò	0	0	0	0	0 0 0	0	0	Ò	12	1	0	.306
Mar 02	LONG BEACH STATE-	*1b	4	0	1	0	1	0	0	0	0	0 0 0	0	0	1	14	0	0	.300
Mar 05	LITTLE ROCK	*1b	4	0	1	1	0	0	0	0	0	0 0 0	0	0	1	6	0	0	.295
Mar 06	ECU	*1b	3	0	0	0	0	0	0	1	0	0 0 0	0	0	1	7	1	0	.277
Mar 08	UAB	*1b	4	Š	0	3	0	0	1	0	1	0 1 0	0	0	1	9	0	0	.294
Mar 09	UAB	*1b	4	1	3	4	1	0	0	0	0	0 0 0	0	0	0	6	1	1	.327
Mar 10	UAB	*1b	4	Ò	Õ	Ó	Ó	Õ	Õ	Õ	Õ	0 0 0	Õ	Ŏ	Ŏ	7	Ó	1	.305
Mar 12	at Louisville	*1b	À	ĭ	ĭ	Õ	Ŏ	Ŏ	Ŏ	Ŏ	Ŏ	0 0 0	Ŏ	Ŏ	ĭ	ġ	Ŏ	Ó	.302
Mar 13	at Louisville	*ĺĎ	3	- 1	ż	ĭ	ŏ	ŏ	ŏ	ĭ	ŏ	ŏ ĭ ŏ	ŏ	ŏ	i	9	ŏ	ĭ	.318
Mar 15	ALABAMA	*1b	3	- 1	2	1	ő	ŏ	1	Ó	ŏ	0 0 0	ő	Ŏ	Ó	4	Ŏ	Ó	.333
Mar 16	ALABAMA	*1b	3	Ó	Ō	Ó	Õ	Õ	Ó	2	Õ	0 0 0	Õ	Õ	1	6	Õ	Õ	.319
Mar 17	ALABAMA	*1b	4	1	Ŏ	Ŏ	Ŏ	Ö	Ŏ	1	Ŏ	0 0 0	ő	Ŏ	- 1	6	Ŏ	1	.303
		*dh	4	Ó		0					ő				,	ő		Ó	
Mar 19	ARKANSAS-PINE BLU	UII	ı	Ų	0	ļ	0	0	0	0		0 1 0	1	0	0		0		.299
Mar 20	ARKANSAS-PINE BLU	*1b	2	- }	- 1	0	0	0	0	0	0	0 0 0	0	0	1	4	0	0	.304
Mar 22	at Mizzou	*1b	4	1	1	Õ	9	0	Õ	Õ	Q	0 0 0	0	Ŏ	3	9	9	0	.301
Mar 23	at Mizzou	*1b	4	0	2	0	1	0	0	0	1	0 0 0	0	0	Ŏ	8	1	0	.310
Mar 24	at Mizzou	*1b	4	0	0	Ō	0	0	0	0	0	0 0 0	Ó	0	0	10	0	0	.297
Mar 26	at Memphis	*1b	4	0	Ō	1	0	0	0	0	0	0 0 0	_ 1	Ō	0	7	2	0	.284
Mar 29	at Arkańsas	*1b	4	0	1	1	0	0	0	0	0	0 0 0	0	0	1	8		0	.283
Mar 30	at Arkansas	*dh	4	1	3	1	0	0	1	0	0	0 0 0	0	0	1	0	0	0	.301
Mar 31	at Arkansas	*dh	5	0	3	4	0	0	0	1	1	0 0 0	0	0	0	0	0	0	.315
Apr 02	NORTH ALABAMA	*dh	4	0	1	1	1	0	0	0	0	0 0 0	0	0	0	0	0	0	.312
Apr 05	FLORIDA	*dh	5	2	2	1	0	0	1	0	0	0 0 0	0	0	1	0	0	0	.316
Apr 06	FLORIDA-1	*dh	4	2	2	0	1	0	0	1	0	0 0 0	0	0	1	Ó	0	0	.322
Apr 06	FLORIDA-2	*dh	4	3	2	3	Ó	Ŏ	Ĭ.	1	Õ	0 0 0	Õ	Ŏ	Ò	Ŏ	Ŏ	Õ	.328
Apr 09	vs Southern Miss	*dh	4	3	1	Ĭ	Ŏ	Ŏ	Ò	Ó	Ŏ	Ŏ Ŏ Ŏ	Õ	Ŏ	Ĭ.	Ŏ	Ŏ	Õ	.326
Apr 12	KENTUCKY	*dh	į.	1	ż	į.	Ŏ	Ŏ	ĭ	Ŏ	Ŏ	0 0 0	Ŏ	Ŏ	Ó	Ŏ	Ŏ	Ŏ	.331
Apr 14	KENTUCKY-1	*1b	3	Ó	1	Ó	Ŏ	Ŏ	Ó		Ŏ	0 0 0	Ŏ	Ĭ	Ŏ	ĭ	Ŏ	Ŏ	.331
Apr 14	KENTUCKY-2	*1b	3	ŏ	1	ŏ	ĭ	ŏ	ŏ	0	ŏ	ŏŏŏŏ	ŏ	Ó	ĭ	1	ŏ	ŏ	.333
Apr 16	MEMPHIS	*1b	4	ĭ	i	ĭ	i .	ŏ	Ŏ	ō	Ŏ	Ŏ Ŏ Ŏ	Ŏ	ĭ	2	9	2	Ŏ	.331
Apr 18	at Auburn	*1b	4	Ó	i	Ó	Ó	ŏ	ŏ	ŏ	ŏ	ŏŏŏŏ	ŏ	Ó	1	8	ō	ŏ	.329
Apr 19	at Auburn	*dh	5	ĭ	- 1	ž	ŏ	ŏ	ĭ	ŏ	ŏ	ŏŏŏŏ	ŏ	ŏ	3	ŏ	ŏ	ŏ	.325
Apr 20	at Auburn	*1b	4	Ó	Ó	ō	ŏ	ŏ	Ó	ŏ	ŏ	ŏŏŏŏ	ŏ	ŏ	2	7	ĭ	ĭ	.316
Apr 23	vs Mississippi State	*dh	7	ŏ	1	Õ	ŏ	Ŏ	ŏ	ő	ŏ	0 0 0	ő	Ŏ	Ō	Ó	Ó	Ó	.314
Apr 25	TEXAS A&M	*1b	3	Õ	Ó	ŏ	ő	ŏ	Õ	2	Õ	0 0 0	Ő	Õ	1	13	1	1	.309
Apr 26	TEXAS A&M	*dh	4	1	1	Õ	1	Ŏ	Ŏ	2	Ŏ	0 0 0	ŏ	Ŏ	3	0	Ó	Ó	.307
Apr 27	TEXAS A&M	*dh	7	Ó	3	1	2	Õ	Õ	ő	Õ	0 0 0	Ő	Õ	1	Ö	Õ	Õ	.318
May 01	at Southern Miss	*dh	4	1	1	Ó	Ó	Ö	Ö	Ö	Ö	0 0 0	Ö	Ŏ	1	Ö	Ö	ő	.316
May 03	at LSU	*dh	3	Ó	Ó	Ő	ŏ	ŏ	Ŏ	1	Ŏ	0 0 0	ŏ	ŏ	3	Ŏ	Ŏ	ŏ	.311
	at LSU	*dh	4	0	0	0	0	Ö	0	Ó	0	0 0 0	0	0	2	Ö	Ö	0	.304
May 04 May 05	at LSU	*dh	6	4	4	1	1	ő	1	0	1	0 0 0	0	1	0	0	Ö	0	.316
	MISSISSIPPI STATE		3	Ö	1	Ó	Ó	ő		Ö	Ó	0 0 0	ő	Ó	1	Ŏ	Ö	0	
May 10		*dh	4				Ų		0						1				.316
May 11	MISSISSIPPI STATE	*dh		0	2	2	ı	0	0	0	0	0 0 0	0	0	1	0	0	0	.320
May 12	MISSISSIPPI STATE	*dh	4	0	0	0	0	0	0	1	0	0 0 0	0	0	2 2 0	0	0	0	.313
May 14	at <u>A</u> rkansas State	*1b	5 3	0	0	Õ	Õ	0	Õ	Õ	0	0 0 0	0	Õ	2	6	2	0	.305
May 16	at <u>I</u> ennessee	*dh	3	0	2	0	0	0	0	0	0	0 0 0	0	0		0		0	.311
May 17	at <u>I</u> ennessee	*dh	3	Ō	1	0	0	0	0	1	Ō	0 0 0	0	0	Ō	0	0	0	.311
May 18	at Tennessee	*dh	3	1	0	Ò	Õ	0	0	1	1	0 0 0	0	0	1	0	0	0	.307
May 21	vs Missouri	*dh	4	Ō	2	1	0	0	0	0	0	0 0 0	0	0	0	0	0	0	.310
May 22	vs Arkansas	*dh	4	1	0	0	0	0	0	0	0	0 0 0	0	Q	2	0	0	0	.305
May 23	vs Ţexas A&M	*1b	4	0	1	1	1	0	0	0	0	0 0 0	0	1	0	8	1	0	.304
May 24	vs Arkansas	*1b	3	0	0	0	0	0	0	0	0	0 0 0	0	0	2	5	2	0	.300
<u>May 25</u>	vs Georgia	*1b	4	1_	_3_	0	0_	0	0	0	0	0 0 0	0	0	_1_	4	_1_	0	.307
Totals		61gs	231	42	71	44	15	0	10	19	7	0 3 0	2	4	55	262	23	8	.307
		-																	

On base pct. .365 • Slugging pct. .502

					00	5				(	CARE	ER ST	ATS												
Year	Avg.	GP	GS	AB	R	н	2B	3B	HR	RBI	ТВ	SLG%	ВВ	НВР	so	GDP	<b>OB</b> %	SF	SH	SB	ATT	PO	A	E	FLD%
2017	.239	39	24	92	8	22	1	0	1	11	26	.283	10	0	26	1	.311	1	0	0	1	169	19	4	.979
2018	.300	58	55	210	34	63	8	0	10	44	101	.481	17	7	47	4	.370	1	0	0	0	354	27	4	.990
2019	.307	61	61	231	42	71	15	0	10	44	116	.502	19	3	55	4	.365	2	0	7	7	262	23	8	.973
TOTAL	.293	158	140	533	84	156	24	0	21	99	243	.456	46	10	128	9	.358	4	0	7	8	785	69	16	.982



# 15 GRAE KESSINGER



## JR. | INF | OXFORD, MISS. | OXFORD HS

## **SEASON HIGHS**

- ▶ Runs: 4, vs. UAPB (3/20/19)
- ▶ Hits: 5, vs. Florida (4/6/19)
- ▶ Home Runs: 2, at Auburn (4/20/19)
- ▶ RBI: 5, 2x, MR vs. Florida (4/6/19)
- ▶ Walks: 3, 2x, MR vs. Southern Miss (4/9/19)
- ▶ Stolen Bases: 1, 15x, MR vs. Georgia (5/25/19)
- ► Assists: 5, 5x, MR vs. Texas A&M (4/27/19)

### CAREER HIGHS

- ▶ Runs: 4, vs. UAPB (3/20/19)
- ▶ Hits: 5, vs. Florida (4/6/19)
- ▶ Home Runs: 2, at Auburn (4/20/19)
- ▶ RBI: 5, 2x, MR vs. Florida (4/6/19)
- ▶ Walks: 3, 3x, MR vs. Southern Miss (4/9/19)
- ▶ Stolen Bases: 1, 23x, MR vs. Georgia (5/25/19)
- ▶ Assists: 6, 2x, MR vs. Georgia (4/21/18)

		, ,			, ,		/									Ŭ	,			
Date	Opponent	Pos	AB	R	н	RBI	2B	3B	HR	BB	SB	CS	HBP SA	C SF	GDP	K	PO	Α	Е	Ava
Feb 15	WRIGHT STATE	*ss	3	Ö	Ö	1	0	0	0	0	0	0		) 1	0	Ö	Ö	2	Ō	.000
	WRIGHT STATE					,				1									4	.000
Feb 16		*ss	4	0	0	0	0	0	0	1	0	Ō		0	_ 1	0	1	4	1	.000
Feb 20	ARKANSAS STATE	*ss	4	3	3	0	0	0	0	1	0	0	0	0 0	0	0	1	1	0	.273
Feb 22	at Tulane	*ss	5	1	1	1	0	0	1	0	0	0	0	0 0	0	1	2	0	0	.250
Feb 23			3	3	- 1	Ó	ŏ	ŏ	Ó	Š	ŏ	ŏ		ŏŏ	ŏ	- 1	7	š	ŏ	.263
	at <u>T</u> ulane	*ss		ာ	- !	•				2						ļ	ı			.203
Feb 24	at Tulane	*ss	5	1	1	0	0	0	0	0	0	0	0	0 0	0	0	2	3	0	.250
Feb 26	UT MARTIN	*ss	3	0	0	1	0	0	0	1	0	0	0	) 1	0	1	1	2	0	.222
Mar 01	LONG BEACH STATE	*ss	5	Ŏ	ž	i	Ŏ	Ŏ	Ŏ	Ó	Ŏ	Ŏ		Ŏ Ó	ĭ	Ó	ż	5	Ŏ	.250
	LONG BEACH STATE			Ų		- }				y								2 2 3		
Mar 02	LONG BEACH STATE-	*ss	4	1	0	- 1	0	0	0	1	0	0		0 (	0	0	1		0	.222
Mar 02	LONG BEACH STATE-	*ss	5	1	- 1	0	0	0	0	0	1	0	0 (	0 0	0	1	0	5	0	.220
Mar 05	LITTLE ROCK	*ss	Ĭ	3	2	Ž	Ĭ	Õ	Õ	Ĭ.	1	Ŏ	Õ	0	Õ	1	3	ĭ	Õ	.244
		*	7			,					,		•			,	3	- 1	•	
Mar 06	EÇU	*ss	4	Ō	0	Q	Q	0	0	0	0	Ō		0	0	3	- 1	Ţ	Q	.224
Mar 08	UAB	*ss	6	1	2	1	1	0	0	0	0	0	0	0 (	0	1	4	4	1	.236
Mar 09	UAB	*ss	5	1	0	1	0	0	0	0	0	0	1	0 0	0	0	2	2	0	.217
Mar 10	UAB	*SS	4	Ó	2	Ó	ŏ	ŏ	ŏ	ŏ	ĭ	ŏ		ŏŏ	ŏ	ĭ	5	3	ŏ	.234
			- 4									•					5			.234
Mar 12	at Louisville	*ss	4	0	0	0	0	0	0	1	0	0		0 (	0	0	2	1	1	.221
Mar 13	at Louisville	*ss	3	1	1	1	0	0	0	3	0	0	0	0 0	0	0	2	2	0	.225
Mar 15	ALABAMA	*ss	4	0	1	0	Ó	Ó	Ó	0	0	Ó	0	0 0	0	1	0	3	0	.227
			5	4		4	ŏ	ŏ	ŏ	ŏ	ŏ	ŏ		ŏŏ	ŏ	Ó	2	2	1	.237
Mar 16	ALABAMA	*ss	7.	!		_ !						~							1	
Mar 17	ALABAMA	*ss	4	1	3	5	3	0	0	1	0	0	0	0	0	0	0	3	0	.262
Mar 19	ARKANSAS-PINE BLU	*ss	3	3	1	1	1	0	0	2	1	0	0	0 0	0	0	1	1	0	.264
Mar 20	ARKANSAS-PINE BLU	*SS	ĭ	4	ż	i	ż	Ŏ	Ŏ	1	- i	Ŏ		ŏŏ	Ŏ	Ŏ	Ó	ż	Ŏ	.275
			7		4	ļ					Ļ				Ų	Ų	Ų		Ų	
Mar 22	at Mizzou	*ss	4	0	- 1	0	0	0	0	0	0	0		0 0	1	1	- 1	2	- 1	.274
Mar 23	at Mizzou	*ss	3	0	0	0	0	0	0	1	- 1	0	0	0 0	1	0	3	2	0	.265
Mar 24	at Mizzou	*SS	4	Ĭ	Õ	Ŏ	Õ	Õ	Ŏ	Ó	Ò	Ŏ	1	Ö	Ó	Ĭ.	Ŏ	3	Õ	.255
			5	- 1	2	ŏ	ŏ	ŏ	ŏ	ĭ		ŏ		ŏŏ	ŏ	1	1	ŏ	ŏ	262
Mar 26	at Memphis	*ss		- !							Q						- !	Ų		.202
Mar 29	at Arkansas	*ss	4	1	2	0	0	0	0	0	1	0	0	0 (	0	0	1	1	0	.270
Mar 30	at Arkansas	*ss	5	0	2	1	1	0	0	0	0	0	0	0 0	1	0	2	3	0	.276
Mar 31	at Arkansas	*SS	Š	š	2	Ó	1	Ŏ	Ŏ	ĭ	Ŏ	Ŏ		Ŏ	Ó	Ŏ	2	5	Ŏ	.281
			2		4					- 1	Ų.	~					-			.201
Apr 02	NORTH ALABAMA	*ss	3	2	1	Ō	0	0	0	1	1	Ō		0	Ō	0	2	5	0	.282
Apr 05	FLORIDA	*ss	5	2	2	0	0	0	0	0	0	0	0	0 0	- 1	0	2	5	0	.287
Apr 06	FLORIDA-1	*ss	5	2	5	5	2	0	0	1	1	Ò	0	0 0	0	0	3	1	0	.313
		*00	4	4	1	1				1		~					4		•	
Apr 06	FLORIDA-2	*ss	4	Ţ	!	!	0	0	0		Ō	0		0	0	0	!	2	0	.312
Apr 09	vs Southern Miss	*ss	1	2	1	1	0	0	0	3	1	0	1 (	0 0	0	0	1	2	0	.317
Apr 12	KENTUCKY	*ss	5	3	4	2	0	0	1	0	0	0	0	0 (	0	0	0	2	0	.333
Apr 14	KENTUCKY-1	*ss	ĭ	Ŏ	Ó	ō	Ŏ	Ŏ	Ó	Ĭ	Ŏ	Ŏ		ŏŏ	Ŏ	Ŏ	ĭ	2	Ŏ	.331
			,														,			
Apr 14	KENTUCKY-2	*ss	4	0	3	2	1	0	0	0	0	0		0 0	0	0	0	0	0	.342
Apr 16	MEMPHIS	*ss	2	1	0	0	0	0	0	2	- 1	0	0	0 0	1	0	- 1	0	0	.338
Apr 18	at Auburn	*ss	4	1	2	1	Ó	Ó	Ó	0	1	0	0	) 1	0	0	1	3	0	.342
	at Auburn	*SS	5	Ó	- 1	Ó	ŏ	ŏ	ŏ	ŏ	Ó	ĭ		Ó	ŏ	ĭ	- 1	3	1	.338
Apr 19				Ŏ	ļ	•			Ŭ			ļ					Ļ	Ş	ļ	.330
Apr 20	at Auburn	*ss	4	3	3	3	0	0	2	1	0	0	0	0 (	0	0	2	1	0	.348
Apr 23	vs Mississippi State	*ss	5	0	2	1	1	0	0	0	0	0	0	0 0	0	1	2	5	0	.349
Apr 25	TEXAS A&M	*ss	Δ	1	2	0	1	Ó	Ó	2	1	Ó	0	0	0	0	0	5 2	0	.353
	TEXAS A&M	*SS	5	ာ်	2	1	Ó	ŏ	ŏ	ō	Ó	ŏ		ŏŏ	ŏ	Š	ŏ	4	ĭ	360
Apr 26	TEXAS AQIVI		ည	2	Ş	ļ				y	y	~ ~				2	Ų			.360 .359
Apr 27	TEXAS A&M	*ss	3		- 1	0	0	0	0	1	1	0		0 (	0		1	5	0	.359
May 01	at Southern Miss	*ss	5	1	2	1	1	0	0	0	0	0	0 (	0 0	0	2	- 1	1	0	.360
May 03	at LSU	*ss	4	Ó	1	Ó	Ó	Õ	Ŏ	Ĭ.	Ŏ	Ŏ		Ö	Õ	1	Ò	3	Õ	.358
																-		7		
May 04	at LSU	*ss	3	Ō	0	0	Q	0	0	0	0	Ō		0	0	1	3	1	0	.352
May 05	at LSU	*ss	7	1	3	3	1	0	0	0	0	0	0	0 0	0	1	4	1	0	.355
May 10	MISSISSIPPI STATE	*ss	4	0	2	0	0	0	0	0	0	1	0	0 0	0	0	0	3	0	.358
	MISSISSIPPI STATE	*SS	Ė	ŏ	7	ŏ	ŏ	ŏ	ŏ	ŏ	ŏ	Ó		ŏŏ	1	ĭ	1	1	ŏ	.354
May 11	MISSISSIFFISTATE		5		ļ	•						•			ļ	ļ	,	,		.554
May 12		*ss	5	0	2	0	0	0	0	0	0	0		0 0	0	0	2	2	0	.355
May 14	at Arkansas State	*ss	4	0	0	0	0	0	0	0	0	0	0	1 0	0	1	2	1	0	.349
May 16		*SS	À	Ŏ	Ŏ	ŏ	Ŏ	Ŏ	Ŏ	Ŏ	Ŏ	ŏ		. ŏ	Ŏ	1	ō	6	Ŏ	.342
		*00	7	1	•	1				1	1	~	•			1	1	1		226
May 17	at <u>L</u> ennessee	*ss	4	_ !	0	Ţ	0	0	0	ļ	I	0		0	0	Ţ	_ [	ļ	0	.336
May 18	at Tennessee	*ss	3	1	2	0	0	0	0	1	0	0	1	0 (	0	0	2	4	0	.341
May 21	vs Missouri	*ss	2	0	0	0	Ó	0	Ô	1	0	Ó	0	1 0	1	0	2	2	Ó	338
May 22	vs Arkansas	*SS	4	Ŏ	Ŏ	1	ŏ	Ŏ	ŏ	Ó	ŏ	Õ	•	j ĭ	Ó	2		3	Ŏ	332
					~	0						~				4	2	2		.332
May 23	vs Texas A&M	*ss	4	0	Ó	Ō	0	0	0	0	0	Ō		0	0	1	3	2	Ó	.326
May 24	vs Arkansas	*ss	3	0	1	1	0	0	0	0	0	1	0	) 1	0	0	1	0	1	.326
May 25	vs Georgia	*ss	4	1	3	2	Ó	Ô	1	1	0	0	0	0	Ô	0	2	3	0	333
Totals	.5 0001910		246	58	82	44	17	Ö	5	36	15	3	7	2 5	9	30	85	139	Q	.333
iolais		61gs	240	50	UΖ	74	17	U	J	50	IJ	J			3	30	UJ	103	U	.000

On base pct. .425 • Slugging pct. .463

						9 000					CARE	ER ST	ATS												
Year	Avg.	GP	GS	AB	R	Н	2B	3 <b>B</b>	HR	RBI	ТВ	SLG%	ВВ	НВР	so	GDP	<b>OB</b> %	SF	SH	SB	ATT	РО	A	E	FLD%
2017	.175	55	53	154	15	27	5	0	2	16	38	.247	23	2	30	1	.287	2	8	2	6	77	119	10	.951
2018	.300	62	62	243	56	73	18	0	8	37	115	.473	33	4	34	2	.389	3	2	8	8	83	164	12	.954
2019	.333	61	61	246	58	82	17	0	5	44	114	.463	36	7	30	9	.425	5	2	15	18	85	139	8	.966
TOTAL	.283	178	176	643	129	182	40	0	15	97	267	.415	92	13	94	12	.379	10	12	25	32	245	422	30	.957



# 17 GUNNAR HOGLUND




## FR. | RHP/IF | HUDSON, FLA. | DAYSPRING CHRISTIAN ACADEMY

## **SEASON HIGHS**

- ▶ IP (Start): 6.1, vs. Arkansas (5/24/19)
- ▶ IP (Relief): 1.2, vs. Southern Miss (4/9/19)
- ▶ Strikeouts: 8, 2x, MR vs. Kentucky (4/14/19)
- ▶ ER Allowed: 5, vs. Mississippi State (5/12/19)
- ▶ Runs Allowed: 5, vs. Mississippi State (5/12/19)
- ▶ Walks: 2, 5x, MR vs. Arkansas (5/24/19)
- ▶ Hits Allowed: 9, at LSU (5/5/19)

- ▶ IP (Start): 6.1, vs. Arkansas (5/24/19)
- ▶ IP (Relief): 1.2, vs. Southern Miss (4/9/19)
- ▶ Strikeouts: 8, 2x, MR vs. Kentucky (4/14/19)
- ► ER Allowed: 5, vs. Mississippi State (5/12/19)
- ▶ Runs Allowed: 5, vs. Mississippi State (5/12/19)
- ▶ Walks: 2, 5x, MR vs. Arkansas (5/24/19)
- Hits Allowed: 9, at LSU (5/5/19)

Date	Opponent	GS	IP	Н	R	ER	BB	SO	2B	3B	HR	WP	BK	HBP	IBB	Score	W-L	Sv	ERA	NP
Feb 20	ARKANSAS STATE	*	2.0	4	3	3	1	3	1	0	0	0	0	1	0	15-3	0-0	0	13.50	45
Feb 24	at Tulane	*	4.0	8	3	1	0	1	1	0	1	0	0	1	0	6-3	0-0	0	6.00	74
Mar 02	LONG BEACH STATE-	*	5.0	6	1	1	0	3	0	0	1	0	0	0	0	5-3	0-0	0	4.09	65
Mar 10	UAB	*	3.1	4	1	1	0	1	1	0	1	0	0	0	0	2-1	0-0	0	3.77	63
Mar 17	ALABAMA	*	5.0	2	1	1	2	8	1	0	0	0	0	0	0	12-2	1-0	0	3.26	86
Mar 24	at Mizzou	*	2.2	3	3	3	2	0	1	0	0	0	0	2	0	5-8	1-0	0	4.09	47
Mar 31	at Arkansas	*	3.0	3	2	2	1	3	0	0	0	0	0	0	0	10-5	1-0	0	4.32	50
Apr 09	vs Southern Miss		1.2	1	0	0	0	1	0	0	0	0	0	0	0	11-2	1-0	0	4.05	24
Apr 14	KENTUCKY-2	*	4.2	4	4	4	0	8	1	0	1	0	0	1	0	2-4	1-1	0	4.60	71
Apr 20	at Auburn	*	2.2	2	3	2	2	3	1	0	0	0	0	0	0	5-6	1-1	0	4.76	58
Apr 27	TEXAS A&M	*	6.0	5	2	2	0	3	0	1	1	1	0	0	0	3-2	1-1	0	4.50	69
May 05	at LSU	*	4.2	9	4	3	0	2	1	0	1	0	0	0	0	19-15	1-1	0	4.63	77
May 12	MISSISSIPPI STATE	*	3.2	8	5	5	2	1	1	0	0	0	0	0	1	5-11	1-2	0	5.21	59
May 18	at Tennessee	*	6.0	5	3	3	1	4	2	0	0	0	0	0	0	5-4	2-2	0	5.13	84
May 24	vs Arkansas	*	6.1	3	2	2	2	6	0	0	1_	0	0	1	0	3-2	2-2	0	4.90	<u>96</u>
Totals		14	60.2	67	37	33	13	47	11	1	7	1	0	6	1	108-71	2-2	0	4.90	-



# 18 CONNOR GREEN



## SR. | RHP | COLLIERVILLE, TENN. | ST. GEORGE'S HS


## SEASON HIGHS

- ▶ IP (Start): --
- ▶ IP (Relief): 3.1, at Louisville (3/13/19)
- ▶ Strikeouts: 5, at Louisville (3/13/19)
- ► ER Allowed: 4, vs. Florida (4/6/19)
- ▶ Runs Allowed: 4, vs. Florida (4/6/19)
- ▶ Walks: 2, 3x, MR at Auburn (4/18/19)
- ▶ Hits Allowed: 4, 2x, MR at Arkansas (3/31/19)

- ▶ IP (Start): None
- ▶ IP (Relief): 4.1 vs. Texas A&M (5/20/16)
- ► Strikeouts: 7 vs. Texas A&M (5/20/16)
- ▶ Earned Runs Allowed: 4, 2x, MR vs. Florida (4/6/19)
- ▶ Runs Allowed: 6, vs. LSU (4/13/17)
- ▶ Walks: 3, vs. UNCW (2/26/17)
- ▶ Hits Allowed: 4, 3x, MR at Arkansas (3/31/19)

Pate Feb 20 Feb 24 Feb 26 Mar 02 Mar 06 Mar 10 Mar 12 Mar 16 Mar 31 Apr 02 Apr 06 Apr 18 May 11 May 12 May 14 May 18 May 18 May 25	Opponent ARKANSAS STATE at Tulane UT MARTIN LONG BEACH STATE-ECU UAB at Louisville ALABAMA at Mizzou at Arkansas NORTH ALABAMA FLORIDA-2 at Auburn MISSISSIPPI STATE MISSISSIPPI STATE at Arkansas State at Tennessee vs Georgia	GS	1.0 2.0 1.1 2.0 1.0 1.1 3.1 1.1 0.2 1.1 1.1 0.2 1.0 0.2 0.2 1.2	H211010242423002000	R 0 0 0 0 0 0 1 2 2 2 0 4 0 0 1 0 1 0 1 0 1 0 1 0 1 0 1 0 1 0	ER 0 0 0 0 0 1 1 1 2 2 0 4 0 0 1 0 1 0 1 0 1 0 1 0 1 0 1 0 1 0	BB 0 0 0 0 0 0 0 0 0 0 0 0 0 0 0 0 0 0	\$0 4 1 2 2 2 0 5 0 1 0 2 1 0 1 0 0 0 0	2B 1 0 1 0 1 0 0 1 1 0 0 2 0 0 0 2 0 0 0 0	3B 0 0 0 0 0 0 0 0 0 0 0 0 0 0 0 0 0 0 0	HR 0000000001000000000000000000000000000	WP 1 0 0 0 0 0 0 0 0 0 0 0 0 0 0 0 0 0 0	8K 0 0 0 0 0 0 0 0 0 0 0 0 0 0 0 0 0 0 0	HBP 0 0 0 0 0 0 0 0 0 0 0 0 0 0 0 0 0 0 0	0 0 0 0 0 0 0 0 0 0 0 0 0 0 0 0 0 0 0	Score 15-3 6-3 12-6 7-6 2-1 3-4 6-8 5-8 10-5 6-10 12-10 5-4 5-3 14-5 5-4 3-4 5-8	W-L 0-0 1-0 2-0 2-0 3-1 3-1 3-2 3-2 3-2 3-2 3-2 3-2 3-2	<b>Sv</b> 0 0 0 0 0 0 0 0 0 0 0 0 0 0 0 0 0 0 0	0.00 0.00 0.00 0.00 0.00 0.00 0.08 1.23 2.35 3.24 3.00 4.82 4.58 4.71 4.37 4.76 4.63	NP 27 15 32 20 21 11 41 34 24 25 26 19 21 15 5
May 25 Totals	vs Georgia	0	<u>0.2</u> 23.1	24	13	12	11	23	9	1	1	2	0	0	5			0	4.63 4.63	<u>12</u> -

										(	ARE	ER ST	TATS												
Year	ERA	W	L	Арр	GS	CG	SHO	СВО	SV	IP	Н	R	ER	ВВ	SO	2B	3B	HR	BF	B/Avg	WP	НВР	BK	SFA	SHA
2016	2.73	0	0	20	0	0	0	0	0	33.0	26	15	10	19	37	6	0	1	149	.213	3	4	0	2	2
2017	5.29	0	0	12	0	0	0	1	0	17.0	14	16	10	10	20	5	0	1	77	.222	2	3	0	1	0
2018	3.75	0	0	9	0	0	0	1	0	12.0	11	5	5	8	9	0	0	1	55	.244	0	2	0	0	0
2019	4.63	3	2	18	0	0	0	0	0	23.1	24	13	12	11	23	9	1	1	103	.273	2	0	0	2	2
TOTAL	3.90	3	2	59	0	0	0	2	0	85.1	75	49	37	48	89	20	1	4	384	.236	7	9	0	5	4



# **20** WILL ETHRIDGE



# JR. | RHP | LILBURN, GA. | PARKVIEW HS

## **SEASON HIGHS**

- ▶ IP (Start): 8.0, vs. Texas A&M (4/25/19)
- ▶ IP (Relief): --
- ▶ Strikeouts: 11, vs. Kentucky (4/12/19)
- ► ER Allowed: 5, 2x, MR at Tennessee (5/16/19)
- ▶ Runs Allowed: 6, at Tennessee (5/16/19)
- ▶ Walks: 4, 2x, MR at Auburn (4/18/19)
- ▶ Hits Allowed: 10, at Tennessee (5/16/19)

- ▶ IP (Start): 8.0, vs. Texas A&M (4/25/19)
- ▶ IP (Relief): 6.2, vs. Auburn (5/12/18)
- ▶ Strikeouts: 11, vs. Kentucky (4/12/19)
- ► ER Allowed: 5, 3x, MR at Tennessee (5/16/19)
- ▶ Runs Allowed: 6, at Tennessee (5/16/19)
- ▶ Walks: 4, 2x, MR at Auburn (4/18/19)
- ▶ Hits Allowed: 10, at Tennessee (5/16/19)

Date	Opponent	GS	IP	Н	R	ER	BB	SO	2B	3B	HR	WP	BK	HBP	IBB	Score	W-L	Sv	ERA	NP
Feb 15	WRIGHTSTATE	*	5.2	4	0	0	2	5	0	0	0	0	0	0	0	10-1	1-0	0	0.00	82
Mar 01	LONGBEACHSTATE	*	3.0	2	0	0	0	2	0	0	0	0	0	0	0	7-2	2-0	0	0.00	32
Mar 08	UAB	*	5.0	5	4	1	2	1	1	0	1	0	0	1	0	15-9	3-0	0	0.66	76
Mar 15	ALABAMA	*	6.0	3	0	0	4	9	0	0	0	0	0	0	0	1-0	4-0	0	0.46	98
Mar 22	at Mizzou	*	5.2	8	2	1	2	5	1	0	0	0	0	0	1	1-2	4-1	0	0.71	99
Mar 29	at Arkansas	*	5.0	7	5	4	2	4	2	0	0	0	0	0	0	3-5	4-2	0	1.78	99
Apr 05	FLORIDA	*	3.2	3	2	2	3	1	0	0	0	0	0	1	0	12-4	4-2	0	2.12	55
Apr 12	KENTUCKY	*	7.0	3	0	0	0	11	1	0	0	0	0	2	0	8-2	5-2	0		104
Apr 18	at Auburn	*	5.0	3	5	5	4	5	1	0	0	1	0	1	0	4-7	5-3	0	2.54	95
Apr 25	TEXASA&M	*	8.0	6	3	3	1	7	1	0	0	0	0	3	0	5-4	5-3	0	2.67	117
May 03	at LSU	*	7.0	8	4	3	0	4	1	0	0	0	0	0	0	3-8	5-4	0		110
May 10	MISSISSIPP\$TATE	*	6.0	6	2	2	2	4	1	0	0	0	0	0	0	0-2	5-5	0	2.82	92
May 16	at Tennessee	*	7.0	10	6	5	0	3	2	0	1	0	0	1	0	0-7	5-6	0	3.16	94
May 21	vs Missouri	*	7.0	7	1	1	0	6	2	0	0	0	0	0	0	2-1	6-6	0	3.00	101
Totals		14	81.0	75	34	27	22	67	13	0	2	1	0	9	1	71-54	6-6	0	3.00	

										0	ARE	ER ST	TATS												
Year	ERA	W	L	Арр	GS	CG	SHO	СВО	sv	IP	н	R	ER	ВВ	so	2B	3B	HR	BF	B/Avg	WP	НВР	BK	SFA	SHA
2017	2.41	2	2	19	4	0	0	0	1	41.0	32	15	11	11	50	7	0	1	167	.213	7	4	0	0	2
2018	3.91	3	1	26	0	0	0	1	3	50.2	49	28	22	14	53	7	2	5	221	.250	2	5	0	1	5
2019	3.00	6	6	14	14	0	0	1	0	81.0	75	34	27	22	67	13	0	2	338	.251	1	9	0	1	7
TOTAL	3.13	11	9	59	18	0	0	2	4	172.2	156	77	60	47	170	27	2	8	726	.242	10	18	0	2	14



# **21 JORDAN FOWLER**



## SO. | LHP | UNION CITY, TENN. | DYER COUNTY HS

## **SEASON HIGHS**

- ▶ IP (Start): 7.0, vs. UAPB (3/19/19)
- ▶ IP (Relief): 1.2, vs. Tulane (2/23)
- ► Strikeouts: 6, vs. UAPB (3/19/19)
- ▶ ER Allowed: 4, 2x, MR at Memphis (3/25/19)
- ▶ Runs Allowed: 4, 2x, MR at Memphis (3/25/19)
- ▶ Walks: 3, vs. UT Martin (2/26/19)
- ▶ Hits Allowed: 5, at Memphis (3/25/19)

- ▶ IP (Start): 7.0, vs. UAPB (3/19/19)
- ▶ IP (Relief): 2.0, vs. Winthrop (2/18/18)
- ▶ Strikeouts: 7, vs. Little Rock (3/7/18/18)
- ► ER Allowed: 4, 3x, MR at Memphis (3/25/19)
- ▶ Runs Allowed: 4, 3x, MR at Memphis (3/25/19)
- ▶ Walks: 3, 2x, MR vs. UT Martin (2/26/19)
- ▶ Hits Allowed: 6, vs. Texas A&M (5/26)

Date Feb 20	Opponent ARKANSAS STATE	GS	<b>ІР</b> 1.0	<b>Н</b> 0	<b>R</b> 0	ER 0	<b>BB</b> 0	so 1	<b>2B</b> 0	<b>3B</b> 0	HR 0	<b>WP</b> 0	<b>BK</b> 0	<b>HBP</b> 0	<b>IBB</b> 0	<b>Score</b> 15-3	<b>W-L</b> 0-0	<b>Sv</b> 0	<b>ERA</b> 0.00	<b>NP</b> 13
Feb 23	at Tulane		1.2	1	2	2	2	1	Ŏ	Ŏ	Ŏ	Ŏ	Ŏ	Ŏ	Ŏ	12-13	0-0	Ŏ	6.75	32
Feb 26	UT MARTIN	*	1.2	3	5	2	3	2	1	0	1	0	0	0	0	12-6	0-0	0	8.31	41
Mar 05	LITTLE ROCK	*	4.1	2	4	4	1	3	Ō	0	0	Ō	0	3	0	11-8	0-0	0	8.31	61
Mar 19	ARKANSAS-PINE BLU	*	7.0	4	1	1	2	6	2	0	0	Q	0	Q	0	12-2	1-0	0	5.17	96
Mar 26	at Memphis	*	1.2	5	4	4	1	4	2	0	0	1	0	1	0	9-6	1-0	Q	6.75	47
May 01	at Southern Miss		0.1	0	0	0	2	1	0	0	0	0	0	0	0	3-5	1-0	0	6.62	17
<u>May 14</u>	at Arkansas State		0.0	<u>0</u>	0	0	1_	0	0	0	0	0	0	<u> 0</u>	0	<u>5-6</u>	<u>1-0</u>	0	6.62	<u>6</u>
Totals		4	17.2	15	16	13	12	18	5	0	1	1	0	4	0	79-49	1-0	0	6.62	-

											ARE	ER S	TATS												
Year	ERA	W	L	Арр	GS	CG	SHO	СВО	sv	IP	Н	R	ER	ВВ	so	2B	3 <b>B</b>	HR	BF	B/Avg	WP	НВР	BK	SFA	SHA
2018	3.20	7	0	16	9	0	0	1	0	45.0	40	18	16	18	34	10	1	4	190	.237	4	2	0	1	0
2019	6.62	1	0	8	4	0	0	0	0	17.2	15	16	13	12	18	5	0	1	82	.231	1	4	0	0	1
TOTAL	4.16	8	0	24	13	0	0	1	0	62.2	55	34	29	30	52	15	1	5	272	.235	5	6	0	1	1






## FR. LHP PINE BLUFF, ARK. WATSON CHAPEL

## **SEASON HIGHS**

- ▶ IP (Start): --
- ▶ IP (Relief): 2.0, 2x, MR vs. UAPB (3/20/19)
- ▶ Strikeouts: 4, vs. UAPB (3/20/19)
- ▶ ER Allowed: 2, 2x, MR at Arkansas State (5/14/19)
- ▶ Runs Allowed: 2, 3x, MR at Arkansas State (5/14/19)
- ▶ Walks: 2, 3x, MR vs. UAPB (3/20/19)
- ▶ Hits Allowed: 2, 6x, MR at Arkansas State (5/14/19)

- ▶ IP (Start): --
- ▶ IP (Relief): 2.0, 2x, MR vs. UAPB (3/20/19)
- ▶ Strikeouts: 4, vs. UAPB (3/20/19)
- ▶ ER Allowed: 2, 2x, MR at Arkansas State (5/14/19)
- ▶ Runs Allowed: 2, 3x, MR at Arkansas State (5/14/19)
- ▶ Walks: 2, 3x, MR vs. UAPB (3/20/19)
- ▶ Hits Allowed: 2, 6x, MR at Arkansas State (5/14/19)

Date	Opponent	GS	IP	н	R	ER	ВВ	so	2B	3B	HR	WP	вк	НВР	IBB	Score	W-L	Sv	ERA	NP
Feb 16	WRIGHT STATE		2.0	i i	1	1	2	1	0	0	0	0	0	0	0	5-9	0-0	0	4.50	32
Feb 24	at Tulane		0.1	0	0	0	0	1	0	0	0	0	0	0	0	6-3	0-0	0	3.86	5
Feb 26	UT MARTIN		1.0	2	1	1	0	1	0	0	0	0	0	1	0	12-6	0-0	0	5.40	25
Mar 05	LITTLE ROCK		1.0	2	1	1	0	1	0	1	0	0	0	0	0	11-8	0-0	0	6.23	22
Mar 08	UAB		1.0	2	2	1	0	0	1	0	0	0	0	1	0	15-9	0-0	0	6.75	16
Mar 13	at Louisville		0.2	1	1	1	2	1	0	0	0	0	0	0	0	8-10	0-0	0	7.50	23
Mar 20	ARKANSAS-PINE BLU		2.0	0	0	0	2	4	0	0	0	1	0	0	0	25-0	0-0	0	5.62	39
Mar 26	at Memphis		0.1	2	2	2	0	1	0	0	0	0	0	0	0	9-6	0-0	0	7.56	13
Apr 06	FLORIDA-1		1.0	2	0	0	0	2	0	0	0	0	0	0	0	16-4	0-0	0	6.75	20
May 11	MISSISSIPPI STATE		0.2	0	0	0	0	0	0	0	0	0	0	0	0	5-8	0-0	0	6.30	4
May 14	at Arkansas State		0.2	2	2	2	0	1	0	0	1	0	0	0	0	5-6	0-0	0	7.59	15
May 17	at Tennessee		0.0	0	1	1	0	0	0	0	0	0	0	1	0	5-7	0-0	0	8.44	7
May 25	vs Georgia		0.2	0	0	0	0	1	0	0	0	1	0	0	0	5-3	0-0	0	7.94	7
Totals		0	11.1	14	11	10	6	14	1	1	1	2	0	3	0	127-79	0-0	0	7.94	-



# **24 ZACK PHILLIPS**




# JR. | LHP | TEXARKANA, ARK. | GRAYSON CC

## SEASON HIGHS

- ▶ IP (Start): 7.0, vs. UAB (3/9/19)
- ▶ IP (Relief): 1.1, at LSU (5/5/19)
- ▶ Strikeouts: 7, vs. UAB (3/9/19)
- ▶ ER Allowed: 4, 2x, MR vs. Tulane (2/22)
- ▶ Runs Allowed: 5, vs. Wright State (2/16)
- ▶ Walks: 4, vs. Alabama (3/16/19)
- ▶ Hits Allowed: 7, 2x, MR vs. Southern Miss (4/9/19)

- ▶ IP (Start): 7.0, vs. UAB (3/9/19)
- ▶ IP (Relief): 1.1, at LSU (5/5/19)
- ▶ Strikeouts: 7, vs. UAB (3/9/19)
- ► ER Allowed: 4, 2x, MR vs. Tulane (2/22)
- ▶ Runs Allowed: 5, vs. Wright State (2/16)
- ▶ Walks: 4, vs. Alabama (3/16/19)
- ▶ Hits Allowed: 7, 2x, vs. Southern Miss (4/9/19)

Date	Opponent	GS	IP	Н	R	ER	ВВ	SO	2B	3B	HR	WP	BK	HBP	IBB	Score	W-L	Sv	ERA	NP
Feb 16	WRIGHTSTATE	*	2.2	7	5	4	2	1	3	0	0	0	0	0	0	5-9	0-1	0	13.50	54
Feb 22	at Tulane	*	4.1	6	4	4	3	4	3	0	0	0	0	1	0	6-4	0-1	0	10.29	84
Mar 02	LONGBEACHSTATE-	*	5.0	4	2	2	2	5	1	0	0	1	0	1	0	7-6	0-1	0	7.50	83
Mar 09	UAB	*	7.0	6	2	1	1	7	0	0	1	0	0	0	0	13-4	1-1	0	5.21	91
Mar 16	ALABAMA	*	1.2	1	2	0	4	1	0	0	0	0	0	0	0	6-8	1-1	0	4.79	37
Mar 20	ARKANSAS-PIN⊞LU	*	3.0	0	0	0	0	4	0	0	0	0	0	0	0	25-0	2-1	0	4.18	38
Mar 24	at Mizzou		0.0	3	2	2	0	0	1	0	1	0	0	0	0	5-8	2-1	0	4.94	10
Mar 31	at Arkansas		0.2	2	1	1	1	1	1	0	0	0	0	0	0	10-5	3-1	0	5.18	17
Apr 02	NORTHALABAMA		0.2	0	0	0	0	0	0	0	0	0	0	0	0	6-10	3-1	0	5.04	6
Apr 09	vs Southern Miss	*	4.1	7	2	2	0	6	2	0	0	1	0	2	0	11-2	3-1	0	4.91	69
Apr 16	MEMPHIS	*	6.0	3	2	2	2	6	1	0	1	1	0	1	0	5-2	4-1	0	4.58	85
Apr 23	vs Mississippi State	*	5.1	1	3	2	2	5	0	0	1	0	0	1	0	1-8	4-2	0	4.43	86
May 01	at Southern Miss	*	4.0	5	3	3	0	3	1	0	2	1	0	0	0	3-5	4-2	0	4.63	58
May 05	at LSU		1.1	2	2	2	1	0	1	0	0	0	0	0	0	19-15	4-2	0	4.89	32
May 12	MISSISSIPP\$TATE		0.0	0	2	2	2	0	0	0	0	0	0	0	0	5-11	4-2	0	5.28	11
May 14	at Arkansas State	*	5.1	5	0	0	2	5	1	0	0	0	0	0	0	5-6	4-2	0	4.73	80
<u>May 22</u>	vs Arkansas	*	5.2	4	4	4	2	3	1	0	0	1	0	1	0	3-5	4-3	0	4.89	<u>76</u>
Totals		12	57.0	56	36	31	24	51	16	0	6	5	0	7	0	135-10	4-3	0	4.89	-



# **25** TIM ELKO



## SO. | INF | LUTZ, FLA. | HILLBOROUGH HS

## SEASON HIGHS

- ▶ Runs: 1, 7x, MR vs. UAPB (3/20/19)
- ▶ Hits: 2, vs. UT Martin (2/26/19)
- ▶ Home Runs: 1, 2x, MR vs. UAPB (3/20/19)
- ▶ RBI: 1, 8x, MR vs. Memphis (4/16/19)
- ▶ Walks: 2, 2x, MR vs. Florida (4/6/19)
- ▶ Stolen Bases: 1, vs. UT Martin (2/26/19)
- ▶ Assists: 1, vs. UAB (3/9/19)

## **CAREER HIGHS**

- ▶ Runs: 2, at Georgia State (3/14/18)
- ▶ Hits: 2, 4x, MR vs. UT Martin (2/26/19)
- ▶ Home Runs: 1, 4x, MR vs. UAPB (3/20/19)
- ▶ RBI: 2, at Georgia State (3/14/18)
- ▶ Walks: 2, 2x, MR vs. Florida (4/6/19)
- ▶ Stolen Bases: 2, at Georgia State (3/14/18)
- Assists: 3, at Georgia State (3/13/18)

Date Feb 15 Feb 16 Feb 20 Feb 22 Feb 23 Feb 26 Mar 01 Mar 02 Mar 06 Mar 09 Mar 13 Mar 15 Mar 17 Mar 20 Mar 23 Mar 26 Apr 02 Apr 04 Apr 04 Apr 14 Apr 16 May 01	Opponent WRIGHTSTATE WRIGHTSTATE ARKANSASSTATE at Tulane at Tulane UTMARTIN LONGBEACHSTATE LONGBEACHSTATE ECU UAB at Louisville at Louisville ALABAMA ARKANSAS-PINEBLU at Mizzou at Memphis at Arkansas NORTHALABAMA FLORIDA-1 KENTUCKY-2 MEMPHIS at SQUITHERE	Pos *of/3b *dh *of ph/of *of *of *of *of *of ph/3b ph ph ph *dh ph *of *of *of *of *of ph *of	AB 3 4 4 1 4 4 3 2 3 1 1 1 1 1 4 2 3 4 0 0 4 3 2 1	R 0 0 0 0 1 1 1 1 0 0 0 0 0 0 0 0 0 0 0	H0000012010101101101000000	RBI 0 0 0 1 1 0 0 0 0 1 1 1 1 1 0 0 0 0 0	2B 0 0 0 0 0 1 0 0 0 0 0 0 0 0 0 0 0 0 0	3B 0 0 0 0 0 0 0 0 0 0 0 0 0 0 0 0 0 0 0	HR 0 0 0 0 0 1 0 0 0 0 0 0 0 0 0 0 0 0 0	BB 1 0 0 0 0 0 0 0 0 0 0 0 0 0 0 0 0 0 0	<b>SB</b> 000000000000000000000000000000000000	<b>cs</b> 000000000000000000000000000000000000	HBP 5	6AC 0 0 0 0 0 0 0 0 0 0 0 0 0 0 0 0 0 0 0	SF 000000000000000000000000000000000000	GDP 0 0 0 0 0 0 0 0 0 0 0 0 0 0 0 0 0 0 0	<b>K</b> 210001100220000201110022110	PO 2 0 1 0 2 1 3 1 1 1 0 0 0 0 0 0 2 0 0 0 2 3 2 0 0 0 0 0 0 0	A 0 0 0 0 0 0 0 0 0 0 0 0 0 0 0 0 0 0 0	E0000000000000000000000000000000000000	Avg .000 .000 .000 .000 .062 .150 .130 .160 .143 .172 .167 .194 .195 .200 .200 .200 .184 .173 .167 .167 .164
Apr 16 May 01	MEMPHIS at Southern Miss		2 1	0	0	1	0	0	0	1	0	0	0	0	0	0	1 0	2	0	0	.167 .164
May 17 May 22 Totals	at Tennessee vs Arkansas	*1b *1b 17gs	1 2 58	0 0 7	0 0 9	0 0 8	0 0 2	0 0 1	0 0 2	1 0 7	0 0 1	0 0 1	0 0 1	0	0	0 0 1	0 1 16	5 8 34	0 2 3	0	.161 .155 .155

On base pct. .258 • Slugging pct. .328

										(	CAR	ER ST	ATS												
Year	Avg.	GP	GS	AB	R	н	2B	3 <b>B</b>	HR	RBI	ТВ	SLG%	ВВ	НВР	SO	GDP	<b>OB</b> %	SF	SH	SB	ATT	РО	A	Ε	FLD%
2018	.216	29	11	51	10	11	3	0	1	5	17	.333	3	0	16	0	.255	1	0	2	2	16	17	2	.943
2019	.155	27	17	58	7	9	2	1	2	8	19	.328	7	1	16	1	.258	0	0	1	2	34	3	0	1.000
TOTAL	.183	56	28	109	17	20	5	1	3	13	36	.330	10	1	32	1	.256	1	0	3	4	50	20	2	.972



# **26** DOUG NIKHAZY




# FR. | LHP | WINDERMERE, FLA. | WEST ORANGE HS

## SEASON HIGHS

- ▶ IP (Start): 8.0, vs. Texas A&M (5/23/19)
- ▶ IP (Relief): 1.2, vs. Long Beach State (3/2/19)
- ► Strikeouts: 10, vs. Texas A&M (4/26/19)
- ▶ ER Allowed: 4, 2x, MR at Tennessee (5/17/19)
- ▶ Runs Allowed: 4, vs. Kentucky (4/14/19)
- ▶ Walks: 5, at Arkansas (3/31/19)
- ▶ Hits Allowed: 7, vs. Florida (4/6/19)

- ▶ IP (Start): 8.0, vs. Texas A&M (5/23/19)
- ▶ IP (Relief): 1.2, vs. Long Beach State (3/2/19)
- ► Strikeouts: 10, vs. Texas A&M (4/26/19)
- ▶ ER Allowed: 4, 2x, MR at Tennessee (5/17/19)
- ▶ Runs Allowed: 4, vs. Kentucky (4/14/19)
- ▶ Walks: 5, at Arkansas (3/31/19)
- ▶ Hits Allowed: 7, vs. Florida (4/6/19)

Date Feb 20 Feb 22 Feb 24 Mar 02 Mar 06 Mar 10 Mar 12 Mar 16 Mar 23 Mar 30 Apr 06 Apr 14 Apr 19 Apr 26 May 01 May 17	Opponent ARKANSASSTATE at Tulane at Tulane tongBEACHSTATE-ECU UAB at Louisville ALABAMA at Mizzou at Arkansas FLORIDA-1 KENTUCKY-1 at Auburn TEXASA&M at LSU MISSISSIPP\$TATE at Tonnessee	* * * * * * * * * * * *	1.0 1.1 1.0 1.2 5.0 0.1 6.0 7.2 5.2 6.0 3.2 5.0 7.0 6.1 6.0	H22034052257654545	R0000130311031432124	ER 0 0 0 1 3 0 3 1 0 3 1 4 3 1 1 2 4	BB 00021121251030133	\$0 1 3 2 0 7 0 5 2 3 6 6 6 6 4 1 4 5 3	2B 0 0 1 1 0 1 0 0 3 1 2 0 0 2 1	3B 0 0 0 0 0 0 0 0 0 0 0 0 0 0 0 0 0 0 0	HR 0 0 0 0 1 0 1 0 0 2 0 2 3 0 0 0 0	WP 0 0 0 1 0 0 0 0 0 0 0 0 0 0 1 0 0 0 0	8K 0 0 0 0 0 0 0 0 0 0 0 0 0 0 0 0 0 0 0	HBP 0 0 0 1 0 0 0 1 1 0 0 0 1 1 0 0 0 1 0 0 0 1 0 0 0 0 0 0 0 1 1 0	1BB 0 0 0 0 0 0 0 0 0 0 0 0 0 0 0 0 0 0	Score 15-3 6-4 6-3 7-6 2-3 2-1 3-4 6-8 3-0 4-3 16-4 5-3 13-3 5-1 5-7	W-L 0-0 0-0 1-0 1-1 1-1 1-2 2-2 3-3 4-3 5-3 6-3 6-3	Sv 0 0 1 1 1 1 1 1 1 1 1 1 1 1 1 1 1 1 1	3.57 3.77 3.44 3.22 3.20	NP 18 25 13 80 11 89 24 116 99 106 72 97 96 108
May 04 May 11		*		5	1	2	3	4 5	1	0	0	1	0	2	0			1		
May 17 May 23 Totals	at Tennessee vs Texas A&M	* 12	4.0 8.0 76.2	5 3 64	4 0 28	4 0 27	3 4 29	3 2 69	0 0 12	0 0	0 0 9	0 1 4	0 0 0	0 0 7	0 1 4	5-7 1-0 105-65	6-3 7-3 7-3	1 1 1	3.54	72 107



# **27** TAYLOR BROADWAY



## JR. | RHP | CYPRESS, TEXAS | TYLER JC

## SEASON HIGHS

- ▶ IP (Start): --
- ▶ IP (Relief): 3.0, 2x, MR vs. UAB (3/8/19)
- ▶ Strikeouts: 3, 5x, MR vs. Florida (4/6/19)
- ► ER Allowed: 3, 3x, MR vs. Florida (4/6/19)
- ▶ Runs Allowed: 3, 4x, MR at LSU (5/5/19)
- ▶ Walks: 2, vs. Wright State (2/16/19)
- ▶ Hits Allowed: 5, 2x, MR vs. Florida (4/6/19)

- ▶ IP (Start): --
- ▶ IP (Relief): 3.0, 2x, MR vs. UAB (3/8/19)
- ▶ Strikeouts: 3, 5x, MR vs. Florida (4/6/19)
- ► ER Allowed: 3, 3x, MR vs. Florida (4/6/19)
- ▶ Runs Allowed: 3, 4x, MR at LSU (5/5/19)
- ▶ Walks: 2, vs. Wright State (2/16/19)
- ▶ Hits Allowed: 5, 2x, MR vs. Florida (4/6/19)

Date Feb 16 Feb 26 Mar 02 Mar 08 Mar 16 Mar 20 Mar 26 Apr 02 Apr 06 Apr 26 May 01 May 05 May 12 May 16	Opponent WRIGHT STATE UT MARTIN LONG BEACH STATE- UAB ALABAMA ARKANSAS-PINE BLU at Memphis NORTH ALABAMA FLORIDA-1 TEXAS A&M at Southern Miss at LSU MISSISSIPPI STATE at Tennessee	GS	1P 0.2 2.0 3.0 3.0 1.2 1.0 2.1 1.0 2.0 0.1 1.0 0.1	H31154043510203	R 3 0 0 3 2 0 0 2 3 1 0 3 0 1	ER 30 0 3 2 0 0 2 3 1 0 2 0 1	BB 20 00 00 10 00 00 00 00	\$0 1 3 1 3 2 3 0 1 1 2 0 1 1 2 0 1	2B 0 0 0 2 1 0 0 1 3 0 0 0	3B 0 0 0 1 0 0 0 0 0 0 0 0 0 0 0 0 0 0 0	HR 0 0 0 2 1 0 0 0 1 0 0 0 0 0 0 0 0 0 0 0	WP 0 0 0 0 0 1 1 1 1 0 0 0 0 0 0 0 0 0 0	8K 0 0 0 0 0 0 0 0 0 0 0 0 0 0	HBP 0 0 0 0 1 0 0 0 0 0 0 0 0 0 0 0 0 0 0	0 0 0 0 0 0 0 0 0 0 0 0	Score 5-9 12-6 5-3 15-9 6-8 25-0 9-6 6-10 13-3 3-5 19-15 5-11	W-L 0-0 1-0 1-0 1-0 1-0 1-0 1-0 1-0 1-0	\$v 0 0 0 0 0 0 0 0 0 0 0 0 0 0 0 0 0 0 0	40.50 10.12 4.76 6.23 6.97 6.35 5.27 6.14 7.02 6.63 7.20 7.08 7.17	NP 27 28 36 41 34 13 35 18 44 14 6 26 3
May 16 Totals	at Tennessee	0	1.0 21.1	<u>3</u> 32	18 18	<u>1</u> 17	3	<u>1</u> 22	<u>0</u> 7	<u>0</u> 1	<u>0</u> 5	3	0	<u>0</u> 1	0	0-7 139-96	1-0 1-0	0	7.17 7.17	<u>19</u>



# 28 AUSTIN MILLER



# JR. | RHP | NORTH LIBERTY, IOWA | KIRKWOOD CC

## **SEASON HIGHS**

- ▶ IP (Start): --
- ▶ IP (Relief): 4.0, vs. Long Beach State (3/1/19)
- ▶ Strikeouts: 5, vs. Alabama (3/17/19)
- ► ER Allowed: 2, 2x, MR at LSU (5/3/19)
- ▶ Runs Allowed: 4, vs. Mississippi State (5/12/19)
- ▶ Walks: 3, 2x, MR at Tennessee (5/17/19)
- ▶ Hits Allowed: 3, 5x, MR vs. Mississippi State (5/11/19)

- IP (Start): --
- ▶ IP (Relief): 4.0, vs. Long Beach State (3/1/19)
- ► Strikeouts: 5, vs. Alabama (3/17/19)
- ▶ ER Allowed: 4, at Arkansas State (5/18/18)
- ▶ Runs Allowed: 4, 2x, MR vs. Mississippi State (5/12/19)
- ▶ Walks: 3, 2x, MR at Tennessee (5/17/19)
- ▶ Hits Allowed: 3, 8x, MR vs. Mississippi State (5/11/19)

											ARE	ER ST	ATS												
Year	ERA	W	L	Арр	GS	CG	SHO	СВО	sv	IP	Н	R	ER	ВВ	so	2B	3B	HR	BF	B/Avg	WP	НВР	BK	SFA	SHA
2018	4.02	0	0	12	0	0	0	2	0	15.2	13	8	7	3	22	3	1	2	63	.217	1	0	0	0	0
2019	2.90	5	2	30	0	0	0	1	2	49.2	35	17	16	20	55	6	1	3	205	.200	5	2	0	4	4
TOTAL	3.17	5	2	42	0	0	0	3	2	65.1	48	25	23	23	77	9	2	5	268	.204	6	2	0	4	4



# 29 MAX CIOFFI



## SO. | RHP | CHICAGO, ILL. | SAINT PATRICK HS


## **SEASON HIGHS**

- ▶ IP (Start): 3.2, vs. North Alabama (4/2/19)
- ▶ IP (Relief): 3.2, 2x, MR vs. Little Rock (3/5/19)
- ▶ Strikeouts: 7, vs. Little Rock (3/5/19)
- ▶ ER Allowed: 3, 3x, MR vs. Mississippi State (5/12/19)
- ▶ Runs Allowed: 5, vs. North Alabama (4/2/19)
- ▶ Walks: 2, 2x, MR at Louisville (3/13/19)
- ▶ Hits Allowed: 6, vs. North Alabama (4/2/19)

- ▶ IP (Start): 3.2, vs. North Alabama (4/2/19)
- ▶ IP (Relief): 3.2, 2x, MR vs. Little Rock (3/5/19)
- ▶ Strikeouts: 7, vs. Little Rock (3/5/19)
- ▶ ER Allowed: 3, 3x, MR vs. Mississippi State (5/12/19)
- ▶ Runs Allowed: 5, vs. North Alabama (4/2/19)
- ▶ Walks: 2, 4x, MR at Louisville (3/13/19)
- ▶ Hits Allowed: 6, vs. North Alabama (4/2/19)

Date	Opponent	GS	IP	Ĥ	R	EŖ	ΒŖ	so	2B	3B	HŖ	WP	BK	HBP	IBB	Score	W-L	Sy	ERA	NP
Feb 16	WRIGHT STATE		3.2	1	Q	Q	1	5	1	Q	Q	Q	Q	Q	Q	5-9	0-0	Q	0.00	58
Feb 23	at Tulane		1.2	3	3	3	0	2	1	0	2	0	0	0	0	12-13	0-0	0	5.06	21
Feb 26	UT MARTIN		1.0	0	0	0	0	2	0	0	0	0	0	0	0	12-6	0-0	0	4.26	13
Mar 05	LITTLE ROCK		3.2	5	0	0	2	7	0	0	0	0	0	0	0	11-8	1-0	0	2.70	81
Mar 13	at Louisville		2.1	4	3	3	2	2	0	0	1	0	0	0	0	8-10	1-0	0	4.38	51
Mar 16	ALABAMA		1.1	0	0	0	1	3	0	0	0	0	0	0	0	6-8	1-0	0	3.95	17
Mar 24	at Mizzou		2.2	1	1	1	1	3	0	0	1	0	0	1	0	5-8	1-0	0	3.86	52
Apr 02	NORTH ALABAMA	*	3.2	6	5	2	0	4	1	0	0	1	0	0	0	6-10	1-1	0	4.05	67
Apr 14	KENTUCKY-1		1.2	0	0	0	0	4	0	0	0	0	0	0	0	1-4	1-1	0	3.74	22
Apr 20	at Auburn		3.1	0	0	0	0	2	0	0	0	0	0	1	0	5-6	1-1	0	3.24	36
Apr 20 Apr 23	vs Mississippi State		0.0	2	1	1	1	0	1	0	0	0	0	0	1	1-8	1-1	0	3.60	9
May 01	at Southern Miss		0.0	2	1	1	0	0	0	0	0	0	0	0	0	3-5	1-2	0	3.96	14
May 12	MISSISSIPPI STATE		0.1	4	3	3	0	0	2	0	0	0	0	0	0	5-11	1-2	0	4.97	16
May 25	vs Georgia		1.2	1	0	0	1	0	0	0	0	0	0	0	0	5-3	2-2	0	4.67	23
Totals	•	1	27.0	29	17	14	9	34	6	0	4	1	0	2	1	85-109	2-2	0	4.67	-

											ARE	ER ST	ATS												
Year	ERA	W	L	Арр	GS	CG	SHO	СВО	sv	IP	Н	R	ER	ВВ	SO	2B	3 <b>B</b>	HR	BF	B/Avg	WP	НВР	BK	SFA	SHA
2018	1.96	0	0	14	0	0	0	2	0	23.0	14	5	5	9	16	4	1	1	93	.175	2	3	0	1	0
2019	4.67	2	2	14	1	0	0	0	0	27.0	29	17	14	9	34	6	0	4	119	.271	1	2	0	0	1
TOTAL	3.42	2	2	28	1	0	0	2	0	50.0	43	22	19	18	50	10	1	5	212	.230	3	5	0	1	1



# 32 MICHAEL FITZSIMMONS



## R-SR. INF EADS, TENN. MEMPHIS UNIVERSITY SCHOOL

## **SEASON HIGHS**

- ▶ Runs: 2, vs. UAPB (3/20/19)
- ▶ Hits: 1, 5x, MR vs. Mississippi State (5/12/19)
- ▶ Home Runs: --
- ▶ RBI: 1, vs. Wright State (2/15/19)
- ▶ Walks: 1, 5x, MR vs. Texas A&M (5/23/19)
- ▶ Stolen Bases: --
- Assists: 2, vs. North Alabama (4/2/19)

## **CAREER HIGHS**

- ▶ Runs: 2, vs. UAPB (3/20/19)
- ▶ Hits: 2, 5x, MR at Arkansas State (5/15/18)
- ▶ Home Runs: 1, 7x, MR vs. LSU (5/27)
- ▶ RBI: 4, at Texas A&M (3/23/18)
- ▶ Walks: 2, at Georgia (5/6/16)
- ▶ Stolen Bases: None
- Assists: 2, vs. North Alabama (4/2/19)

Date Feb 15 Feb 20 Feb 24	Opponent WRIGHTSTATE ARKANSASSTATE at Tulane	Pos ph ph/1b *dh	<b>AB</b> 1 1 2	<b>R</b> 0 0 0	<b>H</b> 1 0 0	<b>RBI</b> 1 0 0	2B 0 0	3B 0 0	HR 0 0	<b>BB</b> 0 0 1	<b>SB</b> 0 0	<b>cs</b> 0 0	HBP 8	0 0 0	<b>SF</b> 0 0	<b>GDP</b> 0 0	<b>K</b> 0 0	<b>PO</b> 0 2 0	<b>A</b> 0 0 0	E 0 0	Avg 1.000 .500 .250
Feb 26 Mar 02	UTMARTIN LONGBEACHSTATE-	ph/1b ph	1 1	0	0	0	0	0	0	0	0	0	0	0	0	0	0 1	0	0	0	.200 .167
Mar 05	LITTLE ROCK	ph/1b	1	0	0	0	0	0	0	0	0	0	0	0	0	0	0	0	1	0	.143
Mar 06 Mar 08	ECU UAB	ph	1	0	0	0	0	0	0	1	0	0	0	0	0	0	0	0	0	0	.143 .125
Mar 09	UAB	ph ph/1b	1	0	0	0	0	0	0	0	0	0	0	0	0	0	1	1	0	0	.123
Mar 13	at Louisville	ph	Ó	Ŏ	ŏ	Ŏ	Ŏ	Ŏ	Ŏ	ĭ	Ŏ	ŏ	Ŏ	ŏ	Ŏ	Ŏ	Ö	Ö	Ŏ	ŏ	.111
Mar 15	ALABAMA	ph	1	0	0	0	0	0	0	0	0	0	0	0	0	0	0	0	0	0	.100
Mar 19	ARKANSAS-PIN⊞LU	ph/1b	1	1	0	0	0	0	0	Ō	0	0	1	0	0	0	Ó	1	0	0	.091
Mar 20	ARKANSAS-PIN⊞LU	ph/1b	2	2	0	0	0	0	0	1	0	0	1	0	0	0	1	6	0	0	.077
Mar 29 Mar 30	at Arkansas at Arkansas	ph 1b	1	0	0	0	0	0	0	0	0	0	0	0	0	0	ı O	0	0	0	.071 .071
Apr 02	NORTHALABAMA	*1b	3	0	0	0	0	0	0	0	0	0	0	0	0	0	0	9	2	0	.059
Apr 06	FLORIDA-1	ph	1	ŏ	ŏ	ŏ	ŏ	ŏ	ŏ	ŏ	ŏ	ŏ	ŏ	ŏ	ŏ	ŏ	ŏ	ŏ	Ō	ŏ	.056
Apr 14	KENTUCKY-2	ph	1	Ö	1	Ō	Ō	Ö	Ö	Ö	Ō	Ö	Ō	Ō	Ō	Ō	Ō	Ō	Ō	Ö	.105
Apr 16	MEMPHIS	ph	1	0	0	0	0	0	0	0	0	0	0	0	0	0	1	0	0	0	.100
Apr 18	at Auburn	ph	1	0	0	0	0	0	0	0	0	0	Ŏ	0	0	0	1	0	0	0	.095
Apr 19 Apr 20	at Auburn at Auburn	ph/1b	2	0	1	0	0	0	0	0	0	0	0	0	0	0	1	0	0	0	.130 .115
Apr 20 Apr 25	TEXASA&M	*dh ph	ა 1	0	1	0	0	0	0	0	0	0	0	0	0	0	0	0	0	0	.113
Apr 26	TEXASA&M	*1b	2	Õ	Ó	Õ	Õ	Ö	Õ	Õ	0	0	1	Õ	Õ	Õ	2	6	Õ	Õ	.138
Apr 27	TEXASA&M	ph/1b	1	Ŏ	Ŏ	Ŏ	Ŏ	Ŏ	Ŏ	Ŏ	Ŏ	Ŏ	Ò	Ŏ	Ŏ	Ŏ	1	4	Ŏ	Ŏ	.133
May 12	MISSISSIPP\$TATE	ph/1b	1	1	1	0	0	0	0	0	0	0	0	0	0	0	0	2	1	0	.161
May 17	at Tennessee	ph	1	0	0	0	Ŏ	0	0	0	0	0	Õ	0	0	0	1	Õ	0	0	.156
May 23 Totals	vs Texas A&M	*dh	34	4	5	<u> </u>	0	0	0	<u>1</u> 5	0	0	<u> </u>	0	0	0	<u>0</u> 13	31	<u> </u>	0	.147 .147
iolais		5gs	54	4	J	ı	U	U	U	5	U	U	3	U	U	U	13	JI	4	U	. 147

On base pct. .310 • Slugging pct. .147

CAREER STATS																									
Year	Avg.	GP	GS	AB	R	Н	2B	3B	HR	RBI	ТВ	SLG%	ВВ	НВР	SO	GDP	<b>OB</b> %	SF	SH	SB	ATT	PO	A	Е	FLD%
2016	.265	43	29	98	12	26	7	0	3	14	42	.429	9	3	27	3	.342	1	1	0	0	13	1	0	1.000
2017	.175	29	10	40	4	7	1	0	1	4	11	.275	5	2	13	2	.298	0	0	0	0	22	0	0	1.000
2018	.440	24	1	25	6	11	4	0	3	11	24	.960	3	2	5	1	.533	0	0	0	0	7	1	0	1.000
2019	.147	28	5	34	4	5	0	0	0	1	5	.147	5	3	13	0	.310	0	0	0	0	31	4	0	1.000
TOTAL	.249	124	45	197	26	49	12	0	7	30	82	.416	22	10	58	6	.352	1	1	0	0	73	6	0	1.000



## 34 TYLER MYERS



## JR. | RHP | HOUSTON, TEXAS | PARIS JC

#### **SEASON HIGHS**

- ▶ IP (Start): --
- ▶ IP (Relief): 5.1, vs. Florida (4/5/19)
- ▶ Strikeouts: 4, 2x, MR vs. Florida (4/5/19)
- ► ER Allowed: 2, 5x, MR at LSU (5/3/19)
- ▶ Runs Allowed: 2, 5x, MR at LSU (5/3/19)
- ▶ Walks: 1, 7x, MR vs. Mississippi State (5/11/19)
- ▶ Hits Allowed: 4, 2x, MR at Auburn (4/18/19)

- ▶ IP (Start): --
- ▶ IP (Relief): 5.1, vs. Florida (4/5/19)
- ▶ Strikeouts: 4, 2x, MR vs. Florida (4/5/19)
- ► ER Allowed: 2, 5x, MR at LSU (5/3/19)
- ▶ Runs Allowed: 2, 5x, MR at LSU (5/3/19)
- ▶ Walks: 1, 7x, MR vs. Mississippi State (5/11/19)
- ▶ Hits Allowed: 4, 2x, MR at Auburn (4/18/19)

Date Feb 20 Feb 23 Feb 24 Mar 02 Mar 09 Mar 13 Mar 16 Mar 26 Mar 31 Apr 05 Apr 09 Apr 14 Apr 18 Apr 20 May 01 May 01 May 01 May 11 May 14 May 17 May 18 May 21	Opponent ARKANSASSTATE at Tulane at Tulane at Tulane LONGBEACHSTATE- UAB at Louisville ALABAMA at Memphis at Arkansas FLORIDA vs Southern Miss KENTUCKY-1 at Auburn at Auburn at Southern Miss at LSU MISSISSIPP\$TATE at Arkansas State at Tennessee at Tennessee vs Missouri	GS	1.0 2.0 1.0 2.0 2.0 2.0 3.0 4.0 5.1 1.1 1.2 2.0 0.1 1.1 2.0 0.1 1.1	H 1 4 0 2 3 1 0 1 2 2 1 3 4 1 1 2 1 0 2 1 0 2 1 0 0 0 0 0 0 0 0 0 0	R 0 1 0 2 2 0 0 0 0 2 1 1 1 2 0 0 0 0 0 0	ER 0 1 0 2 2 0 0 0 0 2 1 1 1 2 0 0 0 0 0 0	BB 1 1 0 0 0 0 0 0 0 1 1 0 0 0 0 0 0 0 0	\$0 23 02 22 03 44 00 20 20 10 30 30 30 30 30 30 30 30 30 30 30 30 30	2B 0 1 0 1 0 0 0 0 0 0 1 0 0 0 0 0 0 0 0	3B 0 0 0 0 0 0 0 0 0 0 0 0 0 0 0 0 0 0 0	HR 0 0 0 1 1 0 0 0 0 0 0 0 0 0 0 0 0 0 0	WP 0 0 0 0 0 0 0 0 0 0 0 0 0 0 0 0 0 0 0	BK 0 0 0 0 0 0 0 0 0 0 0 0 0 0 0 0 0 0 0	HBP 000000000000000000000000000000000000	10000000000000000000000000000000000000	Score 15-3 12-13 6-3 5-3 13-4 8-10 6-8 9-6 10-5 12-4 11-2 1-4 4-7 5-6 3-8 5-7 5-7 5-4 2-1	W-L 0-0 0-0 0-0 0-0 0-0 1-0 1-0 2-0 2-0 2-0 2-0 2-0 2-0 2-0 2-0	Sv 0 0 0 0 0 0 0 1 1 1 1 1 1 1 1 1 1 1 1	ERA 0.00 3.00 2.25 5.40 6.43 5.00 4.56 2.82 2.96 3.25 4.03 3.94 3.73 3.51 3.41	NP 24 25 11 19 28 20 6 34 27 8 16 2 26 29 20
May 21 Totals	vs Missouri	0	1.0 34.1	32	13	13	7	33	6	1	6	0	0	1	1	2-1 145-11	2-0 2-0	1 1	3.41	<u>20</u> -

										(	ARE	ER S	TATS												
Year	ERA	W	L	Арр	GS	CG	SHO	СВО	SV	IP	Н	R	ER	ВВ	SO	2B	3 <b>B</b>	HR	BF	B/Avg	WP	НВР	BK	SFA	SHA
2019	3.41	2	0	21	0	0	0	0	1	34.1	32	13	13	7	33	6	1	6	137	.258	0	1	0	2	3
TOTAL	3.41	2	0	21	0	0	0	0	1	34.1	32	13	13	7	33	6	1	6	137	.258	0	1	0	2	3



## 35 KEVIN GRAHAM




### FR. | IF | O'FALLON, MO. | WESTMINSTER CHRISTIAN

#### SEASON HIGHS

- ▶ Runs: 3, at LSU (5/5/19)
- ▶ Hits: 2, 6x, MR at Arkansas State (5/14/19)
- ▶ Home Runs: 1, 9x, MR vs. Arkansas (5/24/19)
- ▶ RBI: 4, 2x, MR vs. UAPB (3/20/19)
- ▶ Walks: 2, vs. UAB (3/9/19)
- ▶ Stolen Bases: --
- ▶ Assists: 3, 2x, MR at LSU (5/3/19)

- ▶ Runs: 3, at LSU (5/5/19)
- ▶ Hits: 2, 6x, MR at Arkansas State (5/14/19)
- ▶ Home Runs: 1, 9x, MR vs. Arkansas (5/24/19)
- ▶ RBI: 4, 2x, MR vs. UAPB (3/20/19)
- ▶ Walks: 2, vs. UAB (3/9/19)
- ▶ Stolen Bases: --
- ▶ Assists: 3, 2x, MR at LSU (5/3/19)

	4																				
Date	Opponent	Pos	AB	R	Н	RBI	2B	3B	HR	BB	SB	CS F	IBP S	AC	SF	GDP	K	PO	Α	Ε	Avg
Feb 20	ARKANSAS STATE	ph/dh	1	0	0	0	0	0	0	0	0	0	0	0	0	0	1	0	0	0	<b>Avg</b> .000
Feb 23	at Tulane	ph	1	Ŏ	Ō	Ö	Ō	Õ	Ŏ	Ŏ	Ŏ	Ö	Ŏ	Ŏ	Ŏ	Ŏ	Ó	Ŏ	Ŏ	Ŏ	.000
Feb 24	at Tulane	ph	Ó	ŏ	ŏ	ŏ	ŏ	ŏ	ŏ	ŏ	ŏ	ŏ	ŏ	ŏ	ŏ	ŏ	ŏ	ŏ	ŏ	ŏ	.000
Mar 01	LONG BEACH STATE	ph	Ŏ	Õ	Ö	Ö	Õ	Ő	Ŏ	1	Ŏ	Ŏ	Õ	Ö	ő	Ő	Ŏ	Ŏ	Ŏ	0	.000
Mar 00			Ų	1	Ų		Õ	Õ	1	Ó	0	0				0	0	Ö		•	
Mar 08	UAB	*dh	4	-	2	4	Ų		ı				0	Ŏ	0		Ų		0	0	.333
Mar 09	UAB	*dh	3	1	Ţ	0	Ţ	0	0	2	0	0	0	0	0	0	1	0	0	0	.333
Mar 10	UAB	*dh	2	Q	0	Q	Q	Q	0	0	0	0	2	0	0	0	Q	0	Ō	Ō	.273
Mar 12	at Louisville	*dh	3	1	2	1	1	1	0	0	0	0	0	0	0	0	1	0	0	0	.357
Mar 13	at Louisville	*dh	4	0	0	0	0	0	0	0	0	0	0	0	0	1	3	0	0	0	.278
Mar 15	ALABAMA	*dh	2	0	Ó	0	0	0	Ó	Ó	Ó	0	0	0	0	0	0	Ó	0	Ó	.250
Mar 16	ALABAMA	*dh	4	Ŏ	Õ	Ŏ	Ŏ	Ŏ	Ŏ	Ŏ	Ŏ	Ŏ	Ŏ	Ŏ	Ŏ	Ŏ	2	Ŏ	Ŏ	Õ	.208
Mar 20	ARKANSAS-PINE BLU	*dh	ં	1		ă	ĭ	Ŏ	ĭ	Ŏ	Ŏ	Ŏ	Ŏ	Ŏ	ĭ	Ŏ	1	Ŏ	Ŏ	Ŏ	.259
Mar 23	at Mizzou	dh	1	Ó	2	ō	Ó	ŏ	Ó	ŏ	ŏ	ŏ	Õ	Ŏ	Ó	ŏ	- 1	ŏ	ŏ	ŏ	.250
Mar 24	at Mizzou	ph/dh	2	Ö	Ő	Ö	0	Ö	Ö	Ö	Ö	Ŏ	Ö	0	Ö	Ö	Ó	Ö	Ö	Ö	.233
			4		4	0				1			-	-						0	
Mar 26	at Memphis	*dh	ı	2	-	•	0	0	0	ı	0	0	0	Ŏ	0	0	0	0	0		.258
Mar 29	at Arkansas	*dh	3	0	1	0	Ţ	0	0	0	0	0	0	0	0	0	1	0	0	0	.265
Mar 30	at Arkansas	*1b	4	Q	1	Ü	0	0	Q	Q	0	0	0	0	0	0	1	.3	0	0	.263
Mar 31	at Arkansas	*1b	5 2	1	1	2	0	0	1	1	0	0	0	0	0	0	2	10	0	0	.256
Apr 02	NORTH ALABAMA	ph/1b	2	1	1	2	0	0	1	0	0	0	0	0	0	0	1	1	0	0	.267
Apr 05	FLORIDA	*1b	5	0	- 1	0	0	0	0	0	0	0	0	0	0	0	- 1	12	3	0	.260
Abr 06	FLORIDA-1	*1b	5	2	1	1	0	0	0	0	0	0	0	0	0	0	2	4	0	0	.255
Apr 06	FLÖRIDA-2	*1b	5	0	1	1	0	0	0	Ó	Ó	0	0	0	0	1	1	8	1	Ó	.250
Apr 09	vs Southern Miss	*1b	3	Ť	Ó	Ó	Ŏ	Ŏ	Ŏ	1	Ŏ	Ŏ	Õ	Ŏ	Ŏ	Ò	1	6	1	Ŏ	.238
Apr 12	KENTUCKY	*ĺĎ	ă	Ó	ĭ	Ŏ	Ŏ	Ŏ	Ŏ	Ò	Ŏ	Ŏ	Ŏ	Ŏ	Ŏ	Ŏ	ż	7	i	Ŏ	.239
Apr 14	KENTUCKY-1	ph	i	ĭ	1	ĭ	Ŏ	Ŏ	ĭ	ŏ	ŏ	Ŏ	Ŏ	Ŏ	Ŏ	Ŏ	0	Ö	Ó	Ŏ	.250
Apr 16	MEMPHIS	ph	Ó	Ó	Ó	Ó	ŏ	Ŏ	Ó	1	Ŏ	Ŏ	Õ	Ŏ	Ŏ	Ŏ	Ŏ	ŏ	Ŏ	Õ	.250
Apr 18	at Auburn	ph/dh	2	ŏ	1	Õ	ŏ	ŏ	ŏ	Ó	ŏ	ŏ	Ŏ	Ŏ	ŏ	ŏ	ŏ	ŏ	ŏ	ŏ	.257
Apr 10	at Auburn	*1b	3			1	0	0	0	0	0	0	0	0	0	0	0	3		1	.274
Apr 19			٠ ١	0	2	Ó		0	0	0		0	0		0	0	0	0	0	Ó	.274
Apr 20	at Auburn	ph	- !	0		•	0			•	0		•	0			•		0	•	.270
Apr 23	vs Mississippi State	*1b	4	0	0	Q	0	0	0	0	0	0	0	Õ	Q	0	1	8	0	0	.256
Apr 25	TEXAS A&M	ph	1	0	0	1	0	0	0	0	0	0	0	0	1	0	Q	0	0	0	.253
Apr 26	TEXAS A&M	ph/1b	2	0	0	1	0	0	0	0	0	0	0	0	1	0	1	3	0	0	.247
Apr 27	TEXAS A&M	*1b	2	0	0	0	0	0	0	0	0	0	0	0	0	0	0	6	0	1	.241
May 01	at Southern Miss	*1b	2	0	0	0	0	0	0	2	0	0	0	0	0	0	1	3	0	0	.235
May 03	at LSU	*1b	3	1	1	0	0	0	0	0	0	0	1	0	0	0	2	9	3	1	.239
May 04	at LSU	*1b	4	1	1	3	0	0	1	0	0	0	0	0	0	0	0		1	0	.239
May 05	at LSU	*1b	6	3	2	2	Ĭ	Õ	1	Ŏ	Ŏ	Ŏ	Ŏ	Ŏ	Ŏ	Ŏ	2	3 7	Ó	Õ	.245
May 10	MISSISSIPPI STATE	*1Ď	3	Ŏ	1	Ō	Ó	Ŏ	Ó	Ŏ	Ŏ	Ŏ	Ŏ	Ŏ	Ŏ	Ŏ	2	6	2	Ŏ	.248
May 11	MISSISSIPPI STATE	*1b	ž	ĭ	- 1	ŏ	ŏ	ŏ	ŏ	ĭ	ŏ	ŏ	ŏ	ŏ	ŏ	ŏ	1	7	1	ŏ	.250
May 12	MISSISSIPPI STATE	*1b	3	- 1	- 1	ň	ŏ	ŏ	ŏ	Ó	ŏ	Ŏ	Ŏ	Ŏ	ŏ	ŏ	Ó	7	- 1	ŏ	.252
May 14		*dh	5	2	2	3	0	0	1	0	Ö	Ö	0	0	0	0	1	ó	Ó	0	.259
May 14	at Arkansas State			<del>/</del>	4	•	•			0									1	0	.209
May 16	at Tennessee	*1b	3 2	0	ļ	0	0	0	0		0	0	0	0	0	0	0	10			.261
May 17	at <u>T</u> ennessee	ph/1b		0	1	1	1	0	0	0	0	0	0	0	0	0	0	.0	1	0	.265
May 18	at Tennessee	*1b	4	1	1	Q	0	0	0	Ō	0	0	0	0	0	0	0	10	0	0	.264
May 21	vs Missouri	*1b	3	0	0	0	0	0	0	1	0	0	0	0	0	0	0	7	0	0	.258
May 22	vs Arkansas	ph/1b	2	0	0	1	0	0	0	0	0	0	0	0	0	0	1	1	1	0	.254
May 24	vs Arkansas	*ḋh	3	1	1	1	0	0	1	0	0	0	0	0	0	0	0	0	0	0	.256
May 25	vs Georgia	*dh	3	0	1	1	0	0	0	0	0	0	0	0	0	0	1	0	0	0	.258
Totals	<del></del>	33gs	132	23	34	31	6	1	9	11	0	0	3	0	3	2	35	141	17	3	.258
		- 3 -	- '	-	-	-	-		-		-	-	-	-	-					-	



# **40 HOUSTON ROTH**



### JR. | RHP | OXFORD, MISS. | OXFORD HS

#### **SEASON HIGHS**

- ▶ IP (Start): 4.2, vs. Georgia (5/25/19)
- ▶ IP (Relief): 3.0, 3x, MR vs. Mississippi State (5/12/19)
- ▶ Strikeouts: 5, 2x, MR vs. Florida (4/6/19)
- ▶ ER Allowed: 4, vs. Tulane (2/23)
- ▶ Runs Allowed: 5, 2x, MR at Louisville (3/13/19)
- ▶ Walks: 3, 2x, MR vs. Georgia (5/25/19)
- ▶ Hits Allowed: 8, vs. Tulane (2/23)

- ▶ IP (Start): 5.0, 4x, MR vs. Southern Miss (4/10/18)
- ▶ IP (Relief): 3.0, 3x, MR vs. Mississippi State (5/12/19)
- ▶ Strikeouts: 7, 4x, MR vs. Southern Miss (4/10/18)
- ▶ ER Allowed: 4, 2x, vs. Austin Peay (3/6/18)
- ▶ Runs Allowed: 5, 2x, MR at Louisville (3/13/19)
- ▶ Walks: 4, 2x, MR at Memphis (4/4/18)
- ▶ Hits Allowed: 8, vs. Tulane (2/23/19)

Date	Opponent	GS	IP	Ĥ	Ŗ	ER	BB	so	2B	3B	HR	WP	BK	HBP	IBB	Score	W-L	Sv	ERA	NP
Feb 20	ARKANSAS STATE		2.0	1	ū	Ų		4	1	Ü	Ų	Ū	Ü	Ũ	Ū	15-3	1-0	Ū	0.00	34
Feb 23	at Tulane	*	2.2	8	5	4	1	1	2	0	1	0	0	0	0	12-13	1-0	0	7.71	64
Mar 01	LONG BEACH STATE		2.0	3	2	2	1	3	2	0	0	1	0	0	0	7-2	1-0	0	8.10	37
Mar 13	at Louisville	*	0.2	4	5	3	0	1	1	0	0	0	1	2	0	8-10	1-1	0	11.05	30
Mar 17	ALABAMA		1.2	1	0	0	0	1	1	0	0	0	0	0	0	12-2	1-1	0	9.00	18
Mar 24	at Mizzou		2.0	1	0	0	2	3	0	0	0	0	0	0	0	5-8	1-1	0	7.36	35
Mar 29	at Arkansas		3.0	1	0	0	2	5	0	0	0	1	0	0	0	3-5	1-1	0	5.79	56
Apr 02	NORTH ALABAMA		1.0	3	2	2	1	0	0	0	0	0	0	0	0	6-10	1-1	0	6.60	35
Apr 06	FLORIDA-2	*	3.0	5	4	0	1	5	1	0	0	0	0	1	0	12-10	1-1	0	5.50	55
Apr 12	KENTUCKY		2.0	3	2	2	0	3	2	0	0	0	0	0	0	8-2	1-1	0	5.85	36
Apr 16	MEMPHIS		0.1	1	0	0	1	0	0	0	0	0	0	0	0	5-2	1-1	0	5.75	12
Apr 23	vs Mississippi State		2.0	1	1	1	1	3	0	0	0	1	1	0	0	1-8	1-1	0	5.64	30
May 01	at Southern Miss		2.0	1	0	0	0	2	0	0	0	0	0	0	0	3-5	1-1	0	5.18	27
May 05	at LSU		1.0	2	0	0	0	2	0	0	0	0	0	0	0	19-15	1-1	0	4.97	15
May 10	MISSISSIPPI STATE		3.0	2	0	0	0	3	2	0	0	0	0	0	0	0-2	1-1	0	4.45	42
May 12	MISSISSIPPI STATE		1.0	2	0	0	0	0	0	0	0	0	0	0	0	5-11	1-1	0	4.30	15
May 17	at Tennessee		1.0	0	0	0	3	1	0	0	0	0	0	0	1	5-7	1-1	0	4.15	26
May 22	vs Arkansas		1.0	0	0	0	0	1	0	0	0	1	0	0	0	3-5	1-1	0	4.02	13
May 25	vs Georgia	*	4.2	4	3	3	3	4	0	0	1	1	0	0	0	5-3	1-1	0	4.25	91
Totals		4	36.0	43	24	17	17	42	12	0	2	5	2	3	1 '	134-123	1-1	0	4.25	-

											ARE	ER ST	ATS												
Year	ERA	W	L	Арр	GS	CG	SHO	СВО	sv	IP	Н	R	ER	ВВ	SO	2B	3 <b>B</b>	HR	BF	B/Avg	WP	НВР	BK	SFA	SHA
2017	1.57	3	0	18	0	0	0	1	0	28.2	25	10	5	8	41	7	1	3	123	.231	4	2	0	3	2
2018	4.44	5	1	16	8	0	0	1	1	52.2	55	29	26	25	68	19	1	5	237	.268	4	4	0	2	1
2019	4.25	1	1	19	4	0	0	0	0	36.0	43	24	17	17	42	12	0	2	174	.289	5	3	2	2	3
TOTAL	3.68	9	2	53	12	0	0	2	1	117.1	123	63	48	50	151	38	2	10	534	.266	13	9	2	7	6



## 44 CARL GINDL



### SO. OF CANTONMENT, FLA. PENSACOLA CATHOLIC HS

#### **SEASON HIGHS**

- ▶ Runs: 3, vs. Arkansas State (2/20/19)
- ▶ Hits: 1, 8x, MR vs. Mississippi State (5/12/19)
- ▶ Home Runs: --
- ▶ RBI: 4, vs. UT Martin (2/26/19)
- ▶ Walks: 1, 3x, MR vs. Mississippi State (3/23/19)
- ▶ Stolen Bases: 1, 2x, MR vs. Little Rock (3/5/19)
- Acciete. --


#### **CAREER HIGHS**

- ▶ Runs: 3, vs. Arkansas State (2/20/19)
- ▶ Hits: 1, 8x, MR vs. Mississippi State (5/12/19)
- ▶ Home Runs: --
- ▶ RBI: 4, vs. UT Martin (2/26/19)
- ▶ Walks: 1, 7x, MR vs. Mississippi State (3/23/19)
- ▶ Stolen Bases: 1, 3x, MR vs. Little Rock (3/5/19)
- Acciete:

Date Feb 15 Feb 20 Feb 26 Mar 01 Mar 02 Mar 05 Mar 09 Mar 10 Mar 12 Mar 17 Mar 19 Mar 20 Apr 06 Apr 06 Apr 06 Apr 14 Apr 14 Apr 14 Apr 14 Apr 20 Apr 20 Apr 20 Apr 20 Apr 20	Opponent WRIGHT STATE ARKANSAS STATE UT MARTIN LONG BEACH STATE LONG BEACH STATE- LITTLE ROCK UAB UAB at Louisville ALABAMA ARKANSAS-PINE BLU ARKANSAS-PINE BLU at Memphis at Arkansas NORTH ALABAMA FLORIDA-1 KENTUCKY-1 KENTUCKY-2 MEMPHIS at Auburn at Auburn vs Mississippi State	Pos of/of *of *of pr/of *of ph/of pr *of pr/of pr/of pr ph/of of of of	AB 1 430041020320031100000	R 0 3 1 1 1 0 0 0 0 0 0 0 0 0 0 0 0 0 0 0	H0111000111000010000000000000000000000	RBI 0 0 4 4 0 0 0 0 0 0 0 0 0 0 0 0 0 0 0	2B 000000000000000000000000000000000000	3B 000000000000000000000000000000000000	HR 0 0 0 0 0 0 0 0 0 0 0 0 0 0 0 0 0 0 0	BB 0 1 0 0 0 0 0 0 0 0 0 0 0 0 0 0 0 0 0	\$B 0 0 1 0 0 0 0 0 0 0 0 0 0 0 0 0 0 0 0	000000000000000000000000000000000000000	HBP S	AC000000000000000000000000000000000000	SF 0 0 1 0 0 0 0 0 0 0 0 0 0 0 0 0 0 0 0	GDP 0 0 0 0 0 0 0 0 0 0 0 0 0 0 0 0 0 0 0	<b>K</b> 0 1 0 0 0 0 0 0 1 0 1 0 0 0 0 0 0 0 0	PO 1 2 0 0 2 1 0 1 0 0 0 0 0 0 0 0 0 0 0 0	A0000000000000000000000000000000000000	E 0 0 0 0 0 0 0 0 0 0 0 0 0 0 0 0 0 0 0	Avg .000 .200 .250 .250 .250 .250 .308 .308 .307 .267 .278 .300 .300 .261 .250 .280 .280 .269 .269
Apr 16 Apr 18 Apr 20	MEMPHIS at Auburn at Auburn	of of of	1 0 0 0 2 2 0 0 0 0 0 2 2 0 0 0 3 2 3 0 0 3 2	0 0 0 0 1 1 0 0 0 0 0	000000000000000000000000000000000000000	000000000000000000000000000000000000000	0 0 0 0 0 0 0 0 0 0 0 1	000000000000000000000000000000000000000	000000000000000000000000000000000000000	0 0 0 1 0 0 0 0 0 0 0	000000000000000000000000000000000000000	0	0 0 0 0 0 0 0 0 0	0	0 0 0 0 0 0 0 0 0 0 0 1	0 0 0 0 0 0 0 0 0 0 0 0 0 0 0 0 0 0 0 0	0	0 0 0 1 0 0 0 0 0 0	000000000000000000000000000000000000000	0	.269 .269 .269

On base pct. .324 • Slugging pct. .281

										(	ARI	EER ST	ATS												
Year	Avg.	GP	GS	AB	R	Н	2 <b>B</b>	3 <b>B</b>	HR	RBI	ТВ	SLG%	ВВ	НВР	so	GDP	<b>OB</b> %	SF	SH	SB	ATT	PO	A	E	FLD%
2018	.000	15	0	6	4	0	0	0	0	2	0	.000	3	0	2	0	.300	1	0	1	1	0	0	0	.000
2019	.250	30	5	32	12	8	1	0	0	6	9	.281	4	0	8	0	.324	1	0	2	3	10	0	0	1.000
TOTAL	.211	45	5	38	16	8	1	0	0	8	9	.237	7	0	10	0	.319	2	0	3	4	10	0	0	1.000



# 65 PARKER CARACCI



### R-JR. | RHP | JACKSON, MISS. | JACKSON PREP

#### SEASON HIGHS

- ▶ IP (Start): --
- ▶ IP (Relief): 3.2, vs. Florida (4/6/19)
- ▶ Strikeouts: 5, vs. Texas A&M (4/25/19)
- ▶ ER Allowed: 6, at LSU (5/5/19)
- Runs Allowed: 6, at LSU (5/5/19)
- ▶ Walks: 3, vs. Long Beach State (3/1/19)
- ▶ Hits Allowed: 7, at LSU (5/5/19)

- ▶ IP (Start): --
- ▶ IP (Relief): 4.0, 2x, MR at South Carolina (5/6/18)
- ► Strikeouts: 7, 2x, MR vs. Georgia (5/24)
- ▶ ER Allowed: 6, at LSU (5/5/19)
- Runs Allowed: 6, at LSU (5/5/19)
- ▶ Walks: 3, vs. Long Beach State (3/1/19)
- ▶ Hits Allowed: 7, at LSU (5/5/19)

											CARE	ER ST	TATS												
Year	ERA	W	L	Арр	GS	CG	SHO	СВО	sv	IP	Н	R	ER	ВВ	SO	2B	3B	HR	BF	B/Avg	WP	НВР	BK	SFA	SHA
2018	2.25	5	2	27	0	0	0	1	10	48.0	38	16	12	14	73	13	0	1	197	.221	3	4	0	2	4
2019	5.16	3	3	22	0	0	0	3	11	29.2	25	21	17	17	36	3	0	4	130	.236	7	3	0	1	3
TOTAL	3.36	8	5	49	0	0	0	4	21	77.2	63	37	29	31	109	16	0	5	327	.227	10	7	0	3	7



#### 2019 OLE MISS BASEBALL Overall Statistics for Ole Miss (as of May 25, 2019) (All games Sorted by Batting avg)



Record: 37-24 Home: 22-9 Away: 10-13 Neutral: 5-2 SEC: 16-14

Player	avg	gp-gs	ab	r	h	2b	3b	hr	rbi	tb	slg%	bb	hp	so	gdp	ob%	sf	sh	sb-att	ро	а	е	fld%
2 Ryan Olenek	.348	53-53	204	39	71	13	1	1	29	89	.436	12	16	18	4	.421	3	4	9-14	114	6	1	.992
15 Grae Kessinger	.333	61-61	246	58	82	17	0	5	44	114	.463	36	7	30	9	.425	5	2	15-18	85	139	8	.966
14 Cole Zabowski	.307	61-61	231	42	71	15	0	10	44	116	.502	19	3	55	4	.365	2	0	7-7	262	23	8	.973
6 Thomas Dillard	.306	61-61	216	51	66	9	2	10	49	109	.505	53	3	45	5	.445	2	0	14-16	153	9	4	.976
3 Anthony Servideo	.277	59-53	191	53	53	10	1	1	20	68	.356	38	4	50	0	.408	0	4	22-23	110	40	3	.980
10 Tyler Keenan	.276	61-61	228	34	63	7	1	13	60	111	.487	42	13	44	8	.413	3	0	2-3	41	84	6	.954
35 Kevin Graham	.258	48-33	132	23	34	6	1	9	31	69	.523	11	3	35	2	.322	3	0	0-0	141	17	3	.981
13 Cooper Johnson	.253	56-53	178	31	45	10	0	6	25	73	.410	24	6	40	2	.355	3	6	3-5	424	51	6	.988
11 Chase Cockrell	.214	34-24	84	11	18	5	0	0	11	23	.274	14	4	39	0	.353	0	0	0-1	19	1	0	1.000
1 Jacob Adams	.211	50-40	128	19	27	5	0	0	14	32	.250	23	5	35	4	.350	1	3	4-6	67	84	4	.974
44 Carl Gindl	.250	30-5	32	12	8	1	0	0	6	9	.281	4	0	8	0	.324	1	0	2-3	10	0	0	1.000
4 Knox Loposer	.214	25-10	42	9	9	2	0	1	8	14	.333	5	0	9	0	.298	0	0	0-0	37	3	2	.952
7 Josh Hall	.182	49-9	33	12	6	0	1	1	7	11	.333	5	1	7	0	.308	0	0	10-11	24	1	0	1.000
25 Tim Elko	.155	27-17	58	7	9	2	1	2	8	19	.328	7	1	16	1	.258	0	0	1-2	34	3	0	1.000
32 Michael Fitzsimmons	.147	28-5	34	4	5	0	0	0	1	5	.147	5	3	13	0	.310	0	0	0-0	31	4	0	1.000
8 Justin Bench	.091	10-3	11	3	1	0	0	0	2	1	.091	4	0	4	1	.333	0	0	0-0	12	9	1	.955
19 Hunter Nabors	.000	1-0	1	0	0	0	0	0	0	0	.000	0	0	1	0	.000	0	0	0-0	0	0	0	.000
Totals	.277	61	2049	408	568	102	8	59	359	863	.421	302	69	449	40	.384	23	19	89-109	1604	530	51	.977
Opponents	.255	61	2023	290	515	108	6	52	272	791	.391	197	51	520	31	.333	23	31	29-50	1567	610	74	.967

LOB - Team (488), Opp (431). DPs turned - Team (41), Opp (50). CI - Team (0), Opp (1).

#### (All games Sorted by Earned run avg)

Player	era	w-l	app gs	сg	sho	sv	ip	h	r	er	bb	so	2b	3b	hr	b/avg	wp	hp	bk s	fa s	sha_
41 Pierce Smith	0.00	0-0	1 0	0	0/1	0	1.0	0	0	0	1	1	0	0	0	.000	2	1	0	0	0
12 Greer Holston	0.00	0-0	1 0	0	0/0	0	1.0	0	0	0	1	1	0	0	0	.000	0	1	0	0	0
2 Ryan Olenek	1.50	0-0	6 0	0	0/0	2	6.0	2	1	1	3	6	1	0	0	.105	1	1	0	0	0
28 Austin Miller	2.90	5-2	30 0	0	0/1	2	49.2	35	17	16	20	55	6	1	3	.200	5	2	0	4	4
20 Will Ethridge	3.00	6-6	14 14	0	0/1	0	81.0	75	34	27	22	67	13	0	2	.251	1	9	0	1	7
26 Doug Nikhazy	3.17	7-3	18 12	0	0/2	1	76.2	64	28	27	29	69	12	0	9	.231	4	7	0	3	1
34 Tyler Myers	3.41	2-0	21 0	0	0/0	1	34.1	32	13	13	7	33	6	1	6	.258	0	1	0	2	3
40 Houston Roth	4.25	1-1	19 4	0	0/0	0	36.0	43	24	17	17	42	12	0	2	.289	5	3	2	2	3
18 Connor Green	4.63	3-2	18 0	0	0/0	0	23.1	24	13	12	11	23	9	1	1	.273	2	0	0	2	2
29 Max Cioffi	4.67	2-2	14 1	0	0/0	0	27.0	29	17	14	9	34	6	0	4	.271	1	2	0	0	1
24 Zack Phillips	4.89	4-3	17 12	0	0/1	0	57.0	56	36	31	24	51	16	0	6	.251	5	7	0	3	2
17 Gunnar Hoglund	4.90	2-2	15 14	0	0/0	0	60.2	67	37	33	13	47	11	1	7	.278	1	6	0	3	2
65 Parker Caracci	5.16	3-3	22 0	0	0/3	11	29.2	25	21	17	17	36	3	0	4	.236	7	3	0	1	3
21 Jordan Fowler	6.62	1-0	8 4	0	0/0	0	17.2	15	16	13	12	18	5	0	1	.231	1	4	0	0	1
27 Taylor Broadway	7.17	1-0	14 0	0	0/1	0	21.1	32	18	17	3	22	7	1	5	.348	3	1	0	1	1
22 Kaleb Hill	7.94	0-0	13 0	0	0/1	0	11.1	14	11	10	6	14	1	1	1	.298	2	3	0	1	1
58 Ray Falk	36.00	0-0	2 0	0	0/0	0	1.0	2	4	4	2	1	0	0	1	.400	0	0	0	0	0
Totals	4.24	37-24	61 61	0	4/4	17	534.2	515	290	252	197	520	108	6	52	.255	40	51	2	23	31
Opponents	6.00	24-37	61 61	1	2/1	12	522.1	568	408	348	302	449	102	8	59	.277	88	69	8	23	19

PB - Team (10), C. Johnson 7, T. Dillard 2, K. Loposer 1, Opp (12). Pickoffs - Team (9), W. Ethridge 3, C. Johnson 2, P. Caracci 1, J. Fowler 1, H. Roth 1, G. Hoglund 1, Opp (9).



# 2019 OLE MISS BASEBALL Conference statistics for Ole Miss (as of May 18, 2019) (SEC games only Sorted by Batting avg)



Record: 16-14 Home: 9-6 Away: 7-8 SEC: 16-14

Player	avg	gp-gs	ab	r	h	2b	3b	hr	rbi	tb	slg%	bb	hp	so	gdp	ob%	sf	sh	sb-att	ро	а	e i	fld%
15 Grae Kessinger	.405	30-30	126	27	51	10	0	3	26	70	.556	13	4	12	5	.472	1	0	7-9	34	73	4	.964
14 Cole Zabowski	.333	30-30	114	19	38	8	0	7	21	67	.588	14	0	31	2	.406	0	0	4-4	81	5	3	.966
10 Tyler Keenan	.286	30-30	112	19	32	3	1	5	20	52	.464	27	3	22	5	.437	0	0	2-2	15	43	2	.967
13 Cooper Johnson	.284	30-30	102	19	29	3	0	4	16	44	.431	13	2	26	0	.373	1	3	2-3	246	27	4	.986
2 Ryan Olenek	.277	24-24	94	12	26	5	0	0	12	31	.330	3	5	9	2	.327	2	3	3-6	58	0	0	1.000
6 Thomas Dillard	.273	30-30	110	21	30	5	1	2	18	43	.391	25	1	25	4	.406	2	0	5-7	67	1	3	.958
3 Anthony Servideo	.272	30-26	103	27	28	3	1	1	7	36	.350	10	3	23	0	.353	0	2	8-8	57	21	1	.987
35 Kevin Graham	.253	27-19	83	12	21	3	0	4	14	36	.434	2	1	21	1	.273	2	0	0-0	115	15	3	.977
1 Jacob Adams	.206	25-20	68	9	14	3	0	0	6	17	.250	10	2	22	4	.321	1	1	2-4	37	46	2	.976
32 Michael Fitzsimmons	.250	13-2	16	1	4	0	0	0	0	4	.250	0	1	8	0	.294	0	0	0-0	12	1	0	1.000
44 Carl Gindl	.250	15-0	8	3	2	0	0	0	1	2	.250	1	0	4	0	.333	0	0	0-0	1	0	0	1.000
11 Chase Cockrell	.208	12-7	24	1	5	0	0	0	1	5	.208	2	0	11	0	.269	0	0	0-0	6	0	0	1.000
4 Knox Loposer	.200	13-7	25	3	5	1	0	0	4	6	.240	1	0	5	0	.231	0	0	0-0	6	2	0	1.000
7 Josh Hall	.130	22-8	23	3	3	0	1	0	4	5	.217	2	0	6	0	.200	0	0	4-5	16	1	0	1.000
25 Tim Elko	.063	8-5	16	1	1	0	0	0	1	1	.063	2	0	7	0	.167	0	0	0-0	10	0	0	1.000
8 Justin Bench	.000	3-2	6	1	0	0	0	0	0	0	.000	2	0	3	1	.250	0	0	0-0	11	4	0	1.000
Totals	.281	30	1030	178	289	44	4	26	151	419	.407	127	22	235	24	.369	9	9	37-48	788	262	24	.978
Opponents	.259	30	989	149	256	58	2	26	137	396	.400	93	24	257	19	.333	14	14	14-27	785	317	39	.966

LOB - Team (235), Opp (197). DPs turned - Team (21), Opp (28). CI - Team (0), Opp (1).

#### (SEC games only Sorted by Earned run avg)

Player	era	w-l	app gs	cg	sho	sv	ip	h	r	er	bb	so	2b	3b	hr	b/avg	wp	hp	bk s	sfa s	<u>sha</u>
40 Houston Roth	1.02	0-0	9 1	0	0/0	0	17.2	17	6	2	8	23	6	0	0	.239	1	1	0	0	1
34 Tyler Myers	3.44	1-0	10 0	0	0/0	1	18.1	18	7	7	2	14	3	0	3	.277	0	0	0	2	3
26 Doug Nikhazy	3.44	5-2	10 9	0	0/1	0	52.1	45	21	20	19	49	9	0	7	.236	2	6	0	3	0
28 Austin Miller	3.65	2-2	15 0	0	0/1	0	24.2	16	10	10	11	30	4	0	3	.188	4	0	0	1	1
20 Will Ethridge	3.73	2-6	10 10	0	0/1	0	60.1	57	29	25	18	53	10	0	1	.257	1	8	0	1	7
29 Max Cioffi	3.86	0-0	5 0	0	0/0	0	9.1	5	4	4	2	12	2	0	1	.152	0	2	0	0	0
65 Parker Caracci	4.05	3-1	12 0	0	0/2	4	20.0	15	12	9	6	26	2	0	3	.208	5	2	0	1	1
2 Ryan Olenek	4.50	0-0	2 0	0	0/0	1	2.0	2	1	1	1	2	1	0	0	.250	1	0	0	0	0
22 Kaleb Hill	5.40	0-0	3 0	0	0/0	0	1.2	2	1	1	0	2	0	0	0	.286	0	1	0	0	0
17 Gunnar Hoglund	5.87	2-2	9 9	0	0/0	0	38.1	41	27	25	10	32	8	1	3	.272	1	3	0	2	0
27 Taylor Broadway	10.12	0-0	6 0	0	0/0	0	8.0	15	10	9	0	9	4	1	3	.405	0	1	0	1	0
18 Connor Green	15.63	0-1	8 0	0	0/0	0	6.1	15	12	11	8	3	6	0	1	.517	1	0	0	2	1
24 Zack Phillips	17.18	1-0	5 1	0	0/0	0	3.2	8	9	7	8	2	3	0	1	.444	0	0	0	1_	0
Totals	4.49	16-14	30 30	0	2/2	6	262.2	256	149	131	93	257	58	2	26	.259	16	24	0	14	14
Opponents	4.95	14-16	30 30	1	2/1	9	261.2	289	178	144	127	235	44	4	26	.281	31	22	3	9	9

PB - Team (4), C. Johnson 4, Opp (7). Pickoffs - Team (5), W. Ethridge 2, C. Johnson 1, P. Caracci 1, G. Hoglund 1, Opp (4).



#### 2019 OLE MISS BASEBALL Game Results for Ole Miss (as of May 25, 2019) (All games)



Date	Opponent		Score	Inns	Overall	SEC	Pitcher of record	Attend	Time
Feb 15, 2019	WRIGHT STATE	W	10-1	9	1-0-0	0-0-0	W. Ethridge (W 1-0)	8832	3:06
Feb 16, 2019	WRIGHT STATE	L	5-9	9	1-1-0	0-0-0	Z. Phillips (L 0-1)	8802	3:39
Feb 20, 2019		W	15-3	9	2-1-0	0-0-0	H. Roth (W 1-0)	7848	3:31
Feb 22, 2019	at Tulane	W	6-4	9	3-1-0	0-0-0	A. Miller (W 1-0)	2424	3:19
Feb 23, 2019	at Tulane	L	12-13	9	3-2-0	0-0-0	P. Caracci (L 0-1)	2319	3:23
Feb 24, 2019	at Tulane	W	6-3	9	4-2-0	0-0-0	C. Green (W 1-0)	2515	2:58
Feb 26, 2019	UT MARTIN	W	12-6	9	5-2-0	0-0-0	C. Green (W 2-0)	8414	3:08
Mar 01, 2019	LONG BEACH STATE	W	7-2	9	6-2-0	0-0-0	W. Ethridge (W 2-0)	8788	3:09
Mar 02, 2019		W	7-6	9	7-2-0	0-0-0	D. Nikhazy (W 1-0)	9449	3:33
Mar 02, 2019		W	5-3	9	8-2-0	0-0-0	T. Broadway (W 1-0)	9449	3:19
Mar 05, 2019		W	11-8	9	9-2-0	0-0-0	M. Cioffi (W 1-0)	7574	3:55
Mar 06, 2019	#14 ECU		2-3	9	9-3-0	0-0-0	D. Nikhazy (L 1-1)	7701	2:38
Mar 08, 2019	UAB	L	15-9	9	10-3-0	0-0-0		7844	3:37
Mar 09, 2019	UAB	W	13-4	9	11-3-0	0-0-0	W. Ethridge (W 3-0) Z. Phillips (W 1-1)	8059	3:19
			2-1	9	12-3-0	0-0-0	C. Green (W 3-0)	8414	3:12
Mar 10, 2019	UAB at #7 Louisville	W	3-4		12-3-0	0-0-0	` ,	1196	
Mar 12, 2019		L		(10)			C. Green (L 3-1)		3:00
Mar 13, 2019	at #7 Louisville	L	8-10	9	12-5-0	0-0-0	H. Roth (L 0-1)	1397	3:33
* Mar 15, 2019	ALABAMA	W	1-0	9	13-5-0	1-0-0	W. Ethridge (W 4-0)	8507	2:52
* Mar 16, 2019	ALABAMA	L	6-8	9	13-6-0	1-1-0	D. Nikhazy (L 1-2)	9016	3:44
* Mar 17, 2019	ALABAMA	W	12-2	9	14-6-0	2-1-0	G. Hoglund (W 1-0)	8667	3:07
Mar 19, 2019	ARKANSAS-PINE BLUFF	W	12-2	8	15-6-0	2-1-0	J. Fowler (W 1-0)	8987	2:29
Mar 20, 2019	ARKANSAS-PINE BLUFF	W	25-0	7	16-6-0	2-1-0	Z. Phillips (W 2-1)	8409	2:48
* Mar 22, 2019	at Mizzou	L	1-2	9	16-7-0	2-2-0	W. Ethridge (L 4-1)	1086	3:03
* Mar 23, 2019		W	3-0	9	17-7-0	3-2-0	D. Nikhazy (W 2-2)	809	2:43
* Mar 24, 2019	at Mizzou	L	5-8	9	17-8-0	3-3-0	C. Green (L 3-2)	880	3:20
Mar 26, 2019		W	9-6	9	18-8-0	3-3-0	T. Myers (W 1-0)	1674	3:58
* Mar 29, 2019	at #8 Arkansas	L	3-5	9	18-9-0	3-4-0	W. Ethridge (L 4-2)	10251	3:03
* Mar 30, 2019		W	4-3	9	19-9-0	4-4-0	A. Miller (W 2-0)	9642	2:51
* Mar 31, 2019	at #8 Arkansas	W	10-5	9	20-9-0	5-4-0	Z. Phillips (W 3-1)	8433	3:39
Apr 02, 2019	NORTH ALABAMA	L	6-10	9	20-10-0	5-4-0	M. Cioffi (L 1-1)	12081	3:29
* Apr 05, 2019	#16 FLORIDA	W	12-4	9	21-10-0	6-4-0	T. Myers (W 2-0)	11026	3:00
* Apr 06, 2019	#16 FLORIDA-1	W	16-4	9	22-10-0	7-4-0	D. Nikhazy (W 3-2)	10220	3:27
* Apr 06, 2019	#16 FLORIDA-2		12-10	9	23-10-0	8-4-0	P. Caracci (W 1-1)	10220	4:18
Apr 09, 2019	vs Southern Miss	W	11-2	9	24-10-0	8-4-0	A. Miller (W 3-0)	4097	3:09
* Apr 12, 2019	KENTUCKY	W	8-2	9	25-10-0	9-4-0	W. Ethridge (W 5-2)	9491	2:53
* Apr 14, 2019	KENTUCKY-1	L	1-4	7	25-11-0	9-5-0	D. Nikhazy (L 3-2)	7978	2:36
* Apr 14, 2019	KENTUCKY-2	L	2-4	7	25-12-0	9-6-0	G. Hoglund (L 1-1)	7978	2:38
Apr 16, 2019	MEMPHIS	W	5-2	9	26-12-0	9-6-0	Z. Phillips (W 4-1)	8695	2:57
* Apr 18, 2019	at #23 Auburn	L	4-7	9	26-13-0	9-7-0	W. Ethridge (L 5-3)	3409	3:07
* Apr 19, 2019	at #23 Auburn	W	5-3	9	27-13-0	10-7-0	D. Nikhazy (W 4-3)	3100	3:34
* Apr 20, 2019	at #23 Auburn	L	5-6	(10)	27-14-0	10-8-0	P. Caracci (L 1-2)	3614	3:09
Apr 23, 2019	vs #8 Mississippi State	L	1-8	9	27-15-0	10-8-0	Z. Phillips (L 4-2)	8638	3:30
* Apr 25, 2019		W	5-4	(11)	28-15-0	11-8-0	P. Caracci (W 2-2)	7889	3:59
* Apr 26, 2019	#6 TEXAS A&M	W	13-3	9	29-15-0	12-8-0	D. Nikhazy (W 5-3)	9884	3:08
* Apr 27, 2019		W	3-2	9	30-15-0	13-8-0	P. Caracci (W 3-2)	9681	2:41
May 01, 2019	at #29 Southern Miss	L	3-5	9	30-16-0	13-8-0	M. Cioffi (L 1-2)	5202	3:17
* May 03, 2019	at #9 LSU	L	3-8	9	30-17-0	13-9-0	W. Ethridge (L 5-4)	11119	3:02
* May 04, 2019	at #9 LSU	W	5-1	9	31-17-0	14-9-0	D. Nikhazy (W 6-3)	11409	2:57
* May 05, 2019	at #9 LSU	W	19-15	(10)	32-17-0	15-9-0	A. Miller (W 4-0)	10671	4:21
* May 10, 2019	#5 MISSISSIPPI STATE	L	0-2	9	32-18-0		W. Ethridge (L 5-5)	8797	3:16
* May 11, 2019	#5 MISSISSIPPI STATE	L	5-8	9	32-19-0		A. Miller (L 4-1)	8967	4:03
* May 12, 2019	#5 MISSISSIPPI STATE	L	5-11	9	32-20-0	15-12-0		8572	3:25
May 14, 2019	at Arkansas State	L	5-6	9	32-21-0		P. Caracci (L 3-3)	1053	3:22
* May 16, 2019	at #23 Tennessee	L	0-7	9	32-22-0		W. Ethridge (L 5-6)	2310	2:12
* May 17, 2019	at #23 Tennessee	L	5-7	9	32-23-0		A. Miller (L 4-2)	2866	4:01
* May 18, 2019	at #23 Tennessee	W	5-4	9	33-23-0	16-14-0	G. Hoglund (W 2-2)	2718	3:18
May 21, 2019	vs Missouri	W	2-1	9	34-23-0		W. Ethridge (W 6-6)	4135	2:56
May 22, 2019	vs Arkansas	L	3-5	9	34-24-0	16-14-0		5264	2:50
May 23, 2019	vs Texas A&M	W	1-0	9	35-24-0	16-14-0	D. Nikhazy (W 7-3)	0	2:37
May 24, 2019	vs Arkansas	W	3-2	9	36-24-0	16-14-0		0	2:41
May 25, 2019	vs Georgia	W	5-3	9	37-24-0	16-14-0	M. Cioffi (W 2-2)	0	3:35

<sup>()</sup> extra inning game

#### 2019 OLE MISS BASEBALL Team Game-by-Game for Ole Miss (as of May 25, 2019) Batting (All games)

Feb   15   WRIGHT STATE   32   10   11   8   3   0   2   20   6   1   3   0   2   0   0   5   27   12   8   344   5   8   5   5   0   0   2   14   4   1   0   1   0   0   2   2   27   11   1   7   7   7   7   7   7   7	Date	Opponent	ab	r	h	rbi	2b	3b	hr	tb	bb	ibb	sb	cs	hbp	sac	sf	gdp	k	ро	а	е	lob	avg
Feb 22 at Tulane		WRIGHT STATE	32	10			3	-	2	20		1	3	-		•	2	-	5	27	12	1		.344
Feb 22   at Tulane		WRIGHT STATE						0	2			-	1	0								1		
Feb 23 at Tulane	Feb 20	ARKANSAS STATE	42	15	19	15	2	1	2		5	-		1	•	0	0	0			6	0		
Feb 24		at Tulane				5	1		2		4			1	5	1	0	0				0		
Feb 26 UTMARTIN 32 22 12 12 12 4 0 3 25 7 0 4 0 0 0 0 3 0 4 27 4 1 6 305 Mar 01 LONG BEACH STATE 30 7 9 6 1 0 0 10 0 10 0 0 1 0 0 6 27 15 0 8 305 Mar 02 LONG BEACH STATE 35 7 11 5 3 0 1 17 4 0 1 0 0 1 0 0 6 27 15 0 8 305 Mar 02 LONG BEACH STATE 32 5 10 5 2 0 0 1 12 5 1 1 0 0 0 1 0 0 6 27 15 0 8 305 Mar 05 LITTLE ROCK 37 3 11 13 10 3 0 0 16 8 8 1 6 1 0 1 0 0 0 6 27 18 0 305 Mar 05 LITTLE ROCK 37 3 11 13 10 3 0 0 16 8 8 1 6 1 0 1 0 0 0 6 27 18 0 39 312 Mar 10 10 10 10 10 10 10 10 10 10 10 10 10		at Tulane					2		-		4			0				1				1		
Mar 01							0						1	0	-				5		11	1		
Mar 02	Feb 26	UT MARTIN		12			4		-					0	-		3	0						
Mar 02	Mar 01		30	7	9	6	1	0	0	10	5	0	3	0	2	0	1	1	6		12	0	7	.304
Mar 96	Mar 02	LONG BEACH STATE	35	7		5	3	0	1		4	0	1	0	0	1	0	0	6		15	0	8	.305
Mar   Mar	Mar 02	LONG BEACH STATE	32	5	10	5	2	0	0	12	5	1	1	0	1	0		0	6		13	1	9	.306
Mar 08	Mar 05	LITTLE ROCK	35	11	13	10	3	0	0	16	8	1	6	1	0	1	0	0	6	27	8	0	9	.312
Mar   O   UAB	Mar 06	ECU	31	2		2	0	0	0	2	2	0	1	0	1	0	0	0	9	27	8	0	5	.293
Mar   O   UAB	Mar 08	UAB	37	15	15	14	4	0	2	25	6	0	2	0	4	0	1	0	5	27	11	4	9	.302
Mar   10   UAB		UAB	35	13	12	12	5	0	1		8	0	1	0	2	0	1	0	8		10	2	9	.305
Mar 13 at Louisville 36 8 8 7 1 0 2 1 0 10 2 1 0 0 0 2 0 0 0 6 28 7 1 1 7 293 1	Mar 10	UAB	29	2	7		0	0	1	10	5	2	1	2	2	0	0	0	3	27	7	3	10	.302
Mar13 at Louisville 32 8 8 7 1 1 0 2 15 13 0 0 1 0 1 0 0 3 3 9 24 7 1 11 290 Mar14 ALBAMA 31 1 6 1 0 0 1 9 1 0 0 0 0 0 0 0 5 27 5 0 7 285 Mar16 ALABAMA 33 6 6 4 0 0 0 6 8 0 1 0 3 0 0 1 1 5 27 9 2 11 280 Mar19 ARKANSAS-PINEBLUF 39 12 7 11 3 0 0 0 10 6 0 2 0 5 0 1 1 0 3 24 10 0 7 280 Mar19 ARKANSAS-PINEBLUF 39 25 21 25 5 1 6 6 46 12 0 0 0 8 5 0 1 0 3 24 10 0 7 280 Mar20 ARKANSAS-PINEBLUF 39 25 21 25 5 1 6 6 46 12 0 0 0 1 0 0 0 1 0 0 0 2 0 1 1 10 24 13 2 6 291 Mar21 ARKANSAS-PINEBLUF 39 35 5 8 3 0 0 1 0 1 0 1 1 0 0 2 0 1 1 10 24 13 2 6 291 Mar22 at Mizzou 31 3 6 2 2 0 0 8 5 0 2 0 1 1 0 2 0 1 1 0 24 13 2 6 291 Mar24 at Mizzou 31 3 6 2 2 0 0 8 5 0 2 0 1 1 0 0 2 0 1 1 0 24 13 2 6 291 Mar26 ARTA MEMORIA 33 3 6 8 3 0 1 1 1 3 2 0 0 3 1 1 0 0 1 2 0 2 0 1 1 0 24 13 2 6 291 Mar26 ARTA MEMORIA 33 6 2 2 0 0 1 1 1 1 3 2 0 0 3 1 1 1 0 0 1 1 9 24 7 1 1 6 285 Mar26 ARTA MEMORIA 33 6 3 2 2 0 1 1 1 1 3 2 0 0 3 1 1 1 0 0 0 1 2 7 287 Mar24 at Marzou 35 5 8 3 3 0 1 1 1 1 3 2 0 0 3 1 1 1 0 0 0 1 1 9 24 7 1 1 6 285 Mar31 At Arkansas 37 4 12 4 2 0 2 2 0 1 1 11 4 0 2 0 0 0 0 0 0 0 8 24 10 2 7 281 Mar30 AT Arkansas 38 10 14 10 2 2 0 1 11 14 0 0 2 0 0 0 0 0 8 24 10 2 7 281 Mar31 At Arkansas 37 4 12 4 2 0 2 2 0 1 1 15 6 0 3 0 1 1 1 1 3 2 7 1 3 0 1 5 27 6 0 8 282 Mar31 AKANGAN MARA 37 12 17 10 0 0 0 3 26 5 0 1 1 1 1 1 1 1 1 1 1 1 1 1 1 27 1 1 1 1	Mar 12	at Louisville	36	3	6	2	2	1	0	10	2	1	0	0	2	0	0	0	6		7	1	7	.293
*Marf 6 ALABAMA 31 1 6 6 1 0 0 1 9 1 0 0 0 0 0 0 0 0 0 5 27 5 0 7 285   *Marf 7 ALABAMA 32 12 10 12 3 0 0 13 8 0 0 0 1 0 1 0 1 1 4 27 5 1 6 282   *Marf 7 ALABAMA 32 12 10 12 3 0 0 13 8 0 0 0 1 0 1 0 1 1 4 27 5 1 6 282   *Marf 8 ARKANSAS-PINE BLUF 29 12 7 11 3 0 0 0 1 0 6 6 0 2 0 5 0 1 0 1 0 1 1 4 27 5 1 6 282   *Marf 9 ARKANSAS-PINE BLUF 39 25 21 25 5 1 6 6 46 12 0 2 0 3 0 1 1 0 0 4 21 9 1 12 294   *Mar 22 1 1 1 1 1 1 1 1 1 1 1 1 1 1 1 1 1 1	Mar 13	at Louisville	32	8	8		1	0	2	15		0	0	0	1	0	0	3	9		7	1	11	
**Marf A LABAMA** 33 6 6 4 0 0 0 6 8 0 1 0 3 0 0 1 5 27 9 2 11 280 **Marf A LABAMA** 33 6 6 6 4 0 0 0 0 6 8 0 1 0 3 0 0 1 1 5 27 9 2 11 280 **Marf A LABAMA** 33 6 6 6 4 0 0 0 13 8 0 0 0 1 1 1 4 27 5 1 6 282 **Marf B ARKANSAS-PINE BLUF** 39 25 21 25 5 1 6 6 46 12 0 2 0 3 0 1 0 0 4 21 9 1 12 294 **Marg C at Mizzou** 31 1 7 7 1 0 0 0 0 7 7 1 0 1 0 0 1 1 0 2 0 1 1 0 24 13 2 6 291 **Marg A RAKANSAS-PINE BLUF** 39 25 21 25 5 1 6 6 46 12 0 2 0 3 0 0 1 0 6 0 2 2 0 1 1 0 24 13 2 6 291 **Marg C at Mizzou** 31 3 6 2 2 0 0 0 8 5 0 2 0 1 1 0 2 0 1 1 0 24 13 2 6 291 **Marg C at Mizzou** 35 5 8 3 0 0 1 1 1 3 2 0 2 0 1 1 1 0 0 1 1 9 24 7 1 6 285 **Marg A at Memphis** 36 9 10 8 2 1 0 1 1 1 3 2 0 0 3 1 1 1 0 0 0 1 9 24 7 1 6 285 **Marg A at Arkansas** 33 3 6 6 3 2 2 0 0 1 1 1 1 4 0 2 0 0 0 0 0 0 0 0 8 24 10 2 7 2 81 **Marg S at Arkansas** 33 3 4 12 4 2 0 2 2 0 1 1 11 4 0 2 0 0 0 0 0 0 0 8 24 10 2 7 281 **Marg S at Arkansas** 34 1 1 4 10 2 2 0 1 1 19 12 0 6 1 1 2 0 0 1 1 6 27 13 0 15 286 **Apr O	*Mar 15	ALABAMA		1	6	1	0	0	1	9	1	0	0	0	0	0	0	0	5		5	0	7	.285
Mar 17	*Mar 16	ALABAMA		6	6	4	0	0	0	6	8	0	1	0	3	0	0	1	5		9	2	11	.280
Mar 19	*Mar 17	ALABAMA		12	10	12	3	0	0	13	8	0	0	0	1	0	1	1	4	27	5	1	6	.282
Mar 20					7									0	5		1	0	3	24		0		
Mar 22         at Mizzou         31         1         7         1         0         0         7         1         0         2         0         1         10         24         13         2         6         291         7         287           Mar 24         at Mizzou         35         5         8         3         0         1         1         0         0         2         6         27         1         0         2         6         2         1         0         1         0         1         9         24         7         1         6         282           Mar 30         at Arkansass         33         3         6         3         2         0         1         1         0         0         0         0         0         0         0         0         0         0         0         0         0         0         0         0         0         0         0         8         24         10         2         0         0         1         2         7         2         1         2         2         0         0         0         0         3         2         1         1	Mar 20				21	25	5	1	6	46	12	0	2	0	3	0	1	0		21		1	12	
Mar 23         at Mizzou         31         3         6         2         2         0         0         8         5         0         2         0         1         0         0         2         6         27         10         0         7         28         7         1         2         2         0         1         1         0         0         1         9         2         7         1         0         2         2         7         1         6         285           Mar 26         at Memphis         36         9         10         8         2         1         0         1         1         1         0         0         1         1         2         2         7         2         2         2         1         1         1         1         1         2         2         7         2         0         2         2         7         0         0         0         1         0         0         1         1         1         1         1         1         1         2         2         7         1         2         1         1         1         2         2         7	*Mar 22	at Mizzou	31	1	7	1	0	0	0	7	1	0	1	1	0	2	0	1	10		13	2	6	.291
**Mar 24 at Mizzou  **Mar 25 at Memphis  **36 9 10 8 2 1 0 14 19 0 1 1 10 0 0 1 9 24 7 1 6 285  **Mar 28 at Arkansas  **33 3 6 9 1 0 18 2 1 0 14 9 0 1 1 1 1 0 0 1 1 12 27 9 0 11 284  **Mar 29 at Arkansas  **33 3 6 3 2 0 1 11 1 4 0 0 2 0 0 0 0 0 0 0 8 24 10 2 7 281  **Mar 30 at Arkansas  **38 10 14 10 2 0 1 1 19 2 0 1 1 19 2 0 1 0 1 0 1 0 0 0 0 0 1 6 27 13 0 15 286  **Apr 02 NORTHA LABAMA  **37 6 10 6 2 0 1 1 19 12 0 6 1 2 0 0 1 1 6 1 2 0 0 1 6 27 13 0 15 286  **Apr 02 NORTHA LABAMA  **37 6 10 6 2 0 1 1 19 12 0 6 1 2 0 0 1 1 1 1 1 3 27 16 1 9 291  **Apr 05 FLORIDA  **47 10 0 0 0 3 26 5 0 1 1 1 1 1 1 1 3 27 16 1 9 291  **Apr 06 FLORIDA  **49 10 1 1 1 1 1 1 1 1 1 1 1 1 1 1 1 1 1 1			31	3	6	2	2	0	0	8	5	0	2	0	1		0	2	6	27			7	
*Mar 30 at Arkansas					8			1	1		2	0		1	1	0	0		9			1	6	
*Mar 30 at Arkansas	Mar 26	at Memphis	36	9	10	8	2	1	0	14	9	0	1	1	1	0	1	1	12	27	9	0	11	.284
**Mar 31			33		6			0	1	11	4	0	2	0	0	0	0	0				2	7	
*Mar 31 at Arkansas	*Mar 30		37	4	12	4	2	0	2	20	1	0	0	0	0	1	0	1	5	27	6	0	8	
*Apr 06 FLORIDA	*Mar 31	at Arkansas	38	10	14	10	2	0	1		12	0	6	1	2	0	0	1	6	27	13	0	15	.286
*Apr 06 FLORIDA	Apr 02	NORTH ALABAMA	37	6	10	6	2	0	1	15	6	0	3	0	1	0	0	0	3	27	11	2	11	.285
*Apr 06 FLORIDA	*Apr 05	FLORIDA	37	12	17	10	0	0	3	26	5	0	1	1	1	1	1	1	3		16	1	9	.291
*Apr 06 FLORIDA	*Apr 06	FLORIDA	44	16	20	13	4	0	0	24	6	0	2	0	1	0	0	1	8	27	6	0	11	.298
Apr 09         vs Southern Miss         31         11         9         8         2         0         11         7         0         2         0         1         7         27         9         0         4         298           'Apr 12         KENTUCKY         36         8         14         8         1         0         2         21         2         0         0         1         0         0         11         0         0         1         0         0         1         0         0         1         0         0         1         0         0         1         0         2         27         27         8         0         2         29         3	*Apr 06	FLORIDA	37	12		11	2	1	1	19	5	0	0	0	1	0	0	1	6	27	9	1	7	.299
*Apr 12 KENTUCKY 26 1 7 1 0 0 1 10 1 0 0 1 1 0 0 1 1 27 10 0 7 301   *Apr 14 KENTUCKY 26 2 6 2 6 2 3 0 0 9 7 0 0 0 0 0 0 0 0 9 21 1 0 0 10 299   Apr 16 MEMPHIS 25 5 3 3 1 0 0 4 10 0 1 0 0 0 0 0 0 0 9 21 1 0 0 10 299   Apr 18 at Auburn 36 4 9 3 1 0 0 10 1 0 1 0 0 0 0 0 2 7 27 8 0 6 296   *Apr 18 at Auburn 36 5 11 5 0 1 2 19 5 0 1 1 1 1 0 0 0 0 12 27 5 2 2 5 293   Apr 20 at Auburn 37 5 8 5 1 0 3 18 3 0 1 0 0 0 0 0 0 0 2 7 29 7 2 5 293   Apr 23 vs Mississippi State 35 1 8 1 2 0 0 10 4 0 1 1 1 0 0 0 0 0 2 7 29 7 2 12 2 293   Apr 23 vs Mississippi State 35 1 8 1 2 0 0 10 4 0 1 1 1 0 0 0 0 9 27 7 2 12 2 291   *Apr 26 TEXAS A&M 38 5 8 3 2 0 0 10 9 1 1 0 0 0 1 1 0 11 33 12 2 1 2 3 289   *Apr 27 TEXAS A&M 29 3 8 2 3 0 0 11 3 1 1 0 0 1 1 1 2 1 1 1 0 1 1 2 2 1 2 2 2 2	Apr 09	vs Southern Miss	31	11	9	8	2	0	0	11	7	0	2	0	1	0	0	1	7	27	9	0	4	.298
*Apr 14 KENTUCKY 26 1 7 1 0 0 1 10 1 0 0 0 1 1 0 0 0 1 3 21 5 0 6 300 *Apr 14 KENTUCKY 26 2 6 2 3 0 0 9 7 0 0 0 0 0 0 0 0 9 21 1 0 0 10 299 Apr 16 MEMPHIS 25 5 3 3 1 0 0 4 10 0 1 0 0 0 0 2 7 27 8 0 6 296 *Apr 18 at Auburn 36 4 9 3 1 0 0 10 1 1 0 3 0 1 1 0 1 1 9 24 8 0 8 294 *Apr 19 at Auburn 36 5 11 5 0 1 2 19 5 0 1 1 1 0 0 1 1 1 9 24 8 0 8 294 *Apr 20 at Auburn 37 5 8 5 1 0 3 18 3 0 1 0 0 0 0 2 7 29 7 29 7 2 15 293 *Apr 23 vs Mississippi State 35 1 8 1 2 0 0 10 4 0 1 1 1 1 0 0 0 0 2 2 7 29 7 2 12 291 *Apr 25 TEXAS A&M 38 5 8 3 2 0 0 10 4 0 1 1 1 1 0 0 0 0 9 27 7 2 12 291 *Apr 26 TEXAS A&M 36 13 13 10 3 0 2 22 5 0 1 1 1 2 1 1 0 14 27 9 2 8 291 *Apr 27 TEXAS A&M 29 3 8 2 3 0 0 11 3 1 1 0 0 1 1 2 1 1 0 14 27 9 2 8 291 *Apr 27 TEXAS A&M 29 3 8 2 3 0 0 11 3 1 1 1 0 0 0 1 0 7 27 11 1 5 290 May 01 at Southern Miss 33 5 5 2 1 0 0 6 4 0 3 1 2 0 0 0 1 1 2 4 0 1 1 1 1 1 0 0 1 1 2 2 7 9 0 288 *May 03 at LSU 34 3 9 2 0 0 1 1 1 2 4 0 1 0 1 1 0 1 1 1 2 2 7 9 0 3 288 *May 10 MISSISSIPPI STATE 29 0 6 0 0 0 0 0 6 1 1 0 0 0 0 0 2 12 27 8 1 7 287 *May 11 MISSISSIPPI STATE 29 0 6 0 0 0 0 0 0 0 0 0 0 0 0 0 0 0 0 0		KENTUCKY	36	8	14	8	1	0	2	21	2	1	2	0	0	1	0	0	11	27	10	0	7	
*Apr 16 MEMPHIS 25 5 3 3 3 1 0 0 9 9 7 0 0 0 0 0 0 0 9 21 1 0 0 10 299  *Apr 16 MEMPHIS 25 5 3 3 3 1 0 0 4 10 0 1 0 0 0 0 2 7 27 8 0 6 296  *Apr 18 at Auburn 36 4 9 3 1 0 0 10 1 1 0 3 0 1 0 1 1 9 24 8 0 8 294  *Apr 19 at Auburn 37 5 8 5 1 0 3 18 3 0 1 0 0 0 0 0 0 2 7 27 7 2 10 295  *Apr 20 at Auburn 37 5 8 5 1 0 3 18 3 0 1 0 0 0 0 0 0 2 7 29 7 2 5 2 10 295  *Apr 23 at Auburn 37 5 8 5 1 0 3 18 3 0 1 0 0 0 0 0 0 2 7 29 7 2 5 2 10 295  *Apr 25 TEXAS A&M 38 5 8 3 2 0 0 10 4 0 1 1 1 0 0 0 0 9 27 7 2 12 291  *Apr 26 TEXAS A&M 36 13 13 10 3 0 2 22 5 5 0 1 1 2 1 1 0 14 27 9 2 8 291  May 01 at Southern Miss 33 3 5 2 1 0 0 6 4 0 3 1 2 1 0 0 1 0 7 27 11 1 5 290  May 01 at Southern Miss 33 5 6 4 1 0 2 1 1 0 0 6 4 0 3 1 2 0 0 0 1 0 1 1 1 0 1 1 3 24 9 1 10 287  *May 05 at LSU 33 5 6 4 1 1 0 2 1 1 0 0 6 1 1 0 1 1 1 0 1 1 1 1 0 1 1 2 1 1 0 1 1 2 2 1 1 2 2 1 1 2 2 1 1 2 2 1 1 2 2 1 1 1 2 2 1 1 1 2 1 1 1 0 1 1 2 2 1 1 1 2 2 1 1 2 2 1 1 2 2 1 1 2 2 1 1 2 2 1 1 1 2 2 1 1 1 2 2 1 1 1 2 2 1 1 1 2 2 1 1 1 2 2 1 1 1 2 2 1 1 1 2 2 1 1 1 2 2 1 1 1 2 2 1 1 1 2 2 2 1 1 2 2 2 1 2 2 2 2 2 2 2 2 2 2 2 2 2 2 2 2 2 2 2 3 2 3 2 3 2 2 3 2 3	*Apr 14	KENTUCKY	26	1	7	1	0	0	1	10	1	0	0	0	1	0	0	1	3	21	5	0	6	.300
Apr 16         MEMPHIS         25         5         3         3         1         0         0         4         10         0         1         0         0         0         2         7         27         8         0         6         .294           "Apr 18         at Auburn         36         4         9         3         1         0         0         1         0         1         0         1         1         1         9         24         8         0         8         .294           "Apr 20         at Auburn         37         5         8         5         1         0         3         18         3         0         1         0         0         0         0         2         7         29         7         2         5         293           Apr 23         vs Mississippi State         35         1         8         1         2         0         0         10         4         0         1         1         0         0         0         9         27         7         2         12         291           "Apr 25         TEXAS A&M         36         13         13         10	*Apr 14	KENTUCKY	26	2	6	2	3	0	0	9	7	0	0	0	0	0	0	0	9	21	1	0	10	.299
*Apr 18 at Auburn 36 4 9 3 1 0 0 10 1 0 3 0 1 0 1 1 9 24 8 0 8 .294 *Apr 19 at Auburn 36 5 11 5 0 1 2 19 5 0 1 1 1 0 0 0 0 12 27 5 2 10 .295 *Apr 23 vs Mississippi State 35 1 8 1 2 0 0 0 10 4 0 1 1 1 0 0 0 0 0 2 7 29 7 2 5 .293 *Apr 23 vs Mississippi State 35 1 8 1 2 0 0 0 10 4 0 1 1 1 1 0 0 0 0 9 27 7 2 12 .291 *Apr 25 TEXAS A&M 38 5 8 3 2 0 0 1 0 9 1 1 0 0 1 1 0 0 1 33 12 2 13 .289 *Apr 27 TEXAS A&M 36 13 13 10 3 0 2 22 5 0 1 1 2 1 1 0 1 4 27 9 2 8 .291 *Apr 27 TEXAS A&M 29 3 8 2 3 0 0 0 11 3 1 1 1 0 0 0 1 0 1 4 27 9 2 8 .291 *Apr 27 TEXAS A&M 29 3 8 2 3 0 0 0 11 3 1 1 1 0 0 0 1 0 7 27 11 1 5 .290 *May 01 at Southern Miss 33 3 5 2 1 0 0 6 4 0 3 1 2 0 0 0 1 2 24 4 0 9 9 .287 *May 03 at LSU 34 3 9 2 0 0 1 11 2 4 0 1 1 0 1 1 3 24 9 1 1 0 .287 *May 04 at LSU 33 5 6 4 1 0 2 13 3 0 0 1 1 2 0 0 0 8 27 4 0 7 .285 *May 05 at LSU 33 5 6 4 1 0 2 13 3 0 0 1 1 2 0 0 0 8 27 4 0 7 .285 *May 10 MISSISSIPPI STATE 29 0 6 0 0 0 6 4 1 0 2 13 3 0 0 2 0 1 1 2 11 30 7 2 9 9 .280 *May 11 MISSISSIPPI STATE 29 0 6 0 0 0 6 4 1 0 0 2 0 0 0 1 1 2 2 7 9 0 3 .288 *May 12 MISSISSIPPI STATE 34 5 8 4 1 0 0 0 9 5 0 0 0 0 0 0 1 1 2 27 9 0 3 .286 *May 12 MISSISSIPPI STATE 34 5 8 4 1 0 0 0 9 5 0 0 0 0 0 0 1 1 1 2 2 7 9 0 3 .286 *May 14 at Arkansas State 35 5 8 4 1 0 2 15 8 0 1 0 0 1 0 0 0 0 0 2 2 4 24 10 0 7 .285 *May 17 at Tennessee 31 0 4 0 0 0 0 4 0 0 0 0 0 0 0 0 0 0 0 2 2 2 7 2 9 .281 *May 18 at Tennessee 32 5 8 4 2 0 1 13 5 0 3 0 1 1 0 1 0 2 4 2 4 10 0 7 .282 *May 18 at Tennessee 32 5 8 4 2 0 1 13 5 0 3 0 1 1 0 1 0 2 2 4 24 10 0 7 .282 *May 22 vs Arkansas 32 3 5 3 1 0 0 6 6 2 0 1 0 3 1 1 0 1 2 2 4 10 2 9 .281 *May 23 vs Texas A&M 27 1 2 1 1 1 0 0 0 3 5 5 1 1 0 0 1 1 0 2 2 1 1 1 0 0 3 27 6 1 3 .276 *May 25 vs Georgia 33 5 11 5 1 0 1 1 15 2 1 1 1 0 0 3 1 0 1 9 27 5 5 0 1 0 .277	Apr 16	MEMPHIS	25		3	3	1	0	0	4	10	0	1	0	0	0	0	2	7	27	8	0	6	.296
*Apr 19 at Auburn 36 5 11 5 0 1 2 19 5 0 1 1 1 0 0 0 0 12 27 5 2 10 .295   *Apr 20 at Auburn 37 5 8 5 1 0 3 18 3 0 1 0 0 0 0 2 7 29 7 2 5 .293   *Apr 23 vs Mississippi State 35 1 8 1 2 0 0 10 4 0 1 1 1 0 0 0 0 0 2 7 29 7 2 12 .291   *Apr 25 TEXAS A&M 38 5 8 3 2 0 0 10 9 1 1 0 0 1 1 0 11 33 12 2 13 .289   *Apr 26 TEXAS A&M 36 13 13 10 3 0 2 22 5 5 0 1 1 2 1 1 0 11 33 12 2 13 .289   *Apr 27 TEXAS A&M 29 3 8 2 3 0 0 11 3 1 1 1 0 0 1 0 7 27 11 1 5 .290    *Apr 27 TEXAS A&M 36 13 13 10 3 0 2 22 5 5 0 1 1 2 1 1 0 1 4 27 9 2 8 .291   *Apr 27 TEXAS A&M 29 3 8 2 3 0 0 11 3 1 1 1 0 0 1 0 7 27 11 1 5 .290    *May 01 at Southern Miss 33 3 5 2 1 0 0 6 4 0 3 1 2 0 0 0 12 24 4 0 9 9 .287   *May 03 at LSU 34 3 9 2 0 0 1 12 4 0 1 0 1 1 1 0 1 1 3 24 9 1 10 .287   *May 04 at LSU 33 5 6 4 1 0 2 13 3 0 0 1 1 2 0 0 0 0 8 27 4 0 7 .285   *May 05 at LSU 51 19 23 17 7 0 2 36 4 1 3 0 2 0 1 2 11 30 7 2 9 .290   *May 10 MISSISSIPPI STATE 29 0 6 0 0 0 0 6 1 0 0 2 0 0 0 1 12 27 9 0 3 .288   *May 11 MISSISSIPPI STATE 29 0 6 0 0 0 0 6 1 0 0 2 0 0 0 1 1 2 27 9 0 3 .288   *May 12 MISSISSIPPI STATE 38 5 10 4 0 1 0 12 2 1 1 0 0 0 1 0 5 27 12 0 9 .287   *May 14 at Arkansas State 35 5 8 4 1 0 0 0 9 5 0 0 0 0 0 0 0 0 2 12 27 8 1 7 .285   *May 16 at Tennessee 31 0 4 0 0 0 0 0 4 0 0 0 0 0 0 0 0 0 0 7 24 15 1 4 .283   *May 17 at Tennessee 32 5 8 4 2 0 1 13 5 0 3 0 1 1 0 1 1 0 1 2 2 4 10 0 7 .282   *May 18 at Tennessee 32 5 8 4 2 0 1 13 5 0 3 0 1 1 0 1 1 5 27 11 0 7 .282   *May 22 vs Arkansas 32 3 5 3 1 0 0 0 6 2 0 1 0 1 1 2 1 0 0 3 27 6 1 3 .276   May 24 vs Arkansas 33 5 11 5 1 0 1 16 4 0 0 1 1 5 2 1 1 0 0 3 1 0 1 9 27 5 0 10 .277	*Apr 18	at Auburn	36	4	9	3	1	0	0	10	1	0	3	0	1	0	1	1	9	24	8	0	8	.294
*Apr 20 at Auburn	*Apr 19	at Auburn	36	5	11	5	0	1	2	19	5	0	1	1	1	0	0	0	12	27	5	2	10	.295
*Apr 25 TEXAS A&M 38 5 8 3 2 0 0 10 9 1 1 0 0 1 1 33 12 2 13 .289  *Apr 26 TEXAS A&M 36 13 13 10 3 0 2 22 5 0 1 1 2 1 0 0 14 27 9 2 8 .291  *Apr 27 TEXAS A&M 29 3 8 2 3 0 0 11 3 1 1 0 0 0 1 0 7 27 11 1 5 .290  May 01 at Southern Miss 33 3 5 2 1 0 0 6 4 0 3 1 2 0 0 0 0 12 24 4 0 0 9 .287  *May 03 at LSU 34 3 9 2 0 0 1 12 4 0 1 0 1 1 0 1 13 24 9 1 10 .287  *May 04 at LSU 33 5 6 4 1 0 2 13 3 0 0 1 2 0 0 0 8 27 4 0 7 .285  *May 05 at LSU 51 19 23 17 7 0 2 36 4 1 3 0 2 0 1 2 11 30 7 2 9 .290  *May 10 MISSISSIPPI STATE 29 0 6 0 0 0 0 6 1 0 0 2 0 0 0 1 12 27 9 0 3 .288  *May 11 MISSISSIPPI STATE 34 5 8 4 1 0 0 9 5 0 0 0 0 0 0 2 12 27 8 1 7 .287  *May 12 MISSISSIPPI STATE 38 5 10 4 0 1 0 12 2 1 1 0 0 0 0 1 0 5 27 12 0 9 .287  May 14 at Arkansas State 35 5 8 4 1 0 2 15 8 0 1 0 0 0 1 0 5 27 12 0 9 .287  May 14 at Arkansas State 35 5 8 4 1 0 2 15 8 0 1 0 0 0 0 0 0 0 7 2 4 15 1 4 .283  *May 17 at Tennessee 31 0 4 0 0 0 0 4 0 0 0 0 0 0 0 0 0 0 7 2 4 15 1 4 .283  May 18 at Tennessee 32 5 8 4 2 0 1 13 5 0 3 0 1 0 1 0 2 4 27 7 1 10 .283  May 21 vs Missouri 30 2 10 2 3 0 0 13 4 0 0 0 1 1 0 0 2 1 1 0 0 2 2 4 27 7 1 10 .283  May 22 vs Arkansas 32 3 5 3 1 0 0 6 6 2 0 1 0 3 1 1 0 1 0 0 2 11 27 9 0 5 .278  May 24 vs Arkansas 22 3 3 3 3 0 0 1 1 0 1 1 2 1 0 3 27 6 1 3 .276  May 25 vs Georgia 33 5 11 5 1 0 1 15 2 1 1 0 0 3 1 0 1 9 27 5 0 10 .277	*Apr 20	at Auburn	37	5	8	5	1	0	3	18	3	0	1	0	0	0	0	2		29	7	2	5	
*Apr 25 TEXAS A&M 38 5 8 3 2 0 0 10 9 1 1 0 0 1 1 33 12 2 13 .289  *Apr 26 TEXAS A&M 36 13 13 10 3 0 2 22 5 0 1 1 2 1 1 0 14 27 9 2 8 .291  *Apr 27 TEXAS A&M 29 3 8 2 3 0 0 11 3 1 1 0 0 0 1 0 7 27 11 1 5 .290  May 01 at Southern Miss 33 3 5 2 1 0 0 6 4 0 3 1 2 0 0 0 0 12 24 4 0 0 9 .287  *May 03 at LSU 34 3 9 2 0 0 1 12 4 0 1 0 1 1 0 1 13 24 9 1 10 .287  *May 04 at LSU 33 5 6 4 1 0 2 13 3 0 0 1 2 0 0 0 8 27 4 0 7 .285  *May 05 at LSU 51 19 23 17 7 0 2 36 4 1 3 0 2 0 1 2 11 30 7 2 9 .290  *May 10 MISSISSIPPI STATE 29 0 6 0 0 0 0 6 1 0 0 2 0 0 0 1 12 27 9 0 3 .288  *May 11 MISSISSIPPI STATE 34 5 8 4 1 0 0 9 5 0 0 0 0 0 0 2 12 27 8 1 7 .287  *May 12 MISSISSIPPI STATE 38 5 10 4 0 1 0 12 2 1 1 0 0 0 0 1 0 5 27 12 0 9 .287  May 14 at Arkansas State 35 5 8 4 1 0 2 15 8 0 1 0 0 0 1 0 5 27 12 0 9 .287  May 14 at Arkansas State 35 5 8 4 1 0 2 15 8 0 1 0 0 0 0 0 0 0 7 2 4 15 1 4 .283  *May 17 at Tennessee 31 0 4 0 0 0 0 4 0 0 0 0 0 0 0 0 0 0 7 2 4 15 1 4 .283  May 18 at Tennessee 32 5 8 4 2 0 1 13 5 0 3 0 1 0 1 0 2 4 27 7 1 10 .283  May 21 vs Missouri 30 2 10 2 3 0 0 13 4 0 0 0 1 1 0 0 2 1 1 0 0 2 2 4 27 7 1 10 .283  May 22 vs Arkansas 32 3 5 3 1 0 0 6 6 2 0 1 0 3 1 1 0 1 0 0 2 11 27 9 0 5 .278  May 24 vs Arkansas 22 3 3 3 3 0 0 1 1 0 1 1 2 1 0 3 27 6 1 3 .276  May 25 vs Georgia 33 5 11 5 1 0 1 15 2 1 1 0 0 3 1 0 1 9 27 5 0 10 .277	Apr 23	vs Mississippi State	35	1	8	1	2	0	0	10	4	0	1	1	1	0	0	0	9	27	7	2	12	.291
*Apr 26 TEXAS A&M 36 13 13 10 3 0 2 22 5 0 1 1 2 1 1 0 14 27 9 2 8 291 Apr 27 TEXAS A&M 29 3 8 2 3 0 0 11 3 1 1 1 0 0 1 1 0 7 27 11 1 5 290 Apr 27 TEXAS A&M 29 3 8 2 3 0 0 11 3 1 1 1 0 0 0 1 0 7 27 11 1 5 290 Apr 27 TEXAS A&M 29 3 8 2 3 0 0 11 3 1 1 1 0 0 0 1 0 7 27 11 1 5 290 Apr 27 1 1 1 1 1 1 1 1 1 1 1 1 1 1 1 1 1 1	*Apr 25	TEXAS A&M	38	5	8	3	2	0	0	10	9	1	1	0	0	1	1	0	11	33	12	2	13	.289
May 01         at Southern Miss         33         3         5         2         1         0         0         6         4         0         3         1         2         0         0         12         24         4         0         9         .287           *May 03         at LSU         34         3         9         2         0         0         1         12         4         0         1         0         1         1         0         1         13         24         9         1         10         .287           *May 05         at LSU         33         5         6         4         1         0         2         13         3         0         0         1         2         0         0         0         0         0         1         2         0		TEXAS A&M	36	13	13	10	3	0	2	22	5	0	1	1	2	1	1	0	14	27	9	2	8	
*May 03	*Apr 27	TEXAS A&M	29	3	8	2	3	0	0	11	3	1	1	1	0	0	1	0	7	27	11	1	5	.290
*May 03		at Southern Miss	33		5	2	1	0	0		4	0	3	1	2	0	0	0		24	4	0	9	
*May 04 at LSU 33 5 6 4 1 0 2 13 3 0 0 1 2 0 0 0 8 27 4 0 7 .285 *May 05 at LSU 51 19 23 17 7 0 2 36 4 1 3 0 2 0 1 2 11 30 7 2 9 .290 *May 10 MISSISSIPI STATE 29 0 6 0 0 0 0 6 1 0 0 2 0 0 0 1 12 27 9 0 3 .288 *May 11 MISSISSIPI STATE 34 5 8 4 1 0 0 9 5 0 0 0 0 0 0 2 12 27 8 1 7 .287 *May 12 MISSISSIPI STATE 38 5 10 4 0 1 0 12 2 1 1 1 0 0 0 1 0 5 27 12 0 9 .287 May 14 at Arkansas State 35 5 8 4 1 0 2 2 15 8 0 1 0 0 1 0 0 6 25 7 1 1 12 .286 *May 16 at Tennessee 31 0 4 0 0 0 0 4 0 0 0 0 0 0 0 0 0 7 24 15 1 4 .283 *May 17 at Tennessee 29 5 7 3 2 0 0 9 9 0 1 1 0 1 0 2 4 24 10 0 7 .282 *May 18 at Tennessee 32 5 8 4 2 0 1 13 5 0 3 0 1 0 1 1 5 27 11 0 7 .282 May 21 vs Missouri 30 2 10 2 3 0 0 13 4 0 0 0 1 1 0 2 4 27 7 1 10 .283 May 22 vs Arkansas 32 3 5 3 1 0 0 6 2 0 1 0 3 1 1 0 1 2 24 10 2 9 .281 May 23 vs Texas A&M 27 1 2 1 1 0 0 3 3 5 1 1 0 1 1 5 2 7 1 1 0 3 27 6 1 3 .276 May 24 vs Arkansas 22 3 3 3 0 0 1 6 4 0 0 1 1 2 1 0 3 2 7 5 0 10 .277	*May 03	at LSU		3	9	2	0	0	1		4	0	1	0	1	1	0	1			9	1	10	.287
*May 10 MISSISSIPPI STATE 29 0 6 0 0 0 0 0 6 1 0 0 2 0 0 0 1 12 27 9 0 3 .288 *May 11 MISSISSIPPI STATE 34 5 8 4 1 0 0 0 9 5 0 0 0 0 0 0 2 12 27 8 1 7 .287 *May 12 MISSISSIPPI STATE 38 5 10 4 0 1 0 12 2 1 1 0 0 0 1 0 5 27 12 0 9 .287 May 14 at Arkansas State 35 5 8 4 1 0 2 15 8 0 1 0 0 0 1 0 5 27 12 0 9 .287 May 16 at Tennessee 31 0 4 0 0 0 0 4 0 0 0 0 0 0 0 0 0 7 24 15 1 4 .283 *May 17 at Tennessee 29 5 7 3 2 0 0 9 9 0 1 1 0 0 0 0 7 24 15 1 4 .283 *May 18 at Tennessee 32 5 8 4 2 0 1 13 5 0 3 0 1 0 1 1 5 27 11 0 7 .282 May 21 vs Missouri 30 2 10 2 3 0 0 13 4 0 0 0 1 1 1 0 2 4 27 7 1 10 .283 May 22 vs Arkansas 32 3 5 3 1 0 0 6 2 0 1 0 3 1 1 0 1 2 24 10 2 9 .281 May 23 vs Texas A&M 27 1 2 1 1 0 0 3 5 11 5 1 0 1 15 2 1 1 0 3 1 0 1 9 27 5 0 10 .277		at LSU				4	1				3	0		1			0				4			
*May 11 MISSISSIPPI STATE 34 5 8 4 1 0 0 9 5 0 0 0 0 0 0 2 12 27 8 1 7 287   *May 12 MISSISSIPPI STATE 38 5 10 4 0 1 0 12 2 1 1 1 0 0 0 1 0 5 27 12 0 9 287   May 14 at Arkansas State 35 5 8 4 1 0 2 15 8 0 1 0 0 1 0 0 6 25 7 1 12 286   *May 16 at Tennessee 31 0 4 0 0 0 0 4 0 0 0 0 0 0 0 0 7 24 15 1 4 283   *May 17 at Tennessee 29 5 7 3 2 0 0 9 9 0 1 1 0 0 1 0 2 4 24 10 0 7 282   *May 18 at Tennessee 32 5 8 4 2 0 1 13 5 0 3 0 1 0 1 1 5 27 11 0 7 282   May 21 vs Missouri 30 2 10 2 3 0 0 13 4 0 0 0 1 1 1 0 1 0 2 4 27 7 1 10 283   May 22 vs Arkansas 32 3 5 3 1 0 0 6 2 0 1 0 3 1 1 0 1 2 24 10 2 9 281   May 23 vs Texas A&M 27 1 2 1 1 0 0 3 5 1 1 0 1 0 2 2 1 1 27 9 0 5 278   May 24 vs Arkansas 22 3 3 3 0 0 1 6 4 0 0 1 1 2 1 0 3 27 6 1 3 276   May 25 vs Georgia 33 5 11 5 1 0 1 15 2 1 1 0 3 1 0 1 9 27 5 0 10 277	*May 05		51	19	23	17	7	0	2	36	4	1	3	0	2	0	1	2	11	30	7	2	9	.290
*May 11 MISSISSIPPI STATE 34 5 8 4 1 0 0 9 5 0 0 0 0 0 0 2 12 27 8 1 7 287   *May 12 MISSISSIPPI STATE 38 5 10 4 0 1 0 12 2 1 1 1 0 0 0 1 0 5 27 12 0 9 287   May 14 at Arkansas State 35 5 8 4 1 0 2 15 8 0 1 0 0 1 0 0 6 25 7 1 12 286   *May 16 at Tennessee 31 0 4 0 0 0 0 4 0 0 0 0 0 0 0 0 7 24 15 1 4 283   *May 17 at Tennessee 29 5 7 3 2 0 0 9 9 0 1 1 0 0 1 0 2 4 24 10 0 7 282   *May 18 at Tennessee 32 5 8 4 2 0 1 13 5 0 3 0 1 0 1 1 5 27 11 0 7 282   May 21 vs Missouri 30 2 10 2 3 0 0 13 4 0 0 0 1 1 1 0 1 0 2 4 27 7 1 10 283   May 22 vs Arkansas 32 3 5 3 1 0 0 6 2 0 1 0 3 1 1 0 1 2 24 10 2 9 281   May 23 vs Texas A&M 27 1 2 1 1 0 0 3 5 1 1 0 1 0 2 2 1 1 27 9 0 5 278   May 24 vs Arkansas 22 3 3 3 0 0 1 6 4 0 0 1 1 2 1 0 3 27 6 1 3 276   May 25 vs Georgia 33 5 11 5 1 0 1 15 2 1 1 0 3 1 0 1 9 27 5 0 10 277	*May 10	MISSISSIPPI STATE		0	6	0	0	0	0	6	1	0	0	2	0	0	0	1		27	9	0	3	.288
*May 12 MISSISSIPPI STATE 38 5 10 4 0 1 0 12 2 1 1 0 0 0 1 0 5 27 12 0 9 .287 May 14 at Arkansas State 35 5 8 4 1 0 2 15 8 0 1 0 0 1 0 0 6 25 7 1 12 .286 *May 16 at Tennessee 31 0 4 0 0 0 0 4 0 0 0 0 0 0 0 0 7 24 15 1 4 .283 *May 17 at Tennessee 29 5 7 3 2 0 0 9 9 0 1 1 0 1 0 2 4 24 10 0 7 .282 *May 18 at Tennessee 32 5 8 4 2 0 1 13 5 0 3 0 1 0 1 1 5 27 11 0 7 .282 May 21 vs Missouri 30 2 10 2 3 0 0 13 4 0 0 0 1 1 0 2 4 27 7 1 10 .283 May 22 vs Arkansas 32 3 5 3 1 0 0 6 2 0 1 0 3 1 1 0 1 2 24 10 2 9 .281 May 23 vs Texas A&M 27 1 2 1 1 0 0 3 5 1 1 0 1 0 1 2 2 1 1 2 9 0 5 .278 May 24 vs Arkansas 22 3 3 3 3 0 0 1 6 4 0 0 1 1 2 1 0 3 27 6 1 3 .276 May 25 vs Georgia 33 5 11 5 1 0 1 15 2 1 1 0 3 1 0 1 9 27 5 0 10 .277	*May 11	MISSISSIPPI STATE	34	5		4	1	0	0		5	0	0	0	0	0	0	2	12	27		1	7	.287
May 14       at Arkansas State       35       5       8       4       1       0       2       15       8       0       1       0       0       1       0       0       6       25       7       1       12       .286         *May 16       at Tennessee       31       0       4       0	*May 12		38	5	10	4	0	1		12	2	1	1	0	0	0	1		5	27	12	0		.287
*May 17 at Tennessee 29 5 7 3 2 0 0 9 9 0 1 1 0 1 0 2 4 24 10 0 7 282 *May 18 at Tennessee 32 5 8 4 2 0 1 13 5 0 3 0 1 0 1 1 5 27 11 0 7 282 May 21 vs Missouri 30 2 10 2 3 0 0 13 4 0 0 0 1 1 0 2 4 27 7 1 10 283 May 22 vs Arkansas 32 3 5 3 1 0 0 6 2 0 1 0 3 1 1 0 12 24 10 2 9 281 May 23 vs Texas A&M 27 1 2 1 1 0 0 3 5 1 1 0 1 0 0 2 11 27 9 0 5 278 May 24 vs Arkansas 22 3 3 3 0 0 1 6 4 0 0 1 1 2 1 0 3 27 6 1 3 276 May 25 vs Georgia 33 5 11 5 1 0 1 15 2 1 1 0 3 1 0 1 9 27 5 0 10 277	May 14	at Arkansas State		5	8	4	1	0	2	15	8	0	1	0	0	1	0	0	6	25	7	1	12	.286
*May 17 at Tennessee 29 5 7 3 2 0 0 9 9 0 1 1 0 1 0 2 4 24 10 0 7 282 *May 18 at Tennessee 32 5 8 4 2 0 1 13 5 0 3 0 1 0 1 1 5 27 11 0 7 282 May 21 vs Missouri 30 2 10 2 3 0 0 13 4 0 0 0 1 1 0 2 4 27 7 1 10 283 May 22 vs Arkansas 32 3 5 3 1 0 0 6 2 0 1 0 3 1 1 0 12 24 10 2 9 281 May 23 vs Texas A&M 27 1 2 1 1 0 0 3 5 1 1 0 1 0 0 2 11 27 9 0 5 278 May 24 vs Arkansas 22 3 3 3 0 0 1 6 4 0 0 1 1 2 1 0 3 27 6 1 3 276 May 25 vs Georgia 33 5 11 5 1 0 1 15 2 1 1 0 3 1 0 1 9 27 5 0 10 277	*May 16		31	0	4	0	0	0	0	4	0	0	0	0	0	0	0		7	24		1	4	.283
*May 18 at Tennessee 32 5 8 4 2 0 1 13 5 0 3 0 1 0 1 1 5 27 11 0 7 .282 May 21 vs Missouri 30 2 10 2 3 0 0 13 4 0 0 0 1 1 0 2 4 27 7 1 10 .283 May 22 vs Arkansas 32 3 5 3 1 0 0 6 2 0 1 0 3 1 1 0 12 24 10 2 9 .281 May 23 vs Texas A&M 27 1 2 1 1 0 0 3 5 1 1 0 1 0 0 2 11 27 9 0 5 .278 May 24 vs Arkansas 22 3 3 3 0 0 1 6 4 0 0 1 1 2 1 0 3 27 6 1 3 .276 May 25 vs Georgia 33 5 11 5 1 0 1 15 2 1 1 0 3 1 0 1 9 27 5 0 10 .277		at Tennessee	29	5	7	3	2		0					1	0				4	24		0		
May 21       vs Missouri       30       2       10       2       3       0       0       13       4       0       0       0       1       1       0       2       4       27       7       1       10       .283         May 22       vs Arkansas       32       3       5       3       1       0       0       6       2       0       1       0       3       1       1       0       12       24       10       2       9       .281         May 23       vs Texas A&M       27       1       2       1       1       0       0       3       1       1       0       1       0       0       2       11       27       9       0       5       .278         May 24       vs Arkansas       22       3       3       3       0       0       1       6       4       0       0       1       1       2       1       0       3       27       6       1       3       .276         May 25       vs Georgia       33       5       11       5       1       0       1       0       3       1       0	*May 18	at Tennessee	32	5	8	4		0	1	13	5	0	3	0	1	0	1	1	5		11	0	7	
May 22       vs Arkansas       32       3       5       3       1       0       0       6       2       0       1       0       1       0       12       24       10       2       9       .281         May 23       vs Texas A&M       27       1       2       1       1       0       0       3       5       1       1       0       0       0       2       11       27       9       0       5       .278         May 24       vs Arkansas       22       3       3       3       0       0       1       6       4       0       0       1       1       2       1       0       3       27       6       1       3       .276         May 25       vs Georgia       33       5       11       5       1       0       1       0       3       1       0       1       9       27       5       0       10       .277	May 21		30	2					0	13				0	1		0	2	4			1	10	
May 23 vs Texas A&M 27 1 2 1 1 0 0 3 5 1 1 0 1 0 0 2 11 27 9 0 5 .278  May 24 vs Arkansas 22 3 3 3 0 0 1 6 4 0 0 1 1 2 1 0 3 27 6 1 3 .276  May 25 vs Georgia 33 5 11 5 1 0 1 15 2 1 1 0 3 1 0 1 9 27 5 0 10 .277	May 22	vs Arkansas	32				1	0	0			0	1	0	3	1	1				10	2	9	.281
May 24 vs Arkansas 22 3 3 3 0 0 1 6 4 0 0 1 1 2 1 0 3 27 6 1 3 276 May 25 vs Georgia 33 5 11 5 1 0 1 15 2 1 1 0 3 1 0 1 9 27 5 0 10 277	May 23	vs Texas A&M	27	1	2	1	1	0	0	3		1	1	0	1		0	2		27	9	0	5	.278
Maý 25 vs Georgia 33 5 11 5 1 0 1 15 2 1 1 0 3 1 0 1 9 27 5 0 10 .277	May 24	vs Arkansas	22	3	3	3	0	0	1	6				1	•		1	0	3	27	6	1	3	
Totals 2049 408 568 359 102 8 59 863 302 14 89 20 69 19 23 40 449 1604 530 51 488 .277	May 25	vs Georgia	33			5										1								.277
	Totals		2049	408	568	359	102	8	59	863	302	14	89	20	69	19	23	40	449	1604	530	51	488	.277

#### 2019 OLE MISS BASEBALL Team Game-by-Game for Ole Miss (as of May 25, 2019) Pitching (All games)

Feb 15 WRIGHT STATE 9.0 7 1 1 2 7 1 0 0 0 0 0 2 0 10-1 1-0 1 1.0 1.0	Date	Opponent	ip	h	r	er	bb	so	2b	3b	hr	wp	bk	hbp	dp	ibb	score	w-l	sv	era
Feb 22	Feb 15	WRIGHT STATE	9.0	7	1	1	2	7	1	0	0	0	0	0	2	0	10-1	1-0	1	1.00
Feb 22 at Tulane 9.0 12 4 4 4 9 9 3 0 0 0 0 1 0 0 6-4 3-1 2 4.00 Feb 23 at Tulane 9.0 17 13 12 2 5.68 Feb 24 at Tulane 9.0 17 13 12 2 5.68 Feb 24 at Tulane 9.0 17 13 12 2 5.68 Feb 24 at Tulane 9.0 17 13 13 12 2 0 1 0 0 1 1 0 0 6-3 3-2 2 5.68 Feb 25 ut Mar 10 1 1 0 0 1 0 0 6-3 4-2 3 4.62 Mar 10 LONG BEACH STATE 9.0 6 2 2 1 8 2 0 0 0 1 0 0 2 0 0 7-6 6-2 4 4.29 Mar 10 LONG BEACH STATE 9.0 7 6 3 3 3 12 2 0 1 0 0 0 0 0 0 0 7-6 6-2 4 4.29 Mar 10 LONG BEACH STATE 9.0 10 8 8 5 1 1 0 0 1 0 0 0 0 0 0 0 0 7-6 6-2 4 4.23 Mar 10 LONG BEACH STATE 9.0 10 8 8 5 1 1 0 0 1 0 0 0 0 0 0 0 0 0 0 0 0 0 0	Feb 16	WRIGHT STATE	9.0	12	9	8	7	8	4	0	0	0	0	0	0	0	5-9	1-1	1	4.50
Feb 22 at Tulane 9.0 12 4 4 4 9 9 3 0 0 0 0 1 0 0 6-4 3-1 2 4.00 Feb 23 at Tulane 9.0 17 13 12 2 5.68 Feb 24 at Tulane 9.0 17 13 12 2 5.68 Feb 24 at Tulane 9.0 17 13 12 2 5.68 Feb 24 at Tulane 9.0 17 13 13 12 2 0 1 0 0 1 1 0 0 6-3 3-2 2 5.68 Feb 25 ut Mar 10 1 1 0 0 1 0 0 6-3 4-2 3 4.62 Mar 10 LONG BEACH STATE 9.0 6 2 2 1 8 2 0 0 0 1 0 0 2 0 0 7-6 6-2 4 4.29 Mar 10 LONG BEACH STATE 9.0 7 6 3 3 3 12 2 0 1 0 0 0 0 0 0 0 7-6 6-2 4 4.29 Mar 10 LONG BEACH STATE 9.0 10 8 8 5 1 1 0 0 1 0 0 0 0 0 0 0 0 7-6 6-2 4 4.23 Mar 10 LONG BEACH STATE 9.0 10 8 8 5 1 1 0 0 1 0 0 0 0 0 0 0 0 0 0 0 0 0 0	Feb 20	ARKANSAS STATE	9.0	10	3	3	3	15	3	0	0	1	0	1	0	0	15-3	2-1	1	4.00
Feb 24 at Tulane			9.0	12						0	0	0	0	1	0	0	6-4	3-1	2	
Feb 24			8.1		13	12	5		4	0	4	0	0	0	0	1	12-13	3-2		
Feb 26 UT MARTIN 9.0 7 6 3 3 12 2 0 1 0 0 1 1 0 0 12-6 5-2 3 4.62 Mar 01 LONG BEACH STATE 9.0 7 6 6 7 7 7 2 0 0 2 0 2 1 2 7 6 7-2 4 4.48 Mar 02 LONG BEACH STATE 9.0 7 6 6 7 7 7 2 0 0 2 0 2 1 2 7 6 7-2 4 4.48 Mar 02 LONG BEACH STATE 9.0 7 6 6 7 7 7 2 0 0 2 0 2 0 2 1 2 7 6 7-2 4 4.48 Mar 05 LITTLE ROCK 9.0 10 8 8 5 11 0 1 0 0 0 3 0 0 1 12-8 9-2 4 4.67 Mar 05 1 1 1 1 1 1 1 1 1 1 1 1 1 1 1 1 1 1							0	7	1		1	1	Ō	1	0	0				
Mar 01 LONG BEACH STATE 90 6 2 2 1 8 8 2 0 0 1 0 0 0 0 7 -2 6-2 4 4.29  Mar 02 LONG BEACH STATE 90 9 3 3 0 6 6 1 0 2 0 0 1 2 0 5 3 8-2 4 4.33  Mar 05 LITILE ROCK 90 10 8 8 5 11 0 1 0 0 0 0 2 0 5 3 8-2 4 4.33  Mar 06 ECU 0 0 1 8 8 5 11 0 1 0 0 0 0 2 1 2.33 9.3 4 4.53  Mar 08 UAB 90 12 9 5 2 4 4 0 3 0 0 2 0 1 15-9 10-3 4 4.56  Mar 09 UAB 90 12 9 5 2 4 4 0 3 0 0 2 0 1 15-9 10-3 4 4.56  Mar 09 UAB 90 12 9 5 2 4 4 0 3 0 0 2 0 1 15-9 10-3 4 4.56  Mar 09 UAB 90 15 1 1 4 4 4 1 1 1 1 1 0 0 0 2 0 1 1 0 12-4 11-3 4 4.45  Mar 12 at Louisville 9 1 13 1 4 4 4 4 1 1 1 1 1 0 0 0 0 1 0 1 2 1 1 1 1 1 1 1								12	ż		i	Ò		1				5-2		
Mar Q2 LONG BEACH STATE 90 7 6 6 7 7 7 2 0 0 2 0 2 1 2 7-6 7-2 4 4.48 Mar Q3 LONG BEACH STATE 90 8 3 3 0 6 1 0 2 0 0 0 2 0 5-3 8-2 4 4.33 Mar Q5 LITTLE ROCK 90 10 8 8 5 11 0 1 0 0 0 3 3 0 0 11 8 9-2 4 4.67 Mar Q6 ECU 90 5 3 3 2 12 2 0 1 0 0 0 2 1 12-3 9-3 4 4.53 Mar Q6 LITTLE ROCK 90 10 8 8 8 5 11 0 1 0 0 0 2 3 0 0 11 2-3 9-3 4 4.53 Mar Q6 WAR Q7 WAR											Ô	-		Ô	-					
Marg OS LIONG BEACH STATE 9.0 9 3 3 0 6 6 1 0 2 0 0 0 2 0 5-3 8-2 4 4.33 Marg OS LITLE ROCK 9.0 10 8 8 5 11 0 1 0 0 0 3 0 11-8 9-2 4 4.67 Marg OB ECU 9.0 5 3 3 2 12 2 0 1 1 0 0 0 2 1 2.3 9-3 4 4.65 Marg OB UAB 9.0 12 9 5 2 4 4 0 3 0 0 2 0 15-9 10-3 4 4.65 Marg OB UAB 9.0 12 9 5 2 4 4 0 3 0 0 2 0 1 10 10 12-3 9-3 4 4.65 Marg OB UAB 9.0 12 9 5 5 1 1 3 7 7 1 0 1 0 0 0 2 1 0 12-3 9-3 4 4.65 Marg OB UAB 9.0 13 10 8 4 5 11 0 1 0 0 0 0 1 1 0 1 2-1 11-3 5 4.22 Marg 13 10 8 1 1 1 0 1 0 0 0 1 0 1 0 1 1 0 1 1 1 0 1 0 1 0 1 1 0 1 1 1 0 1 0 1 0 1 1 0 1 1 1 0 1 0 1 1 0 1 1 1 0 1 0 1 1 0 1 1 1 0 1 0 1 1 0 1 1 1 0 1 0 1 1 1 0 1 0 1 1 1 0 1 0 1 1 0 1 1 1 0 1 0 1 1 1 0 1 0 1 1 1 0 1 0 1 1 1 0 1 0 1 1 1 0 1 0 1 1 0 1 0 1 1 1 0 1 0 1 1 1 0 1 0 1 1 1 0 1 0 1 1 1 0 1 0 1 1 1 0 1 0 1 1 1 1 0 1 0 1 1 1 0 1 0 1 1 1 0 1 0 1 1 1 0 1 0 1 1 1 0 1 0 1 1 1 0 1 0 1 1 1 0 1 0 1 1 1 0 1 0 1 1 1 0 1 0 1 1 1 0 1 0 1 1 0 1 0 1 1 1 1 0 1 0 1 1 1 1 0 1 0 1 1 1 0 1 0 1 1 1 1 0 1 0 1 1 1 0 1 0 1 1 1 1 0 1 0 1 1 1 1 0 1 0 1 1 1 1 0 1 0 1 1 1 1 0 1 0 1 1 1 1 0 1 0 1 1 1 1 0 1 0 1 1 1 1 0 1 0 1 1 1 1 0 1 0 1 1 1 1 0 1 0 1 1 1 1 0 1 0 1 1 1 1 0 1 0 1 1 1 1 0 1 0 1 1 1 1 0 1 0 1 1 1 1 0 1 0 1 1 1 1 0 1 0 1 1 1 1 1 0 1 0 1 1 1 1 1 0 1 0 1 1 1 1 0 1 1 1 1 0 1 1 1 1 1 0 1 1 1 1 1 1 0 1							7	7												
Mar OB Mar OB Mar OB Mar OB Mar OB Mar OB UAB Mar OB Mar O							•	6	1									8-2		
Mar 08 ECU 9.0 5 3 3 2 12 2 0 1 0 0 0 2 1 2-3 9-3 4 4.58 Mar 09 UAB 9.0 12 9 5 2 4 4 0 3 0 0 2 0 0 15-9 10-3 4 4.56 Mar 09 UAB 9.0 12 9 5 2 4 4 0 3 0 0 2 0 0 0 15-9 10-3 4 4.56 Mar 09 UAB 9.0 12 9 5 2 4 4 0 3 0 0 2 0 0 0 1 10 13-4 11-3 4 4.45 6 Mar 10 UAB 9.0 17 7 4 4 4 10 1 1 1 0 0 0 2 1 0 2-1 12-3 5 4.22 Mar 12 at Louisville 8.0 13 10 8 5 9 3 0 1 0 1 2 1 0 8-10 12-5 5 4.22 Mar 12 at Louisville 8.0 13 10 8 5 9 3 0 1 0 1 2 1 0 8-10 12-5 5 4.22 Mar 13 14.DABAMA 9.0 14 0 0 4 14 1 0 0 1 1 0 0 0 0 0 1-0 13-5 6 4.20 Mar 14 15 ALABAMA 9.0 13 8 5 9 10 3 1 1 2 0 1 1 0 0 0 0 0 1-0 13-5 6 4.20 Mar 17 ALABAMA 9.0 13 8 5 9 10 3 1 1 2 0 1 1 0 0 0 0 0 1-0 13-5 6 4.20 Mar 17 ALABAMA 9.0 13 8 5 9 10 3 1 1 2 0 1 1 0 0 0 0 1 1 0 6.8 13-6 6 4.20 Mar 17 ALABAMA 9.0 15 2 2 3 14 3 0 0 1 1 0 0 0 2 0 12-2 14-6 6 4.13 Mar 19 ARKANSAS-PINE BLUF 8.0 5 2 2 2 7 2 0 1 0 0 0 0 2 0 12-2 14-6 6 4.13 Mar 19 ARKANSAS-PINE BLUF 8.0 5 2 2 2 7 2 0 1 0 0 0 0 2 0 12-2 14-6 6 4.03 Mar 20 ARKANSAS-PINE BLUF 8.0 9 2 1 3 8 8 1 0 0 1 0 0 0 1 1 1 0 2 5-0 16-6 6 3.79 Mar 23 at Mizzou 8.0 15 6 6 2 1 1 3 8 1 0 0 1 0 0 0 1 1 1 1 2 0 1 6 7 6 3.79 Mar 23 at Mizzou 8.0 15 6 6 6 1 1 1 2 2 0 0 0 1 1 1 0 0 0 0 1 1 1 1 2 0 1 1 0 0 0 0									'n									9-2		
Mar OB UAB 9.0 12 9 5 2 4 4 0 0 3 0 0 2 0 0 15-9 10-3 4 4.56 Mar 10 UAB 9.0 9 4 3 2 9 0 0 2 0 0 0 1 0 15-9 11-3 4 4.56 Mar 11 UAB 9.0 5 1 1 1 3 7 1 0 1 0 0 0 2 1 0 0 2-1 12-3 5 4.22 Mar 12 at Louisville 9.1 7 4 4 4 4 10 1 1 1 0 0 0 0 0 3 3.4 12-4 5 4.22 Mar 13 at Louisville 9.1 7 4 4 4 4 10 0 1 1 1 0 0 0 0 0 3 3.4 12-4 5 6 4.20 Mar 13 at Louisville 9.1 8.0 13 10 8 5 9 3 0 1 0 1 0 1 0 0 0 0 1-10-15-5 6 4.20 Mar 16 ALABAMA 9.0 13 8 5 9 10 3 1 1 2 0 1 0 1 0 0 0 0 1-15-5 6 4.20 Mar 17 ALABAMA 9.0 13 8 5 9 10 3 1 1 2 0 0 1 1 0 0 0 0 1-2-2 15-6 6 4.20 Mar 18 AKANASA-PINE BLUF 9.0 5 2 2 2 3 14 3 0 0 1 0 0 0 0 1 2-2 15-6 6 4.05 Mar 19 AKKANSAS-PINE BLUF 7.0 0 0 0 3 12 0 0 0 4 0 1 1 0 0 0 2 2-1 16-6 6 3.05 Mar 20 AKKANSAS-PINE BLUF 7.0 0 0 0 3 12 0 0 0 4 0 1 1 0 0 0 2 2-1 15-6 6 4.05 Mar 21 AKKANSAS-PINE BLUF 9.0 5 2 2 2 2 7 7 2 0 1 0 0 0 0 1 1 0 0 0 1 1-2 16-7 6 3.79 Mar 23 AK Mar 20 AKKANSAS-PINE BLUF 7.0 0 0 0 3 12 0 0 0 4 0 1 1 0 0 0 1 1 1-2 16-7 6 3.79 Mar 24 At Mizzou 9.0 2 0 0 2 6 0 0 0 0 0 1 1 0 0 0 1 1 1 2-1 16-7 6 3.79 Mar 34 At Mizzou 9.0 15 6 6 2 11 2 2 0 2 0 1 1 0 0 0 3 5 18-9 8 3.93 Mar 26 At Memphis 9.0 15 6 6 2 11 2 2 0 2 0 1 1 0 0 9-6 18-8 8 3.91 Mar 30 At Kansasa 9.0 1 15 5 2 8 1 1 0 1 0 0 0 0 2 0 0 3 5 18-9 8 3.93 Mar 30 At Kansasa 9.0 11 5 5 2 8 1 1 0 1 0 0 0 0 1 2 0 0 3-5 18-9 8 3.93 Mar 30 At Kansasa 9.0 11 5 5 2 8 1 1 0 1 0 0 0 0 1 2 0 0 1 0 0 0 0 1-2-1 10 0 0 0 0 0 0 0 0 0 0 0 0 0 0 0 0 0											-			-						
Mar 10 UAB 9.0 9 4 3 2 9 0 0 2 0 0 0 1 1 0 13.4 11.3 4 4.45 Mar 10 UAB 9.0 5 1 1 3 7 1 0 1 1 0 0 2 1 0 2-1 1 0 2-1 12.3 5 4.22 Mar 12 at Louisville 8.0 13 10 8 5 9 3 0 1 0 1 2 1 0 2-1 0 2-1 12.3 5 4.22 Mar 12 at Louisville 8.0 13 10 8 5 9 3 0 1 0 1 2 1 0 8-1 12.5 5 4.45 Mar 15 ALABAMA 9.0 4 0 0 4 14 1 1 0 0 1 0 0 0 0 1-1 0 1.3 5 6 4.22 Mar 17 ALABAMA 9.0 13 8 5 9 10 3 1 1 2 0 1 1 0 8-1 1 1 0 6 8 13.6 6 4.24 Mar 17 ALABAMA 9.0 13 8 5 9 10 3 1 1 2 0 1 1 0 8-1 1 0 6 8 13.6 6 4.24 Mar 17 ALABAMA 9.0 13 8 5 9 10 3 1 1 2 0 1 1 0 0 0 0 1 1 0 1 2 2 1 1 6 6 6 4.05 Mar 20 ARKANSAS-PINE BLUF 8.0 5 2 2 3 14 3 0 0 1 1 0 0 0 0 1 12.2 1 15.6 6 4.05 Mar 20 ARKANSAS-PINE BLUF 7.0 0 0 0 3 12 0 0 0 4 0 1 0 0 0 2 0 12.2 1 15.6 6 4.05 Mar 20 ARKANSAS-PINE BLUF 7.0 0 0 0 3 12 0 0 0 4 0 1 0 0 0 2 50 16.6 6 3.90 Mar 22 at Mizzou 8.0 1 2 0 0 2 6 0 0 0 0 0 1 1 1 1 2 1 1 1 2 16.7 6 3.79 Mar 23 at Mizzou 8.0 1 1 8 8 6 7 7 3 0 2 0 0 3 1 0 1 0 3 0 1 7 7 7 7 3 63 Mar 24 A 4 4 1 1 0 1 1 0 1 0 1 1 1 1 2 1 1 1 1 1 1 1							2									-				
Mart 10 UAB 9.0 5 1 1 3 3 7 1 0 1 1 0 0 2 1 1 0 2-1 12-3 5 422 Mart 12 ant Louisville 9.1 7 4 4 4 10 1 1 1 1 0 0 0 0 2 1 0 0 3 3-4 12-4 5 420 Mart 13 at Louisville 9.1 7 4 4 4 10 1 1 1 1 0 0 0 0 3 3 4 12-4 5 420 Mart 13 at Louisville 9.0 13 10 8 5 9 3 0 1 1 0 1 2 1 0 8-10 12-5 5 4.45 Mart 14 1 0 0 0 0 0 1 0 0 0 1 1 0 1 1 1 1 1							2		•					_	-					
Mart 12 at Louisville 8.0 13 10 8 5 9 3 0 1 0 1 0 0 0 0 3 3.4 12.4 5 4.26  Mart 15 ALABAMA 9.0 13 8 5 9 10 3 1 1 0 0 0 0 0 0 1.0 1.0 1.35 6 4.26  Mart 16 ALABAMA 9.0 13 8 5 9 10 3 1 1 0 0 0 0 0 0 1.0 1.0 1.35 6 4.20  Mart 17 ALABAMA 9.0 13 8 5 9 10 3 1 1 0 0 0 1 1 0 0 0 0 0 1.22  Mart 17 ALABAMA 9.0 15 2 2 3 14 3 0 0 1 1 0 0 0 0 0 1 12.2 14.6 6 4.24  Mart 17 ALABAMA 9.0 15 2 2 2 7 2 0 1 0 0 0 0 0 1 1.2 1 1.2 16.7 6 4.05  Mar 20 ARKANSAS-PINE BLUF 7.0 0 0 0 3 12 0 0 0 0 4 0 1 0 0 0 25.0 16.6 6 3.90  Mar 21 ARKANSAS-PINE BLUF 7.0 0 0 0 0 3 12 0 0 0 0 4 0 1 1 0 0 0 25.0 16.6 6 3.90  Mar 22 ARKANSAS-PINE BLUF 8.0 9 2 1 3 8 8 1 0 0 0 1 0 1 1 0 0 0 25.0 16.6 6 3.90  Mar 23 ARKANSAS-PINE BLUF 8.0 9 2 1 3 8 8 1 0 0 0 1 1 0 1 0 0 0 25.0 16.6 6 3.90  Mar 24 ARKANSAS-PINE BLUF 8.0 9 2 1 3 8 8 1 0 0 0 1 1 0 1 0 0 0 25.0 16.6 6 3.90  Mar 25 ARKANSAS-PINE BLUF 8.0 9 2 1 3 8 8 1 0 0 0 1 1 0 1 0 0 0 25.0 16.6 6 3.90  Mar 26 ARKANSAS-PINE BLUF 8.0 9 2 1 3 8 8 1 0 0 0 1 1 0 1 0 0 0 25.0 16.6 6 3.90  Mar 27 ARKANSAS-PINE BLUF 8.0 9 2 1 3 8 8 1 0 0 0 1 0 0 1 1 1 0 0 3.0 17.7 7 3 6.53  Mar 24 A ARKANSAS-PINE BLUF 8.0 9 2 1 3 8 8 6 7 3 0 2 0 0 0 1 1 1 0 3.0 17.7 7 3 6.53  Mar 24 A ARKANSAS-PINE 8.0 9 0 1 0 0 0 0 0 0 0 0 0 0 1 1 1 0 0 3.0 17.7 7 3 6.53  Mar 24 A ARKANSAS-PINE 8.0 9 0 1 0 0 0 0 0 0 0 0 0 0 0 1 1 1 0 0 3.0 17.7 7 3 6.53  Mar 25 A ARKANSAS-PINE 8.0 9 0 1 0 0 0 0 0 0 0 0 0 0 0 0 1 1 1 0 0 3.0 17.7 7 3 6.53  Mar 26 A ARKANSAS-PINE 8.0 9 0 1 0 0 0 0 0 0 0 0 0 0 0 0 0 0 0 0				5	4		2		1		1									
Mart 3 at Louisville 8.0 13 10 8 5 9 3 0 0 1 0 1 2 1 0 8-10 12-5 5 4.45   Mart 15 ALBAMA 9.0 4 0 0 4 14 1 0 0 1 0 1 2 1 1 0 8-10 12-5 5 4.45   Mart 16 ALBAMA 9.0 13 8 5 9 10 3 1 1 2 0 1 1 1 0 6-8 13-6 6 4.20   Mart 16 ALBAMA 9.0 13 8 5 9 10 3 1 1 2 0 1 1 1 0 6-8 13-6 6 4.20   Mart 17 ALBAMA 9.0 13 8 5 9 10 3 1 1 2 0 1 1 1 0 6-8 13-6 6 4.20   Mart 19 ARKANSAS-PINEBLUF 8.0 5 2 2 2 2 7 2 0 1 1 0 0 0 0 2 2 0 12-2 14-6 6 4.13   Mart 19 ARKANSAS-PINEBLUF 8.0 5 2 2 2 2 7 2 0 1 1 0 0 0 0 2 2 0 12-2 14-6 6 3.90   Mart 22 at Mizzou 8.0 9 2 1 3 3 8 1 0 0 0 1 0 0 1 1 1 1 1-2 16-7 6 3.79   Mart 23 at Mizzou 9.0 2 0 0 2 6 0 0 0 0 1 1 0 0 1 1 1 1-2 16-7 6 3.79   Mart 24 at Mizzou 9.0 15 6 6 2 1 1 2 2 0 0 0 3 1 0 1 5-8 17-8 7 3.63   Mart 26 at Almanon 9.0 15 6 6 2 1 1 2 2 0 0 0 3 1 0 1 5-8 17-8 7 3.63   Mart 26 at Almanon 9.0 15 6 6 2 1 1 2 2 0 0 0 3 1 0 1 5-8 17-8 7 3.63   Mart 26 at Almanon 9.0 15 6 6 2 1 1 2 2 0 0 0 1 1 0 0 0 0 1 5-8 17-8 7 3.63   Mart 27 at Almanon 9.0 15 6 6 2 1 1 2 2 0 0 0 1 1 0 0 0 0 3 5 18-9 8 3.91   Mart 29 at Almanosas 9.0 6 3 3 5 1 2 3 0 2 2 0 0 0 1 1 0 0 0 0 3 5 18-9 8 3.91   Mart 30 at Almanosas 9.0 1 1 5 5 2 8 1 1 0 1 0 0 0 0 0 0 3 5 18-9 8 3.91   Mart 30 at Almanosas 9.0 1 1 1 5 5 2 8 8 1 0 0 1 0 0 0 0 0 0 2 0 1 1 0 0 0 0 0 3 5 18-9 8 3.91   Mart 30 at Almanosas 9.0 1 1 1 5 5 2 2 8 1 1 0 1 1 0 0 0 0 0 0 1 1 2 0 0 1 0 0 0 0					1				1	-	- 1		-							
Mart 15         ALABAMA         9.0         4         0         0         4         1         1         0         0         0         1-10         13-5         6         4         24           Mar 17         ALABAMA         9.0         5         2         2         3         14         3         0         0         1         0         0         0         12-2         14-6         6         4.13           Mar 19         ARKANSAS-PINE BLUF         7.0         0         0         0         1         0         0         0         12-2         14-6         6         4.0           Mar 20         ARKANSAS-PINE BLUF         7.0         0         0         0         3         12         0         0         0         1         1         0         0         25-0         16-6         6         3.90           Mar 22         3         4         0         0         0         0         1         1         0         25-0         16-6         6         3.90           Mar 30         3         4         4         9         2         0         0         0         0         1         1					-				1		1									
**Mar 16								-	3	-	1				-					
Mar 17						Ŭ			ı	0	0			0						
Mar 19										1	1			1		-				
Mar 20										-	0			-						
**Mar 22** at Mizzou											T					-				
**Mar 24** at Mizzou									0											
Mar 24   at Mizzou						-			1	-										
Mar 26														•						
**Mar 30 at Arkansas										-				-		-				
**Mar 30																				
**Mar 31											-									
Apr   22   NORTH ALABAMA		at Arkansas		-					3		2									
*Apr 06 FLORIDA 9.0 5 4 4 3 5 5 0 0 0 2 0 0 1 2 0 12-4 21-10 10 4.04 *Apr 06 FLORIDA 9.0 14 4 4 1 11 4 0 0 0 0 0 0 0 1 12 0 12-10 23-10 10 4.04 *Apr 06 FLORIDA 9.0 12 10 6 4 10 4 0 1 3 0 2 0 1 12-10 23-10 10 4.04 *Apr 08 FLORIDA 9.0 9 2 2 2 2 10 2 0 0 1 0 3 0 1 11-2 24-10 10 4.04 *Apr 08 vs Southern Miss 9.0 9 2 2 2 2 10 2 0 0 1 0 3 0 1 11-2 24-10 10 4.04 *Apr 14 KENTUCKY 9.0 6 2 2 0 14 3 0 0 0 0 0 2 1 0 8-2 25-10 10 3.98 *Apr 14 KENTUCKY 7.0 9 4 4 1 1 10 3 0 2 0 0 1 1 0 0 1 4 25-11 10 4.00 *Apr 14 KENTUCKY 7.0 5 4 4 0 12 1 0 1 0 0 1 0 0 1-4 25-11 10 4.03 *Apr 14 KENTUCKY 7.0 5 4 4 0 12 1 0 1 0 0 1 0 0 1-4 25-11 10 4.03 *Apr 14 KENTUCKY 7.0 5 4 4 0 12 1 0 1 0 0 1 0 0 1 4 25-12 11 3.97 *Apr 18 at Auburn 8.0 7 7 7 7 6 6 7 1 0 1 1 0 0 1 0 0 1 4-7 26-13 11 4.07 *Apr 18 at Auburn 9.0 6 3 3 4 10 0 0 3 0 0 0 1 1 0 5-2 26-12 11 3.97 *Apr 18 at Auburn 9.0 6 3 3 4 10 0 0 0 3 0 0 0 1 1 0 5-3 27-13 12 4.04 *Apr 20 at Auburn 9.2 7 6 3 4 4 2 2 1 0 1 0 1 1 0 1 1 0 1 4-7 26-13 11 4.07 *Apr 23 vs Mississippi State 9.0 7 8 6 5 10 1 0 1 1 1 1 2 0 1 1 8 27-15 12 4.05 *Apr 25 TEXAS A&M 9.0 6 2 2 1 6 6 0 1 1 1 2 0 0 0 0 3-2 30-15 12 3.98 *Apr 26 TEXAS A&M 9.0 6 2 2 1 6 6 0 1 1 2 0 0 0 0 0 3-2 30-15 12 3.94 *Apr 27 TEXAS A&M 9.0 6 2 2 1 6 6 0 1 1 2 0 0 0 0 0 3-2 30-15 12 3.94 *Apr 27 TEXAS A&M 9.0 6 2 2 1 6 6 0 1 1 2 0 0 0 0 0 3-2 30-15 12 3.94 *Apr 27 TEXAS A&M 9.0 6 2 2 1 6 6 0 1 1 2 0 0 0 0 0 3-2 30-15 12 3.94 *Apr 27 TEXAS A&M 9.0 6 2 2 2 1 6 0 0 1 1 0 2 0 0 0 0 3-2 30-15 12 3.94 *Apr 27 TEXAS A&M 9.0 6 2 2 2 1 6 0 0 1 1 0 2 0 0 0 0 3-2 30-15 12 3.94 *Apr 27 TEXAS A&M 9.0 6 2 2 2 1 6 0 0 1 1 0 2 0 0 0 0 0 3-2 30-15 12 3.94 *Apr 27 TEXAS A&M 9.0 6 2 2 2 1 6 0 0 1 1 0 2 0 0 0 0 0 3-2 30-15 12 3.94 *Apr 27 TEXAS A&M 9.0 6 2 2 2 1 6 0 0 1 1 0 2 0 0 0 0 0 3-2 30-15 12 3.94 *Apr 27 TEXAS A&M 9.0 6 2 2 2 1 6 0 0 1 1 0 2 0 0 0 0 0 3-2 30-15 12 3.94 *Apr 27 TEXAS A&M 9.0 6 2 2 2 1 6 0 0 1 1 0 2 0 0 0 0 0 3-2 30-15 12 3.94 *Apr 27 TEXAS A&M 9.0 6 2 2 2 1 6 13 3 1 6 0 0 1 1 0 0 1 1 0 0 1 1 0 0 1 1 2 0 0 0 0										-						-				
*Apr 06 FLORIDA 9.0 14 4 4 1 11 4 0 0 0 0 0 0 0 0 16-4 22-10 10 4.04 *Apr 06 FLORIDA 9.0 12 10 6 4 10 4 0 1 3 0 2 0 1 12-10 23-10 10 4.04 *Apr 09 vs Southern Miss 9.0 9 2 2 2 2 10 2 0 0 1 0 3 0 1 11-2 24-10 10 4.04 *Apr 12 KENTUCKY 9.0 6 2 2 0 14 3 0 0 0 0 0 2 1 0 8-2 25-10 10 3.98 *Apr 14 KENTUCKY 7.0 9 4 4 1 10 3 0 2 0 0 1 0 0 1 4 25-11 10 4.04 *Apr 14 KENTUCKY 7.0 5 4 4 0 12 1 0 1 0 0 1 0 0 1 4 25-11 10 4.04 *Apr 16 MEMPHIS 9.0 4 2 2 4 9 1 0 1 1 0 0 1 0 0 1 4 25-12 10 4.03 *Apr 16 MEMPHIS 9.0 4 2 2 4 9 1 0 1 1 0 0 1 0 5-2 26-12 11 3.97 *Apr 18 at Auburn 8.0 7 7 7 6 7 6 7 1 0 1 1 0 2 1 0 5-2 26-12 11 3.97 *Apr 19 at Auburn 9.0 6 3 3 3 4 10 0 0 0 3 0 0 0 1 0 5-3 27-13 12 4.04 *Apr 20 at Auburn 9.2 7 6 3 4 8 2 0 0 0 0 1 1 0 5-3 27-13 12 4.05 *Apr 25 TEXAS A&M 11.0 6 4 4 2 12 1 0 0 1 1 1 2 0 0 1 1 0 5-6 27-14 12 4.05 *Apr 25 TEXAS A&M 9.0 5 3 2 0 11 0 0 1 1 0 0 0 1 3 0 0 5-4 28-15 12 3.98 *Apr 25 TEXAS A&M 9.0 5 3 2 0 11 0 0 1 1 0 0 0 1 3 3 0 0 0 3 3 0 0 0 0										-				0	-	-				
*Apr 06	*Apr 05						-			-						-				
Apr 12   XENTUCKY	*Apr 06	FLORIDA	9.0		-	4	1	11	4	0	0	0	0		-	0	16-4		10	
*Apr 12 KENTUCKY 7.0 9 4 4 1 10 3 0 0 0 0 2 1 0 8.2 25-10 10 3.98 *Apr 14 KENTUCKY 7.0 9 4 4 1 10 3 0 2 0 0 1 0 0 1-4 25-11 10 4.00 *Apr 14 KENTUCKY 7.0 5 4 4 0 12 1 0 1 0 0 1 0 0 2.4 25-12 10 4.03 *Apr 16 MEMPHIS 9.0 4 2 2 4 9 1 0 1 1 0 0 1 0 0 2 1 0 5-2 26-12 10 4.03 *Apr 18 at Auburn 8.0 7 7 7 6 6 7 1 0 1 1 0 0 1 0 1 4-7 26-13 11 4.07 *Apr 19 at Auburn 9.0 6 3 3 4 10 0 0 3 3 0 0 0 1 0 5-3 27-13 12 4.04 *Apr 20 at Auburn 9.0 6 3 3 4 8 2 0 0 0 0 0 1 0 0 5-6 27-14 12 4.00 *Apr 23 vs Mississippi State 9.0 7 8 6 5 10 1 0 1 1 1 2 0 1 1-8 27-15 12 4.05 *Apr 25 TEXAS A&M 11.0 6 4 4 2 12 1 0 0 1 1 1 2 0 1 1-8 27-15 12 4.03 *Apr 26 TEXAS A&M 9.0 5 3 2 0 11 0 0 1 0 1 0 0 3-2 30-15 12 3.94 May 01 at Suthern Miss 8.0 9 5 5 3 9 1 0 3 1 0 0 0 1 0 3-2 30-15 12 3.94 May 01 at Suthern Miss 8.0 9 5 5 5 3 9 1 0 3 1 0 0 0 0 0 0 3-2 30-15 12 3.94 May 03 at LSU 9.0 5 1 1 2 8 7 0 4 1 1 0 2 0 0 0 0 0 3-5 30-16 12 3.97 *May 04 at LSU 9.0 5 1 1 2 2 2 2 7 3 0 0 0 0 0 0 1 0 0 5-6 32-17 12 4.06 *May 10 MISSISSIPPI STATE 9.0 8 2 2 2 7 3 0 0 0 0 0 0 1 1 0 1 1 5-11 32-20 12 4.33 May 11 MISSISSIPPI STATE 9.0 10 8 2 2 2 7 7 6 1 1 1 1 1 1 1 1 1 1 1 1 1 1 1 1 1	*Apr 06		9.0							0	1	3				1		23-10	10	
*Apr 14 KENTUCKY 7.0 9 4 4 1 10 3 0 2 0 0 1 0 0 1.4 25-11 10 4.00   *Apr 14 KENTUCKY 7.0 5 4 4 0 12 1 0 1 0 0 1 0 0 2.4 25-12 10 4.03   Apr 16 MEMPHIS 9.0 4 2 2 4 9 1 0 1 1 0 0 2 1 0 5-2 26-12 11 3.97   *Apr 18 at Auburn 8.0 7 7 7 7 6 7 1 0 1 1 0 1 0 1 0 1 4-7 26-13 11 4.07   *Apr 19 at Auburn 9.0 6 3 3 4 10 0 0 3 0 0 0 1 0 5-3 27-13 12 4.04   *Apr 20 at Auburn 9.2 7 6 3 4 8 2 0 0 0 0 0 1 0 5-6 27-14 12 4.00   Apr 23 vs Mississippi State 9.0 7 8 6 5 10 1 0 1 1 1 2 0 1 1 8 27-15 12 4.05   *Apr 25 TEXAS A&M 11.0 6 4 4 2 12 1 0 0 1 1 1 2 0 1 1 8 27-15 12 4.05   *Apr 26 TEXAS A&M 9.0 5 3 2 0 11 0 0 1 0 0 3 0 0 5-4 28-15 12 3.98   *Apr 27 TEXAS A&M 9.0 6 2 2 1 6 0 1 1 2 0 0 0 0 3-2 30-15 12 3.94   May 01 at Southern Miss 8.0 9 5 5 3 9 1 0 3 1 0 0 0 0 0 3-8 30-17 12 4.05   *May 03 at LSU 8.0 12 8 7 0 4 1 0 2 0 0 0 0 3-8 30-17 12 4.05   *May 04 at LSU 9.0 5 1 1 2 6 2 0 0 0 0 0 1 0 0 5-1 31-17 12 4.05   *May 04 at LSU 9.0 5 1 1 2 6 2 0 0 0 0 0 1 0 0 5-1 31-17 12 4.05   *May 10 MISSISSIPPI STATE 9.0 18 8 2 2 2 7 3 0 0 0 0 0 1 0 1 0 1 1 5-2 1 1 1 2 4.05   *May 11 MISSISSIPPI STATE 9.0 17 11 11 1 1 1 1 1 1 1 1 1 1 1 1 1 1 1		vs Southern Miss	9.0	9	2	2	2	10	2	0	0	1	0	3	0	1			10	4.04
*Apr 14 KENTUCKY 7.0 5 4 4 9 0 12 1 0 1 0 0 1 0 0 2-4 25-12 10 4.03 Apr 16 MEMPHIS 9.0 4 2 2 4 9 1 0 1 1 0 0 1 0 5-2 26-12 11 3.97 *Apr 18 at Auburn 8.0 7 7 7 6 6 7 1 0 1 1 0 0 1 0 1 4-7 26-13 11 4.07 *Apr 19 at Auburn 9.0 6 3 3 4 10 0 0 0 3 0 0 0 0 1 0 5-3 27-13 12 4.04 *Apr 20 at Auburn 9.2 7 6 3 4 8 2 0 0 0 0 1 0 5-3 27-13 12 4.04 *Apr 23 vs Mississispipi State 9.0 7 8 6 5 10 1 0 1 1 1 1 2 0 1 1 1-8 27-15 12 4.05 *Apr 25 TEXAS A&M 11.0 6 4 4 2 12 1 0 0 0 1 0 3 0 0 5-4 28-15 12 4.03 *Apr 26 TEXAS A&M 9.0 5 3 2 0 11 0 0 0 1 0 3 0 0 5-4 28-15 12 3.94 May 01 at Southern Miss 8.0 9 5 5 3 9 1 0 3 1 0 0 0 0 3 3 0 0 0 3-5 30-16 12 3.97 *May 04 at LSU 8.0 12 8 7 0 4 1 0 2 0 0 0 0 3 3 0 0 0 3-5 30-16 12 3.97 *May 05 at LSU 9.0 5 1 1 2 6 2 0 0 0 0 0 0 1 0 19-15 32-17 12 4.05 *May 10 MISSISSIPPI STATE 9.0 8 2 2 2 7 7 3 0 0 0 0 0 1 0 1 0 19-15 32-17 12 4.16 *May 11 MISSISSIPPI STATE 9.0 17 11 1 1 5 5 5 0 0 0 0 0 1 1 0 0 0 5-6 32-21 12 4.33 May 14 at Arkansas State 8.0 1 3 7 6 0 4 2 2 0 1 0 0 0 0 1 0 0 5-6 32-21 12 4.33 May 15 at Tennessee 8.0 1 3 7 6 0 4 2 2 0 0 0 0 0 0 1 0 5-6 32-21 12 4.33 May 16 at Tennessee 8.0 1 3 7 6 0 4 2 2 0 1 0 0 0 0 1 0 5-6 32-21 12 4.33 May 17 at Tennessee 8.0 1 3 7 6 0 4 2 2 0 0 0 0 0 1 0 5-5 32-21 12 4.33 May 21 at Tennessee 8.0 1 3 7 6 0 4 2 2 0 0 0 0 0 1 0 5-5 32-21 12 4.33 May 22 vs Arkansas 8.0 5 5 5 5 3 5 1 0 0 0 0 0 1 0 3-5 34-24 14 4.38 May 23 vs Texas A&M 9.0 6 2 2 4 7 0 0 1 0 0 1 0 0 5-3 37-24 17 4.24	*Apr 12	KENTUCKY	9.0	6	2	2	0	14	3	0	0	0	0	2	1	0	8-2	25-10	10	3.98
Apr 16         MEMPHIS         9.0         4         2         2         4         9         1         0         1         1         0         2         1         0         5-2         26-12         11         3.97           *Apr 18         at Auburn         8.0         7         7         7         6         7         1         0         1         0         1         4-7         26-13         11         4.07           *Apr 20         at Auburn         9.0         6         3         4         10         0         0         0         1         0         5-3         27-13         12         4.00           Apr 23         vs Mississippi State         9.0         7         8         6         5         10         1         0         1         1         2         0         1         1.82         27-15         12         4.00           *Apr 26         TEXAS A&M         11.0         6         4         4         2         12         1         0         0         1         0         3.32         29-15         12         3.98           *Apr 27         TEXAS A&M         9.0         6         2<	*Apr 14	KENTUCKY	7.0	9	4	4	1	10	3	0	2	0	0	1	0	0	1-4	25-11	10	4.00
Apr 16         MEMPHIS         9.0         4         2         2         4         9         1         0         1         1         0         2         1         0         5-2         26-12         11         3.97           *Apr 18         at Auburn         8.0         7         7         7         6         7         1         0         1         0         1         4-7         26-13         11         4.07           *Apr 20         at Auburn         9.0         6         3         4         10         0         0         0         1         0         5-3         27-13         12         4.00           Apr 23         vs Mississippi State         9.0         7         8         6         5         10         1         0         1         1         2         0         1         1.82         27-15         12         4.00           *Apr 26         TEXAS A&M         11.0         6         4         4         2         12         1         0         0         1         0         3.32         29-15         12         3.98           *Apr 27         TEXAS A&M         9.0         6         2<	*Apr 14	KENTUCKY	7.0	5	4	4	0	12	1	0	1	0	0	1	0	0	2-4	25-12	10	4.03
*Apr 20 at Auburn 9.0 6 3 3 4 10 0 0 0 3 0 0 0 1 0 5-3 27-13 12 4.04 *Apr 20 at Auburn 9.2 7 6 3 4 8 2 0 0 0 0 0 1 0 0 5-6 27-14 12 4.00 Apr 23 vs Mississippi State 9.0 7 8 6 5 10 1 0 1 1 1 1 2 0 1 1 -8 27-15 12 4.05 *Apr 25 TEXAS A&M 11.0 6 4 4 2 12 1 0 0 1 1 0 3 0 0 5-4 28-15 12 4.03 *Apr 26 TEXAS A&M 9.0 5 3 2 0 11 0 0 1 0 0 1 0 3 0 0 5-4 28-15 12 4.03 *Apr 26 TEXAS A&M 9.0 6 2 2 1 1 6 0 1 1 2 0 0 0 0 3 -2 30-15 12 3.94 May 01 at Southern Miss 8.0 9 5 5 3 9 1 0 3 1 0 0 0 0 3-2 30-15 12 3.94 *May 03 at LSU 8.0 12 8 7 0 4 1 0 2 0 0 0 0 3-8 30-17 12 4.05 *May 04 at LSU 9.0 5 1 1 2 6 2 0 0 0 0 0 3-8 30-17 12 4.05 *May 05 at LSU 9.0 5 1 1 2 2 6 2 0 0 0 0 0 1 0 0 5-1 31-17 12 3.98 *May 10 MississiPPI STATE 9.0 8 2 2 2 7 7 3 0 0 0 0 0 1 0 0 5-1 31-17 12 4.16 *May 11 MississiPPI STATE 9.0 10 8 8 6 8 3 0 0 0 1 0 2 2 2 0 5-8 32-19 12 4.20 *May 12 MississiPPI STATE 9.0 17 11 11 5 5 5 5 0 0 0 0 0 0 1 1 5 5-3 32-22 12 4.33 *May 16 at Tennessee 8.0 13 7 6 0 4 2 0 1 0 0 1 0 0 5-4 33-23 12 4.43 *May 18 at Tennessee 8.0 13 7 6 0 4 2 4 3 0 0 0 0 0 1 1 2 5-7 32-23 12 4.43 *May 18 at Tennessee 9.0 6 4 4 2 4 3 0 0 0 0 0 1 1 2 5-7 32-23 12 4.43 *May 18 at Tennessee 9.0 6 4 4 2 4 3 0 0 0 0 0 1 1 2 5-7 32-23 12 4.43 *May 18 at Tennessee 9.0 6 4 4 2 4 3 0 0 0 0 0 1 1 2 5-7 32-23 12 4.43 *May 18 at Tennessee 9.0 6 4 4 2 4 3 0 0 0 0 0 1 1 2 5-7 32-23 12 4.43 *May 18 at Tennessee 9.0 6 4 4 2 4 3 0 0 0 0 0 1 1 2 5-7 32-23 12 4.43 *May 18 at Tennessee 9.0 6 4 4 2 4 3 0 0 0 0 0 1 1 2 5-7 32-23 12 4.43 *May 18 at Tennessee 9.0 6 4 4 2 4 3 0 0 0 0 0 1 1 2 5-7 32-23 12 4.43 *May 18 at Tennessee 9.0 6 4 4 2 4 3 0 0 0 0 0 1 1 2 5-7 32-23 12 4.43 *May 22 vs Arkansas 8.0 5 5 5 5 3 5 5 1 0 0 0 0 0 1 1 0 1 1 1 0 3-5 34-24 14 4.38 *May 23 vs Texas A&M 9.0 4 0 0 4 3 1 1 0 0 0 1 0 0 1 1 1 1 0 3-5 34-24 14 4.38 *May 24 vs Arkansas 9.0 5 2 2 4 7 7 0 0 1 1 0 0 1 1 0 5-3 37-24 17 4.26 *May 25 vs Georgia 9.0 6 3 3 3 6 6 6 0 0 1 3 0 0 1 0 5-3 37-24 17 4.26 *May 25 vs Georgia 9.0 6 3 3 3 6 6 6 0 0 1 3 3 0 0 1 5 4 5-8 37-24 17 4.26 *May 25 vs Georgia 9.0 6 3	Apr 16	MEMPHIS	9.0	4	2	2	4	9	1	0	1	1	0	2	1	0	5-2	26-12	11	3.97
*Apr 20 at Auburn 9.0 6 3 3 4 10 0 0 0 3 0 0 0 1 0 5-3 27-13 12 4.04 *Apr 20 at Auburn 9.2 7 6 3 4 8 2 0 0 0 0 0 1 0 0 5-6 27-14 12 4.00 Apr 23 vs Mississippi State 9.0 7 8 6 5 10 1 0 1 1 1 1 2 0 1 1 -8 27-15 12 4.05 *Apr 25 TEXAS A&M 11.0 6 4 4 2 12 1 0 0 1 1 0 3 0 0 5-4 28-15 12 4.03 *Apr 26 TEXAS A&M 9.0 5 3 2 0 11 0 0 1 0 0 1 0 3 0 0 5-4 28-15 12 4.03 *Apr 26 TEXAS A&M 9.0 6 2 2 1 1 6 0 1 1 2 0 0 0 0 3 -2 30-15 12 3.94 May 01 at Southern Miss 8.0 9 5 5 3 9 1 0 3 1 0 0 0 0 3-2 30-15 12 3.94 *May 03 at LSU 8.0 12 8 7 0 4 1 0 2 0 0 0 0 3-8 30-17 12 4.05 *May 04 at LSU 9.0 5 1 1 2 6 2 0 0 0 0 0 3-8 30-17 12 4.05 *May 05 at LSU 9.0 5 1 1 2 2 6 2 0 0 0 0 0 1 0 0 5-1 31-17 12 3.98 *May 10 MississiPPI STATE 9.0 8 2 2 2 7 7 3 0 0 0 0 0 1 0 0 5-1 31-17 12 4.16 *May 11 MississiPPI STATE 9.0 10 8 8 6 8 3 0 0 0 1 0 2 2 2 0 5-8 32-19 12 4.20 *May 12 MississiPPI STATE 9.0 17 11 11 5 5 5 5 0 0 0 0 0 0 1 1 5 5-3 32-22 12 4.33 *May 16 at Tennessee 8.0 13 7 6 0 4 2 0 1 0 0 1 0 0 5-4 33-23 12 4.43 *May 18 at Tennessee 8.0 13 7 6 0 4 2 4 3 0 0 0 0 0 1 1 2 5-7 32-23 12 4.43 *May 18 at Tennessee 9.0 6 4 4 2 4 3 0 0 0 0 0 1 1 2 5-7 32-23 12 4.43 *May 18 at Tennessee 9.0 6 4 4 2 4 3 0 0 0 0 0 1 1 2 5-7 32-23 12 4.43 *May 18 at Tennessee 9.0 6 4 4 2 4 3 0 0 0 0 0 1 1 2 5-7 32-23 12 4.43 *May 18 at Tennessee 9.0 6 4 4 2 4 3 0 0 0 0 0 1 1 2 5-7 32-23 12 4.43 *May 18 at Tennessee 9.0 6 4 4 2 4 3 0 0 0 0 0 1 1 2 5-7 32-23 12 4.43 *May 18 at Tennessee 9.0 6 4 4 2 4 3 0 0 0 0 0 1 1 2 5-7 32-23 12 4.43 *May 18 at Tennessee 9.0 6 4 4 2 4 3 0 0 0 0 0 1 1 2 5-7 32-23 12 4.43 *May 18 at Tennessee 9.0 6 4 4 2 4 3 0 0 0 0 0 1 1 2 5-7 32-23 12 4.43 *May 22 vs Arkansas 8.0 5 5 5 5 3 5 5 1 0 0 0 0 0 1 1 0 1 1 1 0 3-5 34-24 14 4.38 *May 23 vs Texas A&M 9.0 4 0 0 4 3 1 1 0 0 0 1 0 0 1 1 1 1 0 3-5 34-24 14 4.38 *May 24 vs Arkansas 9.0 5 2 2 4 7 7 0 0 1 1 0 0 1 1 0 5-3 37-24 17 4.26 *May 25 vs Georgia 9.0 6 3 3 3 6 6 6 0 0 1 3 0 0 1 0 5-3 37-24 17 4.26 *May 25 vs Georgia 9.0 6 3 3 3 6 6 6 0 0 1 3 3 0 0 1 5 4 5-8 37-24 17 4.26 *May 25 vs Georgia 9.0 6 3	*Apr 18	at Auburn	8.0	7	7	7	6	7	1	0	1	1	0	1	0	1	4-7	26-13	11	4.07
*Apr 20 at Auburn 9.2 7 6 3 4 8 2 0 0 0 0 1 0 0 5-6 27-14 12 4.00 Apr 23 vs Mississippi State 9.0 7 8 6 5 10 1 0 1 1 1 2 0 1 1.8 27-15 12 4.05 *Apr 25 TEXAS A&M 11.0 6 4 4 2 12 1 0 0 1 1 0 3 0 0 5-4 28-15 12 4.03 *Apr 26 TEXAS A&M 9.0 5 3 2 0 11 0 0 1 0 0 0 1 0 13-3 29-15 12 3.98 *Apr 27 TEXAS A&M 9.0 6 2 2 1 6 0 1 1 2 0 0 0 0 3-2 30-15 12 3.98 *May 01 at Southern Miss 8.0 9 5 5 5 3 9 1 0 3 1 0 0 0 0 3-2 30-15 12 3.94 May 03 at LSU 8.0 12 8 7 0 4 1 0 2 0 0 0 0 3-8 30-17 12 4.05 *May 04 at LSU 9.0 5 1 1 2 6 2 0 0 0 0 0 3-8 30-17 12 4.05 *May 10 MISSISSIPPI STATE 9.0 8 2 2 2 7 3 0 0 0 0 0 1 0 19-15 32-17 12 4.16 *May 10 MISSISSIPPI STATE 9.0 10 8 8 6 8 3 0 0 1 0 2 2 0 5-8 32-19 12 4.20 *May 11 MISSISSIPPI STATE 9.0 17 11 11 5 5 5 5 0 0 0 0 0 1 1 0 0 0 5-6 32-21 12 4.33 May 14 at Arkansas State 8.1 10 6 5 5 8 1 0 1 1 0 0 0 1 1 0 0 5-6 32-21 12 4.33 *May 17 at Tennessee 8.0 13 7 6 0 4 2 0 1 0 0 1 1 0 0 5-6 32-21 12 4.33 *May 17 at Tennessee 8.0 13 7 6 0 4 2 0 1 0 0 1 1 1 2 5-7 32-23 12 4.43 *May 17 vs Mississuri 9.0 7 1 1 1 1 1 0 2 0 0 0 0 1 2 0 0-7 32-22 12 4.33 May 14 at Tennessee 8.0 13 7 6 0 4 2 0 1 0 0 1 2 0 0-7 32-22 12 4.39 *May 17 vs Missouri 9.0 7 1 1 1 1 1 0 2 0 0 0 0 1 2 0 0-7 32-23 13 4.43 *May 22 vs Arkansas 8.0 5 5 5 5 3 5 1 0 0 1 0 0 1 1 0 3-5 34-24 14 4.38 May 23 vs Texas A&M 9.0 4 0 0 4 3 1 0 0 1 0 0 1 0 0 1 3-2 36-24 16 4.26 May 24 vs Arkansas 9.0 5 2 2 4 7 0 0 1 0 0 1 0 0 1 3-2 36-24 16 4.26 May 25 vs Georgia 9.0 6 3 3 6 6 0 0 1 3 0 0 1 0 5-3 37-24 17 4.24	*Apr 19	at Auburn	9.0	6	3	3	4	10	0	0	3	0	0	0	1	0	5-3	27-13	12	4.04
Apr 23         vs Mississippi State         9.0         7         8         6         5         10         1         0         1         1         1         2         0         1         1-8         27-15         12         4.05           *Apr 26         TEXAS A&M         9.0         5         3         2         0         11         0         0         1         0         3         0         0         5-4         28-15         12         4.03           *Apr 27         TEXAS A&M         9.0         6         2         2         1         6         0         1         1         0         0         0         0         3-2         30-15         12         3.98           *Apr 27         TEXAS A&M         9.0         6         2         2         1         6         0         1         1         2         0         0         0         3-2         30-15         12         3.98           *May 01         at Southern Miss         8.0         9         5         5         3         9         1         0         3         1         0         0         0         3-2         30-16         12	*Apr 20	at Auburn	9.2	7	6	3	4	8	2	0	0	0	0	1	0	0	5-6	27-14	12	4.00
*Apr 25 TEXAS A&M	Apr 23	vs Mississippi State		7	8	6	5	10	1	0	1	1	1	2	0	1	1-8	27-15	12	
*Apr 26 TEXAS A&M 9.0 5 3 2 0 11 0 0 1 0 0 0 1 0 13-3 29-15 12 3.98 *Apr 27 TEXAS A&M 9.0 6 2 2 1 6 0 1 1 2 0 0 0 0 0 3-2 30-15 12 3.94 May 01 at Southern Miss 8.0 9 5 5 3 9 1 0 3 1 0 0 0 0 3-5 30-16 12 3.97 *May 03 at LSU 8.0 12 8 7 0 4 1 0 2 0 0 0 0 0 3-5 30-16 12 3.97 *May 04 at LSU 9.0 5 1 1 2 6 2 0 0 0 0 0 1 0 5-1 31-17 12 3.98 *May 05 at LSU 10.0 22 15 13 1 6 3 0 5 1 0 1 1 0 19-15 32-17 12 4.16 *May 10 MISSISSIPPI STATE 9.0 8 2 2 2 7 3 0 0 0 0 0 1 0 1-15 32-17 12 4.16 *May 11 MISSISSIPPI STATE 9.0 10 8 8 6 8 3 0 0 1 1 0 2 2 0 5-8 32-19 12 4.20 *May 12 MISSISSIPPI STATE 9.0 17 11 11 5 5 5 5 0 0 0 0 0 1 1 5-11 32-20 12 4.33 May 14 at Arkansas State 8.1 10 6 5 5 8 1 0 1 1 0 0 0 5-6 32-21 12 4.35 *May 17 at Tennessee 8.0 13 7 6 0 4 2 0 1 0 0 1 1 2 0 0-7 32-22 12 4.39 *May 17 at Tennessee 8.0 7 7 6 11 9 0 0 0 1 1 0 1 2 0 0-7 32-22 12 4.33 *May 18 at Tennessee 9.0 6 4 4 2 4 3 0 0 0 0 0 1 1 2 0 0-7 32-23 12 4.43 *May 18 at Tennessee 9.0 6 4 4 2 4 3 0 0 0 0 0 1 1 2 0 0-7 32-23 12 4.35 *May 18 at Tennessee 9.0 6 4 4 2 4 3 0 0 0 0 0 1 1 2 0 0-7 32-23 12 4.38 May 22 vs Arkansas 8.0 5 5 5 5 3 5 1 0 0 2 0 1 1 0 0 1 1 2 0 2-1 34-23 14 4.36 May 22 vs Arkansas 8.0 5 5 5 5 3 5 1 0 0 2 0 1 1 0 0 1 1 1 0 3-5 34-24 14 4.38 May 23 vs Texas A&M 9.0 4 0 0 4 3 1 0 0 1 0 0 1 0 1 0 1 0 3-2 36-24 15 4.30 May 24 vs Arkansas 9.0 5 2 2 4 4 7 0 0 1 1 0 0 1 1 0 5-3 37-24 17 4.24			11.0	6	4	4	2	12	1	0	0	1	0	3	0	0	5-4	28-15	12	4.03
*Apr 27 TEXAS A&M 9.0 6 2 2 1 6 0 1 1 2 0 0 0 0 3-2 30-15 12 3.94 May 01 at Southern Miss 8.0 9 5 5 3 9 1 0 3 1 0 0 0 0 3-5 30-16 12 3.97 *May 03 at LSU 8.0 12 8 7 0 4 1 0 2 0 0 0 0 0 3-5 30-16 12 3.97 *May 04 at LSU 9.0 5 1 1 2 6 2 0 0 0 0 0 1 0 0 5-1 31-17 12 4.05 *May 05 at LSU 10.0 22 15 13 1 6 3 0 5 1 0 1 1 0 0 19-15 32-17 12 4.16 *May 10 MISSISSIPPI STATE 9.0 8 2 2 2 2 7 3 0 0 0 0 0 0 1 0 0-2 32-18 12 4.12 *May 11 MISSISSIPPI STATE 9.0 10 8 8 6 8 3 0 0 0 1 0 2 2 0 5-8 32-19 12 4.20 *May 12 MISSISSIPPI STATE 9.0 17 11 11 5 5 5 5 0 0 0 0 0 0 1 1 5-11 32-20 12 4.33 May 14 at Arkansas State 8.1 10 6 5 5 8 1 0 1 1 0 0 0 5-6 32-21 12 4.35 *May 16 at Tennessee 8.0 13 7 6 0 0 0 0 0 1 0 1 2 0 0-7 32-22 12 4.39 *May 17 at Tennessee 8.0 13 7 6 0 1 9 0 0 0 1 1 2 0 0-7 32-22 12 4.39 *May 18 at Tennessee 9.0 6 4 4 2 4 3 0 0 0 0 0 1 2 2 0 2-1 34-23 14 4.36 May 21 vs Missouri 9.0 7 1 1 1 1 1 10 2 0 0 0 0 0 1 2 0 2-1 34-23 14 4.36 May 22 vs Arkansas 8.0 5 5 5 5 3 5 1 0 0 1 0 0 1 0 5-3 37-24 17 4.24 May 24 vs Arkansas 9.0 5 2 2 4 7 0 0 1 0 0 1 3 0 0 1 0 5-3 37-24 17 4.24 May 25 vs Georgia 9.0 6 3 3 3 6 6 0 0 1 3 0 0 1 0 5-3 37-24 17 4.24	*Apr 26		9.0	5	3	2	0		0	0	1	0	0	0	1	0	13-3		12	
May 01 at Southern Miss 8.0 9 5 5 3 9 1 0 3 1 0 0 0 0 3-5 30-16 12 3.97   *May 03 at LSU 8.0 12 8 7 0 4 1 0 2 0 0 0 0 0 3-8 30-17 12 4.05   *May 04 at LSU 9.0 5 1 1 2 6 2 0 0 0 0 1 0 5-1 31-17 12 3.98   *May 05 at LSU 9.0 5 1 1 2 6 2 0 0 0 0 1 0 0 5-1 31-17 12 3.98   *May 05 at LSU 9.0 8 2 2 2 7 3 0 0 0 0 1 1 0 19-15 32-17 12 4.16   *May 10 MISSISSIPPI STATE 9.0 8 2 2 2 7 3 0 0 0 0 0 1 0 0-2 32-18 12 4.12   *May 11 MISSISSIPPI STATE 9.0 10 8 8 6 8 3 0 0 1 0 2 2 0 5-8 32-19 12 4.20   *May 12 MISSISSIPPI STATE 9.0 17 11 11 5 5 5 5 0 0 0 0 0 0 1 1 5-11 32-20 12 4.33   May 14 at Arkansas State 8.1 10 6 5 5 8 1 0 1 1 0 0 0 5-6 32-21 12 4.35   *May 16 at Tennessee 8.0 13 7 6 0 4 2 0 1 0 0 1 2 0 0-7 32-22 12 4.39   *May 17 at Tennessee 8.0 7 7 6 11 9 0 0 0 0 1 1 2 0 0-7 32-22 12 4.39   *May 18 at Tennessee 9.0 6 4 4 2 4 3 0 0 0 0 0 1 1 2 5-7 32-23 12 4.43   *May 18 at Tennessee 9.0 6 4 4 2 4 3 0 0 0 0 0 1 2 0 2-1 34-23 14 4.36   May 22 vs Arkansas 8.0 5 5 5 3 5 1 0 0 2 0 1 1 0 0 1 1 0 3-5 34-24 14 4.36   May 23 vs Texas A&M 9.0 4 0 0 4 3 1 0 0 1 0 0 1 0 3-5 37-24 17 4.24   May 24 vs Arkansas 9.0 5 2 2 4 7 0 0 1 0 0 1 0 1 3-2 36-24 16 4.26   May 25 vs Georgia 9.0 6 3 3 6 6 0 0 1 3 0 0 1 0 5-3 37-24 17 4.24			9.0	6	2		1	6	0	1	1	2	0	0	0	0			12	
*May 03 at LSU 8.0 12 8 7 0 4 1 0 2 0 0 0 0 0 3-8 30-17 12 4.05   *May 04 at LSU 9.0 5 1 1 2 6 2 0 0 0 0 1 0 0 5-1 31-17 12 3.98   *May 05 at LSU 10.0 22 15 13 1 6 3 0 5 1 0 1 1 0 19-15 32-17 12 4.16   *May 10 MISSISSIPPI STATE 9.0 8 2 2 2 7 3 0 0 0 0 0 1 0 0-2 32-18 12 4.12   *May 11 MISSISSIPPI STATE 9.0 10 8 8 6 8 3 0 0 1 0 2 2 0 5-8 32-19 12 4.20   *May 12 MISSISSIPPI STATE 9.0 17 11 11 5 5 5 5 0 0 0 0 0 0 1 1 5-11 32-20 12 4.33   May 14 at Arkansas State 8.1 10 6 5 5 8 1 0 1 1 1 0 0 0 0 5-6 32-21 12 4.35   *May 16 at Tennessee 8.0 13 7 6 0 4 2 0 1 0 0 1 2 0 0-7 32-22 12 4.39   *May 17 at Tennessee 8.0 13 7 6 0 4 2 0 1 0 0 1 2 0 0-7 32-22 12 4.39   *May 18 at Tennessee 9.0 6 4 4 2 4 3 0 0 0 0 0 1 1 2 5-7 32-23 12 4.43   *May 18 at Tennessee 9.0 6 4 4 2 4 3 0 0 0 0 0 1 2 0 0-7 32-23 12 4.43   *May 18 at Tennessee 9.0 6 4 4 2 4 3 0 0 0 0 0 1 1 0 5-4 33-23 13 4.42   May 21 vs Missouri 9.0 7 1 1 1 1 10 2 0 0 0 0 1 2 0 2-1 34-23 14 4.36   May 22 vs Arkansas 8.0 5 5 5 3 5 1 0 0 2 0 1 1 0 0 1 1 1-0 3-5 34-24 14 4.38   May 23 vs Texas A&M 9.0 4 0 0 4 3 1 0 0 1 0 0 1 0 1 1 1-0 35-24 15 4.30   May 24 vs Arkansas 9.0 5 2 2 4 7 0 0 0 1 0 0 1 0 1 3-2 36-24 15 4.30   May 25 vs Georgia 9.0 6 3 3 6 6 0 0 1 3 0 0 1 0 5-3 37-24 17 4.24				9			3	9	1	0	3		0	0	0	0			12	
*May 04 at LSU 9.0 5 1 1 2 6 2 0 0 0 0 1 0 1 0 0 5-1 31-17 12 3.98 *May 05 at LSU 10.0 22 15 13 1 6 3 0 5 1 0 1 1 0 19-15 32-17 12 4.16 *May 10 MISSISSIPPI STATE 9.0 8 2 2 2 7 3 0 0 0 0 0 1 0 0 2 32-18 12 4.12 *May 11 MISSISSIPPI STATE 9.0 10 8 8 6 8 3 0 0 1 0 2 2 0 5-8 32-19 12 4.20 *May 12 MISSISSIPPI STATE 9.0 17 11 11 5 5 5 5 0 0 0 0 0 0 1 1 5-11 32-20 12 4.33 *May 14 at Arkansas State 8.1 10 6 5 5 5 8 1 0 1 1 1 0 0 0 0 5-6 32-21 12 4.35 *May 16 at Tennessee 8.0 13 7 6 0 4 2 0 1 0 0 1 1 2 0 0-7 32-22 12 4.39 *May 17 at Tennessee 8.0 13 7 6 0 4 2 0 1 0 0 1 1 2 5-7 32-23 12 4.43 *May 18 at Tennessee 9.0 6 4 4 2 4 3 0 0 0 0 0 1 2 5-7 32-23 12 4.43 *May 18 at Tennessee 9.0 6 4 4 2 4 3 0 0 0 0 0 1 2 5-4 33-23 13 4.42 May 21 vs Missouri 9.0 7 1 1 1 1 10 2 0 0 0 0 1 2 0 2-1 34-23 14 4.36 May 22 vs Arkansas 8.0 5 5 5 3 5 1 0 0 2 0 1 1 0 0 1 1 1 0 3-5 34-24 14 4.38 May 23 vs Texas A&M 9.0 4 0 0 4 3 1 0 0 1 0 0 1 0 1 1 1-0 35-24 15 4.38 May 24 vs Arkansas 9.0 5 2 2 4 7 0 0 1 0 0 1 0 1 3-2 36-24 15 4.36 May 25 vs Georgia 9.0 6 3 3 6 6 6 0 0 1 3 0 0 1 0 5-3 37-24 17 4.24							0		1	0		0	0	0	0	0			12	
*May 05 at LSU 10.0 22 15 13 1 6 3 0 5 1 0 1 1 0 19-15 32-17 12 4.16 16 18 10 10 19 19 15 32-17 12 4.16 16 18 10 10 19 19 19 19 19 19 19 19 19 19 19 19 19						1	2	6	2	0				1						
*May 10 MISSISSIPPI STATE 9.0 8 2 2 2 7 3 0 0 0 0 0 1 0 0-2 32-18 12 4.12 *May 11 MISSISSIPPI STATE 9.0 10 8 8 6 8 3 0 0 1 0 2 2 0 5-8 32-19 12 4.20 *May 12 MISSISSIPPI STATE 9.0 17 11 11 5 5 5 5 0 0 0 0 0 1 1 5 5-11 32-20 12 4.33 May 14 at Arkansas State 8.1 10 6 5 5 8 1 0 1 1 0 0 0 0 5-6 32-21 12 4.35 *May 16 at Tennessee 8.0 13 7 6 0 4 2 0 1 0 0 1 2 0 0-7 32-22 12 4.39 *May 17 at Tennessee 8.0 7 7 6 11 9 0 0 0 1 0 1 1 2 5-7 32-23 12 4.43 *May 18 at Tennessee 9.0 6 4 4 2 4 3 0 0 0 0 1 1 2 5-7 32-23 12 4.43 *May 18 at Tennessee 9.0 6 4 4 2 4 3 0 0 0 0 0 1 0 5-4 33-23 13 4.42 May 21 vs Missouri 9.0 7 1 1 1 1 10 2 0 0 0 0 1 2 0 2-1 34-23 14 4.36 May 22 vs Arkansas 8.0 5 5 5 3 5 1 0 0 2 0 1 1 0 0 1 1 1 0 3-5 34-24 14 4.38 May 23 vs Texas A&M 9.0 4 0 0 4 3 1 0 0 1 0 0 1 1 1 1-0 35-24 15 4.30 May 24 vs Arkansas 9.0 5 2 2 4 7 0 0 1 0 0 1 0 1 3-2 36-24 16 4.26 May 25 vs Georgia 9.0 6 3 3 6 6 0 0 1 3 0 0 1 0 5-3 37-24 17 4.24														1						
*May 11 MISSISSIPPI STATE 9.0 10 8 8 6 8 3 0 0 1 0 2 2 0 5-8 32-19 12 4.20   *May 12 MISSISSIPPI STATE 9.0 17 11 11 5 5 5 5 0 0 0 0 0 1 1 5-11 32-20 12 4.33   May 14 at Arkansas State 8.1 10 6 5 5 8 1 0 1 1 0 0 0 0 5-6 32-21 12 4.35   *May 16 at Tennessee 8.0 13 7 6 0 4 2 0 1 0 0 1 2 0 0-7 32-22 12 4.39   *May 17 at Tennessee 8.0 7 7 6 11 9 0 0 0 1 0 1 1 2 5-7 32-23 12 4.43   *May 18 at Tennessee 9.0 6 4 4 2 4 3 0 0 0 0 1 1 2 5-7 32-23 12 4.43   *May 18 at Tennessee 9.0 6 4 4 2 4 3 0 0 0 0 0 1 0 5-4 33-23 13 4.42   May 21 vs Missouri 9.0 7 1 1 1 10 2 0 0 0 0 1 2 0 2-1 34-23 14 4.36   May 22 vs Arkansas 8.0 5 5 5 3 5 1 0 0 2 0 1 1 0 3-5 34-24 14 4.38   May 23 vs Texas A&M 9.0 4 0 0 4 3 1 0 0 1 0 0 1 1 1-0 35-24 15 4.30   May 24 vs Arkansas 9.0 5 2 2 4 7 0 0 1 0 0 1 0 1 3-2 36-24 16 4.26   May 25 vs Georgia 9.0 6 3 3 6 6 0 0 1 3 0 0 1 0 5-3 37-24 17 4.24	*May 10	MISSISSIPPI STATE					2	-						Ò	- :					
*May 12 MISSISSIPPI STATE 9.0 17 11 11 5 5 5 5 0 0 0 0 0 1 1 5-11 32-20 12 4.33 May 14 at Arkansas State 8.1 10 6 5 5 8 1 0 1 1 0 0 0 0 0 5-6 32-21 12 4.35 *May 16 at Tennessee 8.0 13 7 6 0 4 2 0 1 0 0 1 2 0 0-7 32-22 12 4.39 *May 17 at Tennessee 8.0 7 7 6 11 9 0 0 0 1 0 1 1 2 5-7 32-23 12 4.43 *May 18 at Tennessee 9.0 6 4 4 2 4 3 0 0 0 0 1 0 1 1 2 5-7 32-23 12 4.43 *May 21 vs Missouri 9.0 7 1 1 1 1 10 2 0 0 0 0 1 2 0 2-1 34-23 13 4.42 May 22 vs Arkansas 8.0 5 5 5 3 5 1 0 0 2 0 1 1 0 0 5-3 34-24 14 4.38 May 23 vs Texas A&M 9.0 4 0 0 4 3 1 0 0 1 0 0 1 1 1 1-0 35-24 15 4.30 May 24 vs Arkansas 9.0 5 2 2 4 7 0 0 1 0 0 1 0 1 3-2 36-24 16 4.26 May 25 vs Georgia 9.0 6 3 3 6 6 0 0 1 3 0 0 1 0 5-3 37-24 17 4.24	*May 11																			
May 14       at Arkansas State       8.1       10       6       5       5       8       1       0       1       1       0       0       0       5-6       32-21       12       4.35         *May 16       at Tennessee       8.0       13       7       6       0       4       2       0       1       0       0       0-7       32-22       12       4.39         *May 17       at Tennessee       8.0       7       7       6       11       9       0       0       0       1       0       1       1       2       5-7       32-23       12       4.43         *May 18       at Tennessee       9.0       6       4       4       2       4       3       0       0       0       0       1       0       5-4       33-23       13       4.42         May 21       vs Missouri       9.0       7       1       1       1       0       2       0       0       0       0       1       1       2       0       2-1       34-23       14       4.36         May 22       vs Arkansas       8.0       5       5       5       3       5<						11					- :	-								
*May 16 at Tennessee 8.0 13 7 6 0 4 2 0 1 0 0 1 2 0 0-7 32-22 12 4.39 *May 17 at Tennessee 8.0 7 7 6 11 9 0 0 0 1 0 1 1 2 5-7 32-23 12 4.43 *May 18 at Tennessee 9.0 6 4 4 2 4 3 0 0 0 0 0 1 0 5-4 33-23 13 4.42 May 21 vs Missouri 9.0 7 1 1 1 10 2 0 0 0 0 1 2 0 2-1 34-23 14 4.36 May 22 vs Arkansas 8.0 5 5 5 3 5 1 0 0 2 0 1 1 0 3-5 34-24 14 4.38 May 23 vs Texas A&M 9.0 4 0 0 4 3 1 0 0 1 0 0 1 1 1 1-0 35-24 15 4.30 May 24 vs Arkansas 9.0 5 2 2 4 7 0 0 1 0 0 1 0 1 3-2 36-24 16 4.26 May 25 vs Georgia 9.0 6 3 3 6 6 0 0 1 3 0 0 1 0 5-3 37-24 17 4.24							5				1							32-21		4.35
*May 17 at Tennessee 8.0 7 7 6 11 9 0 0 0 1 0 1 1 2 5-7 32-23 12 4.43 *May 18 at Tennessee 9.0 6 4 4 2 4 3 0 0 0 0 0 1 0 5-4 33-23 13 4.42 May 21 vs Missouri 9.0 7 1 1 1 1 10 2 0 0 0 0 1 2 0 2-1 34-23 14 4.36 May 22 vs Arkansas 8.0 5 5 5 3 5 1 0 0 2 0 1 1 0 3-5 34-24 14 4.38 May 23 vs Texas A&M 9.0 4 0 0 4 3 1 0 0 1 0 0 1 1 1-0 35-24 15 4.30 May 24 vs Arkansas 9.0 5 2 2 4 7 0 0 1 0 0 1 0 1 3-2 36-24 16 4.26 May 25 vs Georgia 9.0 6 3 3 6 6 0 0 1 3 0 0 1 0 5-3 37-24 17 4.24									-		1	-		1						1 30
*May 18 at Tennessee 9.0 6 4 4 2 4 3 0 0 0 0 0 1 0 5-4 33-23 13 4.42 May 21 vs Missouri 9.0 7 1 1 1 10 2 0 0 0 0 1 2 0 2-1 34-23 14 4.36 May 22 vs Arkansas 8.0 5 5 5 3 5 1 0 0 2 0 1 1 0 3-5 34-24 14 4.38 May 23 vs Texas A&M 9.0 4 0 0 4 3 1 0 0 1 0 0 1 1 1-0 35-24 15 4.30 May 24 vs Arkansas 9.0 5 2 2 4 7 0 0 1 0 0 1 0 1 3-2 36-24 16 4.26 May 25 vs Georgia 9.0 6 3 3 6 6 0 0 1 3 0 0 1 0 5-3 37-24 17 4.24											0	-		1						1.00
May 22       vs Arkansas       8.0       5       5       5       3       5       1       0       0       2       0       1       1       0       3-5       34-24       14       4.38         May 23       vs Texas A&M       9.0       4       0       0       4       3       1       0       0       1       0       0       1       1-0       35-24       15       4.30         May 24       vs Arkansas       9.0       5       2       2       4       7       0       0       1       0       0       1       3-2       36-24       16       4.26         May 25       vs Georgia       9.0       6       3       3       6       6       0       0       1       0       0       1       0       5-3       37-24       17       4.24												-		0						4.40
May 22       vs Arkansas       8.0       5       5       5       3       5       1       0       0       2       0       1       1       0       3-5       34-24       14       4.38         May 23       vs Texas A&M       9.0       4       0       0       4       3       1       0       0       1       0       0       1       1-0       35-24       15       4.30         May 24       vs Arkansas       9.0       5       2       2       4       7       0       0       1       0       0       1       3-2       36-24       16       4.26         May 25       vs Georgia       9.0       6       3       3       6       6       0       0       1       0       0       1       0       5-3       37-24       17       4.24			9.0		-				3									34 33		1.42
May 23 vs Texas A&M 9.0 4 0 0 4 3 1 0 0 1 0 0 1 1 1-0 35-24 15 4.30 May 24 vs Arkansas 9.0 5 2 2 4 7 0 0 1 0 0 1 0 1 3-2 36-24 16 4.26 May 25 vs Georgia 9.0 6 3 3 6 6 0 0 1 3 0 0 1 0 5-3 37-24 17 4.24	May 22					•			4		-									
May 24 vs Arkansas 9.0 5 2 2 4 7 0 0 1 0 0 1 0 1 3-2 36-24 16 4.26 May 25 vs Georgia 9.0 6 3 3 6 6 0 0 1 3 0 0 1 0 5-3 37-24 17 4.24	May 22	vo Toyoo A 9 M							1		-			-						4.30
May 25 vs Georgia 9.0 6 3 3 6 6 0 0 1 3 0 0 1 0 5-3 37-24 17 4.24					-				I		1	-		-				26.24		
Totals 534.2 515 290 252 197 520 108 6 52 40 2 51 41 19 408-290 37-24 17 4.24						2					1			-						
Totals 334.2 313 230 232 137 320 100 0 32 40 2 31 41 13 400-290 37-24 17 4.24		və Georgia				2F2					E)						108 200			
	iviais		JJ4.Z	010	230	232	131	J2U	100	U	JZ	40	2	31	41	13	700-230	31-24	17	4.24



#### 2019 OLE MISS BASEBALL Games Summary for Ole Miss (as of May 25, 2019) (All games)



Score by inn Ole Miss Opponents	i <b>ngs 1</b> 43 27	3 45	<b>3</b> 54 5 32 5			<b>7 8</b> 48 31 22 34	<b>9</b> 22 23	<b>EX</b> 7 4	<b>Total</b> 408 290
			J_ J	, ,,				•	230
	Record when Over Conferer Non-Conferer Home gam Away gam Neutral s Day gam Night gam vs Left star vs Right star	37-24 16-14 21-10 22-9 10-13 5-2 23-13 14-11 7-12 30-12			Afte  Afte	tr r 7 le tr  r 8 le tr	eading railing tied eading railing tied eading railing tied	28-2 4-20 5-2 30-1 2-19 4-2 30-1 0-20 5-1	
	1-Run gam 2-Run gam 5+Run gam Extra innir	nes nes nes ngs	10-6 5-8 15-4 2-2			2+	home		15-14 9-5 13-5
	Shuton Scoring 0-2 ru 3-5 ru	ıns	4-2 4-7 11-13		Oppo	onent 0 1 	l hom		19-10 11-9 7-5
	6-9 rı 10+ rı	ins ins	6-3 16-1				1	errors error errors	19-8 11-9 7-7
0	pponent 0-2 רנ 3-5 רנ 6-9 רנ 10+ רנ	ıns ıns	16-2 14-7 5-11 2-4		C	Opp. ma	1	error	13-6 9-10 15-8
	ored in 1st inni Opp. scored in Scores fi Opp. scores fi	1st rst	14-8 6-9 22-11 15-13		0	Out-hi ut-hit by H	y opp		29-4 6-18 2-2
Record when Runs 0 W-L 0-2	n team scores 1 2 2-3 2-2	3 3-5	4 1-1	5 7-7	6 2-2	7 2 2-0	8 1-		9 10+ 0 16-1
Record when Runs 0 W-L 4-0	n opponent so 1 2 4-0 8-2	3 7-1	4 6-3	5 1-3	6 3-2	7 2 0-3	8 1-		9 10+ 1 2-4
Inn. 1	n leading afte 2 3 17-6 23-6	4	5 25-3	6 28-2	7 30-1	8 1 30-1			
Record when trailing after:         Inn.       1       2       3       4       5       6       7       8         W-L       3-7       5-12       5-12       9-18       9-17       4-20       2-19       0-20									
Record when Inn. 1 W-L 23-12	n tied after: 2 3 15-6 9-6	4 5-3	5 3-4	6 5-2	7 4-2				
Current winni	na streak: 3								

Current winning streak: 3 Longest winning streak: 6 Longest losing streak: 6

Home attendance : 276239 ( 31 dates avg = 8910 ) Away attendance : 122231 ( 30 dates avg = 4074 ) Total attendance: 398470 ( 61 dates avg = 6532 )



#### 2019 OLE MISS BASEBALL Miscellaneous Stats for Ole Miss (as of May 25, 2019) (All games)



Multiple Hit Games	2	3	4	5+	Total
15 Grae Kessinger	18	7	1	1	27
14 Cole Zabowski	14	6	1	-	21
2 Ryan Olenek	12	6	2	-	20
6 Thomas Dillard	12	3	2	-	17
10 Tyler Keenan	7	7	-	1	15
3 Anthony Servideo	12	3	-	-	15
13 Cooper Johnson	6	1	1	-	8
1 Jacob Adams	5	-	1	-	6
35 Kevin Graham	6	-	-	-	6
11 Chase Cockrell	2	1	-	-	3
4 Knox Loposer	2	-	-	-	2
25 Tim Elko	1	-	-	-	1
TEAM	97	34	8	2	141

Multiple RBI Games	2	3	4	5+	Total
10 Tyler Keenan	10	3	1	2	16
6 Thomas Dillard	8	1	-	1	10
14 Cole Zabowski	3	3	3	-	9
2 Ryan Olenek	7	-	-	1	8
35 Kevin Graham	3	2	2	-	7
15 Grae Kessinger	3	2	-	2	7
13 Cooper Johnson	4	-	1	1	6
3 Anthony Servideo	5	-	-	-	5
7 Josh Hall	2	-	-	-	2
1 Jacob Adams	2	-	-	-	2
4 Knox Loposer	1	1	-	-	2
11 Chase Cockrell	2	-	-	-	2
44 Carl Gindl	-	-	1	-	1
8 Justin Bench	1	-	-	-	1
TEAM	51	12	8	7	78

Hitting Streaks	Longest	Current	Reached Base Streaks	Longest	Current
6 Thomas Dillard	15	7	15 Grae Kessinger	40	2
14 Cole Zabowski	14	1	6 Thomas Dillard	18	7
2 Ryan Olenek	11	1	10 Tyler Keenan	17	1
35 Kevin Graham	10	2	2 Ryan Olenek	17	1
15 Grae Kessinger	10	2	14 Cole Zabowski	14	1
3 Anthony Servideo	8	1	35 Kevin Graham	14	2
13 Cooper Johnson	8	-	3 Anthony Servideo	12	2
10 Tyler Keenan	7	1	13 Cooper Johnson	10	2
44 Carl Gindl	4	1	1 Jacob Adams	5	2
4 Knox Loposer	3	-	11 Chase Cockrell	5	-
11 Chase Cockrell	3	-	44 Carl Gindl	4	1
1 Jacob Adams	2	-	25 Tim Elko	3	-
7 Josh Hall	2	-	4 Knox Loposer	3	-
25 Tim Elko	2	-	32 Michael Fitzsimmons	2	1
32 Michael Fitzsimmons	1	-	7 Josh Hall	2	-
8 Justin Bench	1	-	8 Justin Bench	2	2



1 • Jacob Adams Sr. • IF • 1L Conway, Ark. Crowder College



2 • Ryan Olenek Sr. • OF/IF • 3L Winter Park, Fla. Trinity Prep



3 • Anthony Servideo So. • IF • 1L Jupiter, Fla. Jupiter HS



4 • Knox Loposer Fr. • C • HS Madison, Miss. Jackson Prep



6 • Thomas Dillard Jr. • OF/C • 2L Oxford, Miss. Oxford HS



7 • Josh Hall Fr. • OF • HS Birmingham, Ala. Homewood, HS



8 • Justin Bench Fr. • IF • HS Redington Beach, Fla. Calvary Christian



9 • Michael Spears So. • OF • 1L Winter Park, Fla. Orangewood Christian



10 • Tyler Keenan So. • IF • 1L Clayton, N.C. Cleveland HS



11 • Chase Cockrell Sr. • IF/OF • 2L Bastrop, La. Hinds CC



12 • Greer Holston Jr. • RHP • 2L Long Beach, Miss. IMG Academy



13 • Cooper Johnson Jr. • C • 2L Mundelein, III. Carmel Catholic HS



Jr. • IF • 2L Lawrenceville, Ga. Collins Hill HS



15 • Grae Kessinger Jr. • IF • 2L Oxford, Miss. Oxford HS



17 • Gunnar Hoglund Fr. • RHP/IF • HS Hudson, Fla. Dayspring Christian



18 • Connor Green Sr. • RHP • 3L Collierville, Tenn. St. Georges HS



Jr. • C • JC

Montevallo, Ala.

Itawamba CC



20 • Will Ethridge Jr. • RHP • 2L Lilburn, Ga. Parkview HS



21 • Jordan Fowler So. • LHP • 1L Union City, Tenn. Dyer County HS



22 • Kaleb Hill Fr. • LHP • HS Pine Bluff, Ark. Watson Chapel



24 • Zack Phillips Jr. • LHP • JC Texarkana, Ark. Grayson CC



25 • Tim Elko So. • IF/OF • 1L Lutz, Fla. Hillsborough HS



26 • Doug Nikhazy Fr. • LHP/OF • HS Windermere, Fla. West Orange HS



27 • Taylor Broadway Jr. • RHP • JC Cypress, Texas Tyler JC



28 • Austin Miller Jr. • RHP • 1L North Liberty, Iowa Kirkwood CC



29 • Max Cioffi So. • RHP • 1L Chicago, III. Saint Patrick HS



31 • Colin Coates Sr. • RHP • 1L Nesbit, Miss. Hinds CC



32 • Michael Fitzsimmons R-Sr. • IF • 3L Eads, Tenn. Memphis Univ. School



34 • Tyler Myers Jr. • RHP • JC Houston, Texas Paris JC



35 • Kevin Graham Fr. • IF • HS O'Fallon, Mo. Westminster Christian



38 • Logan Savell Fr. • HRP • HS Madison, Miss. Madison Central HS



39 • Jacob Steinberg Fr. • RHP • HS Darnestown, Md. St. John's College



40 • Houston Roth Jr. • RHP • 2L Oxford, Miss. Oxford HS



41 Pierce Smith Sr. • LHP • 1L Marietta, Ga. Walton HS



44 • Carl Gindl So. • OF • 1L Cantonment, Fla. Pensacola Catholic



58 • Ray Falk Jr. • RHP • JC Pacifica, Calif. Skyline College



65 • Parker Caracci R-Jr. • RHP • 2L Jackson, Miss. Jackson Prep



5 • Mike Bianco Head Coach 19th Season



15 • Carl Lafferty Assistant Coach 13th Season



30 • Mike Clement Assistant Coach 5th Season



23 • Marc MacMillan Volunteer Assistant Coach 6th Season



Chris Cleary
Director of Operations
External Affairs



Chris Goudoras Director of Operations Internal Affairs



Josh Porter Senior Athletic Trainer



Zach Boone Strength and Conditioning