



BLACK & GOLD SPRING GAME • SAT., MARCH 21



SPRING DRILLS START FEB. 16

Welcome to Vanderbilt Spring Practice 2015 – and the second directed by Commodore Head Coach **Derek Mason**.

The Commodores will start spring drills on Monday, Feb. 16, the earliest start date in the Southeastern Conference.

Mason has scheduled morning practices on Mondays, Wednesdays and Fridays through mid-March, leading to the squad's annual Black & Gold Spring Game on Saturday, March 21.

Mason is able to move Spring Practice up on campus due to the team's indoor practice facility available on inclement weather days.

Interviews with Mason, assistant coaches and Vanderbilt student-athletes will be available at the conclusion of practice.

The first week of practice is open to media outlets.

2015 VANDERBILT SPRING PRACTICE SCHEDULE							
Sunday	Monday	Tuesday	Wednesday	Thursday	Friday	Saturday	
	Feb. 16 Practice #1 Starts at 7:15 am	Feb. 17	Feb. 18 Practice #2 Starts at 7:15 am	Feb. 19	Feb. 20 Practice #3 Starts at 7:15 am	Feb. 21 Practice #4 Starts at 10:45 am	
Feb. 22	Feb. 23 Practice #5 Starts at 7:15 am	Feb. 24	Feb. 25 Practice #6 Starts at 7:15 am	Feb. 26	Feb. 27 Practice #7 Starts at 7:15 am	Feb. 28 Team off - Spring Break	
March 1 Team off - Spring Break	March 2 Team off - Spring Break	March 3 Team off - Spring Break	March 4 Team off - Spring Break	March 5 Team off - Spring Break	March 6 Team off - Spring Break	March 7 Team off - Spring Break	
March 8	March 9 Practice #8 Starts at 7:15 am	March 10	March 11 Practice #9 Starts at 7:15 am	March 12	March 13 Practice #10 Starts at 7:15 am	March 14 Practice #11 Starts at 10:45 am	
March 15	March 16 Practice #12 Starts at 7:15 am	March 17	March 18 Practice #13 Starts at 7:15 am	March 19	March 20 Practice #14 Starts at 7:15 am	March 21 Black & Gold Game Starts @ 1 pm Vanderbilt Stadium	

2015 Vanderbilt Spring Guide

VANDERBILT COMMODORES

COMMODORE FACTS

COACHES & STAFF

Derek Mason Head Coach/Def. Coordinator
Andy LudwigOffensive Coordinator/QBs
Kenwick Thompson Assoc. Head Coach/LBs
Charles BankinsSpecial Teams Coord./RBs
Gerry GdowskiRecruiting Coordinator/TEs
Cortez HanktonWide Receivers
Keven Lightner Offensive Line
Frank Maile Defensive Line
Marc MattioliSafeties
Brett MaxieCornerbacks
Ryan AndersonGraduate Assistant (Def.)
Chris MarveGraduate Assistant (Def.)
A.J. HaaseGraduate Assistant (Off.)
Chandler HenleyGraduate Assistant (Off.)
James Dobson Director, Sports Performance
Cedric Calhoun Assistant., Strength
Tyler ClarkeAssistant., Strength
Ben SchumacherAssistant., Strength
Johnell Thomas Graduate Assistant, Strength
Jason GroomsDirector of Football Operations
Matt BritainAsst. Dir., Football Operations
Tyler Barnes Director of Player Personnel
Eric Lammers Asst. Dir., Player Personnel
Vavae Tata Asst., Player Development
Tom BossungHead Athletic Trainer
Chris SingletonHead Equipment Manager

A QUICK LOOK

Head CoachDer	ek Mason (No. Arizona)
Career Record	3-9 (2nd year)
2014 Team Record	3-9
2014 SEC Record	0-8 (7th in SEC East)
Home	3-4
Away	0-4
Neutral	0-1
Home Attendance	
Number of Bowl Appe	arances7
All-Time Bowl Record.	
Last Bowl	2013 BBVA Compass
Last Bowl W/L	Houston (W, 41-24)

GENERAL INFORMATION

Founded
Nickname
ColorsBlack and Gold ConferenceVanderbilt Stadium (40,350)
ConferenceSoutheastern StadiumVanderbilt Stadium (40,350)
Stadium Vanderbilt Stadium (40,350)
SurfaceSynthetic (Shaw Sportexe)
All-Time Record 584-592-50 (.497)
Nicholas S. Zeppos Chancellor
David Williams II Athletics Director
Kevin Colon Assoc. Athletics Director/Football

COMMUNICATIONS

Primary Contact	Larry Leathers
Emaillarry.lea	athers@vanderbilt.edu
Cell	(615) 480-8226
Vandy Football Twitter.	@VandyFootball
Head Coach Twitter	@CoachDerekMason
Athletics' Website	vucommodores.com

2015 VANDERBILT SCHEDULE

Date	Opponent	Kickoff	Location	Venue
Sept. 5	Western Kentucky	TBA	Nashville	Vanderbilt Stadium
Sept. 12	Georgia *	TBA	Nashville	Vanderbilt Stadium
Sept. 19	Austin Peay	TBA	Nashville	Vanderbilt Stadium
Sept. 26	@ Ole Miss *	TBA	Oxford, Miss.	Vaught-Hemingway Stadium
Oct. 3	@ MTSU	TBA	Murfreesboro	Floyd Stadium
Oct. 17	@ South Carolina *	TBA	Columbia, S.C.	Williams-Brice Stadium
Oct. 24	vs. Missouri *	TBA	Nashville	Vanderbilt Stadium
Oct. 31	@ Houston	TBA	Houston, Texas	TDECU Stadium
Nov. 7	@ Florida *	TBA	Gainesville, Fla.	Ben Hill Griffin Stadium
Nov. 14	Kentucky *	TBA	Nashville	Vanderbilt Stadium
Nov. 21	Texas A&M *	TBA	Nashville	Vanderbilt Stadium
Nov. 28	@ Tennessee *	TBA	Knoxville	Neyland Stadium

2014 SCHEDULE/RESULTS

Date	AP/USAT	Opponent	TV	Site	Result
Aug. 28	-/-	Temple	SECN	on campus	L, 7-37
Sept. 6	-/-	Ole Miss	ESPN	LP Field, Nashville	L, 3-41
Sept. 13	-/-	Massachusetts	FSN	on campus	W, 34-31
Sept. 20	-/-	#14 South Carolina	SECN	on campus	L, 34-48
Sept. 27	-/-	Kentucky	SECN	Lexington, Ky.	L, 7-17
Oct. 4	-/-	#13 Georgia	SECN	Athens, Ga.	L, 17-44
Oct. 1	-/-	Charleston So.	FSN	on campus	W, 21-20
Oct. 25	-/-	Missouri	SECN	Columbia, Mo.	L, 14-24
Nov. 1	-/-	Old Dominion	ESPNU	on campus	W, 42-28
Nov. 8	-/-	Florida	SECN	on campus	L, 10-34
Nov. 22	-/-	#4 Miss. State	TBA	Starkville, Miss.	L, 0-51
Nov. 29	-/-	Tennessee	TBA	on campus	L, 17-24

2014 VANDERBILT INDIVIDUAL STATISTICAL LEADERS

Rushing	G	Att.	Net.	Avg.	TD		Long	Avg./G
• Ralph Webb	12	212	912	4.3	4		28	76.0
Dallas Rivers	12	61	218	3.6	2		12	18.2
Passing	G	Effic.	CompAttINT	Pct.	Yard	ls	TD	Avg./G
Johnny McCrary	7	114.8	- 78-152-8		98	35	9	140.7
Patton Robinette	6	126.9	43-67-3	64,2	45	54	3	75.7
 Wade Freebeck 	5	81.8	34-72-5	47.2	37	6	1	75.2
Receiving	G	Rec.	Yards	Avq.	TD		Long	Avg./G
Steven Scheu	12	39	525	13.5	4		44	43.8
 Latevius Rayford 	12	36	350	9.7	1		24	29.2
• C.J. Duncan	11	28	441	15.8	4		65	40.1
Davis Dudchock	10	17	261	15.4	1		50	26.1
Chandler Dorrell	11	10	118	11.8	0		36	10.7
Defense	G	UA-A-TT	TFL/Yds.	Sacks	INT	PBU	FF/F	<u>r oh</u>
 Nigel Bowden (LB) 	11	37-41-78	2.0-12	1.0-7	0-0	1	1/0	2
• Zach Cunningham (LB)	11	37-30-67	6.5-13	1.5-7	0-0	2	1/0	1
 Torren McGaster (CB) 	12	46-20-66	3.5-9	0.0-0	2-6	5	1/0	0
• Stephen Weatherly (LB)	12	30-25-55	12.5-47	4.5-32	0-0	1	1/0	2
 Andrew Williamson (Saf) 	12	32-22-54	4.0-9	0.0-0	0-0	3	0/0	1
 Darreon Herring (LB) 	12	23-22-45	3.5-7	0.5-4	0-0	0	0/0	1
Vince Taylor (DT)	12	20-23-43	3.0-17	1.5-14	0-0	1	0/2	0
Jahmel McIntosh (Saf.)	12	24-16-40	1.5-2	0.0-0	1-35	2	0/0	1

 $\overline{\mathbf{y}}$

SPRING ROSTER NOTES

STARTERS RETURNING: 20

OFFENSE: 9 NAME, POSITION

2014 NOTES

Johnny McCrary, QB Ralph Webb, RB D.J. Duncan, WR Latevius Rayford, WR Steven Scheu, TE Jake Bernstein, OL Spencer Pulley, OL Andrew Jelks, OL Will Holden, OL

DEFENSE: 9 NAME, POSITION

2014 NOTES Posted 39 tackles, including four QB sacks, in seven starts as DE

Caleb Azubike, DL Adam Butler, DL Nigel Bowden, ILB Zach Cunningham, ILB Stephen Weatherly, OLB Torren McGaster, CB Taurean Ferguson, CB Oren Burks, Safety Jahmel McIntosh, Safety Contributed 40 total tackles, 24 solo stops, starting final nine games

SPECIALISTS: 2

NAME, POSITION Colby Cooke, punter Tommy Openshaw, PK

2014 NOTES

Averaged 42.4 yards on 66 punts as first-year starter. Made 8 of 11 field goals, including two beyond 45 yards, in first year

Threw for 985 yards, 9 TDs; shared duties with Robinette, Freebeck

Had 28 receptions, 441 receiving yards and 4 TDs as freshman starter

Ranked second on team with 36 catches, good for 350 receiving yards

2nd team All-SEC pick after leading team with 39 catches, 525 yards

Enters senior season with 29 career starts at left guard

Senior has started 25 straight games (29 total) at right guard

Entering junior season with 21 career starts at tackle positions

Gained critical starting experience at tackle as sophomore in 2014

Set career highs with 35 tackles, 2.5 QB sacks in eight DT/DE starts

Earned SEC All-Freshman honors after topping team with 78 tackles

Finished 2014 strong, registering 56 stops in last seven appearances

Topped 'Dores with 56 solo tackles, had 4+ tackles in 11 of 12 games

Posted two INTs and 25 tackles as late-season starter for 5 games

Played well before and after midseason injury; had 37 total tackles

Topped team with 12.5 tackles for loss, including 5 in finale vs. UT

Posted team freshman record with 912 yards on 212 rush attempts

STARTERS LOST: 5

OFFENSE: 2

NAME, POSITION Joe Townsend, center Kellen Williams, FB

2014 NOTES

2014 NOTES

2014 NOTES

Started all 12 games as a senior, and 34 games during four-year career As senior, earned five starting assignments after switching to FB

DEFENSE: 2

NAME, POSITION

Vince Taylor, DT

Posted career highs with 20 solo stops, 43 total tackles as senior DT Kyle Woestmann, DE/OLB Registered 30 tackles, 5.5 tackles for loss, playing both OLB & DE

SPECIALIST: 1

NAME, POSITION Andrew East, snapper

Four-year starter, regarded among best snappers in nation.

2014 UNIT RANKINGS (SEC & NCAA)

TEAM OFFENSE

- Scoring Offense **Total Offense Rush Offense** Pass Offense
- 17.2 (SEC: 14; NCAA: 116) 288.8 (SEC: 14; NCAA: 122) 109.7 (SEC: 14; NCAA: 113) 79.1 (SEC: 13; NCAA: 105)

TEAM DEFENSE

- Scoring Defense **Total Defense Rush Defense** Pass Defense
- 33.2 (SEC: 14; NCAA: 104) 402.1 (SEC: 12; NCAA: 68) 183.8 (SEC: 11; NCAA: 86) 218.3 (SEC: 11; NCAA: 49)

2015 VANDERBILT SPRING ROSTER

LETTERWINNERS RETURNING: 53

OFFENSE (24) Jake Bernstein, Delando Crooks, Chandler Dorrell, Sean Dowling, C.J. Duncan, Wade Freebeck, Blake Fromang, Barrett Gouger, Will Holden, Andrew Jelks, Kris Kentera, Nathan Marcus, Kevin McCoy, Johnny McCrary, Spencer Pulley, Latevius Rayford, Dallas Rivers, Patton Robinette, Steven Scheu, Caleb Scott, Trent Sherfield, Darrius Sims, Ralph Webb, **DeAndre Woods**

DEFENSE (25) Torey Agee, Caleb Azubike, Jalen Banks, Tre Bell, Nigel Bowden, Oren Burks, Adam Butler, Zach Cunningham, Taurean Ferguson, Harding Harper, Tre Herndon, Darreon Herring, Nifae Lealao, Torren McGaster, Jahmel McIntosh, Jake Sealand, Emmanuel Smith, Landon Stokes, Tre Tarpley, Ja'karri Thomas, Stephen Weatherly, Ryan White, Andrew Williamson, Jay Woods, Jonathan Wynn

SPECIALISTS (4) Colby Cooke, Trey Ellis, Hayden Lekacz, Tommy Openshaw

LETTERWINNERS LOST: 20

OFFENSE (10) Andrew Bridges, Jordan Cunningham, Josh Grady, Brian Kimbrow, Stephen Rivers, Jerron Seymour, Joe Townsend, Dillon van der Wal, Trey Wilkins, Kellen Williams

DEFENSE (8) Barren Dixon, Josh Gregory, Paris Head, Casey Hughes, Hawkins Mann, Jimmy Stewart, Vince Taylor, Kyle Woestmann

SPECIALISTS (2) Andrew East, Taylor Hudson

COMMODORES BY CLASS

SENIORS (9) Caleb Azubike, Jake Bernstein, Darreon Herring, Kris Kentera, Jahmel McIntosh, Spencer Pulley, Patton Robinette, Steve Scheu, Jake Sealand

JUNIORS (20) Torey Agee, Gaither Barker, Adam Butler, Colby Cooke, Blake Fromang, Curtis Graves, Barrett Gouger, Harding Harper, Will Holden, David Holtgrave, Andrew Jelks, Wilson Johnson, Kevin McCoy, Torren McGaster, Nehemiah Mitchell, Latevius Rayford, Jacob Schultz, Darrius Sims, Ja'karri Thomas, Stephen Weatherly

SOPHOMORES (30) Jalen Banks, Ladarius Banks, Tre Bell, Nigel Bowden, Oren Burks, Delando Crooks, Zach Cunningham, Chandler Dorrell, Sean Dowling, C.J. Duncan, Trey Ellis, Taurean Ferguson, Wade Freeback, Tre Herndon, Nifae Lealao, Hayden Lekacz, Nathan Marcus, Johnny McCrary, Tommy Openshaw, Dallas Rivers, Caleb Scott, Trent Sherfield, Emmanuel Smith, Landon Stokes, Tre Tarpley, Ralph Webb, Ryan White, DeAndre Woods, Jay Woods, Jonathan Wynn

REDSHIRT FRESHMEN (15) Khari Blasingame, Rashad Canty, Sekou Clark, Jalen Dansby, Bailey Granier, Cole Hardin, Bryce Lewis, Ronald Monroe, Reid Nelson, Bruno Reagan, Shawn Stankavage, Riley Tindol, Ladarius Wiley, Davis Winkie, Charles Wright



MASON BEGINS SECOND SPRING PRACTICE ON CAMPUS

This spring, Vanderbilt Head Coach Derek Mason will greet a more experienced team than his initial unit, and one seeking more success than a year ago.

Mason will welcome 78 prospects on Feb. 16, the earliest start to Vanderbilt spring drills in memory.

The Commodore spring roster features 53 letterwinners, 10 more than the squad Mason greeted last spring. It also features nine offensive starters, nine defensive defensive starters and both starting specialists. The improved depth is exhibited from Vanderbilt's 2014 regular season finale vs. Tennessee: 37 of the 44 players on Vanderbilt's two-deep are in uniform this spring. "I'm definitely more comfortable with the guys and this team is more comfortable with my style and our expectations," Mason said. "This spring we're going to practice hard with high tempo and practice smart. It's going to be about the work, competition. We need to exit Spring Ball as a better and more confident football team, prepared to get the most of the offseason and summer."

Mason has made addition changes to the Commodore calendar this spring. Besides being the first SEC to start spring drills, Mason also will use the program's new Indoor Practice Facility to stage early-morning practices on Mondays, Wednesdays and Fridays.

Coach	Year	Record
James Franklin	2012	9-4
Bobby Johnson	2003	2-10
Woody Widenhofer	1998	2-9
Rod Dowhower	1996	2-9
Gerry DiNardo	1992	4-7
Watson Brown	1988	3-8
George MacIntyre	1980	2-9
Fred Pancoast	1976	2-9
Steve Sloan	1974	7-3-2

LUDWIG BRINGS HISTORY OF SUCCESS TO VANDERBILT OFFENSIVE COORDINATOR ROLE

Andy Ludwig comes to Vanderbilt as offensive coordinator and quarterbacks coach with a proven history of creating successful and productive offensive attacks.

Ludwig has more than two decades of experience as an offensive coordinator at the collegiate level. Most recently, Ludwig directed the Wisconsin Badgers' offense to recordbook production in two years on campus in Madison.

While helping the Badgers to the program's fifth 11-win season in 2014 and a 20-7 overall record, Ludwig's offense was regarded among the most powerful in Big Ten and team history. In 2014, Wisconsin's 4,482 rushing yards established a new Big Ten record and the unit's 320.1 rushing yards per game as the conference's highest average since 1976.

Ludwig's Wisconsin offense also featured Melvin Gordon, who ended his careeer as one of the most productive runners in NCAA history. As a senior in 2014, Gordon finished second in the Heisman Trophy voting, won the Doak

4

LUDWIG AT WISCONSIN

Scoring Offense

• 2013 (34.8 ppg) and 2014 (34.6 ppg) rank No. 3 and No. 4 in school history

Total Offense

• 2013 (480.8 ypg) and 2014 (468.9 ypg) rank No. 1 and No. 3 in school history

Rushing Offense

- 2014 (320.1 ypg) and 2013 (283.8 ypg) rank
- No. 1 and No. 3 in school history
- 2014 (6.91 ypc) and 2013 (6.62 ypc) rank
- No. 1 and No. 2 in school history

Two-Year Rankings in NCAA FBS

 Averaged 302.6 rushing yards per game -5th in FBS (1st among non-triple option teams)
 Scored 81 rushing touchdowns - T-5th in FBS

- (T-3rd among non-triple option teams) • Averaged 6.78 yards per rush - 1st in FBS
- Averaged 474.6 total yards per game 8th among Power Five teams (2nd in Big Ten)
 6.81 yards per play 9th in FBS
- 33:36 time of possession 4th in FBS
- Made 25 of 38 4th downs (65.8%) 7th in FBS
- Allowed 29 sacks in 27 games (fifth-fewest
- among Power Five teams)

Walker Award and consensus All-America recognition, and was a finalist for the Maxwell and Walter Camp Player of the Year awards after rushing for 2,587 yards, the second highest single season total in FBS history, and 29 touchdowns. Gordon briefly held the FBS record for single-game rushing yards after amassing 408 yards in three quarters of action vs. Nebraska. Gordon also posted a remarkable average of 206.0 rushing yards in Big Ten Conference action, and ended his career with an amazing 251-yard performance against Auburn in the Outback Bowl.

Ludwig's production at Wisconsin came after a run of similar successes in coordinating roles at San Diego State (2011-12), California (2009-10), Utah (2005-08), Oregon (2002-04) and Fresno State (1998-2001).

EIGHTEEN POSITION STARTERS BACK FROM 2014 'DORE SQUAD

While a competition exists for every Commodore starting position, the Vanderbilt spring roster includes 18 position players that started five or more games last year.

Vanderbilt's 18 returning starters ties Tennessee for the most among SEC teams entering spring drills.

The list includes five offensive players that started every game last year: Jake Bernstein (R-Sr., OG), Andrew Jelks (R-Jr., OT), Spencer Pulley (R-Jr., OG), Steven Scheu (R-Sr., TE) and Ralph Webb (R-So., RB).

HANKTON, MATTIOLI ADDITIONS TO 'DORE COACHING STAFF

Along with the offseason hiring of Wisconsin offensive coordinator Andy Ludwig, Derek Mason also attracted a pair of talented young coaches to the Vanderbilt staff.

In the last month, Mason hired Cortez Hankton as wide receivers coach and Marc Mattioli as safeties coach.

Hankton, a former six-year NFL receiver, joined the staff just before National Signing Day. He did a superb job at Dartmouth University during the last three years, helping the Big Green witness a reversal of their gridiron fortunes. Dartmouth went 20-10 overall, and 8-2 in 2014, during Hankton's tenure.

Mattioli, a former coach at LaGrange (Ga.) College, worked with Mason for two years as a defensive graduate assistant at Stanford. In 2014, he continued with the Cardinal in a defensive quality control role, assisting the Stanford secondary.

NEW ROLES FOR THOMPSON, MAXIE

Coaching responsibilities have changed for second-year defensive mentors, Kenwick Thompson and Brett Maxie.

Thompson takes over both inside and outside linebackers this spring after mentoring outside 'backers in 2014. He also gains more responsibility with defensive meetings and operations with Mason assuming the defensive coordinator post.

Maxie will mentor Vanderbilt cornerbacks this spring, after coaching the entire secondary in 2014.

QUARTERBACK ROLE LOOMS LARGE **AS VANDERBILT ENTERS SPRING**

Three quarterbacks with starting experience from a year ago and a redshirt freshman prospect will look to impress new offensive coordinator Andy Ludwig this spring.

 $\star \star \star \star \star$

 \star

The trio with starting experience looking to claim the job this spring are Wade Freebeck (So.), Johnny McCrary (R-So.) and Patton Robinette

(R-Jr.). They will be joined in the quarterback competition by Shawn Stankavage (R-Fr.).

Robinette has five career starts, including two last year as he played through injuries. Robinette's 64.2 percent completion percentage (43 of 67) ranked first among the team's signal callers in 2014.

McCrary started the final five regular season games as a redshirt freshman. While completing 51.2% (78 of 152) of his passes, McCrary was the team leader with 985 passing yards and nine TD passes.

Freebeck witnessed four midseason starts as a true freshman in 2014 before hand injuries slowed his development.

Stankavage used his first season on campus to build arm strength and add weight. He brings a dual-threat ability to the position.

ADDITIONAL OPEN STARTING POSITIONS...

NOSE TACKLE

Departed: Vince Taylor

Adam Butler (R-Jr.) and Nifae Lealao (So.) are expected among the players looking to fill Taylor's void in the middle of 3-4 defense.

OUTSIDE LINEBACKER

Departed: Kyle Woestmann

Landon Stokes (R-So.), Jonathan Wynn (R-So.), Charles Wright (R-Fr.) and Nehemiah Mitchell (Jr.) will vie for OLB role opposite Stephen Weatherly.

FULLBACK

Departed: Kellen Williams

Among contenders for wide-open position is former DT Ladarius Banks (R-So.).

CENTER

Departed: Joe Townsend

Two-year starting guard Spencer Pulley (R-Jr.) and Cole Hardin (R-Fr.) are among the candidates to replace three-year starter Townsend.

Player

2014 QB STARTS

Player	Total Start
• Johnny McCrary,	R-So.
• Wade Freebeck, S	So. ·
• Patton Robinette,	R-Jr.
Stephen Rivers	

NEW INDOOR FACILITY ALLOWING COMMODORES' PRACTICE CHANGE

New athletic facilities on campus are allowing Derek Mason to push the start of Spring Practice deep into winter.

Mason expects the squad to stage weekday workouts in the Indoor Practice Facility, which opened in late 2013 near the team's outdoor John **Rich Practice Facility.**

Due to the indoor facility, Mason does not expect to lose any of the team's 15 potential practice opportunities due to inclement weather.

Prior to having the facility, wintry weather frequently cause havoc to Vanderbilt's spring drills. In 2004, Head Coach Bobby Johnson opened Spring Practice on Feb. 19, but struggled to complete several practices.

More facility improvements are coming for Vanderbilt student-athletes. Construction crews broke ground in January on a 9,200-square feet athletic training facility in McGugin Center. The expansion, expected to open this fall, doubles capacity for athletic trainers, and offers student-athletes world class services to ensure their overall well-being now and in the future.

The center will include dietary, examination and treatment rooms, a conference room, two team doctor offices, new office space for staff athletic trainers and a welcoming student-athlete entrance and lobby. It will also include three hydrotherapy pools and modernized equipment as well as more treatment tables, taping stations and cardio equipment. e indoor facility due to poor weather.

FORMER STANDOUT MARVE JOINS STAFF

Chris Marve, the No. 8 tackler in Commodore history, has joined the Vanderbilt staff as a defensive graduate assistant. As a linebacker and two-time captain, Marve produced 393 tackles from 2008-11.

PRONOUNCIATION GUIDE

PLAYERS

Caleb Azubike (ah-ZOO-bah-KAY) Bailey Granier (gren-yah) Nifae (Knee-FY) Lealao (Lee-AL-O) Ja'karri (jah-CAR-ee) Thomas

Sekou (SAY-koo) Clark Barrett Gouger (Gow-gurr) Steven Scheu (SHOY) Riley Tindol (TEN-doll)

COACHES

Gerry (Jerry) Gdowski (Guh-DOW-ski) Frank Maile (My-leh)

EXPERIENCED SECONDARY: SIX MULTIPLE-GAME STARTERS BACK FROM 2014

11

9

9

6

6

4

3

1

Total Starts

2014 STARTS IN SECONDARY

• Torren McGaster, R-Jr., CB

• Oren Burks, R-So., safety

• Tre Bell, R-So., CB

Paris Head, CB

• Ryan White, NB

• - 2015 returnee

· Jahmel McIntosh, R-Sr., safety

Andrew Williamson, Sr., safety

• Taurean Ferguson, R-So., CB

The 2015 Commodore secondary looks nothing like it did a year ago.

Last spring, Vanderbilt coaches were looking to replace all four 2013 starters, including two future NFL players, in the defensive backfield.

This spring, the landscape has totally changed. Seven returning starters and several quality contenders are among the hopefuls at cornerback and safety.

Senior safeties Jahmel McIntosh (R-Sr.), Andrew Williamson (Sr.)

and Oren Burks (R-So.) are the most experienced returnees at safety. McIntosh and Williamson earned nine starts at strong safety and free safety, respectively. Burks opened the year as the starting strong safety, and concluded with six starts. Williamson finished the year fifth on the team with 54 tackles. McIntosh and Burks ranked eighth and 10th with 40 and 37 stops, respectively.

Several talented youngsters will contend at the safety positions, including Jalen Banks (R-So.), Khari Blasingame (R-Fr.), Emmanuel Smith (So.) and Tre Tarpley (So.).

Torren McGaster (R-Jr.) and Taurean Ferguson (R-So.) ended 2014 as the Commodores' starting cornerbacks. An 11-game starter, McGaster topped the squad with 46 solo tackles. McGaster's two interceptions also shared the team lead with Ferguson, who contributed 25 solo stops.

Tre Bell (R-So.) and Ryan White (R-So.) also earned early-season starts at cornerback and nickelback, respectively.

Other young cornerback prospects are Tre Herndon (So.), Bryce Lewis (R-Fr.) and Ladarius Wiley (So.).



VANDERBILT ACTIVE CAREER STATISTICAL LEADERS

Category	Team Leaders	<u>Career Totals</u>	
Total Offense	P. Robinette/McCrary	1,373/1,021	
Total TDs	P. Robinette/Scheu	8/6	
Rushing Yards	R. Webb/P. Robinette	912/277	
Rushing Attempts	R. Webb/P. Robinette	212/99	
Rushing TDs	P. Robinette/Webb	8/4	
Passing Yards	P. Robinette /J. McCrary	1,065/985	
Pass Attempts	P. Robinette/J. McCrary	155/152	
Completions	P. Robinette/J. McCrary	89/78	
Passing TDs	J. McCrary/P. Robinette	9/7	
Receiving Yards	S. Scheu/C.J. Duncan	693/441	
Receptions	S. Scheu/L. Rayford	56/38	
Receiving TDs	S. Scheu/K. Kentera-Duncan (tie) 6/4 ea.	
Punt Return Yards	T. Ellis/D. Sims	49/33	
Kick Return Yards	D. Sims/Dallas Rivers	1,284/151	
Total Tackles	D. Herring/A. Williamson	162/94	
Solo Tackles	D. Herring/T. McGaster	89/56	
Tackles for Loss	C. Azubike/S. Weatherly	20.5/15.5	
Quarterback Sacks	C. Azubike/S. Weatherly	13/7.0	
INTs Fergus	on-Herring-McGaster-McIntosh-W	/illiamson 2 ea.	
Forced Fumbles	Sealand-Williamson-Tarpley (tie)	2 ea.	
Fumble Recoveries	Azubike-Williamson-Butler (tie)	2 ea.	
Passes Defended	D. Herring/O. Burks	12/7	
Career Starts	J. Bernstein-S. Pulley (tie)	29 ea.	
Consec. Starts	S. Pulley/J. Bernstein	25/14	

WEBB LEADS RUNNING BACK CORPS; SET TEAM FRESHMAN MARK IN 2014

The Commodores' running back corps is led by **Ralph Webb**, who enters Spring Practice after setting several freshman rushing records in 2014.

Webb rushed for 912 yards last year, breaking the former freshman record set by Warren Norman in 2009. Webb's rushing total ranks No. 7 on the team's

|--|

Player I	Rushing Yards
• Ralph Webb, R-S	o., RB 912
• Dallas Rivers, So	., RB 218
Jerron Seymour, F	RB 123
• – 2015 return	ee

single-season charts. He also broke a freshman team record with 212 carries, the third highest rush attempt total in team history and the most since 1995.

Besides Webb, the Commodores return only one other letterwinner at tailback, sophomore **Dallas Rivers**. Versatile junior **Darrius Sims** is expected to get repetitions this spring at the position.

VANDERBILT RECORD VS. 2015 OPPONENTS

Opponent	Date	Series Record	Last Game (Result)
Western Kentucky	Aug. 28	VU leads, 3-0	W, 12-0 (1938)
Georgia	Sept. 6	VU trails, 19-54-2	L, 17-44 (2014)
Austin Peay	Sept. 13	VU leads, 1-0	W, 38-3 (2013)
Ole Miss	Sept. 20	VU trails, 38-49-2	L, 3-41 (2014)
Middle Tennessee	Sept. 27	VU leads, 12-3	L, 15-17 (2005)
South Carolina	Oct. 4	VU trails, 4-20	L, 25-35 (2014)
Missouri	Oct. 11	Series is tied 3-3-1	L, 14-24 (2014)
Houston	Oct. 25	VU leads, 1-0	W, 41-24 (2013)
Florida	Nov. 1	VU trails, 10-35-2	L, 10-34 (2014)
Kentucky	Nov. 8	VU trails, 41-42-4	L, 7-17 (2014)
Texas A&M	Nov. 22	VU trails, 1-0	L, 24-56 (2013)
Tennessee	Nov. 29	VU trails, 30-74-5	L, 17-24 (2014)

VANDERBILT PLAYER PARTICIPATION

 $\star \star$

Player	Pos.	2014 Games Played	2014 Starts	Career Games Played	Career Starts	Consec. Career Starts
Torey Agee	DT	5	oturto	15	otunto	otarto
			-	34	-	-
Caleb Azubike	OLB/DE	11	9		9	-
Jalen Banks	DB	11	-	11	-	-
Tre Bell	CB	9	4	9	4	-
Jake Bernstein	OL	12	12	36	29	14
Nigel Bowden	LB	11	11	11	11	1
Oren Burks	S	8	7	8	7	4
Adam Butler	DT	12	9	24	15	3
Colby Cooke	PK	12	10	15	12	3
Delando Crooks	OG	12	-	12	-	-
Zach Cunningham	LB	11	5	11	5	5
Chandler Dorrell	WR	11	-	11	-	-
Sean Dowling	OL/TE	12	-	12	-	-
C.J. Duncan	ŴR	11	9	11	9	-
Trey Ellis	PR	10	-	10	_	-
Taurean Ferguson	CB	12	6	12	6	6
Wade Freebeck	QB	5	4	5	4	-
Blake Fromang	OL	11	-	21	-	-
Barrett Gouger		12	-	21	1	
Curtis Graves	WR	2	-	23	-	-
		2	-	15		-
Harding Harper		-	-		-	-
Tre Herndon	CB	12	-	12	-	-
Darreon Herring	LB	12	10	38	23	
Will Holden	OL	12	11	24	11	11
Andrew Jelks	OL	12	12	24	21	13
Kris Kentera	TE	12	-	37	3	-
Nifae Lealao	DT	9	-	9	-	-
Hayden Lekacz	PK	5	1	5	1	-
Nathan Marcus	TE	12	3	12	3	-
Kevin McCoy	OL	-	-	3	-	-
Torren McGaster	СВ	12	10	25	12	10
Jahmel McIntosh	S	12	9	37	10	9
Johnny McCrary	QB	7	5	7	5	5
Tommy Openshaw	PK	11	11	11	11	11
Spencer Pulley	OL	12	12	37	29	25
Latevius Rayford	WR	12	10	18	10	8
Dallas Rivers	RB	12	-	12	-	-
Patton Robinette	08	6	3	16	6	_
Steven Scheu	TE	12	12	36	26	13
Caleb Scott	WR	11	1	11	1	1
Jake Sealand	LB	7	'	27	6	-
Darrius Sims	CB	12	-	27		-
			-		-	-
Emmanuel Smith	S	10	-	10	-	-
Landon Stokes	OLB	10	-	10	-	-
Ja'karri Thomas	LB	11	1	25	1	-
Tre Tarpley	S	11	-	11	-	-
Stephen Weatherly	LB	12	8	24	8	5
Ralph Webb	RB	12	12	12	12	12
Ryan White	CB	9	1	9	1	-
Ladarius Wiley	CB	1	-	1	-	-
Andrew Williamson	S	12	8	39	8	-
DeAndre Woods	WR	3	-	3	-	-
Jay Woods	DT	12	5	12	5	-
Jonathan Wynn	LB	11	2	11	2	-
,			-		_	

SENIOR LINEMEN BERNSTEIN, PULLEY ACTIVE LEADERS IN CAREER STARTS

Senior offensive guards **Jake Bernstein** and **Spencer Pulley** share the team lead for active career starts.

Both Bernstein and Pulley enter their final season with 29 career starts on the offensive front. Another offensive standout, **Steven Scheu** (Sr., TE) and defender **Darreon Herring** (Sr., LB) are the closest in behind Bernstein and Pulley with 26 and 23 career starts, respectively.

Five other 'Dores enter 2015 with 12 or more starts: Adam Butler (Jr., DL), Andrew Jelks (Jr., OT), Colby Cooke (Jr., punter), Torren McGaster (Jr., CB) and Ralph Webb (So., RB).

MOST ACTIVE STARTS

Player Car	eer Starts
Jake Bernstein, Sr., OG	29
Spencer Pulley, Sr., OG	29
Steven Scheu, Sr., TE	26
Darreon Herring, Sr., LE	3 23
Andrew Jelks, Jr., OT	21
Adam Butler, Jr., DT/DE	15
Colby Cooke, Jr., punte	r 12
Torren McGaster, Jr., C	B 12
Ralph Webb, So., RB	12
Nigel Bowden, So., LB	11
Will Holden, Jr., OT	11
Tommy Openshaw, So.,	PK 11

COMMODORE DEFENSE RETURNS LEADING TACKLERS FROM A YEAR AGO

Vanderbilt's youth movement on defense last year has resulted in 13 of the team's top 14 tacklers returning for the 2015 season.

Leading the list of returnees is a pair of young inside linebackers, Nigel Bowden (R-So.) and Zach Cunningham (R-So.). Bowden was the Commodores' leading tackler in 2014, posting 78 tackles as a first-year player. Bowden also ranked first among all Southeastern Conference freshmen in total tackles. Cunningham became a productive contributor after taking over a starting role next to Bowden at midseason. Cunningham finished

2014 TACKLE LEADERS

Player Total Tac	kles
 Nigel Bowden, R-So., ILB 	78
 Zach Cunningham, R-So., ILB 	67
 Torren McGaster, R-Jr., CB 	66
 Stephen Weatherly, R-Jr., OLB 	55
 Andrew Williamson, Sr., safety 	54
 Darreon Herring, Sr., ILB 	45
Vince Taylor, DT	43
 Jahmel McIntosh, Sr., safety 	40
 Caleb Azubike, Sr., DE 	39
 Oren Burks, R-So., safety 	37
 Adam Butler, R-Jr., DT/DE 	35
 Ryan White, R-So., safety 	34
 Jay Woods, R-So., DT/DE 	31
• Taurean Ferguson, R-So., CB	30

– 2015 returnee

the year with 67 total tackles, and averaged 8.3 stops during his five starting assignments.

Torren McGaster (R-Jr., CB) paced the Commodore defense with 46 solo tackles, and ranked just behind Bowden and Cunningham with 66 total tackles.

Four other returnees contributed 40 or more tackles during the 2014 campaign: OLB Stephen Weatherly, 55; safety Andrew Williamson, 54; ILB Darreon Herring, 45; and safety Jahmel McIntosh, 40.

The only player among Vanderbilt leading tacklers not returning in 2015 is defensive tackle DT Vince Taylor.

TOP THREE RECEIVERS RETURNING FOR COMMODORE AERIAL ATTACK

Five of the Commodores' six leading 2014 RECEPTION LEADERS receivers from a year ago, including the top three targets, are back for the 2015 season.

The group is headed by Steven Scheu (R-Sr., TE). Scheu earned second team All-SEC honors from coaches after leading the Commodores with 39 catches and 525 receiving yards. Scheu's totals were the most by a Commodore in more than 30 years.

Player Reception	ons
• Steven Scheu, R-Sr., TE	39
• Latevius Raylord, Jr., WR	36
• C.J. Duncan, R-So., WR	28
Davis Dudchock, TE	17
• Chandler Dorrell, R-So., WR	10
• Ralph Webb, R-So., RB	10
• – 2015 returnee	
1	

Two young wide receivers, Latevius Rayford (Jr.) and C.J. Duncan (R-So.), also return after posting solid seasons in 2014. Rayford finished his sophomore season strongly, posting 20 of his 36 receptions in the final four games. Duncan contributed 28 receptions for 441 yards and four TDs.

The Commodores also return four other valuable targets from a year ago: Kris Kentera (Sr., WR) Chandler Dorrell (R-So., WR), Caleb Scott (So., WR) and Nathan Marcus (R-So., TE).

New position coach Cortez Hankton also will watch for the development of several talented underclass wide receivers, including Trent Sherfield (So.), Ronald Monroe (R-Fr.) and Rashad Canty (R-Fr.).

DeAndre Woods (R-Jr.) and Sean Dowling (R-So.) are expected to move to tight end this spring.

VANDERBILT'S 2014 SEC, NCAA RANK

Team Category		SEC	NCAA
Scoring Offense	<u>Avg.</u> 17.2	14	116
	288.3	14	122
	109.3	14	113
5	179.1	13	10
Scoring Defense	33.1	14	104
Total Defense	402.1	11	68
Rushing Defense	183.8	11	86
Pass Defense	218.3	10	49
Pass Efficiency	102.4	14	120
Defensive Pass Efficiency	140.4	13	105
Net Punting 3	36.2	13	86
Punt Returns 6	6.5	11	89
Kick Returns 2	20.3	10	77
First Downs	16.1	14	119
First Downs Allowed	21.9	10	64
Time of Possession	29:29	T-8	70
	46/152 (30%)	14	121
	70/166 (42%)	14	87
	19-26 (73%)	14	110
	48-52 (92%)	12	121
5	-1.4 (-16)	14	121
	6.1 (73)	11	69
	52.5	11	63
	1.5 (18)	13	106
	1.8 (21)	7	34
	5.7 (68)	13	T-100
	4.3 (51)	1	74
	.5 (6)	13	120
	1.6 (19)	14	110
	Avg.	SEC	NCAA
······································	75.6	9	63
57	912	13	70
	212	3	32
Steven Scheu Receiving yards	43.8 (525)	20	-
Colby Cooke Punting	42.4	8	43
Tommy Openshaw Field goals made	0.7 (7)	12	-
Field goal percentage	72.7 (8/11)	9	69
Darrius Sims Kick returns	24/5	6	38
Kick return TDs	2	T-1	T-2
Nigel Bowden Total tackles	7.1 (78)	14	-
Jake Sealand Fumble recoveries	.3 (2)	T-5	T-38

SACK LEADERS WEATHERLY, AZUBIKE **BACK TO APPLY PRESSURE ON QBS**

Vanderbilt's three leading quarterback sack specialists from a year ago are among the leading defensive returnees in 2015.

After moving to a new position before the season, Stephen Weatherly (R-Jr., OLB) became argu-

· Caleb Azubike, Sr., DE Adam Butler, R-Jr., DT/DE • - 2015 returnee

Player

2014 QB SACK LEADERS

• Stephen Weatherly, R-Jr., OLB

QB Sacks

7

4.5

4.0

2.5

ably the unit's most productive player as the 2014 campaign came to a close. In his last five games last year, Weatherly totalled 30 tackles, 10.5 tackles for loss, and four QB sacks.

Caleb Azubike (Sr., DE) was another defender facing the transition of playing a new role last year. After starting at outside linebacker, Azubike moved to defensive end, concluding the year with four sacks.

Adam Butler (R-Jr.) and Jay Woods (R-So.) have the versatility to play tackle or outside as an end. Both are coming off solid 30+ tackle seasons in 2014.

COMMODORE ALL-SEC CANDIDATES



CALEB AZUBIKE Sr., Defensive End Vanderbilt coaches believe

Vanderbilt coaches believe Azubike will blossom in 2015 as a second-year defensive end in the team's 3-4 scheme. The senior ranks among SEC active leaders with 12 quarterback sacks and 20 tackles for loss.



NIGEL BOWDEN R-So., Inside Linebacker An SEC All-Freshman selection and Freshman All-America selection in 2014, Bowden was the conference's leading tackler. A ballhawk with superb physical skills, Bowden is an anchor in the middle of Vanderbilt's 3-4 defensive alignment.



ADAM BUTLER R-Jr., Defensive Tackle/End

8

 $\nabla \mathbf{v}$

Versatile enough to play either tackle and end, Butler has been one of the team's most productive lineman since arriving on campus. Coming off several single-season highs, Butler has 13.5 tackles for loss among 60 career tackles.



SPENCER PULLEY R-Jr., Offensive Line Experienced and productive, Pulley should be a pillar on the Commodore offensive front. Pulley has 29 career starts at offensive guard, but possesses the versatility to play guard or center in 2015.


COMMODORE ALL-SEC CANDIDATES





DARRIUS SIMS Jr., Return Specialist

Sims earned Second Team All-SEC honors as a kickoff returner in 2014, averaging 24.5 yards on 31 returns. His two-touchdown return performance vs. South Carolina ranks among the best single-game efforts in conference history.



STEVEN SCHEU R-Sr., Tight End Scheu earned Second Team All-SEC honors last year after leading all Commodores with 39 catches and 525 receiving yards. Scheu's receptions total was the most by a Vanderbilt tight end since the mid-1980s.



STEPHEN WEATHERLY R-Jr., Outside Linebacker

Playing a new position in 2014, Weatherly blossomed late in the season, amassing 10.5 tackles for loss and four QB sacks in the last five games. As Weatherly masters the OLB role and builds strength, he could become a dominating presence on defense.



RALPH WEBB R-So., Tailback

Webb was Vanderbilt's offensive weapon as a redshirt freshman, breaking virtually every Vanderbilt freshman rushing record, including 912 yards and 212 rush attempts. Webb appears to have a vital role in Andy Ludwig's new Commodore offensive attack.

5**v**7

VANDERBILT SPRING ROSTER (NUMERICAL)

* *

 $\star \star$

 $\star \star \star$

 $\star \star$

 \star

٨Ц		[ED	<u>No.</u>	Name	Pos.	Ht.	Wt.	Year	CL	Hometown/High School (Other)
ALI	PHABETICAL ROST	IEN	2	Johnny McCrary	QB	6-4	224	So.	1L	Decatur, Ga./Cedar Grove
<u>No</u> .	Name	Pos.	2	Tre Tarpley	S	6-0	209	So.	1L	Pittsburgh, Pa./Central Catholic
	Torey Agee	DE	3	Taurean Ferguson	СВ	5-9	185	So.	1L	Jonesboro, Ga./Jonesboro
55	Caleb Azubike	DE	4	Tre Bell	СВ	5-11	175	So.	1L	Union, N.J./St. Peter's Prep
24	Jalen Banks	S	4	Patton Robinette	QB	6-4	205	Sr.	2L	Maryville, Tenn./Maryville
42	Ladarius Banks	FB	5	Torren McGaster	СВ	6-0	196	Jr.	2L	Daphne, Ala./Daphne
96	Gaither Barker	SN	6	Darrius Sims	СВ	5-9	182	Jr.	2L	Memphis, Tenn./Whitehaven
4	Tre Bell	СВ	7	Emmanuel Smith	S	6-2	224	So.	1L	Murfreesboro, Tenn./Oakland
53	Jake Bernstein	OL	8	Ronald Monroe	WR	6-3	200	R-Fr.	RS	Houston, Texas/Fort Bend Bush
23	Khari Blasingame	ILB	9	Caleb Scott	WR	6-1	190	So.	1L	Suwanee, Ga./North Gwinnett
	Nigel Bowden	ILB	10	Trent Sherfield	WR	6-1	198	So.	1L	Danville, III./Danville
-	Oren Burks	S	10	Shawn Stankavage	QB	6-2	197	R-Fr.	RS	Durham, N.C./Cardinal Gibbons
	Adam Butler	DL	11	Rashad Canty	WR	6-3	215	R-Fr.		Riverdale, Ga./Riverdale
	Rashad Canty	WR	11	Harding Harper	ILB	6-2	245	Jr.	2L	Montgomery, Ala./Carver
	Sekou Clark	DE	12	Wade Freebeck	QB	6-5	224	So.	 1L	Davie, Fla./St. Thomas Aquinas
	Colby Cooke	Р	13	Jake Sealand	ILB	6-2	231	Sr.	3L	Tucker, Ga./Tucker
	Delando Crooks	OL	14	Ryan White	S	5-9	188	So.	1L	Louisville, Ky./Trinity
	Zach Cunningham		15	Ladarius Wiley	CB	6-1	205	So.	1L	Los Angeles, Calif./Cathedral
	Brian Doney	WR	15	DeAndre Woods	WR/TE		203	So.	1L	Clay, Ala./Clay-Chalkville
	Chandler Dorrell	WR	16	Colby Cooke	P	6-3	237	Jr.	2L	Goochland, Va./Goochland
	Sean Dowling C.J. Duncan	TE WR	16	Curtis Graves	WR	6-1	197	Jr.	2L 1L	Alpharetta, Ga./Alpharetta
	Trey Ellis	WR/PR			P/PK		184	So.		
	Taurean Fergusor		17	Tommy Openshaw	-	6-2			1L	Jacksonville, Fla./Creekside
	Wade Freebeck		18	Chandler Dorrell	WR	5-11	182	So.	1L	Nashville, Tenn./St. Thomas Aquinas
87	Blake Fromang	OL	19	C.J. Duncan	WR	5-11	200	So.	1L	Montgomery, Ala./St. James School
	Barrett Gouger	OL	20	Oren Burks	NB	6-3		So.		Fairfax Station, Va./South Co.
75	Bailey Granier	OL	23	Khari Blasingame	ILB	6-1	217	R-Fr.		New Market, Ala./Buckhorn
	Curtis Graves	WR	24	Jalen Banks	S	5-11	195	So.	1L	Markham, III./Thornton Township
-	Cole Hardin	OL	26	Ralph Webb	RB	5-10	200	So.	1L	Gainesville, Fla./Gainesville
11	Harding Harper	ILB	27	Jahmel McIntosh	S	6-1	196	Sr.	3L	Cleveland, Miss./Cleveland
	Tre Herndon	CB	28	Dallas Rivers	RB	6-1	227	So.	1L	Stone Mtn., Ga./Stephenson
	Darreon Herring	ILB	30	Bryce Lewis	СВ	6-0	181	R-Fr.	RS	Lilburn, Ga./Parkview
	Will Holden	OL	31	Tre Herndon	СВ	6-1	182	So.	1L	Chattanooga, Tenn./East Hamilton
91	David Holtgrave	РК	32	Andrew Williamson	S	6-1	207	Sr.	3L	San Antonio, Texas/Stevens
56	Bradyn Jasper	LB	35	Darreon Herring	ILB	6-1	232	Sr.	3L	Stone Mountain, Ga./Stephenson
	Andrew Jelks	OL	36	Trey Ellis	WR/RS	5-9	165	So.	1L	Charlotte, N.C./Ardrey Kell
37	Wilson Johnson	SN	37	Wilson Johnson	SN	6-0	208	Jr.	SQ	Nashville, Tenn./Montgomery Bell
82	Kris Kentera	WR	39	Brian Doney	WR	5-10	184	So.	SQ	Westerville, Ohio/St. Charles Prep
77	Nifae Lealao	DT	40	Ja'karri Thomas	ILB	6-1	235	Jr.	2L	Tallahassee, Fla./Godby
			41	Zach Cunningham	ILB	6-4	234	So.	1L	Pinson, Ala /Pinson Valley

 $\sum \mathbf{v}$

10

VANDERBILT SPRING ROSTER (NUMERICAL)



<u>No.</u>	Name	Pos.	Ht.	Wt.	Year	CL	Hometown/High School (Other)	٨١	PHABETICAL ROSTI	- P
42	Ladarius Banks	FB	6-2	270	So.	RS	Dallas, Ga./East Paulding	AL	Η ΠΑΡΕΠΙCAL ΚΟΣΠ	-N
44	Nehemiah Mitchell	OLB/DE	6-4	260	Jr.	TR	Hayward, Calif./CC-San Francisco	<u>No.</u>	Name	Pos.
45	Stephen Weatherly	OLB	6-5	250	Jr.	2L	Snellville, Ga./Shiloh	99	Hayden Lekacz	PK
47	Charles Wright	OLB	6-3	236	R-Fr.	RS	Irvine, Calif./Beckman	30	Bryce Lewis	СВ
48	Jalen Dansby	WR	5-11	188	So.	SQ	Wildwood, Mo./Lafayette	83	Nathan Marcus	TE
49	Jonathan Wynn	OLB	6-4	248	So.	1L	Stone Mtn., Ga./Stephenson	41	Chris Martin	FB
50	Andrew Jelks	OL	6-6	305	Jr.	2L	Paris, Tenn./Henry Co.	78	Kevin McCoy	OL
51	Davis Winkie	SN	6-4	245	R-Fr.	RS	Cumming, Ga./South Forsyth	2	Johnny McCrary	QB
52	Nigel Bowden	ILB	6-1	240	So.	1L	Macon, Ga./Central	5	Torren McGaster	CB
53	Jake Bernstein	0L	6-4	312	Sr.	3L	Lake in the Hills, III./Crystal Lake South	27	Jahmel McIntosh	S
55	Caleb Azubike	DE	6-4	270	Sr.	3L	Nashville, Tenn./McGavock	44		
56	Barrett Gouger	0L	6-4	310	Jr.	2L	Soddy Daisy, Tenn./Baylor	8	Ronald Monroe Reid Nelson	WR P
56	Bradyn Jasper	LB	6-1	230	So.	SQ	Washington, Mo./St. Francis Borgia	97 17		
60	Cole Hardin	0L	6-4	305	R-Fr.	RS	Florence, Ala./Florence	77	Tommy Openshaw Spencer Pulley	OL
60	Jacob Schultz	SN	6-4	226	Jr.	SQ	Murfreesboro, Tenn./Siegel	86	Latevius Rayford	WR
61	Bruno Reagan	OL	6-3	330	R-Fr.	RS	Clarksville, Tenn./Clarksville	61	Bruno Reagan	OL
64	Delando Crooks	OL	6-5	315	So.	1L	Atlanta, Ga./Carver	28	Dallas Rivers	RB
66	Blake Fromang	OL	6-7	300	Jr.	2L	Orlando, Fla./Lake Highland Prep	4	Patton Robinette	QB
69	Adam Butler	DL	6-4	305	Jr.	2L	Duncanville, Texas/Duncanville	81	Steven Scheu	TE
74	Will Holden	OL	6-6	312	Jr.	2L	Green Cove Springs, Fla./Clay	60	Jacob Schultz	SN
74	Jay Woods	DE	6-3	283	So.	1L	Jackson, Ga./Jackson	9	Caleb Scott	WR
75	Bailey Granier	OL	6-6	314	R-Fr.	RS	Galliano, La./South Lafourche	13	Jake Sealand	ILB
77	Nifae Lealao	DT	6-5	320	So.	1L	Sacramento, Calif./Capital Christian	10	Trent Sherfield	WR
77	Spencer Pulley	OL	6-4	300	Sr.	3L	Germantown,Tenn./Evangelical	6	Darrius Sims	RB
78	Kevin McCoy	OL	6-5	310	Jr.	1L	Tampa, Fla./Armwood	7	Emmanuel Smith	S
81	Steven Scheu	TE	6-5	245	Sr.	3L	Evansville, Ind./Reitz Memorial	10	Shawn Stankavage	
82	Kris Kentera	WR	6-4	213	Sr.	3L	Colorado Springs, Colo./Pine Creek	99	Landon Stokes	OLB
83	Nathan Marcus	TE	6-5	240	So.	1L	Glen Ellyn, III./Glenbard West	2	Tre Tarpley	S
86	Latevius Rayford	WR	6-1	193	Jr.	1L	Memphis, Tenn./Central	40 95	Ja'karri Thomas Riley Tindol	ILB DE
89	Sean Dowling	TE	6-5	273	So.	1L	Fallbrook, Calif./Fallsbrook Union	45	Stephen Weatherly	OLB
90	Sekou Clark	DE	6-3	264	R-Fr.	RS	Denton, Texas/Ryan	26	Ralph Webb	RB
91	David Holtgrave	РК	5-10	192	Jr.	SQ	Louisville, Ky./Country Day	14	Ryan White	S
94	Torey Agee	DE	6-4	277	Jr.	2L	Opelika, Ala./Opelika	32	Andrew Williamson	
95	Riley Tindol	DE	6-5	270	R-Fr.	RS	Billingsley, Ala /Autauga Academy	15	Ladarius Wiley	СВ
96	Gaither Barker	SN	6-1	230	Jr.	SQ	Dunlap, Tenn./Sequatchie Co	51	Davis Winkie	SN
97	Reid Nelson	Р	6-2	190	R-Fr.	RS	Hueytown, Ala./Hueytown	15		WR/TE
99	Hayden Lekacz	РК	6-0	193	So.	1L	Glen Ellyn, III./Glenbard West	74	Jay Woods	DE
99	Landon Stokes	OLB	6-4	240	So.	1L	Orlando, Fla./Lake Highland Prep	47	Charles Wright	OLB
							· · · ·	49	Jonathan Wynn	OLB

 $\overline{\mathbf{v}}$

HEAD COACH DEREK MASON



Mason and Vanderbilt student-athletes celebrate the coach's first victory as head coach of the Commodores.

Named Vanderbilt's 28th head coach in January 2014, Derek Mason heads into his second season in charge of the Commodores on the heels of attracting another outstanding signing class and adding some very accomplished coaches to his staff.

Regarded as one of the top defensive minds in the nation, Mason will take on the added responsibilities of being his own defensive coordinator in 2015. Additionally, Mason turned the keys to the offense over to veteran offensive coordinator Andy Ludwig, who joins the Commodores after two record-breaking seasons at Wisconsin and nearly 20 years of experience calling plays.

Mason also lured former Nebraska strength coach James Dobson to oversee Vanderbilt's strength and conditioning program. Cortez Hankton, a longtime NFL veteran and rising star in the industry, was added to Mason's staff as a receivers coach.

The changes were made after a 2014 season where the Commodores finished 3-9 overall.

In February, Mason welcomed 18 signees to the program, while securing the highest-ranked signee in school history for the second year in a row.

Away from football, Mason continues to be actively involved in the community, contributing to several local and university causes, while making appearances at various social and sporting events.

Mason served as associate head coach and Willie Shaw Director of Defense for the 2013 Pacific-12 champion Stanford Cardinal before being hired at Vanderbilt.

"I am so excited to be at Vanderbilt," Mason said at the time he was hired. "This university combines the best of what's good about college athletics and academics. We expect to be competitive and look forward to competing for an SEC East crown."

Defensive coordinator at Stanford since 2011, Mason helped take the Cardinal to Rose Bowl appearances in 2013 and 2014, and consecutive

DEREK MASON: FACTS & NOTES

ONE OF NATION'S ELITE DEFENSIVE COACHES

Mason has changed the perception of Stanford Cardinal defense during his time on campus. The 3-4 scheme Mason helped develop at Stanford is now viewed among the most aggressive and innovative in college football. After the 2014 season, Mason announced that he was returning to his roots and would serve as Vanderbilt's defensive coordinator.

COACHED IN FOUR CONSECUTIVE BCS BOWLS

Since being hired by then-Stanford Head Coach Jim Harbaugh prior to 2010 season, Mason was a key figure in arguably the greatest era of Cardinal football. Between 2010-13, Stanford played in four straight BCS bowl games: the 2011 Orange Bowl, 2012 Tostitos Fiesta Bowl, 2013 Rose Bowl and 2014 Rose Bowl. Alabama is the only other team that can make the same claim. During the four-year period, Stanford owned an overall record of 45-8.

COACHED BACK-TO-BACK PAC-12 CHAMPION TEAMS TO ROSE BOWL APPEARANCES

Mason's last two years at Stanford with Head Coach David Shaw concluded with appearances in the Rose Bowl. The consecutive appearances in Pasadena, by way of earning Pac-12 titles, ranks as a modern-day first for the Cardinal program.

DEREK MASON



Pac-12 titles with one of the nation's top defensive units. Under Mason, the Cardinal ranked among the NCAA national Top 15 in defensive efficiency for three consecutive years.

While facing seven ranked opponents and one of the nation's toughest schedules in 2013, Mason's defense ranked third in the NCAA in rushing defense (89.4 yards), 10th in scoring defense (19.0 points) and 16th in total offense (343.1 yards).

The Cardinal was one of only five teams last year to allow less than 100 rushing yards per game. The team was also among the best nationally in producing stops for negative yardage, ranking fifth with 44 sacks and seventh with 109 tackles for loss. The defense was also superb on third downs, holding opponents to a 32 percent conversion rate.

Off the field, the Cardinal ranks among the nation's best with a football graduation rate of 95 percent. Like Vanderbilt, Stanford ranks among the nation's elite academic universities.

In 2012, Mason was a finalist for the Broyles Award, given annually to the nation's top assistant coach, after directing a defense that ranks among the best in the nation and finest in Stanford history. The 2012 unit broke Stanford's single season record for quarterback sacks and topped the Pac-12 in numerous categories, including scoring defense and total defense, helping the Cardinal to a 11-2 season capped off with a Rose Bowl crown.

Mason's leadership paved the way to a historic defensive output in 2012, breaking Stanford's single-season sacks record (57) and pacing the

Pac-12 in scoring defense (17.2 points), total defense (336.2 yards) and rushing defense (97.0 yards). In 11 of 14 games in 2012, Stanford held its opponent to 20 or fewer points, including a 14-point effort in the overtime win at top-ranked Oregon, who led the FBS with a 54.8 scoring average.

The 2012 Stanford defense held eight of 13 opponents under 100 yards rushing, and in a string of three consecutive games, the Cardinal recorded three of its top-10, single-game rushing defense performances in school history.

In 2011, Mason's first year as co-defensive coordinator, he teamed with Jason Tarver to mold Stanford into one of the Pac-12's top defensive units. That season, the unit ranked either first or second in the Pac-12 in six defensive categories, including rushing defense, third-down conversion defense, scoring defense, total defense, sacks and opponent first downs. Stanford finished third nationally in rushing defense. Mason joined the Cardinal staff in 2010, serving as secondary coach under then-Stanford coach Jim Harbaugh. Mason's 2010 secondary, which featured three players now in the NFL, was one of the team's most improved units, posting 18 interceptions.

At Stanford, Mason helped develop an array of Cardinal defensive standouts, including All-Pro cornerback Richard Sherman of the world champion Seattle Seahawks, All-America defensive end Trent Murphy, All-America linebacker Shayne Skov, and All-Pacific 12 safety Ed Reynolds.

Prior to his arrival in Palo Alto, Mason served as an assistant defensive backs coach for the Minnesota Vikings from 2007 to 2009, playing a vital role in the team ranking sixth in total defense in 2008 and 2009 as the Vikings won NFC North titles each season. Mason was introduced to the NFL coaching circles through the Minority Fellowship program in 1996 with the St. Louis Rams and also spent time with the coaching staffs of the New York Giants and Oakland Raiders. He joined the Vikings staff in 2007, where he worked with defensive backs coach Joe Woods.

Before joining the Vikings, Mason tutored wide receivers at Ohio University under head coach Frank Solich, helping the Bobcats improve from 4-7 in 2005 to a 9-5 campaign the following year that ended with an appearance in the GMAC Bowl. Mason spent the 2004 season as the wide receivers coach at New Mexico State, where he helped the Aggies lead the conference in passing.

During the 2002 campaign, Mason mentored the receivers and assisted with the special teams at Utah. The Utes also featured the NFL Draft's No. 1 overall pick in quarterback Alex Smith and eventual 7th round pick receiver Paris Warren.

Mason's move to Utah came after a three-year stint at Bucknell (1999-2001) in which he gained his first experience as a defensive assistant coach. At Bucknell, Mason served as defensive backs mentor for three straight winning Bison squads.

Mason's first three collegiate positions came as an offensive assistant at Mesa Community College (in 1994), Weber State (1995-96) and Idaho State (1997-98).

As a player, Mason was a two-year starter and four-year letterwinner at Northern Arizona. He was recruited to the university by Head Coach Larry Kentera, the grandfather of current Vanderbilt receiver Kris Kentera.

During his NAU career, Mason was influenced by several outstanding coaches, including Kentera, former Minnesota head coach Brad Childress, Jets offensive coordinator Marty Mornhingweg, Kansas City head coach Andy Reid, former Louisville head coach Steve Kragthorpe, and former UCLA head coach and Vanderbilt coordinator Karl Dorrell.

Mason earned a bachelor's degree in criminal justice from Northern Arizona in 1993.

A native of Phoenix, Mason attended Camelback High School.

Derek and his wife, Leighanne, have two daughters, Makenzie, 15, and Sydney, 14.



ON SET WITH "SEC NATION" SET

Mason joins SEC Network's 'SEC Nation' gameday crew for early-season game in Nashville. The coach is shown with, from left, host Joe Tessitore, analysts Tim Tebow and Marcus Spears, and commentator Paul Finebaum.

THE MASON FILE



WHAT OTHERS ARE SAYING ABOUT MASON.

"Derek is a great teacher and motivator, but more importantly he is a man of high character."

David Shaw, Head Coach, Stanford University

"Coach Mason is the guy for the job. I fully endorse him. I know he's going to have an impact there for a long time. The guys just have to stick with him and keep working to get better."

Jordan Matthews, Vanderbilt Wide Receiver (2010-13) Wide Receiver, Philadelpha Eagles

"Derek Mason's a great coach. Give him some time. He'll get it going ."

Kirk Herbstreit, ESPN CollegeGameDay Host, Play-by-Play Announcer

"Great to hear Derek Mason is getting some love! One of the best defensive minds in college football"

Richard Sherman, All-Pro cornerback, Seattle Seahawks

"Derek is a tremendous person, outstanding teacher, strong communicator, hard worker and consummate winner." Jim Harbaugh, Head Coach, University of Michigan

"He's very conscientious, very down to earth. He really studies the game in an old-time, throwback fashion and he's always looking for a better way to do things. Old school means we weren't blackboard coaches. We were teaching. He is a great teacher."

Willie Shaw, Former NFL, Stanford Def. Coordinator

"He's just got tremendous drive, and he's really passionate. That's an infectious kind of attitude. And he knows what he's doing. With our team defensively past two, three years, people have come and gone, things have changed. We've got new guys, different skill sets, and he's done a tremendous job kind of changing and planning what we do to fit to the guys we have."

14

Shayne Skov, Former Stanford All-America Linebacker

VANDERBILT HEAD COACH DEREK MASON

AGE: 45

CAREER RECORD: 3-9 (2nd season)

ALMA MATER: Northern Arizona University; Playing career – 1989-92 DEGREES: Bachelor's, Criminal Justice, Northern Arizona, 1993 FAMILY: Wife, Leighanne; two daughters: Makenzie and Sydney MASON ON TWITTER: @CoachDerekMason

MASON'S CAREER AT A GLANCE

2014 VANDERBILT (Head Coach)

Introduced Jan. 17, 2014 as the 28th head coach in Commodore history... Notched first career victory as head coach in dramatic style, guiding team to 34-31 win over UMass on Sept. 13... Directing one of nation's youngest teams, with 31 true or redshirt freshmen seeing action.

2013 STANFORD (Willie Shaw Director of Defense)

Promoted to position of Willie Shaw Director of Defense, Mason guides one of the nation's top defenses as Cardinal goes 10-3 overall, wins Pac-12 crown and plays in second straight Rose Bowl... Stanford finishes year ranked No. 10 on strength of four victories over ranked opponents... The defense ranks third in NCAA in rushing defense, 10th in scoring defense and 16th in total defense... Unit again ranks among Pac-12's best in numerous defensive categories... For second straight year, Mason's defense limits powerful Oregon spread offense, holding Ducks scoreless for first three quarters in eventual 26-20 Stanford victory... Three of Mason's standouts – LB Trent Murphy, LB Shayne Shov and DB Ed Reynolds – garner postseason All-America recognition.

2011-12 STANFORD (associate head coach/defensive coordinator)

Finalist for 2012 Broyles Award as nation's outstanding assistant coach... Stanford goes 23-4 overall in Mason's first two years as coordinator, wins 2012 Pac-12 title, captures 2012 Rose Bowl over Wisconsin, and plays in the 2011 BCS Fiesta Bowl... Mason's 3-4 attacking defense ranked among the NCAA leaders in both seasons... In 2012, the Cardinal defense topped the nation with 57 quarterback sacks, ranked second in tackles for loss, fifth in rushing defense and 11th in scoring defense... Stanford also paced the Pac-12 in scoring defense, total defense, rushing defense and sacks... The 2012 defense also held eight opponents under 100 rushing yards and limited high-powered Oregon to just 14 points in an overtime win... In 2011 the Cardinal was third in the NCAA in rushing defense, total defense, total defense, sixth in 3rd-down efficiency and 11th in quarterback sacks, and finished among the Pac-12 leaders in scoring defense, total defense, total defense, sacks and opponent first downs.

2010 STANFORD (defensive backs coach)

Hired by Cardinal Head Coach Jim Harbaugh... Helped change Stanford into a tough-minded, attacking defense... Unit was key to arguably Stanford's best year of modern era – a 12-1 overall record capped by 40-12 victory over Virginia Tech in the Orange Bowl... The 2010 Cardinal secondary was one of the great turnaround stories in college football as Stanford ranked high nationally in interceptions and pass defense... That unit included three eventual NFL players, including All-Pro cornerback Richard Sherman from the World Champion Seahawks.

2007-09 MINNESOTA VIKINGS - NFL (assistant defensive backs coach)

Served as an assistant defensive backs coach for the Minnesota Vikings from 2007 to 2009, playing a vital role in the team ranking sixth in total defense in 2008 and 2009 as the Vikings won NFC North titles each season.

2005-06 OHIO UNIVERSITY (wide receivers)

Hired by former Nebraska Head Coach Frank Solich, Mason coached Ohio U. receivers for two years, helping the Bobcats improve from 4-7 in 2005 to a 9-5 campaign in 2006 that ended with a GMAC Bowl appearance.

2004 NEW MEXICO STATE (wide receivers)

In Ione season at New Mexico State, the Aggie offense with Mason mentoring wide receivers corps topped the Sun Belt Conference in numerous passing categories.

2003 SAINT MARY'S (co-defensive coordinator/assistant head coach) First coordinator responsibilities came in only season at St. Mary's, member of NCAA I-AA Independent League.

2002 UTAH (wide receivers/special teams assistant coach)

Hired by Ron McBride, Mason tutored WR Paris Warren, an eventual 7th round draft pick, in his only year at Utah. The 2002 Utes offense featured young QB Alex Smith, the eventual 2005 No. 1 NFL draft pick.

1999-2001 BUCKNELL (defensive backs)

Secondary coach for three straight winning Bison squads... Coached two Bucknell defensive backs to All-Patriot League recognition... Bison defensive staff was directed by current Vanderbilt coordinator David Kotulski.

1997-98 IDAHO STATE (running backs)

Mason coached Idaho State running backs for two years under Head Coach Tom Walsh.

1995-96 WEBER STATE (wide receivers)

Mason worked with Weber State receivers, including Pokey Eckford, who earned All-America honors in 1995 after catching 77 passes for 1,074 yards and six TDs.


1994 MESA (ARIZONA) COMMUNITY COLLEGE (wide receivers)

Mason entered collegiate coaching as a receivers coach with community college located in San Diego.

NFL MINORITY COACHING FELLOWSHIP PROGRAM

Mason spent time with the St. Louis Rams in 1996, New York Giants and Oakland Raiders through the Minority Coaching Fellowship Program. Philadelphia in 1999 and Minnesota in 2008.

COMMODORE COACHES



Andy Ludwig

Offensive Coordinator • QBs 1st year on Vanderbilt staff

Former Wisconsin coordinator Andy Ludwig enters his first year as Vanderbilt's offensive coordinator and quarterbacks coach. Ludwig joins Vanderbilt after two seasons as

offensive coordinator and quarterbacks coach at Wisconsin, where the Badgers set numerous

offensive records. A coaching veteran with 28 years of experience, Ludwig's coaching career also includes stops as coordinator at San Diego State (2011-12), Cal (2009-10), Utah (2005-08), Oregon (2002-04) and Fresno State (1998-2001).

Ludwig helped rewrite the Wisconsin record book as the Badgers tallied two of the three highest offensive outputs in school history en route to a 20-7 overall record and consecutive Jan. 1 postseason bowl appearances. The 2013 Wisconsin offense averaged a school-record 480.8 yards per game (6,251 yards in 13 games), while averaging the third-most points in school history (34.8 points per game). The 2014 squad nearly matched those totals, averaging 34.6 points and 468.9 total yards.

Ludwig's Wisconsin offenses were led by running back Melvin Gordon, a 2014 Heisman Trophy finalist and consensus first-team All-America. Gordon rushed for 2,587 yards in 2014, establishing the second highest single-season rushing total in NCAA FBS history. Gordon capped the season with a 251-yard performance in Wisconsin's 34-31 overtime victory over Auburn in the Outback Bowl. Gordon also paced all NCAA FBS backs with 29 rushing touchdowns and briefly held the NCAA single-game rushing record after a 408-yard effort in a November win over Nebraska. Behind Gordon, the 2014 Badgers amassed a school-record 4,482 rushing yards in 14 games, breaking a record established in 2013.

Wisconsin was one of just four FBS teams to amass 3,500 rushing yards and 2,500 passing yards during the 2013 season, joining Oregon, Northern Illinois and Ohio State. Overall, UW's explosive offense ranked second in the country with 15 plays of 50-plus yards, with the Badgers scoring on 10 of those home-run plays.

Prior to joining Wisconsin, Ludwig spent the 2011-12 seasons at San Diego State. In 2012, the Aztecs went 9-4, including 7-1 in the Mountain West Conference. In 2011, San Diego State averaged 427.4 yards per game. Ronnie Hillman ranked fourth nationally in rushing (1,711 yards) and was selected in the third round of the NFL draft. QB Ryan Lindley, was a sixth-round draft choice of the Arizona Cardinals.

Ludwig completed his 20th year as an offensive coordinator at the NCAA level in 2014. His teams have been to 15 bowl games with nine bids in the past decade. Prior to his years at San Diego State, Ludwig served as the offensive coordinator at California (2009-10), Utah (2005-08), Oregon (2002-04), Fresno State (1998-01), Cal Poly (1997) and Augustana (1993-94).

Ludwig helped Utah go to four consecutive bowl games, including a 2009 Sugar Bowl win over Alabama, as the Utes finished 13-0 with a No. 2 national ranking.

Ludwig's mentoring of quarterbacks includes two other signal callers that eventually played in the NFL, Kellen Clemens of Oregon and 2002 NFL Draft No. 1 pick David Carr of Fresno State.

Ludwig played two seasons as a wide receiver at Snow College in Utah (1982-83) before earning a pair of letters at Portland State (1985-86). Ludwig and his wife, Jill, have a son and a daughter.

LUDWIG'S COACHING CAREER SINCE 1995

2015	Vanderbilt - Offensive Coordinator/Quarterbacks Coach
2013-14	Wisconsin - Offensive Coordinator/Quarterbacks Coach
2011-12	San Diego State - Offensive Coordinator
2009-10	California - Offensive Coordinator
2005-08	Utah - Offensive Coordinator
2002-04	Oregon - Offensive Coordinator
1998-2001	Fresno State - Offensive Coordinator
1007	Cal Poly - Offensive Coordinator

1997 Cal Poly - Offensive Coordinator 1995-96 Boise State - Quarterbacks Coach



Charles Bankins Special Teams Coordinator • RBs 5th year on Vanderbilt staff

Charles Bankins enters his fifth season at Vanderbilt as special teams coordinator. He will also coach running backs for the second year under Mason.

Bankins' young running back pupil Ralph Webb became the team's top offensive

performer in 2014, breaking a freshman record with 912 rushing yards.

Since 2011, Bankins has brought solid special teams to Vanderbilt. Working with first-time specialists in 2014, Bankins mentored punter Colby Cooke to a 42.5-yard average and placekicker Tommy Openshaw to a field goal success rate of 72.7 percent. Kick returner Darrius Sims averaged 24.5 yards, earning second team All-SEC honors.

In 2013, senior captain Carey Spear converted 15-of-19 field goals and going 2-for-2 in field goals of 50+ yards, including a career-long of 54 yards at South Carolina. Punter Taylor Hudson averaged 42.9 yards, landing 11 of 48 punts inside the 20-yard line. Darrius Sims emerged as the go-to-guy for the Dores on kickoff returns with an average of 22.8 yards per return.

In 2012, Bankins continued his remarkable job with Vanderbilt special teams, helping Spear and punter Richard Kent both earn All-SEC recognition as the 'Dores put together arguably the finest combined special teams effort in school history. Spear was sensational, setting school records with 20 field goals and 87 points scored by a kicker. Kent averaged 44.9 yards, the fourth highest average ever by a Commodore.

In 2011-13, Bankins also mentored Vanderbilt tight ends under James Franklin.

Bankins coached tight ends and special teams at Maryland from 2009-10. In 2010, Maryland punt returner Tony Logan earned first team All-ACC honors after leading the ACC with a 18.8-yard punt return average. In 2009, another Bankins' standout at Maryland, Torrey Smith, earned All-ACC honors by breaking the conference single-season record for kickoff return yards. Bankins also groomed Nick Ferrara to freshman All-America honors as a placekicker in 2009.

Prior to working at Maryland, Bankins enjoyed success as an assistant at the University of Richmond from 2007-08. In Bankins' final game as a Richmond coach, the Spiders claimed the 2008 NCAA FCS national title with a victory over Montana.

Bankins had two stints at Hampton University (2000-04; 2006) and spent 2005 with the St. Louis Rams. He also coached a year at Indiana (Pa.) University and James Madison.

Bankins played running back for James Madison, where he earned a bachelor's degree in speech communications in 1994. He earned a master's from Eastern Kentucky in 1998.

Bankins and his wife, Katrina, are the parents of a daughter, Ashley, and son, William.

BANKINS' COACHING CAREER

2014-15	Vanderbilt - Special Teams Coordinator/Running Backs
2011-13	Vanderbilt - Special Teams Coordinator/Tight Ends
2009-10	Maryland - Special Teams Coordinator/Tight Ends
2007-08	Richmond - Special Teams Coordinator/Running Backs
2006	Hampton - Offensive Coordinator/QBs/Running Backs
2005	St. Louis Rams - Assistant Special Teams
2000-04	Hampton - Running Backs/Recruiting Coordinator
Earlier Ro	oles: Indiana, Pa. (WRs/TEs, 1999), James Madison
	(WRs/TEs, 1998), Eastern Kentucky (WRs, 1996-97)

🕅 COMMODORE COACHES



Gerry GCIOWSKI Tight Ends Coach

2nd year on Vanderbilt staff

Gerry Gdowski enters his second year as Vanderbilt's tight end coach.

In 2014, Gdowski's pupil Steven Scheu put together one of the best years in recent memory by a Commodore tight end, posting team highs with 39 catches and 525

receiving yards en route to All-SEC recogition. Another tight end under Gdowski's watch, fifth-year senior Davis Dudchock, posted 17 catches for 261 yards.

Gdowski came to Vanderbilt after spending nine years at Ohio. He mentored quarterbacks at Ohio, and also had titles of Assistant Head Coach and co-Offensive Coordinator.

During his tenure at Ohio, Gdowski helped mold Tyler Tettleton into one of the greatest quarterbacks in Bobcats' history. Under Gdowski's tutelage, Tettleton set Ohio career records in passing yards and touchdowns, and became the only quarterback in school history to post three straight seasons of at least 2,500 yards passing. In 2013, the Bobcats averaged nearly 27.4 points and 380 yards of total offense.

Gdowski's 2011 offense was the most productive unit in modern Ohio University history, totaling 427 points and 6,241 total yards. In all, the Bobcats' offensive unit set eight program records during the year.

Other standout quarterbacks mentored by Gdowski at Ohio were Boo Jackson, (38 career touchdown passes, Theo Scott (20 tocuhdown passes in 2009), Brad Bower and Austen Everson (ranks among team's all-time Top Ten passers in several categories.

Gdowski went to Ohio after eight seasons at New Mexico State. He was the Aggies' recruiting coordinator and quarterbacks coach until 2003 when he took over as offensive coordinator. The Aggies ranked second in the Sun Belt in 2004 in scoring offense and passing offense.

Gdowski began his coaching career at Nebraska, working with the quarterbacks, tight ends and receivers as a graduate assistant from 1991 to 1993. He then moved to South Dakota State, where he coached for three seasons. After two years as quarterbacks and wide receivers coach, Gdowski was promoted to offensive coordinator.

As a player, he earned three letters at Nebraska under legendary coach Tom Osborne. Gdowski was the starting quarterback and team captain for the Cornhuskers in 1989 and was named to first team All-Big Eight First Team. He was drafted in the eighth round by New Orleans.

Gdowski excelled off the field at Nebraska as well. He earned CoSIDA Academic All-America honors in 1989 and was awarded the National Football Foundation and Hall of Fame Postgraduate Scholarship as well as the NCAA Postgraduate Scholarship. A 1990 graduate of Nebraska with a bachelor's in business administration, Gdowski also went on to earn his master's from the school in 1996.

A Fremont, Neb., native, Gdowski and his wife, Sam, have three sons - Isaac, Luke, and Thomas.

GDOWSKI'S COACHING CAREER

16

2014-15 Vanderbilt - Tight Ends Coach 2010-13 Ohio U. - Asst. Head Coach/co-Off. Coordinator/Quarterbacks Coach 2005-07 Ohio U. - Quarterbacks Coach New Mexico State - Assistant Head Coach/Offensive Coordinator 2003-04 1998-2002 New Mexico State - Quarterbacks Coach/Recruiting Coordinator South Dakota State - Offensive Coordinator 1996-97 1994-95 South Dakota State - Quarterbacks and Wide Receivers Coach 1991-93 Nebraska - Graduate Assistant (Offense)



Cortez **Hankton** Wide Receivers Coach

1st year on Vanderbilt staff

Cortez Hankton, a former National Football League receiver joins the Commodores this season as wide receiver coach at Vanderbilt.

Hankton, a former six-year NFL veteran out of Texas Southern University, spent

the last three years mentoring wide receivers at Dartmouth University, helping the Big Green to a 20-10 overall record, including a 8-2 mark in 2014.

In 2014, Hankton's receivers helped the Dartmouth offense average 31.3 points and 248.1 passing yards. His top receiver, Ryan McManus, earned All-Ivy League honors after catching 68 passes for 879 yards and eight touchdowns.

Hankton's produced an All-Ivy caliber receiver all three years at Dartmouth. In 2012, senior Michael Reilly earned first-team recognition with McManus receiving honorable mention. In 2013, Big Green receiver Bo Patterson was an Ivy League honorable mention recipient.

Signed as an undrafted rookie free agent in April of 2003 by the Jacksonville Jaguars, Hankton proceeded to play in all 16 games as a rookie, catching 17 passes for 166 yards. In his four years with the Jaguars, he caught 34 passes for 310 yards and a pair of touchdowns, both of which came in his sophomore campaign in 2004. Hankton signed with the Minnesota Vikings in 2007 and spent the entire 2008 season on the injured reserve with the Tampa Bay Buccaneers.

After being released at the conclusion of training camp in 2009, Hankton signed with the New York Sentinels of the UFL. The following year he played for the Florida Tuskers and head coach Jay Gruden, earning a nomination for the league's Offensive Player of the Year. The Tuskers then moved to Virginia for the 2011 season, and Hankton was a part of a squad that won the league championship.

Hankton joined Dartmouth in 2012 by way of University of Central Florida, where he spent three months working as a volunteer assistant of player personnel. In that role, he helped formulate recruiting priorities and travel plans, plus evaluated prospective student-athletes and broke down film of recruits. From 2008-10, Hankton also has spent time training draft-eligible athletes for the NFL combines with Tom Shaw Performance Training Camps. In early 2010, he also served as non-paid receiver coach at Dr. Phillips High School in Orlando.

Hankton received his bachelor's in business administration from Texas Southern in 2002, where he set school season and career records for receiving yards. A four-year starter and two-year starter, Hankton culminated his collegiate career by being named as a Division I-AA third-team All-America by the Associated Press.

A native of New Orleans, Hankton is the son of Cortez Sr. and Sherome Hankton, both officers in the New Orleans Police Department. Hankton was a standout athlete and multi-year starter at St. Augustine High School in New Orleans.

Hankton and his wife, the former Shon Holder, were married last July.

HANKTON'S COACHING CAREER

 2015
 Vanderbilt - Wide Receivers Coach

 2012-14
 Dartmouth - Wide Receivers Coach

COMMODORE COACHES



Keven Lightner Offensive Line

2nd year on Vanderbilt staff

Keven Lightner enters his second season at Vanderbilt as offensive line coach. In 2014, Lightner mentored a front that included offensive captain Joe Townsend at center, guards Spencer Pulley and Jake Bernstein, and tackles Andrew Jelks and Will

Holden.

Lightner and Derek Mason have known each other for more than a decade, working together previously at Ohio U. and New Mexico State.

Before joining Vanderbilt, Lightner spent nine seasons coaching the offensive line at Ohio where 13 linemen earned All-Mid-American Conference accolades. In 2013, the New York Giants took guard Eric Herman in the seventh round of the NFL Draft. He was the first Ohio offensive lineman to be drafted since 1972.

In 2012, Lightner's line paved holes for running back Beau Blankenship, who rushed for a school record 1,604 yards and 15 touchdowns. During his time at Ohio, Lightner saw the Bobcats set single-season records for total offense, scoring, yards per game, passing, touchdowns, completions, first downs and plays. The Bobcats also won the MAC East title three times and played in six bowls.

Prior to working at Ohio, he spent two seasons at New Mexico State, where Mason was the wide receivers coach in 2004. They helped New Mexico State lead the Sun Belt Conference in passing and total offense, and ranked second in scoring offense. In 2003, New Mexico State ranked 12th nationally in rushing offense and led the Sun Belt. One of Lightner's top pupils with the Aggies wasOutland Trophy candidate Steve Subia.

Lightner coached the offensive line and served as co-offensive coordinator at Western Kentucky for the 2001 and 2002 seasons. In two years, the Hilltoppers were 20-7 overall, made the I-AA playoffs twice and won the 2002 national championship. Lightner coached three All-Americans and five all-league players at WKU.

Lightner served as an assistant coach at Division II Nebraska-Omaha for three seasons (1998-2000). The Mavericks won their conference and made the playoffs twice. Lightner also coached two-time All-American guard Chris Bober, who played seven seasons in the NFL.

Prior to UNO, he also served as an assistant coach for two years at Division II Northern (S.D.) State, where he helped the Wolves produce their first 1,000-yard rusher in 25 years.

Before coaching at the college ranks, Lightner spent five years at two Nebraska high schools (Lincoln Northeast and Hastings).

Lightner played collegiately at Nebraska, where he earned first team All-Big Eight honors as an offensive tackle in 1987 and participated in the 1988 Hula Bowl. He briefly played professionally in three leagues - the NFL (Tampa Bay Buccaneers, 1988), the CFL (Hamilton Tiger Cats, 1990) and World League of American Football (Montreal Machine, 1991-92).

A native of National, Calif., Lightner earned a bachelor's in secondary education from Nebraska in 1996.

He and his wife, Erin, have a son, Kade, and a daughter, Alexis.

LIGHTNER'S COACHING CAREER

 2014-15
 Vanderbilt - Offensive Line Coach

 2006-13
 Ohio U. - Offensive Line Coach

 2003-05
 New Mexico State - Offensive Line Coach

 2001-02
 Western Kentucky - Co-Offensive Coordinator/Offensive Line Coach

 1998-2000
 Nebraska-Omaha - Offensive Assistant

 1996-97
 Northern State - Offensive Line Coach/Tight Ends Coach

Frank Maile

Defensive Line Coach 2nd year on Vanderbilt staff

Frank Maile enters his second year on the Commodore staff, contributing his efforts as defensive line coach.

In 2014, Maile directed the Commodore defensive line from a 4-3 formation to 3-4 scheme. Vince Taylor, who moved to nose

tackle in the 3-4 alignment, and versatile tackle-end Adam Butler put together their finest years under Maile.

Beforejoining Derek Mason's staff, Maile served six seasons at his alma mater, Utah State.

During the last three years, Utah State has enjoyed virtually unparalleled success. Like Vanderbilt, the Aggies just played in their third straight postseason game for the first time in school history and has a combined 28-13 over the three-year span.

In 2013, Maile's defensive line helped Utah State to a 9-5 overall record, capped by a 21-14 victory over No. 24 Northern Illinois and Heisman Trophy candidate Jordan Lynch in the Poinsettia Bowl.

Utah State's 2013 defense ranked seventh in the nation in scoring defense (17.1 pts.), 8th in rushing defense, 12th in total defense and 15th in pass defense efficiency.

During the 2012 season, Maile helped Utah State's defense rank first in the Western Athletic Conference and seventh in the nation in scoring defense and sixth nationally in sacks. The unit also paced the WAC in total

MAILE'S COACHING CAREER

2014-15	Vanderbilt - Defensive Line
2011-13	Utah State - Defensive Line
2009-10	Utah State - Defensive Grad. Asst.

defense, passing defense and pass efficiency defense, and ranked second in the conference in rushing defense.

Utah State's 2012 defense also led the WAC and ranked second in the nation in red zone efficiency.

In 2012, Maile coached three defensive linemen to All-WAC honors: senior Al Lapuaho, redshirt freshman Jordan Nielsen and junior Connor Williams.

As a senior in 2012, Lapuaho finished with 35 tackles, 4.5 tackles for loss and 3.0 sacks. Nielsen finished with 5.0 sacks and 6.5 tackles for loss. Nielsen had 4.5 sacks and blocked two kicks during the year. Williams finished the 2012 with a team-high six sacks.

During the 2011 season, Maile helped Utah State's defense end the year ranking first in the WAC in total defense, second in the conference in rushing defense and tackles for loss, and third in the league in pass efficiency defense and quarterack sacks.

In 2011, Maile coached senior defensive end Levi Koskan who earned second-team All-WAC honors after finishing the year with 27 tackles, 10.0 tackles for loss and a team-best 5.5 sacks, as well as six quarterback hurries. Overall, Koskan ranked eighth in the WAC in sacks and 12th in tackles for loss. Maile also coached Quinn Garner and Lapuaho that season, with both contributing 31 total totals.

Prior to joining the Aggies as a full-time position coach, Maile spent two years as a strength and conditioning graduate assistant at Utah State.

Maile was a standout defensive lineman for the Aggies from 2004-07, enjoying 21 career games. He was a senior co-captain, finishing his career with 19 tackles for loss among 71 total stops. He also earned his bachelor's in interdisciplinary studies and his master's in education from Utah State.

A native of West Valley City, Utah, Maile was a first-team all-state defensive lineman at Alta (Utah) High School. He went on an LDS Church Mission to the Dominican Republic from 2001-03.

Maile, and his wife, Heather, have three sons, Maximus, Samson and Titan, and one daughter, Cecilia.

OMMODORE COACHES



Marc Mattioli

Safeties Coach 1st year on Vanderbilt staff

Former Stanford assistant Marc Mattioli enters his first year on the Commodore staff as safeties coach.

Mattioli, a former four-year letterwinner at Rhodes College in Memphis, joins the

Vanderbilt staff after serving three years at Stanford, including two seasons with Mason as a defensive graduate assistant.

Mattioli was a defensive quality control assistant for the Cardinal secondary in 2014, focusing his efforts on the Stanford secondary. In 2012-13, he served as a defensive graduate assistant at Stanford, helping Mason as a defensive backs and safeties mentor.

In 2014, Stanford finished second nationally in scoring defense, third in total defense, and eighth in passing defense. The Cardinal did not allow a touchdown pass in five games, and permitted just one score via the pass in four other games. The Stanford also produced as many interceptions (12) as touchdown passes.

The 2014 Cardinal secondary was led senior strong safety Jordan Richards with three interceptions and three forced fumbles. A first team All-Pac 12 selection as a senior, Richards also was awarded the 2014 National Football Foundation's Scholar-Athlete Award, Richards finished with nine career interceptions.

Mattioli also worked with highly ranked Stanford defenses as a graduate assistant in 2012 and 2013. The Cardinal ranked 10th nationally in scoring defense during a run to the Rose Bowl in 2013, and led the Pac-12 in scoring defense and total defense 2012 campaign that included another Rose Bowl appearance and conference title.

Mattioli has strong ties to the South. Prior to joining the Stanford staff, Mattioli served two seasons as the defensive line coach for LaGrange College southwest of Atlanta.

Mattioli played tight end as a freshman at Rhodes College before transitioning to the defensive line for his final three campaigns. He served as team captain as a senior in 2008, and was part of the 2006 Rhodes defense that ranked fifth nationally.

He earned Southern Collegiate Athletic Conference All-Academic honors four times. Mattioli was the National Foundation and College Hall of Fame Outstanding Student-Athlete Award recipient for Rhodes and was an all-SCAC choice in 2006 and 2008.

Mattioli was a standout prep athlete at Roswell (Ga.) H.S., starting at at tight end and linebacker.

A native of Rochester, N.Y., Mattioli graduated from Rhodes with a degree in political science. He earned a master's from LaGrange College and was working toward a postgraduate degree in liberal arts from Stanford.

MATTIOLI'S COACHING CAREER

- 2015 Vanderbilt - Safeties
- 2014 Vanderbilt - Defensive Secondary
- 2012-13 Tennessee Titans (NFL) - Defensive Backs
- Dallas Cowboys (NFL) Defensive Backs 2008-11
- Miami Dolphins (NFL) Secondary/Safeties Atlanta Falcons (NFL) Defensive Backs 2007
- 2004-06
- San Francisco 49ers (NFL) Defensive Backs 2002-03
- 1999-01 San Francisco (NFL) - Assistant, Defensive Secondary
- Carolina Panthers (NFL) Quality Control/Defensive Backs 1998



Brett Maxie

Cornerbacks Coach 2nd year on Vanderbilt staff

Brett Maxie enters his second year on Vanderbilt's defensive staff. He will coach cornerbacks in 2015 after serving as secondary coach during his first year. In 2014, Maxie guided a youthful

Commodore secondary that lacked any

returning starters. The unit improved and developed chemistry with each game under Maxie's direction.

Maxie joined Vanderbilt after serving two years in a similar role with the crosstown Tennessee Titans and 16 seasons in the NFL.

In 2013, Maxie coached an improved Titans' defensive backfield paced by cornerback Alterraun Verner, who earned All-Pro recognition for the first time after recording a career-high five interceptions. In 2012, another young Titan cornerback, Jason McCourty, posted four interceptions as the Tennessee defense ranked seventh in the NFL with 19 interceptions.

Maxie joined Tennessee after four seasons as secondary coach for the Dallas Cowboys, working for noted defensive coordinators Wade Phillips and Rob Ryan. In 2008, Maxie's secondary helped the Cowboys rank fifth in the NFL in passing defense. One of Maxie's leading players in Dallas, cornerback Terence Newman, totaled 16 interceptions during the four-year tenure in Dallas. Another cornerback, Mike Jenkins, earned Pro Bowl honors in 2009.

In 2007, Maxie mentored the Miami Dolphins secondary under coordinator noted Dom Capers. The Dolphins produced the NFL's fourthbest passing defense that year.

During his tenure in Atlanta, Maxie helped cornerback DeAngelo Hall develop into a two-time Pro Bowler. The 2004 season saw the Falcons secondary register a club-record five touchdowns, including four via interception returns.

Prior to working in Atlanta, Maxie worked with the San Francisco 49ers from 1999 to 2003, including three seasons as the assistant secondary coach and the final two years as secondary coach. From 2001-03, Maxie's 49er secondary totaled 66 interceptions - the third highest number in the NFL during that time.

His first NFL coaching job came in 1998 as a quality control coach with the Carolina Panthers.

Maxie started a distinguished 13-year NFL playing career as an undrafted safety from Texas Southern, signing with New Orleans. He played in 153 NFL games, earning 104 starts, and recording 23 interceptions and three touchdowns. Maxie played nine seasons (1985-93) with the Saints, one season in Atlanta (1994), two years in Carolina (1995-96) and finished his career with one year in San Francisco (1997).

Maxie and his wife, Angela, have two sons, Brett and Adam, and two daughters, Maya and Olivia. At Texas Southern, he earned his degree in biology and was a member of Phi Beta Sigma fraternity.

MAXIE'S COACHING CAREER

COMMODORE COACHES



Kenwick **Thompson**Associate Head Coach/Linebackers

2nd year on Vanderbilt staff

Kenwick Thompson enters his second year at Vanderbilt with added duties. Thompson will mentor all Commodore linebackers in 2015 after coaching outside linebackers last year.

In 2014, Thompson was responsible for

developing sophomore Stephen Weatherly into one of the team's most productive defenders. Moving from defensive end to outside linebacker, Weatherly finished the season by racking up a team-leading 12.5 tackles for loss. He also established a new single-game team record with five tackles for loss vs. Tennessee.

Prior to joining the Vanderbilt staff, Thompson worked in the Bay Area for seven years, serving one year at San Jose State and six years as a key defensive assistant coach at California under Head Coach Jeff Tedford.

At San Jose State in 2013, Thompson's responsibilities included mentoring Spartan linebackers. One of his top players was linebacker Keith Smith, who became just the second San Jose State player to become a four-year All-Mountain West recipient. As a senior captain under Thompson, Smith earned First Team All-MVC honors after leading the NCAA with 159 total tackles. Benwikere matched the Spartan career record with 14 interceptions, including five picks as a senior.

From 2007-12, Thompson worked as linebackers coach and recruiting coordinator at the University of California, helping the Golden Bears to four bowl games. In 2012, he was also named Cal's associate head coach.

In 2011, Thompson's linebacker corps helped the Golden Bears top the Pac-12 in both total defense (332.9 yards) and pass defense (204.2 yards) during a 7-6 regular season that concluded with a Holiday Bowl appearance. In 2010, the Golden Bears also led the Pac-12 in total defense.

Thompson mentored Cal linebacker Mychal Kendricks to All-America and Pac-12 Defensive Player of the Year honors in 2011.

Thompson spent the 2001-06 seasons at San Jose State in a variety of coaching roles under head coaches Fitz Hill and Dick Tomey. His positions included linebackers coach in 2001-03, recruiting coordinator in 2002-03, defensive line coach in 2004 and defensive tackles coach in 2006.

From 1994-2000, Thompson served on the coaching staff at Texas Southern, including the last five seasons as defensive coordinator.

As a collegiate player, he was a defensive standout and team captain at Harding (Ark.) University, earning all-conference honors as a senior. Thompson earned his undergraduate degree from Harding in 1992.

Thompson's first coaching position came in a player-coach capacity in the Italian-American Professional Football League in 1990. The following season, Thompson was named as a graduate assistant at his alma mater.

Thompson and his wife, Monica, have two sons, Jaxson and Jacob.

THOMPSON'S COACHING CAREER

2014	Vanderbilt - Outside Linebackers Coach
2013	San Jose State - Def. Coordinator/Linebackers Coach
2012	California - Associate Head Coach/Linebackers Coach/Recruiting
2007-11	California - Linebackers Coach/Recruiting Coordinator
2006	San Jose State - Defensive Tackles Coach
2005	San Jose State - Football Strength & Conditioning Coach
2004	San Jose State - Def. Line Coach/co-Recruiting Coordinator
2002-03	San Jose State - Linebackers Coach/Recruiting Coordinator
2001	San Jose State - Linebackers Coach
100/ 0000	T C J A STATE LONG STOLEN

- 1996-2000 Texas Southern Assistant Head Coach/Defensive Coordinator
- 1995 Texas Southern Defensive Line Coach/Recruiting Coordinator
- 1994 Texas Southern Running Backs Coach



James **DobSon** Head Strength Coach 1st year on Vanderbilt staff

Former University of Nebraska conditioning coordinator James Dobson is the head strength coach of the Vanderbilt football team.

Hired Dec. 22, 2014, Dobson will oversee all aspects of the Vanderbilt strength and

conditioning program for football, which includes winter conditioning, summer workouts and in-season training.

Dobson, a native of Mt. Horeb, Wis., spent the last seven years guiding Nebraska's conditioning programs under former Cornhusker football head coach Bo Pelini. In Dobson's tenure, Nebraska was one of three teams nationally, joining Alabama and Oregon, to post at least nine wins every year.

The 2014 Nebraska squad, ranked No. 22 by the coaches and No. 25 by the Associated Press, faced Southern California in the Holiday Bowl. The Huskers made a postseason bowl appearance every year in Dobson's tenure. Utilizing Dobson's strength program, the Huskers were regarded among the nation's most outstanding fourth quarter teams. In 2014, the Huskers outscored opponents by a remarkable 119-62 margin. Nebraska also scored more fourth-quarter points by its foes in 2008 (155-52), 2009 (96-32), 2010 (64-53) and 2012 (101-82).

In 2014, Dobson's conditioning program helped the Nebraska offense average 37.4 points, 248.2 rushing yards and 446.2 total yards. Dobson's efforts also produced a tenacious Nebraska squad. The Huskers were known for producing remarkable comeback victories in recent years, including four such wins during the 2012 season and a thrilling 37-34 overtime victory over Iowa in the 2014 regular season finale.

Prior to Nebraska, Dobson spent nine years with the Iowa Hawkeye football program. He was in Iowa City during one of the most successful periods in school history. Iowa appeared in bowl games in six seasons and won 38 games from 2002 to 2005.

Dobson has had a history of working with some of the top college football players in the country over the past decade. Top pupils Dobson has worked with include running back Ameer Abdullah, defensive tackle Ndamukong Suh, cornerback Prince Amukamara and linebacker Lavonte David at Nebraska along with safety Bob Sanders, tight end Dallas Clark, offensive tackle Robert Gallery and linebacker Chad Greenway at Iowa.

In addition to his experience at Iowa, Dobson worked for two years as an assistant strength and conditioning coach at Southern Methodist.

Dobson attended the University of Wisconsin-Madison, where he earned a bachelor's in kinesiology in 1996. He earned a master's of science and administration degree from Central Michigan in 2004.

In 2012, Dobson was one of 15 strength and conditioning coaches certified as a Master Strength and Conditioning Coach by the Collegiate Strength and Conditioning Coaches Association.

Dobson and his wife, Rebecca, have a son, Colton, and a daughter, Elise.

DOBSON'S CAREER

2014-15	Vanderbilt - Head Strength Coach
2008-14	Nebraska - Head Strength Coach
1999-2007	Iowa - Assistant Strength Coach
1997-98	SMU - Assistant Strength Coach

a Coordinator

W UNIVERSITY, ATHLETICS OFFICIALS



NICHOLAS S. ZEPPOS Chancellor, Vanderbilt University



DAVID WILLIAMS II Vice Chancellor of University Affairs, Athletics Director



RICHARD MCCARTY Provost, Vice Chancellor of Academic Affairs



KEVIN COLON Associate Director of Athletics



JASON GROOMS Director of Football Operations



TYLER BARNES Director of Player Personnel



TOM BOSSUNG Head Athletic Trainer



STEVEN PARKS Director of Video Production



CHRIS SINGLETON Football Equipment Manager



LARRY LEATHERS Sports Information Director



ED HIGGINS Manager of Athletic Operations & Facilities



LORI ALEXANDER Associate Director of Athletics



MARK CARTER Director of Development, National Commodore Club



CANDICE LEE Associate Director of Athletics; Senior Woman Adminstrator Director of Compliance



ELIZABETH WRIGHT Director of Academic Support



PATRICIA MARETT Associate Vice Chancellor/Finance



JEFF MILLER General Manager, IMG College



STEVE WALSH Associate Director of Athletics; Director of Sales & Marketing



BROCK WILLIAMS Associate Director of Athletics



Director of Communications

ROD WILLIAMSON

Associate Director of Athletics:

5V<

FOOTBALL SUPPORT STAFF

************************* **** * \star * \star $\star \star$ $\star \star$ $\star \star \star \star \star \star \star \star$



Cedric Calhoun Assistant Coach, Strength Staff



Tyler Clarke Assistant Coach, Strength Staff



Ben Schumacher Assistant Coach, Strength Staff



Ryan Anderson Graduate Assistant, Defense



A.J. Haase Graduate Assistant, Offense



Chandler Henley Graduate Assistant. Offense



Chris Marve Graduate Assistant. Strength Staff



Assistant Recruiting Coordinator



Admin. Assistant, Head Coach



Rod Chance Quality Control, Defense



Mike Morita Quality Control, Offense



Matt Britain Assistant Director of Operations



Eric Lammers Assistant Director, **Player Personnel**



Vavae Tata Assistant, Player Development





Johnell Thomas

Graduate Assistant,

Strength Staff

Charlotte Siegel



Beverly Brothers Admin. Assistant, Football Staff



Matt Ruland Assistant, Recruiting



Josh Pohl Coordinator Video Production



Lacey Ballard Assistant Director, Video Production



Tracy Campbell Assistant Athletic Trainer



Kyle Parkinson Assistant Sports Information Director



Adam Clemens Assistant Athletic Trainer



Eric Jones Ticket Manager



Justin Wenzel Assistant Athletic Trainer



Allison Bradley Assistant Director, Sales & Marketing



Kerry Wilbar Assistant Athletic Trainer



Luke Wyatt Supervisor, Equipment Services



Eugene Henderson

Gary Veach Assistant Equipment Manager



Kevin Fuhrer Equipment Assistant





Equipment



Wes Whaley

Assistant Director,

Ashley Vogl Academic



Kevin Konstabel Assistant

SVZ

2015 Vanderbilt Spring Guide

MMODORES





2014 Participated in five games, playing defensive tackle in team's 3-4 scheme... Limited action came against Temple, Ole Miss, Georgia, South Carolina and Old Dominion... Struggled with injuries during latter part of season... Credited with four assisted tackles, including career-high three stops in opener vs. Temple.

2013 Saw action in eight games as redshirt freshman DT... Contributed four total tackles... Made his collegiate debut vs. Austin Peay making two assisted tackles... Also added tackles at Texas A&M and UAB.

2012 Agee redshirted during his first year on campus, working hard in the weightroom to add bulk.

BANKS' CAREER DEFENSIVE STATISTICS						
	TACKLES	SACKS	TFL	FF/FR	QBH	
2014	0-4-4	0.0-0	0.0-0	0/0	0	
2013	1-3-4	0.0-0	0.0-0	0/0	0	
Career	1-7-8	0.0-0	0.0-0	0/0	0	



Caleb Sr. \star Defensive End \star 6-4 \cdot 270 Nashville. Tenn. ★ McGavock HS

2014 Azubike started at both outside linebacker and defensive end in Vanderbilt's 3-4 scheme as a junior... Earned seven starts - six at DE and one at OLB... Played in 11 of 12 games... Set single-season career high with 39 total tackles and matched another with four quarterback sacks... Contributed six tackles for loss and a pair of QB hurries... Opened the year

Azubike's Career Highs:

TOTAL TACKLES: 7, (3x), most recently vs. UMass, 9/13/2014 SOLO TACKLES: 5. vs. Missouri, 10/5/2013 QB SACKS: 2, (3x), most recently vs. UMass, 9/13/2014 TACKLES FOR LOSS: 3.0, vs. UMass,9/13/2014

in sensational fashion, posting two QB sacks against both Ole Miss and UMass... Also matched single-game career high with seven total tackles against Ole Miss and UMass... Also registered at least four tackles against Kentucky, Old Dominion and Missouri... Set single-game career with three tackles for loss in win

over UMass... Nagging injuries limited production in team's closing three games.

2013 Azubike became one of the Commodores' top defensive linemen without earning a start... Part of five-player rotation at defensive end... Showed tons of improvement from start of season to closing stretch... Served as top reserve DE, seeing action in 10 games... Did not play against Tennessee, Wake Forest or BBVA Compass Bowl opponent Houston... Finished the regular season with 21 solo tackles and 31 total tackles, both career highs... Also topped the defense with 10 tackles for loss and shared the team lead with four quarterback sacks...Earned Southeastern Conference Defensive Lineman of the Week honors for superb performance in win at Florida – four tackles, two QB sacks, 2.5 tackles for loss, and a pair of hurries... Recorded career-best seven tackles, including two resulting in losses, against Missouri... Contributed five tackles at South Carolina, and registered first sack of season vs. Austin Peay. 2012 Azubike enjoyed one of the finest campaigns ever by a Commodore true freshman defensive end... Saw action in all 13 games, playing more

snaps than any other Vanderbilt first-year player... Set team record for true freshmen with four quarterback sacks... Ended season with 15 solo tackles, 21 total tackles, 4.5 tackles for loss, two fumble recoveries and a pair of QB hurries... Played well in Music City Bowl win, earning three tackles and fumble recovery... Set season high with three solo tackles, including a sack, at Northwestern... Added key sack in win over Tennessee.

	AZUBIKE'S CA	REER DEFI	ENSIVE STA	TISTICS	
	TACKLES	SACKS	TFL	FF/FR	QBH
2014	18-21-39	4.0-25	6.0-30	0/1	3
2013	20-11-31	4.0-40	9.5-53	0/0	3
2012	15-6-21	4.0-22	4.5-22	0/2	1
Career	53-38-91	12.0-87	20.0-105	0/3	7







Markham, III. ★ Thornton Township HS

2014 Banks saw action in all 12 games as a first-year contributor... Participated on special teams and as reserve safety... Registered solo tackles against Missouri and Mississippi State.

2013 Banks did not see game action as a true freshman... He served as a valuable defensive back on scout teams, and worked hard to build strength and quickness during the fall.

	BANKS' CAR	EER DEFEN	SIVE STAT	ISTICS		
	TACKLES	SACKS	TFL	FF/FR	QBH	
2014	2-0-2	0.0-0	0.0-0	0/0	0	



2014 Participated on practice squads as defensive lineman. 2013 As redshirt freshman. Banks saw action in nine games... Contributed at DT and on special teams... Posted one tackle on defense, coming at Texas A&M... Also played in wins over Wake Forest, Tennessee, Kentucky, Florida and Austin Peay... First career action came in opener vs. Ole Miss. 2012 Banks did not play as a true freshman interior lineman, but showed plenty of quickness and desire as a defensive tackle candidate. Also improved strength and added bulk through weightroom efforts.

BANKS' CAREER DEFENSIVE STATISTICS						
	TACKLES	SACKS	TFL	FF/FR	QBH	
2014 DNP						
2013	1-0-1	0.0-0	0.0-0	0/0	0	
Career	1-0-1	0.0-0	0.0-0	0/0	0	

V





Dunlap, Tenn. ★ Sequatchie HS

2014 Barker did not play as a second-year walk-on... Contributed as snapping prospect during fall practices.

2013 Barker did not see action in his first year on campus... He joined the Commodores and participated during the season as a snapping prospect.





2014 Bell played in 11 of 12 games as a first-year contributor... Participated as cornerback and member of special team coverage units... Made first career start against Temple in opener... Also was in starting secondary against Ole Miss, UMass and South Carolina... Finished the year with 19 total tackles, 15 solo tackles and a pair of defensed passes... Posted six total tackles vs. Ole Miss and five solo tackles vs. UMass... Also registered five tackles vs. Temple.

2013 Bell did not see game action as a true freshman, but impressed coaches as a defensive back on scout teams during the fall.

	BELL'S CARE	ER DEFEN	SIVE STATI	STICS	
	TACKLES	TFL	INT	PBU	FF/FR
2014	15-4-19	0.0-0	0-0	2	0/0





Lake in the Hills, III. \star Crystal Lake South HS

2014 Bernstein started all 12 games at left guard... Has 29 starts at guard during his three-year varsity career and concluded the year on a 23-game consecutive starts streak... Brought stability to Commodore offensive line, playing nearly 90 percent of team's offensive snaps... Commodores have 17-12 overall record with Bernstein in the starting lineup... Produced twice as many pancake blocks (59) than any other offensive linemen.

2013 Bernstein played in 12 games, earning 11 starts at left guard... Has 17 career starts on the Commodore offensive line... After missing starts in the team's first two games, Bernstein finished with 11 consecutive starts... Played virtually every meaningful snap at guard during the second half of season as Commodores finished with five-game win streak and 7-2 mark over their last nine games... Provided excellent experience and punishing run-blocking abilities for the offensive line... Was part of superb left side of Vanderbilt OL with All-SEC recipient LT Wesley Johnson... Credited with 46 knockdown blocks, 17 intimidation blocks and 67 blocks that led to Commodore first downs and touchdowns... Consistently earning positive blocking grades from coaching staff... Commodores have 14-3 record with Bernstein in the starting lineup in 2012-13.

2012 After starting the season as a reserve guard, Bernstein became one of the Commodores' most valuable and dependent players during the team's six-game win streak to conclude the season... Played virtually every offensive snap over the team's last seven games, seeing action in

both guard roles... Earned six starting assignments: four at right guard and two at left guard... First career start came at right guard in win over UMass, followed by starts at same position in road wins against Kentucky and Ole Miss... Started at left guard in late-season wins against Tennessee, Wake Forest and N.C. State in the Music City Bowl. **2011** Bernstein did not play, but showed abilities as a prospective guard on the offensive front... Added strength to frame and worked to improve blocking techniques during his freshman season on campus.




Khari Blasingame R-Fr. * Inside Linebacker * 6-1 • 217

New Market, Ala. ★ Buckhorn HS

2014 Blasingame did not see action as a true freshman... Impressed as a scout team safety during fall practices and continued to add strength in the weight room.

HIGH SCHOOL Two-year captain and two-way starter... As senior, posted 64 solo tackles and pair of INTs as safety for 6-5 Bucks' squad that advanced to 6A state playoffs... Also rushed for 966 yards and 10 TDs... Earned Second Team All-State DB and All-Tennessee Valley DB honors.. Started at cornerback during junior and sophomore seasons... Also lettered as sprinter-jumper in track & field and on baseball squad.





2014 Bowden capped off an excellent by earning Freshman All-SEC honors from the league's 14 head coaches... Topped all SEC first-year players in total tackles, and become the first freshman to pace Vanderbilt in total tackles since LB Jamie Winborn did so in 1998... Participated and started at inside linebacker in 11 of 12 games, missing the Mississippi State due

Bowden's Career Highs:

TOTAL TACKLES: 11, at Missouri, 10/25/2014 SOLO TACKLES: 6 (2), most recently at Missouri, 10/25/2014 QB HURRIES: 2, vs. Ole Miss, 9/6/2014 to injury... Concluded the season with 78 total tackles, 37 solo stops, 2.0 tackles for loss, one quarterback sack and a forced fumble... Posted at least five tackles in first eight games of Commodore career... Season high of 11 tackles came in stellar

performance at Missouri... Also registered 10 stops in win over Charleston Southern... Had nine tackles, including QB sack, at Kentucky. **2013** Bowden did not see game action as a true freshman... He impressed coaches as a prospective middle linebacker on scout teams during the fall... Blessed with superb physical skills.

	BOWDEN'S CA	REER DEFE	ENSIVE STA	TISTICS		
	TACKLES	TFL	INT	PBU	FF/FR	
2014	37-41-78	2.0-12	1.0-7	1	1/0	





2014 Burks became a key contributor in the Commodore secondary as a redshirt freshman... Registered seven starting assignments at safety while setting action in eight total games... Starts came against Temple, Ole

Burks' Career Highs:

TOTAL TACKLES: 7, (2x), most recently at Miss. State, 11/22/2014 SOLO TACKLES: 4, vs. Temple, 8/28/2014 Miss, UMass, Old Dominion, Florida, Mississippi State and Tennessee... Injury forced Burks out of the lineup for four games during a midseason stretch... Ended the year by leading the defense with seven defensed passes,

and ranked 10th with 37 total tackles... Also contributed 16 solo tackles and registered one fumble recovery... Posted single-game high with seven total tackles against Ole Miss and Mississippi State... Most solo tackles (4) came in opener vs. Temple... Moved from outside linebacker to safety during the spring drills.

2013 Burks did not see game action as a true freshman on campus... He was one of three linebackers that impressed coaches and teammates during fall practices... Accomplished good work improving strength during the season.

	BURKS' CAR	EER DEFEN	SIVE STAT	ISTICS		
	TACKLES	TFL	INT	PBU	FF/FR	
2014	16-21-37	0.0-0	0-0	7	0/1	



Adam Butler So. * Defensive Line * 6-4 • 305 Duncanville, Texas * Duncanville HS

2014 Butler continued to develop into one of the Commodores' top defensive lineman as a redshirt sophomore... Played in all 12 games, earning nine starts at defensive end... Has started 14 games during first two seasons as contributor... Established new single-season career highs with 35 total tackles, 2.5 quarterback sacks, 7.5 tackles for loss and three defensed passes... Consistent performer who registered at least one tackle in every game... Posted QB sacks in SEC play against South Carolina and Tennessee... Season-high tackle total of five stops came at Missouri... Also had at least four tackles against Ole Miss, UMass, South Carolina, Florida and Mississippi State... Posted second career block of extra point or field

Butler's Career Highs:

24

TOTAL TACKLES: 7, at UMass, 9/21/2013 SOLO TACKLES: 3, at UMass, 9/21/2013 QB SACKS: 2, at Florida, 11/9/2013 TACKLES FOR LOSS: 2.0 (x), most recently vs. Kentucky, 11/16/2013 FORCED FUMBLES: 1, vs. UMass, 9/21/2013 goal at Georgia... Notched first career touchdown by recovering a fumble by UMass in the end zone.

2013 Butler developed into a key playmaker in the interior of the Vanderbilt defensive line as the season developed... Showed steady improvement and lots of energy through the season... Earned a start in

opener vs. Ole Miss after switching from offensive guard/center to defensive tackle during spring drills... Made 12 appearances during his first season as a contributor on the defensive line... Also earned starts against UMass, UAB, Missouri, Tennessee and Houston in the BBVA

Compass Bowl... Finished with 25 total tackles, including 16 solo stops and six tackles for loss... Added a forced fumble and fumble recovery, along with two defensed passes and a QB hurry... Was superb in win over Kentucky, contributing two tackles for loss and two defensed passes along with a huge play on special teams when his block of a Wildcat PAT attempt resulted in two points for the Commodores... Set career highs with three solo tackles and six total tackles – and added a forced fumble and fumble recovery – in vitory at UMass... Registered six tackles at South Carolina... Had two tackles for loss in victory over UAB.

2012 Butler did not play during his true freshman season, but remained on the team's depth chart throughout the year as a center-guard candidate... Brings physical maturity and mobility to the squad's offensive line corps.

	BUTLER'S CA	REER DEFE	NSIVE STAT	ISTICS	
	TACKLES	SACKS	TFL	FF/FR	QBH
2014	16-19-35	2.5-13	7.5-22	0/1	3
2013	16-9-25	0.0-0	6.0-8	1/1	2
Career	32-28-60	2.5-13	13.5-30	1/2	5
				-, -	-



Rashad Canty R-Fr. * Wide Receiver * 6-3 • 215

Riverdale, Ga. ★ Riverdale HS

2014 Canty did not see action as a true freshman... Displayed impressive abilities as scout team wide receiver during fall practices. HIGH SCHOOL Offensive captain... Four-year varsity letterwinner, threeyear starter on offense... As senior captain and team MVP, posted 52 catches for 822 yards and nine TDs for squad that lost starting QB for five weeks... Helped Raiders to Class AAAA playoffs... Earned Second Team All-State honors from state sportswriters... Played in postseason Georgia-Florida High School All-Star Game... Playing TE as junior, registered 30 receptions, 567 yards and nine TDs... Two-time All-Area recipient... Also earned starts at TE as sophomore.





2014 Clark did not see game action during his first year on campus... Showed explosiveness as a scout team defensive lineman during fall practices.

Sekou

HIGH SCHOOL Two-year team captain... Three-year starter at DE for Class 5A school located north of Dallas-Fort Worth... Helped Raiders to 10-3 mark and 5A state quarterfinals as senior... As senior, named First Team All-District after registering 28 solo tackles, five tackles for loss, five quarterback sacks and deflecting four passes... Also started at DE as sophomore and junior, contributing to Raiders' 12-1 campaign in 2011... Two-year starting forward on varsity basketball squad... Standout thrower in track & field, with personal best in shot put of 52'6".







2014 Cooke served as team's primary punter throughout his sophomore season... Ranked eighth in the Southeastern Conference with a 42.4-yard average on 66 punts... Booted a punt of 50 or more yards in 9 of 12 games, including a season long of 68 yards vs. Charleston Southern... Placed 19

Cooke's Career Highs:

SINGLE-GAME AVERAGE: 53.5 yards, vs. Wake Forest, 11/30/2013 LONGEST PUNT: 68, vs. Charleston So., 10/11/2014 of his 66 punts inside the opponent 20-yard line... Only seven punts resulted in touchbacks... Opposing teams averaged 7.7 yards on 23 returns. **2013** Cooke saw limited action as a redshirt freshman, but when called upon, he handled the team's punting chores in

fine fashion... Averaged 45.1 yards on 14 attempts... Was superb in team's BBVA Compass Bowl victory, averaging 45.2 yards on 10 punts... Six of Cooke's punts in the bowl landed inside the Houston 20-yard line... On the season, eight of Cooke's 14 punts were downed inside the 20-yard line... Posted season-long effort of 67 yards in vs. Wake Forest. **2012** Cooke did not play as a true freshman.

COOKE'S CAREER PUNTING STATISTICS TB **PUNTS YARDS** AVG. LONG FC <u>1-20</u> 2014 2,796 42.4 68 11 19 66 14 45.1 <u>2013</u> 631 67 6 8 80 3.427 42.8 Career 68 9 17 27



Delando Crooks

So. \star Offensive Line \star 6-5 • 315 Atlanta, Ga. \star Atlanta-Carver HS

2014 Crooks played in every game as a first-year contributor, participating as an offensive lineman and on special teams... Played nearly 100 snaps at left guard, seeing initial OL duties on the road at Kentucky... Enjoyed snaps at OG in the team's final eight games... Credited with six pancake blocks at guard... Also served as a blocker on FG and PAT conversion units.

2013 Crooks did not see action as a true freshman... Showed quick feet, excellent agility and explosive power during fall practices working as a practice squad offensive guard.





2014 Cunningham capped off a solid redshirt freshman campaign by closing the season among the team's most productive defenders... Participated in 11 games, missing only the Charleston Southern encounter... Earned starts at inside linebacker in team's 3-4 scheme during last five games against Missouri, Old Dominion, Florida, Mississippi State and Tennessee... Averaged 8.2 tackles as a starting LB... Finished the year with 37 solo tackles, 67 total tackles, 6.5 tackles for loss, 1.5 quarterback sacks and a forced fumble... Posted a team single-game high of 13 total

Cunningham's Career Highs:

TOTAL TACKLES: *13, at Miss. State, 11/22/2014* SOLO TACKLES: *8 (2), vs. Florida, 11/8/2014* TACKLES FOR LOSS: *2.5, vs. Tennessee, 11/29/2014* tackles at Mississippi State... Registered 11 tackles, including a QB sack, vs. Florida... Had multiple tackles for loss vs. Georgia and Tennessee... Posted at least six tackles against

six SEC opponents.

2013 Cunningham did not play as true freshman... Showed athleticism as practice squad linebacker... Used first semester on campus to enhance overall strength.

	CUNNINGHAM'S	CAREER D	EFENSIVE S	TATISTIC	CS .
	TACKLES	TFL	SACKS	PBU	FF/FR
2014	37-30-67	6.5-13	1.5-7	2	1/0



2014 Dansby did not see action as a walk-on wide receiver candidate during his first year with the team.



So. \star Wide Receiver \star 5-10 • 184 Westerville, Ohio \star St. Charles Prep





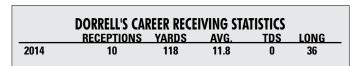
So. ★ Wide Receiver ★ 5-11 • 182 Nashville, Tenn. ★ St. Thomas Aquinas HS

2014 Dorrell became a valuable contributor at wide receiver during his first year on campus after transferring from Stanford... Played in 11 of 12 games, missing the opener vs. Temple... Finished the year tied for fifth on the squad with 10 receptions, good for 118 yards... Posted two receptions

Dorrell's Career Highs:

RECEPTIONS: 2 (2x), most recently vs. Tennessee, 11/29/2014 LONGEST CATCH: 36 yards, at Georgia, 10/4/2014 against South Carolina and Tennessee... Longest catch was a 36-yarder against Georgia that gave offense possession inside the UGA 5-yard line... Also had catches

against UMass, Kentucky, Charleston Southern, Old Dominion and Florida.



2015 Vanderbilt Spring Guide



2014 Dowling contributed on offense and special teams as a redshirt freshman... After wearing jersey No. 72 as a reserve offensive tackle through six games, switched to No. 98 as a blocking tight end for the second half of season... As OT/TE, registered four pancake blocks... Also saw action on FG and PAT conversion units.

2013 Dowling did not see action as a true freshman... A January enrollee who went through spring drills, Dowling has benefited from a strong conditioning effort during his first year on campus.



Image: Display state of the state of th

Montgomery, Ala. ★ St. James School

2014 Duncan was one of the Commodores' most productive wide receivers as a redshirt freshman contributor... Played in 11 of 12 games, missing the season finale due to injury... Earned nine starts at WR, with initial

Duncan's Career Highs:

RECEPTIONS: 7, vs. Charleston So., 10/11/2014 TOTAL REC. YARDS: 119, vs. Charleston So., 10/11/2014 LONGEST CATCH: 65, vs. Charleston So., 10/11/2014 career start coming vs. Ole Miss... Finished the season as the team's third leading receiver with 28 catches... Duncan's 441-yard receiving total ranked second to TE Steven Scheu... Shared team

high with four touchdown catches... Posted a catch in 10 of 11 appearances... Set career highs with seven catches and 119 receiving yards in victory over Charleston Southern... 65-yard touchdown catch from QB Johnny McCrary vs. Charleston Southern marked the team's longest offensive play... Had four catches in wins over UMass and Old Dominion, and notched three receptions against SEC foes Kentucky and Georgia... Also had two rushing attempts and four kickoff returns for 69 total yards. **2013** Duncan did not play as a true freshman, who opened eyes during fall practices as one of the team's most versatile athletes... Worked at a number of offensive skill positions, including quarterback, running back and receiver, during the season.



So. \star WR/Returner \star 5-10 \cdot 165 Charlotte. N.C. \star Ardrey Kell HS

2014 A walk-on prospect, Ellis served as team's primary punt returner in his first year on campus... Had two key returns vs. UMass totaling 24 yards... Averaged 5.4 yards on nine returns.

	ELLIS' CAREER PUNT RETURN STATISTICS						
	RETURNS	YARDS	AVG.	TDS	LONG		
2014	9	49	5.4	0	16		
						-	



2014 Ferguson became a key starter in the Commodore defensive secondary in his first varsity season... Participated as a cornerback and on special teams in all 12 games... Earned starting assignments at corner-

Burks' Career Highs:

TOTAL TACKLES: 6, at Miss. State, 11/22/2014 SOLO TACKLES: 5, (3x), most recently vs. Tennessee, 11/29/2014 back in the team's final six games... First career start came against Charleston Southern... Ended the season sharing the team lead with two interceptions... Also contributed 25 solo tackles, 30 total tackles,

four defensed passes and 1.5 tackles for loss... Virtually all of Ferguson's production came after he entered the starting lineup... Garnered an interception and four tackles in initial start... Also had pick in victory over Old Dominion... Posted season high of five solo tackles vs. Tennessee... Registered six total tackles vs. Mississippi State.

2013 Ferguson did not see action as a true freshman... Impressed staff with coverage abilities and athleticism as a practice squad cornerback.

	FERGUSON'S CA	AREER DEF	ENSIVE ST	ATISTICS	
	TACKLES	TFL	INT	PBU	FF/FR
2014	25-5-30	1.5-2	2-0	4	0/0



2014 Freeback was one of four quarterbacks to see action during the season... One of three true freshmen signal callers to play in the

ATTEMPTS: 25, at Kentucky, 9/28/2014 COMPLETIONS: 11, at South Carolina, 9/20/2014 YARDS: 168, at South Carolina, 9/20/2014

Freebeck's Career Highs:

Callers to play in the Southeastern Conference during the 2014 season... Participated in five midseason games, earning starts against UMass, Kentucky, Georgia and Charleston Southern... Concluded season

completing 34-of-72 passes for 376 yards and one touchdown... Best performance game against South Carolina when he completed 11-of-20 passes for 168 yards subbing for injured Patton Robinette...Left Charleston Southern game early with an injury and did not return in final five games.

	FREEBECK'S QUART	FERBACK	STATISTI	CS	
	ATT/COMP-INT	YDS.	PCT.	TD	LG
2014	34-72-5	376	47.2	1	44







2014 Fromang played in all 12 games for the Commodores, seeing action as a tight end and special teams contributor... After switching from tackle to tight end during preseason camp, Fromang's snaps came in jumbo offensive alignments.

2013 Fromang showed plenty of progress during his first season as a contributor... Played in 10 games as reserve offensive tackle and conversion unit lineman... Enjoyed steady increase in minutes during first half of season, then overcame injuries to finish season on strong note.
2012 Fromang redshirted during his first season on campus, while contributing as a practice squad offensive lineman... Used the year to improve strength through an effective effort in the weight room.





2014 Gouger participated in all 12 games as a redshirt sophomore, seeing action as a reserve offensive lineman and on special team conversion

units... Offensive snaps came at center and guard. **2013** Gouger saw action on the offensive line in 11 games as a redshirt freshman... Primarily played guard, but also enjoyed starting assignment against Missouri in tackle eligible position.

2012 Gouger redshirted in his first season at Vanderbilt while contributing as a practice squad offensive lineman.





Galliano, La. ★ South LaFourche HS

2014 Granier did not see action as a true freshman... Participated as offensive lineman on scout teams during fall practices while improving overall strength in the weight room.

HIGH SCHOOL Senior captain... Two-year starting left tackle for school located 75 miles south of New Orleans... Produced nearly 90 pancake blocks as senior, earning honorable mention 5A All-State and All-Region honors... Participated in postseason Louisiana State Farm Prep All-Star Classic... As junior, helped Tarponsto 9-1 mark and state playoffs... Also lettered as thrower in track & field.





Alpharetta, Ga. ★ Alpharetta HS

2014 In his second year as a walk-on prospect, Graves enjoyed playing time in the Commodores' final six games... Participation came as reserve wide receiver and special teams contributor... Did not register a reception





R-Fr. ★ Offensive Line ★ 6-4 • 305 Florence, Ala. ★ Florence HS

2014 Hardin did not see game action as a true freshman... Displayed solid blocking skills as a center-guard on offensive scout teams during fall practices.

HIGH SCHOOL Senior captain... Two-year starter, three-year letter winner on offensive line for Class 6A school in northwest Alabama... As senior left tackle, earned sportswriters' First Team All-State and All-Region OL honors helping 9-4 Falcons to state quarterfinals and best finish in program history... Participated in postseason Alabama-Mississippi All-State Game... Started at tackle as junior, helping Florence to 7-4 record and 6A playoffs.





2014 The team-oriented Harper missed out of the season due to injury... The third-year defensive player saw action on defense and special teams against Temple and Ole Miss before being sidelined for the season... Did not register tackle during limited snaps as an interior linebacker.
2013 Harper played much of the regular season at linebacker, moving to fullback late in the year... Played in all 13 games... Did not post a rushing attempt on offense... On defense, registered three solo tackles and an assisted stop... Contributed three tackles in win over Austin Peay.
2012 Harper redshirted in his first season on West End, while contributing as a linebacker on the practice squad... Added bulk to frame through effective weight room effort since arriving on campus.

	HARPER'S CAREER DEFENSIVE STATISTICS						
	TACKLES TFL SACKS INT FF/FR PBU					PBU	
2014	0-0-0	0.0-0	0.0-0	0-0	0/0	0	
2013	3-1-4	2.0-4	0.0-0	0-0	0/0	0	
Career	3-1-4	2.0-4	0.0-0	0-0	0/0	0	



2014 Herndon was among four true freshmen to see action in the Commodore defensive secondary during the season... Participated in

Herndon's Career Highs:

SOLO TACKLES: 2, vs. Old Dominion, 11/1/2014 TOTAL TACKLES: 2 (3x), most recently vs. Old Dominion, 11/1/2014 ason... Participated in all 12 games as reserve defensive back and special teams contributor... Concluded season with seven solo tackles and nine total tackles... Posted two tackles against Temple, South

27

Carolina and Old Dominion... Also had stops vs. UMass, Georgia and Florida... Averaged 26 yards on three kick returns.

HIGH SCHOOL Three-year starter... Two-way starter as senior, helping Hurricanes to 10-3 record and 5A state playoffs... In 2013, posted 46 total tackles and an interception as CB and 30 catches for 417 yards as WR... Also averaged 47.2 yards and produced two TDs on kick returns... Named to Chattanooga Times-Free Press' "Best of Preps Team" and sportswriters' First Team All-State squad... Participated in Tennessee East-West All-Star Game... As a junior, posted 63 tackles and four picks, helping school to a 11-2 record.

	HERNDON'S C	AREER DEF	ENSIVE ST	ATISTICS	
	TACKLES	TFL	INT	PBU	FF/FR
2014	7-2-9	0.0-0	0-0	0	0/0



2014 Herring showed versatility playing among the linebacking corps and secondary in team's new 3-4 defensive scheme... Participated in all 12 games, earning 11 starts... Earned eight starting assignments at inside linebacker and three starts at nickel back... Finished the season with 23 solo tackles, 45 total tackles and 3.5 quarterback sacks... Ranks as the team's active career leader with 162 total tackles and 89 solo stops...

Herring's Career Highs:

SOLO TACKLES: 5 (3x), most recently at Florida, 11/9/2013 TOTAL TACKLES: 10, vs. Georgia, 10/19/2013 PASSES DEFENDED: 3 (2x), most recently at Texas A&M, 10/26/2013 Posted at least two tackles in every game... Season high tackle totals (8) came against SEC foes Ole Miss and Kentucky.

2013 Herring was one of the Commodores' top defensive perfomers as a first-year starting sophomore... Started all 13 games at linebacker,

finishing the season ranked second on team with 84 total tackles and 12 passes defended, and third with 47 solo tackles... Also registered an interception and one QB sack... Herring was extremely consistent, contributing at least five tackles in 11 of 13 games... Set career high with 10 total tackles in win over Georgia... In other SEC games, added nine tackles at South Carolina and at Texas A&M, and eight stops vs. Missouri... Posted 8-yard sack among five solo tackles in opener vs. Ole Miss... Interception came in win over UAB... Contributed four stops, including 1.5 tackles for losses, in team's BBVA Compass Bowl win.

2012 One of four true freshmen to see action for the Commodores... Minutes increased as the season endured as Herring moved into key reserve role at linebacker... Played in all 13 games... Finished the year with 33 total tackles and 19 solo tackles... Also contributed a tackle for loss and two forced fumble... Played well in Music City Bowl victory, registering three tackles and a forced fumble... Enjoyed superb game in victory over Massachusetts, contributing seven tackles, a forced fumble and an interception that he returned 40 yards... One of two mid-term enrollees in 2012 recruiting class.

	HERRING'S CAREER DEFENSIVE STATISTICS					
	TACKLES	TFL	SACKS	INT	FF/FR	PBU
2014	23-22-45	3.5-7	0.5-4	0-0	0/0	0
2013	47-37-84	3.0-14	1.5-11	1-3	0/0	11
2012	19-14-33	1.0-5	0.0-0	1-40	2/0	2
Career	89-73-162	7.5-26	2.0-15	2-43	2/0	13





2014 Holden put together an excellent season during his first year as a starter on the offensive line... After earning limited snaps during the 2013 season, Holden played in all 12 games, seeing action at right tackle... Earned 10 starts during the season, with first career start coming against Ole Miss... After being inserted into the lineup, registered 26 pancake blocks and eight domination blocks.

2013 Holden played in 12 games during the regular season, participating on the offensive line and special team conversion units... Utilized as both offensive guard and tackle, Holden's participation increased as the season endured.

2012 Holden redshirted during his first season on campus, while helping out the offensive line on the practice squad... Added strength through efforts in weight room.





Louisville, Ky. ★ Country Day School

2014 Holtgrave did not see game action during his second year on campus... Served as a reserve placekicker prospect during fall practices.2013 Holtgrave joined the squad as a kicker during preseason camp.



Jr. \star Offensive Tackle \star 6-6 \cdot 305 Paris, Tenn. \star Henry County HS

2014 Jelks started all 12 games at left tackle despite playing at less than full health... Moved from playing right tackle as redshirt freshman to left tackle where he replaced All-SEC performer Wesley Johnson... Has started 21 consecutive games on the offensive front... Participated in nearly 90 percent of team's offensive snaps, contributing 16 pancake blocks and 14 domination blocks.

2013 Named Freshman All-America OT by Football Writers Association of America and SEC All-Freshman by league coaches... Jelks became a starter along the offensive front as a redshirt freshman... Participated in 12 games, earning nine starting assignments at right tackle... Commodores registered 7-2 start with Jelks in starting lineup... First career start came in win at UMass... Registered 41 blocks that led directly to Commodore first downs or TDs... Also credited with 28 knockdown blocks.
2012 Jelks drew rave reviews from the coaching staff despite redshirting as a true freshman... Jelks displayed excellent agility and techniques during practices and added bulk through the weight room.



So. \star Linebacker \star 6-3 • 234 Washington, Mo. \star St. Francis Borgia HS





Nashville, Tenn. ★ Montgomery Bell Academy

2014 Johnson did not participate in a game as a second-year special teams' contributor... Competed for much of the year as the top backup to senior snapper Andrew East.

2013 Johnson did not play in his first year with the Commodores... Worked as a practice squad snapper on conversions.



2014 Kentera participated in all 12 games, seeing action as a wide receiver and special teams contributor... Ended season with seven receptions, good for 113 yards and a touchdown... Best performance came against South Carolina, catching two passes for 46 yards, including one resulting in 39-yard score... Also had catches against UMass, Ole Miss, Missouri, Mississippi State and Tennessee... Contributed eight total tackles on special team coverage units.

Kentera's Career Highs:

RECEPTIONS: 5, vs. Missouri, 10/5/2013 REC. YARDS: 45, vs. South Carolina, 9/20/2014 LONGEST CATCH: 39, vs. South Carolina, 9/20/2014 2013 Kentera participated in all 13 games in a tight end or H-back role...Earned starting assignments in wins over UAB, Kentucky and Tennessee... Finished the regular season with

10 catches for 100 yards and one touchdown... Posted career highs of five receptions and 39 yards against Missouri... Notched 13-yard touchdown reception in victory over Kentucky.

2012 Kentera has appeared in all 13 games, earning four starts at tight end after switching from quarterback... As receiving threat out of the backfield, Kentera has hauled in 10 catches for 98 yards and two touchdowns... His 10 catches were tops among the team's tight ends corps, and tied for third among all receivers... Kentera's two TDs also ranked third on the squad.
2011 Kentera used his first year on campus to increase strength while gaining familiarity with the Commodore playbook... Demonstrated athleticism as a scout team contributor.

	KENTERA'S CAREER	RECEIVII	NG STATIS	STICS	
	RECEPTIONS	YARDS	AVG	TD	LONG
2014	7	113	16.1	1	39
2013	10	100	10.0	1	23
2012	10	98	9.8	2	25
Career	27	311	11.5	4	39



Lealao

So. \star Defensive Tackle \star 6-5 • 320 Sacramento, Calif. \star Capital Christian HS

2014 Lealao was the only true freshman to see action on the interior defensive front, serving as a reserve to veteran defensive tackle Vince Taylor... Saw action in nine games... Finished the season with seven total tackles and one fumble recovery... Posted pair of tackles against Temple and South Carolina... Contributed fumble recovery at Kentucky. **HIGH SCHOOL** Multi-year captain... Four-year varsity letterwinner... Two-time team MVP... As senior starter at DE/OT, helped Capital Christian to 9-2 mark and Division IV state playoffs... As a three-year starting defensive end, produced 58 tackles for loss, including 22 for losses as a sophomore, and 16 quarterback sacks... Registered 229 total tackles and blocked 17 opponent punt or field goal attempts during varsity career... Three-time Cal-Hi All-State and All-Region selection... As senior, played in postseason U.S. Army All-American Game... Versatile athlete who ranks among region's top basketball and volleyball players... Also has earned letters as thrower in track & field.

	LEALAO'S CAF TACKLES	REER DEFE	NSIVE STA	TISTICS PBU	FF/FR
2014	2-5-7	0.0-0	0-0	0	0/1
P) (0)	Hayden			



Hayden Lekacz So. * Placekicker * 6-0 • 193 Glen Ellyn, III, * Glenbard West HS

2014 A first-year contributor, Lekacz has participated as a placekicker and kickoff specialist... Saw action in five games during first half of season... Missed lone FG attempt from 40 yards vs. Temple in opener.





2014 Lewis did not see action as a true freshman... Displayed excellent coverage skills as a scout team cornerback during fall practices... Also added weight and strength during solid conditioning effort. HIGH SCHOOL Multi-year captain... Three-year starter at CB for Class AAAAAA school located northeast of Atlanta... As senior, was Parkview's MVP after recording 84 total tackles, 12 passes defended, two forced fumbles and an interception... Played in postseason East-West All-Star Game... Helped team to 9-4 mark and state guarterfinal appearance as

29

junior, posting 40 tackles, two INTs and eight passes defended... Played in postseason Junior Bowl for top-rated rising seniors in Georgia... Honorable mention All-State DB and two-time All-Area recipient... Versatile sprinter-jumper was named MVP of track & field squad.





2014 Marcus played in 11 games as a first-year contributor on the

Marcus' Career Highs:

Commodore offense... Earned starts against South Carolina, Georgia and Old Dominion - in multi ple tight end formations... Ended season with six

LONGEST CATCH: 25, at Missouri, 10/25/2014

receptions, good for 56 yards and two touchdowns... All of his receptions came in the team's last six games... Set season bests with three receptions, including one for a score, in victory over Old Dominion... Also had a 9-yard touchdown catch at Missouri... First career catch, a 25-yarder vs. Charleston Southern, was his longest of the season. **2013** Marcus has not seen action as a true freshman... Added strength in the weight room while impressing as a practice squad tight end.

	MARCUS' CAREER	RECEIVIN	IG STATIS	TICS	
	RECEPTIONS	YARDS	AVG	TD	LONG
2014	3	45	15.0	1	25





2014 Martin did not see action during his third year on campus...Participated as a fullback on offensive scout teams during fall practices.2013 Did not see action as a fullback prospect.

2012 Did not see playing time during his first season on campus. Spent the year working at fullback on practice squad teams.





2014 McCoy did not see action during his third year on campus... Participated as a guard-tackle on offensive scout teams during fall practices.

2013 McCoy has played in two games on the offensive front as a redshirt freshman, serving as a reserve at both guard and tackle.

2012 McCoy redshirted during his first season on campus... One of six true freshman offensive line prospects, McCoy displayed plenty of talent as a scout team contributor.



So. * Quarterback * 6-4 • 224 Decatur, Ga. * Cedar Grove HS

2014 McCrary was one of four Commodore quarterbacks that saw action during the 2014 season... Participated in seven games, earning starting

McCrary's Career Highs:

ATTEMPTS: *31, at Missouri, 10/25/2014* COMPLETIONS: *20, vs. Old Dominion, 11/1/2014* PASSING YARDS: *281, vs. Old Dominion, 11/1/2014* TD PASSES: *5, vs. Old Dominion, 11/1/2014* LONGEST PASS: *65 yards, vs. Charleston So., 10/11/2014* earning starting assignments in the team's final five games... Concluded the season completing 78 of 152 passes (51.3 percent) for 985 yards and nine touchdowns... All season totals

topped the team's quarterback corps... Season was highlighted by sensational performance in win over Old Dominion, tying school record with five touchdown passes after hitting 20-of-29 passes... 281-yard passing total vs. ODU also marked team season high... ODU effort also earned McCrary SEC Freshman of the Week honors... Completed 17-of-31 passes for 186 yards and two touchdowns at Missouri.

2013 McCrary enrolled in Vanderbilt during spring semester, participating and in spring drills as prospective quarterback... Though he did not see action, McCrary traveled with the squad much of the season.

	MCCRARY'S QUARTERBACK STATISTICS				
	ATT/COMP-INT	YDS.	PCT.	TD	LG
2014	152-78-8	985	51.3	9	65





Daphne, Ala. ★ Daphne HS

2014 McGaster developed into the Commodores' most consistent cornerback as a first-year starter... Played in all 12 games, McGaster earned 11 starting assignments in the secondary... Finished the year with two interceptions, sharing team lead with cornerback Taurean Ferguson... Ranked

McGaster's Career Highs:

SOLO TACKLES: 7, at Miss. State, 11/22/2014 TOTAL TACKLES: 9, at Miss. State, 11/22/2014 INTERCEPTIONS: 2, vs. Tennessee, 11/29/2014 first on the squad with 46 solo tackles, second with five defensed passes, and third with 66 total tackles... Also contributed 3.5 tackles for loss and a forced fumble... Concluded the year in outstanding fashion,

picking off two passes in narrow loss vs. Tennessee... Season high of seven solo tackles and nine total tackles came at Mississippi State... All season totals marked new career highs for McGaster... Registered seven total tackles and a forced fumble vs. South Carolina... Also posted at least four tackles in 11 of 12 games.

2013 McGaster played in all 12 regular season games, and earned a start in the secondary at Texas A&M... Finished the year with 14 total tackles and a fumble recovery... Contributed pair of tackles against UMass, UAM, Missouri, Texas A&M and Wake Forest... Fumble recovery came in win over nationally ranked Georgia.

2012 Though McGaster never played as a true freshman, he received valuable practice time working frequently with the team's travel roster... Displayed plenty of coverage skills and nose for the football during fall practices.

	MCGASTER'S CA	AREER DEF	ENSIVE ST	ATISTICS	
	TACKLES	TFL	INT	FF/FR	PBU
2014	46-20-66	3.5-9	2-6	1/0	4
2013	10-5-15	0.0-0	0-0	0/1	0
Career	56-35-81	3.5-9	2-6	1/1	4





2014 McIntosh saw the most action of his Commodore career as a redshirt junior... Participated in all 12 games, earning nine starts at safety alongside Oren Burks and Andrew Williamson... Finished the year setting single-season highs with 26 solo tackles and 40 total tackles... Also con-

McIntosh's Career Highs:

SOLO TACKLES: 6, vs. Ole Miss, 9/6/2014 TOTAL TACKLES: 8, vs. Ole Miss, 9/6/2014 tributed an interception. two defensed passes and 1.5 tackles for loss... Started the team's last nine games, earning initial starting assignment

against South Carolina... Posted at least four tackles in six games, topped by a career high eight-tackle effort vs. Ole Miss... Contributed five solo tackles at Kentucky... Had three stops and a 35-yard interception return at Georgia.

2013 McIntosh saw the most action of his career as a third-year safety... Played in every game, earning a starting assignment at strong safety against Wake Forest... Finished the year with nine solo tackles and 17 total tackles, both career highs...Set season high with four tackles in win over Wake Forest... Also registered three tackles against Austin Peay and Missouri... Had important 25-yard interception return in fourth guarter of BBVA Compass Bowl victory over Houston.

2012 Second-year safety spelled starter Kenny Ladler... Played in 11 games, contributing eight total tackles, including five solo stops... Registered two tackles in wins over Presbyterian, UMass and Tennessee. 2011 McIntosh did not see action as a true freshman... Impressed coaches and teammates as a practice squad defender and has worked to improve overall strength during first semester on campus.

MCINTOSH'S CAREER DEFENSIVE STATISTICS TACKLES INT-YDS FF/FR PBU TFL 2014 24-16-40 1-35 1.5-2 0/0 2 0 2013 9-8-17 0.0-0 1-25 0/0 2012 4-3-7 0.0-0 0-0 0/0 37-27-64 Career 1.5-22-600/0



Ronald (0) $\left(0 \right)$ nroe R-Fr. \star Wide Receiver \star 6-2 • 200 Houston. Texas ★ Fort Bend Bush HS

2014 Monroe did not see action as a true freshman, but displayed plenty of abilities as a scout team wide receiver during fall practices... Also worked effectively to improve overall strength in the weight room during first year on campus.

HIGH SCHOOL Three-year captain, four-year varsity letterwinner... Threeyear starting QB for 5A school located in suburb west of Houston... As senior, named District MVP after amassing 4,258 total yards, including 3,331 passing yards, and accounting for 56 TDs... One of his favorite passing targets was twin brother Donald Monroe... Production helped Bush to 9-3 mark and second round of 5A state playoffs... As junior, threw for 1,881 yards and 21 TDs for 10-2 Broncos squad... Was district's Newcomer of the Year as a sophomore after passing for 1,451 yards and 10 TDs during 8-4 campaign... Also played alongside brother on basketball squad that captured district title last year... Also earned letters as sprinter in track & field.





R-Fr. ★ Punter ★ 6-2 • 175 Hueytown, Ala. ★ Hueytown HS

2014 Nelson did not see game action as a first-year kicking prospect... Walk-on spend the season as a reserve punting candidate.



Tommy So. \star Punter/Kicker \star 6-2 • 184 Jacksonville, Fla. ★ Creekside HS

2014 Openshaw saw action in 11 games, serving as the team's primary placekicker in his redshirt freshmen season... Made 72.7 percent of field goals, converting 8-of-11... Was 6-of-6 on field goals inside 40 yards... Last

Openshaw's Career Highs:

FGS IN GAME: 2 (2x), most recentlyvs. Charleston So., 10/11/2014 LONGEST FG: 48, vs. Florida, 11/8/2014

two conversions came from 48 and 46 vards... Made all 21 PATs on the season... Also served as team's primary kickoff specialist during last two months of season. 2013 Openshaw did not

see action as a true freshman... Displayed excellent leg strength and accuracy as a punter-placekicker.

	OPENSHAW'S C	AREER D	EFENSIVE S	STATISTIC	5
	FG-FGA	FG%	LONG	PATS	POINTS
2014	8-11	72.7	48	21-21	45

B

 $\star \star \star \star$



Germantown, Tenn. ★ Evangelical Christian

2014 A quiet leader on the offense, Pulley became one of the Commodores' most dependable and consistent interior blockers as a second-year starter... Earned 12 straight starts at right guard, running his consecutive starts streak to 25 games... Concluded the season with 29 career starts... Earned All-Southeastern Conference consideration after playing virtually every offensive snap... Registered 28 pancake blocks and 10 additional domination blocks during the season.

2014 Pulley became one of the Commodores' most dependable and effective interior blockers during the regular season... Started at right guard in all 13 games... Also earned snaps as center during late-season games... Registered 46 knockdown blocks, and 67 blocks that led to TDs or first downs... Helped pave the way for an offense that averaged 366.7 yards per game, including 233.7 passing yards.

2012 Pulley started four games on the offensive line at center for the Commodores in 2012... He helped pave the way for a rushing attack that averaged 170 yards and passing attack that averaged 222 yards per game.2011 One of five true freshmen to see action, Pulley played as a reserve guard and also on special team conversion units... Played in six games.





2014 Rayford enjoyed his finest season as a Commodore receiver, ranking among the team's top aerial targets in virtually every stat category... Participated in all 12 games, earning 10 starting assignments at wide

Rayford's Career Highs:

RECEPTIONS: *8, vs. Florida, 11/8/2014* REC. YARDS: *79 (2), vs. ODU, 11/1/2014* LONGEST CATCH: *24, vs. Austin Peay, 9/7/2014* receiver... Finished the campaign ranked second in the receiving corps with 36 catches and third with 350 receiving yards... Registered a catch in 11 of 12 games... Set career highs with eight recep-

tions against Florida and 79 receiving yards vs. Old Dominion... Totaled 20 catches and 203 receiving yards in final four appearances... Lone touchdown grab came vs. Old Dominion.

2013 Rayford was one of three true freshmen who earned playing time in the regular season... Saw action in six games at WR before injury curtailed season... Posted two receptions for 29 yards.

RA	YFORD'S CAREER	RECEIVIN	IG STATI	STICS	
	RECEPTIONS	YARDS	AVG	TD	LONG
2014	36	350	9.7	1	20
2013	2	29	14.5	0	24
Career	38	379	10.0	1	24



Bruno **Reagan** R-Fr. ★ Offensive Line ★ 6-3 • 330 Clarksville, Tenn. ★ Clarksville HS

2014 Reagan did not see action as a true freshman... Participated as an offensive lineman on scout teams during fall practices, and continued to

add strength in the weight room. **HIGH SCHOOL** Senior captain... Three-year letterwinner, two-year starter on OL... Earned Class 5A All-State and All-Region honors as a senior, finishing the season with more than 20 pancake blocks... Finalist for 2013 Harry Galbreath Lineman of the Year Award... Played in Tennessee East-West All-Star Game... Ranks among Tennessee's top prep wrestlers... As a junior, was state heavyweight champion, finishing the year with a 57-0 individual record... Has earned national recognition in wrestling and judo competitions.



Ballas Rivers

So. \star Running Back \star 6-1 • 227 Stone Mtn., Ga. \star Stephenson HS

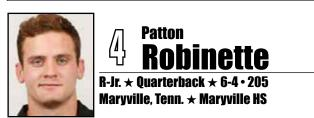
2014 As a true freshman, Rivers played in all 12 games, serving as the Commodores' No. 2 running back behind Ralph Webb... Finished the sea-

Rivers' Career Highs:

RUSHING YARDS: 73, vs. ODU, 11/1/2014 RUSH ATTEMPTS: 17, vs. ODU, 11/1/2014 LONGEST RUSH: 12, vs. ODU, 11/1/2014 son with 218 rushing yards and two touchdowns on 61 carries... Rivers' powerful built gave Commodore rushing attack different dimension from Webb's style... Set single-game highs with 73 rushing yards

on 17 carries in victory over Old Dominion... Had 47 yards and a score in win over Charleston Southern... First career rushing touchdown came at Georgia.

	RIVERS' CA	REER RUSH	ING STATI	STICS		
	ATT	YARDS	AVG.	TDS	LONG	
2014	61	218	3.6	2	12	



2014 Injuries hindered Robinette's third year on campus... The team's opening-game starter missed six games due to various injuries, paving the way for three other quarterback prospects - Johnny McCrary, Stephen Rivers and Wade Freebeck - to get playing time at the position... Robinette saw action in six games, earning starts against Temple and South Carolina... In both starts, Robinette was left the game prematurely... Concluded the season hitting 64 of 67 passes (64.2 percent) for 454 yards and three touchdowns... Guided Commodores to win over UMass after relieving Freebeck, completing 15 of 20 passes for 147 yards and a touchdown... In next game, helped 'Dores to 14-0 early lead over South Carolina before exiting with injury... Returned late in the year to complete 20 of 35 passes for 214 yards in action against Florida, Miss. State and



Tennessee... Totaled 63 rushing yards on 29 carries... Nominated for postseason John Wooden Citizenship Award.

2013 Robinette saw action in 10 games at quarterback, earning starts

Robinette's Career Highs:

ATTEMPTS: 28 at Texas A&M, 10/26/2013 COMPLETIONS: 15 (2x), most recently vs. UMass, 9/3/2014 PASSING YARDS: 216, at Texas A&M, 10/26/2013 TD PASSES: 2, vs. Houston, 1/4/2014 LONGEST PASS: 50, vs. Houston, 1/4/2014 RUSH YARDS: 52, vs. Wake Forest, 11/30/2013 against Texas A&M, Florida and Houston in the BBVA Compass Bowl... In first substantial role of career, helped guide Vanderbilt to a come-from-behind win over nationally ranked Georgia... In second start, directed Commodores to their first victory at Florida since the 1940s... Also

scored the deciding touchdown in win at Tennessee with a 5-yard rush coming with seconds left on clock... Guided the Commodores to BBVA Compass Bowl victory by passing for 154 yards and two TDs in first half and contributing 37 rushing yards and a score... Finished the season completing 46-of-88 passes for 642 yards and four TDs... Proved effective as rusher, gaining 214 yards and scoring seven TDs on 71 carries... Inserted into the lineup vs. Georgia, Robinette was 9-15 for 107 yards, directing 'Dores to 17 fourth quarter points in victory... Threw for career-high 216 yards at Texas A&M... Showed maturity managing game plan to perfection in win over Florida... Had rushing TDs in six of last seven games. **2012** Robinette did not play as a true freshman, but traveled with the team to road games and dressed throughout the year.

ROBINETTE'S QUARTERBACK STATISTICS

A	T/COMP-INT	YDS.	PCT.	TD	LG	RUSH-YDS	TD	LG
2014	67-43-3	454	64.2	3	36	29-63	1	20
2013	88-46-5	642	52.3	4	50	72-214	7	20
Career	155-89-8	1096	57.4	7	50	101-277	8	20





Sr. ★ Fight End ★ 0-0 * 245 Evansville, Ind. ★ Reitz Memorial HS

2014 Scheu capped his finest season as a Commodore by earning All-Southeastern Conference honors from the Associated Press... Started all 12 games at tight end in new offensive scheme... Established new career highs with 39 receptions, 525 receiving yards and four touchdown catches, sharing or leading the team in all three categories... Posted more catches than any other SEC tight end, and ranked second in yardage... Receiving yardage total was the most by a Commodore tight

Scheu's Career Highs:

CATCHES: 6, at Missouri, 10/25/2014 REC. YARDS: 83, vs. So. Carolina, 9/20/2014 LONGEST CATCH: 44, vs. So. Carolina, 9/20/2014

active career leader with 56 catches, 693 receiving yards and six touchdown catches... Registered at least one catch in all 12 games... Established new single-game career highs against SEC

end since 1983... Team's

foes Missouri (six receptions) and South Carolina (83 receiving yards)... Amassed 20 catches, 256 receiving yards and three touchdowns in last five appearances... Also posted five catches of 25 yards of longer... Represented the offense at preseason SEC Media Days.

2013 Scheu played in 11 games, earning six starting assignments at tight end... Finished year with nine catches, good for 123 yards and a TD... Opened the season against Ole Miss with a 2-catch, 43-yard performance

that included a 34-yard TD reception... Closed the year impressively, catching three passes for 48 yards in win over Wake Forest. **2012** Scheu played in 12 games during the season, earning seven starts at tight end... Arguably best blocker among team's TE corps... Caught eight passes for 48 yards and a touchdown on the season... Had a careerhigh three catches for 21 yards versus Florida... Touchdown catch was acrobatic grab against Presbyterian... Also contributed two catches in team's Music City Bowl victory over N.C. State.

2011 Scheu did not earn playing time as a true freshman, but impressed coaches and teammates with blocking and receiving abilities during practices... Added weight and bulk since arriving on campus, redshirting in his first season.

	SCHEU'S CAREER RECEIVING STATISTICS					
	RECEPTIONS	YARDS	AVG	TD	LONG	
2014	39	525	13.5	4	44	
2013	9	123	13.7	1	34	
2012	8	45	6.0	1	11	
Career	56	693	12.4	6	44	



2014 Schultz did not see action in his second year... Participated during fall camp as a reserve snapper on special teams.2013 Schultz did not play in first year as a snapper.



Caleb Scotl

So. \star Wide Receiver \star 6-1 • 190 Murfreesboro, Tenn. \star Siegel HS

2014 Scott saw action in 11 of 12 games during his first year on campus... Participated at wide receiver... Earned first start in season finale

Scott's Career Highs:

CATCHES: *2, at Missouri, 10/25/2014* REC. YARDS: *39, vs. ODU, 11/1/2014* LONGEST CATCH: *39, vs. ODU, 11/1/2014* vs. Tennessee... Leader among the team's true freshmen with six catches and 78 receiving yards... Longest reception of season was 39-yarder in win over Old Dominion... Notched two acrobatic catches for first downs in narrow loss at Missouri... Also

posted receptions vs. Temple, Georgia and Tennessee.

	SCOTT'S CAREER	RECEIVING	G STATIST	ICS	
	RECEPTIONS	YARDS	AVG	TD	LONG
2014	6	78	13.0	0	39





2014 Injuries ended Sealand's season prematurely... Did not make a start, but saw action in team's first seven games at inside linebacker... Shared

Sealand Career Highs:

SOLO TACKLES: *5, vs. UMass, 10/27/2012* Total Tackles: *9, vs. UMass, 10/27/2012* the team lead with two fumble recoveries... Ended the year with 12 total tackles and four solo stops... Best individual performance came at Kentucky - four tackles including one for a loss and a fumble recovery.

2013 Sophomore earned sufficient action in all 12 games at linebacker... Started six consecutive games at MLB when Chase Garnham missed action... Finished regular season with 13 solo tackles, 41 total tackles, and 2.5 tackles for loss – all career highs... Contributed at least three tackles in seven of eight midseason games... Posted eight total tackles in consecutive games against South Carolina and UMass... Registered four tackles, including one for a loss, in win at Florida.

2012 Sealand appeared in the last eight games as a true freshman for the Commodores in the role of inside linebacker... One of four true freshmen to see action during the season... Showed nose for the football and excellent scheme knowledge as playing time increased during second half of season...Finished with 24 total tackles with 1.5 tackles for loss and a forced fumble... Set single-game highs of five solo tackles and nine total tackles in victory over UMass... Forced a fumble and made one tackle in his first career game at Missouri... Contributed a tackle and quarterback hurry in team's Music City Bowl victory over N.C. State.

SEALAND'S CAREER DEFENSIVE STATISTICS						
	TACKLES	TFL	SACKS	FF/FR	PBU	OBH
2014	4-8-12	0.5-4	0.0-0	0/2	0	0
2013	13-31-44	2.5-6	0.0-0	1/0	1	0
2012	11-13-24	1.5-5	0.0-0	1/0	0	3
Career	27-50-77	4.5-15	0.0-0	2/2	1	3





2014 Sherfield played in seven games, and was one of two true freshmen to see action at wide receiver... Ended the year with one reception and three rush attempts... Nine-yard catch came at Missouri... First career rush resulted in 25-yard carry vs. South Carolina... Posted two rushes for 15 yards in victory over Old Dominion.

	SHERFIELD'S CAREEF	R RECEIVI	NG STAT	ISTIC	S
	RECEPTIONS	YARDS	AVG	TD	LONG
2014	1	9	9.0	0	9



Jr. * Running Back * 5-9 • 182 Memphis. Tenn. * Whitehaven HS

2014 The Commodores' most versatile player, Sims saw action in all three phases of the game... Participated in all 12 games, seeing action as a running back and wide receiver on offense, nickel back on defense, and return specialist... Ranked among the leading SEC kick returners, averaging 24.5 yards on 31 returns... Put together one of the greatest individual

Sims' Career Highs:

TOTAL TACKLES: 3 at So. Carolina, 9/14/2013 LONGEST KR: 71, at Tennessee 11/23/2013 performances in team history against South Carolina, becoming first player in SEC history to return two kicks for touchdowns in the same game... Touchdowns against Gamecocks came on returns on

91 and 100 yards... Performance vs. South Carolina earned SEC Specialist of the Week honors... On offense, Sims had two rush attempts and caught a pair of passes... On defense, Sims totaled five tackles and an interception... Provided team's only points vs. Kentucky with a 13-yard interception for touchdown.

2013 Sims was one of three true freshmen to see action for the 'Dores during the regular season, contributing as a cornerback and return specialist... Played in all 12 games... Finished 10 total tackles, including eight solo stops... Also contributed a fumble recovery and pass defended... Was one of the SEC's top kickoff returners, averaging 23.1 yards on 22 returns... Posted season best return of 71 yards in win at Tennessee... Registered three solo tackles at South Carolina, and a pair of unassisted stops against both Texas A&M and UAB.

	SIMS	' CAF	REER O	FFENS	IVE/	RETURI	N STATIS	TICS		
	RUSHES	AVG	LONG	REC.	AVG	LONG	KOR	AVG.	TDS	LONG
2014	2-2	1.0	5	2-14	7.0	14	31-760	24.5	2	100
2013	-	-	-	-	-	-	22-509	23.1	0	71
Caree	er 2-2	1.0	5	2-14	7.0	14	53-1269	23.9	2	100





Murfreesboro, Tenn. ★Oakland HS

2014 Smith saw action in 10 games as a true freshman... Participated on special team coverage units and as reserve safety/nickel back in defensive secondary... Concluded the season with three solo tackles, with stops coming vs. South Carolina, Georgia and Florida.





Shawn Stankavage R-Fr. * Quarterback * 6-2 • 197 Durham, N.C. * Cardinal Gibbons HS

2014 Stankavage did not see game action as a true freshman... Impressed teammates as a scout team quarterback during fall camp... Added weight through solid conditioning effort during first year on campus.

HIGH SCHOOL Senior captain... Two-year starter for Raleigh private school power... As senior QB, completed 247 of 408 passes for 3,564 yards and 34 TDs, helping Crusaders to 9-4 record and Class 3A state playoff run... Also rushed for 1,058 yards and 13 TDs... Named region's Offensive Player of the Year and First Team Big 8 as senior... In 2012, threw for 1,920 yards and 28 TDs as Cardinal Gibbons were conference champions and had an 11-1 overall record... Played varsity basketball.



Landon Stokes So. * Outside Linebacker * 6-4 • 240 Orlando, Fla. * Lake Highland Prep

2014 Stokes participated in 10 of 12 games as a redshirt freshman...
Earning playing time at outside linebacker in 3-4 defensive scheme...
Served as key reserve to starters Kyle Woestmann and Stephen
Weatherly... Registered four solo tackles during the season, with stops coming against Ole Miss, UMass, Florida and Mississippi State.
2013 Stokes did not see action as a true freshman... Improved strength while impressing coaches as a practice squad defensive end.

		STOKES' CA	REER D	EFENSIVE	STATIS	TICS	
		TACKLES	TFL	SACKS	QH	FF/FR	PBU
2	014	2-2-4	0.0-0	0.0-0	0	0/0	0





2014 Tarpley was among four true freshmen to see action in the Commodore defensive secondary during the 2014 season... Participated in 11 games, missing the season finale vs. Tennessee... Contributed at safety and nickel back, and saw action on special team coverage units...



TOTAL TACKLES: *5, at Kentucky, 9/27/2014* SOLO TACKLES: *5, at Kentucky, 9/27/2014* Contributed a team-high two forced fumbles during the year... Concluded with 14 solo tackles, 18 total tackles and a pair of tackles for loss... Forced fumbles came against Temple and Missouri... Set

career high with five solo tackles at Kentucky...





Ja'Karri Thomas

Jr. \star Inside Linebacker \star 6-1 • 235 Tallahassee, Fla. \star Godby HS

2014 Thomas played in 11 of 12 games as inside linebacker in team's 3-4 scheme... Missed an early-season encounter vs. Ole Miss... Only

Thomas' Career Highs:

TOTAL TACKLES: 9, Charleston So., 10/11/2014 SOLO TACKLES: 2 (2x), most recently vs. Old Dominion, 1/1/2014 career start came in win over Charleston Southern... Ended the season with 22 total stops, including six solo stops, and a defensed pass... Had nine tackles, a career high, vs. Charleston Southern... Also posted five stops vs. Old

Dominion, four vs. Florida and three at Mississippi State.

2013 Thomas played in all 12 regular season games, seeing action at linebacker and on special teams coverage units... Finished with 23 tackles, including nine solo stops and 2.5 tackles for loss... Posted four total tackles against UMass, UAB and Florida... Also registered a forced fumble vs. Missouri.

2012 Thomas shown plenty of abilities as the practice squad linebacker while redshirting during his freshman season.

	THOMAS' CAREER DEFENSIVE STATISTICS						
	TACKLES	TFL	SACKS	INT	FF/FR	PBU	
2014	6-16-22	0.5-1	0.0-0	0-0	0/0	1	
2013	9-14-23	2.5-10	0.0-0	0-0	1/0	0	
Career	15-30-45	3.0-11	0.0-0	0-0	1/0	1	





n-rr. * Defensive chu * 0-2 • 270 Billingsley, Ala. * Autauga Academy

2014 Tindol did not see game action as a true freshman... Participated on the defensive line for scout teams during fall camp, and worked effectively to add strength in the weight room.

HIGH SCHOOL Senior captain and two-year starter at private school near Montgomery... Earned two varsity letters in nearby Billingsley H.S. before transferring to Autauga Academy... Started at LT and DE the last two years... As a senior DE, had 69 tackles, eight quarterback sacks and 16 tackles for loss for Generals' squad that went 9-3 and advanced to private school state quarterfinals... On offense, paved way for 2,500-yard rusher Eric Graham... Named AIA First Team All-State and All-Area OT... As junior, was instrumental in 11-2 season... Started as post for varsity basketball squad, pitcher & first baseman in baseball and throws shot putter in track.

COMMODORES

Stephen Weatherly Jr. * Outside Linebacker * 6-5 • 250 Snellville, Ga. * Shiloh HS

2014 During the course of season, Weatherly developed from uncertain outside linebacker in new 3-4 scheme to one of the SEC's most promising defenders... Participated in all 12 games, earning starts at OLB in nine

Weatherly's Career Highs:

TOTAL TACKLES: 10, at Missouri, 10/25/2014 SOLO TACKLES: 7, vs. Tennessee, 11/29/2014 QB SACKS: 2.0, at Missouri, 10/25/2014 TACKLES FOR LOSS: 5, vs. Tennessee, 11/29/2014 QB HURRIES: 2, at Missouri, 10/25/2014 encounters... Early-season starts came against Temple, Ole Miss, Kentucky and Georgia... Also started in team's final five games... Concluded season with career highs in every defensive category, including 30 solo tackles, 55 total tackles, 4.5 quarterback

sacks, 12.5 tackles for loss, a forced fumble and two quarterback hurries... Weatherly's tackle for loss total has been bettered by just one player (Tim Fugger, 13.5) since 1998... Blossomed late in the year, contributing 28 total tackles, 10.5 tackles for loss and four QB sacks in his last five appearances... Broke modern-day team record with five tackles for loss in sensational seven-tackle performance vs. Tennessee... Set career high with 12 total tackles vs. Mississippi State... Registered two QB sacks and a pair of hurries in narrow loss at Missouri... First career forced fumble came at Kentucky.

2013 Weatherly played in 11 of 12 regular season games, rotating at DE among a 5-player position corps... Contributed eight solo tackles, 2.5 QB sacks and a fumble recovery in first active season... Played best against SEC competition, garnering 14 of 15 total tackles vs. league opponents... Registered three tackles and 1.5 sacks in win at Tennessee... Contributed fumble recovery at Texas A&M.

2012 Weatherly showed talent as a practice squad defensive end... True freshman also used redshirt year to improve bulk and strength.

WEATHERLY'S CAREER DEFENSIVE STATISTICS TACKLES TFL SACKS FF/FR OH

	INDICED	116	UNUNU	11/11	211
2014	30-25-55	12.5-47	4.5-22	1/0	2
_2013	8-7-15	3.0-26	2.5-25	0/1	0
Career	38-32-70	15.5-73	7.0-47	1/1	2



36



Gainesville, Fla. \star Gainesville HS

2014 Webb enjoyed arguably the greatest season ever by a Vanderbilt freshman running back... Established new freshman team records with 912 rushing yards and 212 rush attempts... Broke Kwane Doster's 12-year-old freshman rushing mark against Florida... Garnered SEC All-Freshman recognition but did not make coaches' team... Rushing total ranks No. 7 all-time among Commodore backs...Finished the year ranked ninth in the SEC in rushing yards and 10th with 76.0-yard per game average... Only one freshmen in conference - UGA's Nick Chubb (1,281 yards) - topped Webb's season total... Remarkably consistent, Webb rushed for at least 45 yards in 10 of 12 games... Ranked second in SEC to Auburn's Cameron Artis-Payne in rush attempts... Broke Rodney Williams' 1998 freshman single-game

rushing record by gaining 166 yards on 31 carries in victory over Old Dominion... Also rushed for 116 yards in win over UMass... Surpassed 75

Webb's Career Highs:

RUSHING YARDS: *31, vs. ODU, 11/1/2014* RUSH ATTEMPTS: *166, vs. ODU, 11/1/2014* LONGEST RUSH: *28, vs. Ole Miss, 9/6/2014* ver UMass... Surpassed 75 rushing yards against SEC opponents Ole Miss, South Carolina, Georgia and Florida.... Contributed 10 catches for 30 yards out of the backfield. **2013** Webb has not played during his first year on

campus... Impressed observers with explosive abilities as practice squad running back.

	WEBB'S CAREER OFFENSIVE STATISTICS										
	ATT	YARDS	AVG.	TDS	LONG	REC.	YARDS	LONG			
2014	212	912	4.3	4	28	10	30	7			



2014 In his first varsity season, White played in nine games as a safety and special teams contributor... Earned his career as starting nickel back

White's Career Highs:

TOTAL TACKLES: 8, vs. So. Carolina, 9/21/2014 SOLO TACKLES: 4, vs. Temple, 8/28/2014 in opener vs. Temple... Concluded season with 34 total tackles, 19 solo stops, 3.5 tackles for loss, two defensed passes and a forced fumble... Registered career performance vs.

South Carolina, contributing eight total tackles and a forced fumble... Had four solo tackles, including 2.5 tackles for loss, vs. Temple... Posted at least three tackles in each of team's first seven games... Playing time in secondary diminished late in the season.

2013 White did not participate during the regular season of his first year on campus... One of several young defensive backs to impress coaches during fall as practice squad contributor.

	WHITE'S CAR	EER DEFEN	ISIVE STAT	ISTICS		
	TACKLES	TFL	INT	PBU	FF/FR	
2014	19-15-34	3.5-14	0-0	2	0/0	



Wiley

So. \star Defensive Back \star 6-1 • 205 Los Angeles, Calif. \star Cathedral HS

2014 Wiley saw limited action during early-season games, but was forced to sidelines for much of the season by injury... Played limited snaps in defensive secondary against Ole Miss prior to being sidelined... Do not register any defensive stats during playing time.

COMMODORES





season four on defense with

with 54 total tackles... Also

contributed four tackles for

loss, three defensed passes

32 solo tackles and fifth

2014 Williamson became one of the team's top defensive performers as a first-year starter at safety... Played in all 12 games, earning starts in first nine encounters across from fellow safeties Jahmel McIntosh and Oren Burks... Concluded

Williamson's Career Highs:

SOLO TACKLES: 5, vs. So. Carolina, 9/21/2014 TOTAL TACKLES: 8, at Kentucky, 9/27/2014

and a quarterback hurry... Posted at least four tackles in nine games... Registered seven stops, including two tackles for loss, vs. Florida... Season high in tackles (8) came at Kentucky... Also added six stops against South Carolina and Tennessee, and five tackles in the Temple and Mississippi State games... Posted two defensed passes in win over Old Dominion.

2013 Williamson played in 11 of 12 regular season games, serving as the team's top reserve at safety... Finished with 19 total tackles, including 11 unassisted stops, two inteceptions and a fumble recovery... Posted interceptions in back-to-back wins over Florida and Kentucky... Opened season by registering at least three tackles against Ole Miss, South Carolina and UMass, then closed with a 3-tackle effort in win at Tennessee.
2012 Played every game, seeing action as safety and special teams contributor... Registered 20 total tackles, including career-high six stops vs. UMass... Blocked punt at Wake Forest resulting in 'Dore TD.

W	LLIAMSON'S	CAREER D	DEFENSIVE	STATISTIC	CS
	TACKLES	TFL	INT	FF/FR	PBU
2014	32-22-54	4.0-9	0-0	0/0	3
2013	11-8-19	1.0-2	2-40	0/1	2
2012	14-6-20	0.0-0	0-0	0/0	1
Career	57-36-93	5.0-11	2-40	0/1	6





2014 Winkie did not see action as a true freshman... Worked on all snapping roles during first fall on campus.



DeAndre WOOCIS So. * Wide Receiver * 6-3 • 237 Clay, Ala. * Clay-Chalkville HS

2014 Woods saw action as a reserve wide receiver in four games... Did not register a reception during playing time.

2013 Woods did not see game action as a true freshman... Worked at a wide receiver early in the fall, but was forced off the practice field by injuries.





So. ★ Defensive Line ★ 6-3 • 283 Jackson, Ga. ★ Jackson HS

2014 Woods became a key contributor in the interior defensive front as a first-year player in team's 3-4 scheme... Participated in all 12 games,

Woods' Career Highs:

SOLO TACKLES: 2 (4x), most recently vs. Florida, 1/8/2014 TOTAL TACKLES: 5, at Georgia, 10/4/2014 earning five starting assignments at defensive end... Starts came in opener against Temple, and later in season vs. South Carolina, Kentucky, Georgia and Charleston Southern... Ended the season with 12 solo tackles, 31 total stops and 1.5 tackles for

loss... Season high of five tackles came at Georgia... Posted four tackles vs. SEC opponents Ole Miss, South Carolina and Florida.

2013 Woods did not play as a true freshman... Impressed coaching staff with abilities as a practice squad defensive tackle.

WOODS' CAREER DEFENSIVE STATISTICS								
	TACKLES	TFL	SACKS	QH	FF/FR			
2014	12-19-31	1.5-8	0.0-0	0/0	0			





2014 Wright did not see action as a true freshman defensive player... Participated as linebacker on practice squads.

HIGH SCHOOL Two-year captain and defensive starter... As senior DE, posted 7.5 quarterback sacks and 13 tackles for loss among 74 total tackles... Added two forced fumbles and pair of fumble recoveries...



So. \star Outside Linebacker \star 6-4 \cdot 248

Stone Mountain, Ga. ★ Stephenson HS

2014 As first-year defensive contributor, Wynn played in all 12 games, seeing action as outside linebacker... Also participated on various special team units... Finished the year with 13 total tackles, one quarterback sack and 1.5 tackles for loss... Earned early-season starts vs. UMass and South Carolina... Set several career highs - six total tackles, three solo tackles - in win over UMass... Also registered lone QB sack vs. UMass. 2013 Wynn did not see action, spending his first way on campus getting stronger and adding bulk in the weight room.

	WYNN'S CAR	EER DEFEI	ISIVE STATI	STICS	
	TACKLES	TFL	SACKS	QH	FF/FR
2014	5-8-13	1.5-10	1.0-8	0	0/0



🗴 2015 SIGNEES

Kyle Anderton Tight End, 6-4, 252 Hendersonville, Tenn. • Station Camp HS

HIGH SCHOOL Three-year team captain, two-time team MVP... Two-waystarter (QB/DE) as senior...Three-year starter at quarterback, helping Bison to 2013 district and region titles and state playoffs.... Produced more than 1,800 yards of total offense and 21 total TDs as senior QB... Earned 2014 Music City Bowl Tradition of Service Award... Invited to play in postseason Tennessee East vs. West Game... Starting center on Station Camp's basketball team.

PERSONAL Mark Kyle Anderton Jr... Born Feb. 26, 1996 in Pensacola, Fla... Son of Mark Anderton and Yvonne Duncan... Dad is a high school coach/ physical education instructor; mom is a women's athletic director/basketball coach... Dad coached collegiate football; mom played collegiate basketball... One of seven siblings: brothers Payton, Steven and Matt; sisters Matkie, Katie and Avery... Served as youth basketball coach.

Josh Crawford Running Back, 5-10, 205 Wetumpka, Ala. • Edgewood Academy

HIGH SCHOOL Two-year team captain and three-year starter at RB for Alabama private school power... Helped Edgewood to 41-0 record and three straight state titles from 2012-14... Named state's AISA Back of the Year as senior after rushing for 1,198 yards and 27 touchdowns... Two-time Montgomery AISA All-Metro Player of the Year, two-time AISA All-State, and three-time All-Region recipient... Amassed 101 TDs and more than 4,000 rushing yards during Edgewood varsity career... Also earned three letters in basketball and track & field... Started as freshman RB at Charles Henderson H.S. in Troy, Ala. before family relocated to Wetumpka.

PERSONAL Joshua Jamal Crawford... Born Oct. 11, 1996 in Montgomery, Ala... Son of Stanley Crawford Sr. and Cherie O'Neal... Dad works with Montgomery transportation system, mom is a medical analyst... One of seven siblings: brothers Stanley Jr., Janius and Nehemiah; sisters Quintoria, Autumn and Nevach... Served as Sunday school teacher... Also has earned varsity letters in track & field and basketball.

Darion DeBrossard Offensive Line, 6-5, 330 Hendersonville, Tenn. • Station Camp HS

HIGH SCHOOL DeBrossard didn't start playing organized football until junior year of high school.. As senior, started nine of 10 regular season games for Generals at left tackle... Earned recognition in Atlanta-area conference as dominating blocker after registering nearly 30 pancake blocks... Named October Lineman of the Month by Gwinnett Touchdown Club... Earned letters in basketball and track & field... Earned school's Scholar-Athlete Award... Ga. Governor's Honors finalist.

PERSONAL Darion Andre DeBrossard... "Big D"... Born Sept. 26, 1996... Son of Kimberlyn J. DeBrossard and Derrick Von Hubbard... Mom is a higher education administrator; dadis a general contractor... Has a younger sister, Bethany... Beta Club president... Participated in school's theatre program... Enjoys rapping and playing piano.

Sam Dobbs Tight End, 6-4, 215 Douglasville, Ga. • Landmark Christian HS

HIGH SCHOOL Three-year starter for private school located in southwest of Georgia... Named Class A All-State TE and All-Region after junior and senior seasons... Posted 30 receptions for 355 yards and six touchdowns while playing first half of senior season... As a junior, hauled in 65 receptions for 811 yards and five TDs... Helped LCHS to two state playoffs... One of region's top hurdlers in track & field... Also earned letter on varsity swim team... Four-year honor roll recipient.

PERSONAL Samuel Williamson Dobbs... "Drago"... Born Aug. 29, 1996 in Atlanta... Son of John and Paula Dobbs... Has two sisters, Kelsey and Carmeron... Dad works in corporate sales; mom works in advertising/ marketing... Dad played football at Auburn; sister (Kelsey) played volleyball at Auburn... Plans to major in engineering... Enjoys composing, performing music... Plays six musical instruments.

Jaire George Running Back, 6-1, 212 Hyattville, Md. • DeMatha Catholic HS

HIGH SCHOOL Senior captain for one of top private schools in Washington DC area... Two-year letterwinner... Played RB and OLB as senior... Rushed for 350 yards and three TDs before injury limited offensive role... On defense, posted 92 tackles, three sacks and an interception, helping Stags to 9-3 campaign and second straight Washington Catholic Athletic Conference title... Earned first team all-league as senior... High academic achiever, National Honor Society member.

PERSONAL Jaire David George... Son of Eddie George and Angela Wood... Born March 24, 1997 in Columbus, Ohio... Has a younger brother, Eriq... Mom is program manager at SharePoint KM; dad won 1995 Heisman Trophy as Ohio State RB, was 14th overall draft pick, and rushed for 10,441 yards in nine NFL seasons, including eight years with Tennessee Titans... Enjoys playing piano and drums, and composing music.

Jordan Griffin Linebacker, 6-1, 215 Tampa, Fla. • Armwood HS

HIGH SCHOOL STwo-year captain and three-year starter at linebacker... Finished career with 428 tackles, ranking No. 2 all-time at Armwood... Topped Hawks in tackles all three years as starter, helping team to 37-6 three-year record as starter, including 6A state championship game appearances in 2013 and 2014... As senior, registered 158 tackles, nine sacks and seven fumble recoveries for 14-1 squad... Named First Team All-America LB by Max Preps and Tampa Bay Defensive Player of the Year as senior... Notched 150 tackles, 15 tackles for loss and two interceptions as junior... As sophomore, registered 120 tackles, four sacks and two INTs... Three-time 6A All-State and All-Area selection... High academic achiever, National Honor Society member... 6A Football student-athlete of the year recipient as senior. **PERSONAL** Jordan O'Neal Griffin... Born Dec. 3, 1996 in Tampa... Dad works as investigator; mom is social worker... Dad played football at Virginia State University.

2015 SIGNEES

Jay Hockaday

Athlete, 6-3, 215 Nashville, Tenn. • Christ Prebyterian Academy

HIGH SCHOOL Senior captain... Two-way starter as junior and senior... Helped CPA to 3A state championship as senior, starting at RB and LB... Rushed for 887 yards and 19 touchdowns, and registered nearly 100 tackles, including four sacks, for 15-0 Lions squad in 2014... Dominated state title game, rushing for 124 yards and posting 15 tackles en route to Offensive MVP honors... Named First Team 3A All-State RB, District MVP, and All-Midstate by *Tennessean*... As junior, topped squad with 19 rushing TDs and contributed 95 tackles for 14-1 team... Accounted for 46 career TDs and 190 tackles in two-year career... Standout discus thrower in track & field... High academic achiever.

PERSONAL James Edward Hockaday III... Born Feb. 6, 1996 in Nashville... "Jayhock"... Son of Jimmy and Krista Hockaday... Has two sisters, Holly and Ally... Dad is a sales vice president; mom is a nurse... Dad played WR at University of Georgia... Grandad, Jim Hockaday, played in the NBA... Avid golfer.

Nehemiah Mitchell Defensive End, 6-4, 255 Hayward, Calif. • C.C.-San Francisco

HIGH SCHOOL Played 2014 season at City College of San Francisco, helping the Rams to an 11-2 record that played in the California Junior College state championship game... As senior DE, posted 52 tackles, 10 quarterback sacks and returned an interception for touchdown... Earned All-NCJC and All-Conference honors... Transferred to CCSF after two years at Sacramento State when he played 2013 season as hybrid DE/OLB... Graduated from Bishop O'Dowd HS in Oakland, starting two years at DE... Helped Dragons to CIF Northern California D-III playoffs in 2010-11... Also lettered as forward/center on Bishop O'Dowd basketball team.

PERSONAL Nehemiah Robert Mitchell... Born July 21, 1994 in San Francisco Bay Area... Son of Robert and Linda Mitchell... Younger siblings, Natalie and Nathanael, are twins... Dad is a contractor; mom is a consultant... An uncle, Lance Mitchell, started at LB for University of Oklahoma and Arizona Cardinals.

Dare Odeyingbo Outside Linebacker, 6-2, 242 Irving, Texas • Cistercian Prep HS

HIGH SCHOOL Two-year captain for Dallas-Fort Worth metro area private school... Started all four years at RB... Also started at DE and LB during junior and season seasons... Two-time Texas-Oklahoma Private School All-State and All-Area recipient... As senior, rushed for 1,178 yards and seven touch-downs... Rushed for 1,791 yards and 23 TDs as a junior... Amassed 5,456 rushing yards and 74 total TDs during four-year varsity career... Helped squad to state playoff appearances in 2012 and 2013... Also earned letters in basket-ball and track & field... National Merit Semifinalist.

PERSONAL Oluwadamilare Odeyingbo... "Dar-A Oh-dah-YING-bow"... Born Nov. 25, 1996 in New York... Son of Gary and Betty Odeyingbo... Has a younger brother, Dayo... Parents are natives of Nigeria... Dad works as software consultant; mom is a nurse practioner... Avid soccer fan.

Caleb Peart Outside Linebacker, 6-1, 240 Gilbert, Ariz. • Hamilton HS

HIGH SCHOOL Senior captain and three-year DE starter for Phoenix-area power... Recipient of NFF's 2014 Curley Culp Award given to Arizona's top high school defensive lineman... Three-time recipient of All-State DL and All-Region DL honors... Team's defensive MVP as senior after posting 82 tackles, 15 quarterback sacks and two forced fumbles for 12-2 squad that played in state's Division AIA state championship... Participated in prestigious Semper Fidelis All-American Bowl following senior season... As junior helped Hamilton to another state runnerup finish after starting on Division 1 state title squad as a sophomore.

PERSONAL Caleb Jamal Peart... Born Nov. 13, 1996... Native of Phoenix metro area... Son of Jacqueline and Carl Peart... Has a younger sister, Keturah... Mom is a personal trainer; dad is a general contractor.

Ean Pfeifer Offensive, 6-4, 285

Bentonville, Ark. • Bentonville HS

HIGH SCHOOL Senior captain... Three-year offensive line starter, helping Bentonville to 32-5 overall record and consecutive 7A state titles in 2013 and 2014... Named First Team 7A All-State OL and All-Region as senior, posting 50 knockdown blocks and helping Tigers overcome 0-4 start with nine-game win streak to conclude season... As senior received Willie Roaf Award as Arkansas' top high school offensive lineman from Little Rock Touchdown Club... Also earned All-State, All-Region honors as junior.

PERSONAL Ean Paul Pfeifer... Born Feb. 4, 1997 on Maryland's Eastern Shore... Son of Tom Pfeifer and Carla Burns... Has five siblings: brothers Stefan and Garrett; sisters Elise, Erika and Jaclyn... Dad works in automotive sales; mom is a mammographer... Plans to major in economics.

Jared Pinkney Wide Receiver, 6-4, 232 Norcross, Ga. • Norcross HS

HIGH SCHOOL Multiple-year captain and standout WR/HB for one of north Georgia's top public school programs... Received team's "Iron Man" Award after senior season... Earned three varsity letters, helping Blue Devils to 2012 and 2013 Class AAAAAA state titles and playoff appearance in 2014... As senior WR, caught 32 passes for 480 yards and three touchdowns for 7-4 squad, earning honorable mention All-State and First Team All-Region honors... Played in two Georgia postseason all-star games... Earned school's Scholar-Athlete Award.

PERSONAL Jared B. Pinkney... Born Aug. 21, 1997... Lifelong resident of Georgia... Son of Anika Bowles-Pinkney and Horace Pinkney... Oldest of three siblings: a brother, Jalen, and sister, Alayna... Mom is an event planner, dad works in restaurant management.

2015 SIGNEES

Andrew Rector Safety, 6-0, 195 Nashville, Tenn • Father Ryan HS

HIGH SCHOOL Senior captain, three-year starter in secondary for Nashville private school... Started at CB as sophomore, then moved to safety prior to junior season... As senior, registered 56 tackles, three interceptions and three forced fumbles in six games prior to suffering injury... Earned First Team Division II-AA All-State DB honors from sportswriters as senior... Also played WR/RB as senior... As junior, recorded 38 tackles, six INTs and five defensed passes.

PERSONAL Andrew Hardisen Rector... Born Jan. 25, 1997 in Nashville... Son of Steve and Suzanne Rector... Oldest of three siblings: a sister, Ally, and a brother, Wyatt... Dad works in health care administration... Dad played collegiately at Western Kentucky.

Donovan Sheffield Cornerback, 5-11, 180 Nashville, Tenn. • Ensworth HS

HIGH SCHOOL Senior captain and three-time starter in secondary for one of Tennessee's most powerful private schools... As two-way starter, helped Ensworth to 34-3 overall record, Division II-AA state championships in 2012 and 2013, and the D-II state title game in 2014... As senior, registered 33 tackles and six interceptions as CB, and posted 16 touchdowns as RB, earning First Team D-II All-State and All-Midstate honors... Named to Middle Tennessee's Dandy Dozen by *Tennessean...* Ended prep career with 12 INTs, 121 tackles and 21 defensed passes on defense, and 23 total touchdowns and more than 2,000 rushing yards on offense... Ranks among the state's top track & field athletes... Captured the D-II state triple jump championship as a junior with a leap of 46'11".

PERSONAL Donovan Alexander Sheffield... Born May 31, 1997 in Nashville... Son of Robert and Tamara Sheffield... Has four siblings: three sisters, Symone, Mykah and Jai; and a brother, Ryan... Dad played cornerback at Vanderbilt from 1993-96... Will become third-generation college football player in family.

Kyle Shurmur Quarterback, 6-4, 215 Philadelphia, Pa. • La Salle College HS

HIGH SCHOOL Senior captain... Two-year starting QB for Philadelphia private school, helping Explorers to 16-6 overall record and two Class AAAA runnerup finishes... As senior, completed 180 of 307 passes for 2,472 yards and 25 touchdowns, earning AAAA First Team All-State and All-League honors... Named Maxwell Club's Penn. State Player of the Year as senior... Played in 2014 Semper Fidelis All-American Game... Passed for 4,996 yards and 53 TDs as two-year starter... Standout swimmer, helping team to 2014 state title... Member of state record-setting 200-medley relay... Transferred to La Salle College from St. Edwards in Cleveland prior to junior season.

PERSONAL Kyle Patrick Shurmur... Born Nov. 6, 1996... Son of Pat and Jennifer Shurmur... Has three sisters: Allyson, Erica and Claire... Dad is offensive coordinator for Philadelphia Eagles and former head coach of Cleveland Browns... Dad played football and mom swam at Michigan State... Two sisters (Allyson and Erica) are collegiate swimmers

Justin Skule Offensive Line, 6-5, 338 Clifton, Va. • Centreville HS

HIGH SCHOOL Senior captain... Two-year starter on LT for Northern Virginia power... Helped Wildcats to 27-3 overall record, including 2013 Class AAA state championship and 2014 state title appearance... As senior, registered nearly 30 pancake blocks as Wildcats' Wing-T offense produced nearly 4,600 rushing yards... Named to sportswriters' First Team AAA All-State and *Washington Post's* prestigious All-Metro Team as senior... Totalled more than 50 pancake blocks and allowed just one QB sack as two-year starter... Threw shot put and discus on track & field team as junior... Honors student. **PERSONAL** Justin Grant Skule... Pronounced "School"... Born Nov. 23, 1996... Son of Josh and Christy Skule... Dad works for the FBI; mom is an office assistant... Has three siblings: two brothers, Jackson and Joe, and a sister, Taylor... Dad played offensive line at the U.S. Naval Academy.

Josh Smith Inside Linebacker, 6-5, 338 Murfreesboro, Tenn. • Oakland HS

HIGH SCHOOL Two-year captain and two-year starter at linebacker for one of Tennessee's top public schools... Posted 128 tackles, nine quarterback sacks, four forced fumbles and 25 tackles for loss as senior, leading Patriots to 14-2 record and 6A state championship game... Named *Daily News Journal* Defensive Player of the Year as senior... Played in prestigious U.S. Army All-American Game as senior... Two-time First Team All-State and All-Region selection... As junior, registered 81 tackles, helping Oakland to 12-0 regular season.

PERSONAL Joshua D. Smith... Born Feb. 25, 1997 in Nashville... Son of Demetrius and Stephanie Smith... An older brother, Emmanuel, is a Vanderbilt sophomore safety... Dad is a police officer, mom works in factory management... Dad played football at Middle Tennessee State.



Offensive Line, 6-5, 338 South Orange, N.J. • Seton Hall Prep

HIGH SCHOOL Two-year starter on offensive line for New Jersey private school power... As senior OT, registered 83 pancake blocks for 6-4 SHP squad... Also saw action on defensive line as senior... Named Second Team All-State and First Team All-Private School recipient after senior season... Earned three varsity letters for Seton Hall Prep... Also earned letter in wrestling... National Honor Society member.

PERSONAL Jared Daniel Southers... Born May 14, 1997 in New Jersey... Son of Virginia and David Southers... Has one older sister, Arianna... Mom is an attorney; dad is a social worker... Plans to major in engineering... Enjoys cooking.

2014 TEAM STATISTICS



SCORE (quarter)	<u>1</u> 57	2 nd	3rd	4тн	OT	Total
VANDERBILT	31	97	20	58	0	206
OPPONENTS	99	132	93	75	0	399

TEAM STATISTICS

			9
	<u>vanderbilt</u>	<u>OPPONENTS</u>	5, 1
SCORING	206	399	1
Points Per Game	17.2	33.2	1
FIRST DOWNS	193	263	1
Rushing	78	124	1
Passing	93	120	1
Penalty	22	19	1
RUSHING YARDAGE	1316	2205	
Yards gained rushing	1578	2464	
Yards lost rushing	262	259	P
Rushing Attempts	383	498	Г J
Average Per Rush	3.4	4.4	V
Average Per Game	109.7	183.8	P
TDs Rushing	7	23	S
PASSING YARDAGE	2149	2620	J
Att-Comp-Int	357-180-19	346-215-6	K
Average Per Pass	6.0	7.6	Т 0
Average Per Catch	11.9	12.2	U
Average Per Game	179.1	218.3	R
TDs Passing	13	19	R
TOTAL OFFENSE	3465	4825	D
Total Plays	740	844	J
Average Per Play	4.7	5.7	P T
Average Per Game	288.8	402.1	J
KICK RETURNS: #-Yards	55-1113	26-561	L
PUNT RETURNS: #-Yards	17-111	23-178	ĸ
INT RETURNS: #-Yards	6-75	19-289	С
KICK RETURN AVERAGE	20.2	21.6	D
PUNT RETURN AVERAGE			B
	6.5 12 F	7.7	T K
INT RETURN AVERAGE FUMBLES-LOST	12.5	15.2	S
PENALTIES-Yards	18-10	18-7	Ň
	73-630	77-615	Т
Average Per Game	52.5	51.2	0
PUNTS-Yards	70-2894	52-2115	R
Average Per Punt	41.3	40.7	S
Net punt average	36.2	35.5	L
TIME OF POSSESSION/Game	29:30	30:30	Ċ
3RD-DOWN Conversions	46/152	70/166	D
3rd-Down Pct	30%	42%	C
4TH-DOWN Conversions	9/18	9/18	R
4th-Down Pct	50%	50%	K T
SACKS BY-Yards	18-113	21-149	Ċ
MISC YARDS	0	0	Ň
TOUCHDOWNS SCORED	26	50	J
FIELD GOALS-ATTEMPTS	8-12	17-20	K
ON-SIDE KICKS	0-1	0-1	D
RED-ZONE SCORES	19-26 73%	48-52 92%	D T
RED-ZONE TOUCHDOWNS	14-26 54%	34-52 65%	D
PAT-ATTEMPTS	22-22 100%	48-50 96%	Ţ
ATTENDANCE	274063	275443	Т
Games/Avg Per Game	8/34258	4/68861	0

2014 GAME RESULTS

DATE	OPPONENT	W/L,SCORE	OVERALL	CONF.	TIME	ATTN.
8/28	Temple	L, 37-7	0-1	0-0	3:22	31,731
9/6	Ole Miss	L, 41-3	0-2	0-1	3:12	43,260
9/13	UMass	W, 34-31	1-2	0-1	3:48	33,386
9/20	South Carolina	L, 48-34	1-3	0-2	3:36	34,441
9/27	at Kentucky	L, 17-7	1-4	0-3	2:56	56,940
10/4	at Georgia	L, 44-17	1-5	0-4	3:13	92,746
10/11	Charleston So.	W, 21-20	2-5	0-4	3:23	26,738
10/25	at Missouri	L, 24-14	2-6	0-5	3:13	65,264
11/1	Old Dominion	W, 42-28	3-6	0-5	3:16	28,966
11/8	Florida	L, 34-10	3-7	0-6	3:15	35,191
11/22	at Miss. State	L, 51-0	3-8	0-7	3:19	60,493
11/29	Tennessee	L, 24-17	3-9	0-8	3:30	40,350

INDIVIDUAL STATISTICS

PASSING	<u>GP</u>	Eff.	Атт-С	OMP-INT	Рст	YARDS	TD	Long	Avg/G
Johnny McCrary	-	114.76		8-152-8	51.3	985	9	65	140.7
Wade Freebeck	5	81.78		34-72-5	47.2	376	1	44	75.2
P. Robinette		126.92		43-67-3	64.2	454	3	36	75.7
Stephen Rivers	4	72.39	2	25-65-3	38.5	334	0	36	83.5
Josh Grady	5	0.00		0-1-0	0.0	0	0	0	0.0
Kris Kentera	12	0.00	400	0-0-0	0.0	0	0	0	0.0
Total		102.36		357-19	50.4	2149	13	65	179.1
Opponents	12	140.40	21	5-346-6	62.1	2620	19	60	218.3
RUSHING	GF	Αττ	GAIN	Loss	Net	Avg	TD	Long	Avg/G
Ralph Webb	12		955	43	912	4.3	4	28	76.0
Dallas Rivers	12		228	10	218	3.6	2		18.2
Jerron Seymour	6		124	1	123	4.9	0	28	20.5
P. Robinette	6		116	53	63	2.2	1	20	10.5
Trent Sherfield	7		40	0	40	13.3	0	25	5.7
Johnny McCrary	7		75	36	39	1.8	0		5.6
L. Rayford	12		8	0	8	8.0	0	8	0.7
Kellen Williams	12		6	0	6	3.0	0	-	0.5
C.J. Duncan	11		4	0	4	2.0	0	2	0.4
Darrius Sims	12		5	3	2	1.0	0	-	0.2
Brian Kimbrow	1	-	0	6	-6	-6.0	0	5	-6.0
TEAM	8		0	9	-9	-1.8	0	-	-1.1
Kris Kentera	12		0	20	-20	-20.0	0	0	-1.7
Stephen Rivers	4		7	33	-26	-5.2	0	-	-6.5
Wade Freebeck	Ę		10	48	-38		0	4	-7.6
Total	12		1578	262	1316	3.4	7		109.7
Opponents	12	2 498	2464	259	2205	4.4	23	70	183.8
RECEIVING		GP N	No. Y	ARDS	Avg	TD	L	DNG	Avg/G
Steven Scheu		12	39	525	13.5	4		44	43.8
L. Rayford		12	36	350	9.7	1		24	29.2
C.J. Duncan		11	28	441	15.8	4		65	40.1
Davis Dudchock		10	17	261	15.4	1		50	26.1
C. Dorrell		11	10	118	11.8	0		36	10.7
Ralph Webb		12	10	30	3.0	0		7	2.5
Kris Kentera		12	7	113	16.1	1		39	9.4
Trey Wilkins		12	7	66	9.4	0		19	5.5
Caleb Scott		10	6	78	13.0	0		39	7.8
Nathan Marcus		11	6	56	9.3	2		25	5.1
J. Cunningham		3	4	27	6.8	0		8	9.0
Kellen Williams		12	3	29	9.7	0		18	2.4
D. van der Wal		12	2	24	12.0	0		12	2.0
Darrius Sims		12	2	14	7.0	0		14	1.2
Trent Sherfield		7	1	9	9.0	0		9	1.3
Dallas Rivers		12	1	7	7.0	0		7	0.6
<u>Jerron Seymour</u>		6	1	1	1.0	0		1	0.2
Total			80	2149	11.9	13		65	179.1
Opponents		12 2	215	2620	12.2	19		60	218.3

 $\overline{\mathbf{v}}$

2014 TEAM STATISTICS

TOTAL OFFENSE				Rush	Pass		OTAL	Avg/G
Johnny McCrary	7		74	39	985		1024	146.3
Ralph Webb	12		12	912	(912	76.0
P. Robinette	6		96	63	454		517	86.2
Wade Freebeck	5		84	-38	376		338	67.6
Stephen Rivers	4		70	-26	334		308	77.0
Dallas Rivers	12		51	218	(218	18.2
Jerron Seymour	6 7		25	123	(123	20.5
Trent Sherfield	12		3 1	40	(-	40	5.7 0.7
L. Rayford Kellen Williams	12		2	8 6	(8 6	0.7
C.J. Duncan	11		2	4	(-	4	0.5
Darrius Sims	12		2	2	(2	0.4
Brian Kimbrow	1		1	-6	(-	-6	-6.0
TEAM	. 8		5	-9	(-	-9	-1.1
Kris Kentera	12		1	-20	(-	-20	-1.7
Total	12		40	1316	2149)	3465	288.8
Opponents	12	84	44	2205	2620) /	4825	402.1
ALL-PURPOSE		Rush	REC	PR	KOR	RET	TOTAL	Avg
Ralph Webb	12	912	30	0	0	0	942	78.5
Darrius Sims	12	2	14	33	760	13	822	68.5
Steven Scheu	12	0	525	0	0	0	525	43.8
C.J. Duncan Dallas Rivers	11 12	4 218	441 7	0 0	69 151	0 0	514	46.7
L. Rayford	12	210	, 350	0	151	0	376 358	31.3 29.8
Davis Dudchock	12	0	261	0	0	0	261	25.0
Jerron Seymour	6	123	201	0	0	0	124	20.1
C. Dorrell	11	0	118	Ő	0	0	118	10.7
Nathan Marcus	11	Ő	56	Ő	37	Ő	93	8.5
Kris Kentera	12	-20	113	Ő	0	Õ	93	7.8
Caleb Scott	10	0	78	0	0	0	78	7.8
Tre Herndon	12	0	0	0	78	0	78	6.5
Trey Wilkins	12	0	66	0	0	0	66	5.5
P. Robinette	6	63	0	0	0	0	63	10.5
Trent Sherfield	7	40	9	0	0	0	49	7.0
Trey Ellis	10	0	0	49	0	0	49	4.9
Johnny McCrary	7	39	0	0	0	0	39	5.6
Kellen Williams	12	6	29	0	0	0	35	2.9
Jahmel McIntosh	12	0	0	0	0	35	35	2.9
J. Cunningham	3	0	27	0	0	0	27	9.0
S.Weatherly D. van der Wal	12	0	0 24	26 0	0 0	0	26	2.2
T. Ferguson	12 11	0 0	24	0	0	0 21	24 21	2.0 1.9
Jimmy Stewart	11	0	0	0	18	0	18	1.6
Torren McGaster	12	Ő	Ő	Ő	0	6	6	0.5
Darreon Herring	12	Ő	Ő	3	Ő	Ő	3	0.2
Brian Kimbrow	1	-6	Ō	0	Ō	Ō	-6	-6.0
TEAM	8	-9	0	0	0	0	-9	-1.1
Stephen Rivers	4	-26	0	0	0	0	-26	-6.5
Wade Freebeck	5	-38	0	0	0	0	-38	-7.6
Total		1316	2149	111	1113	75	4764	397.0
Opponents	12	2205	2620	178	561	289	5853	487.8
FIELD GOALS	FGM-FG		%	1-29	30-39	40-49	50+	LG BLK
Hayden Lekacz Tommy Openshaw	0-1 8-11		0.0 '2.7	0-0 2-2	0-0 4-4	0-1 2-5	0-0 0-0	0 0 48 1
PUNTING	No.	YD	s Δ	VG	Long	тв	FC I	-20 Blk
Colby Cooke	66	279			68	7		19 0
Taylor Hudson	3	- 270			42	2	0	0 0
TEAM	1			.0	0	0	Ō	0 1
Total	70	289			68	9		19 1
Opponents	52	211	5 40	.7	60	8	12 [°]	13 1

		~ ~	<u>.</u>					~ ~	
SCORING ·	TDa	EC.a		- PA			- 	C	Dto
Tommy Opensha	TDs	FGs 8-11	<u>Кіск</u> 21-21	<u>Rusн</u> 0-0	<u> </u>	Pass 0-0	DXP 0	<u>Saf</u> 0	<u>Pts</u> 45
C.J. Duncan	4	0-0	21-21 0-0	0-0 0-0	1	0-0 0-0	0	0	45 26
Ralph Webb	4	0-0	0-0	0-0	0	0-0	0	0	20
Steven Scheu	4	0-0	0-0	0-0	0	0-0	0	0	24
Darrius Sims	3	0-0	0-0	0-0	0	0-0	0	0	18
Dallas Rivers	2	0-0	0-0	0-0	0	0-0	0	Ũ	12
Nathan Marcus	2	0-0	0-0	0-0	0	0-0	0	0	12
Davis Dudchock	1	0-0	0-0	0-0	0	0-0	0	0	6
L. Rayford	1	0-0	0-0	0-0	0	0-0	0	0	6
S.Weatherly	1	0-0	0-0	0-0	0	0-0	0	0	6
P. Robinette	1	0-0	0-0	0-1	0	1-1	0	0	6
Kris Kentera	1	0-0	0-0	0-0	0	0-0	0	0	6
Adam Butler	1	0-0	0-0	0-0	0	0-0	0	0	6
Oren Burks	1	0-0	0-0	0-0	0	0-0	0	0	6
Andrew East	0	0-0	0-0	0-0	1	0-0	0	0	2
Hayden Lekacz	0	0-1	1-1	0-0	0	0-0	0	0	1
Taylor Hudson	0	0-0	0-0	0-0	0	1-1	0	0	0
<u>D. van der Wal</u>	0	0-0	0-0	0-1	0	0-0	0	0	0
Total	26	8-12	22-22	0-2	2	2-2	0	0	206
Opponents	50	17-20	48-50	0-0	0	0-0	0	0	399
KICKOFF RETU	RNS		No.		Yds	Av	G	TD	Long
Darrius Sims			31		760	24		2	100
Dallas Rivers			10		151	15.		0	24
Nathan Marcus			5		37	7.		0	12
C.J. Duncan			4		69	17.	.2	0	19
Tre Herndon			3		78	26.	.0	0	38
Jimmy Stewart			2		18	9.	.0	0	14
Total			55	1	113	20.	2	2	100
Opponents			26		561	21.	.6	0	74
PUNT RETURN	c		No		Vno	۸.,		тп	Louo
Trey Ellis	J		<u>No.</u> 9		<u>Yds</u> 49	Av		TD 0	<u>Long</u> 16
Darrius Sims			5		49 33	5.		0	14
Ryan White			1		0	0.0		0	0
S.Weatherly			1		26	26.0		1	11
Darreon Herring			0		3	0.0		0	3
Total			17		111	6.		1	16
Opponents			23		178	7.		2	76
	011 F								
FIELD GOAL SE	QUE	NCE	<u>V</u>	ANDE				NENT	
Temple					40			8), 22,	(25
Ole Miss					(26)		31), (2		
UMass					-		32), 22		
South Carolina				(25),4	16,(30)		15),(43	3)	
at Kentucky				,	-		14) 20		
at Georgia Charleston Sou	thor	n			19,(34) 0) (42)		22) 22) /20	n	
	unen	n		(3	9),(42)		23),(30))	
at Missouri Old Dominion					-	. (3	87),42		
Florida					(48)	- //	10),(25	5)	
at Miss. State					41	•	84)	~1	
Tennessee					(36)		36)		
Numbers in (pa	rent	heses)	indicat	e succ	• •	•			

2014 OFFENSIVE STATISTICS



PL Babintetto S. Ruyers J. MacCara WL. Restered to the second	PASSING	Com-Att-Yds-	TD-Int S. Rivers		MaCrow	\A/ F	aabaali		INDIVIDU	AL PERF(ORMANCI	ES OF 20		
Die Keis DP 6-25-69-61 DP DP IS APTIMETS 33. Radig webs (De Dominicol) S. Carlina 4-55-10 DNP DNP DNP 12-30-16 PASS (DM VARDS) 221. Johnny McCarv(DM Dominicol) S. Carlina 4-55-10 DNP DNP DNP NP DNP NP DNP 13-36-10 Bass (DM P) S. Lateious RAV/Carv(DM Dominicol) S. Lateious RAV/Carv(DM Conv)	Tomple	P. Robinette			-		<u>eeneck</u>				-	00 P I I I		
UMass 152-1147-10 DVP DVP 11-23-1147 Passing YARDS 221, July My Carry (Ud Duminico) R Kentry DVP DVP DVP 315-30-0 Pass SUM YARDS 221, July My Carry (Ud Duminico) R Kentry DVP DVP DVP 315-30-0 Bassing YARDS 221, July My Carry (Ud Duminico) R Masouri DVP DVP <td< td=""><td></td><td></td><td></td><td></td><td></td><td></td><td></td><td></td><td></td><td></td><td></td><td>•</td><td></td><td></td></td<>												•		
S. Carolina 4-5-55-10 DNP DNP DNP BAS Source Table Source <th< td=""><td></td><td></td><td></td><td></td><td></td><td></td><td>0 1</td><td></td><td></td><td></td><td></td><td></td><td>•</td><td></td></th<>							0 1						•	
act Kartuk DNP DNP 83-58-53 Bite Provise The Standard Markov The Standard Markov Charleson So. DNP													•	
af Garoya DNP 7-13 88-0-1 DNP P18-10.0-04 TSC PVINC VARDS T18 (2.1.Dimesin (Dimeterin Sumtrem) chardstat 55. DNP DNP DNP DNP DNP TOTAL TACKLES T3.2.20-110.20-01 Statutering remission DNP DNP DNP DNP DNP DNP DNP Statutering ToTAL TACKLES T3.220-10.00-00-00-00-00-00-00-00-00-00-00-00-00										ONS	20, J			
Charlascia Su. DNP DNP 101-61-89-11 57-20-04 TDS SCORED III IIII IIIIIIIIIIIIIIIIIIIIIIIIIIIIIIIIIIII								_		_				
at Massuri Di Dominio Martino Status DNP DNP DNP DNP DNP 20/29/2816-0 DNP DNP TOTAL TACKLES 13, 28-6 formingham (Meiassing) Status) B/2 Advisored Intranssee 11/22/131-12 DNP 14/35-104-12 DNP 2.7.18 (Anotec LS 13, 28-6 formingham (Meiassing) Status) B/2 Advisored TOTAL VACUES 12/20-11 DNP 2.7.18 (Anotec LS 13, 28-6 formingham (Meiassing) Status) B/2 Advisored TOTAL VACUES 12/20-12/14 (Anotec LS DNP 2.7.18 (Anotec LS 13, 28-6 formingham (Meiassing) Status) B/2 Advisored TOTAL VACUES 12/20-12/14 (Anotec LS DNP DNP DNP DNP DNP TOTAL VACUES 12/20-12/14 (Anotec LS DNP DN	U									S				
Did Deminan DNP DNP 20/23/231-52 DNP SOLD TACKLES 2.7.24h Cummingham (Florida) at Miss. State 2.3.0.1 0.2.0.0 15/31.61-2 DNP US 20.3.5 Septem (Weether) (at Missaur) 20.3.5 Septem (Weether) (at Missaur) TOTALS 0.3.67.64.3.3 25.55.33.4.0.3 78-152.985.9.4 34.72.376.1.5 US MIZZ ODU UF MISTATE UT Raiph Webb 21.2.912.1.5-2 MiSS SC UK UGA CSU MIZZ ODU UF MISTATE UT Raiph Webb 21.2.912.1.5-2 MiSS SC UK UGA CSU MIZZ ODU UF MISTATE UT Aron Semour 23.4.01 S.1.01 S.2.01 A.3.01 MISTATE UN DNP				10	-16-169-1-1		-0-0						•	
Fands 7:14/85-00 DUP 14:35:16:1-2 DVP at Miss. State 2:3-0-1 2:2-18:0-1 DVP DVP 2:2-18:0-1 DVP TOTALS 6:3-67-643-3 2:5-45-334-0-3 78-152-355-9-3 3:72-152-357-15 DVP 2:0 DVP DV	at Missouri	DNP	DNP	17	-31-196-2-1	DNP		-			13, Zach (Cunningha	m (Mississip	pi State)
If Miss State 2-2-01 0-2-0-0 15-10-1 DNP TACKLES FOR LOSS 50. Supplem Weathery (Termssee) 100. Darity Gamma TOTALS 43-67-454-33 25-65-334-0-3 78-152-385-9-8 34-72-376-15 DNP DNL DIV	Old Dominion	DNP	DNP	20	-29-281-5-0	DNP		SOLO	TACKLES					
Tennesse 11-22-131-2 DVP 27-18-6-1 DVP LONGEST KICKOFF RETURN DDD Oarriss Sims Sims Could Carolinal 2, Torren McGaster (Tennessee) RUSHING Rajch Webb # Yds/TD TEM MISS UMASS SC UK UGA CSU MIZZ DUU UF MSGaster UF UF<	Florida	7-10-65-0-0	DNP	14	-35-160-1-2	DNP		QB SA	ACKS		2.0, 3x St	ephen We	eatherly (at N	lissouri)
TOTALS 43-67-454-3.3 25-65-324-0.3 78-152-385-3-8 34-72-376-1-5 INTERCEPTIONS 2. Torren McGaster (Tennessee) Right Worbb Dallas Rivers 212-412/4 14-700 16-450 28-1161 19-970 13-490 17-771 15-560 16-240 31-1847 16-420 31-1440 16-551 Probinette 24-821 5-160 5-230 0.NP DNP	at Miss. State	2-3-0-1	0-2-0-0	15	-31-0-1	DNP		TACK	LES FOR LOS	SS	5.0, S	tephen W	eatherly (Ten	nessee)
TOTALS 3:4:7:45:3:3 2:5:4:3:3:4-3:3 78-152-85:3-8:3 3:4:7:376:1-5 INTERCEPTIONS 2. Torren McGaster (Tennessee) Riagh Wobb 212:41/2 14-700 16:450 28-116 19-270 12-470 10-470 12-470 15-470 17-771 15-500 17-771 15-500 17-771 16-470 17-771 16-520 17-771 16-500 17-771 16-500 17-771 16-500 17-771 16-500 17-771 16-500 17-771 16-700 17-771 16-700 17-771 16-700 17-771 16-700 17-771 16-700 17-771 16-700 17-771 16-700 17-771 16-700 17-771 16-700 17-771 17-100 17-771 17-100 17-771 17-700 17-771 17-700 17-771 17-700 17-771 17-700 17-771 17-700 17-771 17-700 17-700 17-700 17-700 17-700 17-700 17-700 17-700 17-700 17-700 17-700 17-700 17-700	Tennessee	11-22-131-1-2	DNP	2-7	7-18-0-1	DNP		LONG	EST KICKOF	F RETURN	100	, Darrius S	Sims (South C	arolina)
RUSHING Raiph Webb #-Yds/TD TEM MISS UMASS SC UK MIZZ ODU UF MSTATE UT Baiph Webb 212-3124 14-700 18-950 22-101 13-490 17-77/1 15-560 16-830 31-166/1 16-830 11-14/0 16-830 Jarron Seymour 25-1200 DNP DNP 5-130 6-220 3-300 94/10 DNP 1-14/0 17-30 4-170 7-170 6-270 3-300 94/10 DNP 1-30 DNP DNP </th <th></th> <th></th> <th>25-65-334</th> <th></th> <th></th> <th>-8 34-72-</th> <th>376-1-5</th> <th>INTER</th> <th>CEPTIONS</th> <th></th> <th>2</th> <th>, Torren M</th> <th>cGaster (Ten</th> <th>nessee)</th>			25-65-334			-8 34-72-	376-1-5	INTER	CEPTIONS		2	, Torren M	cGaster (Ten	nessee)
Paiph Webb 212-91/24 14-700 19-900 22-1161 19-970 13-8400 17-771 15-800 16-8400 11-140 16-830 Jarran Saymour 25-160 5-2300 DNP								•						
Datas Rivers 61-18/2 5-18/0 5-23/0 1-47/1 2-50/0 11-47/1 2-50/0 11-73/0 4-1/0 7.11/0 5-23/0 Jerron Symmina 25-13/0 0.0NP DNP 5-13/0 5-23/0 3-3/0 DNP DNP DNP 2-15/0 DNP DNP 2-15/0 1-1/0 1-2/0 -	RUSHING												-	
Jerron Seymour 25:1230 DNP DNP 5:1230 DNP DSP DNP	Ralph Webb				26-116/1	19-97/0	13-49/0	17-77/1	15-56/0			16-83/0	11-14/0	16-55/1
P. Robinetine 29-63/1 5-1-41/0 DNP ONP DNP						-		,				, -		
Trent Sherrield 3.40/0 DNP					•									
Johnny McCary 22-39/0 - DNP DNP DNP DNP DNP DNP T-2/0 6-7/0 3-1/2/0 1-2/0 8-2/0 3-3/0 Kellen Williams 2-60 - - - 1-5/0 1-1/0 - <td></td> <td></td> <td></td> <td></td> <td></td> <td></td> <td></td> <td></td> <td></td> <td>DNP</td> <td></td> <td>3-(-1)/0</td> <td>1-3/0</td> <td>12-37/0</td>										DNP		3-(-1)/0	1-3/0	12-37/0
L Rayond 1-800			DNP									-		-
Kellen Williams 2-6/0 - - - - 1-5/0 1-1/0 - - - - - 1-5/0 - <t< td=""><td>•</td><td></td><td>-</td><td>DNP</td><td>DNP</td><td>DNP</td><td>DNP</td><td>DNP</td><td>1-3/0</td><td>6-7/0</td><td></td><td>1-2/0</td><td>8-21/0</td><td>3-8/0</td></t<>	•		-	DNP	DNP	DNP	DNP	DNP	1-3/0	6-7/0		1-2/0	8-21/0	3-8/0
C.J. Duncan 2-4/0 - 1-2/0 - - 1-2/0 - - - DNP Darius Sims 2-20 - DNP DNP <td>,</td> <td></td> <td>-</td> <td></td> <td>-</td> <td>-</td> <td>-</td> <td>-</td> <td></td> <td></td> <td></td> <td>-</td> <td>-</td> <td>-</td>	,		-		-	-	-	-				-	-	-
Darris Sims 2-20 - - - - 1-50 1-500 DNP			-		-	-			-	1-1/0	-	-	-	
Brian Kimbrow TEAM 1-(-E)/0 I-(-E)/0 DNP			-		-	-				-		-	-	DNP
TEAM 5-(a)/0 1-(-3)/0 DNP 1-(-1)/0 1-(-1)/0 DNP - - 1-(-1)/0 DNP DN														-
Kris kentera 1-420/0 - DNP DNP <th< td=""><td></td><td></td><td>1 1/1</td><td></td><td></td><td></td><td></td><td></td><td></td><td></td><td></td><td></td><td></td><td></td></th<>			1 1/1											
Stephen Rivers 51-(26)/0 31-(30)/0 DNP DNP </td <td></td> <td></td> <td>1-(-3)/0</td> <td></td> <td>-</td>			1-(-3)/0											-
Wade Freebeck 12-(-38)/0 DNP DNP 2-(-5)/0 1-3/0 5-(-23)/0 3-(4)/0 1-(4)/0 DNP			-											-
RECEIVING Steven Scheu #yds/TD TEM MISS UMASS SC UK UGA CSU MIZZ ODU UF MSTATE UT Steven Scheu 39-525/4 3-45/0 3-34/0 3-11/1 3-83/0 1-17/0 5-14/0 1-17/0 6-81/0 3-18/1 5-74/1 3-21/0 3-62/1 L. Burgord 36-350/1 4-43/0 - 2-20/0 3-16/0 2-21/0 3-29/0 1-11/0 1-7/0 5-78/1 8-530 4-38/0 3-35/0 Davis Dudchock 17-261/1 1-19/0 - - 2-30/0 - DNP NP 3-29/0 2-55/1 5-83/0 3-48/0 3-35/0 C. Dorrell 10-118/0 DNP - 1-10/0 2-46/1 - - 1-9/0 - 1-12/0 1-15/0 - 1-2/2/0 1-18/0 C. Dorrell 10-11/0 - - - - - - - 1-2/2/0 1-12/0 - -	•													
Steven Scheu 39-525/4 3-45/0 3-34/0 3-19/1 3-83/0 1-7/0 5-74/0 1-7/0 6-81/0 3-18/1 5-74/1 3-21/0 3-62/1 L.J. Duncan 28-441/4 2-58/0 - 4-72/0 1-8/1 3-48/0 3-17/0 1-7/0 6-81/0 3-18/1 5-74/1 3-21/0 3-62/1 L.Rayford 36-36/01 44.3/0 - 2-20/0 3-16/0 2-21/0 3-63/0 3-43/0 1-2/0 1-16/0 1-7/0 1-8/0 1-3/0 1-6/0 1-3/0 1-2/0 1-1/0 1-1/0 1-1/0 1-1/0 1-3/0 1-3/0 1-2/0 1-1/0 1-3/0 1-3/0 1-2/0 1-3/0 1-3/0<		K 12-(-38)/U	DNP	DNP	2-(-5)/0	1-3/0	5-(-23)/0	3-(-4)/U	1-(-9)/0	DNP	DNP	DINP	DNP	DNP
C.J. Duncan 28-441/4 2-58/0 - 4-72/0 1-8/1 3-48/0 3-17/0 7-119/1 1-29/1 4-65/1 1-6/0 2-19/0 DNP L Rayford 36-350/1 4-43/0 - 2-20/0 3-16/0 2-21/0 3-29/0 1-11/0 1-7/0 5-79/1 8-53/0 4-36/0 3-35/0 Davis Dudchock 17-61/1 1-11/0 0 - 2-30/0 - DNP DNP 3-25/0 2-55/1 8-53/0 3-41/0 1-4/0 C. Dorrell 10-118/0 DNP - 1-11/0 2-24/0 1-6/0 1-36/0 1-9/0 - - 1-12/0 1-13/0 1-6/0 - - 1-12/0 1-16/0 1-9/0 - - 1-22/0 1-12/0 1-15/0 1-15/0 - - - - 1-11/0 1-30/0 1-30/0 1-3/0 1-3/0 1-3/0 1-3/0 1-3/0 1-3/0 1-3/0 1-3/0 1-1/0 - - - - - - - 1-1/0 1-1/0 - - -														
L Rayford 36-350/1 4-43/0 - 2-20/0 3-16/0 2-21/0 3-29/0 1-11/0 1-7/0 5-79/1 8-53/0 4-36/0 3-35/0 Davis Dudchock 17-261/1 1-19/0 - 2-3/0/0 - DNP DNP DNP 329/0 2-55/1 5-88/0 3-41/0 1-4/0 Kris Kentera 7-113/1 - 1-13/0 1-5/0 2-46/1 1 1-13/0 1-6/0 - 2-14/0 Kris Kentera 7-113/1 - 1-13/0 1-5/0 2-46/1 1 1-13/0 DNP 2-18/0 1-33/0 DNP - 1-12/0 1-18/0 Caleb Scott 6-78/0 1-9/0 - 0 - 1 1-13/0 1-5/0 1-17/0 DNP 2-18/0 1-33/0 DNP - 1-12/0 1-18/0 Trey Wilkins 7-66/0 1-19/0 - 3-15/0 1-12/0 - 1-5/0 1-15/0 - 1 1-3/0 1-15/0 - 1 1-3/0 1-2/0 1-15/0 Trey Wilkins 7-66/0 1-19/0 - 0 - 0 - 1 1-2/0 1-15/0 1-15/0 - 1 1-3/0 1-12/0 1-15/0 - 1 1-1/0 Rathan Marcus 6-56/2 - 0 - 0 - 1 1-1/0 1-15/0 - 1 1-3/0 1-15/0 - 1 1-3/0 1-3/0 1-0/0 Kellen Williams 3-29/0 - 1-5/0 - 0 - 1 1-1/0 1-15/0 - 1 1-3/0 1-3/0 1-0/0 Kellen Williams 3-29/0 - 1-5/0 - 0 - 1 1-1/0 - 1-1/1 0 1-3/0 1-3/0 1-0/0 Kellen Williams 3-29/0 - 1-1/0 1-0 - 1-0 1-1/0 - 1 1-1/0 - 1-1/2/0 - Darius Sims 2-14/0 1-12/0 - 0 - 1 1-1/0 1-0 1-1/0 - 1-1/1/0 - Jcunningham 4-27/0 3-19/0 1-8/0 - 0 DNP	RECEIVING											-	-	
Davis Dudchock 17-261/1 1-19/0 - - 2-30/0 - DNP DNP 3-29/0 2-55/1 5-83/0 3-41/0 1-4/0 C. Dorrell 10-118/0 DNP - 1-10/0 2-24/0 1-8/0 1-3/0 1-13/0 1-6/0 - 2-14/0 Kris Kentera 7-113/1 - 1-13/0 1-5/0 2-46/1 - - 1-9/0 - - 1-2/0 1-18/0 Caleb Scott 6-78/0 1-9/0 - - 1-7/0 DNP 218/0 1-39/0 DNP - 1-2/0 1-18/0 Caleb Scott 6-78/0 1-9/0 - - 1-7/0 - 1-5/0 1-9/1 3-11/1 DNP - 1-1/0 Rathan Marcus 6-56/2 - 1-5/0 - - 1-2/0 - 1-1/0 1-9/0 1-3/0 1-3/0 1-3/0 1-3/0 1-3/0 1-3/0 1-3/0 1-3/0 1-3/0 1-3/0 1	Steven Scheu	39-525/4	3-45/0		3-19/1	3-83/0	1-7/0	5-74/0	1-7/0	6-81/0	3-18/1	5-74/1	3-21/0	3-62/1
C. Dorrell 10-118/0 DNP - 1-10/0 2-24/0 1-6/0 1-36/0 1-9/0 - 1-13/0 1-6/0 - 2-14/0 Kris Kentera 7-113/1 - 1-13/0 1-5/0 2-46/1 - - 1-9/0 - - 1-2/0 1-18/0 Caleb Scott 6-78/0 1-9/0 - - - 1-7/0 DNP 2-18/0 1-39/0 DNP - 1-5/0 Trey Wilkins 7-66/0 1-19/0 - 3-15/0 1-12/0 1-5/0 1-15/0 - 1-13/0 1-30/0 1-3/0	Steven Scheu C.J. Duncan	39-525/4 28-441/4	3-45/0 2-58/0	3-34/0	3-19/1 4-72/0	3-83/0 1-8/1	1-7/0 3-48/0	5-74/0 3-17/0	1-7/0	6-81/0 1-29/1	3-18/1 4-65/1	5-74/1 1-6/0	3-21/0 2-19/0	3-62/1 DNP
Kris Kentera 7-113/1 . 1-13/0 1-5/0 2-46/1 . . 1-9/0 . . 1-22/0 1-18/0 Caleb Scott 6-78/0 1-9/0 - - - 1-7/0 DNP 2-18/0 1-39/0 DNP . 1-5/0 Trey Wilkins 7-66/0 1-19/0 - 3-15/0 1-12/0 . 1-5/0 1-15/0 1-5/0 Nathan Marcus 6-56/2 . - - . . 1-11/0 3-11/1 DNP . 1-11/0 Ralph Webb 10-30/0 . 1-5/0 . . . 1-11/0 3-11/1 DNP	Steven Scheu C.J. Duncan L. Rayford	39-525/4 28-441/4 36-350/1	3-45/0 2-58/0 4-43/0	3-34/0 -	3-19/1 4-72/0 2-20/0	3-83/0 1-8/1 3-16/0	1-7/0 3-48/0 2-21/0	5-74/0 3-17/0 3-29/0	1-7/0 7-119/1 1-11/0	6-81/0 1-29/1 1-7/0	3-18/1 4-65/1 5-79/1	5-74/1 1-6/0 8-53/0	3-21/0 2-19/0 4-36/0	3-62/1 DNP 3-35/0
Caleb Scott 6-78/0 1-9/0 - - - 1-7/0 DNP 2-18/0 1-39/0 DNP - 1-5/0 Trey Wilkins 7-66/0 1-19/0 - 3-15/0 1-12/0 - 1-5/0 1-15/0 - 1-1/0 0 - - 1-1/0 0 - - 1-1/0 0 - - 1-1/0 0 - - 1-1/0 0 0 - 1-1/0 0 0 - 1-1/0 0 - 1-1/0 1-1/0 0 0 1-1/0 <td>Steven Scheu C.J. Duncan L. Rayford Davis Dudchoc</td> <td>39-525/4 28-441/4 36-350/1 k 17-261/1</td> <td>3-45/0 2-58/0 4-43/0 1-19/0</td> <td>3-34/0 - -</td> <td>3-19/1 4-72/0 2-20/0</td> <td>3-83/0 1-8/1 3-16/0 2-30/0</td> <td>1-7/0 3-48/0 2-21/0 -</td> <td>5-74/0 3-17/0 3-29/0 DNP</td> <td>1-7/0 7-119/1 1-11/0 DNP</td> <td>6-81/0 1-29/1 1-7/0</td> <td>3-18/1 4-65/1 5-79/1 2-55/1</td> <td>5-74/1 1-6/0 8-53/0 5-83/0</td> <td>3-21/0 2-19/0 4-36/0</td> <td>3-62/1 DNP 3-35/0 1-4/0</td>	Steven Scheu C.J. Duncan L. Rayford Davis Dudchoc	39-525/4 28-441/4 36-350/1 k 17-261/1	3-45/0 2-58/0 4-43/0 1-19/0	3-34/0 - -	3-19/1 4-72/0 2-20/0	3-83/0 1-8/1 3-16/0 2-30/0	1-7/0 3-48/0 2-21/0 -	5-74/0 3-17/0 3-29/0 DNP	1-7/0 7-119/1 1-11/0 DNP	6-81/0 1-29/1 1-7/0	3-18/1 4-65/1 5-79/1 2-55/1	5-74/1 1-6/0 8-53/0 5-83/0	3-21/0 2-19/0 4-36/0	3-62/1 DNP 3-35/0 1-4/0
Trey Wilkins 7-66/0 1-19/0 - 3-15/0 1-12/0 - 1-5/0 1-15/0 - - - - - - 1-15/0 1-15/0 - - - - - 1-15/0 1-15/0 - - 1-11/0 Ralph Webb 10-30/0 - - 2-9/0 1-4/0 1-3/0 - 2-3/0 1-5/0 - 1-11/0 Nthan Marcus 6-56/2 - - 1-1/0 1-1/0 - 1-11/0 Nthan Marcus 6-56/2 - - - 1-11/0 0 - 1-11/0 Nthan Marcus 6-56/2 - - - 1-16/0 - - 1-11/0 1-0/0 - - - 1-12/0 - 1-12/0 - - - - - - - - -	Steven Scheu C.J. Duncan L. Rayford Davis Dudchoc C. Dorrell	39-525/4 28-441/4 36-350/1 k 17-261/1 10-118/0	3-45/0 2-58/0 4-43/0 1-19/0 DNP	3-34/0 - - - -	3-19/1 4-72/0 2-20/0 - 1-10/0	3-83/0 1-8/1 3-16/0 2-30/0 2-24/0	1-7/0 3-48/0 2-21/0 -	5-74/0 3-17/0 3-29/0 DNP 1-36/0	1-7/0 7-119/1 1-11/0 DNP 1-9/0	6-81/0 1-29/1 1-7/0 3-29/0 -	3-18/1 4-65/1 5-79/1 2-55/1 1-13/0	5-74/1 1-6/0 8-53/0 5-83/0 1-6/0	3-21/0 2-19/0 4-36/0 3-41/0	3-62/1 DNP 3-35/0 1-4/0 2-14/0
Nathan Marcus 6-56/2 - - - - - 1 - 1-25/0 1-9/1 3-11/1 DNP - 1-11/0 Ralph Webb 10-30/0 - - 2-9/0 1-4/0 1-3/0 - 2-3/0 1-5/0 - 1-3/0 1-3/0 1-3/0 1-3/0 1-3/0 - 1-3/0 1-3/0 1-3/0 1-1/1/0 Kellen Williams 3-29/0 - 1-5/0 - - 1-6/0 - - - 1-1/0 DNP	Steven Scheu C.J. Duncan L. Rayford Davis Dudchoc C. Dorrell Kris Kentera	39-525/4 28-441/4 36-350/1 k 17-261/1 10-118/0 7-113/1	3-45/0 2-58/0 4-43/0 1-19/0 DNP	3-34/0 - - - -	3-19/1 4-72/0 2-20/0 - 1-10/0 1-5/0	3-83/0 1-8/1 3-16/0 2-30/0 2-24/0	1-7/0 3-48/0 2-21/0 - 1-6/0	5-74/0 3-17/0 3-29/0 DNP 1-36/0	1-7/0 7-119/1 1-11/0 DNP 1-9/0 -	6-81/0 1-29/1 1-7/0 3-29/0 - 1-9/0	3-18/1 4-65/1 5-79/1 2-55/1 1-13/0 -	5-74/1 1-6/0 8-53/0 5-83/0 1-6/0 -	3-21/0 2-19/0 4-36/0 3-41/0	3-62/1 DNP 3-35/0 1-4/0 2-14/0 1-18/0
Ralph Webb 10-30/0 - - 2-9/0 1-4/0 1-3/0 - 2-3/0 1-5/0 - 1-3/0 <td>Steven Scheu C.J. Duncan L. Rayford Davis Dudchoc C. Dorrell Kris Kentera Caleb Scott</td> <td>39-525/4 28-441/4 36-350/1 k 17-261/1 10-118/0 7-113/1 6-78/0</td> <td>3-45/0 2-58/0 4-43/0 1-19/0 DNP - 1-9/0</td> <td>3-34/0 - - - - 1-13/0</td> <td>3-19/1 4-72/0 2-20/0 - 1-10/0 1-5/0 -</td> <td>3-83/0 1-8/1 3-16/0 2-30/0 2-24/0 2-46/1</td> <td>1-7/0 3-48/0 2-21/0 - 1-6/0 -</td> <td>5-74/0 3-17/0 3-29/0 DNP 1-36/0 - 1-7/0</td> <td>1-7/0 7-119/1 1-11/0 DNP 1-9/0 - DNP</td> <td>6-81/0 1-29/1 1-7/0 3-29/0 - 1-9/0</td> <td>3-18/1 4-65/1 5-79/1 2-55/1 1-13/0 -</td> <td>5-74/1 1-6/0 8-53/0 5-83/0 1-6/0 -</td> <td>3-21/0 2-19/0 4-36/0 3-41/0 - 1-22/0</td> <td>3-62/1 DNP 3-35/0 1-4/0 2-14/0 1-18/0</td>	Steven Scheu C.J. Duncan L. Rayford Davis Dudchoc C. Dorrell Kris Kentera Caleb Scott	39-525/4 28-441/4 36-350/1 k 17-261/1 10-118/0 7-113/1 6-78/0	3-45/0 2-58/0 4-43/0 1-19/0 DNP - 1-9/0	3-34/0 - - - - 1-13/0	3-19/1 4-72/0 2-20/0 - 1-10/0 1-5/0 -	3-83/0 1-8/1 3-16/0 2-30/0 2-24/0 2-46/1	1-7/0 3-48/0 2-21/0 - 1-6/0 -	5-74/0 3-17/0 3-29/0 DNP 1-36/0 - 1-7/0	1-7/0 7-119/1 1-11/0 DNP 1-9/0 - DNP	6-81/0 1-29/1 1-7/0 3-29/0 - 1-9/0	3-18/1 4-65/1 5-79/1 2-55/1 1-13/0 -	5-74/1 1-6/0 8-53/0 5-83/0 1-6/0 -	3-21/0 2-19/0 4-36/0 3-41/0 - 1-22/0	3-62/1 DNP 3-35/0 1-4/0 2-14/0 1-18/0
Kellen Williams 3-29/0 - 1-5/0 - - 1-6/0 - - - 1-18/0 - J. Cunningham 4-27/0 3-19/0 1-8/0 - DNP	Steven Scheu C.J. Duncan L. Rayford Davis Dudchoc C. Dorrell Kris Kentera Caleb Scott Trey Wilkins	39-525/4 28-441/4 36-350/1 k 17-261/1 10-118/0 7-113/1 6-78/0 7-66/0	3-45/0 2-58/0 4-43/0 1-19/0 DNP - 1-9/0	3-34/0 - - - - 1-13/0 -	3-19/1 4-72/0 2-20/0 - 1-10/0 1-5/0 -	3-83/0 1-8/1 3-16/0 2-30/0 2-24/0 2-46/1	1-7/0 3-48/0 2-21/0 - 1-6/0 -	5-74/0 3-17/0 3-29/0 DNP 1-36/0 - 1-7/0	1-7/0 7-119/1 1-11/0 DNP 1-9/0 - DNP 1-15/0	6-81/0 1-29/1 1-7/0 3-29/0 - 1-9/0 2-18/0 -	3-18/1 4-65/1 5-79/1 2-55/1 1-13/0 - 1-39/0 -	5-74/1 1-6/0 8-53/0 5-83/0 1-6/0 - DNP -	3-21/0 2-19/0 4-36/0 3-41/0 - 1-22/0	3-62/1 DNP 3-35/0 1-4/0 2-14/0 1-18/0 1-5/0 -
J. Cunningham 4-27/0 3-19/0 1-8/0 - DNP DNP<	Steven Scheu C.J. Duncan L. Rayford Davis Dudchoc C. Dorrell Kris Kentera Caleb Scott Trey Wilkins Nathan Marcus	39-525/4 28-441/4 36-350/1 k 17-261/1 10-118/0 7-113/1 6-78/0 7-66/0 s 6-56/2	3-45/0 2-58/0 4-43/0 1-19/0 DNP - 1-9/0 1-19/0 -	3-34/0 - - - - 1-13/0 - - - -	3-19/1 4-72/0 2-20/0 - 1-10/0 1-5/0 - 3-15/0 -	3-83/0 1-8/1 3-16/0 2-30/0 2-24/0 2-46/1 - 1-12/0 -	1-7/0 3-48/0 2-21/0 - 1-6/0 - - -	5-74/0 3-17/0 3-29/0 DNP 1-36/0 - 1-7/0 1-5/0 -	1-7/0 7-119/1 1-11/0 DNP 1-9/0 - DNP 1-15/0 1-25/0	6-81/0 1-29/1 1-7/0 3-29/0 - 1-9/0 2-18/0 - 1-9/1	3-18/1 4-65/1 5-79/1 2-55/1 1-13/0 - 1-39/0 - 3-11/1	5-74/1 1-6/0 8-53/0 5-83/0 1-6/0 - DNP - DNP	3-21/0 2-19/0 4-36/0 3-41/0 - 1-22/0 - - -	3-62/1 DNP 3-35/0 1-4/0 2-14/0 1-18/0 1-5/0 - 1-11/0
D. van der Wal 2-24/0 1-12/0 - - - - - - - - 1-12/0 - 1-12/0 - - 1-12/0 - - 1-12/0 - - - 1-12/0 - - - 1-12/0 - - - 1-12/0 -<	Steven Scheu C.J. Duncan L. Rayford Davis Dudchoc C. Dorrell Kris Kentera Caleb Scott Trey Wilkins Nathan Marcus Ralph Webb	39-525/4 28-441/4 36-350/1 k 17-261/1 10-118/0 7-113/1 6-78/0 7-66/0 s 6-56/2 10-30/0	3-45/0 2-58/0 4-43/0 1-19/0 DNP - 1-9/0 1-19/0 - -	3-34/0 - - - 1-13/0 - - - - - -	3-19/1 4-72/0 2-20/0 - 1-10/0 1-5/0 - 3-15/0 - 2-9/0	3-83/0 1-8/1 3-16/0 2-30/0 2-24/0 2-46/1 - 1-12/0 -	1-7/0 3-48/0 2-21/0 - 1-6/0 - - -	5-74/0 3-17/0 3-29/0 DNP 1-36/0 - 1-7/0 1-5/0 -	1-7/0 7-119/1 1-11/0 DNP 1-9/0 - DNP 1-15/0 1-25/0	6-81/0 1-29/1 1-7/0 3-29/0 - 1-9/0 2-18/0 - 1-9/1 1-5/0	3-18/1 4-65/1 5-79/1 2-55/1 1-13/0 - 1-39/0 - 3-11/1 -	5-74/1 1-6/0 8-53/0 5-83/0 1-6/0 - DNP - DNP 1-3/0	3-21/0 2-19/0 4-36/0 3-41/0 - 1-22/0 - - - 1-3/0	3-62/1 DNP 3-35/0 1-4/0 2-14/0 1-18/0 1-5/0 - 1-11/0
Darrius Sims 2-14/0 - - - - 1-14/0 1-0/0 - - - - - - - - - - 1-14/0 1-0/0 - 1-1/0 DNP	Steven Scheu C.J. Duncan L. Rayford Davis Dudchoc C. Dorrell Kris Kentera Caleb Scott Trey Wilkins Nathan Marcus Ralph Webb Kellen Williams	39-525/4 28-441/4 36-350/1 k 17-261/1 10-118/0 7-113/1 6-78/0 7-66/0 s 6-56/2 10-30/0 s 3-29/0	3-45/0 2-58/0 4-43/0 1-19/0 DNP - 1-9/0 1-19/0 - - -	3-34/0 - - - 1-13/0 - - - - 1-5/0	3-19/1 4-72/0 2-20/0 - 1-10/0 1-5/0 - 3-15/0 - 2-9/0	3-83/0 1-8/1 3-16/0 2-30/0 2-24/0 2-46/1 - 1-12/0 - 1-4/0 -	1-7/0 3-48/0 2-21/0 - 1-6/0 - - - 1-3/0 -	5-74/0 3-17/0 3-29/0 DNP 1-36/0 - 1-7/0 1-5/0 - - 1-6/0	1-7/0 7-119/1 1-11/0 DNP 1-9/0 - DNP 1-15/0 1-25/0 2-3/0 -	6-81/0 1-29/1 1-7/0 3-29/0 - 1-9/0 2-18/0 - 1-9/1 1-5/0 -	3-18/1 4-65/1 5-79/1 2-55/1 1-13/0 - 1-39/0 - 3-11/1 - -	5-74/1 1-6/0 8-53/0 5-83/0 1-6/0 - DNP - DNP 1-3/0 -	3-21/0 2-19/0 4-36/0 3-41/0 - 1-22/0 - - 1-22/0 - 1-3/0 1-18/0	3-62/1 DNP 3-35/0 1-4/0 2-14/0 1-18/0 1-5/0 - 1-11/0 1-0/0 -
Trent Sherfield 1-9/0 DNP - DNP DNP DNP DNP 1-9/0 -	Steven Scheu C.J. Duncan L. Rayford Davis Dudchoc C. Dorrell Kris Kentera Caleb Scott Trey Wilkins Nathan Marcus Ralph Webb Kellen Williams J. Cunningham	39-525/4 28-441/4 36-350/1 k 17-261/1 10-118/0 7-113/1 6-78/0 7-66/0 s 6-56/2 10-30/0 s 3-29/0 4-27/0	3-45/0 2-58/0 4-43/0 1-19/0 DNP - 1-9/0 1-19/0 - - - 3-19/0	3-34/0 - - - 1-13/0 - - - - 1-5/0 1-8/0	3-19/1 4-72/0 2-20/0 - 1-10/0 1-5/0 - 3-15/0 - 2-9/0 -	3-83/0 1-8/1 3-16/0 2-30/0 2-24/0 2-46/1 - 1-12/0 - 1-4/0 - DNP	1-7/0 3-48/0 2-21/0 - 1-6/0 - - 1-3/0 - DNP	5-74/0 3-17/0 3-29/0 DNP 1-36/0 - 1-7/0 1-5/0 - - 1-6/0 DNP	1-7/0 7-119/1 1-11/0 DNP 1-9/0 - DNP 1-15/0 1-25/0 2-3/0 - DNP	6-81/0 1-29/1 1-7/0 3-29/0 - 1-9/0 2-18/0 - 1-9/1 1-5/0 - DNP	3-18/1 4-65/1 5-79/1 2-55/1 1-13/0 - 1-39/0 - 3-11/1 - - DNP	5-74/1 1-6/0 8-53/0 5-83/0 1-6/0 - DNP - DNP 1-3/0 - DNP	3-21/0 2-19/0 4-36/0 3-41/0 - 1-22/0 - - 1-22/0 - 1-13/0 1-18/0 DNP	3-62/1 DNP 3-35/0 1-4/0 2-14/0 1-18/0 1-5/0 - 1-11/0 1-0/0 -
Dallas Rivers 1-7/0 - - - - - - - - 1 1-7/0 - 1-7/0 - - 1-7/0 - 1-7/0 - 1-7/0 - 1-7/0 - 1-7/0 - 1-7/0 DNP DNP <td>Steven Scheu C.J. Duncan L. Rayford Davis Dudchoc C. Dorrell Kris Kentera Caleb Scott Trey Wilkins Nathan Marcus Ralph Webb Kellen Williams J. Cunningham D. van der Wal</td> <td>39-525/4 28-441/4 36-350/1 k 17-261/1 10-118/0 7-113/1 6-78/0 7-66/0 s 6-56/2 10-30/0 s 3-29/0 4-27/0 2-24/0</td> <td>3-45/0 2-58/0 4-43/0 1-19/0 DNP - 1-9/0 1-19/0 - - 3-19/0 1-12/0</td> <td>3-34/0 - - - 1-13/0 - - - - 1-5/0 1-8/0</td> <td>3-19/1 4-72/0 2-20/0 - 1-10/0 1-5/0 - 3-15/0 - 2-9/0 - - -</td> <td>3-83/0 1-8/1 3-16/0 2-30/0 2-24/0 2-46/1 - 1-12/0 - 1-4/0 - DNP</td> <td>1-7/0 3-48/0 2-21/0 - 1-6/0 - - 1-3/0 - DNP -</td> <td>5-74/0 3-17/0 3-29/0 DNP 1-36/0 - 1-7/0 1-5/0 - - 1-6/0 DNP -</td> <td>1-7/0 7-119/1 1-11/0 DNP 1-9/0 - DNP 1-15/0 1-25/0 2-3/0 - DNP -</td> <td>6-81/0 1-29/1 1-7/0 3-29/0 - 1-9/0 2-18/0 - 1-9/1 1-5/0 - DNP -</td> <td>3-18/1 4-65/1 5-79/1 2-55/1 1-13/0 - 1-39/0 - 3-11/1 - - DNP</td> <td>5-74/1 1-6/0 8-53/0 5-83/0 1-6/0 - DNP - DNP 1-3/0 - DNP - JNP -</td> <td>3-21/0 2-19/0 4-36/0 3-41/0 - - - - 1-22/0 - - 1-3/0 1-18/0 DNP 1-12/0</td> <td>3-62/1 DNP 3-35/0 1-4/0 2-14/0 1-18/0 1-5/0 - 1-11/0 1-0/0 - DNP</td>	Steven Scheu C.J. Duncan L. Rayford Davis Dudchoc C. Dorrell Kris Kentera Caleb Scott Trey Wilkins Nathan Marcus Ralph Webb Kellen Williams J. Cunningham D. van der Wal	39-525/4 28-441/4 36-350/1 k 17-261/1 10-118/0 7-113/1 6-78/0 7-66/0 s 6-56/2 10-30/0 s 3-29/0 4-27/0 2-24/0	3-45/0 2-58/0 4-43/0 1-19/0 DNP - 1-9/0 1-19/0 - - 3-19/0 1-12/0	3-34/0 - - - 1-13/0 - - - - 1-5/0 1-8/0	3-19/1 4-72/0 2-20/0 - 1-10/0 1-5/0 - 3-15/0 - 2-9/0 - - -	3-83/0 1-8/1 3-16/0 2-30/0 2-24/0 2-46/1 - 1-12/0 - 1-4/0 - DNP	1-7/0 3-48/0 2-21/0 - 1-6/0 - - 1-3/0 - DNP -	5-74/0 3-17/0 3-29/0 DNP 1-36/0 - 1-7/0 1-5/0 - - 1-6/0 DNP -	1-7/0 7-119/1 1-11/0 DNP 1-9/0 - DNP 1-15/0 1-25/0 2-3/0 - DNP -	6-81/0 1-29/1 1-7/0 3-29/0 - 1-9/0 2-18/0 - 1-9/1 1-5/0 - DNP -	3-18/1 4-65/1 5-79/1 2-55/1 1-13/0 - 1-39/0 - 3-11/1 - - DNP	5-74/1 1-6/0 8-53/0 5-83/0 1-6/0 - DNP - DNP 1-3/0 - DNP - JNP -	3-21/0 2-19/0 4-36/0 3-41/0 - - - - 1-22/0 - - 1-3/0 1-18/0 DNP 1-12/0	3-62/1 DNP 3-35/0 1-4/0 2-14/0 1-18/0 1-5/0 - 1-11/0 1-0/0 - DNP
Jerron Seymour 1-1/0 DNP DNP - - DNP - 1-1/0 DNP DNP DNP PUNT RETURNS #-Yds TEM MISS UMASS SC UK UGA CSU MIZZ ODU UF MSTATE UT Trey Ellis 9-49 DNP DNP 2-24 1-0 - 1-6 - 1-1 - 1-7 1-5 2-6 Darrius Sims 6-33 5-26 - 1-7 - - - - - - - - - - - - - <t< td=""><td>Steven Scheu C.J. Duncan L. Rayford Davis Dudchoc C. Dorrell Kris Kentera Caleb Scott Trey Wilkins Nathan Marcus Ralph Webb Kellen Williams J. Cunningham D. van der Wal Darrius Sims</td><td>39-525/4 28-441/4 36-350/1 k 17-261/1 10-118/0 7-113/1 6-78/0 7-66/0 s 6-56/2 10-30/0 s 3-29/0 4-27/0 2-24/0 2-14/0</td><td>3-45/0 2-58/0 4-43/0 1-19/0 DNP - 1-9/0 1-19/0 - - 3-19/0 1-12/0 -</td><td>3-34/0 - - - 1-13/0 - - - 1-5/0 1-8/0 - -</td><td>3-19/1 4-72/0 2-20/0 - 1-10/0 1-5/0 - 3-15/0 - 2-9/0 - - - - -</td><td>3-83/0 1-8/1 3-16/0 2-30/0 2-24/0 2-46/1 - 1-12/0 - 1-4/0 - DNP -</td><td>1-7/0 3-48/0 2-21/0 - 1-6/0 - - 1-3/0 - DNP -</td><td>5-74/0 3-17/0 3-29/0 DNP 1-36/0 - 1-7/0 1-5/0 - - 1-6/0 DNP - 1-14/0</td><td>1-7/0 7-119/1 1-11/0 DNP 1-9/0 - DNP 1-15/0 1-25/0 2-3/0 - DNP - 1-0/0</td><td>6-81/0 1-29/1 1-7/0 3-29/0 - 1-9/0 2-18/0 - 1-9/1 1-5/0 - DNP - - -</td><td>3-18/1 4-65/1 5-79/1 2-55/1 1-13/0 - 1-39/0 - 3-11/1 - - DNP -</td><td>5-74/1 1-6/0 8-53/0 5-83/0 1-6/0 - DNP - DNP 1-3/0 - DNP - JNP -</td><td>3-21/0 2-19/0 4-36/0 3-41/0 - - - - 1-22/0 - - 1-3/0 1-18/0 DNP 1-12/0 -</td><td>3-62/1 DNP 3-35/0 1-4/0 2-14/0 1-18/0 1-18/0 - 1-11/0 1-0/0 - DNP -</td></t<>	Steven Scheu C.J. Duncan L. Rayford Davis Dudchoc C. Dorrell Kris Kentera Caleb Scott Trey Wilkins Nathan Marcus Ralph Webb Kellen Williams J. Cunningham D. van der Wal Darrius Sims	39-525/4 28-441/4 36-350/1 k 17-261/1 10-118/0 7-113/1 6-78/0 7-66/0 s 6-56/2 10-30/0 s 3-29/0 4-27/0 2-24/0 2-14/0	3-45/0 2-58/0 4-43/0 1-19/0 DNP - 1-9/0 1-19/0 - - 3-19/0 1-12/0 -	3-34/0 - - - 1-13/0 - - - 1-5/0 1-8/0 - -	3-19/1 4-72/0 2-20/0 - 1-10/0 1-5/0 - 3-15/0 - 2-9/0 - - - - -	3-83/0 1-8/1 3-16/0 2-30/0 2-24/0 2-46/1 - 1-12/0 - 1-4/0 - DNP -	1-7/0 3-48/0 2-21/0 - 1-6/0 - - 1-3/0 - DNP -	5-74/0 3-17/0 3-29/0 DNP 1-36/0 - 1-7/0 1-5/0 - - 1-6/0 DNP - 1-14/0	1-7/0 7-119/1 1-11/0 DNP 1-9/0 - DNP 1-15/0 1-25/0 2-3/0 - DNP - 1-0/0	6-81/0 1-29/1 1-7/0 3-29/0 - 1-9/0 2-18/0 - 1-9/1 1-5/0 - DNP - - -	3-18/1 4-65/1 5-79/1 2-55/1 1-13/0 - 1-39/0 - 3-11/1 - - DNP -	5-74/1 1-6/0 8-53/0 5-83/0 1-6/0 - DNP - DNP 1-3/0 - DNP - JNP -	3-21/0 2-19/0 4-36/0 3-41/0 - - - - 1-22/0 - - 1-3/0 1-18/0 DNP 1-12/0 -	3-62/1 DNP 3-35/0 1-4/0 2-14/0 1-18/0 1-18/0 - 1-11/0 1-0/0 - DNP -
PUNT RETURNS #-Yds TEM MISS UMASS SC UK UGA CSU MIZZ ODU UF MSTATE UT Trey Ellis 9-49 DNP DNP DNP 2-24 1-0 - 1-6 - 1-1 - 1-7 1-5 2-6 Darrius Sims 6-33 5-26 - - - - - - - - - - - - 1-7 1-5 2-6 S.Weatherly 1-26 - - 1-26 - - - - - - - - - - - - - - - - - DNP DNP 1-0 - - - DNP DNP - DNP DNP - DNP DNP DNP - DNP DNP - DNP - DNP - DNP DNP - -	Steven Scheu C.J. Duncan L. Rayford Davis Dudchoc C. Dorrell Kris Kentera Caleb Scott Trey Wilkins Nathan Marcus Ralph Webb Kellen Williams J. Cunningham D. van der Wal Darrius Sims Trent Sherfield	39-525/4 28-441/4 36-350/1 k 17-261/1 10-118/0 7-113/1 6-78/0 7-66/0 s 6-56/2 10-30/0 s 3-29/0 4-27/0 2-24/0 2-14/0 1-9/0	3-45/0 2-58/0 4-43/0 1-19/0 DNP - 1-9/0 1-19/0 - - 3-19/0 1-12/0 - DNP	3-34/0 - - - 1-13/0 - - - 1-5/0 1-8/0 - - - - - - - - - - - - - - - - - - -	3-19/1 4-72/0 2-20/0 - 1-10/0 1-5/0 - 3-15/0 - 2-9/0 - - - - - DNP	3-83/0 1-8/1 3-16/0 2-30/0 2-24/0 2-24/0 2-46/1 - 1-12/0 - 1-4/0 - DNP - - - - -	1-7/0 3-48/0 2-21/0 - 1-6/0 - - - 1-3/0 - DNP - - DNP	5-74/0 3-17/0 3-29/0 DNP 1-36/0 - 1-7/0 1-5/0 - 1-6/0 DNP - 1-14/0 DNP	1-7/0 7-119/1 1-11/0 DNP 1-9/0 - DNP 1-15/0 1-25/0 2-3/0 - DNP - 1-0/0 DNP	6-81/0 1-29/1 1-7/0 3-29/0 - 1-9/0 2-18/0 - 1-9/1 1-5/0 - DNP - 1-9/0	3-18/1 4-65/1 5-79/1 2-55/1 1-13/0 - 1-39/0 - 3-11/1 - DNP - - - - -	5-74/1 1-6/0 8-53/0 5-83/0 1-6/0 - DNP - DNP 1-3/0 - DNP - - - - -	3-21/0 2-19/0 4-36/0 3-41/0 - - - 1-22/0 - - 1-3/0 1-18/0 DNP 1-12/0 - -	3-62/1 DNP 3-35/0 1-4/0 2-14/0 1-18/0 1-5/0 - 1-11/0 1-0/0 - DNP - - - -
Trey Ellis 9-49 DNP DNP 2-24 1-0 - 1-6 - 1-1 - 1-7 1-5 2-6 Darrius Sims 6-33 5-26 - DNP DNP 1-10 1-10 DNP 1-10 1-10 10 1.10 1.10 1.10 1.10 1.10 1.10 1.11 1.11 1.11 1.11 1.11 1.11 1.11 1.1	Steven Scheu C.J. Duncan L. Rayford Davis Dudchoc C. Dorrell Kris Kentera Caleb Scott Trey Wilkins Nathan Marcus Ralph Webb Kellen Williams J. Cunningham D. van der Wal Darrius Sims Trent Sherfield Dallas Rivers	39-525/4 28-441/4 36-350/1 k 17-261/1 10-118/0 7-113/1 6-78/0 7-66/0 s 6-56/2 10-30/0 s 3-29/0 4-27/0 2-24/0 2-14/0 1-9/0 1-7/0	3-45/0 2-58/0 4-43/0 1-19/0 DNP - 1-9/0 1-19/0 - - 3-19/0 1-12/0 - DNP -	3-34/0 - - - - 1-13/0 - - - 1-5/0 1-8/0 - - - - - - - - - - - - - - - - - - -	3-19/1 4-72/0 2-20/0 - 1-10/0 1-5/0 - 3-15/0 - 2-9/0 - - - DNP -	3-83/0 1-8/1 3-16/0 2-30/0 2-24/0 2-46/1 - 1-12/0 - 1-4/0 - DNP - - - - - - - - - - - - -	1-7/0 3-48/0 2-21/0 - 1-6/0 - - 1-3/0 - DNP - - DNP	5-74/0 3-17/0 3-29/0 DNP 1-36/0 - 1-7/0 1-5/0 - - 1-6/0 DNP - 1-14/0 DNP -	1-7/0 7-119/1 1-11/0 DNP 1-9/0 - DNP 1-15/0 1-25/0 2-3/0 - DNP - 1-0/0 DNP -	6-81/0 1-29/1 1-7/0 3-29/0 - 1-9/0 2-18/0 - 1-9/1 1-5/0 - DNP - 1-9/0 - 1-9/0 -	3-18/1 4-65/1 5-79/1 2-55/1 1-13/0 - 1-39/0 - 3-11/1 - - DNP - - - - - - -	5-74/1 1-6/0 8-53/0 5-83/0 1-6/0 - DNP - DNP 1-3/0 - - DNP - - - - - - - - - -	3-21/0 2-19/0 4-36/0 3-41/0 - - - 1-22/0 - - 1-3/0 1-18/0 DNP 1-12/0 - - 1-7/0	3-62/1 DNP 3-35/0 1-4/0 2-14/0 1-18/0 1-5/0 - 1-11/0 1-0/0 - DNP - - - - - -
Trey Ellis 9-49 DNP DNP 2-24 1-0 - 1-6 - 1-1 - 1-7 1-5 2-6 Darrius Sims 6-33 5-26 - DNP DNP DN D DN DND	Steven Scheu C.J. Duncan L. Rayford Davis Dudchoc C. Dorrell Kris Kentera Caleb Scott Trey Wilkins Nathan Marcus Ralph Webb Kellen Williams J. Cunningham D. van der Wal Darrius Sims Trent Sherfield Dallas Rivers	39-525/4 28-441/4 36-350/1 k 17-261/1 10-118/0 7-113/1 6-78/0 7-66/0 s 6-56/2 10-30/0 s 3-29/0 4-27/0 2-24/0 2-14/0 1-9/0 1-7/0	3-45/0 2-58/0 4-43/0 1-19/0 DNP - 1-9/0 1-19/0 - - 3-19/0 1-12/0 - DNP -	3-34/0 - - - - 1-13/0 - - - 1-5/0 1-8/0 - - - - - - - - - - - - - - - - - - -	3-19/1 4-72/0 2-20/0 - 1-10/0 1-5/0 - 3-15/0 - 2-9/0 - - - DNP -	3-83/0 1-8/1 3-16/0 2-30/0 2-24/0 2-46/1 - 1-12/0 - 1-4/0 - DNP - - - - - - - - - - - - -	1-7/0 3-48/0 2-21/0 - 1-6/0 - - 1-3/0 - DNP - - DNP	5-74/0 3-17/0 3-29/0 DNP 1-36/0 - 1-7/0 1-5/0 - - 1-6/0 DNP - 1-14/0 DNP -	1-7/0 7-119/1 1-11/0 DNP 1-9/0 - DNP 1-15/0 1-25/0 2-3/0 - DNP - 1-0/0 DNP -	6-81/0 1-29/1 1-7/0 3-29/0 - 1-9/0 2-18/0 - 1-9/1 1-5/0 - DNP - 1-9/0 - 1-9/0 -	3-18/1 4-65/1 5-79/1 2-55/1 1-13/0 - 1-39/0 - 3-11/1 - - DNP - - - - - - -	5-74/1 1-6/0 8-53/0 5-83/0 1-6/0 - DNP - DNP 1-3/0 - - DNP - - - - - - - - - -	3-21/0 2-19/0 4-36/0 3-41/0 - - - 1-22/0 - - 1-3/0 1-18/0 DNP 1-12/0 - - 1-7/0	3-62/1 DNP 3-35/0 1-4/0 2-14/0 1-18/0 1-5/0 - 1-11/0 1-0/0 - DNP - - - - - -
Darrius Sims 6-33 5-26 - - - - - - - 1-7 - - S.Weatherly 1-26 - - 1-26 - DNP DNP - - DNP DNP - - DNP DNP - - DNP - - - - - - - - - - - <	Steven Scheu C.J. Duncan L. Rayford Davis Dudchoc C. Dorrell Kris Kentera Caleb Scott Trey Wilkins Nathan Marcus Ralph Webb Kellen Williams J. Cunningham D. van der Wal Darrius Sims Trent Sherfield Dallas Rivers Jerron Seymou	39-525/4 28-441/4 36-350/1 k 17-261/1 10-118/0 7-113/1 6-78/0 7-66/0 s 6-56/2 10-30/0 s 3-29/0 4-27/0 2-24/0 2-14/0 1-9/0 1-7/0 rr 1-1/0	3-45/0 2-58/0 4-43/0 1-19/0 DNP - 1-9/0 1-19/0 - - 3-19/0 1-12/0 - - DNP - DNP	3-34/0 - - - 1-13/0 - - - 1-5/0 1-8/0 - - - - - - - - - - - - - - - - - - -	3-19/1 4-72/0 2-20/0 - 1-10/0 1-5/0 - 3-15/0 - 2-9/0 - - DNP - -	3-83/0 1-8/1 3-16/0 2-30/0 2-24/0 2-24/0 - 1-12/0 - 1-4/0 - DNP - - - - - - - - - - - - -	1-7/0 3-48/0 2-21/0 - 1-6/0 - - 1-3/0 - DNP - DNP - - -	5-74/0 3-17/0 3-29/0 DNP 1-36/0 - 1-7/0 1-5/0 - 1-6/0 DNP - 1-14/0 DNP - -	1-7/0 7-119/1 1-11/0 DNP 1-9/0 - DNP 1-15/0 1-25/0 2-3/0 - DNP - 1-0/0 DNP - DNP	6-81/0 1-29/1 1-7/0 3-29/0 - 1-9/0 2-18/0 - 1-9/1 1-5/0 - DNP - 1-9/0 - 1-9/0 - - 1-9/0 - -	3-18/1 4-65/1 5-79/1 2-55/1 1-13/0 - 1-39/0 - 3-11/1 - - DNP - - - - - 1-1/0	5-74/1 1-6/0 8-53/0 5-83/0 1-6/0 - DNP - DNP - - - - - DNP - - - - DNP	3-21/0 2-19/0 4-36/0 3-41/0 - - 1-22/0 - - 1-3/0 1-18/0 DNP 1-12/0 - 1-7/0 DNP	3-62/1 DNP 3-35/0 1-4/0 2-14/0 1-18/0 1-5/0 - 1-11/0 1-0/0 - DNP - - - DNP
S.Weatherly Ryan White 1-26 - - 1-26 - - 1-26 - DNP DNP DNP - - DNP KICK RETURNS #-Yds TEM MISS UMASS SC UK UGA CSU MIZZ ODU UF MSTATE UT Darrius Sims 31-760 4-72 - 3-76 3-217 1-15 3-51 - - 1-19 6-151 7-112 3-47 Dallas Rivers 10-151 - - 1-13 2-36 2-19 - 2-30 - 3-44 - <t< td=""><td>Steven Scheu C.J. Duncan L. Rayford Davis Dudchoc C. Dorrell Kris Kentera Caleb Scott Trey Wilkins Nathan Marcus Ralph Webb Kellen Williams J. Cunningham D. van der Wal Darrius Sims Trent Sherfield Dallas Rivers Jerron Seymou</td><td>39-525/4 28-441/4 36-350/1 k 17-261/1 10-118/0 7-113/1 6-78/0 7-66/0 s 6-56/2 10-30/0 s 3-29/0 4-27/0 2-24/0 2-14/0 1-9/0 1-7/0 r 1-1/0 KNS #-Yds</td><td>3-45/0 2-58/0 4-43/0 1-19/0 DNP - 1-9/0 1-19/0 - - 3-19/0 1-12/0 - DNP - DNP - TEM</td><td>3-34/0 - - - 1-13/0 - - - 1-5/0 1-8/0 - - DNP MISS</td><td>3-19/1 4-72/0 2-20/0 - 1-10/0 1-5/0 - 3-15/0 - 2-9/0 - - DNP - - - UMASS</td><td>3-83/0 1-8/1 3-16/0 2-30/0 2-24/0 2-24/0 2-46/1 - 1-12/0 - 1-4/0 - DNP - - - SC</td><td>1-7/0 3-48/0 2-21/0 - 1-6/0 - - 1-3/0 - DNP - - DNP - - - UK</td><td>5-74/0 3-17/0 3-29/0 DNP 1-36/0 - 1-7/0 1-5/0 - 1-16/0 DNP - 1-14/0 DNP - - -</td><td>1-7/0 7-119/1 1-11/0 DNP 1-9/0 - DNP 1-15/0 1-25/0 2-3/0 - DNP - 1-0/0 DNP - DNP - DNP</td><td>6-81/0 1-29/1 1-7/0 3-29/0 - 1-9/0 2-18/0 - 1-9/1 1-5/0 - DNP - 1-9/0 - 1-9/0 - MIZZ</td><td>3-18/1 4-65/1 5-79/1 2-55/1 1-13/0 - - 3-11/1 - - - - - 1-1/0 ODU</td><td>5-74/1 1-6/0 8-53/0 5-83/0 1-6/0 - DNP - DNP - - - - DNP - - - - DNP - - - - DNP</td><td>3-21/0 2-19/0 4-36/0 3-41/0 - - 1-22/0 - - 1-3/0 1-18/0 DNP 1-12/0 - 1-7/0 DNP MSTATE</td><td>3-62/1 DNP 3-35/0 1-4/0 2-14/0 1-18/0 1-5/0 - 1-11/0 1-0/0 - DNP - - DNP - - DNP</td></t<>	Steven Scheu C.J. Duncan L. Rayford Davis Dudchoc C. Dorrell Kris Kentera Caleb Scott Trey Wilkins Nathan Marcus Ralph Webb Kellen Williams J. Cunningham D. van der Wal Darrius Sims Trent Sherfield Dallas Rivers Jerron Seymou	39-525/4 28-441/4 36-350/1 k 17-261/1 10-118/0 7-113/1 6-78/0 7-66/0 s 6-56/2 10-30/0 s 3-29/0 4-27/0 2-24/0 2-14/0 1-9/0 1-7/0 r 1-1/0 KNS #-Yds	3-45/0 2-58/0 4-43/0 1-19/0 DNP - 1-9/0 1-19/0 - - 3-19/0 1-12/0 - DNP - DNP - TEM	3-34/0 - - - 1-13/0 - - - 1-5/0 1-8/0 - - DNP MISS	3-19/1 4-72/0 2-20/0 - 1-10/0 1-5/0 - 3-15/0 - 2-9/0 - - DNP - - - UMASS	3-83/0 1-8/1 3-16/0 2-30/0 2-24/0 2-24/0 2-46/1 - 1-12/0 - 1-4/0 - DNP - - - SC	1-7/0 3-48/0 2-21/0 - 1-6/0 - - 1-3/0 - DNP - - DNP - - - UK	5-74/0 3-17/0 3-29/0 DNP 1-36/0 - 1-7/0 1-5/0 - 1-16/0 DNP - 1-14/0 DNP - - -	1-7/0 7-119/1 1-11/0 DNP 1-9/0 - DNP 1-15/0 1-25/0 2-3/0 - DNP - 1-0/0 DNP - DNP - DNP	6-81/0 1-29/1 1-7/0 3-29/0 - 1-9/0 2-18/0 - 1-9/1 1-5/0 - DNP - 1-9/0 - 1-9/0 - MIZZ	3-18/1 4-65/1 5-79/1 2-55/1 1-13/0 - - 3-11/1 - - - - - 1-1/0 ODU	5-74/1 1-6/0 8-53/0 5-83/0 1-6/0 - DNP - DNP - - - - DNP - - - - DNP - - - - DNP	3-21/0 2-19/0 4-36/0 3-41/0 - - 1-22/0 - - 1-3/0 1-18/0 DNP 1-12/0 - 1-7/0 DNP MSTATE	3-62/1 DNP 3-35/0 1-4/0 2-14/0 1-18/0 1-5/0 - 1-11/0 1-0/0 - DNP - - DNP - - DNP
Ryan White 1-0 - - - - 1-0 DNP DNP - DNP KICK RETURNS #-Yds TEM MISS UMASS SC UK UGA CSU MIZZ ODU UF MSTATE UT Darrius Sims 31-760 4-72 - 3-76 3-217 1-15 3-51 - - 1-19 6-151 7-112 3-47 Dallas Rivers 10-151 - - 1-13 2-36 2-19 - 2-30 - 3-44 - - - Tre Herndon 3-78 3-78 - DNP - DNP -<	Steven Scheu C.J. Duncan L. Rayford Davis Dudchoc C. Dorrell Kris Kentera Caleb Scott Trey Wilkins Nathan Marcus Ralph Webb Kellen Williams J. Cunningham D. van der Wal Darrius Sims Trent Sherfield Dallas Rivers Jerron Seymou PUNT RETUR Trey Ellis	39-525/4 28-441/4 36-350/1 k 17-261/1 10-118/0 7-113/1 6-78/0 7-66/0 s 6-56/2 10-30/0 s 3-29/0 4-27/0 2-24/0 2-14/0 1-9/0 1-7/0 r 1-1/0 KNS <u>#-Yds</u> 9-49	3-45/0 2-58/0 4-43/0 1-19/0 DNP - 1-9/0 1-19/0 - - 3-19/0 1-12/0 - - DNP - DNP - DNP - DNP	3-34/0 - - - - - - - - - - - - - - - - - - -	3-19/1 4-72/0 2-20/0 - 1-10/0 1-5/0 - 3-15/0 - 2-9/0 - - DNP - - - UMASS 2-24	3-83/0 1-8/1 3-16/0 2-30/0 2-24/0 2-24/0 - 1-12/0 - 1-4/0 - DNP - - - - - - - - - - - - -	1-7/0 3-48/0 2-21/0 - 1-6/0 - - 1-3/0 - DNP - - DNP - - - UK	5-74/0 3-17/0 3-29/0 DNP 1-36/0 - 1-7/0 1-5/0 - 1-6/0 DNP - 1-14/0 DNP - - - UGA 1-6	1-7/0 7-119/1 1-11/0 DNP 1-9/0 - DNP 1-15/0 1-25/0 2-3/0 - DNP - 1-0/0 DNP - DNP - DNP	6-81/0 1-29/1 1-7/0 3-29/0 - 1-9/0 2-18/0 - 1-9/1 1-5/0 - DNP - 1-9/0 - - 1-9/0 - 1-9/0 - 1-1	3-18/1 4-65/1 5-79/1 2-55/1 1-13/0 - - 3-11/1 - - - - - - - 1-1/0 ODU	5-74/1 1-6/0 8-53/0 5-83/0 1-6/0 - DNP - DNP - - - - DNP - - - - DNP - - - - DNP - - - - - - DNP 1-3/0 - - DNP 1-3/0 - - DNP 1-3/0 - - - - - - - - - - - - - - - - - - -	3-21/0 2-19/0 4-36/0 3-41/0 - - 1-22/0 - - 1-3/0 1-18/0 DNP 1-12/0 - 1-7/0 DNP MSTATE	3-62/1 DNP 3-35/0 1-4/0 2-14/0 1-18/0 1-5/0 - 1-11/0 1-0/0 - DNP - - DNP - - DNP
Darrius Sims 31-760 4-72 - 3-76 3-217 1-15 3-51 - - 1-19 6-151 7-112 3-47 Dallas Rivers 10-151 - - 1-13 2-36 2-19 - 2-30 - 3-44 - DNP - - DNP - - DNP - - DNP - - <td< td=""><td>Steven Scheu C.J. Duncan L. Rayford Davis Dudchoc C. Dorrell Kris Kentera Caleb Scott Trey Wilkins Nathan Marcus Ralph Webb Kellen Williams J. Cunningham D. van der Wal Darrius Sims Trent Sherfield Dallas Rivers Jerron Seymou PUNT RETUR Trey Ellis Darrius Sims</td><td>39-525/4 28-441/4 36-350/1 k 17-261/1 10-118/0 7-113/1 6-78/0 7-66/0 s 6-56/2 10-30/0 s 3-29/0 4-27/0 2-14/0 1-9/0 1-7/0 r 1-1/0 kNS <u>#-Yds</u> 9-49 6-33</td><td>3-45/0 2-58/0 4-43/0 1-19/0 DNP - 1-9/0 1-19/0 - - - 3-19/0 1-12/0 - DNP - DNP - DNP 5-26</td><td>3-34/0 - - - - - - - - - - - - - - - - - - -</td><td>3-19/1 4-72/0 2-20/0 - 1-10/0 1-5/0 - 3-15/0 - 2-9/0 - - DNP - - - UMASS 2-24 -</td><td>3-83/0 1-8/1 3-16/0 2-30/0 2-24/0 2-24/0 - 1-12/0 - 1-4/0 - DNP - - - - - - - - - - - - -</td><td>1-7/0 3-48/0 2-21/0 - 1-6/0 - - 1-3/0 - DNP - - DNP - - - UK</td><td>5-74/0 3-17/0 3-29/0 DNP 1-36/0 - 1-7/0 1-5/0 - 1-6/0 DNP - 1-14/0 DNP - - UGA 1-6 -</td><td>1-7/0 7-119/1 1-11/0 DNP 1-9/0 - DNP 1-15/0 2-3/0 2-3/0 - DNP - 1-0/0 DNP - DNP - DNP - DNP</td><td>6-81/0 1-29/1 1-7/0 3-29/0 - 1-9/0 2-18/0 - 1-9/1 1-5/0 - DNP - 1-9/0 - - 1-9/0 - 1-9/0 - 1-1 - -</td><td>3-18/1 4-65/1 5-79/1 2-55/1 1-13/0 - - 3-11/1 - - - - - - - 1-1/0 ODU -</td><td>5-74/1 1-6/0 8-53/0 5-83/0 1-6/0 - DNP 1-3/0 - DNP - DNP - - DNP - - DNP - - DNP - - DNP 1-3/0 - DNP - - - - - - - - - - - - -</td><td>3-21/0 2-19/0 4-36/0 3-41/0 - 1-22/0 - - 1-3/0 1-18/0 DNP 1-12/0 - - 1-7/0 DNP MSTATE 1-5 -</td><td>3-62/1 DNP 3-35/0 1-4/0 2-14/0 1-18/0 1-5/0 - 1-11/0 1-0/0 - DNP - - - - DNP - - - DNP - - - - DNP - - - - - - - - - - - - - - - - - - -</td></td<>	Steven Scheu C.J. Duncan L. Rayford Davis Dudchoc C. Dorrell Kris Kentera Caleb Scott Trey Wilkins Nathan Marcus Ralph Webb Kellen Williams J. Cunningham D. van der Wal Darrius Sims Trent Sherfield Dallas Rivers Jerron Seymou PUNT RETUR Trey Ellis Darrius Sims	39-525/4 28-441/4 36-350/1 k 17-261/1 10-118/0 7-113/1 6-78/0 7-66/0 s 6-56/2 10-30/0 s 3-29/0 4-27/0 2-14/0 1-9/0 1-7/0 r 1-1/0 kNS <u>#-Yds</u> 9-49 6-33	3-45/0 2-58/0 4-43/0 1-19/0 DNP - 1-9/0 1-19/0 - - - 3-19/0 1-12/0 - DNP - DNP - DNP 5-26	3-34/0 - - - - - - - - - - - - - - - - - - -	3-19/1 4-72/0 2-20/0 - 1-10/0 1-5/0 - 3-15/0 - 2-9/0 - - DNP - - - UMASS 2-24 -	3-83/0 1-8/1 3-16/0 2-30/0 2-24/0 2-24/0 - 1-12/0 - 1-4/0 - DNP - - - - - - - - - - - - -	1-7/0 3-48/0 2-21/0 - 1-6/0 - - 1-3/0 - DNP - - DNP - - - UK	5-74/0 3-17/0 3-29/0 DNP 1-36/0 - 1-7/0 1-5/0 - 1-6/0 DNP - 1-14/0 DNP - - UGA 1-6 -	1-7/0 7-119/1 1-11/0 DNP 1-9/0 - DNP 1-15/0 2-3/0 2-3/0 - DNP - 1-0/0 DNP - DNP - DNP - DNP	6-81/0 1-29/1 1-7/0 3-29/0 - 1-9/0 2-18/0 - 1-9/1 1-5/0 - DNP - 1-9/0 - - 1-9/0 - 1-9/0 - 1-1 - -	3-18/1 4-65/1 5-79/1 2-55/1 1-13/0 - - 3-11/1 - - - - - - - 1-1/0 ODU -	5-74/1 1-6/0 8-53/0 5-83/0 1-6/0 - DNP 1-3/0 - DNP - DNP - - DNP - - DNP - - DNP - - DNP 1-3/0 - DNP - - - - - - - - - - - - -	3-21/0 2-19/0 4-36/0 3-41/0 - 1-22/0 - - 1-3/0 1-18/0 DNP 1-12/0 - - 1-7/0 DNP MSTATE 1-5 -	3-62/1 DNP 3-35/0 1-4/0 2-14/0 1-18/0 1-5/0 - 1-11/0 1-0/0 - DNP - - - - DNP - - - DNP - - - - DNP - - - - - - - - - - - - - - - - - - -
Darrius Sims 31-760 4-72 - 3-76 3-217 1-15 3-51 - - 1-19 6-151 7-112 3-47 Dallas Rivers 10-151 - - 1-13 2-36 2-19 - 2-30 - 3-44 - DNP - - DNP - - DNP - - DNP - - <td< td=""><td>Steven Scheu C.J. Duncan L. Rayford Davis Dudchoc C. Dorrell Kris Kentera Caleb Scott Trey Wilkins Nathan Marcus Ralph Webb Kellen Williams J. Cunningham D. van der Wal Darrius Sims Trent Sherfield Dallas Rivers Jerron Seymou PUNT RETUR Trey Ellis Darrius Sims S.Weatherly</td><td>39-525/4 28-441/4 36-350/1 k 17-261/1 10-118/0 7-113/1 6-78/0 7-66/0 s 6-56/2 10-30/0 s 3-29/0 4-27/0 2-24/0 2-14/0 1-9/0 1-7/0 rr 1-1/0 XNS <u>#-Yds</u> 9-49 6-33 1-26</td><td>3-45/0 2-58/0 4-43/0 1-19/0 DNP - 1-9/0 1-19/0 - - - 3-19/0 1-12/0 - DNP - DNP - DNP 5-26 -</td><td>3-34/0 - - - 1-13/0 - - - - - 1-5/0 1-8/0 - - DNP MISS DNP - - - - - - - - - - - - -</td><td>3-19/1 4-72/0 2-20/0 - 1-10/0 1-5/0 - 3-15/0 - 2-9/0 - - DNP - - - UMASS 2-24 - 1-26</td><td>3-83/0 1-8/1 3-16/0 2-30/0 2-24/0 2-24/0 - 1-12/0 - 1-12/0 - DNP - - - - - - - - - - - - -</td><td>1-7/0 3-48/0 2-21/0 - 1-6/0 - - 1-3/0 - DNP - - DNP - - - UK</td><td>5-74/0 3-17/0 3-29/0 DNP 1-36/0 - 1-7/0 1-5/0 - 1-6/0 DNP - 1-14/0 DNP - - UGA 1-6 - -</td><td>1-7/0 7-119/1 1-11/0 DNP 1-9/0 - DNP 1-15/0 1-25/0 2-3/0 - DNP - 1-0/0 DNP - DNP - DNP - CSU -</td><td>6-81/0 1-29/1 1-7/0 3-29/0 - 1-9/0 2-18/0 - 1-9/1 1-5/0 - DNP - 1-9/0 - 1-9/0 - MIZZ 1-1 - -</td><td>3-18/1 4-65/1 5-79/1 2-55/1 1-13/0 - - 3-11/1 - - - - - - 1-1/0 - - 1-1/0 - - - - - - - - - - - - - - - - - - -</td><td>5-74/1 1-6/0 8-53/0 5-83/0 1-6/0 - DNP 1-3/0 - DNP - DNP - - DNP - - DNP - - DNP - - DNP 1-3/0 - DNP - - - - - - - - - - - - -</td><td>3-21/0 2-19/0 4-36/0 3-41/0 - 1-22/0 - - 1-3/0 1-18/0 DNP 1-12/0 - - 1-7/0 DNP MSTATE 1-5 - -</td><td>3-62/1 DNP 3-35/0 1-4/0 2-14/0 1-18/0 1-5/0 - 1-11/0 1-0/0 - DNP - - DNP - - DNP - - DNP - 2-6 - - - -</td></td<>	Steven Scheu C.J. Duncan L. Rayford Davis Dudchoc C. Dorrell Kris Kentera Caleb Scott Trey Wilkins Nathan Marcus Ralph Webb Kellen Williams J. Cunningham D. van der Wal Darrius Sims Trent Sherfield Dallas Rivers Jerron Seymou PUNT RETUR Trey Ellis Darrius Sims S.Weatherly	39-525/4 28-441/4 36-350/1 k 17-261/1 10-118/0 7-113/1 6-78/0 7-66/0 s 6-56/2 10-30/0 s 3-29/0 4-27/0 2-24/0 2-14/0 1-9/0 1-7/0 rr 1-1/0 XNS <u>#-Yds</u> 9-49 6-33 1-26	3-45/0 2-58/0 4-43/0 1-19/0 DNP - 1-9/0 1-19/0 - - - 3-19/0 1-12/0 - DNP - DNP - DNP 5-26 -	3-34/0 - - - 1-13/0 - - - - - 1-5/0 1-8/0 - - DNP MISS DNP - - - - - - - - - - - - -	3-19/1 4-72/0 2-20/0 - 1-10/0 1-5/0 - 3-15/0 - 2-9/0 - - DNP - - - UMASS 2-24 - 1-26	3-83/0 1-8/1 3-16/0 2-30/0 2-24/0 2-24/0 - 1-12/0 - 1-12/0 - DNP - - - - - - - - - - - - -	1-7/0 3-48/0 2-21/0 - 1-6/0 - - 1-3/0 - DNP - - DNP - - - UK	5-74/0 3-17/0 3-29/0 DNP 1-36/0 - 1-7/0 1-5/0 - 1-6/0 DNP - 1-14/0 DNP - - UGA 1-6 - -	1-7/0 7-119/1 1-11/0 DNP 1-9/0 - DNP 1-15/0 1-25/0 2-3/0 - DNP - 1-0/0 DNP - DNP - DNP - CSU -	6-81/0 1-29/1 1-7/0 3-29/0 - 1-9/0 2-18/0 - 1-9/1 1-5/0 - DNP - 1-9/0 - 1-9/0 - MIZZ 1-1 - -	3-18/1 4-65/1 5-79/1 2-55/1 1-13/0 - - 3-11/1 - - - - - - 1-1/0 - - 1-1/0 - - - - - - - - - - - - - - - - - - -	5-74/1 1-6/0 8-53/0 5-83/0 1-6/0 - DNP 1-3/0 - DNP - DNP - - DNP - - DNP - - DNP - - DNP 1-3/0 - DNP - - - - - - - - - - - - -	3-21/0 2-19/0 4-36/0 3-41/0 - 1-22/0 - - 1-3/0 1-18/0 DNP 1-12/0 - - 1-7/0 DNP MSTATE 1-5 - -	3-62/1 DNP 3-35/0 1-4/0 2-14/0 1-18/0 1-5/0 - 1-11/0 1-0/0 - DNP - - DNP - - DNP - - DNP - 2-6 - - - -
Dallas Rivers 10-151 - - 1-13 2-36 2-19 - 2-30 - 3-44 - DNP - - DNP - - - DNP - -	Steven Scheu C.J. Duncan L. Rayford Davis Dudchoc C. Dorrell Kris Kentera Caleb Scott Trey Wilkins Nathan Marcus Ralph Webb Kellen Williams J. Cunningham D. van der Wal Darrius Sims Trent Sherfield Dallas Rivers Jerron Seymou PUNT RETUR Trey Ellis Darrius Sims S.Weatherly Ryan White	39-525/4 28-441/4 36-350/1 k 17-261/1 10-118/0 7-113/1 6-78/0 7-66/0 s 6-56/2 10-30/0 s 3-29/0 4-27/0 2-24/0 2-14/0 1-9/0 1-7/0 rr 1-1/0 XNS <u>#-Yds</u> 9-49 6-33 1-26 1-0	3-45/0 2-58/0 4-43/0 1-19/0 DNP - 1-9/0 1-19/0 - - 3-19/0 1-12/0 - DNP - DNP 5-26 - - - - DNP 5-26 - -	3-34/0 - - - - - - - - - - - - -	3-19/1 4-72/0 2-20/0 - 1-10/0 1-5/0 - 3-15/0 - 2-9/0 - - - DNP - - - UMASS 2-24 - 1-26 - -	3-83/0 1-8/1 3-16/0 2-30/0 2-24/0 2-46/1 - 1-12/0 - 1-4/0 - DNP - - - - - - SC 1-0 - - -	1-7/0 3-48/0 2-21/0 - - - - 1-6/0 - - - 1-3/0 - - DNP - - - - - - - - - - - - - - - - - - -	5-74/0 3-17/0 3-29/0 DNP 1-36/0 - 1-7/0 1-5/0 - - 1-6/0 DNP - 1-14/0 DNP - - - - - - - - - - - - - - - - - - -	1-7/0 7-119/1 1-11/0 DNP 1-9/0 - DNP 1-15/0 1-25/0 2-3/0 - DNP - 1-0/0 DNP - DNP - DNP - - DNP - 1-0/0 DNP - 1-0	6-81/0 1-29/1 1-7/0 3-29/0 - 1-9/0 2-18/0 - 1-9/1 1-5/0 - DNP - 1-9/0 - 1-9/0 - 1-9/0 - 1-1 - DNP	3-18/1 4-65/1 5-79/1 2-55/1 1-13/0 - 1-39/0 - 3-11/1 - - - - - 1-1/0 ODU - - - - - - - - - - - - - - - - - - -	5-74/1 1-6/0 8-53/0 5-83/0 1-6/0 - DNP 1-3/0 - DNP - DNP - - DNP 1-3/0 - DNP 1-3/0 - DNP 1-3/0 - DNP 1-3/0 - - - - - - - - - - - - -	3-21/0 2-19/0 4-36/0 3-41/0 - - 1-22/0 - - 1-3/0 1-18/0 DNP 1-12/0 - - 1-7/0 DNP 1-12/0 - - 1-7/0 DNP 1-5 - - - - - -	3-62/1 DNP 3-35/0 1-4/0 2-14/0 1-18/0 1-5/0 - 1-11/0 1-0/0 - DNP - - - DNP 2-6 - - - DNP 2-6 - - - DNP
Tre Herndon 3-78 3-78 -	Steven Scheu C.J. Duncan L. Rayford Davis Dudchoc C. Dorrell Kris Kentera Caleb Scott Trey Wilkins Nathan Marcus Ralph Webb Kellen Williams J. Cunningham D. van der Wal Darrius Sims Trent Sherfield Dallas Rivers Jerron Seymou PUNT RETUR Trey Ellis Darrius Sims S.Weatherly Ryan White KICK RETUR	39-525/4 28-441/4 36-350/1 k 17-261/1 10-118/0 7-113/1 6-78/0 7-66/0 s 6-56/2 10-30/0 s 3-29/0 4-27/0 2-24/0 2-14/0 1-9/0 1-7/0 rr 1-1/0 kNS <u>#-Yds</u> <u>#-Yds</u>	3-45/0 2-58/0 4-43/0 1-19/0 DNP - 1-9/0 1-19/0 - - 3-19/0 1-12/0 - DNP - DNP 5-26 - - - DNP 5-26 - - -	3-34/0 - - - 1-13/0 - - - 1-5/0 1-8/0 - - DNP MISS DNP - - - - - - - - - - - - -	3-19/1 4-72/0 2-20/0 - 1-10/0 1-5/0 - 3-15/0 - 2-9/0 - - - DNP - - - UMASS 2-24 - 1-26 - - UMASS	3-83/0 1-8/1 3-16/0 2-30/0 2-24/0 2-46/1 - 1-12/0 - 1-4/0 - DNP - - - - - - SC	1-7/0 3-48/0 2-21/0 - - - - - 1-6/0 - - - 1-3/0 - - DNP - - - - UK	5-74/0 3-17/0 3-29/0 DNP 1-36/0 - 1-7/0 1-5/0 - 1-6/0 DNP - 1-14/0 DNP - 1-14/0 DNP - 1-14/0 DNP - - UGA	1-7/0 7-119/1 1-11/0 DNP 1-9/0 - DNP 1-15/0 1-25/0 2-3/0 - DNP - 1-0/0 DNP - DNP - DNP - - T-0/0 DNP - 1-0/0 DNP - 1-0 CSU	6-81/0 1-29/1 1-7/0 3-29/0 - 1-9/0 2-18/0 - 1-9/1 1-5/0 - DNP - 1-9/0 - 1-9/0 - NP - NIZZ 1-1 - DNP MIZZ	3-18/1 4-65/1 5-79/1 2-55/1 1-13/0 - 1-39/0 - 3-11/1 - - - - - 1-1/0 ODU - - - - - - - - - - - - - - - - - - -	5-74/1 1-6/0 8-53/0 5-83/0 1-6/0 - DNP 1-3/0 - DNP - DNP - - DNP 1-3/0 - DNP 1-3/0 - DNP 1-3/0 - DNP 1-3/0 - UF UF UF	3-21/0 2-19/0 4-36/0 3-41/0 - - 1-22/0 - - 1-3/0 1-18/0 DNP 1-12/0 - - 1-7/0 DNP MSTATE 1-5 - - - - - - -	3-62/1 DNP 3-35/0 1-4/0 2-14/0 1-18/0 1-5/0 - 1-11/0 1-0/0 - DNP - - - - DNP 2-6 - - - DNP 2-6 - - - DNP
C.J. Duncan 4-69 - 4-69 DNP Nathan Marcus 5-37 1-9 2-13 2-15 DNP	Steven Scheu C.J. Duncan L. Rayford Davis Dudchoc C. Dorrell Kris Kentera Caleb Scott Trey Wilkins Nathan Marcus Ralph Webb Kellen Williams J. Cunningham D. van der Wal Darrius Sims Trent Sherfield Dallas Rivers Jerron Seymou PUNT RETUR Trey Ellis Darrius Sims S.Weatherly Ryan White KICK RETUR Darrius Sims	39-525/4 28-441/4 36-350/1 k 17-261/1 10-118/0 7-113/1 6-78/0 7-66/0 s 6-56/2 10-30/0 s 3-29/0 4-27/0 2-24/0 2-14/0 1-9/0 1-7/0 rr 1-1/0 kNS <u>#-Yds</u> 31-760	3-45/0 2-58/0 4-43/0 1-19/0 DNP - - - - - - - - - - - - - - - - - - -	3-34/0 - - - - - - - - - - - - -	3-19/1 4-72/0 2-20/0 - 1-10/0 1-5/0 - 3-15/0 - 2-9/0 - - - DNP - - - UMASS 2-24 - 1-26 - - UMASS 3-76	3-83/0 1-8/1 3-16/0 2-30/0 2-24/0 2-46/1 - 1-12/0 - 1-4/0 - DNP - - - - - - - - - - - - -	1-7/0 3-48/0 2-21/0 - - - - 1-6/0 - - - 1-3/0 - - DNP - - - - UK 1-15	5-74/0 3-17/0 3-29/0 DNP 1-36/0 - 1-7/0 1-5/0 - 1-6/0 DNP - 1-14/0 DNP - UGA 1-6 - - UGA 3-51	1-7/0 7-119/1 1-11/0 DNP 1-9/0 - DNP 1-15/0 2-3/0 2-3/0 - DNP - 1-0/0 DNP - DNP - DNP - 1-0/0 DNP - 1-0/0 DNP - 1-0 DNP - 1-0 - - - - - - - - - - - - - - - - -	6-81/0 1-29/1 1-7/0 3-29/0 - 1-9/0 2-18/0 - 1-9/1 1-5/0 - DNP - 1-9/0 - 1-9/0 - NP MIZZ - DNP - - - - - - - - - - - - -	3-18/1 4-65/1 5-79/1 2-55/1 1-13/0 - - 3-11/1 - - - - - 1-1/0 ODU - - - - - - - - - - - - - - - - - - -	5-74/1 1-6/0 8-53/0 5-83/0 1-6/0 - DNP 1-3/0 - DNP - DNP - - DNP 1-3/0 - DNP 1-3/0 - DNP 1-3/0 - DNP 1-3/0 - UF UF UF	3-21/0 2-19/0 4-36/0 3-41/0 - - 1-22/0 - - 1-3/0 1-18/0 DNP 1-12/0 - - 1-7/0 DNP MSTATE 1-5 - - - - - - -	3-62/1 DNP 3-35/0 1-4/0 2-14/0 1-18/0 1-5/0 - 1-11/0 1-0/0 - DNP - - - DNP 2-6 - - DNP 2-6 - - DNP 2-6 - - - DNP 2-6 - - - - - - - - - - - - - - - - - -
	Steven Scheu C.J. Duncan L. Rayford Davis Dudchoc C. Dorrell Kris Kentera Caleb Scott Trey Wilkins Nathan Marcus Ralph Webb Kellen Williams J. Cunningham D. van der Wal Darrius Sims Trent Sherfield Dallas Rivers Jerron Seymou PUNT RETUR Trey Ellis Darrius Sims S.Weatherly Ryan White KICK RETUR Darrius Sims Dallas Rivers	39-525/4 28-441/4 36-350/1 k 17-261/1 10-118/0 7-113/1 6-78/0 7-66/0 s 6-56/2 10-30/0 s 3-29/0 4-27/0 2-24/0 2-14/0 1-9/0 1-7/0 rr 1-1/0 XS <u>#-Yds</u> 31-760 10-151 3-78	3-45/0 2-58/0 4-43/0 1-19/0 DNP - - - - - - - - - - - - - - - - - - -	3-34/0 - - - - - - - - - - - - -	3-19/1 4-72/0 2-20/0 - 1-10/0 1-5/0 - 3-15/0 - 2-9/0 - - - DNP - - - DNP - - - UMASS 2-24 - 1-26 - - UMASS 3-76 1-13	3-83/0 1-8/1 3-16/0 2-30/0 2-24/0 2-46/1 - 1-12/0 - 1-4/0 - DNP - - - - - - SC 3-217 2-36	1-7/0 3-48/0 2-21/0 - - - - - - - DNP - - - DNP - - - - UK 1-15 2-19	5-74/0 3-17/0 3-29/0 DNP 1-36/0 - 1-7/0 1-5/0 - 1-6/0 DNP - 1-14/0 DNP - 1-14/0 DNP - - UGA 3-51 -	1-7/0 7-119/1 1-11/0 DNP 1-9/0 - DNP 1-15/0 1-25/0 2-3/0 - DNP - 1-0/0 DNP - DNP - DNP - T-0/0 DNP - 1-0/0 DNP - 1-0/0 DNP - 1-0 CSU - 2-30	6-81/0 1-29/1 1-7/0 3-29/0 - 1-9/0 2-18/0 - 1-9/1 1-5/0 - DNP - 1-9/0 - 1-9/0 - NIZZ 1-1 - DNP MIZZ - -	3-18/1 4-65/1 5-79/1 2-55/1 1-13/0 - - 3-11/1 - - - - - - 1-1/0 ODU 1-19 3-44	5-74/1 1-6/0 8-53/0 5-83/0 1-6/0 - DNP 1-3/0 - DNP - DNP - - DNP - - DNP - - DNP - - DNP - - - DNP - - - - - - - - - - - - -	3-21/0 2-19/0 4-36/0 3-41/0 - - 1-22/0 - - 1-3/0 1-18/0 DNP 1-12/0 - - 1-7/0 DNP MSTATE 1-5 - - - - - - - - - - - - - - - - - -	3-62/1 DNP 3-35/0 1-4/0 2-14/0 1-18/0 1-5/0 - 1-11/0 1-0/0 - DNP - - - DNP 2-6 - - DNP 2-6 - - - DNP 2-6 - - - DNP 3-47 3-47
Jimmy Stewart 2-18 1-4 1-14 DNP -	Steven Scheu C.J. Duncan L. Rayford Davis Dudchoc C. Dorrell Kris Kentera Caleb Scott Trey Wilkins Nathan Marcus Ralph Webb Kellen Williams J. Cunningham D. van der Wal Darrius Sims Trent Sherfield Dallas Rivers Jerron Seymou PUNT RETUR Trey Ellis Darrius Sims S.Weatherly Ryan White KICK RETUR Darrius Sims Dallas Rivers Tre Herndon C.J. Duncan	39-525/4 28-441/4 36-350/1 k 17-261/1 10-118/0 7-113/1 6-78/0 7-66/0 s 6-56/2 10-30/0 s 3-29/0 4-27/0 2-24/0 2-14/0 1-9/0 1-7/0 r 1-1/0 XNS <u>#-Yds</u> 31-760 10-151 3-78 4-69	3-45/0 2-58/0 4-43/0 1-19/0 DNP - - - - - - - - - - - - - - - - - - -	3-34/0 - - - - - - - - - - - - -	3-19/1 4-72/0 2-20/0 - 1-10/0 1-5/0 - 2-9/0 - - - DNP - - - DNP - - - UMASS 2-24 - 1-26 - - - - - - - - - - - - - - - - - -	3-83/0 1-8/1 3-16/0 2-30/0 2-24/0 2-46/1 - 1-12/0 - 1-4/0 - DNP - - - - - - - - - - - - -	1-7/0 3-48/0 2-21/0 - - - - - - - DNP - - - DNP - - - - UK 1-15 2-19 -	5-74/0 3-17/0 3-29/0 DNP 1-36/0 - 1-7/0 1-5/0 - 1-6/0 DNP - 1-14/0 DNP - 1-14/0 DNP - 1-14/0 DNP - - UGA 3-51 - - -	1-7/0 7-119/1 1-11/0 DNP 1-9/0 - DNP 1-15/0 2-3/0 2-3/0 - DNP - 1-0/0 DNP - DNP - DNP - 1-0/0 DNP - 1-0/0 DNP - 1-0/0 DNP - 1-0 - CSU - 2-30 - 2-30 - 2-30 -	6-81/0 1-29/1 1-7/0 3-29/0 - 1-9/0 2-18/0 - 1-9/1 1-5/0 - DNP - 1-9/0 - 1-9/0 - NIZZ 1-1 - DNP MIZZ - -	3-18/1 4-65/1 5-79/1 2-55/1 1-13/0 - - 3-11/1 - - - - - - - 1-1/0 ODU 1-19 3-44 -	5-74/1 1-6/0 8-53/0 5-83/0 1-6/0 - DNP - DNP 1-3/0 - DNP - DNP 1-3/0 - DNP 1-3/0 - DNP 1-3/0 - DNP 1-3/0 - DNP 1-3/0 - DNP 1-3/0 - DNP 1-3/0 - DNP 1-3/0 - DNP 1-3/0 - DNP 1-3/0 - DNP 1-3/0 - DNP 1-3/0 - DNP 1-3/0 - DNP 1-3/0 - DNP 1-3/0 - DNP 1-3/0 - DNP 1-3/0 - DNP 1-3/0 - DNP - - - - - - - - - - - - -	3-21/0 2-19/0 4-36/0 3-41/0 - - 1-22/0 - - 1-3/0 1-18/0 DNP 1-12/0 - - 1-7/0 DNP 1-12/0 - - 1-7/0 DNP 1-5 - - - - - - - - - - - - - - - - - -	3-62/1 DNP 3-35/0 1-4/0 2-14/0 1-18/0 1-5/0 - 1-11/0 1-0/0 - DNP - - - - - DNP UT 3-47 - - - - - - - - - - - - - - - - - -
	Steven Scheu C.J. Duncan L. Rayford Davis Dudchoc C. Dorrell Kris Kentera Caleb Scott Trey Wilkins Nathan Marcus Ralph Webb Kellen Williams J. Cunningham D. van der Wal Darrius Sims Trent Sherfield Dallas Rivers Jerron Seymou PUNT RETUR Trey Ellis Darrius Sims S.Weatherly Ryan White KICK RETUR Darrius Sims Dallas Rivers Tre Herndon C.J. Duncan Nathan Marcus	39-525/4 28-441/4 36-350/1 k 17-261/1 10-118/0 7-113/1 6-78/0 7-66/0 s 6-56/2 10-30/0 s 3-29/0 4-27/0 2-24/0 2-14/0 1-9/0 1-7/0 r 1-1/0 XNS <u>#-Yds</u> 31-26 1-0 NS <u>#-Yds</u> 31-760 10-151 3-78 4-69 s 5-37	3-45/0 2-58/0 4-43/0 1-19/0 DNP - - - - - - - - - - - - - - - - - - -	3-34/0 - - - - - - - - - - - - -	3-19/1 4-72/0 2-20/0 - 1-10/0 1-5/0 - 3-15/0 - 2-9/0 - - - DNP - - - DNP - - - UMASS 2-24 - 1-26 - - 3-76 1-13 - - 1-9	3-83/0 1-8/1 3-16/0 2-30/0 2-24/0 2-46/1 - 1-12/0 - 1-4/0 - DNP - - - - - - - - - - - - -	1-7/0 3-48/0 2-21/0 - - - - - - - DNP - - - DNP - - - - UK 1-15 2-19 - -	5-74/0 3-17/0 3-29/0 DNP 1-36/0 - 1-7/0 1-5/0 - 1-6/0 DNP - 1-14/0 DNP - 1-14/0 DNP - - 1-14/0 DNP - - - - - - - - - - - - -	1-7/0 7-119/1 1-11/0 DNP 1-9/0 - DNP 1-15/0 2-3/0 2-3/0 - DNP - 1-0/0 DNP - DNP - DNP - 1-0/0 DNP - 1-0/0 DNP - 1-0/0 DNP - 1-0 - 2-30 - 2-30 - 2-30 - 2-30	6-81/0 1-29/1 1-7/0 3-29/0 - 1-9/0 2-18/0 - 1-9/1 1-5/0 - DNP - 1-9/0 - 1-9/0 - NIZZ 1-1 - DNP MIZZ - -	3-18/1 4-65/1 5-79/1 2-55/1 1-13/0 - - 3-11/1 - - - - - - - 1-1/0 ODU 1-19 3-44 -	5-74/1 1-6/0 8-53/0 5-83/0 1-6/0 - DNP - DNP 1-3/0 - DNP - - DNP 1-3/0 - DNP 1-3/0 - DNP 1-3/0 - DNP 1-3/0 - DNP 1-3/0 - DNP 1-3/0 - DNP 1-3/0 - DNP 1-3/0 - DNP 1-3/0 - DNP 1-3/0 - DNP 1-3/0 - DNP 1-3/0 - DNP 1-3/0 - DNP 1-3/0 - DNP 1-3/0 - DNP 1-3/0 - DNP - - DNP 1-3/0 - DNP - - - DNP - - - - - - - - - - - - -	3-21/0 2-19/0 4-36/0 3-41/0 - - 1-22/0 - - 1-3/0 1-18/0 DNP 1-12/0 - - 1-7/0 DNP MSTATE 1-5 - - - - - - - - - - - - - - - - - -	3-62/1 DNP 3-35/0 1-4/0 2-14/0 1-18/0 1-5/0 - 1-11/0 1-0/0 - DNP - - - - DNP UT 3-47 - - DNP UT 3-47 - - DNP

SV

2014 DEFENSIVE STATISTICS

			1	Fackles		Sacks	Pass Def				Fumbles	Blocked	
_#	Name	GP	Solo	Ast	Total	TFL/Yds	No-Yards	Int-Yds	BrUp	QBH	Rcv-Yds Fl	F Kick	Saf
52	Nigel Bowden	11-11	37	41	78	2.0-12	1.0-7		1	2	. 1	1.	
41	Zach Cunningham	11-5	37	30	67	6.5-13	1.5-7		2	1	. 1	1.	
5	Torren McGaster	12-11	46	20	66	3.5-9		2-6	5		. 1	1.	
45	S.Weatherly	12-8	30	25	55	12.5-47	4.5-32		1	2	. 1	1 1	
32	A. Williamson	12-8	32	22	54	4.0-9			3	1			
35	Darreon Herring	12-11	23	22	45	3.5-7	0.5-4			1			
53	Vince Taylor	12-11	20	23	43	3.0-17	1.5-14	-	1		2-3		
27	Jahmel McIntosh	12-9	24	16	40	1.5-2		1-35	2	1			
55	Caleb Azubike	12-8	18	21	39	6.0-30	4.0-25			2			
20	Oren Burks	8-7	16	21	37				7		1-0		
69	Adam Butler	12-9	16	19	35	7.5-22	2.5-13		3		1-0	. 1	
14	Rvan White	9-1	19	15	34	3.5-14	0.5-1		2	1		1 .	
74	Jay Woods	12-5	12	19	31	1.5-8	0.0	•	-	•			•
3F	T. Ferguson	11-6	25	5	30	1.5-2	•	2-21	4	•	•		•
92	Kyle Woestmann	11-11	17	13	30	5.5-18	1.0-2	2 21	2	3		 1	•
44	Barron Dixon	10-1	17	12	29	1.0-2	1.0 2	•	-	1			•
40	Ja'karri Thomas	11-1	6	16	23	0.5-1	•	•	1		•		•
40 4B	Tre Bell	9-4	15	4	19	0.5-1	•	•	2	•	·	• •	•
2T	Tre Tarplev	11-0	13	4	18	2.0-13	•	•	Z	•	•	 2 .	·
49	Jonathan Wynn	11-0	5	8	13	1.5-10	1.0-8	-	•	•	. 4	<u> </u>	•
49 13	Jake Sealand	7-0	5 4	о 8	13	0.5-4	1.0-0	•	•	•	2-0		•
42	Kellen Williams	7-0 12-5	4 8	° 3	12	0.0-4	•	•	•	•	2-0		•
42 21	Paris Head	4-3	° 7	3 4	11	•	•	•	•	•	•		•
			7	4 2	9	•	•	•	•	•	•	· ·	•
31	Tre Herndon	12-0	-			•	•	•	•	•		· ·	•
77	Nifae Lealao	9-0	3	5	8	•	•	•	•	•	1-0		•
82	Kris Kentera	12-0	6	2	8		•	-	•	•	•		•
43	Hawkins Mann	2-0	2	5	7	0.5-1		•	•	•			•
22	Casey Hughes	9-0	1	5	6	•			:	÷	•		•
6	Darrius Sims	12-0	2	3	5			1-13	1	1			•
9S	Landon Stokes	10-0	2	2	4		•		•	•			•
94	Torey Agee	4-0	:	4	4	•			•	•	•		·
34	Andrew East	12-0	1	2	3	•	•	•	•		•		
54	Jimmy Stewart	11-0	1	2	3	•					•		
7S	Emmanuel Smith	9-0	1	2	3			-					
24	Jalen Banks	11-0	2		2								
81	Steven Scheu	12-12	1	1	2								
28	Dallas Rivers	12-0	1		1								
99	Hayden Lekacz	5-0	1		1								
5A	Andrew Bridges	11-2		1	1	•		-					
10	Tommy Openshaw	11-0	1		1								
5B	Jake Bernstein	12-12	1		1			-					
80	Davis Dudchock	10-3		1	1								
12	Wade Freebeck	5-4	1		1								
1G	Curtis Graves	2-0		1	1								
26	Ralph Webb	12-12		1	1								
TM	TEAM	8-0								1			
	Total	12-0	482	410	892	68-241	18-113	6-75	37	17	7-3 8	B 2	
	Opponents	12-0	376	420	796	51.0-211	21-149	19-289	46	36		9 2	
				-			-			'			

INDIVIDUAL DEFENSIVE STATS

INTERCEPTIONS/	RET. <u>NoYds</u>	TEM	MISS	UMASS	SC	UK	UGA	CSU	MIZZ	ODU	UF	MSTATE	UT
Torren McGaster	2-6	-	-	-	-	-	-	-	-	-	-	-	2-6
T. Ferguson	2-21	-	-	-	-	DNP	-	1-21	-	1-0	-	-	-
Jahmel McIntosh	1-35	-	-	-	-	-	1-35	-	-	-	-	-	-
Darrius Sims	1-13	-	-	-	-	1-13	-	-	-	-	-	-	-
QB SACKS	UA-A-TOTAL	TEM	MISS	UMASS	SC	UK	UGA	CSU	MIZZ	ODU	UF	MSTATE	UT
S.Weatherly	4-1-4.5	-	-	-	-	0.5-5	-	-	2.0-9	-	1.0-5	-	1.0-13
Caleb Azubike	4-0-4.0	-	2.0-9	2.0-16	-	-	-	-	-	-	-	-	-
Adam Butler	2-1-2.5	0.5-0	-	-	1.0-9	-	-	-	-	-	-	-	1.0-4
Vince Taylor	1-1-1.5	-	1.0-8	-	-	-	-	-	-	-	-	-	0.5-6
Zach Cunningham	1-1-1.5	-	-	-	-	-	-	DNP	-	-	1.0-1	-	0.5-6
Nigel Bowden	1-0-1.0	-	-	-	-	1.0-7	-	-	-	-	-	DNP	-
Jonathan Wynn	1-0-1.0	-	-	1.0-8	-	DNP	-	-	-	-	-	-	-
Kyle Woestmann	1-0-1.0	-	-	-	DNP	-	-	-	-	-	-	1.0-2	-
Ryan White	0-1-0.5	0.5-1	-	-	-	-	-	-	DNP	DNP	-	-	DNP
Darreon Herring	0-1-0.5	-	-	-	-	0.5-4	-	-	-	-	-	-	-

 $\nabla \hat{\mathbf{v}}$

INDIVIDUAL DEFENSIVE GAME SUMMARIES



	Solo-Assisted-Total	TEM	MISS	UMASS	SC	UK	UGA	CSU	MIZZ	ODU	UF	MSTATE	UT
Nigel Bowden	37-41-78	4-1	0-7	4-3	3-5	6-3	4-4	5-5	6-5	1-2	3-3	DNP	1-3
Zach Cunningham	37-30-67	0-1	4-2	1-0	0-3	5-4	3-3	DNP	3-3	2-2	8-3	5-8	6-1
Torren McGaster	46-20-66	3-2	3-1	1-3	4-3	5-1	4-1	5-1	5-2	4-1	3-3	7-2	2-0
S.Weatherly	30-25-55	4-4	3-3	2-3	1-0	2-2	-	1-0	3-1	0-2	5-0	2-10	7-0
A. Williamson	32-22-54	4-1	3-1	2-2	5-1	1-7	2-2	1-0	2-1	1-0	4-3	3-2	4-2
Darreon Herring	23-22-45	1-1	2-6	3-2	1-1	4-4	2-2	2-0	2-1	0-2	2-0	1-3	3-0
Vince Taylor	20-23-43	3-3	3-2	-	1-1	2-2	2-1	2-2	1-2	0-2	1-2	2-4	3-2
, Jahmel McIntosh	24-16-40	1-1	6-2	1-0	1-3	5-2	2-1	2-2	2-0	0-4	1-0	-	3-1
Caleb Azubike	18-21-39	-	3-4	4-3	1-1	3-2	1-2	3-3	2-2	0-2	-	1-2	-
Oren Burks	16-21-37	4-2	3-4	1-4	DNP	DNP	DNP	DNP	1-0	0-3	3-2	3-4	1-2
Adam Butler	16-19-35	1-2	1-3	2-2	2-2	2-0	1-0	1-1	2-3	0-1	2-2	1-3	1-0
Ryan White	19-15-34	4-1	3-0	3-1	3-5	3-3	1-2	2-2	DNP	DNP	0-1	-	DNP
, Jay Woods	12-19-31	2-2	1-3	1-1	1-3	0-2	2-3	2-0	-	-	2-2	0-3	1-0
Г. Ferguson	25-5-30	-	2-0	-	1-1	DNP	1-0	3-1	2-1	1-1	5-0	5-1	5-0
Kyle Woestmann	17-13-30	3-0	3-5	1-0	DNP	0-1	0-1	2-2	2-1	1-1	2-0	2-2	1-0
Barron Dixon	17-12-29	3-1	DNP	DNP	3-0	1-4	-	0-1	-	-	2-2	2-4	6-0
Ja'karri Thomas	6-16-22	-	DNP	-	1-0	-	-	2-7	-	2-3	1-3	0-3	-
Fre Bell	15-4-19	4-1	3-3	5-0	-	DNP	DNP	DNP	1-0	-	-	-	2-0
Tre Tarpley	14-4-18	1-2	-	-	2-1	5-0	3-0	1-1	2-0	-	-	-	DNP
Jonathan Wynn	5-8-13	1-1	0-1	3-3	0-1	DNP	-	1-0	-	-	-	0-1	0-1
Jake Sealand	4-8-12	0-2	0-1	3-3 1-0	0-1 0-1	2-2	0-2	1-0	DNP	DNP	DNP	DNP	DNP
Paris Head	7-4-11	DNP	1-1	DNP	0-1 1-0	3-2	2-1	DNP	DNP	DNP	DNP	DNP	DNP
Kellen Williams	8-3-11	1-1	-	0-1	1-0	-	2-1 1-0	1-0	1-0	-	2-0	0-1	1-0
Tre Herndon	7-2-9	1-1	-	0-1 1-0	1-0 1-1	-	1-0	-	-	- 2-0	2-0 1-0	-	-
Kris Kentera	6-2-8	-	- 1-0	1-0	-	- 1-0	-	- 1-1	- 2-0	2-0	-		-
Nifae Lealao	3-5-8	- 1-1	0-1	0-1	- 1-1	0-1	-	-	DNP	- DNP	-	- 1-0	- DNP
lawkins Mann	3-5-6 2-5-7	2-2	0-1	DNP	DNP	DNP	- DNP	- DNP	DNP	DNP	- DNP	DNP	DNP
	2-5-7 1-5-6	2-2 1-1	0-3 0-1	0-1	DNP	DNP	0-1	DINF -	-		0-1	DNP	DINF -
Casey Hughes		-		-							-		-
Darrius Sims	2-3-5 0-4-4	- 0-3	- 0-1	- DNP	- DNP	1-2 DNP	-	- DNP	- DNP	1-0 DNP	- DNP	0-1 DNP	-
Torey Agee Landon Stokes	0-4-4 2-2-4	DNP	0-1	1-0	- -	DNP	-	DINF -	JNF -		0-1	1-0	-
		DNP	-	DNP	- 1-0				-	- 0-1		-	
Emmanuel Smith	1-2-3					DNP	0-1	-			-		-
Jimmy Stewart	1-2-3	-	-	-	-	-	0-1	0-1	-	-	-	DNP	1-0
Andrew East	1-2-3	0-1	1-0	0-1	-	-	-	-	-	-	-	-	-
Steven Scheu	1-1-2	1-0	-	-	-	0-1	-	-	-	-	-	-	-
Jalen Banks	2-0-2	DNP	-	-	-	-	-	-	1-0	-	-	1-0	-
Andrew Bridges	0-1-1	-	-	-	-	DNP	-	-	-	-	-	0-1	-
Tommy Openshaw		DNP	-	-	-	-	-	-	-	-	1-0	-	-
Curtis Graves	0-1-1	DNP	DNP	DNP	DNP	DNP	DNP	DNP	-	0-1	DNP	DNP	DNP
Jake Bernstein	1-0-1	-	-	-	-	1-0	-	-	-	-	-	-	-
Dallas Rivers	1-0-1	-	-	-	-	-	-	-	-	-	-	1-0	-
Ralph Webb	0-1-1	-	-	-	-	0-1	-	-	-	-	-	-	-
Davis Dudchock	0-1-1	-	-	-	-	-	DNP	DNP	-	-	-	0-1	-
Wade Freebeck	1-0-1	DNP	DNP	-	-	1-0	-	-	DNP	DNP	DNP	DNP	DNP
Hayden Lekacz	1-0-1	-	-	-	-	1-0	DNP	DNP	DNP	DNP	DNP	DNP	DNP
FUMBLES	FF/FR	TEM	MIS	SS UMAS	s sc	UK	UGA	CSL	J MIZZ	ODU	UF	MSTAT	<u>e ut</u>
Tre Tarpley	2/-	1/-	-	-	-	-	-	-	1/-	-	-	-	DNP
Zach Cunningham	1/-	-	1/-		-	-	-	DNF	· -	-	-	-	-
Kyle Woestmann	1/-	1/-	-	-	-	-	-	-	-	-	-	-	-
Torren McGaster	1/-	-	-	-	1/-	-	-	-	-	-	-	-	-
Ryan White	1/-	-	-	-	1/-	-	-	-	-	-	-	-	DNP
, S.Weatherly	1/-	-	-	-	-	1/-	-	-	-	-	-	-	-
Vince Taylor	-/2	-	-/1	- 1	-/1	-	-	-	-	-	-	-	-
Jake Sealand	-/2	-/1	-	-	-	-/1	-	-	-	-	-	DNP	DNP
Oren Burks	-/1	-/1	-	-	DNP	DNP	DNP	DNF	, -	-	-	-	-
	/ •	, ·						2.41					
Adam Butler	-/1	-	-	-/1	-	-	-	-	-	-	-	-	-

 $\overline{\mathbf{y}}$

STARTERS/2014 STAT COMPARISONS

STARTERS (OFF.)	WR	WR	WR/TE/FB	TE	QB	RB	LT	LG	C	RG	RT
Temple	J.Cunningham	Wilkins	Williams (FB)	Scheu	Robinette	Webb	Jelks	Bernstein	Townsend	Pulley	Bridges
Ole Miss	Duncan	Rayford	Williams (FB)	Scheu	Rivers	Webb	Jelks	Bernstein	Townsend	Pulley	Holden
UMass	Duncan	Rayford	Dudchock (TE)	Scheu	Freebeck	Webb	Jelks	Bernstein	Townsend	Pulley	Holden
South Carolina	Wilkins	Marcus (TE)	Dudchock (TE)	Scheu	Robinette	Webb	Jelks	Bernstein	Townsend	Pulley	Holden
at Kentucky	Duncan	Rayford	Dudchock (TE)	Scheu	Freebeck	Webb	Jelks	Bernstein	Townsend	Pulley	Holden
at Georgia	Duncan	Rayford	Marcus (TE)	Scheu	Freebeck	Webb	Jelks	Bernstein	Townsend	Pulley	Holden
Charleston Southern	Duncan	Rayford	Wilkins (WR)	Scheu	Freebeck	Webb	Jelks	Bernstein	Townsend	Pulley	Holden
at Missouri	Duncan	Rayford	Williams (FB)	Scheu	McCrary	Webb	Jelks	Bernstein	Townsend	Pulley	Holden
Old Dominion	Duncan	Rayford	Marcus (TE)	Scheu	McCrary	Webb	Jelks	Bernstein	Townsend	Pulley	Holden
Florida	Duncan	Rayford	Williams (FB)	Scheu	McCrary	Webb	Jelks	Bernstein	Townsend	Pulley	Holden
at Miss. State	Duncan	Rayford	Williams (FB)	Scheu	McCrary	Webb	Jelks	Bernstein	Townsend	Pulley	Holden
Tennessee	Scott	Rayford	van der Wal (TE)	Scheu	McCrary	Webb	Jelks	Bernstein	Townsend	Pulley	Bridges

STARTERS (DEF.)	OLB	DE	NT	DE	ILB	ILB	OLB	СВ	SS	FS	СВ
Temple	Woestmann	Butler	J. Woods	White (NB)	Herring	Bowden	Weatherly	Bell	Burks	Williamson	McGaster
Ole Miss	Woestmann	Butler	Taylor	Azubike	Herring	Bowden	Weatherly	Bell	Burks	Williamson	Head
UMass	Woestmann	Butler	Taylor	Azubike	Herring	Bowden	Wynn	Bell	Burks	Williamson	McGaster
South Carolina	Azubike	Butler	Taylor	J. Woods	Herring	Bowden	Wynn	Bell	McIntosh	Williamson	McGaster
at Kentucky	Woestmann	Butler	Taylor	J. Woods	Herring	Bowden	Weatherly	Head	McIntosh	Williamson	McGaster
at Georgia	Woestmann	Butler	Taylor	J. Woods	Herring	Bowden	Weatherly	Head	McIntosh	Williamson	McGaster
Charleston Southern	Woestmann	Azubike	Taylor	J. Woods	Herring	Bowden	Thomas	Ferguson	McIntosh	Williamson	McGaster
at Missouri	Woestmann	Azubike	Taylor	Herring (NB)	Z.Cunningham	Bowden	Weatherly	Ferguson	McIntosh	Williamson	McGaster
Old Dominion	Herring (NB)	Azubike	Taylor	Woestmann	Z.Cunningham	Bowden	Weatherly	Ferguson	McIntosh	Williamson	McGaster
Florida	Woestmann	Butler	Taylor	Dixon	Z.Cunningham	Bowden	Weatherly	Ferguson	McIntosh	Burks	McGaster
at Miss. State	Woestmann	Butler	Taylor	Azubike	Z. Cunningham	Herring	Weatherly	Ferguson	McIntosh	Burks	McGaster
Tennessee	Woestmann	Butler	Taylor	Herring (NB)	Z. Cunningham	Bowden	Weatherly	Ferguson	McIntosh	Burks	McGaster

GAME-BY-GAME TEAM COMPARISONS (Note: GAME TOTALS ARE DISPLAYED IN THE FORMAT TEAM/OPPONENT FOR EACH CATEGORY)

	SCORE	1st Downs	RUSHING	PASSING	RUSH YDS	Pass Yds	PLAYS-TOTAL YDS	Ret. Yds	TURNOVERS
Temple	L, 7-37	13/17	2/8	11/9	29-59/45-144	219/206	63-278/81-350	174/164	7/2
Ole Miss	L, 3-41	9/34	4/13	4/18	25-107/50-180	60/367	50-167/88-547	72/71	1/1
UMass	W, 34-31	17/20	8/4	8/13	40-160/39-88	150/258	63-310/74-346	148/120	1/1
So. Carolina	L, 34-48	18/24	9/12	8/10	30-156/34-212	223/237	55-379/68-449	266/111	2/1
at Kentucky	L, 7-17	8/23	3/13	4/10	22-54/50-183	85/201	47-139/80-384	47/112	3/3
at Georgia	L, 17-44	15/20	8/12	7/7	36-132/35-243	188/202	67-320/57-445	96/88	1/1
Charleston So.	W, 21-20	11/19	5/10	5/8	31-106/41-199	189/190	54-295/66-389	83/60	1/1
at Missouri	L, 14-24	18/20	3/12	10/7	27-44/46-244	196/141	58-240/69-385	1/53	1/0
Old Dominion	W, 42-28	33/16	17/1	12/13	56-243/12-45	281/291	85-524/48-336	63/101	2/1
Florida	L, 10-34	17/19	4/9	11/10	24-83/50-214	225/215	69-308/72-429	165/85	4/0
at Miss. State	L, 0-51	15/32	5/18	7/11	27-49/51-283	179/219	63-228/76-502	117/84	3/0
<u>Tennessee</u>	L, 17-24	19/19	10/12	6/4	36-123/45-170	13-30-3/11-20-2	66-272/65-262	68/85	3/2
Totals	206-399	193/263	78/124	93/120	383-1316/498-2205	180-357-19/215-346	6 740-3465/844-4825	1302/1134	29/13

GAME-BY-GAME TEAM COMPARISONS (Note: GAME TOTALS ARE DISPLAYED IN THE FORMAT TEAM/OPPONENT FOR EACH CATEGORY)

	3rd Down	4TH DOWN	TIME POSS	MARGIN	Yds/Rush	YDS/PASS	YDS/PLAY	PUNTING	PENALTY YDS
Temple	3-14/2-17	0-1/2-4	26:58/33:02	-6:04	2.0/3.2	6.4/5.7	4.4/4.3	7-41.3/7-41.4	66/22
Ole Miss	4-13/10-15	0-1/1-2	22:34/37:26	-14:52	4.3/3.6	2.4/9.7	3.3/6.2	7-47.6/0-0.0	53/35
UMass	5-12/8-17	0-1/2-2	32:07/27:53	4:14	4.0/2.3	6.5/7.4	4.9/4.7	6-42.3/6-29.3	77/10
So. Carolina	4-10/7-12	0-0/0-0	28:58/31:02	-2:04	5.2/6.2	8.9/7.0	6.9/6.6	3-48.0/3-40.7	75/35
at Kentucky	2-12/6-15	0-1/0-1	21:38/38:22	-16:44	2.5/3.7	3.4/6.7	3.0/4.8	8-44.8/5-46.8	10/55
at Georgia	2-13/4-10	1-2/0-0	35:34/24:26	11:08	3.7/6.9	6.1/9.2	4.8/7.8	7-33.6/5-33.8	29/12
Charleston So.	4-12/2-14	0-0/2-4	28:18/31:42	-3:24	3.4/4.9	8.2/7.6	5.5/5.9	6-35.3/4-36.0	85/73
at Missouri	4-11/9-16	0-0/1-1	28:51/31:09	-2:18	1.6/5.3	6.3/6.1	4.1/5.6	7-40.7/4-40.5	41/100
Old Dominion	6-12/2-7	3-3/0-2	45:17/14:43	30:34	4.3/3.8	9.7/8.1	6.2/7.0	2-42.5/3-41.0	38/48
Florida	4-16/6-15	3-4/1-2	24:59/35:01	-10:02	3.5/4.3	5.0/9.8	4.5/6.0	6-41.5/5-47.6	49/82
at Miss. State	4-15/11-15	2-4/0-0	28:34/29.53	-1:19	1.8/5.5	5.0/8.8	3.6/6.6	5-34.8/3-39.0	57/87
Tennessee	4-12/3-13	0-1/0-0	30:07/29:53	0:14	3.4/3.8	5.0/4.6	4.1/4.0	6-46.0/7-48.4	50/55
Totals	46-152/70-166	9-18/9-18	353:55/366:05	-12:10	3.4/4.4	6.0/7.6	4.7/5.7	70-41.3/52-40.7	630/615

__ _ /_ _

2014 STATISTICAL COMPARISONS



3RD DOWNS	SCORE	Overall	1st Qtr	2nd Qtr	3rd Qtr	4 <u>th</u> Q <u>tr</u>
Temple	L, 7-37	3-14 (21.4%)	0-3 (0.0%)	0-3 (0.0%)	1-3 (33.3%)	2-5 (40.0%)
Ole Miss	L, 3-41	4-13 (30.8%)	0-2 (0.0%)	2-4 (50.0%)	0-2 (0.0%)	2-5 (40.0%)
UMass	W, 34-31	5-12 (41.7%)	0-2 (0.0%)	2-3 (66.7%)	0-2 (0.0%)	3-5 (60.0%)
South Carolina	L, 34-48	4-10 (40.0%)	3-4 (75.0%)	0-2 (0.0%)	0-1 (0.0%)	1-3 (33.3%)
at Kentucky	L, 7-17	2-12 (16.7%)	1-3 (33.3%)	0-2 (0.0%)	0-3 (0.0%)	1-4 (25.0%)
at Georgia	L, 17-44	2-13 (15.4%)	0-4 (0.0%)	1-3 (33.3%)	0-3 (0.0%)	1-3 (33.3%)
Charleston Southern	W, 21-20	4-12 (33.3%)	0-2 (0.0%)	3-5 (60.0%)	0-2 (0.0%)	1-3 (33.3%)
at Missouri	L,14-24	4-11 (36.4%)	0-3 (0.0%)	2-3 (66.7%)	1-3 (33.3%)	1-2 (50.0%)
Old Dominion	W, 42-28	6-12 (50.0%)	1-3 (33.3%)	2-3 (66.7%)	1-4 (25.0%)	2-2 (100.0%)
Florida	L, 10-34	4-16 (25.0%)	1-3 (33.3%)	0-3 (0.0%)	1-4 (25.0%)	2-6 (33.3%)
at Miss. State	L, 0-51	4-15 (26.6%)	0-4 (0.0%)	1-3 (33.3%)	1-4 (25.0%)	2-4 (50.0%)
Tennessee	L, 17-24	4-12 (33.3%)	0-2 (0.0%)	1-3 (33.3%)	2-3 (66.7%)	1-4 (25.0%)
Vanderbilt		46-152 (30.3%)	6-35 (17.1%)	14-37 (37.8%)	7-34 (20.6%)	19-46 (41.3%)
Opponents		70-166 (42.2%)	18-40 (45.0%)	18-45 (40.0%)	18-39 (46.2%)	16-42 (38.1%)

4TH DOWNS	SCORE	Overall	1st Qtr	2nd Qtr	3rd Qtr	4тн Отг
Temple	L, 7-37	0-1 (0.0%)	0-0 (0.0%)	0-0 (0.0%)	0-0 (0.0%)	0-1 (0.0%)
Ole Miss	L, 7-37	0-1 (0.0%)	0-0 (0.0%)	0-0 (0.0%)	0-0 (0.0%)	0-1 (0.0%)
UMass	W, 34-31	0-1 (0.0%)	0-0 (0.0%)	0-0 (0.0%)	0-0 (0.0%)	0-1 (0.0%)
South Carolina	L, 34-48	0-0 (0.0%)	0-0 (0.0%)	0-0 (0.0%)	0-0 (0.0%)	0-0 (0.0%)
at Kentucky	L, 7-17	0-1 (0.0%)	0-0 (0.0%)	0-0 (0.0%)	0-0 (0.0%)	0-1 (0.0%)
at Georgia L	L, 17-44	1-2 (50.0%	0-0 (0.0%)	0-0 (0.0%)	0-1 (0.0%)	1-1 (100.0%)
Charleston Southern	W, 21-20	0-0 (0.0%)	0-0 (0.0%)	0-0 (0.0%)	0-0 (0.0%)	0-0 (0.0%)
at Missouri	L, 14-24	0-0 (0.0%)	0-0 (0.0%)	0-0 (0.0%)	0-0 (0.0%)	0-0 (0.0%)
Old Dominion	W, 42-28	3-3 (100.0%)	1-1 (100.0%)	0-0 (0.0%)	2-2 (100.0%)	0-0 (0.0%)
Florida	L, 10-34	3-4 (75.0%)	1-1 (100.0%)	0-0 (0.0%)	1-1 (100.0%)	1-2 (50.0%)
at Miss. State	L, 0-51	2-4 (50.0%)	1-1 (100.0%)	0-1 (0.0%)	0-0 (0.0%)	1-2 (50.0%)
Tennessee	L, 17-24	0-1 (0.0%)	0-0 (0.0%)	0-0 (0.0%)	0-0 (0.0%)	0-1 (0.0%)
Vanderbilt		9-18 (50.0%)	3-3 (100.0%)	0-1 (0.0%)	3-4 (75.0%)	3-10 (30.0%)
Opponents		9-18 (50.0%)	3-3 (100.0%)	3-7 (42.9%)	2-3 (66.7%)	1-5 (20.0%)

VANDERBILT-INSIDE OPPONENT 20-YARD LINE

		Times	Times	TOTAL	Rush	Pass		FG		FAI	LED IN	RED ZONE-		
O PPONENT	SCORE	in RZ	SCORED	Pts	TDs	TDs	TDs	MADE	FGA	Downs	INT	Fumb	HALF	Gм
Temple	L, 7-37	2	0	0	0	0	0	0	0	1	1	0	0	0
Ole Miss	L, 3-41	2	1	3	0	0	0	1	0	1	0	0	0	0
UMass	W, 34-31	3	3	22	3	2	1	0	0	0	0	0	0	0
South Carolina	L, 34-48	4	4	20	2	0	2	2	0	0	0	0	0	0
at Kentucky	L, 7-17	0	0	0	0	0	0	0	0	0	0	0	0	0
at Georgia	L, 17-44	3	3	17	2	2	0	1	0	0	0	0	0	0
Charleston Southern	W, 21-20	1	1	8	1	1	0	0	0	0	0	0	0	0
at Missouri	L,14-24	1	1	7	1	0	1	0	0	0	0	0	0	0
Old Dominion	W, 42-28	6	4	28	4	1	3	0	0	0	0	1	1	0
Florida	L, 10-34	1	0	0	0	0	0	0	0	1	0	0	0	0
at Miss. State	L, 0-51	1	0	0	0	0	0	0	0	1	0	0	0	0
Tennessee	L, 17-24	2	2	10	1	1	0	1	0	0	0	0	0	0
Totals		26	19	115	14	7	7	5	0	4	1	1	1	0

VU Season Totals: 19 of 26 (73.1%)

OPPONENTS-INSIDE VANDERBILT 20-YARD LINE

		Times	Times	TOTAL	Rush	Pass		FG	Failed in Red ZoneFailed in Red Zone					
OPPONENT	SCORE	in RZ	SCORED	Pts	TDs	TDs	TDs	MADE	FGA	Downs	INT	Fumb	HALF	Gм
Temple	L, 7-37	6	5	23	2	1	1	3	1	0	0	0	0	0
Ole Miss	L, 3-41	6	6	34	4	3	1	2	0	0	0	0	0	0
UMass	W, 34-31	5	4	24	3	2	1	1	1	0	0	0	0	0
South Carolina	L, 34-48	3	3	21	3	2	1	0	0	0	0	0	0	0
at Kentucky	L, 7-17	3	2	14	2	1	1	0	0	0	0	0	1	0
at Georgia	L, 17-44	4	4	23	3	2	1	1	0	0	0	0	0	0
Charleston Southern	W, 21-20	3	3	13	1	1	0	2	0	0	0	0	0	0
at Missouri	L, 14-24	4	4	24	3	1	2	1	0	0	0	0	0	0
Old Dominion	W, 42-28	2	2	14	2	1	1	0	0	0	0	0	0	0
Florida	L, 10-34	6	5	27	3	3	0	2	0	1	0	0	0	0
at Miss. State	L, 0-51	7	7	44	2	4	6	1	1	0	0	0	0	0
<u>Tennessee</u>	L, 17-24	3	3	17	2	2	0	1	0	0	0	0	0	0
Opponent Totals		52	48	278	34	21	13	14	2	1	0	0	1	0

Opponent Season Totals: 48 of 52 (92.3%)

¬Ŷ<

SCORING DRIVES/THE LAST TIME VANDERBILT...

SCORING DRIVES

Opponent	Plays	Yards	Time	Culminating Play
<u>0M</u>	4	(-4)	0:48	Openshaw 26-yd FG
UMASS	9	51	4:50	Robinette 1-yd run
UMASS	11	68	3:37	Scheu 3-yd pass from Robinette
UMASS	3	53	0:54	Webb 4-yd run
S. CAROLINA	8	60	4:47	Duncan 8-yd pass from Robinette
S. CAROLINA	10	88	6:19	Openshaw 25-yd FG
S. CAROLINA	5	17	1:31	Openshaw 30-yd FG
<u>S. CAROLINA</u>	4	70	0:38	Kentera 7-yd pass from Freebeck
GEORGIA	7	66	4:08	Webb 1-yd run
GEORGIA	6	7	3:00	Openshaw 34-yd FG
GEORGIA	11	75	5:36	D. Rivers 6-yd run
CHARLESTON SO	. 8	39	4:03	Openshaw 39-yd FG
CHARLESTON SO	. 3	71	1:27	Duncan 65-yd pass from McCrary
CHARLESTON SO	. 6	34	3:35	D. Rivers 8-yd run
CHARLESTON SO	. 5	32	0:27	Openshaw 42-yd FG
MISSOURI	10	75	3:11	Marcus 9-yd pass from McCrary
MISSOURI	6	76	3:33	Duncan 29-yd pass from McCrary
OLD DOMINION	11	75	5:48	Marcus 7-yd pass from McCrary
OLD DOMINION	12	86	6:25	Webb 7-yd run
OLD DOMINION	7	65	3:19	Scheu 5-yd pass from McCrary
OLD DOMINION	4	73	1:06	Rayford 20-yd pass from McCrary
OLD DOMINION	4	69	2:04	Dudchock 50-yd pass from McCrary
OLD DOMINION	11	75	6:27	Duncan 30-yd pass from McCrary
FLORIDA	7	86	3:38	Scheu 33-yd pass from McCrary
FLORIDA	5	38	1:27	Openshaw 48-yd field goal
TENNESSEE	4	6	1:53	Openshaw 36-yd field goal
TENNESSEE	7	88	2:52	Scheu 36-yd pass from Robinette
TENNESSEE	7	71	2:46	Webb 3-yd run

THE LAST TIME...

VANDERBILT - INDIVIDUALS

The Last Time Player, Da	ate
Player scored 3 TDsJerron Seymour, at Florida (3, 11/9/20)13)
Player scored 4 TDs or more Earl Bennett, vs. Kentucky (5, 11/12/20)05)
QB passes for 3 TDs Chris Nickson, vs. Kentucky (3, 11/15/20)08)
QB passes for 4 & more TDs Johnny McCrary, vs. Old Dominion (5, 11/1/20)14)
QB passed for 200+ yards Johnny McCrary, vs. Old Dominion (281, 11/1/20)14)
QB passed for 300+ yards Carta-Samuels, vs. Missouri (338, 10/5/20)13)
QB passed for 400+ yardsChris Nickson, at Kentucky (446, 11/11/20)06)
70-yard (+) reception Rodgers-Matthews, vs. Tennessee (71, 11/17/20)12)
Rushed for 100+ yards Ralph Webb, vs. Old Dominion (166, 11/1/20)14)
Rushed for 200+ yardsFrank Mordica, vs. Air Force (321, 11/18/19	378)
Rushed for 300+ yardsFrank Mordica, vs. Air Force (321, 11/18/19	3 78)
70-yard (+) rushZac Stacy, at Wake Forest (90, 11/24/20)12)
Rushed for 3 (+) TDJerron Seymour, at Florida (3, 11/9/20	
Receiver had 100+ yardsC.J. Duncan, vs. CSU (119, 10/11/20)14)
Receiver had 200+ yards Earl Bennett, vs. Richmond (223, 9/1/20	
Had three (+) TD receptionsEarl Bennett, vs. Richmond (3, 9/1/20	
Returned kickoff for TD Darrius Sims, vs. South Carolina (100, 9/120/20	
Returned punt for TDJonathan Krause, at Wake Forest (83, 11/24/20	
Returned INT for TD Darrius Sims, at Kentucky (13, 10/27/20)14)
Fumble return for TD Adam Butler, vs. UMass (0, 9/13/20)14)
Kicked three or more FGsCarey Spear, vs. Wake Forest (3, 11/30/20)13)
Kicked 50-yard (+) FGCarey Spear, at South Carolina (54, 9/14/20	
Had 70-yard (+) punt Taylor Hudson, at South Carolina (75, 9/14/20)13)
Posted at least 10 tackles Zach Cunningham, at Miss. State (13, 11/22/20	-
Posted 3+ tackles for lossStephen Weatherly, vs. Tennessee (5.0, 11/29/20	
Blocked opponent punt Stephen Weatherly, vs. UMass (9/13/20	
Returned blocked punt for TD Stephen Weatherly, vs. UMass (11, 9/13/20	-
Blocked opponent FGAdam Butler, at Tennessee (11/23/20	
Blocked a PAT attemptAdam Butler, at Georgia (10/4/20	
Scored on safety Team, at Missouri (10/6/2	012)

VANDERBILT - TEAM

The Last Time	Opponent, Date
Achieved 30 (+) first downs	vs. Old Dominion (33, 11/1/2014)
Topped 500+ Yards in Total Offense	vs. Old Dominion (524, 11/1/2014)
300 or more passing yards	vs. Missouri (338, 10/5/2013)
400 or more passing yards	vs. Kentucky (446, 11/11/2006)
Rushed for 200+ yards	vs. Old Dominion (243, 11/1/2014)
Rushed for 300+ yards	vs. Presbyterian (410, 9/15/2012)
Rushed for 400+ yards	vs. Presbyterian (410, 9/15/2012)
Scored 40 points or more	vs. Old Dominion (42, 11/1/2014)
Held foe under 100 total yards	vs. Chattanooga (93, 9/6/2003)
Held foe between 100-200 total yards	vs. Austin Peay (139, 9/7/2013)
Held foe under 100 rushing yards	vs. Old Dominion (45, 11/1/2014)
Held foe under 100 passing yards	Tennessee (92, 11/29/2014)
Held foe scoreless	at Kentucky (40-0, 11/3/2012)

JY<