# **GENERAL INFORMATION**



### ATHLETIC ADMINISTRATION

Nicholas ZepposVanderbilt Chancellor
David Williams IIDirector of Athletics
Richard McCartyFaculty Representative
Kevin ColonAssoc. Director of Athletics
Patricia MarettAssoc. Vice Chancellor/
Chief of Staff/University Affairs and Athletics
Candice LeeAssoc. Director of Athletics/
Sr. Woman Administrator/Compliance
Lori Alexander Assoc. Director of Athletics
Mark CarterDirector of Development, NCC
Steve Walsh Director of Sales & Marketing
Brock Williams Assoc. Director of Athletics
Rod WilliamsonDirector of Communications
Elizabeth Wright Director, Academic Support
Jeff MillerGeneral Mgr., IMG College
Eric JonesTicket Office Manager

### THE COACHING STAFF

	Head Coach Off. Coordinator/RBs
	Def. Coordinator/Safeties
Charles Bankins	Special Teams/TEs
George Barlow	Def. Recruiting Coord./DBs
Josh Gattis	Off. Recruiting Coord./WRs
Herb Hand	Offensive Line
Brent Pry	Co-Def. Coordinator/LBs
Ricky Rahne	Quarterbacks
Sean Spencer	Defensive Line
Joey Orck	Graduate Asst., Offense
Derham Cato	Graduate Asst., Defense

### **KEY SUPPORT STAFF**

Jemal GriffinFootball Chief of Staf	f
Dwight Galt Dir., Performance Enhancemen	t
Chuck Losey Asst., Performance Enhancemen	t
Barry Gant Asst., Performance Enhancemen	t
Michael HazelDir., Football Operations	S
Andy FrankPlayer Personnel Coordinato	r
Kevin Threlkel Asst. Dir., Football Operations	
Andrea CainAsst. Recruiting Coordinato	r
Matt RulandAsst. Recruiting Coordinato	r
Chandler HenleyQuality Control, Offense	9
Charles Walker Quality Control, Defense	9
Steven Parks Director, Video Production	ı
Lacey Ballard Asst., Video Production	
Wes WhaleyAsst. Dir., Video Production	ı
Angela BessAdmin. Asst., Head Coach	۱
Beverly Brothers Administrative Assistan	t
Tom Bossung Head Athletic Traine	r
Justin Wenzel Asst. Athletic Traine	
Luke Wyatt Equipment Manage	
Chris SingletonAsst. Equipment Manage	r
Gary VeachEquipment Assistan	t
Gina Owens Business Manage	
Bart SmithAssociate Dir., NCC	
Cierra Gillison Academic Counselo	
Eugene Henderson Academic Counselo	
Max-Maurice Martin Academic Counselo	
John ThorpeAsst. Dir., Operations/Facilities	
Jeannie StottsTravel Coordinato	
Allison BradleyMarketing	J

### VANDERBILT RADIO CREW

Joe Fisher	Play-by-Play
John Gromos	Analyst
Mitch Light	Sideline Reporter
Bob Horner	Producer



GAME DATE: Monday, Dec. 31, 2012 (11 a.m., CT) GAME SITE: LP Field, Nashville, Tenn. (67,000) FRANKLIN AMERICAN MORTGAGE MUSIC CITY BOWL PRESIDENT/CEO: Scott Ramsey

BOWL MEDIA CONTACT: Michael Graham Michael.Graham@dvl.com • (615) 244-1818

MEDIA HEADQUARTERS: Renaissance Nashville Hotel 611 Commerce Street, Nashville • (615) 255-8400

VANDERBILT HEADQUARTERS: Opryland Hotel TELEVISION: ESPN, Carter Blackburn (PBP)/ Rod Gilmore (analyst)/Jemele Hill (sidelines)

VANDERBILT RADIO: NewsRadio AM-1510 WLAC

### TENTATIVE MEDIA SCHEDULE

All times subject to change; all times Central

NOTE TO FRANKLIN AMERICAN MORTGAGE MUSIC CITY BOWL MEDIA: Final 10 minutes of Dec. 26-28 practices are open to media outlets. Interviews with Coach Franklin and Vanderbilt student-athletes take place after practice.

WEDNESDAY, DEC. 26

4:45-6:00 pm .....Practice @ Vanderbilt

- THURSDAY, DEC. 27
- 1:50-3:45 pm .....Practice @ Vanderbilt FRIDAY, DEC. 28
- 1:40-3:40 pm ...............Practice @ Vanderbilt 7:00 pm .........Official Welcome Party, General Jackson
- SATURDAY, DEC. 29
- 7:30 am......FCA Prayer Breakfast, Opryland 11:45 am-1:00 pm ......Practice @ Vanderbilt (closed) 2-3:00 pm .....Head Coaches Press Conference, LP Field
- 5:45 pm ......SunTrust VIP Dinner, Country Music Hall of Fame & Museum 5-6:00 pm ....Coaches' Radio Show, Student Life Center

SUNDAY, DEC. 30

9:00 am .....Franklin American Mortgage Coaches Brunch, Wildhorse Saloon

12:50-2:00 pm ......Bractice @ Vanderbilt (closed) 5-7:00 pm .....Battle of the Bands, 2nd Ave. & Broadway 7-10:00 pm ......Vanderbilt Bowl Celebration, Wildhorse

#### MONDAY, DEC. 31

8-11:00 am ......Commodore Tailgate (south end of stadium)
8:45 am .......'Dore Alley (south end of stadium)
11:00 am ....Franklin American Mortgage Music City Bowl kickoff, LP Field

### **MUSIC CITY BOWL GUIDE INDEX**

\*\*\*\*\*\*\*\*\*

Vanderbilt vs North Carolina State Pages 2-3 The Year in Photos
The Commodore Staff27-35
Head Coach James Franklin27-30
Assistant Coaches31-33
University, Student Athletics Officials34
Football Support Staff
Meet the Commodores
2012 Vanderbilt Statistics62-85
Overall Team Statistics63
Individual Statistical Leaders63-66
Individual (Game-by-Game)67-69
Offensive & Defensive Starters70
Team Statistics70-72
The Last Time73-74
2012 Game Recaps75-85
2012 SEC Statistics
2012 – The Year in Photos

### **MUSIC CITY BOWL GUIDE CREDITS**

ON THE COVERS: The Vanderbilt senior class has been instrumental in securing back-to-back postseason bowl appearances for the Commodore football program. Images of 15 seniors grace three covers of the Franklin American Mortgage Music City Bowl Guide. The inside front cover features Head Coach James Franklin with seven Commodore juniors.

PRINTING: Franklin Graphics, Nashville.

STAFF: The Vanderbilt Franklin American Mortgage Music City Bowl Guide was produced by the Athletic Communications staff. Football SID Larry Leathers was the publication coordinator. Staffers Kyle Parkinson, Chris Weinman, Andy Boggs, Ryan Schulz, Brandon Barca, Michael Scholl, Robynn Candish and intern Weston Pletcher contributed. Schulz designed the covers.

**PHOTOS:** Images were provided by Vanderbilt photographers John Russell, Joe Howell, Daniel Dubois, Steve Green and Anne Raynor. Freelancers Stan Jones and Bob Leverone provided action images.

#### ATHLETIC COMMUNICATIONS:

Rod Williamson Dir., Communications/Bowling
Larry LeathersPrimary Football Contact
(615) 343-6437 • larry.leathers@vanderbilt.edu
Kyle Parkinson Secondary FB/Baseball
Brandon BarcaWebsite co-Coordinator
Andy BoggsBasketball (M)/Golf
Ryan SchulzWebsite co-Coordinator
Michael SchollBasketball (W)/X-Country
Chris Weinman Editor/Commodore Nation
Weston Pletcher Tennis/Swimming

#### OFFICIAL ATHLETICS WEBSITE vucommodores.com

1

2012 Franklin American Mortgage Music City Bowl Guide

# **VANDERBILT COMMODORES**

### **COMMODORE QUICK FACTS**

### A Quick Look

Head Coach James Franklin (2nd year)
Career Record14-11
2012 Team Record8-4
2012 SEC Record 5-3 (4th in SEC East)
BCS Rankr/v
AP Rankr/v
USA Today/Coaches' Rankr/v
Home
Away4-2
Home Attendance
Average Home Attendance
Bowls6th
All-Time Bowl Record2-2-1
Last Bowl
Last Bowl W/LCincinnati (L, 24-31)

### Team Offense

	<u>(SEC/NCAA)</u>
Scoring Offense	
Total Offense	
Rushing Offense	170.4 (6/55)
Passing Offense	

### Team Defense

	<u>(SEC/NCAA)</u>
Scoring Defense	18.3 (5/15)
Total Defense	325.8 (5/17)
Rushing Defense	150.6 (9/52)
Passing Defense	175.8 (3/20)

### **General Information**

Location	Nashville, Tenn.
Founded	
Undergraduate Enrollme	ent 6,875
Nickname	Commodores
Colors	Black and Gold
StadiumVander	oilt Stadium (40,350)
All-Time Record	571-579-50 (.497)
Chancellor N	
Director of Athletics	David Williams II
Conference	Southeastern
Marching Band	Spirit of Gold
Primary Football SID	Larry Leathers
larry.leather	s@vanderbilt.edu
Secondary Football SID	Kyle Parkinson
kyle.parkinso	n@vanderbilt.edu
Athletic Communciation	s(615) 322-4121

Vanderbilt Athletics Website: VUCommodores.com

Vanderbilt Football Twitter: @VandyFootball

> SEC Official Website: SECsports.com

### 2012 VANDERBILT SCHEDULE 8-4, 5-3 (4th-SEC East)

Date	AP/USAT	Opponent (TV)	Site	Result
Aug. 30	-/-	#9 SOUTH CAROLINA (ESPN)	Nashville, Tenn.	L, 13-17
Sept. 8	-/-	Northwestern (FSN)	Evanston, III.	L, 13-23
Sept. 15	-/-	Presbyterian (CSS)	Nashville, Tenn.	W, 58-0
Sept. 22	-/-	#5 GEORGIA (ESPN2)	Athens, Ga.	L, 3-48
Oct. 6	-/-	MISSOURI (FSN)	Columbia, Mo.	W, 19-15
Oct. 13	-/-	#4 FLORIDA (ESPNU)	Nashville, Tenn.	L, 17-31
Oct 20	-/-	AUBURN (SEC Network)	Nashville, Tenn.	W, 17-13
Oct. 27	-/-	Massachusetts (FSN)	Nashville, Tenn.	W, 49-7
Nov. 3	-/-	KENTUCKY (ESPNU)	Lexington, Ky.	W, 40-0
Nov. 10	-/-	OLE MISS (ESPNU)	Oxford, Miss.	W, 27-26
Nov. 17	rv/rv	TENNESSEE (ESPNU)	Nashville, Tenn.	W, 41-18
Nov. 23	rv/rv	Wake Forest (ESPNU)	Winston-Salem, N.C.	W, 55-21

\*\*\*\*\*\*\*\*

### 2012 VANDERBILT INDIVIDUAL STATISTICAL LEADERS

Rushing	G	Att.	Net.		Avg.	TD	Long	Avg./G
Zac Stacy	12	182	1,034		5.7	9	90	86.2
Brian Kimbrow	12	65	415		6.4	3	74	34.6
Wesley Tate	12	98	362		3.7	7	25	30.2
Passing	G	Effic.	CompAtt	tINT	Pct.	Yards	TD	Avg./G
Jordan Rodgers	11	140.2	-	294-5	59.5	2,431	13	221.0
Austyn Carta-Samuels	5	144.9		4-24-0	58.3	208	1	41.6
Receiving	G	Rec.	Yards		Avg.	TD	Long	Avg./G
Jordan Matthews	12	87	1,262		14.5	7	78	105.2
Chris Boyd	12	46	756		16.4	4	60	63.0
Wesley Tate	12	10	106		10.6	1	25	8.8
Kris Kentera	12	10	98		9.8	2	25	8.2
Defense	UA-A	·TT	TFL/Yds.	Sack	s INT	PBU	FF-FR	QH
Kenny Ladler	48-25-	73	3.5-9	1.0-4	1-17	' 1	1/0	0
Javon Marshall	51-21-	72	2.0-6	0.0-0	0-0	2	1/0	0
Chase Garnham	35-36-	71	11.5-48	6.0-3	B 0-0	0	1/0	3
Archibald Barnes	29-27-	-56	2.0-4	1.0-3	1-0	5	1/0	3
Karl Butler	31-16-	47	10.5-31	2.0-12	2 0-0	4	1/1	2
Andre Hal	35-12-	47	2.0-2	0.0-0	2-68	8 11	0/1	0
Walker May	20-14-	34	8.5-39	3.0-2	B 0-0	2	0-1	6

### 2012 SOUTHEASTERN CONFERENCE STANDINGS

ZUIZ JUUIILAJIL					
EASTERN DIVISION	SEC	Pct.	<b>Overall</b>	Pct.	Bowl Game (opponent)
Georgia	7-1	.875	11-2	.846	Capital One (Nebraska)
Florida	7-1	.875	11-1	.917	Gator (Louisville)
South Carolina	6-2	.750	10-2	.833	Outback (Michigan)
Vanderbilt	5-3	.625	8-4	.667	Franklin Amer. Mortgage Music City (N.C. State)
Missouri	2-6	.250	5-7	.417	
Tennessee	1-7	.125	5-7	.417	
Kentucky	0-8	.000	2-10	.167	
WESTERN DIVISION	SEC	Pct.	Overall	Pct.	Bowl Game (opponent)
Alabama	7-1	.875	12-1	.9246	BCS Natl. Championship (Notre Dame)
LSU	6-2	.750	10-2	.833	Chick-fil-A (Clemson)
Texas A&M	6-2	.750	10-2	.833	AT&T Cotton (Oklahoma)
		=		007	
Mississippi State	4-4	.500	8-4	.667	Taxslayer.com Gator (Northwestern)
Mississippi State Ole Miss	4-4 3-5	.500 .375	8-4 6-6	.667 .500	BBVA Compass (Pittsburgh)
					,
Ole Miss	3-5	.375	6-6	.500	,

∑Ŷ<

## NORTH CAROLINA STATE WOLFPACK



### 2012 NORTH CAROLINA STATE SCHEDULE 7-5, 4-4 (ACC)

Date	AP/USAT	Opponent (TV)	Site	Result
Aug. 31	-/-	Tennessee (ESPNU)	Georgia Dome, Atlanta	L, 21-35
Sept. 8	-/-	Connecticut (ESPN3)	Hartford, Conn.	W, 10-7
Sept. 15	-/-	SOUTH ALABAMA (ESPN3)	Raleigh, N.C.	W, 31-7
Sept. 22	-/-	THE CITADEL (ESPN3)	Raleigh, N.C.	W, 52-14
Sept. 29	-/-	Miami, Fla. (ESPNU)	Miami, Fla.	L, 37-44
Oct. 6	-/-	#3 FLORIDA STATE (ESPN2)	Raleigh, N.C.	W, 17-16
Oct. 20	-/-	Maryland (ESPNU)	College Park, Md.	W, 20-18
Oct. 27	-/-	North Carolina (ACC)	Chapel Hill, N.C.	L, 35-43
Nov. 03	-/-	VIRGINIA (ACC)	Raleigh, N.C.	L, 6-33
Nov. 10	-/-	WAKE FOREST (RSN)	Raleigh, N.C.	W, 37-6
Nov. 17	-/-	#9 Clemson (ESPN2)	Clemson, S.C.	L, 48-62
Nov. 24	-/-	BOSTON COLLEGE (ESPN3)	Raleigh, N.C.	W, 27-10

### 2012 NORTH CAROLINA STATE INDIVIDUAL STATISTICAL LEADERS

Rushing	G	Att.	Net	Avg.	TD	Lo	na	Avg./G
Shadrach Thornton	9	142	655	4.6	3	2	-	72.8
Tony Creecy	10	118	433	3.7	4	4	3	43.3
Brandon Barnes	8	44	125	2.8	1	1	5	15.6
Passing	G	Effic.	Comp	AttINT	Pct.	Yards	TD	Avg./G
Mike Glennon	12	131.6	511	I-295-14	57.7	3648	30	304.0
<b>.</b>								
Receiving	<u>G</u>	Rec.	Yards	Avg.	TD	Lo	ng	Avg./G
Quintin Payton	12	48	761	15.9	2	7	3	63.4
Tobais Palmer	12	46	670	14.6	6	8	3	55.8
Bryan Underwood	12	43	615	14.3	10	6	8	51.2
Mario Carter	12	31	333	10.7	2	3	5	27.8
Tony Creecy	10	28	132	4.7	1	1	5	13.2
D (								
Defense	<u>UA-</u>	A-TT	TFL/Yds.	Sacks	INT	PBU	FF-FR	QBH
Earl Wolff	67-4	3-110	4.0-7	0.0-0	2-35	8	1/1	0
Brandan Bishop	67-3	2-99	3.0-11	0.0-0	3-14	9	2/1	0
Rickey Dowdy	43-3	8-81	13.5-35	3.5-13	0-0	2	0/2	4
Sterling Lucas	36-4	2-78	5.5-17	2.0-10	1-0	3	0/1	4
Dontae Johnson	50-1	5-65	6.0-30	1.0-15	0-0	5	0/0	2
David Amerson	42-1	2-54	0.5-1	0.0-0	5-82	16	0/0	0

### 2012 ATLANTIC COAST CONFERENCE CONFERENCE STANDINGS

<u>Atlantic</u>	Conf.	Pct.	Overall	Pct.	Bowl Game (Opponent)
Florida State	7-1	.875	11-2	.846	Discovery Orange (Northern Illinois)
Clemson	7-1	.875	10-2	.833	Chick-fil-A (LSU)
North Carolina State	4-4	.500	7-5	.583	Franklin Amer. Mortgage Music City (Vanderbilt)
Wake Forest	3-5	.375	5-7	.417	
Maryland	2-6	.250	4-8	.333	
Boston College	1-7	.125	2-10	.167	
<u>Coastal</u>	Conf.	Pct.	Overall	Pct.	Bowl Game (Opponent)
North Carolina	5-3	.625	8-4	.667	n/a
Miami (Fla.)	5-3	.625	7-5	.583	n/a
о · т ·					
Georgia Tech	5-3	.625	6-7	.461	Hyundai Sun (Southern California)
Georgia Tech Virginia Tech	5-3 4-4	.625 .500	6-7 6-6	.461 .500	Hyundai Sun (Southern California) Russell Athletic (Rutgers)
0					

### **WOLFPACK QUICK FACTS**

\*\*\*\*\*

### A Quick Look

\*

Head Coach:Dana Bible (acting)
Career Record:n/a
2012 Team Record:7-5
2012 ACC Record 4-4 (3rd in ACC Atlantic)
BCS Rank:n/a
AP Rank:n/a
USA Today Coaches' Rank:n/a
Home
Away2-3
Neutral0-1
Home Attendance324,636 (six games)
Average Home Attendance
Bowls
Bowl Record14-11-1
Last Bowl2011 Belk
Last Bowl W/L Louisville (W, 31-24)

### Team Offense

	(ACC/NCAA)
Scoring Offense	28.4 (7/72)
Total Offense	420.9 (3/51)
Rushing Offense	116.9 (2/109)
Passing Offense	304.0 (2/20)

### Team Defense

	<u>(ACC/NCAA)</u>
Scoring Defense	24.6 (3/45)
Total Defense	419.7 (6/80)
Rushing Defense	157.9 (7/60)
Passing Defense	261.9 (9/97)

### **General Information**

LocationRaleigh, N.C.
Founded1887
Undergraduate Enrollment
NicknameWolfpack
ColorsRed & White
StadiumCarter-Finley Stadium (57,583)
All-Time Record
ChancellorRandy Woodson
Director of Athletics Deborah Yow
Conference Atlantic Coast
Marching Band Power Sound of the South
Media Relations Dir Annabelle Myers
annabelle_myers@ncsu.edu
Assistant FB SIDBrian Reinhardt
brian_reinhardt@ncsu.edu
Media Relations Phone (919) 515-2102

North Carolina State Athletics Website: GoPACK.com


N.C. State Athletics Twitter: @PackFootball

> ACC Official Website: TheACC.com

SV?















2012 Franklin American Mortgage Music City Bowl Guide




















 $\overline{\mathbf{v}}$ 

# A PROGRAM FIRST: BACK-TO-BACK BOWL APPEARANCES...

Vanderbilt will make its sixth postseason appearance in its 121-year history when the Commodores play North Carolina State in the 15th Annual Franklin American Music City Bowl on Dec. 31, 2011 in Nashville.

VANDERBILT'S ALL-TIME BOWLS	
Year Bowl/Opponent Resu	lt
1955 Gator/AuburnW, 25-1	3
1974 Peach/Texas TechT, 6-	6
1982 Hall of Fame/Air Force L, 28-3	6
2008 Music City/Boston CollegeW, 16-1	4
2011 Liberty Bowl/Cincinnati L, 24-3	1

The Music City Bowl appearance will have historical significance for the Commodores. For the first time in program history, Vanderbilt will be enjoying back-to-back bowl games. In 2011, Vanderbilt played Cincinnati

# ...DURING A YEAR OF HISTORIC ACHIEVEMENT BY VANDERBILT

#### MOST VICTORIES IN SEASON IN THREE DECADES

Vanderbilt's eight regular season wins are the most since the Commodores went 8-3 in 1982 en route to the Hall of Fame Bowl in Birmingham.

#### SIX-GAME WIN STREAK TO END REGULAR SEASON

Vanderbilt ended the season riding a six-game win streak, the team's longest since a six-game stretch in the 1982 season. The last year Vanderbilt put together six wins to conclude its season was 1948.

#### **UNDEFEATED NOVEMBER**

The Commodores were 4-0 in November, beating Kentucky, Ole Miss, Tennessee and Wake Forest by a combined 163-65 margin. It was the first time since 1982 that Vanderbilt enjoyed an undefeated November.

#### WINNING ON THE ROAD

The Commodores under James Franklin won four road games in the 2012 season, including three in SEC action. This marks the most road victories by a Vanderbilt squad since 1948.

#### FIVE VICTORIES IN SEC ACTION

Vanderbilt was 5-3 in Southeastern Conference play this year. The 1935 Commodores were the only other Vanderbilt squad to reach five league victories in a season.

#### SOARING ENTHUSIASM AMONG FAN BASE

Enthusiasm among the Commodore fan base continues to soar due to Franklin's improvement of the program. Attendance increased nearly 15 percent this season in renovated Vanderbilt Stadium.

#### FIVE OFFENSIVE GAMES WITH 40+ POINTS

The Vanderbilt offense tallied more than 40 points against five foes this year. It was the first time since 1915 the Commodores put together that many 40+ point games.

#### **DECISIVE VICTORIES IN SEC PLAY**

Under Franklin, Vanderbilt has won four SEC games by 23 or more points, including Tennessee this year by a 41-18 margin. From 1957-2010, Vanderbilt had four total wins against SEC opponents by 23+ points. in the AutoZone Liberty Bowl held in Memphis.

The Commodores are 2-2-1 all-time in postseason bowls. The Vanderbilt victories have come in the 2008 Gaylord Hotels Music City Bowl (16-14 over Boston College) and 1955 Gator Bowl (25-13 over Auburn). Vanderbilt also tied Texas Tech 6-6 in the 1974 Peach Bowl. The losses were close high-scoring affairs, 31-24 to Cincinnati in the 2011 Liberty Bowl and 36-28 to Air Force in the 1982 Hall of Fame Bowl.

This also will mark the first time that Vanderbilt has ever returned to a bowl location.

James Franklin has enjoyed instant success as Vanderbilt's head coach, guiding the Commodores to consecutive bowl appearances in his first two years on campus.



### FRANKLIN ACCOMPLISHMENT: MOST WINS IN FIRST TWO SEASONS SINCE 1904

Head Coach **James Franklin** is off to one of the most successful two-year coaching starts in team history.

No Vanderbilt coach since before World War I has posted more victories in the first two years of his tenure than Franklind.

The Commodores are 14-11 under Franklin's direction.

With 14 wins under his belt, Franklin has more total victories than all but one of Vanderbilt's 16 second-year head coaches. The only former coach with more wins this early in his Commodore tenure was eventual Hall of Famer Dan McGugin.

#### WINS BY VANDY COACHES DURING FIRST TWO YEARS

<u>Coach</u>	Seasons	Record
Dan McGugin	1904-05	16-1
JAMES FRANKLIN	2011-12	14-11
Bill Edwards	1949-50	12-9
Steve Sloan	1973-74	12-9-2
Red Sanders	1940-41	11-8-1
Gerry DiNardo	1991-92	9-13
Fred Pancoast	1975-76	9-13
Bill Pace	1967-68	7-11-2
Doby Bartling	1944-45	6-6-1
Woody Widenhofer	1997-98	5-17
Watson Brown	1986-87	5-17
Art Guepe	1953-54	5-14
Jack Green	1963-64	4-13-3
Rod Dowhower	1995-96	4-18
Bobby Johnson	2002-03	4-20
George MacIntyre	1979-80	3-19



### VANDERBILT'S RECORD WHEN...

Playing at home	4-2
Playing on the road	
Playing during the day	4-0
Playing at night	
Vandy facing SEC opponent	5-3
Vandy facing non-SEC opponent	3-1
Vanderbilt scores on first possession	4-1
Opponent scores on first possession	2-2
Vanderbilt scores first	6-2
Opponent scores first	2-2
Vanderbilt leads after 1st quarter	5-2
Opponent leads after 1st quarter	
Teams are tied after 1st quarter	1-0
Vanderbilt leads at halftime	6-1
Opponent leads at halftime	1-2
Teams are tied at halftime	1-1
Vanderbilt leads after 3rd quarter	6-2
Opponent leads after 3rd quarter	1-2
Teams are tied after 3rd quarter	1-0
Vanderbilt has more total yards	6-1
Opponent has more total yards	
Vanderbilt has more rushing yards	7-0
Opponent has more rushing yards	
Vanderbilt has more passing yards	6-3
Opponent has more passing yards	
Vanderbilt has more turnovers	
Opponent has more turnovers	3-1
Teams have equal turnovers	
Vanderbilt has more penalties	3-1
Opponent has more penalties	3-2
Teams have equal penalties	2-1
Vanderbilt has more time of possession	
Opponent has more time of possession	5-3
Vanderbilt has 100-yard rusher	
Opponent has 100-yard rusher	1-4
Vanderbilt scores at least 20 points	6-0
Vanderbilt scores less than 20 points	2-4
Opponent scores at least 20 points	2-2
Opponent scores less than 20 points	6-2
Playing on natural grass	
Playing on artificial surface	
Vanderbilt defense scores	
Opponent defense scores	
Vanderbilt special teams score	
Opponent special teams score	1-0

### 2012 Cumulative Score: Vanderbilt With 133-Point Edge

Vanderbilt outscored its 12 regular season foes by a 352-219 margin. It marks just the 12th year since 1948 that the Commodores have accomplished the feat.

The 133-point differential is the second largest in modern Commodore gridiron history. Since World War II, the only point differential larger than this season came during the 1955 campaign when Vanderbilt outscored its opponents by 154 points for the season (240-86).



Jordan Matthews



\*\*\*\*\*\*\*\*\*\*\*\*\*\*

Andre Hal



Wesley Johnson







Richard Kent

Carey Spear

Zac Stacy

7

### Six Commodore Standouts Earn All-SEC Honors

Six Vanderbilt student-athletes, paced by record-setting wide receiver **Jordan Matthews**, earned postseason All-Southeastern Conference honors from either Associated Press sportswriters or the conference's 14 head coaches.

Matthews, a junior from Madison, Ala., was a unanimous First Team All-SEC selection after establishing a new team record with 1,262 receiving yards.

Joining Matthews on the AP All-SEC team were three second team picks: senior running back Zac Stacy, junior cornerback Andre Hal and junior placekicker Carey Spear. The coaches selected senior punter Richard Kent to their second team. Junior offensive lineman Wesley Johnson earned AP honorable mention.

It marks the first time since 2007 that four Vanderbilt student-athletes were named to the AP All-SEC team. Matthews also is the first Commodore to earn first team honors since cornerback D.J. Moore in 2008.

Matthews has 87 catches on the season, the second highest reception total ever by a Commodores. In addition to his 1,262 receiving yards, Matthews has eight touchdown catches. He also ranks second in the SEC in both receptions and receiving yards.

Stacy is the only current Commodore to earn back-to-back All-SEC recognition. The team's all-time leading rusher with 3,036 yards and 29 touchdowns, Stacy became the first Commodore to rush for 1,000 yards in back-to-back seasons when he surpassed the 1,000-yard mark in Vanderbilt's regular season finale. He finished with 1,034 rushing yards and nine touchdowns. Stacy is just the eighth SEC running back to produce back-to-back 1,000-yard rushing seasons in the last decade and the 30th back in conference history to surpass 3,000 career rushing yards.

Hal, a product of Port Allen, La., shared the SEC lead with 13 passes defended. The junior defensive back finished with career highs of 35 solo tackles, 47 total tackles and one fumble recovery. Hal's two interceptions also played a huge role in Vanderbilt's 41-18 win over Tennessee.

Spear, from Mayfield Village, Ohio, put together the best season ever by a Vanderbilt placekicker, setting team records with 19 field goals and 81 points scored by a kicker. Spear topped all SEC kickers (with at least 14 field goal attempts) with a 86.4 percent success rate. On the season, he was 19-of-22, including 14-of-14 inside 43 yards.

Kent, from Marietta, Ga., also enjoyed a career year, averaging 44.8 yards on 54 punts. Nineteen of Kent's punts were downed inside the opponent's 20-yard line. He had 16 punts of 50-plus yards, including four beyond 60 yards.

Johnson, a redshirt junior from Nashville, started at both tackle positions this season, and has started all 37 games of his Commodore career.

## VANDERBILT-NC STATE SERIES

- ★ Meeting Between Schools: 2nd
- ★ Series Record: Vanderbilt leads 1-0
- ★ Previous Meeting: Vanderbilt 7 NC State 0 (1946)

The Franklin American Mortgage Music City Bowl matchup will mark just the second meeting ever between Vanderbilt and North Carolina State.

In the only previous meeting, the Commodores under eventual College Football Hall of Fame recipient Red Sanders registered a 7-0 victory in Nashville over a No. 20-ranked Wolfpack squad in 1946 as the nation was coming out of World War II. Remarkably, the victory was Vanderbilt's fifth of the season – all coming as shutouts.

### VANDERBILT: 68-61-5 VS. ACC TEAMS

Vanderbilt is 68-61-5 all-time against teams from the Atlantic Coast Conference.

Vanderbilt concluded the regular season with a 55-21 victory vs. Wake Forest of the ACC.

In the last decade, the 'Dores are 6-6 vs. ACC teams.

Vanderbilt's last postseason win came in the 2008 Music City Bowl against Boston College of the ACC

VANDERBILT VS. THE ACC
------------------------

ACC Member	VU Record	Last Meeting
Boston College	1-2-0	2008
Clemson	3-1-0	1960
Duke	7-4-0	2008
Georgia Tech	15-19-3	2009
Maryland	8-4-0	1987
Miami (Fla.)	4-4-0	1981
North Carolina	5-8-0	1982
North Carolina State	1-0-0	1946
Virginia	12-7-2	1975
Virginia Tech	3-6-0	1989
Wake Forest	9-6-0	2012
VU all-time vs the ACC	68-61-5	

### VANDERBILT IN THE MUSIC CITY BOWL

- ★ Music City Bowl Appearance: 2nd
- ★ Music City Bowl Record: Vanderbilt leads 1-0
- ★ Previous Music City Bowl Game: VU 16 Boston College 14 (2008)

Vanderbilt has made one previous appearance in the Franklin American Mortgage Music City Bowl, facing No. 24-ranked Boston College in the 2008 edition. The game marked Vanderbilt's first postseason bowl appearance in 26 years.

A 45-yard field goal by Bryant Hahnfeldt with 3:26 to play gave the Commodores their winning margin. Vanderbilt won the game on the strength of a 3-0 advantage in turnovers. One of BC's turnovers was a fumbled punt return recovered for a Vanderbilt score.

### VANDERBILT ALL-TIME AT LP FIELD

- ★ Vanderbilt Appearance at LP Field: 4th
- ★ Vanderbilt Record at LP Field: 1-2

8

★ Last Appearance at LP Field: Vanderbilt 16-Boston College 14, 2008 Music City Bowl

Vanderbilt's 16-14 victory over Boston College in the 2008 Music City Bowl marked the team's first victory in LP Field after regular season losses to Tennessee in 2000 and 2002.

### **MUSIC CITY BOWL STARTED ON CAMPUS**

The first Music City Bowl pitting Virginia Tech vs. Alabama was played Dec. 29, 1998 at Vanderbilt Stadium. The bowl moved to newly opened LP Field the following year.

# 2012 'DORES: IMPROVED OVER 2011

\*\*\*\*\*

Statistics show that James Franklin's 8-4 2012 Commodores are improved over his initial team that appeared in the AutoZone Liberty Bowl.

Vanderbilt's two-game improvement this season in overall record is the most obvious stat supporting that fact. Quite simply, the 2012

Commodores are producing more points, total yards and first downs on offense – and allowing fewer points and first downs on defense.

This year, Vanderbilt is averaging 29.3 points, 2.4 more than a year ago. They are also averaging 49.8 more yards of offense: 47 passing and 2.8 rushing. The improved production has the 2012 Commodores posting 1.7 more first downs.

Category	2012 Avg.	2011 Avg.	Diff.	
Record	8-4	6-6	+2	
Scoring Offense	29.3	26.9	-2.4	
Total Offense	392.6	342.8	+49.8	
Rushing Offense	170.4	167.6	+2.8	
Avg. Per Play Offense	5.8	5.3	+0.5	
Passing Offense	222.2	175.2	+47.0	
Pass Efficiency	140.7	114.7	+26.0	
First Downs	19.1	17.4	+1.7	
Scoring Defense	18.3	20.8	+2.5	
Total Defense	326.4	324.6	-1.8	
Rushing Defense	150.6	123.0	-26.4	
Passing Defense	175.8	201.6	+25.8	
Avg. Per Play Defense	4.7	4.9	+0.2	
Pass Efficiency Defense	99.8	114.6	+14.8	
First Downs Allowed	17.7	17.9	+.2	
Net Punting	39.3	38.8	+0.5	
Punt Returns	10.5	6.2	+4.3	
Turnover Margin	-5	+2	-7	
Time of Possession	29:57	29:56	+:01	
Penalty Yards	47.8	51.2	+3.4	
3rd Down Conv. % (Off.)	34%	35%	-1%	
3rd Down Conv. % (Def.)	31%	37%	+6%	
QB Sacks	28	24	+4	
QB Sacks Allowed	23	25	+2	
This comparison is through the complete				

2011-12 STATISTICAL COMPARISON

regular season of the 2011-12 seasons.

The 2012 offense also is averaging 5.8 yards per play, a 0.5-yard improvement over last year.

On defense, the 2012 Commodores also are faring better than a 2011 unit that ranked among the most improved defenses in the nation.

The 2012 defense has registered two shutouts for the first time in nearly 50 years. The unit is allowing 18.2 points a game, 2.5 points less than last year.

The 2012 squad also has more sacks – and is allowing less sacks by opposing defenses. The current team is also getting flagged for 4.3 fewer yards in penalties.

The only stat where the 2012 Commodores are not getting the results of a year ago is in turnovers. This year, Vanderbilt has been one of the nation's best in limiting turnovers, committing just 18 after having 27 turnovers in the 2011 regular season. The improved ball security has not translated to improved turnover margin because Vanderbilt has forced just 13 turnovers this season.

### ALL FOUR VANDERBILT LOSSES COME TO TEAMS RANKED IN THE BCS TOP 25

All four teams that have topped Vanderbilt this season are ranked in the latest Bowl Championship Series (BCS) Poll, including three listed among the Top Ten teams in the nation.

Florida, Georgia and South Carolina from the SEC East Division are ranked No. 3, No. 7 and No. 10, respectively, in the BCS poll released Dec. 2. The fourth opponent, Northwestern, is No. 20 in the latest ballot.

The combined record of the four teams that have defeated Vanderbilt this year is 41-8.

\*\*\*\*\*



### SEC PLAYER OF THE WEEK RECIPIENTS

### CAREY SPEAR Specialist of the Week , Nov. 24 (Wake Forest)

Carey Spear (Jr., PK) was recognized as SEC Specialist of the Week for his strong kicking performance in the Commodores' 55-21 win at Wake Forest.

Spear became the first Vanderbilt kicker since 1996 to make two field goals of at least 50 yards in a game against the Demon Deacons. Spear converted from 50 and a career-long 52 yards.

The performance allowed Spear to post 81 total points, breaking the team record for points scored by a placekicker in a single season.

Spear made his last 10 field goal attempts, including four beyond 43 yards. He also had two field goals in his last four games.

### ANDRE HAL Def. Player of the Week , Nov. 17 (Tennessee)

Andre Hal (Jr., CB) earned SEC Defensive Player of the Week honors after his impressive individual performance in Vanderbilt's 41-18 home rout of Tennessee.

Hal posted two interceptions against the Volunteers, returning each inside the Tennessee 20-yard line. The Commodore offense quickly scored touchdowns after each interception to break the game open.

### WALKER MAY Def. Lineman of the Week , Nov. 10 (Ole Miss)

**Walker May** (R-Jr., DE) was recognized as the SEC's Defensive Lineman of the Week for his strong defensive effort in Vanderbilt's 27-26 comeback win at Ole Miss.

May, a native of Birmingham, Ala., set career highs with six solo tackles and three tackles for loss in the win that gave Vanderbilt bowl eligibility for the second consecutive season. The defensive co-captain's performance also included a key 14-yard guarterback sack.

### WESLEY JOHNSON Off. Lineman of the Week , Nov. 3 (Kentucky)

**Wesley Johnson** (R-Jr., OT) was recognized as SEC Offensive Lineman of the Week for his superb blocking effort in Vanderbilt's 40-0 shutout win at Kentucky.

The Nashville native blocked at an 87 percent grade, frequently springing Commodore backs for big gains. Johnson and his offensive line mates paved the way for 227 yards rushing and 220 yards through the air as Vanderbilt produced a season-high 29 first downs.

### CAREY SPEAR Specialist of the Week , Nov. 3 (Kentucky)

**Carey Spear** (Jr., PK) was recognized as SEC Specialist of the Week for his strong kicking effort in the Commodores' shutout victory at Kentucky. Spear made two field goals in the victory, including a 48-yarder.

### JOE TOWNSEND Off. Lineman of the Week, Oct. 20 (Auburn)

Joe Townsend (So., center) was named SEC Offensive Lineman of the Week after Vanderbilt's 17-13 win over Auburn.

The native of Hendersonville, Tenn., recorded 10 knockdown blocks in his second career start, helping pave the way for the Commodores to record 209 rushing yards. Of his 10 knockdown blocks, four helped spring Commodore rushers for a touchdown or a first down.

### RICHARD KENT Co-Specialist of the Week, Oct. 6 (Missouri)

**Richard Kent** (R-Sr., punter) shared SEC Specialist of the Week honors after his punting performance in the team's 19-15 road win at Missouri.

Kent, from Marietta, Ga., punted six times, pinning Mizzou inside the 20 on two occasions. In addition, the Tigers were limited to three return yards after entering with one of the nation's best return games.

## **EIGHT VANDERBILT TEAM CAPTAINS**

Eight veterans, including three offensive contributors and four defensive players, serve as Vanderbilt team captains this season. The collection represents both the Commodore junior and senior classes.

- CAREY SPEAR......Jr. Placekicker Enjoying best season ever by Vandy kicker. Spear is 19-of-22 on field goals, including 14-of-14 inside 43 yards. He is a 2012 All-SEC pick by AP writers.

### ZAC STACY......Sr. • RB

Team's all-time leading rusher (3,036 yards). Has 1,034 yards this year, earning All-SEC honors from coaches and sportswriters. Team's offensive MVP in 2011, setting team marks with 1,193 yards and 14 touchdowns.

JOHNELL THOMAS

Has contributed 27 tackles this year, and nabbed first career interception vs. Tennessee. Started five games last year, contributing 26 tackles and 5 sacks.

### VANDERBILT ACTIVE CAREER STATISTICAL LEADERS

<u>Category</u>	Team Leaders	<b>Career Totals</b>
Total Offense	J. Rodgers/Z. Stacy	4,264/3,463
Total TDs	Z. Stacy/J. Matthews	29/17
Rushing Yards	Z. Stacy/W. Norman	3,036/1,317
Rushing Attempts	Z. Stacy/W. Norman	556/243
Rushing TDs	Z. Stacy/W. Norman-W. Tate (tie)	29/8
Passing Yards	J. Rodgers/A. Carta-Samuels	3,955/208
Pass Attempts	J. Rodgers/A. Carta-Samuels	510/24
Completions	J. Rodgers/A. Carta-Samuels	283/14
Passing TDs	J. Rodgers/A. Carta-Samuels	22/1
Receptions	J. Matthews/ C. Boyd	143/77
Receiving Yards	J. Matthews/C. Boyd	2,226/1,229
Receiving TDs	J. Matthews/C. Boyd	16/12
Punt Return Yards	J. Krause/J. Cole	499/196
Kick Return Yards	W. Norman/A. Hal	1,628/1,233
Total Tackles	K. Ladler/A. Barnes	190/145
Solo Tackles	K. Ladler/A. Barnes	133/86
Tackles for Loss	R. Lohr/W. May	31.5/20
Quarterback Sacks	R. Lohr/C. Garnham	11/8
Interceptions	T. Wilson/E. Foster	5/4
Forced Fumbles	A. Barnes/J. Marshall	5/3
Fumbles Recovered	Samuels/May-Clarke-Butler (tie)	3/2
Passes Defended	T. Wilson-A. Hal (tie)	15
Career Starts	W. Johnson-R. Lohr-R. Kent	37
Consecutive Starts	W. Johnson-R. Lohr-R. Kent	37



### ALL-SEC RUNNING BACK ZAC STACY IS TEAM'S MOST DECORATED RUSHER

Zac Stacy (Sr., RB) enters his final game in a Commodore uniform as the team's most decorated running back ever.

running back ever. Stacy, the first Vanderbilt back to earn back-to-back All-Southeastern

# STACY'S SCHOOL RECORDSRecordTotalCareer Rushing Yards3,036Career Rushing TDs29Career TDs Scored29Single-Season Rushing Yards1,193 (2011)

STACY'S TOP RUSH

14 (tied, 2011)

TOTALS

Opponent

vs. Army, 10/22/2011

at Wake Forest, 11/26/2012

90 yards, at Wake Forest, 2012

Conference honors since the late 1970s, will conclude his career owning an abundance of team rushing records. Among the Commodore marks Stacy holds entering the Franklin American Mortgage Music City Bowl are 3,036 career rushing yards, 29 career rushing touchdowns and 1,193 rushing yards in a season.

Single-Season Rushing TDs

1,000-Yard Rushing Seasons

Longest Rush

Stacy capped the regular season in style, rushing for 180 yards and two

scores. His last regular season rush produced the longest carry in team history – a 90-yard touchdown jaunt.

Stacy ranks fifth in the SEC with 1,034 rushing yards on 182 carries. He is averaging 5.7 yards per rush, just 0.2-yard off his career high set as a junior in 2011.

n 182 carries. 180 at Wake Forest, 11/24/2011 ards per rush, 174 vs. Presbyterian, 9/15/2012 areer high set 169 vs. Auburn, 10/20/2012 169 vs. Ole Miss, 9/17/2011

Yards

198

184

During the Wake Forest game, Stacy became just the eighth SEC back this decade to produce back-toback 1,000-yard rushing seasons. He also became the 30th SEC back to reach 3,000 career rushing yards.

Stacy has nine games of 100-plus rushing yards in his career, trailing only Jermaine Johnson, who had 11 games of 100-plus rushing yards from 1993-95. The Commodores have enjoyed plenty of success when Stacy reaches the 100-yard rushing mark, going 8-1 overall.

Stacy's three highest single-game rushing totals are 198 yards vs. Army on Oct. 22, 2011, 184 yards at Wake Forest on Nov. 26, 2011, and 180 yards at Wake Forest on Nov. 24, 2012.

## COMMODORE DEFENSE RANKS AMONG NATIONAL LEADERS

\*\*\*\*\*

The Commodore defense ranks among the finest in years on the Vanderbilt campus.

Despite opening the season without three current members of NFL rosters and 2010-11 All-SEC linebacker Chris Marve, the defense has been one of the top

WHY VANDERBILT	DEFEN	SE RAN	KS
Category	Avg.	NCAA	<b>SEC</b>
Scoring Defense	18.3	15	5
Total Defense	326.4	17	5
Pass Defense	175.8	10	3
Def. Pass Efficiency	99.8	5	2
Tackles for Loss	93	5	1
Third-Down Efficiency	31%	12	4
First Downs Allowed	17.7	15	5

performing units in the nation this season.

Coordinated by **Bob Shoop**, the unit ranks among the NCAA Top 20 in numerous key categories. They currently rank 15th in scoring defense (18.3 ppg.), 17th in total offense (326.4 ypg.) and 10th in pass defense (175.8 ypg.).

The unit also ranks even higher in other stats. The Commodores are fifth in the nation with a 99.8 defensive pass efficiency rating and 93 tackles for loss.

Shoop's squad also performs

extremely well in third down situations. The team ranks No. 12 in the NCAA in third down efficiency (31 percent) and 15th in first downs allowed (17.7 pg.). On the season, opponents have been limited to a quick 3-and-out possession on 33% of their drives.

SC	SCORING DEFENSE			
Year	Scoring Def. (Avg.)			
1974	16.6			
1975	18.2			
2012	18.3			
1997	18.5			
2008	2008 19.6			
Tear	Team's top scoring defenses			
	since 1970			

The 18.3-point scoring defense is the

third lowest scoring average by the Commodores since the 1960s.

## 2012 VANDERBILT OFFENSE PRODUCING AT HIGH LEVEL

The Commodore offense is scoring more points than any Vanderbilt unit since the 1940s.

Coordinated by **John Donovan**, the offense is averaging 29.3 points, the program's highest single-season average since 1948.

For the first time since 1915, the Vanderbilt offense also has tallied at

least 40 points in five games. The team's 392.6-yard average of

total offense is the most since former SEC Offensive Player of the Year Jay Cutler was a senior quarterback in 2005.

Donovan's offense has shown remarkable balance, getting 222.2 yards from the passing game and 170.4 yards on the rushing attack. The balance also shows in total first downs where the

SCORING OFFENSE			
Year	Scoring Off. (Avg.)		
1948	29.8		
2012	29.3		
2005	27.2		
2011	26.1		
1974	26.1		
	Vanderbilt's top scoring offenses since World War II.		

Commodores have 105 rushing and passing first downs.

Directed by a veteran in senior quarterback **Jordan Rodgers**, the 2012 offense is the first Vanderbilt unit ever to produce a 1,000-yard rusher (**Zac Stacy**, 1,034 yards) and 1,000-yard receiver (**Jordan Matthews**, 1,262 yards).

## **VANDERBILT ATTENDANCE RISES; 15 PERCENT INCREASE ON CAMPUS**

Crowds are coming out to see the Commodores play in 2012. The sellout crowd vs. Tennessee on Nov. 17 was the Commodores' third this season in Vanderbilt Stadium. Earlier, the Florida and Auburn games were played before supportive capacity crowds.

Total attendance for the 2012 season in Vanderbilt Stadium was 227,160, an average of 37,860. The Commodores played before 93.8 percent capacity crowds during the team's six home games.

Attendance

40,350

40,350

40,350

38,393

LARGEST HOME CROWDS

**Opponent**, Date

Tennessee, 11/17/2012

So. Carolina, 8/30/2012

Auburn, 10/20/2012

Florida, 10/13/2012

Vanderbilt has not enjoyed three sellouts in the same season since 1996 when the Commodores' home opener was Notre Dame.

\* \* \* \* \*

To Vanderbilt players and coaches, the most positive aspect of the increased crowds is the growing popularity of Commodore

football. In all three capacity audiences, the crowd was strongly pro-Vanderbilt in its support.

The Commodores also enjoyed highly partisan crowds in its three other home games. The crowd for Vanderbilt's home opener vs. South Carolina was 38,885, the largest audience to view a Commodore opener since 2001.

### **COMMODORES NEARING TOP 25 IN POLLS**

Vanderbilt's 8-4 regular season pushed the Commodores to No. 27 in the final regular season polls conducted by Associated Press (writers) and USA Today (coaches).

Vanderbilt notched 75 votes in the last USA Today/Coaches Poll, and received 67 votes from AP national writers.

Vanderbilt was last ranked on Oct. 18, 2008. The last time Vanderbilt was ranked in the final AP poll was 1948 (No. 12).


USA TODAY COACHES coaches ballot, released De	c. 2, 2012	
<u># SCHOOL (RECORD)</u>	VOTES	<u>#</u> 1
<ol> <li>Notre Dame (12-0)</li> </ol>	1470	
2. Alabama (12-1)	1417	2
3. Oregon (11-1)	1313	3
4. Florida (11-1)	1287	4
5. Georgia (11-2)	1216	5
6. Kansas State (11-1)	1190	6
7. LSU (10-2)	1111	7
8. Stanford (11-2)	1047	8
9. Texas A&M (10-2)	1039	9
10. South Carolina (10-2)	947	10
11. Oklahoma (10-2)	890	11
12. Florida State (11-2)	853	12
13. Clemson (10-2)	769	13
14. Oregon State (9-3)	663	14
15. Boise State (10-2)	569	15
16. Northern Illinois (12-1)	495	16
17. Northwestern (9-3)	444	17
18. Louisville (10-2)	409	18
19. UCLA (9-4)	408	19
20. Utah State (10-2)	334	20
21. Nebraska (10-3)	328	21
22. Michigan (8-4)	278	22
23. Wisconsin (8-5)	115	23
24. San Jose State (10-2)	110	24
25. Texas (8-4)	97	25

**OTHERS RECEIVING VOTES: Kent State** 84, Vanderbilt 75, Cincinnati 46, Tulsa 32, Fresno State 31, Rutgers 29, San Diego State 23. Arkansas State 20. Oklahoma State 15, Mississippi State 9, Arizona State 8, Louisiana Tech 2, USC 2

40 (110. 12).	
ASSOCIATED PRES	S POLL
coaches ballot, released D	ec. 2, 2012
# SCHOOL (RECORD)	VOTES
1. Notre Dame (12-0)	1500
2. Alabama (12-1)	1424
3. Ohio State (12-0)	1302
4. Florida (11-1)	1279
5. Oregon (11-1)	1250
6. Georgia (11-2)	1213
<ol><li>Kansas State (11-1)</li></ol>	1129
8. Stanford (11-2)	1094
9. LSU (10-2)	1051
10. Texas A&M (10-2)	1025
11. South Carolina (10-2)	907
12. Oklahoma (10-2)	851
13. Florida State (11-2)	789
14. Clemson (10-2)	691
15. Oregon State (9-3)	638
16. Northern Illinois (12-1)	534
17. UCLA (9-4)	440
18. Utah State (10-2)	379
19. Michigan (8-4)	306
20. Boise State (10-2)	276
21. Northwestern (9-3)	266
22. Louisville (10-2)	248
23. Nebraska (10-3)	227
24. San Jose State (10-2)	157
25. Kent State (11-2)	117

#### **OTHERS RECEIVING VOTES: Penn**

State 83. Vanderbilt 67. Wisconsin 62, Texas 51, San Diego State 22, Fresno State 20, Baylor 15, Cincinnati 15. Oklahoma State 15, TCU 14, Arkansas State 13, USC 11, Tulsa 9, Rutgers 6, Ball State 2, North Carolina 1, West Virginia 1



### MATTHEWS HOLDS RECEIVING MARK; **CHASING MORE TEAM RECORDS**

Jordan Matthews (Jr., WR) has established himself as one of the finest to ever play wide receiver at Vanderbilt. He's also well on his way to putting together one of the most productive seasons ever by a SEC receiver.

Matthews' 2012 totals of 87 catches and 1,262 receiving yards rank among the Top Ten season efforts in league history.

Only seven other SEC receivers have caught more than 87 passes in a season.

	WHER	FΜ	ATTH	FWS	RAN	IKS
--	------	----	------	-----	-----	-----

Category	Total	Team Rank
Receiving Yards (season)	1,262 (2012)	1st
Receptions (season)	87 (2012)	2nd
Receiving Yards (career)	2,226	5th
Receptions (career)	143	T-6
Touchdown Receptions (career)	16	T-6
100+ Receiving Games (season)	7 (2012)	1st
100+ Receiving Games (career)	10	T-2

And just eight others have amassed more than 1,262 receiving yards. Matthews had another stellar performance in the regular season finale,

catching 10 passes for 144 yards and a TD in the victory at Wake Forest. In the effort, Matthews broke Boo Mitchell's 24-year-old team record

for receiving yards. Entering the Music City Bowl, Matthews is 10 receptions shy of the team and SEC record of 97 catches set by Keith Edwards in 1983.

Matthews is getting more recognition for his receiving achievements. Phil Steele's and CBSSportsline.com named the junior to their Third Team All-America Team. He also became a unanimous First Team All-SEC pick

#### MATTHEWS' TOP TOTALS

Rec. Yards	opponent, Date
170	at Florida, 11/5/2011
153	at Ole Miss, 11/10/2012
151	vs. Arkansas, 10/29/2011
147	vs. South Carolina, 8/30/2012
144	at Wake Forest, 11/24/2012
131	vs. Florida, 10/13/2012
131	vs. Kentucky, 11/12/2011
118	at Georgia, 9/22/2012
115	vs. Tennessee, 11/17/2012
112	vs. Massachusetts, 10/27/2012

11

by the coaches and Associated Press in early December.

Matthews ranks second in the SEC in receptions and receiving yards. He also leads all SEC receivers with a 109.6-yard average in SEC play.

The junior now ranks fifth on the Vanderbilt career receiving yardage list with 2,226 yards and tied for sixth with 143 career catches.

The 144-yard effort at Wake Forest was Matthews' seventh game this season of at least 100 receiving yards.

### VANDERBILT'S MATTHEWS & BOYD COMBO: SEC'S MOST PRODUCTIVE RECEIVING DUO

Wide receivers **Jordan Matthews** (Jr.) and **Chris Boyd** (R-So.) concluded the regular season as the SEC's most productive receiving duo.

Combined, Matthews and Boyd are averaging 168.2 receiving yards per game, 13.1 yards more than the Tennessee duo of Justin Hunter and

Cordarrelle Patterson (155.1 ypg). Texas A&M's combo of Mike Evans and Ryan Swope (152.6 ypg) ranks third in the conference.

In Vanderbilt's season finale at Wake Forest, Matthews and Boyd combined for 13 catches, 179 yards and one TD.

The Wake Forest performance by Matthews (10 catches, 144 yards, 1 TDs) and Boyd (3 catches, 35 yards) established them as the all-time leading Commodore receiving combo. The combined receiving yardage of 2,018 surpasses the former team record of 1,880 yards set by Chuck Scott and Keith Edwards in 1983.

Matthews also set a new Commodore record with 1,262 receiving yards, earning unanimous

First Team All-Southeastern Conference honors after the regular season.

Matthews trails only Cobi Hamilton of Arkansas in the SEC with 87 catches and 1,262 receiving yards. Matthews tops the league with a 109.6-yard receiving average in conference games.

Matthews' receiving totals also rank high among SEC single-season achievements. His 87-reception total is the eighth

highest single-season total in league history. His 1,262 receiving yards ranks No. 9 in SEC history. Boyd ranks 12th in the SEC with 43 catches and 756 receiving yards.

Matthews and Boyd both topped 100 receiving yards at Georgia on Sept. 22, becoming just the eighth Vandy duo to ever accomplish the feat.

### **RODGERS ENJOYING BEST YEAR AT QUARTERBACK**

Jordan Rodgers (R-Sr., QB) is arguably putting together the second finest season ever by a Vanderbilt senior quarterback.

In Vanderbilt's current six-game win streak, Rodgers is producing at a very high level while eliminating mistakes. During those six appearances, Rodgers is completing 63.1 percent of his passes (101-of-160), averaging 227.2 passing yards, and has thrown for 10 touchdowns.

Rodgers also has thrown just three INTs during the streak. In the season finale, Rodgers was 17-of-23 for 229 yards

and two TDs, leading Vanderbilt to a win at Wake Forest. He has thrown two TDs in each of his last five games.

For the season, Rodgers has set career highs in every stat category. He is 175-of-294 for 2,431 yards and 13 TDs.

His 59.5% completion percentage is the best by a Vanderbilt signal caller since Jay Cutler hit 61% as a junior in 2004.

Rodgers is also moving into select company among Vanderbilt quarterbacks. He ranks seventh in career total offense, amassing 4,429 yards (3,955 passing and 474 rushing) in just 18 career starts.

Rodgers also ranks fifth all-time among Commodore senior QBs with 2,431 yards. He needs 118 passing yards to move into second place all-time behind Cutler's 3,073-yard total in 2005. Rodgers is 10-8 as a starting quarterback at Vanderbilt.

#### CAREER TOTAL OFFENSE CHARTS

	Name	Rushing	Passing	Total Off.
1.	Jay Cutler, 2002-05	1,256	8,697	9,953
2.	Greg Zolman, 1998-01	-274	7,981	7,607
3.	Whit Taylor, 1979-82	420	6,307	6,727
4.	Eric Jones, 1986-88	1,211	5,029	6,240
5.	Kurt Page, 1981-84	-225	6,233	6,008
6.	Chris Nickson, 2005-08	1,463	3,406	4,869
7.	JORDAN RODGERS, 2011-	474	3,955	4,429

### PASSING YARDS BY SENIOR

<u>Player, Year</u>	Yards
1. Jay Cutler, 2005	3,073
2. Eric Jones, 1988	2,548
3. Greg Zolman, 2001	2,512
4. Whit Taylor, 1982	2,481
5. JORDAN RODGERS, 2012	2,431

### VANDERBILT'S SEC, NCAA RANKING

\*\*\*\*\*\*

Team Category		Avg.	SEC	NCAA
Scoring Offense		29.3	9	60
Total Offense		392.6	7	70
Rushing Offense	170.4	6	54	
Passing Offense	Passing Offense			69
Scoring Defense		18.3	5	15
Total Defense	326.4	5	17	
Rushing Defense	150.6	9	51	
Passing Defense		175.8	3	10
Net Punting		39.3	7	22
Punt Returns		10.5	6	35
Kickoff Returns		20.8	9	78
Turnover Margin		4 (-5)	10	T-85
Pass Efficiency		140.7	8	45
Def. Pass Efficier	псу	99.8	2	5
Penalties		6.3	8	72
Penalty Yards		47.8	8	48
3rd Down Conv.		35%	12	100
3rd Down Conv.	% (Defense)	32%	4	12
Red Zone Offens	е	73%	12	T-105
Red Zone Defens	e	83%	11	T-69
QB Sacks		2.3 (28)	7	36
QB Sacks Allowe	ed	1.9 (23)	5	T-61
Tackles for Loss		7.8 (93)	1	5
Pass Interception	าร	.7 (8)	10	T-87
Interceptions Th	rown	.4 (5)	3	T-10
First Downs		19.1	10	93
First Downs Allow	wed	17.7	4	15
Time of Possessi	on	29:57	6	59
Individual Cate		Avg.	SEC	
Individual Cate Zac Stacy	rushing yards	86.2	5	50
Zac Stacy	rushing yards all-purpose yards	86.2 103.5	5 7	50 87
	rushing yards all-purpose yards pass efficiency	86.2 103.5 140.2	5 7 9	50 87 45
Zac Stacy	rushing yards all-purpose yards pass efficiency passing yards	86.2 103.5 140.2 208.9	5 7 9 7	50 87 45 70
Zac Stacy Jordan Rodgers	rushing yards all-purpose yards pass efficiency passing yards total offense	86.2 103.5 140.2 208.9 226.9	5 7 9 7 7	50 87 45 70 64
Zac Stacy	rushing yards all-purpose yards pass efficiency passing yards total offense receptions	86.2 103.5 140.2 208.9 226.9 7.3 (87)	5 7 9 7 7 2	50 87 45 70 64 17
Zac Stacy Jordan Rodgers	rushing yards all-purpose yards pass efficiency passing yards total offense receptions receiving yards	86.2 103.5 140.2 208.9 226.9 7.3 (87) 105.2	5 7 9 7 7 2 2	50 87 45 70 64 17 6
Zac Stacy Jordan Rodgers Jordan Matthews	rushing yards all-purpose yards pass efficiency passing yards total offense receptions receiving yards all-purpose yards	86.2 103.5 140.2 208.9 226.9 7.3 (87) 105.2 117.7	5 7 9 7 7 2 2 4	50 87 45 70 64 17
Zac Stacy Jordan Rodgers	rushing yards all-purpose yards pass efficiency passing yards total offense receptions receiving yards all-purpose yards receptions	86.2 103.5 140.2 208.9 226.9 7.3 (87) 105.2 117.7 3.8 (46)	5 7 9 7 2 2 4 T-12	50 87 45 70 64 17 6 47
Zac Stacy Jordan Rodgers Jordan Matthews Chris Boyd	rushing yards all-purpose yards pass efficiency passing yards total offense receptions receiving yards all-purpose yards receptions receptions	86.2 103.5 140.2 208.9 226.9 7.3 (87) 105.2 117.7 3.8 (46) 63.0	5 7 9 7 2 2 4 T-12 12	50 87 45 70 64 17 6 47 90
Zac Stacy Jordan Rodgers Jordan Matthews Chris Boyd Brian Kimbrow	rushing yards all-purpose yards pass efficiency passing yards total offense receptions receiving yards all-purpose yards receptions receiving yards kickoff returns	86.2 103.5 140.2 208.9 226.9 7.3 (87) 105.2 117.7 3.8 (46) 63.0 20.7	5 7 9 7 2 2 4 T-12 12 10	50 87 45 70 64 17 6 47 90 82
Zac Stacy Jordan Rodgers Jordan Matthews Chris Boyd Brian Kimbrow Jonathan Krause	rushing yards all-purpose yards pass efficiency passing yards total offense receptions receiving yards all-purpose yards receptions receiving yards kickoff returns punt returns	86.2 103.5 140.2 208.9 226.9 7.3 (87) 105.2 117.7 3.8 (46) 63.0 20.7 11.2	5 7 9 7 2 2 4 T-12 10 4	50 87 45 70 64 17 6 47 90
Zac Stacy Jordan Rodgers Jordan Matthews Chris Boyd Brian Kimbrow Jonathan Krause Caleb Azubike	rushing yards all-purpose yards pass efficiency passing yards total offense receptions receiving yards all-purpose yards receptions receiving yards kickoff returns punt returns QB sacks	86.2 103.5 140.2 208.9 226.9 7.3 (87) 105.2 117.7 3.8 (46) 63.0 20.7 11.2 .3 (4)	5 7 9 7 2 2 4 T-12 12 10 4 T-21	50 87 45 70 64 17 6 47 90 82 20
Zac Stacy Jordan Rodgers Jordan Matthews Chris Boyd Brian Kimbrow Jonathan Krause Caleb Azubike Karl Butler	rushing yards all-purpose yards pass efficiency passing yards total offense receptions receiving yards all-purpose yards receptions receiving yards kickoff returns punt returns QB sacks tackles for loss	86.2 103.5 140.2 208.9 226.9 7.3 (87) 105.2 117.7 3.8 (46) 63.0 20.7 11.2 .3 (4) 1.0 (11.5)	5 7 9 7 2 2 4 T-12 12 10 4 T-21 T-21	50 87 45 70 64 17 6 47 90 82 20 T-88
Zac Stacy Jordan Rodgers Jordan Matthews Chris Boyd Brian Kimbrow Jonathan Krause Caleb Azubike	rushing yards all-purpose yards pass efficiency passing yards total offense receptions receptions receptions receiving yards kickoff returns punt returns QB sacks tackles for loss QB sacks	86.2 103.5 140.2 208.9 226.9 7.3 (87) 105.2 117.7 3.8 (46) 63.0 20.7 11.2 .3 (4) 1.0 (11.5) .5 (5.5)	5 7 9 7 2 2 4 T-12 12 10 4 T-21 T-11 T-11	50 87 45 70 64 17 6 47 90 82 20 T-88 T-97
Zac Stacy Jordan Rodgers Jordan Matthews Chris Boyd Brian Kimbrow Jonathan Krause Caleb Azubike Karl Butler Chase Garnham	rushing yards all-purpose yards pass efficiency passing yards total offense receptions receiving yards all-purpose yards receptions receiving yards kickoff returns punt returns QB sacks tackles for loss tackles for loss	86.2 103.5 140.2 208.9 226.9 7.3 (87) 105.2 117.7 3.8 (46) 63.0 20.7 11.2 .3 (4) 1.0 (11.5) .5 (5.5) 1.0 (11.5)	5 7 9 7 2 2 4 T-12 10 4 T-11 T-11 T-11	50 87 45 70 64 17 6 47 90 82 20 T-88
Zac Stacy Jordan Rodgers Jordan Matthews Chris Boyd Brian Kimbrow Jonathan Krause Caleb Azubike Karl Butler	rushing yards all-purpose yards pass efficiency passing yards total offense receptions receiving yards all-purpose yards receptions receiving yards kickoff returns QB sacks tackles for loss QB sacks tackles for loss interceptions	86.2 103.5 140.2 208.9 226.9 7.3 (87) 105.2 117.7 3.8 (46) 63.0 20.7 11.2 .3 (4) 1.0 (11.5) .5 (5.5) 1.0 (11.5) .2 (2)	5 7 9 7 2 2 4 T-12 12 10 4 T-11 T-11 T-11 T-11 T-20	50 87 45 70 64 17 6 47 90 82 20 T-88 T-97 T-88
Zac Stacy Jordan Rodgers Jordan Matthews Chris Boyd Brian Kimbrow Jonathan Krause Caleb Azubike Karl Butler Chase Garnham Andre Hal	rushing yards all-purpose yards pass efficiency passing yards total offense receptions receptions receptions receptions receiving yards kickoff returns QB sacks tackles for loss QB sacks tackles for loss interceptions passes defended	86.2 103.5 140.2 208.9 226.9 7.3 (87) 105.2 117.7 3.8 (46) 63.0 20.7 11.2 .3 (4) 1.0 (11.5) .5 (5.5) 1.0 (11.5) .2 (2) 1.1 (13)	5 7 9 7 2 2 4 T-12 10 4 T-11 T-11 T-11 T-11 T-20 3	50 87 45 70 64 17 6 47 90 82 20 T-88 T-97
Zac Stacy Jordan Rodgers Jordan Matthews Chris Boyd Brian Kimbrow Jonathan Krause Caleb Azubike Karl Butler Chase Garnham Andre Hal Kenny Ladler	rushing yards all-purpose yards pass efficiency passing yards total offense receptions receptions receptions receptions receiving yards kickoff returns QB sacks tackles for loss tackles for loss interceptions passes defended tackles	86.2 103.5 140.2 208.9 226.9 7.3 (87) 105.2 117.7 3.8 (46) 63.0 20.7 11.2 .3 (4) 1.0 (11.5) .5 (5.5) 1.0 (11.5) .2 (2) 1.1 (13) 7.3	5 7 9 7 2 2 4 T-12 12 10 4 T-11 T-11 T-11 T-11 T-20 3 12	50 87 45 70 64 17 6 47 90 82 20 T-88 T-97 T-88
Zac Stacy Jordan Rodgers Jordan Matthews Chris Boyd Brian Kimbrow Jonathan Krause Caleb Azubike Karl Butler Chase Garnham Andre Hal Kenny Ladler Rob Lohr	rushing yards all-purpose yards pass efficiency passing yards total offense receptions receptions receptions receptions receiving yards kickoff returns QB sacks tackles for loss tackles for loss interceptions passes defended tackles	86.2 103.5 140.2 208.9 226.9 7.3 (87) 105.2 117.7 3.8 (46) 63.0 20.7 11.2 .3 (4) 1.0 (11.5) .5 (5.5) 1.0 (11.5) .2 (2) 1.1 (13) 7.3 .9 (11)	5 7 9 7 2 2 4 T-12 12 10 4 T-11 T-11 T-11 T-11 T-12 3 12 T-14	50 87 45 70 64 17 6 47 90 82 20 T-88 T-97 T-88
Zac Stacy Jordan Rodgers Jordan Matthews Chris Boyd Brian Kimbrow Jonathan Krause Caleb Azubike Karl Butler Chase Garnham Andre Hal Kenny Ladler Rob Lohr Javon Marshall	rushing yards all-purpose yards pass efficiency passing yards total offense receptions receiving yards all-purpose yards receptions receiving yards kickoff returns QB sacks tackles for loss tackles for loss interceptions passes defended tackles tackles for loss tackles for loss tackles for loss	86.2 103.5 140.2 208.9 226.9 7.3 (87) 105.2 117.7 3.8 (46) 63.0 20.7 11.2 .3 (4) 1.0 (11.5) .5 (5.5) 1.0 (11.5) .2 (2) 1.1 (13) 7.3 .9 (11) 6.7	5 7 9 7 2 2 4 T-12 12 10 4 T-12 10 4 T-21 T-11 T-20 3 12 T-14 T-21	50 87 45 70 64 17 6 47 90 82 20 T-88 T-97 T-88
Zac Stacy Jordan Rodgers Jordan Matthews Chris Boyd Brian Kimbrow Jonathan Krause Caleb Azubike Karl Butler Chase Garnham Andre Hal Kenny Ladler Rob Lohr Javon Marshall Walker May	rushing yards all-purpose yards pass efficiency passing yards total offense receptions receptions receptions receptions receptions receiving yards kickoff returns 0B sacks tackles for loss tackles for loss interceptions passes defended tackles tackles for loss tackles for loss	86.2 103.5 140.2 208.9 226.9 7.3 (87) 105.2 117.7 3.8 (46) 63.0 20.7 11.2 .3 (4) 1.0 (11.5) .5 (5.5) 1.0 (11.5) .2 (2) 1.1 (13) 7.3 .9 (11) 6.7 .9 (10.5)	5 7 9 7 2 2 4 T-12 12 10 4 T-12 10 4 T-21 T-11 T-11 T-20 3 12 T-14 T-21 16	50 87 45 70 64 17 6 47 90 82 20 T-88 T-97 T-88
Zac Stacy Jordan Rodgers Jordan Matthews Chris Boyd Brian Kimbrow Jonathan Krause Caleb Azubike Karl Butler Chase Garnham Andre Hal Kenny Ladler Rob Lohr Javon Marshall Walker May Jared Morse	rushing yards all-purpose yards pass efficiency passing yards total offense receptions receptions receptions receptions receptions receiving yards kickoff returns 0B sacks tackles for loss tackles for loss interceptions passes defended tackles tackles for loss tackles for loss tackles for loss tackles for loss	86.2 103.5 140.2 208.9 226.9 7.3 (87) 105.2 117.7 3.8 (46) 63.0 20.7 11.2 .3 (4) 1.0 (11.5) .5 (5.5) 1.0 (11.5) .2 (2) 1.1 (13) 7.3 .9 (11) 6.7 .9 (10.5) .8 (9)	5 7 9 7 2 2 4 T-12 12 10 4 T-12 10 4 T-21 T-11 T-11 T-20 3 12 T-14 T-21 16 T-23	50 87 45 70 64 17 6 47 90 82 20 T-88 T-97 T-88
Zac Stacy Jordan Rodgers Jordan Matthews Chris Boyd Brian Kimbrow Jonathan Krause Caleb Azubike Karl Butler Chase Garnham Andre Hal Kenny Ladler Rob Lohr Javon Marshall Walker May	rushing yards all-purpose yards pass efficiency passing yards total offense receptions receptions receptions receptions receiving yards kickoff returns punt returns QB sacks tackles for loss tackles for loss tackles tackles for loss tackles tackles for loss tackles tackles for loss tackles for loss tackles for loss tackles for loss tackles for loss	86.2 103.5 140.2 208.9 226.9 7.3 (87) 105.2 117.7 3.8 (46) 63.0 20.7 11.2 .3 (4) 1.0 (11.5) .5 (5.5) 1.0 (11.5) .2 (2) 1.1 (13) 7.3 .9 (11) 6.7 .9 (10.5) .8 (9) .2 (2)	5 7 9 7 2 2 4 T-12 12 10 4 T-12 10 4 T-21 T-11 T-11 T-11 T-20 3 12 T-14 T-21 16 T-23 T-20	50 87 45 70 64 17 6 47 90 82 20 T-88 T-97 T-88
Zac Stacy Jordan Rodgers Jordan Matthews Chris Boyd Brian Kimbrow Jonathan Krause Caleb Azubike Karl Butler Chase Garnham Andre Hal Kenny Ladler Rob Lohr Javon Marshall Walker May Jared Morse Trey Wilson	rushing yards all-purpose yards pass efficiency passing yards total offense receptions receptions receptions recetiving yards kickoff returns punt returns QB sacks tackles for loss tackles for loss	86.2 103.5 140.2 208.9 226.9 7.3 (87) 105.2 117.7 3.8 (46) 63.0 20.7 11.2 .3 (4) 1.0 (11.5) .5 (5.5) 1.0 (11.5) .2 (2) 1.1 (13) 7.3 .9 (11) 6.7 .9 (10.5) .8 (9) .2 (2) .8 (9)	5 7 9 7 2 2 4 T-12 12 10 4 T-12 10 4 T-21 T-11 T-11 T-20 3 12 T-14 T-23 T-20 T-12	50 87 45 70 64 17 6 47 90 82 20 T-88 T-97 T-88
Zac Stacy Jordan Rodgers Jordan Matthews Chris Boyd Brian Kimbrow Jonathan Krause Caleb Azubike Karl Butler Chase Garnham Andre Hal Kenny Ladler Rob Lohr Javon Marshall Walker May Jared Morse	rushing yards all-purpose yards pass efficiency passing yards total offense receptions receptions receptions recetiving yards kickoff returns punt returns QB sacks tackles for loss tackles for loss	86.2 103.5 140.2 208.9 226.9 7.3 (87) 105.2 117.7 3.8 (46) 63.0 20.7 11.2 .3 (4) 1.0 (11.5) .5 (5.5) 1.0 (11.5) .2 (2) 1.1 (13) 7.3 .9 (11) 6.7 .9 (10.5) .8 (9) .2 (2) .8 (9) 1.6 (19)	5 7 9 7 2 2 4 T-12 10 4 T-12 10 4 T-21 T-11 T-11 T-20 3 12 T-14 T-21 16 T-23 T-20 T-12 3 3	50 87 45 70 64 17 6 47 90 82 20 T-88 T-97 T-88
Zac Stacy Jordan Rodgers Jordan Matthews Chris Boyd Brian Kimbrow Jonathan Krause Caleb Azubike Karl Butler Chase Garnham Andre Hal Kenny Ladler Rob Lohr Javon Marshall Walker May Jared Morse Trey Wilson	rushing yards all-purpose yards pass efficiency passing yards total offense receptions receptions receptions recetiving yards kickoff returns punt returns QB sacks tackles for loss tackles for loss	86.2 103.5 140.2 208.9 226.9 7.3 (87) 105.2 117.7 3.8 (46) 63.0 20.7 11.2 .3 (4) 1.0 (11.5) .5 (5.5) 1.0 (11.5) .2 (2) 1.1 (13) 7.3 .9 (11) 6.7 .9 (10.5) .8 (9) .2 (2) .8 (9)	5 7 9 7 2 2 4 T-12 12 10 4 T-12 10 4 T-21 T-11 T-11 T-20 3 12 T-14 T-23 T-20 T-12	50 87 45 70 64 17 6 47 90 82 20 T-88 T-97 T-88

# Team SEC Duo Combined Rec. Yards (ypg) VANDERBILT JORDAN MATTHEWS, CHRIS BOYD 168.2 Tennessee Justin Hunter, Cordarrelle Patterson 155.1 Texas A&M Mike Evans, Ryan Swope 152.6 Note: Receivers played in minimum of eight games 168.2

SEC'S TOP RECEIVING DUOS

2012 Franklin American Mortgage Music City Bowl Guide

#### VANDERBILT'S TOP CAREER RECEIVING DUOS **Combined Yards** Year Players (Yards) J. MATTHEWS, 1,262; C. BOYD, 756 2012 2,018 1983 C. Scott, 971; K. Edwards , 909 1,880 1,534 2001 D. Stricker, 1,079; M.J. Garrett, 455 1988 B. Mitchell, 1,213; S. Kosanvich, 296 1,509 2005 E. Bennett, 876; E. Davis, 619 1,495



### SPEAR HAVING ALL-SEC CAMPAIGN

**Carey Spear** (Jr., PK) has produced the best year ever by a Vanderbilt placekicker.

Voted Second Team All-SEC by sportswriters, Spear set a team record with 19 field goals during

the 2012 season. He ranked as the SEC's most accurate kicker, making 86.4 percent (19-of-22) on the year. Spear made his last 10 field goal attempts, incuding three beyond 47 yards. He also was perfect inside 43 yards – 14-of-14 – on the season. Spear's only misses are from 44, 46 and 51 yards.

In the finale, Spear earned SEC Co-Specialist of the Week honors by hitting two field goals of 50 yards or more, including a career-long 52 yarder.

Spear also set a new single-season team mark with 81 points scored.

## WILSON: FOUR INT. RETURNS FOR TDS

**Trey Wilson** (Sr., CB) is the Commodore all-time leader with four interception returns for touchdowns.

The product of Shreveport, La., needs one more return for a score to match the existing Southeastern Conference held by Tennessee's Jackie Walker (1969-71).

WILSON	'S TD R	RETURNS
--------	---------	---------

SPEAR'S TEAM RECORDS

Placekicking Rocord

Most Points Scored by Kicker

Most FGs in Season

\*\*\*\*\*

Record

19

81

Opponent/Date	Yards
UMass, 10/27/2012	17
Presbyterian, 9/15/2012	100
Ole Miss, 9/17/2011	52
Elon, 9/3/2011	21

Wilson has returned both of his interceptions this season for touchdowns. Wilson also tied a team record for the longest interception return with a 100-yard score against Presbyterian on Sept. 15, 2012.

He also had a 17-yard touchdown return against UMass on Oct. 27. Remarkably, Wilson has four scores on five career picks.

Wilson is one of just three Commodores who have returned multiple interceptions for touchdowns. The others are Dominique Morris (2002-04) and Jay Chesley (1972-75).

### **2013 VANDERBILT SCHEDULE RELEASED**

8

ĉ

C

Vanderbilt will open the 2013 football season at home against perennial SEC rival Ole Miss, the first of seven encounters scheduled on campus.

The Vanderbilt-Ole Miss game also serves as the first matchup of the year pairing SEC teams.

Later in the 2013 season, the 'Dores will entertain three SEC East foes in Vanderbilt Stadium: Missouri on Oct. 5, Georgia on Oct. 19 and Kentucky on Nov. 16.

2013 SCHEDULE			
Date	Opponent	Location	
3/31	OLĖ MISS	Nashville	
3/7	AUSTIN PEAY	Nashville	
9/14	South Carolina	a Columbia, S.C.	
9/21	UMass	Foxboro, Mass.	
9/28	UAB	Nashville	
I 0/5	MISSOURI	Nashville	
0/19	GEORGIA	Nashville	
0/26	Texas A&M	College Station, Tex.	
1/9	Florida	Gainesville, Fla.	
1/16	KENTUCKY	Nashville	
1/23	Tennessee	Knoxville	
1/30	WAKE FORES	T Nashville	

### NORMAN BROTHERS ON OPPOSING TEAMS

Vanderbilt's **Warren Norman** (R-Jr., RB) will face his younger brother, Art, when the Commodores and Wolfpack meet on New Year's Day.

The Commodore back has rushed for 75 yards on 21 carries as a redshirt junior. Art Norman is a sophomore defensive end who shares the North Carolina State team lead with 5.5 quarterback sacks.

### VANDERBILT-NC STATE COMPARISON

\*\*\*\*\*

	VANDY	NC STATE
TEAM RECORD	8-4	7-5
TOTAL POINTS	352	341
TOUCHDOWNS SCORED	42	44
POINTS ALLOWED	219	295
TOUCHDOWNS ALLOWED	24	36
FIRST DOWNS	229	260
Rushing	105	93
Passing	105	153
Penalty	19	14
RUSHING YARDAGE	2045	1403
Yards Gained Rushing	2381	1763
Yards Lost Rushing	[336]	[360]
RUSHING ATTEMPTS	483	446
AVERAGE PER RUSH	4.2	3.1
Average Per Game	170.5	116.9
TDs Rushing	22	11
PASSING YARDAGE	2666	3648
ATT-COMP-INT	323-191-5	428-248-16
AVERAGE PER PASS	8.3	7.1
Average Per Catch	14.0	12.4
Average Per Game	222.2	304.0
TDs Passing	15	30
TOTAL OFFENSE	4711	5051
TOTAL PLAYS	806	962
AVERAGE PER PLAY	5.8	5.3
Average Per Game	392.6	420.9
KICK RETURNS: #-YARDS	37-769	45-1052
AVERAGE KICK RETURN	20.8	23.4
PUNT RETURNS: #-YARDS	<b>35-366</b>	33-311
Average Punt Return INT RETURNS: #-Yards	10.5 <b>8-243</b>	9.4 <b>16-192</b>
Average Int. Return	<b>o-245</b> 30.4	12.0
FUMBLES-FUMBLES LOST	25-13	<b>26-14</b>
OPP. FUMBLES-FUMBLES REC		12-14
PENALTIES: #-YARDS	, 15-5 75-574	78-566
Average Per Game	47.8	42.8
PUNTS-YARDS	<b>56-2488</b>	<b>72-2788</b>
Average Per Punt	44.4	38.7
NET PUNT AVERAGE	39.3	35.9
TIME OF POSSESSION	<b>29:57</b>	30:45
3RD-DOWN CONVERSIONS	60/174	82/211
3rd Down Pct.	34%	39%
4TH-DOWN CONVERSIONS	14/26	14/26
4тн Down Pct.	54%	54%
<b>QB SACKS-Yards</b>	28-176	32-219
<b>QB SACKS ALLOWED-YARDS</b>	23-173	36-233
FG MADE/ATTEMPTS	19/22	12/21
AVG. HOME ATTENDANCE	37,860	54,110

### VANDERBILT: ACROSS-THE-BOARD ATHLETIC SUCCESS

In 2011 and 2012, no Division I athletic program has enjoyed greater all-around success with its four revenue sports than Vanderbilt.

With the Commodores securing a Franklin American Mortgage Music City Bowl bid after their 8-4 campaign, Vanderbilt is the only school in Division I sports over the last two years to witness its men's and women's basketball teams and baseball squad making NCAA postseason appearances and its football team participating in bowl games.

### **'DORES 7-1 UNDER FRANKLIN IN NON-SEC REGULAR SEASON**

The Commodores have defeated seven of nine non-conference opponents during James Franklin's two-year tenure.

\*

 $\star \star \star$ 

\*

In its latest non-SEC encounter, Vanderbilt earned a 55-21 road victory over Wake Forest from the Atlantic Coast Conference. Under Franklin, the

Commodores are 7-1 in regular season, non-

14

### VANDERBILT RESULTS VS. NON-SEC TEAMS

#### Non-SEC Opponents (W/L)

Year 2012 Northwestern (L), Presbyterian (W), Massachusetts (W), Wake Forest (W) 2011 Elon (W), Connecticut (W), Army (W), Wake Forest (W), Cincinnati (L) 2010 Northwestern (L), Connecticut (L), Eastern Michigan (W), Wake Forest (L) 2009 Western Carolina (W), Rice (W), Army (L), Ga. Tech (L) 2008 Miami Ohio (W), Rice (W), Duke (L), Wake Forest (L), Boston College (W) 2007 Richmond (W), Eastern Michigan (W), Miami Ohio (W) Wake Forest (L) 2006 Michigan (L), Tennessee State (W), Temple (W) 2005 Wake Forest (W), Richmond (W), Middle Tennessee (L) 2004 Navy (L), Rutgers (L), Eastern Kentucky (W) Chattanooga (W), TCU (L), Georgia Tech (L), Navy (L) 2003

SEC games. They were 4-0 in 2011, the first time since 1994 that Vanderbilt registered an unblemished nonconference record. The AutoZone Liberty Bowl loss in 2011 also came against a non-SEC member.

This year, the Commodores are 3-1 in non-SEC games, and have outscored the four foes by a combined 175-51 margin.

Besides Wake Forest, the Commodores have topped Massachusetts (49-7, Oct. 27) and Presbyterian (58-0, Sept. 15) in Vanderbilt Stadium, and lost at Northwestern (23-13, Sept. 8) in non-SEC games.

### FULLBACK MARC PANU – RECENT YOUTUBE SENSATION

On Aug. 10, James Franklin surprised fourth-year player Marc Panu (FB, Mableton, Ga.) by presenting the walk-on with a full scholarship for 2012-13. Franklin broke the news to Panu in a team meeting and the moment was captured for posterity, however no one imagined the amount of attention the moment would garner.

Within one week, the video of the announcement had received over 350,000 views on YouTube, while Panu and Franklin had been interviewed by media outlets ranging from The Tennessean to FOX News.

When Franklin arrived at Vanderbilt for the 2012 season, Panu moved to fullback. He has played in 24 straight games during the 2011-12 season, seeing action as a short-yardage blocker and special teams contributor. He began at Vanderbilt as a walk-on LB/DE and was named defensive scout team MVP as a sophomore.

### Johnson, Lohr Top Squad With 37 Career Starts

Two Vanderbilt veterans - Wesley Johnson (R-Jr., OL) and Rob Lohr (R-Sr., DT) - pace all active Commodore position players with 37 career starts.

Johnson has started every game of his Commodore career, seeing assignments at center, guard and tackle. Lohr also has started every game of the last three years.

One specialist, Richard Kent (R-Sr.), also has been the team's primary punter for 37 consecutive games.

Two other Commodore veterans, Ryan Seymour (R-Sr., OL) and Zac Stacy (Sr., RB) have more than 30 starts. Seymour and Stacy will be making their 35th and 34th starts, respectively, at the bowl.

Here's a list of active Commodores with at least 10 career starts follows:

Player	Career Starts
• Wesley Johnson (R-Jr, (	
<ul> <li>Richard Kent (R-Sr., pun</li> </ul>	ter) 37
• Rob Lohr (R-Sr., DT)	37
• Ryan Seymour (R-Sr., Ol	_) 34
<ul> <li>Zac Stacy (Sr., RB)</li> </ul>	33
• Ryan Fowler (R-Sr., PK)	28
• Kenny Ladler (Jr., safety	r) 26
<ul> <li>Trey Wilson (Sr., DB)</li> </ul>	26
• Jordan Matthews (Jr., V	VR) 24
• Colt Nichter (R-Sr., DT)	22
• Jonathan Krause (Jr., W	/R) 22
• Archibald Barnes (R-Sr.	, LB) 21
<ul> <li>John Cole (Grad., WR)</li> </ul>	21
• Walker May (R-Jr., DE)	21
• Chris Boyd (R-So., WR)	20
• Chase Garnham (Jr., LB)	) 20
• Javon Marshall (R-Jr., s	afety) 19
• Jordan Rodgers (R-Sr., (	1B) 18
• Johnell Thomas (R-Sr., I	DE) 17
• Eddie Foster (R-Sr., DB)	16
• Josh Jelesky (R-Sr., OL)	15
• Andrew Bridges (R-So.,	OL) 14
• Andre Hal (Jr., CB)	14
• Warren Norman (R-Jr., I	RB) 13
• Austin Monahan (Grad.,	TE) 13
<ul> <li>Karl Butler (Jr., LB)</li> </ul>	12
• Carey Spear (Jr., PK)	12

### How Former Commodores Are Performing in the NFL

		5
<u>Player</u>	NFL Team	Notes
Earl Bennett, WR	Chicago Bears	Bennett is working as Bears's No. 2 receiver. Has nearly 150 catches, 2,000 receiving yards in five years.
Brandon Barden, TE	Tennessee Titans	Rookie was named to Titans' active roster in mid-December. Member of Titans' practice squad since August.
Jay Cutler, QB	Chicago Bears	Fourth-year starter pushing Bears toward playoff spot. Has more than 20,000 passing yards, 125 TDs in career.
Tim Fugger, LB	Arizona Cardinals	Released by Indianapolis in early October, rookie LB signed to Cardinals' practice squad in late Octobert
Myron Lewis, CB	Tampa Bay Bucs	Second-year CB was placed on injured reserve Dec. 10. Saw action on special teams and as CB in 11 games.
D.J. Moore, CB	Chicago Bears	Fourth-year nickel back seeing more minutes late in season. Moore has 10 interceptions during his career.
Casey Hayward, CB	Green Bay Packers	Rookie is playing at a very high level. A starter as Packer CB, Hayward ranks among NFL interception leaders.
Sean Richardson, S	Green Bay Packers	Rookie free agent has played in eight games this season for Packers as a special teams contributor.
Thomas Welch, OT	Buffalo Bills	Signed as a free agent in November, Welch saw his first action as a Buffalo offensive lineman on Dec. 10.
Chris Williams, OL	St. Louis Rams	The former Chicago Bears' offensive guard-tackle signed with the St. Louis Rams in early October.

\*\*\*\*\*\*



### NINE FIRST-TIME STARTERS THIS YEAR

Nine Commodore players have earned their initial career starts this season, including **Jake Bernstein** (R-So., OL), who started at guard in the team's win over UMass on Oct. 27.

Bernstein is one of six offensive players who have enjoyed their initial starting assignments. **Austyn Carta-Samuels** (R-Jr., QB) started against Presbyterian. A pair of sophomores, **Joe Townsend** and **Spencer Pulley**, have enjoyed multiple starts on the offensive line at center. Two redshirt freshmen, **Kris Kentera** and **Steven Scheu**, have started at tight end.

Three defensive players have made their first starts: **Eric Samuels**, (Sr., safety), **Karl Butler** (R-Jr., LB) and **Jared Morse** (Jr., DT).

## FOUR TRUE FRESHMEN HAVE PLAYED

The Commodores have played four members of a talented true freshman class this season: DE **Caleb Azubike**, LB **Darreon Herring**, RB **Brian Kimbrow** and LB **Jake Sealand**.

Azubike set a true freshman team record with four QB sacks among 18 total tackles. Herring has posted 30 tackles, an interception and forced fumble. Kimbrow ranks second on the team with 415 rushing yards and three TDs, and has averaged 20.6 yards as a kick returner. Sealand has 23 tackles and a forced fumble.

### **22 FIRST-TIME CONTRIBUTORS THIS YEAR**

Twenty-two underclassmen have experienced their initial action in a Commodore uniform midway through the 2012 season.

First-time defensive players include **Caleb Azubike** (Fr., DE), **Darien Bryant** (R-Fr., DE), **Larry Franklin** (R-Fr., LB), **Josh Gregory** (R-Fr., DB), **Conor Hart** (R-Fr., DT), **Darreon Herring** (Fr., LB), **Casey Hughes** (So., LB), **Derek King** (R-Fr., DB), **Jahmel McIntosh** (R-Fr., safety), **Jake Sealand** (Fr., LB), **Jimmy Stewart** (R-Fr., DE), **Kellen Williams** (R-Fr., LB) and **Andrew Williamson** (R-Fr., safety).

First-time players on offense are Jake Bernstein (R-Fr., OL), Josh Grady (R-Fr., WR), Kris Kentera (R-Fr., TE), Brian Kimbrow (Fr., RB), Jacquese Kirk (R-Fr., WR), James Lewis (R-Fr., OL), Steve Monk (R-Fr., WR), Steven Scheu (R-Fr., TE) and John Townsley (R-Jr., QB).

Kentera, Scheu and Bernstein have also earned starting assignments.

### HILLENMEYER: TEAM'S 2012 SEC LEGEND

Former All-Southeastern Conference linebacker **Hunter Hillenmeyer** was Vanderbilt's selection to the 2012 Class of SEC Football Legends.

Hillenmeyer, a native of Nashville, who went on to enjoy an eight-year career with the Chicago Bears, was honored Nov. 30-Dec. 1 in Atlanta.

Hillenmeyer topped the NCAA with 168 total tackles as a senior linebacker in 2002. He also paced the SEC the same year with 116 solo tackles.

A 23-game career starter, Hillenmeyer also was a superb student-athlete. In 2002, he was selected as one of six Division I-A National Scholar Athletes.

Hillenmeyer is the 19th former Vanderbilt standout recognized as a SEC Legend during SEC Championship week. The others are:

2011 Corey Harris, DB/RB, 1988-91 2002 Jim Arnold, punter, 1979-82 2010 Corey Chavous, DB, 1994-97 2001 Will Wolford, OT, 1982-85 Jamie Duncan, LB, 1995-97 Herb Rich, RB, 1946-49 2009 2000 2008 Shelton Quarles, LB, 1990-93 1999 Bob Werckle, OT, 1947-51 Charley Horton, RB, 1952-55 2007 Chuck Scott, WR/TE, 1981-84 1998 2006 Eric Jones, QB, 1986-88 1997 Bucky Curtis, WR, 1947-50 Chris Gaines, LB, 1984-87 1996 John Hall, OL, 1951-54 2005 2004 Boo Mitchell, WR, 1985-88 Bob Asher, OT, 1967-69 1995 2003 Whit Taylor, QB, 1979-82 1994 Bill Wade, QB, 1949-51

### VANDERBILT PLAYER PARTICIPATION

\*

VANDENDILI F	LA		ANTI			
		2012		Career	Co	nsecutive
		Games	2012	Games	Career	Career
<u>Player</u>		Played	Starts	Played	Starts	Starts
Caleb Azubike	DE	12	-	12	-	-
Robby Barbieri Archibald Barnes	LB LB	1 12	- 12	4 48	- 21	- 21
Jake Bernstein		11	5	40	5	5
Chris Boyd	WR	12	12	25	20	19
Andrew Bridges	OL	11	9	24	14	-
Darien Bryant	DE	8	-	8	-	-
Karl Butler	LB	12	12	37	12	12
Austyn Carta-Samuels	QB	5	1	5	1	-
Steven Clarke	CB	10	-	35	-	-
John Cole Barron Dixon	WR DT	3 12	-	30 20	21	-
Andrew East	SN	12	-	20 25	-	-
Eddie Foster	CB	11	-	47	16	-
Ryan Fowler	PK	9	-	41	28	-
Larry Franklin	LB	12	-	12	-	-
Chase Garnham	LB	12	12	36	20	12
Blake Gowder	LB	3	-	3	-	-
Josh Grady	WR	12	1	12	1	-
Josh Gregory	DB	2	-	2	-	-
Andre Hal Conor Hart	CB DT	12 9	12	37 9	14	12
Darreon Herring	LB	12	-	12	-	
Casey Hughes	S	12	-	12	-	-
Wesley Johnson	0Ľ	12	12	37	37	37
Josh Jelesky	0L	10	10	44	15	3
Richard Kent	Р	12	12	37	37	37
Kris Kentera	TE	11	4	11	4	-
Brian Kimbrow	RB	12	-	12	-	-
Derek King	CB	9 2	-	9	-	-
Jacquese Kirk Jonathan Krause	WR WR	12	- 7	2 37	- 22	-
Kenny Ladler	S	11	11	36	26	8
Fitz Lassing	FB	12	4	35	8	1
James Lewis	0L	4	-	4	-	-
Rob Lohr	DT	12	12	49	37	37
Javon Marshall	S	12	12	31	19	13
Jordan Matthews	WR	12	12	36	24	15
Walker May	DE	12	12	32	21	19
Jahmel McIntosh Austin Monahan	S TE	9 11	-	9 44	- 13	-
Steve Monk	WR	1	-	1	-	-
Jared Morse	DT	12	6	12	6	-
Colt Nichter	DT	9	6	38	22	2
Warren Norman	RB	8	-	28	13	-
Marc Panu	FB	12	-	35	-	-
Trent Pruitt	WR	7	-	10	-	-
Spencer Pulley	OL	4	4	12	4	-
Jordan Rodgers Eric Samuels	QB S	11 11	11 1	24 43	18 1	9
Steven Scheu	TE	11	8	43	8	-
Jake Sealand	LB	8	-	8	-	-
Jerron Seymour	RB	-	-	13	-	-
Ryan Seymour	0L	12	12	45	34	14
Jimmy Stewart	DE	10	-	10	-	-
Carey Spear	PK	12	12	37	12	12
Zac Stacy	RB	12	12	44	33	25
Wesley Tate	WR	12	-	36	4	-
Vince Taylor Johnell Thomas	DT DE	12 12	- 12	24 45	- 17	- 12
Joe Townsend	OL	12	8	45 16	8	6
John Townsley	QB	10	-	10	-	-
Dillon van der Wal	TE	7	-	19	-	-
Chase White	ÓL	12	-	23	4	-
Kellen Williams	LB	6	-	6	-	-
Andrew Williamson	S	12	-	12	-	-
Trey Wilson	CB	12	12	49	26	25
Kyle Woestmann	DE	12	-	25	-	-

### **CAREER TOTAL OFFENSE**

	Quarterbacks	Yards (plays)	Years
1.	Jay Cutler	9,953 (1,695)	2002-05
2.	Greg Zolman	7,607 (1,384)	1998-2001
3.	Whit Taylor	6,727 (1,347)	1979-82
4.	Eric Jones	6,240 (1,050)	1986-88
5.	Kurt Page	6,008 (1,052)	1981-84
6.	Chris Nickson	4,812 (878)	2005-08
7.	Jordan Rodgers	4,429 (705)	2011-
8.	Damian Allen	3,888 (940)	1994-97
9.	Larry Smith	3,741 (880)	2008-11
10.	Marcus Wilson	3,504 (764)	1989-92

#### **CAREER PASSING YARDAGE**

	Quarterbacks	Atts-Comp-TDs	<b>Yards</b>
1.	Jay Cutler, 2002-05	1,242-710-59	8,697
2.	Greg Zolman, 1998-200	1 1,156-596-41	7,981
3.	Whit Taylor, 1979-82	1,016-555-41	6,307
4.	Kurt Page, 1981-84	936-531-35	6,233
5.	Eric Jones, 1986-88	661-365-32	5,029
6.	Jordan Rodgers, 2011-	510-283-22	3,955
7.	Damian Allen, 1994-97	699-307-17	3,704
8.	John Gromos, 1985, 87-	-89 580-297-17	3,514
9.	Chris Nickson, 2005-08	538-347-29	3,406
10	Bill Wade 1949-51	437-201-31	3 397

### **CAREER PASS COMPLETIONS**

	Quarterbacks	Completions	Year
1.	Jay Cutler	710	2002-05
2.	Greg Zolman	596	1998-2001
3.	Whit Taylor	555	1979-82
4.	Kurt Page	531	1981-84
5.	Eric Jones	365	1986-88
6.	Chris Nickson	347	2005-08
7.	Larry Smith	310	2008-11
8.	Damian Allen	307	1994-97
9.	John Gromos	297	1985, 87-89
10	Jordan Rodgers	283	2011-

### **CAREER PASS ATTEMPTS**

_(	luarterbacks	Pass Atts.	Year
1.	Jay Cutler	1,242	2002-05
2.	Greg Zolman	1,156	1998-2001
3.	Whit Taylor	1,016	1979-82
4.	Kurt Page	936	1981-84
5.	Damian Allen	699	1994-97
6.	Eric Jones	661	1986-88
7.	Larry Smith	631	2008-11
8.	John Gromos	580	1985, 87-89
9.	Chris Nickson	538	2005-08
10.	Jordan Rodgers	510	2011-

#### **CAREER RUSHING**

Running Backs	Atts	Yds	Avg 1	<b>D</b> s
1. Zac Stacy, 2009-	556	3,036	5.5	29
3. Frank Mordica, 1976-79	546	2,632	4.8	18
4. Carl Woods, 1983-86	619	2,490	4.0	15
5. Jamie O'Rourke, 1971-74	498	2,202	4.4	20
6. Jermaine Johnson, 1993-95	486	2,152	4.4	13
7. Jared McGrath, 1997-2000	492	2,151	4.4	9
8. Lonnie Sadler, 1972-75	569	2,096	3.7	8
9. Rodney Williams, 1998-2001	452	2,021	4.5	16
T-10. C. Jackson-Garrison, 2004-07	410	1,814	4.4	18
T-10. Everett Crawford, 1984-87	395	1,814	4.6	12

#### CAREER TOTAL OFFENSE

	Quarterbacks	Total Off.	Year
1.	Jay Cutler	3,288	2005
2.	Kurt Page	3,034	1983
3.	Eric Jones	2,853	1988
4.	Chris Nickson	2,779	2006
5.	Whit Taylor	2,679	1982
6.	Jay Cutler	2,646	2003
7.	Eric Jones	2,619	1987
8.	Greg Zolman	2,504	2001
9.	Jordan Rodgers	2,496	2012
10.	Greg Zolman	2,441	2000

#### SINGLE-SEASON PASSING: SENIOR

Seniors	Yards
Jay Cutler, 2005	3,073
Eric Jones, 1988	2,548
Greg Zolman, 2001	2,512
Whit Taylor, 1982	2,481
Jordan Rodgers, 2012	2,431
Kurt Page, 1984	2,405
John Gromos, 1989	1,744
Damian Allen, 1997	1,544
David Lee, 1974	1,173
Marcus Wilson, 1992	1,030
	Jay Cutler, 2005 Eric Jones, 1988 Greg Zolman, 2001 Whit Taylor, 1982 Jordan Rodgers, 2012 Kurt Page, 1984 John Gromos, 1989 Damian Allen, 1997 David Lee, 1974

#### SINGLE-SEASON RUSHING YARDS

	Running Backs	No.	Yds	Avg.	TDs
1.	Zac Stacy, 2011	201	1,193	5.9	14
2.	Corey Harris, 1991	229	1,103	4.8	4
3.	Jermaine Johnson, 1995	267	1,072	4.0	4
4.	Frank Mordica, 1978	173	1,065	6.2	8
5.	Zac Stacy, 2012	182	1,034	5.7	9
6.	Jamie O'Rourke, 1974	201	933	4.6	12
7.	Jermaine Johnson, 1994	167	877	5.3	7
8.	Doug Mathews, 1969	167	849	5.1	4
9.	Frank Mordica, 1979	162	830	5.1	6
10.	Kwane Doster, 2002	160	798	5.0	3

### SINGLE-SEASON RUSHING: SENIOR

	Seniors	<u>Yards</u>
1.	Corey Harris, 1991	1,103
2.	Zac Stacy, 2012	1,034
3.	Jamie O'Rourke, 1974	933
4.	Doug Matthews, 1969	849
5.	Frank Mordica, 1979	830
6.	Tom Moore, 1959	676
7.	Lew Thomas, 2001	675
8.	Herb Rich, 1949	668
9.	Everett Crawford, 1987	621
10.	Tony Jackson, 1993	590

#### SINGLE-SEASON RECEPTIONS: JUNIOR Juniors Yards

87

44 42

	Juniors	Yaı
T-1.	Jordan Matthews, 2012	
T-1.	Keith Edwards, 1983	
3.	Earl Bennett, 2007	
4.	Chuck Scott, 1983	
5.	Brad Gaines, 1988	
6.	Dan Stricker, 2001	
7.	Allama Matthews, 1981	
8.	Norman Jordan, 1981	
9.	Curt Chesley, 1969	
10.	Ernie Goolsby, 1981	

### SINGLE-SEASON RECEPTIONS: SOPH.

		Sophomores	<u>Yards</u>
	1.	Earl Bennett, 2006	82
	2.	Dan Stricker, 2000	61
	3.	Everett Crawford, 1985	50
	4.	Martin Cox, 1977	48
	5.	Chris Boyd, 2012	46
	T-6.	Carl Parker, 1985	45
	T-6.	Corey Harris, 1989	45
	8.	Keith Edwards, 1982	43
	T-9.	Erik Davis, 2003	41
•	T-9.	Jordan Matthews, 2011	41

#### SINGLE-GAME PUNTING AVERAGE

	Player, Opponent	Year
1.	Ricky Anderson, 1984	48.2
2.	Bill Marinangel, 1996	46.6
3.	Jim Arnold, 1982	45.8
4.	Richard Kent, 2012	44.8
5.	Jim Arnold, 1980	44.2

#### SINGLE-SEASON POINTS SCORED-KICKER

	Player, Opponent	Year
1.	Carey Spear, 2012	81
2.	Ricky Anderson, 1982	73
3.	Johnny Clark, 1987	70
4.	Bryant Hahnfeldt, 2008	69
5.	Ryan Fowler, 2009	68

#### LONGEST INTERCEPTION RETURNS

Yds	Player, Opponent	Year
100	Trey Wilson, vs. Presbyterian	2012
100	Archibald Barnes, vs. Tennessee	2011
98	John Gamble, vs. Citadel	1966
95	David Ray, vs. Tulane	1958
86	Danny Byers, vs. Tennessee	1953
79	Ryan Hamilton, vs. Ole Miss	2008
66	Jay Chesley, vs. Ole Miss	1974
66	Lee Nalley, vs. Marshall	1948
	<b>100</b> 100 98 95 86 79 66	100Trey Wilson, vs. Presbyterian100Archibald Barnes, vs. Tennessee98John Gamble, vs. Citadel95David Ray, vs. Tulane86Danny Byers, vs. Tennessee79Ryan Hamilton, vs. Ole Miss66Jay Chesley, vs. Ole Miss

#### LONGEST RUSH

	Yds	s Player, Opponent	Year
1.	90	Zac Stacy, at Wake Forest	2012
2.	86	Zac Stacy, vs. Presbyterian	2012
3.	81	Bill Marinangel, Alabama	1996
T-4.	80	Rand Dixon, at Cincinnati	1934
T-4.	80	Zealand Thigpen, vs. LSU	1948
T-4.	80	Van Heflin, at Air Force	1979
T-4.	80	Warren Norman, at Ole Miss	2010
8.	79	Frank Mordica, vs. Alabama	1978
9.	78	Jermaine Johnson, vs. S. Carolina	1994

### SINGLE-GAME RUSHING YARDS

	<u>Yds</u>	Player, Opponent	Year
1.	321	Frank Mordica, vs. Air Force	1978
2.	214	Doug Mathews, at Tulane	1969
3.	198	Zac Stacy, vs. Army	2011
T-4.	187	Frank Mordica, vs. Citadel	1979
T-4.	187	Jamie O'Rourke, at Tulane	1971
6.	184	Zac Stacy, at Wake Forest	2011
T-7.	180	Zac Stacy, at Wake Forest	2012
T-7.	180	Corey Harris, at Army	1991
9.	177	Jermaine Johnson, vs. Georgia	1994
10.	174	Zac Stacy, vs. Presbyterian	2012

# DEPTH CHART: DEC. 18

Ρ



\*\*\*\*\*\* \*\*\*\*\*\* \*



Bob Shoop Def. Coordinator (box)



George Barlow Def. Backs (field)



Brent Pry Linebackers (field)



Sean Spencer Defensive Line (field)



John Donovan Off. Coordinator (box)

VANDERBILT OFFENSE
--------------------

WR	80	Chris Boyd	6-4, 205, R-So.	DE
	19	Jacquese Kirk	6-0, 175, R-Fr.	
WR	87	Jordan Matthews	6-3, 205, Jr.	
	9	Trent Pruitt	5-9, 175, R-So.	DT
WR	17	Jonathan Krause	5-11, 184, Jr.	
	7	Josh Grady	6-0, 188, R-Fr.	NT
QB	11	Jordan Rodgers	6-1, 212, R-Sr.	
	6	Austyn Carta-Samuels	6-1, 220, R-Jr.	
ΤВ	2	Zac Stacy	5-9, 210, Sr.	DE
	24	Wesley Tate	6-1, 215, R-Jr.	
	25	Brian Kimbrow	5-8, 180, Fr.	
	5	Warren Norman	5-10, 205, R-Jr.	OLB
FB	38	Fitz Lassing	6-3, 240, Jr.	
	45	Marc Panu	6-1, 240, R-Jr.	MLB
ΤE	82	Kris Kentera	6-4, 230, R-Fr.	
-0r-	81	Steven Scheu	6-5, 260, R-Fr.	OLB
	86	Austin Monahan	6-6, 252, Grad.	
OT	62	Ryan Seymour	6-5, 300, R-Sr.	СВ
	52	Andrew Bridges	6-6, 275, R-So.	
OG	53	Jake Bernstein	6-4, 295, R-Fr.	
	73	Chase White	6-5, 290, R-Jr.	SS
С	57	Joe Townsend	6-4, 305, So.	
	71	Adam Butler	6-4, 290, Fr.	FS
OG	69	Josh Jelesky	6-5, 295, Grad.	
	73	Chase White	6-5, 290, R-Jr.	СВ
OT	67	Wesley Johnson	6-5, 285, R-Jr.	
	52	Andrew Bridges	6-6, 275, R-So.	

### VANDERBILT DEFENSE


	98	Johnell Thomas	6-0, 250, R-Sr.
	55	Caleb Azibuke	6-4, 250, Fr.
	54	Jimmy Stewart	6-4, 240, R-Fr.
	84	Rob Lohr	6-4, 290, R-Sr.
	53	Vince Taylor	6-2, 312, R-So.
	58	Colt Nichter	6-1, 288, R-Sr.
	97	Jared Morse	6-2, 304, Jr.
	44	Barron Dixon	6-4, 302, So.
	90	Walker May	6-5, 250, R-Jr.
	92	Kyle Woestmann	6-3, 255, R-So.
	56	Darien Bryant	6-4, 230, R-Fr.
}	15	Archibald Barnes	6-4, 235, R-Sr.
	35	Darreon Herring	6-2, 220, Fr.
3	36	Chase Garnham	6-3, 234, Jr.
	13	Jake Sealand	6-2, 220, Fr.
}	28	Karl Butler	6-1, 215, Jr.
	30	Larry Franklin	6-0, 210, R-Fr.
	23	Andre Hal	6-0, 184, Jr.
	12	Steven Clarke	5-10, 195, Jr.
	33	Derek King	5-11, 196, R-Fr.
	31	Javon Marshall	5-10, 195, R-Jr.
	22	Eric Samuels	6-0, 200, Sr.
	1	Kenny Ladler	6-1, 205, Jr.
	32	Andrew Williamson	6-1, 205, R-Fr.
	8	Trey Wilson	5-11, 192, Sr.
	16	Eddie Foster	5-10, 172, Sr.

#### SPECIA EAMS VANDERBILT

- **Richard Kent** 94 48 **Ryan Fowler** РΚ 39 **Carey Spear Ryan Fowler** 48 HOL 11 **Jordan Rodgers** 
  - 94 **Richard Kent**



Charles Bankins Special teams/TEs (field)





Josh Gattis Wide Receivers (field)

SN	34	Andrew East
КО	39	Carey Spear
KOR	23	Andre Hal
	25	Brian Kimbrow
PR	17	Jonathan Krause
	87	Jordan Matthews

Herb Hand

Offensive Line (field)

6-2, 230, R-So.

5-10, 190, Jr.

6-0, 184, Jr.

5-8, 180, Fr.

5-11, 184, Jr.

6-3, 205, Jr.

Ricky Rahne Quarterbacks (box)

5V<

# **2012 VANDERBILT ROSTER**

\*\*\*\*\*

OFFELICE			No.	Name	Pos.	Ht.	Wt.	Year	CL	Hometown/High School (Other)
OFFENSE	<b>BY POSITIO</b>	Ν	1	Kenny Ladler	S	6-1	205	Jr.	2L	Stone Mtn., Ga./Stephenson
			2	Zac Stacy	RB	5-9	210	Sr.	3L	Centreville, Ala./Bibb County
QUARTERBA	ACKS		3	Jerron Seymour	RB	5-7	190	So.	1L	Hialeah, Fla./Hialeah
4 Patto	on Robinette	Fr.	4	, Patton Robinette	QB	6-4	204	Fr.	HS	Maryville, Tenn./Maryville
6 A.Ca	rta-Samuels	R-Jr.	5*	Torren McGaster	CB	6-0	185	Fr.	HS	Daphne, Ala./Daphne
11 Jorda	an Rodgers	R-Sr.	5	Warren Norman	RB	5-10	205	R-Jr.	2L	Stone Mtn., Ga./Chamblee
	Townsley	Sr.	6	Austyn Carta-Samu	els QB	6-1	220	R-Jr.	TR	San Jose, Calif./Bellarmine
	Colbert	So.	7	Josh Grady	WR	6-0	188	R-Fr.	RS	Tampa, Fla./Armwood
			8	Trey Wilson	CB	5-11	192	Sr.	3L	Shreveport, La./Evangel Christian
RUNNING B	BACKS		9	Trent Pruitt	WR	5-9	175	R-So		Fitzgerald, Ga./Fitzgerald
2 Zac S	Stacy	Sr.	10	Cory Batey	WR	6-0	205	Fr.	HS	Nashville, Tenn./Ensworth
3 Jerro	on Seymour	So.	11*	Harding Harper	LB	6-2	230	Fr.	HS	Montgomery, Ala./Carver
5 Warr	en Norman	R-Jr.	11 12	Jordan Rodgers Steven Clarke	QB	6-1 5-10	212 195	R-Sr. Jr.	1L 2L	Chico, Calif./Pleasant Valley
24 Wesl	ey Tate	R-Jr.	12	Jake Sealand	CB LB	5-10 6-2	220	Jr. Fr.	HS	Lauderdale Lakes, Fla./Anderson
	n Kimbrow	Fr.	13	John Townsley	0.B	6-2 6-4	220	гı. Sr.	SQ	Tucker, Ga./Tucker Upper Arlington, Ohio/Upper Arlington
29 Will F	Fritz	Fr.	14	Archibald Barnes	LB	0-4 6-4	205	R-Sr.	3U 3L	Tampa, Fla./Berkeley Prep
-	n Clayton	Jr.	15*	Tip McKenzie	WR	0-4 5-8	175	Fr.	HS	Natchez, Miss./Trinity Episcopal
	assing	Jr.	16*	Luke Colbert	QB	6-2	203	So.	HS	Nashville, Tenn./Montgomery Bell
	Martin	Fr.	16*	Colby Cooke	P	6-3	200	Fr.	HS	Goochland, Va./Goochland
	: Panu	Sr.	16	Eddie Foster	ĊB	5-10	172	Sr.	3L	Colleyville, Texas/Heritage
	e Gowder	R-So.	17	Jonathan Krause	WR	5-11	182	Jr.	2L	Snellville, Ga./So. Gwinnett
			19	Jacquese Kirk	WR	6-0	175	R-Fr.	RS	Jasper, Ala./Walker
47 Tyler	Anders	Fr.	21	Paris Head	СВ	6-0	175	Fr.	HS	Lawrenceville, Ga./Buford
WIDE RECEI	IVFRS		22	Eric Samuels	S	6-0	200	Sr.	3L	Eustis, Fla./Umatilla
	Grady	R-Fr.	23	Andre Hal	CB	6-0	184	Jr.	2L	Port Allen, La./Port Allen
	: Pruitt	R-So.	24	Wesley Tate	WR	6-1	215	R-Jr.	2L	Hendersonville, Tenn./Hendersonville
	Batey	Fr.	25	Brian Kimbrow	RB	5-8	180	Fr.	HS	Memphis, Tenn./East
			26	Brandon Banks	СВ	5-10	165	Fr.	HS	Brandywine, Md./Gwynn Park
	1cKenzie	Fr.	27	Jahmel McIntosh	LB	6-1	200	R-Fr.	RS	Cleveland, Miss./Cleveland
	than Krause	Jr.	28	Karl Butler	LB	6-1	215	Jr.	2L	New Orleans, La./Brother Martin
	uese Kirk	R-Fr.	29	Will Fritz	RB	5-6	170	So.	HS	Cincinnati, Ohio/Cincinnati Country Da
	e Monk	R-Fr.	30	Larry Franklin	LB	6-1	210	R-Fr.	RS	Vero Beach, Fla./Vero Beach
	Boyd	R-So.	31 32	Javon Marshall Andrew Williamso	S n S	5-10 6-1	195 205	R-Jr. R-Fr.	2L RS	Huber Heights, Ohio/Wayne San Antonio, Texas/Stevens
83 John		Grad.	33	Derek King	CB	5-11	196	R-Fr.	RS	Nashville, Tenn./Brentwood Academy
	el Hagaman	R-So.	34	Andrew East	SN	6-2	230	R-So		Indianapolis, Ind./No. Central
	on Cole	Fr.	35*	Hasan Clayton	RB	5-11	180	Jr.	TR	Arlington Heights, III./Loyola Academy
	ovan Ward	Fr.	35	Darreon Herring	LB	6-2	220	Fr.	HS	Stone Mountain, Ga./Stephenson
87 Jorda	an Matthews	Jr.	36	Chase Garnham	LB	6-3	234	Jr.	2L	Fairhope, Ala./Fairhope
	r		37	Casey Hughes	LB	6-0	210	Jr.	HS	Reading, Pa./Mifflin
TIGHT ENDS			38*	Alex Hysong	СВ	5-10	175	So.	SQ	Bethesda, Md./Whitman
	en Scheu	R-Fr.	38	Fitz Lassing	FB	6-3	240	Jr.	2L	Nashville, Tenn./Montgomery Bell
	Kentera	R-Fr.	39	Carey Spear	PK	5-10	190	Jr.	2L	Mayfield Village, Ohio/Mayfield
	in Monahan	Grad.	39*	Dane Stubbs	CB	5-9	170	Fr.	HS	Covington, La./St. Paul's
89 Dillor	n van der Wa	I So.	40	Ja'karri Thomas	LB	6-1	212	Fr.	HS	Tallahassee, Fla./Godby
OFFENSIVE			41*	Chris Martin	FB	5-9	215	Fr.	HS	Princeton, N.J./Princeton
		Γ.,	41	Patrick Sutton	LB	6-0	210	Jr.	SQ.	Charleston, S.C./Bishop England
	ew Jelks	Fr.	42	Kellen Williams	LB	6-1 5 10	220	R-Fr.	RS	Winter Garden, Fla./West Orange
	ew Bridges	R-So.	43 44	Scot Aiello Barron Dixon	S DT	5-10 6-4	178 302	So. So.	SQ 1L	Franklin, Tenn./Centennial Alpharetta, Ga./Chattahoochee
	Bernstein	R-Fr.	44	Marc Panu	FB	6-4 6-1	302 240	50. Sr.	1L 2L	Alpharetta, Ga./Chattahoochee Mableton, Ga./Whitefield Academy
	ett Gouger	Fr.	45*	Stephen Weatherly		6-5	240	Fr.	HS	Snellville, Ga./Shiloh
	Townsend	So.	46	Steve Monk	WR	5-11	180	R-Fr.	RS	Baton Rouge, La./University Lab
	Seymour	R-Sr.		OLEVE MONK	VVII	5 11	100		no	Daton houge, Ea./ oniversity Eab
	e Fromang	Fr.	KIC	(ERS/PUNTERS		CUVC	HING S	TNEE		
67 Wesl	ey Johnson	R-Jr.	NICI	ILKS/TUNILKS		CUACI		IAH		
69 Josh	Jelesky	Grad.	KICK	ERS/PUNTERS		James	Franklin	Н	ead Coach	
71 Adam	n Butler	Fr.	16	Colby Cooke	Fr.	John De				ordinator/Running Backs
	e White	R-So.	39	Carey Spear	Jr.	Bob Sh				ordinator/Safeties
	Holden	Fr.	48		R-Sr.		Bankin			is Coordinator/Tight Ends
74 Will H			1 10						,	· · · · · · · · · · · · · · · · · · ·
		R-So.	55		R-Fr.	George	Barlow	П	efensive Re	cruiting Coordinator/Defensive Backs
75 Grant	t Ramsay	R-So. R-Fr.	55 94	Taylor Hudson	R-Fr. R-Sr.	George Josh Ga	Barlow attis			
75 Grant 76 Jame	t Ramsay es Lewis	R-Fr.	94	Taylor Hudson Richard Kent	R-Fr. R-Sr.	•	attis	0		cruiting Coordinator/Defensive Backs cruiting Coordinator/Wide Receivers e
75 Grant 76 Jame 77 Spen	t Ramsay		94	Taylor Hudson Richard Kent PFERS		Josh Ga	attis and	0 0	ffensive Re ffensive Lin	cruiting Coordinator/Wide Receivers

Sean Spencer

**Defensive Line** 

 $\nabla \mathbf{v}$ 

79 Ryan Brockway

Fr.

61

Connor Morrison R-Fr.

# **2012 VANDERBILT ROSTER**



 $\star \star \star$ 

No.	Name	Pos.	Ht.	Wt.	Year	CL	Hometown/High School (Other)	DF	FENSE BY POSITIO	N
47*	Tyler Anders	RB	5-10	192	So.	HS	Richlands, Va./Graham			
47 48*	Blake Gowder	FB	6-2	228	R-So.	SQ	Blairsville, Ga./Union County	DEE	FENSIVE TACKLES	
+8 18	Manny Amingwa Ryan Fowler	CB PK	5-11 5-10	190 175	Sr. R-Sr.	- 3L	Whitinsville, Mass./Milford Academy Taylors, S.C./Eastside	44		50
+0 19	Robby Barbieri	LB	6-2	228	Sr.	3L 1L	Eden Prairie, Minn./Breck			So.
19* 19*	Josh Gregory	DB	0-2 5-11	170	Si. So.	SQ	Goodlettsville, Tenn./Davidson Academy	53	Vince Taylor	R-So.
50	Andrew Jelks	0L	6-6	275	50. Fr.	HS	Paris, Tenn./Henry County	58	Colt Nichter	R-Sr.
51	Hunter Bowman	LB	5-11	210	R-Fr.	SQ	Savannah, Ga./Savannah Country Day	84	Rob Lohr	R-Sr.
52/40	Andrew Bridges	OL	6-6	275	R-So.	1L	Atlanta, Ga./Westminster	93	Ladarius Banks	Fr.
i3*	Jake Bernstein	OL	6-4	295	R-Fr.	RS	Lake in the Hills, III./Crystal Lake South	94	Torey Agee	Fr.
53	Vince Taylor	DT	6-2	312	R-So.	1L	Hattiesburg, Miss./Oak Grove	95	Conor Hart	R-Fr.
54	Jimmy Stewart	DE	6-4	240	R-Fr.	RS	Cape Coral, Fla./Island Coast	97	Jared Morse	Jr.
55	Caleb Azubike	DE	6-4	250	Fr.	HS	Nashville, Tenn./McGavock	37		01.
55*	Taylor Hudson	Р	6-3	210	R-Fr.	SQ	Powell, Ohio/Olentangy Liberty			
56	, Darien Bryant	DE	6-4	230	R-Fr.	RS	Pickerington, Ohio/North Pickerington		FENSIVE ENDS	
6*	Barrett Gouger	OL	6-4	285	Fr.	HS	Soddy Daisy, Tenn./Baylor	45	Stephen Weather	ly Fr.
57	Joe Townsend	OL	6-4	305	So.	1L	Hendersonville, Tenn./Hendersonville	54	Jimmy Stewart	R-Fr.
8	Colt Nichter	DT	6-1	288	R-Sr.	3L	Park City, Utah/Park City	55	Caleb Azubike	Fr.
61	Connor Morrison	SN	6-0	230	R-Fr.	SQ	Edmond, Okla./Casady	56	Darien Bryant	R-Fr.
62	Ryan Seymour	OL	6-5	300	R-Sr.	3L	Kingsland, Ga./Camden County	90	Walker May	R-Jr.
66	Blake Fromang	OL	6-7	285	Fr.	HS	Orlando, Fla./Lake Highland Prep		•	R-So.
67	Wesley Johnson	OL	6-5	285	R-Jr.	2L	Nashville, Tenn./Montgomery Bell	92	Kyle Woestmann	
69	Josh Jelesky	OL	6-5	295	Grad.	3L	Naperville, III./Naperville	98	Johnell Thomas	R-Sr.
'1	Adam Butler	OL	6-4	290	Fr.	HS	Duncanville, Texas/Duncanville			
3/85	Chase White	OL	6-5	290	R-So.	1L	Plano, Texas/Plano West	LIN	EBACKERS	
/4	Will Holden	OL	6-6	290	Fr.	HS	Green Cove Springs, Fla./Clay	11	Harding Harper	Fr.
5	Grant Ramsay	OL	6-5	285	R-So.	SQ	Marietta, Ga./Pope	13	Jake Sealand	Fr.
6	James Lewis	OL	6-5	295	R-Fr.	RS	Arlington, Tenn./Arlington	15	Archibald Barnes	
7	Spencer Pulley	OL	6-4	290	So.	1L	Germantown,Tenn./Evangelical	28	Karl Butler	Jr.
8	Kevin McCoy	OL	6-5	295	Fr.	HS	Tampa, Fla./Armwood			
9	Ryan Brockway	OL	6-5	290	Jr.	TR	Los Angeles, Calif./Loyola	30	Larry Franklin	R-Fr.
80	Chris Boyd Steven Scheu	WR	6-4 6-5	205 260	R-So. R-Fr.	1L RS	Roswell, Ga./Roswell	35	Darreon Herring	Fr.
1 2	Kris Kentera	TE TE	0-5 6-4	200	n-ri. R-Fr.	RS	Evansville, Ind./Reitz Memorial	36	Chase Garnham	Jr.
3	John Cole	WR	0-4 5-10	230 180	Grad.	no 3L	Colorado Springs, Colo./Pine Creek Somerset, Ky./Somerset	37	Casey Hughes	Jr.
3 4*	Daniel Hagaman	WR	6-2	190	R-So.	SQ	Brentwood, Tenn./Brentwood	41	Patrick Sutton	Jr.
4	Rob Lohr	DT	6-2 6-4	290	R-Sr.	3L	Phoenixville, Pa./Phoenixville	42	Kellen Williams	R-Fr.
35	Trey Wilkins	WR	5-11	195	So.	TR	Cordova, Tenn./St. Benedict	49	Robby Barbieri	Sr.
36*	Damon Cole	WR	5-10	165	Fr.	HS	Pearl, Miss./Park Place Christian			
36	Austin Monahan	TE	6-6	252	Grad.	3L	Charlotte, N.C./Country Day	51	Hunter Bowman	Fr.
36*	Donovan Ward	WR	5-11	180	Fr.	HS	Palos Verdes, Calif./Palos Verdes			
37	Jordan Matthews	WR	6-3	205	Jr.	2L	Madison, Ala./Madison Academy	DEF	FENSIVE BACKS	
89	Dillon van der Wal	TE	6-6	255	So.	1L	Woodland Hills, Calif./Oaks Christian	5	Torren McGaster	Fr.
0	Walker May	DE	6-5	250	R-Jr.	2L	Birmingham, Ala./Briarwood Christian	8	Trey Wilson	Sr.
)2	, Kyle Woestmann	DE	6-3	255	R-So.	1L	Marietta, Ga./Walton	12	, Steven Clarke	Jr.
93	Ladarius Banks	DT	6-2	290	Fr.	HS	Dallas, Ga./East Paulding	16	Eddie Foster	Sr.
93*	Joseph Hoffman	RB	5-10	195	Fr.	HS	Scarsdale, N.Y./Edgemont	21	Paris Head	Fr.
94*	Torey Agee	DT	6-4	265	Fr.	HS	Opelika, Ala./Opelika			
4	Richard Kent	Р	6-2	198	Sr.	2L	Marietta, Ga./Walton	23	Andre Hal	Jr.
)5	Conor Hart	DT	6-3	265	R-Fr.	RS	Bloomfield Hills, Mich./Brother Rice	26	Brandon Banks	Fr.
7	Jared Morse	DT	6-2	304	Jr.	2L	Oxford, Ala./Oxford	33	Derek King	R-Fr.
8	Johnell Thomas	DE	6-0	250	R-Sr.	3L	Orlando, Fla./Boone	38	Alex Hysong	So.
99	Will Trepp	SN	5-11	250	Fr.	HS	Greenwich, Conn./Greenwich	43		So.
	* duplicate jersey nun	nbers							Joch Grogory	So.

duplicate jersey numbers

#### VANDERBILT PRONUNCIATION GUIDE

#### **PLAYERS**

Robby Barbieri (bar-bee-AIR-ee) Andre Hal (HAL) Jacquese (juh-KWEESE) Kirk Rob Lohr (LOR) Marc Panu (PAN-ooh) Steven Scheu (SHOY) Jerron (juh-RON) Seymour Kyle Woestmann (West-man)

COACHES Ricky Rahne (RON-nee)

### RETURNERS

	TS Jonathan Krause Jordan Matthews	Jr. Jr.
KICK	OFFS	
12	Steven Clarke	Jr.
23	Andre Hal	Jr.
24	Wesley Tate	RIr

	•
Wesley Tate	R-Jr.
Brian Kimbrow	Fr.

DEF	ENSIVE TACKLES	
44	Barron Dixon	So.
53	Vince Taylor	R-So.
58	Colt Nichter	R-Sr.
84	Rob Lohr	R-Sr.
93	Ladarius Banks	Fr.
94	Torey Agee	Fr.
95	Conor Hart	R-Fr.
97	Jared Morse	Jr.
DEF	ENSIVE ENDS	
45	Stephen Weather	ly Fr.
54	Jimmy Stewart	R-Fr.
55	Caleb Azubike	Fr.
56	Darien Bryant	R-Fr.
90	Walker May	R-Jr.
92	Kyle Woestmann	R-So

11	Harding Harper	Fr.
13	Jake Sealand	Fr.
15	Archibald Barnes	R-Sr.
28	Karl Butler	Jr.
30	Larry Franklin	R-Fr.
35	Darreon Herring	Fr.
36	Chase Garnham	Jr.
37	Casey Hughes	Jr.
41	Patrick Sutton	Jr.
42	Kellen Williams	R-Fr.
49	Robby Barbieri	Sr.
51	Hunter Bowman	Fr.

5	Torren McGaster	Fr.			
8	Trey Wilson	Sr.			
12	Steven Clarke	Jr.			
16	Eddie Foster	Sr.			
21	Paris Head	Fr.			
23	Andre Hal	Jr.			
26	Brandon Banks	Fr.			
33	Derek King	R-Fr.			
38	Alex Hysong	So.			
43	Scot Aiello	So.			
49	Josh Gregory	So.			
48	Manny Amingwa	Sr.			
SAFETIES					
1	Kenny Ladler	Sr.			

1	Kenny Ladler	Sr.
22	Eric Samuels	Sr.
27	Jahmel McIntosh	R-Fr.
31	Javon Marshall	R-Jr.
32	Andrew Williamson	R-Fr.

25

 $\overline{\mathbf{v}}$