

# SEASON OUTLOOK



## Talent, Experience Returns For Commodores In 2009-10

All has been quiet on the Vanderbilt men's basketball front since the team was eliminated from the SEC Tournament in mid-March and missed postseason play for the first time since 2003. However, many supporters and fans of the team hope that the 2009 offseason is the calm before a successful storm in 2009-10.

A few reasons behind the calm – Vanderbilt returns 11 scholarship players and 14 lettermen to the fold from a 19-12 team a year ago. Add in the stability of Vanderbilt head coach Kevin Stallings, who is in his 11th year with the Commodores, and you have a group of players and coaches who are fairly familiar with each other, a rarity in college basketball in these times. Stallings and his staff trust that familiarity will breed success this upcoming season.

Leading the way in 2009-10 for Vanderbilt will be senior point guard <u>Jermaine Beal</u>, the SEC leader in assist-to-turnover ratio for the last two seasons, and junior center <u>A.J. Ogilvy</u>, who was named to the All-SEC second team for the second consecutive season. Also back are a group of sophomores who received considerable playing time as true freshmen – wing <u>Jeffery Taylor</u>, who was an All-SEC selection, guard <u>Brad Tinsley</u>, who tied a Vanderbilt freshman single-season record for threes made with 69, power forward <u>Steve Tchiengang</u>, who started in 16 games last season, and wing <u>Lance Goulbourne</u>, who showed flashes of productivity as a three-point shooter and an explosive slasher to the hoop last season.

The only addition to the team is 6'4 freshman guard <u>John Jenkins</u>, who enters the Vanderbilt program as the leading scorer in high school in the 2008-09 campaign, when he averaged 42.3 points per game. Many who cover the college basketball recruiting circuits claim he was the best pure shooter in the 2009 class.

### BackCourt

**Jermaine Beal** had a very productive season as a junior, starting in every game and placing fourth in the SEC in minutes played. The 6'3 DeSoto, Texas, native once again saw his shooting improve as he pushed his points per game average to 12.5 points per game, second on the team, and made over 40% of his three-point attempts (58-144, 40.3%). He also finished atop the SEC rankings in the assist-to-turnover ratio for the second straight season with a 2.02 mark. In the last two sea-

# SEASON OUTLOOK



sons, Beal has 257 assists to only 100 turnovers, a gaudy ratio of 2.57. He will once again lead a very versatile, talented Vanderbilt squad.

Sophomore **Brad Tinsley** shored up the two-guard spot for the Commodores in 2008-09 as a freshman, starting in 28 games and playing in all 31. The Oregon City, Ore., product averaged double figures at 11.0 points per game and shot a team best 41.1% from beyond-the-arc. He also made 69 threes last season, which tied Shan Foster's freshman single-season record for made three-pointers he set in 2005. The 6'3 Tinsley, who was a point guard in high school, spelled Beal at the point a year ago and will probably be asked to do the same as a sophomore.

Pushing Tinsley at the two-guard spot is redshirt freshman Jordan Smart, and true freshman John Jenkins.

6'6 Jordan Smart redshirted last season and improved his body in the weight room during his redshirt season. Smart, from Lexington, Ky., is a very skilled shooter who will battle for playing time at the two-quard spot.

Jenkins enters the Vanderbilt camp as the highest rated player to ever sign with the Commodores. The 6'4 guard, from nearby Gallatin, Tenn., was a two-time TSSAA Class AA Mr. Basketball selection, and was the Gatorade Tennessee High School Player of the Year in 2008-09. Jenkins' scoring average of 42.3 points per game was second on the state's all-time single-season list behind Ronnie Schmitz, who averaged 44.2 points at Ridgeway High School in 1988-89. He shot over 60 percent from the field and nearly 50 percent from 3-point land in his senior season.

Other guards on the VU roster are both walk-ons: Junior Elliott Cole and senior Chris Meriwether.

### Wings

The three position was held down by **Jeffery Taylor** in 2008-09 and he is the favorite there this season, albeit not without some intense competition. Taylor was third on the team in scoring (12.5 points) and second in rebounding (6.2) in being named to the All-SEC Freshmen team. In fact, Taylor and Brad Tinsley became the first freshman duo to average double figures since 1977, when Charles Davis (15.3) and Greg Fuller (10.8) accomplished the feat.

Lance Goulbourne's career got off to a great start when he scored 11 points in the season-opener against Morehead State, but missed the next eight games because of illness. The Brooklyn, N.Y., native rebounded with a steady season, which was culminated in a 17-point performance in a 77-64 win over Kentucky at Memorial Gym on February 17. Goulbourne averaged 5.1 points and 3.3 rebounds in his inaugural season with the Commodores.

Also returning is redshirt sophomore **Andre Walker**, who returns after tearing an ACL in his right knee in the MTSU game on November 24, 2008. Walker, who started the first game of his career against the Blue Raiders that night, was beginning to find his niche before the season-ending knee injury. The 6'7 Walker, a very versatile player on offense and defense, can play up to four different positions and guard that many on the defensive end. His return will be a great boost to the Commodores this season.


Redshirt sophomore **Charles Hinkle** played in 25 games in his first season on the court with Vanderbilt a year ago, and filled in nicely with stellar defensive play and a sweet stroke from three-point land. Hinkle guarded a variety of different positions last season, and his versatility could help the Commodores this year and in the future. Hinkle averaged 2.0 points and 0.9 rebounds per game in 2008-09.

Sophomore walk-on Aaron Noll also returns for Vanderbilt.





# SEASON OUTLOOK



### **Forwards**

Sophomore **Steve Tchiengang** started 16 games at the power forward spot last season, and averaged 3.6 points and 3.2 rebounds per game in 25 games played. The Douala, Cameroon, native missed the first six games of the year due to an NCAA-mandated suspension, but rebounded with a solid season. Tchiengang, at 6'9, 240 pounds, is a big body that can step outside and shoot the three on the offensive end.


Backing up Tchiengang is 6'9 junior **Darshawn McClellan**, who has played in all 65 games in his two-year career with the Commodores. Last season, McClellan started in 10 games and averaged 2.1 points and 3.0 rebounds, and scored a season-high 10 points at Massachusetts on January 3.

Junior **Joe Duffy** saw action in 19 games and averaged 1.0 points and 1.2 rebounds per game. The 6'8 forward from Charlotte, N.C., scored a season-high four points on three separate occasions last season.

### Centers

Junior **A.J. Ogilvy** returns after being named to the All-SEC second team by the league's coaches in 2008-09, when he averaged 15.4 points and 7.1 rebounds per game, both team bests. The 6'11 Australian big man became the first sophomore in the history of Vanderbilt basketball to eclipse the 1,000-point barrier, and has 1,026 points heading into his junior season. Ogilvy has scored in double-figures in 57 out of 63 games in his two-year career at Vanderbilt and has 17 career 20+-point outings and eight double-doubles in his career. Ogilvy, beset by a number of double teams, illnesses, and injuries as a sophomore, hopes to see more good looks at the basket as a junior with better health and more experienced teammates on the perimeter.

Backing up Ogilvy is 6'11 redshirt sophomore **Festus Ezeli**, who provided solid minutes for Vanderbilt last year in his first complete season of organized basketball. Ezeli, who did not play high school basketball and played only one summer of AAU ball before his arrival on the Nashville campus last season, learned quickly on the offensive end and was a defensive presence in the middle of the lane. He and Ogilvy tallied 70 blocked shots between the two of them, and pushed the Commodores to 137 blocks as a team, a new team single-season record. Ezeli played in 29 games last season, started six, and averaged 3.8 points and 2.6 rebounds per game.





# ROSTER INFORMATION



### **NUMERICAL ROSTER**

No.	Name	Pos.	Ht.	Wt.	ClYr.	Hometown (Previous School/High School)
0	Jermaine Beal	G	6-3	205	Sr4th	DeSoto, Texas (DeSoto)
1	Brad Tinsley	G	6-3	210	So2nd	Oregon City, Ore. (Oregon City)
2	Charles Hinkle	G/F	6-6	195	R-So3rd	Los Alamitos, Calif. (Hebron Acad. (Maine)/Los Alamitos)
3	Festus Ezeli	С	6-11	255	R-So3rd	Benin City, Nigeria (Igbinedion Education Center/Jesuit (Calif.))
4	A.J. Ogilvy	С	6-11	250	Jr3rd	Sydney, Australia (Australian Institute of Sport)
5	Lance Goulbourne	G/F	6-8	225	So2nd	Brooklyn, N.Y. (The Hun School (N.J.))
10	Chris Meriwether	G	6-0	180	Sr 2nd	Nashville, Tenn. (Father Ryan)
12	Jordan Smart	G/F	6-6	180	So2nd	Lexington, Ky. (Lexington Catholic)
14	Aaron Noll	F	6-7	220	So 2nd	Fort Mitchell, Ky. (Covington Catholic)
15	Elliott Cole	G	5-11	180	Jr3rd	Memphis, Tenn. (Memphis U. School)
21	Darshawn McClellan	F	6-7	240	Jr3rd	Fresno, Calif. (Edison)
23	John Jenkins	G	6-4	215	Fr1st	Gallatin, Tenn. (Station Camp)
24	Andre Walker	F	6-7	220	R-So2nd	Flossmoor, III. (Brewster Acad. (N.H.)/Homewood-Flossmoor)
33	Steve Tchiengang	F	6-9	240	So2nd	Douala, Cameroon (Montverde Acad. (Fla.)/Cypress Comm. Christian (Texas))
44	Jeffery Taylor	G/F	6-7	210	So2nd	Norrkoping, Sweden (Hobbs (N.M.))
50	Joe Duffy	F	6-8	225	Jr3rd	Charotte, N.C. (Phillips Exeter Acad. (N.H.)/Charlotte Catholic)

## **COACHING & SUPPORT STAFF**

Head Coach: Kevin Stallings (Purdue, 1982)

Coaching Staff: Brad Frederick (North Carolina 1999), Dan Muller (Illinois State, 1998),

King Rice (North Carolina, 1992), Tom Richardson (St. Xavier [III.], 1977)

Athletic Trainer: Shannon Gordon (Indiana State, 1992)

Strength & Conditioning Coach: Mark Davis (Wittenberg, 1988)



### ROSTER BREAKDOWN

### By Class (Eligibility)

Seniors (2): Beal, Meriwether
Juniors (4): Cole, Duffy,
McClellan, Ogilvy
Sophomores (8): Ezeli,
Goulbourne, Hinkle, Noll, Taylor,
Tchiengang, Tinsley, Walker

Freshmen (2): Jenkins, Smart

### **By Position**

Guards (5): Beal, Cole, Jenkins, Meriwether, Tinsley Guard/Forwards (5): Goulbourne, Hinkle, Smart,

Taylor, Walker Forwards (4): Duffy,

McClellan, Noll, Tchiengang
Centers (2): Ezeli, Ogilvy

### By State/Country

California (2): Hinkle, McClellan

Illinois (1): Walker

Kentucky (2): Noll, Smart New York (1): Goulbourne North Carolina (1): Duffy

Oregon (1): Tinsley

Tennessee (3): Cole, Jenkins.

Meriwether
Texas (1): Beal
Australia (1): Ogilvy
Cameroon (1): Tchiengang

Nigeria (1): Ezeli Sweden (1): Taylor


### **Pronunciation**

Ezeli: EE-ZEE-li
Ogilvy: O-gill-VEE

Tchiengang: CHEEN-Gang
Goulbourne: GOAL-Burn



# RADIO/TV ROSTER




**JERMAINE BEAL** G • 6-3 • 205 • SR DeSoto, Texas




**BRAD TINSLEY** G • 6-3 • 210 • SO Oregon City, Ore.



**CHARLES HINKLE** G/F • 6-6 • 195 • R-SO Los Alamitos, Calif.



**FESTUS EZELI** F • 6-11 • 255 • R-SO Benin City, Nigeria




A.J. OGILVY C • 6-11 • 250 • JR Sydney, Australia



LANCE GOULBOURNE G/F • 6-8 • 225 • SO Brooklyn, N.Y.



**CHRIS MERIWETHER** G • 6-0 • 180 • SR Nashville, Tenn.




**JORDAN SMART** G/F • 6-6 • 180 • R-FR Lexington, Ky.



**AARON NOLL** F • 6-7 • 220 • SO Fort Mitchell, Ky.



**ELLIOTT COLE** G • 5-11 • 180 • JR Memphis, Tenn.




DARSHAWN MCCLELLAN F • 6-7 • 240 • SO Fresno, Calif.




**JOHN JENKINS** G • 6-4 • 215 • FR Gallatin, Tenn.



ANDRE WALKER F • 6-7 • 220 • R-SO Flossmoor, Ill.



**STEVE TCHIENGANG** F • 6-9 • 240 • SO Douala, Cameroon



**JEFFERY TAYLOR** G/F • 6-7 • 205 • SO Norrkoping, Sweden



**JOE DUFFY** F • 6-8 • 225 • JR Charlotte, N.C.



**KEVIN STALLINGS Head Coach** 



**BRAD FREDERICK Basketball Staff** 



DAN MULLER **Basketball Staff** 



KING RICE **Basketball Staff** 



TOM RICHARDSON Basketball Staff

# JERMAINE BEAL



0

Guard
6-3 • 205
Senior-4th
DeSoto, Texas
DeSoto

### **CAREER HIGHS**

Points: 27,
vs. S. Carolina (2/28/09)
FG Made: 7,
6x, last at LSU (3/4/09)
FG Attempted: 14,
vs. S. Carolina (2/28/09)
3-Pt FG Made: 7,
at Auburn (1/31/09)
3-Pt FG Att: 9
vs. S. Carolina (2/28/09)

vs. Kentucky (2/17/09) FT Att: 10, vs. Kentucky (2/17/09) Rebounds: 7,

FT Made: 10,

vs. S. Carolina (2/28/09)
Assists: 9,


2x, last vs. LSU (1/19/08) **Blocks:** 1,

4x, last Georgia (1/14/09) **Steals:** 4,

vs. Saint Francis (12/31/08)

Minutes: 42,

vs. South Alabama (11/29/07)











# JERMAINE BEAL



### **General Summary:**

Long, physical guard with court savvy and ability to distribute the basketball... Set a new Commodore record for assists by a sophomore in 2007-08 with 158, and increased his scoring average to 12.5 points per game in his junior season. Drastically improved his three-point shooting in 2008-09 and made 40.3% of his shots from beyond the arc (58-144).

### 2008-09 (Junior):

Started in all 31 games in his junior season...averaged 12.5 points, 3.5 rebounds, and 3.2 assists per game...shot 40.3% from three, 90 percentage points better than his sophomore season 3-point field goal percentage (.313)... Ended the season ranked in the SEC in six different categories - scoring (21st, 12.7), assists (10th, 3.1), free throw percentage (.823), 3-point field goals made (12th, 1.9), assist-to-turnover ratio (2nd, 2.0), and minutes played (33.1)... Tallied double figures in 2 of 31 games...Had four 20+ point performances, including a career-high 27 point-game at home against South Carolina on Feb. 28... Made season-high seven field goals on six different occasions... Was 10-for-10 from the charity stripe against Kentucky (2/17) ... Named to the Cancun Challenge All-Tournament Team after averaging 14 points, 5 rebounds and 5.5 assists per game in final two games... Scored a then career-high 20 points on 7-12 shooting in win over USF (12/16)... Scored a team-high 18 points in loss to Kentucky (1/10)... Tallied 13 points on 5-of-10 shooting in 39 minutes vs. USC (1/28)... Scored a then career-high 21 points, on 7-of-10 shooting in win over Auburn. All seven of Beal's FG were three-pointers, marking a career high...Logged all 40 minutes vs. Alabama (2/5), and scored 20 points, his second straight 20+ point game - first player since 1998 (Drew Maddox) to play in all 40 minutes of a regulation game...Also dished out season and career-high eight assists vs. the Crimson Tide...Dished out six assists vs. Ole Miss (2/7)... Scored 17 points, including a career best 10-of-10 from the free throw line in win over UK (2/17)... Registered 11 points, two rebounds and two steals in loss at Georgia (2/25)... Notched a career high 27 points on 7-of-14 shooting, including 5-of-9 from downtown in 35 minutes vs. South Carolina... Pulled down a season-high seven rebounds in win over USC (2/28)... Posted 17-point effort on 7-of-13 shooting in win at LSU (3/4)... Scored in double figures for the 21st time in 2008-09 with 11 points vs. Arkansas (3/8).

### **Summer 2008:**

Averaged 9.0 points and three assists in five games during a mission trip to China.

### 2007-08 (Sophomore):

Played in all 34 games and started in 33 of them...Had 158 assists for the season, the most ever by a Vanderbilt sophomore...Was first in the SEC with a 3.1 assist-to-turnover ratio, and placed third nationally...Tallied a then careerhigh six assists in win over Austin Peay (11/10)...Named to the South Padre Invitational All-Tournament team for his play vs. Utah State and Bradley; he averaged 13.5 points and 5.0 assists per game, and committed only one turnover in the two games...Made 9-of-9 free throws vs. Bradley (11/24), and for the tournament was 13-for-13...Dished out five or more assists in four consecutive games from November 29 through December 8...Scored career high 19 points in win over UMass...Tied career high with nine assists against LSU...Hit game winning jumper with less than a second remaining against South Carolina (2/9) and ended the game with four points and five assists in the 66-65 win...Scored 17 points and shot 7-of-9 from the free throw line in Vanderbilt's win over No. 1 Tennessee (2/26)...Dished out seven assists in SEC Tournament win over Auburn (3/13).

### **Summer 2007:**

Averaged 13.8 points and five assists in five games during a mission trip to Argentina sponsored by SCORE International.

### 2006-07 (Freshman):

Played in all 34 games with two starts, averaging 16.8 minutes ... Finished among the SEC's freshmen leaders in steals (fourth with 1.06 per game), free throw shooting (fifth at 80.0 percent) and assists (sixth with 1.79) ... Netted a career-high 15 points on 4-of-6 field goals and 5-of-6 free throws against Nicholls State (12/16) ... Hit driving layup and free throw with 4.4 seconds remaining to help give Vanderbilt a 98-93 overtime victory against Toledo (12/2). Ended the contest with 13 points, four rebounds and four assists ... Scored his SEC-high with nine points at Auburn (1/6) ... Started the first two games of the season.

### **DeSoto High School:**

Became the school's all-time leading scorer, averaging 21.5 points, six assists and five rebounds as a senior for the Eagles ... Two-time All-State selection ... Named most valuable player in helping DeSoto High School claim the District 7-5A championship ... Chosen First Team All-Area by the Dallas Morning News ... Listed a four-star (out of five) athlete by Rivals.com ... Ranked 19th among the best point guards nationally and one of the top 100 high school players in the nation following his senior year ... Helped the Eagles to a 5-A state title as a freshman and a state runner-up finish as a junior ... Named District 7-5A Sophomore of the Year ... Named First Team All-Academic in District 7-5A.

### Personal:

Jermaine Darnell Beal ... Born Nov. 4, 1987 in Dallas, Texas ... Son of James and Rubye Beal ... Has an older brother, James Beal Jr. ... Nickname is "Dolla Beal" ... Majoring in human and organizational development ... Advice to youngsters: "Work hard, have fun and enjoy life" ... Chose Vanderbilt over Baylor, Oklahoma, Texas and SMU.

### COMMODORE Q & A

Favorite NBA Team:

**Dallas Mavericks** 

Age I first picked up

a basketball:

3

When I was a kid

I tried to be like:

Michael Jordan

A few words that describe the

way I play basketball:

You tell me

What I need to improve on

to be a better player:

Everything

What impresses me about

Coach Stallings:

His personality

Favorite part about

playing in Memorial Gym:

The fans

The best tasting food

I can make:

Ramen Noodles

Best non-athletic talent:

Modeling or rapping

Ultimate vacation

destination:

Vegas or overseas

I'm as good as anyone at:

Looking fresh on the scene

The biggest influence

in my life:

My family

The best advice I've received:

"Never tell God how big your storm is, tell the storm how big your God is."





# JERMAINE BEAL

## **CAREER GAME-BY-GAME STATS**

200	6-07 (Freshman)	)										
	Opponent	М	FG-A	3P-A	FT-A	Reb	PF	Α	Т	В	S	PTS
N15	Georgetown*	21	0-3	0-1	0-0	0-2-2	1	0	2	0	0	0
N21	at Wake Forest*	13	0-2	0-1	0-0	0-0-0	3	1	1	0	0	0
N25	Elon	10	0-2	0-1	1-2	0-1-1	1	1	0	0	0	1
N28	Furman	18	1-2	0-0	2-2	0-1-1	0	5	3	0	1	4
D2	Toledo	28	4-5	0-0	5-6	3-1-4	2	4	2	0	1	13
D5	East Tennessee State	19	0-2	0-1	6-6	0-2-2	2	4	1	0	1	6
D7	Lipscomb	24	0-2	0-0	0-0	1-3-4	1	1	2	0	0	0
D9	Georgia Tech	10	0-1	0-1	0-0	1-1-2	0	2	6	0	1	0
D16	Nicholls State	24	4-6	2-4	5-6	0-2-2	1	3	2	0	3	15
D19	vs. PR-Mayaguez	22	2-3	1-1	5-7	0-3-3	2	4	1	1	2	10
D20	vs Tennessee Tech	15	0-2	0-1	1-2	0-2-2	0	1	1	0	1	1
D21	vs Appalachian State	21	1-4	0-1	0-0	0-4-4	1	1	0	0	3	2
D29	Alabama A&M	23	3-3	1-1	5-6	0-4-4	2	2	1	0	2	12
J2	at Rice	19	2-6	0-2	3-3	0-3-3	0	3	4	0	1	7
J6	at Auburn	22	3-7	1-3	2-2	2-2-4	1	1	2	0	2	9
J10	Tennessee	14	0-3	0-1	2-2	0-2-2	1	0	1	0	1	2
J13	at Georgia	19	0-4	0-2	0-0	0-0-0	3	2	0	0	1	0
J17	Alabama	16	0-3	0-1	2-2	0-2-2	3	3	Ĭ.	Ō	1	2
J20	at Kentucky	14	0-2	0-1	1-2	0-1-1	Ĭ	Ō	3	Ō	1	1
J24	at LSU	13	1-1	0-0	0-0	0-1-1	1	Ō	2	Ō	1	2
J27	Ole Miss	13	1-3	0-1	0-0	0-2-2	1	Ĭ	1	Ō	2	2
J31	at Florida	14	0-1	0-1	0-1	0-0-0	Ó	2	Ó	Ō	0	ō
F3	Georgia	23	2-5	1-3	1-2	0-3-3	2	1	Ō	Ō	Õ	6
F10	at Tennessee	13	1-4	0-2	2-2	0-1-1	2	1	3	Ō	Õ	4
F14	South Carolina	9	0-0	0-0	0-0	0-1-1	0	1	Ō	1	Õ	Ó
F17	Florida	18	1-3	0-0	0-0	0-1-1	ĭ	i	1	ó	ĭ	2
F21	at Mississippi State	19	1-4	1-2	5-6	0-4-4	3	4	ż	Õ	i	8
F25	Kentucky	8	0-1	0-0	0-0	0-0-0	ŏ	ó	ō	Ŏ	2	ŏ
F28	at South Carolina	11	2-2	2-2	0-0	0-1-1	2	3	2	ŏ	1	6
M3	Arkansas	17	1-4	0-2	0-0	0-1-1	3	ĭ	Ō	ŏ	i	2
M9	vs Arkansas	19	1-3	1-1	2-2	0-1-1	3	3	ŏ	ŏ	ò	5
M15	vs George Washington	17	1-3	0-1	2-4	1-0-1	3	1	1	ŏ	3	4
M17	vs Washington State	13	0-1	0-0	0-0	0-0-0	Ő	2	ó	ŏ	2	ō
M23	vs Georgetown	13	1-1	0-0	0-0	1-0-1	1	2	ő	1	Ô	2
	ed game	10	1-1	0-0	0-0	1-0-1		_	U	'	U	~
Clair	ou guino											

200	7-08 (Sophomo	re)										
Date	Opponent •	ĺМ	FG-A	3P-A	FT-A	Reb	PF	Α	Т	В	S	PTS
N10	Austin Peay*	29	1-4	0-2	1-2	0-2-2	3	6	7	0	1	3
N13	at Toledo* 1	26	2-3	2-3	0-0	0-3-3	1	3	2	0	1	6
N20	Valparaiso	11	1-2	0-1	5-6	0-0-0	0	0	1	0	0	7
N23	vs. Utah State*	25	4-5	2-3	4-4	0-2-2	1	6	0	0	0	14
N24	vs. Bradley*	30	2-6	0-2	9-9	2-2-4	2	4	1	0	0	13
N29	South Alabama*	42	1-6	0-1	3-4	1-4-5	2	7	3	0	3	5
D1	Georgia Tech*	26	2-4	2-4	1-2	0-1-1	2	9	1	0	2	7
D5	Wake Forest*	31	2-4	0-1	4-5	1-3-4	3	5	2	0	1	8
D8	Lipscomb*	22	2-6	0-2	0-0	0-1-1	1	5	0	0	0	4
D12	at DePaul*	25	0-3	0-1	2-2	2-2-4	2	4	1	0	1	2
D22	Tennessee State*	28	2-3	2-3	6-8	1-2-3	0	4	2	0	1	12
D29	Tennessee-Martin*	21	1-3	1-3	2-2	0-0-0	3	2	1	0	0	5 8
D31	lona*	24	3-4	1-2	1-2	0-1-1	0	6	2	0	2	8
J3	Rice*	24	2-5	1-2	2-2	0-1-1	0	5	2	0	0	7
J5	Massachusetts*	32	6-10	3-5	4-4	0-0-0	3	2	2	0	1	19
J9	South Carolina*	29	2-7	2-6	5-5	0-2-2	2	6	1	0	0	11
J12	at Kentucky*	37	2-5	1-4	1-2	1-1-2	3	5	1	0	1	6
J17	at Tennessee*	26	1-5	1-2	5-6	2-3-5	4	5	1	0	0	8
J19	LSU*	32	5-10	0-3	0-1	0-3-3	1	9	0	0	1	10
J27	at Florida*	23	1-3	0-1	2-4	1-0-1	2	5	0	0	0	4
J30	at Ole Miss*	32	3-8	1-5	0-0	1-1-2	2	6	4	1	2	7
F2	Aubum*	27	5-8	2-4	1-4	2-0-2	2	4	3	0	2	13
F6	at Georgia*	28	2-6	0-2	1-4	0-0-0	2	3	1	0	2	5
F9	at South Carolina*	28	1-4	0-2	2-2	0-4-4	0	5	1	0	0	4
F12	Kentucky*	27	2-7	2-5	4-6	0-1-1	1	5	0	0	0	10
F16	Florida*	28	0-5	0-2	1-2	0-2-2	2	2	3	0	0	1
F23	Georgia*	28	3-6	1-3	2-3	1-1-2	3	3	0	0	1	9
F26	Tennessee*	34	4-8	2-4	7-9	0-3-3	2	2	0	0	0	17
M1	at Arkansas*	33	1-9	0-3	3-4	2-1-3	4	7	4	0	1	5
M5	Mississippi State*	34	3-11	2-7	0-0	2-0-2	2	7	2	0	0	8
M8	at Alabama*	14	0-2	0-2	0-0	1-0-1	0	1	2	0	0	0
M13	vs. Aubum*	28	2-4	2-4	1-2	0-4-4	0	7	0	0	0	7
M14	vs. Arkansas*	32	3-5	1-2	5-5	0-1-1	4	3	0	0	- 1	12
M21	vs. Siena*	19	0-4	0-3	0-0	0-1-1	3	5	1	0	1	0
<ul> <li>Start</li> </ul>	ted game											

### 2008-09 (Junior)

Date	Opponent	M	FG-A	3P-A	FT-A	Reb	PF	Α	T	В	S	PTS
N16	Morehead State*	24	3-5	1-2	3-3	1	0	1	4	0	3	10
N20	Illinois*	34	1-7	1-4	3-4	6	3	7	1	0	0	6
N24	MTSU*	37	4-11	2-4	2-2	5	3	4	3	0	2	12
N26	Central Arkansas*	29	3-9	1-5	5-7	4	3 2 2	3 5	1	1	0	12
N29	vs. Drake*	37	4-8	3-5	3-4	6			1	0	2	14
N30	vs. VCU*	36	2-5	2-3	8-8	4	2	6	2	0	0	14
D3	UIC*	23	1-4	1-1	4-4	2	0	0	3	0	1	7
D6	at Ga. Tech*	35	1-8	0-4	3-4	5	4	3	1	0	3	5
D10	Alabama A&M*	28	4-5	1-1	5-6	5	0	5	2	0	3	14
D16	vs. USF*	35	7-12	3-6	3-3	5	0	2	1	1	3	20
D20	Tennessee Tech*	33	3-8	3-4	0-0	4	2		1	0	0	9
D22	Furman*	28	5-6	3-4	2-2	5	1	0	0	0	0	15
D31	St. Francis*	25	7-10	3-6	0-1	1	1	3	0	0	4	17
J3	at UMass*	30	3-6	0-2	4-4	6	1	6	1	1	1	10
J10	at Kentucky*	36	5-11	1-4	7-7	1	4	3	1	0	1	18
J14	Georgia*	34	4-10	1-4	0-0	5	0	2	0	1	1	9
J17	at Miss. State*	30	5-12	1-5	3-4	3	4	1	3	0	2	14 J20
Tenne		34	1-7	0-5	6-7	5	2	1		0	0	8
J25	Florida*	30	5-9	3-6	0-2	1	0	4	0	0	0	13
J28	at South Carolina*	39	5-10	0-2	3-6	4	4	3	3	0	1	13
J31	at Aubum*	37	7-10	7-8	0-0	3	0	2	1	0	1	21
F5	Alabama*	40	7-13	4-8	2-4	2	1	8	2	0	0	20
F7	Ole Miss*	36	3-7	2-4	0-0	0	0	6	0	1	1	8
F14	at Tennessee*	31	1-10	0-2	1-2	6 2	1	1	5	0	1	3
F17	Kentucky*	38	3-9	1-3	10-10	2	1	3	2	0	3	17
F21	at Florida*	32	2-9	2-7	1-1	3	1	1	1	0	0	7
F25	at Georgia*	37	3-13	2-7	3-4	2	2	2	1	0	0	11
F28	South Carolina*	35	7-14	5-9	8-9	7	2	3	3	0	0	27
M4	at LSU*	38	7-13	3-7	0-0	2	3	2	2	0	1	17
M8	Arkansas*	33	3-8	1-4	4-5	2 2 2	2	3	0	0	0	11
M12	Alabama*	32	2-11	1-8	0-0	2	4	6	2	0	1	5

Started game



BEAL'S	OVE	RAI	LL S	TATIS	TICS	AT VA	NDER	BILT																	
Year	GP	GS	Min	Avg	FG	FGA	Pct.	3pt	3ptA	Pct	FT	FTA	Pct	Off	Def	Tot	Avg	PF	FO	Ast	то	Blk	Stl	Pts	Avg
2006-07	34	2	572	16.8	33	98	.337	10	38	.263	52	65	.800	9	52	61	1.8	47	0	61	45	3	36	128	3.8
2007-08	34	33	935	27.5	71	185	.384	31	99	.313	84	111	.757	20	52	72	2.1	62	0	158	51	1	25	257	7.6
2008-09	31	31	1026	33.1	118	280	.421	58	144	.403	93	113	.823	9	100	109	3.5	52	0	99	49	5	35	387	12.5
TOTAL	99	66	2533	25.6	222	563	.394	99	281	.352	229	289	.792	38	204	242	2.4	161	0	318	145	9	96	772	7.8
BEAL'S	SEC	ST	ATIS	TICS	AT V	ANDER	RBILT																		
BEAL'S Year	SEC GP	ST.		TICS .	AT VA	ANDEF FGA	RBILT Pct.	3pt	3ptA	Pct	FT	FTA	Pct	Off	Def	Tot	Avg	PF	FO	Ast	то	Blk	Stl	Pts	Avg
	0.00							<b>3pt</b> 5	<b>3ptA</b> 21	Pct .238	<b>FT</b> 15	<b>FTA</b> 19	<b>Pct</b> .789	Off 2	<b>Def</b> 22	<b>Tot</b> 24	<b>Avg</b> 1.5	<b>PF</b> 24	<b>FO</b>	<b>Ast</b> 21	<b>TO</b>	<b>Blk</b> 1	<b>Stl</b> 15	<b>Pts</b> 46	<b>Avg</b> 2.9
Year	GP	GS	Min	Avg	FG	FGA	Pct.															<b>Blk</b> 1 1			
<u>Year</u> 2006-07	<b>GP</b> 16	<b>GS</b> 0	Min 243	<b>Avg</b> 15.2	<b>FG</b> 13	<b>FGA</b> 47	Pct. .277	5	21	.238	15	19	.789	2	22	24	1.5	24	0	21	18	Blk 1 1 2	15	46	2.9
<u>Year</u> 2006-07 2007-08	<b>GP</b> 16 16	0 16 16	Min 243 460	<b>Avg</b> 15.2 28.8	<b>FG</b> 13 35	<b>FGA</b> 47 104	.277 .337	5 14	21 55	.238 .255	15 34	19 52	.789 .654	2	22 22	24 35	1.5 2.2	24 32	0	21 75	18 23	1 1	15 10	46 118	2.9 7.4

# COMMODORES

# ELLIOTT COLE

### General:

Joined the team at the start of the 2007-08 season as a walkon...Played in 10 games as a sophomore... Made the 2009 SEC Honor Roll for his work in the classroom.

### 2008-09 (Sophomore):

Played in 10 games as a sophomore...Saw action in first game against Morehead State (11/16)...Played two minutes vs. UCA...Scored the first point of his collegiate career with free throw against Alabama A&M (12/10)... Made first career field goal in careerhigh four minutes of action versus St. Francis (12/31).

### 2007-08 (Freshman):

Saw action in five games as a freshman...Grabbed a rebound in three out of the five games he played in

### **Memphis University School:**

Named the school's best offensive player and MVP in his senior year in route to the team capturing the Division II state championship...

Was also a TSSAA All-State member in 2007 and the TSSAA state tournament MVP for Division II...

Averaged 17.3 points, 4.0 rebounds, 4.0 assists, and 2.5 steals per game.

### Personal:

Elliott Walker Cole...Born August 8, 1988...Son of Dr. Fred and Cindy Cole...Majoring in Economics... Advice to youngsters: "Don't let people say you can't do something."

### **CAREER GAME-BY-GAME STATS**

200	7-08 (Freshman)											
Date	Opponent '	M	FG-A	3P-A	FT-A	Reb	PF	Α	Т	В	S	PTS
D31	Iona	1	0-0	0-0	0-0	0-1-1	0	0	0	0	0	0
J3	Rice	1	0-2	0-1	0-0	0-1-1	0	0	0	0	0	0
J27	at Florida	0+	0-0	0-0	0-0	0-0-0	0	0	0	0	0	0
F12	Kentucky	1	0-1	0-0	0-0	1-0-1	0	0	0	0	0	0
M21	vs. Siena	1	0-1	0-1	0-0	0-0-0	0	0	0	0	0	0

### 2008-09 (Sophomore)

	o oo (oopiioiiioio)											
Date	Opponent '	M	FG-A	3P-A	FT-A	Reb	PF	Α	Т	В	S	PTS
N16	Morehead State	1	0-0	0-0	0-0	0	0	0	0	0	0	0
N26	Central Arkansas	2	0-1	0-1	0-0	0	0	0	0	0	1	0
D10	Alabama A&M	2	0-0	0-0	1-2	1	0	0	0	0	0	1
D16	vs. USF	1	0-0	0-0	0-0	0	0	0	0	0	0	0
D20	Tennessee Tech	1	0-0	0-0	0-0	0	1	0	0	0	0	0
D22	Furman	2	0-0	0-0	0-0	0	0	0	0	0	0	0
D31	St. Francis	4	1-1	0-0	0-0	0	0	0	1	0	0	2
J3	at UMass	3	0-0	0-0	0-0	0	0	0	1	0	0	0
F14	at Tennessee	0+	0-0	0-0	0-0	0	0	0	0	0	0	0
F28	South Carolina	1	0-0	0-0	0-0	0	1	0	0	0	0	0





15

Guard
5-11 • 180
Junior-3rd
Memphis, Tenn.
Memphis University
School

### COMMODORE Q & A

Favorite NBA Team:

Memphis Grizzlies

One NBA player I wish was my
teammate:
Penny Hardaway

When I was a kid I tried to be like:

My older brother
A few words that describe the way I play basketball:
Smooth, clever, up-tempo
The thing that impresses me most about Coach Stallings:
His straight-forwardness
The best tasting food

I can make:
Hamburger Helper
The biggest influence in
my life:
My Mom
The most famous person

I've met: Peyton Manning

OVE	RAL	L S	TATIS	TICS	AT VA	NDER	BILT																	
GP	GS	Min	Avg	FG	FGA	Pct.	3pt	3ptA	Pct	FT	FTA	Pct	Off	Def	Tot	Avg	PF	FO	Ast	TO	Blk	Stl	Pts	Avg
5	0	4	0.8	0	4	.000	0	2	.000	0	0	.000	1	2	3	0.6	0	0	0	0	0	0	0	0.0
10	0	17	1.7	1	2	.500	0	1	.000	1	2	.500	0	1	1	0.1	2	0	0	2	0	1	3	0.3
15	0	21	1.4	1	6	.167	0	3	.000	1	2	.500	1	3	4	0.3	2	0	0	2	0	1	3	0.2
SEC	STA	ATIS	TICS	AT V	ANDEF	RBILT																		
GP	GS	Min	Avg	FG	FGA	Pct.	3pt	3ptA	Pct	FT	FTA	Pct	Off	Def	Tot	Avg	PF	FO	Ast	TO	Blk	Stl	Pts	Avg
2	0	1	0.5	0	1	.000	0	0	.000	0	0	.000	1	0	1	0.5	0	0	0	0	0	0	0	0.0
2	0	1	0.5	0	0	.000	0	0	.000	0	0	.000	0	0	0	0.0	1	0	0	0	0	0	0	0.0
4	0	2	0.5	0	1	.000	0	0	.000	0	0	.000	1	0	1	0.3	1	0	0	0	0	0	0	0.0
	5 10 15 SEC GP 2 2	GP         GS           5         0           10         0           15         0           SEC         STA           GP         GS           2         0           2         0           2         0           2         0	GP         GS         Min           5         0         4           10         0         17           15         0         21           SEC         STATIS           GP         GS         Min           2         0         1           2         0         1           2         0         1	GP         GS         Min         Avg           5         0         4         0.8           10         0         17         1.7           15         0         21         1.4           SEC STATISTICS           GP         GS         Min         Avg           2         0         1         0.5           2         0         1         0.5           2         0         1         0.5	GP         GS         Min         Avg         FG           5         0         4         0.8         0           10         0         17         1.7         1           15         0         21         1.4         1           SEC STATISTICS AT V/GP           GP         GS         Min         Avg         FG           2         0         1         0.5         0           2         0         1         0.5         0           2         0         1         0.5         0	GP         GS         Min         Avg         FG         FGA           5         0         4         0.8         0         4           10         0         17         1.7         1         2           15         0         21         1.4         1         6           SEC STATISTICS AT VANDER           GP         GS         Min         Avg         FG         FGA           2         0         1         0.5         0         1           2         0         1         0.5         0         0	GP         GS         Min         Avg         FG         FGA         Pct.           5         0         4         0.8         0         4         .000           10         0         17         1.7         1         2         .500           15         0         21         1.4         1         6         .167           SEC STATISTICS AT VANDERBILT           GP         GS         Min         Avg         FG         FGA         Pct.           2         0         1         0.5         0         1         .000           2         0         1         0.5         0         0         .000	GP         GS         Min         Avg         FG         FGA         Pct.         3pt           5         0         4         0.8         0         4         .000         0           10         0         17         1.7         1         2         .500         0           15         0         21         1.4         1         6         .167         0           SEC STATISTICS AT VANDERBILT           GP         GS         Min         Avg         FG         FGA         Pct.         3pt           2         0         1         0.5         0         1         .000         0           2         0         1         0.5         0         0         .000         0	GP         GS         Min         Avg         FG         FGA         Pct.         3pt         3ptA           5         0         4         0.8         0         4         .000         0         2           10         0         17         1.7         1         2         .500         0         1           15         0         21         1.4         1         6         .167         0         3           SEC STATISTICS AT VANDERBILT           GP         GS         Min         Avg         FG         FGA         Pct.         3pt         3ptA           2         0         1         0.5         0         1         .000         0         0           2         0         1         0.5         0         0         .000         0         0	GP         GS         Min         Avg         FG         FGA         Pct.         3pt         3ptA         Pct           5         0         4         0.8         0         4         .000         0         2         .000           10         0         17         1.7         1         2         .500         0         1         .000           15         0         21         1.4         1         6         .167         0         3         .000           SEC STATISTICS AT VANDERBILT           GP         GS         Min         Avg         FG         FGA         Pct.         3pt         3ptA         Pct           2         0         1         0.5         0         1         .000         0         .000           2         0         1         0.5         0         0         .000         0         .000	GP         GS         Min         Avg         FG         FGA         Pct.         3pt         3ptA         Pct         FT           5         0         4         0.8         0         4         .000         0         2         .000         0           10         0         17         1.7         1         2         .500         0         1         .000         1           15         0         21         1.4         1         6         .167         0         3         .000         1           SEC STATISTICS         AT VANDERBILT         Transport         Section of the property of th	GP         GS         Min         Avg         FG         FGA         Pct.         3pt         3ptA         Pct         FT         FTA           5         0         4         0.8         0         4         .000         0         2         .000         0         0           10         0         17         1.7         1         2         .500         0         1         .000         1         2           15         0         21         1.4         1         6         .167         0         3         .000         1         2           SEC STATISTICS         AT VANDERBILT         STATISTICS         4         VANDERBILT         VANDERBILT         VANDERBILT         STATISTICS         6         .00         0         .00         0         .00         <	GP         GS         Min         Avg         FG         FGA         Pct.         3pt         3ptA         Pct         FT         FTA         Pct           5         0         4         0.8         0         4         .000         0         2         .000         0         0         .000           10         0         17         1.7         1         2         .500         0         1         .000         1         2         .500           15         0         21         1.4         1         6         .167         0         3         .000         1         2         .500           SEC STATISTICS         AT VANDERBILT	GP         GS         Min         Avg         FG         FGA         Pct.         3pt         3ptA         Pct         FT         FTA         Pct         Off           5         0         4         0.8         0         4         .000         0         2         .000         0         0         .000         1           10         0         17         1.7         1         2         .500         0         1         .000         1         2         .500         0           15         0         21         1.4         1         6         .167         0         3         .000         1         2         .500         1           SEC STATISTICS         AT VANDERBILT         FGR         Pct.         3pt         3ptA         Pct         FT         FTA         Pct         Off           2         0         1         0.5         0         1         .000         0         .000         0         0         .000         0         .000         0         .000         0         .000         0         .000         0         .000         0         .000         0         .000         0	GP         GS         Min         Avg         FG         FGA         Pct.         3pt         3ptA         Pct         FT         FTA         Pct         Off         Def           5         0         4         0.8         0         4         .000         0         2         .000         0         0         .000         1         2           10         0         17         1.7         1         2         .500         0         1         .000         1         2         .500         0         1           15         0         21         1.4         1         6         .167         0         3         .000         1         2         .500         1         3           SEC STATISTICS AT VANDERBILT           GP         GS         Min         Avg         FG         FGA         Pct.         3pt         3ptA         Pct         FT         FTA         Pct         Off         Def           2         0         1         0.5         0         1         .000         0         .000         0         0         .000         0         .000         0         .000         0	GP         GS         Min         Avg         FG         FGA         Pct.         3pt         3ptA         Pct         FT         FTA         Pct         Off         Def         Tot           5         0         4         0.8         0         4         .000         0         2         .000         0         0         .000         1         2         .3           10         0         17         1.7         1         2         .500         0         1         .000         1         2         .500         0         1         1           15         0         21         1.4         1         6         .167         0         3         .000         1         2         .500         1         3         4    SEC STATISTICS AT VANDERBILT  GP GS Min Avg FG FGA Pct. 3pt 3ptA Pct FT FTA Pct Off Def Tot  2           2         0         1         0.5         0         1         .000         0         .000         0         .000         0         .000         0         .000         0         .000         0         .000         0         .000         0         .000         0         .000         0         .000	GP         GS         Min         Avg         FG         FGA         Pct.         3pt         3ptA         Pct         FT         FTA         Pct         Off         Def         Tot         Avg           5         0         4         0.8         0         4         .000         0         2         .000         0         0         .000         1         2         3         0.6           10         0         17         1.7         1         2         .500         0         1         2         .500         0         1         0.1         0.1           15         0         21         1.4         1         6         .167         0         3         .000         1         2         .500         0         1         0.3           SEC STATISTICS AT VANDERBILT           GP         GS         Min         Avg         FG         FGA         Pct.         3pt         3ptA         Pct         FT         FTA         Pct         Off         Def         Tot         Avg           2         0         1         0.5         0         0         .000         0         0.000         0	GP         GS         Min         Avg         FG         FGA         Pct.         3pt         3ptA         Pct         FT         FTA         Pct         Off         Def         Tot         Avg         PF           5         0         4         0.8         0         4         .000         0         2         .000         0         0         .000         1         2         3         0.6         0           10         0         17         1.7         1         2         .500         0         1         2         .500         0         1         1         0.1         2           15         0         21         1.4         1         6         .167         0         3         .000         1         2         .500         1         3         4         0.3         2           SEC STATISTICS AT VANDERBILT           GP         GS         Min         Avg         FG         FGA         Pct.         3pt         3ptA         Pct         FT         FTA         Pct         Off         Def         Tot         Avg         PF           2         0         1         0.5	GP         GS         Min         Avg         FG         FGA         Pct.         3pt         3ptA         Pct         FT         FTA         Pct         Off         Def         Tot         Avg         PF         FO           5         0         4         0.8         0         4         .000         0         2         .000         0         .000         1         2         3         0.6         0         0           10         0         17         1.7         1         2         .500         0         1         2         .500         0         1         1         0.1         2         0           15         0         21         1.4         1         6         .167         0         3         .000         1         2         .500         1         3         4         0.3         2         0           SEC STATISTICS AT VANDERBILT           GP         GS         Min         Avg         FG         FGA         Pct.         3pt         3ptA         Pct         FT         FTA         Pct         Off         Def         Tot         Avg         PF         FO	GP         GS         Min         Avg         FG         FGA         Pct.         3pt         3ptA         Pct         FT         FTA         Pct         Off         Def         Tot         Avg         PF         FO         Ast           5         0         4         0.8         0         4         .000         0         2         .000         0         .000         1         2         3         0.6         0         0         0           10         0         17         1.7         1         2         .500         0         1         2         .500         0         1         1         0.1         2         0         0           15         0         21         1.4         1         6         .167         0         3         .000         1         2         .500         1         3         4         0.3         2         0         0           SEC STATISTICS AT VANDERBILT           GP         GS         Min         Avg         FG         FGA         Pct.         3pt         3ptA         Pct         FT         FTA         Pct         Off         Def         Tot         <	GP         GS         Min         Avg         FG         FGA         Pct.         3pt         3ptA         Pct         FT         FTA         Pct         Off         Def         Tot         Avg         PF         FO         Ast         TO           5         0         4         0.8         0         4         .000         0         2         .000         0         0         .000         1         2         3         0.6         0         0         0         0           10         0         17         1.7         1         2         .500         0         1         2         .500         0         1         0         1         0         0         2         .000         2         .500         0         1         0         0         0         0         2         .000         2         .000         2         .000         2         .000         0	GP         GS         Min         Avg         FG         FGA         Pct.         3pt         3ptA         Pct         FT         FTA         Pct         Off         Def         Tot         Avg         PF         FO         Ast         TO         Blk           5         0         4         0.8         0         4         .000         0         2         .000         0         0         .000         1         2         3         0.6         0	GP         GS         Min         Avg         FG         FGA         Pct.         3pt         3ptA         Pct         FT         FTA         Pct         Off         Def         Tot         Avg         PF         FO         Ast         TO         Blk         StI           5         0         4         0.8         0         4         .000         0         2         .000         0         0         .000         1         2         3         0.6         0	GP         GS         Min         Avg         FG         FGA         Pct.         3pt         3ptA         Pct         FT         FTA         Pct         Off         Def         Tot         Avg         PF         FO         Ast         TO         Blk         Stl         Pts           5         0         4         0.8         0         4         .000         0         2         .000         0         .000         1         2         3         0.6         0



# JOE DUFFY



**Forward** 6-8 • 225 Junior-3rd Charlotte, N.C. Charlotte Catholic Phillips Exeter Academy (N.H.)

### **CAREER HIGHS**

Points: 4, 2x, last vs. Drake (11/29/08); FG Made: 2, 2x, last vs. Drake (11/29/08); FG Atts: 5, vs. Drake (11/29/08); 3FG Made: 0; 3FG Atts: 1, vs. Kentucky (2/12/08); FT Made: 2,

2x, last vs. Morehead St. (11/16/08); FT Atts: 2,

2x, last vs. Morehead St. (11/16/08); Rebounds: 5,

vs. Drake (11/29/08);

Assists: 2,

2x, last vs. St. Francis (12/31/08); Turnovers: 2,

2x, last vs. St. Francis (12/31/08);

Blocks: 1, at Tennessee (2/14/09);

Steals: 1, 2x, last vs. Drake (11/29/08); Minutes: 22,

vs. St. Francis (12/31/08).











# OE DUFFY



### General:

Joined the team at the start of the 2007-08 season as a walk-on... Has been on scholarship for the last two seasons...Made the 2009 SEC Honor Roll for his work in the classroom.

### 2008-09 (Sophomore):

Saw action in 19 games in his sophomore season...Averaged 1.0 points and 1.2 rebounds per game... Recorded four points and four rebounds in 14 minutes in season opener against Morehead St....Also scored four points vs. C. Arkansas (11/26)...Tallied four points and season-high five rebounds in a Cancun Challenge semifinal win over Drake (11/29)... Tallied a season-high 22 minutes in win over St. Francis (12/31)... Scored two points on 1-of-1 shooting in one minute of action vs. Arkansas (3/8).

### **CAREER GAME-BY-GAME STATS**

200	7-08 (FRESHM	IΔN)										
	Opponent	M	FG-A	3P-A	FT-A	Reb	PF	Α	Т	В	s	PTS
N23	vs. Utah State	1	1-2	0-0	0-0	0-0-0	0	0	0	0	0	2
D1	Georgia Tech	3	0-0	0-0	2-2	0-0-0	0	0	0	0	0	2
D8	Lipscomb	2	0-0	0-0	0-0	0-0-0	0	0	0	0	0	0
D29	Tennessee-Martin	1	0-0	0-0	0-0	0-0-0	1	0	0	0	0	0
D31	lona	3	0-0	0-0	0-0	0-1-1	0	0	0	0	0	0
J3	Rice	4	1-1	0-0	0-0	1-0-1	1	0	0	0	1	2
J17	at Tennessee	0+	0-0	0-0	0-0	0-0-0 0-0-0	0	0	0	0	0	0
J27	at Florida	0+	0-0	0-0	0-0		0	0	0	0	0	0
F12	Kentucky	3	1-2	0-1	0-0	0-0-0	0	0	0	0	0	2
M13 M21	vs. Auburn	1	1-1 0-0	0-0 0-0	0-0 0-0	0-0-0	0	0	0	0	0	0
IVIZ I	vs. Siena	1	0-0	0-0	0-0	0-0-0	U	U	U	0	U	U
200	08-09 (SOPHON	10RE	= )									
Date	Opponent	M	FG-A	3P-A	FT-A	Reb	PF	Α	Т	В	S	PTS
N16	Morehead State	14	1-1	0-0	2-2	4	2	1	0	0	0	4
N20	Illinois	3	0-0	0-0	0-0	0	0	0	0	0	0	0
N24	MTSU	7	0-1	0-0	0-0	0	1	0	0	0	0	0
N26	Central Arkansas	16	2-2	0-0	0-0	2	0	2	0	0	0	4
N29	vs. Drake	16	2-5	0-0	0-0	5	4	0	0	0	1	4
N30	vs. VCU	4	0-0	0-0	0-0	0	2	0	2	0	0	0
D6	at Ga. Tech	0+	0-0	0-0	0-0	0	0	0	0	0	0	0
D10	Alabama A&M	2	1-2	0-0	0-0	0	0	0	0	0	0	2
D16	vs. USF	1	0-1	0-0	0-0	1	0	0	1	0	0	0
D20	Tennessee Tech	8	0-0	0-0	0-0	3	0	0	1	0	0	0
D22	Furman	12	0-1	0-0	0-0	2	2	0	1	0	0	0
D31	St. Francis	22	0-2	0-0	1-2	2	3	2	2	0	0	1
J3	at UMass	3	1-2	0-0	0-0	0	0	1	0	0	0	2
J10	at Kentucky	12	0-1	0-0	0-0	1	1	1	1	0	0	0
J25	Florida	3	0-1	0-0	0-0	1	0	0	0	0	0	0
J28	at South Carolina	1	0-0	0-0	0-0	0	1	0	0	0	0	0
F14	at Tennessee	1	0-0	0-0	0-0	1	2	0	0	1	0	0
F28	South Carolina	0+	0-0	0-0	0-0	0	0	0	0	0	0	0
M8	Arkansas	1	1-1	0-0	0-0	0	0	0	0	0	0	2

### 2007-08 (Freshman):

Played in 11 games and scored a career-high two points in five games...Grabbed one rebound in two games... Was 2-for-2 at the free throw line against Georgia Tech (12/1)...Logged a season-high four minutes vs. Rice (1/3).

### Phillips Exeter Academy:

Attended the Exeter, N.H., school in 2006-07 and averaged 15 points and nine rebounds per game... Averaged 21 points and ten rebounds per game for Charlotte Catholic High School in 2006 and was named the 2006 Queen City Conference Player of the Year...Was also a first-team all-conference selection in 2005.

### Personal:

Joseph Patrick Duffy...Born March 4, 1988...Son of Thomas and Anne Duffy...His father played basketball at the University of Dayton...His cousin Roger Duffy played center for the New York Jets and Pittsburgh Steelers...Majoring in Economics...Advice to youngsters: "Never throw away your dreams. If you work hard enough, you can achieve anything."

### COMMODORE Q & A

Favorite NBA Team: Charlotte Bobcats

One NBA player I wish was my teammate:

Steve Nash

When I was a kid I tried to be like: My brother Mike

A few words that describe the way I play basketball:

Fundamental, versatile, scrappy The thing that impresses most about Coach Stallings:

His passion for the game and the team.

The best tasting food I can make:

Duffy cheeseburgers on the grill

The most famous person I've met:

Jerome Bettis

The best advice I've received and who gave it to you:

Keep God at the forefront of your life and you will succeed -My Dad

I'm as good as anyone at: Ultimate frisbee

Favorite thing to do away from basketball:

Play golf

Age I first picked up a basketball:

Favorite movie: James Bond (all of them) Career goal (outside of

basketball): Investment banking

Favorite musician: Dispatch

DUFFY'S	s ov	'ER/	ALL S	STATI	STIC	S AT V	ANDE	RBILT																	
Year	GP	GS	Min	Avg	FG	FGA	Pct.	3pt	3ptA	Pct	FT	FTA	Pct	Off	Def	Tot	Avg	PF	F0	Ast	TO	Blk	Stl	Pts	Avg
2007-08	11	0	19	1.7	4	6	.667	0	1	.000	2	2	1.000	1	1	2	0.2	2	0	0	0	0	1	10	0.9
2008-09	19	0	126	6.6	8	20	.400	0	0	.000	3	4	.750	8	14	22	1.2	18	0	7	8	1	1	19	1.0
TOTAL	30	0	145	4.8	12	26	.462	0	1	.000	5	6	.833	9	15	24	0.8	20	0	7	8	1	2	29	1.0
DUEENIA																									
DUFFY'S	3 SE	CS	IAII	SHUS	A۱۱	VANDE	RBILT																		
Year	GP	C S GS	Min	Avg	FG FG	FGA	Pct.	3pt	3ptA	Pct	FT	FTA	Pct	Off	Def	Tot	Avg	PF	FO	Ast	то	Blk	Stl	Pts	Avg
								<b>3pt</b> 0	<b>3ptA</b>	.000	<b>FT</b> 0	<b>FTA</b> 0	.000	Off 0	Def 0	Tot 0	<b>Avg</b> 0.0	<b>PF</b> 0	<b>FO</b>	Ast 0	<b>TO</b>	<b>Blk</b> 0	<b>StI</b>	<b>Pts</b> 2	<b>Avg</b> 0.7
Year							Pct.	<b>3pt</b> 0 0	<b>3ptA</b> 1 0		<b>FT</b> 0 0		.000 .000	<b>Off</b> 0 1	<b>Def</b> 0 2	<b>Tot</b> 0 3		<b>PF</b> 0 4	<b>FO</b> 0 0	<b>Ast</b> 0 1	<b>TO</b> 0 1	<b>Blk</b> 0 1	<b>Stl</b> 0 0	<b>Pts</b> 2 2	



# FESTUS EZELI



3

Center
6-11 • 255
R-Sophomore-3rd
Benin City, Nigeria
Igbinedion Educ. Center
Jesuit HS (Calif.)

### **CAREER HIGHS**

Points: 11,

vs. C. Arkansas (11/26/08)

FG Made: 5,

vs. C. Arkansas (11/26/08)

FG Attempted: 7,

vs. C. Arkansas (11/26/08)

3-Pt FG Made: 0

**3-Pt FG Att:** 0

FT Made: 4,

vs. Arkansas (3/8/09)

FT Att: 7

vs. Arkansas (3/8/09)

Rebounds: 6,

vs. Georgia Tech (12/6/08)

Assists: 0

Blocks: 3,

3x, last vs. Arkansas (3/8/09)

Steals: 1,

2x, last at Georgia (2/25/09)

Minutes: 24,

at Kentucky (1/10/09)











# FESTUS EZELI



### General:

Nigeria native who was a late signee for Vanderbilt in the summer of 2007... Redshirted in 2007-08... Added bulk to his frame during his redshirt season and dramatically improved his feel for the game during practice... Named Most Improved Player by Vanderbilt players at the end-of-the-year banquet... Changed his number from one to three for his redshirt freshman season.

# 2008-09 (Redshirt Freshman):

Played in 29 games and made six starts...Averaged 3.8 points, 2.6 rebounds, and 0.8 blocks per game in 12.4 minutes of action... Recorded first career points and first career rebounds in first career

∠ U U Date	8-09 (REDSHIR	I F	FG-A	1 IVI A I 3P-A	N) FT-A	Reb	PF	Α	т	В	s	PTS
N16	Morehead State*	15	1-3	0-0	0-0	3	2	0	4	2	0	2
N20	Illinois	16	3-4	0-0	1-2	5	3	0	3	1	0	7
N24	MTSU	9	1-2	0-0	2-2	1	4	0	2	0	0	4
N26	Central Arkansas*	19	5-7	0-0	1-4	5	4	0	2	1	0	11
N29	vs. Drake					-DNP-						
٧30	vs. VCU					-DNP-						
03	UIC	10	1-3	0-0	1-3	0	1	0	1	1	1	3
06	at Ga. Tech	17	1-3	0-0	1-4	6	2	0	1	3	0	3 3 8
010	Alabama A&M	14	3-3	0-0	2-2	2	1	0	1	0	0	
)16	vs. USF	11	1-4	0-0	2-2	3	1	1	2	1	0	4
)20	Tennessee Tech	8	0-0	0-0	1-2	1	3	0	3	0	0	1
)22	Furman	4	2-3	0-0	1-1	1	1	0	0	0	0	5
31	St. Francis*	16	2-4	0-0	2-2	5	1	0	1	2	1	6
3	at UMass	15	0-2	0-0	0-0	2	2	0	1	3	0	0
10	at Kentucky*	24	0-0	0-0	2-4	4	2	0	2	0	0	2
114	Georgia	11	0-1	0-0	0-0	1	0	0	0	1	0	0
17	at Miss. State	13	1-2	0-0	0-0	4	1	0	2	1	0	2
20	Tennessee	13	1-1	0-0	0-0	4	0	0	2	1	0	2
25	Florida	19	3-4	0-0	0-2	4	2	0	4	1	0	6
28	at South Carolina*	9	1-2	0-0	0-0	0	5	0	3	0	0	2
31	at Auburn	11	2-3	0-0	3-6	2	4	0	0	0	0	7
5	Alabama*	10	1-1	0-0	2-2	1	3	0	1	0	0	4
7	Ole Miss	10	0-1	0-0	0-0	0	2	0	0	0	0	0
-14	at Tennessee	14	3-3	0-0	0-4	3	4	0	3	0	1	6
-17	Kentucky	11	2-2	0-0	0-0	2	3	0	1	0	0	4
-21	at Florida	7	0-1	0-0	0-2	1	1	0	0	0	0	0
-25	at Georgia	7	0-2	0-0	1-2	2	1	0	0	0	1	1
-28	South Carolina	10	1-2	0-0	0-0	4	1	0	2	0	1	2
И4	at LSU	8	2-3	0-0	0-0	2	1	0	1	0	0	4
M8	Arkansas	17	3-4	0-0	4-7	4	1	0	1	3	0	10
W12	Alabama	12	1-5	0-0	2-2	2	2	0	0	1	0	12
Start	ed game											

**CAREER GAME-BY-GAME STATS** 

start against Morehead State...Tallied first blocked shots against Morehead St...Posted seven points and five rebounds in 16 minutes against Illinois...Scored career-best 11 points vs. C. Arkansas (11/26)... Tallied career highs in rebounds (6) and blocks (3) in reserve role against Ga. Tech (12/6)... Posted eight points and two rebounds in win over Alabama A&M... Scored five points in four minutes against Furman (12/22)... Posted a six-point and five rebound effort in third career start against St. Francis (12/31)... Tied his season-high for blocked shots with three in win over UMass (1/3)... Tallied two points and four rebounds in season-high 24 minutes vs. Kentucky... Notched seven points in 11 minutes off the bench vs. Auburn. The 7 pts vs. Auburn is the most vs. an SEC team this year...Started sixth game of his career vs. Alabama (2/5)... Tallied four points on 2-of-2 shooting vs. Kentucky (2/17)... Recorded four points on 2-of-3 shooting in 8 minutes vs. LSU (3/4)... Scored second-highest point total of career with 10 points in 17 minutes vs. Arkansas... Tied a career-high with three blocked shots against the Razorbacks (3/8).

### 2007-08 (Freshman):

Redshirted.

### **Summer 2007:**

Has never played traditional organized basketball...caught the eye of college recruiters playing AAU basketball for the Sacramento Pharoahs in summer of 2007 when he averaged ten points, 11 rebounds, and three blocks per game.

### Personal:

Ifeanyi Festus Ezeli-Ndelue... Born October 21, 1989...Son of Festus, Sr., and Patricia... Has three brothers, Ik, Chucky, and Kenny, and one sister, Oby... Majoring in Biology... Graduated from Igbinedion Secondary School in Nigeria at the age of 14...Moved to the United States in 2004... Advice to youngsters: "Enjoy being young"... Chose Vanderbilt over Florida, Connecticut, West Virginia, Minnesota, Pacific, UC-Santa Barbara, Nevada, Reno, Creighton, South Florida, and UNLV.

### COMMODORE Q & A

Favorite NBA Team: Phoenix Suns

One NBA player I wish was my teammate:

Steve Nash

When I was a kid I tried to be like:

Michael Jordan

A few words that describe the way I play basketball:

Brute force, speed, athleticism

The thing that impresses me most about Coach Stallings:

His relationship with his team

The best tasting food I can make:

Rice dishes

Biggest influence in my life:

My parents

Career goal (outside of hoops):

Doctor/Psychologist/Actor/ Businessman

I'm as good as anyone at:

Making people smile Favorite sport besides

basketball:

Soccer

The most famous person I've met:

Emeka Okafor

The person I admire most:

My father - he made it possible for me to be here and to have the life I live

Nobody can believe I watch this TV show:

Grey's Anatomy

Favorite thing to do away from basketball:

Hang out with friends.

EZELI'S	OVE	ERA	LL S	TATIS	TICS	AT VA	NDER	BILT																	
Year	GP	GS	Min	Avg	FG	FGA	Pct.	3pt	3ptA	Pct	FT	FTA	Pct	Off	Def	Tot	Avg	PF	F0	Ast	TO	Blk	Stl	Pts	Avg
2008-09	29	6	360	12.4	41	75	.547	0	0	.000	28	55	.509	28	46	74	2.6	58	1	1	43	22	4	110	3.8
TOTAL	29	6	360	12.4	41	75	.547	0	0	.000	28	55	.509	28	46	74	2.6	58	1	1	43	22	4	110	3.8
   EZELI'S	SE(	• ет	ATIC	TICE	AT V	ANDEI	эри т																		
				1103						_			_			_								_	
<u>Year</u>	<u>GP</u>	<u>GS</u>	Min	Avg	FG	FGA	Pct.	3pt	3ptA	<u>Pct</u>	<u>FT</u>	FTA	<u>Pct</u>	Off	<u>Def</u>	Tot	Avg	<u>PF</u>	<u>F0</u>	Ast	<u>TO</u>	Blk	Stl	<u>Pts</u>	Avg
2008-09	16	3	194	12.1	20	32	.625	0	0	.000	12	29	.414	15	23	38	2.4	31	1	0	22	7	3	52	3.3
TOTAL	16	2	194	12.1	20	32	.625	0	0	.000	12	29	.414	15	23	38	2.4	31	4	۸	22	7	2	52	3.3

# LANCE GOULBOURNE



5

Forward 6-8 • 225 Sophomore-2nd Brooklyn, N.Y. The Hun School

### **CAREER HIGHS**

Points: 17,

vs. Kentucky (2/17/09)

FG Made: 4,

2x, last vs. Kentucky (2/17/09)

 $\textbf{FG Attempted:}\ 8,$ 

at UMass (1/3/09)

3-Pt FG Made: 3,

2x, last vs. Kentucky (2/17/09)

3-Pt FG Att: 5,

vs. Kentucky (2/17/09)

FT Made: 6,

vs. Kentucky (2/17/09)

FT Att: 8

vs. Kentucky (2/17/09)

Rebounds: 8,

at UMass (1/3/09)

Assists: 3,

vs. Arkansas (3/8/09)

Blocks: 2,


vs. Ole Miss (2/7/09)

Steals: 2,

3x, last at Tennessee (2/14/09)

Minutes: 22,

vs. Kentucky (2/17/09)









# LANCE GOULBOURNE



### General:

Very skilled wing player with great athletic ability and explosiveness... Was a consensus Top 100 recruit in 2008... Also was a standout tennis player in high school, with a serve that topped out at 130 mph.

### 2008-09 (Freshman):

Played in 23 games as a true freshman...Averaged 5.1 points, and 3.3 rebounds in 2008-09...
Scored his first career points with a three-pointer in the first half against Morehead St. Tallied 11 points (3-4 3PT), four rebounds and two steals in 16 minutes of action against Morehead State...Missed the next eight games with mononucleosis; returned to action against USF (12/16) and played seven minutes...
Recorded seven points and season-

	CARE											
	8-09 (FRESH	MAN)	FG-A	3P-A	FT-A	Reb	PF	Α	Т	В	s	PT
N16	Morehead State	16	3-4	3-4	2-4	4	0	0	2	1	2	11
N20 N24	Illinois MTSU					-DNP- -DNP-						
N26	Central Arkansas					-DNP-						
N29	vs. Drake					-DNP-						
V30	vs. VCU					-DNP-						
D3	UIC					-DNP-						
06	at Ga. Tech					-DNP-						
010	Alabama A&M					-DNP-						
016	vs. USF	7	0-0	0-0	0-0	1	0	0	2	0	0	(
020	Tennessee Tech	15	3-5	0-1	1-1	7	0	0	0	1	0	
022	Furman	13	2-5	0-0	0-0	4	0	0	0	1	0	
D31	St. Francis	18	3-4	0-1	4-4	8	0	0	0	0	0	1
J3 J10	at UMass	20 9	3-8 1-3	0-1 0-1	4-4 0-0	8 1	1	0	3 1	1	2	1
J10 J14	at Kentucky	9 16	1-3 3-5	1-1	0-0	1	1	0	1	0	1	
J14 J17	Georgia at Miss. State	18	ა-ა 1-6	0-3	0-0	4	i	0	2	1	0	
J20	Tennessee	11	1-4	0-3	0-0	3	4	1	1	Ó	1	
J25	Florida	16	2-3	0-1	0-0	6	ī	ò	i	1	ó	
J28	at South Carolina	10	0-3	0-1	0-0	ĭ	ż	ŏ	i	i	ŏ	
J31	at Auburn	6	0-2	0-1	0-0	ó	ō	Õ	Ó	Ö	1	
-5	Alabama	13	2-5	0-2	0-0	4	1	0	0	1	0	
F7	Ole Miss	12	4-4	2-2	1-2	1	0	0	0	2	0	1
-14	at Tennessee	20	2-4	0-0	0-0	6	0	0	3	1	2	
-17	Kentucky	22	4-7	3-5	6-8	2	1	0	2	0	0	1
F21	at Florida	12	2-6	1-3	1-1	0	4	1	2	0	0	
-25	at Georgia	10	1-2	0-1	1-2	1	2	0	1	0	0	
F28	South Carolina	16	1-2	0-0	0-1	1	2	1	1	1	0	
M4	at LSU	13	1-1	1-1	0-0	3	2	0	0	0	0	- 3
M8 M12	Arkansas	17	2-3 1-3	0-0	2-4 0-0	4	2	3	2	1	0	
	Alabama ed game	15	1-3	0-1	U-U	3	- 1	- 1	- 1	U	U	

CAREER GAME-RY-GAME STATS

high seven boards in 15 minutes versus Tennessee Tech (12/20)... Scored 10 points and pulled down a career-high 8 rebounds in 18 minutes against St. Francis (12/31)... Scored in double figures for the second straight game (10) and tied season-high with 8 rebounds against UMass (1/3).... Scored seven points in 16 minutes versus Georgia...Had team-high six rebounds at Miss. State (1/17)...Was 4-for-4 from the floor and tied a career high with 11 points against Ole Miss (2/7)... Scored career-high 17 points on 4-of-7 shooting, including tying a season high with three made three-pointers in season-high 22 minutes vs. Kentucky... Notched six points and one assist in 12 minutes at Florida (2/21)... Connected on a big three pointer in the first half vs. LSU, finishing the game with three pts, and three rebounds in 13 min... Tallied six point, four rebound, and three-assist effort in win vs. Arkansas (3/8).

### The Hun School:

Averaged 16 points, eight rebounds, two blocks, two steals, and two assists in his senior season... His Hun School team was the PSIT (Peddie School Invitational Tournament) champion in his junior and senior years... Were MAPL (Mid-Atlantic Prep League) and New Jersey Prep A State Champions in his junior season... Claimed numerous individual accolades, including First Team All-Area from 2006-08, First Team All-Prep in his junior and senior seasons, and a first team selection for the MAPL in his senior season... Was the MVP of the Primetime Shoutout, Tip-Off Classic (two times), and the Big Apple Classic, and was named the Princeton Packet Player of the Year in his senior season... Ranked as the 72nd-best recruit in the nation according to Rivals.com, and the 12th-best small forward in the country... Three-time letterwinner in tennis, and spent five years as a ballboy at the U.S. Open in Flushing Meadow.

### Personal:

Lance Avery Goulbourne... Born April 6, 1989 in New York, N.Y. ... Son of Laverne and Mary Goulbourne... Has a brother, Laverne, Jr. (27)... Plans to major in Human and Organizational Development... Brother played basketball at the University of Bridgeport... Nickname is LG... Chose Vanderbilt over Rutgers, Notre Dame, Marquette, and Virginia... Advice to youngsters: "Hard work beats talent when talent fails to work hard."

### COMMODORE Q & A

Favorite NBA Team: Denver Nuggets

One NBA player I wish was my teammate:

Steve Nash

When I was a kid I tried to be like:

Arthur Ashe

A few words that describe the way I play basketball:

With heart, like my last game What I need to improve on

to be a better player:

My handle

What impresses me most about Coach Stallings:

He cares about his players like they were family

The best tasting food I can make:

Pancakes I'm as good as anyone at:

Being dedicated

Favorite sport other than
hoops:

Tennis

Person I admire most:

My brother

The best advice I've received:

This is a marathon, not a sprint (my brother)

**Favorite Movie:** 

Glory Road

Nobody can believe I watch this TV show:

Friends

1 1161103

Ultimate vacation destination: The Bahamas

One thing my hometown is known for:

The birth place of Michael Jordan Favorite musical perfomer:

Nas

URI	NE'S	OVI	ERAL	L ST	ATISTI	CS AT	VAND	<b>ERBIL</b>	.T															
GP	GS	Min	Avg	FG	FGA	Pct.	3pt	3ptA	Pct	FT	FTA	Pct	Off	Def	Tot	Avg	PF	FO	Ast	TO	Blk	Stl	Pts	Avg
23	0	325	14.1	42	89	.472	11	31	.355	22	31	.710	21	54	75	3.3	25	0	7	25	12	10	117	5.1
23	0	325	14.1	42	89	.472	11	31	.355	22	31	.710	21	54	75	3.3	25	0	7	25	12	10	117	5.1
URI	NE'S	SEC	CSTA	TIST	ICS AT	T VAND	ERBI	LT																
GP	GS	Min	Avg	FG	FGA	Pct.	3pt	3ptA	Pct	FT	FTA	Pct	Off	Def	Tot	Avg	PF	FO	Ast	TO	Blk	Stl	Pts	Avg
16	0	221	13.8	27	60	.450	8	23	.348	11	18	.611	13	27	40	2.5	23	0	6	17	8	6	73	4.6
16	0	221	13.8	27	60	.450	8	23	.348	11	18	.611	13	27	40	2.5	23	0	6	17	8	6	73	4.6
)	23 23 23 URI GP	GP GS 23 0 23 0 URNE'S GP GS 16 0	GP GS Min 23 0 325 23 0 325 URNE'S SEG GP GS Min 16 0 221	GP         GS         Min         Avg           23         0         325         14.1           23         0         325         14.1           URNE'S SEC STAGE           GP         GS         Min         Avg           16         0         221         13.8	GP         GS         Min         Avg         FG           23         0         325         14.1         42           23         0         325         14.1         42           URNE'S SEC STATIST           GP         GS         Min         Avg         FG           16         0         221         13.8         27	GP         GS         Min         Avg         FG         FGA           23         0         325         14.1         42         89           23         0         325         14.1         42         89           URNE'S SEC STATISTICS AT GP         GS         Min         Avg         FG         FGA           16         0         221         13.8         27         60	GP         GS         Min         Avg         FG         FGA         Pct.           23         0         325         14.1         42         89         .472           23         0         325         14.1         42         89         .472           URNE'S         SEC         STATISTICS         AT         VAND           GP         GS         Min         Avg         FG         FGA         Pct.           16         0         221         13.8         27         60         .450	GP         GS         Min         Avg         FG         FGA         Pct.         3pt           23         0         325         14.1         42         89         .472         11           23         0         325         14.1         42         89         .472         11           URNE'S SEC STATISTICS AT VANDERBI           GP         GS         Min         Avg         FG         FGA         Pct.         3pt           16         0         221         13.8         27         60         .450         8	GP         GS         Min         Avg         FG         FGA         Pct.         3pt         3ptA           23         0         325         14.1         42         89         .472         11         31           23         0         325         14.1         42         89         .472         11         31           URNE'S SEC STATISTICS AT VANDERBILT           GP         GS         Min         Avg         FG         FGA         Pct.         3pt         3ptA           16         0         221         13.8         27         60         .450         8         23	23 0 325 14.1 42 89 .472 11 31 .355 23 0 325 14.1 42 89 .472 11 31 .355  URNE'S SEC STATISTICS AT VANDERBILT  GP GS Min Avg FG FGA Pct. 3pt 3ptA Pct  16 0 221 13.8 27 60 .450 8 23 .348	GP         GS         Min         Avg         FG         FGA         Pct.         3pt         3ptA         Pct         FT           23         0         325         14.1         42         89         .472         11         31         .355         22           23         0         325         14.1         42         89         .472         11         31         .355         22           URNE'S SEC STATISTICS AT VANDERBILT           GP         GS         Min         Avg         FG         FGA         Pct.         3pt         3ptA         Pct         FT           16         0         221         13.8         27         60         .450         8         23         .348         11	GP         GS         Min         Avg         FG         FGA         Pct.         3pt         3ptA         Pct         FT         FTA           23         0         325         14.1         42         89         .472         11         31         .355         22         31           23         0         325         14.1         42         89         .472         11         31         .355         22         31           URNE'S SEC STATISTICS AT VANDERBILT           GP         GS         Min         Avg         FG         FGA         Pct.         3pt         3ptA         Pct         FT         FTA           16         0         221         13.8         27         60         .450         8         23         .348         11         18	GP         GS         Min         Avg         FG         FGA         Pct.         3pt         3ptA         Pct         FT         FTA         Pct           23         0         325         14.1         42         89         .472         11         31         .355         22         31         .710           URNE'S SEC STATISTICS AT VANDERBILT           GP         GS         Min         Avg         FG         FGA         Pct.         3pt         3ptA         Pct         FT         FTA         Pct           16         0         221         13.8         27         60         .450         8         23         .348         11         18         .611	GP         GS         Min         Avg         FG         FGA         Pct.         3pt         3ptA         Pct         FT         FTA         Pct         Off           23         0         325         14.1         42         89         .472         11         31         .355         22         31         .710         21           23         0         325         14.1         42         89         .472         11         31         .355         22         31         .710         21           URNE'S SEC STATISTICS AT VANDERBILT           GP         GS         Min         Avg         FG         FGA         Pct.         3pt         3ptA         Pct         FT         FTA         Pct         Off           16         0         221         13.8         27         60         .450         8         23         .348         11         18         .611         13	GP         GS         Min         Avg         FG         FGA         Pct.         3pt         3ptA         Pct         FT         FTA         Pct         Off         Def           23         0         325         14.1         42         89         .472         11         31         .355         22         31         .710         21         54           23         0         325         14.1         42         89         .472         11         31         .355         22         31         .710         21         54           URNE'S SEC STATISTICS AT VANDERBILT           GP         GS         Min         Avg         FG         FGA         Pct.         3pt         3ptA         Pct         FT         FTA         Pct         Off         Def           16         0         221         13.8         27         60         .450         8         23         .348         11         18         .611         13         27	GP         GS         Min         Avg         FG         FGA         Pct.         3pt         3ptA         Pct         FT         FTA         Pct         Off         Def         Tot           23         0         325         14.1         42         89         .472         11         31         .355         22         31         .710         21         54         75           URNE'S SEC STATISTICS AT VANDERBILT           GP         GS         Min         Avg         FG         FGA         Pct.         3pt         3ptA         Pct         FT         FTA         Pct         Off         Def         Tot           16         0         221         13.8         27         60         .450         8         23         .348         11         18         .611         13         27         40	GP         GS         Min         Avg         FG         FGA         Pct.         3pt         3ptA         Pct         FT         FTA         Pct         Off         Def         Tot         Avg           23         0         325         14.1         42         89         .472         11         31         .355         22         31         .710         21         54         75         3.3           URNE'S SEC STATISTICS AT VANDERBILT           GP         GS         Min         Avg         FG         FGA         Pct.         3pt         3ptA         Pct         FT         FTA         Pct         Off         Def         Tot         Avg           16         0         221         13.8         27         60         .450         8         23         .348         11         18         .611         13         27         40         2.5	GP         GS         Min         Avg         FG         FGA         Pct.         3pt         3ptA         Pct         FT         FTA         Pct         Off         Def         Tot         Avg         PF           23         0         325         14.1         42         89         .472         11         31         .355         22         31         .710         21         54         75         3.3         25           URNE'S SEC STATISTICS AT VANDERBILT           GP         GS         Min         Avg         FG         FGA         Pct.         3pt         3ptA         Pct         FT         FTA         Pct         Off         Def         Tot         Avg         PF           16         0         221         13.8         27         60         .450         8         23         .348         11         18         .611         13         27         40         2.5         23	GP         GS         Min         Avg         FG         FGA         Pct.         3pt         3ptA         Pct         FT         FTA         Pct         Off         Def         Tot         Avg         PF         FO           23         0         325         14.1         42         89         .472         11         31         .355         22         31         .710         21         54         75         3.3         25         0           URNE'S SEC STATISTICS AT VANDERBILT           GP         GS         Min         Avg         FG         FGA         Pct.         3pt         3ptA         Pct         FT         FTA         Pct         Off         Def         Tot         Avg         PF         FO           16         0         221         13.8         27         60         .450         8         23         .348         11         18         .611         13         27         40         2.5         23         0	GP         GS         Min         Avg         FG         FGA         Pct.         3pt         3ptA         Pct         FT         FTA         Pct         Off         Def         Tot         Avg         PF         FO         Ast           23         0         325         14.1         42         89         .472         11         31         .355         22         31         .710         21         54         75         3.3         25         0         7           URNE'S SEC STATISTICS AT VANDERBILT           GP         GS         Min         Avg         FG         FGA         Pct.         3pt         3ptA         Pct         FT         FTA         Pct         Off         Def         Tot         Avg         PF         FO         Ast           16         0         221         13.8         27         60         .450         8         23         .348         11         18         .611         13         27         40         2.5         23         0         6	GP         GS         Min         Avg         FG         FGA         Pct.         3pt         3ptA         Pct         FT         FTA         Pct         Off         Def         Tot         Avg         PF         FO         Ast         TO           23         0         325         14.1         42         89         .472         11         31         .355         22         31         .710         21         54         75         3.3         25         0         7         25           URNE'S SEC STATISTICS AT VANDERBILT           GP         GS         Min         Avg         FG         FGA         Pct.         3ptA         Pct         FT         FTA         Pct         Off         Def         Tot         Avg         PF         FO         Ast         TO           16         0         221         13.8         27         60         .450         8         23         .348         11         18         .611         13         27         40         2.5         23         0         6         17	GP         GS         Min         Avg         FG         FGA         Pct.         3pt         3ptA         Pct         FT         FTA         Pct         Off         Def         Tot         Avg         PF         FO         Ast         TO         Blk           23         0         325         14.1         42         89         .472         11         31         .355         22         31         .710         21         54         75         3.3         25         0         7         25         12           URNE'S SEC STATISTICS AT VANDERBILT           GP         GS         Min         Avg         FG         FGA         Pct.         3ptA         Pct         FT         FTA         Pct         Off         Def         Tot         Avg         PF         FO         Ast         TO         Blk           16         0         221         13.8         27         60         .450         8         23         .348         11         18         .611         13         27         40         2.5         23         0         6         17         8	GP         GS         Min         Avg         FG         FGA         Pct.         3pt         3ptA         Pct         FT         FTA         Pct         Off         Def         Tot         Avg         PF         FO         Ast         TO         Blk         Stl           23         0         325         14.1         42         89         .472         11         31         .355         22         31         .710         21         54         75         3.3         25         0         7         25         12         10           URNE'S SEC STATISTICS AT VANDERBILT           GP         GS         Min         Avg         FG         FGA         Pct.         3pt         3ptA         Pct         FT         FTA         Pct         Off         Def         Tot         Avg         PF         FO         Ast         TO         Blk         Stl           16         0         221         13.8         27         60         .450         8         23         .348         11         18         .611         13         27         40         2.5         23         0         6         17         8         6 <td>GP         GS         Min         Avg         FG         FGA         Pct.         3pt         3ptA         Pct         FT         FTA         Pct         Off         Def         Tot         Avg         PF         FO         Ast         TO         Blk         Stl         Pts           23         0         325         14.1         42         89         .472         11         31         .355         22         31         .710         21         54         75         3.3         25         0         7         25         12         10         117           URNE'S SEC STATISTICS AT VANDERBILT           GP         GS         Min         Avg         FG         FGA         Pct.         3pt         3ptA         Pct         FT         FTA         Pct         Off         Def         Tot         Avg         PF         FO         Ast         TO         Blk         Stl         Pts           16         0         221         13.8         27         60         .450         8         23         .348         11         18         .611         13         27         40         2.5         23         0         6</td>	GP         GS         Min         Avg         FG         FGA         Pct.         3pt         3ptA         Pct         FT         FTA         Pct         Off         Def         Tot         Avg         PF         FO         Ast         TO         Blk         Stl         Pts           23         0         325         14.1         42         89         .472         11         31         .355         22         31         .710         21         54         75         3.3         25         0         7         25         12         10         117           URNE'S SEC STATISTICS AT VANDERBILT           GP         GS         Min         Avg         FG         FGA         Pct.         3pt         3ptA         Pct         FT         FTA         Pct         Off         Def         Tot         Avg         PF         FO         Ast         TO         Blk         Stl         Pts           16         0         221         13.8         27         60         .450         8         23         .348         11         18         .611         13         27         40         2.5         23         0         6

# CHARLES HINKLE



2

Guard/Forward 6-6 • 195 R-Sophomore-3rd Los Alamitos, Calif. Hebron Academy (N.H.) Los Alamitos HS

### **CAREER HIGHS**

Points: 7,

vs. Saint Francis (12/31/08) **FG Made:** 2,

vs. Saint Francis (12/31/08)

FG Attempted: 7, vs. UIC (12/3/08)

3-Pt FG Made: 1.

5x, last vs. Alabama (2/5/09)

3-Pt FG Att: 5,

vs. UIC (12/3/08)

FT Made: 4,

vs. VCU (11/30/08)

FT Att: 4

vs. VCU (11/30/08)

Rebounds: 4,

vs. UIC (12/3/08)

Assists: 2,

2x, last at Florida (2/21/09)

Blocks: 1,

2x, last at Tennessee (2/14/09)

Steals: 2,


vs. Alabama A&M (12/10/08)

Minutes: 31,

vs. Drake (11/29/08)









# CHARLES HINKLE



### General:

Gritty wing player with a strong feel for the game...Emerged as one of the team's more solid defenders who could quard a number of different positions.

### 2008-09 (Redshirt Freshman):

Played in 25 games...Averaged 2.0 points and 0.9 rebounds per game in 8.4 minutes of action...Played six minutes in season opener against Morehead State ... Scored first points of collegiate career with three-pointer against MTSU (11/24)...Tallied three points vs. C. Arkansas (11/26)... Tallied a then season-high in points (5) rebounds (3) and career-high 31 minutes in Cancun Challenge semifinal win over Drake (11/29)...Posted three points and two steals in 13 minutes

)ate	08-09 (REDSHI	w	FG-A	3P-A	FT-A	Reb	PF	Α	Т	В	s	PTS
116	Morehead State	6	0-3	0-3	0-0	0	0	1	0	0	0	0
120	Illinois	-				-DNP-	-		-	-	-	-
124	MTSU	6	1-2	1-1	0-0	0	1	0	0	0	0	3
<b>V</b> 26	Central Arkansas	13	1-3	1-3	0-0	1	0	0	1	0	0	3 5 4 2 0 3 1 0 3 7
<b>129</b>	vs. Drake	31	1-4	1-4	2-2	3	1	1	2	1	1	5
130	vs. VCU	23	0-1	0-1	4-4	1	3	0	0	0	0	4
)3	UIC	21	1-7	0-5	0-0	4	1	1	1	0	1	2
06	at Ga. Tech	0+	0-0	0-0	0-0	0	1	0	0	0	0	0
010	Alabama A&M	13	1-3	1-3	0-0	1	2	0	1	0	2	3
)16	vs. USF	7	0-3	0-1	1-2	2	1	0	1	0	1	1
)20	Tennessee Tech	2	0-0	0-0	0-0	1	0	0	0	0	0	0
)22	Furman	11	1-3	1-3	0-0	2	1	1	0	0	0	3
031	St. Francis	8	2-2	0-0	3-3	0	1	1	0	0	0	7
3	at UMass	4	0-0	0-0	0-0	0	0	1	0	0	0	0
10	at Kentucky					-DNP-						
14	Georgia					-DNP-						
17	at Miss. State	2	0-0	0-0	0-0	0	0	1	0	0	0	0 3 3
20	Tennessee	7	1-1	1-1	0-0	2	0	0	0	0	0	3
25	Florida	9	1-5	0-3	1-2	1	0	0	0	0	1	3
28	at South Carolina					-DNP-						
31	at Aubum					-DNP-				_	_	
5	Alabama	7	1-2	1-2	0-0	0	2	0	0	0	0	3
7	Ole Miss	4	0-0	0-0	0-0	1	0	0	0	0	0	0
14	at Tennessee	10	1-4	0-2	0-0	0	1	2	2	1	1	2
17	Kentucky	6	0-0	0-0	0-0	0	2	0	0	0	0	0 2 0 2 0
21	at Florida	6	1-1	0-0	0-0	1	0	2	0	0	0	2
25	at Georgia	3	0-2	0-2	0-0	0	0	0	0	0	0	0
28	South Carolina	1	0-0	0-0	0-0	0_	0	0	1	0	0	0
Λ4	at LSU					-DNP-		_		_		
18	Arkansas	6	0-0	0-0	0-0	1	2	0	2	0	0	0 5
<i>l</i> 112	Alabama	5	1-2	1-1	2-2	1	4	0	1	0	0	- 5

CAREER GAME-BY-GAME STATS

against Alabama A&M (12/10)... Set a career-high in points scored (7) in eight minutes off the bench against St. Francis (12/31)...Gave team quality minutes in win over Alabama (2/5)...Scored five points in SEC Tournament first round game against Alabama (3/12).

### **Hebron Academy (Maine):**

Averaged 16.3 points, 5.9 rebounds and 2.1 assists during the 2006-07 season.

### Los Alamitos High School (Calif.):

Averaged 10.0 points and 5.0 rebounds during his senior season at Los Alamitos High School helping lead the Griffins to the school's first sectional championship in school history and an appearance at the California state semifinals ... The Griffins finished with a 29-5 overall mark ... Named a two-time All-Sunset League performer.

### Personal:

Charles Hinkle... Born March 11, 1988... Son of Terry and Carol Hinkle... Majoring in Human and Organizational Development... Advice to youngsters: "Hard work pays off."... Chose Vanderbilt over Iowa State, George Washington, UAB, Harvard and St. Bonaventure.

### COMMODORE Q & A

**Favorite NBA Team:** 

Los Angeles Lakers

One NBA player I wish

was my teammate:

Kobe Bryant

When I was a kid

I tried to be like:

Michael Jordan & Ray Allen

A few words that describe the way I play basketball:

Smart player, can shoot from anywhere

The thing that impresses me most about Coach Stallings:

His passion

The best tasting food I can make:

Eggs

The most famous person I've met:

Shaquille O'Neal

Biggest influence on my life:

My parents

**Favorite sport besides** basketball:

Football

I picked my jersey number because:

They told me I was a Division 2 player

Favorite musical performer: Lil' Wayne

Best advice I've received (and who gave it to you):

I Am, Therefore I Can

(Coach Wayne Slappy)

Most important thing I've learned since coming to Vanderbilt:

How to manage my time Favorite sport besides

basketball:

Football

Career goal (outside of hoops): Become successful in whatever

I do

HINKLE	'S 0	VER	ALL	STATI	ISTIC	S AT	<b>VANDE</b>	RBILT	ſ																
Year	GP	GS	Min	Avg	FG	FGA	Pct.	3pt	3ptA	Pct	FT	FTA	Pct	Off	Def	Tot	Avg	PF	F0	Ast	TO	Blk	Stl	Pts	Avg
2008-09	25	0	211	8.4	14	48	.292	8	35	.229	13	15	.867	4	18	22	0.9	23	0	11	12	2	7	49	2.0
TOTAL	25	0	211	8.4	14	48	.292	8	35	.229	13	15	.867	4	18	22	0.9	23	0	11	12	2	7	49	2.0
HINKLE	'S S	EC S	STAT	STICS	S AT	VANDI	ERBIL1	ŗ																	
HINKLE Year	'S SI GP	EC S		ISTICS Avg	S AT	VANDI FGA	ERBILT	Γ 3pt	3ptA	Pct	FT	FTA	Pct	Off	Def	Tot	Avg	PF	FO	Ast	то	Blk	Stl	Pts	Avg
									<b>3ptA</b>	Pct .200	<b>FT</b> 1	<b>FTA</b> 2	Pct .500	Off 2	Def 4	<b>Tot</b> 6	<b>Avg</b> 0.5	<b>PF</b> 7	<b>FO</b>	<u>Ast</u> 5	<b>TO</b> 5	<b>Blk</b> 1	<b>Stl</b> 2	<b>Pts</b> 13	<b>Avg</b> 1.2





# DARSHAWN MCCLELLAN



21

Forward 6-7 • 240 Junior-3rd Fresno, Calif. Edison HS

### **CAREER HIGHS**

Points: 10,
at Kentucky (1/12/08)
FG Made: 3, 4x, last
at Alabama (3/8/08)
FG Attempted: 8,
vs. UT Martin (12/29/07)
3-Pt FG Made: 1, 3x, last
at Arkansas (3/1/08)
3-Pt FG Att: 1, 3x, last
at Arkansas (3/1/08)
FT Made: 4, 3x, last
at Kentucky (1/12/08)
FT Att: 8,

vs. Georgia Tech (12/1/07)

Rebounds: 9

vs. UMass (1/5/08)

Assists: 3, 2x, last
at Tennessee (1/17/08)

Blocks: 3

vs. UMass (1/5/08) **Steals:** 2, 2x, last vs. lona (12/31/07) **Minutes:** 25, vs. UMass (1/5/08)









# COMMODORES

# DARSHAWN McCLELLAN

### General:

Powerfully built player who can play either forward position... Possesses good ball handling skills and can pass and defend...Has played in every game in his Vanderbilt career.

### 2008-09 (Sophomore):

Played in all 31 games and started 10 contests... Averaged 2.1 points, 3.0 rebounds, and 1.1 assists per game in 16.9 minutes per game... Made six consecutive starts from December 31 to January 20...Tied a career high with 10 points on 4-7 shooting in 26 minutes against UMass... The four field goals made against the Minutemen was a career best... Dished out a career-high four assists against Drake (11/29) and Alabama A&M (12/10)...Made two three-point baskets against South Florida (12/16) and at UMass (1/3)...Had season-best seven rebounds on two occasions, vs. VCU in Cancun (11/30) and at Kentucky (1/10)... Played career-high 29 minutes against VCU in Cancun...



Rams... Led the team in rebounds and steals against VCU.

### 2007-08 (Freshman):

Also tallied two steals against the

Played in all 34 games and made two starts (at Ole Miss, vs. Auburn)...Scored two points and grabbed three rebounds in collegiate debut vs. Austin Peay (11/10)...scored two points vs. Valparaiso (11/20)...Played career-best 17 minutes vs. Utah State (11/23)...Scored six points in both games at South Padre Invitational; was 4-of-4 from the floor in the tournament...Grabbed five rebounds vs. Utah State...Scored career eight points against Tennessee-Martin...Set new career highs in minutes played (25), rebounds (9) and blocks (3) against UMass...Scored career-high 10 points in double overtime loss at Kentucky (1/12)...Tallied six points in 14 minutes of action at Alabama (3/8)...Made season and career-best three field goals in five games.

### **Edison High School:**

Averaged 18 points and 10 rebounds as a senior at Edison High School in Fresno, Calif. ... Helped the Tigers to a 25-6 overall record and the 2007 Central Section Division II Championship ... Receieved tournament's Most Outstanding Player award after posting 27 points, 12 rebounds and three steals in the title contest ... Named Division II All-State by CalHighSports.com and a First Team All-Star by the Fresno Bee ... Ranks as one of the all-time leading scorers at Edison and won the AAU national tournament championship in 2006 as a member of the Elite Basketball Organization.

### Personal:

Darshawn McClellan...Born January 26, 1989...Son of Lori Bohanna...Has a brother Steven and sister Taylor...Majoring in Human and Organizational Development...Advice to youngsters: "Anything is possible if you work hard and you put your mind to it."...Chose Vanderbilt over Fresno State, Washington, Louisville, Cal-Poly, and Pacific.

### COMMODORE Q & A

Favorite NBA Team: 1996 Bulls

One NBA player I wish

was my teammate:

LeBron James

When I was a kid I tried to be like:

Michael Jordan

A few words that describe the way I play basketball:

Hard, Intense, With Passion & Love

The thing that impresses me most about Coach Stallings:

His dedication

The best tasting food I can make:

Tacos

Biggest influence in my life:

My mother and God

Favorite part about playing at Memorial Gym

The atmosphere

Favorite sport other than basketball

Football

The person(s) I admire most:

The women in my family

Nobody can believe I watch this TV show:

The Family Guy

I picked my jersey number because:

Kevin Garnett wears it

Favorite musical perfomer:

Lil' Wayne

Favorite movie:

Above the Rim

Favorite thing to do away from basketball:

Play video games and rap

Age I first picked up a basketball:

\_





# DARSHAWN MCCLELLAN

## **CAREER GAME-BY-GAME STATS**

Date	07-08 (FRESHM Opponent	M	FG-A	3P-A	FT-A	Reb	PF	Α	Т	В	S	PTS
N10	Austin Peay	16	1-2	0-0	0-1	0-3-3	4	2	2	1	0	2
N13	at Toledo	12	0-1	0-0	0-2	1-3-4	3	0	3	0	1	0
N20	Valparaiso	12	1-3	0-0	0-0	1-1-2	2	0	0	1	1	2
N23	vs. Utah State	17	1-1	0-0	4-6	1-4-5	0	0	0	1	2	6
N24	vs. Bradley	12	3-3	0-0	0-0	0-0-0	1	0	1	0	0	6
N29	South Alabama	15	0-2	0-1	0-0	3-3-6	1	0	0	0	0	0
D1	Georgia Tech	16	0-2	0-1	4-8	2-3-5	3	0	0	0	0	4
D5	Wake Forest	11	1-2	1-1	0-0	0-0-0	1	0	0	0	0	3
D8	Lipscomb	18	1-6	0-1	2-2	3-3-6	1	0	1	0	0	4
D12	at DePaul	5	0-0	0-0	0-0	0-1-1	2	0	1	0	0	0
D22	Tennessee State	17	2-5	0-0	0-1	3-3-6	1	0	0	0	0	4
D29	Tennessee-Martin	16	3-8	0-0	2-4	4-1-5	1	1	0	0	0	8
D31	Iona	19	0-1	0-0	1-2	1-0-1	2	2	2	0	2	1
J3	Rice	15	0-2	0-0	0-2	0-3-3	1	2	1	1	0	0
J5	Massachusetts	25	2-3	0-0	1-2	1-8-9	0	0	2	3	1	5
J9	South Carolina	10	2-2	0-0	0-0	2-2-4	0	1	1	0	0	4
J12	at Kentucky	22	3-5	0-0	4-5	1-2-3	2	3	2	0	0	10
J17	at Tennessee	20	2-3	1-1	0-0	3-3-6	0	3	2	0	0	5
J19	LSU	21	3-3	1-1	1-3	2-4-6	4	2	0	1	1	8
J27	at Florida	8	1-2	0-0	0-0	0-1-1	1	0	1	0	0	2
J30	at Ole Miss*	23	1-4	0-0	0-0	1-4-5	2	2	1	1	0	2
F2	Aubum*	13	0-3	0-0	0-0	2-0-2	2	1	Ó	Ó	Ō	0
F6	at Georgia	13	1-2	0-0	0-0	0-0-0	1	0	0	0	1	2
F9	at South Carolina	10	0-1	0-0	0-0	1-1-2	0	0	0	0	0	0
F12	Kentucky	14	1-3	0-1	0-0	1-1-2	3	Ó	Ó	0	0	2
F16	Florida	16	0-1	0-0	0-0	0-2-2	2	1	2	1	1	0
F23	Georgia	13	0-1	0-1	0-0	0-3-3	0	1	0	0	1	Ó
F26	Tennessee	17	0-1	0-1	0-2	1-2-3	2	0	1	2	0	0
M1	at Arkansas	12	1-1	1-1	0-0	0-1-1	2	0	2	0	0	3
M5	Mississippi State	5	0-0	0-0	0-0	0-0-0	2	Ó	0	0	0	0
M8	at Alabama	14	3-4	0-0	0-0	1-3-4	1	1	0	0	0	6
M13	vs. Aubum	10	0-0	0-0	0-0	1-0-1	1	1	2	Ō	Ō	Ö
M14	vs. Arkansas	4	0-0	0-0	1-2	0-1-1	1	0	0	0	0	1
M21	vs. Siena	8	0-0	0-0	2-2	1-0-1	2	Ō	Ō	Ō	1	2
<ul> <li>Start</li> </ul>	ed game											

Date	Opponent	M	FG-A	3P-A	FT-A	Reb	PF	Α	T	В	S	PTS
N16	Morehead State	15	0-0	0-0	2-2	1	2	1	1	0	0	2
N20	Illinois*	20	1-4	0-0	1-3	0	0	2	0	0	0	3
N24	MTSU	9	0-1	0-0	0-0	2	3	0	0	1	0	0
N26	Central Arkansas	18	0-0	0-0	2-2	4	1	0	0	2	0	2
N29	vs. Drake*	22	1-1	0-0	0-1	0	4	4	3	1	1	2
N30	vs. VCU*	29	1-5	0-0	1-2	7	0	3	3	0	2	3
D3	UIC*	10	0-0	0-0	0-0	1	2	0	2	0	0	0
D6	at Ga. Tech	14	0-3	0-0	0-0	1	2	1	1	0	0	0
D10	Alabama A&M	17	0-0	0-0	0-0	0	1	4	1	1	0	0
D16	vs. USF	21	3-7	2-3	1-2	5	4	1	2	0	1	9
D20	Tennessee Tech	22	1-2	1-1	0-0	3	2	2	3	0	1	3
D22	Furman	18	1-1	0-0	1-1	0	3	1	1	0	0	3
D31	St. Francis*	21	2-6	0-2	1-2	5	1	0	0	0	0	5
J3	at UMass*	26	4-7	2-3	0-0	5	2	3	0	1	0	10
J10	at Kentucky*	23	2-10	1-5	0-0	7	3	1	1	0	0	5
J14	Georgia*	20	1-5	0-2	0-0	3	0	1	3	1	0	2
J17	at Miss. State*	21	1-3	0-1	0-0	4	1	1	0	0	0	2
J20	Tennessee*	16	0-2	0-2	0-0	0	1	0	2	0	0	0
J25	Florida	5	0-1	0-0	0-0	0	1	0	0	0	0	0
J28	at South Carolina	18	0-3	0-1	0-0	5	1	0	2	1	0	Ó
J31	at Auburn	11	1-1	0-0	3-8	4	4	1	0	0	1	5
F5	Alabama	2	1-3	0-0	0-0	5	2	2	1	Ó	0	2
F7	Ole Miss	20	1-2	0-0	0-0	4	3	1	0	0	0	2
F14	at Tennessee	12	0-0	0-0	0-0	3	0	0	1	0	1	0
F17	Kentucky	9	0-0	0-0	0-0	3	Ō	Ō	1	Ō	0	Ō
F21	at Florida	4	0-1	0-0	0-0	2	Ō	0	Ó	0	0	Ō
F25	at Georgia	12	2-3	0-0	0-0	3	2	Ō	i i	Ō	Ō	4
F28	South Carolina	27	0-2	0-1	0-0	6	1	3	2	Ō	0	0
M4	at LSU	16	0-2	0-1	0-0	1	5	1	0	Õ	0	Õ
M8	Arkansas	15	0-3	0-1	0-1	5	1	Ö	2	1	Ö	Ö
M12	Alabama	13	0-1	0-0	0-0	3	Ö	2	1	ò	0	0
	ed game	10	0 1	0 0	0.0	J	·			U	U	0





MCCLE	LLAN	v's (	OVEF	RALL	STAT	ISTIC	S AT V	ANDEI	RBILT																
Year	GP	GS	Min	Avg	FG	FGA	Pct.	3pt	3ptA	Pct	FT	FTA	Pct	Off	Def	Tot	Avg	PF	FO	Ast	TO	Blk	Stl	Pts	Avg
2007-08	34	2	479	14.1	33	77	.429	4	10	.400	22	44	.500	37	66	103	3.0	51	0	23	27	12	12	92	2.7
2008-09	31	10	523	16.9	23	79	.291	6	23	.261	12	24	.500	26	66	92	3.0	52	1	35	34	9	7	64	2.1
TOTAL	65	12	1002	15.4	56	156	.359	10	33	.303	34	68	.500	63	132	195	3.0	103	1	58	61	21	19	156	2.4
MCCLE	LLAN	v's	SEC	STATI	STIC	S AT \	/ANDE	RBILT																	
MCCLEI Year	LLAN GP	N'S S		STATI Avg	STIC FG	S AT \	/ANDE Pct.	RBILT	3ptA	Pct	FT	FTA	Pct	Off	Def	Tot	Avg	PF	FO	Ast	то	Blk	Stl	Pts	Avg
									<b>3ptA</b> 6	Pct .500	<b>FT</b> 5	<b>FTA</b> 10	Pct .500	<b>Off</b> 15	<b>Def</b> 29	<u>Tot</u> 44	<b>Avg</b> 2.8	<b>PF</b> 24	<b>FO</b>	<b>Ast</b> 15	<b>TO</b> 12	<b>Blk</b> 5	Stl 4	<b>Pts</b> 44	<b>Avg</b> 2.8
Year	GP		Min 231	Avg	FG	FGA	Pct.	3pt															<b>Stl</b> 4 2		_
<u>Year</u> 2007-08	<b>GP</b> 16	<b>GS</b> 2	Min 231 248	<b>Avg</b> 14.4	<b>FG</b> 18	<b>FGA</b> 36	<b>Pct.</b> .500	3pt	6	.500		10	.500	15	29	44	2.8	24		15	12		4	44	2.8

# COMMODORES

# CHRIS MERIWETHER

### General:

Nashville native who made the team as a walk on during tryouts in October of 2008.

### 2008-09 (Junior):

Saw action in five games...Scored the first two points of his college career at UMass (1/3) in three minutes of action.

### Father Ryan High School:

Won the Leo Long Award for academic excellence and sportsmanship at Father Ryan, and was voted the team captain and team MVP in his senior season... Voted the team's most improved player in his junior year by his teammates... Averaged 10.0 points, 4.5 assists, 3.0 rebounds and 2.5 steals as a senior... Was a member of the National Honor Society, the National Society of High School Scholars and the Spanish Honor Society... Listed as a Wendy's High School Heisman nominee in his senior year.

### Personal:

Christopher Julius Meriwether... Born Aug. 2, 1988... Son of Chuck and Curline Meriwether... Has a brother, Jeremy (22)... Majoring in political science... Nickname Bullet or Flash... Advice to youngsters: "With hard work and a positive attitude, anything is possible."

### **CAREER GAME-BY-GAME STATS**

200	7-08 (Junior)											
Date	Opponent '	M	FG-A	3P-A	FT-A	Reb	PF	Α	Т	В	S	PTS
N26	Central Arkansas	1	0-0	0-0	0-0	0	1	0	0	0	0	0
D10	Alabama A&M	2	00	0-0	0-0	0	1	0	1	0	0	0
D31	St. Francis	2	0-0	0-0	0-0	0	0	0	0	0	0	0
J3	at UMass	3	1-1	0-0	0-0	0	0	0	0	0	0	2
M8	Arkansas	1	0-0	0-0	0-0	0	0	0	0	0	0	0
<ul> <li>Star</li> </ul>	ted game											





10

Guard 6-0 • 180 Senior-2nd Nashville, Tenn. Father Ryan HS

### COMMODORE Q&A

Favorite NBA Team:
L.A. Lakers
One NBA player I wish was my
teammate:
Kobe Bryant

When I was a kid I tried to be like:

My big brother Jeremy
A few words that describe the
way I play basketball:
Controlled chaos
The thing that impresses me
most about Coach Stallings:
His sense of humor
The best tasting food
I can make:

German Chocolate Cake
The biggest influence in
my life:

my life:
My family
The best advice I've received
(and who gave it to you):
"The best way to predict your
future is to create it."
(Coach Stallings)

MERIWI	ETHE	R'S	OVE	RALL	STA	TISTI	CS AT	VANDI	RBIL	Г															
Year	GP	GS	Min	Avg	FG	FGA	Pct.	3pt	3ptA	Pct	FT	FTA	Pct	Off	Def	Tot	Avg	PF	FO	Ast	TO	Blk	Stl	Pts	Avg
2008-09	5	0	9	1.8	1	1	1.000	0	0	.000	0	0	.000	0	0	0	0.0	2	0	0	1	0	0	2	0.4
TOTAL	5	0	9	1.8	1	1	1.000	0	0	.000	0	0	.000	0	0	0	0.0	2	0	0	1	0	0	2	0.4
MERIWI	ETHE	R'S	SEC	STAT	ISTI	CS AT	VAND	<b>ERBIL</b>	T																
Year	GP	GS	Min	Avg	FG	FGA	Pct.	3pt	3ptA	Pct	FT	FTA	Pct	Off	Def	Tot	Avg	PF	FO	Ast	TO	Blk	Stl	Pts	Avg
2008-09	1	0	1	1.0	0	0	.000	0	0	.000	0	0	.000	0	0	0	0.0	0	0	0	0	0	0	0	0.0
TOTAL	1	0	1	1.0	0	0	.000	0	0	.000	0	0	.000	0	0	0	0.0	0	0	0	0	0	0	0	0.0



# AARON NOLL



14

Forward 6-7 • 220 Sophomore-2nd Fort Mitchell, Ky. Covington Catholic HS

### COMMODORE Q&A

Favorite NBA Team: Cleveland/New Orleans One NBA player I wish was my teammate: LeBron Favorite sport other than basketball: Volleyball, tennis, soccer Favorite musical performer: Red Hot Chili Peppers Favorite movie: Shawshank Redemption The best tasting food I can make: Christmas cookies The biggest influence in my life: My parents

Career goal:

Become a doctor

Ultimate vacation destination:

Hawaii

My best non-athletic talent:

Juggling

### **CAREER GAME-BY-GAME STATS**

### 2007-08 (Freshman)

Date	Opponent	M	FG-A	3P-A	FT-A	Reb	PF	Α	Т	В	S	PTS
D10	Alabama A&M	1	0-0	0-0	0-0	1	0	0	0	0	0	0
D31	St. Francis	2	1-1	0-1	0-0	0	0	0	0	0	0	2
J3	at UMass	1	0-0	0-0	0-0	0	0	0	0	0	0	0



### General:

Made the team as a walk on during tryouts in October, 2008.

### 2008-09 (Freshman):

Saw action in three games, and made the first two points of his collegiate career against St. Francis (12/31)...Grabbed the first rebound of his career against Alabama A&M.

### **Covington Catholic:**

Was a part of a Covington Catholic team that captured the Ninth Region Tournament and were 34th District Champions in 2006 and 2007... Averaged nine points, seven rebounds, two assists, one steal and 1.5 blocks his senior year... Was named to the Academic All-State team in his junior and senior seasons... Named his team's most improved player in his junior year, and won the Toyota Classic Academic Award in his junior and senior campaigns... Was on the AAU State Champion (Shining Stars) in his junior season... Listed as a Wendy's High School Heisman State Finalist... Excelled in the classroom at Covington Catholic, where he was named Valedictorian and Senior Class President... Was also a National Merit Scholarship finalist, a Kentucky Governor's Scholar, and his school's treasurer for the National Honor Society.


### Personal:

Aaron Robert Noll... Born Oct. 30, 1989... Son of Bob and Rhonda Noll... Has two brothers, Andrew (22) and Danny (20), and one sister, Krista (17)... Majoring in biology (Pre-Med)... Advice to youngsters: "Never let anyone tell you that you can't do something if you put your mind to it."

NOLL'S	OVE	RAI	LL S1	TATIS	TICS	AT VA	NDER	BILT																	
Year	GP	GS	Min	Avg	FG	FGA	Pct.	3pt	3ptA	Pct	FT	FTA	Pct	Off	Def	Tot	Avg	PF	FO	Ast	TO	Blk	Stl	Pts	Avg
2008-09	3	0	4	1.3	1	1	1.000	0	0	.000	0	1	.000	0	1	1	0.3	0	0	0	0	0	0	2	0.7
TOTAL	3	0	4	1.3	1	1	1.000	0	0	.000	0	1	.000	0	1	1	0.3	0	0	0	0	0	0	2	0.7
NOLL'S	SEC	ST	ATIS	TICS	AT V	ANDER	RBILT																		
Year	GP	GS	Min	Avg	FG	FGA	Pct.	3pt	3ptA	Pct	FT	FTA	Pct	Off	Def	Tot	Avg	PF	FO	Ast	TO	Blk	Stl	Pts	Avg
2008-09	0	0	0	0.0	0	0	.000	0	0	.000	0	0	.000	0	0	0	0.0	0	0	0	0	0	0	0	0.0
TOTAL	0	0	0	0.0	0	0	.000	0	0	.000	0	0	.000	0	0	0	0.0	0	0	0	0	0	0	0	0.0

# COMMODORES

# A.J. OGILVY











4

Center
6-11 • 250
Junior-3rd
Sydney, Australia
Australian Institute of
Sport

### **CAREER HIGHS**

Points: 33, at LSU (3/4/09) FG Made: 12,

3x, last at LSU (3/4/09)

FG Attempted: 17, at LSU (3/4/09)

3-Pt FG Made: 2,

2x, last vs. Alabama (2/5/09)

**3-Pt FG Att:** 2,

2x, last vs. Alabama (2/5/09)

**FT Made:** 12, vs. lona (12/31/07)

FT Att: 14,

at LSU (3/4/09)

Rebounds: 13,

vs. South Florida (12/16/08)

Assists: 6,

vs. Alabama (3/12/09)

Blocks: 5,

at Kentucky (1/12/08)

Steals: 4,

vs. Georgia (1/14/09)

Minutes: 34,

at Kentucky (1/12/08)





# A.J. OGILVY

### General:

Mobile big man with strong physical presence inside who reached the 1,000 point barrier in 2008-09, the first sophomore in the history of Vanderbilt basketball to accomplish the feat... Was a second-team All-SEC selection by the league's coaches and an honorable mention pick by the league's media as a sophomore... Set a new Vanderbilt freshman scoring record with 578 points and led all freshman in the SEC in scoring at 17.0 points per game in 2007-08.

### 2008-09 (Sophomore):

Played in 29 games and started 28... Averaged 15.4 points, 7.1 rebounds, 1.3 assists, and 1.7 blocks per game... Posted the team's highest rebound average since 2006, when Julian Terrell had 7.2 rebounds per game...Blocked 48 shots in 2008-09, and now has a total of 97 blocks, which puts him in fourth all-time on the Vanderbilt all-time blocks list...his 1.54 blocks per game average would be an all-time best for a career...Shot 54.3% (152-280) in 2008-09, pushing his all-time field goal percentage in a Vanderbilt uniform to 56.8%, which would be third all-time... Tallied five double-doubles and scored in double figures in all but four games in his sophomore year... Had career-high 33-point performance in win at LSU (3/4); also added 10 rebounds against the Tigers... Had 20 points and 13 rebounds vs. USF (12/16); the 13 rebounds was a new career high... Other double-doubles came against MTSU on 11/24 (19 points, 11 rebounds), versus Alabama on 2/5 (20 points, 12 rebounds), and against Arkansas on 3/8 (12 points, 10 rebounds)...Had double-digit rebound performances in six games... Tallied 12 points and two blocks in 21 minutes in season opener against Morehead State (11/16)... Scored a team-high 13 points on 5-11 shooting while grabbing seven rebounds in loss to Illinois (11/20)...Named Cancun Challenge MVP after averaging 19 points and five rebounds in final two games of tournament, including a 25-point performance against VCU (11/30)...Tallied 15 points and seven rebounds in 30 minutes against Ga. Tech (12/8)... Posted a 17 point and eight rebound effort in win over Alabama A&M... Tallied career highs in rebounds (13) and steals (3) in 20-point effort against USF (12/16)... Tallied third straight 20-point game against Furman (12/22)... Missed the first game of his career with a heel injury on 12/31 vs. St. Francis...Battled a heel problem and an upper respiratory illness for a week (1/20-1/28); scored 14 points in three games during that span... Scored 14 points and pulled down eight rebounds in return to the line-up versus UMass... Posted a game-high 18 points and career-high four steals in win over Georgia (1/14)...Tallied 14 points and six rebounds at Miss. St. (1/17)... Notched 14 points, six rebounds and five assists in win over Auburn (1/31)... Was 2-for-2 from beyond the arc vs. Alabama (2/5)...Scored 17 points and had nine rebounds vs. Ole Miss (2/7)... Notched 15 points to go along with 8 rebounds in 29 minutes in win over UK (2/17)... Made 9-of-13 shots from the field to lead VU in scoring with 18 pts at Florida (2/21)... Scored a then-career-high 28 points, converting on 12-of-15 shots to go along with five rebounds and four block shots in win over South Carolina (2/28)... Posted fourth double-double of the season with a career-high 33 points and 10 rebounds in win over LSU (3/4)... Became the first VU sophomore to reach the 1,000 point plateau in win at LSU... Tallied second straight double-double with 12 points and 10 rebounds vs. Arkansas (3/8).

### **Summer 2008:**

Attended try-out camps for the 2008 Australian Olympic Basketball team...Made the 20-player team who played a three game series vs. Iran and a two-game set with New Zealand.

### 2007-08 (Freshman):

Played in 34 games and started 33... Scored in double digits in 32 games, and surpassed the 20-point barrier 11 times... Unanimous selection to All-SEC Freshman team and was a second team All-SEC selection by coaches and media...Finished 8th in the league in scoring, 9th in rebounding (6.7), 4th in field goal percentage (.588), 4th in free throw percentage (.769), and 7th in blocked shots (1.44/g)...Ended the season 20th in the nation in field goal percentage...Attempted the most free throws in the SEC in 2007-08 (229)...Named SEC Freshman of the Week three times...Had four double-doubles on the season...Scored 18 points and grabbed nine rebounds in collegiate debut vs. Austin Peay (11/10), the best start for a VU freshman since Phil Cox scored 30 points to open the season in the 1981-82 campaign; also added two blocks and one steal and was named SEC Freshman of the Week...Tallied 20 points at Toledo...Scored 21 points, 19 in second half, in win over Valparaiso (11/20); was also 9-for-9 from charity stripe against Crusaders...Named to South Padre Invitational All-Tournament team, when he averaged 16.5 points and 4.0 rebounds per game...Made eight field goals and was 7-for-9 from the charity stripe vs. Bradley(11/24)...Had career-best two steals vs. Utah State (11/23)...Notched first career double-double against Lipscomb with 26 points and 10 rebounds...Set career highs in free throws made (12) and free throws attempted (13) against Iona (12/31)...Recorded second double-double against UMass, scoring 25 points and bringing down a career-high 11 rebounds...Recorded second-straight 25 point performance against South Carolina...Blocked career-high five shots in loss at Kentucky (1/12)...Dished out career-high five assists and scored 15 points in win at South Carolina (2/9)...Recorded third career double-double against Kentucky (2/12) with 19 points and 12 rebounds... Had 49 blocks on the season, which is the fourth most in a season in Vanderbilt history and the most in a season since Chris Woods blocked 50 shots in the 1994-95 season...Scored 20 points and grabbed six rebounds at Arkansas (3/1)...Recorded fourth double-double of the season against Alabama (3/8), scoring 17 points and grabbing 10 rebounds...Scored career-high 27 points and made a career-high 12 field goals in SEC Tournament win over Auburn (3/13)...Tallied team-high 18 points against Siena (3/21) in first round of NCAA Tournament.

### **Australian Institute of Sport:**

Averaged 22.3 points and 9.8 rebounds while shooting 69 percent from the field and 78.8 percent from the foul line in nine games while representing Australia at the FIBA Under-19 World Championship in July 2007. He finished third in scoring at the event and posted six double-doubles, including a 32-point and 11-rebound effort against Spain. He helped the Australians sweep the field in Group F and finish fifth with an 8-1 mark, losing to Brazil in the quarterfinals ... Averaged 18.3 points and 7.4 in 17 games during a shortened season played for the Australian Institute of Sport in the premier summer league - the South East Australian Basketball League (2007) ... Averaged 16.5 points, 9.7 rebounds and 3.0 blocks in the 2006 Under-20 Nationals. Ogilvy was named to the Oceania Under 19 Championship All-Star team after averaging 15 points, 10 rebounds and two blocks while competing in the 2006 qualifying series against New Zealand ... Other accolades include representing the country at the Youth Olympics and being named the 2005 New South Wales Junior Basketball Player of the Year.

### Personal:

Andrew Ogilvy ... Born June 17, 1988 in Sydney, Australia ... Son of Aileen and Paul Ogilvy ... Has two brothers, Damien and Tim and a sister, Lisa ... Majoring in Economics ... Chose Vanderbilt over UNLV, New Mexico and St. Mary's.

### COMMODORE Q & A

**Favorite NBA Teams:** 

Detroit Pistons/Phoenix Suns

One NBA player I wish

was my teammate:

Steve Nash

When I was a kid

I tried to be like:

Michael Jordan

A few words that describe the way I play basketball:

Aggressive with various ways to

The thing that impresses me most about Coach Stallings:

His genuine care for each player

The best tasting food I can make:

Pasta

The people I admire most:

Parents and family

Favorite sport other than basketball:

Australian Football League

The best advice I've ever received:

Aim for the stars, and you might end up in the clouds. Aim for mediocrity, and you'll end up in the gutter (My mom).

Biggest Influence In My Life:

Coaches and parents, especially junior coaches

Favorite thing to do away from basketball:

Chill and listen to music

Career goal (outside of basketball):

Become a physiotherapist

I'm as good as anyone at:

Being lazy

The most famous person I've met:

Lauren Jackson

Favorite part about playing at Memorial Gym:

The atmosphere the crowd creates

Age I first picked up a basketball:

7



# A.J. OGILVY



## CAREER GAME-BY-GAME STATS

	Opponent	M	FG-A	3P-A	FT-A	Reb	PF	Α	_T	В	S	PTS
N10	Austin Peay*	24	6-9	0-0	6-7	3-6-9	3	0	3	2	1	18
N13	at Toledo*	28	9-12	0-0	2-4	3-1-4	4	1	1	2	1	20
N20	Valparaiso*	22	6-9	0-0	9-9	0-7-7	3	2	3	2	0	21
N23	vs. Utah State*	21	3-6	0-0	4-5	0-5-5	2	0	1	0	2	10
N24	vs. Bradley*	31	8-12	0-0	7-9	1-2-3	4	1	2	1	1	23
N29	South Alabama*	31	7-10	0-0	5-6	1-7-8	2	3	2	2	2	19
D1	Georgia Tech*	22	6-7	0-0	4-6	1-5-6	2	0	1	1	0	16
D5	Wake Forest*	26	7-10	0-0	9-10	1-4-5	3	1	2	2	0	23
D8	Lipscomb*	22	9-12	0-1	8-12	3-7-10	4	1	2	1	1	26
D12	at DePaul*	27	9-15	0-0	1-5	2-7-9	3	2	3	0	1	19
D22	Tennessee State*	25	4-8	0-0	6-6	2-4-6	4	1	2	1	0	14
D29	Tennessee-Martin*	29	6-11	0-0	9-9	6-3-9	1	1	1	1	0	21
D31	lona*	24	4-6	0-0	12-13	1-8-9	0	2	2	2	2	20
J3	Rice*	20	7-10	0-0	0-0	3-6-9	4	1	3	0	1	14
J5	Massachusetts*	32	9-15	0-0	7-9	5-6-11	3	1	4	1	1	25
J9	South Carolina*	31	9-17	0-0	7-8	4-2-6	3	0	3	1	1	25
J12	at Kentucky*	34	6-11	0-0	4-7	1-4-5	4	2	2	5	1	16
J17	at Tennessee*	21	4-9	0-0	4-8	0-5-5	3	2	4	1	1	12
J19	LSU*	19	2-6	0-0	6-7	3-0-3	3	0	3	0	0	10
J27	at Florida*	25	2-8	0-0	5-6	0-4-4	5	2	5	i	1	9
J30	at Ole Miss*	26	5-12	0-0	0-0	1-3-4	4	0	1	3	1	10
F2	Auburn*	28	6-9	0-0	7-8	3-6-9	4	1	5	1	0	19
F6	at Georgia*	32	3-9	0-0	6-6	4-2-6	2	i	1	4	1	12
F9	at South Carolina*	30	7-10	0-0	1-6	3-5-8	4	5	3	1	0	15
F12	Kentucky*	24	5-10	0-0	9-11	2-10-12	1	1	1	Ö	Õ	19
F16	Florida*	29	5-11	0-0	2-2	5-3-8	4	1	3	1	2	12
F23	Georgia*	24	5-7	0-1	4-5	1-5-6	2	Ö	2	2	1	14
F26	Tennessee*	12	1-2	0-0	2-2	0-3-3	4	1	2	3	ò	4
M1	at Arkansas*	30	8-13	0-0	4-5	3-3-6	1	2	1	2	0	20
M5	Mississippi State*	28	5-8	0-0	6-6	1-5-6	5	0	3	0	Ô	16
M8	at Alabama*	31	5-12	0-0	7-10	2-8-10	4	1	4	1	1	17
M13	vs. Auburn*	26	12-13	0-0	3-4	0-5-5	3	Ö	3	2	Ó	27
M14	vs. Arkansas*	33	4-8	0-0	6-9	1-6-7	3	2	3	3	0	14
M21	vs. Siena*	29	7-15	0-0	4-8	4-2-6	3	2	4	0	0	18

200	8-09 (SOPHOMO	RE	Ξ)									
Date		М	FG-A	3P-A	FT-A	Reb	PF	Α	Т	В	S	PT
N16	Morehead State*	21	3-6	0-1	6-6	2	4	0	3	2	1	12
N20	Illinois*	32	5-11	0-1	3-5	7	2	0	2	3	0	13
N24	MTSU*	31	5-9	0-0	9-13	11	3	0	2	3	0	19
N26	Central Arkansas*	28	3-9	0-1	4-4	8	2	2	1	1	0	10
N29	vs. Drake*	18	5-8	0-0	3-3	3	4	0	1	1	0	13
N30	vs. VCU*	30	11-16	2-2	1-2	7	4	1	5	0	1	25
D3	UIC*	29	5-13	1-2	2-5	6	3	1	5	4	1	14
D6	at Ga. Tech*	30	5-11	0-1	5-8	7	2	1	7	3	0	15
D10	Alabama A&M*	25	4-7	0-0	9-12	8	2	0	3	1	0	17
D16	vs. USF*	30	6-8	0-0	8-13	13	2	1	5	0	3	20
D20	Tennessee Tech*	25	6-10	0-1	8-8	6	2	3	1	0	2	20
D22	Furman*	28	6-8	0-0	10-13	8	3	2	2	2	1	22
D31	St. Francis					-DNP-						
J3	at UMass*	22	5-12	0-2	4-4	8	2	1	1	0	0	14
J10	at Kentucky					-DNP-						
J14	Georgia*	29	6-9	0-0	6-9	4	2	0	1	2	4	18
J17	at Miss. State*	26	6-9	0-0	2-3	6	4	1	4	2	1	14
J20	Tennessee*	29	1-6	0-0	5-8	4	2	1	1	2	0	7
J25	Florida*	15	1-5	0-0	2-2	2	0	0	0	0	0	4
J28	at South Carolina	21	0-3	0-1	3-4	11	5	0	3	0	0	3
J31	at Auburn*	29	5-9	0-0	4-5	6	3	5	5	0	1	14
F5	Alabama*	31	7-14	2-2	4-10	12	3	1	4	4	1	20
F7	Ole Miss*	32	7-12	0-1	3-4	9	1	1	3	1	1	17
F14	at Tennessee*	27	3-7	0-2	5-6	4	2	3	0	1	1	11
F17	Kentucky*	29	4-7	0-2	7-9	8	4	1	1	3	2	15
F21	at Florida*	32	9-13	0-0	0-0	6	4	0	1	1	0	18
F25	at Georgia*	33	3-7	1-3	5-9	8	1	1	3	3	2	12
F28	South Carolina*	30	12-15	1-2	3-7	5	2	0	5	4	1	28
M4	at LSU*	33	12-17	0-1	9-14	10	3	3	5	2	0	33
M8	Arkansas*	23	5-12	0-0	2-3	10	4	2	3	1	2	12
M12	Alabama*	31	2-7	0-2	4-7	8	3	6	3	2	0	8
<ul> <li>Start</li> </ul>	ed game											



r																									_
2007-08 34 33 896 26.4 201 342 .588 0 2 .000 176 229 .769 70 159 229 6.7 104 2 40 85 49 23 578 17.0 2008-09 29 28 799 27.6 152 280 .543 7 27 .259 137 196 .699 51 156 207 7.1 78 1 37 80 48 25 448 15.4 TOTAL 63 61 1695 26.9 353 622 .568 7 29 .241 313 425 .736 121 315 436 6.9 182 3 77 165 97 48 1026 16.3																									
Year	GP	GS	Min	Avg	FG	FGA	Pct.	3pt	3ptA	Pct	FT	FTA	Pct	Off	Def	Tot	Avg	PF	FO	Ast	TO	Blk	Stl	Pts	Avg
2007-08	34	33	896	26.4	201	342	.588	0	2	.000	176	229	.769	70	159	229	6.7	104	2	40	85	49	23	578	17.0
2008-09	29	28	799	27.6	152	280	.543	7	27	.259	137	196	.699	51	156	207	7.1	78	1	37	80	48	25	448	15.4
TOTAL	63	61	1695	26.9	353	622	.568	7	29	.241	313	425	.736	121	315	436	6.9	182	3	77	165	97	48	1026	16.3
OGILVY	'S S	EC S	TAT	ISTIC	S AT	VAND	ERBIL <sup>*</sup>	Γ																	
Year	GP	GS	Min	Avg	FG	FGA	Pct.	3pt	3ptA	Pct	FT	FTA	Pct	Off	Def	Tot	Avg	PF	FO	Ast	TO	Blk	Stl	Pts	Avg
2007-08	16	15	424	26.5	78	154	.506	0	1	.000	74	97	.763	33	68	101	6.3	53	2	19	43	26	10	230	14.4
2008-09	15	14	419	27.9	81	145	.559	4	14	.286	60	93	.645	24	81	105	7.0	40	1	19	39	26	16	226	15.1
TOTAL	31	29	843	27.2	159	299	.532	4	15	.267	134	190	.705	57	149	206	6.6	93	3	38	82	52	26	456	14.7



# JORDAN SMART



12

Guard/Forward 6-6 • 180 R-Freshman-2nd Lexington, Ky. Lexington Catholic

> COMMODORE Q&A

Favorite NBA Team:
Charlotte Hornets
One NBA player I wish
was my teammate:
Shaquille O'Neal
When I was a kid
I tried to be like:
Michael Jordan
A few words that describe the
way I play basketball:

Poised
What I need to improve on
to be a better player:
Defense

What impresses me most about Coach Stallings:

His focus

The best tasting food I can make:

Ramen Noodles

I'm as good as anyone at:
Ping pong

Favorite sport other than hoops: Golf

Ultimate Vaction: Virgin Islands

The best advice I've received:
Enjoy the moment
The person(s) I admire most:
Our military forces



### General:

Recruited as invited walk on who averaged 13 points and three rebounds his senior season at Lexington Catholic... Awarded a scholarship for 2008-09...Redshirted his freshman season.

### 2008-09 (Freshman):

Redshirted the season...Named to the SEC Freshman Honor Roll for his work in the classroom.

### **Lexington Catholic:**

Was the 11th Region MVP in 2008 and was a member of the All-Region regular season team... His Lexington Catholic team finished the year as a 2008 state semi-finalist, and captured the 43rd District and 11th Region championships... Also claimed the 43rd District championship as a junior... He was a secondteam All-City selection in 2007 and 2008, and an honorable mention All-State selection... His team won the 2008 Fifth Third Tournament. where he was named the MVP... Also was a McDonald's All-American nominee... In 2007, he was named to the All-Academic team at the Great Florida Shootout.

### Personal:


Jordan David Smart... Born Aug. 30, 1989 in Richmond, Va. ... Son of David and Jennifer Smart... Undecided on major... Nickname is Smeez or Smarty... Chose Vanderbilt over Princeton, Harvard and Centenary... Advice to youngsters: "Respect your elders."

# COMMODORES

# JEFFERY TAYLOR











44

Guard/Forward
6-7 • 205
Sophomore-2nd
Norkopping, Sweden
Hobbs (N.M.)

### **CAREER HIGHS**

Points: 23, at S. Carolina (1/28/09) FG Made: 8,

2x, last at Miss. State (1/17/09) FG Attempted: 14,

at Miss. State (1/17/09)

3-Pt FG Made: 2,

at Miss. State (1/17/09) **3-Pt FG Att:** 3,

4x, last at Miss. State (1/17/09)

FT Made: 9, at S. Carolina (1/28/09)

FT Att: 14,

at S. Carolina (1/28/09)

Rebounds: 11,

vs. MTSU (11/24/08)

Assists: 6,

vs. Arkansas (3/8/09)

Blocks: 2,

vs. Georgia Tech (12/6/08)

Steals: 3,

vs. Illinois (11/20/08)

Minutes: 35,

3x, last at Miss. State (1/17/09)





# JEFFERY TAYLOR

### General:

Multifaceted, high scoring wing player who was named to the All-SEC Freshman team by SEC Coaches...Started in every game in his freshman season... Ranks sixth all-time on the Vanderbilt all-time scoring list for freshmen with 577; his freshmen scoring average of 12.2 ranks eighth all-time for a single season...His rebounding average of 6.2 rebounds per game ranks fifth all-time for a freshman in a single season.

### 2008-09 (Freshman)

Averaged 12.2 points, 6.2 rebounds, 1.7 assists, and 0.9 steals per game... Was the fourth highest scoring freshman in the SEC in 2008-09...Led the team in scoring seven times and rebounding on 13 separate occasions...Had three double-doubles in his freshman campaign, and scored in double figures in 21 games...Double-doubles came against MTSU (11/24) – 13 points, 11 rebounds; at Kentucky (1/10) – 15 points, 11 rebounds; and vs. Arkansas (3/8) – 16

<b>2 0 0</b> Date	08-09 (FRESHM	AII)	FG-A	3P-A	FT-A	Reb	PF	Α	Т	В	s	PTS
N16	Morehead State*	24	5-13	0-3	6-9	5	2	1	<del>-</del> i-	0	1	16
N20	Illinois*	31	5-10	1-3	0-0	6	3	1	1	1	3	11
N24	MTSU*	35	3-6	0-1	7-10	11	3	4	5	1	0	13
N26	Central Arkansas*	25	7-10	0-2	2-2	6	3	2	0	0	2	16
N29	vs. Drake*	22	4-10	1-3	6-7	4	5	1	1	Ó	1	15
N30	vs. VCU*	25	2-10	0-2	6-6	7	3	2	2	Ó	2	10
D3	UIC*	28	6-10	1-3	1-1	7	1	3	1	1	1	14
D6	at Ga. Tech*	35	5-7	0-1	1-2	7	4	1	4	2	1	11
D10	Alabama A&M*	26	8-9	0-1	2-3	4	2	1	1	1	0	18
D16	vs. USF*	22	3-6	1-1	2-4	7	3	2	4	0	1	9
020	Tennessee Tech*	22	6-13	0-1	2-4	7	1	1	1	Ó	1	14
D22	Furman*	18	3-9	0-2	2-5	5	0	1	0	Ó	2	8
031	St. Francis*	20	5-9	0-2	3-5	5	1	1	2	1	1	13
13	at UMass*	20	3-7	0-1	1-3	5 5 5	2	1	1	0	1	7
110	at Kentucky*	30	4-11	1-2	6-6	11	1	2	3	1	4	15
114	Georgia*	26	3-5	0-1	0-0	3	0	0	4	1	1	6
117	at Miss. State*	35	8-14	2-3	0-1	4	4	4	2	0	1	18
J20	Tennessee*	22	1-7	1-2	3-4	7	5	0	3	1	1	6
125	Florida*	26	3-11	0-2	4-6	9	1	2	3	0	0	10
J28	at South Carolina*	27	7-10	0-0	9-14	7	5	2	3	0	0	23
131	at Auburn*	34	6-7	0-0	2-4	9	2	5	1	0	1	14
5	Alabama*	23	3-4	0-0	5-8	2	3	1	1	0	0	11
-7	Ole Miss*	26	6-11	0-0	2-4	3	1	1	3	1	1	14
-14	at Tennessee*	20	2-4	0-0	0-0	5	2	0	5	0	0	4
-17	Kentucky*	31	4-7	0-0	6-9	5	5	2	4	1	0	14
-21	at Florida*	32	3-10	0-0	0-0	7	0	3	4	0	1	6
F25	at Georgia*	15	1-6	0-1	4-4	6	3	0	2	0	0	6
-28	South Carolina*	21	6-7	0-0	5-6	3	1	2	2	0	1	17
И4	at LSU*	27	2-6	0-1	1-4	6	4	0	0	0	1	5
M8	Arkansas*	30	5-11	0-0	6-6	10	1	6	3	Ó	0	16
V112	Alabama*	27	7-11	1-3	2-2	6	5	1	3	0	1	27
Gam	nes Started											

CAREER GAME-BY-GAME STATS

points, 10 rebounds...Scored a career-high 23 points at South Carolina (1/28)...Tallied 18 points against Alabama A&M (12/10) and at Mississippi State (1/17)... Tallied a game-high 16 points and five rebounds in first collegiate game against Morehead State ... Posted 11 points, six rebounds and three steals in loss to Illinois ...Tied previous season-high with 16 pts. vs. C. Arkansas (11/26)...Tallied 15 points and four rebounds in win over Drake (11/29)...Led VU with 14 points and seven rebounds against UIC (12/3)... Posted 11 points, 7 rebounds, and 2 blocks in 35 min against Ga. Tech (12/6)...Had a season-high four steals against Kentucky to go along with a double-double...Made a career-best eight made field goals at Mississippi State (1/17)... Scored a career-high and game-high 23 points on 7-of-10 shooting at South Carolina (1/28)... Notched 14 points, nine rebound and season-high five assists effort in win at Auburn (1/31)...Scored 11 points vs. Alabama (2/5)...Tallied 14 points vs. Ole Miss (2/7)... Posted 14-point and eight rebound effort in 31 minutes against Kentucky (2/17)... Recorded six points and pulled down seven rebounds in 32 min. at Florida (2/21)... Notched 17-point, three rebound effort, hitting 6-of-7 field goals in win over South Carolina (2/28)... Led team in points (16), rebounds (10), and assists (6) in win over Arkansas (3/8) - the six assists vs. Arkansas marked a career-high... Scored 17 points and grabbed six rebounds in SEC Tournament first round game against Alabama (3/12).

### **Summer 2008:**

Played for Sweden National Team in the Under-20 European Division B Championships, where he averaged 19.4 points, 9.3 rebounds and 2.8 assists in eight games.

### Hobbs High School:

Averaged 30.0 points, 12.0 rebounds, 3.0 blocks, 3.0 steals and 3.0 assists per game in his senior season at Hobbs High School in New Mexico... He is the all-time leading scorer in Hobbs High School history... His Hobbs team claimed the district championship in 2007 and the 5A state championship in 2008... Was an all-state selection in 2007 and 2008, and was named the New Mexico Gatorade Player of the Year in 2008.

### Personal:

Jeffery Matthew Taylor... Born May 23, 1989 in Norrkoping, Sweden... Parents are Jeff and Pia Taylor... Taylor's father, Jeff, played at Hobbs High School and Texas Tech University before playing in the NBA for the Houston Rockets and Detroit Pistons... His father eventually played professionally in Sweden and still lives there today... Has two brothers, Marques (13) and Vincent (9), and three sisters, Michaela (21), Melanie (17), and Vanessa (7)... Chose Vanderbilt over UCLA, Texas, Arizona, Kentucky and Gonzaga... Advice to youngsters: "Work hard and you can achieve anything."

### COMMODORE Q & A

Favorite NBA Team: Denver Nuggets

One NBA player I wish was my teammate:

Carmelo Anthony

When I was a kid I tried to be like:

My Dad

A few words that describe the way I play basketball:

Athletic with skills

What I need to improve on to be a better player:

Everything

What impresses me most about Coach Stallings:

He wants you to be as good as you can be on and off the court.

The best tasting food

I can make: Pancakes

One thing my hometown is famous for:

Fishing

Favorite sport other than hoops:

Football

**Ultimate Vaction:** 


Martinique or Mallorca


The best advice I've received:


After a dark night, there is always a brighter day.

TAYLOR	r's o	VEF	RALL	STAT	ISTI	CS AT	VANDI	ERBIL	T																
Year	GP	GS	Min	Avg	FG	FGA	Pct.	3pt	3ptA	Pct	FT	FTA	Pct	Off	Def	Tot	Avg	PF	FO	Ast	TO	Blk	Stl	Pts	Avg
2008-09	31	31	805	26.0	136	271	.502	9	41	.220	96	139	.691	82	110	192	6.2	76	5	53	69	12	29	377	12.2
TOTAL	31	31	805	26.0	136	271	.502	9	41	.220	96	139	.691	82	110	192	6.2	76	5	53	69	12	29	377	12.2
TAYLOR	r's s	EC	STAT	ISTIC	SAT	VAND	<b>ERBIL</b>	T																	
Year	GP	GS	Min	Avg	FG	FGA	Pct.	3pt	3ptA	Pct	FT	FTA	Pct	Off	Def	Tot	Avg	PF	FO	Ast	TO	Blk	Stl	Pts	Avg
2008-09	16	16	425	26.6	64	131	.489	4	12	.333	53	76	.697	47	53	100	6.3	38	3	30	43	5	12	185	11.6
TOTAL	16	16	425	26.6	64	131	.489	4	12	.333	53	76	.697	47	53	100	6.3	38	3	30	43	5	12	185	11.6

# STEVE TCHIENGANG











Forward
6-9 • 240
Sophomore-2nd
Douala, Cameroon
Montverde Academy (Fla.)
Cypress Comm. Christian
(Texas)

Points: 9,
2x, last vs. Tennessee (1/20/09)
FG Made: 3,
2x, last vs. Florida (1/25/09)
FG Attempted: 5,
5x, last vs. Alabama (2/5/09)
3-Pt FG Made: 2,
2x, last vs. Tennessee (1/20/09)
3-Pt FG Att: 4,
vs. Alabama (2/5/09)

vs. Alabama (2/5/09)

FT Made: 5,

at Georgia (2/25/09)

FT Att: 6,

vs. Georgia Tech (12/6/08)

Rebounds: 7,

vs. Ole Miss (2/7/09)

Assists: 2,

vs. Tennessee Tech (12/20/08)

Blocks: 2,

2x, last vs. Arkansas (3/8/09)

Steals: 1,

8x, last at Georgia (2/25/09)

Minutes: 26,

at South Carolina (1/28/09)





# STEVE TCHIENGANG

### General:

6'9 forward who is a physical presence around the basket, who can step out and hit a perimeter jumpshot to keep defenses honest... Played in 25 games in his freshman season and started 16.

### 2008-09 (Freshman):

Averaged 3.6 points and 3.2 rebounds in 25 games...Averaged 17.3 minutes per game...Made 16 starts, including the team's last nine...Posted a season-high nine points on two different occasions – scored nine points at UMass (1/3) and tallied nine points against Tennessee (1/20)...Had season-high three assists against Georgia at Memorial Gym (1/14)...Grabbed career-high seven rebounds in win over Ole Miss (2/7)...Was 9-for-9 from the free throw line in road games at Florida (2/21, 4-4) and

## **CAREER GAME-BY-GAME STATS**

200	08-09 (FRESHMA	N)										
Date	Opponent	М	FG-A	3P-A	FT-A	Reb	PF	Α	Т	В	S	PTS
N16	Morehead State					-DNP-						
N20	Illinois					-DNP-						
N24	MTSU					-DNP-						
N26	Central Arkansas					-DNP-						
N29	vs. Drake					-DNP-						
N30	vs. VCU					-DNP-						
D3	UIC	19	1-4	0-2	0-0	4	2	0	0	1	1	2
D6	at Ga. Tech*	19	0-3	0-1	4-6	1	4	1	2	0	1	4
D10	Alabama A&M*	22	1-5	0-2	0-0	4	0	0	2	1	0	2
D16	vs. USF*	16	1-1	0-0	0-0	1	4	0	1	0	0	2
D20	Tennessee Tech*	16	1-3	0-1	0-0	6	3	2	2	0	0	2 4 2 2 2 0 3 9 5 2 2 9 7 2 0 5 5 7
D22	Furman*	17	0-3	0-1	0-1	1	2	1	1	1	0	0
D31	St. Francis	19	1-3	1-2	0-0	6	4	0	2	0	0	3
J3	at UMass	13	3-5	2-3	1-2	4	3	1	0	0	0	9
J10	at Kentucky	21	2-4	1-2	0-0	4 3 3 2	3 2 4	1	1	0	0	5
J14	Georgia	20	1-5	0-3	0-0	3		3	1	0	0	2
J17	at Miss. State	9	1-5	0-1	0-0	3	1	0	0	0	0	2
J20	Tennessee	16	3-5	2-2	1-2	2	5	1	1	0	0	9
J25	Florida*	18	3-5	1-2	0-0	3	4	0	2	0	1	7
J28	at South Carolina*	26	1-3	0-1	0-1	3	4	0	3	1	0	2
J31	at Auburn	8	0-1	0-1	0-0	2	1	0	1	0	1	0
F5	Alabama	20	2-5	1-4	0-0	2	4	0	0	0	1	5
F7	Ole Miss*	17	1-3	1-2	2-2	7	1	1	2	0	1	5
F14	at Tennessee*	25	2-5	1-4	2-2	4	4	0	1	1	0	/
F17	Kentucky*	16	0-2	0-0	1-2	3	2	1	2	2	1	1
F21	at Florida*	12	1-5	1-2	4-4	0	3	0	1	1	1	7
F25	at Georgia*	22	1-4	0-1	5-5	6	3	0	1	0	1	7
F28	South Carolina*	13	0-0	0-0	0-1	1	2	0	3	0	0	ō
M4	at LSU*	20	1-2	0-0	3-4	4	5			1	0	5
M8	Arkansas*	16	1-1	1-1	0-0	3	3	0	1	2	0	0 5 3 0
M12	Alabama*	12	0-3	0-1	0-0	2	1	U	U	0	0	0
• Start	ted game											

at Georgia (2/25, 5-5)...The five made free throws against Georgia was a new career high...Made a career-high three field goals on three separate occasions...Converted on a career-high two three-pointers at UMass and against Tennessee at Memorial Gym (1/20).

### Montverde Academy (Fla.):

Attended Montverde Academy in Florida for his senior season, where he averaged 14 points and nine rebounds.

### Cypress Christian School (Texas):

Played three years (freshman-junior) at Cypress Christian School in Houston... His Warrior teams won three consecutive TAPPS (Texas Association of Private and Parochial Schools) 4A State Championships... Was a first-team all-state member and an all-tournament team selection all three years at Cypress Christian... Named Defensive Player of the Year in 2005-06 and 2006-07 and second-team All-Area in those years.

### Personal:

Steve Leandre Noubissie Tchiengang... Born Dec. 29, 1988 in Douala, Cameroon... Birth parents are Noubissie Emmanuel and Noubissie Veronique in Cameroon; American parents are David and Kathy Ambrose... Has three brothers, Daniel Ambrose (20), Kyle Ambrose (17), and Michael Ambrose (15), and one sister, Amy Ambrose (19)... Undecided on major ... Nickname is "The Proof"... Chose Vanderbilt over Baylor, Georgia Tech, Notre Dame and Oklahoma... Advice to youngsters: "Always hold on to your dreams, work hard at it, and never give up no matter what."

### COMMODORE Q & A

Favorite NBA Team:
Denver Nuggets
One NBA player I wish
was my teammate:
LeBron James
Age I first picked up a basketball:
15

A few words that describe the way I play basketball:

Aggressive, versatile, and competitive

What I need to improve on to be a better player:

Strength

What impresses me most about Coach Stallings:

He is honest and a winner When I was a kid, I tried to be like:

Roger Milla, a famous Cameroonian soccer player

I'm as good as anyone at: Texting

Favorite sport other than hoops:

Soccer

Ultimate Vaction: Venice, Italy or Paris, France Biggest influence in my life:

The Bible, my African and American parents

The person(s) I admire most: My mom, Noubissie Veronique and David Ambrose

2008-09 25 16 432 17.3 28 85 .329 12 39 .308 23 32 .719 23 56 79 3.2 71 2 12 30 11 9 91 3.6  TOTAL 25 16 432 17.3 28 85 .329 12 39 .308 23 32 .719 23 56 79 3.2 71 2 12 30 11 9 91 3.6  TCHIENGANG'S SEC STATISTICS AT VANDERBILT  Year GP GS Min Avg FG FGA Pct. 3pt 3ptA Pct FT FTA Pct Off Def Tot Avg PF FO Ast TO Blk Stl Pts Avg																									
Year	GP	GS	Min	Avg	FG	FGA	Pct.	3pt	3ptA	Pct	FT	FTA	Pct	Off	Def	Tot	Avg	PF	FO	Ast	TO	Blk	Stl	Pts	Avg
2008-09	25	16	432	17.3	28	85	.329	12	39	.308	23	32	.719	23	56	79	3.2	71	2	12	30	11	9	91	3.6
TOTAL	25	16	432	17.3	28	85	.329	12	39	.308	23	32	.719	23	56	79	3.2	71	2	12	30	11	9	91	3.6
TCHIEN	GAN	G'S	SEC	STAT	TISTIC	CS AT	VANDI	ERBIL	T																
Year	GP	GS	Min	Avg	FG	FGA	Pct.	3pt	3ptA	Pct	FT	FTA	Pct	Off	Def	Tot	Avg	PF	FO	Ast	TO	Blk	Stl	Pts	Avg
2008-09	16	10	279	17.4	20	55	.364	9	26	.346	18	23	.783	13	37	50	3.1	48	2	7	20	8	7	67	4.2
TOTAL	16	10	279	17.4	20	55	.364	9	26	.346	18	23	.783	13	37	50	3.1	48	2	7	20	8	7	67	4.2

# COMMODORES

# **BRAD TINSLEY**











Guard 6-3 • 210 Sophomore-2nd Oregon City, Ore. Oregon City

### **CAREER HIGHS**

Points: 20,

vs. Alabama (3/12/09)

FG Made: 7,

vs. Drake (11/29/08)

FG Attempted: 15,

at Kentucky (1/10/09)

3-Pt FG Made: 5,

2x, last vs. Alabama (3/12/09)

3-Pt FG Att: 10,

2x, last vs. Alabama (3/12/09)

FT Made: 8,

vs. South Carolina (2/28/09)

FT Att: 8,

2x, last vs. South Carolina (2/28/09)

Rebounds: 6,

vs. UIC (12/3/08)

Assists: 6.

vs. Alabama (2/5/09)

Blocks: 1,

vs. VCU (11/30/08)

Steals: 3,

2x, last at Florida (2/21/09)

Minutes: 37,

2x, last vs. Alabama (2/5/09)





# **BRAD TINSLEY**

### General:

Combo guard who played both guard positions as a freshman... Made 69 threes in his freshman season, which tied Shan Foster (2004-05) for the school's single season three-point field goals made record by a freshman.

### 2008-09:

Played in all 31 games and started 28 in his true freshman campaign...Averaged 11.0 points, 2.5 rebounds, and 2.8 assists per game in 31.0 minutes of action per game...Scored in double figures in the first seven games of his career, including a 19-point performance in a win over Drake (11/29) in the semifinals of the Cancun Challenge... Led the team in scoring on three occasions as a freshman, and in assists 13 different times...Scored 12 points in 24 minutes in first collegiate game against Morehead State...Led the team with three threepointers in season opener ... Scored in double figures (11) for the second straight game against Illinois. Recorded

## **CAREER GAME-BY-GAME STATS**

200	08-09 (FRESHM <i>A</i>	(NA										
Date	Opponent	M	FG-A	3P-A	FT-A	Reb	PF	Α	Т	В	S	PTS
N16	Morehead State	24	4-6	3-5	1-2	4	0	1	1	0	0	12
N20	Illinois	29	4-9	2-5	1-3	3	0	2	1	0	0	11
N24	MTSU*	29	3-7	2-3	2-2	1	2	0	1	0	0	10
N26	Central Arkansas*	30	4-10	3-9	0-0	1	0	1	2	0	0	11
N29	vs. Drake*	36	7-14	5-8	0-0	3	2	5	3	0	1	19
N30	vs. VCU*	37	3-4	3-4	4-6	4	2	3	2 3 5 2	1	2	13
D3	UIC*	35	4-14	1-9	2-2	6	2	4		0	0	11
D6	at Ga. Tech*	36	2-10	2-8	2-2	3	0	3	1	0	1	8 6 2 15
D10	Alabama A&M*	26	2-5	2-5	0-0	1	1	4 3 4	0	0	1	6
D16	vs. USF*	30	0-3	0-1	2-3	0	1	3	0	0	0	2
D20	Tennessee Tech*	30	4-7	3-5	4-4	1	2	4	4	0	0	15
D22	Furman*	28	1-5	0-3	2-2	1	1	5	1	0	1	4
D31	St. Francis*	25	5-9	3-6	2-2	2	1	1	2	0	0	15
J3	at UMass*	23	3-6	3-4	0-0	3	2	3 2 4 2 2	2 2 3	1	3	9
J10	at Kentucky*	30	4-15	3-10	0-0	1	1	2		1	0	11
J14	Georgia*	27	1-6	0-4	2-2	3 3 2	0	4	1	0	0	4
J17	at Miss. State*	33	5-8	2-3	0-0	3	1	2	4	0	0	12
J20	Tennessee*	30	3-10	2-8	2-2	2	0	2	0	Ó	1	10
J25	Florida*	30	2-5	2-4	2-2	1	2	1	1	1	0	8
J28	at South Carolina	24	5-12	3-7	2-2	2	4	1	3	0	0	15
J31	at Auburn*	35	3-7	3-6	4-8	3	Ó	4	2	0	2	13
F5	Alabama*	37	4-12	2-8	0-0	1	1	6	2	0	0	10
F7	Ole Miss*	34	5-8	2-4	0-0	5	1	6 5 4	2	0	2	12
F14	at Tennessee*	36	2-4	0-0	0-0	5 3 3	3	4	2 2 2 2 3	1	0	11
F17	Kentucky*	28	3-7	1-1	2-2	3	1	0	3	0	0	9
F21	at Florida*	36	4-8	1-5	3-4	3 3 3	1	4	2	0	3	12
F25	at Georgia*	36	4-9	3-6	0-0	3	1	3	4	0	0	11
F28	South Carolina*	30	3-5	2-4	8-8	3	2	5 3 3		0	0	16
M4	at LSU*	29	2-7	2-4	2-2	3		3	0	0	0	8
M8	Arkansas*	33	3-5	3-4	4-4	4	2	0	4	0	1	13
M12	Alabama*	34	6-14	5-10	3-4	3	U	U	4	0	2	20
• Star	ted game											

third-straight double figure game (10 pts) in first collegiate start against MTSU...Added double figures against UCA (11/26) with 11 points... Scored a career-high 19 points on 7-14 shooting (5-8 3PT) and had season-high five assists in win over Drake (11/29)... Pulled down a season-high six rebounds against UIC (12/3)... Tallied 15 points and four assists in win over Tenn. Tech (12/20)... Scored 15 points on 5-9 shooting in win over St. Francis (12/31)... Tallied 11 points and two assists in first SEC road game at Kentucky (1/10)... Recorded 15 points off the bench in 24 min. at South Carolina (1/28)... Notched 13 points on 3-7 shooting, including 3-of-6 from three in win at Auburn (1/31)...Scored in double figures against Alabama (2/5) with ten points and scored 12 against Ole Miss (2/7)... Notched 12 points on 4-of-8 shooting while swiping a season-high three steals in 36 minutes at Florida... Tallied 16-point, five assists and three rebound effort in win over South Carolina (2/28)... Went a perfect 8-of-8 from the free throw line vs. USC, marking season highs in free throws made/attempted... Recorded eight points, three rebounds and three assists in win at LSU (3/4), with all eight points coming late in the game... Made two huge threes down the stretch against the Tigers in Baton Rouge to lead Vanderbilt to win... Scored 13 points on 3-of-5 shooting, including 3-of-4 from 3-point range in win vs. Arkansas (3/8)... Tallied a career-best 20 points against Alabama (3/12) in the first round of the SEC Tournament...He tied a career-high with five made threes – also had two steals against the Crimson Tide.

### **Oregon City High School:**

His 2008 Pioneer team under head coach Mike Doherty was the state runner-up... In 2007, his squad was the runner-up at the Les Schwab Invitational... Was a first-team all-league selection in all four years of high school... Named all-state in his junior and senior seasons... Was the Player of the Year in the state of Oregon in his senior year, and was also selected as the Gatorade State Player of the Year in his senior season... Averaged 25 points, seven rebounds, seven assists, and three steals in his senior season at Oregon City High School... He is the number two all-time leading scorer for "big schools" in Oregon prep basketball history, and the number four ranked scorer among all classifications... Was a finalist for the 2008 Johnny Carpenter Prep Athlete of the Year Award...Lettered four times in basketball and baseball, and lettered twice in football.

### Personal:

Bradley Glen Tinsley... Born May 10, 1989 in Oregon City, Ore. ... Son of Carl and Kathy Tinsley... Has one sister Cassie (24) and one brother David (21)... Undecided on major... Nickname is Tins... Chose Vanderbilt over Utah, Oregon, Wake Forest, Butler, Colorado and North Carolina... Advice to youngsters: "Enjoy your childhood because it goes by fast."

### COMMODORE Q & A

Favorite NBA Team: New Orleans Hornets One NBA player I wish was my teammate:

Steve Nash

I picked my jersey number because:

Of my brother

A few words that describe the way I play basketball:

Passionate, selfless, hard

What I need to improve on to be a better player:

Defense

What impresses me most about Coach Stallings:

He cares about his players very much

The best tasting food I can make:

Shrimp Alfredo
I'm as good as anyone at:
Taking care of my teammates

Favorite sport other than hoops:

noops: Football

Ultimate Vaction:

New Zealand

The most famous person I've met:

Peyton Manning
The best advice I've received:


Work hard at everything you do, no matter what.

2008-09 31 28 960 31.0 108 258 .419 69 168 .411 56 68 .824 7 72 79 2.5 36 0 86 64 5 20 341 11.  TOTAL 31 28 960 31.0 108 258 .419 69 168 .411 56 68 .824 7 72 79 2.5 36 0 86 64 5 20 341 11.  TINSLEY'S SEC STATISTICS AT VANDERBILT  Year GP GS Min Avg FG FGA Pct. 3pt 3ptA Pct FT FTA Pct Off Def Tot Avg PF FO Ast TO Blk Stl Pts Avg																									
Year	GP	GS	Min	Avg	FG	FGA	Pct.	3pt	3ptA	Pct	FT	FTA	Pct	Off	Def	Tot	Avg	PF	FO	Ast	TO	Blk	Stl	Pts	Avg
2008-09	31	28	960	31.0	108	258	.419	69	168	.411	56	68	.824	7	72	79	2.5	36	0	86	64	5	20	341	11.0
TOTAL	31	28	960	31.0	108	258	.419	69	168	.411	56	68	.824	7	72	79	2.5	36	0	86	64	5	20	341	11.0
TINSLE	Year         GP         GS         Min         Avg         FG         FGA         Pct.         3pt         3ptA         Pct         FT         FTA         Pct         Off         Def         Tot         Avg         PF         FO         Ast         TO         Blk         Stl         Pts         Av           2008-09         31         28         960         31.0         108         258         .419         69         168         .411         56         68         .824         7         72         79         2.5         36         0         86         64         5         20         341         11.           TOTAL         31         28         960         31.0         108         258         .419         69         168         .411         56         68         .824         7         72         79         2.5         36         0         86         64         5         20         341         11.    TINSLEY'S SEC STATISTICS AT VANDERBILT  Year         GP         GS         Min         Avg         FG         FGA         Pct.         3pt         3ptA         Pct         FT         FTA         Pct         Off <t< th=""><th></th></t<>																								
Year	GP	GS	Min	Avg	FG	FGA	Pct.	3pt	3ptA	Pct	FT	FTA	Pct	Off	Def	Tot	Avg	PF	F0	Ast	TO	Blk	Stl	Pts	Avg
2008-09	16	15	508	31.8	56	135	.415	32	83	.386	31	36	.861	5	38	43	2.7	20	0	47	35	3	9	175	10.9
TOTAL	16	15	508	31.8	56	135	.415	32	83	.386	31	36	.861	5	38	43	2.7	20	0	47	35	3	9	175	10.9

# Forward 6-7 • 220 R-Sophomore-3rd Flossmoor, Ill. Homewood-Flossmoor HS Brewster Academy (N.H.) @AREER HIGHS Points: 10, 2x, last vs. Illinois (11/20/08) FG Made: 4, 2x, last at Alabama (3/8/08) FG Attempted: 9, at Alabama (3/8/08) 3-Pt FG Made: 1, vs. Valparaiso (11/20/07) 3-Pt FG Att: 1, 2x, last vs. Georgia Tech (12/1/07)

# ANDRE WALKER











2x, last vs. Georgia Tech (12/1/07)

FT Made: 4,

vs. Illinois (11/20/08)

FT Att: 8,

vs. Kentucky (2/12/08)

Rebounds: 8,

vs. MTSU (11/24/08)

Assists: 6,

vs. Auburn (3/13/08)

Blocks: 2,

last vs. MTSU (11/24/08)

Steals: 2,

3x, last vs. Illinois (11/20/08)

Minutes: 29,

vs. MTSU (11/24/08)





# ANDRE WALKER

### General:

Owns great range from the perimeter with solid ball handliing skills... Versatile player who can play the small and power forward positions.

### 2008-09 (Sophomore)

Redshirted in 2008-09 after tearing the ACL in his right knee against MTSU on Nov. 24...Recorded four rebounds and two blocked shots in 19 minutes against Morehead State...Tied a career-high with 10 points on 3-5 shooting against Illinois ... Tallied four point and eight rebound effort in first career start against MTSU.

### 2007-08 (Freshman)

Played in all 34 games as a freshman and averaged 11.2 minutes per game... Scored a career-high 10 points at Florida (1/27)...Grabbed a career-high seven rebounds vs. Auburn in the SEC Tournament (3/13) - also posted a careerbest six assists against the Tigers...Had six rebounds on three different occasions during the year...Scored nine points vs. Valparaiso (11/20)... Played a career high 27 minutes and scored eight points against Alabama (3/8)... Made collegiate debut vs. Austin Peay (11/10); played 12 minutes and scored four points vs. Governors

### **CAREER GAME-BY-GAME STATS**

2007-08 (FRESHMAN)

200	17-U8 (FRESHMA	N)										
Date	Opponent	M	FG-A	3P-A	FT-A	Reb	PF	Α	T	В	S	PTS
N10	Austin Peay	12	2-4	0-0	0-0	1-0-1	1	1	1	0	1	4
N13	at Toledo	5	0-2	0-1	1-2	1-1-2	1	1	0	0	0	1
N20	Valparaiso	16	3-5	1-1	2-2	0-1-1	1	0	1	2	0	9
N23	vs. Utah State	15	0-2	0-0	0-0	0-0-0	2	0	2	0	0	
N24	vs. Bradley	10	1-2	0-0	2-2	2-1-3	2	0	0	0	0	4
N29	South Alabama	22	1-3	0-0	0-0	1-1-2	3	3	2	1	0	2
D1	Georgia Tech	10	1-3	0-1	1-2	0-1-1	5	2	2	0	1	4 2 3 0 0 2 0 0 3 1
D5	Wake Forest	9	0-2	0-1	0-0	0-2-2	2		0	0	0	0
D8	Lipscomb	14	0-1	0-0	0-2	0-3-3	2	0	0	0	0	0
D12	at DePaul	14	1-1	0-0	0-0	0-0-0	3	1	1	1	0	2
D22	Tennessee State	4	0-1	0-0	0-1	1-1-2	2	0	0	0	0	0
D29	Tennessee-Martin	10	0-4	0-1	0-1	2-0-2	2	0	1	0	1	0
D31	lona	12	0-0	0-0	3-4	1-1-2	2	3	3	0	1	3
J3	Rice	10	0-2	0-0	1-2	0-0-0	1	1	1	0	0	1
J5	Massachusetts	1	0-0	0-0	0-0	0-0-0	0	0	0	0	0	0
J9	South Carolina	6	1-2	0-0	0-0	2-2-4	1	1	0	0	0	2 0 2 4
J12	at Kentucky	3	0-1	0-0	0-0	0-0-0	0	0	0	0	0	0
J17	at Tennessee	9	1-3	0-0	0-0	2-0-2	1	1	0	1	0	2
J19	LSU	9	1-1	0-0	2-2	0-1-1	0	1	0	1	0	4
J27	at Florida	25	4-7	0-2	2-2	1-5-6	1	4	0	0	0	10
J30	at Ole Miss	4	0-1	0-0	0-0	1-1-2	1	0	0	0	1	0
F2	Auburn	9	2-2	0-0	0-0	2-0-2	2	0	1	1	0	4
F6	at Georgia	8	1-1	0-0	1-1	0-0-0	2	0	1	0	0	3
F9	at South Carolina	6	0-1	0-0	0-0	0-0-0	0	1	0	0	0	0
F12	Kentucky	18	1-2	0-1	3-8	0-3-3	3	2	1	1	0	5
F16	Florida	8	2-4	1-1	0-0	1-0-1	0	1	0	1	0	3 0 5 5 0 0 2 0 8 3
F23	Georgia	7	0-0	0-0	0-0	0-1-1	2	1	1	0	0	Ü
F26	Tennessee	3	0-0	0-0	0-0	0-0-0	2	0	0	0	0	Ü
M1	at Arkansas	9	1-3	0-0	0-0	2-4-6	3	0	1	0	0	2
M5	Mississippi State	7	0-1	0-0	0-0	0-0-0	2	2	0	0	0	Ü
M8	at Alabama	27	4-9	0-1	0-0	2-3-5	3		1	1	2	8
M13	vs. Auburn	21	1-1	0-0	1-2	1-6-7	0	6	4	0	0	3
M14	vs. Arkansas	20	2-4	0-0	0-2	1-0-1	3	2	1	1	2	4
M21	vs. Siena	18	0-3	0-0	0-0	4-2-6	2	1	1	0	0	0

### 2000 00 (CODUOMODE)

200	10-US (SUPHUMI	ノベロ	= )									
Date	Opponent	M	FG-A	3P-A	FT-A	Reb	PF	Α	Т	В	S	PTS
N16	Morehead State	19	0-1	0-0	0-0	4	0	0	1	2	0	0
N20	Illinois	23	3-5	0-0	4-4	2	2	1	1	0	2	10
N24	MTSU*	29	2-2	0-0	0-1	8	4	3	4	2	0	4
<ul> <li>Start</li> </ul>	ted game											

### **Brewster Academy [N.H.]:**

A foot injury cut short his lone season at the New Hampshire preparatory school.

### Homewood-Flossmoor High School:

Averaged 15 points, 8.2 rebounds and 2.6 assists as a senior in 2006 ... Named one of the most complete players in Chicago by the Chicago Tribune, he helped lead the Vikings to the Illinois Class 2A sectionals in both his junior and senior seasons ... Named First Team All-State by the Illinois Basketball Coaches Association and the Chicago Sun Times ... Named a McDonald's All-American nominee .. Selected to compete in the Illinois-Missouri All-Star game ... Named First Team All-Area in 2006 and Second Team All-Area in 2005 ... In summer 2005, Walker was a member of a Chicago Ferrari squad that won the 17-and-under AAU National Championship ... Broke the Illinois state record for most points scored in a half with 26 points during a contest at the Proviso West Christmas Tournament. Previous record of 23 points was held by Isiah Thomas who played at St. Joseph High School in Westchester ... Coached by Roy Condotti and Jim McLaughlin.

### Personal:

Andre Medart Walker, Jr. ...Born March 9, 1988 in Hayward, Calif. ... Son of Jane (deceased) and Andre Sr. ... Majoring in Human and Organizational Development... Chose Vanderbilt over Illinois, Creighton and Southern Illinois.

### COMMODORE Q & A

Favorite NBA Team:

Los Angeles Lakers

One NBA player I wish was my teammate:

Jason Kidd

When I was a kid

I tried to be like:

Michael Jordan

A few words that describe the way I play basketball:

Hard, Determined, Whatever It Takes To Win

What I need to improve on to be a better player:

Staying Low

What impresses me most about **Coach Stallings:** 

> His dedication to winning The best tasting food

I can make:

Steak

I'm as good as anyone at:

Ping Pong

Favorite aspect of Nashville:

The weather and the food

Favorite musical perfomer:

Jay-Z

One thing my hometown is famous for:

Pizza and popcorn

Ultimate vacation desitination:

Brazil

The person(s) I admire most: My mother and father

Career goal (outside of

basketball): To become a highly successful entrepreneur

> Age I first picked up a basketball:

> > 2

2007-08 34 0 381 11.2 30 78 .385 2 10 .200 19 35 .543 28 40 68 2.0 57 1 36 26 11 9 81 2.4 2008-09 3 1 71 23.7 5 8 .625 0 0 .000 4 5 .800 5 9 14 4.7 6 0 4 6 4 2 14 4.7 TOTAL 37 1 452 12.2 35 86 .407 2 10 .200 23 40 .575 33 49 82 2.2 63 1 40 32 15 11 95 2.6 WALKER'S SEC STATISTICS AT VANDERBILT																									
Year         GP         GS         Min         Avg         FG         FGA         Pct.         3pt         3ptA         Pct         FT         FTA         Pct         Off         Def         Tot         Avg         PF         FO         Ast         TO         Blk         Stl         Pts         Avg           2007-08         34         0         381         11.2         30         78         .385         2         10         .200         19         35         .543         28         40         68         2.0         57         1         36         26         11         9         81         2.4           2008-09         3         1         71         23.7         5         8         .625         0         0         .000         4         5         .800         5         9         14         4.7         6         0         4         6         4         2         14         4.7           TOTAL         37         1         452         12.2         35         86         .407         2         10         .200         23         40         .575         33         49         82         2.2         63																									
2007-08	Year         GP         GS         Min         Avg         FG         FGA         Pct.         3pt         3ptA         Pct         FT         FTA         Pct         Off         Def         Tot         Avg         PF         FO         Ast         TO         Blk         Stl         Pts         Avg           2007-08         34         0         381         11.2         30         78         .385         2         10         .200         19         35         .543         28         40         68         2.0         57         1         36         26         11         9         81         2.4           2008-09         3         1         71         23.7         5         8         .625         0         0         .000         4         5         .800         5         9         14         4.7         6         0         4         6         4         2         14         4.7           TOTAL         37         1         452         12.2         35         86         .407         2         10         .200         23         40         .575         33         49         82         2.2         63																								
2008-09	3	1	71	23.7	5	8	.625	0	0	.000	4	5	.800	5	9	14	4.7	6	0	4	6	4	2	14	4.7
TOTAL	37	1	452	12.2	35	86	.407	2	10	.200	23	40	.575	33	49	82	2.2	63	1	40	32	15	11	95	2.6
WALKE	R'S S	SEC	STA	TISTI	CS AT	T VAND	DERBI	LT																	
Year	GP	GS	Min	Avg	FG	FGA	Pct.	3pt	3ptA	Pct	FT	FTA	Pct	Off	Def	Tot	Avg	PF	FO	Ast	TO	Blk	Stl	Pts	Avg
2007-08	16	0	158	9.9	18	38	.474	1	5	.200	8	13	.615	13	20	33	2.1	23	0	15	6	6	3	45	2.8
TOTAL	16	0	158	9.9	18	38	.474	1	5	.200	8	13	.615	13	20	33	2.1	23	0	15	6	6	3	45	2.8

# JOHN JENKINS





### General:

The highest decorated recruit to sign at Vanderbilt... Rated a five-star recruit by Rivals.com as a senior at Station Camp High School, and led all high school players in scoring in 2008-09 when he averaged 42.3 points per game and scored at least 30 points in every game in his senior season...Converted 62% of his shots from the floor and 47% from three ...Also made 88% of his free throws in his senior year...Considered the top shooter in the nation in the class of 2009.

### **Station Camp High School:**

Was a two-time TSSAA Class AA Mr. Basketball selection, and was the Gatorade Tennessee High School Player of the Year in 2008-09...Named *The Tennessean* Boys Player of the Year in 2008 and 2009...Was a PARADE All-American and Reebok All-American in his senior year...Jenkins' scoring average of 42.3 points per game was second on the state's single-season list behind Ronnie Schmitz, who averaged 44.2 points at Ridgeway High School in 1988-89...He shot over 60 percent from the field and nearly 50 percent from 3-point land in his senior season....Ended his high school career with 3,192 points, with 1,228 of those coming in his senior season... Scored 60 points against Gallatin High School on February 16, 2009... Participated in two prestigious postseason

all-star games in the spring of 2009 - the Capital Classic and Reebok All-American games in Washington D.C...
Led all players in the Capital Classic with 27 points...Was the leading scorer at the 16th Annual NBA Players Association Top 100 Camp in Charlottesville, Va.,in the summer of 2008, and saw his stock rise with his outstanding shooting performances against some of the nation's top college prospects; he averaged 17.8 points per game...
Also was a Nike Chosen Ones selection after his junior season, an honor that goes to the nation's top 50 players, regardless of class...Led the state of Tennessee in scoring as a junior, averaging 30.9 points per game.

### Personal:

John Logan Jenkins III... Born March 6, 1991... Son of John Jenkins Jr. and Melodye Jenkins... Has a sister, Adrianne (13)... Undecided in major... Nickname is Johnny J... Advice to youngsters: "Stay humble, holy, and hungry."



23

Guard 6-4 • 215 Freshman-1st Gallatin, Tenn. Station Camp HS

### EROGOMMODORE A&A

Favorite NBA Team:
Cleveland Cavaliers
One NBA player I wish was my
teammate:
LeBron James
When I was a kid I tried to be
like:

Michael Jordan

A few words that describe the
way I play basketball:
Love for the game

The thing that impresses me most about Coach Stallings: He's a great person and his will to win.

The best tasting food
I can make:
Ramen Noodles
The biggest influence in
my life:
My parents
The best advice I've received
(and who gave it to you):
"Stay holy, humble and hungry."
(My dad)
Ultimate vacation destination

Cancun, Mexico
Career Goal (outside of basketball)

Own my own business





# **CLASS PHOTOS**







