

Commodores Claim First SEC Tournament Championship Since 1951

Vanderbilt defeated eventual national champion Kentucky, 71-64, in the SEC Tournament Championship in New Orleans on March 11 to win its first SEC Tournament championship since 1951, ending a 60-year drought.

Three Commodores Drafted In First 31 Picks of NBA Draft

History was made for Vanderbilt basketball on NBA Draft night, when Festus Ezeli, John Jenkins, and Jeffery Taylor each heard their names called at the Prudential Center in Newark, N.J., at the 2012 NBA Draft. It marks the first time the Commodores have had three picks in the first two rounds of the draft, and with John Jenkins being selected as the 23rd pick by the Atlanta Hawks, it was the first time since 1988 that a Vanderbilt player was chosen in the first round (Will Perdue).

Ezeli was chosen 30th, the final pick of the first round, by the Golden State Warriors, while Taylor was picked one pick later at 31 by the Charlotte Bobcats.

All Five Starters Depart From 2011-12

Besides the three NBA draftees, the Commodores also saw the departure of senior point guard Brad Tinsley, who ended his career second all-time on Vanderbilt's assist list, and starting four-man Lance Goulbourne, who averaged 8.7 points and a team-high 6.9 rebounds per game. The Commodores also lost senior sixth man Steve Tchiengang.

In all, 88% of Vanderbilt's total point production must be replaced in 2012-13.

Stallings Closing In On Becoming All-Time Winningest Vanderbilt Coach

Vanderbilt head coach Kevin Stallings, who is in his 14th season as Commodore head coach, has 261 career victories with the Black and Gold, and trails all-time coaching leader Roy Skinner by only 17 wins (278 career wins). Stallings' record as Vanderbilt head coach is 261-159.

Stallings' Success

After the 2011-12 campaign, Coach Stallings has had seven 20-win seasons in the last eight, with six NCAA tournament appearances and two Sweet 16's (2004 and 2007). Stallings has the most 20-win campaigns in Vanderbilt history, and is the first Commodore coach to lead Vanderbilt to three consecutive NCAA Tournaments (2010, 2011, 2012).

Win Totals

Vanderbilt's 25 wins in 2011-12 was the most since the 2007-08 season and the second-most win total since the 1992-93 season. Additionally, the Commodores' seven 20-win seasons in the last nine years is only third to Florida, who has had nine, and Kentucky, who has had eight. Other school totals: Miss. St. (6), Tennessee (5), Ole Miss (4), S. Carolina (4), LSU (3), Alabama (3), Arkansas (3), Auburn (1), Georgia (1).

International Presence

The Commodores are represented by three countries on this year's roster - the United States, Cameroon (James Siakam), and Germany (Kevin Bright) - to continue Vanderbilt's line of foreign players. VU has had a player from outside of the United States on its roster for every season dating back to the 1996-97 campaign. The countries represented in the last 16 years (Ivory Coast, Poland, Austria, England, Australia, Cameroon, Nigeria, Sweden, Germany).

3-Point Streak Continues Through 26th Season; VU One Of Three Teams To Hit A Trey In Every Game Since 1986-87 Season

Vanderbilt has made a 3-pointer in 832 consecutive games, a streak which began at the inception of the 3-point line in 1986-87. The Commodores rank second only to UNLV for the longest streak in Division I basketball. Vanderbilt, UNLV and Princeton are the only three schools in college basketball to have made at least one 3-pointer in every game played since the 3-point line was implemented.

Individual Notes

- · Jenkins led the SEC in scoring for the second consecutive season for the first time since 1996 and 1997. Jenkins was named a first-team All-SEC selection and a third-team Associated Press All-American.
- Taylor was also a first-team All-SEC selection. Jenkins and Taylor's selection to the first team was the first time the Commodores had two players on the first team since 1989, when Barry Goheen and Frank Kornet were selected.
- Taylor leaves Vanderbilt has the school's second all-time leading scorer, behind Shan Foster, with 1,897 career points.
- Jenkins' 696 points is second all-time on Vanderbilt's single season scoring list, behind Billy McCaffrey's 699 points in the 1992-93 season.
- · Ezeli is now the Commodores' all-time leading career shot blocker with 207. He surpassed former VU great Will Perdue in his senior season (157).

Vanderbilt And National Rankings



Senior Festus Ezeli

Ezeli's S	Statis	tics	at Va	ander	bilt																				
Year	GP	GS	Min	Avg	FG	FGA	Pct.	3pt	3ptA	Pct	FT	FTA	Pct	Off	Def	Tot	Avg	PF	F0	Ast	T0	Blk	Stl	Pts	Avg
2008-09	29	6	360	12.4	41	75	.547	0	0	.000	28	55	.509	28	46	74	2.6	58	1	1	43	22	4	110	3.8
2009-10	32	5	406	12.7	49	90	.544	0	0	.000	22	59	.373	30	72	102	3.2	70	3	3	34	43	6	120	3.8
2010-11	34	34	799	23.5	151	257	.588	0	0	.000	140	216	.648	95	118	213	6.3	104	5	6	60	87	20	442	13.0
2011-12	26	22	603	23.2	89	165	.539	0	0	.000	84	139	.604	62	92	154	5.9	82	5	8	58	52	11	262	10.1
TOTAL	121	67	2168	17.9	330	587	.562	0	0	.000	274	469	.584	215	328	543	4.5	314	14	18	195	204	41	934	7.7
	121	07	2100	17.3	330	307	.502	U	U	.000	217	703	.JUT	213	020	0.0		•	• • •				• • •		
Ezeli's S	SEC S	tatis	stics	at Va	ande	rbilt											_								
Ezeli's S <u>Year</u>	SEC S		stics Min	at Va Avg	ande FG	rbilt FGA	Pct.	3pt	3ptA	Pct	FT	FTA	Pct	Off	Def	Tot	Avg	PF	FO_	Ast	то	Blk	Stl	Pts	Avg
Ezeli's S <u>Year</u> 2008-09	SEC S <u>GP</u>	tatis	Min 194	at Va Avg 12.1	ende FG 20	rbilt FGA	Pct. .625	3pt 0	3ptA	Pct .000		FTA 29	Pct .414	Off 15	Def 23	Tot 38	Avg 2.4	PF 31				Blk 7	Stl 3	Pts 52	Avg 3.3
Ezeli's S <u>Year</u> 2008-09 2009-10	SEC So GP 16 16	tatis	Min 194 186	Avg 12.1 11.6	FG 20 15	rbilt FGA 32 29	Pct. .625 .517	3pt	3ptA	Pct .000	FT 12 11	FTA 29 25	Pct .414 .440	Off 15 13	Def 23 32	Tot 38 45	Avg 2.4 2.8	PF 31 38		Ast 0 1	TO 22 11	Blk 7 16	Stl 3 4	Pts 52 41	Avg 3.3 2.6
Ezeli's S <u>Year</u> 2008-09	SEC S <u>GP</u>	tatis	Min 194	at Va Avg 12.1	ende FG 20	rbilt FGA	Pct. .625	3pt 0	3ptA	Pct .000	FT	FTA 29	Pct .414	Off 15	Def 23	Tot 38	Avg 2.4	PF 31		Ast	то	Blk 7	Stl 3	Pts 52	Avg 3.3
Ezeli's S <u>Year</u> 2008-09 2009-10	SEC So GP 16 16	tatis	Min 194 186	Avg 12.1 11.6	FG 20 15	rbilt FGA 32 29	Pct. .625 .517	3pt 0 0	3ptA 0 0	Pct .000	FT 12 11	FTA 29 25	Pct .414 .440	Off 15 13	Def 23 32	Tot 38 45	Avg 2.4 2.8	PF 31 38	FO 1 2	Ast 0 1	TO 22 11	Blk 7 16	Stl 3 4	Pts 52 41	Avg 3.3 2.6

Senior Lance Goulbourne

Goulbou	ırne's	Sta	ntistic	rs at	Van	derh	ilt																		
			· cio cio	,, ,,																					
<u>Year</u>	<u>GP</u>	<u>GS</u>	Min	Avg	<u>FG</u>	FGA	Pct.	3pt	3ptA	Pct	FT_	FTA	Pct	Off	<u>Def</u>	Tot	Avg	<u>PF</u>	<u>F0</u>	Ast	<u>T0</u>	Blk	Stl	Pts	Avg
2008-09	29	6	360	12.4	41	75	.547	0	0	.000	28	55	.509	28	46	74	2.6	58	1	1	43	22	4	110	3.8
2009-10	32	5	406	12.7	49	90	.544	0	0	.000	22	59	.373	30	72	102	3.2	70	3	3	34	43	6	120	3.8
2010-11	34	34	799	23.5	151	257	.588	0	0	.000	140	216	.648	95	118	213	6.3	104	5	6	60	87	20	442	13.0
2011-12	26	22	603	23.2	89	165	.539	0	0	.000	84	139	.604	62	92	154	5.9	82	5	8	58	52	11	262	10.1
TOTAL									_	000	074	400	F04	245	220	F42	4 -	24.4	4.4	40	400	204	44	004	
TOTAL	121	67	2168	17.9	330	587	.562	0	0	.000	274	469	.584	215	328	543	4.5	314	14	18	195	204	41	934	7.7
		•							U	.000	2/4	469	.584	215	328	543	4.5	314	14	18	195	204	41	934	1.1
Goulbou		•							U	.000	2/4	469	.584	215	328	543	4.5	314	14	18	195	204	41	934	1.1
		•						ilt	3ptA	.uuu Pct	2/4 FT	469 FTA	.584	215 Off	328 Def	543	4.5 Avg	314 PF	14 F0	Ast	T0	204 Blk	41 Stl	_	7.7
Goulbou	ırne's	SE	C Sta	tistic	cs at	Van	derbi	ilt					_			_									
Goulbou Year	irne's <u>GP</u>	SE	C Sta	tistic Avg	es at	Van FGA	derbi	ilt 3pt	3ptA	Pct	FT	FTA	Pct	Off	Def	Tot	Avg	PF	FO	Ast	TO	Blk	Stl	Pts	Avg
Goulbou Year 2008-09	irne's <u>GP</u>	SE	C Sta Min 221	Avg 13.8	cs at FG 27	Van FGA	derbi	ilt 3pt 8	3ptA 23	Pct .348	FT 11	FTA	Pct .611	Off 13	Def 27	Tot 40	Avg 2.5	PF 23	FO	Ast 6	TO	Bik 8	Stl 6	Pts 73	Avg 4.6
Goulbou <u>Year</u> 2008-09 2009-10	rne's <u>GP</u> 16 14	SE(GS 0 0	C Sta Min 221 192	Avg 13.8 13.7	es at FG 27 16	FGA 60 45	Pct. .450 .356	ilt 3pt 8	3ptA 23	Pct .348 .250	FT 11 15	FTA 18 21	Pct .611 .714	Off 13 10	Def 27 16	Tot 40 26	Avg 2.5 1.9	PF 23 23	FO 0 0	Ast 6 4	T0 17 9	Bik 8 8	Stl 6 2	Pts 73 53	Avg 4.6 3.8

Junior John Jenkins

Year	GP	GS	Min	Avg	FG	FGA	Pct.	3pt	3ptA	Pct	FT	FTA	Pct	Off	Def	Tot	Avg	PF	F0	Ast	T0	Blk	Stl	Pts	Avg
2009-10	31	7	716	23.1	110	234	.470	72	149	.483	48	60	.800	8	61	69	2.2	36	0	30	23	5	14	340	11.0
2010-11	32	32	1105	34.5	190	411	.462	100	245	.408	144	161	.894	17	78	95	3.0	44	0	39	52	10	24	624	19.5
2011-12	35	35	1177	33.6	217	458	.474	134	305	.439	128	153	.837	16	85	101	2.9	42	0	42	55	11	29	696	19.9
										***							~ -	400	_						
TOTAL	98	74	2998	30.6	517	1103	.469	306	699	.438	320	374	.856	41	224	265	2.7	122	0	111	130	26	67	1660	16.9
Jenkins								306	699	.438	320	374	.856	41	224	265	2.1	122	U	111	130	26	67	1660	16.9
					Van					.438	320 FT	374 FTA	.856	41 Off	Def_	Z65	2.1 Avg	122 PF	FO_	111 Ast	130 TO	26 Blk	67 Stl		16.9 Avg
Jenkins	SEC	Sta	itistic	s at	Van	derbi	ilt																		
Jenkins Year	SEC	Sta	itistic Min	s at	Van	derbi	ilt Pct.	3pt	3ptA	Pct	FT	FTA	Pct		Def	Tot	Avg	PF	FO	Ast		Blk	Stl	Pts	Avg
Jenkins Year 2009-10	' SEC <u>GP</u>	Sta GS 3	Min 332	23.7	Vano FG 47	derbi FGA 103	Pct. .456	3pt 30	3ptA 66	Pct .455	FT 19	FTA 25	Pct .760	Off	Def 25	Tot 26	Avg 1.9	PF 12	FO 0	Ast 9	TO	Blk 5	Stl 9	Pts 143	Avg 10.2



Senior Aaron Noll

<u>Year</u>	GP	GS	Min	Avg	FG	FGA	Pct.	3pt	3ptA	Pct	FT	FTA	Pct	Off	Def	Tot	Avg	PF	F0	Ast	TO_	Blk	Stl	Pts	Avg
2008-09	3	0	4	1.3	1	1	1.000	0	0	.000	0	1	.000	0	1	1	0.3	0	0	0	0	0	0	2	0.7
2009-10	8	0	12	1.5	0	0	.000	0	0	.000	4	4	1.000	2	3	5	0.6	2	0	0	0	0	0	4	0.5
2010-11	4	0	8	2.0	0	0	.000	0	0	.000	0	0	.000	0	2	2	0.5	0	0	0	0	0	0	0	0.0
2011-12	4	0	3	0.8	0	1	.000	0	0	.000	0	0	.000	1	0	1	0.3	0	0	0	0	0	0	0	0.0
TOTAL	19	0	27	1.4	1	2	.500	0	0	.000	4	5	.800	3	6	9	0.5	2	0	0	0	0	0	6	0.3
Noll's S	EC St	atis	tics a	it Vai	nder	bilt																			
			84.	Λ	EC	FGA	Pct.	3pt	3ptA	Pct	FT	FTA	Pct	Off	Def	Tot	Avg	PF	F0	Ast	TO	Blk	Stl	Pts	Avg
Year	GP	GS	Min	Avg	<u>ru</u>	FUA	<u> 1 UL.</u>	UPL																	
	GP 2	GS 0	Wiin 2	1.0	0	0		0	0	.000	2	2	1.000	0	1	1	0.5	1	0	0	0	0	0	2	1.0
Year 2009-10 2011-12		GS 0 0	2 0				.000				2	2		0	1 0	1	0.5 0.0	1 0	0	0	0	0	0	2	1.0

Junior Jordan Smart

<u>Year</u>	GP	GS	Min	Avg	FG	FGA	Pct.	3pt	3ptA	Pct	FT	FTA	Pct	Off	Def	Tot	Avg	PF	F0	Ast	T0	Blk	Stl	Pts	A۱
2009-10	10	0	27	2.7	0	6	.000	0	5	.000	0	0	.000	1	5	6	0.6	1	0	4	0	0	2	0	C
2010-11	14	0	47	3.4	2	5	.400	2	5	.400	0	0	.000	0	8	8	0.6	2	0	4	1	1	0	6	- 1
2011-12	8	0	16	2.0	4	5	.800	2	3	.667	0	0	.000	0	3	3	0.4	2	0	0	0	0	0	10	
ΓOTAL	32	0	90	2.8	6	16	.375	4	13	.308	0	0	.000	1	16	17	0.5	5	0	8	1	1	2	16	(
		_						-		.500	Ů	ŭ	.000	•		''	0.5	J	Ů	u	•	•			
Smart's	SEC	Stat	istic	s at V	/and	lerbil	t	•			_			Off							то	Rik	_		
Smart's /ear		_				lerbil		•	3ptA	.000 Pct	FT 0	FTA	.000 Pct	Off	Def	Tot	Avg 0.3	PF 0	FO	Ast 0	TO	Blk	Stl	Pts 0	F
Smart's /ear 2009-10	SEC GP	Stat	istic	s at V Avg	/and	lerbil	t Pct.	3pt	3ptA 2	Pct	FT	FTA	Pct				Avg	PF	FO				_	Pts	,
Smart's Year 2009-10 2010-11 2011-12	SEC GP	Stat gs 0	istic Min 7	s at \ Avg 2.3	/and	lerbil	Pct.	3pt	3ptA 2	Pct .000	FT 0	FTA 0	Pct .000	0	Def	Tot	Avg 0.3	PF 0	FO 0	Ast 0	0	0		Pts 0	F

Senior Jeffery Taylor

<u>Year</u>	GP	GS	Min	Avg	FG	FGA	Pct.	3pt	3ptA	Pct	FT	FTA	Pct	Off	Def	Tot	Avg	PF	F0	Ast	T0	Blk	Stl	Pts	Av
2008-09	31	31	805	26.0	136	271	.502	9	41	.220	96	139	.691	82	110	192	6.2	76	5	53	69	12	29	377	12.
2009-10	33	33	883	26.8	148	300	.493	1	11	.091	141	189	.746	64	108	172	5.2	87	2	57	74	13	36	438	13.
2010-11	34	33	1078	31.7	171	381	.449	39	113	.345	120	167	.719	57	131	188	5.5	83	3	80	87	19	35	501	14.
2011-12	36	36	1157	32.1	210	426	.493	66	156	.423	95	157	.605	77	123	200	5.6	67	1	62	79	16	46	581	16.
TOTAL	404							44-	004	0=0	450	0=0			470	==0				0=0				400=	
TOTAL	134	133	3923	29.3	665	1378	.483	115	321	.358	452	652	.693	280	472	752	5.6	313	11	252	309	60	146	189/	14.
Taylor's Year										.358 Pct	452 FT	652 FTA	.693	28U Off	4/2 Def	752 Tot	5.6 Avq	313 PF	11 F0	252 Ast	309 TO	6U Blk	146 Stl	1897 Pts	
Taylor's	SEC	Sta	tistic	s at \	/and	lerbil	t		321 3ptA 12	_							_								
Taylor's	SEC GP	Sta ⁻	tistic:	s at \	/and	lerbil FGA	t Pct.	3pt	3ptA	Pct	FT	FTA	Pct	Off	Def	Tot	Avg	PF	FO	Ast	то	Blk	Stl	Pts	Av
Taylor's Year 2008-09	SEC GP	Star GS 16	tistic: Min 425	Avg 26.6	/and FG 64	lerbil FGA	Pct489	3pt 4	3ptA 12	Pct .333	FT 53	FTA 76	Pct .697	Off 47	Def 53	Tot 100	Avg 6.3	PF 38	FO 3	Ast 30	T0	Blk	Stl 12	Pts 185	Av .
Taylor's Year 2008-09 2009-10	SEC GP 16 16	Sta ⁻ GS 16 16	Min 425 444	Avg 26.6 27.8	/and FG 64 68	FGA 131 137	Pct. .489 .496	3pt 4 0	3ptA 12 3	Pct .333 .000	FT 53 83	FTA 76 108	Pct .697 .769	Off 47 25	Def 53 46	Tot 100 71	Avg 6.3 4.4	PF 38 46	FO 3 2	Ast 30 29	T0 43 40	Blk 5 7	Stl 12 20	Pts 185 219	11. 13.



Senior Steve Tchiengang

Tchieng	ang's	Sta	tistic	s at	Van	derb	ilt																		
Year	GP	GS	Min	Avg	FG	FGA	Pct.	3pt	3ptA	Pct	FT	FTA	Pct	Off	Def	Tot	Avg	PF	FO	Ast	TO	Blk	Stl	Pts	Avq
2008-09	25	16	432	17.3	28	85	.329	12	39	.308	23	32	.719	23	56	79	3.2	71	2	12	30	11	9	91	3.6
2009-10	33	1	382	11.6	38	75	.507	5	13	.385	31	51	.608	31	52	83	2.5	74	2	7	37	5	7	112	3.4
2010-11	34	0	559	16.4	53	118	.449	22	53	.415	34	45	.756	32	70	102	3.0	72	2	15	34	12	11	162	4.8
2011-12	35	13	605	17.3	43	93	.462	6	22	.273	28	37	.757	41	76	117	3.3	78	2	18	34	12	11	120	3.4
TOTAL	127	30	1978	15.6	162	371	.437	45	127	.354	116	165	.703	127	254	381	3.0	295	8	52	135	40	38	485	3.8
Total Tchieng									127	.354	116	165	.703	127	254	381	3.0	295	8	52	135	40	38	485	3.8
										.354 Pct	116 FT	165 FTA	.703	127 Off	254 Def	381 Tot	3.0 Avg	295 PF	8 FO	52 Ast	135 TO	40 Blk	38 Stl	485 Pts	3.8 Avg
Tchieng	ang's	SE(C Sta	tistic	s at	Van	derbi	lt		_						_	_								
Tchieng Year	ang's	SE(C Sta	tistic Avg	s at FG	Van FGA	derbi <u>Pct</u> .	t 3pt	3ptA	Pct	FT	FTA	Pct	Off	Def	Tot	Avg	PF			TO	Blk		Pts	Avg
Tchieng Year 2008-09	ang's GP	SE(C Sta Min 279	tistic Avg 17.4	s at FG 20	Van FGA 55	derbi Pct. .364	1t 3pt 9	3ptA 26	Pct .346	FT 18	FTA 23	Pct .783	Off 13	Def 37	Tot 50	Avg 3.1	PF 48	FO 2	Ast 7	TO 20	Blk 8	Stl 7	Pts 67	Avg 4.2
Tchieng Year 2008-09 2009-10	ang's <u>GP</u> 16 16	SE(C Sta Min 279 207	Avg 17.4 12.9	FG 20 18	FGA 55 36	Pct. .364 .500	9 3	3ptA 26 6	Pct .346 .500	FT 18 18	FTA 23 30	Pct .783 .600	Off 13 16	Def 37 30	Tot 50 46	Avg 3.1 2.9	PF 48 42	FO 2	Ast 7 3	T0 20 20	Blk 8 2	Stl 7 2	Pts 67 57	Avg 4.2 3.6

Senior Brad Tinsley

Tinsley's	Stat	tisti	cs at	Van	derb	ilt																			
Year	GP	GS	Min	Avq	FG	FGA	Pct.	3pt	3ptA	Pct	FT	FTA	Pct	Off	Def	Tot	Avq	PF	F0	Ast	T0	Blk	Stl	Pts	Avq
2008-09	31	28	960	31.0	108	258	.419	6 9	168	.411	56	68	.824	7	72	79	2.5	36	0	86	64	5	20	341	11.0
2009-10	33	27	858	26.0	77	190	.405	31	105	.295	44	51	.863	5	78	83	2.5	38	0	94	60	5	15	229	6.9
2010-11	34	34	1111	32.7	115	264	.436	45	122	.369	84	102	.824	9	117	126	3.7	36	0	155	63	7	28	359	10.6
2011-12	36	36	989	27.5	110	232	.474	44	106	.415	59	69	.855	5	87	92	2.6	62	0	147	71	5	22	323	9.0
TOTAL	134	125	3918	29.2	410	944	.434	189	501	.377	243	290	.838	26	354	380	2.8	172	0	482	258	22	85	1252	9.3
Tinsley's	SEC	Sta	atistio	cs at	Van	derb	ilt																		
<u>Year</u>	GP	GS	Min	Avg	FG	FGA	Pct.	3pt	3ptA	Pct	FT	FTA	Pct	Off	Def	Tot	Avg	PF	F0	Ast	T0	Blk	Stl	Pts	Avg
2008-09	16	15	508	31.8	56	135	.415	32	83	.386	31	36	.861	5	38	43	2.7	20	0	47	35	3	9	175	10.9
2009-10	16	13	420	26.3	38	98	.388	11	46	.239	31	33	.939	4	42	46	2.9	20	0	45	23	2	7	118	7.4
2010-11	16	16	545	34.1	54	121	.446	19	51	.373	43	48	.896	4	47	51	3.2	18	0	66	28	1	12	170	10.6
2011-12	16	16	449	28.1	39	89	.438	14	39	.359	23	26	.885	2	38	40	2.5	25	0	73	29	3	6	115	7.2
TOTAL	64	60	1922	30.0	187	443	.422	76	219	.347	128	143	.895	15	165	180	2.8	83	0	231	115	9	34	578	9.0



Overall Record: 25-11; SEC: 10-6; Home: 13-5; Away: 6-5; Neutral: 6-1

Overall Statistics

								TOTAL			3-PTS					RE	BOUN	DS								
No.	<u>Player</u>	<u>GP</u>	<u>GS</u>	<u>Min</u>	<u>Avg</u>	FG	<u>FGA</u>	<u>Pct</u>	<u>3FG</u>	<u>FGA</u>	<u>Pct</u>	FT	<u>FTA</u>	<u>Pct</u>	<u>Off</u>	<u>Def</u>	<u>Tot</u>	<u>Avg</u>	PF	<u>F0</u>	<u>A</u>	<u>T0</u>	<u>Blk</u>	<u>Stl</u>	<u>Pts</u>	<u>Avg</u>
23	JENKINS, John	35	35	1177	33.6	217	458	.474	134	305	.439	128	153	.837	16	85	101	2.9	42	0	42	55	11	29	696	19.9
44	TAYLOR, Jeffery	36	36	1157	32.1	210	426	.493	66	156	.423	95	157	.605	77	123	200	5.6	67	1	62	79	16	46	581	16.1
03	EZELI, Festus	26	22	603	23.2	89	165	.539	0	0	.000	84	139	.604	62	92	154	5.9	82	5	8	58	52	11	262	10.1
01	TINSLEY, Brad	36	36	989	27.5	110	232	.474	44	106	.415	59	69	.855	5	87	92	2.6	62	0	147	71	5	22	323	9.0
05	GOULBOURNE, Lance	36	35	1005	27.9	104	228	.456	17	55	.309	87	128	.680	72	177	249	6.9	83	1	44	68	25	54	312	8.7
33	TCHIENGANG, Steve	35	13	605	17.3	43	93	.462	6	22	.273	28	37	.757	41	76	117	3.3	78	2	18	34	12	11	120	3.4
02	JOHNSON, Kedren	36	0	521	14.5	37	108	.343	10	42	.238	27	34	.794	2	42	44	1.2	32	0	66	42	5	18	111	3.1
40	HENDERSON, Josh	8	0	69	8.6	8	17	.471	0	0	.000	5	9	.556	12	11	23	2.9	15	0	5	5	0	1	21	2.6
45	ODOM, Rod	36	2	517	14.4	30	77	.390	15	40	.375	12	22	.545	25	48	73	2.0	70	0	19	20	8	7	87	2.4
24	PARKER, Dai-Jon	36	0	398	11.1	22	71	.310	11	44	.250	6	9	.667	5	30	35	1.0	28	0	25	17	6	9	61	1.7
12	SMART, Jordan	8	0	16	2.0	4	5	.800	2	3	.667	0	0	.000	0	3	3	0.4	2	0	0	0	0	0	10	1.3
11	FULLER, Kyle	18	1	125	6.9	6	22	.273	0	8	.000	5	8	.625	2	14	16	0.9	7	0	17	10	0	5	17	0.9
34	MOATS, Shelby	16	0	65	4.1	3	13	.231	2	11	.182	0	1	.000	3	12	15	0.9	8	0	5	6	3	1	8	0.5
35	SIAKAM, James	13	0	25	1.9	2	5	.400	0	0	.000	2	4	.500	1	1	2	0.2	3	0	0	1	1	0	6	0.5
14	NOLL, Aaron	4	0	3	8.0	0	1	.000	0	0	.000	0	0	.000	1	0	1	0.3	0	0	0	0	0	0	0	0.0
TM	TEAM														49	70	119	3.4	1			10			0	
	Total	36				885	1921	.461	307	792	.388	538	770	.699	373	871	1244	34.6	580	9	458	476	144	214	2615	72.6
	Opponents	36				861	2055	.419	206	667	.309	411	588	.699	407	782	1189	33.0	658	-	405	452	128	251	2339	65.0

SEC Record: 10-6; Home: 6-2; Away: 4-4

SEC Statistics

								TOTAL			3-PTS					RE	BOUN	DS								
No	<u>. Player</u>	<u>GP</u>	<u>GS</u>	<u>Min</u>	<u>Avg</u>	FG	FGA	Pct	3FG	<u>FGA</u>	<u>Pct</u>	<u>FT</u>	FTA	<u>Pct</u>	<u>Off</u>	Def	<u>Tot</u>	<u>Avg</u>	PF	<u>F0</u>	<u>A</u>	<u>T0</u>	<u>Blk</u>	<u>Stl</u>	<u>Pts</u>	<u>Avg</u>
23	JENKINS, John	16	16	541	33.8	91	190	.479	63	131	.481	63	72	.875	8	36	44	2.8	12	0	19	26	5	14	308	19.3
44	TAYLOR, Jeffery	16	16	532	33.2	90	182	.495	39	80	.488	50	79	.633	32	66	98	6.1	35	1	27	32	8	17	269	16.8
03	EZELI, Festus	16	16	371	23.2	58	107	.542	0	0	.000	47	83	.566	36	51	87	5.4	54	3	4	36	36	4	163	10.2
05	GOULBOURNE, Lance	16	16	438	27.4	37	101	.366	9	31	.290	34	48	.708	31	64	95	5.9	35	0	23	29	9	24	117	7.3
01	TINSLEY, Brad	16	16	449	28.1	39	89	.438	14	39	.359	23	26	.885	2	38	40	2.5	25	0	73	29	3	6	115	7.2
33	TCHIENGANG, Steve	16	0	240	15.0	22	46	.478	3	9	.333	7	9	.778	16	20	36	2.3	33	0	5	13	3	4	54	3.4
02	JOHNSON, Kedren	16	0	225	14.1	11	36	.306	2	11	.182	13	16	.813	1	18	19	1.2	15	0	32	16	3	4	37	2.3
45	ODOM, Rod	16	0	205	12.8	9	25	.360	6	15	.400	8	13	.615	6	21	27	1.7	24	0	13	7	3	2	32	2.0
24	PARKER, Dai-Jon	16	0	171	10.7	10	23	.435	6	16	.375	4	5	.800	1	18	19	1.2	16	0	9	8	0	2	30	1.9
35	SIAKAM, James	6	0	9	1.5	2	2	1.000	0	0	.000	0	0	.000	1	1	2	0.3	3	0	0	0	0	0	4	0.7
11	FULLER, Kyle	8	0	24	3.0	1	5	.200	0	1	.000	1	2	.500	0	3	3	0.4	0	0	4	3	0	0	3	0.4
34	MOATS, Shelby	7	0	16	2.3	0	2	.000	0	2	.000	0	0	.000	0	4	4	0.6	1	0	0	1	3	0	0	0.0
12	SMART, Jordan	3	0	4	1.3	0	1	.000	0	1	.000	0	0	.000	0	1	1	0.3	0	0	0	0	0	0	0	0.0
14	NOLL, Aaron	1	0	0	0.0	0	0	.000	0	0	.000	0	0	.000	0	0	0	0.0	0	0	0	0	0	0	0	0.0
TM	I TEAM														28	39	67	4.2	0			4			0	
	Total	16				370	809	.457	142	336	.423	250	353	.708	162	380	542	33.9	253	4	209	204	73	77	1132	70.8
	Opponents	16				375	933	.402	87	301	.289	184	248	.742	210	330	540	33.8	290	-	162	171	76	108	1021	63.8



2011-12 Game-by-Game Results • 25-11 Overall • 13-5 Home • 6-5 Away • 6-1 Neutral

<u>Date</u>	<u>Opponent</u>	<u>W/L</u>	<u>Score</u>	<u>Attend</u>	VU High Scorer	VU High Rebounder
11/11/11	OREGON	W	78-64	14316	(24)JENKINS, John	(11)TAYLOR, Jeffery
11/13/11	^CLEVELAND STATE	L	58-71	13503	(17)JENKINS, John	(10)TCHIENGANG, Steve
11/15/11	^BUCKNELL	W	80-68	12543	(14)TAYLOR, Jeffery	(9)GOULBOURNE, Lance
11/19/11	#vs North Carolina State	W	86-79	4187	(28)JENKINS, John	(11)TCHIENGANG, Steve
11/21/11	#vs Oregon State	W	64-62	3294	(14)JENKINS, John	(9)GOULBOURNE, Lance
11/25/11	MONMOUTH	W	95-73	12807	(18)JENKINS, John	(10)GOULBOURNE, Lance
11/28/11	XAVIER	Lot	70-82	14316	(20)JENKINS, John	(7)JENKINS, John
						(7)GOULBOURNE, Lance
12/2/11	at Louisville	Lot	60-62	22728	(27)JENKINS, John	(8)GOULBOURNE, Lance
12/7/11	at Davidson	W	87-83	4475	(30)TAYLOR, Jeffery	(7)GOULBOURNE, Lance
12/17/11	INDIANA STATE	L	55-61	13310	(21)TAYLOR, Jeffery	(6)TINSLEY, Brad
						(6)TAYLOR, Jeffery
						(6)GOULBOURNE, Lance
12/19/11	LONGWOOD	W	99-71	12886	(29)TAYLOR, Jeffery	(10)GOULBOURNE, Lance
12/21/11	LAFAYETTE	W	89-58	13034	(27)JENKINS, John	(9)TCHIENGANG, Steve
12/29/11	at Marquette	W	74-57	15684	(19)TAYLOR, Jeffery	(16)GOULBOURNE, Lance
1/2/12	MIAMI (OHIO)	W	69-62	13162	(26)JENKINS, John	(7)EZELI, Festus
1/7/12	*AUBURN	W	65-35	13473	(17)JENKINS, John	(8)EZELI, Festus
1/10/12	*at South Carolina	W	67-57	8353	(14)JENKINS, John	(10)GOULBOURNE, Lance
1/14/12	*GEORGIA	W	77-66	14316	(18)JENKINS, John	(9)TAYLOR, Jeffery
1/19/12	*at Alabama	W	69-59	12202	(20)JENKINS, John	(10)EZELI, Festus
1/21/12	*MISSISSIPPI STATE	Lot	77-78	14316	(21)JENKINS, John	(14)EZELI, Festus
1/24/12	*TENNESSEE	W	65-47	14316	(23)TAYLOR, Jeffery	(9)TAYLOR, Jeffery
						(9)EZELI, Festus
1/28/12	MTSU	W	84-77	14316	(26)JENKINS, John	(8)GOULBOURNE, Lance
1/31/12	*at Arkansas	L	74-82	13678	(19)JENKINS, John	(6)TAYLOR, Jeffery
2/4/12	*at Florida	L	65-73	11270	(25)TAYLOR, Jeffery	(11)GOULBOURNE, Lance
2/8/12	*LSU	W	76-61	13610	(21)EZELI, Festus	(6)ODOM, Rod
						(6)TAYLOR, Jeffery
2/11/12	*KENTUCKY	L	63-69	14316	(15)JENKINS, John	(9)TAYLOR, Jeffery
2/16/12	*at Ole Miss	W	102-76	5954	(28)TAYLOR, Jeffery	(9)TAYLOR, Jeffery
2/19/22	*at Georgia	W	61-52	7823	(28)JENKINS, John	(6)GOULBOURNE, Lance
2/22/12	*SOUTH CAROLINA	W	59-48	13705	(21)JENKINS, John	(8)GOULBOURNE, Lance
2/25/12	*at Kentucky	L	74-83	24388	(19)TAYLOR, Jeffery	(9)TAYLOR, Jeffery
2/28/12	*FLORIDA	W	77-67	14316	(22)JENKINS, John	(6)TAYLOR, Jeffery
3/3/12	*at Tennessee	L	61-68	22172	(18)JENKINS, John	(9)EZELI, Festus
3/9/12	! vs Georgia	W	63-41	10526	(15)JENKINS, John	(6)GOULBOURNE, Lance
3/10/12	! vs Ole Miss	W	65-53	18523	(23)JENKINS, John	(12)GOULBOURNE, Lance
3/11/12	! vs Kentucky	W	71-64	18114	(18)TAYLOR, Jeffery	(11)TAYLOR, Jeffery
3/15/12	+ vs Harvard	W	79-70	10774	(27)JENKINS, John	(11)EZELI, Festus
3/17/12	+ vs Wisconsin	L	57-60	12128	(14)EZELI, Festus	(11)GOULBOURNE, Lance
						(11)EZELI, Festus

KEY:

^{+ = 2012} NCAA Tournament, Albuquerque, N.M.

Attendance Summary	<u>Games</u>	<u>Totals</u>	Avgs/Game
HOME	18	246561	13698
AWAY	11	148727	13521
NEUTRAL	7	77546	11078
TOTAL	36	472834	13134

^{^ =} TicketCity Legends Classic, Nashville, Tenn.

^{# =} TicketCity Legends Classic, East Rutherford, N.J.

^{*} = Southeastern Conference game

^{! = 2012} SEC Tournament, New Orleans, La.



2011-12 STATISTICS

2011-12 Vanderbilt Game-by-Game Statistics

				Total			3-Pt		Fre	e throv	NS		Rebo	unds								
Opponent	Date Score	W/L	FG	FGA	Pct	3FG	FGA	Pct	FT	FTA	Pct	Off	Def	Tot	Avg	PF	Α	TO	Blk	Stl	Pts	Avg
OŘĚGON	11/11/11 78-64	W	27	66	.409	9	28	.321	15	27	.556	17	24	41	41.0	20	16	8	6	11	78	78.0
CLEVELAND STATE	11/13/11 58-71	L	18	51	.353	4	17	.235	18	26	.692	13	22	35	38.0	15	6	21	3	10	58	68.0
BUCKNELL	11/15/11 80-68	W	31	68	.456	10	30	.333	8	15	.533	14	25	39	38.3	16	13	5	3	2	80	72.0
vs North Carolina State		W	28	54	.519	9	25	.360	21	33	.636	11	25	36	37.8	20	14	17	1	8	86	75.5
vs Oregon State	11/21/11 64-62	W	26	55	.473	7	19	.368	5	6	.833	11	22	33	36.8	15	12	22	2	5	64	73.2
MONMOUTH	11/25/11 95-73	W	32	56	.571	11	25	.440	20	27	.741	9	28	37	36.8	15	16	15	2	9	95	76.8
XAVIER	11/28/11 70-82	Lot	27	64	.422	7	22	.318	9	12	.750	9	24	33	36.3	20	16	18	10	7	70	75.9
at Louisville	12/2/11 60-62	Lot	18	44	.409	10	26	.385	14	24	.583	8	23	31	35.6	14	10	18	2	7	60	73.9
at Davidson	12/7/11 87-83	W	30	62	.484	7	15	.467	20	26	.769	14	24	38	35.9	27	8	15	6	4	87	75.3
INDIANA STATE	12/17/11 55-61	L	19	50	.380	6	22	.273	11	18	.611	7	27	34	35.7	10	9	15	4	4	55	73.3
LONGWOOD	12/19/11 99-71	W	36	71	.507	12	29	.414	15	21	.714	13	25	38	35.9	10	13	10	2	11	99	75.6
LAFAYETTE	12/21/11 89-58	W	35	60	.583	15	30	.500	4	6	.667	7	28	35	35.8	13	21	15	2	9	89	76.8
at Marquette	12/29/11 74-57	W	23	49	.469	10	22	.455	18	24	.750	9	30	39	36.1	23	17	17	4	9	74	76.5
MIAMI (OHIO)	1/2/12 69-62	W	23	52	.442	8	18	.444	15	17	.882	9	18	27	35.4	8	13	9	9	7	69	76.0
AUBURN	1/7/12 65-35	W	22	49	.449	13	29	.448	8	16	.500	10	32	42	35.9	14	12	11	6	8	65	75.3
at South Carolina	1/10/12 67-57	W	23	40	.575	13	22	.591	8	8	1.000	7	20	27	35.3	15	19	18	2	4	67	74.8
GEORGIA	1/14/12 77-66	W	21	41	.512	5	15	.333	30	44	.682	11	24	35	35.3	18	10	11	5	2	77	74.9
at Alabama	1/19/12 69-59	W	20	50	.400	8	18	.444	21	29	.724	13	35	48	36.0	12	12	17	6	2	69	74.6
MISSISSIPPI STATE	1/21/12 77-78	Lot	29	60	.483	14	27	.519	5	9	.556	5	28	33	35.8	16	16	13	5	4	77	74.7
TENNESSEE	1/24/12 65-47	W	23	54	.426	8	18	.444	11	17	.647	11	21	32	35.7	20	12	16	6	10	65	74.2
MIDDLE TENNESSEE S	TA 1/28/12 84-77	W	27	54	.500	6	19	.316	24	30	.800	10	18	28	35.3	18	11	9	2	4	84	74.7
at Arkansas	1/31/12 74-82	L	26	52	.500	6	21	.286	16	23	.696	7	22	29	35.0	18	15	11	7	1	74	74.6
at Florida	2/4/12 65-73	L	22	53	.415	8	25	.320	13	18	.722	10	24	34	35.0	17	12	17	3	9	65	74.2
LSU	2/8/12 76-61	W	27	54	.500	7	20	.350	15	23	.652	11	26	37	35.0	10	14	7	3	3	76	74.3
KENTUCKY	2/11/12 63-69	L	23	63	.365	8	21	.381	9	14	.643	17	21	38	35.2	15	14	10	4	4	63	73.8
at Ole Miss	2/16/12 102-76	W	30	48	.625	12	19	.632	30	38	.789	8	26	34	35.1	19	20	12	6	3	102	74.9
at Georgia	2/19/22 61-52	W	17	40	.425	10	22	.455	17	21	.810	7	25	32	35.0	19	8	20	3	7	61	74.4
SOUTH CAROLINA	2/22/12 59-48	W	15	39	.385	4	16	.250	25	28	.893	8	26	34	35.0	9	12	12	9	4	59	73.9
at Kentucky	2/25/12 74-83	L	26	63	.413	7	18	.389	15	23	.652	16	13	29	34.8	18	7	7	4	6	74	73.9
FLORIDA	2/28/12 77-67	W	23	44	.523	12	24	.500	19	26	.731	8	20	28	34.5	13	14	12	2	3	77	74.0
at Tennessee	3/3/12 61-68	L	23	59	.390	7	21	.333	8	16	.500	13	17	30	34.4	20	12	10	2	7	61	73.5
vs Georgia	3/9/12 63-41	W	25	57	.439	6	25	.240	7	11	.636	7	25	32	34.3	14	11	8	1	8	63	73.2
vs Ole Miss	3/10/12 65-53	W	23	56	.411	9	29	.310	10	16	.625	12	24	36	34.4	17	14	11	2	5	65	73.0
vs Kentucky			22	51	.431	6	18	.333	21	32	.656	12	28	40	34.5	17	8	11	2	5	71	72.9
		W	25	46	.543	8	18	.444	21	30	.700	10	25	35	34.5	18	13	16	5	8	79	73.1
vs Wisconsin	3/17/12 57-60	L	20	46	.435	5	19	.263	12	16	.750	9	26	35	34.6	17	8	12	3	4	57	72.6
Vanderbilt	2615		885	1921	.461	307	792	.388	538	770	.699	373	871	1244	34.6	580	458	476	144	214	2615	72.6
Home games in CAPS.																						

2011-12 Opponent Game-by-Game Statistics

				Total			3-Pt		Fre	e throv	vs		Rebo	unds								
Opponent	Date Score	W/L	FG	FGA	Pct	3FG	FGA	Pct	FT	FTA	Pct	Off	Def	Tot	Avg	PF	Α	TO	Blk	Stl	Pts	Avg
OŘĚGON	11/11/11 78-64	W	26	53	.491	6	20	.300	6	17	.353	11	28	39	39.0	24	15	20	5	4	64	64.0
CLEVELAND STATE	11/13/11 58-71	L	27	54	.500	5	17	.294	12	20	.600	10	26	36	37.5	21	13	16	4	15	71	67.5
BUCKNELL	11/15/11 80-68	W	24	51	.471	4	10	.400	16	20	.800	3	29	32	35.7	19	10	8	2	3	68	67.7
vs North Carolina State	11/19/11 86-79	W	31	62	.500	4	11	.364	13	22	.591	10	24	34	35.2	22	16	13	1	12	79	70.5
vs Oregon State	11/21/11 64-62	W	26	60	.433	2	14	.143	8	14	.571	13	18	31	34.4	12	14	17	6	15	62	68.8
MONMOUTH	11/25/11 95-73	W	26	58	.448	8	19	.421	13	17	.765	7	17	24	32.7	21	14	17	0	10	73	69.5
XAVIER	11/28/11 70-82	Lot	28	74	.378	6	15	.400	20	27	.741	25	29	54	35.7	17	8	15	4	8	82	71.3
at Louisville	12/2/11 60-62	Lot	25	60	.417	5	20	.250	7	11	.636	14	23	37	35.9	18	13	16	3	7	62	70.1
at Davidson	12/7/11 87-83	W	27	61	.443	5	22	.227	24	31	.774	12	20	32	35.4	22	15	10	3	8	83	71.6
INDIANA STATE	12/17/11 55-61	L	22	51	.431	10	21	.476	7	10	.700	4	25	29	34.8	14	14	15	1	8	61	70.5
LONGWOOD	12/19/11 99-71	W	26	59	.441	10	20	.500	9	10	.900	8	24	32	34.5	18	14	19	2	2	71	70.5
LAFAYETTE	12/21/11 89-58	W	23	54	.426	5	18	.278	7	8	.875	4	20	24	33.7	10	9	17	1	9	58	69.5
at Marquette	12/29/11 74-57	W	19	59	.322	3	15	.200	16	30	.533	15	20	35	33.8	19	12	14	1	7	57	68.5
MIAMI (OHIO)	1/2/12 69-62	W	26	55	.473	9	21	.429	1	1	1.000	9	22	31	33.6	16	9	14	1	7	62	68.1
AUBURN	1/7/12 65-35	W	15	55	.273	3	13	.231	2	10	.200	13	21	34	33.6	16	6	13	5	4	35	65.9
at South Carolina	1/10/12 67-57	W	22	53	.415	4	13	.308	9	11	.818	12	9	21	32.8	11	4	9	2	9	57	65.3
GEORGIA	1/14/12 77-66	W	21	54	.389	8	27	.296	16	20	.800	11	16	27	32.5	26	13	9	3	7	66	65.4
at Alabama	1/19/12 69-59	W	23	70	.329	6	24	.250	7	10	.700	15	20	35	32.6	23	13	8	5	13	59	65.0
MISSISSIPPI STATE	1/21/12 77-78	Lot	27	62	.435	10	20	.500	14	21	.667	12	25	37	32.8	11	12	10	2	10	78	65.7
TENNESSEE	1/24/12 65-47	W	18	51	.353	1	10	.100	10	14	.714	14	26	40	33.2	18	8	25	3	6	47	64.8
MIDDLE TENNESSEE S	TA 1/28/12 84-77	W	27	47	.574	7	13	.538	16	22	.727	5	17	22	32.7	23	15	14	2	5	77	65.3
at Arkansas	1/31/12 74-82	L	28	61	.459	9	23	.391	17	24	.708	14	22	36	32.8	21	13	8	4	5	82	66.1
at Florida	2/4/12 65-73	L	23	60	.383	11	24	.458	16	17	.941	14	25	39	33.1	18	12	14	2	9	73	66.4
LSU	2/8/12 76-61	W	24	65	.369	3	21	.143	10	10	1.000	15	22	37	33.2	18	9	6	4	3	61	66.2
KENTUCKY	2/11/12 63-69	L	28	58	.483	3	14	.214	10	15	.667	10	25	35	33.3	16	12	6	12	4	69	66.3
at Ole Miss	2/16/12 102-76	W	29	72	.403	5	16	.313	13	18	.722	21	14	35	33.4	23	14	12	7	4	76	66.7
at Georgia	2/19/22 61-52	W	20	55	.364	3	23	.130	9	14	.643	13	18	31	33.3	14	7	12	6	9	52	66.1
SOUTH CAROLINA	2/22/12 59-48	W	18	55	.327	8	23	.348	4	4	1.000	11	16	27	33.1	20	9	11	4	5	48	65.5
at Kentucky	2/25/12 74-83	L	32	56	.571	2	10	.200	17	20	.850	10	27	37	33.2	18	11	9	8	5	83	66.1
FLORIDA	2/28/12 77-67	W	26	58	.448	8	24	.333	7	11	.636	13	16	29	33.1	21	7	9	2	7	67	66.1
at Tennessee	3/3/12 61-68	L	21	48	.438	3	16	.188	23	29	.793	12	28	40	33.3	16	12	10	7	8	68	66.2
vs Georgia	3/9/12 63-41	W	15	47	.319	2	17	.118	9	16	.563	10	26	36	33.4	16	7	17	3	3	41	65.4
vs Ole Miss	3/10/12 65-53		17	42	.405	3	8	.375	16	23	.696	4	25	29	33.2	17	6	13	4	6	53	65.0
vs Kentuckv	3/11/12 71-64		23	64	.359	6	28	.214	12	19	.632	15	22	37	33.4	22	12	8	8	6	64	65.0
vs Harvard	3/15/12 79-70		25	56	.446	9	24	.375	11	14	.786	8	17	25	33.1	21	14	10	Õ	4	70	65.1
vs Wisconsin	3/17/12 57-60		23	55	.418	10	33	.303	4	8	.500	10	20	30	33.0	16	13	8	1	4	60	65.0
Opponents	2339		861	2055	.419	206	667	.309	411	588	.699	407	782	1189	33.0	658	405	452	128	251	2339	65.0
Home games in CAPS.	2000																					



2011-12 RESULTS

Season Highs & Lows Category Vanderbilt Opponent **Points** 102 at Ole Miss (2/16) 83 at Kentucky (2/25) 35 by Auburn (1/7) 55 vs. Indiana St. (12/17) FG Made 36 vs. Longwood (12/19) 32 at Kentucky (2/25) 15 vs. S. Carolina (2/22) 15 by Auburn (1/7); Georgia (3/9) FG Attempted 71 vs. Longwood (12/19) 74 vs. Xavier (11/28) 39 vs. S. Carolina (2/22) 42 by Ole Miss (3/10) FG % .625 at Ole Miss (2/16) .574 by MTSU (1/28) .273 by Auburn (1/7) .353 vs. Cleveland St. (11/13) 3 FG Made 11 at Florida (2/4) 15 vs. Lafayette (12/21) 4 vs. Cleveland St; vs. S. Carolina (2/22) 1 by Tennessee (1/24) 3 FG Atempted 30 at Ole Miss (2/16); vs. Bucknell (11/15) 33 by Wisconsin (3/17) 15 at Davidson (12/7); vs. Georgia (1/14) 8 by Neb. (11/18) & UK (3/1) 3 FG % .632 at Ole Miss (2/16) .538 by MTSU (1/28) .235 vs. Cleveland St. (11/13) .100 by Tennessee (1/24) FT Made 30 at Ole Miss (2/16); vs. Georgia (1/14) 24 at Davidson (12/7) 4 vs. Lafayette (12/21) 1 by Miami (1/2) FT Attempted 44 vs. Georgia (1/14) 31 at Davidson (12/7) 6 vs. Oregon St. (11/21); Lafayette (12/21) 1 by Miami (1/2) FT % 1.000 at S.Carolina (1/10) 1.00 by three teams .500 vs. Auburn (1/7); at Tenn. (3/3) .200 by Auburn (1/7) Rebounds 48 at Alabama (1/19) 54 by Xavier (11/28) 27 vs. Miami (1/2); at S. Carolina (1/10) 21 by S. Carolina (1/10) 21 vs. Lafayette (12/21) 16 vs. N.C. St. (11/19) **Assists** 6 vs. Cleveland State (11/13) 4 by S. Carolina (1/10) **Steals** 11 vs. Longwood (12/19); vs. Oregon (11/11) 15 vs. Oregon St. (11/21); Cleveland St. (11/13)

Top Performances 30 Jeffery Taylor at Davidson (12/7) **FG Made** 12..... Jeffery Taylor vs. Longwood (12/19) & Davidson (12/7) FG Attempted 19......John Jenkins vs. Oregon (11/11) FG Percentage (min 5 made) 1.000 (5-5) John Jenkins at Ole Miss (2/16) 3FG Made 7......John Jenkins vs. Lafayette (12/21) & vs. Oregon (11/11) 3FG AttemptedJohn Jenkins vs. Oregon (11/11) 3 FG Percentage (min 2 made) FT Made 12......John Jenkins at Ole Miss (2/16) FT Attempted 15......John Jenkins at Ole Miss (2/16) FT Percentage (min 3 made) Rebounds 16.....Lance Goulbourne at Marquette (12/29) **Assists** 10..... Brad Tinsley vs. Lafayette (12/21) Steals 5.....Jeffery Taylor vs. Oregon (11/11)

5...... Festus Ezeli vs. S. Carolina (2/22) & vs. Miss. State (1/21)

Vanderbilt's Record When...

Blocks

1 at Arkansas (1/31)

10 vs. Xavier (11/28)

1 vs. N.C. St. (11/19); vs. Georgia (3/9) 0 by Monmouth (11/25); Harvard (3/15)

Winning Opening Tip	21-8
Losing Opening Tip	
VU Scores First	18-7
Opponent Scores First	
Leading at Halftime	19-5
Trailing at Halftime	2-5
Tied at Halftime	4-1
Leading with Five Minutes Remaining	23-3
Trailing with Five Minutes Remaining	1-7
Tied with Five Minutes Remaining	1-1
Leading with Two Minutes Remaining	
Trailing with Two Minutes Remaining	1-8
Tied with Two Minutes Remaining	1-0
Overtime	
Games Decided by Three Points or Less	2-3
Games Decided by 4-10 Points	9-6
Games Decided by 11-20 Points	8-2
Games Decided by 21-plus Points	6-0
VU Shoots 50% or Better	11-1
VU Shoots 40% or Better	
VU Shoots Lower Than 40%	1-4
Opponent Shoots 50% or Better	2-3
Opponent Shoots 40% or Better	
Opponent Shoots Lower Than 40%	
VU Outshoots Opponent	21-5
VU Outshot by Opponent	4-6
Shoot Same Percentage	
VU Scores 70 Points or More	
VU Scores Less Than 70 Points	10-7

VU Scores 80 Points or More	8-0
VU Scores 90 Points or More	3-0
Opponent Scores 70 Points or More	7-6
Opponent Scores Less Than 70 Points	18-5
Opponent Scores 80 Points or More	1-3
Opponent Scores 90 Points or More	0-0
Makes More 3-Pointers Than Opponent	19-6
Makes Fewer 3-Pointers Than Opponent	5-5
3-Pointers are Equal	1-0
Outrebounds Opponent	
Outrebounded by Opponent	
Rebounds are Equal	1-0
Playing on National TV	11-10
Playing on Regional TV	8-1
Playing on Weekday	19-3
Playing on Weekend	6-8
Game Tips Before 6 p.m. CT (afternoons)	
Game Tips After 6 p.m. CT (evenings)	17-5
In White Uniforms	16-3
In Black Uniforms	8-6
In Gold Uniforms	1-2
In November	5-2
In December	4-2
In January	7-2
In February	5-3
In March	4-2
Home	13-5
Neutral	6-1
Away	6-5

Rincks

2 by Longwood (12/19)

12 by Kentucky (2/11)

Conferences	
vs. Non-Conference11-	-5
Pac 122-	-0
Horizon League0-	-1
Patriot League2-	-0
ACC1-	-0
Northeast1-	-0
Atlantic 100-	-1
Big East1-	-1
Southern1-	-0
Missouri Valley0-	-1
Mid-American1-	-0
Independent1-	-0
Sun Belt1-	
lvy1-	-0
Big 100-	-1
SEC13-	-6
Lineups	
Tinsley, Jenkins, Taylor, Goulbourne, Tchiengang.8-	-3
Tinsley, Fuller, Taylor, Goulbourne, Tchiengang1-	-0
Tinsley, Jenkins, Taylor, Goulbourne, Odom1-	-0
Tinsley, Jenkins, Taylor, Odom, Ezeli0-	-1

Tinsley, Jenkins, Taylor, Goulbourne, Ezeli15-7



Game 1 • Nov. 11, 2011	
Oregon	64
at Vanderbilt	78
Nashville, Tenn. (Memorial Gym)	

	-		Total	3-Ptr		Re	boun	ds							
**	Player		FG-FGA						PF	TP		то	Blk	Stl	Min
05	ASHAOLU, Olu	f	3-7	0-2	0-0	0	3	3	4	6	0	0	0	0	26
25	SINGLER, E.J.	f	4-6	2-2	0-0	2	4	6	4	10	- 1	1	- 1	0	23
55	WOODS, Tony	c	5-7	0-0	2-3	2	2	4	4	12	- 1	2	- 1	0	21
03	SIM, Garrett	g	2-5	0-2	1-2	2	4	6	1	5	4	2	0	1	29
32	BROWN, Jabari	g	2-7	1-5	2-3	0	2	2	- 1	7	- 1	6	0	0	25
10	LOYD, Johnathan		1-3	0-0	0-3	0	5	5	3	2	8	3	0	2	22
12	KINGMA, Brett		4-8	2-6	0-1	0	0	0	-1	10	0	0	0	- 1	14
23	JACOB, Jeremy		2-2	0-0	1-3	0	- 1	-1	4	5	0	2	0	0	8
31	NARED, Tyrone		1-3	0-1	0-0	1	1	2	2	2	0	- 1	- 1	0	14
22	EMORY, Carlos		2-5	1-2	0-2	0	4	4	0	- 5	0	3	2	0	18
	Team Totals		28-53	6-20	6-17		28	6	24		15	20	5	_	
	Iotais		20-03	6-20	0-17	11	28	29	24	64	15	20	ъ	4	200
	FG % 1st Half: 11-21 52.4%			32 46.9		me: :			2.1%						Deadball
	FG % 1st Half: 3-7 42.9% FT % 1st Half: 4.7 57.1%			13 23.			6-20 6-17		3.0%						Rebounds 2.1
	1 / / / J. / /	-	u man. L	10 20.1	0,0	-	0-11	-	2.274						
Va	nderbilt 78 • 1-0														
			Total	3-Ptr			boun								
	Player		FG-FGA							TP			Blk	Sti	Min
**															
	GOULBOURNE, Lance	f	2-3	0-0	1-2	0	4	4	3	5	0	2	2	3	27
05 33	GOULBOURNE, Lance TCHIENGANG, Steve	f f	2-3 2-3	0-0	1-2	0 2	4	4	3 2	5	0	1	2 2	3	21
05 33 44	GOULBOURNE, Lance TCHIENGANG, Steve TAYLOR, Jeffery	f f f	2-3 2-3 8-16	0-0 0-0 0-1	1-2 0-0 5-7	0 2 6	1 5	4 3 11	3 2 2	5 4 21	0 4	1 2	2 1	3 0 5	21 32
05 33 44 01	GOULBOURNE, Lance TCHIENGANG, Steve TAYLOR, Jeffery TINSLEY, Brad	f f f	2-3 2-3 8-16 5-7	0-0 0-0 0-1 2-4	1-2 0-0 5-7 1-2	0 2 6 0	4 1 5 2	4 3 11 2	3 2 2 2	5 4 21 13	0 0 4 3	1 2 0	2 2 1 0	3 0 5	21 32 17
05 33 44 01 23	GOULBOURNE, Lance TCHIENGANG, Steve TAYLOR, Jeffery TINSLEY, Brad JENKINS, John	f f f	2-3 2-3 8-16 5-7 8-19	0-0 0-0 0-1 2-4 7-16	1-2 0-0 5-7 1-2 1-2	0 2 6 0	4 1 5 2 3	4 3 11 2 4	3 2 2 2 1	5 4 21 13 24	0 4 3 2	2 1 2 0	2 1 0 0	3 0 5 0 2	21 32 17 32
05 33 44 01 23 02	GOULBOURNE, Lance TCHIENGANG, Steve TAYLOR, Jeffery TINSLEY, Brad JENKINS, John JOHNSON, Kedren	f f f	2-3 2-3 8-16 5-7 8-19 1-6	0-0 0-0 0-1 2-4 7-16 0-2	1-2 0-0 5-7 1-2 1-2 2-2	0 2 6 0 1	4 1 5 2 3 0	4 3 11 2 4	3 2 2 2 1	5 4 21 13 24 4	0 4 3 2	2 1 2 0 1	2 1 0 0	3 0 5 0 2	21 32 17 32 17
05 33 44 01 23 02	GOULBOURNE, Lance TCHIENGANG, Steve TAYLOR, Jeffery TINSLEY, Brad JENKINS, John JOHNSON, Kedren FULLER, Kyle	f f f	2-3 2-3 8-16 5-7 8-19 1-6 0-2	0-0 0-0 0-1 2-4 7-16 0-2 0-2	1-2 0-0 5-7 1-2 1-2 2-2 0-0	0 2 6 0 1 0	4 1 5 2 3 0	4 3 11 2 4 0	3 2 2 2 1 3	5 4 21 13 24 4 0	0 0 4 3 2 3 2	2 1 2 0 1 0	2 2 1 0 0 0	3 0 5 0 2 0	21 32 17 32 17 13
05 33 44 01 23 02 11	GOULBOURNE, Lance TCHIENGANG, Steve TAYLOR, Jeffery TINSLEY, Brad JENKINS, John JOHNSON, Kedren FULLER, Kyle PARKER, Dai-Jon	f f f	2-3 2-3 8-16 5-7 8-19 1-6 0-2 0-3	0-0 0-0 0-1 2-4 7-16 0-2 0-2 0-2	1-2 0-0 5-7 1-2 1-2 2-2 0-0 0-2	0 2 6 0 1 0 0	4 1 5 2 3 0 1	4 3 11 2 4 0 1	3 2 2 2 1 3 1	5 4 21 13 24 4 0	0 0 4 3 2 3 2	2 1 2 0 1 0 1	2 2 1 0 0 0	3 0 5 0 2 0 0	21 32 17 32 17 13 9
05 33 44 01 23 02 11 24 40	GOULBOURNE, Lance TCHIENGANG, Steve TAYLOR, Jeffery TINSLEY, Brad JENKINS, John JOHNSON, Kedren FULLER, Kyle PARKER, Dai-Jon HENDERSON, Josh	f f f	2-3 2-3 8-16 5-7 8-19 1-6 0-2 0-3 1-3	0-0 0-0 0-1 2-4 7-16 0-2 0-2 0-2 0-0	1-2 0-0 5-7 1-2 1-2 2-2 0-0 0-2 2-4	0 2 6 0 1 0 0 0	4 1 5 2 3 0 1 1 3	4 3 11 2 4 0 1 1	3 2 2 2 1 3 1 0 2	5 4 21 13 24 4 0 0	0 0 4 3 2 3 2 0 0	2 1 2 0 1 0 1 1	2 2 1 0 0 0 0	3 0 5 0 2 0 1	21 32 17 32 17 13 9
05 33 44 01 23 02 11 24 40	GOULBOURNE, Lance TCHIENGANG, Steve TAYLOR, Jeffery TINSLEY, Brad JENKINS, John JOHNSON, Kedren FULLER, Kyle PARKER, Dai-Jon HENDERSON, Josh ODOM, Rod	f f f	2-3 2-3 8-16 5-7 8-19 1-6 0-2 0-3	0-0 0-0 0-1 2-4 7-16 0-2 0-2 0-2	1-2 0-0 5-7 1-2 1-2 2-2 0-0 0-2	0 2 6 0 1 0 0 0 1 5	4 1 5 2 3 0 1 1 3 3	4 3 11 2 4 0 1 1 4 8	3 2 2 2 1 3 1	5 4 21 13 24 4 0	0 0 4 3 2 3 2	2 1 2 0 1 0 1	2 2 1 0 0 0	3 0 5 0 2 0 0	21 32 17 32 17 13 9
05 33 44 01 23 02 11 24 40	GOULBOURNE, Lance TCHIENGANG, Steve TAYLOR, Jeffery TINSLEY, Brad JENKINS, John JOHNSON, Kedren FULLER, Kyle PARKER, Dai-Jon HENDERSON, Josh ODOM, Rod Team	f f f	2-3 2-3 8-16 5-7 8-19 1-6 0-2 0-3 1-3 0-4	0-0 0-0 0-1 2-4 7-16 0-2 0-2 0-2 0-0 0-1	1-2 0-0 5-7 1-2 1-2 2-2 0-0 0-2 2-4 3-6	0 2 6 0 1 0 0 0 1 5 2	4 1 5 2 3 0 1 1 3 3	4 3 11 2 4 0 1 1 4 8 3	3 2 2 2 1 3 1 0 2 4	5 4 21 13 24 4 0 0 4 3	0 0 4 3 2 3 2 0 0 2	2 1 2 0 1 0 1 1 0 0	2 2 1 0 0 0 0 0 0	3 0 5 0 2 0 0 1 0	21 32 17 32 17 13 9 11 21
05 33 44 01 23 02 11 24 40 45	GOULBOURNE, Lance TCHIENGANG, Steve TAYLOR, Jeffery TINSLEY, Brad JENKINS, John JOHNSON, Kedren FULLER, Kyle PARKER, Dai-Jon HENDERSON, Josh ODOM, Rod Team	f f g g	2-3 2-3 8-16 5-7 8-19 1-6 0-2 0-3 1-3 0-4 27-66	0-0 0-0 0-1 2-4 7-16 0-2 0-2 0-2 0-0 0-1	1-2 0-0 5-7 1-2 1-2 2-2 0-0 0-2 2-4 3-6	0 2 6 0 1 0 0 0 1 5 2	4 1 5 2 3 0 1 1 3 3 1 24	4 3 11 2 4 0 1 1 4 8 3	3 2 2 2 1 3 1 0 2 4	5 4 21 13 24 4 0 0	0 0 4 3 2 3 2 0 0 2	2 1 2 0 1 0 1 1	2 2 1 0 0 0 0	3 0 5 0 2 0 0 1 0 0	21 32 17 32 17 13 9 11 21
05 33 44 01 23 02 11 24 40 45	GOULBOURNE, Lance TCHIENGANG, Steve TAYLOR, Jeffery TAYLOR, Jeffery TINSLEY, Brad JOHNSON, Kedren FULLER, Kyle PARKER, Dai-Jon HENDERSON, Josh ODOM, Rod Team Totals	f f f g g	2-3 2-3 8-16 5-7 8-19 1-6 0-2 0-3 1-3 0-4 27-66 d half: 15	0-0 0-0 0-1 2-4 7-16 0-2 0-2 0-2 0-0 0-1 9-28	1-2 0-0 5-7 1-2 1-2 2-2 0-0 0-2 2-4 3-6 15-27	0 2 6 0 1 0 0 0 1 5 2	4 1 5 2 3 0 1 1 3 3 1 24	4 3 11 2 4 0 1 1 4 8 3	3 2 2 2 2 1 3 1 0 2 4	5 4 21 13 24 4 0 0 4 3	0 0 4 3 2 3 2 0 0 2	2 1 2 0 1 0 1 1 0 0	2 2 1 0 0 0 0 0 0	3 0 5 0 2 0 1 0 0	21 32 17 32 17 13 9 11 21
05 33 44 01 23 02 11 24 40 45	GOULBOURNE, Lance TCHIENGANG, Steve TAYLOR, Jeffery TINSLEY, Brad JENKINS, John JOHNSON, Kedren FULLER, Kyle PARKER, Dai-Jon HENDERSON, Joh ODOM, Rod Team Todals 0-% sta Haat 12-25 94 3%	f f f g g g	2-3 2-3 8-16 5-7 8-19 1-6 0-2 0-3 1-3 0-4 27-66 d half: 15 d half: 15	0-0 0-0 0-1 2-4 7-16 0-2 0-2 0-2 0-0 0-1 9-28	1-2 0-0 5-7 1-2 1-2 2-2 0-0 0-2 2-4 3-6 15-27	0 2 6 0 1 0 0 0 1 5 2 17	4 1 5 2 3 0 1 1 3 3 1 24 27-66 9-28	4 3 11 2 4 0 1 1 1 4 8 3 41	3 2 2 2 1 3 1 0 2 4	5 4 21 13 24 4 0 0 4 3	0 0 4 3 2 3 2 0 0 2	2 1 2 0 1 0 1 1 0 0	2 2 1 0 0 0 0 0 0	3 0 5 0 2 0 1 0 0	21 32 17 32 17 13 9 11 21 200 Deschall labourds
05 33 44 01 23 02 11 24 40 45	GOULBOURNE, Lance TCHIENGANG, Steve TAYLOR, Jeffery TAYLOR, Jeffery TAYLOR, Jeffery TINSLEY, Braid JENKINS, John JOHNSON, Keden FULLER, Kyle PARKER, Dai-Jon HENDERSON, Josh ODOM, Rod Team Totals	f f f g g g	2-3 2-3 8-16 5-7 8-19 1-6 0-2 0-3 1-3 0-4 27-66 d half: 15 d half: 5 d half: 8	0-0 0-0 0-1 2-4 7-16 0-2 0-2 0-2 0-0 0-1 9-28	1-2 0-0 5-7 1-2 1-2 2-2 0-0 0-2 2-4 3-6 15-27	0 2 6 0 1 0 0 0 1 5 2	4 1 5 2 3 0 1 1 3 3 1 24 27-66 9-28	4 3 11 2 4 0 1 1 1 4 8 3 41	3 2 2 2 2 1 3 1 0 2 4	5 4 21 13 24 4 0 0 4 3	0 0 4 3 2 3 2 0 0 2	2 1 2 0 1 0 1 1 0 0	2 2 1 0 0 0 0 0 0	3 0 5 0 2 0 1 0 0	21 32 17 32 17 13 9 11 21
05 33 44 01 23 02 11 24 40 45	GOULBOURNE, Lance TCHIENGANG, Steve TAYLOR, Jeffery TAYLOR, Jeffery TAYLOR, Jeffery TINSLEY, Brad JENKINS, John JOHNSON, Keden FULLER, Kyle PARKER, Dai-Jon HENDERSON, Josh ODOM, Rod Team Todals Todals Todals Todals FF % Ist Half: 12.35 S4,5% FF % Ist Half: 12.35 S6,5% FF % Ist Half: Lance FF % Ist Half	f f f g g g	2-3 2-3 8-16 5-7 8-19 1-6 0-2 0-3 1-3 0-4 27-66 d half: 15 d half: 8	0-0 0-0 0-1 2-4 7-16 0-2 0-2 0-2 0-0 0-1 9-28	1-2 0-0 5-7 1-2 1-2 2-2 0-0 0-2 2-4 3-6 15-27	0 2 6 0 1 0 0 0 1 5 2 17	4 1 5 2 3 0 1 1 3 3 1 24 27-66 9-28	4 3 11 2 4 0 1 1 1 4 8 3 41	3 2 2 2 1 3 1 0 2 4	5 4 21 13 24 4 0 0 4 3	0 0 4 3 2 3 2 0 0 2	2 1 2 0 1 0 1 1 0 0	2 2 1 0 0 0 0 0 0	3 0 5 0 2 0 1 0 0	21 32 17 32 17 13 9 11 21 200 Deachall labourds
05 33 44 01 23 02 11 24 40 45 Offic	GOULBOURNE, Lance TCHIENGANG, Steve TAYLOR, Jeffery TAYLOR, Jeffery TAYLOR, Jeffery TINSLEY, BROWNER JOHNSON, Kedre FULLER, Kyle PARKER, Dai-Jon HENDGERSON, Josh ODOM, Roo Team Totals Totals Totals Totals Totals Totals See The State See Total See	f f f g g g	2-3 2-3 8-16 5-7 8-19 1-6 0-2 0-3 1-3 0-4 27-66 d half: 15 d half: 8	0-0 0-0 0-1 2-4 7-16 0-2 0-2 0-2 0-0 0-1 9-28	1-2 0-0 5-7 1-2 1-2 2-2 0-0 0-2 2-4 3-6 15-27	0 2 6 0 1 0 0 0 1 5 2 17	4 1 5 2 3 0 1 1 3 3 1 24 27-66 9-28	4 3 11 2 4 0 1 1 1 4 8 3 41	3 2 2 2 1 3 1 0 2 4	5 4 21 13 24 4 0 0 4 3	0 0 4 3 2 3 2 0 0 2	2 1 2 0 1 0 1 1 0 0	2 2 1 0 0 0 0 0 0	3 0 5 0 2 0 1 0 0	21 32 17 32 17 13 9 11 21 200 Deachall labourds
05 33 44 01 23 02 11 24 40 45 Offic Tech	GOULBOURNE, Lance TCHENCARO, Steve TAYLOR, Jeffery TAYLOR, Jeffery TINSLEY, Brad JENKINS, John JOHNSON, Keden FULLER, Kyle PARKER, Dai-Jon HENDERSON, Josh ODOM, Rob Team Totals 10-16 ts Half 12-35 34-39.	f f f f g g g g g g g g g g g g g g g g	2-3 2-3 8-16 5-7 8-19 1-6 0-2 0-3 1-3 0-4 27-66 d half: 15 d half: 5 d half: 8 Moore	0-0 0-0 0-1 2-4 7-16 0-2 0-2 0-2 0-0 0-1 9-28 331 48-33 13 38-1 15 53.3	1-2 0-0 5-7 1-2 1-2 2-2 0-0 0-2 2-4 3-6 15-27	0 2 6 0 1 0 0 0 1 5 2 17	4 1 5 2 3 0 1 1 3 3 1 24 27-66 9-28	4 3 11 2 4 0 1 1 1 4 8 3 41	3 2 2 2 2 1 3 1 0 2 4 20 2.1%	5 4 21 13 24 4 0 0 4 3	0 0 4 3 2 3 2 0 0 2	2 1 2 0 1 0 1 1 1 0 0 8	2 2 1 0 0 0 0 0 0 0 1	3 0 5 0 2 0 0 1 0 0	21 32 17 32 17 13 9 11 21 200 Deachall labourds
05 33 44 01 23 02 11 24 40 45 Offic Tedd Atte	GOULBOURNE, Lance TCHIENCAND, Steve TAYLOR, Jeffery TAYLOR, Jeffery TINSLEY, Jisrad JENKINS, John JOHNSON, Kedene FULLER, Keller FULLER, John HENDERSON, John ODOM, Rod Team Totals Totals Totals Jeffer 15 Israel 12-35 34-3% John Son, John John John John John John John John	f f f f f g g g g s s s s s s s s s s s	2-3 2-3 8-16 5-7 8-19 1-6 0-2 0-3 1-3 0-4 27-66 d half: 15 d half: 5 d half: 8 Moore sione.	0-0 0-0 0-1 2-4 7-16 0-2 0-2 0-2 0-0 0-1 9-28 331 48.13 38.15 53.3	1-2 0-0 5-7 1-2 1-2 2-2 0-0 0-2 2-4 3-6 15-27	0 2 6 0 1 0 0 0 1 5 2 17	4 1 5 2 3 0 1 1 3 3 1 24 27-66 9-28 9-15-27	4 3 11 2 4 0 1 1 1 4 8 3 3 41	3 2 2 2 2 1 3 1 0 2 4 2 2 4 2 2 1% 5.6%	5 4 21 13 24 4 0 0 4 3	0 0 4 3 2 3 2 0 0 2	2 1 2 0 1 0 1 1 1 0 0 8	2 2 1 0 0 0 0 0 0 0 1	3 0 5 0 2 0 0 1 0 0 1	21 32 17 32 17 13 9 11 21 200 Deachall tebounds
05 33 44 01 23 02 11 24 40 45 Offic Tech	GOULBOURNE, Lance TCHIENCAND, Steve TAYLOR, Jeffery TAYLOR, Jeffery TINSLEY, Jisrad JENKINS, John JOHNSON, Kedene FULLER, Keller FULLER, John HENDERSON, John ODOM, Rod Team Totals Totals Totals Jeffer 15 Israel 12-35 34-3% John Son, John John John John John John John John	f f f f g g g g g g g g g g g g g g g g	2-3 2-3 8-16 5-7 8-19 1-6 0-2 0-3 1-3 0-4 27-66 d half: 15 d half: 5 d half: 8 Moore sione.	0-0 0-0 0-1 2-4 7-16 0-2 0-2 0-2 0-0 0-1 9-28 331 48-33 13 38-1 15 53.3	1-2 0-0 5-7 1-2 1-2 2-2 0-0 0-2 2-4 3-6 15-27	0 2 6 0 1 0 0 0 1 5 2 17	4 1 5 2 3 0 1 1 3 3 1 24 27-66 9-28	4 3 11 2 4 0 1 1 1 4 8 3 3 41 41 41 3 5 5	3 2 2 2 2 1 3 1 0 2 4 20 2.1%	5 4 21 13 24 4 0 0 4 3	0 0 4 3 2 3 2 0 0 0 2	2 1 2 0 1 0 1 1 1 0 0 8	2 2 1 0 0 0 0 0 0 0 1	3 0 5 0 0 0 1 0 0 0	21 32 17 32 17 13 9 11 21 200 Deschall labourds

NASHVILLE - John Jenkins scored 24 points, Jeffery Taylor added 21 and 11 rehounds as No. 7 Vanderhilt opened the season with a 78-64 victory over Oregon.

Brad Tinsley had 13 points for Vanderbilt.

The Commodores hadn't been ranked in the preseason since November 1993 when they were No. 23, and they haven't been ranked this high since 1965 when they were fifth. That might be why they opened a bit slowly and even trailed by as many as six points early.

But the Commodores took control with an 18-0 run over the final 2:33 of the first half and the first few minutes

Oregon fell to 0-4 when opening against a ranked opponent. But the Ducks didn't go down easily as Tony Woods had 12 points and Brett Kingma and E.J. Singler added 10 each

Vanderbilt led by 20 with 13:36 to go, but Oregon came back with 14 straight points. The Ducks got as close as 62-57 on a jumper by Kingma with 5:09 left. Taylor answered by putting back his own miss with 4:41 left, then Jabari Brown had a turnover at midcourt. Johnathan Loyd missed both free throws, then Taylor hit a jumper to start a 12-0 run to seal the win.

The Ducks finished with 20 turnovers, which Vandy turned into 24 points.

- ★ VU has now won 125 of its last 132 home games against non-conference opponents, and are 105-8 in the same category under Kevin Stallings.
- ★ The Commodores went on an 18-0 run at the end of the first half and beginning of second to give the team a cushion they would use the rest of the way. Vanderbilt led by as many as 20 points midway through the second half.
- ★ Jenkins broke his career record for three pointers made with seven. His previous career high was six, which he accomplished four times, most recently vs. Kentucky on Jan. 12, 2011. Jermaine Beal was the last VU player to hit 7 three's (vs. Auburn, 1/31/09) in a game.
- ★ Tinsley's 13-point effort marked his 47th career double figure scoring game.

Cleveland at Vande Nash	d rb	ilt.	ite 			em	···			 3y	 m		71 58
Cleveland State 71 • 1-0													
		Total	3-Ptr			ounds							
# Player			FG-FGA			Def Tot		TP		TO		Sti	Min
as HARMON,Trevon		5-12	1-6	0-0	1	3 4		11	4	2	0	2	33
os Montgomery, Jeremy		4-10	2-7	0-0	0	1 1		10	3	4	0	1	29
32 BROWN, D'Aundary		6-10	1-1	5-6	3	5 8		18	3	3	0	7	29
33 KAMCZYC, Tim	- :	3-6	0-1	2-5		2 2		2				0	
44 POGUE, Aaron 01 DOUGLAS, Sebastian		3-3	0-0	0-0	2	3 5		8	0	1	0	2	22 15
or LONG Devon		2.3	0-0	1-1	1	2 3		5	0	0	0	1	14
15 GRADY, Anton		2.3	0-0	3-6	1	3 4		7	2	2	4	1	22
24 NDAYE.Ludovic		0-0	0-0	0-0	0	0 0		ó	0	0	0	ò	5
31 LEE, Charles		1-4	0-1	1-2	0	3 3		3	0	1	0	1	14
Team Totals		27-54	5-17	12-20	10	1 3	21	71	13	16	4	15	200
3FG % 1st Half: 4-12 33.3 FT % 1st Half: 1-2 50.0 Vanderbilt 58 • 1-1		id half: 1	1-18 61.		ne: 5	:-20 €	29.4% 90.0%					,	abounds 3
# Plaver		Total	3-Ptr FG-FGA	CT CTA		ounds Def Tot	PF	тр		то	DE.	Sti	Min
or TINSLEY, Brad	_	3-6	0-1	1-2	1	1 2		7	2	3	0	2	21
os GOULBOURNE, Lance		3.9	0-1	5-9	3	5 8		11	1	2	1	3	34
23 JENKINS, John		5-14	2-8	5-7	0	1 1		17	0	3	ò	1	33
33 TCHIENGANG, Steve		1.5	0.2	3.3	6	4 10			2	1	1	2	25
44 TAYLOR, Jeffery		3-8	1-3	2-3	0	4 4		9	1	6	o	1	34
az JOHNSON, Kedren		1-1	0-0	1-1	0	0 0	0	3	0	1	0	0	10
11 FULLER, Kyle		1-2	0-0	1-1	0	1 1		3	0	3	0	0	17
24 PARKER, Dai-Jon		0-2	0-1	0-0	0	0 0		0	0	0	1	0	7
35 SIAKAM, James		0-1	0-0	0-0	0	0 0		0	0	0	0	0	0+
40 HENDERSON, Josh		0-1	0-0	0-0	3	1 4		0	0	0	0	1	3
45 ODOM, Rod		1-2	1-1	0-0	0	1 1	3	3	0	1	0	0	16
Team Totals		18-51	4-17	18-26		4 4 22 35	15	58	6	21	3	10	200
FG % 1st Half: 7-24 29.2 3FG % 1st Half: 2-8 25.0 FT % 1st Half: 8-13 61.5	% 2	d half: 1: id half: 1:		7% Ga 2% Ga	ne: 18	I-51 3 -17 2	95.3% 23.5% 99.2%	۵۰,			,	- 1	Deadball abounds 2
Officials: John Hampton, Tim Gattis Fechnical fouls: Cleveland State-No Attendance: 13503 FicketCity Legends Classic - Regio	ne. Va	derbilt-No											

Game 2 • Nov. 13, 2011

NASHVILLE - D'Aundray Brown had 18 points, eight rebounds and seven steals as Cleveland State upset No. 7 Vanderbilt 71-58 in a regional game of the Legends

Paint TIO Charce Break Bench 34 22 15 14 22 20 20 7 8 9

Brown missed all of last season after tearing a tendon in his finger early, and the sophomore guard helped hold Vandy forward Jeffery Taylor to just nine points and forced the senior into six turnovers.

Cleveland State has four seniors back from a team that won the Horizon League last season. The Vikings hadn't played since an exhibition Wednesday night and looked very fresh, while Vanderbilt (1-1) appeared sloppy and slow after opening Friday night with a late tipoff against Oregon.

Cleveland State scored first on a 3-pointer by Trevon Harmon within the first minute and never trailed. The Vikings forced Vanderbilt into 21 turnovers - 15 of them steals. Harmon finished with 11 points and Jeremy Montgomery added 10.

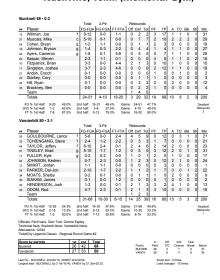
John Jenkins, the Southeastern Conference's leading scorer with 19.5 points last season, had 17 for Vanderbilt, Lance Goulbourne added 11.

With the early tipoff, Cleveland State came into a Memorial Gym barely half full, and the Vikings jumped to a 16-point lead and were up 37-24 at halftime. They outshot Vanderbilt, hitting 50 percent (27 of 54) compared to 35.3 percent (18 of 51) and scored 22 points off the Commodores' turnovers.

Notes

- ★ The Vanderbilt loss ended a 20 game home nonconference winning streak, dating back to Dec. 3, 2008, in a 74-55 loss to UIC.
- ★ John Jenkins scored 17 points and became VU's 42nd player to eclipse the 1,000-point barrier.
- ★ Steve Tchiengang grabbed a career-high 10 rebounds.
- Vanderbilt committed 21 turnovers, and Cleveland State scored 22 points off of those turnovers. The Vikings also outscored the Commodores, 15-7, in second-chance points.

Game 3 • Nov. 15, 2011	
Bucknell	68
at Vanderbilt	80
Nashville, Tenn. (Memorial Gvm)	



NASHVILLE - The Vanderbilt Commodores cost themselves enough, losing on their home court once already this season. They refused to drop another this early.

Jeffery Taylor scored 14 points and led five players in double digits to help No. 18 Vanderbilt beat Bucknell 80-68 with two starters out due to injuries.

The Commodores (2-1) bounced back after losing to Cleveland State to drop from No. 7. John Jenkins, the Southeastern Conference's leading scorer last season, hurt his right ankle in the loss when he stepped on a player's foot in the first half, while senior center Festus Ezeli is out with a sprained knee until at least December.

Brad Tinsley, Lance Goulbourne and Kedren Johnson each added 12 points. Rod Odom had 10.

Joe Willman led Bucknell (0-2) with 17 points. Joshea Singleton had 12 and Mike Muscala and Brian Fitzpatrick 10 apiece.

Josh Henderson, a redshirt freshman helping fill in with Ezeli out, hit a short jumper that put Vandy ahead to stay with 2:46 left. Tinsley hit a jumper, then Parker finished a fast-break with a layup for a 27-26 halftime lead. Vanderbilt kept building the lead from there, going up by as much as 76-55 on a 3-pointer by Parker with 2:30 left.

- ★ Five players scored in double-figures for Vanderbilt (Taylor 14, Tinsley 12, Goulbourne 12, Johnson 12, Odom 10) for the first time since January 19 of last season against Ole Miss
- ★ The Commodores only recorded five turnovers in the win, tying the lowest total by Vanderbilt in the 2010-11 season. VU gave the ball away only five times against Mississippi State in the SEC Tournament on March 11,
- ★ Lance Goulbourne added 12 points and nine rebounds. Brad Tinsley and Kedren Johnson also tallied 12 points (career high), while Rod Odom finished the game with 10 points.



2011-12 RESULTS

Game 4 • Nov. 19, 2011	
Vanderbilt	86
vs. N.C. State	79
East Rutherford, N.J. (Izod Center)	

va	nderbilt 86 • 3-1		Total	3.Ptr		0-1	noun								
	Player			FG-FGA	er er.				PF	тр		TO		SH	Min
		-						10t							
05	GOULBOURNE, Lance	f	4-5	0-0	7-9	0	5		3	15	-1	0	0	-1	29
44	TAYLOR, Jeffery	f	5-11 2-4	1-4	6-11 2-5	4	4	8	1	17	5	4	0	2	32
33	TCHIENGANG, Steve	С				0	2		3	6				0	
01	TINSLEY, Brad	g	5-8	2-3	2-2		2	2		14	4	3	0	0	22
23	JENKINS, John	g	10-16	4-9	4-6	0		2	1	28	0	2	1	2	33
02	JOHNSON, Kedren		0-3	0-2	0-0	0	2	2	3	0	2	2	0	2	15
11	FULLER, Kyle		0-2	0-1	0-0	1	0	- 1	0	0	-1	- 1	0	-1	10
24	PARKER, Dai-Jon		1-3	1-3	0-0	0	- 1	- 1	2	3	0	0	0	0	9
40	HENDERSON, Josh		0-0	0-0	0-0	2	0	2	3	0	0	- 1	0	0	4
45	ODOM, Rod		1-2	1-2	0-0	1	0	- 1	3	3	0	- 1	0	0	12
	Team Totals		28-54	9-25	21-33	11	25	36	20	86		17	1	8	200
	FG % 1st Half: 17-31 54.8% IFG % 1st Half: 8-17 47.1% FT % 1st Half: 7-12 58.3%	21	nd half: 11 nd half: 1 nd half: 14	-8 12.	5% Ga	me: 2 me: 1 me: 2	9-25	3	1.9% 5.0% 3.6%						Deadba Seboun 3
No	rth Carolina State 79 • 2-1		Total	3.Ptr		Ret	noun	ds							
				3-Ptr	ET.ETA				PF	теІ	Α.	то	Rik	SH	Min
au	Player Howell Richard	1			FT-FTA			ds Tot	PF 4	TP 16	A 1	TO 1	Blk 0	Sti	Min 20
No ##	Player Howell,Richard	f	FG-FGA	FG-FGA		Off	Def	Tot 9	4	16				- 1	20
## 01	Player		FG-FGA 8-14	FG-FGA 0-0	0-0	Off 4	Def 5	Tot			1	1	0		20
88 01 34	Player Howell,Richard Harris,Tyler	f	FG-FGA 8-14 3-9	FG-FGA 0-0 0-1	0-0	Off 4 2	Def 5 4	Tot 9	4	16	1 0	1	0	1	28 15
88 01 34 00	Player Howell,Richard Harris,Tyler Painter,DeShawn	f	FG-FGA 8-14 3-9 3-6	0-0 0-1 0-0	0-0 1-2 1-2	Off 4 2 0	5 4 1	Tot 9 6	4 3 3	16 7 7	0 0	1 1 0	0	1 0 0	28 15 36
88 01 34 00 02	Player Howell,Richard Harris,Tyler Painter,DeShawn Brown,Lorenzo	f f c	FG-FGA 8-14 3-9 3-6 4-11	0-0 0-1 0-0 1-3	0-0 1-2 1-2 4-6	0ff 4 2 0 1	5 4 1 3	9 6 1	4 3 3 0	16 7 7 13	1 0 0	1 1 0 4	0 0	1 0 0 4	28 15 36 26
88 01 34 00 02 21	Player Howell,Richard Harris,Tyler Painter,DeShawn Brown,Lorenzo Williams,CJ	f f c	FG-FGA 8-14 3-9 3-6 4-11 3-8	FG-FGA 0-0 0-1 0-0 1-3 1-3	0-0 1-2 1-2 4-6 0-0	0ff 4 2 0 1	5 4 1 3	Tot 9 6 1 4	4 3 3 0 5	16 7 7 13 7	1 0 0 6 1	1 0 4 1	0 0 0 0 1	1 0 0 4 4	20 28 15 36 26 29
01 34 00 02 21 03	Player Howell,Richard Harris,Tyler Painter,DeShawn Brown,Lorenzo Williams,CJ Johnson,Alex	f f c	FG-FGA 8-14 3-9 3-6 4-11 3-8 2-4	FG-FGA 0-0 0-1 0-0 1-3 1-3 2-4	0-0 1-2 1-2 4-6 0-0 1-2	Off 4 2 0 1 0	Def 5 4 1 3 2	Tot 9 6 1 4 2 1	4 3 3 0 5	16 7 7 13 7	1 0 0 6 1 3	1 1 0 4 1 3	0 0 0 0 1 0	1 0 0 4 4	
01 34 00 02 21 03 05	Player Howell,Richard Harris,Tyler Painter,DeShawn Brown,Lorenzo Williams,CJ Johnson,Alex Leslie,CJ	f f c	FG-FGA 8-14 3-9 3-6 4-11 3-8 2-4 7-9	FG-FGA 0-0 0-1 0-0 1-3 1-3 2-4 0-0	0-0 1-2 1-2 4-6 0-0 1-2 6-10	Off 4 2 0 1 0 1 2	5 4 1 3 2 0 3	Tot 9 6 1 4 2 1 5	4 3 3 0 5 2	16 7 7 13 7 7 20	1 0 0 6 1 3	1 0 4 1 3 3	0 0 0 1 0 0	1 0 0 4 4 1 2	20 28 15 36 26 29 27
01 34 00 02 21 03 05 10	Player Howell,Richard Harris,Tyler Painter,DeShawn Brown,Lorenzo Williams,CJ Johnson,Alex Leslie,CJ Raymond,Jaqawn	f f c	FG-FGA 8-14 3-9 3-6 4-11 3-8 2-4 7-9 0-0	FG-FGA 0-0 0-1 0-0 1-3 1-3 2-4 0-0 0-0	0-0 1-2 1-2 4-6 0-0 1-2 6-10 0-0	0ff 4 2 0 1 0 1 2 0	5 4 1 3 2 0 3	Tot 9 6 1 4 2 1 5	4 3 0 5 2 2	16 7 7 13 7 7 20 0	1 0 0 6 1 3 2	1 1 0 4 1 3 3	0 0 0 1 0 0 0	1 0 0 4 4 1 2	20 28 15 36 26 29 27
01 34 00 02 21 03 05 10	Player Howell,Richard Harris,Tyler Painter,DeShawn Brown,Lorenzo Williams,CJ Johnson,Alex Leslie,CJ Raymond,Jaqawn Vandenberg,Jordan	f f c	FG-FGA 8-14 3-9 3-6 4-11 3-8 2-4 7-9 0-0	FG-FGA 0-0 0-1 0-0 1-3 1-3 2-4 0-0 0-0	0-0 1-2 1-2 4-6 0-0 1-2 6-10 0-0	0ff 4 2 0 1 0 1 2 0 0	Def 5 4 1 3 2 0 3 1 3	Tot 9 6 1 4 2 1 5	4 3 0 5 2 2	16 7 7 13 7 7 20 0	1 0 0 6 1 3 2	1 1 0 4 1 3 3	0 0 0 1 0 0 0	1 0 0 4 4 1 2	20 28 15 36 26 29 27
01 34 00 02 21 03 05 10	Player Howell,Richard Harris,Tyler Painter,DeShawn Brown,Lorenzo Williams,CJ Johnson,Alex Lesile,CJ Raymond,Jaqawn Vandenberg,Jordan Team	f f c g g g	FG-FGA 8-14 3-9 3-6 4-11 3-8 2-4 7-9 0-0 1-1 31-62	FG-FGA 0-0 0-1 0-0 1-3 1-3 2-4 0-0 0-0	0-0 1-2 1-2 4-6 0-0 1-2 6-10 0-0 0-0 13-22 2% Ga	Off 4 2 0 1 0 1 2 0 0 0 0	Def 5 4 1 3 2 0 3 1 3 2 24 81-62 4-11	Tot 9 6 1 4 2 1 5 5 1 3 2 3 4 5 3	4 3 3 0 5 2 2 0 3	16 7 7 13 7 7 20 0 2	1 0 0 6 1 3 2 0 3	1 1 0 4 1 3 3 0	0 0 0 0 1 0 0 0	1 0 0 4 4 1 2 0 0	20 28 15 36 26 29 27 1
01 34 00 02 21 03 05 10 14	Player Howell Richard Harris, Tyler Harris, Tyler Brown, Lorenzo Williams, CJ Johnson, Alex Lestle, CJ Vandenberg, Jordan Team Team Team FG % 1st Hait 15.25 60.0%	f f c g g g	FG-FGA 8-14 3-9 3-6 4-11 3-8 2-4 7-9 0-0 1-1 31-62 dd half: 16 dd half: 16 dd half: 15 dd	FG-FGA 0-0 0-1 0-0 1-3 1-3 2-4 0-0 0-0 0-0 4-11 i-37 43 -6 16 16 -4 25 -None	0-0 1-2 1-2 4-6 0-0 1-2 6-10 0-0 0-0 13-22 2% Ga	Off 4 2 0 1 0 1 2 0 0 0 10 me: 3 me: 3	Def 5 4 1 3 2 0 3 1 3 2 24 81-62 4-11	Tot 9 6 1 4 2 1 5 5 1 3 2 3 4 5 3	4 3 3 0 5 2 2 0 3 22 0 3	16 7 7 13 7 7 20 0 2	1 0 0 6 1 3 2 0 3	1 1 0 4 1 3 3 0	0 0 0 0 1 0 0 0	1 0 0 4 4 1 2 0 0	20 28 15 36 26 29 27 1 18 200 200 200
98 01 34 00 02 21 03 05 10 14 3 Offic Teck	Player Howell Richard Harris, Tyler Painter, DeShawn Brown, Lorenzo Brown, Lorenzo Johnson, Alex Lestle, CJ Adnason, Alex Lestle, CJ Adnason Lestle	f f c g g g g	FG-FGA 8-14 3-9 3-6 4-11 3-8 2-4 7-1 31-62 dd half: 1 dd half: 1 cCarthy rolina State	FG-FGA 0-0 0-1 0-0 1-3 1-3 2-4 0-0 0-0 0-0 4-11 i-37 43.1-6 16.1-4 25.	0-0 1-2 1-2 4-6 0-0 1-2 6-10 0-0 0-0 13-22 2% Ga	Off 4 2 0 1 0 1 2 0 0 0 10 me: 3 me: 3	Def 5 4 1 3 2 0 3 1 3 2 24 81-62 4-11 13-22	Tot 9 6 1 4 2 1 5 1 3 2 34 5 5	4 3 3 0 5 2 2 2 0 3 3 22 2 0.5 5.4% 0.1%	16 7 7 7 13 7 7 20 0 2	1 0 0 6 1 3 2 0 3	1 1 0 4 1 3 3 0 0 0	0 0 0 0 0 1 0 0 0 0	1 0 0 4 4 1 2 0 0	200 28 15 36 26 29 27 18 200 200 200 200 200 200 200 200 200 20
98 01 34 00 02 21 03 05 10 14 3 Offic Teck	Player Howell Richard Harris, Tyler Painter, DeShawn Brown, Lorenzo Williams, CJ Johnson, Alex Raymond, Jagawn Vandenberg, Jordan Team Totals F0 % 1st Hait 15-25 60.0% F1 % 1st Hait 15-25 60.0%	f f c g g g	FG-FGA 8-14 3-9 3-6 4-11 3-8 2-4 7-9 0-0 1-1 31-62 ad half: 16 d half: 11 ccarthy rolina State	FG-FGA 0-0 0-1 0-0 1-3 1-3 2-4 0-0 0-0 0-0 4-11 i-37 43 -6 16 16 -4 25 -None	0-0 1-2 1-2 4-6 0-0 1-2 6-10 0-0 0-0 13-22 2% Ga	Off 4 2 0 1 0 1 2 0 0 0 10 me: 3 me: 3	Def 5 4 1 3 2 0 3 1 3 2 24 81-62 4-11	Tot 9 6 1 4 2 1 5 5 1 3 3 4 5 5 5	4 3 3 0 5 2 2 0 3 22 0.0% 5.4% 9.1%	16 7 7 13 7 7 20 0 2	1 0 0 6 1 3 2 0 3 3	1 1 0 4 1 3 3 0 0	0 0 0 0 0 1 0 0 0 0	1 0 0 4 4 1 1 2 0 0 0 1 1 2 is is the sale.	20 28 15 36 26 29 27 1 18 200 200 200

EAST RUTHERFORD, N.J. - John Jenkins scored 28 points and No. 18 Vanderbilt closed the game on a 10-2 run for an 86-79 victory over North Carolina State in the semifinals of the TicketCity Legends Classic.

Jenkins, who missed the Commodores' last game with a sprained right ankle, had 20 points in the first half of a game that was close until Vanderbilt (3-1) took the lead for good with a spurt that started with 2:16 to play.

The Commodores will play Oregon State for the championship on Monday night at the Izod Center.

Jeffery Taylor added 17 points for Vanderbilt and Lance Goulbourne had 15, including 10 in the opening 7 minutes of the second half.

C.J. Leslie, who missed the first three games of the season while sitting out a suspension for accepting \$410 worth of impermissible benefits, had 20 points for the Wolfpack (2-1), but the sophomore forward missed the last 6 minutes of the game because of leg cramps.

Richard Howell had 16 points and nine rebounds for the Wolfpack.

Notes

- ★ Vanderbilt now leads the all-time series with North Carolina State, 3-1.
- ★ VU moved to 1-0 on neutral floors in 2011-12.
- ★ The Commodores shot 51.9% from the floor against NC State, the first game this season VU has shot 50% or better.
- ★ Vanderbilt allowed N.C. State to shoot 50% from the floor. Opponents are now shooting 49.1% from the floor against the Commodores this year.
- \bigstar $\,$ VU outrebounded N.C. State, 36-34, and is now 3-0 in games when they outrebound their opponent.
- ★ With his three-pointer at the 19:25 mark in the first half, Brad Tinsley extended Vanderbilt's streak to 800 straight games with a three-pointer.
- ★ Four players tallied double figures for Vanderbilt – John Jenkins (28), Jeffery Taylor (17), Lance Goulbourne (15), and Brad Tinsley (14).
- ★ Jenkins' 10 field goals made is the highest for a Commodores since he made 10 field goals against Mississippi State at the 2011 SEC Tournament.

Game 5 • Nov. 21, 2011
Vanderbilt 64
Vanderbilt
East Rutherford, N.J. (Izod Center)
l

			Total	3-Ptr			bound								
**	Player			FG-FGA	CT.CTA		Def		DC	TP	Α	то	DIF	Sti	Min
05	GOULBOURNE, Lance	f	4-9	1-2	0-0	1	8	9	3	9	2	6	0	2	31
44	TAYLOR, Jeffery	f	6-13	0-2	1-2	5	3	8	1	13	2	3	1	2	29
33	TCHIENGANG, Steve	c	2-2	1-1	4-4	1	4	5	3	9	1	1	0	0	24
21	TINSLEY, Brad	g	4-6	1-3	0-0	0	2	2	1	9	2	3	0	1	29
23	JENKINS, John	g	5-13	4-7	0-0	0	3	3	0	14	0	3	0	0	38
22	JOHNSON, Kedren		1-3	0-1	0-0	0	0	0	1	2	2	1	0	0	9
11	FULLER, Kyle		0-0	0-0	0-0	0	- 1	- 1	0	0	0	0	0	0	3
34	PARKER, Dai-Jon		1-3	0-2	0-0	0	0	0	1	2	2	2	0	0	13
34	MOATS, Shelby		0-1	0-1	0-0	0	0	0	1	0	1	0	0	0	3
40	HENDERSON, Josh		1-2	0-0	0-0	1	0	- 1	3	2	0	1	0	0	4
45	ODOM, Rod		2-3	0-0	0-0	0	0	0	1	4	0	2	- 1	0	17
	Team					3	- 1	4							
	Totals		26-55	7-19	5-6	11	22	33	15	64	12	22	2	5	200
Or	egon State 62 • 3-2														
			Total												
	Plaver		Total FG-FGA	3-Ptr FG-FGA	FT-FTA		bouni Def		PF	TP	А	то	Blk	Sti	Min
	Player Burton Joe	f			FT-FTA	Off		Tot		TP 4	A 1	TO 1	Blk 1	Sti	
11	Player Burton, Joe Collier, Devon	f	FG-FGA	FG-FGA			Def		PF 3 0						Min 25 33
11	Burton, Joe		FG-FGA 2-7	FG-FGA 0-0 0-0 0-2	0-0	0ff 2 4 0	3 1 1	5 5 1	3 0 1	4 19 2	1 1	1 1	1 4 1	0 2 1	25 33 24
11	Burton, Joe Collier, Devon Brandt, Angus Cunningham, Jared	f	2-7 8-11 1-3 3-9	FG-FGA 0-0 0-0 0-2 0-2	0-0 3-5 0-0 3-5	0ff 2 4 0 1	Def 3 1 1 2	5 5 1 3	3 0 1 3	4 19 2 9	1 1 3	1 1 7	1 4 1 0	0 2 1 7	25 33 24 37
11 44 12 01	Burton, Joe Collier, Devon Brandt, Angus Cunningham, Jared Starks, Ahmad	f C	2-7 8-11 1-3 3-9 6-20	FG-FGA 0-0 0-0 0-2 0-2 2-9	0-0 3-5 0-0 3-5 2-2	Off 2 4 0 1	Def 3 1 1 2 4	5 5 1 3 4	3 0 1 3 2	4 19 2 9 16	1 1 3 5	1 1 1 7 2	1 4 1 0 0	0 2 1 7 4	25 33 24 37 36
11 64 12 31	Burton, Joe Collier, Devon Brandt, Angus Cunningham, Jared Starks, Ahmad McShane, Kevin	f c g	2-7 8-11 1-3 3-9 6-20 0-0	FG-FGA 0-0 0-0 0-2 0-2 2-9 0-0	0-0 3-5 0-0 3-5 2-2 0-0	0ff 2 4 0 1 0 0	3 1 1 2 4 0	5 5 1 3 4	3 0 1 3 2	4 19 2 9 16 0	1 1 1 3 5	1 1 7 2 2	1 4 1 0 0	0 2 1 7 4	25 33 24 37 36 1
11 44 12 01 03 00	Burton, Joe Collier, Devon Brandt, Angus Cunningham, Jared Starks, Ahmad McShane, Kevin Barton, Challe	f c g	FG-FGA 2-7 8-11 1-3 3-9 6-20 0-0 0-0	FG-FGA 0-0 0-0 0-2 0-2 2-9 0-0 0-0	0-0 3-5 0-0 3-5 2-2 0-0 0-0	2 4 0 1 0 0 0	Def 3 1 1 2 4 0	5 5 1 3 4 0	3 0 1 3 2 0	4 19 2 9 16 0	1 1 1 3 5 0	1 1 1 7 2 2 0	1 4 1 0 0 0	0 2 1 7 4 0	25 33 24 37 36 1
11 44 12 01 03 00 02 15	Burton, Joe Collier, Devon Brandt, Angus Cunningham, Jared Starks, Ahmad McShane, Kevin Barton, Challe Moreland, Eric	f c g	FG-FGA 2-7 8-11 1-3 3-9 6-20 0-0 0-0 4-7	FG-FGA 0-0 0-0 0-2 0-2 2-9 0-0 0-0	0-0 3-5 0-0 3-5 2-2 0-0 0-0 0-2	0ff 2 4 0 1 0 0 0 4	Def 3 1 1 2 4 0 1	Tot 5 5 1 3 4 0 1 8	3 0 1 3 2 0 0	4 19 2 9 16 0 0	1 1 1 3 5 0 0 3	1 1 1 7 2 2 0 1	1 4 1 0 0 0 0	0 2 1 7 4 0 0	25 33 24 37 36 1 5
11 44 12 21 33 30 32 15	Burton, Joe Collier, Devon Brandt, Angus Cunningham, Jared Starks, Ahmad McShane, Kevin Barton, Challe Moreland, Eric Nelson, Roberto	f c g	FG-FGA 2-7 8-11 1-3 3-9 6-20 0-0 0-0	FG-FGA 0-0 0-0 0-2 0-2 2-9 0-0 0-0	0-0 3-5 0-0 3-5 2-2 0-0 0-0	0ff 2 4 0 1 0 0 0 4 0	Def 3 1 1 2 4 0 1 4	Tot 5 5 1 3 4 0 1 8	3 0 1 3 2 0	4 19 2 9 16 0	1 1 1 3 5 0	1 1 7 2 2 0 1	1 4 1 0 0 0	0 2 1 7 4 0	25 33 24 37 36 1
11 44 12 01 03 00 02 15	Burton, Joe Collier, Devon Brandt, Angus Cunningham, Jared Starks, Ahmad McShane, Kevin Barton, Challe Moreland, Eric Nelson, Roberto Team	f c g	FG-FGA 2-7 8-11 1-3 3-9 6-20 0-0 0-0 4-7 2-3	FG-FGA 0-0 0-0 0-2 0-2 2-9 0-0 0-0 0-0	0-0 3-5 0-0 3-5 2-2 0-0 0-0 0-2 0-0	0ff 2 4 0 1 0 0 0 4 0 2	Def 3 1 1 2 4 0 1 4 1 1	5 5 1 3 4 0 1 8 1 3	3 0 1 3 2 0 0 2 1	4 19 2 9 16 0 0 8 4	1 1 3 5 0 0 3 0	1 1 7 2 2 0 1 0 2	1 4 1 0 0 0 0 0	0 2 1 7 4 0 0 1	25 33 24 37 36 1 5 25
om	Burlon, Joe Collier, Devon Brandt, Angus Cunningham, Jared Slaris, Almad McShane, Kevin Barlon, Challe Moreland, Eric Netson, Roberto Team Totals FG % 154 half: 13-29 44.8% FG % 154 half: 29 22.2% FF % 154 half: 33 100.0%	f c g g g 2r	FG-FGA 2-7 8-11 1-3 3-9 6-20 0-0 0-0 4-7 2-3 26-60 id half: 10 id half: 5	FG-FGA 0-0 0-0 0-2 0-2 2-9 0-0 0-0 0-0 0-1 2-14 3-31 41: 0-5 0-11 45.	0-0 3-5 0-0 3-5 2-2 0-0 0-0 0-2 0-0 8-14	Off 2 4 0 1 0 0 0 4 0 2 13	Def 3 1 1 2 4 0 1 4 1 1 1 1 1	Tot 5 5 1 3 4 4 0 1 8 1 3 31 4 1	3 0 1 3 2 0 0	4 19 2 9 16 0 0	1 1 1 3 5 0 0 3	1 1 7 2 2 0 1	1 4 1 0 0 0 0	0 2 1 7 4 0 0 1 0	25 33 24 37 36 1 5 25
11 44 12 01 03 00 02 15 55 Tec Atte William	Burton, Joe Collier, Devon Brandt, Angus Cunningham, Jared Cunningham, Jared Cunningham, Jared Barton, Challe McShane, Kevin McShane, McShane, McShane McShane, McShane McShane, McShane M	f c g g g g g g g g g g g g g g g g g g	FG-FGA 2-7 8-11 1-3 3-9 6-20 0-0 0-0 4-7 2-3 26-60 id half: 13 id half: 6 in factor of the	FG-FGA 0-0 0-0 0-2 0-2 2-9 0-0 0-0 0-1 2-14 3-31 41: 3-31 45. m: C.J. Les on State),	0-0 3-5 0-0 3-5 2-2 0-0 0-0 0-2 0-0 8-14 9% Gai 5% Gai	Off 2 4 0 0 1 1 0 0 0 4 0 0 2 1 13 me:	Def 3 1 1 2 4 0 1 4 1 1 18 26-60 2-14	Tot 5 5 1 3 4 4 0 1 8 1 3 31 4 1	3 0 1 3 2 0 0 2 1 1 12	4 19 2 9 16 0 0 8 4	1 1 1 3 5 0 0 3 0	1 1 7 2 2 0 1 0 2	1 4 1 0 0 0 0 0 0 0	0 2 1 7 4 0 0 1 0 1 5	25 33 24 37 36 1 5 25 14 200 Deadball
11 44 12 01 03 00 02 15 55 55 Tect Williams	Burton, Joe Collier, Devon Brandt, Angus Conningham, Jared Starks, Ahmad McShane, Kevin Barton, Chale Moreland, Eric Todals FG Starks, Ahmad FG Starks, Ahmad FG Starks, Ahmad FG Starks, Fore FG Starks, Fore FG Starks, Fore FG Starks, FG Stark	f c g g g g g g g g g g g g g g g g g g	FG-FGA 2-7 8-11 1-3 3-9 6-20 0-0 0-0 4-7 2-3 26-60 dd half: 10 dhalf: 5 Pagano ltate-None. or round ament Tea ham (Oreg	FG-FGA 0-0 0-0 0-2 0-2 2-9 0-0 0-0 0-1 2-14 3-31 41: 3-5 0: 11 45.	0-0 3-5 0-0 3-5 2-2 0-0 0-0 0-2 0-0 8-14 9% Gai 5% Gai	Off 2 4 0 0 1 1 0 0 0 4 0 0 2 1 13 me:	Def 3 1 1 2 4 0 1 4 1 1 18 26-60 2-14	Tot 5 5 1 3 4 0 1 8 8 1 3 31 5 5	3 0 1 3 2 0 0 2 1 1 12	4 19 2 9 16 0 0 8 4	1 1 1 3 5 0 0 3 0 14	1 1 7 2 2 0 1 0 2	1 4 1 0 0 0 0 0 0 0	0 2 1 7 4 4 0 0 1 1 0 1 5 F	25 33 24 37 36 1 5 25 14 200 Deadball

EAST RUTHERFORD, N.J. - There was plenty of talk about Brad Tinsley's 15-foot jumper with 4.5 seconds left that gave No. 18 Vanderbilt a 64-62 victory over Oregon State in the championship game of the TicketCity Legends Classic at Izod Center.

There was even more about the defensive effort of the Commodores' Jeffery Taylor against Oregon State's Jared Cunningham, who had 35 and 37 points, respectively, in his previous two games. Cunningham finished with nine points on 3-for-9 shooting.

John Jenkins, Vanderbilt's top scorer at 23 points per game and the tournament MVP, finished with 14 points for the Commodores (4-1), who led by eight with 10:10 to play. Taylor added 13 points and Tinsley had nine

Devon Collier had 19 points for the Beavers (4-1), while Ahmad Starks added 16.

Vanderbilt, especially Taylor, did an outstanding defensive job on Cunningham, who had two points in the second half. The junior guard scored 35 points against Hofstra and 37 in a semifinal win over Texas, but he just couldn't get open looks against Vanderbilt.

That included the game's final play, when Cunningham drove to the basket as time ran out but Taylor stayed with him and the ball didn't even hit the rim. The Oregon State bench was yelling for a foul, but replays showed it was a clean play by Taylor.

Notes

- ★ Vanderbilt claimed its third preseason tournament title in the last five years the Commodores won the 2007 South Padre Island Invitational and the 2008 Cancun Challenge.
- \bigstar $\,$ VU moved to 2-0 on the season against the two Pac 12 Oregon schools.
- ★ Vanderbilt now leads the series over Oregon State, 1-0.
- ★ The Commodores outrebounded the Beavers, 33-31.
- \star VU committed a season-high 22 turnovers in the win.

Game 6 • Nov. 25, 2011	
Monmouth73	3
at Vanderbilt95)

| Monmouth 73 - 0.6 | Total 3 Pir | Rebounds | Resources | Response | Resources | Resource

Nashville, Tenn. (Memorial Gym)

| A Description | A Descriptio



NASHVILLE - John Jenkins scored 18 points, and Jeffery Taylor and Brad Tinsley each added 16 to help Vanderbilt beat Monmouth 95-73 after letting a 26-point lead get whittled down to 11 before finishing off the game.

"I feel like we really got outworked, out-toughed, outplayed and we won because we have superior talent and superior players, size, strength and athleticism, skill," Stallings said. "But we lost the fight portion of the game tonight, and that's disappointing."

The game pitted Stallings against his former assistant King Rice in his first season as Monmouth's head coach. Stallings said it looks like the Hawks are buying into Rice's message of how he wants them to play.

"I'm happy for him," Stallings said. "He's been having a hard time getting his team to play hard as hard as he wants them to."

The Commodores already are without starting center Festus Ezeli due to a sprained knee, and Steve Tchiengang sat with concussion-like symptoms after being hit in the face Monday night against Oregon State in winning the TicketCity Legends Classic in New Jersey.

The Commodores (5-1) didn't need him on a hotshooting night where they trailed only off the opening bucket. Josh Henderson and Dai-Jon Parker had a career-high 10 points each.

This easily was the toughest game yet for the Hawks (0-6). Jesse Steele scored 25 points, Ed Waite had 15 before fouling out, and Austin Tillotson 11.

- ★ The Commodores shot a season-high 57.1% from the floor and 44.0% from beyond-the-arc against Monmouth
- ★ Vanderbilt outscored Monmouth, 36-28 in points in the paint, 12-6 in second-chance points, and 34-11 in bench points.
- ★ The Commodores led by as many as 26 points in the game.
- ★ Five players scored in double figures for Vanderbilt – Jenkins (18), Tinsley (16), Taylor (16), Parker (10), and Henderson (10).



Game 7 • Nov. 28, 2011 Xavier...... 82 at Vanderbilt (OT)......70

Xavier 82 • 5-0														
Author OZ - U-U		Total	3-Ptr		Rel	boun	ds							
⇔ Plaver		FG-FG	A FG-FGA	FT-FTA		Def		PF	TP	Α	то	Blk	Sti	Mi
os WELLS, Dezmine	f	1-4	0-1	5-6	3	3	6	3	7	0	3	0	0	2
MALKER, Andre	f	3-11	0-0	0-0	4	10	14	1	6	1	1	0	0	4
32 FREASE, Kenny	c	3-4	0-0	0-4	2	2	4	4	6	2	4	- 1	0	2
to LYONS, Mark	g	7-18	2-6	3-3	0	4	4	2	19	0	- 1	0	4	40
52 HOLLOWAY, Tu	g	6-20	3-5	9-10	2	3	5	- 1	24	4	- 1	0	3	4
oo DAVIS, Dee		0-2	0-1	0-0	1	- 1	2	1	0	- 1	- 1	0	1	
04 TAYLOR, Travis		4-7	0-0	3-4	5	2	7	2	- 11	0	0	- 1	0	2
12 REDFORD, Brad		1-1	1-1	0-0	0	0	0	0	3	0	0	0	0	
20 MARTIN, Justin		2-4	0-1	0-0	1	3	4	2	4	0	2	-1	0	- 1
21 ROBINSON, Jeff		1-3	0-0	0-0	5	0	6	1	2	0	0	- 1	0	
Team Totals		28-74	6-15	20-27	25	29	54	17	82	8	15	4	8	22
										_			-	22
FG % 1st Half: 13-38 34.2%		nd half:			3-6		50.09		Game:			37.89		Dead
3FG % 1st Half: 0-5 0.0% FT % 1st Half: 3-6 50.0%		nd half: nd half:	4-6 66. 9-13 69.		2-4 8-8		50.09		Game: Game:			40.09 74.19		bebos 4
			3-Ptr A FG-FGA		Off	boun Def	Tot		TP			Blk	Sti	
S GOULBOURNE, Lance	f	FG-FG 8-17	A FG-FGA 1-4	1-2	Off 2	Def 5	Tot 7	2	18	1	2	2	1	3
GOULBOURNE, Lance TCHIENGANG, Steve	f	FG-FG 8-17 1-1	1-4 1-1	1-2 0-0	2	Def 5 3	Tot 7 4	2	18	1 2	2 2	2 2	1	3
GOULBOURNE, Lance TCHIENGANG, Steve TAYLOR, Jeffery	f	8-17 1-1 6-11	1-4 1-1 1-2	1-2 0-0 5-6	2 1	5 3 4	7 4 5	2 5 2	18 3 18	2 2	2 2 3	2 2 2	1 1 0	3 2 4
GOULBOURNE, Lance TCHIENGANG, Steve TAYLOR, Jeffery TINSLEY, Brad	f f	8-17 1-1 6-11 2-9	1-4 1-1 1-2 0-4	1-2 0-0 5-6 0-0	2 1 1 0	5 3 4 2	7 4 5	2 5 2 0	18 3 18 4	1 2 2 7	2 3 4	2 2 2 0	1 0 2	0 0 4 0
GOULBOURNE, Lance TCHIENGANG, Steve TAYLOR, Jeffery TINSLEY, Brad JENKINS, John	f	8-17 1-1 6-11 2-9 8-18	A FG-FGA 1-4 1-1 1-2 0-4 4-9	1-2 0-0 5-6 0-0 0-0	2 1 1 0 2	5 3 4 2 5	Tot 7 4 5 2 7	2 5 2 0 3	18 3 18 4 20	1 2 2 7 0	2 3 4 3	2 2 2 0 2	1 0 2 2	3 4 5 4
GOULBOURNE, Lance TCHIENGANG, Steve TAYLOR, Jeffery TINSLEY, Brad JENKINS, John JOHNSON, Kedren	f f	8-17 1-1 6-11 2-9 8-18 0-2	A FG-FGA 1-4 1-1 1-2 0-4 4-9 0-1	1-2 0-0 5-6 0-0 0-0 2-2	2 1 1 0 2 0	5 3 4 2 5	7 4 5 2 7	2 5 2 0 3	18 3 18 4 20 2	1 2 2 7 0 3	2 2 3 4 3	2 2 2 0 2	1 0 2 2 1	3 4 3 4
GOULBOURNE, Lance TCHIENGANG, Steve TAYLOR, Jeffery TINSLEY, Brad JENKINS, John JOHNSON, Kedren FULLER, Kyle	f f	8-17 1-1 6-11 2-9 8-18 0-2 0-0	A FG-FGA 1-4 1-1 1-2 0-4 4-9 0-1 0-0	1-2 0-0 5-6 0-0 0-0 2-2 0-0	0ff 2 1 1 0 2 0 0	5 3 4 2 5 2	Tot 7 4 5 2 7 2	2 5 2 0 3 1	18 3 18 4 20 2	1 2 2 7 0 3 0	2 2 3 4 3 1	2 2 2 0 2 0 0	1 0 2 2 1 0	3 4
GOULBOURNE, Lance GOULBOURNE, Lance TOHIENGANG, Steve TAYLOR, Jeffery TINSLEY, Brad JENKINS, John JOHNSON, Kedren FULLER, Kyle PARKER, Dai-Jon	f f	8-17 1-1 6-11 2-9 8-18 0-2 0-0 0-0	1-4 1-1 1-2 0-4 4-9 0-1 0-0 0-0	1-2 0-0 5-6 0-0 0-0 2-2 0-0	0ff 2 1 1 0 2 0 0 0	5 3 4 2 5 2 0 0	7 4 5 2 7 2 0 0	2 5 2 0 3 1 2 2	18 3 18 4 20 2 0	1 2 2 7 0 3 0	2 3 4 3 1 1	2 2 2 0 2 0 0 1	1 0 2 2 1 0 0	3 2 4 3 4
GOULBOURNE, Lance TOHIENGANG, Steve TAYLOR, Jeffery TINSLEY, Brad JOHNSON, Kedren JUHNSON, Kedren HENDERSON, Josh	f f	8-17 1-1 6-11 2-9 8-18 0-2 0-0 0-0 1-4	A FG-FGA 1-4 1-1 1-2 0-4 4-9 0-1 0-0 0-0	1-2 0-0 5-6 0-0 0-0 2-2 0-0 0-0 1-2	0ff 2 1 1 0 2 0 0 0	5 3 4 2 5 2 0 0	7 4 5 2 7 2 0 0	2 5 2 0 3 1 2 2	18 3 18 4 20 2 0 0 3	1 2 2 7 0 3 0 0	2 3 4 3 1 1 1 0	2 2 2 0 2 0 0 1	1 0 2 2 1 0 0 0	3 2 4 3 4
GOULBOURNE, Lance TCHIENGANG, Steve TAYLOR, Jeffery TINSLEY, Brad JENKINS, John JOHNSON, Kedren FULLER, Kyle PARKER, Dai-Jon HENDERSON, Josh ODOM, Rod	f f	8-17 1-1 6-11 2-9 8-18 0-2 0-0 0-0	1-4 1-1 1-2 0-4 4-9 0-1 0-0 0-0	1-2 0-0 5-6 0-0 0-0 2-2 0-0	0ff 2 1 1 0 2 0 0 0	5 3 4 2 5 2 0 0	Tot 7 4 5 2 7 2 0 0 2 1	2 5 2 0 3 1 2 2	18 3 18 4 20 2 0	1 2 2 7 0 3 0	2 3 4 3 1 1	2 2 2 0 2 0 0 1	1 0 2 2 1 0 0	3 2 4 3 4
GOULBOURNE, Lance TCHIENGANG, Steve TAYLOR, Jeffery TINSLEY, Brad JOHNSON, Kedren JOHNSON, Kedren FULLER, Kyle PARKER, Dai-Jon HENDERSON, Josh	f f	8-17 1-1 6-11 2-9 8-18 0-2 0-0 0-0 1-4	1-4 1-1 1-2 0-4 4-9 0-1 0-0 0-0 0-0	1-2 0-0 5-6 0-0 0-0 2-2 0-0 0-0 1-2	0ff 2 1 1 0 2 0 0 0 1 1	5 3 4 2 5 2 0 0	7 4 5 2 7 2 0 0	2 5 2 0 3 1 2 2 2	18 3 18 4 20 2 0 0 3	1 2 2 7 0 3 0 0	2 3 4 3 1 1 1 0	2 2 2 0 2 0 0 1	1 0 2 2 1 0 0 0	3 4 3 4
25 GOULBOURNE, Lance 25 TCHIENGANG, Steve 26 TAYLOR, Jeffery 26 TRISLEY, Brad 27 JENKINS, John 27 JOHNSON, Kedren 27 JOHNSON, Kyde 28 PARKER, Dai-Jon 28 HENDERSON, Josh 29 GODM, Rod 20 Teatm 30 Totals	f f g g	8-17 1-1 6-11 2-9 8-18 0-2 0-0 0-0 1-4 1-2	A FG-FGA 1-4 1-1 1-2 0-4 4-9 0-1 0-0 0-0 0-0 0-1	1-2 0-0 5-6 0-0 0-0 2-2 0-0 0-0 1-2 0-0	0ff 2 1 1 0 2 0 0 0 1 1 1 9	5 3 4 2 5 2 0 0 1 0 2	Tot 7 4 5 2 7 2 0 0 2 1 3	2 5 2 0 3 1 2 2 2 1	18 3 18 4 20 2 0 0 3 2	1 2 2 7 0 3 0 0 1 0	2 3 4 3 1 1 1 0 1	2 2 2 0 2 0 0 1 0 1	1 1 0 2 2 1 0 0 0 0	3 2 4 3 4
COULBOURNE, Lance COULBOURNE, Lance COULBOURNE, Lance COULBOURNE, Lance COULBOURNE, Leffery COULBOURNE, Leffery COULBOURNE, Leffery COULBOURNE, Leffery COULBOURNE, Leffery COULBOURNE, Leffery COULBOURNE, Lance	f f g g	8-17 1-1 6-11 2-9 8-18 0-2 0-0 0-0 1-4 1-2	1-4 1-1 1-2 0-4 4-9 0-1 0-0 0-0 0-0	1-2 0-0 5-6 0-0 0-0 2-2 0-0 1-2 0-0 9-12	0ff 2 1 1 0 2 0 0 0 1 1 1	Def 5 3 4 2 5 2 0 0 1 0 2 2	Tot 7 4 5 2 7 2 0 0 2 1 3	2 5 2 0 3 1 2 2 2 1	18 3 18 4 20 2 0 0 3 2	1 2 2 7 0 3 0 0 1 0	2 2 3 4 3 1 1 1 0 1	2 2 2 0 2 0 0 1	1 1 0 2 2 1 0 0 0 0	3 2 4 4 3 4 4 1 1 1 22 Dead Nebos
22 GOULBOURNE, Lance 25 TCHIENGRAM, Steve 45 TAYLOR, Jeffery 15 TINSLEY, Brad 25 JERKINS, John 25 JOHNSON, Kedren 16 FULLER, Kyle 36 PARKER, Dal-Joh 60 DDM, Rod Team Totals 50 No. 18 Jeffery 16 Jeffery 17 Totals 51 Totals 52 No. 18 Jeffery 53 Sept. 18 Jeffery 54 Sept. 18 Jeffery 55 No. 18 Jeffery 56 No. 18 Jeffery 57 Jeffery 58 Jef	f f g g	8-17 1-1 6-11 2-9 8-18 0-2 0-0 0-0 1-4 1-2	A FG-FGA 1-4 1-1 1-2 0-4 4-9 0-1 0-0 0-0 0-1 1 7-22 13-23 56	1-2 0-0 5-6 0-0 0-0 2-2 0-0 0-0 1-2 0-0 9-12	0ff 2 1 1 0 2 0 0 0 1 1 1 1 9	Def 5 3 4 2 5 2 0 0 1 0 2 2 4	Tot 7 4 5 2 7 2 0 0 0 2 1 3 33 33	2 5 2 0 3 1 2 2 2 1	18 3 18 4 20 2 0 0 3 2 70	1 2 2 7 0 3 0 0 1 0	2 2 3 4 3 1 1 1 0 1	2 2 2 0 2 0 0 1 0 1	1 1 0 2 2 2 1 0 0 0 0	3 2 4 4 3 4 4 1 1 1 222 Dead
22 GOULBOURNE Lance 23 TOHLBE(MRX, Sleve 45 TAYLOR, Jeffery 46 TAYLOR, Jeffery 47 TAYLOR, Jeffery 47 TINSLEY, Brid 42 JENKINS, John 48 TAYLOR, Jeffery 48 TAYLOR, Jef	f f g g g	FG-FG 8-17 1-1 6-11 2-9 8-18 0-2 0-0 0-0 1-4 1-2 27-64 d half: ed half:	A FG-FGA 1-4 1-1 1-2 0-4 4-9 0-1 0-0 0-0 0-1 17-22 13-23 58.	1-2 0-0 5-6 0-0 0-0 2-2 0-0 0-0 1-2 0-0 9-12	0ff 2 1 1 0 2 0 0 0 1 1 1 1 9	Def 5 3 4 2 5 2 0 0 1 0 2 2 4	Tot 7 4 5 2 7 2 0 0 0 2 1 3 33	2 5 2 0 3 1 2 2 2 1	18 3 18 4 20 2 0 0 3 2 70 Game:	1 2 2 7 0 3 0 0 1 0	2 2 3 4 3 1 1 1 0 1	2 2 2 0 2 0 0 1 0 1 1 10 42.29 31.89	1 1 0 2 2 2 1 0 0 0 0	3 2 4 3 4 1 1 1
22 GOULBOURNE Lance 23 GOULBOURNE Lance 24 TAYLOR, Jeffery 25 TINSLEY, Brad 25 JENKINS, John 25 JOHNSON, Kedren 25 JOHNSON, Kedren 26 JOHNSON, Kedren 26 JOHNSON, Josh 26 JOHNSON, Josh 26 JOHNSON, Josh 26 JOHNSON, Josh 27 JOHNSON, Josh 27 JOHNSON, JOSh 27 JOHNSON, JOSh 28 JOHNSON, JOSh 27 JOHNSON,	f f g g g	FG-FG 8-17 1-1 6-11 2-9 8-18 0-2 0-0 0-0 1-4 1-2 27-64 d half: ad half:	A FG-FGA 1-4 1-1 1-2 0-4 4-9 0-1 0-0 0-0 0-1 17-22 13-23 58.	1-2 0-0 5-6 0-0 0-0 2-2 0-0 0-0 1-2 0-0 9-12	0ff 2 1 1 0 2 0 0 0 1 1 1 1 9	Def 5 3 4 2 5 2 0 0 1 0 2 2 4	Tot 7 4 5 2 7 2 0 0 0 2 1 3 33	2 5 2 0 3 1 2 2 2 1	18 3 18 4 20 2 0 0 3 2 70 Game:	1 2 2 7 0 3 0 0 1 0	2 2 3 4 3 1 1 1 0 1	2 2 2 0 2 0 0 1 0 1 1 10 42.29 31.89	1 1 0 2 2 2 1 0 0 0 0	3 2 4 3 4 1 1 1
25 GOULBOURNE, Lance TOHLBEAGNAS, Sieve TAYLOR, Jeffery TNISLEY, Brad JENNINS, John JENNINS, John PREMERSON, Josh ODM, Rod Team Totals	f f g g g	FG-FG 8-17 1-1 6-11 2-9 8-18 0-2 0-0 0-0 1-4 1-2 27-64 d half: ad half:	A FG-FGA 1-4 1-1 1-2 0-4 4-9 0-1 0-0 0-0 0-1 17-22 13-23 58.	1-2 0-0 5-6 0-0 0-0 2-2 0-0 0-0 1-2 0-0 9-12	0ff 2 1 1 0 2 0 0 0 1 1 1 1 9	Def 5 3 4 2 5 2 0 0 1 0 2 2 4	Tot 7 4 5 2 7 2 0 0 0 2 1 3 33	2 5 2 0 3 1 2 2 2 1	18 3 18 4 20 2 0 0 3 2 70 Game:	1 2 2 7 0 3 0 0 1 0	2 2 3 4 3 1 1 1 0 1	2 2 2 0 2 0 0 1 0 1 1 10 42.29 31.89	1 1 0 2 2 2 1 0 0 0 0	3 2 4 3 4 1 1 1
25 GOULBOURNE, Lance TOHLBMSANG, Sleve 15 TAYLOR, Jeffrey 17 TAYLOR, Jeffrey 17 TAYLOR, Jeffrey 17 TAYLOR, Jeffrey 18 TAYLOR, Jeffrey 18 TAYLOR, Jeffrey 18 JOHNSON, Kedren 18 JOHNSON, Kedren 18 JOHNSON, Kedren 18 JOHNSON, Josh 18 GOOM, Rod 17 TAYLOR, TAYLOR 18 JOHNSON, Josh 18 GOOM, Rod 18 JOHNSON, Josh 18 JOHNSON, JOH	f f g g g	FG-FG 8-17 1-1 6-11 2-9 8-18 0-2 0-0 0-0 1-4 1-2 27-64 and half: add half: add son one.	A FG-FGA 1-4 1-1 1-2 0-4 4-9 0-1 0-0 0-0 0-1 17-22 13-23 58.	1-2 0-0 5-6 0-0 0-0 2-2 0-0 0-0 1-2 0-0 9-12	0ff 2 1 1 0 2 0 0 0 1 1 1 1 9	Def 5 3 4 2 5 2 0 0 0 1 0 2 24	Tot 7 4 5 2 7 2 0 0 2 1 3 3 3 3 3 0 0.00 0.00 0.00 0.00 0.00	2 5 2 0 3 1 2 2 2 2 1	18 3 18 4 20 2 0 0 3 3 2 70 Game: Game:	1 2 2 7 0 3 0 0 1 0 1 6 27-4 7-2 9-1	2 2 3 4 3 1 1 1 1 0 1 1 1 8 3 4 2 2 2 2	2 2 2 2 0 0 1 0 1 1 10 42.29 75.09	1 1 0 0 2 2 1 0 0 0 0 7	3 2 4 3 4 1 1 1
00	f f f g g g g g g g g g g g g g g g g g	FG-FG 8-17 1-1 6-11 2-9 8-18 0-2 0-0 1-4 1-2 27-64 id half: ind half: ind half:	A FG-FGA 1-4 1-1 1-2 0-4 4-9 0-1 0-0 0-0 0-1 1 7-22 13-23 56 4-8 50 2-2 100	1-2 0-0 5-6 0-0 0-0 2-2 0-0 0-0 1-2 0-0 9-12	0ff 2 1 1 0 2 0 0 0 1 1 1 1 9	Def 5 3 4 2 5 2 0 0 1 0 2 2 4	Tot 7 4 5 2 7 2 0 0 2 1 3 3 3 3 3 0 0.00 0.00 0.00 0.00 0.00	2 5 2 0 3 1 2 2 2 1 2 1 20	18 3 18 4 20 2 0 0 3 3 2 70 Game: Game:	1 2 2 7 0 3 0 0 1 0 16 274 7-2 9-1	2 2 3 4 3 1 1 1 0 1 1 18 84 2 2 2	2 2 2 2 0 0 1 0 1 1 10 42.29 75.09	1 1 0 2 2 2 1 0 0 0 0 7 7 6 6 7	Dead Sebos

NASHVILLE - The Xavier Musketeers have lots of experience. They also have experienced guards in senior Tu Holloway and junior Mark Lyons.

They sure know how to take over a game at the

Holloway scored 10 of his 24 points in overtime after I yons tied it up in the final seconds of regulation and No. 11 Xavier rallied from 10 down to beat 20thranked Vanderbilt 82-70.

Xavier trailed by as much as 10. The Musketeers scored the final four points of regulation, including Lyons' short jumper with 6.5 seconds left to force overtime. Wells hit two free throws, and Holloway knocked down two 3-pointers to cap a 12-0 run ending with 2:27 remaining in overtime that put Xavier up 74-66

John Jenkins led Vanderbilt with 20 points. Lance Goulbourne and Jeffery Taylor had 18 apiece. The Commodores went cold after Jenkins' 3 with 3:56 left put Vandy up 66-62. They didn't score again until Jenkins' jumper with 2:17 left in overtime, but coach Kevin Stallings was more disappointed in his Commodores turning the ball over 18 times.

Turnovers are generally careless or selfish," Stallings said. "Neither of those has anything to do with the other team."

- ★ Vanderbilt played its first overtime game of the season against Xavier - VU played three in 2010-11, and was 0-3 in those games.
- ★ The Commodores were outrebounded, 54-33, and outscored 15-9 in second-chance points.
- ★ Xavier shot 37.8% from the floor. Vanderbilt's best defensive performance of the season.
- ★ XU (20-27) shot 15 more free throws than Vanderbilt (9-12).
- ★ Former four-year Vanderbilt player Andre Walker, now a graduate student at Xavier, had a career-high 14 rebounds.
- ★ Jenkins (20), Goulbourne (18), and Taylor (18) were the only VU players in double figures - the next highest scorer was Brad Tinsley with four points.
- Tinsley had a season-high seven assists.
- Goulbourne's 18 points tied a career high.

daille 0 • Dec. 2, 2011	
Vanderbilt	60
at Louisville (OT)	62
Louisville, Ky. (KFC Yum! Center)	

Cama 9 a Dag 2 2011

				Total	3-Ptr			boun								
**	Player					FT-FTA			Tot		TP			Blk	Sti	Mir
05	GOULBOURNE, La		f	2-4	0-1	7-12	2	6	8	3	11	0	- 1	- 1	- 1	41
33	TCHIENGANG, Ster		f	0-1	0-1	1-2	0	5	5	3	- 1	- 1	- 1	- 1	- 1	40-
44	TAYLOR, Jeffery		f	4-11	3-7	0-2	3	3	6	3	11	2	5	0	4	41
01	TINSLEY, Brad		9	2-9	2-4	2-4	0	3	3	-1	8	5	4	0	0	40
23	JENKINS, John		a	9-15	5-11	4-4	0	2	2	2	27	- 1	2	0	0	41
02	JOHNSON, Kedren		Ц	0-0	0-0	0-0	0	- 1	- 1	0	0	0	3	0	0	8
24	PARKER, Dai-Jon			0-1	0-1	0-0	0	- 1	_1	0	0	-1	0	0	0	4
45	ODOM, Rod		Н	1-3	0-1	0-0	1 2	1	2	2	2	0	0	0	- 1	10
	Team Totals		-	18-44	10-26	14-24	- 8	23			60	10	18	2	7	225
	lotais		U	18-44	10-26	14-24	8	23	31	14	60	10	18	2	7	225
					15 53.		1-4		25.09			18-		40.93		Deadb
					1-8 50. 10 40		7.5		50.09 87.59		Game:			38.59		lebour 5
	FT % 1st Half: 3-6	50.0%	201	dhalf: 4	-10 40.	0% 01:	7-8		87.55		Game:	14-	24	58.3		-
Lo	uisville 62 • 7-0															
				Total	3-Ptr		Rei	boun	ds							
	Player		П	FG-FGA	FG-FGA	ET.ETA	Off	Def	Tot	PF	TP		TO	Blk	Sti	Min
14	KURIC. Kvle		f	6-11	3-7	0-0	1	4	5	4	15	0	7	0	1	43
34	BEHANAN, Chane		f	5.12	1.2	3-3	4	6	10	4	14	0	1	1	2	20
90	DIENG, Gorqui		c	3-5	0.0	1.2	3	- 5	8	1	7	3	2	2	- 1	38
03	SIVA. Peyton		q	6-11	0-4	2-4	2	5	7	3	14	5	4	0	1	40
25	SMITH, Chris		ă	2-8	1-3	0-0	- 1	0	1	- 1	5	- 1	- 1	0	- 1	31
01	NUNEZ, Angel		1	0-1	0-1	0-0	0	0	0	0	0	0	0	0	0	0+
22	SMITH, Russ		П	1-7	0-1	0-0	0	0	0	- 5	2	4	0	0	- 1	23
15	HENDERSON, Tim			0-0	0-0	0-0	0	0	0	0	0	0	0	0	0	- 2
21	SWOPSHIRE, Jared	i		2-5	0-2	1-2	2	2	4	0	5	0	0	0	0	19
	Team						- 1	- 1	2				- 1			
	Totals		П	25-60	5-20	7-11	14	23	37	18	62	13	16	3	7	225
	FG % 1st Half: 11,26	42.3%	20	dhalf 10	1.28 35	7% OT:	4.6		66.79	6	Game	25.1	an.	41.79	6 1	Seath
3					I-9 11. L7 57		1-2		50.09		Game:	5-2		25.09		leboun 2

LOUISVILLE - John Jenkins twice gave Vanderbilt leads late. The 20th-ranked Commodores found a way to lose them both.

Jenkins scored 27 points, but Peyton Siva drove through the middle of Vanderbilt's defense for a layup with 1.4 seconds left to rally No. 6 Louisville over the Commodores 62-60 in overtime

Jenkins finished 9 of 15 from the field and 5 of 11 from 3-point range as the Commodores (5-3) took a nine-point lead midway through the second half and a five-point lead in overtime. They couldn't hold on to

Jenkins' jumper gave the Commodores a 43-34 lead, but Jeffery Taylor made a steal and missed a layup that would've pushed it to double digits.

Louisville answered with a 13-4 run that ended with Chane Behanan's steal and slam that tied it with 2:28 left. With the game tied again in the closing seconds, Siva wound the clock down near halfcourt, then drove into the lane around Taylor and found Behanan down low

Behanan took the ball to the floor once to slice across the lane, but missed the shot off the backboard and rim and slumped down in frustration at failing to

Jenkins scored the first five points of overtime, but Louisville rallied again.

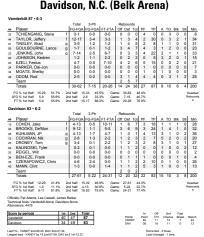
Behanan answered with a three-point play. After the two teams traded a pair of free throws, Kyle Kuric, who finished with 15 points, hit a 3-pointer that gave Louisville a 58-57 lead.

Brad Tinsley tied it with a free throw before Kuric hit a jumper that set up the final sequence when Jenkins hit two free throws and Siva easily passed Lance Goulbourne down the lane, hitting a finger-roll lavup with 1.4 seconds left.

Notes

- The loss was Vanderbilt's second consecutive overtime defeat after falling to Xavier earlier in the week in overtime, 82-70, and the fifth straight overtime loss dating back to the beginning of the 2010-11 campaign.
- ★ John Jenkins led the Commodores with 27 points, his fourth 20-point game of the season and 24th of his

Game 9 • Dec. 7, 2011	
Vanderbilt	87
at Davidson	83
Danisla N.O. (Dalla A	



DAVIDSON, N.C. - Vanderbilt center Festus Ezeli came to Coach Kevin Stallings during warmups and told him he was ready to play.

And Stallings is glad he did.

In his first game this season, the 6-foot-11 center scored 15 points in 21 minutes, and Jeffery Taylor scored a career-high 30 points as the Commodores withstood a furious rally to beat Davidson 87-83 at Belk Arena

"At the shoot-around he didn't look good," Stallings said. "He had looked better in practice (Tuesday), but I had pretty much decided I wasn't going to play him. He came to me before the game and said, 'Don't hesitate to put me in.' I said, 'Are you sure?' And he said. 'I'm positive.'

Ezeli didn't start but entered the game early after Steve Tchiengang got in early foul trouble and was a huge presence inside with six rebounds and two blocked shots before fouling out in the final seconds. Ezeli missed the first six games of the season after being suspended by the university for accepting meals and a hotel room from a booster, and two more because of a right knee injury.

John Jenkins had 22 points for the Commodores

De'Mon Brooks led Davidson (6-2) with 24 points, 18 in the second half.

Ezeli sprained two ligaments in his knee six weeks ago, but said he's getting close to 100 percent.

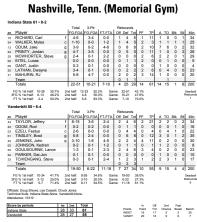
"It feels great," Ezeli said of his knee. "I have been itching to play for a while, and so it was good to be back out there with these guys. That's why I'm here. I've felt a little useless on the side."

Taylor topped his previous career-high of 27 by converting 12 of 17 shots , many of those on driving lavups.

- Vanderbilt moved to 1-1 in true road games in 2011-12.
- ★ Taylor also made a career-high 12 field goals.
- ★ Jenkins scored 22 points, his fifth 20+-point game of the season and 40th consecutive game in double
- VU moved to 6-0 on the season when outrebounding their opponent.



2011-12 RECAPS



NASHVILLE - Indiana State studied how Cleveland State guarded John Jenkins back in November. Then coach Greg Lansing put Steve McWhorter on Vanderbilt's best player, as he usually does with any opponent.

McWhorter held the Southeastern Conference's top scorer to a season-low 11 points and the sophomore guard hit two free throws with 3:32 left to put Indiana State ahead for good as the Sycamores upset No. 25 Vanderbilt 61-55 for their first win over a ranked team since 2006.

Indiana State (8-2) earned its fifth win in 12 games against SEC teams and first since beating Vanderbilt on Dec. 22, 1984, in Terre Haute. The Sycamores are off to their best start since opening 8-1 in 2005-06, and Lansing called this a big win for his program.

RJ Mahurin had a career-high 14 points off the bench, and Carl Richard and Jordan Printy each finished with 11. Jake Odum added 10 for the Sycamores, whose last win over a ranked team came on their own court against No. 14 Butler on Dec. 12, 2006.

Vanderbilt (6-4) lost its third non-conference game at home this season, with Cleveland State being the first. That's the most since the 1977-78 season.

Looking rusty, Vanderbilt fell behind by 12 early. The Commodores scored only once after Lance Goulbourne's three-point play with 6:32 left, and Jeffery Taylor's layup with 53.2 seconds remaining just wasn't enough.

Taylor finished with 21 points and Brad Tinsley had 12. Taylor had no answer for why the Commodores couldn't hold onto the lead.

"We're going to have to figure it out. It can't keep going like this," he said. "We're a much better team than we're playing right now."

Notes

- ★ The Commodores dropped their third home nonconference game of the season.
- ★ Vanderbilt was outscored 16-2 in the last 6:31 of the game.
- ★ Vanderbilt shot 38.0% from the field. VU is 0-2 this season when shooting less than 40%. They also shot 27.3% in 3FG to Indiana State's 47.6%. The Commodores are 0-2 when shooting less than 30% from 3.

Game 11 • Dec. 19, 2011	
Longwood	71
at Vanderbilt	99
Nashville, Tenn. (Memorial Gym)	

			Total	3-Ptr			boun								
**	Player	_			FT-FTA		Def			TP		TO	Blk	Sti	Min
22	van der Kooij, Jan	f	3-7	0-3	0-0	0	3	3	- 1	6	- 1	2	0	0	25
04	Carter, Antwan	c	9-17	2-3	0-0	2	8	10	4	20	0	4	0	0	31
01		Я	3-6	1-1	4-4	0	0	0	3	11	5	- 5	0	0	34
02		g	1-7	0-3	0-0	1	2	3	0	2	3	2	0	0	26
12		g	7-10	6-8	0-0	0	4	4	4	20	2	- 1	- 1	1	30
03	Taylor, Anthony		1-3	0-0	0-0	1	- 1	2	2	2	0	- 1	0	0	6
10	Shockley, Stephen		0-0	0-0	0-0	0	0	0	0	0	0	0	0	0	- 1
13	Robinson, David		1-4	0-1	5-6	1	2	3	2	7	2	0	0	1	21
21	Parker, Mark		1-2	1-1	0-0	1	0	- 1	1	3	0	2	0	0	9
44	Havenstein, Jeff		0-3	0-0	0-0	0	- 1	- 1	1	0	- 1	2	1	0	17
	Team					2	3	- 5							
	Totals		26-59	10-20	9-10	8	24	32	18	71	14	19	2	2	200
	FG % 1st Haif: 6-13 48.2% FT % 1st Haif: 5-6 83.3% inderbilt 99 • 7-4		d half: 4	-7 57. -4 100		me:		9	0.0%						tebound 1
			Total	3-Ptr			boun								
**	Player		FG-FGA	FG-FGA	FT-FTA	Off	Def	Tot	PF	TP	_A	TO	Blk	Sti	Min
05	GOULBOURNE, Lance	f	7-10	1-2	0-0	- 3	7	10	1	15	2	0	2	1	29
33	TCHIENGANG, Steve	f	3-7	0-1	1-2	1	3	4	2	7	0	0	0	1	25
44	TAYLOR, Jeffery	f	12-14	2.2	3.5	3	2	- 6	0	29	0	1	0	1	23
01	TINSLEY, Brad	a	3.6	3.5	3.3	1	2	3	1	12	3	2	0	2	26
23		a	6-14	3.9	4.5	0	0	0	3	19	2	0	0	2	29
02	JOHNSON, Kedren	^	2.5	1.3	1.1	0	0	0	0	6	2	2	0	1	10
11	FULLER. Kyle		1.5	0.2	3.5	0	2	2	0	- 5	1	0	0	2	9
12	SMART, Jordan		1.1	1.1	0-0	0	1	1	1	3	0	0	0	0	4
14	NOLL. Aaron		0-1	0-0	0-0	1	ò	- 1	0	0	0	0	0	0	1
24	PARKER, Dai-Jon		0-4	0-1	0.0	0	1	1	0	0	1	0	0	0	15
34	MOATS, Shelby		0-1	0-1	0-0	0	ò	ó	0	ő	- 1	0	0	0	- 5
35	SIAKAM. James		0-0	0.0	0-0	0	0	0	0	0	0	1	0	0	5
45	ODOM, Rod		1-3	1-2	0-0	2	2	4	2	3	1	à	0	1	19
~	Team		1-0	112	0-0	2	5	7	-	-				-1	10
_	Totals	-	36-71	12-29	15-21	13	25	38	10	99	13	10	2	11	200
										201		.0	- 2		200
	FG % 1st Half: 20-38 52.6% FG % 1st Half: 7-14 50.0% FT % 1st Half: 5-6 83.3%	21	id half: 16 id half: 5 id half: 10	15 33	3% Gar		36-71 12-29 15-21	4	3.7% 1.4% 1.4%						Deadba Rebound 4
		n.	herts												
Tec	ials: Gary Maxwell, Mike Kits, Mike mical fouls: Longwood-None. Vande ndance: 12886														
Ted Atte	mical fouls: Longwood-None. Vande ndance: 12886	arbi	It-None.	stal					In			2nd			
Ted Atte	mical fouls: Longwood-None, Vande	t	It-None.	otal 71			Point		In Paint 22	O TA		2nd Chanco		uk	Bench 12

NASHVILLE - Jeffery Taylor scored 18 of his 29 points in the first half, and the Vanderbilt Commodores rebounded hours after dropping out of the Top 25 rankings by beating Longwood 99-71.

The Commodores (7-4) fell out of the 25th spot nationally after starting a three-game homestand by losing to Indiana State. That was their first game in 10 days due to exams so spread out that coach Kevin Stallings had trouble holding scheduled practices or having all Commodores on hand.

They needed the chance to just play, and they got that against a team that just finished moving up to Division I in 2007. John Jenkins scored 19 points for Vanderbilt. Lance Goulbourne added 15 and Brad Tinsley 12. Nine Commodores scored at least three points.

Antwan Carter and Tristan Carey each scored 20 points to lead Longwood (4-7). Jeremiah Bowman added 11.

The Lancers led only once on a 3-pointer by Bowman. Jenkins hit a jumper, starting an 11-2 run by Vanderbilt that put the Commodores in control for the rest of the game. Vandy hit four of its first five 3s and finished 12 of 29 beyond the arc.

Notes

- ★ Vanderbilt scored a season-high 99 points vs. Longwood. This is the second game of the season where the Commodores have scored 95 points. The previous game of at least 95 points--against Monmouth (11/25/11).
- ★ The Commodores won by 28 points, their largest margin of victory for the season. Prior to the win, 22 points was the team's largest margin of victory (against Monmouth, 11/25/11).
- \bigstar $\;$ The 12 3's made was the most by VU this season.
- \star The Commodores tied a season-high with 11 steals.
- ★ Taylor led the team in scoring with 29 points, his third consecutive 20+-point game.
- ★ Taylor ended one point shy of his career high, set against Davidson on 12/7/11. (30pts).
- ★ Jenkins had his 42nd consecutive game of double-digit scoring with 19 points. Jenkins was 3-9 from three, his seventh game this season with three or more threes.

Gaille 12 • Dec. 21, 2011	
Lafayette	58
at Vanderbilt	
Nashville, Tenn. (Memorial Gym)	

Cama 12 a Dag 21 2011

	fayette 58 • 4-7	Total	3-Ptr		Rel	ooun	ds							
•	Player	FG-FGA	FG-FGA	FT-FTA	Off	Def	Tot	PF	TP	Α	то	Blk		Min
13	Willen, Ryan f	4-14	2-4	3-3	1	3	4	1	13	0	2	0	2	24
44	Pelham, J.D. o	1-1	0.0	0-0	0	0	0	0	2	1	0	0	0	12
12	Hinrichs, Seth g	6-8	1-1	3-3	1	2	3	1	16	0	3	0	4	27
21	Mower, Jim g	2-6	1-5	0-0	0	3	3	0	5	0	2	1	1	31
32	Delaney, Rob g	4-7	0-2	0-0	0	2	2	- 1	8	6	- 5	0	1	30
04	Detmer, Jack	0-1	0-1	0-0	0	0	0	0	0	0	0	0	0	2
05	Ptasinski, Joey	0-1	0-1	0-0	0	2	2	1	0	1	2	0	0	20
20	Trist, Dan	4-7	0.0	1-2	1	3	4	1	9	1	0	0	0	21
22	Flannigan, Alan	0-3	0-1	0-0	0	1	- 1	2	0	0	- 1	0	0	7
23	Smith, Les	2-3	1-2	0-0	0	2	2	0	5	0	0	0	0	10
24	Giese, Levi	0-0	0.0	0-0	0	0	0	0	0	0	0	0	0	- 1
77	Petkovich, Nick	0.3	0.1	0.0	1	1	2	3	0	0	- 1	0	1	15
	Team				0	1	1		-		- 1		- 1	
	Totals	23-54	5-18	7-8	4	20	24	10	58	9	17	- 1	9	200
			I-9 44.		me: me:	7-8		7.8%						0
		Total	3.Ptr											
						ooun	ds							
	Player			FT-FTA		oun Def		PF	TP	А	то	Bik	Sti	Min
	Player COLLECTIONS Lance 6	FG-FGA	FG-FGA		Off	Def	Tot							
05	GOULBOURNE, Lance f			1-2 0-0			Tot 4	PF 3	15	A 0	TO 4	Blk 0	Stl	
33	GOULBOURNE, Lance f TCHIENGANG, Steve f	FG-FGA 6-8	FG-FGA 2-3	1-2	Off 1	Def 3 7	Tot 4 9	3		0	4	0	3	24
05 33 44	GOULBOURNE, Lance f TCHIENGANG, Steve f TAYLOR, Jeffery f	FG-FGA 6-8 1-1	FG-FGA 2-3 0-0	1-2	0ff 1 2	Def 3	Tot 4 9 4	3 1 1	15	0	4	0	3	24
05 33 44 01	GOULBOURNE, Lance f TCHIENGANG, Steve f TAYLOR, Jeffery f TINSLEY, Brad g	6-8 1-1 7-13	FG-FGA 2-3 0-0 1-4	1-2 0-0 1-1	Off 1 2 2	3 7 2	Tot 4 9 4 5	3 1 1	15 2 16 7	0	1 3 2	0	0 2	24 14 26
05 33 44 01 23	GOULBOURNE, Lance f TCHIENGANG, Steve f TAYLOR, Jeffery f TINSLEY, Brad g JENKINS, John	FG-FGA 6-8 1-1 7-13 3-5	2-3 0-0 1-4 1-2 7-9	1-2 0-0 1-1 0-0	0ff 1 2 2 0	3 7 2 5	Tot 4 9 4 5	3 1 1	15 2 16 7 27	0 0 1 10	1 3	0 0 1 0	3 0 2	24 14 26 27
05 33 44 01 23 02	GOULBOURNE, Lance f TCHIENGANG, Steve f TAYLOR, Jeffery f TINSLEY, Brad g JENKINS, John g JOHNSON, Kedren	FG-FGA 6-8 1-1 7-13 3-5 9-12	2-3 0-0 1-4 1-2	1-2 0-0 1-1 0-0 2-2	0ff 1 2 2 0 0	3 7 2 5	Tot 4 9 4 5	3 1 1 2 2	15 2 16 7	0 0 1 10 4	4 1 3 2 2	0 0 1 0 0	3 0 2 1	24 14 26 27 27
05 33 44 01 23 02	GOULBOURNE, Lance f TCHIENGANG, Steve f TAYLOR, Jeffery f TINSLEY, Brad g JENKINS, John g JOHNSON, Kedren FULLER, Kyle	FG-FGA 6-8 1-1 7-13 3-5 9-12 2-6	2-3 0-0 1-4 1-2 7-9 2-5	1-2 0-0 1-1 0-0 2-2 0-0	0ff 1 2 2 0 0 0	3 7 2 5 1	Tot 4 9 4 5 1 2 4	3 1 1 2 2	15 2 16 7 27 6 4	0 0 1 10 4	4 1 3 2 2 0	0 0 1 0 0 0	3 0 2 1 1 1	24 14 26 27 27 14
05 33 44 01 23 02 11	GOULBOURNE, Lance f TCHIENGANG, Steve f TAYLOR, Jeffery f TINSLEY, Brad g JENKINS, John J JOHNSON, Kedren F FULLER, Kyle SMART, Jordan	6-8 1-1 7-13 3-5 9-12 2-6 2-3	FG-FGA 2-3 0-0 1-4 1-2 7-9 2-5 0-0	1-2 0-0 1-1 0-0 2-2 0-0 0-0	0ff 1 2 2 0 0 0 0	3 7 2 5 1 2 4	Tot 4 9 4 5 1 2 4 0	3 1 1 2 2 0 0	15 2 16 7 27 6 4	0 0 1 10 4 1 4	4 1 3 2 2 0 1	0 0 1 0 0 0 0	3 0 2 1 1 0	24 14 26 27 27 14
05 33 44 01 23 02 11 12	GOULBOURNE, Lance from the control of the control o	FG-FGA 6-8 1-1 7-13 3-5 9-12 2-6 2-3 0-0	FG-FGA 2-3 0-0 1-4 1-2 7-9 2-5 0-0 0-0	1-2 0-0 1-1 0-0 2-2 0-0 0-0	0ff 1 2 2 0 0 0 0 0	3 7 2 5 1 2 4	Tot 4 9 4 5 1 2 4 0	3 1 1 2 2 0 0	15 2 16 7 27 6 4 0 2	0 0 1 10 4 1 4	4 1 3 2 2 0 1	0 0 1 0 0 0 0 0	3 0 2 1 1 1 0 0	24 14 26 27 27 14 11 4
05 33 44 01 23 02 11 12 24 34	GOULBOURNE, Lance f TCHIENGANG, Steve f TCHIENGANG, Steve f TAYLOR, Jeffery f TINSLEY, Brad g JENKINS, John JOHNSON, Kedren FULLER, Kyle SMART, Jordan PARKER, Dai-Jon MOATS, Shelby	FG-FGA 6-8 1-1 7-13 3-5 9-12 2-6 2-3 0-0 1-4	FG-FGA 2-3 0-0 1-4 1-2 7-9 2-5 0-0 0-0 0-2	1-2 0-0 1-1 0-0 2-2 0-0 0-0 0-0	0ff 1 2 2 0 0 0 0 0 0	3 7 2 5 1 2 4 0	Tot 4 9 4 5 1 2 4 0	3 1 1 2 2 0 0 0	15 2 16 7 27 6 4	0 0 1 10 4 1 4 0	4 1 3 2 2 0 1 0 2	0 0 1 0 0 0 0 0	3 0 2 1 1 0 0	24 14 26 27 27 14 11 4
05 33 44 01 23 02 11 12 24 35	GOULBOURNE, Lance fr TCHENGANG, Steve fr TAYLOR, Jeffery fr TINSLEY, Brad g JENKINS, John g JOHNSON, Kedren FULLER, Kyle SMART, Jordan PARKER, Da-Jon MOATS, Shelby SIAKAM, James	FG-FGA 6-8 1-1 7-13 3-5 9-12 2-6 2-3 0-0 1-4 2-3 0-0	FG-FGA 2-3 0-0 1-4 1-2 7-9 2-5 0-0 0-0 0-2 1-2 0-0	1-2 0-0 1-1 0-0 2-2 0-0 0-0 0-0 0-0	0ff 1 2 2 0 0 0 0 0 0 1	3 7 2 5 1 2 4 0 0	Tot 4 9 4 5 1 2 4 0 0 3	3 1 1 2 2 0 0 0 0	15 2 16 7 27 6 4 0 2 5	0 0 1 10 4 1 4 0 1	4 1 3 2 2 0 1 0 2	0 0 1 0 0 0 0 0	3 0 2 1 1 0 0 1	24 14 26 27 27 14 11 4 15
05 33 44 01 23 02 11 12 24 34	GOULBOURNE, Lance TCHENCANG, Steve TAYLOR, Jeffery TAYLOR, Jeffery TINSLEY, Brad 9 JENKINS, John 9 JOHNSON, Kedren FULLER, Kyle SMART, Jordan PARKER, Dai-Jon MOATS, Shelby SIAKAM, James	FG-FGA 6-8 1-1 7-13 3-5 9-12 2-6 2-3 0-0 1-4 2-3	FG-FGA 2-3 0-0 1-4 1-2 7-9 2-5 0-0 0-0 0-2 1-2	1-2 0-0 1-1 0-0 2-2 0-0 0-0 0-0 0-1 0-0	0ff 1 2 2 0 0 0 0 0 0 0 1 0 0 0 0 0 0 0 0 0	3 7 2 5 1 2 4 0 0 2	Tot 4 9 4 5 1 2 4 0 0 3	3 1 1 2 2 0 0 0 0 2 0	15 2 16 7 27 6 4 0 2 5	0 0 1 10 4 1 4 0 1 0	4 1 3 2 2 0 1 0 2 0 0	0 0 0 0 0 0 0 0 0 0 0 0 0 0 0 0 0 0 0 0	3 0 2 1 1 0 0 1 0	24 14 26 27 27 14 11 4 15 12
05 33 44 01 23 02 11 12 24	GOULBOURNE, Lance f TCHIENGANG, Steve f TAYLOR, Jeffery f TINSLEY, Brad g JENKINS, John J JOHNSON, Kedren F FULLER, Kyle SMART, Jordan	FG-FGA 6-8 1-1 7-13 3-5 9-12 2-6 2-3 0-0	FG-FGA 2-3 0-0 1-4 1-2 7-9 2-5 0-0 0-0	1-2 0-0 1-1 0-0 2-2 0-0 0-0	0ff 1 2 2 0 0 0 0 0	3 7 2 5 1 2 4	Tot 4 9 4 5 1 2 4 0	3 1 1 2 2 0 0	15 2 16 7 27 6 4 0 2	0 0 1 10 4 1 4	4 1 3 2 2 0 1	0 0 1 0 0 0 0 0	3 0 2 1 1 1 0 0	2 1 2 2 2 1 1
05 33 44 01 23 02 11 12 24 34 35 45	GOULBOURNE, Lance TOHIENGANNS, Sleve TAYLOR, Jeffery TAYLOR, Jeffery TAYLOR, Jeffery TAYLOR, Jeffery JENNINS, Jenn JENNINS, Jenn JENNINS, Jenn JENNINS, Jenn JENNINS, Jennin J	FG-FGA 6-8 1-1 7-13 3-5 9-12 2-6 2-3 0-0 1-4 2-3 0-0 2-5 35-60 ad half: 10 ad half: 10 ad half: 10	FG-FGA 2-3 0-0 1-4 1-2 7-9 2-5 0-0 0-2 1-2 0-0 1-3 15-30 68:	1-2 0-0 1-1 0-0 2-2 0-0 0-0 0-0 0-1 0-0 0-0	Off 1 2 2 0 0 0 0 0 0 0 0 0 1 0 1 0 7 7 me: : : : : : : : : : : : : : : : : : :	Def 3 7 2 5 1 2 4 0 0 2 0 2 0 2 8 8 8 8 8 8	Tot 4 9 4 5 1 2 4 0 0 3 0 3 0 3 5 5	3 1 1 2 2 0 0 0 0 0 2 0 2	15 2 16 7 27 6 4 0 2 5	0 0 1 10 4 1 4 0 1 0 0	4 1 3 2 2 0 1 0 2 0 0	0 0 0 0 0 0 0 0 0 0 0 0 0 0 0 0 0 0 0 0	3 0 2 1 1 1 0 0 0 0	24 14 26 27 27 14 11 4 15 12 22 200
05 33 44 01 23 02 11 12 24 34 35 45 Tec Atte	GOULBOURNE, Lance C TO- TOHIENGAND, Sleve T TAYLOR, Jeffery T TAYLOR, Jeffery T TAYLOR, Jeffery T TAYLOR, Jeffery G J J TAYLOR, Jeffery G J J TAYLOR, J T TAYLOR, J T TAYLOR, J T TAYLOR, J T T TAYLOR, J T T T T T T T T T T T T T T T T T T	FG-FGA 6-8 1-1 7-13 3-5 9-12 2-6 2-3 0-0 1-4 2-3 0-0 2-5 35-60 ond half: 10 nd half: 10 nd half: 0	FG-FGA 2-3 0-0 1-4 1-2 7-9 2-5 0-0 0-0 0-2 1-2 0-0 1-3 15-30 68: 56: 1 0 0	1-2 0-0 1-1 0-0 2-2 0-0 0-0 0-0 0-1 0-0 0-0 0-0 0-0	Off 1 2 2 0 0 0 0 0 0 0 0 0 1 0 1 0 7 7 me: : : : : : : : : : : : : : : : : : :	Def 3 7 2 5 1 2 4 0 0 2 0 2 0 2 8 8 8 8 8 8 8 8 8 8 8 8 8	Tot 4 9 4 5 1 2 4 0 0 3 0 3 0 3 5 5	3 1 1 2 2 0 0 0 0 2 0 2 2 13 3.3%	15 2 16 7 27 6 4 0 2 5 0 5	0 0 1 10 4 1 1 0 0 0 0	4 1 3 2 2 0 1 0 0 0 0 0 0	0 0 0 1 0 0 0 0 0 0 0 0 0 0 0 0 0 0 0 0	3 0 2 1 1 1 0 0 0 0	24 14 26 27 27 14 11 4 15 12 4 22 200 Desetts
05 33 44 01 23 02 11 12 24 34 35 45	GOULBOURNE, Lance C TOTHENGAND, Sleve I TAYLOR, Jefferly TAYLOR, Jefferly TAYLOR, Jefferly GOULBOURNESS, Jensen G JENNISS, Jenniss G Jenniss, Jenniss G Jenniss, Jenniss G Jenniss Market Jenniss, Jenniss Market Jennis	FG-FGA 6-8 1-1 7-13 3-5 9-12 2-6 2-3 0-0 1-4 2-3 0-0 2-5 35-60 od haif: 10 d haif: 10 d haif: 0	FG-FGA 2-3 0-0 1-4 1-2 7-9 2-5 0-0 0-2 1-2 0-0 1-3 15-30 68:	1-2 0-0 1-1 0-0 2-2 0-0 0-0 0-0 0-1 0-0 0-0 0-0 0-0	Off 1 2 2 0 0 0 0 0 0 0 0 0 1 0 1 0 7 7 me: : : : : : : : : : : : : : : : : : :	Def 3 7 2 5 1 2 4 0 0 2 0 2 0 2 8 8 8 8 8 8 8 8 8 8 8 8 8	Tot 4 9 4 5 1 2 4 0 0 3 3 0 3 5 5 6 6 6 6 6 6 7 6 7 6 7 6 7 6 7 6 7 6	3 1 1 2 2 0 0 0 0 2 0 2	15 2 16 7 27 6 4 0 2 5 0	0 0 1 1 10 4 4 1 4 0 0 0 0	4 1 3 2 2 0 1 0 2 0 0 0	0 0 0 0 0 0 0 0 0 0 0 0 0 0 0 0 0 0 0 0	3 0 2 1 1 1 0 0 0 0 9 9	24 14 26 27 27 14 11 15 12 4 22 20 20 20 20 20 20 20 20 20 20 20 20

NASHVILLE - John Jenkins matched a career-high with seven 3-pointers and scored 27 points to lead Vanderbilt to an 89-58 victory over Lafayette.

Last FG - LAFAYETT 2nd-03:19, VANDY 2nd-00:37. Largest lead - LAFAYETT None, VANDY by 31 2nd-00:37

The Commodores (8-4) won back-to-back games for the first time in nearly a month and pounced on the Leopards (4-7) early. Vanderbilt made its first six baskets, jumped out to a 14-2 lead and was never seriously threatened.

The Leopards, playing for the first time in 10 days, didn't get into an offensive rhythm, especially from long range. They made 5 of 18 3-pointers despite entering the game tied for fifth in the country in 3-pointers made per game (9.8).

Jenkins, the Southeastern Conference's leading scorer with 20 points a game, made 9 of 12 shots. Jeffery Taylor added 16 points and Lance Goulbourne 15. Brad Tinsley tied a career-best with 10 assists.

The Leopards, who've lost five of six, got 16 points from Seth Hinrichs.

- \bigstar Vanderbilt shot 58.3% from the floor, a new season high, and also shot a season-best 50% from three.
- ★ The Commodores outrebounded Lafayette, 35-24, and moves to 8-1 when outrebounding their opponent.
- ★ VU had a season-high 21 assists against the Leopards.
- ★ The 15 made three's was the most since Vanderbilt made 15 threes against Mississippi State on March 5. 2008.
- ★ Vanderbilt's six free-throw attempts was a season-low.
- ★ The Commodores outscored Lafayette 36-24 in points in the paint, 25-9 off of turnovers, 10-5 on second-chance points, and 22-14 in bench points.
- ★ Vanderbilt's largest lead came with 37 seconds remaining in the game (31 points). Lafayette never led in the game.
- ★ Jenkins matched his career high for 3 pointers with 7, previously set against Oregon 11/11/11.
- ★ Tinsley matched his career high with 10 assists, previously set against Presbyterian 11/12/10.
- ★ Jeffery Taylor scored 16 points, the 10th consecutive double-digit scoring game for Taylor.



Game 13 • Dec. 29, 2011	
Vanderbilt	74
at Marquette	57
Milwaukee, Wisc. (Bradley Center)	

TO Bik Sal 1 3 3 1 0 1 3 0 2 3 0 0 1 0 0 1 0 0 1 0 1 6 0 1 0 0 0 1 1 1 0 0 0 0 0 0 17 4 9
1 3 3 1 0 1 3 0 2 3 0 0 1 0 0 1 0 0 1 0 0 1 0 0 0 0 0 0 0 0 0 0 0 0 0 0
1 0 1 3 0 2 3 0 0 1 0 0 1 0 1 6 0 1 0 0 0 1 1 1 1 0 0 0 0 0 0 0 0 0
3 0 2 3 0 0 1 0 0 1 0 0 1 0 0 1 1 1 0 0 0 1 1 1 1 0 0 0 0
3 0 0 1 0 0 1 0 1 6 0 1 0 0 0 1 1 1 1 0 0 0 0 0 0 17 4 9
1 0 0 1 0 1 6 0 1 0 0 0 1 1 1 1 0 0 0 0 0 0 0 0 0 17 4 9
1 0 1 6 0 1 0 0 0 1 1 1 0 0 0 0 0 0 0 0 0
6 0 1 0 0 0 1 1 1 0 0 0 0 0 0 0 0 0
0 0 0 0 1 1 1 1 1 0 0 0 0 0 0 0 0 0 0 0
1 1 1 0 0 0 0 0 0 0 0 0
0 0 0 0 0 0 0 0 0
0 0 0 0 0 0
17 4 9
17 4 9
TO Blk Sti
1 0 2
1 0 0
1 0 0
1 0 0
1 0 0
1 0 0 2 0 1 3 0 0
1 0 0 2 0 1 3 0 0 3 0 0 0 1 1 3 0 0
1 0 0 2 0 1 3 0 0 3 0 0 0 1 1
1 0 0 2 0 1 3 0 0 3 0 0 0 1 1 3 0 0 0 0 0 1 0 0
1 0 0 2 0 1 3 0 0 3 0 0 0 1 1 3 0 0 0 0 0
1 0 0 2 0 1 3 0 0 3 0 0 0 1 1 3 0 0 0 0 0 1 0 0
1 0 0 2 0 1 3 0 0 3 0 0 0 1 1 3 0 0 0 0 0 1 0 0
1 0 0 2 0 1 3 0 0 3 0 0 0 1 1 3 0 0 0 0 0 1 0 0 0 0 3
1 0 0 2 0 1 3 0 0 0 1 1 3 0 0 0 1 1 3 0 0 0 0 0 1 0 0 1 0 0 1 0 0 1 1 1 7

MILWAUKEE - Things started so well for Vanderbilt, Kevin Stallings found himself looking away from the scoreboard.

The Vanderbilt coach couldn't believe his team was making things so difficult for Marquette (No. 13 ESPN/USA Today, No. 14 AP).

"I was sure that I was like in a mirage or something, just seeing things," Stallings said. "I tried to stop looking."

Jeffery Taylor scored 13 of his 19 points in the second half to help Vanderbilt steamroll Marquette 74-57.

John Jenkins added 14 points, and Lance Goulbourne had 13 points and 16 rebounds for the Commodores (9-4), who beat a ranked team for the first time this season.

Jae Crowder scored 16 points on 4-of-13 shooting for the Golden Eagles (11-2), who shot a seasonlow 32.2 percent from the field.

Vanderbilt, considered a top-10 team at the beginning of the season, came in unranked after a Dec. 17 loss to Indiana State. The Commodores came in with a 0-2 mark against ranked teams this season. with losses to Xavier and Louisville -- both in overtime.

But the Commodores looked worthy of their preseason ranking, smothering the Golden Eagles on defense and doing just about anything they wanted on the other end.

Things went poorly from the start for the Golden Eagles, who shot 1 for 16 from the field to start the game.

Marguette tried to get the ball to Crowder down low early on, but it wasn't working with several Vanderbilt defenders collapsing on him every time he touched the ball. Crowder started the game 0 for 7.

- ★ The Commodores defeated their first ranked opponent of the season with the victory and moved to 1-2 in 2011-12 against ranked opponents. It was also Vanderbilt's first road win over a ranked opponent since January 27, 2010 (at Tennessee, W. 85-76).
- ★ The road win moved Vanderbilt to 2-1 on the season in true road contests.

V	liami (O	hi	o)												62
1	t Vander							• • •							69
	Nashvi	II	e, T	enn	. (N	le	m	0	ria	ı	G	yr	n)		
Mia	ami (Ohio) 62 • 4-8		Total	3.Ptr		Dal	houn	de							
	Player			FG.FGA	LET.ETA				DE	TP		то	DIL	Stil	Min
04	MAVUNGA, Julian	f	7-11	0.0	0.0	6	5	11	3	14	2	6	O.	2	40-
25	HARRIS, Jon	f	3.7	1-5	0-0	1	4	- 5	1	7	2	0	1	2	33
50	McGHEE, Drew	c	2-4	0-0	0-0	0	- 1	- 1	1	4	0	0	0	1	11
01	SEWELL, Josh	g	1-5	0-2	0-0	0	2	2	1	2	1	0	0	0	22
02	ROLLINS, Quinten	g	2-6	0-1	1-1	1	0		2	5	2	2	0	- 1	18
13	SULLIVAN, Will		1-5	0-2	0-0	0	2	2	1	2	0	0	0	1	17
14	SULLIVAN, Brian		8-11	8-10	0-0	0	- 1	- 1	4	24	1	2	0	0	32
40	THOMAS, Adam		0-3	0-1	0-0	0	5	5	1	0	0	0	0	0	11
55	LEGARZA, Vince		2-3	0-0	0-0	0	0	0	2	4	- 1	0	0	0	16
_	Team					-1	2	3		_		4		_	
	Totals		26-55	9-21	1-1	9	22	31	16	62	9	14	1	7	200
3	FG % 1st Half: 10-27 37.0% FG % 1st Half: 4-11 36.4% FT % 1st Half: 0-0 0.0%	2	nd half: 5	3-28 57. -10 50: I-1 100:	0% Ga	me:	26-55 9-21 1-1	4	7.3% 2.9% 0.0%						Readball abounds 2
Va	nderbilt 69 • 10-4														
			Total	3-Ptr			boun								
**	Player			FG-FGA	FT-FTA	Off	Def	Tot	PF	TP		TO	Blk	Sti	Min
05	GOULBOURNE, Lance	f	2-7	1-2	4-4	1	3	4	1	9	2	2	3	2	27
33	TCHIENGANG, Steve	f	2-3	0-0	2-2	1	3	4	1	6	0	0	0	0	18

Game 14 • Jan. 2, 2012

	-		Total	3-Ptr	I		bound								
**	Player				FT-FTA	Off		Tot	PF	TP		TO			
25	GOULBOURNE, Lance	f	2-7	1-2	4-4	1	3	4	1	9	2	2	3	2	27
33	TCHIENGANG, Steve	f	2-3	0-0	2-2	- 1	3	4	1	6	0	0	0	0	18
44	TAYLOR, Jeffery	f	5-11	1-3	0-1	3	2	5	0	11	3	3	0	0	33
01	TINSLEY, Brad	g	2-4	1-1	6-6	0	2	2	1	11	4	- 1	0	-1	27
23	JENKINS, John	g	9-15	5-10	3-3	0	1	1	1	26	0	1	1	-1	35
02	JOHNSON, Kedren		2-3	0-0	0-1	0	1	-1	1	4	2	2	1	2	20
23	EZELI, Festus		1-5	0-0	0-0	3	4	7	1	2	- 1	0	4	-1	20
24	PARKER, Dai-Jon		0-3	0-1	0-0	0	0	0	0	0	- 1	0	0	0	6
45	ODOM, Rod		0-1	0-1	0-0	0	1	-1	2	0	0	0	0	0	14
	Team					- 1	- 1	2							
	Totals		23-52	8-18	15-17	9	18	27	8	69	13	9	9	7	200
	FG % 1st Half: 9-27 33.3%	21	d half: 14	-25 56		ne:	23-52	4	4.2%						Deadball
3	FG % 1st Half: 2-9 22.2%	21		9 66.	7% Ga		8-18		4.4%					- 8	debound
	FT % 1st Half: 7-8 87.5%	21	id half: 8	9 88:	9% Ga	me:	15-17	8	8.2%						0
w	ials: Anthony Jordan, Roper Aver		though Change	000											
	mical fouls: Miami (Ohiol-None, \														
	ndance: 13162														

27 42 69



NASHVILLE - John Jenkins hit five 3-pointers and scored 26 points as Vanderbilt overcame a sluggish start and beat Miami (Ohio) 69-62 for the Commodores' fourth straight victory.

Coming off a 74-57 win at then-No. 14 Marquette, the Commodores (10-4) opened this game like so many this season at Memorial Gym struggling to find the basket, hitting only two of their first 14 shots. They finally heated up, especially from 3-point range where they hit 8 of 18 (44.4 percent) for the game.

Jeffery Taylor and Brad Tinsley each added 11 points, and senior Festus Ezeli blocked four shots to become Vanderbilt's career leader, passing former NBA player Will Perdue.

Freshman Brian Sullivan came off the bench and led the RedHawks (4-8) with 24 points, going 8 of 10 from beyond the arc. Julian Mayunga had his eighth double-double this season but was held to a seasonlow 14 points, along with his 11 rebounds.

The RedHawks, whose losses include 66-60 at then-No. 13 Xavier, pulled within 43-41 as Mavunga scored six points and Jon Harris hit a 3-pointer with 12 minutes left. Jenkins answered with another 3, then hit a jumper after a pump fake to push the lead to 48-41.

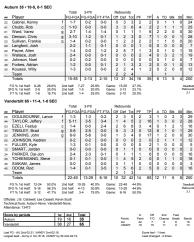
Miami (Ohio) pulled within 59-55 as Drew McGhee capped a 9-3 spurt. Jenkins hit a fall-away jumper to push it to 61-55 with 3:58 left, then the Commodores forced Miami (Ohio) into its fourth shot clock violation of the game.

Brian Sullivan hit his eighth 3 to pull Miami (Ohio) within 63-58 only to have Ezeli block Josh Sewell's layup with 1:46 left. Miami (Ohio) never got closer than five as the Commodores hit all six free throws in the final 67 seconds to win.

Notes

- ★ Festus Ezeli tallied four blocks in the game, breaking the all-time record at Vanderbilt for blocks. He now has 159 in his career. The center added seven rebounds in the victory.
- ★ Jenkins led Vanderbilt with 26 points. He now has scored in double figures in every game he's played this season, and 62 times in his career. He has achieved the mark in 45 consecutive games played.
- ★ Taylor and Tinsley added 11 points each, marking the 85th career double digit scoring game for the former, and the 54th for the latter.

Game 15 • Jan. 7, 2011	
Auburn	35
at Vanderbilt	65
Nashville, Tenn. (Memorial Gym)	



NASHVILLE - The Vanderbilt Commodores finally are healthy, and they look more like the team expected to be among the nation's best with each passing victory.

John Jenkins scored 17 points and Jeffery Taylor added 16 as Vanderbilt routed Auburn 65-35 in opening Southeastern Conference play with the Commodores' fifth straight win.

Vanderbilt started the season ranked No. 7 only to drop out with four losses, two in overtime to ranked opponents in Xavier and Louisville, with senior center Festus Ezeli out with a sprained right knee. Stallings has had players miss practice time with concussions and sprained ankles too.

Ezeli made his second start of the season Saturday, and the Commodores (11-4, 1-0) improved to 49-11 all-time in SEC openers at Memorial Gym. They did it with one of their best shooting performances this season in the first half in opening up a 38-19 halftime lead. They hit 50 percent (12 of 24) from the floor and were even better beyond the arc hitting 9 of 16 (56.3 percent). Five different players hit at least one 3 in the

Vanderbilt also showed off some defense holding Auburn to the fewest points scored this season. For Vanderbilt, it was the fewest points allowed since a 33-31 loss to Mississippi State on Jan. 30, 1982.

Brad Tinsley added 12 points and Ezeli grabbed eight rebounds and scored four points.

Jenkins, the SEC's leading scorer, also hit 5 of 8 from 3-point range.

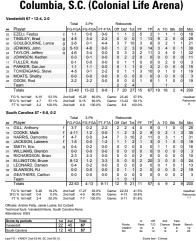
The Tigers shot 27.3 percent (15 of 55) for the game. Vanderhilt outrehounded the Tigers 42-34 with the Commodores' lone struggles coming at the free throw line where they shot 8 of 16 (50 percent).

- ★ Vanderbilt held Auburn to 35 points—the lowest opponent point since Mississippi State defeated Vanderbilt, 33-31, on January 30, 1982. It was the fewest points for an opponent in a Commodore win since a 35-33 win over Mercer on Dec 11 1976
- ★ The 30-point margin of victory was Vanderbilt's largest since defeating Kentucky, 93-52 on February 12, 2008 at Memorial Gym.
- ★ Vanderbilt outrebounded Auburn, 42-34, and moves to 10-1 on the season when doing so.



2011-12 RECAPS

Game 16 • Jan. 10, 2012	
Vanderbilt6	₃ 7
at South Carolina	57
Columbia, S.C. (Colonial Life Arena)	



COLUMBIA, S.C. - It's been two Southeastern Conference games and two lights-out shooting performances from Vanderbilt and the league's leading scorer John Jenkins.

Jenkins had all but two of his 14 points in the second half and four of Vanderbilt's 13 3-pointers as the Commodores built a 24-point lead before holding on to defeat South Carolina 67-57. It was Vanderbilt's sixth straight win and second consecutive SEC blowout after a 65-35 win over Auburn to start league play last Saturday.

"I sure hope so" Jenkins said when asked if the on-target, long-range barrage can continue throughout the SEC season. "We work hard at It every day. It's good to see the hard work pay off."

Even if it took a half to truly get it going.

The Commodores (12-4, 2-0 SEC) had only 15 attempts and were held to 22 points in the opening period. Still, their defense and South Carolina's struggles from the outside gave them a 22-12 lead at the break. Jenkins, who had just a bucket the first 20 minutes, found his shooting touch with two wide-open 3's that were part of 24-13 run as Vanderbilt took control of things. The Commodores led by 24 points before South Carolina's 14-0 run the final 4 minutes made the game look closer than it really was.

Vanderbilt finished 13 of 22 from behind the arc against South Carolina after a 13 of 29 long-range performance in the Auburn win. Jenkins went 5 of 8 on 3-pointers and scored 17 points against the Tigers.

Brad Tinsley had 13 points, three 3-pointers and nine assists for the Commodores. Jeffery Taylor had 11 points and Steve Tchiengang added 10 for Vanderbilt.

Bruce Ellington had 20 points to lead the Gamecocks (8-8, 0-2).

Notes

- \star Vanderbilt has won five of the last seven meetings in Columbia against South Carolina.
- ★ Vanderbilt held South Carolina to 12 first-half points, the lowest first half total for an opponent since Kentucky scored 11 in the opening half on February 12, 2008.
- ★ Vanderbilt shot 57.5% from the floor against the Gamecocks, the second-highest single-game field goal percentage performance of the season.

Game 17 • Jan. 14, 2012	
Georgia	66
at Vanderbilt	77
Nachuille Town (Mamorial Cum)	

Ge	orgia 66 • 9-8, 0-3 SEC		Total	3.Ptr		D-1	oun								
	Player				FT-FTA				DE	TP		то	RIk	Sti	Min
15	Williams, Donte'	f	5.9	0-0	2-2	2	1	3	5	12	1	0	2	1	26
42	Diurisic, Nemania	f	1.4	1.2	0.0	2	3	5	5	3	1	2	0	2	22
01	Caldwell-Pope, Ken.	a	6-14	4:10	3-3	1	4	5	2	19	3	1	0	2	37
03	Ware. Dustin	g	2-7	2-6	2-2	0	0	0	2	8	3	0	0	0	32
22	Robinson, Gerald	a	4-13	0-5	7-8	1	5	6	2	15	3	- 5	0	1	35
05	Dixon, Tim		0-0	0-0	0-1	0	1	1	2	0	0	0	0	0	10
11	Williams, Vincent		1-4	1-3	1-2	0	1	-1	1	4	0	0	0	0	13
20	Nolte, Connor		0-1	0-1	0-0	1	0	-1	2	0	0	0	0	0	4
32	Florveus, John		2-2	0-0	1-2	1	0	-1	5	5	2	- 1	- 1	0	19
33	Rome, Jay		0-0	0-0	0-0	0	0	0	0	0	0	0	0	1	2
41	Cannon, John		0-0	0-0	0-0	0	0	0	0	0	0	0	0	0	0+
	Team Totals		21-54	8-27	16-20	11	16	27	26	66	13	9	3	7	200
Va	nderbilt 77 • 13-4, 3-0 SEC	:													
		:	Total	3-Ptr			ounc								
	Player		FG-FGA	FG-FGA	FT-FTA	Off	Def	Tot		TP		то		Sti	
88	Player GOULBOURNE, Lance	f	FG-FGA 4-6	FG-FGA 0-0	5-8	Off 2	Def 4	Tot 6	0	13	2	4	- 1	0	31
88 05 44	Player GOULBOURNE, Lance TAYLOR, Jeffery	f	FG-FGA 4-6 4-6	FG-FGA 0-0 1-1	5-8 7-13	Off 2 4	Def 4 5	Tot 6 9	3	13 16	1	0	1 2	0	31 35
05 44 03	Player GOULBOURNE, Lance TAYLOR, Jeffery EZELI, Festus	f f c	FG-FGA 4-6 4-6 2-3	FG-FGA 0-0 1-1 0-0	5-8 7-13 5-8	Off 2 4 2	Def 4 5 0	Tot 6 9 2	0 3 4	13 16 9	1 0	0 2	2 0	0	31 35 23
05 44 03	Player GOULBOURNE, Lance TAYLOR, Jeffery EZELI, Festus TINSLEY, Brad	f f c	FG-FGA 4-6 4-6 2-3 3-6	0-0 1-1 0-0 0-0	5-8 7-13 5-8 0-1	Off 2 4 2 0	Def 4 5 0 5	Tot 6 9 2 5	0 3 4 2	13 16 9 6	1 0 4	4 0 2 0	1 2 0 1	0 0 0	31 35 23 29
05 44 03	Player GOULBOURNE, Lance TAYLOR, Jeffery EZELI, Festus	f f c	FG-FGA 4-6 4-6 2-3	FG-FGA 0-0 1-1 0-0	5-8 7-13 5-8	Off 2 4 2	Def 4 5 0	Tot 6 9 2	0 3 4	13 16 9	1 0	0 2	2 0	0000	Mir 31 35 23 29 32
05 44 03 01 23	Player GOULBOURNE, Lance TAYLOR, Jeffery EZELI, Festus TINSLEY, Brad JENKINS, John	f f c	FG-FGA 4-6 4-6 2-3 3-6 3-12	0-0 1-1 0-0 0-0 3-11	5-8 7-13 5-8 0-1 9-9	Off 2 4 2 0 1	Def 4 5 0 5 3	Tot 6 9 2 5 4 0	0 3 4 2 0	13 16 9 6 18	1 0 4 1	4 0 2 0 1	1 2 0 1	0 0 0	31 35 23 29 32 10
05 44 03 01 23 02 24	Player GOULBOURNE, Lance TAYLOR, Jeffery EZELI, Festus TINSLEY, Brad JENKINS, John JOHNSON, Kedren PARKER, Dai-JOH TCHIENGANG, Steve	f f c	FG-FGA 4-6 4-6 2-3 3-6 3-12 1-1 1-2 1-2	FG-FGA 0-0 1-1 0-0 0-0 3-11 0-0 0-1 0-0	5-8 7-13 5-8 0-1 9-9 0-0	Off 2 4 2 0 1 0 0 1 1	Def 4 5 0 5 3 0 5	Tot 6 9 2 5 4 0 5	0 3 4 2 0	13 16 9 6 18 2 6	1 0 4 1 2 0	4 0 2 0 1	1 2 0 1 0	0 0 0 0 2 0 0	31 35 23 29 32 10 14
05 44 03 01 23 02 24 33	Player GOULBOURNE, Lance TAYLOR, Jeffery EZELI, Festus TINSLEY, Brad JENKINS, John JOHNSON, Kedren PARKER, Dai-Jon	f f c	FG-FGA 4-6 4-6 2-3 3-6 3-12 1-1 1-2	FG-FGA 0-0 1-1 0-0 0-0 3-11 0-0 0-1	5-8 7-13 5-8 0-1 9-9 0-0 4-4	2 4 2 0 1 0 0 1 0	Def 4 5 0 5 3 0 5 1	Tot 6 9 2 5 4 0 5 2	0 3 4 2 0 1	13 16 9 6 18 2	2 1 0 4 1 2	4 0 2 0 1 2	1 2 0 1 0	0 0 0 0 2 0	31 35 23 29 32 10
99 95 44 93 91 92 92 92 93	Player GOULBOURNE, Lance TAYLOR, Jeffery EZELI, Festus TINSLEY, Brad JENKINS, John JOHNSON, Kedren PARKER, Dai-Jon TCHIENGANG, Sieve ODOM, Rod Team	f f c	FG-FGA 4-6 4-6 2-3 3-6 3-12 1-1 1-2 1-2 2-3	FG-FGA 0-0 1-1 0-0 0-0 3-11 0-0 0-1 0-0 1-2	5-8 7-13 5-8 0-1 9-9 0-0 4-4 0-0 0-1	Off 2 4 2 0 1 0 0 1 0 0 1 1	Def 4 5 0 5 3 0 5 1 0	Tot 6 9 2 5 4 0 5 2 0 2	0 3 4 2 0 1 1 3 4	13 16 9 6 18 2 6 2 5	2 1 0 4 1 2 0 0	4 0 2 0 1 2 0 1 1	1 2 0 1 0 1 0 0	0 0 0 0 0 0 0 0 0	31 35 23 29 32 10 14 17
05 44 03 01 23 02 24 33	Player GOULBOURNE, Lance TAYLOR, Jeffery EZELI, Festus TINSLEY, Brad JENKINS, John JOHNSON, Kedren PARKER, Dai-Jon TCHIENGANG, Steve ODOM, Rod ODOM, Rod ODOM, Rod	f f c	FG-FGA 4-6 4-6 2-3 3-6 3-12 1-1 1-2 1-2	FG-FGA 0-0 1-1 0-0 0-0 3-11 0-0 0-1 0-0	5-8 7-13 5-8 0-1 9-9 0-0 4-4 0-0	2 4 2 0 1 0 0 1 0	Def 4 5 0 5 3 0 5 1	Tot 6 9 2 5 4 0 5 2	0 3 4 2 0 1 1 3	13 16 9 6 18 2 6	1 0 4 1 2 0	4 0 2 0 1 2 0 1	1 2 0 1 0 1 0	0 0 0 0 2 0 0	31 36 22 29 30 10 14
05 44 03 01 23 02 24 33 45	Player GOULBOURNE, Lance TAYLOR, Jeffery EZELI, Festus TINSLEY, Brad JOHNSON, Kedren PARKER, Dai-Jon TCHENGANG, Steve ODOM, Rod Team Totals	f f c g g	FG-FGA 4-6 4-6 2-3 3-6 3-12 1-1 1-2 1-2 2-3 21-41	FG-FGA 0-0 1-1 0-0 0-0 3-11 0-0 0-1 0-0 1-2 5-15	5-8 7-13 5-8 0-1 9-9 0-0 4-4 0-0 0-1 30-44	Off 2 4 2 0 1 1 0 0 1 1 11 me: 2	Def 4 5 0 5 3 0 5 1 0 1 24	Tot 6 9 2 5 4 0 5 2 0 2 35 5	0 3 4 2 0 1 1 3 4	13 16 9 6 18 2 6 2 5	2 1 0 4 1 2 0 0	4 0 2 0 1 2 0 1 1	1 2 0 1 0 1 0 0	0 0 0 0 0 0 0	31 38 22 32 30 10 14 11 9
05 44 03 01 23 02 24 33 45	Player GOULBOURNE, Lance TAYLOR, Jeffery EZELI, Festus TINSLEY, Brad JOHNSON, Kedren PARKER, Dais, John TCHIENGANG, Steve ODOM, Rod Team Totals FG % 184 Half: 11-24 458% FG % 184 Half: 93 33.9%	f f c g g g	FG-FGA 4-6 4-6 2-3 3-6 3-12 1-1 1-2 2-3 21-41	FG-FGA 0-0 1-1 0-0 0-0 3-11 0-0 0-1 0-1 1-2 5-15	5-8 7-13 5-8 0-1 9-9 0-0 4-4 0-0 0-1 30-44	Off 2 4 2 0 1 1 0 0 1 1 11 me: 2 me: 2	Def 4 5 0 5 3 0 5 1 0 1 24 1-41 5-15	Tot 6 9 2 5 4 0 5 2 0 2 35 5 35	0 3 4 2 0 1 1 3 4	13 16 9 6 18 2 6 2 5	2 1 0 4 1 2 0 0	4 0 2 0 1 2 0 1 1	1 2 0 1 0 1 0 0	0 0 0 0 0 0 0	31 38 22 25 32 10 14 11 9
98 05 44 03 01 23 02 24 33 45	Player GOULBOURNE Lance TAYLOR, Jeffery EZELI, Festus TINSLEY, Brad JENKINS, John JOHNSON, Kedren PARKER, Dai-Jon TCHEINGANN, Steve ODOM, Rod Team Totals FOW 1st Hatt 1-124 45.9% FOW 1st Hatt 1-13 84.8%	f f c g g g	FG-FGA 4-6 4-6 2-3 3-6 3-12 1-1 1-2 2-3 21-41 ind half: 10 ind half: 10 ind half: 10 ind half: 10	FG-FGA 0-0 1-1 0-0 0-0 3-11 0-0 0-1 1-2 5-15	5-8 7-13 5-8 0-1 9-9 0-0 4-4 0-0 0-1 30-44	Off 2 4 2 0 1 1 0 0 1 1 11 me: 2	Def 4 5 0 5 3 0 5 1 0 1 24 1-41 5-15	Tot 6 9 2 5 4 0 5 2 0 2 35 5 35	0 3 4 2 0 1 1 3 4	13 16 9 6 18 2 6 2 5	2 1 0 4 1 2 0 0	4 0 2 0 1 2 0 1 1	1 2 0 1 0 1 0 0	0 0 0 0 0 0 0	31 35 23 29 32 10 14
05 44 03 01 23 02 24 33 45	Player GOULBOURNE, Lance TATLOR, Jeffery EZELI, Festus TINSLEY, Brad JOHNSON, Kedren PARKER, Dal-Jon TCHENGANG, Steve ODOM, Rod Team Totals F0 % 184 Halt 11-24 45,9% F6 % 184 Halt 3-9 33,3% FF % 184 Halt 1-13 84,8%	f f c g g g	FG-FGA 4-6 4-6 2-3 3-6 3-12 1-1 1-2 2-3 21-41 ad half: 10 dothalf: 15 ick Evans	FG-FGA 0-0 1-1 0-0 0-0 3-11 0-0 0-1 0-0 1-2 5-15 1-7 58. 8 33. 3-31 61.	5-8 7-13 5-8 0-1 9-9 0-0 4-4 0-0 0-1 30-44	Off 2 4 2 0 1 1 0 0 1 1 11 me: 2 me: 2	Def 4 5 0 5 3 0 5 1 0 1 24 1-41 5-15	Tot 6 9 2 5 4 0 5 2 0 2 35 5 35	0 3 4 2 0 1 1 3 4	13 16 9 6 18 2 6 2 5	2 1 0 4 1 2 0 0	4 0 2 0 1 2 0 1 1	1 2 0 1 0 1 0 0	0 0 0 0 0 0 0	31 38 22 25 32 10 14 11 9
05 44 03 01 23 02 24 33 45	Player GOULBOURNE, Lance TAYLOR, Jeffery EZELI, Festus TINSLEY, Brad JENKINS, John JOHNSON, Kedren PARKER, Dai-Jon TCHIENGANN, Steve ODOM, Rod Team Totals FO % 1st Halt 1-12 45 8% FF % 1st Halt 1-13 84 8% Saids JB, Galdwell, Doug Sirmon	f f c g g g	FG-FGA 4-6 4-6 2-3 3-6 3-12 1-1 1-2 2-3 21-41 ad half: 10 dothalf: 15 ick Evans	FG-FGA 0-0 1-1 0-0 0-0 3-11 0-0 0-1 0-0 1-2 5-15 1-7 58. 8 33. 3-31 61.	5-8 7-13 5-8 0-1 9-9 0-0 4-4 0-0 0-1 30-44	Off 2 4 2 0 1 1 0 0 1 1 11 me: 2 me: 2	Def 4 5 0 5 3 0 5 1 0 1 24 1-41 5-15	Tot 6 9 2 5 4 0 5 2 0 2 35 5 35	0 3 4 2 0 1 1 3 4	13 16 9 6 18 2 6 2 5	2 1 0 4 1 2 0 0	4 0 2 0 1 2 0 1 1	1 2 0 1 0 1 0 0	0 0 0 0 0 0 0	31 38 22 25 32 10 14 11 9
99 05 44 03 01 23 02 24 33 45 Ted Mitte	Player GOULBOURNE, Lance TAYLOR, Jeffery EZELI, Festus TINSLEY, Brad JENNINS, John JOHNSON, Keden JOHNSON, Keden TOHIENGANG, Steve ODOM, Rod Team Totals F0 % 184 Hat 11-24 45,9% F7 % 184 Hat 11-38 44,9% FF % 184 Hat 11-38	f f c g g g	FG-FGA 4-6 4-6 4-6 2-3 3-6 3-12 1-1 1-2 1-2 2-3 21-41 dd half: 10 dd half: 10 dd half: 10 fick Evana TAYLOR, J	FG-FGA 0-0 1-1 0-0 0-0 3-11 0-0 0-1 0-0 1-2 5-15 1-7 58.8 33. 31 61.	5-8 7-13 5-8 0-1 9-9 0-0 4-4 0-0 0-1 30-44	Off 2 4 2 0 1 1 0 0 1 1 11 me: 2 me: 2	Def 4 5 0 5 3 0 5 1 0 1 24 1-41 5-15	Tot 6 9 2 5 4 0 5 2 0 2 35 5 35	0 3 4 2 0 1 1 1 3 4 18 1.2% 3.3% 3.2%	13 16 9 6 18 2 6 2 5	2 1 0 4 1 2 0 0 0	4 0 2 0 1 2 0 1 1 1 1	1 2 0 1 0 1 0 0 0 0 0 0 5	0 0 0 0 0 0 0 0 0 0 0 0 0 0 0 0 0 0 0 0	31 38 22 25 32 10 14 11 9
98 44 03 01 23 02 24 33 45 Office Value	Player GOULBOURNE, Lance TAYLOR, Jeffery EZELI, Festus TINSLEY, Brad JENKINS, John JOHNSON, Kedren PARKER, Dai-Jon TCHIENGANN, Steve ODOM, Rod Team Totals FO % 1st Halt 1-12 45 8% FF % 1st Halt 1-13 84 8% Saids JB, Galdwell, Doug Sirmon	f f c g g g	FG-FGA 4-6 4-6 2-3 3-6 3-12 1-1 1-2 2-3 21-41 dd haif: 15 ick Evans TAYLOR, J	FG-FGA 0-0 1-1 0-0 0-0 3-11 0-0 0-1 0-0 1-2 5-15 1-7 58. 8 33. 3-31 61.	5-8 7-13 5-8 0-1 9-9 0-0 4-4 0-0 0-1 30-44	Off 2 4 2 0 1 1 0 0 1 1 1 1 1 1 1 1 1 1 1 1 1 1	Def 4 5 0 5 3 0 5 1 0 1 24 1-41 5-15	Tot 6 9 2 5 4 0 5 2 0 2 35 6 6	0 3 4 2 0 1 1 3 4	13 16 9 6 18 2 6 2 5	2 1 0 4 1 2 0 0 0 0	4 0 2 0 1 2 0 1 1	1 2 0 1 0 1 0 0 0 0	0 0 0 0 0 0 0 0 0 0 0	31 38 22 25 32 10 14 11 9

NASHVILLE - The Vanderbilt Commodores have proven time and again how well they can shoot the ball, especially beyond the arc. Now they are showing they can win a bit ugly, too.

Last FG - UGA 2nd-01:35, VANDY 2nd-02:58.

John Jenkins scored 18 points, hitting all nine of his free throws, and Jeffery Taylor added 16 points as Vanderbilt held off Georgia 77-66. It's the Commodores' seventh straight win and keeps them undefeated in Southeastern Conference play along with only No. 2 Kentucky.

Vanderbilt coach Kevin Stallings credited his team's experience with four senior starters for helping pull out this victory.

"Not a thing of beauty, but over the course of 16 games it's not going to be pretty all the time," Stallings said. "So we won one that was a little ugly today, and we'll take it."

The Commodores (13-4, 3-0) didn't lead by more than six until Lance Goulbourne grabbed a rebound off Festus Ezeli's missed free throw and laid it back up for a 68-60 lead with 2:58 left. Vanderbilt sealed this victory at the free-throw line where the Commodores hit 15 of 22 in the final 4:53.

Vanderbilt wound up outrebounding Georgia 35-27 and had a big edge at the free-throw line (30 of 44) compared to Georgia (16 of 20). It was Vandy's most free throws made and attempted since going 35 of 45 on Dec. 4, 2010, in a win over Belmont.

Georgia (9-8, 0-3) never went away in losing its third straight overall and fifth straight in this series. Vincent Williams hit a 3 to pull the Bulldogs within 62-60, but they never got any closer. Kentavious Caldwell-Pope had a team-high 19 points, including four 3-pointers.

Notes

- ★ Vanderbilt moved to 3-0 in the SEC for only the second time in the Kevin Stallings' era (2009-10, 5-0 start).
- ★ Vanderbilt was 30-44 from the free throw line in the game, the most makes and attempts at the free throw line since a win over Belmont on December 4, 2010, when the Commodores were 35-45 from the free throw line.
- ★ John Jenkins was 3 for 11 (27.3%) from beyondthe-arc. It's his seventh consecutive game making 3 or more 3FG.

Game 18 • Jan. 19, 2012	
Vanderbilt 6	39
at Alabama5	59
Tuccologo Ala (Colomon Colicoum)	

C---- 10 - I-- 10 2012

			Total	3-Ptr			boun								
**	Player		FG-FGA	FG-FGA	FT-FTA	Off	Def	Tot	PF	TP	Α	TO	Blk	Sti	Mir
05	GOULBOURNE, Lance	f	2-8	1-3	6-6	0	6	6	1	11	2	1	2	- 1	28
44	TAYLOR, Jeffery	f	5-11	2-4	5-6	2	4	6	2	17	1	2	0	0	34
03	EZELI, Festus	С	5-8	0-0	2-9	4	6	10	3	12	0	- 1	3	0	24
01	TINSLEY, Brad	g	1-3	0-1	2-2	1	- 1	2	1	4	- 5	5	0	- 1	21
23	JENKINS, John	a	5-11	4-7	6-6	2	6	8	1	20	2	4	0	0	32
02	JOHNSON, Kedren		0-2	0-0	0-0	0	- 1	- 1	2	0	- 1	1	0	0	11
24	PARKER, Dai-Jon		0-0	0-0	0-0	0	2	2	1	0	0	- 1	0	0	14
33	TCHIENGANG, Steve		1-4	0-1	0-0	2	3	- 5	1	2	0	0	0	0	16
45	ODOM. Rod		1-3	1-2	0-0	0	0	0	0	3	1	1	1	0	12
	Team					2	6	8				1			
_	Totals		20-50	8-18	21-29	13	35	48	12	69	12	17	6	2	200
	FG % 1st Half 8-22 38.4%		of half 12	.28 42		ne: :	20,50		0.0%						Deado
	FG % 1st Half: 8-22 38.4% IFG % 1st Half: 2.6 33.3%			-12 50		me			1.4%						Debou Sebou
	FT % 1st Half 8-12 68.7%		of half 13			ne: 3			2.4%						5
41.	abama 59 • 13-5 (2-2 SEC)		Total	3.Ptr		D-1	house	_							
	Player			FG-FGA				Tot	PF	TP		то	Blk	Stil	М
**	Green, JaMvchal	f	3.7	0-0	0-0	2	6	1 Ot	5	6	- A	3	2	2	3
01		f	0.8	0-6	0-0	1	4	5	2	0	4	1	1	0	
05	Mitchell, Tony		4-10	2-7	0-0	2		- 5	2	10	3	2	0	1	3
03	Lacey, Trevor	Я	5-16	2.4	2-2	2	2	4	2	14	2	1	0	6	3
12	Releford, Trevor	9		1.3	2-2		2	5	4						2:
20	Randolph, Levi	Я	5-12	1-3	2-3	3	0	0	3	13	1	0	0	3	11
02	Hankerson, Charles Eblen Ben		0-1	0-0	0-0	0	0	0	0	0	0	0	0	1	
10															- :
	Gueye, Moussa		2-2	0-0	1-2	1	-1	2	1	- 5	0	0	2	0	14
14	Jacobs, Nick		2-4	0-0	0-0	1	0	- 1	1	4	0	0	0	0	10
15						0	0	1		0	0	0		0	11
15 21	Cooper, Rodney								1	2	0	1	0	0	
15	Steele, Andrew		1-2	0-0	0-1										201
15	Steele, Andrew Team					3	2	5	.1			_	_		
15	Steele, Andrew		1-2	6-24	7-10				23	59	13	8	5	13	20
15 21 22	Steele, Andrew Team Totals FG % 1st Half: 9-34 26.5%	21	23-70 d half: 14	6-24	7-10	3 15	2	35	23	59	13	8	5		
15 21 22	Steele, Andrew Team Totals FG % 1st Half: 9-34 28.5% FG % 1st Half: 1-8 12.5%	2r	23-70 id half: 14 id half: 5	6-24 1-36 38.1 16 31.	7-10 % Gar	3 15 ne:	20 23-70 6-24	35 35 2	23 2.9% 5.0%	59	13	8	5		Deads
15 21 22	Steele, Andrew Team Totals FG % 1st Half: 9-34 26.5%	2r	23-70 id half: 14 id half: 5	6-24	7-10 % Gar	3 15 ne:	20	35 35 2	23	59	13	8	5		Dead
15 21 22	Steele, Andrew Team Totals FG % 1st Halt 9-34 26.5% FG % 1st Halt 1-8 12.5% FT % 1st Halt 0-1 0.0%	2r 2r	23-70 id half: 14 id half: 5 id half: 7	6-24 1-36 38.1 16 31.	7-10 % Gar	3 15 ne:	20 23-70 6-24	35 35 2	23 2.9% 5.0%	59	13	8	5		Deads
15 21 22 22	Steele, Andrew Team Totals FG % 1st Half: 9-34 28.5% FG % 1st Half: 1-8 12.5%	2r 2r ns, To	23-70 d half: 14 d half: 5 d half: 7	6-24 1-36 38.1 16 31.	7-10 % Gar	3 15 ne:	20 23-70 6-24	35 35 2	23 2.9% 5.0%	59	13	8	5		Deads
15 21 22 22 3	Steele, Andrew Team Totals FG % 1st Half: 9-34 26.5% FFG % 1st Half: 1-8 12.5% FF % 1st Half: 0-1 0.0% clais: Mike Stuart, Michael Stephe	2r 2r ns, To	23-70 d half: 14 d half: 5 d half: 7	6-24 1-36 38.1 16 31.	7-10 % Gar	3 15 ne:	20 23-70 6-24	35 35 2	23 2.9% 5.0%	59	13	8	5		Deadb
15 21 22 22 3 0f6 Fec	Steele, Andrew Team Totals Totals FG % 1st Half: 9-34 26.5% FG % 1st Half: 1-8 12.5% FT % 1st Half: 0-1 0.0% cisist: Mike Stuart, Michael Stephe Indicals floids: Vanderbilk-None, Alal ndance: 12202	2r 2r ns, To sama	23-70 ad half: 14 ad half: 5 ad half: 7 am Eades TEAM.	6-24 1-36 38: 16 31: 1-9 77:	7-10 % Gar	3 15 ne:	20 23-70 6-24	35 35 2	23 2.9% 5.0% 3.0%						Deadb
office Series	Steele, Andrew Team Totals F0 % 1st Half: 9-34 26.5% F0 % 1st Half: 9-34 26.5% F0 % 1st Half: 1-8 12.5% FT % 1st Half: 0-1 0.0% clais: Mike Shuart, Michael Stephenhical floxis: Vanderbill-None, Alal ndance: 12/202 pre by periods	2r 2r ns, To sama	23-70 ad half: 14 ad half: 5- ad half: 7 om Eades TEAM.	6-24 1-36 38: -16 31: 7-9 77:	7-10 % Gar	3 15 ne:	2 20 23-70 6-24 7-10	35 35 7	23 2.9% 5.0% 3.0%			2nd	n		Deadb Rebour 0
15 21 22 22 22 3 3 5 6 6 6 6 7 8 6 8 6 7 8 7 8 7 8 8 7 8 7 8	Steele, Andrew Team Totals F0 % 1st Half: 9-34 26.5% F0 % 1st Half: 9-34 26.5% F0 % 1st Half: 1-8 12.5% FT % 1st Half: 0-1 0.0% clais: Mike Shuart, Michael Stephenhical floxis: Vanderbill-None, Alal diance: 12/202 pre by periods	2r 2r ns, To sama	23-70 ad half: 14 ad half: 5 ad half: 7 am Eades TEAM.	6-24 1-36 38: 16 31: 1-9 77:	7-10 % Gar	3 15 ne:	20 23-70 6-24	35 35 77	23 2.9% 5.0% 3.0%				n	net mak	Deads

NASHVILLE - Resurgent Vanderbilt put the clamps on Alabama stars Tony Mitchell and JaMychal Green with smothering defense and got standard performances from its own top players.

The result was another double-digit win that threatened to get really lopsided. John Jenkins had 20 points and Jeffery Taylor scored 17 to help the Commodores beat the Crimson Tide 69-59 for their eighth straight win.

They never let Green (six points) or Mitchell (zero) aet aoing.

The Commodores (14-4, 4-0 Southeastern Conference) turned a six-point deficit into a 23-point lead before giving back some of the cushion when the Tide (13-5, 2-2) finally started hitting shots.

Vanderbilt limited Alabama to 23-of-70 shooting for a season-low 32.9 percent.

Jenkins made 4 of 7 3-pointers and also had eight rebounds, scoring his season average. Taylor scored 13 in the second half and also hit right about his average (16.9). Lance Goulbourne finished with 11.

Trevor Releford led Alabama, which had won 10 straight SEC home games, with 14 points and freshman Levi Randolph had 13. Green did have eight rebounds before fouling out in the final seconds.

Mitchell, who came in averaging 14.5 points, missed all eight field goal attempts and was held scoreless for the first time in his career.

Releford made his final five shots after a 1-for-11 start and also had six steals. Trevor Lacey added 10 for Alabama.

- \star VU has started 4-0 in league play for the second time of the Stallings' era.
- ★ Vanderbilt has now won eight consecutive games, VU's longest winning streak since the 2009-10 season, when the Commodores won 10 in a row
- ★ Vanderbilt shot 40% from the floor against the Tide, and limited Alabama to only 32.9% from the field.
- ★ John Jenkins led Vanderbilt with 20 points, while Jeffery Taylor added 17 points, Festus Ezeli added 12 points, and Lance Goulbourne chipped in 11 points.
- ★ Ezeli also added 10 rebounds, his first doubledouble of the season and the sixth of his career.



Game 19 • Jan. 21, 2012	
Miss. State	78
at Vanderbilt (OT)	77
Nashville, Tenn. (Memorial Gym)	

					-						•			
Mis	sissippi State 78 • 16-4,	3-2 S	EC											
			Total	3-Ptr		Re	oound	s						
	Player		FG-FGA	FG-FGA	FT-FTA	Off	Def '	Tot PF	TP	A	TO	Blk	Sti	Min
21	Renardo Sidney	f	4-10	1-2	0-2	1	0	1 4		2	0	1	3	20
3	Arnett Moultrie	f	7-16	0-0	7-9	3	11	14 1	21	0	1	1	4	45
3	Dee Bost	a	8-14	3-6	5-6	0	- 5	5 2	24	4	4	0	1	43
4	Rodney Hood	g	2-7	1-3	2-2	0	2	2 0	7	3	1	0	0	41
2	Brian Bryant	g	1-7	0-1	0-2	3	- 5	8 0	2	3	2	0	2	33
0	Jalen Steele		5-8	5-8	0-0	1	0	1 2	15	0	1	0	0	21
0	Shaun Smith		0-0	0-0	0-0	0	0	0 0	0	0	0	0	0	- 1
0	Wendell Lewis		0-0	0-0	0-0	2	1	3 2	. 0	0	1	0	0	21
	Team					2	- 1	3						
	Totals		27-62	10-20	14-21	12	25	37 11	78	12	10	2	10	225
	FG % 1st Haif: 8-28 28.6%		vi half: 16	5-29 51.	7% OT:	4.5		0.0%	Gamer	27.5		43.59		Deadbal
	FG % 1st Half: 0-20 20.0%	20		20 SR	9% OT:	1.1		0.0%	Game			50.05		Deacos
_	FT % 1st Half: 11-13 84.6%	20	d half: 2	2-4 50.	0% OT:	1-4	2	5.0%	Game	14-2	21	66.75	ě.	2
/ai	nderbilt 77 • 14-5, 4-1 SEC													
			Total	3-Ptr			oound							
٠	Player			FG-FGA				Tot PF				Blk		Min
5	GOULBOURNE, Lance	f	4-8	4-6	0-0	0	6	6 3		3	- 1	0	1	39
4	TAYLOR, Jeffery	f	7-11	3-5	2-4	2	3	5 2		3	2	0	1	38
3	EZELI, Festus	c	5-10	0-0	2-3	2		14 1		0	2	5	0	36
1	TINSLEY, Brad	g	3-8	1-3	0-0	0	0	0 2		5	2	0	0	32
3	JENKINS, John	g	8-17	5-11	0-0	0	- 1	1 0		0	3	0	2	39
12	JOHNSON, Kedren		2.3	1-1										14
					1-2	0	1	1 1		2	0	0	0	
4	PARKER, Dai-Jon		0-1	0-1	0-0	0	4	4 2	0	2	0	0	0	10
	TCHIENGANG, Steve		0-1	0-1	0-0	0	4	4 2	0	1	1 2	0	0	10
3				0-1	0-0	0	4	4 2	0	-1	1	0	0	10
3	TCHIENGANG, Steve		0-1 0-1	0-1 0-0 0-0	0-0 0-0 0-0	0 0 1 0	0 0	4 2 0 2 1 3	0	1 1	1 2	0	0 0	10 9 8
3	TCHIENGANG, Steve ODOM, Rod		0-1	0-1	0-0	0	0 0	4 2 0 2 1 3	0	1	1 2	0	0	10
5	TCHIENGANG, Steve ODOM, Rod Team Totals	20	0-1 0-1 29-60	0-1 0-0 0-0	0-0 0-0 0-0 5-9	0 0 1 0	4 0 0 1 28	4 2 0 2 1 3 1	0 0 0	1 1 1	1 2 0	0 0	0 0	10 9 8
13	TCHIENGANG, Steve ODOM, Rod Team		0-1 0-1 29-60	0-1 0-0 0-0	0-0 0-0 0-0 5-9	0 0 1 0	0 0 1 28	4 2 0 2 1 3	0	1 1	1 2 0	0	0 0	10 9 8 225 Deadba
33 45	TCHIENGANG, Steve ODOM, Rod Team Totals	21	0-1 0-1 29-60 id half: 11 id half: 5	0-1 0-0 0-0 14-27	0-0 0-0 0-0 5-9 0% OT:	0 0 1 0 5	0 0 1 28	4 2 0 2 1 3 1 33 16	77 Game:	1 1 1 16 29-6	1 2 0 13	0 0 0 5 48.3°	0 0	10 9 8 225 Deados
33 45 31	TCHIENGANG, Steve ODOM, Rod Team Totalis FG % 1st Half: 15-28 53.6% G % 1st Half: 7-12 58.3% FT % 1st Half: 2-4 50.0%	2r 2r	0-1 0-1 29-60 id half: 11 id half: 5 id half: 2	0-1 0-0 0-0 14-27	0-0 0-0 0-0 5-9 0% OT:	0 0 1 0 5 3-7 2-5	0 0 1 28	4 2 0 2 1 3 1 33 16 2.9%	0 0 0 77 Game: Game:	1 1 1 16 29-4 14-2	1 2 0 13	0 0 0 5 48.31 51.91	0 0	10 9 8 225 Deadbail
33 45 31	TCHIENGANG, Steve ODOM, Rod Team Totals FG % 1st Half: 15-28 53.6% G % 1st Half: 7-12 53.9% FT % 1st Half: 2-4 53.9% G % 1st Young Greene, Ron Groover	2r 2r Kevir	0-1 0-1 29-60 ad half: 11 ad half: 5 ad half: 2	0-1 0-0 0-0 14-27 1-25 44) 10 50; 2-3 66.	0-0 0-0 0-0 5-9 0% OT:	0 0 1 0 5 3-7 2-5	0 0 1 28	4 2 0 2 1 3 1 33 16 2.9%	0 0 0 77 Game: Game:	1 1 1 16 29-4 14-2	1 2 0 13	0 0 0 5 48.31 51.91	0 0	10 9 8 225 Deadbail
33 45 Offici	TCHIENGANG, Steve ODOM, Rod Team Totalis FG % 1st Half: 15-28 53.6% G % 1st Half: 7-12 58.3% FT % 1st Half: 2-4 50.0%	2r 2r Kevir	0-1 0-1 29-60 ad half: 11 ad half: 5 ad half: 2	0-1 0-0 0-0 14-27 1-25 44) 10 50; 2-3 66.	0-0 0-0 0-0 5-9 0% OT:	0 0 1 0 5 3-7 2-5	0 0 1 28	4 2 0 2 1 3 1 33 16 2.9%	0 0 0 77 Game: Game:	1 1 1 16 29-4 14-2	1 2 0 13	0 0 0 5 48.31 51.91	0 0	10 9 8 225 Deadbail
33 45 Officient	TCHIENGANG, Steve ODOM, Rod Team Totals Totals 69 % 1st Half: 15-28 53.6% 67 % 1st Half: 7-12 53.9% FT % 1st Half: 2-4 50.0% ials: Tony Greene, Ron Groover inicial fouls: Mississisioni State-No inicial fouls: Mississisioni State-No	2r 2r Kevir	0-1 0-1 29-60 ad half: 11 ad half: 5 ad half: 2	0-1 0-0 0-0 14-27 1-25 44) -10 50: 2-3 66:	0-0 0-0 0-0 5-9 0% OT:	0 0 1 0 5 3-7 2-5	0 0 1 28	4 2 0 2 1 3 1 33 16 2.9%	0 0 0 77 Game: Game: Game:	1 1 1 16 29-4 14-2 5-6	1 2 0 13	0 0 0 5 48.31 51.91	0 0 4	10 9 8 225 Deadbail
Offici fect Utter	TCHIENGANG, Steve ODOM, Rod Team Totals FG % 1st Half: 15-28 S3.6% FG % 1st Half: 7-12 S8.3% FT % 1st Half: 2-4 S0.0% islat: Tony Greene, Ron Groover micel fouts Mississispipi State-No ridance: 14316	, 2r 2r Kevir ne. Va	0-1 0-1 29-60 id half: 11 id half: 5 id half: 2 i Scott inderbilt-No	0-1 0-0 0-0 14-27 1-25 44) -10 50) 2-3 66.	0-0 0-0 0-0 5-9 0% OT:	0 0 1 0 5 3-7 2-5	0 0 1 28	4 2 0 2 1 3 1 3 33 16 2.9% 0.0%	0 0 0 77 Game: Game: Game:	1 1 1 16 29-4 14-2 5-6	13 80 27 27	0 0 0 5 48.31 51.91 55.61	0 0 0 4 4 6 F	10 9 8 225 Deadball

NASHVILLE - Rick Stansbury drew up a play in the huddle, something his Mississippi State Bulldogs hadn't used this season. He saw Vanderbilt overplaying Dee Bost, and his senior guard made it work.

Bost scored on a layup with 51.8 seconds left in overtime and No. 18 Mississippi State edged Vanderbilt 78-77, snapping the Commodores' eight-game winning streak.

The Bulldogs (16-4, 3-2 Southeastern Conference) won in Memorial Gym for the first time since 2004 and snapped their own three-game skid in Nashville. They appeared headed toward another loss after trailing 39-28 at halftime.

Vanderbilt (14-5, 4-1) had plenty of chances to extend its winning streak but missed three shots after Bost's layup, the last a 3-point attempt by John Jenkins that hit the front of the rim just before the buzzer.

Bost scored 24 points, Steele finished with 15, and Arnett Moultrie had his 11th double-double with 21 points and 14 rebounds.

Jenkins led Vanderbilt with 21 points, Jeffery Taylor had 19, and Festus Ezeli had 12 points and 14 rebounds. Lance Goulbourne added 12 points with a career-high four 3s.

In a game featuring four of the SEC's top scorers - and with 16 NBA scouts watching - these teams put on a show from beyond the arc. The Bulldogs hit nine of 10 after halftime, while Vanderbilt was 14 of 27 overall - its most 3s since hitting 15 against Mississippi State on March 5, 2008.

Notes

- ★ The loss ended an eight-game Vanderbilt win streak, its longest since 2009-10
- ★ This marked the second overtime meeting with Mississippi State in the last three home matchups with Vanderbilt's last win being an 86-85 game on March 5, 2008.
- ★ The 39 first half points were the most the Commodores have scored to open a game against an SEC opponent this season and the most since scoring 41 against LSU last year.
- ★ For the second game in a row, Vanderbilt held its opponent to one three-point field goal in the first half.

1	ennesse t Vander	_	••••			••••	•••	••••	•••	•••	•••	•••	••	6
4 '					/B/					···	• • •	٠	••	•
	Nashvil	Ш	e, i	enn	. (IV	iei	Ш	TI	aı	G	yı	11)		
Te	nnessee 47 • 9-11, 1-4 SEC		Total	3-Ptr			ounds							
	Player				FT-FTA			el pr	TP	۸	то	Rik	SH	١
05	Stokes, Jamell	f	2.5	0.0	2-2	5	5 1		1P	0	7	1 BK	0	H,
34	Maymon, Jeronne	f	6-9	0.0	3-4	2		8 2	15	1	2	1	1	
01	Richardson, Josh	g	1.5	1.3	2.2	0		0 2	5	2	3	0	-1	
11	Golden, Trae	g	2-11	0-1	0.0	0		1 0	4	0	1	0	1	
23	Tatum, Cameron	a	1-5	0-2	0.0	1		3 1	2	1	2	0	0	
00	Makanjuola, Yemi		3-5	0-0	1-3	2	4	6 3	7	0	1	0	1	
03	Woolridge, Renaldo		0-0	0-0	2-2	0		0 1	2	0	0	0	0	
04	Washpun, Wes		1-1	0-0	0-1	1		3 0	2	2	3	0	2	
13	McBee, Skylar		0-3	0-3	0-0	0		0 2	0	- 1	2	0	0	
20	Hall, Kenny		1-3	0-0	0-0	0		2 1	2	1 0	1	1	0	
25	Miller, Dwight McRae, Jordan		0.3	0-0	0-0	2		4 2	0	0	2	0	0	
52	McRae, Jordan Team		0.3	0-1	0-0	1		3 2	U	U	- 2	U	U	
3	Totals FG % 1st Half: 7-24 29.2% FG % 1st Half: 0-6 0.0%	20	d half: 1	1-10 -27 40 -4 25	0% Ga	14 : me: 18 me: 1-	26 4 8-51 -10	0 18 35.3% 10.0%	47	8	25	3	6	Dea Rebo
3	FG % 1st Haif: 7-24 29.2% FG % 1st Haif: 0-8 0.0% FT % 1st Haif: 7-8 87.5%	20	id half: 11	-27 40.	7% Ga 0% Ga	14 2 me: 18	26 4 8-51 -10	35.3%	47	8	25	3		Dea Rebo
3	FG % 1st Half: 7-24 29.2% FG % 1st Half: 0-6 0.0%	20	id half: 11 id half: 1 id half: 3	1-27 40. 1-4 25. 1-6 50.	7% Ga 0% Ga 0% Ga	14 : me: 18 me: 10 me: 10	26 4 8-51 -10 0-14 ounds	0 18 35.3% 10.0% 71.4%			25	3		Dea Rebo
3	FG % 1st Haif: 7-24 28.2% FG % 1st Haif: 0-8 0.0% FT % 1st Haif: 7-8 87.5% inderbilt 65 • 15-5, 5-1 SEC	20	id half: 11 id half: 1 id half: 3	1-27 40. 1-4 25. 1-6 50.	7% Ga 0% Ga 0% Ga	14 : me: 18 me: 10 Rebo	26 4 3-51 -10 3-14 0-14 0unds	0 18 35.3% 10.0% 71.4%	TP	LA		3 Blk	Sti	Dea
Va	FG % 1st Hait: 7-24 29.2% FG % 1st Hait: 0-8 0.0% FT % 1st Hait: 7-8 87.5% inderbilt 65 • 15-5, 5-1 SEC Player GOULBOURNE, Lance	2r 2r	d half: 11 id half: 1 id half: 3 Total FG-FGA	-27 40. -4 25. -6 50. 3-Ptr FG-FGA	7% Ga 0% Ga 0% Ga FT-FTA 0-0	14 : me: 18 me: 10 Rebo	26 4 3-51 -10 3-14 bunds per Ti	0 18 35.3% 10.0% 71.4%	TP 3	A 2	TO 4	Blk 1	Sti 2	Dea Rebo
Va	FG % 1st Haif: 7-24 29.2% FG % 1st Haif: 0-8 0.0% FT % 1st Haif: 0-8 87.5% nderbilt 65 • 15-5, 5-1 SEC Player GOULBOURNE, Lance TAYLOR, Jeffery	2r 2r	d half: 11 id half: 1 id half: 3 Total FG-FGA 1-4 8-14	-27 40. 4 25. 1-8 50. 3-Ptr FG-FGA 1-4 3-3	7% Ga 0% Ga 0% Ga FT-FTA 0-0 4-4	14 : me: 18 me: 1- me: 10 Rebo	26 4 3-51 -10 3-14 ounds 0ef To 1 6	35.3% 10.0% 71.4% 2t PF 3 4 9 3	TP 3 23	A 2 0	TO 4	Blk 1 0	Sti 2	Desa
05 44 03	FG % 1st Haft 7-24 29.2% FG % 1st Haft 7-24 29.2% FG % 1st Haft 7-8 87.5% nderbilt 65 • 15-5, 5-1 SEC Player GOULBOURNE, Lance TAYLOR, Jeffery EZELI, Festus	f f c	Total FG-FGA 1-4 8-14 2-8	3-Ptr FG-FGA 1-4 3-3 0-0	7% Ga 0% Ga 0% Ga FT-FTA 0-0 4-4 1-4	14 : me: 18 me: 1- me: 10 Rebo Off D 2 3	26 4 3-51 -10 3-14 ounds 0ef To 6 6	35.3% 10.0% 71.4% 2t PF 3 4 9 3 9 3	TP 3 23 5	A 2 0 0	TO 4 1 3	Blk 1 0 4	Sti 2 4 0	Des
05 44 03	FG % 1st Haif: 7-24 29.2% FG % 1st Haif: 0.6 0.0% FG % 1st Haif: 0.8 0.0% FT % 1st Haif: 7-8 87.5% anderbilt 65 • 15-5, 5-1 SEC Player GOULBOURNE, Lance TAYLOR, Jeffery EZELI, Festus TINSLEY, Brad	f f c g	Total FG-FGA 1-4 8-14 2-8 3-5	3-Ptr FG-FGA 1-4 3-3 0-0 0-1	7% Ga 0% Ga 0% Ga 0% Ga FT-FTA 0-0 4-4 1-4 0-0	14 : me: 18 me: 10 Rebo Off D 2 3 3	26 4 8-51 -10 0-14 bunds 0ef Ti 6 6 6	0 18 35.3% 10.0% 71.4% 2 PF 3 4 9 3 9 3 2 0	TP 3 23 5 6	A 2 0 0 4	TO 4 1 3 2	Blk 1 0 4 0	Sti 2 4 0 0	Des
3 Va 05 44 03 01 23	FG % 1st Haif. 7-24 20.2% FG % 1st Haif. 0-6 0.0% FG % 1st Haif. 1-8 87.5% nderbilt 65 - 15-5, 5-1 SEC Player GOULBOURNE, Lance TAYLOR, Jeffery EZELI, Festus TINSLEY, Brad JENKINS, John	f f c	Total FG-FGA 1-4 8-14 2-8 3-5 5-12	3-Ptr FG-FGA 1-4 3-3 0-0 0-1 2-6	7% Ga 0% Ga 0% Ga 0% Ga FT-FTA 0-0 4-4 1-4 0-0 4-4	14 : me: 18 me: 10 Rebo Off C 2 3 3 0 0	26 4 8-51 -10 3-14 bunds per Tr 6 6 6 2 2	0 18 35.3% 10.0% 71.4% 2 PF 3 4 9 3 9 3 2 0 2 2	TP 3 23 5 6 16	A 2 0 0 4 0	TO 4 1 3 2 1	Blk 1 0 4 0 0	Sti 2 4 0 0 2	Dea
3 Va 05 44 03 01 23 02	FG % 1st Haif. 7-24 20 2% FG % 1st Haif. 0-8 0.0% FG % 1st Haif. 0-8 0.0% FF % 1st Haif. 7-3 67.5% nderbilt 65 - 15-5, 5-1 SEC Player GOULBOURNE, Lance TAYLOR, Jeffery EZELI, Festus TINSLEY, Brad JENKINS, John JOHNSON, Kedren	f f c g	Total FG-FGA 1-4 8-14 2-8 3-5 5-12 2-3	3-Ptr FG-FGA 1-4 3-3 0-0 0-1 2-6 0-0	7% Ga 0% Ga 0% Ga FT-FTA 0-0 4-4 1-4 0-0 4-4 1-2	14 : me: 18 me: 10	26 4 8-51 -10 9-14 ounds 0ef Tr 6 6 2 2 1	0 18 35.3% 10.0% 71.4% 2 PF 3 4 9 3 9 3 9 3 2 0 2 2 1 1	TP 3 23 5 6 16	A 2 0 0 4 0 2	TO 4 1 3 2 1 3	Blk 1 0 4 0 0 0 0	Sti 2 4 0 0 2 0 0	Dea
3 Va 65 44 03 01 23 02 11	FO % 1st Hair. 7-24 29.2%, FO % 1st Hair. 0-8 0.07%, FO % 1st Hair. 0-8 0.07%, FO % 1st Hair. 1-24 07.5%, aderbilt 65 * 15-5, 5-1 SEC Player GOULBOURNE, Lance TAYLOR, Jeffery EZELI, Festus TINSLEY, Brad JOHNSON, Kedren FULLER, Kyle	f f c g	Total FG-FGA 1-4 8-14 2-8 3-5 5-12 2-3 0-0	3-Ptr FG-FGA 1-4 3-3 0-0 0-1 2-6 0-0 0-0	7% Ga 0% Ga 0% Ga 0% Ga FT-FTA 0-0 4-4 1-4 0-0 4-4 1-2 0-0	14 : me: 18 me: 10 me: 10 CM D 2 3 3 0 0 0 0 0 0 0	26 4 3-51 -10 3-14 ounds ounds 0ef To 1 6 6 2 2 1 0	0 18 35.3% 10.0% 71.4% 2 PF 3 4 9 3 9 3 9 3 2 0 2 2 1 1 0 0	TP 3 23 5 6 16 5	A 2 0 0 4 0 2 0	TO 4 1 3 2 1 3 0	Blk 1 0 4 0 0 0 0 0 0	Stil 2 4 0 0 2 0 0 0	Dea
3 Va 05 44 03 01 23 02	FG % 1st Haff. 7-24 22.5% FG % 1st Haff. 0.6 0.07% FG % 1st Haff. 0.6 0.07% Anderbilt 65 • 15 • 6, 5-1 SEC Player GOULBOURNE, Lance TAYLOR, Jefflery EZELI, Festus TINSLEY, Brad JENKINS, John JOHNSON, Kerfern FULLER, Kyle	f f c g	Total FG-FGA 1-4 8-14 2-8 3-5 5-12 2-3	3-Ptr FG-FGA 1-4 3-3 0-0 0-1 2-6 0-0	7% Ga 0% Ga 0% Ga FT-FTA 0-0 4-4 1-4 0-0 4-4 1-2	14 : me: 18 me: 10	26 4 3-51 -10 3-14 bunds bef To 1 6 6 2 2 1 0 0	0 18 35.3% 10.0% 71.4% 2 PF 3 4 9 3 9 3 9 3 2 0 2 2 1 1	TP 3 23 5 6 16	A 2 0 0 4 0 2	TO 4 1 3 2 1 3	Blk 1 0 4 0 0 0 0	Stil 2 4 0 0 0 2 0 0 0 0	Dea
3 Va 66 64 65 65 65 65 65 65 65 65 65 65 65 65 65	FG % 1st Haif 7-24 29.2% FG % 1st Haif 7-64 00% FG W 1st Haif 7-64 0	f f c g	Total FG-FGA 1-4 8-14 2-8 3-5 5-12 2-3 0-0 1-2	3-Ptr FG-FGA 1-4 3-3 0-0 0-1 2-6 0-0 1-1	7% Ga 0% Ga 0% Ga 0% Ga 0% Ga 1-4 1-4 0-0 4-4 1-2 0-0 0-0	14 : me: 18 me: 1 me: 10	26 4 8-51 -10 0-14 0unds 0ef Ti 1 6 6 2 2 1 0 0	0 18 35.3% 10.0% 71.4% 2 PF 3 4 9 3 9 3 9 3 2 0 2 2 1 1 0 0 0 4	TP 3 23 5 6 16 5 0 3	A 2 0 0 4 0 2 0 1	TO 4 1 3 2 1 3 0 0 0	Blk 1 0 4 0 0 0 0 0 0 1	Stil 2 4 0 0 2 0 0 0	Dea
3 Va 05 64 65 65 62 62 62 63 63 62 63 63 63 63 63 63 63 63 63 63 63 63 63	FO S, SENSER 7,34 592-78, FO S, SENSER 7,34 592-78, FT S, SENSER 7,38 FT S, SENSER 7	f f c g	Total FG-FGA 1-4 8-14 2-8 3-5 5-12 2-3 0-0 1-2 1-5 0-0 0-0 0-0	3-Ptr FG-FGA 1-4 3-3 0-0 0-1 1-1 1-2 0-0 0-0 0-0 0-0 0-0 0-0 0-0 0-0 0-0 0	7% Ga 0% Ga 0% Ga 0% Ga 14 0-0 4-4 1-2 0-0 0-0 0-0 0-0	14 : me: 18 me: 10	26 4 8-51 1-10 10-14 10-	0 18 35.3% 10.0% 71.4% 2 PF 3 4 9 3 9 3 2 0 2 2 2 1 1 0 0 0 0 0 0 0	TP 3 23 5 6 16 5 0 3 3 0 0 0	A 2 0 0 4 0 2 0 0 1 1 1 0 0	TO 4 1 3 2 1 3 0 0 0 1 0 0 0	Blk 1 0 4 0 0 0 0 0 1 1 0 0 0	Still 2 4 0 0 0 2 0 0 0 0 2 0 0 0 0 0 0 0 0 0	Desa
3 Va 05 64 65 65 65 65 65 65 65 65 65 65 65 65 65	FOR SEA HERE 7.04 20.5% OF SEA HERE 7.04 20.5	f f c g	Total FG-FGA 1-4 8-14 2-8 3-5 5-12 2-3 0-0 1-5 0-0	3-Ptr FG-FGA 1-4 3-3 0-0 0-1 2-6 0-0 1-1 1-2 0-0	7% Ga 0% Ga 0% Ga 0% Ga FT-FTA 0-0 4-4 1-4 0-0 4-4 1-2 0-0 0-0 0-0	14 : me: 18 me: 10	26 4 8-51 1-10 10-14 10-	0 18 35.3% 10.0% 71.4% 71.4% 10.0% 20.00 2	TP 3 23 5 6 16 5 0 3 3	A 2 0 0 4 0 2 0 0 1 1	TO 4 1 3 2 1 3 0 0 0 1 0	Blk 1 0 4 0 0 0 0 0 1 1 0	Stil 2 4 0 0 0 2 0 0 0 0 2 0 0	Desa
3 Va 55 65 64 65 65 65 65 65 65 65 65 65 65 65 65 65	FG 5, tellar 7,34 29,276 TG 5, tellar 7,34 29,276 FT 5, tellar 7,9 87,55 Moderalit 65 - 15-5, 5-1 SEC Player GOLLBOURNE, Lance TAYLOR, Jeffery EZELI, Festus TRNSLEY, Brad JENKINS, John JOHNSON, Kedren FULLER, Kyle PARKER, Dai-Jon TCHIENANG, Steve MONTS, Shelby ODOM, Renes ODOM, Renes ODOM, Renes ODOM, Team	f f c g	Total FG-FGA 1-4 8-14 2-8 3-5 5-12 2-3 0-0 1-5 0-0 0-1	3-Ptr FG-FGA 1-4 3-3 0-0 0-1 1-2 0-0 0-1	7% Ga 0% Ga 0% Ga 0% Ga FT-FTA 1-4 0-0 0-0 0-0 0-0 1-3	14 : me: 18 me: 10 Rebo	28 4 8-51 1-10 3-14 bounds 0ef Ti 1 6 6 6 2 2 1 0 0 0 0 0 0 2	0 18 35.3% 10.0% 71.4% bt PF 9 3 3 4 9 9 3 3 22 0 0 0 0 0 4 0 0 0 0 0 4 0 0 0 0 0 3 3 3 3	TP 3 23 5 6 6 16 5 0 3 3 3 0 0 0 1	A 2 0 0 0 4 0 2 0 1 1 1 0 0 0 2	TO 4 1 3 2 1 3 0 0 0 1 0 0 0 0 1	Blk 1 0 4 0 0 0 0 0 0 1 0 0 0 0 0 0 0 0 0 0	Stil 2 4 0 0 2 2 0 0 0 0 0 0 0 0 0 0 0 0 0 0	Dea
3 Va 55 65 64 65 65 65 65 65 65 65 65 65 65 65 65 65	TOWN STATE OF THE	f f c g	Total FG-FGA 1-4 8-14 2-8 3-5 5-12 2-3 0-0 1-2 1-5 0-0 0-0 0-0	3-Ptr FG-FGA 1-4 3-3 0-0 0-1 1-1 1-2 0-0 0-0 0-0 0-0 0-0 0-0 0-0 0-0 0-0 0	7% Ga 0% Ga 0% Ga 0% Ga 14 0-0 4-4 1-2 0-0 0-0 0-0 0-0	14 : me: 18 me: 10 Rebo	28 4 8-51 1-10 3-14 bounds 0ef Ti 1 6 6 6 2 2 1 0 0 0 0 0 0 2	0 18 35.3% 10.0% 71.4% 71.4% 10.0% 20.00 2	TP 3 23 5 6 16 5 0 3 3 0 0 0	A 2 0 0 0 4 0 2 0 1 1 1 0 0 0 2	TO 4 1 3 2 1 3 0 0 1 1 0 0 0 0	Blk 1 0 4 0 0 0 0 0 1 1 0 0 0	Still 2 4 0 0 0 2 0 0 0 0 2 0 0 0 0 0 0 0 0 0	Dea Rebo
3 Va 05 64 03 01 23 24 35 34 45	FG % tal-Hair 7-34 20.2% FT % tal-Hair 7-3 87.5%	2 g g	Total FG-FGA 1-4 8-14 2-8 3-5 5-12 2-3 0-0 0-1 1-2 1-5 0-0 0-1 23-54 dhaft. 7	3-Ptr FG-FGA 1-4 3-3 0-0 1-1 1-2 0-0 0-1 8-18 21 33.	7% Ga 0% Ga 0% Ga 0% Ga FT-FTA 0-0 4-4 1-2 0-0 0-0 0-0 0-0 1-3 11-17 3% Ga	Rebo 00 0 0 0 0 0 0 0 0 0 0 0 0 0 0 0 0 0	226 4 8-51 1-10 1-14 1-10 1-14 1-10 1-14 1-10 1-14 1-10 1-14 1-16 1-16 1-16 1-16 1-16 1-16 1-16	0 18 35.3% 10.0% 71.4% PF 33 4 9 3 3 4 9 9 3 3 2 2 0 0 0 4 4 2 6 5 6 6 6 6 6 6 6 6 6 6 6 6 6 6 6 6 6	TP 3 23 5 6 6 16 5 0 3 3 3 0 0 0 1	A 2 0 0 0 4 0 2 0 1 1 1 0 0 0 2	TO 4 1 3 2 1 3 0 0 0 1 0 0 0 0 1	Blk 1 0 4 0 0 0 0 0 0 1 0 0 0 0 0 0 0 0 0 0	Stil 2 4 0 0 0 0 0 0 0 0 0 0 0 0 0 0 0 0 0 0	Dea Rebo
3 Va 05 64 03 01 23 24 35 45	FG 5, tal-Hair 7-34 20-218 FG 5, tal-Hair 7-3 87-58 FT 5, tal-Hair 7-3 87-58 FT 5, tal-Hair 7-3 87-58 GOURDOURNE, Lance TAYLOR, Jeffery EZELI, Festos EZELI,	2 g g g	Total FG-FGA 1-4 8-14 2-8 3-5 5-12 2-3 0-0 0-1 23-54 dhaft 7 dhaft 8 d	3-Ptr FG-FGA 1-4 3-3 0-0 1-1 1-2 0-0 0-1 8-18 21 33.	7% Ga 0% Ga 0% Ga 0% Ga 1-4 1-4 0-0 4-4 1-2 0-0 0-0 0-0 0-0 1-3 11-17 3% Ga 0% Ga	14 : 18 Rebo Rebo 00ff 2	226 4 3-51 -10 0-14 -10 0-14 -10 0-14 -10 0-14 -10 0 0 0 0 0 0 0 0 0 0 0 0 0 0 0 0 0 0	0 18 35.3% 10.0% 771.4% bt PF 3 3 4 3 3 4 3 9 3 3 4 9 3 3 4 9 3 3 3 4 9 3 3 3 3	TP 3 23 5 6 6 16 5 0 3 3 3 0 0 0 1	A 2 0 0 0 4 0 2 0 1 1 1 0 0 0 2	TO 4 1 3 2 1 3 0 0 0 1 0 0 0 0 1	Blk 1 0 4 0 0 0 0 0 0 1 0 0 0 0 0 0 0 0 0 0	Stil 2 4 0 0 0 0 0 0 0 0 0 0 0 0 0 0 0 0 0 0	Dea Rebo

NASHVILLE - Jeffery Taylor can be very dangerous when he puts a complete game together for Vanderbilt. Add in a bitter rivalry, and the senior forward sent Tennessee home hurting and more than a bit embarrassed.

Taylor scored 15 of his 23 points in the first half, and the Vanderbilt Commodores bounced back by routing their instate rival Tennessee 65-47 for their ninth win in 10 games.

The Commodores (15-5, 5-1 Southeastern Conference) had an eight-game winning streak snapped with an overtime loss to then-No. 20 Mississippi State. This time, they scored the first nine points of the game in rolling to another win with Taylor hitting all three of his 3s and going 4 of 4 at the line. He also grabbed nine rebounds and committed only one turnover against four steals.

John Jenkins, the SEC's leading scorer, had 16 points for the Commodores.

Vanderbilt looked ready to run Tennessee out of the gym, jumping out to a 30-10 lead on a putback by Taylor with 5:46 to go in the first half.

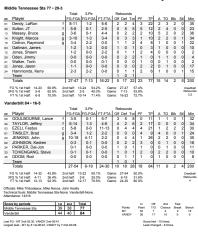
"We got a great start," Jenkins said. "We had a lot of energy, a lot of passion. I think that first start got us the win almost because we hit them in the mouth so hard it was easy for us to keep going with it. Our biggest fear was having a letdown, and we didn't have too much of a letdown in the second half so that was

Jeronne Maymon led Tennessee with 15 points. Freshman Jarnell Stokes had 10 rebounds but only six points and seven turnovers in the fourth game of his very short career. It was his second straight start.

Notes

- ★ Vanderbilt held Tennessee to their lowest point total in the overall series since the 1946 SEC Tournament in Louisville (UT win, 46-32).
- ★ Vanderbilt opened the game on three and a half minute, 9-0 run.
- ★ The Vanderbilt defense held Tennessee scoreless for a seven minute stretch in the first half.
- ★ The Commodores hit 16 first-half field goals, the most against an SEC team since making 20 against LSU on March 10, 2011 in the conference tournament.

Game 21 ● Jan. 28, 2012	
MTSU	77
at Vanderbilt	84
Nashville, Tenn. (Memorial Gym)	
Middle Tennessee Sta 77 • 20-3	



NASHVILLE - Vanderbilt coach Kevin Stallings warned his Commodores they would get Middle Tennessee's best game. They proved to be up to the challenge in a game that had the feel of a first-round game at the NCAA tournament.

John Jenkins scored seven of his 26 points in the final 4:34 and Vanderhilt held off Middle Tennessee 84-77 Saturday for its 10th win in 11 games in a game that was much tighter than the final score.

The Commodores (16-5) handed Middle Tennessee (20-3) its first loss since Dec. 7. They outrebounded the Blue Raiders 28-22 and hit 24 free throws in 30 attempts to Middle Tennessee's 16 of 22

Festus Ezeli scored a season-high 21 points and sank a career-best 11 free throws for Vanderbilt. Taylor added 17 points and Lance Goulbourne had 11.

LaRon Dendy led Middle Tennessee with a career-high 22 points. JT Sulton had 12 points before fouling out, and Bruce Massey and Marcos Knight each had 10.

Both teams came in streaking, with Middle Tennessee's streak tied for third-longest in the nation. The Blue Raiders, whose campus is about 40 miles southeast of Nashville, have never won at Memorial Gym in a series Vandy now leads 29-4, but they certainly came close in this game.

The teams swapped the lead eight times with 10 ties, and Vanderbilt was up 44-39 at halftime. Middle Tennessee led by as much as eight in the first half, taking advantage of a cold-shooting start by Vanderbilt, and the Commodores never led by more than six as the teams went back and forth most of the second half

- Vanderbilt has now won 10 of their last 11 games.
- Festus Ezeli's 11 made free throws is a new career high. Along with his 21 points, he also added four rebounds, an assist, two blocks and two steals.
- Vanderbilt shot 59.1% in the second half and 50% for the game, the seventh time this season VU has shot over 50% from the floor (7-0 record).
- ★ MTSU's 57.4% from the floor is the best by an opponent this season.
- VU committed only nine turnovers, the fourth time this season the 'Dores have had 10 or fewer turnovers.



2011-12 RECAPS

Game 22 • Jan. 31, 2012
Vanderbilt 74
at Arkansas82
Favetteville Ark (Rud Walton Arena)

Va	nderbilt 74 • 16-6 (5-2 SEC)														
			Total	3-Ptr			bound							٠.	
**	Player				FT-FTA		Def			TP		TO		Sti	Min
05	GOULBOURNE, Lance	f	2-2	0-0	0-0	0	2	2	0	4	- 1	0	0	_1	19
44	TAYLOR, Jeffery	f	5-12	1-5	7-9	0	6	6	2	18	- 1	- 1	2	0	37
03	EZELI, Festus	С	6-7	0-0	2-6	2	2	4	4	14	- 1	3	2	0	21
01	TINSLEY, Brad	g	2-5	1-2	0-0	0	2	2	4	- 5	6	2	0	0	27
23	JENKINS, John	g	6-14	4-10	3-4	2	3	5	2	19	- 1	3	1	0	35
02	JOHNSON, Kedren		1-4	0-2	2-2	0	2	2	1	4	2	- 1	- 1	0	20
11	FULLER, Kyle		0-1	0-0	0-0	0	2	2	0	0	- 1	0	0	0	7
24	PARKER, Dai-Jon		0-0	0-0	0-0	0	0	0	0	0	0	0	0	0	- 4
22	TCHIENGANG, Steve		4-5	0-1	2-2	2	2	4	4	10	0	- 1	1	0	18
45	ODOM, Rod		0-2	0-1	0-0	0	1	1	1	0	2	0	0	0	12
	Team				-	1	0	-1		_				_	
	Totals		26-52	6-21	16-23	7	22	29	18	74	15	11	7	-1	200
۸.	kansas 82 • 16-6 (4-3 SEC)														
~															
	_		Total	3-Ptr			bound			_					
**	Player	_	FG-FGA	FG-FGA		Off	Def	Tot		TP		то		Sti	
## 21	MICKELSON, Hunter	f	FG-FGA 4-4	FG-FGA 1-1	0-0	Off 2	Def 1	Tot 3	5	9	0	0	1	0	11
## 21 31	MICKELSON, Hunter SANCHEZ, Michael	f	FG-FGA 4-4 2-5	FG-FGA 1-1 0-0	0-0	2	Def 1	Tot 3 4	5	9	0	0	1	0	11
21 31 01	MICKELSON, Hunter SANCHEZ, Michael WADE, Mardracus	f g	FG-FGA 4-4 2-5 4-9	1-1 0-0 2-5	0-0 0-0 0-0	2 3 0	1 1 2	3 4 2	5 3 2	9 4 10	0 0 4	1 1	1 0 1	0 0 1	11 16 34
21 31 01 03	MICKELSON, Hunter SANCHEZ, Michael WADE, Mardracus SCOTT, Rickey	f 9	FG-FGA 4-4 2-5 4-9 6-13	1-1 0-0 2-5 2-4	0-0 0-0 0-0 4-9	2 3 0 0	1 1 2 5	3 4 2 5	5 3 2 2	9 4 10 18	0 0 4 3	0 1 1 0	1 0 1 0	0 0 1 0	11 16 34 32
21 31 01 03 23	MICKELSON, Hunter SANCHEZ, Michael WADE, Mardracus SCOTT, Rickey NOBLES, Julysses	f g	4-4 2-5 4-9 6-13 7-10	1-1 0-0 2-5 2-4 3-6	0-0 0-0 0-0 4-9 0-0	2 3 0 0	1 1 2 5	3 4 2 5 4	5 3 2 2 2	9 4 10 18 17	0 4 3 3	0 1 1 0	1 0 1 0 0	0 1 0 2	11 16 34 32 29
21 31 01 03 23 00	MICKELSON, Hunter SANCHEZ, Michael WADE, Mardracus SCOTT, Rickey NOBLES, Julysses MADDEN, Rashad	f 9	FG-FGA 4-4 2-5 4-9 6-13 7-10 1-7	FG-FGA 1-1 0-0 2-5 2-4 3-6 0-3	0-0 0-0 0-0 4-9 0-0 8-8	2 3 0 0 1	Def 1 1 2 5 3 1	3 4 2 5 4	5 3 2 2 2 2	9 4 10 18 17 10	0 0 4 3 3	0 1 1 0 1 2	1 0 1 0 0 2	0 0 1 0 2 0	11 16 34 32 29 21
21 31 01 03 23 00 04	MICKELSON, Hunter SANCHEZ, Michael WADE, Mardracus SCOTT, Rickey NOBLES, Julysses MADDEN, Rashad ABRON, Devonta	f 9	FG-FGA 4-4 2-5 4-9 6-13 7-10 1-7 1-4	FG-FGA 1-1 0-0 2-5 2-4 3-6 0-3 0-0	0-0 0-0 0-0 4-9 0-0 8-8 0-1	2 3 0 0 1 0 3	Def 1 1 2 5 3 1 4	Tot 3 4 2 5 4 1 7	5 3 2 2 2 2 2 3	9 4 10 18 17 10 2	0 0 4 3 3 1 0	0 1 1 0 1 2 1	1 0 1 0 0 2	0 0 1 0 2 0 1	11 16 34 32 29 21 24
21 31 01 03 23 00 04	MICKELSON, Hunter SANCHEZ, Michael WADE, Mardracus SCOTT, Rickey NOBLES, Julysses MADDEN, Rashad ABRON, Devonta YOUNG, BJ	f 9	FG-FGA 4-4 2-5 4-9 6-13 7-10 1-7 1-4 3-9	FG-FGA 1-1 0-0 2-5 2-4 3-6 0-3 0-0 1-4	0-0 0-0 0-0 4-9 0-0 8-8 0-1 5-6	2 3 0 0 1 0 3 1	Def 1 1 2 6 3 1 4 3	Tot 3 4 2 5 4 1 7	5 3 2 2 2 2 2 2 3	9 4 10 18 17 10 2 12	0 0 4 3 3 1 0 2	0 1 1 0 1 2 1 2	1 0 1 0 0 2 0	0 0 1 0 2 0 1 1	Min 11 16 34 32 29 21 24 26
98 21 31 01 03 23 00 04 11 22	MICKELSON, Hunter SANCHEZ, Michael WADE, Mardracus SCOTT, Rickey NOBLES, Julysses MADDEN, Rashad ABRON, Devonta YOUNG, BJ WAITHE, Marvell	f 9	FG-FGA 4-4 2-5 4-9 6-13 7-10 1-7 1-4 3-9 0-0	FG-FGA 1-1 0-0 2-5 2-4 3-6 0-3 0-0 1-4 0-0	0-0 0-0 0-0 4-9 0-0 8-8 0-1 5-6 0-0	0ff 2 3 0 0 1 0 3 1 1	Def 1 1 2 5 3 1 4 3	Tot 3 4 2 5 4 1 7 4	5 3 2 2 2 2 2 2 3 2	9 4 10 18 17 10 2 12 0	0 0 4 3 3 1 0 2	0 1 1 0 1 2 1 2	1 0 1 0 0 2 0 0	0 0 1 0 2 0 1 1	11 16 34 32 29 21 24 26
98 21 31 01 03 23 00 04 11 22	MICKELSON, Hunter SANCHEZ, Michael WADE, Mardracus SCOTT, Rickey NOBLES, Julysses MADDEN, Rashad ABRON, Devonta YOUNG, BJ WAITHE, Marvell MITCHELL, Brandon	f 9	FG-FGA 4-4 2-5 4-9 6-13 7-10 1-7 1-4 3-9	FG-FGA 1-1 0-0 2-5 2-4 3-6 0-3 0-0 1-4	0-0 0-0 0-0 4-9 0-0 8-8 0-1 5-6	2 3 0 0 1 0 3 1 1 1 0	Def 1 1 2 5 3 1 4 3 1 0	3 4 2 5 4 1 7 4 2	5 3 2 2 2 2 2 2 3	9 4 10 18 17 10 2 12	0 0 4 3 3 1 0 2	0 1 1 0 1 2 1 2	1 0 1 0 0 2 0	0 0 1 0 2 0 1 1	11 16 34 32 29 21 24
21 31 01 03 23 00 04 11	MICKELSON, Hunter SANCHEZ, Michael WADE, Mardracus SCOTT, Rickey NOBLES, Julysses MADDEN, Rashad ABRON, Devonta YOUNG, BJ WAITHE, Marvell MITCHELL, Brandon Team	f 9	FG-FGA 4-4 2-5 4-9 6-13 7-10 1-7 1-4 3-9 0-0 0-0	FG-FGA 1-1 0-0 2-5 2-4 3-6 0-3 0-0 1-4 0-0 0-0	0-0 0-0 0-0 4-9 0-0 8-8 0-1 5-6 0-0	2 3 0 0 1 0 3 1 1 0 3	Def 1 1 2 5 3 1 4 3 1 0	Tot 3 4 2 5 4 1 7 4 2 0 4	5 3 2 2 2 2 2 3 2 0 0	9 4 10 18 17 10 2 12 0	0 4 3 3 1 0 2 0	0 1 1 0 1 2 1 2 0 0	1 0 1 0 0 2 0 0 0	0 0 1 0 0 1 1 0 0	11 16 34 32 29 21 24 26 4
21 31 01 03 23 00 04 11 22 25	MICKELSON, Hunter SANCHEZ, Michael WADE, Mardracus SCOTT, Rickey NOBLES, Julysees MADDEN, Rashad ABRON, Devonta YOUNG, BJ WAITHE, Marvell MITCHELL, Brandon Team Totals	f g g	FG-FGA 4-4 2-5 4-9 6-13 7-10 1-7 1-4 3-9 0-0 0-0 28-61	FG-FGA 1-1 0-0 2-5 2-4 3-6 0-3 0-0 1-4 0-0 0-0	0-0 0-0 0-0 4-9 0-0 8-8 0-1 5-6 0-0 0-0	0 1 0 3 1 1 1 0 3 1 1 4	Def 1 1 2 5 3 1 4 3 1 0 1	Tot 3 4 2 5 4 1 7 4 2 0 4 2 0 4 3 6	5 3 2 2 2 2 2 3 2 0 0	9 4 10 18 17 10 2 12 0	0 4 3 3 1 0 2 0	0 1 1 0 1 2 1 2	1 0 1 0 0 2 0 0	0 0 1 0 2 0 1 1 0 0	11 16 34 32 25 21 24 26 4 3
21 31 01 03 23 00 04 11 22 25	MICKELSON, Hunter SANCHEZ, Michael WADE, Mardracus SCOTT, Rickey NOBLES, Julysses MADDEN, Rashad ABRON, Devorta YOUNG, BJ WAITHE, Marvell MITCHELL, Brandon Team Totals	f q g g q	FG-FGA 4-4 2-5 4-9 6-13 7-10 1-7 1-4 3-9 0-0 0-0 28-61	FG-FGA 1-1 0-0 2-5 2-4 3-6 0-3 0-0 1-4 0-0 0-0 9-23	0-0 0-0 0-0 4-9 0-0 8-8 0-1 5-6 0-0 0-0	0ff 2 3 0 0 1 0 3 1 1 0 3 14	Def 1 1 2 5 3 1 4 3 1 0 1 2 2 2 8 8 8 8 8 8 8 8 8 8 8 8 8 8 8 8	Tot 3 4 2 5 4 1 7 4 2 0 4 2 0 4 4 2 4 4 4 4 4 4 4 4 4 4 4	5 3 2 2 2 2 2 3 2 0 0	9 4 10 18 17 10 2 12 0	0 4 3 3 1 0 2 0	0 1 1 0 1 2 1 2 0 0	1 0 1 0 0 2 0 0 0	0 0 1 0 2 0 1 1 0 0 0	11 16 34 32 25 21 24 26 4 3
21 31 01 03 23 00 04 11 22 25	MICKELSON, Hunter SANCHEZ, Michael WADE, Mardracus SCOTT, Rickey NOBLES, Julysese MADDEN, Rashad ABRON, Devonta YOUNG, BJ WAITHE, Marvell MITCHELL, Brandon Team Totals F0 % 184 Halt 12-32 37.5% F0 % 184 Halt 3-31 27.5%	f q g g q	FG-FGA 4-4 2-5 4-9 6-13 7-10 1-7 1-4 3-9 0-0 0-0 28-61 dhaft 16 dhaft 16	FG-FGA 1-1 0-0 2-5 2-4 3-6 0-3 0-0 1-4 0-0 0-0 9-23	0-0 0-0 0-0 4-9 0-0 8-8 0-1 5-6 0-0 0-0	2 3 0 0 1 0 3 1 1 0 3 14	Def 1 1 2 5 3 1 4 3 1 0 1 22 28-61 9-23	Tot 3 4 2 5 4 1 7 4 2 0 4 36	5 3 2 2 2 2 2 3 2 0 0 0	9 4 10 18 17 10 2 12 0	0 4 3 3 1 0 2 0	0 1 1 0 1 2 1 2 0 0	1 0 1 0 0 2 0 0 0	0 0 1 0 2 0 1 1 0 0 0	11 16 34 32 25 21 24 26 4 3
21 31 01 03 23 00 04 11 22 25	MICKELSON, Hunter SANCHEZ, SON, Hunter WADE, Mardracus SCOTT, Rékey NOBLES, Julysses MADDEN, Rashad ABRON, Devonta YOUNG, BJ. WATHE, Marvel MITCHELL, Brandon Team Totals FG % 1st Half. 12-32 97.5% FG % 1st Half. 13-32 97.5% FG % 1st Half	f g g q	FG-FGA 4-4 2-5 4-9 6-13 7-10 1-7 1-4 3-9 0-0 0-0 28-61 ad half: 16 dd half: 16 dd half: 12	FG-FGA 1-1 0-0 2-5 2-4 3-6 0-3 0-0 1-4 0-0 0-0 9-23	0-0 0-0 0-0 4-9 0-0 8-8 0-1 5-6 0-0 0-0	0ff 2 3 0 0 1 0 3 1 1 0 3 14	Def 1 1 2 5 3 1 4 3 1 0 1 22 28-61 9-23	Tot 3 4 2 5 4 1 7 4 2 0 4 36	5 3 2 2 2 2 2 3 2 0 0	9 4 10 18 17 10 2 12 0	0 4 3 3 1 0 2 0	0 1 1 0 1 2 1 2 0 0	1 0 1 0 0 2 0 0 0	0 0 1 0 2 0 1 1 0 0 0	11 16 34 35 21 22 24 21 20 Consider the bound
21 31 01 03 23 00 04 11 22 25	MICKELSON, Hunter SANCHEZ, Michael WADE, Mardracus SCOTT, Rickey NOBLES, Julysses MADDEN, Rashad ABRON, Devonta YOUNG, BJ WAITHE, Marvell MITCHELL, Brandon Team MITCHELL, Brandon Team FG % 1st Halt 5-23 2 37-5% FT % 1st Halt 5-3 8.33%	f q g g q 2r 2r 2r 2r 2r	FG-FGA 4-4 2-5 4-9 6-13 7-10 1-7 1-4 3-9 0-0 0-0 28-61 ad half: 16 ad half: 12 ades	FG-FGA 1-1 0-0 2-5 2-4 3-6 0-3 0-0 1-4 0-0 0-0 9-23 4-29 55: 12 50: 18 66:	0-0 0-0 0-0 4-9 0-0 8-8 0-1 5-6 0-0 0-0 17-24 2% Gar 7% Gar	2 3 0 0 1 0 3 1 1 0 3 14	Def 1 1 2 5 3 1 4 3 1 0 1 22 28-61 9-23	Tot 3 4 2 5 4 1 7 4 2 0 4 36	5 3 2 2 2 2 2 3 2 0 0 0	9 4 10 18 17 10 2 12 0	0 0 4 3 3 1 0 2 0	0 1 1 0 1 2 1 2 0 0	1 0 1 0 0 2 0 0 0	0 0 1 0 2 0 1 1 0 0 0	11 16 34 32 25 21 24 26 4 3 200 200 200 200
21 31 01 03 23 00 04 11 22 25	MICKELSON, Hunter SANCHEZ, Michael WADE, Mardracus SCOTT, Rickey NOBLES, Julysses MADDEN, Rashad ABRON, Devonta YOUNG, BI TOSIS TOSI	f q g g q 2r 2r 2r 2r 2r	FG-FGA 4-4 2-5 4-9 6-13 7-10 1-7 1-4 3-9 0-0 0-0 28-61 ad half: 16 ad half: 12 ades	FG-FGA 1-1 0-0 2-5 2-4 3-6 0-3 0-0 1-4 0-0 0-0 9-23 4-29 55: 12 50: 18 66:	0-0 0-0 0-0 4-9 0-0 8-8 0-1 5-6 0-0 0-0 17-24 2% Gar 7% Gar	2 3 0 0 1 0 3 1 1 0 3 14	Def 1 1 2 5 3 1 4 3 1 0 1 22 28-61 9-23	Tot 3 4 2 5 4 1 7 4 2 0 4 36	5 3 2 2 2 2 2 3 2 0 0 0	9 4 10 18 17 10 2 12 0	0 0 4 3 3 1 0 2 0	0 1 1 0 1 2 1 2 0 0	1 0 1 0 0 2 0 0 0	0 0 1 0 2 0 1 1 0 0 0	11 16 34 32 25 21 24 26 4 3 200 200 200 200
21 31 01 03 23 00 04 11 22 25 Office Atte	MICKELSON, Hunter SANCHEZ, Michael WADE, Mardracus SCOTT, Rickey NOBLES, Julysses MADDEN, Rashad ABRON, Devonta YOUNG, BJ WAITHE, Marvell MITCHELL, Brandon Team MITCHELL, Brandon Team FG % 1st Halt 5-23 2 37-5% FT % 1st Halt 5-3 8.33%	f q g g q 2r 2r 2r 2r 2r	FG-FGA 4-4 2-5 4-9 6-13 7-10 1-7 1-4 3-9 0-0 0-0 28-61 ad half: 16 ad half: 12 ades	FG-FGA 1-1 0-0 2-5 2-4 3-6 0-3 0-0 1-4 0-0 0-0 9-23 4-29 55: 12 50: 18 66:	0-0 0-0 0-0 4-9 0-0 8-8 0-1 5-6 0-0 0-0 17-24 2% Gar 7% Gar	2 3 0 0 1 0 3 1 1 0 3 14	Def 1 1 2 5 3 1 4 3 1 0 1 22 28-61 9-23	Tot 3 4 2 5 4 1 7 4 2 0 4 36	5 3 2 2 2 2 2 3 2 0 0 0	9 4 10 18 17 10 2 12 0	0 0 4 3 3 1 0 2 0	0 1 1 0 1 2 1 2 0 0	1 0 1 0 0 2 0 0 0	0 0 1 0 2 0 1 1 0 0 0	11 16 34 32 25 21 24 26 4 3 200 200 200 200
21 31 01 03 23 00 04 11 22 25 Office Atternal	MICKELSON, Hunter SANCHELSON, Michael WADE, Mardracus SCOTT, Rickey NOBLES, Julyases MADDEN, Resthad MADDEN, Resthad YOUNG, BJ WATTHE, Marvel MITCHELL, Brandon Totals Totals 127 No. 18 Hult 12-32 37.5% PG % Ist Hult 12-32 37.5% PG % Ist Hult 12-32 37.5% Sance Mickey Surface 137.5% PG % Ist Hult 12-32 27.5% Sance Mickey Surface 137.5% PG % Ist Hult 12-32 27.5% PG % Ist Hult 12-32	f q g g q q q 2r 2r 2r 2r 2r 4 4 4 4 4 4 4 4 4 4 4 4	FG-FGA 4-4 2-5 4-9 6-13 7-10 1-7 1-4 3-9 0-0 0-0 28-61 ad half: 16 do half: 12 addss 4-kansas-A	FG-FGA 1-1 0-0 2-5 2-4 3-6 0-3 0-0 1-4 0-0 0-0 9-23 4-29 55: 12 50: 18 66:	0-0 0-0 0-0 4-9 0-0 8-8 0-1 5-6 0-0 0-0 17-24 2% Gar 7% Gar	2 3 0 0 1 0 3 1 1 0 3 14	Def 1 1 2 5 3 1 4 3 1 0 1 22 28-61 9-23	Tot 3 4 2 5 4 1 7 4 2 0 4 36	5 3 2 2 2 2 2 3 2 0 0 0	9 4 10 18 17 10 2 12 0	0 0 4 3 3 1 0 2 0	0 1 1 0 1 2 1 2 0 0	1 0 1 0 0 2 0 0 0	0 0 1 0 2 0 1 1 0 0 0	11 16 34 32 25 21 24 26 4 3 200 200 200 200
21 31 03 23 00 04 11 22 25 Offin Tecc Attac Esti	MICKELSON, Hunter SANCHELSON, Michael WADE, Mardracus SCOTT, Rickey NOBELS, Julyases NOBELS, Julyases NOBELS, Julyases ABRON, Devision ABRON, Devision SANCHELL, Brandon Totals Totals 12, 22 and 12, 23 and 12, 24 and 12, 25 and 12,	f g g g q	FG-FGA 4-4 2-5 4-9 6-13 7-10 1-7 1-4 3-9 0-0 0-0 28-61 sid half: 16 dhalf: 16 dhalf: 12 ades Arkansas-A	FG-FGA 1-1 0-0 2-5 2-4 3-6 0-3 0-0 1-4 0-0 0-0 9-23 1-2 50 1-18 66 BRON, Da	0-0 0-0 0-0 4-9 0-0 8-8 0-1 5-6 0-0 0-0 17-24 2% Gar 7% Gar	2 3 0 0 1 0 3 1 1 0 3 14	Def 1 1 2 5 3 1 4 3 1 0 1 22 28-61 9-23	Tot 3 4 2 5 4 1 7 4 2 0 4 36	5 3 2 2 2 2 2 2 3 3 2 0 0 0	9 4 10 18 17 10 2 12 0 0	0 0 4 3 3 1 0 2 0 0	0 1 1 0 1 2 1 2 0 0	1 0 1 0 0 0 0 0 0 0 0	0 0 1 0 2 0 1 1 0 0 0	11 16 34 32 25 21 24 26 4 3 200 200 200 200
21 31 01 03 23 00 04 11 22 25 Office Action	MICKELSON, Hunter SANCHEZ, Michael WADE, Mardracus SCOTT, Robe, Mardracus SCOTT, Robe, Mardracus SCOTT, Robe, Mardracus ABRON, Devorta MADDEN, Rashard ABRON, Devorta YOUNG, BJ WATTHE, Marvell MTCOHELL, Brandon TOdals FG % 1st Hatt 12-22 37 5% FT % 1st Hatt 5-11 227 3% FT % 1st Hatt 5-11 227 3% FT % 1st Hatt 5-30 38 30 30 30 30 30 30 30 30 30 30 30 30 30	f g g g q	FG-FGA 4-4 2-5 4-9 6-13 7-10 1-7 1-4 3-9 0-0 0-0 28-61 ad half: 16 dd half: 12 adea Arkansas-A	FG-FGA 1-1 0-0 2-5 2-4 3-8 0-3 0-0 1-4 0-0 0-0 9-23 -29 55. -12 50. -18 66: BRON, De	0-0 0-0 0-0 4-9 0-0 8-8 0-1 5-6 0-0 0-0 17-24 2% Gar 7% Gar	2 3 0 0 1 0 3 1 1 0 3 14	Def 1 1 2 5 3 1 4 3 1 0 1 22 22 28-61 9-23 17-24	Tot 3 4 2 5 4 1 7 4 2 0 4 2 0 4 3 6 7	5 3 2 2 2 2 2 3 2 0 0 0 21 5.9%	9 4 10 18 17 10 2 12 0 0	0 0 4 3 3 1 0 2 0 0	0 1 1 1 0 1 2 2 0 0 0	1 0 1 0 0 0 0 0 0 0 0 4	0 0 1 0 2 0 1 1 0 0 0 5	111 16 34 32 25 21 24 26 4 3 200 200 200 200 3,1
21 31 01 03 23 00 04 11 22 25 Offis Tec Attac Esti Four	MICKELSON, Hunter SANCHEZ, Mardracus WADE, Mardracus WADE, Mardracus WADE, Mardracus NOBLES, Alyspes MADDEN, Rashad ABRON, Devorta YOUNG, BJ MICHEL, Brandon Team MICHELL, Brandon Team Totals FO % 1st Hult 12-32 27-5% FO % 1st	f g g g q	FG-FGA 4-4 2-5 4-9 6-13 7-10 1-7 1-4 3-9 0-0 0-0 28-61 dhaif: 16 dhaif: 12 ades krkansas-A	FG-FGA 1-1 0-0 2-5 2-4 3-6 0-3 0-0 1-4 0-0 0-0 9-23 1-2 50 1-18 66 BRON, Da	0-0 0-0 0-0 4-9 0-0 8-8 0-1 5-6 0-0 0-0 17-24 2% Gar 7% Gar	2 3 0 0 1 0 3 1 1 0 3 14	Def 1 1 2 5 3 1 4 3 1 0 1 22 28-61 9-23	Tot 3 4 2 5 4 1 7 4 2 0 4 2 0 4 3 6 4 7 7 7	5 3 2 2 2 2 2 2 3 3 2 0 0 0	9 4 10 18 17 10 2 12 0 0	0 0 4 3 3 1 1 0 2 0 0	0 1 1 0 1 2 1 2 0 0	1 0 1 0 0 0 0 0 0 0 0 4	0 0 1 0 2 0 1 1 0 0 0	11 16 34 32 25 21 24 26 4 3 200 200 200 200

FAYETTEVILLE- Arkansas picked the right time to start draining 3-pointers.

Ricky Scott scored 18 points and the Razorbacks equaled their Southeastern Conference-best with nine 3s in pulling away to an 82-74 victory over No. 25 Vanderbilt on Tuesday night.

Five players scored in double figures for the Razorbacks (16-6, 4-3), who improved to 16-0 in Bud Walton Arena this season. Julysses Nobles added 17 points for Arkansas.

The Commodores (16-6, 5-2) led 40-37 in the second half before Arkansas' Hunter Mickelson tied the game with a 3-pointer. That started a stretch where the Razorbacks hit six of seven field goals from behind the arc and took a 59-46 lead.

Vanderbilt, which was led by John Jenkins' 19 points, was unable to get closer than seven points after that.

Jeffery Taylor added 18 points for the Commodores, while Festus Ezeli had 14 and Steve Tchiengang 10.

Arkansas equaled the best start to open a season since the 1993-94 national championship team had the same home mark for the entire season. Only that team and the 1997-98 team have gone undefeated at home since the arena opened in 1993.

The Razorbacks entered Tuesday night with home wins over two ranked teams already this season: then-No. 15 Mississippi State and then-No. 20 Michigan. They used big first-half runs in both of those wins, but didn't follow that script in falling behind 34-32 at halftime to the Commodores.

This time, Arkansas pulled away in the second half with its 3-point barrage against a Vanderbilt team that had won 11 of 12.

Notes

- ★ The loss to Arkansas snapped a four-game road winning streak. Vanderbilt's last loss on the road was at Louisville on December 2 (60-62, 0T). The Commoderes moved to 4-2 in true road contests in 2011-12
- ★ Vanderbilt shot 50% from the floor for the second consecutive game and dropped its first game of the season when shooting 50% or better. VU has a 7-1 record in games when it surpasses the 50% barrier from the floor.

Game 23 • Feb. 4, 2012
Vanderbilt 65
at Florida73
Gainesville Fla (O'Connell Center)

Var	nderbilt 65 • 16-7, 5-3 SEC														
	_		Total	3-Ptr			boun								
**	Player		FG-FGA							TP		TO		Sti	Mis
05	GOULBOURNE, Lance	f	3-10	1-4	1-2	4	7	11	2	8	- 1	4	- 1	1	33
44	TAYLOR, Jeffery	f	7-12	4-7	7-8	1	5	6	3	25	2	- 1	- 1	4	3
02	EZELI, Festus	С	4-9	0-0	3-5	3	0	3	3	11	0	2	0	0	2
01	TINSLEY, Brad	g	2-6	0-3	0-0	0	4	4	2	4	6	3	0	1	3
23	JENKINS, John	Я	6-13	3-8	0-1	0	2	2	3	15	2	2	- 1	2	3
02	JOHNSON, Kedren		0-0	0-0	0-0	0		0	2	0	0	- 1	0		
11	FULLER, Kyle		0-0	0-0	0-0	0	0	0	0	0	0	- 1	0	0	
24	PARKER, Dai-Jon		0-2	0-2	0-0	0	- 1		0		0	- 1	0	0	
32	TCHIENGANG, Steve		0-0	0-0	0-0	0	0	0	0	0	0	0	0	- 1	1:
35	SIAKAM, James		0-0	0-0	0-0	0	0	0	0	0	0	0	0	0	0
45	ODOM, Rod		0-1	0-1	2-2	0	2	2	2	2	-1	2	0	0	- 1
_	Team	_				2	3	- 5					_	_	
	Totals		22-53	8-25	13-18	10	24	34	17	65	12	17	3	9	20
	FG % 1st Half: 12-29 41.4%		dhalf: 10			me: :			1.5%						Deadl
	FG % 1st Half: 5-15 33.3%			-10 30.0		me:			2.0%						lebou
	FT % 1st Half: 5-8 62.5%	2	dhalf: 8-	-10 80.0	2% Gar	me:	13-18	7	2.2%						- 1
	rida 73 • 19-4, 7-1 SEC		Total	3-Ptr			boun							. 1	
	Player		FG-FGA	FG-FGA	FT-FTA	Off	Def	Tot		TP		то		Sti	
33	Player Murphy, Erik	f	FG-FGA 3-7	FG-FGA 2-4	0-0	Off 1	Def 2	Tot 3	3	8	0	1	0	0	Mi 2
33	Player Murphy, Erik Young, Patric	c	7-FGA 3-7 1-3	FG-FGA 2-4 0-0	0-0	1 3	Def 2 1	Tot 3	3	8	0	1 3	0	0	20
33 04 01	Player Murphy, Erik Young, Patric Boynton, Kenny	c	3-7 1-3 5-14	FG-FGA 2-4 0-0 3-7	0-0 0-0 5-5	Off 1 3	2 1	Tot 3 4 2	3 4 1	8 2 18	0	1 3 2	0 1 0	0	1 3
33 04 01	Player Murphy, Erik Young, Patric Boynton, Kenny Walker, Erving	0 9 9	3-7 1-3 5-14 3-11	2-4 0-0 3-7 1-4	0-0 0-0 5-5 4-4	Off 1 3 1 2	Def 2 1 1 3	Tot 3 4 2 5	3 4 1 2	8 2 18 11	0 0 5	1 3 2 2	0 1 0 0	0 0 1 1	2) 1- 3: 3:
33 04 01 11 23	Player Murphy, Erik Young, Patric Boynton, Kenny Walker, Erving Beal, Bradley	c	3-7 1-3 5-14 3-11 5-10	FG-FGA 2-4 0-0 3-7 1-4 2-4	0-0 0-0 5-5 4-4 4-4	Off 1 3 1 2 1	Def 2 1 1 3 6	Tot 3 4 2 5 7	3 4 1 2	8 2 18 11 16	0 0 5 3	1 3 2 2 2	0 1 0 0	0 1 1 2	20 14 33 33 34
33 04 01 11 23 03	Player Murphy, Erik Young, Patric Boynton, Kenny Walker, Erving Beal, Bradley Rosario, Mike	0 9 9	3-7 1-3 5-14 3-11 5-10 4-8	2-4 0-0 3-7 1-4 2-4 2-4	0-0 0-0 5-5 4-4 4-4 0-0	Off 1 3 1 2 1 1 1	Def 2 1 1 3 6	Tot 3 4 2 5 7	3 4 1 2 2 2	8 2 18 11 16	0 0 0 5 3	1 3 2 2 2 1	0 1 0 0	0 1 1 2	2 1 3 3 3 2
33 04 01 11 23 03	Player Murphy, Erik Young, Patric Boynton, Kenny Walker, Erving Beal, Bradley Rosario, Mike Wilbekin, Scottle	0 9 9	FG-FGA 3-7 1-3 5-14 3-11 5-10 4-8 1-2	FG-FGA 2-4 0-0 3-7 1-4 2-4 2-4 1-1	0-0 0-0 5-5 4-4 4-4 0-0 0-0	Off 1 3 1 2 1 1 0	Def 2 1 1 3 6 1	Tot 3 4 2 5 7 2	3 4 1 2 2 2	8 2 18 11 16 10 3	0 0 0 5 3 2	1 3 2 2 2 1	0 1 0 0 0 0 0 0	0 1 1 2 1 1	2) 1- 3; 3; 3; 3; 2)
33 04 01 11 23 03 05 15	Player Murphy, Erik Young, Patric Boynton, Kenny Walker, Erving Beal, Bradley Rosario, Mike Wilbekin, Scottle Yeguete, Will	0 9 9	FG-FGA 3-7 1-3 5-14 3-11 5-10 4-8 1-2 1-3	FG-FGA 2-4 0-0 3-7 1-4 2-4 2-4 1-1 0-0	0-0 0-0 5-5 4-4 4-4 0-0 0-0 3-4	Off 1 3 1 2 1 1 0 1 1	Def 2 1 1 3 6 1 1 7	Tot 3 4 2 5 7 2 1 8	3 4 1 2 2 2 0 3	8 2 18 11 16 10 3 5	0 0 0 5 3 2 2	1 3 2 2 2 1 1	0 1 0 0 0 0	0 1 1 2 1 1 3	2 1 3 3 3 2 1 3
33 04 01 11 23 03 05 15	Player Murphy, Erik Young, Patric Boynton, Kenny Walker, Erving Beal, Bradley Rosario, Mike Wilbekin, Scottie Yeguete, Will Prather, Casey	0 9 9	FG-FGA 3-7 1-3 5-14 3-11 5-10 4-8 1-2	FG-FGA 2-4 0-0 3-7 1-4 2-4 2-4 1-1	0-0 0-0 5-5 4-4 4-4 0-0 0-0	Off 1 3 1 2 1 1 0 1 0 1 0	Def 2 1 1 3 6 1 1 7	Tot 3 4 2 5 7 2 1 8 0	3 4 1 2 2 2	8 2 18 11 16 10 3	0 0 0 5 3 2	1 3 2 2 2 1	0 1 0 0 0 0 0 0	0 1 1 2 1 1	2 1 3 3 3 2 1 3
33 04 01 11 23 03 05 15	Player Murphy, Erik Young, Patric Boynton, Kenny Walker, Ervinig Beal, Bradley Rosario, Mike Wilbekin, Scottie Yeguete, Will Prather, Casey Team	0 9 9	FG-FGA 3-7 1-3 5-14 3-11 5-10 4-8 1-2 1-3 0-2	FG-FGA 2-4 0-0 3-7 1-4 2-4 2-4 1-1 0-0 0-0	0-0 0-0 5-5 4-4 4-4 0-0 0-0 3-4 0-0	Off 1 3 1 2 1 1 0 1 0 4	Def 2 1 1 3 6 1 1 7 0 3	Tot 3 4 2 5 7 2 1 8 0 7	3 4 1 2 2 2 0 3	8 2 18 11 16 10 3 5	0 0 0 5 3 2 2 0 0	1 3 2 2 2 1 1 1	0 1 0 0 0 0 0	0 0 1 1 2 1 1 3 0	2 1 3 3 3 2 1 3
33 04 01 11 23 03 05 15	Player Murphy, Erik Young, Patric Boynton, Kenny Walker, Erving Beal, Bradley Rosario, Mike Wilebán, Scottie Yeguete, Will Prather, Casey Team Totals	9 9	FG-FGA 3-7 1-3 5-14 3-11 5-10 4-8 1-2 1-3 0-2	FG-FGA 2-4 0-0 3-7 1-4 2-4 2-4 1-1 0-0 0-0	0-0 0-0 5-5 4-4 4-4 0-0 0-0 3-4 0-0	Off 1 3 1 2 1 1 0 1 0 4	Def 2 1 1 3 6 1 1 7 0 3 25	Tot 3 4 2 5 7 2 1 8 0 7	3 4 1 2 2 2 0 3 1	8 2 18 11 16 10 3 5	0 0 0 5 3 2 2	1 3 2 2 2 1 1	0 1 0 0 0 0	0 1 1 2 1 1 3	2 1 3 3 3 2 1 3
33 04 01 11 23 03 05 15 24	Player Murphy, Erik Young, Patric Boynton, Kenny Walker, Erving Beal, Bradley Rosario, Mike Wilbekin, Scottle Yeguete, Wil Prather, Casey Team Totals Totals 6% 1st Hult. 14-35 40.0%	g g g	FG-FGA 3-7 1-3 5-14 3-11 5-10 4-8 1-2 1-3 0-2 23-60 dhaft: 9-	FG-FGA 2-4 0-0 3-7 1-4 2-4 2-4 1-1 0-0 0-0 11-24	0-0 0-0 5-5 4-4 4-4 0-0 0-0 3-4 0-0	Off 1 3 1 2 1 1 0 1 0 4 14	Def 2 1 1 3 6 1 1 7 0 3 25	Tot 3 4 2 5 7 2 1 8 0 7 39	3 4 1 2 2 2 0 3 1	8 2 18 11 16 10 3 5	0 0 0 5 3 2 2 0 0	1 3 2 2 2 1 1 1	0 1 0 0 0 0 0	0 0 1 1 2 1 1 3 0	2 1 3 3 3 2 1 3
33 04 01 11 23 03 05 15 24	Player Murphy, Enik Young, Patiric Young, Patiric Young, Patiric Poynton, Kenny Walker, Enving Beal, Bradley Rosario, Mike Wilbekin, Scottle Yeguele, Will Pratther, Casey Team Team Totals	g g g	FG-FGA 3-7 1-3 5-14 3-11 5-10 4-8 1-2 1-3 0-2 23-60 d haff: 9-	FG-FGA 2-4 0-0 3-7 1-4 2-4 2-4 1-1 0-0 0-0 11-24	0-0 0-0 5-5 4-4 4-4 0-0 0-0 3-4 0-0 16-17	Off 1 3 1 2 1 1 0 1 0 4 14	Def 2 1 1 3 6 1 1 7 0 3 25	Tot 3 4 2 5 7 7 2 1 8 0 7 3 9 3 4 4	3 4 1 2 2 2 0 3 1 18 83%	8 2 18 11 16 10 3 5	0 0 0 5 3 2 2 0 0	1 3 2 2 2 1 1 1	0 1 0 0 0 0 0	0 0 1 1 2 1 1 3 0	21 13 33 33 33 22 11 33
33 04 01 11 23 03 05 15 24	Player Murphy, Erik Young, Patric Boynton, Kenny Walker, Erving Beal, Bradley Rosario, Mike Wilbekin, Scottle Yeguete, Wil Prather, Casey Team Totals Totals 6% 1st Hult. 14-35 40.0%	g g g	FG-FGA 3-7 1-3 5-14 3-11 5-10 4-8 1-2 1-3 0-2 23-60 dhaft: 9-	FG-FGA 2-4 0-0 3-7 1-4 2-4 2-4 1-1 0-0 0-0 11-24	0-0 0-0 5-5 4-4 4-4 0-0 0-0 3-4 0-0 16-17	Off 1 3 1 2 1 1 0 1 0 4 14	Def 2 1 1 3 6 1 1 7 0 3 25	Tot 3 4 2 5 7 7 2 1 8 0 7 3 9 3 4 4	3 4 1 2 2 2 0 3 1	8 2 18 11 16 10 3 5	0 0 0 5 3 2 2 0 0	1 3 2 2 2 1 1 1	0 1 0 0 0 0 0	0 0 1 1 2 1 1 3 0	2 1 3 3 3 2 1 3
33 04 01 11 23 03 05 15 24	Player Murphy, Erik Young, Patric Boynton, Kenny Walker, Erining Beal, Bradley Rosario, Mike Wilbekin, Scottle Wilbekin, Scottle Wilbekin, Scottle Prather, Casey Team Totals Tot	g g g	FG-FGA 3-7 1-3 5-14 3-11 5-10 4-8 1-2 1-3 0-2 23-60 dhaft 9- dhaft 4- dhaft 14	FG-FGA 2-4 0-0 3-7 1-4 2-4 2-4 1-1 0-0 0-0 11-24	0-0 0-0 5-5 4-4 4-4 0-0 0-0 3-4 0-0 16-17	Off 1 3 1 2 1 1 0 1 0 4 14	Def 2 1 1 3 6 1 1 7 0 3 25	Tot 3 4 2 5 7 7 2 1 8 0 7 3 9 3 4 4	3 4 1 2 2 2 0 3 1 18 83%	8 2 18 11 16 10 3 5	0 0 0 5 3 2 2 0 0	1 3 2 2 2 1 1 1	0 1 0 0 0 0 0	0 0 1 1 2 1 1 3 0	21 13 33 33 33 22 11 33
33 04 01 11 23 03 05 15 24	Player Murphy, Erik Young, Patric Boyston, Kenry Walser, Erving Rosario, Mike Wilbelin, Scottle Yeguete, Will Prather, Casey Team Team Team 14-36 40.0% Totals Self 14-36 40.0%	g g g	FG-FGA 3-7 1-3 5-14 3-11 5-10 4-8 1-2 1-3 0-2 23-60 dhaff: 4-4 dhaff: 14	FG-FGA 2-4 0-0 3-7 1-4 2-4 2-4 1-1 0-0 0-0 11-24	0-0 0-0 5-5 4-4 4-4 0-0 0-0 3-4 0-0 16-17	Off 1 3 1 2 1 1 0 1 0 4 14	Def 2 1 1 3 6 1 1 7 0 3 25	Tot 3 4 2 5 7 7 2 1 8 0 7 3 9 3 4 4	3 4 1 2 2 2 0 3 1 18 83%	8 2 18 11 16 10 3 5	0 0 0 5 3 2 2 0 0	1 3 2 2 2 1 1 1	0 1 0 0 0 0 0	0 0 1 1 2 1 1 3 0	21 13 33 33 33 22 11 33
33 04 01 11 23 03 05 15 24	Player Murphy, Erik Young, Patric Boynton, Kenny Walker, Erining Beal, Bradley Rosario, Mike Wilbedins, Scotle Wilbedins, Scotle Wilbedins, Scotle Team Team Totals	g g g	FG-FGA 3-7 1-3 5-14 3-11 5-10 4-8 1-2 1-3 0-2 23-60 dhaff: 4-4 dhaff: 14	FG-FGA 2-4 0-0 3-7 1-4 2-4 2-4 1-1 0-0 0-0 11-24	0-0 0-0 5-5 4-4 4-4 0-0 0-0 3-4 0-0 16-17	Off 1 3 1 2 1 1 0 1 0 4 14	Def 2 1 1 3 6 1 1 7 0 3 25	Tot 3 4 2 5 7 7 2 1 8 0 7 3 9 3 4 4	3 4 1 2 2 2 0 3 1 18 83%	8 2 18 11 16 10 3 5	0 0 0 5 3 2 2 0 0	1 3 2 2 2 1 1 1	0 1 0 0 0 0 0	0 0 1 1 2 1 1 3 0	21 13 33 33 33 22 11 33
33 04 01 11 23 03 05 15 24 24 24	Player Murphy, Erik Young, Patric Boyston, Kenry Walser, Erving Rosario, Mike Wilbelin, Scottle Yeguete, Will Prather, Casey Team Team Team 14-36 40.0% Totals Self 14-36 40.0%	2 g g g G G a N	FG-FGA 3-7 1-3 5-10 4-8 1-2 1-3 0-2 23-60 d half: 9- d half: 4- d half: 4- d half: 4- d half: 14- coover	FG-FGA 2-4 0-0 3-7 1-4 2-4 2-4 1-1 0-0 0-0 11-24	0-0 0-0 5-5 4-4 4-4 0-0 0-0 3-4 0-0 16-17	Off 1 3 1 2 1 1 0 1 0 4 14	Def 2 1 1 3 6 1 1 7 0 3 25 23-60 11-24 16-17	Tot 3 4 2 5 7 2 1 8 0 7 39 39	3 4 1 2 2 2 2 0 3 1 1 18 8.3% 8.1%	8 8 2 18 11 16 10 3 3 5 0 73	0 0 0 5 3 2 2 2 0 0	1 3 2 2 2 2 1 1 1 1 1 1	0 1 0 0 0 0 0 0 0 1 0 0 2	0 0 1 1 1 2 1 1 3 0	2 1 3 3 3 3 2 1 3 3 2 1 3 3 2 0 0 0 0 0 0 0 0 0 0
33 04 01 11 23 03 05 15 24 Office Tech Atter	Player Murphy, Erik Young, Patric Boynton, Kenny Walker, Erving Beal, Bradley Rosairo, Michael Rosairo, Michael Rosairo, Michael Prather, Casey Team Totals Gibbs 1848 14-35 40.0% Gibbs 1848 14-35 40.0% Gibbs 1848 14-35 40.0% Gibbs 1848 14-35 40.0% Fils 1848 14-35 40.0% Gibbs	2 9 9 9 Gran N	FG-FGA 3-7 1-3 5-14 3-11 5-10 4-8 1-2 1-3 0-2 23-80 d half: 4-d half: 14-doover one.	FG-FGA 2-4 0-0 3-7 1-4 2-4 2-4 1-1 0-0 0-0 11-24 25 36: 1-9 44.	0-0 0-0 5-5 4-4 4-4 0-0 0-0 3-4 0-0 16-17	Off 1 3 1 2 1 1 0 1 0 4 14	Def 2 1 1 3 6 1 1 7 0 3 25	Tot 3 4 2 5 7 2 1 8 8 0 7 3 9 3 4 9	3 4 1 2 2 2 2 0 3 1 1 18 8.3% 4.1%	8 8 2 18 11 16 10 3 3 5 0 73	0 0 0 5 3 2 2 2 0 0 0 12	1 3 2 2 2 2 1 1 1 1 1	0 1 0 0 0 0 0 0 0 1 0 0 2	0 0 1 1 1 2 1 1 3 3 0	21 13 33 33 33 22 11 33

GAINESVILLE- Florida appears to have these short turnarounds figured out.

Of course, it helps when the Gators are making 3-pointers and forcing turnovers.

Kenny Boynton scored 18 points, Bradley Beal added 16 and No. 12 Florida beat No. 25 Vanderbilt 73-65 Saturday for its seventh consecutive victory.

The Gators (19-4, 7-1 Southeastern Conference) won for the second time in about 36 hours, improving to 5-0 on two-day turnarounds this season. They are 6-1 in Saturday games that follow Thursday night affairs in the three years the SEC has scheduled those. The latest one had everything to do with 3-pointers and turnovers.

Florida made 11 of 24 shots from behind the arc and forced Vanderbilt into 17 turnovers, most of them coming in the press.

Vanderbilt (16-7, 5-3) had been able to overcome turnovers issues in recent weeks, winning at Marquette, at South Carolina and at Alabama with at least 17 turnovers. No such luck in Gainesville.

The Commodores had their hands full defending Boynton and Beal. too.

The guards came up huge in the second half. Beal scored 14 points after the break. Boynton drained a 3-pointer with 1:10 remaining after the Commodores made it a four-point game and then sank two free throws with 25.9 seconds left to seal Florida's 19th consecutive victory at home.

Erving Walked scored 11 points for Florida, and Mike Rosario had 10 off the bench.

Jeffery Taylor led the Commodores with 25 points. John Jenkins, the league's leading scorer, added 15.

Notes

- ★ Vanderbilt trailed at the half, 37-34, only the second time this season VU has trailed at the midway point. The game against Cleveland State was the only other time this year (24-37).
- ★ Taylor led the Commodores with 25 points on 7-12 shooting. Taylor was also 4-7 from three on the day.
- ★ Taylor has scored 20 or more points for the sixth time this season and 17th time in his career. The four threes made against Florida is a new season-high and ties a career-high he set last year against South Carolina (2/5).

	G	ar	ne 2	24 ●	Fe	b.	8,	, 2	201	12					
L	SU														61
a	t Vandei	rb	ilt.												76
	Nashv	ille	e, T	enn	. (IV	le	m	0	ria	ıl	G	yr	n)		
LS	Nashv	ille			. (IV				ria	ıl	G	yr	n)		
LS	U 61 • 13-10, 3-6 SEC		Total	3-Ptr		Rei	boun	ds							Min
LS es			Total			Rei	boun Def	ds Tot	PF 4	TP 4	A 0	TO 0	Blk 2	Stl 0	Min 17
**	Player O'BRYANT III, Johnny HAMILTON, Justin		Total FG-FGA 2-5 4-11	3-Ptr FG-FGA 0-0 0-1	FT-FTA 0-0 2-2	Rei Off	boun Def	ds Tot	PF 4	TP 4	A 0	TO 0	Blk 2	Stl 0	17 29
02	U 61 • 13-10, 3-6 SEC Player O'BRYANT III, Johnny	f	Total FG-FGA 2-5	3-Ptr FG-FGA 0-0	FT-FTA	Rei	boun Def	ds Tot	PF 4		A 0	TO 0	Blk	Stl 0	17

	Player		lee see		FT-FTA	1		ot PE	TP	Δ.				
**		-					Def T				TO	Blk	Stl	Min
02	O'BRYANT III, Johnny	f	2-5	0-0	0-0	3	3	6 4	4	0	0	2	0	17
41	HAMILTON, Justin	С	4-11	0-1	2-2	5		1 4	10	- 1	- 1	0	0	29
01	HICKEY, Anthony	g	5-16	2-9	0-0	0	1	1 3	12	0	0	0	0	36
10	STRINGER, Andre	g	1-11	0-7	2-2	-1	4	5 3	4	5	- 1	0	2	28
22	TURNER, Raiston	g	5-8	1-2	1-1	0	3	3 1	12	- 1	2	0	0	36
04	BASS, Chris		1-2	0-1	0-0	0	3	3 0	2	2	1	0	0	18
05	WHITE, Malcolm		0-1	0-0	0-0	0		0 1	0	0	0	0	0	5
13	LUDWIG, Eddie		0-2	0-0	4-4	1		2 1	4	0	1	0	0	9
14	COURTNEY, Jalen		0-1	0-1	0-0	0	0	0 0	0	0	0	0	0	1
24	WARREN, Storm		6-8	0-0	1-1	3	0	3 1	13	0	0	2	1	20
32	ISAAC, John		0-0	0-0	0-0	0	0	0 0	0	0	0	0	0	1
	Team					2	1	3						
_	Totals		24-65	3-21	10-10	15	22 3	7 18	61	9	- 6	4	3	200
	FG % 1st Half: 12-29 41.4% FG % 1st Half: 12-29 41.4%			-38 33. -14 14			3.21	38.9%						leadball shounds
	-G% 1st Halt: 1-7 14.3% FT% 1st Halt: 2-2 100.0%			-14 14. L8 100		me i		100.0%					100	0.1
	1 N 18 18 1 2 100 0 N	-	and training	100.	0.00	_	10-10	100.070						
Var	derbilt 76 • 17-7, 6-3 SEC													
			Total	3.Ptr		Rel	nounds							
	Player		Iro ros	ro roa	ET.ETA	011	Def T	ot PF	TP	Δ.	то	Rik	Sti	Min
05	GOLII BOLIRNE Lance	f	1-6	0.3	1,2	011	5	5 2	3	0	0	O O	0	19
44	TAYLOR, Jeffery	f	8-13	3-5	0.0	3		6 1	19	2	1	0	2	34
	EZELI. Festus		8-10	0.0	5-10	1	1	2 3	21	0	0	2	0	27
03	TINSLEY, Brad	С	3-5	0-0	3-4	0		3 0	9	5	4	1	0	26
01	JENKINS, John	9	5-9	4-7	6.7	0	2	2 0	20	1	0	0	0	33
23	JOHNSON, Kedren	9	0-1	0-1	0-7	0		2 0	20	3	1	0	0	14
02														
11	FULLER, Kyle		0-0	0-0	0-0	0		0 0	0	1	0	0	0	11
24	PARKER, Dai-Jon		0-3	0-2	0-0	3	1	4 1		1	1	0	0	13
22	TCHIENGANG, Steve		1-3						2					
34	MOATS, Shelby		0-0	0-0	0-0	0		0 0	0	0	0	0	0	1
35	SIAKAM, James		1-1	0-0	0-0	0	0	0 1	2	0	0	0	0	1
45	ODOM, Rod		0-3	0-1	0-0	-1		6 1	0	1	0	0	1	20
_	Team					3	4	7						
	Totals		27-54	7-20	15-23	11	26 3	17 10	76	14	7	3	3	200
	FG % 1st Half 12-31 38 7%		of half 14	.23 65	· ·	me: 2	7.54	50.0%						lanthall
	G % 1st Half: 3-12 25.0%			H23 00.			7,20	35.0%						ebounds
	FT % 1st Half: 0-1 0.0%	2	nd half: 15	-22 68.	2% Ga	me: 1	5-23	65.2%						1
	ials: Antinio Petty, Mike Kitts, Jo nical fouls: LSU-None, Vanderb													
	nical fouls: LSU-None, Vanderb vlance: 13610	is-réor	NE.											
A HET	name. ISSN													
Sco	re by periods	1st		otal				In	0		2nd	74		
LSU		27	34	31			Points	Paint			Chance			Bench
Van	derbilt	27	49	76			LSU	22	- 5		17	- 3		19

NASHVILLE- Festus Ezeli scored 21 points in helping Vanderbilt beat LSU 76-61 and snap a two-game skid.

Score tied - 4 times.

Last FG - LSU 2nd-05:13, VANDY 2nd-00:22.

Vanderbilt (17-7, 6-3 Southeastern Conference) had lost at Arkansas and then-No. 12 Florida, which knocked it back out of the Top 25. The Commodores bounced back at home, even though they came out flat and a bit sloppy with a visit Saturday night from No. 1 Kentucky looming.

John Jenkins added 20 points for Vanderbilt, and Jeffery Taylor added 19.

The Commodores led by 11 three times but couldn't put LSU away. Andre Stringer hit two free throws to pull the Tigers within 63-59. Ezeli had a one-handed dunk, then Taylor stole the ball leading to a 3-pointer by Jenkins with 4:07 left.

LSU (13-10, 3-6) lost for the fourth time in five games. Reserve Storm Warren had a team-high 13, Anthony Hickey and Ralston Turner had 12 and Justin Hamilton 10

The Tigers had something to do with Vanderbilt's sluggish play. They have held 12 opponents under 60 points this season and looked to be on track for a 13th when the teams were tied at 27 at halftime.

LSU did hold the SEC's best 3-point shooting team to 35 percent (7 of 20), well below Vanderbilt's 42.9 percent average beyond the arc.

But with Ezeli playing much better after his left knee had been hurting the past few days, the Commodores had a 38-22 scoring edge in the paint and they tied LSU at 37-all on the boards where the Tigers had been the SEC leader in offensive boards. Ezeli seemed to score at will at times with a handful of dunks.

Notes

- \bigstar $\,$ The Commodores had 14 assists to only seven turnovers the seven turnovers was the team's
- second-lowest of the season (5, Bucknell).

 * Both teams tallied 37 rebounds the first time this season Vanderbilt and its opponent have had the same number of rebounds.
- ★ The Commodores shot 50% from the floor for the game for the ninth time this season (8-1 record).
- ★ Jeffery Taylor moved past Phil Cox (1982-85) on Vanderbilt's all-time scoring list. Taylor is now third on the list with 1,742 career points.



Game 25 • Feb. 11, 2012	
Kentucky	69
at Vanderbilt	63
Nashville, Tenn. (Memorial Gym)	

			Total	3-Ptr		Re	bount	ds							
**	Player		FG-FGA	FG-FGA	FT-FTA	Off	Def	Tot	PF	TP	A	TO	Blk	Sti	Mir
03	Jones, Terrence	ī	6-10	0-0	2-3	4	5	9	3	14	0	0	4	2	30
14	Kidd-Gilchrist, M.		1-4	0-1	2-3	0	7	7	3	4	- 1	3	1	1	30
23	Davis, Anthony	F	6-12	0-0	3-3	4	4	8	3	15	0	- 1	7	0	39
20	Lamb, Doron	1	6-13	2-7	2-3	0	2	2	2	16	- 1	- 1	0	1	37
25	Teague, Marquis	1	6-12	0-3	1-3	- 1	3	4	0	13	8	- 1	0	0	37
01	Miller, Darius		2-5	1-2	0-0	0	2	2	4	5	2	0	0	0	18
33	Wiltjer, Kyle		1-2	0-1	0-0	0	1	- 1	1	2	0	0	0	0	12
	Team					- 1	1	2							
	Totals	ı	28-58	3-14	10-15	10	25	35	16	69	12	6	12	4	200
	FG % 1st Half: 16-30 53.3%	'n	d half 12	.28 42	944 Ga	mer :	28.58	4	3.3%						Dearth
				10 30.			3-14		1.4%						bebour
	FT % 1st Half: 4-6 66.7% :	2n	d half: 6	9 66.	7% Ga	me:	10-15	68	3.7%						4
	nderbilt 63 • 17-8, 6-4 SEC														
• •			Total	3-Ptr		De	houni	de							
	Player	1		FG-FGA						TP	Α	то		Sti	м
05	GOULBOURNE Lance		1.9	0-2	1-2	- 5	Juer 3	10t	1	3	- A	10	DIK.	1	31
44	TAYLOR, Jeffery		5-11	2-5	1-1	3	6	9	5	13	4	2	0	0	3
03	EZELI. Festus		5-12	0-0	3-6	2	4	6	3	13	0	3	2	0	21
03	TINSLEY, Brad		5-12	3-5	0-0	1	4	5	2	13	4	3	1	1	34
23	JENKINS, John		5-14	3.9	2-3	0	2	2	1	15	0	1	0	2	36
02	JOHNSON, Kedren	1	0-1	0-0	0-0	0	0	0	1	0	2	0	0	0	3:
24	PARKER, Dai-Jon		0-0	0-0	0-0	1	0	1	0	0	0	0	0	0	
77	TCHIENGANG, Steve		2-4	0-0	2.2	0	0	o	1	6	0	0	0	0	13
45	ODOM Rod		0-0	0-0	0-0	0	0	0	1	0	1	0	1	0	- 4
-	Team		0.0	0-0	0-0	5	2	7		ĭ					
_	Totals	_	23-63	8-21	9-14	17	21	38	15	63	14	10	4	4	201
														- "	
				-34 44: -12 41		me: :	23-63 8-21		8.5% 8.1%						Deadb
				6 83.			9-14		4.3%						3
ome	sials: Tony Greene, Joe Lindsay, Gary hnical fouls: Kentucky-None, Vanderb	٨	taxwell												
	hnical fouts: Kentucky-None, Vanderb nrlance: 14316	nd-	recent.												
	re by periods 1st	Ι		otal					In	Of		2nd	Fa		
Sco			33 (19			Point	8	Paint	T/1		himo	e Dry		Bench
	tucky 36 eferbilt 23			33									- 2		

NASHVILLE - Kentucky finally got another test in the Southeastern Conference and the Wildcats' stingy, sticky defense helped them pass yet again and take a big step toward the regular-season conference title.

Doron Lamb hit a 3-pointer with 3:18 left to put No. 1 Kentucky ahead to stay, and the Wildcats beat Vanderbilt 69-63 Saturday night for their 17th straight win by not allowing a point inside the final 4 minutes.

Kentucky (25-1, 11-0) disrupted Vanderbilt with aggressive defense in the first half, and the Wildcats held off a furious charge in a sold-out and electric Memorial Gym by scoring the final eight points of the game. The young and talented Wildcats wound up holding off the experienced Vanderbilt squad that had been predicted to be their best challenge this season. Lamb finished with 16 points, Anthony Davis added 15 points and seven blocks. Terrence Jones scored 14 and Marquis Teague had 13.

Vanderbilt (17-8, 6-4) led 63-61 with 4:08 to go on a jumper by Brad Tinsley. The Commodores didn't score again and snapped a four-game home winning streak over No. 1 teams. They missed a chance to pull into a tie with Florida for second in the SEC.

Vanderbilt top scorers in league play are Jeffery Taylor and John Jenkins, but neither matched their average. Jenkins led Vanderbilt with 15 points and Taylor had 13. Tinsley and Festus Ezeli also added 13 each.

Notes

- ★ John Jenkins played 39 minutes and led the team with 15 points while Lance Goulbourne had a teamhigh eight rebounds.
- ★ John Jenkins made a three-pointer for the 45th game in a row. After going 3-9 from behind the arc he has now made three or more three-pointers in 20 games this season and 51 games in his career.
- ★ Jenkins has scored in double-digit figures in 57 consecutive games and 76 in his career.
- ★ Jeffery Taylor scored in double figures for the 23rd straight game.
- ★ Taylor has now made a three-point bucket in 19 straight games.

Game 26 • Feb. 16, 2012	
Vanderbilt 10	2
at Ole Miss7	6
Oxford, Miss. (Tad Smith Coliseum)	

ilt 102 • 18-8. 7-4

vai	1derbiit 102 • 18-8, 7-4		Total	3.Ptr		Rei									
	Player			FG-FGA	ET.ETA		Def		DC	TP		то	DIL	Sti	Min
05	GOULBOURNE, Lance	f	2-4	0-0	2.2	2	2	4	2	- 6	1	0	0	0	19
44	TAYLOR, Jeffery	f	10-15	5-6	3-4	2	7	9	0	28	3	3	0	0	26
70	EZELI. Festus	c	4-5	0-0	5-6	1	2	3	4	13	1	4	4	0	24
	TINSLEY, Brad	g	1-5	1-3	2-2	0	4	4	4	13	4	1	0	0	20
01			5-5	4-4	12-15	0	0	0	0	26	2	2	0	0	26
23	JENKINS, John	g	2-4	0-1	2-2	0	2	2	1	26	5	0	0	0	18
02	JOHNSON, Kedren														
11	FULLER, Kyle		0-0	0-0	1-2	0	0	0	0	1	- 1	0	0	0	- 4
12	SMART, Jordan		0-1	0-1	0-0	0	0		0		0	0	0		- 2
24	PARKER, Dai-Jon		1-2	1-2	0-0	0	2	2	2	3	2	2	0	2	16
22	TCHIENGANG, Steve		3-4	0-0	1-3	0	0	0	- 1	7	0	0	0	0	10
34	MOATS, Shelby		0-1	0-1	0-0	0	3	3	1	0	0	0	2	0	6
35	SIAKAM, James		1-1	0-0	0-0	- 1	0	- 1	2	2	0	0	0	0	4
45	ODOM, Rod		1-1	1-1	2-2	- 1	2	3	2	5	- 1	0	0	1	20
	Team					- 1	2	3							
	Totals		30-48	12-19	30-38	8	26	34	19	102	20	12	6	3	200
	FG % 1st Half 17-24 70 89		vi half 13	.24 54		me:			2.5%						Deserth
	FG % 1st Half: 10-12 83.39			7 28		me:			3.2%						Deaco
	FT % 1st Half 9-11 81.89		of half 21			me:			2.0%						4
	Miss 76 • 15-10, 5-6		Total	3-Ptr			boun		~	70		70	Dil.	cul	
	Player		FG-FGA	FG-FGA		Off	Def	Tot		TP		то	Blk	Sti	
per D1	Player Henry,Terrance	f	FG-FGA 4-8	FG-FGA 1-2	0-0	Off	Def 0	Tot	5	9	2	4	3	0	28
01 23	Player Henry,Terrance Buckner,Reginald	f	FG-FGA 4-8 3-6	FG-FGA 1-2 0-0	0-0 3-4	Off 1 3	Def 0 3	Tot 1	5	9	2	4 2	3	0	Min 28 28
01 23	Player Henry,Terrance Buckner,Reginald Holloway,Murphy	f	FG-FGA 4-8 3-6 6-12	1-2 0-0 0-0	0-0 3-4 1-2	Off 1 3 4	0 3 2	Tot 1 6 6	5 2 4	9 13	0 0	4 2 1	1 0	1 0	28 28 27
01 23 31 20	Player Henry,Terrance Buckner,Reginald Holloway,Murphy Williams,Nick	f f	FG-FGA 4-8 3-6 6-12 5-13	1-2 0-0 0-0 0-2	0-0 3-4 1-2 0-0	Off 1 3 4 2	0 3 2 0	Tot 1 6 6	5 2 4 1	9 13 10	0 0 4	4 2 1	3 1 0	0 1 0	28 28 27 30
01 23 31 20	Player Henry,Terrance Buckner,Reginald Holloway,Murphy Williams,Nick Summers,Jarvis	f	FG-FGA 4-8 3-6 6-12 5-13 4-9	1-2 0-0 0-0 0-2 2-4	0-0 3-4 1-2 0-0 4-5	Off 1 3 4 2 0	0 3 2 0	Tot 1 6 6 2 0	5 2 4 1	9 13 10 14	0 0 4 5	4 2 1 1 2	3 1 0 0	0 0 0	28 28 27 30 22
01 23 31 20 32 04	Player Henry,Terrance Buckner,Reginald Holloway,Murphy Williams,Nick Summers,Jarvis Cox,Demarco	f f	FG-FGA 4-8 3-6 6-12 5-13 4-9 1-2	FG-FGA 1-2 0-0 0-0 0-2 2-4 0-0	0-0 3-4 1-2 0-0 4-5 2-3	Off 1 3 4 2 0 1	0 3 2 0 0	Tot 1 6 6 2 0	5 2 4 1 4	9 13 10 14 4	2 0 0 4 5	4 2 1 1 2 0	3 1 0 0 0	0 0 0 1 0	28 28 27 30 22
01 23 31 20 32 04 10	Player Henry,Terrance Buckner,Reginald Holloway,Murphy Williams,Nick Summers,Jarvis Cox,Demarco White,LaDarius	f f	FG-FGA 4-8 3-6 6-12 5-13 4-9 1-2 2-5	FG-FGA 1-2 0-0 0-0 0-2 2-4 0-0 1-2	0-0 3-4 1-2 0-0 4-5 2-3 0-1	Off 1 3 4 2 0 1 0	Def 0 3 2 0 0 1	Tot 1 6 6 2 0 2	5 2 4 1 4 1	9 13 10 14 4 5	2 0 0 4 5 0	4 2 1 1 2 0 0	3 1 0 0 0 0	0 0 0 1 0 1	28 28 27 30 22 8 11
23 31 20 32 04 10	Player Henry, Terrance Buckner, Reginald Holloway, Murphy Williams, Nick Summers, Jarvis Cox, Demarco White, LaDarius Aniefloik, Maurice	f f	FG-FGA 4-8 3-6 6-12 5-13 4-9 1-2 2-5 2-5	FG-FGA 1-2 0-0 0-0 0-2 2-4 0-0 1-2 1-3	0-0 3-4 1-2 0-0 4-5 2-3 0-1 2-2	Off 1 3 4 2 0 1 0 2	Def 0 3 2 0 0 1	Tot 1 6 6 2 0 2 0 3	5 2 4 1 4 1 1 0	9 9 13 10 14 4 5	2 0 0 4 5 0 1	4 2 1 1 2 0 0	3 1 0 0 0 0	0 1 0 1 0 1 0	28 28 27 30 22 8 11
01 23 31 20 32 04 10 12	Player Henry, Terrance Buckner, Reginald Holloway, Murphy Williams, Nick Summers, Jarvis Cox, Demarco White, L. al Darius Anielsok, Maurice Jones, Aaron	f f	FG-FGA 4-8 3-6 6-12 5-13 4-9 1-2 2-5 2-5 2-6	FG-FGA 1-2 0-0 0-0 0-2 2-4 0-0 1-2 1-3 0-2	0-0 3-4 1-2 0-0 4-5 2-3 0-1 2-2 1-1	Off 1 3 4 2 0 1 0 2 2 2	Def 0 3 2 0 0 1 0 1 4	Tot 1 6 6 2 0 2 0 3 6	5 2 4 1 4 1 1 0 4	9 13 10 14 4 5 7	2 0 0 4 5 0 1	4 2 1 1 2 0 0 0	3 1 0 0 0 0 0 0	0 1 0 0 1 0 0	28 28 27 30 22 8 11 14
23 31 20 32 04 10	Player Henry, Terrance Buckner, Reginald Holloway, Murphy Williams, Nick Summers, Jarvis Cox, Demarco White, La Darius Anieliok, Maurice Jones, Aaron Kendrick, Jelan	f f	FG-FGA 4-8 3-6 6-12 5-13 4-9 1-2 2-5 2-5	FG-FGA 1-2 0-0 0-0 0-2 2-4 0-0 1-2 1-3	0-0 3-4 1-2 0-0 4-5 2-3 0-1 2-2	Off 1 3 4 2 0 1 0 2 2 1	Def 0 3 2 0 0 1 0 1 4	Tot 1 6 6 2 0 2 0 3 6 1	5 2 4 1 4 1 1 0	9 9 13 10 14 4 5	2 0 0 4 5 0 1	4 2 1 1 2 0 0 0 0	3 1 0 0 0 0	0 1 0 1 0 1 0	28 28 27 30 22 8 11
01 23 31 20 32 04 10 12	Player Henry,Terrance Buckner,Reginald Holloway,Murphy Williams,Nick Summers,Jarvis Cox, Demarco White,LaDarius Anieliok,Maurice Jones Aaron Kendrick,Jelan Team	f f	FG-FGA 4-8 3-6 6-12 5-13 4-9 1-2 2-5 2-5 2-6 0-6	FG-FGA 1-2 0-0 0-0 0-2 2-4 0-0 1-2 1-3 0-2 0-1	0-0 3-4 1-2 0-0 4-5 2-3 0-1 2-2 1-1 0-0	Off 1 3 4 2 0 1 0 2 2 1 5	Def 0 3 2 0 0 1 0 1 4 0 3	Tot 1 6 6 2 0 2 0 3 6 1 8	5 2 4 1 4 1 1 0 4	9 13 10 14 4 5 7 5	2 0 0 4 5 0 1 1 0	4 2 1 1 2 0 0 0 0 1	3 1 0 0 0 0 0 0 0	0 1 0 1 0 0 1	28 28 27 30 22 8 11 14 17 15
01 23 31 20 32 04 10 12	Player Henry, Terrance Buckner, Reginald Holloway, Murphy Williams, Nick Summers, Jarvis Cox, Demarco White, La Darius Anieliok, Maurice Jones, Aaron Kendrick, Jelan	f f	FG-FGA 4-8 3-6 6-12 5-13 4-9 1-2 2-5 2-5 2-6	FG-FGA 1-2 0-0 0-0 0-2 2-4 0-0 1-2 1-3 0-2	0-0 3-4 1-2 0-0 4-5 2-3 0-1 2-2 1-1	Off 1 3 4 2 0 1 0 2 2 1	Def 0 3 2 0 0 1 0 1 4	Tot 1 6 6 2 0 2 0 3 6 1 8	5 2 4 1 4 1 1 0 4	9 13 10 14 4 5 7 5	2 0 0 4 5 0 1	4 2 1 1 2 0 0 0 0	3 1 0 0 0 0 0 0	0 1 0 0 1 0 0	28 28 27 30 22 8 11 14 17 15
23 31 20 32 04 10 12 34 45	Player Henry,Terrance Buckner,Reginald Holloway,Murphy Williams,Nick Summers,Janvis Cox,Demarco White,LaDarius Anieflok,Maurice Jones,Aaron Kendrick,Jelan Team Totals	f f 9 9	FG-FGA 4-8 3-6 6-12 5-13 4-9 1-2 2-5 2-5 2-6 0-6	FG-FGA 1-2 0-0 0-0 0-2 2-4 0-0 1-2 1-3 0-2 0-1	0-0 3-4 1-2 0-0 4-5 2-3 0-1 2-2 1-1 0-0	Off 1 3 4 2 0 1 0 2 2 1 5	Def 0 3 2 0 0 1 0 1 4 0 3	Tot 1 6 6 2 0 2 0 3 6 1 8 35	5 2 4 1 4 1 1 0 4	9 13 10 14 4 5 7 5	2 0 0 4 5 0 1 1 0	4 2 1 1 2 0 0 0 0 1	3 1 0 0 0 0 0 0 0	0 1 0 0 1 0 1 0 1	28 28 27 30 22 8 11 14 17 15
23 31 20 32 04 10 12 34 45	Player Henry, Terrance Henry, Terrance Buckner, Reginald Holioway, Murphy Williams, Nick Summers, Janvis Cox, Demarco White, LaDarius Anielfok, Maurice Jones, Aaron Kendrick, Jelan Team Team Team Team Team Team Team Team	f f g g g	FG-FGA 4-8 3-6 6-12 5-13 4-9 1-2 2-5 2-5 2-6 0-6 29-72 and half: 17 di half: 3	FG-FGA 1-2 0-0 0-0 0-2 2-4 0-0 1-2 1-3 0-2 0-1 5-16	0-0 3-4 1-2 0-0 4-5 2-3 0-1 2-2 1-1 0-0 13-18	Off 1 3 4 2 0 1 0 2 2 1 5 21	Def 0 3 2 0 0 1 0 1 4 0 3 14 29-72 5-16	Tot 1 6 6 6 2 0 2 0 3 6 1 8 35 4 3	5 2 4 1 4 1 1 0 4 1 1 23	9 13 10 14 4 5 7 5	2 0 0 4 5 0 1 1 0	4 2 1 1 2 0 0 0 0 1	3 1 0 0 0 0 0 0 0	0 1 0 0 1 0 1 0 1	28 28 27 30 22 8 11 14 17 15 200 Death
23 31 20 32 04 10 12 34 45	Player Henry,Terrance Buckner,Reginald Holloway,Murphy Williams,Nick Summers, Jarvis Cox,Demarco White, LaDarius Aniellok,Maurice Jones,Aaron Kendrick,Jelan Team Totala	f f g g g	FG-FGA 4-8 3-6 6-12 5-13 4-9 1-2 2-5 2-5 2-6 0-6 29-72	FG-FGA 1-2 0-0 0-0 0-2 2-4 0-0 1-2 1-3 0-2 0-1 5-16	0-0 3-4 1-2 0-0 4-5 2-3 0-1 2-2 1-1 0-0 13-18	Off 1 3 4 2 0 1 0 2 2 1 5	Def 0 3 2 0 0 1 0 1 4 0 3 14 29-72 5-16	Tot 1 6 6 6 2 0 2 0 3 6 1 8 35 4 3	5 2 4 1 4 1 1 0 4 1 1	9 13 10 14 4 5 7 5	2 0 0 4 5 0 1 1 0	4 2 1 1 2 0 0 0 0 1	3 1 0 0 0 0 0 0 0	0 1 0 0 1 0 1 0 1	28 28 27 30 22 8 11 14 17 15
23 331 20 32 04 10 12 34 45	Player Henry,Terrance Buckner,Reginald Holloway,Murphy Williams,Nick Summers,Jarvis Cox,Demarco White,1,aDanius Aniedok,Maurics Aniedok,Maurics Kendrink,Jelan Team Team Team Team Team Team Team Team	f f g g g	FG-FGA 4-8 3-6 6-12 5-13 4-9 1-2 2-5 2-5 2-6 0-6 29-72 ind half: 17 ind half: 13 ind half: 11	FG-FGA 1-2 0-0 0-0 0-2 2-4 0-0 1-2 1-3 0-2 0-1 5-16	0-0 3-4 1-2 0-0 4-5 2-3 0-1 2-2 1-1 0-0 13-18	Off 1 3 4 2 0 1 0 2 2 1 5 21	Def 0 3 2 0 0 1 0 1 4 0 3 14 29-72 5-16	Tot 1 6 6 6 2 0 2 0 3 6 1 8 35 4 3	5 2 4 1 4 1 1 0 4 1 1 23	9 13 10 14 4 5 7 5	2 0 0 4 5 0 1 1 0	4 2 1 1 2 0 0 0 0 1	3 1 0 0 0 0 0 0 0	0 1 0 0 1 0 1 0 1	28 28 27 30 22 8 11 14 17 15 200 Death
23 331 20 32 04 10 12 34 45	Player Henry, Terrance Henry, Terrance Buckner, Reginald Holioway, Murphy Wiffiams, Nick Summers, Janvis Cox, Demarco White, LaDarius Anielfok, Maurice Jones, Aaron Kendrick, Jelan Team Team Team Team Team Team Team Team	f g g g	FG-FGA 4-8 3-6 6-12 5-13 4-9 1-2 2-5 2-5 2-5 2-6 0-6 29-72 d half: 17 dd half: 13 dd half: 13 is Luckie	FG-FGA 1-2 0-0 0-0 0-2 2-4 0-0 1-2 1-3 0-2 0-1 5-16	0-0 3-4 1-2 0-0 4-5 2-3 0-1 2-2 1-1 0-0 13-18 2% Gar 3% Ga	Off 1 3 4 2 0 1 0 2 2 1 5 21	Def 0 3 2 0 0 1 0 1 4 0 3 14 29-72 5-16	Tot 1 6 6 6 2 0 2 0 3 6 1 8 35 4 3	5 2 4 1 4 1 1 0 4 1 1 23	9 13 10 14 4 5 7 5	2 0 0 4 5 0 1 1 0	4 2 1 1 2 0 0 0 0 1	3 1 0 0 0 0 0 0 0	0 1 0 0 1 0 1 0 1	28 28 27 30 22 8 11 14 17 15 200 Death
01 23 31 20 32 04 10 12 34 45	Player Henry,Terrance Buckner,Reginald Holloway,Murphy Williams,Nick Summers,Jarvis Cox,Demarco White,1,aDanius Aniedok,Maurics Aniedok,Maurics Kendrink,Jelan Team Team Team Team Team Team Team Team	f g g g	FG-FGA 4-8 3-6 6-12 5-13 4-9 1-2 2-5 2-5 2-5 2-6 0-6 29-72 d half: 17 dd half: 13 dd half: 13 is Luckie	FG-FGA 1-2 0-0 0-0 0-2 2-4 0-0 1-2 1-3 0-2 0-1 5-16	0-0 3-4 1-2 0-0 4-5 2-3 0-1 2-2 1-1 0-0 13-18 2% Gar 3% Ga	Off 1 3 4 2 0 1 0 2 2 1 5 21	Def 0 3 2 0 0 1 0 1 4 0 3 14 29-72 5-16	Tot 1 6 6 6 2 0 2 0 3 6 1 8 35 4 3	5 2 4 1 4 1 1 0 4 1 1 23	9 13 10 14 4 5 7 5	2 0 0 4 5 0 1 1 0	4 2 1 1 2 0 0 0 0 1	3 1 0 0 0 0 0 0 0	0 1 0 0 1 0 1 0 1	28 28 27 30 22 8 11 14 17 15 200 Death
23 31 20 32 34 45 34 45	Player Henry, Terrance Buckner, Reginald Holloway, Murphy Williams, Nick Williams, Nick Cox, Demarco White, La Darius Anieflok, Maurice Jones, Aaron Kendrick, Jelan Totalls F0 % 141 Half. 12-38 3339 F7 % 141 Half. 12-38 339 F7 % 141 Half. 12-38 339 F7 % 141 Half. 12-38 339 F7 % 141 Half. 12-38 330 F7 % 141 Half. 12-38 3	f f g g g g s s s s s s s s s s s s s s	FG-FGA 4-8 3-6 6-12 5-13 4-9 1-2 2-5 2-6 0-6 29-72 ad half: 17 dhalf: 17 dhalf: 11 ie Luckle Henry, Terr	FG-FGA 1-2 0-0 0-0 0-2 2-4 0-0 1-2 1-3 0-1 5-16 38 47: 10 30: 1-4 78: ance; TEA	0-0 3-4 1-2 0-0 4-5 2-3 0-1 2-2 1-1 0-0 13-18 2% Gar 3% Ga	Off 1 3 4 2 0 1 0 2 2 1 5 21	Def 0 3 2 0 0 1 0 1 4 0 3 14 29-72 5-16	Tot 1 6 6 6 2 0 2 0 3 6 1 8 35 4 3	5 2 4 1 1 1 0 4 1 1 23 3.3% 1.3% 2.2%	9 9 13 10 14 4 5 7 5 0	2 0 0 4 5 0 1 1 1 0 1	4 2 1 1 2 0 0 0 0 0 1 1 1 1 2	3 1 0 0 0 0 0 0 0 0 7	0 1 0 0 1 1 0 0 1 1	28 28 27 30 22 8 11 14 17 15 200 Death
23 31 20 32 34 10 11 34 45	Player Henry, Terrance Buckner, Reginald Holloway, Murphy Williams, Nick Summers, Janvis Cox, Demarco White, La Davisur Jones, Auton Cox, Demarco White, La Davisur Jones, Auton Totales Total	f f f g g g g g g g g g g g g g g g g g	FG-FGA 4-8 3-6 6-12 5-13 4-9 1-2 2-5 2-6 0-6 29-72 Ind half: 17 Ind half: 13 Ind half: 11 Ind Lockie Henry, Terr 2nd Tr.	FG-FGA 1-2 0-0 0-0 0-2 2-4 0-0 1-2 2-4 0-0 1-3 0-2 0-1 5-16 38 47: 10 30: -14 78: ance: TEA	0-0 3-4 1-2 0-0 4-5 2-3 0-1 2-2 1-1 0-0 13-18 2% Gar 3% Ga	Off 1 3 4 2 0 1 0 2 2 1 5 21	Def 0 3 2 0 0 0 1 0 1 4 0 3 14 29-72 5-16 13-18	Tot 1 6 6 2 0 2 0 3 6 1 8 35 4 3 7	5 2 4 1 1 1 0 4 1 1 23 2.3% 1.3% 2.2%	9 9 13 10 14 4 5 7 5 0	2 0 0 4 5 0 1 1 1 0 1 1 1 4	4 2 1 1 2 0 0 0 0 0 1 1 1 1 2 2 2 3 1 1 1 1 1 2 1 1 1 1 2 1 2	3 1 0 0 0 0 0 0 0 3 0 7	0 1 0 0 1 0 1 0 1 4	28 28 27 30 22 8 11 14 17 15 200 Death 1
31 320 32 34 10 12 34 45 34 36 Water	Player Henry, Terrance Buckner, Reginald Holloway, Murphy Williams, Nick Williams, Nick Cox, Demarco White, La Darius Anieflok, Maurice Jones, Aaron Kendrick, Jelan Totalls F0 % 141 Half. 12-38 3339 F7 % 141 Half. 12-38 339 F7 % 141 Half. 12-38 339 F7 % 141 Half. 12-38 339 F7 % 141 Half. 12-38 330 F7 % 141 Half. 12-38 3	f f g g g g s s s s s s s s s s s s s s	FG-FGA 4-8 3-6 6-12 5-13 4-9 1-2 2-5 2-5 2-6 0-6 29-72 d half: 17 d half: 13 id half: 11 ie Luckie Henry,Terr 2nd	FG-FGA 1-2 0-0 0-0 0-2 2-4 0-0 1-2 1-3 0-1 5-16 38 47: 10 30: 1-4 78: ance; TEA	0-0 3-4 1-2 0-0 4-5 2-3 0-1 2-2 1-1 0-0 13-18 2% Gar 3% Ga	Off 1 3 4 2 0 1 0 2 2 1 5 21	Def 0 3 2 0 0 1 0 1 4 0 3 14 29-72 5-16	Tot 1 6 6 2 0 2 0 3 6 1 8 3 5 7	5 2 4 1 1 1 0 4 1 1 23 3.3% 1.3% 2.2%	9 9 13 10 14 4 5 7 5 0	2 0 0 4 5 0 1 1 0 1	4 2 1 1 2 0 0 0 0 0 1 1 1 1 2	3 1 0 0 0 0 0 0 0 3 0 7	0 1 0 0 1 0 1 0 1 4	28 28 27 30 22 8 11 14 17 15 200 Death

OXFORD - Jeffery Taylor scored 28 points, John

The Commodores (18-8, 7-4 Southeastern Conference) put the Rebels away early with a blazing first half that featured 70.8 percent shooting from the field (17 of 24), including 83.3 percent (10 of 12) from 3-point range, on the way to a 53-28 halftime lead.

Jenkins added 26 and Vanderbilt easily defeated Mis-

Taylor scored 23 of his points in the first half, making 8 of 10 shots, including his first seven. He fell two points short of tying a career high.

It was embarrassing game for Ole Miss (15-10, 5-6), which received three technical fouls, including one after the fans threw ice on the floor for a second time.

Jarvis Summers led the Rebels with 14 points. Murphy Holloway added 13.

Ole Miss coach Andy Kennedy and senior Terrance Henry both had technical fouls by the end of the night. After the game, teammates Reginald Buckner and Jelan Kendrick had to be separated by the coaching staff after an argument.

It was the most fight the Rebels showed all night. Taylor scored on a driving lay-up to give the Commodores a 2-0 lead and kept on hitting shots. He made four 3-pointers, three regular buckets and a free throw before finally missing -- on a free throw -- with 5:33 remaining in the first half.

Ole Miss managed to hang with Vanderbilt's frantic scoring pace for a while, pulling within 22-21 on a Demarco Cox dunk with 11:42 remaining in the first half. But the Commodores ended the half on a 31-7 run thanks to their stunning shooting display. Notes

- ★ Vanderbilt surpassed the 100-point barrier for the first time since December 19, 2006, when the Commodores knocked off Puerto Rico-Mayaguez, 102-59.
- ★ The 100-point game was VU's first in SEC play since a 101-89 win on March 1, 2000.
- ★ Vanderbilt posted season-highs in field goal percentage (62.5%) and three-point field goal percentage (63.2%).
- ★ In the first half, the Commodores shot 70.9% from the floor (17-24) and 83.3% from three (10-12), and led

Game 27 • Feb. 19, 2012	
Vanderbilt	61
at Georgia	52
Athens, Ga. (Stegeman Coliseum)	

	-4)													
		Total	3-Ptr			boun								
Player			FG-FGA			Def			TP		TO		Sti	М
TINSLEY, Brad	- :		1-2	2-2	0	4	4	1	7	- 1	0	0	0	2
EZELI, Festus			0-0	1-2	0	- 1	1	3	- 1	0	5	0	0	- 1
GOULBOURNE, La			0-2	0-0	1	5	6	2	2	- 1	5	0	3	2
JENKINS, John			6-8	6-6	1	3	4	1	28	2	0	- 1	3	3
TAYLOR, Jeffery			2-6	3-5	1	- 1	2	4	13	- 1	3	0	- 1	2
JOHNSON, Kedren	1	0-4	0-1	5-6	0	3	3	0	5	2	0	0	0	2
PARKER, Dai-Jon		1-2	1-2	0-0	0	0	0	2	3	0	2	0	0	_ 1
TCHIENGANG, Ste	ve	1-2	0-0	0-0	2	3	5	4	2	- 1	4	0	0	2
MOATS, Shelby		0-1	0-1	0-0	0	- 1	-1	0	0	0	- 1	- 1	0	
ODOM, Rod		0-0	0-0	0-0	0	- 1	1	2	0	0	0	- 1	0	- 1
Team		_	_		2	3	5		_					_
Totals		17-40	10-22	17-21	7	25	32	19	61	8	20	3	7	20
FG % 1st Half: 6-21			11-19 57:		me:	17-40		2.5%						Dead
FG % 1st Half: 4-13		2nd half: 2nd half:	6-9 66. 5-8 62		me:			5.5%						tebos 2
FT % 1st Half: 12-13	92.3% 2	and harr:	5-8 62.	5% Ga	me:	17-21	8	1.0%						
Player			FG-FGA			Def			TP		то	Blk	Sti	N
Caldwell-Pope, Ker	1. 1		0-7	0-0	3	- 1	4	3	6	2	- 1	0	- 1	2
Thornton, Marcus			0-0	0-0	1	6	7	3	2	0	- 1	- 1	0	2
Ware, Dustin			1-9	2-2	0	3	3	1	7	- 1	- 1	0	- 1	3
Williams, Donte'			0-0	2-5	3	3	6	4	6	- 1	- 1	5	0	3
Robinson, Gerald			1-3	2-3	2	- 1	3	1	19	3	4	0	4	3
Williams, Vincent		1-2	1-2	2-2	0	2	2	1	5	0	- 1	0	0	- 1
Brantley, Sherrard		0-2	0-2	0-0	1	0	-1	1	0	0	0	0	- 1	
Florveus, John		0-0	0-0	0-0	0	- 1	1	0	0	0	0	0	- 1	
Djurisic, Nemanja		3-6	0-0	1-2	2	0	2	0	7	0	2	0	- 1	2
Team Totals					1	_1	2			_	1	_	_	
		20-55	3-23	9-14	13	18	31	14	52	7	12	6	9	20
		2nd half: 1			me: 3			6.4%						Dead
FG % 1st Half: 10-21								3.0%						tebos 2
FG % 1st Half: 10-21 FG % 1st Half: 2-8	33.3% 2					3-23								-
FG % 1st Half: 10-21	33.3% 2							4.3%						
FG % 1st Half: 10-21 FG % 1st Half: 2-6 FT % 1st Half: 7-12 sals: Doug Shows, Mike F	33.3% 2 58.3% 2 Roberts, Mici	2nd half: hael Steph	2-2 100.					4.3%						
FG % 1st Half: 10-21 FG % 1st Half: 2-6 FT % 1st Half: 7-12 Sals: Doug Shows, Mike F Innical fouls: Vanderbilt-No	33.3% 2 58.3% 2 Roberts, Mici	2nd half: hael Steph	2-2 100.					4.3%						
FG % 1st Half: 10-21 FG % 1st Half: 2-6 FT % 1st Half: 7-12 sials: Doug Shows, Mike F inical fouls: Vanderbilt-No ndance: 7823	33.3% 58.3% Foberts, Microne. Georgia	2nd half: hael Stephi i-None.	2-2 100. ans	0% Ga				4.3%						
FG % 1st Half: 10-21 FG % 1st Half: 2-6 FT % 1st Half: 7-12 sials: Doug Shows, Mike F inical fouls: Vanderbilt-No ndance: 7823	33.3% 58.3% Foberts, Microne. Georgia	2nd half: hael Stephi i-None.	2-2 100. ans	0% Ga				4.3%						
FG % 1st Half: 10-21 FG % 1st Half: 2-6 FT % 1st Half: 7-12 sials: Doug Shows, Mike F inical fouls: Vanderbilt-No ndance: 7823	33.3% 58.3% Roberts, Miclone. Georgia 1 Time: 3.00g	2nd half: hael Steph i-None. pm Elapse	2-2 100. ens d Time 1hr 5	0% Ga		9-14	6	In			2nd			
FG % 1st Half: 10-21 FG % 1st Half: 2-6 FT % 1st Half: 7-12 slats: Doug Shows, Mike F Innical fouls: Vanderbit-No ndance: 7823 sal Tip Time: 1:07pm End	33.3% 58.3% 70.00	2nd half: hael Steph i-None. pm Elapse 2nd 33	2-2 100. ens d Time 1hr 5	0% Ga		9-14 Point	6	In Paint	TX	5 1	Chano	e Bo	nak.	Ben
FG % 1st Half: 10-21 FG % 1st Half: 2-6 FT % 1st Half: 7-12 class: Doug Shows, Mike F minical fouls: Vanderbit-Ne ndance: 7823 sal Tip Time: 1:07pm End one by periods	33.3% 58.3% Roberts, Miclone. Georgia 1 Time: 3.00g	2nd half: hael Stephi i-None. pm Elapse	2-2 100. ans d Time 1hr 5	0% Ga		9-14	6	In				e Br		Ben 10
FG % 1st Half: 10-21 FG % 1st Half: 2-8 FT % 1st Half: 2-7-12 sials: Doug Shows, Mike in Indiance: 7823 all Tip Time: 1:07pm End one by periods	33.3% 58.3% Roberts, Miclone. Georgia I Time: 3.00; 1st 28 29	2nd half: hael Steph i-None. pm Elapse 2nd 33	2-2 100. ens d Time 1hr 5	0% Ga		9-14 Point VANS	6	In Paint 12 20	TX		11 9	e Br	sak 2	10
FG % 1st Half FG % 1st Half FT % 1st Half sials: Doug Sh finical fouts: Vi ndance: 7823 all Tip Time: 1 pre by periods	2-6 7-12 ows, Mike F anderbit-No 07pm End	7-12 58.3% ows, Mike Roberts, Mic anderbilt-None. Georgia 07pm End Time: 3:00	7-12 S8.3% 2nd half: ows, Mike Roberts, Michael Steph anderbilt-None. Georgia-None. 07pm End Time: 3:00pm Elapse	7-12 S8.3% 2nd half: 2-2 100. cows, Mike Roberts, Michael Stephens anderbill-None. Georgia-None. 107pm End Time: 3:00pm Elapsed Time 1hr 5	: 7-12 58.3% 2nd halt: 2-2 100.0% Ga ows, Milke Roberts, Michael Stephens anderbit-None. Georgia-None. (07pm End Time: 3:00pm Elapsed Time: 1hr 53m 1st 2nd Total	: 7-12 58.3% 2nd halt: 2-2 100.0% Game: cws, Milke Roberts, Michael Stephens anderbit-None. Georgia-None. (07pm End Time: 300pm Elapsed Time 1hr 53m	: 7-12 58.3% 2nd half: 2-2 100.0% Game: 9-14 zwx, Mike Roberts, Michael Stephens anderbill-None. Georgia-None. (07pm End Time: 3:00pm Elapsed Time thr 53m 1st 2nd Total	: 7-12 58.3% 2nd half: 2-2 100.0% Garne: 9-14 6 oww, Mike Roberts, Michael Stephenra radertilt-None. Georgia-None. (07pm End Time: 3:00pm Elapsed Time thr S3m	: 7-12 58.3% 2nd half: 2-2 100.0% Game: 9-14 64.3% cows, Mike Roberts, Michael Stephans and retrieved in American Stephans and retrieved in American Stephans (OTPpm End Time: 300pm Elapsed Time 1hr 53m	: 7-12 58.3% 2nd halft: 2-2 100.0% Game: 9-14 64.3% ows Mike Roborts, Michael Stephens anderstell-None. Georgia-None. Opm End Time: 3:00pm Elapsed Time 1hr 53m in 14x 2nd Total in 01	ows, Mike Roberts, Michael Stephens anderstal Anne. Georgia-None. Tony Time: 3:00pm Elapsed Time thr S3m Tatal 3:nd Total In Off	ows, Mike Roberts, Michael Stephans anderbit-None. Georgia-None. (07pm End Time: 3:00pm Elapsed Time thr 53m) Nel Zeel Total In Oil Zeel	anderbit-None. Georgia-None. ' (70pm End Time: 3:00pm Elapsed Time thr 53m 1st 2nd Total	anderbit-None. Georgia-None. (07pm End Time: 3:00pm Elapsed Time 1hr 53m 1st 2nd Yotal

ATHENS - John Jenkins doesn't really care that Vanderbilt has struggled to win at Georgia the last two vears.

All he knows is that the Commodores have won six straight in the series.

"We've got a lot of leadership out there and lot of veterans," Jenkins said. "We start four seniors and one junior. When you have that kind of lineup, you're expected to be poised on the road."

Jenkins scored 28 points, Jeffery Taylor added 13 and Vanderbilt overcame a sluggish first half to win its second straight game, 61-52 over Georgia. Vanderbilt (19-8, 8-4 Southeastern Conference) stayed one game behind second-place Florida in the league standings.

Gerald Robinson finished with 19 points for Georgia (12-14, 3-9 SEC). The Bulldogs, whose student section was not half full among a sparse crowd for a rare 1 p.m. Sunday start, have dropped two straight.

The Commodores hit three of their first five fieldgoal attempts, but closed the first half by missing 13 of their next 16 to trail 29-28.

Vanderhilt's performance was in stark contrast to their last game, a 102-76 victory Thursday at Mississippi in which the Commodores' point total was their highest in an SEC road game since 1969.

But they were able to count on Jenkins. The SEC's leading scorer buried two consecutive 3s to give the Commodores a 12-point lead, 56-44, their biggest thus far, with 6:02 remaining.

- The Commodores have won two consecutive road games, and are now 6-3 in true road games this season.
- ★ VU shot 42.5% from the floor, compared to 36.4% for Georgia. Vanderbilt held the Bulldogs to only 29.4% in the second half and 5.9% from three (1-17), while converting on 57.9% of its shots in the second half (11-19) and 66.7% of its attempts from three (6-9).
- ★ For the game, Georgia made only 3-13 from three (13.0%)
- ★ For the week (at Ole Miss and at Georgia), VU's two opponents were a combined 8-39 (20.5%) from 3.



2011-12 RECAPS

Game 28 • Feb. 22, 2012	
South Carolina	48
at Vanderbilt	59
Nachvilla Tonn (Mamarial Cum)	

South Carolina 48 • 10-17, 2-		Total	3.Ptr		Rel	nound	le							
■ Plaver		FG-FGA	FG-FGA	FT-FTA	Off	Def '	Tot	PF	TP	Α	то	Blk	Sti	M
15 COOKE, Malik	f	3-10	2-6	0-0	0	3	3	2	8	- 1	- 1	0	2	3
33 SLAWSON, RJ	f	0-0	0-0	0-0	0	2	2	4	0	- 1	3	0	0	1
is GEATHERS, Carlton	f	1-2	0-0	0-0	2	0	2	2	2	0	- 1	0	0	
23 ELLINGTON, Bruce	g	5-13	3-4	2-2	1	3	4	2	15	4	2	0	0	3
12 LEONARD, Damien	g	4-15	2-10	0-0	1	0	-1	3	10	0	- 1	0	-1	3
1 WILLIAMS, Brenton		2-7	1-2	0-0	1	1	2	1	5	0	0	0	0	- 1
s SMITH, Eric		0-1	0-0	0-0	0	1	-1	0	0	0	0	0	0	
13 GILL, Anthony		1-3	0-1	0-0	1	1 2	2	4	2	- 1	2	0	-1	2
HARRIS, Damontre JACKSON, Lakeem		2-3	0-0	2-2	0	2	2	0	0	1	1	4	1	- 2
30 JACKSON, Lakeem Team		0-1	0-0	0-0	1	1	2	U	U	- 1	U	U	U	
Totals	_	18-55	8-23	4-4	11		27	20	48	9	11	4	5	20
		Total	3-Ptr	ET.ETA		oound		DE	тоІ		TO	DIL	Сн	١.,
w Player	f	Total FG-FGA 2-6		FT-FTA 7-8		Def 6		PF 4	TP 12	A 2	TO 3	Blk 0	Sti	
Player os GOULBOURNE, Lance		FG-FGA	FG-FGA		Off	Def :	Tot							3
Player CO GOULBOURNE, Lance TAYLOR, Jeffery	f	FG-FGA 2-6	FG-FGA 1-2	7-8 2-4 8-8	Off 2 2 1	6 3 3	8 5 4	0 3	12 4 14	1 0	3 2 3	2 5	1	20 20 1
Player COULBOURNE, Lance TAYLOR, Jeffery EELI, Festus TINSLEY, Brad	f f	2-6 1-8 3-4 2-6	1-2 0-5 0-0 0-2	7-8 2-4 8-8 2-2	Off 2 2 1 0	Def 6 3 3 2	8 5 4 2	4 0 3 0	12 4 14 6	1 0 5	3 2 3 0	0 2 5 0	1 1 0	1 00
Player GOULBOURNE, Lance TAYLOR, Jeffery EZELI, Festus TINSLEY, Brad JENKINS, John	f f c	2-6 1-8 3-4 2-6 6-10	1-2 0-5 0-0 0-2 3-6	7-8 2-4 8-8 2-2 6-6	Off 2 2 1 0 0	Def 3 3 2 3 3	Tot 8 5 4 2 3	4 0 3 0 1	12 4 14 6 21	2 1 0 5	3 2 3 0	0 2 5 0 2	1 1 0 0	1000
Player GOULBOURNE, Lance TAYLOR, Jeffery EZELI, Festus TINSLEY, Brad JENKINS, John JOHNSON, Kedren	f c g	2-6 1-8 3-4 2-6 6-10 1-3	FG-FGA 1-2 0-5 0-0 0-2 3-6 0-0	7-8 2-4 8-8 2-2 6-6 0-0	Off 2 2 1 0 0	Def 3 3 2 3 1	Tot 8 5 4 2 3 2	4 0 3 0 1	12 4 14 6 21 2	2 1 0 5 1	3 2 3 0 1 2	0 2 5 0 2	1 1 0 0 0	3 1 3 3
Player GOULBOURNE, Lance TAYLOR, Jeffery EZELI, Festus TINSLEY, Brad JENKINS, John JOHNSON, Kedren PARKER, Dai-Jon	f c g	FG-FGA 2-6 1-8 3-4 2-6 6-10 1-3 0-0	FG-FGA 1-2 0-5 0-0 0-2 3-6 0-0 0-0	7-8 2-4 8-8 2-2 6-6 0-0 0-0	Off 2 2 1 0 0 1 1 0	Def 3 3 2 3 1 1	Tot 8 5 4 2 3 2	4 0 3 0 1 0	12 4 14 6 21 2	2 1 0 5 1 0	3 2 3 0 1 2	0 2 5 0 2 0	1 1 0 0 0 0	3 1 3 3
Player GOULBOURNE, Lance 47 TAYLOR, Jeffery EZELI, Festus 17 TINSLEY, Brad JENKINS, John 10 JOHNSON, Kedren 28 PARKER, Dai-Jon TCHIERORANG, Steve	f c g	FG-FGA 2-6 1-8 3-4 2-6 6-10 1-3 0-0 0-1	FG-FGA 1-2 0-5 0-0 0-2 3-6 0-0 0-0	7-8 2-4 8-8 2-2 6-6 0-0 0-0	Off 2 2 1 0 0 1 0 2	Def 3 3 2 3 1 1 3	Tot 8 5 4 2 3 2 1 5	4 0 3 0 1 0 0 0	12 4 14 6 21 2 0 0	2 1 0 5 1 0 0	3 2 3 0 1 2 0	0 2 5 0 2 0 0	1 1 0 0 0 0 0 0	3 3 1 3 3 1
Player GOULBOURNE, Lance TAYLOR, Jeffery EZEL, Festus TINSLEY, Brad JENKINS, John JOHNSON, Kedren PARKER, Dai-Jon TCHIENGANG, Steve MOATS, Shelby	f c g	FG-FGA 2-6 1-8 3-4 2-6 6-10 1-3 0-0 0-1 0-0	FG-FGA 1-2 0-5 0-0 0-2 3-6 0-0 0-0 0-0	7-8 2-4 8-8 2-2 6-6 0-0 0-0 0-0	0ff 2 2 1 0 0 1 0 2 0	Def 3 3 3 2 3 1 1 3 0	Tot 8 5 4 2 3 2 1 5	4 0 3 0 1 0 0 0 0	12 4 14 6 21 2 0 0	2 1 0 5 1 0 0 1	3 2 3 0 1 2 0 1	0 2 5 0 2 0 0 0 0	1 1 0 0 0 0 0 0 0	3 3 3 1
Player GOULBOURNE, Lance TAYLOR, Jeffery TINSLEY, Brad JENKINS, John JOHNSON, Kedren PARKER, Dai-Jon MOATS, Shelby MOATS, Shelby	f c g	FG-FGA 2-6 1-8 3-4 2-6 6-10 1-3 0-0 0-1	FG-FGA 1-2 0-5 0-0 0-2 3-6 0-0 0-0	7-8 2-4 8-8 2-2 6-6 0-0 0-0	Off 2 2 1 0 0 1 0 2	Def 3 3 2 3 1 1 3	Tot 8 5 4 2 3 2 1 5	4 0 3 0 1 0 0 0	12 4 14 6 21 2 0 0	2 1 0 5 1 0 0	3 2 3 0 1 2 0	0 2 5 0 2 0 0	1 1 0 0 0 0 0 0	3 3 3 1
W Player GOULBOURNE, Lance TAYLOR, Jeffery EZELI, Festus TINSLEY, Brad JENKINS, John JOHNSON, Kedren PARKER, Dai-Jon TOHIENSON, Steve MOATS, Shelby ODOM, Rod	f c g	FG-FGA 2-6 1-8 3-4 2-6 6-10 1-3 0-0 0-1 0-0	FG-FGA 1-2 0-5 0-0 0-2 3-6 0-0 0-0 0-0	7-8 2-4 8-8 2-2 6-6 0-0 0-0 0-0	0ff 2 2 1 0 0 1 0 2 0 0	Def 3 3 2 3 1 1 1 3 0 0 4	Tot 8 5 4 2 3 2 1 5 0	4 0 3 0 1 0 0 0 0	12 4 14 6 21 2 0 0	2 1 0 5 1 0 0 1 0 2	3 2 3 0 1 2 0 1	0 2 5 0 2 0 0 0 0	1 1 0 0 0 0 0 0 0	3 1 3 3 1
Player COULBOURNE, Lance TAYLOR, Jeffery EZELI, Festus TINSLEY, Brad JENKINS, John JOHNSON, Kedren PARKER, Dai-Jon TCHIENSAMG, Steve MOATS, Shelby ODOM, Rod Team	f c g g	FG-FGA 2-8 1-8 3-4 2-6 6-10 1-3 0-0 0-1 0-0 0-1	FG-FGA 1-2 0-5 0-0 0-2 3-6 0-0 0-0 0-0 0-0	7-8 2-4 8-8 2-2 6-6 0-0 0-0 0-0 0-0 0-0 25-28	Off 2 2 1 0 0 1 0 2 0 0 0 8	Def 6 3 3 2 3 1 1 1 3 0 0 4 26	Tot 8 5 4 2 3 2 1 5 0 0 4 34	4 0 3 0 1 0 0 0 0	12 4 14 6 21 2 0 0 0	2 1 0 5 1 0 0 1 0 2	3 2 3 0 1 2 0 1 0	0 2 5 0 2 0 0 0 0	2 1 1 0 0 0 0 0 0 0	3 3 1 3 3 1 1 0 1
Player Player GOULDURNE, Lance GOULDURNE, Lance TOWN TOWN STATE EZEL, Featus EZE	f f c g g g	FG-FGA 2-6 1-8 3-4 2-6 6-10 1-3 0-0 0-1 15-39 od half: 6 dd half: 6	FG-FGA 1-2 0-5 0-0 0-2 3-6 0-0 0-0 0-0 0-1 4-16	7-8 2-4 8-8 2-2 6-6 0-0 0-0 0-0 0-0 0-0 0-0 25-28	Off 2 2 1 0 0 1 0 2 0 0 0 8 me:	Def 6 3 3 2 3 1 1 1 3 0 0 4 26 15-39 4-16	Tot 8 5 4 2 3 2 1 5 0 0 4 3 4 3 4 3 4	4 0 3 0 1 0 0 0 0 0 1 1	12 4 14 6 21 2 0 0 0	2 1 0 5 1 0 0 1 0 2	3 2 3 0 1 2 0 1 0	0 2 5 0 2 0 0 0 0	2 1 1 0 0 0 0 0 0 0	20 Dead Rebox
Player COULBOURNE, Lance TAYLOR, Jeffery EZEL, Festus TINSLEY, Brad JENKINS, Johnson, Kednen PARKER, Daul-Jon TORIENGANG, Steve MOATS, Shelby COUM, Rod Team Totals Totals Totals Totals Totals Totals Totals Totals Totals	f f c g g g	FG-FGA 2-8 1-8 3-4 2-8 6-10 1-3 0-0 0-1 15-39 ad half: 6	FG-FGA 1-2 0-5 0-0 0-2 3-6 0-0 0-0 0-0 0-1 4-16	7-8 2-4 8-8 2-2 6-6 0-0 0-0 0-0 0-0 0-0 0-0 25-28	Off 2 2 1 0 0 1 0 2 0 0 0 8 ms:	Def 6 3 3 2 3 1 1 1 3 0 0 4 26 15-39 4-16	Tot 8 5 4 2 3 2 1 5 0 0 4 3 4 3 4 3 4	4 0 3 0 1 0 0 0 0 1	12 4 14 6 21 2 0 0 0	2 1 0 5 1 0 0 1 0 2	3 2 3 0 1 2 0 1 0	0 2 5 0 2 0 0 0 0	2 1 1 0 0 0 0 0 0 0	3 3 1 3 3 1 1 0 0 0
Player GOULBOURNE, Lance 17AYLOR, Jeffery 2 EZEL, Festus 1 TRNSLEY, Bran 2 IZEL, Festus 2 IZEL, Festus 3 IZEL, Festus 2 JOHNSON, Kedien 3 IZHENGANO, Sleve 4 MOATS, Shelby 6 OOOM, Rod 1 Totals FO is talst 9.28 9.48%, 6 FF is talst 2.2 100.0%	f f c g g g g	FG-FGA 2-6 1-8 3-4 2-6 6-10 1-3 0-0 0-1 0-0 0-1 15-39 ad half: 6 dd half: 2 dd half: 2 dd half: 2 dd half: 2 dd half: 2	FG-FGA 1-2 0-5 0-0 0-2 3-6 0-0 0-0 0-0 0-0 0-1 4-16 4-18 4-18 8-5 40 4-28 88-5	7-8 2-4 8-8 2-2 6-6 0-0 0-0 0-0 0-0 0-0 0-0 25-28	Off 2 2 1 0 0 1 0 2 0 0 0 8 me:	Def 6 3 3 2 3 1 1 1 3 0 0 4 26 15-39 4-16	Tot 8 5 4 2 3 2 1 5 0 0 4 3 4 3 4 3 4	4 0 3 0 1 0 0 0 0 0 1 1	12 4 14 6 21 2 0 0 0	2 1 0 5 1 0 0 1 0 2	3 2 3 0 1 2 0 1 0	0 2 5 0 2 0 0 0 0	2 1 1 0 0 0 0 0 0 0	20 Dead Rebox
Player FOUNDAME Lance GOULDINE Lance TAYLOR, Jeffery EZEL, Festus TINSLEY, Brad JENKONS, John JOHNSON, Keden PARKER, Dal-Jon TOHENGANS, Sleve TOHE	f f c g g g g	FG-FGA 2-6 1-8 3-4 2-6 6-10 1-3 0-0 0-1 0-0 0-1 15-39 ad half: 6 dd half: 2 dd half: 2 dd half: 2 dd half: 2 dd half: 2	FG-FGA 1-2 0-5 0-0 0-2 3-6 0-0 0-0 0-0 0-0 0-1 4-16 4-18 4-18 8-5 40 4-28 88-5	7-8 2-4 8-8 2-2 6-6 0-0 0-0 0-0 0-0 0-0 0-0 25-28	Off 2 2 1 0 0 1 0 2 0 0 0 8 me:	Def 6 3 3 2 3 1 1 1 3 0 0 4 26 15-39 4-16	Tot 8 5 4 2 3 2 1 5 0 0 4 3 4 3 4 3 4	4 0 3 0 1 0 0 0 0 0 1 1	12 4 14 6 21 2 0 0 0	2 1 0 5 1 0 0 1 0 2	3 2 3 0 1 2 0 1 0	0 2 5 0 2 0 0 0 0	2 1 1 0 0 0 0 0 0 0	20 Dead Rebox
Player S GOULBOURNE, Lance TAYLOR, Jefflery EZEL, Freshus FRESCHE, Stein FRESCHE, Stein JOHNSON, Kedien JOHNSON, Kedien JOHNSON, Kedien JOHNSON, Stein JOHNSON, Stein TOTALS TOTALS FO Stein Fo	f f c g g g g	FG-FGA 2-6 1-8 3-4 2-6 6-10 1-3 0-0 0-1 0-0 0-1 15-39 ad halt: 6 d halt: 2 d halt: 2 d halt: 2 syyers	FG-FGA 1-2 0-5 0-0 0-2 3-6 0-0 0-0 0-0 0-0 0-1 4-16 4-18 4-18 8-5 40 4-28 88-5	7-8 2-4 8-8 2-2 6-6 0-0 0-0 0-0 0-0 0-0 0-0 25-28	Off 2 2 1 0 0 1 0 2 0 0 0 8 me:	Def 6 3 3 2 3 1 1 1 3 0 0 4 26 15-39 4-16	Tot 8 5 4 2 3 2 1 5 0 0 4 3 4 3 4 3 4	4 0 3 0 1 0 0 0 0 0 1 1	12 4 14 6 21 2 0 0 0	2 1 0 5 1 0 0 1 0 2	3 2 3 0 1 2 0 1 0	0 2 5 0 2 0 0 0 0	2 1 1 0 0 0 0 0 0 0 0 4	20 Dead Rebox
GOULBOURNE, Lance TAYLOR, EUR PENANCE EZEL, Freshus EZEL, Freshus ERNONS, John JOHNSON, Kedren PARKER, Doublen TOHENGANO, Sleve ODOM, Rod Team Todals Fo is a half 281 346% Todals	f f c g g g g	FG-FGA 2-6 1-8 3-4 2-6 6-10 1-3 0-0 0-1 0-0 0-1 15-39 id halt 6 id halt 23 kyers serbil: None	FG-FGA 1-2 0-5 0-0 0-2 3-6 0-0 0-0 0-0 0-1 4-16	7-8 2-4 8-8 2-2 6-6 0-0 0-0 0-0 0-0 0-0 0-0 25-28	Off 2 2 1 0 0 1 0 2 0 0 0 8 me:	Def 6 3 3 2 3 1 1 1 3 0 0 4 26 15-39 4-16	Tot 8 5 4 2 3 2 1 5 0 0 4 3 4 3 2 8 8	4 0 3 0 1 0 0 0 0 1 1 9 3.5%	12 4 14 6 21 2 0 0 0 0	2 1 0 5 1 0 0 1 0 2	3 2 3 0 1 2 0 1 0 0 1 0	0 2 5 0 2 0 0 0 0 0	2 1 1 0 0 0 0 0 0 0 4	3 3 1 3 3 3 1 1 1 0 1 1 20 0

NASHVILLE - The Vanderbilt Commodores have the Southeastern Conference's top two scorers in John Jenkins and Jeffery Taylor. They also can play some stingy defense, which helps on a night when either struggles to find the basket.

Jenkins scored 21 points, but Taylor was held to a season-low four as Vanderbilt beat South Carolina 59-48 for its third straight victory.

The Commodores held South Carolina to a season-low in points and made the Gamecocks the third Southeastern Conference opponent they've held below 50 points this season.

The Commodores (20-8, 9-4) also won their 20th game, giving them seven such seasons in the past nine, all under Stallings who passed Roy Skinner (six) for most 20-win seasons. Vanderbilt stayed in sole possession of third in the SEC, a game behind No. 12 Florida before Saturday's trip to top-ranked Kentucky.

The Commodores won despite a sloppy performance saved mostly by going 23 of 26 at the free-throw line in the second half. South Carolina (10-17, 2-11) hit all its free throws but took only four the whole night to lose for the seventh time in eight games.

Festus Ezeli added 14 points and had five of Vanderbilt's nine blocks, and Lance Goulbourne added 12 points. Taylor, who came in as the SEC's secondleading scorer averaging 17.8 points per game, was 1 of 8 from the floor and missed all five 3-point attempts.

Ellington led the Gamecocks with 15 points and Damontre Harris had 10.

Notes

- ★ Head coach Kevin Stallings now has 24 20-win campaigns.
- ★ Vanderbilt swept the season series from South Carolina for the first time since the 2007-08 campaign.
- ★ Vanderbilt and South Carolina were tied at the half at 22. Commodores move to 3-1 when tied at the half.
- ★ Vanderbilt's point total of 59 points was a season low for SEC play.
- ★ The Commodores shot 38.5% from the floor, and held South Carolina to 32.7% from the floor. Vanderbilt moves to 16-4 on the season when outshooting its opponent.
- ★ John Jenkins scored a team-high 21 points, and was 3-6 from three. Jenkins has made a three in 48 consecutive games.

Game 29 • Feb. 25, 2012	
Vanderbilt	74
at Kentucky	83
Lexington, Ky. (Rupp Arena)	

			Total	3.Ptr		Re	houn	de							
	Player		FG-FGA	FG-FGA	FT-FTA	Off	Def	Tot	PF	TP	A	то	Blk	Sti	Min
23	EZELI. Festus	С	5-10	0-0	5-6	6	0	6	2	15	1	3	3	0	31
01	TINSLEY, Brad	g	1-5	1-3	4-5	0	0	0	0	7	1	1	0	- 1	28
25	GOLIL BOLIRNE Lance	a	4-10	0-0	3-4	3	3	6	4	11	-1	- 1	0	4	35
13	JENKINS, John	g	6-18	4-9	2-3	0	2	2	1	18	1	1	0	0	34
44	TAYLOR, Jeffery	g	8-16	2-5	1-5	- 5	4	9	2	19	0	- 1	1	- 1	38
22	JOHNSON, Kedren		0-0	0-0	0-0	0	0	0	2	0	2	0	0	0	11
11	FULLER, Kyle		0-0	0-0	0-0	0	0	0	0	0	0	0	0	0	0+
4	PARKER, Dai-Jon		2.3	0-1	0-0	0	0	0	3	4	1	0	0	0	10
27	TCHIENGANG, Steve		0-1	0.0	0.0	0	0	0	4	0	0	0	0	0	8
15	ODOM. Rod		0-0	0.0	0.0	0	0	0	0	0	0	0	0	0	- 5
	Team					2	4	6							
_	Totals		26-63	7-18	15-23	16	13	29	18	74	7	7	4	6	200
	FG % 1st Half: 12.29 41.4%	20	of half: 14	-34 41.	2% Ga	me: :	28.63	41	13%						Deathall
	FG % 1st Half: 3-8 37.5%		d half: 4	10 40.	0% Ga	me:	7-18	38	3.9%						bebounds
	FT % 1st Half: 10-12 83.3%	21	d half: 5	11 45.	5% Ga	me:	15-23	65	5.2%						2,1
Ke	ntucky 83 • 28-1, 14-0		Total	2.00		n-									
			Total	3-Ptr	ler era		boun		DF.	70		то.	DII.	cul	
	Player	,	FG-FGA	FG-FGA	FT-FTA	Off	Def	Tot		TP			Blk		
23	Player Jones, Terrence	f	FG-FGA 5-7	FG-FGA 0-0	2-2	Off 1	Def 5	Tot 6	- 5	12	0	1	1	- 1	23
03 14	Player Jones, Terrence Kidd-Gilchrist, M.	f	FG-FGA 5-7 4-10	FG-FGA 0-0 0-1	2-2 0-0	Off 1 3	Def 5 5	Tot 6 8	5	12	0	1	1	1	23 29
03 14 23	Player Jones, Terrence Kidd-Gilchrist, M. Davis, Anthony	f	5-7 4-10 10-11	0-0 0-1 0-0	2-2 0-0 8-9	Off 1 3 4	Def 5 5 7	Tot 6 8 11	5 5 2	12 8 28	3	1 1	1 1 6	1 2	23 29 37
03 14 23 20	Player Jones, Terrence Kidd-Gilchrist, M. Davis, Anthony Lamb, Doron	f f g	5-7 4-10 10-11 4-7	0-0 0-1 0-0 1-3	2-2 0-0 8-9 0-0	Off 1 3 4 0	Def 5 5 7	Tot 6 8 11	5 2 1	12 8 28 9	0 3 0	1 1 1	1 6 0	1 2 0	23 29 37 37
03 14 23 20 25	Player Jones, Terrence Kidd-Gilchrist, M. Davis, Anthony Lamb, Doron Teague, Marquis	f	5-7 4-10 10-11 4-7 5-12	0-0 0-1 0-0 1-3 0-2	2-2 0-0 8-9 0-0 6-7	Off 1 3 4 0 0	5 5 7 1	Tot 6 8 11 1	5 5 2 1	12 8 28 9 16	0 3 0 0 6	1 1 1 4	1 1 6 0	1 2 0 1	23 29 37 37 38
03 14 23 20 25 01	Player Jones, Terrence Kidd-Gilchrist, M. Davis, Anthony Lamb, Doron Teague, Marquis Miller, Darius	f f g	5-7 4-10 10-11 4-7 5-12 4-9	FG-FGA 0-0 0-1 0-0 1-3 0-2 1-4	2-2 0-0 8-9 0-0 6-7 0-0	Off 1 3 4 0 0	Def 5 5 7 1 4 3	Tot 6 8 11 1 4 3	5 2 1 1 3	12 8 28 9 16	0 3 0 0 6 2	1 1 1 4 1	1 1 6 0 0	1 2 0 1 0	23 29 37 37 38 33
03 14 23 20 25 01	Player Jones, Terrence Kidd-Gilchrist, M. Davis, Anthony Lamb, Doron Teague, Marquis Miller, Darius Vargas, Eloy	f f g	5-7 4-10 10-11 4-7 5-12 4-9 0-0	FG-FGA 0-0 0-1 0-0 1-3 0-2 1-4 0-0	2-2 0-0 8-9 0-0 6-7 0-0 1-2	Off 1 3 4 0 0 0 0 0	5 5 7 1 4 3	Tot 6 8 11 1 4 3 0	5 2 1 1 3 0	12 8 28 9 16 9	0 3 0 0 6 2	1 1 1 4 1 0	1 6 0 0 0 0 0	1 2 0 1 0 0	23 29 37 37 38 33 2
3 4 3 0 5 1 0	Player Jones, Terrence Kidd-Glichrist, M. Davis, Anthony Lamb, Doron Teague, Marquis Miller, Darius Vargas, Eloy Willjer, Kyfe	f f g	5-7 4-10 10-11 4-7 5-12 4-9	FG-FGA 0-0 0-1 0-0 1-3 0-2 1-4	2-2 0-0 8-9 0-0 6-7 0-0	Off 1 3 4 0 0 0 0 0 0 0	5 5 7 1 4 3 0	Tot 6 8 11 1 4 3 0 0	5 2 1 1 3	12 8 28 9 16	0 3 0 0 6 2	1 1 1 4 1	1 1 6 0 0	1 2 0 1 0	23 29 37 37 38 33
13 14 13 15 15	Player Jones, Terrence Kidd-Gilchrist, M. Davis, Anthony Lamb, Doron Teague, Marquis Miller, Darius Vargas, Elby Wiltger, Kyle Team	f f g	FG-FGA 5-7 4-10 10-11 4-7 5-12 4-9 0-0 0-0	FG-FGA 0-0 0-1 0-0 1-3 0-2 1-4 0-0 0-0	2-2 0-0 8-9 0-0 6-7 0-0 1-2 0-0	Off 1 3 4 0 0 0 0 0 0 2	5 5 7 1 4 3 0 0	Tot 6 8 11 1 4 3 0 0 4	5 5 2 1 1 3 0	12 8 28 9 16 9 1	0 3 0 0 6 2 0	1 1 1 4 1 0 0	1 1 6 0 0 0 0	1 2 0 1 0 0 0	23 29 37 37 38 33 2
03 14 23 20 25 01 30 33	Player Jones, Terrence Kidd-Glichrist, M. Davis, Anthony Lamb, Doron Teague, Marquis Miller, Darius Vargas, Eloy Williger, Kyle Team Totals	f f g g	FG-FGA 5-7 4-10 10-11 4-7 5-12 4-9 0-0 0-0	FG-FGA 0-0 0-1 0-0 1-3 0-2 1-4 0-0 0-0	2-2 0-0 8-9 0-0 6-7 0-0 1-2 0-0	Off 1 3 4 0 0 0 0 0 2 10	Def 5 5 7 1 4 3 0 0 2 27	Tot 6 8 11 1 4 3 0 0 4 37	5 5 2 1 1 3 0 1	12 8 28 9 16 9	0 3 0 0 6 2 0	1 1 1 4 1 0	1 6 0 0 0 0 0	1 1 2 0 1 0 0 0	23 29 37 37 38 33 2 1
03 14 23 20 25 01 30 33	Player Jones, Terrence Kidd-Gilchrist, M. Davis, Anthony Lamb, Doron Teague, Marquis Miller, Darius Varqas, Eloy Williger, Kyle Team Totals	f f g g	FG-FGA 5-7 4-10 10-11 4-7 5-12 4-9 0-0 0-0 32-56	FG-FGA 0-0 0-1 0-0 1-3 0-2 1-4 0-0 0-0 2-10	2-2 0-0 8-9 0-0 6-7 0-0 1-2 0-0	Off 1 3 4 0 0 0 0 0 2 10	Def 5 5 7 1 4 3 0 0 2 27	Tot 6 8 11 1 4 3 0 0 4 37 57	5 5 2 1 1 3 0 1	12 8 28 9 16 9 1	0 3 0 0 6 2 0	1 1 1 4 1 0 0	1 1 6 0 0 0 0	1 1 2 0 1 0 0 0	23 29 37 37 38 33 2 1
03 14 23 20 25 01 30 33	Player Jones, Terrence Kidd-Glichrist, M. Davis, Anthony Lamb, Doron Teague, Marquis Miller, Darkus Vargas, Eloy Wiltjer, Kyle Team Totals FG % 1st Half: 15-31 48-4% FG % 1st Half: 0-8 0.0%	f f g g	FG-FGA 5-7 4-10 10-11 4-7 5-12 4-9 0-0 0-0 32-56	FG-FGA 0-0 0-1 0-0 1-3 0-2 1-4 0-0 0-0 2-10 2-25 68 2-2 100	2-2 0-0 8-9 0-0 6-7 0-0 1-2 0-0 17-20 0% Ga 0% Ga	0 1 3 4 0 0 0 0 0 0 2 10 me:	5 5 7 1 4 3 0 0 2 27 32-56 2-10	Tot 6 8 11 1 4 3 0 0 4 37 53 20	5 5 2 1 1 3 0 1	12 8 28 9 16 9 1	0 3 0 0 6 2 0	1 1 1 4 1 0 0	1 1 6 0 0 0 0	1 1 2 0 1 0 0 0	23 29 37 37 38 33 2 1
03 14 23 20 25 25 25 30 33	Player Jones, Terrence Jones, Terrence Köd-Gichrist, M. Davis, Anthery Lamb, Doron Teogue, Marquis Miller, Darius Vorgas, Eby Weiger, Kyle Team Todals Todals Todals 15-57 69 1st Hatt 15-31 48-4% FOW 1st Hatt 0-3 0.0%	f f g g	FG-FGA 5-7 4-10 10-11 4-7 5-12 4-9 0-0 0-0 32-56 dd half: 17 dd half: 2 dd half: 11	FG-FGA 0-0 0-1 0-0 1-3 0-2 1-4 0-0 0-0 2-10 2-25 68 2-2 100	2-2 0-0 8-9 0-0 6-7 0-0 1-2 0-0 17-20 0% Ga 0% Ga	Off 1 3 4 0 0 0 0 0 2 10	5 5 7 1 4 3 0 0 2 27 32-56 2-10	Tot 6 8 11 1 4 3 0 0 4 37 53 20	5 5 2 1 1 3 0 1	12 8 28 9 16 9 1	0 3 0 0 6 2 0	1 1 1 4 1 0 0	1 1 6 0 0 0 0	1 1 2 0 1 0 0 0	23 29 37 37 38 33 2 1
98 03 14 23 20 25 01 30 33	Player Jones, Terrence Kidd-Glichrist, M. Davis, Anthony Lamb, Doron Teague, Marquis Miller, Darius Vargas, Eloy Wilter, Kyle Team Todats FG % 154 Hat 5-531 48-6% FF % 154 Hat 6-8 0.0% FF % 154 Hat 0.8 8.0%	f f g g g 22 22 22 22 24 e, Lee	FG-FGA 5-7 4-10 10-11 4-7 5-12 4-9 0-0 0-0 32-56 dd half: 17 dd half: 12 dd half: 11 e Cassell	FG-FGA 0-0 0-1 0-0 1-3 0-2 1-4 0-0 0-0 2-10 2-25 68 2-2 100	2-2 0-0 8-9 0-0 6-7 0-0 1-2 0-0 17-20 0% Ga 0% Ga	0 1 3 4 0 0 0 0 0 0 2 10 me:	5 5 7 1 4 3 0 0 2 27 32-56 2-10	Tot 6 8 11 1 4 3 0 0 4 37 53 20	5 5 2 1 1 3 0 1	12 8 28 9 16 9 1	0 3 0 0 6 2 0	1 1 1 4 1 0 0	1 1 6 0 0 0 0	1 1 2 0 1 0 0 0	23 29 37 37 38 33 2 1
23 220 25 01 30 33 33	Player Jones, Terrence Kidd-Gilchrist, M. Davis, Anthony Lamb, Doron Teague, Marquis Miller, Darius Vargas, Eloy Wilger, Kyle Todals	f f g g g 22 22 22 22 24 e, Lee	FG-FGA 5-7 4-10 10-11 4-7 5-12 4-9 0-0 0-0 32-56 dd half: 17 dd half: 12 dd half: 11 e Cassell	FG-FGA 0-0 0-1 0-0 1-3 0-2 1-4 0-0 0-0 2-10 2-25 68 2-2 100	2-2 0-0 8-9 0-0 6-7 0-0 1-2 0-0 17-20	0 1 3 4 0 0 0 0 0 0 2 10 me:	5 5 7 1 4 3 0 0 2 27 32-56 2-10	Tot 6 8 11 1 4 3 0 0 4 37 53 20	5 5 2 1 1 3 0 1	12 8 28 9 16 9 1	0 3 0 0 6 2 0	1 1 1 4 1 0 0	1 1 6 0 0 0 0	1 1 2 0 1 0 0 0	23 29 37 37 38 33 2 1
23 14 23 20 25 25 25 30 33	Player Jones, Terrence Kidd-Glichrist, M. Davis, Anthony Lamb, Doron Teague, Marquis Miller, Darius Vargas, Eloy Wilter, Kyle Team Todats FG % 154 Hat 5-531 48-6% FF % 154 Hat 6-8 0.0% FF % 154 Hat 0.8 8.0%	f f g g g 22 22 22 22 24 e, Lee	FG-FGA 5-7 4-10 10-11 4-7 5-12 4-9 0-0 0-0 32-56 dd half: 17 dd half: 12 dd half: 11 e Cassell	FG-FGA 0-0 0-1 0-0 1-3 0-2 1-4 0-0 0-0 2-10 2-25 68 2-2 100	2-2 0-0 8-9 0-0 6-7 0-0 1-2 0-0 17-20	0 1 3 4 0 0 0 0 0 0 2 10 me:	5 5 7 1 4 3 0 0 2 27 32-56 2-10	Tot 6 8 11 1 4 3 0 0 4 37 53 20	5 5 2 1 1 3 0 1	12 8 28 9 16 9 1	0 3 0 0 6 2 0	1 1 1 4 1 0 0	1 1 6 0 0 0 0	1 1 2 0 1 0 0 0	23 29 37 37 38 33 2 1
03 14 23 20 25 01 30 33 33	Player Jones, Terrence Kidd-Glichrist, M. Davis, Anthony Lamb, Doron Teague, Marquis Miller, Darius Vargas, Eloy Wilter, Kyle Team Todals FG % 154 Half 5-31 48-4% FG % 154 Half 6-8 100.0% FF % 154	f f g g g 2r 2r 2r 2r 2r 2r e, Lee	FG-FGA 5-7 4-10 10-11 4-7 5-12 4-9 0-0 0-0 32-56 d half: 17 d half: 12 e Cassell - None.	FG-FGA 0-0 0-1 0-0 1-3 0-2 1-4 0-0 0-0 2-10 2-25 68 2-2 100	2-2 0-0 8-9 0-0 6-7 0-0 1-2 0-0 17-20	0 1 3 4 0 0 0 0 0 0 2 10 me:	Def 5 5 7 1 4 3 0 0 2 27 32-56 2-10 17-20	Tot 6 8 11 1 4 3 0 0 4 4 37 55 20 85	5 5 2 1 1 1 3 0 1 1 1 18 7,1% 1,0%	12 8 8 28 9 16 9 1 0	0 3 0 0 6 2 0 0	1 1 1 1 1 4 4 1 0 0	1 1 6 0 0 0 0 0 0 8	1 1 2 0 1 0 0 0 0	23 29 37 37 38 33 2 1 200 Deadball Sebounds
03 14 23 20 25 01 30 33 5 0ffin Fec Atte	Player Jones, Terrence Kidd-Glishrist, M. Davis, Anthony Lamb, Doron Teague, Marquis Miller, Dariss, Miller, Dariss, Teague, Marquis Miller, Dariss, Teague, Tools, Todals	f f g g g 2r 2r 2r 2r 2r 2r e, Lee	FG-FGA 5-7 4-10 10-11 4-7 5-12 4-9 0-0 0-0 32-56 ad half: 17 d half: 2 dd half: 11 e Cassell -None.	FG-FGA 0-0 0-1 0-0 1-3 0-2 1-4 0-0 0-0 2-10 2-25 68 -22 100 -14 78	2-2 0-0 8-9 0-0 6-7 0-0 1-2 0-0 17-20	0 1 3 4 0 0 0 0 0 0 2 10 me:	5 5 7 1 4 3 0 0 2 27 32-56 2-10	Tot 6 8 11 1 4 3 0 0 4 37 53 20 85	5 5 2 1 1 3 0 1 1 18 7.1% 1.0% 5.0%	12 8 28 9 16 9 1 0	0 3 0 0 6 2 0 0	1 1 1 1 4 4 1 0 0 0	1 1 6 0 0 0 0 0 0 8	1 1 2 0 1 1 0 0 0 0 5 5	23 29 37 37 38 33 2 1

LEXINGTON - Freshman Anthony Davis again found

react. The 6-foot-10 forward squared up, burying a long jumper that buoyed his national player of the year push in one superb sequence.

Davis scored a career-high 28 points on 10-of-11 shooting, and No. 1 Kentucky beat Vanderbilt 83-74.

himself with the ball and only a few seconds left to

The Wildcats (28-1, 14-0) have won 51 straight at home and are on a 20-game winning streak overall. Kentucky trailed at halftime, however, and needed a late surge to put away the scrappy Commodores.

Davis, who had 11 rebounds and five blocks, hit an 18-foot jumper as the shot clock expired with 1:06 left. Terrence Jones added a dunk, and Davis blocked Lance Goulbourne's shot with 31 seconds to go to put the game away and maybe the question of who is the nation's best player.

Jeffery Taylor scored 19 points for Vanderbilt (20-9, 9-5), and John Jenkins added 15 of his 18 points in the second half as Vanderbilt proved to be a big test, taking a 37-36 halftime lead.

Jenkins, the reigning SEC player of the week, hit a 3 that tied it at 45, but Kentucky took a 66-56 lead with 7:47 left sparked by Wildcats senior Darius Miller, who hit a 3 and added a jumper that gave the Wildcats their first double-digit lead.

Vanderbilt, which starts four seniors who had won at every venue in the SEC over their four years except Rupp Arena, had one more run.

Taylor scored on a drive, and Jenkins, a junior, hit consecutive 3-pointers and one of two free throws that cut it to 66-65 with 4:22 left. Davis answered with a turnaround jumper as the shot clock expired.

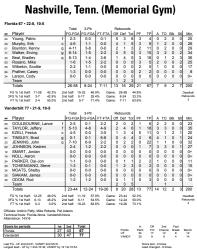
Kentucky led by as many as eight in the first half, but the Commodores used a 9-0 run capped by three free throws by Brad Tinsley to take a 36-34 lead early in the first half. Davis hit two free throws, but Tinsley answered with one more with 3.2 seconds left that let the Commodores join North Carolina as the only teams to have a halftime lead at Rupp Arena this season.

★ VU committed only seven turnovers on the day, which tied a season-low in SEC play (also had seven vs. LSU).

Game	3U •	reb.	28,	2012	

00 - E I 00 0040

Nashville, Tenn. (Memorial Gym)	
at Vanderbilt	77
Fiorida	b/



NASHVILLE - Vanderbilt started this season with lots of experience and expectations. Now the Commodores head into March with something that's been tough to come by the past few years.

A win on senior night. And a big upset at that. John Jenkins hit six 3-pointers and finished with 22 points, and Vanderbilt beat Florida (No. 13 ESPN/ USA Today, No. 16 AP) 77-67 to clinch a first-round bye in the Southeastern Conference tournament.

The Commodores had been 5-7 in the final home game each season under coach Kevin Stallings, who has tried a variety of approaches to handle the emotions of the night. This time, he said he warned them not to cry until after playing Florida, and he pointed to a damp yellow shirt as proof that they listened.

"It was a good night," Stallings said. "It's what you want a senior night to be because we beat somebody that is really good and had to play well to do it."

The Commodores (21-9, 10-5) outshot the nation's top 3-point shooting team behind Jenkins, and he easily topped his average of 3.9 3-pointers by hitting his first five from beyond the arc. They are tied with Florida for second in the SEC with one game left in the regular season.

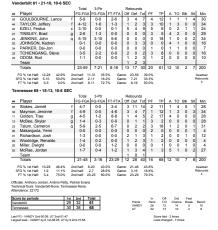
Vanderbilt, which snapped a four-game losing streak to the Gators, can finish no worse than fourth in the SEC going into its finale Saturday at Tennessee. Jeffery Taylor added 18 points and Festus Ezeli had 11.

Bradley Beal scored 16 points, Erving Walker 15 and Kenny Boynton 11 for Florida (22-8, 10-5), which has lost two straight since losing Will Yeguete to a broken left foot. The Gators still can finish second by themselves if they beat No. 1 Kentucky at home on Sunday.

- ★ Vanderbilt outshot Florida from the floor, going 23-44 (52.3%) from the field to Florida's 26-58 (44.8%). The Dores shot 73.1% from the free throw line and 50% from beyond the arc.
- ★ Three players for the Commodores scored in double digits against Florida: John Jenkins (22), Jeffery Taylor (18), and Festus Ezeli (11).
- ★ Vanderbilt made 12 threes, compared to eight for Florida. VU moves to 17-5 when making more threes than its opponent.



Game 31 • March 3, 2012	
Vanderbilt	61
at Tennessee	68
Knoxville, Tenn. (Thompson-Boling Are	na)



KNOXVILLE - Senior Cameron Tatum scored 18 points to help Tennessee clinch a first-round bye in the Southeastern Conference tournament with a 68-61 win over Vanderbilt.

The Vols (18-13, 10-6 SEC) can earn the No. 2 seed in the tournament if Florida loses to No. 1 Kentucky on Sunday. Vanderbilt had locked up a bye in the tournament before Saturday's game.

Tennessee overcame its 18.8 percent shooting (3 of 16) from 3-point range by making 12 of 15 free throws down the stretch. Freshman Jarnell Stokes had a double-double with 11 points and 14 rebounds.

John Jenkins, the SEC's leading scorer, did his best to keep Vanderbilt (21-10, 10-6) in the game, scoring eight of his team-high 18 points in the final 11 minutes.

The Vols threatened to put the game out of reach on several occasions -- three times pushing their lead to nine -- but Jenkins consistently scrapped out an answer on an off-shooting night for the junior.

Jenkins and Jeffery Taylor scored consecutive baskets to pull the Commodores within 56-53, but Tatum made four straight free throws to give Tennessee a late cushion.

Trae Golden added 15 and Jeronne Maymon 12 for Tennessee.

The Vols cut down significantly on the seasonhigh 25 turnovers that contributed to the Commodores' 65-47 win on Jan. 24. Tennessee finished with just 10 on Saturday.

Tennessee made only eight field goals in the second half but made 79.3 percent of its free throws (23 of 29), compared to its season average of 69.8 percent.

The Vols led early, but Jenkins hit three 3-pointers and Brad Tinsley added another in a 12-1 run that put Vanderbilt on top 21-15. Tennessee countered with a 13-2 run of its own and led 30-29 at halftime.

Notes

- Jenkins has now made three or more threes in 26 games this season.
- ★ Taylor was held to seven points under his season average.
- ★ Goulbourne scored in double digits for the second consecutive game, and for the 16th time this year.

٠.				_			٠,	20	-					
) (eorgia													41
	\													00
'S	s. Vande	ırا	וווט											bJ
	NI.	_				/=					. 1			
	New	UI	riea	ıns,	La.	(r	V.C	J. A	re	n	a,)		
Geo	orgia 41 • 15-17 (5-11)													
	Player		Total FG-FGA	3-Ptr FG-FGA	I FT-FTA	Ret I Off	ounds Def T	otl PF	TP	Α	то	Blk	Stil	Min
12	Thornton, Marcus	f	0-0	0-0	2-4	0	1	1 4	2	0	1	0	0	6
15	Williams, Donte'	f	0-1	0-0	1-2	1	0	1 5	1	0	1	0	0	12
12	Djurisic, Nemanja Caldwell-Pope, Ken.	f g	1.6	0-1	1-2	0	3	3 1	7	0	5	1	0	30 24
27	Robinson, Gerald	9	1.6	0.2	1,2	l ò	4	4 0	2	- 1	- 1	ó	ó	32
33	Ware, Dustin		4-11	2-9	0.0	0	2 2	2 0	10	2	2	0	0	32
25	Dixon, Tim		0-0	0.0	0-0	0			0	0	- 1	0	0	4
10	Long, Elliott Williams, Vincent		0-0	0.0	0-0	0	0	0 0	0	0	0	0	0	11
	Bucklin, Matt		0-0	0-0	0.0	0	0	0 0	0	o	0	0	ő	2
20	Nolte, Connor		1.3	0.2	0-2	2	1	3 1	2	0	0	0	ŏ	6
23	Brantley, Sherrard		1-2	0.0	0.0	0	4	4 0	2	0	0	0	0	16
12	Florveus, John		2-3	0.0	0.0	3	0	3 1	4	- 1	0	- 1	0	11
	Rome, Jay		1-2	0.0	0-0	0	1	1 0	2	0	- 1	0	-1	2
11	Cannon, John Team		1-3	0-0	4-4	1 2	3	2 1	6	- 1	0	0	-1	11
3F	G % 1st Half: 9-20 45.0% G % 1st Half: 1-8 12.5% FT % 1st Half: 6-8 75.0%	2r	d half:	2:17 -27 22 I-9 11 UR 37	1% Ga	ime:	26 3 5-47 2-17 9-16	36 16 31.9% 11.8% 56.3%	41				10	200 Deadball sebounds
3F		2r	id half: 6 id half: 3 id half: 3	-27 22. I-9 11. I-8 37.	2% Ga 1% Ga	ime: 1	15-47 2-17 9-16	31.9% 11.8% 56.3%					8	Deadball Sebounds
3F Van	G % 1st Half: 1-8 12.5% FT % 1st Half: 6-8 75.0%	2r	d half: 6 id half: 1 id half: 1	-27 22. I-9 11.	2% Ga 1% Ga 5% Ga	ime: 1 ime: ime:	5-47 2-17 9-16 sounds	31.9% 11.8% 56.3%	TP	A	то	Blk	Stil	Deadball Sebounds
3F Van ₩	G % 1st Half: 1-8 12.5% FT % 1st Half: 6-8 75.0% iderbilt 63 • 22-10 (10-6) Player GOULBOURNE, Lance	2r 2r	d half: 6 d half: 3 d half: 3 FG-FGA	27 22 -9 11 -8 37 3-Ptr FG-FGA	2% Ga 1% Ga 5% Ga	Ret	5-47 2-17 9-16 counds Def T	31.9% 11.8% 56.3% ot PF	TP 10	2	2	0	Sti	Deadball bebounds 4,1 Min 20
Van	G % 1st Half: 1.8 12.5% CT % 1st Half: 6.8 75.0% iderbilt 63 • 22-10 (10-6) Player GOULBOURNE, Lance TAYLOR, Jeffery	2r 2r	Total FG-FGA 3-8 2-10	27 22. 1-9 11. 3-8 37. 3-Ptr FG-FGA 1-2 1-6	2% Ga 1% Ga 5% Ga FT-FTA 3-4 1-2	Ret Off	5-47 2-17 9-16 counds Def T	31.9% 11.8% 56.3% ot PF 6 2 3 2	TP 10 6	2	2 2	0	Stil 2	Min 20 28
Van	G % 1st Haif: 1-8 12.5% FT % 1st Haif: 6-8 75.0% iderbilt 63 - 22-10 (10-6) Player GOULBOURNE, Lance TAYLOR, Jeffery EZELI, Festus	2r 2r	d half: 6 d half: 1 d half	27 22. 1-9 11. 3-8 37. 3-Ptr FG-FGA 1-2 1-6 0-0	2% Ga 1% Ga 5% Ga FT-FTA 3-4 1-2 0-2	Ret Off	5-47 2-17 9-16 counds Def T	31.9% 11.8% 56.3% ot PF 6 2 3 2 4 2	TP 10 6 10	1 1	2 2	0 0	Stil 2	Min 20 28 21
3F Van 105 14 133 131	G % 1st Haif: 1.8 12.5% FT % 1st Haif: 6.8 75.0% iderbitt 63 • 22-10 (10-6) Player GOULBOURNE, Lance TAYLOR, Jeffery EZELJ, Festus TINSLEY, Brad	2r 2r f f c	d half: 6 d half: 1 d half	27 22. 1-9 11. 3-8 37. 3-Ptr FG-FGA 1-2 1-6 0-0 1-2	2% Ga 1% Ga 5% Ga FT-FTA 3-4 1-2 0-2 1-1	Ret Off	5-47 2-17 9-16 counds Def T 5 1 4 4	31.9% 11.8% 56.3% ot PF 6 2 3 2 4 2 4 2	TP 10 6 10 12	1 1 3	2 2 1 2	0 0 0	Stl 2 2 0 1	Min 20 28 21 26
3F Van 25 25 26 27 27 28	G % 1st Hair: 1.8 12.5% FT % 1st Hair: 6-8 75.0% iderbilt 63 • 22-10 (10-6) Player GOULBOURNE, Lance TAYLOR, Jeffery EZELI, Festus TINSLEY, Brad JENKINS, John	2r 2r	Total FG-FGA 3-8 2-10 5-6 5-7 6-13	27 22. 1-9 11. 3-8 37. 3-Ptr FG-FGA 1-2 1-6 0-0 1-2 3-9	2% Ga 1% Ga 5% Ga FT-FTA 3.4 1.2 0.2 1.1	Reb Off 1 2 0 0	5-47 2-17 9-16 counds Def T 5 1 4 4 1	31.9% 11.8% 56.3% ot PF 6 2 3 2 4 2 4 2 1 1	TP 10 6 10 12 15	2 1 1 3 1	2 2 1 2 0	0000	Sti 2 2 0 1 1 1	Min 20 28 21 26 30
3F F Van	"G % fat Hait" 1-8 12.5% FT % fat Hait" 6-8 75.0% (derbift 63 - 22-10 (10-6) Player GOULBOURNE, Lance TAYLOR, Jeffery EZELI, Festus TINSLEY, Brad JOHNINS, John JOHNSON, Kedren SMART, Jordan	2r 2r f f c	Total FG-FGA 3-8 2-10 5-6 5-7 6-13 2-6 1-1	3-Ptr FG-FGA 1-2 1-6 0-0 1-2 3-9 0-3 0-0	2% Ga 1% Ga 5% Ga FT-FTA 1-2 0-2 1-1 0-0 2-2 0-0	Reb Off 1 2 0 0 0 0	5-47 2-17 9-16 counds Def T 5 1 4 4 1	31.9% 11.8% 56.3% ot PF 6 2 3 2 4 2 4 2 1 1 1 1	TP 10 6 10 12 15 6	2 1 1 3 1 1	2 1 2 0 0	0 0 0 0 0	Sti 2 2 0 1 1 2 0	Min 20 28 21 25 30 16 2
3F F Van 25 14 23 21 23 22 14	-0 % sta Hait 1-8 12.5% -T % st Hait 6-8 75.0% derbit 63 • 22-10 (10-6) Player GOUL BOURNE, Lance TAYLOR, Jeffry EZEL, Festus TINSLEY, Brad JENKINS, John JOHNSON, Kedren SMART, Jordan NOLL, Aaron	2r 2r f f c	Total FG-FGA 3-8 2-10 5-6 5-7 6-13 2-6 1-1 0-0	27 22. 1-9 11. 3-8 37. 3-Ptr FG-FGA 1-2 1-6 0-0 1-2 3-9 0-3 0-0 0-0	2% Ga 1% Ga 5% Ga FT-FTA 3-4 1-2 0-2 1-1 0-0 2-2 0-0	Ret Off	5-47 2-17 9-16 counds Def T 5 1 4 4 1 1 1	31.9% 11.8% 56.3% ot PF 6 2 3 2 4 2 4 2 1 1 1 1 1 0 0 0 0	TP 10 6 10 12 15 6 2	2 1 1 3 1 1 0 0	2 2 1 2 0 0 0	0000000	Sti 2 2 0 1 1 2 0 0	Min 20 28 21 26 30 16 2 1
3F F Van 25 14 12 12 14 14	-0 % 154 Hait 1-8 12.5% -17 % 154 Hait 6-8 75.0% -18 F. S.	2r 2r f f c	Total FG-FGA 3-8 2-10 5-6 1-1 0-0 0-0	3-Ptr FG-FGA 1-6 0-0 1-2 3-9 0-0 0-0 0-0	2% Ga 1% Ga 5% Ga FT-FTA 3.4 1.2 0.2 1.1 0.0 2.2 0.0 0.0	Reb Off 1 2 0 0 0 0 0 0	5-47 2-17 9-16 bounds Def T 5 1 4 4 1 1 1 0	31.9% 11.8% 56.3% 56.3% 56.3% 6 2 3 2 4 2 4 2 4 2 1 1 1 1 0 0 0 0 0 3 0	TP 10 6 10 12 15 6 2 0	2 1 1 3 1 1 0 0	2 2 1 2 0 0 0 0	000000000	Sti 2 2 0 1 1 2 0 0 0	Min 20 28 21 26 30 16 2 1 14
3F F Van 96 96 96 96 97 97 97 97 97 97 97 97 97 97 97 97 97	-0 % ista Hair 1-8 12.5% -T % ist Hair 6-8 75.0% Iderbilt 63 - 22-10 (10-6) Player GOULBOURNE, Lance TAYLOR, Jeffery EZELI, Festus TINSLEY, Brad JOHNINS, John JOHNSON, Kedren SMART, Jordan NOLL, Jaron NOLL, Jaron TOHIENGANG, Sirve	2r 2r f f c	Total FG-FGA 3-8 2-10 5-6 5-7 6-13 2-6 1-1 0-0 0-1	27 22. 1-9 11. 3-8 37. 3-Ptr FG-FGA 1-2 1-6 0-0 1-2 3-9 0-3 0-0 0-0 0-1	2% Ga 1% Ga 5% Ga FT-FTA 1-2 0-2 1-1 0-0 2-2 0-0 0-0	Reb Off 1 2 0 0 0 0 0 0 0 0 0 0	5-47 2-17 9-16 bounds Def T 5 1 4 4 1 1 1 1 2	31.9% 11.8% 56.3% ot PF 6 2 3 2 4 2 4 2 1 1 1 1 1 0 0 0 0 3 0 0	TP 10 6 10 12 15 6 2 0 0	2 1 1 3 1 1 0 0	2 2 1 2 0 0 0 0	0000000000	Sti 2 2 0 1 1 2 0 0 0 0	Min 20 28 21 26 30 16 2 1 14 13
3F F Van 95 95 95 95 95 95 95 95 95 95 95 95 95	-0 % 15th Hait 1-8 12.5% -7 % 15th Hait 6-8 75.0% control of the control of the	2r 2r f f c	d half: 6 d half: 6 d half: 6 d half: 6 d half: 3 d half: 6 d half	27 22. 1-9 11. 3-8 37. 3-Ptr FG-FGA 1-2 1-6 0-0 1-2 3-9 0-3 0-0 0-0 0-1 0-1	2% Ga 1% Ga 5% Ga 1 1-2 0-2 1-1 0-0 2-2 0-0 0-0 0-0	Reb Off 1 2 0 0 0 0 0 0 0 0 0 0	5-47 2-17 9-16 counds Def T 5 1 4 4 1 1 1 0 1 2 1	31.9% 11.8% 56.3% 56.3% 56.3% 56.3%	TP 10 6 10 12 15 6 2 0 0	2 1 1 3 1 1 0 0 0	2 2 1 2 0 0 0 0 0 0 1	000000000000	Sti 2 2 0 1 1 2 0 0 0 0 0 0 0	Min 20 28 21 26 30 16 2 1 14 13 2
3F F Van 95 94 94 95 94 96 96	"G % 1st Hat": 18 12.9% derbilt 63 - 22-10 (10-6) Player Player TAYLOR, Jeffery EZELI, Festus TINSLEY, Brad EJENONS, John SMART, Jordan NOLL, Aaron PARKER, Dai-Jon TOHENGANN, Sieve MOARS, Snelby MOARS, Snelby MOARS, Snelby	2r 2r f f c	d half: 6 d half: 3 d half	27 22. 19 11. 18 37. 3-Ptr FG-FGA 1-2 1-6 0-0 1-2 3-9 0-3 0-0 0-0 0-1 0-1 0-0	2% Ga 1% Ga 5% Ga FT-FTA 3.4 1.2 0.2 1.1 0.0 2.2 0.0 0.0 0.0	Reb Off 1	5-47 2-17 9-16 bounds Def T 5 1 4 4 1 1 1 0 1 2 1	31.9% 11.8% 56.3% 56.3% 56.2 3 2 4 2 4 2 4 2 1 1 1 1 1 1 0 0 0 0 3 3 0 2 4 1 0 0 0 0 3 1 0 0 0 0 0 0 0 0 0 0 0 0 0	TP 10 6 10 12 15 6 2 0 0 0	2 1 1 3 1 1 0 0 0 0 0 0 0 0 0	2 2 1 2 0 0 0 0 0 0 1 0 0 0	000000000000000000000000000000000000000	Stil 2 2 0 0 1 1 1 2 0 0 0 0 0 0 0 0 0 0 0 0	Min 20 28 21 26 30 16 2 1 1 4 13 2 3 2 2
3F F Van 95 94 94 95 94 96 96	"G % 1st Haft 1.8 2 75.0% derbilt 63 * 22-10 (10-6) Player F % 1st Haft 1.8 75.0% derbilt 83 * 22-10 (10-6) Player F % 1 1st Haft 1.8 1.8 1.8 1.8 1.8 1.8 1.8 1.8 1.8 1.8	2r 2r f f c	Total FG-FGA 3-8 2-10 5-6 5-7 6-13 2-6 1-1 0-0 0-1 0-1	27 22. 1-9 11. 3-8 37. 3-Ptr FG-FGA 1-2 1-6 0-0 1-2 3-9 0-3 0-0 0-0 0-1 0-1	2% Ga 1% Ga 5% Ga 11% Ga 55% Ga 11-2 0-2 1-1 0-0 0-0 0-0 0-0	Ret 0 0 0 0 0 0 0 0 0	5-47 2-17 9-16 counds Def T 5 1 4 4 1 1 1 1 0 1 2 2	31.9% 11.8% 56.3% 50t PF 66 2 3 2 4 2 4 2 1 1 1 1 0 0 3 0 4 2 0 1 0 0 0 0 0 2 1	TP 10 6 10 12 15 6 2 0 0	2 1 1 3 1 1 0 0 0	2 2 1 2 0 0 0 0 0 0 1 0	000000000000000000000000000000000000000	Stil 2 2 0 1 1 1 2 0 0 0 0 0 0 0 0 0 0 0 0 0	Min 20 28 21 26 30 16 2 1 14 13 2 2 3
3F F Van 95 94 94 95 94 96 96	"G % 1st Haft 1.3 12.5% T % 1st Haft 5.4 75.0% dderbilt 63 * 22.410 (10-6) Player Player FOUL BOUGHE, Lance GOUL BOUGHE, Lance GOUL BOUGHE, Lance EZELI, Fentler EZELI, Fentler EZELI, Fentler EZELI, Fentler TENSLEY, Brad ENNONS, John CONNISCON, Kodren NOLL, Aaron PARKER, Daulon TOHENGKINKO, Sieve SIKAGMI, James HENDERSON, Josh COOM, Rod COOM, Rod COOM, Rod	2r 2r f f c	d half: 6 d half: 3 d half	27 22. 19 11. 3-8 37. 3-Ptr FG-FGA 1-2 1-6 0-0 1-2 3-9 0-3 0-0 0-0 0-1 0-1 0-0 0-1	2% Ga 1% Ga 5% Ga 1 1 2 0-2 1-1 0-0 2-2 1-1 0-0 0-0 0-0 0-0 0-0 0-0	Reb Off 1	5-47 2-17 9-16 xounds Def T 5 1 4 4 4 1 1 1 0 1 2 2 0	31.9% 11.8% 56.3% 56.3% 6 2 3 2 4 2 1 1 1 1 1 0 0 0 0 4 2 1 0 0 0 0 2 1 1 2 1	TP 10 6 10 12 15 6 2 0 0 0 0 0 0 0 2 2	2 1 1 3 1 1 0 0 0 0 0 0 0 0 0	2 2 1 2 0 0 0 0 0 0 1 0 0 0 0	000000000000000000000000000000000000000	Stil 2 2 0 1 1 1 2 0 0 0 0 0 0 0 0 0 0 0 0 0	Min 20 28 21 25 30 16 2 1 14 13 2 2 2 2 2 2 2
3F F Wan 105 105 105 105 105 105 105 105 105 105	"G % ise hat" 1.8 12.5% "T % ise hat" 6.8 75.0% clearbill 63 - 22-10 (10-6) Player GOULBR, Lieft EZELI, Festirary E	2r 2r 2r 4 6 6 9 9	d haif: 6 d haif: 3 d haif: 1 d haif: 3 d haif: 1 d haif	27 22. 1-9 11. 3-8 37. 3-Ptr FG-FGA 1-2 1-6 0-0 1-2 3-9 0-3 0-0 0-1 0-1 0-1 0-1 0-1 0-1 0-1	2% Ga 1% Ga 5% Ga 1.42 0.2 1.1 0.0 2.2 0.0 0.0 0.0 0.0 0.0 0.0 0.0 0.0	Reb Off 1 2 0 0 0 0 0 0 0 0 0	5-47 2-17 9-16 bounds Def T 5 1 4 4 4 1 1 1 0 0 1 2 2 2 0 0 2 2 5 5 7 7 8 7 8 8 8 8 8 8 8 8 8 8 8 8 8 8	31.9% 11.8% 56.3% ot PF 66 2 3 2 4 2 4 2 4 2 1 1 1 1 0 0 3 0 4 2 1 1 0 0 0 0 0 0 0 0 0 1 2 1 0 0 0 0 0 0 0 0 0 0 0 0 0 0 0 0 0 0 0	TP 10 6 10 12 15 6 2 0 0 0	2 1 1 3 1 1 0 0 0 0 0 0 0 0 0	2 2 1 2 0 0 0 0 0 0 1 0 0 0	000000000000000000000000000000000000000	Stil 2 2 2 0 1 1 1 2 0 0 0 0 0 0 0 0 0 0 0 0	Min 20 28 21 26 30 16 2 1 1 1 13 2 2 2 2 2 2 2 2 2 2 2 2 2 2
3F F	"O is ite Heaf" 1-8 12.5% derbill 63 * 22-10 (10-6) Player GOUL BOURNEL, Lance GOUL BOURNEL, Lance TAYLOR, Jeffer TAYLOR, Jeffer TRISLEY, Brad ERNONS, John BOURNEL, Lance SIMARY, Jordan NOLL, Aamon TOHER SHORT, Jordan ODOMA, Rod ODOMA, Rod ODOMA, Rod OS 15 stellar 0-36 346% ON 16 tellar 0-36 346% ON 16 tellar 0-36 346% ON 16 tellar 0-36 346%	2r 2r f f c g g g	dhaif: 6 dhaif: 3 dhaif: 4 dhaif: 3 dhaif: 4 dha	27 22. 19 11. 3-8 37. 3-Ptr FG-FGA 1-2 1-6 0-0 1-2 3-9 0-3 0-0 0-0 0-1 0-1 0-1 0-0 0-1 0-1	2% Ga 1% Ga 5% Ga FT-FTA 3-4 1-2 0-2 1-1 0-0 0-0 0-0 0-0 0-0 0-0 0-0 0-0 0-0	Ret Off 1 2 0 0 0 0 0 0 0 0 0	5-47 2-17 9-16 counds Def T 5 1 4 4 1 1 1 0 1 2 2 2 0 25	31.9% 11.8% 56.3% ot PF 6 2 3 2 4 2 1 1 1 1 1 0 0 0 0 0 4 2 1 1 0 0 2 1 1 0 0 1 2 1 0 0 1 0	TP 10 6 10 12 15 6 2 0 0 0 0 0 0 0 2 2	2 1 1 3 1 1 0 0 0 0 0 0 0 0 0	2 2 1 2 0 0 0 0 0 0 1 0 0 0 0	000000000000000000000000000000000000000	Stil 2 2 2 0 1 1 1 2 0 0 0 0 0 0 0 0 0 0 0 0	Min 20 28 21 26 30 16 2 1 14 13 2 2 22 200
3F F F S 3F F S 3F F F S 3F F	0 % to late 1.4 2.50. The State 1.4 2.50. The	f f c g g g	d haif: 6 d haif: 3 d haif: 6 d haif	27 22. 1-9 11. 3-8 37. 3-Ptr FG-FGA 1-2 1-6 0-0 0-1 0-1 0-0 0-1 0-1 0-1 0-1	2% Ga 1% Ga 5% Ga FT-FTA 3-4 1-2 0-2 1-1 0-0 0-0 0-0 0-0 0-0 0-0 0-0 0-0 0-0	Ret Off 1 2 0 0 0 0 0 0 0 0 0	5-47 2-17 9-16 00unds 00unds 1 1 4 4 4 1 1 1 1 0 0 2 2 2 2 0 0 15-57 8-57 8-57	31.9% 11.8% 56.3% ot PF 6 2 3 2 4 2 4 2 4 2 1 1 1 1 0 0 0 0 3 0 0 4 2 1 0 0 0 2 1 2 1 2 1 2 1 3 2 4 2 4 2 4 2 4 2 4 2 1 1 1 1 0 1 0 2 1 1 0 2 1 2 1 3 1 4 2 1 0 2 1 1 0 2 1 1 0 2 1 3 1 3 1 4 2 5 1 5 1 6 1 6 1 7 1 8	TP 10 6 10 12 15 6 2 0 0 0 0 0 0 0 2 2	2 1 1 3 1 1 0 0 0 0 0 0 0 0 0	2 2 1 2 0 0 0 0 0 0 1 0 0 0 0	000000000000000000000000000000000000000	Stil 2 2 2 0 1 1 1 2 0 0 0 0 0 0 0 0 0 0 0 0	Min 20 28 21 26 30 16 2 1 14 13 2 2 2 2 2 2 2 2 2 2 2 2 2 2 2 2 2 2
3F F F S 3F F S 3F F F S 3F F	0 % to late 1.4 2.5 % This late 1.6 2.5 % This late 1.6 2.5 % This late 1.6 2.2 % Total 1.6 2.	f f c g g g	d haif: 6 d haif: 3 d haif: 6 d haif	27 22. 1-9 11. 3-8 37. 3-Ptr FG-FGA 1-2 1-6 0-0 0-1 0-1 0-0 0-1 0-1 0-1 0-1	2% Ga 1% Ga 5% Ga FT-FTA 3-4 1-2 0-2 1-1 0-0 0-0 0-0 0-0 0-0 0-0 0-0 0-0 0-0	Ret Off 1 2 0 0 0 0 0 0 0 0 0	5-47 2-17 9-16 00unds 00unds 1 1 4 4 4 1 1 1 1 0 0 2 2 2 2 0 0 15-57 8-57 8-57	31.9% 11.8% 56.3% ot PF 6 2 3 2 4 2 4 2 4 2 1 1 1 1 0 0 0 0 3 0 0 4 2 1 0 0 0 2 1 2 1 2 1 2 1 3 2 4 2 4 2 4 2 4 2 4 2 1 1 1 1 0 1 0 2 1 1 0 2 1 2 1 3 1 4 2 1 0 2 1 1 0 2 1 1 0 2 1 3 1 3 1 4 2 5 1 5 1 6 1 6 1 7 1 8	TP 10 6 10 12 15 6 2 0 0 0 0 0 0 0 2 2	2 1 1 3 1 1 0 0 0 0 0 0 0 0 0	2 2 1 2 0 0 0 0 0 0 1 0 0 0 0	000000000000000000000000000000000000000	Stil 2 2 2 0 1 1 1 2 0 0 0 0 0 0 0 0 0 0 0 0	Min 20 28 21 26 30 16 2 1 14 13 2 2 2 2 2 2 2 2 2 2 2 2 2 2 2 2 2 2
JF F J S S S S S S S S S S S S S S S S S	ON 15 til sell 1-5 25.05. This til sell 1-5 22.06 (10-45) Player GOLL BOULD Lance GOLL BOULD GOLL GOLL GOLL GOLL GOLL GOLL GOLL GO	2r 2r f f c g g g	d half 6 d half 3 d half 4 d half 3 d half 4 d half 3 d half 5 d h	27 22. 1-9 11. 3-8 37. 3-Ptr FG-FGA 1-2 1-6 1-8 1-9 1-9 1-9 1-9 1-9 1-9 1-9 1-9 1-9 1-9	2% Ga 1% Ga 5% Ga FT-FTA 3-4 1-2 0-2 1-1 0-0 0-0 0-0 0-0 0-0 0-0 0-0 0-0 0-0	Ret Off 1 2 0 0 0 0 0 0 0 0 0 0 0 0 0 0 0 0 0 0	5-47 2-17 9-16 Def T 5 1 4 4 4 1 1 1 0 0 1 2 2 2 0 5 5-7-7-11	31.9% 11.8% 56.3% 56.3% 50.3% 50.3% 50.4 22.4 22.4 1 1 1 1 0 0 0 0 0 0 0 0 0 0 0 0 0 0 0	TP 10 6 10 12 15 6 2 0 0 0 0 0 2 2 63	2 1 1 1 3 3 1 1 1 0 0 0 0 0 1 1 1 1 1 1 1	2 2 1 2 0 0 0 0 0 0 0 0 0 0 8 8	000000000000000000000000000000000000000	Stil 22 20 11 11 20 00 00 00 00 00 00 00 00 00 00 00 00	Deadhall shounds 4.1 Min 20 28 21 26 30 16 2 21 1 1 1 1 3 2 2 2 2 2 2 2 2 2 2 2 2
Van Van Van S S S S S S S S S S S S S	O % 10 late 1 - 5 2 250. The Internal Service 1 - 5 2 250. The Internal Service 1 - 5 2 2 2 2 2 2 2 2 2 2 2 2 2 2 2 2 2 2	2r 2r f f c g g g	d half 6 d half 3 d half 4 d half 5 d half 5 d half 6 d half 6 d half 7 d half 8 d half 9 d h	27 22. 19 11. 38 37. 3-Ptr FG-FGA 1-2 1-2 1-2 1-2 3-9 0-3 0-0 0-1 0-1 0-0 0-1 0-1 0-0 0-1 1-2 3-9 1-2 3-9 1-3 3-9 1	2% Ga 1% Ga 5% Ga FT-FTA 3-4 1-2 0-2 1-1 0-0 0-0 0-0 0-0 0-0 0-0 0-0 0-0 0-0	Ret Off	5-47 2-17 9-16 00unds 00unds 1 1 4 4 4 1 1 1 1 0 0 2 2 2 2 0 0 15-57 8-57 8-57	31.9% 11.8% 56.3% 56 2 3 2 2 4 2 1 1 1 1 1 0 0 0 0 3 0 0 0 4 2 1 1 1 0 0 0 2 1 1 2 1 1 32 14 43.9% 63.6%	TP 10 6 10 12 15 6 2 0 0 0 0 0 2 2 63	2 1 1 1 3 3 1 1 1 0 0 0 0 0 1 1 1 1 1 1 1	2 2 2 1 2 0 0 0 0 0 0 0 0 0 0 0 0 0 0 0	000000000000000000000000000000000000000	Stil 22 2 2 2 2 2 2 2 2 2 2 2 2 2 2 2 2 2	Min 20 28 21 26 30 16 2 1 14 13 2 2 2 2 2 2 2 2 2 2 2 2 2 2 2 2 2 2

NEW ORLEANS - John Jenkins scored 15 points and Vanderbilt overcame a shaky first half for a comfortable 63-41 victory over Georgia on Friday night in the second round of the Southeastern Conference tournament.

Brad Tinsley added 12 points on 5-of-7 shooting for the Commodores (22-10), whose triumph set up a semifinal matchup on Saturday with Mississippi, a 77-72 overtime winner over Tennessee.

Dustin Ware scored 10 for Georgia (15-17), which had upset Mississippi State a night earlier but faded against the Commodores while missing 21 of 27 shots in the second half.

Vanderbilt trailed by a point when the second half began but quickly vaulted in front with a 12-2 run that began when Tinsley hit a driving layup as he was fouled and followed that up with a driving finger roll.

Lance Goulbourne capped the spurt with a twohanded jam set up by Taylor's drive and no-look pass. Goulbourne added a 3 and a dunk soon after, and Vandy led 50-35 when Festus Ezeli scored inside.

Vanderbilt outshot Georgia 43.9 percent (25 of 57) to 31.9 percent (15 of 47). The Bulldogs were plagued by 17 turnovers, while the Commodores lost the ball eight times.

Vanderbilt entered the game shooting 40 percent from 3-point range on the season, but made only 3 of 13 from long range in the first half, and shot only 34.6 percent (9 of 26) overall in the opening 20 minutes. Notes

- Vanderbilt moved to 3-0 against the Bulldogs in the 2011-12 season.
- ★ The Commodores only shot 24% from three, its lowest percentage from beyond the arc all season.

G	ame 33 • Mar. 10, 2012	
Ole Miss)	53
vs. Vand	erbilt	65
New	/ Orleans, La. (N.O. Arena)	
Ole Miss 53 • 20-13 (8-8)		
au Player	Total 3-Ptr Rebounds	l Min

Ole	Miss 53 • 20-13 (8-8)													
			Total	3-Ptr			bounds							
**	Player	1			FT-FTA						TO		Stl	Min
01	Henry, Terrance f		2-8	2-3	2-2	0		1 .			3	- 1	2	29
23	Buckner, Reginald f		3-6	0-0	1-4	1		2			0	- 1	0	19
31	Holloway, Murphy f		2-5	0-0	2-4	0	10 1			- 1	- 1	- 1	3	36
20	Williams, Nick g		0-5	0-2	0-0	0		3			2	0	0	28
32	Summers, Jarvis g		4-8	1-1	6-6	0		4 :			4	0	0	37
04	Cox, Demarco		1-1	0-0	2-4	2		3 1			- 1	0	0	15
10	White, LaDarius		5-9	0-2	3-3	0		4 :		1	- 1	0	- 1	24
12	Aniefiok, Maurice		0-0	0-0	0-0	0		0			0	0	0	2
34	Jones, Aaron		0-0	0-0	0-0	_ 1		1 .	1 0	0	0	- 1	0	10
	Team	4				0		1		_	_ 1			
	Totals	I	17-42	3-8	16-23	4	25 2	9 1	7 53	6	13	4	6	200
			d half: 10				17-42	40.59						Deadbal
				2-5 40.			3-8	37.59						Nebound 4.1
	FT % 1st Half: 8-12 66.7% 2i	n	dhaif: 8	-11 72.	7% Ga	me:	16-23	69.69	6					4,1
Va.	nderbilt 65 • 23-10 (10-6)													
• • •	10010111 00 - 20-10 (10-0)		Total	3.Ptr		D.	bounds							
	Player	ı			FT-FTA			tl P	тр	4.4	то	RIk	Sti	Min
05	GOULBOURNE, Lance f	t	3-4	0-1	4-5	3	9 1				3	1	3	33
			1.5	0-3	0-0	2		2			0	0	0	28
44	TAYLOR, Jeffery f EZELI. Festus c		0-3	0-3	0-0	4		١,			2	1	0	16
01	TINSLEY, Brad g		4-13	3-8	1-2	0		2			1	0	1	30
23			7-16	5-13	4-6	1		3 1		0	1	0	0	37
23	JENKINS, John g JOHNSON, Kedren		3-6	0-13	1-1	0	2	2 1		3	1	0	1	14
24			2-3	1-2	0-0	0		1 '		2	0	0	0	11
	PARKER, Dai-Jon TCHIENGANG, Steve		3-5	0-0	0-0	0		3 :			2	0	0	24
33	MOATS, Shelby		0-0	0-0	0-0	0		3		1 6	0	0	0	1
	ODOM, Rod		0-0	0-0	0-0	1		2			0	0	0	6
45	Team		0-1	0-0	0-0	1		5		1 0	1	U	U	
	Totals	+	23-56	9-29	10-16	12		B 1		14	11	2	- 5	200
	lotais	ı	23-00	9-29	10-16	12	24 3	ol 1	00	1 14	-11	- 2	0	200
			dhaif: 13				23-56	41.19						Deadbal
			dhalf: 6- dhalf: 8	-12 50: -10 80:			9-29	31.09 62.59					-	Nebound 1
	FI% 191 Half: 2-6 33.3% 2	n	nar: 8	-10 80.	U% Ga	me:	10-16	62.5						
offic	ials: Doug Shows, Joe Lindsay, Bert S	'n	nith											
	nical fouls: Ole Miss-None. Vanderbilt	d	None.											
	ndance: 18523 sion 5 Attendance: 18.523													
Sess	ion 5 Attendance: 18,523													
	re by periods fat			otal						Def	2nd	- 6		
Ole	Miss 23			53			Points OLEMIS			00	Chanc 4		eak 4	Bench 17
Van	derbilt 25	ľ	40 (65			VANDY	8 3		9	9		6	18
											-			-
	FG - OLEMISS 2nd-01:50, VANDY 2nd-02: int lead - OLEMISS by 3 2nd-19:07, VANDY								Score to					
mide	INE HIND - ULEMISS BY 3 2nd-19:07, VAND!	4	by 13 2nd-0	D4:20.					Lead cf	ungeo	- 101	mes.		

NEW ORLEANS - John Jenkins scored 23 points, Brad Tinsley added 12 and Vanderbilt beat Mississippi 65-53 in the Southeastern Conference tournament semifinals on Saturday.

It's the first trip to the SEC championship game for Vanderbilt (23-10) since 1951, when the Commodores beat Kentucky 61-57. They've finally got another chance at a title thanks to timely outside shooting from Jenkins and Tinsley, who combined to hit five 3-pointers in the second half.

After a cold first half, Vanderbilt hit 50 percent (6 of 12) from 3-point range in the second half.

Vanderbilt outrebounded Ole Miss 36-29. Lance Goulbourne added 10 points and 12 rebounds for the Commodores, who will play top-ranked Kentucky on

"I think that the last two days that we have shown that we're not one dimensional." Vanderbilt Head Coach Kevin Stallings said. "We can guard, we can rebound, and we can shoot, too. We can make shots. We haven't done it down here yet, but I'm glad I'm not sitting in here having a press conference saying, 'usually we just shoot better than that. If we would have made some shots, we would have won.'

Ole Miss (20-13) briefly took a 32-31 lead early in the second half, but Vanderbilt eventually buried the Rebels with well-timed 3-pointers and relentless defense.

The Rebels were led by Jarvis Summers, who scored 15 points. LaDarius White added 13.

- Vanderbilt advanced to the SEC Championship game for the first time since the 1951 season.
- Lance Goulbourne posted his third double-double of the year and sixth of his career.



Game 34 • Iviar. 11, 2012	
Vanderbilt	71
vs. Kentucky6	34
New Orleans, La. (N.O. Arena)	

General Joseph First Order Tel Pr Tel A To Bit Sil Mol	va	nderbilt 71 • 24-10 (10-6)		Total	3.Ptr		D-1	houni								
T 50		Player				l					1					٠
F 613 244 648 110 11 2 18 0 1 0 2 3 6 6 6 6 6 6 6 6 6																
C 5-0 0.0 7.00 4 2 0 5 17 0 2 1 0 3 2 0 3 0 0 0 0 0 1 0 0 0 0 1 0 0 0 0 0 0 0	05	GOULBOURNE, Lance														
g 2 6 1 3 2 0 0 1 7 1 2 5 4 3 0 0 2 0 1 7 1 2 5 5 4 5 0 0 0 2 5 5 0 1 0 3 1 0 3 0 0 0 1 7 1 2 5 5 4 5 0 0 0 1 0 0 1 0 0 0 1 0 0 1 0 0 0 0 1 0 0 1 0 0 0 0 1 0	44	TAYLOR, Jeffery														
0 3-12 3-70 8-9 0 7 7 0 17 2 3 1 0 3 2 3 0 0 3 2 3 0 0 3 2 3 0 0 3 2 3 0 0 3 2 3 0 0 3 2 3 0 0 3 3 0 0 3 3 0 0	03	EZELI, Festus TINSLEY, Brad														
24 0-1 23 0 1 1 1 0 2 1 0 0 0 1 1 0 0 0 0 0 0 0 0																
0	23	JENKINS, John JOHNSON, Kedren	g													
1	24	PARKER, Dai-Jon														
0.0		TCHIENGANG, Steve														
2251 6-18 21-32 12 28 04 17 71 8 11 2 5 20 18 20	33 45	ODOM, Rod														
22.28 6.16 21.32 12.28 60 17 71 8 11 2 520	40	Team		0.0	0.0	0.0					٩	0	0	0	U	_
N	_	Totals		22.51	0.10	21.22					71	0	4.4	2	-	201
FORMAR FORMAR FORMAR PEPER P																
[511 13 13 13 4 7 11 3 12 0 2 1 2 3 1 4 7 11 3 12 0 2 1 2 3 1 4 7 11 3 12 0 2 1 2 3 1 1 4 9 0 3 12 2 0 3 1 3 9 7 17 2 9 0 0 1 2 3 1 1 6 4 1 1 2 3 9 0 1 4 1 1 0 2 3 1 1 6 4 1 1 1 2 3 9 0 1 4 1 1 0 2 3 1 1 6 4 1 1 1 2 3 9 0 1 4 1 1 0 2 3 1 1 6 4 1 1 1 2 3 9 0 1 4 1 1 0 2 3 1 1 6 1 1 1 2 1 1 1 1 1 1 1 1 1 1 1 1 1	Ke	ntucky 64 • 31-2 (16-0)														
$ \begin{array}{cccccccccccccccccccccccccccccccccccc$																
9 7.17 2-9 0-0 1 2 3 1 16 4 1 1 2 3 9 2 11 1.7 6-6 1 1 0 1 4 11 0 2 0 0 3 9 0.7 0.2 0.0 1 2 3 3 0 6 0 0 1 1 3 3 0 1 6 0 0 1 1 3 0 1 4 1 0 1 4 1 1 1 2 3 0 0 1 1 1 0 1 1 1 1 1 1 1 1 1 1 1 1 1		Player		FG-FGA	FG-FGA		Off	Def	Tot							
9 2-11 1-7 6-8 1 0 1 4 11 0 2 0 0 3 3 0 0 7 0 7 0 2 0 0 1 2 3 3 0 8 0 0 1 3 3 0 6 0 0 1 3 3 0 6 0 0 1 3 3 0 6 0 0 1 3 3 0 6 0 0 0 1 3 3 0 6 0 0 0 1 3 3 0 6 0 0 0 0 0 0 0 0 0 0 0 0 0 0 0 0	66	Player Jones, Terrence		FG-FGA 5-11	FG-FGA 1-3	1-3	Off 4	Def 7	Tot 11	3	12	0	2	1	2	3
9 0.7 0.2 0.0 1 2 3 3 0 8 0 0 1 3 0 0 0 0 0 0 0 0 0 0 0 0 0 0 0 0	66 03 23	Player Jones, Terrence Davis, Anthony	f	FG-FGA 5-11 4-9	FG-FGA 1-3 0-3	1-3 4-8	Off 4 4	Def 7 6	Tot 11 10	3	12	0 2	2	1	2	3:
0-0 0-0 0-0 0 0 0 0 0 0 0 0 0 0 0 0 0 0	03 23 01	Player Jones, Terrence Davis, Anthony Miller, Darius	f g	FG-FGA 5-11 4-9 7-17	1-3 0-3 2-9	1-3 4-8 0-0	Off 4 4 1	7 6 2	11 10 3	3	12 12 16	2 4	0	1 3 1	1 2	3:
2-4 0-1 1-2 0 0 0 5 5 0 2 0 0 1 1 0-1 0-0 0 0 1 1 1 0 0 0 0 0 3 4 2-3 0-0 0 1 1 2 8 0 1 3 0 1	03 23 01 20	Player Jones, Terrence Davis, Anthony Miller, Darius Lamb, Doron	f 9	5-11 4-9 7-17 2-11	1-3 0-3 2-9 1-7	1-3 4-8 0-0 6-6	Off 4 4 1 1 1	7 6 2 0	11 10 3	3 1 4	12 12 16 11	0 2 4 0	2 0 1 2	1 3 1 0	1 2 0	3: 3: 3:
0-1 0-0 0-0 1 0 1 0 0 0 0 0 0 0 0 0 0 0	03 23 01 20 25	Player Jones, Terrence Davis, Anthony Miller, Darius Lamb, Doron Teague, Marquis	f 9	5-11 4-9 7-17 2-11 0-7	1-3 0-3 2-9 1-7 0-2	1-3 4-8 0-0 6-6 0-0	Off 4 4 1 1 1 1	7 6 2 0 2	Tot 11 10 3 1 3	3 1 4 3	12 12 16 11 0	0 2 4 0 6	2 0 1 2 0	1 3 1 0 0	2 0 1	3: 3: 3: 3:
3-4 2-3 0-0 0 1 1 2 8 0 1 3 0 1	03 23 01 20 25 10	Player Jones, Terrence Davis, Anthony Miller, Darius Lamb, Doron Teague, Marquis Beckham, Twany	f 9	5-11 4-9 7-17 2-11 0-7 0-0	1-3 0-3 2-9 1-7 0-2 0-0	1-3 4-8 0-0 6-6 0-0 0-0	Off 4 4 1 1 1 0	7 6 2 0 2	Tot 11 10 3 1 3	3 1 4 3 0	12 12 16 11 0	0 2 4 0 6	2 0 1 2 0	1 3 1 0 0	2 0 1 0	3: 3: 3: 3: 0:
	03 23 01 20 25 10	Player Jones, Terrence Davis, Anthony Miller, Darius Lamb, Doron Teague, Marquis Beckham, Twany Kidd-Gälchrist, M.	f 9	FG-FGA 5-11 4-9 7-17 2-11 0-7 0-0 2-4	1-3 0-3 2-9 1-7 0-2 0-0 0-1	1-3 4-8 0-0 6-6 0-0 0-0 1-2	Off 4 4 1 1 1 1 0 0 0	7 6 2 0 2 0	Tot 11 10 3 1 3 0 0	3 1 4 3 0 5	12 12 16 11 0 0	0 2 4 0 6 0	2 0 1 2 0 0 2	1 3 1 0 0 0	2 1 2 0 1 0 0 0	3: 3: 3: 3: 3: 0-
	03 23 01 20 25 10 14 30	Player Jones, Terrence Davis, Anthony Miller, Darius Lamb, Doron Teague, Marquis Beckham, Twany Kidd-Gilchrist, M. Vargas, Eloy	f 9	FG-FGA 5-11 4-9 7-17 2-11 0-7 0-0 2-4 0-1	1-3 0-3 2-9 1-7 0-2 0-0 0-1 0-0	1-3 4-8 0-0 6-6 0-0 0-0 1-2 0-0	Off 4 4 1 1 1 1 0 0 1 1	7 6 2 0 2 0 0	Tot 11 10 3 1 3 0 0	3 1 4 3 0 5	12 12 16 11 0 0 5	0 2 4 0 6 0 0	2 0 1 2 0 0 2	1 3 1 0 0 0 0	2 0 1 0 0 0 0	33 34 33 33 31 0-
	03 23 01 20 25 10 14 30	Player Jones, Terrence Davis, Anthony Miller, Darius Lamb, Doron Teague, Marquis Beckham, Twany Kidd-Gilchrist, M. Vargas, Eloy Willier, Kyle	f 9	FG-FGA 5-11 4-9 7-17 2-11 0-7 0-0 2-4 0-1	1-3 0-3 2-9 1-7 0-2 0-0 0-1 0-0	1-3 4-8 0-0 6-6 0-0 0-0 1-2 0-0	Off 4 4 1 1 1 1 0 0 1 1 0 0 1 0 0 1 0 0 0 0	7 6 2 0 2 0 0 1	Tot 11 10 3 1 3 0 0	3 1 4 3 0 5	12 12 16 11 0 0 5	0 2 4 0 6 0 0	2 0 1 2 0 0 2	1 3 1 0 0 0 0	2 0 1 0 0 0 0	33 34 33 33 31 0-
1111	03 23 01 20 25 10 14 30	Player Jones, Terrence Davis, Anthony Miller, Darius Lamb, Doron Teague, Marquis Beckham, Twany Kidd-Gilchrist, M. Vargas, Eloy Willier, Kyle Team	f 9	FG-FGA 5-11 4-9 7-17 2-11 0-7 0-0 2-4 0-1 3-4	FG-FGA 1-3 0-3 2-9 1-7 0-2 0-0 0-1 0-0 2-3	1-3 4-8 0-0 6-6 0-0 0-0 1-2 0-0	Off 4 4 1 1 1 1 0 0 0 1 0 3	7 6 2 0 2 0 0 1 4	Tot 11 10 3 1 3 0 0 1 1 7	3 3 1 4 3 0 5 1	12 12 16 11 0 0 5 0 8	0 2 4 0 6 0 0 0	2 0 1 2 0 0 2 0	1 3 1 0 0 0 0 0 0	2 1 2 0 1 0 0 0 0	3: 3: 3: 3: 0- 1:
	98 03 23 01 20 25 10 14 30 33	Player Jones, Terrence Davis, Anthony Miller, Darius Lamb, Doron Teague, Marquis Beckham, Twany Kidd-Gichrist, M. Vargas, Eloy Wilter, Kyle Team Totals	f 9 9	FG-FGA 5-11 4-9 7-17 2-11 0-7 0-0 2-4 0-1 3-4	FG-FGA 1-3 0-3 2-9 1-7 0-2 0-0 0-1 0-0 2-3	1-3 4-8 0-0 6-6 0-0 0-0 1-2 0-0 0-0	0ff 4 4 1 1 1 0 0 1 0 3	7 6 2 0 2 0 0 1 4	Tot 11 10 3 1 3 0 0 1 1 7	3 3 1 4 3 0 5 1 2	12 12 16 11 0 0 5 0 8	0 2 4 0 6 0 0 0	2 0 1 2 0 0 2	1 3 1 0 0 0 0	2 1 2 0 1 0 0 0 0	3: 3: 3: 3: 3: 0- 1: 1: 20:
	99 03 23 01 20 25 10 14 30 33	Player Jones, Terrence Davis, Anthony Miller, Darius Lamb, Doron Teague, Marquis Beckham, Twany Kidd-Gilchrist, M. Vargas, Eloy Wiltjer, Kyle Team Totals 60 % tst Halt: 14-35 40.0	f 9 9 9	FG-FGA 5-11 4-9 7-17 2-11 0-7 0-0 2-4 0-1 3-4 23-64 d half: 9	FG-FGA 1-3 0-3 2-9 1-7 0-2 0-0 0-1 0-0 2-3 6-28	1-3 4-8 0-0 6-6 0-0 0-0 1-2 0-0 0-0 12-19	0 1 1 0 0 1 1 0 3 15	7 6 2 0 2 0 0 1 4 22 23-64	Tot 11 10 3 1 3 0 0 1 1 7 37 37 37	3 3 1 4 3 0 5 1 2 22	12 12 16 11 0 0 5 0 8	0 2 4 0 6 0 0 0	2 0 1 2 0 0 2 0	1 3 1 0 0 0 0 0 0	2 1 2 0 1 0 0 0 0	3: 3: 3: 3: 0- 1: 1: 20:
23-64 6-28 12-19 15 22 37 22 64 12 8 (1) 23-64 9-29 31.0% Game: 23-64 35.9% (1) 23-64 12 16.7% Game: 6-28 21.4%	03 23 01 20 25 10	Player Jones, Terrence Davis, Anthony Miller, Darius Lamb, Doron Teague, Marquis Beckham, Twany	f 9	5-11 4-9 7-17 2-11 0-7 0-0	1-3 0-3 2-9 1-7 0-2 0-0	1-3 4-8 0-0 6-6 0-0 0-0	Off 4 4 1 1 1 0	7 6 2 0 2	Tot 11 10 3 1 3	3 1 4 3 0	12 12 16 11 0	0 2 4 0 6	2 0 1 2 0		1 3 1	1 2 3 1 1 2 0 0 0 1
	99 03 23 01 20 25 10 14 30 33 3 Offici Tech	Player Jones, Terrence Davis, Anthony Miller, Darius Lamb, Doron Teague, Marquis Beckham, Twany Kisd-Gichrist, M. Vargas, Eisy Wilter, Kyle Team Totals	f 9 9 9 9 2 9 2 7 9 2, Mike	FG-FGA 5-11 4-9 7-17 2-11 0-7 0-0 2-4 0-1 3-4 23-64 id half: 9 id half: 7 Nance	FG-FGA 1-3 0-3 2-9 1-7 0-2 0-0 0-1 0-0 2-3 6-28	1-3 4-8 0-0 6-6 0-0 0-0 1-2 0-0 0-0 12-19	Off 4 4 1 1 1 1 0 0 1 1 0 3 15 me: 2 me: 2	7 6 2 0 2 0 0 1 4 22 23-64 6-28	Tot 11 10 3 1 3 0 0 1 1 7 37 37 32 2	3 3 1 4 3 0 5 1 2 22 59%	12 12 16 11 0 0 5 0 8	0 2 4 0 6 0 0 0	2 0 1 2 0 0 2 0	1 3 1 0 0 0 0 0 0	2 1 2 0 1 0 0 0 0	3: 3: 3: 3: 0- 1: 1: 20:
	99 03 23 01 20 25 10 14 30 33 3 Offici Tech	Player Jones, Terrence Davis, Anthony Miller, Darius Lamb, Doron Teague, Marquis Beckham, Twany Kidd-Gichrist, M. Vargas, Eloy Wilker, Kyle Team Totals 40.0 FG % tsit Halt: 14-35 40.0 FG % tsit Halt: 4-18 25.0 Lacial: Tony Groene, Arision Perincel Tology Miller, Fyle Tology State Halt: 4-18 25.0 Lacial: Tony Groene, Arision Perincel Tology Halt	f 9 9 9 9 2 9 2 7 9 2, Mike	FG-FGA 5-11 4-9 7-17 2-11 0-7 0-0 2-4 0-1 3-4 23-64 id half: 9 id half: 7 Nance	FG-FGA 1-3 0-3 2-9 1-7 0-2 0-0 0-1 0-0 2-3 6-28	1-3 4-8 0-0 6-6 0-0 0-0 1-2 0-0 0-0 12-19	Off 4 4 1 1 1 1 0 0 1 1 0 3 15 me: 2 me: 2	7 6 2 0 2 0 0 1 4 22 23-64 6-28	Tot 11 10 3 1 3 0 0 1 1 7 37 37 32 2	3 3 1 4 3 0 5 1 2 22 59%	12 12 16 11 0 0 5 0 8	0 2 4 0 6 0 0 0	2 0 1 2 0 0 2 0	1 3 1 0 0 0 0 0	2 1 2 0 1 0 0 0 0	3: 3: 3: 3: 0- 1: 1: 20:
1st 2nd Total	98 03 23 01 20 25 10 14 30 33 33 Offici Attec Sess	Player Jones, Terrence Jones, Terrence Davis, Anthony Miller, Darius Lamb, Docen Lamb, Docen Beckham, Twany Kidd-Gilchrist, M. Vargas, Eloy Wilker, Kyle Team Totals 15 4 5 5 5 14 6 6 6 6 6 6 6 6 6 6 6 6 6 6 6 6 6 6	f g g g g 9 2 % 2r % 2r y, Mike Kentuck	FG-FGA 5-11 4-9 7-17 2-11 0-7 0-0 2-4 0-1 3-4 23-64 id half: 9 id half: 2 id half: 7 Nance y-None.	FG-FGA 1-3 0-3 2-9 1-7 0-2 0-0 0-1 0-0 2-3 6-28	1-3 4-8 0-0 6-6 0-0 0-0 1-2 0-0 0-0 12-19	Off 4 4 1 1 1 1 0 0 1 1 0 3 15 me: 2 me: 2	7 6 2 0 2 0 0 1 4 22 23-64 6-28	Tot 11 10 3 1 3 0 0 1 1 7 37 37 32 2	3 3 1 4 3 0 5 1 2 22 22 22 3.32%	12 12 16 11 0 0 5 0 8	0 2 4 0 6 0 0 0 0	2 0 1 2 0 0 2 0 1 1 8	1 3 1 0 0 0 0 0 0 3	2 1 2 0 1 0 0 0 0 0 6	3: 3: 3: 3: 0- 1: 1: 20:
1st 2nd Total In Off 2nd Fast	98 03 23 01 20 25 10 14 30 33 33 Offic Tech	Player Jones, Terrence Davis, Anthony Miller, Darius Lamb, Doron Teague, Marquis Beckham, Twany Kisd-Gichrist, M. Vargas, Eisy Wilter, Kyle Team Totals	g g g g y y 2r 2r y y, Mike	FG-FGA 5-11 4-9 7-17 2-11 0-7 0-0 2-4 0-1 3-4 23-64 d haif: 2 id haif: 7 Nence y-None.	FG-FGA 1-3 0-3 2-9 1-7 0-2 0-0 0-1 0-0 2-3 6-28 	1-3 4-8 0-0 6-6 0-0 0-0 1-2 0-0 0-0 12-19	Off 4 4 4 1 1 1 1 0 0 0 1 1 0 0 3 1 15 me: 1 1 me: 1 1	Def 7 6 2 0 0 0 0 1 4 22 23-64 6-28 12-19	Tot 11 10 3 1 3 0 0 0 1 1 7 37 37	3 3 1 4 3 0 5 1 2 22 22 22 3.32%	12 12 16 11 0 0 5 0 8 8	0 2 4 0 6 6 0 0 0 0	2 0 1 2 0 0 2 0 1 1 8	1 3 1 0 0 0 0 0 0 3 8	2 1 2 0 1 0 0 0 0 6 8 1 1 1 1 1 1 1 1 1 1 1 1 1 1 1 1 1 1	3:33:33:33:33:33:33:33:33:33:33:33:33:3

NEW ORLEANS - John Jenkins lay on the court with his hands over his face as Vanderbilt teammates celebrated all around, exuberant after beating No. 1 Kentucky 71-64 for the program's first Southeastern Conference tournament title in more than 60 years.

The Wildcats might not really care about the SEC tournament. The Commodores did.

Jeffery Taylor scored 18 points, Jenkins added 17 and Vanderbilt rallied with a 16-2 run over the final 5 minutes to end the Wildcats' 24-game winning streak that lasted more than three months.

Festus Ezeli also had 17 points for Vanderbilt (24-10), which was playing in its first SEC tournament final since 1951, the year of its only other championship. The Commodores pushed ahead in the final minutes with a few timely shots, but mostly with suffocating defense.

Kentucky (32-2) didn't score a field goal over the final 8:04 and shot just 35.9 percent from the field (23

And while Kentucky had bouts of good play, it was Vanderbilt that put together a much more consistent performance, one that left Commodores coach Kevin Stallings sitting alone on the bench, his face buried in a towel.

Vanderbilt had already played Kentucky close twice this season, and the Commodores were up to the challenge once again. Taylor scored 13 first-half points and Jenkins hit three 3-pointers as the Commodores pushed out to a 26-18 but had to settle for a 37-37 tie at halftime.

There wasn't much separation in the second half until about halfway through, when Jones had two powerful dunks to put Kentucky up 54-49 and get the crowd into it.

It looked like Kentucky might pull away, but then the entire team's shooting touch suddenly went frigid. After a dunk by Miller with 8:04 left, the Wildcats missed 14 consecutive shots from the field to lose for the first time since Dec. 10.

. Notes

- ★ The win was Vanderbilt's first SEC Championship in 61 years.
- ★ Vanderbilt is now 8-16 in games against number one ranked opponents, 2-0 on neutral floors.

Game 35 • Mar. 15, 2012	
Harvard	70
vs. Vanderbilt	79
Albuquerque, N.M. (The Pit)	

		Total	3-Ptr			oounds							
**	Player	FG-FGA	FG-FGA	FT-FTA	Off	Def To	PF	TP	A	TO	Blk	Sti	Min
30	Casey, Kyle f	3-8	1-3	6-6	0	5 5		13	- 1	0	0	- 1	28
44	Wright, Keith f	3-8	0-0	2-2	4	5 9	4	8	2	1	0	0	33
00	Rivard, Laurent g	6-7	6-7	2-4	- 1	0 1		20	0	- 1	0	0	25
10	Curry, Brandyn g	5-13	1-5	1-2	0	1 1	4	12	3	4	0	0	36
11	McNally, Oliver q	2-5	0-3	0-0	0	1 1		4	7	2	0	- 1	34
03	Brown, Matt	0-1	0-0	0-0	0	0 0	0	0	0	0	0	0	0
14	Moundou-Missi, Steve	2-2	0-0	0-0	0	0 0		4	0	0	0	0	6
15	Webster, Christian	2-7	1-6	0-0	1	1 2	1	5	1	0	0	- 1	20
22	Miller, Corbin	0-0	0-0	0-0	0	1 1	0	0	0	- 1	0	0	- 6
23	Saunders, Wesley	1-4	0-0	0-0	1	0 1	0	2	0	1	0	- 1	11
24	Travis, Jonah	1.1	0.0	0-0	1	0 1	0	2	0	0	0	0	- 1
	Team				0	3 3						_	
	Totals	25-56	9-24	11-14	8	17 25	21	70	14	10	0	4	200
**	Player		FG-FGA	FT-FTA		Def To		TP	A	то		Sti	Min
05	GOULBOURNE, Lance f	1-2	0-0										
				2-2	1	4 5		4	0	3	0	0	
	TAYLOR, Jeffery f	6-13	2-5	1-4	1	0 1	2	15	2	2	0	2	32
03	EZELI, Festus c	6-13 2-3	2-5 0-0	1-4 4-6	1 6	0 1 5 11	2	15	2	2	0	2	32 26
	EZELI, Festus c TINSLEY, Brad g	6-13 2-3 5-6	2-5 0-0 2-2	1-4 4-6 4-4	1 6 0	0 1 5 11 1 1	3 2	15 8 16	1 4	3 4	0 4	2 2	32 26 23
03	EZELI, Festus c TINSLEY, Brad g JENKINS, John g	6-13 2-3 5-6 7-12	2-5 0-0 2-2 3-8	1-4 4-6 4-4 10-13	1 6 0	0 1 5 11 1 1 6 6	2 3 2 2	15 8 16 27	1 4 3	3 4	0 4 0 0	2 1 1	32 26 23 32
03	EZELI, Festus c TINSLEY, Brad g JENKINS, John g JOHNSON, Kedren	6-13 2-3 5-6 7-12 2-5	2-5 0-0 2-2 3-8 0-1	1-4 4-6 4-4 10-13 0-1	1 6 0 0	0 1 5 11 1 1 6 6 0 0	2 3 2 2 0	15 8 16 27 4	2 1 4 3	2 3 4 1	0 4 0 0 0	2 1 1	32 26 23 32 22
03 01 23	EZELI, Festus c TINSLEY, Brad g JENKINS, John g JOHNSON, Kedren PARKER, Dai-Jon	6-13 2-3 5-6 7-12 2-5 0-0	2-5 0-0 2-2 3-8 0-1 0-0	1-4 4-6 4-4 10-13 0-1 0-0	1 6 0 0 0	0 1 5 11 1 1 6 6 0 0	2 3 2 2 0 0	15 8 16 27 4	2 1 4 3 1	2 3 4 1 2	0 4 0 0 0 0	1 1 1	32 26 23 32 22
03 01 23 02 24 33	EZELI, Festus c TINSLEY, Brad g JENKINS, John g JOHNSON, Kedren PARKER, Dai-Jon TCHIENGANG, Steve	6-13 2-3 5-6 7-12 2-5 0-0 0-1	2-5 0-0 2-2 3-8 0-1 0-0 0-0	1-4 4-6 4-4 10-13 0-1 0-0 0-0	1 6 0 0 0 1	0 1 5 11 1 1 6 6 0 0 0 0 4 5	2 3 2 2 0 0	15 8 16 27 4 0	2 1 4 3 1 1 0	2 3 4 1 2 0	0 4 0 0 0 0 1	2 1 1 1 1	12 32 26 23 32 22 12 14
03 01 23 02 24	EZELI, Festus c TINSLEY, Brad g JENKINS, John g JOHNSON, Kedren PARKER, Dai-Jon TCHIENGANG, Steve ODOM, Rod	6-13 2-3 5-6 7-12 2-5 0-0	2-5 0-0 2-2 3-8 0-1 0-0	1-4 4-6 4-4 10-13 0-1 0-0	1 6 0 0 0 1 1	0 1 5 11 1 1 6 6 0 0 0 0 4 5 5 6	2 3 2 2 0 0 2 2	15 8 16 27 4	2 1 4 3 1	2 3 4 1 2	0 4 0 0 0 0	1 1 1	32 26 23 32 22 12
03 01 23 02 24 33	EZELI, Festus c TINSLEY, Brad g JENKINS, John JOHNSON, Kedren PARKER, Dai-Jon TCHIENGANG, Sleve ODOM, Rod Team	6-13 2-3 5-6 7-12 2-5 0-0 0-1 2-4	2-5 0-0 2-2 3-8 0-1 0-0 0-0 1-2	1-4 4-6 4-4 10-13 0-1 0-0 0-0 0-0	1 6 0 0 0 1 1	0 1 5 11 1 1 6 6 0 0 4 5 5 6	2 3 2 2 0 0 2 2	15 8 16 27 4 0 5	2 1 4 3 1 1 0	2 3 4 1 2 0 0	0 4 0 0 0 0 1	2 1 1 1 1 0 0	32 26 23 32 22 12 14 27
03 01 23 02 24 33	EZELI, Festus c TINSLEY, Brad g JENKINS, John g JOHNSON, Kedren PARKER, Dai-Jon TCHIENGANG, Steve ODOM, Rod	6-13 2-3 5-6 7-12 2-5 0-0 0-1	2-5 0-0 2-2 3-8 0-1 0-0 0-0	1-4 4-6 4-4 10-13 0-1 0-0 0-0	1 6 0 0 0 1 1	0 1 5 11 1 1 6 6 0 0 0 0 4 5 5 6	2 3 2 2 0 0 2 2	15 8 16 27 4 0	2 1 4 3 1 1 0	2 3 4 1 2 0	0 4 0 0 0 0 1	2 1 1 1 1	32 26 23 32 22 12 14 27
03 01 23 02 24 33 45	EZELI, Festus c INSLEY, Brad g JENKINS, John g JOHNSON, Kedren PARKER, Bai Jon TCHIENGANG, Steve ODOM, Rod Team Totals	6-13 2-3 5-6 7-12 2-5 0-0 0-1 2-4 25-46	2-5 0-0 2-2 3-8 0-1 0-0 0-0 1-2 8-18	1-4 4-6 4-4 10-13 0-1 0-0 0-0 0-0 21-30	1 6 0 0 0 1 1 1 0	0 1 5 11 1 1 6 6 0 0 4 5 5 6 0 0 25 35	2 3 2 2 0 0 2 2 2	15 8 16 27 4 0 5	2 1 4 3 1 1 0	2 3 4 1 2 0 0	0 4 0 0 0 0 1	2 1 1 1 1 0 0	32 26 23 32 22 12 14 27
03 01 23 02 24 33 45	EZELI, Festus c TINSLEY, Brad g JENKINS, John JOHNSON, Kedren PARKER, Dai-Jon TCHIENGANG, Sileve ODOM, Rod Team Todals 60 % 184 Half: 11-21 52-4% 2 60 % 184 Half: 50 556% 30	6-13 2-3 5-6 7-12 2-5 0-0 0-1 2-4 25-46	2-5 0-0 2-2 3-8 0-1 0-0 1-2 8-18	1-4 4-6 4-4 10-13 0-1 0-0 0-0 0-0 21-30	1 6 0 0 0 0 1 1 1 0 10 me: 2 me:	0 1 5 11 1 1 6 6 0 0 0 0 4 5 5 6 0 0 25 35	2 3 2 2 0 0 2 2 2 2 18	15 8 16 27 4 0 5	2 1 4 3 1 1 0	2 3 4 1 2 0 0	0 4 0 0 0 0 1	2 1 1 1 1 0 0	32 26 23 32 22 12 14 27
03 01 23 02 24 33 45	EZELI, Festus c TINSLEY, Brad g JENKINS, John JOHNSON, Kedren PARKER, Dai-Jon TCHIENGANG, Sileve ODOM, Rod Team Todals 60 % 184 Half: 11-21 52-4% 2 60 % 184 Half: 50 556% 30	6-13 2-3 5-6 7-12 2-5 0-0 0-1 2-4 25-46	2-5 0-0 2-2 3-8 0-1 0-0 1-2 8-18	1-4 4-6 4-4 10-13 0-1 0-0 0-0 0-0 21-30	1 6 0 0 0 1 1 1 0	0 1 5 11 1 1 6 6 0 0 0 0 4 5 5 6 0 0 25 35	2 3 2 2 0 0 2 2 2	15 8 16 27 4 0 5	2 1 4 3 1 1 0	2 3 4 1 2 0 0	0 4 0 0 0 0 1	2 1 1 1 1 0 0	32 26 23 32 22 12 14 27 200 Deadb
03 01 23 02 24 33 45	EZELI, Festus c TINISLEY, Brad g JENKINS, John JOHNSON, Kedren PARKER, Dai-Jon TCHIENGANG, Steve ODOM, Rod TCHIENGANG, Steve ODOM, Rod Totals Totals Totals Fig. 15, 22, 4% 26, 58, 58, 58, 58, 58, 58, 58, 58, 58, 58	6-13 2-3 5-6 7-12 2-5 0-0 0-1 2-4 25-46 and half: 1-4 d half: 1-5 d half: 1-5 Gissinger	2-5 0-0 2-2 3-8 0-1 0-0 1-2 8-18	1-4 4-6 4-4 10-13 0-1 0-0 0-0 0-0 21-30	1 6 0 0 0 0 1 1 1 0 10 me: 2 me:	0 1 5 11 1 1 6 6 0 0 0 0 4 5 5 6 0 0 25 35	2 3 2 2 0 0 2 2 2 2 18	15 8 16 27 4 0 5	2 1 4 3 1 1 0	2 3 4 1 2 0 0	0 4 0 0 0 0 1	2 1 1 1 1 0 0	32 26 23 32 22 12 14 27 200 Deadb
03 01 23 02 24 33 45 Offici	EZELI, Festus C TINSLEY, Brad 9 JENKINS, John 9 JENKINS, John 9 JENKINS, John PARKER, Dal-Jon TCHIENGANG, Steve ODOM, Rod Team Totals Totals 10 % 15 % 15 % 15 % 15 % 15 % 15 % 15 %	6-13 2-3 5-6 7-12 2-5 0-0 0-1 2-4 25-46 and half: 1-4 d half: 1-5 d half: 1-5 Gissinger	2-5 0-0 2-2 3-8 0-1 0-0 1-2 8-18	1-4 4-6 4-4 10-13 0-1 0-0 0-0 0-0 21-30	1 6 0 0 0 0 1 1 1 0 10 me: 2 me:	0 1 5 11 1 1 6 6 0 0 0 0 4 5 5 6 0 0 25 35	2 3 2 2 0 0 2 2 2 2 18	15 8 16 27 4 0 5	2 1 4 3 1 1 0	2 3 4 1 2 0 0	0 4 0 0 0 0 1	2 1 1 1 1 0 0	32 26 23 32 22 12 14 27 200 Deadb
03 01 23 02 24 33 45 Offici	EZELI, Festus c TINISLEY, Brad g JENKINS, John JOHNSON, Kedren PARKER, Dai-Jon TCHIENGANG, Steve ODOM, Rod TCHIENGANG, Steve ODOM, Rod Totals Totals Totals Fig. 15, 22, 4% 26, 58, 58, 58, 58, 58, 58, 58, 58, 58, 58	6-13 2-3 5-6 7-12 2-5 0-0 0-1 2-4 25-46 and half: 1-4 d half: 1-5 d half: 1-5 Gissinger	2-5 0-0 2-2 3-8 0-1 0-0 1-2 8-18	1-4 4-6 4-4 10-13 0-1 0-0 0-0 0-0 21-30	1 6 0 0 0 0 1 1 1 0 10 me: 2 me:	0 1 5 11 1 1 6 6 0 0 0 0 4 5 5 6 0 0 25 35	2 3 2 2 0 0 2 2 2 2 18	15 8 16 27 4 0 5	2 1 4 3 1 1 0	2 3 4 1 2 0 0	0 4 0 0 0 0 1	2 1 1 1 1 0 0	32 26 23 32 22 12 14 27 200 Deadha
03 01 23 02 24 33 45 Offici Tech Atter	EZELI, Festus c TINSLEY, Frad g JENIORIS, John G JENIORIS, John G JOHNSON, Kedren PARKER, Dai-John TOHENGANO, Steve ODOM, Rod Team Tofalis Tofalis	6-13 2-3 5-6 7-12 2-5 0-0 0-1 2-4 25-46 d half: 1-1 d half: 1-1 d half: 1-1 d half: 1-1 (issinger None.	2-5 0-0 2-2 3-8 0-1 0-0 0-0 1-2 8-18 8-25 56,3-9 33,5-21 71.	1-4 4-6 4-4 10-13 0-1 0-0 0-0 0-0 21-30	1 6 0 0 0 0 1 1 1 0 10 me: 2 me:	0 1 5 11 1 1 6 6 0 0 4 5 5 6 0 0 25 35 15-48 8-18	2 3 2 2 0 0 2 2 2 2 18 54.3% 44.4% 70.0%	15 8 16 27 4 0 0 5	2 1 4 3 1 1 0 1 1 13	2 3 4 1 2 0 0 1	0 4 0 0 0 0 0 1 0	2 2 1 1 1 1 1 0 0 8	32 26 23 32 22 14 27 200 Deadlas
03 01 23 02 24 33 45 Offici Tech	EZELI, Festus c TINSLEY, Frad g JENIORIS, John G JENIORIS, John G JOHNSON, Kedren PARKER, Dai-John TOHENGANO, Steve ODOM, Rod Team Tofalis Tofalis	6-13 2-3 5-6 7-12 2-5 0-0 0-1 2-4 25-46 dd half: 1-1 dd h	2-5 0-0 2-2 3-8 0-1 0-0 0-0 1-2 8-18 8-18 8-25 5-21 71	1-4 4-6 4-4 10-13 0-1 0-0 0-0 0-0 21-30	1 6 0 0 0 0 1 1 1 0 10 me: 2 me:	0 1 5 11 1 1 6 6 0 0 0 0 4 5 5 6 0 0 25 35	2 3 2 2 0 0 2 2 2 18 54.3%	15 8 16 27 4 0 0 5	2 1 4 3 1 1 0 1	2 3 4 1 2 0 0 1 1	0 4 0 0 0 0 0 1 0	2 2 1 1 1 1 1 0 0 0	De

ALBUQUERQUE - It didn't take any deep thinking to guess how this one might go.

Last FG - HARV 2nd-00:15, VANDY 2nd-05:36. Langest lead - HARV by 3 1st-05:28, VANDY by 18 2nd-07.

Except for a late, desperate rally, the Ivy League's best had trouble hanging with the only private school in the Southeastern Conference.

John Jenkins made all six of his late free throws and scored 27 points Thursday to help Vanderbilt hold off Harvard 79-70 in an East Regional game, otherwise known as "The Brain Bowl."

Vanderbilt's senior-heavy group won its NCAA opener after the Commodores went winless in the tournament in 2008, '10 and '11 despite being seeded 4th, 4th and 5th. The Commodores (25-10) were a '5' for this one, as well, but came in with a victory over top-ranked Kentucky last weekend and armed with plenty of lessons from past failures.

They built an 18-point lead early in the second half and saw No. 12 Harvard (26-5) trim it to five with 1:51 to go. But the Commodores went 8 for 9 from the line from there and won despite not making a field goal over the final 5:22.

On Saturday, Vanderbilt faces Wisconsin, a 73-49 winner over Montana, earlier at The Pit. The Commodores have made it out of the first weekend only twice in their history.

Jeffery Taylor, who won a state title with Hobbs High School here at The Pit, finished with 15 points for Vandy while another senior, Festus Ezeli, grabbed 11 rebounds, blocked four shots and altered many more.

This was a sweet win for Vanderbilt, considering its tournament history. The Commodores had lost to Richmond, Murray State and Siena over the last four years -- becoming the punch line for a veritable who's who of first-round bracket busters.

Jenkins, a junior, could have gone to the NBA last year but decided to stick it out, along with four seniors in the starting lineup.

They are, to put it one way, the anti-Kentucky. Stallings takes as much pride in the number of degrees he manufactures as the number of wins. This year at Vanderbilt, he's proving you can produce both. Notes

Vanderbilt moved to 10-13 all-time in the NCAA Tournament, while Coach Stallings moved to 6-7 all-time. Stallings is 5-5 in six appearances as Commodore mentor

Game 36 • Mar. 17, 2012															
Vanderbilt													57		
vs. Wisconsin												60			
Albuquerque, N.M. (The Pit)															
Vanderbilt 57 • 25-11															
	Player		Total FG-FGA	3-Ptr FG-FGA	FT-FTA		Def		PF	TP	А	то	Bik	Sti	Min
05	GOULBOURNE, Lance	f	2-3	0-0	3-4	3	8	11	2	7	2	1	0	- 1	28
22	TCHIENGANG, Steve	f	1-1	0-0	0-0	- 1	- 1	2	2	9	- 1	3	- 1	0	13
44	TAYLOR, Jeffery	f	4-12	1-5	0-0	0	- 1	- 1	3	9	0	3	- 1	0	30

01	TINSLEY, Brad	9		2-4	0-0	0	2	2	- 4	10	- 1	3	0	0	23
23	JENKINS, John	g		2-9	5-6	0	2	2	2	13	2	1	0	1	33
02	JOHNSON, Kedren		0-2	0-0	0-0	0		- 1	0	0	- 1	1	0	1	18
03	EZELI, Festus		5-7	0-0	4-6	3	8	11	1	14	0	2	- 1	1	27
24	PARKER, Dai-Jon		1-2	0-1	0-0	0	1	- 1	0	2	1	0	0	0	15
45	ODOM, Rod		0-0	0-0	0-0	0	- 1	- 1	3	0	0	0	0	0	13
	Team					2	- 1	3							
_	Totals		20-46	5-19	12-16	9	26	35	17	57	8	12	3	4	200
	FG % 1st Half: 9-23 3	9.1% 2	nd helf: 1	1-23 47.1	8% Ga	me: 3	20-46	4	3.5%						Deadball
				2-8 25.1			5-19		3.3%						Rebounds
	FT % 1st Half: 10-12 8	3.3% 2	nd half:	2-4 50.1	0% Ga	me:	12-16	7	5.0%						1
wi	sconsin 60 • 26-9														
••••	20013111 00 - 20-3		Total	3.Ptr		Rel	boun	1s							
**	Player		FG-FGA	FG-FGA	FT-FTA		Def		PF	TP	Α	то	Blk	Stl	Min
05	Evans, Rvan	f	4-7	1.3	2-5	1	4	- 5	3	11	4	3	- 1	- 1	31
31	Bruesewitz, Mike	f	4-6	2-3	0-0	1	2	3	3	10	2	1	0	3	26
40	Berggren, Jared		5-12	1-6	1-1	3	3	6	2	12	2	2	0	0	32
11	Taylor, Jordan	g	5-15	3-10	1-1	0	2	2	1	14	3	2	0	0	39
21	Gasser, Josh	ă		0-1	0-1	2	- 1	3	3	2	0	0	0	0	24
01	Brust, Ben		4-8	3-5	0-0	1	3	4	0	11	0	0	0	0	19
33	Wilson, Rob		0-3	0-3	0-0	0	2	2	2	0	2	0	0	0	23
44	Kaminsky, Frank		0-2	0-2	0-0	0	2	2	2	0	0	0	0	0	6
	Team					2	- 1	3							
	Totals		23-55	10-33	4-8	10	20	30	16	60	13	8	-1	4	200
	FG % 1st Half: 13-27 4	8.1% 2	nd helf: 1	0-28 35.	7% Ga	me: 3	23-55	4	1.8%						Deadball
				-19 31.			10-33		0.3%						Rebounds
	FT % 1st Half: 2-4 5	0.0% 2	nd half:	2-4 50.1	0% Ga	me:	4-8	5	3.0%						0
Office	ials: Leslie Jones, Don Dail	Anthony	Inntna												
	nical fouls: Vanderbilt-None														
Atter	ndance: 12128														
800	re by periods	fut	2nd 1	otal					le.	0		2nd			
	derbilt	31		57			Point		Paint	D	0 0	Chance			Bench
Wis	consin	32	28	60			WISC		24 22	8		14		į.	16
											-	-			

ALBUQUERQUE - The Badgers held the Southeastern Conference's two leading scorers in check Saturday night and Ryan Evans grabbed a crucial rebound with 2.1 seconds left to help Wisconsin fend off Vanderbilt 60-57 in the NCAA tournament.

The Badgers held John Jenkins (20.1) and Jeffery Taylor (16.3) to 13 and 9 points, respectively in advancing to face top-seeded Syracuse in the East Regional in Boston.

Jenkins got just one good look at the basket all night, and it came on a wide-open 3-pointer in the final seconds. With the Commodores trailing 59-57, Jenkins created some space between him and Jarred Berggren, but like so many of his other shots on this night, it was long.

Evans grabbed the rebound among a mash pit of bodies pushing and shoving underneath the basket, corralling the ball and drawing the foul with 2.1 seconds left.

Vanderbilt coach Kevin Stallings desperately wanted a whistle on the Badgers but didn't get it.

Berggren would get another chance to come up hig for the Badgers and he did

Evans sank the first free throw but after a Vandy timeout, he missed the second and the Commodores called another timeout with 1.3 seconds left to set up the full-court play for a chance to send it to overtime.

Berggren got his right hand on Lance Goulbourne's overhand heave, however, and the Badgers, celebrated a return trip to the Round of 16, where they lost last year to Butler

The fourth-seeded Badgers (26-9) were led by Jordan Taylor's 14 points and also got 12 from Berggren, 11 from Evans and reserve Ben Brust and 10 from Mike Bruesewitz.

Notes

★ Vanderbilt moved to 10-14 all-time in the NCAA Tournament, while Coach Stallings moved to 6-8 all-time. Stallings is 5-6 in six appearances as Commodore mentor.



11-12 SEC STAND

	SEC	Pct.	Home	Away	ALL	Pct.	Home	Away	Neutral	Streak	Postseason
Kentucky&%	16-0	1.000	8-0	8-0	38-2	.950	18-0	8-1	12-1	W6	NCAA Champion
Tennessee	10-6	.625	7-1	3-5	19-15	.559	15-4	3-8	1-3	L1	NIT 2nd Rd
Vanderbilt [^]	10-6	.625	6-2	4-4	25-11	.694	13-5	6-5	6-1	L1	NCAA 3rd Rd
Florida	10-6	.625	6-2	4-4	26-11	.703	14-2	4-7	8-2	L1	NCAA Reg Finals
Alabama	9-7	.563	6-2	3-5	21-12	.636	13-3	4-7	4-2	L2	NCAA 2nd Rd
Miss. State	8-8	.500	6-2	3-5	21-12	.636	15-4	3-6	3-2	L2	NIT 1st Rd
Ole Miss	8-8	.500	6-2	2-6	20-14	.588	12-3	4-8	4-3	L2	NIT 1st Rd
LSU	7-9	.438	6-2	1-7	18-15	.545	11-4	4-9	3-2	L2	NIT 1st Rd
Arkansas	6-10	.375	5-3	1-7	18-14	.563	17-4	1-9	0-1	L3	-
Auburn	5-11	.313	5-3	0-8	15-16	.484	14-3	1-10	0-3	L1	-
Georgia	5-11	.313	4-4	1-7	15-17	.469	11-6	2-9	2-2	L1	-
South Carolina	2-14	.125	2-6	8-0	10-21	.323	9-9	1-9	0-3	L6	-

[&]amp; - SEC Champion; ^ - SEC Tournament Champion; % - NCAA Champion

NCAA Tournament Results Second Round

South Regional • Louisville, Ky.

M15 (1) Kentucky 81, (16) Western Kentucky 66 [TBS] East Regional • Albuquerque, N.M.

M15 (5) Vanderbilt 70, (12) Harvard 70 [TNT] West Regional • Omaha, Neb.

M16 (7) Florida 71, (10) Virginia 45 [TNT] Midwest Regional • Greensboro, N.C.

M16 (8) Creighton 58, (9) Alabama 57 [TBS]

Third Round

South Regional • Louisville, Ky.

M17 (1) Kentucky 87, (8) Iowa State 71 [CBS] East Regional • Albuquerque, N.M.

M17 (4) Wisconsin 60, (5) Vanderbilt 57 [TNT] West Regional • Omaha, Neb.

M18 (7) Florida 84, (15) Norfolk State 50 [TNT]

Regional Semifinals

West Region • Phoenix, Ariz.

M22 (7) Florida 68, (3) Marquette 58 [TBS] South Region • Atlanta, Ga.

M23 (1) Kentucky 102, (4) Indiana 90 [CBS]

Regional Finals

West Region • Phoenix, Ariz.

M24 (4) Louisville 72, (7) Florida 68 [CBS]

South Region • Atlanta, Ga.

M25 (1) Kentucky 82, (3) Baylor 70 [CBS]

National Semifinals

Mercedes-Benz Superdome • New Orleans, La.

M31 (1) Kentucky 69, (4) Louisville 61 [CBS]

National Finals

Mercedes-Benz Superdome • New Orleans, La.

A2 (1) Kentucky 67, (2) Kansas 59 [CBS]

NIT Results

First Round

M13 at (1) Tennessee 65, (8) Savannah State 51 [ESPNU]

M13 (5) UMass 101, at (4) Miss. State 96 2ot [ESPN2]

M13 at (3) Oregon 96, (6) LSU 76 [ESPN]

M14 (7) Illinois State 96, at (2) Ole Miss 93 ot [ESPNU]

Second Round

M19 (4) MTSU 71, at (1) Tennessee 64 [ESPN]

SEC Tournament Results

New Orleans Arena, New Orleans, La.

First Round

(8) LSU 70, (9) Arkansas 54 [SEC Network]

M8 (5) Alabama 63, (12) South Carolina 57 [SEC Network]

(7) Ole Miss 68, (10) Auburn 54 [SEC Network] M8

(11) Georgia 71, (6) Mississippi State 61 [SEC Network] M8

Second Round

(1) Kentucky 60, (8) LSU 51 [SEC Network]

(4) Florida 66, (5) Alabama 63 [SEC Network]

(7) Ole Miss 77, (2) Tennessee 72 ot [SEC Network] M9

M9 (3) Vanderbilt 63, (11) Georgia 41 [SEC Network]

M10 (1) Kentucky 74, (4) Florida 71 [ABC]

M10 (3) Vanderbilt 65, (7) Ole Miss 53 [ABC]

Championship

M11 (3) Vanderbilt 71, (1) Kentucky 64 [ABC]

SEC POSTSEASON HONORS

First Team All-SEC

Bradley Beal, Florida (C) Kenny Boynton, Florida (C) Anthony Davis, Kentucky (C) Michael Kidd-Gilchrist, Kentucky (C, AP)

Dee Bost, Mississippi State (C, AP) Arnett Moultrie, Mississippi State (C, AP) John Jenkins, Vanderbilt (C, AP)

Jeffery Taylor, Vanderbilt (C)

Second-Team All-SEC

Kenny Boynton, Florida (AP)

Jeffery Taylor, Vanderbilt (AP)

Bradley Beal, Florida (AP) JaMychal Green, Alabama (C, AP)

^Trevor Releford, Alabama (C) BJ Young, Arkansas (C)

Erving Walker, Florida (C)

Terrence Jones, Kentucky (C. AP) Doron Lamb, Kentucky (C)

Justin Hamilton, LSU (C) ^Terrance Henry, Ole Miss (C)

Jeronne Maymon, Tennessee (C, AP)

SEC Honorable Mention (AP Poll Only)

Kentavious Caldwell-Pope, Georgia Murphy Holloway, Mississippi Doron Lamb, Kentucky Trevor Releford, Alabama Erving Walker, Florida

B.J. Young, Arkansas

SEC All-Freshman Team (Coaches Poll Only)

BJ Young, Arkansas

Bradley Beal, Florida Kentavious Caldwell-Pope, Georgia

Anthony Davis, Kentucky

Michael Kidd-Gilchrist, Kentucky

Anthony Hickey, LSU

Rodney Hood, Mississippi State

Jarnell Stokes, Tennessee

SEC All-Defensive Team (Coaches Poll Only)

Anthony Davis, Kentucky Michael Kidd-Gilchrist, Kentucky Reginald Buckner, Ole Miss Damontre Harris, South Carolina

Jeffery Taylor, Vanderbilt

SEC Coach of the Year John Calipari, Kentucky (C, AP)

SEC Player of the Year

Anthony Davis, Kentucky (C, AP)

SEC Scholar-Athlete of the Year (Coaches Poll Only)

Patric Young, Florida

SEC Freshman of the Year (Coaches Poll Only)

Anthony Davis, Kentucky

SEC Newcomer of the Year (AP Poll Only)

Anthony Davis, Kentucky

SEC Sixth Man of the Year (Coaches Poll Only)

Darius Miller, Kentucky

SEC Defensive Player of the Year (Coaches Poll Only)

Anthony Davis, Kentucky

(C) - SEC Coaches Poll; (AP) - Associated Press Poll;

*- Denotes unanimous vote; All ties when voting are not broken.