




2011 TEAM STATISTICS

TEAM STATISTICS

ILAM SIAHSHOS		_
	<u>Vanderbilt</u>	<u>Opponents</u>
SCORING	323	250
Points Per Game	26.9	20.8
FIRST DOWNS	209	214
Rushing	115	88
Passing	77	109
Penalty	17	17
RUSHING YARDAGE	2011	1476
Yards gained rushing	2399	1869
Yards lost rushing	388	393
Rushing Attempts	461	429
Average Per Rush	4.4	3.4
Average Per Game	167.6	123.0
TDs Rushing	24	10
PASSING YARDAGE	2102	2419
Comp-Att-Int	167-312-16	204-369-17
Average Per Pass	6.7	6.6
Average Per Catch	12.6	11.9
Average Per Game	175.2	201.6
TDs Passing	14	15
TOTAL OFFENSE	4113	3895
Total Plays	773	798
Average Per Play	5.3	4.9
Average Per Game	342.8	324.6
KICK RETURNS: #-Yards	48-1082	51-943
PUNT RETURNS: #-Yards	24-149	21-90
INT RETURNS: #-Yards	17-395	16-292
KICK RETURN AVERAGE	22.5	18.5
PUNT RETURN AVERAGE	6.2	4.3
INT RETURN AVERAGE	23.2	18.2
FUMBLES-LOST	19-9	30-10
PENALTIES-Yards	75-614	74-616
Average Per Game	73-014 51.2	51.3
PUNTS-Yards	60-2499	59-2346
	41.7	39.8
Average Per Punt Net punt average		35.0 35.9
TIME OF POSSESSION/Ga	38.8	
		30:03
3RD-DOWN Conversions 3rd-Down Pct	57/165 35%	67/179
		37%
4TH-DOWN Conversions 4th-Down Pct	14/18 700/	9/22
	78%	41%
SACKS BY-Yards	24-157	25-189
MISC YARDS	-86	0
TOUCHDOWNS SCORED	43	31
FIELD GOALS-ATTEMPTS	7-13	11-16
ON-SIDE KICKS	0-1	0-1
RED-ZONE SCORES	(30-40) 75%	(21-26) 81%
RED-ZONE TOUCHDOWNS		(16-26) 62%
PAT-ATTEMPTS	(42-43) 98%	(23-25) 92%
ATTENDANCE	230112	388367
Games/Avg Per Game	7/32873	5/77673



Quarterback Jordan Rodgers

SCORE (QUARTER)	<u>1st</u>	2 ND	3rd	4 TH	OT	TOTAL
VANDERBILT	57	111	75	80	0	323
O PPONENTS	30	86	68	60	6	250

2011 Game Results

DATE	OPPONENT	W/L,Score	OVERALL	CONF.	Тіме	Attn.
9/3	Elon	W, 45-24	1-0-0	0-0-0	3:00	27,599
9/10	UConn	W, 24-21	2-0-0	0-0-0	3:11	32,119
9/17	Ole Miss	W, 30-7	3-0-0	1-0-0	3:21	34,579
9/24	at South Carolina	L, 3-21	3-1-0	1-1-0	3:19	77,015
10/8	at Alabama	L, 0-34	3-2-0	1-2-0	2:59	101,821
10/15	Georgia	L, 28-33	3-3-0	1-3-0	3:34	36,640
10/22	Army	W, 44-21	4-3-0	1-3-0	3:15	32,210
10/29	Arkansas	L, 28-31	4-4-0	1-4-0	3:24	33,247
11/5	at Florida	L, 21-26	4-5-0	1-5-0	3:16	90,144
11/12	Kentucky	W, 38-8	5-5-0	2-5-0	3:08	33,718
11/19	at Tennessee	L, 21-27 (OT)	5-6-0	2-6-0	3:21	91,367
11/26	at Wake Forest	W, 41-7	6-6-0	2-6-0	3:12	28,020



2011 TEAM STATISTICS



INDIVIDUAL OFFENSIVE LEADERS

Passing	<u>GP</u>	Eff.	ATT-COMP-INT	Рст	YARDS	TD	Long	Avg/G
Jordan Rodgers	12	119.57	104-202-9	51.5	1498	9	73	124.8
Larry Smith	9	103.25	60-104-5	57.7	526	4	45	58.4
Zac Stacy	12	98.24	2-5-2	40.0	43	1	43	3.6
Ryan Fowler	7	394.00	1-1-0	100.0	35	0	35	5.0
VU Totals	12	114.67	167-312-16	53.5	2102	14	73	175.2
Opponents	12	114.55	204-369-17	55.3	2419	15	75	201.6

Rushing	GP	Атт	GAIN	Loss	NET	Avg	TD	Long	Avg/G
Zac Stacy	12	183	1203	67	1136	6.2	13	77	94.7
Jordan Rodgers	12	108	505	118	387	3.6	4	40	32.2
Jerron Seymour	12	81	293	30	263	3.2	4	40	21.9
Micah Powell	12	20	71	6	65	3.2	0	11	5.4
Jonathan Krause	12	12	68	6	62	5.2	0	24	5.2
Casey Hayward	12	5	60	0	60	12.0	0	29	5.0
Wesley Tate	12	3	29	3	26	8.7	1	23	2.2
Fitz Lassing	12	1	25	0	25	25.0	0	25	2.1
Chris Boyd	12	2	19	0	19	9.5	0	11	1.6
Udom Umoh	12	1	1	0	1	1.0	0	1	0.1
Larry Smith	9	37	125	125	0	0.0	2	19	0.0
TEAM	8	8	0	33	-33	-4.1	0	0	-4.1
VU Totals	12	461	2399	388	2011	4.4	24	77	167.6
Opponents	12	429	1869	393	1476	3.4	10	57	123.0

Receiving	GP	No.	YARDS	Avg	TD	Long	Avg/G
Jordan Matthews	12	37	722	19.5	5	49	60.2
Chris Boyd	12	29	404	13.9	7	43	33.7
Jonathan Krause	12	23	171	7.4	0	41	14.2
Wesley Tate	12	21	175	8.3	0	33	14.6
Zac Stacy	12	18	95	5.3	0	44	7.9
Brandon Barden	10	13	223	17.2	1	73	22.3
Jerron Seymour	12	9	108	12.0	0	33	9.0
Fitz Lassing	12	5	54	10.8	1	15	4.5
John Cole	3	4	59	14.8	0	31	19.7
Austin Monahan	12	3	40	13.3	0	23	3.3
Udom Umoh	12	3	16	5.3	0	9	1.3
Andrew East	12	1	35	35.0	0	35	2.9
Jordan Rodgers	12	1	0	0.0	0	0	0.0
VU Totals	12	167	2102	12.6	14	73	175.2
Opponents	12	204	2419	11.9	15	75	201.6

TOTAL OFFENSE	GP	PLAYS	Rush	Pass	Total	Avg/G
Jordan Rodgers	12	310	387	1498	1885	157.1
Zac Stacy	12	188	1136	43	1179	98.2
Larry Smith	9	141	0	526	526	58.4
Jerron Seymour	12	81	263	0	263	21.9
Micah Powell	12	20	65	0	65	5.4
Jonathan Krause	12	12	62	0	62	5.2
Casey Hayward	12	5	60	0	60	5.0
Ryan Fowler	7	1	0	35	35	5.0
Wesley Tate	12	3	26	0	26	2.2
Fitz Lassing	12	1	25	0	25	2.1
Chris Boyd	12	2	19	0	19	1.6
Udom Umoh	12	1	1	0	1	0.1
TEAM	8	8	-33	0	-33	-4. <u>1</u>
VU Totals	12	773	2011	2102	4113	342.8
Opponents	12	798	1476	2419	3895	324.6



Junior running back Zac Stacy



Sophomore wide receiver Jordan Matthews



2011 TEAM STATISTICS

ALL-PURPOSE	GP	Rush	Rec	PR	KOR	Ret	TOTAL	Avg
Zac Stacy	12	1136	95	0	0	0	1231	102.6
Jordan Matthews	12	0	722	0	0	0	722	60.2
Andre Hal	12	0	0	0	689	0	689	57.4
Chris Boyd	12	19	404	0	0	0	423	35.2
Jordan Rodgers	12	387	0	0	0	0	387	32.2
Jerron Seymour	12	263	108	0	0	0	371	30.9
Jonathan Krause	12	62	171	56	0	0	289	24.1
Brandon Barden	10	0	223	0	0	0	223	22.3
Steven Clarke	12	0	0	2	220	0	222	18.5
Wesley Tate	12	26	175	0	0	0	201	16.8
Casey Hayward	12	60	0	12	11	96	179	14.9
Eric Samuels	12	0	0	0	159	0	159	13.2
A. Barnes	12	0	0	0	0	128	128	10.7
Trey Wilson	12	0	0	0	0	109	109	9.1
John Cole	3	0	59	31	0	0	90	30.0
Fitz Lassing	12	25	54	0	0	0	79	6.6
Micah Powell	12	65	0	0	0	0	65	5.4
Austin Monahan	12	0	40	0	0	0	40	3.3
Andrew East	12	0	35	0	0	0	35	2.9
Udom Umoh	12	1	16	17	0	0	34	2.8
Javon Marshall	12	0	0	0	0	32	32	2.7
Kenny Ladler	12	0	0	31	0	0	31	2.6
Chris Marve	12	0	0	0	0	19	19	1.6
Sean Richardson	12	0	0	0	0	11	11	0.9
Marc Panu	11	0	0	0	3	0	3	0.3
TEAM	8	-33	0	0	0	0	-33	-4.1
VU Totals	12	2011	2102	149	1082	395	5739	478.2
Opponents	12	1476	2419	90	943	292	5220	435.0

		ı		- PATs		<u>—</u> І			
Scoring 1	D s	FGs	Kıck	Rush	REC	Pass	DXP	Saf	Pts
Zac Stacy	13	0-0	0-0	0-0	0	0-0	0	0	78
Chris Boyd	7	0-0	0-0	0-0	0	0-0	0	0	42
Carey Spear	0	4-7	26-27	0-0	0	0-0	0	0	38
Jordan Matthews	s 5	0-0	0-0	0-0	0	0-0	0	0	30
Ryan Fowler	0	3-6	16-16	0-0	0	0-0	0	0	25
Jordan Rodgers	4	0-0	0-0	0-0	0	0-0	0	0	24
Jerron Seymour	4	0-0	0-0	0-0	0	0-0	0	0	24
Larry Smith	2	0-0	0-0	0-0	0	0-0	0	0	12
Trey Wilson	2	0-0	0-0	0-0	0	0-0	0	0	12
Fitz Lassing	1	0-0	0-0	0-0	0	0-0	0	0	6
Andre Hal	1	0-0	0-0	0-0	0	0-0	0	0	6
Wesley Tate	1	0-0	0-0	0-0	0	0-0	0	0	6
Casey Hayward	1	0-0	0-0	0-0	0	0-0	0	0	6
Brandon Barden	1	0-0	0-0	0-0	0	0-0	0	0	6
A. Barnes	1	0-0	0-0	0-0	0	0-0	0	0	6
TEAM	0	0-0	0-0	0-0	0	0-0	0	1	2
VU Totals	43	7-13	42-43	0-0	0	0-0	0	1	323
Opponents	31	11-16	23-25	0-1	4	4-4	0	0	250

FIELD GOALS	FGM-FGA	%	1-29	30-39	40-49	50+	LG	BLK
Carey Spear	4-7	57.1	0-1	4-5	0-1	0-0	37	0
Ryan Fowler	3-6	50.0	0-0	3-5	0-1	0-0	33	1

Punting	No.	YDS	Avg	Long	ТВ	FC	I-20	BLK
Richard Kent	56	2381	42.5	67	4	10	19	1
Ryan Fowler	3	92	30.7	38	0	1	1	0
Jordan Rodgers	1	26	26.0	26	0	0	1	0
TEAM	0	0	0.0	0	0	0	0	1
VU Totals	60	2499	41.7	67	4	11	21	2
Opponents	59	2346	39.8	65	4	14	17	1



Wide receiver Chris Boyd


KICKOFF RETURNS	No.	Yds	Avg	TD	Long
Andre Hal	29	689	23.8	1	96
Steven Clarke	10	220	22.0	0	33
Eric Samuels	7	159	22.7	0	35
Marc Panu	1	3	3.0	0	3
Casey Hayward	1	11	11.0	0	11
VU Totals	48	1082	22.5	1	96
Opponents	51	943	18.5	0	35

PUNT RETURNS	No.	YDS	Avg	TD	Long
Jonathan Krause	16	56	3.5	0	18
John Cole	5	31	6.2	0	13
Udom Umoh	1	17	17.0	0	0
Casey Hayward	1	12	12.0	0	12
Kenny Ladler	1	31	31.0	0	24
Steven Clarke	0	2	0.0	0	2
VU Totals	24	149	6.2	0	24
Opponents	21	90	4.3	1	16

FIELD GOAL SEQUENCE	VANDERBILT	OPPONENT
Elon	(33)	27
UConn	(31)	(25), (28)
Ole Miss	-	-
South Carolina	(33)	46
Alabama	47, 38	-
Georgia	- 50,(5	3),42,(28),(36),(44)
Army	(37)	-
Arkansas	27	(36), (50), (42)
Florida	32	49, (55), (40)
Kentucky	(32)	-
Tennessee	44, 34	-
Wake Forest	(33), (30)	-
Numbers in (parentheses) is	ndicate successful fiel	ld goals.

2011 DEFENSIVE STATISTICS









Defensive tackle Rob Lohr



Cornerback Trey Wilson

			Tackl	es		Sacks	Pass	Def		Fumb	oles	Blocked	
#	Name	Solo	Ast	Total	TFL/Yds	No-Yards	Int-Yds	BrUp	QBH	Rcv-Yds	FF	Kick	Saf
13	Chris Marve	45	39	84	7.0-19	1-6	1-19	3	4		1		
21	Sean Richardson	36	22	58	5.5-37	2-16	1-11	3	1				
19	Casey Hayward	40	14	54	6.5-9		5-96	9					
1	Kenny Ladler	35	15	50		•	1-0	3					
15	Archibald Barnes	31	18	49	4.0-30	2-12	2-128	4	2		3		
36	Chase Garnham	25	19	44	4.5-22	1-11		1	1		1		
31	Javon Marshall	32	10	42	0.5-1		2-32	4					
84	Rob Lohr	20	18	38	11.5-40	5-22		1		1-0	1		
8	Trey Wilson	23	6	29			3-109	7					
42	Tim Fugger	20	9	29	12.5-51	7-37		4	4	1-0	3		
90	Walker May	16	12	28	4.5-25	3-21			2	2-0			
28	Karl Butler	18	9	27				2	2	1-0			
98	Johnell Thomas	13	10	23	4.0-10	2-4			1				
58	Colt Nichter	11	11	22	1.0-4	1-3			1				
23	Andre Hal	17	4	21			1-0	1					
37	Al Owens	11	10	21	2.0-8				1				
22	Eric Samuels	16	5	21				1					
12	Steven Clarke	9	8	17	1.5-4	1-2		1		2-1	1		
47	DeAndre Jones	12	4	16	1.0-5				1	1-0	1		
29	Tristan Strong	13	3	16	0.5-1			2					
53	Vince Taylor	6	6	12	1.5-5					1-0			
74	T.J. Greenstone	4	7	11	4.0-27	2-23			1				
39	Carey Spear	8	2	10									
92	Kyle Woestmann	4	4	8							1		
97	Jared Morse	6	2	8	2.0-10			2					
4	Udom Umoh	4	4	8	1.0-21							1	
99	Thad McHaney	5	2	7	1.0-1				2				
16	Eddie Foster	5	2	7			1-0	1					
1D	Dexter Daniels	6		6							1		
20	Micah Powell	2	3	5									
38	Fitz Lassing	2	1	3									
34	Andrew East	2	1	3									
91	Barron Dixon	2	1	3							1		
24	Wesley Tate	1	1	2									
54	Taylor Loftley	1	1	2									
26	Reggie Ford	1	1	2									
18	Jerron Seymour	2		2						1-0			
94	Richard Kent	1		1									
96	Thomas Ryan	1		1									
	TEAM												1
	VU Totals	513	286	799	76-330	24-157	17-395	49	23	10-1	14	1	1
	Opponents	-	-	-	-	25-189	16-292	57	28	9-241	10	3	



OFFENSIVE IND. GAME SUMMARIES

Passing		
Att-Comp-Yds-TD-Int	Larry Smith	Jordan Rodgers
Elon	27-13-125-1-0	4-3-52-1-0
UConn	24-12-140-1-2	2-1-1-0-0
Ole Miss	20-13-103-0-0	0-0-0-0
at South Carolina	16-12-44-0-1	7-4-29-0-0
at Alabama	6-4-45-0-0	18-11-104-0-2
Georgia	10-5-24-0-2	19-4-47-0-1
Army	0-0-0-0	27-10-186-1-2
Arkansas	-	27-15-240-1-0
at Florida	-	28-19-297-2-0
Kentucky	0-0-0-0	22-12-207-2-1
at Tennessee	-	32-17-193-1-3
at Wake Forest	1-1-45-1-0	<u> 15-7-139-1-0</u>
TOTALS	104-60-526-4-5	202-104-1498-9-9



Quarterback
Larry Smith
started the first
six games before
being sidelined
by injury

						-		CO. H					
Rushing	#-Yds/TD	ELON	UCONN	MISS	SC	ALA	UGA	ARMY	ARK	UF	UK	UT	WF
Zac Stacy RB	183-1136/13	8-35/0	10-58/0	11-169/1	7-18/0	4-4/0	17-97/1		19-128/1		28-135/3	17-61/1	28-184/3
Jordan Rodgers QB	108-387/4	28/0	14/0	-	1-4/0	4-23/0	11-79/0				12-29/0	128/0	16-90/0
Jerron Seymour RB	81-263/4	4-15/0	8-70/1	16-60/1	7-14/0	4-0/0	5-21/1	10-27/1	2-4/0	5-6/0	10-6/0	5-23/0	5-17/0
Micah Powell RB	20-65/0	2-5/0	-	9-22/0	-	1-5/0	-	4-26/0	-	-	1-0/0	-	3-7/0
Jonathan Krause WR	12-62/0	1-6/0	3-29/0	3-12/0	-	2-6/0	-	13/0	-	1-8/0	1-4/0	-	-
Casey Hayward	5-60/0	1-23/0	-	1-5/0	-	-	1-29/0	-	1-0/0	-	-	-	1-3/0
Wesley Tate WR	3-26/1	1-23/1	-	-	-	-	-	-	-	13/0	-	1-6/0	-
Fitz Lassing TE	1-25/0	-	-	-	-	-	_	-	1-25/0	-	-	_	-
Chris Boyd WR	2-19/0	-	-	-	-	-	-	-	-	-	1-11/0	1-8/0	-
Udom Umoh WR	1-1/0	-	-	1-1/0	-	-	-	-	-	-	-	-	-
Larry Smith QB	37-0/2	4-34/1	1035/0	7-13/1	930/0	3-5/0	15/0	-	DNP	DNP	3-18/0	DNP	-
TEAM	833/0	11/0	-	11/0	12/0	12/0	122/0	DNP	11/0	DNP	DNP	DNP	24/0
Receiving	#-Yds/TD	ELON	UCONN	MISS	SC	ALA	UGA	ARMY	r ARK	UF	UK	UT	WF
Jordan Matthews WR	37-722/5	3-58/0	-	11/0	1-6/0	-	2-46/						2-79/1
Chris Boyd WR	29-404/7	2-41/2	2-46/1	3-18/0	-	-	1-23/0					6-66/1	3-18/0
Brandon Barden TE	13-223/1	2-25/0	1-10/0	DNP	DNP	2-34/0			-	4-51/0	-	-	2-80/1
Wesley Tate WR	21-175/0	-	1-2/0	4-26/0	2-8/0	3-46/0			3-14/0			2-21/0	-
Jonathan Krause WR	23-171/0	2-7/0	2-12/0	2-6/0	9-55/0	2-8/0				-	-	1-15/0	1-7/0
Jerron Seymour RB	9-108/0	2-22/0	2-1/0	1-33/0	1-7/0	3-45/0) -	-	-	-	-	-	-
Zac Stacy RB	18-95/0	21/0	-	2-17/0	210/0	34/0) -	3-51/0	2-9/0	-	2-17/0	-
John Cole WR	4-59/0	1-9/0	3-50/0	DNP	-	DNP	DNP	DNP	DNP	DNP	DNP	DNP	DNP
Fitz Lassing TE	5-54/1	1-15/1	1-14/0	1-7/0	1-7/0	1-11/0) -	-	-	-	-	-	-
Austin Monahan TE	3-40/0	-	-	-	-	-	-	1-9/0	-	1-8/0	1-23/0	-	-
Andrew East	1-35/0	-	-	-	-	-	1-35/0) -	-	-	-	-	-
Udom Umoh WR	3-16/0	1-1/0	1-6/0	-	-	1-9/0	-	-	-	-	-	-	-
Jordan Rodgers QB	1-0/0	-	-	-	-	-	-	-	-	-	1-0/0	-	-
Punt Returns	#-Yds	ELON	UCONN	MISS	s sc	ALA	UGA	ADMV	ARK	UF	UK	UT	WE
Jonathan Krause	# - rus 16-56	1-4	1-14	3-17	2-12	14	UGA -	ARMY 2-4	2-1	<u>ur</u> 1-2	13	<u> </u>	WF_ 1-1
Kenny Ladler	1-31	1-4	1-14	J-17 -	2-12	-	-	Z-4 -	1-24	1-2	13 -	1-0	-
John Cole	5-31	2-14	3-17	DNP	-	DNP	DNP	DNP	DNP	DNP	DNP	DNP	DNP
Udom Umoh	1-17	2-14	J-1 <i>1</i>	-	-	-	1-17	-	-	-		-	-
Casey Hayward	1-12	-	-	-	-	-	1-12	-	-	-	-	-	-
KICK RETURNS	#-Yds	ELON	UCONN	MISS	s sc	ALA	UGA	ARMY	ARK	UF	UK	UT	WF
Andre Hal	29-689	2-41	-	-	4-82	5-98	5-157	1-53	5-129	3-51	2-48	2-30	-
Steven Clarke	10-220	-	-	-	-	1-22	3-53	2-40	-	1-23	-	1-25	2-57
Eric Samuels	7-159	1-35	4-79	2-45	-	-	-	-	-	-	-	-	-
Casey Hayward	1-11	-	-	-	-	-	-	1-11	-	-	-	-	-
Marc Panu	1-3	-	DNP	-	-	-	-	-	-	1-3	-	-	-



DEFENSIVE IND. GAME SUMMARIES



TACKLES	SOLO-ASSISTEDTOTAL	ELON	UCONN	MISS	SC	ALA	UGA	ARMY	ARK	UF	UK	UT	WF
Chris Marve LB	45-39-84	6-6	5-2	2-2	6-3	3-5	3-3	7-4	1-3	4-0	3-3	2-6	3-2
Sean Richardson D	B 36-22-58	3-2	1-2	1-4	2-1	2-3	5-1	1-2	3-1	9-1	1-1	4-2	4-2
Casey Hayward DB	40-14-54	4-2	4-0	1-1	2-1	4-0	3-4	1-1	2-2	4-0	5-1	5-1	5-1
Kenny Ladler DB	35-15-50	1-1	3-0	2-2	4-3	0-1	4-1	3-2	4-1	9-2	3-0	1-2	1-0
A. Barnes LB	31-18-49	0-1	1-1	2-0	3-4	6-2	1-3	3-3	2-1	4-0	4-0	1-1	4-2
Chase Garnham LB	25-19-44	2-4	3-2	2-0	8-2	4-6	5-4	1-1	DNP	DNP	DNP	-	-
Javon Marshall DB	32-10-42	1-0	2-2	-	4-1	3-2	5-1	-	4-1	4-0	2-0	4-2	3-1
Rob Lohr DL	20-18-38	0-2	4-0	2-3	2-0	1-2	3-0	3-4	1-2	1-1	0-3	2-1	1-0
Tim Fugger DL	20-9-29	2-1	4-0	3-1	1-0	3-2	1-2	-	4-0	-	1-1	0-1	1-1
Trey Wilson DB	23-6-29	3-0	1-3	-	2-0	1-0	4-0	2-0	2-1	4-1	3-0	0-1	1-0
Walker May DL	16-12-28	2-1	1-3	3-1	1-1	1-1	1-2	2-1	1-0	1-0	1-2	1-0	1-0
Karl Butler DB	18-9-27	3-2	1-0	1-0	2-0	2-1	-	2-2	3-1	-	1-1	-	3-2
Johnell Thomas DL	13-10-23	2-2	0-2	1-1	-	0-1	2-0	3-3	1-1	3-0	-	1-0	-
Colt Nichter DL	11-11-22	2-1	2-1	0-1	1-2	2-3	_	0-1	0-1	2-0	1-0	1-1	_
Eric Samuels DB	16-5-21	1-1	1-0	0-1	-	1-0	-	2-1	5-0	1-0	1-1	1-0	3-1
Al Owens LB	11-10-21	1-0	DNP	-	1-0	2-2	1-3		1-1	1-2	0-1	2-0	2-1
Andre Hal DB	17-4-21	1-0	-	3-0	1-0	3-1	1-0	1-0	3-0	1-0	0-1	2-1	1-1
Steven Clarke DB	9-8-17	1-1	0-2	0-2	-	0-1	-	3-0	0-1	1-0	1-0	2-1	1-0
DeAndre Jones LB	12-4-16	3-1	-	2-0	_	2-2	_	-	1-0	-	1-0	-	3-1
Tristan Strong LB	13-3-16	2-1	3-0	6-2	2-0	DNP	DNP	DNP	DNP	DNP	DNP	DNP	DNP
Vince Taylor DL	6-6-12	DNP	-	0-1	0-2	1-1	1-1	1-0	2-0	1-1	-	-	-
T.J. Greenstone DL	4-7-11	-	1-1	0-1	0-2	0-1	DNP	DNP	DNP	DNP	1-0	1-1	- 1-1
Carey Spear	8-2-10		0-1	2-0	-	U-1 -	1-0	1-0	0-1	-	2-0	-	2-0
Udom Umoh	4-4-8	- 0-1	1-0	2-u 0-1	-	-	1-0	1-0	U-1 -	- 1-0	2-0 1-0	- 0-1	1-1
Jared Morse DL	6-2-8	1-0	0-2							1-0	1-0		
		0-1	0-2 1-0	- DNP	1-0	1-0 1-1	-	- 2-1	1-0 -		- 0-1	-	1-0
Kyle Woestmann Di					- 1.0		- 0.1			-		-	-
Thad McHaney DL	5-2-7	-	-	1-0	1-0	1-0	0-1	1-1	-	-	1-0	-	-
Eddie Foster DB	5-2-7	-	- DND	1-0	-	1-0	- DND	2-1	-	- DND	-	-	1-1
Dexter Daniels DL	6-0-6	1-0	DNP	DNP	-	2-0	DNP	-	DNP	DNP	1-0	1-0	1-0
Micah Powell	2-3-5	-	-	-	0-2	-	-	-	1-0	-	-	1-0	0-1
Barron Dixon DL	2-1-3	DNP	DNP	DNP	DNP	DNP	0-1	-	1-0	-	-	-	1-0
Fitz Lassing	2-1-3	-	-	-	0-1	-	1-0	1-0	-	-	-	-	-
Andrew East LB	2-1-3	-	-	1-0	0-1	-	-	-	1-0	-	-	-	-
Reggie Ford DB	1-1-2	0-1	DNP	DNP	DNP	DNP	-	DNP	DNP	DNP	-	DNP	1-0
Taylor Loftley DL	1-1-2	-	DNP	-	1-0	-	DNP	-	-	-	-	DNP	0-1
Austin Monahan	1-1-2	-	-	-	-	-	-	-	1-0	-	-	0-1	-
Jerron Seymour	2-0-2	-	-	-	-	1-0	-	-	-	-	-	-	1-0
Wesley Tate	1-1-2	-	-	-	-	-	1-1	-	-	-	-	-	-
Chris Boyd	1-0-1	-	1-0	-	-	-	-	-	-	-	-	-	-
Jonathan Krause	1-0-1	-	-	-	1-0	-	-	-	-	-	-	-	-
Thomas Ryan DL	1-0-1	1-0	DNP	DNP	DNP	DNP	DNP	DNP	DNP	DNP	DNP	DNP	DNP
Richard Kent	1-0-1	-	-	-	-	-	-	-	1-0	-	-	-	-
Interceptions/Re	TURNS <u>NoYds</u>	ELON	UCONN	MISS	SC	ALA	UGA	ARMY	ARK	UF	UK	UT	WF
Casey Hayward	5-96	1-22	1-50	-	2-24	-	1-0	-	-	-	-	-	-
Trey Wilson	3-109	1-21	-	2-82	-	-	-	-	-	-	-	-	-
Javon Marshall	2-32	-	1-32	1-0	-	-	-	-	-	-	-	-	-
A. Barnes	2-128	-	-	-	-	-	-	-	-	-	-	2-128	-
Sean Richardson	1-11	-	-	1-11	-	-	-	-	-	-	-	-	-
Andre Hal	1-0	-	-	-	1-0	-	-	-	-	-	-	-	-
Chris Marve	1-19	-	-	-	1-19	-	-	-	-	-	-	-	-
Kenny Ladler	1-0	-	1-0	-	-	-	-	-	-	-	-	-	-
Eddie Foster	1-0	-	-	1-0	-	-	-	-	-	-	-	-	-



IND. GAME SUMMARIES; 2011 STARTERS

FULLDLES FORCES /D	COVERED.											
FUMBLES FORCED/R	LCUVERED <u>F</u>			ONN MI		C ALA	UGA	ARMY	ARK	UF UK		<u>WF</u>
A. Barnes		3/0	1/0			/0 -	-	- 0/1	1/0	- 1/0	-	1/0
Tim Fugger		3/1	1/0				-	0/1	1/0		-	1/0
DeAndre Jones		1/1	-			- 1/0	-	-	0/1		-	-
Barron Dixon				NP DI		NP DNP	-	-	1/0		-	-
Kyle Woestmann		1/0		- DN			-	1/0	-		-	-
Chase Garnham		1/0		/0 -			-	-	DNP	DNP DNF	, -	-
Steven Clarke		1/2					-	- 4/0	-	1/1 0/1	-	-
Chris Marve		1/0			ı.		- DND	1/0	- DND		-	-
Dexter Daniels		1/0		NP DI		- 1/0	DNP	-	DNP	DNP -	-	-
Rob Lohr		1/1					-	1/1	-		-	- 0/1
Walker May		0/2	0/1				-	-	- 0/1		-	0/1
Jerron Seymour RB		0/1	-				-	- 0/1	0/1		-	-
Karl Butler		0/1	-	 /1			-	0/1	-		-	-
Vince Taylor		0/1	DNP 0	/1 -			-	-	-		-	-
Quarterback Saci	(S ua-a-to	TAL ELON	UCONN	MISS	SC	ALA	UGA	ARMY	ARK	UF UK	UT	WF
Tim Fugger DL	6-1-7		2-10	-	-	-	-	-	2-12	- 2-11		
Rob Lohr DL	4-1-5		1-1	1-1	_	1-7	-	1-4	1-9		_	-
Walker May DL	2-1-3		-	-	-	1-8	-	-	-	- 1-4	-	1-9
T.J. Greenstone DL	2-0-2		-	-	-	-	DNP	DNP	DNP [ONP 1-8	1-15	-
Sean Richardson DE			-	-	-	-	1-7	-		1-9 -	-	-
A. Barnes LB	2-0-2		-	-	-	-	-	1-4	-	- 1-8	-	-
Johnell Thomas DL	1-1-2		1-2	-	-	-	-	-	-		-	-
Chris Marve LB	1-0-1	-	-	-	-	-	-	1-6	-		_	-
Chase Garnham LB	1-0-1	-	1-11	-	-	-	-	-	DNP [ONP DNF	_	-
Steven Clarke DB	0-1-1	-	1-2	-	-	-	-	-	-		-	-
Colt Nichter DL	0-1-1	-	-	-	-	-		- 1	-3 -	-		-
Offensive Start	ERS <u>wr</u>	WR	WR/TE/	FB	TE	QB	RB	LT	LG	С	RG	RT
Elon	Umoh	Matthews	Barden (TE) Mo	nahan	Smith	Stacy	Seymour	Burrow	Johnson	Brown	Fischer
UConn			1 1 1	FR) Ra	arden	Smith	Stacy	Seymour	White	Johnson	Brown	Fischer
OL NA:	Boyd	Krause	Lassing			•	Otaby			0011110011		
Ole Miss	Boyd Matthews	Krause Tate	Krause (\		nston	Smith	Stacy	Seymour	White	Johnson	Brown	Fischer
ole Miss at So. Carolina	-		_	NR) Jol			-	Seymour Seymour	White White		Brown Brown	Fischer Fischer
	Matthews	Tate	Krause (\	NR) Jol FB) Mo	nston	Smith	Stacy			Johnson	_	
at So. Carolina	Matthews Matthews	Tate Umoh	Krause (\ Lassing (NR) Joh FB) Mo FB) Ba	nnston nahan	Smith Smith	Stacy Stacy	Seymour	White	Johnson Johnson	Brown	Fischer
at So. Carolina at Alabama	Matthews Matthews Matthews	Tate Umoh Krause	Krause (V Lassing (Lassing (NR) Jol FB) Mo FB) Ba NR) Ba	nnston nahan arden	Smith Smith Smith	Stacy Stacy Stacy	Seymour Johnson	White Seymour	Johnson Johnson Stewart	Brown Brown	Fischer Fischer
at So. Carolina at Alabama Georgia	Matthews Matthews Matthews Matthews	Tate Umoh Krause Tate	Krause (V Lassing (Lassing (Krause (V	NR) Joh FB) Mo FB) Ba NR) Ba (TE) Ba	nnston nahan arden arden	Smith Smith Smith Smith	Stacy Stacy Stacy Stacy	Seymour Johnson Johnson	White Seymour Seymour	Johnson Johnson Stewart Stewart	Brown Brown Brown	Fischer Fischer Fischer Fischer Fischer
at So. Carolina at Alabama Georgia Army	Matthews Matthews Matthews Matthews Matthews Boyd Boyd	Tate Umoh Krause Tate Boyd Krause Matthews	Krause (\ Lassing (Lassing (Krause (\ Monahan Lassing (Lassing	NR) Joh FB) Mo FB) Ba NR) Ba (TE) Ba FB) Mo (FB Ba	nnston nahan arden arden arden	Smith Smith Smith Smith Rodgers Rodgers	Stacy Stacy Stacy Stacy Stacy	Seymour Johnson Johnson Bridges Johnson Johnson	White Seymour Seymour Seymour	Johnson Johnson Stewart Stewart Johnson	Brown Brown Brown Brown	Fischer Fischer Fischer Fischer Fischer
at So. Carolina at Alabama Georgia Army Arkansas at Florida Kentucky	Matthews Matthews Matthews Matthews Matthews Boyd Boyd Boyd	Tate Umoh Krause Tate Boyd Krause Matthews Umoh	Krause (\\ Lassing (\) Lassing (\) Krause (\\ Monahan Lassing (\) Lassing Tate (\W	WR) Joh FB) Mo FB) Ba WR) Ba (TE) Ba FB) Mo (FB Ba (R) Ba	nnston nahan arden arden arden nahan arden	Smith Smith Smith Smith Rodgers Rodgers Rodgers Rodgers	Stacy Stacy Stacy Stacy Stacy Stacy	Seymour Johnson Johnson Bridges Johnson Johnson Bridges	White Seymour Seymour Seymour Seymour Seymour Johnson	Johnson Johnson Stewart Stewart Johnson Stewart Stewart Stewart	Brown Brown Brown Brown Brown Jelesky Jelesky	Fischer Fischer Fischer Fischer Fischer Fischer
at So. Carolina at Alabama Georgia Army Arkansas at Florida	Matthews Matthews Matthews Matthews Matthews Boyd Boyd	Tate Umoh Krause Tate Boyd Krause Matthews	Krause (\ Lassing (Lassing (Krause (\ Monahan Lassing (Lassing	WR) Joh FB) Mo FB) Ba WR) Ba (TE) Ba FB) Mo (FB Ba (R) Ba	nnston nahan arden arden arden nahan arden	Smith Smith Smith Smith Rodgers Rodgers	Stacy Stacy Stacy Stacy Stacy Stacy Stacy	Seymour Johnson Johnson Bridges Johnson Johnson	White Seymour Seymour Seymour Seymour Seymour	Johnson Johnson Stewart Stewart Johnson Stewart Stewart	Brown Brown Brown Brown Brown Jelesky	Fischer Fischer Fischer Fischer Fischer Fischer Fischer
at So. Carolina at Alabama Georgia Army Arkansas at Florida Kentucky	Matthews Matthews Matthews Matthews Matthews Boyd Boyd Boyd	Tate Umoh Krause Tate Boyd Krause Matthews Umoh	Krause (\\ Lassing (\) Lassing (\) Krause (\\ Monahan Lassing (\) Lassing Tate (\W	VR) Joh FB) Mo FB) Ba VR) Ba (TE) Ba FB) Mo (FB Ba (R) Ba (TE) Ba	nnston nahan arden arden arden nahan arden	Smith Smith Smith Smith Rodgers Rodgers Rodgers Rodgers	Stacy Stacy Stacy Stacy Stacy Stacy Stacy Stacy Stacy	Seymour Johnson Johnson Bridges Johnson Johnson Bridges	White Seymour Seymour Seymour Seymour Seymour Johnson	Johnson Johnson Stewart Stewart Johnson Stewart Stewart Stewart	Brown Brown Brown Brown Brown Jelesky Jelesky	Fischer Fischer Fischer Fischer Fischer Fischer
at So. Carolina at Alabama Georgia Army Arkansas at Florida Kentucky at Tennessee at Wake Forest	Matthews Matthews Matthews Matthews Boyd Boyd Boyd Boyd Boyd	Tate Umoh Krause Tate Boyd Krause Matthews Umoh Matthews Matthews	Krause (\) Lassing (Lassing (Krause (\) Monahan Lassing (Lassing (Tate (W Monahan Monahan	NR) Jol FB) Mo FB) Ba NR) Ba (TE) Ba FB) Mo (FB) Ba (TE) Ba (TE) Ba	nnston nahan arden arden nahan arden arden arden	Smith Smith Smith Smith Rodgers Rodgers Rodgers Rodgers Rodgers Rodgers	Stacy Stacy Stacy Stacy Stacy Stacy Stacy Stacy Stacy Stacy	Seymour Johnson Johnson Bridges Johnson Bridges Johnson Bridges	White Seymour Seymour Seymour Seymour Johnson Bridges Seymour	Johnson Johnson Stewart Johnson Stewart Stewart Stewart Stewart Johnson	Brown Brown Brown Brown Jelesky Jelesky Jelesky Jelesky	Fischer Fischer Fischer Fischer Fischer Fischer Fischer Fischer
at So. Carolina at Alabama Georgia Army Arkansas at Florida Kentucky at Tennessee at Wake Forest	Matthews Matthews Matthews Matthews Matthews Boyd Boyd Boyd Boyd Boyd Boyd	Tate Umoh Krause Tate Boyd Krause Matthews Umoh Matthews Matthews	Krause (V Lassing (Lassing (Krause (V Monahan Lassing (Lassing Tate (W Monahan Monahan	NR) Jol FB) Mo FB) Ba NR) Ba (TE) Ba FB) Mo (FB Ba (TE) Ba (TE) Ba	nnston nahan arden arden nahan arden arden arden arden	Smith Smith Smith Smith Rodgers Rodgers Rodgers Rodgers Rodgers Rodgers	Stacy Stacy Stacy Stacy Stacy Stacy Stacy Stacy Stacy	Seymour Johnson Johnson Bridges Johnson Bridges Johnson Bridges	White Seymour Seymour Seymour Seymour Johnson Bridges Seymour	Johnson Johnson Stewart Johnson Stewart Stewart Stewart Stewart Johnson	Brown Brown Brown Brown Jelesky Jelesky Jelesky Jelesky	Fischer Fischer Fischer Fischer Fischer Fischer Fischer Fischer
at So. Carolina at Alabama Georgia Army Arkansas at Florida Kentucky at Tennessee at Wake Forest DEFENSIVE STARTI	Matthews Matthews Matthews Matthews Matthews Boyd Boyd Boyd Boyd Boyd Boyd Boyd Boyd	Tate Umoh Krause Tate Boyd Krause Matthews Umoh Matthews Matthews Matthews Lobr	Krause (V Lassing (Lassing (Krause (V Monahan Lassing (Lassing Tate (W Monahan Monahan	NR) Jol FB) Mo FB) Ba NR) Ba (TE) Ba FB) Mo (FB Ba (TE) Ba (TE) Ba Thor	nnston nahan arden arden nahan arden arden arden arden	Smith Smith Smith Smith Rodgers Rodgers Rodgers Rodgers Rodgers Rodgers Rodgers Rodgers	Stacy Stacy Stacy Stacy Stacy Stacy Stacy Stacy Stacy Stacy MLB	Seymour Johnson Johnson Bridges Johnson Bridges Johnson Bridges	White Seymour Seymour Seymour Seymour Seymour Johnson Bridges Seymour CB Hayward	Johnson Johnson Stewart Stewart Johnson Stewart Stewart Stewart Stewart Stewart Johnson	Brown Brown Brown Brown Jelesky Jelesky Jelesky Jelesky Marshall	Fischer Fischer Fischer Fischer Fischer Fischer Fischer Fischer Fischer Wilson
at So. Carolina at Alabama Georgia Army Arkansas at Florida Kentucky at Tennessee at Wake Forest DEFENSIVE STARTI Elon UConn	Matthews Matthews Matthews Matthews Matthews Boyd Boyd Boyd Boyd Boyd Boyd Fugger Fugger	Tate Umoh Krause Tate Boyd Krause Matthews Umoh Matthews Matthews Matthews Lohr Lohr	Krause (V Lassing (Lassing (Krause (V Monahan Lassing (Lassing Tate (W Monahan Monahan	NR) Jol FB) Mo FB) Ba NR) Ba (TE) Ba FB) Mo (FB Ba (TE) Ba (TE) Ba (TE) Ba Thor	nnston nahan arden arden nahan arden arden arden arden arden arden	Smith Smith Smith Smith Rodgers Rodgers Rodgers Rodgers Rodgers Rodgers Rodgers Rodgers	Stacy Stacy Stacy Stacy Stacy Stacy Stacy Stacy Stacy Stacy MLB Marve	Seymour Johnson Johnson Bridges Johnson Bridges Johnson Bridges	White Seymour Seymour Seymour Seymour Seymour Johnson Bridges Seymour CB Hayward Hayward	Johnson Johnson Stewart Stewart Johnson Stewart Stewart Stewart Stewart Stewart Johnson SS Richardson Richardson	Brown Brown Brown Brown Jelesky Jelesky Jelesky Jelesky Marshall	Fischer Fischer Fischer Fischer Fischer Fischer Fischer Fischer Wilson Wilson
at So. Carolina at Alabama Georgia Army Arkansas at Florida Kentucky at Tennessee at Wake Forest DEFENSIVE STARTI Elon UConn Ole Miss	Matthews Matthews Matthews Matthews Matthews Boyd Boyd Boyd Boyd Boyd Fugger Fugger Fugger Fugger	Tate Umoh Krause Tate Boyd Krause Matthews Umoh Matthews Matthews Matthews Lohr Lohr Lohr	Krause (V Lassing (Lassing (Krause (V Monahan Lassing (Lassing Tate (W Monahan Monahan Nichter Nichter	NR) Jol FB) Mo FB) Ba NR) Ba (TE) Ba FB) Mo (FB Ba (TE) Ba (TE) Ba Thor Thor	nnston nahan arden arden nahan arden arden arden arden arden arden arden arden arden	Smith Smith Smith Smith Rodgers Rodgers Rodgers Rodgers Rodgers Rodgers Rodgers Rodgers Rodgers	Stacy Stacy Stacy Stacy Stacy Stacy Stacy Stacy Stacy Stacy MLB Marve Marve	Seymour Johnson Johnson Bridges Johnson Bridges Johnson Bridges Johnson Bridges Strong Strong Strong	White Seymour Seymour Seymour Seymour Johnson Bridges Seymour CB Hayward Hayward Hayward	Johnson Johnson Stewart Stewart Johnson Stewart Stewart Stewart Stewart Johnson SS Richardson Richardson	Brown Brown Brown Brown Jelesky Jelesky Jelesky Jelesky Marshall Ladler	Fischer Fischer Fischer Fischer Fischer Fischer Fischer Fischer Wilson Wilson
at So. Carolina at Alabama Georgia Army Arkansas at Florida Kentucky at Tennessee at Wake Forest DEFENSIVE STARTI Elon UConn Ole Miss at So. Carolina	Matthews Matthews Matthews Matthews Boyd Boyd Boyd Boyd Boyd Boyd Fugger Fugger Fugger Fugger Fugger	Tate Umoh Krause Tate Boyd Krause Matthews Umoh Matthews Matthews Matthews Lohr Lohr Lohr Lohr	Krause (V Lassing (Lassing (Krause (V Monahan Lassing (Lassing Tate (W Monahan Monahan Nichter Nichter Nichter	NR) Jol FB) Mo FB) Ba NR) Ba (TE) Ba (FB) Mo (FB Ba (TE) Ba (TE) Ba Thor Thor Thor Ma	nnston nahan arden arden nahan arden	Smith Smith Smith Smith Rodgers	Stacy MLB Marve Marve Marve Marve Marve	Seymour Johnson Johnson Bridges Johnson Bridges Johnson Bridges Johnson Bridges Strong Strong Strong Strong Strong	White Seymour Seymour Seymour Seymour Johnson Bridges Seymour CB Hayward Hayward Hayward Hayward Hayward	Johnson Johnson Stewart Stewart Johnson Stewart Stewart Stewart Stewart Johnson SS Richardson Richardson Richardson	Brown Brown Brown Brown Jelesky Jelesky Jelesky Jelesky Jelesky Lelesky Jelesky Jelesky	Fischer Fischer Fischer Fischer Fischer Fischer Fischer Fischer Wilson Wilson Wilson
at So. Carolina at Alabama Georgia Army Arkansas at Florida Kentucky at Tennessee at Wake Forest DEFENSIVE STARTI Elon UConn Ole Miss at So. Carolina at Alabama	Matthews Matthews Matthews Matthews Boyd Boyd Boyd Boyd Boyd Boyd Fugger Fugger Fugger Fugger Fugger Fugger Fugger	Tate Umoh Krause Tate Boyd Krause Matthews Umoh Matthews Matthews Matthews Lohr Lohr Lohr Lohr Lohr	Krause (V Lassing (Lassing (Krause (V Monahan Lassing (Lassing Tate (W Monahan Monahan DT Nichter Nichter Nichter Nichter Nichter	NR) Jol FB) Mo FB) Ba NR) Ba (TE) Ba (FB) Mo (FB Ba (TE) Ba (TE) Ba Thor Thor Thor Thor	nnston nahan arden arden nahan arden	Smith Smith Smith Smith Rodgers	Stacy Marve Marve Marve Marve Marve Marve Marve	Seymour Johnson Johnson Bridges Johnson Bridges Johnson Bridges OLB Strong Strong Strong Strong Barnes	White Seymour Seymour Seymour Seymour Johnson Bridges Seymour CB Hayward Hayward Hayward Hayward Hayward Hayward Hayward	Johnson Johnson Stewart Stewart Johnson Stewart Stewart Stewart Stewart Stewart Johnson SS Richardson Richardson Richardson Richardson Richardson Richardson	Brown Brown Brown Brown Jelesky Jelesky Jelesky Jelesky Jelesky Ladler Marshall Ladler Marshall Ladler	Fischer Fischer Fischer Fischer Fischer Fischer Fischer Fischer Wilson Wilson Wilson Wilson Wilson
at So. Carolina at Alabama Georgia Army Arkansas at Florida Kentucky at Tennessee at Wake Forest DEFENSIVE STARTI Elon UConn Ole Miss at So. Carolina at Alabama Georgia	Matthews Matthews Matthews Matthews Matthews Boyd Boyd Boyd Boyd Boyd Boyd Fugger	Tate Umoh Krause Tate Boyd Krause Matthews Umoh Matthews Matthews Matthews Lohr Lohr Lohr Lohr Lohr Lohr	Krause (V Lassing (Lassing (Monahan Lassing (Lassing (Monahan Monahan Monahan DT Nichter Nichter Nichter Nichter Nichter	NR) Jol FB) Mo FB) Ba NR) Ba (TE) Ba FB) Mo (FB Ba (TE) Ba (TE) Ba (TE) Ba Thor Thor Thor Thor Thor Thor	nnston nahan arden arden nahan arden	Smith Smith Smith Smith Rodgers	Stacy MLB Marve Marve Marve Marve Marve Marve Marve	Seymour Johnson Johnson Bridges Johnson Bridges Johnson Bridges OLB Strong Strong Strong Strong Barnes Barnes	White Seymour Seymour Seymour Seymour Johnson Bridges Seymour CB Hayward Hayward Hayward Hayward Hayward Hayward Hayward Hayward	Johnson Johnson Stewart Stewart Johnson Stewart Stewart Stewart Stewart Stewart Johnson SS Richardson Richardson Richardson Richardson Richardson Richardson Richardson	Brown Brown Brown Brown Jelesky Jelesky Jelesky Jelesky Jelesky Jelesky Lelesky Jelesky Jelesk	Fischer Fischer Fischer Fischer Fischer Fischer Fischer Fischer Wilson Wilson Wilson Wilson Wilson Wilson Wilson
at So. Carolina at Alabama Georgia Army Arkansas at Florida Kentucky at Tennessee at Wake Forest DEFENSIVE STARTI Elon UConn Ole Miss at So. Carolina at Alabama Georgia Army	Matthews Matthews Matthews Matthews Matthews Boyd Boyd Boyd Boyd Boyd Boyd Boyd Boyd	Tate Umoh Krause Tate Boyd Krause Matthews Umoh Matthews Matthews DT Lohr Lohr Lohr Lohr Lohr Lohr Lohr	Krause (V Lassing (Lassing (Monahan Lassing (Lassing (Lassing (Monahan Monahan Monahan DT Nichter	NR) Jol FB) Mo FB) Ba NR) Ba (TE) Ba FB) Mo (FB Ba (TE) Ba (TE) Ba (TE) Ba Thor Thor Thor Thor Thor Thor Thor Thor	nnston nahan arden arden nahan arden	Smith Smith Smith Smith Rodgers	Stacy MLB Marve Marve Marve Marve Marve Marve Marve	Seymour Johnson Johnson Bridges Johnson Bridges Johnson Bridges OLB Strong Strong Strong Strong Barnes Barnes Barnes	White Seymour Seymour Seymour Seymour Johnson Bridges Seymour CB Hayward	Johnson Johnson Stewart Stewart Johnson Stewart Stewart Stewart Stewart Stewart Johnson SS Richardson Richardson Richardson Richardson Richardson Richardson Richardson Richardson Richardson	Brown Brown Brown Brown Jelesky Jelesky Jelesky Jelesky Jelesky Lelesky Jelesky Jelesk	Fischer Fischer Fischer Fischer Fischer Fischer Fischer Wilson
at So. Carolina at Alabama Georgia Army Arkansas at Florida Kentucky at Tennessee at Wake Forest DEFENSIVE STARTI Elon UConn Ole Miss at So. Carolina at Alabama Georgia Army Arkansas	Matthews Matthews Matthews Matthews Matthews Boyd Boyd Boyd Boyd Boyd Boyd Boyd Boyd	Tate Umoh Krause Tate Boyd Krause Matthews Umoh Matthews Matthews DT Lohr Lohr Lohr Lohr Lohr Lohr Lohr Loh	Krause (V Lassing (Lassing (Monahan Lassing (Lassing (Lassing (Monahan Monahan Monahan DT Nichter	NR) Jol FB) Mo FB) Ba NR) Ba (TE) Ba (FB) Mo (FB Ba (TE) Ba (TE) Ba (TE) Ba Thor Thor Thor Thor Thor Thor Thor Ma Ma	nnston nahan arden arden nahan arden	Smith Smith Smith Smith Rodgers Rodger	Stacy MLB Marve Marve Marve Marve Marve Marve Marve Marve Marve	Seymour Johnson Bridges Johnson Bridges Johnson Bridges Johnson Bridges OLB Strong Strong Strong Strong Barnes Barnes Barnes Barnes	White Seymour Seymour Seymour Seymour Johnson Bridges Seymour CB Hayward	Johnson Johnson Stewart Stewart Johnson Stewart Stewart Stewart Stewart Stewart Johnson SS Richardson	Brown Brown Brown Brown Jelesky Jelesky Jelesky Jelesky Jelesky Lelesky Jelesky Jelesk	Fischer Fischer Fischer Fischer Fischer Fischer Fischer Wilson
at So. Carolina at Alabama Georgia Army Arkansas at Florida Kentucky at Tennessee at Wake Forest DEFENSIVE STARTI Elon UConn Ole Miss at So. Carolina at Alabama Georgia Army Arkansas at Florida	Matthews Matthews Matthews Matthews Matthews Boyd Boyd Boyd Boyd Boyd Boyd Boyd Boyd	Tate Umoh Krause Tate Boyd Krause Matthews Umoh Matthews Matthews Matthews Lohr Lohr Lohr Lohr Lohr Lohr Lohr Lohr	Krause (V Lassing (Lassing (Monahan Lassing (Lassing (Lassing (Lassing (Monahan Monahan Monahan DT Nichter	NR) Jol FB) Mo FB) Ba NR) Ba (TE) Ba (FB) Mo (FB Ba (TE) Ba (TE) Ba (TE) Ba Thor Thor Thor Thor Thor Thor Ma Ma Ma	nnston nahan arden arden nahan arden	Smith Smith Smith Smith Rodgers Rodger	Stacy MLB Marve	Seymour Johnson Bridges Johnson Bridges Johnson Bridges OLB Strong Strong Strong Strong Barnes Barnes Barnes Barnes	White Seymour Seymour Seymour Seymour Johnson Bridges Seymour CB Hayward	Johnson Johnson Stewart Stewart Johnson Stewart Stewart Stewart Stewart Stewart Stewart Johnson SS Richardson	Brown Brown Brown Brown Jelesky Jelesky Jelesky Jelesky Jelesky Jelesky Lelesky Jelesky Jelesk	Fischer Fischer Fischer Fischer Fischer Fischer Fischer Fischer Wilson
at So. Carolina at Alabama Georgia Army Arkansas at Florida Kentucky at Tennessee at Wake Forest DEFENSIVE STARTI Elon UConn Ole Miss at So. Carolina at Alabama Georgia Army Arkansas at Florida Kentucky	Matthews Matthews Matthews Matthews Matthews Boyd Boyd Boyd Boyd Boyd Boyd Boyd Boyd	Tate Umoh Krause Tate Boyd Krause Matthews Umoh Matthews Matthews DT Lohr Lohr Lohr Lohr Lohr Lohr Lohr Loh	Krause (\text{Vassing (} Lassing () Monahan Lassing () Lassing () Lassing () Tate () Monahan M	NR) Jol FB) Mo FB) Ba NR) Ba (TE) Ba (FB) Mo (FB Ba (TE) Ba (TE) Ba (TE) Ba Thor Thor Thor Thor Thor Ma Ma Ma e Ma	nnston nahan arden arden nahan arden	Smith Smith Smith Smith Rodgers OLB Garnham Garnham Garnham Garnham Garnham Garnham Owens Owens Owens	Stacy	Seymour Johnson Johnson Bridges Johnson Bridges Johnson Bridges OLB Strong Strong Strong Strong Barnes Barnes Barnes Barnes Barnes Barnes	White Seymour Seymour Seymour Seymour Seymour Johnson Bridges Seymour CB Hayward	Johnson Johnson Stewart Stewart Johnson Stewart Stewart Stewart Stewart Stewart Johnson SS Richardson	Brown Brown Brown Brown Brown Jelesky Jelesky Jelesky Jelesky Jelesky Jelesky Lelesky Jelesky	Fischer Fischer Fischer Fischer Fischer Fischer Fischer Fischer Wilson
at So. Carolina at Alabama Georgia Army Arkansas at Florida Kentucky at Tennessee at Wake Forest DEFENSIVE STARTI Elon UConn Ole Miss at So. Carolina at Alabama Georgia Army Arkansas at Florida	Matthews Matthews Matthews Matthews Matthews Boyd Boyd Boyd Boyd Boyd Boyd Boyd Boyd	Tate Umoh Krause Tate Boyd Krause Matthews Umoh Matthews Matthews Matthews Lohr Lohr Lohr Lohr Lohr Lohr Lohr Lohr	Krause (V Lassing (Lassing (Monahan Lassing (Lassing (Lassing (Lassing (Monahan Monahan Monahan DT Nichter	NR) Jol FB) Mo FB) Ba NR) Ba (TE) Ba (FB) Mo (FB Ba (TE) Ba (TE) Ba (TE) Ba Thor Thor Thor Thor Thor Thor Ma Ma Ma e Ma e Ma	nnston nahan arden arden nahan arden	Smith Smith Smith Smith Rodgers Rodger	Stacy Marve	Seymour Johnson Bridges Johnson Bridges Johnson Bridges Johnson Bridges OLB Strong Strong Strong Strong Barnes Barnes Barnes Barnes Barnes Barnes Barnes Barnes	White Seymour Seymour Seymour Seymour Johnson Bridges Seymour CB Hayward	Johnson Johnson Stewart Stewart Johnson Stewart Stewart Stewart Stewart Stewart Stewart Johnson SS Richardson	Brown Brown Brown Brown Jelesky Jelesky Jelesky Jelesky Jelesky Jelesky Lelesky Jelesky Jelesk	Fischer Fischer Fischer Fischer Fischer Fischer Fischer Fischer Wilson



2011 STAT COMPARISONS



Defensive back
Casey Hayward
led the Commodores
with five
interceptions
during the regular
season and has 13
picks in his career,
second-most in
school history



GAME-BY-GAME TEAM COMPARISONS (NOTE: GAME TOTALS ARE DISPLAYED IN THE FORMAT TEAM/OPPONENT FOR EACH CATEGORY)

	Score	1st Downs	Rushing	Passing	Rush Yds	Pass Yds	PLAYS-TOTAL YDS	RET. YDS	TURNOVERS
Elon	45-14	16/17	7/4	8/11	132/83	177/240	55-309/68-323	137/117	0/3
UConn	24-21	10/14	5/7	5/5	118/89	141/104	59-259/65-193	192/186	3/4
Ole Miss	30-7	19/13	13/7	4/6	281/85	106/149	71-387/62-234	155/91	3/5
at So. Carolina	3-21	5/17	3/7	1/8	4/131	73/236	48-77/72-367	148/110	3/4
at Alabama	0-34	8/24	0/9	8/14	47/153	149/266	43-190/76-419	116/44	2/0
Georgia	28-33	19/22	12/6	4/15	200/117	149/326	67-349/72-443	248/95	4/1
Army	44-21	25/15	18/11	5/1	344/270	186/18	81-530/57-288	108/185	2/3
Arkansas	28-31	19/22	9/5	10/16	222/72	240/316	70-462/69-388	154/237	3/2
at Florida	21-26	18/27	6/11	12/12	80/197	297/213	61-377/71-410	79/54	0/1
Kentucky	38-8	28/9	15/4	9/5	203/32	207/179	79-410/53-211	46/143	1/1
at Tennessee	21-27	17/17	8/6	8/10	90/101	193/189	68-283/63-290	191/164	4/2
at Wake Forest	41-7	24/17	19/11	3/6	297/146	184/183	71-481/70-329	58/140	0/1
Totals	323-250	209/214	115/88	77/109	2011/1476	2102/2419	773-4113/798-3895	1627/1566	25/27

GAME-BY-GAME TEAM COMPARISONS (Note: Game totals are displayed in the format TEAM/OPPONENT for each category)

		•						,	
	3rd Down	4th Down	TIME POSS	Margin	YDS/RUSH	YDS/PASS	YDS/PLAY	PUNTING	PENALTY YDS
Elon	4-13/5-16	3-3/1-1	24:30/35:30	-11:00	5.5/2.2	5.7/7.7	5.6/4.8	5-42.8/6-33.8	4-30/7-34
UConn	2-16/3-15	0-0/0/1	28:24/31:36	-3:12	3.7/2.5	5.2/3.6	4.4/3.0	8-40.6/7-40.9	11-81/5-40
Ole Miss	4-12/4-14	0-2/1-2	31:46/28:14	3:32	5.7/2.7	4.8/5.0	5.5/3.8	4-51.8/6-44.5	7-40/6-51
at So. Carolina	1-14/10-19	1-1/0-2	25:52/34:08	-8:16	0.2/3.3	3.2/7.4	1.6/5.1	9-41.3/3-46.3	7-79/9-67
at Alabama	1-10/12-17	0-0/0-2	23:46/36:14	-12:28	2.2/3.6	6.2/8.1	4.4/5.5	5-41.2/3-39.3	6-46/2-15
Georgia	4-12/8-18	2-2/0-0	28:58/31:02	-2:04	5.6/3.4	4.8/8.6	5.2/6.2	5-26.4/3-30.7	7-51/11-89
Army	8-14/4-12	0-1/1-2	34:15/25:45	8:30	6.4/5.3	6.9/3.0	6.5/5.1	3-40.3/5-42.0	7-70/4-36
Arkansas	6-15/5-15	2-2/2-2	31:34/28:26	3:08	5.3/2.8	8.6/7.3	6.6/5.6	5-44.6/5-41.2	3-35/7-59
at Florida	5-12/6-13	2-2/0-0	28:33/31:27	-2:54	2.4/4.3	10.6/8.5	6.2/5.8	5-42.4/2-37.0	12-106/3-17
Kentucky	10-18/0-12	2-3/3-6	38:54/21:06	17:48	3.6/1.5	9.0/5.8	5.2/4.0	3-41.0/6-37.0	3-25/10-105
at Tennessee	6-16/4-12	2-2/1-1	30:50/29:10	1:40	2.5/3.4	6.0/5.7	4.2/4.6	4-44.5/6-37.7	7-46/5-60
at Wake Forest	6-13/6-16	0-0/0-3	31:54/28:01	3:53	5.4/4.6	11.5/4.8	6.8/4.7	4-46.5/7-43.3	1-5/4-37
Totals	57-165/67-179	14-18/9-22	359:16/360:39	-1:23	4.4/3.4	6.7/6.6	5.3/4.9	60-41.7/59-39.8	614/616



2011 STAT COMPARISONS

THIRD DOWN CONVERSIONS	Score	O VERALL	1st Qtr	2nd Qtr	3rd Qtr	4 тн Q тг
Elon	W, 45-14	4-13 (30.8%)	1-3 (33.3%)	0-2 (0.0%)	0-4 (0.0%)	3-4 (75.0%)
UConn	W, 24-21	2-16 (12.5%)	1-2 (50.0%)	1-6 (16.7%)	0-4 (0.0%)	0-4 (0.0%)
Ole Miss	W, 30-7	4-12 (33.3%)	1-4 (25.0%)	2-3 (66.7%)	1-2 (50.0%)	0-3 (0.0%)
at South Carolina	L, 3-21	1-14 (7.1%)	0-3 (0.0%)	0-5 (0.0%)	0-2 (0.0%)	1-4 (25.0%)
at Alabama	L, 0-34	1-10 (10.0%)	1-3 (33.3%)	0-2 (0.0%)	0-2 (0.0%)	0-3 (0.0%)
Georgia	L, 28-33	4-12 (33.3%)	1-3 (33.3%)	0-4 (0.0%)	3-3 (100.0%)	0-2 (0.0%)
Army	W, 44-21	8-14 (57.1%)	3-5 (60.0%)	0-2 (0.0%)	1-2 (50.0%)	4-5 (80.0%)
Arkansas	L, 28-31	6-15 (40.0%)	1-2 (50.0%)	2-4 (50.0%)	1-3 (33.3%)	2-6 (33.3%)
at Florida	L, 21-26	5-12 (41.7%)	1-4 (25.0%)	1-2 (50.0%)	1-2 (50.0%)	2-4 (50.0%)
Kentucky	W, 38-8	10-18 (55.6%)	1-4 (25.0%)	5-6 (83.3%)	1-3 (33.3%)	3-5 (60.0%)
at Tennessee	L, 21-27	6-16 (37.5%)	3-5 (60.0%)	1-4 (25.0%)	0-2 (0.0%)	2-4 (50.0%)
at Wake Forest	W, 41-7	6-13 (46.2%)	2-5 (40.0%)	4-4 (100.0%)	0-2 (0.0%)	0-2 (0.0%)
VU Totals		57-165 (34.5%)	16-43 (37.2%)	16-44 (36.4%)	8-31 (25.8%)	17-46 (37.0%)
Opponents		67-179 (37.4%)	15-37 (40.5%)	20-51 (39.2%)	18-46 (39.1%)	14-45 (31.1%)

FOURTH DOWN CONVERSIONS	Score	Overall	1st Qtr	2nd Qtr	3rd Qtr	4тн Q тп
Elon	W, 45-14	3-3 (100.0%)	1-1 (100.0%)	1-1 (100.0%)	1-1 (100.0%)	0-0 (0.0%)
UConn	W, 24-21	0-0 (0.0%)	0-0 (0.0%)	0-0 (0.0%)	0-0 (0.0%)	0-0 (0.0%)
Ole Miss	W, 30-7	0-2 (0.0%)	0-1 (0.0%)	0-0 (0.0%)	0-0 (0.0%)	0-1 (0.0%)
at South Carolina	L, 3-21	1-1 (100.0%)	0-0 (0.0%)	1-1 (100.0%)	0-0 (0.0%)	0-0 (0.0%)
at Alabama	L, 0-34	0-0 (0.0%)	0-0 (0.0%)	0-0 (0.0%)	0-0 (0.0%)	0-0 (0.0%)
Georgia	L, 28-33	2-2 (100.0%)	0-0 (0.0%)	1-1 (100.0%)	0-0 (0.0%)	1-1 (100.0%)
Army	W, 44-21	0-1 (0.0%)	0-0 (0.0%)	0-0 (0.0%)	0-0 (0.0%)	0-1 (0.0%)
Arkansas	L, 28-31	2-2 (100.0%)(1-1 (100.0%)	1-1 (100.0%)	0-0 (0.0%)	0-0 (0.0%)
at Florida	L, 21-26	2-2 (100.0%)	1-1 (100.0%)	0-0 (0.0%)	0-0 (0.0%)	1-1 (100.0%)
Kentucky	W, 38-8	2-3 (66.7%)	1-1 (100.0%)	0-0 (0.0%)	0-0 (0.0%)	1-2 (50.0%)
at Tennessee	L, 21-27	2-2 (100.0%)	1-1 (100.0%)	0-0 (0.0%)	0-0 (0.0%)	1-1 (100.0%)
at Wake Forest	W, 41-7	0-0 (0.0%)	0-0 (0.0%)	0-0 (0.0%)	0-0 (0.0%)	0-0 (0.0%)
VU Totals		14-18 (77.8%)	5-6 (83.3%)	4-4 (100.0%)	1-1 (100.0%)	4-7 (57.1%)
Opponents		9-22 (40.9%)	2-4 (50.0%)	1-1 (100.0%)	3-4 (75.0%)	3-13 (23.1%)

Time of Possession	Score	Overall	1st Qtr	2nd Qtr	3rd Qtr	4th Qtr
Elon	W, 45-14	24:30	6:05	4:40	7:31	6:14
UConn	W, 24-21	28:24	3:24	8:31	6:28	10:01
Ole Miss	W, 30-7	31:46	7:21	7:34	9:12	7:39
at South Carolina	L, 3-21	25:52	5:19	9:20	4:55	6:18
at Alabama	L, 0-34	23:46	7:35	5:55	4:19	5:57
Georgia	L, 28-33	28:58	7:27	7:10	6:40	7:41\
Army	W, 44-21	34:15	8:39	8:35	6:23	10:38
Arkansas	L, 28-31	31:34	7:13	8:52	5:53	9:36
at Florida	L, 21-26	28:33	7:40	5:10	7:48	7:55
Kentucky	W, 38-8	38:54	9:42	10:46	6:33	11:53
at Tennessee	L, 21-27	30:50	11:03	9:01	5:57	4:49
at Wake Forest	W, 41-7	31:54	9:51	7:12	8:10	6:41
VU Totals		359:16	91:19	92:46	79:49	95:22
Avg.		29:56	7:36	7:43	6:39	7:56
Opponents		360:39	88:41	87:14	100:11	84:33
Avg.		30:03	7:23	7:16	8:20	7:02



2011 STAT COMPARISONS



VANDERBILT—INSIDE OPPONENT 20-YARD LINE

		Inside	!	TOTAL	Rush	Pass	FG	FG		F	AILED IN	SIDE 20 -		
O PPONENT	Score	20	Scored	Pts	TD s	TDs	Атт.	MADE	FG-M	Downs	Int	F UMB	HALF	GM
Elon	W, 45-14	4	4	24	3	1	2	1	0	0	0	0	0	0
UConn	W, 24-21	1	1	3	0	0	0	1	0	0	0	0	0	0
Ole Miss	W, 30-7	3	2	14	2	2	0	0	0	0	1	0	0	0
at South Carolina	L, 3-21	1	1	3	0	0	0	1	0	0	0	0	0	0
at Alabama	L, 0-34	0	0	0	0	0	0	0	0	0	0	0	0	0
Georgia	L, 28-33	3	2	14	2	2	0	0	0	0	1	0	0	0
Army	W, 44-21	5	5	31	4	4	0	1	0	0	0	0	0	0
Arkansas	L, 28-31	4	2	14	2	2	0	0	1	0	0	1	0	0
at Florida	L, 21-26	3	2	14	2	1	1	0	1	0	0	0	0	0
Kentucky	W, 38-8	8	5	31	4	3	1	1	0	1	1	0	1	0
at Tennessee	L, 21-27	4	2	14	2	1	1	0	1	0	1	0	0	0
at Wake Forest	W, 41-7	4	4	20	2	2	0	2	0	0	0	0	0	0
VU Totals		40	30	182	23	18	5	7	3	1	4	1	1	0

VU Season Totals: 30 of 40 (75.0%)

OPPONENTS—INSIDE VANDERBILT 20-YARD LINE

		Inside		TOTAL	Rush	Pass	FG	FG		F	AILED INS	IDE 20 -		
O PPONENT	Score	20 S	CORED	Pts	TDs	TD s	Атт.	MADE	FGA	Downs	INT	FUMB	HALF	GM
Elon	W, 45-14	2	1	7	1	1	0	0	1	0	0	0	0	0
UConn	W, 24-21	2	2	6	0	0	0	2	0	0	0	0	0	0
Ole Miss	W, 30-7	1	0	0	0	0	0	0	0	0	1	0	0	0
at South Carolina	L, 3-21	1	0	0	0	0	0	0	0	0	1	0	0	0
at Alabama	L, 0-34	5	4	28	4	1	3	0	0	1	0	0	0	0
Georgia	L, 28-33	3	3	13	1	0	1	2	0	0	0	0	0	0
Army	W, 44-21	2	2	14	2	2	0	0	0	0	0	0	0	0
Arkansas	L, 28-31	3	3	17	2	1	1	1	0	0	0	0	0	0
at Florida	L, 21-26	2	2	14	2	2	0	0	0	0	0	0	0	0
Kentucky	W, 38-8	0	0	0	0	0	0	0	0	0	0	0	0	0
at Tennessee	L, 21-27	4	3	21	3	1	2	0	0	0	1	0	0	0
at Wake Forest	W, 41-7	1	1	7	1	0	1	0	0	0	0	0	0	0
Opponent Totals		26	21	127	16	8	8	5	1	1	3	0	0	0

Opponent Season Totals: 21 of 26 (80.8%)






THE LAST TIME VANDERBILT...

VANDERBILT INDIVIDUALS

ANIDERDIEI INDIAIDONES
THE LAST TIME PLAYER, DATE
Player scored 3 TDsZac Stacy, at Wake Forest (3, 11/26/2011)
Player scored 4 TDs or more Earl Bennett, vs. Kentucky (5, 11/12/2005)
QB passes for 3 TDsChris Nickson, vs. Kentucky (3, 11/15/2008)
QB passes for 4 & more TDs Jay Cutler, vs. Kentucky (5, 11/12/2005)
QB passed for 200+ yardsJordan Rodgers, vs. Kentucky (207, 11/12/2011)
QB passed for 300+ yards Chris Nickson, at Kentucky (446, 11/11/2006)
QB passed for 400+ yards Chris Nickson, at Kentucky (446, 11/11/2006)
70-yard (+) receptionRodgers-Barden, at Wake Forest (73, 11/26/2011)
Rushed for 100+ yardsZac Stacy, at Wake Forest (184, 11/26/2011)
Rushed for 200+ yards Frank Mordica, vs. Air Force (321, 11/18/1978)
Rushed for 300+ yards Frank Mordica, vs. Air Force (321, 11/18/1978)
70-yard (+) rush Zac Stacy, vs. Ole Miss (77, 9/17/2011)
Rushed for 3 (+) TDsZac Stacy, at Wake Forest (3, 11/26/2011)
Receiver had 100+ yards Jordan Matthews, vs. Kentucky (131, 11/12/2011)
Receiver had 200+ yards Earl Bennett, vs. Richmond (223, 9/1/2007)
Had three (+) TD receptionsEarl Bennett, vs. Richmond, (3, 9/1/2007)
Returned kickoff for TDAndre Hal, vs. Georgia (96, 10/15/2011)
Returned punt for TDJimmy Williams, vs. No. Illinois (65, 9/11//1999)
Returned INT for TD Archibald Barnes, at Tennessee (100, 11/19/2011)
Fumble return for TD . Sean Richardson, vs. Boston College (0, 12/31/2008)
Kicked three or more FGsRyan Fowler, at Tennessee (3, 11/21/2009)
Kicked 50-yard (+) FGBryant Hahnfeldt, vs. Temple (51, 9/30/2006)
Had 70-yard (+) puntAbtin Iranmanesh, vs. Georgia (80, 10/18/2003)
Blocked opponent puntUdom Umoh, vs. Georgia (10/15/2011)
Returned blocked punt for TDJavon Marshall, vs. Florida (4, 11/6/2010)
Blocked opponent FGWalker May, vs. South Carolina (10/23/2010)
Blocked a PAT attemptvs. Tennessee (11/17/2007)
Scored on safety Team, vs. Ole Miss (9/17/2011)



Tight end Brandon Barden



Safety Javon Marshall

VANDERBILT TEAM

THE LAST TIME	Opponent, Date
Achieved 30 (+) first downs	vs. Western Carolina (33, 9/5/2009)
Topped 500+ Yards in Total Offense	vs. Army (530, 10/22/2011)
400 or more passing yards	vs. Kentucky (446, 11/11/2006)
300 or more passing yards	s. Eastern Michigan (353, 10/9/2010)
Rushed for 200+ yards	at Wake Forest (297, 11/26/2011)
Rushed for 300+ yards	vs. Army (344, 10/22/2011)
Rushed for 400+ yards	.vs. Western Carolina (433, 9/5/2009)
Scored 40 points or more	at Wake Forest (41, 11/26/2011)
Held foe under 100 total yards	vs. Chattanooga (93, 9/6/2003)
Held foe between 100-200 total yards	vs. UConn (193, 9/10/2011)
Held foe under 100 rushing yards	vs. Kentucky (32, 11/12/2011)
Held foe under 100 passing yards	vs. Army (18, 10/22/2011)
Held foe scoreless	vs. Western Carolina (45-0, 9/5/2009)





OPPONENT INDIVIDUALS

THE LAST TIME A VU OPPONENT... PLAYER (TEAM) DATE

... Player scored three TDs

Jonathan Dwyer, Ga. Tech (3, 10/31/2009)

... Player scored four TDs or more ... QB passes for three TDs

Justin Boyles, Duke (4, 10/28/2006)

Ryan Mallett, Arkansas (3, 10/30/2010)

... QB passes for four TDs ... QB passed for 200+ yards Andre Woodson, Kentucky (4, 11/11/2006)

... QB passed for 300+ yards

A.J. McCarron, Alabama (237, 10/8/2011) Tyler Wilson, Arkansas (316, 10/29/2011)

... QB passed for 400+ yards

Ryan Mallett, Arkansas (409, 10/30/2010)

... 70-yard (+) reception ... Rushed for 100+ yards

A. Murray-M. Brown, Georgia (75, 10/15/2011) J. Demps, Florida (161, 11/5/2011)

... Rushed for 200+ yards

Arian Foster, Tennessee (223, 11/19/2005)

... Rushed for 3 (+) TDs

... 70-yard (+) rush

Jonathan Dwyer, Georgia Tech (3, 10/31/2009) Derrick Locke, Kentucky (83, 11/13/2010)

... Receiver had 100+ yards Da'Rick Rogers, Tennessee (116, 11/19/2011)

... Receiver had 200+ yards

Craig Yeast, Kentucky (269, 11/13/1998)

... Had three (+) TD receptions Sidney Rice, South Carolina (3, 10/22/2005)

... Returned VU kickoff for TD

Mike Wallace, Ole Miss (98, 9/20/2008)

... Returned VU punt for TD

Mike Espy, Ole Miss (51, 9/17/2005)

... Returned VU INT for TD

Eric Gordon, Tennessee (90, 11/19/2010) Jerry Franklin, Arkansas (94, 10/29/2011)

... Returned VU fumble for TD ... Kicked three or more FGs

Blair Walsh, Georgia (3, 10/22/2011)

... Kicked 50-yard (+) FG

Caleb Sturgis, Florida (55, 11/5/2011)

... Blocked VU punt

... Blocked VU FG

Byron Jones, UConn (9/10/2011)

... Returned blocked punt for a TD

Byron Jones, UConn (9/10/2011) S. Floyd, Florida (11/5/2011)

... Scored on VU safety Team, Arkansas (10/30/2010)



OPPONENT TEAM

THE LAST TIME A VU OPPONENT...

TEAM, DATE

... Achieved 30 (+) first downs in game ... Topped 500 Yards in Total Offense

... Rushed for more than 200 yards

... Rushed for more than 300 yards

... Rushed for more than 400 yards

... 300 or more passing yards

... Scored 40 points or more

... Held Vanderbilt under 50 rushing yards

... Held Vanderbilt to 51-100 rushing yards

... Held Vanderbilt under 200 total yards

... Held Vanderbilt scoreless

Ole Miss, (32, 12/1/2001) Kentucky (580, 11/13/2010)

Kentucky (341, 11/13/2010)

Kentucky (341, 11/13/2010) Georgia Tech (404, 10/31/2009)

Arkansas (316, 10/29/2011)

Arkansas (49, 10/30/2010)

Alabama (41, 10/8/2011) Tennessee (90, 11/19/2011)

... Held Vanderbilt under 100 passing yards South Carolina (73, 9/24/2011)

Alabama (149, 10/8/2011) Alabama (10/8/2011)

VANDERBILT SCORING DRIVES

O PPONENT	PLAYS	YARDS	TIME	Culminating Play	O PPONENT	PLAYS	YARDS	TIME	CULMINATING PLAY
ELON	9	67	4:21	Fitz Lassing 15-yd pass from Larry Smith	ARK	8	68	3:11	Jordan Matthews 21-yd pass from J. Rodgers
ELON	6	76	2:40	Larry Smith 16-yd run	ARK	13	81	5:59	Jordan Rodgers 19-yd run
ELON	12	39	4:28	Carey Spear 33-yd field goal	ARK	10	88	5:10	Jordan Rodgers 3-yd run
ELON	5	37	1:19	Chris Boyd 11-yd pass from Larry Smith	ARK	4	76	1:20	Zac Stacy 62-yd run
ELON	1	23	0:12	Wesley Tate 23-yd run	UF	9	78	4:28	Jordan Matthews 26-yd pass from J. Rodgers
ELON	4	46	0:42	Chris Boyd 30-yd pass from Jordan Rodgers	UF	14	66	5:04	Jordan Rodgers 8-yd run
UCONN	1	42	0:09	Chris Boyd 42-yd pass from Larry Smith	UF	5	80	0:57	Chris Boyd 10-yd pass from Jordan Rodgers
UCONN	6	80	1:39	Jerron Seymour 40-yd run	UK	1	3	0:05	Zac Stacy 3-yd run
UCONN	6	45	2:44	Carey Spear 31 yd field goal	UK	11	86	5:43	Chris Boyd 14-yd pass from J. Rodgers
MISS	8	68	3:56	Larry Smith 19-yd run	UK	8	59	2:21	Zac Stacy 8-yd run
MISS	8	57	2:37	Jerron Seymour 9-yd run	UK	8	39	2:13	Ryan Fowler 32-yd field goal
MISS	4	93	1:49	Zac Stacy 77-yd run	UK	5	93	2:33	Jordan Matthews 49-yd pass from J. Rodgers
SC	4	6	1:26	Carey Spear 33-yd field goal	UK	10	52	6:26	Zac Stacy 18-yd run
UGA	6	75	3:08	Jordan Matthews 43-yd pass from Zac Stacy	UT	1	3	0:03	Zac Stacy 6-yd run
UGA	13	75	6:25	Jerron Seymour 1-yd run	UT	7	35	3:11	Chris Boyd 20-yd pass from J. Rodgers
UGA	9	84	4:42	Zac Stacy 19-yd run	WF	10	23	5:23	Ryan Fowler 33-yd field goal
ARMY	8	46	4:12	Zac Stacy 1-yd run	WF	12	59	4:28	Ryan Fowler 30-yd field goal
ARMY	1	43	0:07	Chris Boyd 43-yd pass from Jordan Rodgers	WF	14	76	5:43	Zac Stacy 1-yd run
ARMY	9	83	4:22	Jordan Rodgers 12-yd run	WF	1	73	0:14	Brandon Barden 73-yd pass from J. Rodgers
ARMY	10	66	1:33	Carey Spear 37-yd field goal	WF	7	81	1:01	Zac Stacy 20-yd run
ARMY	7	74	2:49	Jerron Seymour 5-yd run	WF	3	61	0:50	Jordan Matthews 45-yd pass from L. Smith
ARMY	2	8	0:15	Zac Stacy 8-yd run	WF	4	49	2:31	Zac Stacy 40-yd run
ARMY	9	84	5:14	Zac Stacy 55-yd run					

V

2011 GAME RECAP

James Franklin Era Opens With Convincing Victory Over Elon

NASHVILLE — Larry Smith threw for two touchdowns and ran for another score, and Vanderbilt beat Elon 45-14 in coach James Franklin's debut with the Commodores.

Franklin showed his willingness to gamble with the team considered the worst in the Southeastern Conference, going for it on fourth down three times to keep drives alive scoring 17 points. Smith

GAME 1 Sept. 3, 2011 Nashville

converted the second on fourth-and-3, running 16 yards for a TD.

The win snapped a seven-game skid for the Commodores who scored more points than they did in all but two games last

season. When Trey Wilson picked off a pass and ran it 21 yards for a TD after Smith's second score, Vandy had almost as many points in 14 seconds as the Commodores averaged (16.9) per game in 2010.


Elon outgained the Commodores 323-309 in total offense and held the ball for more than 35 minutes. But Vanderbilt forced three turnovers and turned each of them into touchdowns.

PLAY OF THE GAME

An offensive explosion in the fourth quarter put the game out of reach for the Commodores. Two touchdown passes from Larry Smith to Chris Boyd and a 23-yard run from Wesley Tate put the points on the board. For Boyd it was the first two receptions of his career.

KEY STATISTIC

Turnovers: Vanderbilt won the turnover battle 3-0, picking off a pair of passes and recovering a fumble. The Dores also scored on all four trips to the red zone.



QUOTABLE

"Obviously, first win, it was kind of special to me. For people that were watching the game closely, the game was a lot closer than the score would indicate. I thought, overall, we played well and did some good things. This was step number one."

Head Coach James Franklin

NOTEWORTHY

Coach Franklin became the first Vanderbilt head coach to win his debut since Woody Widenhofer in 1997 and the first coach since Bobby Johnson in 2002 to win his debut at home. With the win Franklin became the 13th VU coach to win his first game at the helm.



SCORING SUMMARY

TEAM	1	2	3	4	FINAL	RECORD
ELON	0	7	7	0	14	0-1
VANDERBILT	7	14	3	21	45	1-0

FIRST QUARTER: VANDY: Fitz Lassing 15-yd. pass from Larry Smith (Carey Spear kick) 4:21.

SECOND QUARTER: ELON: Dontay Taylor 1-yd. run (Adam Schreiner kick) 6:38. VANDY: Larry Smith 16-yd. run (Spear kick) 2:40. VANDY: Trey Wilson 21-yd. interception return (Spear kick).

THIRD QUARTER: ELON: Aaron Mellete 32-yd. pass from Thomas Wilson (Shreiner kick) 1:09. VANDY: Carey Spear 33-yd. field goal 4:28.

FOURTH QUARTER: VANDY: Chris Boyd 11-yd. pass from Larry Smith (Spear kick) 1:19. VANDY: Wesley Tate 23-yd. run (Spear kick) :12. VANDY: Chris Boyd 30-yd. pass from Jordan Rodgers (Ryan Folwer kick) :42.


<u>STATISTICS</u>	ELON	VANDERBILT
FIRST DOWNS	17	16
RUSHES-YARDS (NET)	37-83	24-132
PASSING YDS (NET)	240	177
Passes Att-Comp-Int	31-18-2	31-16-0
TOTAL OFFENSE PLAYS-YARDS	68-323	55-309
FUMBLE RETURNS-YARDS	0-0	0-0
PUNT RETURNS-YARDS	1-(-3)	3-18
KICKOFF RETURNS-YARDS	7-120	3-76
INTERCEPTION RETURNS-YARDS	0-0	2-43
Punts (Number-Avg)	6-33.8	5-42.8
FUMBLES-LOST	2-1	0-0
Penalties-Yards	7-34	4-30
Possession Time	35:30	24:30
THIRD-DOWN CONVERSIONS	5 of 16	4 of 13
Fourth-Down Conversions	1 of 1	3 OF 3
RED-ZONE SCORES-CHANCES	1-2	4-4
SACKS BY: NUMBER-YARDS	1-9	2-6

RUSHING: Dontay Taylor 10-25; Thomas Wilson 8-23; Aaron Mellette 2-12; J. Inglesi, Jr. 5-9; A.J. Harris 10-6; Tyler Smith 1-5; Andre Davis 1-3. VANDERBILT – Zac Stacy 8-35; Larry Smith 4-34; Wesley Tate 1-23; Casey Hayward 1-23; Jerron Seymour 4-15; Jonathan Krause 1-6; Micah Powell 2-5; TEAM 1-(-1); Jordan Rodgers 2-(-8). PASSING: ELON – Thomas Wilson 17-27-2-233; Tyler Smith 1-4-0-7. VANDERBILT – Larry Smith 13-27-0-125; Jordan Rodgers 3-4-0-52.

RECEIVING: ELON – A. Mellette 11-180; A.J. Harris 3-23; D. McQueen 2-13; A. Davis 1-17; T. Berry 1-7. VANDERBILT – Jordan Matthews 3-58; Chris Boyd 2-41; Brandon Barden 2-25; Jerron Seymour 2-22; Jonathan Krause 2-7; Zac Stacy 2-(-1); Fitz Lassing 1-15, John Cole 1-9; Udom Umoh 1-1.







SCORING SUMMARY

TEAM	1	2	3	4	FINAL	RECORD
UCONN	3	0	10	8	21	1-1
VANDERBILT	14	0	0	10	24	2-0

FIRST QUARTER: UCONN: David Teggart 25-yd. field goal 7:14. VANDY: Chris Boyd 42-yd. pass from Larry Smith (Carey Spear kick) :09. VANDY: Jerron Seymour 40-yd. run (Carey Spear kick) 1:39.

THIRD QUARTER: UCONN: David Teggart 28-yd field goal 6-6 3:22 UCONN: Byron Jones 0-yd. blocked punt return (David Teggart kick)

FOURTH QUARTER: UCONN: Smallwood 64-yd. fumble recovery (Ryan Griffin pass). VANDY: Casey Hayward 50-yd. interception return (Carey Spear kick). VANDY: Carey Spear 31-yd. field goal 2:44.

STATISTICS	UCONN	VANDERBILT
FIRST DOWNS	14	10
RUSHES-YARDS (NET)	36-89	32-118
PASSING YDS (NET)	104	141
PASSES ATT-COMP-INT	29-11-3	27-13-2
TOTAL OFFENSE PLAYS-YARDS	65-193	59-259
FUMBLE RETURNS-YARDS	1-64	0-0
PUNT RETURNS-YARDS	3-15	4-31
KICKOFF RETURNS-YARDS	4-74	4-79
Interception Returns-Yards	2-33	3-82
Punts (Number-Avg)	7-40.9	8-40.6
Fumbles-Lost	3-1	1-1
PENALTIES-YARDS	5-40	11-81
Possession Time	31:36	28:24
THIRD-DOWN CONVERSIONS	3 of 15	2 of 16
Fourth-Down Conversions	0 of 1	0 of 0
RED-ZONE SCORES-CHANCES	2-2	1-1
SACKS BY: NUMBER-YARDS	7-46	5-26

RUSHING: UCONN – McCombs, Lyle 27-118; McCummings, Sc. 5-(-5); McEntee, Johnny 4-(-24). VANDERBILT – Jerron Seymour 8-70; Zac Stacy 10-58; Jonathan Krause 3-29; Jordan Rodgers 1-(-4); Larry Smith 10-(-35).

PASSING: UCONN – McEntee, Johnny 10-27-3-99; Nebrich, Mike 1-2-0-5; McCummings, Sc. 0-0-0-0. VANDERBILT – Larry Smith 12-24-2-140; Jordan Rodgers 1-2-0-1; Zac Stacy 0-1-0-0.

RECEIVING: UCONN — Griffin, Ryan 4-47; Moore, Isiah 2-12; Davis, Geremy 2-9; Jones, Tebucky 1-17; Moore, Kashif 1-14; McCombs, Lyle 1-5. VANDERBILT — John Cole 3-50; Chris Boyd 2-46; Jonathan Krause 2-12; Jerron Seymour 2-1; Fitz Lassing 1-14; Brandon Barden 1-10; Udom Umoh 1-6; Wesley Tate 1-2.

Commodores Rally Late to Down Connecticut Huskies

NASHVILLE – James Franklin is bringing a new mindset to the Vanderbilt Commodores, and he refuses to even let them think about letting a game slip away as this program has so many times in the past.

Carey Spear kicked a 31-yard field goal with 2:56 left, and the Commodores rallied from 21-14 down in the fourth quarter and beat

GAME 2 Sept. 10, 2011 Nashville the Connecticut Huskies 24-21 for their first winning streak since 2008.

The victory gives Franklin a 2-0 start, the first by a Vandy coach since Fred Pancoast in 1975.

Tim Fugger had two of Vanderbilt's five sacks, and the Commodores forced four turnovers, all by Johnny McEntee. Senior Casey Hayward picked off a McEntee pass at midfield, then weaved his way back across the field to finish off a 50-yard return. His first career interception return for a TD tied it at 21 apiece with 6:45 left.


Hayward didn't think McEntee would throw to his side of the field. When he did, Hayward took the ball and looked for the end zone.

PLAY OF THE GAME

Casey Hayward's 50-yard interception return for a touchdown in the fourth quarter tied the game and Carey Spear's 31-yard field goal with under three minutes proved to be the game-winner.

KEY STATISTIC

The comeback victory is the first over a BCS school since the 2008 Music City Bowl win over Boston College. Head Coach James Franklin is the first, first-year head coach to start 2-0 since Fred Pancoast in 1975.



QUOTABLE

"If you get a pick, Coach says not to go out of bounds, try to go and score. And that is what I tried to do."

Cornerback Casey Hayward on his interception return for a score

NOTEWORTHY

VU wore black helmets for the first time since 1990 during the Watson Brown era. For the first time since 2008 Vanderbilt starts the year 2-0.



V

2011 GAME RECAP

Five Vanderbilt Interceptions Provides Win Over Ole Miss

NASHVILLE —Larry Smith ran for a touchdown, and Trey Wilson returned one of his two interceptions for a 52-yard TD as Vanderbilt scored 21 straight in the second quarter and beat Mississippi 30-7 in making James Franklin the first new Commodores coach to start 3-0 since World War II.

The win marks Vanderbilt's first 3-0 start since 2008 when the

GAME 3 SEPT. 17, 2011 NASHVILLE Commodores won their first bowl since 1955. The Commodores also beat Mississippi (1-2) in the Southeastern Conference opener for both teams for their fifth win in seven years in this series

Vanderbilt picked off five Ole Miss passes, all off Zack Stoudt, and Wilson's interception return for a touchdown was the Commodores' third this season. It tied the most Vanderbilt interceptions in a game since duplicating the feat against Eastern Michigan four years ago.


The Commodores outgained Ole Miss 387-234 in total offense. Jerron Seymour's 9-yard TD run capped the second-quarter scoring for Vandy, and Zac Stacy also ran for 169 yards, including a 77-yard touchdown run.

PLAY OF THE GAME

Trey Wilson's 52-yard interception return for a score gave the Dores a 14-0 lead and Zac Stacy's career-long 77-yard TD run in the third quarter put the game away. Stacy ran for a then career-best 169 yards on the day.

KEY STATISTIC

Interceptions: The Commodores picked off five Ole Miss passes in the win, giving Vanderbilt eight picks in its last two games. The 'Dores top the SEC in turnover margin following the game.



QUOTABLE

"The offensive line did a great job opening up holes today and they did on that play in particular. Those guys do a great job getting better each week and preparing."

Running back Zac Stacy on his 77-yard TD run

NOTEWORTHY

For the third game in a row Vanderbilt recorded multiple interceptions and returned an interception for a touchdown. The offense ran for 281 yards on 49 attempts.



SCORING SUMMARY

TEAM	1	2	3	4	FINAL	RECORD
OLE MISS	0	0	0	7	7	1-2, 0-2
VANDERBILT	0	21	9	0	30	3-0, 1-0

SECOND QUARTER: VANDY: Larry Smith 19 yd. run (Carey Spear kick), 3:56. VANDY: Trey Wilson 52-yd. INT return (Carey Spear kick). VANDY: Jerron Seymour 9-yd. run (Carey Spear kick), 2:37.

THIRD QUARTER: VANDY: TEAM safety. VANDY: Zac Stacy 77-yd. run (Carey Spear kick). 1:49.

FOURTH QUARTER: UM: Donte Moncrief 47-yd. pass from Zack Stoudt (Bryson Rose kick) :37

<u>STATISTICS</u>	OLE MISS	VANDERBILT
FIRST DOWNS	13	19
RUSHES-YARDS (NET)	32-85	49-281
PASSING YDS (NET)	149	106
Passes Att-Comp-Int	30-15-5	22-14-1
TOTAL OFFENSE PLAYS-YARDS	62-234	71-387
Fumble Returns-Yards	0-0	0-0
Punt Returns-Yards	1-13	3-17
Kickoff Returns-Yards	4-78	2-45
Interception Returns-Yards	1-0	5-93
Punts (Number-Avg)	6-44.5	4-51.8
Fumbles-Lost	1-0	4-2
Penalties-Yards	6-51	7-40
Possession Time	28:14	31:46
Third-Down Conversions	4 of 14	4 of 12
Fourth-Down Conversions	1 of 2	0 of 2
Red-Zone Scores-Chances	0-1	2-3
Sacks By: Number-Yards	2-17	1-1

RUSHING: OLE MISS – Jeff Scott 15-43; Brandon Bolden 8-39; Randall Mackey 7-31; Philander Moore 1-2; TEAM 1-(-30). VANDERBILT – Zac Stacy 11-169; Jerron Seymour 16-60; Micah Powell 9-22; Larry Smith 7-13; Jonathan Krause 3-12; Casey Hayward 1-5; Udom Umoh 1-1; TEAM 1-(-1).

PASSING: OLE MISS – Zack Stoudt 13-26-5-139; Randall Mackey 2-4-0-10. VANDERBILT – Larry Smith 13-20-0-103; Zac Stacy 0-1-1-0; Jordan Rodgers 1-1-0-3.

RECEIVING: OLE MISS – Jeff Scott 4-1; Ja-Mes Logan 3-48; Brandon Bolden 2-20; Ferbia Allen 2-19; Philander Moore 2-6; Donte Moncrief 1-47; Vincent Sanders 1-8. VANDERBILT – Wesley Tate 4-26; Chris Boyd 3-18; Zac Stacy 2-17; Jonathan Krause 2-6; Jerron Seymour 1-33; Fitz Lassing 1-7; Jordan Matthews 1-(-1).







SCORING SUMMARY

TEAM	1	2	3	4	FINAL	RECORD
VANDERBILT	3	0	0	0	3	3-1, 1-1
SOUTH CAROLINA	0	14	7	0	21	4-0, 2-0

FIRST QUARTER: VANDY: Carey Spear 33-yd. field goal, 1:26
SECOND QUARTER: SC: Melvin Ingram 0-yd. fumble recovery (Jay Wooten kick)
SC: Lattimore 52-yd. pass from Stephen Garcia (Jay Wooten kick), :33.
THIRD QUARTER: SC: Lattimore 22-yd. run (Jay Wooten kick), 4:53.

<u>STATISTICS</u>	VANDERBILT	S. CAROLINA
FIRST DOWNS	5	17
RUSHES-YARDS (NET)	25-4	40-131
PASSING YDS (NET)	73	236
Passes Att-Comp-Int	23-16-1	32-17-4
TOTAL OFFENSE PLAYS-YARD	OS 48-77	72-367
Fumble Returns-Yards	0-0	1-31
Punt Returns-Yards	2-12	5-27
Kickoff Returns-Yards	4-87	2-52
Interception Returns-Yards	4-49	1-0
Punts (Number-Avg)	9-41.3	3-46.3
Fumbles-Lost	3-2	6-0
Penalties-Yards	7-79	9-67
Possession Time	25:52	34:08
Third-Down Conversions	1 of 14	10 of 19
Fourth-Down Conversions	1 of 1	0 of 2
Red-Zone Scores-Chances	1-1	0-1
Sacks By: Number-Yards	0-0	6-42

RUSHING: VANDERBILT – Zac Stacy 7-18; Jerron Seymour 7-14; Jordan Rodgers 1-4; TEAM 1-(-2); Larry Smith 9-(-30). SOUTH CAROLINA – M. Lattimore 20-77; Stephen Garcia 7-32; Brandon Wilds 3-22; Connor Shaw 2-14; Eric Baker 3-3; Dylan Thompson 1-1; TEAM 2-(-6); Bruce Ellington 2-(-12).

PASSING: VANDERBILT – Larry Smith 12-16-1-44; Jordan Rodgers 4-7-0-29. SOUTH CAROLINA – Stephen Garcia 16-30-4-228; Connor Shaw 1-2-0-8. RECEIVING: VANDERBILT – Jonathan Krause 9-55; Wesley Tate 2-8; Zac Stacy 2-(-10); Jerron Seymour 1-7; Fitz Lassing 1-7; Jordan Matthews 1-6. SOUTH CAROLINA – Ace Sanders 4-75; M. Lattimore 3-73; Alshon Jeffery 2-34; Rory Anderson 2-21; Brandon Wilds 2-7; Bruce Ellington 1-8; DeAngelo Smith 1-8; D.L. Moore 1-5; J. Cunningham 1-5.

Gamecock Defense Shuts Down 'Dores in First SEC Road Test

COLUMBIA, S.C. – For the first time in his seven years at South Carolina, Steve Spurrier team is 4-0. But like most of his Gamecocks teams, he can't get the offense where he wants it.

No. 12 South Carolina (4-0, 2-0 Southeastern Conference) beat Vanderbilt 21-3. But Stephen Garcia threw four interceptions, Marcus Lattimore was held under 100 yards rushing and all-SEC

GAME 4 SEPT. 24, 2011 COLUMBIA, S.C. receiver Alshon Jeffery caught just two passes for 34 yards.

Spurrier had no problem admitting his defense bailed this one out. The Gamecocks held the Commodores (3-1, 1-1) to 77 yards and just five first downs. South Carolina

recovered two fumbles, both forced by freshman defensive end Jadeveon Clowney, and sacked Vanderbilt's quarterbacks six times. It was the fewest yards allowed by a South Carolina team since holding Wake Forest to 66 yards in November 1987.


But great defensive games are just a small comfort to Spurrier, a Heisman Trophy winning quarterback at Florida who then revamped offenses in the SEC as a coach at his alma mater, winning a national title and six SEC crowns with his Fun-and-Gun attack.

PLAY OF THE GAME

Leading 7-3 just before halftime the Gamecocks engineered a scoring drive in the final minute before the intermission to take a 14-3 lead into the locker room thanks to a 52-yard TD pass from Stephen Garcia to Marcus Lattimore.

KEY STATISTIC

The Vanderbilt offense was held in check all night picking up just five first downs and amassing 77 yards of total offense. South Carolina registered six sacks in the game.



QUOTABLE

"Offensively, we got manhandled up front. Their athleticism up front was obvious. We struggled with that all night."

Head Coach James Franklin

NOTEWORTHY

Vanderbilt recorded multiple interceptions for the fourth game in a row picking off four Garcia passes. After having five against Ole Miss, the 'Dores have an NCAA-best 14 picks through four games.



V

2011 GAME RECAP

Late First Half TD, Alabama Defense Sinks Dores on Road

TUSCALOOSA, Ala. – Vanderbilt played No. 2 Alabama just about even for the first 29 minutes or so.

Then the Commodores couldn't stop the Crimson Tide's long end-of-half touchdown drive, or do much else from there in a 34-0 defeat.

Vanderbilt (3-2, 1-2 Southeastern Conference) missed two field goals and allowed a last-minute touchdown in the first half after hovering within seven points.

GAME 5 Oct. 8, 2011 Tuscaloosa, Ala.

Vandy has now lost two straight games against ranked opponents after a 3-0 start, managing just one field goal against South Carolina and the Tide (6-0, 3-0). Quarterback Larry Smith left this one in the first half with

a lower leg injury.

AJ McCarron passed for career-highs of 237 yards and four touchdowns for Alabama while Trent Richardson rushed for 107 yards and a touchdown in his fifth straight 100-yard effort.


Still, Alabama looked downright ordinary for most of the first half as it tried to follow up dominant performances against Arkansas and Florida in much-hyped games that turned into mismatches.

PLAY OF THE GAME

For the second week in a row the Vanderbilt defense yields a touchdown in the final minutes of the first half, this time Tide QB AJ McCarron hooks up with DeAndrew White for a five-yard TD pass with just 21 seconds to go in the half.

KEY STATISTIC

The Crimson Tide defense shows why it's one of the best in the nation holding the Commodores to 41 yards on the ground and 190 total yards on 43 plays.




QUOTABLE

"When we had opportunities to make big plays, we didn't come up with those plays. Against a good team like that, you have to take advantage of those opportunities."

Head Coach James Franklin

NOTEWORTHY

VU held Alabama to 189 total yards in the first half and only 46 on the ground. Heisman candidate Trent Richardson was held to 32 yards on seven carries in the first half.



SCORING SUMMARY

TEAM	1	2	3	4	FINAL	RECORD
VANDERBILT	0	0	0	0	0	3-2, 1-2
ALABAMA	7	7	13	7	34	6-0, 3-0

FIRST QUARTER: UA: Brad Smelley 6-yd. pass from AJ McCarron (Shelley kick), 4:22. SECOND QUARTER: UA: DeAndrew White 5-yd. pass from AJ McCarron (Shelley kick), 3:57

THIRD QUARTER: UA: T. Richardson 1-yd. run (Shelley kick), 6:31. UA: D. White 39-yd. pass from AJ McCarron (Shelley kick failed), 4:10.

FOURTH QUARTER: UA: Darius Hanks 17-yd. pass from AJ McCarron (Shelley kick), 1-07

<u>STATISTICS</u>	VANDERBILT	<u>alabama</u>
FIRST DOWNS	8	24
RUSHES-YARDS (NET)	19-41	43-153
PASSING YDS (NET)	149	266
Passes Att-Comp-Int	24-15-2	33-26-0
TOTAL OFFENSE PLAYS-YARDS	S 43-190	76-419
FUMBLE RETURNS-YARDS	0-0	0-0
PUNT RETURNS-YARDS	14	3-2
KICKOFF RETURNS-YARDS	6-120	1-3
INTERCEPTION RETURNS-YARDS	0-0	2-39
Punts (Number-Avg)	5-41.2	3-39.3
FUMBLES-LOST	1-0	2-0
PENALTIES-YARDS	6-46	2-15
Possession Time	23:46	36:14
THIRD-DOWN CONVERSIONS	1 of 10	12 of 17
FOURTH-DOWN CONVERSIONS	0 of 0	0 of 2
RED-ZONE SCORES-CHANCES	0-0	4-5
SACKS BY: NUMBER-YARDS	2-15	0-0


RUSHING: VANDERBILT – Jordan Rodgers 4-23; Jonathan Krause 2-6; Larry Smith 3-5; Micah Powell 1-5; Zac Stacy 4-4; Jerron Seymour 4-0; Team 1-(-2). ALABAMA – T. Richardson 19-107; Jalston Fowler 13-58; Blake Sims 8-4; Marquis Maze1-(-1); AJ McCarron 1-(-7); Phillip Sims 1-(-8).

PASSING: VANDERBILT – Jordan Rodgers 11-18-2-104; Larry Smith 4-6-0-45. ALABAMA – AJ McCarron 23-30-0-237; Phillip Sims 3-3-0-29.

RECEIVING: VANDERBILT — Wesley Tate 3-46; Jerron Seymour 3-45; Zac Stacy 3-(-4); Brandon Barden 2-34; Jonathan Krause 2-8; Fitz Lassing 1-11; Udom Umoh 1-9. ALABAMA — Marquis Maze 9-93; Darius Hanks 5-60; DeAndrew White 3-58; Brad Smelley 3-19; Blake Sims 2-18; T. Richardson 2-1; Brandon Gibson 1-12; H. Jones 1-5.







SCORING SUMMARY

TEAM	1	2	3	4	FINAL	RECORD
GEORGIA	0	20	6	7	33	5-2, 4-1
VANDERBILT	0	7	14	7	28	3-3, 1-3

SECOND QUARTER: GA: Blair Walsh 53-yd. field goal, 3:53. GA: Tavarres King 20-yd. pass from Aaron Murray (Blair Walsh kick), :07 VANDY: J. Matthews 43-yd. pass from Zac Stacy (Carey Spear kick), 3:08 GA: Blair Walsh 28-yd. field goal, 4:55 GA: Marlon Brown 27-yd. pass from Aaron Murray (Blair Walsh kick), 1:12.

THIRD QUARTER: GA: Blair Walsh 36-yd. field goal, 4:54. VANDY: Andre Hal 96-yd. kickoff return (Carey Spear kick) GA: Blair Walsh 44-yd. field goal, 3:00. VANDY: Jerron Seymour 1-yd. run (Carey Spear kick), 6:25.

FOURTH QUARTER: GA: Marion Brown 75-yd. pass from Aaron Murray (Blair Walsh kick), 1:29. VANDY: Zac Stacy 19-yd. run (Carey Spear kick), 4:42.

STATISTICS	<u>GEORGIA</u>	VANDERBILT
FIRST DOWNS	22	19
RUSHES-YARDS (NET)	34-117	36-200
PASSING YDS (NET)	326	149
PASSES ATT-COMP-INT	38-22-1	31-11-3
TOTAL OFFENSE PLAYS-YARDS	72-443	67-349
FUMBLE RETURNS-YARDS	0-0	0-0
PUNT RETURNS-YARDS	1-5	2-38
KICKOFF RETURNS-YARDS	4-72	8-210
INTERCEPTION RETURNS-YARDS	3-18	1-0
Punts (Number-Avg)	3-30.7	5-26.4
FUMBLES-LOST	0-0	5-1
PENALTIES-YARDS	11-89	7-51
Possession Time	31:02	28:58
THIRD-DOWN CONVERSIONS	8 of 18	4 of 12
FOURTH-DOWN CONVERSIONS	0 of 0	2 OF 2
RED-ZONE SCORES-CHANCES	3-3	2-3
SACKS BY: NUMBER-YARDS	1-8	1-7

RUSHING: GEORGIA – Richard Samuel 15-53; Isaiah Crowell 10-35; Carlton Thomas 5-18; Aaron Murray 3-11; Brandon Boykin 1-0. VANDERBILT – Zac Stacy 17-97; Jordan Rodgers 11-80; Casey Hayward 1-29; Jerron Seymour 5-21; Larry Smith 1-(-5); TEAM 1-(-27).

PASSING: GEORGIA – Aaron Murray 22-38-1-326. VANDERBILT – Jordan Rodgers 4-19-1-47; Larry Smith 5-10-2-24; Ryan Fowler 1-1-0-35; Zac Stacy 1-1-0-43. **RECEIVING:** GEORGIA – Michael Bennett 7-89; Tavarres King 5-57; Orson Charles 5-33; Marlon Brown 4-121; Branden Smith 1-26. VANDERBILT – Jonathan Krause 3-20; Jordan Matthews 2-46; Zac Stacy 2-16; Andrew East 1-35; Chris Boyd 1-23; Brandon Barden 1-9; Wesley Tate 1-0.

Georgia Escapes West End With Wild Win Over Commodores

NASHVILLE – The Georgia Bulldogs know how much a win means to be too choosy about notching any victory.

Aaron Murray threw for a career-high 326 yards and three touchdowns, and Blair Walsh kicked four field goals as the Georgia Bulldogs held off Vanderbilt 33-28 for their fifth straight victory.

Georgia coach Mark Richt agrees, saying he was more thankful

GAME 6 Oct. 12, 2011 Nashville than anything else for a win that helped the Bulldogs (5-2, 4-1) keep pace in the East with South Carolina, a 14-12 winner over Mississippi State earlier.

After trailing 20-7 at halftime, the 'Dores roared back in the closing seconds to have a

chance to win.

Vanderbilt (3-3, 1-3 Southeastern Conference) hadn't beaten Georgia in Nashville since 1991, and Udom Umoh blocked Drew Butler's punt with seven seconds left to give the Commodores one last chance at the Georgia 20 before a substitution infraction backed the Commodores up to the Georgia 25.


Jordan Rodgers overthrew Chris Boyd in the end zone, leaving a second for a final play. Rodgers was hit as he threw short to tight end Brandon Barden, who was tackled well short at the 16.

PLAY OF THE GAME

Trailing 33-28, the Commodores' Udom Umoh blocks Georgia punter Drew Butler's kick with seven seconds to give the Dores one more chance.

KEY STATISTIC

Georgia QB Aaron Murray was effective for much of the game, throwing for a career-high 326 yards. One of the fourth quarter completions went to Marlon Brown for a 75-yard TD.



QUOTABLE

"You'd love to scoop and score... It wasn't for a lack of effort. It didn't bounce our way."

Head Coach James Franklin on the blocked punt at the end of the game

NOTEWORTHY

Andre Hal's 96-yard kickoff return for a touchdown tied him for the fourth longest in VU history. It was the first kickoff return for a TD since Warren Norman's 80-yard return against Georgia Tech in 2009.



Vanderbilt Runs Over Army in Homecoming Victory

NASHVILLE – It may be time to start thinking of Jordan Rodgers as something other than Green Bay Packers quarterback Aaron Rodgers' little brother.

The Vanderbilt quarterback gave the Commodores just what they've been looking for -- a little spark and a lot of consistency -- in his first start, a 44-21 win over Army. He rushed for 96 yards and a

GAME 7 Oct. 22, 2011 Nashville touchdown, threw for another and helped open up the field for Zac Stacy's career highs of 198 yards rushing and three scores in a 44-21 win over Army.

Coach James Franklin wasn't ready to announce the Commodores are fixed.

though.

The win snapped a three-game losing streak for the Commodores (4-3) and more importantly appeared to right an offense that was faltering after a fast start. It also kept them in the race for their first postseason appearance since 2008. Two more wins and they clinch bowl eligibility.


The Commodores finished with a season-high 530 yards and a handle on the possibilities to come.

PLAY OF THE GAME

Zac Stacy's 55-yard run in the fourth quarter capped the night's scoring and ended a nine-play 84-yard drive that put the game away. The long run also gave Stacy a career-best 198 yards.

KEY STATISTIC

Vanderbilt racked up a season-best 344 yards on the ground led by Zac Stacy's career-high 198 yards. Stacy's big day was the thirdmost in a single game by a Commodore in school history.



QUOTABLE

"Most of it was the offensive line. Those guys did a great job of coming out and creating seams not only for me, but also for Jordan and Seymour to run through."

Running Back Zac Stacy on the Dores' big rushing game

NOTEWORTHY

Vanderbilt's 344 yards rushing marked the third time this season that the Commodores eclipsed 200 yards rushing and was the most since last season when VU ran for 353 yards against E. Michigan.



r	_	
CUDINIC	SUMMARY	
JUNINU	1 JUNNINAKT	

TEAM	1	2	3	4	FINAL	RECORD
ARMY	6	0	8	7	21	2-5
VANDERBILT	13	10	14	7	44	4-3

FIRST QUARTER: VANDY: Zac Stacy 1-yd. run (Carey Spear kick), 4:12. VANDY: C. Boyd 43-yd. pass from J. Rodgers (C. Spear kick failed), :07. ARMY: Brown, Malcolm 11-yd. run (Carlton, Alex kick failed), :32.

SECOND QUARTER: VANDY: Jordan Rodgers 12-yd. run (Carey Spear kick), 4:22 VANDY: Carey Spear 37-yd. field goal, 1:33.

THIRD QUARTER: VANDY: Jerron Seymour 5-yd. run (Carey Spear kick), 2:49. VANDY: Zac Stacy 8-yd. run (Carey Spear kick), :15 ARMY: Santiago, Angel 1-yd. run (Dixon pass from Santiago), 4:00.

FOURTH QUARTER: ARMY: Bacon, Geoffrey 70-yd. interception return (Carlton, Alex kick) VANDY: Zac Stacy 55-yd. run (Ryan Fowler kick), 5:14.

<u>STATISTICS</u>	<u>ARMY</u>	VANDERBILT
FIRST DOWNS	15	25
RUSHES-YARDS (NET)	51-270	54-344
PASSING YDS (NET)	18	186
Passes Att-Comp-Int	6-1-0	27-10-2
TOTAL OFFENSE PLAYS-YARDS	57-288	81-530
FUMBLE RETURNS-YARDS	0-0	0-0
PUNT RETURNS-YARDS	1-2	2-4
KICKOFF RETURNS-YARDS	7-110	4-104
INTERCEPTION RETURNS-YARDS	2-73	0-0
Punts (Number-Avg)	5-42.0	3-40.3
FUMBLES-LOST	5-3	0-0
PENALTIES-YARDS	4-36	7-70
Possession Time	25:45	34:15
THIRD-DOWN CONVERSIONS	4 of 12	8 of 14
FOURTH-DOWN CONVERSIONS	1 of 2	0 of 1
RED-ZONE SCORES-CHANCES	2-2	5-5
SACKS BY: NUMBER-YARDS	0-0	3-17

RUSHING: ARMY – Dixon, Larry 9-92; Maples, Raymond 12-66; Steelman, Trent 9-40; Brown, Malcolm 7-25; Santiago, Angel 6-21; Hassin, Jared 5-15; Jenkins, Max 3-11. VANDERBILT – Zac Stacy 21-198; Jordan Rodgers 18-96; Jerron Seymour 10-27; Micah Powell 4-26; Jonathan Krause 1-(-3).

PASSING: ARMY – Steelman, Trent 1-3-0-18; Santiago, Angel 0-2-0-0; Jenkins, Max 0-1-0-0. VANDERBILT – Jordan Rodgers 10-27-2-186.

RECEIVING: ARMY – Hassin, Jared 1-18. VANDERBILT – Chris Boyd 4-90; Wesley Tate 3-38; Jonathan Krause 1-41; Austin Monahan 1-9; Jordan Matthews 1-8.







SCORING SUMMARY

TEAM	1	2	3	4	FINAL	RECORD
ARKANSAS	7	7	6	11	31	7-1, 3-1
VANDERBILT	7	14	7	0	28	4-4, 1-4

FIRST QUARTER: VANDY: Jordan Matthews 21-yd. pass from J. Rodgers (C. Spear kick), 3:11. ARK: Bran. Mitchell 4-yd. run (Zach Hocker kick), 5:22. SECOND QUARTER: VANDY: Jordan Rodgers 19-yd. run (Carey Spear kick), 5:59.

VANDY: Jordan Rodgers 3-yd. run (Carey Spear kick), 5:10. ARK: Jarius Wright 11-yd. pass from Tyler Wilson (Zach Hocker kick), 1:34. THIRD QUARTER: ARK: Zach Hocker 36-yd. field goal, 2:37. VANDY: Zac Stacy 62-yd.

run (Carey Spear kick), 1:20. ARK: Zach Hocker 50-yd. field goal, 3:57. **FOURTH QUARTER:** ARK: Jerry Franklin 94-yd. fumble recovery (Jarius Wright pass from Tyler Wilson) ARK: Zach Hocker 42-yd. field goal, 3:42.

<u>STATISTICS</u>	<u>ARKANSAS</u>	VANDERBILT
FIRST DOWNS	22	19
RUSHES-YARDS (NET)	26-72	42-222
PASSING YDS (NET)	316	240
Passes Att-Comp-Int	43-27-0	28-15-1
TOTAL OFFENSE PLAYS-YARDS	69-388	70-462
FUMBLE RETURNS-YARDS	2-121	0-0
PUNT RETURNS-YARDS	3-21	3-25
KICKOFF RETURNS-YARDS	5-97	5-129
INTERCEPTION RETURNS-YARDS	12	0-0
Punts (Number-Avg)	5-41.2	5-44.6
Fumbles-Lost	3-2	2-2
PENALTIES-YARDS	7-59	3-35
Possession Time	28:26	31:34
THIRD-DOWN CONVERSIONS	5 of 15	6 of 15
Fourth-Down Conversions	2 of 2	2 of 2
RED-ZONE SCORES-CHANCES	3-3	2-4
SACKS BY: NUMBER-YARDS	2-9	3-21

RUSHING: ARKANSAS – Dennis Johnson 9-52; R. Wingo Jr. 10-30; Bran. Mitchell 1-4; TEAM 1-(-1); Tyler Wilson 5-(-13). VANDERBILT – Zac Stacy 19-128; Jordan Rodgers 18-66; Fitz Lassing 1-25; Jerron Seymour 2-4; Casey Hayward 1-0; TEAM 1-(-1)

PASSING: ARKANSAS – Tyler Wilson 27-43-0-316. VANDERBILT – Jordan Rodgers 15-27-0-240; Zac Stacy 0-1-1-0.

RECEIVING: ARKANSÁS – Jarius Wright 10-135; Joe Adams 6-45; Chris Gragg 5-62; R. Wingo Jr. 3-19; Dennis Johnson 1-26; Cobi Hamilton 1-18; Julian Horton 1-11. VANDERBILT – Jordan Matthews 6-151; Zac Stacy 3-51; Chris Boyd 3-24; Wesley Tate 3-14

Late Mistakes Cost Vanderbilt in 31-28 Loss to Ranked 'Hogs

NASHVILLE – Call them the Cardiac Hogs for falling behind early yet again. The eighth-ranked Arkansas Razorbacks only care about the win.

Zach Hocker kicked a 42-yard field goal with 6:53 left, and Arkansas rallied from 14 points down to beat Vanderbilt 31-28 -- the Razorbacks' fourth straight win.

GAME 8 Oct. 29, 2011 Nashville This was the third time this season the Razorbacks have trailed by double digits. They didn't trail by 18 as they did against Texas A&M or 17 last week before beating Mississippi. This time, Vanderbilt led 21-7 with 1:39 left in the first half.


The Commodores (4-4, 1-4 Southeastern Conference) also had the ball at the Arkansas 5 in the fourth quarter leading 28-20 when Zac Stacy fumbled, and Jerry Franklin picked it up and ran it 94 yards for a touchdown. Tyler Wilson found Wright in the end zone for the tying 2-point conversion with 13:25 left.

PLAY OF THE GAME

Early in the fourth quarter Zac Stacy fumbled at the Arkansas four-yard line and Arkansas LB Jerry Franklin scooped and scored. The Hogs tacked on a two-point conversion that tied the game.

KEY STATISTIC

For the third straight game the Vanderbilt offense went over 200 yards on the ground while the VU defense held Arkansas to just 72 yards rushing.



QUOTABLE

"We had a bunch of guys fight till the end today so it's going to be a tough one to swallow, but we made strides today. We showed that we can play with anybody on any Saturday. It's the No. 8 team in the country and we had them up against the wall the majority of the game."

Quarterback Jordan Rodgers

NOTEWORTHY

Jordan Matthews set a career-high in receiving yards with 151, the most receiving yards in a game by a Commodore since Earle Bennett had 223 against Richmond in 2007



V

2011 GAME RECAP

Slow Start Dooms Vanderbilt; 'Dores Loss in Gainesville

GAINESVILLE, Fla. – Vanderbilt is getting tired of losing close games.

Jordan Rodgers threw for 297 yards and two touchdowns, and Jordan Matthews caught nine passes for 170 yards and a score. But the Commodores lost another tight game, falling 26-21 at Florida.

Vanderbilt dropped nail-bitters to Georgia and Arkansas in

GAME 9 Nov. 5, 2011 Gainesville, Fla. two of its previous three games. So the Commodores are over moral victories, close calls and near misses.

Vanderbilt (4-5, 1-5 Southeastern Conference) nearly pulled this one out.

But Florida running back Jeff Demps and two crucial penalties were the difference.

Demps, who carried much of the load because of injuries to running back Chris Rainey and quarterback John Brantley, scored on a 5-yard run in the second quarter and saved his best play for last. He made safety Kenny Ladler miss in the open field on a third-and-1 play and went the distance for the winning score.


Demps finished with a career-high 158 yards on the ground.

PLAY OF THE GAME

After a Vanderbilt second half rally that closed the gap to six points, Florida running back Jeff Demps ran 52 yards to put the Gators up 26-14 with just over two minutes to play.

KEY STATISTIC

The Commodores had ran for 766 yards (255.3 yds/gm) combined in the team's previous three games but the Gators held VU to just 80 yards on the ground.



QUOTABLE

"It's frustrating. We want to win, and that's why it hurts so much because we know how much we put in. We've just got to find a way to get the wins. I think we will figure it out in these next three games so we can go out here and get a couple more wins."

Wide Receiver Jordan Matthews

NOTEWORTHY

Jordan Rodgers' 297 yards passing gave him his second consecutive 200-yard passing game. Rodgers is the first VU QB to pass for 200+ yards in consecutive games since Chris Nickson in 2006.



Scoring Summary	•					•						
	١	rr	١RI	IN	G	\	ш	M	M	٨	R۱	۷

TEAM	1	2	3	4	FINAL	RECORD
VANDERBILT	0	0	7	14	21	4-5, 1-5
FLORIDA	0	17	3	6	26	5-4, 3-4

SECOND QUARTER: UF: Brissett 1-yd. run (Sturgis kick), 6:14. UF: Demps 5-yd run (Sturgis kick), 2:23. UF: Sturgis 55-yd. field goal, 1:13.

THIRD QUARTER: VANDY: Jordan Matthews 26-yd. pass from J. Rodgers (R. Fowler kick), 4:28. UF: Sturgis 40-yd. field goal, 4:46.

FOURTH QUARTER: VANDY: Jordan Rodgers 8-yd. run (Ryan Fowler kick), 5:04. UF: Demps 52-yd. run (Brissett rush fumbled), 3:46. VANDY: Chris Boyd 10-yd. pass from Jordan Rodgers (Ryan Fowler kick), :57.

STATISTICS	VANDERBILT	<u>FLORIDA</u>
FIRST DOWNS	18	27
RUSHES-YARDS (NET)	33-80	46-197
PASSING YDS (NET)	297	213
Passes Att-Comp-Int	28-19-0	25-17-0
TOTAL OFFENSE PLAYS-YARI	OS 61-377	71-410
FUMBLE RETURNS-YARDS	0-0	0-0
PUNT RETURNS-YARDS	1-2	0-0
KICKOFF RETURNS-YARDS	5-77	3-54
INTERCEPTION RETURNS-YARDS	0-0	0-0
Punts (Number-Avg)	5-42.4	2-37.0
FUMBLES-LOST	0-0	2-1
PENALTIES-YARDS	12-106	3-17
Possession Time	28:33	31:27
THIRD-DOWN CONVERSIONS	5 of 12	6 of 13
Fourth-Down Conversions	2 of 2	0 of 0
RED-ZONE SCORES-CHANCES	2-3	2-2
SACKS BY: NUMBER-YARDS	1-9	2-21

RUSHING: VANDERBILT-Zac Stacy 13-49; Jordan Rodgers 13-20; Jonathan Krause 1-8; Jerron Seymour 5-6; Wesley Tate 1-(-3). FLORIDA-Demps 23-158; Gillispee 9-39; Joyer 3-17; Burton 4-11; Debose 1-4; Brissett 1-1; Brantley 2-(-10); Team 3-(-23).

PASSING: VANDERBILT-Jordan Rodgers 19-28-0-297. Florida-Brantley 16-24-0-173; Brissett 1-1-0-40.

RECEIVING: VANDERBILT-Jordan Matthews 9-170; Brandon Barden 4-51; Chris Boyd 2-41; Zac Stacy 2-9; Wesley Tate 1-18; Austin Monahan 1-8. FLORIDA-Burton 3-41; Reed 3-29; Hammond 2-32; Debose 2-25; Demps 2-14; Dunbar 2-9; Hines 1-40; Leonard 1-12; Thompson 1-11.







SCORING SUMMARY

TEAM	1	2	3	4	FINAL	RECORD
KENTUCKY	0	0	8	0	8	4-6, 1-5
VANDERBILT	7	17	7	7	38	5-5, 2-5

FIRST QUARTER: VANDY: Zac Stacy 3-yd. run (Ryan Fowler kick), :05. SECOND QUARTER: VANDY: Chris Boyd 14-yd. pass from Jordan Rodgers (R. Fowler kick), 5:43 VANDY: Zac Stacy 8-yd. run (Ryan Fowler kick), 2:21. VANDY: Ryan Fowler 32-yd. field goal, 2:13.

THIRD QUARTER: VANDY: Jordan Matthews 49-yd. pass from J. Rodgers (R. Fowler kick), 2:33. UK: N. Melillo 22-yd. pass from M. Smith (M. Roark pass from M. Smith),

FOURTH QUARTER: VANDY: Zac Stacy 18-yd. run (Ryan Fowler kick), 6:26.

<u>STATISTICS</u>	KENTUCKY	VANDERBILT
FIRST DOWNS	9	28
RUSHES-YARDS (NET)	22-32	56-203
PASSING YDS (NET)	179	207
Passes Att-Comp-Int	31-15-0	23-13-1
TOTAL OFFENSE PLAYS-YARDS	53-211	79-410
FUMBLE RETURNS-YARDS	0-0	1-1
PUNT RETURNS-YARDS	1-5	13
KICKOFF RETURNS-YARDS	5-110	2-48
INTERCEPTION RETURNS-YARDS	1-28	0-0
Punts (Number-Avg)	6-37.0	3-41.0
FUMBLES-LOST	2-1	1-0
PENALTIES-YARDS	10-105	3-25
Possession Time	21:06	38:54
THIRD-DOWN CONVERSIONS	0 of 12	10 of 18
FOURTH-DOWN CONVERSIONS	3 of 6	2 of 3
RED-ZONE SCORES-CHANCES	0-0	5-8
SACKS BY: NUMBER-YARDS	2-18	4-31

RUSHING: KENTUCKY-Jonathan George 6-46; CoShik Williams 10-22; Matt Roark 1-16; TEAM 1-(-16); Maxwell Smith 4-(-31); Ryan Tydlacka 0-(-5). VANDERBILT-Zac Stacy 28-135; Jordan Rodgers 12-29; Larry Smith 3-18; Chris Boyd 1-11; Jerron Seymour 10-6; Jonathan Krause 1-4; Micah Powell 1-0.

PASSING: KENTUCKY-Maxwell Smith 15-31-0-179. VANDERBILT-Jordan Rodgers 12-22-1-207; Zac Stacy 1-1-0-0.

RECEIVING: KENTUCKY-La Rod King 5-82; Nick Melillo 4-59; CoShik Williams 3-15; Gene McCaskill 2-13; Matt Roark 1-10. VANDERBILT-Jordan Matthews 6-131; Chris Boyd 3-37; Austin Monahan 1-23; Brandon Barden 1-14; Wesley Tate 1-2; Jordan Rodaers 1-0.

Commodores Hammer Wildcats for Fifth Win, Eye Bowl Game

NASHVILLE - The Vanderbilt Commodores now must win away from home if they want their first bowl since 2008 and second since

Zac Stacy ran for 135 yards and three touchdowns, and Jordan Rodgers threw for 207 yards and two TDs as Vanderbilt routed Kentucky 38-8 in snapping a two-game skid.

GAME 10 Nov. 12, 2011 Nashville

The Commodores (5-5, 2-5 SEC East) improved to 5-2 at home under first-year coach James Franklin. They finish the season at Tennessee and at Wake Forest.

Kentucky (4-6, 1-5) had won two straight and eight of the last 10 in this series. The

Wildcats, with freshman Maxwell Smith making his first road start, never threatened in this game and now must win both at No. 14 Georgia and in their home finale against Tennessee to extend their school-record streak to a sixth straight bowl game.


The Commodores sacked Smith four times and forced a turnover. They did it with their biggest win over Kentucky since a 42-6 win in 1969 and matched their largest margin of victory in an SEC game since 1971 when they beat Mississippi State 49-19.

PLAY OF THE GAME

The Jordan-to-Jordan connection struck again with Rodgers hooking up with Matthews for a 49-yard touchdown strike to cap a season-long 93-yard drive late in the third quarter to put the game

KEY STATISTIC

The Vanderbilt defense dominated Kentucky holding the Wildcats to 32 yards rushing and just 211 yards total on the day.



QUOTABLE

"We wanted to take out the frustration on everybody from all these losses, no matter who's next. Whoever is next on the schedule we're going to take it out on. Because as the offensive line we have a point to prove."

Offensive Tackle Kyle Fischer

NOTEWORTHY

Jordan Matthews reached the 100-yard receiving mark for the third consecutive game, becoming the first player to have three in a row since Dan Stricker reached the feat in 2000.

Turnovers Cost Vanderbilt Chance for Win in Tennessee

KNOXVILLE, Tenn. – Every time Vanderbilt came close to taking control against Tennessee, the Commodores somehow got in their own way as the Volunteers registered a 27-21 victory in overtime.

No Vanderbilt mistake was more damaging than an interception in overtime. Eric Gordon picked the pass off and ran 90 yards for the touchdown that gave the Volunteers the victory. The Commodores

had four turnovers to just two by Tennessee.



The officials didn't help Vanderbilt's cause. They first ruled Gordon's knee down but overturned their call on review, ending the game

Southeastern Conference Coordinator of Officials Steve Shaw said in a statement released more than two hours after the game ended that the play should not have been reviewed.

Had the play not been reviewed, Tennessee would have faced first down at the 25-yard line and would have needed just a field goal to win the game.


Vanderbilt's last four losses in league action have come by a total of 19 points.

PLAY OF THE GAME

In the first over time period Tennessee's Eric Gordon stepped in front of a Jordan Rodgers' pass and returned it 90 yards for the game winner.

KEY STATISTIC

Turnovers once again play an important role only this time the Commodores come up on the wrong end with Jordan Rodgers throwing three interceptions in the loss.



QUOTABLE

"We feel we should have won that game. We stopped ourselves from doing that. Really, we are beating ourselves right now and we have to be able to fix that to win on the road in the SEC."

Quarterback Jordan Rodgers

NOTEWORTHY

Archibald Barnes' second interception of the night was returned 100 yards for a touchdown, the longest return in school history. Barnes return for a score is the first since Trey Wilson's pick six against Ole Miss.



SCORING SUMMARY

TEAM	1	2	3	4	OT	FINAL	RECORD
VANDERBILT	0	7	7	7	0	21	5-6, 2-6
TENNESSEE	7	7	0	7	6	27	5-6, 1-6

FIRST QUARTER: UT: Poole, T. 1-yd. run (Palardy, M. kick), 1:07.

SECOND QUARTER: VANDY: Zac Stacy 6-yd. run (Ryan Fowler kick), :03. UT: Rogers, D. 17-yd. pass from Bray, T. (Palardy, M. kick), 4:53.

THIRD QUARTER: VANDY: A. Barnes 100-yd. interception return (Carey Spear kick). FOURTH QUARTER: VANDY: Chris Boyd 20-yd. pass from Jordan Rodgers (Carey Spear kick), 3:11. UT: Rogers, D. 2-yd. pass from Bray, T. (Palardy, M. kick), 5:54. OVER TIME: UT: Gordon, E. 90-yd. interception return.

<u>STATISTICS</u>	VANDERBILT	TENNESSEE
FIRST DOWNS	17	17
RUSHES-YARDS (NET)	36-90	30-101
PASSING YDS (NET)	193	189
Passes Att-Comp-Int	32-17-3	33-16-2
TOTAL OFFENSE PLAYS-YARDS	68-283	63-290
FUMBLE RETURNS-YARDS	0-0	1-25
PUNT RETURNS-YARDS	1-8	1-2
KICKOFF RETURNS-YARDS	3-55	2-34
INTERCEPTION RETURNS-YARDS	2-128	3-103
Punts (Number-Avg)	4-44.5	6-37.7
FUMBLES-LOST	2-1	2-0
PENALTIES-YARDS	7-46	5-60
Possession Time	30:50	29:10
THIRD-DOWN CONVERSIONS	6 of 16	4 OF 12
Fourth-Down Conversions	2 of 2	1 of 1
RED-ZONE SCORES-CHANCES	2-4	3-4
SACKS BY: NUMBER-YARDS	1-15	2-18

RUSHING: VANDERBILT-Zac Stacy 17-61; Jerron Seymour 5-23; Chris Boyd 1-8; Wesley Tate 1-6; Jordan Rodgers 12-minus 8. TENNESSEE-Poole, T. 19-107; Neal, R. 6-29; Toney, J. 1-0; Bray, T. 2-minus 14; TEAM 2-minus 21.

PASSING: VANDERBILT-Jordan Rodgers 17-32-3-193. TENNESSEE-Bray, T. 16-33-2-189. **RECEIVING:** VANDERBILT-Jordan Matthews 6-74; Chris Boyd 6-66; Wesley Tate 2-21; Zac Stacy 2-17; Jonathan Krause 1-15. TENNESSEE-Rogers, D. 10-116; Poole, T. 3-21; Dallas, V. 1-22; Rogers, Z. 1-19; Rivera, M. 1-11.







SCORING SUMMARY

TEAM	11	2	3	4	FINAL	RECORD
VANDERBILT	6	21	7	7	41	6-6, 2-6
WAKE FOREST	0	7	0	0	7	6-6, 5-3

FIRST QUARTER: VANDY: Ryan Fowler 33-yd. field goal, 5:23. VANDY: Ryan Fowler 30-yd. field goal, 4:28.

SECOND QUARTER: WF: Davis, T 10-yd. pass from Price, T (Newman, J kick), 4:14. VANDY: Zac Stacy 1-yd. run (Ryan Fowler kick), 5:43. VANDY: Brandon Barden 73-yd. pass from J. Rodgers (R. Fowler kick), :14. VANDY: Zac Stacy 20-yd. run (Ryan Fowler kick), 1:01.

THIRD QUARTER: VANDY: Jordan Matthews 45-yd. pass from L. Smith (R. Fowler kick),

FOURTH QUARTER: VANDY: Zac Stacy 40-yd. run (Ryan Fowler kick), 2:31.

STATISTICS	VANDERBILT	WAKE FOREST
FIRST DOWNS	24	17
RUSHES-YARDS (NET)	55-297	32-146
PASSING YDS (NET)	184	183
Passes Att-Comp-Int	16-8-0	38-19-0
TOTAL OFFENSE PLAYS-YARDS	S 71-481	70-329
FUMBLE RETURNS-YARDS	0-0	0-0
PUNT RETURNS-YARDS	1-1	1-1
KICKOFF RETURNS-YARDS	2-57	7-139
INTERCEPTION RETURNS-YARDS	0-0	0-0
Punts (Number-Avg)	4-46.5	7-43.3
FUMBLES-LOST	0-0	2-1
Penalties-Yards	1-5	4-37
Possession Time	31:54	28:01
THIRD-DOWN CONVERSIONS	6 of 13	6 of 16
Fourth-Down Conversions	0 of 0	0 of 3
RED-ZONE SCORES-CHANCES	4-4	1-1
SACKS BY: NUMBER-YARDS	1-9	0-0

RUSHING: VANDERBILT-Zac Stacy 28-184; Jordan Rodgers 16-90; Jerron Seymour 5-17; Micah Powell 3-7; Casey Hayward 1-3; TEAM 2-(-4). WAKE FOREST-Pendergrass, B 12-74; Reynolds, O 11-23; Stachitas, T 2-23; Campanaro, M 1-18; Givens, C 1-9; Price, T 5-(-1).

PASSING: VANDERBILT-Jordan Rodgers 7-15-0-139; Larry Smith 1-1-0-45. WAKE FOREST-Price, T 16-34-0-157; Stachitas, T 3-4-0-26.

RECEIVING: VANDERBILT-Chris Boyd 3-18; Brandon Barden 2-80; Jordan Matthews 2-79; Jonathan Krause 1-7. WAKE FOREST-Campanaro, M 6-45; Givens, C 4-69; Davis, T 3-29; Dembry, D 2-9; Bohanon, T 2-7; Reynolds, O 1-20; James, M 1-4.

'Dores Earn Bowl Eligibility with rout at Wake Forest

WINSTON-SALEM, N.C. – Zac Stacy ran for 184 yards and three touchdowns and Vanderbilt became bowl-eligible by beating sluggish Wake Forest 41-7.

Quarterback Jordan Rodgers had 229 total yards for the Commodores (6-6). Rodgers threw for 139 yards and one touchdown and ran for 90 more.

GAME 12 Nov. 26, 2011 Winston-Salem, NC

Stacy scored on runs of 1 and 20 yards in the second quarter as Vanderbilt built a 20-point halftime lead, then iced the win for Vanderbilt with his 40-yard TD run midway through the fourth quarter.

Larry Smith, the Commodores' former starting ΩB , also hit a 45-yard flanker option pass for a score, and Ryan Fowler made field goals of 33 and 30 yards, as Vanderbilt became bowl-eligible for the first time since 2008.


Tanner Price threw for 157 yards and one touchdown before coming out of the game late in the fourth quarter for the Demon Deacons (6-6), who had their lowest-scoring game of the season.

PLAY OF THE GAME

Brandon Barden's 73-yard touchdown reception was one of the highlights of the season. The TE hurdled a Wake Forest player and stiff armed another on his way to the Commodores' longest pass play since 2008.

KEY STATISTIC

For the fifth time this season Vanderbilt ran for at least 200 yards putting up 297 yards on the ground against the Demon Deacons.



QUOTABLE

"Wherever they tell us to go, we'll be really, really excited. We'll represent the city and the school the right way."

Head Coach James Franklin on becoming bowl eligible

NOTEWORTHY

Zac Stacy's 184 yards rushing vaulted him to a school record 1,136 yards rushing this season passing Corey Harris' total from 1991. For Stacy it was his fifth 100-yard game, the most by a VU back since





2011 SEC TEAM STATS

SCORING OFF	ENSE										SCORING DFFE	NSE								
Team	G		TD	ΧP	2XI	P D	KP FG	Saf	Pts	Avg	<u>Team</u>	G	TD	ΧP	2XP	DXF	P FG	Saf	Pts	Avg
1. LSU	13	3	65	62	0	0	16	0	500	38.5	1. Alabama	12	12	11	1	0	7	0	106	8.8
2. Arkansas	12	2	56	53	2	0	18	1	449	37.4	2. LSU	13	14	13	1	0	12	1	137	10.5
3. Alabama	12	2	54	52	1	0	18	0	432	36.0	3. S. Carolina	12	25	21	1	0	17	1	226	18.8
4. Georgia	13	3	51	50	1	0	20	0	418	32.2	4. Georgia	13	33	30	0	0	9	0	255	19.6
5. S. Carolina	12	2	49	46	0	0	7	0	361	30.1	5. Miss. State	12	26	26	0	0	19	0	239	19.9
6. Vanderbilt	1.	2	43	42	0	0	7	1	323	26.9	6. Florida	12	31	29	0	0	10	1	247	20.6
7. Florida	12	2	34	30	1	0	23	1	307	25.6	7. Vanderbilt	12	31	23	4	0	11	0	250	20.8
8. Miss. State	12	2	39	37	0	0	11	1	306	25.5	8. Tennessee	12	33	32	0	0	13	1	271	22.6
9. Auburn	12	2	37	36	0	0	11	0	291	24.2	9. Arkansas	12	36	36	0	0	7	0	273	22.8
10. Tennessee	12	2	31	28	0	0	10	0	244	20.3	10. Kentucky	12	36	35	0	0	15	0	296	24.7
11. Ole Miss	12	2	24	20	1	0	9	0	193	16.1	11. Auburn	12	43	39	2	0	17	0	352	29.3
12. Kentucky	12	2	22	20	1	0	12	0	190	15.8	12. Ole Miss	12	49	48	0	0	13	2	385	32.1
TOTAL OFFENS	SE										TOTAL DEFENSE									
Team	G	R	ush	Pas	s I	Plays	Yards	Avg/P	TD	Yds/G	<u>Team</u>	G	Rush	Pa	ss P	Plays	Yards	Avg/P	TD	Yds/G
1 Arkanaaa	12	1	CE7	260	2 (າາາ	ESEU	C E	40	44E 0	1 Alahama	12	000	12	ne e	76	2205	2.4	0	101 2

Team	G	Rush	Pass	Plays	Yards	Avg/P	TD	Yds/G
1. Arkansas	12	1657	3693	822	5350	6.5	49	445.8
2. Alabama	12	2638	2563	796	5201	6.5	49	433.4
3. Georgia	13	2245	3135	945	5380	5.7	50	413.8
4. S. Carolina	12	2376	2129	813	4505	5.5	43	375.4
5. LSU	13	2797	2082	826	4879	5.9	56	375.3
6. Miss. State	12	2026	2235	803	4261	5.3	35	355.1
7. Vanderbilt	12	2011	2102	773	4113	5.3	38	342.8
8. Florida	12	1728	2282	735	4010	5.5	29	334.2
9. Tennessee	12	1081	2911	792	3992	5.0	29	332.7
10. Auburn	12	2097	1841	761	3938	5.2	32	328.2
11. Ole Miss	12	1555	1820	773	3375	4.4	21	281.2
12. Kentucky	12	1490	1627	764	3117	4.1	21	259.8

TOTAL DEFENS	SE							
Team	G	Rush	Pass	Plays	Yards	Avg/P	TD	Yds/G
1. Alabama	12	899	1396	676	2295	3.4	9	191.2
2. LSU	13	1111	2166	828	3277	4.0	13	252.1
3. Georgia	13	1344	2146	790	3490	4.4	25	268.5
4. S. Carolina	12	1631	1596	773	3227	4.2	24	268.9
5. Florida	12	1588	2007	788	3595	4.6	29	299.6
6. Vanderbilt	12	1476	2419	<i>798</i>	3895	4.9	25	324.6
7. Tennessee	12	1952	2134	752	4086	5.4	31	340.5
8. Miss. State	12	1932	2339	884	4271	4.8	25	355.9
9. Arkansas	12	2092	2365	842	4457	5.3	31	371.4
10. Kentucky	12	2198	2326	829	4524	5.5	33	377.0
11. Auburn	12	2337	2532	855	4869	5.7	39	405.8
12. Ole Miss	12	2699	2333	806	5032	6.2	43	419.3

RUSHING OFFEI	NSE					
Team	G	Att	Yds	Avg	TD	Yds/G
1. Alabama	12	473	2638	5.6	33	219.8
2. LSU	13	564	2797	5.0	35	215.2
3. S. Carolina	12	513	2376	4.6	26	198.0
4. Auburn	12	492	2097	4.3	16	174.8
5. Georgia	13	543	2245	4.1	15	172.7
6. Miss. State	12	474	2026	4.3	17	168.8
7. Vanderbilt	12	461	2011	4.4	24	167.6
8. Florida	12	431	1728	4.0	17	144.0
9. Arkansas	12	382	1657	4.3	25	138.1
10. Ole Miss	12	460	1555	3.4	12	129.6
11. Kentucky	12	428	1490	3.5	9	124.2
12. Tennessee	12	392	1081	2.8	11	90.1

RUSHING DEFE	NSE					
Team	G	Att	Yds	Avg	TD	Yds/G
1. Alabama	12	359	899	2.5	3	74.9
2. LSU	13	425	1111	2.6	6	85.5
3. Georgia	13	411	1344	3.3	14	103.4
4. Vanderbilt	12	429	1476	3.4	10	123.0
5. Florida	12	470	1588	3.4	16	132.3
6. S. Carolina	12	443	1631	3.7	11	135.9
7. Miss. State	12	498	1932	3.9	13	161.0
8. Tennessee	12	445	1952	4.4	17	162.7
9. Arkansas	12	465	2092	4.5	20	174.3
10. Kentucky	12	487	2198	4.5	14	183.2
11. Auburn	12	501	2337	4.7	18	194.8
12. Ole Miss	12	500	2699	5.4	26	224.9

PASSING OFFENSE													
	G	Att	Cmp	Int	Pct.	Yds	Avg	TD	Yds/G				
1. Arkansas	12	440	279	7	63.4	3693	8.4	24	307.8				
2. Tennessee	12	400	223	12	55.8	2911	7.3	18	242.6				
3. Georgia	13	402	237	12	59.0	3135	7.8	35	241.2				
4. Alabama	12	323	214	8	66.3	2563	7.9	16	213.6				
5. Florida	12	304	170	12	55.9	2282	7.5	12	190.2				
6. Miss. State	12	329	186	11	56.5	2235	6.8	18	186.2				
7. S. Carolina	12	300	180	15	60.0	2129	7.1	17	177.4				
8. Vanderbilt	12	312	167	16	53.5	2102	6.7	14	<i>175.2</i>				
9. LSU	13	262	162	4	61.8	2082	7.9	21	160.2				
10. Auburn	12	269	152	13	56.5	1841	6.8	16	153.4				
11. Ole Miss	12	313	155	13	49.5	1820	5.8	9	151.7				
12. Kentucky	12	336	171	12	50.9	1627	4.8	12	135.6				

PASSING DEFE	NSE									
	G	Att	Cmp	Int	Pct.	Yds	Avg	TD	Yds/G	
1. Alabama	12	317	153	12	48.3	1396	4.4	6	116.3	
2. S. Carolina	12	330	164	18	49.7	1596	4.8	13	133.0	
3. Georgia	13	379	190	17	50.1	2146	5.7	11	165.1	
4. LSU	13	403	206	18	51.1	2166	5.4	7	166.6	
5. Florida	12	318	168	8	52.8	2007	6.3	13	167.2	
6. Tennessee	12	307	178	9	58.0	2134	7.0	14	177.8	
7. Kentucky	12	342	175	15	51.2	2326	6.8	19	193.8	
8. Ole Miss	12	306	187	10	61.1	2333	7.6	17	194.4	
9. Miss. State	12	386	254	12	65.8	2339	6.1	12	194.9	
10. Arkansas	12	377	216	11	57.3	2365	6.3	11	197.1	
11. Vanderbilt	12	369	204	17	55.3	2419	6.6	15	201.6	
12. Auburn	12	354	224	10	63.3	2532	7.2	21	211.0	



RUSHING	-	_			٧.		-		V.1- /0	PASSING EFFICIE		01 -					v.:		
Player	Team					Avg		Long	Yds/G	<u>Player</u>	Team				<u>ip Int</u>			TD	
I. Trent Richardson	UA		R 1				20	76	131.9	1. Jarrett Lee	LSU	SR 1				62.3	1306	14	152.
2. Michael Dyer	AU		0 1		1242		10	55	103.5	2. A.J. McCarron	UA	SO 1				66.7	2400	16	149.
3. Zac Stacy	VU		IR 1				13	77	94.7	3. Tyler Wilson	AR	JR 1				63.1	3422		148.
. Vick Ballard	MS		R 1				8	66	84.1	4. Aaron Murray	UGA	SO 1				58.8	2861	33	146.
i. Isaiah Crowell	UGA		R 1			4.7	5	29	77.0	5. Connor Shaw	SC	SO 9				65.5		12	141.
i. Chris Rainey	UF	S	R 1			5.1	2	47	71.8	John Brantley	UF	SR 1			26	58.9	1912		140.
'. Dennis Johnson	AR		R 1		637	6.3	3	71	63.7	7. Clint Moseley	ΑU	SO 9	10		3	62.5	794	5	136.
3. Spencer Ware	LSU	S	0 1	2 174	700	4.0	8	35	58.3	8. Tyler Russell	MS	SO 9	12	9 69	4	53.5	1034	8	135.
). Michael Ford	LSU	S	0 1	3 123	755	6.1	7	49	58.1	9. Chris Relf	MS	SR 1			2 7	59.6	1083	9	122.
10. Tauren Poole	UT	S	R 1	2 187	693	3.7	5	28	57.8	10. Jordan Rodgers	VU	JR 1	2 20	2 10	4 9	51.5	1498	9	119.
PASSING										SCORING									
Player	Team C			tt Cn	ıp Int	Pct.	Yds	TD	Avg/G	Player	Tean		G	TD	XPT	FG	2XP	Pts	Pts/0
. Tyler Wilson	AR J	R 1	2 4	07 25	76	63.1	3422	22	285.2	1. Trent Richardson	UA	JR	12	23	0	0	0	138	11.
2. Aaron Murray	UGA S	0 1	3 3	71 218	3 12	58.8	2861	33	220.1	2. Zach Hocker	AR	S0	12	0	53	18	0	107	8.9
B. A.J. McCarron	UA S	0 1	2 2	94 196	5 5	66.7	2400	16	200.0	3. Drew Alleman	LSU	JR	13	0	62	16	0	110	8.5
I. John Brantley	UF S	R 1	0 2	24 132	2 6	58.9	1912	10	191.2	4. Jeremy Shelley	UA	JR	12	0	52	16	0	100	8.3
5. Connor Shaw		09				65.5	1218		135.3	5. Caleb Sturgis	UF	JR	11	0	28	21		91	8.3
6. Jordan Rodgers			2 2			51.5	1498		124.8	6. Blair Walsh	UGA		13	0	44	19		101	7.8
. Randall Mackey		R 9		55 77	5	49.7	1112		123.6	7. Zac Stacy	VU	JR	12	13	0	0		78	6.5
B. Tyler Russell		09		29 69	4	53.5	1034		114.9	8. Jarius Wright	AR	SR	11	11	0	0		68	6.2
). Chris Relf		R 1				59.6	1083		108.3	9. Cody Parkey	AU	SO	12	0	36	11		69	5.8
0. Jarrett Lee		п і R 1				62.3	1306		100.5	10. D. DePasquale	MS	SR	12	0	34	11		69 67	5.6
RECEIVING YARDS	2									PUNTING									
			^	D	Vala	TD		A /C	V-1- /O		т.	0		ъ.	V.	.		A	
Player	Team			Rec		<u>TD</u>			Yds/G	Player		am Cl			ınt Yo			Avg	
. Jarius Wright	AR		11				68	16.3	93.5	1. Dylan Breeding	Al							45.2	
. Da'Rick Rogers	UT) 12		1040		58	15.5	86.7	2. Drew Butler		GA SI						44.3	
B. Rueben Randle	LSU		13		904	8	59	18.1	69.5	3. Brad Wing	LS							44.1	
I. M. Mitchell	UGA		10		614	4	71	16.2	61.4	4. Ryan Tydlacka	U							43.6	
5. Jordan Matthews	VU		0 12		722	5	49	19.5	60.2	Tyler Campbell	U						73	43.6	
6. Joe Adams	AR		R 12		630	3	67	12.9	52.5	6. Richard Kent	V	J J	R 1.	2 56	23	381 l	67	42.5	i
7. Marquis Maze	UA	SF	R 12	56	627	1	69	11.2	52.2	7. B. Swedenburg	M	S S) 1:	2 66	27	64	58	41.9	
3. Alshon Jeffery	SC	JF	12	45	614	7	50	13.6	51.2	8. Steven Clark	Α	J S) 1:	2 69	27	94 !	58	40.5	
B. Emory Blake	ΑU	JF	R 10	30	505	5	56	16.8	50.5	9. Cody Mandell	U	A S) 1 ⁻	1 36	14	01 !	50	38.9	
IO. La'Rod King	UK	JF	R 12	40	598	7	55	14.9	49.8	10. Scribner-Howard	d Si	C S	R 1	1 47	18	28 (60	38.9	
ALL-PURPOSE YAI	RDAGE									PUNT RETURNS									
Player	Team	CI	G	Rush	Rcv F	PR I	KR Y	Yds	Avg/G	<u>Player</u>	Tea	ım Cl	G	No.	Yds	TD	Lon	ıg Av	vg.
. Trent Richardson	UA	JR	12	1583	327 () (66 1	1976	164.7	1. Joe Adams	AR	SR	12	16	259	3	69	16	6.2
. Dennis Johnson	AR	JR	10	637	253 0) 4	461 1	1351	135.1	2. Tyrann Mathieu	LS	J SO	12	26	420	2	92	16	3.2
8. Chris Rainey	UF		11					1318	119.8	3. Marquis Maze	UA			31	384	1	83		2.4
. Marquis Maze	UA		12					1347	112.2	4. Johnthan Banks	MS			16	166	1	65).4
i. Michael Dyer	AU				7 (1249	104.1	5. Ace Sanders	SC		12	14	130	1	68	9.	
S. Zac Stacy	VU							1231	104.1	6. Marquel Wade	AR			12	99	Ö	19	8.	
. Jeff Scott		SO						1014	101.4	7. Quan Bray	AU			12	96	0	24	8.	
													11						
3. Vick Ballard	MS				178 (1187	98.9	8. Chris Rainey	UF			11	75	1	22	6.	
3. Da'Rick Rogers 10. O. McCalebb	UT AU		12 12		1040 C			1163 1143	96.9 95.2	9. Brandon Boykin 10. Jonathan Krause	UG <i>VU</i>		13 12	13 <i>16</i>	88 <i>56</i>	0 <i>0</i>	30 <i>18</i>	6. <i>3.</i>	
	-							-						-	-		-		
OTAL OFFENSE Player	Team	CI	G	Rust	ı Pas	s PI	ays T	otal	Yds/G	KICKOFF RETURN Player		ım Cl	G	Ret	Yds	TD	Lon	g_/	Avg
. Tyler Wilson		JR		-21	3422		_	401	283.4	1. Marquis Maze	UA			12	342	0	70	_	28.5
. Aaron Murray		SO		124	2861			985	229.6	2. Marquel Wade	AR		10	12	318	1	85		26.5
		SO		-33	2400			367	197.2	3. Tre Mason	AU		11	24	633	1	97		26.4
A.J. McCarron		SO		483	1218			701	189.0	4. Mo. Claiborne	LS		13	17	443	1	99		26.1
		SR		-117	1912			701 795	179.5	5. Dennis Johnson	AR		10	18	461	1	98		25.6
. Connor Shaw	IIE	υn	ΙU	-11/	1312						UN								
. Connor Shaw . John Brantley			12	207	1 10	o o.	10 1												
. Connor Shaw . John Brantley . <i>Jordan Rodgers</i>	VU	JR		387	1498			885	157.1	6. T. Singleton			10	21	516	0	47 oc		24.6
. Connor Shaw . John Brantley . <i>Jordan Rodgers</i> . Randall Mackey	<i>VU</i> UM	<i>JR</i> JR	9	180	1112	2 23	88 1	292	143.6	7. Andre Hal	VU	SO	12	29	689	1	96	2	23.8
. Connor Shaw . John Brantley . Jordan Rodgers . Randall Mackey . Chris Relf	<i>VU</i> UM MS	<i>JR</i> JR SR	9 10	180 311	1112 1083	2 23 3 27	88 1 '9 1	292 394	143.6 139.4	7. Andre Hal 8. L. Perkins	<i>VU</i> MS	<i>SO</i> SO	<i>12</i> 12	<i>29</i> 15	<i>689</i> 350	<i>1</i> 0	<i>96</i> 68	2	2 <i>3.8</i> 23.3
3. A.J. McCarron I. Connor Shaw 5. John Brantley 6. Jordan Rodgers 7. Randall Mackey 8. Chris Relf 9. Trent Richardson 10. Tyler Russell	VU UM MS UA	<i>JR</i> JR	9 10 12	180	1112 1083	2 23 3 27 26	38 1 79 1 33 1	292	143.6	7. Andre Hal	VU	\$ \$0 \$ \$0 FR	<i>12</i> 12 9	29	689	1	96	2 2 2	23.8